





TABLE OF CONTENTS

Quick Facts	2-3
2021 Alphabetical Roster	4-5
2021 Numerical Roster	6-7
Coaching Staff	8
Support Staff	9-10
2020 Statistics	11-15
2020 Team Game Highs	16
2020 Individual Game Highs	17-18
2020 Game-By-Game Stats	19-23
2020 Game-By-Game Starters	24
2020 Scoring Drive Analysis	25-28
Explosive Plays	29-30
listory & Tradition	(31-115
Kentucky Football History	
Wildcat Traditions & Legends	35-40
Pioneers of Integration in the SEC	41-42
All-Americans	43-44
All-SEC Selections	45-47
Academic Honors	48-50
College Football Hall of Fame	51-53
Miscellaneous Honors/Awards	54-69
National Good Works Team	70-71
Wuerffel Trophy	72
Retired Jerseys: Ring of Honor	73-81
Kentucky Bowl History	82-99
Kentucky in the Polls	100-101
Kentucky vs. Ranked Teams	102-105
UK Players in the NFL/AFL Draft	106-109
UK Players in the Pros	110-113
UK Players in the Super Bowl	114
Pro Bowl Wildcats / Pro Football HOF	115

Kentucky Records	(116-214)
Individual Records	
Team Records	128-132
Freshman Records	133-135
Kentucky's SEC Statistical Champions	136-137
Career Leaders	138-142
Season Leaders	143-144
Annual Leaders	145-151
Longest Plays	152-153
300-Yard Passers	154
100-Yard Receivers	155-156
100-Yard Rushers	157-158
300-Tackle Club	159
Kroger Field	160-161
List of Games at Kroger Field	162-163
Kroger Field Records	164
Kentucky vs. All Opponents in Kroger	Field165
Year-by-Year Records	166-167
Annual Kentucky Statistics	168-169
Annual Opponent Statistics	170-171
All-Time Coaching Records	172
All-Time Assistant Coaches	173-176
Kentucky vs. All Opponents	177-178
All-Time Series Scores	179-182
All-Time vs. 2021 Opponents	183-187
All-Time Lettermen	188-195
All-Time Results	196-210
UK's Fourth Quarter Game Winners	211-212
All-Time Comeback Wins	213
Kentucky in Overtime	214
Game-winning Field Goals	214

CREDITS

The 2021 University of Kentucky Football Fact & Record Book is published by the University of Kentucky Athletics Department.

Written, compiled and edited by: Susan Lax, Tony Neely, Evan Crane, Matt May, Corey Price, UK News and Public Relations.

Principal photography by: UK Athletics/Chet White, Britney Howard, Barry Westerman, Aaron Borton, Elliott Hess, Eddie Justice Additional Photography by: David Coyle/ Team Coyle Photography, UK News and Public Relations, UK Archives, National Football League

Layout and Design: Brandon Kolditz

The University of Kentucky is an Equal Opportunity Employer.

For the 2021 Prospectus, please visit UKathletics.com



QUICK FACTS

INSTITUTE PERSONNEL

President: Dr. Eli Capilouto (Alabama, '71) Faculty Representative: Joseph L. Fink III

(Philadelphia College of Pharmacy & Science, '70) Athletics Director: Mitch Barnhart (Ottawa, '81)

Deputy AD/FB Liaison: Marc Hill (Iowa Wesleyen College, '93)

Athletics Phone Number: 859.257.8000 Internet Address: UKathletics.com

Conference: SEC Nickname: Wildcats Colors: Blue and White Stadium: Kroger Field Capacity: 61,000

Playing Surface: UBU Speed Series synthetic turf

First Year of Football: 1881

Number of Years Playing Football: starting 131st season

All-Time Overall Record: 629-632-44 (.499) All-Time SEC Record: 182-393-12 (.317) All-Time Bowl Record: 11-9 (.550)

MEDIA INFORMATION

Primary Football Contact: Susan Lax (Freed-Hardeman, '95)

Lax's Email: slax0@uky.edu Lax's Cell Phone: 859.608.5019 Stoops Contact: Tony Neely (Vanderbilt, '82) Neely's Email: tneely@uky.edu

Neelv's Phone: 859-257-8411 Secondary Football Contact: Matt May (Kentucky, '00)

May's Email: matt.may@uky.edu May's Phone: 859-806-7463

Press Box Coordinator/Credentials: Evan Crane (Kentucky, '10)

Crane's Email: wesley.crane@uky.edu

Crane's Phone: 270-559-8120 Office Phone: 859.257.3838 Office Fax: 859.323.4310 Office Address:

Athletics Communications and Public Relations

Joe Craft Center, 338 Lexington Ave.

Lexington, KY 40506-0019

Central Bank Press Row Phone: 859.323.2800

Website: UKathletics.com

Official Social Media Handle: @UKFootball **Best Time To Contact Coach Stoops:** Coordinate through Tony Neely

FOOTBALL COACHING STAFF

Head Coach: Mark Stoops (Iowa, '89) **Overall College Coaching Record:**

Record at Kentucky (Years): 49-50 (8 years)

Career Record (Years): 48-50 (8 years)

SEC Record: 24-42 (.364) Bowl Record: 3-2 (.600)

Bowl Games under Stoops as (Record):

TaxSlayer, L, vs. Georgia Tech

Franklin Mortgage Music City Bowl, L, vs. Northwestern

VRBO Citrus, W, vs. Penn State Belk, W, Virginia Tech

TaxSlayer Gator, W, N.C. State

TOTAL: 3-2 (.600)

Assistant Coaches:

Frank Buffano (Arizona, '06)

Safeties/Co-Special Teams Coordinator, 2nd year

Chris Collins (Western Carolina, '10)

Defensive Backs, 1st year

Liam Coen (UMass, '08)

Offensive Coordinator/Quarterbacks, 1st year

Vince Marrow (Toledo, '92)

Assoc. Head Coach/TE/Recruiting Coordinator, 9th year

Jovon Bouknight (Wyoming, '06)

Wide Receivers, 2nd year John Settle (Appalachian State, '89)

Running Backs/Co-Special Teams Coordinator, 1st year

Anwar Stewart (Kentucky, '17) Defensive Line, 2nd year Jon Sumrall (Kentucky, '05)

Co-Defensive Coordinator/Inside Linebackers, 3rd year

Brad White (Wake Forest, '05)

Defensive Coordinator/Outside Linebackers, 4th year

Eric Wolford (Kansas State, '94)

Offensive Line, 1st year

Quality Control:

Greg Manusky (Colgate, '88)

Louie Matsakis (Emporia State, '00)

Mark Perry (Kentucky, '01) Joe Scola (Dartmouth, '07)

Josh Estes-Waugh (Kentucky, '12)

Scott Woodward (UMass, '09)

Graduate Assistants:

Connor Langfels (defense)

Ryan Finck (offense) C.J. Conrad (offense)

Brayden Berezowitz (defense) Bryan Berezowitz (defense)

Cam Garner (offense)

TEAM INFORMATION

BASIC OFFENSE: Multiple pro-style

BASIC DEFENSE: 3-4, 4-3

LETTERWINNERS RETURNING: 54

Offense: 23 Defense: 27 Specialty: 3

LETTERWINNERS LOST: 21

Offense: 10 Defense: 10 Specialty: 1

STARTERS RETURNING: 14

Offense: 6 5 Defense: 3 Specialty:

STARTERS LOST: 12

> 5 Offense: Defense: 6

Specialty:



No.	Name	Pos.	HT.	WT.	Class-EXP	Hometown
6	Josh Ali	WR	6-0	190	%Sr-4L	Hollywood, Fla. (Chaminade-Madonna)
79	Luke Fortner	OL	6-6	297	%Sr-4L	Sylvania, Ohio (Sylvania Northview)
86	DeMarcus Harris	WR	6-1	180	So-1L	Vero Beach, Fla. (Vero Beach)
68	Kenneth Horsey	OL	6-3	302	Jr-2L	Sanford, Fla. (Sanford Seminole)
70	Darian Kinnard	OL	6-5	338	Sr-3L	Knoxville, Tenn. (Saint Ignatius - Ohio)
83	Justin Rigg	TE	6-6	261	%Sr-3L	Springboro, Ohio (Springboro)

RETURNING DEFENSIVE STARTERS:

lame	Pos.	Ht.	Wt.	Class-Exp.	Hometown
yrell Ajian	DB	6-0	190	Sr-3L	Mansfield, Ohio (Madison Comprehensive)
usuf Corker	DB	6-0	204	Sr-3L	McDonough, Ga. (Woodland)
oshua Paschal	DE	6-3	275	Sr-3L	Prince George's County, Md. (Our Lady of Good Counsel)
DeAndre Square	ILB	6-1	221	Sr-3L	Detroit, Mich. (Cass Tech)
ordan Wright	OLB	6-5	225	Sr-3L	Fort Lauderdale, Fla. (Dillard)
\ \ \ \	yrell Ajian usuf Corker oshua Paschal eAndre Square	yrell Ajian DB usuf Corker DB oshua Paschal DE eAndre Square ILB	yrell Ajian DB 6-0 usuf Corker DB 6-0 oshua Paschal DE 6-3 eAndre Square ILB 6-1	yrell Ajian DB 6-0 190 usuf Corker DB 6-0 204 oshua Paschal DE 6-3 275 eAndre Square ILB 6-1 221	yrell Ajian DB 6-0 190 Sr-3L usuf Corker DB 6-0 204 Sr-3L oshua Paschal DE 6-3 275 Sr-3L eAndre Square ILB 6-1 221 Sr-3L

SPECIALISTS STARTERS:

No.	Name	Pos.	Ht.	Wt.	Class-Exp.	Hometown
96	Matt Ruffolo	K	5-11	210	%Sr-2L	Centerville, Ohio (Archbishop Alter)
51	Cade Degraw	LS	5-11	206	Jr-1L	Lake Cormorant, Miss. (Lake Cormorant)
12	Chance Poore	KO	6-2	208	Jr-2L	Anderson, S.C. (Westside)

STARTERS LOST:

Naı	ne	Pos.	Ht.	Wt.	Class
89	Allen Dailey Jr.	WR	6-3	201	Jr-3L
67	Landon Young	OT	6-7	321	Sr-3L
52	Drake Jackson	С	6-2	292	Sr-3L
10	"A.J." Rose Jr.	RB	6-1	214	Sr-3L
3	Terry Wilson	QB	6-3	202	Sr-2L
26	Brandin Echols	DB	5-11	178	Sr-1L
95	Quinton Bohanna	NG	6-4	357	Sr-3L
92	Phil Hoskins	DT	6-5	315	Sr-2L
31	"Boogie" Watson	OLB	6-3	244	Sr-3L
44	Jamin Davis	ILB	6-4	234	Jr-2L
1	Kelvin Joseph	CB	6-1	192	So-1L
93	Max Duffy	P	6-1	190	Sr-3L

Returning Statistical Leaders

RUSHING:	ATT.	YARDS	AVG.	TDS
Chris Rodriguez Jr.	119	785	6.6	11
Kavosiey Smoke	47	229	4.9	1
JuTahn McClain	16	62	3.9	0
Joey Gatewood	25	62	2.5	0
Travis Tisdale	6	21	3.5	0

PASSING:	ATT.	COMP	INT.	TDS	YARDS	PCT.
Joey Gatewood	17	35	1	0	109	48.6
Beau Allen	3	7	0	0	40	42.9

RECEIVING:	REC.	YARDS	AVG.	AVG/GAME	TDS
Josh Ali	54	473	8.8	43.0	1
Keaton Upshaw	16	198	12.4	18.0	3
DeMarcus Harris	14	87	6.2	7.9	0
Justin Rigg	12	145	12.1	16.1	1
Isaiah Epps	8	63	7.9	10.5	0

TACKLES:	TOTAL	SOLO	ASST.	INT.	SACKS	TFL (YDS)
Yusuf Corker	77	39	38	2	0	2.5 (6)
DeAndre Square	60	25	35	0	0	2.5 (4)
Tyrell Ajian	48	28	20	1	0	0
Jordan Wright	45	25	20	1	3.5 (30)	5.5 (39)
J.J. Weaver	33	21	12	0	0.5 (1)	6.5 (14)
Josh Paschal	32	16	16	1	1.0 (6)	6.5 (25)



2021 ALPHABETICAL ROSTER

No.	Name	Pos.	Нт.	WT.	CL.	HOMETOWN (PREVIOUS SCHOOL)
94	Abule Abadi-Fitzgerald	DL	6-6	303	Sr-2L	Lakeland, Fla. (Victory Christian Academy)
53	R.J. Adams	OL	6-3	332	Fr-RS	Woodbridge, Va. (Woodbridge Senior)
23	Tyrell Ajian	S	6-0	190	Sr-3L	Mansfield, Ohio (Madison Comprehensive)
6	Josh Ali	WR	6-0	190	%Sr-4L	Hollywood, Fla. (Chaminade-Madonna)
11	Beau Allen	QB	6-2	208	So-1L	Lexington, Ky. (Lexington Catholic)
91	Sam Anaele	DL	6-4	265	Fr-RS	Lagos, Nigeria (McDougle Technical Institute – Fla.)
63	Alex Bascom	DL	6-5	264	Jr-Sq	Louisville, Ky. (St. Xavier)
64	Richard Bascom	DL	6-5	286	Jr-Sq	Louisville, Ky. (St. Xavier)
80	Brenden Bates	TE	6-5	255	Jr-2L	Cincinnati, Ohio (Archbishop Moeller)
98	Isaiah Beasley	DL	5-11	278	So-Sq	Radcliff, Ky. (North Hardin)
42	Marquez Bembry	OLB	6-3	228	Sr-1L	Stone Mountain, Ga. (Jones County JC/
						Mount Vernon Presbyterian)
24	Zac Berezowitz	DB	6-0	170	Sr-1L	Lexington, Ky. (Henry Clay)
57	Jonathan Berry	OL	6-5	280	Fr-HS	Stamping Ground, Ky. (Scott County)
93	Wilson Berry	P	6-4	193	Fr-HS	Maribyrnong, Australia (Maribyrnong College)
45	Jase Bruner	OLB	6-2	244	So-Sq	Science Hill, Ky. (Somerset)
56	Deondre Buford	OL	6-3	290	Fr-RS	Detroit, Mich. (Martin Luther King)
62	Jager Burton	OL	6-4	280	Fr-HS	Lexington, Ky. (Frederick Douglass)
6	Jared Casey	ILB	6-3	217	So-1L	Louisville, Ky. (Ballard)
35	Kaleb Cheek	WR	5-10	188	So-Sq	Asheboro, N.C. (Asheboro)
29 75	Yusuf Corker	S OL	6-0 6-4	204 301	Sr-3L	McDonough, Ga. (Woodland) Nicholasville, Ky. (West Jessamine)
3	Eli Cox Dekel Crowdus	WR	5-10	170	So-1L Fr-HS	Lexington, Ky. (Frederick Douglass)
82	Tae Tae Crumes	WR	6-1	182	So-Sq	Louisville, Ky. (Butler)
84	Izayah Cummings	WR	6-3	230	So-1L	Louisville, Ky. (Butler) Louisville, Ky. (Male)
26	Torrance Davis	RB	6-2	217	So-1L	Cleveland, Ohio (Garfield Heights)
51	Cade Degraw	LS	5-11	206	Jr-1L	Lake Cormorant, Miss. (Lake Cormorant)
17	Patrick Delahunty	QB	6-0	197	Jr-Sq	Cleveland, Ohio (Saint Ignatius)
34	Trey Dennis	WR	5-8	150	Fr-HS	Lexington, Ky. (Sayre)
85	Jordan Dingle	TE	6-4	235	Fr-HS	Bowling Green, Ky. (Bowling Green HS)
55	Justice Dingle II	OLB	6-3	262	Jr-Tr	Bowling Green, Ky. (Georgia Tech/Bowling Green HS)
95	Jamarius Dinkins	DL	6-5	255	Fr-HS	Columbus, Ohio (Walnut Ridge)
30	Taj Dodson	S	6-1	194	So-1L	Union City, Ga. (Creekside)
3	Cedrick Dort Jr.	DB	5-11	188	Sr-3L	Palm Beach Gardens, Fla. (Dwyer)
61	Austin Dotson	OL	6-6	321	Sr-3L	Belfry, Ky. (Belfry)
11	Moses Douglass	S	6-2	203	So-1L	Springfield, Ohio (Springfield)
30	Ben Drake	DB	6-1	199	Jr-Sq	Charlottesville, Va. (Monticello)
5	Mike Drennen II	WR	5-11	194	So-1L	Hilltop, Ohio (Coffman)
31	Darren Edmond	WR	5-11	207	Sr-Sq	Norman, Okla. (Paul Laurence Dunbar – Ky.)
46	Braxton Eiserman	ILB	6-1	218	Jr-Sq	Jackson, Ky. (Breathitt County)
81	Isaiah Epps	WR	6-2	188	Sr-3L	Jenks, Okla. (Jenks)
77	Jeremy Flax	OL	6-6	338	So-RS	Detroit, Mich. (Independence CC/Robichaud)
79	Luke Fortner	OL	6-6	297	%Sr-4L	Sylvania, Ohio (Sylvania Northview)
40	Luke Fulton	ILB	6-4	229	So-Tr	Youngstown, Ohio (Michigan State/Cardinal Mooney)
2	Joey Gatewood	QB	6-5	224	Jr-1L	Jacksonville, Fla. (Auburn/Bartram Trail)
34	Jalen Geiger	S	6-1	200	So-1L	Columbia, S.C. (Spring Valley)
96	Isaiah Gibson	DL	6-3	319	So-1L	Springfield, Ohio (Springfield)
48	Cody Goatley	ILB	6-2	234	So-Sq	Mayfield, Ky. (Graves County)
94	Colin Goodfellow	Р	6-2	233	%Sr-1L	Cleveland, Ohio (Saint Ignatius)
39 43	Austin Gough Darren Green	ILB	6-0	208	Fr-HS	Owensboro, Ky. (Owensboro)
		ILB	6-1	231	So-Sq Fr-HS	Vine Grove, Ky. (North Hardin)
31 86	Maxwell Hairston DeMarcus Harris	DB WR	6-1 6-1	165 180	So-1L	West Bloomfield, Mich. (West Bloomfield) Vero Beach, Fla. (Vero Beach)
69	Collin Hartmann		6-4			
99	Josaih Hayes	DL NG	6-3	264 305	Sr-Sq So-1L	Somerset, Ky. (Somerset) Horn Lake, Miss. (Horn Lake)
68	Kenneth Horsey	OL	6-3	302	Jr-2L	Sanford, Fla. (Sanford Seminole)
36	Adrian Huey	DB	6-0	180	Fr-HS	Nashville, Tenn. (Hillsboro)
35	Rickey Hyatt Jr.	S	6-2	202	Fr-RS	Columbus, Ohio (Central)
56	D'Eryk Jackson	ILB	6-1	241	So-1L	Dublin, Ga. (West Laurens)
28	Zach Johnson	S	5-10	195	%Sr-4L	Cincinnati, Ohio (Colerain)
		-				Since in the contrainty



10	Jacquez Jones	ILB	6-0	235	Sr-Tr	Tuscaloosa, Ala. (Ole Miss/Hillcrest)
72	Josh Jones	OL	6-6	305	Fr-RS	Columbus, Ga. (Central-Phenix City - Ala.)
70	Darian Kinnard	OL	6-5	338	Sr-3L	Knoxville, Tenn. (Saint Ignatius - Ohio)
49	Shawn Lawson	OLB	6-3	228	Sr-Sq	Jonesboro, Ga. (Jonesboro)
37	Luke Leeper	WR	5-11	195	So-Sq	Louisville, Ky. (Christian Academy of Louisville)
7	Will Levis	QB	6-3	222	Jr-Tr	Madison, Conn. (Penn State/Xavier HS)
89	Chris Lewis	WR	6-4	190	Fr-HS	Pleasant Grove, Ala. (Pleasant Grove)
28	Rahsaan Lewis	WR	5-11	184	Jr-Sq	Orlando, Fla. (Florida Atlantic/Central Florida/Windermere Prep)
59	Conner Long	OLB	6-3	210	Fr-HS	East Lansing, Mich. (East Lansing)
25	Jordan Lovett	S	6-2	200	Fr-HS	Radcliff, Ky. (North Hardin)
10	Chauncey Magwood	WR	6-0	190	Fr-HS	Albany, Ga. (Lee County)
32	Tyler Markray	RB	5-10	223	Jr-Sq	West Bloomfield, Mich. (Walled Lake Central)
50	Marquan McCall	NG	6-3	357	Sr-3L	Detroit, Mich. (Oak Park)
17	JuTahn McClain	RB	5-9	187	So-1L	Fairfield, Ohio (Fairfield)
47	K.D. McDaniel	OLB	6-2	225	So-1L	Tifton, Ga. (Tift County)
87	Tre'Von Morgan	WR	6-6	218	So-Tr	Massillon, Ohio (Michigan State/Massillon Washington)
54	Jordan Morrow	LS	6-1	226	Jr-Sq	Louisville, Ky. (St. Xavier HS)
21	Quandre Mosely	DB	6-2	192	%Sr-2L	Brunswick, Ga. (Eastern Arizona CC/Glynn Academy)
38	William Nalty	ILB	6-0	222	%Sr-1L	Metairie, La. (Metairie Park Country Day)
73	Matthew Napier	OL	6-6	346	Sr-Sq	Nicholasville, Ky. (East Jessamine)
22	Chris Oats	ILB	6-3	232	Jr-2L	Cincinnati, Ohio (Winton Woods)
8	Octavious Oxendine	DL	6-1	302	So-1L	Radcliff, Ky. (North Hardin)
58	Lucas Padgett	OL	6-4	320	Fr-HS	Birmingham, Ala. (La Cueva)
4	Joshua Paschal	DL	6-3	275	Sr-3L	Prince George's County, Md. (Our Lady of Good Counsel)
55	Clay Perry	LS	6-0	187	So-Sq	Upton, Ky. (Central Hardin)
37	Andru Phillips	DB	6-0	182	Fr-RS	Mauldin, S.C. (Mauldin)
12	Chance Poore	K	6-2	219	Jr-2L	Anderson, S.C. (Westside)
76	Jake Pope	OL	6-7	301	So-Sq	Fort Lauderdale, Fla. (St. Thomas Aquinas)
83	Justin Rigg	TE	6-6	261	%Sr-3L	Springboro, Ohio (Springboro)
9	Davonte Robinson	S	6-2	210	%Sr-3L	Lexington, Ky. (Henry Clay)
1	Wan'Dale Robinson	WR	5-10	183	Jr-Tr	Frankfort, Ky. (Nebraska/Western Hills)
24	Chris Rodriguez Jr.	RB	5-11	224	Jr-2L	McDonough, Ga. (Ola)
67	Paul Rodriguez	OL	6-5	330	Fr-HS	Mason, Ohio (William Mason)
52	Justin Rogers	NG	6-3	328	So-1L	Detroit, Mich. (Oak Park)
51	Dare Rosenthal	OL	6-7	327	Jr-Tr	Ferriday, La. (LSU/Ferriday)
27	Devonte Ross	WR	6-0	170	Fr-HS	Cartersville, Ga. (Cartersville)
96	Matt Ruffolo	K	5-11	210	%Sr-2L	Centerville, Ohio (Archbishop Alter)
90	Tre'vonn Rybka	DL	6-4	301	Fr-RS	Dickson, Tenn. (Dickson County)
13	Earnest Sanders IV	WR	6-1	218	Fr-RS	Beecher, Mich. (Beecher)
92	Kahlil Saunders	DL	6-5	270	Fr-HS	Huntsville, Ala. (Grissom)
16	Nik Scalzo	QB	6-0	195	So-Sq	Fort Lauderdale, Fla. (Cardinal Gibbons)
12	Kaiya Sheron	QB	6-3	203	Fr-HS	Somerset, Ky. (Somerset HS)
20	Kavosiey Smoke	RB	5-9	202	Jr-2L	Wetumpka, Ala. (Wetumpka)
5	DeAndre Square	ILB	6-1	221	Sr-3L	Detroit, Mich. (Cass Tech)
18	Clevan Thomas Jr.	WR	5-11	190	Sr-2L	Miami, Fla. (Charles W. Flanagan)
44	Martez Thrower	ILB	6-2 5-9	212	Fr-HS	Rochelle, Ga. (Wilcox County) Valdosta, Ga. (Lowndes - Ga.)
33 7	Travis Tisdale Vito Tisdale	RB NB	5-9 6-1	180 188	So-1L	Bowling Green, Ky. (Bowling Green)
88	Keaton Upshaw	TE	6-6	250	So-1L Jr-2L	
14	Carrington Valentine	DB	6-0	188	So-1L	Lima, Ohio (Lima Senior) Cincinnati, Ohio (Moeller)
48	Jack Varga	FB	5-11	235	Jr-Sq	Louisville, Ky. (St. Xavier)
97	Graham Wald	K	6-0	176	So-Sq	Lexington, Ky. (Henry Clay)
32 66	Naasir Wallace	OF	6-2 6-5	300	Fr-HS Sr-3L	Jesup, Ga. (Wayne County) Laurel, Md. (Our Lady of Good Counsel)
13	J.J. Weaver	OLB	6-5	231	So-1L	Louisville, Ky. (Moore Traditional)
39	Dillon Wheatley	FB	6-1	201	Sr-Sq	Richmond, Ky. (Pikeville/Lexington Christian)
36	Jai Williams	TE	6-5	195	Fr-HS	Lake Forest, Ill. (Lake Forest)
27	Joel Williams	NB	6-1	213	So-1L	Baton Rouge, La. (Madison Prep Academy)
60	Quintin Wilson	C	6-1	296	Jr-2L	Cincinnati, Ohio (Turpin)
74	David Wohlabaugh Jr.	OL	6-6	283	Fr-HS	Stow, Ohio (Walsh Jesuit)
15	Jordan Wright	OLB	6-5	225	Sr-3L	Fort Lauderdale, Fla. (Dillard)
29	La'Vell Wright	RB	6-0	195	Fr-HS	Louisville, Ky. (North Hardin)
71	John Young	OL	6-6	296	Fr-RS	Louisville, Ky. (Christian Academy)
		J.	0.0	_50		25315ville, Ry. (elitistian Academy)



2021 NUMERICAL ROSTER

		_			_	
	NAME	Pos.	HT.	WT.	CL.	HOMETOWN (PREVIOUS SCHOOL)
1	Wan'Dale Robinson	WR	5-10	183	Jr-Tr	Frankfort, Ky. (Nebraska/Western Hills)
2	Joey Gatewood	QB	6-5	224	Jr-1L	Jacksonville, Fla. (Auburn/Bartram Trail)
3*	Dekel Crowdus	WR	5-10	170	Fr-HS	Lexington, Ky. (Frederick Douglass)
3*	Cedrick Dort Jr.	DB	5-11	188	Sr-3L	Palm Beach Gardens, Fla. (Dwyer)
4	Joshua Paschal	DL	6-3	275	Sr-3L	Prince George's County, Md. (Our Lady of Good Counsel)
5*	Mike Drennen II	WR	5-11	194	So-1L	Hilltop, Ohio (Coffman)
5*	DeAndre Square	ILB	6-1	221	Sr-3L	Detroit, Mich. (Cass Tech)
6*	Josh Ali	WR	6-0	190	%Sr-4L	Hollywood, Fla. (Chaminade-Madonna)
6*	Jared Casey	ILB	6-3	217	So-1L	Louisville, Ky. (Ballard)
7* 7*	Will Levis	QB	6-3	222	Jr-Tr	Madison, Conn. (Penn State/Xavier HS)
7*	Vito Tisdale	NB	6-1	188	So-1L	Bowling Green, Ky. (Bowling Green)
8	Octavious Oxendine	DL	6-1	302	So-1L	Radcliff, Ky. (North Hardin)
9	Davonte Robinson	S	6-2	210	%Sr-3L	Lexington, Ky. (Henry Clay)
10*	Jacquez Jones	ILB	6-0	235	Sr-Tr	Tuscaloosa, Ala. (Ole Miss/Hillcrest)
10*	Chauncey Magwood	WR	6-0	190	Fr-HS	Albany, Ga. (Lee County)
11*	Beau Allen	QB	6-2	208	So-1L	Lexington, Ky. (Lexington Catholic)
11*	Moses Douglass	S	6-2	203	So-1L	Springfield, Ohio (Springfield)
12*	Chance Poore	K	6-2	219	Jr-2L	Anderson, S.C. (Westside)
12*	Kaiya Sheron	QB	6-3	203	Fr-HS	Somerset, Ky. (Somerset HS)
13*	Earnest Sanders IV	WR	6-1	218	Fr-RS	Beecher, Mich. (Beecher)
13*	J.J. Weaver	OLB	6-5	231	So-1L	Louisville, Ky. (Moore Traditional)
14	Carrington Valentine	DB	6-0	188	So-1L	Cincinnati, Ohio (Moeller)
15	Jordan Wright Nik Scalzo	OLB	6-5	225	Sr-3L	Fort Lauderdale, Fla. (Dillard) Fort Lauderdale, Fla. (Cardinal Gibbons)
16	Patrick Delahunty	QB	6-0	195	So-Sq	, , ,
17* 17*	JuTahn McClain	QB	6-0	197	Jr-Sq	Cleveland, Ohio (Saint Ignatius)
18	Clevan Thomas Jr.	RB WR	5-9 5-11	187 190	So-1L Sr-2L	Fairfield, Ohio (Fairfield)
20				202		Miami, Fla. (Charles W. Flanagan) Wetumpka, Ala. (Wetumpka)
21	Kavosiey Smoke	RB	5-9 6-2	192	Jr-2L %Sr-2L	Brunswick, Ga. (Eastern Arizona CC/Glynn Academy)
22	Quandre Mosely Chris Oats	DB ILB	6-3	232	%31-2L Jr-2L	Cincinnati, Ohio (Winton Woods)
23	Tyrell Ajian	S	6-0	190	Sr-3L	Mansfield, Ohio (Madison Comprehensive)
24*	Zac Berezowitz	DB	6-0	170	Sr-1L	Lexington, Ky. (Henry Clay)
24*	Chris Rodriguez Jr.	RB	5-11	224	Jr-2L	McDonough, Ga. (Ola)
25	Jordan Lovett	S	6-2	200	Fr-HS	Radcliff, Ky. (North Hardin)
26	Torrance Davis	RB	6-2	217	So-1L	Cleveland, Ohio (Garfield Heights)
27*	Devonte Ross	WR	6-0	170	Fr-HS	Cartersville, Ga. (Cartersville)
27*	Joel Williams	NB	6-1	213	So-1L	Baton Rouge, La. (Madison Prep Academy)
28*	Zach Johnson	S	5-10	195	%Sr-4L	Cincinnati, Ohio (Colerain)
28*	Rahsaan Lewis	WR	5-11	184	Jr-Sq	Orlando, Fla. (Florida Atlantic/Central Florida/Windermere Prep)
29*	Yusuf Corker	S	6-0	204	Sr-3L	McDonough, Ga. (Woodland)
29*	La'Vell Wright	RB	6-0	195	Fr-HS	Louisville, Ky. (North Hardin)
30*	Taj Dodson	S	6-1	194	So-1L	Union City, Ga. (Creekside)
30*	Ben Drake	DB	6-1	199	Jr-Sq	Charlottesville, Va. (Monticello)
31*	Darren Edmond	WR	5-11	207	Sr-Sq	Norman, Okla. (Paul Laurence Dunbar – Ky.)
31*	Maxwell Hairston	DB	6-1	165	Fr-HS	West Bloomfield, Mich. (West Bloomfield)
32*	Tyler Markray	RB	5-10	223	Jr-Sq	West Bloomfield, Mich. (Walled Lake Central)
32*	Trevin Wallace	ILB	6-2	220	Fr-HS	Jesup, Ga. (Wayne County)
33	Travis Tisdale	RB	5-9	180	So-1L	Valdosta, Ga. (Lowndes - Ga.)
34*	Trey Dennis	WR	5-8	150	Fr-HS	Lexington, Ky. (Sayre)
34*	Jalen Geiger	S	6-1	200	So-1L	Columbia, S.C. (Spring Valley)
35*	Kaleb Cheek	WR	5-10	188	So-Sq	Asheboro, N.C. (Asheboro)
35*	Rickey Hyatt Jr.	S	6-2	202	Fr-RS	Columbus, Ohio (Central)
36*	Adrian Huey	DB	6-0	180	Fr-HS	Nashville, Tenn. (Hillsboro)
36*	Jai Williams	TE	6-5	195	Fr-HS	Lake Forest, III. (Lake Forest)
37*	Luke Leeper	WR	5-11	195	So-Sq	Louisville, Ky. (Christian Academy of Louisville)
37*	Andru Phillips	DB	6-0	182	Fr-RS	Mauldin, S.C. (Mauldin)
38	William Nalty	ILB	6-0	222	%Sr-1L	Metairie, La. (Metairie Park Country Day)
39*	Austin Gough	ILB	6-0	208	Fr-HS	Owensboro, Ky. (Owensboro)
39*	Dillon Wheatley	FB	6-1	201	Sr-Sq	Richmond, Ky. (Pikeville/Lexington Christian)
40	Luke Fulton	ILB	6-4	229	So-Tr	Youngstown, Ohio (Michigan State/Cardinal Mooney)
						and the state of t



42	Marquez Bembry	OLB	6-3	228	Sr-1L	Stone Mountain, Ga. (Jones County JC/
43	Darren Green	ILB	6-1	231	So-Sq	Mount Vernon Presbyterian) Vine Grove, Ky. (North Hardin)
44	Martez Thrower	ILB	6-2	212	Fr-HS	Rochelle, Ga. (Wilcox County)
45	Jase Bruner	OLB	6-2	244	So-Sq	Science Hill, Ky. (Somerset)
46	Braxton Eiserman	ILB	6-1	218	Jr-Sq	Jackson, Ky. (Breathitt County)
47	K.D. McDaniel	OLB	6-2	225	So-1L	Tifton, Ga. (Tift County)
48*	Cody Goatley	ILB	6-2	234	So-Sq	Mayfield, Ky. (Graves County)
48*	Jack Varga	FB	5-11	235	Jr-Sq	Louisville, Ky. (St. Xavier)
49	Shawn Lawson	OLB	6-3	228	Sr-Sq	Jonesboro, Ga. (Jonesboro)
50	Marquan McCall	NG	6-3	357	Sr-3L	Detroit, Mich. (Oak Park)
51*	Cade Degraw	LS	5-11	206	Jr-1L	Lake Cormorant, Miss. (Lake Cormorant)
51*	Dare Rosenthal	OL	6-7 6-3	327 328	Jr-Tr	Ferriday, La. (LSU/Ferriday)
52 53	Justin Rogers R.J. Adams	NG OL	6-3	332	So-1L Fr-RS	Detroit, Mich. (Oak Park) Woodbridge, Va. (Woodbridge Senior)
54	Jordan Morrow	LS	6-1	226	Jr-Sq	Louisville, Ky. (St. Xavier HS)
55*	Justice Dingle II	OLB	6-3	262	Jr-Tr	Bowling Green, Ky. (Georgia Tech/Bowling Green HS)
55*	Clay Perry	LS	6-0	187	So-Sq	Upton, Ky. (Central Hardin)
56*	Deondre Buford	OL	6-3	290	Fr-RS	Detroit, Mich. (Martin Luther King)
56*	D'Eryk Jackson	ILB	6-1	241	So-1L	Dublin, Ga. (West Laurens)
57	Jonathan Berry	OL	6-5	280	Fr-HS	Stamping Ground, Ky. (Scott County)
58	Lucas Padgett	OL	6-4	320	Fr-HS	Birmingham, Ala. (La Cueva)
59	Conner Long	OLB	6-3	210	Fr-HS	East Lansing, Mich. (East Lansing)
60	Quintin Wilson	С	6-1	296	Jr-2L	Cincinnati, Ohio (Turpin)
61	Austin Dotson	OL	6-6	321	Sr-3L	Belfry, Ky. (Belfry)
62	Jager Burton	OL	6-4	280	Fr-HS	Lexington, Ky. (Frederick Douglass)
63 64	Alex Bascom Richard Bascom	DL DL	6-5 6-5	264 286	Jr-Sq	Louisville, Ky. (St. Xavier) Louisville, Ky. (St. Xavier)
66	Naasir Watkins	OL	6-5	300	Jr-Sq Sr-3L	Laurel, Md. (Our Lady of Good Counsel)
67	Paul Rodriguez	OL	6-5	330	Fr-HS	Mason, Ohio (William Mason)
68	Kenneth Horsey	OL	6-3	302	Jr-2L	Sanford, Fla. (Sanford Seminole)
69	Collin Hartmann	DL	6-4	264	Sr-Sq	Somerset, Ky. (Somerset)
70	Darian Kinnard	OL	6-5	338	Sr-3L	Knoxville, Tenn. (Saint Ignatius - Ohio)
71	John Young	OL	6-6	296	Fr-RS	Louisville, Ky. (Christian Academy)
72	Josh Jones	OL	6-6	305	Fr-RS	Columbus, Ga. (Central-Phenix City - Ala.)
73	Matthew Napier	OL	6-6	346	Sr-Sq	Nicholasville, Ky. (East Jessamine)
74	David Wohlabaugh Jr.	OL	6-6	283	Fr-HS	Stow, Ohio (Walsh Jesuit)
75 76	Eli Cox	OL	6-4	301	So-1L	Nicholasville, Ky. (West Jessamine)
76	Jake Pope	OL	6-7	301	So-Sq	Fort Lauderdale, Fla. (St. Thomas Aquinas)
77 79	Jeremy Flax Luke Fortner	OL OL	6-6 6-6	338 297	So-RS %Sr-4L	Detroit, Mich. (Independence CC/Robichaud) Sylvania, Ohio (Sylvania Northview)
80	Brenden Bates	TE	6-5	255	Jr-2L	Cincinnati, Ohio (Archbishop Moeller)
81	Isaiah Epps	WR	6-2	188	Sr-3L	Jenks, Okla. (Jenks)
82	Tae Tae Crumes	WR	6-1	182	So-Sq	Louisville, Ky. (Butler)
83	Justin Rigg	TE	6-6	261	%Sr-3L	Springboro, Ohio (Springboro)
84	Izayah Cummings	WR	6-3	230	So-1L	Louisville, Ky. (Male)
85	Jordan Dingle	TE	6-4	235	Fr-HS	Bowling Green, Ky. (Bowling Green HS)
86	DeMarcus Harris	WR	6-1	180	So-1L	Vero Beach, Fla. (Vero Beach)
87	Tre'Von Morgan	WR	6-6	218	So-Tr	Massillon, Ohio (Michigan State/Massillon Washington)
88	Keaton Upshaw	TE	6-6	250	Jr-2L	Lima, Ohio (Lima Senior)
89	Chris Lewis	WR	6-4	190	Fr-HS	Pleasant Grove, Ala. (Pleasant Grove)
90	Tre'vonn Rybka	DL	6-4	301	Fr-RS	Dickson, Tenn. (Dickson County)
91 92	Sam Anaele Kahlil Saunders	DL DL	6-4 6-5	265 270	Fr-RS Fr-HS	Lagos, Nigeria (McDougle Technical Institute – Fla.) Huntsville, Ala. (Grissom)
93	Wilson Berry	P	6-4	193	Fr-HS	Maribyrnong, Australia (Maribyrnong College)
94*	Abule Abadi-Fitzgerald	DL	6-6	303	Sr-2L	Lakeland, Fla. (Victory Christian Academy)
94*	Colin Goodfellow	Р	6-2	233	%Sr-1L	Cleveland, Ohio (Saint Ignatius)
95	Jamarius Dinkins	DL	6-5	255	Fr-HS	Columbus, Ohio (Walnut Ridge)
96*	Isaiah Gibson	DL	6-3	319	So-1L	Springfield, Ohio (Springfield)
96*	Matt Ruffolo	K	5-11	210	%Sr-2L	Centerville, Ohio (Archbishop Alter)
97	Graham Wald	K	6-0	176	So-Sq	Lexington, Ky. (Henry Clay)
98	Isaiah Beasley	DL	5-11	278	So-Sq	Radcliff, Ky. (North Hardin)
99	Josaih Hayes	NG	6-3	305	So-1L	Horn Lake, Miss. (Horn Lake)



COACHING STAFF



Mark Stoops lowa, 1989



Jovon Bouknight Wyoming, 2006



Frank Buffano Arizona, 2006



Chris Collins

Western Carolina, 2010



Liam Coen UMass, 2008



Vince Marrow Toledo, 1992



John Settle
Appalachian State, 1989



Anwar Stewart Kentucky, 2017



Jon Sumrall
Jon Sumrall



Brad White Wake Forest, 2005



Eric Wolford Kansas State, 1994



Corey Edmond N.C. State, 1993



Mark Hill Chattanooga, 1999



SUPPORT STAFF

FOOTBALL SUPPORT STAFF

Chief of Staff: Dan Berezowitz

Quality Control:

Josh Estes-Waugh

Louie Matsakis

Mark Perry Joe Scola

Greg Manusky

Scott Woodward

Graduate Assistants:

Connor Langfels (defense)

Ryan Finck (offense)

C.J. Conrad (offense)

Brayden Berezowitz (defense)

Bryan Berezowitz (defense)

Cam Garner (offense)

Director of Football Operations: Josh Pruitt

Director of Player Development: Courtney Love

Director of Recruiting Chase Heuke

Director of Performance: Corey Edmond

Director of Performance/

Head Strength and Conditioning Coach: Mark Hill

Assistant Strength Coaches: Rafael Horton, Tyler Malone

Strength and Conditioning Interns: Mike Marrow,

Elijah Barnett, Fabian Hillman, Eugene Lee, Leo Stern Director of Performance Science: Dr. Chris Morris, Ph.D.

Alex Brownell, graduate assistant

Registered Dietitians:

Becky Sauceda - football dietitian

Caroline Blincoe, RD - graduate assistant

Taylor Tuszynski - fuel zone manager

Director of Sports Medicine / Head FB Athletic Trainer:

Gabe Amponsah

Senior Athletic Trainer: Evan Griskowitz

Assistant Athletic Trainer: Skyler Cottrell

Athletic Training Fellows:

Daniel Aube and Zachary Williams

Misty Conrad, interim insurance coordinator/staff

assistant

Team Doctors:

Head Team Physician, Rob Hosey, M.D.

Chief of Sports Medicine, Darren Johnson, M.D.

Primary Care Team Physician, Kimberly Kaiser, M.D.

Assistant Professor of Orthopaedic Surgery,

Scott Mair, M.D.

Assoc. Head Team Physician, Kyle Smoot, M.D.

Team Psychologist:

Marc Cormier, Ph.D.

Team Psychiatrist:

Scott Littleton, M.D.

Equipment Manager: Tom Kalinowski

Assistant Equipment Manager: Allen Belcher

Director of Equipment Operations: Jon Denio

Football Creative Services: Jacob Noger, creative director

Brian Moriarity, assistant creative director

Football Recruiting Assistants:

Ty Williams – Offensive Personnel Coordinator

Andrew Hunter - Defensive Personnel Coordinator

Stephen Gillette – Personnel Analyst

Brinkley Berch - recruiting assistant

Reece King - recruiting assistant

Grady Roddy - recruiting assistant Mira Talwalkar - recruiting assistant

Administrative Staff: Abby Stover and Melissa Tomlinson

Sports Video Productions Coordinator: Greg Gorham

Feature Producer/Editor: Kirk Hanselmann

Creative Content Producer/Editor: Serena Archer

Impact Editor/Cinematographer: Tim Layten

Dir. of SEC Network Production Operations:

Brandon Wickey

Coaching Video Coordinator: Christian Fiero

Michael Perez - assistant football video coordinator

Assistant AD for Ticket Ops: Cathy Hurst

Assistant AD for Academics & Eligibility: Heather McAtee

Academic Counselors for Football: Chatham Boyer, Ricky

Lumpkin, Jon Ross

Assoc. AD/Marketing/Promotions: Nathan Schwake Senior Associate AD for Operations: Donnie Mefford

Assistant AD for Operations: Scott Geisinger

Assistant Ab for operations. Scott defaniger

Director of Operations for Facilities: Andrew Emery
Director of Operations for Events: Katie Langfels

Coordinator of Operations: Kevin Geisinger

University President:

Dr. Eli Capilouto

Faculty Rep. for Athletics:

Dr. Joe Fink

Director of Athletics:

Mitch Barnhart

Deputy AD:

Marc Hill (football liaison)

Exec. Assoc. AD/SWA & Student Dev.:

Sandy Bell

Exec. Assoc. AD/Campus Affairs and Logistic:

Jason Schlafer

Exec. Assoc. AD/Chief Financial Officer:

Melissa Gleason

Exec. Assoc. AD / Student-Athlete Experience:

Stephanie Simmons

Exec. Assoc. AD/Compliance:

Rachel Baker

Exec. Assoc. AD/External Ops:

Tim Bernal

Exec. Assoc AD/Student Engagement & Development:

Ray Oliver

Exec Assoc AD/Athlete Development and Performance:

Jim Madaleno



GAME DAY STAFF

Evan Crane - Press Box Coordinator/Credentials Stephanie Guy - Communications/PR Coordinator

Carl Nathe - Public Address Announcer Don Adkins – Public Address Spotter Mike Fannin – Public Address Spotter

Corey Price - Stats and Records
Dan Peters – Internal PA/Stat Crew
John Hall – Stat Crew Inputer
Keith Chapters – Stat Crew Spector

Keith Stephens – Stat Crew Spotter Dave Kaplan – Daktronics Stats

FOOTBALL BRAND AND CONTENT MANAGEMENT

Serena Archer - Creative Content Producer/Editor

Dan Berezowitz - Chief of Staff

Greg Gorham - Video Producer/Director

Kirk Hanselmann - Creative Content Producer/Editor

Eliott Hess - Athletics Photographer

Brandon Kolditz - Creative Director

Susan Lax - Director of Communications/PR

Tim Layten - Video Producer Tim Letcher - Website Coordinator

Matt May - Assistant Director of Communications/PR

Brian Moriarity - Football Assistant Creative Director Tony Neely - Asst. AD for Communications/PR

Jacob Noger - Football Creative Director Nathan Schwake - Associate AD of Marketing/Licensing

UK SPORTS RADIO NETWORK

Play-by-play Announcer: Tom Leach

Analyst: Joe Piecro Sideline: Dick Gabriel

STUDENT MANAGERS

Jake Archer

Jack Cleveland

Luke Collette

Trent Hackett

Carson Hickman

Dylan Kurnat

Johnny Martin Ben North

Drew Pennington

lake Prevost

Andrew Michael Schelb

Anthony Steurer

Garrett St. John

STUDENT ATHLETIC TRAINERS

Emma Hacker

Kadin Ribble

Layton Coffey

Catherine Goodman

Lauren Javne

Jackson Miller

Tamari Miller

Ethan Morgan

Aariona Neal

Courtney Stewart

Bronson Sullivan

Shelby Wilxocson

Jennifer Witt

KENTUCKY PRONUNCIATION GUIDE

Abule (ah-BOO-lay) Abadi (ah-BODY) Fitzgerald

Sam Anaele (ah-NEL-lee)

Tyrell Ajian (a-jun)

Zac Berezowitz (BREZ-o-wits)

Jager (Jagger) Burton

Yusuf (YOU-suf) Corker

Jamarius (jah-MAR-ee-us) Dinkins

Taj (same as "Taj Mahal") Dodson

Jalen Geiger (GI-ger) Austin Gough (Goff)

Josaih (joe-SIGH-uh) Hayes

D'Eryk (dee-ERIC) Jackson

Will Levis (lev-iss)

JuTahn (juh-TAWN) McClain

Quandre (QUAN-dray) Mosely

Davonte (da-VON-tay) Robinson Devonte (da-VON-tay) Ross

Tre'vonn (TREY-vaughn) Rybka (RIB-ka)

Kaiya (KI-yah) Sheron (Sharon)

Kavosiey (kah-VAH-see-ay) Smoke

Clevan (clee-VAN – like the van you drive) Thomas

Naasir (nah-SEER) Watkins

David Wohlabaugh (WUL-uh-bah)



2020 KENTUCKY FOOTBALL STATISTICS

RECORD	OVERALL	номе	AWAY	NEUTRAL
ALL GAMES	5-6-0	3-2-0	1-4-0	1-0-0
CONFERENCE	4-6-0	3-2-0	1-4-0	0-0-0
NON-CONFERENCE	1-0-0	0-0-0	0-0-0	1-0-0

	DATE	OPPONENT	W/L	SCORE	ATTENDANCE
*	Sep 26, 2020	at #8 Auburn	L	13-29	17490
*	Oct 03, 2020	OLE MISS	L	OT 41-42	12000
*	Oct 10, 2020	MISSISSIPPI STATE	W	24-2	12000
*	Oct 17, 2020	at #17 Tennessee	W	34-7	22519
*	Oct 24, 2020	at Missouri	L	10-20	11738
*	Oct 31, 2020	#5 GEORGIA	L	3-14	12000
*	Nov 14, 2020	VANDERBILT	W	38-35	12000
*	Nov 21, 2020	at #1 Alabama	L	3-63	19424
*	Nov 28, 2020	at #6 Florida	L	10-34	14453
*	Dec 05, 2020	SOUTH CAROLINA	W	41-18	12000
	Jan 2, 2021	vs #23 NC State	W	23-21	10422

TEAM STATISTICS	UK	OPP	
FIRST DOWNS	191	243	
Rushing	110	99	
Passing	64	121	
Penalty	17	23	
RUSHING YARDAGE	2162	1717	
Rushing Attempts	436	408	
Average Per Rush	5.0	4.2	
Average Per Game	196.5	156.1	
TDs Rushing	19	18	
PASSING YARDAGE	1336	2471	
Comp-Att-Int	145-243-5	235-356-16	
Average Per Pass	5.5	6.9	
Average Per Catch	9.2	10.5	
Average Per Game	121.5	224.6	
TDs Passing	7	18	
TOTAL OFFENSE	3498	4188	
Average Per Play	5.2	5.5	
Average Per Game	318.0	380.7	
KICK RETURNS: #-Yards	16-298	15-375	
PUNT RETURNS: #-Yards	6-62	13-174	
INT RETURNS: #-Yards	16-252	5-97	
FUMBLES-LOST	13-7	13-6	
PENALTIES-Yards	63-615	62-521	
PUNTS-AVG	52-45.6	41-44.9	
TIME OF POSSESSION/GAME	31:04	28:56	
3RD-DOWN CONVERSIONS	52/142	60/141	
4TH-DOWN CONVERSIONS	8/17	17/24	



RUSHING	GP	ATT	GAIN	LOSS	NET	AVG	TD	LONG	AVG/G
Chris Rodriguez	9	119	794	9	785	6.6	11	79	87.2
Asim Rose	11	106	677	11	666	6.3	2	72	60.5
Terry Wilson	10	104	531	107	424	4.1	5	51	42.4
Kavosiey Smoke	7	47	234	5	229	4.9	1	35	32.7
JuTahn McClain	11	16	63	1	62	3.9	0	17	5.6
Joey Gatewood	7	25	88	26	62	2.5	0	14	8.9
Travis Tisdale	7	6	23	2	21	3.5	0	6	3.0
Josh Ali	11	1	15	0	15	15.0	0	15	1.4
Total	11	436	2425	263	2162	5.0	19	79	196.5
Opponents	11	408	1884	167	1717	4.2	18	59	156.1

PASSING	G	EFFIC	CMP-ATT-INT	PCT	YDS	TD	LNG	AVG/G
Terry Wilson	10	119.90	125-200-4	62.5	1187	7	40	118.7
Joey Gatewood	7	69.02	17-35-1	48.6	109	0	12	15.6
Beau Allen	2	90.86	3-7-0	42.9	40	0	20	20.0
Josh Ali	11	0.00	0-1-0	0.0	0	0	0	0.0
Total	11	111.24	145-243-5	59.7	1336	7	40	121.5
Opponents	11	132.01	235-356-16	66.0	2471	18	56	224.6

RECEIVING	G	NO.	YDS	AVG	TD	LONG	AVG/G
Josh Ali	11	54	473	8.8	1	33	43.0
Keaton Upshaw	11	16	198	12.4	3	23	18.0
Allen Dailey	11	14	139	9.9	1	40	12.6
Demarcus Harris	11	14	87	6.2	0	12	7.9
Justin Rigg	9	12	145	12.1	1	36	16.1
Asim Rose	11	10	83	8.3	0	26	7.5
Isaiah Epps	6	8	63	7.9	0	21	10.5
Kavosiey Smoke	7	5	25	5.0	0	9	3.6
Akeem Hayes	7	4	54	13.5	1	28	7.7
Mike Drennen	8	3	26	8.7	0	14	3.2
Bryce Oliver	6	2	14	7.0	0	8	2.3
Brenden Bates	6	1	14	14.0	0	14	2.3
Chris Rodriguez	9	1	12	12.0	0	12	1.3
Clevan Thomas	4	1	3	3.0	0	3	0.8
Total	11	145	1336	9.2	7	40	121.5
Opponents	11	235	2471	10.5	18	56	224.6

PUNTING	NO.	YDS	AVG	LONG	ТВ	FC	120	+50	BLKD
Max Duffy	42	1895	45.1	75	1	18	16	11	0
C. Goodfellow	10	477	47.7	55	2	3	1	3	0
Total	52	2372	45.6	75	3	21	17	14	0
Opponents	41	1841	44.9	66	6	13	18	11	0

INTERCEPTIONS	NO.	YDS	AVG	TD	LONG
Kelvin Joseph	4	62	15.5	1	41
Jamin Davis	3	90	30.0	1	85
Yusuf Corker	2	0	0.0	0	0
Brandin Echols	1	7	7.0	0	7
D'Eryk Jackson	1	5	5.0	0	5
Joshua Paschal	1	76	76.0	0	76
Jamar Watson	1	0	0.0	0	0
Jordan Wright	1	8	8.0	1	8
Tyrell Ajian	1	0	0.0	0	0
Phil Hoskins	1	4	4.0	0	4
Total	16	252	15.8	3	85
Opponents	5	97	19.4	1	45

PUNT RETURNS	NO.	YDS	AVG	TD	LONG
Josh Ali	6	62	10.3	0	39
Total	6	62	10.3	0	39
Opponents	13	174	13.4	1	50

2020 KENTUCKY FOOTBALL STATISTICS



KICK RETURNS	NO.	YDS	AVG	TD	LONG
Zach Johnson	11	228	20.7	0	33
Travis Tisdale	3	42	14.0	0	22
JuTahn McClain	1	26	26.0	0	26
Allen Dailey	1	2	2.0	0	2
Total	16	298	18.6	0	33
Opponents	15	375	25.0	0	52

FIELD GOALS	FGM-FGA	PCT	01-19	20-29	30-39	40-49	50-99	LG	BLK
Matt Ruffolo	12-14	85.7	0-0	6-6	4-4	1-3	1-1	50	0
Chance Poore	1-1	100.0	0-0	1-1	0-0	0-0	0-0	28	0

SCORING	seepling TD For			PA	TS		DVD	SAF	DTC
SCORING	TD	FGS	кіск	RUSH	RCV	PASS	DXP	SAF	PTS
Chris Rodriguez	11	0-0	0-0	0-0	0	0-0	0	0	66
Matt Ruffolo	0	12-14	22-23	0-0	0	0-0	0	0	58
Terry Wilson	5	0-0	0-0	0-0	0	0-1	0	0	30
Keaton Upshaw	3	0-0	0-0	0-0	0	0-0	0	0	18
Asim Rose	2	0-0	0-0	0-0	0	0-0	0	0	12
Chance Poore	0	1-1	5-5	0-0	0	0-0	0	0	8
Kelvin Joseph	1	0-0	0-0	0-0	0	0-0	0	0	6
Jamin Davis	1	0-0	0-0	0-0	0	0-0	0	0	6
Akeem Hayes	1	0-0	0-0	0-0	0	0-0	0	0	6
Kavosiey Smoke	1	0-0	0-0	0-0	0	0-0	0	0	6
Jordan Wright	1	0-0	0-0	0-0	0	0-0	0	0	6
Justin Rigg	1	0-0	0-0	0-0	0	0-0	0	0	6
Allen Dailey	1	0-0	0-0	0-0	0	0-0	0	0	6
Josh Ali	1	0-0	0-0	0-0	0	0-0	0	0	6
Total	29	13-15	27-28	0-0	0	0-1	0	0	240
Opponents	38	5-12	36-36	0-0	2	2-2	0	1	285

SCORE BY QUARTER	1ST	2ND	3RD	4TH	ОТ	TOTAL
Kentucky	51	91	37	55	6	240
Opponents	39	66	89	84	7	285

ALL PURPOSE	G	RUSH	REC	PR	KOR	IR	тот	AVG/G
Chris Rodriguez	9	785	12	0	0	0	797	88.6
Asim Rose	11	666	83	0	0	0	749	68.1
Josh Ali	11	15	473	62	0	0	550	50.0
Terry Wilson	10	424	0	0	0	0	424	42.4
Kavosiey Smoke	7	229	25	0	0	0	254	36.3
Total	11	2162	1336	62	298	252	4110	373.6
Opponents	11	1717	2471	174	375	97	4834	439.5

TOTAL OFFENSE	G	PLAYS	RUSH	PASS	TOTAL	AVG/G
Terry Wilson	10	304	424	1187	1611	161.1
Chris Rodriguez	9	119	785	0	785	87.2
Asim Rose	11	106	666	0	666	60.5
Kavosiey Smoke	7	47	229	0	229	32.7
Joey Gatewood	7	60	62	109	171	24.4
Total	11	679	2162	1336	3498	318.0
Opponents	11	764	1717	2471	4188	380.7



					TACKLES			PASS DEF	DEF		FUMBLES	ES	2	
	DEFENSIVE LEADERS	dg	SOLO	AST	TOTAL	TFL/YDS	SACKS NO-YARDS	INT-YDS	BRUP	ОВН	RCV-YDS	æ	BLKD	SAF
44	Jamin Davis	10	50	52	102	4.0-9	1.5-6	3-90	2	1	1-0	1	1	
53	Yusuf Corker	11	39	38	77	2.5-6		2-0	2			1		
2	Deandre Square	11	25	35	09	2.5-4			1	4	1-0			
56	Brandin Echols	11	39	15	54	2.0-4		1-7	2		·			
23	Tyrell Ajian	11	28	20	48			1-0	1			П	1	
15	Jordan Wright	11	25	20	45	5.5-39	3.5-30	1-8	4	2	2-4	3		
31	Jamar Watson	11	25	15	40	10.0-49	5.0-32	1-0		2		2		
13	J.J. Weaver	6	21	12	33	6.5-14	0.5-1		1	2				
4	Joshua Paschal	11	16	16	32	6.5-25	1.0-6	1-76		1				
92	Phil Hoskins	11	15	15	30	4.0-10	1.0-5	1-4		2				
42	Marquez Bembry	11	18	6	27									
6	D. Robinson	11	19	∞	27	2.0-3								
⊣	Kelvin Joseph	6	14	11	25	0.5-1		4-62	1					
20	Marquan McCall	10	6	13	22	1.0-3	0.5-2				1-0			
7	Vito Tisdale	10	11	6	20	0.5-1								
9	Jared Casey	11	13	7	20	2.0-5								
21	Quandre Mosely	10	12	7	19				2					
14	C. Valentine	10	7	3	10				1			1		
92	Quinton Bohanna	∞	33	7	10	2.0-2			2	ю				
3	Cedrick Dort	10	6	1	10				2					
29	Kordell Looney	10	4	2	6					2	1-0			
52	Justin Rogers	7	2	4	6	1.0-2	1.0-2							
25	Brett Slusher	11	33	2	2									
96	Isaiah Gibson	6	cc	2	2					1				
26	D'Eryk Jackson	6	2	2	4			1-5						
27	Joel Williams	6	2	1	cc									
17	JuTahn McClain	11	3		3									



					TACKLES			PASS DEF	DEF		FUMBLES	LES		
	DEFENSIVE LEADERS	В	SOLO	AST	TOTAL	TFL/YDS	SACKS NO-YARDS	INT-YDS	BRUP	ОВН	RCV-YDS	æ	BLKD	SAF
93	J. Mahone	5	1	2	3	1.5-1								
34	Jalen Geiger	9	2	1	33									
30	Taj Dodson	2	1	1	2									
66	Josaih Hayes	2	1	1	2									
81	Isaiah Epps	9	1		1									
98	Demarcus Harris	11	1		1									
28	Zach Johnson	10	1		1									
25	Andru Phillips	4		₽	1									
36	M.J. Devonshire	6	1		1				1					
51	Cade Degraw	10		1	1									
47	K.D. McDaniel	2	1		1									
79	Luke Fortner	10	1		1									
84	Izayah Cummings	6		1	1									
32	Jamari Brown	4	1		1									
11	Moses Douglass	7		1	1									
₽	Team	11		1	1									
12	Chance Poore	11		1	1									
94	Abule Abadi-Fitzgerald	2							4					
	Total	11	432	340	277	54-178	14-84	16-252	23	56	6-4	6	2	
	Opponents	11	378	336	714	46.0-162	17-102	2-97	28	59	7-7	00		



2020 TEAM GAME HIGHS

KENTUCKY	TEA	M GAME HIGHS
Rushes	56	vs Ole Miss (Oct 03, 2020)
Yards Rushing	408	vs Ole Miss (Oct 03, 2020)
Yards Per Rush	8.8	vs Vanderbilt (Nov 14, 2020)
TD Rushes	6	vs Ole Miss (Oct 03, 2020)
Pass attempts	38	at Auburn (Sep 26, 2020)
Pass completions	24	at Auburn (Sep 26, 2020)
Yards Passing	239	at Auburn (Sep 26, 2020)
Yards Per Pass	8.4	vs Ole Miss (Oct 03, 2020)
TD Passes	2	vs Vanderbilt (Nov 14, 2020)
Total Plays	78	at Auburn (Sep 26, 2020)
Total Offense	559	vs Ole Miss (Oct 03, 2020)
Yards Per Play	8.3	vs Vanderbilt (Nov 14, 2020)
Points	41	vs Ole Miss (Oct 03, 2020)
		vs South Carolina (Dec 05, 2020)
Sacks By	3	vs NC State (Jan 2, 2021)
First Downs	26	vs Ole Miss (Oct 03, 2020)
Penalties	10	vs Vanderbilt (Nov 14, 2020)
		vs NC State (Jan 2, 2021)
Penalty Yards	103	vs NC State (Jan 2, 2021)
Turnovers	3	at Auburn (Sep 26, 2020)
		at Florida (Nov 28, 2020)
Interceptions By	6	vs Mississippi State (Oct 10, 2020)
Punts	8	vs Mississippi State (Oct 10, 2020)
Punting Avg	53.0	at Auburn (Sep 26, 2020)
Long Punt	75	at Auburn (Sep 26, 2020)
Punts inside 20	3	vs Mississippi State (Oct 10, 2020)
		vs Georgia (Oct 31, 2020)
		vs South Carolina (Dec 05, 2020)
		vs NC State (Jan 2, 2021)
Long Punt Return	39	vs Vanderbilt (Nov 14, 2020)

OPPONENT	TEA	M GAME HIGHS
Rushes	62	at Missouri (Oct 24, 2020)
Yards Rushing	297	vs South Carolina (Dec 05, 2020)
Yards Per Rush	6.8	vs South Carolina (Dec 05, 2020)
TD Rushes	5	at Alabama (Nov 21, 2020)
Pass attempts	70	vs Mississippi State (Oct 10, 2020)
Pass completions	45	vs Mississippi State (Oct 10, 2020)
Yards Passing	320	vs Ole Miss (Oct 03, 2020)
Yards Per Pass	11.0	vs Ole Miss (Oct 03, 2020)
TD Passes	4	vs Ole Miss (Oct 03, 2020)
Total Plays	92	at Missouri (Oct 24, 2020)
Total Offense	509	at Alabama (Nov 21, 2020)
Yards Per Play	7.7	at Alabama (Nov 21, 2020)
Points	63	at Alabama (Nov 21, 2020)
Sacks By	4	vs Georgia (Oct 31, 2020)
First Downs	29	vs Vanderbilt (Nov 14, 2020)
		at Alabama (Nov 21, 2020)
Penalties	8	vs Mississippi State (Oct 10, 2020)
Penalty Yards	75	vs South Carolina (Dec 05, 2020)
Turnovers	6	vs Mississippi State (Oct 10, 2020)
Interceptions By	3	at Florida (Nov 28, 2020)
Punts	6	vs Mississippi State (Oct 10, 2020)
Punting Avg	55.2	vs Mississippi State (Oct 10, 2020)
Long Punt	66	vs Mississippi State (Oct 10, 2020)
Punts inside 20	3	at Auburn (Sep 26, 2020)
		vs Mississippi State (Oct 10, 2020)
		at Missouri (Oct 24, 2020)
Long Punt Return	50	at Florida (Nov 28, 2020)



2020 INDIVIDUAL GAME HIGHS

KENTUCKY IND	IVIDUAL	GAME HIGHS
Rushes	22	Terry Wilson vs Ole Miss (Oct 03, 2020)
Yards Rushing	149	Chris Rodriguez vs Vanderbilt (Nov 14, 2020)
TD Rushes	3	Terry Wilson vs Ole Miss (Oct 03, 2020)
		Chris Rodriguez vs South Carolina (Dec 05, 2020)
Long Rush	79	Chris Rodriguez vs South Carolina (Dec 05, 2020)
Pass attempts	37	Terry Wilson at Auburn (Sep 26, 2020)
Pass completions	24	Terry Wilson at Auburn (Sep 26, 2020)
Yards Passing	239	Terry Wilson at Auburn (Sep 26, 2020)
TD Passes	2	Terry Wilson vs Vanderbilt (Nov 14, 2020)
Long Pass	40	Terry Wilson at Auburn (Sep 26, 2020)
Receptions	9	Josh Ali at Auburn (Sep 26, 2020)
Yards Receiving	98	Josh Ali at Auburn (Sep 26, 2020)
TD Receptions	1	Akeem Hayes at Auburn (Sep 26, 2020)
		Keaton Upshaw vs Mississippi State (Oct 10, 2020)
		Allen Dailey at Tennessee (Oct 17, 2020)
		Josh Ali at Missouri (Oct 24, 2020)
		Justin Rigg vs Vanderbilt (Nov 14, 2020)
		Keaton Upshaw vs Vanderbilt (Nov 14, 2020)
		Keaton Upshaw at Florida (Nov 28, 2020)
Long Reception	40	Allen Dailey at Auburn (Sep 26, 2020)
Field Goals	3	Matt Ruffolo vs NC State (Jan 2, 2021)
Long Field Goal	50	Matt Ruffolo at Missouri (Oct 24, 2020)
Punts	8	Max Duffy vs Mississippi State (Oct 10, 2020)
Punting Avg	53.0	Max Duffy at Auburn (Sep 26, 2020)
Long Punt	75	Max Duffy at Auburn (Sep 26, 2020)
Punts inside 20	3	Max Duffy vs Mississippi State (Oct 10, 2020)
		Max Duffy vs Georgia (Oct 31, 2020)
		Max Duffy vs South Carolina (Dec 05, 2020)
		Max Duffy vs NC State (Jan 2, 2021)
Long Punt Return	39	Josh Ali vs Vanderbilt (Nov 14, 2020)
Long Kickoff Return	33	Zach Johnson vs Vanderbilt (Nov 14, 2020)
Tackles	18	Yusuf Corker at Missouri (Oct 24, 2020)
Sacks	1.0	Jamin Davis at Auburn (Sep 26, 2020)
		Jamar Watson vs Ole Miss (Oct 03, 2020)
		Jordan Wright vs Mississippi State (Oct 10, 2020)
		Jamar Watson vs Mississippi State (Oct 10, 2020)
		Jordan Wright at Tennessee (Oct 17, 2020)
		Jamar Watson at Tennessee (Oct 17, 2020)
		Jamar Watson at Alabama (Nov 21, 2020)
		Justin Rogers vs South Carolina (Dec 05, 2020)
		Jordan Wright vs NC State (Jan 2, 2021)
		Phil Hoskins vs NC State (Jan 2, 2021)
Tackles For Loss	2.5	Jamar Watson vs South Carolina (Dec 05, 2020)
Interceptions	1	Kelvin Joseph vs Mississippi State (Oct 10, 2020)
		Joshua Paschal vs Mississippi State (Oct 10, 2020)
		Jordan Wright vs Mississippi State (Oct 10, 2020)
		Jamar Watson vs Mississippi State (Oct 10, 2020)
		Jamin Davis vs Mississippi State (Oct 10, 2020)
		D'Eryk Jackson vs Mississippi State (Oct 10, 2020)
		Kelvin Joseph at Tennessee (Oct 17, 2020)
		Tyrell Ajian at Tennessee (Oct 17, 2020)
		Jamin Davis at Tennessee (Oct 17, 2020)
		Kelvin Joseph vs Georgia (Oct 17, 2020)
		Phil Hoskins vs Georgia (Oct 31, 2020)
		Kelvin Joseph at Alabama (Nov 21, 2020)
		Yusuf Corker vs South Carolina (Dec 05, 2020)
		Brandin Echols vs NC State (Jan 2, 2021)
		Yusuf Corker vs NC State (Jan 2, 2021)
		TUBUL COINCL VS INC STATE (JAIL 2, ZUZI)



OPPONENT IN	DIVIDUAL (GAME HIGHS
Rushes	37	Larry Rountree, at Missouri (Oct 24, 2020)
Yards Rushing	210	Kevin Harris, vs South Carolina (Dec 05, 2020)
TD Rushes	2	Larry Rountree, at Missouri (Oct 24, 2020)
		Najee Harris, at Alabama (Nov 21, 2020)
Long Rush	59	Kevin Harris, vs South Carolina (Dec 05, 2020)
Pass attempts	55	K.J. Costello, vs Mississippi State (Oct 10, 2020)
Pass completions	36	K.J. Costello, vs Mississippi State (Oct 10, 2020)
Yards Passing	320	Matt Corral, vs Ole Miss (Oct 03, 2020)
TD Passes	4	Matt Corral, vs Ole Miss (Oct 03, 2020)
Long Pass	56	Trask,K., at Florida (Nov 28, 2020)
Receptions	15	Kylin Hill, vs Mississippi State (Oct 10, 2020)
Yards Receiving	144	DeVonta Smith, at Alabama (Nov 21, 2020)
TD Receptions	3	Pitts,K., at Florida (Nov 28, 2020)
Long Reception	56	Pitts,K., at Florida (Nov 28, 2020)
Field Goals	2	Harrison Mevis, at Missouri (Oct 24, 2020)
		McPherson, E., at Florida (Nov 28, 2020)
Long Field Goal	47	Parker White, vs South Carolina (Dec 05, 2020)
Punts	5	Mac Brown, vs Ole Miss (Oct 03, 2020)
		Tucker Day, vs Mississippi State (Oct 10, 2020)
		Brooks,P., at Tennessee (Oct 17, 2020)
Punting Avg	59.6	Tucker Day, vs Mississippi State (Oct 10, 2020)
Long Punt	66	Tucker Day, vs Mississippi State (Oct 10, 2020)
Punts inside 20	3	Grant McKinnis, at Missouri (Oct 24, 2020)
Long Punt Return	50	Toney,K., at Florida (Nov 28, 2020)
Long Kickoff Return	52	Dakereon Joyner, vs South Carolina (Dec 05, 2020)
Tackles	14	Nakobe Dean, vs Georgia (Oct 31, 2020)
Sacks	1.5	Azeez Ojulari, vs Georgia (Oct 31, 2020)
Tackles For Loss	2.5	M. Spencer, vs Mississippi State (Oct 10, 2020)
		Houston, J., at Florida (Nov 28, 2020)
Interceptions	1	Roger McCreary, at Auburn (Sep 26, 2020)
		Jordan Battle, at Alabama (Nov 21, 2020)
		Diabate,M., at Florida (Nov 28, 2020)
		Davis,S., at Florida (Nov 28, 2020)
		Johnson,T., at Florida (Nov 28, 2020)



2020 GAME-BY-GAME STATS

Game	Score	First Downs	Time of Possession	Rushing (No-Yds-TD)	Passing (Cmp-Att-Int-Yds-TD)	Total Offense (Plays-Yds-TD)	3rd Down Conversions	Fumbles- Lost
		à	6					
KENTUCKY	13	21	36:29	40-145-1	24-38-1-239-1	78-384-2	12-01-19	7-7
at Auburn	59	16	23:31	30-91-1	16-27-0-233-3	57-324-4	4-of-10	2-0
KENTUCKY	41	56	36:05	56-408-6	14-18-0-151-0	74-559-6	6-of-11	1-1
vs. Ole Miss	42	26	23:55	38-139-2	24-29-0-320-4	67-459-6	6-of-12	0-0
KENTUCKY	24	10	25:11	32-84-1	8-21-0-73-1	53-157-2	4-of-14	1-1
vs. Mississippi State	2	18	34:49	14-20-0	45-70-6-275-0	84-295-0	3-0f-17	0-0
KENTUCKY	34	18	33:59	45-187-1	13-16-0-107-1	61-294-2	6-of-12	1-1
at Tennessee	7	18	26:01	41-175-1	15-26-3-112-0	67-287-1	3-of-12	1-1
KENTUCKY	10	œ	16:50	22-95-0	5-14-0-50-1	36-145-1	2-of-9	2-1
at Missouri	20	26	43:10	62-220-2	21-30-0-201-0	92-421-2	10-of-20	0-0
KENTUCKY	က	15	35:00	39-138-0	15-25-0-91-0	64-229-0	7-of-16	1-0
vs. Georgia	14	20	25:00	43-215-2	9-14-2-131-0	57-346-2	5-of-9	1-1
KENTUCKY	38	23	27:34	35-308-3	16-20-0-15-2	55-458-5	3-0f-8	1-0
vs. Vanderbilt	35	29	32:26	45-180-2	22-35-0-227-3	80-407-5	11-of-17	0-0
KENTUCKY	က	12	28:55	32-59-0	10-25-1-120-0	57-179-0	2-of-13	2-0
at Alabama	63	29	31:05	40-226-5	18-26-1-283-3	8-605-99	6-ot-9	0-0
KENTUCKY	10	15	33:19	43-159-0	10-19-3-62-1	62-221-1	2-of-13	0-0
at Florida	34	21	26:41	25-104-0	26-32-0-314-3	57-418-3	3-of-9	2-2
KENTUCKY	41	24	34:11	45-291-5	17-26-0-201-0	71-492-5	5-of-14	1-0
vs. South Carolina	18	21	25:49	44-297-1	12-27-1-107-1	71-404-2	4-of-14	4-3
KENTUCKY	23	19	34:07	47-288-2	13-21-0-92-0	68-380-2	3-of-13	1-0
vs. NC State	21	19	25:53	26-50-2	27-40-3-1	66-318-3	5-of-12	2-0



GAME-BY GAME RUSHING

(No-Yds-TD)	Bowden	Rodriguez Jr.	Rose	Smoke	S. Smith	Thomas Jr.	Tisdale	Wilson
at Auburn	0-0-0	0-0-0	10-31-0	9-13-0	7-62-1	0-0-0	13-42-0	9-1-0
vs. Ole Miss	0-0-0	0-0-0	12-117-1	17-133-2	5-29-0	0-0-0	22-129-3	8-43-1
vs. Mississippi State	2-5-0	1-17-0	8-22-0	7-38-1	0-0-0	0-0-0	13-50-0	0-0-0
at Tennessee	3-23-0	6-23-0	10-22-0	13-73-1	0-0-0	3-16-0	8-32-0	0-0-0
at Missouri	3-6-0	0-0-0	5-43-0	9-48-0	0-0-0	0-0-0	5-(-2)-0	0-0-0
vs. Georgia	16-23-0	0-0-0	3-7-0	20-108-0	0-0-0	0-0-0	0-0-0	0-0-0
vs. Vanderbilt	0-0-0	4-7-0	7-49-0	13-149-2	3-20-0	0-0-0	7-83-1	0-0-0
at Alabama	0-0-0	2-1-0	10-68-0	0-0-0	9-56-0	3-5-0	2-5-0	0-0-0
at Florida	1-5-0	1-9-0	15-58-0	0-0-0	14-49-0	0-0-0	11-25-0	0-0-0
vs. South Carolina	0-0-0	1-6-0	14-101-1	14-139-3	0-0-0	0-0-0	14-46-1	0-0-0
vs. NC State	0-0-0	0-0-0	12-148-0	17-84-2	9-47-45	0-0-0	6-14-0	0-0-0

GAME-BY GAME RECEIVING

(Rec-Yds-TD)	Ali	Bowden	Dailey Jr.	Hayes	Oliver	Rigg	Rose	Rodriguez	Schlegel	Smoke	Thomas	Upshaw	Wagner
at Auburn	0-86-6	0-0-0	2-42-0	0-0-0	0-0-0	4-25-0	2-24-1	0-0-0	1-3-0	4-37-0	2-10-0	0-0-0	0-0-0
vs. Ole MIss	7-88-0	0-0-0	0-0-0	0-0-0	0-0-0	1-5-0	2-30-0	0-0-0	2-20-0	0-0-0	0-0-0	1-3-0	1-5-0
vs. Mississippi St.	2-22-0	1-14-0	1-1-0	0-0-0	0-0-0	1-4-0	0-0-0	0-0-0	1-12-0	1-8-0	0-0-0	0-0-0	1-12-1
at Tennessee	4-38-0	0-0-0	3-25-0	0-0-0	0-0-0	1-5-0	0-0-0	0-0-0	1-8-0	1-3-0	0-0-0	0-0-0	2-22-0
at Missouri	4-47-1	0-0-0	-0-0-0	0-0-0	0-0-0	0-0-0	0-0-0	0-0-0	0-0-0	1-3-0	0-0-0	0-0-0	0-0-0
vs. Georgia	5-35-0	0-0-0	3-18-0	0-0-0	0-0-0	3-15-0	0-0-0	0-0-0	2-7-0	0-0-0	1-6-0	0-0-0	1-10-0
vs. Vanderbilt	3-15-0	0-0-0	1-5-0	1-14-0	1-8-0	4-33-0	0-0-0	1-6-0	1-15-1	1-4-0	1-9-0	0-0-0	2-41-1
at Alabama	4-52-0	0-0-0	0-0-0	0-0-0	2-24-0	0-0-0	0-0-0	0-0-0	0-0-0	0-0-0	1-0-0	0-0-0	3-44-0
at Florida	6-32-0	0-0-0	0-0-0	0-0-0	0-0-0	0-0-0	0-0-0	0-0-0	0-0-0	1-2-0	0-0-0	0-0-0	3-28-1
vs. South Carolina	5-35-0	0-0-0	3-31-0	1-6-0	2-8-0	0-0-0	0-0-0	0-0-0	3-72-0	1-26-0	0-0-0	0-0-0	1-11-0
vs. NC State	5-11-0	0-0-0	1-17-0	0-0-0	3-23-0	0-0-0	0-0-0	1-8-0	1-8-0	0-0-0	0-0-0	0-0-0	2-25-0



GAME-BY-GAME PASSING

(Cmp-Att-Int-Yds-TD)	Wilson	Gatewood
at Auburn	24-37-1-239-1	0-0-0-0
vs. Ole Miss	14-18-0-151-0	0-0-0-0
vs. Mississippi St.	8-20-0-73-1	0-1-0-0-0
at Tennessee	12-15-0-101-1	1-1-0-6-0
at Missouri	4-11-0-38-1	1-3-0-12-0
vs. Georgia	0-0-0-0	15-25-0-91-0
vs. Vanderbilt	13-15-0-110-2	0-0-0-0
at Alabama	10-19-1-120-0	0-4-0-0
at Florida	10-18-2-62-1	0-1-1-0-0
vs. South Carolina	17-26-0-201-0	0-0-0-0
vs. NC State	13-21-0-92-0	0-0-0-0

GAME-BY-GAME PUNTING

(No-Yds-Avg-LG-In20)	Duffy	Goodfellow
at Auburn	4-212-53.0-75-0	0-0-0-0
vs. Ole Miss	3-150-50.0-55-1	0-0-0-0
vs. Mississippi St.	8-359-44.9-57-3	0-0-0-0
at Tennessee	3-140-46.7-48-1	0-0-0-0
at Missouri	6-264-44.0-51-0	0-0-0-0
vs. Georgia	4-170-42.5-48-3	0-0-0-0
vs. Vanderbilt	0-0-0-0	3-139-46.3-51-1
at Alabama	0-0-0-0	7-338-48.3-55-0
at Florida	5-218-43.6-61-2	0-0-0-0
vs. South Carolina	4-180-45.0-51-3	0-0-0-0
vs. NC State	5-202-40.4-51-3	0-0-0-0

GAME-BY-GAME FIELD GOALS

FG Made (Miss)	Poore	Ruffolo
at Auburn	-	-
vs. Ole Miss	-	(49)
vs. Mississippi St.	-	35
at Tennessee	-	30, 27
at Missouri	-	50
vs. Georgia	-	34
vs. Vanderbilt	28	-
at Alabama	-	33, (42)
at Florida	-	22
vs. South Carolina	-	22, 41
vs. NC State	-	25, 26, 20



GAME-BY GAME DEFENSIVE LINE (Tackles-Tackles-For-Loss-Sacks)

		,					
Game	Bohanna	J. Hayes	Hoskins	Gibson	Looney	McCall	Paschal
at Auburn	0-0-0	0-0-0	3-0-0	0-0-0	0-0-0	0-0-0	4-1.5-0
vs. Ole Miss	3-0.5-0	0-0-0	2-0-0	0-0-0	0-0-0	1-0.5-0.5	7-0-0.5
vs. Miss. St.	1-0-0	0-0-0	1-0-0	0-0-0	1-0-0	0-0-0	1-0-0
at Tennessee	1-0.5-0	1-0-0	2-0-0	1-0-0	0-0-0	1-0-0	1-0.5-0
at Missouri	0-0-0	0-0-0	1-1-0	2-0-0	2-0-0	0-0-9	1-0-0
vs. Georgia	0-0-0	1-0-0	2-0-0	1-0-0	2-0-0	4-0-0	4-1-0
vs. Vanderbilt	3-0-0	0-0-0	0-0-9	0-0-0	1-0-0	1-0-0	3-0.5-0.5
at Alabama	1-0-0	0-0-0	1-0-0	1-0-0	1-0-0	3-0-0	4-0-0
at Florida	1-1-0	0-0-0	4-1-0	0-0-0	2-0-0	0-0-0	1-0-0
vs. S. Carolina	0-0-0	0-0-0	4-1-0	0-0-0	0-0-0	2-0-0	2-2-0
vs. NC State	0-0-0	0-0-0	4-1.0-1.0	0-0-0	0-0-0	2-0-0	4-0.5-0.5

GAME-BY GAME LINEBACKERS (Tackles-Tackles-For-Loss-Sacks-Pass Breakups)

CAMPED 1 CAMPED MINE DATE OF THE CAMPED THE	TE LINEDALN	LEND LIGHE	es-Inckles-rur	LUSS-DUCKS	-Puss or eaku	(sd			
Game	Bembry	Casey	J. Davis	T. Davis	De. Jackson	Square	Watson	Weaver	Wright
at Auburn	1-0-0-0	0-0-0-0	5-1-1-0	1-0-0-0	1-0-0-0	5-0.5-0	3-0-0	1-1.0-0	2-0-0-0
vs. Ole Miss	1-0-0-0	2-0-0-0	2-0-0-0	0-0-0-0	0-0-0-0	7-1.0-0-0	5-1.0-1.5-0	1-0.5-0.5-0	1-0-0-0
vs. Miss. St.	4-0-0-0	0-0-0-9	11-0-0-1	0-0-0-0	0-0-0-0	9-0-0-1	2-1-1-0	4-0-0-1	6-2-1-1
at Tennessee	2-0-0-0	1-0-0-0	12-0-0-0	0-0-0-0	0-0-0-0	8-0-0	6-1-1-0	6-2-0-0	3-1-1-0
at Missouri	2-0-0-0	1-1-0-0	10-0-0-0	0-0-0-0	0-0-0-0	8-0-0	4-0-0-0	4-1-0-0	4-1-0-0
vs. Georgia	4-0-0-0	0-0-0-0	13-0-0-1	0-0-0-0	0-0-0-0	0-0-0-9	0-0-0-0	4-0-0-0	2-0-0-0
vs. Vanderbilt	10-0-0	1-0-0-0	15-1-0-0	0-0-0-0	3-0-0-0	0-0-0-0	2-0.5-0.5-0	4-1-0-0	0-0-0-9
at Alabama	3-0-0-0	5-1-0-0	0-0-0-0	0-0-0-0	0-0-0-0	4-0-0-0	5-2-1-0	3-1-0-0	3-0-0-1
at Florida	0-0-0-0	2-0-0-0	0-0-0-9	0-0-0-0	0-0-0-0	6-0.5-0.5-0	1-0.5-0-0	0-0-0-9	4-0.5-0.5-0
vs. S. Carolina	0-0-0-0	2-0-0-0	10-1.5-0-0	0-0-0-0	0-0-0-0	4-0.5-0-0	8-2.5-0-0	0-0-0-0	4-0-0-2
vs. NC State	0-0-0-0	0-0-0-0	13-0.5-0.5-0	0-0-0-0	0-0-0-0	3-0-0-0	4-0-1.0-0	0-0-0-0	5-1.0-1.0-0



GAME-BY GAME DEFENSIVE BACKS (Tackles-Pass Breakups-Int.)

		TINGENERS CHACKIES		das Diedraps IIIc.						
Game	Ajian	Brown	Corker	Dodson	Dort Jr.	Echols	Joseph	Mosely	Robinson	V. Tisdale
at Auburn	2-0-0	0-0-0	5-0-1	1-0-0	2-0-0	2-0-0	4-0-0	0-0-0	1-0-0	0-0-0
vs. Ole Miss	3-0-0	0-0-0	4-0-0	0-0-0	0-0-0	0-0-9	4-0-0	2-0-0	2-0-0	0-0-0
vs. Miss. St.	5-1-0	0-0-0	2-0-0	0-0-0	4-1-0	2-0-0	0-0-1	1-0-0	2-0-0	3-0-0
at Tennessee	6-0-1	0-0-0	7-0-0	1-0-0	0-0-0	4-0-0	4-1-1	0-0-0	2-0-0	3-0-0
at Missouri	3-0-0	0-0-0	18-0-0	0-0-0	2-0-0	2-0-0	4-0-0	0-0-0	3-0-0	0-0-0
vs. Georgia	3-0-0	0-0-0	4-0-0	0-0-0	0-0-0	1-0-0	3-0-1	0-0-0	3-0-0	0-0-0
vs. Vanderbilt	0-0-9	0-0-0	10-0-0	0-0-0	0-0-0	5-1-0	3-0-0	2-0-0	1-0-0	2-0-0
at Alabama	3-0-0	0-0-0	2-0-0	0-0-0	1-0-0	7-0-0	1-0-0	6-0-1	0-0-0	2-0-0
at Florida	2-0-0	0-0-0	8-0-0	0-0-0	1-0-0	0-0-9	2-0-0	2-0-0	2-0-0	3-0-0
vs. S. Carolina	2-0-0	0-0-0	6-1-1	0-0-0	0-0-1	3-0-0	0-0-0	2-0-0	0-0-9	1-0-0
vs. NC State	2-0-0	1-0-0	5-0-1	0-0-0	0-0-0	7-0-1	0-0-0	1-0-0	1-0-0	0-0-9



2020 GAME-BY-GAME STARTERS

(Note: Returning players in **bold**)

OFFENSIVE STARTERS

	TE/WR	5	97	U	RG	RT	WR	WR/TE	WR	RB	GB GB
at Auburn	Rigg	Young	Horsey	Jackson	Fortner	Kinnard	Ali	Dailey	Thomas	Rose	Wilson
vs. Ole Miss	Rigg	Young	Horsey	Jackson	Fortner	Kinnard	Ali	Dailey	Harris	Rose	Wilson
vs. Mississippi St.	Rigg	Young	Horsey	Jackson	Fortner	Kinnard	Ali	Dailey	Harris	Rose	Wilson
at Tennessee	Rigg	Young	Horsey	Jackson	Fortner	Kinnard	Ali	Dailey	Harris	Rose	Wilson
at Missouri	Upshaw	Young	Horsey	Jackson	Fortner	Kinnard	Ali	Dailey	Harris	Rose	Wilson
Georgia	Upshaw	Young	Horsey	Jackson	Fortner	Kinnard	Ali	Dailey	Rigg	Rose	Gatewood
Vanderbilt	Rigg	Young	Dotson	Jackson	Fortner	Kinnard	Ali	Dailey	Harris	Rose	Wilson
Alabama	Upshaw	Young	Horsey	Jackson	Dotson	Kinnard	Ali	Dailey	Harris	Rose	Wilson
Florida	Upshaw	Young	Dotson	Jackson	Fortner	Kinnard	Ali	Dailey	Harris	Rose	Wilson
South Carolina	Rigg	Young	Dotson	Jackson	Fortner	Kinnard	Ali	Dailey	Harris	Rose	Wilson
NC State	Rigg	Young	Horsey	Jackson	Fortner	Kinnard	Ali	Dailey	Epps	Rose	Wilson

DEFENSIVE STARTERS

	CB/NB	DE	NG/NICK	ы	SLB/NICK	WLB	MLB	CB/LB	SS	æ	CB
at Auburn	Echols	Paschal	Bohanna	Hoskins	Watson	Square	Davis	Dort	Ajian	Corker	Joseph
vs. Ole Miss	Robinson	Paschal	Bohanna	Hoskins	Watson	Square	Davis	Dort	Ajian	Corker	Joseph
vs. Mississippi St.	Robinson	Paschal	Bohanna	Hoskins	Watson	Square	Davis	Echols	Ajian	Corker	Joseph
at Tennessee	Echols	Paschal	Bohanna	Hoskins	Watson	Square	Davis	Wright	Ajian	Corker	Joseph
at Missouri	Echols	Paschal	McCall	Hoskins	Watson	Square	Davis	Wright	Robinson	Corker	Joseph
Georgia	Echols	Looney	McCall	Hoskins	Watson	Square	Davis	Wright	Ajian	Corker	Joseph
Vanderbilt	Echols	Paschal	Bohanna	Hoskins	Watson	Bembry	Davis	Wright	Ajian	Corker	Joseph
Alabama	Echols	Paschal	Bohanna	Hoskins	Watson	Square	Bembry	Wright	Ajian	Corker	Joseph
Florida	Echols	Paschal	Bohanna	Hoskins	Watson	Square	Davis	Weaver	Ajian	Corker	Joseph
South Carolina	Echols	Paschal	McCall	Hoskins	Watson	Square	Davis	V. Tisdale	Ajian	Corker	Dort
NC State	Robinson	Paschal	Bohanna	Hoskins	Watson	Square	Davis	Echols	Ajian	Corker	Valentine



2020 SCORING DRIVE ANALYSIS

GAME-BY-GAME SCORING DRIVES

Game	Plays/Yards	Time (Poss.)	Qtr./Clock	Res.	Scoring Play
AU	11/93	6:23	1/6:44	TD	Smoke 35 yard rush
AU	11-75	4:34	3/1:00	TD	Hayes 8 yd TD pass from Wilson
OM	4/29	1:54	1/7:36	TD	Wilson 4 yd rush
OM	8/80	4:25	1/1:33	TD	Rose 2 yd rush
OM	9/83	3:25	2/0:29	TD	Wilson 22 yd rush
OM	10/75	4:19	3/10:41	TD	Rodriguez 22 yd rush
OM	12/75	6:19	4/2:04	TD	Rodriguez 1 yd rush
OM	3/25	ОТ	0:00	TD	Wilson 10 yd rush
MSU	5/62	2:34	2/12:13	TD	Upshaw 12 yd pass from Wilson
MSU	1/2	0:06	2/3:48	TD	Rodriguez 2 yd rush
MSU	5/22	2:30	4:0:49	FG	Ruffolo 35 yd FG
UT	7/25	3:24	2/6:18	FG	Ruffolo 30 yd FG
UT	11/76	5:49	3/7:24	TD	Dailey 1 yd pass from Wilson
UT	8/49	3:57	3/1:02	FG	Ruffolo 27 yd FG
UT	7/54	3:58	4/10:54	TD	Rodriguez 2 yd rush
MIZ	7/43	2:33	2/8:24	FG	Ruffolo 50 yd FG
MIZ	6/75	2:31	4/13:14	TD	Ali 26 yd pass from Wilson
UGA	19/77	10:28	2/2:44	FG	Ruffolo 34 yd FG
VU	9/75	4:45	1/10:15	TD	Rigg 15 yd pass from Wilson
VU	6/68	2:48	1/3:48	TD	Wilson 32 yd rush
VU	7/79	4:11	2/10:28	TD	Upshaw 21 yd pass from Wilson
VU	10/45	3:34	2/00:00	FG	Poore 28 yd FG
VU	6/26	2:57	3/10:34	TD	Rodriguez 3 yd rush
VU	3/91	1:37	4/9:14	TD	Rodriguez 74 yd rush
BAMA	8/58	4:48	1/5:19	FG	Ruffolo 33 yd FG
UF	6/38	3:33	2/11:18	TD	Upshaw 4 yd pass from Wilson
UF	14/87	7:24	2/2:13	FG	Ruffolo 22 yd FG
SC	12/75	5:20	1/5:41	FG	Ruffolo 22 yd FG
SC	2/26	0:28	1/4:19	TD	Rodriguez 1 yd rush
SC	5/81	2:01	2/10:30	TD	Rose 8 yd rush
SC	7/39	3:26	2/1:14	TD	Rodriguez 2 yd rush
SC	4/10	0:42	2/0:00	FG	Ruffolo 41 yd FG
SC	13/75	7:32	3/7:28	TD	Wilson 1 yd rush
SC	1/79	0:12	4/4:56	TD	Rodriguez 79 yd rush
NCST	16/68	9:00	1/6:00	FG	Ruffolo 25 yd FG
NCST	6/79	2:39	2/6:23	TD	Rodriguez 4 yd rush
NCST	7/69	1:21	2/0:02	FG	Ruffolo 26 yd FG
NCST	7/40	3:09	4/5:45	FG	Ruffolo 20 yd FG
NCST	1/26	0:07	4/2:55	TD	Rodriguez 26 yd rush



GAME-BY-GAME TD DRIVES

Yds	TD	Drive	Poss. Time	TDs	Plays	TDs
0-9	13	1	00:00-00:59	4	1	2
10-19	3	0	01:00-01:59	2	2	1
20-29	4	4	02:00-02:59	5	3	2
30-39	2	2	03:00-03:59	5	4	1
40-49	0	0	04:00-04:59	4	5	2
50-59	0	1	05:00-05:59	1	6	4
60-69	0	2	06:00-06:59	2	7	3
70-79	2	9	07:00-07:59	1	8	1
80-89	0	3	08:00-08:59	0	9	2
90-99	0	2	09:00-09:59	0	10	1
Total	24	24	10:00-10:59	0	11	3
			11:00-11:59	0	12	1
			12:00-12:59	0	13	1
			13:00-13:59	0	14	0
			14:00-14:59	0	15	0
			15:00 - +	0	16	0

GAME OPENING DRIVES

	KENT	UCKY	OPPONENT		
Game	Res/Pts	Yds	Res/Pts	Yds	
AUBURN	TD/7	93	Punt/0	21	
OLE MISS	TO/0	73	TD/7	75	
MISSISSIPPI STATE	Punt/0	28	Punt/0	-1	
TENNESSEE	Punt/0	-3	Punt/0	32	
MISSOURI	Punt/0	6	Punt/0	28	
GEORGIA	Punt/0	22	TD/7	86	
VANDERBILT	TD/7	75	Punt/0	21	
ALABAMA	Punt/0	8	TD/7	55	
FLORIDA	Punt/0	35	TD/7	83	
SOUTH CAROLINA	FG/3	75	MFG/0	54	
NC STATE	FG/3	68	INT/0	14	
Total/Avg	20/1.8	480/43.6	28/2.8	468/42.5	

2ND HALF OPENING DRIVES

	KENT	UCKY	ОРРО	NENT
Game	Res/Pts	Yds	Res/Pts	Yds
AUBURN	Punt/0	2	Punt/0	35
OLE MISS	TD/7	75	TD/7	75
MISSISSIPPI STATE	TO/0	9	Downs/0	9
TENNESSEE	TD/7	76	Punt/0	9
MISSOURI	Punt/0	6	Downs/0	66
GEORGIA	Fumble/0	39	TD/7	75
VANDERBILT	TD/7	91	Punt/0	6
ALABAMA	Punt/0	23	INT/0	36
FLORIDA	Punt/0	-3	TD/7	75
SOUTH CAROLINA	TD/7	75	TD/7	86
NC STATE	Punt/0	8	MFG/0	52
Total/Avg	28/2.5	401/36.4	28/2.5	494/44.9



DRIVE ANALYSIS

Game	Total Drive	TD	FG	MFG	Р	то	4DN
AUBURN	11	2	0	0	4	3	0-2
OLE MISS	13	6	0	1	3	1	0-1
MISSISSIPPI STATE	13	2	1	0	8	1	0-1
TENNESSEE	10	2	2	0	3	1	0-0
MISSOURI	9	1	1	0	6	1	0-0
GEORGIA	8	0	1	0	4	1	2-3
VANDERBILT	9	5	1	0	4	0	2-2
ALABAMA	13	0	1	1	7	0	0-1
FLORIDA	12	1	1	0	5	3	2-3
SOUTH CAROLINA	13	5	2	0	4	0	2-3
NC STATE	12	2	3	0	5	0	1-1
Totals	123	26	13	2	53	11	9-17

MISCELLANEOUS STATS

TURNOVERS

		FORC	ED BY KE	NTUCKY		F	ORCED B	Ү ОРРО	NENT
Opponent	Fum	Int	Tot	Margin	UK Pts Off	Fum	Int	Tot	Opp Pts Off
at Auburn	0	0	0	-3	0	2	1	3	7
vs. Ole Miss	0	0	0	-1	0	1	0	1	0
vs. Mississippi State	0	6	6	+5	14	1	0	1	0
at Tennessee	1	3	4	+3	17	1	0	1	0
at Missouri	0	0	0	-1	0	1	0	1	0
vs. Georgia	0	2	2	+1	0	1	0	1	0
vs. Vanderbilt	0	0	0	0	0	0	0	0	0
at Alabama	0	1	1	0	0	0	1	1	7
at Florida	2	0	2	-1	7	0	3	3	10
vs. South Carolina	3	1	4	+4	10	0	0	0	0
vs. NC State	1	3	4	+3	10	1	0	1	0
Totals	7	16	23	+10	58	8	5	13	24

KENTUCKY BIG PLAYS

		1	RUSHIN	G			PAS:	SING		SPE	CIAL TEAMS
Opponent	15+	20+	30+	40+	50+	20+	30+	40+	50+	Block	Return for TD
at Auburn	1	1	1	0	0	4	2	0	0	0	0
vs. Ole Miss	10	6	2	1	1	2	0	0	0	0	0
vs. Mississippi State	2	1	1	1	1	0	0	0	0	0	0
at Tennessee	2	2	0	0	0	0	0	0	0	0	0
at Missouri	1	1	0	0	0	1	0	0	0	0	0
vs. Georgia	1	1	0	0	0	0	0	0	0	0	0
vs. Vanderbilt	6	4	2	1	1	2	0	0	0	0	0
at Alabama	1	0	0	0	0	2	1	0	0	0	0
at Florida	3	0	0	0	0	0	0	0	0	0	0
vs. South Carolina	4	2	1	1	1	2	1	0	0	0	0
vs. NC State	6	5	2	1	0	1	0	0	0	1	0
Totals	36	23	9	5	4	14	4	0	0	1	0



OPPONENT BIG PLAYS

		F	RUSHING	i i			PASS	SING		SPE	CIAL TEAMS
Opponent	15+	20+	30+	40+	50+	20+	30+	40+	50+	Block	Return for TD
at Auburn	0	0	0	0	0	4	1	0	0	0	0
vs. Ole Miss	1	0	0	0	0	4	2	1	0	0	0
vs. Mississippi State	0	0	0	0	0	1	0	0	0	0	0
at Tennessee	0	0	0	0	0	2	0	0	0	0	0
at Missouri	1	0	0	0	0	2	0	0	0	0	0
vs. Georgia	1	1	0	0	0	1	1	0	0	0	0
vs. Vanderbilt	2	1	0	0	0	4	1	0	0	0	0
at Alabama	5	2	1	1	0	4	2	0	0	0	0
at Florida	2	1	1	0	0	5	2	2	1	0	1
vs. South Carolina	6	3	2	1	1	0	0	0	0	0	0
vs. NC State	0	0	0	0	0	3	1	0	0	0	0
Totals	18	8	4	2	1	30	10	3	1	0	1

DRIVE CHART STATISTICS

Opponent	No.	Avg Plays	Avg Yds	Avg Time	For TD	Avg Plays	Avg Yds	Avg Time
at Auburn	11	7.1	34.9	3:19	2	11.0	83.0	5:28.5
vs. Ole Miss	12*	6.2	46.5	3:00	5*	8.6	68.4	4:04.4
vs. Mississippi State	13	4.1	12.1	1:54	2	3.0	31.0	1:20.0
at Tennessee	10	6.1	29.4	3:23	2	9.0	65.0	4:53.5
at Missouri	9	4.0	29.0	1:52	1	6.0	75.0	2:31.0
vs. Georgia	8	8.0	28.6	4:22.5	0	0	0	0
vs. Vanderbilt	9	6.1	50.8	3:03	5	6.2	67.8	4:02
at Alabama	13	4.3	13.7	2:13.4	0	0	0	0
at Florida	12	5.1	18.4	2:46.5	1	6	38.0	3:33
vs. South Carolina	13	5.4	37.8	2:37.7	5	5.6	60.0	2:43.8
vs. NC State	12	5.7	31.7	2:50	2	3.5	52.5	1:23
* does not count overtime score vs. Ole Miss								



EXPLOSIVE PLAYS

RUNS 15+	Dailey, 40 yards				
Ali, 15 yards	(1 rec. for 40 yards, 40.0	ava., 0 TD)			
(1 rush for 15 yards, 15.0 avg., 0 TD	Epps, 21 yards				
McClain, 17 yards	(1 rec. for 21 yards, 21.0	ava 0 TD)			
(1 rush for 17 yards, 17.0 avg., 0 TD)	Hayes, 28 yards				
Rodriguez, 21 yards	(1 rec. for 28 yards, 28.0 avg., 0 TD)				
Rodriguez, 22 yards*	Rigg, 36 yards	, , , ,			
Rodriguez, 15 yards	(1 rec. for 36 yards, 36.0	ava 0 TD)			
Rodriguez, 25 yards	Rose, 25 yards				
Rodriguez, 17 yards	Rose, 26 yards				
Rodriguez, 23 yards	(2 rec. for 31 yards, 15.5	ava., 0 TD)			
Rodriguez, 27 yards	Upshaw, 21 yards*				
Rodriguez, 74 yards*	Upshaw, 20 yards				
Rodriguez, 17 yards	Upsahw, 23 yards				
Rodriguez, 79 yards*	(3 rec. for 64 yards, 21.3	ava 1 TD)			
Rodriguez, 20 yards	Total: 14 rec. for 359 yar		, 2 TD		
Rodriguez, 26 yards*	•	, 0	•		
(12 rush for 366 yards, 30.5 avg., 4 TD)	KICK RETURNS 30+				
Rose, 72 yards	Z. Johnson, 33 yards				
Rose, 18 yards	Z. Johnson, 31 yards				
Rose, 29 yards	(2 ret. for 64 yards, 32.0	ava 0 TD)			
Rose, 15 yards	Total: 2 return for 64 yards, 32 avg, 0 TD				
Rose, 20 yards	,	0, 1			
Rose, 17 yards	PUNT RETURNS 20+				
Rose, 25 yards	Ali, 39 yards				
Rose, 15 yards	(1 ret. for 39 yards, 39.0 avg., 0 TD)				
Rose, 31 yards	Total: 1 return for 39 yards, 39.0 avg., 0 TD				
Rose, 27 yards	•	, ,	•		
(10 rush for 269 yards, 26.9 avg., 0 TD)	DEFENSIVE RETURNS 20	+			
Smoke, 35 yards*	Paschal, 76 yards				
Smoke, 19 yards	(1 int return for 76 yards	, 76.0 avg., 0	TD)		
Smoke, 15 yards	Joseph, 41 yards*				
Smoke, 18 yards	Joseph, 21 yards				
(4 rush for 87 yards, 21.7 avg., 1 TD)	(2 int return for 62 yards	, 31.0 avg., 1	TD)		
Wilson, 20 yards	Davis, 85 yards*				
Wilson, 22 yards*	(1 int return for 85 yards	, 85.0 avg., 1	TD)		
Wilson, 18 yards	Total: 4 return for 223 y	ards, 55.7 av	g., 2 TD		
Wilson, 31 yards					
Wilson, 51 yards	Total: 51 plays for 1,441	yards, 28.2 a	vg., 10 TD		
Wilson, 23 yards	* denotes a touchdown s	coring play			
Wilson, 32 yards*					
Wilson, 27 yards	UK LONG PLAYS (20+) BY	THE NUMBI	ERS		
Wilson, 19 yards	20+ Plays By Yards	No.	TD		
(9 rush for 243 yards, 27 avg., 2 TD)	100+	0	0		
Total: 37 rush for 997 yards, 26.9 avg, 7 TD	90-99	0	0		
	80-89	1	1		
RECEIVING 20+	70-79	4	2		
Ali, 23 yards	60-69	0	0		
Ali, 33 yards	50-59	1	0		
Ali, 24 yards	40-49	3	1		
Ali, 26 yards*	30-39	10	2		
Ali, 33 yards	20-29	26	5		
(5 rec. for 139 yards, 27.8 avg., 1 TD)	TOTAL	45	11		



20+ Plays By Type	No.	TD
Rushing	24	7
Passing	14	2
Punt returns	1	0
Kick returns (30+)	2	0
Interceptions	4	2
Fumble returns	0	0
TOTAL	45	11

OPPONENT BIG PLAYS

Total:	
Run (15+)	18 for 427 yds
Receiving (20+)	28 for 780 yds
Kick Returns (30+)	1 for 52 yds
Punt Returns (20+)	2 for 91 yds
Defensive Returns (20+)	2 for 75 yds

TOTAL: 51 for 1,425 yards (27.9 avg.)



KENTUCKY FOOTBALL HISTORY

From UK's first All-American, Clyde Johnson, to its most recent, Darian Kinnard, Drake Jackson, Chris Rodriguez and Max Duffy; from Professor A.M. Miller to Coach Mark Stoops; from old Stoll Field to Commonwealth Stadium to Kroger Field; from the Southern Intercollegiate Athletic Association to the Southeastern Conference; and with all the ensuing changes, Kentucky football holds a unique and storied tradition that began in 1881.

UK football holds a captivating list of firsts: UK was the first Southeastern Conference team to introduce football, which it did in 1881; UK played in the first and only Great Lakes Bowl in 1947, defeating Villanova, 24-14; Kentucky tackle Bob Gain was awarded the 1950 Outland Trophy, making him the first player from the SEC to claim the honor; Josh Allen was the first UK player to win the National Defensive Player of the Year when he received the Bednarik Award, the Nagurski Award and the Lott Trophy in 2018; the Wildcats' Nat Northington was the first African-American player to sign with a Southeastern Conference institution and the first to play in a league contest - vs. Ole Miss in 1967, and in 1969 Wilbur Hackett became the first African-American captain for any SEC team. Then, in 1989, UK became the first SEC school to win the coveted College Football Association Academic Achievement Award for highest graduation rate.

In 130 seasons, Kentucky has participated in 1,305 contests. UK football has won one national championship, two Southeastern Conference championships and appeared in 20 bowls.

UK football has had 17 National Football League first-round draft choices, one Bednarik Trophy winner, one Nagurski Trophy winner, one Lott Trophy winner, one Outland Trophy winner, one Hornung Award winner, one Ray Guy Award winner, one Wuerffel Trophy winner, 29 first-team All-Americans (selected 33 times), 20 Academic All-Americans (selected 25 times), 86 first-team All-SEC players (selected 114 times), 737 Academic All-SEC selections and one SEC Defensive Player of the Year.

Kentucky football got its start on Nov. 12, 1881. Kentucky, known in those days as A&M College, Kentucky State College and/or State University of Kentucky, defeated Kentucky University by the clumsy score of 7 1/4 to 1. The game of football resembled more of a rugby form and the scoring procedure is still unclear. Though football came to Kentucky in 1881, it quickly vanished after the three-game season. UK finished 1-2 in the inaugural campaign, but the lid was shut on UK football for the next nine seasons.

Football returned to the University of Kentucky in 1891, when UK defeated Georgetown College, 8-2, on April 10, 1891. The sport would not again be interrupted until the 1943 season because of World War II.

The first known head football coach at Kentucky was Professor A.M. Miller, who the students asked to coach despite his admitted limited knowledge of the game. Miller began the 1892 season, then graciously stepped aside later in the year for John A. Thompson, who had more experience with the sport.

Some successful years in the early 1900s dot the UK record book. Kentucky finished 7-1 in 1903 under Coach C.A. Wright; 9-1 in 1904 under Coach F.E. Schact; 9-1-1 in 1907 with Coach J. White Guyn, and 9-1 in 1909 under E.R. Sweetland.

The greatest UK team of that era was the 1898 squad, known simply to Kentuckians as "The Immortals." To this day, the Immortals remain the only undefeated, untied, and unscored upon team in UK football history. The Immortals were coached by W.R. Bass and ended the year a perfect 7-0-0, despite an average weight of 147 pounds per player. Victories came easily for this squad, as the Immortals raced by Kentucky University (18-0), Georgetown (28-0), Company H of the 8th Massachusetts (59-0), Louisville Athletic Club (16-0), Centre (6-0), 160th Indiana (17-0) and Newcastle Athletic Club (36-0).

Besides Bass, two of the most successful coaches in the early stages of UK football were E.R. Sweetland and Harry Gamage. Sweetland compiled a 23-5 mark in three seasons (1909-10, 12). His best year was 9-1 in '09. Gamage took the reins of the UK program in 1927 and remained until following the 1933 campaign. In between, Gamage led the Wildcats to a combined 32-25-5 record. His best season was 6-1-1 in '29.

One of Gamage's brightest moments came during the 1930 season. During the 57-0 blanking of Maryville, UK running back Shipwreck Kelly rushed for a school-record 280 yards in leading the Cats.

More than a decade after Gamage had left UK, a young man by the name of Paul "Bear" Bryant arrived on the scene at Lexington in 1946. Bryant quickly grabbed the UK program by the collar and turned the Cats into a national power.

Bryant took UK to eight consecutive winning seasons (1946-53) and helped the Wildcats claim their first national championship and Southeastern Conference championship in 1950. He also sent UK squads to four bowl games which included the



1947 Great Lakes Bowl, 1950 Orange Bowl, 1951 Sugar Bowl, and the 1952 Cotton Bowl.

The biggest win in UK football history came under Bryant. After leading Kentucky to its first SEC title and a 10-1 regular-season record, UK found itself matched with defending national champion Oklahoma in the 1951 Sugar Bowl. The Wildcats scored early and held off the Sooners, 13-7, breaking Oklahoma's 31-game winning streak which is currently the ninth-longest in NCAA history.

In the 1990s, research by Jeff Sagarin, who compiles the Sagarin Computer Ratings for USA Today, indicated that UK is the national champion for the 1950 season under that ranking system.

Also under Bryant, tackle Bob Gain became the first UK and SEC player to win the Outland Trophy in 1950. Other standouts in the Bryant era included George Blanda, All-American Babe Parilli, and eventual UK coach Jerry Claiborne.

Bryant left Kentucky following the 1953 season. He compiled an impressive 60-23-5 record in eight years. Bryant's 60 victories are still a UK football record for head coaches.

Blanton Collier had the task of following in Bryant's footsteps. He stayed eight years at UK as well, etching a 41-36-3 record from 1954 to 1961. Kentuckians best remember Collier for his 5-2-1 record against arch-rival Tennessee. He coached All-Americans Lou Michaels (1957-58) and Howard Schnellenberger (1955) at UK.

Charlie Bradshaw became the head mentor at UK in time for the 1962 season. Bradshaw, a UK graduate who lettered four years (1946-49), managed only a 25-41-4 record in seven seasons. One highlight of his term at UK came in 1964, a 27-21 upset of No. 1-ranked Ole Miss in Jackson, Miss.

John Ray entered the scene in 1969 as head coach. In four years, Ray was 10-33. His biggest win came during his first year as Kentucky again victimized Ole Miss and Archie Manning. The Cats upset the Rebels, 10-9, in Lexington.

The Fran Curci era began in 1973, the same year Kentucky moved from ancient Stoll Field/McLean Stadium to spacious Common-wealth Stadium. Though Curci had only one winning campaign during his first three years, things got interesting beginning with the 1976 season. UK ended the '76 year with an 8-3 record and its second SEC championship.

UK helped secure its second league title on the strength of a 62-yard touchdown pass from Derrick Ramsey to Greg Woods to beat Tennessee, 7-0, at Knoxville, Tenn. The victory clinched a berth in the Peach Bowl against North Carolina, UK's first postseason appearance in 25 years. Before a UK

contingent estimated at 25,000, the Cats blanked the Tar Heels. 21-0.

The following year, Kentucky went on NCAA probation. Despite an early season loss at Baylor, the Wildcats rolled to an impressive 10-1 record doing it the hard way. Kentucky defeated Penn State (24-20) in University Park, Pa., defeated LSU (33-13) in Baton Rouge, La., blanked Georgia (33-0) in Athens, Ga., and beat Florida (14-7) in Gainesville, Fla.

In the Curci era, players like Sonny Collins (UK career leader with 3,835 yards rushing), All-Americans Warren Bryant and Art Still and multi-talented Derrick Ramsey, wore the blue and white. In all, Curci worked nine years, the longest term of any UK head coach.

Jerry Claiborne answered the call of his alma mater in December of 1981 and was named the school's 31st head football coach. Claiborne had played at UK from 1946-49 and was an assistant coach under Bryant at UK in 1952-53.

After an 0-10-1 mark in Claiborne's first season, his 1983 squad tied for the nation's most improved program with a regular-season record of 6-4-1 and a berth in the Hall of Fame Bowl.

Kentucky improved in 1984, finishing with a 9-3 record which included a thrilling 20-19 win over Wisconsin in the '84 Hall of Fame Bowl.

Claiborne won 41 games during his eight seasons with the Wildcats. Claiborne and Bryant are the only two UK coaches to win at least five games in seven consecutive seasons.

During Claiborne's tenure, UK captured the 1989 CFA Academic Achievement Award. UK led the SEC in SEC Academic Honor Roll selections (68) during the Claiborne era, including a then-league record of 17 players named to the 1989 honor roll.

Individually, quarterback Bill Ransdell played under Claiborne and left as UK's all-time leader in passing and total offense. Mark Higgs departed as the school's second-leading rusher and tackle Oliver Barnett set a UK record with 26 quarterback sacks.

After Claiborne's retirement, Bill Curry took over as head coach in 1990. The highlight of Curry's term came in 1993 as the Wildcats played in the Peach Bowl.

In 1994, the Wildcats faced intrastate rival Louisville for the first time in 70 years and defeated the Cardinals 20-14 in front of a then-record 59,162 fans in Commonwealth Stadium.

The 1995 season was highlighted by tailback Moe Williams, who rushed for 1,600 yards, broke three SEC records, and broke or tied 15 school records. Williams had 429 all-purpose yards in a win at South Carolina, the second-highest single-game total in NCAA history.



The arrival of Coach Hal Mumme in 1997 unleashed a lightning bolt of enthusiasm for Kentucky football. Mumme's dynamic "Air Raid" offense put UK among the national leaders in passing yardage and total offense and the '97 team broke or tied 51 school records and 15 Southeastern Conference records.

UK returned to the bowl scene in 1998 when the Wildcats won seven games. Quarterback Tim Couch was a first-team All-American, SEC Player of the Year, and a finalist for the Heisman Trophy while rewriting NCAA, SEC, and UK record books. Wide receiver Craig Yeast became the leading pass catcher in SEC history. The Wildcats capped their season by playing Penn State in the Outback Bowl, the school's first New Year's Day bowl game in 47 years.

Following the Outback Bowl season, Commonwealth Stadium was expanded. UK enclosed both end zones and added personal suites in time for the 1999 season, boosting seating capacity to 67,606. The Wildcats celebrated the stadium expansion with another bowl season. All-America tight end James Whalen helped lead UK to the 1999 HomePoint.com Music City Bowl, marking the school's first back-to-back bowl appearances since 1983-84.

Guy Morriss coached the Wildcats in 2001-02. He guided UK to seven wins in '02, but the Wildcats could not go to a bowl game because of NCAA probation. Derek Abney returned six kicks for touchdowns, more than any player in one season in NCAA history, and was named first-team All-America along with punter Glenn Pakulak. Pakulak emerged as the best punter in school history and won the Mosi Tatupu Award as National Special Teams Player of the Year.

Inheriting a roster weakened by probation was the major obstacle for Rich Brooks when he took over as head coach in 2003. Brooks' rebuilding efforts began bearing fruit in 2006. The Wildcats had their best season in 22 years by winning eight games, including a 28-20 upset of highly favored Clemson in the Gaylord Hotels Music City Bowl.

Led by quarterback Andre' Woodson, tailback Rafael Little, wide receiver Keenan Burton, tight end Jacob Tamme and linebacker Wesley Woodyard, the 2007 season contained some of the most exciting moments in school history.

UK notched its first win over a Top-10 opponent in 30 years with a dramatic comeback victory over No. 9 Louisville. UK reached the Top-10 rankings for the first time since 1977 and the popular "ESPN GameDay" crew made its first visit to campus. UK also knocked off No. 1-ranked LSU -- the eventual national champion -- with a 43-37

triple-overtime thriller. The campaign was capped with another Music City Bowl win, this time over traditional power Florida State.

UK capped the 2008 season with a win over East Carolina in the AutoZone Liberty Bowl, the first time in school history that UK won bowl games in three consecutive seasons.

Brooks retired following the 2009 season, handing the reins to former Wildcat player and long-time assistant coach Joker Phillips. Sparked by All-America receiver Randall Cobb, Phillips became the first head coach in UK history to take the Wildcats to a bowl game in his first season, completing a school-record streak of five-straight postseason appearances. Another highlight of Phillips' term was ending the 26-year losing streak vs. Tennessee with a 10-7 win over the Volunteers in 2011.

A new era began in 2013 with the hiring of Mark Stoops as head coach. Stoops made steady progress, tying or improving the team's record for six straight seasons. The Wildcats returned to the postseason scene at the 2016 TaxSlayer Bowl, followed by a trip to the 2017 Music City Bowl.

Stoops' building culminated in 2018 with a 10-3 record, UK's best season in 41 years and only the third 10-win season in school history. UK's 5-3 SEC record also was the team's first winning league mark since 1977. Highlights included ending a 31-game losing streak vs. Florida with a 27-16 win in The Swamp; a miraculous comeback win at Missouri; a 56-10 win at Louisville that is the largest margin of victory in the Governor's Cup series; and the season was topped by a 27-24 win over No. 12 Penn State in the VRBO Citrus Bowl.

A rock-ribbed defense was led by linebacker Josh Allen, who broke the single-season and school records for quarterback sacks en route to winning the Bednarik Award, Nagurski Award and Lott Trophy as the National Defensive Player of the Year. He was UK's first unanimous first-team All-American since Art Still in 1977. Running back Benny Snell had three straight 1,000-yard seasons, breaking UK career records with 3,873 rushing yards and 48 touchdowns. He was a second-team All-American. Helping pave the way for Snell's exploits was guard Jervontius "Bunchy" Stallings, who received first-team All-America accolades.

With massive personnel losses on defense, and the quarterback corps wiped out by injuries, the 2019 Wildcats overcame adversity to become one of the feel-good stories of college football. Wide receiver/kick returner Lynn Bowden Jr. took over at QB, leading the Cats to a 6-2 record down the stretch, including a dramatic, come-from-behind Belk Bowl win over Virginia Tech. Bowden was named the winner of the Paul Hornung Award



as the Most Versatile Player in College Football and Max Duffy claimed the Ray Guy Award as top punter in the land.

Despite the distractions of the Covid-19 pandemic, Kentucky made its fifth-consecutive postseason appearance in 2020 and notched its third-straight bowl win by knocking off North Carolina State in the TaxSlayer Gator Bowl -- making Mark Stoops the first coach in school history to take UK to five-straight bowl games.

Under Stoops, Wildcats also have been recognized for their all-around excellence. Linebacker Courtney Love won the 2017 Danny Wuerffel Trophy and tight end C.J. Conrad the 2018 Pop Warner Award, both emblematic of exemplary community service and excellence on the field and in the classroom. In 2020, Luke Fortner was the 16th player in UK history to earn a spot on the Allstate AFCA Good Work Team.

Another milestone of the Stoops era was the 2015 re-imagination of Commonwealth Stadium, a renovation that cost \$126 million and made the place more fan-friendly with wider concourses, more restrooms and concessions areas, benchback seats throughout most of the stadium and new premium spaces and suites. The venue was renamed Kroger Field in 2017 and the field is named C.M. Newton Grounds in honor of the former director of athletics.



WILDCAT TRADITIONS & LEGENDS

Below is a closer look at some of the traditions and history which has molded the past 130 seasons of Kentucky football. Some of the anecdotes were derived from the book, "The Wildcats," which was written by former UK Sports Information Director Russell Rice.

1A And 1B

During the course of his legendary career, Coach Paul "Bear" Bryant was known as an innovator of introducing changes in the game of football. One change Bryant introduced during his tenure at Kentucky was the use of a unique number system to identify twins Harry and Larry Jones, who both lettered three years (1950-52) with the Wildcats. Harry wore 1A and Larry wore 1B. Harry led the Wildcats in all-purpose yardage in 1951 with 964 while Larry led UK in kickoff returns (21.1 avg) in 1952.

Blue and White

The University of Kentucky adopted blue and white as its official colors in 1892. Originally, UK students had decided on blue and yellow prior to the Kentucky-Centre football game on Dec. 19, 1891. The shade of blue came about when a student asked the question, "What color blue?" Richard C. Stoll, who lettered on the 1893-94 football teams, pulled off his necktie and held it up. The students adopted that particular shade of blue in Stoll's necktie. A year later, UK students dropped yellow for white.

Rich Brooks

Rich Brooks coached the Wildcats from 2003-09 and became the first coach in school history to go to four-straight bowl games. After enduring three years of rebuilding caused by an NCAA probation, Brooks guided UK to postseason play from 2006-09, winning a school-record three straight bowls following the 2006, '07 and '08 seasons.

Paul "Bear" Bryant

Paul Bryant, one of the greatest coaches in college football history, spent eight years at UK (1946-53) and produced a 60-23-5 (.710 pct.) record. The 60 victories are the most by any UK football coach. He led the Wildcats to four bowl games and their first Southeastern Conference title in 1950. He coached such UK stars as George Blanda, Jerry Claiborne, Bob Gain, Babe Parilli, Doug Moseley, Wilbur Jamerson and Steve Meilinger.

UK Cheerleaders 24-Time National Champions

The Kentucky cheerleading squad won an unprecedented 24th national cheerleading championship in 2019 at the competition sponsored by the Universal Cheerleaders Association. The cheerleaders have won the UCA national title in 1985, 1987, 1988, 1992, 1995-2002, 2004-06, 2008-10, 2012, 2014, and 2016-19. They have been the runners-up on six occasions and they finished third in 2020 and 2021. Ryan Martin O'Connor was named the head coach in June of 2020. A total of 45 students comprise the Blue and White squads.

Jerry Claiborne

After lettering three years (1946-49) as a player and serving two seasons (1952-53) as an assistant coach at Kentucky, Jerry Claiborne returned to his alma mater in 1982 as UK's 31st head football coach. Claiborne stepped down after 28 years as a collegiate head coach in 1989. He led the Wildcats to two bowls and four non-losing seasons. During his era, Kentucky placed more players (68) on the SEC Academic Honor Roll than any league school, including a then-record 17 in 1989. Claiborne also led UK to a national academic title by capturing the 1989 CFA Academic Achievement Award. His eightyear UK record was 41-46-3. Overall, Claiborne finished 21st among Division I coaches with 179 career victories and 179-122-8 in all games. He was inducted into the College Football Hall of Fame in Aug. 2000.

CFA Academic Achievement Award

The University of Kentucky became the first Southeastern Conference institution to win the College Football Association Academic Achievement Award after claiming the prestigious honor in 1989. The Academic Achievement Award is given to the CFA institution with the highest graduation rate of its football program based on a five-year period. UK had graduated 90 percent (18 of 20) of its incoming freshman signee class of 1983, thus earning the honor in May, 1989. A year earlier (1988), UK finished second with a graduation rate of 90.5 percent. Kentucky earned honorable mention honors in 1988, '91, '93, '94 and 2010, for having graduated better than 70 percent of its incoming freshman class.

Blanton Collier And The Staff

Blanton Collier had the challenge of following Paul Bryant as head football coach at the University of Kentucky. But, Collier posted a fine 41-36-3



record in eight seasons at UK. Kentuckians best remember Collier for his record against arch-rival Tennessee which stood at 5 wins, 2 losses, and 1 tie. Standouts such as Howard Schnellenberger, Lou Michaels, Tom Hutchinson, Bobby Cravens, Calvin Bird and Irv Goode played under Collier. One fascinating item in Collier's tenure was the football coaching staff he assembled in 1959. The 1959 UK staff included Collier, Ed Rutledge, Howard Schnellenberger, Ermal Allen, Don Shula, John North, Bob Cummings and Bill Arnsparger.

Fran Curci

The Fran Curci era (1973-81) was one of ups and downs at the University of Kentucky. Curci remained at UK for nine seasons, the longest tenure of any UK football coach, and posted a 47-51-2 record. The ups consisted of sharing the 1976 Southeastern Conference title with Georgia, a 21-0 blanking of North Carolina in the '76 Peach Bowl, and a 1977 squad which boasted a 10-1 record and No. 5 national ranking. The down was probation which forced the '77 squad to miss a certain bowl invitation.

DiGiuro Scholarship

The Trent DiGiuro Memorial Scholarship was established in the autumn of 1994 in honor of the Wildcat offensive guard who died in July of that year. The scholarship is awarded each year to a walk-on football player who has completed his eligibility, maintained a cumulative grade point average of at least 2.5, and has exemplified the dedication, determination, hard work and leadership typified by Trent DiGiuro. If there is no suitable walk-on candidate that year, the scholarship will go to a team manager or trainer who meets the above criteria. The scholarship was established by DiGiuro's family and friends.

Forward Pass

The first forward pass attempted by a University of Kentucky football player was thrown on Oct. 13, 1906, by quarterback Earl Stone as the Wildcats faced Eminence Athletic Club. This was the first year the forward pass was legalized by national rules. Accounts from this early contest do not indicate if the first forward UK pass was completed.

Goalposts

The Commonwealth Stadium goalposts have been torn down twice since the stadium opened in 1973.

They were first toppled on Oct. 4, 1997, following Kentucky's 40-34 overtime win vs. Alabama. It was Kentucky's first victory against the Crimson Tide in

75 years, prompting the UK student body to storm the field. "If I weren't so old, I'd have torn them down myself," said then-UK Athletics Director C. M. Newton.

It happened again on Nov. 4, 2006, after the Wildcats' dramatic 24-20 triumph over Georgia. It was UK's first win over the Bulldogs in 10 years and the crowd brought down the east goalpost.

Citing safety concerns, UK has installed collapsible goalposts, which will prevent repeats of the popular -- but potentially dangerous -- celebration ritual.

Governor's Cup

The Governor's Cup was created in 1994 as the trophy for the winner of the Kentucky-Louisville game. Donated by Kroger at a cost of \$23,000, the Governor's Cup stands 33 inches tall and weighs 110 pounds. The trophy's base and upright columns are hand-milled black marble. The glass components are comprised of Optic grade crystal. All metal parts are 23-karat, gold-plated brass. The cup itself is solid pewter with a 23-karat gold-plated finish. The Governor's Cup was designed by Kendall Costner and sculpted by James Corcoran of Bruce Fox, Inc. The UK-U of L series was renewed in 1994 with the Wildcats winning the game, 20-14.

Homecoming Games

As is the case of most institutions, Homecoming football games are special. Kentucky is no exception. Alumni and old friends converge on the UK campus each fall for Homecoming Day, highlighted by a Kentucky football game. The first Homecoming Day occurred on Nov. 25, 1915, as Kentucky defeated Tennessee, 6-0. Though records are sketchy, Kentucky has hosted a Homecoming game every year since 1946 and owns a 54-21 record in those 75 contests.

The Immortals

Simply known as "The Immortals," the 1898 University of Kentucky football squad still remains as the only undefeated, untied, and unscored on Wildcats club in school history. The Immortals outscored opponents 180-0 while posting a perfect 7-0-0 record. Roscoe Severs served as team captain under coach W.R. Bass. The closest of all seven games was a 6-0 victory over Centre College.

Cawood Ledford

The legendary "Voice of the Wildcats" was none other than Cawood Ledford. For 39 years, Cawood called Wildcats football and basketball. His voice alone symbolized UK Athletics. Cawood called his



last UK football game vs. Tennessee on Nov. 23, 1991, and retired from the microphone following the 1991-92 basketball season.

Mascots

The Wildcat mascot originated during the 1976-77 year at Kentucky. Gary Tanner was the original Wildcat, entertaining fans at Commonwealth Stadium, Rupp Arena and Memorial Coliseum during athletic events.

Today, the Wildcat mascot also attends academic functions and generally serves as a friendly ambassador for the University.

Scratch, another costumed mascot, was unveiled in August of 1996. During UK games, the Wildcat and Scratch entertain with enthusiastic dances and cheers.

In the past, UK had a live wildcat mascot that has resided in the Kentucky Department of Fish and Wildlife's Salato Wildlife Center three miles west of Frankfort on US 60. The most recent live mascot was named "Blue." Through the years, UK has had other official live mascots with colorful names. Records indicate that the first wild animal, named "Tom," was given to the University in 1921. Other live mascots followed, including "TNT," "Whiskers," "Hot Tamale" and "Colonel."

Minus Ninety-Three

The University of Kentucky holds the Southeastern Conference record for fewest yards allowed rushing in a single game. Kentucky limited Kansas State to minus-93 yards on the ground as UK defeated Kansas State, 16-3, on Sept. 19, 1970, in Lexington. Kentucky defenders sacked KSU quarterbacks Lynn Dickey (2) and Max Arreguin (5) seven times while intercepting three of their passes. Ironically, KSU outgained UK in total offense 214-107 as Dickey and Arreguin combined for 307 yards in the air.

National Champions

Kentucky is the 1950 national champion, according to Jeff Sagarin, who handles computer rankings for USA Today. Sagarin, who has generated computer ratings since the 1970s, has reconstructed earlier seasons and his computer rates the Wildcats as tops for the 1950 campaign.

At the time, the national champs were crowned after the regular season but before the bowl games. UK finished the regular season with a 10-1 record and No. 7 ranking before knocking off No. 1 Oklahoma, 13-7, in the Sugar Bowl. Four teams can lay claim to the 1950 title, according to the

official NCAA record book. Six selectors went with Oklahoma (final record 10-1), six picked Tennessee (11-1), two chose Princeton (9-0), and one – the Sagarin ratings – named Kentucky (11-1).

The First Night Game

The University of Kentucky was one of the first institutions to play intercollegiate football at night. The first UK home night game was played on Oct. 5, 1929, at Stoll Field as Kentucky defeated Maryville, 40-0. Kentucky did not play more than one home night game per season until 1946.

Night Games

Kentucky began holding its October home football games during the evening hours in 1949. UK and Keeneland Race Course, located in Lexington, have enjoyed a close relationship through the years and assist in giving UK faithful an opportunity to enjoy two of the Commonwealth's best-loved events in October — football and horse racing. With the traditional post time at Keeneland for the thoroughbred races at 1:15 p.m., UK began moving its October home games to night during the 1949 season. The only occasion UK has not conducted its October home games in the evening is to accommodate live national or regional television.

Nate Northington

Nate Northington of Louisville became the first black player to sign with the University of Kentucky and a Southeastern Conference institution. Northington signed a national letter-of-intent with UK in December of 1965. He later became the first African-American football player to play in an SEC vs. SEC game, appearing in the UK-Ole Miss game in Lexington on Sept. 30, 1967.

Northington, who was known as "Nat" during his playing days, has written an autobiography, *Still Running*, that was published in 2014.

Outland Trophy

Two-time All-American Bob Gain is the only player in University of Kentucky football history to be awarded the Outland Trophy, signifying the best interior lineman in collegiate football. Gain was awarded the 1950 Outland Trophy after helping lead UK to its first Southeastern Conference title and a 10-1 regular-season record. Besides being the first UK player to claim the award, Gain was also the first SEC player to be given the award.

National Defensive Player of the Year

Edge rusher Josh Allen was a pass rush terror during the 2018 season, earning an array of national honors. With 31.5 career sacks and 17 sacks



KENTUCKY FIGHT SONG

On, on U of K,
we are right for the fight today,
Hold that ball and hit that line,
Every Wildcat star will shine,
We'll fight, fight,
For the blue and white,
As we roll to that goal, varsity,
And we'll kick, pass and run,
'til the battle is won.

And we'll bring home the victory. MY OLD KENTUCKY HOME

The sun shines bright on my old Kentucky home,

'Tis summer, the people are gay;

The corntop's ripe and the meadow's in the bloom,

While the birds make music all the day.

(Chorus)

Weep no more, my lady!

Oh! Weep no more today!

We will sing one song for my old Kentucky home,

For my old Kentucky home far away.

The young folks roll on the little cabin floor,

All merry, all happy, and bright;

By-n-by hard times come a-knocking at the door,

Then my old Kentucky home, goodnight!

UK ALMA MATER

Hail Kentucky, Alma Mater!
Loyal sons and daughters sing;
Sound her praise with voice united;
To the breeze her colors fling.
To the Blue and White be true;
Badge triumphant age on age;
Blue, the sky that o'er us bends;
White, Kentucky's stainless page.

in 2018, he broke UK's career and single-season records and moved up to No. 9 on the SEC career sacks chart. His 11 career forced fumbles tied former Wildcats and current Chicago Bear Danny Trevathan for UK's career mark (forced fumbles stats available since 1988). He led the team with 88 tackles and paced the SEC in sacks, tackles for loss (21.5) and forced fumbles (5). He also was among the NCAA leaders in sacks, TFL and forced fumbles. A summary of his accolades are:

- Bronko Nagurski Award, National Defensive Player of the Year
- Chuck Bednarik Award, National Defensive Player of the Year
- Ronnie Lott IMPACT Trophy, National Defensive Player of the Year
- Jack Lambert Award, National Linebacker of the Year
- Birmingham Monday Morning Quarterback Club SEC Lineman of the Year
- SEC Defensive Player of the Year (AP, Coaches, Athlon, ESPN)
- First-Team All-SEC (AP, Coaches, Athlon, ESPN, Phil Steele)
- Unanimous First-Team All-American

The Legend of Lynn (Bowden)

Lynn Bowden Jr. etched his name into program lore in 2019 after injuries at quarterback forced him to return to the position for the first time since high school. All he did was set a school record for career and single-season rushing yards by a quarterback, break the SEC's single-game rushing mark by a quarterback, turn in the second-highest single-game rushing total in UK history, highest single-season yards per rush attempt average and deliver at least 100 rushing yards in seven of his eight starts at quarterback (missed an eighth by a single yard vs. Georgia). The Wildcats won six of his eight starts at quarterback while advancing to a fourth-straight bowl game and re-writing the school's record books for rushing production. He won the 2019 Paul Hornung Award for the nation's most versatile athlete and was a first-team All-American and All-SEC selection.

The Prince of Wales

The Kentucky Wildcats gave Prince Charles, the Prince of Wales, his first taste of American football on Oct. 22, 1977. That's right, Prince Charles' first football game was the UK-Georgia matchup at Athens. Prince Charles was introduced to UK Coach Fran Curci and All-American Art Still at halftime. After looking at the 6-6 Still, Prince Charles said, "You're a tall one aren't you?" Still and Co. blanked



the Bulldogs on this day, 33-0, on their way to a 10-1 record.

Red Doc, Black Doc

A pair of cousins named William Rodes played football for the University of Kentucky during the early 1900s. To distinguish one from the other, one was nicknamed "Red Doc" and the other "Black Doc." William "Red Doc" Rodes lettered three years (1909, 11-12) as a 140-pound halfback and defensive end. William "Black Doc" Rodes lettered two years (1915-16) as quarterback. Black Doc was considered by many to be one of the best openfield runners in that era. He also placekicked and personally delivered UK's 6-0 victory over Tennessee in 1915 with field goals of 45 and 43 yards.

Russell Rice

Longtime UK sports information director Russell Rice was recognized as the historian of Wildcats football. Rice retired from the UK Athletics Department in 1989 after serving 18 years as sports information director. He came to UK in 1967 as assistant SID, then was named sports information director in 1969. Rice authored the book, "The Wildcats," which details Kentucky football and its history. After his retirement from UK, Rice wrote a weekly historical column for The Cats' Pause magazine and continued to be a rich historical resource for the UK media relations office. He was inducted into the UK Athletics Hall of Fame in 2012. Rice passed away in 2015.

John Schlarman

One of the most beloved Wildcats in Kentucky history is John Schlarman. A native Kentuckian, Schlarman was an offensive guard for the Wildcats from 1993-97, earning first-team All-SEC honors as a senior. He returned to UK in 2013 as offensive line coach but was diagnosed with a rare cancer in 2018. Despite the illness and the treatments, which took an enormous toll, he continued to coach into the 2020 season, keeping the focus on his offensive linemen while inspiring the entire team and the Big Blue Nation. Schlarman's last game on the sidelines was Oct. 17 as his "Big Blue Wall" turned in a dominant performance in a 34-7 win at Tennessee, UK's first win in Knoxville in 36 years. Schlarman passed away November 12, 2020.

Stoll Field/McLean Stadium

Stoll Field/McLean Stadium was the first home for Kentucky football. The stadium was located adjacent to Memorial Coliseum and served as UK's football home since 1916. The University Board of Trustees voted to name the playing field "Stoll

Field" and the actual grandstand structures as "Mc-Lean Stadium," thus the often confusing double names. Stoll Field was named in honor of the late Judge Richard C. Stoll, a prominent alumnus, trustee and benefactor of UK. Stoll Field was dedicated on Oct. 14, 1916. McLean Stadium was dedicated on Nov. 1, 1924, in memory of Price Innes McLean, a regular center on the 1923 UK squad who died as a result of injuries sustained in the Kentucky-Cincinnati game on Nov. 6, 1923. The final seating capacity of Stoll Field/McLean Stadium was 37,000 during its last year of use, 1972.

The Thin Thirty

When Blanton Collier stepped down as head football coach at Kentucky following the 1961 season, UK promptly named former Wildcats player Charlie Bradshaw as its 28th coach. Bradshaw inherited a squad of 88 players left from Collier's 5-5-0 team in '61. Bradshaw promised his new UK squad hard work and talked of training to an absolute peak of condition. His conditioning tactics took their toll as more than 50 players left the squad, leaving 30 to open the season against Florida State and prompting the name "Thin Thirty." The Thin Thirty finished 3-5-2 with victories over Detroit (27-8), Vanderbilt (7-0) and arch-rival Tennessee (12-10). The ties were against Florida State (0-0) and Georgia (7-7).

Wildcats Nickname

The nickname "Wildcats" became synonymous with UK shortly after a 6-2 football victory at Illinois on Oct. 9, 1909. Commandant Philip Carbusier, then head of the military department, told a group of students in a chapel service following the game that the Kentucky football team had "fought like wildcats." The nickname grew in popularity and was adopted by the university.

Winning Streak

Kentucky ended one of the longest winning streaks in college football history when the Wildcats faced Oklahoma in the 1951 Sugar Bowl.

Kentucky was coming off its first Southeastern Conference title and brought in a 10-1 record. Oklahoma entered as national champions and riding a 31-game winning streak. A pair of Wilbur Jamerson scores - a 22-yard pass from Babe Parilli and a one-yard run - was all UK needed in picking up a 13-7 upset of the Sooners.

At the time, the 31-game winning streak was the fifth-longest in NCAA history and today it still ranks as the ninth-longest in NCAA history.



The Year (1977-78)

Perhaps the most successful year in UK Athletics occurred during the 1977-78 academic year at the University of Kentucky. The 1977 Wildcats football squad, under Fran Curci, raced to a 10-1 record and ended the year ranked No. 5 by The Sporting News. Highlights were victories over North Carolina (10-7), West Virginia (28-13), Penn State (24-20), LSU (33-13), Georgia (33-0), Florida (14-7) and Tennessee (21-17). On the basketball side, UK wrapped up its fifth NCAA title by defeating Duke, 94-88, at St. Louis. The UK basketballers ended the campaign with a 30-2 record under Joe B. Hall.

The Year (1950-51)

An argument to the most successful year in UK Athletics is the 1950-51 academic year. UK football, under Paul Bryant, ended the 1950 regular season with a 10-1 record and ranked No. 7 nationally by both A.P. and U.P.I. The Wildcats then proceeded to snap national champion Oklahoma's 31-game winning streak with a 13-7 victory in the Sugar Bowl. Kentucky has been named national champion for the 1950 season by the Sagarin Ratings. On the basketball front, Adolph Rupp gave UK its third national title by defeating Kansas State, 68-58, at Minneapolis, Minn. The Wildcats ended the year 32-2.

A Year Like None Other (2020)

With the onset of the Covid-19 pandemic, the 2020 season was like none other in college football history. Implementing a set of protocols to help keep players and coaches safe while continuing to compete, the Southeastern Conference managed to navigate the uncertainties and begin the season on Sept. 26 with a 10-game, SEC-only regular season. Kroger Field was limited to 20 percent capacity as no tailgating was allowed and masks were required for spectators. In addition to the challenges of Covid, the Wildcats also had to deal with the absence of teammate Chris Oats, who was sidelined by a serious medical issue, and the death of beloved offensive line coach John Schlarman after a two-year struggle with cancer. Despite the difficulties, Kentucky managed some highlights on the field -- the first win at Tennessee since 1984, a Senior Night victory over South Carolina, and a win over North Carolina State in the TaxSlayer Gator Bowl.



PIONEERS OF INTEGRATION IN THE SEC

Kentucky Wildcats Nate Northington, Greg Page, Wilbur Hackett and Houston Hogg were the pioneers of integration for Southeastern Conference football. In 1966, Northington and Page became the first African-American football players to enroll at an SEC school and played for the UK freshman team. A year later, Hackett and Hogg followed in their footsteps. On Sept. 23, 1967, Northington played his first varsity game. On Sept. 30, 1967 —

a day after Page, his close friend and classmate, passed away following a tragic accident – Northington became the first African-American in an SEC game when UK played Ole Miss. Hackett and Hogg would carry on Northington and Page's trailblazing legacy, with Hackett becoming the first African-American team captain in any sport at an SEC school in 1969.





Nate Northinaton

A native of Louisville and an All-State performer at Thomas Jefferson High School, Nate Northington was recruited by Kentucky Gov. Edward T. Breathitt, University of Kentucky President John W. Oswald and UK football head coach Charlie Bradshaw to break the Southeastern Conference's football color. barrier. Embracing the opportunity to be a trailblazer and accepting the monumental challenges that came with it, Northington signed with UK and enrolled in 1966. The defensive back spent his first season as a Wildcat as a member of the freshman team before making his varsity debut on Sept. 23, 1967. A week later - and a day following the passing of Greg Page, his close friend and fellow trailblazer - became the first African-American to play in an SEC game when UK played host to Ole Miss. Northington would later transfer to Western Kentucky, but not before encouraging Wilbur Hackett and Houston Hogg to stay and finish the noble work he and Page started.



Grea Paae

Greg Page, a talented defensive end hailing from Middlesboro, enrolled at the University of Kentucky in 1966 in the height of the Civil Rights movement. Poised to break the Southeastern Conference color barrier in football, Page played with close friend Nate Northington on the freshman team in his first season before moving up to varsity a year later. Before he could play in his first game, Page suffered a neck injury in a tragic accident in practice on Aug. 22, 1967. Left paralyzed, Page remained in intensive care for the next 38 days during which Northington often visited Page – before passing away. His passing came one day before Northington became the first African-American to play in an SEC game. Though he was not on the field for the groundbreaking moment, his courage had helped pave the way for it and forever changed the face of sports in the South.





The statue honoring the four UK players who broke the color barrier in Southeastern Conference football – Nate Northington, Greg Page, Wilbur Hackett and Houston Hogg – was unveiled on Sept. 22, 2016.

The statue commemorates the playing careers and lives of the first four African-American football



players in SEC history. It is located on a pedestal in the plaza between the Joe Craft Football Training Facility and Kroger Field, positioned to remind fans, coaches and players of the incredible contributions made by Northington, Page, Hackett and Hogg to the University of Kentucky, the SEC and college football on a national level.



Wilbur Hackett

Hailing from Louisville, Wilbur Hackett came to the University of Kentucky in 1967 after a standout high-school career at Manual, where he was named All State and a Parade Magazine All-American. Heeding Nate Northington's advice to continue to break racial barriers at UK. Hackett joined the varsity team as a sophomore in 1968. In spite of receiving death threats and needing armed guards for one Southeastern Conference road trip. Hackett remained steadfast and became a threeyear starter at linebacker. He received Sophomore All-SEC honors in 1968, honorable mention All-SEC recognition as a junior and was Kentucky's Co-Most Valuable Player as a senior. Even more notably, he became the first African-American team captain in any sport in SEC history in 1969, cementing his legacy as one of the foremost pioneers of racial integration in collegiate athletics.



Houston Hogg

Starting his career in Hazard before finishing high school at Daviess County in Owensboro, Houston Hogg followed in the footsteps of Nate Northington and Greg Page in enrolling at the University of Kentucky in 1967. A running back, Hogg lettered for Kentucky in 1969 and 1970 as one of the first African-American football players in the history of the Southeastern Conference. Hogg faced prejudice throughout his career – played during tumultuous times in America – but did not let the racism of others deter him from completing his career and graduating from UK. Hogg's resoluteness and sacrifice were instrumental in paving the way for equality at the University of Kentucky and in both the SEC and college sports nationwide.



ALL-AMERICANS

	-Team All-Americans	2018	Jervontius "Bunchy" Stallings, Offensive Guard
1942	Clyde Johnson, Tackle (AP)	2010	(AP, The Athletic)
1949	Bob Gain, Tackle (All-Players, NY Sun, NEA)	2019	Lynn Bowden Jr., All-Purpose (Athlon, AP, ESPN. com, AFCA FBS Coaches, Sl.com, CBS Sports, Phil Steele, Sporting News, USA Today, TheAthletic.com
1950	Bob Gain, Tackle (AP, UPI, INS, Camp, NEA, CP, FWAA-Look, AAB, FD, NYNews)	2019	Max Duffy, Punter (AP, Athlon, FWAA, Walter Camp, AFCA Coaches, ESPN.com, Phil Steele, Sporting News, USA Today, TheAthletic.com)
1950	Babe Parilli, Quarterback (AP, INS, Camp, Colliers, NY News, Sporting News, AAB)	2020	Darian Kinnard, Off. Tackle (Pro Football Focus)
1951	Babe Parilli, Quarterback (UP, INS, Camp, NEA, CP, AAB, NY News, All-Players)	Seco 1949	nd-Team All-Americans Bob Gain, Tackle (FWAA-Look)
1951	Doug Moseley, Center (AP, FWAA-Look)	1956	Lou Michaels, Tackle (FWAA-Look)
1952	Steve Meilinger, End (NEA, All-Players)	1970	Dave Roller, Def. Tackle (NEA)
1953	Steve Meilinger, End (NEA, Colliers, AAB)	1970	Joe Federspiel, Linebacker (AP)
1953	Ray Correll, Guard	1972	Sonny Collins, Tailback (NEA)
	(FWAA-Look, Chicago Tribune)	1976	Warren Bryant, Off. Tackle
1955 1956	Howard Schnellenberger, End (AP) Lou Michaels, Tackle		(AP, Football News, NEA)
	(UPI, NA, Camp, Colliers,NY News)	1983	Paul Calhoun, Safety/Punter (The Sporting News)
1957	Lou Michaels, Tackle (AP, NEA, Camp, FWAA-Look, Coaches, NY News, Sporting News)	1990	Randy Holleran, Linebackerx (Football News)
1961	Irv Goode, Center (Time)	1994	Melvin Johnson, Free Safety
1963	Herschel Turner, Tackle (Time)	1000	(Gannett News Service)
1965	Sam Ball, Tackle	1998	Tim Couch, Quarterback (AP, Football News)
1303	(UPI, NEA, Camp, FWAA-Look, Coaches, Time, Sporting News)	1999	James Whalen, Tight End (Football News)
1965	Rodger Bird, Halfback (Time, NBC)	2002	Glenn Pakulak, Punter
1965	Rick Norton, Quarterback (Time, NBC)		(Camp, College Football News)
1974	Elmore Stephens, Tight End (Time)	2003	Derek Abney, Kick Returner (AP)
1974	Rick Nuzum, Center (NEA)	2008	Trevard Lindley, Cornerback
1976	Warren Bryant, Tackle (Coaches, Camp)		(Camp, CollegeFootballNews.com)
1977	Art Still, End (AP, UPI, NEA, Coaches, FWAA, Camp, Sporting News, Football News)	2010	Randall Cobb, All-Purpose Player (Rivals.com, CollegeFootballNews.com, Phil Steele's College Football)
1989	Mike Pfeifer, Off. Tackle	2011	Danny Trevathan, Linebacker (SI.com)
1998	(Football News, Mizlou) Tim Couch, Quarterback (Camp, FWAA, AAFF)	2018	Benny Snell Jr., Running Back (Camp, College Football News, USA Today, AFCA)
1999	James Whalen, Tight End	2018	Jervontius "Bunchy" Stallings, Offensive Guard (Sl.com, USA Today, Athlon)
	(AP, Camp, FWAA, AAFF, CNN/SI, CBS SportsLine)	2019	Logan Stenberg, Offensive Guard (FWAA, Phil Steele)
2002	Derek Abney, Kick Returner (AP, FWAA, Camp, Sporting News, ESPN, CBS Sport- sLine, CNN/SI, College Football News)	2019	Max Duffy, Punter (SI.com, CBS Sports) Darian Kinnard, Offensive Tackle (CBS/247sports,
2002	Glenn Pakulak, Punter (CBS SportsLine)		The Sporting News)
2010	Randall Cobb, All-Purpose Player (AP, Sl.com, ESPN.com)	2020	Drake Jackson, Center (Pro Football Focus)
2010	Danny Trevathan, Linebacker (CollegeFootballNews.com)	2020	Chris Rodriguez, Running Back (Pro Football Focus)
2018	Josh Allen, Linebacker		d-Team All-Americans
.010	(Camp, SI, TheAthletic.com, ESPN, AP, College	1950	Al Bruno, End (AP, UPI)

CBS, AFCA, Athlon, Phil Steele)

Football News, FWAA, Sporting News, USA Today,

Tom Hutchinson, End (Coaches)

Herschel Turner, Tackle (UPI)

1962

1963



2014

1974	Sonny Collins, Tailback (Football News)
1975	Warren Bryant, Off. Tackle
	(Football Nows)

(Football News)

1976	Derrick Ramsey, Quarterback	
	(AP. Football News)	

1984 Paul Calhoun, Safety/Punter (AP) 1989 Oliver Barnett, Def. Tackle (AP)

Craig Yeast, Wide Receiver 1998 (Football News)

James Whalen, Tight End 1999 (The Sporting News)

2001 Dennis Johnson, Def. End (Football News)

2001 Glenn Pakulak, Punter (Football News) 2002 Glenn Pakulak, Punter (AP)

2008 Trevard Lindley, Cornerback (Phil Steele's College Football)

2011 Danny Trevathan, Linebacker (Rivals.com)

Larry Warford, Off. Guard 2012 (AP, Phil Steele's College Football) Alvin "Bud" Dupree, DE/LB

(Phil Steele's College Football) 2018 Benny Snell Jr., Running Back (AP, Phil Steele, Athlon)

2018 Jervontius "Bunchy" Stallings, Offensive Guard (Athlon, Phil Steele)

2020 Darian Kinnard, Offensive Tackle (AP) 2020 Max Duffy, Punter (Pro Football Focus)



ALL-SEC SELECTIONS

- 1933 Ralph Kercheval, Back (AP)
- 1934 Bert Johnson, Back (AP)
- 1942 Clyde Johnson, Tackle (AP)
- 1944 Wash Serini, Tackle (AP)
- 1946
- Wallace Jones, End (AP) 1947
- Jay Rhodemyre, Center (AP) Bob Gain, Tackle (AP) 1949
- Harry Ulinski, Center (AP) 1949
- 1950 Bob Gain, Tackle (AP, UPI)
- 1950 Babe Parilli, Quarterback (AP. UPI)
- 1951 Doug Moseley, Center (AP, UPI)
- 1951 Steve Meilinger, End (AP, UPI)
- 1951 Babe Parilli, Quarterback (AP, UPI)
- 1951 Gene Donaldson, Guard (AP)
- 1952 Steve Meilinger, End (AP. UPI)
- 1953 Ray Correll, Guard (AP)
- 1953 Steve Meilinger, End (AP, UPI)
- 1954 Bob Hardy, Quarterback (AP)
- 1955 Howard Schnellenberger, End (AP, UPI)
- 1956 Lou Michaels, Tackle (AP, UPI)
- 1957 Lou Michaels, Tackle (AP, UPI)
- Tom Hutchinson, End (AP) 1960
- 1961 Tom Hutchinson, End (AP, UPI)
- 1962 Tom Hutchinson, End (AP, UPI)
- 1962 Junior Hawthorne, Tackle (AP)
- 1963 Herschel Turner, Tackle (UPI)
- 1964 Rodger Bird, Halfback (AP, UPI)
- 1964 Rick Kestner, End (AP. UPI)
- 1965 Sam Ball, Tackle (AP, UPI)
- 1965 Rodger Bird, Halfback (AP, UPI)
- 1965 Rick Kestner, End (UPI)
- 1967 Dicky Lyons, Fullback (UPI)
- Dicky Lyons, Halfback (AP, UPI) 1968
- 1969 Dave Roller, Def. Tackle (AP, UPI)
- 1970 Dave Roller, Def. Tackle (AP. UPI)
- Joe Federspiel, Linebacker (AP, UPI) 1971
- 1973 Sonny Collins, Tailback (AP, UPI)
- 1973 Darryl Bishop, Def. Back (UPI)
- 1973 Jim "Bubba" McCollum, Def. Line (UPI)
- 1974 Warren Bryant, Off. Tackle (AP. UPI)
- 1974 Sonny Collins, Tailback (AP, UPI)
- 1975 Warren Bryant, Off. Tackle (AP, UPI)
- Sonny Collins, Tailback (AP, UPI) 1975
- 1976 Warren Bryant, Off. Tackle (AP, UPI)
- 1976 Art Still, Def. End (UPI)
- 1977 Tom Dornbrook, Off, Guard (AP)
- 1977 Derrick Ramsev, Quarterback (AP. UPI)
- 1977 Art Still, Def. End (AP, UPI)
- 1977 Mike Siganos, Def. Back (AP, UPI)
- 1977 Dallas Owens, Def. Back (AP)
- 1978 Jim Kovach, Linebacker (AP, UPI)
- 1978 Dan Fowler, Off, Guard (UPI)
- 1978 Richard Jaffe, Noseguard (UPI)
- Richard Jaffe, Noseguard (AP, UPI) 1979
- 1980 Ken Roark, Center (AP)

- 1981 Andy Molls, Def. Back (AP)
- 1983 Paul Calhoun, Punter (AP)
- 1984 George Adams, Tailback (AP, UPI)
- 1984 Paul Calhoun, Def. Back (AP, UPI, Coaches)
- 1987 Jerry Reese, Def. Line (Coaches)
- 1988 Randy Holleran, Linebacker (AP)
- 1989 Oliver Barnett, Def. Line (AP, UPI, Coaches)
- 1989 Mike Pfeifer, Off. Tackle (AP, UPI, Coaches)
- 1990 Randy Holleran, Linebacker (AP. Coaches)
- 1991 Doug Pelfrey, Kicker (AP)
- 1993 Marcus Jenkins, Safety (Coaches)
- 1993 Marty Moore, Linebacker (AP, Coaches)
- 1994 Melvin Johnson, Free Safety (AP)
- Moe Williams, Tailback (AP, Coaches) 1995
- 1997 John Schlarman, Offensive Guard (AP)
- 1998 Tim Couch, Quarterback (AP, Coaches)
- 1998 Craig Yeast, Wide Receiver (AP, Coaches)
- 1998 Kris Comstock, Off. Tackle (AP)
- 1999 Andy Smith, Punter (AP, Coaches)
- James Whalen, Tight End (AP, Coaches) 1999
- 1999 Jeff Snedegar, Linebacker (Coaches)
- 2000 Derek Smith, Tight End (AP, Coaches)
- 2000 Omar Smith, Offensive Lineman (AP)
- 2001 Derek Abney, All-Purpose (AP)
- Dennis Johnson, Defensive End (AP) 2001
- 2001 Glenn Pakulak, Punter (AP)
- 2002 Derek Abney, Kick Returner (AP, Coaches)
- 2002 Antonio Hall, Off, Tackle (Coaches)
- 2002 Glenn Pakulak, Punter (AP, Coaches)
- 2002 Artose Pinner, Running Back (AP, Coaches) Derek Abney, Kick Returner (AP, Coaches) 2003
- 2003 Antonio Hall, Off. Tackle (AP, Coaches)
- 2005 Rafael Little, All-Purpose (AP)
- 2006 Keenan Burton, All-Purpose (AP)
- 2006 Jacob Tamme, Tight End (AP, Coaches)
- 2006 Wesley Woodyard, Linebacker (Coaches)
- 2007 Jacob Tamme, Tight End (AP, Coaches)
- 2007 Wesley Woodyard, LB (AP, Coaches)
- 2008 Micah Johnson, Linebacker (Coaches)
- 2008 Trevard Lindley, Cornerback (AP, Coaches)
- 2008 Tim Masthay, Punter (AP, Coaches)
- 2009 Randall Cobb, All-Purpose Player (AP)
- Randall Cobb, All-Purpose (AP, Coaches) 2010
- 2010 Danny Trevathan, Linebacker (AP. Coaches)

Corey Peters, Defensive Tackle (Coaches)

- 2011 Danny Trevathan, Linebacker (AP)
- Alvin "Bud" Dupree, DE/LB (AP, Coaches) 2014 Austin MacGinnis, Kicker (AP, Coaches)
- 2016 Jon Toth, Center (AP)

2009

2014

- 2017 Benny Snell Jr., Running Back (AP)
- 2018 Josh Allen, LB (AP, Coaches)
- 2018 Benny Snell Jr., Running Back (AP, Coaches)
- 2018 Jervontius "Bunchy" Stallings (AP, Coaches)
- 2019 Lynn Bowden Jr., All-Purpose (AP, Coaches)
- 2019 Max Duffy, Punter (AP)
- 2019 Drake Jackson, Center (AP)



2019	Logari Steriberg, Oriensive Guard (AP)
2020	Darian Kinnard, Offensive Tackle (AP)
2020	Landon Young, Offensive Tackle (Coaches)

2020	Landon foung, Offensive fackle (Coaches)			
Second Team				
1933	Joe Rupert, End (AP)			
1935	Bob Davis, Back (AP)			
1936	Stanley Nevers, Tackle (AP)			
1937	Ed Sydnor, Guard (AP)			
1937	Bob Davis, Back (AP)			
1938	Dave Zoeller, Back (AP)			
1939	John Eibner, Tackle (AP)			
1945	Wash Serini, Tackle (AP)			
1947	Wash Serini, Tackle (AP)			
1948	Bob Gain, Tackle (AP)			
1949	Babe Parilli, Quarterback (AP)			
1950	Doug Moseley, Center (AP)			
1950	Bill Wannamaker, Guard (AP, UPI)			
1950	Al Bruno, End (AP)			
1950	Bill Leskovar, Back (AP, UPI)			
1951	Jim MacKenzie, Tackle (AP)			
1952	Tommy Adkins, Linebacker (AP)			
1953	Ralph Paolone, Back (AP)			
1953	Ray Correll, Guard (UPI)			
1954	Bradley Mills, End (UPI)			
1954	Bob Hardy, Quarterback (UPI)			
1955	Bob Hardy, Quarterback (AP, UPI)			
1956	J.T. Frankenberger, Tackle (AP)			
1956	Dave Kuhn, Center (AP)			
1957	Bobby Cravens, Back (AP)			
1958	Bobby Cravens, Back (AP, UPI)			
1959	Calvin Bird, Back (AP)			
1962	Darrell Cox, Back (AP)			
1962	Junior Hawthorne, Tackle (UPI)			
1965	Doug Davis, Off. Guard (AP)			
1965	Larry Seiple, Back (AP)			
1965	Mike McGraw, Linebacker (AP)			
1965	Terry Beadles, Def. Back (AP)			
1966	Jeff Van Note, Def. End (AP)			
1966	Dicky Lyons, Def. Back (AP)			
1966	Jerry Davis, Def. Back (AP)			
1968	Dick Palmer, Def. End (AP)			
1968	Dave Roller, Def. Guard (AP)			
1969	Dick Palmer, Def. End (AP)			
1969	Joe Federspiel, Linebacker (AP)			
1970	Dave Hardt, Def. End (AP)			
1972	Darryl Bishop, Def. Back (AP)			
1973	Harvey Sword, Off. Tackle (AP)			
1973	Darryl Bishop, Def. Back (AP)			
1974	Rick Nuzum, Center (AP)			
1974	Mike Fanuzzi, Quarterback (AP)			
1974	John Tatterson, Punter (AP)			
1975	Jim Kovach, Linebacker (AP)			
1976	Jim Kovach, Linebacker (AP)			
1976	Mike Siganos, Def. Back (AP)			
1977	Dave Trosper, Wide Receiver (AP)			
1977	Jerry Blanton, Def. Tackle (AP)			
1977	Richard Jaffe, Noseguard (AP)			
1070	Tom Kearns Off Guard (AD)			

1978	Richard Jaffe, Noseguard (AP)
1978	Larry Carter, Def. Back (AP)
1979	Felix Wilson, Wide Receiver (AP)
1979	Tom Kearns, Off. Guard (AP)
1979	Larry Carter, Def. Back (AP)
1981	Don Fielder, Def. End (AP)
1982	Andy Molls, Def. Back (AP)
1983	Kerry Baird, Def. Back (AP)
1984	Cam Jacobs, Linebacker (AP)
1985	Jim Reichwein, Off. Guard (AP)
1985	Brian Williams, Def. End (AP)
1985	Russell Hairston, Def. Back (AP)
1986	Joey Worley, Placekicker (AP)
1987	Mark Higgs, Tailback (AP)
1987	Dermontti Dawson, Off. Guard (AP)
1987	Jerry Reese, Def. Tackle (AP)
1987	Greg Kunkel, Off. Tackle (AP)
1988	Oliver Barnett, Def. Tackle (AP)
1988	Chris Chenault, Linebacker (AP)
1989	Joel Mazzella, Off. Guard (AP)
1989	Alfred Rawls, Tailback (AP)
1990	Al Baker, Tailback (AP) Rodney Jackson, Tight End (AP)
1990 1990	Joel Mazzella, Off. Guard (AP)
1991	Joey Couch, Noseguard (AP)
1991	Doug Pelfrey, Kicker (AP, Coaches)
1992	Marty Moore, Linebacker (AP)
1992	Todd Perry, Off. Guard (AP)
1993	Marcus Jenkins, Safety (AP)
1993	Moe Williams, Tailback (AP)
1994	Melvin Johnson, Free Safety (Coaches)
1995	Reggie Rusk, Free Safety (AP, Coaches)
1996	Van Hiles, Cornerback (AP)
1996	Chris Ward, Def. End (AP)
1997	Tim Couch, Quarterback (AP)
1997	Tremayne Martin, Strong Safety (AP, Coaches)
1997	John Schlarman, Offensive Guard (Coaches)
1997	Craig Yeast, Wide Receiver (AP, Coaches)
1998	Kris Comstock, Offensive Tackle (Coaches)
1999	Dennis Johnson, Def. End (AP)
1999	Anthony Wajda, Free Safety (Coaches)
2000	Omar Smith, Offensive Lineman (Coaches)
2001	Glenn Pakulak, Punter (Coaches)
2002	Vincent Burns, Def. End (AP)
2002	Antonio Hall, Off. Tackle (AP)
2002	Jared Lorenzen, Quarterback (AP, Coaches)
2002	Dewayne Robertson, Def. Tackle (AP,
	Coaches)
2003	Muhammad Abdullah, Free Safety (Coaches)
2003	Vincent Burns, Def. End (AP)
2004	Muhammad Abdullah, FS/SS (AP, Coaches)
2005	Muhammad Abdullah, FS (AP, Coaches)
2005	Rafael Little, Tailback (Coaches)
2006	Michael Aitcheson, Off. Tackle (Coaches)
2006	Keenan Burton, Wide Receiver (AP,
2006	Coaches) Andre' Woodson, Quarterback (AR Coaches)
2006 2007	Andre' Woodson, Quarterback (AP, Coaches) Jeremy Jarmon, Def. End (Coaches)
2007	Jason Leger, Off. Guard (AP)
2007	Jason Legel, On. Quaru (Ar)

1978 Tom Kearns, Off. Guard (AP)

ALL-SEC SELECTIONS



- Garry Williams, Off, Tackle (Coaches) 2007 2007 Andre' Woodson, Quarterback (AP. Coaches)
- 2008 Myron Pryor, Def. Tackle (AP, Coaches)
- Garry Williams, Off. Tackle (AP, Coaches) 2008 Zipp Duncan, Off. Tackle (Coaches) 2009
- 2009 Micah Johnson, Linebacker (Coaches)
- 2009
- Trevard Lindley, Cornerback (Coaches) Derrick Locke, All-Purpose Player (AP) 2009
- 2009 Sam Maxwell, Linebacker (AP)
- Corey Peters, Defensive Tackle (AP) 2009
- 2010 Larry Warford, Off. Guard (AP, Coaches)
- 2011 Winston Guy, Safety (AP, Coaches)
- 2011 Danny Trevathan, Linebacker (Coaches)
- 2011 Larry Warford, Off, Guard (AP, Coaches)
- 2012 Larry Warford, Off. Guard (AP, Coaches)
- 2013 Alvin "Bud" Dupree, Defensive End (AP) Avery Williamson, Linebacker (AP, Coaches) 2013
- 2015 Cory "C.J." Johnson, Defensive Tackle (AP)
- 2016 Mike Edwards, Safety (AP)
- 2016 Jordan Jones, Linebacker (AP. Coaches)
- 2016 Jon Toth, Center (Coaches)
- 2017 Josh Allen, Linebacker/Defensive End (AP)
- 2017 Benny Snell Jr., Running Back (Coaches)
- 2018 Lynn Bowden Jr., All-Purpose (Coaches)
- 2019 Max Duffy, Punter (Coaches)
- 2019 Logan Stenberg, Offensive Guard (Coaches)
- 2020 Max Duffv. Punter (AP)
- 2020 Darian Kinnard, Offensive Tackle (Coaches)
- 2020 Drake Jackson, Center (AP, Coaches)
- 2020 Landon Young, Offensive Tackle (AP)

Third Team

- 1934 Joe Rupert, End (AP)
- 1935 Stanley Nevers, Tackle (AP)
- 1936 Bob Davis, Back (AP)
- 1938 Sherman Hinkebein, Center (AP)
- 1938 Bill McCubbin, End (AP)
- 1939 Bill McCubbin, End (AP)
- 1940 John Eibner, Tackle (AP)
- 1940 Charles Ishmael, End (AP)
- 1941 Noah Mullins, Back (AP)
- 1944 Norman Klein, Back (AP)
- 1946 Jay Rhodemyre, Center (AP)
- 1947 Leo Yarutis, Guard (AP)
- 1948 Wallace Jones, End (AP)
- 1949 Don Phelps, Back (AP)
- Pat James, Guard (AP, UPI) 1950
- 1950 Wilbur Jamerson, Back (AP, UPI)
- Ben Zaranka, End (UPI) 1950
- 1950 Pat James, Guard (UPI)
- 1951 Bob Fry, End (AP)
- 1951 Emery Clark, Back (AP)
- 1951 John Ignarski, Guard (UPI)
- 1952 Bob Fry, Tackle (AP)
- 1954 Howard Schnellenberger, End (AP)
- 1955 Lou Michaels, Tackle (AP)
- 1956 Bob Dougherty, Back (AP)
- 1956 J. T. Frankenberger, Tackle (UPI)
- 1956 Dave Kuhn, Center (UPI)

- Bobby Cravens, Back (UPI) 1957
- 1958 Bob Lindon, Tackle (AP)
- 1959 Bob Talamini, Guard (AP)
- 1959 Calvin Bird, Back (UPI)
- Lloyd Hodge, Guard (AP, UPI) 1960
- 1960 Tom Hutchinson, End (UPI)
- 1960 Calvin Bird, Back (UPI)
- 1961 Dave Gash, End (UPI)
- Irv Goode, Center (UPI) 1961
- 1961 Jerry Woolum, Quarterback (UPI)
- 1962 Darryl Cox, Back (UPI)



ACADEMIC HONORS

Academic All-America Hall of Fame

2010 Jim Kovach, LB (CoSIDA)

Academic All-American

1071	Diek Museek I.D.	(CaCIDA sasand taam)
1971	RICK Muench, LB	(CoSIDA, second team)

1974 Tom Ranieri, NG (CoSIDA)

1978 Jim Kovach, LB (CoSIDA)

1978 Mark Keene, C (CoSIDA)

1979 Leon Shadowen, C (CoSIDA, second team)

1985 Ken Pietrowiak, C (CoSIDA)

1989 Greg Lahr, OT (CoSIDA, second team)

1991 Greg Lahr, OT (CFA)

1992 Doug Pelfrey, PK (CFA)

1992 Dean Wells, DE (CFA)

1995 Mike Schellenberger, LB (CoSIDA, 2nd tm.)

1998 Jeff Zurcher, FS (CoSIDA)

2005 Taylor Begley, K (CoSIDA)

2005 Hayden Lane, OT (CoSIDA)

2005 Antoine Huffman, CB (CoSIDA, second tm.)

2006 Hayden Lane, OT (CoSIDA)

2007 Jacob Tamme, TE (CoSIDA)

2007 Tim Masthay, P (CoSIDA, second team)

2008 Tim Masthay, P (CoSIDA)

2014 Landon Foster, P (CoSIDA, second team)

2015 Landon Foster, P (CoSIDA)

2015 Jordan Swindle, OT (CoSIDA, second team)

2018 Blake Best, LS (CoSIDA, second team)

2018 Miles Butler, K (CoSIDA, first team)

2019 Blake Best, LS (CoSIDA, first team)

SEC Scholar-Athlete of the Year

2006 Hayden Lane, OT

2007 Jacob Tamme, TE

Academic All-SEC

1954 Bill Wheeler, T (Pre-Law, B+)

1955 Bill Wheeler, T (Pre-Law, B+)

1956 J. T. Frankenberger, T (Pre-Law, B)

1957 Jim Urbaniak, E (Pre-Medicine, A)

1963 Rick Norton, QB (Commerce, B+)

1964 Rick Kestner, E (History, B)

1964 John Andrighetti, E (Science, B)

1967 Joe Jacobs, SE (Pre-Dental, B+)

1969 Roger Gann, FB (Mech. Eng., A)

1970 Dave Hanson, T (Commerce, 3.68)

1970 Dave Hunter, FL (Pre-Medicine, 3.00)

1970 Rick Muench, LB (Mech. Eng., 4.00)

1971 Lee Clymer, WB (Bus. Adm., 3.17)1971 Rick Muench, LB (Civil Eng., 3.84)

1974 Tom Ranieri, NG (Allied Health, 3.65)

1974 Jim Kovach, LB (Pre-Medicine, 3.30)

1975 Tom Ranieri, NG (Allied Health, 3.08)

1975 Jim Kovach, LB (Biology, 3.58)

1976 Ed Smolder, G (Agriculture, 3.81)

1976 Jim Kovach, LB (Biology, 3.81)

1977 Kevin Kelly, P (Education, 3.00)

1978 Craig Roberts, DL (History, 3.66)

1978 Jim Kovach, LB (Medicine, 3.60)

1979 Leon Shadowen, G (Acct./Pre-Law, 3.79)

1981 Keith Martin, T (Bus., 3.16)

1982 Rob Mangas, TE (Political Science, 3.81)

1982 Keith Martin, DL (Accounting, 3.10)

1982 Scott Schroeder, LB (Accounting, 3.00)

1983 Ron Bojalad, OL (Bus., 3.00)

1983 Keith Martin, DL (Accounting, 3.30)

1983 Scott Schroeder, LB (Accounting, 3.05)

SEC Academic Honor Roll

1984 Brian Davis, DE; Gordon Jackson, DB; Matt Lucas, TE; Ken Pietrowiak, C; Jim Reichwein, OG; Gary Sexton, S; Mark Wheeler, TE; Brian Williams, DE

1985 Chris Derry, FB; Kevin Dooley, QB; Eric Haas, S; Richard Ledford, WR; Matt Lucas, TE; Ken Pietrowiak, C; Bill Ransdell, QB; James Reichwein, OG; Gary Sexton, S; Tom Wilkins, DG

1986 Kevin Dooley, QB; John Groves, FB; Scott Haire, G; Tim Jones, SE; Ken Lange, C; Matt Lucas, TE; Larry Smith. LB: Joe David Turner. G: Tom Wilkins. G

1987 Kevin Dooley, QB; Mark Higgs, TB; Jim Hill, C; Tim Jones, SE; Brad Myers, C; Mike Robinson, DE; Ken Willis, PK

1988 Craig Benzinger, LB; Chuck Broughton, QB; Mike Cahill, LB; Doug Houser, DT; Mike Meiners, DG; Todd Meyer, CB; Jeff Nelson, P; Mike Pfeifer, OT; Bo Smith, OT; Tim Smith, TB; Ken Willis, PK

1989 Craig Benzinger, LB; Darren Bilberry, FB; Chuck Broughton, QB; Tom Crumrine, OT; Doug Houser, DT; Bill Hulette, OG; Mike Knox, FB; Greg Lahr, OT; Freddie Maggard, QB; Mike Meiners, DG; Andy Murray, FB; Todd Perry, OG; Mike Pfeifer, OT; Ron Robinson, FS; Dean Wells, OLB; Ken Willis, PK; Tony Zigman, OLB

1990 Jim Graves, DE; Ryan Hockman, QB; Randy Holleran, LB; Bill Hulette, OG; Greg Hunt, FL; Larry Jackson, ROV; Greg Lahr, OT; Freddie Maggard, QB; Joel Mazzella, OG; Todd Perry, OG; Brad Smith, QB; Dean Wells, OLB; Gary Willis, CB

1991 Mark Askin, OT; Chip Garner, C; Jim Graves, DE; Bill Hawk, P; Ryan Hockman, QB; Larry Jackson, ROV; Greg Lahr, OT; Freddie Maggard, QB; Doug Pelfrey, K; Todd Perry, OG; Brad Smith, QB; Derrick Thomas, DE; Jeff Weihe, OT; Dean Wells, STR; Gary Willis, CB

1992 Brad Armstead, FS; Mark Askin, OT; Andy Britt, OG; Mark Chatmon, SE; Dude Harper, C; Ryan Hockman, QB; Cale Langford, FS; Marty Moore, LB; David Parks, OG; Doug Pelfrey, PK; Don Robinson, CB; Reggie Smith, LB; Dean Wells, DE

1993 Mark Askin, OT; Tim Calvert, FL; Brent Claiborne, PK; Trent DiGiuro, OG; Dude Harper, C; Chad Hayes, FB; Cale Langford, FS; Rob Manchester, SS; Ray McLaurin, TB/WB; Marty Moore, LB; Darren Murray, FB; David Parks, OL; Mike Schellenberger, LB; Jeff Speedy, QB

1994 Mark Askin, OT; Leman Boyd, SS; Dude Harper,



- C; Barry Jones, OG; Rob Manchester, SS; Ray McLaurin, WB; Mike Schellenberger, LB; Jaysuma Simms, SE; Jeff Speedy, QB; Roger Sullivan, DT; James Tucker, LB; Eric Wright, LB
- 1995 Dele Ali, SS; Ben Bird, DE; Harold Dennis, WR; Billy Jack Haskins, QB; Barry Jones, OT; Rob Manchester, FS; Ray McLaurin, TB; Antonio O'Ferral, WR; Mike Schellenberger, LB; John Schlarman, C; Mike Schlegel, DT; Brian Sivinski, K; David Snardon, LB; Jeff Speedy, QB; Jason Thomas, DF
- 1996 Brent Allen, WR; Cliff Bailey, OG; David Berringer, OG; Buddy Berry, CB; Ben Bird, DE; Jimmy Carter, P; Bill Coleman, K; Kris Comstock, OT; Harold Dennis, WR; Bob Holmberg, LB; Raymond McLaurin, TB; Kio Sanford, WR; Mike Schellenberger, LB; John Schlarman, OG; Tyler Siddens, WR; Jaysuma Simms, WR; Kurt Supe, DE; Miguel Viera, LB; Stephan Walters, FS; Jeff Zurcher, SS
- 1997 Cliff Bailey, OT; David Berringer, OT; Jimmy Carter, P; Kris Comstock, OT; Andy Dreisbach, LB; Bob Holmberg, LB; Jonas Liening, OT; John Rader, LB; John Schlarman, OG; Tyler Siddens, WR; Stephan Walters, FS; Littleton Ward, CB; Marc Wilson, CB; Alexander Wunder, SN; Jeff Zurcher, SS
- 1998 David Berringer, OT; Dusty Bonner, QB; Jimmy Carter, P; Kris Comstock, OT; Garry Davis, WR; Corry Doyle, QB; Willie Gary, F5; Chris Gayton, S5; Seth Hanson, K; Jonas Liening, OT; Lance Mickelsen, WR; Mike Riddle, OG; Marc Samuel, K; A. J. Simon, HB; Andy Smith, P; Grayson Smith, DE; Jeremy Streck, OG; Stephan Walters, LB; Jeff Zurcher, FS
- 1999 Mike Beirne, WR; Dusty Bonner, QB; Neal Brown, WR; Corry Doyle, QB; Chris Gayton, LB; Seth Hanson, K; Vincent Harrison, WR; Anthony Kelly, WR; Morris Lane, LB; Josh Parrish, OG; Mark Perry, QB; Marc Samuel, K; A. J. Simon, HB; Patrick Wiggins, SS
- 2000 Mike Beirne, WR; Neal Brown, WR; Aaron Daniel, C; Nolan DeVaughn, C; Corry Doyle, TE; Willie Gary, FS; Seth Hanson, K/P; Alex Herman, WR; Derek Homer, HB; Martez Johnson, FB; Anthony Kelly, WR; Eric Kelly, CB; Morris Lane, LB; Matt Layow, DE; Kyle McDuffie, WR; Josh Parrish, OG; Mark Perry, QB; John Robinson, DT; Grayson Smith, DE; Patrick Wiggins, SS
- 2001 Derek Abney, WR; Dougie Allen, WR; Coleman Barnes, SNAP; Mike Beirne, LB; James Benson, CB; Neal Brown, WR; Corry Doyle, QB; Willie Gary, FS; Seth Hanson, K/P; Tom Malloy, WR; Josh Parrish, OG; Matt Reardon, LB; Ronnie Riley, LB; Grayson Smith, DE; Jermaine White, TE; Patrick Wiggins, SS
- 2002 Derek Abney, WR; Tayo Agboke, S; Coleman Barnes, SN; Taylor Begley, K; Mike Beirne, LB; Aaron Boone, WR; Matt Brown, OT; Daniel Burnett, C; Alexis Bwenge, RB; Jeremy Caudill, DT; Tommy Cook, WR; Nolan DeVaughn, C; Jeremiah Drobney, TE; Chris Gayton, S; Otis Grigsby, DE; Seth Hanson, K; Justin Haydock, LB; Daniel Hopewell, WR; Matt Huff, OT; Antoine Huffman, CB; Gary Hughes, WR; Mike Kamphake,

- RB; Anthony Kelly, WR; Brandon Lesniewski, OG; Gerad Parker, WR; Ronnie Riley, LB; John Robinson, DT; Jason Rollins, OG; Nigel Smith, FS; Jacob Steuber, DE; Anthony Thornton, P; Daniel Wetzel, P; Patrick Wiggins, S
- 2003 Derek Abney, WR; Taylor Begley, K; Chris Bernard, WR; Shane Boyd, QB; Joe Brady, OG; Daniel Burnett, C; Alexis Bwenge, RB; Dominick DeVastey, WR; Jeremiah Drobney, TE; Clem Fennell, CB; Justin Haydock, LB; Matt Huff, OT; Antoine Huffman, CB; Hayden Lane, OT; Brandon Lesniewski, OG; Kurt Myers, TE; Gerad Parker, WR; Clint Ruth, K; Justin Sprowles, FB; Jacob Steuber, DE; Sevin Sucurovic, P; Anthony Thornton, P; Russ Throckmorton, FS
- Trey Barclay, QB; Taylor Begley, K; Alexis Bwenge, RB; Draak Davis, TB; Jeremiah Drobney, TE; Clem Fennell, CB; Richard Gray, NT; Dallas Greer, FS; Justin Haydock, LB; Andrew Hopewell, TB; Matt Huff, OG; Antoine Huffman, CB; Kurt Jackson, TE; Hayden Lane, OT; Lamar Mills, NT; Gerad Parker, WR; Jon Sumrall, LB; Jacob Tamme, WR; Anthony Thornton, P; Russ Throckmorton, SS; Sevin Sucurovic, P; Trai Williams, OG
- 2005 Michael Aitcheson, OG; Arliss Beach, TB; Taylor Begley, K; Karl Booker, FS; Keenan Burton, WR; Alexis Bwenge, FB; Terry Clayton, LB; Tommy Cook, WR; Patrick Daly, OT; Draak Davis, TB; Jeremiah Drobney, TE; Richard Gray, DT; Dallas Greer, SS; Antoine Huffman, CB; Hayden Lane, OT; Rocco Maragas, QB; Matt McCutchan, C; Martin McPherson, FS; Lamar Mills, DT; Eric Mueller, DE; Brian Scott, K; Eric Scott, DE; Travis Slaydon, C; Jacob Tamme, TE
- 2006 Michael Aitcheson, OT; Patrick Barnette, LB; Terry Clayton, LB; Jason Dickerson, SN; Dallas Greer, FS; J. J. Housley, K; Brad Hart, SN; Hayden Lane, OT; Rocco Maragas, QB; Tim Masthay, P; Robbie McAtee, WR; Martin McPherson, FS; Lamar Mills, DT; Austin Moss, DT; Adam Richey, SS; Michael Schwindel, SS; Brian Scott, K; Travis Slaydon, C; Jacob Tamme, TE; Durrell White, DE; Trai Williams, OG; Wesley Woodyard, LB
- 2007 Jess Beets, OG; Trey Bowland, TB; Anthony Cecil, WR; Terry Clayton, LB; Greg Curtin, LS; Marcus Davis, C; Daryl Faulkner, CB; Brad Hart, LS; J. J. Housley, K; Rafael Little, TB; Jayce Long, WR; Dicky Lyons, WR; Tim Masthay, P; Robbie McAtee, CB; Martin McPherson, FS; Shomari Moore, CB; Austin Moss, DT; Sean Murphy, WR; A.J. Nance, LB; Clay Pear, LS; Corey Peters, DT; Michael Schwindel, SS; Jacob Tamme, TE; Brandon Thurmond, LB; Wesley Woodyard, LB; Chris Wraley, WR
- 2008 Jess Beets, OG; Ross Bogue, TE; Marcus Davis, C; Brad Durham, OT; Daryl Faulkner, CB; Antwane Glenn, DT; Ahmad Grigsby, CB; Brad Hart, LS; J.J. Helton, LS; Stuart Hines, OG; J.J. Housley, K; Ventrell Jenkins, DE; Matt Lentz, SS; Ricky Lumpkin, DT; Dicky Lyons, WR; Tim Masthay, P; Robbie McAtee, CB; Luke McDermott, DT; Greg Meisner, DE; Josh Minton, DE; Shomari Moore, CB; Austin Moss, DE; Billy Joe Murphy, OT; A.J. Nance, LB; Nii Adjei Oninku, DE; Corey Peters, DT; Tyler Sargent, QB; Michael Schwindel, LB; Alfonso



- Smith, TB; Taiedo Smith, SS; Brandon Thurmond, LB
- 2009 Stephen Ball, FB; Ross Bogue, TE; Clay Cecil, SS; Marcus Davis, C; Jacob Dufrene, LB; Brad Durham, OT; Daryl Faulkner, CB; Antwane Glenn, DT; Stuart Hines, OG; Matt Lentz, SS; Greg Meisner, DE; Anthony Mosley, CB; Billy Joe Murphy, OT; A.J. Nance, FB; Corey Peters, DT; Tyler Sargent, QB; Patrick Simmons, K; Taiedo Smith, S; Brandon Thurmond, LB
- 2010 Brian Adams, WR; Ed Berry, WR; Marcus Davis, C; Steven Duff, OG; Brad Durham, OT; Alex Dutton, WR; Nathan Dutton, WR; Antwane Glenn, DT; Stuart Hines, OG; Jake Lanefski, OG; Derrick Locke, TB; Luke McDermott, DT; Craig McIntosh, K; Greg Meisner, FB; Ryan Mossakowski, QB; Billy Joe Murphy, OT; Morgan Newton, QB; Tyler Sargent, QB; Patrick Simmons, K; Matt Smith, C; Taiedo Smith, S; Ronnie Sneed, LB
- 2011 Brian Adams, WR; Tyler Brause, LB; Steven Duff, OG; Antwane Glenn, DL; Max Godby, OG; Stuart Hines, OG; Lionel Inanzala, DT; Cody Jones, FB; Jake Lanefski, OG; Jake Lewellen, DE; Joe Mansour, K; Luke McDermott, DT; Craig McIntosh, K; Anthony Mosley, CB; Billy Joe Murphy, OT; Morgan Newton, QB; Toba Omotinugbon, FB; Jacob Russell, QB; Patrick Simmons, K; Matt Smith, C; Taiedo Smith, S
- 2012 Matthew Adolph, LS; Tyler Brause, LB; Kory Brown, LB; Kyle Budde, LS; Tyler Davenport, OT; Steven Duff, OG; Josh Forrest, LB; Max Godby, OG; Jack Gruenschlaeger, OG; Cody Jones, FB; Jared Leet, HOL; Patrick Ligon, TE; Joe Mansour, K; Kelly Mason, LS; Craig McIntosh, K; Morgan Newton, QB; Tyler Robinson, TE; Matt Smith, C; Zack West, OG; Taylor Wyndham, DE
- John Ballis, TE; Steven Borden, TE; Tyler Brause,
 LB; Alvin Davis, DE; Bill Davis, OL; Eric Dixon, S;
 Landon Foster, P; Max Godby, OG; Cody Jones, FB;
 Patrick Ligon, TE; Joe Mansour, K; Kelly Mason,
 LS; Zach Myers, C; Max Strong, K; Jordan Swindle,
 OT; Jon Toth, C; Patrick Towles, QB; Dakotah Tyler,
 S; D.J. Warren, FB; Jordan Watson, OG; Jalen
 Whitlow, QB; Zane Williams, DT; Jeff Witthuhn, FB
 Steve Borden, TE; Tyler Brause, LB; Mike Douglas,
- Steve Borden, TE; Tyler Brause, LB; Mike Douglas, DT; Tre Dunn, LB; Alvin "Bud" Dupree, DE; Landon Foster, P; Max Godby, OG; John Gruenschlaeger, OG; Jojo Kemp, RB; Austin MacGinnis, K; Kelly Mason, LS; Zach Myers, C; Reese Phillilps, QB; Maxwell Smith, QB; Za'Darius Smith, DE; Max Strong, K; Jordan Swindle, OT; Fred Tiler, CB; Ryan Timmons, WR; Jon Toth, C; D.J. Warren, FB; Zach West, OG; Zane Williams, DT; Jeff Witthuhn, FB
- 2015 Logan Blue LB/LS; David Bouvier, WR; Miles Butler, K; Will Tom Collins, FB; C.J. Conrad, TE; Tanner Fink, TE/FB; Landon Foster, P; Greg Hart, TE; Nick Haynes, OG; Joey Herrick, WR; Jacob Hyde, NG/FB; Jojo Kemp, RB; Ryan Kendall, WR; Jarrett LaRubbio, OG; Austin MacGinnis, K; Kelly Mason, LS; Zach Myers, C; Kendall Randolph, CB; Max Strong, K; Jordan Swindle, OT; Fred Tiller, CB; Ryan Timmons, WR; Jon Toth. C; Patrick Towles, QB; Charles Walker, WR; Zach West, OG

- 2016 Drew Barker, QB; David Baumer, OG; Blake Best, LS; Logan Blue, LB/LS; David Bouvier, WR; Isaiah Brown, CB; Alex Brownell, LB; Miles Butler, K; C.J. Conrad, TE; Tanner Fink, TE; Nico Firios, LB; Spencer Foy, LB; Dylan Greenberg, RG; Greg Hart, TE; Nick Haynes, OG; Jacob Hyde, NG; Jojo Kemp, RB; DeNiro Laster, LB; Tate Leavitt, OT; Courtney Love, LB: Austin MacGinnis, K; Davis Mattingly, QB; Ramsey Meyers, OG; Naquez Pringle, DE; Kynan Smith, WR; Ryan Timmons, WR; Jon Toth, C; Charles Walker, WR; Mason Wolfe, OT; Tristan Yeomans, LS
- 2017 David Baumer, OT; Brayden Berezowitz, WR; Bryan Berezowitz, WR; Blake Best, LS; Logan Blue, LB; David Bouvier, WR; Miles Butler, K; C.J. Conrad, TE; Luke Fortner, OT; Dylan Greenberg, RG; Jordan Griffin, CB; Greg Hart, TE; Jacob Hyde, NG; Ryan Kendall, WR; Austin MacGinnis, K; Grant McKinniss, P; Charles Moushey, WR; Tyler Pack, K; Kayaune Ross, WR; Drew Schlegel, LB; Brett Slusher, DB; Charles Walker, WR; Jamar Watson, LB; Mason Wolfe, OT; Luke Wright, QB; Tristan Yeomans, LS; Landon Young, OT
- 2018 Abule Abadi-Fitzgerald, DT; Elijah Barnett, OLB; Brayden Berezowitz; WR, Bryan Berezowitz, WR; Blake Best, LS; David Bouvier, WR; Miles Butler, K; C.J. Conrad, TE; Jonathan Daido, WR; Luke Fortner, OT; Colin Goodfellow, P; Jordan Griffin, S; Grant McKinniss, P; William Nalty, LB; Joshua Paschal, DL; Matthew Ruffolo, K; Andrew Schlegel, TE; Brett Slusher, WR; Donald Smith, RB; Logan Stenberg, OG; Clevan Thomas, WR; Mason Wolfe, OT; Tristan Yeomans, LS
- 2019 Abule Abadi-Fitzgerald, DT; Tyrell Ajian, S; Elijah Barnett, LB; Tyler Beisner, WR; Zac Berezowitz, DB; Blake Best, LS; Tyler Couch, C; Austin Dotson, OG; Max Duffy, P; Brandin Echols, DB; Darren Edmond, WR; Luke Fortner, OL; Colin Goodfellow, P; Jordan Griffin, DB; Drake Jackson, C; Zach Johnson, DB; Alex King, LB; Shawn Lawson, LB; Grant McKinniss, K/P; William Nalty, LB; Josh Paschal, OLB/DE; Chance Poore, K; Matt Ruffolo, K; Drew Schlegel, FB; Brett Slusher, WR; Clevan Thomas Jr., WR; Quintin Wilson, OL; Mason Wolfe, OL; Walker Wood, QB; Landon Young, OT
- 2020 Abule Abadi-Fitzgerald, DT; Alex Bascom, DT; Richard Bascom, DT; Zach Berezowitz, DB; Jamari Brown, DB; Jared Casey, ILB; Yusuf Corker, S; Tyler Couch, OL; Eli Cox, OL; Jamin Davis, OLB; Patrick Delahunty, QB; Taj Dodson, DB; Max Duffy, P; Braxton Eiserman, ILB; Luke Fortner, OL; Colin Goodfellow, P; Manny Harper, WR; Collin Hartmann, DE: Jackson High, ILB; Drake Jackson, OL; Zach Johnson, S; Shawn Lawson, OLB; Jordan Morrow, LS; William Nalty, ILB; Joshua Paschal, DE; Chance Poore, K; A.J. Rose, RB; Matt Ruffolo, K; Nik Scalzo, QB; Brett Slusher, WR; Sawyer Smith, QB; Clevan Thomas, Jr., WR; Jack Varga, FB; Dillon Wheatley; FB Quintin Wilson, OL; Jordan Wright, OLB; Landon Young, OL



COLLEGE FOOTBALL HALL OF FAME



1946-53

PAUL "BEAR"

BRYANT

HEAD COACH (INDUCTED IN 1986)

Paul "Bear" Bryant, a national football legend, coached at Kentucky for eight seasons and compiled a record of 60-23-5 for a .710 win percentage while reaching four bowl games. Not only did Bryant total 60 wins during his time at UK, but he also led the Wildcats to their first bowl game (1947 Great Lakes Bowl), first national championship and first Southeastern Conference title in 1950. He also took Kentucky to consecutive appearances in the 1950 Orange Bowl, 1951 Sugar Bowl, and 1952 Cotton Bowl. Bryant coached eight first-team All-Americans during his tenure at Kentucky.



1946. 1948-49

JERRY CLAIBORNE

DEFENSIVE BACK/END HEAD COACH (1982-89) (INDUCTED IN 1999)

Jerry Claiborne lettered three years at Kentucky under Paul "Bear" Bryant as a blocking back, end and defensive back. He set a UK single-season record for interceptions with nine thefts for 130 yards during the 1949 campaign. As an assistant coach, Claiborne spent 10 years at the collegiate ranks of Kentucky (1952-53), Texas A&M (1954-56), Missouri (1957), Alabama (1958-60), and Colorado (1971) before becoming a head coach. He ended his career as a head coach ranked 21st among all NCAA coaches with 179 victories and compiled an overall record of 179-122-8 in 28 seasons as a collegiate head coach. Claiborne's career included stops at Virginia Tech (61-39-2), Maryland (77-37-3) and Kentucky (41-46-3). He was named Coach of the Year in three different conferences – Southern (1963), Atlantic Coast (1973, 1975, 1976) and Southeastern (1983) – in addition to being named National Coach of the Year by The Sporting News in 1974. Claiborne led the Wildcats to a pair of bowl berths with the 1983 and 1984 Hall of Fame Bowls.

In 1989, he guided UK to the College Football Association Academic Achievement Award for highest graduation rate and set an SEC record by placing 17 Wildcats on the SEC Academic Honor Roll. The former head coach received the Neyland Award in 1994 and was elected to the College Football Hall of Fame in 1999.



1947-50

BOB GAIN

TACKLE/PLACEKICKER (INDUCTED IN 1980)

Bob Gain played four years at Kentucky, 1947 through 1950, and was a two-way starter at tackle. He also was the team's place kicker, accounting for 38 extra points. In 1950, he blocked kicks against North Texas and Georgia Tech. He recovered both kicks inside the opponents' 20 to set up touchdowns for Kentucky. Gain also served as a powerful blocker on offense, and he won the 1950 Outland Trophy as the nation's best interior lineman. This helped Kentucky to a 10-1 regular season record, its first Southeastern Conference title, and a victory over Oklahoma in the Sugar Bowl. He was a consensus All-America and conference MVP after gaining first-team All-America status as a junior. He played in 1951 with Ottawa in the Canadian League and 1952 with Cleveland in the National Football League. In 1953, he served as a first lieutenant in the U.S. Air Force in Korea. He returned to play with the Cleveland Browns 1954-64.



1951-53


STEVE MEILINGER

END/HALFBACK/ DEFENSIVE BACK/ LINEBACKER (INDUCTED IN 2013)

Steve Meilinger gained fame as "Mr. Anywhere" for his versatility and value to the Kentucky football program. He lettered three years for the Wildcats as an end, halfback, defensive back, and linebacker under Hall of Fame head coach Bear Bryant.



He also served as the Wildcats' two-year starting punter while returning punts and kickoffs. His career totals include 75 catches for 1,210 yards (16.1 avg.) and 17 touchdowns, a former UK team record. Meilinger had 41 receptions and racked up 576 yards and eight touchdowns during the 1951 season, which led to him becoming a first-team All-American in 1952 and 1953. He was also named first-team All-SEC three times (1951-53) and the Birmingham QB Club Quarter Century All-SEC Team (1950-74). He rushed for 714 yards and intercepted six passes during his college career and was later a first-round NFL Draft choice by Washington in the 1954 NFL Draft. Meilinger played six seasons in the league for the Redskins, Green Bay Packers and Pittsburgh Steelers. He spent the entirety of his non-football life in military or public service. Immediately following his selection by the Redskins, Meilinger served two years as a tank commander in the U.S. Army's 100th Tank Battalion of the 1st Armored Division before embarking on his pro football career. From 1962-83, Meilinger was a United States Marshal, and he was one of the original six marshals who founded the U.S. Federal Witness Protection Program. The Bethlehem, Pa., native is a member of the State of Kentucky Athletic Hall of Fame, the University of Kentucky Athletic Hall of Fame, the Fork Union Military Academy Hall of Fame, the Lehigh Valley (Penn.) Hall of Fame and the Liberty High School Hall of Fame.




1955-57

MICHAELS

TACKLE/KICKER/PUNTER (INDUCTED IN 1992)

Lou Michaels played tackle for Kentucky from 1955 through 1957, was a consensus All-America the last two years, and was named the Most Valuable Player in the Southeastern Conference in 1957. This MVP award, given by the Nashville Banner. is decided by a vote of the coaches. It started in 1933 and in its first 50 years only one tackle -Michaels - won it. Also in 1957, the Washington Touchdown Club made him Lineman of the Year. He was fourth in the voting for the Heisman Trophy in 1957. Michaels was named the outstanding lineman in the Southeastern Conference twice - by the Birmingham Touchdown Club in 1956 and the Atlanta Touchdown Club in 1957. He did some of Kentucky's punting and place kicking. Michaels averaged 39.8 yards per punt, had 122 punts for

4,852 yards, and connected on 13 of 16 PATs and 2 of 3 field goals during his career at UK. Kentucky retired his jersey, number 79, in 1990. Michaels played professionally for 14 years, 1958-1971, with the Los Angeles Rams, Pittsburgh Steelers, Baltimore Colts and Green Bay Packers. His brother Walter, played football at Washington and Lee and then had a 12-year pro career.



1949-51

VITO "BABE"

PARILLI

QUARTERBACK (INDUCTED IN 1982)

Vito "Babe" Parilli brought Kentucky national recognition as he introduced Bear Bryant's "T" Formation that baffled opponents and spectators alike. Parilli was a great ball handler. Defenders tackled backs not carrying the ball as Parilli's fakes enabled receivers to become wide open for his passes. In 1949 and 1950, Parilli directed teams that ran up 684 points against 115 opposition points. The Wildcats held 10 of 22 opponents scoreless, and all but three to seven points or less. In 1950, while Parilli was breaking a long list of Southeastern Conference records, Kentucky won the Southeastern Conference title. In his illustrious career, Parilli threw 50 touchdown passes, led Kentucky to wins over Oklahoma in the Sugar Bowl and TCU in the Cotton Bowl, and won consensus first-team All-America honors in 1950. He twice placed in the top-four of the Heisman vote. He ended his remarkable college career with consensus All-America honors again in 1951 and Most Valuable Player citation in the College All-Star Game. After being taken in the first-round of the NFL Draft by the Green Bay Packers in 1952, the guarterback played for six years in the NFL, then 10 years in the AFL, culminating with a 1969 Super Bowl championship with the New York Jets.





1974-77

ART **STILL**

DEFENSIVE END (INDUCTED IN 2015)

Art Still lettered four years at the University of Kentucky as a defensive end and was a consensus first-team All-American in 1977 after he broke the UK single-season record with 22 tackles behind the line. He was also named two-time, first-team All-SEC in 1976 and 1977. Still was honored by the Birmingham Touchdown Club and the Columbus (Ga.) Touchdown Club as the SEC Outstanding Senior Player in 1977. The legendary defensive end finished his career with 327 tackles and was named to the Lakeland (Fla.) Ledger 25-year All-SEC team (1961-1975). A first-round draft choice by Kansas City in 1978, Still played 12 seasons in the NFL with Kansas City and Buffalo.





MISCELLANEOUS HONORS AND AWARDS

KENTUCKY HONOR ROLL

National Football Foundation College Hall of Fame

The National Football Foundation inducts former great coaches and players into the College Football Hall of Fame.

1947-50	Bob Gain	Tackle
1949-51	Babe Parilli	Quarterback
1946-53	Paul "Bear" Bryant	Coach
1951-53	Steve Meilinger	End
1955-57	Lou Michaels	Tackle
1973-77	Art Still	Defensive End
1982-89	Jerry Claiborne	Coach

National Football Foundation Scholar-Athlete Award

The National Football Foundation and Hall of Fame annually, beginning in 1951, honors scholar-athletes from universities around the nation and presents them with scholarships for post-graduate work.

1978	Jim Kovach	Linebacker
1979	Leon Shadowen	Off. Guard
1982	Rob Mangas	Tight End
1998	Jeff Zurcher	Free Safety
2007	Jacob Tamme	Tight End

NCAA Post-Graduate Scholarship

The National Collegiate Athletic Association annually, beginning in 1964, honors scholar-athletes from universities around the nation and presents them with post-graduate scholarships.

1976	Tom Ranieri	Linebacker
1979	Jim Kovach	Linebacker
1983	Keith Martin	Def. Guard



Bednarik Award

The Chuck Bednarik Award is presented annually to the est defensive player in college football as judged by the Maxwell Football Club.

2018 Josh Allen Linebacker

Nagurski Award

The Bronko Nagurski Trophy has been awarded annually since 1993 to the collegiate American football player adjudged by the membership of the Football Writers Association of America (FWAA) to be the best defensively in the National Collegiate Athletic Association; the award is presented by the Charlotte Touchdown Club and the FWAA.

2018 Josh Allen Linebacker









Paul Hornung Award


The Paul Hornung Award is given annually to the most versatile player in major college football by the Louisville Sports Commission and football legend and Louisville native Paul Hornung.

2019 Lynn Bowden Jr. QB, WR, KR, PR

Lott Trophy

The Lott IMPACT Trophy is presented annually to the college football defensive IMPACT player of the year. IMPACT is an acronym for: Integrity, Maturity, Performance, Academics, Community, and Tenacity. The award selection is voted on by members of the national media, previous finalists, the board of directors of the Pacific Club IMPACT Foundation. The award is named in honor of College Football Hall of Fame and Pro Football Hall of Fame defensive back, Ronnie Lott.

2018 Josh Allen Linebacker



Jack Lambert Trophy

An annual award given by the Touchdown Club of Columbus, Ohio to the top American collegiate linebacker.

2018 Josh Allen Linebacker

Outland Trophy

The Outland Trophy is presented annually to the outstanding interior lineman in collegiate football by the Football Writers Association of America.

1950 Bob Gain Tackle

Ray Guy Award

The Ray Guy Award is presented annually to college football's most outstanding punter as adjudged by the Augusta Sports Council.

2019 Max Duffy Punter





ALL-TIME KENTUCKY TEAMS SELECTED IN 1990 FOR THE 100TH SEASON OF KENTUCKY FOOTBALL

Lexington Herald-Leader		Louisville Courier-Journal	
OFFENSE		OFFENSE	
E	Tom Hutchinson	Е	Tom Hutchinson
OL	Warren Bryant	Т	Sam Ball
OL	Sam Ball	Т	Warren Bryant
OL	Ray Correll	G	Gene Donaldson
OL	Irv Goode	G	Dermontti Dawson
OL	Doug Moseley	С	Jay Rhodemyre
E	Steve Meilinger	Е	Steve Meilinger
QB	Babe Parilli	QB	Babe Parilli
Back	Rodger Bird	Back	Bob Davis
Back	Sonny Collins	Back	Sonny Collins
Back	Shipwreck Kelly	Back	Mark Higgs
Kicker	Joey Worley	Kicker	Joey Worley
DEFEN:	SE	DEFENSE	
DL	Bob Gain	DL	Bob Gain
DL	Lou Michaels	DL	Lou Michaels
DL	Art Still	DL	Art Still
DL	Dave Roller	DL	Ray Correll
DL	Jeff Van Note	DL	Jeff Van Note
LB	Joe Federspiel	LB	Joe Federspiel
LB	Jay Rhodemyre	LB	Jim Kovach
DB	Paul Calhoun	LB	Frank LeMaster
DB	Jerry Claiborne	DB	Mike Siganos
DB	Darryl Bishop	DB	Paul Calhoun
DB	Mike Siganos	DB	Rodger Bird
Ret.	Dicky Lyons	Р	Ralph Kercheval

Danny Wuerffel Trophy

The Wuerffel Tropy is awarded to the FBS player that best combines exemplary community service with athletic and academic achievement.

2017 Courtney Love Linebacker

Pop Warner Award

The Pop Warner Award recognizes a senior who has made a difference on the field, in the classroom and in his community, and serves as a role model for Pop Warner's young athletes.

2018 C.J. Conrad Tight End

Mosi Tatupu Award

The Mosi Tatupu Award was presented annually to the outstanding senior special teams player in collegiate football by the Hula Bowl Maui.

2002 Glenn Pakulak Punter

Bobby Bowden Award

The Bobby Bowden Award is presented annually by the Fellowship of Christian Athletes to a Division I football player who epitomizes a student-athlete and conducts himself as a faith model in the community, in the classroom and on the field.

2007 Jacob Tamme Tight End

Terry Clayton

Rudy Award

2007

The Rudy Award is presented by The Rudy Foundation to the most inspirational player in America.

Regional Coach Of The Year		
1984	Jerry Claiborne	AFCA Region 2
1997	Hal Mumme	AFCA Region 2
1999	Hal Mumme	Football News
		South/SW
		Region

Linebacker



SEC Coach of the Year

The SEC Coach of the Year award selected by The Associated Press and league coaches. The award was sponsored by the Nashville Banner from 1933-97.

1950	Paul Bryant	AP
1954	Blanton Collier	Coaches
1977	Fran Curci	AP
1983	Jerry Claiborne	AP
2018	Mark Stoops	AP, Coaches

SEC Player of the Year

The SEC Player of the Year award as selected by league coaches and media. The award was sponsored by the Nashville Banner from 1933-97.

1950	Babe Parilli	Quarterback
1957	Lou Michaels	(Coaches) Tackle
1337	Lou Michaels	(Coaches)
1973	Sonny Collins	Running Back
		(Coaches)
1998	Tim Couch	Quarterback
		(Coaches)

SEC Defensive Player of the Year

2018	Josh Allen	Linebacker
	(Coaches	. AP. Athlon. ESPN)

"Unsung Hero" All-American College Football Chronicle

1996	John Schlarman	Off. Guard
1997	Bamidele Ali	Defensive End

All-America Farm Team Successful Farmina Magazine

	g g	
1996	Jonas Liening, OT	First Team
1997	Jonas Liening, OT	First Team
1998	Jonas Liening, OT	First Team
1998	Lance Mickelsen, WR	Hon. Mention
1999	Jeff Snedegar, LB	First Team
2000	Nolan DeVaughn, C	Second Team

Atlanta Touchdown Club Award

The Atlanta Touchdown Club Awards have been given since 1939 to the outstanding players in the Southeast.

Bob Gain	Lineman
Babe Parilli	Back
Lou Michaels	Lineman
Moe Williams	Back
Tim Couch	Back
Derek Abney	Special Teams
Randall Cobb	Special Teams
	Babe Parilli Lou Michaels Moe Williams Tim Couch Derek Abney

Atlanta Constitution Award

1950	Babe Parilli	Quarterback
1951	Babe Parilli	Quarterback
1951	Doug Moseley	Center
1953	Ray Correll	Guard

Bill Faulkner Award (Wildcat Touchdown Club)

1992	Jerry Claiborne	Coach
1993	Brent Claiborne	PK

Birmingham Post-Herald Award

П	1974	Sonny Collins	Running Back
п	19/4	SOUR CORRES	KUIIIIII BACK

Birmingham QB Club Quarter-Century All-SEC Team (1950-74)

1951-53	Steve Meilinger	End
1947-50	Bob Gain	Tackle
1955-57	Lou Michaels	Tackle

Birmingham Quarterback Club Award

The Birmingham QB Club annually selects the outstanding back and lineman in the SEC.

1949	Bob Gain	Lineman
1950	Babe Parilli	Back
1956	Lou Michaels	Lineman
1977	Derrick Ramsey	Back
2002	Derek Abney	Special Teams
2018	Josh Allen	Linebacker

Birmingham Touchdown Club Award

The Birmingham Touchdown Club selected the outstanding senior player and assistant coach in the SEC.

1977	Art Still	Defensive End
1988	Terry Strock	Asst. Coach

ESPN "All-Mayday" Team

A national team selected by ESPN in honor of players who show extraordinary toughness and determination during their collegiate football careers.

2005	Tommy Cook	Wide Receiver
2006	Lamar Mills	Def. Tackle
2007	Keenan Burton	Wide Receiver

Helms Foundation Hall of Fame Award

1927-33	Harry Gamage	Coach
1949-50	Babe Parilli	Quarterback
1955-57	Lou Michaels	Tackle

Jacobs Trophy

The Jacobs Trophy has been given annually since 1935 by Dr. W.J. Jacobs of Clinton, S.C., to the out-



standing blocker in the Southeastern Conference based on a poll of league coaches.

1976 Warren Bryant Off. Tackle

The Howard Schnellenberger MVP Award

The Howard Schnellenberger MVP Award, presented annually to the most valuable player on the winning team in the University of Louisville – University of Kentucky football game, was created in 2010 by the Louisville Sports Commission.

2010	Derrick Locke	Running Back
2016	Stephen Johnson	Quarterback
2018	Terry Wilson	Quarterback
2019	Lynn Bowden Jr.	All-Purpose

Mayo Clinic Comeback Player of the Year

The Mayo Clinic Comeback Player of the Year Award was founded in 2018 to honor student-athletes who overcome injury and illness to excel on the field. The winners are selected by a vote of Associated Press college football writers.

2020 Kenneth Horsey	Guard
---------------------	-------

Washington Touchdown Club Award

1950	Babe Parilli	Quarterback
1957	Lou Michaels	Tackle

Freshman All-America (since 1986)

Fresni	man All-America (since 1986)
1986	Ron Robinson, DB
	The Sporting News (1st Team)
1988	Jerry Bell, DG
	Football News (1st Team)
1988	Greg Lahr, OT
	Football News (1st Team)
1989	Chuck Bradley, OT
	Football News (1st Team)
1993	Moe Williams, TB
	Football News (2nd Team)
1997	Willie Gary, FS
	The Sporting News (1st Team)
1998	Matt Brown, OT
	The Sporting News (3rd Team)
1998	David Johnson, SS
	The Sporting News (1st Team)
1998	Dennis Johnson, DE
	The Sporting News (2nd Team)
1999	Kip Sixbery, OG
	The Sporting News (1st Team)
	Football News (2nd Team)
2000	Antonio Hall, OT
	Rivals.com (1st Team)
	The Sporting News (3rd Team)

Chad Scott, RB

2003	The Sporting News (3rd Team) Lamar Mills, NT
	The Sporting News (1st Team)
2003	Durrell White, LB
	The Sporting News (3rd Team)
2004	Ricky Abren, NT
	Rivals.com (2nd Team)
2005	CollegeSportsReport.com (3rd team)
2005	Braxton Kelley, LB Rivals.com (2nd Team)
	The Sporting News (3rd Team)
2006	Trevard Lindley, CB
2000	Rivals.com , TSN, FWAA (1st Team)
2009	Taylor Wyndham, DE
	Phil Steele's College Football (2nd Team)
	CollegeFootballNews.com (3rd Team)
2010	Jordan Aumiller, TE
	Phil Steele's College Football (4th Team)
2010	Qua Huzzie, LB
2012	Phil Steele's College Football (5th Team)
2012	Landon Foster, P
	Rivals.com (1st Team) CollegeFootballNews.com (2nd team)
2014	Austin MacGinnis, K
2014	Scout.com (1st team)
2014	Stanley "Boom" Williams, KOR
	Phil Steele's College Football (1st Team)
	The Sporting News (1st team)
2015	C.J. Conrad, TE
	Athlon Sports (3rd Team)
2015	Chris Westry, CB
	Athlon Sports (3rd Team)
2016	Benny Snell Jr., RB
	Athlon Sports, FWAA, 247 Sports, ESPN
	(1st Team)

Coaches' SEC All-Freshman Team

2000	Derek Abney	Wide Receiver
	Antonio Hall	Offensive Tackle
	Dewayne Robertson	Defensive Tackle
	Chad Scott	Running Back
2001	Ellery Moore	Defensive Tackle
2002	Taylor Begley	Kicker
	Deion Holts	Defensive End
2003	Lamar Mills	Nose Tackle
	Durrell White	Linebacker
2004	Wesley Woodyard	Linebacker
2005	David Jones	Cornerback
	Braxton Kelley	Linebacker
	Shomari Moore	Cornerback
2006	Justin Jeffries	Offensive Tackle
	Micah Johnson	Linebacker
	Trevard Lindley	Cornerback
	Lones Seiber	Kicker
2008	Randall Cobb	QB/WR
2009	Larry Warford	Offensive Guard

2000



2010	Jordan Aumiller	Tight End
2011	Maxwell Smith	Quarterback
2012	Landon Foster	Punter
2013	Jon Toth	Center
2014	Austin MacGinnis	Kicker
	Ramsey Meyers	Offensive Guard
2015	C.J. Conrad	Tight End
	Chris Westry	Cornerback
2016	Benny Snell Jr.	Running Back
	Logan Stenberg	Offensive Guard
2017	Lynn Bowden Jr.	Return Specialist
2018	DeAndre Square	Linebacker

Knoxville News-Sentinel SEC All-Freshman Team

SEC All-Freshman Team		
1986	Vic Adams	Defensive Guard
	Ron Robinson	Defensive Back
1987	Chris Tolbert	Defensive Back
1988	Greg Lahr	Offensive Tackle
	Jerry Bell	Defensive Guard
1989	Kurt Johnson	Flanker
	Chuck Bradley	Offensive Tackle
1990	Terry Samuels	Fullback
1991	Mark Askin	Offensive Tackle
	Damon Betz	Nose Guard
	Melvin Johnson	Free Safety
1992	David Snardon	Bandit
1993	Moe Williams	Tailback
1994	Chad Hudson	Linebacker
	Kio Sanford	Kick Returner
	John Schlarman	Offensive Guard
1995	Jonas Liening	Offensive Tackle
	Marvin Major	Defensive Tackle
	Craig Yeast	Wide Receiver
1996	David De La Perralle	OffensiveTackle
	Derick Logan	Tailback
	George Massey	Defensive Tackle
	Chad Spencer	Tight End
1997	Willie Gary	Free Safety
	Seth Hanson	Kicker
	Derek Homer	Halfback
1998	Matt Brown	Offensive Tackle
	David Johnson	Strong Safety
1999	Kip Sixbery	Offensive Guard
2000	Derek Abney	Wide Receiver
	Antonio Hall	Offensive Tackle
	Jared Lorenzen	Quarterback
	Dewayne Robertson	Defensive Tackle
	Chad Scott	Running Back
2001	Ellery Moore	Defensive Tackle
2002	Taylor Begley	Kicker
2003	Keenan Burton	Wide Receiver
	Lamar Mills	Nose Tackle
	Durrell White	Linebacker

The Sporting News SEC All-Freshman Team

2004	Ricky Abren	Nose Tackle
	Aaron Miller	Offensive Tackle
2005	Braxton Kelley	Linebacker
2006	Trevard Lindley	Cornerback

Lakeland (Fla.) Ledger 25-Year All-SEC Team (1961-85)

1973-76	Warren Bryant	Off. Lineman
1974-77	Art Still	Def. Lineman

Southeastern Conference Offense/Defense/Special Teams Offensive Lineman/Defensive Lineman/ Freshman Player of the Week by SEC Office

220011100	
10/11/1985	Mike Velotta, DT, vs. Miss. State
11/08/1986	Ivy Joe Hunter, TB, vs. Vanderbilt
11/15/1986	Bill Ransdell, QB, vs. Florida
10/10/1987	Mark Higgs, TB, vs. Mississippi
10/22/1988	Alfred Rawls, TB, vs. Georgia
11/05/1988	Randy Holleran, LB, vs. Vanderbilt
11/11/1989	Oliver Barnett, DT, at Vanderbilt
09/01/1990	Joey Couch, NG, vs. Central Michigan
10/27/1990	Al Baker, FB, vs. Georgia
11/16/1991	Don Robinson, CB, at Florida
09/19/1992	Dean Wells, DE, vs. Indiana
09/11/1993	Marty Moore, LB, vs. Florida
09/23/1995	Moe Williams, TB, at South Carolina
10/26/1996	Mike Schellenberger, LB, vs. Georgia
08/30/1997	Tim Couch, QB, vs. Louisville
10/04/1997	Tim Couch, QB, vs. Alabama
09/26/1998	Craig Yeast, WR, at Florida
10/17/1998	Tim Couch, QB, at LSU
10/16/1999	Anthony Wajda, FS, vs. LSU
11/13/1999	Patrick Wiggins, SS, vs. Vanderbilt
09/01/2002	Taylor Begley, K, vs. Louisville
09/07/2002	Jared Lorenzen, QB, vs. Texas-El Paso
09/28/2002	Derek Abney, KR, vs. Florida
10/19/2002	Derek Abney, KR, vs. Arkansas
11/02/2002	Derek Abney, KR, vs. Miss. State
09/20/2003	Anthony Thornton, P, vs. Indiana
10/25/2003	Derek Abney, KR, vs. Miss. State
09/18/2004	Matt McCutchan, C, vs. Indiana
10/29/2005	Rafael Little, TB, vs. Mississippi State
11/12/2005	Rafael Little, KR, vs. Vanderbilt
09/16/2006	Andre' Woodson, QB, vs. Ole Miss
10/28/2006	Keenan Burton, KR, vs. Miss. State
11/04/2006	Trevard Lindley, CB, (freshman) vs.
	Georgia
11/11/2006	Andre' Woodson, QB, vs. Vanderbilt
11/18/2006	Matt McCutchan, C, vs. LaMonroe

09/08/2007 Jason Leger, OG, vs. Kent State

09/15/2007 Andre' Woodson, QB, vs. Louisville 09/22/2007 Wesley Woodyard, LB, vs. Arkansas



09/22/2007	Jason Leger, OG, vs. Arkansas	10/24/2016	* *
09/29/2007 10/13/2007	Garry Williams, OT, vs. Fla. Atlantic Andre' Woodson, QB, vs. LSU	10/24/2016	award) vs. Mississippi State Benny Snell Jr., RB, (freshman award)
11/10/2007	Jeremy Jarmon, DE, (defensive	10/24/2010	vs. Mississippi State
	lineman award) vs. Vanderbilt	10/31/2016	Adrian Middleton, DE, (defensive
08/31/2008	Myron Pryor, DT, (defensive player		lineman award) vs. Missouri
09/13/2008	award) vs. Vanderbilt Mike Hartline, QB, vs. Middle Tenn.	10/31/2016	Benny Snell Jr., RB, (freshman award) vs. Missouri
09/13/2008	Garry Williams, OT, vs. Western Ky.	11/28/2016	Austin MacGinnis, P, (special teams
10/18/2008	Randall Cobb, WR/QB (freshman) vs.	11, 20, 2010	award) vs. Louisville
	Arkansas	09/05/2017	Josh Allen, DE (defensive lineman
11/01/2008	Ventrell Jenkins, DE, (defensive		award) vs. Southern Miss
00/05/2000	lineman award) vs. Miss. State	09/18/2017	Derrick Baity, CB (co-defensive player
09/05/2009	Trevard Lindley, CB, vs. Miami (Ohio)	00/40/2047	award) vs. South Carolina
09/19/2009 10/10/2009	Derrick Locke, KR, vs. Louisville Corey Peters, DT, (defensive lineman	09/18/2017	Austin MacGinnis, K (co-special teams award) vs. South Carolina
10/10/2003	award) vs. S. Carolina	10/02/2017	Josh Paschal, LB (special teams
10/17/2009	Micah Johnson, LB, vs. Auburn	10,02,201,	award) vs. Eastern Michigan
10/24/2009	Jorge Gonzalez, C, vs. La. Monroe	10/09/2017	Lynn Bowden Jr., AP (freshman
11/07/2009	Morgan Newton, QB, (freshman		award) vs. Missouri
/ /	award) vs. Eastern Kentucky	10/30/2017	Jordan Jones, LB (co-defensive player
11/14/2009	Corey Peters, DT, (defensive lineman award) vs. Vanderbilt	10/30/2017	award) vs. Tennessee Benny Snell Jr., RB (co-offensive
11/21/2009	Sam Maxwell, LB, vs. Georgia	10/30/2017	player award) vs. Tennessee
09/04/2010	Danny Trevathan, LB, vs. Louisville	11/13/2017	Denzil Ware, LB (co-defensive
10/16/2010	Mike Hartline, QB, vs. South Carolina	,,,	lineman award) vs. Vanderbilt
11/13/2010	DeQuin Evans, DE, (defensive	09/08/2018	Josh Allen, DE (defensive lineman
	lineman award) vs. Vanderbilt		award) vs. Florida
09/01/2011	Luke McDermott, DT, (defensive	09/08/2018	"Bunchy" Stallings, OG (offensive
09/10/2011	lineman award) vs. WKU Josh Clemons, TB, (freshman award)	09/22/2018	lineman award) vs. Florida Josh Allen, DE (defensive player
09/10/2011	vs. Central Michigan	09/22/2018	award) vs. Mississippi State
11/05/2011	Maxwell Smith, QB, (freshman	09/22/2018	"Bunchy" Stallings, OG (offensive
	award) vs. Ole Miss		lineman award) vs. Mississippi State
11/19/2011	Danny Trevathan, LB, vs. Georgia	09/29/2018	Josh Allen, DE (defensive player
09/08/2012	Larry Warford, OG, vs. Kent State		award) vs. South Carolina
11/17/2012	Donte Rumph, DT, (defensive	9/29/2018	George Asafo-Adjei (offensive
09/07/2013	lineman award) vs. Samford Kevin Mitchell, OG, vs. Miami (Ohio)	10/20/2018	lineman award) vs. South Carolina George Asafo-Adjei, OT (offensive
08/30/2014	Jon Toth, C, vs. UT Martin	10/20/2018	lineman award) vs. Vanderbilt
09/13/2014	Garrett Johnson, WR, (freshman	10/27/2018	Josh Allen, DE (defensive player
	award) vs. Florida		award) vs. Missouri
10/04/2014	Alvin "Bud" Dupree, DE, (defensive	10/27/2018	Lynn Bowden Jr., AP (special teams
	lineman award) vs. S. Carolina		award) vs. Missouri
11/29/2014	Alvin "Bud" Dupree, DE, (defensive	11/17/2018	Josh Paschal, LB (co-defensive player
00/14/2015	lineman award) vs. Louisville	0/0/2010	award) vs. Middle Tennessee
09/14/2015	Chris Westry, DB (freshman award) vs. South Carolina	9/9/2019	Landon Young (offensive lineman award) vs. Eastern Michigan
09/28/2015	Cory "C.J." Johnson, DT, (defensive	10/14/2019	Lynn Bowden Jr., AP (offensive player
, -, -	lineman award) vs. Missouri	., ,	award) vs. Arkansas
11/23/2015	Mike Edwards, S, (freshman award)	10/28/2019	Lynn Bowden Jr., AP (offensive player
	vs. Charlotte		award) vs. Missouri
09/26/2016	Denzil Ware, DE, (co-defensive	10/28/2019	Calvin Taylor Jr., DE (defensive player
10/10/2016	lineman award) vs. South Carolina Jon Toth, C, (offensive lineman	11/10/2010	award) vs. Missouri
10/10/2016	award) vs. Vanderbilt	11/18/2019	Drake Jackson, C (co-offensive lineman award) vs. Vanderbilt
	awara, va. variaci biit		meman awaraj vs. vanderbiit



12/2/2019	Lynn Bowden Jr., AP (offensive player award) vs. Louisville
10/10/2020	Max Duffy, P (special teams award) vs. Mississippi State
10/10/2020	Jordan Wright, OLB (defensive player award) vs. Mississippi State
10/17/2020	Landon Young, OT (offensive lineman award) vs. Tennessee
11/14/2020	Jamin Davis, ILB (defensive player award) vs. Vanderbilt
11/14/2020	Chance Poore, K (special teams award) vs. Vanderbilt
11/14/2020	Landon Young, OT (offensive lineman award) vs. Vanderbilt
11/14/2020	J.J. Weaver, OLB (freshman award), vs. Vanderbilt
12/5/2020	Phil Hoskins, DT (defensive lineman award) vs. South Carolina

Reveal Suits National Team of the Week (Since 2002)

09/08/2018 win over Florida 09/22/2007 win over Arkansas

Southeast Area All-Time Football Team (1920-69)

1949-51	Babe Parilli	Quarterback
1931-33	Ralph Kercheval	Punter

National Association of Academic Advisors Award

1994 Delandual Conwell Linebacker

Southeastern Conference "Good Works" Team

1994	Leon Smith	Split End
1995	Leon Smith	Wide Receiver
1996	Littleton Ward	Cornerback
1997	Jimmy Carter	Punter
1998	Jeff Zurcher	Free Safety
1999	Seth Hanson	Kicker
2000	Jimmy Robinson	Wide Receiver
2001	Anthony Kelly	Wide Receiver
2002	Antonio Hall	Offensive Tackle
2003	Daniel Burnett	Center
2004	Antoine Huffman	Cornerback
2005	Jeremiah Drobney	Tight End
2006	Jacob Tamme	Tight End
2007	Keenan Burton	Wide Receiver
2008	David Jones	Cornerback
2009	Alfonso Smith	Tailback
2010	Marcus Davis	Center/Guard
2011	Stuart Hines	Offensive Guard
2012	Morgan Newton	Quarterback
2013	Avery Williamson	Linebacker
2014	Max Godby	Offensive Guard
2015	Landon Foster	Punter

2016	Courtney Love	Linebacker
2017	Jacob Hyde	Nose Guard
2018	C.J. Conrad	Tight End
2019	Landon Young	Offensive Tackle
2020	Luke Fortner	Offensive Guard

All-Time Sugar Bowl Team

1951	Bob Gain	Tackle
1951	Walt Yowarsky	Tackle

All-Time Cotton Bowl Team

1952	Babe Parilli	Quarterback
1952	Ray Correll	Guard
1952	Emery Clark	Halfback

Peach Bowl Hall of Fame

Josh Allen

2018

Jerry Claiborne	Coach
Art Still	Defensive End

Linebacker

All-Bowl Teams (since 2018)

2010	JUSII AIICII	LITICOUCKCI
	(ESPN, USA Today, AP, S	SI)
2018	"Bunchy" Stallings	Offensive Guard
	(ESPN)	
2018	Lynn Bowden Jr.	Return Specialist
	(USA Today, AP)	
2019	Lynn Bowden Jr.	All-Purpose
	(AP, ESPN)	
2020	Max Duffy	Punter
	(AP, ESPN, USA Today)	
2020	Landon Young	Offensive Tackle
	(AP, ESPN)	

ALL-STAR GAMES

All-American Bowl			
1959	Bobby Cravens	Halfback	
1960	Calvin Bird*	Halfback	
1968	Dicky Lyons	Halfback	
1969	Dick Palmer	End	
1970	Dave Hardt	Punter	
	Dave Roller	Tackle	
1971	Joe Federspiel	Linebacker	
1975	Vin Hoover	Tight End	
	Steve Campassi	Tailback	
* most valuable back			

All-Star Gridiron Classic (Orlando, Fla.)

1998	Kris Comstock	Offensive Tackle
1999	James Whalen**	Tight End
	Anthony White	Running Back
2000	Derek Homer	Running Back
	Eric Kelly	Cornerback
	Matt Layow	Defensive End
	Marlon McCree	Linebacker
2004	Vincent Burns	Defensive End
** inju	red, did not play	



Battle of Florida (Boca Raton, Fla.)

2011 Taiedo Smith Safety Ronnie Sneed Linebacker

Blue-Gray Game (Montgomery, Ala.)			
1939	Luke Lindon	Tackle	
1940	Joe Bailey	Center	
1942	Clyde Johnson	Tackle	
	Clark Wood	Tackle	
1944	Wash Serini	Tackle	
1946	Wash Serini	Tackle	
	Leo Yarutis	Guard	
1947	Jay Rhodemyre	Center	
	Wash Serini	Tackle	
	Paul "Bear" Bryant	Staff	
1952	John Griggs	Center	
1953	Tommy Adkins	Center	
	Ralph Paolone	Fullback	
	Paul "Bear" Bryant	Staff	
1954	Neil Lowry	Guard	
1955	Bob Hardy	Quarterback	
	Dick Moloney	Halfback	
	Howard Schellenberger		
1958	Bobby Cravens	Halfback	
1300	Jim Miller	Guard	
	Blanton Collier	Head Coach	
1959	George Boone	Tackle	
1960	Jerry Eisaman	Quarterback	
1300	Lloyd Hodge	Guard	
1961	Bob Butler	Tackle	
1962	Charlie Bradshaw	Staff	
1963	Herschel Turner	Tackle	
1966	Calvin Withrow	Center	
1300	Larry Seiple	Wide Receiver	
1968	Dicky Lyons	Halfback	
1500	Jeff Van Note	End	
1972	Ken King	Linebacker	
1977	Will Grant	Center	
1978	Chris Hill	Running Back	
1979	Richard Jaffe	Nose Guard	
1980	Ken Roark	Center	
1985	Jon Dumbauld	Def. Tackle	
1505	Maurice Douglass	Def. Back	
1986	Jerry Claiborne	Staff	
1500	Cornell Burbage	W. Receiver	
1987	Mark Higgs	Tailback	
1507	Dermontti Dawson	Off. Guard	
	Jerry Reese	Def. Tackle	
1988	Ivy Joe Hunter	Tailback	
1300	David Johnson	Cornerback	
1989	Oliver Barnett	Def. Tackle	
100	Alfred Rawls	Tailback	
1990	Al Baker	Tailback	
1000	Phil Logan	Split End	
	Randy Holleran	Linebacker	
1000	nandy Holleran	LITTEDACKET	

	Dean Wells	Def. End
	Chuck Bradley	Off. Tackle
1995	Donté Key	Linebacker
1996	Van Hiles	Cornerback
	Chris Ward	Def. End
1997	Kio Sanford	Wide Receiver
2003	Jeremy Caudill	Def. End
	Nick Seitze	Center

Canadian-American Game (Tampa, Fla.)

1977 Mike Martin Linebacker 1978 James Ramev Def. Tackle

Casino Del Sol All-Star Game (Tucson, Ariz.)

2011 Chandler Burden

Off. Tackle Anthony Mosley Cornerback 2012 Taylor Wyndham Defensive End

Charity Game (New York City, N.Y.)

1930 Floppy Forquer Guard Conrad Rose Tom Phipps **Fullback**

Coaches All-America Game

(Lubbock, Texas)

1954	Steve Meilinger	End
	Ray Correll	Guard
1963	Tom Hutchinson	End
	Blanton Collier	Staff
1966	Sam Ball	Tackle
	Rodger Bird	Tailback
1970	Dick Palmer	Def. End
1971	Dave Hardt	Def. End

College All-Star Game (Chicago, III.)

1948	Jay Rhodemyre*	Center
1950	Harry Ulinski	Center
1951	Bob Gain	Tackle
	Walt Yowarsky	Tackle
1952	Babe Parilli*	Quarterback
	Doug Moseley	Center
	Jim Mackenzie	Tackle
1954	Steve Meilinger	End
1958	Lou Michaels	Tackle
1962	Irv Goode	Center
1963	Tom Hutchinson	End
1966	Sam Ball	Tackle
	Rodger Bird	Tailback
* most	valuable player	

Copper Bowl (Phoenix, Ariz.)

1960 Calvin Bird Halfback

Crusade Bowl (Baltimore, Md.)

1962 Junior Hawthorne Tackle

1992

Doug Pelfrey

Kicker



East-West Shrine Game (San Francisco through 2006; Houston 2007-pres.)

Houst	on 2007-pres.J	
1954	Ray Correll	Guard
	Steve Meilinger	End
1957	Bob Dougherty	Back
	J.T. Frankenberger	Tackle
	Dave Kuhn	Center
1958	Lou Michaels	Tackle
1961	Irv Goode	Center
1962	Tom Hutchinson	End
1972	Dan Neal	Center
1973	Bubba McCollum	Nose Guard
1974	Rick Nuzum	Center
1975	Wally Pesuit	Off. Tackle
	Sonny Collins	Running Back
1977	Derrick Ramsey	Quarterback
	Art Still	Def. End
	Dallas Owens	Def. Back
	Fran Curci	Staff
1984	George Adams	Tailback
1985	Russell Hairston	Def. Back
1990	Randy Holleran**	Linebacker
1992	Todd Perry	Off. Guard
	Dean Wells	Def. End
1993	Marty Moore	Linebacker
1994	Melvin Johnson	Free Safety
1999	Anthony White	Running Back
2003	Antonio Hall	Off. Tackle
2008	Myron Pryor	Def. Tackle
	Johnny Williams	Linebacker
2014	Darrian Miller	Offensive Tackle
	Za'Darius Smith*	Defensive End
2015	C.J. Johnson	Defensive Tackle
2018	Derrick Baity	Def. back
	C.J. Conrad*	Tight End
	"Bunchy" Stallings	Off. Guard
2020	Brandin Echols ^	Def. Back
2020	Landon Young ^	Offensive Tackle
*most valuable defensive player		

^{*}most valuable defensive player **did not play because of injury

Hula Bowl (Honolulu/Maui, Hawaii)

	riala Dolli (rioliolala, riala, rialiali,		
1951	Babe Parilli	Quarterback	
1954	Steve Meilinger	End	
1957	Lou Michaels*	Tackle	
1961	Calvin Bird	Halfback	
1962	Irv Goode	Center	
1963	Tom Hutchinson	End	
1964	Bill Jenkins	End	
1970	Dave Roller	Def. Tackle	
1973	Darryl Bishop	Free Safety	
1974	Rick Nuzum	Center	
1975	Sonny Collins	Running Back	
1976	Warren Bryant	Off. Tackle	

1977	Art Still	Def. End
	Fran Curci	Staff
1978	Jim Kovach	Linebacker
1979	Larry Carter	Def. Back
1981	Jim Campbell	Tight End
1982	Andy Molls	Def. Back
1983	Kerry Baird	Def. Back
1984	Paul Calhoun	Free Safety
1985	Jon Dumbauld	Def. Tackle
1987	Mark Higgs	Tailback
1998	Kris Comstock	Off. Tackle
2000	Kenneth Grant	Cornerback
	Derek Homer	Running Back
	Marlon McCree	Linebacker
2002	Glenn Pakulak	Punter
2003	Nick Seitze	Center
2020	Brandin Echols	Def. Back
2020	Phil Hoskins	Def. End
* most	outstanding lineman	

IntaJuice All-Star Game (Houston, Tex.)

IIICUJC	iice Ali-Stul Gullie (nouston, rex.,
2006	Michael Aitcheson	OT
	Matt McCutchan	Center
	Durrell White	Def. End
	Rich Brooks	Asst. Coach
	Joker Phillips	Asst. Coach

Japan Bowl (Tokyo, Japan)

1976	Sonny Collins	Running Back
	Fran Curci	Staff
1977	Art Still*	Def. End
1978	Kelly Kirchbaum	Linebacker
1981	Jim Campbell	Tight End
1982	Andy Molls	Def. Back
1984	Paul Calhoun	Free Safety
1988	Ivy Joe Hunter	Tailback
1990	Randy Holleran**	Linebacker
1991	Greg Lahr	Off. Tackle
1992	Todd Perry	Off. Guard
* outstanding defensive player **injured		

Magnolia Gridiron Classic (Jackson, Miss.)

2005	Scott Mitchell	Wide Receiver
	Joker Phillins	Head Coach

Medal of Honor Bowl (Charleston, S.C.)

2014 Steven Borden Tight End

NFLPA Collegiate Bowl (Carson, Calif.)

	reducing and point (ex	2011, 441111
2012	Craig McIntosh	Kicker
2013	Avery Williamson	Linebacker
2014	Demarco Robinson	Wide Rec.
2015	Farrington Huguenin	Def. End
	A I Stamps	Safety

^{^ 2020} game was cancelled due to COVID-19



North-South Shrine Game (Miami, Fla.)

1932	Frank Seale	Center
1933	Ralph Kercheval	Def. Back
1952	Frank Fuller	Tackle
	Bob Fry	Tackle
1962	Jerry Woolum	Quarterback
	Dave Gash	End
	Junior Hawthorne	Tackle
1963	Darrell Cox	Halfback
1965	Sam Ball	Tackle
	Rodger Bird	Tailback
1969	Dick Palmer	End
1970	Dave Hardt	Punter
	Dave Roller	Def. Tackle
1971	Joe Federspiel*	Linebacker
	Bill Bushong	Tackle
1973	Darryl Bishop	Free Safety
	Frank LeMaster	Linebacker

^{*} most valuable player

Paradise Bowl (St. George, Utah)

2002	Aaron Boone	Wide Receiver
	Otis Grigsby	Defensive End
	Chase Harp	Tight End

Players All-Star Game (Little Rock, Ark.)

2011	Danny Trevathan	Linebacker
	Ryan Tydlacka	Punter

Senior Bowl (Mobile, Ala.)

Senior	Bowi (Mobile, Ala.)	
1951	Bob Gain	Tackle
1952	Babe Parilli	Quarterback
1953	John Griggs	Center
1954	Ray Correll	Guard
1955	Bob Hardy	Quarterback
	Howard Schellenberger	End
1963	Herschel Turner	Tackle
1966	Rodger Bird	Halfback
	Rick Kestner	End
	Sam Ball	Tackle
1975	Wally Pesuit	Off. Tackle
1977	Randy Burke*	Split End
	Dallas Owens	Def. Back
1984	George Adams	Tailback
1985	Jon Dumbauld	Def. Tackle
1987	Dermontti Dawson	Off. Guard
1989	Oliver Barnett	Def. Tackle
1992	Chuck Bradley	Off. Tackle
	Todd Perry	Off. Guard
	Dean Wells	Def. End
1994	Melvin Johnson**	Free Safety
1997	Kio Sanford	Wide Receiver
1998	Craig Yeast	Wide Receiver
2000	Omar Smith	Off. Lineman
2007	Rafael Little	Tailback

	Andre' Woodson	Quarterback
	Wesley Woodyard	Linebacker
	Keenan Burton***	WR
2009	John Conner	Fullback
	Trevard Lindley	Cornerback
2010	Derrick Locke	Tailback
2014	Alvin "Bud" Dupree***	Def. End
	Za'Darius Smith	Defensive End
2015	Josh Forrest	Linebacker
2016	Jon Toth	Center
2018	Mike Edwards	Safety
	Lonnie Johnson Jr.	Def. Back
	Darius West	Safety
2019	Logan Stenberg	Off. Guard
2020	Drake Jackson	Center
2020	Max Duffy	Punter
*most va	aluable offensive player	
**most v	valuable defensive playe	r

***did not play because of injury

Senior Christian Bowl (Murfreesboro, Tenn.)

1955	Bill Wheeler	Tackle
	Ray Callahan	Guard
	Blanton Collier	Staff
1956	Bob Dougherty	Fullback
	Dave Kuhn	Center
	J.T. Frankenberger	Tackle
1957	Lou Michaels	Tackle
	Blanton Collier	Staff
1961	Irv Goode	Center
1962	Tom Hutchinson	End

Texas vs. the Nation (El Paso, Texas)

		aso, ienas,
2007	Eric Scott	Center
2008	Marcus McClinton	Free Safety
2009	Zipp Duncan	Offensive Tackle
	Alfonso Smith	Tailback
2010	Ricky Lumpkin	Defensive Tackle
	Chris Matthews	Wide Receiver
2012	La'Rod King	Wide Receiver
	Martavius Neloms	Def. Back
	Matt Smith	Center
	Collins Ukwu	Defensive End

TEAM AWARDS

Most Valuable Player

1961	Tom Hutchinson	End
1962	Tommy Simpson	Center
1963	Darrell Cox	Halfback
1964	Jim Foley	Linebacker
1965	Rick Norton	Quarterback
1966	Larry Seiple	Wingback
1967	Dicky Lyons	Tailback
1968	Dick Palmer	Defensive End

Jacob Tamme

Tight End



1969	Dave Roller	Defensive Tackle
1970	Wilbur Hackett	Linebacker
	Joe Federspiel	Linebacker
1971	Joe Federspiel	Linebacker
	Darryl Bishop	Defensive Back
1972	James McCollum	Def. Tackle
1973	James McCollum	Noseguard
1974	Mike Fanuzzi	Quarterback
1975	Steve Campassi	Running Back
1976	Warren Bryant	Offensive Tackle
1977	Derrick Ramsey	Quarterback
1978	Jim Kovach	Linebacker
1979	Rick Jaffe	Noseguard
1980	Ken Roark	Center
1981	Andy Molls	Safety
2003	Derek Abney	WR, Kick Ret.
2004	Muhammad Abdullah	SS/FS
2005	Rafael Little	Tailback/KR
2006	Andre' Woodson	Quarterback
2007	Andre' Woodson	Quarterback
2008	Trevard Lindley	Cornerback
2009	Randall Cobb	WR/QB/PR/KOR

Most Valuable Senior Award	ı
----------------------------	---

Most Valuable Senior Award			
1963	Darrell Cox	Halfback	
1964	Jim Foley	Linebacker	
	Bill Jenkins	End	
1965	Sam Ball	Off. Tackle	
1966	Rich Machel	Def. Tackle	
1967	Kerry Curling	Def. Tackle	
1968	Jeff Van Note	Def. End	
1969	Roger Gann	Halfback	
1970	Wilbur Hackett	Linebacker	
1971	Joe Federspiel	Linebacker	
1972	Tom Clark	Off. Guard	
1973	Frank LeMaster	Linebacker	
1974	Rick Nuzum	Center	
1975	Tom Ranieri	Nose Guard	
1976	Greg Woods	Def. Back	
1977	Art Still	Def. End	
1978	Jim Kovach	Linebacker	
1979	Lester Boyd	Linebacker	
1980	Tim Gooch	Def. Tackle	
1981	Jim Campbell	Tight End	
1982	Andy Molls	Strong Safety	
1983	Scott Schroeder	Linebacker	
1984	George Adams	Tailback	
	Paul Calhoun	Free Safety	
1985	Ken Pietrowiak	Center	
	Brian Williams	Def. End	
1986	Cornell Burbage	W. Receiver	
	Tom Wilkins	Def. Guard	
1987	Mark Higgs	Tailback	
1988	Bo Smith	Off. Tackle	
	David Johnson	Cornerback	
1989	Oliver Barnett	Def. Tackle	

1990	Randy Holleran	Linebacker
	Al Baker	Tailback
1991	Neal Clark	Split End
1992	Dean Wells	Def. End
1993	Marty Moore	Linebacker
1994	Melvin Johnson	Free Safety
1995	James Tucker	Wide Receiver
	Reggie Rusk	Free Safety
1996	Chris Ward	Def. End

Jerry Claiborne Award

2003	Derek Abney	WR, Kick Ret.
2004	Russ Throckmorton	Safety
2005	Arliss Beach	Tailback
2006	Hayden Lane	Off. Lineman
2007	Jacob Tamme	Tight End
2008	Tim Masthay	Punter
2009	Ross Bogue	Tight End
	Corey Peters	Defensive Tackle

Outstanding Offensive Player

2003	Jared Lorenzen	Quarterback
2004	Glenn Holt	Wide Receiver
2005	Rafael Little	Tailback
2006	Keenan Burton	Wide Receiver
2007	Andre' Woodson	Quarterback
2008	Dicky Lyons	Wide Receiver
2009	Randall Cobb	WR/QB

Outstanding Offensive Back

1982	George Adams	Tailback
1983	Randy Jenkins	Quarterback
1984	George Adams	Tailback
1985	Bill Ransdell	Quarterback
1986	Marc Logan	Tailback
1987	Mark Higgs	Tailback
1988	Alfred Rawls	Tailback
1989	Alfred Rawls	Tailback
1990	Al Baker	Tailback
1991	Craig Walker	Tailback
1992	Pookie Jones	Quarterback
1993	Moe Williams	Tailback
1994	Moe Williams	Halfback
1995	Moe Williams	Tailback
1996	Billy Jack Haskins	Quarterback

Outstanding Receiver

1990	Phil Logan	Split End
1991	Neal Clark	Split End
1992	Kurt Johnson	Flanker
1993	Alfonzo Browning	Wingback
1994	Leon Smith	Split End
1995	Antonio O'Ferral	Wide Receiver
1996	Isaac Curtis III	Tight End



Outsta	nding Offensive Lin	eman
1956	J. T. Frankenberger	Tackle
1957	Lou Michaels	Tackle
1958	Bobby Lindon	Tackle
1959	George Boone	Tackle
1960	Junior Hawthorne	Tackle
1961	Irv Goode	Center
1962	Junior Hawthorne	Tackle
1963	Rick Kestner	End
1964	Sam Ball	Tackle
1965	Sam Ball	Tackle
1966	Calvin Withrow	Center
1967	Dennis Drinnen	Tackle
1968	Dennis Drinnen	Tackle
1969	Pat Eckenrod	Center
1970	Tom Clark	Guard
1971	Tom Crowe	Guard
1972	Tom Clark	Guard
1973	Rich Allen	Tackle
1974	Warren Bryant	Tackle
1975	Wally Pesuit	Tackle
1976	Warren Bryant	Tackle
1977	Tom Dornbrook	Guard
1978	Tom Kearns	Tackle
1979	Ken Roark	Center
1980	Ken Roark	Center
1981	Gerald Smyth	Tackle
1982	John Maddox	Center
1983	Don Corbin	Tackle
1984	Ken Petrowiak	Center
1985	Ken Petrowiak	Center
1986	Greg Kunkel	Tackle
1987	Dermontti Dawson	Guard
1988	Bo Smith	Tackle
1989	Joel Mazzella	Guard
1990	Joel Mazzella	Guard
1991	Todd Perry	Guard
1992	Todd Perry	Guard
1993	Wes Jackson	Center
1994	Barry Jones	Guard
1995	John Schlarman	Center
1996	John Schlarman	Guard
2003	Jason Rollins	Guard
2004	Jason Rollins	Guard
2005	Matt McCutchan	Center
2006	Garry Williams	Tackle
2007	Jason Leger	Guard
2008	Garry Williams	Tackle
2009	Zipp Duncan	Tackle
-	Jorge Gonzalez	Center
	J	

|--|

Vincent Burns	Def. End
Trey Mielsch	Def. End
Bo Smith	Cornerback
Wesley Woodyard	Linebacker
	Trey Mielsch Bo Smith

2007	Wesley Woodyard	Linebacker
	Jeremy Jarmon	Def. End
2008	Braxton Kelley	Linebacker
2009	Corey Peters	Def. Tackle

1982	Dave Lyons	End
1983	Keith Martin	Guard
1984	Frank Hare	Guard
	Brian Williams	End
1985	Brian Williams	End
1986	Carwell Gardner	End
1987	Jerry Reese	Tackle
1988	Oliver Barnett	Tackle
1989	Oliver Barnett	Tackle
1990	Joey Couch	Nose Guard
	Dean Wells	Strike
1991	Joey Couch	Nose Guard
1992	Dean Wells	Strike
1993	Zane Beehn	End
	Jon Collins	Tackle
1994	Robert Stinson	Tackle
1995	Mike Schlegel	Tackle
1996	Chris Ward	End

Outstanding Linebacker

1990	Randy Holleran	Linebacker
1991	Marty Moore	Linebacker
1992	Marty Moore	Linebacker
1993	Marty Moore	Linebacker
1994	David Snardon	Linebacker
1995	Mike Schellenberger	Linebacker
1996	Mike Schellenberger	Linebacker

Outstanding Defensive Back

	<u> </u>	
1956	Bob Dougherty	Defensive Back
1957	Bobby Cravens	Defensive Back
1958	Bobby Cravens	Defensive Back
1959	Lloyd Hodge	Defensive Back
1960	Jimmy Poynter	Defensive Back
1961	Darrell Cox	Defensive Back
1962	Darrell Cox	Defensive Back
1963	Bob Kosid	Defensive Back
1964	Tom Becherer	Defensive Back
1965	Tom Becherer	Defensive Back
1966	Jerry Davis	Safety
1967	Al Phaneuf	Defensive Back
1968	David Hunter	Safety
1969	Dave Van Meter	Defensive Back
1970	Buzz Burnam	Defensive Back
1971	Joe Federspiel	Linebacker
1972	Darryl Bishop	Safety
1973	Darryl Bishop	Safety
1974	Ben Thomas	Defensive Back
1975	Ray Carr	Defensive Back
1976	Mike Siganos	Defensive Back



1977	Dallas Owens	Defensive Back		Corey Peters	Defensive Tackle
1978	Larry Carter	Defensive Back	2008	Jorge Gonzalez	Center
1979	Larry Carter	Def. Back		David Jones	Cornerback
1980	Chris Jacobs	Def. Back	2009	Stuart Hines	Offensive Guard
1981	Andy Molls	Def. Back		Danny Trevathan	Linebacker
1982	Andy Molls	Def. Back			
1983	Kerry Baird	Def. Back	UK Se	nior Scholastic Aw	ard
1984	Paul Calhoun	Def. Back	1950	Dick Martin	Halfback
	Cam Jacobs	Linebacker	1951	Ed Hamilton	Halfback
1985	Larry Smith	Linebacker	1952	Harry Jones	Halfback
1986	Larry Smith	Linebacker		Larry Jones	Halfback
1987	Jeff Kremer	Linebacker	1953	Herb Hunt	Quarterback
1988	Randy Holleran	Linebacker	1954	Dick Mitchell	Halfback
1989	Ron Robinson	Free Safety	1955	Bill Wheeler	Tackle
1990	Gary Willis	Cornerback	1956	Jack Freeman	Quarterback
1991	Brad Armstead	Free Safety	1957	Jim Urbaniak	End
1992	Brad Armstead	Free Safety	1958	Bill Livings	Center
1993	Marcus Jenkins	Strong Safety	1959	Lowell Hughes	Quarterback
1994	Melvin Johnson	Free Safety	1960	Jerry Eisaman	Quarterback
1995	Leman Boyd	Strong Safety		Tom Rodgers	End
1996	Leman Boyd	Strong Safety	1961	Mark Thompson	Center
			1962	Gary Steward	Halfback
	tanding Kicking Gan	ne/	1963	Vince Semary	Linebacker
	al Teams Award		1964	Bob Brown	Guard
1982	David Meers	Safety	1965	John Andrighetti	End
1983	Paul Calhoun	Punter	1966	Roger Walz	Quarterback
1984	Paul Calhoun	Punter/Safety	1967	Terry Beadles	Quarterback
1985	Joey Worley	Kicker	1968	Louis Wolf	Off. Guard
1986	Joey Worley	Kicker	1969	Roger Gann	Halfback
1987	Joey Worley	Kicker	1970	Stan Forston	Quarterback
1988	Ken Willis	Kicker	1971	Rick Muench	Linebacker
1989	Ken Willis Kurt Johnson	Kicker Kick Returner	1972 1973	Gary Knutson	Fullback Tackle
1000	Neal Clark		1973	Marty Marks	Def. End
1990 1991	Sterling Ward	Split End Rover	1974	Roger Peterman Tom Ranieri	Nose Guard
1991	Travis Powers	Rover	1976	Ed Smolder	Off. Guard
1993	James Tucker	Linebacker	1977		Place Kicker
1993	James Tucker	Linebacker	1978	Joe Bryant Mark Keene	Center
1995	George Harris	Strong Safety	1979	Leon Shadowen	Off. Guard
1996	Jeff Snedegar	Linebacker	1980	Greg Motley	Def. Back
2003	Derek Abney	Kick Returner	1981	Rick Strein	Place Kicker
2004	Wesley Woodyard	Linebacker	1982	Rob Mangas	Tight End
2005	Taylor Begley	Kicker	1983	Keith Martin	Def. Guard
2003	Draak Davis	Tailback	1984	Ken Petrowiak	Center
2006	Jason Dickerson	Snapper	1985	Eric Haas	Safety
2007	Tim Masthay	Punter/KO/Holder	1986	Matt Lucas	Tight End
2008	Tim Masthay	Punter/KO/Holder	1987	Jim Hill	Center
2009	John Conner	Fullback	1988	Bo Smith	Tackle
			1989	Ken Willis	Kicker
Most	Improved Player		1990	Mike Meece	Tight End
2003	Chad Anderson	Linebacker	1991	Greg Lahr	Off. Tackle
2004	Karl Booker	Cornerback	1992	Ryan Hockman	Quarterback
2005	Roger Williams	Strong Safety		Doug Pelfrey	Kicker
2006	Dicky Lyons	Wide Receiver		Dean Wells	Strike
	Durrell White	Defensive End	1993	Marty Moore	Linebacker
2007	Steve Johnson	Wide Receiver	1994	Mark Askin	Off. Tackle
			1		

1991



		MISCELLANEOUS HC
	Dude Harper	Center
1995	Barry Jones	Off. Tackle
1996	Mike Schellenberger	Linebacker
	ommunications	
	olar-Athlete Awaı	
1998	Jeff Zurcher	Free Safety
1999	Seth Hanson	Kicker
2000	Matt Layow	Defensive End
2001	Patrick Wiggins	Safety
2002	Ronnie Riley	Linebacker
2003	Derek Abney	Wide Receiver
2004	Gerad Parker	Wide Receiver
2005	Taylor Begley	Kicker
	Antoine Huffman	Cornerback
Outsto	ınding First-Year l	Player
2003	Lamar Mills	Nose Tackle
2004	Aaron Miller	Offensive Tackle
2005	Braxton Kelley	Linebacker
2006	Alfonso Smith	Tailback
	Trevard Lindley	Cornerback
2007	Derrick Locke	Tailback
2008	Randall Cobb	QB/WR/PR
2009	DeQuin Evans	Defensive End
	Morgan Newton	Quarterback
Wildca	t Pride	
1990	Randy Holleran	Linebacker
	Dean Wells	Outside LB
	Joey Couch	Nose Guard
	Al Baker	Tailback
	Steve Phillips	Split End
1991	Tim Calvert	Split End
	Neal Clark	Split End
	Bill Hawk	Punter
	Marty Moore	Linebacker
	Dean Wells	Strike
1992	Tim Calvert	Split End
	Kurt Johnson	Flanker
Most II	nspirational Playe	er
2003	Jamie Saylor	Linebacker
2004	Gerad Parker	Wide Receiver
2005	Tommy Cook	Wide Receiver
2006	Michael Aitcheson	Off. Tackle
2007	Jacob Tamme	Tight End
2008	Tony Dixon	Tailback
2000	,	1412 (22 (22 (42 2

1991	Antonio o Ferrai	Quarterback
	David Snardon	Bandit
1992	Jon Collins	Nose Guard
	Randy Wyatt	Flanker
1993	John Schlarman	Guard
	Littleton Ward	Cornerback
1994	Timothy Holmes	Halfback
	Raymond Jones	Linebacker
1995	Andy Dreisbach	Linebacker
	Mike Fisher	Fullback
	Anthony Watson	Defensive End
	Kevin Wright	Quarterback
1996	Marvin Major	Def. Tackle
	Mike Riddle	Off. Guard
2003	J.J. Bennett	Tailback
	Travis Day	Defensive End
2004	Sean Murphy	Wide Receiver
	Nii Adjei Oninku	Defensive End
2005	Richard Gray	Defensive Tackle
	Alfonso Smith	Tailback
2006	Robbie McAtee	Wide Receiver
	Austin Moss	Defensive Tackle
2007	Curtis Pulley	Quarterback
	Ronnie Sneed	Linebacker
2008	William Johnson	Linebacker
	Trevino Woods	Offensive Tackle
2009	Mister Cobble	Defensive Tackle
	Sam Simpson	Center
		_
	man Leadership Aw	
1963	J. D. Smith	Quarterback
1964	George Katzenback	Tackle
1965	John Harris	Center
1966	Stan Forston	Quarterback
1967	Frank Rucks	Linebacker

Antonio O'Ferral

Quarterback

hack back Linebacker 1967 Frank Rucks Defensive End 1968 Jim Grant Offensive Tackle 1969 Tom Clark Quarterback 1970 Mike Fanuzzi 1971 Tom Ranieri Linebacker 1972 Steve Campassi Wingback 1973 Warren Bryant. Offensive Tackle 1974 Jim Kovach Linebacker

Rod Stewart 1975 Running Back Tim Gooch **Defensive Tackle** 1976 Earl Wilson Defensive Tackle 1977 1978 Jim Campbell Tight End Jeff Dennis Defensive End 1979 1980 Randy Jenkins Quarterback Doug Williams Offensive Tackle 1981

Outstanding Scout Team Player

Randall Cobb

Sam Maxwell

1989	Matt Riazzi	Tailback
	Barry Rich	Def. Tackle
1990	Pookie Jones	Quarterback
	Jon Lawson	Def. Tackle

FCA Award (Fellowship of Christian Athletes)

John Maddox	Center
Rick Massie	Wide Receiver
Steve Mazza	Def. End
Rick Ledford	Wide Receiver
	Rick Massie Steve Mazza

2009

WR/QB/PR/KOR

Linebacker

2021

Shawn Lawson



	Steve Mazza	Def. End
1986	Greg Doll	Wide Receiver
1987	Bill Shehan	Flanker
	Bryan McKenzie	Tight End
1989	Albert Burks	Cornerback
1990	Chris Tolbert	Cornerback
1991	Brent Claiborne	Kicker
	Doug Pelfrey	Kicker
1992	Doug Pelfrey	Kicker
1993	Brent Claiborne	Kicker
1994	Jeff Tanner	Def. End
1995	Kris Comstock	Off. Tackle
1996	Jimmy Carter	Punter
Unsung Hero Award		

unsung	nero	Awur	u

1982	Gerald Smyth	Off. Tackle
1983	Don Corbin	Off. Tackle
1984	Bob Shurtleff	Off. Tackle
1985	Jim Reichwein	Off. Guard
1986	Larry Smith	Linebacker
1987	Brad Myers	Center
1988	Bo Smith	Off. Tackle
1989	David Crane	Center

Walk-on Award, selected by the Johnny **Unitas Golden Arm Foundation**

1991	Brent Claiborne	Kicker
1992	Travis Powers	WR/DB/KR
1993	Cale Langford	Free Safety
1994	Harold Dennis	WR/KR
1995	Carl Daley	Running Back
1996	Jimmy Carter	Punter
1997	Jeff Zurcher	Strong Safety
1998	James Whalen	Tight End
1999	Alex Herman	Wide Receiver
2000	Coleman Barnes	Long Snapper
2001	Steven Scaldaferri	Kicker
2002	Deion Holts	Linebacker

Frank G. Ham Society of Character

Named for the late Frank G. Ham, a longtime UK Athletics coach and administrator, the award, established in 1999, honors UK student-athletes who show a profound commitment to the following areas: academic excellence, athletic participation, personal development, community service, and career preparation

1999	Jermaine White, Jeff Zurcher
2000	Dusty Bonner, Jimmy Carter, Willie
	Gary, Seth Hanson, Derek Homer, Eric
	Kelly, Andy Smith, Patrick Wiggins
2001	Dougie Allen, Mike Beirne, Anthony Kelly,
	Matt Layow, Josh Parrish, Mark Perry,
	Anthony Wajda
2002	Derek Abney, Mike Kamphake, Nigel Smith

2003	Adetayo Agboke, Jed Bassett, Aaron Boone, Daniel Burnett, Otis Grigsby,
	Antonio Hall, Ronnie Riley, John Robinson
2004	Tommy Cook, Dan Hopewell, Antoine
2004	Huffman, Gerad Parker, Clint Ruth, Jamie
	Saylor, Sevin Sucurovic, Russ
	Throckmorton
2005	Arliss Beach, Taylor Begley, Shane Boyd,
2005	Jeremiah Drobney, Justin Haydock, Lamar
	Mills, Claude Sagaille, Jon Sumrall
2006	Michael Aitcheson, Alexis Bwenge, Draak
2000	Davis, Clem Fennell, B. Jay Parsons
2007	Keenan Burton, Dallas Greer, Joe Schuler,
2007	Jacob Tamme, Wesley Woodyard
2008	Tim Masthav
2008	James Alexander, Brad Hart, Austin Moss
2009	•
	Ross Bogue Marcus Davis
2011	
2012	Stuart Hines, Jake Lewellen, Billy Joe Murphy
2013	Morgan Newton, Matt Smith
2013	Max Godby, Avery Williamson
2014	Landon Foster, Farrington Huguenin, Kelly
2016	Mason, Zach Myers
2017	Jacob Hyde
2017	Greg Hart, Courtney Love, Austin
2018	MacGinnis
2010	C.J. Conrad
2019 2020	
2020	Luke Fortner, Landon Young



NATIONAL GOOD WORKS TEAM

College Football Association "Good Works" Team

1992	Doug Pelfrey	Kicker
1994	Leon Smith	Split End
1996	Kurt Supe	Defensive End
1998	Jimmy Carter	Punter

AFCA "Good Works Team"

1999	Seth Hanson	Kicker
2000	Matt Layow	Defensive End
2002	Antonio Hall	Offensive Tackle
2004	Antoine Huffman	Cornerback
2006	Jacob Tamme	Tight End
2008	Tim Masthay	Punter
2011	Jake Lewellen	Defensive End
2014	Max Godby	Offensive Guard
2015	Landon Foster	Punter
2017	Courtney Love	Linebacker
2019	Landon Young (Captain) Offensive Tackle
2020	Luke Fortner	Offensive Guard

- The Allstate AFCA Good Works Team® was
 established in 1992 by the College Football
 Association, recognizing the extra efforts made
 by college football players and student support
 staff off the field. AFCA became the governing
 body of the award in 1997 and continues to
 honor college football players who go the extra
 mile for those in need. Allstate worked to present the award starting with the 2008 season
- The SEC leads all conferences with 76 selections to the Good Works Team since it began in 1992. Georgia is in first place with 20 honorees, followed by Kentucky with 16.



Max Godby led UK with over 180 hours of community service in 2014. One of the biggest projects he undertook was creating and developing, with the help of Catholic Action Center, a program called Bucks for Backpacks which provided 150 homeless men and women in Lexington, Ky., with a backpack filled with items essential for survival and dignity. He made phone calls to ask for donations for the backpacks and items placed inside, packed the backpacks and distributed them to the homeless.



Courtney Love was named to the prestigious team after leading the team in community service hours in 2017, specifically volunteering with Amachi Central Kentucky.



Landon Foster was very involved in community service projects during his time at Kentucky. In May of 2014, he represented UK on a week-long community service trip to Ethiopia, where he interacted with residents of impoverished communities, visited imprisoned men, helped widows, cared for orphans, and helped renovate houses. On the trip, he befriended a 14-year-old boy living in the streets of Korah named Dejene. He was so moved by the boy's resilience and character to succeed despite his circumstances that Foster worked through an organization called "Adoption Ministry of Youth with a Mission" to pay out of his own pocket to sponsor Dejene. He sent his own money for four months to help pay for his food, clothing, shelter and schooling until Dejene (now named Joshua) was able to move to America with a family from North Carolina.











In 2019, OT Landon Young was Kentucky's 15th player named to the Allstate AFCA Good Works Team and the school's first to be named Good Works Team® captain. He was one of just 11 FBS players chosen to the prestigious team for his volunteer work in the community and abroad. He was also named to the 2019 SEC Community Service Team and was on the Wuerffel Trophy Watch List. Young was involved in numerous community service projects, including a service trip to Ethiopia and vnumerous visits to a local nursing home/rehabilitation center, Cambridge Place, which has named its dining hall in Landon's honor. He also was a guest speaker at local churches and elementary schools and was a volunteer at the Kentucky Children's Hospital, Habitat for Humanity and the Lexington Hope Center.



In 2020, offensive guard Luke Fortner put his mechanical engineering degree to good use when he, along with other UK engineering students, played a significant role in helping a team of Toyota Manufacturing engineers design, test and manufacture a specially-built push cart vehicle through a project called "Lift Them Up." The push cart vehicle provides a Kentucky Children's Hospital patient the chance to both accompany the Wildcats on the Cat Walk and attend a game at Kroger Field. Because of his experience with project "Lift Them Up," Fortner was also compelled to continue making an impact at the Kentucky Children's Hospital. He began visiting the kids in September of 2019 as part of the "Tuesdays with the Wildcats" program, created by former Wildcat C.J. Conrad in 2018.



WUERFFEL TROPHY

Wuerffel Trophy

2017 Courtney Love

Linebacker

The Wuerffel Trophy, known as "College Football's Premier Award for Community Service," is presented annually by the All Sports Association in Fort Walton Beach, Florida. Named after 1996 Heisman Trophy winning quarterback Danny Wuerffel from the University of Florida (pictured below), the Wuerffel Trophy is awarded to the FBS player that best combines exemplary community service with athletic and academic achievement.





Courtney Love, a native of Youngstown, Ohio, led the team in community service hours and had a passion for mentoring children, especially those living in a one-parent household or children who have parents who are incarcerated. Because of his passion, he served as a volunteer at Amachi Central Kentucky, a mentoring program that seeks to pair caring, positive adults with children and youth in the Bluegrass who have one or both parents in state or federal prison or are affected by incarceration in some way.

He also served in a Skype mentoring program with area high school students, and took part in many events with the UK Children's Hospital, Read Across America, and Special Olympics, along with many other service activities. In May of 2016, Love was chosen to participate in a service/educational trip to Ethiopia where he helped build houses as well as shoe-shining boxes for men to be able to work and provide for their families. He also delivered food to impoverished families and visited with orphans and widows.

In the classroom, Love was named to the 2016 SEC Academic Honor Roll, graduating with a degree in community and leadership development. He also served as one of UK football's Student-Athlete Advisory Committee (SAAC) representatives both of his seasons as a Wildcat.



RETIRED JERSEYS: RING OF HONOR



#33 George Adams (1981-84): Running Back

As a steadfast running back for the Wildcats from 1981-84, George Adams led the team in rushing and all-purpose yardage as a sopho-

more, junior, and senior. His great 1984 campaign was topped by being named first-team All-SEC, UK's Most Valuable Senior, and UK's Most Outstanding Offensive Back. Adams helped lead the Wildcats to Hall of Fame Bowl appearances in 1983 and 1984 and was chosen as Kentucky's MVP of the 1983 bowl. He ranks highly in school history in seven career categories and six single-season categories. The persistent back finished his career with 2,468 rushing yards on 638 attempts and played in the East-West Shrine Game and the Senior Bowl. Adams was a first-round draft pick of the New York Giants and had a seven-year career with the Giants and New England Patriots.



#2 Ermal Allen (1939-41): Quarterback/Halfback

Ermal Allen lettered for three years (1939-41) at quarterback for Coach A.D. Kirwan and guided the Wildcats to three consecutive winning

seasons. In addition to football, he also played varsity basketball for three seasons under Coach Adolph Rupp and helped pace the Wildcats to a pair of SEC Tournament championships. Following military service, Allen came to Kentucky in 1946 as an assistant coach before playing professionally with the Cleveland Browns in 1947. He returned to UK in 1948 to be an assistant coach until 1961. His assignments included offensive backs coach, head coach of the freshman team, and defensive coordinator. During Allen's time as an assistant, the Wildcats racked up 12 winning seasons. Following his success at Kentucky, Allen spent 22 seasons with the Dallas Cowboys (1962-83) as an assistant coach and Director of Research and Development. He made five trips to the Super Bowl during his tenure with Dallas.



#73 Sam Ball (1963-65): Offensive Tackle

During his three letter years as on offensive tackle at Kentucky, Sam Ball was named a first-team All-American in 1965 by United

Press International, Football Writers, and Sporting News. He was also named first-team All-Southeastern Conference the same year. Ball played in the College All-Star Game, North-South Shrine Game, and the Senior Bowl. He was later a first-round draft choice by Baltimore in 1966. He played five years in the NFL, including two Super Bowls.



#21 Calvin Bird (1958-60): Halfback

Calvin Bird excelled as a running back, pass receiver, defensive back, kickoff returner, and punt returner during his three letter years. He set

four school records for highest kickoff return average in a season (30.4, 1959) and career (27.05). Bird averaged 8.44 yards every time he touched the ball during his career, formerly a school record (min. 300 plays), and scored a school-record 25 points in one game, vs. Hawaii, in 1958 and tied the school mark for touchdowns in a game with four. A second-team All-SEC selection as a junior, Bird was also a third-team All-SEC selection as a senior and chosen as the SEC's "Sophomore of the Year" in 1958 when he led the league in pass receiving. He led the team in receiving and all-purpose vardage for three consecutive seasons, played in three all-star games following his senior season and was chosen as the Most Valuable Back in the All-American Bowl.



#21 Rodger Bird (1963-65): Halfback

Rodger Bird lettered three years for the Wildcats as a halfback. He was named first-team All-American in 1965 by Time magazine and NBC

and a two-time All-Southeastern Conference first-team (1964-65) by the Associated Press and United Press International. Bird played in the College All-Star Game, North-South Shrine All-Star Game, and the Senior Bowl. Later, he was a first-round draft choice of the Oakland Raiders in 1966 and played with the team from 1966 to 1968. Career wise, Bird finished with 1,699 yards and 21 touchdowns at Kentucky. He tallied a season-best 646 yards rushing and 12 touchdowns in 1965. Bird had his career-high game of 157 yards rushing against Virginia Tech in 1963.



#16 George Blanda (1945-48): Quarterback/Punter/Kicker

During his four seasons at Kentucky, George Blanda led the Wildcats in total offense in 1948 and passing in 1947 and 1948. He threw for over

1,400 yards and 12 touchdowns in his final two



seasons. Blanda was the first player in professional football to score 2,000 points (2,002) in a career and was inducted into the Pro Football Hall of Fame after 26 seasons. In the pros, he threw for 26,920 yards, 236 touchdowns, played on three American Football League championship teams, and was a member of the All-Time AFL Team and the AFL Hall of Fame.



Paul "Bear" Bryant (1946-53): Head Coach

Paul "Bear" Bryant, a national football legend, coached at Kentucky for eight seasons and compiled a record of 60-23-5 for a .710 win percent-

age while reaching four bowl games. Not only did Bryant total 60 wins during his time at UK, but he also led the Wildcats to their first bowl game (1947 Great Lakes Bowl), first national championship and first Southeastern Conference title in 1950. He also took Kentucky to consecutive appearances in the 1950 Orange Bowl, 1951 Sugar Bowl, and 1952 Cotton Bowl. Bryant coached eight first-team All-Americans during his tenure at Kentucky.



#69 Warren Bryant (1974-76): Offensive Tackle

Warren Bryant lettered from 1974-76 as an offensive tackle. During his time he was named a first-team All-American by Walter Camp and

American Football Coaches Association in 1976, a Jacobs Award selection in 1976 (outstanding SEC blocker), and named to the *Lakeland (Fla.) Ledger* 25-year All-SEC team (1961-85). Bryant was a three-time All-SEC selection and a first-round NFL Draft choice by Atlanta Falcons in 1976. He played eight seasons in the NFL.



Jerry Claiborne (1946, 1948-49): Defensive Back/End; (1982-89): Head Coach

Jerry Claiborne lettered three years at Kentucky under Paul "Bear" Bryant as a blocking back, end and

defensive back. He set a UK single-season record for interceptions with nine thefts for 130 yards during the 1949 campaign. As an assistant coach, Claiborne spent 10 years at the collegiate ranks of Kentucky (1952-53), Texas A&M (1954-56), Missouri (1957), Alabama (1958-60), and Colorado (1971) before becoming a head coach. He ended his career as a head coach ranked 21st among all NCAA coaches with 179 victories and compiled an overall record of 179-122-8 in 28 seasons as a collegiate head coach. Claiborne's career included

stops at Virginia Tech (61-39-2), Maryland (77-37-3) and Kentucky (41-46-3). He was named Coach of the Year in three different conferences – Southern (1963), Atlantic Coast (1973, 1975, 1976) and Southeastern (1983) – in addition to being named National Coach of the Year by *The Sporting News* in 1974. Claiborne led the Wildcats to a pair of bowl berths with the 1983 and 1984 Hall of Fame Bowls. In 1989, he guided UK to the College Football Association Academic Achievement Award for highest graduation rate and set an SEC record by placing 17 Wildcats on the SEC Academic Honor Roll. The former head coach received the Neyland Award in 1994 and was elected to the College Football Hall of Fame in 1999.



Blanton Collier (1954-61): Head Coach

Blanton Collier served as the head football coach of the University of Kentucky for eight seasons and led the Wildcats to a 41-36-3 record

(.531 pct.). Most Kentucky faithful remember his 5-2-1 record against arch-rival Tennessee. Collier had the difficult task of following UK's most successful head coach, Paul "Bear" Bryant, when he accepted the job in 1954, but immediately led the Wildcats to a 7-3 record in his first season and was named the Nashville Banner Southeastern Conference Coach of the Year. He began his coaching career at his prep alma mater, Paris High School, in 1927 and coached all sports there for 16 years (1927-43) including football and basketball. Collier won two Central Kentucky Conference football titles and six basketball championships. After serving his country in the Navy, Collier joined the Cleveland Browns in 1946 as an assistant coach under Paul Brown and remained there until becoming head coach at Kentucky. He led Cleveland to a sparkling 76-34-2 record (.688 pct.), which included one NFL title in 1964 and four division titles from 1963 to 1970.



#40 Sonny Collins (1972-75): Halfback

Sonny Collins was a first-team All-Southeastern Conference selection for three (1973-74-75) of his four letter years. He is one

of the all-time leading rushers at UK with 3,835 yards, 26 touchdowns, and a 4.9 yards per carry average. Collins has led in rush attempts (777), yards rushing (3,835), rushing touchdowns (26) and 100-yard rushing games (18). His best season came as a sophomore in 1973 with 1,213 yards and 13 touchdowns. Named Player of the Year in the



Southeastern Conference by the *Nashville Banner* and *Birmingham Post-Herald* in 1974, Collins participated in the Hula Bowl and Japan Bowl before being drafted in the second round by the Atlanta Falcons in 1976.



#65 Ray Correll (1951-53): Guard

During his three letter years at Kentucky, guard Ray Correll was named a first-team All-American in 1953 by the Football Writers of America

Association and the *Chicago Tribune*, as well as first-team All-Southeastern Conference by the Associated Press and second-team All-Southeastern Conference by United Press International. He was named Defensive Most Valuable Player in the 1952 Cotton Bowl as Kentucky defeated TCU, 20-7, and earned a spot on the All-Time Cotton Bowl Team. Correll was named a permanent co-captain as a senior in 1953 and went on to play in the East-West Shrine All-Star Game and the Senior Bowl.



#2 Tim Couch (1996-98): Quarterback

A storied name of the Kentucky program, Tim Couch was the team's quarterback from 1996-98. After giving up his senior season of

eligibility, Couch was drafted as the No. 1 pick by Cleveland in the 1999 NFL Draft. In 1998, the junior quarterback was named a first-team All-American and consensus SEC Player of the Year. Couch completed 400 of 553 passes for 4,275 yards and 36 touchdowns and led the nation in pass completions while ranked second in completion percentage, passing yardage and touchdown passes, and fourth in total offense. After guiding the Wildcats to the Outback Bowl, UK's first New Year's Day bowl appearance in 47 years, Couch finished fourth in Heisman Trophy balloting. He was also a finalist for the Davey O'Brien National Quarterback Award as a junior and sophomore. His breakout sophomore campaign featured 363 of 547 passes for 3,884 yards and 37 touchdowns while leading the nation in pass attempts, completions, yardage, and completion percentage. Also during his sophomore vear. Couch earned second-team All-SEC honors and finished ninth in Heisman voting. He played in seven games as a true freshman, with two starts. Career wise, Couch completed 795 passes on 1,184 attempts for 8,435 yards and 74 touchdowns. The legend ended his career with seven NCAA records, 14 SEC records, and 26 school records.



#13 Bob Davis (1935-37): Halfback

In his three years at Kentucky, Bob Davis was recognized as the program's career rushing leader in the pre-modern era with 2,083

yards rushing. He was also a former all-time leading scorer at UK with 180 points. Davis twice had five-touchdown games and scored a UK all-time high 30 touchdowns during his career. Additionally, he had high games of 267 yards against Washington & Lee and 246 yards against Maryville. Davis had four rushing touchdowns of over 70 yards.



Dermontti Dawson (1984-87): Center/Offensive Guard

Dermontti Dawson lettered for three years as an offensive lineman for Coach Jerry Claiborne. He played guard and center and was

named All-SEC following his senior season. Dawson blocked for three of the top rushers in school history – Mark Higgs, George Adams and Marc Logan. A member of the 1984 Hall of Fame Bowl championship team, Dawson went on to have a 13-year career with the Pittsburgh Steelers after being drafted by the team in the second round of the 1988 NFL Draft. The seven-time Pro Bowl selection (1992-98) returned to Lexington and served as an analyst on the UKTV Network Telecasts. He was named to the Pro Football Hall of Fame in 2012.



#59 Joe Federspiel (1969-71): Linebacker

One of the top linebackers in Kentucky history, Joe Federspiel lettered for three years. During his time in Lexington, the talented linebacker

was named first-team All-Southeastern Conference as a senior, UK's Most Valuable Senior, and second-team All-SEC. Federspiel led the team in tackles during his junior campaign with 125 stops and won UK's "Unsung Hero Award" his sophomore and junior seasons. He was named to Kentucky's All-Time Team by both the Lexington Herald-Leader and Louisville Courier-Journal. Federspiel played in both the North-South Shrine Game and the All-American Bowl following his senior year and was later named to the SEC All-Decade Team for the 1970s by the Atlanta-Journal Constitution. He went on to a 10-year career in the NFL, including nine years with the New Orleans Saints (1972-80) and a season with the Baltimore Colts (1981).





#70 Bob Gain (1947-50): Tackle/Placekicker

Bob Gain lettered four years for the Wildcats as tackle and placekicker. He was a two-time first-team All-American (1949-50) and the first

player from the SEC to win the Outland Trophy (1950). Gain was a three-time All-SEC selection and first-round draft choice by Green Bay in 1951. He played 12 years in the NFL for Cleveland.



#55 Irvin "Irv" Goode (1959-61): Center/Linebacker

Irvin Goode, a center and linebacker, lettered three years at Kentucky under head coach Blanton Collier.
Permanent team captain of the

1961 squad, Goode was also named a first-team All-American by Time and third-team All-SEC by United Press International the same year. Though most of his notoriety came as a center, Goode did manage a career-high 23 tackles against national champion Ole Miss as a junior. He played in four postseason all-star games - Hula Bowl, East-West Shrine Game, College All-Star Game and Senior Christian Bowl. After showcasing his talent at the collegiate level, Goode was the number one draft choice of the St. Louis Cardinals in 1962. He was a 13-year veteran of the National Football League and played with the Cardinals (1962-71), Buffalo Bills (1972), and Miami Dolphins (1973-74). Goode was a two-time Pro Bowl selection in 1964 and 1967.



#22 Mark Higgs (1984-87): Tailback

Mark Higgs, standout running back from 1984-87, is one of UK's all-time leading rushers with 2,892 career rushing yards. He set school records

for highest rushing average in a season (6.6 yards per attempt in 1987) and rushed for, what was then a school-record, 1,278 yards (broken in 1995). Higgs was selected as the SEC Offensive Player of the Week when he rushed for 192 yards in a 35-6 victory over Mississippi. In addition, he was named second-team All-SEC, UK's Most Valuable Senior, and to the SEC Academic Honor Roll. Following his senior season, Higgs played in the Blue-Gray Game and Hula Bowl before being drafted by the Dallas Cowboys. The running back enjoyed an eight-year career in the NFL with Dallas, Philadelphia, Miami, and Arizona.



#80 Tom Hutchinson (1960-62): End

Formerly the all-time leading receiver at UK, Tom Hutchinson earned three varsity letters as a split end under head coaches Blanton

Collier and Charlie Bradshaw. He ended his career with then-school-records of 94 pass receptions, 1,483 receiving yards, averaged 15.9 yards per reception and scored nine touchdowns. The end was named first-team All-Southeastern Conference by the Associated Press in 1960, 1961, and 1962, first-team All-SEC by United Press International in 1961 and 1962, and third-team All-SEC by United Press International in 1960. Despite not earning a starting assignment in any of the 10 regular season games, Hutchinson caught 30 passes for 455 yards as a sophomore and grabbed 32 pass receptions in 1961 and 1962. He played in five postseason allstar games - Coaches All-America Game, College All-Star Game, Hula Bowl, East-West Shrine Game, and the Senior Christian Bowl. His NFL career began after he was selected by the Cleveland Browns in the first round of the draft in 1963 were he played for three seasons before spending one season with Atlanta (1966).



#8 Clyde Johnson (1940-42): Tackle

Clyde Johnson owns the honor of being the University of Kentucky's first All-American in football. He was named a first-team All-American

and first-team All-Southeastern Conference by the Associated Press in 1942. Johnson played two seasons (1946-47) in the NFL with Los Angeles Rams.



#27 Wallace "Wah Wah" Jones (1945-48): End

Wah Wah Jones lettered four years at Kentucky as an end and was a two-time All-Southeastern Conference selection. He was also named

first team All-SEC by the Associated Press in 1946 and third-team All-SEC in 1948. Jones led Kentucky in receiving in the 1947 and 1948 seasons and had a season-high 19 receptions for 243 yards and five touchdowns during his senior campaign. He helped lead the Wildcats to the Great Lakes Bowl, their first bowl appearance, in 1947 as a junior. The UK legend was also a four-year letterman in basketball and baseball. Jones, also a basketball standout, is the only UK athlete to have his jersey retired in both sports.





#44 John "Shipwreck" Kelly (1929-31): Halfback

John Kelly lettered as a halfback for the Wildcats from 1929-31 and gained approximately 2,100 rushing yards during his career. He accom-

plished a season-best 1,074 yards rushing in 1931 and held the UK all-time, single-game record with 280 rushing yards vs. Maryville in 1930.



#66 Ralph Kercheval (1931-33): Punter

Known as perhaps the finest punter in the history of the SEC, Ralph Kercheval lettered in 1931, 1932, and 1933 for the Wildcats. He set SEC

season records for most punts (101), yards punted (4,413) and set single-game record for punting average (52.0 avg., min. 10). Kercheval holds one of the longest punts in UK history at a mark of 78 yards. Career wise, he punted 234 times for 9,749 yards and averaged 44.8 yards per punt. He also played quarterback, defensive back and kicker.



#80 Rick Kestner (1963-65): End

As a first-team All-Southeastern Conference offensive end in 1964 and 1965, Rick Kestner was one of the most prolific pass catchers in

Wildcat history with 82 receptions in his career. His 42 catches in 1964 set a school record and his best game came the same year with nine catches for 185 yards and three touchdowns as Kentucky upset top ranked Mississippi, 27-21, in Jackson. The 185 receiving yards was the most ever in a game for a Wildcat until 1998. Kestner was placed on the Academic All-SEC team in 1964.



#50 Jim Kovach (1974-76, 1978): Linebacker

As one of the all-time leading tacklers in UK history, Jim Kovach is credited with 521 tackles, including

a season high 164 in 1976. He was a four-year letterman who received medical hardship ruling in 1977 because of a shoulder injury, but made a comeback and was voted a consensus first-team All-Southeastern Conference selection in 1978. As an off the field accomplishment, he was named to the Academic All-SEC Honor Roll four times. In addition to being named second-team All-SEC in 1975 and 1976, Kovach was named the squad's Most Valuable Player, an Academic All-American, and received the 1978 National Football Founda-

tion Scholar-Athlete Award. He played in the 1978 Hula Bowl and received a 1979 NCAA Post-Graduate Scholarship. The linebacker was a fourth-round draft choice by the New Orleans Saints in 1979 and played there until 1985 when he moved to San Francisco to play for one year. He was named to the Academic All-America Hall of Fame in 2010.



#24 Dicky Lyons Sr. (1966-68): Running Back

Known as one of the greatest punt and kickoff return aces in Southeastern Conference history, Dicky Lyons lettered three years as

a running back, flanker and kick returner at UK. He was named first-team All-SEC as a junior and senior and earned second-team all-league honors as a sophomore. Lyons was the first player in SEC history with 1,000 yards rushing, 1,000 yards in punt returns and 1,000 yards in kickoff returns. He held the SEC record for most return yardage in a game when he racked up 235 yards in punt and kickoff returns against LSU in 1967. Lyons' career punt return average of 15.4 yards per return ranks as one of the best in school history and SEC annals. He has been ranked so highly among the leaders in several other statistical categories at Kentucky and the SEC that he was named to Kentucky's All-Time Team by the Lexington Herald-Leader. He would go on to play for the New Orleans Saints in the NFL.



#87 Charlie McClendon (1949-50): Defensive End/Cornerback/Tight End

Charlie McClendon was a versatile performer for Coach Paul "Bear"

Bryant and helped lead the 1949 team to the Orange Bowl and the 1950 squad to the Sugar Bowl. He lettered two seasons at UK as a defensive end, cornerback, and tight end. McClendon later became an assistant coach and joined Kentucky in 1951, Vanderbilt in 1952, and LSU from 1953-61 before taking over the reins in Baton Rouge in 1962. He compiled a 137-59-7 mark in 18 years at LSU, took the Tigers to 13 bowl games, and was named National Coach of the Year in 1970 by the American Football Coaches Association. In 1980, McClendon was the Executive Director of the Tangerine Bowl for two years before completing 12 years (1982-94) as Executive Director of the AFCA. He would later receive the Amos Alonzo Stagg Award from the AFCA in 1992 for "outstanding service in the advancement of the best interests of football."





#80 Steve Meilinger (1951-53): End/Halfback/Defensive Back/Linebacker

The versatile Steve Meilinger lettered three years for the Wildcats as an end, halfback, defensive

back, and linebacker. His career totals include 75 catches for 1,210 yards (16.1 avg.) and 17 touchdowns, a former UK team record. Meilinger had 41 receptions and racked up 576 yards and eight touchdowns during the 1951 season, which led to him becoming a first-team All-American in 1952 and 1953. He was also named first-team All-SEC three times (1951-53) and the Birmingham QB Club Quarter Century All-SEC Team (1950-74). He rushed for 714 yards and intercepted six passes during his college career and was later a first-round NFL Draft choice by Washington. He was named to the College Football Hall of Fame in 2013.



#79 Lou Michaels (1955-57): Tackle/Kicker/Punter

Lou Michaels, a two-time firstteam All-America selection (1956 & 57), lettered three years at the University of Kentucky as a tackle,

kicker, and punter. He was named an Outstanding SEC Lineman by the Birmingham Touchdown Club in 1956, as well as the following year by the Atlanta Touchdown Club. Also in 1957, he was named SEC Outstanding Player by Nashville Banner. Michaels averaged 39.8 yards per punt, had 122 punts for 4,852 yards, and connected on 13 of 16 PATs and 2 of 3 field goals during his career at UK. He was inducted into the College Football Hall of Fame in 1992.



#51 Doug Moseley (1949-51): Center/Linebacker

Doug Moseley earned three varsity letters as a center and linebacker at the University of Kentucky and played under head coach Paul

"Bear" Bryant on teams that compiled a 28-8 overall record, including one Southeastern Conference championship (1950) and appearances in the Orange, Sugar, and Cotton Bowls. He was named a first-team All-American in 1951 by the Associated Press and Football Writers Association of America in addition to being a first-team All-Southeastern Conference by the Associated Press and United Press International that same year. Moseley was also a second-team All-Southeastern Conference selection by the Associated Press the previous year. A permanent co-captain of the 1951 Wildcat squad, which posted an 8-4 record and a 20-7 vic-

tory over Texas Christian University in the Cotton Bowl, Moseley earned the 1951 Atlanta Constitution Award and played in the College All-Star Game in Chicago.



#11 Rick Norton (1963-65): Quarterback

Rick Norton lettered three years at quarterback for the Wildcats and was named a first-team All-American in 1965 by *Time* magazine and

NBC along with Academic All-Southeastern Conference honors in 1963. Career wise, Norton finished with 4,139 yards of total offense, and completed 298 of 598 (.498 pct.) passes for 4,514 yards and 26 touchdowns. He held UK mark for season passing with 1,823 yards and 11 touchdowns in 1965. Norton owned the Wildcats' single-game mark with 373 yards passing against Houston in 1965. As a result of his accomplishments, he was a firstround draft pick of the Miami Dolphins in 1966 and played with the team until 1969.



#52 Rick Nuzum (1972-74): Offensive Lineman

Rick Nuzum began his career as a defensive end at UK before moving to offensive tackle, offensive guard and center for his last two seasons.

He was named a first-team All-American as a center in 1974, second-team All-Southeastern Conference as a senior, and the squad's Most Valuable Player in 1974. Nuzum participated in the 1974 Hula Bowl and East-West Shrine Game. After being coached at Kentucky by John Ray and Fran Curci, he was drafted in the fifth round by the Los Angeles Rams in 1975 where he played one season (1977) before playing his final two with the Green Bay Packers (1978-79).



#10 Vito "Babe" Parilli (1949-51): Quarterback

A two-time first-team All-American in 1950 and 1951, Babe Parilli also finished third and fourth in Heisman Trophy voting his junior and senior

seasons. He lettered three years at quarterback for the Wildcats and set a UK career record for touchdown passes with 50. Parilli completed 331 of 592 passes for 4,351 yards in his career and the team posted a 28-8 record, claimed an SEC title along with spots in the Orange, Sugar, and Cotton Bowls under his leadership. After being taken in the firstround of the NFL Draft by the Green Bay Packers in 1952, the quarterback played for six years in the NFL, then 10 years in the AFL, culminating with a



1969 Super Bowl championship with the New York Jets.



#12 Derrick Ramsey (1975-77): Quarterback

Derrick Ramsey, a quarterback, lettered three years for the Wildcats. He was named to the first-team All-Southeastern Conference and

third-team All-America by the Associated Press and United Press International in 1977. Ramsey was also named the Outstanding SEC Quarterback following his senior campaign by the Birmingham Touchdown Club. He led the Wildcats to 9-3 and 10-1 records as a junior and senior, including a 21-0 victory over North Carolina in the 1976 Peach Bowl. The star quarterback finished off a successful career with 3,417 yards of total offense, 1,764 rushing yards, 1,653 passing yards, 25 rushing touchdowns, and 14 passing touchdowns. Ramsey played in the East-West Shrine All-Star Game and later went on to play for three different NFL teams as a tight end - Oakland/Los Angeles Raiders (1978-83), New England (1983-85) and Detroit (1987). Currently, he serves as Secretary of Education and Workforce Development for the Commonwealth of Kentucky.



#45 Jay Rhodemyre (1942, 1946-47): Center/ Linebacker

During his three seasons at Kentucky, Jay Rhodemyre became a first-team ALL-SEC choice as a senior

after garnering third-team all-league honors as a junior. He played his final two years for the legendary Paul "Bear" Bryant and helped lead Kentucky to the school's first bowl appearance in 1947. Rhodemyre was named to Kentucky's All-Time Team in selections made by both the Lexington Herald-Leader and the Louisville Courier-Journal. Further accolades include: MVP honors of the 1948 College All-Star Game, a spot in the 1947 Blue-Gray Game, and a four-year career in the NFL with the Green Bay Packers. Following his football career, Rhodemyre worked as an engineer and was part-owner of Thermal Equipment Sales Company.



(1968-70): Defensive Lineman Stalwart defensive lineman Dave Roller lettered from 1968-70 for the Wildcats. He played defensive guard

as a sophomore, moved to end his

junior year, and then played tackle as a senior. Roller was a first-team All-Southeastern Conference

#74 Dave Roller

selection as both a junior and senior and received UK's "Unsung Hero Award." As a sophomore, he was selected as a second-team All-SEC choice and was later named to Kentucky's All-Time team by the *Lexington Herald-Leader*. After the Wildcats defeated Kansas State in 1970, Roller was named National Lineman of the Week. All-star game wise, he played in the All-American Bowl, the Hula Bowl, and the North-South Shrine Game. Roller enjoyed a 10-year career in the NFL with the New York Giants (1971-74), Green Bay Packers (1975-78), and Minnesota Vikings (1979-80).



#19 Howard Schnellenberger (1952-55): End

During his four letter years as an end, Howard Schnellenberger played two seasons each for head coaches Paul "Bear" Bryant

and Blanton Collier and was named a first-team All-American, first-team All-Southeastern Conference by the Associated Press in 1955 and third-team All-Southeastern Conference in 1954. He became a permanent co-captain as a senior in 1955 and ended his career with 44 receptions for 618 yards (14.0 avg.), 11 touchdowns, and owned a ratio of one touchdown catch for every four pass receptions. Schnellenberger led the Wildcats in receiving during both the 1954 and 1955 seasons. His most memorable reception was a 22-yard touchdown catch on a pass from Bob Hardy to give Kentucky a 14-13 victory over Tennessee in 1954. The Wildcats compiled a 25-12-4 record during Schnellenberger's time on campus. He went on to play in the 1955 Blue-Grey All-Star Game and Senior Bowl. Shortly later, he began his coaching career as an assistant at Kentucky from 1959 to 1960 under Blanton Collier. From there, he moved on to be an assistant coach at Alabama (1961-65) under his former coach Paul Bryant. Schnellenberger then moved to the professional ranks of the NFL and served as an assistant with the Los Angeles Rams (1966-69) under George Allen and the Miami Dolphins (1970-72; 1975-79) under Don Shula. He was head coach of the Baltimore Colts for two years (1973-74) before going back to the collegiate level and leading the University of Miami (Fla.) to the 1983 national championship. He also became the head coach at Louisville, Oklahoma and Florida Atlantic.



#32 Larry Seiple (1964-66): Halfback

Larry Seiple, a versatile performer who starred for the Wildcats as a runner, pass receiver, kickoff returner, and punter, lettered three years.



After being named second-team All-SEC as a junior, he won UK's "Unsung Hero Award" as a senior. Seiple set Kentucky records for average yards per pass reception in a season (23.5, 1965) and career (19.8). Career wise, he caught 72 passes for 1,422 yards and 36.9 yards per punt during his career. Known as a big-play collegian, Seiple had four catches of 70 yards or more during his career and on 4th-and-41 yards to go against Missispipi in 1965, he ran a fake punt over 70 yards for a touchdown. After college, Seiple played with the Miami Dolphins for 11 years (1967-77) and later served as an assistant coach to the Dolphins.



#48 Washington Serini (1944-47): Tackle

Also known as "Wash," Washington Serini earned four varsity letters as a tackle at Kentucky and played under three different head coaches – A.D.

Kirwan, Bernie Shively, and Paul "Bear" Bryant. He was named first-team All-Southeastern Conference by the Associated Press in 1944 and twice was named second-team All-Southeastern Conference in 1945 and 1947. Serini was a member of the Wildcats' first bowl team (1947 Great Lakes Bowl) and participated in three Blue-Gray All-Star games in 1944, 1946, and 1947. He went on to play in the NFL for the Chicago Bears from 1948-51 and the Green Bay Packers in 1952.



Bernie Shively (1938-67): Athletic Director

Bernie A. Shively served as director of athletics at the University of Kentucky for 30 years and supervised major expansions of UK athletic

facilities during his tenure. He is responsible for the expansion of Stoll Field/McLean Stadium in 1948, 1949, and 1950 to increase the seating capacity to 37,500. Shively is also credited with the construction of Memorial Coliseum (11,500) in 1950 and for what is now known as the Shively Sports Complex that was constructed in 1959. The complex includes the football practice fields and is now home to Kentucky baseball and track & field. In addition to being the head coach of the football team for a year in 1945, Shively was also a Chairman of the NCAA Basketball Tournament Committee.



#97 Art Still (1974-77): Defensive End

Art Still lettered four years at the University of Kentucky as a defensive end and was a consensus first-team All-American in 1977 after he broke the UK single-season record with 22 tackles behind the line. He was also named two-time, first-team All-SEC in 1976 and 1977. Still was honored by the Birmingham Touchdown Club and the Columbus (Ga.) Touchdown Club as the SEC Outstanding Senior Player in 1977. The legendary defensive end finished his career with 327 tackles and was named to the Lakeland (Fla.) Ledger 25-year All-SEC team (1961-1975). A first-round draft choice by Kansas City in 1978, Still played 12 seasons in the NFL with Kansas City and Buffalo. He was named to the College Football Hall of Fame in 2015.



#70 Herschel Turner (1961-63): Tackle

In 1963, Herschel Turner was named a first-team All-American as an offensive tackle and defensive tackle. He was also named first-team

All-Southeastern Conference as a senior and participated in the Blue-Gray Game and the Senior Bowl. Turner logged the most minutes played on UK's 1962 squad known as the "Thin Thirty." After being drafted in the second round of the 1964 NFL Draft by St. Louis, Turner played two seasons (1964-65) with the Cardinals as a guard and tackle.



#50 Harry Ulinski (1946-49): Center/Linebacker

A four-year letterman under Paul "Bear" Bryant, Harry Ulinski was a standout center, linebacker and a captain of the 1949 Wildcat squad,

which posted a 9-3 record, played in the Orange Bowl, and at one point in the season was ranked seventh, but finished eleventh. He was named to the first-team All-Southeastern Conference in 1949 by the Associated Press, first-team All-South by *Collier's Magazine*, and honorable mention All-America. Ulinski was named SEC Player of the Week after Kentucky's 25-0 blanking of Georgia. He also played in the 1950 College All-Star Game and had a six-year career in the NFL with the Washington Redskins.



#88 Jeff Van Note (1966-68): Defensive End

Jeff Van Note originally came to Kentucky as a fullback, but ended his career as an outstanding defensive end. Under head coach Charlie

Bradshaw, he earned second-team All-Southeastern Conference honors as a sophomore in 1966 and was the squad's Most Valuable Player as a senior in 1968. Drafted in the 11th round by the



Atlanta Falcons in 1969, Van Note played 18 years in the NFL (1969-1986), all with the Falcons, as a center. Through a great career, he received All-National Football Conference honors in 1980 and was named All-Pro in 1982. He played in six Pro Bowls (1974, 1975, 1979, 1980, 1981, and 1982). The UK great also served as an expert analyst on radio broadcasts of UK football games.

Players who have been named to the UK Athletics Hall of Fame but have not had jerseys retired:

12	Derek Abney, WR	2000-03
79	Oliver Barnett, DE	1986-89
85	Al Bruno, WR	1948-50
44	Wilbur Hackett, LB	1968-70
22	Jared Lorenzen, QB	2000-03
45	Marty Moore, LB	1990-93
23	Nate Northington, DB	1966-67
82	Greg Page, DE	1966-67
9	Bill Ransdell, QB	1983-86
10	Moe Williams, RB	1993-95
3	Craig Yeast, WR	1995-98
3	Andre' Woodson, QB	2004-07
22	Danny Trevathan, LB	2008-11
67	Larry Warford, OG	2009-12



KENTUCKY BOWL HISTORY

All-Time Record: 11-9

Great Lakes Bowl

Dec. 6, 1947: UK 24, Villanova 14

Orange Bowl

Jan. 2, 1950: Santa Clara 21, UK 13

Sugar Bowl

Jan. 1, 1951: UK 13, Oklahoma 7 MVP: Walt Yowarsky

Cotton Bowl

Jan. 1, 1952: Kentucky 20, TCU 7

MVPs: Emery Clark, Ray Correll, Babe Parilli

Peach Bowl

Dec. 31, 1976: UK 21, North Carolina 0

Off. MVP: Rod Stewart Def. MVP: Mike Martin

Hall of Fame Bowl

Dec. 22, 1983: West Virginia 20, UK 16

UK MVP: George Adams

Hall of Fame Bowl

Dec. 29, 1984: UK 20, Wisconsin 19

MVP: Marc Logan

Peach Bowl

Dec. 31, 1993: Clemson 14, UK 13 UK Offensive MVP: Pookie Jones UK Defensive MVP: 7ane Beehn

Outback Bowl

Jan. 1, 1999: Penn State 26, UK 14

HomePoint.com Music City Bowl

Dec. 29, 1999: Syracuse 20, UK 13

Gaylord Hotels Music City Bowl

Dec. 29, 2006: UK 28, Clemson 20

MVP: Andre' Woodson

Gaylord Hotels Music City Bowl

Dec. 31, 2007: UK 35, Florida State 28

MVP: Andre' Woodson

AutoZone Liberty Bowl

Jan. 2, 2009: UK 25, East Carolina 19

MVP: Ventrell Jenkins

UK Offensive MVP: Mike Hartline **UK Defensive MVP:** Braxton Kelley

Gaylord Hotels Music City Bowl

Dec. 27, 2009: Clemson 21, UK 13

BBVA Compass Bowl

Jan. 8, 2011: Pittsburgh 27, UK 10

TaxSlayer Bowl

Dec. 31, 2016: Georgia Tech 33, UK 18

UK MVP: Stephen Johnson

Franklin American Mortgage Music City Bowl

Dec. 29, 2017: Northwestern 24, UK 23

VRBO Citrus Bowl

Jan. 1, 2019: Kentucky 27, Penn State 24

MVP: Benny Snell Jr.

Belk Bowl

Dec. 31, 2019: Kentucky 37, Virginia Tech 30

MVP: Lynn Bowden Jr.

TaxSlayer Gator Bowl

Jan. 2, 2021: Kentucky 23, N.C. State 21

MVP: A.J. Rose



KENTUCKY BOWL SUMMARIES

1947 • Great Lakes Bowl

Kentucky 24, Villanova 14

The Kentucky Wildcats made their first appearance on the bowl scene in the 1947 Great Lakes Bowl and came away with a 24-14 victory over Villanova before a crowd of 14,908 at Cleveland Municipal Stadium.

Kentucky, in its second year under head coach Paul "Bear" Bryant, finished at 8-3 on the season with the victory.

Quarterback/kicker George Blanda gave Kentucky a 3-0 lead in the first quarter. Blanda connected on a 27-yard field goal to put the Cats up and it remained that way until halftime.

In the third quarter, UK's Jim Howe scampered 29 yards for a score. Kentucky led 10-0 after three periods.

Bill Boller scored both Kentucky touchdowns in the fourth period, romping 15 yards on a handoff from Blanda and racing 49 yards to paydirt with an interception. Blanda added both PATs to round out the Kentucky scoring.

Villanova also added a pair of fourth-quarter touchdowns, but it was not enough as Kentucky captured its first bowl victory in school history.

VILL	ANOVA	0									
KEN.	TUCKY	3	0	7	14	_	24				
1st	UK	Blanda,	Blanda, 27 FG								
3rd	UK	Howe, 2	Howe, 29 run (Blanda PAT)								
4th	UK	Boller,	15 run	(Blanda	PAT)						
	UK	Boller,	49 inte	rceptio	n returi	n (Bland	da PAT)				
	VU	Shehha	n, 9 pa	ss from	Gordo	n					
	VU	Pasqunriello, 10 run									

1950 • Orange Bowl

Attendance - 14,908

SCORING SUMMARY

Santa Clara 21, Kentucky 13

Kentucky committed three turnovers and let a seven-point halftime lead slip away in dropping its first major bowl game, 21-13, to Santa Clara in the 1950 Orange Bowl before a crowd of 64,816.

The Wildcats, 9-3, scored their first touchdown early in the second quarter as a result of a Santa Clara turnover. UK's John Netoskie recovered at fumble at the Wildcat 49 to set up Kentucky's first score. The Wildcats drove 51 yards in 14 plays as Wilbur Jamerson hammered over from two yards. Bobby Brooks added the PAT to make it 7-0.

Kentucky wasted a golden scoring opportunity late in the second quarter when Babe Parilli found Bill Leskovar for a 45-yard completion to the SC 3 with time running out. Leskovar and runningmate Don Phelps each were stopped short on their

respective rush attempts and the clock ran out before UK could score. The Wildcats led 7-0 at halftime.

UK coach Paul "Bear" Bryant said afterward he should have sent in a pass play just before the half. "If it failed," he said, "the clock was killed then we could have tried a field goal."

A short 9-yard punt by Phelps set up Santa Clara's first score in the third quarter. After taking over on the SC 46, Bronco quarterback John Pasco hit Larry Williams on a 25-yard pass. Santa Clara eventually scored on a 1-yard sneak by Pasco to tie the game, 7-7.

Santa Clara scored again later in the third period, thanks in part to a pass interference call against Kentucky. Hall Haynes went over from 4 yards to make it 14-7 after three quarters.

Parilli led Kentucky right back, hitting Emery Clark on a 52-yard touchdown strike. Brooks, however, missed the tying PAT, breaking a personal streak of 18 straight, as Santa Clara led 14-13 with 12 minutes left in the contest.

Santa Clara managed to hold off the Cats and added an insurance score with less than a minute left, a 16-yard TD run by Buster Wraith.

50	ORING 5	UMMAI	RY					
KEN	ГИСКҮ	0 7 0 6 —						
SAN	TA CLARA	0	0	14	7	_	21	
2nd 3rd	UK SC SC	Pasco,	1 run (\	un (Broc Vargas P (Vargas	AT)	-)		
4th	UK	Clark, 52 pass from Parilli (PAT missed)						
Atte	SC Wraith, 16 run (Vargas PAT) Attendance - 64.816							

1951 • Sugar Bowl

Kentucky 13, Oklahoma 7

Kentucky arrived on the national football scene and stunned national champion Oklahoma, 13-7, to capture the 1951 Sugar Bowl before 82,000 in New Orleans.

The Wildcats, 11-1, displayed a tough defense and opportunistic offense in snapping Oklahoma's 31-game winning streak, the longest in the nation at that time. More than 13,000 Kentucky fans made the long trip to New Orleans to watch the Southeastern Conference champions pick up their school record 11th win.

Under the direction of coach Paul "Bear" Bryant, Kentucky continually confused the favored Sooners with different defensive looks. The Wildcats used three tackles much of the time, causing OU quarterback Claude Arnold to hasten his playmaking.



Inflicting the most damage on the Sooners was Walt Yowarsky, a tackle who had played less than five minutes on the defensive side of the football in 1950. Yowarsky operated at left end, next to Outland Trophy winner Bob Gain, and repeatedly sliced into the Sooner backfield to break up passes and to make Arnold hurry his handoffs and laterals.

Yowarsky recovered a fumble on the OU 22 that set up UK's first touchdown. On the very next play, Babe Parilli hit Wilbur Jamerson in the right corner of the end zone for the score. Gain added the PAT to make it 7-0 in the first quarter.

Kentucky marched 81 yards in the second quarter to go up 13-0. Jamerson dove over from the one to cap the drive, but Gain missed wide on the PAT.

The Wildcat defense, ranked number two in the nation, showed Oklahoma why late in the third quarter. The Sooners drove 67 yards with the second-half kickoff, sitting at the UK 3 with a first-and-goal. Yowarsky helped UK turn back the Sooners, throwing an OU runner for a 5-yard loss on third down and Oklahoma eventually turned the ball over on downs.

Yowarsky, voted the game's MVP, thwarted another Oklahoma scoring threat in the fourth quarter as he recovered a fumbled punt.

Oklahoma did score with seven minutes to play as Billy Vessels hit Merrill Green on a 17-yard pass for the touchdown. Jim Weatherall added the PAT.

The Wildcats managed to hold on to the football for all but one play the rest of the way to claim a stirring 13-7 win.

SCORING S	UMMAF	RY				
OKLAHOMA	0	0	0	7	_	7
KENTUCKY	7	6	0	0	_	13
1st UK 2nd UK 4th OU Attendance - 82	,	on, 1 ru	ın (PAT	missed)	n PAT) erall PAT)

1952 • Cotton Bowl

Kentucky 20, TCU 7

Quarterback Babe Parilli threw for two touchdowns to lead the Kentucky Wildcats to a 20-7 victory over the TCU Horned Frogs in the 1952 Cotton Bowl before a crowd of 75,349 in Dallas, Texas.

Parilli, who completed 8-of-20 passes for 85 yards, tossed both touchdown strikes to Emery Clark. With the victory, the Wildcats ended the season at 8-4.

Kentucky got on the scoreboard first, as Parilli found Clark for the first of two TDs. Parilli hit Clark with a 5-yard toss to culminate a 53-yard scoring march. Harry Jones added the PAT and Kentucky led 7-0 after one quarter.

BOWL GAME TEAM RECORDS

Rushing	
Rush Attempts:	55 (Belk, 2019
Net Rushing Yards:	331 (Belk, 2019
Touchdowns Rushing: .	3 (Great Lakes, 1947
Peach, 1976; M	lusic City 2017, Belk 2019
Passing	
Pass Attempts:	50 (Music City, 2007
Pass Completions:	32
	(Music City, 2007
Had Intercepted:	2 (Orange, 1950
Outbac	ck, 1999; Music City 2017
	358 (Music City, 2007
Touchdowns Passing:	4 (Music City, 2007
Total Offense	
Offensive Plays:	82 (Music City, 2007
	501 (Music City, 2007
Scoring	
Points Scored:	37 (Belk, 2019
	5 (Music City 2007
	Belk 2019
Most Field Goals:	3 (Gator, 2021
First Downs	
Most First Downs:	29 (Music City, 2007
	17 (Peach, 1976
	19 (Music City, 2007
First Downs by Pass:	- (//
Fumbles	
Fumbles	

In the second period, UK got its second touchdown when Parilli and Clark hooked up again. This time, Parilli found Clark on a 13-yard TD strike to cap a 57-yard drive. Jones missed on the PAT attempt and UK settled for a 13-0 lead in the second period with a little over 10 minutes left.

The Wildcat defense made that 13-point lead stand up until halftime as the Horned Frogs drove four times deep into UK territory. Led by All-American guard Ray Correll, the Wildcats turned TCU away on drives to the UK 4, 24, 5 and 2-yard lines to take a 13-0 lead at intermission.

TCU's Bobby Jack Floyd sliced the UK lead to 13-7 when he galloped 43 yards on a sweep. Floyd's run capped an 80-yard scoring drive which took only four plays. Keith Flowers added the PAT with 1:12 left in the third period.



Kentucky ended any thoughts of a TCU comeback, thwarting the only two Horned Frog offensive drives in the fourth period and scoring an insurance touchdown as well. Ed Hamilton sealed the UK victory with a 3-yard score off left tackle with 3:33 left. Jones added the PAT for the final 20-7 score.

50	ORING	SUMMAF	ŧΥ							
KENT	UCKY	7	7 6 0 7 —							
TCU		0	0	7	0	_	7			
1st	UK	Clark, 5	pass fi	rom Pai	illi (Jor	nes PAT)	1			
2nd	UK	Clark, 1	3 pass	from Pa	arilli (P	AT misse	ed)			
3rd	TCU	Floyd, 4	3 run (Flower	s PAT)					
4th	UK	Hamilto	Hamilton, 3 run (Jones PAT)							
Atte	Attendance - 75 349									

1976 • Peach Bowl

Kentucky 21, North Carolina O

Kentucky tailback Rod Stewart scored three touchdowns to lead the Wildcats to a 21-0 blanking of North Carolina before a sellout crowd of 54,132 in the 1976 Peach Bowl in Atlanta, Ga.

The Wildcats, after a 25-year absence from the postseason bowl scene, returned in fine fashion as Kentucky completely smothered the Tar Heels. Kentucky outgained North Carolina 334-108 in total yards, limiting the Tar Heels to just five first downs and forcing five UNC turnovers.

After a scoreless first half, Kentucky went to work in the third period after UNC quarterback Matt Kupec fumbled at the Tar Heel 21. UK's James Ramey recovered and the Wildcats were in business.

Seven plays later, Stewart busted over from the one for the touchdown. John Pierce added the PAT and Kentucky led 7-0 after three quarters.

Stewart sent the 37,000-plus Kentuckians, who had followed UK to the Peach Bowl, into a frenzy with his second touchdown early in the fourth quarter. The Wildcats marched 57 yards in 9 plays as Stewart capped the drive with a 13-yard gallop behind All-American tackle Warren Bryant. Pierce was good on the PAT and Kentucky led 14-0 with 13:01 left to play.

The Big Blue had to go only 47 yards for their final score. Kentucky faced a fourth-and-one from the UNC 3 with a little over three minutes remaining. Once again, Stewart (104 yards on 19 carries) got the call and he picked up both - the first down and the touchdown. Pierce was true on the PAT and UK had put the game away.

Stewart tied the Peach Bowl record for most touchdowns and scoring with the three TDs and 18 points. He was named the game's MVP. The Most Valuable Defensive Player of the game was UK

linebacker Mike Martin, who helped hold UNC to just over 100 yards.

SCORING SU	MMAF	₹Y								
NORTH CAROLINA	0	0	0	0	_	0				
KENTUCKY	0	0	7	14	_	21				
3rd UK	Stewart, 1 run (Pierce PAT)									
4th UK	Stewar	t, 13 ru	n (Pier	ce PAT)						
UK	Stewart, 3 run (Pierce PAT)									
Attendance - 54,132										
	, , ,									

1983 • Hall of Fame Bowl

West Virginia 20, Kentucky 16

Kentucky won much of the statistical battle but lost the war in dropping a tough 20-16 decision to the West Virginia Mountaineers in the 1983 Hall of Fame Bowl in Birmingham, Ala.

The Wildcats, in a bowl for the first time since 1976, outgained West Virginia 306-288 in total offense and held the edge in first downs 19-18 and passing yards 216-88. But 17 second-half points by West Virginia were too much for the Wildcats to overcome.

WVU scratched first as placekicker Paul Woodside connected on a 39-yard field goal late in the first quarter.

Kentucky countered with 10 points in the second stanza to take a 10-3 lead at halftime.

The Wildcats marched 54 yards in eight plays for their first score. Facing a third-and-three from the Mountaineers' 26, Kentucky used some raz-zle-dazzle as Tony Mayes swept right, then threwback to quarterback Randy Jenkins in the left corner of the endzone for the TD. John Hutcherson added the PAT and UK led 7-3 with 10:59 left in the second period.

Jenkins hit two big passes late in the second quarter to help set up a 32-yard field goal by Hutcherson. Jenkins connected with Joe Phillips for a 19-yard pass play and then hit George Adams for a 14-yarder as Hutcherson connected with 38 seconds left in the half.

WVU kicker Paul Woodside fooled everyone to begin the second half. Woodside tried an on-side kick to start the half and then recovered it to give the Mountaineers the football at the UK 48. Eight plays later, QB Jeff Hostetler found Rich Hollins for a 16-yard TD strike. Woodside added the PAT and it was 10-10 with 11:10 left in the third quarter.

West Virginia scored twice in a span of two minutes early in the fourth quarter to take a commanding 20-10 lead. Hostetler capped off a 10-play, 81-yard drive with a 2-yard scoring toss to Rob Bennett to make it 17-10 with 11:15 left to play.

Two plays later, West Virginia took over after an interception of a Jenkins pass at the UK 16. The



interception set up a 23-yard field goal by Woodside as the Mountaineers went up 20-10 with 9:18 remaining.

Kentucky freshman quarterback Bill Ransdell led the Wildcats back, marching UK 92 yards in 11 plays following the kickoff. Ransdell hit Phillips for a 13-yard scoring toss to make it 20-16 with 5:50 left. Hutcherson missed the PAT.

The Wildcats got one more shot, but could get no further than the UK 37.

50	SCORING SUMMARY									
WES	T VIRGINIA	3	0	7	10	_	20			
KENTUCKY		0	10	0	6	_	1			
1st 2nd	03:54 WV 10:59 UK		Woodside, 39 FG 3:54-1Q Jenkins, 26 pass from Mayes (Hutcherson PAT)							
ZIIU	00:38 UK	Hutche	rson, 3	2 FG	,			,		
3rd	11:10 WV	Hollins	, 16 pas	s from	Hostetl	er (Wo	odside	PAT)		
4th	11:15 WV	Bennet	t, 2 pas	s from	Hostetl	er (Wo	odside F	'AT)		
	09:18 WV	Woods	ide, 23	FG						
	05:50 UK	Phillips	, 13 pas	s from	Ransde	II (PAT	missed)			

1984 • Hall of Fame Bowl

Attendance - 42,000

Kentucky 20, Wisconsin 19

Kentucky's Joey Worley booted a career-long 52-yard field goal with just under nine minutes remaining to give the Wildcats a thrilling 20-19 victory over the Wisconsin Badgers in the 1984 Hall of Fame Bowl in Birmingham, Ala.

Worley, a freshman, helped Kentucky overcome a nine-point deficit in the second half with his school and bowl record field goal.

Wisconsin jumped on top early, scoring twice in the first quarter. Todd Gregoire nailed a 40-yard field goal just under four minutes into the game and Michael Howard hit Thad McFadden with a 3-yard TD pass. Gregoire added the PAT and the Badgers led 10-0 with 5:34 left in the opening period.

Gregoire added another field goal, this one from 27 yards, to make it 13-0 with 7:05 left in the second period.

Kentucky got on the board after safety Paul Calhoun intercepted a Howard pass to give UK possession at the Badger 42. It took Kentucky just five plays to score as Marc Logan went over from nine yards. Worley added the PAT to cut the deficit to 13-7 with 1:29 left in the half.

Wisconsin was not through. The Badgers used four running plays, two passes and a costly 15-yard penalty to move the football to the UK 3 with two seconds left in the half. From there, Wisconsin decided on a Gregoire field goal (20-yarder) to take a 16-7 edge at halftime.

Kentucky narrowed the gap to 16-10 on a 22-yard field goal by Worley with 11:28 left in the third quarter. But Gregoire responded with a

BOWL GAME INDIVIDUAL RECORDS

Rushing

- 233 Lynn Bowden Jr. (34 att.) Belk, 2019
- 152 Rafael Little (28 att.) Music City. 2007
- 104 Rod Stewart (19 att.) Peach, 1976
- 144 Benny Snell Jr. (26 att.) Citrus, 2019

Pass Attempts

- 50 André Woodson (32 comp.)
 - Music City, 2007
- 48 Tim Couch (30 comp.) Outback, 1999
- 43 Dusty Bonner (30 comp.) Music City, 1999

Pass Completions

- 32 André Woodson (50 att.) Music City, 2007
- 30 Dusty Bonner (43 att.) Music City, 1999
- 30 Tim Couch (48 att.) Outback, 1999

Passing Yards

- 358 André Woodson (32 of 50)
 - Music City, 2007
- 336 Tim Couch (30 of 48) Outback, 1999
- 308 Dusty Bonner (30 of 43) Music City, 1999

Offensive Plays

- 58 Tim Couch (8 rush, 48 pass)
 - Outback, 1999
- 54 André Woodson (4 rush, 50 pass)
 - Music City, 2007
- 52 Dusty Bonner (9 rush, 43 pass) Music City, 1999
 - wide City, 199

Total Yards

- 344 Tim Couch (8 rush, 336 pass)
 - Outback, 1999
- 332 André Woodson (-26 rush, 358 pass)
 - Music City, 2007
- 326 Lynn Bowden Jr. (233 rush, 73 pass, 20
 - kick return); Belk, 2019
- 324 Dusty Bonner (16 rush, 308 pass)
 - Music City, 1999

Receptions

- 8 Anthony White (85 yards)
 - Music City, 1999
- 8 Rafael Little (50 yards) Music City, 2007

Receiving Yards

- 124 Steve Johnson (7 rec.) Music City, 2007
- 89 Tavin Richardson (5 rec.) Music City 2017
- 85 Anthony White (8 rec.) Music City, 1999



40-yarder two minutes later to move the count back to nine. 19-10.

Behind UK quarterback Bill Ransdell, the Wildcats marched 82 yards in 11 plays later in the quarter to get within two, 19-17. Ransdell hit Logan on a screen pass to cover the final 27 yards and with the Worley PAT, UK was back in it with 26 seconds left in the third quarter.

The next time Kentucky got the ball, Ransdell moved the Cats into position for Worley's 52-yarder. Starting from the UK 22, tailback Mark Higgs got the call four consecutive times, then it was Adams' turn the next four plays. Facing a fourth-and-two at the UW 34, Worley nailed the game-winner with 8:55 left.

Wisconsin came back and marched to the UK 8 with less than two minutes left. With the Badgers facing a fourth-and-six, Gregoire was called on for his fifth field goal attempt. This time, the snap from center was bobbled and UK sealed the victory.

50	SCORING SUMMARY									
WISC	CONSIN	10	6	3	0	_	19			
KENTUCKY		0	7	10	3	_	20			
1st	11:32 UW	Crocoir	. 40 5							
151	05:34 UW	_	Gregoire, 40 FG							
			McFadden, 3 pass from Howard (Gregoire PAT)							
2nd	07:05 UW	Gregoir	Gregoire, 27 FG							
	01:29 UK	Logan, 9	run (Worley	PAT)					
	00:02 UW	Gregoir	e, 20 F	G						
3rd	11:28 UK	Worley,	22 FG							
	09:04 UW	Gregoir	e, 40 F	G						
	00:26 UK	Logan, 2	27 pas	s from R	ansdel	l (Worle	ey PAT)			
4th	08:55 UK	Worley,	52 FG							
Atte	ndance - 47,	300								

1993 • Peach Bowl

Clemson 14, Kentucky 13

The Wildcats met the 24th-ranked Clemson Tigers in the 26th annual Peach Bowl and came within one minute of winning their sixth bowl in eight tries. But a Clemson TD in the closing seconds sent UK home with a 14-13 loss.

Kentucky took the opening kickoff and marched down the field to the Clemson 2-yard line, where what appeared to be a QB Pookie Jones-to-WB Alfonzo Browning TD was instead a turnover when Browning fumbled the ball while attempting to extend it over the goal line.

Clemson took over on its own one and proceeded to march 99 yards for the game's first score, a 2-yard TD plunge by TB Emory Smith. The PAT gave the Tigers a 7-0 lead. Clemson ran the ball 15 times and attempted only three passes in the drive. Kentucky was stopped again at the 1-yard line before the Wildcats finally scored on Nicky Nickels' 34-yard FG in the second period, making the score Clemson 7, Kentucky 3.

UK captured the lead early in the fourth quarter when Jones hit WR Mark Chatmon with a 5-yard TD pass, making it UK 10, Clemson 7. Nickels added another FG, this one from 26 yards, to extend UK's lead to 13-7. But after Dan Ariza's 55-yard punt pinned the Tigers inside their own 18-yard line, QB Patrick Sapp hit Smith with a 57-yard screen pass to move Clemson into scoring position. With less than a minute remaining, LB Marty Moore intercepted a Sapp pass, but fumbled it back, giving Clemson a second chance. The Tigers capitalized when Sapp hit WR Henry Smith with the game-winning 21-yard TD pass. Kentucky got the ball back with less than 20 seconds remaining, but could move no farther than its own 40.

CLEMSON	7 0 0 7 — 14									
KENTUCKY	0	3	0	10	_	13				
1st CU	Smith, 2 run (Welch PAT) Nickels, 34 FG									
2nd UK 4th UK	Nickels, 34 FG Chatmon, 5 pass from Jones (Nickels PAT)									
UK	Nickels		133 11 011	1301163	(IVICKEI	3 FAIJ				
CU	Smith, 21 pass from Sapp (Welch PAT)									
Attendance - 63	3,416									

1999 • Outback Bowl

SCORING SUMMARY

Penn State 26, Kentucky 14

Playing on New Year's Day for the first time in 47 years, the Kentucky Wildcats jumped out to an early lead, but the Penn State Nittany Lions rallied for a 26-14 victory in the Outback Bowl in Tampa,

Although the game was played in Tampa, the Wildcats certainly felt at home. Heavy ticket demand gave the Outback Bowl its first sellout ever, as more than 40,000 UK fans were packed among the 66,005 patrons in Raymond James Stadium.

Kentucky got on the board first with 7:36 remaining in the first quarter. At the PSU 36-yard line, under heavy pressure, quarterback Tim Couch lofted a rainbow into the end zone that wide receiver Lance Mickelsen caught for a touchdown.

Later in the opening period, UK stretched the lead to 14-3 with a 64-yard drive, capped by a 16-yard TD pass from Couch to halfback Anthony White. Key plays on the drive included a 22-yard pass from Couch to wide receiver Kevin Coleman and a 30-yard aerial to Mickelsen.

From the second quarter, however, Penn State chipped away. Quarterback Kevin Thompson hit flanker Joe Nastasi with a 56-yard touchdown bomb. A second field goal from Travis Forney narrowed the UK advantage to 14-13 at halftime.

The Nittany Lions took the lead for good in the third quarter on two more field goals by Forney, giving him four on the day. Penn State put the



game away in the fourth quarter with a 19-yard end-around TD run by Chafie Fields.

Meanwhile, the PSU defense shut out the Wildcats the last three quarters. Kentucky continued to move the ball, but three scoring opportunities came up empty - one on an interception, one on a missed field goal, and the other when the Wildcats were held on downs.

Kentucky actually outgained Penn State, 441 yards to 420. UK might have done even better, but the Wildcats offensive line was missing three senior starters, all of whom were replaced by freshmen.

Couch paced the attack by completing 30-of-48 passes for 336 yards and two TDs, completing his streak of at least 300 passing yards and at least one TD pass in every game of the season. Running backs Anthony White and Derek Homer caught seven balls each. White totaled 101 yards on the day, with eight rushes for 61 yards and seven receptions for 40 yards.

50	SCORING SUMMARY									
KENT	ГИСКҮ	14	0	0	0	_	14			
PENN STATE		3	10	6	7	_	26			
1st	07:43 UK 05:25 PSU		Mickelsen, 36 pass from Couch (Hanson kick) Forney, 43 FG							
	03:51 UK	, ,	A. White, 16 pass from Couch (Hanson kick)							
2nd	12:33 PSU	Nastasi	, 56 pas	s from	Thomp	oson (Fo	rney kicl	k)		
	01:03 PSU	Forney,	26 FG							
3rd	07:51 PSU	Forney,	21 FG							
	00:13 PSU	Forney,	25 FG							
4th	11:03 PSU	Fields,	19 run (Forney	kick)					



1999 • HomePoint.com Music City Bowl Syracuse 20, Kentucky 13

Playing in back-to-back bowl games for the first time since 1983-84, the Kentucky Wildcats went down to the wire before falling to Syracuse, 20-13, in the HomePoint.com Music City Bowl in Nashville, Tenn. Kentucky played before a heavily partisan crowd, as almost all of the 59,221 fans were pulling for the Wildcats.

Kentucky blazed to a 10-0 lead in the first quarter. The Wildcats took the opening kickoff and maneuvered 79 yards for a touchdown. Tight end James Whalen set up the TD with a 45-yard reception and Kendrick Shanklin ran it in from the 3-vard line.

The Wildcats held on defense, forcing a punt. Quarterback Dusty Bonner again drove the Wildcats inside the 10-yard line before settling for a 22-yard field goal by Marc Samuel. Whalen, however, was injured during the series and was lost for the remainder of the game. Already having caught four passes for 79 yards midway through the first quarter, his presence was sorely missed.

The Kentucky defense continued to stop Syracuse, including two fumble recoveries and a blocked field goal, but the Orangemen got on the board late in the second quarter. The Wildcats led at halftime, 10-7.

A scoreless third quarter led to a dramatic final stanza. Samuel extended the UK lead to 13-7 with a 35-yard field goal. Syracuse countered with two scoring runs by James Mungro, taking a 20-13 lead.

Kentucky got its last chance by taking over on its own 4-yard line with only 1:35 remaining and no timeouts. Bonner did a great job of moving the team to the Syracuse 41-yard line, but ran out of time, and a desperation heave on the game's final play fell incomplete.

Bonner led the UK attack by completing 30 of 43 passes for 308 yards and he also ran for 16 yards. In his final game as a Wildcat, running back Anthony White caught eight passes for 85 yards – both figures setting UK bowl records.

Linebacker Ryan Murphy led the defense in tackles with a career-high 15 stops. Linebacker Marlon McCree had an outstanding game. He tied his career high for tackles with 10, including two tackles for loss and a quarterback sack, caused two fumbles and recovered a fumble. Defensive tackle George Massey (nine) and free safety Anthony Wajda (eight) each tied his career high for tackles.

The Wildcats blocked two field goals, one each by defensive end Dennis Johnson and another by linebacker Jamal White.

SCORING SUMMARY													
SYRA	ACUSE	0 7 0 13 — 2											
KENT	TUCKY	10	0	0	3	_	13						
1st	11:58 UK	Shankli	Shanklin 3 run (Samuel kick)										
	06:31 UK	Samuel	22 FG										
2nd	01:56 SU	Johnson	12 run	(Trout	kick)								
4th	10:39 UK	Samuel	35 FG										
	09:08 SU	Mungro	32 rui	n (Trou	t kick)								
	01:42 SU	Mungro	20 rui	n (Brow	n run fa	ailed)							
Atte	ndance - 59	,221			Attendance - 59,221								

Team Stats

	UK	Syracuse
First Downs	18	19
Rush Attempts/Net Rush Yds	23/57	47/276

Attendance - 66,005



Passing C/A/I	30/43/1	11/15/0
Net Passing Yrds	308	128
Offensive Plays	68	62
Total Offense	365	404
Fumbles/Lost	3/1	3/2
Penalties/Yards	4/20	3/20
Punts/Average	4/45	3/33
Third Down Conversions	8 of 17	6 of 12
Time of Possession	28:36	31:24

Individual Stats

Rushing (Att.-Yd.-TD)

UK Homer 1-24, Bonner 9-16, Pinner 7-5,
 Shanklin 1-3-1
 Mungro 12-162-2, Brown 22-87, Johnson 6-28-1

Passing (COMP-ATT-INT-YARDS-TD)

UK Bonner 30/43/1/308/0, team 0/2/0/0/0 SU Nunes 11/15/0/128/0

Receiving (REC-YARDS-TD)

UK White 8-85, D. Smith 5-56, Shanklin 5-34, Whalen 4-79 SU Spotwood 5-77, Woodcock 2-37

Tackles

UK Murphy 15, McCree 10, Massey 9, Wajda 8SU Bullock 20, Pettijohn 10, Ford 8, McIntosh 8



2006 • Gaylord Hotels Music City Bowl

Kentucky 28, Clemson 20

Kentucky quarterback André Woodson threw for 299 yards with three touchdowns and the Wildcats won their first bowl game in 22 years with a 28-20 victory over Clemson in front of a record 68,024 fans at the 2006 Gaylord Hotels Music City Bowl in Nashville, Tenn.

Woodson, the game's Most Valuable Player, completed 20-of-28 passes and finished the season with 31 touchdown strikes, joining Tim Couch as the only Wildcats in school history to reach 30 TD tosses in a season. Woodson directed an offense that gave the Wildcats their sixth bowl win in school history by setting a UK record for most points scored in a bowl game.

Kentucky, making its first postseason appearance since 1999, used some offensive wrinkles to score its first-half points. The Wildcats quickly

got on the board with a one-yard run by Micah Johnson less than four minutes into the game. Johnson, normally a linebacker, was called upon in the short-yardage situation and the 270-pounder bulldozed his way into the end zone for his first collegiate score.

The Wildcat defense gave ground early, but Clemson stayed off the scoreboard after a pair of missed field goals. The Tigers finally tallied and came within one, 7-6, after a 32-yard pass by quarterback Will Proctor to Durrell Barry in the second quarter.

From there, both teams combined for four turnovers on the next seven plays, but UK closed the half with another surprise maneuver. Facing fourth down and four yards to go from his own 20-yard line, Wildcat punter Tim Masthay faked a punt and completed a 10-yard pass to Marcus McClinton for the first down. On the next play, Woodson followed with a 70-yard bomb to receiver DeMoreo Ford to go into the locker room up 14-6.

Meanwhile, the Kentucky defense stiffened, stopping the Tigers on six consecutive possessions in the second and third quarters. The Wildcat offense took advantage, making it 21-6 early in the second half after a Clemson fumble. Woodson found wide receiver Dicky Lyons Jr. on a short sideline pass and Lyons took it the rest of the way for a 24-yard score. UK built its lead to 28-6 with a touchdown pass to tight end Jacob Tamme with 11:29 remaining in the game.

Trading yardage for time, Kentucky gave up a pair of clock-eating scoring drives and clinched the victory when Tamme recovered an onside kick with less than a minute to go. That set off a wild celebration among the Wildcats and the 50,000-plus UK fans who packed LP Field.

SCORING SUMMARY

CLEMSON

KENTLICKY

1st	11:04 UK	M. Johnson 1 run (Seiber kick)
2nd	08:14 CU	Barry 32 pass from Proctor (Early kick failed)
	02:14 UK	Ford 70 pass from Woodson (Seiber kick)
3rd	08:09 UK	Lyons 24 pass from Woodson (Seiber kick)
4th	11:29 UK	Tamme 13 pass from Woodson (Seiber kick)
	07:25 CU	Grisham 17 pass from Proctor (Proctor rush
		failed)
	00:44 CU	Kelly 17 pass from Proctor (Palmer pass from

Attendance - 68,024

Team Stats

	CLEMSON	UK
First Downs	19	21
Rush Attempts/Net Rush Yds	25/130	40/100
Passing C/A/I	23/39/1	21/29/0
Net Passing Yards	272	309

Proctor)

20

28



64	69
402	409
3/3	2/2
5/50	8/84
3/43.7	4/25.0
4-of-11	7-of-14
26:16	33:44
	402 3/3 5/50 3/43.7 4-of-11

Individual Stats

Rushing (Att.-Yd.-TD)

UK Little 17-57, Bankhead 3-37, Dixon 8-29, Conner 1-1, M. Johnson 2-1-1, team 1-0,

Woodson 8-(-22)

CLEM Davis 8-53, Proctor 9-32, Spiller 5-24, Ford 1-15,

Stuckey 1-5, Merriweather 1-1

Passina (COMP-ATT-INT-YARDS-TD)

UK Woodson 20-28-0-299-3, Masthay 1-1-0-10-0 CLEM Proctor 23-39-1-272-3

Receiving (REC-YARDS-TD)

UK Burton 5-30, Tamme 4-59-1, S. Johnson 3-67, Lyons 2-50-1, Little 2-15, Dixon 2-2, Ford 1-70-1, McClinton 1-10, Pulley 1-6

CLEM Kelly 6-66-1, Stuckey 5-93, Grisham 5-49-1,
Davis 2-13, Barry 1-32-1, Ford 1-8, Harris 1-5,
Merriweather 1-4, Palmer 1-2

Tackles

UK Woodyard 12, McClinton 9, R. Williams 7
CLEM Hamlin 13, Scott 8, Adams 6, Watkins 6,
Gaddis 6



2007 • Gaylord Hotels Music City Bowl

Kentucky 35, Florida State 28

It was a case of "Deja Blue" as Kentucky defeated perennial national power Florida State, 35-28, in the 2007 Gaylord Hotels Music City Bowl.

For the second consecutive year, the Wildcats claimed the Music City Bowl championship, quarterback Andre' Woodson won the Most Valuable Player Award and a heavily blue-tinted record sellout crowd of 68,661 packed LP Field in Nashville, Tenn.

Woodson capped his UK career in fine fashion, completing 32 of 50 passes for 358 yards and four touchdowns. And, as was typical of the season, a variety of players contributed to UK tallying its most points ever in a bowl game.

Versatile tailback Rafael Little had one of his best games as a Wildcat, rushing for 152 yards while catching eight passes for 50 yards and a touchdown. Wide receiver Steve Johnson caught seven balls for 124 yards and two TDs. Not expected to participate because of a knee injury, determined wideout Keenan Burton played anyway and also snagged seven passes. Linebacker Wesley Woodyard checked in with his usual solid performance, a game-high 15 tackles.

Kentucky struck quickly and never trailed.
Safety Roger Williams blocked a punt on the first possession of the game and tight end Jacob Tamme got the Wildcats on the board with a 14-yard touchdown catch. However, a fumble near the FSU goal line and a missed field goal ruined other UK scoring chances and the teams were tied at 14 apiece at halftime.

Like the year before, Kentucky took control in the third quarter. Woodson directed a pair of 80-yard touchdown drives, with Little scoring on a two-yard pass reception and tailback Tony Dixon running it home from four yards away.

UK made the score 35-21 in the fourth quarter on a 38-yard pass to Johnson, but just like the previous year, the opponent rallied late. FSU drove for a touchdown, got the ball back and was able to throw a bomb to the end zone on the game's final play, but cornerback David Jones knocked down the pass to preserve the victory.

The win marked some big milestones for the Kentucky football program. This was the first time since the 1950 and '51 seasons that the Wildcats notched bowl victories in consecutive years. It was the first time since 1976-77 that UK won eight games in back-to-back seasons.

50	ORINGS	JMMAF	₹Y					
KENT	ГИСКҮ	7	7	14	7	_	35	
FLOF	RIDA STATE	7	7	0	14	_	28	
1st	01:49 UK	Tamme	14 pas	ss from '	Woods	on (Seit	er kick)	
	01:49 FSU	Weathe	erford	6 run (C	ismesia	kick)		
2nd	08:28 UK	S. Johns	son 13	pass fro	m Woo	dson (S	Seiber ki	ck)
	03:28 FSU	Carter 2	24 inte	rception	n return	(Cisme	esia kick)
3rd	06:49 UK	Little 2 pass from Woodson (Seiber kick)						
	00:04 UK	Dixon 4	run (S	eiber ki	ck)			
4th	08:02 FSU	Weathe	erford	1 run (C	ismesia	kick)		
	05:19 UK	S. Johnson 38 pass from Woodson (Seiber kick)						
	02:14 FSU	Carr 7 pass from Weatherford (Cismesia kick)						c)
Atte	ndance - 68,	661						

Team Stats

	UK	FSU
First Downs	29	22
Rush Attempts/Net Rush Yds	36/143	33/204
Passing C/A/I	32/50/1	22/50/2
Net Passing Yards	358	276
Offensive Plays	86	83



Total Offense	501	480
Fumbles/Lost	5/3	1/0
Penalties/Yards	7/45	10/102
Punts/Average	5/39.8	6/41.7
Third-Down Conversions	6-of-14	6-of-16
Time of Possession	30:25	29:35

Individual Stats

Rushing (Att.-Yd.-TD)

UK Little 28-152, Dixon 4-17-1, Woodson 4-(-26)

FSU Smith 17-156, Weatherford 12-48-2, Parker 2-1,
Holloway 1-0, team 1-(-1)

Passing (COMP-ATT-INT-YARDS-TD)

UK Woodson 32-50-1-358-4

FSU Weatherford 22-48-2-276-1, Parker 0-1-0-0-0

Receiving (REC-YARDS-TD)

UK Little 8-50-1, S. Johnson 7-124-2, Burton 7-56, Lyons 5-78, Tamme 3-35-1, Dixon 1-8, Grinter 1-7 FSU Parker 8-105, Carr 6-99-1, Fagg 5-51, Owens 2-10, Smith 1-11

Tackles

UK Woodyard 15, Kelley 6, Moore 6, Warford 5,

FSU Nicholson 13, Williams 10, Rolle 8, Hayes 8



2009 • AutoZone Liberty Bowl

Kentucky 25, East Carolina 19

Defensive end Ventrell Jenkins scored the game-winning touchdown on a 56-yard fumble return as the Kentucky Wildcats defeated East Carolina 25-19 in the AutoZone Liberty Bowl and won their third-straight bowl game for the first time in school history.

With the game tied at 19 and less than four minutes remaining, UK defensive tackle Myron Pryor knocked the ball away from an ECU running back. The 6-foot-2, 285-pound Jenkins scooped up the ball, stiff-armed a Pirate lineman, and thundered his way down the sideline towards the end zone. The senior from Columbia, S.C., pulled a double move on East Carolina quarterback Patrick Pinkney with a devastating stiff arm – knocking an earpad out of Pinkney's helmet – and a high step. Jenkins said the next thing he remembered was lying in the end zone with his teammates on top of him.

Jenkins' return capped a big Kentucky comeback. East Carolina led 16-3 at halftime, but senior cornerback David Jones gave a huge lift to the Wildcats by opening the second half with a 99-yard kickoff return for a touchdown. It set a record for the longest kickoff return in the 50-year history of the Liberty Bowl.

Kentucky's lone offensive touchdown came minutes after Jones' kickoff return. Sophomore wide receiver Kyrus Lanxter caught a pass from quarterback Mike Hartline, broke a tackle, and made a nice inside move to avoid another defender and get into the end zone for a 19-yard touchdown reception. Lones Seiber's extra point tied the game at 16 and the teams traded field goals before Jenkins' game-winning fumble rumble.

Following Jenkins' TD, Kentucky got a huge break when East Carolina accidentally downed the kickoff on its own one-yard line. With the help of two pass breakups from freshman cornerback Randall Burden, who was subbing for injured All-American Trevard Lindley, the UK defense forced a punt. UK took over with 2:34 to play and senior tailback Tony Dixon clinched the victory with six straight running plays, grinding out two first downs to run out the clock.

Dixon led all rushers with 89 yards on a career-high 28 carries. Hartline completed 19 of 31 passes for 204 yards and a touchdown. Lanxter set career highs with five catches for 46 yards.

Kentucky's defense held up its end of the bargain with several big plays, totaling nine tackles for loss, three quarterback sacks, seven pass breakups and the game's decisive touchdown. Senior linebacker Braxton Kelley made eight tackles, 2.5 tackles for loss and one sack. Defensive tackle Myron Pryor went out with a bang with a career-high seven tackles, one for loss, the caused fumble and a pass breakup.

East Carolina took an early 10-0 lead in the first quarter after a Ben Hartman field goal and a 28-yard rushing touchdown by Brandon Simmons. Kentucky got on the board midway through the second quarter with a 21-yard field goal by Seiber, but 12 seconds later East Carolina increased its lead with an 80-yard touchdown pass from Pinkney to Darryl Freeney. That gave the Pirates a 16-3 lead at halftime and set the stage for UK's second-half heroics.

Jenkins was named the game's overall Most Valuable player, while Hartline and Kelley were selected UK's most outstanding offensive and defensive players, respectively. After all the bowl games were completed, Jones and Pryor were named to "All-Bowl Teams" by various college



football websites in honor of their outstanding performances.

SCORING SUMMARY								
KENT	ГИСКҮ	0	3	13	9	_	25	
EAST	CAROLINA	3	13	3	0	_	19	
1st	05:39 ECU	Hartma	n 22 FG	i				

2nd 14:14 ECU Simmons 28 run (Hartman kick)

08:59 UK Seiber 21 FG

U8:59 UK Seiber 21 FG

08:47 ECU Freeney 80 pass from Pinkney (kick blocked)
3rd 14:48 UK Jones 99 kickoff return (kick blocked)
08:13 UK Lanxter 19 pass from Hartline (Seiber kick)

00:06 ECU Hartman 43 FG

4th 14:07 UK Seiber 34 FG

03:02 UK Jenkins 56 fumble return (kick blocked)

Attendance - 56,125

Team Stats

	UK	ECU
First Downs	16	17
Rushing Attempts/Net Rush Yds	37/106	31/101
Passing C/A/I	19/31/1	18/36/0
Net Passing Yards	204	296
Offensive Plays	68	67
Total Offense	310	397
Fumbles/Lost	1/0	2/1
Penalties/Yards	4/35	4/17
Punts/Average	6/41.8	8/47.8
Third-Down Conversions	7-of-17	3-of-15
Time of Possession	30:43	29:17

Individual Stats

Rushing (Att.-Yd.-TD)

UK Dixon 28-89-0, Smith 5-28-0, Conner 1-1-0,

Hartline 3-(-12)-0

ECU Simmons 10-44-1, Whitley 7-31-0, Rogers 3-23-0,

Bowman 1-3-0, Pinkney 1-0-0

Passing (COMP-ATT-INT-YARDS-TD)

UK Hartline 19-31-1-204-1 ECU Pinkney 18-36-0-296-1

Receiving (REC-YARDS-TD)

UK Lanxter 5-46-1, McCaskill 3-64-0, Dixon 3-17-0, Smith 3-11-0, Adeyemi 2-31-0, Grinter 1-16-0,

Drake 1-15-0, Conner 1-4-0

ECU Drew 5-120-0, Freeney 5-112-1, Simmons 3-23-0, Bowman 2-20-0, Womack 1-15-0, Gidrey 1-4-0,

Rogers 1-2-0

Tackles

UK Kelley 8, Pryor 7, McClinton 7, M. Johnson 6, Harrison 5, Jarmon 5



2009 • Gaylord Hotels Music City Bowl

Clemson 21, Kentucky 13

The exciting duo of Derrick Locke and Randall Cobb combined for 224 all-purpose yards and senior Lones Seiber kicked two field goals, but Clemson downed the Kentucky 21-13 in what would turn out to be head coach Rich Brooks' final game on the sidelines.

Played at Nashville's LP Field before a crowd of 57,280, the game was primarily dominated by the defenses. Kentucky gained 277 total yards and Clemson's potent attack was limited to 321 total yards.

Kentucky got on the board on its first possession of the game. True freshman quarterback Morgan Newton drove the Wildcats 61 yards, the final 17 on a touchdown pass to junior wide receiver Chris Matthews. Seiber provided the rest of the scoring for the Wildcats, booting field goals of 39 and 44 yards.

Clemson, champion of the Atlantic Division of the Atlantic Coast Conference, gradually moved back into contention. The Tigers tied the score at 7-7 on a 32-yard touchdown pass from Kyle Parker to Jacoby Ford, then went ahead 14-10 at halftime with one-yard run by Jamie Harper.

Trailing 14-13 to start the fourth quarter, the Wildcats forced a three-and-out and took over at their own 13-yard line. Newton completed a short pass, but Clemson linebacker Kavell Konnor forced the ball loose and the Tigers recovered the only turnover of the game. All-America tailback C.J. Spiller scored three plays later as Clemson went up 21-13.

Kentucky tried to battle back on the following possession, keeping the drive alive on a fourthdown conversion by punter Ryan Tydlacka. Four plays later, Newton came up inches short on a fourth-and-eight scramble, and the Wildcats turned the ball over on downs. Clemson was able to run out the remaining time on the clock.

Spiller, the ACC Player of the Year, was the game's Most Valuable Player. Despite his gaudy numbers entering the game and Heisman-caliber resume, the Kentucky defense did a solid job on Spiller, allowing him just 67 rushing yards and one TD.



Sophomore linebacker Danny Trevathan led the UK defense with eight tackles, including one for loss, and caused one fumble. Junior cornerback Paul Warford and senior linebacker Micah Johnson added five tackles each.

The loss snapped Kentucky's three-game bowl winning streak, the longest in school history. Following the game, Brooks announced he probably would step down as head coach and turn the headset over to offensive head coach, and selected coach-in-waiting, Joker Phillips. Brooks finalized the decision a week later.

The game marked the second time in four seasons Kentucky played Clemson in the Music City Bowl. The Wildcats won the previous meeting in 2006. 28-20.

SCORING SUMMARY								
KENT	JCKY	7	3	3	0	-	13	
CLEM	SON	7	7	0	7	-	21	
	10:08 UK	Matthews 17 pass from Newton (Seiber kick)						
2nd	00:16 CU 07:29 UK 05:19 CU	Ford 32 pass from Parker (Jackson kick) Seiber 39 FG						
3rd 10:15 UK Seiber 44 FG								
4th 10:14 CU Spiller 8 run (Jackson kick). Attendance - 57.280								

Team Stats

UK	Clemson
19	14
42/167	33/180
15/26/0	8/14/0
110	141
68	47
277	321
1/1	2/0
3/15	7/75
4/29.2	4/36.5
6 of 16	4 of 10
34:26	25:34
	19 42/167 15/26/0 110 68 277 1/1 3/15 4/29.2 6 of 16

Individual Stats

Rushing (Att.-Yd.-TD)

UK Locke 18-64, Newton 10-37, R. Cobb 10-36,
Allen 2-19, Tydlacka 1-9, Conner 1-2

CLEM Harper 8-79-1, Spiller 15-67-1, Ellington 4-20,
Parker 3-16, Ford 1-2, team 2-(-4)

Passing (COMP-ATT-INT-YARDS-TD)

UK Newton 13-23-0-98-1, R. Cobb 2-3-0-12-0
CLEM Parker 8-14-0-141-1

Receiving (REC-YARDS-TD)

UK Locke 6-30, McCaskill 4-31, R. Cobb 2-20, Grinter 2-12, Matthews 1-17-1 CLEM Spiller 3-58, Ford 3-44-1, Palmer 2-39

Tackles

UK Trevathan 8, P. Warford 5, M. Johnson 5, Peters 4



2011 • BBVA Compass Bowl

Pittsburgh 27, Kentucky 10

In what would eventually be his final game as a Kentucky Wildcat, UK All-American Randall Cobb earned a game-high 204 all-purpose yards, breaking the Southeastern Conference single-season record as Kentucky fell 27-10 to Big East tri-champion Pittsburgh in the 2011 BBVA Compass Bowl.

The bowl appearance was the school-record fifth consecutive for the Wildcats, who have now appeared in postseason play a total of 15 times with an 8-7 record. The bowl appearance for head coach Joker Phillips marked the first time in school history that a UK coach has gone to a bowl game in his first season on the job.

Kentucky entered the game with new faces on the coaching staff and at quarterback as co-defensive coordinator Rick Minter coached his first game with the Wildcats, while sophomore Morgan Newton gained his first start of the season at quarterback after the suspension of senior Mike Hartline.

Minter's defense performed well in the game, limiting Pittsburgh to 96 passing yards on just nine completions while Randall Burden grabbed a key interception in the first quarter. Danny Trevathan led UK in tackles with 14, while Winston Guy had eight tackles, a tackle-for-loss and a pass breakup.

On the offensive side, Newton was 21-for-36 for 211 yards, while senior Derrick Locke paced UK in rushing and receiving with 12 rushes for 71 yards and six receptions for 61 yards. Cobb ended his UK career with three rushes for 23 yards and five catches for 62 yards.

The game started with Pittsburgh receiving the ball and marching 53 yards down the field before Tino Sunseri was picked off by Burden to swing momentum to the Wildcats. After Newton completed three consecutive passes and Locke had a brilliant 28-yard rush into Pitt territory, the Wildcats made their only turnover of the game and fumbled the ball. The Panthers then went three and out and on the ensuing position, Craig McIntosh drilled a 50-yard field goal to give the Wildcats their lone lead of the game 3-0.

Pittsburgh took the lead late in the second quarter 6-3 after Dan Hutchins hit back-to-back



field goals from 21 and 33 yards. The Panthers scored their first touchdown late in the quarter on a one-yard quarterback sneak by Sunseri to go up 13-3 at halftime.

The teams traded touchdowns in the third quarter. On Pitt's first possession of the half, Sunseri hit Brock DeCicco for a touchdown to give the Panthers their biggest lead of the game at 20-3.

The Wildcats put together a good drive later in the quarter. Newton guided the Cats 74 yards on 14 plays, capped when senior fullback Moncell Allen bulldozed in from one-vard out to cut the lead to 20-10. Pittsburgh tacked on its final touchdown in the fourth quarter.

SCORING SUMMARY

PITTSBURGH	0	13	7	7	-	27
KENTUCKY	3	0	7	0	-	10

1st 03:15 UK McIntosh 50 FG 2nd 11:29 PITT Hutchins 21 FG

03:30 PITT Hutchins 33 FG

00:34 PITT Sunseri 1 run (Hutchins kick) 3rd 10:47 PITT DeCicco 13 pass from Sunseri (Hutchins kick)

00:41 UK Allen 1 run (McIntosh kick) 4th 10:26 PITT Lewis 2 run (Hutchins kick)

Attendance - 41,207

Team Stats

	PITT	UK
First Downs	20	20
Rushing Attempts/Net Rush Yds	46/261	32/104
Passing C/A/I	9/19/1	21/36/0
Net Passing Yards	96	211
Offensive Plays	65	68
Total Offense	357	315
Fumbles/Lost	0/0	1/1
Penalties/Yards	3/30	5/55
Punts/Average	3/39.3	2/25.0
Third-Down Conversions	6 of 12	5 of 13
Time of Possession	32:38	27:22

Individual Stats

Rushing (Att.-Yd.-TD)

UK Locke 12-71, Cobb 3-23, Newton 12-18,

Sanders 3-3, Allen 1-1-1, Roark 1-(-12)

PITT Lewis 22-105-1, Graham 17-90, Sunseri 4-53-1,

Street 2-15, Team 1-(-2)

Passing (COMP-ATT-INT-YARDS-TD)

UK Newton 21-36-0-211-0 **PITT** Sunseri 9-19-1-96-1

Receiving (REC-YARDS)

Locke 6-61, Cobb 5-62, Matthews 4-28, King 3-42, Kendrick 2-19, Sanders 1-(-1)

PITT Cruz 2-24, Hynoski 2-19, Graham 1-14, DeCicco 1-13, Baldwin 1-12, Shanahan 1-12, Street 1-2

Tackles

UK Trevathan 14, Guy 8, Wilson 6



2016 • TaxSlayer Bowl

Georgia Tech 33. Kentucky 18

Stephen Johnson passed for 175 yards and a touchdown and rushed for a team-high 49 yards and another score, but Kentucky came up short, falling to Georgia Tech 33-18 in the TaxSlayer Bowl at EverBank Field.

Georgia Tech was able to contain Kentucky's rushing duo of Boom Williams and Benny Snell. Williams carried 11 times for 35 yards, while Snell was held to 34 vards on seven carries.

Kentucky was able to match Georgia Tech's potent offense, as the Yellow Jackets had 371 yards, while the Wildcats had 324. Tech's offense came largely on the ground, as the Yellow Jackets rushed for 266 yards, compared to Kentucky's 149. The Yellow Jackets passed for just 105 yards, while Kentucky threw for 175.

Kentucky got the ball first and the Wildcats moved the ball into Georgia Tech territory. But on a third-and-two from the Tech 49. Johnson was stripped, and Tech's P.J. Davis scooped up the fumble and returned it 38 yards for a touchdown, giving the Yellow Jackets and early 7-0 lead.

After a Kentucky punt, Georgia Tech drove 75 yards in 12 plays, but the Kentucky defense held. Tech got a 23-yard field goal by Harrison Butker, giving the Yellow Jackets a 10-0 lead.

On Kentucky's next drive, the Wildcats drove into the red zone, but the drive stalled, and Kentucky was forced into a 37-yard field goal by Austin MacGinnis, cutting the Georgia Tech lead to 10-3.

The Wildcat defense then forced Georgia Tech into a three-and-out and a punt, giving Kentucky the ball at their own 28 yard line. From there, the Wildcats marched into Georgia Tech territory and when senior running back Jojo Kemp ran right for 25 yards, the Wildcats were in business at the Georgia Tech 14. But on a fourth-and-one from the Georgia Tech five-yard line, Kemp was caught in the backfield and stopped short of the marker, giving the ball back to GT.

Georgia Tech took advantage, driving 94 yards in 11 plays and 4:29, ending with a 21-yard touchdown rush, giving the Yellow Jackets a 17-3 lead just before the half.

Kentucky seemed to have the last possession of the half, but on fourth-and-two, Grant McKinniss had his punt blocked, giving Tech one more possession and 24 seconds. As the half expired, Butker hit



a 52-yard field goal to extend the Tech lead to 20-3 at the break.

Neither team could get anything going until late in the third quarter, when Tech got good field position, beginning its drive inside Kentucky territory at the 45-yard line. But after driving inside the Kentucky 25. Tech was forced into another field goal from Butker, who connected from 44 yards to increase the Yellow Jackets' advantage to 23-3.

Early in the fourth quarter, Johnson hit Dorian Baker in the corner of the end zone for a 21-vard touchdown, cutting Tech's lead to 23-10 with 13:40 to go. UK went 75 yards in 12 plays in 3:33 to score its first touchdown of the game.

Tech responded with a 12-play, 68-yard drive, covering 7:18 and ending with a 26-vard Butker field goal, extending the lead to 26-10.

But Kentucky was not finished. The Wildcats drove 75 yards in nine plays, culminating in a 21-yard scoring scamper by Johnson. Kentucky converted on a two-point conversion when Johnson hit C.J. Conrad, cutting the lead to 26-18 with 3:57 left in the game.

The Wildcats needed a stop on Georgia Tech's next drive, but the Yellow Jackets drove for a touchdown by Dedrick Mills to seal the game.

Kentucky finished the season at 7-6, marking the program's first winning season since 2009.

5	CORING 5	UMMAF	RY					
GEC	RGIA TECH	10	10	3	10	-	33	
KEN	TUCKY	0	3	0	15	-	18	
1st	13:10 GT		Davis, P. 38 yd fumble recovery (Butker, H. ki					
	03:30 GT	Butker,	H. 23 y	d field	goal			
2nd	11:36 UK	Austin I	Austin MacGinnis 37 yd field goal					
	00:49 GT	Thomas, J. 21 yd run (Butker, H. kick)						
	00:00 GT	Butker,	H. 52 y	d field	goal			
3rd	02:15 GT	Butker,	H. 44 y	d field	goal			
4th	13:40 UK	Dorian	Baker 2	20 yd pa	ass from	Steph	en Johns	on
		(Austin	MacGi	nnis kid	ck)			
	06:13 GT	Butker,	H. 26 y	d field	goal			
	03:57 UK Stephen Johnson 21 yd run (C.J. Conrad pass							
		from St	ephen.	Johnso	n)			
	02:18 GT	Mills, D	. 3 yd r	un (But	ker, H. k	ick)		
ΔĦ	Attendance - 43.102							

Attendance - 43,102

Team Stats

	GT	UK
First Downs	21	20
Rushing Attempts/Net Rush Yds	51/266	36/149
Passing C/A/I	6/14/0	19/34/0
Net Passing Yards	105	175
Offensive Plays	65	70
Total Offense	371	324
Fumbles/Lost	2/0	1/1
Penalties/Yards	9/84	5/51
Punts/Average	3/25.3	4-/25.5
Third-Down Conversions	5 of 13	6 of 16
Time of Possession	32:22	27:38

Individual Stats

Rushing (Att.-Yd.-TD)

IJK S. Johnson 14-65-1, S. Williams 11-36, Snell 7-34, Kemp 3-29, Baker 1-3

Mills 31-169, Thomas 9-42, Lynch 2-23, GT Green 2-20, Allen 1-11, Searcy 5-2, Team 1-(-1)

Passing (COMP-ATT-INT-YARDS-TD)

UK Johnson 19-34-0-175-1 GT Thomas 6-14-0-105-0

Receiving (REC-YARDS)

Badet 3-31, Timmons 3-30, G. Johnson 3-17, Conrad 3-14, Baker 2-38, Bone 1-11, Snell 1-11, Bouvier 1-9, S. Williams 1-8, Walker 1-6 Jeune 3-59, Stewart 2-10, Searcy 1-36

Tackles

GT

UK Jones 9, Ware 9, Love 8, Edwards 7, Allen 7, McWilson 7, Pringle 6



2017 • Franklin American Mortagae **Music City Bowl**

Northwestern 24, Kentucky 23

Kentucky rallied from a 10-point deficit to get within a point, but failed on a two-point conversion with 37 seconds left in the game, as the Wildcats fell to Northwestern 24-23 in the Franklin American Mortgage Music City Bowl at Nissan Stadium.

Kentucky trailed 24-14 with 7:49 remaining when the comeback began. The Wildcats drove 43 yards in 10 plays, capped by a 48-yard field goal from Austin MacGinnis to cut the lead to 24-17.

Northwestern took over with 4:24 to go, and the Wildcats from Evanston rushed for a first down on the first play of the drive. But Kentucky's defense stood tall, stopping Northwestern on a fourth-and-one from the Kentucky 39 yard line, giving UK the ball in good field position with 2:31 remaining.

Kentucky drove down the field, and quarterback Stephen Johnson scored on a nine-yard rush to cut the lead to 24-23 with just 37 seconds left. UK decided to go for the win, but Johnson's pass on the conversion attempt was broken up. Northwestern then recovered UK's onsides kick, sealing the victory.



Johnson, who was knocked out of the game on multiple occasions but kept coming back, connected on 19 of his 36 passes for 257 yards. He also rushed six times for 17 yards and a pair of touchdowns.

Kenntucky played the majority of the game without starting running back Benny Snell, Jr., who was ejected in the second quarter. Snell carried six times for 15 yards and a touchdown, which gave Kentucky an early 7-0 lead.

Northwestern scored the next 17 points of the game and took a 17-7 lead into the break.

In the third quarter, Kentucky chiseled into the lead on a three-yard Johnson touchdown run, making it 17-14, which would be the score after three quarters.

Kentucky stopped Northwestern on a fourthand-one from the UK two yard line in the fourth quarter. But on the ensuing drive, Johnson was intercepted by Kyle Quiero, who returned the pick 26 yards for a touchdown to give Northwestern a 24-14 lead.

Tavin Richardson had a big day for Kentucky, catching a career-high five passes for a career-best 89 yards. Kayaune Ross caught three passes for 67 yards in the game.

	SC	ORING SU	JMMAR	Y					
	KENT	UCKY	7	0	7	9	-	23	
	NORT	THWESTERN	3	14	0	7	-	24	
	1st	12:42 UK	Benny S 2:18 7 -		yd run (A. Mac	Ginnis l	kick), 5-6	57
	2nd	03:14 NU 14:07 NU		, Justii	n 5 yd ru			5 4:00 7 - , C. kick),	
		05:12 NU	Jackson 5-52 2:0		,	ın (Kuh	bander	, C. kick),	,
	3rd	07:11 UK	Stephen Johnson 3 yd run (A. MacGinnis kick), 6-74 2:30 14 - 17						
	4th	07:49 NU	Queiro, (Kuhbar		,		on retu	rn	
		04:24 UK			,	_	,	3:25 17	
00:37 UK Stephen Johnson 9 yd run (Stephen Johnson pass failed), 4-39 1:54 23 - 24									

Attendance - 48,675

Team Stats

	UK	NU
First Downs	17	20
Rushing Attempts/Net Rush Yds	22/65	56/333
Passing C/A/I	21/39/2	9/21/0
Net Passing Yards	273	109
Offensive Plays	61	77
Total Offense	338	442
Fumbles/Lost	1/0	0/0
Penalties/Yards	5/65	7/70
Punts/Average	7/39.3	4/45.8
Third-Down Conversions	1 of 10	6 of 17
Time of Possession	24:08	35:52

Individual Stats

Rushing (Att.-Yd.-TD)

NU Jackson 32-157-2, Larkin 9-112, Alviti 9-54, Roberts 2-13, Nagel 1-4, Thorson 2-(-6) UK King 7-30, S. Johnson 6-17-2, Snell 6-15-1, Rose 2-5, Barker 1-(-2)

Passing (COMP-ATT-INT-YARDS-TD)

NU Alviti 4-11-50-0, Thorson 4-8-0-35-0, Lees 0-1-0-0-0, Larkin 1-1-0-24-0 UK S. Johnson 19-36-2-257-0, Barker 2-3-0-16-0

Receiving (REC-YARDS-TD)

NU Skowronek 3-25, James 2-16, Fessler 1-28, Thorson 1-24, Jackson 1-10, Nagel 1-6 UK Richardson 5-89, Ross 3-67, King 3-11, G. Johnson 2-39, Rigg 2-34, C. Walker 2-27, Bowden Jr. 2-0, Ali 1-5, Rose 1-1

Tackles

NU Gaziano 6, Igwebuike 6, Walsh 5 UK Edwards 11, Love 10, Jones 9, Edwards 7, Allen 7



2019 • VRBO CITRUS BOWL

Kentucky 27, Penn State 24

Winning 10 games, beating Penn State on New Year's Day, and finishing in the Top 20 is no small deal for the Kentucky Wildcats.

So when Mark Stoops took a seat on the podium flanked by linebacker Josh Allen and running back Benny Snell Jr. after the 27-24 victory in the Citrus Bowl, the coach understandably was beyond excited.

"It was extremely important to this team, to all of us, to come home with some hardware, to come home with a trophy," Stoops said.

Snell ran for 144 yards and two touchdowns to become Kentucky's career rushing leader and helped the 16th-ranked Wildcats end their best season in more than four decades on a winning note.

"There's no question that these guys changed the culture," Stoops said. "They've done so much and meant so much to this team and this program that it was very important to finish, to collect the trophy, win 10 games and win a game on New Year's Day. Believe me, we had a great belief that



we didn't have to do anything special (to win), just be us."

Snell scored on runs of 2 and 12 yards in the second half, then carried for a couple of crucial first downs to help Kentucky (10-3) run out the clock after Penn State's Trace McSorley trimmed a 27-7 deficit to three points despite playing with a foot injury.

McSorley threw for 246 yards and two touchdowns, and the Nittany Lions' career passing and wins leader also rushed for a team-high 75 yards and one TD.

"The same thing that troubled us throughout the season troubled us here again today. Dropped balls, missed opportunities. That's really kind of the story of the game," said Penn State coach James Franklin, whose team started slowly on offense, missed one field goal and had another blocked by Josh Allen.

Lynn Bowden Jr. scored on a 58-yard punt return for Kentucky. Allen, the Southeastern Conference defensive player of the year, had three of the Wildcats' six sacks.

"The three guys we knew we needed to stop were Bowden, Snell and Allen. All three of them showed up today," Franklin said.

"They've built their program around those guys, they built their season around those guys," Franklin added. "They made plays. That's what great players do."

Penn State (9-4) trailed 27-7 entering the fourth quarter, but McSorley's wasn't finished. His 1-yard TD run capped a 75-yard drive, and he followed with an 18-yard TD pass to Pat Friermuth to cut Kentucky's lead to six.

The Nittany Lions marched to the Kentucky 14 on their next possession and pulled within 27-24 with 4:12 left.

Thanks to Snell, a junior who already has declared for the NFL draft, McSorley didn't get the ball back until just one second was left on the clock.

Franklin declined to discuss specifics of McSorley's injury.

"We don't typically get into specifics. ...
Obviously Trace was experiencing some discomfort. The doctors felt like he could go, but it really just came down to Trace on how Trace felt,"
Franklin said.

McSorley, who was to undergo further evaluation, said he hadn't received "definitive information" on whether his foot was broken.

"I've been through too much, the team has been through too much. ... They told me it was a matter of if I could deal with the discomfort," the quarterback said. "If I could do that, I was going to play."

Kentucky finished with its first 10-win season since 1977 -- when the Wildcats went 10-1 -- and just the third time in program history. The school also did it in 1950. Snell, meanwhile, broke Sonny Collins' career rushing record on his 12-yard TD run that made it 27-7 late in the third quarter. He has 3,873 career yards. Collins rushed for 3,835 yards from 1972-75.

Ш	SC	ORING :	SUMMAR	ŧΥ					
	KENTUCKY 10 0 17 0 - 27								
	PENN	STATE	0	7	0	17	-	24	
	1st 12:23 Miles Butler 28 yd field goal, 5-24 1:52								
		00:45	Lynn Bowden 58 yd PR (Butler kick)						
1:	2nd	13:56	Bowers, Nick 1 yd pass from McSorley						
			(Pinegar kick), 5-75 1:49						
1 :	3rd	12:38	Benny Snell 2 yd run (Butler kick), 6-65 2:22						
		03:48	Butler 2	8 yd fi	eld goal	, 11-65	6:05		
		01:35	Snell 12	yd rui	n (Butler	kick), 2	-66 0:5	57	
4	4th	13:37	McSorle	y 1 yd	run (Pir	negar ki	ck), 10-	-75 2:58	
		09:00	Freiermuth 18 yd pass from McSorley						
	(Pinegar kick), 6-60 2:24								
		04:12	Pinegar	32 yd	field go	al, 12-61	1 3:34		
4	Attendance - 59,167								

Team Stats

	UK	PSU
First Downs	21	20
Rush Att./Net Rush	42/176	41/161
Passing C/A/I	9/15/0	17/35/1
Offensive Plays	57	76
Total Offense	297	407
Fumbles/Lost	1/0	1/1
Penalties/Yards	3/27	3/24
Punts/Average	9/44.8	5/37.6
Third-Down Conv.	3 of 14	4 of 14
Time of Possession	30:42	29:18

Individual Stats

Rushing (Att.-Yd.-TD)

Snell 26-144-2, Wilson 10-29, Rose 4-9, Bowden 1-0, Richardson 1-(-6)

PSU McSorley 19-75-1, Sanders 13-51, Slade 4-27, Hamler 1-11, Brown 1-4, Thomas 1-0, Clifford 1-(-4)

Passing (COMP-ATT-INT-YARDS-TD)

UK Wilson 9-15-0-121-0

PSU McSorley 17-33-1-246-2, Clifford 0-2-0-0-0

Receiving (REC-YARDS)

UK Bowden 5-84, Richardson 2-12, Conrad 1-21, Bouvier 1-4

PSU Thompkins 4-74, Bowers 3-32-1, Freiermuth 2-38-1, Shorter 2-17, Johnson 2-13, Sanders 2-7, Hamler 1-41, Dotson 1-24

Tackles

IJK

West 10, Daniel 8, Square 6, Robinson 5, Edwards

PSU Parsons 14, Garrett 10, Miller 8, Scott 6, Johnson 6





2019 • BELK BOWL

Kentucky 37, Virginia Tech 30

Lynn Bowden Jr. outplayed Virginia Tech all day with his feet. Then he closed them out with his arm.

"Ya'll said I couldn't throw, so over the top it goes," Bowden joked after the game.

Bowden ran for 233 yards on 34 carries, and then tossed a 13-yard touchdown pass to Josh Ali with 15 seconds left as Kentucky rallied behind its remarkable receiver-turned-quarterback to beat Virginia Tech 37-30 in the Belk Bowl.

Bowden ran for two touchdowns before leading an 18-play, 85-yard game-winning drive that took more than eight minutes off the clock. It ended with Ali getting open down the middle of the end zone.

Bowden, who took over as Kentucky's quarter-back after five games because of injuries, passed for 73 yards on 12 attempts. His rushing day was the biggest in a bowl game since Texas A&M's Johnny Manziel ran for 219 yards vs. Oklahoma in 2013.

Bowden said he never would have believed his final play as a college player would be a touchown pass to win a bowl game.

For two programs that hadn't met since 1987 - long before anyone on either roster was born - this one got testy before kickoff. Tussles broke out between players during pregame warmups, but officials didn't levy penalties or warnings for the actions.

"It's a lot of emotion," Bowden said. "I could have hurt my team and not been out there (today) with them, so I apologized to my program, my teammates. . We respect Virginia Tech, and if I could go back, I wouldn't do it. But it's in the past."

Wildcats coach Mark Stoops said if Bowden had been the starting quarterback since the beginning of the season he would have been a Heisman Trophy candidate.

"This guy right here is one of the best players in the country," Stoops said of Bowden, the Paul Hornung Award winner for the nation's most versatile player. "He showed that. He and I have been talking for years about him playing defensive back. He's been ready to go in there."

Kentucky overcame two second-half turnovers by holding Virginia Tech to two field goals and a punt on its final three possessions.

Bowden, the game's MVP, carried 13 times on the winning drive, converting a fourth down along the way to take a 31-30 lead. The Wildcats (8-5) added a final touchdown as time expired when Jordan Wright returned a failed lateral attempt by the Hokies 28 yards for a score.

50	SCORING SUMMARY								
VIRG	INIA TECH	10	7	10	3	-	30		
KENT	TUCKY	7	7	10	13	-	37		
1st	11:15	Johnson	Johnson 54 yd field goal, 10-39, 3:45						
	4:20	Bowder	1 25 yd	run (Ru	Ruffolo kick), 12-80, 6:48				
	2:04	Hazelton 18 yd pass from Hooker (Johnson kick), 5-75, 2:16							
2nd	10:20		Keene 6 yd pass from Hooker (Johnson kick), 9-60, 4:40						
	00:53	Rodrigu	ez 2 yo	l run (Ru	uffolo ki	ck), 8-6	64, 4:09		
3rd	11:29	Ruffolo	40 yd 1	ield goa	l, 7-43,	3:31			
	9:57	McClea	se 43 r	un (Johr	nson kick	(), 4-76	5, 1:26		
	7:57	Bowder	61 rui	n (Ruffo	lo kick),	5-75, 2	2:00		
	3:13	Johnson	140 fie	ld goal,	12-53, 4	:44			
4th	12:47	Johnsor	1 27 fie	ld goal,	6-30, 2:4	46			
	00:15	Ali 13 ye 8:10	Ali 13 yd pass from Bowden (Ruffolo kick), 18-85, 8:10						
	00:00	Wright 28 yd fumble return							

Attendance - 44,138

Team Stats

	VT	UK
First Downs	20	22
Rush Att./Net Rush	33/219	55-331
Passing C/A/I	12/22/0	6/13/1
Offensive Plays	55	68
Total Offense	329	404
Fumbles/Lost	1/1	3/1
Penalties/Yards	2/30	6/65
Punts/Average	2/41.5	2/36.5
Third-Down Conv.	4 of 11	6 of 13
Time of Possession	24:14	35:46

Individual Stats

Rushing (Att.-Yd.-TD)

VT McClease 11-126-1, Hooker 12-50, King 7-25, Turner 2-13, Robinson 1-5

UK Bowden 34-233-2, Rose 10-69, Rodriguez 6-18, Smoke 4-7, Thomas 1-4

Passing (COMP-ATT-INT-YARDS-TD)

VT Hooker 12-22-0-110-2

UK Bowden 6-12-1-73-1, Smith 0-1-0-0-0

Receiving (REC-YARDS)

Mitchell 3-36, Robinson 2-18, McClease 2-17, King 2-5, Hazelton 1-21-1, Turner 1-11, Keene

1-6-1, Hooker 0-(-4)-0

UK Ali 4-52-1, Rigg 1-16, Thomas 1-5

Tackles

VT Ashby 14, Tisdale 14, Deablo 9, Floyd 8

UK Daniel 8, Corker 7, Davis 6, Oats, Carter, Griffin 5





2021 • TAXSLAYER GATOR BOWL

Kentucky 23, N.C. State 21

During the Mark Stoops tenure at Kentucky, the Wildcats have developed an identity. UK has become a hard-nosed, blue collar team that hangs its hat on playing strong defense and running the ball behind a physical offensive line.

As the Cats closed a tough 2020 season in the TaxSlayer Gator Bowl, they turned to that formula again to top N.C. State 23-21, the third straight Kentucky bowl game win.

"Very proud of our football team," UK head coach Mark Stoops said. "Proud of our coaching staff. Proud of our seniors who led us to three straight bowl victories. That's really a big accomplishment."

Kentucky used its physical running game again, carrying the ball 48 times for 281 yards in the victory. That's 5.9 yards per carry, which is a formula the Cats have been able to use with great regularity the last few seasons. Senior Asim Rose, better known as A.J., rushed for 148 yards and junior Chris Rodriguez Jr. added 84 yards and a pair of touchdowns for the Cats.

Stoops was pleased with the offensive effort and was especially happy to see Rose have a big game.

But Kentucky also relied on its big-play defense, which also answered the bell in this game. The Cats forced three turnovers, all interceptions, and UK was able to convert those miscues into 13 points.

Junior linebacker Jamin Davis led the UK attack with 13 tackles and a key interception in the fourth quarter.

"In the back of my mind, we just wanted to refuse to lose the game," Davis said of his pick that helped seal the win. "We just wanted to keep our backs against the wall and don't let anybody take it from us. We've been preached to all year that if the ball is in the air, it's our ball."

It was a season during which Kentucky dealt with COVID-19 and everything that goes with that, lost linebacker Chris Oats as he continues to deal with an ongoing medical issue, and dealt with the death of offensive line coach John Schlarman, who

died during the season after a two-year battle with cancer. Stoops felt that winning this game was important to ease some of the emotional turmoil that the Cats have dealt with all year long.

"I think it's very important," Stoops said. "It's been well-documented the toll it's taken on all players across the country. And to see our players step up and want to (play in the bowl) and travel back and forth, during their break, after really being mentally exhausted and still laying it on the line, all the way to the fourth quarter, says a lot."

SCORING SUMMARY						
NC STATE	0	0	7	14	-	21
KENTUCKY	3	10	0	10	-	23

1st 06:00 UK - Matt Ruffolo 25 yd field goal, 16-68 9:00 0 - 3 2nd 06:23 UK - Chris Rodriguez 4 yd run (Matt Ruffolo kick), 6-79 2:39 0 - 10

00:02 UK - Matt Ruffolo 26 yd field goal, 7-69 1:21 0 - 13 3rd 02:56 ST - Riley, C.J. 9 yd pass from Hockman, B. (Dunn, C. kick), 13-76 6:12 7 - 13

4th 05:45 UK - Matt Ruffolo 20 yd field goal, 7-40 3:09 7 - 16 04:46 ST - Knight, Z. 13 yd run (Dunn, C. kick), 3-37 0:54 14 - 16 02:55 UK - Chris Rodriguez 26 yd run (Matt Ruffolo kick), 1-26 0:07 14 - 23

01:10 ST - Houston, J. 2 yd run (Dunn, C. kick), 7-65 1:41 21 - 23 Attendance - 44,138

Team Stats

	NCST	UK
First Downs	19	19
Rush Att./Net Rush	26/50	47/288
Passing C/A/I	27/40/3	13/21/0
Offensive Plays	66	68
Total Offense	318	380
Fumbles/Lost	2/0	1/0
Penalties/Yards	7/45	10/103
Punts/Average	3/47.0	5/40.4
Third-Down Conv.	5 of 12	3 of 13
Time of Possession	25:53	34:07

Individual Stats

Rushing (Att.-Yd.-TD)

NCST Knight 12-52-1, Houston 5-14-1, Person 6-8, Hockman 3-(-24)

UK Rose 12-148, Rodriguez 17-84-2, Smoke 9-45, Wilson 6-14

Passing (COMP-ATT-INT-YARDS-TD)

NCST Hockman 27-40-3-268-1 UK Wilson 13-21-0-92-0

Receiving (REC-YARDS)

NCST Emezie 5-44, Houston 5-26, Thomas 3-46, Riley 3-38, Carter 3-35, Rooks 2-41, Lesane 2-25, Pennix 2-6, Person 1-5, Autenrieth 1-2

UK Ali 5-11, Epps 3-23, Upshaw 2-25, Dailey 1-17, Oliver 1-8, Rigg 1-8

Tackles

NCST Duffy 13, Harris 11, Moore 9, Scott 7
UK Davis 13, Ajian 7, Echols 7, Valentine 6



KENTUCKY IN THE POLLS

KENTUCKY IN THE WEEKLY
A.P. RANKINGS

A.P. RANKINGS							
			No.	1st Place			
Date	Rank	Record	Votes	Votes			
Oct. 30, 1939	15th	5-0-0	22				
Nov. 6, 1939	18th	5-0-1	23				
Oct. 7, 1946	19th	3-0-0	17				
Oct. 13, 1947	20th	3-1-0	19				
Oct. 20, 1947	14th	4-1-0	82				
Oct. 27, 1947	13th	5-1-0	79				
Oct. 3, 1949	15th	3-0-0	75	1			
Oct. 10, 1949	8th	4-0-0	436	8			
Oct. 17, 1949	7th	5-0-0	798	3			
Oct. 24, 1949	14th	5-1-1	83				
Oct. 31, 1949	13th	6-1-0	75				
Nov. 7, 1949	14th	7-1-0	79				
Nov. 14, 1949	11th	8-1-0	150				
Nov. 21, 1949	20th	8-2-0	28				
Nov. 28, 1949	11th	9-2-0	222				
Preseason 1950	13th		143				
Oct. 2, 1950	6th	3-0-0	539	5			
Oct. 9, 1950	5th	4-0-0	837	11			
Oct. 16, 1950	4th	5-0-0	1191	9			
Oct. 23, 1950	4th	6-0-0	1286	15			
Oct. 30, 1950	5th	7-0-0	1632	17			
Nov. 6, 1950	4th	8-0-0	1920	35			
Nov. 13, 1950	5th	9-0-0	2001	43			
Nov. 20, 1950	3rd	10-0-0	2346	55			
Nov. 27, 1950	7th	10-1-0	1167	7			
Preseason 1951	6th		316	1			
Oct. 1, 1951	17th	1-2-0	34	-			
Oct. 22, 1951	17th	3-3-0	47	1			
Oct. 29, 1951	14th	4-3-0	60	1			
Nov. 5, 1951	12th	5-3-0	171	3			
Nov. 12, 1951	9th	6-3-0	249	4			
Nov. 19, 1951	9th	7-3-0	339	4			
Nov. 26, 1951	17th	7-4-0	73				
Dec. 3, 1951	15th	7-4-0	87				
Nov. 24, 1952	19th	5-3-2	25				
Dec. 1, 1952	20th	5-3-2	41				
Oct. 19, 1953	16th	2-2-1	33				
Oct. 19, 1953	19th	3-2-1	42				
Nov. 2, 1953	19th 14th	3-2-1 4-2-1	159				
Nov. 9, 1953	13th	5-2-1	81	1			
Nov. 16, 1953	13th	6-2-1	130	3			
Nov. 16, 1953 Nov. 23, 1953	13th	7-2-1	237	5			
Nov. 33, 1953 Nov. 30, 1953		7-2-1 7-2-1	155	3			
	16th			3			
Oct. 3, 1955	19th	2-1-0	22				
Oct. 10,1955	20th	2-1-1	12				
Oct. 31, 1955	17th	4-2-1	29				
Preseason 1957	20th	4.0.0	39				
Sept. 22, 1958	17th	1-0-0	75	2			
Oct. 5, 1964	5th	3-0-0	255	5			

Sept. 20, 1965	10th	1-0-0	78	
Sept. 27, 1965	6th	2-0-0	168	1
Nov. 1, 1965	10th	5-2-0	49	
Nov. 8, 1965	10th	6-2-0	73	
Jan. 4, 1977	18th	8-4-0	30	
Oct. 3, 1977	16th	3-1-0	100	
Oct. 10, 1977	12th	4-1-0	184	
Oct. 17, 1977	8th	5-1-0	369	1
Oct. 24, 1977	7th	6-1-0	610	1
Oct. 31, 1977	7th	7-1-0	569	1
Nov. 7, 1977	7th	8-1-0	568	1
Nov. 14, 1977	7th	9-1-0	548	1
Nov. 21, 1977	7th	10-1-0	600	1
Nov. 28, 1977	7th	10-1-0	527	1
Jan. 3, 1978	6th	10-1-0	605	
Preseason 1978	15th		419	
Sept. 12, 1978	17th	0-0-0	299	
Oct. 9, 1984	19th	4-0-0	156	
Oct. 16, 1984	16th	5-0-0	288	
Jan. 3, 1985	19th	9-3-0	152	
Sept. 16, 2007	21st	3-0	338	
Sept. 23, 2007	14th	4-0	708	
Sept. 30, 2007	8th	5-0	1,143	
Oct. 7, 2007	17th	5-1	612	
Oct. 14, 2007	8th	6-1	1,098	
Oct. 21, 2007	14th	6-2	719	
Nov. 4, 2007	24th	6-3	127	
Nov. 11, 2007	22nd	7-3	283	
Sept. 23, 2018	17th	4-0	541	
Oct. 2, 2018	13th	5-0	707	
Oct. 7, 2018	18th	5-1	484	
Oct. 14, 2018	14th	5-1	678	
Oct. 21, 2018	12th	6-1	754	
Oct. 28, 2018	11th	7-1	905	
Nov. 4, 2018	12th	7-2	780	
Nov. 11, 2018	20th	7-3	337	
Nov. 18, 2018	17th	8-3	508	
Nov. 25, 2018	16th	9-3	602	
Dec. 2, 2018	16th	9-3	639	
Jan. 8, 2018	12th	10-3	820	
Sept. 20, 2020	t23rd	0-0	238	
Sept. 27, 2020	23rd	0-0	230	
	_5.0	- 0	_50	



KENTUCKY IN THE WEEKLY ESPN/USA TODAY RANKINGS

	<i>-</i> /A 1 C	DAII	VAIVIN.	
			No.	1st Place
Date	Rank	Record	Votes	Votes
Sept. 20, 1998	25th	3-0	96	
Nov. 15, 1998	25th	7-3	70	
Sept. 16, 2007	23rd	3-0	16	
Sept. 23, 2007	14th	4-0	545	
Sept. 30, 2007	8th	5-0	971	
Oct. 7, 2007	18th	5-1	493	
Oct. 14, 2007	13th	6-1	874	
Oct. 21, 2007	15th	6-2	604	
Oct. 28, 2007	23rd	6-3	159	
Nov. 4, 2007	22nd	6-3	197	
Nov. 11, 2007	20th	7-3	204	
Sept. 23, 2018	17th	4-0	531	
Oct. 2, 2018	15th	5-0	690	
Oct. 7, 2018	20th	5-1	381	
Oct. 14, 2018	17th	5-1	589	
Oct. 21, 2018	14th	6-1	689	
Oct. 28, 2018	11th	7-1	905	
Nov. 4, 2018	12th	7-2	780	
Nov. 11, 2018	20th	7-3	337	
Nov. 18, 2018	17th	8-3	508	
Nov. 25, 2018	16th	9-3	602	
Dec. 2, 2018	16th	9-3	639	
Final 2018	11th	10-3	945	
Sept. 20, 2020	20th	0-0	233	

FINAL AP POLLS							
Year	Rank	Record					
1949*	11th	9-3					
1950*	7th	1-1					
1951*	15th	8-4					
1952*	20th	5-4-2					
1953*	16th	7-2-1					
1976	18th	9-3					
1977	6th	11-1					
1984	19th	9-3					
2018	11th	10-3					

	FINAL	JPI POLLS	
Year	Rank	Record	
1950*	7th	11-1	
1951*	17th	8-4	
1952*	19th	5-4-2	
1953*	15th	7-2-1	
1965	18th	6-4	
1976	19th	9-3	
1984	19th	9-3	

^{*} Final polls selected after regular season but before bowl games

FINAL ESPN/USA TODAY POLLS

Year	Rank	Record	
2018	11th	10-3	



KENTUCKY VS. RANKED TEAMS

Kentucky has played 257 games against teams ranked in The Associated Press Top 20/25 Poll. The Wildcats own a 46-206-5 record against ranked opponents.

		Ü
1936 (0-1)		
at #17 Tennessee	L	6-7
1937 (0-1)		
at #3 Alabama	L	0-41
1938 (0-2)		
#18 Alabama	L	6-26
at #4 Tennessee	L	0-46
1939 (0-1-1)		
at #19 Alabama	Т	7-7
#4 Tennessee	L	0-19
1940 (0-1)		
at #6 Tennessee	L	0-33
1941 (0-1)		
at #15 Alabama	L	0-30
1942 (0-3)		
#3 Alabama	L	0-14
at #3 Georgia Tech	L	7-47
at #11 Tennessee	L	0-26
1944 (0-2)		
at #18 Mississippi St.	L	0-26
#15 Tennessee	L	7-21
1945 (0-2)		
#4 Alabama	L	19-60
#14 Tennessee	L	0-14
1946 (0-3)		
at #8 Georgia	L	13-28
at #11 Alabama	L	7-21
at #7 Tennessee	L	0-7
1947 (2-1)		
#9 Georgia	W	26-0
at #10 Vanderbilt	W	14-0
#18 Alabama	L	0-13
1949 (0-2)		
at #17 SMU	L	7-20
#15 Santa Clara	L	13-21
(Orange Bowl)	-	10 21
(5.26c 5011)		
1950 (2-1)		
#17 Florida	W	40-6
at #9 Tennessee	L	0-7

#1 Oklahoma (Sugar Bowl)	W	13-7
1951 (3-2)		7.40
#11 Georgia Tech	L	7-13
#12 Villanova	W	35-13
#19 Miami (Fla.)	W	32-0
#1 Tennessee	L	0-28
#11 TCU	W	20-7
(Cotton Bowl)		
1952 (0-1-1)		
at #7 Tennessee	Т	14-14
at #15 Florida	L	0-27
1953 (2-0-1)		
at #14 LSU	Т	6-6
#20 Mississippi State	w	32-13
at #12 Rice	W	19-13
at #12 Nice	vv	15-15
1954 (1-2)		
#3 Maryland	L	0-20
at #9 Ole Miss	L	9-28
at #15 Georgia Tech	W	13-6
1955 (2-0-1)		
#8 Ole Miss	W	21-14
at #14 Auburn	Т	14-14
#17 Tennessee	w	23-0
#17 Termessee	**	25 0
1956 (0-3)		
#4 Georgia Tech	L	6-14
at #9 Ole Miss	L	7-37
at #2 Tennessee	L	7-20
1957 (1-4)		
at #11 Georgia Tech	L	0-13
#19 Ole Miss	L	0-15
at #9 Auburn	L	0-6
at #17 LSU	L	0-21
#12 Tennessee	W	20-6
1958 (0-3)		
at #9 Ole Miss	L	6-27
#1 Auburn	Ĺ	0-8
at #9 LSU	L	7-32
dt 113 230	-	, 32
1959 (1-3)		
#4 Ole Miss	L	0-16
at #14 Auburn	L	0-33
#1 LSU	L	0-9
#20 Tennessee	W	20-0

1960 (O-1)		
at #1 Ole Miss	L	6-21
1961 (0-2)		
#2 Ole Miss	L	6-20
at #10 LSU	L	14-24
1962 (0-2)		
at #7 Ole Miss	L	0-14
#4 LSU	L	0-7
1964 (2-1)		
at #1 Ole Miss	W	27-21
#7 Auburn	W	20-0
#9 LSU	L	7-27
1055 (1-0)		
1965 (1-0) #10 Georgia	W	28-10
#10 Georgia	VV	28-10
1967 (0-2)		
#6 Georgia	L	7-31
#2 Tennessee	L	7-17
1968 (1-3)		
#20 Oregon State	W	35-34
at #20 LSU	L	3-13
#8 Georgia	L	14-35
at #8 Tennessee	L	7-24
1969 (1-5)		
#14 Indiana	L	30-58
#8 Ole Miss	w	10-9
#9 LSU	L	10-37
at #13 Georgia	L	0-30
at #15 Florida	L	6-31
#9 Tennessee	L	26-31
1970 (1-4)		
#13 Kansas State	W	16-3
at #5 Ole Miss	L	17-20
#12 Auburn	Ĺ	15-33
at #15 LSU	L	7-14
at #8 Tennessee	ī	0-45
at no lennessee	_	0-43
1971 (0-4)		
at #5 Auburn	L	6-38
#12 LSU	L	13-17
at #8 Georgia	L	0-34
#11 Tennessee	L	7-21

1960 (0-1)



1972 (0-3)			1983 (0-4)			KENTUCI	ZV	VE	
at #7 Alabama	L	0-35	#7 Auburn	L	21-49				
at #7 LSU	L	0-10	at #7 Georgia	L	21-47	RANKED.	ΤE	AM	5
at #12 Tennessee	L	7-17	at #14 Florida	L	7-24	Opponent	w	L	. т
			#18 West Virginia	L	16-20	Alabama	1	19	
1973 (1-2)		-	(Hall of Fame Boy	wl)		Arkansas	1	1	
#4 Alabama	L	14-28				Auburn	1	15	
at #9 LSU	L	21-28	1984 (1-3)			Clemson	0	2	
#14 Tulane	W	34-7	#10 LSU	L	10-36	Florida	4	34	
			#13 Georgia	L	7-37	Georgia	3	32	2 0
1974 (1-1)			#5 Florida	L	17-25	Georgia Tech	1	4	0
at #10 Auburn	L	13-31	#19 Wisconsin	W	20-19	Indiana	0	1	0
#9 Florida	W	41-24	(Hall of Fame Boy	wl)		Kansas	0	1	0
						Kansas State	1	0	0
1975 (0-2-1)			1985 (0-3)			LSU	4	24	1 1
#20 Maryland	T	10-10	at #17 LSU	L	0-10	Louisville	3	5	0
at #10 Penn State	L	3-10	at #11 Florida	L	13-15	Maryland	0	3	1
at #14 Florida	L	7-48	#16 Tennessee	L	0-42	Miami, Fla.	1	0	0
1075 (4.3)			1005 (0.1)			Mississippi State	2	7	0
1976 (4-3)		16 27	1986 (0-1)	L	16-25	Missouri	1	1	0
at #13 Kansas #20 Penn State	L	16-37	#12 LSU	L	16-25	NC State	1	0	0
	W	22-6	1007 (0-3)			North Carolina	1	0	0
#16 LSU	W	21-7	1987 (0-3) at #6 LSU	-	9-34	Northwestern	0	1	0
#10 Georgia	L	7-31		L	9-34 14-17	Oklahoma	1	1	0
at #5 Maryland #15 Florida	L W	14-24 28-9	at #12 Georgia #18 Tennessee	L L	22-24	Ole Miss	4	9	0
#19 North Carolina	W	21-0	#10 lellilessee	L	22-24	Oregon State	1	0	
(Peach Bowl)	VV	21-0	1988 (1-3)			Penn State	3	3	
(Peach Bowl)			at #7 Auburn	L	10-20	Rice	1	0	
1977 (3-0)			#12 Alabama	Ĺ	27-31	Santa Clara	0	1	_
#17 West Virginia	W	28-13	at #19 LSU	L	12-15	South Carolina	1	6	
at #4 Penn State	W	24-20	#11 Georgia	W	16-10	SMU	0	1	
at #16 LSU	W	33-13	#11 Ocorgiu	• •	10 10	TCU	1	0	
ut 110 L50	•••	33 13	1989 (0-3)			Tennessee	4	34	
1978 (0-4)			at #15 Alabama	L	3-15	Tulane	1	0	_
at #15 Maryland	L	3-20	#11 Auburn	Ĺ	12-24	Vanderbilt	1	0	_
#5 Penn State	L	0-30	#8 Tennessee	L	10-31	Villanova	1	0	_
#16 LSU	L	0-21				West Virginia	1	1	_
#16 Georgia	L	16-17	1990 (0-2)			Wisconsin	1	U	0
ū			#6 Florida	L	15-47				
1980 (0-4)			at #10 Tennessee	L	28-42				
at #4 Oklahoma	L	7-29				1993 (1-3)			
at #1 Alabama	L	0-45	1991 (0-2)			#7 Florida		L	20-24
#6 Georgia	L	0-27	at #5 Florida	L	26-35	#25 Ole Miss		W	21-0
#20 Florida	L	15-17	#10 Tennessee	L	7-16	#7 Tennessee		L	0-48
						#24 Clemson		L	13-14
1981 (0-3)			1992 (0-4)			(Peach Bowl)			
#12 Alabama	L	10-19	at #4 Florida	L	19-35	100/ (0.7)			
#14 Clemson	L	3-21	#7 Georgia	L	7-40	1994 (0-2)			7.70
at #7 Georgia	L	0-21	#24 Mississippi State	L	36-37	at #2 Florida		L	7-73
			at #20 Tennessee	L	13-34	at #9 Auburn		L	14-41
1982 (0-2)						1995 (0-3)			
#16 LSU	L	10-34				#5 Florida		L	7-42
#3 Georgia	L	14-27				#12 Auburn		L	7-42 21-42
						#12 Auburn #4 Tennessee		L	31-34
								-	J1 J4



1996 (0-4)		
at #1 Florida	L	0-65
at #13 Alabama	L	7-35
at #17 LSU	L	14-41
at #9 Tennessee	Ĺ	10-56
at #5 Termessee	-	10 30
1997 (1-4)		
#1 Florida	L	28-55
#20 Alabama (OT)	W	40-34
at #16 Georgia	L	13-23
#16 LSU	L	28-63
#5 Tennessee	L	31-59
1998 (1-5)		
at #8 Florida	L	35-51
at #22 Arkansas	L	20-27
at #21 LSU	W	39-36
#11 Georgia	L	26-28
at #1 Tennessee	L	21-59
#22 Penn State	L	14-26
(Outback Bowl)		
1999 (1-4)		
#3 Florida	L	10-38
#20 Arkansas	W	31-20
at #14 Georgia	L	34-49
at #8 Mississippi State		22-23
#7 Tennessee	Ĺ	21-56
	_	
2000 (0-3)		
at #3 Florida	L	31-59
#12 Georgia	L	30-34
#8 Mississippi State	L	17-35
2001 (0-4)		
#2 Florida	L	10-44
at #13 South Carolina	L	6-42
at #17 Georgia	L	29-43
#6 Tennessee	L	35-38
2002 (1-3)		
at #17 Louisville	W	22-17
at #7 Florida	L	34-41
#5 Georgia	L	24-52
#16 Louisiana State	L	30-33
2003 (0-3)		
#25 Florida	L	21-24
at #6 Georgia	L	10-30
#7 Tennessee	L	7-20
2004 (0-4)		
at #16 Florida	L	3-20
at #3 Auburn	L	10-42

2005 (0-4)		
#12 Louisville	L	24-31
#5 Florida	L	28-49
#17 Auburn	L	27-49
at #14 Georgia	L	13-45
2006 (0-4)		
at #13 Louisville	L	28-59
at #5 Florida	L	7-26
at #16 LSU	L	0-49
at #19 Tennessee	L	12-17
2007 (2-4)		
#9 Louisville	W	40-34
at #11 South Carolina	L	23-38
#1 LSU (3 OT)	W	43-37
#14 Florida	L	37-45
at #8 Georgia	L	13-24
#19 Tennessee (4 OT)	L	50-52
2008 (0-3)		
at #2 Alabama	L	14-17
at #5 Florida	L	5-63
#14 Georgia	L	38-42
2009 (0-3)		
#1 Florida	L	7-41
#3 Alabama	L	20-38
at #25 South Carolina	L	26-28
2010 (1-3)		
at #9 Florida	L	14-48
#8 Auburn	L	34-37
#10 South Carolina	W	31-28
at #21 Mississippi St.	L	17-24

2011 (0-4)		
#15 Florida	L	10-48
at #1 LSU	L	7-35
at #18 South Carolina	L	3-54
at #13 Georgia	L	10-19
2012 (0-5)		
at #25 Louisville	1	14-32
	L	
at #14 Florida	_	0-38
#6 South Carolina	L	17-38
#20 Mississippi State	L	14-27
#13 Georgia	L	24-29
2013 (0-5)		
#7 Louisville	L	13-27
#20 at Florida	L	7-24
at #13 South Carolina	L	28-35
#1 Alabama	L	7-48
#9 Missouri	L	17-48
2014 (0-3)		
#1 Mississippi State	L	31-45
#17 Georgia	L	31-63
at #24 Louisville	L	40-44
2015 (1-0)		
#25 Missouri	W	21-13
	•	10
2016 (1-1)		
at #1 Alabama	L	6-34
at #11 Louisville	W	41-38

VS. NO. 1-RANKED TEAMS				
1950	vs. Oklahoma (Sugar Bowl)	W	13-7	
1951	at Tennessee	L	0-28	
1958	Auburn	L	0-8	
1959	LSU	L	0-9	
1960	vs. Ole Miss (Memphis)	L	6-21	
1964	vs. Ole Miss (Jackson)	W	27-21	
1980	vs. Alabama (Birmingham)	L	0-45	
1996	at Florida	L	0-65	
1997	Florida	L	28-55	
1998	at Tennessee	L	21-59	
2007	LSU (3 OT)	W	43-37	
2009	Florida	L	7-41	
2011	at LSU	L	7-35	
2013	Alabama	L	7-48	
2014	Mississippi State	L	31-45	
2016	at Alabama	L	6-34	
2020	at Alabama	L	3-63	

#8 Georgia

at #15 Tennessee

L 17-62

31-37

L



2017 (0-3)

#20 Florida	L	27-28
at #7 Georgia	L	13-42
#21 Northwestern	L	23-24
(Music City Bowl)		

2018 (3-1)

at #25 Florida	W	27-16
#14 Mississippi St.	W	28-7
#6 Georgia	L	17-34
#12 Penn State	W	27-24
(VRBO Citrus Bowl)		

2019 (0-2)

#9 Florida	L	21-29
at #10 Georgia	L	0-21

2020 (2-4)

at #8 Auburn	L	13-29
at #18 Tennessee	W	34-7
#5 Georgia	L	3-14
at #1 Alabama	L	3-63
at #6 Florida	L	10-34
#23 NC State	W	23-21
(TaxSlayer Gator Bowl)		



UK PLAYERS IN THE NFL/AFL DRAFT

1937			Ralph Genito	18th	49ers
Bert Johnson	5th	Dodgers	Jim Howe	20th	Packers
Gene Myers	8th	Giants	Lee Truman	25th	Cardinals
Stan Nevers	10th	Steelers	Ben Zaranka	29th	Packers
1939			1951		
Sherm Hinkebein	8th	Cards	Bob Gain	1st	Packers
one	· · · · · ·	G a. as	Walt Yowarsky	3rd	Redskins
1940			Al Bruno	3rd	Eagles
Bill McCubbin	12th	Bears	Bob Pope	11th	Eagles
Luke Lindon	20th	Rams	Bill Leskovar	14th	Cardinals
			Clay Webb	15th	Steelers
1941			Bill Wanamaker	15th	Yankees
Jim Hardin	11th	Bears	Dom Fucci	18th	Redskins
John Eibner	15th	Steelers	Dick Martin	28th	Cardinals
Charlie Ishmael	18th	Lions			
Joe Bailey	21st	Packers	1952		
			Babe Parilli	1st	Packers
1942			_ Jim Mackenzie	6th	Giants
Noah Mullins	10th	Bears	Ed Hamilton	13th	Eagles
			John Griggs	17th	Rams
1943			_ Frank Fuller	26th	Rams
Clyde Johnson	5th	Rams	Doug Moseley	28th	Yankees
Clark Wood	13th	Bears			
			1953	2 1	D
1944	40.1	5 11:	Bob Fry	3rd	Rams
Charley Walker	13th	Redskins	Gene Donaldson	3rd	Browns
Charley Kuhn	26th	Rams	Ralph Charney	11th	Bears Steelers
Bill Portwood	26th	Yankees	Ray Correll Ralph Paolone	23rd 29th	Eagles
1945			Kaipii i adione	23(11	Lagies
Gene Meeks	9th	Cardinals	1954		
Jim Little	16th	Giants	Steve Meilinger	1st	Redskins
Bill Griffin	20th	Rams	Thomas Adkins	17th	Colts
1946			1956		
Jess Tunstill	26th	Bears	Dick Moloney	11th	Giants
			Dick Shatto	15th	Rams
1947			_ Jack Butler	17th	Rams
Ermal Allen	3rd	Cardinals	Howard Schnellenberger		Redskins
Phil Cutchin	27th	Eagles	Bill Wheeler	25th	Cardinals
1948			Bradley Mills	25th	Colts
Jay Rhodemyre	7th	Packers	1957		
,			J. T. Frankenberger	6th	Redskins
1949			Dave Kuhn	17th	49ers
Wallace Jones	7th	Bears	-		
Dick Hensley	11th	Giants	1958		
George Blanda	12th	Bears	Lou Michaels	1st	Rams
_			Henry Herzog	29th	Lions
1950	***		1050		
Harry Ulinski	4th	Redskins	1959	221	Factor.
Don Phelps	5th	Browns	Jim Bowie	22nd	Eagles
Lloyd McDermott	6th	Eagles	I		



1960			1972		
Glenn Shaw	11th	Bears	Joe Federspiel	4th	Saints
1961			Bill Bushong	7th	Packers
Calvin Bird	6th	Chargers	1973		
Calvin Bird	17th	Browns	Ken King	9th	Cardinals
Charles Sturgeon	10th	Broncos	Dan Neal	11th	Colts
Tom Rodgers	12th	Lions			
			1974		
1962			Frank LeMaster	4th	Eagles
Irv Goode	1st	Cardinals	Cecil Bowens	14th	Patriots
Irv Goode	4th	Chiefs	Darryl Bishop	16th	Bengals
Bob Butler	9th	Eagles	Dave Margavage	16th	Colts
Junior Hawthorne	18th	Vikings			
Dave Gash	25th	Bills	1975		
			Elmore Stephens	2nd	Chiefs
1963			Rick Nuzum	5th	Rams
Tom Hutchinson	1st	Browns	Tom Ehlers	13th	Eagles
Tom Hutchinson	2nd	Bills			
			1976		
1964			Sonny Collins	2nd	Falcons
Herschel Turner	2nd	Cardinals	Wally Pesuit	5th	Cowboys
			Steve Campassi	16th	Eagles
1966			_		
Sam Ball	1st	Colts	1977		
Sam Ball	2nd	Jets	Warren Bryant	1st	Falcons
Rick Norton	2nd	Browns	Randy Burke	1st	Colts
Rick Norton	1st	Dolphins			
Rodger Bird	1st	Raiders	1978		
Rick Kestner	18th	Dolphins	Art Still	1st	Chiefs
Rick Kestner	3rd	Colts	Derrick Ramsey	5th	Raiders
Doug Davis	5th	Vikings	Mike Martin	9th	Bears
			Will Grant	10th	Bills
1967			_ Dallas Owens	10th	Colts
Bob Windsor	2nd	49ers	Gerald Blanton	11th	Bills
Larry Seiple	7th	Dolphins			
Pat Riley	11th	Cowboys	1979		
			James Ramey	3rd	Browns
1968			_ Jim Kovach	4th	Saints
Dwight Little	11th	Lions	Kelly Kirchbaum	5th	Jets
			Rod Stewart	6th	Bills (sup-
1969			plemental)		
Dicky Lyons	4th	Falcons	Bob Winkel	7th	Vikings
Jeff Van Note	11th	Falcons	Robert Hawkins	8th	Raiders
1070			Dan Fowler	10th	Giants
1970	40.1	0.11	_ David Stephens	12th	Vikings
Dick Palmer	10th	Colts	1000		
Dick Beard	17th	Jets	1980	24-1	Dar
1071			Larry Carter	3rd	Broncos
1971	C+L	Dotr:	Lester Boyd	6th	Saints
Dave Hardt	6th	Patriots	Tom Kearns	7th	Patriots
Dave Roller	13th	Giants	1001		
Ray Makin	15th	Steelers	1981 Tim Gooch		Colts
Dave Purcell	16th	49ers		9th	



NFL FIRST-ROUND DRAFT CHOICES

Kentucky has had 18 players selected in the first round of the National Football League draft. In 1966, the Wildcats had a school-record three players selected in the first round. In 1999, Tim Couch was the first player selected. In the last three years, UK has had two first-round picks in Josh Allen (2019) and Jamin Davis (2021)

Year	Player, Pos.	Selection	NFL Team
1951	Bob Gain, T	5	Green Bay
1952	Babe Parilli, QB	4	Green Bay
1954	Steve Meilinger, E	8	Washington
1958	Lou Michaels, T	4	Los Angeles
1962	Irv Goode, C	12	St. Louis
1963	Tom Hutchinson, E	9	Cleveland
1966	Sam Ball, T	15	Baltimore
1966	Rick Norton, QB	2	Miami
1966	Rodger Bird, DB	NA	Oakland
1977	Warren Bryant, OT	6	Atlanta
1977	Randy Burke, WR	26	Baltimore
1978	Art Still, DT	2	Kansas City
1985	George Adams, TB	19	N.Y. Giants
1999	Tim Couch, QB	1	Cleveland
2003	Dewayne Robertson, DT	4	N.Y. Jets
2015	Alvin "Bud" Dupree, LB/DE	22	Pittsburgh
2019	Joshua Allen, LB/DE	7	Jacksonville
2021	Jamin Davis, ILB	19	Washington

1989

1982		
Jim Campbell	11th	Oilers
1984		
John Grimsley	6th	Oilers
1985		
George Adams	1st	Giants
Cam Jacobs	5th	Steelers
Oliver White	10th	Steelers
Jeff Smith	11th	Chargers
1986		
Maurice Douglass	8th	Bears
Jon Dumbauld	10th	Saints
1987		
Tony Mayes	5th	Buccaneers
Marc Logan	5th	Bengals
Bill Ransdell	12th	Jets
1988		
Dermontti Dawson	2nd	Steelers
Jerry Reese	5th	Steelers
Mark Higgs	8th	Cowboys
Greg Kunkel	12th	Raiders
Maurice Douglass Jon Dumbauld 1987 Tony Mayes Marc Logan Bill Ransdell 1988 Dermontti Dawson Jerry Reese Mark Higgs	5th 5th 12th 2nd 5th 8th	Buccaneers Bengals Jets Steelers Steelers Cowboys

David Johnson	7th	Steelers
Ivy Joe Hunter	7th	Colts
Chris Chenault	8th	Bengals
Charlie Darrington	9th	Redskins
1990		
Oliver Barnett	3rd	Falcons
Donnie Gardner	7th	Buccaneers
Andy Murray	7th	Oilers
1991		
Al Baker	10th	Jets
Jeff Brady	12th	Steelers
1993		
Dean Wells	4th	Seahawks
Todd Perry	4th	Bears
Chuck Bradley	6th	Oilers
Doug Pelfrey	8th	Bengals
1994		
Terry Samuels	6th	Cardinals
Zane Beehn	7th	Chargers
Marty Moore	7th	Patriots
1995		
Melvin Johnson	2nd	Buccaneers
INICIAILI 2011112011	ZIIU	Duccalleels



1996		
Moe Williams	3rd	Vikings
Reggie Rusk	7th	Buccaneers
1997		
Van Hiles	5th	Bears
Chris Ward	7th	Ravens
1998		
Kio Sanford	7th	Chargers
1999		
Tim Couch	1st	Browns
Craig Yeast	4th	Bengals
2000	E.U.	
James Whalen	5th	Buccaneers
2001		
Eric Kelly	3rd	Vikings
Marlon McCree	7th	Jaguars
Quentin McCord	7th	Falcons
2002		
Dennis Johnson	3rd	Cardinals
2003		
Dewayne Robertson	1st	Jets
Artose Pinner	4th	Lions
2004		
Derek Abney	7th	Ravens
,		
2005		
Sweet Pea Burns	3rd	Colts
2008		
Jacob Tamme	4th	Colts
Keenan Burton	4th	Rams
Andre' Woodson	6th	Giants
Steve Johnson	7th	Bills
2009		
Jeremy Jarmon	3rd	Redskins
,	(supplen	nental)
Myron Pryor	6th	Patriots
2010		
Corey Peters	3rd	Falcons
Trevard Lindley	4th	Eagles
John Conner	5th	Jets
2011		
Randall Cobb	2nd	Packers
		. 25615

2012		
Winston Guy	6th	Seahawks
Danny Trevathan	6th	Broncos
2013		
Larry Warford	3rd	Lions
2014		
Avery Williamson	5th	Titans
2015		
Bud Dupree	1st	Steelers
Za'Darius Smith	4th	Ravens
2016		
Josh Forrest	6th	Rams
2019		
Joshua Allen	1st	Jaguars
Lonnie Johnson Jr.	2nd	Texans
Mike Edwards	3rd	Bucaneers
Benny Snell Jr.	4th	Steelers
George Asafo-Adjei	7th	Giants
2020		
Lynn Bowden Jr.	3rd	Raiders
Logan Stenberg	4th	Lions
2021		
Jamin Davis	1st	Washington
Kelvin Joseph	2nd	Cowboys
Quinton Bohanna	6th	Cowboys
Brandin Echols	6th	Jets
Landon Young	6th	Saints

2021 NFL Draft Notes

Phil Hoskins

 During head coach Mark Stoops' eight seasons, UK has had 17 NFL Draft picks, 13 in the last three years.

7th

Panthers

- The six picks were tied for the fourth-most in school history and the most since 1979 (eight).
- The six picks were the most for Kentucky since the current seven-round draft era began in 1994.
- Kentucky has had five or more draft picks twice in the last three years (2019 and 2021).
- Kentucky had a first- and second-round picks
 (Jamin Davis and Kelvin Joseph) twice in the last
 three years. Prior to that, you have to go back 42
 years to find two UK picks in the first two rounds
 (Warren Bryant and Randy Burke, first round
 1977).



UK PLAYERS IN THE PROS

George Adams, RB

New York Giants 1985-89 New England Patriots 1990-91

Ermal Allen, QB

Cleveland Browns 1947

Josh Allen, DE/LB

Jacksonville Jaguars 2019-present

Sam Ball, T

Baltimore Colts 1966-70

Oliver Barnett, DT

Atlanta Falcons 1990-92 Buffalo Bills 1993-94 San Francisco 49ers 1995

Arliss Beach, RB

Green Bay Packers 2006

Rodger Bird, DB

Oakland Raiders 1966-68

George Blanda, QB-PK

Chicago Bears 1949-58 Baltimore Colts 1950 Houston Oilers 1960-66 Oakland Raiders 1967-75

Jerry Blanton, LB

Kansas City Chiefs 1979-85

Lynn Bowden Jr., WR

Miami Dolphins 2020-present

Shane Boyd, QB

Arizona Cardinals 2006 Houston Texans 2007

Chuck Bradley, OT

Cincinnati Bengals 1993

Jeff Brady, LB

Pittsburgh Steelers 1991 Green Bay Packers 1992 Los Angeles Rams 1993 San Diego Chargers 1993 Tampa Bay Buccaneers 1994 Minnesota Vikings 1995-97 Carolina Panthers 1998 Indianapolis Colts 1999

Warren Bryant, OT

Atlanta Falcons 1977-84 Los Angeles Raiders 1984

Cornell Burbage, WR

Dallas Cowboys 1987-89

Randy Burke, WR

Baltimore Colts 1978-81

Vincent Burns, DT

Indianapolis Colts 2005

Keenan Burton, WR

St. Louis Rams 2008-09

Bob Butler, G

Philadelphia Eagles 1962 New York Jets 1963

Randall Cobb, WR

Green Bay Packers 2011-2018
Dallas Cowboys 2019
Houston Texans 2020-present

Sonny Collins, RB

Atlanta Falcons 1976

John Conner, RB

New York Jets 2010-12, 14 Cincinnati Bengals 2012 New York Giants 2013

Tim Couch, QB

Cleveland Browns 1999-2003

Bob Davis, B

Cleveland Rams 1938 Philadelphia Eagles 1942 Boston Yanks 1944-46

Doug Davis, T

Minnesota Vikings 1966-72

Dermontti Dawson, C

Pittsburgh Steelers 1988-2000

Chris Demaree, DE

San Diego Chargers 2002 Carolina Panthers 2003

Gene Donaldson, G

Cleveland Browns 1953

Thom Dornbrook, OG-C

Pittsburgh Steelers 1979 Miami Dolphins 1980

Bob Dougherty, LB

Los Angeles Rams 1957 Pittsburgh Steelers 1958 Oakland Raiders 1960-63

Maurice Douglass, DB

Chicago Bears 1986-94 New York Giants 1995-96

Jon Dumbauld, DE

New Orleans Saints 1986, 88 Philadelphia Eagles 1987-88

Bud Dupree, LB

Pittsburgh Steelers 2015-2020 Tennessee Titans 2021-present

Mike Edwards. S

Tampa Bay Bucs 2019-present

Tom Ehlers, LB

Philadelphia Eagles 1975-77 Buffalo Bills 1978

John Eibner, T

Philadelphia Eagles 1941-42, 46

Joe Federspiel, LB

New Orleans Saints 1972-80 Baltimore Colts 1981

Don Fielder, DE

Tampa Bay Buccaneers 1985

Josh Forrest, LB

Los Angeles Rams 2016-17

Dan Fowler, OG

New York Giants 1979

Bob Fry, T

Los Angeles Rams 1953-59 Dallas Cowboys 1960-64

Dom Fucci, B

Detroit Lions 1955 Frank Fuller, DT LA Rams 1953, 55, 57-58 Chicago Cardinals 1959 St. Louis Cardinals 1960-62 Philadelphia Eagles 1963



Bob Gain, T

Cleveland Browns 1952, 1954-64

Carwell Gardner. DE

Buffalo Bills 1990-95

Donnie Gardner, DT

Miami Dolphins 1991

Willie Garv. DB

St. Louis Rams 2001

Irv Goode. C

St. Louis Cardinals 1962-71 Miami Dolphins 1973-74

Will Grant, C

Buffalo Bills 1978-85, 87 Seattle Seahawks 1986

Otis Grigsby, DE

Miami Dolphins 2003 Carolina Panthers 2006-07 Minnesota Vikings 2007-08

John Grimsley, LB

Houston Oilers 1984-90 Miami Dolphins 1991-93

Winston Guy, S

Seattle Seahawks 2012 Jacksonville Jaguars 2013-14 Indianapolis Colts 2015-16

Russell Hairston, WR

Pittsburgh Steelers 1987

Steven Hall, CB

Indianapolis Colts 1996 Minnesota Vikings 1996

Dick Hensley, E

New York Giants 1949 Pittsburgh Steelers 1952 Chicago Bears 1953

Mark Higgs, RB

Dallas Cowboys 1988 Philadelphia Eagles 1989 Miami Dolphins 1990-93 Arizona Cardinals 1994-95

Van Hiles, DB

Chicago Bears 1997

Glenn Holt, WR

Cincinnati Bengals 2006-08

lvy Joe Hunter, TB

Indianapolis Colts 1989-90 New England Patriots 1991

Tom Hutchinson, WR

Cleveland Browns 1963-65 Atlanta Falcons 1966

Cam Jacobs, LB

Tampa Bay Buccaneers 1987

Jeremy Jarmon, DE

Washington Redskins 2009-10

Bert Johnson, B

Brooklyn Dodgers 1937 Chicago Bears 1938-39 Chicago Cardinals 1939-41 Philadelphia Eagles 1942

Clyde Johnson, T

Los Angeles Rams 1946-47

David Johnson, CB

Pittsburgh Steelers 1989-93 Atlanta Falcons 1994-96

Dennis Johnson, DE

Arizona Cardinals 2002-03 San Francisco 49ers 2004

Lonnie Johnson Jr., CB

Houston Texans 2019-present

Melvin Johnson, FS

Tampa Bay Buccaneers 1995-97 Kansas City Chiefs 1998

Micah Johnson, LB

Miami Dolphins 2010

Steve Johnson, WR

Buffalo Bills 2008-13 San Francisco 49ers 2014 San Diego Chargers 2015

Eric Kelly, CB

Minnesota Vikings 2001-03

Shipwreck Kelly, RB

New York Giants 1932 Brooklyn Dodgers 1933-34, 37

Ralph Kercheval RB-K

Brooklyn Dodgers 1934-40

Don King, T

Cleveland Browns 1954 Green Bay Packers 1956 Philadelphia Eagles 1956 Denver Broncos 1960

Kelly Kirchbaum, LB

Kansas City Chiefs 1980 Philadelphia Eagles 1987

Doug Kotar, RB

New York Giants 1974-81

Jim Kovach. LB

New Orleans Saints 1979-85 San Francisco 49ers 1985

Frank LeMaster, LB

Philadelphia Eagles 1974-82

Trevard Lindley, CB

Philadelphia Eagles 2010

Luke Lindon, T

Detroit Lions 1944-45

Jim Little. T

New York Giants 1945

Marc Logan, RB

Cincinnati Bengals 1987-88 Miami Dolphins 1989-91 San Francisco 49ers 1992-94 Washington Redskins 1995-97

Jared Lorenzen. QB

New York Giants 2005-07

Ricky Lumpkin, DT

Arizona Cardinals 2012 Oakland Raiders 2013-14

Dicky Lyons, S

New Orleans Saints 1970

Rick Massie. WR

Denver Broncos 1987-88

Tim Masthay, P

Green Bay Packers 2010-15 Chris Matthews. WR

Seattle Seahawks 2014-15

Baltimore Ravens 2015-17



Tony Mayes, DB

St. Louis Cardinals 1987

Bubba McCollum, DT

Houston Oilers 1974

Quentin McCord, WR

Atlanta Falcons 2001-03

Marlon McCree, DB

Jacksonville Jaguars 2001-03 Houston Texans 2003-04 Carolina Panthers 2005 San Diego Chargers 2006-07 Denver Broncos 2008

Lloyd McDermott, T

Detroit Lions 1950 Chicago Cardinals 1950-51

John McVeigh, DL

Seattle Seahawks 1987

Steve Meilinger, E

Washington Redskins 1956-57 Green Bay Packers 1958-60 Pittsburgh Steelers 1961

Lou Michaels, DE-K

Los Angeles Rams 1958-60 Pittsburgh Steelers 1961-63 Baltimore Colts 1964-69 Green Bay Packers 1971

Darrian Miller, OL

Cleveland Browns 2015

Marty Moore, LB

NE Patriots 1994-99, 2001 Cleveland Browns 2000

Noah Mullins, B

Chicago Bears 1946-48 New York Giants 1949

Dan Neal. C

Baltimore Colts 1973-74 Chicago Bears 1975-83

Rick Norton, QB

Miami Dolphins 1966-69 Green Bay Packers 1970

Rick Nuzum, C

Los Angeles Rams 1977 Green Bay Packers 1978

Glenn Pakulak, P

New Orleans Saints 2008 Washington Redskins 2009

Dick Palmer, LB

Miami Dolphins 1970 Buffalo Bills 1972 New Orleans Saints 1972-73 Atlanta Falcons 1974

Babe Parilli, QB

GB Packers 1952-53, 57-58 Cleveland Browns 1956 Oakland Raiders 1960 Boston Patriots 1961-67 New York Jets 1968-69

Doug Pelfrey, PK

Cincinnati Bengals 1993-99

Todd Perry, OG

Chicago Bears 1993-2000 Miami Dolphins 2001-03

Wally Pesuit, OT-C

Atlanta Falcons 1976 Miami Dolphins 1977-78 Detroit Lions 1979-80

Corey Peters, DT

Atlanta Falcons 2010-14

Arizona Cardinals 2015-present

Don Phelps. B

Cleveland Browns 1950-52

Joker Phillips, WR

Washington Redskins 1985, 87

Artose Pinner, RB

Detroit Lions 2003-05 Minnesota Vikings 2006 Atlanta Falcons 2007

Myron Pryor, DT

New England Patriots 2009-11

Brad Pyatt, WR

Indianapolis Colts 2003-04

James Ramey, DE

St. Louis Cardinals 1979 Tampa Bay Buccaneers 1987

Derrick Ramsey, TE

Oakland Raiders 1978-81 Los Angeles Raiders 1982-83 New England Patriots 1983-85 Detroit Lions 1987

Bill Ransdell, QB

Indianapolis Colts 1988

Jerry Reese, DE

Pittsburgh Steelers 1988

Jay Rhodemyre, C

GB Packers 1948-49, 51-52

Dick Richards, WB

Brooklyn Dodgers 1933

Tom Richey, OG

Cincinnati Bengals 1987

Dewayne Robertson, DT

New York Jets 2003-07 Denver Broncos 2008

Jimmy Robinson, WR

New Orleans Saints 2001

Dave Roller, DT

New York Giants 1971 Green Bay Packers 1975-78 Minnesota Vikings 1979-80

Reggie Rusk, FS

Tampa Bay Buccaneers 1996-97 Seattle Seahawks 1997 San Diego Chargers 1999-2000

Terry Samuels, TE

Arizona Cardinals 1994-95

Larry Seiple, P

Miami Dolphins 1967-77

Washington Serini, G

Chicago Bears 1948-51 Green Bay Packers 1952

John Shannon, DE

Chicago Bears 1988-89

Glenn Shaw, RB

Chicago Bears 1960 Minnesota Vikings 1961 Los Angeles Rams 1962



Oakland Raiders 1963-64

Alfonso Smith, RB

Arizona Cardinals 2010-13 San Francisco 49ers 2014

Larry Smith, LB

Houston Oilers 1987

Omar Smith. C

New York Giants 2002-03

Za'Darius Smith, OLB

Baltimore Ravens 2015-2018 Green Bay Packers 2019-present

Benny Snell Jr., RB

Pittsburgh Steelers 2019-present

Logan Stenberg, OG

Detroit Lions 2020-present

Art Still, DE

Kansas City Chiefs 1978-87 Buffalo Bills 1988-89

Bob Talamini. G

Houston Oilers 1960-67 New York Jets 1968

Jacob Tamme, TE

Indianapolis Colts 2008-11 Denver Broncos 2012-14 Atlanta Falcons 2015-16

Danny Trevathan, LB

Denver Broncos 2012-15 Chicago Bears 2016-present

Herschel Turner, G

St. Louis Cardinals 1964-65

Harry Ulinski, C

Washington Redskins 1950-51, 53-56

Jeff Van Note. C

Atlanta Falcons 1969-86

Chris Ward, DE

Baltimore Ravens 1997

Larry Warford, OG

Detroit Lions 2013-16 New Orleans Saints 2017-2019

Dean Wells, LB

Seattle Seahawks 1993-98 Carolina Panthers 1999-2001

Chris Westry, CB

Dallas Cowboys 2019-2020

Baltimore Ravens 2021-pres.

James Whalen, TE

Dallas Cowboys 2000-03

Mark Wheeler, TE

Detroit Lions 1987

Garry Williams, OT

Carolina Panthers 2009-14

Moe Williams, RB

Minnesota Vikings 1996-2000, 02-05 Baltimore Ravens 2001

Avery Williamson, LB

Tennessee Titans 2014-2017 New York Jets 2018-2019 **Pittsburgh Steelers 2020-present**

Ken Willis, K

Dallas Cowboys 1990-91 Tampa Bay Buccaneers 1992 New York Giants 1992

Earl Wilson, DE

San Diego Chargers 1985-87

Bob Windsor, TE

San Francisco 49ers 1967-71 New England Patriots 1972-75

Bob Winkel, DT

New York Jets 1979-80

Cal Withrow, C

San Diego Chargers 1970 Green Bay Packers 1971-73 St. Louis Cardinals 1974

Wesley Woodyard, LB

Denver Broncos 2008-13 Tennessee Titans 2014-19

Ralph Wright

Brooklyn Dodgers 1933

Craig Yeast, WR

Cincinnati Bengals 1999-2000 New York Jets 2001

Walt Yowarsky, E

Washington Redskins 1951-54 Detroit Lions 1955 New York Giants 1955-57 San Francisco 49ers 1958

must have appeared in at least one regular-season NFL game to appear on this list

In head coach Mark Stoops' eight seasons, UK has had 17 NFL Draft picks.



UK PLAYERS IN THE SUPER BOWL

31 WILDCATS have played for teams that advanced to the Super Bowl a total of 43 TIMES.

Safety Mike Edwards is the most recent Super Bowl champion as his Tampa Bay Bucaneers defeated the Kansas City Chiefs 31-9 to win Super Bowl LV on Feb. 7, 2021 in Tampa.

Carwell Gardner leads the list with four Super Bowl appearances with Buffalo, while Larry Seiple played in three Super Bowls with Miami and Jacob Tamme has three appearances with Denver, Indianapolis and Atlanta.

Here is the list of players, the teams for which they played, and the Super Bowls in which the teams played (Super Bowl Winners in Bold):

Player	Team(s)	Super Bowl(s)
George Adams	New York Giants	1987
Sam Ball	Baltimore	1969, 1971
Oliver Barnett	Buffalo	1994
Rodger Bird	Oakland	1968
George Blanda	Oakland	1968
Alfonzo Browning	San Francisco	1995
Doug Davis	Minnesota	1970
Dermontti Dawson	Pittsburgh	1996
Chris Demaree	Carolina	2004
Thom Dornbrook	Pittsburgh	1980
Mike Edwards	Tampa Bay	2021
Carwell Gardner	Buffalo	1991, 1992, 1993, 1994
Willie Gary	St. Louis	2002
Irv Goode	Miami	1974
Frank LeMaster	Philadelphia	1981
Marc Logan	Cincinnati	1989
	San Francisco	1995
Jared Lorenzen	New York Giants	2008
Rick Massie	Denver	1988
Tim Masthay	Green Bay	2011
Chris Matthews	Seattle	2015
Lou Michaels	Baltimore	1969
Marty Moore	New England	1997, 2002
Babe Parilli	New York Jets	1969
Joker Phillips	Washington	1988
Myron Pryor	New England	2012
Derrick Ramsey	Oakland	1981
	New England	1986
Larry Seiple	Miami	1972, 1973, 1974
Bob Talamini	New York Jets	1969
Jacob Tamme	Indianapolis	2010
	Denver	2014
	Atlanta	2017
Danny Trevathan	Denver	2014, 2016
Wesley Woodyard	Denver	2014

15 Wildcats have won a total of 17 Super Bowl (rings)




PRO BOWL WILDCATS

leeb Allen	
Josh Allen 2019	Jacksonville Jaguars
2013	Jacksonvine Jaguars
George Blanda	
1961	Houston Oilers
1962	Houston Oilers
1963	Houston Oilers
1967	Oakland Raiders
Randall Cobb	
2014	Green Bay Packers
2011	ereen buy rueners
Dermontti Dawson	
1992	Pittsburgh Steelers
1993	Pittsburgh Steelers
1994	Pittsburgh Steelers
1995	Pittsburgh Steelers
1996	Pittsburgh Steelers
1997	Pittsburgh Steelers
1998	Pittsburgh Steelers
Formis Follow	
Frank Fuller 1959	Chicago Cardinals
1959	Criicago Cardinais
Bob Gain	
1957	Cleveland Browns
1958	Cleveland Browns
1959	Cleveland Browns
1961	Cleveland Browns
1962	Cleveland Browns
Irv Goode	
1964	St. Louis Cardinals
1967	St. Louis Cardinals
John Crimelov	
John Grimsley	
1988	Houston Oilers
Frank LeMaster	
1981	Philadelphia Eagles
Lan Mistar I	
Lou Michaels	Bill I Co. 1
1962	Pittsburgh Steelers
1963	Pittsburgh Steelers
Babe Parilli	
1963	Boston Patriots
1964	Boston Patriots
1966	Boston Patriots
7ID	
Za'Darius Smith	Contra Devi De alicare
2019	Green Bay Packers
2020	Green Bay Packers
Art Still	
1980	Kansas City Chiefs
1981	Kansas City Chiefs
1982	Kansas City Chiefs
1984	Kansas City Chiefs
1507	

Bob Talamini	
1962	Houston Oilers
1963	Houston Oilers
1964	Houston Oilers
1965	Houston Oilers
1966	Houston Oilers
1967	Houston Oilers
Harry Ulinski	
1955	Washington Redskins
Jeff Van Note	
1974	Atlanta Falcons
1975	Atlanta Falcons
1979	Atlanta Falcons
1980	Atlanta Falcons
1981	Atlanta Falcons
1982	Atlanta Falcons
Larry Warford	
2017	New Orleans Saints
2018	New Orleans Saints
2019	New Orleans Saints

PRO FOOTBALL HALL OF FAME

George Blanda (Class of 1981) Dermontti Dawson (Class of 2012)



After 13 seasons, six All-Pro selections and seven Pro Bowls with the Pittsburgh Steelers, Dermontti Dawson was inducted into the Pro Football Hall of Fame in the 2012 class.



INDIVIDUAL RECORDS

TOTAL OFFENSE

Offensive Plays

Most Offensive Plays, Career

1793 Jared Lorenzen (10,637 yards), 2000-2003 Andre' Woodson (8870 yards), 2004-07 1510

1338 Tim Couch (8160 yards), 1996-98

996 Bill Ransdell (5456 yards), 1983-86

986 Patrick Towles (5452 vards), 2012, 2014-15

930 Mike Hartline (5660 vards), 2007-10

Most Offensive Plays, Season

635 Jared Lorenzen (3827 yards), 2000

617 Tim Couch (4151 yards), 1998

613 Tim Couch (3759 yards), 1997

587 Andre' Woodson (3516 yards), 2007

576 Dusty Bonner (3125 yards), 1999

Most Offensive Plays, Game

Tim Couch vs. LSU (392), Nov. 1, 1997

Dusty Bonner vs. Louisville (409), Sept. 4, 1999

Total Yards

Most Total Offensive Yards, Career

10637 Jared Lorenzen (1793 plays), 2000-2003

8870 Andre' Woodson (1510 plays), 2004-07

8160 Tim Couch (1338 plays), 1996-98

5660 Mike Hartline (930 plays), 2007-10

5456 Bill Ransdell (996 plays), 1983-86

5452 Patrick Towles (986 plays), 2012, 2014-15 5044 Stephen Johnson (781 plays), 2016-17

Most Total Offensive Yards, Season

4151 Tim Couch (617 plays), 1998

3827 Jared Lorenzen (635 plays), 2000

3759 Tim Couch (613 plays), 1997

3516 Andre' Woodson (587 plays), 2007

3378 Andre' Woodson (489 plays), 2006

Most Total Offensive Yards, Game

525 Jared Lorenzen vs. Georgia (62), Oct. 21, 2000

498 Tim Couch vs. Louisville (42), Sept. 5, 1998

492 Tim Couch vs. Vanderbilt (57), Nov. 14, 1998 485 Jared Lorenzen vs. Vanderbilt (42), Nov. 10, 2001

Tim Couch vs. Tennessee (59), Nov. 22, 1997 475

RUSHING

Rushing Attempts

Most Rush Attempts, Career

777 Sonny Collins (3835 yards), 1972-75

737 Benny Snell Jr. (3873 yards), 2016-18

638 George Adams (2648 yards), 1981-84 618 Moe Williams (3333 yards), 1993-95

580 Rafael Little (2996 yards), 2004-07

532 Mark Higgs (2892 yards), 1984-97

518 Derrick Locke (2618 yards), 2007-10

Most Rush Attempts, Season

294 Moe Williams (1600 yards), 1995

- 289 Benny Snell Jr. (1449 yards), 2018
- 283 Artose Pinner (1414 yards), 2002
- 262 Benny Snell Jr. (1333 yards), 2017
- 253 George Adams (1085 yards), 1984

Most Rush Attempts, Game

Derick Logan vs. Mississippi St. (186), Nov. 9, 1996 41 Derick Logan vs. Georgia (140), Oct. 26, 1996

40 Moe Williams vs. Cincinnati (272), Nov. 11, 1995 Moe Williams vs. S. Carolina (299), Sept. 23, 1995

Net Yards Rushina

Most Rushing Yards, Career

3873 Benny Snell Jr. (737 att.), 2016-18

3835 Sonny Collins (777 att.), 1972-75

3333 Moe Williams (618 att.), 1993-95

2996 Rafael Little (580 att.), 2004-07

2892 Mark Higgs (532 att.), 1984-87 2648 George Adams (638 att.), 1981-84

2618 Derrick Locke (518 att.), 2007-10

2511 Boom Williams (366 att.), 2014-16

2105 Artose Pinner (438 att.), 1999-2002

Most Rushing Yards, Season

1600 Moe Williams (294 att.), 1995

1468 Lynn Bowden (185 att.), 2019 Benny Snell Jr. (289 att.), 2018

1449 1414 Artose Pinner (283 att.), 2002

1333 Benny Snell Jr. (262 att.), 2017

1278 Mark Higgs (193 att.), 1987

Most Rushing Yards, Game

238

299 Moe Williams vs. S. Carolina (40), Sept. 23, 1995

284 Lynn Bowden Jr. vs. Louisville (22), Nov. 30, 2019

Moe Williams vs. Cincinnati (40), Nov. 11, 1995 272

Moe Williams vs. Miss.St. (35), Oct. 28, 1995 Ivy Joe Hunter vs. Vanderbilt (30), Nov. 8, 1986

Average Yards Per Attempt

Best Average Per Rushing Attempt, Career (min. 200)

7.42 Lynn Bowden Jr. (206/1530), 2019

6.91 Stanley "Boom" Williams (366/2511), 2014-16

5.78 A.J. Rose (341/1971), 2016-2020

5.76 Randall Cobb (228/1313), 2008-10

5.43 Mark Higgs (532/2892), 1984-87

5.39 Moe Williams (618/3333), 1993-95

5.26 Benny Snell Jr. (737/3873), 2016-18

5.17 Rafael Little (580/2996), 2004-07

Best Average Per Rush Attempt, Season (min. 100)

7.93 Lynn Bowden Jr. (185/1468), 2019

7.10 Stanley "Boom" Williams (121/855), 2015

6.84 Stanley "Boom" Williams (171/1170), 2016

6.62 Mark Higgs (193/1278), 1987

6.60 Chris Rodriguez Jr. (119/785), 2020

6.28 A.J. Rose (106/666), 2020

6.02 Ivy Joe Hunter (103/621), 1986

5.87 Benny Snell Jr. (186/1091), 2016

5.74 Ralph Paolone (108/620), 1953

5.73 Tom Fillion (117/671), 1951



UK INDIVIDUAL OLD-TIME RECORDS (1891-1945)

Rushing

Most Yards Rushing, Career

2083 Bob Davis, 1935-37

Most Yards Rushing, Game

280 Shipwreck Kelly vs. Maryville, 1930 267 Bob Davis vs. Wash.& Lee, 1937

246 Bob Davis vs. Maryville, 1936

Most Touchdowns Rushing, Game
5 Jim Park vs. Earlham, 1914

Passing

Most Pass Attempts, Game

27 Jim Park vs. Earlham, 1914

Most Pass Completions, Game

19 Jim Park vs. Earlham, 1914

Most Touchdown Passes Thrown, Game

5 Jim Park vs. Earlham, 1914

Scoring

Most Points Scored, Career

180 Bob Davis, 1935-37

Most Points Scored, Season

75 Carey Spicer, 1930

Most Points Scored, Game

43 Cecil Tuttle vs. Maryville, 1914

(six TDs, seven extra points)

Most Touchdowns, Career

30 Bob Davis, 1935-37

Most Touchdowns, Season

11 Bob Davis, 1936

Bob Davis, 1937 Carey Spicer, 1930

Most Touchdowns, Game

Cecil Tuttle vs. Maryville, 1914

Punting Most Punts, Career

234 Ralph Kercheval, 1931-33

Most Punts. Season

101 Ralph Kercheval, 1933

Most Punts, Game

30 Bert Johnson vs. Wash. & Lee,1934

Most Punting Yards, Career

9749 Ralph Kercheval, 1931-33

Most Punting Yards, Season

4394 Ralph Kercheval, 1933

Most Punting Yards, Game

1155 Bert Johnson vs. Wash.& Lee, 1934

Best Punting Average, Career

4.8 Ralph Kercheval (234/9749), 1931-33

Long Plays

Rushing

83 Bob Davis vs. Maryville, 1936

80 Bob Davis vs. Wash. & Lee, 1937 Noah Mullins vs. S'western, 1941

77 Jim Parrott vs. Tennessee, 1944

75 Bob Davis vs. Georgia Tech, 1935

Bob Davis vs. Xavier, 1936

Noah Mullins vs. Xavier, 1939

Passing

84 Bert Johnson/Bob Davis vs. Xavier,1936

80 Ermal Allen/Junior Jones vs. Georgia,1939

Kickoff Returns

95 Noah Mullins vs. Wash. & Lee, 1940

90 Noah Mullins vs. Geo. Wash., 1940

Punts

78 Ralph Kercheval vs. Ga. Tech, 1933

Interception Returns

100 Bob Davis vs. Wash. & Lee, 1937 Charles Hughes vs. Alabama. 1924

117



Rushing Touchdowns

Most Touchdowns Rushing, Career

Benny Snell Jr., 2016-18

26 Moe Williams, 1993-95

Sonny Collins, 1972-75 25 Mark Higgs, 1984-87

George Adams, 1981-84 Derrick Ramsey, 1975-77

Most Touchdowns Rushing, Season

Benny Snell Jr., 2017

16 Benny Snell Jr., 2018

Moe Williams, 1995 17

Lynn Bowden Jr., 2019 13

> Benny Snell Jr., 2016 Artose Pinner, 2002

George Adams, 1984

Derrick Ramsey, 1977

Sonny Collins, 1973

Most Touchdowns Rushing, Game

Lynn Bowden Jr., vs. Louisville, Nov. 30, 2019 Benny Snell Jr. vs. Mississippi St., Sept. 22, 2018 Benny Snell Jr. vs. New Mexico St., Sept. 16 2016 Artose Pinner vs. Vanderbilt, Nov. 16, 2002 Moe Williams vs. South Carolina, Sept. 23, 1995 Sonny Collins vs. Miss. State, Oct. 6, 1973 Rodger Bird vs. Vanderbilt, Nov. 6, 1965

Consecutive Games with a Rushing TD

(dating back to 1985)

3

- Benny Snell Jr., 2017 6
- Stanley "Boom" Williams, 2016 5
 - Artose Pinner, 2002
- 4 Lynn Bowden Jr., 2019

Randall Cobb, 2009

Moe Williams, 1995 Chris Rodriguez Jr., 2020-present

Benny Snell Jr., 2016, 2017, 2018

Derrick Locke, 2010

Randall Cobb, 2009

Rafael Little, 2005, 2005

Artose Pinner, 2002

Jared Lorenzen, 2000

Derek Homer, 1998

Marc Logan, 1996

Moe Williams, 1993, 1995

Terry Samuels, 1992

Al Baker, 1990

Alfred Rawls, 1988

George Adams, 1983

Derrick Ramsey, 1977

Most Rushing Touchdowns of at least 50 Yards, Career

7 Boom Williams, 2014-16

Lynn Bowden Jr., 2017-19

Derrick Locke, 2007-2010

Moe Williams, 1993-1995

Mark Higgs, 1984-1987

3 Chris Rodriguez Jr., 2019-present Alfred Rawls, 1988-1989

Longest Rushing Play

Longest Run From Scrimmage, Game

t91 Harry Jones vs. George Washington, Nov. 17, 1951

t88 Jalen Whitlow vs. Alabama State, Nov. 2, 2013

88 Bernie Scruggs vs. Georgia, Oct. 24, 1970

t88 Bill Ransdell vs. Xavier, Nov. 12, 1960

100-Yard Rushing Games

Most 100-Yard Rushing Games, Career

Benny Snell Jr., 2016-18 19

18 Sonny Collins, 1972-75

13 Rafael Little, 2004-07 Moe Williams, 1993-95

11 Stanley "Boom" Williams, 2014-16

Artose Pinner, 1999-2002

10 George Adams, 1981-84

Most 200-Yard Rushing Games, Career

Moe Williams, 1993-95 Lynn Bowden Jr., 2017-19

Most 100-Yard Rushing Games, Season

Artose Pinner, 2002

7 Lynn Bowden Jr., 2019

Benny Snell Jr., 2018

Benny Snell Jr., 2017 Moe Williams, 1995

6 Rafael Little, 2007

Mark Higgs, 1987

George Adams, 1984

Sonny Collins, 1975

5 Stanley "Boom" Williams, 2015

Benny Snell Jr., 2016

Rafael Little, 2005

Most 200-Yard Rushing Games, Season Lvnn Bowden Jr., 2019 Moe Williams, 1995

Consecutive 100-yard games (4 or more)

Lynn Bowden Jr. 10/26/2019 - 12/31/2019

Sonny Collins 9/13/1975 - 10/18/1975

Artose Pinner 10/26/2002 - 11/16/2002

Derrick Locke 9/4/2010 - 9/25/2010

Rushing Yards Among QBs

Most Rushing Yards Among QBs, Career

(min. 400 passing att.)

Terry Wilson (520 pass att.), 2018-2020 1015

854 Pookie Jones (504 pass att.), 1991-1993

845 Shane Boyd (479 pass att.), 2001-2004

702 Stephen Johnson (581 pass att.), 2016-17 570 Bernie Scruggs (494 pass att.), 1969-1971

353 Patrick Towles (759 pass att.), 2012, 2014-2015

Most Rushing Yards Among QBs, Career

(min. 200 passing att.)

1764 Derrick Ramsey (273 pass att.), 1975-1977

1484 Mike Fanuzzi (219 pass att.), 1971-1974

1015 Terry Wilson (520 pass att.), 2018-2020

854 Pookie Jones (504 pass att.), 1991-1993

845 Shane Boyd (479 pass att.), 2001-2004



702 Stephen Johnson (581 pass att.), 2016-2017

Most Rushing Touchdowns Among QBs, Career (min. 200 passing att.)

- Derrick Ramsey (273 att.), 1975-1977
 Mike Fanuzzi (219 att.), 1971-1974
 Shane Boyd (479 att.), 2001-2004
- 13 Pookie Jones (504 att.), 1991-1993
- 12 Jared Lorenzen (1514 att.), 2000-2003
- 10 Terry Wilson (520 att.), 2018-2020

PASSING

Pass Attempts

Most Passes Attempted, Career

- 1514 Jared Lorenzen (862 comp.) 2000-03
- 1278 Andre' Woodson (791 comp.), 2004-07
- 1184 Tim Couch (795 comp.), 1996-98
- 855 Mike Hartline (523 comp.), 2007-10
- 816 Bill Ransdell (469 comp.), 1983-86

Most Passes Attempted, Season

- 559 Jared Lorenzen (321 comp.), 2000
- 553 Tim Couch (400 comp.), 1998
- 547 Tim Couch (363 comp.), 1997
- 518 Andre' Woodson (327 comp.), 2007
- 465 Dusty Bonner (303 comp.), 1999

Most Passes Attempted, Game

- 67 Tim Couch vs. Arkansas (47), Oct. 3, 1998
- 66 Tim Couch vs. LSU (41), Nov. 1, 1997
- 62 Dusty Bonner vs. Louisville (34), Sept. 4, 1999 Andre' Woodson vs. Tennessee (39), Nov. 24, 2007

Pass Completions

Most Passes Completed, Career

- 862 Jared Lorenzen (1514 att.), 2000-03
- 795 Tim Couch (1184 att.), 1996-98
- 791 Andre' Woodson (1278 att.), 2004-07
- 523 Mike Hartline (855 att.), 2007-10
- 469 Bill Ransdell (816 att.), 1983-86

Most Passes Completed, Season

- 400 Tim Couch (553 att.), 1998
- 363 Tim Couch (547 att.), 1997
- 327 Andre' Woodson (518 att.), 2007
- 321 Jared Lorenzen (559 att.), 2000
- 303 Dusty Bonner (465 att.), 1999

Most Passes Completed, Game

- 47 Tim Couch vs. Arkansas (67), Oct. 3, 1998
- 44 Tim Couch vs. Vanderbilt (53), Nov. 14, 1998
- 41 Tim Couch vs. LSU (66), Nov. 1, 1997
 - Tim Couch vs. Georgia (55), Oct. 25, 1997
- 40 Tim Couch vs. Florida (61), Sept. 26, 1998

Net Passing Yards

Most Yards Passing, Career

- 10354 Jared Lorenzen (862/1514), 2000-03
- 9360 Andre' Woodson (791/1278), 2004-07
- 8435 Tim Couch (795/1184), 1996-98
- 5680 Mike Hartline (523/855), 2007-10
- 5564 Bill Ransdell (469/816), 1983-86

Most Yards Passing, Season

- 4275 Tim Couch (400/553), 1998
- 3884 Tim Couch (363/547), 1997
- 3709 Andre' Woodson (327/518), 2007
- 3687 Jared Lorenzen (321/559), 2000
- 3515 Andre' Woodson (264/419), 2006

Most Yards Passing, Game

- 528 Jared Lorezen vs. Georgia (39/58), Oct. 21, 2000
- 499 Tim Couch vs. Arkansas (47/67), Oct. 3, 1998
- 498 Tim Couch vs. Louisville (29/39), Sept. 5, 1998
- 492 Tim Couch vs. Vanderbilt (44/53), Nov. 14, 1998
- 476 Tim Couch vs. Tennessee (35/50), Nov. 22, 1997

Completion Percentage

Best Completion Pct., Career (min. 300 comp.)

- .671 Tim Couch (795/1184), 1996-98
- .653 Dusty Bonner (313/479), 1997, 99
- .650 Terry Wilson (338/520), 2018-2020 619 Andre' Woodson (791/1278), 2004-03
- .619 Andre' Woodson (791/1278), 2004-07 .612 Mike Hartline (523/855), 2007-10
- .5749 Stephen Johnson (334/581), 2016-17
- .5748 Bill Ransdell (469/816), 1983-86

Best Completion Pct., Season (min. 100 comp.)

- .723 Tim Couch (400/553), 1998
- .687 Maxwell Smith (103/150), 2012
- .672 Terry Wilson (180/268), 2018
- .664 Tim Couch (363/547), 1997
- .662 Mike Hartline (268/405), 2010 .652 Dusty Bonner (303/465), 1999

Best Completion Percentage, Game (min. 10 comp.)

- .869 Bill Ransdell (20/23) vs. Florida, Nov. 15, 1986
- .866 Kevin Dooley (13/15) vs. Indiana, Sept. 19, 1987
- .866 Terry Wilson (13/15) vs. Vanderbilt, Nov. 14, 2020

Consecutive Completions

Most Consecutive Completions, Game

- 16 Dusty Bonner vs. UConn (34/40), Sept. 11, 1999
- 13 Tim Couch vs. Georgia (34/46), Oct. 24, 1998

Tim Couch vs. EKU (32/41), Sept. 12, 1998

Tim Couch vs. Tennessee (35/50), Nov. 22, 1997

Touchdown Passes

Most Touchdown Passes Thrown, Career

- 79 Andre' Woodson, 2004-0778 Jared Lorenzen, 2000-03
- 78 Jared Lorenzen, 2000 74 Tim Couch. 1996-98
- 74 TIM Couch, 1996-98
- 50 Babe Parilli, 1949-51
- 38 Mike Hartline, 2007-10

Most Touchdown Passes Thrown, Season

- 40 Andre' Woodson, 2007
- 37 Tim Couch, 1997
- 36 Tim Couch, 1998 31 Andre' Woodson 2
- 31 Andre' Woodson, 2006 26 Dusty Bonner, 1999

Most Touchdown Passes Thrown, Game

7 Tim Couch vs. Indiana, Sept. 20, 1997 Tim Couch vs. Louisville, Sept. 5, 1998



Andre' Woodson vs. Tennessee, Nov. 24, 2007 Jared Lorenzen vs. Vanderbilt, Nov. 10, 2001 Tim Couch vs. Northeast Louisiana, Oct. 18, 1997

Most Consecutive Games with a Passing TD

22 Tim Couch (1997-1998)

19 Andre' Woodson (2006-2007)

Jared Lorenzen (2001-2002) 16

11 Mike Hartline (2010)

Longest Pass

Longest Pass From Scrimmage, Game

t97 Tim Couch/Craig Yeast vs. Florida, Sept 26, 1998 t92 Dave Bair/Dicky Lyons vs. Georgia, Oct. 26, 1968

29 Jared Lorenzen/Derek Smith vs. Georgia, Oct 21, 2000 **t88** Max Smith/Javess Blue vs. Miami (OH), Sept. 7, 2013

t87 Tim Couch/Kio Sanford vs. Tennessee, Nov. 22, 1997

Most 300-Yard Passing Games, Career

Tim Couch, 1996-1998

15 Jared Lorenzen, 2000-2003

7 Andre' Woodson, 2004-2007

5 Patrick Towles, 2012, 2014-2015 Dusty Bonner, 1997, 1999

Most 300-Yard Passing Games, Season

11 Tim Couch (1998)

9 Tim Couch (1997)

8 Jared Lorenzen (2000)

5 Jared Lorenzen (2001) Dusty Bonner (1999)

Most Consecutive 300-Yard Passing Games

12 Tim Couch (1997-1998)

5 Jared Lorenzen (2001)

Tim Couch (1997)

Jared Lorenzen (2000)

Interceptions Thrown

Most Interceptions Thrown, Career

53 Randy Jenkins, 1979-83

44 Rick Norton, 1963-65

41 Jared Lorenzen, 2000-03

Most Interceptions Thrown, Season

Dave Bair, 1967 21

Jared Lorenzen, 2000

20 Randy Jenkins, 1982

19 Tim Couch, 1997

Most Interceptions Thrown, Game

Bernie Scruggs vs. West Virginia, Nov. 1, 1969 Rick Norton vs. LSU, Oct. 16, 1965

5 Dave Bair vs. Tennessee, Nov. 25, 1967

Dusty Bonner vs. Tennessee, Nov. 20, 1999

Consecutive Passes Without Interception

325 Andre' Woodson, 2006-07

159 Patrick Towles, 2014

153 Andre' Woodson, 2004-05

152 Jared Lorenzen, 2002

RECEIVING

Receptions

Most Pass Receptions, Career

208 Craig Yeast (2899 yards), 1995-98

197 Derek Abney (2339 yards), 2000-03

194 Anthony White (1520 yards), 1996-99

189 Keenan Burton (2376 yards), 2003-07

155 Garrett Johnson (2089 yards), 2014-17

144 Randall Cobb (1661 yards), 2008-10

Most Pass Receptions, Season

90 James Whalen (1019 yards), 1999

85 Craig Yeast (1311 yards), 1998 84 Randall Cobb (1017 vards), 2010

78 Anthony White (582 yards), 1998

77 Keenan Burton (1036 yards), 2006

Most Pass Receptions, Game

16 Craig Yeast (269) vs. Vanderbilt, Nov. 14, 1998

13 Lynn Bowden Jr. (166) vs. Missouri, Oct. 27, 2018 Randall Cobb (116) vs. Tennessee, Nov. 27, 2010 Matt Roark (116) vs. Mississippi St., Oct. 29, 2011

Net Receiving Yards

Most Receiving Yards, Career

2899 Craig Yeast (208 rec.), 1995-98

2376 Keenan Burton (189 rec.), 2003-07

2339 Derek Abney (197 rec.), 2000-03

2089 Garrett Johnson (155 rec.) 2014-17

1752 Dicky Lyons Jr. (141 rec.), 2004, 2006-08 1743 Quentin McCord (112 rec.), 1996, 1998-2000

Most Receiving Yards, Season

1311 Craig Yeast (85 rec.), 1998

1041 Steve Johnson (60 rec.), 2007

1036 Keenan Burton (77 rec.), 2006

1019 James Whalen (90 rec.), 1999

1017 Randall Cobb (84 rec.), 2010

Most Receiving Yards, Game

269 Craig Yeast vs. Vanderbilt (16), Nov. 14, 1998

206 Craig Yeast vs. Florida (6), Sept. 26, 1998

185 Rick Kestner vs. Ole Miss (9), Sept. 26, 1964 177

Chris Matthews vs. S. Carolina (12), Oct. 16, 2010 171 Randall Cobb vs. Miss. State (10), Oct. 30, 2010

Keenan Burton vs. Vanderbilt (11), Nov. 11, 2006

Most 100-Yard Receiving Games, Season

7 Craig Yeast (1998)

5 James Whalen (1999) 4

Randall Cobb (2010) Stevie Johnson (2007) Keenan Burton (2006)

Quentin McCord (2000)

Most Consecutive 100-Yard Receiving Games

Derek Abney (2001)



Average Yards Per Reception

Best Yards Per Reception Average, Career (min. 40)

- 19.7 Larry Seiple (72/1422), 1964-66
- 16.9 Jeff Badet (82/1385), 2013-16
- 16.7 Felix Wilson (90/1508), 1977-79
- Steve Johnson (72/1200), 2006-07
- 16.5 Aaron Boone (59/974), 2001-02

Best Yards Per Reception Average, Season (min. 20)

- 23.5 Larry Seiple (27/635), 1965
- 21.6 Jeff Badet (31/670), 2016
- 18.1 Javess Blue (29/525), 2014
- 17.9 Allan Watson (30/536), 1980
- 17.8 Larry Seiple (28/499), 1966
 - Quentin McCord (45/799), 2000

Touchdown Receptions

Most Touchdown Pass Receptions, Career

- 28 Craig Yeast, 1995-98
- 25 Keenan Burton, 2003-07
- 18 Derek Abney, 2000-03
 - Dicky Lyons Jr., 2004, 2006-08
- 17 Steve Meilinger, 1951-53 La'Rod King, 2009-12

Most Touchdown Pass Receptions, Season

- 14 Craig Yeast, 1998
- 13 Steve Johnson, 2007
- 12 Keenan Burton, 2006

Most Touchdown Pass Receptions, Game

4 Al Bruno vs. North Dakota, Nov. 18, 1950 Craig Yeast vs. Indiana, Sept. 20, 1997 James Whalen vs. Georgia, Oct. 23, 1999

Most Consecutive Games With a Receiving TD

7 Craig Yeast (1998)

ALL-PURPOSE

All Purpose Plays

Most All-Purpose Plays, Career

- 799 Sonny Collins (4123 yards), 1972-75
- 778 Rafael Little (5343 yards), 2004-07
- 774 Benny Snell Jr. (4214 yards), 2016-18
- 758 George Adams (4080 yards), 1981-84
- 668 Derrick Locke (4973 yards), 2007-10

Most All-Purpose Plays, Season

- 320 Artose Pinner (1678 yards), 2002
- 317 Moe Williams (1826 yards). 1995 306 Benny Snell Jr. (1554 yards). 2018
- 306 Benny Sneii Jr. (1554 yards), 201
- 301 George Adams (1689 yards), 1984
- 273 Benny Snell Jr. (1392 yards), 2017
- 267 Rafael Little (1982 yards), 2005

Total Net Yards

Most All-Purpose Yards Gained, Career

- 5856 Derek Abney (395 plays), 2000-03
- 5343 Rafael Little (778 plays), 2004-07
- 4973 Derrick Locke (668 plays), 2007-10
- 4674 Randall Cobb (479 plays), 2008-10

- 4660 Lynn Bowden Jr. (400), 2017-19
- 4280 Craig Yeast (287 plays), 1995-98

Most All-Purpose Yards Gained, Season

- 2396 Randall Cobb (198 plays), 2010
- 2089 Lynn Bowden (228), 2019
- 1982 Rafael Little (267 plays), 2005
- 1922 Derek Abney (109 plays), 2002
- 1845 Keenan Burton (113 plays), 20061841 Craig Yeast (116 plays), 1998

Most All-Purpose Yards Gained, Game

- 429 Moe Williams vs. S. Carolina (45 plays), Sept. 23, 1995
- 372 Rafael Little vs. Vanderbilt (35 plays), Nov. 12, 2005
- 284 Lynn Bowden vs. Louisville (22 plays), Nov. 30, 2019

Average Yards Per Play

Best Yards Per Play Average, Career (min. 300)

- 14.83 Derek Abney (395/5856), 2000-03
- 11.65 Lynn Bowden (400/4660), 2017-19
- 9.76 Randall Cobb (479/4674), 2008-10 8.44 Calvin Bird (318/2686), 1958-60

Best Yards Per Play Average, Season (min. 150)

- 12.10 Randall Cobb (198/2396), 2010
- 9.84 Randall Cobb (170/1673), 2009
- 9.16 Lynn Bowden (228/2089), 2019
- 7.51 Dicky Lyons Sr. (188/1413), 1967

SCORING

Points Scored

Most Points Scored, Career

- 359 Austin MacGinnis (72fg/143pat), 2014-17
- 305 Lones Seiber (49fg/158pat), 2006-09
- 290 Benny Snell Jr. (48td/1-2pt), 2016-18
 246 Joey Worley (57fg/75pat), 1984-87
- 232 Seth Hanson (35fg/127pat), 1997-98, 2000-01
- 226 Taylor Begley (36fg/118pat), 2002-05 Randall Cobb (37td/2pat), 2008-10

Most Points Scored, Season

- 116 Benny Snell Jr. (19td/1conv), 2017
- 104 Austin MacGinnis (21fg/41pat), 2014
- 102 Austin MacGinnis (22fg/36pat), 2017
 - Moe Williams (17td), 1995
- 99 Lones Seiber (16fg/51pat), 2007

Most Points Scored, Game

- 25 Calvin Bird vs. Hawaii (4td/1pat), Sept. 13, 1958
- 24 Lynn Bowden vs. Louisville (4td), Nov. 30, 2019 Benny Snell Jr. vs. Miss. St. (4td), Sept. 22, 2018
 - Benny Snell Jr. vs. New Mexico St. (4td),
 - Sept. 17, 2016

Artose Pinner vs. Vanderbilt (4td), Nov. 16, 2002 Artose Pinner vs. Middle Tenn. (4td), Sept. 21, 2002 James Whalen vs. Georgia (4td), Oct. 23, 1999

Craig Yeast vs. Indiana (4td), Sept. 20, 1997 Moe Williams vs. S. Carolina (4td), Sept. 23, 1995

Sonny Collins vs. Miss. State (4td), Oct. 6, 1973 Rodger Bird vs. Vanderbilt (4td), Nov. 6, 1965

Don Phelps vs. Michigan St. (4td), Nov. 2, 1946

16



77

Most Points Scored By Kicker, Career

- Austin MacGinnis (72fg/143pat), 2014-17
- 305 Lones Seiber (49fg/158pat), 2006-09
- 246 Joey Worley (57fg/75pat), 1984-87
- 232 Seth Hanson (35fg/127pat), 1997-98, 2000-01

Most Points Scored By Kicker, Season

- 104 Austin MacGinnis (21fg/41pat), 2014
- 102 Austin MacGinnis (22fg/36pat), 2017
- 99 Lones Seiber (16fg/51pat), 2007
- 92 Austin MacGinnis (16fg/44pat), 2016
- 81 Seth Hanson (11 fg/48 pat), 1998

Marc Samuel (14 fg/35 pat), 1999

- Most Points Scored by Kicker, Game
- 18 Doug Pelfrey vs. Miss. State (5/3), Oct. 31, 1992
- Austin MacGinnis vs. Louisville (4/4), Nov. 29, 2014 16 Austin MacGinnis vs. Missouri (4/4), Oct. 7, 2017
- 15 Ken Willis vs. Rutgers (4/3), Oct. 14, 1989 Taylor Begley vs. Indiana (3/6), Sept. 18, 2004

Touchdowns

Most Touchdowns Scored, Career

- Benny Snell Jr., 2016-18 48
- 37 Randall Cobb, 2008-10
- Craig Yeast, 1995-98
- 27 Moe Williams, 1993-95
 - George Adams, 1981-84
 - Rodger Bird, 1963-65 Derrick Locke, 2007-10
- Most Touchdowns Scored, Season
- 19 Benny Snell Jr., 2017
- 17 Moe Williams, 1995
- 16 Benny Snell Jr., 2018
- 15 Randall Cobb. 2009
 - Artose Pinner, 2002
 - Craig Yeast, 1998

Most Touchdowns Scored, Game

- Lynn Bowden Jr. vs. Louisville, Nov. 30, 2019 Benny Snell Jr. vs. Mississippi St., Sept. 22, 2018 Benny Snell Jr. vs. New Mexico St., Sept. 17, 2016 Artose Pinner vs. Vanderbilt, Nov. 16, 2002 Artose Pinner vs. Middle Tennesse, Sept. 21, 2002 James Whalen vs. Georgia, Oct. 23, 1999 Craig Yeast vs. Indiana, Sept. 20, 1997 Moe Williams vs. South Carolina, Sept. 23, 1995
 - Sonny Collins vs. Miss. State, Oct. 6, 1973
 - Rodger Bird vs. Vanderbilt, Nov. 6, 1965 Calvin Bird vs. Hawaii, Sept. 13, 1958
 - Al Bruno vs. North Dakota, Nov. 18, 1950
 - Don Phelps vs. Michigan St., Nov. 2, 1946

Most Game-Winning Drives in 4th Quarter/OT,

Career (since 1955)

- 7 Andre' Woodson, 2004-07
- 5 Stephen Johnson, 2016-17 Bill Ransdell, 1983-86
- Mike Hartline, 2007-10 Freddie Maggard, 1989-91 Rick Norton, 1963-65 Jerry Woolum, 1960-62

Field Goals

Most Field Goals Made, Career

- 72 Austin MacGinnis (91 att.), 2014-17
- 57 Joey Worley (85 att.), 1984-87
- 49 Lones Seiber (79 att.), 2006-09
- 36 Taylor Begley (53 att.), 2002-05
- 35 Seth Hanson (48 att.), 1997-98, 2000-01
- 34 Doug Pelfrey (52 att.), 1990-92

Most Field Goals Made, Season

- 22 Austin MacGinnis (28 att.), 2017
- 21 Austin MacGinnis (27 att.), 2014
- 19 Joey Worley (28 att.), 1985
- 17 Ken Willis (22 att.), 1989
 - Joey Worley (25 att.), 1986 Austin MacGinnis (19 att.), 2016

Most Field Goals Made, Game

- Doug Pelfrey vs. Miss. State (7), Oct. 31, 1992
- 4 Austin MacGinnis vs. Missouri (4), Oct. 7, 2017 Austin MacGinnis vs. Miss. State (5), Oct. 22, 2016 Austin MacGinnis vs. Louisville (4), Nov. 29, 2014
 - Ken Willis vs. Rutgers (4), Oct. 14, 1989
 - Joey Worley vs. So.Miss. (4), Oct. 4, 1986 Joey Worley vs. BGSU (4), Sept. 14, 1985
 - Joey Worley vs. Clemson (4), Oct. 5, 1985

Most Field Goals Attempted, Career

- 91 Austin MacGinnis (72 made), 2014-17
- 85 Joey Worley (57 made), 1984-87 79
 - Lones Seiber (49 made), 2006-09
- 55 John Pierce (24 made), 1974-76 53 Taylor Begley (36 made), 2002-05

Most Field Goals Attempted, Season

- 28 Austin MacGinnis (22 made), 2017
- Joey Worley (19 made), 1985 27 Austin MacGinnis (21 made), 2014
- John Pierce (10 made), 1975
- 25 Lones Seiber (16 made), 2007 Joey Worley (17 made), 1986

Most Field Goals Attempted, Game

Doug Pelfrey vs. Miss. State (5), Oct. 31, 1992

Best Field Goal Percentage, Career (min. 10 made)

- .857 Joe Mansour (12/14), 2010-13
- .842 Matt Ruffolo (16/19), 2018-present
- .824 Marc Samuel (14/17), 1997, 99
- .791 Austin MacGinnis (72/91), 2014-17
- .729 Seth Hanson (35/48), 1997-98, 2000-01
- .707 Ken Willis (29/41), 1987-89

Best Field Goal Percentage, Season (min. 5 made)

- .882 Seth Hanson (15/17), 2000
- .857 Matt Ruffolo (12/14), 2020 Joe Mansour (12/14), 2013
- .842 Austin MacGinnis (16/19), 2016

Craig McIntosh (12/14), 2011

- .833 Bob Jones (10/12), 1970
- .824 Marc Samuel (14/17), 1999



Longest Field Goals

- 5/1 Austin MacGinnis vs. Tennessee, Nov. 15, 2014
- 53 Austin MacGinnis vs. Missouri, Oct. 7, 2017 Austin MacGinnis vs. Ohio, Sept. 6, 2014 Doug Pelfrey vs. Indiana, Sept. 21, 1991 Doug Pelfrey vs. Cincinnati, Nov. 2, 1991

Consecutive Field Goals Made

- 11 Austin MacGinnis, 2017
 - Austin MacGinnis, 2014-15
- 9 Taylor Begley, 2005
- 8 Craig McIntosh, 2010 7 Craig McIntosh, 2011
- 6 Matt Ruffolo, 2020-present

PATs by Kicking

Most PATs Made By Kicking, Career

- Lones Seiber (164 att.), 2006-09
- 143 Austin MacGinnis (145 att.), 2014-17
- 127 Seth Hanson (135 att.), 1997-98, 2000-01
- Taylor Begley (125 att.), 2002-05 118

Most PATs Made By Kicking, Season

- 51 Lones Seiber (54 att.), 2007
- 18 Seth Hanson (51 att.), 1998
- 44 Austin MacGinnis (45 att.), 2016
- 41 Austin MacGinnis (41 att.), 2014

Most PATs Made By Kicking, Game

Bob Gain vs. North Dakota (10), Nov. 18, 1950

Most PATs Attempted By Kicking, Career

- 164 Lones Seiber (158 made), 2006-09
- 145 Austin MacGinnis (143 made), 2014-17
- 135 Seth Hanson (127 made), 1997-98, 2000-01
- 125 Taylor Begley (118 made), 2002-05

Most PATs Attempted by Kicking, Season

- Lones Seiber (51 made), 2007
- 51 Seth Hanson (48 made), 1998
- 45 Austin MacGinnis (44 made), 2016
- 41 Austin MacGinnis (41 made), 2014 Lones Seiber (40 made), 2009
 - Bob Gain (37 made), 1950

Most PATs Attempted by Kicking, Game

Bob Gain vs. North Dakota (10), Nov. 18, 1950

Best PAT Percentage, Career (min. 30)

- 1.000 Brian Johnson (40/40), 1995-97
- .987 Joey Worley (75/76), 1984-87
- .986 Austin MacGinnis (143/145), 2014-17

Best PAT Percentage, Season (min. 40)

1.000 Austin MacGinnis (41/41), 2014 Taylor Begley (40/40), 2003

Consecutive PATs Made, Career

- 92 Taylor Begley, 2002-05
- 67 Austin MacGinnis, 2014-17
- 63 Joey Worley, 1984-87

PUNTING

Punts

79

Most Total Punts, Career

- 256 Landon Foster (10,693), 2012-15
- 248 Dave Hardt (9737 yards), 1968-70
- 229 Jimmy Carter (8828 yards), 1995-98
- 212 Ryan Tydlacka (8880 yards), 2008-11
- 207 Tim Masthay (8313 yards), 2005-08

Most Total Punts. Season

- Jimmy Carter (3597 yards), 1996 91
- 90 Dave Hardt (3471 yards), 1970
- 80 Dave Hardt (3257 yards), 1969
 - Ryan Tydlacka (3448 yards), 2011

Most Total Punts, Game

Jimmy Carter vs. Florida (539), Sept. 28, 1996 Dave Hardt vs. Kansas State (537), Sept. 19, 1970 Jay Tesar vs. LSU (449), Oct. 19, 1985

Total Punting Yards

Most Total Punting Yards, Career

- 10693 Landon Foster (256 punts), 2012-15
- 9737 Dave Hardt (248 punts), 1968-70
- 8880 Ryan Tydlacka (212 punts), 2008-11 8828
- Jimmy Carter (229 punts), 1995-98 8432 Paul Calhoun (198 punts), 1981-84

Most Total Punting Yards, Season

- 3597 Jimmy Carter (91 punts), 1996
- 3471 Dave Hardt (90 punts), 1970
- 3448 Rvan Tvdlacka (79 punts), 2011
- 3257 Dave Hardt (80 punts), 1969

Most Total Punting Yards, Game

- 539 Jimmy Carter vs. Florida (13), Sept. 28, 1996
- Dave Hardt vs. Kansas St. (13), Sept. 19, 1970 537 472 Dave Hardt vs. Georgia (11), Oct. 25, 1969
- 466
- Paul Calhoun vs. Georgia (11), Oct. 27, 1984

Punting Average

Best Average Yards Per Punt, Career (min. 75)

- 45.96 Max Duffy (151/6940), 2018-2020
- 44.43 Glenn Pakulak (134/5954), 2000-02 42 58
- Paul Calhoun (198/8432), 1981-84
- 41.89 Ryan Tydlacka (212/8880), 2008-11
- 41.76 Landon Foster (256/10,693), 2012-15
- 40.16 Tim Masthay (207/8313), 2005-08

Best Average Yards Per Punt, Season (min. 30)

- 48.12 Max Duffy (49/2358), 2019
- 45.58 Glenn Pakulak (66/3008), 2002
- 45.23 Tim Masthay (53/2397), 2008
- 45.12 Max Duffy (42/1895), 2020
- 44.78 Max Duffy (60/2687), 2018
- 44.61 Paul Calhoun (60/2677), 1984
- 44.50 Glenn Pakulak (56/2492), 2001

Best Average Yards Per Punt, Game (min. 5)

- 56 50 Bill Hawk vs. Tennessee (6/339), Nov. 23, 1991
- 54.00 Max Duffy vs. Toledo (6/324), Aug. 31, 2019



53.80 Bill Hawk vs. Vanderbilt (5/269), Nov. 9, 1991 53.00 Lou Michaels vs. Florida (5/265), Oct. 5, 1957

Best Average Yards Per Punt, Game (min. 8)

51.11 Max Duffy vs. South Carolina (9/460), Sept. 29, 2019 48.70 Max Duffy vs. Texas A&M (10/487), Oct. 6, 2018 48.38 Landon Foster vs. Arkansas (8/387), Oct. 13, 2012

47.25 Matt Panton vs. E. Mich. (8/378), Sept. 30, 2017

47.22 Paul Calhoun vs. Va. Tech (9/425), Oct. 30, 1982

46.50 Glenn Pakulak vs. Indiana (8/372), Dec. 1, 2001 45.66 Rodger Bird vs. Vanderbilt (9/411), Nov. 9, 1963

Best Average Yards Per Punt, Game (min. 10)

48.70 Max Duffy vs. Texas A&M (10/487), Oct. 6, 2018 42.90 Dave Hardt vs. Georgia (11/472), Oct. 25, 1969

42.40 Ryan Tydlacka vs. LSU (10/424), Oct. 1, 2011

42.36 Paul Calhoun vs. Georgia (11/466), Oct. 27, 1984

Long Punts

Longest Punts, Game

80 Paul Calhoun vs. Indiana, Sept. 27, 1983

78 Randy Jenkins vs. Tennessee, Nov. 19, 1983

PUNT RETURNS

Punt Returns

Most Punts Returned, Career

113 Mike Siganos (785 yards), 1974-77

88 Derek Abney (1042 yards), 2000-03

69 Dicky Lyons Sr. (1065 yards), 1966-68

Most Punts Returned, Season

43 Mike Siganos (308 yards), 1977 40 Mike Siganos (216 yards), 1976

36 Derek Abney (544 yards), 2002

Most Punts Returned, Game

9 Mike Siganos vs. Tennessee (85), Nov. 20, 1976

7 Chris Jacobs vs. LSU (88), Oct. 18, 1980

Punt Return Yards

Most Punt Return Yards. Career

1065 Dicky Lyons Sr. (69 ret.), 1966-68 1042 Derek Abney (88 ret.), 2000-03

854 Rafael Little (60 ret.), 2004-07

Most Punt Return Yards, Season

544 Derek Abney (36 ret.), 2002 420

Andy Molls (33 ret.), 1981 419

Dicky Lyons Sr. (25 ret.), 1966

Most Punt Return Yards, Game

195 Andy Molls vs. Vanderbilt (6), Nov. 11, 1981 148 Rafael Little vs. Texas State (6), Sept. 9, 2006

136 Derek Abney vs. Mississippi State (4), Nov. 2, 2002

Average Yards Per Return

Best Average Yardage Per Punt Return, Career

(min. 40)

15.4 Dicky Lyons Sr. (69/1065), 1966-68 14.2 Rafael Little (60/854), 2004-07 12.2 Don Phelps (64/780), 1946-49

Best Average Yardage Per Punt Return, Season

(min. 10)

22.64 Rafael Little (14/317), 2006

19.13 Don Phelps (15/287), 1946

16.90 Rafael Little (21/355), 2005

Best Average Yardage Per Punt Return, Game

(min. 3)

34.0 Derek Abney vs. Miss. St. (4/136), Nov. 2, 2002

33.3 Kio Sanford vs. Louisville (3/100), Aug. 31, 1996

32.5 Andy Molls vs. Vanderbilt (6/195), Nov. 7, 1981

Punt Return Touchdowns

Most Punt Return Touchdowns, Career

6 Derek Abnev. 2000-03 3

Dicky Lyons Sr., 1966-68 Larry Carter, 1976-79

Most Punt Return Touchdowns, Season

Derek Abney, 2002 2

Lynn Bowden Jr., 2018 Larry Carter, 1978 Dicky Lyons Sr., 1966 Calvin Bird, 1959

Most Punt Return Touchdowns, Game

2 Derek Abney vs. Mississippi State, Nov. 2, 2002

Long Returns

Longest Punt Returns, Game

t97 Dicky Lyons Sr. vs. Houston, Nov. 12, 1966

taa Larry Carter vs. Virginia Tech, Nov. 4, 1978 Don Phelps vs. Marquette, Nov. 9, 1946

KICKOFF RETURNS

Most Kickoff Returns

Most Kickoff Returns, Career

95 Derek Abney (2315 yards), 2000-03 74

Kurt Johnson (1560 yards), 1989-92 Kio Sanford (1669 vards), 1994-97

71 Lynn Bowden (1628), 2017-19

67 Keenan Burton (1715 yards), 2003-07

Most Kickoff Returns, Season

37 Lynn Bowden Jr. (869 yards), 2017

34 Kendrick Shanklin (730 yards), 2000

33 Kio Sanford (820 yards), 1994 Derek Abney (739 yards), 2001

Most Kickoff Returns, Game

Lynn Bowden Jr. vs. Louisville (110), Nov. 25, 2017 Kio Sanford vs. Tennessee (133), Nov. 19, 1994 Mychal Bailey vs. Florida (148), Sept. 24, 2011

Kickoff Return Yards

Most Kickoff Return Yards, Career

2315 Derek Abney (95 ret.), 2000-03

1715 Keenan Burton (67 ret.), 2003-07

1669 Kio Sanford (74 ret.), 1994-97

1628 Lynn Bowden (71 ret.), 2017-19



Most Kickoff Return Yards, Season

869	Lynn Bowden Jr. (37 ret.), 2017
820	Kio Sanford (33 ret.), 1994
804	Derek Abney (30 ret.), 2002
765	Keenan Burton (31 ret.), 2006

Most Kickoff Return Yards. Game

191	Derrick Locke vs. Louisville (4), Sept. 9, 2009
185	Keenan Burton vs. Louisville (5), Sept. 3, 2006
166	Roger Gann vs. Indiana (4), Sept. 20, 1969

Average Yards Per Return

Best Average Yardage Per Kickoff Return, Career

(min. 30)		
27.11	Derrick Locke (54/1464), 2007-10	
27.05	Calvin Bird (37/1001), 1958-60	
25.60	Keenan Burton (67/1715), 2003-07	
24.88	Craig Yeast (42/1045), 1995-98	

Best Average Yardage Per Kickoff Return, Season

(min. 10)
30.42	Calvin Bird (14/426), 1959
30.18	Rodger Bird (11/332), 1963
29.29	Craig Yeast (14/410), 1998

Kickoff Return Touchdowns

Most Kickoff Return Touchdowns, Career

Craig Yeast, 1995-98

Most Kickoff Return Touchdowns, Season

Derek Abney, 2002

Most Kickoff Return Touchdowns, Game

Derrick Locke vs. Louisville (100), Sept. 19, 2009 David Jones vs. East Carolina (99), Jan. 2, 2009 Derrick Locke vs. Western Ky. (100), Sept. 27, 2008 Keenan Burton vs. Louisville (100), Sept. 3, 2006 Rafael Little vs. Idaho State (99), Sept. 10, 2005 Derek Abney vs. Vanderbilt (95), Nov. 16, 2002 Derek Abney vs. Florida (100), Sept. 28, 2002 Craig Yeast vs. Florida (100), Sept. 26, 1998 Craig Yeast vs. Vanderbilt (97), Nov. 15, 1997 Craig Yeast vs. South Carolina (95), Oct. 12, 1996 Kio Sanford vs. NE Louisiana (96), Nov. 12, 1994 Kurt Johnson vs. Georgia (100), Oct. 28, 1989 Doug Kotar vs. Clemson (98), Sept. 11, 1971 Roger Gann vs. Indiana (95), Sept. 20, 1969 Dicky Lyons Sr. vs. LSU (95), Oct. 21, 1967 Rodger Bird vs. Va. Tech (92), Sept. 21, 1963 Calvin Bird vs. Xavier (89), Nov. 14, 1959 Don Phelps vs. Mich. St. (85), Nov. 2, 1946

Long Returns

Longest Kickoff Returns, Game

t100 Derrick Locke vs. Louisville, Sept. 19, 2009 Derrick Locke vs. Western Ky., Sept. 27, 2008 Keenan Burton vs. Louisville, Sept. 3, 2006 Derek Abney vs. Florida, Sept. 28, 2002 Craig Yeast vs. Florida, Sept. 26, 1998 Kurt Johnson vs. Georgia, Oct. 28, 1989

INTERCEPTIONS

Most Interceptions

Most Interceptions, Career

- Darryl Bishop (376 yards), 1971-73 Wilbur Jamerson (310 yards), 1947-50 11 Tony Mayes (74 yards), 1983-86 10 Mike Edwards (146 yards), 2015-18 Marcus McClinton (55), 2004-08
- Larry Carter (176), 1977-79 Buzz Burnam (57), 1970-72

Most Interceptions, Season

Jerry Claiborne (130 yards), 1949 7 Paul Calhoun (91 yards), 1984 6 Sam Maxwell (92 yards), 2009 Marcus Jenkins (45 yards), 1993

Most Interceptions, Game

Greg Long vs. N.Texas (155 yards), Sept. 5, 1981 Clayton Webb vs. Xavier (71 yards), Sept. 25, 1948 Marcus Jenkins vs. Florida (34 yards), Sept. 11, 1993 Terry Beadles vs. Missouri (21 yards), Sept. 18, 1965 Bradley Mills vs. Tulane (2 yards), Nov. 8, 1952

Consecutive Games With an Interception

- Russell Hairston, 1985 4
- 3 by several players, last by Danny Trevathan, 2011

Interception Return Yards

Most Interception Return Yards, Career

Darryl Bishop (14 int.), 1971-73 310 Wilbur Jamerson (11 int.), 1947-50 221 Greg Long (6 int.), 1978-81

Most	Interception Return Yards, Season
197	Dave Hunter (3 int.), 1968
176	Greg Long (4 int.), 1981
149	Darryl Bishop (5 int.), 1972

Most Interception Return Yards, Game

155 Greg Long (3), vs. N.Texas, Sept. 5, 1981

Average Yards Per Interception Return

Best Average Yards Per Return, Career (min. 8)

28.18 Wilbur Jamerson (11/310), 1947-50 26.86 Darryl Bishop (14/376), 1971-73

17.60 Larry Carter (10/176), 1977-79

Best Average Yards Per Return, Season (min. 4)

44.00 Greg Long (4/176), 1981 29.80 Darryl Bishop (5/149), 1972

26.00 Dallas Owens (4/104), 1977

Best Average Yards Per Return, Game (min. 3)

51.67 Greg Long (3/155) vs. N.Texas, Sept. 5, 1981

Interception Return Touchdowns

Most Interception Return Touchdowns, Career

- Dallas Owens, 1974-77 2
 - Mike Edwards, 2015-18



Darryl Bishop, 1971-73 Greg Long, 1978-81

Most Interception Return Touchdowns, Season

2 Dallas Owens, 1977

Most Interception Return Touchdowns, Game

several occasions — last by Jamin Davis (85 yds), vs. Tennessee, Oct. 17, 2020

Long Returns

Longest Interception Returns, Game

t100 Dave Hunter vs. West Virginia, Nov. 2, 1968
 t97 Darryl Bishop vs. Miss. State, Oct. 7, 1972
 t95 David Johnson vs. Cincinnati, Sept. 27, 1986
 Rodger Bird vs. Auburn, Oct. 3, 1964

TACKLES

Total Tackles (Since 1971)

Most Total Tackles Career

IVIOSE	iotai iatkies, career
521	Jim Kovach, 1974-76, 78
482	Chris Chenault, 1985-88
475	Jeff Kremer, 1984-87

462 Marty Moore, 1990-93

Most Total Tackles, Season

183	Marty	Moore,	1991
103	iviaicy	Widoic,	1001

Jeff Kremer (90 solo/90 asst), 1987
 Tom Ehlers (91solo/83 asst), 1974

Randy Holleran, 1990

164 Jim Kovach (92 solo/72 asst), 1978

Most Total Tackles, Game

29 Randy Holleran vs. LSU. Oct. 20, 1990

28 Chris Chenault vs. Vanderbilt, Nov. 7, 1987

25 Jeff Kremer vs. Georgia, Oct. 24, 1987

24 Scott Schroeder vs. Florida, Nov. 13, 1982 Chris Chenault vs. Tennessee, Nov. 19, 1988

Solo Tackles (Since 1971)

Most Solo Tackles, Career

298 Jim Kovach (521 total), 1974-76,78
 264 Chris Chenault (482 total), 1985-88

260 John Grimsley (437 total), 1980-83

259 Wesley Woodyard (395 total), 2004-07

Most Solo Tackles, Season

102 Randy Holleran (161 total), 1988
 94 Jim Kovach (143 total), 1976
 92 Jim Kovach (164 total), 1978

Most Solo Tackles, Game

Yusuf Corker vs. Missouri, Oct. 24, 2020 Jeff Zurcher vs. Georgia, Oct. 24, 1998 Larry Smith vs. Tulane, Sept. 22, 1984

15 Chad Anderson vs. Alabama, Sept. 13, 2003 Lester Boyd vs. Georgia, Oct. 27, 1979 Scott Schroeder vs. Florida, Nov. 13, 1982

* Solos and assists not kept in 1990-92

Assisted Tackles (Since 1971)

Most Assisted Tackles, Career

223 Jim Kovach (521 total), 1974-76,78

222 Jeff Kremer (475 total), 1984-87

218 Chris Chenault (482 total), 1985-88

182 Kevin McClelland (416 total), 1980-83

Most Assisted Tackles, Season

90 Jeff Kremer (180 total), 1987

83 Chris Chenault (160 total), 1987 Tom Ehlers (174 total), 1974

Most Assisted Tackles, Game

Chris Chenault vs. Vanderbilt, Nov. 7, 1987

13 Jeff Kremer vs. Georgia, Oct. 24, 1987

13 Jeff Kremer vs. Ole Miss, Oct. 10, 1987

* solos and assists not kept in 1990-92

Quarterback Sacks (Since 1971)

Most Quarterback Sacks, Career

31.5 Josh Allen, 2015-18

26 Oliver Barnett, 1986-89
 23.5 Alvin "Bud" Dupree. 2011-

23.5 Alvin "Bud" Dupree, 2011-1419 Dennis Johnson, 1998-2001

18.5 Jamar "Boogie" Watson, 2016-2020

17.5 Jeremy Jarmon, 2006-08

Most Quarterback Sacks, Season

17.0 Josh Allen, 2015-18
12 Dennis Johnson, 2001
10.5 Chris Ward, 1996
10 Dean Wells, 1992

9 Jeremy Jarmon, 2007 Oliver Barnett, 1988

Most Quarterback Sacks, Game

Dean Wells vs. Indiana, Sept. 19, 1992
 Kurt Supe vs. Indiana, Sept. 16, 1995
 Dave Lyons vs. Vanderbilt, Nov. 6, 1982

Tackles For Loss (Since 1977)

Most Tackles For Loss, Career

43 Oliver Barnett, 1986-89

41 Josh Allen, 2015-18

37 Bud Dupree, 2011-14 Vincent Burns, 2002-04 Marlon McCree, 1997-2002

32.5 Danny Trevathan, 2008-11

30 Jeremy Jarmon, 2006-08

28.5 Jamar "Boogie" Watson, 2017-20

Most Tackles For Loss, Season

22 Art Still, 1977

21.5 Josh Allen, 2018

19 Dennis Johnson, 2001

18 Vincent Burns, 2003

16 Danny Trevathan, 2010

15.5 Jordan Jones, 2016

15 Marlon McCree, 2000

14.5 Vincent Burns, 2002

14 Oliver Barnett, 1989



Most Tackles For Loss, Game

- 6 Marlon McCree vs. Florida, Sept. 26, 1998
- 5 Art Still vs. Georgia, Oct. 22, 1977
- Josh Allen vs. South Carolina, Sept. 29, 2018 Vincent Burns vs. Murray State, Sept. 6, 2003 Ryan Murphy vs Indiana, Sept. 20, 1997 Rick Hayden vs. LSU, Oct. 21, 1978

PASS BREAKUPS (SINCE 1981)

Most Pass Breakups

Most Pass Breakups, Career

- 43 Trevard Lindley, 2006-09
- 27 Antoine Huffman, 2002-05
- 25 Derrick Baity, 2015-18

Leonard Burress, 2000-03

Eric Kelly, 1997-2000

Van Hiles, 1993-96

Most Pass Breakups, Season

- 13 Eric Kelly, 1999
 - Gary Willis, 1990
- 12 Trevard Lindley, 2006
- 11 Trevard Lindley, 2008

Trevard Lindley, 2007

David Johnson, 1987 Jeremy Bowie, 2001

BLOCKED KICKS (SINCE 1997)

Most Blocked Kicks

Most Total Blocked Kicks, Career

7 Lonnell Dewalt, 2004

Matt Roark, 2008-11

4 Curtis Pulley, 2005-06

Most Total Blocked Kicks, Season

7 Lonnell Dewalt, 2004

Most Total Blocked Kicks, Game

2 Curtis Pulley vs. Ole Miss, Oct. 22, 2005 Lonnell Dewalt vs. Tennessee, Nov. 27, 2004

Most Blocked PATs, Career

- 6 Matt Roark, 2008-11
- 2 Raymond Fontaine, 2002-05

Most Blocked PATs, Season

2 Matt Roark, 2008, 2009

Most Blocked PATs, Game

by many players

Most Blocked Punts, Career

Jacob Tamme, 2004-07 Andrew Hopewell, 2002-04 Dustin Williams, 2001-04

Most Blocked Punts, Season

Jacob Tamme, 2005
 Andrew Hopewell, 2004
 Dustin Williams, 2002

Most Blocked Punts, Game

1 by many players

Most Blocked Field Goals, Career

6 Lonnell Dewalt, 2004

Most Blocked Field Goals, Season

6 Lonnell Dewalt, 2004

Most Blocked Field Goals, Game

2 Curtis Pulley vs. Ole Miss, Oct. 22, 2005



TEAM RECORDS

TOTAL OFFENSE

Offensive Plays

Most Offensive Plays, Season

Most Offensive Plays, Game

110 vs. Tennessee, Nov. 24, 2007 (4 OT) 95 vs. LSU, Nov. 1, 1997 94 vs. Florida, Nov. 14, 1981 92 vs. Arkansas, Oct. 3, 1998

Net Total Yards

Most Net Total Yards Gained, Season

Most Net Total Yards Gained, Game

vs. Louisville, Sept. 5, 1998 692 vs. New Mexico State, Sept. 17, 2016 679 vs. Vanderbilt, Nov. 14, 1998 675 vs. Miami (Ohio), Sept. 7, 2013 656 vs. UT Martin, Aug. 30, 2014 646 vs. Tenn. Tech, Sept. 15, 1951 635 vs. Tennessee, Nov. 12, 2016

Average Yards Per Play

Best Average Per Offensive Play, Season

1998 (911/5876) 6 45 6.26 2016 (872/5463) 6.14 2019 (830/5102) 6.11 2010 (910/5562) 5.95 1997 (876/5214) 5.76 2006 (847/4879) 5.75 2001 (732/4211)

Average Yards Per Game

Best Average Yards Gained Per Game, Season

534.2 1998 (11/5876) 474.0 1997 (11/5214) 445.5 2000 (11/4900) 443.4 2007 (13/5764)

FIRST DOWNS

Total First Downs

Most First Downs. Season

335 2007 292 1998 289 2010 281 1997

260 2016 258 2018

Most First Downs, Game

vs. Tennessee, Nov. 24, 2007 (4 OT) vs. Louisville, Sept. 5, 1998 33 vs. Vanderbilt, Nov. 11, 2000

31 10 times

First Downs Rushing (Since 1952)

Most First Downs by Rushing, Season

Most First Downs by Rushing, Game

24 vs. Indiana, Sept. 15, 1984 23 vs. Miami (Fla.), Nov. 25, 1949 22 vs. Vanderbilt. Nov. 16, 2019 vs. Virginia Tech, Sept. 13, 1975 vs. Virginia Tech, Sept. 14, 1974

First Downs Passing (Since 1952)

Most First Downs by Passing, Season

196 1998 182 2007 180 1997 162 2010

Most First Downs by Passing, Game

vs. Tennessee, Nov. 24, 2007 (4 OT) 24 vs. Louisville, Sept. 5, 1998 23 vs. Vanderbilt, Nov. 14, 1998 22 vs. Northeast Louisiana, Oct. 18, 1997

First Downs by Penalty

Most First Downs by Penalty, Season

7

Most First Downs by Penalty, Game

vs. Miss. State, Nov. 7, 1998 6 vs. Florida, Nov. 14, 1987 vs. Miss State, Nov. 4, 2000

RUSHING

Rush Attempts

Most Rush Attempts, Season

724 1975 654 1976 1977 638 632 1974



Most Rush Attempts, Game

vs. Virginia Tech, Sept. 14, 1974
 vs. Penn State, Oct. 2, 1976
 vs. Virginia Tech, Sept. 13, 1975

Net Rushing Yards

Most Net Rushing Yards, Season

Most Net Rushing Yards, Game

517 vs. Louisville, Nov. 30, 2019 462 vs. UT Martin, Nov. 23, 2019 446 vs. Tenn. Tech, Sept. 15, 1951 443 vs. Tennessee, Nov. 12, 2016 441 vs. Virginia Tech, Sept. 14, 1974 416 vs. Geo. Washington, Nov. 17, 1951 409 vs. Vanderbilt, Nov. 7, 1953 408 vs. Ole Miss, Oct. 3, 2021

Least Net Rushing Yards, Season

830 1999 1006 1967 1012 1964

Least Net Rushing Yards, Game

-50 vs. Georgia, Oct. 23, 1999

Average Yards Per Attempt

Best Average Per Rushing Attempt, Season

6.32 2019 (573/3624) 5.43 2016 (560/3044) 4.96 2020 (436/2162) 4.94 1974 (632/3124) 4.86 1987 (481/2340)

Average Yards Per Game

Best Rushing Average Per Game, Season

284.0 1974 (11/3124) 278.8 2019 (13/3624) 269.1 1976 (11/2960) 241.9 1975 (11/2661)

Rushing Touchdowns

Most Touchdowns Rushing, Season

Most Touchdowns Rushing, Game

9 vs. Tenn. Tech, Sept. 15, 1951

PASSING

Pass Attempts

Most Passes Attempted, Season

574 1998 564 2000 562 1997 528 2007 468 1999

Most Passes Attempted, Game

67 vs. Arkansas, Oct. 3, 1998 vs. LSU, Nov. 1, 1997 vs. Louisville, Sept. 4, 1999 62 vs. Tennessee, Nov. 24, 2007 (4 OT) vs. Mississippi State, Sept. 6, 1997

Pass Completions

Most Passes Completed, Season

Most Passes Completed, Game

47 vs. Vanderbilt, Nov. 14, 1998
 vs. Arkansas, Oct. 3, 1998
 42 vs. LSU, Nov. 1, 1997
 41 vs. Georgia, Oct. 25, 1997

Interceptions Thrown

Most Interceptions Thrown, Season

33 1967 28 1982 25 1980

Most Interceptions Thrown, Game

vs. West Virginia, Nov. 1, 1969 vs. LSU, Oct. 16, 1965 vs. Rutgers, Sept. 8, 1990

Net Passing Yards

Most Yards Passing, Season

Most Yards Passing, Game

vs. Vanderbilt, Nov. 14, 1998
 vs. Louisville, Sept. 5, 1998
 vs. Georgia, Oct. 21, 2000
 vs. Arkansas, Oct. 3, 1998

Least Yards Passing, Season

556 1975576 1974712 1952



Least Yards Passing, Game

-3 vs. Tennessee, Nov. 19, 1949

Completion Percentage

Best Completion Percentage, Season

.721 1998 (414/574) .665 1997 (374/562) .655 2018 (194/296) .651 2010 (298/458)

Passing Average Per Game

Best Passing Average Per Game, Season

412.2 1998 (11/4534) 365.4 1997 (11/4019) 335.2 2000 (11/3689) 299.0 1999 (11/3289)

Touchdowns Passes Thrown

Most Touchdown Passes Thrown, Season

40 2007 39 1998 37 1997 31 2006

Most Touchdown Passes Thrown, Game

8 vs. North Dakota, Nov. 18, 1950

SCORING

Points Scored

Most Points Scored, Season

56

Most Points Scored, Game

83 vs. North Dakota, Nov. 18, 1950 77 vs. Texas-El Paso, Sept. 7, 2002 72 vs. Tenn. Tech, Sept. 15, 1951 71 vs. So. Miss., Sept. 17, 1949 70 vs. Xavier, Oct. 5, 1946

Most Points Scored, Half

42 vs. Western Kentucky, Sept. 11, 2010 (1st half) vs. Kent State, Sept. 8, 2007 (2nd half)

vs. Texas-El Paso, Sept. 7, 2002 (2nd half)

vs. North Dakota, Nov. 18, 1950 (1st half)

Most Points Scored, Quarter

vs. North Dakota, Nov. 18, 1950 (2nd quarter)
 vs. Vanderbilt, Nov. 14, 1998 (3rd quarter)

Most Points Scored, 1st Quarter

vs. Southern Miss, Sept. 3, 2016

vs. Vanderbilt, Nov. 12, 2005 vs. Vanderbilt, Nov. 16, 2002

vs. Northeast Louisiana, Oct. 18, 1997

vs. Louisville, Aug. 30, 1997

vs. Marshall, Oct. 8, 1960

vs. North Dakota, Nov. 18, 1950

Most Points Scored, 2nd Quarter

vs. North Dakota, Nov. 18, 1950
 vs. Western Kentucky, Sept. 11, 2010
 vs. Georgia, Oct. 23, 1965

Most Points Scored, 3rd Quarter

vs. Vanderbilt, Nov. 14, 1998
 vs. Florida, Sept. 28, 2002
 vs. Texas-El Paso, Sept. 7, 2002
 vs. Indiana, Sept. 20, 1997
 vs. Cincinnati, Oct. 14, 1950

Most Points Scored, 4th Quarter

28 vs. Connecticut, Sept. 11, 1999
21 vs. Louisville, Nov. 24, 2018
vs. Charlotte, Nov. 21, 2015
vs. Arkansas, Sept. 22, 2007
vs. Kent State, Sept. 8, 2007
vs. Vanderbilt, Nov. 11, 2006
vs. Miss. State, Oct. 25, 2003
vs. Kent, Sept. 4, 1993
vs. Miss. State, Oct. 6, 1973

Points Per Game

Best Points Per Game Average, Season

37.9 1998 (11/417) 36.5 2007 (13/475) 34.5 1950 (11/380) 32.1 2002 (12/385) 31.6 1997 (11/348)

PUNTS

Most Punts, Season

94 1996 90 1970 84 1969

Most Punts, Game

vs, Florida, Sept. 28, 1996 vs. LSU, Oct. 19, 1985 vs. Kansas State, Sept. 19, 1970 vs. LSU, Oct. 17, 1959

Punting Yards

Most Punting Yards, Season

3597 1996 3471 1970 3459 2012

Most Punting Yards, Game

539 vs. Florida, Sept. 28, 1996
 537 vs. Kansas State, Sept. 19, 1970
 490 vs. Missouri, Sept. 21, 1968

Punting Average

Best Average Yards Per Punt, Season

48.1 2019 (49/2358) 45.6 2020 (52/2372) 44.8 2018 (60/2687) 44.6 1984 (60/2677) 44.4 2001 (58/2575) 44.3 2002 (71/3143)



Net Punting

Best Net Average Yards Per Punt, Season

45.13 2019 (49/2358)

41.32 2011 (80/3306)

41.12 2020 (52/2372)

40.88 2017 (67/2739)

40.44 2012 (61/2467)

40.18 2018 (60/2687)

PUNT RETURNS

Most Punts Returned, Season

49 1950 1947

Most Punts Returned, Game

10 vs. Tennessee, Nov. 20, 1976

Punt Return Yardage

Most Punt Return Yards, Season

625 2002

478 1949 456 1947

Most Punt Return Yards, Game

vs. Vanderbilt, Nov. 7, 1981vs. Florida State, Nov. 4, 1961

vs. Texas State, Sept. 9, 2006

Average Per Punt Return

Best Average Yards Per Punt Return, Season

20.4 2006 (18/368)

17.2 2005 (23/395)

15.6 2002 (40/625)

KICKOFF RETURNS

Most Kickoffs Returned, Season

63 2007 62 2000

59 2010

Most Kickoffs Returned, Game

vs. Florida, Sept. 10, 1994vs. Florida, Sept. 23, 2000

vs. Georgia, Nov. 6, 2004

vs. Florida, Sept. 24, 2012

Kickoff Return Yardage

Most Kickoff Return Yards, Season

1394 2007

1343 2010

1263 1994

Most Kickoff Return Yards, Game

287 vs. Idaho State, Sept. 10, 2005

254 vs. Louisville, Sept. 19, 2009

203 vs. Florida, Sept. 28, 2002

202 vs. Florida, Sept. 10, 1994

Average Per Kickoff Return

Best Average Yards Per Kickoff Return, Season

26.40 2005 (42/1109)

26.39 2008 (44/1161)

25.63 1983 (24/615)

INTERCEPTIONS

Most Interceptions Made, Season

28 1949

27 1950

22 1970 21 1951

Most Interceptions Made, Game

vs. Florida, Sept, 11, 1993

vs. Mississippi State, Oct. 10, 2020

vs. Xavier, Sept. 25, 1948 vs. Virginia Tech, Oct. 30, 1971

vs. Memphis State, Nov. 13, 1954 vs. North Dakota, Nov. 18, 1950

Interception Return Yardage

Most Interception Return Yards, Season

719 1949 387 1950

338 1948

Most Interception Return Yards, Game

vs. Ole Miss, Oct. 1, 1949 (NCAA Record)

160 vs. Cincinnati, Sept. 27, 1986

Average Per Interception Return

Best Average Yards Per Int. Return, Season

25.5 1986 (9/230)

BLOCKED KICKS (SINCE 1997)

Most Total Blocked Kicks, Season

2004

2002

6 2005

8

Most Total Blocked Kicks, Game

3 vs. Florida, Sept. 28, 2002

Most Blocked PATs, Season

2012

2009

2008 2006

2004

2004

Most Blocked PATs, Game

2 vs. Florida, Sept. 27, 2006

vs. Florida, Sept. 28, 2002

Most Blocked Field Goals, Season

6 2004

3 2005

1997



Most Blocked Field Goals, Game

2 vs. Ole Miss, Oct. 22, 2005

Most Blocked Punts, Season

4 2002 2 2005 2003

Most Blocked Punts, Game

1 several times

FUMBLES

Most Fumbles, Season

56 195247 197944 1973

Most Fumbles, Game

vs. Mississippi State, Oct. 18, 1952
vs. Central Michigan, Sept. 3, 1988
vs. Florida, Dec. 6, 1952

Fumbles Lost

Most Fumbles Lost, Season

29 1952 27 1950 24 1973 1953

Most Fumbles Lost, Game

6 vs. Georgia, Oct. 28, 1961 vs. Memphis St., Nov. 14, 1953 vs. Mississippi State, Oct. 18, 1952

PENALTIES

Most Penalties, Season

107 1998106 2002101 1999

Most Penalties, Game

18 vs. Arkansas, Oct. 3, 1998
 vs. Georgia Tech, Oct. 6, 1951
 16 vs. LSU, Oct. 16, 1999

Least Penalties, Season

37 1972

38 1993, 1991 and 1966 40 1967 and 1963

Penalty Yards

Most Yards Penalized, Season

836 2002 817 1999 788 1997 767 2001

Most Yards Penalized, Game

169 vs. Tulane, Nov. 1, 1980
163 vs. Arkansas, Oct. 3, 1998
148 vs. Miami (Fla.), Oct. 30, 1959

Least Yards Penalized, Season

313 1992 320 1993 342 1991



FRESHMAN RECORDS

Most Offensive Plays

Season

635 Jared Lorenzen, 2000

Game

65 Jared Lorenzen vs. Florida, Sep. 23, 2000

Most Total Offensive Yards

Season

3827 Jared Lorenzen, 2000

Game

525 Jared Lorenzen vs. Georgia, Oct. 21, 2000

Most Rush Attempts

Season

190 Derick Logan, 1996

Game

41 Derick Logan vs. Mississippi State, Nov. 9, 1996 Derick Logan vs. Georgia, Oct. 26, 1996

Most Rushing Yards

Season

1091 Benny Snell Jr., 2016

Game

192 Benny Snell Jr. vs. Missouri, Oct. 29, 2016

Best Avg Per Rushing Attempt, Season

(min. 100)

5.9 Benny Snell Jr., 2016

Most Touchdowns Rushing

Season

13 Benny Snell Jr., 2016

Game

4 Benny Snell Jr. vs. New Mexico St., Sep. 17, 2016

Longest Run From Scrimmage

87 yards Josh Clemons vs. Central Mich., Sep. 10, 2011

Most 100-Yard Rushing Games

5 Benny Snell Jr., 2016

Most Passes Attempted

Season

559 Jared Lorenzen, 2000

Game

59 Jared Lorenzen vs. Florida, Sep. 23, 2000

Most Passes Completed

Season

321 Jared Lorenzen, 2000

Game

39 Jared Lorenzen vs. Georgia, Oct. 21, 2000

Most Yards Passing

Season

3687 Jared Lorenzen, 2000

Game

528 Jared Lorenzen vs. Georgia, Oct. 21, 2000

Most 300-Yard Passina Games

3 Jared Lorenzen 2000

Best Completion Pct., Season (min. 100 comp.)

.574 Jared Lorenzen, 2000

Most Touchdown Passes Thrown

Season

19 Jared Lorenzen, 2000

Game

3 Morgan Newton vs. Georgia, Nov. 21, 2009 Jared Lorenzen vs. South Florida, Sep. 9, 2000 Jared Lorenzen vs. Louisville. Sep. 2, 2000

Longest Pass From Scrimmage

89 yds Jared Lorenzen (to Derek Smith) vs. Georgia, Oct. 21, 2000

Most Interceptions Thrown, Season

21 Jared Lorenzen, 2000

Most Pass Receptions, Season

40 Derek Abney, 2000

Most Receiving Yards

Season

413 Derek Abney, 2000

Game

154 Garrett Johnson vs. Florida, Sep. 13, 2014

100-Yard Receiving Games

Garrett Johnson vs. Florida, Sep. 13, 2014 Rafael Little vs. Georgia, Nov. 6, 2004 Tommy Cook vs. Indiana, Dec. 1, 2001 Derek Homer vs. Alabama, Oct. 4, 1997 Andy Murray vs. LSU, Oct. 18, 1986



Most Touchdown Pass Receptions

Season

3 Tommy Cook, 2001 Derek Abney, 2000

Game

2 Garrett Johnson vs. Florida, Sep. 13, 2014 Randall Cobb vs. Arkansas, Oct. 18, 2008 Jacob Tamme vs. Tennessee, Nov. 27, 2004 Derek Abney vs. South Florida, Sep. 9, 2000 Kevin Coleman vs. Cincinnati, Nov. 11, 1995

Longest Reception From Scrimmage

78 yds Vincent Harrison (from Matt Mumme) vs. Vanderbilt, Nov. 14, 1998

Most All-Purpose Plays, Season

202 Derick Logan, 1996

Most All-Purpose Yards Gained, Season

1268 Benny Snell Jr., 2016

Most Points Scored

Season

104 Austin MacGinnis, 2014

Game

24 Benny Snell Jr. vs. New Mexico St., Sep. 17, 2016 Don Phelps vs. Michigan State, Nov. 2, 1946

Most Points Scored By Kicker, Game

16 Austin MacGinnis vs. Louisville, Nov. 29, 2014

Most Touchdowns Scored

Season

13 Benny Snell Jr., 2016

Game

Benny Snell Jr. vs. New Mexico St., Sep. 17, 2016 Don Phelps vs. Michigan State, Nov. 2, 1946

Most Field Goals Made

Season

21 Austin MacGinnis, 2014

Game

4 Austin MacGinnis vs. Louisville, Nov. 29, 2014

Most Field Goals Attempted, Season

27 Austin MacGinnis, 2014

Longest Field Goal

54 Austin MacGinnis vs. Tennessee, Nov. 15, 2014

Consecutive Field Goals Made

Austin MacGinnis, 2014

Most PATs Made By Kicking, Season

41 Austin MacGinnis, 2014

Most PATs Attempted By Kicking, Season

41 Austin MacGinnis, 2014

Best PAT Percentage, Season (min. 40)

1.000 Austin MacGinnis, 2014

Consecutive PATs Made

41 Austin MacGinnis, 2014

Most Total Punts

Season

Jay Tesar, 1985

Game

13 Jay Tesar vs. LSU, Oct. 19, 1985

Most Total Punting Yards, Season

2758 Jay Tesar, 1985

Best Average Yards Per Punt

Season (min. 30)

42.9 Landon Foster, 2012

Game (min. 8)

48.38 Landon Foster vs. Arkansas, Oct. 13, 2012

Most Punts Returned, Season

24 Kio Sanford, 1994

Most Punt Return Yards. Season

202 Kio Sanford, 1994

Best Average Yardage Per Punt Return

Season (min. 10)

19.13 Don Phelps, 1946

Longest Punt Return

88 yards Don Phelps vs. Marquette, Nov. 9, 1946

Most Kickoff Returns

Season

37 Lynn Bowden Jr., 2017
 33 Kio Sanford, 1994

Game

Lynn Bowden Jr., vs. Louisville, Nov. 25, 2017
Kio Sanford vs. Tennessee. Nov. 19, 1994

Most Kickoff Return Yards

Season

869 Lynn Bowden Jr,. 2017

820 Kio Sanford, 1994

Game

159 Tony Mayes vs. Georgia, Oct. 22, 1983

Best Average Yardage Per Kickoff Return

Season (min. 10)

29.1 Winston Guy, 2008



Kickoff Return Touchdowns

Kio Sanford vs. NE Louisiana (96 yards), Nov. 12, 1994 Kurt Johnson vs. Georgia (100 yards), Oct. 28, 1989 Don Phelps vs. Michigan State (85 yards), Nov. 2, 1946

Longest Kickoff Return

100 yds Kurt Johnson vs. Georgia, Oct. 28, 1989

Most Interceptions, Season

3 Andy Molls, 1979 Mike Siganos, 1974

Most Interception Return Yards, Season

49 E. J. Adams, 2006

Most Total Tackles, Season

92 Chris Chenault, 1985

Most Quarterback Sacks, Season

7 Keith Martin, 1981

Most Tackles For Loss

Season

14 Dewayne Robertson, 2000

Game

4 Ryan Murphy vs. Indiana, Sept. 20, 1997

Most Pass Breakups, Season

12 Trevard Lindley, 2006

Most Total Blocked Kicks

Season

7 Lonnell Dewalt, 2004

Game

Curtis Pulley vs. Ole Miss, Oct. 22, 2005 Lonnell Dewalt vs. Tennessee, Nov. 27, 2004

Most Blocked PATs, Season

2 Matt Roark, 2008

Most Blocked Field Goals

Season

6 Lonnell Dewalt, 2004

Game

2 Curtis Pulley vs. Ole Miss, Oct. 22, 2005

SEC Statistical Champions

Passing Yardage

3687 Jared Lorenzen, 2000



		KENT	ruci	KY'S	SEC	ST
Rus	hing					
Year	Player	G	Att	Yards	PG	Avg.
	Sonny Collins	11	224	1213		10.3
1974	Sonny Collins	9	177	970	10	07.8
1995	Moe Williams	11	294	1600	14	45.5
2002	Artose Pinner	12	283	1414	1:	17.8
Pas	sing Yardage	and E	fficio	ency (*	led lea	gue)
Year	Player		Comp			Rating
1949		150	81	* 1081		_
	Babe Parilli	203	114	* 1627		_
	Babe Parilli	239	136	* 1643		_
	Bob Hardy	108	57	* 887		_
	Rick Norton	202	106	* 1514		_
1997	Tim Couch	547	363	* 3884		1.4
1998	Tim Couch	553	400	* 4275		53.3
	Dusty Bonner	465	303	* 3266		37.0
2000	Jared Lorenzen	559	321	* 3687	11	6.5
2006	Andre' Woodson	419	264	* 3515		4.5
2007	Andre' Woodson	518	327	* 3709	14	4.5
	s Receiving					
	Player	Rec		ards ards	Avg.	
	Calvin Bird	21		373	17.7	
1961	Tom Hutchinson	32		543	16.9	
1998	Craig Yeast	85	1	1311	15.4	
1999	James Whalen	90	1	L019	11.3	
2010	Randall Cobb	84	1	1017	12.1	
Toto	ıl Offense					
⁄ear	Player	Rush	- 1	Pass	Total	
	Babe Parilli	54		L627	1681	
	Rick Norton	-195		L514	1319	
	Tim Couch	-125		8884	3759	
1998	Tim Couch	-124	4	1275	4151	
	Dusty Bonner	-141		3266	3125	
	Jared Lorenzen	140	3	8687	3827	
2006	Andre' Woodson	-137	3	8515	3378	
5co:	ring					
⁄ear	Player	TD	F		FG	Pts
936		11		0	0	66
1937		9		0	0	54
1950	Wilbur Jamerson	10		0	0	60
1950	Al Bruno	10		0	0	60
1965	Rodger Bird	13		0	0	78
1967	-	11		4	1	73
1968		11		0	0	66
1973		13		1	0	80
	Moe Williams	17		0	0	102
Pun	ting					
	Player	Punts	; Y	ards	Avg.	
	Paul Calhoun	69		2981	43.2	
	Glenn Pakulak	56		2492	44.5	
2002		66		3008	45.6	
2008	Tim Masthay	53		2397	45.2	
	May Duffy	47		225	19.6	

TIST	ICAL CHAM	IPION	5			
	t Returns					
	Player	No.	Yards		_	TD
1989	Chris Tolbert Kendrick Shanklir	16 16	212 216	13 13		1
	Derek Abnev	36	544	15		4
	Rafael Little	21	355	16		0
2003	Raidei Little	21	333	10	.9	U
Kick	off Returns					
Year	Player	No.	Yards	A۱	/g.	TD
1998	Craig Yeast	14	410	29	9.3	1
2002	Derek Abney	30	804	26	5.8	2
2003	Derek Abney	32	772	24	1.1	0
ΔΙΙ-Ε	Purpose Yardo	100				
Year		Plays	Yard	s PO	3 Av	g.
	Moe Williams	317	1826		.66.0	
	Derek Abney	123	1821		51.8	
	Rafael Little	267	1982		.80.2	
	Randall Cobb	198	2396	5 1	.84.3	;
	Lynn Bowden Jr.	228	1235		53.0	
Teat	doc					
Tack Year		Primary	Asst	Total	DC .	Avg.
	Wes. Woodyard	78	61	139		4vg. 1.7
	Danny Trevathan		59	144		1
	Danny Trevathan	67	76	144		9
2011	Dainiy irevatilan	0/	70	143	11	
Saci						
Year	Player	Primary		Total		Avg.
2018	Josh Allen	17	0	17.0	1.	31
Tack	les for Loss					
	Plaver	Primary	Asst	Total	PG .	Avg.
	Josh Allen	21	1	21.5		65
			_			
Toto	ıl Passes Def	ended				
Year	Player	PBU	Int.	Total		Avg.
2008	Trevard Lindley	11	4	15	1	.15
Fum	bles Forced					
	Player	No.	PG Avg.			
	Josh Allen	4	0.31			
		•				
	d Goals					
Year	. , .	Made	Att.	Pct.		G/G
2017	Austin MacGinnis	22	28	78.6		1.69
Scor	ring Offense					
Year		ints F	G Avg.			
1949		04	27.6			
1950		80	34.5			
1998		17	37.9			
	hing Offense					
Year		tt.	Yds	PG Avg		
2019	13 5	18	3293	274.4		

2019 Max Duffy

2285

48.6

47



Scoring Defense				
Year	Games	Points	PG Avg.	
1949	11	53	4.8	
1977	11	111	10.1	

Passina	Offense

. ~					
Year	Games	Att	Comp	Yards	PG Avg.
1950	11	230	125	1714	155.8
1960	10	220	114	1633	163.3
1964	10	230	114	1609	160.9
1997	11	562	374	4019	365.4
1998	11	574	414	4534	412.2
1999	11	468	304	3289	299.0
2000	11	564	322	3689	335.4
2006	13	436	273	3597	276.7
2007	13	528	331	3743	287.9

Total Offense

Year	Games	Att	Yards	PG Avg.	
1998	11	911	5876	534.2	
2000	11	869	4900	445.5	

Rushing Defense

Year	Games	Att	Yards	PG Avg.	
1949	11	455	788	71.6	
1977	11	493	1322	120.2	

Passing Defense

Year	Games	Att	Comp	Yards	PG Avg.
1981	11	236	123	1405	127.7
2019	13	331	190	2072	172.7
2020	11	356	235	2471	224.6

Total Defense

Year	Games	Att	Yards	PG Avg.	
1949	11	661	1692	153.8	
1950	11	674	1895	172.2	
1977	11	728	2590	235.5	

Interceptions

Year	Games	No.	Yards	TD	Long	Avg.	
2020	11	16	252	3	85	15.8	

Punt Returns

Year	Games	No.	Yards	TD	Avg.
1989	11	33	398	1	12.1
1999	11	18	248	1	13.8
2002	12	40	625	4	15.6
2005	11	23	395	0	17.2
2006	13	18	368	1	20.4

Kickoff Returns

Year	Games	No.	Yards	TD	Avg.
1994	11	54	1263	1	23.4
2008	13	44	1161	2	26.4

Penalty Yards

Year	Games	Pen.	Yards	Yds/Gm	
1991	11	38	342	31.09	
1993	11	38	320	29.09	
1995	11	64	508	46.18	
2009	13	58	502	38.62	

First Downs

Year

2019

Year	Games	First Downs	FD/Gm
1997	11	281	25.5
1998	11	292	26.5
2007	13	335	25.8

TOP per Game

2285

Time of Possession

1998		32:56		
Net P	unting			
Year	Punts	Net Yds.	Avg.	
1999	49	1956	39.9	
2002	71	2847	40.1	

Turnover Marain

47

Year	Games	Gained	Lost	Margin	PGAvg.
2006	13	32	17	+15	+1.15
2020	11	22	12	+10	+0.91

45.1

Fewest Sacks Allowed

Year	Games	No.	Yards	PGAvg.	
2008	13	13	88	1.0	

Kickoff Coverage

Year	Kickoffs	Yds.	Ret. Yds.	ТВ	Net Avg.
2008	61	4078	730	23	47.3



CAREER LEADERS

Career Total Offense Leaders

No.	Player	Years	Rush	Pass	Plays	Yards
1.	Jared Lorenzen	2000-03	283	10,354	1793	10,637
2.	Andre' Woodson	2004-07	-490	9360	1510	8,870
3.	Tim Couch	1996-98	-275	8435	1338	8,160
4.	Mike Hartline	2007-10	-20	5680	930	5,660
5.	Bill Ransdell	1983-86	-108	5564	996	5,456
6.	Patrick Towles	2012, 2014-15	353	5099	986	5,452
7.	Stephen Johnson	2016-17	702	4342	781	5,044
8.	Terry Wilson	2018-20	1015	3436	776	4451
9.	Pookie Jones	1991-93	854	3459	871	4,313
10.	Rick Norton	1963-65	-375	4514	812	4,139

Career Rushing Leaders

No.	Player	Years	Att	Yards	Avg	TD
1	Benny Snell Jr.	2016-18	737	3,873	5.3	48
2.	Sonny Collins	1972-75	777	3,835	4.9	26
3.	Moe Williams	1993-95	618	3,333	5.4	26
4.	Rafael Little	2004-07	580	2,996	5.2	16
5.	Mark Higgs	1984-87	532	2,892	5.4	25
6.	George Adams	1981-84	638	2,648	4.2	25
7.	Derrick Locke	2007-10	518	2,618	5.1	22
8.	S. "Boom" Williams	2014-16	366	2,511	6.9	18
9.	Artose Pinner	1999-2002	438	2,105	4.8	17
10.	A.J. Rose	2017-20	341	1,971	5.8	13
11.	Marc Logan	1983-86	389	1,769	4.5	11
12.	Derrick Ramsey	1975-77	446	1,764	3.9	25
13.	Anthony White	1996-99	364	1,758	4.8	11
14.	Jojo Kemp	2013-16	338	1,709	5.1	19
15.	Rodger Bird	1963-65	397	1,699	4.2	21
16.	Derek Homer	1997-2000	353	1,689	4.8	11
17.	Ivy Joe Hunter	1985-88	361	1,687	4.7	19
18.	Bill Leskovar	1949-51	324	1,664	5.1	9
19.	Steve Campassi	1972-75	370	1,609	4.3	8
20.	Raymond Sanders	2010-13	340	1,542	4.5	11
21.	Al Baker	1986-90	378	1,534	4.1	15
22.	Lynn Bowden Jr.	2017-19	206	1,530	7.4	13
23.	Mike Fanuzzi	1971-74	344	1,484	4.3	16
24.	Bobby Cravens	1956-58	323	1,448	4.5	6
25.	Tony Dixon	2004, 2006-08	345	1,388	4.0	16
26.	Alfred Rawls	1988-89	286	1,370	4.8	16
27.	Chris Rodriguez Jr.	2018-present	192	1,361	7.1	17
27.	Randy Brooks	1976-80	358	1,314	3.7	6
28.	Randall Cobb	2008-10	228	1,313	5.8	22
29.	Don Phelps	1946-49	295	1,297	4.4	15
30.	Chris Hill	1975-78	260	1,264	4.9	4



31.	Rod Stewart	1975-78	268	1,250	4.7	9
32.	Doug Kotar	1971-73	293	1,167	3.9	5
33.	Damon Hood	1991-94	281	1,144	4.1	9
34.	Shawn Donigan	1978-82	264	1,120	4.2	4
35.	Roger Gann	1967-69	281	1,047	3.7	4
36.	Dicky Lyons	1966-68	328	1,042	3.2	18
37.	Tom Fillion	1951-53	208	1,017	4.9	8
38.	Terry Wilson	2018-20	256	1,015	4.0	10
39.	Terry Samuels	1990-93	247	1,012	4.1	5

Career Rushing Attempts

No.	Player	Years	Att	Yards	Avg	TD
1	Sonny Collins	1972-75	777	3,835	4.9	26
2.	Benny Snell Jr.	2016-18	737	3,873	5.3	48
3.	George Adams	1981-84	638	2,648	4.2	25
4.	Moe Williams	1993-95	618	3,333	5.4	26
5.	Rafael Little	2004-07	580	2,996	5.2	16
6.	Mark Higgs	1984-87	532	2,892	5.4	25
7.	Derrick Locke	2007-10	518	2,618	5.1	22
8.	Derrick Ramsey	1975-77	446	1,764	3.8	25
9.	Artose Pinner	1999-2002	438	2,105	4.8	17
10.	Rodger Bird	1963-65	397	1,699	4.2	21

Career Average Per Rushing Attempt

No.	Player	Years	Average Per Rush
1.	Lynn Bowden Jr.	2017-19	7.43 (206/1530)
2.	Chris Rodriguez Jr.	2018-present	7.10 (192/1361)
3.	Boom Williams	2014-16	6.91 (366/2511)
4.	A.J. Rose	2017-2020	5.80 (341/1971)
5.	Randall Cobb	2008-10	5.76 (228/1313)
6.	Mark Higgs	1984-87	5.43 (532/2892)
7.	Moe Williams	1993-95	5.39 (618/3333)
8.	Benny Snell Jr.	2016-18	5.26 (737/3873)
9.	Rafael Little	2004-07	5.17 (580/2996)

Career Passing Leaders

No.	Player	Years	Com	Att	Int	Pct	TD	Yards
1.	Jared Lorenzen	2000-03	862	1514	41	.569	78	10,354
2.	Andre' Woodson	2004-07	791	1278	25	.619	79	9,360
3.	Tim Couch	1996-98	795	1184	35	.671	74	8,435
4.	Mike Hartline	2007-10	523	855	25	.612	38	5,680
5.	Bill Ransdell	1983-86	469	816	29	.575	22	5,564
6.	Patrick Towles	2012, 2014-15	427	759	24	.563	24	5,099
7.	Rick Norton	1963-65	298	598	44	.498	26	4,514
8.	Babe Parilli	1949-51	331	592	37	.559	50	4,351
9.	Stephen Johnson	2016-17	334	581	12	.575	23	4,342
10.	Randy Jenkins	1979-83	363	699	53	.519	24	4,148
11.	Pookie Jones	1991-93	263	504	19	.522	16	3,459



12.	Terry Wilson	2018-20	338	520	12	.650	20	3,436
13.	Dusty Bonner	1997, 99	313	479	13	.653	26	3,380
14.	Maxwell Smith	2011-13	292	486	9	.608	21	3,070
15.	Jerry Woolum	1960-62	216	407	24	.531	11	2,759
16.	Bernie Scruggs	1969-71	239	493	31	.485	13	2,704
17.	Freddie Maggard	1988-91	239	419	19	.570	12	2,566

Career Receptions Leaders

No.	Player	Years	Rec	Yards	Avg	TD
1.	Craig Yeast	1995-98	208	2899	13.9	28
2.	Derek Abney	2000-03	197	2339	11.9	18
3.	Anthony White	1996-99	194	1520	7.8	8
4.	Keenan Burton	2003-07	189	2376	12.6	25
5.	Garrett Johnson	2014-17	155	2089	13.5	11
6.	Randall Cobb	2008-10	144	1661	11.5	13
7.	Dicky Lyons Jr.	2004, 06-08	141	1752	12.5	18
8.	La'Rod King	2009-12	134	1706	12.7	17
9.	Jacob Tamme	2004-07	133	1417	10.7	11
10.	Rafael Little	2004-07	131	1324	10.1	4
11.	Derek Homer	1997-2000	129	1,052	8.2	2
12.	James Whalen	1997-99	120	1,324	11.0	13
13.	Lynn Bowden Jr.	2017-19	114	1,303	11.4	6

Career Receiving Yardage Leaders

No.	Player	Years	Rec	Yards	Avg	TD
1.	Craig Yeast	1995-98	208	2,899	13.9	28
2.	Keenan Burton	2003-07	189	2,376	12.6	25
3.	Derek Abney	2000-03	197	2,339	11.9	18
4.	Garrett Johnson	2014-17	155	2,089	13.5	11
5.	Dicky Lyons Jr.	2004, 2006-08	141	1,752	12.4	18
6.	Quentin McCord	1996, 1998-2000	112	1,743	15.6	15
7.	La'Rod King	2009-12	134	1,706	12.7	17
8.	Randall Cobb	2008-10	144	1,661	11.5	13
9.	Anthony White	1996-99	194	1,520	7.8	8
10.	Felix Wilson	1977-79	90	1,508	16.8	10
11.	Tom Hutchinson	1960-62	94	1,483	15.7	9
12.	Kevin Coleman	1995-98	107	1,428	13.3	13
13.	Larry Seiple	1964-66	72	1,422	19.8	10
14.	Jacob Tamme	2004-07	133	1,417	10.6	11
15.	Jeff Badet	2013, 2015-16	82	1,385	16.9	7
16.	Rafael Little	2004-07	131	1,324	10.1	5
17.	James Whalen	1997-99	120	1,324	11.0	13
18.	Lynn Bowden Jr.	2017-19	114	1,303	11.4	6
19.	Rick Kestner	1963-65	82	1,280	15.6	10
20.	Chris Matthews	2009-10	93	1,279	13.9	12
21.	Ryan Timmons	2013-16	112	1,254	11.2	5
22.	Derek Smith	1999-2001	89	1,224	13.8	9
23.	Phil Logan	1987-90	83	1,219	14.7	7



24.	Steve Meilinger	1951-53	75	1,210	16.1	17
25.	Steve Johnson	2006-07	72	1,200	16.6	14
26.	Dorian Baker	2014-18	101	1,148	11.4	6
27.	Javess Blue	2013-14	72	1,111	15.4	9
28.	Derek Homer	1997-2000	129	1,052	8.2	2
29.	Demarco Robinson	2011-14	86	1,028	12.0	3
30.	C.J. Conrad	2015-18	80	1,015	12.7	12

Career All-Purpose Yardage Leaders

No.	Player	Years	Rush	Rec	PRET	KOR	Yards
1.	Derek Abney	2000-03	160	2,339	1,042	2,315	5,856
2.	Rafael Little	2004-07	2,996	1,324	854	169	5,343
3.	Derrick Locke	2007-10	2,618	883	8	1,464	4,973
4.	Randall Cobb	2008-10	1,313	1,661	619	1,081	4,674
5.	Lynn Bowden Jr.	2017-19	1,530	1,303	199	1,628	4,660
6.	Craig Yeast	1995-98	125	2,899	211	1,045	4,280
7.	Benny Snell Jr.	2016-18	3,873	216	0	125	4,214
8.	Keenan Burton	2003-07	25	2,376	90	1,715	4,206
9.	Sonny Collins	1972-75	3,835	105	0	183	4,123
10.	George Adams	1981-84	2,648	609	0	823	4,080
11.	Moe Williams	1993-95	3,333	313	0	73	3,719

Career Scoring Leaders

No.	Player	Years	TD	FG	PAT	Pts
1.	Austin MacGinnis	2014-17	0	72	143	359
2.	Lones Seiber	2006-09	0	49	158	305
3.	Benny Snell Jr.	2016-18	48	0	1	290
4.	Joey Worley	1984-87	0	57	75	246
5.	Seth Hanson	1997-98, 2000-01	0	35	127	232
6.	Taylor Begley	2002-05	0	36	118	226
	Randall Cobb	2008-10	37	0	2	226
8.	Craig Yeast	1995-98	32	0	0	192
9.	Craig McIntosh	2009-12	0	31	81	174
10.	Doug Pelfrey	1990-92	0	34	65	167

Career Punting Leaders (min. 75)

No.	Player	Years	Punts	Yards	Avg	Long
1.	Max Duffy	2018-20	151	6,940	46.0	75
2.	Glenn Pakulak	2000-02	134	5954	44.4	71
3.	Paul Calhoun	1981-84	198	8432	42.6	80
4.	Ryan Tydlacka	2008-09	212	8880	41.9	73
5.	Landon Foster	2012-15	256	10,693	41.8	60
6.	Tim Masthay	2005-08	207	8313	40.159	72
7.	Anthony Thornton	2002-04	95	3815	40.158	58
8.	George Blanda	1946-48	149	5926	39.771	62
9.	Lou Michaels	1955-57	122	4852	39.770	71
10.	Bill Hawk	1989-91	185	7348	39.71	75
11.	Jay Tesar	1985-88	157	6229	39.67	67



Career Punt Return Touchdowns

No.	Player	Years	TD
1.	Derek Abney	2000-03	6
2.	Dicky Lyons Sr.	1966-68	3
	Larry Carter	1976-79	3
4.	Lynn Bowden Jr.	2017-19	2
	Calvin Bird	1958-60	2

Career Punt Return Leaders (min. 40)

No.	Player	Years	Ret.	Yards	Avg	TD	LP
1.	Dicky Lyons Sr.	1966-68	69	1065	15.43	3	97
2.	Rafael Little	2004-07	60	854	14.23	1	84
3.	Don Phelps	1946-49	64	780	12.187	1	88
4.	Andy Molls	1979-82	43	524	12.186	1	87
5.	Derek Abney	2000-03	88	1042	11.84	6	86

Career Kickoff Return Leaders (min. 30)

No.	Player	Years	Ret.	Yards	Avg	TD	LP
1.	Derrick Locke	2007-10	54	1464	27.11	2	100
2.	Calvin Bird	1958-60	37	1001	27.05	1	89
3.	Keenan Burton	2003-07	67	1715	25.60	1	100
4.	Craig Yeast	1995-98	42	1045	24.88	3	100
5.	Randall Cobb	2008-10	44	1081	24.57	0	46

Career Interception Leaders

No.	Player	Years	Int	Yards	Avg	TD
1.	Darryl Bishop	1971-73	14	376	26.9	2
2.	Wilbur Jamerson	1947-50	11	310	28.2	1
	Tony Mayes	1983-86	11	74	6.7	0
4.	Larry Carter	1977-79	10	176	17.6	0
	Buzz Burnam	1970-72	10	57	5.7	0
	Marcus McClinton	2004-08	10	55	5.5	0
	Mike Edwards	2015-18	10	146	14.6	2



SEASON LEADERS

Season Total Offense Leaders

No.	Player	Year	Rush	Pass	Plays	Yards
1.	Tim Couch	1998	-124	4275	617	4151
2.	Jared Lorenzen	2000	140	3687	635	3827
3.	Tim Couch	1997	-125	3884	613	3759
4.	Andre' Woodson	2007	-193	3709	587	3516
5.	Andre' Woodson	2006	-137	3515	489	3378
6.	Mike Hartline	2010	-35	3178	437	3143
7.	Dusty Bonner	1999	-141	3266	576	3125
8.	Patrick Towles	2014	303	2718	538	3021
9.	Stephen Johnson	2017	375	2305	419	2680
10.	Terry Wilson	2018	547	1889	403	2436

Season Rushing Leaders

No.	Player	Year	Rush	Yards	Avg	TD
1.	Moe Williams	1995	294	1600	5.4	17
2.	Benny Snell Jr.	2018	289	1449	5.0	16
3.	Lynn Bowden Jr.	2019	185	1468	7.9	13
4.	Artose Pinner	2002	283	1414	5.0	13
5.	Benny Snell Jr.	2017	262	1333	5.1	19
6.	Mark Higgs	1987	193	1278	6.6	10
7.	Sonny Collins	1973	224	1213	5.4	13
8	S. "Boom" Williams	2016	171	1170	6.8	7
9.	Sonny Collins	1975	248	1150	4.6	5
10.	Benny Snell Jr.	2016	186	1091	5.9	13
11.	George Adams	1984	253	1085	4.2	13
12.	Rafael Little	2005	197	1045	5.3	9
13.	Rafael Little	2007	190	1013	5.3	3

Season Passing Leaders

No.	Player	Year	Com	Att	Int	Pct	Yards	TD
1.	Tim Couch	1998	400	553	15	.723	4275	36
2.	Tim Couch	1997	363	547	19	.664	3884	37
3.	Andre' Woodson	2007	327	518	11	.631	3709	40
4.	Jared Lorenzen	2000	321	559	21	.573	3687	19
5.	Andre' Woodson	2006	264	419	7	.630	3515	31
6.	Dusty Bonner	1999	303	465	13	.652	3266	26
7.	Mike Hartline	2010	268	405	9	.662	3178	23
8.	Patrick Towles	2014	225	393	9	.573	2718	14
9.	Stephen Johnson	2017	189	316	6	.598	2305	10
10.	Jared Lorenzen	2002	183	327	5	.560	2267	24



Season Receiving Leaders

No.	Player	Year	Rec	Yards	Avg	TD
1.	James Whalen	1999	90	1019	11.3	10
2.	Craig Yeast	1998	85	1311	15.4	14
3.	Randall Cobb	2010	84	1017	12.1	7
4.	Anthony White	1998	78	582	7.5	1
5.	Keenan Burton	2006	77	1036	13.5	12
6.	Craig Yeast	1997	73	873	12.0	10
7.	Lynn Bowden Jr.	2018	67	745	11.1	5
8.	Derek Abney	2001	66	741	11.2	6
	Keenan Burton	2007	66	741	11.2	9
10.	Chris Matthews	2010	61	925	15.2	9



ANNUAL LEADERS

Ammuni	Total	Offense	Londore
Annuai	IOTOI	uttense	Leaaers

Annu	<u>ıal Total Offens</u>	e Lead	lers		
Yr	Player	Rush	Pass	Plays	Yds
2020	Terry Wilson	424	1187	304	1611
2019	Lynn Bowden Jr.	1468	403	259	1871
2018	Terry Wilson	547	1889	403	2436
2017	Stephen Johnson	375	2305	419	2680
2016	Stephen Johnson	327	2037	362	2364
2015	Patrick Towles	64	2148	397	2212
2014	Patrick Towles	303	2718	538	3021
2013	Jalen Whitlow	457	1033	266	1490
2012	Jalen Whitlow	206	801	229	1007
2011	Morgan Newton	272	793	252	1065
2010	Mike Hartline	-35	3178	437	3143
2009	Derrick Locke	907	41	196	948
2008	Mike Hartline	-9	1666	335	1657
2007	Andre' Woodson	-193	3708	587	3516
2006	Andre' Woodson	-137	3515	489	3378
2005	Andre' Woodson	-133	1644	310	1511
2003	Shane Boyd	297	1328	365	1625
2003	Jared Lorenzen	75	2221	425	2296
2002	Jared Lorenzen	-51	2267	367	2251
2001	Jared Lorenzen	119	2179	346	2298
2000	Jared Lorenzen	140	3687	635	3827
1999	Dusty Bonner	-141	3266	576	3125
1998	Tim Couch	-124	4275	617	4151
1997	Tim Couch	-125	3884	613	3759
1996	Billy Jack Haskins	23	967	259	990
1995	Moe Williams	1600	0	294	1600
1994	Antonio O'Ferral	167	642	162	809
1993	Pookie Jones	288	1071	293	1359
1992	Pookie Jones	295	1434	343	1729
1991	Pookie Jones	271	954	235	1225
1990	Freddie Maggard	-23	1051	224	1028
1989	Freddie Maggard	-69	1515	334	1446
1988	Glenn Fohr	9	1260	255	1269
1987	Mark Higgs	1278	0	193	1278
1986	Bill Ransdell	30	1610	347	1640
1985	Bill Ransdell	-24	1744	273	1720
1984	Bill Ransdell	-60	1748	301	1688
1983	Randy Jenkins	-85	1272	242	1187
1982	Randy Jenkins	-93	933	234	840
1981	Randy Jenkins	-177	1079	209	902
1980	Larry McCrimmon	0	1060	159	1060
1979	Shawn Donigan	847	0	187	847
1978	Larry McCrimmon	-65	752	160	687
1977	Derrick Ramsey	618	892	315	1510
1976	Derrick Ramsey	771	659	290	1430
1975	Sonny Collins	1150	0	248	1150
1974	Mike Fanuzzi	909	438	262	1347
1973	Sonny Collins	1213	0	224	1213
1972	Dinky McKay	94	879	286	973
1971	Bernie Scruggs	374	554	216	972
1970	Bernie Scruggs	115	1181	308	1246
1969	Bernie Scruggs	31	969	299	1000
1968	Stan Forston	78	643	177	721
1967	Dave Bair	85	634	210	719
1966	Terry Beadles	109	725	214	834
1965	Rick Norton	-117	1823	271	1706
1964	Rick Norton	-195	1514	272	1319
1963	Rick Norton	-63	1177	269	1114
1962	Jerry Woolum	-133	1100	234	967
1961	Jerry Woolum	-75	892	152	817
1960	Jerry Woolum	26	767	162	793

1959	Charles Sturgeon	417	0	101	417
1958	Jerry Eisaman	83	449	87	532
1957	Bobby Cravens	669	12	142	681
1956	Bobby Cravens	338	0	78	338
1955	Bob Hardy	64	777	192	841
1954	Bob Hardy	122	887	199	1009
1953	Ralph Paolone	620	0	108	620
1952	Allen Felch	623	0	130	623
1951	Babe Parilli	-161	1643	269	1482
1950	Babe Parilli	54	1627	234	1681
1949	Babe Parilli	-141	1081	181	940
1948	George Blanda	-49	967	136	918
1947	Don Phelps	416	89	84	505
1946	Phil Cutchin	140	399	110	539

Annual Rushing Leaders

Annual Rushing Leaders						
Yr	Player	Att	Yards	Avg	TD	
2020	Chris Rodriguez Jr.	119	785	6.6	11	
2019	Lynn Bowden Jr.	185	1468	7.9	13	
2018	Benny Snell Jr.	289	1449	5.0	16	
2017	Benny Snell Jr.	262	1333	5.1	19	
2016	S. "Boom" Williams	171	1170	6.8	7	
2015	S. "Boom" Williams	121	855	7.1	6	
2014	S. "Boom" Williams	74	486	6.6	5	
2013	Jojo Kemp	100	482	4.8	3	
2012	Raymond Sanders	125	669	5.4	5	
2011	CoShik Williams	118	486	4.1	3	
2010	Derrick Locke	166	887	5.3	10	
2009	Derrick Locke	195	907	4.7	6	
2008	Tony Dixon	132	430	3.3	7	
2007	Rafael Little	190	1013	5.3	3	
2006	Rafael Little	140	673	5.0	3	
2005	Rafael Little	197	1045	5.3	9	
2004	Shane Boyd	102	297	2.9	5	
2003	Arliss Beach	103	366	3.6	8	
2002	Artose Pinner	283	1414	5.0	13	
2001	Artose Pinner	100	441	4.4	4	
2000	Chad Scott	130	611	4.7	4	
1999	Anthony White	121	562	4.6	5	
1998	Derek Homer	137	716	5.2	7	
1997	Anthony White	129	723	5.6	4	
1996	Derick Logan	190	700	3.7	5	
1995	Moe Williams	294	1600	5.4	17	
1994	Moe Williams	160	805	5.0	4	
1993	Moe Williams	164	928	5.7	5	
1992	Terry Samuels	98	380	3.9	4	
1991	Terry Samuels	77	307	4.0	1	
1990	Al Baker	170	780	4.6	10	
1989	Alfred Rawls	185	893	4.8	9	
1988	Alfred Rawls	101	477	4.7	7	
1987	Mark Higgs	193	1278	6.6	10	
1986	Ivy Joe Hunter	103	621	6.0	6	
1985	Marc Logan	175	715	4.1	3	
1984	George Adams	253	1085	4.2	13	
1983	George Adams	166	763	4.6	7	
1982	George Adams	185	720	3.9	5	
1981	Lawrence Lee	78	275	3.5	1	
1980	Randy Brooks	166	578	3.5	3	
1979	Shawn Donigan	187	847	4.5	4	
1978	Freddie Williams	89	313	3.5	1	
1977	Derrick Ramsey	159	618	3.9	13	
1976	Derrick Ramsey	187	771	4.1	10	
1975	Sonny Collins	248	1150	4.1	5	
13/3	Johnly Collins	240	1130	4.0	3	



1974	Sonny Collins	177	970	5.5	5
1973	Sonny Collins	224	1213	5.4	13
1972	Sonny Collins	128	502	3.9	3
1971	Lee Clymer	96	455	4.7	3
1970	Lee Clymer	118	441	3.7	0
1969	Roger Gann	180	646	3.6	3
1968	Dicky Lyons	134	392	2.9	8
1967	Dicky Lyons	138	473	3.4	8
1966	Bob Windsor	101	356	3.5	2
1965	Rodger Bird	179	646	3.6	12
1964	Rodger Bird	133	671	5.0	7
1963	Rodger Bird	85	382	4.5	2
1962	Darrell Cox	81	363	4.4	1
1961	Gary Steward	79	285	3.6	3
1960	Charles Sturgeon	58	291	5.0	3
1959	Charles Sturgeon	101	417	4.1	2
1958	Bobby Cravens	104	441	4.2	2
1957	Bobby Cravens	141	669	4.7	4
1956	Bobby Cravens	78	338	4.3	0
1955	Bob Dougherty	94	401	4.3	0
1954	Dick Rushing	75	369	4.9	2
1953	Ralph Paolone	108	620	5.7	4
1952	Allen Felch	130	623	4.8	0
1951	Tom Fillion	117	671	5.7	4
1950	Bill Leskovar	118	673	5.7	3
1949	Bill Leskovar	152	722	4.7	5
1948	Ralph Genito	54	327	6.0	-
1947	Don Phelps	80	416	5.2	-
1946	Don Phelps	57	271	4.7	-

Annual Passing Leaders					
Yr	Player	Com-Att-Int	Pct.	Yds	TD
2020	Terry Wilson	125-200-4	.625	1187	7
2019	Sawyer Smith	57-126-5	.452	690	4
2018	Terry Wilson	180-268-8	.672	1889	11
2017	Stephen Johnson	189-316-6	.598	2305	10
2016	Stephen Johnson	145-265-6	.547	2037	13
2015	Patrick Towles	183-326-14	.561	2148	9
2014	Patrick Towles	225-393-9	.573	2718	14
2013	Maxwell Smith	105-183-1	.574	1276	9
2012	Maxwell Smith	103-150-4	.687	975	8
2011	Maxwell Smith	84-153-4	.549	819	4
2010	Mike Hartline	268-405-9	.662	3178	23
2009	Mike Hartline	79-133-7	.594	802	6
2008	Mike Hartline	172-311-8	.553	1666	9
2007	Andre' Woodson	327-518-11	.631	3709	40
2006	Andre' Woodson	264-419-7	.630	3515	31
2005	Andre' Woodson	146-253-6	.577	1644	6
2004	Shane Boyd	138-263-9	.525	1328	7
2003	Jared Lorenzen	191-336-8	.568	2221	16
2002	Jared Lorenzen	183-327-5	.560	2267	24
2001	Jared Lorenzen	167-292-7	.572	2179	19
2000	Jared Lorenzen	321-559-21	.574	3687	19
1999	Dusty Bonner	303-465-13	.652	3266	26
1998	Tim Couch	400-553-15	.723	4275	36
1997	Tim Couch	363-547-19	.664	3884	37
1996	Billy Jack Haskins	93-175-5	.531	967	5
1995	Billy Jack Haskins	93-154-6	.604	1176	4
1994	Antonio O'Ferral	48-107-6	.449	642	7
1993	Pookie Jones	85-163-7	.522	1071	8
1992	Pookie Jones	97-203-8	.478	1434	5
1991	Pookie Jones	81-138-4	.587	954	3
1990	Freddie Maggard	109-188-7	.580	1051	6
1989	Freddie Maggard	130-231-12	.563	1515	6
1988	Glenn Fohr	91-201-12	.453	1260	5
1987	Glenn Fohr	74-163-8	.454	973	6

1986	Bill Ransdell	151-256-9	.589	1610	3
1985	Bill Ransdell	133-231-6	.576	1744	5
1984	Bill Ransdell	148-266-11	.556	1748	11
1983	Randy Jenkins	118-203-10	.581	1272	10
1982	Randy Jenkins	92-187-2	.492	933	2
1981	Randy Jenkins	84-170-8	.494	1079	6
1980	Larry McCrimmon	69-137-10	.504	1060	3
1979	Terry Henry	30-76-6	.395	408	5
1978	Larry McCrimmon	35-106-11	.330	752	8
1977	Derrick Ramsey	74-156-6	.484	892	6
1976	Derrick Ramsey	51-103-6	.495	659	7
1975	Cliff Hite	35-101-3	.347	430	2
1974	Mike Fanuzzi	32-83-5	.386	438	4
1973	Mike Fanuzzi	33-84-4	.393	572	5
1972	Dinky McKay	80-185-15	.432	879	1
1971	Bernie Scruggs	44-102-8	.431	554	3
1970	Bernie Scruggs	115-209-12	.550	1181	7
1969	Bernie Scruggs	80-183-11	.430	969	3
1968	Stan Forston	48-129-12	.372	643	1
1967	Dave Bair	66-164-21	.403	634	3
1966	Terry Beadles	47-113-13	.416	725	5
1965	Rick Norton	113-214-16	.528	1823	11
1964	Rick Norton	106-202-10	.524	1514	9
1963	Rick Norton	79-182-18	.412	1177	6
1962	Jerry Woolum	83-157-9	.528	1100	4
1961	Jerry Woolum	70-125-7	.560	892	4
1960	Jerry Woolum	63-125-8	.504	767	3
1959	Lowell Hughes	30-67-5	.448	375	1
	Jerry Eisaman	29-71-5	.414	310	4
1958	Jerry Eisaman	30-53-2	.566	449	3
	Lowell Hughes	36-72-6	.500	437	2
1957	Lowell Hughes	40-83-9	.482	447	2
1956	Delmar Hughes	14-42-3	.333	206	3
1955	Bob Hardy	58-106-5	.547	777	8
1954	Bob Hardy	57-108-11	.527	887	5
1953	Bob Hardy	24-47-3	.510	418	5
1952	Dick Shatto	19-54-3	.354	221	2
1951	Babe Parilli	136-239-12	.569	1643	19
1950	Babe Parilli	114-203-12	.561	1627	23
1949	Babe Parilli	81-150-13	.540	1081	8
1948	George Blanda	67-128-6	.523	967	7
1947	George Blanda	53-114-10	.465	484	5
1946	Phil Cutchin	26-56-4	.464	399	-

Annual Receiving Leaders

Allille	Alliudi Receiving Ledders						
Yr	Player	Rec	Yards	Avg	TD		
2020	Josh Ali	54	473	8.8	1		
2019	Lynn Bowden Jr.	30	348	11.6	1		
2018	Lynn Bowden Jr.	67	745	11.1	5		
2017	Garrett Johnson	48	539	11.2	2		
2016	Garrett Johnson	39	585	15.0	5		
2015	Dorian Baker	55	608	11.1	3		
2014	Ryan Timmons	45	536	11.9	2		
2013	Javess Blue	43	586	13.6	4		
2012	La'Rod King	48	488	10.2	4		
2011	La'Rod King	40	598	14.9	7		
2010	Randall Cobb	84	1017	12.1	7		
2009	Randall Cobb	39	447	11.5	4		
2008	Dicky Lyons, Jr.	33	264	8.0	2		
2007	Keenan Burton	66	741	11.2	9		
2006	Keenan Burton	77	1036	13.5	12		
2005	Rafael Little	46	449	9.8	0		
2004	Glenn Holt	49	415	8.5	3		
2003	Derek Abney	51	616	12.1	5		
2002	Aaron Boone	41	706	17.2	10		
2001	Derek Abney	66	741	11.2	6		



							ı						
2000	Derek Smith		50	716	14.3	5		Benny Snell Jr.	1449	105	0	0	1,554
1999	James Whalen		90	1019	11.3	10		Benny Snell Jr	1,333	72	0	-13	1,392
1998	Craig Yeast		85	1311	15.4	14		Benny Snell Jr.	1,091	39	0	138	1,268
1997	Craig Yeast		73	873	12.0	10		S. "Boom" Williams	855	74	0	0	929
1996	Craig Yeast		26	378	14.5	2		S. "Boom" Williams	486	162	0	511	1,159
1995	Craig Yeast		24	337	14.0	2		Javess Blue	19	586	20	510	1,135
1994	Leon Smith		27	375	13.9	2		Raymond Sanders	669	111	0	223	1,003
1993	Alfonzo Browning		20	335	16.8	4		Mychal Bailey	0	0	0	600	600
	Mark Chatmon		20	294	14.7	1		Randall Cobb	424	1,017	219	736	2,396
1992	Kurt Johnson		20	318	15.9	1		Derrick Locke	907	284	0	639	1,830
1991	Neal Clark		47	647	13.8	3		Derrick Locke	303	195	0	314	812
1990	Phil Logan		37	565	15.3	4		Rafael Little	1,013	347	127	0	1,487
1989	Phil Logan		28	337	12.0	1		Keenan Burton	-7	1,036	51	765	1,845
1988	Ivy Joe Hunter		17	160	9.4	0		Rafael Little	1,045	449	355	133	1,982
1987	Charlie Darrington	n	26	365	14.0	2		Glenn Holt	117	415	0	0	532
1986	Cornell Burbage		24	331	13.8	0		Derek Abney	148	616	285	772	1,821
1985	Marc Logan		32	314	9.8	2		Derek Abney	5	569	544	804	1,922
1984	George Adams		33	330	10.0	1		Derek Abney	0	741	212	739	1,692
1983	Oliver White		26	252	9.7	0		Chad Scott	611	263	0	23	895
1982	Robert Mangas		22	293	13.2	2		Anthony White	562	469	0	134	1,165
1981	Rick Massie		29	448	15.4	1		Craig Yeast	87	1,311	33	410	1,841
1980	Jim Campbell		33	394	11.9	4		Craig Yeast	14	873	109	345	1,341
1979	Felix Wilson		33	534	16.2	3		Derick Logan	700	63	0	0	763
1978	Felix Wilson		43	727	16.9	4	1995		1,600	153	0	73	1,826
1977	Dave Trosper		25	340	13.6	2		Kio Sanford	-5	145	202	820	1,162
1976	Randy Burke		15	152	10.1	0		Moe Williams	928	41	0	0	969
1975	Vin Hoover		18	198	11.0	1		Kurt Johnson	-3	318	187	330	832
1974	Randy Burke		12	127	10.6	1		Kurt Johnson	52	385	129	406	972
1973	Elmore Stephens		16	282	17.6	4		Al Baker	780	317	0	0	1,097
1972	Jack Alvarez		41	487	11.9	0		Alfred Rawls	893	182	0	0	1,075
1971	Jim Grant		10	205	20.5	1		Ivy Joe Hunter	451	160	0	272	883
	Lee Clymer		10	155	15.5	1		Mark Higgs	1,278	123	0	0	1,401
1970	Jim Grant		24	251	10.4	0		Marc Logan	546	155	0	158	859
	David Hunter		24	224	9.3	2		Marc Logan	715	314	0	285	1,314
1969	Jim Grant		33	344	10.4	1		George Adams	1,085	330	0	274	1,689
1968	Phil Thompson		29	397	13.7	0		George Adams	763	154	0	151	1,068
400	Vic King		29	375	12.9	1		George Adams	720	43	0	345	1,108
1967	Phil Thompson		36	377	10.5	2	1981		0	448	0	0	448
1966	Larry Seiple		28	499	17.8	4		Randy Brooks	578	180	0	42	800
1965	Bob Windsor		30	426	14.2	2		Chris Jones	770	85	0	17	872
1964	Rick Kestner		42	639	15.2	6		Felix Wilson	0	727	0	0	727
1963	Darrell Cox		20	333	16.7	2		Derrick Ramsey	618	0	0	0	618
1962	Tom Hutchinson		32	485	15.1	1		Chris Hill	606	93	-7	270	962
1961	Tom Hutchinson		32	543	16.9	4		Sonny Collins	1,150	-1	0	40	1,189
1960	Tom Hutchinson		30	455	15.2	4		Sonny Collins	970	23	0	73	1,066
1959	Calvin Bird		16	151	9.4	0		Sonny Collins	1,213	64	0	70	1,347
1958	Calvin Bird		21	373	17.8	4		Doug Kotar	361	-1	0	244	604
1957	Jim Urbaniak		13	194	14.9	3		Doug Kotar	375	40	0	589	1,004
1056	Bobby Cravens		13	143	11.0	0		David Hunter	49	224	0	489	762
1956	Doug Shively		7	107	15.3	1		Roger Gann	646	329	0	391	1,366
1955	H. Schnellenberge		20	287	14.3	6		Dicky Lyons	392	201	256	447	1,396
1954	H. Schnellenberge	er	19	254	13.4	3		Dicky Lyons	473	76	390	474	1,413
1953	Steve Meilinger		18	308	17.1	3		Larry Seiple	256	499	0	120	875
1952	Steve Meilinger		16	326	20.4	6		Larry Seiple	446	635	147	159	1,240
1951	Steve Meilinger		41	576	14.0	8		Rodger Bird	671	191	147	195	
1950	Al Bruno		38	589	15.5	10		Rodger Bird	382	208	45	332	967
1949	Al Bruno		12	224	18.7	0		Darrell Cox	363	310	131	296	1,100
10.10	Nick Odlivak		12	108	9.0	1		Tom Hutchinson	0	543	0	0	543
1948	Wallace Jones		19	243	12.8	5		Calvin Bird	129	222	119	344	814
1947	Wallace Jones		9	93	10.3	2		Calvin Bird	336	151	169	426	1,082
1946	Not available		-	-	-	-		Calvin Bird	168	373	18	231	790
_								Bobby Cravens	669	143	78	239	1,129
	ıal All-Purpos							Bobby Cravens	338	0	90	180	608
		Rush	Rec		KOR	Total		Don Netoskie	276	112	119	175	682
2020	Chris Rodriguez Jr.	785	12	0	0	797		Dick Mitchell	361	27	109	158	655

2019 Lynn Bowden Jr. 1468 348

53 220 2,089

336

308

1953 Steve Meilinger

838

67 127



1952 Steve Meilinger 382 326 0 41 749 1951 Harry Jones 361 104 64 435 964

Annual Punting Leaders

	ial Punting Lead	ers			
Yr	Player	No	Yards	Avg	Long
2020	Max Duffy	42	1,895	45.1	75
2019	Max Duffy	49	2,358	48.1	70
2018	Max Duffy	60	2,687	44.8	67
2017	Matt Panton	64	2,707	42.3	71
2016	Grant McKinniss	58	2,273	39.2	61
2015	Landon Foster	61	2,459	40.3	53
2014	Landon Foster	66	2,810	42.2	60
2013	Landon Foster	68	2,807	41.3	59
2012	Landon Foster	61	2,617	42.9	58
2011	Ryan Tydlacka	79	3,448	43.6	64
2010	Ryan Tydlacka	47	2,059	43.8	73
2009	Ryan Tydlacka	64	2,557	40.0	59
2008	Tim Masthay	53	2,397	45.2	72
2007	Tim Masthay	50	1,992	39.8	63
2006	Tim Masthay	50	1,959	39.2	60
2005	Tim Masthay	54	1,965	36.4	59
2004	Sevin Sucurovic	34	1,493	43.9	61
2003	Anthony Thornton	65	2,715	41.5	58
2002	Glenn Pakulak	66	3,008	45.6	71
2001	Glenn Pakulak	56	2,492	44.5	69
2000	Seth Hanson	33	1,223	37.1	55
1999	Andy Smith	47	2,009	42.7	59
1998	Jimmy Carter	38	1,491	39.2	58
1997	Jimmy Carter	39	1,569	40.2	64
1996	Jimmy Carter	91	3,597	39.5	68
1995	Jimmy Carter	61	2,171	35.6	65
1994	Nicky Nickels	64	2,554	39.9	58
1993	Nicky Nickels	28	1,073	38.3	68
1992	Jason Todd	57	2,198	38.6	55
1991	Bill Hawk	54	2,255	41.8	75
1990	Bill Hawk	67	2,701	40.3	68
1989	Bill Hawk	64	2,392	37.4	59
1988	Jeff Nelson	33	1,355	41.1	58
1987	Jay Tesar	54	2,152	39.9	60
1986	Jeff Nelson	41	1,648	40.2	67
1985	Jay Tesar	68	2,758	40.6	67
1984	Paul Calhoun	60	2,677	44.6	62
1983	Paul Calhoun	69	2,981	43.2	80
1982	Paul Calhoun	59	2,446	41.5	60
1981	Randy Jenkins	66	2,542	37.7	60
1980	Randy Jenkins	45	1,783	39.6	67
1979	Chris Poulton	51	1,884	36.9	55
1978	Kevin Kelly	58	2,007	34.6	52
1977	Kevin Kelly	58	2,305	39.7	71
1976 1975	Pete Gemmill	48	1,847	38.5	64
1975	Pete Gemmill	61	2,276	37.3	66 56
	John Tatterson	52 64	2,164	41.6	55
1973	John Tatterson		2,337	36.5	
1972	John Tatterson	75	2,992	39.9	71
1971	Gary Knutson	65	2,345	36.1	48
1970	Dave Hardt	90	3,471	38.6	65
1969	Dave Hardt	80	3,257	40.7	71
1968	Dave Hardt	78 46	3,009	38.4	56 67
1967	Dicky Lyons		1,733	38.5	
1966	Larry Seiple	64	2,443	38.2	64
1965 1964	Larry Seiple	55 35	2,188	39.8 42.1	66 63
1964	Larry Seiple	42	1,475 1,469	34.9	63
1963	Rodger Bird		,		
1962	Darrell Cox Darrell Cox	58 50	2,142 1,746	36.9 34.9	65 53
1961			1,746		53
1200	Charles Sturgeon	33	1,192	36.1	ЭΙ

1959	Charles Sturgeon	43	1,442	33.5	52
1958	Doug Shively	40	1,420	35.5	54
1957	Lou Michaels	47	1,910	40.6	71
1956	Lou Michaels	57	2,185	38.3	61
1955	Lou Michaels	18	757	42.1	67
1954	Bradley Mills	29	1,000	34.5	-
1953	Steve Meilinger	35	1,288	36.8	-
1952	Jim Mayo	34	1,091	32.1	-
1951	Babe Parilli	63	2,284	34.7	-
1950	Dom Fucci	50	2,047	40.9	-
1949	Dom Fucci	36	1,282	35.6	-
1948	George Blanda	58	2,346	40.4	-
1947	George Blanda	-	-	39.4	-
1946	George Blanda	28	1,106	39.5	-

Annual Scoring Leaders

	iui Scoring Leuu				
Yr	Player	TD	PAT	FG	Pts
2020	Chris Rodriguez Jr.	11	0	0	66
2019	Lynn Bowden Jr.	14	0	0	84
2018	Benny Snell Jr.	16	0	0	96
2017	Benny Snell Jr.	19	1	0	116
2016	Austin MacGinnins	0	44	16	92
2015	Austin MacGinnis	0	22	13	61
2014	Austin MacGinnis	0	41	21	104
2013	Joe Mansour	1	28	12	70
2012	Craig McIntosh	0	27	8	51
2011	Craig McIntosh	0	20	12	56
2010	Randall Cobb	13	2	0	82
2009	Randall Cobb	15	0	0	90
2008	Lones Seiber	0	34	11	67
2007	Lones Seiber	0	51	16	99
2006	Keenan Burton	13	0	0	78
2005	Taylor Begley	0	27	12	63
2004	Taylor Begley	0	20	9	47
2003	Taylor Begley	0	40	6	58
2002	Artose Pinner	15	0	0	90
2001	Derek Abney	7	0	0	42
2000	Seth Hanson	0	23	15	68
1999	Marc Samuel	0	35	14	77
1998	Craig Yeast	15	0	0	90
1997	Craig Yeast	12	0	0	72
1996	Brian Johnson	0	16	5	31
1995	Moe Williams	17	0	0	102
1994	Moe Williams	5	0	0	30
1993	Pookie Jones	6	0	0	36
1992	Doug Pelfrey	0	21	14	63
1991	Doug Pelfrey	0	20	10	50
1990	Al Baker	12	0	0	72
1989	Ken Willis	0	13	17	64
1988	Ken Willis	0	21	12	57
1987	Joey Worley	0	26	14	68
1986	Joey Worley	0	19	17	70
1985	Joey Worley	0	15	19	72
1984	George Adams	14	0	0	84
1983	George Adams	8	1	0	50
1982	George Adams	5	1	0	32
1981	Tom Griggs	0	14	6	32
1980	Tom Griggs	0	16	9	43
1979	Chris Jones	7	2	0	46
1978	Tom Griggs	0	15	6	33
1977	Derrick Ramsey	13	1	0	80
1976	Derrick Ramsey	10	0	0	60
1975	John Pierce	0	12	10	42
1974	Mike Fanuzzi	11	0	0	66
1973	Sonny Collins	13	1	0	80
1972	Gary Knutson	6	0	0	36



1971	Lee Clymer	4	0	0	24
1970	Bob Jones	0	9	10	39
1969	Bob Jones	0	8	4	20
1968	Dicky Lyons	11	0	0	66
1967	Dicky Lyons	11	4	1	73
1966	Larry Seiple	5	2	0	34
1965	Rodger Bird	13	0	0	78
1964	Rodger Bird	10	0	0	60
1963	Rodger Bird	4	0	0	24
	Darrell Cox	4	0	0	24
	Ken Bocard	4	0	0	24
1962	Perky Bryant	4	0	0	24
1961	Tom Hutchinson	4	3	0	30
1960	Tom Hutchinson	5	0	0	30
	Calvin Bird	5	0	0	30
	Bill Ransdell	5	0	0	30
1959	Calvin Bird	8	7	0	55
1958	Calvin Bird	10	5	0	65
1957	Bobby Cravens	4	0	0	24
1956	Delmar Hughes	2	14	0	26
1955	Bob Hardy	9	8	0	62
1954	Bob Hardy	4	5	0	29
1953	Bob Hardy	5	7	0	37
1952	Steve Meilinger	8	0	0	48
1951	Harry Jones	5	29	1	62
1950	Wilbur Jamerson	12	0	0	72
1949	Don Phelps	7	1	0	43
1948	W. Jones/C. Webb	5	0	0	30
1947	Don Phelps	5	0	0	30
1946	Don Phelps	7	0	0	42

Annual Kickoff Return Leaders

Ann	Annual Kickoff Keturn Leaders										
Yr	Player	No	Yds	Avg	TD	Long					
2020	Zach Johnson	11	228	20.7	0	33					
2019	Lynn Bowden Jr.	9	229	24.4	0	37					
2018	Lynn Bowden Jr.	25	539	21.6	0	42					
2017	Lynn Bowden Jr.	37	869	23.5	0	93					
2016	Jeff Badet	15	344	22.9	0	39					
2015	Sihiem King	23	498	21.7	0	48					
2014	S. "Boom" Williams	19	511	26.9	0	75					
2013	Javess Blue	25	510	20.4	0	42					
2012	DeMarcus Sweat	25	512	20.5	0	51					
2011	Mychal Bailey	29	600	20.7	0	36					
2010	Derrick Locke	15	395	26.3	0	40					
2009	Derrick Locke	23	639	27.8	1	100					
2008	Winston Guy	10	291	29.1	0	96					
2007	Keenan Burton	28	679	24.2	0	42					
2006	Keenan Burton	31	765	24.7	1	100					
2005	Draak Davis	18	461	25.6	0	39					
2004	Draak Davis	23	438	19.0	0	29					
2003	Derek Abney	32	772	24.1	0	48					
2002	Derek Abney	30	804	26.8	2	100					
2001	Derek Abney	33	739	22.4	0	38					
2000	Kendrick Shanklin	34	730	21.5	0	45					
1999	Dougie Allen	8	246	30.8	0	53					
1998	Craig Yeast	14	410	29.3	1	100					
1997	Craig Yeast	15	345	23.0	1	97					
1996	Kio Sanford	15	240	16.0	0	33					
1995	Kio Sanford	23	554	24.1	0	57					
1994	Kio Sanford	33	820	24.9	1	96					
1993	Clyde Rudolph	10	209	20.9	0	44					
1992	Kurt Johnson	19	330	17.4	0	29					
1991	Kurt Johnson	21	406	19.3	0	52					
1990	John Bolden	21	407	19.4	0	43					
1989	Kurt Johnson	21	537	25.6	1	100					
1988	Ivy Joe Hunter	12	272	22.7	0	37					

1987	Dee Smith	12	291	24.3	0	75
1986	Cornell Burbage	15	347	23.1	0	57
1985	Marc Logan	17	285	16.8	0	36
1984	Marc Logan	11	289	26.2	0	44
1983	Tony Mayes	14	375	26.7	0	48
1982	George Adams	16	345	21.6	0	55
1981	Tom Petty	6	144	24.0	0	33
1980	Tom Petty	12	219	18.3	0	41
1979	Tom Petty	19	382	20.1	0	49
1978	Henry Parks	14	334	23.9	0	57
1977	Dallas Owens	8	120	15.0	0	24
1976	Chris Hill	13	270	20.5	0	31
1975	Steve Campassi	10	195	19.5	0	28
1974	Dallas Owens	15	301	20.1	0	37
1973	Greg Woods	11	158	14.4	0	33
1972	Steve Campassi	15	277	18.5	0	43
1971	Doug Kotar	24	589	24.5	1	98
1970	David Hunter	25	489	19.2	0	-
1969	Roger Gann	18	391	21.7	1	95
1968	Dicky Lyons	22	447	20.3	0	34
1967	Dicky Lyons	18	474	26.3	1	95
1966	Dicky Lyons	16	267	16.8	0	31
1965	Rodger Bird	18	382	21.2	0	36
1964	Frank Antonini	11	222	20.1	0	39
1963	Rodger Bird	11	332	30.1	1	92
1962	Darrell Cox	14	296	21.1	0	37
1961	Bill Ransdell	7	161	23.0	0	31
	Billy Bird	7	149	21.2	0	28
1960	Calvin Bird	14	344	24.5	0	66
	Calvin Bird	14	426	30.4	1	89
	Calvin Bird	9	231	23.6	0	40
1957	Bobby Cravens	12	239	20.0	0	32
1956	Bobby Cravens	9	180	20.0	0	35
1955	Don Netoskie	9	175	19.5	0	26
1954	Dick Mitchell	9	158	17.7	0	-
1953	Steve Meilinger	7	127	18.1	0	-
1952	Larry Jones	11	232	21.1	0	-
1951	Harry Jones	17	435	25.6	0	-
1950	Not reported					
1949	Don Phelps	7	231	33.0	0	-
1948	Ralph Genito	6	124	20.6	0	-
1947	Don Phelps	9	163	18.8	0	-
1946	Bill Chambers	8	242	30.2	-	-

Annual Punt Return Leaders

AIIII	Alliqui Pulit Return Leuders											
Yr	Player	No	Yds.	Avg	TD	LG						
2020	Josh Ali	6	62	10.3	0	39						
2019	Josh Ali	14	88	6.3	0	19						
2018	David Bouvier	10	52	5.2	0	21						
2017	Charles Walker	7	94	13.4	0	52						
2016	Charles Walker	15	117	7.8	1	65						
2015	Ryan Timmons	8	59	7.4	0	19						
2014	Demarco Robinson	24	178	7.4	0	22						
2013	Demarco Robinson	11	114	10.4	0	33						
2012	Demarco Robinson	18	117	6.5	0	27						
2011	Randall Burden	15	26	1.7	0	11						
2010	Randall Cobb	28	219	7.8	1	50						
2009	Randall Cobb	24	308	12.8	1	73						
2008	Dicky Lyons Jr.	20	247	12.4	0	44						
2007	Rafael Little	19	127	6.7	0	18						
2006	Rafael Little	14	317	22.6	1	84						
2005	Rafael Little	21	355	16.9	0	57						
2004	Dicky Lyons	12	55	4.6	0	14						
2003	Derek Abney	29	285	9.8	1	80						
2002	Derek Abney	36	544	15.1	4	86						
2001	Derek Abney	22	212	9.6	1	47						



2000	Kendrick Shanklin	14	16	1.1	0	8
1999	Kendrick Shanklin	16	216	13.5	1	56
1998	Craig Yeast	11	33	3.0 15.6	0	12
1997	Craig Yeast	7	109		_	85
1996	Kio Sanford	16	126	7.9	0	62
1995	Antonio O'Ferral	13	67	5.2	0	13
1994	Kio Sanford	24	202	8.4	0	36
1993 1992	Matt Riazzi Kurt Johnson	26 25	140	5.4	0	22 35
			187	7.5	-	
1991	Kurt Johnson	17	129	7.6	0	39
1990	Chris Tolbert	15	124	8.3	0	31
1989	Chris Tolbert	16	212	13.3	0	58
1988	Chris Tolbert	32	250	7.8		49
1987	Dee Smith	24 25	242	10.1	0	64 35
1986 1985	Cornell Burbage Brian Williams	20	167 223	6.7 11.2	1	57
1984		-				-
1984	Brian Williams Brian Williams	11 29	63 284	5.7 9.8	0	28 47
	Andy Molls	_	104	8.9	0	64
1982 1981		11 33	420	13.4		87
1981	Andy Molls Chris Jacobs	28	127	4.5	0	22
1979		31	221	7.1	1	60
1979	Larry Carter	29	354	12.2	2	88
1978	Larry Carter Mike Siganos	43	308	7.2	0	43
1976	Mike Siganos	40	216	5.4	0	19
1975	Mike Siganos	30	261	8.7	0	66
1974	Ben Thomas	24	192	8.0	0	47
1973	Jeff Woodcock	26	41	1.6	0	15
1972	Steve Phillips	17	187	11.0	0	39
1971	Emmett Burnam	7	35	5.0	0	12
1970	Jim Lett	10	76	7.6	0	-
1969	Paul Martin	17	121	7.1	0	44
1968	Dicky Lyons	20	256	12.8	0	59
1967	Dicky Lyons	24	390	16.3	1	71
1966	Dicky Lyons	25	419	16.8	2	97
1965	Terry Beadles	16	185	11.6	0	25
1964	Rodger Bird	12	147	12.2	0	47
1963	Rodger Bird	4	45	11.2	0	15
1303	Darrell Cox	4	17	4.2	0	8
1962	Darrell Cox	13	131	10.1	0	26
1961	Darrell Cox	21	281	13.4	1	86
1960	Calvin Bird	11	119	10.8	0	34
1300	Jimmy Poynter	11	116	10.5	0	21
1959	Calvin Bird	10	169	16.9	2	62
1958	Glenn Shaw	5	46	9.2	0	15
1957	Bobby Cravens	9	78	8.2	0	23
1956	Billy Mitchell	11	175	15.9	1	78
1955	Don Netoskie	10	119	11.9	0	38
1954	Dick Mitchell	13	109	8.4	0	-
1953	Steve Meilinger	8	67	8.4	0	-
1952	Wallace Mitchell	14	156	11.1	0	-
1951	Emery Clark	17	128	6.9	0	-
1950	Dom Fucci	16	91	5.7	0	-
1949	Don Phelps	24	201	8.4	0	-
1948	Wilbur Jamerson	15	147	9.8	0	-
1947	Don Phelps	20	224	11.2	0	-
1946	Don Phelps	15	287	19.0	1	88
	r -					
_						

Annual Interception Leaders

Yr	Player	No	Yds.	Avg	TD	LG
2020	Kelvin Joseph	4	62	15.5	1	41
2019	Jordan Griffin	2	13	6.5	0	15
2018	Darius West	3	51	17.0	0	19
2017	Mike Edwards	4	1	0.2	0	1
2016	Three players with thre	e ead	:h			
2015	J.D. Harmon	3	25	8.3	0	25

2014	A.J. Stamps	4	103	25.8	0	50
2013		each				
2012	J.D. Harmon	2	8	4.0	0	8
2011	Danny Trevathan	4	73	18.2	0	28
	Winston Guy	3	-2	-0.7	0	0
	Sam Maxwell	6	92	15.3	1	56
2008	Trevard Lindley	4	55	13.8	1	28
	Marcus McClinton	4	20	5.0	0	20
2007	Trevard Lindley	3	33	11.0	0	33
2006	Marcus McClinton	4	13	3.3	0	13
2005	Bo Smith	2	54	27.0	0	31
2004	Muhammad Abdullah	3	20	6.7	0	20
2003	Muhammad Abdullah	4	6	1.5	0	6
2002	Three players with two	each				
2001	David Johnson	2	29	14.5	0	17
2000	Five players with one e	ach				
1999	Anthony Wajda	5	98	19.6	0	46
1998	David Johnson	2	51	25.5	0	42
1997	Tremayne Martin	5	0	0.0	0	0
1996	Van Hiles	3	20	6.7	0	20
1995	Leman Boyd	3	4	1.3	0	4
1994	Van Hiles	3	61	20.3	1	61
1993	Marcus Jenkins	6	45	7.5	0	19
1992	Willie Cannon	3	54	18.0	0	29
1991	Brad Armstead	4	92	23.0	0	52
1990	. ,	ach				
1989		3	54	18.0	0	37
	Albert Burks	3	31	10.3	0	14
	Jeff Brady	3	1	0.3	0	4
1988	Jay Dortch	2	0	0.0	0	0
1987	Tony Massey	4	69	17.3	1	38
	Tony Mayes	4	33	8.3	0	30
1985	Russell Hairston	4	26	6.5	0	20
1984		7	91	13.0	0	36
1983	- /	3	56	18.6	1	35
1982	' '					
1981	Greg Long	4	176	44.0	1	91
4000	Kerry Baird	4	55	14.3	0	22
	Chris Jacobs	3	60	20.0	0	36
1979	Larry Carter	3	75	25.0	0	45
	Andy Molls	3	27	9.0	0	23
1070	John Bow	3	24	8.0	0	16
1978	Larry Carter	5 4	62	12.4	0	22
1977	Dallas Owens		104	26.0	2	81
1976 1975	,	5 4	69 0	13.8	0	28 0
1973	Ray Carr Ben Thomas	5	82	16.4	0	25
1973		5	123	24.6	0	83
1973	, ,	5	149	29.8	1	97
	Jeff Woodcock	6	37	6.2	0	32
1970		5	43	8.6	0	28
1370	Wilbur Hackett	5	22	4.4	0	7
	Jasper Swindle	5	22	4.4	0	12
1969		3	0	0.0	0	0
	Dave Hunter	3	197	65.7	1	100
	Charles Blackburn	2	5	2.5	0	5
	Jerry Davis	4	41	10.3	0	22
	Terry Beadles	6	77	12.8	0	32
	Rodger Bird	3	97	32.3	1	95
	Bob Kosid	4	30	7.5	0	13
_505	Talbot Todd	4	12	3.0	0	12
1962		3	15	5.0	0	15
	Darrell Cox	4	0	0.0	0	0
	Tom Hundley	3	63	21.0	0	28
	Jerry Eisaman	3	60	20.0	0	35
	Leeman Bennett	3	44	14.6	0	36



1959	12 players with one each						
1958	Two players wtih two ea	ch					
1957	Lowell Hughes	3	52	17.3	0	25	
	Kenny Robertson	3	7	2.3	0	4	
1956	Four players with two ea	ach					
1955	Dave Kuhn	3	18	6.0	0	9	
1954	Dave Kuhn	3	29	9.7	0	-	
1953	Steve Meilinger	4	69	17.3	0	-	
1952	Bradley Mills	6	30	5.0	0	-	
1951	Doug Moseley	5	37	7.4	0	-	
1950	Dom Fucci	4	63	15.8	1	-	
1949	Jerry Claiborne	9	130	14.4	0	-	
1948	Three players with three	eac	h				
1947	Bill Moseley	4	37	9.3	-	-	
	Bill Boller	4	66	16.5	-	-	

Annual '	Tackle	Leaders
----------	--------	---------

Yr	Player	Solo	Asst	Total
2020	Jamin Davis	50	52	102
2019	Yusuf Corker	46	28	74
2018	Josh Allen	56	32	88
2017	Mike Edwards	53	44	97
2016	Jordan Jones	74	35	109
2015	Josh Forrest	39	54	93
2014	Josh Forrest	63	47	110
2013	Avery Williamson	46	56	102
2012	Avery Williamson	70	65	135
2011	Danny Trevathan	67	76	143
2010	Danny Trevathan	85	59	144
2009	Micah Johnson	51	54	105
2008	Braxton Kelley	49	49	98
2007	Wesley Woodyard	78	61	139
2006	Wesley Woodyard	80	42	122
2005	Wesley Woodyard	75	25	100
2004	Jon Sumrall	49	23	72
2003	Chad Anderson	73	52	125
2002	Quentus Cumby	52	35	87
2001	Chris Gayton	52	41	93
2000	Marlon McCree	65	20	85
1999	Jeff Snedegar	63	21	84
1998	Jeff Zurcher	75	13	88
1997	Jeff Snedegar	62	35	97
1996	Leman Boyd	77	20	97
1995	Mike Schellenberger	63	41	104
1994	Melvin Johnson	88	41	129
1993	Marty Moore	81	35	116
1992	Marty Moore	-	-	148
1991	Marty Moore	-	-	183
1990	Randy Holleran	-	-	174
1989	Craig Benzinger	77	82	159
1988	Randy Holleran	102	59	161
1987	Jeff Kremer	90	90	180
1986	Larry Smith	64	70	134
1985	Larry Smith	82	70	152
1984	Cam Jacobs	88	57	145
1983	Kevin McClelland	74	63	137
1982	John Grimsley	91	65	156
1981	John Grimsley	89	64	153
1980	Scott Schroeder	82	62	144
1979	Lester Boyd	77	55	132
1978	Jim Kovach	92	72	164
1977	Mike Martin	69	56	125
1976	Jim Kovach	94	49	143
1975	Jim Kovach	76	68	154
1974	Tom Ehlers	91	83	174
1973	Frank LeMaster	82	68	150

1972	Darryl Bishop	79	57	136
1971	Darryl Bishop	73	73	146
1970	Joe Federspiel	82	43	125



LONGEST PLAYS

t85

- Harry Jones vs. George Washington, 1951
- t88 Jalen Whitlow vs. Alabama Staet. 2013
- 88 Bernie Scruggs vs. Georgia, 1970
- t88 Bill Ransdell vs. Xavier, 1960
- Josh Clemons vs. Central Michigan, 2011 t87 Don Phelps vs. Michigan State, 1946
- t85 Mark Higgs vs. Utah State, 1987
- t84 Mark Higgs vs. Vanderbilt, 1984
- t83 Derrick Locke vs. Vanderbilt, 2010
- t83 Ralph Genito vs. Miami (Fla.), 1948
- t82 Pete Venable vs. Bowling Green, 1979
- t82 Bob Kosid vs. Detroit, 1963
- t80 Quentin McCord vs. South Carolina, 1998
- t80 Ken Northington vs. Vanderbilt, 1974
- t79 Chris Rodriguez Jr. vs. South Carolina, 2020 t79 Donald Russell vs. Eastern Kentucky, 2009
- 76 Moe Williams vs. South Carolina, 1995
- t76
- Mark Higgs vs. Rutgers, 1984 t76 Rodger Bird vs. LSU, 1964
- **†75** A.J. Rose vs. Louisville, 2018
- 75 Stephen Johnson vs. Tennessee, 2016
- t75 S. "Boom" Williams vs. Louisiana Lafayette, 2015
- t74 Chris Rodriguez Jr. vs. Vanderbilt, 2020
- t73 Braylon Heard vs. UT Martin, 2014
- Randall Cobb vs. Vanderbilt, 2010 t73
- t73 Alfred Rawls vs. LSU, 1989
- 73 Rod Stewart vs. Georgia, 1978
- 72 A.J. Rose vs. Ole Miss, 2020
- t71 Benny Snell Jr. vs. Missouri, 2017
- Jojo Kemp vs. Tennessee, 2016 71
- 70 Kavosiev Smoke vs. Louisville, 2019 70 Derick Logan vs. Vanderbilt, 1996
- t70 Moe Williams vs. Florida, 1993
- t70 Larry Seiple vs. Ole Miss, 1965
- t70 Norman Klein vs. Xavier, 1948

Passing

- Tim Couch/Craig Yeast vs. Florida, 1998
- t92 Dave Bair/Dicky Lyons Sr. vs. Georgia, 1968
- 89 Jared Lorenzen/Derek Smith vs. Georgia, 2000
- t88 Maxwell Smith/Javess Blue vs. Miami (Ohio), 2013 t87 Tim Couch/Kio Sanford vs. Tennessee, 1997
- t86 Jared Lorenzen/Ernest Simms vs. Georgia, 2000
- t83 Patrick Towles/Javess Blue vs. ULM, 2014
- t83 Randy Jenkins/Allan Watson vs. Indiana, 1980 82 Bill Ransdell/Cisco Bryant vs. BGSU, 1985
- t80 Andre' Woodson/Dicky Lyons Jr. vs. Louisville, 2006
- t80 Dusty Bonner/Quentin McCord vs. Vanderbilt, 1999
- t80 Tim Couch/Kio Sanford vs. Louisville, 1997
- t80 Larry McCrimmon/Felix Wilson vs. Florida, 1978
- 79 P. Towles/D.Robinson vs. UT Martin, 2014
- t79 Andre' Woodson/Scott MItchell vs. Indiana, 2005
- t79 Matt Mumme/Garry Davis vs. Indiana, 1998
- Matt Mumme/Vincent Harrison vs. Vanderbilt, 1998 **†78**
- 78 Terry Beadles/Larry Seiple vs. Tennessee, 1966
- t77 Pookie Jones/Tim Calvert vs. Cincinnati, 1992
- **†77** Derrick Ramsey/Dave Trosper vs. Tennessee, 1975 t77 Jerry Woolum/Tom Hutchinson vs. LSU, 1961
- t76
- Rick Norton/Bob Windsor vs. Auburn, 1965
- **†75** Stephen Johnson/Garrett Johnson vs. Louisville, 2016

- t75 Jared Lorenzen/Quentin McCord vs. Georgia, 2000
- 75 Dicky Lyons Sr./Dan Spanish vs. Vanderbilt, 1966
- t75 Rick Norton/Larry Seiple vs. Houston, 1965

Punts

- 80 Paul Calhoun vs. Indiana, 1983
- 78 Randy Jenkins vs. Tennessee, 1983
- 75 Max Duffy vs. Auburn, 2020
- 75 Bill Hawk vs. Tennessee, 1991 73 Ryan Tydlacka vs. Ole Miss, 2010
- 72 Tim Masthay vs. Mississippi State, 2008
- 71 Matt Panton vs. Eastern Michigan, 2017
- 71 Glenn Pakulak vs. Tennessee, 2002
- 71 Kevin Kelly vs. Mississippi State, 1977
- 71 John Tatterson vs. LSU, 1972
- 71 Dave Hardt vs. Virginia Tech, 1969
- 71 Lou Michaels vs. Florida, 1957

Field Goals

- 54 Austin MacGinnis vs. Tennessee, 2014
- 53 Austin MacGinnis vs. Missouri, 2017
- 53 Austin MacGinnis vs. Ohio, 2014
- 53 Doug Pelfrey vs. Indiana, 1991
- 53 Doug Pelfrey vs. Cincinnati, 1991
- 52 Taylor Begley vs. Alabama, 2004
- 52 Doug Pelfrey vs. LSU, 1992
- 52 Doug Pelfrey vs. Mississippi State, 1992
- 52 Doug Pelfrey vs. Florida, 1991
- 52 Joey Worley vs. Wisconsin, 1984
- 52 Rick Strein vs. Kansas, 1981
- 52 Joe Bryant vs. Virginia Tech, 1977 52 John Pierce vs. Florida, 1974
- Austin MacGinnis vs. Mississippi State, 2016 51
- 51 Austin MacGinnis vs. Florida, 2014
- 51 Ryan Tydlacka vs. South Carolina, 2008
- 51 Taylor Begley vs. Florida, 2004
- 51 Joe Bryant vs. Georgia, 1977
- 51 Joe Bryant vs. Georgia, 1977 50
- Matt Ruffolo vs. Missouri, 2020 50 Matt Ruffolo vs. Arkansas, 2019
- 50 Austin MacGinnis vs. Florida, 2017
- 50 Craig McIntosh vs. Ole Miss, 2010
- 50 Craig McIntosh vs. Pittsburgh, 2010
- 50 Doug Pelfrey vs. Florida, 1992
- 50 Doug Pelfrey vs. LSU, 1991
- 50 Doug Pelfrey vs. Central Michigan, 1990
- 50 Ken Willis vs. North Carolina, 1989
- 50 Joey Worley vs. Vanderbilt, 1984
- 50 Chris Caudell vs. Kansas State, 1983

Punt Returns

- t97 Dicky Lyons Sr. vs. Houston, 1966
- t88 Larry Carter vs. Virginia Tech, 1978
- t88 Don Phelps vs. Marguette, 1946
- t87 Andy Molls vs. Vanderbilt, 1981
- t86 Derek Abney vs. Arkansas, 2002 t85 Craig Yeast vs. South Carolina, 1997
- t84 Rafael Little vs. Louisiana-Monroe, 2006
- t84 Darrell Cox vs. Florida State, 1961
- t80 Derek Abney vs. Mississippi State, 2003
- **†78** Bill Mitchell vs. Maryland, 1956

LONGEST PLAYS



- t73 Randall Cobb vs. Louisiana-Monroe, 2009
- t73 Larry Carter vs. Ole Miss, 1978
- t72 Dicky Lyons Sr. vs. Tennessee, 1966
- t72 Harry Jones vs. Villanova, 1952
- t71 Dicky Lyons Sr. vs. Auburn, 1967
- t69 Derek Abney vs. Mississippi State, 2002
- t67 Lynn Bowden Jr. vs. Missouri, 2018
- 67 Andy Molls vs. Vanderbilt, 1981
- t65 Charles Walker vs. New Mexico State, 2016
- t64 Dee Smith vs. Utah State, 1987
- 64 Andy Molls vs. Virginia Tech, 1982
- 62 Kio Sanford vs. Louisville, 1996
- 62 Dicky Lyons Sr. vs. West Virginia, 1966
- t62 Calvin Bird vs. Tennessee, 1959
- 61 Mike Siganos vs. Georgia, 1975
- t61 Emery Clark vs. Georgia, 1949
- t60 Larry Carter vs. Bowling Green, 1979

Kickoff Returns

- t100 Derrick Locke vs. Louisville, 2009
- t100 Derrick Locke vs. Western Kentucky, 2008
- t100 Keenan Burton vs. Louisville. 2006
- t100 Derek Abney vs. Florida, 2002
- t100 Craig Yeast vs. Florida, 1998
- t100 Kurt Johnson vs. Georgia, 1989
- t99 David Jones vs. East Carolina, 2008 season (2009 bowl)
- t99 Rafael Little vs. Idaho State, 2005
- t98 Doug Kotar vs. Clemson, 1971
- t97 Craig Yeast vs. Vanderbilt, 1997
- 96 Winston Guy vs. Georgia, 2008
- t96 Kio Sanford vs. Northeast Louisiana, 1994
- t95 Derek Abney vs. Vanderbilt, 2002
- t95 Craig Yeast vs. South Carolina, 1996
- t95 Roger Gann vs. Indiana, 1969t95 Dicky Lyons Sr. vs. LSU, 1967
- 93 Lynn Bowden Jr. vs. Vanderbilt, 2017
- 93 Keenan Burton vs. Idaho State. 2005
- t92 Rodger Bird vs. Virginia Tech, 1963
- 91 Don Phelps vs. Georgia, 1949
- 91 Don Phelps vs. Ole Miss, 1946

Interception Returns

- 100 David Hunter vs. West Virginia, 1968
- t97 Darryl Bishop vs. Miss. State, 1972
- t95 David Johnson vs. Cincinnati, 1986
- t95 Rodger Bird vs. Auburn, 1964
- t93 Don Frampton vs. Ole Miss, 1949
- t91 Greg Long vs. North Texas State, 1981
- t89 Joe Stephan vs. Florida, 1969
- t85 Jamin Davis vs. Tennessee, 2020
- Bishop vs. Miss. State, 1973Quentus Cumby vs. Indiana, 2002
- t81 Dallas Owens vs. LSU, 1977
- t81 Josh Forrest vs. Louisville, 2015
- t80 John Netoskie vs. Miami (Fla.), 1949

t-touchdown



300-YARD PASSERS

Yds Player/Game

- Jared Lorenzen vs. Georgia, 2000 (39-58-2, 2 TD)
- 499 Tim Couch vs. Arkansas, 1998 (47-67-1, 3 TD)
- 498 Tim Couch vs. Louisville, 1998 (29-39-0, 7 TD)
- 492 Tim Couch vs. Vanderbilt, 1998 (44-53-3, 5 TD)
- 476 Tim Couch vs. Tennessee, 1997 (35-50-3, 2 TD)
- Jared Lorenzen vs. Vanderbilt, 2001 (26-37-0, 6 TD) 453
- 450 Andre' Woodson vs. Vanderbilt, 2006 (29-42-0, 4 TD)
- 446 Dusty Bonner vs. Louisville, 1999 (34-62-2, 3 TD)
- Andre' Woodson vs. Tennessee, 2007 (39-62-2, 6 TD)
- 428 Tim Couch vs. NE Louisiana, 1997 (34-43-1, 6 TD)
- 421 Dusty Bonner vs. Georgia, 1999 (33-52-1, 4 TD) 415 Andre' Woodson vs. Florida, 2007 (35-50-0, 5 TD)
- Tim Couch vs. Louisiana State, 1997 (41-66-3, 4 TD) 410
- Jared Lorenzen vs. Tennessee, 2001 (34-53-1, 4 TD) 406
- 406 Tim Couch vs. Florida, 1998 (40-61-2, 3 TD)
- 398 Tim Couch vs. Louisville, 1997 (36-50-1, 4 TD)
- Tim Couch vs. Louisiana State, 1998 (37-50-1, 3 TD) 391
- 390 Patrick Towles vs. Mississippi St., 2014 (24-43-0, 2 TD)
- 385 Jared Lorenzen vs. Vanderbilt, 2000 (33-55-1, 2 TD)
- 382 Jared Lorenzen vs. S. Florida, 2000 (30-57-1, 3 TD)
- 377 Patrick Towles vs. UT Martin, 2014 (20-29-0, 1 TD)
- 377 Jared Lorenzen vs. Georgia, 2001 (32-54-2, 3 TD)
- 373 Rick Norton vs. Houston, 1965 (19-35-4, 2 TD)
- 372 Tim Couch vs. EKU, 1998 (32-41-0, 5 TD)
- 369 Patrick Towles vs. Florida, 2014 (24-45-3, 3 TD)
- Jared Lorenzen vs. Florida, 2000 (35-59-2, 2 TD)
- 361 Dusty Bonner vs. Tennessee, 1999 (32-50-5, 3 TD)
- 359 Patrick Towles vs. Auburn, 2015 (27-44-1, 0 TD)
- Andre' Woodson vs. La-Monroe, 2006 (25-35-0, 3 TD) 359
- 358 Andre' Woodson vs. Florida St., 2007 (32-50-1, 4 TD)
- 357 Pookie Jones vs. Mississippi St., 1992 (19-32-0, 1 TD)
- Tim Couch vs. Alabama, 1997 (32-49-3, 4 TD) 354 Maxwell Smith vs. Kent State, 2012 (30-39-0, 4 TD)
- Mike Hartline vs. Georgia, 2010 (27-43-1, 4 TD)
- Mike Hartline vs. S. Carolina, 2010 (32-42-0, 4 TD)
- 349 Tim Couch vs. Mississippi St., 1997 (39-61-1, 4 TD)
- 348 Tim Couch vs. Florida, 1997 (33-59-3, 2 TD)
- 339 Jared Lorenzen vs. Indiana, 2000 (33-48-0, 2 TD)
- 339 Dusty Bonner vs. Connecticut, 1999 (34-40-0, 4 TD)
- 338 Stephen Johnson vs. Louisville, 2016 (16-27-1, 3 TD)
- 338 Tim Couch vs. Mississippi St., 1998 (35-45-1, 2 TD) 338 Babe Parilli vs. Cincinnati, 1950 (18-29-0, 5 TD)
- Tim Couch vs. Tennessee, 1998 (35-56-1, 2 TD) 337
- 336 Tim Couch vs. Penn State, 1998 (30-48-2, 2 TD)
- 335 Andre' Woodson vs. Auburn, 2005 (26-43-1, 1 TD)
- Tim Couch vs. Indiana, 1997 (24-34-0, 7 TD) 334
- Maxwell Smith vs. WKU, 2012 (37-60-4, 2 TD) 332
- 329 Patrick Towles vs. EKU, 2015 (29-42-2, 3 TD)
- 328 Jared Lorenzen vs. Tennessee, 2000 (24-46-2, 2 TD)
- 326 Jared Lorenzen vs. Arkansas, 2003 (28-49-1, 2 TD)
- Tim Couch vs. Georgia, 1998 (34-46-2, 2 TD)
- Jared Lorenzen vs. Indiana, 2001 (26-47-1, 2 TD)
- 324 Tim Couch vs. Georgia, 1997 (41-55-3, 1TD)
- 323 Drew Barker vs. Southern MIss, 2016 (15-24-1, 4 TD)
- 322 Jared Lorenzen vs. Louisville, 2000 (22-34-3, 3 TD)
- 322 Bill Ransdell vs. Vanderbilt, 1985 (30-56-0, 1 TD)
- 320 Jared Lorenzen vs. Miss. St., 2001 (26-46-2, 2 TD)
- 315 Tim Couch vs. South Carolina, 1998 (29-42-0, 3 TD)
- 313 Bill Ransdell vs. Bowling Green, 1985 (15-34-1, 1 TD)
- 310 Stephen Johnson vs. NM State, 2016 (17-22-0, 3 TD)

- 310 Maxwell Smith vs. Miami (OH), 2013 (15-23-0, 3 TD)
- 305 Jared Lorenzen vs. Middle Tenn., 2002 (22-311, 3 TD)
- 304 Jared Lorenzen vs. S. Carolina, 2000 (34-52-2, 1 TD) 304 Dusty Bonner vs. Indiana, 1999 (24-31-1, 5 TD)
- 302 Bill Ransdell vs. Tulane, 1985 (22-34-2, 0 TD)
- 301 Andre' Woodson vs. FAU, 2007 (26-33-1, 5 TD)
- 301 Tim Couch vs. Indiana, 1998 (38-53-4, 1 TD)
- 300 Mike Hartline vs. Ole Miss, 2010 (27-46-1, 2 TD)
- 300 Bill Ransdell vs. Cincinnati, 1985 (16-26-2, 2 TD)

355



100-YARD RECEIVERS

Yds Player/Game

170

- 269 Craig Yeast vs. Vanderbilt, 1998 (16)
- Craig Yeast vs. Florida, 1998 (6) 206
- 185 Rick Kestner vs. Ole Miss, 1964 (9)
- 177 Chris Matthews vs. South Carolina, 2010 (12)
- 171 Randall Cobb vs. Mississippi State, 2010 (12)
- 171 Keenan Burton vs. Vanderbilt, 2006 (11)
- Dee Smith vs. Tennessee, 1987 (7)
- 167 Larry Seiple vs. Houston, 1965 (5)
- 166 Lynn Bowden Jr. vs. Missouri, 2018 (13)
- 164 Garrett Johnson vs. Louisville, 2016 (5)
- 160 Garrett Johnson vs. Auburn. 2015 (9)
- 157 Quentin McCord vs. Tennessee 2000 (6)
- 157 Felix Wilson vs. Florida, 1979 (6) 155
- Al Bruno vs. Cincinnati, 1950 (6) 154
- Garrett Johnson vs. Florida, 2014 (6) 151 James Whalen vs. Georgia, 1999 (10)
- 151 Larry Seiple vs. Tennessee, 1966 (7)
- Craig Yeast vs. Louisville, 1998 (9) 150
- Kio Sanford vs. Tennessee, 1997 (9) 147
- 144 Greg Wimberly vs. Florida, 1980 (6)
- 143 Garrett Johnson vs. Southern Miss, 2016 (6)
- 140 Jim Campbell vs. Bowling Green, 1980 (11)
- 139 Jeff Badet vs. Mississippi State, 2016 (7)
- 136 Larry Seiple vs. West Virginia, 1966 (6)
- 135 Steve Parrish vs. Tennessee, 1969 (9)
- 135 Larry Seiple vs. Auburn, 1965 (3)
- 134 Steve Johnson vs. LSU, 2007 (7)
- 133 C.J. Conrad vs. New Mexico State, 2016 (5)
- 131 Javess Blue vs. Tennessee, 2014 (6)
- 131 Lance Mickelsen vs. Northeast Louisiana, 1997 (6)
- 131 Cornell Burbage vs. Miss. State, 1985 (7)
- 130 Derek Smith vs. Vanderbilt, 2001 (4)
- 130 Craig Yeast vs. Northeast Louisiana, 1997 (7)
- 130 Tim Calvert vs. Cincinnati, 1992 (3)
- 130 Dicky Lyons Sr. vs. Georgia, 1968 (3)
- 130 Calvin Bird vs. Ole Miss. 1958 (10)
- 129 Lynn Bowden Jr. vs. Mississippi State, 2019 (7)
- 129 Felix Wilson vs. Florida, 1978 (5)
- 128 Steve Johnson vs. Florida, 2007 (8)
- 128 Phil Logan vs. Florida, 1990 (8)
- 127 Keenan Burton vs. Louisville, 2006 (4)
- 126 Quentin McCord vs. Georgia, 2000 (7)
- 125 Craig Yeast vs. Florida, 1997 (10)
- 124 Steve Johnson vs. Florida State, 2007 (7)
- 124 Dicky Lyons Jr. vs. Florida, 2007 (8)
- 124 Keenan Burton vs. Central Michigan, 2006 (9) 124
- Kendrick Shanklin vs. Georgia, 1999 (8)
- 123 Derek Abney vs. Mississippi State, 2001 (12)
- 123 Darrell Cox vs. Detroit, 1963 (6)
- 122 Rafael Little vs. Auburn, 2005 (6)
- 122 Craig Yeast vs. Louisiana State, 1998 (7)
- 121 James Whalen vs. Indiana, 1999 (10)
- 120 Jacob Tamme vs. Tennessee, 2006 (7)
- 120 Quentin McCord vs. South Florida, 2000 (6)
- 120 Kio Sanford vs. Louisville, 1997 (6)
- 119 Garrett Johnson vs. Missouri, 2015 (6)
- 119 James Whalen vs. South Carolina, 1999 (9) 118 Derek Abney vs. Tennessee, 2001 (10)
- 118 Eric Pitts vs. Cincinnati, 1985 (6)
- 118 Bob Windsor vs. Auburn, 1965 (5)

- 117 Dicky Lyons Jr. vs. Mississippi State, 2006 (8)
- 117 Anthony White vs. South Carolina, 1998 (8)
- 117 Ray Barga vs. Indiana, 1972 (7)
- 116 Matt Roark vs. Ole Miss, 2011 (7)
- 116 Matt Roark vs. Mississippi State, 2011 (13)
- Randall Cobb vs. Tennessee, 2010 (13) 116
- 116 Steve Parrish vs. Vanderbilt, 1969 (10)
- 115 Keenan Burton vs. Louisiana-Monroe. 2006 (9)
- 115 Tommy Cook vs. Indiana, 2001 (7)
- 115 Quentin McCord vs. Florida, 2000 (5)
- 115 James Whalen vs. Louisville, 1999 (8)
- 115 Allan Watson vs. Tulane, 1980 (5)
- 114 Ryan Timmons vs. Mississippi State, 2014 (5)
- Javess Blue vs. Miami (Ohio), 2013 (6) 114
- 114 Chris Matthews vs. Florida, 2010 (6)
- 114 Rafael Little vs. Vanderbilt, 2006 (8)
- 114 James Whalen vs. Tennessee, 1999 (8)
- 114 Howard Schnellenberger vs. Vanderbilt, 1954 (8)
- Dicky Lyons Jr. vs. Eastern Kentucky, 2007 (6) 113
- 113 Derek Abney vs. Vanderbilt, 2001 (7)
- 113 Craig Yeast vs. Eastern Kentucky, 1998 (7)
- 113 Tom Hutchinson vs. Georgia, 1961 (5)
- 112 Aaron Boone vs. Louisiana State, 2002 (3)
- 112 Allan Watson vs. Georgia, 1980 (7)
- 112 Rick Kestner vs. Tennessee, 1964 (7)
- 111 Garrett Johnson vs. Missouri, 2017 (7)
- Steve Johnson vs. Arkansas, 2007 (7) 111
- Scott Mitchell vs. Tennessee, 2004 (9) 111
- 111 Aaron Boone vs. Middle Tennessee, 2002 (6) Joe Jacobs vs. Virginia Tech, 1967 (7)
- 110 Dave Chapman vs. Xavier, 1960 (4)
- 110 Howard Schnellenberger vs. Villanova, 1955 (7)
- 109 Javess Blue vs. ULM. 2014 (3)

110

- 109 Alfonso Smith vs. Arkansas, 2008 (5)
- 109 Keenan Burton vs. Kent State, 2007 (7)
- 109 Dave Gash vs. Georgia, 1960 (4)
- 108 Randall Cobb vs. Ole Miss, 2010 (6) 108
- Derrick Locke vs. Ole Miss, 2010 (8) 108 Alfonso Smith vs. Arkansas, 2008 (5)
- Rafael Little vs. Tennessee, 2007 (11) 108
- 108 Derek Smith vs. Georgia, 2000 (5) 108 Chris Derry vs. Tulane, 1985 (7)
- 108 Dan Spanish vs. Vanderbilt, 1966 (4)
- 108 Steve Meilinger vs. Ole Miss, 1952 (4)
- 108 Steve Meilinger vs. Villanova, 1951 (4)
- 107 Rick Massie vs. Clemson, 1981 (7)
- 106 Rafael Little vs. Georgia, 2004 (6)
- 106 Rick Massie vs. Tennessee, 1981 (4)
- 106 Dan Spanish vs. Ole Miss, 1965 (7) 106 Steve Meilinger vs. Florida, 1953 (5)
- 105 Kevin Coleman vs. Arkansas, 1998 (6)
- 104 Jeff Badet vs. Missouri, 2016 (3)
- 104 Jacob Tamme vs. Tennessee, 2007 (9)
- 104 Allan Watson vs. Indiana, 1980 (2)
- 103 Kevin Coleman vs. Mississippi State, 1998 (8)
- 103 Derek Homer vs. Alabama, 1997 (3)
- 103 Andy Murray vs. LSU, 1986 (6) 103 Greg Wimberly vs. Vanderbilt. 1980 (4)
- 102 La'Rod King vs. Ole Miss, 2011 (3)
- 102 Aaron Boone vs. Arkansas, 2002 (7) 102
 - Derek Smith vs. Mississippi State, 2000 (6)



- 102 Craig Yeast vs. Tennessee, 1998 (7)
- 101 Randall Cobb vs. Charleston Southern, 2010 (4)
- 101 Neal Clark vs. Florida, 1991 (8)
- 100 Aaron Boyd vs. Kent State, 2012 (11)
- 100 La'Rod King vs. Central Michigan, 2011 (5)
- 100 Keenan Burton vs. Florida Atlantic, 2007 (6)
- 100 Keenan Burton vs. Auburn, 2005 (7)
- 100 Chris Bernard vs. Indiana, 2003 (3)
- 100 Kevin Coleman vs. Georgia, 1998 (6)
- 100 Craig Yeast vs. Georgia, 1998 (8)
- 100 Jimmy Robinson vs. LSU, 1997 (8)
- 100 John Bolden vs. LSU, 1988 (3)



100-YARD RUSHERS

143

Yds Player/Game

- 299 Moe Williams vs. South Carolina, 1995
- 284 Lynn Bowden Jr. vs. Louisville, 2019
- 272 Moe Williams vs. Cincinnati, 1995
- 238 Moe Williams vs. Mississippi State, 1995
- 238 Ivy Joe Hunter vs. Vanderbilt, 1986
- 233 Lynn Bowden Jr. vs. Virginia Tech, 2019
- 229 Sonny Collins vs. Mississippi State, 1973
- 224 Artose Pinner vs. Vanderbilt, 2002
- 211 Benny Snell Jr. vs. Louisville, 2017
- 208 Mike Fanuzzi vs. Miami (Ohio), 1974
- 204 Lvnn Bowden Jr. Missouri. 2019
- 198 Rafael Little vs. Vanderbilt. 2005
- 196 Lynn Bowden Jr. vs. Arkansas, 2019 192 Benny Snell Jr. vs. Missouri, 2016
- 192 Alfred Rawls vs. LSU, 1989
- 192 Mark Higgs vs. Ole Miss, 1987
- 192 Sonny Collins vs. LSU, 1975
- Derick Logan vs. Mississippi State, 1996 186
- S. "Boom" Williams vs. Missouri, 2016 182
- 180 Benny Snell Jr. vs. Tennessee, 2017
- 181
- S. "Boom" Williams vs. New Mexico State, 2016
- 176 Benny Snell Jr. vs. Ole Miss, 2017
- 176 Sonny Collins vs. Tulane, 1973
- 175 Benny Snell Jr. vs. Florida, 2018
- 171 Bill Leskovar vs. LSU, 1950
- 170 Randall Cobb vs. Vanderbilt. 2010
- 169 Benny Snell Jr. vs. Vanderbilt, 2018
- 169 Mark Higgs vs. Ohio, 1987
- 168 Mark Higgs vs. Virginia Tech, 1987
- 167 Sonny Collins vs. Tulane, 1974 166
- Derrick Locke vs. Akron, 2010 165 Benny Snell Jr. vs. Mississippi State, 2018
- 165 Jojo Kemp vs. Charlotte, 2015
- 165 Dicky Lyons Sr. vs. Tennessee, 1967
- 164 Moe Williams vs. Auburn, 1995
- Artose Pinner vs. Middle Tennessee. 2002 163
- 161 Sonny Collins vs. Maryland, 1975
- 160 Sonny Collins vs. Indiana, 1974
- 160 Mike Fanuzzi vs. Tennessee, 1973
- 159 Moe Williams vs. Georgia, 1993
- 159 Al Baker vs. LSU, 1990
- 159 Larry Seiple vs. Ole Miss, 1965
- 158 Mark Higgs vs. Utah State, 1987
- Rodger Bird vs. Virginia Tech, 1963 157
- 156 Sonny Collins vs. Georgia, 1973
- 153 Bobby Cravens vs. Georgia Tech, 1958 152 Benny Snell Jr. vs. Austin Peay, 2016
- 152 Rafael Little vs. Florida State, 2007
- 151 Rafael Little vs. Louisville, 2007
- Moe Williams vs. Tennessee, 1995 151
- 151 Al Baker vs. Vanderbilt. 1990
- 149 Chris Rodriguez Jr. vs. Vanderbilt, 2020
- 148 A.J. Rose vs. NC State, 2020
- 148 CoShik Williams vs. Jacksonville State, 2011
- 147 Moe Williams vs. Georgia, 1994
- Sonny Collins vs. Georgia, 1974 147
- Derrick Locke vs. Vanderbilt, 2010 145 145 George Adams vs. Indiana, 1984
- 144 Benny Snell Jr. vs. Penn State, 2018
- 144 Derrick Locke vs. Vanderbilt, 2009

- 144 George Adams vs. North Texas State, 1984
- 1/1/ Charles Sturgeon vs. Georgia, 1959
- Dyshawn Mobley vs. Tennessee, 2013
- 143 Artose Pinner vs. Louisiana State, 2002
- 143 George Adams vs. Tulane, 1984 Artose Pinner vs. Indiana, 2002 141
- 140 S. "Boom" Williams vs. Charlotte, 2015
- 140 Derick Logan vs. Georgia, 1996
- 140 Sonny Collins vs. Penn State, 1975
- 139 Chris Rodriguez Jr. vs. South Carolina, 2020
- 139 Ralph Genito vs. Miami (Fla.), 1948
- 138 Shawn Donigan vs. LSU, 1979
- 137 Derek Homer vs. Tennessee, 1997
- 137 Mark Higgs vs. Tennessee, 1987
- 136 Benny Snell Jr. vs. New Mexico State, 2016
- 136 Gary Knutson vs. Mississippi State, 1972
- 135 S. "Boom" Williams vs. UL Lafavette. 2015
- 135 Rafael Little vs. South Carolina, 2007
- 135 Rafael Little vs. Eastern Kentucky, 2007
- 135 George Adams vs. Vanderbilt, 1983
- 135 George Adams vs. Vanderbilt, 1982
- 134 Chris Jones vs. Bowling Green, 1979
- 133 Al Baker vs. Georgia, 1990
- 133 Mark Higgs vs. Vanderbilt, 1987
- 133 Sonny Collins vs. Kansas, 1975
- 133 Rodger Bird vs. Vanderbilt, 1965 132 Rafael Little vs. Vanderbilt, 2006
- 132 Derick Logan vs. Vanderbilt, 1996
- 132 Alfred Rawls vs. Alabama, 1988
- 133 Chris Rodriguez Jr. vs. Ole Miss, 2020
- 131 Jojo Kemp vs. South Carolina, 2014
- 131 Anthony White vs. Indiana, 1997
- 130 Shane Boyd vs. Indiana, 2004 130 Artose Pinner vs. Ole Miss, 2001
- 130 Anthony White vs. Indiana, 1999
- 130 Derek Homer vs. Mississippi State, 1998
- 130 Pookie Jones vs. Kent, 1993
- 130 Alfred Rawls vs. North Carolina, 1989
- 130 Darrell Cox vs. Miami (Fla.), 1963
- Christ Rodriguez vs. Vanderbilt, 2019 129
- 129 Terry Wilson vs. Ole Miss, 2020 129 Lvnn Bowden Jr. vs. UT Martin, 2019
- 129 Moe Williams vs. East Carolina, 1993
- 129
- Bob Windsor vs. West Virginia, 1966
- 128 Benny Snell Jr. vs. Mississippi State, 2016
- 128 Alfred Rawls vs. Georgia, 1988
- 128 Mark Higgs vs. Vanderbilt, 1984
- 128 Ivy Joe Hunter vs. Southern Mississippi, 1986
- 128 Sonny Collins vs. North Carolina, 1973
- 127 S. "Boom" Williams vs. Tennessee, 2016
- 127 Sonny Collins vs. Auburn, 1974
- 126 Stanley "Boom" Williams vs. Louisville, 2014 126 Josh Clemons vs. Central Michigan, 2011
- Derrick Locke vs. Auburn, 2009 126
- 125 Chris Rodriguez vs. Louisville, 2019
- 125 Benny Snell Jr. vs. Central Michigan, 2018
- 125 Artose Pinner vs. Florida, 2000 125 Mark Higgs vs. Mississippi State, 1985
- 125 Chris Jones vs. Vanderbilt, 1979
- 125 Bill Ransdell vs. Xavier. 1960
- 124 Matt Roark vs. Tennessee, 2011

109



- Rafael Little vs. Auburn. 2005
- Alfred Rawls vs. Rutgers, 1989
- 123 S. "Boom" Williams vs. South Carolina, 2016
- 123 Raymond Sanders vs. Samford, 2012
- 123 Derek Homer vs. Louisville, 1998
- 122 Chris Jones vs. Ole Miss, 1979
- 122 Terry Henry vs. LSU, 1979
- Randy Brooks vs. LSU, 1977 121
- Derrick Ramsey vs. Tennessee, 1975 121
- 120 Rafael Little vs. South Carolina, 2005
- 120 Moe Williams vs. Indiana, 1995
- Shawn Donigan vs. Ole Miss, 1979 120
- Sonny Collins vs. Virginia Tech, 1975 120
- 119 Rafael Little vs. Tennessee, 2006
- 119 Chad Scott vs. Ball State, 2001
- 119 Chad Scott vs. Mississippi State, 2000
- 119 Anthony White vs. Connecticut, 1999
- 119 Bill Leskovar vs. North Texas State, 1950 118 Derrick Ramsey vs. Vanderbilt, 1976
- 118 Sonny Collins vs. Indiana, 1972
- 118 Rodger Bird vs. West Virginia, 1965
- 117 A.J. Rose vs. Ole Miss, 2020
- 117 Benny Snell Jr. vs. Missouri, 2017
- 117 Artose Pinner vs. South Carolina, 2002 Anthony White vs. Alabama, 1997 117
- Moe Williams vs. Georgia, 1995 117
- 117 Moe Williams vs. South Carolina, 1994
- 117 Allen Felch vs. Cincinnati, 1952
- Benny Snell Jr. vs. Middle Tennesee, 2018 116
- 116 Benny Snell Jr. vs. Vanderbilt, 2017
- 116 Braylon Heard vs. UT Martin, 2014
- 116 Artose Pinner vs. Texas-El Paso, 2002
- 116 Mark Higgs vs. Rutgers, 1984
- 116 Larry Seiple vs. Auburn, 1966
- 115 S. "Boom" Williams vs. Vanderbitl. 2015
- 115 Raymond Sanders vs. Kent State, 2012
- 115 Marc Logan vs. Mississippi State, 1985
- Lynn Bowden Jr. Tennessee, 2019 114

114

- Benny Snell Jr. vs. Georgia, 2016 114 Rafael Little vs. Mississippi State, 2005
- 114 George Adams vs. Rutgers, 1984
- 114 George Adams vs. Kansas, 1982
- 114 Mike Fanuzzi vs. Indiana, 1974
- 113 S. "Boom" Williams vs. Auburn, 2015
- 113 Sonny Collins vs. Vanderbilt, 1972
- 112 A.J. Rose vs. Louisville, 2018
- 112 Rafael Little vs. Florida Atlantic, 2007
- 112 Marc Logan vs. Cincinnati, 1985
- 112 Terry Henry vs. Utah State, 1980
- 112 Chris Jones vs. Tennessee, 1979
- 112 Sonny Collins vs. Indiana, 1973
- 112 Bob Kosid vs. Detroit. 1963
- Sonny Collins vs. Virginia Tech, 1974 112
- 112 Rodger Bird vs. Auburn, 1964
- CoShik Williams vs. Ole Miss, 2011 111
- Artose Pinner vs. Georgia, 2002 111
- 111 Derrick Ramsey vs. Vanderbilt, 1977
- Mike Fanuzzi vs. Virginia Tech, 1974
- Larry Seiple vs. West Virginia, 1965 111
- 111 Darrell Cox vs. Tennessee, 1962
- 110 Lynn Bowden Jr. vs. Vanderbilt, 2019
- 110 Donald Russell vs. Charleston Southern, 2010
- George Adams vs. Tennessee, 1984 110
- 110 Steve Meilinger vs. Florida, 1952

- Mikel Horton vs. Tennessee. 2015
- 109 Randall Cobb vs. Auburn, 2009
- 109 Arliss Beach vs. Vanderbilt, 2003
- 109 Moe Williams vs. Florida, 1993
- Matt Riazzi vs. Tennessee, 1992 109 Randy Brooks vs. Utah State, 1980
- 109 Sonny Collins vs. Auburn, 1975
- Roger Gann vs. West Virginia, 1969 109
- Chris Rodriguez Jr. vs. Georgia, 2020 108
- 108 Arliss Beach vs. Texas-El Paso, 2002
- 108 Anthony White vs. South Carolina, 1998
- 108 Damon Hood vs. Louisville, 1994
- 108 Tom Fillion vs. Ole Miss, 1951
- 107 S. "Boom" Williams vs. South Carolina, 2015
- 107 Derek Homer vs. South Carolina, 1997
- 107 Raymond McLaurin vs. LSU, 1995
- 107 Alfred Rawls vs. Indiana, 1989
- 106 Chad Scott vs. South Florida, 2000
- 106 Moe Williams vs. LSU, 1993
- 106 George Adams vs. Kent State, 1984
- 106 Chris Hill vs. Penn State, 1976
- 106 Terry Beadles vs. North Carolina, 1966
- 106 Norman Klein vs. Xavier, 1948
- 105 A.J. Rose vs. Mississippi State, 2019
- A.J. Rose vs. UT Martin, 2019 105
- 105 Terry Wilson vs. Florida, 2018
- 105 Tony Dixon vs. Indiana, 2004
- 105 Artose Pinner vs. South Carolina, 2001
- 105 Lawrence Lee vs. Vanderbilt, 1981
- 105 Lawrence Lee vs. Tennessee, 1981
- 105 Rod Stewart vs. Georgia, 1978
- 105 Larry Jones vs. Clemson, 1952
- Steve Meilinger vs. Tulane, 1952 105 A.J. Rose vs. Central Michigan, 2018 104
- 104 Stanley "Boom" Williams vs. ULM, 2014
- 104 Derrick Locke vs. Louisville, 2010
- 104 Rafael Little vs. Idaho State, 2005
- 104 Artose Pinner vs. Mississippi State, 2002
- 104 Donnie Redd vs. Indiana, 1992
- 104 Marc Logan vs. Indiana, 1984
- 104 Pete Venable vs. Bowling Green, 1979
- 104 Rod Stewart vs. North Carolina, 1976
- 104 Steve Campassi vs. Maryland, 1975
- 104 Bernie Scruggs vs. Georgia, 1970
- Rodger Bird vs. LSU, 1964 104

103

- 103 Benny Snell Jr. vs. EKU, 2017
- 103 Derrick Locke vs. Florida, 2010
- 103 Derrick Locke vs. Mississippi State, 2009
- 103 Rod Stewart vs. Penn State, 1976
- 103 Roger Gann vs. Vanderbilt, 1969 Bob Dougherty vs. Tennessee, 1955
- 102 Benny Snell Jr. vs. South Carolina, 2017
- Derrick Locke vs. Western Kentucky, 2010 102
- 102 Rafael Little vs. Kent State, 2007
- Glenn Shaw vs. Mississippi State, 1958 102
- 101 A.J. Rose vs. South Carolina, 2020
- 101 Jalen Whitlow vs. Alabama State, 2013
- 101 Randall Cobb vs. Tennessee, 2009
- Rodger Bird vs. Detroit, 1964 101
- 100 Benny Snell Jr. vs. Louisville. 2018
- 100 Ivy Joe Hunter vs. Indiana, 1987
- George Adams vs. LSU, 1983 100



300-TACKLE CLUB

Jim Kovach, LB				
Year	Solo	Asst	Total	
1974	36	34	70	
1975	76	68	144	
1976	94	49	143	
1978	92	72	164	
Totals	298	223	521	

Chris Chenault, LB				
Year	Solo	Asst	Total	
1985	56	36	92	
1986	63	33	96	
1987	77	83	160	
1988	68	66	134	
Totals	264	218	482	

Jeff Kremer, LB					
Year	Solo	Asst	Total		
1984	34	50	84		
1985	91	46	137		
1986	38	36	74		
1987	90	90	180		
Totals	253	222	475		

Marty Moore, LB				
Year	Solo	Asst	Total	
1990	_	_	15	
1991	_	_	183	
1992	_	_	148	
1993	81	35	116	
Totals	n/a	n/a	462	

John Grimsley, LB				
Year	Solo	Asst	Total	
1980	4	3	7	
1981	89	64	153	
1982	90	66	156	
1983	77	44	121	
Totals	260	177	437	

Kevin McClellan, LB				
Year	Solo	Asst	Total	
1980	10	8	18	
1981	79	62	141	
1982	71	49	120	
1983	74	63	137	
Totals	234	182	416	

Wesley Woodyard, LB				
Year	Solo	Asst	Total	
2004	26	8	34	
2005	75	25	100	
2006	80	42	122	
2007	78	61	139	
Totals	259	136	395	

Jerry Blanton, NG				
Year	Solo	Asst	Total	
1974	43	38	81	
1975	53	52	105	
1976	62	38	100	
1977	54	49	103	
Totals	212	177	389	

Randy Holleran, LB					
Year	Solo	Asst	Total		
1987	26	18	44		
1988	102	59	161		
1989	INJURED				
1990	_	_	174		
Totals	_	_	379		

Danny Trevathan, LB			
Year	Solo	Asst	Total
2008	3	2	5
2009	43	39	82
2010	85	59	144
2011	67	76	143
Totals	198	176	374

Richard Jaffe, NG				
Year	Solo	Asst	Total	
1976	44	22	66	
1977	71	32	103	
1978	60	22	82	
1979	65	34	99	
Totals	240	110	350	

Brian Williams, DE				
Year	Solo	Asst	Total	
1982	30	18	48	
1983	63	42	105	
1984	71	37	108	
1985	53	36	89	
Totals	217	133	350	

Tom Ehlers, LB				
Year	Solo	Asst	Total	
1972	29	29	58	
1973	76	41	117	
1974	91	83	174	
Totals	196	153	349	

Darryl Bishop, SAF				
Solo	Asst	Total		
73	73	146		
79	57	136		
41	25	66		
193	155	348		
	Solo 73 79 41	Solo Asst 73 73 79 57 41 25		

Larry Smith, LB				
Year	Solo	Asst	Total	
1983	1	0	1	
1984	33	22	55	
1985	82	70	152	
1986	64	70	134	
Totals	180	162	342	

Tom Ranieri, LB			
Year	Solo	Asst	Total
1972	65	15	80
1974	76	61	137
1975	72	40	112
Totals	213	116	329

Art Still, DE				
Year	Solo	Asst	Total	
1974	42	31	73	
1975	31	23	54	
1976	76	26	102	
1977	56	42	98	
Totals	205	122	327	

Keith Martin, DT			
Year	Solo	Asst	Total
1980	1	0	1
1981	53	37	90
1982	37	71	108
1983	60	60	120
Totals	151	168	319

Mike Edwards, S				
Year	Solo	Asst	Total	
2015	25	14	39	
2016	56	44	100	
2017	53	44	97	
2018	56	26	82	
Totals	190	128	318	



KROGER FIELD



1072

When first constructed in 1973 as Commonwealth Stadium, Kroger Field had a capacity of 57,800 and was completed at a cost of \$12 million by the firm of Huber, Hunt and Nichols. The stadium and parking areas rest on an 86-acre plot that was once part of the UK Experimental Station Farm Grounds.

The stadium was officially opened on Sept. 15, 1973, as the Wildcats moved into their new home after spending 48 years at Stoll Field/McLean Stadium across from Memorial Coliseum. Kentucky defeated Virginia Tech in the stadium opener, 31-26, as quarterback Ernie Lewis ran for two touchdowns and threw for another TD to lead the Wildcats



1999

The stadium was expanded in 1999. Both end zones were enclosed, along with the construction of 40 suites, 10 in each corner of the stadium. The project was handled by HNTB of Kansas City, Mo., and Turner Construction of Cincinnati, Ohio. A total of \$27.6 million was allocated for the expansion, which also included the original Mitsubishi Diamond Vision video boards, new scoreboards and additional restrooms and concession stands. The attendance capacity was 67,942 in 2012.



2016

Kroger Field was transformed into a state-of-the-art facility after a \$126-million reinvention which was completed prior to the 2015 season. The project was also handled by HNTB. The outside of the stadium underwent a dramatic external facelift, receiving a modern look, but one that remained uniquely Kentucky. Inside, the capacity of Kroger Field was reduced over the course of the two-year project to approximately 61,000, but the value of all remaining seats were increased, from the top of the upper deck to front-row seats at midfield. Concourses were revamped and widened throughout the stadium with improved concessions, restrooms and security. Players and coaches reaped the benefits of the new Kroger Field as well, as home-team facilities were built, while a new multi-purpose recruiting room hosts future Wildcats on their on-campus visits.

First Game

Sept. 15, 1973 (UK 31, Virginia Tech 26)

Largest Crowd Since 2015 Renovation

63,543, 2018 (UK 17, Georgia 34)

Kroger Field Record

171-137 (.555), 35-21 (.625) under Mark Stoops

Field Name

C.M. Newton Grounds in honor of the former UK AD

Seating Capacity

61,000, including the Kroger Field Suites. UK announced its first sellout since 2010 when 62,933 fans attended the season opener vs. Louisiana Lafayette on Sept. 5, 2015.

Attendance

Since the 1999 expansion, UK has averaged 60,261 fans per game and ranked in the nation's top 30 teams in attendance in 16 of the last 18 seasons. Both the single game and season attendance record has been broken in recent years. *Note: Kroger Field capacity was limited to 12,000 fans per game in 2020 due to COVID-19 restrictions

Playing Field

UK switched from natural grass to synthetic turf for the 2015 season. Other SEC schools with a turf surface are: Arkansas, Ole Miss, Mississippi State and Missouri. The end zones and team sideline areas feature a checkerboard pattern in alternating shades of blue. It was designed to mimic the pattern of Secretariat's silks, which has been part of the football uniforms for five seasons. The school's new interlocking "UK" logo is positioned in the center of the field.

Video Boards

Video boards by Daktronics measuring at 39 by 79 feet, each, bring a total of 6,162 square feet of video capability. The video boards put UK among the nation's leaders in video square footage. The interior seating bowl also has LED ribbon boards.

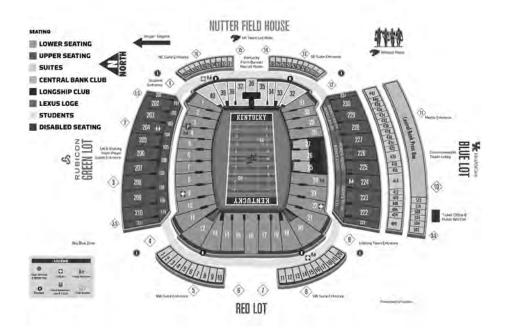
Sound System

Sportsound system delivers pounding bass energy, smooth mid- and high-range frequencies, and high-impact entertainment. Components of the sound system include a main speaker cluster behind the end zone, under-balcony speakers and concourse speakers.

Top Home Attendances

- 1. 63,543 Georgia, 2018
- 2. 63,407 Auburn, 2015
- 3. 63,380 EKU, 2015
- 4. 63,081 South Carolina, 2018
- 5. 63.076 Florida, 2019
- 6. 63,040 Florida, 2015
- 7. 62,945 Florida, 2017
- 62,933 UL Lafayette, 2015
 62.512 Louisville, 2015
- * Since 2015 Renovation





KENTUCKY FOOTBALL ATTENDANCE IN KROGER FIELD

Year	G	Total	Avg./Game
1973	5	250,055	50,011
1974	6	328,785	54,797
1975	6	341,204	56,867
1976	7	393,483	56,211
1977	5	288,990	57,798
1978	6	346,341	57,723
1979	5	289,042	57,808
1980	7	392,898	56,128
1981	6	334,837	55,809
1982	6	329,207	54,867
1983	7	395,365	56,480
1984	7	387,959	55,422
1985	7	398,788	56,969
1986	7	384,802	54,971
1987	6	331,923	55,321
1988	7	337,972	48,292
1989	7	374,248	53,464
1990	6	332,840	55,473
1991	6	327,250	54,542
1992	6	324,875	54,146
1993	6	318,178	53,030
1994	7	352,012	50,287
1995	6	299,772	49,446
1996	6	243,884	40,647
1997	6	354,662	59,110
1998	6	346,422	57,737
1999	6	406,536	67,756
2000	6	392,772	65,462

Year	G	Total	Avg./Game
2001	6	380,881	63,480
2002	7	449,084	64,155
2003	7	454,457	64,922
2004	6	374,002	62,334
2005	6	374,697	62,450
2006	7	401,307	57,330
2007	8	550,588	68,824
2008	7	486,038	69,434
2009	7	487,156	69,594
2010	7	462,488	66,070
2011	7	420,052	60,007
2012	7	347,838	49,691
2013	7	416,303	59,472
2014	7	403,002	57,571
2015	8	490,361	61,295
2016	7	375,500	58,038
2017	7	395,276	56,468
2018	7	385,820	55,117
2019	8	425,023	53,128
2020*	5	60,000	12,000
Total	312	17,776,258	56,975
Since 1999	150	9,039,181	60,261

(Note: stadium was expanded in 1999)

^{*} Kroger Field capacity was limited to 12,000 in 2020 due to COVID-19 restrictions



RECAP OF GAMES PLAYED AT THE HOME OF THE WILDCATS

1973	Opponent		UK-Op	Attend	1982	Opponent		UK-Op	Attend	1991	Opponent		UK-Op	Attend
Sept. 15	Va. Tech	W	31-26	44,865	Sept. 18	Oklahoma	L	8-29	57,850	Sept. 7	Miami (Ohio)	W	23-20	58,100
Sept. 22	Alabama	L	14-28	53,209	Sept. 25	Kansas	Т	13-13	54,942	Sept. 28	Kent State	W	24-6	56,150
Oct. 13	No. Carolina	i	10-16	51,655	Oct. 16	LSU	i	10-34	55,557	Oct. 5	Ole Miss	L	14-35	56,375
		_			OCI. 16									
Nov. 3	Tulane	W	34-7	47,105	Oct. 23	Georgia	L	14-27	56,697	Oct. 19	LSU	L	26-29	53,650
Nov. 24	Tennessee	L	14-16	53,221	Nov. 6	Vanderbilt	L	10-23	55,102	Nov. 2	Cincinnati	W	20-17	45,850
			103-93		Nov. 13	Florida	L	13-39	49,059	Nov. 23	Tennessee	L	7-16	57,125
								68-165					114-123	
1974	Opponent		UK-Op	Attend										
Sept. 28	Indiana	W	28-22	56,191	1983	Opponent		UK-Op	Attend	1992	Opponent		UK-Op	Attend
		ı.					w					w		
Oct. 5	Miami (Ohio)		10-14	53,859	Sept. 3	C. Michigan		31-14	51,232	Sept. 5	Central Michigan		21-14	56,800
Oct. 19	LSU	W	20-13	56,535	Sept. 10	Kansas State	W	31-12	56,123	Sept. 19	Indiana	W	37-25	58,450
Oct. 26	Georgia	L	20-24	54,362	Sept. 17	Indiana	W	24-13	56,825	Sept. 26	South Carolina	W	13-9	55,700
Nov. 9	Vanderbilt	W	38-12	56,449	Sept. 24	Tulane	W	26-14	57,424	Oct. 24	Georgia	L	7-40	58,200
Nov. 16	Florida	W	42-24	51,389	Oct. 8	Auburn	L	21-49	57,987	Oct. 31	Mississippi State	L	36-37	50,375
			158-109	,	Oct. 29	Cincinnati	T	13-13	57,789	Nov. 7	Vanderbilt	Ĺ	7-20	45,350
			130-103		Nov. 19	Tennessee	i	0-10	57,985	1404. 7	variacibiic	-	121-145	45,550
					NOV. 19	ieilliessee	L		37,963				121-145	
1975	Opponent		UK-Op	Attend				146-125						
Sept. 13	Va. Tech	W	27- 8	57,149						1993	Opponent		UK-Op	Attend
Sept. 20	Kansas	L	10-14	57,504	1984	Opponent		UK-Op	Attend	Sept. 4	Kent	W	35-0	55,800
Sept. 27	Maryland	T	10-10	55,292	Sept. 8	Kent State	W	42- 0	56,402	Sept. 11	Florida	L	20-24	58,175
Oct. 11	Auburn	1.	9-15	57,722	Oct. 6	Rutgers	W	27-14	58,010	Oct. 2	Ole Miss	W	21-0	57,075
Nov. 1	Tulane	w	23-10	57,050	Oct. 20	LSU	Ĺ	10-36	57,252	Oct. 16	LSU	W	35-17	54,750
Nov. 22	Tennessee	L	13-17		Oct. 27		Ĭ.	7-37	56,032		East Carolina	w	6-3	34,500
NOV. 22	lelillessee	L		56,487		Georgia				Nov. 13				
			92-74		Nov. 3	N. Texas St.	W	31- 7	54,328	Nov. 20	Tennessee	L	0-48	57,878
					Nov. 10	Vanderbilt	W	27-18	53,112				117-92	
1976	Opponent		UK-Op	Attend	Nov. 17	Florida	L	17-25	52,823					
Sept. 11	Oregon State	W	38-13	54.367				161-137		1994	Opponent		UK-Op	Attend
Sept. 25	W. Virginia	W	14-10	57,672						Sept. 3	Louisville	W	20-14	59,162
Oct. 2	Penn State	W	22- 6	57,730	1985	0		UK-Op	******	Sept. 37	Indiana	L	29-59	57,825
						Opponent	-		Attend					
Oct. 16	LSU	W	21- 7	57,732	Sept. 14	BGSU	L	26-30	57,620	Sept. 24	South Carolina	L	9-23	56,900
Oct. 23	Georgia	L	7-31	57,733	Sept. 21	Tulane	W	16-11	56,812	Oct. 22	Georgia	L	30-34	56,125
Nov. 6	Vanderbilt	W	14- 0	56,042	Sept. 28	Cincinnati	W27	7- 7 57,19	92	Oct. 29	Mississippi State	L	7-47	49,500
Nov. 13	Florida	W	28- 9	52,207	Oct. 5	Clemson	W	26- 7	58,230	Nov. 5	Vanderbilt	L	6-24	40,500
1101. 15	1101100		144-76	32,207	Oct. 12	Miss, State	w	33-19	58,345	Nov. 12	NE Louisana	ī	14-21	32,000
			144-70							140V. 12	INL LOUISAIIA	L		32,000
					Nov. 2	E. Tennessee	W	23-13	53,429				115-222	
1977	Opponent		UK-Op	Attend	Nov. 23	Tennessee	L	0-42	57,160					
Sept. 10	No. Carolina	W	10- 7	57,720				151-129		1995	Opponent		UK-Op	Attend
Sept. 24	W. Virginia	W	28-13	57,791						Sept. 2	Louisville	L	10-13	58,967
Oct. 8	Miss. State	W	23- 7	57,793	1986	Opponent		UK-Op	Attend	Sept. 9	Florida	L	7-42	53,524
Oct. 29	Va. Tech	W	32- 0	57,793	Sept. 13	Rutgers	Т	16-16	57,424	Sept. 30	Auburn	Ĺ	21-42	58,250
		w	21-17				w	37-12			ISU	w		
Nov. 19	Tennessee	VV		57,893	Sept. 20	Kent State	• • • • • • • • • • • • • • • • • • • •		54,865	Oct. 14		•••	24-16	51,500
			114-44		Oct. 4	So. Miss.	W	32- 0	58,102	Nov. 11	Cincinnati	W	33-14	25,231
					Oct. 18	LSU	L	16-25	57,201	Nov. 18	Tennessee	L	31-34	52,300
1978	Opponent		UK-Op	Attend	Oct. 25	Georgia	L	9-31	56,820				126-161	
Sept. 23	Baylor	W	25-21	57,849	Nov. 8	Vanderbilt	W	34-22	48.230					
Oct. 7	Penn State	Ĺ	0-30	57,968	Nov. 15	Florida	W	10-3	52,160	1996	Opponent		UK-Op	Attend
Oct. 7	LSU	Ĺ	0-21	57,849	1404. 13	riorida	**	154-109	32,100		Louisville	L	14-38	
								154-109		Aug. 31				59,384
Oct. 28	Georgia	L	16-17	57,022						Sept. 21	Indiana	W	3-0	40,500
Nov. 11	Vanderbilt	W	53- 2	57,800	1987	Opponent		UK-Op	Attend	Oct. 12	South Carolina	L	14-25	50,500
Nov. 18	Florida	L	16-18	57,853	Sept. 12	Utah State	W	41- 0	55,279	Oct. 26	Georgia	W	24-17	34,000
			110-109		Sept. 19	Indiana	W	34-15	57,924	Nov. 9	Mississippi State	W	24-21	26,500
					Oct. 3	Ohio	W	28- 0	53,329	Nov. 16	Vanderbilt		25-0	33,000
1979											variacibiic			33,000
	Onnonent		IIV On				• • • • • • • • • • • • • • • • • • • •		E7 922			W	104 101	
	Opponent		UK-Op	Attend	Oct. 10	Ole Miss	w	35- 6	57,832			w	104-101	
Sept. 15	Miami (Ohio)	L	14-15	57,849	Oct. 10 Oct. 31	Va. Tech	W	35- 6 14- 7	50,432			w		
Sept. 15 Sept. 29	Miami (Ohio) Maryland	w	14-15 14- 7	57,849 57,847	Oct. 10		w	35- 6 14- 7 22-24		1997	Opponent		UK-Op	Attend
Sept. 15 Sept. 29 Oct. 13	Miami (Ohio) Maryland Ole Miss	W	14-15 14- 7 14- 3	57,849 57,847 57,847	Oct. 10 Oct. 31	Va. Tech	W	35- 6 14- 7	50,432	Aug. 30	Louisville	W	UK-Op 38-24	59,186
Sept. 15 Sept. 29	Miami (Ohio) Maryland	w	14-15 14- 7 14- 3 20-14	57,849 57,847 57,847 57,500	Oct. 10 Oct. 31	Va. Tech	W	35- 6 14- 7 22-24	50,432	1997 Aug. 30 Sept. 27			UK-Op	59,186 59,224
Sept. 15 Sept. 29 Oct. 13	Miami (Ohio) Maryland Ole Miss	W	14-15 14- 7 14- 3	57,849 57,847 57,847	Oct. 10 Oct. 31	Va. Tech	W	35- 6 14- 7 22-24	50,432	Aug. 30	Louisville	W	UK-Op 38-24	59,186
Sept. 15 Sept. 29 Oct. 13 Nov. 3	Miami (Ohio) Maryland Ole Miss BGSU	W W	14-15 14- 7 14- 3 20-14 17-20	57,849 57,847 57,847 57,500	Oct. 10 Oct. 31 Nov. 21	Va. Tech Tennessee	W	35- 6 14- 7 22-24 174-52 UK-Op	50,432 57,127 Attend	Aug. 30 Sept. 27 Oct. 4	Louisville Florida Alabama (1 OT)	W	UK-Op 38-24 28-55 40-34	59,186 59,224 59,226
Sept. 15 Sept. 29 Oct. 13 Nov. 3	Miami (Ohio) Maryland Ole Miss BGSU	W W	14-15 14- 7 14- 3 20-14	57,849 57,847 57,847 57,500	Oct. 10 Oct. 31 Nov. 21 1988 Sept. 3	Va. Tech Tennessee Opponent C. Michigan	W W L	35- 6 14- 7 22-24 174-52 UK-Op 18- 7	50,432 57,127 Attend 41,736	Aug. 30 Sept. 27 Oct. 4 Oct. 18	Louisville Florida Alabama (1 OT) NE Louisiana	W L W	UK-Op 38-24 28-55 40-34 49-14	59,186 59,224 59,226 57,500
Sept. 15 Sept. 29 Oct. 13 Nov. 3 Nov. 24	Miami (Ohio) Maryland Ole Miss BGSU Tennessee	W W	14-15 14- 7 14- 3 20-14 17-20 79-59	57,849 57,847 57,847 57,500 57,999	Oct. 10 Oct. 31 Nov. 21 1988 Sept. 3 Sept. 24	Va. Tech Tennessee Opponent C. Michigan Kent State	W W L	35- 6 14- 7 22-24 174-52 UK-Op 18- 7 38-14	50,432 57,127 Attend 41,736 47,989	Aug. 30 Sept. 27 Oct. 4 Oct. 18 Nov. 1	Louisville Florida Alabama (1 OT) NE Louisiana LSU	W L W W	UK-Op 38-24 28-55 40-34 49-14 28-63	59,186 59,224 59,226 57,500 58,450
Sept. 15 Sept. 29 Oct. 13 Nov. 3 Nov. 24	Miami (Ohio) Maryland Ole Miss BGSU Tennessee	W W W L	14-15 14- 7 14- 3 20-14 17-20 79-59 UK-Op	57,849 57,847 57,847 57,500 57,999	Oct. 10 Oct. 31 Nov. 21 1988 Sept. 3 Sept. 24 Oct. 1	Va. Tech Tennessee Opponent C. Michigan Kent State Alabama	W W L	35- 6 14- 7 22-24 174-52 UK-Op 18- 7 38-14 27-31	50,432 57,127 Attend 41,736 47,989 53,442	Aug. 30 Sept. 27 Oct. 4 Oct. 18	Louisville Florida Alabama (1 OT) NE Louisiana	W L W	UK-Op 38-24 28-55 40-34 49-14 28-63 31-59	59,186 59,224 59,226 57,500
Sept. 15 Sept. 29 Oct. 13 Nov. 3 Nov. 24	Miami (Ohio) Maryland Ole Miss BGSU Tennessee	W W W L	14-15 14- 7 14- 3 20-14 17-20 79-59 UK-Op	57,849 57,847 57,847 57,500 57,999 Attend 57,900	Oct. 10 Oct. 31 Nov. 21 1988 Sept. 3 Sept. 24 Oct. 1 Oct. 22	Va. Tech Tennessee Opponent C. Michigan Kent State Alabama Georgia	W W L	35- 6 14- 7 22-24 174-52 UK-Op 18- 7 38-14 27-31 16-10	50,432 57,127 Attend 41,736 47,989 53,442 50,416	Aug. 30 Sept. 27 Oct. 4 Oct. 18 Nov. 1	Louisville Florida Alabama (1 OT) NE Louisiana LSU	W L W W	UK-Op 38-24 28-55 40-34 49-14 28-63	59,186 59,224 59,226 57,500 58,450
Sept. 15 Sept. 29 Oct. 13 Nov. 3 Nov. 24 1980 Sept. 6 Sept. 20	Miami (Ohio) Maryland Ole Miss BGSU Tennessee Opponent Utah State Indiana	W W L	14-15 14- 7 14- 3 20-14 17-20 79-59 UK-Op 17-10 30-36	57,849 57,847 57,847 57,500 57,999 Attend 57,900 57,808	Oct. 10 Oct. 31 Nov. 21 1988 Sept. 3 Sept. 24 Oct. 1 Oct. 22 Oct. 29	Va. Tech Tennessee Opponent C. Michigan Kent State Alabama Georgia So. Illinois	W W L W W	35- 6 14- 7 22-24 174-52 UK-Op 18- 7 38-14 27-31 16-10 24-10	50,432 57,127 Attend 41,736 47,989 53,442 50,416 50,093	Aug. 30 Sept. 27 Oct. 4 Oct. 18 Nov. 1 Nov. 22	Louisville Florida Alabama (1 OT) NE Louisiana LSU Tennessee	W L W W	UK-Op 38-24 28-55 40-34 49-14 28-63 31-59 214-249	59,186 59,224 59,226 57,500 58,450 61,076
Sept. 15 Sept. 29 Oct. 13 Nov. 3 Nov. 24 1980 Sept. 6 Sept. 20 Sept. 27	Miami (Ohio) Maryland Ole Miss BGSU Tennessee Opponent Utah State Indiana BGSU	W W W L	14-15 14- 7 14- 3 20-14 17-20 79-59 UK-Op 17-10 30-36 21-20	57,849 57,847 57,847 57,500 57,999 Attend 57,900 57,808 55,627	Oct. 10 Oct. 31 Nov. 21 1988 Sept. 3 Sept. 24 Oct. 1 Oct. 22 Oct. 29 Nov. 5	Va. Tech Tennessee Opponent C. Michigan Kent State Alabama Georgia So. Illinois Vanderbilt	W W L	35- 6 14- 7 22-24 174-52 UK-Op 18- 7 38-14 27-31 16-10 24-10 14-13	50,432 57,127 Attend 41,736 47,989 53,442 50,416 50,093 44,105	Aug. 30 Sept. 27 Oct. 4 Oct. 18 Nov. 1 Nov. 22	Louisville Florida Alabama (1 OT) NE Louisiana LSU	W L W L L	UK-Op 38-24 28-55 40-34 49-14 28-63 31-59	59,186 59,224 59,226 57,500 58,450 61,076
Sept. 15 Sept. 29 Oct. 13 Nov. 3 Nov. 24 1980 Sept. 6 Sept. 20	Miami (Ohio) Maryland Ole Miss BGSU Tennessee Opponent Utah State Indiana	W W L	14-15 14- 7 14- 3 20-14 17-20 79-59 UK-Op 17-10 30-36	57,849 57,847 57,847 57,500 57,999 Attend 57,900 57,808 55,627	Oct. 10 Oct. 31 Nov. 21 1988 Sept. 3 Sept. 24 Oct. 1 Oct. 22 Oct. 29	Va. Tech Tennessee Opponent C. Michigan Kent State Alabama Georgia So. Illinois	W W L W W	35- 6 14- 7 22-24 174-52 UK-Op 18- 7 38-14 27-31 16-10 24-10	50,432 57,127 Attend 41,736 47,989 53,442 50,416 50,093 44,105	Aug. 30 Sept. 27 Oct. 4 Oct. 18 Nov. 1 Nov. 22	Louisville Florida Alabama (1 OT) NE Louisiana LSU Tennessee	W L W W	UK-Op 38-24 28-55 40-34 49-14 28-63 31-59 214-249	59,186 59,224 59,226 57,500 58,450 61,076
Sept. 15 Sept. 29 Oct. 13 Nov. 3 Nov. 24 1980 Sept. 6 Sept. 6 Sept. 20 Sept. 27 Oct. 18	Miami (Ohio) Maryland Ole Miss BGSU Tennessee Opponent Utah State Indiana BGSU LSU	W W L	14-15 14- 7 14- 3 20-14 17-20 79-59 UK-Op 17-10 30-36 21-20 10-17	57,849 57,847 57,847 57,500 57,999 Attend 57,900 57,808 55,627 57,853	Oct. 10 Oct. 31 Nov. 21 1988 Sept. 3 Sept. 24 Oct. 1 Oct. 22 Oct. 29 Nov. 5	Va. Tech Tennessee Opponent C. Michigan Kent State Alabama Georgia So. Illinois Vanderbilt	W W L	35- 6 14- 7 22-24 174-52 UK-Op 18- 7 38-14 27-31 16-10 24-10 14-13 19-24	50,432 57,127 Attend 41,736 47,989 53,442 50,416 50,093	Aug. 30 Sept. 27 Oct. 4 Oct. 18 Nov. 1 Nov. 22	Louisville Florida Alabama (1 OT) NE Louisiana LSU Tennessee Opponent Eastern Kentucky	W L W L L	UK-Op 38-24 28-55 40-34 49-14 28-63 31-59 214-249 UK-Op 52-7	59,186 59,224 59,226 57,500 58,450 61,076 Attend 57,776
Sept. 15 Sept. 29 Oct. 13 Nov. 3 Nov. 24 1980 Sept. 6 Sept. 20 Sept. 27 Oct. 18 Oct. 25	Miami (Ohio) Maryland Ole Miss BGSU Tennessee Opponent Utah State Indiana BGSU LSU Georgia	W W L W L	14-15 14- 7 14- 3 20-14 17-20 79-59 UK-Op 17-10 30-36 21-20 10-17 0-27	57,849 57,847 57,847 57,500 57,999 Attend 57,900 57,808 55,627 57,853 57,239	Oct. 10 Oct. 31 Nov. 21 1988 Sept. 3 Sept. 24 Oct. 1 Oct. 22 Oct. 29 Nov. 5	Va. Tech Tennessee Opponent C. Michigan Kent State Alabama Georgia So. Illinois Vanderbilt	W W L	35- 6 14- 7 22-24 174-52 UK-Op 18- 7 38-14 27-31 16-10 24-10 14-13	50,432 57,127 Attend 41,736 47,989 53,442 50,416 50,093 44,105	Aug. 30 Sept. 27 Oct. 4 Oct. 18 Nov. 1 Nov. 22 1998 Sept. 12 Sept. 19	Louisville Florida Alabama (1 OT) NE Louisiana LSU Tennessee Opponent Eastern Kentucky Indiana	W L W W L L	UK-Op 38-24 28-55 40-34 49-14 28-63 31-59 214-249 UK-Op 52-7 31-27	59,186 59,224 59,226 57,500 58,450 61,076 Attend 57,776 57,788
Sept. 15 Sept. 29 Oct. 13 Nov. 3 Nov. 24 1980 Sept. 6 Sept. 20 Sept. 27 Oct. 18 Oct. 25 Nov. 8	Miami (Ohio) Maryland Ole Miss BGSU Tennessee Opponent Utah State Indiana BGSU LSU Seorgia Vanderbilt	W W L W L W	14-15 14- 7 14- 3 20-14 17-20 79-59 UK-Op 17-10 30-36 21-20 10-17 0-27 31-10	57,849 57,847 57,847 57,500 57,999 Attend 57,900 57,808 55,627 57,853 57,239 54,705	Oct. 10 Oct. 31 Nov. 21 1988 Sept. 3 Sept. 24 Oct. 1 Oct. 22 Oct. 29 Nov. 5 Nov. 12	Va. Tech Tennessee Opponent C. Michigan Kent State Alabama Georgia So. Illinois Vanderbilt Florida	W W L	35- 6 14- 7 22-24 174-52 UK-Op 18- 7 38-14 27-31 16-10 24-10 14-13 19-24 156-109	50,432 57,127 Attend 41,736 47,989 53,442 50,416 50,093 44,105 50,191	Aug. 30 Sept. 27 Oct. 4 Oct. 18 Nov. 1 Nov. 22 1998 Sept. 12 Sept. 19 Oct. 10	Louisville Florida Alabama (1 OT) NE Louisiana LSU Tennessee Opponent Eastern Kentucky Indiana South Carolina	W L W W L L W W W W W	UK-Op 38-24 28-55 40-34 49-14 28-63 31-59 214-249 UK-Op 52-7 31-27 33-28	59,186 59,224 59,226 57,500 58,450 61,076 Attend 57,776 57,788 57,739
Sept. 15 Sept. 29 Oct. 13 Nov. 3 Nov. 24 1980 Sept. 6 Sept. 20 Sept. 27 Oct. 18 Oct. 25	Miami (Ohio) Maryland Ole Miss BGSU Tennessee Opponent Utah State Indiana BGSU LSU Georgia	W W L W L	14-15 14- 7 14- 3 20-14 17-20 79-59 UK-Op 17-10 30-36 21-20 10-17 0-27 31-10 15-17	57,849 57,847 57,847 57,500 57,999 Attend 57,900 57,808 55,627 57,853 57,239	Oct. 10 Oct. 31 Nov. 21 1988 Sept. 3 Sept. 24 Oct. 1 Oct. 22 Oct. 29 Nov. 5 Nov. 12	Va. Tech Tennessee Opponent C. Michigan Kent State Alabama Georgia So. Illinois Vanderbilt Florida Opponent	W W L W W U	35- 6 14- 7 22-24 174-52 UK-Op 18- 7 38-14 27-31 16-10 24-10 14-13 19-24 UK-Op	50,432 57,127 Attend 41,736 47,989 53,442 50,416 50,093 44,105 50,191 Attend	Aug. 30 Sept. 27 Oct. 4 Oct. 18 Nov. 1 Nov. 22 1998 Sept. 12 Sept. 19 Oct. 10 Oct. 24	Louisville Florida Alabama (1 OT) NE Louisiana LSU Tennessee Opponent Eastern Kentucky Indiana South Carolina Georgia	W L W W L L L	UK-Op 38-24 28-55 40-34 49-14 28-63 31-59 214-249 UK-Op 52-7 31-27 33-28 26-28	59,186 59,224 59,226 57,500 58,450 61,076 Attend 57,776 57,788 57,739 57,838
Sept. 15 Sept. 29 Oct. 13 Nov. 3 Nov. 24 1980 Sept. 6 Sept. 20 Sept. 27 Oct. 18 Oct. 25 Nov. 8	Miami (Ohio) Maryland Ole Miss BGSU Tennessee Opponent Utah State Indiana BGSU LSU Seorgia Vanderbilt	W W L W L W	14-15 14- 7 14- 3 20-14 17-20 79-59 UK-Op 17-10 30-36 21-20 10-17 0-27 31-10	57,849 57,847 57,847 57,500 57,999 Attend 57,900 57,808 55,627 57,853 57,239 54,705	Oct. 10 Oct. 31 Nov. 21 1988 Sept. 3 Sept. 24 Oct. 1 Oct. 22 Oct. 29 Nov. 5 Nov. 12	Va. Tech Tennessee Opponent C. Michigan Kent State Alabama Georgia So. Illinois Vanderbilt Florida Opponent Indiana	W W L W W W L	35- 6 14- 7 22-24 174-52 UK-Op 18- 7 38-14 27-31 16-10 24-10 14-13 19-24 156-109 UK-Op 17-14	50,432 57,127 Attend 41,736 47,989 53,442 50,416 50,093 44,105 50,191 Attend 58,216	Aug. 30 Sept. 27 Oct. 4 Oct. 18 Nov. 1 Nov. 22 1998 Sept. 12 Sept. 19 Oct. 10 Oct. 24 Nov. 7	Louisville Florida Alabama (1 OT) NE Louisiana LSU Tennessee Opponent Eastern Kentucky Indiana South Carolina Georgia Mississippi State	W L W W L L W W W W L W	UK-Op 38-24 28-55 40-34 49-14 28-63 31-59 214-249 UK-Op 52-7 31-27 33-28 26-28 37-35	59,186 59,224 59,226 57,500 58,450 61,076 Attend 57,776 57,788 57,739 57,838 57,760
Sept. 15 Sept. 29 Oct. 13 Nov. 3 Nov. 24 1980 Sept. 6 Sept. 20 Sept. 20 Sept. 27 Oct. 18 Oct. 25 Nov. 8 Nov. 15	Miami (Ohio) Maryland Ole Miss BGSU Tennessee Opponent Utah State Indiana BGSU LSU Georgia Vanderbilt Florida	W W L W L W	14-15 14- 7 14- 3 20-14 17-20 79-59 UK-Op 17-10 30-36 21-20 10-17 0-27 31-10 15-17 124-137	57,849 57,847 57,847 57,500 57,999 Attend 57,900 57,808 55,627 57,853 57,239 54,705 51,766	Oct. 10 Oct. 31 Nov. 21 1988 Sept. 3 Sept. 24 Oct. 1 Oct. 22 Oct. 29 Nov. 5 Nov. 12 1989 Sept. 9 Sept. 16	Va. Tech Tennessee Opponent C. Michigan Kent State Alabama Georgia So. Illinois Vanderbilt Florida Opponent Indiana N. Carolina	W W L W W L W W W	35- 6 14- 7 22-24 174-52 UK-Op 18- 7 38-14 27-31 16-10 24-10 14-13 19-24 156-109 UK-Op 17-14 13- 6	50,432 57,127 Attend 41,736 47,989 53,442 50,416 50,093 44,105 50,191 Attend 58,216 50,174	Aug. 30 Sept. 27 Oct. 4 Oct. 18 Nov. 1 Nov. 22 1998 Sept. 12 Sept. 19 Oct. 10 Oct. 24	Louisville Florida Alabama (1 OT) NE Louisiana LSU Tennessee Opponent Eastern Kentucky Indiana South Carolina Georgia	W L W W L L L	UK-Op 38-24 28-55 40-34 49-14 28-63 31-59 214-249 UK-Op 52-7 31-27 33-28 26-28 37-35 55-17	59,186 59,224 59,226 57,500 58,450 61,076 Attend 57,776 57,788 57,739 57,838
Sept. 15 Sept. 29 Oct. 13 Nov. 3 Nov. 24 1980 Sept. 6 Sept. 20 Sept. 27 Oct. 18 Oct. 25 Nov. 8	Miami (Ohio) Maryland Ole Miss BGSU Tennessee Opponent Utah State Indiana BGSU LSU Seorgia Vanderbilt	W W U L W L U	14-15 14- 7 14- 3 20-14 17-20 79-59 UK-Op 17-10 30-36 21-20 10-17 0-27 31-10 15-17	57,849 57,847 57,847 57,500 57,999 Attend 57,900 57,808 55,627 57,853 57,239 54,705	Oct. 10 Oct. 31 Nov. 21 1988 Sept. 3 Sept. 24 Oct. 1 Oct. 22 Oct. 29 Nov. 5 Nov. 12	Va. Tech Tennessee Opponent C. Michigan Kent State Alabama Georgia So. Illinois Vanderbilt Florida Opponent Indiana	W W L W W W L	35- 6 14- 7 22-24 174-52 UK-Op 18- 7 38-14 27-31 16-10 24-10 14-13 19-24 156-109 UK-Op 17-14	50,432 57,127 Attend 41,736 47,989 53,442 50,416 50,093 44,105 50,191 Attend 58,216	Aug. 30 Sept. 27 Oct. 4 Oct. 18 Nov. 1 Nov. 22 1998 Sept. 12 Sept. 19 Oct. 10 Oct. 24 Nov. 7	Louisville Florida Alabama (1 OT) NE Louisiana LSU Tennessee Opponent Eastern Kentucky Indiana South Carolina Georgia Mississippi State	W L W W L L W W W W L W	UK-Op 38-24 28-55 40-34 49-14 28-63 31-59 214-249 UK-Op 52-7 31-27 33-28 26-28 37-35	59,186 59,224 59,226 57,500 58,450 61,076 Attend 57,776 57,788 57,739 57,838 57,760
Sept. 15 Sept. 29 Oct. 13 Nov. 3 Nov. 24 1980 Sept. 6 Sept. 20 Sept. 27 Oct. 18 Oct. 25 Nov. 8 Nov. 15	Miami (Ohio) Maryland Ole Miss BGSU Tennessee Opponent Utah State Indiana BGSU LSU Georgia Vanderbilt Florida	W W L W L W	14-15 14- 7 14- 3 20-14 17-20 79-59 UK-Op 17-10 30-36 21-20 10-17 0-27 31-10 15-17 124-137	57,849 57,847 57,847 57,500 57,999 Attend 57,900 57,808 55,627 57,853 57,239 54,705 51,766	Oct. 10 Oct. 31 Nov. 21 1988 Sept. 3 Sept. 24 Oct. 1 Oct. 22 Oct. 29 Nov. 5 Nov. 12 1989 Sept. 9 Sept. 16	Va. Tech Tennessee Opponent C. Michigan Kent State Alabama Georgia So. Illinois Vanderbilt Florida Opponent Indiana N. Carolina Auburn	W W L W W L W W W	35- 6 14- 7 22-24 174-52 UK-Op 18- 7 38-14 27-31 16-10 24-10 14-13 19-24 156-109 UK-Op 17-14 13- 6	50,432 57,127 Attend 41,736 47,989 53,442 50,416 50,093 44,105 50,191 Attend 58,216 50,174	Aug. 30 Sept. 27 Oct. 4 Oct. 18 Nov. 1 Nov. 22 1998 Sept. 12 Sept. 19 Oct. 10 Oct. 24 Nov. 7	Louisville Florida Alabama (1 OT) NE Louisiana LSU Tennessee Opponent Eastern Kentucky Indiana South Carolina Georgia Mississippi State	W L W W L L W W W W L W	UK-Op 38-24 28-55 40-34 49-14 28-63 31-59 214-249 UK-Op 52-7 31-27 33-28 26-28 37-35 55-17	59,186 59,224 59,226 57,500 58,450 61,076 Attend 57,776 57,788 57,739 57,838 57,760
Sept. 15 Sept. 29 Oct. 13 Nov. 3 Nov. 24 1980 Sept. 6 Sept. 20 Sept. 27 Oct. 18 Oct. 25 Nov. 8 Nov. 15	Miami (Ohio) Maryland Ole Miss BGSU Tennessee Opponent Utah State Indiana BGSU LSU Georgia Vanderbilt Florida Opponent N. Texas St.	W W L L W L L W L	14-15 14- 7 14- 3 20-14 17-20 79-59 UK-Op 17-10 30-36 21-20 10-17 0-27 31-10 15-17 124-137 UK-Op 28- 6	57,849 57,847 57,500 57,500 57,999 Attend 57,808 55,627 57,853 57,239 54,705 51,766 Attend 53,276	Oct. 10 Oct. 31 Nov. 21 1988 Sept. 3 Sept. 24 Oct. 12 Oct. 29 Nov. 5 Nov. 12 1989 Sept. 9 Sept. 16 Oct. 7 Oct. 14	Va. Tech Tennessee Opponent C. Michigan Kent State Alabama Georgia So. Illinois Vanderbilt Florida Deponent Indiana N. Carolina Auburn Rutgers	W W L W W L W W W L W W W W L W W W W W	35- 6 14- 7 22-24 174-52 UK-Op 18- 7 38-14 27-31 16-10 24-10 14-13 19-24 156-109 UK-Op 17-14 13- 6 12-24 33-26	50,432 57,127 Attend 41,736 47,989 53,442 50,416 50,093 44,105 50,191 Attend 58,216 50,174 58,216 50,174 54,771	Aug. 30 Sept. 27 Oct. 4 Oct. 18 Nov. 1 Nov. 22 1998 Sept. 12 Sept. 19 Oct. 10 Oct. 24 Nov. 7 Nov. 14	Louisville Florida Alabama (1 OT) NE Louislana LSU Tennessee Opponent Eastern Kentucky Indiana South Carolina Georgia Mississippi State Vanderbilt	W L W W L L W W W W L W	UK-Op 38-24 28-55 40-34 49-14 28-63 31-59 214-249 UK-Op 52-7 31-27 33-28 26-28 37-35 55-17 234-142	59,186 59,224 59,226 57,500 58,450 61,076 Attend 57,776 57,788 57,739 57,838 57,760 57,521
Sept. 15 Sept. 29 Oct. 13 Nov. 3 Nov. 24 1980 Sept. 6 Sept. 20 Sept. 27 Oct. 18 Nov. 8 Nov. 15	Miami (Ohio) Maryland Ole Miss BGSU Tennessee Opponent Utah State Indiana BGSU Georgia Vanderbilt Florida Opponent N. Texas St. Alabama	W W L L W L L W L	14-15 14- 7 14- 3 20-14 17-20 79-59 UK-Op 17-10 30-36 21-20 10-17 0-27 31-10 15-17 124-137 UK-Op 28- 6 10-19	57,849 57,847 57,847 57,500 57,909 57,900 57,808 55,627 57,853 57,239 54,705 51,766 Attend 53,276 57,853	Oct. 10 Oct. 31 Nov. 21 1988 Sept. 3 Sept. 24 Oct. 12 Oct. 22 Oct. 29 Nov. 5 Nov. 12 1989 Sept. 16 Oct. 7 Oct. 14 Oct. 21	Va. Tech Tennessee Opponent C. Michigan Kent State Alabama Georgia So. Illinois Vanderbilt Florida Opponent Indiana N. Carolina Auburn Rutgers LSU	W W L W W L L W W W L L W W W W L W	35- 6 14- 7 22-24 174-52 UK-Op 18- 7 38-14 27-31 16-10 24-10 14-13 19-24 156-109 UK-Op 17-14 13- 6 12-24 33-26 27-21	50,432 57,127 Attend 41,736 47,989 53,442 50,416 50,093 44,105 50,191 Attend 58,216 50,174 55,688 54,771 53,967	Aug. 30 Sept. 27 Oct. 4 Oct. 18 Nov. 1 Nov. 22 1998 Sept. 12 Sept. 19 Oct. 10 Oct. 24 Nov. 14	Louisville Florida Alabama (1 OT) NE Louisiana LSU Tennessee Opponent Eastern Kentucky Indiana South Carolina Georgia Mississippi State Vanderbilt	W L W W W L W W	UK-Op 38-24 28-55 40-34 49-14 28-63 31-59 214-249 UK-Op 52-7 33-28 26-28 37-35 55-17 234-142 UK-Op	59,186 59,224 59,226 57,500 61,076 Attend 57,788 57,739 57,838 57,760 57,521
Sept. 15 Sept. 29 Oct. 13 Nov. 3 Nov. 24 1980 Sept. 6 Sept. 20 Sept. 27 Oct. 18 Oct. 25 Nov. 8 Nov. 15	Miami (Ohio) Maryland Ole Miss BGSU Tennessee Opponent Utah State Indiana BGSU LSU Georgia Vanderbilt Florida Opponent N. Texas St. Alabama Clemson	W W L L W L L L L L L	14-15 14- 7 14- 3 20-14 17-20 79-59 UK-Op 17-10 30-36 21-20 10-17 0-27 31-10 15-17 124-137 UK-Op 28- 6 10-19 3-21	57,849 57,847 57,500 57,999 Attend 57,900 57,808 55,627 57,853 57,239 54,705 51,766 Attend 53,276 53,276 57,071	Oct. 10 Oct. 31 Nov. 21 1988 Sept. 3 Sept. 24 Oct. 1 Oct. 22 Oct. 29 Nov. 5 Nov. 12 1989 Sept. 16 Oct. 7 Oct. 14 Oct. 21 Nov. 4	Va. Tech Tennessee Opponent C. Michigan Kent State Alabama Georgia So. Illinois Vanderbilt Florida Opponent Indiana N. Carolina Auburn Rutgers LSU Cincinnati	W W L W W L W W W W L W W W W W W W W W	35- 6 14- 7 22-24 174-52 UK-Op 18- 7 38-14 27-31 16-10 14-13 19-24 156-109 UK-Op 17-14 13- 6 12-24 33-26 27-21 31- 0	50,432 57,127 Attend 41,736 47,989 53,442 50,416 50,093 44,105 50,191 Attend 58,216 50,174 55,688 54,771 53,967 46,195	Aug. 30 Sept. 27 Oct. 4 Oct. 18 Nov. 1 Nov. 22 1998 Sept. 12 Sept. 19 Oct. 10 Oct. 24 Nov. 7 Nov. 14	Louisville Florida Alabama (1 OT) NE Louislana LSU Tennessee Opponent Eastern Kentucky Indiana Georgia Mississippi State Vanderbilt Opponent Louisville	W L W W L L W W W L L W W W W L L W	UK-Op 38-24 28-55 40-34 49-14 28-63 31-59 214-249 UK-Op 52-7 31-27 33-28 26-28 37-35 55-17 234-142 UK-Op 28-56	59,186 59,224 59,226 57,500 58,450 61,076 Attend 57,778 57,788 57,789 57,838 57,760 57,521 Attend 70,692
Sept. 15 Sept. 29 Oct. 13 Nov. 3 Nov. 24 1980 Sept. 6 Sept. 20 Sept. 27 Oct. 18 Oct. 25 Nov. 8 Nov. 15 1981 Sept. 5 Sept. 19 Oct. 30 Oct. 10	Miami (Ohio) Maryland Ole Miss BGSU Tennessee Opponent Utah State Indiana BGSU SU Georgia Vanderbilt Florida Opponent N. Texas St. Alabama Clemson So. Carolina	W W L L L L L L L	14-15 14- 7 14- 3 20-14 17-20 79-59 UK-Op 17-10 30-36 21-20 10-17 0-27 31-10 15-17 124-137 UK-Op 28- 6 10-19 3-21 14-28	57,849 57,847 57,847 57,500 57,999 Attend 57,900 57,808 55,627 57,853 57,239 54,705 51,766 Attend 53,276 57,853 57,051	Oct. 10 Oct. 31 Nov. 21 1988 Sept. 3 Sept. 24 Oct. 12 Oct. 22 Oct. 29 Nov. 5 Nov. 12 1989 Sept. 16 Oct. 7 Oct. 14 Oct. 21	Va. Tech Tennessee Opponent C. Michigan Kent State Alabama Georgia So. Illinois Vanderbilt Florida Opponent Indiana N. Carolina Auburn Rutgers LSU	W W L W W L L W W W L L W W W W L W	35- 6 14- 7 22-24 174-52 UK-Op 18- 7 38-14 27-31 16-10 24-10 14-13 19-24 156-109 UK-Op 17-14 13- 6 12-24 33-26 27-21 31- 0 10-31	50,432 57,127 Attend 41,736 47,989 53,442 50,416 50,093 44,105 50,191 Attend 58,216 50,174 55,688 54,771 53,967	Aug. 30 Sept. 27 Oct. 4 Oct. 18 Nov. 1 Nov. 22 1998 Sept. 12 Sept. 19 Oct. 24 Nov. 7 Nov. 14	Louisville Florida Alabama (1 OT) NE Louisiana LSU Tennessee Opponent Eastern Kentucky Indiana South Carolina Georgia Mississippi State Vanderbilt	W L W W L L W W W W L W W W W W W W W W	UK-Op 38-24 28-55 40-34 49-14 28-63 31-59 214-249 UK-Op 52-7 31-27 33-28 26-28 37-35 55-17 234-142 UK-Op	59,186 59,224 59,226 57,500 58,450 61,076 Attend 57,776 57,788 57,739 57,838 57,760 57,521 Attend 70,692 63,879
Sept. 15 Sept. 29 Oct. 13 Nov. 3 Nov. 24 1980 Sept. 6 Sept. 20 Sept. 27 Oct. 18 Oct. 25 Nov. 8 Nov. 15 1981 Sept. 5 Sept. 19 Oct. 3 Oct. 10 Oct. 31	Miami (Ohio) Maryland Ole Miss BGSU Tennessee Opponent Utah State Indiana BGSU LSU Georgia Vanderbilt Florida Opponent N. Texas St. Alabama Clemson So. Carolina Va. Tech	W W L L L L L L L L	14-15 14- 7 14- 3 20-14 17-20 79-59 17-10 30-36 21-20 10-17 0-27 31-10 15-17 124-137 UK-Op 28- 6 10-19 3-21 14-28 3-29	57,849 57,847 57,847 57,500 57,999 Attend 57,908 55,627 57,853 57,239 54,705 51,766 Attend 53,276 57,853 57,071 53,276 57,853 57,071 53,276 57,853 57,071	Oct. 10 Oct. 31 Nov. 21 1988 Sept. 3 Sept. 24 Oct. 1 Oct. 22 Oct. 29 Nov. 5 Nov. 12 1989 Sept. 16 Oct. 7 Oct. 14 Oct. 21 Nov. 4	Va. Tech Tennessee Opponent C. Michigan Kent State Alabama Georgia So. Illinois Vanderbilt Florida Opponent Indiana N. Carolina Auburn Rutgers LSU Cincinnati	W W L W W L W W W W L W W W W W W W W W	35- 6 14- 7 22-24 174-52 UK-Op 18- 7 38-14 27-31 16-10 14-13 19-24 156-109 UK-Op 17-14 13- 6 12-24 33-26 27-21 31- 0	50,432 57,127 Attend 41,736 47,989 53,442 50,416 50,093 44,105 50,191 Attend 58,216 50,174 55,688 54,771 53,967 46,195	Aug. 30 Sept. 27 Oct. 4 Oct. 18 Nov. 1 Nov. 22 1998 Sept. 12 Sept. 19 Oct. 10 Oct. 24 Nov. 14	Louisville Florida Alabama (1 OT) NE Louisiana LSU Tennessee Opponent Eastern Kentucky Indiana South Carolina Georgia Mississippi State Vanderbilt Opponent Louisville Connecticut Florida	W L W W W L L W W W L L W W W W L L W W W W L L W W W W L L W W W L L W W W L L W W W L L W W W L L W W W L L W W W L L W W W W L L W W W W L L W W W W L L W W W W L L W W W W L L W	UK-Op 38-24 28-55 40-34 49-14 28-63 31-59 214-249 UK-Op 52-7 31-27 33-28 26-28 37-35 55-17 234-142 UK-Op 28-56 45-14 10-38	59,186 59,224 59,226 57,500 58,450 61,076 57,776 57,788 57,739 57,838 57,760 57,521 Attend 70,692 63,879 70,971
Sept. 15 Sept. 29 Oct. 13 Nov. 3 Nov. 24 1980 Sept. 6 Sept. 20 Sept. 27 Oct. 18 Oct. 25 Nov. 8 Nov. 15 1981 Sept. 5 Sept. 19 Oct. 30 Oct. 10	Miami (Ohio) Maryland Ole Miss BGSU Tennessee Opponent Utah State Indiana BGSU SU Georgia Vanderbilt Florida Opponent N. Texas St. Alabama Clemson So. Carolina	W W L L L L L L L	14-15 14- 7 14- 7 20-14 17-20 79-59 UK-Op 17-10 30-36 21-20 10-17 0-27 31-10 15-17 124-137 UK-Op 28- 6 10-19 3-21 14-28 3-29 21-10	57,849 57,847 57,847 57,500 57,999 Attend 57,900 57,808 55,627 57,853 57,239 54,705 51,766 Attend 53,276 57,853 57,051	Oct. 10 Oct. 31 Nov. 21 1988 Sept. 3 Sept. 24 Oct. 1 Oct. 22 Oct. 29 Nov. 5 Nov. 12 1989 Sept. 9 Sept. 16 Oct. 7 Oct. 14 Oct. 21 Nov. 25	Va. Tech Tennessee Opponent C. Michigan Kent State Alabama Georgia So. Illinois Vanderbilt Florida Opponent Indiana N. Carolina Auburn Rutgers LSU Cincinnati	W W L W W L W W W W L W W W W W W W W W	35- 6 14- 7 22-24 174-52 UK-Op 18- 7 38-14 27-31 16-10 24-10 14-13 19-24 156-109 UK-Op 17-14 13- 6 12-24 33-26 27-21 31- 0 10-31 143-122	50,432 57,127 Attend 41,736 47,989 53,442 50,093 44,105 50,191 Attend 58,216 50,174 55,688 54,771 53,967 46,195 55,237	Aug. 30 Sept. 27 Oct. 4 Oct. 18 Nov. 1 Nov. 22 1998 Sept. 12 Sept. 19 Oct. 10 Oct. 24 Nov. 7 Nov. 14	Louisville Florida Alabama (1 OT) NE Louisiana LSU Tennessee Opponent Eastern Kentucky Indiana South Carolina Georgia Mississippi State Vanderbilt Louisville Connecticut Florida Arkansas	W L W W L L W W W L L W W W W L L W W W W L W W W L W W W W L W	UK-Op 38-24 28-55 40-34 49-14 28-63 31-59 214-249 UK-Op 52-7 31-27 33-28 37-35 55-17 234-142 UK-Op 24-14 24-14 25-16 45-14 10-38 31-20	59,186 59,224 59,226 57,500 58,450 61,076 57,776 57,788 57,739 57,838 57,760 57,521 Attend 70,692 63,879 70,971 62,602
Sept. 15 Sept. 29 Oct. 13 Nov. 3 Nov. 24 1980 Sept. 6 Sept. 20 Sept. 27 Oct. 18 Oct. 25 Nov. 8 Nov. 15 1981 Sept. 5 Sept. 19 Oct. 3 Oct. 10 Oct. 31	Miami (Ohio) Maryland Ole Miss BGSU Tennessee Opponent Utah State Indiana BGSU LSU Georgia Vanderbilt Florida Opponent N. Texas St. Alabama Clemson So. Carolina Va. Tech	W W L L L L L L L L	14-15 14- 7 14- 3 20-14 17-20 79-59 17-10 30-36 21-20 10-17 0-27 31-10 15-17 124-137 UK-Op 3-26 10-19 3-21 14-28 3-29	57,849 57,847 57,847 57,500 57,999 Attend 57,908 55,627 57,853 57,239 54,705 51,766 Attend 53,276 57,853 57,071 53,276 57,853 57,071 53,276 57,853 57,071	Oct. 10 Oct. 31 Nov. 21 1988 Sept. 3 Sept. 24 Oct. 1 Oct. 22 Oct. 29 Nov. 5 Nov. 12 1989 Sept. 16 Oct. 7 Oct. 14 Oct. 21 Nov. 4	Va. Tech Tennessee Opponent C. Michigan Kent State Alabama Georgia So. Illinois Vanderbilt Florida Opponent Indiana N. Carolina Auburn Rutgers LSU Cincinnati Tennessee	W W L W W L W W W W L W W W W W W W W W	35- 6 14- 7 22-24 174-52 UK-Op 18- 7 38-14 27-31 16-10 24-10 14-13 19-24 156-109 UK-Op 17-14 13- 6 12-24 33-26 27-21 31- 0 10-31	50,432 57,127 Attend 41,736 47,989 53,442 50,416 50,093 44,105 50,191 Attend 58,216 50,174 55,688 54,771 53,967 46,195	Aug. 30 Sept. 27 Oct. 4 Oct. 18 Nov. 1 Nov. 22 1998 Sept. 12 Sept. 19 Oct. 10 Oct. 24 Nov. 14	Louisville Florida Alabama (1 OT) NE Louisiana LSU Tennessee Opponent Eastern Kentucky Indiana South Carolina Georgia Mississippi State Vanderbilt Opponent Louisville Connecticut Florida	W L W W W L L W W W L L W W W W L L W W W W L L W W W W L L W W W L L W W W L L W W W L L W W W L L W W W L L W W W L L W W W W L L W W W W L L W W W W L L W W W W L L W W W W L L W	UK-Op 38-24 28-55 40-34 49-14 28-63 31-59 214-249 UK-Op 52-7 31-27 33-28 26-28 37-35 55-17 234-142 UK-Op 28-56 45-14 10-38	59,186 59,224 59,226 57,500 58,450 61,076 57,776 57,788 57,739 57,838 57,760 57,521 Attend 70,692 63,879 70,971 62,602
Sept. 15 Sept. 29 Oct. 13 Nov. 3 Nov. 24 1980 Sept. 6 Sept. 20 Sept. 27 Oct. 18 Oct. 25 Nov. 8 Nov. 15 1981 Sept. 5 Sept. 19 Oct. 3 Oct. 10 Oct. 31	Miami (Ohio) Maryland Ole Miss BGSU Tennessee Opponent Utah State Indiana BGSU LSU Georgia Vanderbilt Florida Opponent N. Texas St. Alabama Clemson So. Carolina Va. Tech	W W L L L L L L L L	14-15 14- 7 14- 7 20-14 17-20 79-59 UK-Op 17-10 30-36 21-20 10-17 0-27 31-10 15-17 124-137 UK-Op 28- 6 10-19 3-21 14-28 3-29 21-10	57,849 57,847 57,847 57,500 57,999 Attend 57,908 55,627 57,853 57,239 54,705 51,766 Attend 53,276 57,853 57,071 53,276 57,853 57,071 53,276 57,853 57,071	Oct. 10 Oct. 31 Nov. 21 1988 Sept. 3 Sept. 24 Oct. 1 Oct. 22 Nov. 5 Nov. 12 1989 Sept. 9 Sept. 9 Sept. 16 Oct. 7 Oct. 21 Nov. 4 Nov. 25	Va. Tech Tennessee Opponent C. Michigan Kent State Alabama Georgia So. Illinois Vanderbilt Florida Opponent Indiana N. Carolina Auburn Rutgers LSU Cincinnati Tennessee Opponent	W W L W W L L W W W L L W W W L L W W W L L W W W L L W W W L L W W W W L W W W W L W W W W L W W W W L W W W W L W	35- 6 14- 7 22-24 174-52 UK-Op 18- 7 38-14 27-31 16-10 24-10 14-13 19-24 156-109 UK-Op 17-14 13- 6 12-24 33-26 27-21 33- 0 10-31 143-122 UK-Op	50,432 57,127 Attend 41,736 47,989 53,442 50,093 44,105 50,191 Attend 58,216 50,174 55,688 54,771 53,967 46,195 55,237	Aug. 30 Sept. 27 Oct. 4 Oct. 18 Nov. 1 Nov. 22 1998 Sept. 12 Sept. 19 Oct. 10 Oct. 24 Nov. 7 Nov. 14	Louisville Florida Alabama (1 OT) NE Louisiana LSU Tennessee Opponent Eastern Kentucky Indiana South Carolina Georgia Mississippi State Vanderbilt	W L W W W L W W W L W W W W L W W W W L W W W W L W	UK-Op 38-24 28-55 40-34 49-14 28-63 31-59 214-249 UK-Op 52-7 31-27 33-28 26-28 37-35 55-17 234-142 UK-Op 28-56 45-14 10-38 31-20 31-59	59,186 59,224 59,226 57,500 58,450 61,076 Attend 57,778 57,788 57,739 57,838 57,760 57,521 Attend 70,692 63,879 70,971 62,602 67,370
Sept. 15 Sept. 29 Oct. 13 Nov. 3 Nov. 24 1980 Sept. 6 Sept. 20 Sept. 27 Oct. 18 Oct. 25 Nov. 8 Nov. 15 1981 Sept. 5 Sept. 19 Oct. 3 Oct. 10 Oct. 31	Miami (Ohio) Maryland Ole Miss BGSU Tennessee Opponent Utah State Indiana BGSU LSU Georgia Vanderbilt Florida Opponent N. Texas St. Alabama Clemson So. Carolina Va. Tech	W W L L L L L L L L	14-15 14- 7 14- 7 20-14 17-20 79-59 UK-Op 17-10 30-36 21-20 10-17 0-27 31-10 15-17 124-137 UK-Op 28- 6 10-19 3-21 14-28 3-29 21-10	57,849 57,847 57,847 57,500 57,999 Attend 57,908 55,627 57,853 57,239 54,705 51,766 Attend 53,276 57,853 57,071 53,276 57,853 57,071 53,276 57,853 57,071	Oct. 10 Oct. 31 Nov. 21 1988 Sept. 3 Sept. 24 Oct. 1 Oct. 22 Oct. 29 Nov. 5 Sept. 9 Sept. 16 Oct. 7 Oct. 14 Oct. 21 Nov. 4 Nov. 25	Va. Tech Tennessee Opponent C. Michigan Kent State Alabama Georgia So. Illinois Vanderbilt Florida Opponent Indiana Auburn Rutgers LSU Cincinnati Tennessee Opponent C. Michigan	W W L W W L L W W W L L W W W L L W W W L L W W W L L W W W W L L W W W W L L W W W W W L L W W W W W L W W W W W L W	35- 6 14- 7 22-24 174-52 UK-Op 18- 7 38-14 27-31 16-10 24-10 14-13 19-24 156-109 UK-Op 17-14 13- 6 12-24 33-26 27-21 31- 0 10-31 143-122 UK-Op	50,432 57,127 Attend 41,736 47,989 53,442 50,093 44,105 50,174 55,688 54,771 53,967 46,195 55,237 Attend 57,550	Aug. 30 Sept. 27 Oct. 4 Oct. 18 Nov. 1 Nov. 22 1998 Sept. 12 Sept. 19 Oct. 10 Oct. 24 Nov. 7 Nov. 14	Louisville Florida Alabama (1 OT) NE Louisiana LSU Tennessee Opponent Eastern Kentucky Indiana South Carolina Georgia Mississippi State Vanderbilt Louisville Connecticut Florida Arkansas	W L W W L L W W W L L W W W W L L W W W W L W W W L W W W W L W	UK-Op 38-24 28-55 40-34 49-14 28-63 31-59 214-249 UK-Op 52-7 33-28 26-28 37-35 55-17 234-14 UK-Op 28-56 45-14 10-38 31-20 31-5 21-5	59,186 59,224 59,226 57,500 58,450 61,076 57,776 57,788 57,739 57,838 57,760 57,521 Attend 70,692 63,879 70,971 62,602
Sept. 15 Sept. 29 Oct. 13 Nov. 3 Nov. 24 1980 Sept. 6 Sept. 20 Sept. 27 Oct. 18 Oct. 25 Nov. 8 Nov. 15 1981 Sept. 5 Sept. 19 Oct. 3 Oct. 10 Oct. 31	Miami (Ohio) Maryland Ole Miss BGSU Tennessee Opponent Utah State Indiana BGSU LSU Georgia Vanderbilt Florida Opponent N. Texas St. Alabama Clemson So. Carolina Va. Tech	W W L L L L L L L L	14-15 14- 7 14- 7 20-14 17-20 79-59 UK-Op 17-10 30-36 21-20 10-17 0-27 31-10 15-17 124-137 UK-Op 28- 6 10-19 3-21 14-28 3-29 21-10	57,849 57,847 57,847 57,500 57,999 Attend 57,908 55,627 57,853 57,239 54,705 51,766 Attend 53,276 57,853 57,071 53,276 57,853 57,071 53,276 57,853 57,071	Oct. 10 Oct. 31 Nov. 21 1988 Sept. 3 Sept. 24 Oct. 1 Oct. 22 Oct. 29 Nov. 5 Nov. 12 1989 Sept. 16 Oct. 7 Oct. 14 Oct. 21 Nov. 4 Nov. 25 1990 Sept. 15	Va. Tech Tennessee Opponent C. Michigan Kent State Alabama Georgia So. Illinois Vanderbilt Florida Opponent Indiana N. Carolina Auburn Rutgers LSU Cincinnati Tennessee Opponent C. Michigan Indiana	W W L W W L L W W W L L W W W L L W W W L L W W W W L L W W W W L L W W W L L W W W L L W W W L L W W W L L W W W L L W W W L L W W W L L W W W L L W W W L L W W W L L W W W L L W W W L L W W W L L W W W L L W W W L L W W W L L W W W L L W W W L L W	35- 6 14- 7 22-24 174-52 UK-Op 18- 7 38-14 27-31 16-10 24-10 14-13 19-24 156-109 17-14 13- 6 12-24 33-26 27-21 33-26 27-21 31- 0 10-31 143-122 UK-Op 20-17 24-45	50,432 57,127 Attend 41,736 47,989 53,442 50,416 50,093 44,105 50,191 Attend 58,216 50,174 55,688 54,771 53,967 46,195 55,237 Attend 57,550 58,150	Aug. 30 Sept. 27 Oct. 4 Oct. 18 Nov. 1 Nov. 22 1998 Sept. 12 Sept. 19 Oct. 10 Oct. 24 Nov. 7 Nov. 14	Louisville Florida Alabama (1 OT) NE Louisiana LSU Tennessee Opponent Eastern Kentucky Indiana South Carolina Georgia Mississippi State Vanderbilt	W L W W W L W W W L W W W W L W W W W L W W W W L W	UK-Op 38-24 28-55 40-34 49-14 28-63 31-59 214-249 UK-Op 52-7 31-27 33-28 26-28 37-35 55-17 234-142 UK-Op 28-56 45-14 10-38 31-20 31-59	59,186 59,224 59,226 57,500 58,450 61,076 Attend 57,778 57,788 57,739 57,838 57,760 57,521 Attend 70,692 63,879 70,971 62,602 67,370
Sept. 15 Sept. 29 Oct. 13 Nov. 3 Nov. 24 1980 Sept. 6 Sept. 20 Sept. 27 Oct. 18 Oct. 25 Nov. 8 Nov. 15 1981 Sept. 5 Sept. 19 Oct. 3 Oct. 10 Oct. 31	Miami (Ohio) Maryland Ole Miss BGSU Tennessee Opponent Utah State Indiana BGSU LSU Georgia Vanderbilt Florida Opponent N. Texas St. Alabama Clemson So. Carolina Va. Tech	W W L L L L L L L L	14-15 14- 7 14- 7 20-14 17-20 79-59 UK-Op 17-10 30-36 21-20 10-17 0-27 31-10 15-17 124-137 UK-Op 28- 6 10-19 3-21 14-28 3-29 21-10	57,849 57,847 57,847 57,500 57,999 Attend 57,908 55,627 57,853 57,239 54,705 51,766 Attend 53,276 57,853 57,071 53,276 57,853 57,071 53,276 57,853 57,071	Oct. 10 Oct. 31 Nov. 21 1988 Sept. 3 Sept. 24 Oct. 1 Oct. 22 Oct. 29 Nov. 5 Nov. 12 1989 Sept. 16 Oct. 7 Oct. 14 Oct. 21 Nov. 4 Nov. 25 1990 Sept. 1 Sept. 15 Sept. 15 Oct. 13 Oct. 14 Oct. 21 Nov. 4 Nov. 25	Va. Tech Tennessee Opponent C. Michigan Kent State Alabama Georgia So. Illinois Vanderbilt Florida Opponent Indiana N. Carollina Auburn Rutgers LSU Cincinnati Tennessee Opponent C. Michigan Indiana Miss. State	W W L W W L L W W L L W W L L W W L L W W L L W W M L L W W M L L W W M L L W W M L L W M M L L W M M L L W M M M L L W M M M M	35- 6 14- 7 14-7 17-52 UK-Op 18- 7 18- 7 16-10 14-13 18-14 156-109 UK-Op 17-14 13-24 13-26 12-24 13-20 13-10 10-31 143-122 UK-Op 20-17 24-45	50,432 57,127 Attend 41,736 47,982 50,416 50,093 44,105 50,191 Attend 58,216 50,174 55,688 54,771 53,967 46,195 55,237 Attend 57,550 58,150 56,375 56,375	Aug. 30 Sept. 27 Oct. 4 Oct. 18 Nov. 1 Nov. 22 1998 Sept. 12 Sept. 19 Oct. 10 Oct. 24 Nov. 7 Nov. 14	Louisville Florida Alabama (1 OT) NE Louisiana LSU Tennessee Opponent Eastern Kentucky Indiana South Carolina Georgia Mississippi State Vanderbilt	W L W W W L W W W L W W W W L W W W W L W W W W L W	UK-Op 38-24 28-55 40-34 49-14 28-63 31-59 214-249 UK-Op 52-7 33-28 26-28 37-35 55-17 234-14 UK-Op 28-56 45-14 10-38 31-20 31-5 21-5	59,186 59,224 59,226 57,500 58,450 61,076 Attend 57,778 57,788 57,739 57,838 57,760 57,521 Attend 70,692 63,879 70,971 62,602 67,370
Sept. 15 Sept. 29 Oct. 13 Nov. 3 Nov. 24 1980 Sept. 6 Sept. 20 Sept. 27 Oct. 18 Oct. 25 Nov. 8 Nov. 15 1981 Sept. 5 Sept. 19 Oct. 3 Oct. 10 Oct. 31	Miami (Ohio) Maryland Ole Miss BGSU Tennessee Opponent Utah State Indiana BGSU LSU Georgia Vanderbilt Florida Opponent N. Texas St. Alabama Clemson So. Carolina Va. Tech	W W L L L L L L L L	14-15 14- 7 14- 7 20-14 17-20 79-59 UK-Op 17-10 30-36 21-20 10-17 0-27 31-10 15-17 124-137 UK-Op 28- 6 10-19 3-21 14-28 3-29 21-10	57,849 57,847 57,847 57,500 57,999 Attend 57,908 55,627 57,853 57,239 54,705 51,766 Attend 53,276 57,853 57,071 53,276 57,853 57,071 53,276 57,853 57,071	Oct. 10 Oct. 31 Nov. 21 1988 Sept. 3 Sept. 24 Oct. 1 Oct. 22 Oct. 29 Nov. 5 Nov. 12 1989 Sept. 16 Oct. 7 Oct. 14 Oct. 21 Nov. 4 Nov. 25 1990 Sept. 15 Sept. 15 Oct. 13 Oct. 13 Oct. 13	Va. Tech Tennessee Opponent C. Michigan Kent State Alabama Georgia So. Illinois Vanderbilt Florida Opponent Indiana N. Carolina Auburn Rutgers LSU Cincinnati Tennessee Opponent C. Michigan Indiana Miss. State Georgia	W W L W W L L W W W L L W W W L L W W W L L W W W L L W W W L L W W W L L W W W M L L W W W W	35- 6 14- 7 14-72 UK-Op 18- 7 18- 7 18- 10 18- 10 18- 10 18- 10 19- 24 156- 109 UK-Op 17- 14 13- 6 10- 31 14- 13 13- 6 10- 31 14- 13 14- 12 UK-Op UK-Op 17- 14 13- 16 10- 31 14- 12 14- 15 16- 10 16- 10 17- 14 18- 16 18-	50,432 57,127 Attend 41,736 47,989 53,442 50,416 50,093 44,105 50,191 Attend 58,216 50,174 55,237 Attend 57,550 58,150 56,375 55,225	Aug. 30 Sept. 27 Oct. 4 Oct. 18 Nov. 1 Nov. 22 1998 Sept. 12 Sept. 19 Oct. 10 Oct. 24 Nov. 7 Nov. 14	Louisville Florida Alabama (1 OT) NE Louisiana LSU Tennessee Opponent Eastern Kentucky Indiana South Carolina Georgia Mississippi State Vanderbilt	W L W W W L W W W L W W W W L W W W W L W W W W L W	UK-Op 38-24 28-55 40-34 49-14 28-63 31-59 214-249 UK-Op 52-7 33-28 26-28 37-35 55-17 234-14 UK-Op 28-56 45-14 10-38 31-20 31-5 21-5	59,186 59,224 59,226 57,500 58,450 61,076 Attend 57,778 57,788 57,739 57,838 57,760 57,521 Attend 70,692 63,879 70,971 62,602 67,370
Sept. 15 Sept. 29 Oct. 13 Nov. 3 Nov. 24 1980 Sept. 6 Sept. 20 Sept. 27 Oct. 18 Oct. 25 Nov. 8 Nov. 15 1981 Sept. 5 Sept. 19 Oct. 3 Oct. 10 Oct. 31	Miami (Ohio) Maryland Ole Miss BGSU Tennessee Opponent Utah State Indiana BGSU LSU Georgia Vanderbilt Florida Opponent N. Texas St. Alabama Clemson So. Carolina Va. Tech	W W L L L L L L L L	14-15 14- 7 14- 7 20-14 17-20 79-59 UK-Op 17-10 30-36 21-20 10-17 0-27 31-10 15-17 124-137 UK-Op 28- 6 10-19 3-21 14-28 3-29 21-10	57,849 57,847 57,847 57,500 57,999 Attend 57,908 55,627 57,853 57,239 54,705 51,766 Attend 53,276 57,853 57,071 53,276 57,853 57,071 53,276 57,853 57,071	Oct. 10 Oct. 31 Nov. 21 1988 Sept. 3 Sept. 24 Oct. 1 Oct. 22 Oct. 29 Nov. 5 Nov. 12 1989 Sept. 9 Sept. 16 Oct. 7 Oct. 14 Oct. 21 Nov. 4 Nov. 25 1990 Sept. 1 Sept. 15 Oct. 13 Oct. 27 Nov. 10	Va. Tech Tennessee Opponent C. Michigan Kent State Alabama Georgia So. Illinois Vanderbilt Florida Opponent Indiana N. Carolina Auburn Rutgers LSU Cincinnati Tennessee Opponent C. Michigan Indiana Miss. State Georgia Vanderbilt	W W L W W L L W W W L L W W W L L W W W L L W W W L L W W W L L W	35- 6 14- 7 14-7 174-52 UK-Op 18- 7 18- 7 16-10 24-10 14-13 19-24 156-109 UK-Op 17-14 27-31 1-0 10-31 143-122 UK-Op 20-17 143-12 20-17 20-17 20-17 20-17 20-17 20-17 20-17 20-17 20-17 20-17 20-20	50,432 57,127 Attend 41,736 47,989 53,442 50,416 50,093 44,105 50,191 Attend 58,216 50,174 55,688 54,771 53,967 46,195 55,237 Attend 57,550 58,150 56,375 55,225 50,400	Aug. 30 Sept. 27 Oct. 4 Oct. 18 Nov. 1 Nov. 22 1998 Sept. 12 Sept. 19 Oct. 10 Oct. 24 Nov. 7 Nov. 14	Louisville Florida Alabama (1 OT) NE Louisiana LSU Tennessee Opponent Eastern Kentucky Indiana South Carolina Georgia Mississippi State Vanderbilt	W L W W W L W W W L W W W W L W W W W L W W W W L W	UK-Op 38-24 28-55 40-34 49-14 28-63 31-59 214-249 UK-Op 52-7 33-28 26-28 37-35 55-17 234-14 UK-Op 28-56 45-14 10-38 31-20 31-5 21-5	59,186 59,224 59,226 57,500 58,450 61,076 Attend 57,778 57,788 57,739 57,838 57,760 57,521 Attend 70,692 63,879 70,971 62,602 67,370
Sept. 15 Sept. 29 Oct. 13 Nov. 3 Nov. 24 1980 Sept. 6 Sept. 20 Sept. 27 Oct. 18 Oct. 25 Nov. 8 Nov. 15 1981 Sept. 5 Sept. 19 Oct. 3 Oct. 10 Oct. 31	Miami (Ohio) Maryland Ole Miss BGSU Tennessee Opponent Utah State Indiana BGSU LSU Georgia Vanderbilt Florida Opponent N. Texas St. Alabama Clemson So. Carolina Va. Tech	W W L L L L L L L L	14-15 14- 7 14- 7 20-14 17-20 79-59 UK-Op 17-10 30-36 21-20 10-17 0-27 31-10 15-17 124-137 UK-Op 28- 6 10-19 3-21 14-28 3-29 21-10	57,849 57,847 57,847 57,500 57,999 Attend 57,908 55,627 57,853 57,239 54,705 51,766 Attend 53,276 57,853 57,071 53,276 57,853 57,071 53,276 57,853 57,071	Oct. 10 Oct. 31 Nov. 21 1988 Sept. 3 Sept. 24 Oct. 1 Oct. 22 Oct. 29 Nov. 5 Nov. 12 1989 Sept. 16 Oct. 7 Oct. 14 Oct. 21 Nov. 4 Nov. 25 1990 Sept. 15 Sept. 15 Oct. 13 Oct. 13 Oct. 13	Va. Tech Tennessee Opponent C. Michigan Kent State Alabama Georgia So. Illinois Vanderbilt Florida Opponent Indiana N. Carolina Auburn Rutgers LSU Cincinnati Tennessee Opponent C. Michigan Indiana Miss. State Georgia	W W L W W L L W W W L L W W W L L W W W L L W W W L L W W W L L W W W L L W W W M L L W W W W	35- 6 14- 7 14-72 UK-Op 18- 7 18- 7 18- 10 18- 10 18- 10 18- 10 19- 24 156- 109 UK-Op 17- 14 13- 6 10- 31 14- 13 13- 6 10- 31 14- 13 14- 12 UK-Op UK-Op 17- 14 13- 16 10- 31 14- 12 14- 15 16- 10 16- 10 17- 14 18- 16 18-	50,432 57,127 Attend 41,736 47,989 53,442 50,416 50,093 44,105 50,191 Attend 58,216 50,174 55,237 Attend 57,550 58,150 56,375 55,225	Aug. 30 Sept. 27 Oct. 4 Oct. 18 Nov. 1 Nov. 22 1998 Sept. 12 Sept. 19 Oct. 10 Oct. 24 Nov. 7 Nov. 14	Louisville Florida Alabama (1 OT) NE Louisiana LSU Tennessee Opponent Eastern Kentucky Indiana South Carolina Georgia Mississippi State Vanderbilt	W L W W W L W W W L W W W W L W W W W L W W W W L W	UK-Op 38-24 28-55 40-34 49-14 28-63 31-59 214-249 UK-Op 52-7 33-28 26-28 37-35 55-17 234-14 UK-Op 28-56 45-14 10-38 31-20 31-5 21-5	59,186 59,224 59,226 57,500 58,450 61,076 Attend 57,778 57,788 57,739 57,838 57,760 57,521 Attend 70,692 63,879 70,971 62,602 67,370



	W W W L e W	35-20 48-10 28-7	Attend
Sept. 16	W W W L E W	48-10	
Oct. 7 South Carolina (Ct. 21) L 17-20 69,344 (Sp. 24) Oct. 24 (Sp. 24) Alabama (Sp. 24) L 20-38 (Sp. 22) 70,957 (Spt. 22) Sept. 22 (Mississip) State (Spt. 24) Mos. 2 (Spt. 24) Sept. 29 (Spt. 24) South Carolina (Spt. 24) Sept. 24 (Spt.	W W W L		49,138
Oct. 21 Georgia L 30-34 68,565 Oct. 24 LouisianaMonroe W 36-13 68,203 Sept. 29 South Carolina	W W L e W		48,217
Nov. 4	W L e W	24-10	60,037
Nov. 11 Vanderbilt L 20-24 58,117 Nov. 7 Eastern Kentucky W 37-12 67,053 Nov. 3 Georgia Nov. 17 Middle Tennessee 179-192 179-192	L e W	14-7	63,081 54,269
Nov. 28 Tennessee (1 OT) L 24-30 70,981 Nov. 17 Middle Tennessee (1 OT) L 24-30 70,981 Nov. 17 Middle Tennessee (1 OT) L 24-30 70,981 Nov. 17 Middle Tennessee (1 OT) Nov. 18 Nov.	W	17-34	63,543
2001 Opponent UK-Op Attend 2010 Opponent UK-Op Attend 2010 Opponent UK-Op Attend 2019 Opponent Sept. 1 Louisville L 10-36 70,838 2010 Opponent UK-Op Attend 2019 Opponent Sept. 28 Ball State W 28-20 61,523 Sept. 11 Western Kentucky W 62-28 66,584 Aug. 31 Toledo Sept. 29 Ole Miss L 31-42 60,814 Oct. 9 Auburn L 34-37 70,776 Sept. 14 Florida	W	34-23	47,535
Sept. 1 Louisville L 10-36 70,838 2010 Opponent UK-Op Attend 2019 Opponent Sept. 8 Ball State W 28-20 61,523 Sept. 11 Western Kentucky W 62-28 66,524 Aug. 31 Toledo Sept. 22 Florida L 10-44 66,126 Sept. 18 Akron W 47-10 64,014 Sept. 7 Eastern Michigan Sept. 29 Ole Miss L 31-42 60,814 Oct. 9 Auburn L 34-37 70,776 Sept. 14 Florida		200-111	
Sept. 8 8 Ball State W 28-20 61,523 Sept. 11 Western Kentucky W 63-28 66,584 Aug. 31 Toledo Sept. 22 Florida L 10-44 66,126 Sept. 18 Akron W 47-10 64,014 Sept. 7 Eastern Michigan Sept. 29 Ole Miss L 31-42 60,814 Oct. 9 Auburn L 34-37 70,776 Sept. 14 Florida			
Sept. 22 Florida L 10-44 66,126 Sept. 18 Akron W 47-10 64,014 Sept. 7 Eastern Michigan Sept. 29 Ole Miss L 31-42 60,814 Oct. 9 Auburn L 34-37 70,776 Sept. 14 Florida		UK-Op	Attend
Sept. 29 Ole Miss L 31-42 60,814 Oct. 9 Auburn L 34-37 70,776 Sept. 14 Florida		38-24	54,610
		38-17	55,240
	L W	21-29	63,076
Oct. 13 Louisiana State L 25-29 52,471 Oct. 16 South Carolina W 31-28 67,955 Oct. 12 Arkansas Nov. 17 Tennessee L 35-38 69,109 Oct. 23 Georgia L 31-44 70,884 Oct. 26 Missouri	W	24-20 29-7	57,060 48,446
139-209 Nov. 6 Charleston South. W 49-21 61,884 Nov. 9 Tennessee	L	13-17	56,760
Nov. 13 Vanderbilt W 38-20 60,391 Nov. 23 UT Martin	w	50-7	41,495
2002 Opponent UK-Op Attend 293-188 Nov. 30 Louisville	W	45-13	48336
Sept. 7 Texas-El Paso W 77-17 59,213		258-134	
Sept. 14 Indiana W 27-17 70,347 2011 Opponent UK-Op Attend			
Sept. 21 Middle Tennessee W 44-22 60,584 Sept. 10 Central Michigan W 27-13 58,022 2020 Opponent		UK-Op	Attend
Oct. 12 South Carolina L 12-16 70,547 Sept. 27 Louisville L 17-24 68,170 Oct. 3 Ole Miss (OT) Oct. 26 Georgia L 24-52 71,017 Sept. 24 Florida L 10-48 65,134 Oct. 10 Mississippi State	L W	41-42	12,000 12,000
Oct. 26 Georgia L 24-52 71,017 Sept. 24 Florida L 10-48 65,134 Oct. 10 Mississippi State Nov. 9 Louisiana State L 30-33 66,262 Oct. 22 Jacksonville State W 38-14 54,098 Oct. 31 Georgia	L	24-2 3-14	12,000
Nov. 16 Vanderbilt W 41-21 51,114 Oct. 29 Mississippi State L 16-28 57,891 Nov. 14 Vanderbilt	w	38-35	12,000
255-168 Nov. 5 Ole Miss W 30-13 56,882 Dec. 5 South Carolina	w	41-18	12,000
Nov. 26 Tennessee W 10-7 59,855		147-111	,
2003 Opponent UK-Op Attend 148-147			
Aug. 31 Louisville L 24-40 70,467			
Sept. 6 Murray State W 37-6 63,306 2012 Opponent UK-Op Attend			
Sept. 27 Florida L 21-24 70,579 Sept. 8 Kent State W 47-14 48,346			
Oct. 18 Ohio W 35-14 61,107 Sept. 15 WKU (1 OT) L 31-32 53,980			
Oct. 25 Mississippi State W 42-17 57,141 Sept. 29 South Carolina L 17-38 49,810			
Nov. 1 Arkansas (7 OT) L 63-71 66,124 Oct. 6 Mississippi State L 14-27 49,498			
Nov. 29 Tennessee L 7-20 65,733 Oct. 20 Georgia L 24-29 54,553 229-192 Nov. 3 Vanderbilt L 0-40 44,902			
Nov. 17 Samford W 34-3 46,749			
2004 Opponent UK-Op Attend 167-183			
Sept. 18 Indiana W 51-32 65,532			
Oct. 2 Ohio L 16-28 61,514 2013 Opponent UK-Op Attend			
Oct. 9 Alabama L 17-45 65,482 Sept. 7 Miami (Ohio) W 41-7 54,846			
Oct. 16 South Carolina L 7-12 63,086 Sept. 14 Louisville L 13-27 65,445			
Nov. 6 Georgia L 17-62 63,110 Sept. 28 Florida L 7-24 62,076			
Nov. 13 Vanderbilt W 14-13 55,278 Oct. 12 Alabama L 7-48 69,873 122-192 Nov. 2 Alabama State W 48-14 53,797			
1111 1111			
Z005 Opponent UK-Op Attend Nov. 9 Missouri L 17-48 55,280 L 14-27 54,986			
Sept. 4 Louisville L 24-31 70,752 167-183			
Sept. 10 Idaho State W 41-29 59,519			
Sept. 24 Florida L 28-49 66,820 2014 Opponent UK-Op Attend			
Oct. 29 Mississippi State W 13-7 55,163 Aug. 30 UT Martin W 59-14 50,398			
Nov. 5 Auburn L 27-49 60,519 Sept. 6 Ohio W 20-3 51,910			
Nov. 26 Tennessee L 8-27 61,924 Sept. 27 Vanderbilt W 17-7 56,940			
141-192 Oct. 4 South Carolina W 45-38 62,135 Oct. 11 ULM W 48-14 56.676			
2006 Opponent UK-Op Attend Oct. 11 ULM W 48-14 56,676 2 0 0 0 0 0 0 0 0 0 0 0 0 0 0 0 0 0 0 0			
Sept. 9 Texas State W 41-7 57.136 Nov. 9 Georgia L 31-63 60.152			
Sept. 16 Ole Miss W 31-14 60,338 251-184 Sept. 30 Central Michigan W 45-36 54,566 V Oct. 7 South Carolina L 17-24 61,449 2015 Opponent UK-Op Attend			
Sept. 16 Ole Miss W 31-14 60,338 251-184 Sept. 30 Central Michigan W 45-36 54,566 Very Control Michigan W 2015 Opponent UK-Op Attend Oct. 7 South Carolina L 17-24 61,449 2015 Opponent UK-Op Attend Nov. 4 Georgia W 24-20 62,120 Sept. 5 UL Lafayette W 40-33 62,933			
Sept. 16 Ole Miss W 31-14 60,338 251-184 Sept. 30 Central Michigan W 45-36 54,566 Country Opponent UK-Op Attend Nov. 4 Georgia W 24-20 62,120 Sept. 5 UL Lafayette W 40-33 62,933 Nov. 11 Vanderbilt W 38-26 52,235 Sept. 19 Florida L 9-14 63,040			
Sept. 16 Ole Miss W 31-14 60,338 251-184 Sept. 30 Central Michigan W 45-36 54,566 54,566 UK-Op. Attend Nov. 4 Georgia W 24-20 62,120 Sept. 5 UL Lafayette W 40-33 62,933 Nov. 11 Vanderbilt W 38-26 52,235 Sept. 19 Florida L 9-14 63,040 Nov. 18 Louisiana-Monroe W 42-40 53,463 Sept. 26 Missouri W 21-13 58,008			
Sept. 16 Ole Miss W 31-14 60,338 251-184 Sept. 30 Central Michigan W 45-36 54,566 54,566 54,566 Oct. 7 South Carolina L 11-72-4 61,449 50.120 2015 Opponent UK-Op Attend Nov. 4 Georgia W 24-20 62,120 Sept. 5 UL Lafayette W 40-33 62,933 Nov. 18 Louisiana-Monroe W 42-40 53,463 Sept. 26 Missouri W 21-13 58,008 Oct. 3 Eastern Ky. (OT) W 34-27 63,380			
Sept. 16 Ole Miss W 31-14 60,338 251-184 Sept. 30 Central Michigan W 45-36 54,566 2015 Opponent UK-Op Attend Nov. 4 Georgia W 24-20 62,120 Sept. 5 UL Lafayette W 40-33 62,933 Nov. 18 Louisiana-Monroe W 42-40 53,463 Sept. 5 Espt. 19 Florida L 9-14 63,040 Nov. 18 Louisiana-Monroe W 42-40 53,463 Sept. 26 Missouri W 21-13 58,008 Oct. 3 Eastern Ky. (OT) W 34-27 63,340 C1-15 Auburn L 27-30 63,407			
Sept. 16 Ole Miss W 31-14 60,338 251-184 Sept. 30 Central Michigan W 45-36 54,566 54,566 Oct. 7 South Carolina L 17-24 61,449 UK-Op Attend Nov. 4 Georgia W 24-20 62,120 Sept. 5 UL Lafayette W 40-33 62,933 Nov. 18 Louisiana-Monroe W 42-40 53,463 Sept. 5 UL Lafayette W 40-33 62,933 Nov. 18 Louisiana-Monroe W 42-40 53,463 Sept. 5 Oct. 3 Eastern Ky. (OT) W 21-13 58,008 Oct. 3 Oct. 15 Auburn L 27-30 63,3407 2007 Opponent UK-Op. Attend Oct. 31 Tennessee L 21-52 60,886			
Sept. 16			
Sept. 16 Ole Miss W 31-14 60,338 251-184 Sept. 30 Central Michigan W 45-36 54,566 2015 Opponent UK-Op Attend Nov. 4 Georgia W 24-20 62,120 Sept. 5 UL Lafayette W 40-33 62,933 Nov. 11 Vanderbilt W 38-26 52,235 Sept. 19 Florida L 9-14 63,040 Nov. 18 Louisiana-Monroe W 42-40 53,463 Sept. 26 Missouri W 21-13 58,008 Oct. 3 Eastern Kyr OCt. 3 Eastern Kyr OCt. 15 Auburn L 27-30 63,407 2007 Opponent UK-Op Attend Oct. 31 Tennessee L 21-52 60,886 Sept. 1 Eastern Kenttack W 56-50 66,512 Nov. 21 Charlotte W 58-10 56,195			
Sept. 16 Ole Miss W 31-14 60,338 251-184 Sept. 30 Central Michigan W 45-36 54,566 54,566 Oct. 7 South Carolina L 17-24 61,449 2015 Opponent UK-Op Attend Nov. 4 Georgia W 24-20 62,120 Sept. 5 UL Lafayette W 40-33 62,933 Nov. 18 Louisiana-Monroe W 42-40 53,463 Sept. 19 Florida L 9-14 63,040 Sept. 8 Louisiana-Monroe W 42-80 53,463 Sept. 19 Florida L 9-14 63,040 Oct. 3 Zaserin Kr. (OT) W 34-27 63,380 Oct. 3 Eastern Kr. (OT) W 34-27 63,380 Oct. 3 Tennessee L 21-52 60,886 Sept. 1 Eastern Kr. (OT) W 56,086 56,195 Sept. 3 Kent State W 56-20 67,380 Nov. 28			
Sept. 16 Ole Miss W 31-14 60,338 251-184 Sept. 30 Central Michigan W 45-36 54,566 54,566 Oct. 7 South Carolina L 1.72-4 61,449 2015 Opponent UK-Op Attend Nov. 4 Georgia W 24-20 62,120 Sept. 5 UL Lafayette W 40-33 62,933 Nov. 18 Louisiana-Monroe W 42-40 53,463 Sept. 19 Florida L 9-14 63,040 Oct. 3 238-167 Oct. 3 Eastern Ky. (OT) W 34-27 63,380 Oct. 15 Auburn L 27-30 63,407 Oct. 31 Tennessee L 21-52 60,886 Sept. 1 Eastern Kentucky W 50-10 66,512 Nov. 21 Charlotte W 56,195 Sept. 1 Louisville W 46-20 67,380 Nov. 28 Louisville L 24-38 62,512 </td <td></td> <td></td> <td></td>			
Sept. 16 Ole Miss W 31-14 60,338 251-184 Sept. 30 Central Michigan W 45-36 54,566 2015 Opponent UK-Op Attend Nov. 4 Georgia W 24-20 62,120 Sept. 5 UL Lafayette W 40-33 62,933 Nov. 18 Louisiana-Monroe W 24-40 53,463 Sept. 5 UL Lafayette W 40-33 63,040 Nov. 18 Louisiana-Monroe W 42-40 53,463 Sept. 29 Folirida U 91-13 58,008 Oct. 5 Lastern Kertucky W 50-10 66,512 Oct. 15 Auburn U 27-30 63,407 Sept. 8 Kent State W 56-20 67,380 Nov. 28 Louisville U 24-38 62,512 Sept. 19 Florida Atlantic W 45-17 65,927 Nov. 28 Louisville L 24-38 62,512 Sept. 8 Florida Atlantic W			
Sept. 16 Ole Miss W 31-14 60,338 251-184 Sept. 30 Central Michigan W 45-36 54,566 54,566 Oct. 7 South Carolina L 17-24 61,449 UK-Op Attend Nov. 14 Georgia W 24-20 62,120 Sept. 5 UL Lafayette W 40-33 62,933 Nov. 18 Louisiana-Monroe W 42-40 53,463 Sept. 19 Florida L 9-14 63,040 Nov. 18 Louisiana-Monroe W 42-40 53,463 Sept. 26 Missouri W 21-13 58,008 Oct. 3 Bastern Kr W 20-7 40-7 40-7 63,340 Oct. 15 Auburn L 27-30 63,407 Sept. 15 Louisville W 56-20 67,380 Nov. 21 Charlotte W 58-10 56,195 Sept. 15 Louisville W 49-34 70,857 Nov. 28 Louisville L			
Sept. 16 Ole Miss W 31-14 60,338 251-184 Sept. 30 Central Michigan W 45-36 54,566 2015 Opponent UK-Op Attend Nov. 4 Georgia W 24-20 62,120 Sept. 5 UL Lafayette W 40-33 62,933 Nov. 18 Louisiana-Monroe W 24-20 53,463 Sept. 5 UL Lafayette W 40-33 63,040 Nov. 18 Louisiana-Monroe W 42-40 53,463 Sept. 26 Missouri W 21-13 58,008 Oct. 3 Eastern Ker, (Or) W 34-26 63,3407 Oct. 3 Eastern Ky, (Or) W 34-27 63,3407 Oct. 3 Eastern Ker, (Or) W 56-10 66,512 Nov. 21 Charlotte W 56-19 66,515 Nov. 28 Louisville L 24-38 62,512 234-217 234-217 234-217 234-217 234-217 234-217 234-217 234-217 244-20<			
Sept. 16 Ole Miss W 31-14 60,338 251-184 Sept. 30 Central Michigan W 45-36 54,566 54,566 Oct. 7 South Carolina L 17-24 61,449 W 14-20 62,120 Sept. 5 UL Lafayette W 40-33 62,933 Nov. 11 Nov. 11 Vanderbilt W 32-65 52,235 Sept. 19 Florida L 9-14 63,040 Oct. 3 Eastern Ky. (OT) W 34-27 63,380 Oct. 3 Eastern Ky. (OT) W 34-27 63,380 Oct. 3 Eastern Ky. (OT) W 34-27 63,340 Oct. 3 Eastern Ky. (OT) W 34-27 63,340 Oct. 3 Eastern Ky. (OT) W 34-27 63,380 Oct. 3 Tennessee L 27-30 63,407 Oct. 3 Eastern Ky. (OT) W 34-27 60,380 Nov. 21 Charlotte W 8-10 66,512 Nov. 21 Charlotte W 8-10 66,512 Nov. 21 Cha			
Sept. 16 Ole Miss W 31-14 60,338 251-184 Sept. 30 Central Michigan W 45-36 54,566 Central Michigan W 45-36 54,566 UK-Op Attend Nov. 4 Georgia W 24-20 62,120 Sept. 5 UL Lafayette W 40-33 62,933 Nov. 11 Vanderbilt W 38-26 52,235 Sept. 19 Florida L 9-14 63,040 Nov. 18 Louisiana-Monroe W 42-40 53,463 Sept. 19 Florida L 9-14 63,040 Nov. 18 Louisiana-Monroe W 42-40 53,463 Sept. 26 Missouri W 21-13 58,008 Cot. 3 Sept. 10 Sept. 10 Sept. 10 Missouri W 21-13 58,008 Sept. 1 Eastern Kentucky W 50-10 66,512 Nov. 21 Charlotte W 58-10 56,195 Sept. 15 Louisville W			
Sept. 16 Ole Miss W 31-14 60,338 251-184 Sept. 30 Central Michigan W 45-36 54,566 54,566 UK-Op Medical Michigan W 45-36 54,566 54,566 UK-Op Medical Michigan W 24-20 62,120 Sept. 5 UL Lafayette W 40-30 36,943 Sept. 5 UL Lafayette W 40-30 36,940 Sept. 5 UL Lafayette W 40-30 36,040 Sept. 5 UL Lafayette W 40-34 36,040 Sept. 26 Missouri W 21-13 58,008 Sept. 20 Sept. 29 Missouri W 21-13 58,008 Sept. 20 Sept. 30 Sept. 40 W 27-30 Sept. 30,407 Sept. 20 Sept. 30,407 Sept. 20 Sept. 30 Sept. 40			
Sept. 16 Ole Miss W 31-14 60,338 251-184 Sept. 30 Central Michigan W 45-36 54,566 54,566 Oct. 7 South Carolina L 17-24 61,449 W 14-30 62,933 Asspect Scale Sept. 19 UL Lafayette W 40-33 62,933 Asspect Scale Sept. 19 Florida L 9-14 63,040 Nov. 11 Valourholit W 38-26 52,235 Sept. 19 Florida L 9-14 63,040 Nov. 18 Louisiana-Monroe W 42-40 53,463 Sept. 20 Missouri W 21-13 58,008 Sept. 1 Eastern Kentucky W More Valouri V 21-13 58,008 Sept. 1 Eastern Kentucky W 50-10 66,512 Nov. 21 Charlotte W 58-10 56,195 Sept. 15 Louisville W 40-34 70,857 Nov. 28 Louisville L 24-38 62,512			
Sept. 16 Ole Miss W 31-14 60,338 251-184 Sept. 30 Central Michigan W 45-36 54,566 Central Michigan W 45-36 54,566 UL Lafayette W 40-33 62,933 Nov. 18 Louisiana-Monroe W 32-26 52,235 Sept. 5 UL Lafayette W 40-33 62,933 Nov. 18 Louisiana-Monroe W 42-40 53,463 Sept. 5 UL Lafayette W 40-33 62,933 Nov. 18 Nov. 18 Louisiana-Monroe W 42-40 53,463 Sept. 29 Sept. 29 Missouri W 21-13 58,008 Oct. 3 Eastern Ker, (Cr) W 54-10 Oct. 31 Tennessee L 27-50 63,407 Sept. 1 Estern Ker, (Cr) W 40-34 70,830 Nov. 21 Charlotte Se.10 56,195 Sept. 29 Florida Atlantic W 45-17 65,927 Nov. 21 Charlotte W 56-10 65,927 Oct. 27			
Sept. 16 Ole Miss W 31-14 60,338 251-184 Sept. 30 Central Michigan W 45-36 54,566 Central Michigan W 45-36 54,566 USON Control W 1 1-72-4 61,449 W Mov. 1 USON Carolina W 42-20 62,120 Sept. 5 UL Lafayette W 40-33 62,933 Nov. 18 Louisiana-Monroe W 42-40 53,463 Sept. 5 UL Lafayette W 40-33 62,933 Nov. 18 Louisiana-Monroe W 42-40 53,463 Sept. 25 Sept. 25 Missouri W 21-13 58,008 Oct. 7 Opponent UK-Op Attend Oct. 3 Eastern Ky, (OT) W 34-27 63,380 Oct. 3 Tennessee L 27-52 60,886 Sept. 19 Florida Tibut Sept. 26 60,812 Nov. 21 Charlotte Sept. 19 Floridate W 56,195 Sept. 19 Floridate Sept. 19 Floridate W 56,195			
Sept. 16 Ole Miss W 31-14 60,338 251-184 Sept. 30 Central Michigan W 45-36 54,566 54,566 Oct. 7 South Carolina L 17-24 61,449 W 12-10 Sept. 5 UL Lafayette W 40-30 36,933 Sept. 5 UL Lafayette W 40-30 36,940 Sept. 9 Florida L 9-14 63,040 Sept. 9 Sept. 19 Florida L 9-14 63,040 Sept. 9 Sept. 19 Florida L 9-14 63,040 Sept. 20 Sept. 20 Missouri W 21-13 58,008 Sept. 26 Sept. 26 Missouri W 21-13 58,008 Sept. 27 Sept. 30 Sept. 40 Sep			
Sept. 16 Ole Miss W 31-14 60,388 251-184 Sept. 30 Central Michigan W 45-36 54,566 54,566 Oct. 7 South Carolina L 17-24 61,449 W 40-33 62,933 Nov. 18 Louisiana-Monroe W 32-26 52,235 Sept. 5 UL Lafayette W 40-33 62,933 Nov. 18 Louisiana-Monroe W 42-40 53,463 Sept. 59 Horlorda UL 12 fayette W 40-33 62,933 Nov. 18 Louisiana-Monroe W 42-40 53,463 Sept. 50 Missouri W 21-13 58,008 Oct. 27 Opponent UK-Op Attend Oct. 3 Eastern Ky, (OT) W 34-27 66,512 Sept. 15 Sept. 15 Sept. 4 Sept. 4 Nov. 21 Charlotte Se. 10 56,195 Sept. 27 Florida L 37-45 71,024 Sept. 3 Sept. 3 Southern Miss L <td></td> <td></td> <td></td>			
Sept. 16 Ole Miss W 31-14 60,338 251-184 Sept. 30 Central Michigan W 45-36 54,566 54,566 Oct. 7 South Carolina L 17-24 61,449 W 1 4-80 61,449 W 1 4-80 62,235 Sept. 5 UL Lafayette W 40-33 62,933 According to the product of the prod			
Sept. 16 Ole Miss W 31-14 60,338 251-184 Sept. 30 Central Michigan W 45-36 54,566 54,566 Oct. 7 South Carolina L 17-24 61,449 170-84 61,449 30.04 36,303 36,933 36,933 36,933 36,933 36,933 36,933 36,933 36,933 36,933 36,904 36,407 36,407 36,407 37,407 38,407 37,407 38,008 36,407 36,407 36,407 36,407 36,407 36,407 36,407 36,307 36,407 36,407 36,407 36,407 36,407 36,407 36,407 36,307 36,407 36,407 36,407 36,407 36,407 36,407 36,407 36,503 36,407 36,407 36,407 36,407 36,407 36,407 36,407 36,593 36,407 37,203 36,407 37,203 36,212 36,407 37,203 36,213 38,402 37,203 36,212 38,402 37,203			
Sept. 16			
Sept. 16 Ole Miss W 31-14 60,338 251-184 Sept. 30 Central Michigan W 45-36 54,566 54,566 Oct. 7 South Carolina L 17-24 61,449 W 1 Vanderbilt W 32-26 52,235 Sept. 5 UL Lafayette W 40-34 63,040 Nov. 18 Louisiana-Monroe W 42-40 53,463 Sept. 5 52,515 Sept. 19 Florida L 9-14 63,040 Nov. 18 Louisiana-Monroe W 42-40 53,463 Sept. 26 Missouri W 21-13 58,008 Oct. 3 Eastern Kentucky W 50-10 66,512 Nov. 21 Charlotte W 34-27 63,3407 Sept. 15 Louisville W 40-34 70,857 Nov. 28 Louisville L 24-38 62,512 Sept. 29 Florida Atlantic W 45-17 65,927 Nov. 21 Charlotte W Se-10 Sept. 3			
Sept. 16 Ole Miss W 31-14 60,338 251-184 Sept. 30 Central Michigan W 45-36 54,566 Central Michigan W 42-20 62,120 Sept. 50 UL Lafayette W 40-33 62,933 Sept. 4 All Anderbilt W 42-40 53,463 Sept. 50 UL Lafayette W 40-33 62,933 Sept. 6 Missouri W 21-13 58,008 S8,000 S8,000 S8,000 S8,205 Sept. 26 Missouri W 21-13 58,008 S8,000 S8,400 S8,400 S9,407 Cet. 3 Tennessee L 21-52 60,886 S6,152 Sept. 26 Kestern Ke, (CIV) W 56-10 Nov. 21 Charlotte W 56-10 S6,512 Sept. 13 Southern Otte W 56-1			



KROGER FIELD RECORDS

TEAM RECORDS

Miscellaneous, Single Game

Most UK Points

77 vs. Texas-El Paso (2002)

Most Opponent Points

63 by LSU (1997)

Most Opponent Points (overtime)

71 by Arkansas (2003)

Most Combined Points

104 vs. New Mexico St. (2016, UK 62, NMST 42)

Most Combined Points (overtime)

134 vs. Arkansas (2003, UA 71, UK 63)

Widest UK Margin of Victory

60 vs. Texas-El Paso (2002, UK 77, UTEP 17) Widest UK Margin of Defeat

48 by Tennessee (1993, UT 48, UK 0)

Miscellaneous, Season

Most UK Wins

6 in 1976, 2006, 2018 (7 games)

6 in 2019 (8 games)

Most UK Losses

6 in 1994 (7 games)

Most UK Consecutive Wins

8 (from Nov. 6, 1976 vs. Vanderbilt through Sept. 23, 1978 vs. Baylor; also from Nov. 4, 2006 vs. Georgia through Oct. 13, 2007 vs. LSU)

Most UK Consecutive Losses

9 (from Sept. 17, 1994 vs. Indiana through Sept. 30, 1995 vs. Auburn)

INDIVIDUAL RECORDS

Kentucky, Single Game

Most Rushing Yards

284, Lynn Bowden Jr. vs. Louisville, 2019

Most Passing Yards

528, Jared Lorenzen vs. Georgia, 2000

Most Receptions

16, Craig Yeast vs. Vanderbilt, 1998

Most Receiving Yards

269, Craig Yeast vs. Vanderbilt, 1998

Opponent, Single Game

Most Rushing Yards

252, Anthony Dixon (Mississippi State), 2009

Most Passing Yards

523, Peyton Manning (Tennessee), 1997

Most Receptions

15, Keith Edwards (Vanderbilt), 1984

15, Kylin Hill (Mississippi State), 2020

Most Receiving Yards

223, Harry Douglas (Louisville), 2007

LONG PLAYS

Kentucky

Rushing

t88, Jalen Whitlow vs. Alabama State, 2013

Passing

89, Jared Lorenzen/Derek Smith vs. Georgia, 2000

Field Goal

53, Doug Pelfrey vs. Cincinnati, 1991; Austin MacGinnis vs. Ohio, 2014; Austin MacGinnis vs. Missouri, 2017

Punt

80, Paul Calhoun vs. Indiana, 1983

KO Return

t100, Derrick Locke vs. Western Kentucky, 2008

Punt Return

t84, Rafael Little vs. Louisiana-Monroe, 2006

Interception Return

t91, Greg Long vs. North Texas, 1981

Opponents

Rushing

t86, Henry Josey (Missouri), 2013

Passing

t91, Buck Belue/Amp Arnold (Georgia), 1980

Field Goal

54, Hap Hines (Georgia), 1996

KO Return

t100, Willie Shelby (Alabama), 1973; Tyrone Prothro (Alabama), 2004; Trent Guy (Louisville), 2007; Brandon Boykin (Ga.), 2010; Evan Berry (Tennessee), 2015

Punt Return

t84, Cam Sutton (Tennessee), 2015

KROGER FIELD STADIUM FIRSTS

First Game

Sept. 15, 1973 (UK vs. Virginia Tech)

First Victory

UK 31, Virginia Tech 26 (Sept. 15, 1973) First UK TD Run

THISCOR ID NUI

Sonny Collins, 7 yards, vs. Virginia Tech (1973)

First UK TD Pass

Ernie Lewis/Ray Barga, 13 yards, vs. Virginia Tech (1973)

First Overtime Game

Oct. 4, 1997 (UK 40, Alabama 34)



KENTUCKY VS. ALL OPPONENTS IN KROGER FIELD

Team	G	w	L	т	Pct.	Streak
Akron	1	1	0	0	1.000	Won 1
Alabama	7	1	6	0	.143	Lost 3
Alabama State	1	1	0	0	1.000	Won 1
Arkansas	4	3	1	0	.750	Won 2
Auburn	7	0	7	0	.000	Lost 7
Austin Peay	1	1	0	0	1.000	Won 1
Ball State	1	1	0	0	1.000	Won 1
Baylor	1	1	0	0	1.000	Won 1
Bowling Green	3	2	1	0	.667	Lost 1
Central Michigan	7	7	0	0	1.000	Won 7
Charleston Southern	1	1	0	0	1.000	Won 1
Charlotte	1	1	0	0	1.000	Won 1
Cincinnati	5	4	0	1	.900	Won 4
Clemson	2	1	1	0	.500	Won 1
Connecticut	1	1	0	0	1.00	Won 1
East Carolina	1	1	0	0	1.000	Won 1
Eastern Kentucky	5	5	0	0	1.000	Won 5
Eastern Michigan	2	2	0	0	1.000	Won 2
East Tennessee State	1	1	0	0	1.000	Won 1
Florida	23	3	20	0	.130	Lost 16
Florida Atlantic	1	1	0	0	1.000	Won 1
Georgia	24	4	20	0	.167	Lost 7
Idaho State	1	1	0	0	1.000	Won 1
Indiana	13	10	3	0	.769	Won 5
Jacksonville State	1	1	0	0	1.000	Won 1
Kansas	2	0	1	1	.250	Tied 1
Kansas State	1	1	0	0	1.000	Won 1
Kent State	7	7	0	0	1.000	Won 7
Louisiana Lafayette	1	1	0	0	1.000	Won 1
Louisiana Monroe	5	4	1	0	.800	Won 4
Louisiana State	16 15	7 5	9 10	0	.438	Won 1 Won 1
Louisville				0	.333	
Maryland	2 4	1 2	0	1	.750	Won 1 Won 2
Miami (Ohio) Middle Tennessee	3	3	0	0	.500 1.000	Won 3
	9	5	4	0	.555	Lost 2
Mississippi Mississippi State	9 18	5 10	8	0	.555	Won 3
Missouri	4	3	1	0	.750	Won 3
Murray State	2	2	0	0	1.000	Won 2
New Mexico State	1	1	0	0	1.000	Won 1
Norfolk State	1	1	0	0	1.000	Won 1
North Carolina	3	2	1	0	.667	Won 2
North Texas State	2	2	0	0	1.000	Won 2
Ohio	4	3	1	0	.750	Won 1
Oklahoma	1	0	1	0	.000	Lost 1
Oregon State	1	1	0	0	1.000	Won 1
Penn State	2	1	1	0	.500	Lost 1
Rutgers	3	2	0	1	.833	Won 1
Samford	1	1	0	0	1.000	Won 1
South Carolina	16	7	9	0	.438	Won 4
South Florida	1	1	0	0	1.000	Won 1
Southern Illinois	1	1	0	0	1.000	Won 1
Southern Mississippi	2	1	1	0	.500	Lost 1
Tennessee	24	4	20	0	.167	Lost 1
Tennessee Martin	2	2	0	0	1.000	Won 2
Texas-El Paso	1	1	0	0	1.000	Won 1
Texas State	1	1	0	0	1.000	Won 1
Toledo	1	1	0	0	1.000	Won 1
Tulane	4	4	0	0	1.000	Won 4
Utah State	2	2	0	0	1.000	Won 2
	-	-	-	-		

l	Totals	312	171	137	4	.554	Won 2
l	West Virginia	2	2	0	0	1.000	Won 2
l	Western Kentucky	3	2	1	0	.667	Lost 1
l	Virginia Tech	5	4	1	0	.800	Won 1
ı	Vanderbilt	24	18	6	0	.750	Won 4

COACHES' RECORDS IN KROGER FIELD

Coach	G	W	L	Т	Pct.
Fran Curci (1973-81)	53	29	23	1	.557
Jerry Claiborne (1982-89)	54	32	19	3	.620
Bill Curry (1990-96)	43	21	22	0	.488
Hal Mumme (1997-2000)	24	13	11	0	.542
Guy Morriss (2001-02)	13	5	8	0	.385
Rich Brooks (2003-09)	48	25	23	0	.521
Joker Phillips (2010-12)	21	11	10	0	.524
Mark Stoops (2013-present)	56	35	21	0	.625



YEAR-BY-YEAR RECORDS

1881-1932

Pre-Southeastern Conference Years

Year	Overall Record	Conf.	Head Coach (Almater)
1881	1-2	_	Unknown
1891	1-1	_	Unknown
1892	2-4-1	_	Prof. A.M. Miller (Princeton)
1893	5-2-1	_	John A. Thompson (Purdue)
1894	5-2	_	W.P. Finney (Purdue)
1895	4-5	_	Charles Mason (Cornell)
1896	3-6	SIAA	Dudley Short (Cornell)
1897	2-4	SIAA	Lyman B. Eaton (Cincinnati)
1898	7-0	SIAA	W.R. Bass (Cincinnati)
1899	5-2-2	SIAA	W.R. Bass (Cincinnati)
1900	4-6	SIAA	W.H. Kiler (Illinois)
1901	2-6-1	SIAA	W.H. Kiler (Illinois)
1902	3-5-1	SIAA	E.W. McLeod (Michigan)
1903	7-1	SIAA	C.A. Wright (Columbia)
1904	9-1	SIAA	F.E. Schact (Minnesota)
1905	6-3-1	SIAA	F.E. Schact (Minnesota)
1906	4-3	SIAA	J. White Guyn (Kentucky)
1907	9-1-1	SIAA	J. White Guyn (Kentucky)
1908	4-3	SIAA	J. White Guyn (Kentucky)
1909	9-1	SIAA	E.R. Sweetland (Cornell)
1910	7-2	SIAA	E.R. Sweetland (Cornell)
1911	7-3	SIAA	P.P. Douglass (Michigan)
1912	7-2	SIAA	E.R. Sweetland (Cornell)
1913	6-2	SIAA	Alpha Brumage (Kansas)
1914	5-3	SIAA	Alpha Brumage (Kansas)
1915	6-1-1	SIAA	J.J. Tigert (Vanderbilt)
1916	4-1-2	SIAA	J.J. Tigert (Vanderbilt)
1917	3-5-1	SIAA	S.A. Boles (Vanderbilt)
1918	2-1	SIAA	Andy Gill (Indiana)
1919	3-4-1	SIAA	Andy Gill (Indiana)
1920	3-4-1	SIAA	W.J. Juneau (Wisconsin)
1921	4-3-1	SC	W.J. Juneau (Wisconsin)
1922	6-3	SC	W.J. Juneau (Wisconsin)
1923	4-3-2	SC	J.J. Winn (Princeton)
1924	4-5	SC	Fred J. Murphy (Yale)
1925	6-3	SC	Fred J. Murphy (Yale)
1926	2-6-1	SC	Fred J. Murphy (Yale)
1927	3-6-1	SC	Harry Gamage (Illinois)
1928	4-3-1	SC	Harry Gamage (Illinois)
1929	6-1-1	SC	Harry Gamage (Illinois)
1930	5-3	SC	Harry Gamage (Illinois)
1931	5-2-2	SC	Harry Gamage (Illinois)
1932	4-5	SC	Harry Gamage (Illinois)

SIAA-Southern Intercollegiate Athletic Association

SC-Southern Conference

1933-PRESENT

Southeastern Conference Years

Year	Overall W-L-T	SEC W-L-T	SEC Finish	Head Coach (Alma Mater)
1933	5-5	2-3	t9th	Harry Gamage (Illinois)
1934	5-5	1-3	9th	C.A. Wynne (Notre Dame)
1935	5-4	3-3	t6th	C.A. Wynne (Notre Dame)
1936	6-4	1-3	10th	C.A. Wynne (Notre Dame)
1937	4-6	0-5	12th	C.A. Wynne (Notre Dame)
1938	2-7	0-4	12th	A.D. Kirwan (Kentucky)
1939	6-2-1	2-2-1	6th	A.D. Kirwan (Kentucky)
1940	5-3-2	1-2-2	9th	A.D. Kirwan (Kentucky)
1941	5-4	0-4	12th	A.D. Kirwan (Kentucky)
1942	3-6-1	0-4	t11th	A.D. Kirwan (Kentucky)
1943		Team (Wa		A.D. KII Wali (Kelitucky)
				A.D. Kinuan (Kantuala)
1944	3-6	1-5	9th	A.D. Kirwan (Kentucky)
1945	2-8	0-5	12th	Bernie Shively (Illinois)
1946	7-3	2-3	8th	Paul "Bear" Bryant (Alabama)
1947 G	8-3	2-3	t9th	Paul "Bear" Bryant (Alabama)
1948	5-3-2	1-3-1	9th	Paul "Bear" Bryant (Alabama)
1949 🌑	9-3	4-1	2nd	Paul "Bear" Bryant (Alabama)
1950 S	11-1	5-1	1st	Paul "Bear" Bryant (Alabama)
1951 🗣	8-4	3-3	5th	Paul "Bear" Bryant (Alabama)
1952	5-4-2	1-3-2	9th	Paul "Bear" Bryant (Alabama)
1953	7-2-1	4-1-1	t2nd	Paul "Bear" Bryant (Alabama)
1954	7-3-0	5-2	t3rd	Blanton Collier (Georgetown)
1955	6-3-1	3-3-1	t7th	Blanton Collier (Georgetown)
1956	6-4	4-4	t6th	Blanton Collier (Georgetown)
1957	3-7	1-7	12th	Blanton Collier (Georgetown)
1958	5-4-1	3-4-1	t6th	Blanton Collier (Georgetown)
1959	4-6	1-6	9th	Blanton Collier (Georgetown)
1960	5-4-1	2-4-1	9th	Blanton Collier (Georgetown)
1961	5-5	2-4	7th	Blanton Collier (Georgetown)
1962	3-5-2	2-3-1	t7th	Charlie Bradshaw (Kentucky)
1963	3-6-1	0-5-1	11th	Charlie Bradshaw (Kentucky)
1964	5-5	4-2	t2nd	Charlie Bradshaw (Kentucky)
1965	6-4	3-3	t6th	Charlie Bradshaw (Kentucky)
1966	3-6-1	2-4	6th	Charlie Bradshaw (Kentucky)
1967	2-8	1-6	7th	Charlie Bradshaw (Kentucky)
1968	3-7	0-7	7th	Charlie Bradshaw (Kentucky)
1969	2-8	1-6	9th	John Ray (Olivet)
1970	2-9	0-7	8th	John Ray (Olivet)
1971	3-8	1-6	t6th	John Ray (Olivet)
1972	3-8	2-5	t7th	John Ray (Olivet)
1973	5-6	3-4	t5th	Fran Curci (Miami)
1974	6-5	3-3	t3rd	Fran Curci (Miami)
1975	2-8-1	0-6	t5th	Fran Curci (Miami)
1976	9-3	5-1	t1st	Fran Curci (Miami)
1977	10-1	6-0	2nd	Fran Curci (Miami)
1978	4-6-1	2-4	t5th	Fran Curci (Miami)
1979 1980	5-6 3-8	3-3 1-5	t4th 6th	Fran Curci (Miami)
				Fran Curci (Miami)
1981	3-8	2-4	t4th	Fran Curci (Miami)
1982	0-10-1	0-6	t8th	Jerry Claiborne (Kentucky)
1983 H	6-5-1	2-4	4th	Jerry Claiborne (Kentucky)
1984 H	9-3	3-3	t4th	Jerry Claiborne (Kentucky)



1985	5-6	1-5	7th	Jerry Claiborne (Kentucky)
1986	5-5-1	2-4	t4th	Jerry Claiborne (Kentucky)
1987	5-6	1-5	t7th	Jerry Claiborne (Kentucky)
1988	5-6	2-5	t8th	Jerry Claiborne (Kentucky)
1989	6-5	2-5	t7th	Jerry Claiborne (Kentucky)
1990	4-7	3-4	5th	Bill Curry (Ga. Tech)
1991	3-8	0-7	10th	Bill Curry (Ga. Tech)
1992	4-7	2-6	*t5th	Bill Curry (Ga. Tech)
1993 🖷	6-6	4-4	*3rd	Bill Curry (Ga. Tech)
1994	1-10	0-8	*6th	Bill Curry (Ga. Tech)
1995	4-7	2-6	*5th	Bill Curry (Ga. Tech)
1996	4-7	3-5	*t4th	Bill Curry (Ga. Tech)
1997	5-6	2-6	*5th	Hal Mumme (Tarleton State)
1998 O	7-5	4-4	*4th	Hal Mumme (Tarleton State)
1999 ₿	6-6	4-4	*4th	Hal Mumme (Tarleton State)
2000	2-9	0-8	*6th	Hal Mumme (Tarleton State)
2001	2-9	1-7	*5th	Guy Morriss (TCU)
2002	7-5	3-5	*t4th	Guy Morriss (TCU)
2003	4-8	1-7	*t5th	Rich Brooks (Oregon State)
2004	2-9	1-7	*t5th	Rich Brooks (Oregon State)
2005	3-8	2-6	*6th	Rich Brooks (Oregon State)
2006 ₺	8-5	4-4	*t3rd	Rich Brooks (Oregon State)
2007 ₺	8-5	3-5	*t4th	Rich Brooks (Oregon State)
2008 🖀	7-6	2-6	*6th	Rich Brooks (Oregon State)
2009 ₺	7-6	3-5	*t4th	Rich Brooks (Oregon State)
2010 🏶	6-7	2-6	*5th	Joker Phillips (Kentucky)
2011	5-7	2-6	*t4th	Joker Phillips (Kentucky)
2012	2-10	0-8	*7th	Joker Phillips (Kentucky)
2013	2-10	0-8	*7th	Mark Stoops (Iowa)
2014	5-7	2-6	*6th	Mark Stoops (Iowa)
2015	5-7	2-6	*5th	Mark Stoops (Iowa)
2016 🖛	7-6	4-4	*t2nd	Mark Stoops (Iowa)
2017 ₺	7-6	4-4	*t3rd	Mark Stoops (Iowa)
2018 🍎	10-3	5-3	*t2nd	Mark Stoops (Iowa)
2019 🤋	8-5	3-5	*t4th	Mark Stoops (Iowa)
2020 🖛	5-6	4-6	*4th	Mark Stoops (Iowa)

- * Eastern Division finish
- Compass Bowl
- Cotton Bowl
- G Great Lakes Bowl
- H Hall of Fame Bowl
 Liberty Bowl
 Music City Bowl
- Orange Bowl
- O Outback Bowl
- Peach Bowl
- S Sugar Bowl
- TaxSlayer Gator Bowl
- Citrus Bowl
- Belk Bowl





	Ppg	21.8	7.2	26.6	5.5	30.0	24.7	29.5	20.5	17.9	5.8	1.2	6.1	5.6	36.5	6.7	1.7	15.7	27.3	32.1	3.5	3.1	9.8	37.9	1.6	5.6	0.3	13.6	8.8	8.8	7.3	8.0	19.3	19.7	23.5	0.7	1,0
	Pts		353			390		350						294					328					417				149					212	217		228	
و	. Yds	615	661	721	626	595	9/9	604	591	496	482	597	505	562	717	687	452	614	672	836	767	716	817	926	788	658	508	585	320	313	342	416	674	585	752	633	-
Cotol Offense	Pen	63	75	79	71	65	69	99	69	22	29	72	28	69	83	80	52	80	81	106	86	88	101	107	66	80	64	26	38	42	38	52	80	70	91	73	0
of of o	Fum-L	13-7	24-12	20-8	14-8	23-16	13-6	20-4	19-9	19-6	22-12	16-11	16-9	19-8	30-16	20-10	29-16	28-14	17-8	17-9	11-8	23-11	26-15	25-11	17-6	23-13	18-8	23-15	25-12	26-11	25-15	17-8	18-5	27-11	21-10	27-12	,
ľ	Ypg	318.0	392.5	360.8	349.8	420.2	372.0	384.3	341.2	315.0	259.8	427.8	331.5	299.3	443.4	375.3	297.5	275.5	327.2	347.4	382.8	445.5	374.5	534.2	474.0	217.8	322.4	279.7	329.1	325.3	312.7	325.9	292.2	290.7	360.4	344.0	0 000
ı	Yards	3498	5102	4691	4548	5463	4464	4612	4074	3780	3117	5562	4310	3891	5764	4879	3272	3030	3927	4169	4211	4900	4119	5876	5214	2396	3546	3077	3620	3578	3440	3585	3214	3198	3964	3784	1010
	Plavs			832	818			849			764			859										911						744			739	718			
	Ypg PI	_				186.1 8			193.2																					153.1				159.8 7	Ш		L
																												12	118	153	183		15	159	147	158	216
	4	7	6	14				14		13														39			9	8	6		6	14	9	9	6	3	1
2	Pct.	.597	.498	.655	.594	.545	.549	.563	.595	.568	.509	.651	.552	.547	.627	.626	.586	.547	.541	.557	.565	.571	.650	.721	.665	.483	.544	.451	.505	.486	.564	.554	.551	.455	.476	.567	101
Possing	Yards	1336	1478	2099	2446	2419	2512	2774	2319	2115	1627	3501	1824	2234	3743	3597	1857	1845	2426	2387	3031	3689	3289	4534	4019	1298	1390	1368	1305	1684	2017	2152	1695	1758	1624	1748	2210
•	重	5	∞	10	7	12	16	11	9	10	12	6	11	13	12	7	6	11	10	9	13	21	13	16	19	7	8	18	11	14	11	17	17	17	11	10	12
ı	Att	243	257	296	330	312	397	405	343	387	336	458	326	415	528	436	304	353	381	350	446	564	468	574	562	261	217	255	214	243	312	390	263	288	254	282	25.2
	Com	145	128	194	196	170	218	226	204	220	171	298	180	227	331	273	178	193	506	195	252	322	304	414	374	126	118	115	108	118	176	216	145	131	121	160	180
	Ypg		278.8		161.7	234.2	162.7	153.2	147.9	138.8	124.2	158.5	191.2			98.6	128.6		125.1			110.1		122.0				155.4	210.5	172.2	129.4	130.3	138.1	130.9		185.1	
Į		l`'																																			
shing		2 19				1 30		3 21		5 13														2 11						15) 15) 20		
ă	Yards	2162	3624	2592	2102	3044	1952	1838	1775	1665	1490	2061	2486	1657	2021	1282	1415	1185	1501	1782	1180	1211	830	1342	1195	1098	2156	1709	2315	1894	1423	1433	1519	1440	2340	2036	1169
	Att	436	573	536	488	260	419	444	431	403	428	452	551	444	485	411	391	355	434	430	286	305	368	337	314	430	511	411	545	501	426	447	476	430	481	518	111
<u> </u>	æ	191	252	258	242	240	222	231	212	214	170	289	249	212	335	254	176	176	217	216	216	257	230	292	281	128	187	160	192	190	210	216	187	172	212	219	101
Total	Year	2020@	2019+	2018+	2017+	2016+	2015	2014	2013	2012	2011	2010+	2009+	2008+	2007+	2006+	2002	2004	2003	2002	2001	2000	1999	1998	1997	1996	1995	1994	1993	1992	1991	1990	1989	1988	1987	1986	1085



Total	<u> </u>	į	Rush	shing	, ,		į	1	Passing	1	f	2 2		7		Total Offens	fense	, Pro	á	į
1004	2 5	A01	2262	2 5	10.4.7	160	207	107	107E	101	5 5	1 70 1	705	4007	26.4.20	20 1 A	00 00	507	27.0	200
1983	169	437	1402	13	127.5	156	269	13	1763	.580	13	160.2	705	3165	287.7	17-12	61	436	212	19.3
1982	145	400	1054	9	92.6	139	286	28	1496	.486	9	136.0	989	2550	231.8	40-22	56	475	96	8.7
1981	154	472	1044	7	94.9	114	246	16	1502	.463	9	136.5	718	2546	231.4	34-20	43	410	134	12.2
1980	187	494	1679	10	152.6	133	284	25	1861	.468	10	169.2	778	3540	321.8	35-19	55	540	167	15.2
1979	179	809	2638	15	239.8	65	154	8	806	.422	7	82.5	762	3546	322.4	47-23	55	544	180	16.4
1978	168	502	1515	11	137.7	103	239	20	1638	.431	13	148.9	741	3153	286.7	26-11	40	444	193	17.5
1977	200	638	2486	22	228.7	83	183	7	1053	.454	∞	95.7	821	3539	321.7	25-13	49	452	252	22.9
1976	192	654	2960	18	269.1	57	121	10	729	.471	7	66.3	775	3689	335.4	38-22	55	578	188	17.1
1975	190	724	2661	12	241.9	44	126	8	256	.349	3	50.5	820	3217	292.5	43-14	44	425	132	12.0
1974	180	632	3124	24	284.0	43	110	10	576	.391	4	52.4	742	3700	336.4	35-20	46	421	248	22.5
1973	172	592	2518	21	229.0	26	128	8	889	.433	8	80.8	719	3407	309.7	44-24	52	398	226	20.5
1972	156	549	1765	16	160.5	95	230	23	1050	396.	1	95.4	779	2815	255.9	32-15	37	438	131	11.9
1971	161	557	2252	13	204.7	53	154	11	837	.409	4	76.1	711	3089	280.8	28-16	44	383	144	13.1
1970	153	498	1287	7	117.0	157	303	18	1575	.518	7	143.2	801	2862	260.2	29-12	55	479	131	11.9
1969	147	459	1132	7	113.2	144	326	22	1692	.442	5	169.2	785	2514	251.4	23-16	48	504	104	10.4
1968	130	460	1249	13	124.9	93	245	23	1234	.379	9	123.4	695	2483	248.3	25-17	62	640	141	14.1
1967	138	404	1006	10	100.6	110	277	33	1142	.397	4	114.2	909	2148	214.8	15- 4	40	392	111	11.1
1966	108	447	1056	8	105.6	72	161	15	1075	.447	5	107.5	809	2141	214.1	25-12	38	393	107	10.7
1965	166	426	1140	17	114.0	123	235	19	1902	.523	11	190.2	671	3042	304.2	10-8	51	478	199	19.9
1964	159	394	1012	11	101.2	116	230	12	1609	.504	10	160.9	624	2621	262.1	26-11	54	479	150	15.0
1963	134	385	1193	12	119.3	88	198	20	1266	.444	9	126.6	583	2459	245.9	24-13	40	517	142	14.2
1962	130	407	1054	7	105.4	68	167	6	1220	.533	4	122.0	574	2274	227.4	26-11	41	440	85	8.5
1961	135	429	1327	12	132.7	95	187	12	1265	.508	2	126.5	616	2592	259.2	20-13	57	623	138	13.8
1960	147	383	1391	15	139.1	114	220	14	1633	.518	13	163.3	603	3024	302.4	18-13	62	581	506	20.6
1959	114	441	1554	12	155.4	29	167	14	752	.404	2	75.2	809	2306	230.6	23-11	26	683	140	14.0
1958	129	426	1652	14	165.2	79	151	6	1019	.523	9	101.9	577	2671	267.1	27-15	45	491	136	13.6
1957	126	428	1813	12	181.3	57	121	12	715	.470	2	71.5	902	2528	252.8	26-18	20	540	128	12.8
1956	113	515	1724	11	172.4	24	71	2	360	.338	2	36.0	286	2084	208.4	28-14	53	555	119	11.9
1955	138	468	1674	16	167.4	69	129	7	928	.535	6	92.8	297	2602	260.2	24-16	46	460	178	17.8
1954	153	447	1755	16	175.5	83	158	17	1148	.525	9	114.8	902	2903	290.3	28-19	89	899	151	15.1
1953	160	206	2147	19	214.7	55	118	∞	867	.466	11	86.7	624	3014	301.4	43-24	62	200	201	20.1
1952	174	286	2437	15	221.5	41	122	11	712	.336	∞	64.7	708	3149	286.3	56-29	53	573	161	14.6
1951**	506	610	2424	25	202.0	151	279	13	1802	.541	21	150.2	688	4226	352.2	33-22	80	629	314	26.2
1950**	509	545	2452	28	204.3	134	242	14	1819	.554	28	151.5	787	4271	355.9	39-27	29	631	393	32.8
1949**	163	616	2333	30	194.4	100	188	16	1351	.531	10	112.5	804	3684	307.0	39-20	83	711	317	26.4
1948	110	409	1666	I	166.6	84	169	11	1185	.497	13	118.5	578	2851	285.1	38-20	42	352	199	19.9
1947*	127	422	1928	I	175.2	69	152	15	728	.454	I	66.2	574	2656	241.4	36-20	48	200	175	15.9
1946	93	338	1351	I	135.1	64	145	10	1100	.441	1	110.0	483	2451	245.1	32-17	29	631	233	23.3

* 11-game totals including bowl statistics * ** 12-game totals including bowl statistics • + 13-game totals including bowl statistics @ 2020 includes a 10-game SEC only regular-season schedule due to COVID-19, one bowl





	Ppg	25.9	19.3	16.8	28.2	31.3	27.4	31.2	31.2	31.0	24.7	28.4	22.7	21.5	59.6	28.4	34.1	31.0	26.7	25.1	33.4	34.8	29.4	31.7	32.9	29.3	24.5	36.8	17.7	25.5	24.4	28.7	20.0	18.9	17.2	18.8	19.2	18.4
	Pts	285	251	219																																	211	202
	Yds																																		734			617
inse	Pen	-																																			73 6	
Total Offense	Fum-L P		27-11	23-11 1							18-10							22-11	16-6		19-8					24-17							25-10				26-16	
ם																																						
	ls Ypg	(")						3 406.9					6 359.7						7 382.2					7 386.1									3 320.3				0 345.5	
	s Yards		4188					4883																			3897									3595		4133
	Plays	L						888																												714		800
	Ypg	224.6	167.8	186.3	251.6	206.1	198.1	215.8	229.8	229.8	193.8	177.1	176.8	193.2	206.1	268.9	243.3	203.2	195.6	226.9	297.4	242.7	225.3	236.9	221.5	202.0	203.0	177.9	189.9	175.1	213.3	190.3	158.3	139.6	160.8	166.0	189.7	213.8
	Ð	18	6	14	21	20	14	22	22	21	19	14	17	18	24	24	24	13	14	23	28	25	17	24	22	14	13	19	11	15	16	18	6	11	13	10	12	∞
	Pct.	099.	.572	.574	.642	.574	.571	.576	.658	.673	.512	.539	.485	.524	.548	.579	.622	.569	.564	.472	009.	.568	.516	.488	.572	.557	.583	.619	.515	.580	.591	.514	.539	.536	.511	.557	.529	.551
Passing	Yards	2471	2182	2422	3271	2679	2377	2589	2758	2757	2326	2302	2298	2511	2679	3496	2676	2235	2347	2723	3271	2670	2478	2606	2436	2222	2233	1957	2089	1926	2346	2093	1741	1535	1769	1826	2087	2352
۵	<u>n</u>	16	∞	6	11	13	11	15	3	2	15	6	16	12	17	14	2	12	11	10	5	2	16	9	6	12	12	7	20	12	11	4	10	10	14	6	17	18
	Att	356	353	376	427	352	343	377	336	367	342	319	336	359	431	406	384	276	330	369	380	308	366	322	311	309	326	270	344	274	279	255	280	250	286	280	338	343
	Com	235	202	216	274	202	196	217	221	247	175	172	163	188	236	235	239	157	186	174	228	175	189	157	178	172	190	167	177	159	165	131	151	134	146	156	179	189
	Ypg	156.1	154.3	151.1	.75.3	28.2	.96.1	91.2	197.3	.61.2	.83.2	.77.1	82.9	39.2	91.1	.84.5	.96.3	22.5	186.7	74.3	78.0	.63.2	48.5	49.2	.70.8	51.6	51.3	72.2	.55.2	7.90	25.9	9.78	.62.0	.75.6	140.5	8.09	155.7	61.9
De.	P	18 1						20 1																													13 1	
Rushing	Yards	1717	2006	1964	2279	2966	2353	2294	2368	1935	2198	2302		1810	2484	2398		2477	2240	2002	1958	1795	1633					2994	1707	2274	2485	2064	1782	1932	1545	1769		1781
	tt Ya	408 17	443 20								487 21								536 22					382 16					385 17			476 20		522 19	464 15			457 17
	4	H		Н	_				H		_		_	_	_	_	_		Н	_		Н	-	-	\dashv	-	\dashv	\dashv	-			_		L	Н	\dashv		\dashv
Total	6	L	+ 224					27	25																						246	202	19	179	173	191	199	218
	Year	2020@	2019+	2018+	2017+	2016+	2015	2014	2013	2012	2011	2010+	2009+	2008+	2007+	2006+	2002	2004	2003	2002	2001	2000	1999	1998	1997	1996	1995	1994	1993	1992	1991	1990	1989	1988	1987	1986	1985	1984



* 11-game totals including bowl statistics • ** 12-game totals including bowl statistics • + 13-game totals including bowl statistics @ 2020 includes a 10-game SEC only regular-season schedule due to COVID-19, one bowl



ALL-TIME COACHING RECORDS

		N /1111			_	
Years 1881	Coach (Alma Mater) Unknown	Yrs/UK 1	W 1	<u>L</u> 2	T	Pct. .333
1891	Unknown	1	1	1	0	
						.500
1892	Prof. A.M. Miller (Princeton)	1	2	4	1	.357
1892-93	John A. Thompson (Purdue)	1	5	2	1	.688
1894	W.P. Finney (Purdue)	1	5	2	0	.714
1895	Charles Mason (Cornell)	1	4	5	0	.444
1896	Dudley Short (Cornell)	1	3	6	0	.333
1897	Lyman B. Eaton (Cincinnati)	1	2	4	0	.333
1898-99	W.R. Bass (Cincinnati)	2	12	2	2	.813
1900-01	W.H. Kiler (Illinois).	2	6	12	1	.342
1902	E.W. McLeod (Michigan)	1	3	5	1	.389
1903	C.A. Wright (Columbia)	1	7	1	0	.875
1904	F.E. Schact (Minnesota)	2	15	4	1	.775
1906-08	J. White Guyn (Kentucky)	3	17	7	1	.700
1909-1910, 12	R. Sweetland (Cornell)	3	23	5	0	.821
1911	P.P. Douglass (Michigan)	1	7	3	0	.700
1913-14	Alpha Brumage (Kansas)	2	11	5	0	.688
1915-16	J.J. Tigert (Vanderbilt)	2	10	2	3	.767
1917	S.A. Boles (Vanderbilt)	1	3	5	1	.389
1918-19	Andy Gill (Indiana)	2	5	5	1	.500
1920-22	W.J. Juneau (Wisconsin)	3	13	10	2	.560
1923	J. Winn (Princeton)	1	4	3	2	.556
1924-26	Fred J. Murphy (Yale)	3	12	14	1	.463
1927-33	Harry Gamage (Illinois)	7	32	25	5	.556
1934-37	C.A. Wynne (Notre Dame)	4	20	19	0	.513
1938-42, 44	A.D. Kirwan (Kentucky)	6	24	28	4	.464
1943	NO-TEAM—WAR YEAR					
1945	Bernie Shively (Illinois)	1	2	8	0	.200
1946-53	Paul Bryant (Alabama)	8	60	23	5	.710
1954-61	Blanton Collier (Georgetown)	8	41	36	3	.531
1962-68	Charlie Bradshaw (Kentucky)	7	25	41	4	.386
1969-72	John Ray (Olivet)	4	10	33	0	.233
1973-81	Fran Curci (Miami)	9	47	51	2	.480
1982-89	Jerry Claiborne (Kentucky)	8	41	46	3	.472
1990-96	Bill Curry (Georgia Tech)	7	26	52	0	.333
1997-2000	Hal Mumme (Tarleton State)	4	20	26	0	.435
2001-02	Guy Morriss (Texas Christian)	2	9	14	0	.391
2003-09	Rich Brooks (Oregon State)	7	39	47	0	.453
2010-12	Joker Phillips (Kentucky)	3	13	24	0	.351
2013-present	Mark Stoops (Iowa)	8	49	50	0	.495
Totals	130 Seasons		629	632	44	.499



ALL-TIME ASSISTANT COACHES

ADAMS, Tom (Rice, '82) 1997-2002 | DTs, D-Line

ADOLPH, Dave (Akron '59) 1969-72 | Off. Line

ARCHER, Mike (Miami, Fla. '75) 1993-95; 2003-06 | Def. Coord., LBs

ALLEN, Ermal (Kentucky '42) 1947-62 | Off. Backs

ANSLEY, Derrick (Troy 2005) 2013-15 | Cornerbacks, DBs

ARNSPARGER, Bill (Miami, O. '50) 1954-61 | Off. Line

ATKINSON, Joe (Vanderbilt '42) 1946-49 | Guards

BAILEY, Charlie (Tampa '62) 1975-81 | Def. Coord.

BALITSARIS, Mike (Tennessee '42) 1946-47 | Ends

BASSETT, Claude (BYU '78) 1997-2000 | Recr. Coord.

BENNETT, Leeman (Kentucky '60) 1962, 65 | Off. Backs

BLACKLEDGE, Ron (Bowling Green '60) 1973-75 | Off. Line

BOONE, George (Kentucky '61) 1961-65 | Def. Line

BOUKNIGHT, Jovon (Wyoming '06) 2020-present | Wide Receivers

BOWDEN, Tommy (West Virginia '76) 1990 | Off. Coord.

BRADFORD, Vic (Alabama '39) 1951 | Backs

BRADSHAW, Charlie (Kentucky '50) 1954-58 | Off. Backs

BRINSON, Larry (Florida '82) 2007-10 | Running Backs

BROWN, Neal (Massachusetts 2002) 2013-14 | Offensive Coord., QBs

BROWN, Steve (Oregon '83) 2003-11 | Def. Backs, Def. Coord.

BRUMBAUGH, Jimmy (Auburn 2000) 2013-2016 | Defensive Line

BUFFANO, Frank (Arizona 2006) 2020 | Safeties

2021 | Safeties, Co-Special Teams Coord.

BUH, Andy (Nevada '95) 2015 | Outside Linebackers

CAIN, Ron (Kentucky '59) 1969-70 | Receivers

CALLAHAN, Ray (Kentucky '56) 1963-66 | Off. Line

CAMPBELL, Whitey (Miami U. '57) 1969-70 | Def. Backs CARAGHER, Ron (UCLA '90) 2003-06 | RBs, Recruiting Coord.

CARMODY, Jim (Tulane '55) 1963 | Fr. Coord.

CARR, Fletcher (Tampa '73) 1973-75 | Centers

CARR, Gerald (S. Illinois, '81) 2001-02 | Asst. HC, RBs

CASSITY, Mike (Kentucky '75) 1980-81; 2012 | Def. Backs

CATAVOLOS, George (Purdue '67) 1977-81 | Def. Backs

CHAPMAN, George (Georgia '35) 1950 | Def. Line

CLAIBORNE, Jerry (Kentucky '50) 1952-53 | Def. Backs, LBs

CLINKSCALE, Steve (Ashland, 2000) 2016-2020 | Def. Backs 2021 | Def. Passing Game Coord./Def. Backs

COEN, Liam (UMass '08) 2021-present | Off. Coord., QBs

COLLINS, Chris (Western Carolina '10) 2021-present | Defenisve Backs

CONDE, Bill (Kentucky '52) 1967-68 | Off. Line

COOPER, John (Iowa St. '62) 1973-76 | Def. Backs

COUGHLIN, Don (Miami U. '62) 1973-76, 78 | Def. Line

CROPP, John (Vanderbilt '61) 1991 | Tight Ends

CUMMINGS, Bob (Vanderbilt '48) 1959-60 | Def. Backs

CUTCHIN, Phil (Kentucky '43) 1952-53 | Backs

DAWSON, Shannon (Wingate, 2001) 2015 | Offensive Coord, QBs

DEEB, Norm (Eastern '59) 1959-61 | Fresh. Line

DEVLIN, John (West Chester '59) 1982-83 | Linebackers

DICKEY, Daryl (Tennessee '85) 1990-94 | Off. Coord/QBs

DIETZEL, Paul (Miami, O. '47) 1951-52 | Assistant

DORR, Ray (W. Va. Weslyan '65) 1993-96 | RBs, QBs

DUNN, Paul (Pittsburgh '83) 2003-04 | Run Coord./OL

DRAKE, Mike (W. Michigan '80) 1995-96 | Running Backs

EISAMAN, Jerry (Kentucky '60) 1982-89 | Quarterbacks



ELIOT, D.J. (Wyoming '99) 2013-16 | Def. Coord., Linebackers

ENGLISH, Wally (Louisville '57) 1966-68 | Quarterbacks

FANOGA, Mike (Texas-El Paso, '87) 1997-98 | D-Line, O-Line

FITZGERALD, Denny (Michigan '62) 1969-70 | Def. Coord.

FORD, Bob (Memphis St. '55) 1962-65 | Def. Coord.

FRANKLIN, Tony (Murray State '79) 1997-2000 | Off. Coord., RBs, Rec., QB's

FUCCI, Dominic (Kentucky '48) 1956-58 | Def. Backs

FUGETT, Todd (E. C. Oklahoma '85) 1990-91 | Ban/Rov

FULLER, Leon (Alabama '60) 1966-68 | Def. Backs

GALAT, Joe (Miami, O. '62) 1973, 75 | Def. Line

GARBER, Chip (Maryland '78) 1982-89 | Def. Backs

GIBBS, Alex (Davidson '83) 1971-72 | Secondary

GLASER, Bill (Bellarmine '65) 1977-96 | Def. Line

GOODNER, John (SW Okla. State '67) 2001-02 | Def. Coord./LBs

GRAN, Eddie (Cal Lutheran, '87) 2016-2020 | Asst. HC/Off. Coord./RBs

GRAY, Michael (Oregon '84) 2003-04 | Def. Line

GUY, John (N. C. A&T '73) 1990-91 | Outside LBs

HAERING, Joe (Bucknell '64) 1970-72 | Off. Backs

HALLUM, John (Jake) (Newberry '60) 1982-89 | Off. Line

HAM, Frank (Olivet '40) 1969-72 | Adm. Asst.

HART, Dave (St. Vincent '50) 1962-63 | Def. Coord.

1962-65 | Def. Backs

HATCHER, Chris (Valdosta State, '95)

1999 | QBs/Receivers HAWKINS, Ralph (Maryland '57)

HEGGINS, Jimmy (Florida State '78)

2005-09 | Offensive Line HIGHSMITH, Scott (Howard Payne '77)

HINSHAW, Darin (Central Florida, '93) 2016-2020 | Co-Off. Coord./QBs

HOEFER, Larry (McMurry '73) 2001-02 | Safeties

1999-2000 | WRs, RBs

HOLWAY, Richard (Kentucky '50) 1950

HOOD, Dean (Ohio Wesleyan, '86) 2017-19 | Outside LBs/Defensive Backs/Special Teams

HOUSE, Matt (Michigan State, 2000) 2016 | Inside LBs/Special Teams 2017-18| Def. Coord., Inside LBs

HUDSON, Ron (California '69) 2003-04 | Off. Coord./QBs

HUNTER, Hal (Pittsburg '55) 1971-72 | Off. Line

HUNTRESS, Carroll (N. Hampshire '49) 1971-72 | Off. Line

JACKSON, Harold (Jackson State '68) 2001-02 | Wide Receivers

JAMES, Pat (Kentucky '51) 1951

JASPER, Bill (Tennessee '52) 1963-64 | Line

KEANE, Tim (Arkansas St. '68) 1997-2000 | CBs. DBs

KIRKSEY, Larry (Eastern '73) 1977-81 | Receivers

KNOX, Chuck (Juniata '54) 1961-62 | Off. Line

LAIR, Matt (Kentucky '48) 1954-58, 62-63 | Asst. H.C.

LANCASTER, Chris (Clemson '89) 2001-02 | D.Ends/O-Line

LANGLEY, J.D. (Chattanooga '43) 1951 | Off. Line LASLIE, Carney (Alabama '33)

1946-51 | Tackles
LEACH, Mike (BYU, '83)

1997-98 | Off. Coord./Rec. LEAL, Dan (Gannon Col. '60) 1973-74 | Recruiting

LeBLANC, Derrick (Northwestern State, 96) 2017-19 | Def. Line

LEWIS, Joseph (Western '79) 1984-85 | Off. Backs

LEWIS, Walter (Alabama '84) 1990-91 | Off. Backs

LIKINS, Dave (Centre '80) 1982-89 | Outside LBs

LIMBAUGH, Tommy (Alabama '67) 1990-94 | Asst. H.C./T.E.

LOCKWOOD, David (West Virginia '89) 2007 | Defensive Backs

LOUNSBURY, Dan (Arkansas '74) 2000 | TEs, Spec. Tms.

MAGAZU, Dave (Springfield '80) 1995-96 | Centers, Guards

MAINORD, Tommy (Tarleton State 2000) 2013-15 | Wide Receivers



MAJOR, Mike (S.F. Austin '73) 1997-2000 | Def. Coord/LBs

MARROW, Vince (Toledo '92) 2013-present | Assoc. HC, Tight Ends, Recr. Coord.

MARTIN, Tee (Tenn./US Sp. Ac. 2003) 2010-11 | Wide Receivers

McBRIDE, Ron (San Jose State '64) 2003-04 | Inside LBs

McCLENDON, Charles (Kentucky '51) 1951 | Ends

McCUBBIN, Bill (Kentucky '40) 1951 | Fresh. Coord.

McCULLERS, Charlie (Tampa '60) 1979-80 | Off. Line

McGRIFF, Wesley (Savannah State '90) 2001-02 | RBs/CBs

MILLER, Calvin (Oklahoma St., '75) 1995-96 | Def. Ends

MINTER, Rick (Henderson State '77) 2011-12 | Defensive Coordinator

MIRILOVICH, Jon (Miami U. '60) 1973-76, 79 | Off. Coord.

MITCHELL, Billy (Kentucky '57) 1973-79 | Receivers

MOORE, Bud (Alabama '61) 1962-64 | Asst. Line

MORAN, Paul (Cent. Conn. St. '68) 1972 | Assistant

MORRISS, Guy (TCU '73) 1997-2000 | Asst. H.C./O-Line

MOSELEY, Bill (Kentucky '45) 1954-55 | Backfield

MOSELEY, Frank (Alabama '33) 1946-51 | Backfield

MOSS, Joe (Virginia Tech '61) 1965-66 | Off. Coord.

MOSS, Perry (Illinois '48) 1976-78, 81 | Off. Coord.

NAIVAR, Craig (Hardin-Simmons '94) 2014 | Special Tms. Coord./Safeties

NARDUZZI, Bill (Miami, O. '59) 1973-74 | Def. Coord.

NELSON, Mark (E.C. Oklahoma '80) 2001-02 | S. Tms./TE/DE

NEW, Larry (Illinois '65) 1990-92 | Def. Coord.

NIBLACK, Jim (Florida '51) 1977-78 | Off. Line

NICOLAU, Nick (So. Conn. '57) 1973-75 | Off. Backs

NORD, Greg (Kentucky '80) 1982-89; 2010-12 | Off. Backs/Sp. Tms./TEs

NORTH, John (Vanderbilt '48) 1956-61 | Ends ORTMAYER, Steve (La Verne '67) 2003-09 | Asst. HC/Sp.Tms. Coord./TEs

OWEN, Phil (Georgetown '53) 1964-68 | Freshmen

OWENS, Jim (Oklahoma '50) 1951-53 | Ends

PARDUE, Steve (Austin Peay '85) 2011-12 | Running Backs

PATTERSON, Darrell (TCU '84) 1997-2000 | Safeties, DEs

PEASE, Brent (Montana '90) 2001-02 | Off. Coord./QBs

PELL, Charley (Alabama '63) 1965-68 | Def. Line

PETRI, Rick (Missouri-Rolla '76) 2005-09 | Def. Line

PEVETO, Bradley Dale (SMU '86) 2013 | Spec. Tms. Coord./Safeties

PHILLIPS, Joker (Kentucky '86) 1991-96; 2003-09 | WR/Recr. Coord./Off. Coord.

POYNTER, Jim (Kentucky '61) 1965-68 | Off. Backs

REDDING, Dick (Springfield '40) 1982-89 | Recruiting

RHOADES, Rick (C. Missouri St. '70) 1990-92 | Off. Coord.

RICE, Homer (Centre '51) 1962-65 | Off. Coord.

RILEY, Don (E. Tenn. State '56) 1992-94 | Offensive Line

ROPER, Kurt (Rice '95) 2005 | Quarterbacks

RUTLEDGE, Ed (Western '41) 1956-61 | Ends

SANDERS, Randy (Tennessee '88) 2006-12 | QBs/Off. Coord./Recr. Coord.

SCHLARMAN, John (Kentucky '97) 2013-2020 | Offensive Line

SCHNELLENBERGER, Howard (Kentucky '58) 1959-60 | Ends

SCOTT, Chad (North Carolina 2005) 2013-15 | Running Game Coord., RBs

SEFCIK, George (Notre Dame '62) 1969-72 | Off. Coord.

SEKANOVICH, Dan (Tennessee '54) 1971-72 | Def. Line

SETTLE, John (Appalachian State, '89)
2021-present | RBs/Co-Special Teams Coord.

SENGEL, George (Kentucky '48) 1961-68 | Ends

SHANNON, J.R. (Kentucky '59) 1959-61 | Recruiting

SHARPLESS, Rod (Maryland '75) 1982-89 | Def. Tackles



SHERIDAN, Farrell (Minnesota '73) 1982-89 | Off. Tackles

SHIVELY, Doug (Kentucky '59) 1966-68 | Def. Ends

SHULA, Don (John Carroll '51)

1959 | Off. Backs

SMITH, Chuck (Kentucky '81)

2005-12 | Linebackers/Recr. Coord.

SMITH, Lovie (Tulsa '80) 1992 | Def. Ends

SMITH, Michael (Kansas State, '95)

2018-19 | Wide Receivers

SMITH, Rick (Florida State '71)

1990-96, 2001 | Def. Backs

2001 | Asst.HC/Recr.Coor./Def Backs

SNYDER, Charles (Marshall '48) 1958 | Off. Backs

STEWART, Anwar (Kentucky '17)

2020-present | Defensive Line

STROCK, Terry (Virginia Tech. '62) 1983-89 | Linebackers

SUMMERS, Mike (Georgetown [Ky.], '78) 2010-12 | Offensive Line

SUMRALL, Jon (Kentucky '05)

2019-2020 | Inside Linebackers

2021-present | Co-Def. Coord./Inside Linebackers

TATE, Dick (Illinois '67) 1971-72 | Freshmen

THOMAS, Lamar (Miami, '92)

2016-17 | Wide Receivers

THURMOND, Chris (Tulsa '75) 2008-10 | Def. Backs

TURCHETTA, Tom (Miami U. '72) 1979-81 | Tight Ends

TURNER, David (Davidson '85)

1993-94, 2010-12 | Defensive Ends, Def. Line

UNDERWOOD, Clarence (Marshall '38)

1948-55, 65-68, 73-76 | Line

UZELAC, Elliot (W. Michigan '80)

1995-96 | Off. Coord./Tackles/Tight Ends

VIADELLA, Joe (Rhode Island '83)

1984-85 | Receivers

VOOLETICH, Milan (Geneva '64)

1996 | Linebackers

WELLS, David (Ole Miss '66)

1974-76 | Receivers

WALDRON, Ro (Virginia Tech '81)

1984-85 | Centers

WASHINGTON, Pat (Auburn '87)

2012 | Wide Receivers

WHITE, Brad (Wake Forest, '05)

2018 | Outside Linebackers

2019-present | Def. Coord., Outside LBs

WOLFORD, Eric (Kansas State, '94)

2021-present | Offensive Line



KENTUCKY VS. ALL OPPONENTS

		First	Last			
Opponent	Games	Met	Met	w	L	т
Akron	1	2010	2010	1	0	0
Alabama	41	1917	2020	2	38	1
Alabama State	1	2013	2013	1	0	0
All-Kentucky	1	1900	1900	0	1	0
Alumni	1	1899	1899	1	0	0
Arkansas	8	1998	2019	5	3	0
Auburn	34	1934	2020	6	27	1
Austin Peay	1	2016	2016	1	0	0
Avondale Baldwin-Wallace	2	1900 1940	1901 1940	0	2	0
Ball State	1	2001	2001	1	0	0
Baylor	4	1963	1977	2	2	0
Berea College	5	1903	1909	5	0	0
Bethany	1	1904	1904	1	0	0
Boston College	1	1937	1937	0	1	0
Bowling Green	3	1979	1985	2	1	0
Butler College	4	1913	1917	4	0	0
Carson-Newman	2	1928	1929	2	0	0
Catlettsburg	2	1896	1905	1	1	0
Central Michigan	7	1983	2018	7	0	0
Central University	15	1892	1911	4	10	1
Centre College	30	1891	1929	11	18	1
Charleston Southern	1	2010	2010	1	0	0
Charlotte	1	2015	2015	1	0	0
Chicago	1	1925	1925	0	1	0
Cincinnati	34	1894	1996	22	9	3
Cincinnati YMCA	2	1893	1912	2	0	0
Citadel	1	1949	1949	1	0	0
Clemson	13	1925	2006	8	5	U
Company H of 8th Mass.	1	1898	1898	1	0	0
Connecticut	1	1999	1999	1	0	0
Cumberland	1	1905	1905	1	0	0
Cynthiana	2	1903	1905	2	0	0
Dayton	1	1950	1950	1	0	0
DePauw	1	1895	1895	0	1	0
Detroit	4	1959	1964	4	0	0
Duke	4	1930	1933	0	4	0
Earlham	3	1913	1915	3	0	0
East Carolina	2	1993	2008	2	0	0
Eastern Kentucky	5	1998	2017	5	0	0
Eastern Michigan	2	2017	2019	2	0	0
East Tennessee State	1	1985 1906	1985	1	0	0
Eminence	1	1906	1906 1947	1	0	0
Evansville Florida	71	1947	2020	18	53	0
Florida Atlantic	1	2007	2020	1	0	0
Florida State	6	1960	2007	4	1	1
Frankfort A.C.	1	1895	1895	1	0	0
Georgetown (KY.)	24	1891	1924	23	1	0
George Washington	3	1940	1951	3	0	0
Georgia	74	1939	2020	12	60	2
Georgia Tech	20	1923	2016	7	12	1
Hanover	2	1907	1912	2	0	0
Hawai'i	1	1958	1958	1	0	0
Houston	2	1965	1966	0	2	0
Idaho State	1	2005	2005	1	0	0
Illinois	2	1909	1913	1	1	0
Indiana	36	1892	2005	17	18	1
160th Indiana	1	1898	1898	1	0	0
Jacksonville State	1	2011	2011	1	0	0

		Final	1			-
Onnonent	Comoo	First	Last	14/		_
Opponent Jeffersonville A.C	Games 1	Met 1894	Met 1894	W	0	T
Kansas	4	1975	1982	0	3	1
	4	1961	1983	3	1	0
Kansas State Kent State	7	1984	2012	7	0	0
Kentucky Wesleyan	6	1897	1927	5	1	0
K.M.I.	4	1903	1906	4	0	0
Lexington A.C.	1	1896	1896	0	1	0
Lexington High	1	1911	1911	1	0	0
Louisiana Lafayette	1	2015	2015	1	0	0
Louisiana Monroe	5	1994	2014	4	1	0
Louisiana State	57	1949	2014	16	40	1
Louisville	32	1912	2019	17	15	0
Louisville A.C.	4	1892	1898	3	1	0
Louisville YMCA	4	1900	1902	2	2	0
Manhattan	2	1936	1937	1	1	0
Manual High	1	1907	1907	1	0	0
Marietta	2	1903	1906	1	1	0
Marquette	3	1945	1948	2	1	0
Marshall	6	1905	1960	6	0	0
Maryland	7	1931	1979	2	3	2
Maryville	20	1907	1938	19	0	1
Memphis State	4	1953	1957	4	0	0
Miami (Florida)	8	1948	1963	5	3	0
Miami (Ohio)	13	1894	2013	8	4	1
Michigan	1	1908	1908	0	1	0
Michigan State	4	1944	1947	2	2	0
Middle Tennessee	3	2002	2018	3	0	0
Mississippi	44	1944	2020	14	29	1
Mississippi State	48	1914	2020	24	24	0
Missouri	11	1965	2020	7	4	0
Mooney School	1	1902	1902	0	1	0
Morris-Harvey	2	1907	1911	2	0	0
Murray State	2	2003	2019	2	0	0
Nashville University	1	1902	1902	0	1	0
	_	1000		4	_	
Newcastle	1	1898	1898	1	0	0
New Mexico State	1 1	2016	2016	1	0	0
New Mexico State Norfolk State	1 1 1	2016 2008	2016 2008	1	0	0
New Mexico State Norfolk State North Carolina	1 1 1 1	2016 2008 1910	2016 2008 1990	1 1 5	0 0 5	0 0
New Mexico State Norfolk State North Carolina North Carolina State	1 1 1 10 3	2016 2008 1910 1909	2016 2008 1990 2020	1 1 5 2	0 0 5	0 0 0
New Mexico State Norfolk State North Carolina North Carolina State North Dakota	1 1 1 10 3	2016 2008 1910 1909 1950	2016 2008 1990 2020 1950	1 1 5 2	0 0 5 1	0 0 0 0
New Mexico State Norfolk State North Carolina North Carolina State North Dakota North Texas State	1 1 1 10 3 1	2016 2008 1910 1909 1950 1950	2016 2008 1990 2020 1950 1984	1 5 2 1 3	0 0 5 1 0	0 0 0 0 0
New Mexico State Norfolk State North Carolina North Carolina State North Dakota North Texas State Northwestern	1 1 1 10 3 1 3 2	2016 2008 1910 1909 1950 1950 1928	2016 2008 1990 2020 1950 1984 2017	1 1 5 2 1 3 0	0 0 5 1 0 0	0 0 0 0 0 0
New Mexico State Norfolk State North Carolina North Carolina State North Dakota North Texas State Northwestern Oglethorpe	1 1 1 10 3 1 3 2	2016 2008 1910 1909 1950 1950 1928 1938	2016 2008 1990 2020 1950 1984 2017 1938	1 1 5 2 1 3 0 2	0 0 5 1 0 0 2	0 0 0 0 0 0
New Mexico State Norfolk State North Carolina North Carolina State North Dakota North Texas State Northwestern Oglethorpe Ohio Northern	1 1 1 10 3 1 3 2 2	2016 2008 1910 1909 1950 1950 1928 1938 1913	2016 2008 1990 2020 1950 1984 2017 1938 1913	1 1 5 2 1 3 0 2	0 0 5 1 0 0 2 0	0 0 0 0 0 0 0
New Mexico State Norfolk State North Carolina State North Carolina State North Dakota North Texas State Northwestern Oglethorpe Ohio Northern Ohio State	1 1 1 10 3 1 3 2 2 1 3	2016 2008 1910 1909 1950 1950 1928 1938 1913 1895	2016 2008 1990 2020 1950 1984 2017 1938 1913 1935	1 5 2 1 3 0 2 1 0	0 0 5 1 0 0 2 0 0 3	0 0 0 0 0 0 0 0
New Mexico State Norfolk State North Carolina State North Dakota North Texas State Northwestern Oglethorpe Ohio Northern Ohio State Ohio University	1 1 1 10 3 1 3 2 2 2 1 3 6	2016 2008 1910 1909 1950 1950 1928 1938 1913 1895 1910	2016 2008 1990 2020 1950 1984 2017 1938 1913 1935 2014	1 5 2 1 3 0 2 1 0 4	0 0 5 1 0 0 2 0 0 3 2	0 0 0 0 0 0 0 0
New Mexico State Norfolk State North Carolina State North Carolina State North Dakota North Texas State Northwestern Oglethorpe Ohio Northern Ohio State Ohio University Oklahoma	1 1 1 10 3 1 3 2 2 1 3 6 3	2016 2008 1910 1909 1950 1950 1928 1938 1913 1895 1910 1895	2016 2008 1990 2020 1950 1984 2017 1938 1913 1935 2014 1982	1 5 2 1 3 0 2 1 0 4 1	0 0 5 1 0 0 2 0 0 3 2 2	0 0 0 0 0 0 0 0 0 0
New Mexico State Norfolk State North Carolina State North Dakota North Dakota North Texas State Northwestern Oglethorpe Ohio Northern Ohio State Ohio University Oklahoma Oregon State	1 1 1 10 3 1 3 2 2 1 3 6 3	2016 2008 1910 1909 1950 1950 1928 1938 1913 1895 1910 1895 1968	2016 2008 1990 2020 1950 1984 2017 1938 1913 1935 2014 1982 1979	1 5 2 1 3 0 2 1 0 4 1 2	0 0 5 1 0 0 2 0 0 3 2 2	0 0 0 0 0 0 0 0 0 0
New Mexico State Norfolk State North Carolina North Carolina State North Dakota North Texas State Northwestern Oglethorpe Ohio Northern Ohio State Ohio University Oklahoma Oregon State Paris	1 1 1 10 3 1 3 2 2 1 3 6 3	2016 2008 1910 1909 1950 1950 1928 1938 1913 1895 1910 1895 1968 1904	2016 2008 1990 2020 1950 1984 2017 1938 1913 1935 2014 1982 1979 1904	1 5 2 1 3 0 2 1 0 4 1	0 0 5 1 0 0 2 0 0 3 2 2	0 0 0 0 0 0 0 0 0 0
New Mexico State Norfolk State North Carolina State North Carolina State North Dakota North Texas State Northwestern Oglethorpe Ohio Northern Ohio State Ohio University Oklahoma Oregon State Paris Penn State	1 1 1 10 3 1 3 2 2 1 3 6 3 2	2016 2008 1910 1909 1950 1950 1928 1938 1913 1895 1910 1895 1968	2016 2008 1990 2020 1950 1984 2017 1938 1913 1935 2014 1982 1979	1 1 5 2 1 3 0 2 1 0 4 1 2 1	0 0 5 1 0 0 2 0 0 3 2 2 0	0 0 0 0 0 0 0 0 0 0 0
New Mexico State Norfolk State North Carolina North Carolina State North Dakota North Texas State Northwestern Oglethorpe Ohio Northern Ohio State Ohio University Oklahoma Oregon State Paris	1 1 1 10 3 1 3 2 2 1 3 6 3 2 1 6	2016 2008 1910 1909 1950 1950 1928 1938 1913 1895 1910 1895 1968 1904 1975	2016 2008 1990 2020 1950 1984 2017 1938 1913 1935 2014 1982 1979 1904 2018	1 1 5 2 1 3 0 2 1 0 4 1 2 1 3	0 0 5 1 0 0 2 0 0 3 2 2 0 0 3	0 0 0 0 0 0 0 0 0 0 0 0
New Mexico State Norfolk State North Carolina State North Carolina State North Dakota North Texas State Northwestern Oglethorpe Ohio Northern Ohio State Ohio University Oklahoma Oregon State Paris Penn State Pittsburgh Purdue	1 1 1 10 3 1 3 2 2 2 1 3 6 3 2	2016 2008 1910 1909 1950 1950 1928 1938 1913 1895 1910 1895 1968 1904 1975 2010 1895	2016 2008 1990 2020 1950 1984 2017 1938 1913 1935 2014 1982 1979 1904 2018 2010 1915	1 1 5 2 1 3 0 2 1 0 4 1 2 1 3 0	0 0 5 1 0 0 2 0 0 3 2 2 0 0 0 3 1	0 0 0 0 0 0 0 0 0 0 0 0 0
New Mexico State Norfolk State North Carolina State North Carolina State North Dakota North Texas State Northwestern Oglethorpe Ohio Northern Ohio State Ohio University Oklahoma Oregon State Paris Penn State Pittsburgh	1 1 1 1 10 3 1 3 2 2 2 1 3 6 3 2 2 1 3 6 3 1 3 6 1 3 6 1 6 1 6 1 6 1 6 1 6	2016 2008 1910 1909 1950 1950 1928 1938 1913 1895 1910 1895 1968 1904 1975 2010	2016 2008 1990 2020 1950 1984 2017 1938 1913 1935 2014 1982 1979 1904 2018 2010	1 1 5 2 1 3 0 2 1 0 4 1 2 1 3 0 1 1 1 1 1 1 1 1 1 1 1 1 1 1 1 1 1	0 0 5 1 0 0 2 0 0 3 2 2 0 0 0 3 1 2 0 0 0 0 0 0 0 0 0 0 0 0 0 0 0 0 0 0	0 0 0 0 0 0 0 0 0 0 0 0 0 0 0 0 0 0 0
New Mexico State Norfolk State North Carolina State North Carolina State North Dakota North Texas State Northwestern Oglethorpe Ohio Northern Ohio State Ohio University Oklahoma Oregon State Paris Penn State Pittsburgh Purdue O&C Railroad	1 1 1 1 10 3 1 3 2 2 1 3 6 3 2 1 3 6 1 3 1 6 1 1 1 1 1 1 1 1 1 1 1 1 1	2016 2008 1910 1909 1950 1950 1928 1938 1913 1895 1910 1895 1968 1904 1975 2010 1895 1902	2016 2008 1990 2020 1950 1984 2017 1938 1913 1935 2014 1982 1979 1904 2018 2010 1915 1902	1 1 5 2 1 3 0 2 1 0 4 1 2 1 3 0 1 1 1 1 1 1 1 1 1 1 1 1 1 1 1 1 1	0 0 5 1 0 0 2 0 0 0 3 2 2 0 0 0 3 1 1 0 0 0 0 0 0 0 0 0 0 0 0 0 0	0 0 0 0 0 0 0 0 0 0 0 0 0 0 0 0 0 0 0
New Mexico State Norfolk State North Carolina State North Carolina State North Dakota North Texas State Northwestern Oglethorpe Ohio Northern Ohio State Ohio University Oklahoma Oregon State Paris Penn State Pittsburgh Purdue O&C Railroad Rice	1 1 1 1 10 3 1 3 2 2 1 3 6 3 2 1 3 6 1 3 1 2 1 6 1 1 6 1 1 6 1 1 1 1 6 1 1 1 1 1	2016 2008 1910 1909 1950 1950 1928 1938 1913 1895 1910 1895 1968 1904 1975 2010 1895 1902 1953	2016 2008 1990 2020 1950 1984 2017 1938 1913 1935 2014 1982 1979 1904 2018 2010 1915 1902 1955	1 1 5 2 1 3 0 2 1 0 4 1 2 1 3 0 1 1 2 1 1 2 1 1 1 1 2 1 1 1 1 1 1 1 1	0 0 5 1 0 0 2 0 0 3 2 2 0 0 3 1 2 0 0 0 0 0 0 0 0 0 0 0 0 0 0 0 0 0 0	0 0 0 0 0 0 0 0 0 0 0 0 0 0 0 0 0 0 0
New Mexico State Norfolk State North Carolina State North Carolina State North Dakota North Texas State Northwestern Oglethorpe Ohio Northern Ohio State Ohio University Oklahoma Oregon State Paris Penn State Pittsburgh Purdue O&C Railroad Rice Rose Polytechnical	1 1 1 1 10 3 1 3 2 2 1 3 6 3 2 1 3 6 1 3 2 2 2 2 2 2 2 2 2 2 2 2 2 2 2 2 2 2	2016 2008 1910 1909 1950 1950 1928 1938 1913 1895 1910 1895 1968 1904 1975 2010 1895 1902 1953 1908	2016 2008 1990 2020 1950 1984 2017 1938 1913 1935 2014 1982 1979 1904 2018 2010 1915 1902 1955 1909	1 1 5 2 1 3 0 2 1 0 4 1 2 1 3 0 0 1 1 1 2 1 1 2 1 1 1 1 2 1 1 1 1 1 1	0 0 5 1 0 0 2 0 0 3 2 2 0 0 0 3 1 2 0 0 0 0 0 0 0 0 0 0 0 0 0 0 0 0 0 0	0 0 0 0 0 0 0 0 0 0 0 0 0 0 0 0 0 0 0
New Mexico State Norfolk State North Carolina State North Carolina State North Dakota North Texas State Northwestern Oglethorpe Ohio Northern Ohio State Ohio University Oklahoma Oregon State Paris Penn State Pittsburgh Purdue O&C Railroad Rice Rose Polytechnical Rutgers	1 1 1 1 10 3 1 3 2 2 1 3 6 3 2 2 1 3 6 1 3 2 2 2 1 6 1 6 1 6 1 6 1 6 1 1 6 1 2 2 2 5 1 6 1 2 2 2 5 1 6 1 2 2 2 2 5 2 5 2 5 5 5 5 2 5 5 5 5 5 5	2016 2008 1910 1950 1950 1958 1938 1913 1895 1910 1895 1968 1904 1975 2010 1895 1904 1975 2010 1895	2016 2008 1990 2020 1950 1984 2017 1938 1913 1935 2014 1982 1979 1904 2018 2010 1915 1902 1955 1909	1 1 5 2 1 3 0 2 1 0 4 1 2 1 3 0 0 1 1 2 1 1 2 1 1 2 1 2 2 2 2 2 2 2 2	0 0 5 1 0 0 2 0 0 3 2 2 0 0 0 3 1 2 0 0 0 0 0 0 0 0 0 0 0 0 0 0 0 0 0 0	0 0 0 0 0 0 0 0 0 0 0 0 0 0 0 0 0 0 0
New Mexico State Norfolk State North Carolina State North Carolina State North Dakota North Texas State Northwestern Oglethorpe Ohio Northern Ohio State Ohio University Oklahoma Oregon State Paris Penn State Pittsburgh Purdue O&C Railroad Rice Rose Polytechnical Rutgers St. Mary's College	1 1 1 1 10 3 1 3 2 2 1 3 6 3 2 1 3 6 1 3 1 2 2 1 1 2 1 2 1 2 1 1 2 1 2 1 2 1	2016 2008 1910 1950 1950 1950 1928 1938 1913 1895 1910 1895 2010 1895 2010 1895 1904 1975 2010 1895 1908 1908 1909	2016 2008 1990 2020 1950 1950 1984 2017 1938 1913 1935 2014 1982 2018 2010 1915 1909 1909	1 1 5 2 1 3 0 2 1 0 4 1 2 1 3 0 0 1 1 2 1 1 2 1 1 2 1 1 2 1 1 2 1 1 2 1 2 1 2 1 2 1 2 1 2 2 2 1 2 1 2 2 2 2 2 2 1 2	0 0 5 1 0 0 2 0 0 3 2 2 0 0 0 3 1 2 0 0 0 0 0 0 0 0 0 0 0 0 0 0 0 0 0 0	0 0 0 0 0 0 0 0 0 0 0 0 0 0 0 0 0 0 0
New Mexico State Norfolk State North Carolina State North Carolina State North Dakota North Texas State Northwestern Oglethorpe Ohio Northern Ohio State Ohio University Oklahoma Oregon State Paris Penn State Pittsburgh Purdue O&C Railroad Rice Rose Polytechnical Rutgers St. Mary's College St. Louis University	1 1 1 1 10 3 1 3 2 2 1 3 6 3 2 1 3 6 1 1 3 2 2 1 2 1 2 1 2 2 1 2 1 2 2 1 2 2 2 2	2016 2008 1910 1909 1950 1950 1958 1938 1913 1968 1904 1975 2010 1895 1902 1953 1908 1909 1909	2016 2008 1990 2020 1950 1984 2017 1938 1913 2014 1982 1979 1904 2018 2010 1915 1902 1955 1909 1909 1910	1 1 5 2 1 3 0 2 1 0 4 1 1 2 1 3 0 1 1 2 1 1 2 1 1 2 1 1 2 2 1 1 1 2 1 2	0 0 5 1 0 0 2 0 0 3 2 2 0 0 0 3 1 2 0 0 0 0 0 0 0 0 0 0 0 0 0 0 0 0 0 0	0 0 0 0 0 0 0 0 0 0 0 0 0 0 0 0 0 0 0



Opponent	Games	First Met	Last Met	w	L	т
South Carolina	32	1937	2020	13	18	1
South Florida	1	2000	2000	1	0	0
Southern Illinois	1	1988	1988	1	0	0
Southern Methodist	1	1949	1949	0	1	0
Southern Mississippi	4	1949	2017	3	1	0
Southwestern	3	1920	1941	3	0	0
Syracuse	1	1999	1999	0	1	0
Tennessee	116	1893	2020	26	81	9
Tennessee Martin	2	2014	2019	2	0	0
Tennessee Tech	1	1951	1951	1	0	0
Texas	1	1951	1951	0	1	0
Texas A&M	3	1952	2018	1	2	0
Texas Christian	1	1952	1952	1	0	0
Texas-El Paso	1	2002	2002	1	0	0
Texas State	1	2006	2006	1	0	0
Toledo	1	2019	2019	1	0	0
Transylvania	21	1881	1911	14	6	1
Tulane	15	1910	1985	9	6	0
Utah State	3	1970	1987	2	1	0
Vanderbilt	93	1896	2020	47	42	4
Villanova	9	1947	1972	7	1	1
Virginia	1	1930	1930	1	0	0
V.M.I.	16	1892	1944	12	4	0
Virginia Tech	20	1926	2019	12	6	2
Washington & Lee	18	1899	1942	9	7	2
Western Kentucky	5	2008	2013	3	2	0
West Virginia	20	1905	1983	11	8	1
West Virginia	1	1924	1924	0	1	0
Wesleyan	_					
Wilmington	2	1913	1914	2	0	0
Winchester	1	1907	1907	1	0	0
Wisconsin	1	1984	1984	1	0	0
Xavier (Ohio)	20	1903	1962	18	2	0
Totals	1305	1881	2020	629	632	44



ALL-TIME SERIES SCORES

				ALL III	ME SE	MIES -	CORL	_			
(UK Rec	ord in P	arentheses)	1956	L	13-0	1917	W	33-0	Charlot	tte	(1-0-0)
			1957	L	6-0				2015	W	58-10
Akron		(1-0-0)	1958	L	8-0	Carson-	Newman	(2-0-0)			
2010	W	47-10	1959	L	33-0	1928	W	61-0	Chatta	nooga	(0-0-0
			1960	L	10-7	1929	W	58-0	First me	eting	
Alabama		(2-38-1)	1961	W	14-12						
1917	L	0-27	1962	L	16-6		sburg, A.C.				
1922	W	6-0	1963	L	14-13	1896	L	4-6	Chicago	0	(0-1-0
1923	L	8-16	1964	W	20-0	1905	W	23-0	1925	L	0-9
1924	L	7-42	1965	L	23-18						
1925	L	0-31	1966	W	17-7	Central		(4-10-1)	Cincinn	ati YMCA	(2-0-0)
1926	L	0-14	1967	L	48-7	1892	L	6-8	1893	W	14-4
1927	L	6-21	1968	L	26-7	1892	L	4-8	1912	W	56-0
1928	L	0-14	1969	L	44-3	1892	L	6-10			
1929	L	13-24	1970	L	33-15	1893	L	36-48	Cincinn	ati	(22-9-3)
1930	L	0-19	1971	L	38-6	1894	W	38-10	1894	L	32-4
1931	L	7-9	1974	L	31-13	1896	W	62-0	1900	Ĺ	20-6
1932	Ĺ	7-12	1975	Ē	15-9	1897	Ĺ	0-18	1901	T	0-0
1933	Ĺ	0-20	1982	Ĺ	18-3	1899	Ĺ	0-5	1901	W	16-0
1934	Ĺ	14-34	1983	Ĺ	49-21	1900	Ĺ	0-6	1902	T	6-6
1935	Ĺ	0-3	1988	Ĺ	20-10	1900	Ĺ	0-11	1904		
1936	Ĺ	0-14	1989	Ĺ	24-12	1901	Ĺ	0-11		L	11-0
	Ĺ					1901			1911	L	6-0
1937		0-41	1994	L	41-14		L	0-15	1912	W	19-13
1938	L	6-26	1995	L	42-21	1904	W	40-0	1913	W	27-7
1939	T	7-7	2004	L	42-10	1904	W	81-0	1914	L	14-7
1940	L	0-25	2005	L	49-27	1905	T	11-11	1915	W	27-6
1941	L	0-30	2009	W	21-14				1916	W	32-0
1942	L	0-14	2010	L	37-34		Michigan	(7-0-0)	1919	L	7-0
1944	L	0-41	2015	L	30-27	1983	W	31-14	1920	W	7-6
1945	L	0-19	2020	L	29-13	1988	W	18-7	1922	W	15-0
1946	L	7-21				1990	W	20-17	1923	W	14-0
1947	L	0-13	Austin	Peay	(1-0-0)	1992	W	21-14	1933	W	3-0
1972	L	0-35	2016	W	49-13	2006	W	45-36	1934	W	27-0
1973	L	14-28				2011	W	27-13	1945	W	13-7
1980	L	0-45	Avondo	ale A.C.	(0-2-0)	2018	W	35-20	1945	L	16-7
1981	L	10-19	1900	L	5-11				1946	W	26-7
1988	Ĺ	27-31	1901	L	6-17	Centre		(11-18-1)	1947	W	20-0
1989	Ĺ	3-15	1301	-	0 17	1891	L	0-10	1948	W	28-7
1996	Ĺ	7-35	Raldwi	n-Wallace	(1-0-0)	1893	Ĺ	4-6	1949	W	14-7
1997	W	40-34(OT)	1940	W	59-7	1894	Ĺ	0-67	1950	W	41-7
2003	L	17-27	1340	vv	33-7	1895	W	6-0	1		
	Ĺ	17-27	Ball St		(1.0.0)				1952	W	14-6
2004					(1-0-0)	1895	L	0-16	1983	T	13-13
2008	L	14-17	2001	W	28-20	1896	L	0-32	1985	W	27-7
2009	L	20-38			()	1896	L	0-44	1986	W	37-20
2013	L	7-48	Baylor		(5-5-0)	1897	L	0-36	1989	W	31-0
2015	L	6-34	1963	W	19-7	1898	W	6-0	1991	W	20-17
2020	L	3-63	1964	L	15-17	1899	T	11-11	1992	L	17-13
			1977	L	6-21	1900	L	0-5	1995	W	33-14
Alabama	State	(1-0-0)	1978	W	25-21	1906	L	6-12	1996	L	3-24
2013	W	48-14				1907	W	11-0			
			Berea		(5-0-0)	1908	W	40-0	Citadel	l	(1-0-0)
All-Kentu	ıcky	(0-1-0)	1903	W	17-0	1909	W	15-6	1949	W	44-0
1900	L	0-5	1904	W	42-0	1910	L	6-12			
			1905	W	46-0	1911	W	8-5	Clemso	ın	(8-5-0)
Alumni		(1-0-0)	1908	W	17-0	1916	W	68-0	1925	W	19-6
1899	W	6-5	1909	W	28-0	1917	Ĺ	0-3	1929	W	44-6
						1918	_	Cancelled	1934	W	7-0
Arkansas	_	(5-3-0)	Bethar	21/	(1-0-0)	1919	L	0-56	1936	W	7-6
1998	L	20-27	1904	W	6-0	1920	Ĺ	0-30	1938		0-14
1998	W	31-20	1504	vv	0-0	1920	Ĺ	0-49	1938	L W	27-14
2002	W	29-17	Roston	n College	(0-1-0)	1921	Ĺ	3-27	1		
2002									1971	W	13-10
2002	L	61-73 (7 OT)	1937	L	0-13	1923	L	0-10	1981	L	3-21
		42-29	D- "		(D:	1924	L	0-7	1982	L	6-24
2007	W			g Green	(2-1-0)	1925	W	16-0	1985	W	26-7
2007 2008	W	21-20						0-7			
2007 2008 2012	W L	7-49	1979	W	20-14	1926	L		1993	L	
2007 2008 2012	W		1979 1980.	W W	21-20	1927	W	53-0	2006	W	28-20
2007 2008 2012 2019	W L	7-49 24-20	1979	W		1927 1928	W W	53-0 8-0			28-20
2007 2008 2012 2019 Auburn	W L W	7-49 24-20 (6-27-1)	1979 1980. 1985	W W L	21-20 26-30	1927	W	53-0	2006 2009	W L	28-20 13-21
2007 2008 2012 2019 Auburn 1934	W L W	7-49 24-20	1979 1980. 1985 Butler	W W L	21-20 26-30 (4-0-0)	1927 1928 1929	W W W	53-0 8-0 33-0	2006 2009	W	28-20 13-21
2007 2008 2012 2019 Auburn 1934	W L W	7-49 24-20 (6-27-1)	1979 1980. 1985	W W L	21-20 26-30	1927 1928 1929	W W	53-0 8-0 33-0	2006 2009	W L	28-20 13-21 n Mass.
2003 2007 2008 2012 2019 Auburn 1934 1935 1954	W L W	7-49 24-20 (6-27-1) 9-0	1979 1980. 1985 Butler	W W L	21-20 26-30 (4-0-0)	1927 1928 1929	W W W	53-0 8-0 33-0	2006 2009	W L	13-14 28-20 13-21 h Mass. (1-0-0)



Connecti	ient	(1-0-0)	Coorac	town (KY)	(22-1-0)	Indiana		(17-18-1)	Kontuci	ky Wesleya	n(E-1-0)
1999	W	45-14	1891	W	8-2	1893	<u>'</u>	24-24	1897	L L	0-4
1333	vv	43-14	1893	W	80-0	1904	W	12-0	1907	W	17-0
Cumberle	and	(1-0-0)	1894	W	40-6	1904	L	0-29	1909	W	18-0
1905	W	12-0	1895	L	0-10	1918	W	24-7	1910	W	42-0
1903	vv	12-0	1896	W	16-0	1919	L	0-24	1921	W	68-0
Cynthian	va (5-U-C	n	1897	W	20-4	1926	Ĺ	6-14	1927	W	13-7
1903	W	39-0	1898	W	28-0	1927	L	0-14	1327	VV	13-7
1905	W	52-0	1899	W	34-0	1967	Ĺ	10-12	Lexingt	on A C	(0-1-0)
1903	vv	32-0	1900	W	12-0	1969	Ĺ	30-58	1896	L	0-10
Dayton		(1-0-0)	1901	W	17-0	1971	L	8-26	1050	L	0-10
1950	W	40-0	1902	W	28-0	1972	Ĺ	34-35	Lovingt	on High Scl	hool
1930	vv	40-0	1903	W	51-0	1973	L	3-17	(1-0-0)	on night sci	1001
DePauw		(0-1-0)	1903	W	35-0	1974	W	28-22	1911	W	17-0
1895	L	0-18	1904	W	19-0	1979	L	10-18	1511	VV	17-0
1095	L	0-18	1906	W	38-0	1979		30-36	Lauisia		••
Detroit		(4-0-0)	1907	W	22-6	1980	L W	24-13	(1-0-0)	na Lafayet	ce
1959	W	32-7	1910	W	37-0	1984	W	48-14	2015	W	40-33
1959	W	27-8	1910	W	18-0	1984	W	34-15	2015	VV	40-33
1962	W	35-18	1911	W	21-3	1988	L VV	15-36	Lauisia	na Monroe	(/-1-0)
			1	W		1	W				(4-1-0)
1964	W	13-6	1919 1921	W	12-0 33-0	1989 1990	VV L	17-14 24-45	see Page	s 183-187	
Duke		(0-4-0)	1921	W	40-6	1990	L	10-13	Louisia	na Stata	16-40-11
Duke 1930	L	(0-4-0) 7-14	1922	W	40-6 35-0	1991	W	37-25		na State ()	10-40-1)
1930	L	7-14 0-7	1923	W	42-0	1992	VV L	37-25 8-24	see Page	s 183-187	
1931	L	0-7	1324	vv	42-0	1993	L	29-59	Louisvil	lo f	17-15-0)
1932	L	0-13 7-14	George	Washingto	n (3-0-0)	1994	W	29-59 17-10		s 183-187	T1-T3-0)
1933	L	7-14	1940	W	24-0	1995	W		See Page	5 103-107	
Earlham		(3-0-0)	1940	W	24-0	1	W	3-0 49-7	Manhat	***	(1-1-0)
1913	W	28-10	1942	W	47-13	1997 1998	W	31-27	1936	L	(1-1-0) 7-13
1914	W	81-3	1531	VV	47-13	1999	W	44-35	1937	W	19-0
1915	W	54-13	Georgi		(12-60-2)	2000	W	41-34	1557	VV	15-0
1913	vv	34-13		s 183-187	1E-00-E)	2000		15-26	Manual	High School	(1-0-0)
East Car	alina	(2-0-0)	See Page	5 103-107		2001	L W	27-17	1907	W W	30-0
1993	W	6-3	Georgi	Toch	(7-12-1)	2002	W	34-17	1907	VV	30-0
2008	W	25-19	1923	T	3-3	2003	W	51-32	Mariett	~	(1-1-0)
2008	vv	23-19	1932	W	12-6	2004	L	14-38	1903	W	11-5
Eastorn	Kontuck	y (5-0-0)	1933	W	7-6	2003	L	14-30	1906	L	0-16
1998	W	52-7	1935	W	25-6	160th I	ndiana	(1-0-0)	1500	L	0-10
2007	W	51-10	1936	L	0-34	1898	W	17-0	Marauo	tte (2-1-0)	
2007	W	37-10	1937	Ĺ	0-34	1030	vv	17-0	1945	L L	13-19
2005	W	34-27 (OT)	1938	Ĺ	18-19	lackson	nvile State	(1-0-0)	1946	W	35-0
2017	W	27-16	1939	Ĺ	6-13	2011	W	27-13	1948	W	25-0
2017	vv	27-10	1940	W	26-7	2011	vv	27-13	1340	VV	23-0
Eastern	Michiga	n (2-0-0)	1941	L	13-20	loffore	onville A.C.	(1-0-0)	Marsha		(6-0-0)
2017	W	24-20	1942	Ĺ	7-47	1894	W	64-0	1905	W	53-0
2019	W	28-17	1950	W	28-14	1054	**	04 0	1912	W	12-0
2015	••	20 17	1951	Ĺ	7-13	Kansas		(0-3-1)	1921	W	28-0
East Ten	nessee	St. (1-0-0)	1954	W	13-6	1975	L	10-14	1922	W	16-0
1985	W	23-13	1956	Ľ	6-14	1976	Ĺ	16-37	1923	W	41-0
1303	••	25 25	1957	Ĺ	0-13	1981	Ĺ	16-21	1960	W	55-0
Eminenc	e A.C.	(1-0-0)	1958	w	13-0	1982	T	13-13			
1906	W	48-0	1959	Ľ	12-14				Marylar	nd	(2-3-2)
			1960	Ē	13-23	Kansas	State	(3-1-0)	1931	T	6-6
Evansvil	le (1-0-0)	2016	Ĺ	18-33	1961	W	21-8	1954.	Ĺ	0-20
1947	W	36-0				1970	W	16-3	1956	W	14-0
			Hanove	er	(2-0-0)	1982	L	9-23	1975	Т	10-10
Florida		(18-53-0)	1907	W	40-0	1983	W	31-12	1976	L	14-24
See Pages	183-187		1912	W	64-0				1978	L	3-20
						Kent St	ate (7-0-0))	1979	W	14-7
Florida A	Atlantic	(1-0-0)	Hawai'	i	(1-0-0)	1984	W	42-0			
2007	W	45-17	1958	W	51-0	1986	W	37-12	Maryvil	le	(19-0-1)
						1988	W	38-14	1907	W	5-2
Florida S	itate	(4-1-1)	Housto	n	(0-2-0)	1991	W	24-6	1908	W	18-0
1960	W	23-0	1965	L	21-38	1993	W	35-0	1910	W	12-5
1961	W	20-0	1966	L	18-56	2007	W	56-20	1911	W	13-0
1962	T	0-0				2012	W	47-14	1912	W	34-0
1964	L	6-48	Idaho 9	tate	(1-0-0)				1914	W	80-0
1965	W	26-24	2005	W	41-29	Kentuc	ky Military	(4-0-0)	1917	W	19-0
2007	W	35-28				1903	W	18-0	1920	W	31-0
			Illinois		(1-1-0)	1904	W	11-0	1923	W	28-0
Frankfor	rt A.C.	(1-0-0)	1909	W	6-2	1905	W	12-4	1925	W	13-6
1895	W	10-0	1913	L	0-21	1906	W	16-11	1926	W	25-0
									1927	Т	6-6
									1929	W	40-0



1930	W	57-0	1965	W	16-7	North T	exas Stat	e (3-0-0)	St. Louis	5	(0-2-0)
1931	W	19-0	1966	L	17-0	1950	W	25-0	1905	L	0-82
1933	W	46-2	1967	L	26-13	1981	W	28-6	1910	L	0-9
1934	W	26-0	1968	L	30-14	1984	W	31-7	1310	-	0 3
1935	W	60-0	1969	w	10-9	1304	vv	31-7	St. Mary	-1	(1-0-0)
						Mandan		(0.7.0)			
1936	W	54-3	1970	L	20-17	Northw		(0-2-0)	1909	W	29-0
1938	W	46-7	1971	L	34-20	1928	L	0-7			
			1978	W	24-17	2017	L	23-24	Samfor	d	(1-0-0)
Memph	nis	(4-0-0)	1979	W	14-3				2012	W	34-3
1953	W	20-7	1986	L	33-13	Ogletho	orpe	(2-0-0)			
1954	W	33-7	1987	W	35-6	1938	W	66-0	Santa C	lara	(0-1-0)
1955	W	41-7	1990	Ľ	35-29	1939	W		1950	L	
	W					1939	VV	58-0	1950	L	13-21
1957	VV	53-7	1991	L	35-14				_		
			1992	L	24-14	Ohio No	rthern	(1-0-0)	Sewane	e	(7-3-3)
Miami	(Fla.)	(5-3-0)	1993	W	21-0	1913	W	21-0	1908	L	0-12
1948	W	25-5	2000	L	35-17				1915	T	7-7
1949	W	21-6	2001	L	42-31	Ohio St	ate (0-3-0)	1916	Т	0-0
1951	W	32-0	2005	L	13-7	1895	L	6-8	1917	L	0-7
1952	W	29-0	2006	w	31-14	1919	Ĺ	0-49	1919	W	6-0
1952	W	22-3	2010	L	42-35		L		1		
						1935	L	6-19	1920	T	6-6
1961	L	7-14	2011	W	30-13				1921	L	0-6
1962	L	17-25	2017	L	37-34	Ohio Un	iversity	(4-2-0)	1922	W	7-0
1963	L	14-20	2020	L	42-41 (OT)	1910	W	12-0	1924	W	7-0
						1971	L	6-35	1925	W	14-0
Miami ((Ohio)	(8-4-1)	Mississ	ippi State	!	1987	W	28-0	1930	W	37-0
1894	W	28-6				2003	W	35-14	1932	W	18-0
1899	W	18-5	(24-24-	-n1		2003	Ĭ.	16-28	1933	W	7-0
1902	W	11-5		s 183-187		1	_		1333	**	7-0
			See rage	5 103-107		2014	W	20-3			
1903	W	47-0		_					SPU (So	uthwest	
1911	W	12-0	Missou		(7-4-0)		ma (1-2-0)				(3-0-0)
1912	L	8-13	See Page	s 183-187		1951	W	13-7	1920	W	62-0
1917	T	0-0				1980	L	7-29	1934	W	33-0
1920	L	0-14	Mooney	y School	(0-1-0)	1982	L	8-29	1941	W	33-19
1974	L	10-14	1902	L	0-23						
1979	L	14-15				Oregon	State	(2-0-0)	South C	arolina	(13-18-1)
1991	w	23-20	Morris	Harvov	(2-0-0)	1968	W	35-34	See Pages		(15 10 1,
2009	W	42-0	1907	W	29-0	1976	W	38-13	Jee rages	3 103-107	
2013	W	41-7	1911	W	12-0	1976	VV	30-13			<i></i>
2013	VV	41-7	1911	VV	12-0				South F		(1-0-0)
				-	(n n n)		.C. (1-0-0)		2000	W	27-9
Michigo		(0-1-0)	Murray		(2-0-0)	Paris A. 1904	. c. (1-0-0) W	28-0	2000	W	27-9
1908	L	0-62	2003	W	37-6	1904	W				
1908 Michigo	L an State	0-62 (2-2-0)	2003 2019	W W	37-6 48-10	1904 Penn St	W	(3-3-0)	Souther	W r n Illinois	(1-0-0)
1908 Michig 1944	L	0-62 (2-2-0) 0-2	2003 2019 Nashvi l	W W Ile U.	37-6 48-10 (0-1-0)	1904	W				(1-0-0)
1908 Michigo	L an State	0-62 (2-2-0)	2003 2019	W W	37-6 48-10	1904 Penn St	W	(3-3-0)	Souther	rn Illinois	(1-0-0)
1908 Michig 1944	L an State L	0-62 (2-2-0) 0-2	2003 2019 Nashvi l	W W Ile U.	37-6 48-10 (0-1-0)	1904 Penn St 1975	W tate	(3-3-0) 3-10	Souther 1988	rn Illinois	(1-0-0) 24-10
1908 Michig 1944 1945	L an State L L	0-62 (2-2-0) 0-2 6-7	2003 2019 Nashvi l 1902	W W Ile U.	37-6 48-10 (0-1-0)	1904 Penn St 1975 1976	W tate L W	(3-3-0) 3-10 22-6	Souther 1988	r n Illinois W	24-10 SMU)
1908 Michigo 1944 1945 1946	L an State L L W	0-62 (2-2-0) 0-2 6-7 39-14	2003 2019 Nashvi l 1902	W W Ile U.	37-6 48-10 (0-1-0) 0-11	1904 Penn St 1975 1976 1977 1978	W Late L W W L	3-10 22-6 24-20 0-30	Souther 1988 Sou. Me	rn Illinois W thodist ((1-0-0) 24-10 SMU) (0-1-0)
1908 Michigo 1944 1945 1946 1947	L an State L L W W	0-62 (2-2-0) 0-2 6-7 39-14 7-6	2003 2019 Nashvi l 1902	W W Ile U. L stie A.C.	37-6 48-10 (0-1-0) 0-11	1904 Penn St 1975 1976 1977 1978 1998	W Late L W W L L	(3-3-0) 3-10 22-6 24-20 0-30 14-26	Souther 1988	r n Illinois W	(1-0-0) 24-10 SMU) (0-1-0)
1908 Michigo 1944 1945 1946 1947 Middle	L an State L W W Tennessee	0-62 (2-2-0) 0-2 6-7 39-14 7-6	2003 2019 Nashvi l 1902 Newcas 1898	W W Ille U. L stie A.C.	37-6 48-10 (0-1-0) 0-11 (1-0-0) 36-0	1904 Penn St 1975 1976 1977 1978	W Late L W W L	3-10 22-6 24-20 0-30	Souther 1988 Sou. Me	rn Illinois W e thodist ((1-0-0) 24-10 SMU) (0-1-0) 7-20
1908 Michiga 1944 1945 1946 1947 Middle 2002	L an State L U W W Tennessee	0-62 (2-2-0) 0-2 6-7 39-14 7-6 (3-0-0)	2003 2019 Nashvi l 1902 Newcas 1898	W W Ile U. L stle A.C. W	37-6 48-10 (0-1-0) 0-11 (1-0-0) 36-0	1904 Penn St 1975 1976 1977 1978 1998 2018	W L W W L L W	3-10 22-6 24-20 0-30 14-26 27-24	Souther 1988 Sou. Me	rn Illinois W thodist ((1-0-0) 24-10 SMU) (0-1-0) 7-20 sippi
1908 Michiga 1944 1945 1946 1947 Middle 2002 2008	L an State L W W W Tennessee W W	0-62 (2-2-0) 0-2 6-7 39-14 7-6 (3-0-0) 44-22 20-14	2003 2019 Nashvi l 1902 Newcas 1898	W W Ille U. L stie A.C.	37-6 48-10 (0-1-0) 0-11 (1-0-0) 36-0	1904 Penn St 1975 1976 1977 1978 1998 2018 Pittsbu	W tate L W L L U U U U U U U U U U U U U U U U	(3-3-0) 3-10 22-6 24-20 0-30 14-26 27-24	Souther 1988 Sou. Me 1949 Souther	rn Illinois W thodist (L rn Missis	(1-0-0) 24-10 SMU) (0-1-0) 7-20 sippi (3-1-0)
1908 Michiga 1944 1945 1946 1947 Middle 2002	L an State L U W W Tennessee	0-62 (2-2-0) 0-2 6-7 39-14 7-6 (3-0-0)	2003 2019 Nashvil 1902 Newcas 1898 New Me See Page	W W W W W W W W W W W W W W W W W W W	37-6 48-10 (0-1-0) 0-11 (1-0-0) 36-0	1904 Penn St 1975 1976 1977 1978 1998 2018	W L W W L L W	3-10 22-6 24-20 0-30 14-26 27-24	Souther 1988 Sou. Me 1949 Souther 1949	rn Illinois W sthodist (L rn Missis	(1-0-0) 24-10 SMU) (0-1-0) 7-20 sippi (3-1-0) 71-7
1908 Michiga 1944 1945 1946 1947 Middle 2002 2008 2018	L an State L W W Tennessee W W W	0-62 (2-2-0) 0-2 6-7 39-14 7-6 (3-0-0) 44-22 20-14 34-23	2003 2019 Nashvil 1902 Newcas 1898 New Me See Page	W W Ille U. L stle A.C. W exico State	37-6 48-10 (0-1-0) 0-11 (1-0-0) 36-0 2 (1-0-0)	1904 Penn St 1975 1976 1977 1978 1998 2018 Pittsbu 2010	W L W L L W L L L W	(3-3-0) 3-10 22-6 24-20 0-30 14-26 27-24 (0-1-0)	Souther 1988 Sou. Me 1949 Souther	rn Illinois W thodist (L rn Missis	(1-0-0) 24-10 SMU) (0-1-0) 7-20 sippi (3-1-0) 71-7 32-0
1908 Michiga 1944 1945 1946 1947 Middle 2002 2008 2018	L an State L W W Tennessee W W Sippi (Ole M	0-62 (2-2-0) 0-2 6-7 39-14 7-6 (3-0-0) 44-22 20-14 34-23	2003 2019 Nashvil 1902 Newcas 1898 New Me See Page	W W W W W W W W W W W W W W W W W W W	37-6 48-10 (0-1-0) 0-11 (1-0-0) 36-0	1904 Penn St 1975 1976 1977 1978 1998 2018 Pittsbu	W L W L L W L L L W	(3-3-0) 3-10 22-6 24-20 0-30 14-26 27-24	Souther 1988 Sou. Me 1949 Souther 1949	rn Illinois W sthodist (L rn Missis	(1-0-0) 24-10 SMU) (0-1-0) 7-20 sippi (3-1-0) 71-7
1908 Michiga 1944 1945 1946 1947 Middle 2002 2008 2018	L an State L W W Tennessee W W Sippi (Ole M	0-62 (2-2-0) 0-2 6-7 39-14 7-6 (3-0-0) 44-22 20-14 34-23	2003 2019 Nashvil 1902 Newcas 1898 New Me See Page	W W Ille U. L stle A.C. W exico State	37-6 48-10 (0-1-0) 0-11 (1-0-0) 36-0 2 (1-0-0)	1904 Penn St 1975 1976 1977 1978 1998 2018 Pittsbu 2010	W L W L L W L L L W	(3-3-0) 3-10 22-6 24-20 0-30 14-26 27-24 (0-1-0)	Souther 1988 Sou. Me 1949 Souther 1949 1986	rn Illinois W thodist ((1-0-0) 24-10 SMU) (0-1-0) 7-20 sippi (3-1-0) 71-7 32-0
1908 Michiga 1944 1945 1946 1947 Middle 2002 2008 2018	L an State L W W Tennessee W W Sippi (Ole M	0-62 (2-2-0) 0-2 6-7 39-14 7-6 (3-0-0) 44-22 20-14 34-23	2003 2019 Nashvil 1902 Newcas 1898 New Me See Page Norfolk 2008	W W Ille U. L stle A.C. W exico State	37-6 48-10 (0-1-0) 0-11 (1-0-0) 36-0 2 (1-0-0)	1904 Penn St 1975 1976 1977 1978 1998 2018 Pittsbu 2010 Purdue	W Late L W L L W L L U L L L L L L L L L L L	(3-3-0) 3-10 22-6 24-20 0-30 14-26 27-24 (0-1-0) 10-27	Souther 1988 Sou. Me 1949 Souther 1949 1986 2016	thodist (The Mississ W W L L L L L L L L L L L	(1-0-0) 24-10 5MU) (0-1-0) 7-20 sippi (3-1-0) 71-7 32-0 35-44
1908 Michigu 1944 1945 1946 1947 Middle 2002 2008 2018 Mississ	L an State L W W Tennessee W W W Sippi (Ole M	0-62 (2-2-0) 0-2 6-7 39-14 7-6 (3-0-0) 44-22 20-14 34-23 (iss)	2003 2019 Nashvil 1902 Newcas 1898 New Me See Page Norfolk 2008	W W W Ille U. L Stile A.C. W exico State S 183-187 V State W	37-6 48-10 (0-1-0) 0-11 (1-0-0) 36-0 2 (1-0-0) 38-3	1904 Penn 5t 1975 1976 1977 1978 1998 2018 Pittsbu 2010 Purdue 1895 1914	W Late L W W L L W L L L L L L L L L L L L L	(3-3-0) 3-10 22-6 24-20 0-30 14-26 27-24 (0-1-0) 10-27 (1-2-0) 0-32	Souther 1988 Sou. Me 1949 Souther 1949 1986 2016 2017	thodist (L. W. W. W. W. L. W.	(1-0-0) 24-10 SMU) (0-1-0) 7-20 sippi (3-1-0) 71-7 32-0 35-44 24-17
1908 Michig 1944 1945 1946 1947 Middle 2002 2008 2018 Missis:	L an State L U W W Tennessee W W W Sippi (Ole M U U U	0-62 (2-2-0) 0-2 6-7 39-14 7-6 (3-0-0) 44-22 20-14 34-23 (14-29-1) 27-7 21-7	2003 2019 Nashvil 1902 Newcas 1898 New Me See Page Norfolk 2008	W W W IIe U. L Stle A.C. W exico State State W Carolina W	37-6 48-10 (0-1-0) 0-11 (1-0-0) 36-0 (1-0-0) 38-3 (5-5-0) 11-0	1904 Penn St 1975 1976 1977 1978 1998 2018 Pittsbu 2010 Purdue 1895	W L L W W L L W L L L L L L L L L L L L	(3-3-0) 3-10 22-6 24-20 0-30 14-26 27-24 (0-1-0) 10-27 (1-2-0) 0-32 6-40	Souther 1949 Souther 1949 1949 1949 1946 2016 2017 Syracus	w thodist (L rn Missis: W W L W	(1-0-0) 24-10 5MU) (0-1-0) 7-20 5sippi (3-1-0) 71-7 32-0 35-44 24-17 (0-1-0)
1908 Michigu 1944 1945 1946 1947 Middle 2002 2008 2018 Mississ 1944 1945 1946	L an State L W W W Tennessee W W W Sippi (Ole M (W L W W	0-62 (2-2-0) 0-2 6-7 39-14 7-6 (3-0-0) 44-22 20-14 34-23 iss) 14-29-1) 27-7 21-7 20-6	2003 2019 Nashvil 1902 Newcas 1898 New Me See Page Norfolk 2008 North C 1910 1934	W W W Ille U. L Stile A.C. W exico State State W Carolina W L	37-6 48-10 (0-1-0) 0-11 (1-0-0) 36-0 (1-0-0) 38-3 (5-5-0) 11-0 0-6	1904 Penn St 1975 1976 1977 1978 1998 2018 Pittsbu 2010 Purdue 1895 1914 1915	W Cate L W W L L W Cate L W W Cate Cate Cate Cate Cate Cate Cate Cat	(3-3-0) 3-10 22-6 24-20 0-30 14-26 27-24 (0-1-0) 10-27 (1-2-0) 0-32 6-40 7-0	Souther 1988 Sou. Me 1949 Souther 1949 1986 2016 2017	thodist (L. W. W. W. W. L. W.	(1-0-0) 24-10 SMU) (0-1-0) 7-20 sippi (3-1-0) 71-7 32-0 35-44 24-17
1908 Michigum 1944 1945 1946 1947 Middle 2002 2008 2018 Missis: 1944 1945 1946 1947	L an State L W W W Tennessee W W W Sippi (Ole M U L W L	0-62 (2-2-0) 0-2 6-7 39-14 7-6 (3-0-0) 44-22 20-14 34-23 iss) 14-29-1) 27-7 21-7 20-6 14-7	2003 2019 Nashvil 1902 Newcas 1898 New Me See Page Norfolk 2008 North C 1910 1934 1966	W W W W W W W W W W W W W W W W W W W	37-6 48-10 (0-1-0) 0-11 (1-0-0) 36-0 (1-0-0) 38-3 (5-5-0) 11-0 0-6 10-0	1904 Penn 5t 1975 1976 1977 1978 1998 2018 Pittsbu 2010 Purdue 1895 1914 1915 Q.6.C.R	W cate L W L L W rgh L L W	(3-3-0) 3-10 22-6 24-20 0-30 14-26 27-24 (0-1-0) 10-27 (1-2-0) 7-0 (1-0-0)	Souther 1949 Souther 1949 Souther 1949 1986 2016 2017 Syracus 1999	rn Illinois W thodist (L rn Missis: W W L W	(1-0-0) 24-10 SMU) (0-1-0) 7-20 sippi (3-1-0) 71-7 32-0 35-44 24-17 (0-1-0)
1908 Michigum 1944 1945 1946 1947 Middle 2002 2008 2018 Mississ 1944 1945 1946 1947 1948	L an State L U W W Tennessee W W W Sippi (Ole M L W L L L L	0-62 (2-2-0) 0-2 6-7 39-14 7-6 (3-0-0) 44-22 20-14 34-23 iiss) 14-29-1) 27-7 20-6 14-7 20-7	2003 2019 Nashvil 1902 Newcas 1898 New Me See Page Norfolk 2008 North C 1910 1934 1966 1970	W W W Ille U. L Stile A.C. W W Sexico State W Carolina W L W L	37-6 48-10 (0-1-0) 0-11 (1-0-0) 36-0 2 (1-0-0) 38-3 (5-5-0) 11-0 0-6 10-0 10-20	1904 Penn St 1975 1976 1977 1978 1998 2018 Pittsbu 2010 Purdue 1895 1914 1915	W Cate L W W L L W Cate L W W Cate Cate Cate Cate Cate Cate Cate Cat	(3-3-0) 3-10 22-6 24-20 0-30 14-26 27-24 (0-1-0) 10-27 (1-2-0) 0-32 6-40 7-0	Souther 1949 Souther 1949 Souther 1949 1986 2016 2017 Syracus 1999 Tenness	rn Illinois W thodist (L rn Missis: W W L W See	(1-0-0) 24-10 5MU) (0-1-0) 7-20 5sippi (3-1-0) 71-7 32-0 35-44 24-17 (0-1-0)
1908 Michig 1944 1945 1946 1947 Middle 2002 2008 2018 Missis: 1944 1945 1946 1947 1948 1949	L an State L U W W V Tennessee W W W Sippi (Ole M L W L L W W L W U W U W U W U W U W U W	0-62 (2-2-0) 0-2 6-7 39-14 7-6 (3-0-0) 44-22 20-14 34-23 iss) 14-29-1) 27-7 21-7 20-6 14-7 20-7 47-0	2003 2019 Nashvil 1902 Newcas 1898 New Me See Page Norfolk 2008 North C 1910 1934 1966 1970 1972	W W W Ille U. L L Stile A.C. W Exico State State W Carolina W L W L L L L L L L L L L L L L L L L	37-6 48-10 (0-1-0) 0-11 (1-0-0) 36-0 (1-0-0) 38-3 (5-5-0) 11-0 0-6 10-0 10-20 20-31	1904 Penn St 1975 1976 1977 1978 1998 2018 Pittsbu 2010 Purdue 1895 1914 1915 Q.S.C. R 1902	W cate L W L L W rgh L L W	(3-3-0) 3-10 22-6 24-20 0-30 14-26 27-24 (0-1-0) 10-27 (1-2-0) 0-32 6-40 7-0 (1-0-0) 22-0	Souther 1949 Souther 1949 Souther 1949 1986 2016 2017 Syracus 1999	rn Illinois W thodist (L rn Missis: W W L W See	(1-0-0) 24-10 SMU) (0-1-0) 7-20 sippi (3-1-0) 71-7 32-0 35-44 24-17 (0-1-0)
1908 Michig 1944 1945 1946 1947 Middle 2002 2008 2018 Mississ 1944 1945 1946 1947 1948 1949 1949 1950	L an State L U W W Tennessee W W W Sippi (Ole M L W L L L L	0-62 (2-2-0) 0-2 6-7 39-14 7-6 (3-0-0) 44-22 20-14 34-23 iiss) 14-29-1) 27-7 20-6 14-7 20-7	2003 2019 Nashvil 1902 New Me See Page Norfolk 2008 North C 1910 1934 1966 1970 1972 1973	W W W W Ille U. L Stle A.C. W W Strong State State State W Carolina W L W L L L	37-6 48-10 (0-1-0) 0-11 (1-0-0) 36-0 2 (1-0-0) 38-3 (5-5-0) 11-0 0-6 10-0 10-20 20-31 10-16	1904 Penn 5t 1975 1976 1977 1978 1998 2018 Pittsbu 2010 Purdue 1895 1914 1915 Q.6.C.R	W cate L W L L W rgh L L W	(3-3-0) 3-10 22-6 24-20 0-30 14-26 27-24 (0-1-0) 10-27 (1-2-0) 7-0 (1-0-0)	Souther 1949 Souther 1949 Souther 1949 1986 2016 2017 Syracus 1999 Tenness See Page:	rn Illinois W thodist (L rn Missis: W W L L W See L S 183-187	(1-0-0) 24-10 SMU) (0-1-0) 7-20 sippi (3-1-0) 71-7 32-0 35-44 24-17 (0-1-0) 13-20 (26-81-9)
1908 Michig 1944 1945 1946 1947 Middle 2002 2008 2018 Missis: 1944 1945 1946 1947 1948 1949	L an State L U W W V Tennessee W W W Sippi (Ole M L W L L W W L W U W U W U W U W U W U W	0-62 (2-2-0) 0-2 6-7 39-14 7-6 (3-0-0) 44-22 20-14 34-23 iss) 14-29-1) 27-7 21-7 20-6 14-7 20-7 47-0	2003 2019 Nashvil 1902 Newcas 1898 New Me See Page Norfolk 2008 North C 1910 1934 1966 1970 1972	W W W Ille U. L L Stile A.C. W Exico State State W Carolina W L W L L L L L L L L L L L L L L L L	37-6 48-10 (0-1-0) 0-11 (1-0-0) 36-0 (1-0-0) 38-3 (5-5-0) 11-0 0-6 10-0 10-20 20-31	1904 Penn St 1975 1976 1977 1978 1998 2018 Pittsbu 2010 Purdue 1895 1914 1915 Q.S.C. R 1902	W cate L W L L W rgh L L W	(3-3-0) 3-10 22-6 24-20 0-30 14-26 27-24 (0-1-0) 10-27 (1-2-0) 0-32 6-40 7-0 (1-0-0) 22-0	Souther 1949 Souther 1949 Souther 1949 1986 2016 2017 Syracus 1999 Tenness See Page:	rn Illinois W thodist (L rn Missis: W W L L W See L S 183-187	(1-0-0) 24-10 SMU) (0-1-0) 7-20 sippi (3-1-0) 71-7 32-0 35-44 24-17 (0-1-0) 13-20 (26-81-9)
1908 Michig 1944 1945 1946 1947 Middle 2002 2008 2018 Mississ 1944 1945 1946 1947 1948 1949 1949 1950	L an State L W W W SIPPI (Ole M U U L U W U U U U U U U U U U U U U U U	0-62 (2-2-0) 0-2 6-7 39-14 7-6 (3-0-0) 44-22 20-14 34-23 iss) 14-29-1) 27-7 21-7 20-6 14-7 20-7 47-0 27-0	2003 2019 Nashvil 1902 New Me See Page Norfolk 2008 North C 1910 1934 1966 1970 1972 1973	W W W W Ille U. L Stle A.C. W W Strong State State State W Carolina W L W L L L	37-6 48-10 (0-1-0) 0-11 (1-0-0) 36-0 2 (1-0-0) 38-3 (5-5-0) 11-0 0-6 10-0 10-20 20-31 10-16	Penn St 1975 1976 1977 1978 1998 2018 Pittsbu 2010 Purdue 1895 1914 1915 Q.S.C.R 1902	W cate L W U L W rgh L U R. (Lex)	(3-3-0) 3-10 22-6 24-20 0-30 14-26 27-24 (0-1-0) 10-27 (1-2-0) 0-32 6-40 7-0 (1-0-0) 22-0 (2-0-0)	Souther 1949 Souther 1949 Souther 1949 1986 2016 2017 Syracus 1999 Tenness See Page:	rn Illinois W thodist (L rn Missis: W W L L W See L S 183-187	(1-0-0) 24-10 (0-1-0) 7-20 sippi (3-1-0) 71-7 32-0 35-44 24-17 (0-1-0) 13-20 (26-81-9)
1908 Michig 1944 1945 1946 1947 Middle 2002 2008 2018 Missis: 1944 1945 1946 1947 1948 1949 1950 1951	L an State L U W W Tennessee W W W Sippi (Ole M L W L W L W L W L W L U W L U W L U W L U W L U W L U W L U W L U W L U W L U U L U W L U U L U U U L U U U L U U U L U U U L U U U L U U U U L U U U L U U U L U L U U L U L U L U U L U	0-62 (2-2-0) 0-2 6-7 39-14 7-6 (3-0-0) 44-22 20-14 34-23 iss) 14-29-1) 27-7 21-7 20-6 14-7 20-7 47-0 27-0 21-17	2003 2019 Nashvil 1902 Newcas 1898 New Me See Page Norfolk 2008 North C 1910 1934 1966 1970 1972 1973 1973	W W W Ille U. L Stile A.C. W W STILE STATE SES 183-187 (State W Carolina W L W L L W W W W M M M M M M M M M M M	37-6 48-10 (0-1-0) 0-11 (1-0-0) 36-0 2 (1-0-0) 38-3 (5-5-0) 11-0 0-6 10-0 10-20 20-31 10-16 21-0	1904 Penn St 1975 1976 1977 1978 1998 2018 Pittsbu 2010 Purdue 1895 1914 1915 Q.S. C. R 1902 Rice 1953	W Cote L W L L W L L W OFFICIAL STATES AND ST	(3-3-0) 3-10 22-6 24-20 0-30 14-26 27-24 (0-1-0) 10-27 (1-2-0) 22-0 (1-0-0) 19-13	Souther 1949	rn Illinois W thodist (L rn Missis: W W L W E E E E S183-187	(1-0-0) 24-10 5MU) (0-1-0) 7-20 5ippi (3-1-0) 71-7 32-0 35-44 24-17 (0-1-0) 13-20 (26-81-9) in (2-0-0) 59-14
1908 Michig 1944 1945 1946 1947 Middle 2002 2008 2018 Mississ 1944 1945 1946 1947 1948 1949 1950 1951 1952 1953	L an State L W W W Sippi (Ole M U U L U W U L L U W U L L L U W L L L L	0-62 (2-2-0) 0-2 (6-7) 39-14 7-6 (3-0-0) 44-22 20-14 34-23 iss) 14-29-1) 27-7 21-7 20-6 14-7 20-7 47-0 27-0 21-17 13-13 22-6	2003 2019 Nashvil 1902 New Me See Page North C 1910 1934 1966 1970 1972 1973 1976 1977 1989	W W W Ille U. L Stee A.C. W Sexico State State State W Carolina W L L L W W W W W W	37-6 48-10 (0-1-0) 0-11 (1-0-0) 36-0 (1-0-0) 38-3 (5-5-0) 11-0 0-6 10-0 10-20 20-31 10-16 21-0 10-7 13-6	Penn St 1975 1976 1977 1978 1998 2018 Pittsbu 2010 Purdue 1895 1914 1915 Q.S.C.R 1902 Rice 1953 1955	W Cate L W W L L W I L W W I W W W W W W W	(3-3-0) 3-10 22-6 24-20 0-30 14-26 27-24 (0-1-0) 10-27 (1-2-0) 22-0 (1-0-0) 19-13 20-16	Souther 1949 Souther 1949 Souther 1949 1986 2016 2017 Syracus 1999 Tenness See Page: Tenness Tenne	w thodist (L rn Missis: W U U U U U U U See U See S 183-187	(1-0-0) 24-10 (0-1-0) 7-20 sippi (3-1-0) 71-7 32-0 35-44 24-17 (0-1-0) 13-20 (26-81-9)
1908 Michig 1944 1945 1946 1947 Middle 2002 2008 Mississ 1944 1945 1946 1947 1948 1949 1950 1951 1952 1953 1954	L an State L W W W Tennessee W W W Sippi (Ole M L W L W L U U U U U U U U U U U U U U U	0-62 (2-2-0) 0-2 6-7 39-14 7-6 (3-0-0) 44-22 20-14 34-23 iss) 14-29-1) 27-7 21-7 20-6 14-7 20-7 47-0 21-17 13-13 22-6 28-9	2003 2019 Nashvii 1902 Newcas 1898 New Me See Page Norfolk 2008 North C 1910 1934 1966 1970 1972 1973 1976 1977	W W W Ille U. L L Stile A.C. W Exico State W Carolina W L L L L L W W W W W W W W W W W W W	37-6 48-10 (0-1-0) 0-11 (1-0-0) 36-0 (1-0-0) 38-3 (5-5-0) 11-0 0-6 10-0 10-20 20-31 10-16 21-0 10-7	Penn St 1975 1976 1977 1978 1998 2018 Pittsbu 2010 Purdue 1895 1914 1915 Q.S.C.R 1902 Rice 1953 1955	W cate L W L L W rgh L W R. (Lex) W	(3-3-0) 3-10 22-6 24-20 0-30 14-26 27-24 (0-1-0) 10-27 (1-2-0) 22-0 (1-0-0) 19-13 20-16 (2-0-0)	Souther 1988	rn Illinois W thodist (rn Missis: W W L L W See L See S 183-187 See Marti W W	(1-0-0) 24-10 (0-1-0) 7-20 sippi (3-1-0) 71-7 32-0 35-44 24-17 (0-1-0) 13-20 (26-81-9) in (2-0-0) 59-14 50-7
1908 Michig 1944 1945 1946 1947 Middle 2002 2008 2018 Missis: 1944 1945 1946 1947 1948 1949 1950 1951 1952 1953 1954 1955	L an State L W W W Tennessee W W Sippi (Ole M L W L W L U U U U U U U U U U U U U U U	0-62 (2-2-0) 0-2 6-7 39-14 7-6 (3-0-0) 44-22 20-14 34-23 iss) 14-29-1) 27-7 20-6 14-7 20-7 47-0 27-0 27-0 27-0 27-0 27-0 27-0 27-0 2	2003 2019 Nashvii 1902 Newcas 1898 New Me See Page 2008 North C 1910 1934 1966 1970 1972 1973 1976 1977 1989 1990	W W W III E U. L Stile A.C. W Exico State W Carolina W L L L L W W W L L W W W W L L L L W W W W L L L L L W W W W L L L L L W W W W L L L L L W W W W L L L L W W W W L L L L W W W W L L L L W W W W L L L L W W W W L L L L W W W W L L M W W W L L M W W W L L M W W W L L M W W W L L M W W W L L M W W W L L M W W W L L M W W W L M W M W	37-6 48-10 (0-1-0) 0-11 (1-0-0) 36-0 (1-0-0) 38-3 (5-5-0) 11-0 0-6 10-0 10-20 20-31 10-16 21-0 10-7 13-6 13-16	Penn St 1975 1976 1977 1978 1998 2018 Pittsbu 2010 Purdue 1895 1914 1915 Q.S.C. R 1902 Rice 1993 1955	W Cate L W W L L W IT SH W L W W W W W W W W W W	(3-3-0) 3-10 22-6 24-20 0-30 14-26 27-24 (0-1-0) 10-27 (1-2-0) 0-32 6-40 7-0 22-0 (1-0-0) 19-13 20-16 (2-0-0) 12-0	Souther 1988 Sou. Me 1949 Souther 1949 1986 2016 2017 Syracus 1999 Tenness 2014 2019	www.thodist() L rn Missis: W U U U U U U See U See S 183-187 See Marti W W See Tech	(1-0-0) 24-10 5MU) (0-1-0) 7-20 sippi (3-1-0) 35-44 24-17 (0-1-0) 13-20 (26-81-9) in (2-0-0) 59-14 50-7 (1-0-0)
1908 Michig 1944 1945 1946 1947 Middle 2002 2008 2018 Missis: 1944 1945 1946 1947 1948 1949 1950 1951 1952 1953 1954 1955 1956	L an State L W W W Sippi (Ole M (W L L W W L L L W W L L L W W L L L U W U L L L U W L L L L	0-62 (2-2-0) 0-2 6-7 39-14 7-6 (3-0-0) 44-22 20-14 34-23 iss) 14-29-1) 27-7 21-7 20-6 14-7 20-7 47-0 27-0 21-17 13-13 22-6 28-9 28-9 28-9 28-9 37-7	2003 2019 Nashvil 1902 New Me See Page North C 1910 1934 1966 1970 1972 1973 1976 1977 1989 1990	W W W Ille U. L Stee A.C. W Sexico State is 183-187 (State W W L L L L W W W L L Carolina State is 183-187 (State is 183	37-6 48-10 (0-1-0) 0-11 (1-0-0) 36-0 (1-0-0) 38-3 (5-5-0) 11-0 0-6 10-0 10-20 20-31 10-16 21-0 10-7 13-6 13-16	Penn St 1975 1976 1977 1978 1998 2018 Pittsbu 2010 Purdue 1895 1914 1915 Q.S.C.R 1902 Rice 1953 1955	W cate L W L L W rgh L W R. (Lex) W	(3-3-0) 3-10 22-6 24-20 0-30 14-26 27-24 (0-1-0) 10-27 (1-2-0) 22-0 (1-0-0) 19-13 20-16 (2-0-0)	Souther 1988	rn Illinois W thodist (rn Missis: W W L L W See L See S 183-187 See Marti W W	(1-0-0) 24-10 5MU) (0-1-0) 7-20 sippi (3-1-0) 35-44 24-17 (0-1-0) 13-20 (26-81-9) in (2-0-0) 59-14 50-7 (1-0-0)
1908 Michig 1944 1945 1946 1947 Middle 2002 2008 2018 Mississ 1944 1945 1946 1947 1948 1949 1950 1951 1952 1953 1954 1955 1955 1956 1957	L an State L W W W Sippi (Ole M U L W U L U U L U U L U U L U U L U U L U U L L U U L L U U L L U U L L L U L L L L U L	0-62 (2-2-0) 0-2 6-7 39-14 7-6 (3-0-0) 44-22 20-14 34-23 iss) 14-29-1) 27-7 21-7 20-6 14-7 20-7 47-0 21-17 13-13 22-6 28-9 28-0 37-7 15-0	2003 2019 Nashvil 1902 New Me See Page Norfolk 2008 North C 1910 1970 1973 1976 1977 1989 1990	W W W Ille U. L Stee A.C. W W Sexico State State State State W Carolina W L L L W W W L L L C State St	37-6 48-10 (0-1-0) 0-11 (1-0-0) 36-0 (1-0-0) 38-3 (5-5-0) 11-0 0-6 10-0 10-20 20-31 10-16 21-0 10-7 13-6 13-16 (2-1-0) 6-15	Penn St 1975 1976 1977 1978 1998 2018 Pittsbu 2010 Purdue 1895 1914 1915 Q.S.C.R 1992 Rice 1953 1955 Rose Po 1908	W Cate L W V L L W A CATE W W CATE W W W W W W W W W W W W W	(3-3-0) 3-10 22-6 24-20 0-30 14-26 27-24 (0-1-0) 10-27 (1-2-0) 22-0 (1-0-0) 19-13 20-16 (2-0-0) 12-0 43-0	Souther 1949 Souther 1949 Souther 1949 1986 2016 2017 Syracus 1999 Tenness 2014 2019 Tenness 1951 Tenness	www.thodist() L rn Missis: W U U U U U U See U See S 183-187 See Marti W W See Tech	(1-0-0) 24-10 SMU) (0-1-0) 7-20 sippi (3-1-0) 71-7 32-0 35-44-17 (0-1-0) 13-20 (26-81-9) in (2-0-0) 72-13
1908 Michig 1944 1945 1946 1947 Middle 2002 2008 Missis: 1944 1945 1946 1947 1948 1949 1951 1952 1953 1954 1955 1956 1957 1958	L an State L W W W Tennessee W W W Sippi (Ole M L W L W L U L W U L U U L U U L U U L L U U L L U U L L U U L L L U L	0-62 (2-2-0) 0-2 6-7 39-14 7-6 (3-0-0) 44-22 20-14 34-23 iss) 14-29-1) 27-7 21-7 20-6 14-7 20-7 47-0 21-17 13-13 22-6 28-9 28-0 37-7 15-0 27-6	2003 2019 Nashvill 1902 New Me See Page Norfolk 2008 North C 1910 1934 1966 1970 1972 1973 1976 1977 1989 1990 North C 1909 1970	W W W Ille U. L Stile A.C. W W State W Carolina W L L W W W W W L L L W W W W L Carolina Stile W W W W W W W W W W W W W W W W W W W	37-6 48-10 (0-1-0) 0-11 (1-0-0) 36-0 (1-0-0) 38-3 (5-5-0) 11-0 0-6 10-0 10-20 20-31 10-16 21-0 10-7 13-6 13-16 (2-1-0) 6-15 27-2	Penn St 1975 1976 1977 1978 1998 2018 Pittsbu 2010 Purdue 1895 1914 1915 Q.S.C.R 1992 Rice 1993 1995 1998 1999	W Cate L W L L W V I L W W V W W W W W W W W W W	(3-3-0) 3-10 22-6 24-20 0-30 14-26 27-24 (0-1-0) 10-27 (1-2-0) 22-0 (1-0-0) 19-13 20-16 (1-0-0) 12-0 43-0 (2-2-1)	Souther 1949 Souther 1949 Souther 1949 1986 2016 2017 Syracus 1999 Tenness 2014 2019 Tenness 1951 Texas	www.thodist() L rn Missis: W L W L W see L see s 183-187 see Marti W W See Tech W	(1-0-0) 24-10 (0-1-0) 7-20 sippi (3-1-0) 71-7 32-0 35-44 24-17 (0-1-0) 13-20 (26-81-9) in (2-0-0) 72-13 (0-1-0)
1908 Michig 1944 1945 1946 1947 2002 2008 2018 Missis: 1944 1945 1946 1947 1948 1949 1950 1951 1952 1953 1954 1955 1956 1957 1958	L an State L W W W Sippi (Ole M U U U U U U U U U U U U U U U U U U U	0-62 (2-2-0) 0-2 6-7 39-14 7-6 (3-0-0) 44-22 20-14 34-23 iss) 14-29-1) 27-7 21-7 20-6 14-7 20-7 47-0 27-0 21-17 13-13 22-6 28-9 28-9 28-9 28-9 27-7 15-0 27-7 15-0 27-6 16-0	2003 2019 Nashvil 1902 New Me See Page Norfolk 2008 North C 1910 1970 1973 1976 1977 1989 1990	W W W Ille U. L Stee A.C. W W Sexico State State State State W Carolina W L L L W W W L L L C State St	37-6 48-10 (0-1-0) 0-11 (1-0-0) 36-0 (1-0-0) 38-3 (5-5-0) 11-0 0-6 10-0 10-20 20-31 10-16 21-0 10-7 13-6 13-16 (2-1-0) 6-15	Penn St 1975 1976 1977 1978 1998 2018 Pittsbu 2010 Purdue 1895 1914 1915 Q.S. C. R 1902 Rice 1955 Rose Pc 1909 Rutgers 1984	W Cate L W W L L W ITM W W ITM W W W W W W W W W W W W W	(3-3-0) 3-10 22-6 24-20 0-30 14-26 27-24 (0-1-0) 10-27 (1-2-0) 22-0 (1-0-0) 19-13 20-16 (2-0-0) 12-0 43-0 (2-2-1) 27-14	Souther 1949 Souther 1949 Souther 1949 1986 2016 2017 Syracus 1999 Tenness 2014 2019 Tenness 1951 Tenness	www.thodist() L rn Missis: W U U U U U U See U See S 183-187 See Marti W W See Tech	(1-0-0) 24-10 (0-1-0) 7-20 sippi (3-1-0) 71-7 32-0 35-44 24-17 (0-1-0) 13-20 (26-81-9) in (2-0-0) 72-13 (0-1-0)
1908 Michig 1944 1945 1946 1947 Middle 2002 2008 2018 Mississ 1944 1945 1946 1947 1948 1949 1950 1951 1952 1953 1954 1955 1956 1957 1958 1958 1959 1950	L un State L W W W Sippi (Ole M U U U U U U U U U U U U U U U U U U U	0-62 (2-2-0) 0-2 6-7 39-14 7-6 (3-0-0) 44-22 20-14 34-23 iss) 14-29-1) 27-7 21-7 20-6 14-7 20-7 47-0 27-0 21-17 13-13 22-6 28-9 28-0 37-7 15-0 27-6 16-0 21-6	2003 2019 Nashvil 1902 Newcas 1898 New Ma See Page Norfolk 2008 North C 1910 1974 1976 1977 1989 1990 North C 1909 1970 2020	W W W Ille U. L Stle A.C. W Sexico State St 183-187 C State W L L L W W W L L L W W W L L L W W W W L L L W W W W L L L W	37-6 48-10 (0-1-0) 0-11 (1-0-0) 36-0 (1-0-0) 38-3 (5-5-0) 11-0 0-6 10-0 10-20 20-31 10-16 21-0 10-7 13-6 13-16 (2-1-0) 6-15 27-2 23-21	Penn St 1975 1976 1977 1978 1998 2018 Pittsbu 2010 Purdue 1895 1914 1915 Q.S.C.R 1902 Rice 1953 1953 1958 1908 1909 Purdue 1959 1964 1975 1984 1998	W Cate L W L L W V I L W W V W W W W W W W W W W	(3-3-0) 3-10 22-6 24-20 0-30 14-26 27-24 (0-1-0) 10-27 (1-2-0) 22-0 (1-0-0) 19-13 20-16 (1-0-0) 12-0 43-0 (2-2-1)	Souther 1949 Souther 1949 Souther 1949 1986 2016 2017 Syracus 1999 Tenness 2014 2019 Tenness 1951 Texas 1	www.thodist (L rn Missis: W U L W See L See S 183-187 W W See L See Marti W W L L	(1-0-0) 24-10 5MU) (0-1-0) 7-20 sippi (3-1-0) 71-7 32-0 35-44 24-17 (0-1-0) 13-20 (26-81-9) in (2-0-0) 72-13 (0-1-0) 6-7
1908 Michig 1944 1945 1946 1947 2002 2008 2018 Missis: 1944 1945 1946 1947 1948 1949 1950 1951 1952 1953 1954 1955 1956 1957 1958	L an State L W W W Sippi (Ole M U U U U U U U U U U U U U U U U U U U	0-62 (2-2-0) 0-2 6-7 39-14 7-6 (3-0-0) 44-22 20-14 34-23 iss) 14-29-1) 27-7 21-7 20-6 14-7 20-7 47-0 27-0 21-17 13-13 22-6 28-9 28-9 28-9 28-9 27-7 15-0 27-7 15-0 27-6 16-0	2003 2019 Nashvil 1902 Newcas 1898 New Ma See Page Norfolk 2008 North C 1910 1974 1976 1977 1989 1990 North C 1909 1970 2020	W W W Ille U. L Stile A.C. W W State W Carolina W L L W W W W W L L L W W W W L Carolina Stile W W W W W W W W W W W W W W W W W W W	37-6 48-10 (0-1-0) 0-11 (1-0-0) 36-0 (1-0-0) 38-3 (5-5-0) 11-0 0-6 10-0 10-20 20-31 10-16 21-0 10-7 13-6 13-16 (2-1-0) 6-15 27-2	Penn St 1975 1976 1977 1978 1998 2018 Pittsbu 2010 Purdue 1895 1914 1915 Q.S. C. R 1902 Rice 1955 Rose Pc 1909 Rutgers 1984	W Cate L W W L L W ITM W W ITM W W W W W W W W W W W W W	(3-3-0) 3-10 22-6 24-20 0-30 14-26 27-24 (0-1-0) 10-27 (1-2-0) 22-0 (1-0-0) 19-13 20-16 (2-0-0) 12-0 43-0 (2-2-1) 27-14	Souther 1949 Souther 1949 Souther 1949 1986 2016 2017 Syracus 1999 Tenness 2014 2019 Tenness 1951 Texas	www.thodist (L rn Missis: W U L W See L See S 183-187 W W See L See Marti W W L L	(1-0-0) 24-10 5MU) (0-1-0) 7-20 sippi (3-1-0) 71-7 32-0 35-44 24-17 (0-1-0) 13-20 (26-81-9) in (2-0-0) 72-13 (0-1-0) 6-7
1908 Michig 1944 1945 1946 1947 Middle 2002 2008 2018 Mississ 1944 1945 1946 1947 1948 1949 1950 1951 1952 1953 1954 1955 1956 1957 1958 1958 1959 1950	L un State L W W W Sippi (Ole M U U U U U U U U U U U U U U U U U U U	0-62 (2-2-0) 0-2 6-7 39-14 7-6 (3-0-0) 44-22 20-14 34-23 iss) 14-29-1) 27-7 21-7 20-6 14-7 20-7 47-0 27-0 21-17 13-13 22-6 28-9 28-0 37-7 15-0 27-6 16-0 21-6	2003 2019 Nashvil 1902 Newcas 1898 New Ma See Page Norfolk 2008 North C 1910 1974 1976 1977 1989 1990 North C 1909 1970 2020	W W W Ille U. L Stle A.C. W Sexico State St 183-187 C State W L L L W W W L L L W W W L L L W W W W L L L W W W W L L L W	37-6 48-10 (0-1-0) 0-11 (1-0-0) 36-0 (1-0-0) 38-3 (5-5-0) 11-0 0-6 10-0 10-20 20-31 10-16 21-0 10-7 13-6 13-16 (2-1-0) 6-15 27-2 23-21	Penn St 1975 1976 1977 1978 1998 2018 Pittsbu 2010 Purdue 1895 1914 1915 Q.S.C.R 1902 Rice 1953 1953 1958 1908 1909 Purdue 1959 1964 1975 1984 1998	W Cate L W W L L W IT STATE W W W W W W T T	(3-3-0) 3-10 22-6 24-20 0-30 14-26 27-24 (0-1-0) 10-27 (1-2-0) 22-0 (1-0-0) 19-13 20-16 (2-0-0) 12-0 43-0 (2-2-1) 27-14 16-16 18-19	Souther 1949 Souther 1949 Souther 1949 1986 2016 2017 Syracus 1999 Tenness 2014 2019 Tenness 1951 Texas 1	www.thodist (L rn Missis: W U L W See L See S 183-187 W W See L See Marti W W L L	(1-0-0) 24-10 (0-1-0) 7-20 sippi (3-1-0) 71-7 32-0 35-44 24-17 (0-1-0) 13-20 (26-81-9) in (2-0-0) 72-13 (0-1-0) 6-7 (1-1-0)
1908 Michig 1944 1945 1946 1947 2002 2008 2018 Missis: 1944 1945 1946 1947 1948 1950 1951 1952 1953 1955 1956 1957 1958 1959 1960 1961 1961 1962	L an State L W W W Tennessee W W Sippi (Ole M L W L L W L L W L L L L L L L L L L L	0-62 (2-2-0) 0-2 6-7 39-14 7-6 (3-0-0) 44-22 20-14 34-23 iss) 14-29-1) 27-7 21-7 20-6 14-7 20-7 47-0 27-0 21-17 13-13 22-6 28-9 28-9 28-9 28-9 28-9 21-0 21-16 20-6 16-0 21-6 20-6 14-0	2003 2019 Nashvil 1902 Newcas 1898 New Me See Page Norfolk 2008 North C 1910 1934 1966 1970 1973 1976 1977 1989 1990 North C 1909 1970 2020 North L	W W W Ille U. L Stie A.C. W W Strong State State State W Strong State W W W W W W W W W W W W W W W W W W W	37-6 48-10 (0-1-0) 0-11 (1-0-0) 36-0 (1-0-0) 38-3 (5-5-0) 11-0 0-6 10-0 10-20 20-31 10-16 21-0 10-7 13-6 13-16 (2-1-0) 6-15 27-2 23-21 (1-0-0)	Penn St 1975 1976 1977 1978 1998 2018 Pittsbu 2010 Purdue 1895 1914 1915 Q.S.C.R 1902 Rice 1953 1955 1955 1999 Rutger: 1984 1986 1987	W Cate L W W L L W IT ST W W W W W W W S W T L W	(3-3-0) 3-10 22-6 24-20 0-30 14-26 27-24 (0-1-0) 10-27 (1-2-0) 22-0 (1-0-0) 19-13 20-16 (2-0-0) (2-0-0) (2-0-0) (2-0-0) (2-0-0) (2-0-0) (3-0-0	Souther 1988 Sou. Me 1949 Souther 1949 Souther 1949 1986 2016 2017 Syracus 1999 Tenness 2014 2019 Tenness 1951 Texas 1951 Texas 1952 Texas	www.thodist() L rn Missis: W W L W See L See Marti W W L W See Tech W	(1-0-0) 24-10 5MU) (0-1-0) 7-20 5ippi (3-1-0) 71-7 32-0 35-44 24-17 (0-1-0) 13-20 (26-81-9) in (2-0-0) 72-13 (0-1-0) 6-7 (1-1-0) 10-7
1908 Michig 1944 1945 1946 1947 Middle 2002 2008 Mississ 1944 1945 1946 1947 1948 1949 1950 1951 1952 1953 1954 1955 1955 1956 1957 1958 1959 1950 1950 1957 1958 1959 1960 1960 1961	L an State L W W W SIPPINA S	0-62 (2-2-0) 0-2 6-7 39-14 7-6 (3-0-0) 44-22 20-14 34-23 iss) 14-29-1) 27-7 21-7 20-6 14-7 20-7 47-0 21-17 13-13 22-6 28-9 28-0 37-7 15-0 27-6 16-0 21-6	2003 2019 Nashvil 1902 Newcas 1898 New Me See Page Norfolk 2008 North C 1910 1934 1966 1970 1973 1976 1977 1989 1990 North C 1909 1970 2020 North L	W W W Ille U. L Stie A.C. W W Strong State State State W Strong State W W W W W W W W W W W W W W W W W W W	37-6 48-10 (0-1-0) 0-11 (1-0-0) 36-0 (1-0-0) 38-3 (5-5-0) 11-0 0-6 10-0 10-20 20-31 10-16 21-0 10-7 13-6 13-16 (2-1-0) 6-15 27-2 23-21 (1-0-0)	Penn St 1975 1976 1977 1978 1998 2010 Pittsbu 2010 Purdue 1895 1914 1915 Q.S.C.R 1902 Rice 1953 1955 Rose Pr 1908 1909 Rutgers 1984 1986 1987	W Cate L W W L L W W W M AR. (Lex) W W W W Soly W T L	(3-3-0) 3-10 22-6 24-20 0-30 14-26 27-24 (0-1-0) 10-27 (1-2-0) 22-0 (1-0-0) 19-13 20-16 (2-0-0) 12-0 43-0 (2-2-1) 27-14 16-16 18-19	Souther 1949 Souther 1949 1986 2016 2017 Syracus 1999 Tenness 2014 2019 Tenness 1951 Texas 195	rn Illinois W thodist (L rn Missis: W U U U See L W See S 183-187 W W W U U U U See S 183-187 See Marti W U U U See S 183-187	(1-0-0) 24-10 (0-1-0) 7-20 sippi (3-1-0) 71-7 32-0 35-44 24-17 (0-1-0) 13-20 (26-81-9) in (2-0-0) 72-13 (0-1-0) 6-7 (1-1-0)



Texas (hristian	(TCU)	Va. M	ilitary (VMI)	(12-4-0)	1969	L	6-7
		(1-0-0)	1892	L	0-34	1974	L	.3-16
1952	W	20-7	1912	L	2-3	1976	W	14-10
			1921	W	14-7	1977	W	28-13
Texas-l	El Paso	(1-0-0)	1924	L	3-10	1979	L	6-10
2002	W	77-17	1925	W	7-0	1983	L	20-16
			1926	L	9-10			4
Texas 9		(1-0-0)	1927	W	25-0		Wesleyan	(0-1-0)
2006	W	41-7	1928	W	18-6	1924	L	7-24
-		(1.0.0)	1929	W	23-12	18/	V	(1 0 0)
Toledo 2019	W	(1-0-0) 38-24	1930	W	26-0	2008	rn Kentuck W	41-3
2019	VV	36-24	1931 1932	W	20-12 23-0	2010	W	63-28
Transy	lvania	(14-6-1)	1933	W	21-6	2011	W	14-3
1881	W	7.2-1	1936	W	38-0	2012	Ĺ	31-32 (OT)
1881	Ĺ	1-2	1939	W	21-0	2013	L	26-35
1881	L	2.2-3.7	1944	W	26-2			
1891		Called				Wilmi	ngton	(2-0-0)
1892	T	0-0	Virgir	ia Tech	(12-6-2)	1913	W	33-0
1892	W	10-4	1926	Т	13-13	1914	W	87-0
1893	W	28-0	1931	W	20-6			4
1893	W	38-28	1932	L	0-7		ester A.C.	(1-0-0)
1894	W	44-0	1941	W	37-14	1907	W	6-0
1895	W	26-0	1942	T	21-21	Misso	i-	(1-0-0)
1896 1897	W	36-6 8-6	1963. 1966	W L	33-14 0-7	Wisco 1984	nsin W	(1-0-0) 20-19
1897	W	8-6 18-0	1966	L	14-24	1304	v V	20-13
1899	W	23-6	1969	W	7-6	Xavie	(Ohio)	(18-2-0)
1900	W	12-0	1971	W	33-27	1903	W	21-0
1901	Ĺ	0-27	1973	W	31-26	1935	W	21-7
1902	L	5-6	1974	W	38-7	1936	W	21-0
1903	L	0-17	1975	W	27-8	1937	W	6-0
1904	W	21-4	1977	W	32-0	1938	L	7-26
1907	W	5-0	1978	W	28-0	1939	W	21-0
1909	W	77-0	1981	L	3-29	1940	W	13-0
1911	L	5-12	1982	L	3-29	1941	W	21-6
		()	1986	L	15-17	1942	W	35-19
Tulane 1910	W	(9-6-0)	1987 2019	W	14-7	1946 1947	W	70-0 20-7
1910	L VV	10-3 3-6	2019	VV	37-30	1947	W	48-7
1933	Ĺ	0-34	Wash	ington & Le	e (9-7-2)	1949	W	21-7
1934	Ĺ	7-20	1899	T	0-0	1956	W	33-0
1935	L	13-20	1899	W	6-0	1957	W	27-0
1951	W	37-0	1923	Т	6-6	1958	W	20-6
1952	W	27-6	1924	L	7-10	1959	W	41-0
1972	L	7-18	1925	L	0-25	1960	W	49-0
1973	W	34-7	1926	L	13-14	1961	W	9-0
1974	W	30-7	1927	L	0-25	1962	L	9-14
1975	W	23-10	1928	W	6-0			
1980	L	22-24	1929	W	20-6			
1983 1984	W	26-14 30-26	1930 1931	W	33-14 45-0			
1985	W	16-11	1932	W	53-7			
1303	vv	10-11	1933	L	0-7			
Utah Si	tate	(2-1-0)	1934	Ĺ	0-7			
1970	L	6-35	1936	w	39-7			
1980	W	17-10	1937	W	41-6			
1987	W	41-0	1938	L	0-8			
			1940	W	47-12			
Vander		(47-42-4)						
See Page	es 183-187			Virgina	(11-8-1)			
\ e		(1905	L	0-45			
Villano		(7-1-1)	1939	W	13-6			
1947 1948	W T	24-14 13-13	1940 1941	L W	7-9 18-6			
1950	W	34-7	1941	L	0-7			
1951	W	35-13	1944	W	40-9			
1952	L	6-25	1945	W	19-6			
1953	W	19-0	1946	W	13-0			
1954	W	28-3	1947	W	15-6			
1955	W	28-0	1964	L	21-26			
1972	W	25-7	1965	W	28-8			
		en	1966	T	14-14			
Virginio		(1-0-0)	1967	.W	22-7			
1930	W	47-0	1968	W	35-16			



ALL-TIME SERIES SCORES VS. 2021 OPPONENTS

ULM

HOME. SEPT. 4

KENTUCKY LEADS, 4-1-0

	UK	ULM		
Year	Record	Record	Site	Score
1993	1-8	1-8	Lexington	ULM, 21-14
1997	3-3	2-5	Lexington	UK, 49-14
2006	6-4	2-7	Lexington	UK, 42-40
2009	3-3	4-1	Lexington	UK, 36-13
2014	4-1	2-2	Lexington	UK, 48-14

Series Information

Current Streak: UK has won four at Lexington: UK leads 4-1 at Monroe: No meetings

MISSOURI

HOME, SEPT. 11

KENTUCKY LEADS THE SERIES, 7-4

	UK	UM		
Year	Record	Record	Site	Score
1965	0-0-0	0-0-0	Columbia	UK, 7-0
1968	0-0-0	0-0-0	Lexington	UK, 12-6
2012	1-7	3-4	Columbia	MU, 33-10
2013	2-6	8-1	Lexington	MU, 48-17
2014	5-3	6-2	Columbia	MU, 20-10
2015	2-1	3-0	Lexington	UK, 21-13
2016	4-3	2-5	Columbia	UK, 35-21
2017	4-1	1-3	Lexington	UK, 40-34
2018	6-1	4-3	Columbia	UK, 15-14
2019	3-4	5-2	Lexington	UK, 29-7
2020	2-2	1-2	Columbia	MU, 20-10

Series Information

Current Streak: MU has won one at Lexington: UK leads 4-1 at Columbia: Series tied 3-3

CHATTANOOGA

HOME, SEPT. 18

FIRST MEETING

SOUTH CAROLINA

AWAY. SEPT. 25

USC LEADS THE SERIES, 18-13-1

	UK	USC		
Year	Record	Record	Site	Score
1937	3-3-0	3-3-1	Lexington	UK, 27-7
1978	0-0-0	1-0-0	Columbia	Tied, 14-14
1981	1-3-0	2-3-0	Lexington	USC, 28-14
1992	2-1-0	0-3-0	Lexington	UK, 13-9
1993	1-2-0	2-1-0	Columbia	UK, 21-17
1994	1-2-0	2-1-0	Lexington	USC, 23-9
1995	1-2-0	1-2-0	Columbia	UK, 35-30
1996	1-4	2-3	Lexington	USC,25-14
1997	2-3	2-3	Columbia	USC,38-24
1998	3-2	1-4	Lexington	UK, 33-28

3-2	0-5	Columbia	UK, 30-10
2-3	4-1	Lexington	USC, 20-17
1-3	4-0	Columbia	USC, 42-6
4-1	4-2	Lexington	USC, 16-12
2-3	3-2	Columbia	USC, 27-21
1-3	4-2	Lexington	USC, 12-7
1-3	2-3	Columbia	USC, 44-16
3-2	3-2	Lexington	USC, 24-17
5-0	4-1	Columbia	USC, 38-23
4-1	4-2	Lexington	USC, 24-17
2-2	4-1	Columbia	USC, 28-26
3-3	4-1	Lexington	UK, 31-28
2-3	4-1	Columbia	USC, 54-3
1-3	4-0	Lexington	USC, 38-17
1-3	3-1	Columbia	USC, 35-28
3-1	3-2	Lexington	UK, 45-38
1-0	1-0	Columbia	UK, 26-22
1-2	2-1	Lexington	UK, 17-10
2-0	2-0	Columbia	UK, 23-13
4-0	2-1	Lexington	UK, 24-10
2-2	1-3	Columbia	USC, 24-7
3-6	2-7	Lexington	UK, 41-18
	2-3 1-3 4-1 2-3 1-3 1-3 3-2 5-0 4-1 2-2 3-3 2-3 1-3 1-3 1-10 1-2 2-0 4-0 2-2	2-3 4-1 1-3 4-0 4-1 4-2 2-3 3-2 1-3 2-3 3-2 1-3 2-3 3-2 5-0 4-1 4-1 4-2 2-2 4-1 3-3 4-1 1-3 3-1 3-1 3-1 3-1 3-1 3-1 2-0 4-0 2-0 4-0 2-1 2-1 3-3 4-1 3-1 3-1 3-1 3-2 1-0 1-0 1-2 2-1 2-0 2-0 1-3	2-3 4-1 Lexington 1-3 4-0 Columbia 4-1 4-2 Lexington 1-3 4-2 Lexington 1-3 4-2 Lexington 1-3 2-3 Columbia 3-2 3-2 Lexington 5-0 4-1 Columbia 4-1 4-2 Lexington 2-2 4-1 Columbia 3-3 4-1 Lexington 1-3 3-1 Columbia 1-3 4-0 Lexington 1-3 3-1 Columbia 1-2 2-1 Lexington 1-0 2-0 Columbia 1-0 Lexington 1-0 Lexington 1-1 Lexington 1-2 2-1 Lexington 1-2 2-1 Lexington 1-3 2-1 Lexington 1-4 Lexington 1-5 Lexington 1-7 Lexington 1-9 Lexi

Series Information

Current Streak: UK has won one at Lexington: S. Carolina leads 9-8 at Columbia: S. Carolina leads 9-5-1

FLORIDA

HOME, OCT. 2

FLORIDA LEADS THE SERIES, 53-18

	UK	UF		
Year	Record	Record	Site	Score
1917	2-5-1	2-3-0	Lexington	UK, 52-0
1926	1-2-0	1-3-0	Jacksonville	UK, 18-13
1927	1-1-1	2-1-0	Jacksonville	UF, 27-6
1931	4-2-2	2-5-2	Jacksonville	UK, 7-2
1935	3-3-0	1-4-0	Lexington	UK, 15-6
1936	4-1-0	2-1-0	Lexington	UK, 7-0
1937	4-5-0	3-7-0	Gainesville	UF, 6-0
1948	3-3-1	4-3-0	Lexington	UK, 34-15
1949	7-1-0	4-2-1	Tampa	UK, 35-0
1950	7-0-0	5-1-0	Lexington	UK, 40-6
1951	3-3-0	4-2-0	Gainesville	UK, 14-6
1952	5-3-2	6-3-0	Gainesville	UF, 27-0
1953	0-2-0	0-1-1	Lexington	UK, 26-13
1954	2-2-0	2-2-0	Gainesville	UF, 21-7
1955	2-2-1	3-2-0	Lexington	UK, 10-7
1956	0-2-0	1-0-1	Gainesville	UK, 17-8
1957	0-2-0	1-0-0	Lexington	UF, 14-7
1967	2-6-0	5-2-0	Gainesville	UF, 28-12
1968	3-5-0	4-3-1	Lexington	UF, 16-14
1969	2-6-0	6-1-1	Gainesville	UF, 31-6
1970	2-7-0	6-3-0	Tampa	UF, 24-13
1971	3-6-0	2-7-0	Gainesville	UF, 35-24
1972	3-6-0	3-4-0	Gainesville	UF, 40-0
1973	5-4-0	4-4-0	Gainesville	UF, 20-18
1974	5-4-0	7-2-0	Lexington	UK, 41-24
1975	2-6-1	7-2-0	Gainesville	UF, 48-7
1976	6-3-0	6-2-0	Lexington	UK, 28-9
1977	8-1-0	4-3-1	Gainesville	UK, 14-7
1978	4-4-1	3-5-0	Lexington	UF, 18-16
1979	4-5-0	0-7-1	Gainesville	UK, 31-3
1980	3-6-0	6-2-0	Lexington	UF, 17-15
1981	2-7-0	5-4-0	Gainesville	UF, 33-12
1982	0-8-1	5-3-0	Lexington	UF, 39-13
1983	6-2-1	6-2-1	Gainesville	UF, 24-7
1984	7-2-0	7-1-1	Lexington	UF, 25-17



1985	5-4-0	7-1-1	Gainesville	UF, 15-13	1973	2-3-0	5-0-0	Baton Rouge
1986	4-4-1	5-4-0	Lexington	UK, 10-3	1974	2-3-0	2-2-1	Lexington
1987	5-4-0	5-4-0	Gainesville	UF, 27-14	1975	1-3-1	1-4-0	Baton Rouge
1988	5-4-0	5-4-0	Lexington	UF, 24-19	1976	4-1-0	3-1-1	Lexington
1989	6-3-0	6-3-0	Gainesville	UF, 38-28	1977	4-1-0	3-1-0	Baton Rouge
1990	4-5-0	8-1-0	Lexington	UF, 47-15	1978	2-2-1	4-1-0	Lexington
1991	3-6-0	8-1-0	Gainesville	UF, 35-26	1979	2-3-0	3-2-0	Baton Rouge
1992	1-0-0	0-0-0	Gainesville	UF, 35-19	1980	2-3-0	4-2-0	Lexington
1993	1-0-0	1-0-0	Lexington	UF, 24-20	1981	1-4-0	2-4-0	Baton Rouge
1994	1-0-0	1-0-0	Gainesville	UF, 73-7	1982	0-4-1	3-0-1	Lexington
1995	0-1-0	1-0-0	Lexington	UF, 42-7	1983	4-1-0	2-3-0	Baton Rouge
1996	1-2	3-0	Gainesville	UF, 65-0	1984	5-0-0	4-0-1	Lexington
1997	2-1	3-0	Lexington	UF, 55-28	1985	4-1-0	3-1-1	Baton Rouge
1998	3-0	2-1	Gainesville	UF, 51-35	1986	3-1-1	3-1-0	Lexington
1999	2-1	3-0	Lexington	UF, 38-10	1987	4-1-0	5-0-1	Baton Rouge
2000	2-1	3-0	Gainesville	UF, 59-31	1988	2-3-0	3-2-0	Baton Rouge
2001	1-1	2-0	Lexington	UF, 44-10	1989	3-2-0	1-4-0	Lexington
2002	4-0	3-1	Gainesville	UF, 41-34	1990	2-4-0	3-2-0	Baton Rouge
2003	2-2	2-2	Lexington	UF, 24-21	1991	2-3-0	2-3-0	Lexington
2004	1-1	1-1	Gainesville	UF, 20-3	1992	3-2-0	1-5-0	Baton Rouge
2005	1-2	3-0	Lexington	UF, 49-28	1993	3-2-0	2-4-0	Lexington
2006	2-1	3-0	Gainesville	UF, 26-7	1994	1-4-0	1-4-0	Baton Rouge
2007	6-1	4-2	Lexington	UF, 45-37	1995	2-3-0	3-2-1	Lexington
2008	5-2	5-1	Gainesville	UF, 63-5	1996	1-5	4-1	Baton Rouge
2009	2-0	3-0	Lexington	UF, 41-7	1997	4-4	5-2	Lexington
2010	3-0	3-0	Gainesville	UF, 48-14	1998	4-2	3-2	Baton Rouge
2011	2-1	3-0	Lexington	UF, 48-10	1999	4-2	2-3	Lexington
2012	1-2	3-0	Gainesville	UF, 38-0	2000	2-4	3-3	Baton Rouge
2013	1-2	2-1	Lexington	UF. 24-7	2001	1-4	2-2	Lexington
2014	2-0	1-0	Gainesville	UF, 36-30 (3 OT)	2002	6-3	6-2	Lexington
2015	2-0	2-0	Lexington	UF, 14-9	2006	3-3	3-2	Baton Rouge
2016	0-1	1-0	Gainesville	UF, 45-7	2007	5-1	6-0	Lexington
2017	3-0	1-1	Lexington	UF, 28-27	2011	2-2	4-0	Baton Rouge
2018	1-0	1-0	Gainesville	UK, 27-16	2014	5-1	5-2	Baton Rouge
2019	2-0	2-0	Lexington	UF, 29-21	2014	3 1	J 2	Dato!! Nouge
2020	3-5	6-1	Gainesville	UF, 34-10	Series	Informat	tion	
2020	3-3	0.1	Guinesville	01, 54 10			Lbac wan	ana tura

Current Streak: Florida has won two at Lexington: Florida leads 22-10 at Gainesville: Florida leads 29-5 Neutral Sites: Kentucky leads 3-2

LSU

HOME, OCT. 9

LSU LEADS THE SERIES, 40-16-1

	UK	LSU		
Year	Record	Record	Site	Score
1949	1-0-0	0-0-0	Baton Rouge	Kentucky 19-0
1950	1-0-0	0-0-0	Lexington	Kentucky, 14-0
1952	2-1-0	1-2-0	Lexington	LSU, 34-7
1953	1-2-0	2-0-1	Baton Rouge	Tied, 6-6
1954	0-2-0	0-2-0	Lexington	Kentucky, 7-6
1955	0-0-0	0-0-0	Baton Rouge	LSU, 19-7
1956	1-3-0	0-3-0	Lexington	Kentucky, 14-0
1957	0-4	0 3-1-0	Baton Rouge	LSU, 21-0
1958	2-2-0	4-0-0	Baton Rouge	LSU, 32-7
1959	1-3-0	4-0-0	Lexington	LSU, 9-0
1960	1-3-0	1-2-0	Lexington	Kentucky, 3-0
1961	2-2-0	3-1-0	Baton Rouge	LSU, 24-14
1962	1-3-0	3-0-1	Lexington	LSU, 7-0
1963	2-2-0	3-1-0	Baton Rouge	LSU, 28-7
1964	3-1-0	3-0-0	Lexington	LSU, 27-7
1965	3-1-0	3-1-0	Baton Rouge	LSU, 31-21
1966	2-2-0	2-1-1	Lexington	LSU, 30-0
1967	0-4-0	3-1-0	Baton Rouge	LSU, 30-7
1968	2-2-0	3-1-0	Baton Rouge	LSU, 13-3
1969	2-2-0	4-0-0	Lexington	LSU, 37-10
1970	1-4-0	3-1-0	Baton Rouge	LSU, 14-7
1971	1-4-0	4-1-0	Lexington	LSU, 17-13
1972	2-3-0	5-0-0	Baton Rouge	LSU. 10-0

Current Streak: LSU has won one two at Lexington: LSU leads 16-11 at Baton Rouge: LSU leads 24-5-1

GEORGIA

LSU, 28-21

LSU, 17-14 Kentucky, 21-7

LSU, 23-19 LSU. 17-10

LSU. 24-10

LSU, 34-10

LSU, 36-10

LSU, 25-16

LSU, 15-12 Kentucky, 27-21

LSU, 30-20 LSU, 29-26

LSU, 17-13

LSU, 41-14

LSU, 63-28 Kentucky, 39-36

LSU, 34-0

LSU, 29-25 LSU, 33-30

LSU, 49-0

LSU, 35-7

LSU, 41-3

Kentucky, 27-25

Kentucky, 35-17

Kentucky, 24-16

Kentucky, 31-5

UK 43-37 (3 OT)

LSU, 34-9

LSU, 10-0

Kentucky, 21-13

Kentucky, 20-13

Kentucky, 33-13 LSU, 21-0

AWAY, OCT. 16

UGA LEADS THE SERIES, 60-12-2

	UK	UGA		
Year	Record	Record	Site	Score
1939	3-0-0	1-2-0	Louisville	UK, 13-6
1940	940 4-0-1 2-2-0		Athens	Tied, 7-7
1942	0-0-0	0-0-0	Louisville	UG, 7-6
1944	1-2-0	1-1-0	Athens	UG, 13-12
1945	1-2-0	3-0-0	Lexington	UG, 48-6
1946	3-0-0	2-0-0	Athens	UG, 28-13
1947	2-1-0	2-1-0	Lexington	UK, 26-0
1948	1-1-0	1-1-0	Athens	UG, 35-12
1949	3-0-0	2-1-0	Lexington	UK, 25-0
1956	2-3-0	2-2-1	Athens	UK, 14-7
1957	0-5-0	1-4-0	Lexington	UG, 33-14
1958	2-3-0	1-3-0	Athens	UG, 28-0
1959	1-4-0	4-1-0	Lexington	UG, 14-7
1960	2-3-0	3-2-0	Lexington	UG, 17-13
1961	2-3-0	2-3-0	Athens	UG, 16-15
1962	1-3-1	2-2-1	Athens	Tied, 7-7
1963	2-3-0	3-1-1	Lexington	UG, 17-14
1964	3-2-0	2-2-1	Athens	UG, 21-7
1965	3-2-0	4-1-0	Lexington	UK, 28-10
1966	2-3-0	4-1-0	Athens	UG, 27-15
1967	0-5-0	4-1-0	Lexington	UG, 31-7
1968	2-3-0	4-0-1	Lexington	UG, 35-14
1969	2-3-0	4-1-0	Athens	UG, 30-0
1970	1-5-0	2-3-0	Lexington	UG, 19-3
1971	1-5-0	6-0-0	Athens	UG, 34-0
1972	2-4-0	4-2-0	Lexington	UG, 13-7



1973	2-4-0	3-2-1	Athens	UK, 12-7
1974	3-3-0	4-2-0	Lexington	UG, 24-20
1975	1-4-1	4-2-0	Athens	UG, 21-13
1976	5-1-0	5-1-0	Lexington	UG, 31-7
1977	5-1-0	4-2-0	Athens	UK, 33-0
1978	2-3-1	5-1-0	Lexington	UG, 17-16
1979	2-4-0	3-3-0	Athens	UG, 20-6
1980	2-4-0	6-0-0	Lexington	UG, 27-0
1981	1-5-0	5-1-0	Athens	UG, 21-0
1982	0-5-1	6-0-0	Lexington	UG, 27-14
1983	5-1-0	5-0-1	Athens	UG, 47-21
1984	5-1-0	5-1-0	Lexington	UG, 37-7
1985	4-2-0	4-1-1	Athens	UG, 26-6
1986	3-2-1	4-2-0	Lexington	UG, 31-9
1987	4-2-0	5-2-0	Athens	UG, 17-14
1988	2-4-0	5-1-0	Lexington	UK, 16-10
1989	4-2-0	3-3-0	Athens	UG, 34-23
1990	2-5-0	4-3-0	Lexington	UK, 26-24
1991	2-4-0	5-2-0	Athens	UG, 49-27
1992	4-2-0	6-1-0	Lexington	UG, 40-7
1993	4-2-0	3-4-0	Athens	UG, 33-28
1994	1-5-0	4-3-0	Lexington	UG, 34-30
1995	3-3-0	4-3-0	Athens	UG, 12-3
1996	1-6	3-3	Lexington	UK, 24-17
1997	4-3	5-1	Athens	UG, 23-13
1998	5-2	5-1	Lexington	UG, 28-26
1999	5-2	5-1	Athens	UG, 49-34
2000	2-5	5-1	Lexington	UG, 34-30
2001	1-5	4-1	Athens	UG, 43-29
2002	5-2	7-0	Lexington	UG, 52-24
2003	4-6	8-2	Athens	UG, 30-10
2004	1-7	7-1	Lexington	UG, 62-17
2005	3-6	7-2	Athens	UG, 45-13
2006	4-4	6-3	Lexington	UK, 24-20
2007	7-3	8-2	Athens	UG, 24-13
2008	6-3	7-2	Lexington	UG, 42-38
2009	6-4	6-4	Athens	UK, 34-27
2010	4-3	3-4	Lexington	UG, 44-31
2011	4-6	8-2	Athens	UG, 19-10
2012	1-6	5-1	Lexington	UG, 29-24
2013	2-8	6-4	Athens	UG, 59-17
2014	5-4	6-2	Lexington	UG, 63-31
2015	4-4	5-3	Athens	UG, 27-3
2016	5-3	4-4	Lexington	UG, 27-24
2017	7-3	9-1	Athens	UG, 13-42
2018	7-1	7-1	Lexington	UG, 34-17
2019	3-3	5-1	Athens	UG, 21-0
2020	2-3	3-1	Lexington	UG, 14-3

Current Streak: Georgia has won 11 in a row at Lexington: Georgia leads 29-7-0 at Athens: Georgia leads 30-4-2 at Louisville: Tied 1-1-0

MISSISSIPPI STATE

HOME, OCT. 30

SERIES TIED, 24-24

	UK	MSU		
Year	Record	Record	Site	Score
1914	2-0-0	2-0-0	Lexington	UK, 19-13
1915	2-0-0	1-0-1	Starkville	MSU, 12-0
1916	3-1-1	3-3-0	Lexington	UK, 13-3
1917	2-3-1	3-1-0	Starkville	MSU, 14-0
1944	2-4-0	4-0-0	Memphis	MSU, 26-0
1950	8-0-0	3-3-0	Starkville	UK, 48-21
1951	1-3-0	2-1-0	Lexington	UK, 27-0
1952	1-2-1	2-1-0	Starkville	MSU, 27-14
1953	1-2-1	3-0-1	Lexington	UK, 32-13
1955	2-1-1	3-1-0	Lexington	MSU, 20-14
1958	2-4-0	3-2-0	Lexington	UK, 33-12

1972	1-2-0	2-2-0	Lexington	UK, 17-13
1973	1-2-0	2-0-1	Jackson	UK, 42-14
1976	3-1-0	3-1-0	Jackson	UK, F1-0
1977	3-1-0	3-1-0	Lexington	UK, 23-7
1984	4-0-0	3-2-0	Starkville	UK, 17-13
1985	3-1-0	4-1-0	Lexington	UK, 33-19
1990	1-4-0	2-2-0	Lexington	UK, 17-15
1991	2-2-0	3-2-0	Starkville	MSU, 31-6
1992	4-3-0	5-2-0	Lexington	MSU, 37-36
1993	4-3-0	2-4-1	Starkville	UK, 26-17
1994	1-6-0	5-2-0	Lexington	MSU, 47-7
1995	3-4-0	2-5-0	Starkville	MSU, 42-32
1996	2-6	3-4	Lexington	UK, 24-21
1997	1-0	1-0	Starkville	MSU, 35-27
1998	5-3	5-2	Lexington	UK, 37-35
1999	5-3	7-0	Starkville	MSU, 23-22
2000	2-5	5-2	Lexington	MSU, 35-17
2001	1-6	1-5	Starkville	MSU, 17-14
2002	5-3	3-4	Starkville	UK, 45-24
2003	3-5	2-5	Lexington	UK, 42-17
2004	1-6	2-5	Starkville	MSU, 22-7
2005	1-5	2-5	Lexington	UK, 13-7
2006	3-4	2-6	Starkville	UK, 34-31
2007	6-2	4-4	Lexington	MSU, 31-14
2008	5-3	3-5	Starkville	UK, 14-13
2009	4-3	3-5	Lexington	MSU, 31-24
2010	4-4	6-2	Starkville	MSU, 24-17
2011	3-4	3-4	Lexington	MSU, 28-16
2012	1-4	4-0	Lexington	MSU, 27-14
2013	1-5	3-3	Starkville	MSU, 28-22
2014	5-2	6-0	Lexington	MSU, 45-31
2015	4-2	5-2	Starkville	MSU, 42-16
2016	3-3	2-4	Lexington	UK, 40-38
2017	5-1	4-2	Starkville	MSU, 45-7
2018	3-0	3-0	Lexington	UK, 28-7
2019	2-1	2-1	Starkville	MSU, 28-13
2020	0-2	1-1	Lexington	UK, 24-2

Series Information

Current Streak: UK has won one at Lexington: Kentucky leads 15-9 at Starkville: MSU leads 14-7

at Jackson: Kentucky leads 2-0 (includes forfeit)

at Memphis: MSU leads 1-0

TENNESSEE

HOME, NOV. 6

TENNESSEE LEADS SERIES, 81-26-9

	UK	UT		
Year	Record	Record	Site	Score
1893	1-0-0	0-0-0	Knoxville	UK, 56-0
1899	2-0-1	1-2-0	Knoxville	UT, 12-0
1901	1-5-1	2-3-1	Knoxville	UT, 5-0
1906	2-2-0	1-2-0	Lexington	UK, 21-0
1907	4-1-0	5-1-0	Knoxville	Tied, 0-0
1908	1-0-0	2-0-0	Knoxville	UT, 7-0
1909	3-0-0	0-1-1	Lexington	UK, 17-0
1910	6-0-0	2-4-0	Knoxville	UK, 10-0
1911	6-3-0	3-3-2	Lexington	UK, 12-0
1912	5-2-0	4-2-0	Knoxville	UK, 13-6
1913	6-1-0	5-3-0	Lexington	UT, 13-7
1914	5-2-0	8-0-0	Knoxville	UT, 23-6
1915	5-1-1	4-3-0	Lexington	UK, 6-0
1916	4-1-1	8-0-0	Knoxville	Tied, 0-0
1919	2-4-1	3-2-3	Lexington	UK, 13-0
1920	3-3-1	6-2-0	Knoxville	UT, 14-7
1921	4-3-0	6-2-0	Lexington	Tied, 0-0
1922	6-2-0	7-2-0	Knoxville	UT, 14-7
1923	4-2-2	4-4-1	Lexington	UT, 18-0
1924	3-4-0	3-4-0	Knoxville	UK, 27-6
1925	5-3-0	5-1-1	Lexington	UK, 23-20



1926	2-5-1	7-1-0	Knoxville	UT, 6-0
1927	3-5-1	7-0-1	Lexington	UT, 20-0
1928	4-3-0	8-0-0	Knoxville	Tied, 0-0
1929	6-1-0	8-0-0	Lexington	Tied, 6-6
1930	5-2-0	7-1-0	Knoxville	UT, 8-0
1931	4-2-1	8-0-0	Lexington	Tied, 6-6
1932	4-4-0	7-0-1 6-2-0	Knoxville Lexington	UT, 26-0
1933 1934	5-4-0 5-4-0	6-2-0	Knoxville	UT, 27-0 UT, 19-0
1935	4-4-0	4-4-0	Lexington	UK, 27-0
1936	6-3-0	5-2-1	Knoxville	UT, 7-6
1937	4-4-0	4-3-1	Lexington	UT, 13-0
1938	2-6-0	8-0-0	Knoxville	UT, 46-0
1939	6-1-1	8-0-0	Lexington	UT, 19-0
1940	5-2-2	8-0-0	Knoxville	UT, 33-0
1941	5-3-0 3-5-1	6-2-0	Lexington	UT, 20-7
1942 1944	1-0-0	6-1-1 0-0-0	Knoxville Knoxville	UT, 26-0 UT, 26-13
1944	3-5-0	6-0-1	Lexington	UT, 21-7
1945	2-7-0	6-1-0	Lexington	UT, 14-0
1946	7-2-0	7-1-0	Knoxville	UT, 7-0
1947	8-2-0	3-5-0	Lexington	UT, 13-6
1948	4-3-1	4-3-1	Knoxville	Tied, 0-0
1949	8-1-0	5-2-1	Lexington	UT, 6-0
1950	10-0-0	8-1-0	Knoxville	UT, 7-0
1951 1952	7-3-0 5-3-1	8-0-0 7-1-0	Lexington Knoxville	UT, 28-0 Tied, 14-14
1953	6-2-1	5-2-1	Lexington	UK, 27-21
1954	6-3-0	4-4-0	Knoxville	UK, 14-13
1955	5-3-1	5-2-1	Lexington	UK, 23-0
1956	6-3-0	8-0-0	Knoxville	UT, 20-7
1957	2-7-0	6-2-0	Lexington	UK, 20-6
1958	4-4-1	3-5-0	Knoxville	UK, 6-2
1959 1960	3-6-0 5-4-0	5-2-1 5-2-1	Lexington Knoxville	UK, 20-0
1961	5-4-0	4-4-0	Lexington	Tied, 10-10 UT, 26-16
1962	2-5-2	3-5-0	Knoxville	UK, 12-10
1963	3-5-1	3-5-0	Lexington	UT, 19-0
1964	4-5-0	4-3-1	Knoxville	UK, 12-7
1965	6-3-0	4-1-2	Lexington	UT, 19-3
1966 1967	3-5-1 2-7-0	5-3-0 7-1-0	Knoxville Lexington	UT, 28-19 UT, 17-7
1968	3-6-0	6-1-1	Knoxville	UT, 24-7
1969	2-7-0	7-1-0	Lexington	UT, 31-26
1970	2-8-0	7-1-0	Knoxville	UT, 45-0
1971	3-7-0	6-2-0	Lexington	UT, 21-7
1972	3-7-0	7-2-0	Knoxville	UT, 17-7
1973	5-5-0	6-3-0	Lexington	UT, 16-14
1974 1975	6-4-0 2-7-1	5-3-1 5-4-0	Knoxville Lexington	UT, 24-7 UT, 17-13
1976	7-3-0	5-4-0	Knoxville	UK, 7-0
1977	9-1-0	3-6-0	Lexington	UK, 21-17
1978	4-5-1	3-5-1	Knoxville	UT, 29-14
1979	5-5-0	5-4-0	Lexington	UT, 20-17
1980	3-7-0	3-6-0	Knoxville Lexington	UT, 45-14 UK, 21-10
1981 1982	2-8-0 0-9-1	6-3-0 5-3-1	Knoxville	UT, 28-7
1983	6-3-1	6-3-0	Lexington	UT, 10-0
1984	7-3-0	6-2-1	Knoxville	UK, 17-12
1985	5-5-0	6-1-2	Lexington	UT, 42-0
1986	5-4-1	4-5-0	Knoxville	UT, 28-9
1987	5-5-0	7-2-1	Lexington	UT, 24-22
1988	5-5-0	3-6-0	Knoxville	UT, 28-24
1989 1990	6-4-0 4-6-0	8-1-0 6-2-2	Lexington Knoxville	UT, 31-10 UT, 42-28
1991	3-7-0	7-2-0	Lexington	UT, 16-7
1992	4-6-0	6-3-0	Knoxville	UT, 34-13
1993	6-4-0	6-2-1	Lexington	UT, 48-0
1994	1-9-0	5-4-0	Knoxville	UT, 52-0
1995	4-6-0	8-1-0	Lexington	UT, 34-31
1996 1997	4-6 5-5	7-2 8-1	Knoxville Lexington	UT, 56-10 UT, 59-31
1998	7-3	10-0	Knoxville	UT, 59-21
1999	6-4	7-2	Lexington	UT, 56-21
2000	2-8	5-3	Knoxville	UT, 59-20

I	2001	2-7	7-1	Lexington	UT, 38-35
	2002	7-4	7-4	Knoxville	UT, 24-0
	2003	4-7	9-2	Lexington	UT, 20-7
	2004	2-8	8-2	Knoxville	UT, 37-31
	2005	3-7	4-6	Lexington	UT, 27-8
	2006	7-4	8-3	Knoxville	UT, 17-12
	2007	7-4	8-3	Lexington	UT, 52-50 (4 OT)
	2008	6-5	4-7	Knoxville	UT, 28-10
	2009	7-4	6-5	Lexington	UT, 30-24 (1 OT)
	2010	6-5	5-6	Knoxville	UT, 24-14
	2011	4-7	5-6	Lexington	UK, 10-7
	2012	2-9	4-7	Knoxville	UT, 37-17
	2013	2-9	4-7	Lexington	UT, 27-14
	2014	5-5	4-5	Knoxville	UT, 50-16
	2015	4-3	3-4	Lexington	UT, 52-21
	2016	5-4	6-3	Knoxville	UT, 49-36
	2017	5-2	3-4	Lexington	UK, 29-26
	2018	7-2	4-5	Knoxville	UT, 24-7
	2019	4-4	4-5	Lexington	UT, 17-13
	2020	1-2	2-1	Knoxville	UK, 34-7

Current Streak: UK has won one at Lexington: Tennessee leads 38-15-3 at Knoxville: Tennessee leads 43-11-6

VANDERBILT

AWAY, NOV. 13

KENTUCKY LEADS THE SERIES, 47-42-4

	UK	VU		
Year	Record	Record	Site	Score
1896	0-1-0	0-0-0	Nashville	VU, 6-0
1897	2-1-0	3-0-0	Nashville	VU, 50-0
1901	0-0-0	0-0-0	Nashville	VU, 22-0
1906	0-0-0	0-0-0	Nashville	VU, 28-0
1907	2-0-0	0-0-0	Nashville	VU, 40-0
1911	5-1-0	5-1-0	Nashville	VU, 18-0
1916	2-0-0	2-0-0	Lexington	VU, 45-0
1917	2-0-1	1-1-0	Lexington	VU, 5-0
1918	1-0-0	0-2-0	Nashville	VU, 33-0
1919	2-2-0	2-1-1	Lexington	Tied, 0-0
1920	2-1-1	2-2-0	Nashville	VU, 20-0
1921	2-0-0	2-0-0	Lexington	VU, 21-14
1922	5-1-0	5-0-1	Nashville	VU, 9-0
1927	1-3-1	4-1-0	Nashville	VU, 34-6
1928	3-1-0	5-0-0	Nashville	VU, 14-7
1937	0-0-0	0-0-0	Nashville	VU, 12-0
1938	2-0-0	2-0-0	Lexington	VU, 14-7
1939	1-0-0	1-0-1	Nashville	UK, 21-13
1940	3-0-0	1-1-0	Nashville	Tied, 7-7
1941	2-0-0	2-0-0	Lexington	VU, 39-15
1942	2-1-0	2-0-0	Lexington	VU, 7-6
1945	1-3-0	2-1-0	Nashville	VU, 19-6
1946	3-1-0	3-0-0	Lexington	UK, 10-7
1947	3-1-0	3-0-0	Nashville	UK, 14-0
1948	1-2-0	0-2-1	Lexington	VU, 26-7
1953	4-2-1	1-5-0	Nashville	UK, 40-14
1954	4-3-0	0-5-0	Lexington	UK, 19-7
1955	4-2-1	4-2-0	Nashville	VU, 34-0
1956	4-3-0	5-2-0	Lexington	UK, 7-6
1957	1-6-0	3-1-2	Nashville	VU, 12-7
1958	3-4-0	4-1-2	Lexington	Tied, 0-0
1959	2-5-0	2-3-1	Nashville	VU, 11-6
1960	3-4-0	2-4-0	Lexington	UK, 27-0
1961	3-4-0	2-4-0	Nashville	UK, 16-3
1962	1-4-2	0-7-0	Lexington	UK, 7-0
1963	2-5-0	0-6-0	Nashville	Tied, 0-0
1964	3-4-0	1-4-1	Lexington	UK, 22-21
1965	5-2-0	2-4-1	Nashville	UK, 34-0
1966	2-4-1	1-5-0	Lexington Nashville	UK, 14-10
1967	1-6-0	2-4-0	ivasnviilė	UK, 12-7



1968	3-4-0	3-3-1	Lexington	VU, 6-0
1969	2-5-0	2-5-0	Nashville	VU, 42-6
1970	2-6-0	2-6-0	Lexington	VU, 18-17
1971	2-6-0	3-4-1	Nashville	UK, 14-7
1972	2-6-0	3-5-0	Lexington	UK, 14-13
1973	4-4-0	4-3-0	Nashville	UK, 27-17
1974	4-4-0	5-2-0	Lexington	UK, 38-12
1975	2-5-1	4-4-0	Nashville	VU, 13-3
1976	5-3-0	1-6-0	Lexington	UK, 14-0
1977	7-1-0	1-6-0	Nashville	UK, 28-6
1978	3-4-1	1-7-0	Lexington	UK, 52-3
1979	3-5-0	1-7-0	Nashville	UK, 29-10
1980	2-6-0	1-7-0	Lexington	UK, 31-10
1981	1-7-0	3-5-0	Nashville	UK, 17-10
1982	0-7-1	4-3-0	Lexington	VU, 23-10
1983	5-2-1	2-6-0	Nashville	UK, 17-8
1984	6-2-0	5-3-0	Lexington	UK, 27-18
1985	5-3-0	2-5-1	Nashville	VU, 31-24
1986	3-4-1	1-7-0	Lexington	UK, 34-22
1987	5-3-0	2-6-0	Nashville	VU, 38-29
1988	4-4-0	3-4-0	Lexington	UK, 14-13
1989	5-3-0	1-7-0	Nashville	UK, 15-11
1990	3-5-0	1-6-0	Lexington	UK, 28-21
1991	3-5-0	4-5-0	Nashville	VU, 17-7
1992	4-4-0	2-5-0	Lexington	VU, 20-7
1993	5-3-0	2-5-0	Nashville	VU, 12-7
1994	1-7-0	4-4-0	Lexington	VU, 24-6
1995	3-5-0	0-7-0	Nashville	VU, 14-10
1996	3-6	2-7	Lexington	UK, 25-0
1997	4-5	3-6	Nashville	UK, 21-10
1998	7-3	2-7	Lexington	UK, 55-17
1999	5-4	5-4	Nashville	UK, 19-17
2000	2-7	2-7	Lexington	VU, 24-20
2001	1-7	2-6	Nashville	UK, 56-30
2002	6-4	2-8	Lexington	UK, 41-21
2003	4-5	1-9	Nashville	VU, 28-17
2004	1-8	2-7	Lexington	UK, 14-13
2005	2-6	4-5	Nashville	UK, 48-43
2006	5-4	4-6	Lexington	UK, 38-26
2007	6-3	5-4	Nashville	UK, 27-20
2008	6-4	5-4	Lexington	VU, 31-24
2009	5-4	2-8	Nashville	UK, 24-13
2010	5-5	2-7	Lexington	UK, 38-20
2011	4-5	4-5	Nashville	VU, 38-8
2012	1-8	4-4	Lexington	VU, 40-0
2013	2-7	5-4	Nashville	VU, 22-6
2014	2-1	1-3	Lexington	UK, 17-7
2015	4-5	3-6	Nashville	VU, 21-17
2016	2-3	2-3	Lexington	UK, 20-13
2017	6-3	4-5	Nashville	UK, 44-21
2018	5-1	3-4	Lexington	UK, 14-7
2019	4-5	27	Nashville	UK, 38-14
2020	2-4	0-5	Lexington	UK, 38-35

Current Streak: UK has won five in a row at Lexington: Kentucky leads 25-15-2 at Nashville: Vanderbilt leads 27-21-2

NEW MEXICO STATE

HOME, NOV. 20

UK LEADS THE SERIES, 1-0

	UK	NMST			
Year	Record	Record	Site	Score	
2016	0-2	0-1	Lexington	UK, 62-42	

Series Information

Current Streak: UK has won one at Lexington: UK leads 1-0

LOUISVILLE

AWAY, NOV. 27 UK LEADS SERIES, 17-15

	UK	UofL		
Year	Record	Record	Site	Score
1912	3-1-0	2-0-0	Lexington	UK, 41-0
1913	5-1-0	5-0-0	Louisville	UK, 20-0
1914	4-2-0	0-3-0	Lexington	UK, 42-0
1915	3-1-1	1-2-1	Louisville	UK, 15-0
1922	2-0-0	0-2-0	Lexington	UK, 73-0
1924	0-0-0	0-0-0	Lexington	UK, 29-0
1994	0-0-0	0-0-0	Lexington	UK, 20-14
1995	0-0-0	0-0-0	Lexington	UofL, 13-10
1996	0-0	0-0	Lexington	UofL, 38-14
1997	0-0	0-0	Lexington	UK, 38-24
1998	0-0	0-0	Louisville	UK, 68-34
1999	0-0	0-0	Lexington	UofL, 56-28
2000	0-0	0-0	Louisville	UofL, 40-34 (1 OT
2001	0-0	1-0	Lexington	UofL, 36-10
2002	0-0	0-0	Louisville	UK, 22-17
2003	0-0	0-0	Lexington	UofL, 40-24
2004	0-0	0-0	Louisville	UofL, 28-0
2005	0-0	0-0	Lexington	UofL, 31-24
2006	0-0	0-0	Louisville	UofL, 59-28
2007	2-0	2-0	Lexington	UK, 40-34
2008	0-0	0-0	Louisville	UK, 27-2
2009	1-0	1-0	Lexington	UK, 31-27
2010	0-0	0-0	Louisville	UK, 23-16
2011	2-0	1-1	Lexington	UofL, 24-17
2012	0-0	0-0	Louisville	UofL, 32-14
2013	1-1	2-0	Lexington	UofL, 27-13
2014	5-6	8-3	Louisville	UofL, 44-40
2015	5-6	6-5	Lexington	UofL, 38-24
2016	6-5	9-2	Louisville	UK, 41-38
2017	7-4	7-4	Lexington	UofL, 44-17
2018	8-3	2-9	Louisville	UK, 56-10
2019	6-5	7-4	Lexington	UK, 45-13

Series Information

Current Streak: UK has won two in a row at Lexington: UofL leads 10-9

at Louisville: Kentucky leads 8-5



ALL-TIME LETTERMEN

Abadi-Fitzgerald, Abule 2019-20

Abbot, Bob 1967 Abdullah, Muhammad 2002-03-04-05 Abney, Derek 2000-01-02-03 Abraham, Richard 1980-81-82 Abren, Ricky 2004-05-06 Acham, Cheddi 1998-99 Acheson, Kevin 1974 Adair, George 1905-06-07 Adams, Brian 2010-11 Adams, E.J. 2006-07-08 Adams, George 1981-82-83-84 Adams, Greg, Mgr. 1984-85

Ahmad, Kamaal 2002, 04 Aitcheson, Michael 2003-04-05-06

Adams, Richard 1980

Adams, Vic 1986-87-88

Adeyemi, Eric 2008-09

Adkins, Tommy 1951-52-53

Agboke, Adetayo 2001-02

Ajian, Tyrell 2018-19-20 Alaman, Paul, Mgr. 1986 Aldridge, Burton 1930-32-33 Alexander, Barry 1983-84-85 Alexander, James 2005-06, 08 Alford, Smith 1893-94-95-96 Ali, Dele 1994-95-96-97

Ali, Josh 2017-18-19-20 Allen, Beau 2020

Allen, Bill 1988 Allen, Dougie 1998-99-2000-01 Allen, Ermal 1939-40-41 Allen, Josh 2015-16-17-18 Allen, Moncell 2007-08-09-10 Allen, Rich 1971-72-73 Allgeier, Todd 1987 Althaus, Carl 1941-42 Alvarez, Jack 1971-72-73 Amerson, Glenn 1982-83 Amshoff, Jay 1988 Anderson, Chad 2002-03-04 Anderson, H.C. 1893 Anderson, Tobin 1996 Anderson, Tom 1967 Andrews, Ken 1929-30-31 Andrighetti, John 1963-64-65 Ansley, Ben 1980 Antonini, Frank 1964-65-66 Archer, Jeff 2005 Arenstein, Leo 1944 Ariza, Dan 1993-94 Arling, Eric 2000 Armstead, Brad 1989-90-91-92 Arnold, Chuck 1966 Arnsparger, Bill 1944 Arulogun, Shamseldeen 1997 Ashcraft, Drew 2000 Asher, A.J. 1897 Asher, G.M. 1895 Asher, Letcher 1932 Askin, Mark 1991-92-93-94 Asafo-Adjei, George 2015-16-17-18 Atkins, Bob 1909 Atkins, Presley 1902,1904-05 Atwell, Travis 2002 Aumiller, Grant 2014

Aumiller, Jordan 2010-11-12-13 Ayers, Clarence 1933-34-35

В

Babb, Jim 1946-47 Bablitz, August A. 1910-11 Bach, Stanley 1932-33 Badet, Jeff 2013, 15-16 Baer, Stanley 1905-06 Bailey, Cliff 1997 Bailey, J.Y. (Bill) 1913-14 Bailey, Joe 1938-39-40 Bailey, John 1952 Bailey, Mychal 2010-11 Bair, Dave 1967-68 Baird, Kerry 1980-81-82-83 Baird, M. 1905 Baird Charles N 1892 Baity, Derrick 2015-16-17-18 Baker, Al 1988-89-90 Baker, Dorian 2014-15-16, 18 Baldwin, John 1950-51-52 Ball, Sam 1963-64-65 Ball, Shane 1991, 94 Ball, Steven 2009 Bankhead, Terrell 2005-06 Banks, Jeff 1983 Barbee, Dick 1907-08-09 Barclay, Trey 2004 Barga, Ray 1971-72-73 Barker, Drew 2015-16-17 Barnes, Coleman 2000-01-02 Barnett, James 1945 Barnett, Oliver 1986-87-88-89 Barrington, John 1976 Bartlett, Tom 1918 Bartos, Bill 1973-74-75 Bassett, Jed 1999-2000-01-02 Bassitt, Bob 1952 Bastin, A.L. 1918 Bates, Ben 2006 Bates, Brenden 2019-20 Baugh, Frank 1921 Baugh, Walte 1917-18 Baughman, Bob 1929-30 Baumer, David 2017 Bayless, T. Gardner 1924 Beach, Arliss 2002-03-04-05 Beadles, Terry 1965-66-67 Beal, Dick 1944 Beard, Dick 1968-69 Beard, T.W. 1904 Beatty, Jerry 1954 Becherer, Tom 1963-64-65 Beck, Norman 1942 Beehn, Zane 1990-91-92-93 Beeler, Bob 1940-41 Beets, Jess 2007-08 Begley, Taylor 2002-03-04-05 Beirne, Mike 1967 Beirne, Mike 1998-99-2000-01 Bell, Alvonte 2016 Bell, Jerry 1988-89-90-91 Bell, Quincy 1995 Belt, Sylvan 1926-27 Bembry, Marquez 2020 Bennett, Bob 1954-55-56 Bennett, Leeman 1958-59-60 Benson, Pascal 1957-58-59 Bentley, Charles 1946-47-48-49

Benton, Mikie 2010-11-12 Benzinger, Craig 1986,88-89 Berezowitz, Brayden 2018 Berezowitz, Bryan 2018-19-20 Berezowitz, Zac 2020 Bernard, Chris 2002-03 Berringer, David 1994-96-97-98 Berry, Dorion 1996 Berry, Steve 1990-91-93 Beshara, Mike 1999 Best. Blake 2016-17-18-19 Betz, Damon 1991-92 Bezuk, Bob 1949 Bickel, Arthur 1927 Bickel, George 1930 Bilberry, Darren 1987-88-89 Bird, Ben 1995-96 Bird, Billy 1961 Bird, Calvin 1958-59-60 Bird, Rodger 1963-64-65 Bishop, Darryl 1971-72-73 Bishop, Fred 1973-74 Bitler, Todd 1983 Bivin, Arvon 1953 Black, Billy 1940 Black, Harold 1936-37-38 Black, Marvin 1905 Blackburn, Charles 1967-68 Bland, Leroy 1918 Blanda, George 1945-46-47-48 Blanton, Jerry 1974-75-76-77 Blaylock, Daron 2012-15 Blaylock, Sefo 2006 Blaylock, Zack 2012, 15 Blevins, Ralph 1932 Blizzard, Bobby 1999-2000 Blocker, Dick 1957-58 Blue, Javess 2013-14 Blue, Logan 2017 Bocard, Ken 1961-62-63 Boeckmann, Steve 1984 Bogue, Ross 2006-07-08-09 Bohanna, Quinton 2017-18-19-20 Boialad Ron 1982-83 Bolden, John 1987-88-89-90 Boller, Bill 1946-47-48-49 Bond, Dave 1979-80-81 Bond, Octavius 2000 Bone, Blake 2014-15-16-17 Bonner, Dusty 1997, 99 Bonner, Jordan 2017 Booker, Brad 2003-04 Booker, Karl 2004-05-06 Boone, Aaron 2001-02 Boone, George 1957-58-59 Booth, Scott 1989 Borden Steven 2013-14 Bosse, Joe 1935-36-37 Boston, Bill 1937,39 Boswell, M.T. 1893 Boulware, Mike 1967-68-69 Bouvier, David 2017-18 Bow, John 1976-77-78-79 Bowden, Lynn 2017-18-19 Bowen, James 1980,82 Bowens, Cecil 1970-7 Bowie, Jeremy 1997-98-99-2001 Bowie, Jim 1958 Bowland, Trey 2007, 09 Bowling, Willie L. 1901 Boyd, Aaron 2008, 2011-12

Boyd, Bert 1921 Boyd, Jim 1958 Boyd, Leman 1993-95-96 Boyd, Lester 1975-76, 78-79 Boyd, Ritchie 1977-78-79 Boyd, Shane 2001-02-03-04 Boyle, Tom 1981 Bozick, Bruce 1984-85 Bradley, Chuck 1989-90-91-92

Bradshaw, Charlie 1946-47-48-49 Brady, Jeff 1988-89-90 Brandel Ine 1961 Brandstetner, "Brandy" 1911 Bransom, Ben Jr. 1973-74 Branson, Don 1905 Branum, Matt 1989-90-91-92 Brause, Tyler 2011-12-13-14 Brazley, Nik 2010-11 Brewer, Bruce 1904-05-06 Brewer, Ted 1922 Britt, Andy 1992-93-95 Brittain, John 1915-16-17 Britton, Donnie 1966-67 Brock, Lafayette, Mgr. 1896 Brock, Mark 1987 Brockman, G.F. 1907 Bronston, Jake 1929-30 Brooks, Bobby 1948-49 Brooks, Effley 1979-80-81-82 Brooks, Randy 1976-77-78, 80 Broughton, Chuck 1988-89 Brown, Antoine 2006 Brown, Bob 1962-63-64 Brown, Dave 1939-40-41 Brown, Eli 2016-17 Brown, Harry 1939-40-41 Brown, Herbert W. Jr. 1928 Brown, Jack 1971 Brown, Jamari 2019-20 Brown, Jim 1993 Brown, Kory 2012-13 Brown, Locky 1955 Brown, Matt 1998-99-2000-01 Brown, Neal 1998, 2000 Brown, Paul 1913 Browning, Alfonzo 1992-93 Browning, Charles 1946-47 Brueck, Joe 1959 Bruno, Al 1948-49-50 Brush, Tommy 1961 Bryan, Daniel B., Mgr. 1925 Bryan, Joel 2000 Bryan, John 1892-93-94 Bryant, Charles (Perky) 1961-62-63 Bryant, Cisco 1983-84-85 Brvant, Joe 1976-77 Bryant, Gene 1934

Burden, Chandler 2008-09-10-11 Burden, Randall 2008-09-10-11 Burford, Mike 1980 Burke, Matt 1999 Burke, Randy 1974-75-76 Burks, Albert 1988-89 Burnam, Buzz 1970-71-72

Bryant, Thomson, Mgr. 1907

Burbage, Cornell 1984-85-86

Buban, Gerald 1977

Buchanan, Don 1957

Bryant, Warren 1973-74-75-76

Bentley, Jerry 1969-70-71



Burnett, Daniel 2001-02-03 Burnett, Fd 1951 Burns, Vincent 2002-03-04 Burrell, Stacey 1981-82-83-84 Burress, Leonard 2000-01-02-03 Burton, Keenan 2003, 05-06-07 Bushong, Bill 1970-71 Butler, Bob 1959-60-61 Butler, Jack 1954-55-56 Butler, Jonathan 2002 Butler, Miles 2015, 18 Bwenge, Alexis 2002-03-04-05 Byrd, Robert 1980

Cahill, Mike 1988 Cain. Ronnie 1957-58-59 Caldwell, Carmichael 1983-84-85 Calhoun, Paul 1982-83-84 Callahan, Ray 1953-54-55 Collins, William Thomas 2015 Calvert, Tim 1991-92-93 Cambron, Jim 1957-58 Cammack, A.B. (Red), Mgr. 1922 Cammack, Jim 1921-22-23.25 Campassi, Steve 1972-73-74-75 Campbell, Bill 1990-91-92 Campbell, J. 1909-10 Campbell, James 1897 Campbell, Jim 1978-79-80-81 Campbell, Kenton 1944-45 Campbell, Mark 1971 Campbell, Tom 1895-96 Campbell, Walter 1900,02 Cannon, Willie 1991-92-93 Carboni, Steve 1973 Cardwell, Denny 1963 Cardwell, J.W. 1908 Carey, George B. 1892-93-94-95 Carlig, Clyde 1952,55 Carnahan, Jaes W. 1892,94-95 Carnes, Wilce 1938-39 Carney, Conrad 1986 Carpenter, Bruce 1976 Carpenter, W.T., Mgr. 1897 Carr. Rav 1973-74-75-76 Carrithers, William S. 1912 Carroll, Arvel Jr. 1970-71-72 Carroll, Mike 1966, Mgr. 1967 Carson, Don 1961 Carter, Howard 1992-93-94 Carter, Jimmy 1995-96-97-98 Carter, Larry 1975,77-78-79 Carter, T.J. 2016-17-18-19 Cartwright, Bill 1966-67-68 Caruthers, Dan 1993-94 Casey, Jared 2020 Casner, Jack 1942 Cason, Ron 1974-75-76-77 Cassady, Tom 1932-33 Cassity, Michael E. 1966 Cassity, Michael L. 1973-74 Caudell, Chris 1982-83 Caudill, Jeremy 2000-01-02-03 Cavana, James (Bud) 1929-30-31 Cecil, Anthony 2007, 09 Chambers, Bill 1944-45-46 Chambers, J.S. 1909-10-11-12 Chandler, Lawrence, Mgr. 1980-83 Chandler, Mel 1959-60-61 Chandler, Pat, Mgr. 1984 Chaney, Robb 1977-78-79

Chapala, Tom 1965 Chapman, Dave 1961 Charles, Dick 1957 Chatelain Keith 2000-01-02 Chatmon, Mark 1991-92-93 Chenault, Chris 1985-86-87-88 Chisholm, O.B. 1906 Chism. Mike 1988-89 Claiborne, Brent 1993 Claiborne, George 1951 Claiborne, Jerry 1946, 48-49 Clark, Darrin 1995-96-97 Clark, Emery 1949-50-51 Clark, Joe 1996 Clark, Neal 1989-90-91 Clark, Terry 1964-65 Clark, Tom 1970-71-72 Clark, W.F. 1907-08 Clarke, C.C. 1897-98-99-1900 Clay, Jim 1908 Clayton, R.S. 1915 Clayton, Terry 2005-06-07 Clements, Earle 1916 Clemons, Josh 2011 Clymer, Lee 1971 Cobb, Ashton 2006-07-08-09 Cobb. Randall 2008-09-10 Cobb, Robert 1980 Cobbins, Bookie 2012 Cobble, Mister 2011-12-13 Cochran, Curt 1983 Cochran, Gary 1959-60-61 Cochran, Mickey 1979-80 Coleman Christian

2011-12-13-14 Coleman, Kevin 1995-96-97-98 Coleman, Sam 1905-06 Coleman, Tommy 1936 Colker, Max 1928-29-30 Collins, Bill 1911 Collins, Carlos 1991-92, 94-95 Collins, Daryl 2012-13 Collins, Jon 1990-91-93 Collins, Sonny 1972-73-74-75 Collins, Will Tom 2015-16 Collier, Bob 1955-56-57 Colpitts, William 1919-20-21-22 Colvin, Dick 1941-42 Combs W 1902 Combs, Carl (Hoot) 1938-39-40 Combs John 1919 Comstock, Kris 1995-96-97-98 Conde Bill 1949-50-51 Conger, Fred 1967,69 Conn, C.R., Mgr. 1926 Conn, Darryl 1990-91-92-93 Conner, John 2006-07-08-09 Connery, Chris 1988 Conrad, C.J. 2015-16-17-18 Conwell, Delandual 1991 Cook, H. 1906 Cook, Tommy 2001-02-03, 05 Coons. Joe 1903-04 Corbin, Don 1981-82-83 Corbin, Thad 1994-95-96-97 Corker, Yusuf 2018-19-20 Corn, Franklin 1914-15 Cornelius, John 1955-56-57 Correll, Gabe 2010-11-12 Correll, Ray 1951-52-53 Couch, Joey 1988-89-90-91 Couch. Tim 1996-97-98 Covington, Will Ed 1927-28-29 Coyle, Mike, Mgr. 1961

Cox, Darrell 1961-62-63

Cox, Eli 2020

Cox, Rodney, 2014 Craig, Bill 1899-1900 Craigman, J. D. 2006-07 Crain, A.B. 1906-07 Cralle, Brian 1988-89 Crane, David 1988-89 Cravens, Bobby 1956-57-58 Cravens, J.T. 1901-02-03 Crawford, Mark 2009-10-11 Creech, Ted 1924,26 Croan, Walter B. 1914 Crosley, Scott 1993 Cross, Marcus 1994-95 Crowe, Gordon 1996-97-98-99 Crowe, Mitt 1997 Crowe, Tom 1969-70-71 Crumrine, Tom 1989 Crutcher, Maury 1913-14-15-16 Culp, William 1919 Cumby, Quentus 1999-2000-01-02 Cummings, Izayah 2020 Cunningham, Rashad 2012 Curd, Cary 1975 Curling, Kerry 1965-66-67 Curnutte, Delmas 1952-54, 56

Curnutte, Ivan 1955-57 Curry, Joe 1985-86,88 Curry, Larry 1927 Curtis, Isaac 1993-94-95-96 Cutchin, Phil 1941-42,46

Cutler, Tom 1902 Czack, Tony 1982,84

Dailey, Allen 2018-19-20 Daley, Carl 1995 Dalv. Patrick 2005 Daney, Al 1900 Daniel, Aaron 1997-98-99-2000 Daniel, Kash 2016-17-18-19 Daniel, Kengera 2015-16-17-18 Danko, Don 1964-65 Darby, Darrell 1930-31-32 Darnaby, Jim 1932,34 Darnall FH 1904 Darrington, Charlie 1987-88 Darveau, Jeremy 2002 Davenport, Tyler 2013 Davidson, O.L. (Bud) 1931-32-33 Davis, Alvin 2011-12-13 Davis, Bob 1935-36-37 Davis, Chris 1993-94 Davis, Dameron 1936-37-38 Davis, Doug 1963-64-65 Davis, Draak 2003-04-05 Davis, Garry 1997-98-99 Davis, Jamin 2018-19-20 Davis Jamir 2004-05 Davis, Jeremy 1999 Davis, Jerry 1965-66 Davis, Marcus 2008-09-10 Davis. Torrance 2020 Dawson, Bill 1946,48,50 Dawson, Dermontti 1984-85-86-87 Day, Kyle 2002 Day, Travis 2004-05-06-07 Deatherage, Kevin 2002 Deaton, Mike 1977-78 DeBow, Sam 1894-95-96 Dean, Bill 1986

Degraw, Cade 2020

DeHaven, Denver 1924-25-26 De La Perralle, David 1996 Delic Nermin 2010 Demaree, Chris

1998-99-2000-01

Dempsey, C.F. 1915-16-17

Denham, Brian 1988 Denham, Harry 1940 Dennis, Harold 1995-96 Dennis, Jeff 1979-80 Derrick, Frank 1924 Derry, Chris 1983-84-85 DeSpain, James, Mgr. 1972 DeVastey, Dominick 2004 DeVaughn, Nolan 1998-99-2001 Dewalt, Lonnell 2004 Dickerson, Charlie 1976 Dickerson, Jason 2003-04-05-06 Dickerson, Jerry 1959-60-61 Diehl, Bud 1976-77 DiGiuro, Trent 1993 Dipre. Joe 1973-74.76-77 Dishman, Tony 1918-19 Disotelle, Kevin 1990 Dixon, Eric 2011-12-13-14 Dixon, Tony 2004, 06-07-08 Dixon, Wayne 1960-61 Dodson, Taj 2020

Doggendorf, Mike 1970-71-72 Domhoff, Tom 1971 Donaldson, Gene 1950-51 Donan, A.L., Mgr. 1906 Donigan, Shawn 1978-79.81-82 Donley, Pat 1973-74 Dooley, Kevin 1984-85,87 Dorazio, Chris 1983 Dornbrook, Thom 1974-75-76-77

Dortch, Jay 1986-87-88 Dotson, Austin 2018-19-20 Dotson, Lee 1985 Dougherty, Bob 1955-56 Douglas, Mike 2011-12-13-14 Douglass, Maurice 1984-85 Douglass, Moses 2020

Dort, Cedrick 2017-18-19-20

Downing, Clay 1917 Downing, George 1917 Downing, Gibson 1911-12-13-14 Dovle, Corry 2000 Drake, T. C. 2006-07-08-09

Dreisbach, Andv 1997 Drennen, Mike 2020 Drinnin, Dennis 1967-68 Drobney, Jeremiah

2002-03-04-05 Drury, Bill 1927-28-29 Drury, John 1932 Dubose, Tymere 2015-16-17-18 Duckworth, Don 1985 Duff, Noah 1931-32 Duff, Steven 2012 Duffy, Max 2018-19-20 Duffy, Tom 1969 Dufrene, Jacob 2007-08-09-10 Duke, Bill 1967-68-69

Dumbauld, Jon 1982-83-84-85 Duncan, Dick, Mgr. 1918 Duncan, Walter 1895-96 Duncan, Zipp 2006-07-08-09 Dunlap, G.G. 1906-07,09-10 Dunn. Tre' 2013-14 Dunnebacke, Howard 1961-62

Dees, Claire 1926-27-28



Dupree, Alvin (Bud) 2011-12-13-14 Durbin, Raul, Mgr. 1938 Durbin, Ron, Asst. Trainer 1971 Durham, Brad 2007-08-09-10 Dver. Don 1952 Dyer, O.K. 1901-02-03 Dysard, Bill 1930

Ε

Earle, Tom 1908-09-10-11 Eatmon-Nared, Teven 2012-13-14 Eblen, Charles 1942 Fchols, Brandin 2019-20 Eckenrod, Pat 1968-69-70 Edwards, Adolph 1925-26 Edwards, Brent 1980 Edwards, George 1942 Edwards, Mike 2015-16-17-18 Ehlers, Tom 1972-73-74 Eibner, John 1938-39-40 Eisaman, Jerry 1958-59-60 Elam. Matt 2014-15-16-17 Elgin, Jeff 1906-07 Ellington, Russell (Duke) 1935-36-37 Elliot, Cronley 1900 Elliot, Milward 1896-97-98 Fllis, Byrne 1909 Ellis, Ray 1925-26-27 Ellison, Robert, Mgr. 1937 Emanuel, Mike 1973-74-75 Endris, Scott 1985-86-87 Englisis, Nick 1944-45

Epps, Isaiah 2017-18-20

Evans, DeQuin 2009-10

Ewell, George 1900-01

Evans, Brian 1990

Ewing, Tom 1942

Fadrowski, Dave 1976-77-78 Falconer, B.O. 1919 Fanuzzi, Mike 1971, 73-74 Farley, Bill 1950-51 Farmer, Tom 1972-73-74 Farrell, Bob 1961 Farris, Jack 1946-47 Farris, John 1934 Faulkner, Daryl 2009 Faulkner, Glenn 2011, 13-15 Faulkner, J.V. 1892-93 Featherson, Dan 1970 Featherson, Lloyd, Mgr. 1933 Federspiel, Joe 1969-70-71 Fee, Tom 1964, 66-67 Felch, Allen 1951-52-53 Fennell, Clem 2005 Ference, Chris 1981-82 Ferguson, Brad 1998 Ferguson, Tom 1967 Ferguson, Walter 1921-22 Ferrell, Doc 1944, 46-47-48 Ferris, Fred 1944 Fest, Fred 1920-21-22 Fidler, Will 2009 Fielder, Don 1979, 81 Fields, E.J. 2010-11-12 Fillion, Tom 1951-52-53 Fink, Tanner 2016 Firios, Nico 2016 Fischer, Joe 2005, 07 Fish, Al 1969-70

Fish, Bill 1933 Fisher, Jim 1959-60 Flannigan, Ryan 2014-15 Fleahman, W. (Slugs) 1921 Flowers, Earven 2001-02-03-04 Fohr. Glenn 1987-88 Foley, Jim 1962-63-64 Fontaine, Raymond 2002-03-04-05 Ford, Chris 1994, 96-97 Ford, DeMoreo 2005-06-07-08 Ford, Roy 1948 Ford, Warner 1927-28-29 Forquer, L.G. 1928-29-30 Forrest, Josh 2012-15 Fortner, Luke 2017-18-19-20 Forston, Stan 1968-69-70 Foster, John 1910 Foster Landon 2012-15 Foster, Mike 1974 Foushee, Gil 1976 Fowler, Bruce 2003 Fowler, Dan 1974-75,77-78 Foy, Spencer 2017 Frampton, Don 1948-49 Francis, Rodney 1980-81-82 Frankenberger, J.T. 1954-55-56 Franklin, Jim 1973,75 Franklin, Mark 1926 Frazer, Joe 1895 Freeman, Jack 1956 Freeman, Joe 1979-80-81 Freibert, Bob 1966,68 Fritz Eddie 1939-40 Fromm, Rick 1972,74-75 Fry, Bob 1950-51-52 Frye, John 1932-33 Fucci Dom 1948-49-50 Fuller, Bruce 1919-20-21-22 Fuller, Frank 1950-51-52 Fuller Ken 1972 Funderburk, Tim 2002

G

Gain. Bob 1947-48-49-50 Gainer, Brandon 2011 Gaiser, Jake 1909-10-11 Gallagher, Jack 1957 Galloway, Howard 1906, Mgr. 1911 Gann, Roger 1967-68-69 Gantt, Edgar 1999-2000 Ganucheau, Eugene 1972-73 Gardner, Anthony 1986 Gardner, Carwell 1985-86-87 Gardner, Donnie 1986-87-88 Gardner, John 1893-94 Gardner, Scott, Trn. 1984 Garland, Larry 1936-37 Garner Chin 1991 Garred, Ulysses 1892-93 Garrett Dave 1983 Gary, Bill 1900 Gary, Willie 1997-98-99-2000 Gash, Dave 1960-61-62 Gatewood, Joey 2020 Gay, Augustus 1916 Gay, John 1981 Gayton, Chris 1998-99-2000-01 Geiger, Jalen 2020

Gaffron, Win 2001-02-03

Gaffron, Winston, Mgr. 1971

Gentile, Tony 1930 George, Jonathan 2010-11-12-13 Gerrell, Michael 1997 Gholson, Ed 1938 Gibbs, Josh 2010 Gibson, Isaiah 2020 Gibson, Frank 1931-32 Gibson, Monguantae 2003 Gilb, Elmer 1926-27-28 Gilbert, John 1900 Gilley, Scott 1991 Gilliam, Tobias 2017 Giltner, Jim 1910 Ginn. David 1994-95-96-97 Glenn, Antwane 2010-11 Godby, Max 2013-14 Godwin, Al 1968,70 Goins, Carl, Mgr. 1958 Goins, Homer 1965-66 Gonzalez, Jorge 2006-07-08-09 Gooch, Tim 1976,78-79-80 Goode, Irvin 1959-60-61 Goodfellow, Colin 2020 Goodwin, William 1903-04 Gordon, Donnell 1993-94 Gover, Ray 1985-86-87-88 Graban, Steve 1941 Grabfelder, Earl 1915-16 Grady, W.H. 1902-03-04 Graham, J.H. 1898-99 Granitz, Hartford 1945 Grant, Jesse 1962 Grant Iim 1969-70-71 Grant, Kenneth 1997-98-99-2000 Grant, Will 1977 Graves lim 1990-91 Gray, Richard 2002-03-04-05 Gray, Tony 1973-74 Green, Eric 1988 Green, G.B.L. 1919 Green, Norm 1978 Greenberg, Dylan 2017 Greenwood, Jabari 2016 Greer, Dallas 2006 Greer, Phil 1967-68

Greer, Roger 1969 Gregg, Turner 1922,24 Gresham, Jim 1966 Griffin, Bill 1942,46-47 Griffin, Jordan 2016-17-18-19 Griggs, John 1950-51-52 Griggs, Tom 1978,80-81 Grigsby, Ahmad 2007-08 Grigsby, Otis 1999-2000-01-02 Grimsley, John 1981-82-83 Grinter, Maurice 2006-07-08-09 Groves, John 1986 Gruenschlaeger, John 2012-13-14 Gruner, Bucky 1951 Gullion, Carroll 1901-02 Gumbert, George 1914-15 Gunn, Thomas 1893

Gusky, Ed 1972 Guy, Winston 2008-09-10-11 Guyn, J. White

1901-02-03-04-05 Guyn, Les 1911

н

Haas, Gene 1944-45-46 Haas, Eric 1985 Hackett, Wilbur 1968-69-70 Hagan, Joe 1936-37 Hahn, Travis 1989-90 Haire, Scott 1987 Hairston, Russell 1983-84-85 Halcomb, G.W. 1894 Haley, Jimmy 1996-97-98-99 Hall, Antonio 2000-01-02-03 Hall, Bob 1937 Hall, Davlen 2011 Hall, Dean T. 1979 Hall, James 1910 Hall, Steven 1991-92-93-94-95 Hamberg, Fred 1971,73 Hamilton, Allen 1946,48-49-50 Hamilton, Ed 1949-50-51 Hamilton, L.L. 1897 Hammond, Claude 1941 Hanley, Jack 1952-53-54 Hanson, Dave 1968-69-70 Hanson, Seth 1997-98, 2000-01 Harhold Bill 1924 Hardin, Jim 1938-39-40 Hardin, Richard 1998, 2000-01 Hardt, Dave 1968-69-70 Hardy, Bob 1953-54-55 Hare, Frank 1982-83-84 Harmon, J.D. 2012, 14-15-16 Harp, Chase 1999-2000-01-02 Harper, Dude 1991-92-93-94 Harper, Tom 1952-53 Harrington, Roger 1956 Harris, DeMarcus 2020 Harris, George 1994-95 Harris, John 1966 Harris, John 1995 Harris, Robert 1992, 94 Harris, Tim 1991 Harris, Wavne, Mgr. 1945 Harrison, Calvin 2006-07-08-09 Harrison, Vincent 1998-99 Harrison, W.C. 1910-11-12 Hart, Brad 2007-08 Hart, Greg 2016-17 Hart, Rodger 1966-67 Hartline, Michael 2007-08-09-10 Haskins, Billy Jack 1995-96 Hatcher, Jason 2013-15 Hawk, Bill 1989-90-91 Hawkins, Davoan 2019 Hawkins Robert 1977-78 Hawthorne, Junior 1960-61-62 Hay, Langan 1934-35 Hayden, Charles 1915-16 Hayden, Rick 1976-77-78 Haydock, Justin 2002-03-04 Hayes, Chad 1993 Hayes, Josaih 2020 Haynes, Chastain 1904 Haynes, Nick 2014-15-16-17 Haynes, Terry 1973-74 Hayslip, Andre 1997 Heald, Nick 1999-2000 Heard, Braylon 2014 Heard, Geoff 1993 Heher John 1916-17-18-19-20 Hedges, Henry 1912 Hedges, Jimmy 1913-14 Heick, "Shorty" 1915-16 Heinzinger, Ben 1946 Helm. Foster 1895 Helton, J.J. 2007-08-09-10 Henderson, Andre' 2007-08

Gemmill, Pete 1974-75-76

Genito, Ralph 1947-48-49

Genito, Carl 1946,48

Henderson, Bobby 1989-90

Henderson, Justin 2011



Henderson, Khalid 2012-15 Hendrickson, Geo.

1906-07-08-09-10 Hennessey, Larry 1951-52-53-54 Hensley, Dick 1945-46-47 Henry, Terry 1979-80-81-8'2 Herbert, Bob 1940-41-42 Herman, Alex 1999-2000 Herrick, Joev 2013-15 Herzog, Woody 1955-56-57 Hess. Jeff 1975.77 Hewling, Dick 1936 Hickerson, Broadus 1916 Higgs, Mark 1984-85-86-87 High, Jackson 2020 Hiles, Van 1993-94-95-96 Hill, Chris 1976-77-78 Hill, James 1987 Hill Iim 1960-61-62 Hillenmeyer, Walter 1909 Hines, Stuart 2008-09-10-11 Hinkebein, Sherman 1935,37-38 Hite, Cliff 1975-76 Hite, Paul 1912-13-14 Hoak, Gunner 2018 Hobbie, Matt 1994 Hobbs, Troy 1991-92-93 Hobdy, William 1892-93 Hockman, Ryan 1990-91-92 Hodge, Lloyd 1958-59-60 Hodge, Walter 1937 Hogg, Houston Jr. 1969-70 Hogg, Sam 1897-98-99 Holland, Don 1967-68-69 Holleran, Randy 1987-88,90 Holliday, David, Mgr. 1944 Hollowell, Carney 1922 Holmberg, Bob 1995-96-97 Holt, Bobby, Mgr. 1953-56 Holt, Glenn 2002-03-04-05 Holts, Deion 2002-03 Holway, Dick 1947-48-49 Homer, Derek 1997-98-99-2000 Honaker, DeAnthony 1994-96 Hood, Damon 1991-92-93-94 Hooper, Hayden 1952,54-55 Hoover, Vin 1975 Hopewell, Andrew 2002-03-04 Honewell Daniel 2001-02-03 Hopewell, Dave 1976-77-78 Hopkins, Elmer, Mgr. 1916 Horsey, Kenneth 2019-20 Horton, Mikel 2014-15 Hoskins, Calloway, Mgr. 1930 Hoskins, Phil 2017-18-20 Houser, Doug 1986-87-88-89 Housley, J.J. 2008 Hovey, Jim 1971-72-73 Howard, Ledger 1957-58-59 Howard, Tommy 1987 Howe, Jim 1944,48-49 Hoyer, Eric 1942 Hricenak, Steve 1979,81 Huddleston, Ine 1934-35-36 Hudson, Chad 1994-95 Huff. Matt 2001-02-03-04 Huffman, Antoine

2002-03-04-05 Hughes, Charles 1923-24 Hughes, Delmar 1953-54-55-56 Hughes, Gary 2000-01 Hughes, Lowell 1957-58-59 Hughes, W.N. 1901 Hughes, N.T. 1902-03 Hughes, Zy'Aire 2017-18

Huguenin, Farrington 2012-15 Hulette, Bill 1988-89-90 Hulette, Sam 1939-40-41 Humphreys, Claude

1897-98-99-1900 Hundley, Tom 1959-60 Hunt, Bob 1958-59-60 Hunt, Greg 1990 Hunt, Herbie 1951-52-53 Hunter, David 1968-69-70 Hunter, Ivv Joe 1986-87-88 Hurst, John 1942 Hutcheson, F.M. 1900 Hutchinson, Tom 1960-61-62 Hutton, Justin 2002 Huzzie, Qua 2010 Hyde, Jacob 2016-17 Hypolite, Trevor 1994 Hytchye, Jaleel 2013

Ignarski, John 1949-50-51 Ilari, John 1955 Ishmael, Charles 1938-39-40

Jackowski, Ralph 1937-38 Jackson, Brandon 1994-95 Jackson, Charles 1980 Jackson, D'Eryk 2020 Jackson, Drake 2017-18-19-20 Jackson, Elmer 1962 Jackson, Gordon 1982-83-84 Jackson, Larry 1990-91 Jackson, Rodney 1989-90 Jackson, Wesley 1991-92-93 Jacobs, Bill 1933 Jacobs, Cam 1982-83-84 Jacobs, Chris 1978-79-80 Jacobs, Ed 1938-39-40 Jacobs, Gus 1998, 2001 Jacobs, Joe 1967,69 Jacobs, Mark 1995-96-97-98 Jaffe, Richard 1976-77-78-79

Jamerson, Wilbur 1947-48-49-50 James, Pat 1948-49-50 Janes, Ernest 1932-33-34 Jansen, Bill 1966 Jardine, Richard 1975,77-78 Jarmon, Jeremy 2006-07-08 Jean, Jack 1933 Jeffries, Justin 2006-07-08-09 Jenkins, A.L. 1905 Jenkins, Bill 1962-63-64 Jenkins, D'Andre' 1992 Jenkins, Marcus 1992-93 Jenkins, Paul 1925-26-27 Jenkins, Randy 1980-81-82-83 Jenkins Ventrell 2005-06-07-08 Jett, Charles 1900-01 Jirschele, Don 1951 Jobe, Bill 1933-34 Johns, Jimmy 1957-58-59 Johnson, Ben 1980-81-82 Johnson, Bert 1934-35-36 Johnson, Brian 1995-96-97 Johnson, Christian

2005-06-07, 09 Johnson, Clyde 1940-41-42 Johnson, Cory (C.J.) 2014-15 Johnson, David 1985-86-87-88 Johnson, David 1998, 2000-01-02

Johnson, Dennis 2004 Johnson, Dennis 1998-99-2001 Johnson, Derrick 1998, 2000-01 Johnson Dick 1892 Johnson, Ellis 1930-31-32 Johnson, Garrett 2014-15-16-17 Johnson, Harry 1961 Johnson, J.E.C. 1904,10-11-12 Johnson, J.P. 1900 Johnson, Jabari 2012, 14-15 Johnson, Jack 1897 Johnson, Ken 1991-92 Johnson, Kurt 1989-90-91-92 Johnson, Lonnie 2017-18 Johnson, Marshall, Mgr. 1962 Johnson, Marius, Mgr. 1899 Johnson, Martez 1998, 2000-01 Johnson, Melvin 1991-92-93-94 Johnson, Micah 2006-07-08-09 Johnson, Oliver 1928-29-30 Johnson, Percy, Mgr. 1931 Johnson, Ronald (Rock) 2002-03-04

Johnson, Stephen 2016-17 Johnson, Steve 2006-07 Johnson, Tristian 2010-11-12-13 Johnson, Vern 1983-84-85 Johnson, Wes 2020 Johnson, W.T. 1908-09 Johnson, William 2009 Johnson, Zach 19-20 Johnston, William T., Mgr. 1931 Jolly, J.B. 1893-94 Iones Alfred 1988-89 Jones, Barry 1992-93-94-95 Jones, Bob 1968-69-70 Jones, Charles Jr. 1939-40-41 Iones Chris 1979-80 Jones, Chuck 1976,78-79-80 Jones, Cody 2011, 13 Jones, David 2005-06-07-08 Jones, E.J. 2010 Jones, Harry 1950-51-52 Jones, Jordan 2015-16-17-18 Jones, Johnny 1983 Jones, Larry 1950-51-52 Jones, Micah 2004 Jones, Mike 1988 Jones, Paul 1949,51 Jones, Pookie 1991-92-93 Jones, Raymond 1993 Jones, Robert 1997 Iones Roscoe 1942 46-47 Jones, Tim 1984-85-86-87 Jones, Tom 1899 Jones, Wallace 1945-46-47-48

Joseph, Kelvin 2020 Joyce, Marty 1967-68 Julette, Samuel 1939 Jurgens, John 1960-61

Kalb, Matt 1992 Kamphake, Mike 1998, 2000-01-02 Kane, Adam 1994 Karem, Paul 1972 Karish, Ken 1976 Karibo, Lou 1952-53 Katzenbach, George 1966-67-68 Kearns, Kevin 1979-80 Kearns, Tom 1977-78-79 Keene, Mark 1977-78 Kehoe, John 1898-99-1900-01 Kelley, Braxton 2005-06-07-08

Kelly, Anthony 1998-99-2000-01 Kelly, E.E. 1915,18-19 Kelly, Eric 1997-98-99-2000 Kelly, Henry 1933 Kelly, John (Shipwreck) 1929-30-31 Kelly, Kevin 1977-78 Kelly, Tom 1895-96 Kemp, Joio 2013-14-15-16 Kemper, Priest 1903-04-05 Kendall, Rvan 2017 Kendrick, Anthony 2010-11, 13 Kennard, Jim 1946 Kent, George 1944 Kercheval, Ralph 1931-32-33 Kerrick, Felix, Mgr. 1895 Kessler, Kris 2006 Kestner, Rick 1963-64-65 Kev. Donte' 1992-93-94-95 Keyes, Howard 1964-65 Kidd A S 1896 Kiefer, Steve 1954-55 Kimmel, Charles, Trn. 1975 Kincer, Bill 1941 King, Alex 2018 King, Doyle 1967-68-69 King, Kenneth 1921,24-25 King, Kenny 1970-71-72 King, La'Rod 2009-10-11-12 King, Lawson 1955 King, Shane 1991 King, Sihiem 2015-16-17-18 King, T.E. 1896 King, Vic 1967-68 Kinnard, Darian 2018-19-20 Kinne, Howard 1915-16 Kipping, Bob 1930-31 Kirchbaum, Kelly 1975-76-77-78 Kirk, Harry 1951-52-53-54 Kirk, Tom 1971 Kirkendall Iim 1927 Kirn, Ted 1951 Kirschner, Frank 1970-71 Kirwan, Ab 1923-24-25 Klein, Jerry 1982-83 Klein, Norman 1944,46-47-48 Klein, Sam 1944 Klinect, Randy 1977 Klone Fric 2004 Knox, Mike 1989 Knutson, Gary 1970-71-72 Koch, Joe 1952-53-54 Koger, Cedric 2004-05 Komara, Jim 1962-63.65 Koon, Steve 1967-68 Kosid, Bob 1962-63 Kosteinik, Tom 1975 Kotar, Doug 1971-72-73 Kovach, Jim 1974-75-76,78 Kremer, Jeff 1984-85-86-87 Kreuter, Howard 1931-32-33 Kuhn, Charlie 1941-42 Kuhn, Dave 1953-54-55-56 Kunkel, Greg 1986-87 Kunkle, Dennis 1958 Kurachek Pete 1937

Lahr, Greg 1988-89-90-91 Lair Matt 1946-47 Lancaster, Victor 1976 Lane, Hayden 2003-04-05-06 Lane, Morris 1999-2000-01-02 Lanefski, Jake 2008-09-10-11

Kypriss, Mike 1973



Lange, Ken 1986 Langenkamp, Steve 1991 Langford, Cale 1992-93 Lanxter, Kyrus 2007-08-09 Lassiter, W.A. 1895 Laufer, Robert Jr., Mgr. 1928 Lavin, Bobby 1919-20-21 Lawson, Cliff 1949-50-51 Lavow. Matt 1997-98-99-2000 Ledford, Rich 1985 Lee. Bobby 1961 Lee, Daniel 1990 Lee, Lawrence 1981-82-83 Leet, Jared 2012-13-14 Leger, Jason 2004-05-06-07 Legrand III, Jerry 1999 Legree, A.J. 2012-13 LeMaster, Frank 1971-72-73 Lentz Matt 2008-09-10 Leonoff, Juha 1993 Leskovar Bill 1949-50-51 Lesniewski, Brandon 2002 Lett lim 1970 Lewellen, Jacob 2011 Lewis, Dominic 2005-06-07 Lewis, Ernie 1972-73-74 Lewis, Jim 1907 Lewis, Melvin 2014-15 Lewis, Nick 2019-20 Lidvall, Ned 1972-73-74 Liening, Jonas 1995-96-97 Lightcap, Jeff 1974 Ligon, Patrick 2012-13 Lindley, Trevard 2006-07-08-09 Lindon, Bob 1957-58 Lindon, Luke 1937,39 Little, Dwight 1965-66-67 Little lim 1944 Little, Rafael 2004-05-06-07 Little, Tom 1944 Livings, Bill 1956-57-58 Locke, Derrick 2007-08-09-10 Lofton, Billy 1992-93 Logan, Derick 1996 Logan, Emmett 1906 Logan, John 2004-05 Logan, Marc 1984-85-86 Logan, Phil 1987-88-89-90 Lokesak Jim 1979 Lombard, Dick, Mgr. 1958 Long, Darryl 2015 Long, Greg 1979-80-81 Long, Jim 1934-35 Longacre, Courtney 1990 Looney, Kordell 2017-18-19 Looney, Pat, Mgr. 1966 Lopez, Luis 1977,79 Lorenzen, Jared 2000-01-02-03 Love, Courtney 2016-17 Love, Marvin 1997-98 Lowery, Ashely 2011-12-13-14 Lowry, Neil 1952-53-54 Lowry, R.A., Mgr. 1909 Lucas. Matt 1983-84-85-86 Luck, Dustin 2009 Lukawski Chet 1950-51 Lumley, Dan 2002 Lumpkin, Ricky 2007-08-09-10 Luther, Bill 1931-32 Lutz, Ken 1955 Lvle, Ernest 1898 Lyle, Joel 1893, Mgr. 1894-95 Lyons, Dave 1980-81-82 Lyons Sr., Dicky 1966-67-68

Lyons Jr., Dicky 2004, 06-07-08 Lyons, Les 1970

Mabry, Dick 1957 Mabry, Mikhail 2005, 07-08-09 Machel, Rich 1964-65-66 Mack, Ron 1985-86-87-88 MacGinnis Austin 2014-15-16-17 Mackenzie, Jim 1949-50-51 Maddox, John 1982 Maddox, F.M. 1902-03 Maddox, Rov 1898 Maggard, Freddie 1989-90-91 Mahan, Pete 1904-05 Mahone, Jerguavion 2019-20 Mahone, Will 2017 Major, Marvin 1995, 97-98 Makin, Raynard 1968-69-70 Malloy, Tom 2001 Malonev, William 1925 Manchester, Rob 1992-93-94-95 Mangas, Robert 1980-81-82 Mansour, Joseph 2010-11-12-13 Manzonelli, Tony 1964-65 Maragas, Rocco 2006 Marchman, Maurice 2003-04 Margavage, Dave 1971-72-73 Markem, Dave 1969 Marks, Marty 1972-73 Marrillia Carl 1977-78-79 Martin, Dick 1947-48-49-50 Martin, Doug 1981-82-83-84 Martin, Givens (Doc) 1922-23 Martin, Jack, Mgr. 1957 Martin, John 1959 Martin, Keith 1981-82-83 Martin, L. Wvnn 1897-98-99-1900-01 Martin, Mike 1975-76-77 Martin, Paul 1968-69-70 Martin, Tremayne 1996-97 Marzan, Henry 1980 Mason, Chester 1938 Mason, Kelly 2012-15 Mason, Max 1951 Mason, Norman 1996 Massey, George 1996-97-98-99 Massey, Tony 1986-87-88-89 Massie, Rick 1981-82-83 Masthay, Tim 2005-06-07-08 Mastracchio, P.J. 1992 Mathers, Albert 1907 Matthews, A.M. 1907 Matthews, Chris 2009-10 Matthews, Jack 1968-69 Matthews, Jody 1989-90-91-92 Mattingly, R.E., Mgr. 1912 Maust, Fric 1987 Maxwell, Sam 2006-07-08-09 Mayfield, Clarkie 1960-61-62 Mayes, Tony 1983-84-85-86 Maynard, T.J. 1991-92 Mayo, Jim 1952 Mazza Steve 1982-83-84-85 Mazzella, Joel 1988-89-90 McAtee, Robbie 2007-08 McCall, Marquan 2018-19-20 McCaskill, Gene 2008-09, 11-12 McCauley, Gates, Mgr. 1935 McClain, Blake 2013-14-15-16 McClain, JuTahn 2020 McClellan, Eugene 1990

McClelland, Kevin 1980-81-82-83 McClendon, Charlie 1949-50 McClinton Marcus 2004, 06-07-08 McClure, Ulysses A. 1901 McClurg, Charles 1934-35 McCollum, Jim 1971-72-73 McCool, Frank 1934-35 McCord, Quentin 1996, 1998-99-2000 McCord, Shane 2007-08-09-10 McCorum, Henry, Mgr. 1934 McCree, Marlon 1997-98-99-2000 McCrimmon, Larry 1978,80 McCubbin, Bill 1937-38-39 McCune, Jesse 1944 McCutchan, Matt 2004-05-06 McDaniel, K.D. 2020 McDaniels, Frank 1979 McDermott, Lloyd 1947-48-49 McDermott, Luke 2010-11 McDevitt, James 2011 McDonald, Louis 1944-45 McDonald, Tim 1981 McDuffen, Malcolm 2011-12-13 McDuffie, Kyle 2000 McElroy, Otho 1929 McFarland, Bill 1923 McGee, Hilton 1902-03 McGinnis, Lawrence 1930 McGonagle, Paul 1997-98 McGowan, Jared 2002 McGrath, Ben 2005-06 McGraw. Mike 1964-65-66 McIlvaine, Ernest 1915-16 McIntosh, Craig 2009-10-11-12 McKay, James 1972 McKee, N.T. 1901 McKinley, Mike 2002 McKinney, Walter 1904-05-06 McKinniss, Grant 2016, 18-19 McLaurin, Raymond 1993-94-95-96 McLean, Grandison, Mgr. 1924 McLean, Price 1923 McMillan, Dan 1984-85 McMillan, Norris 1933-34-35 McPherson, Martin 2007 McVeigh, John 1981-82 McWilson, Marcus 2013-14-15-16 Meadors, G.C. 1911 Meadows, Kyle 2014-15-16-17 Meagher, Tim 1973 Meant, Regie 2014-15 Meaux, Venus 1978, 80-81 Meck. Mike 1970-71 Meece, Mike 1988-89-90 Meek, Omri 1991-92 Meeks, Gene 1942,46 Meers, David 1980-81-82 Megill, Hilton, Mgr. 1903 Meihaus, Johnny 1948 Meilinger Steve 1951-52-53 Meiners, Mike 1988-89 Meisner, Greg 2009-10 Melillo, Nick 2009-10-11 Menifee, John N. 1903 Mever, Todd 1988 Meyer, V.A. 1929-30, 32

Meyers, Ramsey 2014-15-16

Michaels, Lou 1955-56-57

Mickelsen, Lance 1997-98

Middleton, Adrian 2015-18 Mielsch, Trey 2002-03-04-05 Miggins, Courtney 2015-16 Milhurn Frank 1899-1900 Miles, Jim 1964-65 Miller, Aaron 2004 Miller, Darrian 2011-12-13-14 Miller, Jim 1932-12 Miller, J.F. 1957-58 Miller, Leonard 1927 Miller, Sylvester (Big Kat) 2001-02-03 Mills, Bradley 1952-53-54-55 Mills, Lamar 2003-04-05-06 Mills, Tony 1987 Mingus, Jerry 1952 Missick, Tony 1988-89 Mitchell, Billy 1954-55-56 Mitchell Bill 1941 Mitchell, Dick 1952-53-54 Mitchell Iim 1968-69-70 Mitchell, Kevin 2010-11-12-13 Mitchell, Scott 2004-05 Mobley, Dyshawn 2012-13 Mobley, Phil 1978 Moffett, Tony 1971 Mohney, Gayle 1925-26-27 Moitis, Dave 1975 Molls, Andy 1979-80-81-82 Moloney, Dick 1952-53-54-55 Montgomery, Alex 2013, 15 Montgomery, Bob 1931-32 Montgomery, George 1903-04-05 Montgomery, S.C. 1924 Moore, Don 1957 Moore, Ellery 2001-02-03-04 Moore, Marty 1990-91-92-93 Moore, Roger 1918 Moore, Shomari 2005-06-07-08 Moraja, Joe 1961 Morgan, George, Mgr. 1895 Morris, Larry 1998 Morris, Tom 1969-70-71 Morris, Waymond 1957-58 Moseley, Bill 1942,46-47 Moseley, Doug 1949-50-51 Mosely, Quandre 2019-20 Mosier Cole 2014-15-16-17 Mosley, Anthony 2009-10-11 Moss Austin 2006-07-08 Mossakowski, Ryan 2010 Motley, Greg 1978-79-80 Moushey, Charles 2016-17 Mueller, Dickie 1958-59-60 Muench, Rick 1969-70-71 Mullins, Basil 1963,65-66 Mullins, Noah 1939-40-41 Mumme, Matt 1998 Murgita, Steve 1972-73-74 Murphree, Edger V. 1916-17-18-19-20

Murphy, Billy Joe 2008-09-10-11 Murphy, Brian 2010 Murphy, Gerard 1963-64-65 Murphy, O.B. 1932-33 Murphy, Ryan 1997, 99-2000 Murphy, Sean 2006-07 Murray, Andy 1986-87-88-89 Murray, Darren 1992-93 Murray, Robert 1973,76-77 Mutchler, John 1960-61 Muth, Albert 1919 Myer, Vernon 1929-30,32 Myers, Art 1972-73-74

McClellan, George 1967



Myers, Brad 1984-85-86-87 Myers, Gene 1934-35-36 Myers, Zach 2015-16

N

Nalty, William 2020 Nance, A. J. 2006-07-08-09 Neal, Dan 1971-72 Neal, Guy 1984-85-86 Neloms, Martavius 2009-10-11-12 Nelson, Jeff 1986,88 Nesbit, J.C., Mgr. 1904-05 Netoskie, Don 1953-54-55-56 Netoskie, John 1949-50-51 Neuss. Matt 1993-94 Nevels, Jordan 2007 Nevers, Stanley 1934-35-36 Newton, Morgan 2009-10-11-12 Nicholas, Homer 1936 Nicholson, John, Mgr. 1971 Nickels, Nicky 1993-94 Noble, Alvin 2000 Noble, Will 2002 Nochta, John 1973-74, 76 Nord, Greg 1975, 77-78 Nord, Mike 1988-89 Norton, Rick 1963-64-65 Nowack, Oval 1928 Nuerge, Don 1959-60 Nuttail, John 1894 Nuzum, Rick 1972-73-74

0

Oats. Chris 2018-19 O'Brien, Doug 1961 O'Bryant, Kristofer 2012 Odlivak, Nick 1947-48-49 O'Ferral, Antonio 1992-93-94-95 Ogletree, Eric 2002, 04 Olah, Arperd 1933, 35 O'Leary, Ken 1971-72 Oliver, Bryce 2019-20 O'Neal, Jimmie 1987 Oninku, Nii Adjei 2005-06, 08 Orr, Joe 1935 Orr William 1999 Oxendine, Octavious 2020 O'Toole Tim 1977 Ott, Issac 1926 Owen, Oweney, Mgr. 1969 Owens, Dallas 1974-75-76-77

ь

Pack, Roger 1954-55-56 Page, Chris 1992-93 Page, Greg 1967 Page, Neil 1990-91-92 Pakulak, Glenn 2000-01-02 Palmer Boh 1938-39-40 Palmer, Dick 1967-68-69 Panton, Matt 2017 Paolone, Ralph 1952-53 Parda Alex 1937 Parilli, Vito (Babe) 1949-50-51 Paris, Jamil 2006-07 Park, Jim 1911,13-14 Park, Smith, Mgr. 1919 Parker, Gerad 2001-02-03-04 Parker, Sam 1900 Parker, Steve 1972-73-74 Parks, David 1991-92-93 Parks, Frank, Mgr. 1942

Parks, Henry 1978,80-81 Parr. Allen 1940-41-42 Parrish, Doug 1932-33 Parrish, Josh 1998-99-2000-01 Parrish, Steve 1969-70 Parrott lim 1944 Parsons, B. Jay 2004-05 Paschal, Josh 2017-18-19-20 Paschal, TraVaughn 2012-13-14 Paslick, Mark 1982-83 Patton, Adrian 1998 Paul, Henry 1944-45 Paullin, Frank 1905-06 Pavlovich, Bernie 1945 Payne, J. Hamilton 1907 Peak, Bart 1915 Pelavo, Frnie 2005 Pelfrey, Doug 1990-91-92 Pence, Jim 1925-26-27 Pennington, Martin 1985-86-87-88 Perdue, Greg 2001-02 Perkins, W.H., Mgr. 1900 Perry, Mark 1999-2000 Perry, Todd 1989-90-91-92 Pesuit, Wally 1973-74-75 Peters, Corey 2006-07-08-09 Petersen, Scott 1977-78-79 Petkovsek, Larry 1976-77-78 Petrie, Charles 1914 Petty, Tom 1979-80-81-82 Peurach, Ted 1978 Pfeifer, Mike 1986-87-88-89 Phaneuf Al 1966-67 Phelps, Don 1946-47,49 Phillippi, Kent 1979 Phillips, Bob 1954-55 Phillips, Carlos 1989 Phillips, Hal 1945 Phillips, Joe 1981-82-83-84 Phillips, Randy 1938 Phillips, Reese 2014-15 Phillips, Stephan 1972 Phillips, Steven 1989-90 Philpot, O.E. 1954-55 Phipps, Frank 1925-26-27 Phipps, Jack 1929-30-31 Phipps, Tom 1929-30 Pickard Brian 2002 Pickett, Phil 1962 Piecoro Jeff 1984 Pietrowiak, Ken 1984-85 Pinner, Artose 1999-2000-01-02 Pipkin, Jabbar 1992 Pitts, Fric 1983-84-85-86 Pierce, John 1974-75-76 Platt, Joe 1952-53 Plummer, George 1909 Poore, Chance 2019-20 Pope, Bob 1948-49-50 Portela, Juan 1979 Porter, Patrick 1990 Porter, Ray 1947-48-49 Porterfield, Don 1968-69-70 Portis, Don 1982-83 Portwood, Al 1926-27-28 Portwood, Henry 1924 Portwood, William 1941 Post, Shelby 1908 Postel, Chuck 1978 Potter, Derek 1966-67 Potter, Lexie 1935-36

Powers, Archie 1955-56-57 Powers, Travis 1990-91-92 Poynter, Jimmy 1959-60 Preston Leonard 1946-47 Prewitt, Ryan 1995 Pribble, Birkett 1919-20-21-22 Pribble, Holton 1932,34 Price, E.J. 2018 Pride, J.T. 1902-03 Priester, Jerrell 2010 Prince, Joe 1983-84-85-86 Pringle, Naquez 2016-17 Pritchard, Bob 1933-34,36 Proffitt, Jim 1951-52-53 Pryor, Myron 2005-06-07-08 Pulley, Curtis 2005-06 Puntillo, John 1971 Purdie, Aaron 1991-92-93-94 Pursell, Dave 1968-69-70 Pyatt, Brad 1999, 2001

Q

Quinn, Cody 2012-15

R

Rader, John 1997-98-99-2000 Raelchie, Chester, Mgr. 1939 Ramey, James 1975-76-77-78 Rampulla, John 1961 Ramsey, Derrick 1975-76-77 Ramsey, Dell 1920-21-22-23 Rancifer, Demarius 2012 Randolph, Kendall 2014-15-16-17 Ranieri, Tom 1972,74-75 Ransdell, Bill 1959-60-61 Ransdell, Billy 1983-84-85-86 Ratliff, Jewell 2010 Ratliffe, Clark 1952 Rawls, Alfred 1988-89 Ray, Babe 1945 Rayburn, Scott 1990 Raynor, Keith 1967 Reader, Jim 1959-60 Redd, Donnie 1991-92-93-94 Redmond, Harry 1893 Reed lim 1970-71-72 Reed, Tom, Mgr. 1972 Reedy, Chris 1990-91 Reese, A.S. 1896-97-98-99 Reese, Jerry 1984-85-86-87 Reese, Samuel 1897-98-99-1900 Reese, Tim 1986 Reeves, Corev 1991-92-93-94 Reichwein, James 1982-83-84-85 Reid, Kareem 2003 Reid. Walter 1938-39-40 Renuart, William 1993 Reyes, Kent 1973 Rhodemyre, Jay 1942,46-47 Rhyne, Dan, Mgr. 1959 Riazzi, Matt 1990-91-92-93 Rice. Cartier 2009-10-11-12 Rice, Chuck 1920,22-23 Rice, Dennis 1946 Rice, Guy 1899 Rice, William H. 1922,24-25 Rich, Barry 1991-92-93 Richards, Dick 1929-30-31 Richardson, Clyde 1962-63 Richardson, Tavin 2016-17-18

Richmond, Ty 1980-81 Riddle, Ches. 1973,75-76 Riddle, Craig 1917-18 Riddle, Mike 1998 Rider, Jim 1984-85 Ridge, Don 1946-47 Rilge, Justin 2017-18-19-20 Riley, Ronnie

1998-99-2000, 2002 Riverio, Dan 1961 Roark, Ken 1978-79-80 Roark, Matt 2008-09-10-11 Roberts, Craig 1976-77-78 Roberts, Ronnie 1965-66-67 Roberts, H.B. 1893 Roberts, V.D. 1904 Robertson, Dewayne 2000-01-02

Robertson, Kenny 1955-56-57 Robinson, Davonte

2017-18, 2020Robinson, Demarco

Robinson, Don 1990-91-92-93 Robinson, Jimmy 1997-98, 2000 Robinson, John

1999-2000-01-02

Robinson, Mike 1985, 87 Robinson, Mike 2001 Robinson, Ron 1986-87-88-89 Robinson, Tom, Mgr. 1913 Robinson, Tyler 2010-11-12-13 Robinson, Vincent 1935-36-37 Rodes, J.W. 1904-05 Rodes, Waller 1902,04-05 Rodes, Wm. (Black Doc)

Rodes, Wm. (Red Doc) 1909,11-12 Rodgers, Tom 1958-59-60

Rodriguez, Christopher 2019-20 Roe, Don 1980-81-82 Rogers, Harry 1949-50 Rogers, Justin 2020 Roller, David 1968-69-70 Rollins, Jason 2001-02-03-04 Rork, Ernest 1915 Rose, A.J. 2017-18-19-20 Rose, Conrad 1928-29-30 Ross John 1925-26 Ross, Kayaune 2017 Rotella Sam 1985-86 Roth, Abe 1912-13-14 Rotunno, Tony 1944 Routt, G.C. 1907-08-09 Rubin, Don 1992 Rucks, Frank 1968-69 Rudd, O.T. 1951 Rudolph, Clyde 1991-92-93-94 Rueff, Gerald, Mgr. 1968 Ruffolo, Matt 2019-20

Rumph, Donte 2010-11-12-13 Rupert, Joe 1932-33-34 Rush, Leonard 1966,68 Rushing, Dick 1952-53-54 Rusk, Reggie 1994-95 Russell, Donald 2009-10 Russell, James R. 1921-22-23

_

Sabatino,Don 1983-84 Sadler, Frank, Mgr. 1946-47

Ruth, Clint 2000, 2002-03-04

Ryan, Andy 1979-80

Potter, Sam 1934-35

Poulton, Chris 1979

Pottinger, Sam, Mgr. 1892

Richey, Adam 2005-06

Richey, Tom 1983-84-85



Sagaille, Claude 2001-02-03-04 Saifullah, Muhammad 2013 Salsbery, Harold, Mgr. 1970 Samuel, Marc 1997, 99 Samuels, Terry 1990-91-92-93 Sanders, Brandon 2000 Sanders, Curtis 1921-22-23-24 Sanders, Curtis Jr., Mgr. 1945 Sanders, Raymond

2010-11-12-13 Sanford, Kio 1994-95-96-97 Sargent, Tyler 2010 Sauer, Curtis 1923-24 Sauerbry, Bruce 1970-71 Saunders, Francis 1944 Saunders, Hugh 1903 Saylor, Jamie 2003 Saylor, Unis, Mgr. 1948-49 Scaldaferri, Stephen 2000 Schaffnit, Bill 1948-49-50 Schellenberger, Mike

1993-94-95-96 Schenk, Jim 1952-53 Schifler, Charles 1941 Schilling, F.A. 1912 Schlarman, John 1994-95-96-97 Schlegel, Drew 2018-19 Schlegel, Mike 1992-93-94-95 Schlegle, George 1941 Schneider, Matt 1998-99 Schnellenberger, Howard

1952-53-54-55 Schoenbaechler, Steve 1972

Schollett Frank 1957-58-59 Scholtz, Herman 1898 1900-01-02 Schornick, John 1965 Schrader C C 1912-13-14-15 Schrecker, Dennis 1961 Schrecker, Ray 1959 Schroeder, Scott 1979-80,82-83 Schu, Wilbur 1944 Schuler, Joe 2004-05-06 Schulte, Ray 1925-26 Schwindel, Michael 2006-07-08 Scott, Bill 1960 Scott, Brian 1992 Scott, Brian 2006 Scott, Chad 2000 Scott, Eric 2004-05-06-07 Scott, George 1893 Scott, Hershel 1912-13-14 Scott John 1893 Scott. Phil 1938-39-40 Scott, Steve 1969 Scott, Wellington 1899-1900-01 Scott, William Paul 1926 Scruggs, Bernie 1969-70-71 Seale, Frank 1930-31-32 Searcy, Tom 1972 See. Dale 1990-91 Seiber, Lones 2006-07-08-09 Seiple, Larry 1964-65-66 Seitze. Nick 2000-01-02-03 Sellers, Mark 1987-88 Semary Vince 1962-63 Sengel, George 1942,46-47 Serini, Wash 1944-45-46-47 Server, Jim 1915,19-20-21 Servino, Chuck 1977 Settle, Ed 1964 Settles, Barry, Mgr. 1972

Sexton, Gary 1984-85 Sexton, Tyler 2006-07-08 Shadowen, Todd 1980-81-82 Shadowen, Leon 1978-79 Shahid, Cary 1967-68-69 Shahid, Salim 1990-91-93 Shanklin, Arthur 1917-18-19-20 Shanklin, Eugene 1933 Shanklin, George 1907-08-09-10

Shanklin, Kendrick 1998-99-2000 Shannon, Hugh 1944-45 Shannon, John 1984-85-86-87 Shatto, Dick 1953 Shaw, Fred, Mgr. 1920 Shaw, Glenn 1957-58-59 Shehan, Bill 1988 Shehan, Bob 1992 Shelby, Joe 1908-09 Sheldon, F.M. 1905 Shelton, John 1924 Shelton, Keith 2002-03-04 Shepherd, Joe 1937-38-39

Sherman, Bob 1937 Sherwood, Adrian 1990-91-92-93 Shields, Ronnie 2011-12-13-14 Shively, Doug 1956-57-58 Short, J. Cleves 1894-95 Shuford, Brad 1990 Shumate, Casey 2004 Shurtleff, Bob 1983-84 Shutt, Mike 1978-79 Siddens, Tyler 1995-96-97 Siganos, Mike 1974-75-76-77 Simmons, Eddie 1983 Simmons, Eric 2012-13 Simmons Patrick 2011 Simms, Ernest 1999-2000-01-02 Simms, Jaysuma 1993-94-95-96 Simon, A.J. 1997-98-99 Simpson, Clay 1915-16 Simpson, Elmore 1935-36-37 Simpson, James 1991-92 Simpson, Miles 2011-12-13-14 Simpson, Sam 2011 Simpson, Tommy 1960-61-62 Singleton, Ed 1973-74-75 Sinor Don 1958-59-60 Sivinski, Brian 1993-94-95 Sixbery, Kip 1999-2000 Skaggs, Wendell 1935-36-37 Skinner, George 1930-31-32 Skur, Rollie 1976 Slade, D.D. 1897 Slates, Steve 1975-76 Slaton, Paul, Mgr. 1936 Slavdon, Travis 2005-06

Smith, Gravson 1997-98-99-2000 Smith, Jeff 1981-82-83-84 Smith, Jim 1970, Mgr. 1972 Smith, Joe David 1964-65 Smith, Lamont 1994-95-96-97 Smith, Larry 1983-84-85-86 Smith, Leon 1993-94-95 Smith, Matt 2009-10-11-12 Smith, Maxwell 2011-12-13 Smith, Nigel 2001 Smith, Omar 1996, 99-2000 Smith, Reggie 1989-90-91-92 Smith, Sawyer 2019-20 Smith, Sean 1991 Smith, Shawn 1995-96 Smith, Sidney 1898 Smith, S.J. 1898 Smith, Taiedo 2008-09-10-11 Smith, Tim 1988 Smith, Za'Darius 2013-14 Smoke, Kavosiey 2019-20 Smolder, Ed 1974-75-76 Smotherman, Frank 1947 Smyth, Gerald 1979-80-81-82 Snardon, David 1992-93-94-95 Snedegar, Jeff 1996-97-98-99 Sneed, Ronnie 2008-09-10-11 Snell, Benny 2016-17-18 Spanish, Dan 1964-65-66 Spanton, W.A. 1901-02 Spears, Howell 1911 Spears, Larry 1938-39-40 Speedy, Jeff 1993-94-95 Spencer, B.W. 1902-03 Spencer, Chad 1996 Spencer, Howell 1901-02 Spever, H.A. 1906 Spicer, Bill 1958 Spicer, Carey 1928-29-30 Spickard, Tom 1938-39 Sponheimer, Paul 1971,73-74 Sprowles, Justin 2002-03-04-05 Square, DeAndre 2018-19-20 St. John, C.P. 1903 Stacey, Jim 1899 Stallings, Bunchy 2016-17-18 Stamps, A.J. 2014-15 Stanko Ed 1964-65 Steckler, Dick, Mgr. 1959 Steele Ron 1973 Steely, Sherman 1893 Stein, Matt 1983-84 Stenberg, Logan 2016-17-18-19 Stephan, Joe 1969-70-71 Stephens, David 1975,77-78 Stephens, Elmore 1971,73-74 Stephenson, E.A. 1923 Steuber, Jacob 2002-03 Stevenson, Anthony 2001-02 Steward, Gary 1960-61-62 Stewart, Anwar 1996-97, 99 Stewart, Rod 1975-76-77-78 Still. Art 1974-75-76-77 Stinson, Robert 1991-92-93-94 Stoll Richard C 1893-94 Stone, Earl 1906

Stone. Neville 1906-07

Stout, B.E.W., Mgr. 1908

Strange, Leo 1952-53-54-55

Straus, Charles L. 1897-98

Streck, Jeremy 1996-97-98

Strickland, Michael 2006

Strein, Rick 1979, 81

Stouffer, R.T. 1907

Strong, Max 2015 Strother, Jack, Mgr. 1932 Stuart, Joe 1954 Stubbs, Scott 1985,87 Stubbs, Stuart 1985 Sturgeon, Charles 1958-59-60 Sucurovic, Sevin 2002, 04 Sullivan, Roger 1991-92-93-94 Sullivan, Roger 1999 Summers, George 1927 Summer, G. 1906 Sumrall, Jon 2002-03-04 Supe, Kurt 1993-94-95-96 Sutak, John 1944 Swanson, Billy 1989-90 Swart, Jim 1964-65-66 Sweat, DeMarcus 2012 Swindle, Earl 1970-71-72 Swindle, Jordan 2012-15 Sword, Harvey 1971-72-73 Sydnor, Ed 1937

Talamini, Bob 1957-58-59 Tamme, Jacob 2004-05-06-07 Tanner, Jeff 1993-94-95-96 Tatterson, John 1972-73-74 Tatum, Derrick 1999-2000-01-02 Taylor, Calvin 2017-18-19 Taylor, Harry 1941-42 Taylor, N.S. 1908 Taylor, Jim, Mgr. 1941 Terrill, Flanery 1928 Tesar, Jay, 1985,87-88 Thiesing, Bill 1909 Thomas, Antonio 2010 Thomas, Ben 1972-73-74 Thomas, Clevan 2017, 2019 Thomas, Derrick 1989-90-91 Thomas, Hobart 1944 Thomas, Jason 1995 Thomas, Jon 2011 Thomas, Kadeem (Pancho) 2012 Thomas, Mike 1989-90 Thomas, Ron 1978 Thomas, Smith 1903 Thompson, J.J. 1902 Thompson, Dan 1993 Thompson, David 1982-83-84 Thompson, Jim 1913-14-15 Thompson, Joe 1928-29 Thompson, John A. 1892 Thompson, Mark 1961 Thompson, Phil 1967-68-69 Thompson, W.D. 1919-20 Thornton, Anthony 2002-03-04 Thornton, David 1920 Threlkeld, Polk 1909-10 Throckmorton, Russ 2003-04 Thurmond, Brandon 2009 Tichenor, Bill 1933 Tiller Fred 2012-15 Timmons, Ryan 2013-14-15-16 Tingle, Steve 1969 Tisdale, Travis 2020 Tisdale, Vito 2020

Todd Jason 1992 Todd, Talbott 1963-64-65 Tolbert, Chris 1987-88-89-90 Tolston, Bill 1975,77-78 Tom, Adam 2004 Toth, Jon 2013-14-15-16 Toth, Louis 1928-29-30 Towles, Patrick 2012, 14-15 Townes, Fay, Mgr. 1915

Settles, Pat, Mgr. 1970

Sexton, Doug 1972

Severs, Roscoe 1897-98

Sloan, Paul 1957

Smith, André 1996

Smith, Andy 1999

Smith, Bo 2002-03, 05

Smith, Chuck 1978-79-80

Smith, Derek 1999-2000

Smith, Frank 1924-25-26

Smith, Giles 1964, Mgr. 1965

Smith Brad 1990-91

Smith, Calvin 1951

Smith, Dee 1986-87

Smith, George 1914

Smith, D.P. 1892

Smith, Fd 1963

Smith, Bo 1988

Slusher, Brett 2018-19-20

Smith, Alfonso 2006-07-08-09



Tracy, Bill 1937 Tracy, Len 1923-24-25 Trego, Steve 1987 Tribble, Cliff 1956-57-58 Triplett, Pete 1942 Trosper, Dave 1975-76-77 Trevathan, Danny

2008-09-10-11
Trimble, Dale 2011
Truman, Lee 1947-48-49
Tucci, Rich 1963-64-65
Tucker, James 1992-93-94-95
Turstill, Jesse 1942, 45-46
Turituri, Fatu 2005-06
Turner, Herschel 1961-62-63
Turner, J.M. 1905
Turner, James D. 1894-95-96,98
Tuttle, William 1911-12-13
Tydlacka, Ryan 2008-09-10-11
Tyler, Dakotah 2010, 12-13

u

Ukwu, Collins 2009-10-11-12 Ulinski, Dave 2009 Ulinski, Harry 1946-47-48-49 **Upshaw, Keaton 2019-20** Urbaniak, Cecil 1929-30-31 Urbaniak, Lim 1955-56-57

V

Valentine, Carrington 2020 Vance, Wendell 1949-50 VanMeter, Ben, Mgr. 1893-94 VanMeter, Dave 1969-70-71 VanMeter, Doug 1965-66-67 VanMeter, Emanuel 1924,26-27 Van Note Jeff 1966-67-68 VanSickel, Nate 2002-03 Vanzant, Russell, Mgr. 1923 Vaughn, Charles 1959 Velotta, Mike 1984-85-86 Venable, Pete 1979.81 Verdonk, Bill 1994 Vires, Pete 1937-38 Vogt, John 1899-1900-01-02 Vorderbrueggen, John 1984

Waddle, Beverly 1926

Wadlington, Jim 1935,37

W

Wagner, Ahmad 2018-19 Wagner, Harry 1932 Wagner, Sheldon, 1933-34 Wajda, Anthony 1998-99-2000-01 Walker, Bobby 1954-55-56 Walker, Charles 2014-15-16-17 Walker, Charlie Bill 1941-42,46 Walker, Craig 1990-91-92 Walker, H.L. 1907 Walker, Harry 1932-33-34 Walker, Marcus 2016-17 Walker W.G. 1917 19 Wallace, D.J. 1983-84 Walter Kit 1987 Walters, Stephan 1996-97-98 Walters, Tom 1927-28-29 Walz, Roger 1965-66 Wannamaker, Bill 1948-49-50 Ward, A.F. 1896 Ward, Chris 1993-94-95-96 Ward, Littleton 1994-95-96-97 Ward, Paul 1896

Ward, Sterling 1989-90-91-92

Ware, Denzil 2015-16-17 Warford, Larry 2009-10-11-12 Warford, Paul 2006-07, 09 Warren, Darrell (D.J.)

Warring, Leo 1968, Mgr. 1969

2011-12-13-14

Wathen, C. 1921 Watkins, George C. 1910-11 Watkins, Naasir 2018-19-20 Watson, Alan 1979-80-81-82 Watson, Anthony 1996-97 Watson, Cova, Mgr. 1921 Watson, Jamar 2017-18-19-20 Watts, Jason 1995-96-97 Weaver, J.J. 2020 Weaver, Rufus 1893 Webb, Clayton 1948-49-50 Webb, Dick 1907,09-10 Webster, Mike 1997-98 Weihe, Jeff 1991 Weinman, Al. Mgr. 1950-51 Welch, John T. 1892 Weld, David 1967 Wells, Dean 1989-90-91-92 Wells, Emerson 1992 Wells, Patrick 2000 Wert, Charles 1925-26-27 Wesley, Lee 1996-97-98-99 West, Darius 2015-16-17-18 West, Zach 2012-15 Wester, Filmore 1996 Westry, Chris 2015-16-17-18 Wetta, Jim 1988 Whalen Jr., James 1997-98-99 Whayne, E.C. 1897-98 Wheary, Tom 1984-85 Wheeler, Bill 1953-54-55 Wheeler, Mark 1983-84-85-86 White, Anthony 1997-98-99 White, Durrell 2003-04-05-06 White, Jamal 1998-99-2000-01 White, Jermaine

1997-98, 2000-01 White, Oliver 1982-83-84 Whitlow, Jalen 2012-13 Whittinghill, H.R., Mgr. 1902 Wiggins, Patrick 1999-2000-01 Whittinghill, R.T. 1900 Wilburn, Bill 1942 Wilburn, Butch 1984-85-86-87 Wilder Newell 1931 Wiley, Ed 1920 Wilhelm, Jim 1917,20 Willard, Miles 1951,53 Wilkins, Tom 1984-85-86 Wilks, Dean 1987-88-89-90 Willey, Rob 2002 Williams, Billy 1977-78 Williams, Brian 1982-83-84-85 Williams, Charles, Mgr. 1940 Williams, CoShik 2009-10-11-12 Williams, Delon 1911 Williams, Doug 1981 Williams Duce 1990-91-92-93 Williams, Dustin 2002-03 Williams Fred 1974-75 77-78 Williams, Garry 2005-06-07-08 Williams, Howard 1928-29-30 Williams, James, Mgr. 1929 Williams, Jarrell 2005 Williams, Joel 2020 Williams, John 1898

Williams, John 1898 Williams, Johnny 2005-06-07-08 Williams, Ken 1953 Williams, Michael 2007-08 Williams, Mike 2001-02-03-04 Williams, Moe 1993-94-95 Williams, Roger 2004-05-06-07 Williams, Stanley (Boom) 2014-15-16

2014-15-16 Williams, Steve 1979-80-81-82 Williams, T.V. 2014 Williams, Trai 2003-04-05-06 Williamson, Avery

Williamson, Avery
2010-11-12-13
Willim, John 1898
Willis, Gary 1990-91
Willis, Ken 1987-88-89
Willis, Nate 2013-14
Willis, Steve 1980
Willis, Tewayne 2003
Willoughby, Emmett 1938-39-40
Wills, W.C. 1902
Wilson, Cullen 1957-58-59
Wilson, Dick 1898, Mgr. 1901
Wilson, Earl 1977-78,80
Wilson, Felix 1977-78-79

Wilson, Felix 1977-78-79 Wilson, Greg 2008-09-10 Wilson, James M. 1906-07 Wilson, Kiyo 1993-94-95-96 Wilson, Marc 1996-97 Wilson, Murray 1906 Wilson, Quintin 2019-20 Wilson, Ridge 2009-10-11 Wilson, S.F. 1896 Wilson, Terry 2018-19-20 Wilson, W.B. 1910 Wilson, Warren 2001, 03-04 Wimberly, Greg 1980 Windsor, Bob 1965-66 Winkel, Bob 1974-75-76.78 Withrow, Calvin 1964-65-66 Witthuhn, Jeff 2014 Wixson, Bob Jr. 1969-70-71 Wodtke, Bob 1948 Wolf, Louis 1966-67-68 Wolfe, Mason 2017-18-19

Wood, DeMarcus 2002, 04 Wood, Hugh 1900,02-03-04 Wood, Kenny 1967 Woodcock, Jeff 1971-72-73 Wooddell, Harold 1949-50 Woodfork, Michael 1993-94-95-96 Woods, Greg 1973-74-75-76

Woods, John 1893-94-95

Woods, Tony 1995-96-97

Wood, Clark 1940-41-42

Wolfe, Rod 1969

Woods, Trevino 2010-11-12 Woodson, Andre' 2004-05-06-07 Woodson, Harry 1911-12-13

Woodson, Harry 1911-12-1: Woodyard, Wesley 2004-05-06-07 Woolum, Jerry 1960-61-62 Worley, Joe 1984-85-86-87 Wright, Eric 1993-94 Wright Floyd 1914

Wright, Floyd 1914
Wright, Jordan 2018-19-20
Wright, Luke 2017
Wright, Ralph 1929-30-31
Wright, Rich 1957-58-59
Wunder, Alex 1997
Wurtele, Ed C. 1902

Wyndham, Taylor 2009-10-11-12 Wyatt, Randy 1993-94 Υ

Yarano, Don 1983-84-85-86 Yarutis, Leo 1942,46-47 Yates, George 1929-30-31 Yeast, Craig 1995-96-97-98 Yeomans, Tristan 2016-17-18 Yost, Roger 1944-45 Young, Lee 1980 Young, Landon 2016-17, 19-20 Young, Walter, Mgr. 1960

Yowarsky, Walt 1948-49-50

- 2

Zampino, Al 1951,53,56
Zaranka, Ben 1947-48-49-50
Zerfoss, George 1919
Zerfoss, Karl 1913-14-15
Zerfoss, Tom 1913
Zigman, Tony 1987-88-89
Zinn, Tommy 1941
Zoeller, Dave 1938-39-40
Zurcher, Jeff 1996-97-98



ALL-TIME RESULTS

1881 – Won 1, Lost 2

10.4		6.7		
2.2	Kentucky U.	3.7	Lexington	Dec 3
1	Kentucky U.	2	Lexington	Nov 19
7.2	Kentucky U.	1	Lexington	Nov 12

1891 - Won 1, Lost 1

	,			
8	Georgetown	2	Lexington	Apr 10
#-	Kentucky U.	-	Lexington	Dec 12
0	Centre College	10	Lexington	Dec 19
8		12		

COACH: S.M. Pottinger, J.P. Selby CAPT: John Bryan

Game called because of injury to KU player

1892 - Won 2, Lost 4, Tied 1

0	Kentucky U.	0	Lexington	Oct 29
6	Central U.	8	Richmond	Nov 5
4	Central U.	8	Lexington	Nov 12
14	Louisville A.C.	10	Louisville	Nov 19
0	V.M.I.	34	Lexington,Va.	Nov 26
6	Central U.	10	Lexington	Dec 3
10	Kentucky U.	4	Lexington	Dec 10
40		74		

COACH: Prof. A.M. Miller, John A. Thompson CAPT: Ed Hodby

1893 - Won 5, Lost 2, Tied 1

280		110		
24	Indiana	24	Lexington	Nov 30
38	Kentucky U.	28	Lexington	Nov 25
14	Cincinnati YMCA	4	Cincinnati	Nov 18
36	Central U.	48	Lexington	Nov 11
#28	Kentucky U.	0	Lexington	Nov 4
4	Centre College	6	Danville	Oct 28
56	Tennessee	0	Knoxville	Oct 21
80	Georgetown	0	Lexington	Oct 14

COACH: John A. Thompson CAPT: Ulysses Garred

1894 - Won 5, Lost 2

210		121		
38	Central U.	10	Lexington	Nov 29
0	Centre College	67	Lexington	Nov 17
44	Kentucky U.	0	Lexington	Nov 10
64	Jeffersonville A.C.	0	Lexington	Oct 20
28	Miami (Ohio)	6	Lexington	Oct 13
40	Georgetown	6	Lexington	Oct 6
4	Cincinnati U.	32	Cincinnati	Sept 22

COACH: W.P. Finney CAPT: George Carey

(Kentucky Intercollegiate League Champions)

1895 - Won 4, Lost 5

10	Frankfort A.C.	0	Frankfort	Oct 5
0	Purdue	32	Lafayette	Oct 12
0	DePauw	18	Greencastle	Oct 14
6	Centre College	0	Danville	Oct 19
0	Georgetown	10	Georgetown	Oct 26
26	Kentucky U.	0	Lexington	Nov 3
6	Ohio State	8	Lexington	Nov 15
16	Louisville A.C.	10	Lexington	Nov 23
0	Centre College	16	Lexington	Nov 28
64		94		

COACH: Charles Mason CAPT: Smith Alford

1896 - Won 3, Lost 6

0	Lexington A.C.	10	Lexington	Oct 3
0	Vanderbilt	6	Nashville	Oct 10
4	Catlettsburg A.C.	6	Catlettsburg	Oct 17
36	Kentucky U.	6	Lexington	Oct 24
0	Centre College	32	Danville	Oct 31
62	Central U.	0	Lexington	Nov 7
0	Centre College	44	Lexington	Nov 14
16	Georgetown	0	Georgetown	Nov 21
4	Louisville A.C.	30	Louisville	Nov 27
122		134		

COACH: Dudley Short CAPT: Walter Duncan

1897 - Won 2, Lost 4

8	Kentucky U.	6	Lexington	Oct 2
0	Ky Wesleyan	4	Winchester	Oct 11
20	Georgetown	4	Lexington	Oct 23
0	Vanderbilt	50	Nashville	Oct 30
0	Central U.	18	Lexington	Nov 6
0	Centre College	36	Lexington	Nov 25
28		118		

COACH: Lyman B. Eaton CAPT: Roscoe Severs

1898 - Won 7, Lost 0

2000	******			
18	Kentucky U.	0	Lexington	Oct 1
28	Georgetown	0	Georgetown	Oct 8
59	Co.H.of 8th Mass.	0	Lexington	Oct 15
16	Louisville A.C.	0	Louisville	Oct 29
6	Centre College	0	Lexington	Nov 5
17	160th Indiana	0	Lexington	Nov 12
36	Newcastle A.C.	0	Lexington	Nov 19
180		0		

COACH: W.R. Bass CAPT: Roscoe Severs

1899 - Won 5, Lost 2, Tied 2

1022	- WOII 3, LUST 2,	, iieu i	_	
23	Kentucky U.	6	Lexington	Oct 7
18	Miami (Ohio)	5	Lexington	Oct 18
11	Centre College	11	Danville	Oct 21
0	Tennessee	12	Knoxville	Nov 4
0	Central U.	5	Lexington	Nov 11
34	Georgetown	0	Lexington	Nov 18
0	Washington & Lee	0	Lexington	Nov 21
6	Washington & Lee	0	Lexington	Nov 22
6	Alumni	5	Lexington	Nov 30
98		44		

COACH: W.R. Bass CAPT: A.S. Reese

1900 - Won 4, Lost 6

59		64		
12	Kentucky U.	0	Lexington	Nov 29
0	Central U.	11	Richmond	Nov 24
12	Georgetown	0	Lexington	Nov 17
5	Avondale	11	Lexington	Nov 10
12	Louisville YMCA	0	Louisville	Nov 3
#0	Central U.	6	Lexington	Oct 27
0	All-Kentucky	5	Lexington	Oct 20
0	Centre College	5	Danville	Oct 13
12	Louisville YMCA	6	Lexington	Oct 6
6	Cincinnati	20	Cincinnati	Sept 29

COACH: W.H. Kiler CAPT: Wellington Scott

Forfeit

[#] Regarded as an exhibition game. It was arranged after rain caused cancellation of scheduled games between KSC and Cincinnati YMCA and KU and Central.



1901 – V	Von 3	2. Lost	6.	Tied	1
----------	-------	---------	----	------	---

TOOT	VVOII Z, LOSE C	, ncu.	L .	
0	Vanderbilt	22	Nashville	Oct 5
0	Cincinnati	0	Lexington	Oct 12
#17	Georgetown	0	Georgetown	Oct 19
0	Kentucky U.	27	Lexington	Oct 26
6	Avondale A.C.	17	Cincinnati	Nov 2
0	Louisville YMCA	11	Louisville	Nov 9
*0	Central U.	5	Lexington	Nov 16
0	Tennessee	5	Knoxville	Nov 23
16	Cincinnati	0	Lexington	Nov 28
20		0.7		

COACH: W.H. Kiler CAPT: L.W. Martin

Between second teams

* 1st year after consolidation of Central and Centre

1902	- Won 3, Lost 5	5, Tied 1		
22	Q and C RR	0	Lexington	Sept 27
11	Miami (Ohio)	5	Lexington	Oct 4
28	Georgetown	0	Lexington	Oct 18
0	Nashville U.	11	Nashville	Oct 25
0	Mooney School	23	Murfreesboro	Oct 27
0	Central U.	15	Danville	Nov 1
0	Louisville YMCA	17	Louisville	Nov 8
6	Cincinnati	6	Lexington	Nov 15
5	Kentucky U.	6	Lexington	Nov 27
72		83		

COACH: E.N. McLeod CAPT: John H.L. Vogt

1903 - Won 7, Lost 1

39	Cynthiana	0	Lexington	Sept 25
21	Xavier	0	Lexington	Oct 3
17	Berea College	0	Lexington	Oct 10
18	K.M.I.	0	Lexington	Oct 17
47	Miami (Ohio)	0	Lexington	Oct 24
51	Georgetown	0	Lexington	Nov 2
11	Marietta	5	Lexington	Nov 7
0	Kentucky U.	17	Lexington	Nov 26
204		22		

COACH: C.A. Wright CAPT: David Maddox

1904 - Won 9. Lost 1

28	Paris A.C.	0	Lexington	Sept 30
12	Indiana	0	Bloomington	Oct 8
40	Central U.	0	Danville	Oct 12
42	Berea College	0	Lexington	Oct 15
6	Bethany (W.Va.)	0	Lexington	Oct 18
0	Cincinnati	11	Cincinnati	Oct 22
11	K.M.I.	0	Lexington	Nov 5
35	Georgetown	0	Georgetown	Nov 12
81	Central U.	0	Lexington	Nov 19
21	Kentucky U.	4	Lexington	Nov 24
276		15		

COACH: F.E. Schacht CAPT: J. White Guyn

1905 - Won 6, Lost 3, tied 1

209		171		
11	Central U.	11	Lexington	Nov 25
*0	St. Louis	82	St. Louis	Nov 18
#12	Cumberland	0	Lexington	Nov 11
0	W. Virginia	45	Morgantown	Nov 4
53	Marshall College	0	Huntington	Nov 2
46	Berea College	0	Lexington	Oct 28
12	K.M.I.	4	Lexington	Oct 14
0	Indiana	29	Bloomington	Oct 7
23	Catlettsburg A.C.	0	Lexington	Sept 30
52	Cynthiana(Indep)	0	Lexington	Sept 27

COACH: F.E. Schacht CAPT: Bill Kemper

* UK coach and 1st team stayed home # Forfeit

06 -	Won	4.	Lost	3
------	-----	----	------	---

1906 - Won 4, Lost 3						
0	Vanderbilt	28	Nashville	Oct 6		
48	Eminence A.C.	0	Lexington	Oct 13		
16	K.M.I.	11	Lexington	Oct 27		
0	Marietta	16	Lexington	Nov 2		
21	Tennessee	0	Lexington	Nov 10		
19	Georgetown	0	Georgetown	Nov 24		
6	Centre College	12	Lexington	Nov 29		
110		67				

COACH: J. White Guyn CAPT: Frank Paulin

1907 - Won 9, Lost 1, Tied 1

181		42		
5	Kentucky U.	0	Lexington	Dec 5
11	Centre College	0	Lexington	Nov 28
38	Georgetown	0	Lexington	Nov 1
5	Maryville	2	Maryville	Nov 11
0	Tennessee	0	Knoxville	Nov 9
40	Hanover	0	Lexington	Oct 21
29	Morris-Harvey	0	Lexington	Oct 12
0	Vanderbilt	40	Nashville	Oct 5
30	Lou. Manual Tr.	0	Lexington	Sept 28
#6	Winchester A.C.	0	Lexington	Sept 28
17	Ky. Wesleyan	0	Winchester	Sept 21

COACH: J. White Guyn CAPT: George Adair

Forfeit

1908 - Won 4, Lost 3

17	Berea College	0	Lexington	Oct 10
0	Tennessee	7	Knoxville	Oct 17
18	Maryville	0	Maryville	Oct 19
0	Sewanee	12	Lexington	Oct 31
0	Michigan	62	Ann Arbor	Nov 7
12	Rose Polytechnic	0	Lexington	Nov 14
40	Centre College	0	Lexington	Nov 26
87		81		

COACH: J. White Guyn CAPT: George Hendrickson

1909 - Won 9, Lost 1

1303	************			
18	Ky. Wesleyan	0	Lexington	Sept 25
28	Berea College	0	Lexington	Oct 2
6	Illinois	2	Urbana	Oct 9
17	Tennessee	0	Lexington	Oct 16
6	N.C. A&M	15	Raleigh	Oct 22
43	Rose Polytechnic	0	Lexington	Oct 28
22	Georgetown	6	Georgetown	Nov 3
29	St. Mary's Col.	0	Lexington	Nov 6
77	Transylvania	0	Lexington	Nov 13
15	Centre College	6	Lexington	Nov 25
261		20		

COACH: E.R. Sweetland CAPT: Dick Barbee

1910 - Won 7, Lost 2

12	Ohio U.	0	Lexington	Sept 24
12	Maryville Col.	5	Lexington	Oct 1
11	North Carolina	0	Lexington	Oct 8
42	Ky. Wesleyan	0	Winchester	Oct 15
37	Georgetown	0	Lexington	Oct 22
10	Tulane	3	Lexington	Oct 29
10	Tennessee	0	Knoxville	Nov 5
0	St. Louis	9	St. Louis	Nov 12
6	Centre College	12	Lexington	Nov 24
140		29		

COACH: E.R. Sweetland CAPT: Dick Webb



1	91	1	_ '	W	nn	7	Lost	3

TOTT	VVOII /, LUST 3	,		
13	Maryville	0	Lexington	Sept 30
12	Morris-Harvey	0	Lexington	Oct 7
12	Miami (Ohio)	0	Oxford	Oct 14
17	Lex. High School	0	Lexington	Oct 21
0	Cincinnati	6	Lexington	Oct 28
18	Georgetown	0	Georgetown	Nov 4
0	Vanderbilt	18	Nashville	Nov 11
5	Transylvania	12	Lexington	Nov 18
8	Centre College	5	Lexington	Nov 23
12	Tennessee	0	Lexington	Nov 30
97		41		

COACH: P.P. Douglass CAPT: Tom Earle

1912 - Won 7, Lost 2

250		//1		
56	YMI of Cincy	0	Cincinnati	Nov 28
13	Tennessee	6	Knoxville	Nov 16
64	Hanover	0	Lexington	Nov 9
2	V.M.I.	3	Lexington	Nov 2
41	Louisville	0	Lexington	Oct 26
19	Cincinnati	13	Cincinnati	Oct 19
8	Miami (Ohio)	13	Lexington	Oct 12
13	Marshall	6	Lexington	Oct 5
34	Maryville Col.	0	Lexington	Sept 28

COACH: E.R. Sweetland CAPT: W.C. Harrison

1913 - Won 6, Lost 2

157		5.0		
7	Tennessee	13	Lexington	Nov 27
20	Louisville	0	Louisville	Nov 22
33	Wilmington	0	Lexington	Nov 8
28	Earlham	10	Lexington	Nov 1
27	Cincinnati	7	Lexington	Oct 25
21	Ohio Northern	0	Lexington	Oct 18
0	Illinois	21	Urbana	Oct 4
21	Butler	7	Lexington	Sept 27

COACH: Alpha Brumage CAPT: Herschel Scott

1914 - Won 5, Lost 3

TUTT	VVOII J, LUST J	,		
87	Wilmington	0	Lexington	Sept 26
80	Maryville	0	Lexington	Oct 3
19	Mississippi A&M	13	Lexington	Oct 17
81	Earlham	3	Lexington	Oct 24
7	Cincinnati	14	Cincinnati	Oct 31
6	Purdue	40	Lafayette	Nov 7
42	Louisville	0	Lexington	Nov 14
6	Tennessee	23	Knoxville	Nov 26
228		03		

COACH: Alpha Brumage CAPT: Jim Park

1915 - Won 6, Lost 1, Tied 1

1/10		38			
6	Tennessee	0	Lexington	Nov 25	
7	Purdue	0	Lexington	Nov 13	
15	Louisville	0	Louisville	Nov 6	
27	Cincinnati	6	Lexington	Oct 30	
7	Sewanee	7	Lexington	Oct 23	
0	Mississippi A&M	12	Starkville	Oct 16	
54	Earlham	13	Lexington	Oct 9	
33	Butler	0	Lexington	Oct 2	

COACH: J.J. Tigert CAPT: Charles Schrader

1916 - Won 4. Lost 1. Tied 2

TOTO	**************************************	., IIICu	_	
39	Butler	3	Lexington	Sept 30
68	Centre College	0	Lexington	Oct 7
0	Vanderbilt	45	Lexington	Oct 14
0	Sewanee	0	Lexington	Oct 21
32	Cincinnati	0	Cincinnati	Oct 28
13	Mississippi A&M	3	Lexington	Nov 13
0	Tennessee	0	Knoxville	Nov 30
152		51		

COACH: J.J. Tigert CAPT: Maury Crutcher

1917 - Won 3, Lost 5, Tied 1

33	Butler	0	Lexington	Sept 29
19	Maryville	0	Lexington	Oct 6
0	Miami (Ohio)	0	Lexington	Oct 13
0	Vanderbilt	5	Lexington	Oct 20
0	Sewanee	7	Chattanooga	Oct 27
0	Centre College	3	Danville	Nov 3
0	Mississippi A&M	14	Starkville	Nov 10
0	Alabama	27	Lexington	Nov 17
52	Florida	0	Lexington	Nov 29
104		56		

COACH: S.A. Boles CAPT: John Brittain

1918 - Won 2. Lost 1

24	Indiana	7	Bloomington	Oct 5
0	Vanderbilt	33	Nashville	Nov 2
21	Georgetown	3	Georgetown	Nov 9
#-	Centre College	-	Lexington	Nov 30
45		43		

COACH: Andy Gill CAPT: John G. Heber

#(Cancelled because of flu epidemic)

1919 - Won 3, Lost 4, Tied 1

Georgetown	0	Lexington	Oct 4
Indiana	24	Lexington	Oct 11
Ohio State	49	Columbus	Oct 18
Sewanee	0	Sewanee	Oct 25
Vanderbilt	0	Lexington	Nov 1
Cincinnati	7	Cincinnati	Nov 8
Centre College	56	Danville	Nov 15
Tennessee	0	Lexington	Nov 27
	136		
	Indiana Ohio State Sewanee Vanderbilt Cincinnati Centre College	Indiana 24	Indiana 24 Lexington Ohio State 49 Columbus Sewanee 0 Sewanee Vanderbilt 0 Lexington Cincinnati 7 Cincinnati Centre College 56 Danville Tennessee 0 Lexington

COACH: Andy Gill CAPT: Tony Dishman

1920 - Won 3, Lost 4, Tied 1

	,	.,	_	
62	S.P.U.	0	Lexington	Oct 2
31	Maryville	0	Lexington	Oct 9
0	Miami (Ohio)	14	Oxford	Oct 16
6	Sewanee	6	Lexington	Oct 23
0	Vanderbilt	20	Nashville	Oct 30
7	Cincinnati	6	Lexington	Nov 6
0	Centre College	49	Lexington	Nov 13
7	Tennessee	14	Knoxville	Nov 25
111		109		

COACH: W.J. Juneau CAPT: Eger Murphee

1921 - Won 4, Lost 3, Tied 1

68	Ky. Wesleyan	0	Lexington	Oct 1
28	Marshall	0	Lexington	Oct 8
14	Vanderbilt	21	Lexington	Oct 15
33	Georgetown	0	Lexington	Oct 22
0	Sewanee	6	Louisville	Oct 29
0	Centre College	55	Danville	Nov 5
14	V.M.I.	7	Louisville	Nov 12
0	Tennessee	0	Lexington	Nov 24
187		89	_	

COACH: W.J. Juneau CAPT: Jim Server



1922	1922 – Won 6, Lost 3					
16	Marshall	0	Lexington	Sept 30		
15	Cincinnati	0	Lexington	Oct 7		
73	Louisville	0	Lexington	Oct 14		
40	Georgetown	6	Georgetown	Oct 21		
7	Sewanee	0	Lexington	Oct 28		
3	Centre College	27	Lexington	Nov 4		
0	Vanderbilt	9	Nashville	Nov 11		
6	Alabama	0	Lexington	Nov 18		
7	Tennessee	14	Knoxville	Nov 30		
167		56				

COACH: W.J. Juneau CAPT: Birkett Pribble

Nov 17

Nov 29

1923 – Won 4, Lost 3, Tied 2							
41	Marshall	0	Lexington	Sept 29			
14	Cincinnati	0	Cincinnati	Oct 6			
6	Wash. & Lee	6	Lexington	Oct 13			
28	Maryville	0	Lexington	Oct 20			
35	Georgetown	0	Lexington	Oct 27			
0	Centre College	10	Danville	Nov 3			
8	Alahama	16	Tuscaloosa	Nov 10			

3

18

3

0

129

Georgia Tech

Tennessee

135 53

COACH: J.J. Winn
CAPT: Dell Ramsey

Atlanta

Lexington

1924	.924 – Won 4, Lost 5						
29	Louisville	0	Lexington	Oct 4			
42	Georgetown	0	Lexington	Oct 11			
7	Wash. & Lee	10	Lexington	Oct 18			
7	Sewanee	0	Lexington	Oct 25			
0	Centre College	7	Lexington	Nov 1			
7	Alabama	42	Tuscaloosa	Nov 8			
3	V.M.I.	10	Lexington	Nov 15			
27	Tennessee	6	Knoxville	Nov 27			
7	W. Va. Wesleyan	24	Charleston	Dec 6			

99

COACH: Fred J. Murphy CAPT: Curtis Sanders

1925	1925 – Won 6, Lost 3					
13	Maryville	6	Lexington	Sept 26		
0	Chicago	9	Chicago	Oct 3		
19	Clemson	6	Lexington	Oct 10		
0	Wash. & Lee	25	Lexington	Oct 17		
14	Sewanee	0	Lexington	Oct 24		
16	Centre College	0	Danville	Oct 31		
0	Alabama	31	Birmingham	Nov 4		
7	V.M.I.	0	Charleston	Nov 14		
23	Tennessee	20	Lexington	Nov 26		
92		97				

COACH: Fred J. Murphy CAPT: Ab Kirwan

1926	1926 – Won 2, Lost 6, Tied 1					
25	Maryville	0	Lexington	Oct 2		
6	Indiana	14	Bloomington	Oct 9		
13	Wash. & Lee	14	Lexington	Oct 16		
18	Florida	13	Jacksonville	Oct 23		
13	Va. Tech	13	Lexington	Oct 30		
0	Alabama	14	Birmingham	Nov 6		
9	V.M.I.	10	Charleston	Nov 13		
0	Centre College	7	Lexington	Nov 20		
0	Tennessee	6	Knoxville	Nov 25		
84		91				

COACH: Fred J. Murphy CAPT: Frank Smith

1927	1927 - Won 3, Lost 6, Tied 1					
6	Maryville	6	Lexington	Sept 24		
0	Indiana	21	Lexington	Oct 1		
13	Ky. Wesleyan	7	Lexington	Oct 8		
6	Florida	27	Jacksonville	Oct 15		
0	Wash. & Lee	25	Lexington	Oct 22		
6	Vanderbilt	34	Nashville	Oct 29		
6	Alabama	21	Birmingham	Nov 5		
25	V.M.I.	0	Charleston	Nov 12		
53	Centre College	0	Danville	Nov 19		
0	Tennessee	20	Lexington	Nov 24		
115		161				

COACH: Harry Gamage CAPT: Charles Wert

1928 – Won 4, Lost 3, Tied 1					
61	Carson-Newman	0	Lexington	Oct 6	
6	Wash. & Lee	0	Lexington	Oct 13	
0	Northwestern	7	Evanston	Oct 20	
8	Centre College	0	Lexington	Oct 27	
7	Vanderbilt	14	Nashville	Nov 3	
0	Alabama	14	Montgomery	Nov 10	
18	V.M.I.	6	Lexington	Nov 17	
0	Tennessee	0	Knoxville	Nov 29	
100		41			

COACH: Harry Gamage CAPT: Claire Dees

1929	1929 – Won 6, Lost 1, Tied 1						
40	Maryville*	0	Lexington	Oct 5			
20	Wash. & Lee	6	Lexington	Oct 12			
58	Carson-Newman	0	Lexington	Oct 19			
33	Centre College	0	Danville	Oct 26			
44	Clemson	6	Lexington	Nov 2			
13	Alabama	24	Montgomery	Nov 9			
23	V.M.I.	12	Lex. Va.	Nov 16			
6	Tennessee	6	Lexington	Nov 28			
237		54					

COACH: Harry Gamage CAPT: Ed Covington

1930	1930 – Won 5, Lost 3					
37	Sewanee*	0	Lexington	Oct 4		
57	Maryville	0	Lexington	Oct 11		
33	Wash. & Lee	14	Lexington	Oct 18		
47	Virginia	0	Lexington	Oct 25		
0	Alabama	19	Lexington	Nov 1		
7	Duke	14	Durham	Nov 8		
26	V.M.I.	0	Lexington	Nov 15		
0	Tennessee	8	Knoxville	Nov 27		
207		55				

COACH: Harry Gamage CAPT: L.G. Forquer

1931	. – won 5, Lost	z, nea z	•	
19	Maryville	0	Lexington	Oct 3
45	Wash. & Lee	0	Lexington	Oct 10
6	Maryland	6	College Park	Oct 17
20	Virginia Tech	6	Lexington	Oct 24
7	Alabama	9	Tuscaloosa	Oct 31
0	Duke	7	Lexington	Nov 7
20	V.M.I.	12	Lex. Va.	Nov 14
6	Tennessee	6	Lexington	Nov 26
7	Florida	2	Jacks'ville	Dec 5
130		52		

COACH: Harry Gamage CAPT: Ralph Wright



	- Wor		

1332	– won 4, Lost	5		
23	V.M.I.	0	Lexington	Sept 24
18	Sewanee	0	Lexington	Oct 1
12	Georgia Tech	6	Atlanta	Oct 8
53	Wash. & Lee	7	Lexington	Oct 15
0	Virginia Tech	7	Blacksburg	Oct 22
7	Alabama	12	Lexington	Oct 29
0	Duke	13	Durham	Nov 5
3	Tulane	6	Lexington	Nov 12
0	Tennessee	26	Knoxville	Nov 24
116		77		

COACH: Harry Gamage CAPT: Bud Davidson

1933 - Won 5, Lost 5

91		116		
0	Tennessee	27	Lexington	Nov 30
0	Tulane	34	New Orleans	Nov 18
21	V.M.I.	6	Lexington	Nov 11
0	Alabama	20	Birmingham	Nov 4
7	Duke	14	Lexington	Oct 28
0	Wash. & Lee	7	Roanoke	Oct 21
3	Cincinnati	0	Cincinnati	Oct 14
7	Georgia Tech	6	Lexington	Oct 7
7	Sewanee	0	Lexington	Sept 30
46	Maryville	2	Lexington	Sept 23

COACH: Harry Gamage CAPT: Howard Kreuter

1934 - Won 5, Lost 5

	110 3, 2030	_		
26	Maryville	0	Lexington	Sept 22
0	Wash. & Lee	7	Lexington	Sept 29
27	Cincinnati	0	Cincinnati	Oct 6
7	Clemson	0	Lexington	Oct 13
0	N. Carolina	6	Chapel Hill	Oct 20
9	Auburn	0	Lexington	Oct 27
14	Alabama	34	Lexington	Nov 3
33	Southwestern	0	Memphis	Nov 10
7	Tulane	20	Lexington	Nov 17
0	Tennessee	19	Knoxville	Nov 29
123		86		

COACH: C.A. Wynne CAPT: Joe Rupert

1935 - Won 5, Lost 4

60	Maryville	0	Lexington	Sept 21
21	Xavier (Ohio)*	7	Cincinnati	Sept 27
6	Ohio State	19	Columbus	Oct 5
25	Georgia Tech	6	Lexington	Oct 12
0	Auburn	23	Montgomery	Oct 19
0	Alabama	13	Birmingham	Nov 2
15	Florida	6	Lexington	Nov 9
13	Tulane	20	New Orleans	Nov 16
27	Tennessee	0	Lexington	Nov 28
152		00		

COACH: C.A. Wynne CAPT: Jim Long

1936 - Won 6, Lost 4

Alabama Manhattan Clemson Tennessee	14 13 6 7	Lexington N.Y. City Lexington Knoxville	Oct 31 Nov 7 Nov 14 Nov 26
Manhattan	13	N.Y. City	Nov 7
Alabama	14	Lexington	Oct 31
Florida	0	Lexington	Oct 24
Wash. & Lee	7	Lex. Va.	Oct 17
Georgia Tech	34	Atlanta	Oct 10
V.M.I.	0	Lexington	Oct 3
Xavier (Ohio)*	0	Cincinnati	Sept 25
Maryville	3	Lexington	Sept 19
	Xavier (Ohio)* V.M.I. Georgia Tech Wash. & Lee Florida	Xavier (Ohio)* 0 V.M.I. 0 Georgia Tech 34 Wash. & Lee 7 Florida 0	Xavier (Ohio)* 0 Cincinnati V.M.I. 0 Lexington Georgia Tech 34 Atlanta Wash. & Lee 7 Lex. Va. Florida 0 Lexington

COACH: C.A. Wynne CAPT: Stan Nevers

1937 - Won 4, Lost 6

	******	_		
0	Vanderbilt	12	Nashville	Sept 25
6	Xavier (Ohio)	0	Cincinnati	Oct 2
0	Georgia Tech	32	Lexington	Oct 9
41	Wash. & Lee	6	Lexington	Oct 16
19	Manhattan	0	Lexington	Oct 23
0	Alabama	41	Tuscaloosa	Oct 30
27	South Carolina	7	Lexington	Nov 6
0	Boston College	13	Boston	Nov 13
0	Tennessee	13	Lexington	Nov 25
0	Florida	6	Gainesville	Dec 4
93		130		

COACH: C.A. Wynne CAPT: Joe Hagan

1938 - Won 2, Lost 7

		•		
46	Maryville	7	Lexington	Sept 24
66	Oglethorpe	0	Lexington	Oct 1
7	Vanderbilt	14	Lexington	Oct 8
0	Wash. & Lee	8	Lexington	Oct 15
7	Xavier (Ohio)	26	Cincinnati	Oct 22
6	Alabama	26	Lexington	Oct 29
18	Georgia Tech	19	Atlanta	Nov 5
0	Clemson	14	Lexington	Nov 12
0	Tennessee	46	Knoxville	Nov 24
150		160		

COACH: A.D. Kirwan CAPT: John S. Hinkebein

1939 - Won 6, Lost 2, Tied 1

21	V.M.I.	0	Lexington	Sept 30
21	Vanderbilt	13	Nashville	Oct 7
59	Ogelthorpe	0	Lexington	Oct 14
13	Georgia	6	Louisville	Oct 21
21	Xavier (Ohio)	0	Cincinnati	Oct 28
7	Alabama	7	Birmingham	Nov 4
6	Georgia Tech	13	Atlanta	Nov 11
13	West Virginia	6	Lexington	Nov 18
0	Tennessee	19	Lexington	Nov 30
161		64		

COACH: A.D. Kirwan CAPT: Joe Shepherd

1940 - Won 5, Lost 3, Tied 2

59	Baldwin-Wallace	7	Lexington	Sept 21
13	Xavier (Ohio)	0	Cincinnati	Sept 27
47	Wash. & Lee	12	Lexington	Oct 5
7	Vanderbilt	7	Nashville	Oct 12
24	Geo. Washington	0	Lexington	Oct 19
7	Georgia	7	Athens	Oct 26
0	Alabama	25	Lexington	Nov 2
26	Georgia Tech	7	Louisville	Nov 9
7	West Virginia	9	Morgantown	Nov 16
0	Tennessee	33	Knoxville	Nov 23
190		107		

COACH: A.D. Kirwan CAPT: John Eibner

1941 - Won 5. Lost 4

1941	. – won 5, Lost	4			
37	Virginia Tech	14	Louisville	Sept 27	
7	Wash. & Lee	0	Lex. Va.	Oct 4	
15	Vanderbilt	39	Lexington	Oct 11	
21	Xavier (Ohio)	6	Cincinnati	Oct 18	
18	West Virginia	6	Lexington	Oct 25	
0	Alabama	30	Tuscaloosa	Nov 1	
13	Georgia Tech	20	Atlanta	Nov 8	
33	Southwestern	19	Lexington	Nov 15	
7	Tennessee	20	Lexington	Nov 22	
151		203			

COACH: A.D. Kirwan CAPT: None



1942 - Won 3, Lost 6, Tied 1 6 Georgia Louisville Sept 19 19 Sept 25 35 Xavier (Ohio) Cincinnati 53 Wash. & Lee 0 Lexington Oct 3 6 Vanderbilt 7 Lexington Oct 10 21 Virginia Tech 21 Roanoke Oct 17 0 Alabama 14 Lexington Oct 24 Oct 30 27 Geo. Washington 6 Wash. D.C. 7 Georgia Tech 47 Atlanta Nov 7 West Virginia 0 7 Nov 14 Lexington 0 Tennessee 26 Knoxville Nov 21 155 154

> COACH: A.D. Kirwan CAPT: Charles Walker

1943 - NO TEAM (War Year)

1944	- Won 3, Lost	6		
27	Mississippi*	7	Lexington	Sept 23
13	Tennessee	26	Knoxville	Sept 30
0	Michigan State	2	Lexington	Oct 7
12	Georgia	13	Athens	Oct 13
26	V.M.I.	2	Lexington	Oct 20
0	Alabama	41	Montgomery	Oct 27
0	Miss. State	26	Memphis	Nov 4
40	West Virginia	9	Lexington	Nov 12
7	Tennessee	21	Lexington	Nov 25
125		147		
			COACI	-I· Δ D Kirwan

CAPT: Jim Little

1945	- Won 2, Lost	8		
7	Mississippi	21	Memphis	Sept 21
13	Cincinnati	7	Lexington	Sept 29
6	Michigan State	7	E. Lansing	Oct 6
6	Georgia	48	Lexington	Oct 13
6	Vanderbilt	19	Nashville	Oct 20
7	Cincinnati	16	Cincinnati	Oct 27
19	Alabama	60	Louisville	Nov 3
19	West Virginia	6	Morgantown	Nov 10
13	Marquette	19	Lexington	Nov 17
0	Tennessee	14	Lexington	Nov 24
96		217		

COACH: Bernie Shively CAPT: Roger Yost

1946	5 – Won 7, Lost 3	3		
20	Mississippi*	7	Lexington	Sept 21
26	Cincinnati	7	Cincinnati	Sept 28
70	Xavier (Ohio)*	0	Lexington	Oct 5
13	Georgia	28	Athens	Oct 11
10	Vanderbilt	7	Lexington	Oct 19
7	Alabama	21	Montgomery	Oct 26
39	Michigan State	14	Lexington	Nov 2
35	Marquette	0	Milwaukee	Nov 9
13	West Virginia	0	Lexington	Nov 16
0	Tennessee	7	Knoxville	Nov 23
233		91		

COACH: Paul Bryant CAPT: Phil Cutchin

1947	- Won 8, Lost	3				
7	Mississippi	14	Oxford	Sept 20		
20	Cincinnati*	0	Lexington	Sept 27		
20	Xavier (Ohio)*	7	Cincinnati	Oct 4		
26	Georgia*	0	Lexington	Oct 11		
14	Vanderbilt	0	Nashville	Oct 18		
7	Michigan State	6	E. Lansing	Oct 25		
0	Alabama	13	Lexington	Nov 1		
15	West Virginia	6	Morgantown	Nov 8		
36	Evansville	0	Lexington	Nov 15		
6	Tennessee	13	Lexington	Nov 22		
	GREAT LAKES BOWL					
24	Villanova	14	Cleveland	Dec 6		
175		72				

COACH: Paul Bryant CAPT: Bill Moseley

1948 -	Won 5	Lost 3.	Tied 2

48	Xavier (Ohio)*	7	Lexington	Sept 25
7	Mississippi*	20	Lexington	Oct 2
12	Georgia	35	Athens	Oct 9
7	Vanderbilt	26	Lexington	Oct 16
25	Marquette	0	Milwaukee	Oct 23
28	Cincinnati	7	Cincinnati	Oct 30
13	Villanova	13	Lexington	Nov 6
34	Florida	15	Lexington	Nov 13
0	Tennessee	0	Knoxville	Nov 20
25	Miami (Fla)*	5	Miami	Nov 26
199		128		

COACH: Paul Bryant CAPT: George Blanda

1949 - Won 9, Lost 3

71	Miss. Southern*	7	Lexington	Sept 17		
19	LSU*	0	Baton Rouge	Sept 24		
47	Mississippi	0	Oxford	Oct 1		
25	Georgia*	0	Lexington	Oct 8		
44	The Citadel*	0	Lexington	Oct 15		
7	SMU	20	Dallas	Oct 22		
14	Cincinnati	7	Lexington	Oct 29		
21	Xavier (Ohio)	7	Cincinnati	Nov 5		
35	Florida*	0	Tampa	Nov 12		
0	Tennessee	6	Lexington	Nov 19		
21	Miami (Fla)*	6	Miami	Nov 25		
ORANGE BOWL						
13 Sa	nta Clara	21	Miami	Jan 2		
317		74				

COACH: Paul Bryant CAPT: Harry Ulinski, Dick Holway

1950 - Won 11, Lost 1

25	North Texas St.*	0	Lexington	Sept 16	
14	LSU*	0	Lexington	Sept 23	
27	Mississippi*	0	Lexington	Sept 30	
40	Dayton*	0	Lexington	Oct 7	
41	Cincinnati*	7	Lexington	Oct 14	
34	Villanova	7	Philadelphia	Oct 21	
28	Georgia Tech	14	Atlanta	Oct 28	
40	Florida	6	Lexington	Nov 4	
48	Miss. State	21	Starkville	Nov 11	
83	North Dakota	0	Lexington	Nov 18	
0	Tennessee	7	Knoxville	Nov 25	
SEC CHAMPIONS					

SEC CHAIVIPIONS

SUGAR BOWL				
13	Oklahoma	7	New Orleans	Jan 1
393		69		

COACH: Paul Bryant CAPTS: Bob Gain, Wilbur Jamerson



1951 -	Won	2	l nst	Δ

72	Tennessee Tech	13	Lexington	Sept 15
6	Texas	7	Austin	Sept 22
17	Mississippi	21	Oxford	Sept 29
7	Georgia Tech	13	Lexington	Oct 6
27	Miss. State*	0	Lexington	Oct 13
35	Villanova*	13	Lexington	Oct 20
14	Florida	6	Gainesville	Oct 27
32	Miami (Fla)	0	Lexington	Nov 3
37	Tulane	0	New Orleans	Nov 10
47	Geo. Washington	13	Lexington	Nov 17
0	Tennessee	28	Lexington	Nov 24
	С	OTTON	BOWL	
20	Texas Christian	7	Dallas	Jan 1
314		121		

COACH: Paul Bryant CAPTS: Vito Parilli, Doug Moseley

1952 - Won 5, Lost 4, Tied 2

6	Villanova*	25	Lexington	Sept 20
13	Mississippi	13	Lexington	Sept 27
10	Texas A&M*	7	College Sta.	Oct 4
7	LSU	34	Lexington	Oct 11
14	Miss. State	27	Starkville	Oct 18
14	Cincinnati	6	Cincinnati	Oct 25
29	Miami (Fla)*	0	Miami	Oct 31
27	Tulane	6	Lexington	Nov 8
27	Clemson	14	Lexington	Nov 15
14	Tennessee	14	Knoxville	Nov 22
0	Florida	27	Gainesville	Dec 6
161		173		

COACH: Paul Bryant CAPT: John Griggs

1953 - Won 7 Lost 2 Tied 1

1933	- WOII /, LUST	z, neu	1	
6	Texas A&M*	7	Lexington	Sept 19
6	Mississippi	22	Oxford	Sept 26
26	Florida*	13	Lexington	Oct 3
6	LSU*	6	Baton Rouge	Oct 10
32	Miss. State*	13	Lexington	Oct 17
19	Villanova*	0	Lexington	Oct 24
19	Rice*	13	Houston	Oct 31
40	Vanderbilt	14	Nashville	Nov 7
20	Memphis State	7	Lexington	Nov 14
27	Tennessee	21	Lexington	Nov 21
201		116		

COACH: Paul Bryant CAPTS: Ray Correll, Tommy Adkins

1954 - Won 7, Lost 3

Maryland	20	Lexington	Sept 18
Mississippi	28	Memphis	Sept 25
LSU*	6	Lexington	Oct 2
Auburn*	14	Lexington	Oct 9
Florida	21	Gainesville	Oct 16
Georgia Tech	6	Atlanta	Oct 23
Villanova	3	Lexington	Oct 30
Vanderbilt	7	Lexington	Nov 6
Memphis State	7	Lexington	Nov 13
Tennessee	13	Knoxville	Nov 20
	125		
	Maryland Mississippi LSU* Auburn* Florida Georgia Tech Villanova Vanderbilt Memphis State	Mississippi 28 LSU* 6 Auburn* 14 Florida 21 Georgia Tech 6 Villanova 3 Vanderbilt 7 Memphis State 7 Tennessee 13	Maryland 20 Lexington Mississippi 28 Memphis LSU* 6 Lexington Auburn* 14 Lexington Florida 21 Gainesville Georgia Tech 6 Atlanta Villanova 3 Lexington Vanderbilt 7 Lexington Memphis State 7 Lexington Tennessee 13 Knoxville

COACH: Blanton Collier CAPTS: Harry Kirk, Joe Koch 1955 - Won 6, Lost 3, Tied 1

7	LSU*	19	Baton Rouge	Sept 17
21	Mississippi*	14	Lexington	Sept 24
28	Villanova*	0	Lexington	Oct 1
14	Auburn	14	Birmingham	Oct 8
14	Miss. State*	20	Lexington	Oct 15
10	Florida*	7	Lexington	Oct 22
20	Rice	16	Lexington	Oct 29
0	Vanderbilt	34	Nashville	Nov 5
41	Memphis State	7	Lexington	Nov 12
23	Tennessee	0	Lexington	Nov 19
100		117		

COACH: Blanton Collier

CAPTS: Bob Hardy, Howard Schnellenberger

1956 -		

-				
6	Georgia Tech	14	Lexington	Sept 22
7	Mississippi	37	Memphis	Sept 29
17	Florida	8	Gainesville	Oct 6
0	Auburn*	13	Lexington	Oct 13
14	LSU*	0	Lexington	Oct 20
14	Georgia	7	Athens	Oct 27
14	Maryland	0	College Park	Nov 3
7	Vanderbilt	6	Lexington	Nov 10
33	Xavier (Ohio)	0	Lexington	Nov 17
7	Tennessee	20	Knoxville	Nov 24
119		105		

COACH: Blanton Collier CAPTS: Dave Kuhn, Roger Pack

1957	– won 3, Lost	/			
0	Georgia Tech	13	Atlanta	Sept 21	
0	Mississippi*	15	Lexington	Sept 28	
7	Florida*	14	Lexington	Oct 5	
0	Auburn	6	Auburn	Oct 12	
0	LSU*	21	Baton Rouge	Oct 19	
14	Georgia*	33	Lexington	Oct 26	
53	Memphis State	7	Lexington	Nov 2	
7	Vanderbilt	12	Nashville	Nov 9	
27	Xavier (Ohio)	0	Lexington	Nov 16	
20	Tennessee	6	Lexington	Nov 23	
128		127			

COACH: Blanton Collier CAPTS: Bob Collier, Kenny Robertson

1958 - Won 5, Lost 4, Tied 1

51	Hawaii*	0	Louisville	Sept 13
13	Georgia Tech*	0	Lexington	Sept 20
6	Mississippi	27	Memphis	Sept 27
0	Auburn*	8	Lexington	Oct 11
7	LSU*	32	Baton Rouge	Oct 18
0	Georgia	28	Athens	Oct 25
33	Miss. State	12	Lexington	Nov 1
0	Vanderbilt	0	Lexington	Nov 8
20	Xavier (Ohio)	6	Lexington	Nov 15
6	Tennessee	2	Knoxville	Nov 22
136		115		

COACH: Blanton Collier CAPTS: Bob Lindon, Doug Shively

1959 - Won 4, Lost 6

12	Georgia Tech*	14	Lexington	Sept 19
0	Mississippi*	16	Lexington	Sept 26
32	Detroit*	7	Detroit	Oct 2
0	Auburn	33	Auburn	Oct 10
0	LSU*	9	Lexington	Oct 17
7	Georgia*	14	Lexington	Oct 24
22	Miami (Fla)*	3	Miami	Oct 30
6	Vanderbilt	11	Nashville	Nov 7
41	Xavier (Ohio)	0	Lexington	Nov 14
20	Tennessee	0	Lexington	Nov 21
140		157		

COACH: Blanton Collier CAPTS: Glenn Shaw, Cullen Wilson



1960 – Won 5, Lost 4, Tied 1				
13	Georgia Tech	23	Atlanta	Sept 17
6	Mississippi*	21	Memphis	Sept 24
7	Auburn*	10	Lexington	Oct 1
55	Marshall*	0	Lexington	Oct 8
3	LSU*	0	Lexington	Oct 15
13	Georgia*	17	Lexington	Oct 22
23	Florida State	0	Tallahassee	Oct 29
27	Vanderbilt	0	Lexington	Nov 5
49	Xavier (Ohio)	0	Lexington	Nov 12
10	Tennessee	10	Knoxville	Nov 19
206		81		

COACH: Blanton Collier CAPTS: Jerry Eisaman, Lloyd Hodge

1961	- Won 5, Lost	5		
7	Miami (Fla)*	14	Lexington	Sept 23
6	Mississippi*	20	Lexington	Sept 30
14	Auburn	12	Auburn	Oct 7
21	Kansas State*	8	Lexington	Oct 14
14	LSU*	24	Baton Rouge	Oct 21
15	Georgia	16	Athens	Oct 28
20	Florida State	0	Lexington	Nov 4
16	Vanderbilt	3	Nashville	Nov 11
9	Xavier (Ohio)	0	Lexington	Nov 18
16	Tennessee	26	Lexington	Nov 25
138		123		

COACH: Blanton Collier CAPT: Irv Goode

1962	1962 – Won 3, Lost 5, Tied 2					
0	Florida State*	0	Lexington	Sept 22		
0	Mississippi*	14	Jackson	Sept 29		
6	Auburn*	16	Lexington	Oct 6		
27	Detroit*	8	Detroit	Oct 12		
0	LSU*	7	Lexington	Oct 20		
7	Georgia	7	Athens	Oct 27		
17	Miami (Fla).	25	Miami	Nov 2		
7	Vanderbilt	0	Lexington	Nov 10		
9	Xavier	14	Lexington	Nov 17		
12	Tennessee	10	Knoxville	Nov 24		
85		101				

COACH: Charlie Bradshaw CAPT: Tommy Simpson

1963	- Won 3, Lost	6, Tied	1	
33	Virginia Tech*	14	Lexington	Sept 21
7	Mississippi*	31	Lexington	Sept 28
13	Auburn	14	Auburn	Oct 5
35	Detroit*	18	Lexington	Oct 12
7	LSU*	28	Baton Rouge	Oct 19
14	Georgia	17	Lexington	Oct 26
14	Miami (Fla)	20	Lexington	Nov 2
0	Vanderbilt	0	Nashville	Nov 9
19	Baylor	7	Waco	Nov 16
0	Tennessee	19	Lexington	Nov 23
1/12		160		

COACH: Charlie Bradshaw CAPT: Darrell Cox

1964	- Won 5, Lost	5		
13	Detroit*	6	Lexington	Sept 19
27	Mississippi	21	Jackson	Sept 26
20	Auburn*	0	Lexington	Oct 3
6	Florida State	48	Tallahassee	Oct 10
7	LSU*	27	Lexington	Oct 17
7	Georgia	21	Athens	Oct 24
21	West Virginia	26	Morgantown	Oct 31
22	Vanderbilt	21	Lexington	Nov 7
15	Baylor	17	Lexington	Nov 14
12	Tennessee	7	Knoxville	Nov 21
150		194		

COACH: Charlie Bradshaw CAPTS: Jim Foley, Bill Jenkins

1965	– Won 6, Lost	4		
7	Missouri	0	Columbia	Sept 18
16	Mississippi*	7	Lexington	Sept 25
18	Auburn	23	Auburn	Oct 2
26	Florida State*	24	Lexington	Oct 9
21	LSU*	31	Baton Rouge	Oct 16
28	Georgia*	10	Lexington	Oct 23
28	West Virginia	8	Lexington	Oct 30
34	Vanderbilt	0	Nashville	Nov 6
21	Houston*	38	Houston	Nov 13
3	Tennessee	19	Lexington	Nov 20
202		160		

COACH: Charlie Bradshaw CAPTS: Rick Norton, Sam Ball

1966	- Won 3, Lost 6	5, Tied	1	
10	North Carolina*	0	Lexington	Sept 17
0	Mississippi*	17	Jackson	Sept 24
17	Auburn*	7	Lexington	Oct 1
0	Virginia Tech*	7	Lexington	Oct 8
0	LSU*	30	Lexington	Oct 15
15	Georgia	27	Athens	Oct 22
14	West Virginia	14	Morgantown	Oct 29
14	Vanderbilt	10	Lexington	Nov 5
18	Houston	56	Lexington	Nov 12
19	Tennessee	28	Knoxville	Nov 19
107		196		

COACH: Charlie Bradshaw CAPTS: Rich Machel, Larry Seiple

1967	– Won 2, Lost	8		
10	Indiana	12	Bloomington	Sept 23
13	Mississippi	26	Lexington	Sept 30
7	Auburn	48	Auburn	Oct 7
14	Virginia Tech*	24	Lexington	Oct 14
7	LSU*	30	Baton Rouge	Oct 21
7	Georgia*	31	Lexington	Oct 28
22	West Virginia	7	Lexington	Nov 4
12	Vanderbilt	7	Nashville	Nov 11
12	Florida	28	Gainesville	Nov 18
7	Tennessee	17	Lexington	Nov 25
111		230		

COACH: Charlie Bradshaw CAPTS: Kerry Curling, Doug Van Meter

1968	B – Won 3, Lost	7		
12	Missouri	6	Lexington	Sept 21
14	Mississippi	30	Jackson	Sept 28
7	Auburn*	26	Lexington	Oct 5
35	Oregon State*	34	Lexington	Oct 12
3	LSU*	13	Baton Rouge	Oct 19
14	Georgia*	35	Lexington	Oct 26
35	West Virginia	16	Morgantown	Nov 2
0	Vanderbilt	6	Lexington	Nov 9
14	Florida	16	Lexington	Nov 16
7	Tennessee	24	Knoxville	Nov 23
141		206		

COACH: Charlie Bradshaw
CAPTS: Jeff Van Note, Dennis Drinnen

203



1969 - \	Mon 2	oct Q

100	******	•		
30	Indiana	58	Lexington	Sept 20
10	Mississippi*	9	Lexington	Sept 27
3	Auburn	44	Auburn	Oct 4
7	Virginia Tech	6	Blacksburg	Oct 11
10	LSU*	37	Lexington	Oct 18
0	Georgia	30	Athens	Oct 25
6	West Virginia	7	Lexington	Nov 1
6	Vanderbilt	42	Nashville	Nov 8
6	Florida	31	Gainesville	Nov 15
26	Tennessee	31	Lexington	Nov 22
104		295		

COACH: John Ray CAPTS: Wilbur Hackett, Bill Duke

1970 - Won 2, Lost 9

131		233		
0	Tennessee	45	Knoxville	Nov 21
13	Florida	24	Tampa	Nov 14
17	Vanderbilt	18	Lexington	Nov 7
27	N.C. State	2	Lexington	Oct 31
3	Georgia*	19	Lexington	Oct 24
7	LSU*	14	Baton Rouge	Oct 17
6	Utah State*	35	Lexington	Oct 10
15	Auburn	33	Lexington	Oct 3
17	Mississippi	20	Jackson	Sept 26
16	Kansas State	3	Lexington	Sept 19
10	North Carolina	20	Chapel Hill	Sept 12

COACH: John Ray **CAPTS:** Game Captains

1971 - Won 3, Lost 8

144		284		
7	Tennessee	21	Lexington	Nov 20
24	Florida	35	Gainesville	Nov 13
14	Vanderbilt	7	Nashville	Nov 6
33	Virginia Tech	27	Lexington	Oct 30
0	Georgia	34	Athens	Oct 23
13	LSU*	17	Lexington	Oct 16
6	Ohio Univ.*	35	Lexington	Oct 9
6	Auburn	38	Auburn	Oct 2
20	Mississippi	34	Lexington	Sept 25
8	Indiana	26	Bloomington	Sept 18
13	Clemson	10	Clemson	Sept 11

COACH: John Ray CAPTS: Dan Neal, Joe Federspiel

1972 - Won 3. Lost 8

25	Villanova	7	Lexington	Sept 16	
0	Alabama*	35	Birmingham	Sept 23	
34	Indiana	35	Lexington	Sept 30	
17	Miss. State*	13	Lexington	Oct 7	
20	North Carolina	31	Chapel Hill	Oct 14	
0	LSU*	10	Baton Rouge	Oct 21	
7	Georgia	13	Lexington	Oct 28	
7	Tulane*	18	New Orleans	Nov 4	
14	Vanderbilt	13	Lexington	Nov 11	
0	Florida	40	Gainesville	Nov 18	
7	Tennessee	17	Knoxville	Nov 25	
131		232			

COACH: John Ray CAPTS: Dan Neal, Earl Swindle

203

1973 - Won 5, Lost 6

14	Tennessee	16	Lexington	Nov 24
14	1101100			
18	Florida	20	Gainesville	Nov 17
27	Vanderbilt	17	Nashville	Nov 10
34	Tulane	7	Lexington	Nov 3
12	Georgia	7	Athens	Oct 27
21	LSU*	28	Baton Rouge	Oct 20
10	North Carolina*	16	Lexington	Oct 13
42	Miss. State*	14	Jackson	Oct 6
3	Indiana	17	Bloomington	Sept 29
14	Alabama	28	Lexington	Sept 22
31	Virginia Tech	26	Lexington	Sept 15

COACH: Fran Curci CAPTS: Ray Barga, Frank LeMaster

1974 - Won 6, Lost 5

	******	_		
38	Virginia Tech	7	Blacksburg	Sept 14
3	West Virginia	16	Morgantown	Sept 21
28	Indiana	22	Lexington	Sept 28
10	Miami (Ohio)*	14	Lexington	Oct 5
13	Auburn	31	Auburn	Oct 12
20	LSU*	13	Lexington	Oct 19
20	Georgia*	24	Lexington	Oct 26
30	Tulane*	7	New Orleans	Nov 2
38	Vanderbilt	12	Lexington	Nov 9
41	Florida	24	Lexington	Nov 16
7	Tennessee	24	Knoxville	Nov 23
248		194		

COACH: Fran Curci CAPTS: Mike Fanuzzi, Tom Ehlers

1975 - Won 2. Lost 8. Tied 1

VVOII 2, LU31	o, mea i		
Virginia Tech	8	Lexington	Sept 13
Kansas	14	Lexington	Sept 20
Maryland	10	Lexington	Sept 27
Penn State	10	Univ. Park	Oct 4
Auburn*	15	Lexington	Oct 11
LSU*	17	Baton Rouge	Oct 18
Georgia	21	Athens	Oct 25
Tulane	10	Lexington	Nov 1
Vanderbilt	13	Nashville	Nov 8
Florida	48	Gainesville	Nov 15
Tennessee	17	Lexington	Nov 22
	183		
	Virginia Tech Kansas Maryland Penn State Auburn* LSU* Georgia Tulane Vanderbilt Florida	Virginia Tech 8 Kansas 14 Maryland 10 Penn State 10 Auburn* 15 LSU* 17 Georgia 21 Tulane 10 Vanderbilt 13 Florida 48 Tennessee 17	Kansas 14 Lexington Maryland 10 Lexington Penn State 10 Univ. Park Auburn* 15 Lexington LSU* 17 Baton Rouge Georgia 21 Athens Tulane 10 Lexington Vanderbilt 13 Nashville Florida 48 Gainesville Tennessee 17 Lexington

COACH: Fran Curci CAPTS: Wally Pesuit, Tom Ranieri

1976 - Won 9, Lost 3

38	Oregon State	13	Lexington	Sept 11		
16	Kansas	37	Lawrence	Sept 18		
14	West Virginia	10	Lexington	Sept 25		
22	Penn State	6	Lexington	Oct 2		
F-1	Miss. State	0	Jackson	Oct 9		
21	LSU*	7	Lexington	Oct 16		
7	Georgia*	31	Lexington	Oct 23		
14	Maryland	24	College Park	Oct 30		
14	Vanderbilt	0	Lexington	Nov 6		
28	Florida	9	Lexington	Nov 13		
7	Tennessee	0	Knoxville	Nov 20		
SEC CHAMPIONS						
		PEACH B	OWL			
21	North Carolina	0	Atlanta	Dec 31		

137

COACH: Fran Curci **CAPTS:** Game Captains



1977	–Won 10, Lost	1		
10	North Carolina	7	Lexington	Sept 10
6	Baylor	21	Waco	Sept 17
28	West Virginia	13	Lexington	Sept 24
24	Penn State	20	Univ. Park	Oct 1
23	Miss. State*	7	Lexington	Oct 8
33	LSU*	13	Baton Rouge	Oct 15
33	Georgia	0	Athens	Oct 22
32	Virginia Tech*	0	Lexington	Oct 29
28	Vanderbilt	6	Nashville	Nov 5
14	Florida	7	Gainesville	Nov 12
21	Tennessee	17	Lexington	Nov 19
252		111		

COACH: Fran Curci CAPTS: Game Captains

1978 – Won 4, Lost 6, Tied 1						
14	South Carolina*	14	Columbia	Sept 16		
25	Baylor	21	Lexington	Sept 23		
3	Maryland	20	Coll. Park	Sept 30		
0	Penn State*	30	Lexington	Oct 7		
24	Mississippi	17	Oxford	Oct 14		
0	LSU*	21	Lexington	Oct 21		
16	Georgia*	17	Lexington	Oct 28		
28	Virginia Tech	0	Blacksburg	Nov 4		
53	Vanderbilt	2	Lexington	Nov 11		
16	Florida	18	Lexington	Nov 18		
14	Tennessee	29	Knoxville	Nov 25		
193		189				

COACH: Fran Curci CAPTS: Game Captains

1979	Won 5, Lost	6		
14	Miami (Ohio)	15	Lexington	Sept 15
10	Indiana	18	Bloomington	Sept 22
14	Maryland	7	Lexington	Sept 29
6	West Virginia	10	Morgantown	Oct 6
14	Mississippi*	3	Lexington	Oct 13
19	LSU*	23	Baton Rouge	Oct 20
6	Georgia	20	Athens	Oct 27
20	Bowling Green	14	Lexington	Nov 3
29	Vanderbilt	10	Nashville	Nov 10
31	Florida	3	Gainesville	Nov 17
17	Tennessee	20	Lexington	Nov 24
180		143		

COACH: Fran Curci CAPTS: Mike Shutt, Lester Boyd

1980	– Won 3, Lost	8			
17	Utah State	10	Lexington	Sept 6	
7	Oklahoma	29	Norman	Sept 13	
30	Indiana	36	Lexington	Sept 20	
21	Bowling Green	20	Lexington	Sept 27	
0	Alabama	45	Birmingham	Oct 4	
10	LSU*	17	Lexington	Oct 11	
0	Georgia*	27	Lexington	Oct 18	
22	Tulane*	24	New Orleans	Nov 1	
31	Vanderbilt	10	Lexington	Nov 8	
15	Florida	17	Lexington	Nov 15	
14	Tennessee	45	Knoxville	Nov 22	
167		280			

COACH: Fran Curci CAPTS: Ken Roark, Tim Gooch

1981	Won 3, Lost 8	3		
28	N. Texas State	6	Lexington	Sept 5
10	Alabama	19	Lexington	Sept 19
16	Kansas	21	Lawrence	Sept 26
3	Clemson	21	Lexington	Oct 3
14	South Carolina*	28	Lexington	Oct 10
10	LSU*	24	Baton Rouge	Oct 17
0	Georgia	21	Athens	Oct 24
3	Virginia Tech*	29	Lexington	Oct 31
17	Vanderbilt	10	Nashville	Nov 7
12	Florida	33	Gainesville	Nov 14
21	Tennessee	10	Lexington	Nov 21
12/		222		

COACH: Fran Curci CAPTS: Jim Campbell, Greg Long

1982	1982 – Won 0, Lost 10, Tied 1					
9	Kansas State	23	Manhattan	Sept 11		
8	Oklahoma	29	Lexington	Sept 18		
13	Kansas	13	Lexington	Sept 25		
6	Clemson	24	Clemson	Oct 2		
3	Auburn	18	Auburn	Oct 9		
10	LSU*	34	Lexington	Oct 16		
14	Georgia*	27	Lexington	Oct 23		
3	Virginia Tech	29	Blacksburg	Oct 30		
10	Vanderbilt	23	Lexington	Nov 6		
13	Florida	39	Lexington	Nov 13		
7	Tennessee	28	Knoxville	Nov 20		
96		287				

COACH: Jerry Claiborne **CAPTS:** John Maddox, Andy Molls

1983	– won 6, Lost :	s, nea	1		
31	Central Michigan	14	Lexington	Sept 3	
31	Kansas State	12	Lexington	Sept 10	
24	Indiana	13	Lexington	Sept 17	
26	Tulane	14	Lexington	Sept 24	
21	Auburn*	49	Lexington	Oct 8	
21	LSU*	13	Baton Rouge	Oct 15	
21	Georgia	47	Athens	Oct 22	
13	Cincinnati*	13	Lexington	Oct 29	
17	Vanderbilt*	8	Nashville	Nov 5	
7	Florida	24	Gainesville	Nov 12	
0	Tennessee	10	Lexington	Nov 19	
HALL OF FAME BOWL					
16	West Virginia*	20	Birmingham	Dec 22	
228		237			

COACH: Jerry Claiborne CAPTS: Ron Bojald, Scott Schroeder

1984	– Won 9, Lost	3				
42	Kent State	0	Lexington	Sept 8		
48	Indiana	14	Bloomington	Sept 15		
30	Tulane	26	New Orleans	Sept 22		
27	Rutgers*	14	Lexington	Oct 6		
17	Miss. State	13	Starkville	Oct 13		
10	LSU	36	Lexington	Oct 20		
7	Georgia	37	Lexington	Oct 27		
31	N. Texas State	7	Lexington	Nov 3		
27	Vanderbilt	18	Lexington	Nov 10		
17	Florida	25	Lexington	Nov 17		
17	Tennessee	12	Knoxville	Nov 24		
HALL OF FAME BOWL						
20	Wisconsin*	19	Birmingham	Dec 29		
293		221				

COACH: Jerry Claiborne **CAPTS:** Oliver White, Dave Thompson



1985 - \	Man	E 1	oct	6

1303	**************************************	,		
26	Bowling Green	30	Lexington	Sept 14
16	Tulane	11	Lexington	Sept 21
27	Cincinnati	7	Lexington	Sept 28
26	Clemson*	7	Lexington	Oct 5
33	Miss. State*	19	Lexington	Oct 12
0	LSU*	10	Baton Rouge	Oct 19
6	Georgia	26	Athens	Oct 26
23	E. Tennessee St.	13	Lexington	Nov 2
24	Vanderbilt	31	Nashville	Nov 9
13	Florida	15	Gainesville	Nov 16
0	Tennessee	42	Lexington	Nov 23
194		211		

COACH: Jerry Claiborne

CAPTS: Ken Pietrowiak, Jon Dumbauld

1986	1986 – Won 5, Lost 5, Tied 1					
16	Rutgers	16	Lexington	Sept 13		
37	Kent State	12	Lexington	Sept 20		
37	Cincinnati	20	Cincinnati	Sept 27		
32	So. Mississippi*	0	Lexington	Oct 4		
13	Mississippi	33	Jackson	Oct 11		
16	LSU*	25	Lexington	Oct 18		
9	Georgia*	31	Lexington	Oct 25		
15	Virginia Tech	17	Blacksburg	Nov 1		
34	Vanderbilt	22	Lexington	Nov 8		
10	Florida	3	Lexington	Nov 15		
9	Tennessee	28	Knoxville	Nov 22		
228		187				

COACH: Jerry Claiborne CAPTS: Bill Ransdell, Tom Wilkins

1987 - Won 5, Lost 6

1307	**************************************	U		
41	Utah State	0	Lexington	Sept 12
34	Indiana	15	Lexington	Sept 19
18	Rutgers*	19	E. Rutherford	Sept 26
28	Ohio Univ.	0	Lexington	Oct 3
35	Mississippi*	6	Lexington	Oct 10
9	LSU	34	Baton Rouge	Oct 17
14	Georgia	17	Athens	Oct 24
14	Virginia Tech*	7	Lexington	Oct 31
29	Vanderbilt	38	Nashville	Nov 7
14	Florida	27	Gainesville	Nov 14
22	Tennessee	24	Lexington	Nov 21
258		187		

COACH: Jerry Claiborne CAPTS: Jeff Kremer, Dermontti Dawson

1988 - Won 5, Lost 6

18	Central Michigan	7	Lexington	Sept 3
10	Auburn	20	Auburn	Sept 10
15	Indiana	36	Bloomington	Sept 17
38	Kent State	14	Lexington	Sept 24
27	Alabama	31	Lexington	Oct 1
12	LSU*	15	Baton Rouge	Oct 15
16	Georgia	10	Lexington	Oct 22
24	So. Illinois*	10	Lexington	Oct 29
14	Vanderbilt*	13	Lexington	Nov 5
19	Florida	24	Lexington	Nov 12
24	Tennessee	28	Knoxville	Nov 19
217		208		

COACH: Jerry Claiborne CAPTS: Bo Smith, Chris Chenault

1989 - Won 6. Lost 5

	0, =001	_		
17	Indiana	14	Lexington	Sept 9
13	North Carolina	6	Lexington	Sept 16
3	Alabama	15	Tuscaloosa	Sept 23
12	Auburn	24	Lexington	Oct 7
33	Rutgers*	26	Lexington	Oct 14
27	LSU*	21	Lexington	Oct 21
23	Georgia	34	Athens	Oct 28
31	Cincinnati	0	Lexington	Nov 4
15	Vanderbilt	11	Nashville	Nov 11
28	Florida	38	Gainesville	Nov 18
10	Tennessee	31	Lexington	Nov 25
212		220		

COACH: Jerry Claiborne CAPTS: Andy Murray, Oliver Barnett

1990 - Won 4. Lost 7

1330	**************************************	,		
20	Central Michigan	17	Lexington	Sept 1
8	Rutgers*	24	E. Rutherford	Sept 8
24	Indiana	45	Lexington	Sept 15
13	North Carolina	16	Chapel Hill	Sept 22
29	Ole Miss	35	Oxford	Oct 6
17	Miss. State*	15	Lexington	Oct 13
20	LSU*	30	Baton Rouge	Oct 20
26	Georgia*	24	Lexington	Oct 27
28	Vanderbilt	21	Lexington	Nov 10
15	Florida	47	Lexington	Nov 17
28	Tennessee	42	Knoxville	Nov 24
228		316		

COACH: Bill Curry CAPTS: Freddie Maggard, Randy Holleran

1991 - Won 3, Lost 8

26	LSU	29	Lexington	Oct 19
27	Georgia	49	Athens	Oct 26
20	Cincinnati	17	Lexington	Nov 2
7	Vanderbilt	17	Nashville	Nov 9
26	Florida	35	Gainesville	Nov 16
7	Tennessee	16	Lexington	Nov 23
190		268		

COACH: Bill Curry CAPTS: Greg Lahr, Joey Couch

1992 - Won 4, Lost 7

207		280		
13	Tennessee	34	Knoxville	Nov 21
13	Cincinnati	17	Cincinnati	Nov 14
7	Vanderbilt	20	Lexington	Nov 7
36	Miss. State*	37	Lexington	Oct 31
7	Georgia*	40	Lexington	Oct 24
27	LSU*	25	Baton Rouge	Oct 17
14	Mississippi*	24	Oxford	Oct 3
13	So. Carolina	9	Lexington	Sept 26
37	Indiana*	25	Lexington	Sept 19
19	Florida	35	Gainesville	Sept 12
21	Central Michigan*	14	Lexington	Sept 5

COACH: Bill Curry

CAPTS: Pookie Jones, Dean Wells, Travis Powers



1993	– Won 6, Lost 6	5		
35	Kent*	0	Lexington	Sept 4
20	Florida*	24	Lexington	Sept 11
8	Indiana	24	Bloomington	Sept 18
21	South Carolina*	17	Columbia	Sept 23
21	Mississippi* (HC)	0	Lexington	Oct 2
35	LSU*	17	Lexington	Oct 16
28	Georgia	33	Athens	Oct 23
26	Miss. State	17	Starkville	Oct 30
7	Vanderbilt	12	Nashville	Nov 6
6	East Carolina	3	Lexington	Nov 13
0	Tennessee	48	Lexington	Nov 20
		PEACH E	BOWL	
13	Clemson*	14	Atlanta	Dec. 31
207		195		

COACH: Bill Curry CAPTS: Pookie Jones, Marty Moore, James Tucker

Lexington

Knoxville

Nov 12

Nov 19

1994 - Won 1, Lost 10 20 Louisville* 14 Sept 3 Lexington 7 Florida 73 Gainesville Sept 10 29 Indiana* 59 Lexington Sept 17 9 South Carolina* 23 Lexington Sept 24 Sept 29 14 Auburn* 41 Auburn 13 LSU* 17 Baton Rouge Oct 15 Georgia* 30 34 Lexington Oct 22 47 Miss. State* Lexington Oct 29 Vanderbilt 6 24 Lexington Nov 5

149 405 COACH: Bill Curry CAPTS: Mark Askin, Melvin Johnson, Robert Stinson, Randy Wyatt

21

52

1995 - Won 4. Lost 7

NE Louisiana

Tennessee

14

0

1333	**************************************	,		
10	Louisville*	13	Lexington	Sept 2
7	Florida*	42	Lexington	Sept 9
17	Indiana	10	Bloomington	Sept 16
35	South Carolina	30	Columbia	Sept 23
21	Auburn*	42	Lexington	Sept 30
24	LSU*	16	Lexington	Oct 14
3	Georgia	12	Athens	Oct 21
32	Miss. State	42	Starkville	Oct 28
10	Vanderbilt	14	Nashville	Nov 4
33	Cincinnati	14	Lexington	Nov 11
31	Tennessee	34	Lexington	Nov 18
223		269		

COACH: Bill Curry CAPTS: Barry Jones, Mike Schlegel, David Snardon, James Tucker

1996 - Won 4, Lost 7

14	Louisville*	38	Lexington	Aug 31
3	Cincinnati	24	Cincinnati	Sept 7
3	Indiana*	0	Lexington	Sept 21
0	Florida	65	Gainesville	Sept 28
7	Alabama	35	Tuscaloosa	Oct 5
14	South Carolina*	25	Lexington	Oct 12
14	LSU*	41	Baton Rouge	Oct 19
24	Georgia*	17	Lexington	Oct 26
24	Miss. State	21	Lexington	Nov 9
25	Vanderbilt	0	Lexington	Nov 16
10	Tennessee	56	Knoxville	Nov 23
138		322		

COACH: Bill Curry CAPTS: Billy Jack Haskins, Van Hiles 1997 - Won 5, Lost 6

	******	_		
38	Louisville	24	Lexington	Aug 30
27	Miss. State	35	Starkville	Sept 6
49	Indiana	7	Bloomington	Sept 20
28	Florida	55	Lexington	Sept 27
40	Alabama* (OT)	34	Lexington	Oct 4
24	South Carolina	38	Columbia	Oct 11
49	NE Louisiana*	14	Lexington	Oct 18
13	Georgia	23	Athens	Oct 25
28	LSU*	63	Lexington	Nov 1
21	Vanderbilt	10	Nashville	Nov 15
31	Tennessee	59	Lexington	Nov 22
348		362		

COACH: Hal Mumme

CAPTS: Tremayne Martin, John Schlarman, Littleton Ward

Taao	– won /,	LUST 2
68	Louisville	

68	Louisville	34	Louisville	Sept 5
52	Eastern Kentucky	7	Lexington	Sept 12
31	Indiana	27	Lexington	Sept 19
35	Florida	51	Gainesville	Sept 26
20	Arkansas*	27	Little Rock	Oct 3
33	South Carolina*	28	Lexington	Oct 10
39	LSU*	36	Baton Rouge	Oct 17
26	Georgia	28	Lexington	Oct 24
37	Miss. State*	35	Lexington	Nov 7
55	Vanderbilt	17	Lexington	Nov 14
21	Tennessee	59	Knoxville	Nov 21
	OL	JTBACK E	BOWL	
14	Penn State	26	Tampa	Jan 1
431		375		

COACH: Hal Mumme

CAPTS: Tim Couch, Jeff Snedegar

1999 - Won 6, Lost 6

28	Louisville	56	Lexington	Sept 4
45	Connecticut	14	Lexington	Sept 11
44	Indiana	35	Bloomington	Sept 18
10	Florida*	38	Lexington	Sept 25
31	Arkansas	20	Lexington	Oct 2
30	South Carolina	10	Columbia	Oct 9
31	LSU	5	Lexington	Oct 16
34	Georgia	49	Athens	Oct 23
22	Miss. State*	23	Starkville	Nov 4
19	Vanderbilt*	17	Nashville	Nov 13
21	Tennessee	56	Lexington	Nov 20
	HOMEPOIN	IT.COM N	IUSIC CITY BOWL	
13	Syracuse	20	Nashville	Dec 29
328		343		

COACH: Hal Mumme

CAPTS: Dusty Bonner, George Massey, Marlon McCree, Jeff Snedegar, Anwar Stewart, Anthony White

2000 - Won 2, Lost 9

34	Louisville* (OT)	40	Louisville	Sept 2
27	South Florida	9	Lexington	Sept 9
41	Indiana*	34	Lexington	Sept 16
31	Florida	59	Gainesville	Sept 23
17	Mississippi*	35	Oxford	Sept 30
17	South Carolina*	20	Lexington	Oct 7
0	LSU	34	Baton Rouge	Oct 14
30	Georgia	34	Lexington	Oct 21
17	Miss. State	35	Lexington	Nov 4
20	Vanderbilt	24	Lexington	Nov 11
20	Tennessee	59	Knoxville	Nov 18
254		383		

COACH: Hal Mumme

CAPTS: Willie Gary, Derek Homer, Eric Kelly, Quentin McCord, Marlon McCree, Jimmy Robinson, Grayson Smith, Omar Smith



2001 -	- Won	2.	Lost	9
--------	-------	----	------	---

10	Louisville	36	Lexington	Sept 1
28	Ball State	20	Lexington	Sept 8
10	Florida	44	Lexington	Sept 22
31	Mississippi	42	Lexington	Sept 29
6	South Carolina	42	Columbia	Oct 6
25	LSU*	29	Lexington	Oct 13
29	Georgia	43	Athens	Oct 20
14	Miss. State	17	Starkville	Nov 3
56	Vanderbilt	30	Nashville	Nov 10
35	Tennessee	38	Lexington	Nov 17
15	Indiana	26	Bloomington	Dec 1
259		367		

COACH: Guy Morriss CAPTS: Dougie Allen, Ronnie Riley

2002 - Won 7, Lost 5

41 0	Miss. State LSU Vanderbilt Tennessee	24 33 21 24	Starkville Lexington Lexington Knoxville	Nov 2 Nov 9 Nov 16 Nov 30
41	LSU	33	Lexington	Nov 9
30	Miss. State	24	Starkville	Nov 2
45				
24	Georgia	52	Lexington	Oct 26
29	Arkansas	17	Fayetteville	Oct 19
12	South Carolina*	16	Lexington	Oct 12
34	Florida	41	Gainesville	Sept 28
44	Middle Tennessee	22	Lexington	Sept 21
27	Indiana*	17	Lexington	Sept 14
77	Texas-El Paso	17	Lexington	Sept 7
22	Louisville*	17	Louisville	Sept 1

COACH: Guy Morriss CAPTS: Jared Lorenzen, Glenn Pakulak, Ronnie Riley

2003 - Won 4, Lost 8

2003	**************************************	,		
24	Louisville*	40	Lexington	Aug 31
37	Murray State*	6	Lexington	Sept 6
17	Alabama*	27	Tuscaloosa	Sept 13
34	Indiana	17	Bloomington	Sept 20
21	Florida	24	Lexington	Sept 27
21	South Carolina*	27	Columbia	Oct 9
35	Ohio*	14	Lexington	Oct 18
42	Miss. State	17	Lexington	Oct 25
63	Arkansas* (7 OT)	71	Lexington	Nov 1
17	Vanderbilt	27	Nashville	Nov 15
10	Georgia	30	Athens	Nov 22
7	Tennessee	20	Lexington	Nov 29
328		321		

COACH: Rich Brooks
CAPTS: Jared Lorenzen, Vincent "Sweet Pea" Burns

2004 - Won 2, Lost 9

	,			
0	Louisville	28	Louisville	Sept 5
51	Indiana*	32	Lexington	Sept 18
3	Florida	20	Gainesville	Sept 25
16	Ohio*	28	Lexington	Oct 2
17	Alabama	45	Lexington	Oct 9
7	South Carolina*	12	Lexington	Oct 16
10	Auburn	42	Auburn	Oct 23
7	Miss. State	22	Starkville	Oct 30
17	Georgia	62	Lexington	Nov 6
14	Vanderbilt	13	Lexington	Nov 13
31	Tennessee	37	Knoxville	Nov 27
173		341		

COACH: Rich Brooks CAPTS: Shane Boyd, Vincent "Sweet Pea" Burns 2005 - Won 3, Lost 8

239		375		
8	Tennessee	27	Lexington	Nov 26
13	Georgia	45	Athens	Nov 19
48	Vanderbilt	43	Nashville	Nov 12
27	Auburn	49	Lexington	Nov 5
13	Miss. State*	7	Lexington	Oct 29
7	Mississippi	13	Oxford	Oct 22
16	South Carolina	44	Columbia	Oct 8
28	Florida	49	Lexington	Sept 24
14	Indiana	38	Bloomington	Sept 17
41	Idaho State*	29	Lexington	Sept 10
24	Louisville	31	Lexington	Sept 4

COACH: Rich Brooks
CAPTS: Muhammad Abdullah, Tommy Cook

2006 - Won 8, Lost 5

28	Louisville*	59	Louisville	Sept 3	
41	Texas State*	7	Lexington	Sept 9	
31	Ole Miss*	14	Lexington	Sept 16	
7	Florida*	26	Gainesville	Sept 23	
45	Central Michigan*	36	Lexington	Sept 30	
17	South Carolina*	24	Lexington	Oct 7	
0	LSU*	49	Baton Rouge	Oct 14	
34	Miss. State	31	Starkville	Oct 28	
24	Georgia	20	Lexington	Nov 4	
38	Vanderbilt	26	Lexington	Nov 11	
42	Louisiana-Monroe	40	Lexington	Nov 18	
12	Tennessee	17	Knoxville	Nov 25	
GAYLORD HOTELS MUSIC CITY BOWL					
28	Clemson	20	Nashville	Dec 29	
247		200			

COACH: Rich Brooks
CAPTS: Keenan Burton, Lamar Mills

007 Was 0 Last 5

2007 -	- Won 8, Lost 5				
51	Eastern Kentucky*	10	Lexington	Sept 1	
56	Kent State*	20	Lexington	Sept 8	
40	Louisville*	34	Lexington	Sept 15	
42	Arkansas*	29	Fayetteville	Sept 22	
45	Florida Atlantic	17	Lexington	Sept 29	
23	South Carolina*	38	Columbia	Oct 4	
43	LSU (3 OT)	37	Lexington	Oct 13	
37	Florida	45	Lexington	Oct 20	
14	Mississippi State	31	Lexington	Oct 27	
27	Vanderbilt	20	Nashville	Nov 10	
13	Georgia	24	Athens	Nov 17	
50	Tennessee (4 OT)	52	Lexington	Nov 24	
GAYLORD HOTELS MUSIC CITY BOWL					
35	Florida State	28	Nashville	Dec 31	

475 385

COACH: Rich Brooks

CAPTS: Andre' Woodson, Wesley Woodyard

2008 - Won 7, Lost 6

27	Louisville	2	Louisvile	Aug 31
38	Norfolk State*	3	Lexington	Sept 6
20	Middle Tennessee*	14	Lexington	Sept 13
41	W. Kentucky*	3	Lexington	Sept 27
14	Alabama	17	Tuscaloosa	Oct 4
17	South Carolina	24	Lexington	Oct 11
21	Arkansas*	20	Lexington	Oct 18
5	Florida	63	Gainesville	Oct 25
14	Miss. State	13	Starkville	Nov 1
38	Georgia	42	Lexington	Nov 8
24	Vanderbilt*	31	Lexington	Nov 15
10	Tennessee*	28	Knoxville	Nov 29
AUTOZONE LIBERTY BOWL				
25	East Carolina	19	Memphis	Jan 2
294		279		

COACH: Rich Brooks CAPTS: Braxton Kelley, Tony Dixon

13

Tennessee*



Nov 30

2009	- Won 7, Lost 6			
42	Miami (Ohio)	0	Cincinnati	Sept 5
31	Louisville	27	Lexington	Sept 19
7	Florida*	41	Lexington	Sept 26
20	Alabama	38	Lexington	Oct 3
26	South Carolina	28	Columbia	Oct 10
21	Auburn*	14	Auburn	Oct 17
36	La-Monroe*	13	Lexington	Oct 24
24	Mississippi State*	31	Lexington	Oct 31
37	Eastern Kentucky	12	Lexington	Nov 7
24	Vanderbilt	13	Nashville	Nov 14
34	Georgia*	27	Athens	Nov 21
24	Tennessee* (1 OT)	30	Lexington	Nov 28
	GAYLORD HO	TELS	MUSIC CITY BOWL	
13	Clemson	21	Nashville	Dec 27
339		295		
			COACL	I. Rich Brook

COACH: Rich Brooks CAPTS: Zipp Duncan, Corey Peters

2010 – Won 6, Lost 7					
23	Louisville	16	Louisville	Sept 4	
63	Western Ky.*	28	Lexington	Sept 11	
47	Akron*	10	Lexington	Sept 18	
14	Florida*	48	Gainesville	Sept 25	
35	Ole Miss	42	Oxford	Oct 2	
34	Auburn*	37	Lexington	Oct 9	
31	South Carolina*	28	Lexington	Oct 16	
31	Georgia*	44	Lexington	Oct 23	
17	Mississippi State*	24	Starkville	Oct 30	
49	Char. Southern	21	Lexington	Nov 6	
38	Vanderbilt	20	Lexington	Nov 13	
14	Tennessee	24	Knoxville	Nov 27	
BBVA COMPASS BOWL					
10	Pittsburgh	27	Birmingham	Jan 8	
339		295			

COACH: Joker Phillips CAPTS: DeQuin Evans, Randall Cobb

2011	– Won 5, Lost /			
14	Western Ky.*	3	Nashville	Sept 1
27	Central Michigan	13	Lexington	Sept 10
17	Louisville*	24	Lexington	Sept 17
10	Florida*	48	Lexington	Sept 24
7	LSU	35	Baton Rouge	Oct 1
3	South Carolina	54	Columbia	Oct 8
38	Jacksonville State	14	Lexington	Oct 22
16	Mississippi State*	28	Lexington	Oct 29
30	Ole Miss	13	Lexington	Nov 5
8	Vanderbilt	38	Nashville	Nov 12
10	Georgia	19	Athens	Nov 19
10	Tennessee	7	Lexington	Nov 26
190		296		

COACH: Joker Phillips CAPTS: Stuart Hines, Danny Trevathan

2012	2012 – Won 2, Lost 10					
14	Louisville	32	Louisville	Sept 2		
47	Kent State*	14	Lexington	Sept 8		
31	WKU* (1 OT)	32	Lexington	Sept 15		
0	Florida	38	Gainesville	Sept 22		
17	South Carolina*	38	Lexington	Sept 29		
14	Mississippi State	27	Lexington	Oct 6		
7	Arkansas*	49	Fayetteville	Oct 13		
24	Georgia*	29	Lexington	Oct 20		
10	Missouri	33	Col.umbia	Oct 27		
0	Vanderbilt	40	Lexington	Nov 3		
34	Samford	3	Lexington	Nov 10		
17	Tennessee	37	Knoxville	Nov 24		
215		372				

COACH: Joker Phillips CAPTS: Matt Smith, Collins Ukwu

2013	2013 – Won 2, Lost 10					
26	WKU*	35	Nashville	Aug 31		
41	Miami (Ohio)	7	Lexington	Sept 7		
13	Louisville	27	Lexington	Sept 14		
7	Florida*	24	Lexington	Sept 28		
28	South Carolina*	35	Columbia	Oct 5		
7	Alabama*	48	Lexington	Oct 12		
22	Mississippi State*	28	Starkville	Oct 24		
48	Alabama State *	14	Lexington	Nov 2		
17	Missouri	48	Lexington	Nov 9		
6	Vanderbilt	22	Nashville	Nov 16		
17	Georgia*	59	Athens	Nov 23		

246 COACH: Mark Stoops CAPTS: Avery Williamson and game captains

Lexington

27

374

2014	– Won 5, Lost 7	,		
59	UT Martin	14	Lexington	Aug 30
20	Ohio	3	Lexington	Sept 6
30	Florida* (3 OT)	36	Gainesville	Sept 13
17	Vanderbilt	7	Lexington	Sept 27
45	South Carolina*	38	Lexington	Oct 4
48	ULM	14	Lexington	Oct 11
3	LSU*	41	Baton Rouge	Oct 18
31	Mississippi State	45	Lexington	Oct 25
10	Missouri	20	Columbia	Nov 1
31	Georgia	63	Lexington	Nov 8
16	Tennessee	50	Knoxville	Nov 15
40	Louisville	44	Louisville	Nov 29
350		375		

COACH: Mark Stoops CAPTS: Javess Blue, Alvin "Bud" Dupree, Za'Darius Smith, Jordan Swindle

2015	- Won 5, Lost 7			
40	UL Lafayette*	33	Lexington	Sept 5
26	South Carolina*	22	Columbia	Sept 12
9	Florida*	14	Lexington	Sept 19
21	Missouri*	13	Lexington	Sept 26
34	Eastern Ky. (OT)*	27	Lexington	Oct 3
27	Auburn*	30	Lexington	Oct 15
16	Mississippi State*	42	Starkville	Oct 24
21	Tennessee*	52	Lexington	Oct 31
3	Georgia	27	Athens	Nov 7
17	Vanderbilt	21	Nashville	Nov 14
58	Charlotte*	10	Lexington	Nov 21
24	Louisville	38	Lexington	Nov 28
296			329	

COACH: Mark Stoops CAPTS: Farrington Huguenin, Josh Forrest, Patrick Towles, Jordan Swindle, Melvin Lewis, A.J. Stamps

2016	- Won 7, Lost 6			
35	Southern Miss*	44	Lexington	Sept 3
7	Florida	45	Gainesville	Sept 10
62	New Mexico St.	42	Lexington	Sept 17
17	South Carolina*	10	Lexington	Sept 24
6	Alabama*	34	Tuscaloosa	Oct 1
20	Vanderbilt	13	Lexington	Oct 8
40	Mississippi State*	38	Lexington	Oct 22
35	Missouri	21	Columbia	Oct 29
24	Georgia*	27	Lexington	Nov 5
36	Tennessee	49	Knoxville	Nov 12
49	Austin Peay	13	Lexington	Nov 19
41	Louisville	38	Louisville	Nov 26
	TAX	KSLAYE	R BOWL	
18	Georgia Tech	33	Jacksonville	Dec 31
390		407		

COACH: Mark Stoops CAPTS: Jon Toth, Courtney Miggins, Courtney Love, Jeff Badet, Jojo Kemp, Marcus McWilson



2017 - Won 7, Lost 6

201	/ - WOII /, LOSE 0	,		
24	Southern Miss	17	Hattiesburg	Sept 2
27	Eastern Ky.	16	Lexington	Sept 9
23	South Carolina*	13	Columbia	Sept 16
27	Florida*	28	Lexington	Sept 23
24	Eastern Mich.	20	Lexington	Sept 30
40	Missouri*	34	Lexington	Oct 7
7	Mississippi State	45	Starkville	Oct 21
29	Tennessee*	26	Lexington	Oct 28
34	Ole Miss	37	Lexington	Nov 4
44	Vanderbilt	21	Nashville	Nov 11
13	Georgia	42	Athens	Nov 18
17	Louisville	44	Lexington	Nov 25
	FRANKLIN AMERICA	N MOR	TGAGE MUSIC CITY	Y BOWL
23	Northwestern	24	Nashville	Dec 29
332		367		

COACH: Mark Stoops

CAPTS: Mike Edwards, Nick Haynes, Stephen Johnson, Courtney Love, Garrett Johnson, Charles Walker

201	0	Won	10	Loct	2

35	Central Michigan	20	Lexington	Sept 1
27	Florida*	16	Gainesville	Sept 8
48	Murray State	10	Lexington	Sept 15
28	Mississippi State*	7	Lexington	Sept 22
24	South Carolina*	10	Lexington	Sept 29
14	Texas A&M (OT)*	20	College Station	Oct 6
14	Vanderbilt*	7	Lexington	Oct 20
15	Missouri	14	Columbia	Oct 27
17	Georgia	34	Lexington	Nov 3
7	Tennessee	24	Knoxville	Nov 10
34	Middle Tennessee	23	Lexington	Nov 17
56	Louisville*	10	Louisville	Nov 24
	VRB	O CITR	US BOWL	
27	Penn State	24	Orlando	Jan 1
346		219		

COACH: Mark Stoops

CAPTS: Josh Allen, George Asafo-Adjei, C.J. Conrad, Kash Daniel, Mike Edwards , Benny Snell Jr.

2019 - Won 8 Lost 5

2013	- WUII o, LUST 5			
38	Toledo	24	Lexington	Aug 31
38	Eastern Michigan*	17	Lexington	Sept 7
21	Florida*	29	Lexington	Sept 14
13	Mississippi State	28	Starkville	Sept 21
7	South Carolina*	24	Columbia	Sept 28
24	Arkansas*	20	Lexington	Oct 12
0	Georgia*	21	Athens	Oct 19
29	Missouri*	7	Lexington	Oct 26
13	Tennessee*	17	Lexington	Nov 9
38	Vanderbilt	14	Nashville	Nov 16
50	UT Martin	7	Lexington	Nov 23
45	Louisville	13	Lexington	Nov 30
		BELK B	OWL	
37	Virginia Tech	30	Charlotte	Dec 31
353		251		

COACH: Mark Stoops

CAPTS: Lynn Bowden Jr., Kash Daniel, Logan Stenberg, Terry Wilson, Josh Paschal

	#	2020	_	Won	5.	Lost 6
--	---	------	---	-----	----	--------

	,	•		
13	Auburn	29	Auburn	Sept 26
41	Ole Miss (OT)	42	Lexington	Oct 3
24	Mississippi State*	2	Lexington	Oct 10
34	Tennessee	7	Knoxville	Oct 17
10	Missouri	20	Columbus	Oct 24
3	Georgia	14	Lexington	Oct 31
38	Vanderbilt	35	Lexington	Nov 14
3	Alabama	63	Tuscaloosa	Nov 21
10	Florida	34	Gainesville	Nov 28
41	South Carolina*	18	Lexington	Dec 5
	TAXSLA	YER G	ATOR BOWL	
23	NC State	21	Jacksonville	Jan 2

240 285

COACH: Mark Stoops

CAPTS: Josh Ali, Quinton Bohanna, Yusuf Corker, Max Duffy, Drake Jackson, Josh Paschal, DeAndre Square, Boogie Watson, Terry Wilson and Landon Young

Due to COVID 19, 2020 was a 10-game, SEC-only regular season schedule

* indicates night game



KENTUCKY'S GAME-WINNING SCORES IN THE FOURTH QUARTER

(Since 1940)

- Dec. 31, 2019 vs. Virginia Tech: 13-yard touchdown pass from Lynn Bowden Jr. to Josh Ali with: 19 seconds left, won the game 37-30
- Oct. 12, 2019 vs. Arkansas: 24-yard touchdown run by Lynn Bowden Jr. with 6:53 left, won the game 24-20
- Oct. 27, 2018 vs. Missouri: 2-yard touchdown pass from Terry Wilson to C.J. Conrad with 0:00 left, won the game 15-14
- Oct. 20, 2018 vs. Vanderbilt: 7-yard touchdown run by Benny Snell Jr., with 8:04 left, won the game 14-7
- Oct. 7, 2017 vs. Missouri: 53-yard field goal made by Austin MacGinnis with 9:40 left, put Kentucky up 37-34, went on to win 40-34
- Nov. 26, 2016 at Louisville: 47-yard field goal made by Austin MacGinnis with 12 seconds left, won the game 41-38
- Oct. 22, 2016 vs. Mississippi State: 51-yard field goal made by Austin MacGinnis as time expired, won the game 40-38
- Sep. 24, 2016 vs. South Carolina: one-yard touchdown run by Benny Snell with 10:21 left, won the game 17-10
- Sep. 5, 2015 vs. Louisiana-Lafayette: 12-yard touchdown run by Mikel Horton with 57 seconds left, won the game 40-33
- Oct. 4, 2014 vs. South Carolina: six-yard interception return for a touchdown by Bud Dupree with 2:29 left, won the game 45-38
- Nov. 5, 2011 vs. Ole Miss: 38-yard touchdown pass from Maxwell Smith to La'Rod King with 12:22 left, put Kentucky up 16-13, went on to win 30-13
- Oct. 16, 2010 vs. South Carolina: 24-yard touchdown pass from Mike Hartline to Randall Cobb with 1:15 left, won the game 31-28
- Nov. 21, 2009 at Georgia: one-yard touchdown run by Randall Cobb with 9:55 left, won the game 34-27
- Oct. 17, 2009 at Auburn: four-yard touchdown run by Randall Cobb with 3:17 left, won the game 21-14
- Sep. 19, 2009 vs. Louisville: 12-yard touchdown pass from Mike Hartline to Randall Cobb with 4:28 left, won the game 31-27
- Jan. 2, 2009 vs. ECU (Liberty Bowl): 56-yard fumble return for a touchdown by Ventrell Jenkins with 3:02 left, won the game 25-19
- Oct. 18, 2008 vs. Arkansas: 21-yard touchdown pass from Mike Hartline to Randall Cobb with 2:21 left, won the game 21-20
- Sep. 13, 2008 vs. Middle Tennessee State: six-yard touchdown pass from Mike Hartline to Derrick Locke with 12:20 left, put Kentucky up 17-14, went on to win 20-14
- Nov. 10, 2007 at Vanderbilt: four-yard touchdown run by Derrick Locke with 5:58 left, won the game 27-20
- Sep. 22, 2007 at Arkansas: 32-yard touchdown pass from Andre Woodson to Keenan Burton with 4:02 left, put Kentucky up 35-29, went on to win 42-29
- Sep. 15, 2007 vs. Louisville: 57-yard touchdown pass from Andre Woodson to Stevie Johnson with 28 seconds left, won the game 40-34
- Nov. 18, 2006 vs. Louisiana-Monroe: 34-yard field goal made by Lones Seiber with 14:08 left, put Kentucky up 36-34, went on to win 42-40
- Nov. 11, 2006 vs. Vanderbilt: three-yard touchdown run by Rafael Little with 13:16 left, put Kentucky up 24-20, went on to win 38-26

- Nov. 4, 2006 vs. Georgia: three-yard touchdown run by Tony Dixon with 1:21 left, won the game 24-20
- Sep. 10, 2005 vs. Idaho State: 99-yard kickoff return for a touchdown by Rafael Little with 4:51 left, put Kentucky up 34-29, went on to win 41-29
- Nov. 13, 2004 vs. Vanderbilt: 25-yard touchdown pass from Shane Boyd to Glenn Holt with 1:39 left, won the game 14-13
- Sep. 14, 2002 vs. Indiana: six-yard touchdown pass from Jared Lorenzen to Chase Harp with 14:54 left, put Kentucky up 21-17, went on to win 27-17
- Sep. 16, 2000 vs. Indiana: 21-yard fumble return for a touchdown by Matt Layow with 1:57 left, won the game 41-34
- Oct. 17, 1998 at LSU: 33-yard field goal made by Seth Hanson as time expired, won the game 39-36
- Sep. 19, 1998 vs. Indiana: 46-yard interception return for a touchdown by John Rader with 11:36 left, won the game 31-27
- Nov. 9, 1996 vs. Mississippi State: 24-yard touchdown pass from Billy Jack Haskins to Norman Mason with 7:03 left, won the game 24-21
- Sep. 21, 1996 vs. Indiana: 26-yard field goal made by Brian Johnson with 14 seconds left, won the game 3-0
- Oct. 14, 1995 vs. LSU: six-yard touchdown run by Raymond McLaurin with 9:06 left, put Kentucky up 21-16, went on to win 24-16
- Sep. 16, 1995 at Indiana: 42-yard touchdown run by Billy Jack Haskins with 13:10 left, put Kentucky up 14-10, went on to win 17-10
- Sep. 3, 1994 vs. Louisville: four-yard touchdown run by Antonio O'Ferral with 3:18 left, won the game 20-14
- Nov. 13, 1993 vs. East Carolina: 30-yard field goal made by Nicky Nickels with 28 seconds left, won the game 6-3
- Sep. 23, 1993 at South Carolina: one-yard touchdown run by Michael Woodfork with 4:55 left, won the game 21-17
- Nov. 2, 1991 vs. Cincinnati: 53-yard field goal made by Doug Pelfrey as time expired, won the game 20-17
- Nov. 10, 1990 vs. Vanderbilt: five-yard touchdown pass from Freddie Maggard to John Bolden with 10:31 left, won the game 28-21
- Oct. 27, 1990 vs. Georgia: 32-yard field goal made by Doug Pelfrey with seven seconds left, won the game 26-24
- Sep. 1, 1990 vs. Central Michigan: 32-yard field goal made by Doug Pelfrey with 12:23 left, won the game 20-17
- Nov. 11, 1989 at Vanderbilt: eight-yard touchdown run by Mike Thomas with 8:04 left, won the game 15-11
- Nov. 2, 1985 vs. East Tennessee State: eight-yard touchdown run by Ivy Joe Hunter, put Kentucky up 20-13, went on to win 23-13
- Sep. 21, 1985 vs. Tulane: 20-yard touchdown run by Mark Higgs with 2:17 left, won the game 16-11
- Dec. 29, 1984 vs. Wisconsin (Hall of Fame Bowl): 52-yard field goal made by Doug Pelfrey with 8:55 left, won the game 20-19
- Oct. 13, 1984 at Mississippi State: one-yard touchdown run by George Adams with 6:54 left, won the game 17-13
- Sep. 22, 1984 at Tulane: two-yard touchdown run by George Adams with 8:58 remaining, won the game 30-26



- Nov. 7, 1981 at Vanderbilt: 87-yard punt return for a touchdown by Andy Molls with 5:29 left, won the game 17-10
- Sep. 27, 1980 vs. Bowling Green: one-yard touchdown run by Randy Brooks, put Kentucky up 21-14, went on to win 21-20
- Sep. 6, 1980 vs. Utah State: one-yard touchdown run by Terry Henry with 11:06 left, put Kentucky up 14-10, went on to win 17-10
- Sep. 23, 1978 vs. Baylor: 10-yard touchdown pass from Mike Deaton to Greg Nord, won the game 25-21
- Nov. 19, 1977 vs. Tennessee: one-yard touchdown run by Derrick Ramsey with 5:29 left, won the game 21-17
- Sep. 10, 1977 vs. North Carolina: one-yard touchdown run by Derrick Ramsey with 2:33 left, won the game 10-7
- Nov. 16, 1974 vs. Florida: one-yard touchdown run by Steve Campassi, put Kentucky up 31-24, went on to win 41-24
- Oct. 19, 1974 vs. LSU: one-yard touchdown run by Sonny Collins with 3:05 left, won the game 20-13
- Nov. 11, 1972 vs. Vanderbilt: four-yard touchdown run by Sonny Collins with 12:40 left, won the game 14-13
- Nov. 6, 1971 at Vanderbilt: 43-yard interception return for a touchdown by Darryl Bishop as time expired, won the game 14-7
- Sep. 11, 1971 at Clemson: 27-yard field goal made by Tom Kirk with 4:57 left, won the game 13-10
- Sep. 21, 1968 vs. Missouri: 26-yard touchdown run by Dicky Lyons, Sr. with 4:38 left, won the game 12-6
- Nov. 11, 1967 at Vanderbilt: one-yard touchdown run by Dave Bair with 1:02 left, won the game 12-7
- Nov. 5, 1966 vs. Vanderbilt: one-yard touchdown run by Dicky Lyons, Sr. with 2:51 left, won the game 14-10
- Oct. 9, 1965 vs. Florida State: one-yard touchdown run by Rodger Bird with 2:26 left, won the game 26-24
- Nov. 21, 1964 at Tennessee: 32-yard touchdown pass from Rick Norton to Rick Kestner with 11:46 left, won the game 12-7
- Sep. 26, 1964 at Ole Miss (Jackson, MS): 22-yard touchdown pass from Rick Norton to Rick Kestner with 2:38 left, won the game 27-21
- Sep. 19, 1964 vs. Detroit: one-yard touchdown run by Rodger Bird with 3:50 left, won the game 13-6
- Nov. 24, 1962 at Tennessee: 19-yard field goal made by Clarkie Mayfield with 16 seconds left, won the game 12-10
- Nov. 10, 1962 vs. Vanderbilt: 16-yard touchdown run by Darrell Cox with 13:15 left, won the game 7-0
- Oct. 7, 1961 at Auburn: six-yard touchdown pass from Jerry Woolum to Tom Hutchinson with 3:12 left, won the game 14-12
- Oct. 15, 1960 vs. LSU: 28-yard field goal made by Clarkie Mayfield with 2:32 left, won the game 3-0
- Nov. 15, 1958 vs. Xavier: six-yard touchdown run by Calvin Bird, put Kentucky up 7-0, went on to win 20-6
- Oct. 27, 1956 at Georgia: 43-yard touchdown pass from Kenny Robertson to John Cornelius with 2 minutes left, won the game
- Oct. 29, 1955 vs. Rice: 12-yard touchdown run by Bob Hardy with 3:40 left, won the game 20-16
- Oct. 22, 1955 vs. Florida: 20-yard field goal made by Delmar Hughes with 34 seconds left, won the game 10-7
- Sep. 24, 1955 vs. Ole Miss: one-yard touchdown run by Bob Hardy with 11:47 left, won the game 21-14

- Nov. 20, 1954 at Tennessee: 22-yard touchdown pass from Bob Hardy to Howard Schnellenberger with 3:20 left, won the game 14-13
- Oct. 9, 1954 vs. Auburn: one-yard touchdown run by Bob Hardy with 8:31 left, won the game 21-14
- Oct. 2, 1954 vs. LSU: four-yard touchdown run by Dick Mitchell with 1:03 left, won the game 7-6
- Nov. 21, 1953 vs. Tennessee: 22-yard touchdown run by Ralph Paolone with 6 minutes left, won the game 27-21
- Sep. 29, 1945 vs. Cincinnati: 59-yard touchdown run by Jim Barnett, won the game 13-7



ALL-TIME COMEBACK WINS

- -18 Oct. 16, 2010: Trailed South Carolina 28-10 in the third quarter, went on to win 31-28 (at Kentucky)
- -17 Sept. 19, 1998: Trailed Indiana 20-3 in the second quarter, went on to win 31-27 (at Kentucky)
 - Oct. 25, 2003: Trailed Mississippi State 17-0 in the second quarter, went on to win 42-17 (at Kentucky)
- -14 Nov. 2, 1991: Trailed Cincinnati 14-0 in the second quarter, went on to win 20-17 (at Kentucky)
 - -14 Nov. 21, 2009: Trailed Georgia 27-13 in the third quarter, went on to win 34-27 (at Georgia)
 - Oct. 4, 2014: Trailed South Carolina 38-24 in the fourth quarter, went on to win 45-38 (at Kentucky)
 - Oct. 3, 2015: Trailed Eastern Ky. 27-13 in the fourth quarter, went on to win 34-27 in overtime (at Kentucky)
- Oct. 17, 1914: Trailed Mississippi A&M (now Mississippi State) 13-0 in the second quarter, went on to win 19-13 (at Kentucky)
 - -13 Dec. 29, 1984: Trailed Wisconsin 13-0 in the first quarter of the Hall of Fame Bowl, went on to win 20-19
 - -13 Sept. 16, 2000: Trailed Indiana 20-7 in the second quarter, went on to win 41-34 (at Kentucky)
 - -13 Nov. 13, 2004: Trailed Vanderbilt 13-0 in the fourth quarter, went on to win 14-13 (at Kentucky)
 - -13 Sept. 22, 2007: Trailed Arkansas 20-7 in the second quarter, went on to win 42-29 (at Arkansas)
 - -13 Oct. 13, 2007: Trailed LSU 27-14 in the third quarter, went on to win 43-37 in three overtimes (at Kentucky)
 - Oct. 18, 2008: Trailed Arkansas 20-7 in the fourth quarter, went on to win 21-20 (at Kentucky)
 - -13 Jan. 2, 2009: Trailed East Carolina 16-3 in the third quarter of the Liberty Bowl, went on to win 25-19
 - -13 Nov. 19, 2016: Trailed Austin Peay 13-0 in the second quarter, went on to win 49-13 (at Kentucky)
 - Oct. 12, 2019: Trailed Arkansas 13-0 in the second quarter, went on to win 24-20 (at Kentucky)
- 18. -11 Nov. 16, 1974: Trailed Florida 17-6 in the second quarter, went on to win 41-24 (at Kentucky)
 - •11 Nov. 9, 1996: Trailed Mississippi State 14-3 in the second quarter, went on to win 24-21 (at Kentucky)
 - -11 Nov. 7, 1998: Trailed Mississippi State 29-18 in the third quarter, went on to win 37-35 (at Kentucky)

- -11 Nov. 4, 2006: Trailed Georgia 14-3 in the second quarter, went on to win 24-20 (at Kentucky)
- Oct. 11, 2014: Trailed Louisiana-Monroe 14-3 in the second quarter, went on to win 48-14 (at Kentucky)
- Oct. 22, 2016: Trailed Mississippi State 14-3 in the second quarter, went on to win 40-38 (at Kentucky)
- Oct. 27, 2018: Trailed Missouri 14-3 in the fourth quarter, went on to win 15-14 (at Missouri)
- -11 Nov. 16, 2019: Trailed Vanderbilt 14-3 in the first quarter, went on to win 38-14 (at Vanderbilt)
- 24. -10 Nov. 1, 1913: Trailed Earlham 10-0 in the second quarter, went on to win 28-10 (at Kentucky)
 - -10 Oct. 23, 1965: Trailed Georgia 10-0 in the second quarter, went on to win 28-10 (at Kentucky)
 - Nov. 5, 1966: Trailed Vanderbilt 10-0 in the fourth quarter, went on to win 14-10 (at Kentucky)
 - Oct. 1, 1977: Trailed Penn State 10-0 in the first quarter, went on to win 24-20 (at Penn State)
 - -10 Oct. 14, 1978: Trailed Ole Miss 10-0 in the third quarter, went on to win 24-17 (at Ole Miss)
 - Nov. 7, 1981: Trailed Vanderbilt 10-0 in the second quarter, went on to win 17-10 (at Vanderbilt)
 - -10 Oct. 12, 1985: Trailed Mississippi State 10-0 in the second quarter, went on to win 33-19 (at Kentucky)
 - -10 Oct. 27, 1990: Trailed Georgia 10-0 in the second quarter, went on to win 26-24 (at Kentucky)
 - -10 Sept. 23, 1993: Trailed South Carolina 17-7 in the fourth quarter, went on to win 21-17 (at South Carolina)
 - -10 Sept. 16, 1995: Trailed Indiana 10-0 in the second quarter, went on to win 17-10 (at Indiana)
 - -10 Sept. 10, 2011: Trailed Central Michigan 13-3 in the second quarter, went on to win 27-13 (at Kentucky)
 - Nov. 26, 2016: Trailed Louisville 24-14 in the second quarter, went on to win 41-38 (at Louisville)
 - -10 Sept. 9, 2017: Trailed Eastern Kentucky 13-3 in the second quarter, went on to win 27-16 (at Kentucky)
 - Sept. 1, 2017: Trailed Central Michigan 17-7 in the second quarter, went on to win 35-20 (at Kentucky)
 - Dec. 31, 2019: Trailed Virginia Tech 17-7 in the second quarter, went on to win 37-30 (in the Belk Bowl)

Note - Games in bold under Coach Mark Stoops



KENTUCKY IN OVERTIME GAMES (3-8)

Date	Opponent	Home/Away	Number of Overtimes	Final Score
Oct. 4, 1997	Alabama	Home	1	W, 40-34
Sept. 2, 2000	Louisville	Away	1	L, 40-34
Nov. 1, 2003	Arkansas	Home	7 (NCAA record)	L, 71-63
Oct. 13, 2007	LSU	Home	3	W, 43-37
Nov. 24, 2007	Tennessee	Home	4	L, 52-50
Nov. 28, 2009	Tennessee	Home	1	L, 30-24
Sept. 15, 2012	Western Kentucky	Home	1	L, 32-31
Sept. 13, 2014	Florida	Away	3	L, 36-30
Oct. 3, 2015	Eastern Kentucky	Home	1	W, 34-27
Oct. 6, 2018	Texas A&M	Away	1	L, 20-14
Oct. 3, 2020	Ole Miss	Home	1	L. 42-41

GAME-WINNING FIELD GOALS IN FINAL MINUTE

Name	Date	Opponent	Distance of FG	Time	Final Score
Austin MacGinnis	Nov. 26, 2016	at Louisville	47	:12	41-38
Austin MacGinnis	Oct. 22, 2016	Mississippi State	51	:00	40-38
Seth Hanson	Oct. 17, 1998	at LSU	33	:00	39-36
Brian Johnson	Sept. 21, 1996	Indiana	36	:14	3-0
Nicky Nickels	Nov. 13, 1993	East Carolina	29	:28	6-3
Doug Pelfrey	Nov. 2, 1991	Cincinnati	53	:00	20-17
Doug Pelfrey	Oct. 27, 1990	Georgia	32	:07	26-24
Clarkie Mayfield	Nov. 24, 1962	at Tennessee	19	:16	12-10
Delmar Hughes	Oct. 22, 1955	Florida	20	:34	10-7