# **KENTUCKY** 2021-22 MEN'S BASKETBALL



8 NATIONAL CHAMPIONSHIPS | MOST WINS IN COLLEGE BASKETBALL | 49 SEC TITLES | 31 SEC TOURNAMENT CHAMPION

### CENTRAL MICHIGAN (1-4) at #9/10 KENTUCKY (5-1)

Monday, Nov. 29 • 7 p.m. • Rupp Arena at Central Bank Center (20,500) • Lexington, Ky. #TGT #BuiltDifferent #LaFamilia • @KentuckyMBB 💙 🚯 🞯

#### THE MATCHUP

	Series Breakdown	
	Overall - UK, 2-0	- /
	in Lexington - 1-0	_ //=
	Calipari vs. CMU - 0-0	
57	Barbee vs. UK - 0-5	
	Current UK streak - W2	

John Calipari	Tony Barbee
Overall Record: 789-234*	Overall Record: 132-131
Record at UK: 344-94	Record at CMU: 1-4
Overall Seasons: 30th	Overall Seasons: 8th
at Kentucky: 13th	at Central Michigan: 1st

\*on-court record

#### **BY THE NUMBERS**

2,332	All-time victories, the most in the NCAA
49	SEC regular-season titles in program history
9	Upperclassmen on roster, most in Calipari era
5	Tshiebwe's nation-leading double-doubles

#### TALE OF THE TAPE

UK	STAT	сми
83.3	Points Per Game	63.8
61.0	Opp. Pts. Per Game	84.2
46.5	Rebounds PG	29.0
+19.8	Rebound Margin	-14.0
17.3	Assists PG	11.2
5.5	Blocks PG	1.8
6.5	Steals PG	6.8
.493	FG Pct.	.394
.378	Opp. FG Pct.	.502
.346	3-Pt. FG Pct.	.354
.271	Opp. 3-Pt. FG Pct.	.336
.813	FT Pct.	.627

#### A UK WIN WOULD ...

- Be Kentucky's sixth straight, its best winning streak since February 2020
- Move John Calipari's record to 18-1 against former assistants
- · Improve the Wildcats' record to 194-17 at home under Calipari
- Be seven straight victories at Rupp Arena dating back to last season
- Push Kentucky's record to 281-55 vs. Associated Press unranked competition under Calipari

### LAST GAME'S STARTERS



#### SAHVIR WHEELER 5-9 • 180 • GUARD • JUNIOR HOUSTON | UNIVERSITY OF GEORGIA

Leads the the country with 9.2 assists per game | Had a career-high 14 assists vs. North Florida | Preseason All-SEC First Team (media/coaches) | Bob Cousy Award preseason watch list | Led the SEC in assists per game as a sophomore



TYTY WASHINGTON JR. 6-3 • 197 • GUARD • FRESHMAN PHOENIX | AZ COMPASS PREP

SEC Freshman of the Week (11/22) | Leads UK with 14.8 points per game | Two 20-point outings | Shooting better than 50% over the last five | Consensus fivestar prospect | No. 14 overall player in 2021 class by Rivals and ESPN



**KELLAN GRADY** 6-5 • 205 • GUARD • GRADUATE BOSTON | DAVIDSON COLLEGE

Team-best 12 3s on 46.2% 3-point shooting | Preseason All-SEC Second Team (media/coaches) | Jerry West Award preseason watch list | Second-most returning points in college basketball (2.002) | Four-time All-Atlantic 10 pick



STATISTICAL LEADERS

UK TyTy Washington Jr.

CMU Jermaine Jackson Jr.

UK Oscar Tshiebwe

CMU Ralph Bissainthe

UK Sahvir Wheeler

UK Sahvir Wheeler

CMU Miller/Lopez Jr.

UK Oscar Tshiebwe

CMU Three tied

UK Kellan Grady

CMU Jermaine Jackson Jr.

UK Daimion Collins

CMU Aundre Polk

UK Three tied

CMU Kevin Miller

CMU Jermaine Jackson Jr

POINTS PER GAME

**REBOUNDS PER GAME** 

ASSISTS PER GAME

STEALS PER GAME

BLOCKS PER GAME

**3-POINTERS** 

FIELD-GOAL PERCENTAGE

FREE-THROW PERCENTAGE

DAIMION COLLINS 6-9 • 202 • FORWARD • FRESHMAN ATLANTA, TEXAS | ATLANTA HIGH SCHOOL

Averaging 6.0 points and 2.8 rebounds per game | Made his first career start against UNF and recorded 12 points and six boards | Ranked No. 13 overall player by 247Sports | Texas Gatorade High School Player of the Year



#### **OSCAR TSHIEBWE** 6-9 • 255 • FORWARD • JUNIOR

LUBUMBASHI, D.R. OF THE CONGO | WEST VIRGINIA UNIV. Nation-leading 16.0 rebounds per game | Leads country in double-doubles (5), and offensive rebound percentage (29.4%) | UK Rupp Arena record of 20 boards vs. Robert Morris | Preseason All-SEC Second Team (media/coaches)

#### NEED TO KNOW

Oscar Tshiebwe leads the nation in rebounding (16.0), offensive rebounding percentage (29.4%) and double-doubles (five). He has grabbed double-figure boards in all six games

With Tshiebwe leading the charge, Kentucky leads the country in rebounding margin with a plus-19.8 mark per game, and is second in rebounds per game (46.5). During UK's five-game winning streak, UK is averaging a plus-22.0 rebounding margin

Sahvir Wheeler leads the country with 9.2 assists per game. He has three games with double-figure assists this season

UK has held each of its last five opponents to less than 40% from the field. Kentucky has also limited all five opponents to 61 points or fewer during the stretch

The Wildcats were picked to win the SEC regular-season title. UK has won 49 all-time regular-season SEC crowns and six under John Calipari

	CHE CTOB							
			^KENTUCKY WESLEYAN	SECN	W, 95-7			
NOVEMBER								
5	10/11	-/-	<b>^</b> MILES COLLEGE	SECN	W, 80-7			
9	10/11	9/9	vs. Duke <sup>1</sup>	ESPN	L, 79-7			
12	10/11	-/-	ROBERT MORRIS <sup>2</sup>	SECN	W, 100-6			
16	13/11	-/-	MOUNT ST. MARY'S <sup>2</sup>	SECN	W, 80-5			
19	13/11	RV/-	OHIO <sup>2</sup>	SECN	W, 77-5			
22	10/13	-/-	UALBANY	SECN+	W, 88-6			
26	10/13	-/-	NORTH FLORIDA	SECN	W, 86-5			
29	9/10	-/-	CENTRAL MICHIGAN	SECN+	7 p.r			
D	ECEN	1BE	R					
7	-/-	-/-	<b>SOUTHERN<sup>3</sup></b>	SECN	7 p.n			
11	-/-	-/-	at Notre Dame	ESPN	5:15 p.n			
18	-/-	-/-	vs. Ohio State <sup>4</sup>	CBS	5:15 p.n			
22	-/-	-/-	LOUISVILLE	ESPN	6 p.n			
29	-/-	-/-	MISSOURI*	SECN	7 p.n			
31	-/-	-/-	HIGH POINT	SECN	Noc			
JA	ANUA	RY						
4	-/-	-/-	at LSU*	ESPN	7 p.n			
8	-/-	-/-	GEORGIA*	SECN	6 p.n			
11	-/-	-/-	at Vanderbilt*	ESPN/2	7 p.n			
15	-/-	-/-	TENNESSEE*	ESPN	1 p.n			
19	-/-	-/-	at Texas A&M*	SECN	8:30 p.n			
22	-/-	-/-	at Auburn*	CBS	1/1:30 p.r			
25	-/-	-/-	MISSISSIPPI STATE*	ESPN	9 p.n			
29	-/-	-/-	at Kansas⁵	ESPN	6 p.n			
F	EBRU	ARY						
2	-/-	-/-	VANDERBILT*	SECN	7 p.n			
5	-/-	-/-	at Alabama*	ESPN/2	8 p.n			
8	-/-	-/-	at South Carolina*	ESPN/2	7 p.n			
12	-/-	-/-	FLORIDA*	ESPN/2	4 p.n			
15	-/-	-/-	at Tennessee*	ESPN/2	9 p.n			
19	-/-	-/-	ALABAMA*	CBS	1 p.n			
23	-/-	-/-	LSU*	ESPN/2	9 p.n			
26	-/-	-/-	at Arkansas*	CBS	2 p.n			
N	IARCH	1						
1	-/-	-/-	OLE MISS*	ESPN/2	7 p.n			
5	-/-	-/-	at Florida*	CBS	2 p.n			

Champions Classic (New York | Madison Square Garden)

<sup>2</sup> The Kentucky Classic (Rupp Arena | Lexington, Ky.)

<sup>3</sup> Unity Series (Rupp Arena | Lexington, Ky.) CBS Sports Classic (T-Mobile Arena | Las Vegas)

<sup>5</sup> Big 12/SEC Challenge (Allen Fieldhouse | Lawrence, Kan.)

<sup>6</sup> SEC Tournament (Bridgestone Arena | Nashville, Tenn.)

### **BROADCAST INFO**

TELEVISION Play-by-play: Dave Neal Analyst: Pat Bradley

HOME RADIO Play-by play: Tom Leach Analyst: Mike Pratt

SATELLITE RADIO Sirus: 132 XM· 190 SXM App: 961







14.8

13.6

16.0

9.0

9.2

3.0

1.5

1.4

17

0.4

12

15

.667

563

1.000

1.000

## **TV CHART**





## POLLS, STATS, MEDIA INFO

		Week	dy Med	ia Sch	edule	all time	s ET unless in	dicated otherwi
29 <sub>Mon.</sub>	<b>30</b> Tue.	<b>1</b> wed. Practice: 2:30 p.m.	<b>2</b> Thu. Practice: 2:30 p	m	<b>3</b> Fri. Practice: 2:30 p.m.	<b>4</b> Sat. Practice: 2:30 p.m.	<b>5</b> Su Practice: 2	
C Network+   Rupp Arena	John Calipari Show   7 p.m. UK Sports Network	No media availability	Media opportu Memorial Colise	nity: Calipari	Media opportunity: Players Memorial Coliseum   11 a.m.	No media availability	No media	
Communicati	ons & PR Staff		The F	Polls		UK in the	Rankiı	ngs
Eric Line Director Cell - 859.63 Cell - 859.63 Email - eric. Director Cell - 859.63 Email - eric. Director Cell - 859.53 Email - deb. Dell - 859.53 Email - deb. Cell - 859.53 Email - 850.55 Cell -	dsey 19.0944 lindsey@uky.edu DOPE irector 59.5781 moore@uky.edu Formation Formation entials will open 14 days prior to a days prior to game day online at lecision to issue credentials to a of covering a UK basketball home a variety of factors. They include utlets based on circulation size/ igue site visitors a variety of factors. They include utlets based on circulation size/ igue site visitors a variety of factors. They include utlets based on circulation size/ igue site visitors to nis based on amount of rated, number of full-time tiet, length of existence of the rated number of the reporter(s) toky media sessions, including trunities and the intention/ability s at Kentucky both at home and onsidered ich includes is not limited to ress conferences, practices, on bother institution/event does not i for the University of Kentucky has the ials under its own discretion. Cre- ispace availability.	Associated Press Week of No 1. Duke (51) 2. Purdue (9) 3. Gonzaga (1) 4. Baylor 5. UCLA 6. Villanova 7. Texas 8. Kansas 9. Kentucky 10. Arkansas 11. Arizona 12. BYU 13. Tennessee 14. Florida 15. Houston 16. Alabama 17. UConn 18. Memphis 19. Iowa State 20. Southern Cal 21. Auburn 22. Michigan State 23. Wisconsin 24. Michigan 25. Seton Hall Receiving Votes: Illinois, St. B LSU, Ohio State, Indiana, Colo Xavier, Texas Tech, Marquette Iowa, San Francisco, Loyola Cl Tech, Louisville, Wake Forest,	is Top 25 v. 29	USA To We 1. Duke (1 2. Purdue 3. Gonzaga 4. Baylor ( 5. UCLA 6. Villanov 7. Kansas 8. Texas 9. Arkansa 10. Kentue 11. Arizon 12. Florida 13. BYU 14. Housto 15. Tennes 16. Alabar 17. UConn 18. Southe 19. Memp 20. Auburt 21. Wiscon 22. Michig 23. Iowa S 24. Michig 25. St. Bor Receiving Vot Villinois, Ohio S State, Indiama Utah State, Pr	(10) a 2) a s s sky a ssee na ern Cal his n ssin a n State tate an		ankings t \$ 2 0 0 6 3 1 3 1 3 1 3 1 4 6 5 5 1 7 1 2 6 5 5 1 7 1 3 3 2 7 1 3 3 2 7 1 3 3 2 7 1 3 3 2 7 1 3 3 2 7 1 3 3 2 7 1 3 3 2 7 1 3 3 4 4 5 5 7 1 3 3 4 5 5 7 1 3 3 4 5 5 7 1 3 3 4 5 5 7 1 3 3 4 5 5 7 1 3 3 4 5 5 7 1 3 3 4 5 5 7 1 3 3 4 5 5 7 1 3 3 4 5 5 7 1 3 3 4 5 5 7 1 3 3 3 4 5 5 7 1 7 1 3 3 3 1 5 5 1 7 1 3 3 3 1 5 5 1 7 1 3 3 3 1 5 5 1 7 1 1 3 3 1 5 5 1 1 5 5 1 1 5 5 1 1 5 5 1 1 5 5 1 1 5 5 1 1 5 5 1 1 5 5 1 1 5 1 1 1 1 1 1 1 1 1 1 1 1 1	EC [NCAA] Ind [30th] ith [59th] ith [59th] ith [39th] ith [29th] ith [141st] ith [141st] ith [141st] ith [141st] ith [141th] ith [29th] ith [29th] ith [29th] ith [29th] ith [241st] ith [68th] ist [24th] ird ist [24th] ith [267th]
ner team quarters are private	nitories, team locker rooms and e team areas. Media members are less accompanied by appropriate		SEC Sta	ndings		Upcoming	through	games on No
niversity personnel.		Team	SEC Record		Record Games Back	Nov. 29		
her than announced except used to the media. ayer interviews are conduct ailable to all UK media. UK erviews, but they must be heduled availability.	ions, UK basketball practices are will accept requests for player submitted 24 hours prior to the ith members of the media at least oliseum Media Room. losed to the media.	LSU Arkansas Florida Texas A&M Alabama Auburn	0-0 (.000) 0-0 (.000) 0-0 (.000) 0-0 (.000) 0-0 (.000)	6-0 (1.00 5-0 (1.00 6-1 (.857 5-1 (.833 5-1 (.833	) - 10) - 1) - 1) -	Contest Monday, Nov. 29 Central Michigan at Kentucky Paul Quinn at Missouri Mississippi Valley State at Vander Tuesday, Nov. 30 Presbyterian at Tennessee New Orleans at Texas A&M Rider at Ole Miss	<b>Time</b> <b>7</b> <i>p.m.</i> 8 p.m. bilt 8 p.m. 7 p.m. 7 p.m.	TV Networl SEC Networ SEC Networ SEC Networ SEC Networ SEC Networ SEC Networ
lephone interviews are avail sis. Individual player and coa een to members of the media ayers are instructed not to co ecctly by telephone. The Com fice will arrange for telephor nient for the student-athlete	able to the media on a call-back ch telephone numbers will not be nduct interviews when contacted munications and Public Relations e interviews at a time most con-	Kentucky Mississippi State South Carolina Tennessee Vanderbilt	0-0 (.000) 0-0 (.000) 0-0 (.000) 0-0 (.000) 0-0 (.000)	<b>5-1 (.833</b> 4-1 (.800 4-1 (.800 4-1 (.800 4-1 (.800	- )) - )) -	Wednesday, Dec. 1 South Carolina at Coastal Carolin Memphis at Georgia Florida vs. Oklahoma UCF at Auburn Central Arkansas at Arkansas Ohio at LSU	a 7 p.m. 7:15 p.m 8 p.m. 8 p.m. 8 p.m. 8 p.m. 8 p.m.	ESPN+ SEC Networ SEC Networ SEC Networ SEC Networ
ne the players shower and c er the game ends, Coach Cali nference while a player spea Ilowing Coach Calipari's pre	cooling-off period, during which iress. Approximately 10 minutes pari conducts his postgame press ks to the UK Sports Network. ss conference in the Rupp Arena g-off period, selected UK players oom.	Ole Miss Missouri Georgia	0-0 (.000) 0-0 (.000) 0-0 (.000)	4-2 (.667 3-3 (.500 2-4 (.333	) - )) -	<b>Thursday, Dec. 2</b> Missouri at Liberty Lamar at Mississippi State	7 p.m. 8 p.m.	ESPN+ SEC Networ All times Easte

ב ת

#### **Quick Facts**

GENERAL INFORMATION
Location: Lexington, Ky.
Enrollment: 31,800
Founded: 1865
Colors: Blue and White
Nickname: Wildcats
Conference: Southeastern Conference
All-Time Record: 2,332-729-1 (76.2%)
Arena: Rupp Arena (20,500)
Rupp Arena Record: 620-77 (89.0%) - 46th season
NCAA Championships: 8 (1948, '49, '51, '58, '78,
'96, '98, 2012)
NCAA Runners-Up: 4 (1966, '75, '97, 2014)
NCAA Tournament Record: 129-52 (71.3%)
Last NCAAT Appearance: 2019, Elite Eight
President: Dr. Eli Capilouto (Alabama, 1971)
Athletics Director: Mitch Barnhart (Ottawa, 1981)
MBB Administrator: Kevin Sergent (UNC, 2004)
Head Coach: John Calipari (Clarion, 1982)
Calipari On-Court Record: 789-234

Calipari UK Record: 344-94

Athletics Phone Number: 859.257.8000

Starters Returning/Lost: 1/4

Players Returning/Lost: 8/7

#### Honoring the Cats

#### Keion Brooks Jr.

- Kentucky Classic All-Tournament Team
- Naismith Trophy Preseason Watch List
- Preseason All-SEC Second Team (Media/Coaches)

#### Kellan Grady

- John R. Wooden Award Preseason Watch List
- Naismith Trophy Preseason Watch List
- Lute Olson Award Preseason Watch List
- Jerry West Award Preseason Watch List
- Preseason All-SEC Second Team (Media/Coaches)

#### Oscar Tshiebwe

- Kentucky Classic MVP
- ESPN Preseason Top 25 List
- Kareem Abdul-Jabbar Award Preseason Watch List
- Preseason All-SEC Second Team (Media/Coaches)

#### TyTy Washington Jr.

- SEC Freshman of the Week (Nov. 22)
- Kentucky Classic All-Tournament Team
- John R. Wooden Award Preseason Watch List Naismith Trophy Preseason Watch List
- Lute Olson Award Preseason Watch List
- 247Sports Preseason Freshman All-America Team

#### Sahvir Wheeler

- Bob Cousy Award Preseason Watch List
- Preseason All-SEC First Team (Media/Coaches)

#### Wildcats in Midst of Seven-Game Home Stand

After limited attendance in 2020-21 due to the COVID-19 pandemic, November has been filled with opportunities to see the Wildcats in person with a seven-game home stand.

Monday vs. Central Michigan will mark the fifth game in that stretch after Kentucky opened the season in New York vs. Duke.

The seven-game home stand is not all that uncommon in the John Calipari era and not even the longest home stretch. The 2014-15 and 2019-20 teams both played eight-game home stands. They were building blocks that led to Southeastern Conference regular-season championships.

Central Michigan, under the watch of former UK assistant Tony Barbee, is 1-4 this season. Guard Jermaine Jackson Jr., a transfer from LIU Brooklyn, leads the Chippewas in scoring with 13.6 points per game and is shooting 44.1% from long range. Forward Harrison Henderson, also a transfer, is chipping in with 10.8 points and 5.0 rebounds per game.

Monday's matchup will mark the third all-time between the two schools but the first of the Calipari era. The Wildcats are 2-0 in games against the Chippewas.

#### Welcome Back, Coach Barbee

Longtime Kentucky assistant Tony Barbee will make his return to Rupp Arena as the head coach of the Central Michigan Chippeawas for Monday's game.

Barbee, who joined the UK bench in 2014-15, served in a few different roles during his seven seasons at Kentucky. He initially joined John Calipari's staff as special assistant to the head coach. The following season, Barbee moved to an on-court assistant, where he served for five seasons before completing his career in Lexington as associate to the head coach. He accepted the head coaching position at CMU after the 2020-21 season.

Barbee played a central role in Kentucky's game management and Xs and Os as an assistant. He was responsible for game planning, scouting opponents, and helping Calipari formulate the team's approach in practices and in games.

In Barbee's seven seasons on staff, UK won four Southeastern Conference regular-season championships and four SEC Tournament titles. On the road recruiting in his five seasons as an assistant, he helped secure a top-three recruiting class in every season, including the No. 1 classes in 2016, 2017 and 2020, as designated by the Recruiting Services Consensus Index.

Barbee was previously the head coach at UTEP and at Auburn and has previously served as an assistant coach under Calipari for a total of seven seasons.

Barbee played for Calipari at UMass before starting his coaching career as a graduate assistant on the Massachusetts staff for the 1995-96 season. The Minutemen advanced to the NCAA Final Four in Barbee's first season as a member of the coaching staff.

After Calipari departed for the NBA. Barbee staved on as an assistant coach for two seasons at UMass before taking an assistant coaching position at Wyoming. He returned to UMass for a season and then rejoined Calipari as an assistant at Memphis for six seasons from 2001-06.

#### **Kentucky Cruises Past North Florida**

No. 10/13 Kentucky wasn't at its best Friday night, but did the little things to wear down North Florida for an 86-52 victory — its fifth straight.

Kentucky made just six shots from long range, doing most of its scoring in transition with 28 points. The Wildcats forced 21 turnovers and scored 20 points off those miscues.

That's the type of effort Kentucky coach John Calipari wanted to see from his squad, which has had to mix and match while dealing with injuries and illnesses since the season began.

"We're still a work in progress but this is what I liked, we fought and we defended," Calipari said. "That's what we did. We scrambled, we played, we came up with balls and we flew."

Five Wildcats finished in double figures, led by TyTy Washington Jr.'s 14 points. Oscar Tshiebwe had 12 points and 16 rebounds for Kentucky (5-1), while Damion Collins made his first career start and scored 12 points and Sahvir Wheeler had 12 points and a career-high 14 assists. Dontaie Allen added 14 points off the bench, all but two coming in the second half.

Jayden Parker led North Florida (1-6) with 10 points.

Kentucky struggled early and trailed by five early in the first half, but scored 23 of the last 30 points of the first half and led 37-23 at the break

The Wildcats were without veterans Davion Mintz and Keion Brooks Jr., who sat out with illnesses. Mintz has missed the past two games, while Brooks, the team's second leading scorer (14.5 points per game), had scored in double figures in the previous four games. Jacob Toppin (shoulder), who had missed the past four games, returned to the lineup and finished with three points. Lance Ware (ankle) had missed the three previous games, also returned and scored four points.

Calipari liked the way his squad is responding to needing to rotate the cast of characters on the court.

- "One guy's misery is another guy's opportunity," Calipari said.
- The Wildcats outscored the Ospreys 28-0 on fastbreak points
- Kentucky held North Florida to 52 points. UK is a perfect 81-0 under head coach John Calipari when holding the opponent to 55 or points or less
- The Wildcats, who entered the contest No. 1 in the nation in rebounding margin, continued its rebounding dominance Friday with a plus-17 margin. UK has outrebounded all six opponents this season
- Wheeler tied for the third-most assists in school history and posted the most since Tyler Ulis had 14 vs. LSU on March 5, 2016
- Tshiebwe is tied again for the national lead with five double-doubles and has grabbed double-figure rebounds in all six games, the best streak since Julius Randle enjoyed a 10-game streak in February and March of 2014

#### **Reconnecting with Big Blue Nation and Giving Back**

One of John Calipari's main missions this summer was to reconnect his team with the Big Blue Nation.

The COVID-19 pandemic limited the Wildcats' interactions with fans during the 2020-21 season. Between reduced attendance at Rupp Arena (3,075 fans), no Big Blue Madness and considerable restrictions with various fan activities throughout the season, the 2020-21 group was deprived of one of the staples of the Kentucky program.

With many of the health and safety protocols scaled back this summer, Calipari made sure to take his team on the road and get in front of the Kentucky fan base.

While touring the state for its annual satellite camp tour, the Wildcats visited local community centers, regional health facilities and spent a morning at Fort Knox. Players and staff continued the touch points into the fall with visits throughout the state for ticket giveawavs.

The motivation for Calipari is obviously to give back to the community, but it also benefits his players to see firsthand the role they play in the state.



#### 2021-22 Lead-Deficit Comparison

Opponent	Biggest Lead	Biggest Deficit	Biggest Run	Changes	Ties	Led	Trailed	Result
vs. Duke	1 (2nd)	15 (2nd)	11-0	8	2	2:07	35:46	L, 79-71
ROBERT MORRIS	44 (2nd)	-	11-0	0	0	39:43	0:00	W, 100-60
MOUNT ST. MARY	S 31 (2nd)	3 (1st)	18-0	7	2	34:55	4:06	W, 80-55
OHIO	20 (2nd)	8 (1st)	9-0	6	8	17:09	17:05	W, 77-59
ALBANY	26 (2nd)	1 (1st)	10-0	2	0	38:46	0:12	W, 86-61
NORTH FLORIDA	37 (2nd)	5 (1st)	10-0	2	3	28:44	8:24	W, 86-52
CENTRAL MICHIGA	N							
SOUTHERN								
at Notre Dame								
vs. Ohio State								
LOUISVILLE								
MISSOURI*								
HIGH POINT								
at LSU*								
GEORGIA*								
at Vanderbilt*								
TENNESSEE*								
at Texas A&M*								
at Auburn*								
MISSISSIPPI STATE	*							
at Kansas								
VANDERBILT*								
at Alabama*								
at South Carolina	k							
FLORIDA*								
at Tennessee*								
ALABAMA*								
LSU*								
at Arkansas*								
OLE MISS*								
at Florida*								
BIGGEST/MOST	44	15	18-0	8	8	39:43	35:46	
TOTALS						161:24	65:33	

"I want these players to realize the impact that they have in our state," Calipari said. "You understand that this is important to our state and it's about bringing people together, doing things to make a difference for people's lives, not trying to separate."

During Thanksgiving, the Wildcats took advantage of another long-led Calipari tradition by serving Thanksgiving dinner at the Salvation Army in between practice sessions and a Thanksgiving dinner of their own.

#### 'Big O' Making Big Impression on the Boards

When Oscar Tshiebwe told everyone before the season that his goal was to average 20 rebounds per game, it was understandable for everyone to chuckle and chalk it up to a little hyperbole.

"We all laughed," teammate Davion Mintz said. "Like, c'mon man. Twenty rebounds?"

Nobody -- most notably opponents -- is laughing now.

In his first two games, "Big O," as his teammates call him, snatched 20 rebounds vs. both No. 9/9 Duke and in the home-opening win against Robert Morris.

"Now, it's normal," Mintz said. "We're expecting him to get 20."

That might be a little unreasonable considering the attention the opposition is going to pay him after his start, but Tshiebwe's 16.0 rebounds per game leads the country. Bob Burrow's single-season record of 17.7 rebounds per game set during the 1954-55 season is something to watch as the season progresses.

"Everybody wants to do fancy, different things, but for me, rebounding means a lot," Tshiebwe said. "Rebounding can help your team to win the game. You give one more chance to your team. Since I figured it out, if I have to fight, I have to work for the rebound, I'm going to fight for that rebound like no one believes."

Tshiebwe's focus on rebounding has paid dividends with second-chance scoring opportunities. He is also contributing 13.2 points per game despite going scoreless vs. Ohio because of a foul-plagued first half, and has posted a double-doubles in a nation-leading five games (through games on Nov. 26). Some of Tshiebwe's absurd rebounding numbers include:

- His 80 rebounds through the first five games were the most by a Southeastern Conference player in any five-game span since Ben Simmons during the 2015-16 season
- His 56 rebounds in his first three games were the most by a Wildcat to start a career since at least 1956-57 (as far back as comprehensive box scores go)
- His 56 boards through the first three games were the third-most through three games over the past 25 seasons in all of college basketball, behind only Kansas State's Michael Beasley (60, 2007) and Oklahoma's Blake Griffin (58, 2008)
- He is responsible for 34.4% of all of UK's rebounds thus far. Taking away team rebounds, that number jumps to 38.2%
- He became the first Wildcat with three straight double-doubles since PJ Washington did it in January and February of 2019 and the first UK player with three straight to start a career since Julius Randle opened his Kentucky career with seven straight in the 2013-14 season
- With 24 points and 16 rebounds vs. Mount St. Mary's, he became the first Wildcat with at least 20 points and at least 15 rebounds in a game since Nick Richards posted 25 points and 15 boards vs. Fort Wayne on Nov. 22, 2017
- His 20 boards vs. Duke set a Champions Classic record and marked the most rebounds for any Wildcat in their debut
- When he snared 20 boards against Robert Morris, it tied for the most by a Kentucky player in Rupp Arena history (Chris Mills had 20 vs. Miami [Ohio] on Dec. 17, 1988, and Jared Prickett pulled down 20 vs. Arkansas on Feb. 9, 1994). Only LSU's Shaquille O'Neal has totaled more in Rupp Arena history. The Hall of Famer grabbed 21 boards vs. UK on Feb. 15, 1990
- His 22 offensive rebounds tied Louisiana Tech's Paul Millsap for the most by an NCAA Division I player in any two-game span over the last 25 seasons
- He leads the nation in offensive rebounding percentage with a 29.4% clip. As a freshman in 2019-20 at West Virginia, Tshiebwe led the nation at 19.0%
- He is the first UK player to have six straight games with double-figure rebounding since Julius Randle had a 10-game streak in 2013-14

#### **Cleaning the Glass**

With the aforementioned Oscar Tshiebwe leading the nation in rebounding, Kentucky is one of the top teams in the country on the boards.

Through games on Nov. 26, Kentucky is first in the country in rebounding



margin with a plus-19.8 average per game. The Wildcats have outrebounded all six of their opponents by at least nine boards in every game.

It's still very early in the season, but the best rebounding margin of the John Calipari era was plus-9.4 in 2013-14 and again in 2018-19.

Against Ohio, Kentucky outrebounded the Bobcats by 36, the top rebounding margin of the Calipari era and the school's best since the Wildcats outrebounded Vanderbilt by 39 (57-18) on Jan. 3. 1998. in a 71-62 win.

With Tshiebwe's nation-leading 29.4% offensive rebounding percentage, UK is sixth in the country in offensive rebounds per game with 16.2 per contest. The Wildcats have capitalized with the additional opportunities with 15.8 second-chance points per game.

Tshiebwe is not the only player getting it done on the boards. Two additional players, Keion Brooks Jr. (5.4) and TyTy Washington Jr. (5.0), are averaging at least 5.0 rebounds per game.

#### Wheeling and Dealing

The coaching staff challenged Sahvir Wheeler before the season to lead the nation in assists. It's early, but so far he's risen to the occasion.

Through games on Nov. 26, the Georgia transfer leads the country with 9.2 assists per game. Three times in six games he has dished out double-digit assists, including a career-high 14 in the win vs. North Florida.

"He's running it down your throat," Robert Morris head coach Andrew Toole said of the pressure Wheeler puts on defenses. "The way that he pushes the ball down the floor just encourages all those other guys to run so hard because he's so unselfish and he's able to get them shots early in the offense. ... He has such a good understanding of the pace, so as soon as there isn't anything there, he's able to organize and get into whatever action they're trying to execute. There were times in the game that even after a made basket where our guys were sprinting back as fast as they can just trying to keep up. It just adds an incredible amount of pressure to your transition defense. There's not many guys that can do what he does.'

Wheeler led the Southeastern Conference in assists per game and assist-to-turnover ratio last season at Georgia. His 193 assists in 2020-21 broke Georgia's previous single-season assists record by 24 dimes despite a shortened season.

He entered the season ranked sixth among all returners nationally in career assists per game. Wheeler was a preseason All-SEC First Team pick by both the league's media and coaches. He is also on the preseason watch list for the Bob Cousy Award, presented annually to the nation's top point guard by the Naismith Memorial Basketball Hall of Fame.

#### **Brooks Providing Steady Presence**

Forward Keion Brooks Jr. entered the 2021-22 season as a player looked to as the leader with two years of Kentucky experience. After a sophomore season that was plagued initially by injury, he charted career bests in nearly every statistical category.

Now a junior, Brooks has been a steady presence for the Wildcats. He is averaging a career-high 14.2 points per game and has scored in double figures in UK's first four victories before missing the last game with an illness. He is also averaging 5.4 rebounds per game, but has snatched at least seven in each of his last three games. He is also contributing 1.0 blocks per game and shooting 50.0% from the field.

Following the win over UAlbany in which Brooks had 17 points and eight rebounds, John Calipari said: "For us to be any good, Keion has to get 15 and seven in a really good game."

#### **Washington Bounces Back**

When TyTy Washington Jr. opened the season with a 3-for-14 shooting performance in Madison Square Garden vs. Duke, John Calipari took responsibility for the position he put his freshman guard in on the big stage in New York in his first career game.

"TyTy played the way he did because we kind of wanted him to," Calipari said. "You're supposed to be a guy that can go get baskets, so I will take responsibility for some of the plays that he made."

That Calipari put that much on Washington's shoulders speaks volumes of the faith the UK head coach has in his first-year guard. And Washington has rewarded that belief with the resiliency one would typically see from a veteran, not a freshman.

Since the Duke game, Washington has made 33 of 64 from the floor, 51.6%. He has scored in double figures in the five games, and until the North Florida game had increased or matched his point total in every game.

The consensus five-star prospect now leads the team in scoring with 14.8 points per game. Despite Kentucky's success with freshman in the Calipari era, a freshman has not led the Wildcats in total points for the season since Kevin Knox in 2017-18.

Washington's ability to affect the game in more ways than just scoring is what has impressed the most so far. Against Ohio, he added 12 rebounds and five assists to his 20-point total to become just the third player in the Calipari era (Isaiah Briscoe and James Young) with at least 20 points, at least 10 rebounds and at least five assists in the same game. He has hit two 3-pointers in three of the last four games, dished out at least three assists in four of six games, and last time out, vs. North Florida, recorded a career-high four steals.

Last week, Washington was named Southeastern Conference Freshman of the Week, Kentucky's first conference award winner of the season.

#### And the Winner is ... Kentucky!

Kentucky has dominated the weekly Southeastern Conference awards under John Calipari. UK has won more SEC honors (111) than any school during the Calipari era, including 86 SEC Freshman of the Week honors and 25 SEC Player of the Week awards.

TyTy Washington Jr. won UK's first honor of the 2021-22 season on Nov. 22 after averaging a team-high 18.0 points per game in two wins over Mount St. Mary's and Ohio. He also added 7.5 rebounds and 4.0 assists per game.

#### Fredrick Likely to Miss 2021-22 Season

Redshirt junior guard CJ Fredrick underwent surgery on Nov. 16 to repair a left hamstring injury and is likely to miss the remainder of the 2021-22 season.

"This news hurts so much because I love this team and we have a great group of guys," Fredrick said. "I have the best teammates, coaches, medical staff, friends and family that will get me back where I need to be. We have a very special team this season and I will do whatever I can to support the team. I am looking forward to working hard and being the player I want to be for next season. I appreciate all the support of Big Blue Nation during this difficult time. My journey looks a little different, but I will be back."

Fredrick, who transferred from Iowa following the 2020-21 year, entered this season as the nation's leading returner in career 3-point field-goal percentage (46.6%) with a minimum of 150 attempts.

"I really hate this for CJ," John Calipari said. "He worked so hard for us this summer and made such a positive impact on our team and our culture. He has been an unbelievable teammate. CJ has a bright future ahead of him, and after being evaluated by our medial staff and specialists, it was clear the best thing for CJ was to get this surgery done now and get him back on a path to getting back on the court at 100%. He's been great throughout this whole thing and is already itching to get this process going so he can get back to doing what he loves to do.'

The Cincinnati native made 83 3-pointers in two seasons at Iowa. Fredrick started all 27 games he appeared in for lowa as redshirt sophomore in 2020-21 and averaged 7.5 points and 1.9 assists per game. He made three or more 3-pointers in six games, shot 47.4% from 3 – the second-best mark by a sophomore in program history - and posted a 5.2 assist-to-turnover

		Measurables			All-Time
				Daimion Collins	SCHOOL
					1. Kentucky
StateFarm					2. Kansas
					3. North Card
₩ > # # <del>\</del> + <del>\</del> + & & @ =					4. Duke
-			🕫 🕜 📫 PRCDAY 💿 🗢 🐨 🍟 🧍	₩ € 8 0 0 1 P 0 0 9 7 7 0 7	5. Temple
			31		6. Syracuse
Wing Span	Max Vertical	Hand Width	2/4 Court Sprint	185-Pound Bench	7. UCLA
wing Span			5/4-Court Sprint	105-Found Bench	8. Notre Dan
1. Daimion Collins - 7'5" 2. Oscar Tshiebwe - 7'4"	1. Jacob Toppin - 42.5" 2. Daimion Collins - 42.0"	1. Dontaie Allen - 11.5" 2. Oscar Tshiebwe - 10.75'	1. Davion Mintz - 2.81 2. Oscar Tshiebwe - 3.20	1. Oscar Tshiebwe - 16 reps 2. Davion Mintz - 15 reps	9. St. John's
3. Dontaie Allen - 7'2.50"	3. Davion Mintz - 39.0"	3. Keion Brooks Jr 10.5"	3. Sahvir Wheeler - 3.22	3. Kellan Grady - 13 reps	10. Indiana
T4. Keion Brooks Jr 7'1"	4. Kareem Watkins - 38.5"			4. Sahvir Wheeler - 11 reps	10. 1101010
T4. Lance Ware - 7'1"	5. Sahvir Wheeler - 38.0"	T5. Daimion Collins - 9.75'	' T4. Kareem Watkins - 3.29	-	
		T5. Kellan Grady - 9.75"		T5. Kareem Watkins - 8 reps	
		T5. Jacob Toppin - 9.75"			
		T5. Lance Ware - 9.75"			

. Kansas 2,326 872 2,297 . North Carolina 831 . Duke 2,221 904 1,947 . Temple 1,110 935 . Syracuse 1,943 . UCLA 1,933 875 . Notre Dame 1,914 1,057 . St. John's 1,891 1,056 0. Indiana 1,874 1,076

**WINS** 

2,332

through games on Nov. 26

LOSSES

729



All-Time Winningest Schools

ratio

Fredrick made the All-Big Ten Freshman Team as a redshirt freshman in 2019-20 after averaging 10.2 points and 2.8 assists per game. He made 47 of 102 from long range and was one of three players nationally and the only player from a major conference dating back to 1993 with 65 or more assists, 32 or fewer turnovers, and 46% shooting or better from 3.

#### One of the Most Experienced Squads in School History

This Kentucky team isn't just experienced by the standards of the usually green John Calipari era, it's historically experienced.

This group, stocked with transfers who played major minutes at other schools, key returners and only three freshmen, started the season with 13,385 total minutes at the NCAA Division I level. That is more than any team in the history of Kentucky basketball entering a season (minutes statistics available through the 1964-65 season).

Other metrics back up the experience. This team also returned 5,203 career points at the NCAA Division I level, the second most in school history. Only the 1995-96 national title team -- hailed as one of the greatest college basketball teams of all-time -- returned more with 5,232 points (that team, like the 2021-22 group, was aided by transfers with Derek Anderson and Mark Pope).

The 2021-22 squad had played in 541 Division I games entering the season, the most by a Kentucky team since the 2002-03 group returned 559 games to its roster.

This team is also rather long in the tooth. Using strictly years, the 2021-22 team averaged 20.7 years in age as of Nov. 1, 2021. The 2019-20 group had an average age of 19.5 years old. The 2021-22 mark is among the top 25 oldest teams in the country. If one factors in a player's down-to-the-day age (in other words, their age number plus days), this team's average age is actually 21.2 years old, as of Nov. 1, 2021.

It should be noted with all the experience boosts that college basketball is collectively older with the NCAA's COVID-19 additional season of eligibility. Davion Mintz and Kellan Grady are using an extra season for Kentucky. And Kentucky's experience does take a hit with the likely season-ending loss of redshirt junior CJ Fredrick (hamstring).

UK's roster features a sixth-year graduate, a fifth-year graduate, two redshirt juniors, five juniors, a redshirt sophomore, two sophomores, and three highly touted four- and five-star freshmen. Nine of the 15 players are juniors or above.

It is true that not all experience is equal. Experience in college basketball is not the same as experience at Kentucky.

But even by those standards, this is one of Calipari's most veteran groups. From just a UK returners standpoint, Calipari's squad will return 42.1% of its minutes, 41.9% of its scoring, 39.0% of the rebounds, 42.4% of the assists and 60.6% of the 3-pointers from a season ago. For comparison, the only two Calipari-coached Kentucky teams that returned more UK minutes and more points (in terms of percentages) than the 2021-22 team returns were the 2011-12 national championship squad and the 2014-15 Final Four team that started the season 38-0. Mintz is the first Wildcat to return to school after leading the team in scoring average the

previous season since Randolph Morris led the 2005-06 squad and came back to Kentucky for the 2006-07 season.

How big of a change is the returning experience for Calipari? All but one of his previous 12 teams at UK ranked in the bottom 20 nationally in Ken Pomeroy's experience rankings, including two teams that were dead last.

"When you have veterans, they're on time," Calipari said. "Without even saying anything, they lead. That's been fun. I haven't had many teams with veteran kind of players on it, so I kind of forget that it takes one thing off your plate."

#### **Transfer of Power**

Kentucky has dominated the recruiting scene under John Calipari, ranking in the top three of every major national recruiting ranking until this past class.

UK's 2021 freshman haul is once again very good, but Calipari and his staff went a different route in restocking the roster for 2021-22: transfers.

With student-athletes in basketball now granted a one-time waiver to transfer without penalty, UK picked up three transfers in the offseason in Kellan Grady (graduate transfer), a 2,000-point scorer from Davidson, Sahvir Wheeler, Georgia's single-season assists leader, and CJ Fredrick, the Big Ten's top 3-point shooter over the last two seasons.

But those are just half of the transfers on the roster. Former All-Big 12 performer Oscar Tshiebwe transferred from West Virginia in the middle of last season and Kentucky returners Davion Mintz (Creighton) and Jacob Toppin (Rhode Island) changed schools before the 2020-21 season. Mintz was Kentucky's leading scorer last season and Toppin played major minutes.

UK's six transfers are its most on a roster in school history.

Taking out Mintz and Toppin, who had already played minutes at Kentucky prior to the 2021-22 season, UK's four newest transfers (Fredrick, Grady, Tshiebwe and Wheeler) combined for 3,538 points at their previous stops. That's the seventh-biggest haul in the 2021-22 transfer class in the country.

Their production additions are significant nationally. Grady, with 2,002 career points, entered the season with the second-most points in college basketball on an active roster (only Antoine Davis from Detroit-Mercy, with 2,040, had more). Fredrick had the top 3-point percentage in the country among all players with at least 150 3-point attempts starting the 2021-22 year. And Wheeler ranked sixth among all returners nationally with 5.82 assists per game.

The transfers are making an immediate impact. Through games on Nov. 26, Tshiebwe led the country in rebounding with 16.0 boards per game; Wheeler was first in the nation in assists with 9.2 dimes per contest; Grady is averaging 9.7 points per game and shooting 46.2% from long range; Mintz has five 3s on a 44.5% clip; and Toppin played well vs. Duke with four points and six rebounds but missed the next four games with a shoulder injury.

Unfortunately the Wildcats will likely be without Fredrick for the rest of the season after undergoing surgery for a right hamstring injury.

#### UK's Record vs. AP Ranked Opponents and as an AP Ranked Opponent Under Cal

														Op	pone	nt Ra	nk											
Kentucky (RK)	1	2	3	4	5	6	7	8	9	10	11	12	13	14	15	16	17	18	19	20	21	22	23	24	25	RV	NR	TOTAL
1	-	0-1	0-1	1-0	2-0	2-0	-	2-0	1-0	-	0-1	-	-	-	-	2-0	1-0	1-0	-	1-0	3-0	1-0	-	-	-		46-3	69-8
2	1-0	-	-	0-1	1-0	0-1	-	-	-	-	-	1-0	1-0	-	1-0	-	1-0	-	0-1	-	-	-	-	-	-	4-0	24-0	34-3
3	-	-	-	1-0	-	-	-	-	0-1	-	-	1-0	-	-	-	-	-	-	-	0-1	-	-	-	-	-	1-0	17-0	20-2
4	-	0-1	-	-	-	-	0-1	0-1	-	-	-	-	-	1-0	-	-	-	-	-	-	-	-	-	-	1-0	2-0	9-2	13-5
5	1-0	-	-	-	-	0-1	-	-	-	1-0	-	-	-	-	-	-	-	-	0-1	-	-	-	-	1-0	-	1-0	9-0	13-2
6	-	-	-	-	0-1	-	1-0	1-0	-	0-1	-	-	-	-	-	-	-	-	1-0	-	-	-	-	-	-	1-0		13-4
7	-	-	-	0-1	-	-	-	-	-	-	1-0	-	-	0-1	-	-	-	-	1-0	-	-	-	-	-	-	-	5-1	7-3
8	-	-	-	-	-	-	-	-	1-0	-	-	-	1-0	-	1-0	-	-	-	-	-	-	1-0	-	0-1	-	2-3	13-0	19-4
9	-	-	-	-	-	-	-	-	-	-	-	-	-	-	-	-	-	-	-	-	-	-	-	-	-	-	8-2	8-2
10	-	-	-	-	-	-	-	-	0-1	-	-	-	-	0-1	-	-	-	-	-	-	-	-	-	-	-	3-4	14-2	17-8
11	1-0	-	-	-	-	-	1-0	-	0-1	-	-	-	1-0	-	-	-	-	0-1	-	-	-	2-0	-	-	-	-	6-1	11-3
12	-	-	-	-	-	-	-	-	-	-	-	-	-	1-0	-	1-0	-	-	-	-	-	-	-	-	-	1-0		7-1
13	-	-	-	-	-	-	-	-	-	-	-	-	-	-	-	-	0-1	-	-	-	-	-	-	-	-	1-0	8-2	9-3
14	-	-	0-1	-	-	-	-	-	-	-	-	-	-	-	-	-	-	-	-	-	-	-	-	-	-	1-1		10-3
15	-	-	-	-	-	-	-	-	-	-	-	1-0	-	-	-	-	-	1-0	-	-	-	-	-	-	-	1-0	6-0	9-0
16	-	-	-	-	-	-	-	-	-	-	-	-	-	-	-	-	1-0	-	-	-	-	-	-	-	-	2-0		7-1
17	-	-	-	-	-	-	-	-	-	-	-	-	-	-	-	-	-	-	-	-	-	-	1-1	-	-	-	4-2	5-3
18	-	-	-	-	-	-	-	-	-	-	-	-	-	-	-	-	-	-	-	-	-	-	0-1	-	-	3-2	6-1	9-4
19	-	-	1-0	1-0	-	-	-	-	1-0	-	-	-	-	-	-	-	-	-	-	-	-	-	-	-	-	-	2-0	5-0
20	-	-	-	0-1	-	-	0-1	-	-	-	-	-	-	-	-	-	-	-	-	-	1-0	-	-	-	-	-	3-2	4-4
21	-	-	-	-	-	-	-	-	-	-	-	-	-	-	-	-	-	-	-	-	-	-	-	-	-	1-0	2-1	3-1
22	-	-	-	-	-	-	-	-	-	-	-	-	1-0	-	-	-	-	-	-	-	-	-	-	-	-	1-0		7-1
23	-	-	-	-	-	-	-	-	-	-	-	-	-	-	-	-	-	-	-	-	-	-	-	-	-	0-1	3-0	3-1
24	-	-	-	-	-	-	-	-	-	-	-	-	-	-	0-1	-	-	-	-	-	-	-	-	-	-	-	0-1	0-2
25	0-1	-	-	-	-	-	0-1	-	-	-	-	-	-	-	-	-	-	-	-	-	-	-	-	-	-	-	1-1	1-3
RV	0-1	1-0	-	-	1-0	-	2-0	-	-	0-1	-	1-0	1-0	-	-	-	-	0-1	-	-	-	-	-	-	-			
NR	-	-	-	0-1	-	-	-	-	0-1	-	1-1	-	-	-	-	1-0	-	0-1	1-0	-	-	0-1	-	-	-			
TOTAL	3-2	1-2	1-2	3-4	4-1	2-2	4-3	3-1	3-4	1-2	2-2	4-0	5-0	2-2	2-1	4-0	3-1	2-3	3-2	1-1	4-0	4-1	1-2	1-1	1-0		Total Total	303-71 64-39

@KentuckvMBB

#### Points Per Possession

Points Per	PUSSes	
Game	Off. PPP	Def. PPP
vs. Duke	0.97	1.08
ROBERT MORRIS	1.39	0.83
MOUNT ST. MARY'S	1.21	0.83
OHIO	1.20	0.92
ALBANY	1.18	0.84
NORTH FLORIDA	1.09	0.66
CENTRAL MICHIGAN		
SOUTHERN		
at Notre Dame		
vs. Ohio State		
LOUISVILLE		
MISSOURI*		
HIGH POINT		
at LSU*		
GEORGIA*		
at Vanderbilt*		
TENNESSEE*		
at Texas A&M*		
at Auburn*		
MISSISSIPPI STATE*		
at Kansas		
VANDERBILT*		
at Alabama*		
at South Carolina*		
FLORIDA*		
at Tennessee*		
ALABAMA*		
LSU*		
at Arkansas*		
OLE MISS*		
at Florida*		

### Overall

UK offensive high - 1.39 vs. ROBERT MORRIS UK offensive low - 0.97 vs. Duke Kentucky SEC offensive high -Kentucky SEC offensive low -UK nonconference offensive high - 1.39 vs. RMU

UK nonconference offensive low - 0.97 vs. Duke

Opponent offensive high - 1.08, Duke Opponent offensive low - 0.66, NORTH FLORIDA

Opponent SEC offensive high -

Opponent SEC offensive low -

Opponent nonconference off. high - 1.08, Duke Opponent nonconference off. low - 0.66, NORTH FLORIDA

#### **Clutch Free Throws**

Free throws during a two-possession game (six points or less) at any point with 3:00 or less to play or overtime:

Player -	FTs	Pct.
Kentucky	0-0	.000

#### The Rookies are Still Good

Although the influx of transfers has stolen the headlines of this Kentucky team, don't overlook the freshmen. Just like every John Calipari team at Kentucky, this freshman class is loaded, albeit a bit smaller in terms of total numbers.

UK's three freshmen were all consensus four- or five-star prospects and all were consensus top-50 signees.

Forward Daimion Collins, a 6-foot-9 pogo stick who has drawn comparisons to Isaiah Jackson -- a first-round pick in the 2021 NBA Draft -- was ranked as high as No. 13 by 247Sports. He showed his potential with 14 points and six rebounds in 21 minutes vs. Robert Morris and again in his first start vs. North Florida with 12 points and six boards.

Guard TyTy Washington Jr. rose up the rankings late in the spring cycle and was tabbed the No. 14 overall player in the class by Rivals and ESPN. He has already shown an ability to score at all three levels and is averaging a team-high 14.8 points per game, including a 20-point, 12-rebound, five-assist performance in a win vs. Ohio. He became just the third player in the Calipari era to post at least 20 points, at least 10 rebounds and at least five assists in a game, joining Isaiah Briscoe and James Young. Washington followed that with 20 points, six boards and three assists in 38 minutes against UAlbany.

And forward Bryce Hopkins, ranked as high as No. 33 by ESPN, drew rave reviews from Calipari in the preseason for his skill level and toughness. In his first extended opportunity vs. Ohio, Hopkins stepped up with Kentucky's front court in foul trouble and contributed seven points and seven rebounds in 16 minutes. He scored seven points in eight minutes vs. North Florida.

The class ranked outside the top three in the major recruiting services for the first time in the Calipari era but only because of the smaller class size. Don't expect it to be the trend as UK is already in the hunt for the top class in 2022.

#### S-E-C! S-E-C! S-E-C!

Kentucky is the Southeastern Conference's gold standard. Since the SEC's inception in 1932-33, the Wildcats are the most dominant team in the league, recording a 1,020-293 mark (77.7%) in regular-season conference play. Only Alabama has won more than 800 regular-season SEC games and no other team owns a better winning percentage.

- UK has averaged 11.6 wins and only 3.3 losses per season in 88 seasons in the SEC
- Kentucky has won 49 SEC regular-season titles and 31 SEC Tournament championships
- The Wildcats have won 16 of the last 29 SEC Tournaments (the 2020 one was not played due to the COVID-19 pandemic)
- UK has captured at least a share of six of the last 12 SEC regular-season championships under John Calipari
- Kentucky has played in the championship game of the SEC Tournament in eight of Calipari's 12 seasons, winning six times
- UK won its 1,000th game in SEC regular-season action vs. Alabama on Jan. 11, 2020. Kansas has won 1,000 conference games when combining its records in the Big 6, Big 7, Big 8 and Big 12, but no other team in the country had won 1,000 or more regular-season league games in one conference alone
- Six teams made the 2021 NCAA Tournament field with Arkansas reaching the Elite Eight and Alabama making the Sweet Sixteen
- The SEC has had 21 NCAA Tournament selections over the last three tournaments, tied for the second most. Only the Atlantic Coast Conference (23) has had more
- The SEC went 7-6 in NCAA Tournament games in 2021. SEC teams are 73-43 (62.9%) in the NCAA tourney since 2012
- The league has advanced at least one team to the Elite Eight in nine of the last 11 tournaments and nine different SEC teams have advanced to the Sweet Sixteen in the last four NCAA Tournaments
- The SEC has held its own in the annual Big 12/SEC Challenge. The SEC leads 25-24 over the last five seasons in the yearly January showdown and won outright in 2021
- Eleven SEC schools ranked in the top 100 and six were in the

n F

top 50 in the final NCAA Evaluation Tool rankings The SEC's 101 quadrant 1 and quadrant 2 wins ranked second among all conferences

• Six SEC teams are in the Nov. 29 Associated Press Top 25. That's the most of any league

#### Cats Deliver the Knockout Punch

Kentucky is 291-12 (96.0%) in the John Calipari era when leading by at least 10 points at any time in the contest.

UK surrendered four such instances in 2020-21 (in 11 games) slightly waters down just how dominant Calipari teams have been with a sizable lead.

Nine of the 12 losses in the Calipari era are to conference opponents.

Perhaps most impressive of all is that 69.3% of games Calipari has coached in at Kentucky have produced 10-point leads at some point during the game for UK. The Wildcats have led by 10 points or more in a whopping 84.6% of Calipari's 344 career wins at Kentucky.

#### Hold Them to 55 Points, 40%

Defense has always been a recipe for success for the Wildcats under John Calipari. The special ingredient: 55 points. Kentucky is a perfect 81-0 under Calipari when holding the opponent to 55 points or fewer, including 2-0 this season.

The Wildcats are 193-9 (95.5%) under Calipari when limiting the opponent to 63 points or less. The 2020-21 season was a bit of an anomaly as UK was just 3-2 under the same circumstances. Five times last season UK lost despite holding teams to 66 points or less. Under Calipari, that had only occurred 12 times in 407 games prior to the 2020-21 season. UK is 5-0 this season in such circumstances.

Kentucky also fares well when it keeps the competition to 40% or less from the floor. UK is 214-24 (89.9%) vs. opponents under Calipari when its field-goal percentage is 40% or less. Kentucky is 5-0 this season when limiting an opponent to 40% or less, having held the last five opponents below 40%.

#### **Always Efficient**

According to Ken Pomeroy's calculations on kenpom.com, Kentucky teams under John Calipari have consistently ranked among the most efficient teams in the country per possession.

Season	Offense (Rank)	Defense (Rank)	Overall
2021-22	112.3 (12)	90.6 (29)	10th
2020-21	108.0 (84)	93.1 (35)	49th
2019-20	112.7 (24)	95.1 (52)	29th
2018-19	117.6 (14)	90.1 (8)	8th
2017-18	115.8 (24)	95.4 (22)	17th
2016-17	119.1 (12)	91.4 (7)	4th
2015-16	120.4 (5)	98.0 (53)	6th
2014-15	119.3 (5)	86.5 (2)	1st
2013-14	117.6 (10)	96.9 (41)	11th
2012-13	108.8 (42)	99.1 (129)	42nd
2011-12	122.9 (2)	88.2 (9)	1st
2010-11	118.1 (7)	90.4 (15)	6th
2009-10	116.1 (15)	86.2 (6)	3rd
		throug	h games on Nov. 26

#### **Big-Game Cal, Cats**

John Calipari's teams aren't just good against the best teams in the country, they're great. Not only does Kentucky own a 64-39 record (62.1%) vs. Associated Press Top 25 teams under John Calipari, UK is 7-4 when both teams are ranked in the AP top five.

All-time, Calipari is 13-8 when both teams are ranked in the AP top five. When both teams are ranked in the AP Top 25, Calipari's all-time record is 86-59, including a 55-31 mark at Kentucky. When both are ranked in the top 10 he has a 27-20 record, including 16-13 at UK.

By defeating top-ranked Michigan State to start the 2019-20 season, UK knocked off the No. 1 team in consecutive seasons for the first time in school history. Kentucky downed Tennessee on Feb. 19, 2019. With the win over MSU to begin 2019-20, the Wildcats have nine victories over the No. 1 team in 25 tries in program history.

Calipari improved to 6-4 vs. the No. 1 team in his career with the win vs. Michigan State, including 3-2 at Kentucky. According to ESPN, Calipari is the only coach with a winning (.600) percentage

against No. 1 ranked teams with a minimum of 10 games faced against the No. 1.

#### Taking Care of Business

Kentucky's 64-39 record vs. opponents ranked in the Associated Press Top 25 in John Calipari's tenure is impressive, but the Wildcats' ability to beat all-comers can't be overlooked. Under Calipari, UK is 280-55 vs. unranked competition, an .838 winning percentage.

#### Cats Don't Count on the 3

Kentucky has never been reliant on the 3 under John Calipari.

Last season, Kentucky ranked in the bottom half nationally in 3-point field goals per game (ranked 255th with 6.4 per game) and 3-point scoring distribution (only 27.3% of UK's points came from 3s, ranked 266th). UK took 49 fewer 3-pointers than the opposition and made five or fewer 3-pointers in 12 of 25 games.

It is too early to make any grand conclusions about Kentucky's perimeter shooting, but so far UK is generating 22.2% of its points from beyond the arc and 26.2% of its attempts are from long range, currently the lowest in the Calipari era.

Kentucky's perimeter shooting is led by Kellan Grady, who entered the season with a career 3-point field-goal percentage of 36.6%. He has sunk 12 of 26 for a 46.2% clip thus far. TyTy Washington Jr. has added seven treys. As a team, the Wildcats are connecting at a 34.6% rate.

Kentucky was expecting to add the nation's top 3-point shooter over the last two seasons (percentage with a minimum of 150 attempts) in Iowa transfer CJ Fredrick, but he is likely to miss the 2021-22 season after undergoing surgery to repair a left hamstring injury.

If you have followed Calipari's teams over the years, Kentucky has never relied on the 3-point shot. While teams nationally are taking more 3-point shots than ever before, UK has generally bucked the trend and played to the style that's best suited for that particular group.

The highest percentage of 3-point shots taken under Calipari was the 2010-11 Final Four team that lofted 32.4% of its shots from beyond the arc. No surprise, that team consisted of Brandon Knight and Doron Lamb on the perimeter. That team is also Calipari's top 3-point shooting team at Kentucky. The most attempts per game in the Calipari era was the 2016-17 squad that took 19.89 3-point shots per game.

Not relying on the 3 certainly hasn't hurt the Wildcats. UK is 10-3 all-time under Calipari when making one or fewer from long range. Kentucky has made at least three in every game of 2021-22.

Year	% of Attempts from 3	3-Point FG%
2009-10:	.313	.331 (lowest)
2010-11:	.324 (highest)	.397 (highest)
2011-12:	.265	.378
2012-13:	.293	.346
2013-14:	.276	.332
2014-15:	.271	.349
2015-16:	.310	.366
2016-17:	.316	.353
2017-18:	.258	.357
2018-19:	.296	.354
2019-20	.266	.343
2020-21	.322	.336
2021-22	.262 (lowest)	.346

#### Taking Advantage of Free Points

Through games on Nov. 26, Kentucky was ranked ninth in the nation in free-throw percentage with an 81.3% success rate. It is still early in the season, but that would beat the John Calipari era high of 79.7% set during the 2019-20 season.

Kentucky has made at least 77.3% in four of its six games, including a 16-for-17 performance vs. Ohio.

The only issue so far is this team isn't getting to the line nearly as much as Calipari teams are accustomed to. The Wildcats are averaging just 12.5 attempts a game, fortunately capitalizing on 10.2 of them per game with the high percentage of makes so far, but each would easily be the lowest of Calipari's 13-season tenure.

Just 12.2% of Kentucky's points have come at the line, a number Calipari would certainly like to see go up. Only one other Calipari team has ever shot or made fewer free throws than the opposition in a season (the 2015-16 guard-heavy group). UK currently has two fewer attempts than its opponents in 2021-22 with 11 more makes.

The 2013-14 squad averaged the most trips (28.7) and makes (19.5) per game under Calipari's tutelage. The low was the 2010-11 team, which attempted 20.8 free throws with 14.7 makes per contest.

#### UK Picked to Win SEC Title; Four Honored in Preseason

Bolstered by a collection of transfers and top-rated freshmen, as well as a core group of returners who combine to form the most experienced Kentucky team under the direction of 13th-year head coach John Calipari, the Wildcats were picked to win the 2022 Southeastern Conference title by the league's media.

UK was voted to win their seventh regular-season title under Calipari by the league's media members. Should Kentucky achieve the feat, it would mark the program's 50th overall regular-season title. No other school comes close, with LSU in second place with 11 SEC regular-season championships.

In addition to the preseason poll, four Wildcats were selected to the preseason All-SEC squads by both the media and the coaches. Junior guard Sahvir Wheeler was picked to the first team, while graduate student guard Kellan Grady and junior forwards Keion Brooks Jr. and Oscar Tshiebwe were tabbed to the second team. Brooks and Wheeler also received at least one vote for the preseason pick for SEC Player of the Year by the media.

It's the 16th time since the 1998-99 season the Wildcats are the overall preseason favorite. Calipari has directed his teams to regular-season SEC crowns in 2010, 2012, 2015, 2016, 2017 and 2020. Kentucky has claimed the SEC Tournament title six times under his direction in 2010, 2011, 2015, 2016, 2017 and 2018.

#### Kentucky's Schedule Packs a Punch

Kentucky's schedule is always among the toughest in the country and this season will be no different.

UK's nonconference schedule opened with Duke in New York on Nov. 9 in the Champions Classic. It will also feature the inaugural Unity Series game vs. Southern on Dec. 7, a trip to Notre Dame on Dec. 11, Ohio State in Las Vegas on Dec. 18 in the CBS Sports Classic, Louisville at home on Dec. 22, the return of former UK coach Tubby Smith when High Point visits on Dec. 31, and a road game vs. Kansas on Jan. 29 in the Big 12/SEC Challenge.

The nonconference schedule will give way to the typically difficult SEC slate. UK will play its permanent home-and-away opponents of Florida, Tennessee and Vanderbilt twice, plus host and visit Alabama and LSU. The Wildcats will face the remaining eight SEC opponents once. The league has earned 21 berths in the last three NCAA Tournaments, tied for the second most in college basketball in that time period.

Seven Kentucky opponents are ranked in the Nov. 29 Associated Press Top 25. Nonconference opponents in Duke (1) and Kansas (8) are among the top 10 teams. Ohio State and Ohio are receiving votes.

In addition to the Wildcats, the other Southeastern Conference programs ranking among the top 25 include Arkansas (10), Tennessee (13), Florida (24), Alabama (16) and Auburn (21). LSU is receiving votes.

Kentucky has already played one ranked foe in Duke on Nov. 9. The Wildcats are slated to have nine additional matchups with ranked foes, with UK playing Alabama, Tennessee and Florida twice.

#### Four Players on National Watch Lists

Four Wildcats -- Kellan Grady, Oscar Tshiebwe, TyTy Washington Jr. and Sahvir Wheeler -- are on major national watch lists to begin the season.

Grady and Washington are two of 40 players on the preseason watch list for the Lute Olson Award, awarded annually to the national player of the year by CollegeInsider.com. The duo is also on the Wooden Award preseason list for player of the year.

Three Wildcats are on preseason watch lists for the positional player of the year awards presented by the Naismith Memorial Basketball Hall of Fame preseason watch lists. Kentucky is one of 13 schools to have at least three players named to the preseason lists.

	Lineup C	omparison			
Most Frequent Lineups	Total Minutes	Points For	Points Against	+/-	+/- Per 40 Min.
Wheeler, Washington, Brooks, Grady, Tshiebwe	38:30	90	53	+37	+38.44
Wheeler, Washington, Grady, Tshiebwe, Collins	18:53	44	34	+10	+21.18
Wheeler, Washington, Brooks, Tshiebwe, Mintz	14:41	31	13	+18	+49.04
Wheeler, Washington, Brooks, Grady, Collins	12:08	24	25	-1	-3.30
Wheeler, Washington, Grady, Toppin, Tshiebwe	8:34	14	11	+3	+14.01
Wheeler, Brooks, Grady, Tshiebwe, Mintz	8:09	21	13	+8	+39.26
Washington, Brooks, Grady, Tshiebwe, Mintz	7:44	19	7	+12	+62.07
Wheeler, Grady, Tshiebwe, Toppin, Mintz	7:18	12	11	+1	+5.48
Wheeler, Washington, Tshiebwe, Hopkins, Allen	7:09	19	9	+10	+55.94
Wheeler, Washington, Tshiebwe, Collins, Allen	6:59	25	9	+16	+91.65



Wheeler is on the list for the Bob Cousy Award (best point guard), Grady is nominated for the Jerry West Award (best shooting guard) and Tshiebwe is among the nation's early favorites for the Kareem Abdul-Jabbar Award (best center).

#### UK Leads with 27 on NBA Opening-Day Rosters

The tipoff to the 2021-22 NBA season featured 27 players on NBA opening-day rosters (including two-way and inactive players) who played and finished their college basketball careers at Kentucky, more than any other college program in the country. Duke, with 21, was the only other school with more than 20 players in the NBA.

Of the 30 NBA franchises featuring a Wildcat, 17 have multiple UK players.

Arguably the two most visible and storied NBA franchises, the New York Knicks and the Los Angeles Lakers, have the most.

The Knicks – nicknamed the Kentucky Knicks by much of Big Blue Nation for UK's significant roster presence – remain the leader in NBA Wildcats with four. Former Kentucky stars Kevin Knox II (2018), Nerlens Noel (2013), Immanuel Quickley (2019-20) and Julius Randle (2014) call New York their professional home. A fifth player, Derrick Rose, also played for John Calipari but at Memphis (2008), and assistant coach Kenny Payne was a longtime UK assistant. All played prominent roles in the Knicks' run to the NBA Playoffs last season.

The Lakers are just behind the Knicks with three former Kentucky players in Anthony Davis (2012), Malik Monk (2017) and Rajon Rondo (2005-06). Davis and Rondo won NBA titles with the Lakers in 2020. Adding to the UK ties, is head coach Frank Vogel who is a Kentucky graduate and former Wildcat student manager and video coordinator.

Five other franchises – the Charlotte Hornets (Nick Richards [2018-20], PJ Washington [2018-19]), the Detroit Pistons (Hamidou Diallo [2017-18], Trey Lyles [2015]), the Los Angeles Clippers (Eric Bledsoe [2010], Brandon Boston Jr. [2021], the Miami Heat (Bam Adebayo [2017], Tyler Herro [2019]) and the Minnesota Timberwolves (Karl-Anthony Towns [2015], Jarred Vanderbilt [2018]) – opened the season with at least two Wildcats apiece.

Rondo, now in his 16th season, remains the most experienced Kentucky player in the league. He returned to the Lakers in the offseason for a second stint after playing with the Hawks and Clippers last season. Boston Jr. and Isaiah Jackson (2021) will be the youngest-tenured NBA Wildcats as rookies.

Of the 27 Wildcats on opening-day NBA rosters, John Calipari coached 26 of them. With Rose, a former Calipari player at Memphis, Calipari also coached 27 players on 2021-22 opening-day rosters.

More than 20 other Wildcats are slated to play in the NBA G League or play professionally overseas. Other notable alumni include, 1978 national champion Dwane Casey, who returns as head coach of the Detroit Pistons, and Pat Riley continues to serve as president of the Heat.

Kentucky has enjoyed unprecedented success at putting players in the NBA under Calipari. In the 12 previous seasons of the Calipari era, 43 players have been selected in the NBA Draft, more than any other school. Included in the recent run are 32 first-round picks, three No. 1 overall selections (Davis, Towns and John Wall [2010]) and 21 lottery selections.

Calipari's players have entered the league NBA-ready. His players have garnered 26 All-Star selections – all since 2010 – with Davis winning the game's MVP honor in 2017. Rose was named NBA MVP in 2011. Six of his players have been tabbed All-NBA (Rose, Wall, Davis, Towns, Randle and DeMarcus Cousins), three have been named NBA Rookie of the Year (Rose, Towns and Tyreke Evans), and 15 players from Calipari's first 11 teams at Kentucky have made the NBA All-Rookie teams. UK has produced more All-NBA players, more NBA All-Rookie and more NBA All-Defensive players than any other school in the Calipari era.

The 2020-21 season was another successful one for the former Kentucky stars. Randle was named the 2021 NBA Most Improved Player while Devin Booker (2015) achieved superstar status with a sensational run to the NBA Finals. Following the season, Adebayo, Booker and Keldon Johnson (2019) won gold medals with the U.S. Olympic Team at the Summer Games.

Using figures compiled by basketball-reference.com and spotrac.com, Calipari-coached players only (which includes Rose but not Rondo) have amassed nearly \$3.4 billion in career NBA contracts. In the 12 seasons Calipari has been the head coach at Kentucky, his players have totaled nearly \$3 billion in NBA contracts.

In the 2021-22 season alone, former UK players are slated to make nearly \$340 million. Calipari-coached players only (which includes Rose but not Rondo) will make about the same.

Calipari produced a top-10 pick in 11 straight drafts prior to 2020, a feat no other coach has ever accomplished. He has a streak of 14 consecutive drafts with a first-round pick. Calipari is the only coach in the history of the sport to have four players drafted No. 1 overall (Rose – 2008, Wall – 2010, Davis – 2012, Towns – 2015).

A breakdown of the Wildcats in the NBA can be found later in the notes.

#### Wildcats Sign Four During Fall Signing Period

Even by John Calipari era standards, Kentucky 2022 signing class is shaping up to be one of the best in school history.

Skyy Clark, Chris Livingston, Shaedon Sharpe and Cason Wallace – all four consensus five-star prospects in the class of 2022 – signed national letters of intent with UK.

Sharpe will enroll at Kentucky for the 2022 spring semester. Clarke, Livingston and Wallace will join the program for the 2022-23 season.

"I am really excited about this group," John Calipari said. "When you watch these guys play, the talent and upside is obvious, but what stands out to me about all four of them is how much they want this and want to be here. Their mentality and their drive separate them from their peers. They all wanted to play with one another and wanted the challenge of competing against the best every day. Big Blue Nation, I can't wait for you to meet this group and watch them play."

With the spring signing period still to go, UK is going to be in the mix for one of the top classes in the nation yet again. Rivals and 247Sports currently rank it as the top haul of the fall with four signees.

In every season but one of the Calipari era, the Wildcats have signed a top-three recruiting class according to the Recruiting Services Consensus Index, which tallies major recruiting rankings and plugs them into a formula to calculate a consensus ranking. With the fall additions, Kentucky has signed 66 top-50 recruits, 52 top-25 players and 29 top-10 players (according to Rivals) in what will now be Calipari's 14 recruiting classes at Kentucky.

The fall signing period concludes Wednesday. The spring signing period begins April 13. UK can only comment on prospects who have signed official paperwork with the university.

- Skyy Clark (Los Angeles): Point guard | 6-3, 195 pounds | No. 16 overall by ESPN, No. 18 by 247Sports, No. 21 by Rivals | Averaged 26.4 points, 4.7 rebounds and 3.5 assists in 11 games for Ensworth High School in Nashville, Tennessee, in 2020-21 as a junior before opting out for the remainder of the season due to the COVID-19 pandemic | First commitment in the 2022 class | Tore his ACL at the beginning of the summer after transferring to Montverde Academy in Florida but is expected to make a full recovery before arriving at Kentucky
- Chris Livingston (Akron, Ohio): Small forward | 6-7, 210 pounds | No. 5 overall by 247Sports, No. 8 by Rivals, No. 12 by ESPN | Averaged 31.1 points, 15.8 rebounds, 6.1 assists, 4.7 steals and 4.0 blocks for Buchtel High School in Akron, Ohio, in 2020-21 as a junior | 2021 Gatorade Ohio Player of the Year and MaxPreps Junior All-America First Team | Named MVP of the 2019 FIBA Americans U16 Championship after lead-ing Team USA to a gold medal while averaging 14.8 points and 8.0 rebounds
- Shaedon Sharpe (London, Ontario): Shooting guard | 6-5, 195 pounds | No. 1 overall by Rivals, 247Sports and ESPN | Averaged 22.6 points, 5.8 rebounds, and 2.7 assists in the 2021 Nike Elite Youth Basketball League | If the rankings hold, would be the first consensus No. 1 prospect to sign with Kentucky since Nerlens Noel in 2012 | Will enroll at UK for the 2022 spring semester
- Cason Wallace (Dallas): Combo guard | 6-4, 180 pounds | No. 7 overall by 247Sports, No. 9 by ESPN and No. 10 by Rivals | Averaged 15.2 points, 6.9 rebounds, 4.8 assists, 1.4 blocks and 1.2 steals in the 2021 Nike EYBL | Led the NBPA Top 100 Camp in assists (5.0) and steals (3.0) per game while posting 10.3 points and 4.3 rebounds

#### Orlando "Tubby" Smith to Have Jersey Retired

Orlando "Tubby" Smith, who coached the University of Kentucky men's basketball program to the 1998 national championship and several Southeastern Conference titles, will have a jersey retired in his honor. The official ceremony will take place Dec. 31 during UK's home game against Smith's current squad, High Point University.

Smith was head coach of the Wildcats for 10 years, from the 1997-98 season through the 2006-07 campaign. His first team became known as the "Comeback Cats" after the Wildcats erased multiple double-digit deficits en route to a 35-4 record and UK's seventh national title.

Trailing Duke by 17 points, with less than 10 minutes to play in the South Regional final, the Wildcats stormed back to win 86-84. Down by 10 against Stanford in the second half of the NCAA semifinal, the Cats clawed back to force overtime and an eventual 86-85 victory. And, it wouldn't have been fitting if UK hadn't trailed Utah by 10 points at halftime of the title tilt, again rallying to take the trophy by a score of 78-69.

During his 10 seasons, Smith coached the Wildcats to at least 22 victories each season, totaling a 263-83 record (76.0%). His teams won five regular-season SEC championships and five SEC Tournament crowns, featuring a league title (regular season or tournament) in seven of his 10 years at UK. His teams advanced to the NCAA Tournament in all 10 seasons, including six trips to the Sweet Sixteen, and had a 23-9 record (71.9%) in the national playoffs.

Smith was three-time National Coach of the Year (1998, 2003, 2005) as well as a three-time SEC Coach of the Year selection while at UK. He also spent two seasons at UK as an assistant coach, 1989-90 and 1990-91, helping rebuild the program and achieving a 22-6 record and SEC-best 14-4 league mark during the 1991 campaign.

During his outstanding career, Smith also was head coach at Tulsa, Georgia, Minnesota, Texas Tech and Memphis before his current post at his alma mater. He enters the upcoming

#### Wins vs. Losses in 2021-22

Result	FG%	Opp. FG%	3-Pt. FG%	Opp 3-Pt. FG%	FT%	RPG	APG	TOPG	BPG	SPG	PPG	Opp PPG
Wins	.520	.352	.337	.289	.809	47.0	17.8	13.8	6.0	7.0	85.8	57.4
Losses	.377	.508	.389	.077	.857	44.0	15.0	13.0	3.0	4.0	71.0	79.0



season with a career head-coaching record of 631-355.

Smith will be the 44th retired jersey to hang in the rafters of Rupp Arena, including fellow national championship coaches Adolph Rupp, Joe B. Hall and Rick Pitino.

Smith was elected by the Retired Jersey Subcommittee of the UK Athletics Hall of Fame Committee. The UK Athletics Hall of Fame was started in 2005 to recognize and honor persons whose participation and contributions enriched and strengthened the University's athletics program. There is a five-year waiting period, after leaving UK, to be eligible for inclusion into the Hall of Fame. Hall of Famers are eligible for jersey retirement five years after they have been elected to the Hall of Fame.

#### **Best in the Bluegrass**

Kentucky is 20-3 against in-state foes with John Calipari at the helm, including an 11-3 mark vs. Louisville.

Two of the victories over the Cardinals were during postseason play. The Wildcats have won all six meetings played inside Rupp Arena, including a 29-point win in 2017-18, the third-largest margin of victory in the history of the series. UofL's three wins are by a combined nine points.

Here is a list of the meetings between the state's two premier programs in the Calipari era:

- Jan. 2, 2010 UK won 71-62 at Rupp Arena
- Dec. 31, 2010 UK won 78-63 at the KFC Yum! Center
- Dec. 31, 2011 UK won 69-62 at Rupp Arena
- March 31, 2012 UK won 69-61 at the Superdome (NCAA Final Four in New Orleans)
- Dec. 29, 2012 Louisville won 80-77 at the KFC Yum! Center
- Dec. 28, 2013 UK won 73-66 at Rupp Arena
- March 28, 2014 UK won 74-69 at Lucas Oil Stadium (NCAA Sweet Sixteen in Indianapolis)
- Dec. 27, 2014 UK won 58-50 at the KFC Yum! Center
- Dec. 26, 2015 UK won 75-73 at Rupp Arena
- Dec. 21, 2016 Louisville won 73-70 at the KFC Yum! Center
- Dec. 29, 2017 UK won 90-61 at Rupp Arena
- Dec. 29, 2018 UK won 71-58 at the KFC Yum! Center
- Dec. 28, 2019 UK won 78-70 (OT) at Rupp Arena
- Dec. 26, 2020 Louisville won 62-59 at KFC Yum! Center

#### Antigua, Coleman Highlight New-Look Bench

The Kentucky coaching staff underwent an offseason transformation with a familiar face in Orlando Antigua returning to the UK bench and another top assistant from Illinois in Chin Coleman coming on board. Calipari also created a new position, hiring TJ Beisner as director of player development.

Antigua, a key assistant in the first five seasons of the Calipari era at Kentucky, rejoined the program as associate coach. Coleman joined the staff after four seasons with Illinois.

Antigua and Coleman occupy two of the three on-court assistant coaching positions on the 2021-22 staff. Jai Lucas remains in the other assistant coaching position and Bruiser Flint was elevated to associate to the head coach. Both Lucas and Flint are in their second seasons at Kentucky.

During Antigua's first stint at Kentucky, featuring the 2009-10 season through the 2013-14 national runner-up run, UK compiled a 152-37 record (80.4%) with a national championship, three Final Four appearances, and two Southeastern Conference regular-season titles and two SEC Tournament crowns.

Known for his eye on the recruiting trail, Antigua helped UK pull in five straight topranked recruiting classes (Recruiting Services Consensus Index). In his initial season with the Wildcats, Antigua saw three of his signees drafted in the first round of the 2010 NBA Draft. He was a central figure in the 2010 and 2011 No. 1 classes, which led UK to its eighth national title in 2012 and its first since 1998.

Coleman spent the previous four seasons with Illinois. He was instrumental in the development of Ayo Dosunmu, one of the country's best point guards over the last three seasons. Under Coleman's guidance, Dosunmu raked in dozens of national and conference honors, including USA Today National Player of the Year, Bob Cousy Point Guard of the Year and NCAA Consensus All-America First Team honors. He averaged 20.1 points and 5.3 assists to lead Illinois to a No. 1 seed in the NCAA Tournament.

With Coleman on the bench, Illinois posted back-to-back 20-win seasons the last two years for the first time since the 2012-13 and 2013-14 seasons and finished second in the Big Ten in 2021. With Coleman serving as a defensive coordinator in 2020-21, the Illini finished seventh in the country in the Ken Pomeroy's adjusted defensive rankings and hovered around the top spot for much of the season.

Beisner, who has more than 15 years of experience in media, communications and digital marketing, oversees the execution of all elements of the student-athlete's off-court experience, including primary areas of player welfare and branding.

In concert with Kentucky's brand and content team and the Kentucky Road initiative – Beisner leads and supports the Wildcats' brand-building strategy in the new Name, Image and Likeness era, monitors all changes in NCAA legislation and trends across college athletics to develop strategies and solutions to keep Kentucky at the forefront of college basketball, organizes and manages the program's community service involvement, provides support to players on non-basketball issues, and develops team-wide events focused on educating student-athletes on personal and career development.

Brad Calipari and Riley Welch also joined the staff as graduate assistants. They are involved in on-court activities with the Wildcats, including practices, individual workouts and film sessions.

Calipari played for the Wildcats from 2017-19 and was a part of a program that won 88 games, advanced to the Elite Eight twice, won an SEC regular-season championship and two SEC Tournament titles. He finished his collegiate career at Detroit Mercy where he saw action in 33 games over two seasons for the Titans. During the 2019-20 season, Calipari averaged 6.1 points per game and connected on 51 3-pointers.

A 2019 graduate of Kentucky with a degree in communication, Calipari earned his undergraduate degree in three years. He was a two-time SEC Academic Honor Roll member. At Detroit Mercy he completed a master's degree in liberal studies in May of 2021.

Welch just concluded a two-year career with the Wildcats and graduated in May with an undergraduate degree in liberal studies. He appeared in 34 career games as a Division I player split between two years at Kentucky and one at UC Irvine. Welch also played one season at the College of the Desert where he averaged 8.2 points and 5.0 assists per game.

#### Lucas Tabbed 'Rising Star' in the Athletic's '40 Under 40' List

Jai Lucas was ranked by the Athletic as one of the most influential people in college basketball younger than 40 years old.

The "40 Under 40" list is comprised of figures of all ranks, head coaches, assistants included and contributors to the game. The list is intended to "spotlight not only the most visible candidates (head coaches, broadcasters, players), but also a wide array of assistant coaches, writers, executives, administrators, bloggers, numbers crunchers and power brokers who give the sport its texture and flavor — and who themselves have a bright future."

Lucas, 32 years old, is in his second season as an assistant coach and the recruiting coordinator for UK.

Seth Davis, managing editor of the Athletic, headed up the list wrote that Lucas "brings an invaluable pedigree to the job. ... Lucas brings youthful energy to the gym and the recruiting trail, and his value to the program will only increase as he acquires more experience."

A former McDonald's High School All American and now a highly respected coach, Lucas joined the staff as a recruiting coordinator in August of 2020 and was quickly transitioned into a full-time assistant coaching role for the 2020-21 season.

#### Efficiency Stats in 2021-22

Player	Minutes	Assist %	Effective FG %	True Shooting %	Usage %	Def. Reb. %	Off. Reb. %	True Reb. %
Dontaie Allen	57	13.2	.481	.502	22.4	17.8	2.1	10.6
Keion Brooks Jr.	132	1.2	.517	.557	26.3	14.6	7.2	11.2
Brennan Canada	5	23.9	.000	.000	0.0	0.0	0.0	0.0
Daimion Collins	86	5.4	.667	.699	18.0	11.8	9.7	10.8
CJ Fredrick	-	-	-	-	-	-	-	-
Kellan Grady	152	2.8	.614	.628	14.2	4.7	0.8	2.9
Bryce Hopkins	63	2.2	.594	.619	16.6	16.1	9.4	13.0
Davion Mintz	85	9.8	.568	.598	15.2	13.1	5.6	9.6
Zan Payne	5	0.0	.333	.515	35.6	0.0	0.0	0.0
Jacob Toppin	33	8.1	.333	.354	17.9	18.4	7.2	13.3
Oscar Tshiebwe	165	7.8	.614	.630	21.1	33.8	29.5	31.8
Lance Ware	17	0.0	.600	.600	18.9	11.9	7.0	9.6
TyTy Washington Jr.	200	13.7	.506	.534	21.9	13.2	2.4	8.2
Kareem Watkins	5	23.9	.000	.000	18.4	20.3	23.8	21.9
Sahvir Wheeler	195	40.9	.462	.501	21.1	6.2	4.3	5.3



As an assistant, Lucas has been tasked with taking a lead role in Kentucky's recruiting efforts while filling the traditional on-court roles of an assistant, including helping with game and practice preparation and playing a key role in player development through practice and individual workouts. Additionally, as recruiting coordinator, he manages official and unofficial visits and is responsible for the recruiting strategy for the program.

#### Success Rate

The Wildcats received an NCAA award in the spring of 2020 for placing in the top 10% of all men's basketball teams in the country in the NCAA's annual Academic Progress Rate. UK scored a 994 out of a possible 1,000.

It marked the sixth straight year the men's basketball team has received the award and the seventh time since 2009.

The APR provides a real-time look at a team's academic success by the progress of each student-athlete on scholarship. The APR measures academic eligibility, retention and graduation. The scores are a four-year composite, covering the 2015-16 through 2018-19 school years.

Every Division I sports team across the nation calculates its APR each academic year, similar to a report card. Scholarship student-athletes each semester earn one point for remaining eligible and one point for staying in school or graduating.

UK has received a perfect 1,000 mark in six of the last seven single-year APR rates that have been released (numbers were not released last year due to the COVID-19 pandemic). Teams scoring below 930 can face consequences intended to direct additional focus on academics. Those penalties can include practice restrictions and playing-season reductions.

The Wildcats routinely perform well in the classroom, including posting a 3.122 grade-point average in the 2020 fall semester.

#### Three Inducted into UK Athletics Hall of Fame

Kentucky basketball greats Ron Mercer (1996-97), Wayne Turner (1996-99) and Nazr Mohammed (1996-98) were inducted into the UK Athletics Hall of Fame in early November.

Mercer and Turner were enshrined as a part of the 2020 class and Mohammed was a member of the 2021 class. The 2020 class was unable to be recognized last year due to the COVID-19 pandemic.

The UK Athletics Hall of Fame was started in 2005 to recognize and honor athletes, coaches and contributors whose participation and achievements enriched and strengthened the University's athletics program. The charter class included 88 individuals who had previously had their jersey retired by UK.

There is a five-year waiting period after leaving UK to be eligible for inclusion into the Hall of Fame. A committee consisting of Hall of Famers, media members, campus representatives and current coaches and administrators elects new inductees each year.

Mercer was a member of the 1996 national championship team as well as the 1997 national runner-up team. He was an NCAA Consensus All-America First Team member in 1997 and a two-time NCAA Tournament All-Final Four Team selection.

After making the Southeastern Conference All-Freshman Team in 1996, Mercer was one of the top players in college basketball in 1997. In that season, he was named the NCAA Tournament West Regional Most Outstanding Player, Southeastern Conference Player of the Year by both the league's coaches and the Associated Press, and the 1997 SEC Tournament MVP. Mercer scored 725 points in his sophomore season, at the time the fifth most in a season in program history.

Mercer is a member of Kentucky's 1,000-point club (1,013). He declared for the 1997 NBA Draft after his sophomore season and was drafted sixth overall by the Boston Celtics. He played eight seasons in the NBA.

Turner was a member of the 1996 and 1998 national championship teams as well as the 1997 national runner-up team. He finished his career as UK's and the NCAA's all-time games played leader with 151 games (now ranks second), UK's all-time steals leader with 238, and a member of UK's 1,000-point club (1,170).

During his career, Turner helped the Wildcats to two SEC regular-season championships and three SEC Tournament titles.

Turner was named to the 1997 NCAA Tournament All-West Regional Team, the 1998 NCAA Tournament All-South Region Most Outstanding Player and the 1998 SEC Tournament MVP. He was also selected for the All-SEC Third Team and the SEC All-Tournament Team in 1999. He played one season in the NBA.

Mohammed is a two-time national champion having played pivotal role on both the 1996 and 1998 teams. He was the second-leading scorer on the 35-4 squad that was dubbed the "Comeback Cats." He averaged 12 points, 7.2 rebounds and 1.9 blocks in 1998.

Mohammed was an All-SEC First Team selection in 1998 and was also named to the SEC All-Tournament Team after helping lead UK to a regular-season and tournament title.

Mohammed entered the NBA Draft following his junior season and was selected 29th overall by Utah. He played in more than 1,000 career NBA games. He scored nearly 6,000 points and hauled in nearly 5,000 rebounds during an 18-year career. Mohammed captured an NBA title in 2005 as a member of the San Antonio Spurs. He now serves as a scout for the Oklahoma City Thunder.

#### **Rupp Arena Renovations Continue**

Renovations at Rupp Arena at Central Bank Center are continuing and nearing completion. Originally announced when UK agreed to a new lease in December 2016, upper-level chair-

2021-22 Kentucky Men's Basketball

back seating and new club areas were installed to Rupp Arena for the 2019-20 season with construction ongoing for club areas, expanded concourses, an exterior refresh and a new facade to the building.

Construction is expected to be completed in the spring of 2022.

Two club areas for season ticket holders have opened along with the president's suite. Fans in these new clubs are able to enjoy first-class amenities before, during and after games. These new clubs are crucial to providing the funds necessary for both the new lease agreement and the ongoing renovation of Rupp Arena. A third club area will be available for the 2021-22 season. Club membership does not include a ticketed seat and club members may have seats throughout Rupp Arena. Season ticket holders may purchase club memberships to accompany their season ticket package.

Construction will continue on the exterior of Rupp Arena with new metal "skin" and bold new metal and glass exterior that will wrap around the expanded concourse. The expanded concourse will feature 43,000 square feet of additional room once completed. Rupp Arena is also getting a new 85-foot tall multi-story atrium as its grand entrance into the renovated concourse. A 75-foot climate-controlled pedestrian bridge will provide a direct connection for fans from the Hyatt lobby straight into the Rupp Arena concourse.

This latest phase of Rupp renovations comes on the heels of the addition of a new center-hung scoreboard, ribbon boards, new sound system and lighting that have created a more dynamic game experience in Rupp.

The chair-back seating that was installed for the 2019-20 season was undertaken in response to years of feedback from fans asking for more comfortable seating in the upper level. The seating was installed in sections 211-217 and 228-234.

After the seat renovations, Rupp Arena now seats 20,500.

## **KENTUCKY BY THE NUMBERS**

Date	Opponent	Result	Points	Rebounds	Assists	Steals	Blocks
N. 9	vs. Duke <sup>1</sup>	L, 79-1	Tshiebwe - 17	Tshiebwe - 20 <sup>^</sup>	Wheeler - 10 <sup>^</sup>	Four tied - 1	Tshiebwe - 2
N. 12	<b>ROBERT MORRIS<sup>2</sup></b>	W, 100-60	Grady - 19 <sup>^</sup>	Tshiebwe - 20 <sup>^</sup>	Wheeler - 12 <sup>^</sup>	Two tied - 3 <sup>^</sup>	Collins - 4 <sup>^</sup>
N. 16	MOUNT ST. MARY'S <sup>2</sup>	W, 80-55	Tshiebwe - 24 <sup>^</sup>	Tshiebwe - 16 <sup>^</sup>	Wheeler - 8 <sup>^</sup>	Two tied - 2 <sup>^</sup>	Tshiebwe - 3 <sup>^</sup>
N. 19	OHIO <sup>2</sup>	W, 77-59	Brooks - 22 <sup>^</sup>	Washington - 12 <sup>^</sup>	Washington - 5 <sup>^</sup>	Two tied - 1 <sup>^</sup>	Two tied - 1 <sup>^</sup>
N. 22	ALBANY	W, 86-61	Washington - 20 <sup>^</sup>	Tshiebwe - 14 <sup>^</sup>	Wheeler - 7	Three tied - 1 <sup>^</sup>	Collins - 3 <sup>^</sup>
N. 26	NORTH FLORIDA	W, 86-52	Two tied - 14 <sup>^</sup>	Tshiebwe - 16 <sup>^</sup>	Wheeler - 14 <sup>^</sup>	Washington - 4 <sup>^</sup>	Tshiebwe -2 <sup>^</sup>
N. 29	<b>CENTRAL MICHIGAN</b>						
D. 7	<b>SOUTHERN<sup>3</sup></b>						
D. 11	at Notre Dame						
D. 18	vs. Ohio State⁴						
D. 22	LOUISVILLE						
D. 29	MISSOURI*						
D. 31	HIGH POINT						
J. 4	at LSU*						
J. 8	GEORGIA*						
J. 11	at Vanderbilt*						
J. 15	TENNESSEE*						
J. 19	at Texas A&M*						
J. 22	at Auburn*						
J. 25	MISSISSIPPI STATE*						
J. 29	at Kansas⁵						
F. 2	VANDERBILT*						
F. 5	at Alabama*						
F. 8	at South Carolina*						
F. 12	FLORIDA*						
F. 15	at Tennessee*						
F. 19	ALABAMA*						
F. 23	LSU*						
F. 26	at Arkansas*						
M. 1	OLE MISS*						
M. 5	at Florida*						

All home games in <b>BOLD CAPS</b> *SEC game, ^game high	Times Led	Times Led	Times Led	Times Led	Times Led
<ol> <li>Champions Classic (Madison Square Garden   New York)</li> <li>The Kentucky Classic (Rupp Arena   Lexington, Ky.)</li> <li>Unity Series (Rupp Arena   Lexington, Ky.)</li> <li>CBS Sports Classic (T-Mobile Arena   Las Vegas)</li> <li>Big 12/SEC Challenge (Allen Fieldhouse   Lawrence, Kan.)</li> </ol>	Tshiebwe - 2 Washington - 2 Allen - 1 Brooks - 1 Grady - 1	Tshiebwe - 5 Washington - 1	Wheeler - 5 Washington - 1	Wheeler - 4 Grady - 3 Washington - 3 Tshiebwe - 2 Allen - 1 Mintz - 1	Tshiebwe - 3 Collins - 2 Brooks - 1 Washington - 1

#### **Comparing the Calipari Era**

A look at the statistics throughout the John Calipari era through six games of the season ...

Year	FG%	Opp. FG%	3-Pt. FG%	FT%	RPG	Assists	TOs.	Blocks	Steals	Points	PPG	Record
2021-22	.493	.378	.346	.813	46.5	104	82	33	39	500	83.3	5-1
2020-21	.426	.409	.243	.667	39.0	69	100	30	34	395	65.8	1-5
2019-20	.469	.352	.296	.788	40.2	83	78	29	30	469	78.2	5-1
2018-19	.487	.458	.333	.744	41.2	86	91	33	36	507	84.5	5-1
2017-18	.479	.380	.384	.627	41.7	93	96	35	36	441	73.5	5-1
2016-17	.490	.382	.307	.709	41.8	116	73	44	48	554	92.3	6-0
2015-16	.499	.391	.291	.676	41.0	85	75	35	47	483	80.5	6-0
2014-15	.481	.279	.325	.673	45.8	107	72	60	49	495	82.5	6-0
2013-14	.473	.363	.305	.670	48.0	80	70	43	30	516	86.0	5-1
2012-13	.535	.403	.430	.667	34.0	99	70	43	38	476	79.3	4-2
2011-12	.514	.313	.411	.685	43.7	98	79	62	50	505	84.2	6-0
2010-11	.476	.391	.412	.615	41.2	79	71	46	36	475	79.2	5-1

## **MISCELLANEOUS STATS**

		Game I	.eaders				Games With							
No.	Name	Points	Rebounds	Blocks	Assists	Steals	10+ Pts	20+ Pts	10+ Rebs	3+ Assts	3+ Blks	3+ Stls	3+ 3s	Double-Double
0	Jacob Toppin*	0 (0)	0 (2)	0 (5)	0 (2)	0(1)	0 (9)	0 (0)	0 (0)	0(1)	0 (0)	0(1)	0(1)	0 (0)
1	CJ Fredrick*	0 (4)	0 (0)	0 (3)	0 (5)	0 (7)	0 (19)	0 (5)	0 (0)	0 (21)	0 (0)	0 (0)	0 (12)	0 (0)
2	Sahvir Wheeler	0 (7)	0 (2)	0(1)	5 (53)	4 (19)	5 (38)	0 (4)	0(1)	6 (55)	0 (0)	1 (10)	0 (2)	2 (10)
3	TyTy Washington Jr.	2 (2)	1 (1)	1 (1)	1 (1)	3 (3)	5 (5)	2 (2)	1 (1)	4 (4)	0 (0)	1 (1)	0 (0)	1 (1)
4	Daimion Collins	0 (0)	0 (0)	2 (2)	0 (0)	0 (0)	2 (2)	0 (0)	0 (0)	1(1)	2 (2)	0 (0)	0 (0)	0 (0)
10	Davion Mintz*	0 (10)	0 (4)	0 (7)	0 (29)	1 (25)	2 (43)	0 (3)	0 (0)	1 (53)	0 (0)	0 (4)	1 (15)	0 (0)
11	Dontaie Allen	1 (4)	0 (1)	0(1)	0 (0)	1 (5)	1 (5)	0 (2)	0 (0)	0 (0)	0 (0)	0 (0)	0 (3)	0 (0)
12	Keion Brooks Jr.	1 (3)	0 (9)	1 (7)	0 (3)	0 (2)	4 (20)	1 (2)	0 (2)	0 (4)	0(1)	0 (0)	0 (0)	0 (2)
14	Brennan Canada	0 (0)	0 (0)	0 (0)	0 (0)	0 (0)	0 (0)	0 (0)	0 (0)	0 (0)	0 (0)	0 (0)	0 (0)	0 (0)
20	Zan Payne	0 (0)	0 (0)	0 (0)	0 (0)	0 (0)	0 (0)	0 (0)	0 (0)	0 (0)	0 (0)	0 (0)	0 (0)	0 (0)
23	Bryce Hopkins	0 (0)	0 (0)	0 (0)	0 (0)	0 (0)	0 (0)	0 (0)	0 (0)	0 (0)	0 (0)	0 (0)	0 (0)	0 (0)
25	Kareem Watkins	0 (0)	0 (0)	0 (0)	0 (0)	0 (0)	0 (0)	0 (0)	0 (0)	0 (0)	0 (0)	0 (0)	0 (0)	0 (0)
31	Kellan Grady*	1 (52)	0 (15)	0 (11)	0 (18)	3 (44)	2 (98)	0 (44)	0 (1)	0 (44)	0 (0)	1 (12)	3 (46)	0 (1)
34	Oscar Tschiebwe*	2 (12)	5 (25)	3 (14)	0 (0)	2 (20)	5 (29)	1 (3)	6 (21)	1 (2)	2 (5)	0 (2)	0 (0)	5 (17)
55	Lance Ware	0 (0)	0 (2)	0 (2)	0 (0)	0(1)	0 (0)	0 (0)	0 (2)	0 (1)	0(1)	0 (0)	0 (0)	0 (0)

Career tota	l in (parentheses	); *includes	pre-UK career				•
		Starti	ing Line	eups			
<b>Guard</b> Wheeler Wheeler	Guard Washington Washington	<b>G/F</b> Grady Grady	Forward Brooks Collins	Forward Tshiebwe Tshiebwe	Games 5 1	<b>W-L</b> 4-1 1-0	KENTUCI Leading a Tied at th Trailing a Shoot 50 Shoot les Shoot hig

Starter	Games Started	Wins	Losses	
Grady	6	5	1	
Tshiebwe	6	5	1	
Washington	6	5	1	
Wheeler	6	5	1	
Brooks	5	4	1	
Collins	1	1	0	

Streaks		Miscellaneous
Overall	Won 5	Charges Drawn
Unranked AP teams anywhere	Won 5	Charges Drawn
Ranked AP teams anywhere	Lost 1	TyTy Washington Jr 2
Home	Won 6	Sahvir Wheeler - 2
Home AP ranked teams	Lost 1	
Home AP unranked teams	Won 6	Kellan Grady - 1
Home SEC	Won 1	Jacob Toppin - 1
Home nonconference	Won 5	Oscar Tshiebwe - 1
Home AP ranked SEC	Lost 1	Oscar Isniebwe - 1
Home AP unranked SEC	Won 1	
Home AP ranked nonconference Home AP unranked nonconference	Won 2 Won 5	— First Sub
Road	Lost 1	Daimion Collins - 4
Road AP ranked teams	Won 1	
Road AP unranked teams	Lost 1	<ul> <li>Jacob Toppin - 2</li> </ul>
Road SEC	Lost 1	—
Road nonconference	Lost 1	5-Second Violations
Road AP ranked SEC	Won 1	
Road AP unranked SEC	Lost 1	<ul> <li>Forced by Kentucky - 0</li> </ul>
Road AP ranked nonconference	Won 2	Forced by Opponent - 0
Road AP unranked nonconference	Lost 1	
Neutral	Lost 7	10-Second Violations
Neutral AP ranked teams	Lost 4	
Neutral AP unranked teams	Lost 3	Forced by Kentucky - 1
Neutral SEC	Lost 3	Forced by Opponent - 0
Neutral nonconference	Lost 6	refect by opponent o
Neutral AP ranked SEC	Lost 2	Shot-Clock Violtions
Neutral AP unranked SEC	Lost 1	
Neutral AP ranked nonconference	Lost 4	Forced by Kentucky - 4
Neutral AP unranked nonconference	Lost 2	Forced by Opponent - 2
Active Consecutive Made Starts		
Kellan Grady	6	Tipoffs (including OT)
Oscar Tshiebwe	6	Won by Kentucky - 2
TyTy Washington Jr.	6	
Sahvir Wheeler	6	Won by Opponent - 4
Keion Brooks Jr.	5	_
Daimion Collins	1	3-Point Plays
Antine Communities Addeds Free Ti		Oscar Tshiebwe - 2
Active Consecutive Made Free Throws Sahvir Wheeler	5	
Daimion Collins	4	<ul> <li>Keion Brooks Jr 1</li> </ul>
TyTy Washington Jr.	4 4	Kellan Grady - 1
Kellan Grady	3	
Davion Mintz	3	<ul> <li>TyTy Washington Jr 1</li> </ul>
Dontaie Allen	2	Sahvir Wheeler - 1
Zan Payne	2	
Keion Brooks Jr.	1	
Jacob Toppin	1	
Oscar Tshiebwe	1	
Active Consecutive Games with a 3-Point TyTy Washington Jr.	4	-
Dontaie Allen	1	-
Bryce Hopkins	1	
	unk Tro	

	KENTUCKY RECORD	ALL	SEC	KENTUCKY RECORD	ALL	SEC	
	Leading at halftime:	5-0	0-0	On CBS:	0-0	0-0	
	Tied at the half:	0-0	0-0	On TBS:	0-0	0-0	
	Trailing at halftime:	0-1	0-0	On ESPN/ESPN2/ESPNU:	0-1	0-0	
	Shoot 50% or better:	3-0	0-0	On SEC Network:	4-0	0-0	
	Shoot less than 50%:	2-1	0-0	On ESPN+/SEC Network+:	1-0	0-0	
	Shoot higher % than opp.:	5-0	0-0	vs. SEC at home:	0-0	0-0	
	Shoot lower % than opp.:	0-1	0-0	vs. SEC on road:	0-0	0-0	
d	Opp. shoot worse than 50%:	5-0	0-0	Games vs. AP ranked opp.:	0-0	0-0	
	Opp. shoot 50% or higher:	0-1	0-0	Games following a loss:	1-0	0-0	
	Score less than 60 points:	0-0	0-0	Games following a win:	4-0	0-0	
	Score 60-69 points:	0-0	0-0	More points in the paint:	5-0	0-0	
	Score 70-79 points:	1-1	0-0	Fewer or same points in the paint:	0-1	0-0	
	Score 80-89 points:	3-0	0-0	More bench points than opp.:	3-1	0-0	
	Score 90-99 points:	0-0	0-0	Fewer or same bench pts.:	2-0	0-0	
	Score 100+ points:	1-0	0-0	More second-chance points:	5-1	0-0	
	Opp. score less than 60 pts.:	3-0	0-0	Fewer or same second-chance pts.:	0-0	0-0	
	Opp. score 60-69 pts.:	2-0	0-0	More points off TOs:	3-0	0-0	
1	Opp. score 70-79 pts.:	0-1	0-0	Fewer or same points off TOs:	1-1	0-0	
	Opp. score 80-89 points:	0-0	0-0	On Monday:	1-0	0-0	
	Opp. score 90-99 points:	0-0	0-0	On Tuesday:	1-1	0-0	
	Opp. score 100+ points:	0-0	0-0	On Wednesday	0-0	0-0	
	Outrebounded opponent:	5-1	0-0	On Thursday:	0-0	0-0	
	Outrebounded by opponent:	0-0	0-0	On Friday:	3-0	0-0	
	Equal number of rebounds:	0-0	0-0	On Saturday:	0-0	0-0	
	Fewer turnovers than opp.:	3-0	0-0	On Sunday:	0-0	0-0	
	Same turnovers as opp.:	0-0	0-0	In November	5-1	0-0	
	More turnovers than opp.:	2-1	0-0	In December	0-0	0-0	
	Make 8 or more 3-pointers:	1-0	0-0	In January	0-0	0-0	
	Make 7 or fewer 3-pointers:	4-1	0-0	In February	0-0	0-0	
	Games decided by 5 or fewer:	0-0	0-0	In March	0-0	0-0	
	Overtime games:	0-0	0-0	In April	0-0	0-0	

Kentucky's Record When ...



	Dunk Tracker		Fast Fa	cts	First	t Points of	f the Go	ame	
Player Oscar Tschiebwe Kellan Grady Keion Brooks Jr. Jacob Toppin Daimion Collins Davion Mintz Lance Ware Dontaie Allen TyTv Washington Jr.	Dunks in 2021-22 5 0 4 1 12 0 1 1 1	Dunks in Career 36 36 24 24 12 12 12 4 2 1	Shooting Percentage Avg. Assists Per Game Points Off Turnovers Second-Chance Points Points in the Paint Fast Break Points Bench Points Points Per Possession Avg. Time of Possession	.493 17.3 15.2 15.8 40.7 14.5 20.0 1.172 16.3	Player Brooks Collins Grady Tshiebwe Washington	Dunk/Layup	Jumper 2 1	3PT 1	FT



## THE LAST TIME UK ...

#### INDIVIDUALS

#### SCORING

- Scored 25 points: Immanuel Quickley (30) at Texas A&M, 2/25/20
- Scored 30 points: Immanuel Quickley (30) at Texas A&M, 2/25/20
- Scored 35 Points: De'Aaron Fox (39) vs. UCLA, 3/24/17 Scored 40 points: Malik Monk (47) vs. North Carolina, 12/17/16
- Scored 45 points: Malik Monk (47) vs. North Carolina, 12/17/16
- Scored 50 points: Jodie Meeks (54) at Tennessee, 1/13/09 Scored 55 points: Never
- **Two players had 20 points:** Keion Brooks Jr. (22) and TyTy Washington Jr. (20) vs. OHIO, 11/19/21
- Three players had 20 points: DeMarcus Cousins (27), John Wall (21), Patrick Patterson (20) vs. SAM HOUSTON STATE, 11/19/09
- Two players had 30 points: Patrick Patterson (33) and Jodie Meeks (32) vs. TENNESSEE STATE, 12/22/08
- Scored 20 points in two straight games: TyTy Washington Jr. (2), 11/19/21 11/22/21
- Scored 20 points in three straight games: Immanuel Quickley (3), 2/18/20 - 2/25/20
- Scored 20 points in four straight games: PJ Washington (4), 2/5/19 2/16/19
- Scored 20 points in five straight games: Jamal Murray (12), 2/2/16 3/12/16
- Scored 20 points in six straight games: Jamal Murray (12), 2/2/16 3/12/16
- Scored 20 points in seven straight games: Jamal Murray (12), 2/2/16 - 3/12/16
- Scored 20 points in eight straight games: Jamal Murray (12), 2/2/16 3/12/16
- Scored 20 points in nine straight games: Jamal Murray (12), 2/2/16 3/12/16
- Scored 20 points in 10 straight games: Jamal Murray (12), 2/2/16 - 3/12/16
- Scored 20 points in 11 straight games: Jamal Murray (12), 2/2/16 3/12/16
- Scored 20 points in 12 straight games: Jamal Murray (12), 2/2/16 3/12/16
- Scored 20 points in 15 straight games: Dan Issel (18), 12/1/69 - 2/7/70
- Scored 25 points in two straight games: Immanuel Quickley (2), 2/22/20-2/25/20
- Scored 25 points in three straight games: Tayshaun Prince (3), 3/11/01-3/17/01
- Scored 30 points in two straight games: Jodie Meeks vs. Appalachian State (46), 12/20/08; vs. TENNESSEE STATE (32), 12/22/08
- Scored 30 points in three straight games: Dan Issel (6) 2/14/70 - 3/2/70
- Quickley (20), 12/28/19-3/7/20
- Scored in double figures in 15 straight games: Immanuel Quickley (20), 12/28/19-3/7/20
- Scored in double figures in 20 straight games: Immanuel Quickley (20), 12/28/19-3/7/20
- Scored in double figures in 25 straight games: Malik Monk (30), 11/11/16-2/28/17
- Scored in double figures in 30 straight games: Malik Monk (30), 11/11/16-2/28/17
- Scored in double figures in 33 straight games: Jamal Murray (34), 11/17/15 - 3/19/16
- (34), 11/17/15 3/19/16
- Scored in double figures in 35 straight games: Kenny Walker (36), 11/14/85 - 3/22/86
- Five players scored in double figures: TyTy Washington Jr. (14), Dontaie Allen (14), Sahvir Wheeler (12), Oscar Tshiebwe (12), Daimion Collins (12) vs. NORTH FLORIDA, 11/26/21
- Six players scored in double figures: Kellan Grady (19), Daimion Collins (14), Oscar Tshiebwe (14), Keion Brooks Jr. (13), Davion Mintz (13), TyTy Washington Jr. (10) vs. ROBERT MORRIS, 11/12/21
- Seven players scored in double figures: Randolph Morris (17), Kelenna Azubuike (15), Patrick Sparks (14), Chuck Hayes (12), Rajon Rondo (11), Ravi Moss (10) and Ramel Bradley (10) vs. MISSISSIPPI STATE 2/19/05
- Four players with 15 or more points: Kevin Knox (22), Quade Green (18), Shai Gilgeous-Alexander (17), Wenyen Gabriel (15) vs. OLE MISS, 2/28/18

#### **DOUBLE-DOUBLES**

2021-22 Kentucky Men's Basketball

Double-double: Oscar Tshiebwe (12 points, 16 rebounds), Sahvir Wheeler (12 points, 14 assists) vs. NORTH FLORIDA, 11/26/21 Trible-double: Isaiah Briscoe (19 points, 11 rebounds, 10 assists) at Ole Miss, 12/29/16

- 20-10 (rebs) game: TyTy Washington Jr. (20 points, 12 rebounds) vs. OHIO, 11/19/21
- 20-10 (assts) game: De'Aaron Fox (24 points, 10 assists) vs. North Carolina, 12/17/16
- 20-15 game: Oscar Tshiebwe (24 points, 16 rebounds) vs. MOUNT ST. MARY'S, 11/16/21
- 30-10 game: Tayshaun Prince (31 points, 11 rebounds) vs. NORTH CAROLINA, 12/9/01
- Back-to-back 20-10 games: PJ Washington (20 p, 13 r) vs. KANSAS, 1/26/19; (26 p, 12 r) at Vanderbilt, 1/29/19 Three straight 20-10 games: Julius Randle (23 p, 16 r) vs. UNC
- Three straight 20-10 games: Julius Randle (23 p, 16 r) vs. UNC ASHEVILLE, 11/8/13; (22 p, 14 r) vs. NORTERN KENTUCKY, 11/10/13; (27 p, 13 r) vs. Michigan State, 11/12/13
- Double-double in points and rebs.: Oscar Tshiebwe (12 points, 16 rebounds) vs. NORTH FLORIDA, 11/26/21
- Double-double in points and assists: Sahvir Wheeler (12 points, 14 assists) vs. NORTH FLORIDA, 11/26/21
- Double-double in points and blocks: Never
- Double-double in points and steals: Never
- Double-double in two consecutive games: Oscar Tshiebwe (12 p, 14 r) vs. UALBANY, 11/22/21; (12 p, 16 r) vs. NORTH FLORIDA, 11/62/21 Double-double in three consecutive games: Oscar Tshiebwe
- Double-double in three consecutive games: Oscar Tshiebwe (17 p, 20 r) vs. Duke, 11/9/21; (14 p, 20 r) vs. ROBERT MORRIS, 11/12/21, vs. MOUNT ST. MARY'S (24 p, 16 r), 11/16/21
- Double-double in four consecutive games: Julius Randle (4), 3/12/14 - 3/30/14
- Double-double in five consecutive games: Julius Randle (6), 2/27/14 - 3/15/14
- Double-double in six consecutive games: Julius Randle (6), 2/27/14 3/15/14
- Double-double in seven consecutive games: Julius Randle (7), 11/8/13 11/27/13
- Double-double in 10 consecutive games: Jim Andrews (10), 12/16/72 1/27/73
- Two players record double-doubles: Oscar Tshiebwe (12 points, 16 rebounds), Sahvir Wheeler (12 points, 14 assists) vs. NORTH FLORIDA, 11/26/21
- Three players record double-doubles: PJ Washington (20 points, 13 rebounds), Reid Travis (18 points, 12 rebounds), Keldon Johnson (15 points, 10 rebounds) vs. KANSAS, 1/26/19
- Four players record double-doubles: Jack Givens (30 pts, 13 rebs), Kyle Macy (16 pts, 10 assts), Mike Phillips (22 pts, 18 rebs), Rick Robey (23 pts, 13 rebs) vs. SMU 11/26/77
- Five players record double-doubles: Never

#### FIELD GOALS

- Made 12 FG in a game: EJ Montgomery (12) vs. FAIRLEIGH DICKINSON, 12/7/18
- Made 15 FG in a game: Malik Monk (18) vs. North Carolina, 12/17/16
- Made 16 FG in a game: Malik Monk (18) vs. North Carolina, 12/17/16
- Made 17 FG in a game: Malik Monk (18) vs. North Carolina, 12/17/16
- Made 18 FG in a game: Malik Monk (18) vs. North Carolina, 12/17/16
- Made 19 FG in a game: Dan Issel (19) at Alabama, 2/23/70
- Made 20 FG in a game: Dan Issel (23) at Ole Miss, 2/7/70
- Made 21 FG in a game: Dan Issel (23) at Ole Miss, 2/7/70
- Made 22 FG in a game: Dan Issel (23) at Ole Miss, 2/7/70 Made 23 FG in a game: Dan Issel (23) at Ole Miss, 2/7/70
- Made 24 FG in a game. Never
- Attempted 17 FG in a game: Keion Brooks Jr. (18) vs. OHIO, 11/19//21
- Attempted 18 FG in a game: Keion Brooks Jr. (18) vs. OHIO, 11/19//21
- Attention 19 FG in a game: Brandon Boston Jr. (20) vs. RICH-MOND, 11/29/20
- Attempted 20 FG in a game: Brandon Boston Jr. (20) vs. RICH-MOND, 11/29/20
- Attempted 25 FG in a game: Malik Monk (28) vs. North Carolina, 12/17/16

#### **3-POINTERS**

- Made 5 3-pointers in a game: Dontaie Allen (6) vs. Mississippi State, 3/11/21 Made 6 3-pointers in a game: Dontaie Allen (6) vs. Mississippi
- State, 3/11/21 Made 7 3-pointers in a game: Dontaie Allen (7) at Mississipp
- State, 1/2/21 Made 8 3-pointers in a game: Immanuel Quickley (8) at Texas
- A&M, 2/25/20 Made 9 3-pointers in a game: Jodie Meeks (10) at Tennessee, 1/13/09
- Made 10 3-pointers in a game: Jodie Meeks (10) at Tennessee, 1/13/09
- Made 11 3-pointers in a game: Never
  - D.

- Two players made at least 5 3-pointers in a game: Davion Mintz (6), Brandon Boston Jr. (6) vs. SOUTH CAROLINA, 3/6/21
- Two players made at least 6 3-pointers in a game: Davion Mintz (6), Brandon Boston Jr. (6) vs. SOUTH CAROLINA, 3/6/21

Two players made at least 7 3-pointers in a game: Never Attempted 10 3-pointers in a game: Dontaie Allen (13) vs. Mississippi State, 3/11/21

- Attempted 15 3-pointers in a game: Jodie Meeks (15) at Tennessee, 1/13/09
- Attempted 16 3-pointers in a game: Derrick Miller (16) vs. LSU 2/15/90
- Attempted 17 3-pointers in a game: Derrick Miller (19) at Kansas 12/9/89
- Attempted 18 3-pointers in a game: Derrick Miller (19) at Kansas 12/9/89
- Attempted 19 3-pointers in a game: Derrick Miller (19) at Kansas 12/9/89

2/10/16 - 3/11/18

(20), 1/14/03 - 3/23/03

(20), 1/14/03 - 3/23/03

(20), 1/14/03 - 3/23/03

(29), 3/14/02 - 2/26/03

1/5/21

1/5/21

1/5/21

1/5/21

1/5/21

1/5/21

1/18/95

1/18/95

3/2/21

1/2/21

3/3/20

35 Rebs: Never

11/9/21 - 11/12/20

11/9/21 - 11/26/21

11/9/21 - 11/26/21

@KentuckyMBB

State, 3/22/18

STATE, 2/12/79

STATE, 2/12/79

Made 18 FT in a game: Never

Attempted 25 FT in a game: Never

- Attempted 20 3-pointers in a game: Never
- Made a 3-pointer in 10 straight games: Immanuel Quickley (11), 2/1/20 - 3/7/20
- Made a Spointer in 15 straight games: Jamal Murray (36), 11/13/15 - 3/19/16; Derek Willis (17), 1/12/16 - 3/17/16
- Made a 3-pointer in 20 straight games: Jamal Murray (36), 11/13/15 - 3/19/16
- Made a 3-pointer in 30 straight games: Jamal Murray (36), 11/13/15 - 3/19/16 Made two 3-pointers in 10 straight games: Kevin Knox (11),

Made three 3-pointers in 10 straight games: Gerald Fitch

Made three 3-pointers in 15 straight games: Gerald Fitch

Made three 3-pointers in 20 straight games: Gerald Fitch

Made three 3-pointers in 25 straight games: Keith Bogans

Made 8 FT in a game: Olivier Sarr (8) at Ole Miss, 3/2/21 Made 9 FT in a game: Olivier Sarr (14) vs. VANDERBILT,

Made 10 FT in a game: Olivier Sarr (14) vs. VANDERBILT,

Made 11 FT in a game: Olivier Sarr (14) vs. VANDERBILT,

Made 12 FT in a game: Olivier Sarr (14) vs. VANDERBILT,

Made 13 FT in a game: Olivier Sarr (14) vs. VANDERBILT,

Made 14 FT in a game: Olivier Sarr (14) vs. VANDERBILT,

Made 15 FT in a game: Rodrick Rhodes (16) vs. Ole Miss,

Made 16 FT in a game: Rodrick Rhodes (16) vs. Ole Miss,

Attempted 10 FT in a game: Olivier Sarr (10) at Ole Miss,

Made 17 FT in a game: Dwight Anderson (18) vs. MISSISSIPPI

Made 18 FT in a game: Dwight Anderson (18) vs. MISSISSIPPI

Attempted 15 FT in a game: Olivier Sarr (17) vs. VANDERBILT,

Attempted 20 FT in a game: PJ Washington (20) vs. Kansas

Made 20 Straight FT: Immanuel Quickley (20), 2/22/20 -

Made 30 Straight FT: Tyler Herro (38), 2/16/19 - 3/29/19

REBOUNDS

15 Rebs: Oscar Tshiebwe (16) vs. NORTH FLORIDA, 11/16/21

16 Rebs: Oscar Tshiebwe (16) vs. NORTH FLORIDA, 11/16/21

17 Rebs: Oscar Tshiebwe (20) vs. ROBERT MORRIS, 11/12/21

18 Rebs: Oscar Tshiebwe (20) vs. ROBERT MORRIS, 11/12/21

19 Rebs: Oscar Tshiebwe (20) vs. ROBERT MORRIS, 11/12/21

20 Rebs: Oscar Tshiebwe (20) vs. ROBERT MORRIS, 11/12/21 25 Rebs: Mike Phillips (28) vs. TENNESSEE, 1/10/76

20+ Rebs in two consecutive games: Oscar Tshiebwe (2),

10+ Rebs in three consecutive games: Oscar Tshiebwe (6),

10+ Rebs in four consecutive games: Oscar Tshiebwe (6),

10+ Rebs in five consecutive games: Oscar Tshiebwe (6),

30 Rebs: Cotton Nash (30) vs. OLE MISS, 2/8/64

34 Rebs: Bob Burrow (34) vs. TEMPLE, 12/10/55

FREE THROWS

## THE LAST TIME UK ...

#### 11/9/21 - 11/26/21

- 10+ Rebs in six consecutive games: Oscar Tshiebwe (6), 11/9/21 - 11/26/21
- 10+ Rebs in seven consecutive games: Julius Randle (10), 2/12/14 - 3/15/14
- 10+ rebs in eight consecutive games: Julius Randle (10), 2/12/14 - 3/15/14 10+ rebs in nine consecutive games: Julius Randle (10),
- 2/12/14 3/15/14
- 10+ rebs in 10 consecutive games: Julius Randle (10), 2/12/14 - 3/15/14
- Two players had 10 rebounds: Isaiah Jackson (10), Lance Ware (10) at Missouri, 2/3/21
- Three players had 10 rebounds: Isaiah Jackson (14), Olivier Sarr (11), Brandon Boston Jr. (10) vs. RICHMOND, 11/29/20

#### ASSISTS

- 6 assists: Sahvir Wheeler (14) vs. NORTH FLORIDA, 11/26/21 7 assists: Sahvir Wheeler (14) vs. NORTH FLORIDA, 11/26/21 8 assists: Sahvir Wheeler (14) vs. NORTH FLORIDA, 11/26/21 9 assists: Sahvir Wheeler (14) vs. NORTH FLORIDA, 11/26/21 10 assists: Sahvir Wheeler (14) vs. NORTH FLORIDA, 11/26/21 11 assists: Sahvir Wheeler (14) vs. NORTH FLORIDA, 11/26/21 12 assists: Sahvir Wheeler (14) vs. NORTH FLORIDA, 11/26/21 13 assists: Sahvir Wheeler (14) vs. NORTH FLORIDA, 11/26/21 14 assists: Sahvir Wheeler (14) vs. NORTH FLORIDA, 11/26/21
- 15 assists: John Wall (16) vs. HARTFORD, 12/29/09 16 assists: John Wall (16) vs. HARTFORD, 12/29/09
- 17 assists: Never
- 5+ assists in four consecutive games: Ashton Hagans (17), 11/18/19 - 1/29/20
- 8+ assists in two consecutive games: Sahvir Wheeler (3), 11/9/21 - 11/16/21

#### BLOCKS

- 4 blocks: Daimion Collins (4) vs. ROBERT MORRIS, 11/12/21 5 blocks: Isaiah Jackson (7) vs. ALABAMA, 1/12/21
- 6 blocks: Isaiah Jackson (7) vs. ALABAMA, 1/12/21
- 7 blocks: Isaiah Jackson (7) vs. ALABAMA, 1/12/21
- 8 blocks: Isaiah Jackson (8) vs. Kansas, 12/1/20
- 9 blocks: Willie Cauley-Stein (9) vs. BOISE STATE, 12/10/13 10 blocks: Nerlens Noel (12) at Ole Miss, 1/29/13
- 11 blocks: Nerlens Noel (12) at Ole Miss, 1/29/13
- 12 blocks: Nerlens Noel (12) at Ole Miss, 1/29/13
- 13 blocks: Never

#### STEALS

- 4 steals: TyTy Washington Jr. (4) vs. NORTH FLORIDA, 11/26/21
- 5 steals: Ashton Hagans (5) vs. TEXAS A&M, 1/8/19 6 steals: Ashton Hagans (8) vs. North Carolina, 12/22/18
- 7 steals: Ashton Hagans (8) vs. North Carolina, 12/22/18 8 steals: Ashton Hagans (8) vs. North Carolina, 12/22/18
- 9 steals: Never
- 3+ steals in five consecutive games: Ashton Hagans (7), 12/22/18 - 1/19/19
- 3+ steals in 10 consecutive games: Never

#### MINUTES

- Played every minute: Immanuel Quickley (40) at Arkansas, 1/18/20
- Played 40+ minutes: Devin Askew (43), Davion Mintz (41) at Mississippi State, 1/2/21
- Played more than 50 minutes: Patrick Patterson (50) vs. VAN-DERBILT, 1/12/08

#### FOULS

Fouled out: Isaiah Jackson vs. Mississippi State, 3/11/21 Two players fouled out: Isaiah Jackson and Davion Mintz at Vanderbilt, 2/17/21

- Three players fouled out: Terrence Clarke, Isaiah Jackson, Olivier Sarr, Lance Ware vs. North Carolina, 12/19/20
- Four players fouled out: Terrence Clarke, Isaiah Jackson, Olivier Sarr, Lance Ware vs. North Carolina, 12/19/20
- Technical foul: UK bench at Vanderbilt 2/17/21

### TEAM

#### WINS/LOSSES

Won 10 straight games: 10, 1/8/19 - 2/9/19 Won 20 straight games: 38, 11/14/14 - 3/28/15 Won 30 straight games: 38, 11/14/14 - 3/28/15 Won 40 straight games: Never Lost consecutive games: 2, 3/11/21 - 11/9/21 Lost three straight games: 4, 1/26/21 - 2/9/21 Lost four straight games: 4, 1/26/21 - 2/9/21 Lost five straight games: 6, 11/29/20 - 12/26/20 Lost six straight games: 6, 11/29/20 - 12/26/20 Lost 10 straight games: Never

#### **STARTS**

- Started four freshmen: Devin Askew, Brandon Boston Jr., Terrence Clarke, Isaiah Jackson vs. Georgia Tech, 12/6/20 Started five freshmen: Hamidou Diallo, Shai Gilgeous-Alex-
- ander, Kevin Knox, Nick Richards, PJ Washington vs. Kansas State, 3/22/18

#### SCORING

#### Scored 90 or more points: 100 vs. ROBERT MORRIS,

- 11/12/21 (W, 100-60) Scored 90 or more points (SEC game): 92 vs. SOUTH CARO-LINA, 3/6/21 (W, 92-64)
- Scored 100 or more points: 100 vs. ROBERT MORRIS, 11/12/21 (W. 100-60)
- Scored 100 or more points (SEC game): 100 vs. TEXAS A&M, 1/3/17 (W, 100-58)
- Scored 110 or more points: 115 vs. Arizona State, 11/28/16 (W, 115-69)
- Scored 110 or more points (SEC game): 110 vs. AUBURN, 2/21/15 (W. 110-75)
- Scored 120 or more points: 120 at Vanderbilt, 2/7/96 (W. 120-81)
- Scored 120 or more points (SEC game): 120 at Vanderbilt, 2/7/96 (W, 120-81)
- Scored 130 or more points: 143 vs. Georgia, 2/27/56 (W, 143-66)
- Scored 140 or more points: 143 vs. Georgia. 2/27/56 (W. 143-66)
- Scored 150 or more points: Never
- Scored less than 50 points: 48 vs. Vanderbilt, 3/15/13 (L, 64-48)
- Scored 100 points in two consecutive games: vs. CLEVELAND STATE (11/23/16), vs. UT MARTIN (11/25/16), vs. Arizona State (11/28/16)
- Scored 100 Points in three consecutive games: vs. CLEVE-LAND STATE (11/23/16), vs. UT MARTIN (11/25/16), vs. Arizona State (11/28/16)
- Scored 100 points in consecutive SEC games: 2/27/56 -3/3/56

#### SHOOTING PERCENTAGES

Shot 70% from the field: .722 (39-54) vs. MISSISSIPPI STATE, 2/15/86

Shot 65% from the field: .667 (42-63) vs. UIC, 11/26/17 Shot 30% or less from the field: .281 (18-64) at Texas A&M (1/10/15)

Allowed 50% shooting: .508 (31-60) vs. Duke, 11/9/21 Allowed 60% shooting: .640 (32-50) at Florida, 3/4/07 Allowed 30% or less shooting: .299 (20-67) vs. Kansas, 12/1/20

Allowed 20% or less shooting: .197 (12-61) vs. MONTANA STATE, 11/23/14

#### FREE THROWS

Shot 90% or better from FT line: .941 (16-17) vs. OHIO, 11/19/21

Shot 100% from FT Line: 10-10 vs. FLORIDA, 2/22/20 Shot 50% or less from FT line: .500 (10-20) at Georgia, 1/7/20 Attempted 40 FT: 41 (27-41) vs. TENNESSEE STATE, 11/23/18 Attempted five or less FT: 4 (2-4) vs. SOUTH CAROLINA, 1/21/06

Made 30 FT: 31 (31-36) vs. MISSISSIPPI STATE, 2/4/20

#### **3-POINTERS**

Hit 0 3-pointers: 0 (0-10) vs. RICHMOND, 11/29/20 Hit 10 3-pointers: 12 (12-23) vs. ROBERT MORRIS, 11/12/21 Hit 11 3-pointers: 12 (12-23) vs. ROBERT MORRIS, 11/12/21 Hit 12 3-pointers: 12 (12-23) vs. ROBERT MORRIS, 11/12/21 Hit 13 3-pointers: 13 (13-27) vs. SOUTH CAROLINA, 3/6/21 Hit 14 3-pointers: 14 (14-26) vs. ARKANSAS, 2/9/21 Hit 15 3-pointers: 15 (15-27) vs. GEORGIA, 3/1/12 Hit 16 3-pointers: 16 (16-33) vs. UNC ASHEVILLE, 12/23/96 Hit 17 3-pointers: 20 (20-35) vs. LSU, 3/4/95 Hit 18 3-pointers: 20 (20-35) vs. LSU, 3/4/95 Hit 19 3-pointers: 20 (20-35) vs. LSU, 3/4/95 Hit 20 3-pointers: 20 (20-35) vs. LSU, 3/4/95 Hit 21 3-pointers: 21 (21-48) vs. North Carolina, 12/27/89 Hit 22 3-pointers: Never

#### SCORING MARGINS

- Won game by 50 points or more: 58 vs. MONTANA STATE (W, 86-28), 11/23/14
- Won game by 60 points or more: 62 vs. VANDERBILT (W, 106-44), 3/5/03
- Won game by 70 points or more: 74 vs. UT MARTIN (W, 124-50). 11/26/94
- Lost game by 20 points or more: 20 vs. ALABAMA (L, 85-65), 1/12/21
- Lost game by 30 points or more: 34 vs. Duke (L, 118-84), 11/6/18
- Lost game by 40 points or more: 41 at Vanderbilt (L, 93-52),



- Lost game by 50 points or more: 55 at Kansas (L. 150-95). 12/9/89
- Lost game by 60 points or more: 70 at Central (L, 87-17), 1/28/1910
- Lost game by 70 points or more: 70 at Central (L, 87-17), 1/28/1910 Game decided by one point: vs. Mississippi State. 3/11/21
- (L, 74-73)
- Game decided by two or fewer points: vs. Mississippi State, 3/11/21 (L, 74-73)
- Game decided by three or fewer points: vs. Mississippi State, 3/11/21 (L. 74-73)
- Two consecutive games decided by one point: vs. NORTH CAROLINA (W, 73-72), 12/3/11; at Indiana (L, 73-72), 12/10/11
- Three consecutive games decided by one point: Never Two consecutive games decided by two or fewer points: Ar-
- kansas (L, 81-80), 2/9/21; Auburn (W, 82-80), 2/13/21 Three consecutive games decided by three or fewer points: at Auburn (L, 99-97 OT), 2/11/74, vs. TENNESSEE (W, 61-58), 2/16/74 and at Ole Miss (L, 61-60), 2/18/74

#### **COMEBACKS**

- Came back from 10-point deficit for win: 71-70 at Florida (3/7/20); Trailed by 18 at 59-41 (11:48 in 2nd)
- Came back from 11-point deficit for win: 71-70 at Florida (3/7/20); Trailed by 18 at 59-41 (11:48 in 2nd)
- Came back from 12-point deficit for win: 71-70 at Florida (3/7/20); Trailed by 18 at 59-41 (11:48 in 2nd)
- Came back from 13-point deficit for win: 71-70 at Florida
- (3/7/20); Trailed by 18 at 59-41 (11:48 in 2nd) Came back from 14-point deficit for win: 71-70 at Florida (3/7/20); Trailed by 18 at 59-41 (11:48 in 2nd)
- Came back from 15-point deficit for win: 71-70 at Florida (3/7/20); Trailed by 18 at 59-41 (11:48 in 2nd)
- Came back from 16-point deficit for win: 71-70 at Florida (3/7/20); Trailed by 18 at 59-41 (11:48 in 2nd) Came back from 17-point deficit for win: 71-70 at Florida (3/7/20); Trailed by 18 at 59-41 (11:48 in 2nd)

Came back from 18-point deficit for win: 71-70 at Florida

Came back from 19-point deficit for win: 73-67 vs. Vanderbilt

(2/28/17); Trailed by 19 at 25-6 (8:03 in 1st) Came back from 20-point deficit for win: 82-79 at Vanderbilt

REBOUNDS

Pulled down 50 rebounds: 50 (18-32) vs. NORTH FLORIDA,

(3/7/20); Trailed by 18 at 59-41 (11:48 in 2nd)

(2/22/97); Trailed by 22 at 40-18 (3:51 in 1st)

Came back from 30-point deficit for win: 99-95 at LSU

Came back from 31-point deficit for win: 99-95 at LSU

Pulled down 55 rebounds: 59 (20-39) vs. Arizona State,

Pulled down 60 rebounds: 62 (19-43) vs. Morehead State,

**OVERTIME GAMES** 

Played an overtime game: at Mississippi State, 1/2/21 (W,

Won an overtime game: at Mississippi State, 1/2/21 (W,

Lost an overtime game: vs. Auburn, 3/31/19 (L, 77-71 OT)

Played an SEC overtime game: at Mississippi State, 1/2/21

Won an SEC overtime game: at Mississippi State, 1/2/21 (W,

Lost an SEC overtime game: at Texas A&M. 2/20/16 (L. 79-77

Played an overtime game in SEC Tournament: vs. Texas A&M,

Won an overtime game in SEC Tournament: vs. Texas A&M,

Played an overtime game in NCAA Tournament: vs. Auburn, 3/31/19 (L, 77-71 OT)

Lost an overtime game in NCAA Tournament: vs. Auburn,

Played three overtimes: vs. TEMPLE 12/7/57 (W, 85-83)

Played two consecutive overtime games: 1/6/15 vs. OLE

MISS (W, 89-86) and 1/10/15 at Texas A&M (70-64)

Played three consecutive overtime games: Never

Played two overtimes: at Mississippi State, 1/2/21 (W, 78-73

Won an overtime game in NCAA Tournament: vs. St.

Bonaventure, 3/16/00 (W, 85-80 2OT)

Played four or moreovertimes: Never

(2/15/94); Trailed by 31 at 68-37 (15:34 in 2nd)

11/26/21

11/28/16

12/16/95

78-73 20T)

78-73 2OT)

78-73 2OT)

OT)

20T)

@KentuckyMBB

(W, 78-73 20T)

3/13/16 (W, 82-77 OT)

3/13/16 (W, 82-77 OT)

3/31/19 (L, 77-71 OT)

(2/15/94); Trailed by 31 at 68-37 (15:34 in 2nd)

## THE LAST TIME A UK OPPONENT ...

#### **INDIVIDUALS**

#### **SCORING**

Scored 25 points: Trevor Keels (25), Duke, 11/9/21 Scored 30 points: Bubba Parham (35), VMI, 11/21/18 Scored 35 Points: Bubba Parham (35), VMI, 11/21/18 Scored 40 points: Elston Turner (40), TEXAS A&M, 1/12/13 Scored 45 points: David Robinson (45), Navy, 1/25/87 Scored 50 points: Austin Carr (50), Notre Dame, 12/29/79

Scored 60 points: Pete Maravich (64), LSU, 2/21/70

Scored 65 points: Never

Two players had 20 points: Trevor Keels (25), Paolo Banchero (22), Duke, 11/9/21

Three players had 20 points: R.J. Barrett, Zion Williamson, Cam Reddish, Duke, 11/6/18

Two players had 30 points: Ronnie Henderson (36) and Claren Ceasar (32), LSU, 2/15/94

Five players scored in double figures: LSU, 2/18/20

FIELD GOALS Made 15 FG in a game: David Robinson (17), NAVY, 1/25/87 Made 16 FG in a game: David Robinson (17), NAVY, 1/25/87

Made 17 FG in a game: David Robinson (17), NAVY, 1/25/87 Made 18 FG in a game: Steve Downing (19), Indiana, 12/11/71

Made 19 FG in a game: Steve Downing (19), Indiana, 12/11/71 Made 20 FG in a game: Johnny Neumann (20), Ole Miss,

1/2/71

Made 21 FG in a game: Austin Carr (21), Notre Dame, 12/29/70

Made 22 FG in a game: Austin Carr (22), Notre Dame, 3/12/70 Made 23 FG in a game: Pete Maravich (23), LSU, 2/21/70

Made 24 FG in a game: Never Attempted 17 FG in a game: Trevor Keels (18), Duke, 11/9/21

Attempted 18 FG in a game: Trevor Keels (18), Duke, 11/9/21

Attempted 19 FG in a game: Jermaine Couisnard (22), South Carolina. 1/15/20

Attempted 20 FG in a game: Jermaine Couisnard (22), South Carolina, 1/15/20

Attempted 25 FG in a game: R.J. Barrett (26), Duke, 11/6/18 Attempted 30 FG in a game: Freeman Williams (40), Portland

State, 12/16/17 Attempted 35 FG in a game: Freeman Williams (40), PORT-LAND STATE, 12/16/77

Attempted 40 FG in a game: Freeman Williams (40), PORT-LAND STATE, 12/16/77

Attempted 45 FG in a game: Johnny Neumann (50), Ole Miss, 1/2/71

Attempted 50 FG in a game: Johnny Neumann (50), Ole Miss, 1/2/71

Attempted 53 FG in a game: Pete Maravich (53), LSU, 2/22/69 Attempted 54 FG in a game: Never

#### **3-POINTERS**

Made 5 3-pointers in a game: Savion Flagg (5), Texas A&M, 2/25/20

Made 6 3-pointers in a game: Armoni Brooks (6), Houston, 3/29/19

Made 7 3-pointers in a game: Bubba Parham (10), VMI, 11/18/18

Made 8 3-pointers in a game: Bubba Parham (10), VMI, 11/18/18

Made 9 3-pointers in a game: Bubba Parham (10), VMI, 11/18/18

Made 10 3-pointers in a game: Bubba Parham (10), VMI, 11/18/18

Made 11 3-pointers in a game: Corev Allmond (11). Sam Houston State, 11/19/2009

Made 12 3-pointers in a game: Never

- Attempted 10 3-pointers in a game: Carter Hendricksen (10), NORTH FLORIDA, 11/26/21
- Attempted 15 3-pointers in a game: Bubba Parham (16), VMI, 11/18/18
- Attempted 16 3-pointers in a game: Bubba Parham (16), VMI, 11/18/18

Attempted 17 3-pointers in a game: Chris Jackson (17), LSU, 2/15/90

Attempted 18 3-pointers in a game: Jeff Boschee (18), Kansas, 3/14/99

Attempted 19 3-pointers in a game: Never

#### **FREE THROWS**

Made 10 FT in a game: John Fulkerson (10), Tennessee, 2/8/20

Made 11 FT in a game: Samir Doughty (14), Auburn, 2/1/20 Made 12 FT in a game: Samir Doughty (14), Auburn, 2/1/20 Made 13 FT in a game: Samir Doughty (14), Auburn, 2/1/20 Made 14 FT in a game: Samir Doughty (14), Auburn, 2/1/20 Made 15 FT in a game: Brenton Williams (15), South Carolina,

Made 16 FT in a game: Dan Cross (16), FLORIDA, 2/18/95 Made 17 FT in a game: John Mengelt (17), AUBURN, 3/2/70 Made 18 FT in a game: Pete Maravich (18), LSU, 2/21/70

Made 19 FT in a game: Never Attempted 15 FT in a game: Samir Doughty (15), Auburn,

2/1/20 Attempted 20 FT in a game: Harding McCaleb (25), Louisville,

2/22/1916 Attempted 25 FT in a game: Harding McCaleb (25), Louisville,

2/22/1916

Attempted 26 FT in a game: Never

#### REBOUNDS

15 Rebs: Dedric Lawson (15), KANSAS, 1/26/19

16 Rebs: Kennedy Meeks (17), North Carolina, 3/26/17

17 Rebs: Kennedy Meeks (17), North Carolina, 3/26/17

18 Rebs: Sean May (19), North Carolina, 12/4/04

19 Rebs: Sean May (19), North Carolina, 12/4/04

20 Rebs: Andrew DeClercq (20), Florida, 1/18/94 25 Rebs: Leon Douglas (25), ALABAMA, 1/20/75

30 Rebs: Kenneth Stanley (30), SOUTHERN CAL, 12/4/61 31 Rebs: Never

Two players had 10 rebounds: Desean Murray (11) and An-

fernee McLemore (11), Auburn, 2/14/18 Three players had 10 rebounds: Craig Victor II (12), Tim Quarterman (10), Ben Simmons (10), LSU, 1/5/16

#### ASSISTS

10 assists: Tonny Trocha-Morelos (10), Texas A&M, 3/4/2017 11 assists: Dwyane Wade (11), Marquette, 3/29/03 12 assists: Edgar Padilla (12), UMass, 3/30/96 13 assists: Billy McCaffrey (14), Vanderbilt, 1/13/93 14 assists: Billy McCaffrey (14), Vanderbilt, 1/13/93 15 assists: Eric Richardson (15), Alabama, 2/4/84 16 assists: Never

#### BLOCKS

- 5 blocks: Dylan Disu (5), VANDERBILT, 1/29/20
- blocks: Sagaba Konate (7), West Virginia, 1/27/18
  blocks: Sagaba Konate (7), West Virginia, 1/27/18
  blocks: Jarvis Varnado (10), Mississippi State, 1/15/08
- 9 blocks: Jarvis Varnado (10), Mississippi State, 1/15/08
- 10 blocks: Jarvis Varnado (10), Mississippi State, 1/15/08
- 11 blocks: Samaki Walker (11), Louisville, 1/1/95

12 blocks: Never

#### STEALS

5 steals: Ben Simmons (7), LSU, 3/5/16 6 steals: Ben Simmons (7), LSU, 3/5/16 7 steals: Ben Simmons (7), LSU, 3/5/16 8 steals: Never

### TEAM

#### SCORING

Scored 90 or more points: 118, Duke, 11/6/18 (L, 118-84) Scored 90 or more points (SEC game): 90, Georgia, 3/4/09 (L, 90-85)

- Scored 100 or more points: 118, Duke, 11/6/18 (L, 118-84) Scored 100 or more points (SEC game): 101, Arakansas, 2/10/93 (L, 101-94)
- Scored 110 or more points: 118, Duke, 11/6/18 (L, 118-84) Scored 110 or more points (SEC game): 110, Vanderbilt,
- 3/4/67 (L, 110-94)
- Scored 120 or more points: 121, North Carolina, 12/27/89 (L, 121-110)
- Scored 120 or more points (SEC game): Never
- Scored 130 or more points: 150, Kansas, 12/9/89 (L, 150-95) Scored 140 or more points: 150, Kansas, 12/9/89 (L, 150-95)
- Scored 150 or more points: 150, Kansas, 12/9/89 (L, 150-95)
- Scored 160 or more points: Never
- Scored less than 50 points: 49, EASTERN KENTUCKY, 11/8/19 (W 91-49)
- Scored less than 50 points (SEC game): 48, SOUTH CARO-LINA, 2/5/19 (W, 76-48)
- Scored less than 40 points: 39, West Virginia, 3/26/15 (W, 78-39)
- Scored less than 40 points (SEC game): 37, MISSOURI, 1/13/15 (W, 86-37)
- Scored less than 30 points: 28, MONTANA STATE, 11/23/14 (W, 86-28)
- Scored less than 30 points (SEC game): 26, GEORGIA TECH, 1/28/46 (W, 86-37)
- Scored less than 20 points: 18, WESTERN ONTARIO, . 12/10/49 (W. 90-21)
- Scored less than 20 points (SEC game): 18, ALABAMA,

2/10/40 (W, 46-18)

not recorded prior to 1947)

Made 20 or more 3-pointers: Never

11/18/19

11/12/19

11/22/21

Scored less than 10 points: 9, Tulane, 12/21/34 (W, 39-9) Scored less than 10 points (SEC game): Never Scored less than 5 points: Never

#### SHOOTING PERCENTAGES

Shot 70% from the field: Never

Shot 70% from the field: Never Shot 60% from the field: .640 (32-50), Florida, 3/4/07 Shot 50% from the field: .508 (31-60), Duke, 11/9/21 Shot 30% or less from the field: .250 (16-64), EASTERN KEN-TUCKY, 11/8/19

**3-Pointers** 

Made 10 or more 3-pointer: 10 (10-22), Texas A&M, 2/25/20

Attempted 30 or more 3-pointers: 31 (7-31), NORTH FLORIDA,

**FREE THROWS** 

Shot 90% or better from FT line: 92.3 (12-13), EVANSVILLE,

Attempted five or less FT: 2 (1-2), NORTH FLORIDA, 11/26/21

REBOUNDS

Made 15 or more 3-pointers: 19 (19-38), VMI, 11/18/18

Made zero 3-pointers: 0 (0-15), Auburn, 1/19/13

Shot 100% from FT Line: 5-5, VMI, 11/18/18

Attempted 40 FT: 44 (33-44), Auburn, 2/1/20

Made 30 FT: 33 (33-44), Auburn, 2/1/20

@KentuckvMBB

Shot 50% or less from FT line: .462 (6-13), UALBANY,

Pulled down 50 rebounds: 54 (17-37), Florida, 2/4/17

Pulled down 20 offensive rebounds: 23, LSU, 2/18/20

Shot 20% or less from the field: .197 (12-61), MONTANA STATE, 11/23/14 Shot 10% or less from the field: Never (shooting percentages

## **RUPP ARENA AT CENTRAL BANK CENTER**

#### Year-by-Year Records Season W-L Percetange 2021-22 5-0 1.000 2020-21 5-6 .455 2019-20 16-2 .889

17-1

16-2

15-2

17-0

19-0

16-2

16-2

18-0

15-0

18-0

12-6

14-4

14-2

10-5

14-1

11-2

12-1

12-3

11-1

14-0

12-1

9-3

12-1

13-0

12-1

13-1

16-0

15-2

13-0

13-2

8-6

14-2

13-2

18-0

11-3

16-0

14-1

15-1

15-0

12-3

11-4

16-0

12-2

620-77

944

889

.882

1.000

1 000

.889

.889

1 000

1.000

1.000

.667

778

875

.667

.933

846

.923

.800

.917

1 000

.923

.750

.923

1.000

.923

.929

1.000

.882

1.000

.867

.571

.875

.867

1.000

786

1.000

933

.938

1.000

.800

.733

1.000

.857

.890

54 (11/9/10-12/1/12)

2018-19

2017-18

2016-17

2015-16

2014-15

2013-14

2012-13

2011-12

2010-11

2009-10

2008-09

2007-08

2006-07

2005-06

2004-05

2003-04

2002-03

2001-02

2000-01

1999-2000

1998-99

1997-98

1996-97

1995-96

1994-95

1993-94

1992-93

1991-92

1990-91

1989-90

1988-89

1987-88

1986-87

1985-86

1984-85

1983-84

1982-83

1981-82

1980-81

1979-80

1978-79

1977-78

1976-77

Year Opened:

All-Time Record:

Record Crowd:

Record Under Calipari:

Longest Win Streak:

**Current Win Streak:** 

First Game:

Capacity:

Total

#### **Cats Rock at Rupp**

The Wildcats are 620-77 (89.0%) in Rupp Arena. Among the most notable marks of dominance as the nation's toughest venue to play include:

- School record 54-game winning streak to begin the John Calipari era
- Kentucky is 336-46 (89.0%) in regular-season SEC games in Rupp
- The Wildcats set a program home record of 19 wins in 2014-15
- UK has gone undefeated at home in five of Calipari's 12 seasons Kentucky has a perfect mark in 13 of Rupp Arena's 45 seasons

#### 600 Wins at Rupp in Record Time

With a victory over Fairleigh Dickinson on Dec. 7, 2019, Kentucky reached the 600-win mark at Rupp Arena faster than any other program in NCAA Division I level history. UK needed just 670 games to reach win No. 600 in Rupp Arena.

It took UCLA, which previously owned the fastest pace to 600 wins, 689 games in Pauley Pavilion. Only one other team, Kansas, achieved win No. 600 in fewer than 700 games at its home venue. The Jayhawks reached the significant win in their 699th game.

#### **Cal Owns Longest Win Streaks in Rupp**

With UK's 2011-12 season-opening victory over Marist, UK head coach John Calipari recorded his 34th consecutive win in Rupp Arena as UK's head coach. It broke former UK head coach Rick Pitino's longest streak of 33 games in the venue.

The winning streak reached as long as 54 games. Calipari didn't suffer his first loss in Rupp Arena until losing to Baylor in his fourth season, in 2012-13. The 54-game run, however, was his longest career home winning streak. He also had the second-longest streak in the arena as the Cats won 42 straight from March 4, 2014 to Nov. 25, 2016.

#### **New Chairbacks, Fewer Seats**

After receiving a \$16 million upgrade over the 2014-15 and 2015-16 seasons that enhanced the fan experience with the likes of a new Daktronics center-hung scoreboard, ribbons boards, new corner video boards and a new audio system. Rupp Arena is undergoing an additional transformation as a part of UK's new leasing agreement with the Lexington Center.

Chair-back seating in the upper-level sideline was installed in sections 211-217 and 228-234 for the 2019-20 season. Club areas are available to season ticket holders.

The new seating reduced Rupp Arena's capacity to 20,500.

#### Pack the House

Until reducing capacity for the 2019-20 season, Kentucky had led the nation in average home attendance in 20 of 24 seasons. That number included a Rupp Arena record of 24,110 in John Calipari's first season (2009-10) as head coach.

Kentucky averaged 20,160 fans during the 2019-20 season, the first season with a reduced capacity at 20,500. UK averaged 23,000-plus fans in seven of Calipari's first 10 seasons.

#### The Top-Ranked Team at Home

Kentucky has lost just four times at home as the Associated Press topranked team in the history of the program and just three times in Rupp Arena. Prior to the losses to Evansville (Nov. 12) and UCLA (Dec. 3, 2016), the other two losses came by just one point.

The Wildcats are 54-3 all-time as the AP No. 1 team in Rupp Arena since its opening in 1976. The first loss was to Auburn, 53-52, on Jan. 9, 1988.

#### **Coach Cal in Rupp Arena**

It's been downright difficult to beat Kentucky in Rupp Arena during the John Calipari era. UK is 193-17 (91.9%) in Rupp Arena under Calipari.

- Kentucky is 22-6 (78.6%) vs. Associated Press Top 25 opponents in Rupp in the Calipari era
- UK is 171-11 (94.0%) vs. AP unranked teams in Rupp under Calipari
- The Wildcats are 100-6 (94.3%) at home vs. nonconference foes under Calipari
- Calipari notched his 100th career win in Rupp Arena as Kentucky's coach with the Wildcats' 110-75 rout of Auburn on Feb. 21, 2014. It took Calipari 104 games to reach the century mark, the fastest of any UK coach

#### **Cal Passes Hall for Rupp Record**

With a 101-70 victory over Cleveland State on Nov. 23. 2016. John Calipari passed former UK head coach Joe B. Hall for most wins in Rupp Arena. Calipari currently has 193 wins inside the historic venue. Hall won 122.

#### 2021-22 Opponent Breakdown

Robert Morris (Nov. 12) All-time games in Rupp Arena: 3 UK record in Rupp vs. RMU: 3-0 Last time in Rupp Arena: UK, 100-60 (11/12/21)

Mount St. Mary's (Nov. 16) All-time games in Rupp Arena: 2 UK record in Rupp vs. MSM: 2-0 Last time in Rupp Arena: UK, 80-55 (11/16/21)

#### Ohio (Nov. 19)

All-time games in Rupp Arena: 3 UK record in Rupp vs. OU: 3-0 Last time in Rupp Arena: UK, 77-59 (11/19/21)

#### Albany (Nov. 22)

All-time games in Rupp Arena: 2 UK record in Rupp vs. UA: 2-0 Last time in Rupp Arena: UK, 86-61 (11/22/21)

#### North Florida (Nov. 26)

All-time games in Rupp Arena: 1 UK record in Rupp vs. UNF: 1-0 Last time in Rupp Arena: UK, 86-52 (11/26/21)

#### Central Michigan (Nov. 29)

All-time games in Rupp Arena: 1 UK record in Rupp vs. CMU: 1-0 Last time in Rupp Arena: UK, 84-52 (12/29/08)

#### Southern (Dec. 7)

All-time games in Rupp Arena: 0 UK record in Rupp vs. SU: 0-0 Last time in Rupp Arena: First meeting

#### Louisville (Dec. 22)

All-time games in Rupp Arena: 20 UK record in Rupp vs. UL: 16-4 Last time in Rupp Arena: UK, 78-70<sup>or</sup> (12/28/19)

#### Missouri (Dec. 29)

All-time games in Rupp Arena: 5 UK record in Rupp vs. UM: 5-0 Last time in Rupp Arena: UK, 71-59 (1/4/20)

#### High Point (Dec. 31)

All-time games in Rupp Arena: 3 UK record in Rupp vs. HPU: 3-0 Last time in Rupp Arena: UK, 75-55 (11/29/05)

#### Georgia (Jan. 8)

All-time games in Rupp Arena: 40 UK record in Rupp vs. UGA: 37-4 Last time in Rupp Arena: UK, 89-79 (1/21/20)

#### Tennessee (Jan. 15)

All-time games in Rupp Arena: 45 UK record in Rupp vs. UT: 38-7 Last time in Rupp Arena: UT, 82-71 (2/6/21)

#### Mississippi State (Jan. 25)

All-time games in Rupp Arena: 31 UK record in Rupp vs. MSU: 29-2 Last time in Rupp Arena: UK, 80-72 (2/4/20)

#### Vanderbilt (Feb. 2)

All-time games in Rupp Arena: 43 UK record in Rupp vs. VU: 41-2 Last time in Rupp Arena: UK, 77-74 (1/5/21)

#### Florida (Feb. 12)

All-time games in Rupp Arena: 45 UK record in Rupp vs. UF: 36-9 Last time in Rupp Arena: UF, 71-67 (2/27/21)

#### Alabama (Feb. 19)

All-time games in Rupp Arena: 33 UK record in Rupp vs. UA: 27-6 Last time in Rupp Arena: UA, 85-65 (1/12/21)

#### LSU (Feb. 23)

All-time games in Rupp Arena: 33 UK record in Rupp vs. LSU: 27-6 Last time in Rupp Arena: UK, 82-69 (1/23/21)

#### Ole Miss (March 1)

All-time games in Rupp Arena: 32 UK record in Rupp vs. OM: 31-1 Last time in Rupp Arena: UK, 67-62 (2/15/20)



1976 Nov. 27, 1976 620-77 (89.0%) 193-17 (91.9%) 20 500 24,479 (1/20/10)

#### Through 12

#### Record: 64-39 (.621)

Record: 64	+-39 (.621)	
vs. No. 9 Duke	Nov. 9, 2021	L, 79-71
at No. 19 Tennessee	Feb. 20, 2021	W, 70-55
vs. No. 11 TENNESSEE at No. 18 Missouri	Feb. 6, 2021 Feb. 3, 2021	L, 82-71 L, 75-70
at No. 9 Alabama	Jan. 26, 2021	L, 70-59
vs. No. 22 North Carolina (Cleveland) vs. No. 7 Kansas (Indianapolis)	Dec. 19, 2020 Dec. 1, 2020	L, 75-63 L, 65-62
vs. No. 15 AUBURN	Feb. 29, 2020	W, 73-66
at No. 17 Auburn	Feb. 1, 2020	L. 75-66
at No. 18 Texas Tech vs. No. 3 LOUISVILLE	Jan. 25, 2020 Dec. 28, 2019	W, 78-76 <sup>от</sup> W, 78-70 <sup>от</sup>
vs. No. 5 Ohio State (Las Vegas)	Dec. 21, 2019	L, 71-65
vs. No. 1 Michigan State (New York)	Nov. 5, 2019	W, 69-62 L ,77-71 <sup>0T</sup>
vs. No. 14 Auburn (NCAAT) vs. No. 11 Houston (NCAAT)	March 31, 2019 March 29, 2019	W, 62-58
vs. No. 19 Wofford (NCAAT)	March 23, 2019	W, 62-56
vs. No. 8 Tennessee (SECT) at No. 7 Tennessee	March 16, 2019 March 2, 2019	L, 82-78 L, 71-52
vs. No. 1 TENNESSEE	Feb. 16, 2019	W, 86-69
vs. No. 19 LSU	Feb. 13, 2019 Jan. 26, 2019	L. 73-71
vs. No. 9 KANSAS vs. No. 22 MISSISSIPPI STATE	Jan. 26, 2019 Jan. 22, 2019	W, 71-63 W, 76-55
at No. 14 Auburn	Jan. 22, 2019 Jan. 19, 2019	W, 76-55 W, 82-80
vs. No. 9 North Carolina (Chicago) vs. No. 4 Duke (Indianapolis)	Dec. 22, 2018 Nov. 6, 2018	W, 80-72 L, 118-84
vs. No. 13 Tennessee (SECT)	March 11, 2018	W, 77-72
at No. 10 Auburn	Feb. 14, 2018	L, 76-66
vs. No. 15 TENNESSEE at No. 7 West Virginia	Feb. 6, 2018 Jan. 27, 2018	L, 61-59 W, 83-76
at No. 23 Tennessee	Jan. 6, 2018	L, 76-65
vs. No. 4 Kansas (Chicago) vs. No. 6 North Carolina (NCAAT)	Nov. 14, 2017	L, 65-61 L, 75-73
vs. No. 8 UCLA (NCAAT)	March 26, 2017 March 24, 2017	W, 86-75
vs. No. 19 Wichita State (NCAAT)	March 19, 2017	W, 65-62
vs. No. 13 FLORIDA at No. 24 Florida	Feb. 25, 2017 Feb. 4, 2017	W, 76-66 L, 88-66
vs. No. 2 KANSAS	Jan. 28, 2017	L, 79-73
vs. No. 24 SOUTH CAROLINA	Jan. 21, 2017	W, 85-69 L, 73-70
at No. 10 Louisville vs. No. 7 North Carolina (Las Vegas)	Dec. 21, 2016 Dec. 17, 2016	W, 103-100
vs. No. 11 UCLA	Dec. 3, 2016	L, 97-92
vs. No. 13 Michigan State (New York) vs. No. 14 Indiana (NCAAT)	Nov. 15, 2016 March 19, 2016	W, 69-48 L, 73-67
vs. No. 17 Texas A&M (SECT)	March 13, 2016	W, 82-77
at No. 4 Kansas	Jan. 30, 2016	L, 90-84
vs. No. 16 LOUISVILLE vs. No. 5 Duke (Chicago)	Dec. 27, 2015 Nov. 17, 2015	W, 75-73 W, 74-63
vs. No. 3 Wisconsin (NCAAT)	April 4, 2015	L, 71-64
vs. No. 8 Notre Dame (NCAAT) vs. No. 20 West Virginia (NCAAT)	March 28, 2015 March 26, 2015	W, 68-66 W, 78-39
vs. No. 21 Arkansas (SECT)	March 26, 2015 March 15, 2015	W, 78-39 W, 78-63
vs. No. 18 ARKANSAS	Feb. 28, 2015	W, 84-67
at No. 4 Louisville vs. No. 21 NORTH CAROLINA	Dec. 27, 2014 Dec. 13, 2014	W, 58-50 W, 84-70
vs. No. 6 TEXAS	Dec. 5, 2014	W, 63-51
vs. No. 5 Kansas (Indianapolis) vs. No. 18 UConn (NCAAT)	Nov. 18, 2014 April 7, 2014	W, 72-40 L, 60-54
vs. No. 12 Wisconsin (NCAAT)	April 5, 2014	W, 74-73
vs. No. 7 Michigan (NCAAT)	March 30, 3014	W, 75-72
vs. No. 5 Louisville (NCAAT) vs. No. 2 Wichita State (NCAAT)	March 28, 2014 March 23, 2014	W, 74-69 W, 78-76
vs. No. 1 Florida (SECT)	March 16, 2014	L, 61-60
at No. 1 Florida vs. No. 3 FLORIDA	March 8, 2014	L, 84-65 L, 69-59
vs. No. 4 LOUISVILLE	Feb. 15, 2014 Dec. 28, 2013	W, 73-66
at No. 18 North Carolina	Dec. 14, 2013	L, 82-77
vs. No. 20 Baylor (Dallas) vs. No. 2 Michigan State (Chicago)	Dec. 6, 2013 Nov. 12, 2013	L, 67-62 L, 78-74
vs. No. 11 FLORIDA	March 9, 2013	W, 61-57
at No. 7 Florida at No. 16 Ole Miss	Feb. 12, 2013 Jan. 29, 2013	L, 69-52 W, 87-74
at No. 4 Louisville	Dec. 29, 2013	L, 80-77
vs. No. 9 Duke (Atlanta)	Nov. 13, 2012	L, 80-77 L, 75-68
vs. No. 6 Kansas (NCAAT) vs. No. 17 Louisville (NCAAT)	April 2, 2012 March 31, 2012	W, 67-59 W. 69-61
vs. No. 9 Baylor (NCAAT)	March 25, 2012	W, 82-70
vs. No. 16 Indiana (NCAAT)	March 23, 2012	W, 87-71
vs. No. 22 Florida (SECT) at No. 16 Florida	March 10, 2012 March 4, 2012	W, 74-71 W, 74-59
vs. No. 8 FLORIDA	Feb. 7, 2012	W, 78-58
vs. No. 4 LOUISVILLE vs. No. 5 NORTH CAROLINA	Dec. 31, 2011 Dec. 3, 2011	W, 69-62 W 73-72
vs. No. 12 Kansas (New York)	Dec. 3, 2011 Nov. 15, 2011	W, 73-72 W, 75-65
vs. No. 9 UConn (NCAAT) vs. No. 7 North Carolina (NCAAT)	April 2, 2011	L, 56-55 W, 76-69
vs. No. 1 Ohio State (NCAAT)	March 27, 2011 March 25, 2011	W, 62-69
vs. No. 22 West Virginia (NCAAT)	March 19, 2011	W, 71-63
vs. No. 12 Florida (SECT) vs. No. 21 VANDERBILT	March 13, 2011 March 1, 2011	W, 70-54 W, 68-66
vs. No. 13 FLORIDA	Feb. 26, 2011	W, 76-68
at No. 21 Vanderbilt	Feb. 12, 2011	L, 81-77
at No. 22 Louisville vs. No. 23 Notre Dame (Louisville)	Dec. 31, 2010 Dec. 8, 2010	W, 78-63 W, 72-58 W, 74-67
vs. No. 13 Washington (Maui)	Nov. 23, 2010	W, 74-67
vs. No. 6 West Virginia (NCAAT) vs. No. 15 Tennessee (SECT)	March 27, 2010 March 13, 2010	L, 73-66 W, 74-45
at No. 19 Tennessee	Feb. 27, 2010	L, 74-65
at No. 17 Vanderbilt	Feb. 20, 2010	W, 58-56
vs. No. 12 TENNESSEE vs. No. 25 OLE MISS	Feb. 13, 2010 Feb. 2, 2010	W, 73-62 W, 85-75
vs. No. 21 VANDERBILT	Jan. 30, 2010	W, 85-72
vs. No. 14 UConn (New York) vs. No. 10 NORTH CAROLINA	Dec. 9, 2009 Dec. 5, 2009	W, 64-61 W, 68-66
S. NO. 10 NORTH CAROLINA	300. 3, 2003	vv, 00-00

#### Calipari's Record at Kentucky ...

vs. No. 1	3-2	vs. Top 25	64-39
vs. Top 3	5-6	Home	22-6
vs. Top 5	12-11	Away	9-15
vs. Top 10	25-23	Neutral	33-18
vs. Top 15	40-28	SEC Tourney	6-2
vs. Top 20	53-35	NCAA Tourney	17-7

#### UK vs. AP Ranked Foes Under Cal Calipari Ahead of the Pack at Kentucky

Through 12 seasons at Kentucky, John Calipari's time in Lexington has been every bit as successful -- and more -- as fans hoped it would when he agreed to become the head coach at Kentucky in the spring of 2009.

By just about every measure, he is the most successful coach in college basketball during the last decade-plus. Among schools who have been to at least two Elite Eights and a Final Four since 2009-10, Calipari ranks:

- First in NCAA Tournament wins (31)
- First in Final Four appearances (four)
- First in Elite Eight appearances (seven)
- First in Sweet Sixteen appearances (eight)
- Second in league tournament titles (six)
- Third in wins (339)
- Third in regular-season conference titles (six)
- Third in NCAA titles (one)

#### First-Ballot Hall of Famer

Kentucky men's basketball coach John Calipari joined basketball's fraternity of legends in September 2015 after being elected to the Naismith Memorial Basketball Hall of Fame on the first ballot.

Calipari joined an elite group of basketball players and coaches in the Naismith Hall of Fame, considered to be one of the ultimate honors in the sport. The Class of 2015 included Calipari, Dick Bevetta, Wildcat Louie Dampier, Lindsay Gaze, Tom Heinsohn, John Isaacs, Spencer Haywood, Lisa Leslie, Dikembe Mutombo, George Raveling and JoJo White.

Calipari was inducted in Springfield, Massachusetts. Nearly 70 former players joined him on stage during his acceptance speech.

#### Coach Cal Immortalized at UMass with Statue Unveiling

John Calipari's Hall of Fame rise began at UMass, and the school honored his program's breakthrough in the 1990s by unveiling a statue of Calipari on the Amherst campus in September.

Calipari was one of four icons synonymous with UMass basketball to earn the honor. Calipari's statue was unveiled next to Marcus Camby, Julius Erving and the late Jack Learnan outside the Mullins Center.

At UMass, Calipari led the Minutemen to a 193-71 on-court record in his eight seasons as head coach from 1989-96. His .731 career winning percentage remains the best in school history, and he ranks second all-time at UMass in victories with 193.

Calipari led UMass to five straight NCAA Tournament appearances from 1992 to1996 after UMass had gone to the NCAAs only once in the first 81 years of the program. His Minutemen made the Atlantic 10's first and only Final Four appearance during the 1996 season, during which they went 35-2 overall and spent 10 weeks ranked No. 1 in the nation. Following the 1996 season, Calipari was named National Coach of the Year by the National Association of Basketball Coaches, The Sporting News and Naismith.

UMass won five straight Atlantic 10 Conference regular-season and tournament titles under Calipari from 1992 to 1996, becoming only the second team in NCAA history to win its conference championships in the regular season and postseason for five consecutive years.

A three-time Atlantic 10 Coach of the Year selection in 1992, 1993 and 1996, Calipari coached a National Player of the Year (Marcus Camby, 1996), two First Team All-Americans (Lou Roe, 1995; Camby, 1996), three Atlantic 10 Players of the Year (Harper Williams, 1992; Roe, 1995; Camby, 1996) and a total of 24 All-Atlantic 10 selections during his eight seasons at UMass.

Calipari's 1996 Final Four Team was also inducted into the UMass Athletics Hall of Fame.

#### Coach Cal Court

Not only did John Calipari have a statue erected in his honor this past offseason, the court at Clarion -- Calipari's alma mater -- is now named after the Hall of Famer. The court in Tippin Gymnasium was officially renamed the John V. Calipari Court in September and will be known as Coach Cal Court.

Like many coaches, Calipari began his career in basketball on the court as a player. He he was a star high school basketball player at Moon High School in Western Pennsylvania under another Clarion graduate Joe Sacco. Calipari started his college playing career at UNC Wilmington before transferring to Clarion in 1981, helping the Golden Eagles reach their first NCAA Division II Tournament in program history that year.

Under legendary head coach Joe DeGregorio, Clarion went 23-6 and reached the East Region championship game. Calipari was a key member of Clarion's 1981-82 team that started the season 7-0 and ranked third in Division II at one point.

Calipari has remained close with the program throughout his career.

#### Calipari Named Coach of the Decade

Underscored by more victories than any other coach or program in his first 10 seasons at the helm at Kentucky, more Final Four appearances, a record number of NBA Draft picks, and the 2012 national championship, John Calipari was named the College Basketball Coach of the Decade by Sporting News in January 2020.

In a piece penned by national writer Mike DeCourcy, Sporting News credited Calipari for changing the college basketball landscape. Detailing Calipari's success – what DeCourcy described as a "college basketball revolution" – DeCourcy wrote that "no one defined the 2010s in the same way as Calipari ... nor achieved the same degree of consistent success."

In an era where kids can enter the NBA Draft at 19 years old, Calipari masterfully balances the priority of players' long-term professional dreams with individual and team development, leading to on-court success that no other team has matched.

"I knew we were going to make the program — and I said it at the press conference — it was going to be a players-first program," Calipari told Sporting News. "We were going to make decisions based on them and their needs. And it's not just about the name on the front. It'll be about the name on the back. That's how we're going to do this."

#### Calipari Receives Guardians of the Game Award

John Calipari was one of eight coaches to receive the National Association of Basketball Coaches' Guardians of the Game Pillar Awards in 2021 for his work with the John McLendon Minority Leadership Initiative.

The Guardians of the Game Pillar Awards represent the NABC's core values of advocacy, education, inclusion and leadership. Calipari was one of three coaches, alongside Harvard head coach Tommy Amaker and South Carolina head coach Frank Martin, who received the award for inclusion.

Calipari, Amaker and Martin were honored for leading and launching the McLendon Minority Leadership Initiative, a coachdriven initiative to provide minorities a jump-start to their careers through practical experiences, opportunities to build their



### UK vs. AP Ranked Foes Under Cal

#### **Record as AP Top-Ranked Coach** Since 2009-10

Coach	Schools	Records
<ol> <li>John Calipari</li> </ol>	Kentucky	69-8
2. Mark Few	Gonzaga	61-6
3. Mike Krzyzewski	Duke	53-11
4. Bill Self	Kansas	46-9
5. Jay Wright	Villanova	28-6
6. Jim Boeheim	Syracuse	15-4
7. Tom Crean	Indiana	14-3
8. Thad Matta	Ohio State	13-2
9. Sean Miller	Arizona	12-1
10. Tom Izzo	Michigan State	12-4

#### **Record as AP Top-Ranked Coach** Active

Coach	Schools	Records	L
1. Mike Krzyzewski	Duke	219-35	1
2. John Calipari	UK, Memphis, UMass	110-13	
<ol><li>Mark Few</li></ol>	Gonzaga	61-6	L
4. Bill Self	Kansas	48-10	
5. Bruce Weber	Illinois	30-2	H
6. Jay Wright	Villanova	28-6	L
7. Jim Boeheim	Syracuse	24-5	L
8. Bob Huggins	Cincinnati	20-4	Ľ
9. Tom Izzo	Michigan State	15-5	L
10. Tom Crean	Indiana	14-3	

through games on Nov. 26 All-Time Calinari Draft Picks

All-Time Calip	oarı Dra	ft Picks
Player (School)	Round	Year (Overall)
Bam Adebayo (UK)	First	2017 (14)
Eric Bledsoe (UK)	First	2010 (18)
Devin Booker (UK)	First	2015 (13)
Brandon Boston Jr. (UK)	Second	2021 (51)
Antonio Burks (MEM)	Second	2004 (36)
Marcus Camby (UMASS)	First	1996 (2)
Rodney Carney (MEM)	First	2006 (16)
DeMarcus Cousins (UK)	First	2010 (5)
Willie Cauley-Stein (UK)	First	2015 (6)
Anthony Davis (UK)	First	2012 (1)
Hamidou Diallo (UK)	Second	2018 (45)
Joey Dorsey (MEM)	Second	2008 (33)
C. Douglas-Roberts (MEM)	Second	2008 (40)
Robert Dozier (MEM)	Second	2009 (60)
Tyreke Evans (MEM)	First	2009 (4)
De'Aaron Fox (UK)	First	2017 (5)
S. Gilgeous-Alexander (UK)	First	2018 (11)
Archie Goodwin (UK)	First	2013 (29)
Josh Harrellson (UK)	Second	2011 (45)
Andrew Harrison (UK)	Second	2015 (44)
Tyler Herro (UK)	First	2019 (13)
Isaiah Jackson (UK)	First	2021 (22)
Dakari Johnson (UK)	Second	2015 (48)
Keldon Johnson (UK)	First	2019 (29)
Terrence Jones (UK)	First	2012 (18)
Enes Kanter (UK)	First	2011 (3)
Michael Kidd-Gilchrist (UK)	First	2012 (2)
Brandon Knight (UK)	First	2011 (8)
Kevin Knox (UK)	First	2018 (9)
Skal Labissière (UK)	First	2016 (28)
Doron Lamb (UK)	Second	2012 (42)
DeAndre Liggins (UK)	Second	2011 (53)
Trey Lyles (UK)	First	2015 (12)
Tyrese Maxey (UK)	First	2020 (21)
Darius Miller (UK)	Second	2012 (46)
Malik Monk (UK)	First	2017 (11)
Jamal Murray (UK)	First	2016 (7)
Nerlens Noel (UK)	First	2013 (6)
Daniel Orton (UK)	First	2010 (29)
Patrick Patterson (UK)	First	2010 (14)
Immanuel Quickley (UK)	First	2020 (25)
Julius Randle (UK)	First	2014 (7)
Nick Richards (UK)	Second	2020 (42)
Lou Roe (UMass)	Second	1995 (30)
Derrick Rose (MEM)	First	2008 (1)
Marquis Teague (UK)	First	2012 (29)
Karl-Anthony Towns (UK)	First	2015 (1)
Tyler Ulis (UK)	Second	2016 (34)
Jarred Vanderbilt (UK)	Second	2018 (41)
Dajuan Wagner (MEM)	First	2002 (6)
John Wall (UK)	First	2010 (1)
PJ Washington (UK)	First	2019 (12)
Shawne Williams (MEM)	First	2006 (17)
James Young (UK)	First	2014 (17)

network, and instilling the values of John McLendon: integrity, education, leadership and mentorship.

Calipari spearheaded the MLI after watching the nation confront issues of social injustice and racial inequality. He recruited Amaker and Martin, both members of the NABC Committee on Racial Reconciliation, to join him to make change on college campuses and present opportunities for minorities. His idea was to recruit minority candidates, known as MLI Future Leaders, and provide access and opportunity with real-world experience and networking platforms designed to elevate talented young women and men of color.

The initiative has drawn more than 80 coaches nationally from basketball, football and baseball across the country to serve as both MLI Ambassadors and be the primary source of funding.

In the first year of the initiative, more than 30 Future Leaders were hired at institutions and organizations and more than 20 landed full-time positions after a year in the program. In the early stages of year two, more than 40 Future Leaders are working at universities and college-driven sports organizations across the country. Nearly \$4 million has been raised in funding for the initiative

#### Moving Up the Kentucky Career Wins, Games Coached List

With an 80-53 victory vs. Auburn on Feb. 23, 2019, John Calipari moved past Joe B. Hall for the second-most wins in program history. Calipari trails only the legendary Adolph Rupp (876 wins) for the most wins at UK and earned win No. 300 at Ole Miss on March 5, 2019. When Calipari tied Hall with his 297th win at Missouri on Feb. 19, 2019, he did so 32 games faster than Hall and just two games slower than Rupp.

Although he's still climbing the charts, he's doing it nearly as fast as anyone else in NCAA history. With the aforementioned win over Ole Miss, Calipari became the fourth-fastest coach to 300 wins (369 games) at one program in NCAA history. Only Bill Self (358 games at Kansas), Claire Bee (359 games at Long Island) and Rupp (366 at UK) got there faster.

Calipari also passed Hall for the second-most coached games at UK. Hall's 13-year career with the Wildcats ended with his 397th game. Calipari and Kentucky's win over Mississippi State on Feb. 4, 2020, marked his 398th career game at the UK helm. Rupp is first in games coached with a 41-season tenure spanning 1,066 career games.

#### Calipari Coaches in 1,000th Career Game

John Calipari coached in his 1,000th career game on Jan. 2, 2021, vs. Mississippi State. He was 777-223 (77.7%) after his 1,000th game with stops at Kentucky, Memphis and UMass. He just entered his 13th season at Kentucky, the longest stop of his 29 seasons

#### **UK Collegia**

All-America Honors (NCAA Recognized) DeMarcus Cousins (2010) CoSIDA A Alex Poy AP (1), NABC (2), USBWA (2), SN (2) All-SEC John Wall (2010) DeMarcu AP (1), NABC (1), USBWA (1), SN (1) Patrick P John Wal Anthony Davis (2012) Terrence Brandon Anthony AP (1), NABC (1), USBWA (1), SN (1) Michael Kidd-Gilchrist (2012) Mike Kido USBWA (2), SN (2), AP (3), NABC (3) Terrence Doron La Julius Randle (2014) AP (3), NABC (3) Nerlens Julius Rai James Yo Willie Cauley-Stein (2015) Devin Bo Willie Cau Aaron Ha AP (1), NABC (1), USBWA (1), SN (1) Karl-Anthony Towns (2015) AP (2), NABC (2), SN (3) Karl-Anth Jamal Mu Tyler Ulis Bam Ade De'Aaron Malik Mo Jamal Murray (2016) AP (3) Tyler Ulis (2016) AP (1), SN (1), USBWA (2), NABC (2) Shai G.-Al Kevin Kno Tyler He Malik Monk (2017) SN (2), USBWA (2), NABC (2), AP (2) Keldon Jo PJ Washi Tvrese M PJ Washington (2019) SN (3), USBWA (3), NABC (3), AP (3) Nick Rich Immanue SEC Player of the Year SEC All-D John Wall 2010 (Coaches/AP) Patrick P Anthony Davis Tyler Ulis Malik Monk 2012 (Coaches/AP) 2016 (Coaches/AP) 2017 (AP) DeAndre Anthony Michael Immanuel Quickley 2020 (Coaches) Nerlens Willie Cau Willie Cau SEC Defensive Player of the Year 2012 (Coaches) 2013 (Coaches) 2015 (Coaches) Anthony Davis Nerlens Noel Tyler Ulis Nerlens Noel Willie Cauley-Stein Ashton H Ashton H Nick Rich Tyler Ulis 2016 (Coaches Ashton Hagans (shared) 2019 (Coaches Isaiah Ja SEC Freshman(Coaches)/Newcomer (AP) of Coaches' the Year DeMarcus Cousins Eric Bleds DeMarcu 2010 (Coaches) 2010 (Coaches) 2010 (AP) 2011 (Coaches/AP) 2012 (Coaches/AP) 2013 (Coaches/AP) 2014 (Coaches/AP) 2015 (Coaches/AP) John Wall Terrence Jones John Wal Brandon Anthony Davis Terrence Doron La Anthony Michael H Nerlens Noel Julius Randle Karl-Anthony Towns 2017 (Coaches/AP) 2018 (Coaches) 2018 (AP) Willie Cau Archie Go Malik Monk Kevin Knox Tyler Herro Nerlens Keldon Johnson 2019 (Coaches) Alex Poyt Julius Ra James Yo Devin Bo SEC Sixth Man of the Year Darius Miller Kyle Wiltjer 2012 (Coaches) 2013 (Coaches) Trey Lyles Karl-Anthony Towns Devin Booker 2015 (Coaches

te Awar	ds Under Cali	pari
Academic All-Ame	rica	Tyler Ulis
thress (2nd) 2	016	Jamal Murray
		Bam Adebayo
		De'Aaron Fox
us Cousins (2010)	1st (Coaches/AP)	Malik Monk
atterson (2010)		Shai Gilgeous-/
II (2010)		Kevin Knox
	1st (Coaches/AP)	Tyler Herro
Jones (2011) Knight (2011)	1st (Coaches)/2nd (AP)	Keldon Johnso
Davis (2012)	1st (Coaches/AP)	Tyrese Maxey
	1st (Coaches/AP)	Isaiah Jackson
lones (2012)	2nd (Coaches/AP)	isaian sackson
Jones (2012) imb (2012)	2nd (Coaches)	NCAA Final For
Noel (2013)	1st (Coaches/AP)	Anthony Davis
ndle (2014)		Michael Kidd-G
oung (2014)	2nd (Coaches)	Doron Lamb
	2nd (Coaches)	Julius Randle
oker (2015)	1st (Cooches (AD)	
JIEY-SLEIT (2015)	1st (Coaches/AP) 2nd (Coaches/AP)	James Young
arrison (2015)	2nu (Coaches/AP)	
nony Towns (2015)		NCAA All-Regi
	1st (Coaches/AP)	DeMarcus Cou
s (2016)		John Wall
bayo (2017)		Josh Harrellsor
n Fox (2017)		Brandon Knigh
onk (2017)	1st (Coaches/AP)	DeAndre Liggin
lexander (2018)		M. Kidd-Gilchrist
ox (2018)	1st (Coaches)	Anthony Davis
rro (2019)		Doron Lamb
	2nd (Coaches	Aaron Harrison
		Marcus Lee
	2nd (Coaches)	Julius Randle (I
hards (2020)	1st (Coaches/AP)	Willie Cauley-S
el Quickley (2020)	1st (Coaches/AP)	Andrew Harris
Defensive Team		Karl-Anthony T
	2010	De'Aaron Fox Isaac Humphrie
atterson	2010	Tyler Herro
Liggins	2011	
Davis Kidd-Gilchrist	2012	PJ Washington
Noel	2012	SEC All-Tourna
uley-Stein	2013	John Wall (MV
	2014	Eric Bledsoe
uley-Stein	2015	DeMarcus Cou
	2010	
lagans lagans	2019	Darius Miller ( Brandon Knigh
ards	2020	Josh Harrellsor
ckson	2020	Anthony Davis
0.0001	2021	Terrence Jones
SEC All-Freshma	Team	Aaron Harrison
soe	2010	Julius Randle
is Cousins	2010	Willie Cauley-S
	2010	Aaron Harrison
Knight	2010	Andrew Harriso
Jones	2011	Jamal Murray
imb	2011	Tyler Ulis (MVF
Davis	2012	Bam Adebayo
Kidd-Gilchrist	2012	De'Aaron Fox (
uley-Stein	2012	Dominique Hav
oodwin	2013	
Noel	2013	Wenyen Gabrie Shai GAlexane
thress ndle	2013 2014	Kevin Knox
oung oker	2014 2015	
UKCI	2015	

alan Jackson	2021
CAA Final Four Team	
thony Davis (MVP)	2012
ichael Kidd-Gilchrist	2012
pron Lamb	2012
lius Randle	2012
mes Young	2014
ines roung	2011
CAA All-Regional	
Marcus Cousins	2010
hn Wall	2010
sh Harrellson	2011
andon Knight (MVP)	2011
Andre Liggins	2011
. Kidd-Gilchrist (MVP)	2012
nthony Davis	2012
pron Lamb	2012
Iron Harrison	2014
arcus Lee	2014
lius Randle (MVP) illie Cauley-Stein	2014
ndrew Harrison	2015 2015
rl-Anthony Towns (MVP)	2015
e'Aaron Fox	2015
ac Humphries	2017
ler Herro	2019
Washington	2019
C All-Tournament Team	
hn Wall (MVP)	2010
ic Bledsoe	2010
Marcus Cousins	2010
rius Miller (MVP)	2011
andon Knight	2011
sh Harrellson	2011
nthony Davis	2012
rrence Jones	2012
aron Harrison	2014
lius Randle illie Cauley-Stein (MVP)	2014 2015
aron Harrison	2015
ndrew Harrison	2015
mal Murray	2015
ler Ulis (MVP)	2010
im Adebayo	2017
Aaron Fox (MVP)	2017
ominique Hawkins	2017
enyen Gabriel	2018
ai GAlexander (MVP)	2018
vin Knox	2018

2015

2016

2017 2017

2017

2018

2018

2019

2019

2021

Johnson Maxey

ilgeous-Alexander



2015

2015

as a college head coach.

Calipari remains the only coach in NCAA history with at least 189 victories at three different schools and is the second-winningest coach in school history. Only two Division I coaches posted more wins through their first 1,000 career games than Calipari.

#### Most Wins Through First 1,000 Games

Adolph Rupp - 824 Roy Williams - 790 John Calipari - 777 Dean Smith - 776

#### 700 Victories and Counting

With Kentucky's win over UIC on Nov. 26, 2017, John Calipari reached 700 on-court wins. At the time he was one of just 41 coaches, regardless of NCAA level of classification, to reach that barrier. Only 29 coaches have done it with at least 10 seasons at the Division I level.

Calipari became the fourth-fastest coach to 700 on-court wins ever at 894 games. Only Adolph Rupp (836 games), Jerry Tarkanian (876 games) and Roy Williams (879 games) did it faster.

#### **Calipari Unrivaled in Conference**

John Calipari has won 16 league regular-season championships (including six Southeastern Conference titles) eight more than the next-closest coach in the SEC (Bruce Pearl, Ben Howland and Kermit Davis have eight). Calipari has won six SEC Tournament championships at Kentucky and owns 15 conference tournament titles in his career, 11 more than his closest competitors (Howland, Davis and Nate Oats).

Calipari has tallied a 367-116 (76.0%) all-time record within conference play as a head coach and owns a 159-50 (76.1%) record since joining the SEC.

Although he's been publicly outspoken against conference tournaments -- only because he doesn't favor playing three or more games on consecutive days to win the tournament -- his teams have gotten up for them. Calipari's teams at UMass, Memphis and Kentucky have been to 19 conference championship games in his career, winning a remarkable 15 of them. Calipari is 57-13 (81.4%) all-time in conference tournaments, including 23-5 (82.1%) at UK. Calipari ranks fourth in SEC Tournament wins.

#### **Calipari in Elite Company with Conference Championships**

When Kentucky clinched a share of the 2017 Southeastern Conference championship, John Calipari became the first NCAA Division I coach to lead three different programs (UMass, Memphis, Kentucky) to five on-court regular-season league titles five different times. He won the Atlantic 10 at the helm of UMass in 1992, '93, '94, '95 and '96, Memphis claimed the Conference USA crown in 2004, '06, '07, '08 and '09, and Kentucky has captured the SEC six times in 2010, '12, '15, '16, '17 and '20.

Perhaps more impressive is that Calipari has 31 combined regular-season and tournament championships after clinching the SEC regular-season crown in 2020. That trails only Mark Few of Gonzaga (36 titles) among all active coaches. All-time, Calipari trails only the great Adolph Rupp (41) and Few.

#### There's No Place Like Home

John Calipari-coached teams have posted an all-time record of 432-49 (89.8%) record at home in his stops at UMass, Memphis and Kentucky. At UK, Coach Cal is 193-17 (91.9%) in Rupp Arena.

In five of Calipari's 12 complete seasons at Kentucky, the Wildcats have posted an undefeated record at home, including a school-record 19-0 mark during the 2014-15 season.

Calipari owns both of UK's longest winning streaks in the arena. He began his career at UK with a 54-game winning streak at Rupp Arena. It was the longest winning streak since the arena opened in 1976. With a win over Georgia on Feb. 9, 2016, he secured the second-longest streak in the storied building at 34 games (which ended at 42).

	Coach	Streak (Yrs)
1.	John Calipari	54 (2010-13)
2.	John Calipari	42 (2014-17)
3.	Rick Pitino	33 (1992-94)
4.	Joe B. Hall	30 (1981-82)
5.	Rick Pitino	27 (1995-97)

#### Life Away From Home Isn't So Bad Either

As good as John Calipari's team's have been at home, they're pretty good in hostile environments on the road. Dating back to the 2005-06 season, Calipari has recorded a 112-53 (67.9%) record on the road. At neutral-site venues, Kentucky is 79-28 (73.8%) under Calipari.

#### Calipari at No. 1

John Calipari is one of just two coaches (Frank McGuire) to lead three programs to a No. 1 ranking in the Associated Press Top 25.

Calipari has led seven of his 13 UK teams to the No. 1 ranking and eight of his last 15 teams to the top (he's done it 10 times overall). When Coach Cal's teams are at the top, they're difficult to knock off:

- Calipari is 110-13 (89.4%) as the top-ranked Associated Press Top 25 coach in the country
- He's 69-8 (89.6%) when his team is atop the AP Top 25 as UK's head coach
- Calipari tallied a 32-4 mark at UMass at No. 1 and he was 9-1 at Memphis
- He (110) trails only Duke's Mike Krzyzewski (219) in active coaches with victories at No. 1
- Calipari has coached 123 career games as a No. 1 team, fourth most in NCAA history, trailing Krzyzewski (254), John Wooden (228) and Adolph Rupp (127)
- Among coaches who have owned a No. 1 ranking in at least 119 games, Calipari's winning percentage of 89.4% trails only Wooden (95.2%) and is ahead of active coach Krzyzewski (86.2%)

#### **Recruiting Trail**

The Wildcats have signed more top-25 players under John Calipari's than any other school. Nearly a quarter of all Rivals' top-10 prospects over the past 13 classes have signed with Coach Cal and the Cats. The following list is freshman signees only.

the Cats. The following list is freshman signed with coach cal and					
PLAYER (YEAR)	ESPN			MCD	JB
Skyy Clark ('22)	16	21	18		
Chris Livingston ('22) Shaedon Sharpe ('22)	12 1	8 1	5 1		
Cason Wallace ('22)	9	10	7		
Daimion Collins ('21)	19	18	13	Y	Υ
Bryce Hopkins ('21)	33	38	43		Y
TyTy Washington Jr. ('21) Devin Askew ('20)	14 26	14 33	19 37		Y Y
Brandon Boston Jr. ('20)	7	5	6	Y	Ý
Terrence Clarke ('20)	10	8	10	Υ	Υ
Cam'Ron Fletcher ('20)	61	49	80		
Isaiah Jackson ('20) Lance Ware ('20)	34 46	28 36	34 43		Y
Kareem Watkins ('20)	NR@	NR@	NR@		
Dontaie Allen ('19)	NR	68	98		
Keion Brooks Jr. ('19)	36	29	14		Y
Brennan Canada ('19)	NR@	NR@	NR@		
Johnny Juzang ('19) Tyrese Maxey ('19)	30 13	34 10	31 10	Y	Y
Kahlil Whitney ('19)	12	14	11	Ŷ	Ŷ
Ashton Hagans ('18)	20	13	12		
Tyler Herro ('18)	30	36	38	v	Y
Keldon Johnson ('18) EJ Montgomery ('18)	7 14	15 11	18 6	Y Y	Y
Zan Payne ('18)	NR	NR	NR	•	
Immanuel Quickley ('18)	25	22	19	Υ	
Jemarl Baker Jr. ('17)	66	82	90		
Hamidou Diallo ('17) Shai Gilgeous-Alexander ('17)	11~ 35	10~ 34	11 20		
Quade Green ('17)	24	22	33	Y	Y
Kevin Knox (17)	10	10	18	Ŷ	Ý
Nick Richards ('17)	17	17	15	Y	Y
Jarred Vanderbilt ('17)	19 12	14 15	12 9	Y Y	Y Y
PJ Washington ('17) Bam Adebayo ('16)	5	7	9 12	Ŷ	Ý
Brad Calipari ('16)	NR	NR	NR		
De'Aaron Fox ('16)	6	6	6	Υ	Υ
Wenyen Gabriel ('16)	14	13	14		Y
Sacha Killeya-Jones ('16) Malik Monk ('16)	24 9	24 9	25 10	Y Y	Y
Tai Wynyard ('16)	NR	NR	NR	•	
Isaiah Briscoe ('15)	13	10	16	Υ	Υ
Jonny David ('15)	NR@	NR@	NR@		
Isaac Humphries ('15) Skal Labissière ('15)	49 2	NR^ 1	62 2		Y
Charles Matthews ('15)	42	48	74		Ý
Jamal Murray ('15)	NA^	9	10		
Devin Booker ('14)	18	29	22	Y	Y
Trey Lyles ('14) Karl-Anthony Towns ('14)	6 9	13 5	17 2	Y Y	Y Y
Tyler Ulis ('14)	25	21	20	Ý	Ý
EJ Floreal ('13)	NR@	NR@	NR@		
Aaron Harrison ('13)	9	7	5	Y	Y
Andrew Harrison ('13) Dominique Hawkins ('13)	5 NR	5 NR	3 151	Y	Y
Dakari Johnson ('13)	7	9	8	Y	Y
Marcus Lee ('13)	25	19	14	Ŷ	Ý
Julius Randle ('13)	3	2	2	Y	Y
Derek Willis ('13)	NR	115	58	v	v
James Young ('13) Archie Goodwin ('12)	8 15	11 14	10 18	Y Y	Y Y
Willie Cauley-Stein ('12)	40	40	47	•	
Nerlens Noel ('12)	1	2	1		Υ
Alex Poythress ('12)	13	8	7	Y	Y
Anthony Davis ('11) Michael Kidd-Gilchrist ('11)	1 4	2 3	1 2	Y Y	Y Y
Sam Malone ('11)	NR@	NR@	∠ NR@		
Brian Long ('11)	NR@	NR@	NR@		
Marquis Teague ('11)	8	5	6	Y	Y
Kyle Wiltjer ('11)	19 9	22 13	21 8*	Y Y	Y Y
Terrence Jones ('10) Enes Kanter ('10)	25	3	3*	T	T
Brandon Knight ('10)	4	6	6*	Y	Y
Doron Lamb ('10)	29	21	28*	Υ	Υ
Jarrod Polson ('10)	NR@	NR@	NR*@		
Stacey Poole, Jr. ('10) Eric Bledsoe ('09)	51 NR	33 23	67* 37*		
DeMarcus Cousins ('09)	4	25	3*	Y	Y
Jon Hood ('09)	92	40	46*		
Daniel Orton ('09)	13	22	17* 2*		Y
John Wall ('09)	5	1	2*		Y
Top-10 Players	25	28	28		
Top-25 Players	50	52	52		
Top-50 Players	62	66	63	-	
McDonald's All-Americans				38	47

\* Scout.com ranking | ~ final ranking in the 2017 class before early enrollment | ^ reclassified after final rankings were released @ originally joined team as walk-on



- Calipari is 6-4 vs. the AP top-ranked team in the land, including 3-2 at UK after defeating Michigan State in 2019-20
- According to ESPN, his 60.0% winning percentage against AP top-ranked teams is the best for any head coach

#### The Success Rate

John Calipari has graduated 100% of the players (23 of 23) who have been eligible to receive their diploma by the end of their senior years and exhausted their athletic eligibility. Of that group, Brad Calipari, current Wildcat Zan Payne, Patrick Patterson, Jarrod Polson, Alex Poythress completed their degrees in three years.

- In the NCAA's Academic Progress Rate, which measures eligibility, retention and graduation, Kentucky has posted a single-year Academic Progress Rate of 977 or higher in every season under Calipari, including a perfect 1,000 in six of the last seven single-year reports (numbers were not released last year due to the COVID-19 pandemic).
- UK's four-year composite score in the most recent report, which was released in May 2020, was a 994 out of 1,000, earning the team an NCAA academic award for the sixth year in a row for finishing in the top 10% of Division I men's basketball programs.
- The Wildcats routinely perform well in the classroom, including posting a 3.122 grade-point average in the 2020 fall semester.

#### **Dream Maker**

As someone who prides himself on helping young men reach their dreams, John Calipari has helped 54 players earn selection in the NBA Draft during his college coaching career, including 43 in his first 12 seasons at UK, more than any other coach.

- Four No. 1 overall selections (Derrick Rose, John Wall, Anthony Davis and Karl-Anthony Towns) during the nine drafts from 2008 to 2016. No other coach has more than three No. 1 picks
  - In 2010, five of his UK players were selected in the first round for the first time in NBA history
  - His six players in the 2012 and 2015 NBA drafts are the most in the two-round era
  - Churned out 43 NBA Draft picks, 32 first-rounders (more than the entire Big Ten during the same time span), three No. 1 selections, seven top-five picks and 21 lottery picks at Kentucky
  - Of the 61 full-time scholarship players who have finished their college careers at Kentucky under Calipari (did not transfer or leave the program early), 43 have been selected in the NBA Draft, a 70.5% success rate. Another seven of those made the NBA. This does not include the late Terrence Clarke
  - Of the 30 players at UK who have declared for the NBA Draft at the conclusion of their freshman seasons, 27 have been first-round picks. All previous players have played game in the NBA. He is 31 for 34 when including his players from Memphis. This does not include the late Terrence Clarke
  - Only coach to produce the top two picks in the same draft (2012, Davis and Michael Kidd-Gilchrist)
  - Produced a top-10 pick in 12 straight drafts from 2008-19, the only school to do so during that time period
  - Eight of his former players have been named NBA All-Stars (26 total and all since 2010), six have been tabbed All-NBA (11 times), three were named NBA Rookie of the Year, and 15 players from Calipari's first 11 teams at UK have made the NBA All-Rookie teams. Rose was named NBA MVP in 2011 and Davis won NBA All-Star MVP honors in 2017

#### **Developing Talent**

John Calipari hasn't just signed the best talent in the country while he's been at Kentucky; he's been the best at developing that talent and getting it ready for the next level.

Of the 40 top-25 Rivals.com players Kentucky has signed who did not transfer or leave the program early (and aren't still actively playing at UK), 34 were drafted and 26 were selected in the first round. But that's only half the story. Calipari's players don't just make it to the pros, they're better prepared than anyone else. The proof is in the numbers.

Entering the 2021-22 NBA season, Calipari's NBA pros had amassed nearly \$3.5 billion in career NBA contracts, which doesn't include endorsement deals and overseas contracts. Of his UK players in the NBA, they have nearly \$3 billion in career contracts.

There's more: Of UK's 21 lottery picks in the Calipari era, 18 have earned second contracts in the NBA with 11 of them cashing in on max contracts. Of the four who haven't earned second contracts, all have been drafted in the last four years and are still on their rookie deal. Since Calipari's first draft class, 33 lottery selections have earned max contracts in hte NBA. Eleven of those players are Kentucky alums. Duke (three), Georgetown (two) and Kansas (two) are the only other programs to have multiple lottery selections earn a max contract.

#### **Double-Digit Win Streaks**

John Calipari's teams have posted 19 streaks of 10 or more wins at Kentucky, Memphis and UMass, including six at UK. They have won 15 or more straight games nine times, 20 or more six times, 25 or more five times, and 30 or more once. Of course, the most famous streak was the 38-0 start during the 2014-15 season.

1. 38 Kentucky, 2014-15	6. 24 Kentucky, 2011-12	T10. 14 UMass, 1991-92	T16. 10 Kentucky, 2018-19
2. 27 Memphis, 2008-09	7. 19 Kentucky, 2009-10	T12. 12 Memphis, 2007-08	T16. 10 Kentucky, 2010-11
T3. 26 Memphis, 2007-08	8. 16 UMass, 1994-95	T12. 12 Memphis, 2002-03	T16. 10 Memphis, 2001-02
T3. 26 UMass, 1995-96	9. 15 Memphis, 2005-06	T12. 12 UMass, 1992-93	T16. 10 UMass, 1993-94
5. 25 Memphis, 2006-07	T10. 14 Kentucky, 2016-17	15. 11 Memphis, 2003-04	

#### **Calipari Nearly Perfect vs. Former Assistants**

John Calipari has made it known that he doesn't enjoy coaching against friends. That hasn't stopped him from winning anyway. Calipari is 17-1 all-time when coaching against former assistants. He suffered his first and only loss to a former assistant against former Memphis assistant Josh Pastner, now the head coach of Georgia Tech, on Dec. 6, 2020.

Orlando Antigua - 1-0	Tony Barbee - 8-0	Bruiser Flint - 2-0 Derek Kellogg - 1-0	
Chuck Martin - 2-0	Josh Pastner - 1-1	Steve Roccaforte - 2-0	

#### #LaFamilia NBA Awards

"Eufamilia NDA Awal us									
NBA Player of the Year Derrick Rose	2011	Karl-Anthony Towns (3rd)	2018 2017	Eric Bledsoe (2nd)	2011 2010	Bam Adebayo Devin Booker	2020	All-Star Game MVP	2017
Deffick Rose	2011	Anthony Davis (1st) John Wall (3rd)	2017	Tyreke Evans (1st) Derrick Rose (1st)	2010	Anthony Davis	2020 2020	Anthony Davis	2017
NBA Rookie of the Year		DeMarcus Cousins (2nd)	2016	Marcus Camby (1st)	1997	Anthony Davis	2019	Rising Stars Challenge MVP	
Karl-Anthony Towns	2016	Anthony Davis (1st)	2015			Karl-Anthony Towns	2019	Jamal Murray	2017
Tyreke Evans	2010	DeMarcus Cousins (2nd)	2015	All-NBA Defensive Team		DeMarcus Cousins	2018	John Wall	2011
Derrick Rose	2009	Derrick Rose (1st)	2012	Bam Adebayo (2nd)	2021	Anthony Davis	2018	Tyreke Evans	2010
		Derrick Rose (1st)	2011	Bam Adebayo (2nd)	2020	Karl-Anthony Towns	2018		
NBA Defensive Player of the Y	/ear			Anthony Davis (1st)	2020	John Wall	2018	Slam Dunk Contest Winner	
Marcus Camby	2007	All-NBA Rookie Team		Eric Bledsoe (2nd)	2020	DeMarcus Cousins	2017	Hamidou Diallo	2019
		Immanuel Quickley (2nd)	2021	Eric Bledsoe (1st)	2019	Anthony Davis	2017	John Wall	2014
NBA Most Improved Player of		Tyler Herro (2nd)	2020	Anthony Davis (1st)	2018	John Wall	2017		
Julius Randle	2021	PJ Washington (2nd)	2020	Anthony Davis (2nd)	2017	DeMarcus Cousins	2016	3-Point Contest Winner	
		Shai Gilgeous-Alexander (2nd)	2019	Anthony Davis (2nd)	2015	Anthony Davis	2016	Devin Booker	2018
NBA Cares Community Assist	Award	Jamal Murray (2nd)	2017	John Wall (2nd)	2015	John Wall	2016		
Devin Booker	2021	Karl-Anthony Towns (1st)	2016	Marcus Camby (1st)	2008	DeMarcus Cousins	2015	Skills Challenge Winner	
DeMarcus Cousins	2017	Devin Booker (1st)	2016	Marcus Camby (1st)	2007	Anthony Davis	2015	Bam Adebayo	2020
Offseason		Willie Cauley-Stein (2nd)	2016	Marcus Camby (2nd)	2006	John Wall	2015	Karl-Antony Towns	2016
John Wall	2016	Nerlens Noel (1st)	2015	Marcus Camby (2nd)	2005	Anthony Davis	2014	Derrick Rose	2009
		Anthony Davis (1st)	2013			John Wall	2014		
All-NBA Team		Michael Kidd-Gilchrist (2nd)	2013	NBA All-Star Team		Derrick Rose	2012		
Julius Randle (2nd)	2021	Brandon Knight (1st)	2012	Devin Booker	2021	Derrick Rose	2011		
Anthony Davis (1st)	2020	DeMarcus Cousins (1st)	2011	Anthony Davis	2021	Derrick Rose	2010		
Anthony Davis (1st)	2018	John Wall (1st)	2011	Julius Randle	2021				



A "players-first" coach with a penchant for helping people reach their dreams, John Calipari, a Naismith Memorial Basketball Hall of Famer, has guided six teams to the Final Four, led one to a national championship and helped 54 players earn selection in the NBA Draft during his 30-year college coaching career.

Calipari guided Kentucky to its eighth national championship and his first national title in 2012. In becoming only the second coach in NCAA history to lead three different schools to the Final Four, he has racked up nearly 800 on-court victories, 20 NCAA Tournament on-court appearances, six Final Fours and numerous national coach of the year honors.

From UMass to Memphis and now Kentucky, Calipari's career has been successful throughout, but his most recent run in Lexington has been the best stretch of his career. During Calipari's first 12 seasons at UK, he has led all coaches in NCAA Tournament wins (31), Final Fours (four), Elite Eights (seven) and Sweet 16s (eight). He is in the top three in total wins (339) in that time span.

In 2015, Coach Cal led college basketball's first ever 38-0 team, and became one of just three coaches to make four Final Fours in a five-year span. At the end of the season, Calipari became the 96th coach to join the Naismith Memorial Basketball Hall of Fame.

While building a program out of obscurity at UMass, laying the foundation at Memphis and restoring luster at the sport's greatest program at Kentucky, he totaled the second-most wins in NCAA history in the first 20 years of a college coaching career.

Quite honestly, though, Calipari's on-court success overshadows a much more significant picture.

In his goal to lead a players-first program, he has helped more than 50 young men realize their dreams and reach the NBA level with 54 players earning NBA Draft selections, including a record five first-round draft picks in 2010. Two years later, six Wildcats heard their names called at the 2012 draft, the most in the two-round draft era. UK, with Calipari's help, would tie those six picks again in 2015, including a record-tying four lottery selections. His four No. 1 overall picks are more than any other coach, and he has had 43 players drafted during his first 12 years at Kentucky, including 32 first-round picks, more than the entire Big Ten combined in that time span.

Calipari's players have entered the league NBA-ready. His players have garnered 26 All-Star selections -- all since 2010 -- with Anthony Davis winning the game's MVP honor in 2017. Derrick Rose was named NBA MVP in 2011. Six of his players have been tabbed All-NBA (11 times), three have been named NBA Rookie of the Year and 15 players from Calipari's first 11 teams at Kentucky have made the NBA All-Rookie teams.

Much like he did at UMass, where his players graduated at nearly 80%, Calipari has stressed academics. Seventeen of his last 20 seniors at Memphis earned their bachelor's degrees, and all 23 players at UK who were eligible to graduate by the end of their senior years walked away with a diploma in hand, including five players who earned their degree in just three years, including redshirt junior Zan Payne who completed his degree in August. Calipari's teams routinely have posted a combined team grade-point average of 3.0 or better.

Calipari has raised millions of dollars to help the lives of those in need in the Commonwealth and beyond. He has had a particular passion to assist those impacted by natural disasters. For instance, in 2010, he used a telethon to raise more than \$1 million for victims of the devastating earthquake in Haiti. He followed that up with telethons in 2012, raising \$1 million for victims of Superstorm Sandy, and in 2017, for victims of Hurricane Harvey.

Calipari launched his foundation in 2012, and since then the foundation has worked with several key partners and donated more than \$1.5 million, a figure that does not include matching funds that have been contributed from individuals and corporations. In 2013, Calipari initiated hosting an annual alumni weekend around his basketball fantasy experience with the intent to raise money for charity. After generating \$350,000 for selected organizations and charities during the inaugural game, the weekend has generated millions of dollars for charity since its inception.

In 2019, when federal workers were without pay due to a government shutdown, he, his wife and his foundation assisted workers with financial help and grocery gift cards. He and his wife, Ellen, teamed up with Fayette County Public Schools to help families in need during the COVID-19 pandemic.

His latest efforts include spearheading the creation of the John McLendon Minority Leadership Initiative, a nationwide coach-driven initiative to provide minorities a jump-start to their careers through practical experiences, opportunities to build their network and instilling the values of John McLendon: integrity, education, leadership and mentorship. Participants in the initiative will be known as MLI Future Leaders.

In 2017, Coach Cal was named the head coach of the 2017 USA Basketball Men's U19 World Cup Team, which finished third at the 2017 FIBA U19 World Cup in Cairo.

Author of five books, including the New York Times Best Seller "Players First: Coaching from the Inside Out," Calipari is a master of communication and maximizing talent. He lives by the motto that "it's never a matter of how far you have fallen, but instead it's about how high you bounce back."



### **BIOGRAPHICAL INFORMATION**

Date of Birth: Feb. 10, 1959 | Wife: Ellen Children: Erin, Megan, Brad

#### Education

Clarion State (1982)

#### Head Coaching Experience

University of Massachusetts (1989-96) New Jersey Nets (NBA) (1997-99) University of Memphis (2001-09) University of Kentucky (2010-present)

### **COACHING AWARDS**

- 2021 NABC Guardians of the Game Pillar Award Inclusion
- NABC District 20 Coach of the Year
- USBWA District IV Coach of the Year
- 2020 SEC Coach of the Year (Coaches)
- 2019 The Sporting News Coach of the Decade
  2018 Naismith Hall of Fame 'Service Above Self'
- Honoree
- 2018 NABC Metropolitan Award
- 2015 Naismith Memorial Basketball Hall of Fame Inductee
- 2015 AP National Coach of the Year
- 2015 Naismith National Coach of the Year
- 2015 NABC National Coach of the Year
- 2015 The Sporting News National Coach of the Year
- 2015 Adolph Rupp National Coach of the Year
- 2015 SEC Coach of the Year (AP/Coaches)
- 2015 USBWA District IV Coach of the Year
- 2012 Nell & John Wooden Coach of the Year Leadership Award
- 2012 Naismith National Coach of the Year Finalist
- 2012 SEC Coach of the Year (AP/Coaches)
- 2010 Adolph Rupp National Coach of the Year
- 2010 Naismith National Coach of the Year Finalist
- 2010 SEC Coach of the Year (AP)
- 2010 Sporting News SEC Coach of the Year
- 2010 Yahoo! Sports SEC Coach of the Year
- 2010 USBWA District IV Coach of the Year
- 2009 NABC National Co-Coach of the Year
- 2009 Sports Illustrated National Coach of the Year
- 2009 Phelan National Coach of the Year
- 2009 Iba National Coach of the Year Finalist
- 2009 C-USA Coach of the Year
- 2008 Naismith National Coach of the Year
- 2008 C-USA Coach of the Year
- 2008 Iba National Coach of the Year Finalist
- 2008 Phelan National Coach of the Year Finalist
- 2007 Phelan National Coach of the Year Finalist
- 2007 USBWA District IV Coach of the Year
- 2007 Basketball Times South Region Coach of the Year
- 2006 C-USA Coach of the Year
- 2004 NABC District 7 Coach of the Year
- 1996 Naismith National Coach of the Year
- 1996 NABC National Coach of the Year
- 1996 The Sporting News National Coach of the Year
- 1996 Atlantic 10 Coach of the Year
- 1995 Naismith National Coach of the Year Finalist
- 1994 Naismith National Coach of the Year Finalist
- 1994 Atlantic 10 Coach of the Year
- 1993 USBWA District I Coach of the Year
- 1993 Atlantic 10 Coach of the Year
- 1992 Eastern Basketball Coach of the Year

### NCAA DIVISION I **ACTIVE WINNINGEST** COACHES

(On-court by percentage - min. 10 yrs. at Division I level through the end of the 2020-21 season)

NO.	COACH/TEAM	YRS.	PCT.
1.	Mark Few	22	.836
2.	John Calipari	29	.771
3.	Bill Self	28	.766
4.	Mike Krzyzewski	46	.764
5.	Rick Pitino	33	.738

### SINCE 2005-06 ...

Since the 2005-06 season, John Calipari's on-court record ranks him as the winningest coach. Totals through games on Nov. 26.

	Соасн	RECORD	
1.	John Calipari	481-108	
2.	Bill Self	479-103	
3.	Mark Few	477-89	
4.	Mike Krzyzewski	456-115	
5.	Roy Williams	433-148	

### MISCELLANEOUS **ON-COURT RECORDS**

Overall On-Court Record:	790-224 ( 771)
	· · · ·
March/April Record:	164-53 (.756)
NCAAT Record:	56-19 (.747)
Record in Conference Games:	367-116 (.760)
Record in Conference Tournament:	

- Calipari owns the NCAA's most single-season wins with 38, tying his own record (Memphis in '08 and UK in '12) in 2015 with 38 wins. He owns the most single-season wins at UMass, Memphis and UK
- · Calipari is the winningest coach in NCAA Division I history for a five-year span with 173 victories (2008-12)
- Calipari is the first coach in NCAA Division I history to record five straight on-court 30-win seasons. Memphis hit the 30-win plateau from 2006-09
- Calipari is one of only two coaches (Rick Pitino) to lead three different schools to a Final Four
- Calipari is one of only three coaches (John Wooden, Mike Kzryzewski) to go to four Final Fours in five seasons
- Calipari has advanced to the Sweet Sixteen in 12 of the last 15 NCAA Tournaments and the Elite Eight in 10 of the last 15
- Calipari started with a 54-0 record in Rupp Arena as head coach of the Wildcats
- Calipari has helped 43 players earn selection in the NBA Draft (32 first-round picks) over the last 12 seasons
- Calipari has more wins (327) in a 10-year period (2006-15) than any other coach in college basketball history
- Calipari is the fourth-fastest NCAA Division I men's basketball coach to reach 300 victories at a single school
- Calipari's 31 combined regular season and tournament league titles trail only Mark Few (37) of Gonzaga for the most among active coaches
- Calipari is the fourth-fastest coach to 700 on-court wins, behind Adolph Rupp, Jerry Tarkanian and Roy Williams
- Calipari has the second-most wins in school history, behind only Adolph Rupp
- Calipari's 31 NCAA Tournament wins are the most in school history. Rupp had 30

### **CAL IN CONFERENCE**

	CONFERENCE	Tournament	Conference
SEC COACHES	CHAMPIONSHIPS	Championships	Coach of the Year
Nate Oats, Alabama	3	4	4
Eric Musselman, Arkansas	3	1	1
Bruce Pearl, Auburn	8	3	7
Michael White, Florida	3	0	3
Tom Crean, Georgia	3	0	3
John Calipari, Kentucky	16	15	10
Will Wade, LSU	2	0	1
Cuonzo Martin, Missouri	1	0	1
Kermit Davis, Ole Miss	8	4	7
Ben Howland, Mississippi State	8	4	3
Frank Martin, South Carolina	0	0	1
Rick Barnes, Tennessee	4	1	6
Buzz Williams, Texas A&M	1	0	2
Jerry Stackhouse, Vanderbilt	0	0	0
TOTALS	60	32	49

### **CALIPARI VS. ALL OPPONENTS**

Abilene Christian1-0
Alabama17-6
Albany2-0
Arizona1-1
Arizona State2-1
Arkansas13-7
Arkansas-Little Rock3-0
Arkansas-Pine Bluff1-0
Arkansas State4-0
Auburn13-5
Austin Peay6-1
Baylor
Belmont2-0
Boise State1-0
Boston
Boston College
Bradley1-0
Bucknell
Buffalo
BYU1-0
Cal State Northridge1-0
Canisius1-0
Central Conn. St2-0
Charlotte2-3
Chattanooga2-0
Christian Brothers2-0
Cincinnati6-7
Cleveland State 4-0
Coastal Carolina1-0
Colorado1-1
Colorado State0-1
Columbia1-0
Connecticut2-5
Coppin State1-0
Cornell 1-0
Dartmouth1-0
Davidson1-0
Dayton 1-0
DePaul
Detroit1-0
Drexel2-0
Duke1-4
Duquesne12-4
East Carolina7-0
East Tennessee State4-0
Eastern Kentucky4-0
Eastern Michigan2-0
Evansville0-1
Fairfield1-0
Fairleigh Dickinson1-0
Florida
Florida State1-1
Florida Tech0-1
Fordham
Fort Wayne 1-0

Furman1-0
George Mason 1-0
George Washington8-9
Georgetown2-1
Georgia 19-3
Georgia Tech2-2
Gonzaga4-0
Grand Canyon 1-0
Hampton1-0
Hartford2-0
Harvard2-0
Hofstra1-0
Holy Cross4-1
Houston17-3
Howard1-0
Illinois1-1
Illinois State1-0
Indiana3-2
lowa0-1
Iowa State2-0
Jackson State2-0
Kansas4-7
Kansas State2-1
Keene State1-0
Kentucky2-4
La Salle
Lafayette (Pa.)1-0
Lamar
LIU-Brooklyn1-0
Lipscomb1-0
Long Beach State
Louisiana Tech
Louisville
Loyola1-0
Lowell
LSU
Manhattan2-0
Marist
Marquette
Marshall6-0
Maryland5-3
Massachusetts1-0
Memphis1-0
Miami (Fla.)0-1
Miami (Ohio)2-0
Michigan1-0
Michigan State3-1
Middle Tennessee3-0
Milwaukee1-0
Mississippi State16-1
Mississippi Valley St1-0
Missouri10-4
Monmouth2-0
Montana State1-0

Mount St. Mary's2-0
Murray State1-0
Nevada1-0
New Hampshire5-0
New Mexico1-0
New Orleans1-0
NJIT1-0
North Carolina7-4
North Carolina State
North Dakota1-0
North Florida1-0
North Texas1-0
Northeastern
Northern Kentucky
Northwestern State
Notre Dame2-2
Oakland1-0
Ohio1-0
Ohio State1-3
Oklahoma5-1
Oklahoma State0-2
Old Dominion2-0
Ole Miss16-5
Oral Roberts1-0
Oregon State1-0
Pennsylvania3-0
Penn State4-4
Pepperdine1-0
Pittsburgh 2-1
Portland3-0
Princeton2-0
Providence3-1
Purdue2-1
Radford1-0
Rhode Island16-2
Rice4-0
Richmond1-1
Rider 1-0
Robert Morris2-1
Rutgers
Saint Louis4-3
Sam Houston State
Samford
Santa Clara1-0
Savannah State1-0
Seton Hall1-1
Siena4-0
SMU7-0 South Carolina15-4
South Carolina
Southern Cal
South Connecticut 1-0
Southeastern Louisiana 3-0
Southern Illinois1-0
Southern Miss15-4
Southwest Texas St1-0

St. Bonaventure	17 1
St. John's	
St. Joseph's	
St. Mary's	
St. Peter's	
Stanford	3-2
Stephen F. Austin	1-0
Stony Brook	1-0
Syracuse	
TCU	
Temple	
Tennessee	
Tennessee State	
Tennessee Tech	
Texas	
Texas A&M	
Texas Tech	
Towson State	
Troy	1-0
Tulane	16-0
Tulsa	11-1
UAB	15-3
UCF	5-0
UCLA	
UIC	
UNC Asheville	
UNC Greensboro	
UNC Wilmington	
USF	
Utah	
Utah Valley	
UTEP	
UT Arlington	
UT Martin	5-0
Valparaiso	1-0
Vanderbilt	21-4
Vermont	3-0
Villanova	2-0
Virginia	0-1
Virginia Tech	
VMI	
Wake Forest	
Washington	
West Virginia	
Western Kentucky	
Wichita State	
Winthrop	
Wisconsin	
Wofford	
Wright State	
Xavier	2-2
Yale	1-0



Morehead State......3-0

## **INDIVIDUAL GAME RECORDS CAL ERA**

#### MOST POINTS

Pts.	Player vs. Opponent	Date
47	Malik Monk vs. North Carolina	12/17/16
39	De'Aaron Fox vs. UCLA	3/24/17
37	Malik Monk vs. GEORGIA	1/31/17
35	Jamal Murray vs. FLORIDA	2/6/16
35	Terrence Jones vs. AUBURN	1/11/11
34	Kevin Knox at West Virginia	1/27/17
34	Malik Monk at Ole Miss	12/29/16
33	Malik Monk vs. FLORIDA	2/25/17
33	Jamal Murray at Vanderbilt	2/27/16
33	Jamal Murray vs. Ohio State	12/19/15
32	Doron Lamb vs. WINTHROP	12/22/10
30	Immanuel Quickley at Texas A&M	2/25/20
30	Shai Gilgeous-Alexander vs. VANDERBILT	1/30/18
30	Tyler Ulis vs. Texas A&M	3/13/16
30	Brandon Knight vs. West Virginia	3/19/11

SEC: 37, Malik Monk vs. GEORGIA, 1/31/17 Postseason: 39, De'Aaron Fox vs. UCLA, 3/24/17 SEC Tourney: 30, Tyler Ulis vs. Texas A&M, 3/13/16 NCAA Tourney: 39, De'Aaron Fox vs. UCLA, 3/24/17 Rupp Arena: 37, Malik Monk vs. GEORGIA, 1/31/17 Road: 34, Kevin Knox at West Virginia, 1/27/18 Neutral: 47, Malik Monk vs. North Carolina, 12/17/16 SEC Road: 34, Malik Monk vs. North Carolina, 12/17/16 Freshman: 47, Malik Monk vs. North Carolina, 12/17/16 Freshman: 47, Malik Monk vs. North Carolina, 12/17/16 Sophomore: 30, Immanuel Quickley at Texas A&M, 2/25/20 Junior: 27, Nick Richards vs. MISSISSIPPI STATE, 2/4/20 Senior: 25, Alex Poythress at Alabama, 1/19/16 Graduate: 24, Julius Mays vs. MISSOURI, 2/23/13 Opener: 36, Tyrese Maxey vs. Michigan State, 11/5/19 SEC Opener: 34, Malik Monk at Ole Mis, 12/29/16 \*\*In some cases, the most recent occurrence is listed

#### MOST POINTS IN AN SEC GAME

Pts.	Player vs. Opponent	Date
37	Malik Monk vs. GEORGIA	1/31/17
35	Jamal Murray vs. FLORIDA	2/6/16
35	Terrence Jones vs. AUBURN	1/11/11
34	Malik Monk at Ole Miss	12/29/16
33	Malik Monk vs. FLORIDA	2/25/17
33	Jamal Murray at Vanderbilt	2/27/16
30	Immanuel Quickley at Texas A&M	2/25/20
30	Shai Gilgeous-Alexander vs. VANDERBILT	1/30/18
29	Tyler Herro vs. ARKANSAS	2/26/19
28	Jamal Murray vs. TENNESSEE	2/18/16
28	Anthony Davis vs. VANDERBILT	2/25/12

#### MOST POINTS IN A HALF

Pts.	Player vs. Opponent	Date
30	Malik Monk <sup>2</sup> vs. FLORIDA	2/25/17
27	Malik Monk <sup>1</sup> vs. North Carolina	12/17/16
27	Jamal Murray <sup>2</sup> vs. Ohio State	12/19/15
25	Nick Richards <sup>2</sup> vs. MISSISSIPPI STATE	2/4/20
24	De'Aaron Fox <sup>2</sup> vs. UCLA	3/24/17
24	Malik Monk <sup>1</sup> at Ole Miss	12/29/16
23	Malik Monk <sup>2</sup> vs. GEORGIA	1/31/17
23	Julius Randle <sup>2</sup> vs. Michigan State	11/12/13
22	Immanuel Quickley <sup>2</sup> vs. FLORIDA	2/22/20
22	Terrence Jones <sup>2</sup> vs. AUBURN	1/11/11
22	Eric Bledsoe <sup>2</sup> vs. MOREHEAD STATE	11/13/09
	1 - First Half; 2 - Second Half	

#### MOST POINTS OFF THE BENCH

Pts.	Player vs. Opponent	Date
35	Terrence Jones vs. AUBURN	1/11/11
32	Doron Lamb vs. WINTHROP	12/22/10
28	PJ Washington vs. Auburn	3/31/19
27	Malik Monk vs. VANDERBILT	2/28/17
26	Tyrese Maxey vs. Michigan State	11/5/19
26	Kyle Wiltjer at Ole Miss	1/29/13
24	Shai Gilgeous-Alexander vs. LOUISVILLE	12/29/17
24	Kyle Wiltjer vs. LOYOLA	12/22/11
24	Doron Lamb at North Carolina	12/4/10

#### **MOST 3-POINTERS MADE**

3s	Player vs. Opponent	Date
8	Immanuel Quickley at Texas A&M	2/25/20
8	Malik Monk vs. North Carolina	12/17/16
8	Jamal Murray vs. FLORIDA	2/6/16
8	Eric Bledsoe vs. ETSU	3/18/10
7	Dontaie Allen at Mississippi State	1/2/21
7	Wenyen Gabriel vs. Alabama	3/10/18
7	Malik Monk vs. GEORGIA	1/31/17
7	Malik Monk vs. Michigan State	11/15/16
7	Derek Willis vs. TENNESSEE	2/18/16
7	Jamal Murray vs. Ohio State	12/19/15
7	Kyle Wiltjer vs. LIPSCOMB	12/15/12
7	Kyle Wiltjer vs. LAFAYETTE	11/16/12
7	Doron Lamb vs. WINTHROP	12/22/10

#### MOST FREE THROWS

FTs	Player vs. Opponent	Date
14	Olivier Sarr vs. VANDERBILT	1/5/21
14	Immanuel Quickley vs. MISSISSIPPI STATE	2/4/20
14	Tyler Ulis at Arkansas	1/21/16
13	Nick Richards vs. MISSISSIPPI STATE	2/4/20
13	Keldon Johnson vs. TENNESSEE STATE	11/23/18
13	De'Aaron Fox vs. UCLA	3/24/17
13	Julius Randle at Ole Miss	2/18/14
13	Julius Randle vs. BELMONT	12/21/13

#### MOST REBOUNDS

Rebs	Player vs. Opponent	Date
20	Oscar Tshiebwe vs. ROBERT MORRIS	11/12/21
20	Oscar Tshiebwe vs. Duke	11/9/21
19	Nick Richards vs. SOUTHERN ILLINOIS	11/9/18
19	Michael Kidd-Gilchrist vs. LOUISVILLE	12/31/11
18	PJ Washington vs. VMI	11/18/18
18	Bam Adebayo vs. Northern Kentucky	3/17/17
18	Anthony Davis vs. CHATTANOOGA	12/17/11
18	DeMarcus Cousins vs. LOUISVILLE	1/2/10
18	Patrick Patterson vs. RIDER	11/21/09
18	DeMarcus Cousins vs. SAM HOUSTON ST.	11/19/09

SEC: 17, Keldon Johnson vs. AUBURN, 2/23/19 Postseason: 18, Barn Adebayo, vs. NKU, 3/17/17 SEC Tourney: 16, Julius Randle vs. LSU, 3/14/14 NCAA Tourney: 18, Barn Adebayo, vs. NKU, 3/17/17 Rupp Arena: 20, Oscar Tshiebwe vs. ROBERT MORRIS, 11/12/21 Road: 17, Terrence Jones at Washington, 11/23/10 Neutral: 20, Oscar Tshiebwe vs. Duke, 11/9/21 SEC Road: 15, Barn Adebayo at Missouri, 2/21/17 Ranked Opp.: 19, Oscar Tshiebwe vs. Duke, 11/9/21 Freshman: 19, M. Kidd-Gilchrist vs. LOUISVILE, 12/31/11 Sophomore: 19, Nick Richards vs. SOUTHERN ILLINOIS, 11/9/18 Junior: 20, Oscar Tshiebwe vs. ROBERT MORRIS, 11/12/21 Senior: 14, Josh Harrellson at Arkansas, 2/23/11 Graduate: 12, Nate Sestina vs. UTAH VALLEY, 11/18/19 Opener: 20, Oscar Tshiebwe vs. Duke, 11/9/21 SEC Opener: 12, Willie Cauley-Stein vs. OLE MISS, 1/6/15 \*\*In some cases, the most recent occurrence is listed

#### MOST OFFENSIVE REBOUNDS

Player vs. Opponent	Date
Oscar Tshiebwe vs. Duke	11/9/21
Oscar Tshiebwe vs. ROBERT MORRIS	11/12/21
Nick Richards vs. SOUTHERN ILLINOIS	11/9/18
Willie Cauley-Stein vs. ARKANSAS	2/27/14
DeMarcus Cousins vs. OLE MISS	2/2/10
Patrick Patterson vs. RIDER	11/21/09
	Oscar Tshiebwe vs. Duke Oscar Tshiebwe vs. ROBERT MORRIS Nick Richards vs. SOUTHERN ILLINOIS Willie Cauley-Stein vs. ARKANSAS DeMarcus Cousins vs. OLE MISS

#### MOST DEFENSIVE REBOUNDS

Rebs	Player vs. Opponent	Date
15	Terrence Jones vs. Notre Dame	12/8/10
14	Keldon Johnson vs. AUBURN	2/23/19
14	DeMarcus Cousins vs. LOUISVILLE	1/2/10
13	Anthony Davis vs. LSU	3/9/12
13	Michael Kidd-Gilchrist vs. LOUISVILLE	12/31/11
13	Anthony Davis vs. CHATTANOOGA	12/17/11
13	Terrence Jones vs. Washington	11/23/10
MOST ASSISTS		
Assts.	Player vs. Opponent	Date

ASSIS.	Player vs. Opponent	Date
16	John Wall vs. HARTFORD	12/29/09
14	Sahvir Wheeler vs. NORTH FLORIDA	11/26/21
14	Tyler Ulis vs. LSU	3/5/16
14	John Wall vs. UNC Asheville	11/30/09
12	Sahvir Wheeler vs. ROBERT MORRIS	11/21/21
12	Ashton Hagans vs. UAB	11/29/19
12	Ashton Hagans vs. Tennessee	3/16/19
12	De'Aaron Fox vs. STEPHEN F. AUSTIN	11/11/16
12	Tyler Ulis at South Carolina	2/13/16

SEC: 14, Tyler Ulis vs. LSU, 3/5/16 Postseason: 12, Ashton Hagans vs. Tennessee, 3/16/19 SEC Tourney: 12, Ashton Hagans vs. Tennessee, 3/16/19 NCAA Tourney: 11, John Wall vs. ETSU, 3/18/10 Rupp Arena: 16, John Wall vs. HARTFORD, 12/29/09 Road: 12, Tyler Ulis, at South Carolina, 2/13/16 Neutral: 12, Ashton Hagans vs. Tennessee, 3/16/19 SEC Road: 12, Tyler Ulis, at South Carolina, 2/13/16 Ranked Opp.: 12, Ashton Hagans vs. Tennessee, 3/16/19 Freshman: 16, John Wall vs. HARTFORD, 12/29/09 Sophomore: 14, Tyler Ulis vs. LSU, 3/5/16 Junior: 14, Sahvir Wheeler vs. NORTH FLORIDA, 11/26/21 Senior: 9, Dominique Hawkins vs. UT MARTIN, 11/25/16 Graduate: 10, Julius Mays vs. LAFAYETTE, 11/16/12 Opener: 12, De'Aaron Fox vs. STEPHEN F. AUSTIN, 11/11/16 SEC Opener: 11, Isaiah Briscoe at Ole Miss, 12/29/16 \*\*In some cases, the most recent occurrence is listed

#### MOST POINTS-REBOUNDS-ASSISTS

P-R-A	Player vs. Opponent	Date
49 (47-0-2)	Malik Monk vs. North Carolina	12/17/16
47 (27-17-3)	Terrence Jones vs. Notre Dame	12/8/10
46 (29-13-4)	PJ Washington vs. Seton Hall	12/8/18
46 (39-3-4)	De'Aaron Fox vs. UCLA	3/24/17
45 (29-13-3)	Terrence Jones vs. Oklahoma	11/22/10
45 (27-18-0)	DeMarcus Cousins vs. S. HOUSTON	11/19/09
44 (24-19-1)	M. Kidd-Gilchrist vs. LOUISVILLE	12/31/11
43 (33-9-2)	Jamal Murray at Vanderbilt	2/27/16
43 (35-8-0)	Terrence Jones vs. AUBURN	1/11/11

#### MOST MINUTES WITHOUT A TURNOVER

Nerlens Noel at Alabama

Anthony Davis at South Carolina

Anthony Davis vs. ST. JOHN'S

Mins.	Player vs. Opponent	Date
44	Reid Travis vs. Auburn	3/31/19
44	Darius Miller at Arkansas	2/23/11
41	Aaron Harrison vs. LSU	2/22/14
40	Tyler Ulis vs. Duke	11/17/15
40	Aaron Harrison vs. OLE MISS	1/6/15
40	Alex Poythress vs. MISSOURI	2/23/13
39	Nick Richards at Texas Tech	1/25/20
39	Nerlens Noel vs. TEXAS A&M	1/12/13
39	Ryan Harrow at Louisville	12/29/12
39	Anthony Davis vs. ALABAMA	1/21/12
39	Michael Kidd-Gilchrist vs. LOUISVILLE	12/31/11
моз	T BLOCKED SHOTS	
Blks.	Player vs. Opponent	Date
12	Nerlens Noel at Ole Miss	1/29/13
9	Willie Cauley-Stein vs. BOISE STATE	12/10/13
9	Willie Cauley-Stein vs. Providence	12/1/13
8	Isaiah Jackson vs. Kansas	12/1/20

1/22/13

12/1/11

2/4/12

SEC: 12, Nerlens Noel at Ole Miss, 1/29/13 Postseason: 7, Anthony Davis vs. Western Kentucky, 3/15/12 SEC Tourney: 6, Anthony Davis vs. LSU, 3/11/12 NCAA Tourney: 7, Anthony Davis vs. Western Kentucky, 3/15/12 Rupp Arena: 9, Willie Cauley-Stein vs. BOISE STATE, 12/10/13 Road: 12, Nerlens Noel at Ole Miss, 1/29/13 Neutral: 8, Isaiah Jackson vs. Kansas, 12/1/20 SEC Road: 12, Nerlens Noel at Ole Miss, 1/29/13 Ranked Opp.: 12, Nerlens Noel at Ole Miss, 1/29/13 Freshman: 12, Nerlens Noel at Ole Miss, 1/29/13 Sophomore: 9, Willie Cauley-Stein vs. BOISE STATE, 12/10/13 Junior: 7, Nick Richards vs. LAMAR, 11/24/19 Senior: 6, Josh Harrellson vs. PENN, 1/3/11 Graduate: 3, Nate Sestina at Vanderbilt, 2/11/20 Opener: 5, Anthony Davis vs. SOUTH CAROLINA, 1/7/12 \*\*In some cases, the most recent occurrence is listed

#### MOST STEALS

8

8

8

MOST STERES			
Stls.	Player vs. Opponent	Date	
8	Ashton Hagans vs. North Carolina	12/22/18	
6	Tyler Ulis vs. OLE MISS	1/2/16	
6	Willie Cauley-Stein vs. GEORGIA	1/25/14	
6	Nerlens Noel vs. BAYLOR	12/1/12	
6	John Wall vs. UConn	12/9/09	
6	John Wall vs. UNC Asheville	11/30/09	
5	Ashton Hagans vs. TEXAS A&M	1/8/19	
5	Tyler Herro vs. MONMOUTH	11/28/18	
5	Tyler Herro vs. NORTH DAKOTA	11/14/18	
5	Shai Gilgeous-Alexander vs. Davidson	3/15/18	
5	Malik Monk vs. UCLA	12/3/16	
5	Aaron Harrison vs. ARKANSAS	2/28/15	
5	Willie Cauley-Stein vs. Texas	12/5/14	
5	DeAndre Liggins vs. TENNESSEE	2/8/11	
5	Darius Miller at Portland	11/19/10	

SEC: 6, Tyler Ulis vs. OLE MISS, 1/2/16 Postseason: 5, Shai Gilgeous-Alexander vs. Davidson, 3/14/10 SEC Tourney: 5, John Wall vs. Mississippi State, 3/14/10 RCAA Tourney: 5, Shai Gilgeous-Alexander vs. Davidson, 3/14/10 Rupp Arena: 6, Tyler Ulis vs. OLE MISS, 1/2/16 Road: 5, Darius Miller at Portland, 11/19/10 Neutral: 8, Ashton Hagans vs. North Carolina, 12/22/18 SEC Road: 4, Ashton Hagans vs. North Carolina, 12/22/18 Freshman: 8, Ashton Hagans vs. North Carolina, 12/22/18 Sophomore: 6, Tyler Ulis vs. OLE MISS, 1/2/16 Junior: 5, Willie Cauley-Stein vs. TEXAS, 12/5/14 Senior: 4, Dominique Hawkins vs. Arkansas, 3/12/17 Graduate: 3, Kellan Grady vs. ROBERT MORRIS, 11/12/21 Opener: 4, Knox/Gilgeous-Alexander vs. UTAH VALLEY, 11/10/17 SEC Opener: 6, Tyler Ulis vs. OLE MISS, 1/2/16 \*\*In some cases, the most recent occurrence is listed



## **TEAM GAME RECORDS CAL ERA**

MOST	T FIELD GOALS	
FGs.	Opp.	Date
46	MARIST	11/11/11
44	vs. Arizona State	11/28/16
44	AUBURN	2/21/15
42	UIC	11/26/17
42	LIU BROOKLYN	11/23/12
41	UT MARTIN	11/25/16
41	HARTFORD	12/29/09
40	ROBERT MORRIS	11/12/21
40 40	vs. North Carolina LAFAYETTE	12/17/16 11/16/12
40	LAFATETTE	11/10/12
FEWE	ST FIELD GOALS	
FGs.	Орр.	Date
14	at Tennessee	3/2/19
14	at South Carolina	3/1/14
16	vs. Kansas State	3/22/18
16	ALABAMA	3/4/14
17	GEORGIA	12/31/17
17	LOUISVILLE	12/31/11
17	at Auburn	2/12/14
18	vs. LSU	3/9/12
18	vs. Vanderbilt	3/15/13
18	vs. Florida	3/16/14
18	vs. UConn	4/7/14
18	at Texas A&M	1/10/15
18	at South Carolina	1/24/15
MOG	T FIELD-GOAL ATTEI	ADTC
FGs.	Opp.	Date
84	vs. Arizona State	11/28/16
80	UCLA	12/3/16
78	NORTH FLORIDA	11/26/21
77	vs. Duke	11/9/21
77	at Mississippi State	1/2/21
77	ARKANSAS	1/23/10
76	ARKANSAS	2/27/14
75	MARIST	11/11/11
74	at Ole Miss	12/29/16
74	vs. North Carolina	12/17/16
74	UT MARTIN	11/25/16
	ST FIELD-GOAL ATT	
<b>FGs.</b> 39	Opp. at South Carolina	Date 1/24/15
39 40	at Robert Morris	3/19/13
40	ALABAMA	1/31/15
41	TENNESSEE	1/31/12
42	ARKANSAS	2/26/19
42	at Missouri	2/19/19
42	vs. Kansas State	3/22/18
42	vs. Alabama	3/10/18
42	FLORIDA	2/15/14
42	vs. Providence	12/1/13
42	vs. LSU	3/9/12
42	vs. Cleveland State	11/24/09
		, ,
HIGH	EST FIELD-GOAL PC	т.
Pct.	Орр.	Date
.677	LIU BROOKLYN	11/23/12
.667	UIC	11/26/17
.647	AUBURN	2/21/15
.645	LAFAYETTE	11/16/12
.643	vs. Alabama	3/10/18
.643	vs. Providence	12/1/13
.614	SOUTH CAROLINA	2/5/13
.613	MARIST	11/11/11
.603	vs. Wake Forest	3/20/10
.603	HARTFORD	12/29/09

#### LOWEST FIELD-GOAL PCT.

Pct.	Орр.	Date	
.269	at South Carolina	3/1/14	
.281	at Texas A&M	1/10/15	
.296	BAYLOR	12/1/12	

.298	LOUISVILLE	12/31/11	
.309	at Auburn	2/12/14	
.313	at Missouri	2/3/18	
.315	GEORGIA	12/31/17	
.318	at Tennessee	3/2/19	
.327	ALABAMA	3/4/14	
.339	vs. UConn	4/2/11	
MOST	FREE THROWS		
FTs.	Орр.	Date	
35	vs. Indiana	3/23/12	
33	at South Carolina	3/1/14	
32	LOUISVILLE	12/31/11	
31	MISSISSIPPI STATE	2/4/20	
31	UTAH VALLEY	11/18/19	
31	MOREHEAD STATE	11/21/12	
31	INDIANA	12/11/10	
EE\A/E	ST FREE THROWS		
FTs.	Opp.	Date	
3	at Mississippi State	1/2/21	
3	ETSU	11/17/17	
4	NOTRE DAME	12/12/20	
4	vs. UConn	4/2/11	
4	VANDERBILT	1/23/16	
5	vs. Georgia	3/9/18	
6	NORTH FLORIDA	11/26/21	
6	vs. Duke	11/9/21	
6	vs. Michigan	3/30/14	
6	at Florida	2/12/13	
6	at Alabama	1/22/13	
6	vs. Princeton	3/17/11	
ATTEI FTs. 48	MPTS Opp. UNC ASHEVILLE	Date	
46	ILLINOIS STATE	11/30/15	
44	vs. Baylor	3/25/12	
44	INDIANA	12/11/10	
43	at North Carolina	12/14/13	
43	LOUISVILLE	12/31/11	
42	at South Carolina	3/1/14	
EEW/E	ST FREE-THROW AT	TEMOTO	
FTs.	Opp.	Date	
6	NOTRE DAME	12/12/20	
6	VANDERBILT	1/23/16	
7	vs. Duke	11/9/21	
8	vs. MT. ST. MARY'S	11/16/21	
8	at Mississippi State	1/2/21	
9	NORTH FLORIDA	11/26/21	
10	RICHMOND	11/29/20	
10	FLORIDA	2/22/20	
10	vs. Georgia	3/9/18	
10	vs. Wisconsin	4/4/15	
	EST FREE-THROW P Opp.	CT. Date	
	FLORIDA	2/22/20	
1.000	FLORIDA	2/7/12	
1.000	AUSTIN PEAY	12/19/09	
.960	at Vanderbilt	2/17/20	
.958	TENNESSEE	1/18/14	
.955	at Florida	2/7/15	
.946	vs. Indiana	3/23/12	
.941	OHIO	11/19/21	
.923	at Florida	1/9/21	
	at Mississippi State	2/25/15	
min. 1	0 attempts		
LOWE Pct.	ST FREE-THROW P	CT. Date	

# LOWEST FREE-THROW PCT. Pct. Opp. Date .200 ETSU 11/17/17 .333 vs. UConn 4/2/11 .391 ETSU 11/12/10

.471		2/10/18
	PROVIDENCE	11/30/14
.478	at Louisville	12/29/12
	0 attempts	12/23/12
<i>mm.</i> 1	o attempts	
MOST	3-POINTERS	
3s.	Орр.	Date
15	GEORGIA	3/1/12
15	vs.ETSU	3/18/10
14	ARKANSAS	2/9/21
14	HARTFORD	12/29/09
13	SOUTH CAROLINA	3/6/21
13	TEXAS A&M	1/3/17
13	vs. Alabama	3/11/16
13	ETSU	11/12/10
FEWE	ST 3-POINTERS	
3s.	Орр.	Date
0	RICHMOND	11/29/20
0	vs. Davidson	3/15/18
1	at Georgia	1/20/21
1	MISSISSIPPI STATE	2/4/20
1	GEORGIA	1/21/20
1	UTAH VALLEY	11/18/19
1	at South Carolina	1/16/18
1	at Vanderbilt	1/10/17
		12/5/14
1	TEXAS	
1	LSU	2/22/14
1	vs. LSU	3/9/12
1	TENNESSEE	1/31/12
1	vs. Alabama	3/12/10
моя	3-POINT ATTEMPT	s
3s.	Opp.	Date
33	CHATTANOOGA	12/17/11
33	vs. ETSU	3/18/10
33	ARKANSAS	1/23/10
32	vs. West Virginia	3/27/10
20	vs. Mississippi State	3/11/21
28	va Arizona Stata	
	vs. Arizoria State	11/28/16
28	vs. Arizona State	11/28/16
28 28	at Texas A&M	1/10/15
28 28 28	at Texas A&M ALABAMA	1/10/15 3/4/14
28 28 28 28 28	at Texas A&M ALABAMA vs. Vanderbilt	1/10/15 3/4/14 3/11/12
28 28	at Texas A&M ALABAMA	1/10/15 3/4/14
28 28 28 28 28	at Texas A&M ALABAMA vs. Vanderbilt	1/10/15 3/4/14 3/11/12
28 28 28 28 28 28	at Texas A&M ALABAMA vs. Vanderbilt	1/10/15 3/4/14 3/11/12 12/29/09
28 28 28 28 28 28 <b>FEWE</b>	at Texas A&M ALABAMA vs. Vanderbilt HARTFORD	1/10/15 3/4/14 3/11/12 12/29/09
28 28 28 28 28 28	at Texas A&M ALABAMA vs. Vanderbilt HARTFORD ST 3-POINT ATTEMI	1/10/15 3/4/14 3/11/12 12/29/09
28 28 28 28 28 <b>FEWE</b> 3s. 5	at Texas A&M ALABAMA vs. Vanderbilt HARTFORD ST 3-POINT ATTEMI Opp. vs. Wisconsin	1/10/15 3/4/14 3/11/12 12/29/09 PTS Date 4/4/15
28 28 28 28 28 <b>FEWE</b> 35. 5	at Texas A&M ALABAMA vs. Vanderbilt HARTFORD ST 3-POINT ATTEMI Opp. vs. Wisconsin vs. Wisconsin	1/10/15 3/4/14 3/11/12 12/29/09 PTS Date 4/4/15 4/5/14
28 28 28 28 <b>FEWE</b> 3s. 5 5 5	at Texas A&M ALABAMA vs. Vanderbilt HARTFORD <b>ST 3-POINT ATTEMI</b> <b>Opp.</b> vs. Wisconsin vs. Wisconsin at Tennessee	1/10/15 3/4/14 3/11/12 12/29/09 PTS Date 4/4/15 4/5/14 1/14/12
28 28 28 28 <b>FEWE</b> 3s. 5 5 5 5 6	at Texas A&M ALABAMA vs. Vanderbilt HARTFORD <b>ST 3-POINT ATTEMI</b> <b>Opp.</b> vs. Wisconsin vs. Wisconsin at Tennessee vs. Davidson	1/10/15 3/4/14 3/11/12 12/29/09 PTS Date 4/4/15 4/5/14 1/14/12 3/15/18
28 28 28 28 28 <b>FEWE</b> 3s. 5 5 5 5 6 6	at Texas A&M ALABAMA vs. Vanderbilt HARTFORD ST 3-POINT ATTEMI Opp. vs. Wisconsin vs. Wisconsin at Tennessee vs. Davidson FLORIDA	1/10/15 3/4/14 3/11/12 12/29/09 PTS Date 4/4/15 4/5/14 1/14/12 3/15/18 3/7/15
28 28 28 28 <b>FEWE</b> 3s. 5 5 5 5 6	at Texas A&M ALABAMA vs. Vanderbilt HARTFORD <b>ST 3-POINT ATTEMI</b> <b>Opp.</b> vs. Wisconsin vs. Wisconsin at Tennessee vs. Davidson	1/10/15 3/4/14 3/11/12 12/29/09 PTS Date 4/4/15 4/5/14 1/14/12 3/15/18
28 28 28 28 28 <b>FEWE</b> 3s. 5 5 5 5 6 6	at Texas A&M ALABAMA vs. Vanderbilt HARTFORD ST 3-POINT ATTEMI Opp. vs. Wisconsin vs. Wisconsin at Tennessee vs. Davidson FLORIDA	1/10/15 3/4/14 3/11/12 12/29/09 PTS Date 4/4/15 4/5/14 1/14/12 3/15/18 3/7/15
28 28 28 28 28 <b>FEWE</b> 3s. 5 5 5 6 6 6 6	at Texas A&M ALABAMA vs. Vanderbilt HARTFORD ST 3-POINT ATTEMI Opp. vs. Wisconsin vs. Wisconsin at Tennessee vs. Davidson FLORIDA VANDERBILT	1/10/15 3/4/14 3/11/12 12/29/09 PTS Date 4/4/15 4/5/14 1/14/12 3/15/18 3/7/15 1/20/15
28 28 28 28 <b>FEWE</b> 5 5 5 6 6 6 6 7 7	at Texas A&M ALABAMA vs. Vanderbilt HARTFORD ST 3-POINT ATTEMI Opp. vs. Wisconsin vs. Wisconsin at Tennessee vs. Davidson FLORIDA VANDERBILT FLORIDA at Missouri	1/10/15 3/4/14 3/11/12 12/29/09 PTS 0ate 4/4/15 4/5/14 1/14/12 3/15/18 3/7/15 1/20/15 3/10/19 1/29/15
28 28 28 28 <b>FEWE</b> 3s. 5 5 5 6 6 6 7 7 7 7	at Texas A&M ALABAMA vs. Vanderbilt HARTFORD ST 3-POINT ATTEMI Opp. vs. Wisconsin vs. Wisconsin at Tennessee vs. Davidson FLORIDA VANDERBILT FLORIDA at Missouri PROVIDENCE	1/10/15 3/4/14 3/11/12 12/29/09 PTS 0ate 4/4/15 4/5/14 1/14/12 3/15/18 3/7/15 1/20/15 3/10/19 1/29/15 11/30/14
28 28 28 28 28 <b>FEWE</b> 3s. 5 5 5 5 6 6 6 6 7 7 7 7 7 7	at Texas A&M ALABAMA vs. Vanderbilt HARTFORD <b>ST 3-POINT ATTEMI</b> <b>Opp.</b> vs. Wisconsin at Tennessee vs. Davidson FLORIDA VANDERBILT FLORIDA at Missouri PROVIDENCE vs. Louisville	1/10/15 3/4/14 3/11/12 12/29/09 PTS 0ate 4/4/15 4/5/14 1/14/12 3/15/18 3/7/15 1/20/15 3/10/19 1/29/15 11/30/14 3/31/12
28 28 28 28 <b>FEWE</b> 3s. 5 5 5 6 6 6 7 7 7 7	at Texas A&M ALABAMA vs. Vanderbilt HARTFORD ST 3-POINT ATTEMI Opp. vs. Wisconsin vs. Wisconsin at Tennessee vs. Davidson FLORIDA VANDERBILT FLORIDA at Missouri PROVIDENCE	1/10/15 3/4/14 3/11/12 12/29/09 PTS 0ate 4/4/15 4/5/14 1/14/12 3/15/18 3/7/15 1/20/15 3/10/19 1/29/15 11/30/14
28 28 28 28 28 <b>FEWEE</b> 35 5 5 6 6 6 6 7 7 7 7 7 7 7	at Texas A&M ALABAMA vs. Vanderbilt HARTFORD <b>ST 3-POINT ATTEMI</b> <b>Opp.</b> vs. Wisconsin vs. Wisconsin at Tennessee vs. Davidson FLORIDA VANDERBILT FLORIDA VANDERBILT FLORIDA at Missouri PROVIDENCE vs. Louisville at Indiana	1/10/15 3/4/14 3/11/12 12/29/09 PTS 0ate 4/4/15 4/5/14 1/14/12 3/15/18 3/7/15 1/20/15 3/10/19 1/29/15 11/30/14 3/31/12 12/10/11
28 28 28 28 28 <b>FEWEE</b> 35 5 5 6 6 6 6 7 7 7 7 7 7 7	at Texas A&M ALABAMA vs. Vanderbilt HARTFORD <b>ST 3-POINT ATTEMI</b> <b>Opp.</b> vs. Wisconsin at Tennessee vs. Davidson FLORIDA VANDERBILT FLORIDA at Missouri PROVIDENCE vs. Louisville	1/10/15 3/4/14 3/11/12 12/29/09 PTS 0ate 4/4/15 4/5/14 1/14/12 3/15/18 3/7/15 1/20/15 3/10/19 1/29/15 11/30/14 3/31/12 12/10/11
28 28 28 28 28 <b>FEWEE</b> 35 5 5 6 6 6 6 7 7 7 7 7 7 7	at Texas A&M ALABAMA vs. Vanderbilt HARTFORD <b>ST 3-POINT ATTEMI</b> <b>Opp.</b> vs. Wisconsin vs. Wisconsin at Tennessee vs. Davidson FLORIDA VANDERBILT FLORIDA VANDERBILT FLORIDA at Missouri PROVIDENCE vs. Louisville at Indiana	1/10/15 3/4/14 3/11/12 12/29/09 PTS 0ate 4/4/15 4/5/14 1/14/12 3/15/18 3/7/15 1/20/15 3/10/19 1/29/15 11/30/14 3/31/12 12/10/11
28 28 28 28 28 <b>FEWE</b> 35. 5 5 5 6 6 6 6 6 6 6 7 7 7 7 7 7 7 7 7	at Texas A&M ALABAMA vs. Vanderbilt HARTFORD ST 3-POINT ATTEMI Opp. vs. Wisconsin vs. Wisconsin at Tennessee vs. Davidson FLORIDA VANDERBILT FLORIDA VANDERBILT FLORIDA at Missouri PROVIDENCE vs. Louisville at Indiana	1/10/15 3/4/14 3/11/12 12/29/09 PTS 0ate 4/4/15 4/5/14 1/14/12 3/15/18 3/7/15 1/20/15 3/10/19 1/29/15 11/30/14 3/31/12 12/10/11 NNTAGE
28 28 28 28 28 <b>FEWEE</b> 5 5 5 5 6 6 6 6 6 7 7 7 7 7 7 7 7 7 7 7	at Texas A&M ALABAMA vs. Vanderbilt HARTFORD ST 3-POINT ATTEMI Opp. vs. Wisconsin vs. Wisconsin at Tennessee vs. Davidson FLORIDA VANDERBILT FLORIDA at Missouri PROVIDENCE vs. Louisville at Indiana EST 3-POINT PERCEI Opp. at Florida	1/10/15 3/4/14 3/11/12 12/29/09 PTS 0ate 4/4/15 4/5/14 1/14/12 3/15/18 3/7/15 1/20/15 3/10/19 1/29/15 11/30/14 3/31/12 12/10/11 NTAGE 0ate 3/1/16
28 28 28 28 28 <b>FEWEE</b> 5 5 5 5 6 6 6 6 6 7 7 7 7 7 7 7 7 7 7 7	at Texas A&M ALABAMA vs. Vanderbilt HARTFORD ST 3-POINT ATTEMI Opp. vs. Wisconsin vs. Wisconsin vs. Wisconsin at Tennessee vs. Davidson FLORIDA VANDERBILT FLORIDA at Missouri PROVIDENCE vs. Louisville at Indiana EST 3-POINT PERCEI Opp. at Florida DREXEL	1/10/15 3/4/14 3/11/12 12/29/09 PTS 4/4/15 4/5/14 1/14/12 3/15/18 3/7/15 1/20/15 11/20/15 11/20/15 11/30/14 3/31/12 12/10/11 NTAGE Date 3/1/16 12/21/09
28 28 28 28 <b>FEWE</b> 5 5 5 5 6 6 6 6 6 6 6 7 7 7 7 7 7 7 7 7	at Texas A&M ALABAMA vs. Vanderbilt HARTFORD ST 3-POINT ATTEMI Opp. vs. Wisconsin at Tennessee vs. Davidson FLORIDA vANDERBILT FLORIDA at Missouri PROVIDENCE vs. Louisville at Indiana EST 3-POINT PERCEI Opp. at Florida DREXEL vs. Alabama	1/10/15 3/4/14 3/11/12 12/29/09 PTS 4/4/15 4/5/14 1/14/12 3/15/18 3/7/15 1/20/15 3/10/19 1/29/15 11/30/14 3/31/12 12/10/11 NTAGE Date 3/1/16 12/21/09 3/10/18
28 28 28 28 <b>FEWE</b> 35 5 5 6 6 6 6 6 6 7 7 7 7 7 7 7 7 7 7 7	at Texas A&M ALABAMA vs. Vanderbilt HARTFORD ST 3-POINT ATTEMI Opp. vs. Wisconsin vs. Wisconsin at Tennessee vs. Davidson FLORIDA VANDERBILT FLORIDA at Missouri PROVIDENCE vs. Louisville at Indiana EST 3-POINT PERCEI Opp. at Florida DREXEL vs. Alabama AUSTIN PEAY	1/10/15 3/4/14 3/11/12 12/29/09 PTS 0ate 4/4/15 4/5/14 1/14/12 3/15/18 3/7/15 1/20/15 3/10/19 1/29/15 11/30/14 3/31/12 12/10/11 NTAGE 0ate 3/1/16 12/21/09 3/10/18 12/19/09
28 28 28 28 <b>FEWE</b> 35 5 5 5 6 6 6 6 6 6 7 7 7 7 7 7 7 7 7 7	at Texas A&M ALABAMA vs. Vanderbilt HARTFORD ST 3-POINT ATTEMI Opp. vs. Wisconsin at Tennessee vs. Davidson FLORIDA VANDERBILT FLORIDA at Missouri PROVIDENCE vs. Louisville at Indiana EST 3-POINT PERCEI Opp. at Florida DREXEL vs. Alabama AUSTIN PEAY vs. Michigan	1/10/15 3/4/14 3/11/12 12/29/09 PTS 0 dte 4/4/15 4/5/14 1/14/12 3/15/18 3/7/15 1/20/15 3/10/19 1/29/15 11/30/14 3/31/12 12/10/11 NTAGE 0 dte 3/1/16 12/21/09 3/30/14
28 28 28 28 <b>FEWE</b> 35 5 5 6 6 6 6 6 6 7 7 7 7 7 7 7 7 7 7 7	at Texas A&M ALABAMA vs. Vanderbilt HARTFORD ST 3-POINT ATTEMI Opp. vs. Wisconsin vs. Wisconsin at Tennessee vs. Davidson FLORIDA VANDERBILT FLORIDA at Missouri PROVIDENCE vs. Louisville at Indiana EST 3-POINT PERCEI Opp. at Florida DREXEL vs. Alabama AUSTIN PEAY	1/10/15 3/4/14 3/11/12 12/29/09 PTS 0ate 4/4/15 4/5/14 1/14/12 3/15/18 3/7/15 1/20/15 3/10/19 1/29/15 11/30/14 3/31/12 12/10/11 NTAGE 0ate 3/1/16 12/21/09 3/10/18 12/19/09
28 28 28 28 <b>FEWE</b> 35 5 5 5 6 6 6 6 6 6 7 7 7 7 7 7 7 7 7 7	at Texas A&M ALABAMA vs. Vanderbilt HARTFORD ST 3-POINT ATTEMI Opp. vs. Wisconsin at Tennessee vs. Davidson FLORIDA VANDERBILT FLORIDA at Missouri PROVIDENCE vs. Louisville at Indiana EST 3-POINT PERCEI Opp. at Florida DREXEL vs. Alabama AUSTIN PEAY vs. Michigan	1/10/15 3/4/14 3/11/12 12/29/09 PTS 0 dte 4/4/15 4/5/14 1/14/12 3/15/18 3/7/15 1/20/15 3/10/19 1/29/15 11/30/14 3/31/12 12/10/11 NTAGE 0 dte 3/1/16 12/21/09 3/30/14
28 28 28 28 28 5 5 5 5 6 6 6 6 6 7 7 7 7 7 7 7 7 7 7 7	at Texas A&M ALABAMA vs. Vanderbilt HARTFORD ST 3-POINT ATTEMI Opp. vs. Wisconsin vs. Wisconsin at Tennessee vs. Davidson FLORIDA VANDERBILT FLORIDA VANDERBILT FLORIDA at Missouri PROVIDENCE vs. Louisville at Indiana EST 3-POINT PERCEI Opp. at Florida DREXEL vs. Alabama AUSTIN PEAY vs. Michigan MISSOURI BOSTON	1/10/15 3/4/14 3/11/12 12/29/09 PTS Date 4/4/15 4/5/14 1/14/12 3/15/18 3/7/15 1/20/15 3/10/19 1/29/15 11/30/14 3/1/12 12/10/11 NTAGE Date 3/1/16 12/21/09 3/10/18 12/19/09 3/30/14 2/24/18 11/30/10
28 28 28 28 <b>FEWEE</b> 35 5 5 5 6 6 6 6 6 6 6 7 7 7 7 7 7 7 7 7	at Texas A&M ALABAMA vs. Vanderbilt HARTFORD ST 3-POINT ATTEMI Opp. vs. Wisconsin at Tennessee vs. Davidson FLORIDA VANDERBILT FLORIDA at Missouri PROVIDENCE vs. Louisville at Indiana EST 3-POINT PERCEI Opp. at Florida DREXEL vs. Alabama AUSTIN PEAY vs. Michigan MISSOURI BOSTON at Florida	1/10/15 3/4/14 3/11/12 12/29/09 PTS Date 4/4/15 4/5/14 1/14/12 3/15/18 3/7/15 1/20/15 3/10/19 1/29/15 11/30/14 3/31/12 12/10/11 NTAGE Date 3/1/16 12/21/09 3/10/18 12/10/19 3/30/14 12/24/18 11/30/10 3/7/20
28 28 28 28 5 5 5 5 5 6 6 6 6 6 6 7 7 7 7 7 7 7 7 7	at Texas A&M ALABAMA vs. Vanderbilt HARTFORD ST 3-POINT ATTEMI Opp. vs. Wisconsin at Tennessee vs. Davidson FLORIDA VANDERBILT FLORIDA at Missouri PROVIDENCE vs. Louisville at Indiana EST 3-POINT PERCEI Opp. at Florida DREXEL vs. Alabama AUSTIN PEAY vs. Michigan MISSOURI BOSTON at Florida ALABAMA	1/10/15 3/4/14 3/11/12 12/29/09 PTS Date 4/4/15 4/5/14 1/14/12 3/15/18 3/7/15 1/20/15 11/20/15 11/20/15 11/30/14 3/31/12 12/10/11 NTAGE Date 3/10/18 12/21/09 3/30/14 2/24/18 11/30/10 3/7/20 1/11/20
28 28 28 28 <b>FEWE</b> 35 5 5 5 5 5 6 6 6 6 6 6 7 7 7 7 7 7 7 7	at Texas A&M ALABAMA vs. Vanderbilt HARTFORD ST 3-POINT ATTEMI Opp. vs. Wisconsin at Tennessee vs. Davidson FLORIDA VANDERBILT FLORIDA at Missouri PROVIDENCE vs. Louisville at Indiana EST 3-POINT PERCEI Opp. at Florida DREXEL vs. Alabama AUSTIN PEAY vs. Michigan MISSOURI BOSTON at Florida ALABAMA FLORIDA	1/10/15 3/4/14 3/11/12 12/29/09 PTS Date 4/4/15 4/5/14 1/14/12 3/15/18 3/15/18 3/15/18 3/10/15 1/20/15 11/30/14 3/10/11 NTAGE Date 3/10/11 12/21/09 3/10/18 12/21/09 3/10/18 12/19/09 3/30/14 2/24/18 11/30/10 3/7/20 1/11/20 2/6/16
28 28 28 28 <b>FEWE</b> 35 5 5 5 6 6 6 6 6 6 7 7 7 7 7 7 7 7 7 7	at Texas A&M ALABAMA vs. Vanderbilt HARTFORD ST 3-POINT ATTEMI Opp. vs. Wisconsin vs. Wisconsin at Tennessee vs. Davidson FLORIDA VANDERBILT FLORIDA at Missouri PROVIDENCE vs. Louisville at Indiana EST 3-POINT PERCEI Opp. at Florida DREXEL vs. Alabama AUSTIN PEAY vs. Michigan MISSOURI BOSTON at Florida ALABAMA FLORIDA FLORIDA	1/10/15 3/4/14 3/11/12 12/29/09 PTS Date 4/4/15 4/5/14 1/14/12 3/15/18 3/7/15 1/20/15 11/20/15 11/20/15 11/30/14 3/31/12 12/10/11 NTAGE Date 3/10/18 12/21/09 3/30/14 2/24/18 11/30/10 3/7/20 1/11/20
28 28 28 28 <b>FEWE</b> 35 5 5 5 6 6 6 6 6 6 7 7 7 7 7 7 7 7 7 7	at Texas A&M ALABAMA vs. Vanderbilt HARTFORD ST 3-POINT ATTEMI Opp. vs. Wisconsin at Tennessee vs. Davidson FLORIDA VANDERBILT FLORIDA at Missouri PROVIDENCE vs. Louisville at Indiana EST 3-POINT PERCEI Opp. at Florida DREXEL vs. Alabama AUSTIN PEAY vs. Michigan MISSOURI BOSTON at Florida ALABAMA FLORIDA	1/10/15 3/4/14 3/11/12 12/29/09 PTS Date 4/4/15 4/5/14 1/14/12 3/15/18 3/15/18 3/15/18 3/10/15 1/20/15 11/30/14 3/10/11 NTAGE Date 3/10/11 12/21/09 3/10/18 12/21/09 3/10/18 12/19/09 3/30/14 2/24/18 11/30/10 3/7/20 1/11/20 2/6/16

.412 vs. Wake Forest

.435 at Vanderbilt .471 at Texas A&M 3/20/10 2/27/16

2/10/18

000         vs. Davidson         3/15/18           177         at Georgia         1/20/21           177         vs. Alabama         3/12/10           177         vs. Alabama         3/12/10           178         UTAH VALLEY         11/18/19           183         TEXAS         12/5/14           191         OLE MISS         2/15/20           191         at South Carolina         1/16/18           191         at Fennessee         2/27/10           100         MISSISSIPPI STATE         2/4/20           100         at Missouri         2/3/18	ct.	Орр.	Date
1/20/21           1/20/21           1/20/21           1/20/21           1/20/21           1/20/21           1/20/21           1/20/21           1/20/21           1/20/21           1/20/21           1/20/21           1/20/21           1/20/21           1/20/21           1/20/21           1/20/21           1/1/18           1/20/21           1/16/18           1/20/21           1/20/21           1/20/21           1/16/18           1/20/21	000	RICHMOND	11/29/20
177         vs. Alabama         3/12/10           183         UTAH VALLEY         11/18/19           183         TEXAS         12/5/14           191         OLE MISS         2/15/20           191         at South Carolina         1/16/18           191         at South Carolina         1/16/18           191         at Tennessee         2/27/10           100         MISSISSIPPI STATE         2/4/20           100         at Missouri         2/3/18	000	vs. Davidson	3/15/18
083         UTAH VALLEY         11/18/19           083         TEXAS         12/5/14           091         OLE MISS         2/15/20           091         at South Carolina         1/16/18           091         at South Carolina         1/16/18           091         at Tennessee         2/27/10           000         MISSISSIPPI STATE         2/4/20           0.00         at Missouri         2/3/18	077	at Georgia	1/20/21
083         TEXAS         12/5/14           091         OLE MISS         2/15/20           091         at South Carolina         1/16/18           091         at Tennessee         2/27/10           000         MISSISSIPPI STATE         2/4/20           0.00         at Missouri         2/3/18	077	vs. Alabama	3/12/10
091         OLE MISS         2/15/20           091         at South Carolina         1/16/18           091         at South Carolina         1/16/18           091         at Tennessee         2/27/10           000         MISSISSIPPI STATE         2/4/20           0.00         at Missouri         2/3/18	083	UTAH VALLEY	11/18/19
091         at South Carolina         1/16/18           091         at Tennessee         2/27/10           000         MISSISSIPPI STATE         2/4/20           0.00         at Missouri         2/3/18	083	TEXAS	12/5/14
91         at Tennessee         2/27/10           .00         MISSISSIPPI STATE         2/4/20           .00         at Missouri         2/3/18	091	OLE MISS	2/15/20
.00MISSISSIPPI STATE2/4/20.00at Missouri2/3/18	091	at South Carolina	1/16/18
.00 at Missouri 2/3/18	091	at Tennessee	2/27/10
	100	MISSISSIPPI STATE	2/4/20
	100	at Missouri	2/3/18
.00 TENNESSEE 1/31/12	100	TENNESSEE	1/31/12

#### MOST REBOUNDS

Rebs.	Орр.	Date
59	vs. Arizona State	11/28/16
59	ARKANSAS	1/23/10
57	LOUISVILLE	12/31/11
56	ROBERT MORRIS	11/17/13
54	RICHMOND	11/29/20
54	EASTERN KENTUCKY	11/8/19
54	NJIT	11/14/15

#### FEWEST REBOUNDS

Rebs.	Орр.	Date
21	ALABAMA	1/31/15
21	at Tennessee	2/16/13
22	vs. Wisconsin	4/4/15
23	UTAH	12/15/18
24	GEORGIA	2/3/15
24	NORTH CAROLINA	12/13/14
24	TENNESSEE	1/18/14
25	FLORIDA	2/27/21
25	vs. Ohio State	12/21/19
25	vs. Baylor	12/6/13
25	at Robert Morris	3/19/13

#### MOST OFFENSIVE REBOUNDS

Rebs.	Орр.	Date
26	ARKANSAS	2/27/14
24	GRAND CANYON	11/14/14
24	vs. West Virginia	3/27/10
22	NJIT	11/14/15
22	at Auburn	2/2/14
22	ARKANSAS	1/23/10
21	RICHMOND	11/29/20
21	SOUTH CAROLINA	2/5/19
21	at West Virginia	1/27/18
21	VALPARAISO	12/7/16
21	COLUMBIA	12/10/14
21	at South Carolina	3/1/14
21	BAYLOR	12/1/12
21	at Indiana	12/12/09

#### FEWEST OFFENSIVE REBOUNDS

Rebs.	Орр.	Date	
1	vs. Alabama	3/10/18	
3	at South Carolina	1/24/14	
4	at Ole Miss	3/5/19	
5	VANDERBILT	1/5/21	
5	vs. Michigan State	11/5/19	
5	GEORGIA	2/3/15	
5	ALABAMA	1/31/15	
5	MISSISSIPPI STATE	2/15/11	
5	GEORGIA	1/29/11	
MOST DEFENSIVE REBOUNDS			
Rebs.	Орр.	Date	
42	EASTERN KENTUCKY	11/8/19	
39	vs. Arizona State	11/28/16	
39	ROBERT MORRIS	11/17/13	
39	EASTERN MICHIGAN	N 1/2/13	

11/20/17

38

TROY

## **TEAM GAME RECORDS CAL ERA**

21

21

38	vs. Hampton	3/19/15
38	EASTERN KENTUCKY	12/7/14
38	vs. Cleveland State	11/24/09

#### FEWEST DEFENSIVE REBOUNDS

Rebs.	Орр.	Date	
9	at Tennessee	2/16/13	
13	NORTH CAROLINA	12/13/14	
15	vs. Baylor	12/6/13	
15	at Alabama	1/18/11	
16	FLORIDA	2/27/21	
16	at Florida	3/7/20	
16	TENNESSEE	3/3/20	
16	vs. Ohio State	12/21/19	
16	UTAH	12/15/18	
16	vs. Wisconsin	4/4/15	
16	ALABAMA	1/31/15	
16	TEXAS A&M	1/12/13	
16	at Auburn	1/11/12	
16	vs. UConn	11/24/10	

### HIGHEST REBOUND MARGIN Date

Mg.	Opp.	Date
+36	OHIO	11/19/21
+31	NJIT	11/14/15
+30	NORTH DAKOTA	11/14/18
+30	GRAND CANYON	11/14/14
+29	EASTERN KENTUCKY	11/8/19
+29	SOUTHERN ILLINOIS	11/9/18
+28	NKU	11/10/13
+27	vs. Abilene Christian	3/21/19
+27	vs. Little Rock	1/3/12
+26	vs. Arizona State	11/28/16
+26	LOUISVILLE	12/31/11

#### LOWEST DEBOUND MADCIN

LOWEST REBOUND MARGIN			
Mg.	Орр.	Date	
-25	at Florida	2/4/1 7	
-18	at Tennessee	2/16/13	
-16	vs. Mississippi State	3/11/21	
-16	vs. Baylor	12/6/13	
-16	vs. Maryland	11/9/12	
-15	TENNESSEE	1/18/14	
-14	at Ole Miss	3/2/21	
-14	at Auburn	2/1/20	
-14	at LSU	1/5/16	
-13	VANDERBILT	1/5/21	

#### MOST ASSISTS

22

21

ETSU

vs. Georgia Tech

10001	A331313	
Assts.	Opp.	Date
33	vs. Arizona State	11/28/16
30	HARTFORD	12/29/09
28	LIU BROOKLYN	11/23/12
28	vs. UNC Asheville	11/30/09
25	CLEVELAND STATE	11/23/16
25	AUBURN	2/21/15
25	vs. UCLA	12/20/14
FEWE	ST ASSISTS	
Assts.	Opp.	Date
5	RICHMOND	11/29/20
5	LSU	2/22/14
5	at Arkansas	3/2/13
6	at Louisville	12/26/20
6	EVANSVILLE	11/12/19
6	vs. Kansas State	3/22/18
6	at Florida	3/3/18
6	vs. Vanderbilt	3/15/13
6	VANDERBILT	3/1/11
MOST	TURNOVERS	
TOs.	Opp.	Date
24	MOREHEAD STATE	11/13/09
23	SAM HOUSTON ST.	11/19/09

21	LOUISVILLL	12/31/11
21	vs. Old Dominion	11/20/11
21	NORTH CAROLINA	12/5/09
21		12/3/03
FEWE	ST TURNOVERS	
TOs.	Opp.	Date
2	VANDERBILT	1/5/21
3	at Georgia	3/3/15
3	at South Carolina	2/4/12
4	ALABAMA	2/23/16
4	COLUMBIA	12/10/14
4	vs. Wisconsin	4/5/14
4	PORTLAND	11/26/11
5	vs. Mississippi State	3/11/21
5	vs. Georgia	3/9/18
5	vs. Georgia	3/12/16
5	at Vanderbilt	2/27/16
5	ALABAMA	1/31/15
J	ALADAIVIA	1/31/13
MOST	BLOCKS	
Blks.	Орр.	Date
18	ST. JOHN'S	12/1/11
15	vs. Stony Brook	3/17/16
14	at Georgia	3/3/10
13	LAMAR	11/24/19
13	vs. UCLA	12/20/14
13	at Ole Miss	1/29/13
13	ARKANSAS	1/17/12
13	vs. Kansas	11/15/11
13	MARIST	11/11/11
FFWF	ST BLOCKS	
Blks.		Data
-	Opp.	Date
0	at Florida	3/7/20
1	vs. Georgia Tech	12/6/20
1	vs. Wofford	3/23/19
1	vs. Abilene Christian	3/21/19
1	LSU	2/12/19
1	SOUTH CAROLINA	2/5/19
1	at Alabama	1/5/19
1	vs. Georgia	3/9/18
1	at Vanderbilt	1/10/17
1	vs. Alabama	3/11/16
1	at LSU	1/5/16
1	WRIGHT STATE	11/20/15
1	ALABAMA	1/31/15
1	at Missouri	1/29/15
1	vs. Wisconsin	4/5/14
1	at Florida	3/8/14
MOST	STEALS	
Stls.		
15		Date
1.7	Opp.	Date
	LAFAYETTE	11/16/12
13	LAFAYETTE NORTH FLORIDA	11/16/12 11/26/21
	LAFAYETTE	11/16/12
13 13	LAFAYETTE NORTH FLORIDA OLE MISS	11/16/12 11/26/21 1/2/16
13 13 13	LAFAYETTE NORTH FLORIDA OLE MISS vs. UConn	11/16/12 11/26/21 1/2/16 12/9/09
13 13 13 12	LAFAYETTE NORTH FLORIDA OLE MISS vs. UConn vs. North Carolina	11/16/12 11/26/21 1/2/16 12/9/09 12/22/18
13 13 13 12 12	LAFAYETTE NORTH FLORIDA OLE MISS vs. UConn vs. North Carolina NORTH DAKOTA	11/16/12 11/26/21 1/2/16 12/9/09 12/22/18 11/14/18
13 13 13 12 12 12	LAFAYETTE NORTH FLORIDA OLE MISS vs. UConn vs. North Carolina	11/16/12 11/26/21 1/2/16 12/9/09 12/22/18 11/14/18 11/11/16
13 13 13 12 12	LAFAYETTE NORTH FLORIDA OLE MISS vs. UConn vs. North Carolina NORTH DAKOTA	11/16/12 11/26/21 1/2/16 12/9/09 12/22/18 11/14/18
13 13 12 12 12 12 12 12	LAFAYETTE NORTH FLORIDA OLE MISS vs. UConn vs. North Carolina NORTH DAKOTA STEPHEN F. AUSTIN BOSTON	11/16/12 11/26/21 1/2/16 12/9/09 12/22/18 11/14/18 11/11/16 11/24/15
13 13 12 12 12 12 12 12 12	LAFAYETTE NORTH FLORIDA OLE MISS vs. UConn vs. North Carolina NORTH DAKOTA STEPHEN F. AUSTIN BOSTON NORTH CAROLINA	11/16/12 11/26/21 1/2/16 12/9/09 12/22/18 11/14/18 11/11/16 11/24/15 12/13/14
13 13 12 12 12 12 12 12 12 12 12	LAFAYETTE NORTH FLORIDA OLE MISS vs. UConn vs. North Carolina NORTH DAKOTA STEPHEN F. AUSTIN BOSTON NORTH CAROLINA PROVIDENCE	11/16/12 11/26/21 1/2/16 12/9/09 12/22/18 11/14/18 11/11/16 11/24/15 12/13/14 11/30/14
13 13 12 12 12 12 12 12 12 12 12 12	LAFAYETTE NORTH FLORIDA OLE MISS vs. UConn vs. North Carolina NORTH DAKOTA STEPHEN F. AUSTIN BOSTON NORTH CAROLINA PROVIDENCE LIPSCOMB	11/16/12 11/26/21 1/2/16 12/9/09 12/22/18 11/14/18 11/11/16 11/24/15 12/13/14 11/30/14 12/15/12
13 13 12 12 12 12 12 12 12 12 12	LAFAYETTE NORTH FLORIDA OLE MISS vs. UConn vs. North Carolina NORTH DAKOTA STEPHEN F. AUSTIN BOSTON NORTH CAROLINA PROVIDENCE	11/16/12 11/26/21 1/2/16 12/9/09 12/22/18 11/14/18 11/11/16 11/24/15 12/13/14 11/30/14
<ol> <li>13</li> <li>13</li> <li>12</li> </ol>	LAFAYETTE NORTH FLORIDA OLE MISS vs. UConn vs. North Carolina NORTH DAKOTA STEPHEN F. AUSTIN BOSTON NORTH CAROLINA PROVIDENCE LIPSCOMB PORTLAND	11/16/12 11/26/21 1/2/16 12/9/09 12/22/18 11/14/18 11/11/16 11/24/15 12/13/14 11/30/14 12/15/12 11/26/11
<ol> <li>13</li> <li>13</li> <li>12</li> </ol>	LAFAYETTE NORTH FLORIDA OLE MISS vs. UConn vs. North Carolina NORTH DAKOTA STEPHEN F. AUSTIN BOSTON NORTH CAROLINA PROVIDENCE LIPSCOMB PORTLAND vs. Cornell	11/16/12 11/26/21 1/2/16 12/9/09 12/22/18 11/14/18 11/11/16 11/24/15 12/13/14 11/30/14 12/15/12 11/26/11 3/25/10
<ol> <li>13</li> <li>13</li> <li>12</li> </ol>	LAFAYETTE NORTH FLORIDA OLE MISS vs. UConn vs. North Carolina NORTH DAKOTA STEPHEN F. AUSTIN BOSTON NORTH CAROLINA PROVIDENCE LIPSCOMB PORTLAND vs. Cornell GEORGIA	11/16/12 11/26/21 1/2/16 12/9/09 12/22/18 11/14/18 11/11/16 11/24/15 12/13/14 11/30/14 12/15/12 11/26/11 3/25/10 1/9/10
<ol> <li>13</li> <li>13</li> <li>12</li> </ol>	LAFAYETTE NORTH FLORIDA OLE MISS vs. UConn vs. North Carolina NORTH DAKOTA STEPHEN F. AUSTIN BOSTON NORTH CAROLINA PROVIDENCE LIPSCOMB PORTLAND vs. Cornell	11/16/12 11/26/21 1/2/16 12/9/09 12/22/18 11/14/18 11/11/16 11/24/15 12/13/14 11/30/14 12/15/12 11/26/11 3/25/10
<ol> <li>13</li> <li>13</li> <li>12</li> </ol>	LAFAYETTE NORTH FLORIDA OLE MISS vs. UConn vs. North Carolina NORTH DAKOTA STEPHEN F. AUSTIN BOSTON NORTH CAROLINA PROVIDENCE LIPSCOMB PORTLAND vs. Cornell GEORGIA	11/16/12 11/26/21 1/2/16 12/9/09 12/22/18 11/14/18 11/11/16 11/24/15 12/13/14 11/30/14 12/15/12 11/26/11 3/25/10 1/9/10
13 13 12 12 12 12 12 12 12 12 12 12 12 12 12	LAFAYETTE NORTH FLORIDA OLE MISS vs. UConn vs. North Carolina NORTH DAKOTA STEPHEN F. AUSTIN BOSTON NORTH CAROLINA PROVIDENCE LIPSCOMB PORTLAND vs. Cornell GEORGIA	11/16/12 11/26/21 1/2/16 12/9/09 12/22/18 11/14/18 11/11/16 11/24/15 12/13/14 11/30/14 12/15/12 11/26/11 3/25/10 1/9/10

#### RICHMOND 11/29/20 LOUISVILLE 12/31/11

	Орр.	Date	
	VANDERBILT	1/5/21	
	at Georgia	3/3/15	
	at South Carolina	2/4/12	
	ALABAMA	2/23/16	
	COLUMBIA	12/10/14	
	vs. Wisconsin	4/5/14	
	PORTLAND	11/26/11	
	vs. Mississippi State	3/11/21	
	vs. Georgia	3/9/18	
	vs. Georgia	3/12/16	
	at Vanderbilt	2/27/16	
	ALABAMA	1/31/15	
ST	BLOCKS		
i.	Орр.	Date	
	ST. JOHN'S	12/1/11	
	vs. Stony Brook	3/17/16	
	at Georgia	3/3/10	
	LAMAR	11/24/19	
	vs. UCLA	12/20/14	
	at Ole Miss	1/29/13	
	ARKANSAS	1/17/12	
	vs. Kansas	11/15/11	
	MARIST	11/11/11	
VES	ST BLOCKS		
i.	Орр.	Date	
	at Florida	3/7/20	
	vs. Georgia Tech	12/6/20	
	vs. Wofford	3/23/19	
	vs. Abilene Christian	3/21/19	
	LSU	2/12/19	
	SOUTH CAROLINA	2/5/19	
	at Alabama	1/5/19	
	vs. Georgia	3/9/18	

#### 1 vs. Michigan State 11/12/13 at Robert Morris 3/19/13 1 1 vs. West Virginia 3/19/11 1 FLORIDA 2/26/11

#### MOST PERSONAL FOULS

Fls.	Opp.	Date
33	at Kansas	1/30/16
32	at South Carolina	1/16/18
31	at Arkansas	1/14/14
31	at North Carolina	12/14/13
30	vs. North Carolina	12/19/20
29	at Auburn	2/1/20
29	at Missouri	2/3/18
29	at South Carolina	3/1/14

#### FEWEST PERSONAL FOULS

Fls.	Орр.	Date
7	NORTH FLORIDA	11/22/21
7	HARTFORD	12/29/09
8	ROBERT MORRIS	11/12/21
8	MONTANA STATE	11/23/14
8	LAFAYETTE	11/16/12
8	vs. Florida	3/10/12
8	vs. Princeton	3/17/11
8	WINTHROP	12/22/10
8	DREXEL	12/21/09
8	vs. UNC Asheville	11/30/09

#### **KENTUCKY'S 100-POINT GAMES**

Points (Score)	Opponent	Date
115 (115-69)	Arizona State	11/28/16
111 (111-76)	UT MARTIN	11/25/16
110 (110-75)	AUBURN	2/21/15
108 (108-58)	MARIST	11/11/11
107 (107-73)	UIC	11/26/17
105 (105-76)	UT ARLINGTON	11/19/13
104 (104-75)	LIU BROOKLYN	11/23/12
104 (104-61)	HARTFORD	12/29/09
103 (103-100)	vs. North Carolina	12/17/16
102 (102-90)	vs. Indiana	3/23/12
102 (102-92)	RIDER	11/21/09
101 (101-70)	CLEVELAND STATE	11/23/16
101 (101-49)	LAFAYETTE	11/16/12
101 (101-70)	ARKANSAS	1/23/10
100 (100-60)	ROBERT MORRIS	11/12/21
100 (100-58)	TEXAS A&M	1/3/17
100 (100-71)	ETSU	3/18/10

Stls. Opp.

at Auburn

vs. Baylor

ARKANSAS

at West Virginia

vs. Duke

0

0

1

1

1

11/17/17

12/6/20



Date

2/1/20 12/6/13

2/9/21 11/6/18

1/27/18


## **GAME MARGINS IN CAL ERA**

argin (Score)	INS	Data	Margin (Score)	IN ON THE ROAD IN THE		LOSS MARGINS		Data
8 (86-28)	Opponent MONTANA STATE	Date 11/13/14	_ <u>Margin (Score)</u> +35 (87-52)	Opponent at Vanderbilt	Date 1/29/19	_ Margin (Score) -30 (85-55)	Opponent at Tennessee	Date 2/16/13
58 (86-28)							at Tennessee	
52 (101-49)	LAFAYETTE	11/16/12	+34 (86-52)	at South Carolina	2/4/12	-22 (88-66)	at Florida	2/4/17
50 (108-58)	MARIST	11/11/11	+27 (89-62)	at South Carolina	2/13/16	-19 (71-52)	at Tennessee	3/2/19
49 (86-37)	MISSOUI	1/13/15	+26 (81-55)	at LSU	2/6/10	-19 (84-65)	at Florida	3/18/14
48 (92-44)	UT ARLINGTON	11/25/14	+24 (74-50)	at LSU	1/28/12	-18 (85-67)	at LSU	1/5/16
48 (88-40)	RADFORD	11/23/11	+23 )99-76)	at Ole Miss	12/29/16	-17 (69-52)	at Florida	2/12/13
46 (90-44)	MONMOUTH	11/28/18	+22 (70-48)	at Alabama	1/17/15	-14 (64-50)	at Notre Dame	11/29/12
46 (115-69)	vs. Arizona State	11/28/16	+22 (75-53)	at Auburn	1/19/13	-13 (80-67)	at Florida	3/3/18
44 (88-44)	DREXEL	12/21/09	+20 (69-49)	at Georgia	1/15/19	-13 (73-60)	at Arkansas	3/2/13
				-				
43 (104-61)	HARTFORD	12/29/09	+18 (76-58)	at Florida	1/9/21	-12 (74-62)	at Vanderbilt	2/27/16
			+18 (74-56)	at Mississippi State	2/25/15			
ICTORY MARG	IN IN RUPP ARENA		+18 (66-48)	at Tennessee	2/17/15	LOSS MARGINS	AT NEUTRAL SITES	
largin (Score)	Opponent	Date				Margin (Score)	Opponent	Date
58 (86-28)	MONTANA STATE	11/13/14	VICTORY MARG	IN IN THE SEC TOURNAM	IENT	-34 (118-84)	vs. Duke	11/6/18
52 (101-49)	LAFAYETTE	11/16/12	Margin (Score)	Opponent	Date	-17 (79-62)	vs. Georgia Tech	12/6/20
50 (108-58)	MARIST	11/11/11	+29 (74-45)		3/13/10		vs. UConn	11/24/17
				vs. Tennessee		-17 (84-67)		
49 (86-37)	MISSOURI	1/13/15	+26 (85-59)	vs. Alabama	3/11/16	-16 (64-48)	vs. Vanderbilt	3/15/13
48 (92-44)	UT ARLINGTON	11/25/14	+24 (91-67)	vs. Auburn	3/14/15	-12 (75-63)	vs. North Carolina	12/19/20
48 (88-40)	RADFORD	11/23/11	+23 (86-63)	vs. Alabama	3/10/18	-8 (79-71)	vs. Duke	11/9/21
						. ,		
46 (90-44)	MONMOUTH	11/28/18	+18 (73-55)	vs. Alabama	3/15/19	-8 (83-75)	vs. UCLA	12/23/17
44 (88-44)	DREXEL	12/21/09	+18 (85-67)	vs. LSU	3/14/14	-7 (74-67)	vs. Ohio State	12/19/15
43 (104-61)	HARTFORD	12/29/09	+17 (82-65)	vs. Arkansas	3/12/17	-7 (71-64)	vs. Wisconsin	4/4/15
	EASTERN KENTUCKY	11/8/19	+16 (70-54)	vs. Florida	3/13/11	-7 (75-68)	vs. Duke	11/13/12
42 (91-49)			· · · ·			. ,		
42 (100-58)	TEXAS A&M	1/3/17	+15 (78-63)	vs. Arkansas	3/15/15	-7 (71-64)	vs. Vanderbilt	3/11/12
			+15 (64-49)	vs. Florida	3/13/15	-7 (73-66)	vs. West Virginia	3/27/10
ICTORY MARG	IN IN SEC PLAY						-	-
largin (Score)	Opponent	Date	VICTORY MARG	IN IN THE NCAA TOURNA	MENT	LOSS MARGINS	ON THE ROAD IN THE SE	с
19 (86-37)	MISSOURI	1/13/15	Margin (Score)	Opponent	Date	Margin (Score)	Opponent	Date
42 (100-58)	TEXAS A&M	1/3/17	+39 (78-39)	vs. West Virginia	3/26/15	-22 (88-66)	at Florida	2/4/17
	LSU			0		· · ·		
38 (82-44)		1/15/11	+35 (79-44)	vs. Abilene Christian	3/21/19	-19 (71-52)	at Tennessee	3/2/19
35 (87-52)	at Vanderbilt	1/29/19	+30 (90-60)	vs. Wake Forest	3/20/10	-19 (84-65)	at Florida	3/18/14
35 (110-75)	AUBURN	2/21/15	+29 (100-71)	vs. ETSU	3/18/10	-18 (85-67)	at LSU	1/5/16
	GEORGIA	2/9/16	+28 (85-57)		3/17/16	-17 (69-52)	at Florida	2/12/13
34 (82-48)				vs. Stony Brook				
34 (88-54)	MISSOURI	1/27/16	+23 (79-56)	vs. Hampton	3/19/15	-13 (80-67)	at Florida	3/3/18
34 (77-43)	SOUTH CAROLINA	2/14/15	+20 (95-75)	vs. Buffalo	3/17/18	-13 (73-60)	at Arkansas	3/2/13
34 (86-52)	at South Carolina	2/4/12	+17 (62-45)	vs. Cornell	3/25/10	-12 (74-62)	at Vanderbilt	2/27/16
31 (90-59)	SOUTH CAROLINA	2/19/11	+16 (87-71)	vs. Iowa State	3/17/12	-11 (70-59)	at Alabama	1/26/21
31 (101-70)	ARKANSAS	1/23/10	+15 (81-66)	vs. Western Kentucky	3/15/12	-11 (76-65)	at Tennessee	1/6/18
			+13 (64-51)	vs. Cincinnati	3/21/15	-11 (85-74)	at Texas A&M	2/10/18
					-7 7 -	()		, , , -
ICTORY MARG	IN ON THE ROAD							
	IN ON THE ROAD	Date	LOSS MARGINS			LOSS MARGINS	IN RUPP ARENA IN THE	EC
1argin (Score)	Opponent	Date 1/29/19	_ LOSS MARGINS Margin (Score)	Opponent	Date		IN RUPP ARENA IN THE S	
1argin (Score) 35 (87-52)	Opponent at Vanderbilt	1/29/19	Margin (Score)	Opponent	Date	Margin (Score)	Opponent	Date
<b>1argin (Score)</b> 35 (87-52) 34 (86-52)	Opponent at Vanderbilt at South Carolina	1/29/19 2/4/12	Margin (Score) -34 (118-84)	vs. Duke	11/6/18	Margin (Score) -20 (85-65)	Opponent ALABAMA	Date 1/26/21
<b>largin (Score)</b> 35 (87-52) 34 (86-52)	Opponent at Vanderbilt	1/29/19	Margin (Score)		11/6/18 2/16/13	Margin (Score)	Opponent	Date
<b>largin (Score)</b> 35 (87-52) 34 (86-52) 31 (79-48)	Opponent at Vanderbilt at South Carolina	1/29/19 2/4/12	Margin (Score) -34 (118-84)	vs. Duke	11/6/18 2/16/13	Margin (Score) -20 (85-65)	Opponent ALABAMA	Date 1/26/21
<b>1argin (Score)</b> 35 (87-52) 34 (86-52) 31 (79-48) 27 (89-62)	Opponent at Vanderbilt at South Carolina at Portland at South Carolina	1/29/19 2/4/12 11/19/10 2/13/16		vs. Duke at Tennessee at Florida	11/6/18 2/16/13 2/4/17	Margin (Score) -20 (85-65) -12 (83-71) -11 (82-71)	Opponent ALABAMA TEXAS A&M TENNESSEE	Date 1/26/21 1/12/13 2/6/21
largin (Score) 35 (87-52) 34 (86-52) 31 (79-48) 27 (89-62) 26 (81-55)	Opponent at Vanderbilt at South Carolina at Portland at South Carolina at LSU	1/29/19 2/4/12 11/19/10 2/13/16 2/6/10	- Margin (Score) -34 (118-84) -30 (85-55) -22 (88-66) -20 (85-65)	vs. Duke at Tennessee at Florida ALABAMA	11/6/18 2/16/13 2/4/17 1/26/21	Margin (Score) -20 (85-65) -12 (83-71) -11 (82-71) -10 (69-59)	Opponent ALABAMA TEXAS A&M TENNESSEE FLORIDA	Date 1/26/21 1/12/13 2/6/21 2/15/14
Aargin (Score) 35 (87-52) 34 (86-52) 31 (79-48) 27 (89-62) 26 (81-55) 24 (74-50)	Opponent at Vanderbilt at South Carolina at Portland at South Carolina at LSU at LSU	1/29/19 2/4/12 11/19/10 2/13/16 2/6/10 1/28/12	Margin (Score) -34 (118-84) -30 (85-55) -22 (88-66) -20 (85-65) -19 (71-52)	vs. Duke at Tennessee at Florida ALABAMA at Tennessee	11/6/18 2/16/13 2/4/17 1/26/21 3/2/19	Margin (Score) -20 (85-65) -12 (83-71) -11 (82-71) -10 (69-59) -8 (81-73)	Opponent ALABAMA TEXAS A&M TENNESSEE FLORIDA TENNESSEE	Date 1/26/21 1/12/13 2/6/21 2/15/14 3/7/20
Aargin (Score) 35 (87-52) 34 (86-52) 31 (79-48) 27 (89-62) 26 (81-55) 24 (74-50)	Opponent at Vanderbilt at South Carolina at Portland at South Carolina at LSU	1/29/19 2/4/12 11/19/10 2/13/16 2/6/10	- Margin (Score) -34 (118-84) -30 (85-55) -22 (88-66) -20 (85-65)	vs. Duke at Tennessee at Florida ALABAMA	11/6/18 2/16/13 2/4/17 1/26/21	Margin (Score) -20 (85-65) -12 (83-71) -11 (82-71) -10 (69-59)	Opponent ALABAMA TEXAS A&M TENNESSEE FLORIDA	Date 1/26/21 1/12/13 2/6/21 2/15/14
Margin (Score) 35 (87-52) 34 (86-52) 31 (79-48) 27 (89-62) 26 (81-55) 24 (74-50) 23 (99-76)	Opponent at Vanderbilt at South Carolina at Portland at South Carolina at LSU at LSU at Ole Miss	1/29/19 2/4/12 11/19/10 2/13/16 2/6/10 1/28/12 12/29/16	Margin (Score) -34 (118-84) -30 (85-55) -22 (88-66) -20 (85-65) -19 (71-52) -19 (84-65)	vs. Duke at Tennessee at Florida ALABAMA at Tennessee at Florida	11/6/18 2/16/13 2/4/17 1/26/21 3/2/19 3/18/14	Margin (Score) -20 (85-65) -12 (83-71) -11 (82-71) -10 (69-59) -8 (81-73) -4 (71-67)	Opponent ALABAMA TEXAS A&M TENNESSEE FLORIDA TENNESSEE FLORIDA	Date 1/26/21 1/12/13 2/6/21 2/15/14 3/7/20 2/27/21
Margin (Score) 35 (87-52) 34 (86-52) 31 (79-48) 27 (89-62) 26 (81-55) 24 (74-50) 23 (99-76) 22 (70-48)	Opponent at Vanderbilt at South Carolina at Portland at South Carolina at LSU at LSU at Ole Miss at Alabama	1/29/19 2/4/12 11/19/10 2/13/16 2/6/10 1/28/12 12/29/16 1/17/15	Margin (Score)           -34 (118-84)           -30 (85-55)           -22 (88-66)           -20 (85-65)           -19 (71-52)           -19 (84-65)           -18 (85-67)	vs. Duke at Tennessee at Florida ALABAMA at Tennessee at Florida at LSU	11/6/18 2/16/13 2/4/17 1/26/21 3/2/19 3/18/14 1/5/16	Margin (Score) -20 (85-65) -12 (83-71) -11 (82-71) -10 (69-59) -8 (81-73) -4 (71-67) -4 (71-67)	Opponent ALABAMA TEXAS A&M TENNESSEE FLORIDA TENNESSEE FLORIDA ARKANSAS	Date 1/26/21 1/12/13 2/6/21 2/15/14 3/7/20 2/27/21 2/27/14
Margin (Score) 35 (87-52) 34 (86-52) 31 (79-48) 27 (89-62) 26 (81-55) 24 (74-50) 23 (99-76) 22 (70-48)	Opponent at Vanderbilt at South Carolina at Portland at South Carolina at LSU at LSU at Ole Miss	1/29/19 2/4/12 11/19/10 2/13/16 2/6/10 1/28/12 12/29/16	Margin (Score) -34 (118-84) -30 (85-55) -22 (88-66) -20 (85-65) -19 (71-52) -19 (84-65)	vs. Duke at Tennessee at Florida ALABAMA at Tennessee at Florida	11/6/18 2/16/13 2/4/17 1/26/21 3/2/19 3/18/14	Margin (Score) -20 (85-65) -12 (83-71) -11 (82-71) -10 (69-59) -8 (81-73) -4 (71-67)	Opponent ALABAMA TEXAS A&M TENNESSEE FLORIDA TENNESSEE FLORIDA ARKANSAS LSU	Date 1/26/21 1/12/13 2/6/21 2/15/14 3/7/20 2/27/21 2/27/14 2/12/19
Margin (Score)           35 (87-52)           34 (86-52)           31 (79-48)           27 (89-62)           26 (81-55)           24 (74-50)           23 (99-76)           22 (70-48)           22 (75-53)	Opponent at Vanderbilt at South Carolina at Portland at South Carolina at LSU at LSU at Ole Miss at Alabama	1/29/19 2/4/12 11/19/10 2/13/16 2/6/10 1/28/12 12/29/16 1/17/15	Margin (Score)           -34 (118-84)           -30 (85-55)           -22 (88-66)           -20 (85-65)           -19 (71-52)           -19 (84-65)           -18 (85-67)	vs. Duke at Tennessee at Florida ALABAMA at Tennessee at Florida at LSU	11/6/18 2/16/13 2/4/17 1/26/21 3/2/19 3/18/14 1/5/16 12/6/20 11/24/17	Margin (Score) -20 (85-65) -12 (83-71) -11 (82-71) -10 (69-59) -8 (81-73) -4 (71-67) -4 (71-67)	Opponent ALABAMA TEXAS A&M TENNESSEE FLORIDA TENNESSEE FLORIDA ARKANSAS	Date 1/26/21 1/12/13 2/6/21 2/15/14 3/7/20 2/27/21 2/27/14 2/12/19 2/6/18
largin (Score) 35 (87-52) 34 (86-52) 31 (79-48) 27 (89-62) 26 (81-55) 24 (74-50) 23 (99-76) 22 (70-48) 22 (75-53) 20 (69-49)	Opponent at Vanderbilt at South Carolina at Portland at South Carolina at LSU at LSU at Cle Miss at Alabama at Auburn at Georgia	1/29/19 2/4/12 11/19/10 2/13/16 2/6/10 1/28/12 12/29/16 1/17/15 1/19/13	Margin (Score) -34 (118-84) -30 (85-55) -22 (88-66) -20 (85-65) -19 (71-52) -19 (84-65) -18 (85-67) -17 (79-62) -19 (54-65)	vs. Duke at Tennessee at Florida ALABAMA at Tennessee at Florida at LSU vs. Georgia Tech	11/6/18 2/16/13 2/4/17 1/26/21 3/2/19 3/18/14 1/5/16 12/6/20	Margin (Score) -20 (85-65) -12 (83-71) -11 (82-71) -10 (69-59) -8 (81-73) -4 (71-67) -4 (71-67) -2 (73-71) -2 (73-71)	Opponent ALABAMA TEXAS A&M TENNESSEE FLORIDA TENNESSEE FLORIDA ARKANSAS LSU	Date 1/26/21 1/12/13 2/6/21 2/15/14 3/7/20 2/27/21 2/27/14 2/12/19
largin (Score)           35 (87-52)           34 (86-52)           31 (79-48)           27 (89-62)           26 (81-55)           24 (74-50)           23 (99-76)           22 (70-48)           22 (75-53)           20 (69-49)           ICTORY MARG	Opponent at Vanderbilt at South Carolina at Portland at South Carolina at LSU at LSU at Ole Miss at Alabama at Auburn at Georgia	1/29/19 2/4/12 11/19/10 2/13/16 2/6/10 1/28/12 12/29/16 1/17/15 1/19/13 1/15/19	Margin (Score)           -34 (118-84)           -30 (85-55)           -22 (88-66)           -20 (85-65)           -19 (71-52)           -19 (84-65)           -18 (85-67)           -17 (79-62)           -17 (84-67)           -17 (69-52)	vs. Duke at Tennessee at Florida ALABAMA at Tennessee at Florida at LSU vs. Georgia Tech vs. UConn at Florida	11/6/18 2/16/13 2/4/17 1/26/21 3/2/19 3/18/14 1/5/16 12/6/20 11/24/17	Margin (Score) -20 (85-65) -12 (83-71) -10 (69-59) -8 (81-73) -4 (71-67) -4 (71-67) -2 (73-71) -2 (61-59) -2 (66-64)	Opponent ALABAMA TEXAS A&M TENNESSEE FLORIDA TENNESSEE FLORIDA ARKANSAS LSU TENNESSEE FLORIDA	Date 1/26/21 1/12/13 2/6/21 2/15/14 3/7/20 2/27/21 2/27/14 2/27/14 2/2/18 1/20/18
argin (Score) 35 (87-52) 44 (86-52) 31 (79-48) 27 (89-62) 26 (81-55) 24 (74-50) 23 (99-76) 22 (70-48) 22 (70-48) 22 (75-53) 20 (69-49) CTORY MARG argin (Score)	Opponent at Vanderbilt at South Carolina at Portland at South Carolina at LSU at LSU at Ole Miss at Alabama at Auburn at Georgia IN AT A NEUTRAL SITE Opponent	1/29/19 2/4/12 11/19/10 2/13/16 2/6/10 1/28/12 12/29/16 1/17/15 1/19/13 1/15/19 Date	Margin (Score) -34 (118-84) -30 (85-55) -22 (88-66) -20 (85-65) -19 (71-52) -19 (84-65) -18 (85-67) -17 (79-62) -17 (84-67) -17 (69-52) LOSS MARGINS	vs. Duke at Tennessee at Florida ALABAMA at Tennessee at Florida at LSU vs. Georgia Tech vs. UConn at Florida IN RUPP ARENA	11/6/18 2/16/13 2/4/17 1/26/21 3/2/19 3/18/14 1/5/16 12/6/20 11/24/17 2/12/13	Margin (Score) -20 (85-65) -12 (83-71) -11 (82-71) -10 (69-59) -8 (81-73) -4 (71-67) -4 (71-67) -2 (73-71) -2 (61-59) -2 (66-64) LOSS MARGINS	Opponent ALABAMA TEXAS A&M TENNESSEE FLORIDA TENNESSEE FLORIDA ARKANSAS LSU TENNESSEE FLORIDA IN THE SEC TOURNAMEN	Date 1/26/21 1/12/13 2/6/21 2/15/14 3/7/20 2/27/21 2/27/14 2/12/19 2/6/18 1/20/18
Iteragin (Score)         35 (87-52)         34 (86-52)         31 (79-48)         27 (89-62)         26 (81-55)         24 (74-50)         23 (99-76)         22 (70-48)         22 (75-53)         20 (69-49)         ICTORY MARG         Iargin (Score)         46 (115-69)	Opponent at Vanderbilt at South Carolina at Portland at South Carolina at LSU at LSU at Ole Miss at Alabama at Auburn at Georgia IN AT A NEUTRAL SITE Opponent vs. Arizona State	1/29/19 2/4/12 11/19/10 2/13/16 2/6/10 1/28/12 12/29/16 1/17/15 1/19/13 1/15/19 Date 11/28/16	Margin (Score) -34 (118-84) -30 (85-55) -22 (88-66) -20 (85-65) -19 (71-52) -19 (84-65) -18 (85-67) -17 (79-62) -17 (84-67) -17 (69-52) LOSS MARGINS Margin (Score)	vs. Duke at Tennessee at Florida ALABAMA at Tennessee at Florida at LSU vs. Georgia Tech vs. UConn at Florida IN RUPP ARENA Opponent	11/6/18 2/16/13 2/4/17 1/26/21 3/2/19 3/18/14 1/5/16 12/6/20 11/24/17 2/12/13 Date	Margin (Score) -20 (85-65) -12 (83-71) -11 (82-71) -10 (69-59) -8 (81-73) -4 (71-67) -4 (71-67) -2 (73-71) -2 (61-59) -2 (66-64) LOSS MARGINS	Opponent ALABAMA TEXAS A&M TENNESSEE FLORIDA TENNESSEE FLORIDA ARKANSAS LSU TENNESSEE FLORIDA IN THE SEC TOURNAME! Opponent	Date 1/26/21 1/12/13 2/6/21 2/15/14 3/7/20 2/27/14 2/27/14 2/12/19 2/6/18 1/20/18 NT Date
Iargin (Score)         35 (87-52)         34 (86-52)         31 (79-48)         27 (89-62)         26 (81-55)         24 (74-50)         23 (99-76)         22 (70-48)         22 (75-53)         20 (69-49)         ICTORY MARG         Iargin (Score)         46 (115-69)         39 (78-39)	Opponent at Vanderbilt at South Carolina at Portland at South Carolina at LSU at LSU at Ole Miss at Alabama at Auburn at Georgia IN AT A NEUTRAL SITE Opponent vs. Arizona State vs. West Virginia	1/29/19 2/4/12 11/19/10 2/13/16 2/6/10 1/28/12 12/29/16 1/17/15 1/19/13 1/15/19 Date 11/28/16 3/26/15	Margin (Score)           -34 (118-84)           -30 (85-55)           -22 (88-66)           -20 (85-65)           -19 (71-52)           -19 (84-65)           -18 (85-67)           -17 (79-62)           -17 (84-67)           -17 (69-52)           LOSS MARGINS           Margin (Score)           -20 (85-65)	vs. Duke at Tennessee at Florida ALABAMA at Tennessee at Florida at LSU vs. Georgia Tech vs. UConn at Florida IN RUPP ARENA Opponent ALABAMA	11/6/18 2/16/13 2/4/17 1/26/21 3/2/19 3/18/14 1/5/16 12/6/20 11/24/17 2/12/13 Date 1/26/21	Margin (Score) -20 (85-65) -12 (83-71) -11 (82-71) -10 (69-59) -8 (81-73) -4 (71-67) -4 (71-67) -2 (73-71) -2 (61-59) -2 (66-64) LOSS MARGINS Margin (Score) -16 (64-48)	Opponent ALABAMA TEXAS A&M TENNESSEE FLORIDA TENNESSEE FLORIDA ARKANSAS LSU TENNESSEE FLORIDA IN THE SEC TOURNAME! Opponent vs. Vanderbilt	Date           1/26/21           1/12/13           2/6/21           2/15/14           3/7/20           2/27/21           2/27/14           2/12/19           2/6/18           1/20/18           JT           Date           3/15/13
largin (Score)         35 (87-52)         34 (86-52)         31 (79-48)         27 (89-62)         26 (81-55)         24 (74-50)         23 (99-76)         22 (70-48)         22 (75-53)         20 (69-49)         ICTORY MARG         largin (Score)         46 (115-69)         39 (78-39)	Opponent at Vanderbilt at South Carolina at Portland at South Carolina at LSU at LSU at Ole Miss at Alabama at Auburn at Georgia IN AT A NEUTRAL SITE Opponent vs. Arizona State	1/29/19 2/4/12 11/19/10 2/13/16 2/6/10 1/28/12 12/29/16 1/17/15 1/19/13 1/15/19 Date 11/28/16	Margin (Score) -34 (118-84) -30 (85-55) -22 (88-66) -20 (85-65) -19 (71-52) -19 (84-65) -18 (85-67) -17 (79-62) -17 (84-67) -17 (69-52) LOSS MARGINS Margin (Score)	vs. Duke at Tennessee at Florida ALABAMA at Tennessee at Florida at LSU vs. Georgia Tech vs. UConn at Florida IN RUPP ARENA Opponent	11/6/18 2/16/13 2/4/17 1/26/21 3/2/19 3/18/14 1/5/16 12/6/20 11/24/17 2/12/13 Date	Margin (Score) -20 (85-65) -12 (83-71) -11 (82-71) -10 (69-59) -8 (81-73) -4 (71-67) -4 (71-67) -2 (73-71) -2 (61-59) -2 (66-64) LOSS MARGINS	Opponent ALABAMA TEXAS A&M TENNESSEE FLORIDA TENNESSEE FLORIDA ARKANSAS LSU TENNESSEE FLORIDA IN THE SEC TOURNAME! Opponent	Date 1/26/21 1/12/13 2/6/21 2/15/14 3/7/20 2/27/14 2/27/14 2/12/19 2/6/18 1/20/18 NT Date
largin (Score) 35 (87-52) 34 (86-52) 31 (79-48) 27 (89-62) 26 (81-55) 24 (74-50) 23 (99-76) 22 (70-48) 22 (75-53) 20 (69-49) ICTORY MARG largin (Score) 39 (78-39) 39 (83-44)	Opponent at Vanderbilt at South Carolina at Portland at South Carolina at LSU at LSU at Ole Miss at Alabama at Auburn at Georgia IN AT A NEUTRAL SITE Opponent vs. Arizona State vs. West Virginia	1/29/19 2/4/12 11/19/10 2/13/16 2/6/10 1/28/12 12/29/16 1/17/15 1/19/13 1/15/19 <b>Date</b> 11/28/16 3/26/15 12/20/14	Margin (Score)           -34 (118-84)           -30 (85-55)           -22 (88-66)           -20 (85-65)           -19 (71-52)           -19 (84-65)           -18 (85-67)           -17 (79-62)           -17 (84-67)           -17 (69-52)           LOSS MARGINS           Margin (Score)           -20 (85-65)           -12 (76-64)	vs. Duke at Tennessee at Florida ALABAMA at Tennessee at Florida at LSU vs. Georgia Tech vs. UConn at Florida IN RUPP ARENA Opponent ALABAMA RICHMOND	11/6/18 2/16/13 2/4/17 1/26/21 3/2/19 3/18/14 1/5/16 12/6/20 11/24/17 2/12/13 <b>Date</b> 1/26/21 11/29/20	Margin (Score)           -20 (85-65)           -12 (83-71)           -11 (82-71)           -10 (69-59)           -8 (81-73)           -4 (71-67)           -2 (73-71)           -2 (66-64)           LOSS MARGINS           Margin (Score)           -16 (64-48)           -7 (71-64)	Opponent ALABAMA TEXAS A&M TENNESSEE FLORIDA TENNESSEE FLORIDA ARKANSAS LSU TENNESSEE FLORIDA IN THE SEC TOURNAME! Opponent vs. Vanderbilt vs. Vanderbilt	Date 1/26/21 1/12/13 2/6/21 2/15/14 3/7/20 2/27/21 2/27/14 2/27/14 2/12/19 2/6/18 1/20/18 NT Date 3/15/13 3/11/12
largin (Score) 35 (87-52) 34 (86-52) 31 (79-48) 27 (89-62) 26 (81-55) 24 (74-50) 23 (99-76) 22 (70-48) 22 (70-48) 22 (75-53) 20 (69-49) ICTORY MARG largin (Score) 46 (115-69) 39 (78-39) 39 (83-44) 38 (85-47)	Opponent at Vanderbilt at South Carolina at Portland at South Carolina at LSU at LSU at Ole Miss at Alabama at Alabama at Auburn at Georgia IN AT A NEUTRAL SITE Opponent vs. Arizona State vs. West Virginia vs. UCLA vs. Penn State	1/29/19 2/4/12 11/19/10 2/13/16 2/6/10 1/28/12 12/29/16 1/17/15 1/19/13 1/15/19 Date 11/28/16 3/26/15 12/20/14 11/19/11	<ul> <li>Margin (Score)         <ul> <li>-34 (118-84)</li> <li>-30 (85-55)</li> <li>-22 (88-66)</li> <li>-20 (85-65)</li> <li>-19 (71-52)</li> <li>-19 (84-65)</li> <li>-18 (85-67)</li> <li>-17 (79-62)</li> <li>-17 (69-52)</li> </ul> </li> <li>LOSS MARGINS MARGINS MARGINS     <ul> <li>Margin (Score)</li> <li>-20 (85-65)</li> <li>-12 (75-64)</li> <li>-12 (83-71)</li> </ul> </li> </ul>	vs. Duke at Tennessee at Florida ALABAMA at Tennessee at Florida at LSU vs. Georgia Tech vs. UConn at Florida IN RUPP ARENA Opponent ALABAMA RICHMOND TEXAS A&M	11/6/18 2/16/13 2/4/17 1/26/21 3/2/19 3/18/14 1/5/16 12/6/20 11/24/17 2/12/13 Date 1/26/21 11/29/20 1/12/13	Margin (Score) -20 (85-65) -12 (83-71) -10 (69-59) -8 (81-73) -4 (71-67) -4 (71-67) -2 (73-71) -2 (61-59) -2 (66-64) LOSS MARGINS Margin (Score) -16 (64-48) -7 (71-64) -4 (82-78)	Opponent ALABAMA TEXAS A&M TENNESSEE FLORIDA TENNESSEE FLORIDA ARKANSAS LSU TENNESSEE FLORIDA IN THE SEC TOURNAMEN Opponent vs. Vanderbilt vs. Vanderbilt vs. Tennessee	Date 1/26/21 1/12/13 2/6/21 2/15/14 3/7/20 2/27/14 2/27/14 2/27/14 2/27/14 2/27/14 2/6/18 1/20/18 1/20/18 JT Date 3/15/13 3/11/12 3/16/19
Itargin (Score)           35 (87-52)           34 (86-52)           31 (79-48)           27 (89-62)           26 (81-55)           24 (74-50)           23 (99-76)           22 (70-48)           22 (75-53)           20 (69-49)           ICTORY MARG           Iargin (Score)           46 (115-69)           39 (83-44)           38 (85-47)           35 (79-44)	Opponent at Vanderbilt at South Carolina at Portland at South Carolina at LSU at LSU at Ole Miss at Alabama at Auburn at Georgia IN AT A NEUTRAL SITE Opponent vs. Arizona State vs. West Virginia vs. UCLA vs. Penn State vs. Abilene Christian	1/29/19 2/4/12 11/19/10 2/13/16 2/6/10 1/28/12 12/29/16 1/17/15 1/19/13 1/15/19 <b>Date</b> 11/28/16 3/26/15 12/20/14 11/19/11 3/21/19	<ul> <li>Margin (Score)         <ul> <li>-34 (118-84)</li> <li>-30 (85-55)</li> <li>-22 (88-66)</li> <li>-20 (85-65)</li> <li>-19 (71-52)</li> <li>-19 (84-65)</li> <li>-18 (85-67)</li> <li>-17 (79-62)</li> <li>-17 (84-67)</li> <li>-17 (69-52)</li> </ul> </li> <li>LOSS MARGINS     <ul> <li>Margin (Score)</li> <li>-20 (85-65)</li> <li>-12 (76-64)</li> <li>-12 (83-71)</li> <li>-11 (82-71)</li> </ul> </li> </ul>	vs. Duke at Tennessee at Florida ALABAMA at Tennessee at Florida at LSU vs. Georgia Tech vs. UConn at Florida IN RUPP ARENA Opponent ALABAMA RICHMOND TEXAS A&M TENNESSEE	11/6/18 2/16/13 2/4/17 1/26/21 3/2/19 3/18/14 1/5/16 12/6/20 11/24/17 2/12/13 <b>Date</b> 1/26/21 11/29/20 1/12/13 2/6/21	Margin (Score) -20 (85-65) -12 (83-71) -11 (82-71) -10 (69-59) -8 (81-73) -4 (71-67) -4 (71-67) -2 (73-71) -2 (61-59) -2 (66-64) LOSS MARGINS Margin (Score) -16 (64-48) -7 (71-64) -4 (82-78) -1 (74-73)	Opponent ALABAMA TEXAS A&M TENNESSEE FLORIDA TENNESSEE FLORIDA ARKANSAS LSU TENNESSEE FLORIDA IN THE SEC TOURNAME! Opponent vs. Vanderbilt vs. Vanderbilt vs. Mississippi State	Date 1/26/21 1/12/13 2/6/21 2/15/14 3/7/20 2/27/14 2/27/14 2/27/14 2/27/14 2/27/14 2/27/14 2/27/14 2/27/14 2/27/14 2/27/14 2/27/14 2/27/14 2/27/14 2/5/13 3/15/13 3/11/12 3/16/19 3/11/21
Itargin (Score)           35 (87-52)           34 (86-52)           31 (79-48)           27 (89-62)           26 (81-55)           24 (74-50)           23 (99-76)           22 (70-48)           22 (75-53)           20 (69-49)           ICTORY MARG           Itargin (Score)           46 (115-69)           39 (83-44)           38 (85-47)           35 (79-44)           32 (72-40)	Opponent at Vanderbilt at South Carolina at Portland at South Carolina at LSU at LSU at Ole Miss at Alabama at Auburn at Georgia IN AT A NEUTRAL SITE Opponent vs. Arizona State vs. West Virginia vs. UCLA vs. Penn State vs. Abilene Christian vs. Kansas	1/29/19 2/4/12 11/19/10 2/13/16 2/6/10 1/28/12 12/29/16 1/17/15 1/19/13 1/15/19 <b>Date</b> 11/28/16 3/26/15 12/20/14 11/19/11 3/21/19 11/18/14	<ul> <li>Margin (Score)         <ul> <li>-34 (118-84)</li> <li>-30 (85-55)</li> <li>-22 (88-66)</li> <li>-20 (85-65)</li> <li>-19 (71-52)</li> <li>-19 (84-65)</li> <li>-18 (85-67)</li> <li>-17 (79-62)</li> <li>-17 (84-67)</li> <li>-17 (69-52)</li> </ul> </li> <li>LOSS MARGINS     Margin (Score)     <ul> <li>-20 (85-65)         <ul> <li>-12 (76-64)</li> <li>-12 (83-71)</li> <li>-11 (82-71)</li> <li>-10 (69-59)</li> </ul> </li> </ul></li></ul>	vs. Duke at Tennessee at Florida ALABAMA at Tennessee at Florida at LSU vs. Georgia Tech vs. UConn at Florida IN RUPP ARENA Opponent ALABAMA RICHMOND TEXAS A&M TENNESSEE FLORIDA	11/6/18 2/16/13 2/4/17 1/26/21 3/2/19 3/18/14 1/5/16 12/6/20 11/24/17 2/12/13 <b>Date</b> 1/26/21 11/29/20 1/12/13 2/6/21 2/15/14	Margin (Score) -20 (85-65) -12 (83-71) -10 (69-59) -8 (81-73) -4 (71-67) -4 (71-67) -2 (73-71) -2 (61-59) -2 (66-64) LOSS MARGINS Margin (Score) -16 (64-48) -7 (71-64) -4 (82-78)	Opponent ALABAMA TEXAS A&M TENNESSEE FLORIDA TENNESSEE FLORIDA ARKANSAS LSU TENNESSEE FLORIDA IN THE SEC TOURNAMEN Opponent vs. Vanderbilt vs. Vanderbilt vs. Tennessee	Date 1/26/21 1/12/13 2/6/21 2/15/14 3/7/20 2/27/14 2/27/14 2/27/14 2/27/14 2/27/14 2/6/18 1/20/18 1/20/18 JT Date 3/15/13 3/11/12 3/16/19
Margin (Score)           35 (87-52)           34 (86-52)           31 (79-48)           27 (89-62)           26 (81-55)           24 (74-50)           23 (99-76)           22 (70-48)           22 (75-53)           20 (69-49)           ************************************	Opponent at Vanderbilt at South Carolina at Portland at South Carolina at LSU at LSU at Ole Miss at Alabama at Auburn at Georgia IN AT A NEUTRAL SITE Opponent vs. Arizona State vs. West Virginia vs. UCLA vs. Penn State vs. Abilene Christian	1/29/19 2/4/12 11/19/10 2/13/16 2/6/10 1/28/12 12/29/16 1/17/15 1/19/13 1/15/19 Date 11/28/16 3/26/15 12/20/14 11/19/11 3/21/19	<ul> <li>Margin (Score)         <ul> <li>-34 (118-84)</li> <li>-30 (85-55)</li> <li>-22 (88-66)</li> <li>-20 (85-65)</li> <li>-19 (71-52)</li> <li>-19 (84-65)</li> <li>-18 (85-67)</li> <li>-17 (79-62)</li> <li>-17 (84-67)</li> <li>-17 (69-52)</li> </ul> </li> <li>LOSS MARGINS     <ul> <li>Margin (Score)</li> <li>-20 (85-65)</li> <li>-12 (76-64)</li> <li>-12 (83-71)</li> <li>-11 (82-71)</li> </ul> </li> </ul>	vs. Duke at Tennessee at Florida ALABAMA at Tennessee at Florida at LSU vs. Georgia Tech vs. UConn at Florida IN RUPP ARENA Opponent ALABAMA RICHMOND TEXAS A&M TENNESSEE	11/6/18 2/16/13 2/4/17 1/26/21 3/2/19 3/18/14 1/5/16 12/6/20 11/24/17 2/12/13 <b>Date</b> 1/26/21 11/29/20 1/12/13 2/6/21	Margin (Score) -20 (85-65) -12 (83-71) -11 (82-71) -10 (69-59) -8 (81-73) -4 (71-67) -4 (71-67) -2 (73-71) -2 (61-59) -2 (66-64) LOSS MARGINS Margin (Score) -16 (64-48) -7 (71-64) -4 (82-78) -1 (74-73)	Opponent ALABAMA TEXAS A&M TENNESSEE FLORIDA TENNESSEE FLORIDA ARKANSAS LSU TENNESSEE FLORIDA IN THE SEC TOURNAME! Opponent vs. Vanderbilt vs. Vanderbilt vs. Mississippi State	Date 1/26/21 1/12/13 2/6/21 2/15/14 3/7/20 2/27/14 2/27/14 2/27/14 2/27/14 2/27/14 2/27/14 2/27/14 2/27/14 2/27/14 2/27/14 2/27/14 2/27/14 2/27/14 2/5/13 3/15/13 3/11/12 3/16/19 3/11/21
Margin (Score)           35 (87-52)           34 (86-52)           31 (79-48)           27 (89-62)           26 (81-55)           24 (74-50)           23 (99-76)           22 (70-48)           22 (75-53)           20 (69-49)           VICTORY MARG           Margin (Score)           46 (115-69)           39 (78-39)           39 (83-44)           38 (85-47)           35 (79-44)           32 (72-40)           30 (90-60)	Opponent at Vanderbilt at South Carolina at Portland at South Carolina at LSU at LSU at Ole Miss at Alabama at Alabama at Auburn at Georgia IN AT A NEUTRAL SITE Opponent vs. Arizona State vs. West Virginia vs. UCLA vs. Penn State vs. Abilene Christian vs. Kansas vs. Wake Forest	1/29/19 2/4/12 11/19/10 2/13/16 2/6/10 1/28/12 12/29/16 1/17/15 1/19/13 1/15/19 <b>Date</b> 11/28/16 3/26/15 12/20/14 11/19/11 3/21/19 11/18/14 3/20/10	Margin (Score)           -34 (118-84)           -30 (85-55)           -22 (88-66)           -20 (85-65)           -19 (71-52)           -19 (84-65)           -18 (85-67)           -17 (79-62)           -17 (84-67)           -17 (69-52)           -20 (85-65)           -12 (76-64)           -12 (76-64)           -11 (82-71)           -10 (69-59)           -9 (64-55)	vs. Duke at Tennessee at Florida ALABAMA at Tennessee at Florida at LSU vs. Georgia Tech vs. UConn at Florida IN RUPP ARENA Opponent ALABAMA RICHMOND TEXAS A&M TENNESSEE FLORIDA BAYLOR	11/6/18 2/16/13 2/4/17 1/26/21 3/2/19 3/18/14 1/5/16 12/6/20 11/24/17 2/12/13 <b>Date</b> 1/26/21 11/29/20 1/12/13 2/6/21 2/15/14 12/1/13	Margin (Score) -20 (85-65) -12 (83-71) -11 (82-71) -10 (69-59) -8 (81-73) -4 (71-67) -2 (73-71) -2 (61-59) -2 (66-64) LOSS MARGINS Margin (Score) -16 (64-48) -7 (71-64) -4 (82-78) -1 (74-73) -1 (61-60)	Opponent ALABAMA TEXAS A&M TENNESSEE FLORIDA TENNESSEE FLORIDA ARKANSAS LSU TENNESSEE FLORIDA IN THE SEC TOURNAME! Opponent vs. Vanderbilt vs. Vanderbilt vs. Mississippi State	Date 1/26/21 1/12/13 2/6/21 2/15/14 3/7/20 2/27/14 2/27/14 2/12/19 2/6/18 1/20/18 1/20/18 3/15/13 3/15/13 3/15/13 3/11/12 3/16/14
Margin (Score)           35 (87-52)           34 (86-52)           31 (79-48)           27 (89-62)           26 (81-55)           24 (74-50)           23 (99-76)           22 (70-48)           22 (75-53)           20 (69-49)           ICTORY MARG           Margin (Score)           39 (78-39)           39 (83-44)           38 (85-47)           35 (79-44)           32 (72-40)           30 (90-60)           29 (100-71)	Opponent at Vanderbilt at South Carolina at Portland at South Carolina at LSU at LSU at Ole Miss at Alabama at Auburn at Georgia IN AT A NEUTRAL SITE Opponent vs. Arizona State vs. West Virginia vs. UCLA vs. Penn State vs. Abilene Christian vs. Kansas vs. Wake Forest vs. ETSU	1/29/19 2/4/12 11/19/10 2/13/16 2/6/10 1/28/12 12/29/16 1/17/15 1/19/13 1/15/19 <b>Date</b> 11/28/16 3/26/15 12/20/14 11/19/11 3/21/19 11/18/14 3/20/10 3/18/10	<ul> <li>Margin (Score)         <ul> <li>-34 (118-84)</li> <li>-30 (85-55)</li> <li>-22 (88-66)</li> <li>-20 (85-65)</li> <li>-19 (71-52)</li> <li>-19 (84-65)</li> <li>-18 (85-67)</li> <li>-17 (79-62)</li> <li>-17 (84-67)</li> <li>-17 (69-52)</li> </ul> </li> <li>LOSS MARGINS     Margin (Score)     <ul> <li>-20 (85-65)         <ul> <li>-12 (76-64)</li> <li>-12 (76-64)</li> <li>-12 (83-71)</li> <li>-10 (69-59)</li> <li>-9 (64-55)</li> <li>-8 (81-73)</li> </ul> </li> </ul></li></ul>	vs. Duke at Tennessee at Florida ALABAMA at Tennessee at Florida at LSU vs. Georgia Tech vs. UConn at Florida IN RUPP ARENA Opponent ALABAMA RICHMOND TEXAS A&M TENNESSEE FLORIDA BAYLOR TENNESSEE	11/6/18 2/16/13 2/4/17 1/26/21 3/2/19 3/18/14 1/5/16 12/6/20 11/24/17 2/12/13 <b>Date</b> 1/26/21 11/29/20 1/12/13 2/6/21 2/15/14 12/1/13 3/7/20	Margin (Score) -20 (85-65) -12 (83-71) -11 (82-71) -10 (69-59) -8 (81-73) -4 (71-67) -2 (73-71) -2 (61-59) -2 (66-64) LOSS MARGINS Margin (Score) -16 (64-48) -7 (71-64) -4 (82-78) -1 (74-73) -1 (61-60) LOSS MARGINS	Opponent ALABAMA TEXAS A&M TENNESSEE FLORIDA TENNESSEE FLORIDA ARKANSAS LSU TENNESSEE FLORIDA IN THE SEC TOURNAME! Opponent vs. Vanderbilt vs. Vanderbilt vs. Vanderbilt vs. Vanderbilt vs. Tennessee vs. Mississippi State vs. Florida	Date 1/26/21 1/12/13 2/6/21 2/15/14 3/7/20 2/27/14 2/27/14 2/12/19 2/6/18 1/20/18 VT Date 3/15/13 3/11/12 3/16/14 ENT
Iargin (Score)           35 (87-52)           34 (86-52)           31 (79-48)           27 (89-62)           26 (81-55)           24 (74-50)           23 (99-76)           22 (75-53)           20 (69-49)           ICTORY MARG           Iargin (Score)           46 (115-69)           39 (78-39)           39 (83-44)           38 (85-47)           35 (79-44)           32 (72-40)           30 (90-60)           29 (100-71)           29 (74-45)	Opponent at Vanderbilt at South Carolina at Portland at South Carolina at LSU at LSU at Ole Miss at Alabama at Alabama at Alaburn at Georgia IN AT A NEUTRAL SITE Opponent vs. Arizona State vs. West Virginia vs. UCLA vs. Penn State vs. Abilene Christian vs. Kansas vs. Wake Forest vs. Tennessee	1/29/19 2/4/12 11/19/10 2/13/16 2/6/10 1/28/12 12/29/16 1/17/15 1/19/13 1/15/19 <b>Date</b> 11/28/16 3/26/15 12/20/14 11/19/11 3/21/19 11/18/14 3/20/10 3/18/10 3/13/10	<ul> <li>Margin (Score)         <ul> <li>-34 (118-84)</li> <li>-30 (85-55)</li> <li>-22 (88-66)</li> <li>-20 (85-65)</li> <li>-19 (71-52)</li> <li>-19 (84-65)</li> <li>-18 (85-67)</li> <li>-17 (79-62)</li> <li>-17 (84-67)</li> <li>-17 (69-52)</li> </ul> </li> <li>LOSS MARGINS MARGINS Margin (Score)</li> <ul> <li>-20 (85-65)</li> <li>-12 (76-64)</li> <li>-12 (83-71)</li> <li>-11 (82-71)</li> <li>-10 (69-59)</li> <li>-9 (64-55)</li> <li>-8 (81-73)</li> <li>-6 (79-73)</li> </ul> </ul>	vs. Duke at Tennessee at Florida ALABAMA at Tennessee at Florida at LSU vs. Georgia Tech vs. UConn at Florida IN RUPP ARENA Opponent ALABAMA RICHMOND TEXAS A&M TENNESSEE FLORIDA BAYLOR TENNESSEE KANSAS	11/6/18 2/16/13 2/4/17 1/26/21 3/2/19 3/18/14 1/5/16 12/6/20 11/24/17 2/12/13 <b>Date</b> 1/26/21 11/29/20 1/12/13 2/6/21 2/15/14 12/1/13 3/7/20 1/28/17	Margin (Score) -20 (85-65) -12 (83-71) -10 (69-59) -8 (81-73) -4 (71-67) -2 (73-71) -2 (61-59) -2 (66-64) LOSS MARGINS -16 (64-48) -7 (71-64) -4 (82-78) -1 (61-60) LOSS MARGINS Margin (Score)	Opponent ALABAMA TEXAS A&M TENNESSEE FLORIDA TENNESSEE FLORIDA ARKANSAS LSU TENNESSEE FLORIDA IN THE SEC TOURNAMEN Opponent vs. Vanderbilt vs. Vanderbilt vs. Tennessee vs. Mississippi State vs. Florida IN THE NCAA TOURNAM Opponent	Date 1/26/21 1/12/13 2/6/21 2/15/14 3/7/20 2/27/14 2/27/14 2/27/14 2/27/14 2/27/14 2/27/14 2/27/14 2/27/14 2/27/14 2/27/14 2/5/13 3/15/13 3/11/12 3/16/19 3/11/21 3/16/14 ENT Date
Itargin (Score)           35 (87-52)           34 (86-52)           31 (79-48)           27 (89-62)           26 (81-55)           24 (74-50)           23 (99-76)           22 (70-48)           22 (75-53)           20 (69-49)           ICTORY MARG           Iargin (Score)           46 (115-69)           39 (78-39)           39 (83-44)           38 (85-47)           35 (79-44)           32 (72-40)           30 (90-60)           29 (100-71)           29 (74-45)           28 (85-57)	Opponent at Vanderbilt at South Carolina at Portland at South Carolina at LSU at LSU at Ole Miss at Alabama at Alabama at Auburn at Georgia IN AT A NEUTRAL SITE Opponent vs. Arizona State vs. West Virginia vs. UCLA vs. Penn State vs. Abilene Christian vs. Kansas vs. Wake Forest vs. Kansas vs. Wake Forest vs. ETSU vs. Stony Brook	1/29/19 2/4/12 11/19/10 2/13/16 2/6/10 1/28/12 12/29/16 1/17/15 1/19/13 1/15/19 <b>Date</b> 11/28/16 3/26/15 12/20/14 11/19/11 3/21/19 11/18/14 3/20/10 3/18/10 3/13/10 3/17/16	<ul> <li>Margin (Score)         <ul> <li>-34 (118-84)</li> <li>-30 (85-55)</li> <li>-22 (88-66)</li> <li>-20 (85-65)</li> <li>-19 (71-52)</li> <li>-19 (84-65)</li> <li>-18 (85-67)</li> <li>-17 (79-62)</li> <li>-17 (69-52)</li> </ul> </li> <li>LOSS MARGINS     <ul> <li>Margin (Score)</li> <li>-20 (85-65)</li> <li>-12 (76-64)</li> <li>-12 (76-64)</li> <li>-12 (83-71)</li> <li>-11 (82-71)</li> <li>-10 (69-55)</li> <li>-8 (81-73)</li> <li>-6 (79-73)</li> <li>-5 (97-92)</li> </ul> </li> </ul>	vs. Duke at Tennessee at Florida ALABAMA at Tennessee at Florida at LSU vs. Georgia Tech vs. UConn at Florida IN RUPP ARENA Opponent ALABAMA RICHMOND TEXAS A&M TENNESSEE FLORIDA BAYLOR TENNESSEE KANSAS UCLA	11/6/18 2/16/13 2/4/17 1/26/21 3/2/19 3/18/14 1/5/16 12/6/20 11/24/17 2/12/13 <b>Date</b> 1/26/21 11/29/20 1/12/13 2/6/21 2/15/14 12/1/13 3/7/20 1/28/17 12/3/16	Margin (Score) -20 (85-65) -12 (83-71) -10 (69-59) -8 (81-73) -4 (71-67) -4 (71-67) -2 (73-71) -2 (61-59) -2 (66-64) LOSS MARGINS Margin (Score) -1 (74-73) -1 (61-60) LOSS MARGINS	Opponent ALABAMA TEXAS A&M TENNESSEE FLORIDA TENNESSEE FLORIDA ARKANSAS LSU TENNESSEE FLORIDA IN THE SEC TOURNAME! Opponent vs. Vanderbilt vs. Vanderbilt vs. Tennessee vs. Mississippi State vs. Florida IN THE NCAA TOURNAM Opponent vs. Wisconsin	Date           1/26/21           1/12/13           2/6/21           2/15/14           3/7/20           2/27/21           2/27/14           2/27/14           2/27/14           2/27/14           2/12/19           2/6/18           1/20/18           3/15/13           3/11/12           3/16/14           ENT           Date           4/4/15
Itargin (Score)           35 (87-52)           36 (86-52)           31 (79-48)           27 (89-62)           26 (81-55)           24 (74-50)           23 (99-76)           22 (70-48)           22 (75-53)           20 (69-49)           ICTORY MARG           Iargin (Score)           46 (115-69)           39 (78-39)           39 (78-39)           39 (83-44)           38 (85-47)           35 (79-44)           32 (72-40)           30 (90-60)           29 (100-71)           29 (74-45)           28 (85-57)	Opponent at Vanderbilt at South Carolina at Portland at South Carolina at LSU at LSU at Ole Miss at Alabama at Alabama at Alaburn at Georgia IN AT A NEUTRAL SITE Opponent vs. Arizona State vs. West Virginia vs. UCLA vs. Penn State vs. Abilene Christian vs. Kansas vs. Wake Forest vs. Tennessee	1/29/19 2/4/12 11/19/10 2/13/16 2/6/10 1/28/12 12/29/16 1/17/15 1/19/13 1/15/19 <b>Date</b> 11/28/16 3/26/15 12/20/14 11/19/11 3/21/19 11/18/14 3/20/10 3/18/10 3/13/10	<ul> <li>Margin (Score)         <ul> <li>-34 (118-84)</li> <li>-30 (85-55)</li> <li>-22 (88-66)</li> <li>-20 (85-65)</li> <li>-19 (71-52)</li> <li>-19 (84-65)</li> <li>-18 (85-67)</li> <li>-17 (79-62)</li> <li>-17 (84-67)</li> <li>-17 (69-52)</li> </ul> </li> <li>LOSS MARGINS MARGINS Margin (Score)</li> <ul> <li>-20 (85-65)</li> <li>-12 (76-64)</li> <li>-12 (83-71)</li> <li>-11 (82-71)</li> <li>-10 (69-59)</li> <li>-9 (64-55)</li> <li>-8 (81-73)</li> <li>-6 (79-73)</li> </ul> </ul>	vs. Duke at Tennessee at Florida ALABAMA at Tennessee at Florida at LSU vs. Georgia Tech vs. UConn at Florida IN RUPP ARENA Opponent ALABAMA RICHMOND TEXAS A&M TENNESSEE FLORIDA BAYLOR TENNESSEE KANSAS	11/6/18 2/16/13 2/4/17 1/26/21 3/2/19 3/18/14 1/5/16 12/6/20 11/24/17 2/12/13 <b>Date</b> 1/26/21 11/29/20 1/12/13 2/6/21 2/15/14 12/1/13 3/7/20 1/28/17	Margin (Score) -20 (85-65) -12 (83-71) -10 (69-59) -8 (81-73) -4 (71-67) -2 (73-71) -2 (61-59) -2 (66-64) LOSS MARGINS -16 (64-48) -7 (71-64) -4 (82-78) -1 (61-60) LOSS MARGINS Margin (Score)	Opponent ALABAMA TEXAS A&M TENNESSEE FLORIDA TENNESSEE FLORIDA ARKANSAS LSU TENNESSEE FLORIDA IN THE SEC TOURNAMEN Opponent vs. Vanderbilt vs. Vanderbilt vs. Tennessee vs. Mississippi State vs. Florida IN THE NCAA TOURNAM Opponent	Date 1/26/21 1/12/13 2/6/21 2/15/14 3/7/20 2/27/14 2/27/14 2/27/14 2/27/14 2/27/14 2/27/14 2/27/14 2/27/14 2/27/14 2/27/14 2/5/13 3/15/13 3/11/12 3/16/19 3/11/21 3/16/14 ENT Date
Itargin (Score)           35 (87-52)           34 (86-52)           31 (79-48)           27 (89-62)           26 (81-55)           24 (74-50)           23 (99-76)           22 (70-48)           22 (75-53)           20 (69-49)           ICTORY MARG           Iargin (Score)           46 (115-69)           39 (78-39)           39 (83-44)           38 (85-47)           35 (79-44)           32 (72-40)           30 (90-60)           29 (100-71)           29 (74-45)           28 (85-57)	Opponent at Vanderbilt at South Carolina at Portland at South Carolina at LSU at LSU at Ole Miss at Alabama at Alabama at Auburn at Georgia IN AT A NEUTRAL SITE Opponent vs. Arizona State vs. West Virginia vs. UCLA vs. Penn State vs. Abilene Christian vs. Kansas vs. Wake Forest vs. Kansas vs. Wake Forest vs. ETSU vs. Stony Brook	1/29/19 2/4/12 11/19/10 2/13/16 2/6/10 1/28/12 12/29/16 1/17/15 1/19/13 1/15/19 <b>Date</b> 11/28/16 3/26/15 12/20/14 11/19/11 3/21/19 11/18/14 3/20/10 3/18/10 3/13/10 3/17/16	<ul> <li>Margin (Score)         <ul> <li>-34 (118-84)</li> <li>-30 (85-55)</li> <li>-22 (88-66)</li> <li>-20 (85-65)</li> <li>-19 (71-52)</li> <li>-19 (84-65)</li> <li>-18 (85-67)</li> <li>-17 (79-62)</li> <li>-17 (69-52)</li> </ul> </li> <li>LOSS MARGINS     <ul> <li>Margin (Score)</li> <li>-20 (85-65)</li> <li>-12 (76-64)</li> <li>-12 (76-64)</li> <li>-12 (83-71)</li> <li>-11 (82-71)</li> <li>-10 (69-55)</li> <li>-8 (81-73)</li> <li>-6 (79-73)</li> <li>-5 (97-92)</li> </ul> </li> </ul>	vs. Duke at Tennessee at Florida ALABAMA at Tennessee at Florida at LSU vs. Georgia Tech vs. UConn at Florida IN RUPP ARENA Opponent ALABAMA RICHMOND TEXAS A&M TENNESSEE FLORIDA BAYLOR TENNESSEE KANSAS UCLA	11/6/18 2/16/13 2/4/17 1/26/21 3/2/19 3/18/14 1/5/16 12/6/20 11/24/17 2/12/13 <b>Date</b> 1/26/21 11/29/20 1/12/13 2/6/21 2/15/14 12/1/13 3/7/20 1/28/17 12/3/16	Margin (Score) -20 (85-65) -12 (83-71) -11 (82-71) -10 (69-59) -8 (81-73) -4 (71-67) -4 (71-67) -2 (73-71) -2 (61-59) -2 (66-64) LOSS MARGINS Margin (Score) -1 (61-60) LOSS MARGINS Margin (Score) -7 (71-64) -7 (73-66)	Opponent ALABAMA TEXAS A&M TENNESSEE FLORIDA TENNESSEE FLORIDA ARKANSAS LSU TENNESSEE FLORIDA IN THE SEC TOURNAMET Opponent vs. Vanderbilt vs. Vanderbilt vs. Tennessee vs. Mississippi State vs. Florida	Date 1/26/21 1/12/13 2/6/21 2/27/14 2/27/14 2/27/14 2/27/14 2/27/14 2/27/14 2/27/18 1/20/18 1/20/18 3/15/13 3/15/13 3/11/12 3/16/19 3/11/21 3/16/14 ENT Date 4/4/15 3/27/10
Itargin (Score)           35 (87-52)           34 (86-52)           31 (79-48)           27 (89-62)           26 (81-55)           24 (74-50)           23 (99-76)           22 (70-48)           22 (75-53)           20 (69-49)           ICTORY MARG           Iargin (Score)           46 (115-69)           39 (78-34)           38 (85-47)           38 (79-44)           32 (72-40)           30 (90-60)           29 (74-45)           28 (85-57)           26 (85-59)	Opponent at Vanderbilt at South Carolina at Portland at South Carolina at LSU at LSU at Ole Miss at Alabama at Auburn at Georgia IN AT A NEUTRAL SITE Opponent vs. Arizona State vs. West Virginia vs. UCLA vs. Penn State vs. Abilene Christian vs. Kansas vs. Wake Forest vs. ETSU vs. Tennessee vs. Stony Brook vs. Alabama	1/29/19 2/4/12 11/19/10 2/13/16 2/6/10 1/28/12 12/29/16 1/17/15 1/19/13 1/15/19 <b>Date</b> 11/28/16 3/26/15 12/20/14 11/19/11 3/21/19 11/18/14 3/20/10 3/18/10 3/13/10 3/17/16 3/11/16	<ul> <li>Margin (Score)         <ul> <li>-34 (118-84)</li> <li>-30 (85-55)</li> <li>-22 (88-66)</li> <li>-20 (85-65)</li> <li>-19 (71-52)</li> <li>-19 (84-65)</li> <li>-18 (85-67)</li> <li>-17 (79-62)</li> <li>-17 (84-67)</li> <li>-17 (69-52)</li> </ul> </li> <li>LOSS MARGINS Margin (Score)         <ul> <li>-20 (85-65)</li> <li>-12 (76-64)</li> <li>-12 (83-71)</li> <li>-11 (82-71)</li> <li>-10 (69-59)</li> <li>-9 (64-55)</li> <li>-8 (81-73)</li> <li>-6 (79-73)</li> <li>-5 (97-92)</li> <li>-4 (71-67)</li> </ul> </li> </ul>	vs. Duke at Tennessee at Florida ALABAMA at Tennessee at Florida at LSU vs. Georgia Tech vs. UConn at Florida IN RUPP ARENA Opponent ALABAMA RICHMOND TEXAS A&M TENNESSEE FLORIDA BAYLOR TENNESSEE KANSAS UCLA FLORIDA	11/6/18 2/16/13 2/4/17 1/26/21 3/2/19 3/18/14 1/5/16 12/6/20 11/24/17 2/12/13 <b>Date</b> 1/26/21 11/29/20 1/12/13 2/6/21 2/15/14 12/1/13 3/7/20 1/28/17 12/3/16	Margin (Score) -20 (85-65) -12 (83-71) -10 (69-59) -8 (81-73) -4 (71-67) -4 (71-67) -2 (73-71) -2 (61-59) -2 (66-64) LOSS MARGINS Margin (Score) -16 (64-48) -7 (71-64) -4 (82-78) -1 (61-60) LOSS MARGINS Margin (Score) -7 (71-64) -7 (73-66) -6 (77-71)	Opponent ALABAMA TEXAS A&M TENNESSEE FLORIDA TENNESSEE FLORIDA ARKANSAS LSU TENNESSEE FLORIDA IN THE SEC TOURNAMEI Opponent vs. Vanderbilt vs. Tennessee vs. Mississippi State vs. Florida IN THE NCAA TOURNAM Opponent vs. Wisconsin vs. West Virginia vs. Auburn	Date 1/26/21 1/12/13 2/6/21 2/15/14 3/7/20 2/27/14 2/27/14 2/27/14 2/27/18 1/20/18 1/20/18 1/20/18 3/15/13 3/15/13 3/15/14 ENT Date 4/4/15 3/27/10 3/31/19
largin (Score) 35 (87-52) 34 (86-52) 31 (79-48) 27 (89-62) 26 (81-55) 24 (74-50) 23 (99-76) 22 (70-48) 22 (70-48) 22 (75-53) 20 (69-49) ICTORY MARG 1argin (Score) 39 (83-44) 38 (85-47) 35 (79-44) 32 (72-40) 30 (90-60) 29 (100-71) 29 (74-45) 28 (85-57) 26 (85-59) ICTORY MARG	Opponent at Vanderbilt at South Carolina at Portland at South Carolina at LSU at LSU at Ole Miss at Alabama at Auburn at Georgia IN AT A NEUTRAL SITE Opponent vs. Arizona State vs. West Virginia vs. UCLA vs. Penn State vs. Abilene Christian vs. Kansas vs. Wake Forest vs. ETSU vs. Tennessee vs. Stony Brook vs. Alabama IN IN RUPP ARENA IN TH	1/29/19 2/4/12 11/19/10 2/13/16 2/6/10 1/28/12 12/29/16 1/17/15 1/19/13 1/15/19 <b>Date</b> 11/28/16 3/26/15 12/20/14 11/19/11 3/21/19 11/18/14 3/20/10 3/18/10 3/13/10 3/17/16 3/11/16 <b>IE SEC</b>	Margin (Score)           -34 (118-84)           -30 (85-55)           -22 (88-66)           -20 (85-65)           -19 (71-52)           -19 (84-65)           -18 (85-67)           -17 (79-62)           -17 (84-67)           -17 (69-52)           LOSS MARGINS           Margin (Score)           -20 (85-65)           -12 (76-64)           -12 (83-71)           -11 (82-71)           -10 (69-59)           -9 (64-55)           -8 (81-73)           -6 (79-73)           -5 (97-92)           -4 (71-67)           LOSS MARGINS	vs. Duke at Tennessee at Florida ALABAMA at Tennessee at Florida at LSU vs. Georgia Tech vs. UConn at Florida IN RUPP ARENA Opponent ALABAMA RICHMOND TEXAS A&M TENNESSEE FLORIDA BAYLOR TENNESSEE KANSAS UCLA FLORIDA IN SEC PLAY	11/6/18 2/16/13 2/4/17 1/26/21 3/2/19 3/18/14 1/5/16 12/6/20 11/24/17 2/12/13 <b>Date</b> 1/26/21 11/29/20 1/12/13 2/6/21 2/15/14 12/1/13 3/7/20 1/28/17 12/3/16 2/27/21	Margin (Score) -20 (85-65) -12 (83-71) -11 (82-71) -10 (69-59) -8 (81-73) -4 (71-67) -2 (73-71) -2 (61-59) -2 (66-64) LOSS MARGINS Margin (Score) -16 (64-48) -7 (71-64) -4 (82-78) -1 (61-60) LOSS MARGINS Margin (Score) -7 (71-64) -7 (73-66) -6 (77-71) -6 (73-67)	Opponent ALABAMA TEXAS A&M TENNESSEE FLORIDA TENNESSEE FLORIDA ARKANSAS LSU TENNESSEE FLORIDA IN THE SEC TOURNAME! Opponent vs. Vanderbilt vs. Vanderbilt vs. Vanderbilt vs. Tennessee vs. Mississippi State vs. Florida IN THE NCAA TOURNAM Opponent vs. Wisconsin vs. West Virginia vs. Auburn vs. Indiana	Date 1/26/21 1/12/13 2/6/21 2/15/14 3/7/20 2/27/21 2/27/14 2/27/14 2/27/14 2/27/10 3/15/13 3/11/22 3/16/19 3/11/21 3/16/14 ENT Date 4/4/15 3/27/10 3/31/19 3/19/16
largin (Score) 35 (87-52) 34 (86-52) 31 (79-48) 27 (89-62) 26 (81-55) 24 (74-50) 23 (99-76) 22 (70-48) 22 (70-48) 22 (75-53) 20 (69-49) ICTORY MARG Iargin (Score) 39 (83-44) 38 (85-47) 39 (83-44) 38 (85-47) 35 (79-44) 32 (72-40) 30 (90-60) 29 (100-71) 29 (74-45) 28 (85-57) 26 (85-59) ICTORY MARG	Opponent at Vanderbilt at South Carolina at Portland at South Carolina at LSU at LSU at Ole Miss at Alabama at Auburn at Georgia IN AT A NEUTRAL SITE Opponent vs. Arizona State vs. West Virginia vs. UCLA vs. Penn State vs. Abilene Christian vs. Kansas vs. Wake Forest vs. ETSU vs. Tennessee vs. Stony Brook vs. Alabama	1/29/19 2/4/12 11/19/10 2/13/16 2/6/10 1/28/12 12/29/16 1/17/15 1/19/13 1/15/19 <b>Date</b> 11/28/16 3/26/15 12/20/14 11/19/11 3/21/19 11/18/14 3/20/10 3/18/10 3/13/10 3/17/16 3/11/16	<ul> <li>Margin (Score)         <ul> <li>-34 (118-84)</li> <li>-30 (85-55)</li> <li>-22 (88-66)</li> <li>-20 (85-65)</li> <li>-19 (71-52)</li> <li>-19 (84-65)</li> <li>-18 (85-67)</li> <li>-17 (79-62)</li> <li>-17 (84-67)</li> <li>-17 (69-52)</li> </ul> </li> <li>LOSS MARGINS Margin (Score)         <ul> <li>-20 (85-65)</li> <li>-12 (76-64)</li> <li>-12 (83-71)</li> <li>-11 (82-71)</li> <li>-10 (69-59)</li> <li>-9 (64-55)</li> <li>-8 (81-73)</li> <li>-6 (79-73)</li> <li>-5 (97-92)</li> <li>-4 (71-67)</li> </ul> </li> </ul>	vs. Duke at Tennessee at Florida ALABAMA at Tennessee at Florida at LSU vs. Georgia Tech vs. UConn at Florida IN RUPP ARENA Opponent ALABAMA RICHMOND TEXAS A&M TENNESSEE FLORIDA BAYLOR TENNESSEE KANSAS UCLA FLORIDA	11/6/18 2/16/13 2/4/17 1/26/21 3/2/19 3/18/14 1/5/16 12/6/20 11/24/17 2/12/13 <b>Date</b> 1/26/21 11/29/20 1/12/13 2/6/21 2/15/14 12/1/13 3/7/20 1/28/17 12/3/16 2/27/21 <b>Date</b>	Margin (Score) -20 (85-65) -12 (83-71) -10 (69-59) -8 (81-73) -4 (71-67) -4 (71-67) -2 (73-71) -2 (61-59) -2 (66-64) LOSS MARGINS Margin (Score) -16 (64-48) -7 (71-64) -4 (82-78) -1 (61-60) LOSS MARGINS Margin (Score) -7 (71-64) -7 (73-66) -6 (77-71)	Opponent ALABAMA TEXAS A&M TENNESSEE FLORIDA TENNESSEE FLORIDA ARKANSAS LSU TENNESSEE FLORIDA IN THE SEC TOURNAMEI Opponent vs. Vanderbilt vs. Tennessee vs. Mississippi State vs. Florida IN THE NCAA TOURNAM Opponent vs. Wisconsin vs. West Virginia vs. Auburn	Date 1/26/21 1/12/13 2/6/21 2/15/14 3/7/20 2/27/14 2/27/14 2/27/14 2/27/18 1/20/18 1/20/18 1/20/18 3/15/13 3/15/13 3/15/14 ENT Date 4/4/15 3/27/10 3/31/19
largin (Score)         35 (87-52)         34 (86-52)         31 (79-48)         27 (89-62)         26 (81-55)         24 (74-50)         23 (99-76)         22 (75-53)         20 (69-49)         ICTORY MARG         largin (Score)         39 (78-39)         39 (78-39)         39 (78-39)         30 (90-60)         29 (100-71)         29 (74-45)         28 (85-57)         26 (85-59)         ICTORY MARG	Opponent at Vanderbilt at South Carolina at Portland at South Carolina at LSU at LSU at Ole Miss at Alabama at Auburn at Georgia IN AT A NEUTRAL SITE Opponent vs. Arizona State vs. West Virginia vs. UCLA vs. Penn State vs. Abilene Christian vs. Kansas vs. Wake Forest vs. ETSU vs. Tennessee vs. Stony Brook vs. Alabama IN IN RUPP ARENA IN TH	1/29/19 2/4/12 11/19/10 2/13/16 2/6/10 1/28/12 12/29/16 1/17/15 1/19/13 1/15/19 <b>Date</b> 11/28/16 3/26/15 12/20/14 11/19/11 3/21/19 11/18/14 3/20/10 3/18/10 3/13/10 3/17/16 3/11/16 <b>IE SEC</b>	Margin (Score)           -34 (118-84)           -30 (85-55)           -22 (88-66)           -20 (85-65)           -19 (71-52)           -19 (84-65)           -18 (85-67)           -17 (79-62)           -17 (84-67)           -17 (69-52)           LOSS MARGINS           Margin (Score)           -20 (85-65)           -12 (76-64)           -12 (83-71)           -11 (82-71)           -10 (69-59)           -9 (64-55)           -8 (81-73)           -6 (79-73)           -5 (97-92)           -4 (71-67)           LOSS MARGINS	vs. Duke at Tennessee at Florida ALABAMA at Tennessee at Florida at LSU vs. Georgia Tech vs. UConn at Florida IN RUPP ARENA Opponent ALABAMA RICHMOND TEXAS A&M TENNESSEE FLORIDA BAYLOR TENNESSEE KANSAS UCLA FLORIDA IN SEC PLAY	11/6/18 2/16/13 2/4/17 1/26/21 3/2/19 3/18/14 1/5/16 12/6/20 11/24/17 2/12/13 <b>Date</b> 1/26/21 11/29/20 1/12/13 2/6/21 2/15/14 12/1/13 3/7/20 1/28/17 12/3/16 2/27/21	Margin (Score) -20 (85-65) -12 (83-71) -11 (82-71) -10 (69-59) -8 (81-73) -4 (71-67) -2 (73-71) -2 (61-59) -2 (66-64) LOSS MARGINS Margin (Score) -16 (64-48) -7 (71-64) -4 (82-78) -1 (61-60) LOSS MARGINS Margin (Score) -7 (71-64) -7 (73-66) -6 (77-71) -6 (73-67)	Opponent ALABAMA TEXAS A&M TENNESSEE FLORIDA TENNESSEE FLORIDA ARKANSAS LSU TENNESSEE FLORIDA IN THE SEC TOURNAME! Opponent vs. Vanderbilt vs. Vanderbilt vs. Vanderbilt vs. Tennessee vs. Mississippi State vs. Florida IN THE NCAA TOURNAM Opponent vs. Wisconsin vs. West Virginia vs. Auburn vs. Indiana	Date 1/26/21 1/12/13 2/6/21 2/15/14 3/7/20 2/27/21 2/27/14 2/27/14 2/27/14 2/27/10 3/15/13 3/11/22 3/16/19 3/11/21 3/16/14 ENT Date 4/4/15 3/27/10 3/31/19 3/19/16
largin (Score)         35 (87-52)         34 (86-52)         31 (79-48)         27 (89-62)         26 (81-55)         24 (74-50)         23 (99-76)         22 (75-53)         20 (69-49)         ICTORY MARG         largin (Score)         46 (115-69)         39 (78-39)         39 (83-44)         38 (85-47)         35 (79-44)         32 (72-40)         30 (90-60)         29 (100-71)         29 (74-45)         28 (85-57)         26 (85-59)         ICTORY MARG         largin (Score)         49 (86-37)	Opponent at Vanderbilt at South Carolina at Portland at South Carolina at LSU at LSU at Ole Miss at Alabama at Alabama at Auburn at Georgia IN AT A NEUTRAL SITE Opponent vs. Arizona State vs. West Virginia vs. UCLA vs. Penn State vs. West Porest vs. Kansas vs. Wake Forest vs. ETSU vs. Tennessee vs. Stony Brook vs. Alabama IN IN RUPP ARENA IN TH Opponent MISSOURI	1/29/19 2/4/12 11/19/10 2/13/16 2/6/10 1/28/12 12/29/16 1/17/15 1/19/13 1/15/19 Date 11/28/16 3/26/15 12/20/14 11/19/11 3/21/19 11/18/14 3/20/10 3/18/10 3/13/10 3/17/16 3/11/16 HE SEC Date 1/13/15	Margin (Score)           -34 (118-84)           -30 (85-55)           -22 (88-66)           -20 (85-65)           -19 (71-52)           -19 (84-65)           -18 (85-67)           -17 (79-62)           -17 (84-67)           -17 (69-52)           -           -           -00 (85-65)           -12 (76-64)           -12 (83-71)           -11 (82-71)           -10 (69-59)           -9 (64-55)           -8 (81-73)           -6 (79-73)           -5 (97-92)           -4 (71-67)           LOSS MARGINS           Margin (Score)           -30 (85-55)	vs. Duke at Tennessee at Florida ALABAMA at Tennessee at Florida at LSU vs. Georgia Tech vs. UConn at Florida IN RUPP ARENA Opponent ALABAMA RICHMOND TEXAS A&M TENNESSEE FLORIDA BAYLOR TENNESSEE KANSAS UCLA FLORIDA IN SEC PLAY Opponent at Tennessee	11/6/18 2/16/13 2/4/17 1/26/21 3/2/19 3/18/14 1/5/16 12/6/20 11/24/17 2/12/13 <b>Date</b> 1/26/21 11/29/20 1/12/13 2/6/21 2/15/14 12/1/13 3/7/20 1/28/17 12/3/16 2/27/21 <b>Date</b> 2/16/13	Margin (Score) -20 (85-65) -12 (83-71) -10 (69-59) -8 (81-73) -4 (71-67) -4 (71-67) -2 (73-71) -2 (61-59) -2 (66-64) LOSS MARGINS Margin (Score) -16 (64-48) -7 (71-64) -4 (82-78) -1 (61-60) LOSS MARGINS Margin (Score) -7 (71-64) -7 (73-66) -6 (77-71) -6 (73-67) -6 (60-54) -3 (61-58)	Opponent ALABAMA TEXAS A&M TENNESSEE FLORIDA TENNESSEE FLORIDA ARKANSAS LSU TENNESSEE FLORIDA IN THE SEC TOURNAME Opponent vs. Vanderbilt vs. Vanderbilt vs. Tennessee vs. Mississippi State vs. Florida IN THE NCAA TOURNAM Opponent vs. Wisconsin vs. West Virginia vs. Auburn vs. Indiana vs. UConn vs. Kansas State	Date 1/26/21 1/12/13 2/6/21 2/15/14 3/7/20 2/27/14 2/27/14 2/27/14 2/27/14 2/27/14 2/27/14 2/27/14 3/15/13 3/11/12 3/16/19 3/11/21 3/16/14 ENT Date 4/4/15 3/27/10 3/31/19 3/19/16 3/7/2014 3/22/18
Iargin (Score)           35 (87-52)           34 (86-52)           31 (79-48)           27 (89-62)           26 (81-55)           24 (74-50)           23 (99-76)           22 (70-48)           22 (75-53)           20 (69-49)           ICTORY MARG           Iargin (Score)           46 (115-69)           39 (78-39)           39 (78-39)           39 (78-44)           32 (72-40)           30 (90-60)           29 (100-71)           29 (74-45)           28 (85-57)           26 (85-59)           ICTORY MARG           Iargin (Score)           49 (86-37)           42 (100-58)	Opponent at Vanderbilt at South Carolina at Portland at South Carolina at LSU at LSU at Ole Miss at Alabama at Auburn at Georgia IN AT A NEUTRAL SITE Opponent vs. Arizona State vs. West Virginia vs. UCLA vs. Penn State vs. West Virginia vs. UCLA vs. Penn State vs. Abilene Christian vs. Kansas vs. Wake Forest vs. ETSU vs. Tennessee vs. Stony Brook vs. Alabama IN IN RUPP ARENA IN TH Opponent MISSOURI TEXAS A&M	1/29/19 2/4/12 11/19/10 2/13/16 2/6/10 1/28/12 12/29/16 1/17/15 1/19/13 1/15/19 Date 11/28/16 3/26/15 12/20/14 11/19/11 3/21/19 11/18/14 3/20/10 3/13/10 3/13/10 3/13/16 3/11/16 HE SEC Date 1/13/15 1/3/17	Margin (Score)           -34 (118-84)           -30 (85-55)           -22 (88-66)           -20 (85-65)           -19 (71-52)           -19 (84-65)           -18 (85-67)           -17 (79-62)           -17 (69-52)           -           - LOSS MARGINS           Margin (Score)           -20 (85-65)           -12 (76-64)           -12 (83-71)           -11 (82-71)           -10 (69-59)           -9 (64-55)           -8 (81-73)           -6 (79-73)           -5 (97-92)           -4 (71-67)           LOSS MARGINS           Margin (Score)           -30 (85-55)           -22 (88-66)	vs. Duke at Tennessee at Florida ALABAMA at Tennessee at Florida at LSU vs. Georgia Tech vs. UConn at Florida IN RUPP ARENA Opponent ALABAMA RICHMOND TEXAS A&M TENNESSEE FLORIDA BAYLOR TENNESSEE FLORIDA BAYLOR TENNESSEE KANSAS UCLA FLORIDA IN SEC PLAY Opponent at Tennessee at Florida	11/6/18 2/16/13 2/4/17 1/26/21 3/2/19 3/18/14 1/5/16 12/6/20 11/24/17 2/12/13 <b>Date</b> 1/26/21 11/29/20 1/12/13 2/6/21 2/15/14 12/1/13 3/7/20 1/28/17 12/3/16 2/27/21 <b>Date</b> 2/16/13 2/4/17	<ul> <li>Margin (Score)         <ul> <li>-20 (85-65)</li> <li>-12 (83-71)</li> <li>-11 (82-71)</li> <li>-0 (69-59)</li> <li>-8 (81-73)</li> <li>-4 (71-67)</li> <li>-4 (71-67)</li> <li>-2 (73-71)</li> <li>-2 (66-64)</li> </ul> </li> <li>LOSS MARGINS I Margin (Score)         <ul> <li>-16 (64-48)</li> <li>-7 (71-64)</li> <li>-4 (82-78)</li> <li>-1 (61-60)</li> </ul> </li> <li>LOSS MARGINS I Margin (Score)         <ul> <li>-7 (71-64)</li> <li>-7 (73-66)</li> <li>-6 (77-71)</li> <li>-6 (60-54)</li> <li>-3 (61-58)</li> <li>-3 (65-62)</li> </ul> </li> </ul>	Opponent ALABAMA TEXAS A&M TENNESSEE FLORIDA TENNESSEE FLORIDA ARKANSAS LSU TENNESSEE FLORIDA IN THE SEC TOURNAMEI Opponent vs. Vanderbilt vs. Tennessee vs. Mississippi State vs. Florida IN THE NCAA TOURNAM Opponent vs. Wisconsin vs. West Virginia vs. Auburn vs. Indiana vs. UConn vs. Kansas State vs. North Carolina	Date 1/26/21 1/12/13 2/6/21 2/15/14 3/7/20 2/27/14 2/27/14 2/27/14 2/27/18 1/20/18 T Date 3/15/13 3/11/12 3/16/19 3/11/21 3/16/14 ENT Date 4/4/15 3/27/10 3/31/19 3/19/16 3/7/2014 3/22/18 3/26/17
Itargin (Score)           35 (87-52)           34 (86-52)           31 (79-48)           27 (89-62)           26 (81-55)           24 (74-50)           23 (99-76)           22 (70-48)           22 (75-53)           20 (69-49)           ICTORY MARG           Iargin (Score)           46 (115-69)           39 (78-39)           38 (85-47)           35 (79-44)           32 (72-40)           30 (90-60)           29 (100-71)           29 (74-45)           28 (85-57)           26 (85-59)           ICTORY MARG           Iargin (Score)           49 (86-37)           42 (100-58)           38 (82-44)	Opponent at Vanderbilt at South Carolina at Portland at South Carolina at LSU at LSU at Ole Miss at Alabama at Auburn at Georgia IN AT A NEUTRAL SITE Opponent vs. Arizona State vs. West Virginia vs. UCLA vs. Penn State vs. Abilene Christian vs. Kansas vs. Wake Forest vs. Abilene Christian vs. Kansas vs. Wake Forest vs. ETSU vs. Tennessee vs. Stony Brook vs. Alabama IN IN RUPP ARENA IN TH Opponent MISSOURI TEXAS A&M LSU	1/29/19 2/4/12 11/19/10 2/13/16 2/6/10 1/28/12 12/29/16 1/17/15 1/19/13 1/15/19 <b>Date</b> 11/28/16 3/26/15 12/20/14 11/19/11 3/21/19 11/18/14 3/20/10 3/18/10 3/13/10 3/17/16 3/11/16 <b>HE SEC</b> <b>Date</b> 1/13/15 1/3/17 1/15/11	Margin (Score)           -34 (118-84)           -30 (85-55)           -22 (88-66)           -20 (85-65)           -19 (71-52)           -19 (84-65)           -18 (85-67)           -17 (79-62)           -17 (69-52)           -0 (85-65)           -20 (85-65)           -12 (76-64)           -12 (83-71)           -10 (69-59)           -9 (64-55)           -8 (81-73)           -6 (79-73)           -5 (97-92)           -4 (71-67)           LOSS MARGINS           Margin (Score)           -30 (85-55)           -22 (88-66)           -20 (85-65)	vs. Duke at Tennessee at Florida ALABAMA at Tennessee at Florida at LSU vs. Georgia Tech vs. UConn at Florida IN RUPP ARENA Opponent ALABAMA RICHMOND TEXAS A&M TENNESSEE FLORIDA BAYLOR TENNESSEE FLORIDA BAYLOR TENNESSEE KANSAS UCLA FLORIDA IN SEC PLAY Opponent at Tennessee at Florida ALABAMA	11/6/18 2/16/13 2/4/17 1/26/21 3/2/19 3/18/14 1/5/16 12/6/20 11/24/17 2/12/13 2/12/13 2/6/21 2/15/14 12/1/13 3/7/20 1/28/17 12/3/16 2/27/21 <b>Date</b> 2/16/13 2/4/17 1/26/21	Margin (Score) -20 (85-65) -12 (83-71) -10 (69-59) -8 (81-73) -4 (71-67) -4 (71-67) -2 (73-71) -2 (61-59) -2 (66-64) LOSS MARGINS Margin (Score) -16 (64-48) -7 (71-64) -4 (82-78) -1 (61-60) LOSS MARGINS Margin (Score) -7 (71-64) -7 (73-66) -6 (77-71) -6 (73-67) -6 (60-54) -3 (61-58)	Opponent ALABAMA TEXAS A&M TENNESSEE FLORIDA TENNESSEE FLORIDA ARKANSAS LSU TENNESSEE FLORIDA IN THE SEC TOURNAME Opponent vs. Vanderbilt vs. Vanderbilt vs. Tennessee vs. Mississippi State vs. Florida IN THE NCAA TOURNAM Opponent vs. Wisconsin vs. West Virginia vs. Auburn vs. Indiana vs. UConn vs. Kansas State	Date 1/26/21 1/12/13 2/6/21 2/15/14 3/7/20 2/27/14 2/27/14 2/27/14 2/27/14 2/27/14 2/27/14 2/27/14 3/15/13 3/11/12 3/16/19 3/11/21 3/16/14 ENT Date 4/4/15 3/27/10 3/31/19 3/19/16 3/7/2014 3/22/18
Itargin (Score)           35 (87-52)           34 (86-52)           31 (79-48)           27 (89-62)           26 (81-55)           24 (74-50)           23 (99-76)           22 (70-48)           22 (75-53)           20 (69-49)           ICTORY MARG           Iargin (Score)           46 (115-69)           39 (78-39)           38 (85-47)           35 (79-44)           32 (72-40)           30 (90-60)           29 (100-71)           29 (74-45)           28 (85-57)           26 (85-59)           ICTORY MARG           Iargin (Score)           49 (86-37)           42 (100-58)           38 (82-44)	Opponent at Vanderbilt at South Carolina at Portland at South Carolina at LSU at LSU at Ole Miss at Alabama at Auburn at Georgia IN AT A NEUTRAL SITE Opponent vs. Arizona State vs. West Virginia vs. UCLA vs. Penn State vs. West Virginia vs. UCLA vs. Penn State vs. Abilene Christian vs. Kansas vs. Wake Forest vs. ETSU vs. Tennessee vs. Stony Brook vs. Alabama IN IN RUPP ARENA IN TH Opponent MISSOURI TEXAS A&M	1/29/19 2/4/12 11/19/10 2/13/16 2/6/10 1/28/12 12/29/16 1/17/15 1/19/13 1/15/19 Date 11/28/16 3/26/15 12/20/14 11/19/11 3/21/19 11/18/14 3/20/10 3/13/10 3/13/10 3/13/16 3/11/16 HE SEC Date 1/13/15 1/3/17	Margin (Score)           -34 (118-84)           -30 (85-55)           -22 (88-66)           -20 (85-65)           -19 (71-52)           -19 (84-65)           -18 (85-67)           -17 (79-62)           -17 (69-52)           -           - LOSS MARGINS           Margin (Score)           -20 (85-65)           -12 (76-64)           -12 (83-71)           -11 (82-71)           -10 (69-59)           -9 (64-55)           -8 (81-73)           -6 (79-73)           -5 (97-92)           -4 (71-67)           LOSS MARGINS           Margin (Score)           -30 (85-55)           -22 (88-66)	vs. Duke at Tennessee at Florida ALABAMA at Tennessee at Florida at LSU vs. Georgia Tech vs. UConn at Florida IN RUPP ARENA Opponent ALABAMA RICHMOND TEXAS A&M TENNESSEE FLORIDA BAYLOR TENNESSEE FLORIDA BAYLOR TENNESSEE KANSAS UCLA FLORIDA IN SEC PLAY Opponent at Tennessee at Florida	11/6/18 2/16/13 2/4/17 1/26/21 3/2/19 3/18/14 1/5/16 12/6/20 11/24/17 2/12/13 <b>Date</b> 1/26/21 11/29/20 1/12/13 2/6/21 2/15/14 12/1/13 3/7/20 1/28/17 12/3/16 2/27/21 <b>Date</b> 2/16/13 2/4/17	<ul> <li>Margin (Score)         <ul> <li>-20 (85-65)</li> <li>-12 (83-71)</li> <li>-11 (82-71)</li> <li>-0 (69-59)</li> <li>-8 (81-73)</li> <li>-4 (71-67)</li> <li>-4 (71-67)</li> <li>-2 (73-71)</li> <li>-2 (66-64)</li> </ul> </li> <li>LOSS MARGINS I Margin (Score)         <ul> <li>-16 (64-48)</li> <li>-7 (71-64)</li> <li>-4 (82-78)</li> <li>-1 (61-60)</li> </ul> </li> <li>LOSS MARGINS I Margin (Score)         <ul> <li>-7 (71-64)</li> <li>-7 (73-66)</li> <li>-6 (77-71)</li> <li>-6 (60-54)</li> <li>-3 (61-58)</li> <li>-3 (65-62)</li> </ul> </li> </ul>	Opponent ALABAMA TEXAS A&M TENNESSEE FLORIDA TENNESSEE FLORIDA ARKANSAS LSU TENNESSEE FLORIDA IN THE SEC TOURNAMEI Opponent vs. Vanderbilt vs. Tennessee vs. Mississippi State vs. Florida IN THE NCAA TOURNAM Opponent vs. Wisconsin vs. West Virginia vs. Auburn vs. Indiana vs. UConn vs. Kansas State vs. North Carolina	Date 1/26/21 1/12/13 2/6/21 2/15/14 3/7/20 2/27/14 2/27/14 2/27/14 2/27/18 1/20/18 T Date 3/15/13 3/11/12 3/16/19 3/11/21 3/16/14 ENT Date 4/4/15 3/27/10 3/31/19 3/19/16 3/7/2014 3/22/18 3/26/17
Iargin (Score)           35 (87-52)           34 (86-52)           31 (79-48)           27 (89-62)           26 (81-55)           24 (74-50)           23 (99-76)           22 (70-48)           22 (70-48)           22 (75-53)           20 (69-49)           ICTORY MARG           Iargin (Score)           39 (83-44)           38 (85-47)           35 (79-44)           32 (72-40)           30 (90-60)           29 (100-71)           29 (74-45)           28 (85-57)           26 (85-59)           ICTORY MARG           Iargin (Score)           49 (86-37)           42 (100-58)           38 (82-44)           35 (110-75)	Opponent at Vanderbilt at South Carolina at Portland at South Carolina at LSU at LSU at LSU at Ole Miss at Alabama at Auburn at Georgia IN AT A NEUTRAL SITE Opponent vs. Arizona State vs. West Virginia vs. UCLA vs. Penn State vs. Abilene Christian vs. Kansas vs. Wake Forest vs. ETSU vs. Tennessee vs. Stony Brook vs. Alabama IN IN RUPP ARENA IN TH Opponent MISSOURI TEXAS A&M LSU AUBURN	1/29/19 2/4/12 11/19/10 2/13/16 2/6/10 1/28/12 12/29/16 1/17/15 1/19/13 1/15/19 Date 11/28/16 3/26/15 12/20/14 11/19/11 3/21/19 11/18/14 3/20/10 3/13/10 3/13/10 3/17/16 3/11/16 HE SEC Date 1/13/15 1/3/17 1/15/11 2/21/15	<ul> <li>Margin (Score)         <ul> <li>-34 (118-84)</li> <li>-30 (85-55)</li> <li>-22 (88-66)</li> <li>-20 (85-65)</li> <li>-19 (71-52)</li> <li>-19 (84-65)</li> <li>-18 (85-67)</li> <li>-17 (79-62)</li> <li>-17 (84-67)</li> <li>-17 (69-52)</li> </ul> </li> <li>LOSS MARGINS Margin (Score)         <ul> <li>-20 (85-65)</li> <li>-12 (76-64)</li> <li>-12 (83-71)</li> <li>-11 (82-71)</li> <li>-10 (69-59)</li> <li>-9 (64-55)</li> <li>-8 (81-73)</li> <li>-6 (79-73)</li> <li>-5 (97-92)</li> <li>-4 (71-67)</li> </ul> </li> <li>LOSS MARGINS Margin (Score)         <ul> <li>-30 (85-55)</li> <li>-22 (88-66)</li> <li>-20 (85-65)</li> <li>-19 (71-52)</li> </ul> </li> </ul>	vs. Duke at Tennessee at Florida ALABAMA at Tennessee at Florida at LSU vs. Georgia Tech vs. UConn at Florida IN RUPP ARENA Opponent ALABAMA RICHMOND TEXAS A&M TENNESSEE FLORIDA BAYLOR TENNESSEE FLORIDA BAYLOR TENNESSEE KANSAS UCLA FLORIDA IN SEC PLAY Opponent at Tennessee at Florida ALABAMA at Tennessee	11/6/18 2/16/13 2/4/17 1/26/21 3/2/19 3/18/14 1/5/16 12/6/20 11/24/17 2/12/13 <b>Date</b> 1/26/21 11/29/20 1/12/13 2/15/14 12/1/13 3/7/20 1/28/17 12/3/16 2/27/21 <b>Date</b> 2/16/13 2/4/17 1/26/21 3/2/19	<ul> <li>Margin (Score)         <ul> <li>-20 (85-65)</li> <li>-12 (83-71)</li> <li>-11 (82-71)</li> <li>-0 (69-59)</li> <li>-8 (81-73)</li> <li>-4 (71-67)</li> <li>-4 (71-67)</li> <li>-2 (73-71)</li> <li>-2 (66-64)</li> </ul> </li> <li>LOSS MARGINS I Margin (Score)         <ul> <li>-16 (64-48)</li> <li>-7 (71-64)</li> <li>-4 (82-78)</li> <li>-1 (61-60)</li> </ul> </li> <li>LOSS MARGINS I Margin (Score)         <ul> <li>-7 (71-64)</li> <li>-7 (73-66)</li> <li>-6 (77-71)</li> <li>-6 (60-54)</li> <li>-3 (61-58)</li> <li>-3 (65-62)</li> </ul> </li> </ul>	Opponent ALABAMA TEXAS A&M TENNESSEE FLORIDA TENNESSEE FLORIDA ARKANSAS LSU TENNESSEE FLORIDA IN THE SEC TOURNAMEI Opponent vs. Vanderbilt vs. Tennessee vs. Mississippi State vs. Florida IN THE NCAA TOURNAM Opponent vs. Wisconsin vs. West Virginia vs. Auburn vs. Indiana vs. UConn vs. Kansas State vs. North Carolina	Date 1/26/21 1/12/13 2/6/21 2/15/14 3/7/20 2/27/14 2/27/14 2/27/14 2/27/18 1/20/18 T Date 3/15/13 3/11/12 3/16/19 3/11/21 3/16/14 ENT Date 4/4/15 3/27/10 3/31/19 3/19/16 3/7/2014 3/22/18 3/26/17
Iargin (Score)           35 (87-52)           34 (86-52)           31 (79-48)           27 (89-62)           26 (81-55)           24 (74-50)           23 (99-76)           22 (75-53)           20 (69-49)           ICTORY MARG           Iargin (Score)           46 (115-69)           39 (78-39)           39 (83-44)           38 (85-47)           35 (79-44)           32 (72-40)           30 (90-60)           29 (100-71)           29 (74-45)           28 (85-57)           26 (85-59)           ICTORY MARG           Iargin (Score)           49 (86-37)           42 (100-58)           38 (82-44)           38 (82-44)           35 (110-75)           34 (82-48)	Opponent at Vanderbilt at South Carolina at Portland at South Carolina at LSU at LSU at LSU at Ole Miss at Alabama at Auburn at Georgia IN AT A NEUTRAL SITE Opponent vs. Arizona State vs. West Virginia vs. UCLA vs. Penn State vs. Abilene Christian vs. Kansas vs. Wake Forest vs. ETSU vs. Tennessee vs. Stony Brook vs. Alabama IN IN RUPP ARENA IN TH Opponent MISSOURI TEXAS A&M LSU AUBURN GEORGIA	1/29/19 2/4/12 11/19/10 2/13/16 2/6/10 1/28/12 12/29/16 1/17/15 1/19/13 1/15/19 <b>Date</b> 11/28/16 3/26/15 12/20/14 11/19/11 3/21/19 11/18/14 3/20/10 3/18/10 3/18/10 3/17/16 3/11/16 <b>IE SEC</b> <b>Date</b> 1/13/15 1/3/17 1/15/11 2/2/15 2/9/16	<ul> <li>Margin (Score)         <ul> <li>-34 (118-84)</li> <li>-30 (85-55)</li> <li>-22 (88-66)</li> <li>-20 (85-65)</li> <li>-19 (71-52)</li> <li>-19 (84-65)</li> <li>-18 (85-67)</li> <li>-17 (79-62)</li> <li>-17 (84-67)</li> <li>-17 (69-52)</li> </ul> </li> <li>LOSS MARGINS Margin (Score)</li> <li>-20 (85-65)</li> <li>-12 (76-64)</li> <ul> <li>-12 (76-64)</li> <li>-12 (76-64)</li> <li>-12 (76-64)</li> <li>-12 (76-64)</li> <li>-10 (69-59)</li> <li>-9 (64-55)</li> <li>-8 (81-73)</li> <li>-6 (79-73)</li> <li>-5 (97-92)</li> <li>-4 (71-67)</li> </ul> <li>LOSS MARGINS Margin (Score)</li> <li>-30 (85-55)</li> <li>-22 (88-66)</li> <li>-20 (85-65)</li> <li>-19 (71-52)</li> <li>-19 (84-65)</li> </ul> <li></li>	vs. Duke at Tennessee at Florida ALABAMA at Tennessee at Florida at LSU vs. Georgia Tech vs. UConn at Florida IN RUPP ARENA Opponent ALABAMA RICHMOND TEXAS A&M TENNESSEE FLORIDA BAYLOR TENNESSEE KANSAS UCLA FLORIDA IN SEC PLAY Opponent at Tennessee at Florida	11/6/18 2/16/13 2/4/17 1/26/21 3/2/19 3/18/14 1/5/16 12/6/20 11/24/17 2/12/13 <b>Date</b> 1/26/21 11/29/20 1/12/13 2/6/21 2/15/14 12/1/13 3/7/20 1/28/17 12/3/16 2/27/21 <b>Date</b> 2/16/13 2/4/17 1/26/21 3/2/19 3/18/14	<ul> <li>Margin (Score)         <ul> <li>-20 (85-65)</li> <li>-12 (83-71)</li> <li>-11 (82-71)</li> <li>-0 (69-59)</li> <li>-8 (81-73)</li> <li>-4 (71-67)</li> <li>-4 (71-67)</li> <li>-2 (73-71)</li> <li>-2 (66-64)</li> </ul> </li> <li>LOSS MARGINS I Margin (Score)         <ul> <li>-16 (64-48)</li> <li>-7 (71-64)</li> <li>-4 (82-78)</li> <li>-1 (61-60)</li> </ul> </li> <li>LOSS MARGINS I Margin (Score)         <ul> <li>-7 (71-64)</li> <li>-7 (73-66)</li> <li>-6 (77-71)</li> <li>-6 (60-54)</li> <li>-3 (61-58)</li> <li>-3 (65-62)</li> </ul> </li> </ul>	Opponent ALABAMA TEXAS A&M TENNESSEE FLORIDA TENNESSEE FLORIDA ARKANSAS LSU TENNESSEE FLORIDA IN THE SEC TOURNAMEI Opponent vs. Vanderbilt vs. Tennessee vs. Mississippi State vs. Florida IN THE NCAA TOURNAM Opponent vs. Wisconsin vs. West Virginia vs. Auburn vs. Indiana vs. UConn vs. Kansas State vs. North Carolina	Date 1/26/21 1/12/13 2/6/21 2/15/14 3/7/20 2/27/14 2/27/14 2/27/14 2/27/18 1/20/18 T Date 3/15/13 3/11/12 3/16/19 3/11/21 3/16/14 ENT Date 4/4/15 3/27/10 3/31/19 3/19/16 3/7/2014 3/22/18 3/26/17
Iargin (Score)           35 (87-52)           34 (86-52)           31 (79-48)           27 (89-62)           26 (81-55)           24 (74-50)           23 (99-76)           22 (75-53)           20 (69-49)           ICTORY MARG           Iargin (Score)           46 (115-69)           39 (78-39)           39 (83-44)           38 (85-47)           35 (79-44)           32 (72-40)           30 (90-60)           29 (100-71)           29 (74-45)           28 (85-57)           26 (85-59)           ICTORY MARG           Iargin (Score)           49 (86-37)           42 (100-58)           38 (82-44)           38 (82-44)           35 (110-75)           34 (82-48)	Opponent at Vanderbilt at South Carolina at Portland at South Carolina at LSU at LSU at LSU at Ole Miss at Alabama at Auburn at Georgia IN AT A NEUTRAL SITE Opponent vs. Arizona State vs. West Virginia vs. UCLA vs. Penn State vs. Abilene Christian vs. Kansas vs. Wake Forest vs. ETSU vs. Tennessee vs. Stony Brook vs. Alabama IN IN RUPP ARENA IN TH Opponent MISSOURI TEXAS A&M LSU AUBURN	1/29/19 2/4/12 11/19/10 2/13/16 2/6/10 1/28/12 12/29/16 1/17/15 1/19/13 1/15/19 Date 11/28/16 3/26/15 12/20/14 11/19/11 3/21/19 11/18/14 3/20/10 3/13/10 3/13/10 3/17/16 3/11/16 HE SEC Date 1/13/15 1/3/17 1/15/11 2/21/15	<ul> <li>Margin (Score)         <ul> <li>-34 (118-84)</li> <li>-30 (85-55)</li> <li>-22 (88-66)</li> <li>-20 (85-65)</li> <li>-19 (71-52)</li> <li>-19 (84-65)</li> <li>-18 (85-67)</li> <li>-17 (79-62)</li> <li>-17 (84-67)</li> <li>-17 (69-52)</li> </ul> </li> <li>LOSS MARGINS Margin (Score)         <ul> <li>-20 (85-65)</li> <li>-12 (76-64)</li> <li>-12 (83-71)</li> <li>-11 (82-71)</li> <li>-10 (69-59)</li> <li>-9 (64-55)</li> <li>-8 (81-73)</li> <li>-6 (79-73)</li> <li>-5 (97-92)</li> <li>-4 (71-67)</li> </ul> </li> <li>LOSS MARGINS Margin (Score)         <ul> <li>-30 (85-55)</li> <li>-22 (88-66)</li> <li>-20 (85-65)</li> <li>-19 (71-52)</li> </ul> </li> </ul>	vs. Duke at Tennessee at Florida ALABAMA at Tennessee at Florida at LSU vs. Georgia Tech vs. UConn at Florida IN RUPP ARENA Opponent ALABAMA RICHMOND TEXAS A&M TENNESSEE FLORIDA BAYLOR TENNESSEE FLORIDA BAYLOR TENNESSEE KANSAS UCLA FLORIDA IN SEC PLAY Opponent at Tennessee at Florida ALABAMA at Tennessee	11/6/18 2/16/13 2/4/17 1/26/21 3/2/19 3/18/14 1/5/16 12/6/20 11/24/17 2/12/13 <b>Date</b> 1/26/21 11/29/20 1/12/13 2/6/21 2/15/14 12/1/13 3/7/20 1/28/17 12/3/16 2/27/21 <b>Date</b> 2/16/13 2/4/17 1/26/21 3/2/19 3/18/14 1/5/16	<ul> <li>Margin (Score)         <ul> <li>-20 (85-65)</li> <li>-12 (83-71)</li> <li>-11 (82-71)</li> <li>-0 (69-59)</li> <li>-8 (81-73)</li> <li>-4 (71-67)</li> <li>-4 (71-67)</li> <li>-2 (73-71)</li> <li>-2 (66-64)</li> </ul> </li> <li>LOSS MARGINS I Margin (Score)         <ul> <li>-16 (64-48)</li> <li>-7 (71-64)</li> <li>-4 (82-78)</li> <li>-1 (61-60)</li> </ul> </li> <li>LOSS MARGINS I Margin (Score)         <ul> <li>-7 (71-64)</li> <li>-7 (73-66)</li> <li>-6 (77-71)</li> <li>-6 (60-54)</li> <li>-3 (61-58)</li> <li>-3 (65-62)</li> </ul> </li> </ul>	Opponent ALABAMA TEXAS A&M TENNESSEE FLORIDA TENNESSEE FLORIDA ARKANSAS LSU TENNESSEE FLORIDA IN THE SEC TOURNAMEI Opponent vs. Vanderbilt vs. Tennessee vs. Mississippi State vs. Florida IN THE NCAA TOURNAM Opponent vs. Wisconsin vs. West Virginia vs. Auburn vs. Indiana vs. UConn vs. Kansas State vs. North Carolina	Date 1/26/21 1/12/13 2/6/21 2/15/14 3/7/20 2/27/14 2/27/14 2/27/14 2/27/18 1/20/18 T Date 3/15/13 3/11/12 3/16/19 3/11/21 3/16/14 ENT Date 4/4/15 3/27/10 3/31/19 3/19/16 3/7/2014 3/22/18 3/26/17
Iargin (Score)           35 (87-52)           34 (86-52)           31 (79-48)           27 (89-62)           26 (81-55)           24 (74-50)           23 (99-76)           22 (75-53)           20 (69-49)           ICTORY MARG           Iargin (Score)           46 (115-69)           39 (78-39)           39 (78-39)           39 (78-39)           30 (90-60)           29 (70-48)           20 (70-71)           29 (74-45)           28 (85-57)           26 (85-59)           ICTORY MARG           Iargin (Score)           49 (86-37)           42 (100-58)           38 (82-44)           35 (110-75)           34 (82-48)           34 (88-54)	Opponent at Vanderbilt at South Carolina at Portland at South Carolina at LSU at LSU at LSU at Ole Miss at Alabama at Auburn at Georgia IN AT A NEUTRAL SITE Opponent vs. Arizona State vs. West Virginia vs. UCLA vs. Penn State vs. Abilene Christian vs. Kansas vs. Wake Forest vs. ETSU vs. Tennessee vs. Stony Brook vs. Alabama IN IN RUPP ARENA IN TH Opponent MISSOURI TEXAS A&M LSU AUBURN GEORGIA	1/29/19 2/4/12 11/19/10 2/13/16 2/6/10 1/28/12 12/29/16 1/17/15 1/19/13 1/15/19 Date 11/28/16 3/26/15 12/20/14 11/19/11 3/21/19 11/18/14 3/20/10 3/18/10 3/13/10 3/17/16 3/11/16 HE SEC Date 1/13/15 1/3/17 1/15/11 2/21/15 2/9/16 1/27/16	<ul> <li>Margin (Score)         <ul> <li>-34 (118-84)</li> <li>-30 (85-55)</li> <li>-22 (88-66)</li> <li>-20 (85-65)</li> <li>-19 (71-52)</li> <li>-19 (84-65)</li> <li>-18 (85-67)</li> <li>-17 (79-62)</li> <li>-17 (84-67)</li> <li>-17 (69-52)</li> </ul> </li> <li>LOSS MARGINS Margin (Score)</li> <li>-20 (85-65)</li> <li>-12 (76-64)</li> <ul> <li>-12 (76-64)</li> <li>-12 (76-64)</li> <li>-12 (76-64)</li> <li>-12 (76-64)</li> <li>-10 (69-59)</li> <li>-9 (64-55)</li> <li>-8 (81-73)</li> <li>-6 (79-73)</li> <li>-5 (97-92)</li> <li>-4 (71-67)</li> </ul> <li>LOSS MARGINS Margin (Score)</li> <li>-30 (85-55)</li> <li>-22 (88-66)</li> <li>-20 (85-65)</li> <li>-19 (71-52)</li> <li>-19 (84-65)</li> </ul> <li></li>	vs. Duke at Tennessee at Florida ALABAMA at Tennessee at Florida at LSU vs. Georgia Tech vs. UConn at Florida IN RUPP ARENA Opponent ALABAMA RICHMOND TEXAS A&M TENNESSEE FLORIDA BAYLOR TENNESSEE KANSAS UCLA FLORIDA IN SEC PLAY Opponent at Tennessee at Florida	11/6/18 2/16/13 2/4/17 1/26/21 3/2/19 3/18/14 1/5/16 12/6/20 11/24/17 2/12/13 <b>Date</b> 1/26/21 11/29/20 1/12/13 2/6/21 2/15/14 12/1/13 3/7/20 1/28/17 12/3/16 2/27/21 <b>Date</b> 2/16/13 2/4/17 1/26/21 3/2/19 3/18/14 1/5/16	<ul> <li>Margin (Score)         <ul> <li>-20 (85-65)</li> <li>-12 (83-71)</li> <li>-10 (69-59)</li> <li>-8 (81-73)</li> <li>-4 (71-67)</li> <li>-4 (71-67)</li> <li>-2 (73-71)</li> <li>-2 (66-64)</li> </ul> </li> <li>LOSS MARGINS I Margin (Score)         <ul> <li>-16 (64-48)</li> <li>-7 (71-64)</li> <li>-4 (82-78)</li> <li>-1 (61-60)</li> </ul> </li> <li>LOSS MARGINS I Margin (Score)         <ul> <li>-7 (71-64)</li> <li>-6 (77-71)</li> <li>-6 (77-71)</li> <li>-6 (60-54)</li> <li>-3 (61-58)</li> <li>-3 (65-62)</li> </ul> </li> </ul>	Opponent ALABAMA TEXAS A&M TENNESSEE FLORIDA TENNESSEE FLORIDA ARKANSAS LSU TENNESSEE FLORIDA IN THE SEC TOURNAMEI Opponent vs. Vanderbilt vs. Tennessee vs. Mississippi State vs. Florida IN THE NCAA TOURNAM Opponent vs. Wisconsin vs. West Virginia vs. Auburn vs. Indiana vs. UConn vs. Kansas State vs. North Carolina	Date 1/26/21 1/12/13 2/6/21 2/15/14 3/7/20 2/27/14 2/27/14 2/27/14 2/27/18 1/20/18 T Date 3/15/13 3/11/12 3/16/19 3/11/21 3/16/14 ENT Date 4/4/15 3/27/10 3/31/19 3/19/16 3/7/2014 3/22/18 3/26/17
Itargin (Score)           35 (87-52)           34 (86-52)           31 (79-48)           27 (89-62)           26 (81-55)           24 (74-50)           23 (99-76)           22 (75-53)           20 (69-49)           ICTORY MARG           Iargin (Score)           46 (115-69)           39 (78-39)           39 (78-39)           39 (78-34)           38 (85-47)           35 (79-44)           32 (72-40)           30 (90-60)           29 (100-71)           29 (74-45)           28 (85-57)           26 (85-59)           ICTORY MARG           Iargin (Score)           49 (86-37)           42 (100-58)           38 (82-44)           35 (110-75)           34 (82-48)           34 (88-54)           34 (77-43)	Opponent at Vanderbilt at South Carolina at Portland at South Carolina at LSU at LSU at LSU at Ole Miss at Alabama at Auburn at Georgia IN AT A NEUTRAL SITE Opponent vs. Arizona State vs. West Virginia vs. UCLA vs. Penn State vs. West Virginia vs. UCLA vs. Penn State vs. Abilene Christian vs. Kansas vs. Wake Forest vs. ETSU vs. Tennessee vs. Stony Brook vs. Alabama IN IN RUPP ARENA IN TH Opponent MISSOURI TEXAS A&M LSU AUBURN GEORGIA MISSOURI SOUTH CAROLINA	1/29/19 2/4/12 11/19/10 2/13/16 2/6/10 1/28/12 12/29/16 1/17/15 1/19/13 1/15/19 Date 11/28/16 3/26/15 12/20/14 11/19/11 3/21/19 11/18/14 3/20/10 3/13/10 3/13/10 3/13/10 3/17/16 3/11/16 IE SEC Date 1/13/15 1/3/17 1/15/11 2/21/15 2/9/16 1/27/16 2/14/15	<ul> <li>Margin (Score)         <ul> <li>-34 (118-84)</li> <li>-30 (85-55)</li> <li>-22 (88-66)</li> <li>-20 (85-65)</li> <li>-19 (71-52)</li> <li>-19 (84-65)</li> <li>-18 (85-67)</li> <li>-17 (79-62)</li> <li>-17 (84-67)</li> <li>-17 (69-52)</li> </ul> </li> <li>LOSS MARGINS     <ul> <li>Margin (Score)</li> <li>-20 (85-65)</li> <li>-12 (76-64)</li> <li>-12 (76-64)</li> <li>-12 (83-71)</li> <li>-11 (82-71)</li> <li>-10 (69-59)</li> <li>-9 (64-55)</li> <li>-8 (81-73)</li> <li>-6 (79-73)</li> <li>-5 (97-92)</li> <li>-4 (71-67)</li> </ul> </li> <li>LOSS MARGINS     <ul> <li>Margin (Score)</li> <li>-30 (85-55)</li> <li>-22 (88-66)</li> <li>-20 (85-65)</li> <li>-19 (84-65)</li> <li>-18 (85-67)</li> <li>-17 (69-52)</li> </ul> </li> </ul>	vs. Duke at Tennessee at Florida ALABAMA at Tennessee at Florida at LSU vs. Georgia Tech vs. UConn at Florida IN RUPP ARENA Opponent ALABAMA RICHMOND TEXAS A&M TENNESSEE FLORIDA BAYLOR TENNESSEE FLORIDA BAYLOR TENNESSEE KANSAS UCLA FLORIDA IN SEC PLAY Opponent at Tennessee at Florida ALABAMA at Tennessee at Florida ALSU at Florida	11/6/18 2/16/13 2/4/17 1/26/21 3/2/19 3/18/14 1/5/16 12/6/20 11/24/17 2/12/13 <b>Date</b> 1/26/21 11/29/20 1/12/13 2/6/21 2/15/14 12/1/13 3/7/20 1/28/17 12/3/16 2/27/21 <b>Date</b> 2/16/13 2/4/17 1/26/21 3/2/19 3/18/14 1/5/16 2/12/13	<ul> <li>Margin (Score)         <ul> <li>-20 (85-65)</li> <li>-12 (83-71)</li> <li>-10 (69-59)</li> <li>-8 (81-73)</li> <li>-4 (71-67)</li> <li>-4 (71-67)</li> <li>-2 (73-71)</li> <li>-2 (66-64)</li> </ul> </li> <li>LOSS MARGINS I Margin (Score)         <ul> <li>-16 (64-48)</li> <li>-7 (71-64)</li> <li>-4 (82-78)</li> <li>-1 (61-60)</li> </ul> </li> <li>LOSS MARGINS I Margin (Score)         <ul> <li>-7 (71-64)</li> <li>-6 (77-71)</li> <li>-6 (77-71)</li> <li>-6 (60-54)</li> <li>-3 (61-58)</li> <li>-3 (65-62)</li> </ul> </li> </ul>	Opponent ALABAMA TEXAS A&M TENNESSEE FLORIDA TENNESSEE FLORIDA ARKANSAS LSU TENNESSEE FLORIDA IN THE SEC TOURNAMEI Opponent vs. Vanderbilt vs. Tennessee vs. Mississippi State vs. Florida IN THE NCAA TOURNAM Opponent vs. Wisconsin vs. West Virginia vs. Auburn vs. Indiana vs. UConn vs. Kansas State vs. North Carolina	Date 1/26/21 1/12/13 2/6/21 2/15/14 3/7/20 2/27/14 2/27/14 2/27/14 2/27/18 1/20/18 T Date 3/15/13 3/11/12 3/16/19 3/11/21 3/16/14 ENT Date 4/4/15 3/27/10 3/31/19 3/19/16 3/7/2014 3/22/18 3/26/17
Itargin (Score)           35 (87-52)           34 (86-52)           31 (79-48)           27 (89-62)           26 (81-55)           24 (74-50)           23 (99-76)           22 (70-48)           22 (75-53)           20 (69-49)           ICTORY MARG           Iargin (Score)           46 (115-69)           39 (78-39)           39 (78-39)           39 (78-44)           32 (72-40)           30 (90-60)           29 (100-71)           29 (74-45)           28 (85-57)           26 (85-59)           ICTORY MARG           Iargin (Score)           49 (86-37)           42 (100-58)           38 (82-44)           35 (110-75)           34 (82-48)           34 (82-44)           35 (10-75)           34 (82-54)           34 (77-43)           31 (90-59)	Opponent at Vanderbilt at South Carolina at Portland at South Carolina at LSU at LSU at LSU at Ole Miss at Alabama at Auburn at Georgia IN AT A NEUTRAL SITE Opponent vs. Arizona State vs. West Virginia vs. UCLA vs. Penn State vs. West Virginia vs. Wake Forest vs. Abilene Christian vs. Kansas vs. Wake Forest vs. Alabama IN IN RUPP ARENA IN TH Opponent MISSOURI TEXAS A&M LSU AUBURN GEORGIA MISSOURI SOUTH CAROLINA	1/29/19 2/4/12 11/19/10 2/13/16 2/6/10 1/28/12 12/29/16 1/17/15 1/19/13 1/15/19 <b>Date</b> 11/28/16 3/26/15 12/20/14 11/19/11 3/21/19 11/18/14 3/20/10 3/13/10 3/13/10 3/13/10 3/17/16 3/11/16 <b>HE SEC</b> <b>Date</b> 1/13/15 1/3/17 1/15/11 2/21/15 2/9/16 2/14/15 2/19/11	<ul> <li>Margin (Score)         <ul> <li>-34 (118-84)</li> <li>-30 (85-55)</li> <li>-22 (88-66)</li> <li>-20 (85-65)</li> <li>-19 (71-52)</li> <li>-19 (84-65)</li> <li>-18 (85-67)</li> <li>-17 (79-62)</li> <li>-17 (84-67)</li> <li>-17 (69-52)</li> </ul> </li> <li>LOSS MARGINS Margin (Score)         <ul> <li>-20 (85-65)</li> <li>-12 (76-64)</li> <li>-12 (76-64)</li> <li>-12 (83-71)</li> <li>-11 (82-71)</li> <li>-10 (69-59)</li> <li>-9 (64-55)</li> <li>-8 (81-73)</li> <li>-6 (79-73)</li> <li>-5 (97-92)</li> <li>-4 (71-67)</li> </ul> <li>LOSS MARGINS MARGINS MARGINS MARGINS</li> <li>Margin (Score)</li> <li>-30 (85-55)</li> <li>-22 (88-66)</li> <li>-20 (85-65)</li> <li>-19 (71-52)</li> <li>-19 (84-65)</li> <li>-18 (85-67)</li> <li>-17 (69-52)</li> <li>-13 (80-67)</li> </li></ul>	vs. Duke at Tennessee at Florida ALABAMA at Tennessee at Florida at LSU vs. Georgia Tech vs. UConn at Florida IN RUPP ARENA Opponent ALABAMA RICHMOND TEXAS A&M TENNESSEE FLORIDA BAYLOR TENNESSEE FLORIDA BAYLOR TENNESSEE KANSAS UCLA FLORIDA IN SEC PLAY Opponent at Tennessee at Florida ALABAMA at Tennessee at Florida at LSU at Florida at Florida at Florida	11/6/18 2/16/13 2/4/17 1/26/21 3/2/19 3/18/14 1/5/16 12/6/20 11/24/17 2/12/13 <b>Date</b> 1/26/21 11/29/20 1/12/13 2/6/21 2/15/14 12/1/13 3/7/20 1/28/17 12/3/16 2/27/21 <b>Date</b> 2/16/13 2/4/17 1/26/21 3/2/19 3/18/14 1/5/16 2/12/13 3/3/18	<ul> <li>Margin (Score)         <ul> <li>-20 (85-65)</li> <li>-12 (83-71)</li> <li>-10 (69-59)</li> <li>-8 (81-73)</li> <li>-4 (71-67)</li> <li>-4 (71-67)</li> <li>-2 (73-71)</li> <li>-2 (66-64)</li> </ul> </li> <li>LOSS MARGINS I Margin (Score)         <ul> <li>-16 (64-48)</li> <li>-7 (71-64)</li> <li>-4 (82-78)</li> <li>-1 (61-60)</li> </ul> </li> <li>LOSS MARGINS I Margin (Score)         <ul> <li>-7 (71-64)</li> <li>-6 (77-71)</li> <li>-6 (77-71)</li> <li>-6 (60-54)</li> <li>-3 (61-58)</li> <li>-3 (65-62)</li> </ul> </li> </ul>	Opponent ALABAMA TEXAS A&M TENNESSEE FLORIDA TENNESSEE FLORIDA ARKANSAS LSU TENNESSEE FLORIDA IN THE SEC TOURNAMEI Opponent vs. Vanderbilt vs. Tennessee vs. Mississippi State vs. Florida IN THE NCAA TOURNAM Opponent vs. Wisconsin vs. West Virginia vs. Auburn vs. Indiana vs. UConn vs. Kansas State vs. North Carolina	Date 1/26/21 1/12/13 2/6/21 2/15/14 3/7/20 2/27/14 2/27/14 2/27/14 2/27/18 1/20/18 T Date 3/15/13 3/11/12 3/16/19 3/11/21 3/16/14 ENT Date 4/4/15 3/27/10 3/31/19 3/19/16 3/7/2014 3/22/18 3/26/17
Itargin (Score)           35 (87-52)           34 (86-52)           31 (79-48)           27 (89-62)           26 (81-55)           24 (74-50)           23 (99-76)           22 (70-48)           22 (70-48)           22 (70-48)           22 (70-48)           22 (70-48)           20 (69-49)           ICTORY MARG           Margin (Score)           39 (83-44)           38 (85-47)           35 (79-44)           32 (72-40)           30 (90-60)           29 (100-71)           29 (74-45)           28 (85-57)           26 (85-59)           ICTORY MARG           Margin (Score)           49 (86-37)           42 (100-58)           38 (82-44)           35 (110-75)           34 (82-48)           34 (77-43)           31 (90-59)           31 (101-70)	Opponent at Vanderbilt at South Carolina at Portland at South Carolina at LSU at LSU at LSU at Ole Miss at Alabama at Auburn at Georgia IN AT A NEUTRAL SITE Opponent vs. Arizona State vs. West Virginia vs. UCLA vs. Penn State vs. Abilene Christian vs. Kansas vs. Wake Forest vs. ETSU vs. Tennessee vs. Stony Brook vs. Alabama IN IN RUPP ARENA IN TH Opponent MISSOURI TEXAS A&M LSU AUBURN GEORGIA MISSOURI SOUTH CAROLINA ARKANSAS	1/29/19 2/4/12 11/19/10 2/13/16 2/6/10 1/28/12 12/29/16 1/17/15 1/19/13 1/15/19 <b>Date</b> 11/28/16 3/26/15 12/20/14 11/19/11 3/21/19 11/18/14 3/20/10 3/18/10 3/13/10 3/17/16 3/11/16 <b>JE SEC</b> Date 1/13/15 1/3/17 1/35/11 2/21/15 2/9/16 1/27/16 2/14/15 2/19/11 1/23/10	<ul> <li>Margin (Score)         <ul> <li>-34 (118-84)</li> <li>-30 (85-55)</li> <li>-22 (88-66)</li> <li>-20 (85-65)</li> <li>-19 (71-52)</li> <li>-19 (84-65)</li> <li>-18 (85-67)</li> <li>-17 (79-62)</li> <li>-17 (84-67)</li> <li>-17 (69-52)</li> </ul> </li> <li>LOSS MARGINS         <ul> <li>Margin (Score)</li> <li>-20 (85-65)</li> <li>-12 (76-64)</li> <li>-12 (83-71)</li> <li>-10 (69-59)</li> <li>-9 (64-55)</li> <li>-8 (81-73)</li> <li>-6 (79-73)</li> <li>-5 (97-92)</li> <li>-4 (71-67)</li> </ul> </li> <li>LOSS MARGINS     <ul> <li>Margin (Score)</li> <li>-30 (85-55)</li> <li>-22 (88-66)</li> <li>-20 (85-65)</li> <li>-19 (71-52)</li> <li>-19 (84-65)</li> <li>-18 (85-67)</li> <li>-17 (69-52)</li> <li>-13 (80-67)</li> <li>-13 (73-60)</li> </ul> </li> </ul>	vs. Duke at Tennessee at Florida ALABAMA at Tennessee at Florida at LSU vs. Georgia Tech vs. UConn at Florida IN RUPP ARENA Opponent ALABAMA ALABAMA RICHMOND TEXAS A&M TENNESSEE FLORIDA BAYLOR TENNESSEE FLORIDA BAYLOR TENNESSEE FLORIDA BAYLOR TENNESSEE KANSAS UCLA FLORIDA IN SEC PLAY Opponent at Tennessee at Florida ALABAMA at Tennessee at Florida ALABAMA at Tennessee at Florida at LSU at Florida at Florida at Arkansas	11/6/18 2/16/13 2/4/17 1/26/21 3/2/19 3/18/14 1/5/16 12/6/20 11/24/17 2/12/13 2/6/21 11/29/20 1/12/13 2/6/21 2/15/14 12/1/13 3/7/20 1/28/17 12/3/16 2/27/21 <b>Date</b> 2/16/13 2/4/17 1/26/21 3/2/19 3/18/14 1/5/16 2/12/13 3/3/18 3/2/13	<ul> <li>Margin (Score)         <ul> <li>-20 (85-65)</li> <li>-12 (83-71)</li> <li>-10 (69-59)</li> <li>-8 (81-73)</li> <li>-4 (71-67)</li> <li>-4 (71-67)</li> <li>-2 (73-71)</li> <li>-2 (66-64)</li> </ul> </li> <li>LOSS MARGINS I Margin (Score)         <ul> <li>-16 (64-48)</li> <li>-7 (71-64)</li> <li>-4 (82-78)</li> <li>-1 (61-60)</li> </ul> </li> <li>LOSS MARGINS I Margin (Score)         <ul> <li>-7 (71-64)</li> <li>-6 (77-71)</li> <li>-6 (77-71)</li> <li>-6 (60-54)</li> <li>-3 (61-58)</li> <li>-3 (65-62)</li> </ul> </li> </ul>	Opponent ALABAMA TEXAS A&M TENNESSEE FLORIDA TENNESSEE FLORIDA ARKANSAS LSU TENNESSEE FLORIDA IN THE SEC TOURNAMEI Opponent vs. Vanderbilt vs. Tennessee vs. Mississippi State vs. Florida IN THE NCAA TOURNAM Opponent vs. Wisconsin vs. West Virginia vs. Auburn vs. Indiana vs. UConn vs. Kansas State vs. North Carolina	Date 1/26/21 1/12/13 2/6/21 2/15/14 3/7/20 2/27/14 2/27/14 2/27/14 2/27/18 1/20/18 T Date 3/15/13 3/11/12 3/16/19 3/11/21 3/16/14 ENT Date 4/4/15 3/27/10 3/31/19 3/19/16 3/7/2014 3/22/18 3/26/17
Iargin (Score)           35 (87-52)           34 (86-52)           31 (79-48)           27 (89-62)           26 (81-55)           24 (74-50)           23 (99-76)           22 (70-48)           22 (75-53)           20 (69-49)           ICTORY MARG           Iargin (Score)           46 (115-69)           39 (78-39)           39 (78-39)           39 (78-44)           32 (72-40)           30 (90-60)           29 (100-71)           29 (74-45)           28 (85-57)           26 (85-59)           ICTORY MARG           Iargin (Score)           49 (86-37)           42 (100-58)           38 (82-44)           35 (110-75)           34 (82-48)           34 (85-54)           34 (77-43)           31 (90-59)	Opponent at Vanderbilt at South Carolina at Portland at South Carolina at LSU at LSU at LSU at Ole Miss at Alabama at Auburn at Georgia IN AT A NEUTRAL SITE Opponent vs. Arizona State vs. West Virginia vs. UCLA vs. Penn State vs. West Virginia vs. Wake Forest vs. Abilene Christian vs. Kansas vs. Wake Forest vs. Alabama IN IN RUPP ARENA IN TH Opponent MISSOURI TEXAS A&M LSU AUBURN GEORGIA MISSOURI SOUTH CAROLINA SOUTH CAROLINA	1/29/19 2/4/12 11/19/10 2/13/16 2/6/10 1/28/12 12/29/16 1/17/15 1/19/13 1/15/19 <b>Date</b> 11/28/16 3/26/15 12/20/14 11/19/11 3/21/19 11/18/14 3/20/10 3/13/10 3/13/10 3/13/10 3/17/16 3/11/16 <b>HE SEC</b> <b>Date</b> 1/13/15 1/3/17 1/15/11 2/21/15 2/9/16 2/14/15 2/19/11	<ul> <li>Margin (Score)         <ul> <li>-34 (118-84)</li> <li>-30 (85-55)</li> <li>-22 (88-66)</li> <li>-20 (85-65)</li> <li>-19 (71-52)</li> <li>-19 (84-65)</li> <li>-18 (85-67)</li> <li>-17 (79-62)</li> <li>-17 (84-67)</li> <li>-17 (69-52)</li> </ul> </li> <li>LOSS MARGINS Margin (Score)         <ul> <li>-20 (85-65)</li> <li>-12 (76-64)</li> <li>-12 (76-64)</li> <li>-12 (83-71)</li> <li>-11 (82-71)</li> <li>-10 (69-59)</li> <li>-9 (64-55)</li> <li>-8 (81-73)</li> <li>-6 (79-73)</li> <li>-5 (97-92)</li> <li>-4 (71-67)</li> </ul> <li>LOSS MARGINS MARGINS MARGINS MARGINS</li> <li>Margin (Score)</li> <li>-30 (85-55)</li> <li>-22 (88-66)</li> <li>-20 (85-65)</li> <li>-19 (71-52)</li> <li>-19 (84-65)</li> <li>-18 (85-67)</li> <li>-17 (69-52)</li> <li>-13 (80-67)</li> </li></ul>	vs. Duke at Tennessee at Florida ALABAMA at Tennessee at Florida at LSU vs. Georgia Tech vs. UConn at Florida IN RUPP ARENA Opponent ALABAMA RICHMOND TEXAS A&M TENNESSEE FLORIDA BAYLOR TENNESSEE FLORIDA BAYLOR TENNESSEE KANSAS UCLA FLORIDA IN SEC PLAY Opponent at Tennessee at Florida ALABAMA at Tennessee at Florida at LSU at Florida at Florida at Florida	11/6/18 2/16/13 2/4/17 1/26/21 3/2/19 3/18/14 1/5/16 12/6/20 11/24/17 2/12/13 <b>Date</b> 1/26/21 11/29/20 1/12/13 2/6/21 2/15/14 12/1/13 3/7/20 1/28/17 12/3/16 2/27/21 <b>Date</b> 2/16/13 2/4/17 1/26/21 3/2/19 3/18/14 1/5/16 2/12/13 3/3/18	<ul> <li>Margin (Score)         <ul> <li>-20 (85-65)</li> <li>-12 (83-71)</li> <li>-10 (69-59)</li> <li>-8 (81-73)</li> <li>-4 (71-67)</li> <li>-4 (71-67)</li> <li>-2 (73-71)</li> <li>-2 (66-64)</li> </ul> </li> <li>LOSS MARGINS I Margin (Score)         <ul> <li>-16 (64-48)</li> <li>-7 (71-64)</li> <li>-4 (82-78)</li> <li>-1 (61-60)</li> </ul> </li> <li>LOSS MARGINS I Margin (Score)         <ul> <li>-7 (71-64)</li> <li>-6 (77-71)</li> <li>-6 (77-71)</li> <li>-6 (60-54)</li> <li>-3 (61-58)</li> <li>-3 (65-62)</li> </ul> </li> </ul>	Opponent ALABAMA TEXAS A&M TENNESSEE FLORIDA TENNESSEE FLORIDA ARKANSAS LSU TENNESSEE FLORIDA IN THE SEC TOURNAMEI Opponent vs. Vanderbilt vs. Tennessee vs. Mississippi State vs. Florida IN THE NCAA TOURNAM Opponent vs. Wisconsin vs. West Virginia vs. Auburn vs. Indiana vs. UConn vs. Kansas State vs. North Carolina	Date 1/26/21 1/12/13 2/6/21 2/15/14 3/7/20 2/27/14 2/27/14 2/27/14 2/27/18 1/20/18 T Date 3/15/13 3/11/12 3/16/19 3/11/21 3/16/14 ENT Date 4/4/15 3/27/10 3/31/19 3/19/16 3/7/2014 3/22/18 3/26/17
Iargin (Score)           35 (87-52)           35 (87-52)           34 (86-52)           31 (79-48)           27 (89-62)           26 (81-55)           24 (74-50)           23 (99-76)           22 (70-48)           22 (75-53)           20 (69-49)           ICTORY MARG           Iargin (Score)           39 (83-44)           38 (85-47)           35 (79-44)           32 (72-40)           30 (90-60)           29 (100-71)           29 (74-45)           28 (85-57)           26 (85-59)           ICTORY MARG           Iargin (Score)           49 (86-37)           42 (100-58)           38 (82-44)           35 (110-75)           34 (82-48)           34 (7-43)           31 (90-59)           31 (90-59)           31 (101-70)	Opponent at Vanderbilt at South Carolina at Portland at South Carolina at LSU at LSU at LSU at Ole Miss at Alabama at Auburn at Georgia IN AT A NEUTRAL SITE Opponent vs. Arizona State vs. West Virginia vs. UCLA vs. Penn State vs. Abilene Christian vs. Kansas vs. Wake Forest vs. ETSU vs. Tennessee vs. Stony Brook vs. Alabama IN IN RUPP ARENA IN TH Opponent MISSOURI TEXAS A&M LSU AUBURN GEORGIA MISSOURI SOUTH CAROLINA ARKANSAS	1/29/19 2/4/12 11/19/10 2/13/16 2/6/10 1/28/12 12/29/16 1/17/15 1/19/13 1/15/19 <b>Date</b> 11/28/16 3/26/15 12/20/14 11/19/11 3/21/19 11/18/14 3/20/10 3/18/10 3/13/10 3/17/16 3/11/16 <b>JE SEC</b> Date 1/13/15 1/3/17 1/35/11 2/21/15 2/9/16 1/27/16 2/14/15 2/19/11 1/23/10	<ul> <li>Margin (Score)         <ul> <li>-34 (118-84)</li> <li>-30 (85-55)</li> <li>-22 (88-66)</li> <li>-20 (85-65)</li> <li>-19 (71-52)</li> <li>-19 (84-65)</li> <li>-18 (85-67)</li> <li>-17 (79-62)</li> <li>-17 (84-67)</li> <li>-17 (69-52)</li> </ul> </li> <li>LOSS MARGINS         <ul> <li>Margin (Score)</li> <li>-20 (85-65)</li> <li>-12 (76-64)</li> <li>-12 (83-71)</li> <li>-10 (69-59)</li> <li>-9 (64-55)</li> <li>-8 (81-73)</li> <li>-6 (79-73)</li> <li>-5 (97-92)</li> <li>-4 (71-67)</li> </ul> </li> <li>LOSS MARGINS     <ul> <li>Margin (Score)</li> <li>-30 (85-55)</li> <li>-22 (88-66)</li> <li>-20 (85-65)</li> <li>-19 (71-52)</li> <li>-19 (84-65)</li> <li>-18 (85-67)</li> <li>-17 (69-52)</li> <li>-13 (80-67)</li> <li>-13 (73-60)</li> </ul> </li> </ul>	vs. Duke at Tennessee at Florida ALABAMA at Tennessee at Florida at LSU vs. Georgia Tech vs. UConn at Florida IN RUPP ARENA Opponent ALABAMA ALABAMA RICHMOND TEXAS A&M TENNESSEE FLORIDA BAYLOR TENNESSEE FLORIDA BAYLOR TENNESSEE FLORIDA BAYLOR TENNESSEE KANSAS UCLA FLORIDA IN SEC PLAY Opponent at Tennessee at Florida ALABAMA at Tennessee at Florida ALABAMA at Tennessee at Florida at LSU at Florida at Florida at Arkansas	11/6/18 2/16/13 2/4/17 1/26/21 3/2/19 3/18/14 1/5/16 12/6/20 11/24/17 2/12/13 2/6/21 11/29/20 1/12/13 2/6/21 2/15/14 12/1/13 3/7/20 1/28/17 12/3/16 2/27/21 <b>Date</b> 2/16/13 2/4/17 1/26/21 3/2/19 3/18/14 1/5/16 2/12/13 3/3/18 3/2/13	<ul> <li>Margin (Score)         <ul> <li>-20 (85-65)</li> <li>-12 (83-71)</li> <li>-10 (69-59)</li> <li>-8 (81-73)</li> <li>-4 (71-67)</li> <li>-4 (71-67)</li> <li>-2 (73-71)</li> <li>-2 (66-64)</li> </ul> </li> <li>LOSS MARGINS I Margin (Score)         <ul> <li>-16 (64-48)</li> <li>-7 (71-64)</li> <li>-4 (82-78)</li> <li>-1 (61-60)</li> </ul> </li> <li>LOSS MARGINS I Margin (Score)         <ul> <li>-7 (71-64)</li> <li>-6 (77-71)</li> <li>-6 (77-71)</li> <li>-6 (60-54)</li> <li>-3 (61-58)</li> <li>-3 (65-62)</li> </ul> </li> </ul>	Opponent ALABAMA TEXAS A&M TENNESSEE FLORIDA TENNESSEE FLORIDA ARKANSAS LSU TENNESSEE FLORIDA IN THE SEC TOURNAMEI Opponent vs. Vanderbilt vs. Tennessee vs. Mississippi State vs. Florida IN THE NCAA TOURNAM Opponent vs. Wisconsin vs. West Virginia vs. Auburn vs. Indiana vs. UConn vs. Kansas State vs. North Carolina	Date 1/26/21 1/12/13 2/6/21 2/15/14 3/7/20 2/27/14 2/27/14 2/27/14 2/27/18 1/20/18 T Date 3/15/13 3/11/12 3/16/19 3/11/21 3/16/14 ENT Date 4/4/15 3/27/10 3/31/19 3/19/16 3/7/2014 3/22/18 3/26/17



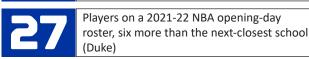
# Total players have earned selection in the

selections















Wildcats have been selected No. 1 overall in the Calipari era at UK (John Wall, Anthony Davis and Karl-Anthony Towns)

NBA Draft during John Calipari's career at

Players during Calipari's 12 seasons at UK

have been selected in the NBA Draft, the

most of any coach in that time period

First-round selections during Calipari's

tenure at Kentucky, including 21 lottery

All-Star selections former Calipari players

Billion dollars Calipari's all-time players have earned in NBA contracts alone, including


have earned in the NBA

nearly \$3 billion at Kentucky

Kentucky, Memphis and UMass



thony Davis and Karl-Anthony Towns) Percentage of the 70 players who finished their college careers at Kentucky under Calipari who were selected in the NBA Draft





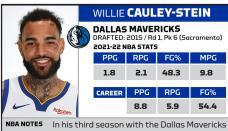
BA NOTES

23.0 4.6

Led the Suns to the NBA Finals in his first

career NBA Playoffs appearance in 2021

45.5





NOTES Won his first NBA championship in 2020 i his first season with the Lakers







season-high 37 vs. the Spurs on Nov. 10



NBA NOTES Selected 22nd overall in the 2021 NBA Draft











2021-22 Kentucky Men's Basketball

NBA NOTES Averaging career-high points and rebounds

after signing a three-year deal

NBA NOTES Has not played this season while the fran-

chise seeks a trade for the 12-year veteran

NBA NOTES

Scored 17 points in first extended action on

Nov. 26 since returning from injury

### JACOB **TOPPIN**

Junior | Forward | 6-9 | 200 lbs | Brooklyn, N.Y. | University of Rhode Island

### 🎽 @Jtoppin0 🛛 🗵 @jtoppin\_0 🚽 👌 @jtoppin 🛛 🔁 @jtoppin\_21

	4, vs. Duke 16, at Vand 6, vs. Duke 8, RICHMOI 5 2, vs. Duke 5, 4x, last a 5 Attempted	erbilt (2/17/ (11/9/21) ND (1/5/20) (11/9/21) t Vanderbilt	/21)	Recorded     Solid three	rida nutes vs. No ob is jumpir oughness, ti nned to rec a key contri greater impi unds in 23.0 d a career-h ee-game str	o. 9/9 ng into he att Ishirt butor act as ) minu igh 16 retch (	Duke a b the ro acking for the off the the 20 ites ove points Dec. 26	nd cont otation I he's p 2020-2 e bench 20-21 s 20-21 s er the fi s at Van 5 - Jan. 5	ributed because laying' 1 seasc eason p nal sev derbilt 5) vs. Lo	d four po e of his e on but wa progresse en regula puisville,	ints and nergy, r as grant ed and a ar-seaso Mississ	d six reb not how ed imm averaged on game	ounds he play ediate e d 7.7 pc s ce and N	red. The eligibility pints and	
Season Career	6, vs. Duke 11, vs. LSU				re he avera	-									
3-Point Fiel		(11/24/15)		<ul> <li>Three of and Vand</li> </ul>		ubie-ti	igure so	coring g	ames v	vere on t	ne road	i, at Lou	isville, A	Auburn	Bi
Season	-			Won the 202		/adne	acc clam	a dunk (	omnot	ition					D.
Career	3, ALABAM	A (11/15/19)	)	Transferred f											Pa
3-Point Fie	d Goals Atte		<u> </u>	Top maximur				•			1				м
Season	-			Immediate co							lning th	o toom	0 2 21	٥	
Career	4, 3x, last a	t Fordham (2	2/26/20)	record and 1					noue Is	nanu, ne	ihing (II	c teani	.0 a 21-	5	Se
Free Throw	vs			Appeare											Ca
Season	1, NORTH F	LORIDA (11/	/26/21)	Appeare     Averaged					ar aam	9					
Career	6, FLORIDA	(2/27/21)		Averaged     Scored in					-		orc				Di Hi
Free Throw	vs Attempted	I		Scored in     Started a								o acciet	and h:	t the	
Season		LORIDA (11/	/26/21)											i ine	N
Career	8, FLORIDA	(2/27/21)		scored 1	nning free t							at Fordr	IdIII		Yc
Assists															PI
Season	1, 2x, last N	ORTH FLORID	DA (11/26/21)	Averaged 15.							'				
Career	3, at Fordha	am (2/26/20	)	Unranked pro	ospect who	receiv	/ed his	TIPST OT	er six n	ionths b	etore si	gning a	nationa	lletter	
Steals				of intent											$\square$
Season		LORIDA (11/	/26/21)					_		D					
Career	3, at Ole Mi	iss (3/2/21)						G	ıme-	By-Ga	ime S	statis	TICS		
Blocked Sh			10.0 (0.1)												
Season		LORIDA (11/		Opponent	Date	GS	Min	FG-A	Pct.	3FG-A	Pct.	FT-A	Pct.	Off-Def	-Tot
Career		IORTH FLORI	DA (11/26/21)	vs. #9/9 Duke	11/9/21	-	23	2-6	.333	0-0	.000	0-0	.000	2-4-6	
Minutes Pla	•	- 111 10 124		ROBERT MORRIS	11/12/21		20	DNP -		0.0	.000	00		2 4 0	
Season	23, vs. Duke		0)						• •						
Career	52, at Fordi	nam (2/26/2	.0)	MOUNT ST. MARY				DNP -							
				RV/- OHIO	11/19/21			DNP -							
MISCELLA	NEOLIC	2021-22	CADECO*	LIAL DANK											
	NEOUS	<b>2021-22</b>			11/22/21		10	DNP -		0.0	000	1.2	500	0.2.2	
Dunks		<b>2021-22</b> 1	Career* 24	UALBANY NORTH FLORIDA	11/22/21 11/26/21		10	DNP - 1-3	Injury .333	0-0	.000	1-2	.500	0-2-2	
Dunks Double-Figi	ure	1	24				10			0-0	.000	1-2	.500	0-2-2	
Dunks Double-Figi Scoring Gar	jure mes						10			0-0	.000	1-2	.500	0-2-2	
Dunks Double-Fig Scoring Gar Double-Fig	ure mes ure	1	24 9				10			0-0	.000	1-2	.500	0-2-2	
	ure mes ure Ig Games	1	24				10			0-0	.000	1-2	.500	0-2-2	
Dunks Double-Figu Scoring Gar Double-Figu Rebounding Games Wit	ure mes ure Ig Games th	1 0 0	24 9 0				10			0-0	.000	1-2	.500	0-2-2	
Dunks Double-Figu Scoring Gar Double-Figu Rebounding Games Wit Double-Dou	ure mes ure Ig Games th uble	1	24 9				10			0-0	.000	1-2	.500	0-2-2	
Dunks Double-Fig Scoring Gar Double-Fig Rebounding Games Wit Double-Dou Games Led	ure mes ure Ig Games th uble	1 0 0	24 9 0 0				10			0-0	.000	1-2	.500	0-2-2	
Dunks Double-Figu Scoring Gar Double-Figu Rebounding Games Wit Double-Dou Games Led in Scoring	ure mes ure g Games th uble I UK	1 0 0	24 9 0				10			0-0	.000	1-2	.500	0-2-2	
Dunks Double-Figu Scoring Gar Double-Figu Rebounding Games Wit Double-Dou Games Led in Scoring Games Led	ure mes ure g Games th uble I UK	1 0 0 0	24 9 0 0 0				10			0-0	.000	1-2	.500	0-2-2	
Dunks Double-Fig Scoring Gar Double-Fig Rebounding Games Wit Double-Dou Games Led in Scoring Games Led in Rebound	ure mes ure g Games th uble I UK I UK	1 0 0	24 9 0 0				10			0-0	.000	1-2	.500	0-2-2	
Dunks Double-Fig Scoring Gar Double-Fig Rebounding Games Wit Double-Dou Games Led in Scoring Games Led in Rebound Games Led	ure mes ure g Games th uble I UK I UK	1 0 0 0 0 0	24 9 0 0 0				10			0-0	.000	1-2	.500	0-2-2	
Dunks Double-Fig Scoring Gar Double-Fig Rebounding Games Wit Double-Dou Games Led in Scoring Games Led in Rebound Games Led in Assists	ure mes g Games th uble I UK I UK ding I UK	1 0 0 0	24 9 0 0 0 2				10			0-0	.000	1-2	.500	0-2-2	
Dunks Double-Fig Scoring Gar Double-Fig Rebounding Games Wit Double-Dou Games Led in Scoring Games Led in Rebound Games Led in Assists Games Led	ure mes g Games th uble I UK I UK ding I UK	1 0 0 0 0 0 0	24 9 0 0 2 2 2				10			0-0	.000	1-2	.500	0-2-2	
Dunks Double-Fig Scoring Gar Double-Fig Rebounding Games Wit Double-Dou Games Led in Scoring Games Led in Rebound Games Led in Assists Games Led in Steals	ure mes ure g Games th uble I UK I UK ding I UK	1 0 0 0 0 0	24 9 0 0 0 2				10			0-0	.000	1-2	.500	0-2-2	
Dunks Double-Fig Scoring Gar Double-Fig Rebounding Games Wit Double-Dou Games Led in Scoring Games Led in Rebound Games Led in Assists Games Led in Steals Games Led	ure mes ure g Games th uble I UK I UK ding I UK	1 0 0 0 0 0 0	24 9 0 0 2 2 2				10			0-0	.000	1-2	.500	0-2-2	
Dunks Double-Fig Scoring Gar Double-Fig Rebounding Games Wit Double-Dou Games Led in Scoring Games Led in Assists Games Led in Assists Games Led in Steals Games Led	ure mes ure g Games th uble I UK I UK I UK I UK	1 0 0 0 0 0 0 0	24 9 0 0 2 2 1				10			0-0	.000	1-2	.500	0-2-2	
Dunks Double-Fig Scoring Gar Double-Fig Rebounding Games Wit Games Led in Scoring Games Led in Rebound Games Led in Assists Games Led in Steals Games Led in Blocks Games Wit	ure mes ure g Games th uble I UK I UK I UK I UK	1 0 0 0 0 0 0 0 0 0	24 9 0 0 2 2 1 5				10			0-0	.000	1-2	.500	0-2-2	
Dunks Double-Fig Scoring Gar Double-Fig Rebounding Games Wit Double-Dou Games Led in Scoring Games Led in Assists Games Led in Steals Games Led in Steals	ure mes g Games th uble I UK I UK I UK I UK	1 0 0 0 0 0 0 0	24 9 0 0 2 2 1				10			0-0	.000	1-2	.500	0-2-2	
Dunks Double-Fig Scoring Gar Double-Fig Rebounding Games Wit Double-Dou Games Led in Scoring Games Led in Rebound Games Led in Assists Games Led in Steals Games Led in Blocks Games Wit 3+ Assists Games Wit	ure mes g Games th uble I UK I UK I UK I UK	1 0 0 0 0 0 0 0 0 0 0	24 9 0 0 2 2 1 5				10			0-0	.000	1-2	.500	0-2-2	
Dunks Double-Fig Scoring Gar Double-Fig Rebounding Games Wit Double-Dou Games Led in Scoring Games Led in Assists Games Led in Steals Games Led in Blocks Games Wit 3+ Assists	ure mes ure g Games th uble I UK I UK I UK I UK I UK	1 0 0 0 0 0 0 0 0 0	24 9 0 0 2 2 1 5 1				10			0-0	.000	1-2	.500	0-2-2	
Dunks Double-Fig Scoring Gar Double-Fig Reboundin Games Wit Double-Dou Games Led in Scoring Games Led in Rebound Games Led in Assists Games Led in Steals Games Led in Blocks Games Wit 3+ Assists Games Wit 3+ Assists	ure mes ure g Games th uble I UK I UK I UK I UK I UK	1 0 0 0 0 0 0 0 0 0 0	24 9 0 0 2 2 1 5 1				10			0-0	.000	1-2	.500	0-2-2	
Dunks Double-Fig coring Gar Double-Fig leboundin Games Wit Double-Dou Games Led n Scoring Games Led n Scoring Games Led n Steals Games Led n Blocks Games Wit H Assists Games Wit H Assists Games Wit	I UK I UK I UK I UK I UK I UK	1 0 0 0 0 0 0 0 0 0 0 0 0	24 9 0 2 2 1 5 1 0				10			0-0	.000	1-2	.500	0-2-2	

 3+ Three-Pointers
 0

 \*includes Rhode Island statistics

1

						1	Career !	Statis	tics							
Year	GP-GS	Min-Avg	FG-FGA	Pct	3FG-FGA	Pct	FT-FTA	Pct	Off-Def-Tot-Avg	PF-FO	Ast	то	Blk	Stl	Pts	Avg
2019-20	30-3	556-18.5	55-129	.426	13-53	.245	29-45	.644	42-75-117-3.9	63-0	15	17	12	11	152	5.1
2020-21	24-2	412-17.2	44-99	.444	4-13	.308	32-41	.780	22-63-85-3.5	26-0	16	20	6	11	124	5.2
2021-22	2-0	33-16.5	3-9	.333	0-0	.000	1-2	.500	2-6-8-4.0	4-0	2	3	1	1	7	3.5
TOTAL	56-5	1001-17.9	102-237	.430	17-66	.258	62-88	.705	66-144-210-3.8	93-0	33	40	19	23	283	5.1



#### **BIO BLAST**

Birthday: May 8

Parents: Roni and Obadiah Toppin

Major: Communication

Secret talent ... Can play the piano

PF

4

0

1 0 0 0 4

**Did you know ...** His favorite food is Italian

Need to know ... Younger brother of 2020 National Player of the Year, Obi Toppin

Ast TO Blk Stl Pts

1 3 1 1

3

### CJ FREDRICK

RS Junior | Guard | 6-3 | 190 lbs | Cincinnati | University of Iowa

### ♥ @cj\_fredrick | ◎ @cj\_fredrick5

2021-22 SEASON/CAREER HI Points Season - Career 23, at Minnesota (12/25/20) Rebounds Season - Career 5, ORAL ROBERTS (11/15/19) Field Goals Season - Career 8, NORTH CAROLINA (12/8/2 Field Goals Attempted Season -	<ul> <li>Likely to miss the 2021-22 season after undergoing surgery in mid-Noveml a left hamstring injury</li> <li>Before the injury, was entering the season as the nation's leading returner 3-point field-goal percentage (46.6%) with a minimum of 150 attempts</li> <li>Won the 2021 Big Blue Madness 3-point contest</li> <li>Started all 27 games he appeared in for Iowa in 2020-21 and averaged 7.5 1.9 assists per game</li> <li>Made three or 3-pointers in six games</li> <li>Shot 47.4% from 3, the second-best clip by a sophomore in program h</li> <li>Posted a 5.2 assist-to-turnover ratio</li> </ul>	points and
Career 12, 2x, last at Minnesota (12,	<ul> <li>Won the Iowa Men's Basketball Big Ten Sportsmanship Award</li> <li>Scored a career-high 23 points with a career-high five 3-pointers at Mi</li> </ul>	innosota
3-Point Field Goals	<ul> <li>Recorded 21 points and a career-high five treys in a win vs. North Care</li> </ul>	Dirtituay. July 10
Season - Career 5, 3x, last at Minnesota (12/2	Made the All Rig Ten Freehman Team as a redshirt freehman in 2019 20	Parents: Chuck and Laura Fredrick
3-Point Field Goals Attempted	• One of only three players nationally and the only player from a major	conference
Season -	dating back to 1993 with 65 or more assists, 32 or fewer turnovers and	d 46% shoot- Major: Community and leadership development
Career 5, 5x, last at Vanderbilt (2/17		development
Free Throws	Averaged 10.2 points and 2.8 assists per game	La Familia
Season -	Scored in double figures in 13 games with three games of 21 points	Has six first- or second-degree family members who played NCAA
Career 6, 2x, last MICHIGAN (1/17/2 Free Throws Attempted	<ul> <li>2018 Kentucky Gatorade Player of the Year out of Covington Catholic High Northern Kentucky</li> </ul>	Division I or Division II sports (bas-
Season -	<ul> <li>Set Covington Catholic's single-season records for points, field goals, 3</li> </ul>	ketball, football or baseball)
Career 8, vs. Cincinnati (12/21/19)	Led Covington Catholic to the 2018 Kentucky High School Athletic Associat	
Assists	title	Won the 2018 Kentucky High School
Season -	• Earned KHSAA Sweet Sixteen MVP honors after averaging 27.8 points	during the Athletic Association state title in
Career 6, SOUTHERN (11/27/20)	state title run	Rupp Arena
<b>Steals</b> Season -		
Career 2, 5x, last NORTH CAROLINA (1	<u>2/8/20)</u> Game-By-Game Statist	tics
Blocked Shots		
Season -		
	Operation Data CC Min FCA Data 2FCA Data FTA	
Career 1, 9x, last vs. Grand Canyon (3		Pct. Off-Def-Tot PF Ast TO Blk Stl Pts
Career 1, 9x, last vs. Grand Canyon (3 Minutes Played	vs. Duke 11/9/21 DNP - Injury	Pct. Off-Def-Tot PF Ast TO Blk Stl Pts
Career 1, 9x, last vs. Grand Canyon (3 Minutes Played Season -	vs. Duke         11/9/21         DNP - Injury           ROBERT MORRIS         11/12/21         DNP - Injury	Pct. Off-Def-Tot PF Ast TO Blk Stl Pts
Career 1, 9x, last vs. Grand Canyon (3 Minutes Played	vs. Duke         11/9/21         DNP - Injury           ROBERT MORRIS         11/12/21         DNP - Injury           MOUNT ST. MARY'S         11/16/21         DNP - Injury	Pct. Off-Def-Tot PF Ast TO Blk Stl Pts
Career 1, 9x, last vs. Grand Canyon (3 Minutes Played Season -	Vis. Duke         11/9/21         DNP - Injury           ROBERT MORRIS         11/12/21         DNP - Injury           MOUNT ST. MARY'S         11/16/21         DNP - Injury           RV/- OHIO         11/19/21         DNP - Injury	Pct. Off-Def-Tot PF Ast TO Blk Stl Pts
Career     1, 9x, last vs. Grand Canyon (3       Minutes Played       Season     -       Career     39, at Minnesota (12/25/20)       MISCELLANEOUS     2021-22       Dunks     0	vs. Duke         11/9/21         DNP - Injury           ROBERT MORRIS         11/12/21         DNP - Injury           MOUNT ST. MARY'S         11/12/21         DNP - Injury           RV/- OHIO         11/19/21         DNP - Injury           UALBANY         11/22/21         DNP - Injury	Pct. Off-Def-Tot PF Ast TO Blk Stl Pts
Career     1, 9x, last vs. Grand Canyon (3       Minutes Played       Season     -       Career     39, at Minnesota (12/25/20)       Miscellaneous     2021-22     Care       Dunks     0     0       Double-Figure     0     0	vs. Duke         11/9/21         DNP - Injury           ROBERT MORRIS         11/12/21         DNP - Injury           MOUNT ST. MARY'S         11/16/21         DNP - Injury           RV/- OHIO         11/19/21         DNP - Injury           UALBANY         11/22/21         DNP - Injury           NORTH FLORIDA         11/26/21         DNP - Injury	Pct. Off-Def-Tot PF Ast TO Blk Stl Pts
Career     1, 9x, last vs. Grand Canyon (3       Minutes Played       Season     -       Career     39, at Minnesota (12/25/20)       Miscellaneous     2021-22     Care       Dunks     0     0       Double-Figure     Scoring Games     0     1	vs. Duke         11/9/21         DNP - Injury           ROBERT MORRIS         11/12/21         DNP - Injury           MOUNT ST. MARY'S         11/16/21         DNP - Injury           RV/- OHIO         11/19/21         DNP - Injury           UALBANY         11/22/21         DNP - Injury           NORTH FLORIDA         11/26/21         DNP - Injury	Pct. Off-Def-Tot PF Ast TO Blk Stl Pts
Career     1, 9x, last vs. Grand Canyon (3       Minutes Played       Season     -       Career     39, at Minnesota (12/25/20)       MiscelLaneous     2021-22     Care       Dunks     0     0       Double-Figure     Scoring Games     0     1       Double-Figure     1     1	vs. Duke         11/9/21         DNP - Injury           ROBERT MORRIS         11/12/21         DNP - Injury           MOUNT ST. MARY'S         11/16/21         DNP - Injury           RV- OHIO         11/19/21         DNP - Injury           UALBANY         11/22/21         DNP - Injury           NORTH FLORIDA         11/26/21         DNP - Injury	Pct. Off-Def-Tot PF Ast TO Blk Stl Pts
Career     1, 9x, last vs. Grand Canyon (3       Minutes Played       Season     -       Career     39, at Minnesota (12/25/20)       Miscellaneous     2021-22     Care       Dunks     0     0       Double-Figure     Scoring Games     0     1	vs. Duke         11/9/21         DNP - Injury           ROBERT MORRIS         11/12/21         DNP - Injury           MOUNT ST. MARY'S         11/16/21         DNP - Injury           RV- OHIO         11/19/21         DNP - Injury           UALBANY         11/22/21         DNP - Injury           NORTH FLORIDA         11/26/21         DNP - Injury	Pct. Off-Def-Tot PF Ast TO Blk Stl Pts
Career     1, 9x, last vs. Grand Canyon (3       Minutes Played       Season     -       Career     39, at Minnesota (12/25/20)       MiscelLaneous     2021-22     Care       Dunks     0     0       Double-Figure     5     1       Scoring Games     0     1       Double-Figure     6     1       Rebounding Games     0     0	ys. Duke         11/9/21         DNP - Injury           vs. Duke         11/9/21         DNP - Injury           ROBERT MORRIS         11/12/21         DNP - Injury           MOUNT ST. MARY'S         11/16/21         DNP - Injury           RV/- OHIO         11/19/21         DNP - Injury           UALBANY         11/22/21         DNP - Injury           NORTH FLORIDA         11/26/21         DNP - Injury	Pct. Off-Def-Tot PF Ast TO Blk Stl Pts
Career     1, 9x, last vs. Grand Canyon (3       Minutes Played       Season     -       Career     39, at Minnesota (12/25/20)       Miscellaneous     2021-22     Care       Dunks     0     0       Double-Figure     5coring Games     0       Scoring Games     0     1       Double-Figure     6       Rebounding Games     0     0       Games With     0     0	ys. Duke         11/9/21         DNP - Injury           vs. Duke         11/9/21         DNP - Injury           ROBERT MORRIS         11/12/21         DNP - Injury           MOUNT ST. MARY'S         11/16/21         DNP - Injury           RV/- OHIO         11/19/21         DNP - Injury           UALBANY         11/22/21         DNP - Injury           NORTH FLORIDA         11/26/21         DNP - Injury	Pct. Off-Def-Tot PF Ast TO Blk Stl Pts
Career     1, 9x, last vs. Grand Canyon (3       Minutes Played       Season     -       Career     39, at Minnesota (12/25/20)       MiscelLaneous     2021-22     Care       Dunks     0     0       Double-Figure     0     0       Rebounding Games     0     0       Games With     0     0       Double-Double     0     0       Games Led UK     0     0	yz. Duke         11/9/21         DNP - Injury           vs. Duke         11/9/21         DNP - Injury           ROBERT MORRIS         11/12/21         DNP - Injury           MOUNT ST. MARY'S         11/16/21         DNP - Injury           RV/- OHIO         11/19/21         DNP - Injury           UALBANY         11/22/21         DNP - Injury           NORTH FLORIDA         11/26/21         DNP - Injury	Pct. Off-Def-Tot PF Ast TO Blk Stl Pts
Career     1, 9x, last vs. Grand Canyon (3       Minutes Played       Season     -       Career     39, at Minnesota (12/25/20)       MiscelLaneous     2021-22     Care       Dunks     0     0       Double-Figure     0     0       Scoring Games     0     1       Double-Figure     0     0       Games With     0     0       Double-Double     0     0       Games Led UK     0     0	ys. Duke         11/9/21         DNP - Injury           vs. Duke         11/9/21         DNP - Injury           ROBERT MORRIS         11/12/21         DNP - Injury           MOUNT ST. MARY'S         11/16/21         DNP - Injury           RV/- OHIO         11/19/21         DNP - Injury           UALBANY         11/22/21         DNP - Injury           NORTH FLORIDA         11/26/21         DNP - Injury	Pct. Off-Def-Tot PF Ast TO Blk Stl Pts
Career     1, 9x, last vs. Grand Canyon (3       Minutes Played       Season     -       Career     39, at Minnesota (12/25/20)       MiscelLaneous     2021-22     Care       Dunks     0     0       Double-Figure     0     0       Scoring Games     0     1       Double-Figure     0     0       Games With     0     0       Double-Double     0     0       Games Led UK     0     0       in Scoring     0     0       Games Led UK     0     0	ys. Duke         11/9/21         DNP - Injury           vs. Duke         11/9/21         DNP - Injury           ROBERT MORRIS         11/12/21         DNP - Injury           MOUNT ST. MARY'S         11/16/21         DNP - Injury           RV/- OHIO         11/19/21         DNP - Injury           UALBANY         11/22/21         DNP - Injury           NORTH FLORIDA         11/26/21         DNP - Injury	Pct. Off-Def-Tot PF Ast TO Blk Stl Pts
Career     1, 9x, last vs. Grand Canyon (3       Minutes Played       Season     -       Career     39, at Minnesota (12/25/20)       MiscelLaneous     2021-22     Care       Dunks     0     0       Double-Figure     0     0       Scoring Games     0     1       Double-Figure     0     0       Rebounding Games     0     0       Games With     0     0       Double-Double     0     0       Games Led UK     0     0       in Rebounding     0     0       Games Led UK     0     0	ys. Duke     11/9/21     DNP - Injury       vs. Duke     11/12/21     DNP - Injury       ROBERT MORRIS     11/12/21     DNP - Injury       MOUNT ST. MARY'S     11/19/21     DNP - Injury       RV/- OHIO     11/19/21     DNP - Injury       UALBANY     11/22/21     DNP - Injury       NORTH FLORIDA     11/26/21     DNP - Injury	Pct. Off-Def-Tot PF Ast TO Blk Stl Pts
Career     1, 9x, last vs. Grand Canyon (3       Minutes Played       Season     -       Career     39, at Minnesota (12/25/20)       MiscelLaneous     2021-22     Care       Dunks     0     0       Double-Figure     0     0       Scoring Games     0     1       Double-Figure     0     0       Rebounding Games     0     0       Games With     0     0       Double-Double     0     0       Games Led UK     0     0       in Rebounding     0     0       Games Led UK     0     0	ys. Duke         11/9/21         DNP - Injury           vs. Duke         11/9/21         DNP - Injury           ROBERT MORRIS         11/12/21         DNP - Injury           MOUNT ST. MARY'S         11/16/21         DNP - Injury           RV/- OHIO         11/19/21         DNP - Injury           UALBANY         11/22/21         DNP - Injury           NORTH FLORIDA         11/26/21         DNP - Injury	Pct. Off-Def-Tot PF Ast TO Blk Stl Pts
Career     1, 9x, last vs. Grand Canyon (3       Minutes Played       Season     -       Career     39, at Minnesota (12/25/20)       Miscellaneous     2021-22     Care       Dunks     0     0       Double-Figure     0     0       Scoring Games     0     1       Double-Figure     0     0       Rebounding Games     0     0       Games Led UK     0     0       in Scoring     0     0       Games Led UK     0     0       in Rebounding     0     0       Games Led UK     0     0       in Assists     0     2       Games Led UK     0     0	ys. Duke     11/9/21     DNP - Injury       vs. Duke     11/12/21     DNP - Injury       ROBERT MORRIS     11/12/21     DNP - Injury       MOUNT ST. MARY'S     11/19/21     DNP - Injury       RV/- OHIO     11/19/21     DNP - Injury       UALBANY     11/22/21     DNP - Injury       NORTH FLORIDA     11/26/21     DNP - Injury	Pct. Off-Def-Tot PF Ast TO Blk Stl Pts
Career       1, 9x, last vs. Grand Canyon (3         Minutes Played         Season       -         Career       39, at Minnesota (12/25/20)         MiscelLANEOUS       2021-22       Care         Dunks       0       0         Double-Figure       2000       1         Scoring Games       0       1         Double-Figure       0       0       0         Games With       0       0       0         Double-Double       0       0       0         Games Led UK       0       0       0         In Rebounding       0       0       0         Games Led UK       0       9       9         Games Led UK       0       9       9       9         Games Led UK       0       9       9       9         Games Led UK       0       9       9       9       9         Games Led UK       0       9       9       9       9       9       9       9	ys. Duke     11/9/21     DNP - Injury       NOBERT MORRIS     11/12/21     DNP - Injury       MOUNT ST. MARY'S     11/16/21     DNP - Injury       RV/- OHIO     11/19/21     DNP - Injury       VALBANY     11/22/21     DNP - Injury       NORTH FLORIDA     11/26/21     DNP - Injury	Pct. Off-Def-Tot PF Ast TO Blk Stl Pts
Career       1, 9x, last vs. Grand Canyon (3         Minutes Played         Season       -         Career       39, at Minnesota (12/25/20)         MiscelLaneous       2021-22       Care         Dunks       0       0         Double-Figure       0       0         Scoring Games       0       1         Double-Figure       0       0         Games With       0       0         Double-Double       0       0         Games Led UK       0       0         in Rebounding       0       0         Games Led UK       0       3         in Assists       0       3         Games Led UK       0       3         in Steals       0       3         Games Led UK       0       3         in Steals       0       3         Games Led UK       0       3         in Steals       0       3         Games Led UK       0       3         in Blocks       0       3	ys. Duke     11/9/21     DNP - Injury       NOBERT MORRIS     11/12/21     DNP - Injury       MOUNT ST. MARY'S     11/16/21     DNP - Injury       RV/- OHIO     11/19/21     DNP - Injury       VALBANY     11/22/21     DNP - Injury       NORTH FLORIDA     11/26/21     DNP - Injury	Pct. Off-Def-Tot PF Ast TO Blk Stl Pts
Career       1, 9x, last vs. Grand Canyon (3         Minutes Played         Season       -         Career       39, at Minnesota (12/25/20)         MiscelLaneous       2021-22       Care         Dunks       0       0         Double-Figure       0       0         Scoring Games       0       1         Double-Figure       0       0         Rebounding Games       0       0         Games With       0       0         Double-Double       0       0         Games Led UK       0       0         in Rebounding       0       0         Games Led UK       0       3         Games Led UK       0       3         Games Led UK       0       3         in Steals       0       3         Games Led UK       0       3         in Blocks       0       3         Games With       3       3	ys. Duke     11/9/21     DNP - Injury       NOBERT MORRIS     11/12/21     DNP - Injury       MOUNT ST. MARY'S     11/16/21     DNP - Injury       RV/- OHIO     11/19/21     DNP - Injury       NORTH FLORIDA     11/26/21     DNP - Injury       NORTH FLORIDA     11/26/21     DNP - Injury	Pct. Off-Def-Tot PF Ast TO Blk Stl Pts
Career       1, 9x, last vs. Grand Canyon (3         Minutes Played         Season       -         Career       39, at Minnesota (12/25/20)         MiscelLaneous       2021-22       Care         Dunks       0       0         Double-Figure       0       0         Scoring Games       0       1         Double-Figure       0       0         Rebounding Games       0       0         Games With       0       0         Double-Double       0       0         Games Led UK       0       0         in Rebounding       0       0         Games Led UK       0       0         in Assists       0       2         Games Led UK       0       0         in Steals       0       3         Games Led UK       0       3         in Steals       0       3         Games Led UK       1       3         in Steals       0       3         Games Led UK       1       3         in Blocks       0       3         Games With       3       3	ys. Duke     11/9/21     DNP - Injury       NOBERT MORRIS     11/12/21     DNP - Injury       MOUNT ST. MARY'S     11/16/21     DNP - Injury       RV/- OHIO     11/19/21     DNP - Injury       NORTH FLORIDA     11/26/21     DNP - Injury       NORTH FLORIDA     11/26/21     DNP - Injury	Pct. Off-Def-Tot PF Ast TO Blk Stl Pts
Career       1, 9x, last vs. Grand Canyon (3         Minutes Played         Season       -         Career       39, at Minnesota (12/25/20)         MiscelLANEOUS       2021-22       Care         Dunks       0       0         Double-Figure       0       0         Scoring Games       0       1         Double-Figure       0       0         Rebounding Games       0       0         Games With       0       0         Double-Double       0       0         Games Led UK       0       0         in Rebounding       0       0         Games Led UK       0       2         Games Led UK       0       2         Games Led UK       0       2         Games Led UK       0       3         In Assists       0       3         Games Led UK       0       3         In Blocks       0       3         Games Led UK       3       3         Stasists       0       3         Games Led UK       3       3         Games Led UK       3       3         Games Led UK       3	yz.0/211     vs. Duke     11/9/21     DNP - Injury       vs. Duke     11/12/21     DNP - Injury       ROBERT MORRIS     11/12/21     DNP - Injury       MOUNT ST. MARY'S     11/16/21     DNP - Injury       W OHIO     11/19/21     DNP - Injury       UALBANY     11/22/21     DNP - Injury       NORTH FLORIDA     11/26/21     DNP - Injury	Pct. Off-Def-Tot PF Ast TO Blk Stl Pts
Career       1, 9x, last vs. Grand Canyon (3         Minutes Played         Season       -         Career       39, at Minnesota (12/25/20)         MiscelLaneous       2021-22       Care         Dunks       0       0         Double-Figure       0       0         Scoring Games       0       1         Double-Figure       0       0         Rebounding Games       0       0         Games With       0       0         Double-Double       0       0         Games Led UK       0       0         in Rebounding       0       0         Games Led UK       0       0         in Assists       0       2         Games Led UK       0       0         in Steals       0       3         Games Led UK       0       3         in Steals       0       3         Games Led UK       1       3         in Steals       0       3         Games Led UK       1       3         in Blocks       0       3         Games With       3       3	yz.0/211     vs. Duke     11/9/21     DNP - Injury       vs. Duke     11/12/21     DNP - Injury       ROBERT MORRIS     11/12/21     DNP - Injury       MOUNT ST. MARY'S     11/16/21     DNP - Injury       W OHIO     11/19/21     DNP - Injury       UALBANY     11/22/21     DNP - Injury       NORTH FLORIDA     11/26/21     DNP - Injury	Pct. Off-Def-Tot PF Ast TO Blk Stl Pts
Career       1, 9x, last vs. Grand Canyon (3         Minutes Played         Season       -         Career       39, at Minnesota (12/25/20)         MiscelLANEOUS       2021-22       Care         Dunks       0       0         Double-Figure       2000       0         Scoring Games       0       1         Double-Figure       0       0         Rebounding Games       0       0         Games With       0       0       0         Games Led UK       0       0       0         in Rebounding       0       0       0         Games Led UK       0       3       3         Games With       3       3       3       3	yz.0/211       vs. Duke       11/9/21       DNP - Injury         vs. Duke       11/12/21       DNP - Injury         ROBERT MORRIS       11/16/21       DNP - Injury         MOUNT ST. MARY'S       11/16/21       DNP - Injury         RV/- OHIO       11/19/21       DNP - Injury         VALBANY       11/22/21       DNP - Injury         NORTH FLORIDA       11/26/21       DNP - Injury         NORTH FLORIDA       11/26/21       DNP - Injury	Pct. Off-Def-Tot PF Ast TO Blk Stl Pts
Career       1, 9x, last vs. Grand Canyon (3         Minutes Played         Season       -         Career       39, at Minnesota (12/25/20)         MiscelLANEOUS       2021-22       Care         Dunks       0       0         Double-Figure       0       0         Scoring Games       0       1         Double-Figure       0       0         Rebounding Games       0       0         Games With       0       0         Double-Double       0       0         Games Led UK       0       0         in Scoring       0       0         Games Led UK       0       0         in Assists       0       2         Games Led UK       0       3         in Steals       0       3         Games Led UK       0       3         in Blocks       0       3         Games With       3+ Assists       0       2         Games With       3+ Blocks       0       3	yz.0/211       vs. Duke       11/9/21       DNP - Injury         vs. Duke       11/12/21       DNP - Injury         ROBERT MORRIS       11/16/21       DNP - Injury         MOUNT ST. MARY'S       11/16/21       DNP - Injury         RV/- OHIO       11/19/21       DNP - Injury         VALBANY       11/22/21       DNP - Injury         NORTH FLORIDA       11/26/21       DNP - Injury         NORTH FLORIDA       11/26/21       DNP - Injury	Pct. Off-Def-Tot PF Ast TO Blk Stl Pts
Career       1, 9x, last vs. Grand Canyon (3         Minutes Played         Season       -         Career       39, at Minnesota (12/25/20)         MiscelLANEOUS       2021-22       Care         Dunks       0       0         Double-Figure       0       0         Scoring Games       0       1         Double-Figure       0       0         Rebounding Games       0       0         Games With       0       0         Double-Double       0       0         Games Led UK       0       0         in Scoring       0       0         Games Led UK       0       0         in Assists       0       3         Games Led UK       0       3         in Steals       0       3         Games Led UK       0       3         Games Led UK       0       3         Games With       3       3         3+ Assists       0       2         Games With       3       3         3+ Steals       0       0	ys. Duke       11/9/21       DNP - Injury         NS. Duke       11/12/21       DNP - Injury         MOUNT ST. MARY'S       11/16/21       DNP - Injury         RV/- OHIO       11/19/21       DNP - Injury         NORTH FLORIDA       11/26/21       DNP - Injury         NORTH FLORIDA       11/26/21       DNP - Injury         NORTH FLORIDA       11/26/21       DNP - Injury	Pct. Off-Def-Tot PF Ast TO Blk Stl Pts

							Career	Statis	stics							
Year	GP-GS	Min-Avg	FG-FGA	Pct	3FG-FGA	Pct	FT-FTA	Pct	Off-Def-Tot-Avg	PF-FO	Ast	то	Blk	Stl	Pts	Avg
2019-20	25-25	715-29.8	87-180	.483	47-102	.461	35-44	.795	16-32-48-1.9	43-0	69	32	5	17	256	10.2
2020-21	27-27	666-24.7	72-152	.474	36-76	.474	23-34	.676	5-24-29-1.1	25-0	52	10	4	10	203	7.5
TOTAL	53-53	1,381-26.1	159-332	.479	83-178	.466	58-78	.744	21-56-77-1.5	68-0	121	42	9	27	459	8.8

### SAHVIR WHEELER

Junior | Guard | 5-9 | 180 lbs | Houston | University of Georgia

### 💆 @sahvir\_ 🛛 🞯 @sahvir\_

	EASON/CAREE Duke (11/9/21) orida (2/20/21)		<ul> <li>Leads the nation</li> <li>Scored in doub</li> <li>Dished out a construction</li> <li>Posted 12 assisted</li> </ul>	ole figures i areer-high sts with no	n five 14 as: turnc	games sists to overs vs	, includi go alonູ . Robert	ng four g with 1 : Morris	straight .2 points	in the v	vin vs. N					AND DESCRIPTION			
Rebounds			Double-double	-							e secon	d-most o	dimes						
Season 6, OHIO	(11/19/21)		in a UK debut,	0	'		'			2						1			
Career 11, LSU	(2/23/21)		Transferred fro	•															
Field Goals			Preseason All-				•										5	0	
	t NORTH FLORI		Bob Cousy Awa	-						-			1440			1	- AL	- Ale	1
	st at Florida (2/2	20/21)	Sensational so						started a	all 26 ga	mes and	d averag	ed 14.0						
Field Goals Attempt			points, 7.4 ass							har a bit					DIO		СТ		_
	ouke (11/9/21)		Set Georgi	-				with 19	33 aimes	, breaki	ng the p	revious	mark		BIO	BLA	121		
	ast AUBURN (1/	(13/21)	· · ·	sts despite				te nor a		l acciet t	o turno	vor rotio		Birthda	w lan	17			
3-Point Field Goals	1 (11 (0 (01)		<ul> <li>Led the Sc</li> <li>Ranked fif</li> </ul>						ame and	เ สรรเรเ-เ	o-turno	verratio	)	Dirtnua	Y: Jan.	17			
	ike (11/9/21)								مامينامام	-				Parents	: Tedd	v and I	acque	eline	
	st at LSU (1/6/2	1)	22 double     Dested the								coicto ar	nd 11 ro		Wheele					
3-Point Field Goals A	•		Posted the     bounds vs	e program s . LSU late ii			pie-uou	DIE WIL	n 14 holl	its, 13 a	ssists dr	in 11 le-	-						
	ike (11/9/21)						cord 17	acciete	against "	Aiccourt				Major:	Commi	unicati	.on		
Career 8, at LSU Free Throws	J (1/6/21)		<ul> <li>Dished ou</li> <li>Scored a c</li> </ul>											Small for	ame L	nia ha			
	ANY (11/22/21)		<ul> <li>Appeared in al</li> </ul>								onud			Small fr Despite				t_a h	
,	ANY (11/22/21) rida (2/20/21)		Appeared in all     Set the pro-											can dun		. เซ านรเ	J-100	, <i>,</i> iit	C
			Set the pro     Averaged	0															
Free Throws Attemp			Averaged     11 double				iu 2.5 fe	sound	s het gar	ile				Why No	). 2				
	ANY (11/22/21) MISS (1/30/21)		Two-time high	•			out of t	loustan	Christia	n Uiah (	chool :-	Housta	n	It was th		numb	er he i	receiv	/ec
Career 11, OLE Assists	101133 (1/30/21)		<ul> <li>Two-time high</li> <li>School's al</li> </ul>						CHIISUA	n nigri S				in any s	port				
	TH FLORIDA (11	1/26/21)	School red						and 2.n	ointerc				Dec					
	TH FLORIDA (11		Co-MVP o				-		-	Uniters				Pregam Taking a			re les	wing f	ior
Steals			Best shuttle ru		-			anend	Jaille					the arer					
	RT MORRIS (11,	/12/21)		on the le	anna	. 2.373	cconus												
,	rida (2/20/21)	_,,					Ge	mo-	By-Ga	mo S	tatie	tice							
Blocked Shots							du		sy du	me s	cucis	des_							
Season -																			
	uth Carolina (1/	27/21)	Opponent	Date	GS	Min	FG-A	Pct.	3FG-A	Pct.	FT-A	Pct.	Off-De	ef-Tot PF	Ast	то	Blk	Stl	Р
Minutes Played			vs. #9/9 Duke	11/9/21	*	38	6-15	.400	2-3	.667	2-2	1.000	0-3-3	3	10	7	0	1	1
Season 39, UAL	BANY (11/22/21	1)	ROBERT MORRIS	11/12/21	*	23	2-7	.286	1-2	.500	0-0	.000	1-0-1	2	12	0	0	3	5
Career 42, ALA	BAMA (2/8/20)		MOUNT ST. MARY'S	11/16/21	*	29	6-11	.545	0-1	.000	0-0	.000	1-0-1	4	8	1	0	2	1
			RV/- OHIO	11/19/21		30	4-9	.444	0-1	.000	3-3	1.000	2-4-6	3	4	3	0	0	1
MISCELLANEOUS	2021-22	CAREER*	UALBANY	11/22/21		39	5-12	.417	0-2	.000	5-6	.833	1-3-4	2	7	5	0	1	1
Dunks	0	0	NORTH FLORIDA	11/26/21	*	36	6-12	.500	0-2	.000	0-0	.000	2-2-4	2	14	3	0	2	1
Double-Figure				, -0, 21			~ 12		~ -					-				-	
Scoring Games	5	38																	
Double-Figure																			
Rebounding Games	0	11																	
Games With																			
Double-Double	2	10																	
Games Led UK																			
in Scoring	0	7																	
Games Led UK																			
in Rebounding	0	2																	
Games Led UK																			
in Assists	5	53																	
Games Led UK																			
in Steals	4	19	-																
Games Led UK																			
n Blocks	0	1																	
Games With																			
3+ Assists	6	55																	
Games With																			
		0	1																
3+ Blocks	0	0																	
Games With																			
Games With 3+ Steals	0	10																	
ames With																			

3+ Three-Pointers \*includes Georgia statistics

Career Statistics																
Year	GP-GS	Min-Avg	FG-FGA	Pct	3FG-FGA	Pct	FT-FTA	Pct	Off-Def-Tot-Avg	PF-FO	Ast	то	Blk	Stl	Pts	Avg
2019-20	31-17	846-27.3	103-218	.472	16-50	.320	58-83	.699	17-59-76-2.5	85-1	139	91	0	26	280	9.0
2020-21	26-26	906-34.8	135-338	.399	18-80	.225	76-103	.738	18-82-100-3.8	70-3	193	115	1	44	364	14.0
2021-22	6-6	195-32.5	29-66	.439	3-11	.273	10-11	.909	7-12-19-3.2	16-0	55	19	0	9	71	11.8
TOTAL	63-49	1947-30.9	267-622	.429	37-141	.262	144-197	.731	42-153-195-3.1	171-4	387	225	1	79	715	11.3



#### O BLAST

#### big hops ...

#### itine ...

### TYTY WASHINGTON JR.

Freshman | Guard | 6-3 | 197 Ibs | Phoenix | AZ Compass Prep

Blue-White Game

• Consensus five-star prospect

#### @tytywashington3 0 @tytywashington3 J atytywashingto

• Was 3 of 5 from the 3-point line • Also had a game-high three steals

MaxPreps Arizona Player of the Year

tion by ESPN in the final 2021 high school rankings

which finished 30-2 during his senior season

Selected for the 2021 Iverson Roundball Classic

• Ranked as high as the No. 14 overall player by Rivals and ESPN and second at his posi-

• Averaged 24.0 points, 7.0 assists and 6.0 rebounds per game for AZ Compass Prep,

Connected on 48% of his shots, including 41% from 3-point range

Scored a game-high 22 points and won the 3-point contest

Named to the All-Tournament Team at GEICO Nationals

Points			
Season	20, 2x, last UA	ALBANY (11	/22/21)
Career	20, 2x, last UA	ALBANY (11	/22/21)
Rebounds			
Season	12, OHIO (11/	19/21)	
Career	12, OHIO (11/	19/21)	
Field Goals			
Season	8, OHIO (11/1	9/21)	
Career	8, OHIO (11/1	9/21)	
Field Goals			
Season	15, OHIO (11/	19/21)	
Career	15, OHIO (11/		
3-Point Fiel		-1 1	
Season	2, 3x, last NOF	RTH FLORID	A (11/26/21)
Career	2, 3x, last NOF		
	d Goals Attem		
Season	6, OHIO (11/1		
Career	6, OHIO (11/1		
Free Throw		-,,	
Season	4, UALBANY (	11/22/21)	
	4, UALBANY (		
	s Attempted		
Season	5, UALBANY (	11/22/21)	
Career	5, UALBANY (		
Assists	S, OALDANT		
Season	5, OHIO (11/1	0/21)	
Career	5, OHIO (11/1 5, OHIO (11/1		
Steals	5, 0110 (11/1	9/21)	
Season		A (11/2	06/21)
	4, NORTH FLC		
Career	4, NORTH FLC	IRIDA (11/2	20/21)
Blocked She		11/22/21)	
Season	2, UALBANY (		
	2, UALBANY (	11/22/21)	
Minutes Pla		144 122 124	,
Season	38, UALBANY		
Career	38, UALBANY	(11/22/21	)
M			-
MISCELLAN	IEOUS	2021-22	CAREER
Dunks		<b>2021-22</b> 1	Career 1
Dunks Double-Figu	ire	1	1
Dunks Double-Figu Scoring Gan	ire nes		
Dunks Double-Figu Scoring Gan Double-Figu	ire nes ire	1	1 5
Dunks Double-Figu Scoring Gan Double-Figu Rebounding	ire nes ire g Games	1	1
Dunks Double-Figu Scoring Gan Double-Figu Rebounding Games With	ire nes ire g Games n	1 5 1	1 5 1
Dunks Double-Figu Scoring Gan Double-Figu Rebounding Games With Double-Dou	ire nes ire g Games n ible	1	1 5
Dunks Double-Figu Scoring Gam Double-Figu Rebounding Games With Double-Dou Games Led	ire nes ire g Games n ible UK	1 5 1	1 5 1
Dunks Double-Figu Scoring Gan Double-Figu Rebounding Games With Double-Dou	ire nes ire g Games n ible UK	1 5 1	1 5 1
Dunks Double-Figu Scoring Gam Double-Figu Rebounding Games With Double-Dou Games Led	ure nes ure g Games n ible UK	1 5 1 1	1 5 1 1
Dunks Double-Figu Scoring Gan Double-Figu Rebounding Games With Double-Dou Games Led in Scoring Games Led in Rebound	ire nes g Games h lible UK UK	1 5 1 1	1 5 1 1
Dunks Double-Figu Scoring Gam Double-Figu Rebounding Games With Double-Dou Games Led in Scoring Games Led in Rebound Games Led	ire nes g Games h lible UK UK	1 5 1 1 2	1 5 1 1 2
Dunks Double-Figu Scoring Gan Double-Figu Rebounding Games With Double-Dou Games Led in Scoring Games Led in Rebound Games Led in Assists	ire nes s Games tible UK UK UK	1 5 1 1 2	1 5 1 1 2
Dunks Double-Figu Scoring Gam Double-Figu Rebounding Games With Double-Dou Games Led in Scoring Games Led in Rebound Games Led	ire nes s Games tible UK UK UK	1 5 1 1 2 1	1 5 1 2 1
Dunks Double-Figu Scoring Gan Double-Figu Rebounding Games With Double-Dou Games Led in Scoring Games Led in Assists Games Led in Assists	ure nes games s Games uble UK UK UK UK	1 5 1 1 2 1	1 5 1 2 1
Dunks Double-Figu Scoring Gan Double-Figu Rebounding Games With Double-Dou Games Led in Scoring Games Led in Rebound Games Led in Assists Games Led	ure nes games s Games uble UK UK UK UK	1 5 1 1 2 1 1	1 5 1 2 1 1
Dunks Double-Figu Scoring Gan Double-Figu Rebounding Games With Double-Dou Games Led in Scoring Games Led in Assists Games Led in Assists	ure nes games s Games uble UK UK UK UK	1 5 1 1 2 1 1	1 5 1 2 1 1
Dunks Double-Figu Scoring Gam Double-Figu Rebounding Games With Double-Dou Games Led in Scoring Games Led in Assists Games Led in Steals Games Led	ure nes g Games tible UK UK UK UK UK	1 5 1 2 1 1 3	1 5 1 2 1 1 3
Dunks Double-Figu Scoring Gam Double-Figu Rebounding Games With Double-Dou Games Led in Scoring Games Led in Assists Games Led in Steals Games Led in Steals	ure nes g Games tible UK UK UK UK UK	1 5 1 2 1 1 3	1 5 1 2 1 1 3
Dunks Double-Figu Scoring Gam Double-Figu Rebounding Games With Games Led in Scoring Games Led in Assists Games Led in Steals Games Led in Blocks Games With	ire nes ire Games UK UK UK UK UK UK UK	1 5 1 2 1 1 3 3	1 5 1 2 1 1 3 1
Dunks Double-Figu Scoring Gam Double-Figu Rebounding Games With Double-Dou Games Led in Scoring Games Led in Rebound Games Led in Assists Games Led in Steals Games Led in Blocks Games With 3+ Assists	ire nes ire Games UK UK UK UK UK UK UK	1 5 1 2 1 1 3 3	1 5 1 2 1 1 3 1
Dunks Double-Figu Scoring Gam Double-Figu Rebounding Games With Double-Dou Games Led in Rebound Games Led in Assists Games Led in Assists Games Led in Blocks Games Vith 3+ Assists Games With	ire ines ire Games UK UK UK UK UK UK	1 5 1 2 1 1 3 1 4	1 5 1 2 1 1 3 1 4
Dunks Double-Figu Scoring Gam Double-Figu Rebounding Games With Double-Dou Games Led in Scoring Games Led in Rebound Games Led in Assists Games Led in Steals Games Led in Blocks Games With 3+ Assists Games With 3+ Blocks	ire ines ire Games UK UK UK UK UK UK	1 5 1 2 1 1 3 1 4	1 5 1 2 1 1 3 1 4
Dunks Double-Figu Scoring Gam Double-Figu Rebounding Games With Double-Dou Games Led in Scoring Games Led in Rebound Games Led in Assists Games Led in Steals Games Led in Blocks Games With 3+ Assists Games With 3+ Blocks	Ire Ines Ire Games Ire UK UK UK UK UK UK UK In	1 5 1 2 1 1 3 1 4 0	1 5 1 2 1 1 3 1 4 0

2021-22 SEASON/CAREER HIGHS

7 Ibs   Phoenix   AZ Compass Prep	
े @tytywashington3   ८ @tytywashington3	
<ul> <li>Named SEC Freshman of the Week for the week of Nov. 22</li> <li>Leads the team with a 14.8 points per game scoring average</li> <li>Shot 50% or better in four of six games</li> </ul>	
<ul> <li>Has hit a 3-pointer in four straight games</li> <li>Named to the All-Kentucky Classic Team after averaging 15.3 points and 6.0 rebounds</li> </ul>	
<ul> <li>in games vs. Ohio, Mount St. Mary's and Robert Morris</li> <li>Sensational vs. Ohio with 20 points, a game-high 12 rebounds and a game-high five assists, becoming the third Wildcat under John Calipari with 20 points, 10 rebounds and five assists in a game (Isaiah Briscoe and James Young)</li> </ul>	2
<ul> <li>Posted 16 points on 7-of-12 shooting and a pair of 3s in the win over Mount St. Mary's</li> </ul>	BIO BLAST
<ul> <li>On preseason watch lists for the Naismith Trophy, the Wooden Award and the Lute Olson Award, all presented to the national player of the year</li> </ul>	Birthday: Nov. 15
• Playing for both teams, combined for 24 points and a game-high-tying 10 assists in the	-

Parents: Felicia Caldwell and Tyrone Washington Sr.

Major: Community and leadership development

#### Why No. 3 ...

Because it was Allen Iverson's number

#### Favorite former UK player ...

Devin Booker, who plays for Washington's hometown Phoenix Suns

#### Arizona first ...

First Arizona native to play for UK

### **Game-By-Game Statistics**

Opponent	Date	GS	Min	FG-A	Pct.	3FG-A	Pct.	FT-A	Pct.	Off-Def-Tot	PF	Ast	то	Blk	Stl	Pts
vs. #9/9 Duke	11/9/21	*	28	3-14	.214	0-2	.000	3-4	.750	0-1-1	2	3	0	0	1	9
ROBERT MORRIS	11/12/21	*	33	5-10	.500	0-1	.000	0-0	.000	0-3-3	2	2	2	0	1	10
MOUNT ST. MARY	'S 11/16/21	*	29	7-12	.583	2-3	.667	0-0	.000	0-3-3	2	3	4	0	1	16
RV/- OHIO	11/19/21	*	37	8-15	.533	1-6	.167	3-3	1.000	2-10-12	0	5	4	1	1	20
UALBANY	11/22/21	*	38	7-14	.500	2-3	.667	4-5	.800	2-4-6	2	3	2	2	0	20
NORTH FLORIDA	11/26/21	*	35	6-13	.462	2-5	.400	0-0	.000	0-5-5	0	2	0	0	4	14

	Career Statistics															
Year	GP-GS	Min-Avg	FG-FGA	Pct	3FG-FGA	Pct	FT-FTA	Pct	Off-Def-Tot-Avg	PF-FO	Ast	то	Blk	Stl	Pts	Avg
2021-22	6-6	200-33.3	36-78	.462	7-20	.350	10-12	.833	4-26-30-5.0	8-0	18	12	3	8	89	14.8
TOTAL	6-6	200-33.3	36-78	.462	7-20	.350	10-12	.833	4-26-30-5.0	8-0	18	12	3	8	89	14.8

### DAIMION COLLINS

Freshman | Forward | 6-9 | 202 Ibs | Atlanta, Texas | Atlanta High School



### 💌 @CollinsDaimion 🛛 🕺 @daimionfrmetx 🛛 🕹 @daimionfrmetx 🛛 😓 @daimionc3

		_	
	-22 SEASON/	CAREE	R HIGHS
Points			
Season	14, ROBERT MO		
Career	14, ROBERT MO	RRIS (11	./12/21)
Rebounds			
Season	6, 2x, last NORTI		
	6, 2x, last NORTI	H FLORIE	DA (11/26/21)
Field Goals			
Season	7, ROBERT MOR		
Career	7, ROBERT MOR	RIS (11/	12/21)
Field Goals	•		
Season	10, NORTH FLOI		,
Career	10, NORTH FLOI	RIDA (11	/26/21)
3-Point Field	d Goals		
Season	-		
Career	-		
3-Point Field	d Goals Attempt	ed	
Season	2, NORTH FLOR	DA (11/	26/21)
Career	2, NORTH FLOR	DA (11/	26/21))
Free Throws	5		
Season	2, 2x, last UALB	ANY (11,	/22/21)
Career	2, 2x, last UALB	ANY (11/	/22/21)
Free Throws	Attempted		
Season	2, 2x, last UALB	ANY (11,	/22/21)
Career	2, 2x, last UALB	ANY (11)	/22/21)
Assists			
Season	3, ROBERT MOR	RIS (11/	12/21)
Career	3, ROBERT MOR	RIS (11/	12/21)
Steals			
Season	1, 2x, last MT. S	T. MARY	'S (11/16/21)
Career	1, 2x, last MT. S	T. MARY	'S (11/16/21)
Blocked Sho			
Season	4, ROBERT MOR	RIS (11/	12/21)
Career	4, ROBERT MOR		
Minutes Pla			
Season	25, NORTH FLOI	RIDA (11	/26/21)
Career	25, NORTH FLOI		
	,		<u> </u>
MISCELLAN	EOUS 20	221-22	CAREER
Dunks		12	12
Double-Figu	re		
Scoring Gam		2	2
Double-Figu			
Rebounding		0	0
Games With		-	-
Double-Dou		0	0
Games Led I		0	
in Scoring		0	0
Games Led I	IK	0	
in Reboundi		0	0
Games Led I			
in Assists		0	0

0

2

1

2

0

0

0

2

1

2

0

0

Games Led UK in Steals

Games Led UK in Blocks

Games With 3+ Assists

Games With 3+ Blocks

Games With

Games With 3+ Three-Pointers

3+ Steals

-	<ul> <li>Scored 12 points on 6-of-10 shooting to go along with a career-high-tying six rebounds in his first career start vs. North Florida</li> <li>Had six points, three rebounds and a game-high three blocks in the win over UAlbany</li> <li>Breakthrough game with 14 points on 7-of-8 shooting in 21 minutes vs. Robert Morris</li> <li>Scored 10 points in the final seven minutes, including four of his game-high five dunks</li> <li>Also blocked four shots and dished out three assists</li> </ul>	
	• "He needs to play," Calipari said of the performance	
	<ul> <li>Scored 22 points and made 3 of 4 from long range in the Blue-White Game</li> <li>Consensus five-star prospect</li> </ul>	
1	<ul> <li>Consensus rive-star prospect</li> <li>Ranked the No. 13 overall player in the 2021 signing class by 247Sports</li> </ul>	
1	<ul> <li>Averaged 35.2 points, 14.4 rebounds, 7.0 assists and 6.2 blocks per game for Atlanta</li> </ul>	
-	High School his senior season	Birth
	<ul> <li>Texas Gatorade Player of the Year</li> <li>MaxPreps Texas Player of the Year</li> </ul>	Pare
	<ul> <li>MaxPreps Texas Prayer of the rear</li> <li>MaxPreps All-America First Team, Naismith All-America Third Team and Sports Illus-</li> </ul>	Collin
	trated All-America Third Team honors	Majo
	Named to the McDonald's All America Game, the Jordan Brand Classic roster and the	
	Allen Iverson Roundball Classic <ul> <li>Won the AAU Peach Jam title</li> </ul>	Right Enjoy
	<ul> <li>Won the AAO Peach Jam the</li> <li>Top wingspan on the team at 7-foot-5 and second-best maximum vertical at 42 inches</li> </ul>	LIJU
		<b>Favo</b> Soul
-		<b>Favo</b> Kevir Collir Univ
1	Game-By-Game Statistics	
	Opponent Date GS Min FG-A Pct. 3FG-A Pct. FT-A Pct. Off-De	t-Tot

Opponent	Date	GS	Min	FG-A	Pct.	3FG-A	Pct.	FT-A	Pct.	Off-Def-Tot	PF	Ast	то	Blk	Stl	Pts
vs. #9/9 Duke	11/9/21		1	0-0	.000	0-0	.000	0-0	.000	0-0-0	1	0	1	0	0	0
ROBERT MORRIS	11/12/21		21	7-8	.875	0-1	.000	0-0	.000	2-4-6	1	3	3	4	1	14
MOUNT ST. MARY'S	11/16/21		15	0-2	.000	0-0	.000	2-2	1.000	0-2-2	2	0	0	1	1	2
RV/- OHIO	11/19/21		7	1-1	1.000	0-0	.000	0-0	.000	0-0-0	3	0	0	0	0	2
UALBANY	11/22/21		17	2-3	.667	0-0	.000	2-2	1.000	1-2-3	4	0	1	3	0	6
NORTH FLORIDA	11/26/21	*	25	6-10	.600	0-2	.000	0-0	.000	4-2-6	2	0	3	1	0	12

	Career Statistics															
Year	GP-GS	Min-Avg	FG-FGA	Pct	3FG-FGA	Pct	FT-FTA	Pct	Off-Def-Tot-Avg	PF-FO	Ast	то	Blk	Stl	Pts	Avg
2021-22	6-0	86-14.3	16-24	.667	0-3	.000	4-4	1.000	7-10-17-2.8	13-0	3	8	9	2	36	6.0
TOTAL	6-0	86-14.3	16-24	.667	0-3	.000	4-4	1.000	7-10-17-2.8	13-0	3	8	9	2	36	6.0



#### **BIO BLAST**

#### Birthday: Oct. 28

Parents: Benjamin Jr. and Kimberly Collins

Major: Agricultural economics

**Right at home in Kentucky ...** Enjoys riding horses

Favorite food ... Soul food

Favorite player ...

Kevin Durant, who played for Collins' home-state school at the University of Texas

### DAVION MINTZ

Graduate Guard 6-3 195 lbs Charlotte, N.C. Creighton University

Missed the last two games with an illness

in a season-high 27 minutes in the win vs. Ohio

Was one of three of three team captains

SEC Tournament

43 3s

• Led UK in assists with 77 dimes and a 3.1 average

• Appeared in 97 career games with 79 starts at Creighton

rebounds and a team-high 3.1 assists per game

Big East in assist-to-turnover ratio in league play only

3.0 rebounds in 28.8 minutes per game

· First player to return to UK after leading the team in scoring average the previous season since Randolph Morris led the 2005-06 squad and came back for the 2006-07 year

• Also led Kentucky with 56 3-pointers, including 29 of 64 over the last eight games • Scored in double figures in six straight games to close the season, averaging 16.7 points per game during the stretch with a combined 24 3-pointers

• Dished out 23 assists over the final three games in a more prominent role at point guard, including a career-high-tying eight at Ole Miss and vs. Mississippi State in the

Graduate transfer who redshirted for Creighton's 2019-20 Big East championship team

• In 2018-19, started all 35 games in the backcourt, averaging 9.7 points, 3.0 assists and

Ranked second on the team with 40 steals, third with 60 free throws and fourth with

• As a sophomore, started all but one game at point guard and averaged 6.1 points, 3.2

• Led the Big East and ranked 15th nationally in assist-to-turnover ratio and also led the

• Poured in a career-high 21 points and made 5 of 8 trifectas vs. No. 21 Marquette

that finished 24-7 after battling ankle injuries throughout the season

• Team's leading scorer -- by a point -- with 288 points and an 11.5 average

### @deemintz1 0 @davion

2021	-22 SEASON/CAREER HIGHS*
Points	
Season	13, ROBERT MORRIS (11/12/21)
Career	21, 2x, last FLORIDA (2/27/21)
Rebounds	
Season	8, OHIO (11/19/21)
Career	9, VILLANOVA (2/24/18)
Field Goals	
Season	4, 2x, last OHIO (11/19/21)
Career	8, MARQUETTE (1/9/19)
Field Goals	Attempted
Season	7, 2x, last OHIO (11/19/21)
Career	14, 3x, last, FLORIDA (2/27/21)
3-Point Fiel	d Goals
Season	4, ROBERT MORRIS (11/12/21)
Career	6, SOUTH CAROLINA (3/6/21)
3-Point Fiel	d Goals Attempted
Season	5, ROBERT MORRIS (11/12/21)
Career	11, SOUTH CAROLINA (3/6/21)
Free Throw	'S
Season	4, OHIO (11/19/21)
Career	7, MARQUETTE (1/21/17)
Free Throw	s Attempted
Season	5, OHIO (11/19/21)
Career	10, vs. UCLA (11/20/17)
Assists	
Season	3, OHIO (11/19/21)
Career	8, 3x, last vs. Mississippi St. (3/11/21)
Steals	
Season	1, OHIO (11/19/21)
Career	6, at Marquette (3/3/19)
Blocked Sh	ots
Season	-
Career	2, vs. Loyola Chicago (3/19/19)
Minutes Pla	ayed
Season	27, OHIO (11/19/21)

MISCELLANEOUS	2021-22	CAREER'
Dunks	0	12
Double-Figure		
Scoring Games	2	43
Double-Figure		
Rebounding Games	0	0
Games With		
Double-Double	0	0
Games Led UK		
n Scoring	0	10
Games Led UK		
n Rebounding	0	4
Games Led UK		
n Assists	0	29
Games Led UK		
n Steals	1	25
Games Led UK		
n Blocks	0	7
Games With		
3+ Assists	1	53
Games With		
3+ Blocks	0	0
Games With		
+ Steals	0	4
Games With		
+ Three-Pointers	1	15

45, at Villanova (2/6/19)

Career



В	0	В	LA	S	Т

Birthday: June 30

Parents: Sean and Sandy Mintz

Major: Graduate degree in kinesiology and health promotion

#### Why No. 10 ...

Because it means complete and is one of his favorite numbers

Sweet tooth ... Has to have dessert every day

What's playing pregame ...

Listens to Fric Thomas, a hip-hop motivational preacher, R&B, gospel

#### **Game-By-Game Statistics**

Opponent	Date	GS	Min	FG-A	Pct.	3FG-A	Pct.	FT-A	Pct.	Off-Def-Tot	PF	Ast	то	Blk	Stl	Pts
vs. #9/9 Duke	11/9/21		21	2-7	.286	1-3	.333	0-0	.000	0-1-1	3	0	0	0	0	5
ROBERT MORRIS	11/12/21		20	4-5	.800	4-5	.800	1-2	.500	0-4-4	0	2	1	0	0	13
MOUNT ST. MARY'S	11/16/21		17	0-3	.000	0-1	.000	0-0	.000	1-1-2	2	1	2	0	0	0
RV/- OHIO	11/19/21		27	4-7	.571	0-2	.000	4-5	.800	3-5-8	0	3	0	0	1	12
UALBANY	11/22/21		DNP - Illness													
NORTH FLORIDA	11/26/21		DNP - Illness													



## DONTAIE ALLEN

3+ Three-Pointers

RS-Sophomore | Guard | 6-6 | 205 lbs | Falmouth, Ky. | Pendleton County High School

								-7 0							K	ENTUCK	C Ta		
_		eAllen1		<b>dontaieall</b>		] @d	onto	lieal	ienl						1		7		
		eallen1		dontaie_al		• • • • • • • •							et. dat.				3		
	L-22 SEA	SON/CAREE	r Highs	<ul> <li>Scored a sease</li> <li>Made his 2023</li> </ul>											8		3		
<b>Points</b> Season	14 NORTH	H FLORIDA (11	/26/21)	vs. Robert Mo		cuson uc	but mit		pointer	5 and c	igne por				8		WER ?		
Career		vs. Mississippi		<ul> <li>In his first sea</li> </ul>		or in a Ke	entucky	uniforr	n in 2020	0-21, be	ecame a	a spark c	off the				38.11		
Rebounds	23, 28, 1030	. •5. 1•11551551001	150. (5/11/21)	bench for the															
Season	7, NORTH	FLORIDA (11/	26/21)		memorable p						e, combi	ining to	score						
Career	7, NORTH	FLORIDA (11/	26/21)	46 points	on 16-of-28 s	hooting v	with 13	3-point	ers, lead	ling UK	to a dou	uble-ove	ertime				-		
Field Goals				victory in	the first game	e and nea	rly guic	ling the	Wildcat	s to a d	ouble-d	ligit com	ie-				-		
Season	5, NORTH	FLORIDA (11/	26/21)	from-beh	ind win in the	SEC Tour	rnamen	t				0			2				
Career		vs. Mississippi	St. (3/11/21)	After	scoring a com	nbined eig	ght poir	nts in hi	s previou	us nine	appeara	ances, re	ecord-		2		C		
Field Goals	•		(	ed a d	career-high-ty	ing 23 po	oints on	8-of-15	shootin	g with s	six 3-po	inters in	the		DIO	BL/	ЛСТ		
Season		H FLORIDA (11			ournament lo										ы	DL/	121		
Career <b>3-Point Fiel</b>		ssissippi State	(3/11/21)		EC Freshman o									Birthday	v: Nov	5			
Season		NORTH FLORID	A (11/26/21)		ough performa								f 11	2	,				
Career		issippi State (1			o fuel a nine-p							-		Parents	: April	and T	ony Th	iomas	\$
	Id Goals Att		-/ -/ /		d just one mir		•								~				
Season		FLORIDA (11/	26/21)		he sixth fresh			'					•	Major:	omm	unicat	ion		
Career		ssissippi State		Redshirted his			-	-		is left k	nee dur	ing his s	senior	Most pr	ized n	osses	sion		
Free Throw	/S			high school se	, 0		'		0					His shoe				-	
Season	2, NORTH	FLORIDA (11/	26/21)	Became the fi				,											
Career		RBILT (1/5/21)	)	<ul> <li>18th player in</li> </ul>				'						Why No			rita nu		
	s Attempte			Concluded high								ory		Because No. 1, tv		S IdvO	nte nu	imper	'
Season		FLORIDA (11/		Averaged 42.9	•					senior s	eason								
Career Assists	4, VANDEI	RBILT (1/5/21)	)	<ul> <li>Dropped 3</li> <li>Averaged 31.8</li> </ul>	50 or more po				0	ic iunio	r cooco	~		Favorite					
Season	2 NORTH	FLORIDA (11/	26/21)	•	% from the flo			•			i seasoi	11		The one				shoul	der
Career		NORTH FLORID		<ul> <li>Great size and</li> </ul>							high ha	nd widt	h of	sitting o	n a ba	sketba	311		
Steals	2) 0/() 10001	Lonin Lonin D		11.5 inches	iname, inclue		0.5-11101	i wingsp		a teann-	ingiina	nu wiut	11 01						
Season	1, 2x, last I	NORTH FLORID	A (11/26/21)	11.5 menes															
Career	2, 3x, last	vs. Mississippi	St. (3/11/21)				Gc	ıme-l	By-Ga	me S	tatis	tics							
Blocked Sh	ots								<u> </u>										
Season		F MORRIS (11/		Opponent	Date GS	6 Min	FG-A	Pct.	3FG-A	Pct.	FT-A	Pct.		f-Tot PF	Act	то	DIL	Stl	Dŧ
Career		r Morris (11/	/12/21)							FCL.	FIFA	rtt.	011-De		ASI	10	DIK	50	
Minutes Pla Season	•	H FLORIDA (11	(26/21)	vs. #9/9 Duke	11/9/21	10			Decision	500	0.0	000	0 1 1		1	0	2	0	
Career		t VANDERBILT		ROBERT MORRIS	11/12/21	10	3-5	.600	2-4	.500	0-0	.000	0-1-1	0	1	0	2	0	8
cureer	52, 2X, 105		(1/3/21)	MOUNT ST. MARY'S RV/- OHIO	11/16/21	9	1-3 1-1	.333	0-1	.000	0-0	.000	0-0-0	1 0	1	0	0	0	2
MISCELLAN	NEOUS	2021-22	CAREER	UALBANY	11/22/21	13	0-5	.000	0-5	.000	0-0	.000	0-1-1	0	1	1	0	1	0
Dunks		1	2	NORTH FLORIDA	11/26/21	19	5-12	.417	2-8	.250	2-2	1.000	1-6-7	1	2	0	0	1	14
Double-Figu	ure				11/20/21	19	5-12	.417	2-0	.230	2-2	1.000	1-0-7	1	2	0	0	1	
Scoring Gar	nes	1	5																
Double-Figu																			
Rebounding	e	0	0																
Games With		0	0																
Double-Dou		0	0																
Games Led in Scoring	UK	1	4																
Games Led	UK	1																	
in Rebound		0	1																
Games Led																			
n Assists		0	0																
Games Led	UK																		
n Steals		0	4																
Games Led	UK																		
n Blocks		0	1																
Games With	h		6																
3+ Assists	L.	0	0																
Games With	n	0	0																
3+ Blocks Games Witl	h	0	0																
Games witi 3+ Steals		0	0																
		0	5																
Games With	h																		

						I	Career	Statis	tics							
Year	GP-GS	Min-Avg	FG-FGA	Pct	3FG-FGA	Pct	FT-FTA	Pct	Off-Def-Tot-Avg	PF-FO	Ast	то	Blk	Stl	Pts	Avg
2020-21	22-1	309-14.0	39-100	.390	31-78	.397	9-14	.643	5-29-34-1.5	16-0	6	17	6	8	118	5.4
2021-22	5-0	57-11.4	10-26	.385	5-19	.263	2-2	1.000	1-10-11-2.2	2-0	5	1	2	2	27	5.4
TOTAL	27-1	366-13.6	49-126	.389	36-97	.371	11-16	.688	6-39-45-1.7	18-0	11	18	8	10	145	5.4

## KEION BROOKS JR.

2021-22 SEASON/CAREER HIGHS

Junior Forward 6-7 210 lbs Fort Wayne, Ind. La Lumiere School

### У @KeionB\_12 | 🛛 @keionb | 🔼 @swvggy\_key

Points			
Season	22, OHIO (	11/19/21)	
Career	23, TENNE	SSEE (2/6/21)	
Rebounds			
Season	8, 2x, last l	JALBANY (11/	22/21)
Career	14, at Tenr	nessee (2/20/2	21)
Field Goals			
Season	9, OHIO (1	1/19/21)	
Career	9, OHIO (1		
	s Attempted	_,,	
Season	18, OHIO (	11/19/21)	
Career	18, OHIO (		
3-Point Fie		,,,	
Season		OBERT MORRI	S (11/12/21)
Career		at Missouri (2/	
	eld Goals Att		0,22,
Season		MORRIS (11/1)	2/21)
Career		OBERT MORRI	
Free Throw			3 (11/12/21)
Season		1/10/21)	
	4, OHIO (1		
Career Froe Throw		SEE (2/6/21)	
	vs Attempte		22/21
Season		JALBANY (11/	22/21)
Career	8, TENNES	SEE (2/6/21)	
Assists			
Season		ST. MARY'S (2	
Career	5, at Vande	erbilt (2/17/22	1)
Steals			
Season	-		
Career	2, 4x, last A	AUBURN (2/13	3/21)
Blocked Sh	nots		
Season	2, UALBAN	V (11/22/21)	
Career	4, at Vande	erbilt (2/17/22	L)
Career Minutes P			L)
		erbilt (2/17/22	1)
Minutes P	layed	erbilt (2/17/2: 11/19/21)	1)
Minutes P Season	layed 37, OHIO (	erbilt (2/17/2: 11/19/21)	L)
Minutes P Season	layed 37, OHIO ( 37, OHIO (	erbilt (2/17/2: 11/19/21)	L) Career
Minutes P Season Career	layed 37, OHIO ( 37, OHIO (	erbilt (2/17/2: 11/19/21) 11/19/21)	
Minutes P Season Career MISCELLA	layed 37, OHIO ( 37, OHIO ( NEOUS	erbilt (2/17/2: 11/19/21) 11/19/21) <b>2021-22</b>	CAREER
Minutes Pl Season Career MISCELLA Dunks Double-Fig	layed 37, OHIO ( 37, OHIO ( NEOUS	erbilt (2/17/2: 11/19/21) 11/19/21) <b>2021-22</b>	CAREER
Minutes Pl Season Career MISCELLA Dunks Double-Fig Scoring Ga	layed 37, OHIO ( 37, OHIO ( <b>NEOUS</b> gure mes	erbilt (2/17/2: 11/19/21) 11/19/21) <b>2021-22</b> 4	Career 24
Minutes Pl Season Career MISCELLA Dunks Double-Fig Scoring Ga Double-Fig	layed 37, OHIO ( 37, OHIO ( 37, OHIO ( NEOUS uure mes uure	erbilt (2/17/2: 11/19/21) 11/19/21) <b>2021-22</b> 4	Career 24
Minutes Pl Season Career MISCELLA Dunks Double-Fig Scoring Ga	layed 37, OHIO ( 37, OHIO ( NEOUS yure yure yure yg Games	erbilt (2/17/2: 11/19/21) 11/19/21) <b>2021-22</b> 4 4	<b>Career</b> 24 20
Minutes Pl Season Career MISCELLA Dunks Double-Fig Scoring Ga Double-Fig Reboundin Games Wit	layed 37, OHIO ( 37, OHIO ( NEOUS ure mes ure ng Games th	erbilt (2/17/2: 11/19/21) 11/19/21) 2021-22 4 4 4 0	<b>C</b> AREER 24 20 2
Minutes Pl Season Career MISCELLA Dunks Double-Fig Scoring Ga Double-Fig Reboundin Games Wit Double-Do	layed 37, OHIO ( 37, OHIO ( NEOUS yure mes yure th g Games th yuble	erbilt (2/17/2: 11/19/21) 11/19/21) <b>2021-22</b> 4 4	<b>Career</b> 24 20
Minutes Pl Season Career MISCELLA Dunks Double-Fig Reboundin Games Wit Double-Do Games Lec	layed 37, OHIO ( 37, OHIO ( NEOUS yure mes yure th g Games th yuble	erbilt (2/17/2: 11/19/21) 11/19/21) 2021-22 4 4 0 0 0	<b>CAREER</b> 24 20 2 2 2
Minutes Pl Season Career MISCELLA Dunks Double-Fig Scoring Ga Double-Fig Reboundin Games Wil Double-Do Games Lec in Scoring	layed 37, OHIO ( 37, OHIO ( NEOUS (ure mes yure gg Games th uble 1 UK	erbilt (2/17/2: 11/19/21) 11/19/21) 2021-22 4 4 4 0	<b>C</b> AREER 24 20 2
Minutes P Season Career Miscella Duble-Fig Scoring Ga Double-Fig Reboundin Games Leo in Scoring Games Leo	layed 37, OHIO ( 37, OHIO ( NEOUS UURE mes yure ng Games th uble J UK	erbilt (2/17/2: 11/19/21) 11/19/21) 2021-22 4 4 0 0 1	Саяееея 24 20 2 2 2 3
Minutes Pl Season Career Miscella Duble-Fig Scoring Ga Double-Fig Reboundin Games Leo Games Leo in Scoring Games Leo in Scoring	layed 37, OHIO ( 37, OHIO ( NEOUS Jure uge Games th buble J UK d UK ding	erbilt (2/17/2: 11/19/21) 11/19/21) 2021-22 4 4 0 0 0	<b>CAREER</b> 24 20 2 2 2
Minutes Pl Season Career Miscella Dunks Double-Fig Scoring Ga Double-Do Games Lec in Scoring Games Lec in Scoring Games Lec	layed 37, OHIO ( 37, OHIO ( NEOUS Jure uge Games th buble J UK d UK ding	erbilt (2/17/2: 11/19/21) 11/19/21) 2021-22 4 4 0 0 1 0	<b>CAREER</b> 24 20 2 2 2 3 9
Minutes Pl Season Career Miscella Dunks Double-Fig Scoring Ga Double-Fig Reboundin Games Lec in Scoring Games Lec in Scoring Games Lec in Assists	layed 37, OHIO ( 37, OHIO ( NEOUS ure ure ug Games th uble 4 UK ding 4 UK	erbilt (2/17/2: 11/19/21) 11/19/21) 2021-22 4 4 0 0 1	Саяееея 24 20 2 2 2 3
Minutes Pl Season Career Miscella Dunks Double-Fig Scoring Ga Double-Fig Reboundin Games Lec in Scoring Games Lec in Rebound Games Lec in Rebound Games Lec	layed 37, OHIO ( 37, OHIO ( NEOUS ure ure ug Games th uble 4 UK ding 4 UK	erbilt (2/17/2: 11/19/21) 11/19/21) 2021-22 4 4 0 0 1 0 0 0	<b>CAREER</b> 24 20 2 2 3 9 3
Minutes Pl Season Career MISCELLA Dunks Double-Fig Scoring Ga Double-Fig Reboundin Games Lec in Scoring Games Lec in Rebound Games Lec in Resource Games Lec in Resists Games Lec in Steals	layed 37, OHIO ( 37, OHIO ( NEOUS UURE ag Games th UURE d UK d UK d UK	erbilt (2/17/2: 11/19/21) 11/19/21) 2021-22 4 4 0 0 1 0	<b>CAREER</b> 24 20 2 2 2 3 9
Minutes Pl Season Career Miscella Dunks Double-Fig Scoring Ga Games Lec in Scoring Games Lec in Rebound Games Lec in Assists Games Lec in Assists Games Lec	layed 37, OHIO ( 37, OHIO ( NEOUS UURE ag Games th UURE d UK d UK d UK	erbilt (2/17/2: 11/19/21) 11/19/21) 2021-22 4 4 0 0 1 0 0 0 0 0 0	Саяееея 24 20 2 2 3 9 3 3 2
Minutes Pl Season Career Miscella Duble-Fig Scoring Ga Double-Fig Reboundin Games Leo in Scoring Games Leo in Assists Games Leo in Steals Games Leo in Steals	layed 37, OHIO ( 37, OHIO ( NEOUS UURE mess UURE 100 100 100 100 100 100 100 10	erbilt (2/17/2: 11/19/21) 11/19/21) 2021-22 4 4 0 0 1 0 0 0	<b>CAREER</b> 24 20 2 2 3 9 3
Minutes Pl Season Career Miscella Duble-Fig Scoring Ga Double-Fig Reboundin Games Lec in Scoring Games Lec in Assists Games Lec in Steals Games Lec in Steals Games Lec in Steals Games Lec in Steals Games Lec in Steals Games Lec	layed 37, OHIO ( 37, OHIO ( NEOUS UURE mess UURE 100 100 100 100 100 100 100 10	erbilt (2/17/2: 11/19/21) 11/19/21) 2021-22 4 4 0 0 1 0 0 0 1 0 1 1	Саяееея 24 20 2 2 2 3 9 3 3 9 3 2 2 7
Minutes Pl Season Career Miscella Duble-Fig Scoring Ga Double-Fig Reboundin Games Wil Double-Do Games Lec in Scoring Games Lec in Assists Games Lec in Assists Games Lec in Blocks Games Lec in Blocks Games Vil 3+ Assists	layed 37, OHIO ( 37, OHIO ( NEOUS Jure mes Jure g Games th buble J UK J UK J UK J UK J UK	erbilt (2/17/2: 11/19/21) 11/19/21) 2021-22 4 4 0 0 1 0 0 0 0 0 0	Саяееея 24 20 2 2 3 9 3 3 2
Minutes Pl Season Career Miscella Duble-Fig Scoring Ga Double-Fig Reboundin Games Wit Double-Do Games Lec in Scoring Games Lec in Assists Games Lec in Assists Games Lec in Blocks Games Lec in Blocks Games Wit 3+ Assists Games Wit	layed 37, OHIO ( 37, OHIO ( NEOUS Jure mes Jure g Games th buble J UK J UK J UK J UK J UK	erbilt (2/17/2: 11/19/21) 11/19/21) 2021-22 4 4 0 0 1 0 0 1 0 1 0 1 0 0 1 0	Саяееея 24 20 2 2 3 9 3 3 2 7 7 4
Minutes Pl Season Career Miscella Dunks Double-Fig Scoring Ga Double-Fig Reboundin Games Viti Double-Do Games Viti Double-Do Games Lec in Scoring Games Lec in Scoring Games Lec in Steals Games Lec Sames Lec in Blocks Games Witi 3+ Assists	layed 37, OHIO ( 37, OHIO ( NEOUS Jure uge Games th uble 4 UK 4 UK 4 UK 4 UK 4 UK	erbilt (2/17/2: 11/19/21) 11/19/21) 2021-22 4 4 0 0 1 0 0 0 1 0 1 1	Саяееея 24 20 2 2 2 3 9 3 3 9 3 2 2 7
Minutes Pl Season Career Miscella Dunks Double-Fig Scoring Ga Double-Fig Reboundin Games Wit Double-Do Games Lecc in Scoring Games Lecc in Scoring Games Lecc in Steals Games Lecc in Steals Games Lecs Games Lecs Games Lecs Games Lecs Games Wit 3+ Assists Games Wit 3+ Sistes	layed 37, OHIO ( 37, OHIO ( NEOUS Jure uge Games th uble 4 UK 4 UK 4 UK 4 UK 4 UK	erbilt (2/17/2: 11/19/21) 11/19/21) 2021-22 4 4 0 0 1 0 0 1 0 0 1 0 0 0 1 0 0 0 0 0 0 0 0 0 0 0 0 0	CAREER           24           20           2           3           9           3           2           7           4           1
Minutes Pl Season Career Miscella Dunks Double-Fig Scoring Ga Double-Fig Reboundin Games Viti Double-Do Games Viti Double-Do Games Lec in Scoring Games Lec in Scoring Games Lec in Steals Games Lec Sames Lec in Blocks Games Witi 3+ Assists	layed 37, OHIO ( 37, OHIO ( NEOUS Jure uge Games th uble 4 UK 4 UK 4 UK 4 UK 4 UK	erbilt (2/17/2: 11/19/21) 11/19/21) 2021-22 4 4 0 0 1 0 0 1 0 1 0 1 0 0 1 0	Саяееея 24 20 2 2 3 9 3 3 2 7 7 4

3+ Three-Pointers

0

0

- Late scratch vs. North Florida with an illness
- Second on the team with a 14.2 scoring average
- Made a career-high nine shots en route to 22 points, plus eight boards, in the win vs. Ohio
  Four straight games in double-figure scoring
- Preseason All-SEC Second Team pick by the league's media and coaches
- On the preseason watch list for the Naismith Trophy, awarded by the Atlanta Tipoff Club to the national player of the year
- Averaged 12.0 points with four total 3-pointers in the two exhibition games
- "Way better, way more skilled," John Calipari said of the junior's start to the season
- Key leader on the team and one of three captains during the 2021-22 season
- Despite missing the first nine games in 2020-21 with a left leg injury, was a major contributor as a sophomore
  - Totaled career highs in virtually every major statistical category, including points (10.3) and rebounds (6.8) per game, the latter of which led the team
  - Scored in double figures in 11 of 16 games played
  - 10 points and career-high 14 rebounds in the upset win at No. 19/20 Tennessee
    Career day in the home game vs. No. 11/10 Tennessee with 23 points and 11 rebounds for his first career double-double
  - Became the third player in the John Calipari era with at least 23 points and at least 10 rebounds off the bench
  - Major impact with 12 points, team-high-tying six boards, and team- and career-high four assists at Florida on just two days of practice after being medically cleared
  - Played in all 31 games with six starts and five double-figure scoring games as a freshman
    Played a then-career-high 27 minutes in the 18-point comeback at Florida, posting his fifth double-figure scoring game of the season with 10 points, and two 3-pointers
    - Emerged as a spark in the games at Arkansas and vs. Georgia, posting 10 points and seven rebounds vs. the Razorbacks and eight points and five rebounds vs. the Bulldogs, igniting game-changing runs in both games
  - Underrated athlete with a 37-inch maximum vertical and a 7-foot-1 wingspan

### **Game-By-Game Statistics**

Opponent	Date	GS	Min	FG-A	Pct.	3FG-A	Pct.	FT-A	Pct.	Off-Def-Tot	PF	Ast	то	Blk	Stl	Pts
vs. #9/9 Duke	11/9/21	*	17	4-10	.400	1-3	.333	0-0	.000	1-2-3	2	0	2	0	0	9
ROBERT MORRIS	11/12/21	*	24	5-10	.500	1-4	.250	2-3	.667	0-1-1	0	0	2	1	0	13
MOUNT ST. MARY'S	11/16/21	*	25	4-9	.444	0-0	.000	2-2	1.000	2-5-7	1	1	1	1	0	10
RV/- OHIO	11/19/21	*	37	9-18	.500	0-3	.000	4-4	1.000	3-5-8	1	0	5	1	0	22
UALBANY	11/22/21	*	29	7-11	.636	0-0	.000	3-4	.750	2-6-8	0	0	2	2	0	17
NORTH FLORIDA	11/26/21			DNP - I	llness											

							Career	Statis	itics							
Year	GP-GS	Min-Avg	FG-FGA	Pct	3FG-FGA	Pct	FT-FTA	Pct	Off-Def-Tot-Avg	PF-FO	Ast	то	Blk	Stl	Pts	Avg
2019-20	31-6	470-15.2	58-123	.472	5-19	.263	17-27	.630	31-68-99-3.2	46-0	6	25	13	11	138	4.5
2020-21	16-3	375-23.4	64-145	.441	6-28	.214	31-39	.795	40-68-108-6.8	44-2	26	30	13	10	165	10.3
2021-22	5-5	132-26.4	29-58	.500	2-10	.200	11-13	.846	8-19-27-5.4	4-0	1	12	5	0	71	14.2
TOTAL	52-14	977-18.8	151-326	.463	13-57	.228	59-79	.747	79-155-234-4.5	94-2	33	67	31	21	374	7.2



### **BIO BLAST**

Birthday: Aug. 7

Parents: Sarita and Keion Brooks Sr.

Major: Communication

### Did you know ...

He tested at a 12th-grade reading level when he was in the fourth grade

#### Make a difference ...

Member of the NABC Player Development Coalition and the SEC Council on Racial Equality and Social Justice

## BRENNAN CANADA

Junior Forward 6-6 198 lbs Mount Sterling, Ky. George Rogers Clark High School

Searer       -       Played a minute in the wirk vs. Robert Morris         Searer       -       Opgenet in two games in 2020-21       -	Junior Forward	1 6-6 19	8 lbs   Mo	ount Sterling,	Ky.   Gec	orge Rog	ers Cla	ark Hi	gh Sch	lool					1		S.		
Operate Space (Cancer Henery)         Space of the first carcer assis in a minute of the win ox Mahary         Space of the winus of atom winds         Space of the winds carcer assis in a minute of the win ox Mahary         Space of the winds carcer assis in a minute of the win ox Robert Maria         Space of the winds carcer assis in a minute of the win ox Robert Maria         Space of the winds carcer assis in a minute of the win ox Robert Maria         Space of the winds carcer assis in a minute of the win ox Robert Maria         Space of the wind carcer assis in a minute of the win ox Robert Maria         Space of the wind carcer assis in a minute of the win ox Robert Maria         Space of the wind carcer assis in a minute of the win ox Robert Maria         Space of the wind carcer assis in a minute of the win ox Robert Maria         Space of the wind carcer assis in a minute of the wind carcer ass			o @br	ennanc14	<b>f</b> 0	brenna	nc14	5	@bi	renn	anca	nad	0		-	1			
Season       1,SOUTH CAROLINA (3/6/21)         Season       Season         Season       Season         Career       Winutes Played         Winutes Played       NS #9/9 Duke 11/9/21       DNP - Coach's Decision         Career       Z, X, Iast MT. ST. MARY'S (11/16/21)       MOUNT ST. MARY'S (11/16/21)       DNP - Coach's Decision         Minutes Played       0 <th>Points         Season       -         Career       -         Rebounds       -         Season       -         Career       -         Field Goals       -         Season       -         Career       -         Field Goals       -         Season       -         Career       -         Season       -         Career       -         3-Point Field Goals Attented         Season       -         Career       -         3-Point Field Goals Attented         Season       -         Career       -         Season       -         Career       -         Season       -         Career       -         Season       -         Career       -         Career       -         Career       -         Assists       -         Season       1, UALBAN</th> <th>empted d</th> <th></th> <th><ul> <li>Saw two min</li> <li>Played a min</li> <li>Appeared in</li> <li>Logged t</li> <li>Played in fou</li> <li>Made fir:</li> <li>Capped his h</li> <li>Two-yeai</li> <li>Named a</li> <li>Averaged</li> <li>13 doubl</li> <li>Double-c</li> <li>Three-tir</li> <li>Team pic</li> <li>Team cla</li> </ul></th> <th>utes of act ute in the v two games wo minute r games in st appearan igh school r captain n All-10th d 15.0 poin e-doubles digit scorer ne All-Distr k imed two I</th> <th>ion in the w win vs. Robe in 2020-21 s vs. South his first sea nce as a Wi career with Region First ts and 9.5 r over his fin rict Team se District 40 t</th> <th>vin over ert Morr Carolina son Idcat in 1,371 c t Team s ebound al three election itles</th> <th>Mount : ris a and req regular- rareer po relectior s per ga s season</th> <th>St. Mary corded h season a pints and me as a s</th> <th>'s his first action v d 776 re senior</th> <th>career s s. Easte ebound</th> <th>rn Kent</th> <th>ent</th> <th>Parents Major: I'll be y His defi who you Fan of t Born in for the ' on Fox i Giving I Particip</th> <th>y: July : Melis Comm our he nition o u can r he Wil Lexing Wildca s his fa back</th> <th>15 ssa and unicat of a he ely on <b>Idcats</b> ton, K ts grou vorite</th> <th>d Lynn tion and fi  y., and wing u torm</th> <th>someo ollow I chee Ip. De er Wil</th> <th>one ered e'Aar- Idcat</th>	Points         Season       -         Career       -         Rebounds       -         Season       -         Career       -         Field Goals       -         Season       -         Career       -         Field Goals       -         Season       -         Career       -         Season       -         Career       -         3-Point Field Goals Attented         Season       -         Career       -         3-Point Field Goals Attented         Season       -         Career       -         Season       -         Career       -         Season       -         Career       -         Season       -         Career       -         Career       -         Career       -         Assists       -         Season       1, UALBAN	empted d		<ul> <li>Saw two min</li> <li>Played a min</li> <li>Appeared in</li> <li>Logged t</li> <li>Played in fou</li> <li>Made fir:</li> <li>Capped his h</li> <li>Two-yeai</li> <li>Named a</li> <li>Averaged</li> <li>13 doubl</li> <li>Double-c</li> <li>Three-tir</li> <li>Team pic</li> <li>Team cla</li> </ul>	utes of act ute in the v two games wo minute r games in st appearan igh school r captain n All-10th d 15.0 poin e-doubles digit scorer ne All-Distr k imed two I	ion in the w win vs. Robe in 2020-21 s vs. South his first sea nce as a Wi career with Region First ts and 9.5 r over his fin rict Team se District 40 t	vin over ert Morr Carolina son Idcat in 1,371 c t Team s ebound al three election itles	Mount : ris a and req regular- rareer po relectior s per ga s season	St. Mary corded h season a pints and me as a s	's his first action v d 776 re senior	career s s. Easte ebound	rn Kent	ent	Parents Major: I'll be y His defi who you Fan of t Born in for the ' on Fox i Giving I Particip	y: July : Melis Comm our he nition o u can r he Wil Lexing Wildca s his fa back	15 ssa and unicat of a he ely on <b>Idcats</b> ton, K ts grou vorite	d Lynn tion and fi  y., and wing u torm	someo ollow I chee Ip. De er Wil	one ered e'Aar- Idcat
Incourte CAROLINA (3/6/21)         Grame By-Grame Statistics         South CAROLINA (3/6/21)         Incourte Carolina (3/6/21)         Grame By-Grame Statistics         Grame By-Grame Statistics         Opponent       Date       GS       Mine Statistics         Mines Payed         Control Mark (11/6/21)         Grame Mark (11/6/21)         Grame Mark (11/6/21)         Control Mark (11/6/21)         Control Mark (11/6/21)         Control Mark (11/6/21)       Control Mark (11/6/21)         Control Mark (11/6/21)       Control Mark (11/6/21)         Control Mark (11/6/21)       Control Mark (11/6/21)         Control Mark (11/6/21)       Control Mark (11/6/21)         Control Mark (11/6/21)       Control Mark (11/2/21)       Control Mark (11/6/21)         Control Mark (11/2/21)       Control Mark (11/2/21)         Control Mark (11/2/21)       Control Mark (11/2/21)         Control Mark (11/6/21)         Control Mark (11/2/21)       Control Ma	iteals	IY (11/22/21)		-											ated in	Big B	rother	rs, Big	
Season       -         Career       -       -       0	Career 1, SOUTH (	CAROLINA (3/	6/21)	-			G	ame-l	By-Ga	me S	tatis	tics							
value       vs. #9/9 Duke       11/9/21       DNP - Coach's Decision         vs. #9/9 Duke       11/9/21       0-0       0.00       0-0       0.00       0-0       0<	Season -			Onnonent	Date	GS Min	EG-A	Pct	3EG-A	Pct	FT-A	Pct	Off-Def-1	ot PE	۸ct	то	BIL	Stil	Dte
Career       2, 2x, 1ast MT. ST. MARY'S (11/16/21)       MOUNT ST. MARY'S 11/16/21       2       0-0       0.000       0-0       0.00       0-0       0 <td< td=""><td>Minutes Played</td><td></td><td></td><td></td><td></td><td></td><td></td><td></td><td></td><td></td><td></td><td></td><td></td><td></td><td>7.50</td><td></td><td>Din</td><td></td><td></td></td<>	Minutes Played														7.50		Din		
Miscellaneous       2021-22       Canese         Dunks       0       <																			0
Dunks         0         0           Double-Figure	MISCELLANEOUS					2				.000	0-0	.000	0-0-0	0	0	0	0	0	0
Normal Science         O	Dunks	0	0			1				.000	0-0	.000	0-0-0	0	1	0	0	0	0
Double-Figure           Rebounding Games         0           Games With         -           Double-Double         0           Games Led UK         -           n Scoring         0           Games Led UK         -           n Rebounding         0           Games Led UK         -           n Stais         0           Games Led UK         -           n Assists         0           Games Led UK         -           n Assists         0           Games Led UK         -           In Steals         0           Games Led UK         -           H Blocks         0           Games With         -           + Assist         0           Games With         -           + Assists         0           Games With         -           + Blocks         0           Games With         -           + Steals         0	-	0	0	NORTH FLORIDA	11/26/21	1	0-0	.000	0-0	.000	0-0	.000	0-0-0	0	0	0	0	0	0
Rebounding Games         0         0           Games With             Double-Double         0         0           Games Led UK             n Rebounding         0         0           Games Led UK             n Rebounding         0         0           Games Led UK             n Assists         0         0           Games Led UK             n Stasis         0         0           Games Led UK             n Stasis         0         0           Games Led UK             n Stasis         0         0           Games Led UK             stasis         0         0           Games Kith             3+ Assists         0         0           Games With             3+ Stasis         0         0           Games With             3+ Stasis         0         0           Games With	Double-Figure	0		-															
Double         0         0           Games Led UK         -           n Scoring         0         0           Games Led UK         -         -           n Rebounding         0         0           Games Led UK         -         -           n Assists         0         0           Games Led UK         -         -           n Assists         0         0           Games Led UK         -         -           n Stasls         0         0           Games Led UK         -         -           n Stasls         0         0           Games Led UK         -         -           n Blocks         0         0           Games With         -         -           B+ Blocks         0         0           Games With         -         -           B+ Steals         0         0           Games With         -         -           B+ Steals         0         0           Games With         -         -	Rebounding Games	0	0	_															
Games Led UK         Image: Constraint of Constraint o	Games With	0																	
n Scoring         0         0           Games Led UK         -           n Rebounding         0         0           Games Led UK         -           n Assists         0         0           Games Led UK         -           n Steals         0         0           Games Led UK         -           n Steals         0         0           Games Led UK         -           n Blocks         0         0           Games With         -         -           B+ Blocks         0         0           Games With         -         -           B+ Steals         0         0           Games With         -         -           B+ Steals         0         0		0	0	-															
Games Led UK         n Rebounding       0       0         Games Led UK       -         in Assists       0       0         Games Led UK       -       -         in Steals       0       0         Games Led UK       -       -         in Steals       0       0         Games Led UK       -       -         in Steals       0       0         Games With       -       -         3+ Assists       0       0         Games With       -       -         3+ Blocks       0       0         Games With       -       -         3+ Steals       0       0         Games With       -       -		0	0																
Games Led UK         in Assists       0       0         Games Led UK       -         in Steals       0       0         Games Led UK       -         in Blocks       0       0         Games With       -         3+ Assists       0       0         Games With       -       -         3+ Blocks       0       0         Games With       -       -         3+ Blocks       0       0         Games With       -       -         3+ Steals       0       0	Games Led UK			-															
n Assists         0         0           Games Led UK         -         -           n Steals         0         0           Games Led UK         -         -           n Blocks         0         0           Games With         -         -           3+ Assists         0         0           Games With         -         -           3+ Blocks         0         0           Games With         -         -           3+ Blocks         0         0           Games With         -         -           3+ Steals         0         0           Games With         -         -           3+ Steals         0         0	in Rebounding	0	0	_															
Games Led UKin Steals0Games Led UKn Blocks0Games With3+ Assists0Games With3+ Blocks0Games With3+ Blocks0Games With3+ Steals0Games With	Games Led UK																		
In Steals         0         0           Games Led UK         I         I           In Blocks         0         0           Games With         I         I           B+ Assists         0         0           Games With         I         I           3+ Blocks         0         0           Games With         I         I           3+ Blocks         0         0           Games With         I         I           3+ Steals         0         0           Games With         I         I		0	0	-															
Games Led UKin Blocks0Games With3+ Assists0Games With3+ Blocks0Games With3+ Steals0Games With		0	0																
In Blocks00Games With		0	0	-															
Games With3+ Assists0Games With3+ Blocks0Games With3+ Steals0Games With	in Blocks	0	0																
Games With       3+ Blocks     0       Games With       3+ Steals     0       Games With	Games With																		
Blocks     0     0       Games With	3+ Assists	0	0	-															
Games With 3+ Steals 0 0 Games With	Games With																		
3+ Steals     0     0       Games With	2+ Blocks																		
Games With		0	0																
	Games With																		
	Games With 3+ Steals																		
	Games With 3+ Steals Games With	0	0																

6

						l	Career	Statis	itics							
Year	GP-GS	Min-Avg	FG-FGA	Pct	3FG-FGA	Pct	FT-FTA	Pct	Off-Def-Tot-Avg	PF-FO	Ast	то	Blk	Stl	Pts	Avg
2019-20	4-0	3-0.8	0-0	.000	0-0	.000	0-0	.000	0-0-0-0.0	0-0	0	1	0	0	0	0.0
2020-21	2-0	3-1.5	0-0	.000	0-0	.000	0-0	.000	0-0-0-0.0	0-0	0	2	0	1	0	0.0
2021-22	4-0	5-1.3	0-0	.000	0-0	.000	0-0	.000	0-0-0-0.0	0-0	1	0	0	0	0	0.0
TOTAL	10-0	11-1.1	0-0	.000	0-0	.000	0-0	.000	0-0-0-0.0	0-0	1	3	0	1	0	0.0

## ZAN PAYNE

RS-Junior G/F 6-4 215 lbs Lexington, Ky. Lexington Catholic High School

# 20

### 👻 @young\_payne2321 | 🞯 @alexander.payne23 | 🕹 @ZanPaynepapi

2021	-22 SEASO	N/CAREEF	R HIGHS
Points			
Season	4, MOUNT ST	. MARY'S (1	1/16/21)
Career	4, MOUNT ST		
Rebounds	.,		
Season	-		
Career	2, SOUTH CA	ROLINA (3/I	5/21)
Field Goals	2,0001110,1		
Season	1, MOUNT ST	MARY'S (1	1/16/21)
Career	1, 2x, last MT		
Field Goals			0 (11/ 10/ 21/
Season	2, NORTH FLO	ORIDA (11/2	26/21)
Career	2, 2x, last NO		
3-Point Fiel			//(11/20/21/
Season	-		
Career	_		
	d Goals Attem	nted	
Season	1, NORTH FLO	•	06/21)
Career	1, NORTH FLO		
Free Throw			-0/21/
Season	2, MOUNT ST	MADV'S (1	1/16/21)
Career	2, MOUNT ST		
	s Attempted	. 10174111 3 (.	11/10/21/
Season	2, MOUNT ST	MADV'S /	1/16/21)
Career Assists	2, MOUNT ST	. WANTS (.	11/10/21)
Season			
	-		
Career	-		
Steals			1/10/21
Season	1, MOUNT ST		
Career	1, MOUNT ST	. IVIARY S (.	11/16/21)
Blocked Sho Season	JIS		
	-		
Career Minutes Pla	-		
Season	2, MOUNT ST	MADV'S /	1/16/21)
Career	3, SOUTH CA		
Career	5, 300TH CA	NULINA (5/1	5/21)
MISCELLAN	IEOUS	2021-22	CAREER
Dunks		0	0
Double-Figu	ire		
Scoring Gan		0	0
Double-Figu			
Rebounding		0	0
Games With		v	
	 ו		
Double-Dou	-	0	0
Double-Dou Games Led	ible	0	0
Games Led	ible		
Games Led in Scoring	uble UK	0	0
Games Led in Scoring Games Led	UK	0	0
Games Led in Scoring Games Led in Rebound	UK UK		
Games Led in Scoring Games Led in Rebound Games Led	UK UK	0	0
Games Led in Scoring Games Led in Rebound Games Led in Assists	uk UK UK UK	0	0
Games Led in Scoring Games Led in Rebound Games Led in Assists Games Led	uk UK UK UK	0 0 0	0 0 0
Games Led in Scoring Games Led in Rebound Games Led in Assists Games Led in Steals	UK UK UK UK UK	0	0
Games Led in Scoring Games Led in Rebound Games Led in Assists Games Led in Steals Games Led	UK UK UK UK UK	0 0 0 0	0 0 0 0
Games Led in Scoring Games Led in Rebound Games Led in Assists Games Led in Steals Games Led in Blocks	UK UK UK UK UK	0 0 0	0 0 0
Games Led in Scoring Games Led in Rebound Games Led in Assists Games Led in Steals Games Led in Blocks Games With	UK UK UK UK UK	0 0 0 0	0 0 0 0 0
Games Led in Scoring Games Led in Rebound Games Led in Assists Games Led in Steals Games Led in Blocks Games With 3+ Assists	uk UK UK UK UK	0 0 0 0	0 0 0 0
Games Led in Scoring Games Led in Rebound Games Led in Assists Games Led in Steals Games Led in Blocks Games With 3+ Assists Games With	uk UK UK UK UK	0 0 0 0 0 0	0 0 0 0 0 0
Games Led in Scoring Games Led in Rebound Games Led in Assists Games Led in Steals Games Led in Blocks Games With 3+ Assists	uk uk uk uk uk uk uk	0 0 0 0	0 0 0 0 0

0

0

0

0

3+ Steals

Games With 3+ Three-Pointers

- Recorded a career-high four points and a steal in the win over Mount St. Mary's
- Played a minute in the wins vs. Robert Morris, UAlbany and North Florida
- Graduated in August with a degree in communication
- Appeared in two games in 2020-21 after missing the first two seasons from a knee injury suffered in high school
  - Played three minutes vs. South Carolina in the regular-season finale and scored his first points and grabbed his first two rebounds
  - Made his collegiate debut with a minute of action against Morehead Stat, his first action in any official game -- high school or college -- since February 2018
- Spent his first two seasons as Wildcat rehabbing his knee after suffering an injury
- during his senior season in high school. Took a medical redshirt in his first season • A highly-productive player out of Lexington Catholic. Scored 1,282 career points, which
  - ranks 14th all-time in program history
  - Also collected 934 career rebounds, which ranks fourth all-time in school history
  - Three-year starter in high school
  - Averaged 19.3 points and 8.7 rebounds a game as a senior at Lexington Catholic
- **Degree:** With a degree already in hand, he is now pursuing an undergraduate certificate in business and economics

Parents: Michelle and Kenny Payne

#### Hitting the books ...

Birthday: March 23

Three-time selection to the All-SEC Academic Team and a three-time Dean's List member

#### Gamer ...

A video game player, his favorites are NBA2K and Fortnite

### **Game-By-Game Statistics**

l	Opponent	Date	GS	Min	FG-A	Pct.	3FG-A	Pct.	FT-A	Pct.	Off-Def-Tot	PF	Ast	то	Blk	Stl	Pts
	vs. #9/9 Duke	11/9/21			DNP -	Coach's [	Decision										
l	ROBERT MORRIS	11/12/21		1	0-0	.000	0-0	.000	0-0	.000	0-0-0	0	0	0	0	0	0
	MOUNT ST. MARY'S	11/16/21		2	1-1	1.000	0-0	.000	2-2	1.000	0-0-0	0	0	0	0	1	4
l	RV/- OHIO	11/19/21			DNP -	Coach's [	Decision										
l	UALBANY	11/22/21		1	0-0	.000	0-0	.000	0-0	.000	0-0-0	0	0	0	0	0	0
•	NORTH FLORIDA	11/26/21		1	0-2	.000	0-1	.000	0-0	.000	0-0-0	0	0	0	0	0	0

							Career	Statis	tics							
Year	GP-GS	Min-Avg	FG-FGA	Pct	3FG-FGA	Pct	FT-FTA	Pct	Off-Def-Tot-Avg	PF-FO	Ast	то	Blk	Stl	Pts	Avg
2020-21	2-0	4-2.0	1-2	.500	0-0	.000	0-0	.000	1-1-2-1.0	0-0	0	0	0	0	2	1.0
2021-22	4-0	5-1.3	1-3	.333	0-1	.000	2-2	1.000	0-0-0-0.0	0-0	0	0	0	1	4	1.0
TOTAL	6-0	9-1.5	2-5	.400	0-1	.000	2-2	1.000	1-1-2-0.3	0-0	0	0	0	1	6	1.0



## BRYCE HOPKINS

Freshman | Forward | 6-6 | 220 lbs | Oak Park, Ill. | Fenwick High School

### У @BryceHopkins 🛛 🞯 @brycehopkins

### 2021-22 SEASON/CAREER HIGHS Points

7, OHIO (11/19/21)

7, OHIO (11/19/21)

2, 3x, last NORTH FLORIDA (11/26/21)

2, 3x, last NORTH FLORIDA (11/26/21)

4, 2x, last OHIO (11/19/21)

4, 2x, last OHIO (11/19/21)

2. NORTH FLORIDA (11/26/21)

2, NORTH FLORIDA (11/26/21)

3, NORTH FLORIDA (11/26/21)

3, NORTH FLORIDA (11/26/21)

2, 2x, last NORTH FLORIDA (11/26/21)

2, 2x, last NORTH FLORIDA (11/26/21)

1, MOUNT ST. MARY'S (11/16/21) 1, MOUNT ST. MARY'S (11/16/21)

1, 2x, last UALBANY (11/22/21)

1, 2x, last UALBANY (11/22/21)

2021-22 CAREER

0

0

0

0

0

0

0

0

0

0

0

0

0

0

0

0

0

0

0

0

0

0

0

0

0

0

2, OHIO (11/19/21)

2, OHIO (11/19/21)

1. OHIO (11/19/21)

1, OHIO (11/19/21)

16, OHIO (11/19/21)

16, OHIO (11/19/21)

Season

Career

Career Field Goals

Season

Career

Season

Career

Season

Career

Season

Career

Season

Career

Season

Career

Assists

Season

Career Steals Season

Career

Season

Career 1, 2 Minutes Played

Season

Career

Dunks

Blocked Shots

MISCELLANEOUS

Double-Figure

Scoring Games Double-Figure

Games Led UK in Scoring

Games Led UK in Rebounding

Games Led UK in Assists

Games Led UK

in Steals Games Led UK

in Blocks Games With 3+ Assists

Games With 3+ Blocks

Games With 3+ Steals

Games With

3+ Three-Pointers

Rebounding Games Games With Double-Double

Free Throws

**Field Goals Attempted** 

**3-Point Field Goals** 

3-Point Field Goals Attempted

Free Throws Attempted

Rebounds Season

- Tied his career high with seven points, including two 3-pointers, in eight minutes vs. North Florida
- 7, 2x, last NORTH FLORIDA (11/26/21)
  With his front-court teammates in foul trouble, made the most of his opportunity in the win vs. Ohio with seven points and seven rebounds with most of his production
  - coming in the critical first half when Oscar Tshiebwe was forced to the bench
  - Scored his first career points (four) in 12 minutes in the win vs. Robert Morris
    Recorded 18 points and nine rebounds in the Blue-White Game
  - Considered a four-star prospect
  - Consensus top-50 recruit in the class of 2021 and ranked as high as No. 33 overall by ESPN
  - Drawn rave reviews in the preseason from coaches and teammates for his skills and physicality
  - Averaged 24.4 points, 12.5 rebounds, 3.0 assists, 1.8 steals and 1.5 blocks per game as for Fenwick High School in his senior season
  - MaxPreps Illinois Player of the Year
  - Tabbed to the Chicago Land Prep Hoops All-State First Team
  - Two-time Chicago League Player of the Year
  - Named to the Jordan Brand Classic and the Allen Iverson Roundball Classic

BIOBLAST

### Birthday: Sept. 7

Parents: Karen and Clyde Hopkins

Major: Communication

### In the genes ...

Father played basketball at Tennessee Tech

Why No. 23 ...

Because of Michael Jordan and LeBron James

Best basketball memory ... Committing to Kentucky

### **Game-By-Game Statistics**

	Opponent	Date	GS	Min	FG-A	Pct.	3FG-A	Pct.	FT-A	Pct.	Off-Def-Tot	PF	Ast	то	Blk	Stl	Pts
_	vs. #9/9 Duke	11/9/21		3	0-1	.000	0-0	.000	0-0	.000	0-0-0	0	0	0	0	0	0
	ROBERT MORRIS	11/12/21		12	2-3	.667	0-0	.000	0-0	.000	0-2-2	1	0	1	0	0	4
_	MOUNT ST. MARY'S	11/16/21		14	1-4	.250	0-1	.000	0-0	.000	0-1-1	2	0	0	1	1	2
	RV/- OHIO	11/19/21		16	2-4	.500	1-2	.500	2-2	1.000	3-4-7	1	1	1	0	0	7
	UALBANY	11/22/21		10	1-1	1.000	0-0	.000	0-0	.000	1-2-3	0	0	1	1	0	2
_	NORTH FLORIDA	11/26/21		8	2-3	.667	2-3	.667	1-2	.500	1-1-2	0	0	2	0	0	7

							Career	Statis	tics							
Year	GP-GS	Min-Avg	FG-FGA	Pct	3FG-FGA	Pct	FT-FTA	Pct	Off-Def-Tot-Avg	PF-FO	Ast	то	Blk	Stl	Pts	Avg
2021-22	6-0	63-10.5	8-16	.500	3-6	.500	3-4	.750	5-10-15-2.5	4-0	1	5	2	1	22	3.7
TOTAL	6-0	63-10.5	8-16	.500	3-6	.500	3-4	.750	5-10-15-2.5	4-0	1	5	2	1	22	3.7

## KAREEM WATKINS

Sophomore Guard 5-8 170 lbs Camden, N.J. Kingsway Regional High School

### @stink\_cvp

2021-22 Season/Career	HIGHS	<ul> <li>Recorded his</li> </ul>										$\langle \langle \rangle \rangle$					
Points		Hauled in his							lount St	. Mary'	s	H					
Season -		Played a min					-										
Career -		Saw his first of															
Rebounds		<ul> <li>Appeared in</li> </ul>			· ·	•	0		0		ason					1	
Season 1, 2x, last NORTH FLORID		<ul> <li>Averaged</li> </ul>						figure	scoring	efforts							
Career 1, 2x, last NORTH FLORID	A (11/26/21)	<ul> <li>Knocked</li> </ul>				-											
Field Goals		<ul> <li>Scored a</li> </ul>	-						-								0
Season -		<ul> <li>Also post</li> </ul>	-					t Clear	view an	d recor	ded 15	5	2				
Career - Field Goals Attempted			x boards a				and										
Season -		<ul> <li>Dished o</li> </ul>	ut four or i	nore ass	sists in 14 g	games					1		BI	) BLA	ST		
Career -		<ul> <li>Produced</li> </ul>											BI	000			
3-Point Field Goals		<ul> <li>Helped a</li> </ul>		• •				Cham	pionship	o field o	f 64	Birthda	<b>iy:</b> Feb	o. 3			
Season -		<ul> <li>With a 38.5-i</li> </ul>	nch vertica	ıl, can dı	unk despite	e his size	9										
Career -												Parent			tingha	m and	d
3-Point Field Goals Attempted												Dajuan	Wagn	er			
Season -												Major:	Finan	C A			
Career -												inajor.	i iniuni				
Free Throws												Hidden	talen	<b>t</b> Car	n juggle	2	
Season -																	
Career -												Pregan			Port		
Free Throws Attempted												Listens and Lil		A Young	звоу, р	010 G	
Season -												anu Lli	Juik				
Career -												La Fam	ilia				
Assists	- ()											Stepsor	n of Da	ajuan W	/agner,	John	
Season 1, NORTH FLORIDA (11/2												Calipar		one-ar	nd-don	e play	yer
Career 1, NORTH FLORIDA (11/2	.6/21)											at Men	nphis				
Steals	(21)										I						
Season 1, NORTH FLORIDA (11/2 Career 1, NORTH FLORIDA (11/2					_		D C										
Career 1, NORTH FLORIDA (11/2 Blocked Shots	.0/21)				L	ame-	By-Ga	me s	tatis	TICS							
Season -																	
Career -		Opponent	Date	GS I	Min FG-A	A Pct.	3FG-A	Pct.	FT-A	Pct.	Off-De	f-Tot PF	As	t TO	Blk	Stl	Pts
Minutes Played		vs. #9/9 Duke	11/9/21		DNP	- Coach's	5 Decision										
Season 2, MOUNT ST. MARY'S (1	1/16/21)	ROBERT MORRIS	11/12/21		1 0-0	.000	0-0	.000	0-0	.000	0-0-0	0	0	0	0	0	0
Career 2, 2x, last MT. ST. MARY		MOUNT ST. MARY			2 0-0	.000	0-0	.000	0-0	.000	0-1-1	1	0	2	0	0	0
	<u>, , , ,</u>	RV/- OHIO	11/19/21				s Decision	.000	00	.000	011		0	2	0	0	
MISCELLANEOUS 2021-22	CAREER	UALBANY	11/13/21		1 0-0	.000	0-0	.000	0-0	.000	0-0-0	1	0	0	0	0	0
Dunks 0	0	NORTH FLORIDA	11/22/21		1 0-0	.000	0-0	.000	0-0	.000	1-0-1	0	1	0	0	1	0
Double-Figure			11/20/21		1 00	.000	0.0	.000	00	.000	101	0	-		0	-	
Scoring Games 0	0																
Double-Figure																	
Rebounding Games 0	0																
Games With																	
Double-Double 0	0																
Games Led UK																	
in Scoring 0	0																
Games Led UK in Rebounding 0	0																
in Rebounding 0 Games Led UK	0																
in Assists 0	0																
Games Led UK																	
in Steals 0	0																
Games Led UK																	
in Blocks 0	0																
Games With																	
3+ Assists 0	0																
Games With																	
3+ Blocks 0	0																
Games With																	
3+ Steals 0	0																
Games With																	
3+ Three-Pointers 0	0																

						l	Career	Statis	tics							
Year	GP-GS	Min-Avg	FG-FGA	Pct	3FG-FGA	Pct	FT-FTA	Pct	Off-Def-Tot-Avg	PF-FO	Ast	то	Blk	Stl	Pts	Avg
2020-21	1-0	2-2.0	0-0	.000	0-0	.000	0-0	.000	0-0-0-0.0	0-0	0	0	0	0	0	0.0
2021-22	4-0	5-1.3	0-0	.000	0-0	.000	0-0	.000	1-1-2-0.5	2-0	1	2	0	1	0	0.0
TOTAL	5-0	7-1.4	0-0	.000	0-0	.000	0-0	.000	1-1-2-0.4	2-0	1	2	0	1	0	0.0

## **KELLAN GRADY**

Graduate | Guard | 6-5 | 205 lbs | Boston | Davidson College

• Made a team-high 12 3-pointers and is making them at a 46.2% clip

Award, all presented to the national player of the year

• Sixth player in Davidson history with 2,000 career points

Made three or more 3s in 11 outings

• Preseason All-SEC Second Team pick by the league's media and coaches

• Entered the 2021-22 season with the second-most points in the nation • Averaged more than 17 points per game in all four seasons at Davidson

• Recorded 32 points and six boards against George Mason • Averaged 17.2 points per game, which ranked fifth in the league, in 2019-20

• Topped double digits in 22 games, including 13 20-point efforts

Made 73 3-pointers, including at least four trevs in eight games

• Averaged 18.0 points per game against league foes

• Ranked third in the league with 17.3 points per game

• Three-time Atlantic 10 Player of the Week

• Five-time Atlantic 10 Rookie of the Week

• Sunk five or more 3s in five outings

per game on 50.1% shooting

New England Championship

Jerry West Award preseason watch list for the country's top shooting guard

• Averaged 17.1 points, 4.6 rebounds and 2.4 assists per game in his senior season

• Recorded his first-career double-double with 28 points and 10 rebounds against Mar-

• Named the Atlantic 10 Rookie of the Year in his freshman season after averaging 18.0 points

Led Northfield Mount Hermon to the 2015 Massachusetts Division I state title and the 2016

Second freshman in school history to begin his career with consecutive 20-point outings

• Graduate transfer from Davidson

quette

Chipped in with 14 points, including three 3-pointers, in the win over UAlbany Scored a game-high 19 points with four 3-pointers in the win vs. Robert Morris

### 🎽 @KellanGrady31 🛛 🖾 @kellangrady31

202	1-22 Season/Career Highs*
Points	
Season	19, ROBERT MORRIS (11/12/21)
Career	39, at St. Bonaventure (2/27/18)
Rebounds	5
Season	2, 3x, last UALBANY (11/22/21)
Career	10, VS. Marquette (11/28/19)
Field Goal	ls
Season	7, ROBERT MORRIS (11/12/21)
Career	12, 2x, last LIPSCOMB (3/9/19)
Field Goal	ls Attempted
Season	11, 2x, last NORTH FLORIDA (11/26/21)
Career	26, at St. Bonaventure (2/27/18)
3-Point Fi	eld Goals
Season	4, ROBERT MORRIS (11/12/21)
Career	7, 3x, last SOUTHERN VIRGINIA (2/19/21)
3-Point Fi	eld Goals Attempted
Season	7, vs. Duke (11/9/21)
Career	14, at St. Boneventure (2/27/18)
Free Thro	ws
Season	3, UALBANY (11/22/21)
Career	16, at St. Bonaventure (2/27/18)
Free Thro	ws Attempted
Season	4, UALBANY (11/22/21)
Career	16, at St. Bonaventure (2/27/18)
Assists	
Season	1, 3x, last NORTH FLORIDA (11/26/21)
Career	6, NEVADA (11/19/19)
Steals	
Season	3, ROBERT MORRIS (11/12/21)
Career	4, 2x, last vs. NEVADA (11/19/19)
Blocked S	hots
Season	-
Career	2, vs. Northeastern (11/24/18)
Minutes F	Played
Season	31, vs. Duke (11/9/21)
-	

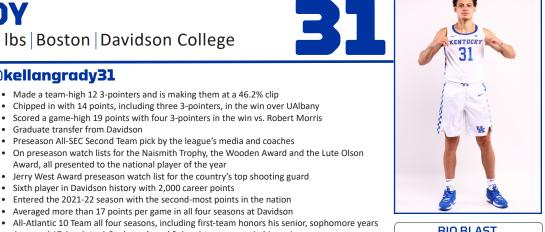
Season 31, vs. Dul	ke (11/9/21)		
Career 57, at Geo	orge Washingto	on (1/29/20	)
MISCELLANEOUS	2021-22	CAREER*	
Dunks	0	36	
Double-Figure			
Scoring Games	2	98	_
Double-Figure			
Rebounding Games	0	1	_
Games With			
Double-Double	0	1	_
Games Led UK			
in Scoring	1	52	
Games Led UK			
in Rebounding	0	15	_
Games Led UK			
in Assists	0	18	
Games Led UK			
in Steals	3	44	
Games Led UK			
in Blocks	0	11	
Games With			
3+ Assists	0	44	_
Games With			
3+ Blocks	0	0	
Games With			
3+ Steals	1	12	
Games With			

46

3+ Three-Pointers

\*includes Davidson statistics

						l	Career S	statis	itics							
Year	GP-GS	Min-Avg	FG-FGA	Pct	3FG-FGA	Pct	FT-FTA	Pct	Off-Def-Tot-Avg	PF-FO	Ast	то	Blk	Stl	Pts	Avg
2017-18	33-32	1163-35.2	219-437	.501	73-196	.372	82-102	.804	23-85-108-3.3	68-0	64	32	3	27	593	18.0
2018-19	30-30	1127-37.6	194-430	.451	58-170	.341	72-98	.735	12-122-134-4.5	46-0	57	50	5	31	518	17.3
2019-20	30-29	1074-35.8	185-400	.463	51-138	.370	94-118	.797	16-110-126-4.2	55-0	75	62	5	35	515	17.2
2020-21	22-22	756-34.4	136-289	.471	58-152	.382	46-68	.676	9-93-102-4.6	26-0	52	35	5	17	376	17.1
2021-22	6-6	152-25.3	21-44	.477	12-26	.462	4-5	.800	1-7-8-1.3	2-0	3	1	0	8	58	9.7
TOTAL	121-119	4272-35.3	755-1600	.472	252-682	.370	298-391	.762	61-416-477-3.9	197-0	251	180	18	118	2060	17.0



### **BIO BLAST**

#### Birthday: Sept. 11

Parents: Danielle and Rob Grady

Major: Undergraduate certificate in business and economics

#### Social justice leader ...

Launched CARE, a social justice initiative aimed at raising awareness about racial injustice and to promote and create change in equality

#### Leadership runs in the family ...

Grandmother is Sophia Theresa Williams-de Bruyn, a former South African anti-apartheid activist

### **Game-By-Game Statistics**

Opponent	Date	GS	Min	FG-A	Pct.	3FG-A	Pct.	FT-A	Pct.	Off-Def-Tot	PF	Ast	то	Blk	Stl	Pts
vs. #9/9 Duke	11/9/21	*	31	3-8	.375	3-7	.429	0-0	.000	0-2-2	0	0	0	0	1	9
ROBERT MORRIS	11/12/21	*	24	7-11	.636	4-6	.667	1-1	1.000	0-0-0	0	1	0	0	3	19
MOUNT ST. MARY'S	11/16/21	*	23	3-5	.600	2-3	.667	0-0	.000	1-1-2	0	0	0	0	2	8
RV/- OHIO	11/19/21	*	20	0-2	.000	0-1	.000	0-0	.000	0-1-1	0	0	0	0	0	0
UALBANY	11/22/21	*	29	4-7	.571	3-5	.600	3-4	.750	0-2-2	2	1	1	0	0	14
NORTH FLORIDA	11/26/21	*	25	4-11	.364	0-4	.000	0-0	.000	0-1-1	0	1	0	0	2	8

## OSCAR TSHIEBWE

Games With 3+ Three-Pointers

\*includes West Virginia statistics

0

0

	orward 6-9	255 lbs l	Lubumbash	ni, Demo	ocratic Rep	ublic of t	he Co	ongo V	West Vi	rginia	Univers	ity					1	6			
	Dscart			0	Doscar	_tshie	bw	re	ያ ወ	)Os(	carts	shie	bwe	34		e	arock Za		-		
	Dscart																		12	-	
	L-22 SEASO	DN/CAREEF	R HIGHS*		eads the count ffensive rebou								on Nov. 2	.6							
Points			(		ed for the nati	-					the court	u y						1	13		
Season		ST. MARY'S		• Tal	Illied a career-l	high 24 poir	nts on 1	11-of-14	shootin	g while a	dding 16	boards	vs. Moun	t St. Mar	y's						
Career Rebounds		ST. MARY'S	(11/10/21)		s 56 rebounds	-		-													
Season		OBERT MOR	RIS (11/12/21)		ird-most rebou		college	e basket	tball playe	er throu	gh the firs	st three (	games of	the seas	on over						
Career			RIS (11/12/21		e last 25 years is 20 rebounds		Morris	tied for	a UK Rui	on Arena	record						•				
Field Goals				1	ominant in his							nds to re	egister hi	s 13th ca	reer		2		-		
Season	11, MOUNT	ST. MARY'S	(11/16/21)		puble-double v	,										C			2	-	
Career		ST. MARY'S	(11/16/21)	•	<ul> <li>In addition</li> </ul>	0						,	o set the	UK recor	d for				Ser.C		
	s Attempted			• Dr	most board eseason All-SE	ls in a Wildc					0	·			C				ст		
Season			"S (11/16/21)		areem Abdul-Ja				-			ula					BIO	BLA	51		
Career	-	noma (2/8/2	0)		ansferred to K							Vest Virg	ginia			Birthda	v. Nov	27			
3-Point Fie Season	eiu Goals				<ul> <li>Joined the t</li> </ul>	team in earl	y Febr	uary but	t was not	eligible	for comp	etition f	-	20-21 se	ason	Shiriud	<b>y</b> • 110V.	<i>_</i> /			
Career	-					ious NCAA t			•							Parents			and	the lat	e
-	- eld Goals Atte	mpted			opeared in 10 g				son and a	veraged	8.5 poin	ts and 7.	.8 rebour	nds		Mbuyi <sup>-</sup>	[shiebw	e			
Season	-				<ul> <li>Two double amed to the 20</li> </ul>				nce Secor	id Team	and Rig 1	2 All-Fre	eshman Te	eam in h	s first	Major:	Comm	inicati	on		
Career	-				ason in college		·0 12 C			.a .cum	19 1					wiaj01:	commu	n nudul(			
Free Throw	ws			1	<ul> <li>Started all 3</li> </ul>		a fres	hman ar	nd led the	e team ir	n scoring	(11.2 po	ints per g	game) an	d	Did you	know				
Season		MORRIS (11/			-	g (9.3 boards										He mov					
Career		ta State (11/	/27/19)		<ul> <li>Led WVU as</li> <li>First in the</li> </ul>									or as -	(0.2)	not see		,			e
	ws Attempted			•	<ul> <li>First in the as a freshm</li> </ul>	0	ensive	reboun	ids per ga	me (4.1	) and seco	ona in re	ebounds p	ber game	(9.3)	then ur	itii this p	bast su	Imme	er.	
Season		MORRIS (11/			<ul> <li>Led the cou</li> </ul>		nsive r	eboundi	ing perce	ntage (1	.9.0%) in :	2019-20				He cho	se 34 be	ecause	e		
Career	13, vs. wich	nita State (11	1/2//19)		Illied 1,480 car											His favo	0		of all-t	time is	
Assists Season		MORRIS (11/	/12/21)		<ul> <li>Selected for</li> </ul>					nd Nike	Hoop Sur	nmit in 2	2019			Hakeen	n Olajuv	von			
				•	<ul> <li>Two-time P</li> </ul>	ennsylvania	state	champic	on												
u areer								· · .								Multilia	leun				
Career Steals	3, 2A, 1831 NC	JERT WORK	IS (11/12/21)	• 3.2	2-second 3/4-0	court sprint	despit	e massiv								Multilin He can			erent l	langua	ges
Steals		LORIDA (11/		• 3.2	2-second 3/4-0	court sprint	despit	e massiv								<b>Multilir</b> He can			erent l	langua	ges
Career Steals Season Career	2, NORTH F		/26/21)	• 3.2	2-second 3/4-o	court sprint	despit	e massiv	ve frame	ne-B	v-Gar	ne Si	tatist	ics*					erent l	langua	ges
<b>Steals</b> Season	2, NORTH F 3, 2x, last v	LORIDA (11/	/26/21)	• 3.2	2-second 3/4-o	court sprint	despit	e massiv	ve frame	ne-B	y-Gar	ne St	tatist	ics*					erent l	langua	ges
Steals Season Career Blocked Sh Season	2, NORTH F 3, 2x, last v 10ts 3, 2x, last N	LORIDA (11/ s. Texas Tech 1T. ST. MARY	/26/21) n (1/29/20) /'S (11/16/21)						ve frame Gai						0# 0.4	He can	speak si	ix diffe			
Steals Season Career Blocked Sh Season Career	2, NORTH F 3, 2x, last v nots 3, 2x, last N 4, TEXAS TE	LORIDA (11/ s. Texas Tech	/26/21) n (1/29/20) /'S (11/16/21)	Oppor	nent	Date	GS	Min	ve frame Gai FG-A	Pct.	3FG-A	Pct.	FT-A	Pct.	Off-Def-	He can Tot PF	speak si Ast	ix diffe	Blk	Stl	Pts
Steals Season Career Blocked Sh Season Career Minutes Pl	2, NORTH F 3, 2x, last v nots 3, 2x, last M 4, TEXAS TE layed	LORIDA (11/ s. Texas Tech 1T. ST. MARY 1CH (1/11/20	/26/21) n (1/29/20) /'S (11/16/21) ))	Oppor vs. #9/	nent /9 Duke	<b>Date</b> 11/9/21	GS *	<b>Min</b> 29	ve frame Gαι FG-A 8-14	<b>Pct.</b> .571	<b>3FG-A</b> 0-0	<b>Pct.</b>	<b>FT-A</b> 1-1	Pct.	12-8-20	He can Tot PF 3	speak si Ast 1	to 2	Blk 2	<b>Stl</b>	<b>Pts</b> 17
Steals Season Career Blocked Sh Season Career Minutes Pl Season	2, NORTH F 3, 2x, last v nots 3, 2x, last M 4, TEXAS TE layed 33, MOUNT	LORIDA (11/ s. Texas Tech 1T. ST. MARY 3CH (1/11/20	/26/21) n (1/29/20) /'S (11/16/21) )) ; (11/16/21)	Oppor vs. #9/ ROBER	<b>nent</b> /9 Duke RT MORRIS	Date 11/9/21 11/12/21	GS *	<b>Min</b> 29 29	ve frame Gai FG-A 8-14 5-11	<b>Pct.</b> .571 .455	<b>3FG-A</b> 0-0 0-0	Pct. .000 .000	<b>FT-A</b> 1-1 4-6	Pct. 1.000 .667	12-8-20 10-10-20	He can Tot PF 3 ) 2	Ast 1 3	TO 2 1	<b>Blk</b> 2 3	<b>Stl</b> 1 0	<b>Pts</b> 17 14
Steals Season Career Blocked Sh Season Career Minutes Pl	2, NORTH F 3, 2x, last v nots 3, 2x, last M 4, TEXAS TE layed 33, MOUNT	LORIDA (11/ s. Texas Tech 1T. ST. MARY 1CH (1/11/20	/26/21) n (1/29/20) /'S (11/16/21) )) ; (11/16/21)	Oppor vs. #9/ ROBER MOUN	<mark>nent</mark> /9 Duke RT MORRIS NT ST. MARY'S	Date 11/9/21 11/12/21 11/16/21	GS * * *	<b>Min</b> 29 29 33	FG-A 8-14 5-11 11-14	Pct. .571 .455 .786	<b>3FG-A</b> 0-0 0-0 0-0	Pct. .000 .000 .000	<b>FT-A</b> 1-1 4-6 2-2	Pct. 1.000 .667 1.000	12-8-20 10-10-20 5-11-16	He can Tot PF 3 2 2	Ast 1 3 1	<b>TO</b> 2 1 2	<b>Blk</b> 2 3 3	<b>Stl</b> 1 0 1	<b>Pts</b> 17 14 24
Steals Season Career Blocked Sh Season Career Minutes Pl Season Career	2, NORTH F 3, 2x, last v: nots 3, 2x, last N 4, TEXAS TE layed 33, MOUNT 36, vs. Wich	LORIDA (11/ s. Texas Tech 1T. ST. MARY 3CH (1/11/20	(26/21) n (1/29/20) /('S (11/16/21) )) (11/16/21) L/27/19)	Oppor vs. #9/ ROBER MOUN RV/- O	nent /9 Duke RT MORRIS NT ST. MARY'S )HIO	Date 11/9/21 11/12/21 11/16/21 11/19/21	GS * * *	Min 29 29 33 20	FG-A 8-14 5-11 11-14 0-3	Pct. .571 .455 .786 .000	<b>3FG-A</b> 0-0 0-0 0-0 0-0	Pct. .000 .000 .000 .000	<b>FT-A</b> 1-1 4-6 2-2 0-0	Pct. 1.000 .667 1.000 .000	12-8-20 10-10-20 5-11-16 6-4-10	He can Tot PF 3 2 2 2 2	Ast 1 3 1 1	<b>TO</b> 2 1 2 1	Blk 2 3 3 0	<b>Stl</b> 1 0 1 0	Pts 17 14 24 0
Steals Season Career Blocked Sh Season Career Minutes Pl Season Career MISCELLA	2, NORTH F 3, 2x, last v: nots 3, 2x, last N 4, TEXAS TE layed 33, MOUNT 36, vs. Wich	LORIDA (11/ s. Texas Tech IT. ST. MARY ICH (1/11/20 ST. MARY'S hita State (11	(26/21) h (1/29/20) ('S (11/16/21) )) f (11/16/21) (/27/19) CAREER	Oppor vs. #9/ ROBER MOUN RV/- O UALBA	nent /9 Duke RT MORRIS NT ST. MARY'S DHIO ANY	Date 11/9/21 11/12/21 11/16/21 11/19/21 11/22/21	GS * * * * *	Min 29 29 33 20 22	ve frame <b>GCI</b> <b>FG-A</b> 8-14 5-11 11-14 0-3 6-6	Pct. .571 .455 .786 .000 1.000	<b>3FG-A</b> 0-0 0-0 0-0 0-0 0-0 0-0	Pct. .000 .000 .000 .000 .000	<b>FT-A</b> 1-1 4-6 2-2 0-0 0-1	Pct. 1.000 .667 1.000 .000	12-8-20 10-10-20 5-11-16 6-4-10 3-11-14	He can Tot PF 3 2 2 2 4	Ast 1 3 1 1 0	<b>TO</b> 2 1 2 1 4	Blk 2 3 3 0 0	Stl           1           0           1           0           1           0           1	Pts 17 14 24 0 12
Steals Season Career Blocked Sh Season Career Minutes Pl Season Career MISCELLAI Dunks	2, NORTH F 3, 2x, last v: nots 3, 2x, last M 4, TEXAS TE layed 33, MOUNT 36, vs. Wich NEOUS	LORIDA (11/ s. Texas Tech IT. ST. MARY ICH (1/11/20 ST. MARY'S nita State (11 2021-22	(26/21) n (1/29/20) /('S (11/16/21) )) (11/16/21) L/27/19)	Oppor vs. #9/ ROBER MOUN RV/- O UALBA	nent /9 Duke RT MORRIS NT ST. MARY'S )HIO	Date 11/9/21 11/12/21 11/16/21 11/19/21	GS * * * * *	Min 29 29 33 20	FG-A 8-14 5-11 11-14 0-3	Pct. .571 .455 .786 .000	<b>3FG-A</b> 0-0 0-0 0-0 0-0	Pct. .000 .000 .000 .000	<b>FT-A</b> 1-1 4-6 2-2 0-0	Pct. 1.000 .667 1.000 .000	12-8-20 10-10-20 5-11-16 6-4-10	He can Tot PF 3 2 2 2 2	Ast 1 3 1 1	<b>TO</b> 2 1 2 1	Blk 2 3 3 0	<b>Stl</b> 1 0 1 0	Pts 17 14 24 0
Steals Season Career Blocked Sh Season Career Minutes Pl Season Career	2, NORTH F 3, 2x, last v: nots 3, 2x, last M 4, TEXAS TE layed 33, MOUNT 36, vs. Wich NEOUS	LORIDA (11/ s. Texas Tech IT. ST. MARY ICH (1/11/20 ST. MARY'S nita State (11 2021-22	(26/21) h (1/29/20) ('S (11/16/21) )) f (11/16/21) (/27/19) CAREER	Oppor vs. #9/ ROBER MOUN RV/- O UALBA	nent /9 Duke RT MORRIS NT ST. MARY'S DHIO ANY	Date 11/9/21 11/12/21 11/16/21 11/19/21 11/22/21	GS * * * * *	Min 29 29 33 20 22	ve frame <b>GCI</b> <b>FG-A</b> 8-14 5-11 11-14 0-3 6-6	Pct. .571 .455 .786 .000 1.000	<b>3FG-A</b> 0-0 0-0 0-0 0-0 0-0 0-0	Pct. .000 .000 .000 .000 .000	<b>FT-A</b> 1-1 4-6 2-2 0-0 0-1	Pct. 1.000 .667 1.000 .000	12-8-20 10-10-20 5-11-16 6-4-10 3-11-14	He can Tot PF 3 2 2 2 4	Ast 1 3 1 1 0	<b>TO</b> 2 1 2 1 4	Blk 2 3 3 0 0	Stl           1           0           1           0           1           0           1	Pts 17 14 24 0 12
Steals Season Career Blocked Sh Season Career Minutes Pl Season Career MISCELLAI Dunks Double-Fig	2, NORTH F 3, 2x, last v: nots 3, 2x, last N 4, TEXAS TE layed 33, MOUNT 36, vs. Wich NEOUS	LORIDA (11/ s. Texas Tech IT. ST. MARY ICH (1/11/20 ST. MARY'S nita State (11 <b>2021-22</b> 5	(26/21) h (1/29/20) (1/5 (11/16/21) h) (11/16/21) h/27/19) Carreer 36	Oppor vs. #9/ ROBER MOUN RV/- O UALBA	nent /9 Duke RT MORRIS NT ST. MARY'S DHIO ANY	Date 11/9/21 11/12/21 11/16/21 11/19/21 11/22/21	GS * * * * *	Min 29 29 33 20 22	ve frame <b>GCI</b> <b>FG-A</b> 8-14 5-11 11-14 0-3 6-6	Pct. .571 .455 .786 .000 1.000	<b>3FG-A</b> 0-0 0-0 0-0 0-0 0-0 0-0	Pct. .000 .000 .000 .000 .000	<b>FT-A</b> 1-1 4-6 2-2 0-0 0-1	Pct. 1.000 .667 1.000 .000	12-8-20 10-10-20 5-11-16 6-4-10 3-11-14	He can Tot PF 3 2 2 2 4	Ast 1 3 1 1 0	<b>TO</b> 2 1 2 1 4	Blk 2 3 3 0 0	Stl           1           0           1           0           1           0           1	Pts 17 14 24 0 12
Steals Season Career Blocked Sh Season Career Minutes Pl Season Career MISCELLAI Dunks Double-Fig Scoring Gal	2, NORTH F 3, 2x, last v: nots 3, 2x, last N 4, TEXAS TE layed 33, MOUNT 36, vs. Wich NEOUS gure imes	LORIDA (11/ s. Texas Tech IT. ST. MARY ICH (1/11/20 ST. MARY'S nita State (11 <b>2021-22</b> 5	(26/21) h (1/29/20) (1/5 (11/16/21) h) (11/16/21) h/27/19) Carreer 36	Oppor vs. #9/ ROBER MOUN RV/- O UALBA	nent /9 Duke RT MORRIS NT ST. MARY'S DHIO ANY	Date 11/9/21 11/12/21 11/16/21 11/19/21 11/22/21	GS * * * * *	Min 29 29 33 20 22	ve frame <b>GCI</b> <b>FG-A</b> 8-14 5-11 11-14 0-3 6-6	Pct. .571 .455 .786 .000 1.000	<b>3FG-A</b> 0-0 0-0 0-0 0-0 0-0 0-0	Pct. .000 .000 .000 .000 .000	<b>FT-A</b> 1-1 4-6 2-2 0-0 0-1	Pct. 1.000 .667 1.000 .000	12-8-20 10-10-20 5-11-16 6-4-10 3-11-14	He can Tot PF 3 2 2 2 4	Ast 1 3 1 1 0	<b>TO</b> 2 1 2 1 4	Blk 2 3 3 0 0	Stl           1           0           1           0           1           0           1	Pts 17 14 24 0 12
Steals Season Career Blocked Sh Season Career Minutes Pl Season Career Miscella Duble-Fig Scoring Ga Double-Fig Reboundin Games Wit	2, NORTH F 3, 2x, last v: oots 3, 2x, last v 4, TEXAS TE layed 33, MOUNT 36, vs. Wich 36, vs. Wich NEOUS gure mes gure ng Games th	LORIDA (11/ s. Texas Tech IT. ST. MARY ICH (1/11/20 T ST. MARY'S nita State (11 <b>2021-22</b> 5 5 5 6	(26/21) h (1/29/20) ('S (11/16/21) h) (11/16/21) h/27/19) Career 36 29 21	Oppor vs. #9/ ROBER MOUN RV/- O UALBA	nent /9 Duke RT MORRIS NT ST. MARY'S DHIO ANY	Date 11/9/21 11/12/21 11/16/21 11/19/21 11/22/21	GS * * * * *	Min 29 29 33 20 22	ve frame <b>GCI</b> <b>FG-A</b> 8-14 5-11 11-14 0-3 6-6	Pct. .571 .455 .786 .000 1.000	<b>3FG-A</b> 0-0 0-0 0-0 0-0 0-0 0-0	Pct. .000 .000 .000 .000 .000	<b>FT-A</b> 1-1 4-6 2-2 0-0 0-1	Pct. 1.000 .667 1.000 .000	12-8-20 10-10-20 5-11-16 6-4-10 3-11-14	He can Tot PF 3 2 2 2 4	Ast 1 3 1 1 0	<b>TO</b> 2 1 2 1 4	Blk 2 3 3 0 0	Stl           1           0           1           0           1           0           1	Pts 17 14 24 0 12
Steals Season Career Blocked Sh Season Career Minutes Pl Season Career MISCELLAI Dunks Double-Fig Scoring Ga Double-Fig Reboundin Games Wit Double-Do	2, NORTH F 3, 2x, last v: nots 3, 2x, last N 4, TEXAS TE layed 33, MOUNT 36, vs. Wich NEOUS sure uure uure uure uure uure uure th buble	LORIDA (11/ s. Texas Tech MT. ST. MARY CH (1/11/20 ST. MARY'S nita State (11 <b>2021-22</b> 5 5	(26/21) h (1/29/20) (1/5 (11/16/21) h) (11/16/21) h/27/19) Career 36 29	Oppor vs. #9/ ROBER MOUN RV/- O UALBA	nent /9 Duke RT MORRIS NT ST. MARY'S DHIO ANY	Date 11/9/21 11/12/21 11/16/21 11/19/21 11/22/21	GS * * * * *	Min 29 29 33 20 22	ve frame <b>GCI</b> <b>FG-A</b> 8-14 5-11 11-14 0-3 6-6	Pct. .571 .455 .786 .000 1.000	<b>3FG-A</b> 0-0 0-0 0-0 0-0 0-0 0-0	Pct. .000 .000 .000 .000 .000	<b>FT-A</b> 1-1 4-6 2-2 0-0 0-1	Pct. 1.000 .667 1.000 .000	12-8-20 10-10-20 5-11-16 6-4-10 3-11-14	He can Tot PF 3 2 2 2 4	Ast 1 3 1 1 0	<b>TO</b> 2 1 2 1 4	Blk 2 3 3 0 0	Stl           1           0           1           0           1           0           1	Pts 17 14 24 0 12
Steals Season Career Blocked Sh Season Career Minutes Pl Season Career MISCELLAI Dunks Double-Fig Scoring Gai Double-Fig Scoring Gai Scoring Scoring Scor	2, NORTH F 3, 2x, last v: nots 3, 2x, last N 4, TEXAS TE layed 33, MOUNT 36, vs. Wich NEOUS sure uure uure uure uure uure uure th buble	LORIDA (11/ s. Texas Tech MT. ST. MARY SCH (1/11/20 T ST. MARY'S nita State (11 <b>2021-22</b> 5 5 5 6 6 5	(26/21) h (1/29/20) (7'S (11/16/21) )) (11/16/21) 1/27/19) CAREER 36 29 21 17	Oppor vs. #9/ ROBER MOUN RV/- O UALBA	nent /9 Duke RT MORRIS NT ST. MARY'S DHIO ANY	Date 11/9/21 11/12/21 11/16/21 11/19/21 11/22/21	GS * * * * *	Min 29 29 33 20 22	ve frame <b>GCI</b> <b>FG-A</b> 8-14 5-11 11-14 0-3 6-6	Pct. .571 .455 .786 .000 1.000	<b>3FG-A</b> 0-0 0-0 0-0 0-0 0-0 0-0	Pct. .000 .000 .000 .000 .000	<b>FT-A</b> 1-1 4-6 2-2 0-0 0-1	Pct. 1.000 .667 1.000 .000	12-8-20 10-10-20 5-11-16 6-4-10 3-11-14	He can Tot PF 3 2 2 2 4	Ast 1 3 1 1 0	<b>TO</b> 2 1 2 1 4	Blk 2 3 3 0 0	Stl           1           0           1           0           1           0           1	Pts 17 14 24 0 12
Steals Season Career Blocked Sh Season Career Minutes Pl Season Career MISCELLAI Dunks Double-Fig Scoring Gai Double-Fig Reboundin Games Wit Double-Do Games Led in Scoring	2, NORTH F 3, 2x, last v: nots 3, 2x, last M 4, TEXAS TE layed 33, MOUNT 36, vs. Wich NEOUS sure mes gure mes gure th uble d UK	LORIDA (11/ s. Texas Tech IT. ST. MARY ICH (1/11/20 T ST. MARY'S nita State (11 <b>2021-22</b> 5 5 5 6	(26/21) h (1/29/20) ('S (11/16/21) h) (11/16/21) h/27/19) Career 36 29 21	Oppor vs. #9/ ROBER MOUN RV/- O UALBA	nent /9 Duke RT MORRIS NT ST. MARY'S DHIO ANY	Date 11/9/21 11/12/21 11/16/21 11/19/21 11/22/21	GS * * * * *	Min 29 29 33 20 22	ve frame <b>GCI</b> <b>FG-A</b> 8-14 5-11 11-14 0-3 6-6	Pct. .571 .455 .786 .000 1.000	<b>3FG-A</b> 0-0 0-0 0-0 0-0 0-0 0-0	Pct. .000 .000 .000 .000 .000	<b>FT-A</b> 1-1 4-6 2-2 0-0 0-1	Pct. 1.000 .667 1.000 .000	12-8-20 10-10-20 5-11-16 6-4-10 3-11-14	He can Tot PF 3 2 2 2 4	Ast 1 3 1 1 0	<b>TO</b> 2 1 2 1 4	Blk 2 3 3 0 0	Stl           1           0           1           0           1           0           1	Pts 17 14 24 0 12
Steals Season Career Blocked Sh Season Career Minutes Pl Season Career MISCELLAI Dunks Double-Fig Scoring Gai Double-Fig Reboundin Games Wit Double-Do Games Led in Scoring Games Led	2, NORTH F 3, 2x, last v: nots 3, 2x, last M 4, TEXAS TE layed 33, MOUNT 36, vs. Wich NEOUS yure mes yure mg Games th hubble d UK	LORIDA (11/ s. Texas Tech MT. ST. MARY SCH (1/11/20 T ST. MARY'S T ST. MARY'S Sita State (11 <b>2021-22</b> 5 5 6 5 6 5 2	26/21) h (1/29/20) (1/29/20) (1/11/16/21) (11/16/21) (11/16/21) (27/19) Career 36 29 21 17 12	Oppor vs. #9/ ROBER MOUN RV/- O UALBA	nent /9 Duke RT MORRIS NT ST. MARY'S DHIO ANY	Date 11/9/21 11/12/21 11/16/21 11/19/21 11/22/21	GS * * * * *	Min 29 29 33 20 22	ve frame <b>GCI</b> <b>FG-A</b> 8-14 5-11 11-14 0-3 6-6	Pct. .571 .455 .786 .000 1.000	<b>3FG-A</b> 0-0 0-0 0-0 0-0 0-0 0-0	Pct. .000 .000 .000 .000 .000	<b>FT-A</b> 1-1 4-6 2-2 0-0 0-1	Pct. 1.000 .667 1.000 .000	12-8-20 10-10-20 5-11-16 6-4-10 3-11-14	He can Tot PF 3 2 2 2 4	Ast 1 3 1 1 0	<b>TO</b> 2 1 2 1 4	Blk 2 3 3 0 0	Stl           1           0           1           0           1           0           1	Pts 17 14 24 0 12
Steals Season Career Blocked Sh Season Career Minutes Pl Season Career MISCELLAI Dunks Double-Fig Scoring Gai Double-Fig Reboundin Games Led in Scoring Games Led in Rebound	2, NORTH F 3, 2x, last v: nots 3, 2x, last M 4, TEXAS TE layed 33, MOUNT 36, vs. Wich NEOUS gure mes gure mes gure th buble d UK d UK	LORIDA (11/ s. Texas Tech MT. ST. MARY SCH (1/11/20 T ST. MARY'S nita State (11 <b>2021-22</b> 5 5 5 6 6 5	(26/21) h (1/29/20) (7'S (11/16/21) )) (11/16/21) 1/27/19) CAREER 36 29 21 17	Oppor vs. #9/ ROBER MOUN RV/- O UALBA	nent /9 Duke RT MORRIS NT ST. MARY'S DHIO ANY	Date 11/9/21 11/12/21 11/16/21 11/19/21 11/22/21	GS * * * * *	Min 29 29 33 20 22	ve frame <b>GCI</b> <b>FG-A</b> 8-14 5-11 11-14 0-3 6-6	Pct. .571 .455 .786 .000 1.000	<b>3FG-A</b> 0-0 0-0 0-0 0-0 0-0 0-0	Pct. .000 .000 .000 .000 .000	<b>FT-A</b> 1-1 4-6 2-2 0-0 0-1	Pct. 1.000 .667 1.000 .000	12-8-20 10-10-20 5-11-16 6-4-10 3-11-14	He can Tot PF 3 2 2 2 4	Ast 1 3 1 1 0	<b>TO</b> 2 1 2 1 4	Blk 2 3 3 0 0	Stl           1           0           1           0           1           0           1	Pts 17 14 24 0 12
Steals Season Career Blocked Sh Season Career Minutes Pl Season Career Miscellal Double-Fig Scoring Gai Double-Fig Reboundin Games Led in Scoring Games Led in Rebound	2, NORTH F 3, 2x, last v: nots 3, 2x, last M 4, TEXAS TE layed 33, MOUNT 36, vs. Wich NEOUS gure mes gure mes gure th buble d UK d UK	LORIDA (11/ s. Texas Tech IT. ST. MARY IT. ST. MARY'S ST. MARY'S Shita State (11 2021-22 5 5 6 5 6 5 2 2 5	(26/21) h (1/29/20) ('S (11/16/21) )) (11/16/21) 1/27/19) <b>CAREER</b> 36 29 21 17 12 25	Oppor vs. #9/ ROBER MOUN RV/- O UALBA	nent /9 Duke RT MORRIS NT ST. MARY'S DHIO ANY	Date 11/9/21 11/12/21 11/16/21 11/19/21 11/22/21	GS * * * * *	Min 29 29 33 20 22	ve frame <b>GCI</b> <b>FG-A</b> 8-14 5-11 11-14 0-3 6-6	Pct. .571 .455 .786 .000 1.000	<b>3FG-A</b> 0-0 0-0 0-0 0-0 0-0 0-0	Pct. .000 .000 .000 .000 .000	<b>FT-A</b> 1-1 4-6 2-2 0-0 0-1	Pct. 1.000 .667 1.000 .000	12-8-20 10-10-20 5-11-16 6-4-10 3-11-14	He can Tot PF 3 2 2 2 4	Ast 1 3 1 1 0	<b>TO</b> 2 1 2 1 4	Blk 2 3 3 0 0	Stl           1           0           1           0           1           0           1	Pts 17 14 24 0 12
Steals Season Career Blocked Sh Season Career Minutes Pl Season Career MISCELLAI Double-Fig Scoring Gai Double-Fig Reboundin Games Led in Rebound Games Led in Assists	2, NORTH F 3, 2x, last v: oots 3, 2x, last v: 4, TEXAS TE layed 33, MOUNT 36, vs. Wich 36, vs. Wich NEOUS gure mes gure ag Games th huble d UK d UK	LORIDA (11/ s. Texas Tech MT. ST. MARY SCH (1/11/20 T ST. MARY'S T ST. MARY'S Sita State (11 <b>2021-22</b> 5 5 6 5 6 5 2	26/21) h (1/29/20) (1/29/20) (1/11/16/21) (11/16/21) (11/16/21) (27/19) Career 36 29 21 17 12	Oppor vs. #9/ ROBER MOUN RV/- O UALBA	nent /9 Duke RT MORRIS NT ST. MARY'S DHIO ANY	Date 11/9/21 11/12/21 11/16/21 11/19/21 11/22/21	GS * * * * *	Min 29 29 33 20 22	ve frame <b>GCI</b> <b>FG-A</b> 8-14 5-11 11-14 0-3 6-6	Pct. .571 .455 .786 .000 1.000	<b>3FG-A</b> 0-0 0-0 0-0 0-0 0-0 0-0	Pct. .000 .000 .000 .000 .000	<b>FT-A</b> 1-1 4-6 2-2 0-0 0-1	Pct. 1.000 .667 1.000 .000	12-8-20 10-10-20 5-11-16 6-4-10 3-11-14	He can Tot PF 3 2 2 2 4	Ast 1 3 1 1 0	<b>TO</b> 2 1 2 1 4	Blk 2 3 3 0 0	Stl           1           0           1           0           1           0           1	Pts 17 14 24 0 12
Steals Season Career Blocked Sh Season Career Minutes Pl Season Career MISCELLAI Double-Fig Scoring Gai Double-Fig Reboundin Games Led in Reboundin Games Led	2, NORTH F 3, 2x, last v: oots 3, 2x, last v: 4, TEXAS TE layed 33, MOUNT 36, vs. Wich 36, vs. Wich NEOUS gure mes gure ag Games th huble d UK d UK	LORIDA (11/ s. Texas Tech IT. ST. MARY IT. ST. MARY'S ST. MARY'S Shita State (11 2021-22 5 5 6 5 6 5 2 2 5	(26/21) h (1/29/20) ('S (11/16/21) )) (11/16/21) 1/27/19) <b>CAREER</b> 36 29 21 17 12 25	Oppor vs. #9/ ROBER MOUN RV/- O UALBA	nent /9 Duke RT MORRIS NT ST. MARY'S DHIO ANY	Date 11/9/21 11/12/21 11/16/21 11/19/21 11/22/21	GS * * * * *	Min 29 29 33 20 22	ve frame <b>GCI</b> <b>FG-A</b> 8-14 5-11 11-14 0-3 6-6	Pct. .571 .455 .786 .000 1.000	<b>3FG-A</b> 0-0 0-0 0-0 0-0 0-0 0-0	Pct. .000 .000 .000 .000 .000	<b>FT-A</b> 1-1 4-6 2-2 0-0 0-1	Pct. 1.000 .667 1.000 .000	12-8-20 10-10-20 5-11-16 6-4-10 3-11-14	He can Tot PF 3 2 2 2 4	Ast 1 3 1 1 0	<b>TO</b> 2 1 2 1 4	Blk 2 3 3 0 0	Stl           1           0           1           0           1           0           1	Pts 17 14 24 0 12
Steals Season Career Blocked Sh Season Career Minutes Pl Season Career MISCELLAI Dunks Double-Fig Scoring Ga Double-Fig Reboundin Games Led in Scoring Games Led in Assists Games Led in Steals	2, NORTH F 3, 2x, last v: nots 3, 2x, last v: 4, TEXAS TE layed 33, MOUNT 36, vs. Wich NEOUS gure imes gure ig Games th buble d UK d UK d UK d UK d UK	LORIDA (11/ s. Texas Tech IT. ST. MARY IT. ST. MARY'S inita State (11 2021-22 5 6 5 6 5 2 5 0	(26/21) h (1/29/20) ('S (11/16/21) h) (11/16/21) h/27/19) <b>Career</b> 36 29 21 17 12 25 0	Oppor vs. #9/ ROBER MOUN RV/- O UALBA	nent /9 Duke RT MORRIS NT ST. MARY'S DHIO ANY	Date 11/9/21 11/12/21 11/16/21 11/19/21 11/22/21	GS * * * * *	Min 29 29 33 20 22	ve frame <b>GCI</b> <b>FG-A</b> 8-14 5-11 11-14 0-3 6-6	Pct. .571 .455 .786 .000 1.000	<b>3FG-A</b> 0-0 0-0 0-0 0-0 0-0 0-0	Pct. .000 .000 .000 .000 .000	<b>FT-A</b> 1-1 4-6 2-2 0-0 0-1	Pct. 1.000 .667 1.000 .000	12-8-20 10-10-20 5-11-16 6-4-10 3-11-14	He can Tot PF 3 2 2 2 4	Ast 1 3 1 1 0	<b>TO</b> 2 1 2 1 4	Blk 2 3 3 0 0	Stl           1           0           1           0           1           0           1	Pts 17 14 24 0 12
Steals Season Career Blocked Sh Season Career Minutes Pl Season Career MISCELLAI Dunks Double-Fig Reboundin Games Led in Rebound Games Led in Assists Games Led	2, NORTH F 3, 2x, last v: nots 3, 2x, last v: 4, TEXAS TE layed 33, MOUNT 36, vs. Wich NEOUS gure imes gure ig Games th buble d UK d UK d UK d UK d UK	LORIDA (11/ s. Texas Tech IT. ST. MARY IT. ST. MARY'S inita State (11 2021-22 5 6 5 6 5 2 5 0	(26/21) h (1/29/20) ('S (11/16/21) h) (11/16/21) h/27/19) <b>Career</b> 36 29 21 17 12 25 0	Oppor vs. #9/ ROBER MOUN RV/- O UALBA	nent /9 Duke RT MORRIS NT ST. MARY'S DHIO ANY	Date 11/9/21 11/12/21 11/16/21 11/19/21 11/22/21	GS * * * * *	Min 29 29 33 20 22	ve frame <b>GCI</b> <b>FG-A</b> 8-14 5-11 11-14 0-3 6-6	Pct. .571 .455 .786 .000 1.000	<b>3FG-A</b> 0-0 0-0 0-0 0-0 0-0 0-0	Pct. .000 .000 .000 .000 .000	<b>FT-A</b> 1-1 4-6 2-2 0-0 0-1	Pct. 1.000 .667 1.000 .000	12-8-20 10-10-20 5-11-16 6-4-10 3-11-14	He can Tot PF 3 2 2 2 4	Ast 1 3 1 1 0	<b>TO</b> 2 1 2 1 4	Blk 2 3 3 0 0	Stl           1           0           1           0           1           0           1	Pts 17 14 24 0 12
Steals Season Career Blocked Sh Season Career Minutes Pl Season Career MISCELLAI Dunks Double-Fig Scoring Gai Double-Fig Scoring Gai Double-Fig Scoring Gai Double-Fig Scoring Gai Games Led in Scoring Games Led in Assists Games Led in Steals Games Led	2, NORTH F 3, 2x, last v: nots 3, 2x, last N 4, TEXAS TE layed 33, MOUNT 36, vs. Wich NEOUS gure games th buble d UK d UK d UK	LORIDA (11/ s. Texas Tech MT. ST. MARY SCH (1/11/20 T ST. MARY'S hita State (11 <b>2021-22</b> 5 6 5 6 5 2 5 0 2 2 5	226/21) (1/29/20) ('S (11/16/21) (11/16/21) (11/16/21) (27/19) CAREER 36 29 21 17 12 25 0 20	Oppor vs. #9/ ROBER MOUN RV/- O UALBA	nent /9 Duke RT MORRIS NT ST. MARY'S DHIO ANY	Date 11/9/21 11/12/21 11/16/21 11/19/21 11/22/21	GS * * * * *	Min 29 29 33 20 22	ve frame <b>GCI</b> <b>FG-A</b> 8-14 5-11 11-14 0-3 6-6	Pct. .571 .455 .786 .000 1.000	<b>3FG-A</b> 0-0 0-0 0-0 0-0 0-0 0-0	Pct. .000 .000 .000 .000 .000	<b>FT-A</b> 1-1 4-6 2-2 0-0 0-1	Pct. 1.000 .667 1.000 .000	12-8-20 10-10-20 5-11-16 6-4-10 3-11-14	He can Tot PF 3 2 2 2 4	Ast 1 3 1 1 0	<b>TO</b> 2 1 2 1 4	Blk 2 3 3 0 0	Stl           1           0           1           0           1           0           1	Pts 17 14 24 0 12
Steals Season Career Blocked Sh Season Career Minutes Pl Season Career MISCELLAI Double-Fig Scoring Gai Double-Fig Reboundin Games Led in Scoring Games Led in Assists Games Led in Assists Games Led in Steals Games Led in Blocks Games Led Sames Sames Led Sames Sames Led Sames Sames Led Sames Sames Same	2, NORTH F 3, 2x, last v: nots 3, 2x, last v: 4, TEXAS TE layed 33, MOUNT 36, vs. Wich NEOUS wre mes gure mes gure ag Games th huble d UK d UK d UK	LORIDA (11/ s. Texas Tech MT. ST. MARY SCH (1/11/20 T ST. MARY'S hita State (11 <b>2021-22</b> 5 6 5 6 5 2 5 0 2 2 5	226/21) (1/29/20) ('S (11/16/21) (11/16/21) (11/16/21) (27/19) CAREER 36 29 21 17 12 25 0 20	Oppor vs. #9/ ROBER MOUN RV/- O UALBA	nent /9 Duke RT MORRIS NT ST. MARY'S DHIO ANY	Date 11/9/21 11/12/21 11/16/21 11/19/21 11/22/21	GS * * * * *	Min 29 29 33 20 22	ve frame <b>GCI</b> <b>FG-A</b> 8-14 5-11 11-14 0-3 6-6	Pct. .571 .455 .786 .000 1.000	<b>3FG-A</b> 0-0 0-0 0-0 0-0 0-0 0-0	Pct. .000 .000 .000 .000 .000	<b>FT-A</b> 1-1 4-6 2-2 0-0 0-1	Pct. 1.000 .667 1.000 .000	12-8-20 10-10-20 5-11-16 6-4-10 3-11-14	He can Tot PF 3 2 2 2 4	Ast 1 3 1 1 0	<b>TO</b> 2 1 2 1 4	Blk 2 3 3 0 0	Stl           1           0           1           0           1           0           1	Pts 17 14 24 0 12
Steals Season Career Blocked Sh Season Career Minutes Pl Season Career MiscelLAN Double-Fig Scoring Gai Double-Fig Reboundin Games Led in Scoring Games Led in Assists Games Led in Assists Games Led in Steals Games Led in Steals Games Led in Blocks Games Wit 3+ Assists	2, NORTH F 3, 2x, last v: nots 3, 2x, last v: 4, TEXAS TE layed 33, MOUNT 36, vs. Wich NEOUS wre mes gure mes gure ag Games th huble d UK d UK d UK	LORIDA (11/ s. Texas Tech IT. ST. MARY IT. ST. MARY'S Dita State (11 2021-22 5 6 5 6 5 2 5 0 2 3 1	226/21) h (1/29/20) ('S (11/16/21) )) (11/16/21) 1/27/19) CAREER 36 29 21 17 12 25 0 20 14 2	Oppor vs. #9/ ROBER MOUN RV/- O UALBA	nent /9 Duke RT MORRIS NT ST. MARY'S DHIO ANY	Date 11/9/21 11/12/21 11/16/21 11/19/21 11/22/21	GS * * * * *	Min 29 29 33 20 22	ve frame <b>GCI</b> <b>FG-A</b> 8-14 5-11 11-14 0-3 6-6	Pct. .571 .455 .786 .000 1.000	<b>3FG-A</b> 0-0 0-0 0-0 0-0 0-0 0-0	Pct. .000 .000 .000 .000 .000	<b>FT-A</b> 1-1 4-6 2-2 0-0 0-1	Pct. 1.000 .667 1.000 .000	12-8-20 10-10-20 5-11-16 6-4-10 3-11-14	He can Tot PF 3 2 2 2 4	Ast 1 3 1 1 0	<b>TO</b> 2 1 2 1 4	Blk 2 3 3 0 0	Stl           1           0           1           0           1           0           1	Pts 17 14 24 0 12
Steals Season Career Blocked Sh Season Career Minutes Pl Season Career Miscellau Dunks Double-Fig Scoring Gai Double-Fig Reboundin Games Wit Double-Do Games Led in Assists Games Led in Seals Games Led in Seals Games Led in Blocks Games Wit	2, NORTH F 3, 2x, last v: nots 3, 2x, last v: 4, TEXAS TE layed 33, MOUNT 36, vs. Wich NEOUS gure mes gure ng Games th nuble i UK i UK i UK th th	LORIDA (11/ s. Texas Tech MT. ST. MARY SCH (1/11/20 T ST. MARY'S ita State (11 <b>2021-22</b> 5 6 5 6 5 2 5 0 2 5 0 2 3	26/21) h (1/29/20) ('S (11/16/21) )) (11/16/21) (27/19) CAREER 36 29 21 17 12 25 0 20 14	Oppor vs. #9/ ROBER MOUN RV/- O UALBA	nent /9 Duke RT MORRIS NT ST. MARY'S DHIO ANY	Date 11/9/21 11/12/21 11/16/21 11/19/21 11/22/21	GS * * * * *	Min 29 29 33 20 22	ve frame <b>GCI</b> <b>FG-A</b> 8-14 5-11 11-14 0-3 6-6	Pct. .571 .455 .786 .000 1.000	<b>3FG-A</b> 0-0 0-0 0-0 0-0 0-0 0-0	Pct. .000 .000 .000 .000 .000	<b>FT-A</b> 1-1 4-6 2-2 0-0 0-1	Pct. 1.000 .667 1.000 .000	12-8-20 10-10-20 5-11-16 6-4-10 3-11-14	He can Tot PF 3 2 2 2 4	Ast 1 3 1 1 0	<b>TO</b> 2 1 2 1 4	Blk 2 3 3 0 0	Stl           1           0           1           0           1           0           1	Pts 17 14 24 0 12

						l	Career 9	Stati≤	itics							
Year	GP-GS	Min-Avg	FG-FGA	Pct	3FG-FGA	Pct	FT-FTA	Pct	Off-Def-Tot-Avg	PF-FO	Ast	то	Blk	Stl	Pts	Avg
2019-20	31-31	717-23.1	123-223	.552	0-0	.000	102-144	.708	128-159-287-9.3	85-1	11	53	32	23	348	11.2
2020-21	10-10	200-20.0	34-65	.523	0-0	.000	17-28	.607	38-40-78-7.8	25-1	7	12	4	4	85	8.5
2021-22	6-6	165-27.5	35-57	.614	0-0	.000	9-13	.692	41-55-96-16.0	14-0	8	13	10	5	79	13.2
TOTAL	47-47	1082-23.0	192-345	.557	0-0	.000	128-185	.692	207-254-461-9.8	124-2	26	78	46	32	512	10.9

## LANCE WARE

3+ Assists

3+ Blocks

3+ Steals Games With

Games With

Games With

3+ Three-Pointers

0

0

0

0

1

1

0

0

Sophomore Forward 6-9 225 lbs Camden, N.J. Camden High School

### 💆 @lanceware12 🛛 🙆 @lance.ware

Career8, at MissReboundsSeason2, vs. DulCareer13, at MiField GoalsSeason2, NORTHCareer3, 2x, lastField Goals AttempteSeason3, NORTHCareer5, at Loui3-Point Field GoalsSeason-Career-3-Point Field Goals AttSeason-Career-Career-Free ThrowsSeason-	H FLORIDA (11/ souri (2/3/21) ke (11/9/21) sssissippi State ( H FLORIDA (11/ t at Missouri (2, d H FLORIDA (11/ sville (12/26/2) ttempted	26/21) (1/2/21) 26/21) /3/21) 26/21) 0)	<ul> <li>Seven po</li> <li>Instrume rebound</li> <li>Solid bre</li> </ul>	eough minut ebounds an toe with Os points and for the Wild ason d in 21 gam a season-be high three l bints in the s, a career-l sakthrough to seven re .8 points, 7. which won the NJ.com I d 14.4 point r prospect r	es fo d a b car T: 10 re cats v es w est pe block win v nine- nigh 1 perfo boun 9 reb tits fii Playe s, 6.4	r the V locked shiebw bound who ad ith three erforma s in 29 s. LSU point c four as rour as rourour as rour as rourour as rour	vildcats shot e for m s lded ph e starts ance at minute comeba sists and e vs. No 1 minute 1 minute 1 minute sists and e vs. No 1 minute 1 minute sists and e vs. No 1 minute sists and sists and e vs. No 1 minute	agains ost of t ysicality Missou s ck at M four p rth Car ses ists, 1.4 nd was d 2.4 bl o. 36 in	t No. 9/9 he Blue- y and qu ri with e ississipp points in rolina, sc 4 steals a a NJ.cor ocks per the 2020	Duke. White ality re ight pc i State a caree oring h and 1.3 n All-Si game	He con Game a boundin ints, 10 with a c er-high 3 is first f blocks cate Firs	tributed nd held ng in his rebour career-h 35 minu ield goa at Camo t Team	d two his nds and igh 13 tes als in	Birth Pare Step Majo studi Why Beca
Assists Season -	sville (12/26/20 sissippi State (1		• 7-foot-1 wing -	gspan and 6	.7%	oody fa	t							<b>Rival</b> Bega futur train Ellisc
	rth Carolina (12	2/19/20)					Go	me-l	By-Ga	me S	tatis	tics		
Blocked Shots	(11) (2) (2)													
	ke (11/9/21) souri (2/3/21)		Opponent	Date	GS	Min	FG-A	Pct.	3FG-A	Pct.	FT-A	Pct.	Off-Def	-Tot
Minutes Played	souri (2/3/21)		vs. #9/9 Duke	11/9/21		9	1-2	.500	0-0	.000	0-0	.000	1-1-2	
	ke (11/9/21)		ROBERT MORRIS	11/12/21		1	0-0	.000	0-0	.000	0-0	.000	0-0-0	
	ssissippi State (	(1/2/21)	MOUNT ST. MARY			1	DNP -		00	.000	00	.000	000	
	<u> </u>	( ) / /	RV/- OHIO	11/19/21			DNP -							
MISCELLANEOUS	2021-22	CAREER	UALBANY	11/22/21			DNP -							
Dunks	1	4	- NORTH FLORIDA	11/26/21		7	2-3	.667	0-0	.000	0-0	.000	0-1-1	
Double-Figure				11/20/21		,	23	.007	00	.000	00	.000	011	
Scoring Games	0	0	_											
Double-Figure														
Rebounding Games	0	2	-											
Games With	0	0												
Double-Double	0	0	-											
Games Led UK	0	0												
in Scoring Games Led UK	0	0	-											
in Rebounding	0	2												
Games Led UK	U	2	-											
in Assists	0	0												
Games Led UK	0	0	-											
in Steals	0	1												
Games Led UK		_	-											
in Blocks	0	2												



### **BIO BLAST**

### nday: Feb. 8

nts: Monique Ripka and hen Ware

or: Undeclared/exploratory ies in agriculture

No. 55 ...

use it is unique

motivation ...

an pursuing basketball as a re career after meeting and ing with Louisville great Pervis on in middle school

Opponent	Date	GS	Min	FG-A	Pct.	3FG-A	Pct.	FT-A	Pct.	Off-Def-Tot	PF	Ast	то	Blk	Stl	Pts
vs. #9/9 Duke	11/9/21		9	1-2	.500	0-0	.000	0-0	.000	1-1-2	2	0	1	1	0	2
ROBERT MORRIS	11/12/21		1	0-0	.000	0-0	.000	0-0	.000	0-0-0	0	0	0	0	0	0
MOUNT ST. MARY'	S 11/16/21			DNP -	Injury											
RV/- OHIO	11/19/21			DNP -	Injury											
UALBANY	11/22/21			DNP -	Injury											
NORTH FLORIDA	11/26/21		7	2-3	.667	0-0	.000	0-0	.000	0-1-1	1	0	1	0	0	4
NORTH FLORIDA	11/26/21		7	2-3	.667	0-0	.000	0-0	.000	0-1-1	1	0	1	0	0	4

						l	Career	Statis	itics							
Year	GP-GS	Min-Avg	FG-FGA	Pct	3FG-FGA	Pct	FT-FTA	Pct	Off-Def-Tot-Avg	PF-FO	Ast	то	Blk	Stl	Pts	Avg
2020-21	21-3	253-12.0	13-32	.406	0-0	.000	15-27	.556	24-39-63-3.0	41-1	8	19	11	6	41	2.0
2021-22	3-0	17-5.7	3-5	.600	0-0	.000	0-0	.000	1-2-3-1.0	3-0	0	2	1	0	6	2.0
TOTAL	24-3	270-11.3	16-37	.432	0-0	.000	15-27	.556	25-41-66-2.8	44-1	8	21	12	6	47	2.0

## **BOX SCORES** GAME THREE #13/11 KENTUCKY 80, MOUNT ST. MARY'S 55

Official Basketball Box Score - Final Mount St. Mary's at Kentucky 11/16/21 Rupp Arena, Lexington 2021-22 Meris Basketball

NCAA

Game Time: 7:00 PM Game Duration: 2:13 Attendance: 18,227

Austin, Wesley Fo

## GAME ONE #9/9 DUKE 79, #10/11 KENTUCKY 71

NC	244					1	1/09/2		son Sq 1-22 Me			lew Yo	k			- 0.17	arry .	ADAMS, LEE O	APPELL	
Centu	ucky - 71		Re	ord: 0.											115,186		in an a	Contract, LLL C	PRODUCE, P	
				FG	3P	FT	Re	bou	nds	Foul	S TF	AS	то	ST	Blo	cks		Shoo	ting By P	eriod
NO.	Name		Min	M-A	M-A	M-A	OR	DR	тот	PF F		AS	10	51	BS	BA	+/-	1 <sup>st</sup> FG%	13-41	31.7%
	Keion Brooks			4-10	1-3	0-0	1	2	3	2		0	2	0	0	1	-3	3PT9		54.5%
34	Oscar Tshieb	we F	28:58	8-14	0-0	1-1	12	8	20	3 3	17	1	2	1	2	1	1	FT%	34	75%
2	Sahvir Wheel			6-15	2-3	2.2	0	3	3	3 2		10	7	1	0	3	-8	2 <sup>nd</sup> FG%	16-36	44.4%
	TyTy Washing			3-14	0-2	3-4	0	1	1	2 3		3	0	1	0	0	-5	3PT9	1.7	14.3%
	Kellan Grady	G		3-8	3-7	0-0	0	2	2	0 0		0	0	1	0	0	0	FT%	3-3	100%
	Jacob Toppin		23:20	2-6	0-0	0-0	2	4	6	4 3		1	0	0	0	0	-5	GM FG%		37.7%
4	Daimion Collin	15	01:25	0-0	0-0	0-0	0	0	0	1 0		0	1	0	0	0	-5	3PT9		38.9%
	Davion Mintz		20:52	2-7	1-3	0-0	0	1	1	3		0	0	0	0	0	-9	FT%	6-7	85.7%
	Bryce Hopkin	s	02:29	0-1	0-0	0-0	0	0	0	0 0		0	0	0	0	0	-2	Dea	d Ball Reb	ounds: 2,
	Lance Ware		09:37	1-2	0.0	0-0	1	1	2	2 1		0	1	0	1	0	-4			
Tean	n						3	3	6		0		0							
			Re	29-77	7-18	6-7		25		20 1	de l	_	13 echn			5 Is::N		Shoc	ting By P	boire
Duke			Be	cord: 1-	,		R	25	44 unds		1s _	1	echn		Fou	Is::N		Shoo	ting By P	eriod 48.1%
Duke	- 79	eJr. F		FG	3P	FT	R	25 Rebo	44 unds	Fou	1s _	T P AS	echn	ical	Foul	is::N	ONE		13-27	
NO.	- 79 . Name		Min	FG M-A	3Р м-а	FT M-A	R	25 Rebo	44 unds	Fou	ls FD T	P AS	TO	ical ST	Foul Blc BS	IS::N ICKS BA	+/+	1 <sup>st</sup> FG%	13-27	48.1%
NO.	- 79 Name Wendell Moor	ro F	Min 33:24	FG M-A 6-10	3P M-A 0-2	FT M-A 0-1	Fi or 1	25 Rebo n pr 1 3 ) 7	44 unds	Fol pr 1 2 3	15 T 2 1 7 2 2 5	P AS 2 3 2 0 0	echn 3 1 0	0 2 2	Foul Blc BS 0	IS::N ICKS BA	+/+ 1 -5	1 <sup>st</sup> FG% 3PT%	13-27 1-8	48.1%
NO. 0 5 15	- 79 Name Wendell Moor Paolo Banche	ro F	Min 33:24 31:29	FG M-A 6-10 7-11	3P M-A 0-2 0-3	FT M-A 0-1 8-9	R 01 1 0 2	25 Rebo n pr 1 3 0 7 2 4	44 unds 1 TOT 4 7	Fol P# 1 2	15 T 7 2 1 7 2	P AS 2 3 2 0 0	echn 3 1 0 2	st 0	Foul Blc BS 0 0	is::N BA 0 0	+/+ 1 -5	1 <sup>st</sup> FG% 3PT% FT%	13-27 1-8 12-17 18-33	48.1% 12.5% 70.6%
NO. 0 5 15 1 3	- 79 Name Wendell Moor Paolo Banche Mark Williams Trevor Keels Jeremy Roaci	ro F C G	Min 33:24 31:29 17:46 33:27 36:33	FG M-A 6-10 7-11 2-3 10-18 3-8	3P M-A 0-2 0-3 0-0 1-4 0-0	FT M-A 0-1 8-9 1-2 4-6 0-1	F 01 1 0 2 0 1	25 Rebo R DR 1 3 0 7 2 4 0 1 1 6	44 unds 1 tot 4 7 6 1 7	Fol pr 1 2 3 2 2	1s FD 2 1 7 2 2 5 4 2 2 6	P AS 2 3 2 0 5 3 5 1	echn 3 1 0 2 2	ical 0 2 3 2	Foul 85 0 0 3 0 0	0 0 0 1 2	+/- 1 -5 -5 7 12	1 <sup>st</sup> FG% 3PT% FT% 2 <sup>nd</sup> FG%	13-27 1-8 12-17 18-33	48.1% 12.5% 70.6% 54.5%
NO. 0 5 15 1 3 12	- 79 Name Wendell Moor Paolo Banche Mark Williams Trevor Keels Jeremy Roac Theo John	ro F C G	Min 33:24 31:29 17:46 33:27 36:33 22:14	FG M-A 6-10 7-11 2-3 10-18 3-8 2-4	3P M-A 0-2 0-3 0-0 1-4 0-0 0-0	FT M-A 0-1 8-9 1-2 4-6 0-1 1-2	F 01 1 0 2 0 1	25 Rebo n pr 1 3 0 7 2 4 0 1 1 6 1 1	44 unds 1 TOT 4 7 6 1 7 2	Fol pr 1 2 3 2	IIS T 2 1 7 2 1 7 2 5 4 2 6 2 5 2 5 2 5 2 5 5 5 5 5 5 5 5 5 5 5 5 5	P AS 2 3 2 0 5 3 1 1	echn 3 1 0 2 2 1	ical 0 2 3 2 0	Foul Bk Bk 0 0 3 0 0 2	0 0 0 0 1 2 0	+/- 1 -5 -5 7 12 13	1 <sup>#1</sup> FG% 3PT% FT% 2 <sup>nd</sup> FG% 3PT%	13-27 1-8 12-17 18-33 0-4	48.1% 12.5% 70.6% 54.5% 0.0%
NO. 0 5 15 1 3 12 13	- 79 Name Wendell Moor Paolo Banche Mark Williams Trevor Keels Jeremy Roaci Theo John Joey Baker	ro F C G	Min 33:24 31:29 17:46 33:27 36:33 22:14 11:35	FG M-A 6-10 7-11 2-3 10-18 3-8 2-4 0-2	3P M-A 0-2 0-3 0-0 1-4 0-0 0-0 0-0 0-1	FT M-A 0-1 8-9 1-2 4-6 0-1 1-2 2-2	R 01 2 0 1 1 1 1	25 Rebo n pr 3 7 2 4 0 1 6 1 1 1 1 1	44 unds 1 tot 4 7 6 1 7 2 2 2	Fol. pr 1 2 3 2 2 3 1	Is PD 2 1 7 2 1 7 2 5 4 2 6 2 1 2 5 4 2 5 1 2 1 7 2 5 4 2 5 1 7 2 5 1 7 2 5 1 7 2 5 1 7 2 5 1 7 2 5 1 7 2 5 1 7 2 5 1 7 2 5 1 7 2 5 1 7 2 5 1 7 2 5 1 7 2 5 1 7 2 5 1 7 2 5 1 7 2 5 1 7 2 5 1 7 2 5 1 7 2 5 1 7 2 5 1 1 7 2 5 1 1 1 1 1 1 1 1 1 1 1 1 1	P AS 2 3 2 0 5 3 1 1 2 0	echn 3 1 0 2 2 1 0	ical 0 2 3 2 0 0	Foul Blc Blc 0 0 3 0 0 2 0 2 0	0 0 0 0 1 2 0 0	+/- 1 -5 -5 7 12 13 9	1 <sup>46</sup> FG% 3PT% FT% 2 <sup>nd</sup> FG% 3PT% FT% GM FG% 3PT%	13.27 1.8 12.17 18.33 0.4 4.6 31.60 1.12	48.1% 12.5% 70.6% 54.5% 0.0% 66.7% 51.7% 8.3%
NO. 0 5 15 1 3 12 13 21	- 79 Name Wendell Moor Paolo Banche Mark Williams Trevor Keels Jeremy Roac Theo John Joey Baker AJ Griffin	ro F C G h G	Min 33:24 31:29 17:46 33:27 36:33 22:14 11:35 10:36	FG M-A 6-10 7-11 2-3 10-18 3-8 2-4 0-2 1-3	3P M-A 0-2 0-3 0-0 1-4 0-0 0-0 0-1 0-1	FT M-A 0-1 8-9 1-2 4-6 0-1 1-2 2-2 0-0	H 01 1 0 2 0 1 1 1 1 0	25 Rebo R D8 1 3 0 7 2 4 0 1 1 6 1 1 1 1 1 2	44 1 TOT 4 7 6 1 7 2 2 2 2 2	Fol pr 1 2 3 2 3 1 1 1	Is FD 2 1 7 2 5 4 2 5 4 2 5 4 2 5 4 2 5 4 2 5 4 2 5 4 2 5 4 2 5 4 2 5 5 5 5 5 5 5 5 5 5 5 5 5	P AS 2 3 2 0 5 3 1 1 1 1 2 0	echn 3 1 0 2 2 1 0 0 0	st 0 2 2 3 2 0 0 0	Foul Blc BS 0 0 3 0 0 2 0 0 0 0 2 0 0	скз ва 0 0 0 1 2 0 0 0 0 0	+/- 1 -5 -5 7 12 13 9	1 <sup>46</sup> FG% 3PT% 2 <sup>nd</sup> FG% 3PT% FT% GM FG% 3PT% FT%	13.27 1.8 12.17 18.33 0.4 4.6 31.60 1.12 16.23	48.1% 12.5% 70.6% 54.5% 68.7% 51.7% 8.3% 69.6%
NO. 0 5 15 12 13 21 2	- 79 Name Wendell Moor Paolo Banche Mark Williams Trevor Keels Jeremy Road Theo John Joey Baker Joy Baker Jaylen Blakes	ro F C G h G	Min 33:24 31:29 17:46 33:27 36:33 22:14 11:35	FG M-A 6-10 7-11 2-3 10-18 3-8 2-4 0-2	3P M-A 0-2 0-3 0-0 1-4 0-0 0-0 0-0 0-1	FT M-A 0-1 8-9 1-2 4-6 0-1 1-2 2-2	R 00 22 00 11 11 10 00 00	25 Rebo R br 1 3 3 7 2 4 1 1 1 6 1 1 1 1 1 2 0 0	44 1 TOT 4 7 6 1 7 2 2 2 2 0	Fol. pr 1 2 3 2 2 3 1	Is FD 2 1 7 2 5 4 2 5 4 2 5 1 2 5 4 2 5 1 2 5 4 2 5 4 2 5 4 2 5 4 2 5 4 2 5 4 2 5 5 6 6 7 2 5 6 6 7 2 5 6 7 2 5 6 6 7 2 5 6 7 2 5 6 7 2 5 7 7 2 5 7 7 2 5 7 7 2 5 7 7 7 7 7 7 7 7 7 7 7 7 7	P AS 2 3 2 0 5 3 1 1 1 0 0 0	echn 3 1 0 2 2 1 0 0 0 0	ical 0 2 3 2 0 0	Foul Blc Blc 0 0 3 0 0 2 0 2 0	0 0 0 0 1 2 0 0	+/- 1 -5 -5 7 12 13 9	1 <sup>46</sup> FG% 3PT% 2 <sup>nd</sup> FG% 3PT% FT% GM FG% 3PT% FT%	13.27 1.8 12.17 18.33 0.4 4.6 31.60 1.12	48.1% 12.5% 70.6% 54.5% 68.7% 51.7% 8.3% 69.6%
NO. 0 5 15 12 12 13 21 2 Tean	- 79 Name Wendell Moor Paolo Banche Mark Wiliams Trevor Keels Jeremy Roac Theo John Joey Baker AJ Griffin Jaylen Blakes n	ro F C G h G	Min 33:24 31:29 17:46 33:27 36:33 22:14 11:35 10:36	FG M-A 6-10 7-11 2-3 10-18 3-8 2-4 0-2 1-3 0-1	3P M-A 0-2 0-3 0-0 1-4 0-0 0-0 0-1 0-1 0-1 0-1	FT M-A 0-1 8-9 1-2 4-6 0-1 1-2 2-2 0-0 0-0	P 00 22 00 11 11 11 00 00 22	25 Rebo R pr 1 3 0 7 2 4 1 1 1 6 1 1 1 1 1 2 0 0 2 2	44 1 TOT 4 7 6 1 7 2 2 2 2 0 4	For pr 1 2 3 2 3 1 1 0	Is PD 2 1 7 2 5 4 2 6 2 6 2 6 2 6 2 6 2 6 2 6 2 6 2 6 2 6 2 6 2 6 2 6 2 6 2 6 2 6 2 6 2 6 6 6 6 6 6 6 6 6 6 6 6 6	P AS 2 3 2 0 5 3 1 1 1 0 1 0 1 0	echn 3 1 0 2 2 1 0 0 0 0	ical ST 2 2 3 2 0 0 0 0	Foul 8k 85 0 0 3 0 0 2 0 0 0 0 0 0 0 0	BA 0 0 0 1 2 0 0 0 0 0 0 0 0 0 0 0 0	*/* 1 -5 -5 7 12 13 9 9 -1	1 <sup>46</sup> FG% 3PT% 2 <sup>nd</sup> FG% 3PT% FT% GM FG% 3PT% FT%	13.27 1.8 12.17 18.33 0.4 4.6 31.60 1.12 16.23	48.1% 12.5% 70.6% 54.5% 68.7% 51.7% 8.3% 69.6%
NO. 0 5 15 12 12 13 21 2 Tean	- 79 Name Wendell Moor Paolo Banche Mark Wiliams Trevor Keels Jeremy Roac Theo John Joey Baker AJ Griffin Jaylen Blakes n	ro F C G h G	Min 33:24 31:29 17:46 33:27 36:33 22:14 11:35 10:36	FG M-A 6-10 7-11 2-3 10-18 3-8 2-4 0-2 1-3	3P M-A 0-2 0-3 0-0 1-4 0-0 0-0 0-1 0-1	FT M-A 0-1 8-9 1-2 4-6 0-1 1-2 2-2 0-0 0-0	P 00 22 00 11 11 11 00 00 22	25 Rebo R pr 1 3 0 7 2 4 1 1 1 6 1 1 1 1 1 2 0 0 2 2	44 1 TOT 4 7 6 1 7 2 2 2 2 0	Fol pr 1 2 3 2 3 1 1 1	Is PD 2 1 7 2 5 4 2 6 2 6 2 6 2 6 2 6 2 6 2 6 2 6 2 6 2 6 2 6 2 6 2 6 2 6 2 6 2 6 2 6 2 6 6 6 6 6 6 6 6 6 6 6 6 6	AS AS AS AS AS AS AS AS AS AS	echn 3 1 0 2 2 1 0 0 0 0 0 9	ical ST 2 2 3 2 0 0 0 0 0 9	Foul 81c 85 0 0 0 0 0 0 0 0 0 0 0 0 0 0 5	ecks BA 0 0 0 0 1 2 0 0 0 0 0 0 0 0 0 0 3	*/* 1 -5 -5 7 12 13 9 -1 8	1 <sup>46</sup> FG% 3PT% 2 <sup>nd</sup> FG% 3PT% FT% GM FG% 3PT% FT%	13.27 1.8 12.17 18.33 0.4 4.6 31.60 1.12 16.23	48.1% 12.5% 70.6% 54.5% 68.7% 51.7% 8.3% 69.6%
NO. 0 5 15 12 12 13 21 2 Tean	- 79 Name Wendell Moor Paolo Banche Mark Wiliams Trevor Keels Jeremy Roac Theo John Joey Baker AJ Griffin Jaylen Blakes n	ro F G G h G	Min 33:24 31:29 17:46 33:27 36:33 22:14 11:35 10:36 02:56	FG M-A 6-10 7-11 2-3 10-18 3-8 2-4 0-2 1-3 0-1 31-60	3P M-A 0-2 0-3 0-0 1-4 0-0 0-0 0-1 0-1 0-1 0-1	FT M-A 0-1 8-9 1-2 4-6 0-1 1-2 2-2 0-0 0-0	P 00 22 00 11 11 11 00 00 22	25 Rebo R pr 1 3 0 7 2 4 1 1 1 6 1 1 1 1 1 2 0 0 2 2	44 1 TOT 4 7 6 1 7 2 2 2 2 0 4	For pr 1 2 3 2 3 1 1 0	Is PD 2 1 7 2 5 4 2 6 2 6 2 6 2 6 2 6 2 6 2 6 2 6 2 6 2 6 2 6 2 6 2 6 2 6 2 6 2 6 2 6 2 6 6 6 6 6 6 6 6 6 6 6 6 6	AS AS AS AS AS AS AS AS AS AS	echn 3 1 0 2 2 1 0 0 0 0	ical ST 2 2 3 2 0 0 0 0 0 9	Foul 81c 85 0 0 0 0 0 0 0 0 0 0 0 0 0 0 5	ecks BA 0 0 0 0 1 2 0 0 0 0 0 0 0 0 0 0 3	*/* 1 -5 -5 7 12 13 9 -1 8	1 <sup>46</sup> FG% 3PT% 2 <sup>nd</sup> FG% 3PT% FT% GM FG% 3PT% FT%	13.27 1.8 12.17 18.33 0.4 4.6 31.60 1.12 16.23	48.1% 12.5% 70.6% 54.5% 68.7% 51.7% 8.3% 69.6%
NO. 0 5 15 12 13 21 2 13 21 2 7 Tean	- 79 Wendell Moor Paolo Banche Mark Williams Trevor Keels Jeremy Roac Jeremy Roac Jeremy Roac Jeremy Roac Jeremy Roac Jaylen Blakes m Jaylen Blakes	ro F C G h G	Min 33:24 31:29 17:46 33:27 36:33 22:14 11:35 10:36 02:56 DU	6-10 7-11 2-3 10-18 3-8 2-4 0-2 1-3 0-1 31-60	3P M-A 0-2 0-3 0-0 1-4 0-0 0-0 0-1 0-1 0-1 0-1	FT M-A 0-1 8-9 1-2 4-6 0-1 1-2 2-2 0-0 0-0 0-0	R 01 22 00 11 11 11 00 00 22 3 8	25 Rebo R pr 1 3 2 4 1 1 1 6 1 1 1 1 1 2 2 2 3 27	44 unds 1 ToT 4 7 6 1 7 2 2 2 0 4 35	Fol pr 1 2 3 2 2 3 1 1 1 0 15	IIS T 2 1 2 2 2 2 5 4 2 2 5 4 2 2 5 1 2 2 5 1 2 2 5 1 2 2 5 4 2 2 5 5 1 2 2 5 5 4 2 2 5 5 6 1 2 2 5 5 6 1 2 2 5 5 6 1 2 2 5 5 6 1 2 2 5 5 6 1 2 5 6 1 2 5 1 2 5 6 1 2 5 1 2 1 2 5 1 2 1 2 5 1 2 1 2 1 2 1 2 1 2 1 2 1 2 1 2	P AS 2 3 2 0 5 3 6 1 1 1 0 2 0 1	echn 3 1 0 2 2 1 0 0 0 0 9 echn	ical ST 0 2 2 3 2 0 0 0 0 0 0 0 0 0 0 0 0 0 0 0	Foul Bic Bic Bic Bic Bic Bic Bic Bic	BA 0 0 0 0 0 0 0 0 0 0 0 0 0	*/* 1 -5 -5 7 12 13 9 -1 8	1 <sup>46</sup> FG% 3PT% 2 <sup>nd</sup> FG% 3PT% FT% GM FG% 3PT% FT%	13.27 1.8 12.17 18.33 0.4 4.6 31.60 1.12 16.23	48.1% 12.5% 70.6% 54.5% 68.7% 51.7% 8.3% 69.6%
NO. 0 5 15 1 3 12 13 21 2 Tean Tota	- 79 Name Wendell Moor Paolo Banche Mark Wiliams Trevor Keels Jeremy Roac Theo John Joey Baker AJ Griffin Jaylen Blakes n	ro F C G h G	Min 33:24 31:29 17:46 33:27 36:33 22:14 11:35 10:36 02:56	6-10 7-11 2-3 10-18 3-8 2-4 0-2 1-3 0-1 31-60	3P M-A 0-2 0-3 0-0 1-4 0-0 0-0 0-1 0-1 0-1 1-12	FT M-A 0-1 8-9 1-2 4-6 0-1 1-2 2-2 2-2 0-0 0-0 0-0 16-2 s fro	R 01 22 00 11 11 00 23 8 m	25 Rebo R pr 1 3 2 4 1 1 1 6 1 1 1 6 1 1 1 2 2 2 3 27 K	44 unds tor 4 7 6 1 7 2 2 2 0 4 4 5 5 EN D	For pr 1 2 3 2 3 1 1 0	IIS T 2 1 2 2 2 2 5 4 2 2 5 4 2 2 5 1 2 2 5 1 2 2 5 1 2 2 5 4 2 2 5 5 1 2 2 5 5 4 2 2 5 5 6 1 2 2 5 5 6 1 2 2 5 5 6 1 2 2 5 5 6 1 2 2 5 5 6 1 2 5 6 1 2 5 1 2 5 6 1 2 5 1 2 1 2 5 1 2 1 2 5 1 2 1 2 1 2 1 2 1 2 1 2 1 2 1 2	T P AS 2 3 2 0 1 0 1 0 1 0 1 0 1 0 1 0 1 0 1	echn 3 1 0 2 2 1 0 0 0 0 9 echn Perio	st 0 2 2 3 2 0 0 0 0 0 0 0 0 0 0 0 0 0	Foul Bic Bic Bic Bic Bic Bic Bic Bic	1 1 1 1 1 1 1 1 1 1 1 1 1 1	*/* 1 -5 -5 7 12 13 9 -1 8	1 <sup>46</sup> FG% 3PT% 2 <sup>nd</sup> FG% 3PT% FT% GM FG% 3PT% FT%	13.27 1.8 12.17 18.33 0.4 4.6 31.60 1.12 16.23	48.1% 12.5% 70.6% 54.5% 68.7% 51.7% 8.3% 69.6%
NO. 0 5 15 12 13 21 2 Tean Tota	- 79 Wendell Moor Paolo Banche Mark Williams Trevor Keels Jeremy Roac Jeremy Roac Jeremy Roac Jeremy Roac Jeremy Roac Jaylen Blakes m Jaylen Blakes	ro F C G h G 1 (2 <sup>nd</sup> 18:33)	Min 33:24 31:29 17:46 33:27 36:33 22:14 11:35 10:36 02:56 DU	6-10 7-11 2-3 10-18 3-8 2-4 0-2 1-3 0-1 31-60 K 9:19)	3P M-A 0-2 0-3 0-0 1-4 0-0 0-1 0-1 0-1 1-12 Point	FT M-A 0-1 8-9 1-2 4-6 0-1 1-2 2-2 2-2 0-0 0-0 0-0 16-2 s fro	R 01 22 00 11 11 00 23 8 m	25 Rebo R br 1 3 3) 7 2 4 3) 7 2 4 1 1 1 1 1 1 1 2 0 0 2 2 2 2 K	44 unds tor 4 7 6 1 7 2 2 2 0 4 35 EN D	For PF 1 2 3 2 2 3 1 1 0 15 UK	Is T 2 1 7 2 2 5 4 2 2 5 1 2 2 5 1 2 0 2 0 0 0 0 0 0 0 0 0 0 0 0 0 0 0 0 0	P AS 2 3 2 3 2 0 1 0 1 0 1 0 1 0 1 0 1 0 1 0 1	echn 3 1 0 2 2 1 0 0 0 0 9 echn Perist 2 2 2 2 2 2 2 2 2 2 2 2 2 2 2 2 2 2 2	st 0 2 2 3 2 0 0 0 0 0 0 0 0 0 0 0 0 0 0 0	Foul Blc ss 0 0 0 0 0 2 0 0 0 2 0 0 0 5 Foul Score TO	ecks BA 0 0 0 0 0 0 0 0 0 0 0 0 0 0 0 0 0 0	*/* 1 -5 -5 7 12 13 9 -1 8	1 <sup>46</sup> FG% 3PT% 2 <sup>nd</sup> FG% 3PT% FT% GM FG% 3PT% FT%	13.27 1.8 12.17 18.33 0.4 4.6 31.60 1.12 16.23	48.1% 12.5% 70.6% 54.5% 68.7% 51.7% 8.3% 69.6%
0 0 5 15 1 3 12 13 21 2 Tean Tota Bigg Best	- 79 Name Wendell Moor Paolo Banche Mark Willams Trevor Keels Jeremy Roac Theo John Jooy Baker A Joyen Blaker m Joyen Blaker m Joyen Blaker Mark Milang Joyen Blaker Mark Milang Mark M	ro F C G h G 1 (2 <sup>nd</sup> 18:33)	Min 33:24 31:29 17:46 33:27 36:33 22:14 11:35 10:36 02:56 DU 15 (2 <sup>nd</sup>	6-10 7-11 2-3 10-18 3-8 2-4 0-2 1-3 0-1 31-60 K 9:19) 3:56)	3P N-A 0-2 0-3 0-0 0-1 0-1 0-1 0-1 1-12 Point Turno	FT M-A 0-1 8-9 1-2 2-2 0-0 0-0 0-0 16-2 s fro overs	R 01 1 2 2 0 1 1 1 1 0 0 2 2 3 8 m	25 Rebo R br 1 3 3) 7 2 4 1 1 1 1 1 1 1 2 0 0 2 2 2 2 K K 1 3 27 1 3 2 4 1 1 1 1 1 3 2 2 3 27 1 3 2 2 3 27 1 3 2 4 1 1 1 1 1 1 1 1 1 1 1 1 1 1 1	44 unds 1 TOT 4 7 6 1 7 2 2 2 0 4 35 EN D	For pr 1 2 3 2 2 3 1 1 0 15 UK	IIS T 2 1 2 2 2 2 5 4 2 2 5 4 2 2 5 1 2 2 5 1 2 2 5 1 2 2 5 4 2 2 5 5 1 2 2 5 5 4 2 2 5 5 6 1 2 2 5 5 6 1 2 2 5 5 6 1 2 2 5 5 6 1 2 2 5 5 6 1 2 5 6 1 2 5 1 2 5 6 1 2 5 1 2 5 1 2 5 1 2 5 1 2 5 1 2 5 1 2 5 1 2 5 1 2 5 1 2 1 2 5 1 2 1 2 1 2 1 2 1 2 1 2 1 2 1 2	P AS 2 3 2 3 2 0 1 0 1 0 1 0 1 0 1 0 1 0 1 0 1	echn 3 1 0 2 2 1 0 0 0 0 9 echn Perist 2 2 2 2 2 2 2 2 2 2 2 2 2 2 2 2 2 2 2	st 0 2 2 3 2 0 0 0 0 0 0 0 0 0 0 0 0 0	Foul Bic Bic Bic Bic Bic Bic Bic Bic	ecks BA 0 0 0 0 0 0 0 0 0 0 0 0 0 0 0 0 0 0	*/* 1 -5 -5 7 12 13 9 -1 8	1 <sup>46</sup> FG% 3PT% 2 <sup>nd</sup> FG% 3PT% FT% GM FG% 3PT% FT%	13.27 1.8 12.17 18.33 0.4 4.6 31.60 1.12 16.23	48.1% 12.5% 70.6% 54.5% 68.7% 51.7% 8.3% 69.6%
0 0 5 15 1 3 12 13 21 2 Tean Tota Bigg Best Lead	- 79 Name Wendell Moor Paolo Banche Mark William; Trevor Keels Joermy Road: Joermy Road: Joermy Road: Joermy Road: Joermy Road: Joermy Road: Joermy Road: Scoring Run	ro F C G h G 1 (2 <sup>nd</sup> 18:33) 11(2 <sup>nd</sup> 6:07)	Min 33:24 31:29 17:46 33:27 36:33 22:14 11:35 10:36 02:56 DU 15 (2 <sup>nd</sup> 1	6-10 7-11 2-3 10-18 3-8 2-4 0-2 1-3 0-1 31-60 K 9:19) 3:56)	3P M-A 0-2 0-3 0-0 1-4 0-0 0-0 0-1 0-1 0-1 1-12 Point Turno Paint	FT M-A 0-1 8-9 1-2 4-6 0-1 1-2 2-2 2-2 0-0 0-0 0-0 16-2 s fro overs	R 01 1 2 0 1 1 1 1 1 1 0 0 0 0 2 2 3 8 m hanc	25 Rebo R pr 1 3 2 4 1 1 1 6 1 1 1 1 1 1 2 2 2 2 3 27 KI 5 2 6 1 1 3 1 3 7 7 2 4 1 1 1 1 1 1 2 2 3 27 KI 5 2 5 2 5 2 5 2 5 2 5 2 5 2 5 2	44 unds 1 ToT 4 7 6 1 7 2 2 2 0 4 35 EN D 7 18 6	For pr 1 2 3 2 2 3 1 1 0 15 UK 17 48	Is T 2 1 7 2 2 5 4 2 2 5 1 2 2 5 1 2 0 2 0 0 0 0 0 0 0 0 0 0 0 0 0 0 0 0 0	P AS 2 3 2 0 5 3 7 1 1 1 2 0 1 1 2 0 1	echn 3 1 0 2 2 1 0 0 0 0 9 echn Period 5 3 1 0 2 2 1 0 0 0 0 0 1 0 0 0 1 0 0 0 0 0 0 0 0 0 0 0 0 0	st 0 2 2 3 2 0 0 0 0 0 0 0 0 0 0 0 0 0 0 0	Foul Blc ss 0 0 0 0 0 2 0 0 0 2 0 0 0 5 Foul Score TO	s:N scks n 0 0 0 0 0 0 0 0 0 0 0 0 0	*/* 1 -5 -5 7 12 13 9 -1 8	1 <sup>46</sup> FG% 3PT% 2 <sup>nd</sup> FG% 3PT% FT% GM FG% 3PT% FT%	13.27 1.8 12.17 18.33 0.4 4.6 31.60 1.12 16.23	48.1% 12.5% 70.6% 54.5% 68.7% 51.7% 8.3% 69.6%

#10/11 KEN	GAME TWO ITUCKY 100, ROBERT M	ORRIS 60
	Official Basketball Box Score - Final Robert Morris at Kentucky 11/12/12 Rup Avenue, Jestinden	Game Time: 7:00 PM Game Duration: 3:04 Attendance: 18,454



Sincertanee         P         Solution         Final Solution																						
2 Safe Weekee 0 222 27 17 0 00 10 0 10 0 1 0 1 2 2 6 1 0 1 0 1 0 0 2 2 1 0 0 1 0 2 1 0 0 2 4 1 0 1 0 1 0 1 0 1 0 1 0 1 0 1 0 1 0 1	12	Keion Brooks Jr.	F	23:28	5-10	1-4	2-3	0	1	1	0	3	13	0	2	0	1	0	19	3PT%	4-12	33.39
3) Tyr Yukamingon X.         Cl 2221         5×0         0         0         3         3         2         0         1         0         2         2         1         0         2         1         0         2         1         0         2         1         0         2         1         0         1         0         0         0         0         0         0         1         0         1         0	34						4-6	10	10	20	2	3			1	0	3	1		FT%	4-7	57.1
31         Maims Goady         G 5440         7.11         44         1         0         0         0         1         1         0         2         0         0         0         1         0         1         0         1         0         1         0         1         0         1         0         1         0         1         0         1         0         1         0         1         0         1         0         1         0         1         0         1         0         1         0         1         0         1         0         1         0         0         1         0         0         1         0         0         1         0	2	Sahvir Wheeler	G	23:23	2-7	1-2	0-0	1	0	1	2	2	5	12	0	3	0	0	27	2 <sup>nd</sup> FG%	21-36	58.3
4 Damino Carline 2057 7-6 0-1 0-0 2 4 6 1 0 14 3 3 1 4 6 0 3 7 7-6 1-0 14 3 2 4 6 0 1 0 14 3 3 1 4 6 0 3 7 7-6 0-0 7-0 7-0 7-0 7-0 7-0 7-0 7-0 7-0 7-0	3	TyTy Washington Jr.	G	32:37	5-10	0-1	0-0	0	3	3	2	0	10	2	2	1	0	2	41	3PT%	8-11	72.7
10 Ducion Mmtz 2015 4 6 4 5 1 2 0 4 4 0 2 13 2 1 0 0 0 0 7 1 4 0 7 13 2 1 0 0 0 0 1 2 1 0 0 0 0 0 0 0 0 0 0 0	31	Kellan Grady	G	24:40	7-11	4-6	1-1	0	0	0	0	1	19	1	0	3	0	0	30	FT%	4-5	80
22         Bypes heighting         122         2         0         0         0         2         2         1         1         0         1         0         0         1         0         0         1         0         0         1         0         0         1         0         0         1         0         0         1         0	4	Daimion Collins						2	4	6	1		14	3	3	1	4	0	33	GM FG%	40-70	57.1
S5         Luños Ware         0124         00         00         0	10	Davion Mintz		20:15	4-5	4-5	1-2	0	4	4	0	2	13	2	1	0	0	0	21	3PT%	12-23	52.2
11 DortsAlam (0+84)   56   24   66   0 1 1   6 0   8 1   0 0   8 0   2 0   7 H German Manie (0+64)   00   0   0   0	23	Bryce Hopkins			2-3	0-0	0-0	0	2	2	1	1	4	0	1	0	0	0	4	FT%	8-12	66.7
14         Bremmer Constat         00-60         0-0         0	55	Lance Ware		01:24	0-0	0-0	0-0	0	0	0	0	0	0	0	0	0	0	0	0	Dead	Ball Rebo	ounds: 3
20         Zim-Reyne         00:40         0	11				3-5			0	1	1	0	0	8	1	0	0	2	0	7			
25 Kareem Wasking 00:40 0 0 0 0 0 0 0 0 0 0 0 0 0 0 0 0 0	14	Brennan Canada			0-0		0-0	0	0	0	0	0	0	0	0	0	0	0	-4			
Team 1 4 5 0 0 0 Totals 40.70 12:23 6:12 14 29 43 6:12 100 24 10 8 10 3 40 Technical Foults.NONE	20	Zan Payne		00:40	0-0	0-0	0-0	0	0	0	0	0	0	0	0	0	0	0	-4			
Totals 40-70 12-23 8-12 14 29 43 8 12 100 24 10 8 10 3 40 Technical Fouls::NONE	25	Kareem Watkins		00:40	0-0	0-0	0-0	0	0	0	0	0	0	0	0	0	0	0	-4			
Technical Fouls::NONE	Tea	m						1	4	5			0		0							
	Tota	als			40-70	12-23	8-12	14	29	43	8	12	100	24	10	8	10	3	40			
														Te	chn	ical	Foul	s::N	ONE			
		DMU	T											10	cnn	icai	Four	\$::IV	UNE			

	RMU	UKY	Points from	DMII	UKY	Period	L D.		to a school of
Biggest lead	0 (15220-00)	44 (2 <sup>nd</sup> 0:39)	Turnovers		22	Period			
			Turnovers	9			1st	2nd	TOT
Best Scoring Run	5(1 <sup>st</sup> 6:27)	11(2 <sup>nd</sup> 5:23)	Paint	24	46				
Lead Changes		0	Second Chance	5	18	RMU	30	30	60
Times Tied		0	Fast Breaks	6	20	UKY	46	54	100
Time with Lead	00:00	39:43	Bench	20	39	UKT	40	D4	100

	it St. Mary's - 55		nes	cord: 1-3																	
				FG	3P	FT		ebou			uls	тр	AS	то	ST		cks	+/-		ng By P	
	Name		Min	M-A	M-A	M-A		t DR			FD					85	BA		1st FG%	10-28	35.
13	Mezie Offurum		24:07	1-5	0-0	2-5	1	3	4	0	3	4	1	3	1	1	1	-30	3PT%	3-10	30.
22	Nana Opoku	F		2-4	0-0	0-0	0		2	3	1	4	3	1	0	3	0	-14	FT%	4-5	8
42	Malik Jefferson	F	27:22	2-8	0-0	0-0	4	0	4	1	0	4	1	2	1	1	1	-20	2 <sup>nd</sup> FG%	8-25	32.
5	Jalen Benjamin	G		3-8	1-5	4-4	0		2	0	5	11	2	3	0	0	0	-5	3PT%	3.9	33.
23	Josh Reaves	G	20:37	4-9	3-7	0-0	0	0	0	1	0	11	0	2	0	0	0	-22	FT%	9-16	56.
2	Deandre Thomas		20:15	1-3	1-2	3-4	1	1	2	0	2	6	1	1	1	0	1	-19	GM FG%	18-53	34.
1	Dakota Leffew		26:38	3-9	0-2	4-4	0	1	1	0	2	10	0	0	1	0	2	-9	3PT%	6-19	31.
24	Frantisek Barton		13:21	0-2	0-0	0-0	0	2	2	0	0	0	0	1	1	1	1	-10	FT%	13-21	61.
3	Jaylin Gibson		08:50	1-4	1-3	0-2	0	1	1	1	3	3	0	0	0	0	0	8	Dead	Ball Reb	ounds:
12	Jedy Cordilia		02:15	1-1	0-0	0-0	2	0	2	1	0	2	0	0	0	0	0	-2			
11	Elijah Elliott		01:15	0-0	0-0	0-2	0	0	0	0	1	0	0	1	2	0	0	-2			
Tear	n						4	3	7			0		2							
Tota	s			18-53	6-19	13-2	1 12	2 15	27	7	17	55	8	16	7	6	6	-25			
Centu	acky - 80		Rei	cord: 2-1		ET	Re	hour	rde	Ea	ule					Blo	ele.		Shooli	nn Ry P	eriori
	ucky - 80		Min	FG M-A	3P M-A	FT M-A		bour		Fo	uls FD	TP	AS	то	ST	Blo	CKS BA	<b>*/-</b>	Shooti 1*1 FG%	ng By P 17-30	
		F	Min	FG	3P							<b>TP</b>	<b>AS</b>	<b>TO</b>	ST 0			*/* 25			56.
NO.	Name	F	Min	FG M-A	3P M-A	M-A	0R 2	DR 5	тот	PF 1	FD 1	10		1	0	85 1	BA 0		1st FG%	17-30	56. 28.
NO. 12	Name Keion Brooks Jr.	F	Min 24:27 33:27	FG M-A 4-9	3P M-A 0-0	M-A 2-2	0R 2	DR 5	тот 7	PF	FD		1			85	BA	25	1#1 FG% 3PT% FT%	17-30 2-7	56. 28. 10
NO. 12 34 2	Name Keion Brooks Jr. Oscar Tshiebwe Sahvir Wheeler	F	Min 24:27 33:27 29:12	FG M-A 4-9 11-14	3P M-A 0-0 0-0	M-A 2-2 2-2	on 2 5	DR 5	тот 7 16	PF 1 2 4	FD 1 2	10 24	1 1 8	1 2 1	0 1 2	85 1 3 0	8A 0 0	25 26 32	1 <sup>st</sup> FG% 3PT% FT% 2 <sup>nd</sup> FG%	17-30 2-7 2-2 17-34	56. 28. 10 50.
NO. 12 34	Name Keion Brooks Jr. Oscar Tshiebwe	F	Min 24:27 33:27 29:12 29:25	FG M-A 4-9 11-14 6-11	3P M-A 0-0 0-0 0-1	M-A 2-2 2-2 0-0	0R 2 5 1	5 11 0	тот 7 16 1	P# 1 2	FD 1 2 1	10 24 12	1	1 2	0	85 1 3	8A 0 0	25 26	1#1 FG% 3PT% FT%	17-30 2-7 2-2 17-34 2-3	56. 28. 10 50. 66.
NO. 12 34 2 3	Name Keion Brooks Jr. Oscar Tshiebwe Sahvir Wheeler TyTy Washington Jr.	G	Min 24:27 33:27 29:12 29:25	FG M-A 4-9 11-14 6-11 7-12	3P M-A 0-0 0-0 0-1 2-3	M-A 2-2 2-2 0-0 0-0	0R 2 5 1 0	5 11 0 3	7 16 1 3	PF 1 2 4 2	FD 1 2 1 1	10 24 12 16	1 1 8 3	1 2 1 4	0 1 2 1	85 1 3 0 0	8A 0 1 2	25 26 32 13	1** FG% 3PT% FT% 2 <sup>nd</sup> FG% 3PT% FT%	17-30 2-7 2-2 17-34	56. 28. 10 50. 66. 10
NO. 12 34 2 3 31	Name Keion Brooks Jr. Oscar Tshiebwe Sahvir Wheeler TyTy Washington Jr. Kellan Grady	G	Min 24:27 33:27 29:12 29:25 22:53	FG M-A 4-9 11-14 6-11 7-12 3-5	3P M-A 0-0 0-0 0-1 2-3 2-3	M-A 2-2 2-2 0-0 0-0 0-0	0R 2 5 1 0 1	5 11 0 3 1	7 16 1 3 2	P# 1 2 4 2 0	PD 1 2 1 1 0	10 24 12 16 8	1 1 8 3 0	1 2 1 4 0	0 1 2 1 2	85 1 3 0 0 0	BA 0 0 1 2 0	25 26 32 13 24	1 <sup>st</sup> FG% 3PT% FT% 2 <sup>nd</sup> FG% 3PT%	17-30 2-7 2-2 17-34 2-3 6-6	56. 28. 10 50. 66. 10 53.
NO. 12 34 2 3 31 4 10	Name Keion Brooks Jr. Oscar Tshiebwe Sahvir Wheeler TyTy Washington Jr. Kellan Grady Daimion Collins Davion Mintz	G	Min 24:27 33:27 29:12 29:25 22:53 15:47	FG M-A 4-9 11-14 6-11 7-12 3-5 0-2	3P M-A 0-0 0-1 2-3 2-3 0-0	M-A 2·2 2·2 0·0 0·0 0·0 2·2 0·0	0R 2 5 1 0 1 0 1	DR 5 11 0 3 1 2	7 16 1 3 2 2	P# 1 2 4 2 0 2 2	PD 1 2 1 1 0 1 0 1 0	10 24 12 16 8 2 0	1 1 8 3 0 0 1	1 2 1 4 0 2	0 1 2 1 2 1 0	85 1 3 0 0 0 1	BA 0 1 2 0 0	25 26 32 13 24 -5	1#1 FG% 3PT% FT% 2 <sup>nd</sup> FG% 3PT% FT% GM FG%	17:30 2:7 2:2 17:34 2:3 6:6 34:64 4:10	56. 28. 10 50. 66. 10 53. 40.
NO. 12 34 2 3 31 4	Name Keion Brooks Jr. Oscar Tshiebwe Sahvir Wheeler TyTy Washington Jr. Kellan Grady Daimion Collins	G	Min 24:27 33:27 29:12 29:25 22:53 15:47 17:01	FG M-A 4-9 11-14 6-11 7-12 3-5 0-2 0-3	3P M-A 0-0 0-1 2-3 2-3 0-0 0-1	M-A 2·2 2·2 0·0 0·0 0·0 2·2	0R 2 5 1 0 1 0	DR 5 11 0 3 1 2 1	7 16 1 3 2 2 2	P# 1 2 4 2 0 2	FD 1 2 1 1 0 1	10 24 12 16 8 2 0 2 2	1 1 8 3 0 0	1 2 1 4 0 0	0 1 2 1 2 1 0 1 0	85 1 3 0 0 0 1 0	BA 0 0 1 2 0 0 2	25 26 32 13 24 -5 11	1*1 FG% 3PT% FT% 2*1 FG% 3PT% FT% GM FG% 3PT% FT%	17-30 2-7 2-2 17-34 2-3 6-6 34-64	56. 28. 10 50. 66. 10 53. 40. 100.
NO. 12 34 2 31 4 10 23	Name Keion Brooks Jr. Oscar Tshiebwe Satwir Wheeler TyTy Washington Jr. Kellan Grady Daimion Collins Davion Mintz Bryce Hopkins	G	Min 24:27 33:27 29:12 29:25 22:53 15:47 17:01 14:13	FG M-A 4-9 11-14 6-11 7-12 3-5 0-2 0-3 1-4	3P M-A 0-0 0-1 2-3 2-3 0-0 0-1 0-1	M-A 2-2 2-2 0-0 0-0 0-0 2-2 0-0 0-0 0-0	0R 2 5 1 0 1 0 1 0	DR 5 11 0 3 1 2 1 1	7 16 1 3 2 2 2 1	P# 1 2 4 2 0 2 2 2 2	PD 1 2 1 1 0 1 0 0 0	10 24 12 16 8 2 0 2	1 1 8 3 0 0 1 0	1 2 1 4 0 2 0 2 0	0 1 2 1 2 1 0 1	85 1 3 0 0 0 1 0 1 0	BA 0 1 2 0 0 2 1	25 26 32 13 24 -5 11 -1	1*1 FG% 3PT% FT% 2*1 FG% 3PT% FT% GM FG% 3PT% FT%	17.30 2.7 2.2 17.34 2.3 6.6 34.64 4.10 8.8	56. 28. 10 50. 66. 10 53. 40. 100.
NO. 12 34 2 3 31 4 10 23 11	Name Keion Brooks Jr. Oscar Tshiebwe Sahvir Wheeler Ty Ty Washington Jr. Kellan Grady Daimion Collins Davion Mintz Bryce Hopkins Dontaie Allen	G	Min 24:27 33:27 29:12 29:25 22:53 15:47 17:01 14:13 08:32 01:41 01:41	FG M-A 4-9 11-14 6-11 7-12 3-5 0-2 0-3 1-4 1-3	3P M-A 0-0 0-1 2-3 2-3 0-0 0-1 0-1 0-1 0-1 0-1 0-0 0-0	M-A 2-2 2-2 0-0 0-0 0-0 2-2 0-0 0-0 0-0 0-0	0R 2 5 1 0 1 0 1 0 1 0 0	DR 5 11 0 3 1 2 1 1 0	TOT 7 16 1 3 2 2 2 2 1 0	P# 1 2 4 2 0 2 2 1	PD 1 2 1 1 0 1 0 0 0 0	10 24 12 16 8 2 0 2 2	1 1 8 3 0 0 1 0 1 0	1 2 1 4 0 2 0 0 0 0 0 0 0 0	0 1 2 1 2 1 0 1 0	85 1 3 0 0 0 1 0 1 0 1 0	BA 0 1 2 0 0 2 1 0	25 26 32 13 24 -5 11 -1 0	1*1 FG% 3PT% FT% 2*1 FG% 3PT% FT% GM FG% 3PT% FT%	17.30 2.7 2.2 17.34 2.3 6.6 34.64 4.10 8.8	56. 28. 10 50. 66. 10 53. 40. 100.
NO. 12 34 2 3 31 4 10 23 11 14	Name Keion Brooks Jr. Oscar Tshiebwe Sahvir Wheeler Tyf Washington Jr. Kelan Grady Daimion Collins Davion Mintz Bryce Hopkins Dontaie Allen Brennan Canada	G	Min 24:27 33:27 29:12 29:25 22:53 15:47 17:01 14:13 08:32 01:41	FG M-A 4-9 11-14 6-11 7-12 3-5 0-2 0-3 1-4 1-3 0-0	3P M-A 0-0 0-1 2-3 2-3 0-0 0-1 0-1 0-1 0-1 0-0	M-A 2·2 2·2 0·0 0·0 0·0 2·2 0·0 0·0 0·0 0·0	0R 2 5 1 0 1 0 1 0 0 0 0 0	5 11 0 3 1 2 1 1 0 0 0	TOT 7 16 1 3 2 2 2 2 1 0 0	PF 1 2 4 2 0 2 2 2 1 0	FD 1 2 1 1 0 1 0 0 0 0 0 0	10 24 12 16 8 2 0 2 2 0	1 1 8 3 0 0 1 0 1 0 1 0	1 2 1 4 0 2 0 0 0 0 0	0 1 2 1 2 1 0 1 0 1 0 0	85 1 3 0 0 0 1 0 1 0 1 0 0	BA 0 1 2 0 0 2 1 0 0 0 2 1 0 0	25 26 32 13 24 -5 11 -1 0 0	1*1 FG% 3PT% FT% 2*1 FG% 3PT% FT% GM FG% 3PT% FT%	17.30 2.7 2.2 17.34 2.3 6.6 34.64 4.10 8.8	56. 28. 10 50. 66. 10 53. 40. 100.
NO. 12 34 2 3 31 4 10 23 11 14 20 25 Teat	Name Keion Brocks Jr. Oscar Tshiebwe Sahvir Wheeler TyTy Washington Jr. Kelan Grady Davion Mintz Bavion Mintz Bryce Hopkins Dontaie Allen Bernena Canada Zan Payne Kareem Watkins n	G	Min 24:27 33:27 29:12 29:25 22:53 15:47 17:01 14:13 08:32 01:41 01:41	FG M-A 4-9 11-14 6-11 7-12 3-5 0-2 0-3 1-4 1-3 0-0 1-1 0-0	3P M-A 0-0 0-1 2-3 2-3 0-0 0-1 0-1 0-1 0-1 0-0 0-0 0-0	M-A 2-2 2-2 2-2 0-0 0-0 0-0 0-0 0-0 0-0 0-0	0R 2 5 1 0 1 0 1 0 0 0 0 0 0 0 0 0	DR 5 11 0 3 1 2 1 1 0 0 0 0 1 2	TOT 7 16 1 3 2 2 2 2 1 0 0 0 1 6	PF 1 2 4 2 0 2 2 2 1 0 0 1	FD 1 2 1 1 0 1 0 0 0 1 0 1 0	10 24 12 16 8 2 0 2 2 0 4 0 0	1 1 8 3 0 0 1 0 1 0 1 0 0 0	1 2 1 4 0 2 0 0 0 0 2 0 0 0 2 0	0 1 2 1 2 1 2 1 0 1 0 0 1 0 0	85 1 3 0 0 0 0 1 0 1 0 0 0 0 0 0 0	BA 0 1 2 0 0 2 1 0 0 2 1 0 0 0 0 0 0 0	25 26 32 13 24 -5 11 -1 0 0 0 0	1*1 FG% 3PT% FT% 2*1 FG% 3PT% FT% GM FG% 3PT% FT%	17.30 2.7 2.2 17.34 2.3 6.6 34.64 4.10 8.8	56. 28. 10 50. 66. 10 53. 40. 100.
NO. 12 34 2 3 31 4 10 23 11 14 20 25	Name Keion Brocks Jr. Oscar Tshiebwe Sahvir Wheeler TyTy Washington Jr. Kelan Grady Davion Mintz Bavion Mintz Bryce Hopkins Dontaie Allen Bernena Canada Zan Payne Kareem Watkins n	G	Min 24:27 33:27 29:12 29:25 22:53 15:47 17:01 14:13 08:32 01:41 01:41	FG M-A 4-9 11-14 6-11 7-12 3-5 0-2 0-3 1-4 1-3 0-0 1-1	3P M-A 0-0 0-1 2-3 2-3 0-0 0-1 0-1 0-1 0-1 0-0 0-0 0-0	M-A 2-2 2-2 2-2 0-0 0-0 0-0 0-0 0-0 0-0 0-0	0R 2 5 1 0 1 0 1 0 0 0 0 0 0 0 0 0	DR 5 11 0 3 1 2 1 1 0 0 0 0 1 2	TOT 7 16 1 3 2 2 2 1 0 0 0 1 1	PF 1 2 4 2 0 2 2 1 0 0 0	FD 1 2 1 1 1 0 1 0 0 0 0 1 1	10 24 12 16 8 2 0 2 2 0 4 0	1 1 8 3 0 0 1 0 1 0 1 0 0 0	1 2 1 4 0 2 0 0 0 2 0 0 0 2	0 1 2 1 2 1 0 1 0 1 0 0 1	85 1 3 0 0 0 1 0 1 0 0 0 0 0 0	BA 0 1 2 0 0 2 1 0 0 2 1 0 0 0 0 0 0 0	25 26 32 13 24 -5 11 -1 0 0 0	1*1 FG% 3PT% FT% 2*1 FG% 3PT% FT% GM FG% 3PT% FT%	17.30 2.7 2.2 17.34 2.3 6.6 34.64 4.10 8.8	56. 28. 10 50. 66. 10 53. 40. 100.
NO. 12 34 2 3 31 4 10 23 11 14 20 25 Teat	Name Keion Brocks Jr. Oscar Tshiebwe Sahvir Wheeler TyTy Washington Jr. Kelan Grady Davion Mintz Bavion Mintz Bryce Hopkins Dontaie Allen Bernena Canada Zan Payne Kareem Watkins n	G	Min 24:27 33:27 29:12 29:25 22:53 15:47 17:01 14:13 08:32 01:41 01:41	FG M-A 4-9 11-14 6-11 7-12 3-5 0-2 0-3 1-4 1-3 0-0 1-1 0-0	3P M-A 0-0 0-1 2-3 2-3 0-0 0-1 0-1 0-1 0-1 0-0 0-0 0-0	M-A 2-2 2-2 2-2 0-0 0-0 0-0 0-0 0-0 0-0 0-0	0R 2 5 1 0 1 0 1 0 0 0 0 0 0 0 0 0	DR 5 11 0 3 1 2 1 1 0 0 0 0 1 2	TOT 7 16 1 3 2 2 2 2 1 0 0 0 1 6	PF 1 2 4 2 0 2 2 2 1 0 0 1	FD 1 2 1 1 0 1 0 0 0 1 0 1 0	10 24 12 16 8 2 0 2 2 0 4 0 0	1 1 8 3 0 1 0 1 0 0 0 1 5	1 2 1 4 0 2 0 0 0 2 0 0 0 2 0 0 12	0 1 2 1 2 1 2 1 0 1 0 0 1 0 0 1 0 9	85 1 3 0 0 0 1 0 1 0 1 0 0 0 0 0 0 0 0	BA 0 0 1 2 0 0 2 1 0 0 0 0 0 0 0 0 0 0 0	25 26 32 13 24 -5 11 -1 0 0 0 0 25	1*1 FG% 3PT% FT% 2*1 FG% 3PT% FT% GM FG% 3PT% FT%	17.30 2.7 2.2 17.34 2.3 6.6 34.64 4.10 8.8	56. 28. 10 50. 66. 10 53. 40. 100.
NO. 12 34 2 3 31 4 10 23 11 14 20 25 Teat	Name Keion Brocks Jr. Oscar Tshiebwe Sahvir Wheeler TyTy Washington Jr. Kelan Grady Davion Mintz Bavion Mintz Bryce Hopkins Dontaie Allen Bernena Canada Zan Payne Kareem Watkins n	G	Min 24:27 33:27 29:12 29:25 22:53 15:47 17:01 14:13 08:32 01:41 01:41	FG M-A 4-9 11-14 6-11 7-12 3-5 0-2 0-3 1-4 1-3 0-0 1-1 0-0 34-64	3P M-A 0-0 0-1 2-3 2-3 0-0 0-1 0-1 0-1 0-1 0-0 0-0 0-0	8-8 8-8	08 2 5 1 0 1 0 1 0 0 0 0 0 0 0 0 0 1 1 1 1 1 0 1 0 1 0 1 0 1 0 1 0 1 0 1 0 1 0 1 0 0 0 0 0 0 0 0 0 0 0 0 0	DR 5 11 0 3 1 2 1 1 0 0 0 1 2 27	TOT 7 16 1 3 2 2 2 2 1 0 0 0 1 6	PF 1 2 4 2 2 2 2 1 0 0 1 17	FD 1 2 1 1 0 0 0 0 0 1 0 7	10 24 12 16 8 2 0 2 2 0 4 0 80	1 1 8 3 0 1 0 1 0 0 0 1 5	1 2 1 4 0 2 0 0 0 0 0 0 0 0 0 2 0 0 0 0 0 0 2 0 0 0 0 0 0 2 0	0 1 2 1 2 1 0 1 0 1 0 0 1 0 0 1 0 9 9	85 1 3 0 0 0 1 0 1 0 0 0 0 0 0 0 0 0 0 0 0	BA 0 0 1 2 0 0 2 1 0 0 2 1 0 0 0 0 0 0 0 0	25 26 32 13 24 -5 11 -1 0 0 0 0 25	1*1 FG% 3PT% FT% 2*1 FG% 3PT% FT% GM FG% 3PT% FT%	17.30 2.7 2.2 17.34 2.3 6.6 34.64 4.10 8.8	56. 28. 10 50. 66. 10 53. 40. 100.

	V(1 17.06)			15	22		1st	2nd	TOT	
Best Scoring Run	9(2 <sup>nd</sup> 4:03)	18(2 <sup>nd</sup> 16:15)		16	46	MSM	27	28	55	
Lead Changes		7	Second Chance	8	16	MSM	21	28	50	
Times Tied		2	Fast Breaks	4	13	UKY	38	42	80	
Time with Lead	04:06	34:55	Bench	21	10	UKI	30	42	80	

GAME FOUR	GAME FIVE	<b>GAME SIX</b>
#13/11 KENTUCKY 77, RV/NR OHIO 59	#10/13 KENTUCKY 86, UALBANY 61	#10/13 KENTUCKY 86, NORTH FLORIDA 52
<image/> <image/> <section-header><section-header><section-header><section-header><section-header><section-header><section-header><section-header><section-header><section-header><section-header><section-header><section-header><section-header><section-header><section-header><section-header><section-header><section-header></section-header></section-header></section-header></section-header></section-header></section-header></section-header></section-header></section-header></section-header></section-header></section-header></section-header></section-header></section-header></section-header></section-header></section-header></section-header>	<text><text><text><text><text></text></text></text></text></text>	<section-header><text><text><text><text></text></text></text></text></section-header>

**GAME SEVEN** CENTRAL MICHIGAN AT #9/10 KENTUCKY

**GAME EIGHT** SOUTHERN AT KENTUCKY

**GAME NINE** NOTRE DAME AT KENTUCKY





### THE STAT CREW SYSTEM Kentucky Combined Team Statistics (as of Nov 26, 2021) All games



RECORD:	OVERALL	HOME	AWAY	NEUTRAL
ALL GAMES	5-1	5-0	0-0	0-1
CONFERENCE	0-0	0-0	0-0	0-0
NON-CONFERENCE	5-1	5-0	0-0	0-1

					Total		3-Poir	nt	F-Thro	W		Rebou	inds									
##	Player	gp-gs	min	avg	fg-fga	fg%	3fg-fga	3fg%	ft-fta	ft%	off	def	tot	avg	pf	dq	а	to	blk	stl	pts	avg
03	TyTy Washington Jr.	6-6	200	33.3	36-78	.462	7-20	.350	10-12	.833	4	26	30	5.0	8	0	18	12	3	8	89	14.8
12	Keion Brooks Jr.	5-5	132	26.4	29-58	.500	2-10	.200	11-13	.846	8	19	27	5.4	4	0	1	12	5	0	71	14.2
34	Oscar Tshiebwe	6-6	165	27.5	35-57	.614	0-0	.000	9-13	.692	41	55	96	16.0	14	0	8	13	10	5	79	13.2
02	Sahvir Wheeler	6-6	195	32.5	29-66	.439	3-11	.273	10-11	.909	7	12	19	3.2	16	0	55	19	0	9	71	11.8
31	Kellan Grady	6-6	152	25.3	21-44	.477	12-26	.462	4-5	.800	1	7	8	1.3	2	0	3	1	0	8	58	9.7
10	Davion Mintz	4-0	85	21.3	10-22	.455	5-11	.455	5-7	.714	4	11	15	3.8	5	0	6	3	0	1	30	7.5
04	Daimion Collins	6-1	86	14.3	16-24	.667	0-3	.000	4-4	1.000	7	10	17	2.8	13	0	3	8	9	2	36	6.0
11	Dontaie Allen	5-0	57	11.4	10-26	.385	5-19	.263	2-2	1.000	1	10	11	2.2	2	0	5	1	2	2	27	5.4
23	Bryce Hopkins	6-0	63	10.5	8-16	.500	3-6	.500	3-4	.750	5	10	15	2.5	4	0	1	5	2	1	22	3.7
00	Jacob Toppin	2-0	33	16.5	3-9	.333	0-0	.000	1-2	.500	2	6	8	4.0	4	0	2	3	1	1	7	3.5
55	Lance Ware	3-0	17	5.7	3-5	.600	0-0	.000	0-0	.000	1	2	3	1.0	3	0	0	2	1	0	6	2.0
20	Zan Payne	4-0	5	1.3	1-3	.333	0-1	.000	2-2	1.000	0	0	0	0.0	0	0	0	0	0	1	4	1.0
14	Brennan Canada	4-0	5	1.3	0-0	.000	0-0	.000	0-0	.000	0	0	0	0.0	0	0	1	0	0	0	0	0.0
25	Kareem Watkins	4-0	5	1.3	0-0	.000	0-0	.000	0-0	.000	1	1	2	0.5	2	0	1	2	0	1	0	0.0
	Team										15	13	28					1				
	Total	6	1200		201-408	.493	37-107	.346	61-75	.813	97	182	279	46.5	77	0	104	82	33	39	500	83.3
	Opponents	6	1200		140-370	.378	36-133	.271	50-77	.649	55	105	160	26.7	75	-	59	75	17	44	366	61.0

TEAM STATISTICS			UK	OPP
SCORING			500	366
Points per game			83.3	61.0
Scoring margin			+22.3	-
FIELD ĞOALŠ-ATT		2	201-408	140-370
Field goal pct			.493	.378
3 POINT FG-ATT			37-107	36-133
3-point FG pct			.346	.271
3-pt FG made per game			6.2	6.0
FREE THROWS-ATT			61-75	50-77
Free throw pct			.813	.649
F-Throws made per game			10.2	8.3
REBOUNDS			279	160
Rebounds per game			46.5	26.7
Rebounding margin			+19.8	-
ASSISTS			104	59
Assists per game			17.3	9.8
TURNOVERS			82	75
Turnovers per game			13.7	12.5
Turnover margin			-1.2	-
Assist/turnover ratio			1.3	0.8
STEALS			39	44
Steals per game			6.5	7.3
BLOCKS			33	17
Blocks per game			5.5	2.8
ATTENDANČE			93277	18132
Home games-Avg/Game		5	5-18655	0-0
Neutral site-Avg/Game			-	1-18132
Score by Deriede	st	2nd	Totala	
<u> </u>	33		Totals 500	
, in the second se	აა 85	207 181	366	
Opponents 1	00	101	200	

	Date	Opponent		Score	Att.
1	11/9/21	vs #9/9 Duke	L	71-79	18132
2	11/12/21	ROBERT MORRIS	W	100-60	18454
2	11/16/21	MOUNT ST. MARY'S	W	80-55	18227
2	11/19/21	RV/- OHIO	W	77-59	19045
	11/22/21	UALBANY	W	86-61	18201
	11/26/21	NORTH FLORIDA	W	86-52	19350

1 = Champions Classic (Madison Square Garden | New York) 2 = The Kentucky Classic (Rupp Arena | Lexington, Ky.) \* = Conference game



### THE STAT CREW SYSTEM Kentucky Team Game-by-Game Comparison (as of Nov 26, 2021) All games



Opponent	1st	2nd	Score	Mar	Total FG	FG Pct	3-Pointers	3FG Pct	Free Throws	FT Pct	Rebo	unds	Assist	T/Over	Block	Steal	Fouls
#9/9 Duke	35/39	36/40	71-79	(8)	29-77/31-60	.377/.517	7-18/1-12	.389/.083	6-7/16-23	.857/.696	44/35	+9	15/8	13/9	3/5	4/9	20/15
ROBERT MORRIS	46/30	54/30	100-60	+40	40-70/23-61	.571/.377	12-23/7-22	.522/.318	8-12/7-8	.667/.875	43/24	+19	24/11	10/14	10/3	8/7	8/12
MOUNT ST. MARY'S	38/27	42/28	80-55	+25	34-64/18-53	.531/.340	4-10/6-19	.400/.316	8-8/13-21	1000/.619	41/27	+14	15/8	12/16	6/6	9/7	17/7
RV/- OHIO	40/38	37/21	77-59	+18	29-60/22-60	.483/.367	3-16/8-24	.188/.333	16-17/7-10	.941/.700	53/17	+36	14/10	15/5	2/1	2/5	10/13
UALBANY	37/28	49/33	86-61	+25	32-59/24-70	.542/.343	5-15/7-25	.333/.280	17-22/6-13	.773/.462	48/24	+24	13/10	17/10	8/0	3/9	15/19
NORTH FLORIDA	37/23	49/29	86-52	+34	37-78/22-66	.474/.333	6-25/7-31	.240/.226	6-9/1-2	.667/.500	50/33	+17	23/12	15/21	4/2	13/7	7/9

Note: Game totals are displayed in the format TEAM/OPPONENT for each category