

KENTUCKY







Friday, Nov. 19 • 7 p.m. • Rupp Arena at Central Bank Center (20,500) • Lexington, Ky.

#TGT #BuiltDifferent #LaFamilia • @KentuckyMBB 🕥 🚹 🎯



THE MATCHUP





John Calipari	Jeff Boal
Overall Record: 786-234*	Overall Record: 92-6
Record at UK: 341-94	Record at Ohio: 37-2
Overall Seasons: 30th	Overall Seasons: 6th
at UK: 13th	Seasons at Ohio: 3rd
*on-court record	

BY THE NUMBERS

2 220	All-
E,3E3	mo

-time victories, the ost in the NCAA

49

SEC regular-season titles in program history

33.6

Tshiebwe's offensive rebounding percent

9

Upperclassmen on roster, most in Calipari era

TALE OF THE TAPE

UK	STAT	ΟU
83.7	Points Per Game	81.3
64.7	Opp. Pts. Per Game	69.0
42.7	Rebounds PG	35.7
+14.0	Rebound Margin	+3.7
18.0	Assists PG	17.3
6.3	Blocks PG	3.3
7.0	Steals PG	7.3
.488	FG Pct.	.445
.414	Opp. FG Pct.	.447
.451	3-Pt. FG Pct.	.383
.264	Opp. 3-Pt. FG Pct.	.306
.815	FT Pct.	.833

A UK WIN WOULD ...

- · Officially mark a winning streak
- · Improve the Wildcats' record to 191-17 at home under John
- Be four straight victories at Rupp Arena dating back to last season
- Push Kentucky's record to 278-55 vs. Associated Press unranked competition under Calipari

LAST GAME'S STARTERS





SAHVIR WHEELER

5-9 • 180 • GUARD • JUNIOR HOUSTON | UNIVERSITY OF GEORGIA

Registered 30 assists through three games, the best start to a UK career in school history | Preseason All-SEC First Team (media/coaches) | Bob Cousy Award preseason watch list | Led the SEC in assists per game (7.4) as a sophomore





TYTY WASHINGTON JR.

6-3 • 197 • GUARD • FRESHMAN PHOENIX | AZ COMPASS PREP

Scored 16 points in the win vs. Mount St. Mary's | Consensus five-star prospect l No. 14 overall player in 2021 class by Rivals and ESPN | MaxPreps Arizona Player of the Year | Averaged 24.0 points, 7.0 assists, 6.0 rebounds as a senior





KELLAN GRADY

6-5 • 205 • GUARD • GRADUATE **BOSTON | DAVIDSON COLLEGE**

Team-best nine 3s on 56.3% 3-point shooting | Preseason All-SEC Second Team (media/coaches) | Jerry West Award preseason watch list | Second-most returning points in college basketball (2,002) | Four-time All-Atlantic 10 pick



KEION BROOKS JR.

6-7 • 210 • FORWARD • JUNIOR FORT WAYNE, IND. | LA LUMIERE SCHOOL

Double-figure scoring over the last two games | Preseason All-SEC Second Team (media/coaches) | Averaged 10.3 points, team-high 6.8 rebounds last season | One of three captains last season



OSCAR TSHIEBWE

6-9 • 255 • FORWARD • JUNIOR LUBUMBASHI, D.R. OF THE CONGO | WEST VIRGINIA UNIV.

Averaging team bests in points (18.3), rebounds (18.7) and blocks (2.7) | 20 rebounds vs. RMU set UK Rupp Arena record | Preseason All-SEC Second Team (media/coaches) | Kareem Abdul-Jabbar preseason watch list

STATISTICAL LEADERS

	POINTS PER GAME	
UK	Oscar Tshiebwe	18.3
OU	Mark Sears	19.3
	REBOUNDS PER GAN	ΛE
UK	Oscar Tshiebwe	18.7
OU	Carter/Vander Plas	8.7
	ASSISTS PER GAME	
UK	Sahvir Wheeler	10.0
OU	Sears/Vander Plas	3.3
	STEALS PER GAME	
UK	Grady/Wheeler	2.0
OU	Carter/Sears	1.7
	BLOCKS PER GAME	
UK	Oscar Tshiebwe	2.7
OU	Jason Carter	2.0
	3-POINTERS	
UK	Kellan Grady	9
OU	Ben Vander Plas	8
	FIELD-GOAL PERCENTA	AGE
UK	Daimion Collins	.700
OU	Mark Sears	.647
	FREE-THROW PERCENT	AGE
UK	Four tied	1.000

NEED TO KNOW

Oscar Tshiebwe has 56 rebounds through three games, the most for any Kentucky player to start a career and the third most to begin a season of any player in college basketball over the last 25 years

With an influx of transfers, key returners and an extra season of eligiblity due to the COVID-19 pandemic, this UK team returned more NCAA Division I minutes (13,385) than any other team in program history (minutes statistics through the 1964-65 season)

The Wildcats were picked to win the SEC regular-season title. UK has won 49 all-time regular-season SEC crowns and six under John Calipari

Sahvir Wheeler has dished out 30 assists through three games, the best three-game stretch to start a Kentucky career in school history

Guard CJ Fredrick underwent surgery this week to repair a left hamstring injury and is likely out for the season



SCHEDULE

29 10/11 -/- ^KENTUCKY WESLEYAN

SECN

W. 95-72

OCTOBER

All times Eastern | *SEC conference game | HOME GAMES IN CAPS | ^Exhibition

- Champions Classic (New York | Madison Square Garden)
- ² The Kentucky Classic (Rupp Arena | Lexington, Ky.)
- 3 Unity Series (Rupp Arena | Lexington, Ky.)
- CBS Sports Classic (T-Mobile Arena | Las Vegas)
- ⁵ Big 12/SEC Challenge (Allen Fieldhouse | Lawrence, Kan.) ⁶ SEC Tournament (Bridgestone Arena | Nashville, Tenn.)

BROADCAST INFO

TELEVISION

Play-by-play: Mike Morgan Analyst: Mark Wise

HOME RADIO

Play-by play: Tom Leach Analyst: Mike Pratt

SATELLITE RADIO

Sirus: 133 XM: 190 SXM App: 961







OU Three tied

TV CHART



JACOB TOPPIN

Junior
Forward
6-9 | 200
Brooklyn, N.Y.
Univ. of Rhode Island
Ø @Itoppin0
© @jtoppin_0



L CJ FREDRICK

R5 Junior
Guard
6-3 | 190
Cincinnati
University of Iowa
© @cj_fredrick
© @cj_fredrick5



Sahvir Wheeler

Junior
Guard
5-9 | 180
Houston
University of Georgia

© @sahvir_
(sah-VEER)



TYTY
WASHINGTON JR

Freshman
Guard
6-3 | 197
Phoenix
AZ Compass Prep
© etytywashington3
© etytywashington3



DAIMION COLLINS

Freshman
Forward
6-9 | 202
Atlanta, Texas
Atlanta High School
© @CollinsDaimion
© @daimionfrmetx



Davion Mintz

Graduate
Guard
6-3 | 195
Charlotte, N.C.
Creighton University
@deemintz1
@ @davion

(mints)



Dontale Allen

RS Sophomore
Guard
6-6 | 205
Falmouth, Ky.
Pendleton County HS
© @dontaieallen11
© @dontaieallen11



Junior
Forward
6-7 | 210
Fort Wayne, Ind.
La Lumiere School

@ @keionb



BRENNAN CANADA

Junior Forward 6-6 | 198 Mount Sterling, Ky. George Rogers Clark HS © @brennanc14



ZAN PAYNE

R5 Junior
Guard/Forward
6-4 | 215
Lexington, Ky.
Lexington Catholic HS
@oyoung_payne2321
@@alexander.payne23



BRYCE HOPKINS

Freshman
Forward
6-6 | 220
Oak Park, III.
Fenwick High School

@ @BryceHopkins
@ @brycehopkins



KAREEM WATKINS

Sophomore
Guard
5-8 | 170
Camden, N.J.
Kingsway Regional HS
© @stink_cvp



KELLAN GRADY



OSCAR
TSHIEBWE

Junior
Forward
6-9 | 255
Lubumbashi, D.R. of the Cong
West Virginia Univ.
© @Oscartshiebwe34
© @oscar_tshiebwe
(SHEE-bway)



LANCE WARE

Sophomore
Forward
6-9 | 225
Camden, N.J.
Camden High School
@ @lanceware12



JOHN CALIPARI

Head Coach
13th Season

© @UKCoachCalipari
© @ukcoachcalipari
© @UKCoachCalipari

(cal-uh-PEAR-ee)



BRUISER FLINT

Assoc. to the HC
Second season at UK
First season as associate
to the head coach
@ @bruflint14



ORLANDO ANTIGUA

Associate Coach
Sixth season at UK
First season as associate

@ @CoachAntigua
@ @coachantigua



CHIN COLEMAN

Assistant Coach
First season at UK
First season as assistant



JAI LUCAS
Assistant Coach/
Recruiting Coord.

Second season at UK
econd season as assistant
@ @CoachJLuc
@ @jai.luc
(jay)

Alphabetical Roster

	Alphabettal Nostel					
No.	NAME	Pos.	Нт.	WT.	CL.	HOMETOWN (PREVIOUS SCHOOL)
11	Dontaie Allen	G	6-6	205	RS-So.	Falmouth, Ky. (Pendleton County HS)
12	Keion Brooks Jr.	F	6-7	210	Jr.	Fort Wayne, Ind. (La Lumiere HS)
14	Brennan Canada	F	6-6	198	Jr.	Mount Sterling, Ky. (George Rogers Clark HS)
4	Daimion Collins	F	6-9	202	Fr.	Atlanta, Texas (Atlanta HS)
1	CJ Fredrick	G	6-3	190	RS-Jr.	Cincinnati (University of Iowa)
31	Kellan Grady	G	6-5	205	Gr.	Boston (Davidson University)
23	Bryce Hopkins	F	6-6	220	Fr.	Oak Park, III. (Fenwick HS)
10	Davion Mintz	G	6-3	195	Gr.	Charlotte, N.C. (Creighton University)
21	Zan Payne	G/F	6-4	215	RS-Jr.	Lexington, Ky. (Lexington Catholic HS)
0	Jacob Toppin	F	6-9	200	Jr.	Brooklyn, N.Y. (University of Rhode Island)
34	Oscar Tshiebwe	F	6-9	255	Jr.	Lubumbashi, Democratic Republic of the Congo
						(West Virginia University)
55	Lance Ware	F	6-9	225	So.	Camden, N.J. (Camden HS)
3	TyTy Washington Jr.	G	6-3	197	Fr.	Phoenix (AZ Compass Prep)
25	Kareem Watkins	G	5-8	170	So.	Camden, N.J. (Kingsway Regional HS)
2	Sahvir Wheeler	G	5-9	180	Jr.	Houston (University of Georgia)

On the Bench

Head Coach: John Calipari (Clarion, 1982)

Associate to the Head Coach: James "Bruiser" Flint (St. Joseph's, 1987)

Associate Coach: Orlando Antigua (Pittsburgh, 1995)

Assistant Coaches: Ronald "Chin" Coleman (Lamar, 1997), Jai Lucas

(Texas, 2011) **Assoc. AD/Basketball Operations:** Chris Woolard (UCLA, 1997)

Director of Player Development: TJ Beisner (Kentucky, 2008) **Director of Basketball Admin.:** Will Barton (Kentucky, 2013) **Strength and Conditioning Coach:** Robert Harris (Kentucky State,

2009) **Head Athletic Trainer:** Geoffrey Staton (North Carolina, 2007)

Equipment Manager: Mark Evans (Kentucky, 2013)

Graduate Assistant Coaches: Brad Calipari (Kentucky, 2019), Riley Welch (Kentucky, 2021)

POLLS, STATS, MEDIA INFO

Weekly Media Schedule

Media availability: Coach Cal 11 a.m. | Memorial Coliseum

vs. Ohio | 7 p.m. SEC Network | Rupp Arena

Practice: 4 p.m.

No media availability

Practice: 4 p.m.

No media availability

vs. UAlbany I 7 p.m. SEC Network+ | Rupp Arena

No media availability

John Calipari Show 7 p.m. | UK Sports Network

all times ET unless indicated otherwise 24_{Wed}

> Media availability: TBD TBD | Memorial Coliseum

Communications & PR Staff



Eric Lindsey

Director

Cell - 859.619.0944

Email - eric.lindsey@uky.edu



Deb Moore

Associate Director Cell - 859.559.5781

Email - deb.moore@uky.edu

Media Information

CREDENTIAL REQUESTS

Requests for single-game credentials will open 14 days prior to the deadline date and close five days prior to game day online at sportssystems.com/Kentucky.

CREDENTIAL CRITERIA

The University of Kentucky's decision to issue credentials to a media outlet for the purposes of covering a UK basketball home or away event is determined by a variety of factors. They include the following:

- Priority is given to outlets based on circulation size/ household reach/unique site visitors Additional consideration is based on amount of
- original content generated, number of full-time employees of the outlet, length of existence of the outlet and the journalist experience of the reporter(s) Attendance at Kentucky media sessions, including
- Olympic sport opportunities and the intention/ability to cover all 22 sports at Kentucky both at home and on the road, also is considered Professionalism, which includes is not limited to
- conduct at games, press conferences, practices, on social media, etc.

Being granted credentials at another institution/event does not equate to meeting the criteria for the University of Kentucky. Being granted credentials for one UK event does not guarantee approval for other UK events. The University of Kentucky has the right to deny or revoke credentials under its own discretion. Credentialing also is dependent on space availability.

INTERVIEW POLICIES-GENERAL

All interviews with University of Kentucky basketball players or staff members must be arranged through the Communications and Public Relations office. Media should never contact a player or coach directly

The Wildcat Coal Lodge, dormitories, team locker rooms and other team quarters are private team areas. Media members are not permitted in these areas unless accompanied by appropriate university personnel.

PRACTICE/PRESS CONFERENCES

Other than announced exceptions, UK basketball practices are closed to the media.

Player interviews are conducted pregame weekly and will be available to all UK media. UK will accept requests for player interviews, but they must be submitted 24 hours prior to the scheduled availability.

Coach John Calinari will meet with members of the media at least once a week in the Memorial Coliseum Media Room

Game-day shoot-arounds are closed to the media.

TELEPHONE PLAYER INTERVIEWS

Telephone interviews are available to the media on a call-back basis. Individual player and coach telephone numbers will not be given to members of the media.

Players are instructed not to conduct interviews when contacted directly by telephone. The Communications and Public Relations office will arrange for telephone interviews at a time most convenient for the student-athlete.

Other special requests are handled on a case-by-case basis.

POSTGAME INTERVIEWS

Following each game, there is a cooling-off period, during which time the players shower and dress. Approximately 10 minutes after the game ends, Coach Calipari conducts his postgame press conference while a player speaks to the UK Sports Network.

Following Coach Calipari's press conference in the Rupp Arena interview room and the cooling-off period, selected UK players are available in the interview room.

The Polls

Associated Press Top 25 Week of Nov. 15

- 1. Gonzaga (55)
- 2. UCLA (8)
- 3. Kansas
- 4. Michigan
- 5. Villanova
- 6. Purdue
- 7. Duke 8. Texas
- 9. Baylor
- 10. Illinois
- 11. Memphis
- 12. Oregon
- 13. Kentucky
- 14. Alabama
- 15. Houston 16. Arkansas
- 17. Tennessee
- 18. North Carolina
- 19. Ohio State 20. Maryland
- 21. Auburn
- 22. St. Bonaventure
- 23. UConn
- 24. Florida
- 25. Southern Cal

Receiving Votes: Virginia Tech, Indiana, Texas Tech, BYU, Michigan State, Florida State, Colorado State, Arizona, Iowa, Xavier, Syracuse, Oklahoma State, Seton Hall, Rutgers, Mississippi State, St. John's, Drake, LSU, Virginia, Furman, Lovola Chicago, Ohio

USA Today Coaches Poll Preseason

- 1. Gonzaga (29)
- 2. UCLA (2)
- 3. Kansas
- 4. Villanova
- 5. Texas
- 6. Michigan
- 7. Purdue 8. Baylor
- 9. Duke
- 10. Illinois
- 11. Kentucky 12. Oregon
- 13. Alabama
- 14. Houston
- 15. Arkansas
- 16. Memphis
- T17. Tennessee
- T17. Ohio State
- 19. Florida State
- 20. North Carolina
- 21. Maryland
- 22. Auburn
- 23. UConn
- 24. St. Bonaventure
- 25. Virginia

Receiving Votes: Michigan State, Texas Tech, USC, West Virginia, Indiana, Virginia Tech, Loyola-Chicago, Oklahoma State, Arizona, Creighton, Syracuse, Colorado State, Drake, Richmond, Notre Dame, Iowa, Rutgers, LSU, Colorado, Xavier, Nevada, Butler, Boise State

UK in the Rankings

Team Rankings

Category	Stat	SEC [NCAA]
Scoring	83.7	7th [74th]
Scoring Defense	64.7	19th [132nd]
Scoring Margin	+19.0	T6th [70th]
Free-Throw %	.815	1st [24th]
Field-Goal %	.488	4th [71st]
Field-Goal % Def.	.414	10th [173rd]
3-Point FG %	.451	2nd [20th]
3-Point FG % Def.	.264	2nd [75th]
Rebounds Per Game	42.7	6th [61st]
Opponent Rebs. Per Game	28.7	2nd
Rebounding Margin	+14.0	4th [25th]
Blocks Per Game	6.3	T4th [24th]
Assists Per Game	18.0	T3rd [43rd]
Steals Per Game	7.0	12th [193rd]
Turnover Margin	+1.33	11th [164th]
Assist-to-TO Ratio	+1.5	4th [46th]
Off. Rebs. Per Game	15.7	4th [26th]
Def. Rebs. Per Game	27.0	T7th [160th]
Def. Rebound %	.750	9th
Off. Rebound %	.443	2nd
3-Point FG Per Game	7.7	10th [167th]

Individual Rankings

Category/Player Assist-TO-Ratio/Wheeler	Stat 3.75	SEC [NCAA] 4th [74th]
Assists Per Game/Wheeler	10.0	1st [1st]
Blocks Per Game/Tshiebwe	2.7	3rd [39th]
Blocks Per Game/Collins	1.7	T7th [104th]
Defensive Rebs. PG/Tshiebwe	9.7	1st [5th]
Double-Doubles/Tshiebwe	3	1st [1st]
Double-Doubles/Wheeler	1	T3rd [T37th]
Field-Goal Pct./Tshiebwe	.615	5th [91st]
Minutes Per Game/Tshiebwe	30.5	13th
Offensive Rebs. PG/Tshiebwe	9.0	1st [1st]
Points Per Game/Tshiebwe	18.3	5th [116th]
Rebounds Per Game/Tshiebwe	18.7	1st [1st]
Steals Per Game/Grady	2.0	T14th [T161st]
Steals Per Game/Wheeler	2.0	T14th [T161st]
3-Pointers Per Game/Grady	3.0	T6th [78th]
3-Point FG Percentage/Grady	.563	5th [42nd]

through games on Nov. 16

SEC Standings

Team	SEC Record	Overall Record	Games Back
Alabama	0-0 (.000)	3-0 (1.000)	-
LSU	0-0 (.000)	3-0 (.000)	-
Texas A&M	0-0 (.000)	3-0 (1.000)	-
Arkansas	0-0 (.000)	2-0 (1.000)	-
Auburn	0-0 (.000)	2-0 (1.000)	-
Florida	0-0 (.000)	2-0 (.000)	-
Ole Miss	0-0 (.000)	2-0 (1.000)	-
Mississippi State	0-0 (.000)	2-0 (1.000)	-
Tennessee	0-0 (.000)	2-0 (1.000)	-
Vanderbilt	0-0 (.000)	2-0 (1.000)	-
Georgia	0-0 (.000)	2-0 (.667)	-
Kentucky	0-0 (.000)	2-1 (.667)	-
South Carolina	0-0 (.000)	2-1 (.667)	-
Missouri	0-0 (.000)	1-1 (.500)	-

through games on Nov. 16

Upcoming in the SEC Nov 10-22

INOV. 13	-23	
Contest	Time	TV Network
Friday, Nov. 19		
Auburn at South Florida	7 p.m.	ESPN+
Ohio at Kentucky	7 p.m.	SEC Network
Oakland at Alabama	8 p.m.	SEC Network+
Georgia Tech at Georgia	9 p.m.	SEC Network
Saturday, Nov. 20		
Villanova vs. Tennessee	1 p.m.	ESPNEWS
Winthrop at Vanderbilt	8 p.m.	SEC Network+
Sunday, Nov. 21		
Morehead State at Mississippi State	1 p.m.	SEC Network+
SMU vs. Missouri	8 p.m.	CBS Sports Net.
Monday, Nov. 22		
Texas A&M vs. Wisconsin	2 p.m.	ESPN2
Albany at Kentucky	7 p.m.	SEC Network+
Virginia vs. Georgia	7 p.m.	ESPNU
Belmont at LSU	8 p.m.	SEC Network+

All times Eastern

FOX Sports 1

SEC Network+

ESNPNEWS

8:30 p.m.

9 pm.



2021-22 Kentucky Men's Basketball

California vs. Florida

Tuesday, Nov. 23

Arkansas vs. Kansas State

Wofford at South Carolina

Honoring the Cats

Keion Brooks Jr.

- Naismith Trophy Preseason Watch List
- Preseason All-SEC Second Team (Media/ Coaches)

Kellan Grady

- John R. Wooden Award Preseason Watch List
- Naismith Trophy Preseason Watch List
- Lute Olson Award Preseason Watch List
- Jerry West Award Preseason Watch List
- Preseason All-SEC Second Team (Media/ Coaches)

Oscar Tshiebwe

- ESPN Preseason Top 25 List
- Kareem Abdul-Jabbar Award Preseason Watch List
- Preseason All-SEC Second Team (Media/ Coaches)

TyTy Washington Jr.

- John R. Wooden Award Preseason Watch
 List
- Naismith Trophy Preseason Watch List
- Lute Olson Award Preseason Watch List
- 247Sports Preseason Freshman All-America Team

Sahvir Wheeler

- Bob Cousy Award Preseason Watch List
- Preseason All-SEC First Team (Media/ Coaches)

Miscellaneous Stats

Charges Drawn

Kellan Grady - 1 Jacob Toppin - 1

TyTy Washington Jr. - 1

First Sub

Daimion Collins - 2 Jacob Toppin - 1

5-Second Violations

Forced by Kentucky - 0 Forced by Opponent - 0

10-Second Violations

Forced by Kentucky - 0 Forced by Opponent - 0

Shot-Clock Violations

Forced by Kentucky - 3 Forced by Opponent - 0

Tipoffs (including OT)

Won by Kentucky - 1 Won by Opponent - 2

3-Point Plays

Keion Brooks Jr. - 1 Kellan Grady - 1 Oscar Tshiebwe - 1

4-Point Plays

Wildcats in Midst of Seven-Game Home Stand

After limited attendance in 2020-21 due to the COVID-19 pandemic, Big Blue Nation will have plenty of opportunities to see the Wildcats in person over the next month with a seven-game home stand.

Friday vs. Ohio will mark the third game in that stretch after Kentucky opened the season in New York vs. Duke.

The seven-game home stand is not all that uncommon in the John Calipari era and not even the longest home stretch. The 2014-15 and 2019-20 teams both played eight-game home stands. They were building blocks that led to Southeastern Conference regular-season championships.

Ohio is 3-0 this season and played in the NCAA Tournament a season ago. The Bobcats are led by Mark Sears, who is averaging 19.3 points per game. Jason Carter and Ben Vander Plas lead the way with 8.7 boards per game and both are also scoring 15.0 points or more.

The series will be renewed after a 16-year absence. Kentucky is 14-1 all-time against Ohio and a perfect 6-0 when the game is played in Lexington. The series began in 1944 and the teams most recently played in 2005-06.

Friday's game will mark the conclusion of the Kentucky Classic, a multi-team event, for Kentucky. Ohio earned an 85-71 win over Robert Morris on Monday, the teams' lone common opponent to this point.

Kentucky Rolls Past Mount St. Mary's

Oscar Tshiebwe's rebounding drew so much attention that his offense was something of an afterthought. That focus might change after the Kentucky forward showed a skill that was there all along.

Tshiebwe had a career-high 24 points with 16 rebounds, TyTy Washington Jr. scored 16 points and No. 13/11 Kentucky shot well for the second consecutive game to run away from Mount St. Mary's 80-55 on Tuesday night.

Sahvir Wheeler added 12 points and eight assists as the Wildcats (2-1) made 34 of 64 from the field (53.1%) a few days after hitting 57% in a 100-60 rout of Robert Morris.

Leading 38-27 at halftime, Kentucky broke away with a 23-5 run over 6:40 for a 61-32 cushion that grew to 31 with 7:24 remaining.

Tshiebwe helped set the tone with contributions on both ends on the way to his third double-double to start the season. The West Virginia transfer -- who came in averaging 20 boards per game -- continued his strong rebounding and also made short and midrange jumpers to finish 11 of 14 from the field and top his previous best of 21 points against Boston University on Nov. 22, 2019.

"I told you all that he can shoot the ball," Kentucky coach John Calipari said of the 6-foot-9 player. "He's one of our best 15-, 17-foot shooters. . So, we put in some stuff for him to shoot jumpers."

Tshiebwe took off from there, becoming the first Kentucky player with three consecutive double-doubles since PJ Washington in early 2019. Julius Randle achieved that feat over his first seven games in the 2013-14 season.

"If a big man is staying down there (in the lane), I know I've got to shoot," he said. "Most of the bigs I'm going to play, I believe they're not going to be fast like me. That is a large advantage for me."

Washington shot 7 of 12 with a couple of 3-pointers. Keion Brooks Jr. contributed 10 points and seven rebounds to help the Wildcats win the boards 41-27 and dominate the paint 46-16.

Opportunities were certainly there inside the arc as the Mountaineers limited the Wildcats' perimeter options. Kentucky succeeded nonetheless, hitting 4 of 7 from long range with Washington and Kellan Grady (eight points) each hitting a pair.

"I just feel like if I have an open shot, I'm going to shoot it," Washington said. "Today, the ball was just going in for me."

- By holding Mount St. Mary's to 55 points, UK is now 80-0 under head coach John Calipari when limiting the opponent to 55 or fewer
- UK shot 53.1% from the field, a second consecutive game with better than a 50% clip
- The Wildcats made all eight of their free throws and has made 15 of 16 over the last two games
- UK won the rebounding 41-27. The Wildcats have won all three games on the backboards by an average of 14 per game
- Oscar Tshiebwe's 56 rebounds are the most by a Wildcat over three games to start a career since at least 1956-57 (as far back as comprehensive box scores go)
- Tshiebwe is the first Wildcat with three straight double-doubles since PJ Washington did it in January and February of 2019 and the first
 UK player with three straight to start a career since Julius Randle opened his Kentucky career with seven straight in the 2013-14 season
- · Sahvir Wheeler's 30 assists through his first three games as a Wildcat are the most by any UK player to start a career

'Big O' Making Big Impression on the Boards

When Oscar Tshiebwe told everyone before the season that his goal was to average 20 rebounds per game, it was understandable for everyone to chuckle and chalk it up to a little hyperbole.

'We all laughed," teammate Davion Mintz said. "Like, c'mon man. Twenty rebounds?"

Nobody -- most notably opponents -- is laughing now.

In his first two games, "Big O," as his teammates call him, snatched 20 rebounds vs. both No. 9/9 Duke and in the home-opening win against Robert Morris.

"Now, it's normal," Mintz said. "We're expecting him to get 20."

That might be a little unreasonable considering he got 16 against Mount St. Mary's, but Tshiebwe's 18.7 rebounds per game lead the country. Bob Burrow's single-season record of 17.7 rebounds per game set during the 1954-55 season is officially something to watch as the season progresses.

"Everybody wants to do fancy, different things, but for me, rebounding means a lot," Tshiebwe said. "Rebounding can help your team to win the game. You give one more chance to your team. Since I figured it out, if I have to fight, I have to work for the rebound, I'm going to fight for that rebound like no one believes."

Tshiebwe's focus on rebounding has paid dividends with second-chance scoring opportunities. He leads the team with a 18.3 scoring average and has double-doubles in all three games.

Some of Tshiebwe's absurd rebounding numbers include:

- His 56 rebounds are the most by a Wildcat over three games to start a career since at least 1956-57 (as far back as comprehensive box scores go)
- He has one more rebound than the rest of the team (55) combined (does not include Kentucky's 17 team boards). Tshiebwe is responsible for 43.8% of all of UK's rebounds thus far
- The 56 boards are the third-most rebounds through three games over the past 25 seasons in all of college basketball, behind only Kansas State's Michael Beasley (60, 2007) and Oklahoma's Blake Griffin (58, 2008)
- He is the first Wildcat with three straight double-doubles since PJ Washington did it in January and February of 2019 and the first UK player with three straight to start a career since Julius Randle opened his Kentucky career with seven straight in the 2013-14 season
- With 24 points and 16 rebounds vs. Mount Sta. Mary, he became the first Wildcat with at least 20 points and at least 15 rebounds in a game since Nick Richards posted 25 points and 15 boards vs. Fort Wayne on Nov. 22, 2017
- His 20 boards vs. Duke set a Champions Classic record and marked the most rebounds for any Wildcat in their debut
- When he snared 20 boards against Robert Morris, it tied for the most by a Kentucky player in Rupp Arena history (Chris Mills had 20 vs. Miami [Ohio] on Dec. 17, 1988, and Jared Prickett pulled down 20 vs. Arkansas on Feb. 9, 1994). Only LSU's Shaquille O'Neal has totaled



	20	CT.CC FED	ia-perici	r comp	Juris	on		
Opponent	Biggest Lead	Biggest Deficit	Biggest Run	Changes	Ties	Led	Trailed	Result
vs. Duke	1 (2nd)	15 (2nd)	11-0	8	2	2:07	35:46	L, 79-71
ROBERT MORR	RIS 44 (2nd)	-	11-0	0	0	39:43	0:00	W, 100-60
MOUNT ST. MA	RY'S 31 (2nd)	3 (1st)	18-0	7	2	34:55	4:06	W, 80-55
OHIO								
ALBANY								
NORTH FLORID)A							
CENTRAL MICH	IGAN							
SOUTHERN								
at Notre Dame								
vs. Ohio State								
LOUISVILLE								
MISSOURI*								
HIGH POINT								
at LSU*								
GEORGIA*								
at Vanderbilt*								
TENNESSEE*								
at Texas A&M*								
at Auburn*								
MISSISSIPPI STA	ATE*							
at Kansas								
VANDERBILT*								
at Alabama*								
at South Caroli	na*							
FLORIDA*								
at Tennessee*								
ALABAMA*								
LSU*								
at Arkansas*								
OLE MISS*								
at Florida*								
BIGGEST/MOS	T 44	15	18-0	8	2	39:43	35:46	
TOTALS		15	100			76:45	39:52	
IOIALS						70.43	33.32	

2021-22 Lead-Deficit Comparison

- more in Rupp Arena history. The Hall of Famer grabbed 21 boards vs. UK on Feb. 15, 1990.
- His 22 offensive rebounds tied Louisiana Tech's Paul Millsap for the most by an NCAA Division I player in any two-game span over the last 25 seasons
- He leads the nation in offensive rebounding percentage with a 33.6% clip. As a freshman in 2019-20 at West Virginia, Tshiebwe led the nation at 19.0%

Wheeling and Dealing

The coaching staff challenged Sahvir Wheeler before the season to lead the nation in assists. It's early, but so far he's risen to the occasion.

Through three games, the Georgia transfer leads the country with 10.0 assists per game. Wheeler dished out 10 in the opener vs. No. 9/9 Duke in the Champions Classic -- in addition to 15 points -- followed it up with 12 dimes in the win vs. Robert Morris and had eight assists and 12 points against Mount St. Mary's.

Wheeler's 30 assists are the most ever by a Kentucky player in their first three career games.

John Calipari will tell you he probably played Wheeler too many minutes in the opener vs. Duke. Wheeler clocked in 38 minutes that led to some late miscues when he was fatigued. He ended up with seven turnovers vs. the Blue Devils with five in the second half, tainting what was otherwise a quality debut.

Wheeler cleaned up the mistakes in the regular-season home opener vs. Robert Morris with zero turnovers and had just one against the Mountaineers with 29 minutes of game action. Taking better care of the ball did nothing to slow down the attack of Wheeler.

"He's running it down your throat," Robert Morris head coach Andrew Toole said of the pressure Wheeler puts on defenses. "The way that he pushes the ball down the floor just encourages all those other guys to run so hard because he's so unselfish and he's able to get them shots early in the offense.

... He has such a good understanding of the pace, so as soon as there isn't anything there, he's able to organize and get into whatever action they're trying to execute. There were times in the game that even after a made basket where our guys were sprinting back as fast as they can just trying to keep up. It just adds an incredible amount of pressure to your transition defense. There's not many guys that can do what he does."

Wheeler led the Southeastern Conference in assists per game and assist-to-turnover ratio last season at Georgia. His 193 assists in 2020-21 broke Georgia's previous single-season assists record by 24 dimes despite a shortened season.

He entered the season ranked sixth among all returners nationally in career assists per game. Wheeler was a preseason All-SEC First Team pick by both the league's media and coaches. He is also on the preseason watch list for the Bob Cousy Award, presented annually to the nation's top point guard by the Naismith Memorial Basketball Hall of Fame.

Cats Don't Count on the 3, But They Make Them

New rules that moved the 3-point line to the international basketball distance of 22 feet, 1.75 inches have had an impact on college basketball the last few seasons. The Wildcats, historically, under John Calipari have not been immune to the lower percentages.

Last season, Kentucky ranked in the bottom half nationally in 3-point field goals per game (ranked 255th with 6.4 per game) and 3-point scoring distribution (only 27.3% of UK's points came from 3s, ranked 266th). UK took 49 fewer 3-pointers than the opposition and made five or fewer 3-pointers in 12 of 25 games.

However, the 2021-22 season has been a different story to date. The Wildcats are still not relying on the 3-point shot, but they're making them at a higher rate than they ever have under Calipari.

UK is generating 27.5% of its points from beyond the arc and 24.2% of its attempts are from long range, currently the fewest in the Calipari era.

Led by Kellan Grady, who entered the season with a career 3-point field-goal percentage of 36.6%, has sunk 9 of 16 for a 54.2% clip thus far. Davion Mintz has chipped in with five makes on 55.6% shooting.

As a team, the Wildcats are connecting at a 45.1% rate, currently the best under Calipari. Although it is still very early, it should be noted the school record for 3-point percentage is 39.7% in 1995-96 when the Cats went 266 of 670 in 36 games.

UK currently ranks in the top 20 in 3-point field-goal percentage nationally and are doing this without CJ Fredrick, who entered the season as the nation's leader in 3-point field-goal percentage with at least 150 attempts.

If you have followed Calipari's teams over the years, Kentucky has never relied on the 3-point shot. While teams nationally are taking more 3-point shots than ever before, UK has generally bucked the trend and played to the style that's best suited for that particular group.



The highest percentage of 3-point shots taken under Calipari was the 2010-11 Final Four team that lofted 32.4% of its shots from beyond the arc. No surprise, that team consisted of Brandon Knight and Doron Lamb on the perimeter. That team is also Calipari's top 3-point shooting team at Kentucky. The most attempts per game in the Calipari era was the 2016-17 squad that took 19.89 3-point shots per game.

Not relying on the 3 certainly hasn't hurt the Wildcats. UK is 10-3 all-time under Calipari when making one or fewer from long range. Kentucky has hit at least four in all three games thus far this season.

Year	% of Attempts from 3	3-Point FG%
2009-10:	.313	.331 (lowest)
2010-11:	.324 (highest)	.397
2011-12:	.265	.378
2012-13:	.293	.346
2013-14:	.276	.332
2014-15:	.271	.349
2015-16:	.310	.366
2016-17:	.316	.353
2017-18:	.258	.357
2018-19:	.296	.354
2019-20	.266	.343
2020-21	.322	.336
2021-22	.242 (lowest)	.451 (highest)

Fredrick Likely to Miss 2021-22 Season

Redshirt junior guard CJ Fredrick underwent surgery this week to repair a left hamstring injury and is likely to miss the remainder of the 2021-22 season.

'This news hurts so much because I love this team and we have a great group of guys," Fredrick said. "I have the best teammates, coaches, medical staff, friends and family that will get me back where I need to be. We have a very special team this season and I will do whatever I can to support the team. I am looking forward to working hard and being the player I want to be for next season. I appreciate all the support of Big Blue Nation during this difficult time. My journey looks a little different, but I will be back."

Fredrick, who transferred from Iowa following the 2020-21 year, entered this season as the nation's leading returner in career 3-point field-goal percentage (46.6%) with a minimum of 150 attempts.

"I really hate this for CJ," John Calipari said. "He worked so hard for us this summer and made such a positive impact on our team and our culture. He has been an unbelievable teammate. CJ has a bright future ahead of him, and after being evaluated by our medial staff and specialists, it was clear the best thing for CJ was to get this surgery done now and get him back on a path to getting back on the court at 100%. He's been great throughout this whole thing and is already itching to get this process going so he can get back to doing what he loves to do.'

The Cincinnati native made 83 3-pointers in two seasons at Iowa. Fredrick started all 27 games he appeared in for Iowa as redshirt sophomore in 2020-21 and averaged 7.5 points and 1.9 assists per game. He made three or more 3-pointers in six games, shot 47.4% from 3 – the second-best mark by a sophomore in program history - and posted a 5.2 assist-to-turnover ratio.

Fredrick made the All-Big Ten Freshman Team as a redshirt freshman in 2019-20 after averaging 10.2 points and 2.8 assists per game. He made 47 of 102 from long range and was one of three players nationally and the only player from a major conference dating back to 1993 with 65 or more assists, 32 or fewer turnovers, and 46% shooting or better from 3.

Other Bumps and Bruises

Forward Jacob Toppin has missed the last two games with a shoulder injury and forward Lance Ware did not play in the Tuesday game vs. Mount St. Mary's with an ankle injury. Ware appeared in the game home opener vs. Robert Morris but was limited.

Toppin and Ware are day-to-day.

"Hopefully they're getting closer," John Calipari said Thursday before the Ohio game. "Will they play tomorrow? I don't know. They won't play if they don't practice."

One of the Most Experienced Squads in School History

This Kentucky team isn't just experienced by the standards of the usually green John Calipari era, it's historically experienced.

This group, stocked with transfers who played major minutes at other schools, key returners and only three freshmen, started the season with 13,385 total minutes at the NCAA Division I level. That is more than any team in the history of Kentucky basketball entering a season (minutes statistics available through the 1964-65 season).

Other metrics back up the experience. This team also returned 5,203 career points at the NCAA Division I level, the second most in school history. Only the 1995-96 national title team -- hailed as one of the greatest college basketball teams of all-time -- returned more with 5,232 points (that team, like the 2021-22 group, was aided by transfers with Derek Anderson and

The 2021-22 squad had played in 541 Division I games entering the season, the most by a Kentucky team since the 2002-03 group returned 559 games to its roster.

This team is also rather long in the tooth. Using strictly years, the 2021-22 team averaged 20.7 years in age as of Nov. 1, 2021. The 2019-20 group had an average age of 19.5 years old. The 2021-22 mark is among the top 25 oldest teams in the country. If one factors in a player's down-to-the-day age (in other words, their age number plus days), this team's average age is actually 21.2 years old, as of Nov. 1, 2021.

It should be noted with all the experience boosts that college basketball is collectively older with the NCAA's COVID-19 additional season of eligibility. Davion Mintz and Kellan Grady are using an extra season for Kentucky. And Kentucky's experience does take a hit with the likely season-ending loss of redshirt junior CJ Fredrick (hamstring).

UK's roster features a sixth-year graduate, a fifth-year graduate, two redshirt juniors, five juniors, a redshirt sophomore, two sophomores, and three highly touted four- and five-star freshmen. Nine of the 15 players are juniors or above.

It is true that not all experience is equal. Experience in college basketball is not the same as experience at Kentucky.

But even by those standards, this is one of Calipari's most veteran groups. From just a UK returners standpoint, Calipari's squad will return 42.1% of its minutes, 41.9% of its scoring, 39.0% of the rebounds, 42.4% of the assists and 60.6% of the 3-pointers from a season ago. For comparison, the only two Calipari-coached Kentucky teams that returned more UK minutes and more points (in terms of percentages) than the 2021-22 team returns were the 2011-12 national championship squad and the 2014-15 Final Four team that started the season 38-0.

Mintz is the first Wildcat to return to school after leading the team in scoring average the previous season since Randolph Morris led the 2005-06 squad and came back to Kentucky for the 2006-07 season.

How big of a change is the returning experience for Calipari? All but one of his previous 12 teams at UK ranked in the bottom 20 nationally in Ken Pomeroy's experience rankings, including two teams that were dead last.

"When you have veterans, they're on time," Calipari said. "Without even saying anything, they lead. That's been fun. I haven't had many teams with veteran kind of players on it, so I kind of forget that it takes one thing off your plate."

Measurables **Daimion Collins** State Farm

Wing Span

Max Vertical

Hand Width

3/4-Court Sprint 185-Pound Bench

1. Daimion Collins - 7'5"
2. Oscar Tshiebwe - 7'4"
3. Dontaie Allen - 7'2.50"

T4. Lance Ware - 7'1"

1. Jacob Toppin - 42.5"

1. Dontaie Allen - 11.5"

T5. Lance Ware - 9.75'

T5. Kellan Grady - 9.75" T5. Jacob Toppin - 9.75

1. Davion Mintz - 2.81 1. Oscar Tshiebwe - 16 reps

2. Daimion Collins - 42.0" 2. Oscar Tshiebwe - 10.75" 2. Oscar Tshiebwe - 3.20 2. Davion Mintz - 15 reps 3. Davion Mintz - 39.0" 3. Keion Brooks Jr. - 10.5" 3. Sahvir Wheeler - 3.22 3. Kellan Grady - 13 reps T4. Keion Brooks Jr. - 7'1" 4. Kareem Watkins - 38.5" 4. Bryce Hopkins - 10.25" T4. Daimion Collins - 3.29 4. Sahvir Wheeler - 11 reps 5. Sahvir Wheeler - 38.0" T5. Daimion Collins - 9.75" T4. Kareem Watkins - 3.29 T5. Lance Ware - 8 reps T5. Kareem Watkins - 8 reps **SCHOOL WINS** LOSSES 1. Kentucky 2,329 729 2. Kansas 2,324 871 2,296 3. North Carolina 829 4. Duke 2,218 904 1,946 5. Temple 1,108 6. Syracuse 1,942 932 7. UCLA 1,931 874 8. Notre Dame 1,912 1,055 9. St. John's 1,889 1,055 10. Indiana 1,871 1,076

All-Time Winningest Schools



Transfer of Power

Kentucky has dominated the recruiting scene under John Calipari, ranking in the top three of every major national recruiting ranking until this past class.

UK's 2021 freshman haul is once again very good, but Calipari and his staff went a different route in restocking the roster for 2021-22: transfers.

With student-athletes in basketball now granted a one-time waiver to transfer without penalty, UK picked up three transfers in the offseason in Kellan Grady (graduate transfer), a 2,000-point scorer from Davidson, Sahvir Wheeler, Georgia's single-season assists leader, and CJ Fredrick, the Big Ten's top 3-point shooter over the last two seasons.

But those are just half of the transfers on the roster. Former All-Big 12 performer Oscar Tshiebwe transferred from West Virginia in the middle of last season and Kentucky returners Davion Mintz (Creighton) and Jacob Toppin (Rhode Island) changed schools before the 2020-21 season. Mintz was Kentucky's leading scorer last season and Toppin played major minutes. UK's six transfers are its most on a roster in school history.

Taking out Mintz and Toppin, who had already played minutes at Kentucky prior to the 2021-22 season, UK's four newest transfers (Fredrick, Grady, Tshiebwe and Wheeler) combined for 3,538 points at their previous stops. That's the seventh-biggest haul in the 2021-22 transfer class

Their production additions are significant nationally. Grady, with 2,002 career points, entered the season with the second-most points in college basketball on an active roster (only Antoine Davis from Detroit-Mercy, with 2,040, had more). Fredrick had the top 3-point percentage in the country among all players with at least 150 3-point attempts starting the 2021-22 year. And Wheeler ranked sixth among all returners nationally with 5.82 assists per game.

The transfers are making an immediate impact. Tshiebwe leads the country in rebounding with 18.7 boards per game and leads the Wildcats in scoring with an 18.3 average; Wheeler leads the nation in assists with 10.0 dimes per contest; Grady is averaging 12.0 points per game and shooting 56.3% from long range; Mintz has five 3s on a 55.6% clip; and Toppin played well vs. Duke with four points and six rebounds but missed the last two games with a shoulder injury. Unfortunately the Wildcats will likely be without Fredrick for the rest of the season after undergoing surgery for a right hamstring injury.

The Rookies are Still Good

Although the influx of transfers has stolen the headlines of this Kentucky team, don't overlook the freshmen. Just like every John Calipari team at Kentucky, this freshman class is loaded, albeit a bit smaller in terms of total numbers.

UK's three freshmen were all consensus four- or five-star prospects and all were consensus top-50 signees.

Forward Daimion Collins, a 6-foot-9 pogo stick who has drawn comparisons to Isaiah Jackson -- a first-round pick in the 2021 NBA Draft -- was ranked as high as No. 13 by 247Sports.

Guard TyTy Washington Jr. rose up the rankings late in the spring cycle and was tabbed the

No. 14 overall player in the class by Rivals and ESPN. He has already shown an ability to score at all three levels.

And forward Bryce Hopkins, ranked as high as No. 33 by ESPN, drew rave reviews from Calipari in the preseason for his skill level and toughness.

Washington broke out with 16 points against Mount St. Mary's and Collins had 14 points and four blocks vs. Robert Morris. Hopkins has seen action in all three games and has six points, three rebounds, a block and a steal thus far.

The class ranked outside the top three in the major recruiting services for the first time in the Calipari era but only because of the smaller class size. Don't expect it to be the trend as UK is already in the hunt for the top class in 2022.

Kentucky Started Season in Top 10

For the 12th time in 13 seasons under head coach John Calipari, Kentucky began the season among the preseason top 10 in the Associated Press Top 25. The Wildcats were tabbed No. 10 for the second straight year. UK started the season No. 11 in the USA Today Coaches Poll.

Calipari has had a team ranked among the top 11 in the AP Top 25 in all 13 seasons at the helm, as voted on by a panel comprised of media members throughout the country.

With comprehensive records dating back to the 1980-81 season, the fewest wins in a prior season by a team in the preseason AP top 10 was Ohio State with 17 wins in 1990-91, according to STATS. Kentucky had nine last season.

UK Picked to Win SEC Title: Four Honored in Preseason

Bolstered by a collection of transfers and top-rated freshmen, as well as a core group of returners who combine to form the most experienced Kentucky team under the direction of 13th-year head coach John Calipari, the Wildcats were picked to win the 2022 Southeastern Conference title by the league's media.

UK was voted to win their seventh regular-season title under Calipari by the league's media members. Should Kentucky achieve the feat, it would mark the program's 50th overall regular-season title. No other school comes close, with LSU in second place with 11 SEC regular-season championships.

In addition to the preseason poll, four Wildcats were selected to the preseason All-SEC squads by both the media and the coaches. Junior guard Sahvir Wheeler was picked to the first team, while graduate student guard Kellan Grady and junior forwards Keion Brooks Jr. and Oscar Tshiebwe were tabbed to the second team. Brooks and Wheeler also received at least one vote for the preseason pick for SEC Player of the Year by the media.

It's the 16th time since the 1998-99 season the Wildcats are the overall preseason favorite. Calipari has directed his teams to regular-season SEC crowns in 2010, 2012, 2015, 2016, 2017 and 2020. Kentucky has claimed the SEC Tournament title six times under his direction in 2010, 2011, 2015, 2016, 2017 and 2018.

UK's Record vs. AP Ranked Opponents and as an AP Ranked Opponent Under Cal Opponent Rank 2 15 16 20 TOTAL Kentucky (RK) 1 8 9 10 11 14 17 19 21 22 24 25 RV NR 0-1 1-0 2-0 2-0 0-1 2-0 1-0 _ 0 - 12-0 1-0 1-0 _ 1-0 3-0 1-0 6-2 46-3 69-8 1-0 0-1 1-0 0-1 1-0 1-0 1-0 1-0 0-1 4-0 24-0 34-3 3 1-0 0-1 1-0 0-1 1-0 17-0 20-2 0-10-1 0-1 1-0 1-0 2-0 9-2 13-5 1-0 0-1 1-0 0-1 1-0 1-0 9-0 13-2 0-1 1-0 1-0 _ 0-1 1-0 1-0 9-2 13-4 0-1 1-0 0-11-0 5-1 7-3 1-0 1-0 1-0 2-3 13-0 19-4 8-2 8-2 0-1 0-1 3-4 12-3 15-8 10 1-0 1-0 0-1 1-0 2-0 6-1 11-3 1-0 1-0 12 1-0 4-1 7-1 0-1 8-2 13 8-3 0-1 1-1 9-1 10-3 15 1-0 1-0 1-0 6-0 9-0 16 1-0 2-0 4-1 7-1 17 1-1 4-2 5-3 3-2 18 0-1 6-1 9-4 19 1-0 1-0 1-0 2-0 5-0 20 0 - 10 - 11-0 3-2 4-4 21 1-0 2-1 3-1 1-0 5-1 22 1-0 7-1 3-0 23 0-1 3-1 24 0-1 0-1 0-2 25 0-1 0-1 1-1 1-3 RV 0 - 11-0 1-0 2-0 0 - 11-0 1-0 $\Omega - 1$ NR 0-1 1-1 Total 300-71 TOTAL 5-0 2-2 2-1 4-0 3-1 2-3 3-2 1-1 64-39 3-2 1-2 1-2 3-4 4-1 2-2 4-3 3-1 3-4 1-2 2-2 4-0 4-0 4-1 1-2 1-1 1-0 Total

Points Per Possession

Points Pe	er Posse	25510N
Game	Off. PPP	Def. PPP
vs. Duke	0.97	1.08
ROBERT MORRIS	1.39	0.83
MOUNT ST. MARY'S	1.21	0.83
OHIO		
ALBANY		
NORTH FLORIDA		
CENTRAL MICHIGAN		
SOUTHERN		
at Notre Dame		
vs. Ohio State		
LOUISVILLE		
MISSOURI*		
HIGH POINT		
at LSU*		
GEORGIA*		
at Vanderbilt*		
TENNESSEE*		
at Texas A&M*		
at Auburn*		
MISSISSIPPI STATE*		
at Kansas		
VANDERBILT*		
at Alabama*		
at South Carolina*		
FLORIDA*		
at Tennessee*		
ALABAMA*		
LSU*		
at Arkansas*		
OLE MISS*		
at Florida*		

Overall

UK offensive high - 1.39 vs. ROBERT MORRIS UK offensive low - 0.97 vs. Duke Kentucky SEC offensive high -

Kentucky SEC offensive low -

UK nonconference offensive high - 1.39 vs. RMU UK nonconference offensive low - 0.97 vs. Duke

Opponent offensive high - 1.08, Duke
Opponent offensive low - 0.83, RMU & MSM
Opponent SEC offensive high -

Opponent SEC offensive low -

Opponent nonconference off. high - 1.08, Duke
Opponent nonconference off. low - 0.83, RMU &
MSM

Clutch Free Throws

Free throws during a two-possession game (six points or less) at any point with 3:00 or less to play or overtime:

Player	FTs	Pct.
Kentucky	0-0	.000

Last Season a 'Blip'

By just about every measure, the 2020-21 season was one of the worst in Kentucky's storied history. The winningest program in college basketball posted a 9-16 record, just the program's second losing record since 1927.

A perfect storm of COVID-19 complications, youth (UK was once again one of the most inexperienced teams in the country with only one scholarship returner), injuries (the Wildcats played just one game, the final one of the season, with its full complement of scholarship players), close losses (2-6 in one-possession games) and late-game breakdowns (Kentucky led in the second half in 12 of its 16 losses) led to a season that John Calipari took full responsibility for and deemed "unacceptable."

"We can put it on COVID, no summer ... new guys, Keion (Brooks Jr.) didn't play, blah, blah, blah -- it's still unacceptable," Calipari said.

Calipari went to work this offseason to ensure it never happens again.

The roster features seven newcomers (which includes last season's midseason addition of Oscar Tshiebwe), four of whom are transfers, and three highly touted freshmen. The additions feature a 2,000-point scorer (Kellan Grady from Davidson), the Southeastern Conference's top assists man from last season (Sahvir Wheeler from Georgia), the Big Ten's best 3-point shooter over the last two seasons (CJ Fredrick from Iowa) and an All-Big 12 performer (Tshiebwe).

Plus, UK brought back its 2020-21 leading scorer in Davion Mintz, a proven veteran in Brooks, and key 2020-21 contributors in Dontaie Allen, Jacob Toppin and Lance Ware.

Calipari also retooled his staff with the addition of Chin Coleman and the return of fan favorite Orlando Antigua, two of the best recruiters in the country.

"Last year is a blip," Calipari said. "That's so far behind me, what we went through. I learned from it, and you move on."

Despite the blip, UK remains the leader in college basketball under Calipari. Even with missing the NCAA Tournament last season, UK leads the country in NCAA Tournament wins, Sweet Sixteen appearances, Elite Eights and Final Four berths over the previous 12 seasons.

Roster Losses

Seven players are gone from last season's 2020-21 squad.

Isaiah Jackson and Brandon Boston Jr. were selected in the 2021 NBA Draft; Terrence Clarke died tragically in a car accident in April after declaring for the NBA Draft; Olivier Sarr plans to play professionally overseas; Devin Askew (Texas) and Cam'Ron Fletcher (Florida State) transferred; and Riley Welch graduated and is now graduate assistant on Kentucky's staff.

 $\mbox{UK}\mbox{'s}$ bench will also look different with the departures of several assistants.

Tony Barbee accepted the head coaching position at Central Michigan and Joel Justus was hired as the top assistant under Bobby Hurley at Arizona State. The two were at Kentucky for seven seasons in assistant roles.

Longtime John Calipari right-hand man John Robic, who was an assistant of Calipari's for nearly 25 years at UMass, Memphis and Kentucky, has transitioned into an administrative role within the athletic department. Recruiting analyst Brady Kennedy departed for Arizona State.

Depth and Talent

With major additions via the transfer portal, the usual influx of talented freshmen and key returners back, this is one of John Calipari's deepest teams at Kentucky.

How will Calipari balance the minutes with a roster that could potentially go 11 deep?

"Yes, we do have depth," Calipari said. "So, now you have guys that are similar skills offensively. Who would you play now? They're very similar offensively. Who are you going to play? It's done in practice but how about who defends better, rebounds better, takes care of the ball better. Those guys get a leg up, and I keep telling them, 'You're competing with each other, yet I'll play as many deserve to play.'

"But I'm saying this again, folks: It's not communism. It is not communism. If I have to play 10, 11, 12, I would. It's not what I'd like

to do, but it's not about me; it's about them. I've played 10 before. I'd rather not. I've played five before and six. Probably not enough, but I would do it if people separate as we go forward."

Through three games, no player is averaging more than 30.3 minutes per game. Seven players are averaging between 19.0 and 31.0.

UK played 10 against Duke and 13 vs. Robert Morris with Brennan Canada, Zan Payne and Kareem Watkins entering the game in the last minute. Twelve saw action vs. Mount St. Mary's with Jacob Toppin and Lance Ware both out with injuries.

Antigua, Coleman Highlight New-Look Bench

The Kentucky coaching staff underwent an offseason transformation with a familiar face in Orlando Antigua returning to the UK bench and another top assistant from Illinois in Chin Coleman coming on board. Calipari also created a new position, hiring TJ Beisner as director of player development.

Antigua, a key assistant in the first five seasons of the Calipari era at Kentucky, rejoined the program as associate coach. Coleman joined the staff after four seasons with Illinois.

Antigua and Coleman occupy two of the three on-court assistant coaching positions on the 2021-22 staff. Jai Lucas remains in the other assistant coaching position and Bruiser Flint was elevated to associate to the head coach. Both Lucas and Flint are in their second seasons at Kentucky.

During Antigua's first stint at Kentucky, featuring the 2009-10 season through the 2013-14 national runner-up run, UK compiled a 152-37 record (80.4%) with a national championship, three Final Four appearances, and two Southeastern Conference regular-season titles and two SEC Tournament crowns.

Known for his eye on the recruiting trail, Antigua helped UK pull in five straight top-ranked recruiting classes (Recruiting Services Consensus Index). In his initial season with the Wildcats, Antigua saw three of his signees drafted in the first round of the 2010 NBA Draft. He was a central figure in the 2010 and 2011 No. 1 classes, which led UK to its eighth national title in 2012 and its first since 1998.

Coleman spent the previous four seasons with Illinois. He was instrumental in the development of Ayo Dosunmu, one of the country's best point guards over the last three seasons. Under Coleman's guidance, Dosunmu raked in dozens of national and conference honors, including USA Today National Player of the Year, Bob Cousy Point Guard of the Year and NCAA Consensus All-America First Team honors. He averaged 20.1 points and 5.3 assists to lead Illinois to a No. 1 seed in the NCAA Tournament.

With Coleman on the bench, Illinois posted back-to-back 20-win seasons the last two years for the first time since the 2012-13 and 2013-14 seasons and finished second in the Big Ten in 2021. With Coleman serving as a defensive coordinator in 2020-21, the Illini finished seventh in the country in the Ken Pomeroy's adjusted defensive rankings and hovered around the top spot for much of the season.

Beisner, who has more than 15 years of experience in media, communications and digital marketing, oversees the execution of all elements of the student-athlete's off-court experience, including primary areas of player welfare and branding.

In concert with Kentucky's brand and content team and the Kentucky Road initiative — Beisner leads and supports the Wildcats' brand-building strategy in the new Name, Image and Likeness era, monitors all changes in NCAA legislation and trends across college athletics to develop strategies and solutions to keep Kentucky at the forefront of college basketball, organizes and manages the program's community service involvement, provides support to players on non-basketball issues, and develops teamwide events focused on educating student-athletes on personal and career development.

Brad Calipari and Riley Welch also joined the staff as graduate assistants. They are involved in on-court activities with the Wildcats, including practices, individual workouts and film sessions.

Calipari played for the Wildcats from 2017-19 and was a part of a program that won 88 games, advanced to the Elite Eight twice, won an SEC regular-season championship and two SEC Tournament titles. He finished his collegiate career at Detroit Mercy where he saw action in 33 games over two seasons for the Titans. During the 2019-20 season, Calipari averaged 6.1 points per game and connected on 51 3-pointers.



A 2019 graduate of Kentucky with a degree in communication, Calipari earned his undergraduate degree in three years. He was a two-time SEC Academic Honor Roll member. At Detroit Mercy he completed a master's degree in liberal studies in May of 2021.

Welch just concluded a two-year career with the Wildcats and graduated in May with an undergraduate degree in liberal studies. He appeared in 34 career games as a Division I player split between two years at Kentucky and one at UC Irvine. Welch also played one season at the College of the Desert where he averaged 8.2 points and 5.0 assists per game.

Wildcats Sign Four During Fall Signing Period

Even by John Calipari era standards, Kentucky 2022 signing class is shaping up to be one of the best in school history.

Skyy Clark, Chris Livingston, Shaedon Sharpe and Cason Wallace – all four consensus fivestar prospects in the class of 2022 – signed national letters of intent with UK.

Sharpe will enroll at Kentucky for the 2022 spring semester. Clarke, Livingston and Wallace will join the program for the 2022-23 season.

"I am really excited about this group," John Calipari said. "When you watch these guys play, the talent and upside is obvious, but what stands out to me about all four of them is how much they want this and want to be here. Their mentality and their drive separate them from their peers. They all wanted to play with one another and wanted the challenge of competing against the best every day. Big Blue Nation, I can't wait for you to meet this group and watch them play."

With the spring signing period still to go, UK is going to be in the mix for one of the top classes in the nation yet again. Rivals and 247Sports currently rank it as the top haul of the fall with four signees.

In every season but one of the Calipari era, the Wildcats have signed a top-three recruiting class according to the Recruiting Services Consensus Index, which tallies major recruiting rankings and plugs them into a formula to calculate a consensus ranking. With the fall additions, Kentucky has signed 66 top-50 recruits, 52 top-25 players and 29 top-10 players (according to Rivals) in what will now be Calipari's 14 recruiting classes at Kentucky.

The fall signing period concludes Wednesday. The spring signing period begins April 13. UK can only comment on prospects who have signed official paperwork with the university.

- Skyy Clark (Los Angeles): Point guard | 6-3, 195 pounds | No. 16 overall by ESPN, No. 18 by 247Sports, No. 21 by Rivals | Averaged 26.4 points, 4.7 rebounds and 3.5 assists in 11 games for Ensworth High School in Nashville, Tennessee, in 2020-21 as a junior before opting out for the remainder of the season due to the COVID-19 pandemic | First commitment in the 2022 class | Tore his ACL at the beginning of the summer after transferring to Montverde Academy in Florida but is expected to make a full recovery before arriving at Kentucky
- Chris Livingston (Akron, Ohio): Small forward | 6-7, 210 pounds | No. 5 overall by 247Sports, No. 8 by Rivals, No. 12 by ESPN | Averaged 31.1 points, 15.8 rebounds, 6.1 assists, 4.7 steals and 4.0 blocks for Buchtel High School in Akron, Ohio, in 2020-21 as a junior | 2021 Gatorade Ohio Player of the Year and MaxPreps Junior All-America First Team | Named MVP of the 2019 FIBA Americans U16 Championship after leading Team USA to a gold medal while averaging 14.8 points and 8.0 rebounds
- Shaedon Sharpe (London, Ontario): Shooting guard | 6-5, 195 pounds | No. 1 overall
 by Rivals, 247Sports and ESPN | Averaged 22.6 points, 5.8 rebounds, and 2.7 assists
 in the 2021 Nike Elite Youth Basketball League | If the rankings hold, would be the
 first consensus No. 1 prospect to sign with Kentucky since Nerlens Noel in 2012 | Will
 enroll at UK for the 2022 spring semester
- Cason Wallace (Dallas): Combo guard | 6-4, 180 pounds | No. 7 overall by 247Sports,
 No. 9 by ESPN and No. 10 by Rivals | Averaged 15.2 points, 6.9 rebounds, 4.8 assists,
 1.4 blocks and 1.2 steals in the 2021 Nike EYBL | Led the NBPA Top 100 Camp in assists (5.0) and steals (3.0) per game while posting 10.3 points and 4.3 rebounds

S-E-C! S-E-C! S-E-C!

Kentucky is the Southeastern Conference's gold standard. Since the SEC's inception in 1932-33, the Wildcats are the most dominant team in the league, recording a 1,020-293 mark (77.7%) in regular-season conference play. Only Alabama has won more than 800 regular-season SEC games and no other team owns a better winning percentage.

- UK has averaged 11.6 wins and only 3.3 losses per season in 88 seasons in the SEC
- Kentucky has won 49 SEC regular-season titles and 31 SEC Tournament championships
- The Wildcats have won 16 of the last 29 SEC Tournaments (the 2020 one was not played due to the COVID-19 pandemic)
- UK has captured at least a share of six of the last 12 SEC regular-season championships under John Calipari
- Kentucky has played in the championship game of the SEC Tournament in eight of Calipari's 12 seasons, winning six times
- UK won its 1,000th game in SEC regular-season action vs. Alabama on Jan. 11, 2020.
 Kansas has won 1,000 conference games when combining its records in the Big 6, Big 7,
 Big 8 and Big 12, but no other team in the country had won 1,000 or more regular-season league games in one conference alone
- Six teams made the 2021 NCAA Tournament field with Arkansas reaching the Elite Eight and Alabama making the Sweet Sixteen
- The SEC has had 21 NCAA Tournament selections over the last three tournaments, tied for the second most. Only the Atlantic Coast Conference (23) has had more
- The SEC went 7-6 in NCAA Tournament games in 2021. SEC teams are 73-43 (62.9%) in the NCAA tourney since 2012
- The league has advanced at least one team to the Elite Eight in nine of the last 11 tournaments and nine different SEC teams have advanced to the Sweet Sixteen in the last four NCAA Tournaments
- The SEC has held its own in the annual Big 12/SEC Challenge. The SEC leads 25-24 over the last five seasons in the yearly January showdown and won outright in 2021
- Eleven SEC schools ranked in the top 100 and six were in the top 50 in the final NCAA Evaluation Tool rankings The SEC's 101 quadrant 1 and quadrant 2 wins ranked second among all conferences
- Six SEC teams are in the Associated Press Top 25 as of Nov. 15. That's the most of any league

Kentucky's Schedule Packs a Punch

Kentucky's schedule is always among the toughest in the country and this season will be no different.

UK's nonconference schedule opened with Duke in New York on Nov. 9 in the Champions Classic. It will also feature the inaugural Unity Series game vs. Southern on Dec. 7, a trip to Notre Dame on Dec. 11, Ohio State in Las Vegas on Dec. 18 in the CBS Sports Classic, Louisville at home on Dec. 22, the return of former UK coach Tubby Smith when High Point visits on Dec. 31, and a road game vs. Kansas on Jan. 29 in the Big 12/SEC Challenge.

The nonconference schedule will give way to the typically difficult SEC slate. UK will play its permanent home-and-away opponents of Florida, Tennessee and Vanderbilt twice, plus host and visit Alabama and LSU. The Wildcats will face the remaining eight SEC opponents once. The league has earned 21 berths in the last three NCAA Tournaments, tied for the second most in college basketball in that time period.

Seven Kentucky opponents are ranked in the Nov. 15 Associated Press Top 25. Nonconference opponents in Kansas (3), Duke (7) and Ohio State (19) are among the top 20 teams. Ohio is receiving votes.

In addition to the Wildcats, the other Southeastern Conference programs ranking among the top 25 include Alabama (14), Arkansas (16), Tennessee (17), Auburn (21) and Florida (24). Mississippi State and LSU are receiving votes.

Kentucky has already played one ranked foe in No. 9 Duke on Nov. 9. The Wildcats are slated to have 10 additional matchups with ranked foes, with UK playing Alabama, Tennessee and Florida twice.

Lineup Comparison								
Total Minutes	Points For	Points Against	+/-	+/- Per 40 Min.				
25:27	63	40	+23	+35.45				
8:09	21	13	+8	+39.26				
7:44	19	7	+12	+62.07				
7:18	12	11	+1	+5.48				
5:51	12	10	+2	+13.68				
4:53	8	7	+1	+8.19				
3:35	10	8	+2	+22.33				
3:01	4	7	-3	-39.78				
2:54	4	2	+2	+27.59				
2:49	8	6	+2	+28.40				
	Total Minutes 25:27 8:09 7:44 7:18 5:51 4:53 3:35 3:01 2:54	Total Minutes Points For 25:27 63 8:09 21 7:44 19 7:18 12 5:51 12 4:53 8 3:35 10 3:01 4 2:54 4	Total Minutes Points For Points Against 25:27 63 40 8:09 21 13 7:44 19 7 7:18 12 11 5:51 12 10 4:53 8 7 3:35 10 8 3:01 4 7 2:54 4 2	Total Minutes Points For Points Against +/- 25:27 63 40 +23 8:09 21 13 +8 7:44 19 7 +12 7:18 12 11 +1 5:51 12 10 +2 4:53 8 7 +1 3:35 10 8 +2 3:01 4 7 -3 2:54 4 2 +2				



Four Players on National Watch Lists

Four Wildcats -- Kellan Grady, Oscar Tshiebwe, TyTy Washington Jr. and Sahvir Wheeler -- are on major national watch lists to begin the season.

Grady and Washington are two of 40 players on the preseason watch list for the Lute Olson Award, awarded annually to the national player of the year by CollegeInsider.com. The duo is also on the Wooden Award preseason list for player of the year.

Three Wildcats are on preseason watch lists for the positional player of the year awards presented by the Naismith Memorial Basketball Hall of Fame preseason watch lists. Kentucky is one of 13 schools to have at least three players named to the preseason lists.

Wheeler is on the list for the Bob Cousy Award (best point guard), Grady is nominated for the Jerry West Award (best shooting guard) and Tshiebwe is among the nation's early favorites for the Kareem Abdul-Jabbar Award (best center).

UK Leads with 27 on NBA Opening-Day Rosters

The tipoff to the 2021-22 NBA season featured 27 players on NBA opening-day rosters (including two-way and inactive players) who played and finished their college basketball careers at Kentucky, more than any other college program in the country. Duke, with 21, was the only other school with more than 20 players in the NBA.

Of the 30 NBA franchises featuring a Wildcat, 17 have multiple UK players.

Arguably the two most visible and storied NBA franchises, the New York Knicks and the Los Angeles Lakers, have the most.

The Knicks – nicknamed the Kentucky Knicks by much of Big Blue Nation for UK's significant roster presence – remain the leader in NBA Wildcats with four. Former Kentucky stars Kevin Knox II (2018), Nerlens Noel (2013), Immanuel Quickley (2019-20) and Julius Randle (2014) call New York their professional home. A fifth player, Derrick Rose, also played for John Calipari but at Memphis (2008), and assistant coach Kenny Payne was a longtime UK assistant. All played prominent roles in the Knicks' run to the NBA Playoffs last season.

The Lakers are just behind the Knicks with three former Kentucky players in Anthony Davis (2012), Malik Monk (2017) and Rajon Rondo (2005-06). Davis and Rondo won NBA titles with the Lakers in 2020. Adding to the UK ties, is head coach Frank Vogel who is a Kentucky graduate and former Wildcat student manager and video coordinator.

Five other franchises – the Charlotte Hornets (Nick Richards [2018-20], PJ Washington [2018-19]), the Detroit Pistons (Hamidou Diallo [2017-18], Trey Lyles [2015]), the Los Angeles Clippers (Eric Bledsoe [2010], Brandon Boston Jr. [2021], the Miami Heat (Bam Adebayo [2017], Tyler Herro [2019]) and the Minnesota Timberwolves (Karl-Anthony Towns [2015], Jarred Vanderbilt [2018]) – opened the season with at least two Wildcats apiece.

Rondo, now in his 16th season, remains the most experienced Kentucky player in the league. He returned to the Lakers in the offseason for a second stint after playing with the Hawks and Clippers last season. Boston Jr. and Isaiah Jackson (2021) will be the youngest-tenured NBA Wildcats as rookies.

Of the 27 Wildcats on opening-day NBA rosters, John Calipari coached 26 of them. With Rose, a former Calipari player at Memphis, Calipari also coached 27 players on 2021-22 opening-day rosters.

More than 20 other Wildcats are slated to play in the NBA G League or play professionally overseas. Other notable alumni include, 1978 national champion Dwane Casey, who returns as head coach of the Detroit Pistons, and Pat Riley continues to serve as president of the Heat.

Kentucky has enjoyed unprecedented success at putting players in the NBA under Calipari. In the 12 previous seasons of the Calipari era, 43 players have been selected in the NBA Draft, more than any other school. Included in the recent run are 32 first-round picks, three No. 1 overall selections (Davis, Towns and John Wall [2010]) and 21 lottery selections.

Calipari's players have entered the league NBA-ready. His players have garnered 26 All-Star selections – all since 2010 – with Davis winning the game's MVP honor in 2017. Rose was named NBA MVP in 2011. Six of his players have been tabbed All-NBA (Rose, Wall, Davis, Towns, Randle and DeMarcus Cousins), three have been named NBA Rookie of the Year (Rose, Towns and Tyreke Evans), and 15 players from Calipari's first 11 teams at Kentucky have made the NBA All-Rookie teams. UK has produced more All-NBA players, more NBA All-Rookie and more NBA All-Defensive players than any other school in the Calipari era.

The 2020-21 season was another successful one for the former Kentucky stars. Randle was named the 2021 NBA Most Improved Player while Devin Booker (2015) achieved superstar status with a sensational run to the NBA Finals. Following the season, Adebayo, Booker and Keldon Johnson (2019) won gold medals with the U.S. Olympic Team at the Summer Games.

Using figures compiled by basketball-reference.com and spotrac.com, Calipari-coached players only (which includes Rose but not Rondo) have amassed nearly \$3.4 billion in career NBA contracts. In the 12 seasons Calipari has been the head coach at Kentucky, his players have totaled nearly \$3 billion in NBA contracts.

In the 2021-22 season alone, former UK players are slated to make nearly \$340 million. Calipari-coached players only (which includes Rose but not Rondo) will make about the same.

Calipari produced a top-10 pick in 11 straight drafts prior to 2020, a feat no other coach has ever accomplished. He has a streak of 14 consecutive drafts with a first-round pick. Calipari

is the only coach in the history of the sport to have four players drafted No. 1 overall (Rose – 2008, Wall – 2010, Davis – 2012, Towns – 2015).

A breakdown of the Wildcats in the NBA can be found later in the notes.

Orlando "Tubby" Smith to Have Jersey Retired

Orlando "Tubby" Smith, who coached the University of Kentucky men's basketball program to the 1998 national championship and several Southeastern Conference titles, will have a jersey retired in his honor. The official ceremony will take place Dec. 31 during UK's home game against Smith's current squad, High Point University.

Smith was head coach of the Wildcats for 10 years, from the 1997-98 season through the 2006-07 campaign. His first team became known as the "Comeback Cats" after the Wildcats erased multiple double-digit deficits en route to a 35-4 record and UK's seventh national title.

Trailing Duke by 17 points, with less than 10 minutes to play in the South Regional final, the Wildcats stormed back to win 86-84. Down by 10 against Stanford in the second half of the NCAA semifinal, the Cats clawed back to force overtime and an eventual 86-85 victory. And, it wouldn't have been fitting if UK hadn't trailed Utah by 10 points at halftime of the title tilt, again rallying to take the trophy by a score of 78-69.

During his 10 seasons, Smith coached the Wildcats to at least 22 victories each season, totaling a 263-83 record (76.0%). His teams won five regular-season SEC championships and five SEC Tournament crowns, featuring a league title (regular season or tournament) in seven of his 10 years at UK. His teams advanced to the NCAA Tournament in all 10 seasons, including six trips to the Sweet Sixteen, and had a 23-9 record (71.9%) in the national playoffs.

Smith was three-time National Coach of the Year (1998, 2003, 2005) as well as a three-time SEC Coach of the Year selection while at UK. He also spent two seasons at UK as an assistant coach, 1989-90 and 1990-91, helping rebuild the program and achieving a 22-6 record and SEC-best 14-4 league mark during the 1991 campaign.

During his outstanding career, Smith also was head coach at Tulsa, Georgia, Minnesota, Texas Tech and Memphis before his current post at his alma mater. He enters the upcoming season with a career head-coaching record of 631-355.

Smith will be the 44th retired jersey to hang in the rafters of Rupp Arena, including fellow national championship coaches Adolph Rupp, Joe B. Hall and Rick Pitino.

Smith was elected by the Retired Jersey Subcommittee of the UK Athletics Hall of Fame Committee. The UK Athletics Hall of Fame was started in 2005 to recognize and honor persons whose participation and contributions enriched and strengthened the University's athletics program. There is a five-year waiting period, after leaving UK, to be eligible for inclusion into the Hall of Fame. Hall of Famers are eligible for jersey retirement five years after they have been elected to the Hall of Fame.

Cats Deliver the Knockout Punch

Kentucky is 288-12 (96.0%) in the John Calipari era when leading by at least 10 points at any time in the contest.

UK surrendered four such instances in 2020-21 (in 11 games) slightly waters down just how dominant Calipari teams have been with a sizable lead.

Nine of the 12 losses in the Calipari era are to conference opponents.

Perhaps most impressive of all is that 69.0% of games Calipari has coached in at Kentucky have produced 10-point leads at some point during the game for UK. The Wildcats have led by 10 points or more in a whopping 84.5% of Calipari's 341 career wins at Kentucky.

Hold Them to 55 Points, 40%

Defense has always been a recipe for success for the Wildcats under John Calipari. The special ingredient: 55 points. Kentucky is a perfect 80-0 under Calipari when holding the opponent to 55 points or fewer, including 1-0 this season.

The Wildcats are 190-9 (95.5%) under Calipari when limiting the opponent to 63 points or less. The 2020-21 season was a bit of an anomaly as UK was just 3-2 under the same circumstances. Five times last season UK lost despite holding teams to 66 points or less. Under Calipari, that had only occurred 12 times in 407 games prior to the 2020-21 season. UK is 2-0 this season in such circumstances.

Kentucky also fares well when it keeps the competition to 40% or less from the floor. UK is 211-24 (89.8%) vs. opponents under Calipari when its field-goal percentage is 40% or less. Kentucky is 2-0 this season when limiting an opponent to 40% or less.

Big-Game Cal, Cats

John Calipari's teams aren't just good against the best teams in the country, they're great. Not only does Kentucky own a 64-39 record (62.1%) vs. Associated Press Top 25 teams under John Calipari, UK is 7-4 when both teams are ranked in the AP top five.

All-time, Calipari is 13-8 when both teams are ranked in the AP top five. When both teams are ranked in the AP Top 25, Calipari's all-time record is 86-59, including a 55-31 mark at Kentucky. When both are ranked in the top 10 he has a 27-20 record, including 16-13 at UK.

Wins vs. Losses in 2021-22 Result FG% Opp. FG% 3-Pt. FG% Opp 3-Pt. FG% FT% **RPG** APG **TOPG BPG** SPG **PPG Opp PPG** .552 .485 .800 42.0 19.5 11.0 8.0 8.5 90.0 57.5 Wins .360 .317 377 44.0 15.0 13.0 4.0 71.0 Losses .508 389 .077 .857 3.0 79.0



By defeating top-ranked Michigan State to start the 2019-20 season, UK knocked off the No. 1 team in consecutive seasons for the first time in school history. Kentucky downed Tennessee on Feb. 19, 2019. With the win over MSU to begin 2019-20, the Wildcats have nine victories over the No. 1 team in 25 tries in program history.

Calipari improved to 6-4 vs. the No. 1 team in his career with the win vs. Michigan State, including 3-2 at Kentucky. According to ESPN, Calipari is the only coach with a winning (.600) percentage against No. 1 ranked teams with a minimum of 10 games faced against the No. 1.

Taking Care of Business

Kentucky's 64-39 record vs. opponents ranked in the Associated Press Top 25 in John Calipari's tenure is impressive, but the Wildcats' ability to beat all-comers can't be overlooked. Under Calipari, UK is 277-55 vs. unranked competition, an .834 winning percentage.

Always Efficient

According to Ken Pomeroy's calculations on kenpom.com, Kentucky teams under John Calipari have consistently ranked among the most efficient teams in the country per possession.

C	Off (D1-)	D - f (D)	0
Season	Offense (Rank)	Defense (Rank)	Overal
2021-22	111.2 (13)	90.4 (29)	17th
2020-21	108.0 (84)	93.1 (35)	49th
2019-20	112.7 (24)	95.1 (52)	29th
2018-19	117.6 (14)	90.1 (8)	8th
2017-18	115.8 (24)	95.4 (22)	17th
2016-17	119.1 (12)	91.4 (7)	4th
2015-16	120.4 (5)	98.0 (53)	6th
2014-15	119.3 (5)	86.5 (2)	1st
2013-14	117.6 (10)	96.9 (41)	11th
2012-13	108.8 (42)	99.1 (129)	42nd
2011-12	122.9 (2)	88.2 (9)	1st
2010-11	118.1 (7)	90.4 (15)	6th
2009-10	116.1 (15)	86.2 (6)	3rd

through games on Nov. 16

And the Winner is ... Kentucky!

Kentucky has dominated the weekly Southeastern Conference awards under John Calipari. UK has won more SEC honors (110) than any school during the Calipari era, including 85 SEC Freshman of the Week honors and 25 SEC Player of the Week awards.

The Wildcats won two SEC Freshman of the Week last season. Dontaie Allen won Jan. 4 honors after a career-high 23-point game at Mississippi State that featured seven 3-pointers. Isaiah Jackson won it Feb. 22 after averaging 15.5 points, 8.0 rebounds and 2.0 blocks per game in wins at Vanderbilt and in an upset at No. 19/20 Tennessee.

Last season marked only the second season of the 12-year Calipari era a UK player failed to win SEC Player of the Week. It also happened in 2017-18.

Best in the Bluegrass

Kentucky is 20-3 against in-state foes with John Calipari at the helm, including an 11-3 mark vs. Louisville.

Two of the victories over the Cardinals were during postseason play. The Wildcats have won all six meetings played inside Rupp Arena, including a 29-point win in 2017-18, the third-largest margin of victory in the history of the series. UofL's three wins are by a combined nine points.

Here is a list of the meetings between the state's two premier programs in the Calipari era:

- Jan. 2, 2010 UK won 71-62 at Rupp Arena
- Dec. 31, 2010 UK won 78-63 at the KFC Yum! Center
- Dec. 31, 2011 UK won 69-62 at Rupp Arena
- March 31, 2012 UK won 69-61 at the Superdome (NCAA Final Four in New Orleans)
- Dec. 29, 2012 Louisville won 80-77 at the KFC Yum! Center
- Dec. 28, 2013 UK won 73-66 at Rupp Arena
- March 28, 2014 UK won 74-69 at Lucas Oil Stadium (NCAA Sweet Sixteen in Indianapolis)
- Dec. 27, 2014 UK won 58-50 at the KFC Yum! Center
- Dec. 26, 2015 UK won 75-73 at Rupp Arena
- Dec. 21, 2016 Louisville won 73-70 at the KFC Yum! Center
- Dec. 29, 2017 UK won 90-61 at Rupp Arena
- Dec. 29, 2018 UK won 71-58 at the KFC Yum! Center
- Dec. 28, 2019 UK won 78-70 (OT) at Rupp Arena
- Dec. 26, 2020 Louisville won 62-59 at KFC Yum! Center

Success Rate

The Wildcats received an NCAA award in the spring of 2020 for placing in the top 10% of all men's basketball teams in the country in the NCAA's annual Academic Progress Rate. UK scored a 994 out of a possible 1,000.

It marked the sixth straight year the men's basketball team has received the award and the seventh time since 2009.

The APR provides a real-time look at a team's academic success by the progress of each student-athlete on scholarship. The APR measures academic eligibility, retention and graduation. The scores are a four-year composite, covering the 2015-16 through 2018-19 school years.

Every Division I sports team across the nation calculates its APR each academic year, similar to a report card. Scholarship student-athletes each semester earn one point for remaining eligible and one point for staying in school or graduating.

UK has received a perfect 1,000 mark in six of the last seven single-year APR rates that have been released (numbers were not released last year due to the COVID-19 pandemic). Teams scoring below 930 can face consequences intended to direct additional focus on academics. Those penalties can include practice restrictions and playing-season reductions.

The Wildcats routinely perform well in the classroom, including posting a 3.122 grade-point average in the 2020 fall semester.

Reconnecting with Big Blue Nation

One of John Calipari's main missions this summer was to reconnect his team with the Big Blue Nation.

The COVID-19 pandemic limited the Wildcats' interactions with fans during the 2020-21 season. Between reduced attendance at Rupp Arena (3,075 fans), no Big Blue Madness and considerable restrictions with various fan activities throughout the season, the 2020-21 group was deprived of one of the staples of the Kentucky program.

With many of the health and safety protocols scaled back this summer, Calipari made sure to take his team on the road and get in front of the Kentucky fan base.

While touring the state for its annual satellite camp tour, the Wildcats visited local community centers, regional health facilities and spent a morning at Fort Knox. Players and staff continued the touch points into the fall with visits throughout the state for ticket giveaways.

The motivation for Calipari is obviously to give back to the community, but it also benefits his players to see firsthand the role they play in the state.

"I want these players to realize the impact that they have in our state," Calipari said. "You understand that this is important to our state and it's about bringing people together, doing things to make a difference for people's lives, not trying to separate."

Efficiency Stats in 2021-22									
Player	Minutes	Assist %	Effective FG %	True Shooting %	Usage %	Def. Reb. %	Off. Reb. %	True Reb. %	
Dontaie Allen	19	16.2	.625	.625	19.6	5.8	0.0	3.0	
Keion Brooks Jr.	66	2.3	.483	.513	25.5	13.5	5.1	9.3	
Brennan Canada	3	0.0	.000	.000	0.0	0.0	0.0	0.0	
Daimion Collins	37	12.1	.700	.735	18.7	18.0	6.1	12.1	
CJ Fredrick	-	-	-	-	-	-	-	-	
Kellan Grady	78	1.9	.729	.736	14.6	4.3	1.5	2.9	
Bryce Hopkins	29	0.0	.375	.375	14.4	11.5	0.0	5.8	
Davion Mintz	58	6.9	.567	.567	15.1	11.5	2.0	6.8	
Zan Payne	3	0.0	1.000	1.064	29.2	0.0	0.0	0.0	
Jacob Toppin	23	5.6	.333	.333	11.7	20.2	9.0	14.3	
Oscar Tshiebwe	91	9.2	.615	.640	24.5	35.4	33.6	34.5	
Lance Ware	10	0.0	.500	.500	13.5	11.6	10.4	11.0	
TyTy Washington Jr.	90	12.9	.444	.463	22.6	8.6	0.0	4.4	
Kareem Watkins	3	0.0	.000	.000	31.0	37.0	0.0	18.7	
Sahvir Wheeler	90	47.4	.470	.487	21.7	3.7	2.5	3.1	



Three Inducted into UK Athletics Hall of Fame

Kentucky basketball greats Ron Mercer (1996-97), Wayne Turner (1996-99) and Nazr Mohammed (1996-98) were inducted into the UK Athletics Hall of Fame in early November.

Mercer and Turner were enshrined as a part of the 2020 class and Mohammed was a member of the 2021 class. The 2020 class was unable to be recognized last year due to the COVID-19 pandemic.

The UK Athletics Hall of Fame was started in 2005 to recognize and honor athletes, coaches and contributors whose participation and achievements enriched and strengthened the University's athletics program. The charter class included 88 individuals who had previously had their jersey retired by UK.

There is a five-year waiting period after leaving UK to be eligible for inclusion into the Hall of Fame. A committee consisting of Hall of Famers, media members, campus representatives and current coaches and administrators elects new inductees each year.

Mercer was a member of the 1996 national championship team as well as the 1997 national runner-up team. He was an NCAA Consensus All-America First Team member in 1997 and a two-time NCAA Tournament All-Final Four Team selection.

After making the Southeastern Conference All-Freshman Team in 1996, Mercer was one of the top players in college basketball in 1997. In that season, he was named the NCAA Tournament West Regional Most Outstanding Player, Southeastern Conference Player of the Year by both the league's coaches and the Associated Press, and the 1997 SEC Tournament MVP. Mercer scored 725 points in his sophomore season, at the time the fifth most in a season in program history

Mercer is a member of Kentucky's 1,000-point club (1,013). He declared for the 1997 NBA Draft after his sophomore season and was drafted sixth overall by the Boston Celtics. He played eight seasons in the NBA.

Turner was a member of the 1996 and 1998 national championship teams as well as the 1997 national runner-up team. He finished his career as UK's and the NCAA's all-time games played leader with 151 games (now ranks second), UK's all-time steals leader with 238, and a member of UK's 1,000-point club (1,170).

During his career, Turner helped the Wildcats to two SEC regular-season championships and three SEC Tournament titles.

Turner was named to the 1997 NCAA Tournament All-West Regional Team, the 1998 NCAA Tournament All-South Region Most Outstanding Player and the 1998 SEC Tournament MVP. He was also selected for the All-SEC Third Team and the SEC All-Tournament Team in 1999. He played one season in the NBA.

Mohammed is a two-time national champion having played pivotal role on both the 1996 and 1998 teams. He was the second-leading scorer on the 35-4 squad that was dubbed the "Comeback Cats." He averaged 12 points, 7.2 rebounds and 1.9 blocks in 1998.

Mohammed was an All-SEC First Team selection in 1998 and was also named to the SEC All-Tournament Team after helping lead UK to a regular-season and tournament title.

Mohammed entered the NBA Draft following his junior season and was selected 29th overall by Utah. He played in more than 1,000 career NBA games. He scored nearly 6,000 points and hauled in nearly 5,000 rebounds during an 18-year career. Mohammed captured an NBA title in 2005 as a member of the San Antonio Spurs. He now serves as a scout for the Oklahoma City Thunder.

Rupp Arena Renovations Continue

Renovations at Rupp Arena at Central Bank Center are continuing and nearing completion.

Originally announced when UK agreed to a new lease in December 2016, upper-level chairback seating and new club areas were installed to Rupp Arena for the 2019-20 season with construction ongoing for club areas, expanded concourses, an exterior refresh and a new facade to the building.

Construction is expected to be completed in the spring of 2022.

Two club areas for season ticket holders have opened along with the president's suite. Fans in these new clubs are able to enjoy first-class amenities before, during and after games. These new clubs are crucial to providing the funds necessary for both the new lease agreement and the ongoing renovation of Rupp Arena. A third club area will be available for the 2021-22 season. Club membership does not include a ticketed seat and club members may have seats throughout Rupp Arena. Season ticket holders may purchase club memberships to accompany their season ticket package.

Construction will continue on the exterior of Rupp Arena with new metal "skin" and bold new metal and glass exterior that will wrap around the expanded concourse. The expanded concourse will feature 43,000 square feet of additional room once completed. Rupp Arena is also getting a new 85-foot tall multi-story atrium as its grand entrance into the renovated concourse. A 75-foot climate-controlled pedestrian bridge will provide a direct connection for fans from the Hvatt lobby straight into the Rupp Arena concourse.

This latest phase of Rupp renovations comes on the heels of the addition of a new center-hung scoreboard, ribbon boards, new sound system and lighting that have created a more dynamic game experience in Rupp.

The chair-back seating that was installed for the 2019-20 season was undertaken in response to years of feedback from fans asking for more comfortable seating in the upper level. The seating was installed in sections 211-217 and 228-234.

After the seat renovations, Rupp Arena now seats 20,500.



KENTUCKY BY THE NUMBERS

Date	Opponent	Result	Points	Rebounds	Assists	Steals	Blocks
N. 9	vs. Duke ¹	L, 79-1	Tshiebwe - 17	Tshiebwe - 20 [^]	Wheeler - 10 [^]	Four tied - 1	Tshiebwe - 2
N. 12	ROBERT MORRIS ²	W, 100-60	Grady - 19 [^]	Tshiebwe - 20 [^]	Wheeler - 12 [^]	Two tied - 3 [^]	Collins - 4 [^]
N. 16	MOUNT ST. MARY'S ²	W, 80-55	Tshiebwe - 24 [^]	Tshiebwe - 16 [^]	Wheeler - 8 [^]	Two tied - 2 [^]	Tshiebwe - 3 [^]
N. 19	OHIO ²						
N. 22	ALBANY						
N. 26	NORTH FLORIDA						
N. 29	CENTRAL MICHIGAN						
D. 7	SOUTHERN ³						
D. 11	at Notre Dame						
D. 18	vs. Ohio State⁴						
D. 22	LOUISVILLE						
D. 29	MISSOURI*						
D. 31	HIGH POINT						
J. 4	at LSU*						
J. 8	GEORGIA*						
J. 11	at Vanderbilt*						
J. 15	TENNESSEE*						
J. 19	at Texas A&M*						
J. 22	at Auburn*						
J. 25	MISSISSIPPI STATE*						
J. 29	at Kansas⁵						
F. 2	VANDERBILT*						
F. 5	at Alabama*						
F. 8	at South Carolina*						
F. 12	FLORIDA*						
F. 15	at Tennessee*						
F. 19	ALABAMA*						
F. 23	LSU*						
F. 26	at Arkansas*						
M. 1	OLE MISS*						
M. 5	at Florida*						

All home games in BOLD CAPS	Times Led	Times Led	Times Led	Times Led	Times Led
*SEC game, ^game high					
1 - Champions Classic (Madison Square Garden New York)	Tshiebwe - 2	Tshiebwe - 3	Wheeler - 3	Grady - 3	Tshiebwe - 2
2 - The Kentucky Classic (Rupp Arena Lexington, Ky.)	Grady - 1			Wheeler - 3	Collins - 1
3 - Unity Series (Rupp Arena Lexington, Ky.)				Washington - 1	
4 - CBS Sports Classic (T-Mobile Arena Las Vegas)				Tshiebwe - 1	

	Comparing the Calipari Era											
A look at t	A look at the statistics throughout the John Calipari era through three games of the season											
Year	FG%	Opp. FG%	3-Pt. FG%	FT%	RPG	Assists	TOs.	Blocks	Steals	Points	PPG	Record
2021-22	.488	.414	.488	.815	42.7	54	35	19	21	251	83.7	2-1
2020-21	.425	.359	.191	.657	44.7	31	52	19	19	207	69.0	1-2
2019-20	.440	.339	.245	.742	39.7	32	41	11	18	224	74.7	2-1
2018-19	.474	.464	.318	.747	43.3	43	47	16	18	251	83.7	2-1
2017-18	.424	.401	.297	.719	37.7	46	42	22	21	207	69.0	2-1
2016-17	.464	.394	.291	.708	35.7	48	37	23	24	249	83.0	3-0
2015-16	.484	.383	.292	.682	42.3	45	43	24	21	239	79.7	3-0
2014-15	.444	.280	.288	.662	47.7	45	33	28	23	228	76.0	3-0
2013-14	.488	.397	.264	.623	48.0	32	36	17	12	256	85.3	2-1
2012-13	.527	.391	.500	.646	33.0	48	35	18	24	241	80.3	2-1
2011-12	.559	.307	.467	.644	43.3	57	38	34	20	268	89.3	3-0
2010-11	.508	.376	.438	.538	42.7	42	32	21	17	243	81.0	3-0



5 - Big 12/SEC Challenge (Allen Fieldhouse | Lawrence, Kan.)

MISCELLANEOUS STATS

		iame l	Leaders							Game	s With .			
No.	Name	Points	Rebounds	Blocks	Assists	Steals	10+ Pts	20+ Pts	10+ Rebs	3+ Assts	3+ Blks	3+ Stls	3+ 3s	Double-Double
0	Jacob Toppin*	0 (0)	0 (2)	0 (5)	0 (2)	0 (1)	0 (9)	0 (0)	0 (0)	0 (1)	0 (0)	0 (1)	0 (1)	0 (0)
1	CJ Fredrick*	0 (4)	0 (0)	0 (3)	0 (5)	0 (7)	0 (19)	0 (5)	0 (0)	0 (21)	0 (0)	0 (0)	0 (12)	0 (0)
2	Sahvir Wheeler	0 (7)	0 (2)	0 (1)	3 (51)	3 (18)	2 (35)	0 (4)	0 (1)	3 (52)	0 (0)	1 (10)	0 (2)	1 (9)
3	TyTy Washington Jr.	0 (0)	0 (0)	0 (0)	0 (0)	1 (1)	2 (2)	0 (0)	0 (0)	2 (2)	0 (0)	0 (0)	0 (0)	0 (0)
4	Daimion Collins	0 (0)	0 (0)	1 (1)	0 (0)	0 (0)	1 (1)	0 (0)	0 (0)	1(1)	1(1)	0 (0)	0 (0)	0 (0)
10	Davion Mintz*	0 (10)	0 (4)	0 (7)	0 (29)	0 (24)	1 (42)	0 (3)	0 (0)	0 (52)	0 (0)	0 (4)	1 (15)	0 (0)
11	Dontaie Allen	0 (3)	0 (1)	0 (1)	0 (0)	0 (4)	0 (4)	0 (2)	0 (0)	0 (0)	0 (0)	0 (0)	0 (3)	0 (0)
12	Keion Brooks Jr.	0 (2)	0 (9)	0 (6)	0 (3)	0 (2)	2 (18)	0 (1)	0 (2)	0 (4)	0 (1)	0 (0)	0 (0)	0 (2)
14	Brennan Canada	0 (0)	0 (0)	0 (0)	0 (0)	0 (0)	0 (0)	0 (0)	0 (0)	0 (0)	0 (0)	0 (0)	0 (0)	0 (0)
20	Zan Payne	0 (0)	0 (0)	0 (0)	0 (0)	0 (0)	0 (0)	0 (0)	0 (0)	0 (0)	0 (0)	0 (0)	0 (0)	0 (0)
23	Bryce Hopkins	0 (0)	0 (0)	0 (0)	0 (0)	0 (0)	0 (0)	0 (0)	0 (0)	0 (0)	0 (0)	0 (0)	0 (0)	0 (0)
25	Kareem Watkins	0 (0)	0 (0)	0 (0)	0 (0)	0 (0)	0 (0)	0 (0)	0 (0)	0 (0)	0 (0)	0 (0)	0 (0)	0 (0)
31	Kellan Grady*	1 (52)	0 (15)	0 (11)	0 (18)	3 (44)	1 (97)	0 (44)	0 (1)	0 (44)	0 (0)	1 (12)	2 (45)	0 (1)
34	Oscar Tschiebwe*	2 (12)	3 (23)	2 (13)	0 (0)	1 (19)	3 (27)	1 (3)	3 (18)	1 (2)	2 (5)	0 (2)	0 (0)	3 (15)
55	Lance Ware	0 (0)	0 (2)	0 (2)	0 (0)	0 (1)	0 (0)	0 (0)	0 (2)	0 (1)	0 (1)	0 (0)	0 (0)	0 (0)

Career total in (parentheses); *includes pre-UK career

	2	5tarti	ing Line	eups		
Guard	Guard	G/F	Forward	Forward	Games	W-L
Wheeler	Washington Ir.	Grady	Brooks Jr.	Tshiebwe	3	2-1

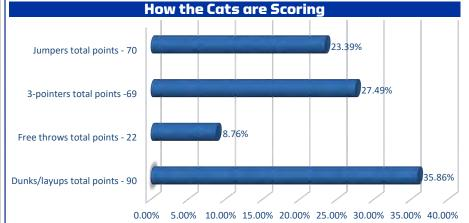
Starter	Games Started	Wins	Losses
Brooks Jr.	3	2	1
Grady	3	2	1
Tshiebwe	3	2	1
Washington Jr.	3	2	1
Wheeler	3	2	1

Streaks				Margin	15
Overall	Won 2		Margin	Games Won	Games Los
Unranked AP teams anywhere	Won 2				
Ranked AP teams anywhere	Lost 1		1		
Home	Won 3				
Home AP ranked teams	Lost 1	2	2		
Home AP unranked teams	Won 3				
Home SEC	Won 1	3	3		
Home nonconference	Won 2				
Home AP ranked SEC	Lost 1	4	4		
Home AP unranked SEC	Won 1				
Home AP ranked nonconference	Won 2		5		
Home AP unranked nonconference	Won 2				
Road	Lost 1	6	6		
Road AP ranked teams	Won 1	`			
Road AP unranked teams	Lost 1		7		
Road SEC	Lost 1		•		
Road nonconference	Lost 1		В		1
Road AP ranked SEC	Won 1		5		1
Road AP unranked SEC	Lost 1		9		
Road AP ranked nonconference	Won 2	- 1	9		
Road AP unranked nonconference	Lost 1				
Neutral	Lost 7		10		
Neutral AP ranked teams	Lost 4				
Neutral AP unranked teams	Lost 3		11		
Neutral SEC	Lost 3				
Neutral nonconference	Lost 6		12		
Neutral AP ranked SEC	Lost 2				
Neutral AP unranked SEC	Lost 1	1	13		
Neutral AP ranked nonconference	Lost 4				
Neutral AP unranked nonconference	Lost 2		14		
Active Consecutive Made Starts			15		
Keion Brooks Jr.	3				
Kellan Grady	3		16		
Oscar Tshiebwe	3		10		
TyTy Washington Jr.	3		17		
Sahvir Wheeler	3	_ '	1,		
Active Consecutive Made Free Throws		1	18		
Oscar Tshiebwe	5				
Keion Brooks Jr.	3		19		
	2				
TyTy Washington Jr.	2	2	20		
Sahvir Wheeler	2				
Daimion Collins Zan Payne	2	_ 2	21		
Kellan Grady	1				
			22		
Davion Mintz	1	-1			
Active Consecutive Games with a 3-Pointer		2	23		
Kellan Grady	3	.	24		
TyTy Washington Jr.	1	-11			
		2	25+	2	

Dunk Tracker			
Player	Dunks in 2021-22	Dunks in Career	
Oscar Tschiebwe	5	36	
Kellan Grady	0	36	
Jacob Toppin	0	23	
Keion Brooks Jr.	1	21	
Davion Mintz	0	12	
Daimion Collins	5	5	
Lance Ware	0	3	
Dontaie Allen	0	1	

	Kentu	CKY'S H
KENTUCKY RECORD	ALL	SEC
Leading at halftime:	2-0	0-0
Tied at the half:	0-0	0-0
Trailing at halftime:	0-1	0-0
Shoot 50% or better:	2-0	0-0
Shoot less than 50%:	0-1	0-0
Shoot higher % than opp.:	2-0	0-0
Shoot lower % than opp.:	0-1	0-0
Opp. shoot worse than 50%:	2-0	0-0
Opp. shoot 50% or higher:	0-1	0-0
Score less than 60 points:	0-0	0-0
Score 60-69 points:	0-0	0-0
Score 70-79 points:	0-1	0-0
Score 80-89 points:	1-0	0-0
Score 90-99 points:	0-0	0-0
Score 100+ points:	1-0	0-0
Opp. score less than 60 pts.:	1-0	0-0
Opp. score 60-69 pts.:	1-0	0-0
Opp. score 70-79 pts.:	0-1	0-0
Opp. score 80-89 points:	0-0	0-0
Opp. score 90-99 points:	0-0	0-0
Opp. score 100+ points:	0-0	0-0
Outrebounded opponent:	2-1	0-0
Outrebounded by opponent:	0-0	0-0
Equal number of rebounds:	0-0	0-0
Fewer turnovers than opp.:	2-0	0-0
Same turnovers as opp.:	0-0	0-0
More turnovers than opp.:	0-1	0-0
Make 8 or more 3-pointers:	1-0	0-0
Make 7 or fewer 3-pointers:	1-1	0-0
Games decided by 5 or fewer:	0-0	0-0
Overtime games:	0-0	0-0

I	cord When		
	KENTUCKY RECORD	ALL	SEC
	On CBS:	0-0	0-0
	On TBS:	0-0	0-0
	On ESPN/ESPN2/ESPNU:	0-1	0-0
	On SEC Network:	2-0	0-0
	On ESPN+/SEC Network+:	0-0	0-0
	vs. SEC at home:	0-0	0-0
	vs. SEC on road:	0-0	0-0
	Games vs. AP ranked opp.:	0-0	0-0
	Games following a loss:	1-0	0-0
	Games following a win:	1-0	0-0
	More points in the paint:	2-0	0-0
	Fewer or same points in the paint:	0-1	0-0
	More bench points than opp.:	1-1	0-0
	Fewer or same bench pts.:	1-0	0-0
	More second-chance points:	2-1	0-0
	Fewer or same second-chance pts.:		0-0
	More points off TOs:	2-0	0-0
	Fewer or same points off TOs:	0-1	0-0
	On Monday:	0-0	0-0
	On Tuesday:	1-1	0-0
	On Wednesday	0-0	0-0
	On Thursday:	0-0	0-0
	On Friday:	1-0	0-0
	On Saturday:	0-0	0-0
	On Sunday:	0-0	0-0
	In November	2-1	0-0
	In December	0-0	0-0
	In January	0-0	0-0
	In February	0-0	0-0
	In March	0-0	0-0
	In April	0-0	0-0



■ Percentage of Point Distribution

Fast F	acts
Shooting Percentage	.488
Avg. Assists Per Game	18.0
Points Off Turnovers	17.3
Second-Chance Points	16,7
Points in the Paint	43.3
Fast Break Points	13.3
Bench Points	20.0
Points Per Possession	1.190
Avg. Time of Possession	16.3

First	Points of	the Go	ıme	
Player Grady	Dunk/Layup	Jumper	3PT 1	FT
Tshiebwe		1		
Washington Jr.				1



THE LAST TIME UK ...

INDIVIDUALS

SCORING

- Scored 25 points: Immanuel Quickley (30) at Texas A&M, 2/25/20
- Scored 30 points: Immanuel Quickley (30) at Texas A&M, 2/25/20
- Scored 35 Points: De'Aaron Fox (39) vs. UCLA, 3/24/17 Scored 40 points: Malik Monk (47) vs. North Carolina, 12/17/16
- Scored 45 points: Malik Monk (47) vs. North Carolina, 12/17/16
- Scored 50 points: Jodie Meeks (54) at Tennessee, 1/13/09 Scored 55 points: Never
- Two players had 20 points: Brandon Boston Jr. (21) and Davion Mintz (20) vs. SOUTH CAROLINA, 3/6/21
- Three players had 20 points: DeMarcus Cousins (27), John Wall (21), Patrick Patterson (20) vs. SAM HOUSTON STATE, 11/19/09
- Two players had 30 points: Patrick Patterson (33) and Jodie Meeks (32) vs. TENNESSEE STATE, 12/22/08
- Scored 20 points in two straight games: Immanuel Quickley (3), 2/18/20 - 2/25/20
- Scored 20 points in three straight games: Immanuel Quickley (3), 2/18/20 - 2/25/20
- Scored 20 points in four straight games: PJ Washington (4), 2/5/19 - 2/16/19
- Scored 20 points in five straight games: Jamal Murray (12), 2/2/16 - 3/12/16
- Scored 20 points in six straight games: Jamal Murray (12), 2/2/16 - 3/12/16
- Scored 20 points in seven straight games: Jamal Murray (12), 2/2/16 - 3/12/16
- Scored 20 points in eight straight games: Jamal Murray (12), 2/2/16 - 3/12/16
- Scored 20 points in nine straight games: Jamal Murray (12), 2/2/16 - 3/12/16
- Scored 20 points in 10 straight games: Jamal Murray (12), 2/2/16 - 3/12/16
- Scored 20 points in 11 straight games: Jamal Murray (12), 2/2/16 - 3/12/16
- Scored 20 points in 12 straight games: Jamal Murray (12), 2/2/16 - 3/12/16
- Scored 20 points in 15 straight games: Dan Issel (18), 12/1/69
- Scored 25 points in two straight games: Immanuel Quickley (2), 2/22/20-2/25/20
- Scored 25 points in three straight games: Tayshaun Prince (3), 3/11/01-3/17/01
- Scored 30 points in two straight games: Jodie Meeks vs. Appalachian State (46), 12/20/08; vs. TENNESSEE STATE (32), 12/22/08
- Scored 30 points in three straight games: Dan Issel (6) 2/14/70 - 3/2/70
- Scored in double figures in 10 straight games: Immanuel Quickley (20), 12/28/19-3/7/20
- Scored in double figures in 15 straight games: Immanuel Quickley (20), 12/28/19-3/7/20
- Scored in double figures in 20 straight games: Immanuel Quickley (20), 12/28/19-3/7/20 Scored in double figures in 25 straight games: Malik Monk
- (30), 11/11/16-2/28/17
- Scored in double figures in 30 straight games: Malik Monk (30), 11/11/16-2/28/17
- Scored in double figures in 33 straight games: Jamal Murray (34), 11/17/15 3/19/16
- Scored in double figures in 34 straight games: Jamal Murray (34), 11/17/15 - 3/19/16
- Scored in double figures in 35 straight games: Kenny Walker (36), 11/14/85 - 3/22/86
- Five players scored in double figures: Kellan Grady (19), Daimion Collins (14), Oscar Tshiebwe (14), Keion Brooks Jr. (13), Davion Mintz (13), TyTy Washington Jr. (10) vs. ROB-ERT MORRIS, 11/12/21
- Six players scored in double figures: Kellan Grady (19), Daimion Collins (14), Oscar Tshiebwe (14), Keion Brooks Jr. (13), Davion Mintz (13), TyTy Washington Jr. (10) vs. ROBERT MORRIS, 11/12/21
- Seven players scored in double figures: Randolph Morris (17), Kelenna Azubuike (15), Patrick Sparks (14), Chuck Hayes (12), Rajon Rondo (11), Ravi Moss (10) and Ramel Bradley (10) vs. MISSISSIPPI STATE 2/19/05
- Four players with 15 or more points: Kevin Knox (22), Quade Green (18), Shai Gilgeous-Alexander (17), Wenyen Gabriel (15) vs. OLE MISS, 2/28/18

DOUBLE-DOUBLES

- **Double-double:** Oscar Tshiebwe (24 points, 16 rebounds) vs. MOUNT ST. MARY'S, 11/16/21
- Triple-double: Isaiah Briscoe (19 points, 11 rebounds, 10 assists) at Ole Miss, 12/29/16

- 20-10 (rebs) game: Oscar Tshiebwe (24 points, 16 rebounds) vs. MOUNT ST. MARY'S, 11/16/21
- 20-10 (assts) game: De'Aaron Fox (24 points, 10 assists) vs. North Carolina, 12/17/16 20-15 game: Oscar Tshiebwe (24 points, 16 rebounds) vs.
- MOUNT ST. MARY'S, 11/16/21
- 30-10 game: Tayshaun Prince (31 points, 11 rebounds) vs. NORTH CAROLINA, 12/9/01 Back-to-back 20-10 games: PJ Washington (20 p, 13 r) vs.
- KANSAS, 1/26/19; (26 p, 12 r) at Vanderbilt, 1/29/19 Three straight 20-10 games: Julius Randle (23 p, 16 r) vs. UNC
- ASHEVILLE, 11/8/13; (22 p, 14 r) vs. NORTERN KENTUCKY, 11/10/13; (27 p, 13 r) vs. Michigan State, 11/12/13 Double-double in points and rebs.: Oscar Tshiebwe (24
- points, 16 rebounds) vs. MOUNT ST. MARY'S, 11/16/21
- Double-double in points and assists: Sahvir Wheeler (16 points, 10 assists) vs. Duke, 11/9/21
- Double-double in points and blocks: Never Double-double in points and steals: Never
- Double-double in two consecutive games: Oscar Tshiebwe (17 p, 20 r) vs. Duke, 11/9/21; (14 p, 20 r) vs. ROBERT MORRIS, 11/12/21, vs. MOUNT ST. MARY'S (24 p, 16 r), 11/16/21
- Double-double in three consecutive games: Oscar Tshiebwe (17 p, 20 r) vs. Duke, 11/9/21; (14 p, 20 r) vs. ROBERT MORRIS, 11/12/21, vs. MOUNT ST. MARY'S (24 p, 16 r),
- Double-double in four consecutive games: Julius Randle (4), 3/12/14 - 3/30/14
- Double-double in five consecutive games: Julius Randle (6), 2/27/14 - 3/15/14
- Double-double in six consecutive games: Julius Randle (6), 2/27/14 - 3/15/14
- Double-double in seven consecutive games: Julius Randle (7), 11/8/13 - 11/27/13
- Double-double in 10 consecutive games: Jim Andrews (10), 12/16/72 - 1/27/73
- Two players record double-doubles: Oscar Tshiebwe (17 points, 20 rebounds), Sahvir Wheeler (16 points, 10 assists) vs. Duke, 11/9/21
- Three players record double-doubles: PJ Washington (20 points, 13 rebounds), Reid Travis (18 points, 12 rebounds), Keldon Johnson (15 points, 10 rebounds) vs. KANSAS,
- Four players record double-doubles: Jack Givens (30 pts, 13 rebs), Kyle Macy (16 pts, 10 assts), Mike Phillips (22 pts, 18 rebs), Rick Robey (23 pts, 13 rebs) vs. SMU 11/26/77
- Five players record double-doubles: Never

FIELD GOALS

- Made 12 FG in a game: EJ Montgomery (12) vs. FAIRLEIGH **DICKINSON**, 12/7/18
- Made 15 FG in a game: Malik Monk (18) vs. North Carolina, 12/17/16
- Made 16 FG in a game: Malik Monk (18) vs. North Carolina, 12/17/16
- Made 17 FG in a game: Malik Monk (18) vs. North Carolina,
- Made 18 FG in a game: Malik Monk (18) vs. North Carolina, 12/17/16
- Made 19 FG in a game: Dan Issel (19) at Alabama. 2/23/70 Made 20 FG in a game: Dan Issel (23) at Ole Miss, 2/7/70
- Made 21 FG in a game: Dan Issel (23) at Ole Miss, 2/7/70
- Made 22 FG in a game: Dan Issel (23) at Ole Miss, 2/7/70
- Made 23 FG in a game: Dan Issel (23) at Ole Miss, 2/7/70
- Made 24 FG in a game: Never Attempted 17 FG in a game: Brandon Boston Jr. (17) vs. LSU,
- 1/23//21 Attempted 18 FG in a game: Brandon Boston Jr. (20) vs. RICH-
- MOND, 11/29/20 Attempted 19 FG in a game: Brandon Boston Jr. (20) vs. RICH-
- MOND, 11/29/20 Attempted 20 FG in a game: Brandon Boston Jr. (20) vs. RICH-
- MOND, 11/29/20 Attempted 25 FG in a game: Malik Monk (28) vs. North Caro-

3-POINTERS

- Made 5 3-pointers in a game: Dontaie Allen (6) vs. Mississippi State, 3/11/21
- Made 6 3-pointers in a game: Dontaie Allen (6) vs. Mississippi State, 3/11/21
- Made 7 3-pointers in a game: Dontaie Allen (7) at Mississippi State, 1/2/21
- Made 8 3-pointers in a game: Immanuel Quickley (8) at Texas A&M. 2/25/20
- Made 9 3-pointers in a game: Jodie Meeks (10) at Tennessee. 1/13/09
- Made 10 3-pointers in a game: Jodie Meeks (10) at Tennes-
- Made 11 3-pointers in a game: Never

lina, 12/17/16

- Two players made at least 5 3-pointers in a game: Davion Mintz (6), Brandon Boston Jr. (6) vs. SOUTH CAROLINA, 3/6/21
- Two players made at least 6 3-pointers in a game: Davion Mintz (6), Brandon Boston Jr. (6) vs. SOUTH CAROLINA,
- Two players made at least 7 3-pointers in a game: Never Attempted 10 3-pointers in a game: Dontaie Allen (13) vs. Mississippi State, 3/11/21
- Attempted 15 3-pointers in a game: Jodie Meeks (15) at Tennessee, 1/13/09
- Attempted 16 3-pointers in a game: Derrick Miller (16) vs. LSU 2/15/90
- Attempted 17 3-pointers in a game: Derrick Miller (19) at Kansas 12/9/89
- Attempted 18 3-pointers in a game: Derrick Miller (19) at Kansas 12/9/89
- Attempted 19 3-pointers in a game: Derrick Miller (19) at Kansas 12/9/89
- Attempted 20 3-pointers in a game: Never
- Made a 3-pointer in 10 straight games: Immanuel Quickley (11), 2/1/20 - 3/7/20
- Made a 3-pointer in 15 straight games: Jamal Murray (36), 11/13/15 - 3/19/16; Derek Willis (17), 1/12/16 - 3/17/16 Made a 3-pointer in 20 straight games: Jamal Murray (36),
- 11/13/15 3/19/16 Made a 3-pointer in 30 straight games: Jamal Murray (36),
- 11/13/15 3/19/16 Made two 3-pointers in 10 straight games: Kevin Knox (11), 2/10/16 - 3/11/18
- Made three 3-pointers in 10 straight games: Gerald Fitch (20), 1/14/03 - 3/23/03
- Made three 3-pointers in 15 straight games: Gerald Fitch (20), 1/14/03 - 3/23/03
- Made three 3-pointers in 20 straight games: Gerald Fitch (20), 1/14/03 - 3/23/03
- Made three 3-pointers in 25 straight games: Keith Bogans (29), 3/14/02 - 2/26/03

FREE THROWS

- Made 8 FT in a game: Olivier Sarr (8) at Ole Miss, 3/2/21 Made 9 FT in a game: Olivier Sarr (14) vs. VANDERBILT,
- Made 10 FT in a game: Olivier Sarr (14) vs. VANDERBILT, 1/5/21
- Made 11 FT in a game: Olivier Sarr (14) vs. VANDERBILT, 1/5/21
- Made 12 FT in a game: Olivier Sarr (14) vs. VANDERBILT, 1/5/21
- Made 13 FT in a game: Olivier Sarr (14) vs. VANDERBILT,
- Made 14 FT in a game: Olivier Sarr (14) vs. VANDERBILT,
- Made 15 FT in a game: Rodrick Rhodes (16) vs. Ole Miss, 1/18/95 Made 16 FT in a game: Rodrick Rhodes (16) vs. Ole Miss,
- 1/18/95 Made 17 FT in a game: Dwight Anderson (18) vs. MISSISSIPPI
- STATE, 2/12/79 Made 18 FT in a game: Dwight Anderson (18) vs. MISSISSIPPI STATE, 2/12/79
- Made 18 FT in a game: Never
- Attempted 10 FT in a game: Olivier Sarr (10) at Ole Miss,
- Attempted 15 FT in a game: Olivier Sarr (17) vs. VANDERBILT,
- 1/2/21 Attempted 20 FT in a game: PJ Washington (20) vs. Kansas State, 3/22/18
- Attempted 25 FT in a game: Never
- Made 20 Straight FT: Immanuel Quickley (20), 2/22/20 -
- Made 30 Straight FT: Tyler Herro (38), 2/16/19 3/29/19

REBOUNDS

- 15 Rebs: Oscar Tshiebwe (16) vs. MOUNT ST. MARY'S, 11/16/21
- 16 Rebs: Oscar Tshiebwe (16) vs. MOUNT ST. MARY'S, 11/16/21
- 17 Rebs: Oscar Tshiebwe (20) vs. ROBERT MORRIS, 11/12/21
- 17 Rebs: Oscar Tshiebwe (20) vs. ROBERT MORRIS, 11/12/21
 19 Rebs: Oscar Tshiebwe (20) vs. ROBERT MORRIS, 11/12/21
- 20 Rebs: Oscar Tshiebwe (20) vs. ROBERT MORRIS, 11/12/21
- 25 Rebs: Mike Phillips (28) vs. TENNESSEE, 1/10/76 30 Rebs: Cotton Nash (30) vs. OLE MISS, 2/8/64
- 34 Rebs: Bob Burrow (34) vs. TEMPLE, 12/10/55 35 Rebs: Never
- 20+ Rebs in two consecutive games: Oscar Tshiebwe (2). 11/9/21 - 11/12/20 10+ Rebs in three consecutive games: Oscar Tshiebwe (3),
- 11/9/21 11/16/21
- 10+ Rebs in four consecutive games: Julius Randle (4),



THE LAST TIME UK ...

3/21/14 - 3/30/14

10+ Rebs in five consecutive games: Julius Randle (10), 2/12/14 - 3/15/14

10+ Rebs in six consecutive games: Julius Randle (10), 2/12/14 - 3/15/14

10+ Rebs in seven consecutive games: Julius Randle (10), 2/12/14 - 3/15/14

10+ rebs in eight consecutive games: Julius Randle (10), 2/12/14 - 3/15/14

10+ rebs in nine consecutive games: Julius Randle (10), 2/12/14 - 3/15/14

10+ rebs in 10 consecutive games: Julius Randle (10), 2/12/14 - 3/15/14

Two players had 10 rebounds: Isaiah Jackson (10), Lance Ware (10) at Missouri, 2/3/21

Three players had 10 rebounds: Isaiah Jackson (14), Olivier Sarr (11), Brandon Boston Jr. vs. RICHMOND, 11/29/20

ASSISTS

6 assists: Sahvir Wheeler (8) vs. MOUNT ST. MARY'S, 11/16/21
7 assists: Sahvir Wheeler (8) vs. MOUNT ST. MARY'S, 11/16/21
8 assists: Sahvir Wheeler (8) vs. MOUNT ST. MARY'S, 11/16/21
9 assists: Sahvir Wheeler (12) vs. MOERT MORRIS, 11/12/21
10 assists: Sahvir Wheeler (12) vs. ROBERT MORRIS, 11/12/21
11 assists: Sahvir Wheeler (12) vs. ROBERT MORRIS, 11/12/21
12 assists: Sahvir Wheeler (12) vs. ROBERT MORRIS, 11/12/21
13 assists: Tyler Ulis (14) vs. LSU, 3/5/16
14 assists: Tyler Ulis (14) vs. LSU, 3/5/16
15 assists: John Wall (16) vs. HARTFORD, 12/29/09
16 assists: John Wall (16) vs. HARTFORD, 12/29/09
17 assists: Never
5+ assists in four consecutive games: Ashton Hagans (17), 11/18/19 - 1/29/20
8+ assists in two consecutive games: Sahvir Wheeler (3),

BLOCKS

11/9/21 - 11/16/21

4 blocks: Daimion Collins (4) vs. ROBERT MORRIS, 11/12/21 5 blocks: Isaiah Jackson (7) vs. ALABAMA, 1/12/21 6 blocks: Isaiah Jackson (7) vs. ALABAMA, 1/12/21 7 blocks: Isaiah Jackson (7) vs. ALABAMA, 1/12/21 8 blocks: Isaiah Jackson (8) vs. Kansas, 12/1/20 9 blocks: Willie Cauley-Stein (9) vs. BOISE STATE, 12/10/13 10 blocks: Nerlens Noel (12) at Ole Miss, 1/29/13 11 blocks: Nerlens Noel (12) at Ole Miss, 1/29/13 12 blocks: Nerlens Noel (12) at Ole Miss, 1/29/13 13 blocks: Never

STEALS

4 steals: Brandon Boston Jr. (4) vs. AUBURN, 2/13/21 5 steals: Ashton Hagans (5) vs. TEXAS A&M, 1/8/19 6 steals: Ashton Hagans (8) vs. North Carolina, 12/22/18 7 steals: Ashton Hagans (8) vs. North Carolina, 12/22/18 8 steals: Ashton Hagans (8) vs. North Carolina, 12/22/18 9 steals: Never

3+ steals in five consecutive games: Ashton Hagans (7), 12/22/18 - 1/19/19

3+ steals in 10 consecutive games: Never

MINUTES

Played every minute: Immanuel Quickley (40) at Arkansas, 1/18/20

Played 40+ minutes: Devin Askew (43), Davion Mintz (41) at Mississippi State, 1/2/21

Played more than 50 minutes: Patrick Patterson (50) vs. VAN-DERBILT, 1/12/08

FOULS

Fouled out: Isaiah Jackson vs. Mississippi State, 3/11/21 Two players fouled out: Isaiah Jackson and Davion Mintz at Vanderbilt, 2/17/21

Three players fouled out: Terrence Clarke, Isaiah Jackson, Olivier Sarr, Lance Ware vs. North Carolina, 12/19/20
Four players fouled out: Terrence Clarke, Isaiah Jackson, Olivier Sarr, Lance Ware vs. North Carolina, 12/19/20

Technical foul: UK bench at Vanderbilt 2/17/21

TEAM

WINS/LOSSES

Won 10 straight games: 10, 1/8/19 - 2/9/19
Won 20 straight games: 38, 11/14/14 - 3/28/15
Won 30 straight games: 38, 11/14/14 - 3/28/15
Won 40 straight games: Never
Lost consecutive games: 2, 3/11/21 - 11/9/21
Lost three straight games: 4, 1/26/21 - 2/9/21
Lost four straight games: 4, 1/26/21 - 2/9/21
Lost five straight games: 6, 11/29/20 - 12/26/20
Lost six straight games: 6, 11/29/20 - 12/26/20
Lost 10 straight games: Never

STARTS

Started four freshmen: Devin Askew, Brandon Boston Jr., Terrence Clarke, Isaiah Jackson vs. Georgia Tech, 12/6/20
Started five freshmen: Hamidou Diallo, Shai Gilgeous-Alexander, Kevin Knox, Nick Richards, PJ Washington vs. Kansas State, 3/22/18

SCORING

Scored 90 or more points: 100 vs. ROBERT MORRIS, 11/12/21 (W, 100-60)

Scored 90 or more points (SEC game): 92 vs. SOUTH CARO-LINA, 3/6/21 (W, 92-64)

Scored 100 or more points: 100 vs. ROBERT MORRIS, 11/12/21 (W. 100-60)

Scored 100 or more points (SEC game): 100 vs. TEXAS A&M, 1/3/17 (W, 100-58)

Scored 110 or more points: 115 vs. Arizona State, 11/28/16 (W, 115-69)

Scored 110 or more points (SEC game): 110 vs. AUBURN, 2/21/15 (W, 110-75)

Scored 120 or more points: 120 at Vanderbilt, 2/7/96 (W, 120-81)

Scored 120 or more points (SEC game): 120 at Vanderbilt, 2/7/96 (W, 120-81)

Scored 130 or more points: 143 vs. Georgia, 2/27/56 (W, 143-66)

Scored 140 or more points: 143 vs. Georgia, 2/27/56 (W, 143-66)

Scored 150 or more points: Never

Scored less than 50 points: 48 vs. Vanderbilt, 3/15/13 (L,

Scored 100 points in two consecutive games: vs. CLEVELAND STATE (11/23/16), vs. UT MARTIN (11/25/16), vs. Arizona State (11/28/16)

Scored 100 Points in three consecutive games: vs. CLEVE-LAND STATE (11/23/16), vs. UT MARTIN (11/25/16), vs. Arizona State (11/28/16)

Scored 100 points in consecutive SEC games: 2/27/56 - 3/3/56

SHOOTING PERCENTAGES

Shot 70% from the field: .722 vs. MISSISSIPPI STATE, 2/15/86

Shot 65% from the field: .667 vs. UIC, 11/26/17 Shot 30% or less from the field: .281 at Texas A&M (1/10/15)

Allowed 50% shooting: .508 vs. Duke, 11/9/21 Allowed 60% shooting: .640 at Florida, 3/4/07

Allowed 30% or less shooting: .299 vs. Kansas, 12/1/20 (20-67)

Allowed 20% or less shooting: .197 vs. MONTANA STATE, 11/23/14 (12-61)

FREE THROWS

Shot 90% or better from FT line: 24-25 (.960) at Vanderbilt, 2/17/21

Shot 100% from FT Line: 10-10 vs. FLORIDA, 2/22/20 Shot 50% or less from FT line: .500 (10-20) at Georgia, 1/7/20 Attempted 40 FT: vs. TENNESSEE STATE (41), 11/23/18 Attempted five or less FT: vs. SOUTH CAROLINA (4), 1/21/06 Made 30 FT: 31 vs. MISSISSIPPI STATE, 2/4/20 (31-36)

3-POINTERS

Hit 0 3-pointers: 0 vs. RICHMOND, 11/29/20 (0-10) Hit 10 3-pointers: 12 vs. ROBERT MORRIS, 11/12/21 (12-23) Hit 11 3-pointers: 12 vs. ROBERT MORRIS, 11/12/21 (12-23) Hit 12 3-pointers: 12 vs. ROBERT MORRIS, 11/12/21 (12-23)

Hit 12 3-pointers: 12 vs. ROBERT MORRIS, 11/12/21 (12-23) Hit 13 3-pointers: 13 vs. SOUTH CAROLINA, 3/6/21 (13-27) Hit 14 3-pointers: 14 vs. ARKANSAS, 2/9/21 (14-26)

Hit 15 3-pointers: 15 vs. GEORGIA, 3/1/12 (15-27) Hit 16 3-pointers: 16 vs. UNC ASHEVILLE, 12/23/96 (16-33)

Hit 17 3-pointers: 20 vs. LSU, 3/4/95 (20-35) Hit 18 3-pointers: 20 vs. LSU, 3/4/95 (20-35) Hit 19 3-pointers: 20 vs. LSU, 3/4/95 (20-35)

Hit 20 3-pointers: 20 vs. LSU, 3/4/95 (20-35) **Hit 21 3-pointers:** 21 vs. North Carolina, 12/27/89 (21-48)

Hit 22 3-pointers: Never

SCORING MARGINS

Won game by 50 points or more: 58 vs. MONTANA STATE (W, 86-28), 11/23/14

Won game by 60 points or more: 62 vs. VANDERBILT (W, 106-44), 3/5/03

Won game by 70 points or more: 74 vs. UT MARTIN (W, 124-50), 11/26/94

Lost game by 20 points or more: 20 vs. ALABAMA (L, 85-65), 1/12/21

Lost game by 30 points or more: 34 vs. Duke (L, 118-84), 11/6/18

Lost game by 40 points or more: 41 at Vanderbilt (L, 93-52), 2/12/08

Lost game by 50 points or more: 55 at Kansas (L, 150-95), 12/9/89

Lost game by 60 points or more: 70 at Central (L, 87-17), 1/28/1910

Lost game by 70 points or more: 70 at Central (L, 87-17), 1/28/1910

Game decided by one point: vs. Mississippi State, 3/11/21 (L, 74-73)

Game decided by two or fewer points: vs. Mississippi State, 3/11/21 (L, 74-73)

Game decided by three or fewer points: vs. Mississippi State, 3/11/21 (L, 74-73)

Two consecutive games decided by one point: vs. NORTH CAROLINA (W, 73-72), 12/3/11; at Indiana (L, 73-72), 12/10/11

Three consecutive games decided by one point: Never Two consecutive games decided by two or fewer points: Arkansas (L, 81-80), 2/9/21; Auburn (W, 82-80), 2/13/21

Three consecutive games decided by three or fewer points: at Auburn (L, 99-97 OT), 2/11/74, vs. TENNESSEE (W, 61-58), 2/16/74 and at Ole Miss (L, 61-60), 2/18/74

COMEBACKS

Came back from 10-point deficit for win: 71-70 at Florida (3/7/20); Trailed by 18 at 59-41 (11:48 in 2nd)
Came back from 11-point deficit for win: 71-70 at Florida

(3/7/20); Trailed by 18 at 59-41 (11:48 in 2nd)

Came back from 12-point deficit for win: 71-70 at Florida

Came back from 12-point deficit for win: 71-70 at Florida (3/7/20); Trailed by 18 at 59-41 (11:48 in 2nd)
Came back from 13-point deficit for win: 71-70 at Florida

(3/7/20); Trailed by 18 at 59-41 (11:48 in 2nd)

Came back from 14-point deficit for win: 71-70 at Florida

(3/7/20); Trailed by 18 at 59-41 (11:48 in 2nd)

Came back from 15-point deficit for win: 71-70 at Florida (3/7/20); Trailed by 18 at 59-41 (11:48 in 2nd)

(3/7/20); Trailed by 18 at 59-41 (11:48 in 2nd)

Came back from 16-point deficit for win: 71-70 at Florida

(3/7/20); Trailed by 18 at 59-41 (11:48 in 2nd)

Came back from 17-point deficit for win: 71-70 at Florida

(3/7/20); Trailed by 18 at 59-41 (11:48 in 2nd)

Came back from 18-point deficit for win: 71-70 at Florida (3/7/20); Trailed by 18 at 59-41 (11:48 in 2nd)

(3/7/20); Trailed by 18 at 59-41 (11:48 in 2nd)

Came back from 19-point deficit for win: 73-67 vs. Vanderbilt (2/28/17); Trailed by 19 at 25-6 (8:03 in 1st)

Came back from 20-point deficit for win: 82-79 at Vanderbilt (2/22/97); Trailed by 22 at 40-18 (3:51 in 1st)

Came back from 30-point deficit for win: 99-95 at LSU (2/15/94); Trailed by 31 at 68-37 (15:34 in 2nd)

Came back from 31-point deficit for win: 99-95 at LSU (2/15/94); Trailed by 31 at 68-37 (15:34 in 2nd)

REBOUNDS

Pulled down 50 rebounds: 54 (21-33) vs. RICHMOND, 11/29/20

Pulled down 55 rebounds: 59 (20-39) vs. Arizona State, 11/28/16

Pulled down 60 rebounds: 62 (19-43) vs. Morehead State, 12/16/95

OVERTIME GAMES

Played an overtime game: at Mississippi State, 1/2/21 (W, 78-73 2OT)

Won an overtime game: at Mississippi State, 1/2/21 (W, 78-73 2OT)

Lost an overtime game: vs. Auburn, 3/31/19 (L, 77-71 OT)
Played an SEC overtime game: at Mississippi State, 1/2/21
(W, 78-73 2OT)

Won an SEC overtime game: at Mississippi State, 1/2/21 (W, 78-73 2OT)

Lost an SEC overtime game: at Texas A&M, 2/20/16 (L, 79-77 OT)

Played an overtime game in SEC Tournament: vs. Texas A&M, 3/13/16 (W, 82-77 OT)

Won an overtime game in SEC Tournament: vs. Texas A&M, 3/13/16 (W, 82-77 OT)

Played an overtime game in NCAA Tournament: vs. Auburn, 3/31/19 (L, 77-71 OT)

Won an overtime game in NCAA Tournament: vs. St. Bonaventure, 3/16/00 (W, 85-80 2OT)

Lost an overtime game in NCAA Tournament: vs. Auburn, 3/31/19 (L, 77-71 OT)

Played two overtimes: at Mississippi State, 1/2/21 (W, 78-73 2OT)

2OT) Played three overtimes: vs. TEMPLE 12/7/57 (W, 85-83)

Played three overtimes: vs. TEMPLE 12/7/57 (W, 85-83 Played four or moreovertimes: Never

Played two consecutive overtime games: 1/6/15 vs. OLE MISS (W, 89-86) and 1/10/15 at Texas A&M (70-64) Played three consecutive overtime games: Never

THE LAST TIME A UK OPPONENT ...

INDIVIDUALS

SCORING

Scored 25 points: Trevor Keels (25), Duke, 11/9/21 Scored 30 points: Bubba Parham (35), VMI, 11/21/18 Scored 35 Points: Bubba Parham (35), VMI, 11/21/18 Scored 40 points: Elston Turner (40), Texas A&M, 1/12/13 Scored 45 points: David Robinson (45), Navy, 1/25/87 Scored 50 points: Austin Carr (50), Notre Dame, 12/29/79 Scored 60 points: Pete Maravich (64), LSU, 2/21/70 Scored 65 points: Never

Two players had 20 points: Trevor Keels (25), Paolo Banchero (22), Duke, 11/9/21

Three players had 20 points: R.J. Barrett, Zion Williamson, Cam Reddish, Duke, 11/6/18

Two players had 30 points: Ronnie Henderson (36) and Claren Ceasar (32), LSU, 2/15/94

Five players scored in double figures: LSU, 2/18/20

FIELD GOALS

Made 15 FG in a game: David Robinson (17), Navy, 1/25/87 Made 16 FG in a game: David Robinson (17), Navy, 1/25/87 Made 17 FG in a game: David Robinson (17), Navy, 1/25/87 Made 18 FG in a game: Steve Downing (19), Indiana, 12/11/71 Made 19 FG in a game: Steve Downing (19), Indiana, 12/11/71 Made 20 FG in a game: Johnny Neumann (20), Ole Miss,

Made 21 FG in a game: Austin Carr (21), Notre Dame, 12/29/70

Made 22 FG in a game: Austin Carr (22). Notre Dame, 3/12/70 Made 23 FG in a game: Pete Maravich (23), LSU, 2/21/70 Made 24 FG in a game: Never

Attempted 17 FG in a game: Trevor Keels (18), Duke, 11/9/21 Attempted 18 FG in a game: Trevor Keels (18), Duke, 11/9/21 Attempted 19 FG in a game: Jermaine Couisnard (22), South Carolina, 1/15/20

Attempted 20 FG in a game: Jermaine Couisnard (22), South Carolina, 1/15/20

Attempted 25 FG in a game: R.J. Barrett (26), Duke, 11/6/18 Attempted 30 FG in a game: Freeman Williams (40), Portland State 12/16/17

Attempted 35 FG in a game: Freeman Williams (40), Portland State, 12/16/17

Attempted 40 FG in a game: Freeman Williams (40), Portland State, 12/16/17

Attempted 45 FG in a game: Johnny Neumann (50), Ole Miss,

Attempted 50 FG in a game: Johnny Neumann (50), Ole Miss,

Attempted 53 FG in a game: Pete Maravich (53), LSU, 2/22/69 Attempted 54 FG in a game: Never

3-POINTERS

Made 5 3-pointers in a game: Savion Flagg (5), Texas A&M, 2/25/20

Made 6 3-pointers in a game: Armoni Brooks (6), Houston.

Made 7 3-pointers in a game: Bubba Parham (10), VMI,

Made 8 3-pointers in a game: Bubba Parham (10), VMI, 11/18/18

Made 9 3-pointers in a game: Bubba Parham (10), VMI, 11/18/18

Made 10 3-pointers in a game: Bubba Parham (10), VMI, 11/18/18

Made 11 3-pointers in a game: Corey Allmond (11), Sam Houston State, 11/19/2009

Made 12 3-pointers in a game: Never

Attempted 10 3-pointers in a game: Santiago Vescovi (11), Tennessee, 2/8/20

Attempted 15 3-pointers in a game: Bubba Parham (16), VMI, 11/18/18

Attempted 16 3-pointers in a game: Bubba Parham (16), VMI,

Attempted 17 3-pointers in a game: Chris Jackson (17), LSU,

Attempted 18 3-pointers in a game: Jeff Boschee (18), Kansas,

Attempted 19 3-pointers in a game: Never

FREE THROWS

Made 10 FT in a game: John Fulkerson (10), Tennessee,

Made 11 FT in a game: Samir Doughty (14), Auburn, 2/1/20 Made 12 FT in a game: Samir Doughty (14), Auburn, 2/1/20 Made 13 FT in a game: Samir Doughty (14), Auburn, 2/1/20 Made 14 FT in a game: Samir Doughty (14), Auburn, 2/1/20 Made 15 FT in a game: Brenton Williams (15), South Carolina,

Made 16 FT in a game: Dan Cross (16), Florida, 2/18/95 Made 17 FT in a game: John Mengelt (17), Auburn, 3/2/70 Made 18 FT in a game: Pete Maravich (18), LSU, 2/21/70 Made 19 FT in a game: Never

Attempted 15 FT in a game: Samir Doughty (15), Auburn, 2/1/20

Attempted 20 FT in a game: Harding McCaleb (25), Louisville, 2/22/16

Attempted 25 FT in a game: Harding McCaleb (25), Louisville, 2/22/16

Attempted 26 FT in a game: Never

REBOUNDS

15 Rebs: Dedric Lawson (15), Kansas, 1/26/19 16 Rebs: Kennedy Meeks (17), North Carolina, 3/26/17 17 Rebs: Kennedy Meeks (17), North Carolina, 3/26/17 18 Rebs: Sean May (19), North Carolina, 12/4/04 19 Rebs: Sean May (19), North Carolina, 12/4/04 20 Rebs: Andrew DeClercq (20), Florida, 1/18/94 25 Rebs: Leon Douglas (25), Alabama, 1/20/75 30 Rebs: Kenneth Stanley (30), USC, 12/4/61

31 Rebs: Never

Two players had 10 rebounds: Desean Murray (11) and Anfernee McLemore (11), Auburn, 2/4/18

Three players had 10 rebounds: Craig Victor II (12), Tim Quar-

terman (10), Ben Simmons (10), LSU, 1/5/16

10 assists: Tonny Trocha-Morelos (10), Texas A&M, 3/4/2017 11 assists: Dwyane Wade (11), Marquette, 3/29/03 12 assists: Edgar Padilla (12), UMass, 3/30/96 13 assists: Billy McCaffrey (14), Vanderbilt, 1/13/93 14 assists: Billy McCaffrey (14), Vanderbilt, 1/13/93 15 assists: Eric Richardson (15), Alabama, 2/4/84 16 assists: Never

BLOCKS 5 blocks: Dylan Disu (5), Vanderbilt, 1/29/20 6 blocks: Sagaba Konate (7), West Virginia, 1/27/18 7 blocks: Sagaba Konate (7), West Virginia, 1/27/18 8 blocks: Jarvis Varnado (10), Mississippi State, 1/15/08 9 blocks: Jarvis Varnado (10), Mississippi State, 1/15/08 10 blocks: Jarvis Varnado (10), Mississippi State, 1/15/08 11 blocks: Samaki Walker (11), Louisville, 1/1/95

12 blocks: Never

STEALS

5 steals: Ben Simmons (7), LSU, 3/5/16 6 steals: Ben Simmons (7), LSU, 3/5/16 7 steals: Ben Simmons (7), LSU, 3/5/16 8 steals: Never

TEAM

SCORING

Scored 90 or more points: 118, Duke, 11/6/18 (L, 118-84) Scored 90 or more points (SEC game): 90, Georgia, 3/4/09

Scored 100 or more points: 118, Duke, 11/6/18 (L, 118-84) Scored 100 or more points (SEC game): 101, Arakansas, 2/10/93 (L, 101-94)

Scored 110 or more points: 118, Duke, 11/6/18 (L, 118-84) Scored 110 or more points (SEC game): 110, Vanderbilt, 3/4/67 (L, 110-94)

Scored 120 or more points: 121, North Carolina, 12/27/89 (L, 121-110)

Scored 120 or more points (SEC game): Never

Scored 130 or more points: 150, Kansas, 12/9/89 (L, 150-95) Scored 140 or more points: 150, Kansas, 12/9/89 (L, 150-95) Scored 150 or more points: 150, Kansas, 12/9/89 (L, 150-95)

Scored 160 or more points: Never

Scored less than 50 points: 49, Eastern Kentucky, 11/8/19 (W, 91-49)

Scored less than 50 points (SEC game): 48, South Carolina, 2/5/19 (W, 76-48)

Scored less than 40 points: 39, West Virginia, 3/26/15 (W,

Scored less than 40 points (SEC game): 37, Missouri, 1/13/15 (W, 86-37)

Scored less than 30 points: 28, Montana State, 11/23/14 (W, 86-28)

Scored less than 30 points (SEC game): 26, Georgia Tech, 1/28/46 (W, 86-37)

Scored less than 20 points: 18, Western Ontario, 12/10/49 (W. 90-21)

Scored less than 20 points (SEC game): 18, Alabama, 2/10/40

Scored less than 10 points: 9, Tulane, 12/21/34 (W, 39-9) Scored less than 10 points (SEC game): Never Scored less than 5 points: Never

SHOOTING PERCENTAGES

Shot 70% from the field: Never

Shot 60% from the field: .640, Florida, 3/4/07 Shot 50% from the field: .508, Duke, 11/9/21

Shot 30% or less from the field: .250, Eastern Kentucky, 11/8/19 (16-64)

Shot 20% or less from the field: .197, Montana State, 11/23/14 (12-61)

Shot 10% or less from the field: Never (shooting percentages not recorded prior to 1947)

3-Pointers

Made 10 or more 3-pointer: 10, Texas A&M, 2/25/20 Made 15 or more 3-pointers: 19, VMI, 11/18/18 Made 20 or more 3-pointers: Never Made zero 3-pointers: 0, Auburn, 1/19/13 (0-15) Attempted 30 or more 3-pointers: 31, Utah Valley, 11/18/19

FREE THROWS

Shot 90% or better from FT line: 92.3 (12-13), Evansville, 11/12/19

Shot 100% from FT Line: 5-5, VMI, 11/18/18

Shot 50% or less from FT line: .450 (9-20), Louisville, 12/28/19 Attempted 40 FT: 44, Auburn, 2/1/20 (33-44)

Attempted five or less FT: 5, UAB, 11/29/19 (2-5) Made 30 FT: 33, Auburn, 2/1/20 (33-44)

REBOUNDS

Pulled down 50 rebounds: 54 (17-37), Florida, 2/4/17 Pulled down 20 offensive rebounds: 23, LSU, 2/18/20



RUPP ARENA AT CENTRAL BANK CENTER

Year-by-Year Records Percetange 2021-22 2-0 1.000 2020-21 5-6 .455 2019-20 16-2 .889 2018-19 17-1 944 2017-18 16-2 889 2016-17 15-2 .882 2015-16 17-0 1.000 2014-15 19-0 1 000 2013-14 16-2 .889 2012-13 16-2 .889 2011-12 18-0 1 000 15-0 2010-11 1.000 2009-10 18-0 1.000 2008-09 12-6 .667 14-4 2007-08 778 2006-07 14-2 .875 2005-06 10-5 .667 2004-05 14-1 .933 2003-04 11-2 846 2002-03 12-1 .923 2001-02 12-3 .800 2000-01 .917 11-1 1999-2000 14-0 1 000 1998-99 12-1 .923 1997-98 9-3 .750 1996-97 12-1 .923 13-0 1.000 1995-96 12-1 1994-95 .923 1993-94 13-1 .929 1992-93 16-0 1.000 1991-92 15-2 .882 1990-91 13-0 1.000 1989-90 13-2 .867 1988-89 8-6 571 1987-88 14-2 .875 13-2 1986-87 .867 1985-86 18-0 1 000 1984-85 11-3 786 16-0 1983-84 1.000 1982-83 14-1 .933 1981-82 15-1 .938 15-0 1980-81 1.000 1979-80 12-3 .800 1978-79 11-4 .733 1977-78 16-0 1.000 1976-77 12-2 .857 Total 617-77 .889

 Year Opened:
 1976

 First Game:
 Nov. 27, 1976

 All-Time Record:
 617-77 (88.9)

 Record Under Calipari:
 190-17 (91.8)

 Capacity:
 20,500

 Record Crowd:
 24,479 (1/20/10)

 Longest Win Streak:
 54 (11/9/10-12/1/12)

 Current Win Streak:
 3

Cats Rock at Rupp

The Wildcats are 617-77 (88.9%) in Rupp Arena. Among the most notable marks of dominance as the nation's toughest venue to play include:

- School record 54-game winning streak to begin the John Calipari era
- Kentucky is 336-46 (89.0%) in regular-season SEC games in Rupp
- The Wildcats set a program home record of 19 wins in 2014-15
- UK has gone undefeated at home in five of Calipari's 12 seasons
- Kentucky has a perfect mark in 13 of Rupp Arena's 45 seasons

600 Wins at Rupp in Record Time

With a victory over Fairleigh Dickinson on Dec. 7, 2019, Kentucky reached the 600-win mark at Rupp Arena faster than any other program in NCAA Division I level history. UK needed just 670 games to reach win No. 600 in Rupp Arena.

It took UCLA, which previously owned the fastest pace to 600 wins, 689 games in Pauley Pavilion. Only one other team, Kansas, achieved win No. 600 in fewer than 700 games at its home venue. The Jayhawks reached the significant win in their 699th game.

Cal Owns Longest Win Streaks in Rupp

With UK's 2011-12 season-opening victory over Marist, UK head coach John Calipari recorded his 34th consecutive win in Rupp Arena as UK's head coach. It broke former UK head coach Rick Pitino's longest streak of 33 games in the venue.

The winning streak reached as long as 54 games. Calipari didn't suffer his first loss in Rupp Arena until losing to Baylor in his fourth season, in 2012-13. The 54-game run, however, was his longest career home winning streak. He also had the second-longest streak in the arena as the Cats won 42 straight from March 4, 2014 to Nov. 25, 2016.

New Chairbacks, Fewer Seats

After receiving a \$16 million upgrade over the 2014-15 and 2015-16 seasons that enhanced the fan experience with the likes of a new Daktronics center-hung scoreboard, ribbons boards, new corner video boards and a new audio system, Rupp Arena is undergoing an additional transformation as a part of UK's new leasing agreement with the Lexington Center.

Chair-back seating in the upper-level sideline was installed in sections 211-217 and 228-234 for the 2019-20 season. Club areas are available to season ticket holders.

The new seating reduced Rupp Arena's capacity to 20,500.

Pack the House

Until reducing capacity for the 2019-20 season, Kentucky had led the nation in average home attendance in 20 of 24 seasons. That number included a Rupp Arena record of 24,110 in John Calipari's first season (2009-10) as head coach.

Kentucky averaged 20,160 fans during the 2019-20 season, the first season with a reduced capacity at 20,500. UK averaged 23,000-plus fans in seven of Calipari's first 10 seasons.

The Top-Ranked Team at Home

Kentucky has lost just four times at home as the Associated Press topranked team in the history of the program and just three times in Rupp Arena. Prior to the losses to Evansville (Nov. 12) and UCLA (Dec. 3, 2016), the other two losses came by just one point.

The Wildcats are 54-3 all-time as the AP No. 1 team in Rupp Arena since its opening in 1976. The first loss was to Auburn, 53-52, on Jan. 9, 1988.

Coach Cal in Rupp Arena

It's been downright difficult to beat Kentucky in Rupp Arena during the John Calipari era. UK is 190-17 (91.8%) in Rupp Arena under Calipari.

- Kentucky is 22-6 (78.6%) vs. Associated Press Top 25 opponents in Rupp in the Calipari era
- UK is 168-11 (93.9%) vs. AP unranked teams in Rupp under Calipari
- The Wildcats are 97-6 (94.2%) at home vs. nonconference foes under Calipari
- Calipari notched his 100th career win in Rupp Arena as Kentucky's coach with the Wildcats' 110-75 rout of Auburn on Feb. 21, 2014.
 It took Calipari 104 games to reach the century mark, the fastest of any UK coach

Cal Passes Hall for Rupp Record

With a 101-70 victory over Cleveland State on Nov. 23, 2016, John Calipari passed former UK head coach Joe B. Hall for most wins in Rupp Arena. Calipari currently has 190 wins inside the historic venue. Hall won 122.

2021-22 Opponent Breakdown

Robert Morris (Nov. 12)

All-time games in Rupp Arena: 3 UK record in Rupp vs. RMU: 3-0 Last time in Rupp Arena: UK, 100-60 (11/12/21)

Mount St. Mary's (Nov. 16)

All-time games in Rupp Arena: 2 UK record in Rupp vs. MSM: 2-0 Last time in Rupp Arena: UK, 80-55 (11/16/21)

Ohio (Nov. 19)

All-time games in Rupp Arena: 2 UK record in Rupp vs. OU: 2-0 Last time in Rupp Arena: UK, 79-74 (11/30/95)

Albany (Nov. 22)

All-time games in Rupp Arena: 1 UK record in Rupp vs. UA: 1-0 Last time in Rupp Arena: UK, 78-65 (11/13/15)

North Florida (Nov. 26)

All-time games in Rupp Arena: 0 UK record in Rupp vs. UNF: 0-0 Last time in Rupp Arena: First meeting

Central Michigan (Nov. 29)

All-time games in Rupp Arena: 1 UK record in Rupp vs. CMU: 1-0 Last time in Rupp Arena: UK, 84-52 (12/29/08)

Southern (Dec. 7)

All-time games in Rupp Arena: 0 UK record in Rupp vs. SU: 0-0 Last time in Rupp Arena: First meeting

Louisville (Dec. 22)

All-time games in Rupp Arena: 20 UK record in Rupp vs. UL: 16-4 Last time in Rupp Arena: UK, 78-70° (12/28/19)

Missouri (Dec. 29)

All-time games in Rupp Arena: 5 UK record in Rupp vs. UM: 5-0 Last time in Rupp Arena: UK, 71-59 (1/4/20)

High Point (Dec. 31)

All-time games in Rupp Arena: 3 UK record in Rupp vs. HPU: 3-0 Last time in Rupp Arena: UK, 75-55 (11/29/05)

Georgia (Jan. 8)

All-time games in Rupp Arena: 40 UK record in Rupp vs. UGA: 37-4 Last time in Rupp Arena: UK, 89-79 (1/21/20)

Tennessee (Jan. 15)

All-time games in Rupp Arena: 45 UK record in Rupp vs. UT: 38-7 Last time in Rupp Arena: UT, 82-71 (2/6/21)

Mississippi State (Jan. 25)

All-time games in Rupp Arena: 31 UK record in Rupp vs. MSU: 29-2 Last time in Rupp Arena: UK, 80-72 (2/4/20)

Vanderbilt (Feb. 2)

All-time games in Rupp Arena: 43 UK record in Rupp vs. VU: 41-2 Last time in Rupp Arena: UK, 77-74 (1/5/21)

Florida (Feb. 12)

UK record in Rupp Arena: 45 UK record in Rupp vs. UF: 36-9 Last time in Rupp Arena: UF, 71-67 (2/27/21)

Alabama (Feb. 19)

All-time games in Rupp Arena: 33 UK record in Rupp vs. UA: 27-6 Last time in Rupp Arena: UA, 85-65 (1/12/21)

LSU (Feb. 23)

All-time games in Rupp Arena: 33 UK record in Rupp vs. LSU: 27-6 Last time in Rupp Arena: UK, 82-69 (1/23/21)

Ole Miss (March 1)

All-time games in Rupp Arena: 32 UK record in Rupp vs. OM: 31-1 Last time in Rupp Arena: UK, 67-62 (2/15/20)



Pacard: 64-39 (621)

Record: 64-39 (.621)			
vs. No. 9 Duke	Nov. 9, 2021	L, 79-71	
at No. 19 Tennessee	Feb. 20, 2021	W, 70-55	
vs. No. 11 TENNESSEE at No. 18 Missouri	Feb. 6, 2021 Feb. 3, 2021	L, 82-71 L, 75-70	
at No. 9 Alabama	Jan. 26, 2021	L, 70-59	
vs. No. 22 North Carolina (Cleveland) vs. No. 7 Kansas (Indianapolis)	Dec. 19, 2020 Dec. 1, 2020	L, 75-63 L, 65-62	
vs. No. 15 AUBURN	Feb. 29, 2020	W, 73-66	
at No. 17 Auburn at No. 18 Texas Tech	Feb. 1, 2020 Jan. 25, 2020	L, 75-66 W, 78-76 ^{ot}	
vs. No. 3 LOUISVILLE	Dec. 28, 2019	W, 78-70 ^o	
vs. No. 5 Ohio State (Las Vegas) vs. No. 1 Michigan State (New York)	Dec. 21, 2019 Nov. 5, 2019	L, 71-65 W, 69-62	
vs. No. 14 Auburn (NCAAT)	Nov. 5, 2019 March 31, 2019	L ,77-71 ^{0T}	
vs. No. 11 Houston (NCAAT) vs. No. 19 Wofford (NCAAT)	March 29, 2019 March 23, 2019	W, 62-58 W, 62-56	
vs. No. 8 Tennessee (SECT)	March 16, 2019	L, 82-78	
at No. 7 Tennessee vs. No. 1 TENNESSEE	March 2, 2019 Feb. 16, 2019	L, 71-52 W, 86-69	
vs. No. 19 LSU	Feb. 13, 2019	L, 73-71	
vs. No. 9 KANSAS vs. No. 22 MISSISSIPPI STATE	Jan. 26, 2019 Jan. 22, 2019	W, 71-63 W, 76-55	
at No. 14 Auburn	Jan. 19, 2019	W, 76-55 W, 82-80 W, 80-72	
vs. No. 9 North Carolina (Chicago) vs. No. 4 Duke (Indianapolis)	Dec. 22, 2018 Nov. 6, 2018	L, 118-84	
vs. No. 13 Tennessee (SECT)	March 11, 2018	W, 77-72	
at No. 10 Auburn vs. No. 15 TENNESSEE	Feb. 14, 2018 Feb. 6, 2018	L, 76-66 L, 61-59	
at No. 7 West Virginia	Jan. 27, 2018	W, 83-76	
at No. 23 Tennessee vs. No. 4 Kansas (Chicago)	Jan. 6, 2018 Nov. 14, 2017	L, 76-65 L, 65-61	
vs. No. 6 North Carolina (NCAAT)	March 26, 2017	L, 75-73	
vs. No. 8 UCLA (NCAAT) vs. No. 19 Wichita State (NCAAT)	March 24, 2017 March 19, 2017	W, 86-75 W, 65-62	
vs. No. 13 FLORIDA	Feb. 25, 2017	W, 76-66	
at No. 24 Florida vs. No. 2 KANSAS	Feb. 4, 2017 Jan. 28, 2017	L, 88-66 L, 79-73	
vs. No. 24 SOUTH CAROLINA	Jan. 21, 2017	W, 85-69	
at No. 10 Louisville vs. No. 7 North Carolina (Las Vegas)	Dec. 21, 2016 Dec. 17, 2016	L, 73-70 W, 103-100	
vs. No. 11 UCLA	Dec. 3, 2016	L, 97-92	
vs. No. 13 Michigan State (New York) vs. No. 14 Indiana (NCAAT)	Nov. 15, 2016 March 19, 2016	W, 69-48 L, 73-67	
vs. No. 14 Indiana (NCAAT) vs. No. 17 Texas A&M (SECT)	March 19, 2016 March 13, 2016	W, 82-77	
at No. 4 Kansas vs. No. 16 LOUISVILLE	Jan. 30, 2016 Dec. 27, 2015	L, 90-84 W, 75-73	
vs. No. 5 Duke (Chicago)	Nov. 17, 2015	W, 74-63	
vs. No. 3 Wisconsin (NCAAT) vs. No. 8 Notre Dame (NCAAT)	April 4, 2015 March 28, 2015	L, 71-64 W, 68-66	
vs. No. 20 West Virginia (NCAAT)	March 26, 2015	W, 78-39	
vs. No. 21 Arkansas (SECT) vs. No. 18 ARKANSAS	March 15, 2015 Feb. 28, 2015	W, 78-63 W, 84-67	
at No. 4 Louisville	Dec. 27, 2014 Dec. 13, 2014	W, 84-67 W, 58-50 W, 84-70	
vs. No. 21 NORTH CAROLINA vs. No. 6 TEXAS	Dec. 15, 2014 Dec. 5, 2014	W, 63-51	
vs. No. 5 Kansas (Indianapolis)	Nov. 18, 2014	W, 72-40 L, 60-54	
vs. No. 18 UConn (NCAAT) vs. No. 12 Wisconsin (NCAAT)	April 7, 2014 April 5, 2014	W, 74-73	
vs. No. 7 Michigan (NCAAT) vs. No. 5 Louisville (NCAAT)	March 30, 3014 March 28, 2014	W, 75-72	
vs. No. 2 Wichita State (NCAAT)	March 23, 2014	W, 74-69 W, 78-76	
vs. No. 1 Florida (SECT) at No. 1 Florida	March 9, 2014	L, 61-60 L, 84-65	
vs. No. 3 FLORIDA	March 8, 2014 Feb. 15, 2014 Dec. 28, 2013	L, 69-59	
vs. No. 4 LOUISVILLE at No. 18 North Carolina	Dec. 28, 2013 Dec. 14, 2013	W, 73-66 L, 82-77	
vs. No. 20 Baylor (Dallas)	Dec. 6, 2013	L, 67-62	
vs. No. 2 Michigan State (Chicago) vs. No. 11 FLORIDA	Nov. 12, 2013 March 9, 2013	L, 78-74 W, 61-57	
at No. 7 Florida	Feb. 12, 2013	L, 69-52	
at No. 16 Ole Miss at No. 4 Louisville	Jan. 29, 2013	W, 87-74	
vs. No. 9 Duke (Atlanta)	Dec. 29, 2012 Nov. 13, 2012	L, 80-77 L, 75-68	
vs. No. 6 Kansas (NCAAT) vs. No. 17 Louisville (NCAAT)	April 2, 2012 March 31, 2012	W, 67-59 W, 69-61	
vs. No. 9 Baylor (NCAAT)	March 25, 2012	W, 82-70	
vs. No. 16 Indiana (NCAAT) vs. No. 22 Florida (SECT)	March 23, 2012 March 10, 2012	W, 87-71 W, 74-71	
at No. 16 Florida	March 4, 2012	W, 74-59	
vs. No. 8 FLORIDA vs. No. 4 LOUISVILLE	Feb. 7, 2012 Dec. 31, 2011	W, 78-58 W, 69-62	
vs. No. 5 NORTH CAROLINA	Dec. 3, 2011	W, 73-72 W, 75-65	
vs. No. 12 Kansas (New York) vs. No. 9 UConn (NCAAT)	Nov. 15, 2011	W, 75-65 L, 56-55	
vs. No. 7 North Carolina (NCAAT)	April 2, 2011 March 27, 2011	W, 76-69	
vs. No. 1 Ohio State (NCAAT) vs. No. 22 West Virginia (NCAAT)	March 25, 2011 March 19, 2011	W, 62-60 W, 71-63	
vs. No. 12 Florida (SECT)	March 13, 2011	W, 70-54	
vs. No. 21 VANDERBILT vs. No. 13 FLORIDA	March 1, 2011 Feb. 26, 2011	W, 68-66 W, 76-68	
at No. 21 Vanderbilt	Feb. 12, 2011	L, 81-77	
at No. 22 Louisville vs. No. 23 Notre Dame (Louisville)	Dec. 31, 2010 Dec. 8, 2010	W, 78-63 W. 72-58	
vs. No. 13 Washington (Maui)	Nov. 23, 2010	W, 72-58 W, 74-67	
vs. No. 6 West Virginia (NCAAT) vs. No. 15 Tennessee (SECT)	March 27, 2010 March 13, 2010	L, 73-66 W, 74-45	
at No. 19 Tennessee	Feb. 27, 2010	L, 74-65	
at No. 17 Vanderbilt vs. No. 12 TENNESSEE	Feb. 20, 2010 Feb. 13, 2010	W, 58-56 W, 73-62	
vs. No. 25 OLE MISS	Feb. 2, 2010	W, 85-75	
vs. No. 21 VANDERBILT vs. No. 14 UConn (New York)	Jan. 30, 2010 Dec. 9, 2009	W, 85-72	
vs. No. 14 Occilii (New York)	Dec. 5, 2009	W, 64-61 W, 68-66	

Calipari's Record at Kentucky ...

vs. No. 1	3-2	vs. Top 25	64-39
vs. Top 3	5-6	Home	22-6
vs. Top 5	12-11	Away	9-15
vs. Top 10	25-23	Neutral	33-18
vs. Top 15	40-28	SEC Tourney	6-2
vs Ton 20	53-35	NCAA Tourney	17-7

vs. AP Ranked Foes Under Cal Calipari Ahead of the Pack at Kentucky

Through 12 seasons at Kentucky, John Calipari's time in Lexington has been every bit as successful -- and more -- as fans hoped it would when he agreed to become the head coach at Kentucky in the spring of 2009.

By just about every measure, he is the most successful coach in college basketball during the last decade-plus. Among schools who have been to at least two Elite Eights and a Final Four since 2009-10, Calipari ranks:

- First in NCAA Tournament wins (31)
- First in Final Four appearances (four)
- First in Elite Eight appearances (seven)
- First in Sweet Sixteen appearances (eight)
- Second in league tournament titles (six)
- Third in wins (330)
- Third in regular-season conference titles (six)
- Third in NCAA titles (one)

First-Ballot Hall of Famer

Kentucky men's basketball coach John Calipari joined basketball's fraternity of legends in September 2015 after being elected to the Naismith Memorial Basketball Hall of Fame on the first ballot.

Calipari joined an elite group of basketball players and coaches in the Naismith Hall of Fame, considered to be one of the ultimate honors in the sport. The Class of 2015 included Calipari, Dick Bevetta, Wildcat Louie Dampier, Lindsay Gaze, Tom Heinsohn, John Isaacs, Spencer Haywood, Lisa Leslie, Dikembe Mutombo, George Raveling and JoJo White.

Calipari was inducted in Springfield, Massachusetts. Nearly 70 former players joined him on stage during his acceptance speech.

Coach Cal Immortalized at UMass with Statue Unveiling

John Calipari's Hall of Fame rise began at UMass, and the school honored his program's breakthrough in the 1990s by unveiling a statue of Calipari on the Amherst campus in September.

Calipari was one of four icons synonymous with UMass basketball to earn the honor. Calipari's statue was unveiled next to Marcus Camby, Julius Erving and the late Jack Leaman outside the Mullins Center.

At UMass, Calipari led the Minutemen to a 193-71 on-court record in his eight seasons as head coach from 1989-96. His .731 career winning percentage remains the best in school history, and he ranks second all-time at UMass in victories with 193.

Calipari led UMass to five straight NCAA Tournament appearances from 1992 to 1996 after UMass had gone to the NCAAs only once in the first 81 years of the program. His Minutemen made the Atlantic 10's first and only Final Four appearance during the 1996 season, during which they went 35-2 overall and spent 10 weeks ranked No. 1 in the nation. Following the 1996 season, Calipari was named National Coach of the Year by the National Association of Basketball Coaches, The Sporting News and Naismith.

UMass won five straight Atlantic 10 Conference regular-season and tournament titles under Calipari from 1992 to 1996, becoming only the second team in NCAA history to win its conference championships in the regular season and postseason for five consecutive years.

A three-time Atlantic 10 Coach of the Year selection in 1992, 1993 and 1996, Calipari coached a National Player of the Year (Marcus Camby, 1996), two First Team All-Americans (Lou Roe, 1995; Camby, 1996), three Atlantic 10 Players of the Year (Harper Williams, 1992; Roe, 1995; Camby, 1996) and a total of 24 All-Atlantic 10 selections during his eight seasons at UMass.

Calipari's 1996 Final Four Team was also inducted into the UMass Athletics Hall of Fame.

Coach Cal Court

Not only did John Calipari have a statue erected in his honor this past offseason, the court at Clarion -- Calipari's alma mater -- is now named after the Hall of Famer. The court in Tippin Gymnasium was officially renamed the John V. Calipari Court in September and will be known as Coach Cal Court.

Like many coaches, Calipari began his career in basketball on the court as a player. He he was a star high school basketball player at Moon High School in Western Pennsylvania under another Clarion graduate Joe Sacco. Calipari started his college playing career at UNC Wilmington before transferring to Clarion in 1981, helping the Golden Eagles reach their first NCAA Division II Tournament in program history that year.

Under legendary head coach Joe DeGregorio, Clarion went 23-6 and reached the East Region championship game. Calipari was a key member of Clarion's 1981-82 team that started the season 7-0 and ranked third in Division II at one point.

Calipari has remained close with the program throughout his career.

Calipari Named Coach of the Decade

Underscored by more victories than any other coach or program in his first 10 seasons at the helm at Kentucky, more Final Four appearances, a record number of NBA Draft picks, and the 2012 national championship, John Calipari was named the College Basketball Coach of the Decade by Sporting News in January 2020.

In a piece penned by national writer Mike DeCourcy, Sporting News credited Calipari for changing the college basketball landscape. Detailing Calipari's success - what DeCourcy described as a "college basketball revolution" - DeCourcy wrote that "no one defined the 2010s in the same way as Calipari ... nor achieved the same degree of consistent success."

In an era where kids can enter the NBA Draft at 19 years old, Calipari masterfully balances the priority of players' long-term professional dreams with individual and team development, leading to on-court success that no other team has matched.

"I knew we were going to make the program — and I said it at the press conference — it was going to be a players-first program," Calipari told Sporting News. "We were going to make decisions based on them and their needs. And it's not just about the name on the front. It'll be about the name on the back. That's how we're going to do this."

Calipari Receives Guardians of the Game Award

John Calipari was one of eight coaches to receive the National Association of Basketball Coaches' Guardians of the Game Pillar Awards in 2021 for his work with the John McLendon Minority Leadership Initiative.

The Guardians of the Game Pillar Awards represent the NABC's core values of advocacy, education, inclusion and leadership. Calipari was one of three coaches, alongside Harvard head coach Tommy Amaker and South Carolina head coach Frank Martin, who received the award for inclusion.

Calipari, Amaker and Martin were honored for leading and launching the McLendon Minority Leadership Initiative, a coachdriven initiative to provide minorities a jump-start to their careers through practical experiences, opportunities to build their



UK vs. AP Ranked Foes Under Cal

Record as AP Top-Ranked Coach Since 2009-10

Coach	Schools	Records
1. John Calipari	Kentucky	69-8
2. Mark Few	Gonzaga	58-5
3. Mike Krzyzewski	Duke	53-11
4. Bill Self	Kansas	46-9
5. Jay Wright	Villanova	28-6
6. Jim Boeheim	Syracuse	15-4
7. Tom Crean	Indiana	14-3
8. Thad Matta	Ohio State	13-2
9. Sean Miller	Arizona	12-1
10. Tom Izzo	Michigan State	12-4

Record as AP Top-Ranked Coach Active

Schools	Records
Duke	219-35
UK, Memphis, UMass	110-13
Gonzaga	58-5
Kansas	48-10
Illinois	30-2
Villanova	28-6
Syracuse	24-5
Cincinnati	20-4
Michigan State	15-5
Indiana	14-3
	Duke UK, Memphis, UMass Gonzaga Kansas Illinois Villanova Syracuse Cincinnati Michigan State

through games on Nov. 16

All-Time Calipari Draft Picks

All-Time Calipt	iri praft	PICKS
Player (School)	Round	Year (Overall)
Bam Adebayo (UK)	First	2017 (14)
Eric Bledsoe (UK)	First	2010 (18)
Devin Booker (UK)	First	2015 (13)
Brandon Boston Jr. (UK)	Second	2021 (51)
Antonio Burks (MEM)	Second	2004 (36)
Marcus Camby (UMASS)	First	1996 (2)
Rodney Carney (MEM)	First	2006 (16)
DeMarcus Cousins (UK)	First	2010 (5)
Willie Cauley-Stein (UK)	First	2015 (6)
Anthony Davis (UK)	First	2012 (1)
Hamidou Diallo (UK)	Second	2018 (45)
Joey Dorsey (MEM)	Second	2008 (33)
C. Douglas-Roberts (MEM)	Second	2008 (40)
Robert Dozier (MEM)	Second	2009 (60)
Tyreke Evans (MEM)	First	2009 (4)
De'Aaron Fox (UK)	First	2017 (5)
S. Gilgeous-Alexander (UK)	First	2018 (11)
Archie Goodwin (UK)	First	2013 (29)
Josh Harrellson (UK)	Second	2011 (45)
Andrew Harrison (UK)	Second	2015 (44)
Tyler Herro (UK)	First	2019 (13)
Isaiah Jackson (UK)	First	2021 (22)
Dakari Johnson (UK)	Second	2015 (48)
Keldon Johnson (UK)	First	2019 (29)
Terrence Jones (UK)	First	2012 (18)
Enes Kanter (UK)	First	2011 (3)
Michael Kidd-Gilchrist (UK)	First	2012 (2)
Brandon Knight (UK)	First	2011 (8)
Kevin Knox (UK)	First	2018 (9)
Skal Labissière (UK)	First	2016 (28)
Doron Lamb (UK)	Second	2012 (42)
DeAndre Liggins (UK)	Second	2011 (53)
Trey Lyles (UK)	First	2015 (12)
Tyrese Maxey (UK)	First	2020 (21)
Darius Miller (UK)	Second	2012 (46)
Malik Monk (UK)	First	2017 (11)
Jamal Murray (UK)	First	2016 (7)
Nerlens Noel (UK)	First	2013 (6)
Daniel Orton (UK)	First	2010 (29)
Patrick Patterson (UK)	First	2010 (14)
Immanuel Quickley (UK)	First	2020 (25)
Julius Randle (UK)	First	2014 (7)
Nick Richards (UK)	Second	2020 (42)
Lou Roe (UMass)	Second	1995 (30)
Derrick Rose (MEM)	First	2008 (1)
Marquis Teague (UK)	First	2012 (29)
Karl-Anthony Towns (UK)	First	2015 (1)
Tyler Ulis (UK)	Second	2016 (34)
Jarred Vanderbilt (UK)	Second	2018 (41)
Dajuan Wagner (MEM)	First	2002 (6)
John Wall (UK)	First	2010 (1)
PJ Washington (UK)	First	2019 (12)
Shawne Williams (MEM)	First	2006 (17)
James Young (UK)	First	2014 (17)

network, and instilling the values of John McLendon: integrity, education, leadership and mentorship.

Calipari spearheaded the MLI after watching the nation confront issues of social injustice and racial inequality. He recruited Amaker and Martin, both members of the NABC Committee on Racial Reconciliation, to join him to make change on college campuses and present opportunities for minorities. His idea was to recruit minority candidates, known as MLI Future Leaders, and provide access and opportunity with real-world experience and networking platforms designed to elevate talented young women and men of color.

The initiative has drawn more than 80 coaches nationally from basketball, football and baseball across the country to serve as both MLI Ambassadors and be the primary source of funding.

In the first year of the initiative, more than 30 Future Leaders were hired at institutions and organizations and more than 20 landed full-time positions after a year in the program. In the early stages of year two, more than 40 Future Leaders are working at universities and college-driven sports organizations across the country. Nearly \$4 million has been raised in funding for the initiative.

Moving Up the Kentucky Career Wins, Games Coached List

With an 80-53 victory vs. Auburn on Feb. 23, 2019, John Calipari moved past Joe B. Hall for the second-most wins in program history. Calipari trails only the legendary Adolph Rupp (876 wins) for the most wins at UK and earned win No. 300 at Ole Miss on March 5, 2019. When Calipari tied Hall with his 297th win at Missouri on Feb. 19, 2019, he did so 32 games faster than Hall and just two games slower than Rupp.

Although he's still climbing the charts, he's doing it nearly as fast as anyone else in NCAA history. With the aforementioned win over Ole Miss, Calipari became the fourth-fastest coach to 300 wins (369 games) at one program in NCAA history. Only Bill Self (358 games at Kansas), Claire Bee (359 games at Long Island) and Rupp (366 at UK) got there faster.

Calipari also passed Hall for the second-most coached games at UK. Hall's 13-year career with the Wildcats ended with his 397th game. Calipari and Kentucky's win over Mississippi State on Feb. 4, 2020, marked his 398th career game at the UK helm. Rupp is first in games coached with a 41-season tenure spanning 1,066 career games.

Calipari Coaches in 1,000th Career Game

John Calipari coached in his 1,000th career game on Jan. 2, 2021, vs. Mississippi State. He was 777-223 (77.7%) after his 1,000th game with stops at Kentucky, Memphis and UMass. He just entered his 13th season at Kentucky, the longest stop of his 29 seasons

UK Collegiate Awards Under Calipari

All-America Honors (N		CoSIDA Academic All-Ame		Tyler Ulis	2015
DeMarcus Cousins (202		Alex Poythress (2nd) 2	016	Jamal Murray	2016
AP (1), NABC (2), USBWA	A (2), SN (2)			Bam Adebayo	2017
		All-SEC		De'Aaron Fox	2017
John Wall (2010)		DeMarcus Cousins (2010)		Malik Monk	2017
AP (1), NABC (1), USBWA	A (1), SN (1)	Patrick Patterson (2010)	1st (Coaches)/2nd (AP)	Shai Gilgeous-Alexander	2018
		John Wall (2010)	1st (Coaches/AP)	Kevin Knox	2018
Anthony Davis (2012)		Terrence Jones (2011)	1st (Coaches/AP)	Tyler Herro	2019
AP (1), NABC (1), USBWA	A (1), SN (1)	Brandon Knight (2011)	1st (Coaches)/2nd (AP)	Keldon Johnson	2019
		Anthony Davis (2012)	1st (Coaches/AP)	Tyrese Maxey	2020
Michael Kidd-Gilchrist (2		Mike Kidd-Gilchrist (2012)	1st (Coaches/AP)	Isaiah Jackson	2021
USBWA (2), SN (2), AP (3	I), NABC (3)	Terrence Jones (2012)	2nd (Coaches/AP)		
. I. B. II (2014)		Doron Lamb (2012)	2nd (Coaches)	NCAA Final Four Team	2042
Julius Randle (2014)		Nerlens Noel (2013)	1st (Coaches/AP)	Anthony Davis (MVP)	2012
AP (3), NABC (3)		Julius Randle (2014)	1st (Coaches/AP)	Michael Kidd-Gilchrist	2012
Willia Caulay Stain (2011	-1	James Young (2014)	2nd (Coaches)	Doron Lamb Julius Randle	2012 2014
Willie Cauley-Stein (2015		Devin Booker (2015)	2nd (Coaches)		
AP (1), NABC (1), USBWA	A (1), SN (1)	Willie Cauley-Stein (2015) Aaron Harrison (2015)	1st (Coaches/AP) 2nd (Coaches/AP)	James Young	2014
Vari Anthony Tours (20	15)			NCAA All-Regional	
Karl-Anthony Towns (20 AP (2), NABC (2), SN (3)	15)	Karl-Anthony Towns (2015) Jamal Murray (2016)	1st (Coaches/AP)	DeMarcus Cousins	2010
AF (2), NABC (2), 3N (3)		Tyler Ulis (2016)	1st (Coaches/AP)	John Wall	2010
Jamal Murray (2016)		Bam Adebayo (2017)	2nd (Coaches/AP)	Josh Harrellson	2010
		De'Aaron Fox (2017)	1st (Coaches/AP)	Brandon Knight (MVP)	2011
AP (3)		Malik Monk (2017)	1st (Coaches/AP)	DeAndre Liggins	2011
Tyler Ulis (2016)		Shai GAlexander (2018)	2nd (Coaches)	M. Kidd-Gilchrist (MVP)	2011
AP (1), SN (1), USBWA (2) NARC (2)	Kevin Knox (2018)	1st (Coaches)	Anthony Davis	2012
Ar (1), 3N (1), 03DWA (2	.), NADC (2)	Tyler Herro (2019)	2nd (Coaches)	Doron Lamb	2012
Malik Monk (2017)		Keldon Johnson (2019)	2nd (Coaches	Aaron Harrison	2012
SN (2), USBWA (2), NABO	C (2) AP (2)	PJ Washington (2019)	1st (Coaches/AP)	Marcus Lee	2014
314 (2), 03DVVA (2), 1VAD	(2), (2)	Tyrese Maxey (2020)	2nd (Coaches)	Julius Randle (MVP)	2014
PJ Washington (2019)		Nick Richards (2020)	1st (Coaches/AP)	Willie Cauley-Stein	2015
SN (3), USBWA (3), NABO	C(3) AP(3)	Immanuel Quickley (2020)		Andrew Harrison	2015
314 (3), 03BVVA (3), 14ABV	5 (5), 711 (5)	illinariaer Quickley (2020)	13t (codenes) Ai j	Karl-Anthony Towns (MVP)	
SEC Player of the Year		SEC All-Defensive Team		De'Aaron Fox	2017
John Wall	2010 (Coaches/AP)	Patrick Patterson	2010	Isaac Humphries	2017
Anthony Davis	2012 (Coaches/AP)	DeAndre Liggins	2011	Tyler Herro	2019
Tyler Ulis	2016 (Coaches/AP)	Anthony Davis	2012	PJ Washington	2019
Malik Monk	2017 (AP)	Michael Kidd-Gilchrist	2012	5	
Immanuel Quickley	2020 (Coaches)	Nerlens Noel	2013	SEC All-Tournament Team	
		Willie Cauley-Stein	2014	John Wall (MVP)	2010
SEC Defensive Player of	of the Year	Willie Cauley-Stein	2015	Eric Bledsoe	2010
Anthony Davis	2012 (Coaches)	Tyler Ulis	2016	DeMarcus Cousins	2010
Nerlens Noel	2013 (Coaches)	Ashton Hagans	2019	Darius Miller (MVP)	2011
Willie Cauley-Stein	2015 (Coaches)	Ashton Hagans	2020	Brandon Knight	2011
Tyler Ulis	2016 (Coaches)	Nick Richards	2020	Josh Harrellson	2011
Ashton Hagans (shared) 2019 (Coaches)	Isaiah Jackson	2021	Anthony Davis	2012
				Terrence Jones	2012
SEC Freshman(Coache	s)/Newcomer (AP) of	Coaches' SEC All-Freshman		Aaron Harrison	2014
the Year		Eric Bledsoe	2010	Julius Randle	2014
DeMarcus Cousins	2010 (Coaches)	DeMarcus Cousins	2010	Willie Cauley-Stein (MVP)	2015
John Wall	2010 (AP)	John Wall	2010	Aaron Harrison	2015
Terrence Jones	2011 (Coaches/AP)	Brandon Knight	2011	Andrew Harrison	2015
Anthony Davis	2012 (Coaches/AP)	Terrence Jones	2011	Jamal Murray	2016
Nerlens Noel	2013 (Coaches/AP)	Doron Lamb	2011	Tyler Ulis (MVP)	2016
Julius Randle	2014 (Coaches/AP)	Anthony Davis	2012	Bam Adebayo	2017
Karl-Anthony Towns	2015 (Coaches/AP)	Michael Kidd-Gilchrist	2012	De'Aaron Fox (MVP)	2017
Malik Monk	2017 (Coaches/AP)	Willie Cauley-Stein	2013	Dominique Hawkins	2017
Kevin Knox	2018 (Coaches)	Archie Goodwin	2013	Wenyen Gabriel	2018
Tyler Herro	2019 (AP)	Nerlens Noel	2013 2013	Shai GAlexander (MVP)	2018
Keldon Johnson	2019 (Coaches)	Alex Poythress	2013 2014	Kevin Knox	2018
SEC Sixth Man of the Y	'ear	Julius Randle James Young	2014		
Darius Miller	2012 (Coaches)	Devin Booker	2014		
Kyle Wiltjer	2012 (Coaches)	Trey Lyles	2015		
Devin Booker	2015 (Coaches)	Karl-Anthony Towns	2015		
DEVIII BOOKEI	2013 (Coaches)	Kari Antilony Towns	2013		

as a college head coach.

Calipari remains the only coach in NCAA history with at least 189 victories at three different schools and is the second-winningest coach in school history. Only two Division I coaches posted more wins through their first 1,000 career games than Calipari.

Most Wins Through First 1,000 Games

Adolph Rupp - 824 Roy Williams - 790 John Calipari - 777 Dean Smith - 776

700 Victories and Counting

With Kentucky's win over UIC on Nov. 26, 2017, John Calipari reached 700 on-court wins. At the time he was one of just 41 coaches, regardless of NCAA level of classification, to reach that barrier. Only 29 coaches have done it with at least 10 seasons at the Division I level.

Calipari became the fourth-fastest coach to 700 on-court wins ever at 894 games. Only Adolph Rupp (836 games), Jerry Tarkanian (876 games) and Roy Williams (879 games) did it faster.

Calipari Unrivaled in Conference

John Calipari has won 16 league regular-season championships (including six Southeastern Conference titles) eight more than the next-closest coach in the SEC (Bruce Pearl, Ben Howland and Kermit Davis have eight). Calipari has won six SEC Tournament championships at Kentucky and owns 15 conference tournament titles in his career, 11 more than his closest competitors (Howland, Davis and Nate Oats).

Calipari has tallied a 367-116 (76.0%) all-time record within conference play as a head coach and owns a 159-50 (76.1%) record since joining the SEC.

Although he's been publicly outspoken against conference tournaments -- only because he doesn't favor playing three or more games on consecutive days to win the tournament -- his teams have gotten up for them. Calipari's teams at UMass, Memphis and Kentucky have been to 19 conference championship games in his career, winning a remarkable 15 of them. Calipari is 57-13 (81.4%) all-time in conference tournaments, including 23-5 (82.1%) at UK. Calipari ranks fourth in SEC Tournament wins.

Calipari in Elite Company with Conference Championships

When Kentucky clinched a share of the 2017 Southeastern Conference championship, John Calipari became the first NCAA Division I coach to lead three different programs (UMass, Memphis, Kentucky) to five on-court regular-season league titles five different times. He won the Atlantic 10 at the helm of UMass in 1992, '93, '94, '95 and '96, Memphis claimed the Conference USA crown in 2004, '06, '07, '08 and '09, and Kentucky has captured the SEC six times in 2010, '12, '15, '16, '17 and '20

Perhaps more impressive is that Calipari has 31 combined regular-season and tournament championships after clinching the SEC regular-season crown in 2020. That trails only Mark Few of Gonzaga (36 titles) among all active coaches. All-time, Calipari trails only the great Adolph Rupp (41) and Few.

There's No Place Like Home

John Calipari-coached teams have posted an all-time record of 429-49 (89.7%) record at home in his stops at UMass, Memphis and Kentucky. At UK, Coach Cal is 190-17 (91.8%) in Rupp Arena.

In five of Calipari's 12 complete seasons at Kentucky, the Wildcats have posted an undefeated record at home, including a school-record 19-0 mark during the 2014-15 season.

Calipari owns both of UK's longest winning streaks in the arena. He began his career at UK with a 54-game winning streak at Rupp Arena. It was the longest winning streak since the arena opened in 1976. With a win over Georgia on Feb. 9, 2016, he secured the second-longest streak in the storied building at 34 games (which ended at 42).

	Coach	Streak (Yrs)
1.	John Calipari	54 (2010-13)
2.	John Calipari	42 (2014-17)
3.	Rick Pitino	33 (1992-94)
4.	Joe B. Hall	30 (1981-82)
5.	Rick Pitino	27 (1995-97)

Life Away From Home Isn't So Bad Either

As good as John Calipari's team's have been at home, they're pretty good in hostile environments on the road. Dating back to the 2005-06 season, Calipari has recorded a 112-53 (67.9%) record on the road. At neutral-site venues, Kentucky is 79-28 (73.8%) under Calipari.

Calipari at No. 1

John Calipari is one of just two coaches (Frank McGuire) to lead three programs to a No. 1 ranking in the Associated Press Top 25.

Calipari has led seven of his 13 UK teams to the No. 1 ranking and eight of his last 15 teams to the top (he's done it 10 times overall). When Coach Cal's teams are at the top, they're difficult to knock off:

- Calipari is 110-13 (89.4%) as the top-ranked Associated Press Top 25 coach in the country
- He's 69-8 (89.6%) when his team is atop the AP Top 25 as UK's head coach
- Calipari tallied a 32-4 mark at UMass at No. 1 and he was 9-1 at Memphis
- He (110) trails only Duke's Mike Krzyzewski (219) in active coaches with victories at No. 1
- Calipari has coached 123 career games as a No. 1 team, fourth most in NCAA history, trailing Krzyzewski (254), John Wooden (228) and Adolph Rupp (127)
- Among coaches who have owned a No. 1 ranking in at least 119 games, Calipari's winning percentage of 89.4% trails
 only Wooden (95.2%) and is ahead of active coach Krzyzewski (86.2%)

Recruiting Trail

The Wildcats have signed more top-25 players under John Calipari's than any other school. Nearly a quarter of all Rivals' top-10 prospects over the past 13 classes have signed with Coach Cal and the Cats. The following list is freshman signees only.

DIAVED (VEAD)				NACI	S ID
PLAYER (YEAR) Skyy Clark ('22)	ESPN 16	RIVALS 21	18	MCI) JR
Chris Livingston ('22)	12	8	5		
Shaedon Sharpe ('22) Cason Wallace ('22)	1 9	1 10	1 7		
Daimion Collins ('21)	19	18	13	Υ	Υ
Bryce Hopkins ('21)	33	38	43		Υ
TyTy Washington Jr. ('21) Devin Askew ('20)	14 26	14 33	19 37		Y Y
Brandon Boston Jr. ('20)	7	5	6	Υ	Ý
Terrence Clarke ('20)	10	8	10	Υ	Υ
Cam'Ron Fletcher ('20) Isaiah Jackson ('20)	61 34	49 28	80 34		Υ
Lance Ware ('20)	46	36	43		
Kareem Watkins ('20)	NR@	NR@	NR@		
Dontaie Allen ('19)	NR 36	68 29	98 14		Υ
Keion Brooks Jr. ('19) Brennan Canada ('19)	NR@	NR@	NR@		ī
Johnny Juzang ('19)	30	34	31		
Tyrese Maxey ('19)	13 12	10 14	10 11	Y	Y
Kahlil Whitney ('19) Ashton Hagans ('18)	20	13	12	'	
Tyler Herro ('18)	30	36	38		Υ
Keldon Johnson (*18)	7	15	18	Y	Υ
EJ Montgomery ('18) Zan Payne ('18)	14 NR	11 NR	6 NR	Υ	
Immanuel Quickley ('18)	25	22	19	Υ	
Jemarl Baker Jr. ('17)	66	82	90		
Hamidou Diallo ('17) Shai Gilgeous-Alexander ('17)	11~ 35	10~ 34	11 20		
Quade Green ('17)	24	22	33	Υ	Υ
Kevin Knox (17)	10	10	18	Υ	Υ
Nick Richards ('17)	17	17	15	Y	Y
Jarred Vanderbilt ('17) PJ Washington ('17)	19 12	14 15	12 9	Y	Y
Bam Adebayo ('16)	5	7	12	Ÿ	Ý
Brad Calipari ('16)	NR	NR	NR		
De'Aaron Fox ('16) Wenyen Gabriel ('16)	6 14	6 13	6 14	Υ	Y Y
Sacha Killeya-Jones ('16)	24	24	25	Υ	
Malik Monk ('16)	9	9	10	Υ	Υ
Tai Wynyard ('16)	NR 12	NR 10	NR 16	Υ	V
Isaiah Briscoe ('15) Jonny David ('15)	13 NR@	10 NR@	16 NR@	ī	Υ
Isaac Humphries ('15)	49	NR^	62		
Skal Labissière ('15)	2	1	2		Υ
Charles Matthews ('15) Jamal Murray ('15)	42 NA^	48 9	74 10		Υ
Devin Booker ('14)	18	29	22	Υ	Υ
Trey Lyles ('14)	6	13	17	Y	Υ
Karl-Anthony Towns ('14) Tyler Ulis ('14)	9 25	5 21	2 20	Y	Y Y
EJ Floreal ('13)	NR@	NR@	NR@	•	•
Aaron Harrison ('13)	9	7	5	Υ	Υ
Andrew Harrison (*13)	5 NR	5 NR	3 151	Υ	Υ
Dominique Hawkins ('13) Dakari Johnson ('13)	7	9	8	Υ	Υ
Marcus Lee ('13)	25	19	14	Υ	Υ
Julius Randle ('13)	3	2	2	Υ	Υ
Derek Willis ('13) James Young ('13)	NR 8	115 11	58 10	Υ	Υ
Archie Goodwin ('12)	15	14	18	Y	Ý
Willie Cauley-Stein ('12)	40	40	47		.,
Nerlens Noel ('12) Alex Poythress ('12)	1 13	2	1 7	Υ	Y Y
Anthony Davis ('11)	1	2	1	Ÿ	Ý
Michael Kidd-Gilchrist ('11)	4	3	2	Υ	Υ
Sam Malone ('11) Brian Long ('11)	NR@ NR@	NR@ NR@	NR@ NR@		
Marquis Teague ('11)	8	5	6	Υ	Υ
Kyle Wiltjer ('11)	19	22	21	Υ	Υ
Terrence Jones ('10)	9 25	13 3	8* 3*	Υ	Υ
Enes Kanter ('10) Brandon Knight ('10)	25 4	6	6*	Υ	Υ
Doron Lamb ('10)	29	21	28*	Υ	Υ
Jarrod Polson ('10)	NR@	NR@	NR*@		
Stacey Poole, Jr. ('10) Eric Bledsoe ('09)	51 NR	33 23	67* 37*		
DeMarcus Cousins ('09)	4	2	3*	Υ	Υ
Jon Hood ('09)	92	40	46*		.,
Daniel Orton ('09) John Wall ('09)	13 5	22 1	17* 2*		Y Y
55 ******(55)	J	_	-		'
Top-10 Players	25	28	28		
Top-25 Players Top-50 Players	50 62	52 66	52 63		
McDonald's All-Americans	-			38	
Jordan Brand Classic All-Americans					47

* Scout.com ranking | $^{\sim}$ final ranking in the 2017 class before early enrollment | $^{\sim}$ reclassified after final rankings were released @ originally joined team as walk-on



- Calipari is 6-4 vs. the AP top-ranked team in the land, including 3-2 at UK after defeating Michigan State in 2019-20
- According to ESPN, his 60.0% winning percentage against AP top-ranked teams is the best for any head coach

The Success Rate

John Calipari has graduated 100% of the players (23 of 23) who have been eligible to receive their diploma by the end of their senior years and exhausted their athletic eligibility. Of that group, Brad Calipari, current Wildcat Zan Payne, Patrick Patterson, Jarrod Polson, Alex Poythress completed their degrees in three years.

In the NCAA's Academic Progress Rate, which measures eligibility, retention and graduation, Kentucky has posted a single-year Academic Progress Rate of 977 or higher in every season under Calipari, including a perfect 1,000 in six of the last seven single-year reports (numbers were not released last year due to the COVID-19 pandemic).

UK's four-year composite score in the most recent report, which was released in May 2020, was a 994 out of 1,000, earning the team an NCAA academic award for the sixth year in a row for finishing in the top 10% of Division I men's basketball programs.

The Wildcats routinely perform well in the classroom, including posting a 3.122 grade-point average in the 2020 fall semester.

Dream Maker

As someone who prides himself on helping young men reach their dreams, John Calipari has helped 54 players earn selection in the NBA Draft during his college coaching career, including 43 in his first 12 seasons at UK, more than any other coach.

- Four No. 1 overall selections (Derrick Rose, John Wall, Anthony Davis and Karl-Anthony Towns) during the nine drafts from 2008 to 2016. No other coach has more than three No. 1 picks
- In 2010, five of his UK players were selected in the first round for the first time in NBA history
- His six players in the 2012 and 2015 NBA drafts are the most in the two-round era
- Churned out 43 NBA Draft picks, 32 first-rounders (more than the entire Big Ten during the same time span), three No. 1 selections, seven top-five picks and 21 lottery picks at Kentucky
- Of the 70 players who have finished their college careers at Kentucky under Calipari (did not transfer or leave the program early), 43 have been selected in the NBA Draft, a 61.4% success rate. Another seven of those made the NBA, and the majority of the rest were walk-ons. This does not include the late Terrence Clarke
- Of the 30 players at UK who have declared for the NBA Draft at the conclusion of their freshman seasons, 27 have been first-round picks. All previous players have played game in the NBA. He is 31 for 34 when including his players from Memphis. This does not include the late Terrence Clarke
- Only coach to produce the top two picks in the same draft (2012, Davis and Michael Kidd-Gilchrist)
- · Produced a top-10 pick in 12 straight drafts from 2008-19, the only school to do so during that time period
- Eight of his former players have been named NBA All-Stars (26 total and all since 2010), six have been tabbed All-NBA (11 times), three were named NBA Rookie of the Year, and 15 players from Calipari's first 11 teams at UK have made the NBA All-Rookie teams. Rose was named NBA MVP in 2011 and Davis won NBA All-Star MVP honors in 2017

Developing Talent

John Calipari hasn't just signed the best talent in the country while he's been at Kentucky; he's been the best at developing that talent and getting it ready for the next level.

Of the 40 top-25 Rivals.com players Kentucky has signed who did not transfer or leave the program early (and aren't still actively playing at UK), 34 were drafted and 26 were selected in the first round. But that's only half the story. Calipari's players don't just make it to the pros, they're better prepared than anyone else. The proof is in the numbers.

Entering the 2021-22 NBA season, Calipari's NBA pros had amassed nearly \$3.5 billion in career NBA contracts, which doesn't include endorsement deals and overseas contracts. Of his UK players in the NBA, they have nearly \$3 billion in career contracts.

There's more: Of UK's 21 lottery picks in the Calipari era, 18 have earned second contracts in the NBA with 11 of them cashing in on max contracts. Of the four who haven't earned second contracts, all have been drafted in the last four years and are still on their rookie deal. Since Calipari's first draft class, 33 lottery selections have earned max contracts in the NBA. Eleven of those players are Kentucky alums. Duke (three), Georgetown (two) and Kansas (two) are the only other programs to have multiple lottery selections earn a max contract.

Double-Digit Win Streaks

John Calipari's teams have posted 19 streaks of 10 or more wins at Kentucky, Memphis and UMass, including six at UK. They have won 15 or more straight games nine times, 20 or more six times, 25 or more five times, and 30 or more once. Of course, the most famous streak was the 38-0 start during the 2014-15 season.

1. 38 Kentucky, 2014-15	6. 24 Kentucky, 2011-12	T10. 14 UMass, 1991-92	T16. 10 Kentucky, 2018-19
2. 27 Memphis, 2008-09	7. 19 Kentucky, 2009-10	T12. 12 Memphis, 2007-08	T16. 10 Kentucky, 2010-11
T3. 26 Memphis, 2007-08	8. 16 UMass, 1994-95	T12. 12 Memphis, 2002-03	T16. 10 Memphis, 2001-02
T3. 26 UMass, 1995-96	9. 15 Memphis, 2005-06	T12. 12 UMass, 1992-93	T16. 10 UMass, 1993-94
5. 25 Memphis, 2006-07	T10. 14 Kentucky, 2016-17	15. 11 Memphis, 2003-04	

Calipari Nearly Perfect vs. Former Assistants

John Calipari has made it known that he doesn't enjoy coaching against friends. That hasn't stopped him from winning anyway. Calipari is 17-1 all-time when coaching against former assistants. He suffered his first and only loss to a former assistant against former Memphis assistant Josh Pastner, now the head coach of Georgia Tech, on Dec. 6, 2020.

Orlando Antigua - 1-0	Tony Barbee - 8-0	Bruiser Flint - 2-0	Derek Kellogg - 1-0
Chuck Martin - 2-0	Josh Pastner - 1-1	Steve Roccaforte - 2-0	

				#LaFamilia NBA	Award	ds			
NBA Player of the Year Derrick Rose	2011	Karl-Anthony Towns (3rd) Anthony Davis (1st)	2018 2017	Eric Bledsoe (2nd) Tyreke Evans (1st)	2011 2010	Bam Adebayo Devin Booker	2020 2020	All-Star Game MVP Anthony Davis	2017
		John Wall (3rd)	2017	Derrick Rose (1st)	2010	Anthony Davis	2020		
NBA Rookie of the Year		DeMarcus Cousins (2nd)	2016	Marcus Camby (1st)	1997	Anthony Davis	2019	Rising Stars Challenge MVP	
Karl-Anthony Towns	2016	Anthony Davis (1st)	2015			Karl-Anthony Towns	2019	Jamal Murray	2017
Tyreke Evans	2010	DeMarcus Cousins (2nd)	2015	All-NBA Defensive Team		DeMarcus Cousins	2018	John Wall	2011
Derrick Rose	2009	Derrick Rose (1st)	2012	Bam Adebayo (2nd)	2021	Anthony Davis	2018	Tyreke Evans	2010
		Derrick Rose (1st)	2011	Bam Adebayo (2nd)	2020	Karl-Anthony Towns	2018		
NBA Defensive Player of the Y				Anthony Davis (1st)	2020	John Wall	2018	Slam Dunk Contest Winner	
Marcus Camby	2007	All-NBA Rookie Team		Eric Bledsoe (2nd)	2020	DeMarcus Cousins	2017	Hamidou Diallo	2019
		Immanuel Quickley (2nd)	2021	Eric Bledsoe (1st)	2019	Anthony Davis	2017	John Wall	2014
NBA Most Improved Player of		Tyler Herro (2nd)	2020	Anthony Davis (1st)	2018	John Wall	2017		
Julius Randle	2021	PJ Washington (2nd)	2020	Anthony Davis (2nd)	2017	DeMarcus Cousins	2016	3-Point Contest Winner	
		Shai Gilgeous-Alexander (2nd)	2019	Anthony Davis (2nd)	2015	Anthony Davis	2016	Devin Booker	2018
NBA Cares Community Assist		Jamal Murray (2nd)	2017	John Wall (2nd)	2015	John Wall	2016		
Devin Booker	2021	Karl-Anthony Towns (1st)	2016	Marcus Camby (1st)	2008	DeMarcus Cousins	2015	Skills Challenge Winner	
DeMarcus Cousins	2017	Devin Booker (1st)	2016	Marcus Camby (1st)	2007	Anthony Davis	2015	Bam Adebayo	2020
Offseason		Willie Cauley-Stein (2nd)	2016	Marcus Camby (2nd)	2006	John Wall	2015	Karl-Antony Towns	2016
John Wall	2016	Nerlens Noel (1st)	2015	Marcus Camby (2nd)	2005	Anthony Davis	2014	Derrick Rose	2009
		Anthony Davis (1st)	2013			John Wall	2014		
All-NBA Team		Michael Kidd-Gilchrist (2nd)	2013	NBA All-Star Team		Derrick Rose	2012		
Julius Randle (2nd)	2021	Brandon Knight (1st)	2012	Devin Booker	2021	Derrick Rose	2011		
Anthony Davis (1st)	2020	DeMarcus Cousins (1st)	2011	Anthony Davis	2021	Derrick Rose	2010		
Anthony Davis (1st)	2018	John Wall (1st)	2011	Julius Randle	2021				



A "players-first" coach with a penchant for helping people reach their dreams, John Calipari, a Naismith Memorial Basketball Hall of Famer, has guided six teams to the Final Four, led one to a national championship and helped 54 players earn selection in the NBA Draft during his 30-year college coaching career.

Calipari guided Kentucky to its eighth national championship and his first national title in 2012. In becoming only the second coach in NCAA history to lead three different schools to the Final Four, he has racked up nearly 800 on-court victories, 20 NCAA Tournament on-court appearances, six Final Fours and numerous national coach of the year honors.

From UMass to Memphis and now Kentucky, Calipari's career has been successful throughout, but his most recent run in Lexington has been the best stretch of his career. During Calipari's first 12 seasons at UK, he has led all coaches in NCAA Tournament wins (31), Final Fours (four), Elite Eights (seven) and Sweet 16s (eight). He is in the top three in total wins (339) in that time span.

In 2015, Coach Cal led college basketball's first ever 38-0 team, and became one of just three coaches to make four Final Fours in a five-year span. At the end of the season, Calipari became the 96th coach to join the Naismith Memorial Basketball Hall of Fame.

While building a program out of obscurity at UMass, laying the foundation at Memphis and restoring luster at the sport's greatest program at Kentucky, he totaled the second-most wins in NCAA history in the first 20 years of a college coaching career.

Quite honestly, though, Calipari's on-court success overshadows a much more significant picture.

In his goal to lead a players-first program, he has helped more than 50 young men realize their dreams and reach the NBA level with 54 players earning NBA Draft selections, including a record five first-round draft picks in 2010. Two years later, six Wildcats heard their names called at the 2012 draft, the most in the two-round draft era. UK, with Calipari's help, would tie those six picks again in 2015, including a record-tying four lottery selections. His four No. 1 overall picks are more than any other coach, and he has had 43 players drafted during his first 12 years at Kentucky, including 32 first-round picks, more than the entire Big Ten combined in that time span.

Calipari's players have entered the league NBA-ready. His players have garnered 26 All-Star selections -- all since 2010 -- with Anthony Davis winning the game's MVP honor in 2017. Derrick Rose was named NBA MVP in 2011. Six of his players have been tabbed All-NBA (11 times), three have been named NBA Rookie of the Year and 15 players from Calipari's first 11 teams at Kentucky have made the NBA All-Rookie teams.

Much like he did at UMass, where his players graduated at nearly 80%, Calipari has stressed academics. Seventeen of his last 20 seniors at Memphis earned their bachelor's degrees, and all 23 players at UK who were eligible to graduate by the end of their senior years walked away with a diploma in hand, including five players who earned their degree in just three years, including redshirt junior Zan Payne who completed his degree in August. Calipari's teams routinely have posted a combined team grade-point average of 3.0 or better.

Calipari has raised millions of dollars to help the lives of those in need in the Commonwealth and beyond. He has had a particular passion to assist those impacted by natural disasters. For instance, in 2010, he used a telethon to raise more than \$1 million for victims of the devastating earthquake in Haiti. He followed that up with telethons in 2012, raising \$1 million for victims of Superstorm Sandy, and in 2017, for victims of Hurricane Harvey.

Calipari launched his foundation in 2012, and since then the foundation has worked with several key partners and donated more than \$1.5 million, a figure that does not include matching funds that have been contributed from individuals and corporations. In 2013, Calipari initiated hosting an annual alumni weekend around his basketball fantasy experience with the intent to raise money for charity. After generating \$350,000 for selected organizations and charities during the inaugural game, the weekend has generated millions of dollars for charity since its inception.

In 2019, when federal workers were without pay due to a government shutdown, he, his wife and his foundation assisted workers with financial help and grocery gift cards. He and his wife, Ellen, teamed up with Fayette County Public Schools to help families in need during the COVID-19 pandemic.

His latest efforts include spearheading the creation of the John McLendon Minority Leadership Initiative, a nationwide coach-driven initiative to provide minorities a jump-start to their careers through practical experiences, opportunities to build their network and instilling the values of John McLendon: integrity, education, leadership and mentorship. Participants in the initiative will be known as MLI Future Leaders.

in 2017, Coach Cal was named the head coach of the 2017 USA Basketball Men's U19 World Cup Team, which finished third at the 2017 FIBA U19 World Cup in Cairo.

Author of five books, including the New York Times Best Seller "Players First: Coaching from the Inside Out," Calipari is a master of communication and maximizing talent. He lives by the motto that "it's never a matter of how far you have fallen, but instead it's about how high you bounce back."



BIOGRAPHICAL INFORMATION

Date of Birth: Feb. 10, 1959 | Wife: Ellen

Children: Erin, Megan, Brad

Education

Clarion State (1982)

Head Coaching Experience

University of Massachusetts (1989-96) New Jersey Nets (NBA) (1997-99) University of Memphis (2001-09) University of Kentucky (2010-present)

COACHING AWARDS

- 2021 NABC Guardians of the Game Pillar Award Inclusion
- NABC District 20 Coach of the Year
- USBWA District IV Coach of the Year
- 2020 SEC Coach of the Year (Coaches)
- 2019 The Sporting News Coach of the Decade
- 2018 Naismith Hall of Fame 'Service Above Self'
- 2018 NABC Metropolitan Award
- 2015 Naismith Memorial Basketball Hall of Fame Inductee
- 2015 AP National Coach of the Year
- 2015 Naismith National Coach of the Year
- 2015 NABC National Coach of the Year
- 2015 The Sporting News National Coach of the Year
- 2015 Adolph Rupp National Coach of the Year
- 2015 SEC Coach of the Year (AP/Coaches)
- 2015 USBWA District IV Coach of the Year
- 2012 Nell & John Wooden Coach of the Year Leadership Award
- 2012 Naismith National Coach of the Year Finalist
- 2012 SEC Coach of the Year (AP/Coaches)
- 2010 Adolph Rupp National Coach of the Year
- 2010 Naismith National Coach of the Year Finalist
- 2010 SEC Coach of the Year (AP)
- 2010 Sporting News SEC Coach of the Year
- 2010 Yahoo! Sports SEC Coach of the Year
- 2010 USBWA District IV Coach of the Year
- 2009 NABC National Co-Coach of the Year
- 2009 Sports Illustrated National Coach of the Year
- 2009 Phelan National Coach of the Year
- 2009 Iba National Coach of the Year Finalist
- 2009 C-USA Coach of the Year
- 2008 Naismith National Coach of the Year
- 2008 C-USA Coach of the Year
- 2008 Iba National Coach of the Year Finalist
- 2008 Phelan National Coach of the Year Finalist
- 2007 Phelan National Coach of the Year Finalist
- 2007 USBWA District IV Coach of the Year
- 2007 Basketball Times South Region Coach of the Year
- 2006 C-USA Coach of the Year
- 2004 NABC District 7 Coach of the Year
- 1996 Naismith National Coach of the Year
- 1996 NABC National Coach of the Year
- 1996 The Sporting News National Coach of the Year
- 1996 Atlantic 10 Coach of the Year
- 1995 Naismith National Coach of the Year Finalist
- 1994 Naismith National Coach of the Year Finalist
- 1994 Atlantic 10 Coach of the Year
- 1993 USBWA District I Coach of the Year
- 1993 Atlantic 10 Coach of the Year
- 1992 Eastern Basketball Coach of the Year



NCAA DIVISION I ACTIVE WINNINGEST COACHES

(On-court by percentage - min. 10 yrs. at Division I level through the end of the 2020-21 season)

NO.	COACH/TEAM	YRS.	PCT.
1.	Mark Few	22	.836
2.	John Calipari	29	.771
3.	Bill Self	28	.766
4.	Mike Krzyzewski	46	.764
5.	Rick Pitino	33	.738

SINCE 2005-06 ...

Since the 2005-06 season, John Calipari's on-court record ranks him as the winningest coach. Totals through games on Nov. 16.

	Соасн	RECORD
1.	John Calipari	478-108
2.	Bill Self	477-102
3.	Mark Few	474-88
4.	Mike Krzyzewski	453-115
5.	Roy Williams	433-148

MISCELLANEOUS ON-COURT RECORDS

Overall On-Court Record:	786-234 (.771)
March/April Record:	164-53 (.756)
NCAAT Record:	56-19 (.747)
Record in Conference Games:	367-116 (.760)
Record in Conference Tournament:	57-13 (.814)

- Calipari owns the NCAA's most single-season wins with 38, tying his own record (Memphis in '08 and UK in '12) in 2015 with 38 wins. He owns the most single-season wins at UMass. Memphis and UK
- Calipari is the winningest coach in NCAA Division I history for a five-year span with 173 victories (2008-12)
- Calipari is the first coach in NCAA Division I history to record five straight on-court 30-win seasons. Memphis hit the 30-win plateau from 2006-09
- Calipari is one of only two coaches (Rick Pitino) to lead three different schools to a Final Four
- Calipari is one of only three coaches (John Wooden, Mike Kzryzewski) to go to four Final Fours in five seasons
- Calipari has advanced to the Sweet Sixteen in 12 of the last 15 NCAA Tournaments and the Elite Eight in 10 of the last 15
- Calipari started with a 54-0 record in Rupp Arena as head coach of the Wildcats
- Calipari has helped 43 players earn selection in the NBA Draft (32 first-round picks) over the last 12 seasons
- Calipari has more wins (327) in a 10-year period (2006-15) than any other coach in college basketball history
- Calipari is the fourth-fastest NCAA Division I men's basketball coach to reach 300 victories at a single school
- Calipari's 31 combined regular season and tournament league titles trail only Mark Few (37) of Gonzaga for the
- most among active coaches

 Calipari is the fourth-fastest coach to 700 on-court wins,
- behind Adolph Rupp, Jerry Tarkanian and Roy Williams
 Calipari has the second-most wins in school history, behind only Adolph Rupp
- Calipari's 31 NCAA Tournament wins are the most in school history. Rupp had 30

CAL IN CONFERENCE

	CONFERENCE	Tournament	Conference
SEC COACHES	CHAMPIONSHIPS	Championships	Coach of the Year
Nate Oats, Alabama	3	4	4
Eric Musselman, Arkansas	3	1	1
Bruce Pearl, Auburn	8	3	7
Michael White, Florida	3	0	3
Tom Crean, Georgia	3	0	3
John Calipari, Kentucky	16	15	10
Will Wade, LSU	2	0	1
Cuonzo Martin, Missouri	1	0	1
Kermit Davis, Ole Miss	8	4	7
Ben Howland, Mississippi State	8	4	3
Frank Martin, South Carolina	0	0	1
Rick Barnes, Tennessee	4	1	6
Buzz Williams, Texas A&M	1	0	2
Jerry Stackhouse, Vanderbilt	0	0	0
TOTALS	60	32	49

CALIPARI VS. ALL OPPONENTS

Abilene Christian1-0
Alabama17-6
Albany1-0
Arizona1-1
Arizona State2-1
Arkansas13-7
Arkansas-Little Rock3-0
Arkansas-Pine Bluff1-0
Arkansas State4-0
Auburn13-5
Austin Peay6-1
Baylor1-2
Belmont2-0
Boise State1-0
Boston 7-1
Boston College2-0
Bradley1-0
Bucknell1-0
Buffalo3-0
BYU1-0
Cal State Northridge1-0
Canisius1-0
Central Conn. St2-0
Charlotte2-3
Chattanooga2-0
Christian Brothers2-0
Cincinnati6-7
Cleveland State4-0
Coastal Carolina1-0
Colorado1-1
Colorado State0-1
Columbia1-0
Connecticut2-5
Coppin State1-0
Cornell1-0
Dartmouth1-0
Davidson1-0
Dayton1-0
DePaul4-2
Detroit1-0
Drexel2-0
Duke1-4
Duquesne 12-4
East Carolina7-0
East Tennessee State4-0
Eastern Kentucky4-0
Eastern Michigan2-0
Evansville0-1
Fairfield1-0
Fairleigh Dickinson1-0
Florida20-9
Florida State1-1
Florida Tech0-1
Fordham5-0
Fort Wayne1-0

Furman1-0
George Mason1-0
George Washington8-9
Georgetown2-1
Georgia19-3
Georgia Tech2-2
Gonzaga4-0 Grand Canyon1-0
Hampton1-0 Hartford2-0
Harvard2-0
Hofstra1-0
Holy Cross4-1
Houston17-3
Howard1-0
Illinois1-1
Illinois State1-0
Indiana3-2
lowa0-1
Iowa State2-0
Jackson State2-0
Kansas4-7
Kansas State2-1
Keene State1-0
Kentucky2-4
La Salle3-0
Lafayette (Pa.)1-0
Lamar5-0
LIU-Brooklyn1-0
Lipscomb1-0
Long Beach State1-0
Louisiana Tech1-1
Louisville17-8
Loyola1-0
Lowell2-1
LSU13-3
Manhattan2-0
Marist2-0
Marquette3-1
Marshall6-0
Maryland 5-3
Massachusetts1-0
Memphis1-0
Miami (Fla.)0-1
Miami (Ohio)2-0
Michigan1-0
Michigan State3-1
Middle Tennessee3-0
Milwaukee 1-0
Mississippi State16-1
Mississippi Valley St1-0
Missouri10-4
Monmouth2-0
Montana State1-0
Morehead State3-0

<u> </u>	_
Mount St. Mary's2	-0
Murray State1	-0
Nevada1	
New Hampshire5	
New Mexico1	
New Orleans1	-0
NJIT1	
North Carolina7	
North Carolina State1	-0
North Dakota1	
North Texas1	
Northeastern3	
Northern Kentucky2	
Northwestern State1	
Notre Dame2	
Oakland1	
Ohio State1	
Oklahoma5	
Oklahoma State0	ر. ٦
Old Dominion2	. 2
Olo Miss	·U
Ole Miss	
Oral Roberts1	
Oregon State1	
Pennsylvania3	
Penn State4	
Pepperdine1	
Pittsburgh2	
Portland3	
Princeton2	
Providence3	
Purdue2	
Radford1	
Rhode Island16	
Rice4	
Richmond1	-1
Rider1	-0
Robert Morris2	-1
Rutgers11	-4
Saint Louis4	-3
Sam Houston State1	
Samford3	
Santa Clara1	-0
Savannah State1	-0
Seton Hall1	-1
Siena4	
SMU7-	-0
South Carolina 15-	-4
Southern Cal2	-0
South Connecticut1	
Southeastern Louisiana 3	
Southern Illinois1	
Southern Miss15	
Southwest Texas St 1	-0
St. Bonaventure17	

St. John's.....1-0

St. Joseph's15-5
St. Mary's1-0
St. Peter's1-0
Stanford3-2
Stephen F. Austin1-0
Stony Brook1-0
Syracuse3-2
TCU7-1
Temple13-11
Tennessee18-13
Tennessee State1-0
Tennessee Tech1-0
Texas 2-2
Texas A&M10-3
Texas Tech1-0
Towson State1-0
Troy1-0
Tulane16-0
Tulsa11-1
UAB15-3
UCF5-0
UCLA4-4
UIC1-0
UNC Asheville2-0
UNC Greensboro2-0
UNC Wilmington1-0
USF10-1
Utah2-2
Utah Valley2-0
UTEP5-0
UT Arlington3-0
UT Martin5-0
Valparaiso1-0
Vanderbilt21-4
Vermont3-0
Villanova2-0
Virginia0-1
Virginia Tech3-0
VMI1-0
Wake Forest2-1
Washington1-0
West Virginia
Western Kentucky2-0
Wichita State2-0 Winthrop3-0
Wisconsin1-1
Wofford2-0
Wright State1-0
Xavier2-2
Yale1-0

St Joseph's

15-5



INDIVIDUAL GAME RECORDS CAL ERA

MOS	MOST POINTS			
Pts.	Player vs. Opponent	Date		
47	Malik Monk vs. North Carolina	12/17/16		
39	De'Aaron Fox vs. UCLA	3/24/17		
37	Malik Monk vs. GEORGIA	1/31/17		
35	Jamal Murray vs. FLORIDA	2/6/16		
35	Terrence Jones vs. AUBURN	1/11/11		
34	Kevin Knox at West Virginia	1/27/17		
34	Malik Monk at Ole Miss	12/29/16		
33	Malik Monk vs. FLORIDA	2/25/17		
33	Jamal Murray at Vanderbilt	2/27/16		
33	Jamal Murray vs. Ohio State	12/19/15		
32	Doron Lamb vs. WINTHROP	12/22/10		
30	Immanuel Quickley at Texas A&M	2/25/20		
30	Shai Gilgeous-Alexander vs. VANDERBILT	1/30/18		
30	Tyler Ulis vs. Texas A&M	3/13/16		
30	Brandon Knight vs. West Virginia	3/19/11		

SEC: 37 Malik Monk vs. GEORGIA 1/31/17 Postseason: 39, De'Aaron Fox vs. UCLA, 3/24/17 SEC Tourney: 30, Tyler Ulis vs. Texas A&M, 3/13/16 NCAA Tourney: 39, De'Aaron Fox vs. UCLA, 3/24/17 Rupp Arena: 37, Malik Monk vs. GEORGIA, 1/31/17 Road: 34, Kevin Knox at West Virginia, 1/27/18 Neutral: 47, Malik Monk vs. North Carolina, 12/17/16 SEC Road: 34, Malik Monk at Ole Miss, 12/29/16 Ranked Opp.: 47, Malik Monk vs. North Carolina, 12/17/16 Freshman: 47, Malik Monk vs. North Carolina, 12/17/16 Sophomore: 30, Immanuel Quickley at Texas A&M, 2/25/20 Junior: 27, Nick Richards vs. MISSISSIPPI STATE, 2/4/20 Senior: 25, Alex Poythress at Alabama, 1/19/16 Graduate: 24, Julius Mays vs. MISSOURI, 2/23/13
Opener: 26, Tyrese Maxey vs. Michigan State, 11/5/19 SEC Opener: 34, Malik Monk at Ole Mis, 12/29/16 **In some cases, the most recent occurrence is listed

MOST POINTS IN AN SEC GAME

Pts.	Player vs. Opponent	Date
37	Malik Monk vs. GEORGIA	1/31/17
35	Jamal Murray vs. FLORIDA	2/6/16
35	Terrence Jones vs. AUBURN	1/11/11
34	Malik Monk at Ole Miss	12/29/16
33	Malik Monk vs. FLORIDA	2/25/17
33	Jamal Murray at Vanderbilt	2/27/16
30	Immanuel Quickley at Texas A&M	2/25/20
30	Shai Gilgeous-Alexander vs. VANDERBILT	1/30/18
29	Tyler Herro vs. ARKANSAS	2/26/19
28	Jamal Murray vs. TENNESSEE	2/18/16
28	Anthony Davis vs. VANDERBILT	2/25/12

MOST POINTS IN A HALF

Pts.	Player vs. Opponent	Date
30	Malik Monk ² vs. FLORIDA	2/25/17
27	Malik Monk ¹ vs. North Carolina	12/17/16
27	Jamal Murray ² vs. Ohio State	12/19/15
25	Nick Richards ² vs. MISSISSIPPI STATE	2/4/20
24	De'Aaron Fox ² vs. UCLA	3/24/17
24	Malik Monk ¹ at Ole Miss	12/29/16
23	Malik Monk ² vs. GEORGIA	1/31/17
23	Julius Randle ² vs. Michigan State	11/12/13
22	Immanuel Quickley ² vs. FLORIDA	2/22/20
22	Terrence Jones ² vs. AUBURN	1/11/11
22	Eric Bledsoe ² vs. MOREHEAD STATE	11/13/09
	1 - First Half; 2 - Second Half	

MOST POINTS OFF THE BENCH

Pts.	Player vs. Opponent	Date
35	Terrence Jones vs. AUBURN	1/11/11
32	Doron Lamb vs. WINTHROP	12/22/10
28	PJ Washington vs. Auburn	3/31/19
27	Malik Monk vs. VANDERBILT	2/28/17
26	Tyrese Maxey vs. Michigan State	11/5/19
26	Kyle Wiltjer at Ole Miss	1/29/13
24	Shai Gilgeous-Alexander vs. LOUISVILLE	12/29/17
24	Kyle Wiltjer vs. LOYOLA	12/22/11
24	Doron Lamb at North Carolina	12/4/10

MAGET 2 DOINITEDS MANDE

MOS	T 3-POINTERS MADE	
3s	Player vs. Opponent	Date
8	Immanuel Quickley at Texas A&M	2/25/20
8	Malik Monk vs. North Carolina	12/17/16
8	Jamal Murray vs. FLORIDA	2/6/16
8	Eric Bledsoe vs. ETSU	3/18/10
7	Dontaie Allen at Mississippi State	1/2/21
7	Wenyen Gabriel vs. Alabama	3/10/18
7	Malik Monk vs. GEORGIA	1/31/17
7	Malik Monk vs. Michigan State	11/15/16
7	Derek Willis vs. TENNESSEE	2/18/16
7	Jamal Murray vs. Ohio State	12/19/15
7	Kyle Wiltjer vs. LIPSCOMB	12/15/12
7	Kyle Wiltjer vs. LAFAYETTE	11/16/12
7	Doron Lamb vs. WINTHROP	12/22/10

FTs	Player vs. Opponent	Date
14	Olivier Sarr vs. VANDERBILT	1/5/21
14	Immanuel Quickley vs. MISSISSIPPI STAT	E 2/4/20
14	Tyler Ulis at Arkansas	1/21/16
13	Nick Richards vs. MISSISSIPPI STATE	2/4/20
13	Keldon Johnson vs. TENNESSEE STATE	11/23/18
13	De'Aaron Fox vs. UCLA	3/24/17
13	Julius Randle at Ole Miss	2/18/14
13	Julius Randle vs. BELMONT	12/21/13

MOST REBOUNDS

Rebs	Player vs. Opponent	Date
20	Oscar Tshiebwe vs. ROBERT MORRIS	11/12/21
20	Oscar Tshiebwe vs. Duke	11/9/21
19	Nick Richards vs. SOUTHERN ILLINOIS	11/9/18
19	Michael Kidd-Gilchrist vs. LOUISVILLE	12/31/11
18	PJ Washington vs. VMI	11/18/18
18	Bam Adebayo vs. Northern Kentucky	3/17/17
18	Anthony Davis vs. CHATTANOOGA	12/17/11
18	DeMarcus Cousins vs. LOUISVILLE	1/2/10
18	Patrick Patterson vs. RIDER	11/21/09
18	DeMarcus Cousins vs. SAM HOUSTON ST.	11/19/09

SEC: 17, Keldon Johnson vs. AUBURN, 2/23/19 Postseason: 18, Bam Adebayo, vs. NKU, 3/17/17 SEC Tourney: 16, Julius Randle vs. LSU, 3/14/14 NCAA Tourney: 18, Bam Adebayo, vs. NKU, 3/17/17 Rupp Arena: 20, Oscar Tshiebwe vs. ROBERT MORRIS, 11/12/21 Road: 17, Terrence Jones at Washington, 11/23/10 Neutral: 20, Oscar Tshiebwe vs. Duke, 11/9/21 SEC Road: 15, Bam Adebayo at Missouri, 2/21/17 Ranked Opp.: 19, Oscar Tshiebwe vs. Duke, 11/9/21 Freshman: 19, M. Kidd-Gilchrist vs. LOUISVILLE, 12/31/11 Sophomore: 19, Nick Richards vs. SOUTHERN ILLINOIS, 11/9/18 Junior: 20, Oscar Tshiebwe vs. ROBERT MORRIS, 11/12/21 Senior: 14, Josh Harrellson at Arkansas, 2/23/11 Graduate: 12, Nate Sestina vs. UTAH VALLEY, 11/18/19 Opener: 20, Oscar Tshiebwe vs. Duke, 11/9/21 SEC Opener: 12, Willie Cauley-Stein vs. OLE MISS, 1/6/15 **In some cases, the most recent occurrence is listed

MOST OFFENSIVE REBOUNDS

Rebs	Player vs. Opponent	Date
12	Oscar Tshiebwe vs. Duke	11/9/21
10	Oscar Tshiebwe vs. ROBERT MORRIS	11/12/21
9	Nick Richards vs. SOUTHERN ILLINOIS	11/9/18
9	Willie Cauley-Stein vs. ARKANSAS	2/27/14
9	DeMarcus Cousins vs. OLE MISS	2/2/10
9	Patrick Patterson vs. RIDER	11/21/09
8	Bam Adebayo vs. UT MARTIN	11/25/16
8	Dakari Johnson vs. GRAND CANYON	11/14/14
8	DeMarcus Cousins vs. VANDERBILT	1/30/10
8	Patrick Patterson at Indiana	12/12/09
8	DeMarcus Cousins vs. SAM HOUSTON ST.	11/19/09

MOST DEFENSIVE REBOUNDS

	MIOST DELENSIVE NEDOCINDS		
Rebs	Player vs. Opponent	Date	
15	Terrence Jones vs. Notre Dame	12/8/10	
14	Keldon Johnson vs. AUBURN	2/23/19	
14	DeMarcus Cousins vs. LOUISVILLE	1/2/10	
13	Anthony Davis vs. LSU	3/9/12	
13	Michael Kidd-Gilchrist vs. LOUISVILLE	12/31/11	
13	Anthony Davis vs. CHATTANOOGA	12/17/11	
13	Terrence Jones vs. Washington	11/23/10	

MOST ASSISTS

te
)9
L6
)9
21
19
L9
16
16

SEC: 14. Tyler Ulis vs. LSU. 3/5/16

Postseason: 12, Ashton Hagans vs. Tennessee, 3/16/19
SEC Tourney: 12, Ashton Hagans vs. Tennessee, 3/16/19
NCAA Tourney: 11, John Wall vs. ETSU, 3/18/10
Rupp Arena: 16, John Wall vs. HARTFORD, 12/29/09
Road: 12, Tyler Ulis, at South Carolina, 2/13/16
Neutral: 12, Ashton Hagans vs. Tennessee, 3/16/19
SEC Road: 12, Tyler Ulis, at South Carolina, 2/13/16
Ranked Opp.: 12, Ashton Hagans vs. Tennessee, 3/16/19
Freshman: 16, John Wall vs. HARTFORD, 12/29/09
Sophomore: 14, Tyler Ulis vs. LSU, 3/5/16
Junior: 12, Sahvir Wheeler vs. ROBERT MORRIS, 11/12/21
Senior: 9, Dominique Hawkins vs. UT MARTIN, 11/25/16
Graduate: 10, Julius Mays vs. LAFAYETTE, 11/16/12
Opener: 12, De'Aaron Fox vs. STEPHEN F. AUSTIN, 11/11/16
SEC Opener: 11, Isaiah Briscoe at Ole Miss, 12/29/16

MOST POINTS-REBOUNDS-ASSISTS				
	MOST	DOINTS.	DEBOUNDS.	ACCICTC

P-R-A	Player vs. Opponent	Date
49 (47-0-2)	Malik Monk vs. North Carolina	12/17/16
47 (27-17-3)	Terrence Jones vs. Notre Dame	12/8/10
46 (29-13-4)	PJ Washington vs. Seton Hall	12/8/18
46 (39-3-4)	De'Aaron Fox vs. UCLA	3/24/17
45 (29-13-3)	Terrence Jones vs. Oklahoma	11/22/10
45 (27-18-0)	DeMarcus Cousins vs. S. HOUSTON	11/19/09
44 (24-19-1)	M. Kidd-Gilchrist vs. LOUISVILLE	12/31/11
43 (33-9-2)	Jamal Murray at Vanderbilt	2/27/16
43 (35-8-0)	Terrence Jones vs. AUBURN	1/11/11

MOST MINUTES WITHOUT A TURNOVER

Mins.	Player vs. Opponent	Date
44	Reid Travis vs. Auburn	3/31/19
44	Darius Miller at Arkansas	2/23/11
41	Aaron Harrison vs. LSU	2/22/14
40	Tyler Ulis vs. Duke	11/17/15
40	Aaron Harrison vs. OLE MISS	1/6/15
40	Alex Poythress vs. MISSOURI	2/23/13
39	Nick Richards at Texas Tech	1/25/20
39	Nerlens Noel vs. TEXAS A&M	1/12/13
39	Ryan Harrow at Louisville	12/29/12
39	Anthony Davis vs. ALABAMA	1/21/12
39	Michael Kidd-Gilchrist vs. LOUISVILLE	12/31/11

MOST BLOCKED SHOTS

Blks.	Player vs. Opponent	Date
12	Nerlens Noel at Ole Miss	1/29/13
9	Willie Cauley-Stein vs. BOISE STATE	12/10/13
9	Willie Cauley-Stein vs. Providence	12/1/13
8	Isaiah Jackson vs. Kansas	12/1/20
8	Nerlens Noel at Alabama	1/22/13
8	Anthony Davis at South Carolina	2/4/12
8	Anthony Davis vs. ST. JOHN'S	12/1/11

SEC: 12, Nerlens Noel at Ole Miss, 1/29/13

Postseason: 7, Anthony Davis vs. Western Kentucky, 3/15/12

SEC Tourney: 6, Anthony Davis vs. LSU, 3/11/12 NCAA Tourney: 7, Anthony Davis vs. Western Kentucky, 3/15/12 Rupp Arena: 9, Willie Cauley-Stein vs. BOISE STATE, 12/10/13

Road: 12, Nerlens Noel at Ole Miss, 1/29/13 Neutral: 8, Isaiah Jackson vs. Kansas, 12/1/20 SEC Road: 12, Nerlens Noel at Ole Miss, 1/29/13 Ranked Opp.: 12, Nerlens Noel at Ole Miss, 1/29/13

Freshman: 12, Nerlens Noel at Ole Miss, 1/29/13

Sophomore: 9, Willie Cauley-Stein vs. BOISE STATE, 12/10/13 Junior: 7, Nick Richards vs. LAMAR, 11/24/19 Senior: 6, Josh Harrellson vs. PENN. 1/3/11

Graduate: 3, Nate Sestina at Vanderbilt, 2/11/20 Opener: 5, Anthony Davis vs. MARIST, 11/11/11 SEC Opener: 7, Anthony Davis vs. SOUTH CAROLINA, 1/7/12

**In some cases, the most recent occurrence is listed

MOST STEALS

11100	I SILALS	
Stls.	Player vs. Opponent	Date
8	Ashton Hagans vs. North Carolina	12/22/18
6	Tyler Ulis vs. OLE MISS	1/2/16
6	Willie Cauley-Stein vs. GEORGIA	1/25/14
6	Nerlens Noel vs. BAYLOR	12/1/12
6	John Wall vs. UConn	12/9/09
6	John Wall vs. UNC Asheville	11/30/09
5	Ashton Hagans vs. TEXAS A&M	1/8/19
5	Tyler Herro vs. MONMOUTH	11/28/18
5	Tyler Herro vs. NORTH DAKOTA	11/14/18
5	Shai Gilgeous-Alexander vs. Davidson	3/15/18
5	Malik Monk vs. UCLA	12/3/16
5	Aaron Harrison vs. ARKANSAS	2/28/15
5	Willie Cauley-Stein vs. Texas	12/5/14
5	DeAndre Liggins vs. TENNESSEE	2/8/11
5	Darius Miller at Portland	11/19/10

SEC: 6, Tyler Ulis vs. OLE MISS, 1/2/16
Postseason: 5, Shai Gilgeous-Alexander vs. Davidson, 3/14/10
SEC Tourney: 5, John Wall vs. Mississippi State, 3/14/10 NCAA Tourney: 5, Shai Gilgeous-Alexander vs. Davidson, 3/14/10 **Rupp Arena:** 6, Tyler Ulis vs. OLE MISS, 1/2/16 **Road:** 5, Darius Miller at Portland, 11/19/10 Neutral: 8, Ashton Hagans vs. North Carolina, 12/22/18 SEC Road: 4, Ashton Hagans at Georgia, 1/7/20

Ranked Opp.: 8, Ashton Hagans vs. North Carolina, 12/22/18

Freshman: 8, Ashton Hagans vs. North Carolina, 12/22/18 Sophomore: 6, Tyler Ulis vs. OLE MISS, 1/2/16 Junior: 5, Willie Cauley-Stein vs. TEXAS, 12/5/14

Senior: 4, Dominique Hawkins vs. Arkansas, 3/12/17 **Graduate:** 3, Kellan Grady vs. ROBERT MORRIS, 11/12/21 **Opener:** 4, Knox/Gilgeous-Alexander vs. UTAH VALLEY, 11/10/17

SEC Opener: 6, Tyler Ulis vs. OLE MISS, 1/2/16 **In some cases, the most recent occurrence is listed



*In some cases, the most recent occurrence is listed

TEAM GAME RECORDS CAL ERA

MOST FIELD GOALS			
FGs.	Орр.	Date	
46	MARIST	11/11/11	
44	vs. Arizona State	11/28/16	
44	AUBURN	2/21/15	
42	UIC	11/26/17	
42	LIU BROOKLYN	11/23/12	
41	UT MARTIN	11/25/16	
41	HARTFORD	12/29/09	
40	ROBERT MORRIS	11/12/21	
40	vs. North Carolina	12/17/16	
40	LAFAYETTE	11/16/12	

FEWEST FIELD GOALS

FGs.	Орр.	Date	
14	at Tennessee	3/2/19	
14	at South Carolina	3/1/14	
16	vs. Kansas State	3/22/18	
16	ALABAMA	3/4/14	
17	GEORGIA	12/31/17	
17	LOUISVILLE	12/31/11	
17	at Auburn	2/12/14	
18	vs. LSU	3/9/12	
18	vs. Vanderbilt	3/15/13	
18	vs. Florida	3/16/14	
18	vs. UConn	4/7/14	
18	at Texas A&M	1/10/15	
18	at South Carolina	1/24/15	

MOST FIELD-GOAL ATTEMPTS

FGs.	Орр.	Date
84	vs. Arizona State	11/28/16
80	UCLA	12/3/16
77	vs. Duke	11/9/21
77	at Mississippi State	1/2/21
77	ARKANSAS	1/23/10
76	ARKANSAS	2/27/14
75	MARIST	11/11/11
74	at Ole Miss	12/29/16
74	vs. North Carolina	12/17/16
74	UT MARTIN	11/25/16

FEWEST FIELD-GOAL ATTEMPTS

FGs.	Орр.	Date	
39	at South Carolina	1/24/15	
40	at Robert Morris	3/19/13	
41	ALABAMA	1/31/15	
41	TENNESSEE	1/31/12	
42	ARKANSAS	2/26/19	
42	at Missouri	2/19/19	
42	vs. Kansas State	3/22/18	
42	vs. Alabama	3/10/18	
42	FLORIDA	2/15/14	
42	vs. Providence	12/1/13	
42	vs. LSU	3/9/12	
42	vs. Cleveland State	11/24/09	

MOST FREE THROWS

FTs.	Орр.	Date	
35	vs. Indiana	3/23/12	
33	at South Carolina	3/1/14	
32	LOUISVILLE	12/31/11	
31	MISSISSIPPI STATE	2/4/20	
31	UTAH VALLEY	11/18/19	
31	MOREHEAD STATE	11/21/12	
31	INDIANA	12/11/10	

FEWEST FREE THROWS

FTs.	Орр.	Date
3	at Mississippi State	1/2/21
3	ETSU	11/17/17
4	NOTRE DAME	12/12/20
4	vs. UConn	4/2/11
4	VANDERBILT	1/23/16
5	vs. Georgia	3/9/18
6	vs. Duke	11/9/21

6	vs. Michigan	3/30/14
6	at Florida	2/12/13
6	at Alabama	1/22/13
6	vs Princeton	3/17/11

MOST FREE-THROW

ATTE	MP	TS

FTs.	Орр.	Date	
48	UNC ASHEVILLE	11/8/13	
46	ILLINOIS STATE	11/30/15	
44	vs. Baylor	3/25/12	
44	INDIANA	12/11/10	
43	at North Carolina	12/14/13	
43	LOUISVILLE	12/31/11	
42	at South Carolina	3/1/14	

FEWEST FREE-THROW ATTEMPTS

FTs.	Орр.	Date
6	NOTRE DAME	12/12/20
6	VANDERBILT	1/23/16
7	vs. Duke	11/9/21
8	vs. MT. ST. MARY'S	11/16/21
8	at Mississippi State	1/2/21
10	RICHMOND	11/29/20
10	FLORIDA	2/22/20
10	vs. Georgia	3/9/18
10	vs. Wisconsin	4/4/15

MOST 3-POINTERS

3s.	Орр.	Date
15	GEORGIA	3/1/12
15	vs.ETSU	3/18/10
14	ARKANSAS	2/9/21
14	HARTFORD	12/29/09
13	SOUTH CAROLINA	3/6/21
13	TEXAS A&M	1/3/17
13	vs. Alabama	3/11/16
13	ETSU	11/12/10

FEWEST 3-POINTERS

3s.	Орр.	Date
0	RICHMOND	11/29/20
0	vs. Davidson	3/15/18
1	at Georgia	1/20/21
1	MISSISSIPPI STATE	2/4/20
1	GEORGIA	1/21/20
1	UTAH VALLEY	11/18/19
1	at South Carolina	1/16/18
1	at Vanderbilt	1/10/17
1	TEXAS	12/5/14
1	LSU	2/22/14
1	vs. LSU	3/9/12
1	TENNESSEE	1/31/12
1	vs. Alabama	3/12/10

MOST 3-POINT ATTEMPTS

3s.	Орр.	Date	
33	CHATTANOOGA	12/17/11	
33	vs. ETSU	3/18/10	
33	ARKANSAS	1/23/10	
32	vs. West Virginia	3/27/10	
28	vs. Mississippi State	3/11/21	
28	vs. Arizona State	11/28/16	
28	at Texas A&M	1/10/15	
28	ALABAMA	3/4/14	
28	vs. Vanderbilt	3/11/12	
28	HARTFORD	12/29/09	

FEWEST 3-POINT ATTEMPTS

35.	Орр.	Date
5	vs. Wisconsin	4/4/15
5	vs. Wisconsin	4/5/14
5	at Tennessee	1/14/12
6	vs. Davidson	3/15/18
6	FLORIDA	3/7/15
6	VANDERBILT	1/20/15

,	FLORIDA	3/10/19
	at Missouri	1/29/15
	PROVIDENCE	11/30/14
	vs. Louisville	3/31/12
	at Indiana	12/10/11

MOST REBOUNDS

Rebs.	Орр.	Date	
59	vs. Arizona State	11/28/16	
59	ARKANSAS	1/23/10	
57	LOUISVILLE	12/31/11	
56	ROBERT MORRIS	11/17/13	
54	RICHMOND	11/29/20	
54	EASTERN KENTUCKY	11/8/19	
54	NJIT	11/14/15	

FEWEST REBOUNDS

Rebs.	Орр.	Date
21	ALABAMA	1/31/15
21	at Tennessee	2/16/13
22	vs. Wisconsin	4/4/15
23	UTAH	12/15/18
24	GEORGIA	2/3/15
24	NORTH CAROLINA	12/13/14
24	TENNESSEE	1/18/14
25	FLORIDA	2/27/21
25	vs. Ohio State	12/21/19
25	vs. Baylor	12/6/13
25	at Robert Morris	3/19/13

MOST OFFENSIVE REBOUNDS

MIOST OFFENSIVE REBOUNDS		
Rebs.	Орр.	Date
26	ARKANSAS	2/27/14
24	GRAND CANYON	11/14/14
24	vs. West Virginia	3/27/10
22	NJIT	11/14/15
22	at Auburn	2/2/14
22	ARKANSAS	1/23/10
21	RICHMOND	11/29/20
21	SOUTH CAROLINA	2/5/19
21	at West Virginia	1/27/18
21	VALPARAISO	12/7/16
21	COLUMBIA	12/10/14
21	at South Carolina	3/1/14
21	BAYLOR	12/1/12
21	at Indiana	12/12/09

FEWEST OFFENSIVE REBOUNDS

Rebs.	Орр.	Date
1	vs. Alabama	3/10/18
3	at South Carolina	1/24/14
4	at Ole Miss	3/5/19
5	VANDERBILT	1/5/21
5	vs. Michigan State	11/5/19
5	GEORGIA	2/3/15
5	ALABAMA	1/31/15
5	MISSISSIPPI STATE	2/15/11
5	GEORGIA	1/29/11

MOST DEFENSIVE REBOUNDS

Rebs.	Opp. Date	
42	EASTERN KENTUCKY 11/8/19	
39	vs. Arizona State 11/28/16	
39	ROBERT MORRIS 11/17/13	
39	EASTERN MICHIGAN 1/2/13	
38	TROY 11/20/17	
38	vs. Hampton 3/19/15	
38	EASTERN KENTUCKY 12/7/14	
38	vs. Cleveland State 11/24/09	

FEWEST DEFENSIVE REBOUND

neus.	Opp.	Date
9	at Tennessee	2/16/13
13	NORTH CAROLINA	12/13/14
15	vs. Baylor	12/6/13
15	at Alabama	1/18/11

L6	FLORIDA	2/27/21
L6	at Florida	3/7/20
L6	TENNESSEE	3/3/20
L6	vs. Ohio State	12/21/19
L6	UTAH	12/15/18
L6	vs. Wisconsin	4/4/15
L6	ALABAMA	1/31/15
L6	TEXAS A&M	1/12/13
L6	at Auburn	1/11/12
16	vs. UConn	11/24/10

MOST ASSISTS

Assts.	Орр.	Date
33	vs. Arizona State	11/28/16
30	HARTFORD	12/29/09
28	LIU BROOKLYN	11/23/12
28	vs. UNC Asheville	11/30/09
25	CLEVELAND STATE	11/23/16
25	AUBURN	2/21/15
25	vs. UCLA	12/20/14

FEWEST ASSISTS

Assts.	Opp.	Date
5	RICHMOND	11/29/20
5	LSU	2/22/14
5	at Arkansas	3/2/13
6	at Louisville	12/26/20
6	EVANSVILLE	11/12/19
6	vs. Kansas State	3/22/18
6	at Florida	3/3/18
6	vs. Vanderbilt	3/15/13
6	VANDERBILT	3/1/11

MOST TURNOVERS

TOs.	Орр.	Date
24	MOREHEAD STATE	11/13/09
23	SAM HOUSTON ST.	11/19/09
22	ETSU	11/17/17
21	vs. Georgia Tech	12/6/20
21	RICHMOND	11/29/20
21	LOUISVILLE	12/31/11
21	vs. Old Dominion	11/20/11
21	NORTH CAROLINA	12/5/09

FEWEST TURNOVERS

TOs.	Орр.	Date
2	VANDERBILT	1/5/21
3	at Georgia	3/3/15
3	at South Carolina	2/4/12
4	ALABAMA	2/23/16
4	COLUMBIA	12/10/14
4	vs. Wisconsin	4/5/14
4	PORTLAND	11/26/11
5	vs. Mississippi State	3/11/21
5	vs. Georgia	3/9/18
5	vs. Georgia	3/12/16
5	at Vanderbilt	2/27/16
5	ALABAMA	1/31/15

MOST BLOCKS

Blks.	Орр.	Date	
18	ST. JOHN'S	12/1/11	
15	vs. Stony Brook	3/17/16	
14	at Georgia	3/3/10	
13	LAMAR	11/24/19	
13	vs. UCLA	12/20/14	
13	at Ole Miss	1/29/13	
13	ARKANSAS	1/17/12	
13	vs. Kansas	11/15/11	
13	MARIST	11/11/11	

EWEST BLOCKS

	LWEST DEGERS		
Blks.	Орр.	Date	
0	at Florida	3/7/20	
1	vs. Georgia Tech	12/6/20	
1	vs. Wofford	3/23/19	



TEAM GAME RECORDS CAL ERA

		- 1 1
1	vs. Abilene Christian	3/21/19
1	LSU	2/12/19
1	SOUTH CAROLINA	2/5/19
1	at Alabama	1/5/19
1	vs. Georgia	3/9/18
1	at Vanderbilt	1/10/17
1	vs. Alabama	3/11/16
1	at LSU	1/5/16
1	WRIGHT STATE	11/20/15
1	ALABAMA	1/31/15
1	at Missouri	1/29/15
1	vs. Wisconsin	4/5/14
1	at Florida	3/8/14

MOST STEALS

Stls.	Орр.	Date
15	LAFAYETTE	11/16/12
13	OLE MISS	1/2/16
13	vs. UConn	12/9/09
12	vs. North Carolina	12/22/18
12	NORTH DAKOTA	11/14/18
12	STEPHEN F. AUSTIN	11/11/16
12	BOSTON	11/24/15
12	NORTH CAROLINA	12/13/14
12	PROVIDENCE	11/30/14
12	LIPSCOMB	12/15/12
12	PORTLAND	11/26/11
12	vs. Cornell	3/25/10
12	GEORGIA	1/9/10
12	vs. UNC Asheville	11/30/09

FEWEST STEALS

Stls.	Орр.	Date
0	at Auburn	2/1/20
0	vs. Baylor	12/6/13
1	ARKANSAS	2/9/21
1	vs. Duke	11/6/18
1	at West Virginia	1/27/18
1	vs. Michigan State	11/12/13
1	at Robert Morris	3/19/13
1	vs. West Virginia	3/19/11
1	FLORIDA	2/26/11

MOST PERSONAL FOULS

Fls.	Орр.	Date	
33	at Kansas	1/30/16	
32	at South Carolina	1/16/18	
31	at Arkansas	1/14/14	
31	at North Carolina	12/14/13	
30	vs. North Carolina	12/19/20	
29	at Auburn	2/1/20	
29	at Missouri	2/3/18	
29	at South Carolina	3/1/14	

FEWEST PERSONAL FOULS

Fls.	Орр.	Date
7	HARTFORD	12/29/09
8	ROBERT MORRIS	11/12/21
8	MONTANA STATE	11/23/14
8	LAFAYETTE	11/16/12
8	vs. Florida	3/10/12
8	vs. Princeton	3/17/11
8	WINTHROP	12/22/10
8	DREXEL	12/21/09
8	vs. UNC Asheville	11/30/09

HIGHEST FIELD-GOAL PCT.

Pct.	Орр.	Date
677	LIU BROOKLYN	11/23/12
.667	UIC	11/26/17
.647	AUBURN	2/21/15
.645	LAFAYETTE	11/16/12
.643	vs. Alabama	3/10/18
.643	vs. Providence	12/1/13
614	SOUTH CAROLINA	2/5/13
.613	MARIST	11/11/11

.603	vs. Wake Forest	3/20/10
.603	HARTFORD	12/29/09

LOWEST FIELD-GOAL PCT.

Pct.	Орр.	Date
.269	at South Carolina	3/1/14
.281	at Texas A&M	1/10/15
.296	BAYLOR	12/1/12
.298	LOUISVILLE	12/31/11
.309	at Auburn	2/12/14
.313	at Missouri	2/3/18
.315	GEORGIA	12/31/17
.318	at Tennessee	3/2/19
.327	ALABAMA	3/4/14
.339	vs. UConn	4/2/11

HIGHEST FREE-THROW PCT.

Pct.	Орр.	Date
1.000	FLORIDA	2/22/20
1.000	FLORIDA	2/7/12
1.000	AUSTIN PEAY	12/19/09
.960	at Vanderbilt	2/17/20
.958	TENNESSEE	1/18/14
.955	at Florida	2/7/15
.946	vs. Indiana	3/23/12
.923	at Florida	1/9/21
.923	at Mississippi State	2/25/15
min. 1	0 attempts	

LOWEST FREE-THROW PCT.

Pct.	Орр.	Date
.200	ETSU	11/17/17
.333	vs. UConn	4/2/11
.391	ETSU	11/12/10
.412	vs. Wake Forest	3/20/10
.435	at Vanderbilt	2/27/16
.471	at Texas A&M	2/10/18
.471	PROVIDENCE	11/30/14
.478	at Louisville	12/29/12
min. 1	0 attempts	

HIGHEST 3-POINT PERCENTAGE

Pct.	Орр.	Date
.700	at Florida	3/1/16
.692	DREXEL	12/21/09
.667	vs. Alabama	3/10/18
.667	AUSTIN PEAY	12/19/09
.636	vs. Michigan	3/30/14
.625	MISSOURI	2/24/18
.625	BOSTON	11/30/10
.615	at Florida	3/7/20
.600	ALABAMA	1/11/20
.600	FLORIDA	2/6/16
.600	FLORIDA	2/7/12
min. 1	10 attempts	

LOWEST 3-POINT PERCENTAGE

Pct.	Орр.	Date
.000	RICHMOND	11/29/20
.000	vs. Davidson	3/15/18
.077	at Georgia	1/20/21
.077	vs. Alabama	3/12/10
.083	UTAH VALLEY	11/18/19
.083	TEXAS	12/5/14
.091	OLE MISS	2/15/20
.091	at South Carolina	1/16/18
.091	at Tennessee	2/27/10
.100	MISSISSIPPI STATE	2/4/20
.100	at Missouri	2/3/18
.100	TENNESSEE	1/31/12
min 1	O attempts	

HIGHEST REBOUND MARGIN

Mg.	Орр.	Date
+31	NJIT	11/14/15
+30	NORTH DAKOTA	11/14/18
+30	GRAND CANYON	11/14/14
+29	EASTERN KENTUCKY	11/8/19
+29	SOUTHERN ILLINOIS	11/9/18
+28	NKU	11/10/13
+27	vs. Abilene Christian	3/21/19
+27	vs. Little Rock	1/3/12
+26	vs. Arizona State	11/28/16
+26	LOUISVILLE	12/31/11

LOWEST REBOUND MARGIN

Mg.	Орр.	Date	
-25	at Florida	2/4/17	
-18	at Tennessee	2/16/13	
-16	vs. Mississippi State	3/11/21	
-16	vs. Baylor	12/6/13	
-16	vs. Maryland	11/9/12	
-15	TENNESSEE	1/18/14	
-14	at Ole Miss	3/2/21	
-14	at Auburn	2/1/20	
-14	at LSU	1/5/16	
-13	VANDERBILT	1/5/21	

KENTUCKY'S 100-POINT GAMES

KENT OCK 1 5	TOO I OHIT! GAINE	
Points (Score)	Opponent	Date
115 (115-69)	Arizona State	11/28/16
111 (111-76)	UT MARTIN	11/25/16
110 (110-75)	AUBURN	2/21/15
108 (108-58)	MARIST	11/11/11
107 (107-73)	UIC	11/26/17
105 (105-76)	UT ARLINGTON	11/19/13
104 (104-75)	LIU BROOKLYN	11/23/12
104 (104-61)	HARTFORD	12/29/09
103 (103-100)	vs. North Carolina	12/17/16
102 (102-90)	vs. Indiana	3/23/12
102 (102-92)	RIDER	11/21/09
101 (101-70)	CLEVELAND STATE	11/23/16
101 (101-49)	LAFAYETTE	11/16/12
101 (101-70)	ARKANSAS	1/23/10
100 (100-60)	ROBERT MORRIS	11/12/21
100 (100-58)	TEXAS A&M	1/3/17
100 (100-71)	ETSU	3/18/10



GAME MARGINS IN CAL ERA


/ICTORY MARG Nargin (Score)	INS Opponent	Date	VICTORY MARG Margin (Score)	IN ON THE ROAD IN THE S Opponent	SEC Date	LOSS MARGINS Margin (Score)	S ON THE ROAD Opponent	Date
58 (86-28)	MONTANA STATE	11/13/14	+35 (87-52)	at Vanderbilt	1/29/19	-30 (85-55)	at Tennessee	2/16/13
52 (101-49)	LAFAYETTE	11/16/12	+34 (86-52)	at South Carolina	2/4/12	-22 (88-66)	at Florida	2/4/17
	MARIST	11/10/12	+27 (89-62)		2/13/16		at Tennessee	3/2/19
50 (108-58)				at South Carolina		-19 (71-52)		
19 (86-37)	MISSOUI	1/13/15	+26 (81-55)	at LSU	2/6/10	-19 (84-65)	at Florida	3/18/14
18 (92-44)	UT ARLINGTON	11/25/14	+24 (74-50)	at LSU	1/28/12	-18 (85-67)	at LSU	1/5/16
18 (88-40)	RADFORD	11/23/11	+23)99-76)	at Ole Miss	12/29/16	-17 (69-52)	at Florida	2/12/13
46 (90-44)	MONMOUTH	11/28/18	+22 (70-48)	at Alabama	1/17/15	-14 (64-50)	at Notre Dame	11/29/12
46 (115-69)	vs. Arizona State	11/28/16	+22 (75-53)	at Auburn	1/19/13	-13 (80-67)	at Florida	3/3/18
44 (88-44)	DREXEL	12/21/09	+20 (69-49)	at Georgia	1/15/19	-13 (73-60)	at Arkansas	3/2/13
43 (104-61)	HARTFORD	12/29/09	+18 (76-58)	at Florida	1/9/21	-12 (74-62)	at Vanderbilt	2/27/16
, ,			+18 (74-56)	at Mississippi State	2/25/15	. ,		
ICTORY MARG	IN IN RUPP ARENA		+18 (66-48)	at Tennessee	2/17/15	LOSS MARGINS	S AT NEUTRAL SITES	
largin (Score)	Opponent	Date	- (/		, , -	Margin (Score)	Opponent	Date
58 (86-28)	MONTANA STATE	11/13/14	VICTORY MARG	IN IN THE SEC TOURNAM	ENT	-34 (118-84)	vs. Duke	11/6/18
52 (101-49)	LAFAYETTE	11/16/12	Margin (Score)	Opponent	Date	-17 (79-62)	vs. Georgia Tech	12/6/20
50 (108-58)	MARIST	11/11/11	+29 (74-45)	vs. Tennessee	3/13/10	-17 (84-67)	vs. UConn	11/24/17
49 (86-37)	MISSOURI	1/13/15	+26 (85-59)	vs. Alabama	3/11/16	-16 (64-48)	vs. Vanderbilt	3/15/13
. ,								
48 (92-44)	UT ARLINGTON	11/25/14	+24 (91-67)	vs. Auburn	3/14/15	-12 (75-63)	vs. North Carolina	12/19/20
48 (88-40)	RADFORD	11/23/11	+23 (86-63)	vs. Alabama	3/10/18	-8 (79-71)	vs. Duke	11/9/21
46 (90-44)	MONMOUTH	11/28/18	+18 (73-55)	vs. Alabama	3/15/19	-8 (83-75)	vs. UCLA	12/23/17
44 (88-44)	DREXEL	12/21/09	+18 (85-67)	vs. LSU	3/14/14	-7 (74-67)	vs. Ohio State	12/19/15
43 (104-61)	HARTFORD	12/29/09	+17 (82-65)	vs. Arkansas	3/12/17	-7 (71-64)	vs. Wisconsin	4/4/15
42 (91-49)	EASTERN KENTUCKY	11/8/19	+16 (70-54)	vs. Florida	3/13/11	-7 (75-68)	vs. Duke	11/13/12
42 (100-58)	TEXAS A&M	1/3/17	+15 (78-63)	vs. Arkansas	3/15/15	-7 (71-64)	vs. Vanderbilt	3/11/12
(=== 55)		-, -, -,	+15 (64-49)	vs. Florida	3/13/15	-7 (73-66)	vs. West Virginia	3/27/10
ICTORY MADE	IN IN SEC PLAY		123 (04-43)	vs. i ioriua	3/13/13	, (13-00)	va. vvcat viigiliid	3/2//10
largin (Score)	Opponent	Date	VICTORY MARG	IN IN THE NCAA TOURNA	MENT	LOSS MARGINS	S ON THE ROAD IN THE SE	c
49 (86-37)	MISSOURI	1/13/15	Margin (Score)	Opponent	Date	Margin (Score)	Opponent	Date
49 (80-37) 42 (100-58)	TEXAS A&M	1/3/17	+39 (78-39)	vs. West Virginia	3/26/15	-22 (88-66)	at Florida	2/4/17
				-				
38 (82-44)	LSU	1/15/11	+35 (79-44)	vs. Abilene Christian	3/21/19	-19 (71-52)	at Tennessee	3/2/19
35 (87-52)	at Vanderbilt	1/29/19	+30 (90-60)	vs. Wake Forest	3/20/10	-19 (84-65)	at Florida	3/18/14
35 (110-75)	AUBURN	2/21/15	+29 (100-71)	vs. ETSU	3/18/10	-18 (85-67)	at LSU	1/5/16
34 (82-48)	GEORGIA	2/9/16	+28 (85-57)	vs. Stony Brook	3/17/16	-17 (69-52)	at Florida	2/12/13
34 (88-54)	MISSOURI	1/27/16	+23 (79-56)	vs. Hampton	3/19/15	-13 (80-67)	at Florida	3/3/18
34 (77-43)	SOUTH CAROLINA	2/14/15	+20 (95-75)	vs. Buffalo	3/17/18	-13 (73-60)	at Arkansas	3/2/13
34 (86-52)	at South Carolina	2/4/12	+17 (62-45)	vs. Cornell	3/25/10	-12 (74-62)	at Vanderbilt	2/27/16
	SOUTH CAROLINA	2/19/11	+16 (87-71)	vs. Iowa State	3/17/12	-11 (70-59)	at Alabama	1/26/21
								1/20/2
								4 15 14 1
	ARKANSAS	1/23/10	+15 (81-66)	vs. Western Kentucky	3/15/12	-11 (76-65)	at Tennessee	1/6/18
31 (101-70)	ARKANSAS							1/6/18 2/10/18
31 (101-70)	ARKANSAS IN ON THE ROAD	1/23/10	+15 (81-66) +13 (64-51)	vs. Western Kentucky	3/15/12	-11 (76-65) -11 (85-74)	at Tennessee at Texas A&M	2/10/18
31 (101-70) ICTORY MARG largin (Score)	ARKANSAS IN ON THE ROAD Opponent	1/23/10 Date	+15 (81-66) +13 (64-51) LOSS MARGINS	vs. Western Kentucky vs. Cincinnati	3/15/12 3/21/15	-11 (76-65) -11 (85-74)	at Tennessee at Texas A&M S IN RUPP ARENA IN THE	2/10/18 SEC
31 (101-70) ICTORY MARG largin (Score) 35 (87-52)	ARKANSAS IN ON THE ROAD Opponent at Vanderbilt	1/23/10 Date 1/29/19	+15 (81-66) +13 (64-51) LOSS MARGINS Margin (Score)	vs. Western Kentucky vs. Cincinnati Opponent	3/15/12 3/21/15 Date	-11 (76-65) -11 (85-74) LOSS MARGINS Margin (Score)	at Tennessee at Texas A&M S IN RUPP ARENA IN THE Opponent	2/10/18 SEC Date
31 (101-70) ICTORY MARG largin (Score) 35 (87-52) 34 (86-52)	ARKANSAS IN ON THE ROAD Opponent at Vanderbilt at South Carolina	1/23/10 Date 1/29/19 2/4/12	+15 (81-66) +13 (64-51) LOSS MARGINS Margin (Score) -34 (118-84)	vs. Western Kentucky vs. Cincinnati Opponent vs. Duke	3/15/12 3/21/15 Date 11/6/18	-11 (76-65) -11 (85-74) LOSS MARGINS Margin (Score) -20 (85-65)	at Tennessee at Texas A&M S IN RUPP ARENA IN THE Opponent ALABAMA	2/10/18 SEC Date 1/26/21
31 (101-70) ICTORY MARG Margin (Score) 35 (87-52) 34 (86-52) 31 (79-48)	IN ON THE ROAD Opponent at Vanderbilt at South Carolina at Portland	Date 1/29/19 2/4/12 11/19/10	+15 (81-66) +13 (64-51) LOSS MARGINS Margin (Score) -34 (118-84) -30 (85-55)	vs. Western Kentucky vs. Cincinnati Opponent vs. Duke at Tennessee	3/15/12 3/21/15 Date 11/6/18 2/16/13	-11 (76-65) -11 (85-74) LOSS MARGINS Margin (Score) -20 (85-65) -12 (83-71)	at Tennessee at Texas A&M S IN RUPP ARENA IN THE Opponent ALABAMA TEXAS A&M	2/10/18 SEC Date 1/26/21 1/12/13
31 (101-70) ICTORY MARG Margin (Score) 35 (87-52) 34 (86-52) 31 (79-48)	ARKANSAS IN ON THE ROAD Opponent at Vanderbilt at South Carolina	1/23/10 Date 1/29/19 2/4/12	+15 (81-66) +13 (64-51) LOSS MARGINS Margin (Score) -34 (118-84)	vs. Western Kentucky vs. Cincinnati Opponent vs. Duke	3/15/12 3/21/15 Date 11/6/18	-11 (76-65) -11 (85-74) LOSS MARGINS Margin (Score) -20 (85-65)	at Tennessee at Texas A&M S IN RUPP ARENA IN THE Opponent ALABAMA	2/10/18 SEC Date 1/26/21
31 (101-70) ICTORY MARG Margin (Score) 35 (87-52) 34 (86-52) 31 (79-48) 27 (89-62)	IN ON THE ROAD Opponent at Vanderbilt at South Carolina at Portland	Date 1/29/19 2/4/12 11/19/10	+15 (81-66) +13 (64-51) LOSS MARGINS Margin (Score) -34 (118-84) -30 (85-55)	vs. Western Kentucky vs. Cincinnati Opponent vs. Duke at Tennessee	3/15/12 3/21/15 Date 11/6/18 2/16/13	-11 (76-65) -11 (85-74) LOSS MARGINS Margin (Score) -20 (85-65) -12 (83-71)	at Tennessee at Texas A&M S IN RUPP ARENA IN THE Opponent ALABAMA TEXAS A&M	2/10/18 SEC Date 1/26/21 1/12/13
31 (101-70) ICTORY MARG largin (Score) 35 (87-52) 34 (86-52) 31 (79-48) 27 (89-62) 26 (81-55)	ARKANSAS IN ON THE ROAD Opponent at Vanderbilt at South Carolina at Portland at South Carolina at LSU	Date 1/29/19 2/4/12 11/19/10 2/13/16 2/6/10	+15 (81-66) +13 (64-51) LOSS MARGINS Margin (Score) -34 (118-84) -30 (85-55) -22 (88-66) -20 (85-65)	vs. Western Kentucky vs. Cincinnati Opponent vs. Duke at Tennessee at Florida ALABAMA	3/15/12 3/21/15 Date 11/6/18 2/16/13 2/4/17 1/26/21	-11 (76-65) -11 (85-74) LOSS MARGINS Margin (Score) -20 (85-65) -12 (83-71) -11 (82-71)	at Tennessee at Texas A&M S IN RUPP ARENA IN THE Opponent ALABAMA TEXAS A&M TENNESSEE	2/10/18 SEC Date 1/26/2: 1/12/1: 2/6/2: 2/15/14
31 (101-70) ICTORY MARG largin (Score) 35 (87-52) 34 (86-52) 31 (79-48) 27 (89-62) 26 (81-55) 24 (74-50)	ARKANSAS IN ON THE ROAD Opponent at Vanderbilt at South Carolina at Portland at South Carolina at LSU at LSU	Date 1/29/19 2/4/12 11/19/10 2/13/16 2/6/10 1/28/12	+15 (81-66) +13 (64-51) LOSS MARGINS Margin (Score) -34 (118-84) -30 (85-55) -22 (88-66) -20 (85-65) -19 (71-52)	vs. Western Kentucky vs. Cincinnati Opponent vs. Duke at Tennessee at Florida ALABAMA at Tennessee	3/15/12 3/21/15 Date 11/6/18 2/16/13 2/4/17 1/26/21 3/2/19	-11 (76-65) -11 (85-74) LOSS MARGINS Margin (Score) -20 (85-65) -12 (83-71) -11 (82-71) -10 (69-59) -8 (81-73)	at Tennessee at Texas A&M 5 IN RUPP ARENA IN THE Opponent ALABAMA TEXAS A&M TENNESSEE FLORIDA TENNESSEE	2/10/18 SEC Date 1/26/21 1/12/13 2/6/22 2/15/14 3/7/20
31 (101-70) ICTORY MARG largin (Score) 35 (87-52) 34 (86-52) 31 (79-48) 27 (89-62) 26 (81-55) 24 (74-50) 23 (99-76)	ARKANSAS IN ON THE ROAD Opponent at Vanderbilt at South Carolina at Portland at South Carolina at LSU at LSU at Ole Miss	Date 1/29/19 2/4/12 11/19/10 2/13/16 2/6/10 1/28/12 12/29/16	+15 (81-66) +13 (64-51) LOSS MARGINS Margin (Score) -34 (118-84) -30 (85-55) -22 (88-66) -20 (85-65) -19 (71-52) -19 (84-65)	vs. Western Kentucky vs. Cincinnati Opponent vs. Duke at Tennessee at Florida ALABAMA at Tennessee at Florida	3/15/12 3/21/15 Date 11/6/18 2/16/13 2/4/17 1/26/21 3/2/19 3/18/14	-11 (76-65) -11 (85-74) LOSS MARGINS Margin (Score) -20 (85-65) -12 (83-71) -11 (82-71) -10 (69-59) -8 (81-73) -4 (71-67)	at Tennessee at Texas A&M 5 IN RUPP ARENA IN THE Opponent ALABAMA TEXAS A&M TENNESSEE FLORIDA TENNESSEE FLORIDA	2/10/18 SEC Date 1/26/2: 1/12/13 2/6/2: 2/15/14 3/7/20 2/27/2:
31 (101-70) ICTORY MARG largin (Score) 35 (87-52) 34 (86-52) 31 (79-48) 27 (89-62) 26 (81-55) 24 (74-50) 23 (99-76) 22 (70-48)	ARKANSAS IN ON THE ROAD Opponent at Vanderbilt at South Carolina at Portland at South Carolina at LSU at LSU at Ole Miss at Alabama	Date 1/29/19 2/4/12 11/19/10 2/13/16 2/6/10 1/28/12 12/29/16 1/17/15	+15 (81-66) +13 (64-51) LOSS MARGINS Margin (Score) -34 (118-84) -30 (85-55) -22 (88-66) -20 (85-65) -19 (71-52) -19 (84-65) -18 (85-67)	vs. Western Kentucky vs. Cincinnati Opponent vs. Duke at Tennessee at Florida ALABAMA at Tennessee at Florida at LSU	3/15/12 3/21/15 Date 11/6/18 2/16/13 2/4/17 1/26/21 3/2/19 3/18/14 1/5/16	-11 (76-65) -11 (85-74) LOSS MARGINS Margin (Score) -20 (85-65) -12 (83-71) -11 (82-71) -10 (69-59) -8 (81-73) -4 (71-67) -4 (71-67)	at Tennessee at Texas A&M S IN RUPP ARENA IN THE Opponent ALABAMA TEXAS A&M TENNESSEE FLORIDA TENNESSEE FLORIDA ARKANSAS	2/10/18 SEC Date 1/26/2: 1/12/13 2/6/2: 2/15/14 3/7/20 2/27/2: 2/27/14
31 (101-70) ICTORY MARG Margin (Score) 35 (87-52) 34 (86-52) 31 (79-48) 27 (89-62) 26 (81-55) 24 (74-50) 23 (99-76) 22 (70-48) 22 (75-53)	ARKANSAS IN ON THE ROAD Opponent at Vanderbilt at South Carolina at Portland at South Carolina at LSU at LSU at Ole Miss at Alabama at Auburn	Date 1/29/19 2/4/12 11/19/10 2/13/16 2/6/10 1/28/12 12/29/16 1/17/15 1/19/13	+15 (81-66) +13 (64-51) LOSS MARGINS Margin (Score) -34 (118-84) -30 (85-55) -22 (88-66) -20 (85-65) -19 (71-52) -19 (84-65) -18 (85-67) -17 (79-62)	vs. Western Kentucky vs. Cincinnati Opponent vs. Duke at Tennessee at Florida ALABAMA at Tennessee at Florida at LSU vs. Georgia Tech	3/15/12 3/21/15 Date 11/6/18 2/16/13 2/4/17 1/26/21 3/2/19 3/18/14 1/5/16 12/6/20	-11 (76-65) -11 (85-74) LOSS MARGINS Margin (Score) -20 (85-65) -12 (83-71) -11 (82-71) -10 (69-59) -8 (81-73) -4 (71-67) -4 (71-67) -2 (73-71)	at Tennessee at Texas A&M S IN RUPP ARENA IN THE Opponent ALABAMA TEXAS A&M TENNESSEE FLORIDA TENNESSEE FLORIDA ARKANSAS LSU	2/10/18 SEC Date 1/26/2: 1/12/1: 2/6/2: 2/15/14 3/7/26 2/27/12 2/27/14
31 (101-70) ICTORY MARG Margin (Score) 35 (87-52) 34 (86-52) 31 (79-48) 27 (89-62) 26 (81-55) 24 (74-50) 23 (99-76) 22 (70-48) 22 (75-53)	ARKANSAS IN ON THE ROAD Opponent at Vanderbilt at South Carolina at Portland at South Carolina at LSU at LSU at Ole Miss at Alabama	Date 1/29/19 2/4/12 11/19/10 2/13/16 2/6/10 1/28/12 12/29/16 1/17/15	+15 (81-66) +13 (64-51) LOSS MARGINS Margin (Score) -34 (118-84) -30 (85-55) -22 (88-66) -20 (85-65) -19 (71-52) -19 (84-65) -18 (85-67) -17 (79-62) -17 (84-67)	vs. Western Kentucky vs. Cincinnati Opponent vs. Duke at Tennessee at Florida ALABAMA at Tennessee at Florida at LSU vs. Georgia Tech vs. UConn	3/15/12 3/21/15 Date 11/6/18 2/16/13 2/4/17 1/26/21 3/2/19 3/18/14 1/5/16 12/6/20 11/24/17	-11 (76-65) -11 (85-74) LOSS MARGINS Margin (Score) -20 (85-65) -12 (83-71) -11 (82-71) -10 (69-59) -8 (81-73) -4 (71-67) -4 (71-67) -2 (73-71) -2 (61-59)	at Tennessee at Texas A&M S IN RUPP ARENA IN THE Opponent ALABAMA TEXAS A&M TENNESSEE FLORIDA TENNESSEE FLORIDA ARKANSAS LSU TENNESSEE	2/10/18 SEC Date 1/26/2: 1/12/1: 2/6/2: 2/15/14 3/7/20 2/27/2: 2/27/14 2/12/15 2/6/18
31 (101-70) ICTORY MARG largin (Score) 35 (87-52) 34 (86-52) 31 (79-48) 27 (89-62) 26 (81-55) 24 (74-50) 23 (99-76) 22 (70-48) 22 (75-53) 20 (69-49)	ARKANSAS IN ON THE ROAD Opponent at Vanderbilt at South Carolina at Portland at South Carolina at LSU at LSU at Ole Miss at Alabama at Auburn at Georgia	Date 1/29/19 2/4/12 11/19/10 2/13/16 2/6/10 1/28/12 12/29/16 1/17/15 1/19/13	+15 (81-66) +13 (64-51) LOSS MARGINS Margin (Score) -34 (118-84) -30 (85-55) -22 (88-66) -20 (85-65) -19 (71-52) -19 (84-65) -18 (85-67) -17 (79-62)	vs. Western Kentucky vs. Cincinnati Opponent vs. Duke at Tennessee at Florida ALABAMA at Tennessee at Florida at LSU vs. Georgia Tech	3/15/12 3/21/15 Date 11/6/18 2/16/13 2/4/17 1/26/21 3/2/19 3/18/14 1/5/16 12/6/20	-11 (76-65) -11 (85-74) LOSS MARGINS Margin (Score) -20 (85-65) -12 (83-71) -11 (82-71) -10 (69-59) -8 (81-73) -4 (71-67) -4 (71-67) -2 (73-71)	at Tennessee at Texas A&M S IN RUPP ARENA IN THE Opponent ALABAMA TEXAS A&M TENNESSEE FLORIDA TENNESSEE FLORIDA ARKANSAS LSU	2/10/18 SEC Date 1/26/2: 1/12/1: 2/6/2: 2/15/14 3/7/26 2/27/12 2/27/14
31 (101-70) ICTORY MARG largin (Score) 35 (87-52) 34 (86-52) 31 (79-48) 27 (89-62) 26 (81-55) 24 (74-50) 23 (99-76) 22 (70-48) 22 (75-53) 20 (69-49) ICTORY MARG	ARKANSAS IN ON THE ROAD Opponent at Vanderbilt at South Carolina at Portland at South Carolina at LSU at LSU at Ole Miss at Alabama at Auburn at Georgia IN AT A NEUTRAL SITE	Date 1/29/19 2/4/12 11/19/10 2/13/16 2/6/10 1/28/12 12/29/16 1/17/15 1/19/13 1/15/19	+15 (81-66) +13 (64-51) LOSS MARGINS Margin (Score) -34 (118-84) -30 (85-55) -22 (88-66) -20 (85-65) -19 (71-52) -19 (84-65) -18 (85-67) -17 (79-62) -17 (84-67) -17 (69-52)	vs. Western Kentucky vs. Cincinnati Opponent vs. Duke at Tennessee at Florida ALABAMA at Tennessee at Florida at LSU vs. Georgia Tech vs. UConn at Florida	3/15/12 3/21/15 Date 11/6/18 2/16/13 2/4/17 1/26/21 3/2/19 3/18/14 1/5/16 12/6/20 11/24/17	-11 (76-65) -11 (85-74) LOSS MARGINS Margin (Score) -20 (85-65) -12 (83-71) -10 (69-59) -8 (81-73) -4 (71-67) -2 (73-71) -2 (61-59) -2 (66-64)	at Tennessee at Texas A&M S IN RUPP ARENA IN THE Opponent ALABAMA TEXAS A&M TENNESSEE FLORIDA TENNESSEE FLORIDA ARKANSAS LSU TENNESSEE FLORIDA TENNESSEE FLORIDA	2/10/18 SEC Date 1/26/2: 1/12/1: 2/6/2: 2/15/14 3/7/20 2/27/12: 2/27/14 2/12/15 1/20/18
31 (101-70) ICTORY MARG largin (Score) 35 (87-52) 34 (86-52) 31 (79-48) 27 (89-62) 26 (81-55) 24 (74-50) 23 (99-76) 22 (70-48) 22 (75-53) 20 (69-49) ICTORY MARG largin (Score)	ARKANSAS IN ON THE ROAD Opponent at Vanderbilt at South Carolina at Portland at South Carolina at LSU at LSU at Ole Miss at Alabama at Auburn at Georgia IN AT A NEUTRAL SITE Opponent	Date 1/29/19 2/4/12 11/19/10 2/13/16 2/6/10 1/28/12 12/29/16 1/17/15 1/19/13 1/15/19 Date	+15 (81-66) +13 (64-51) LOSS MARGINS Margin (Score) -34 (118-84) -30 (85-55) -22 (88-66) -20 (85-65) -19 (71-52) -19 (84-65) -18 (85-67) -17 (79-62) -17 (84-67) -17 (69-52) LOSS MARGINS	vs. Western Kentucky vs. Cincinnati Opponent vs. Duke at Tennessee at Florida ALABAMA at Tennessee at Florida at LSU vs. Georgia Tech vs. UConn at Florida IN RUPP ARENA	3/15/12 3/21/15 Date 11/6/18 2/16/13 2/4/17 1/26/21 3/2/19 3/18/14 1/5/16 12/6/20 11/24/17 2/12/13	-11 (76-65) -11 (85-74) LOSS MARGINS Margin (Score) -20 (85-65) -12 (83-71) -11 (82-71) -10 (69-59) -8 (81-73) -4 (71-67) -2 (73-71) -2 (61-59) -2 (66-64) LOSS MARGINS	at Tennessee at Texas A&M S IN RUPP ARENA IN THE Opponent ALABAMA TEXAS A&M TENNESSEE FLORIDA ARKANSAS LSU TENNESSEE FLORIDA ARKANSAS LSU TENNESSEE FLORIDA S IN THE SEC TOURNAME	2/10/18 SEC Date 1/26/2: 1/12/1: 2/6/2: 2/15/14 3/7/20 2/27/2: 2/27/14 2/12/13 1/20/18 NT
31 (101-70) ICTORY MARG largin (Score) 35 (87-52) 34 (86-52) 31 (79-48) 27 (89-62) 26 (81-55) 24 (74-50) 23 (99-76) 22 (70-48) 22 (75-53) 20 (69-49) ICTORY MARG largin (Score) 36 (115-69)	ARKANSAS IN ON THE ROAD Opponent at Vanderbilt at South Carolina at Portland at South Carolina at LSU at LSU at Ole Miss at Alabama at Auburn at Georgia IN AT A NEUTRAL SITE Opponent vs. Arizona State	Date 1/29/19 2/4/12 11/19/10 2/13/16 2/6/10 1/28/12 12/29/16 1/17/15 1/19/13 1/15/19 Date 11/28/16	+15 (81-66) +13 (64-51) LOSS MARGINS Margin (Score) -34 (118-84) -30 (85-55) -22 (88-66) -20 (85-65) -19 (71-52) -19 (84-65) -18 (85-67) -17 (79-62) -17 (84-67) -17 (69-52) LOSS MARGINS Margin (Score)	vs. Western Kentucky vs. Cincinnati Opponent vs. Duke at Tennessee at Florida ALABAMA at Tennessee at Florida at LSU vs. Georgia Tech vs. UConn at Florida IN RUPP ARENA Opponent	3/15/12 3/21/15 Date 11/6/18 2/16/13 2/4/17 1/26/21 3/2/19 3/18/14 1/5/16 12/6/20 11/24/17 2/12/13 Date	-11 (76-65) -11 (85-74) LOSS MARGINS Margin (Score) -20 (85-65) -12 (83-71) -11 (82-71) -10 (69-59) -8 (81-73) -4 (71-67) -2 (73-71) -2 (61-59) -2 (66-64) LOSS MARGINS Margin (Score)	at Tennessee at Texas A&M S IN RUPP ARENA IN THE Opponent ALABAMA TEXAS A&M TENNESSEE FLORIDA TENNESSEE FLORIDA ARKANSAS LSU TENNESSEE FLORIDA S IN THE SEC TOURNAME Opponent	2/10/18 SEC Date 1/26/2: 1/12/1: 2/6/2: 2/15/14 3/7/20 2/27/14 2/12/19 2/6/18 1/20/18 NT Date
RI (101-70) RICTORY MARG largin (Score) 85 (87-52) 84 (86-52) 81 (79-48) 82 (89-62) 84 (74-50) 82 (79-76) 82 (70-48) 82 (75-53) 80 (69-49) RICTORY MARG largin (Score) 86 (115-69) 89 (78-39)	ARKANSAS IN ON THE ROAD Opponent at Vanderbilt at South Carolina at Portland at South Carolina at LSU at LSU at Ole Miss at Alabama at Auburn at Georgia IN AT A NEUTRAL SITE Opponent vs. Arizona State vs. West Virginia	Date 1/29/19 2/4/12 11/19/10 2/13/16 2/6/10 1/28/12 12/29/16 1/17/15 1/19/13 1/15/19 Date 11/28/16 3/26/15	+15 (81-66) +13 (64-51) LOSS MARGINS Margin (Score) -34 (118-84) -30 (85-55) -22 (88-66) -20 (85-65) -19 (71-52) -19 (84-65) -18 (85-67) -17 (79-62) -17 (84-67) -17 (69-52) LOSS MARGINS Margin (Score) -20 (85-65)	vs. Western Kentucky vs. Cincinnati Opponent vs. Duke at Tennessee at Florida ALABAMA at Tennessee at Florida at LSU vs. Georgia Tech vs. UConn at Florida IN RUPP ARENA Opponent ALABAMA	3/15/12 3/21/15 Date 11/6/18 2/16/13 2/4/17 1/26/21 3/2/19 3/18/14 1/5/16 12/6/20 11/24/17 2/12/13 Date 1/26/21	-11 (76-65) -11 (85-74) LOSS MARGINS Margin (Score) -20 (85-65) -12 (83-71) -11 (82-71) -10 (69-59) -8 (81-73) -4 (71-67) -2 (73-71) -2 (61-59) -2 (66-64) LOSS MARGINS Margin (Score) -16 (64-48)	at Tennessee at Texas A&M S IN RUPP ARENA IN THE Opponent ALABAMA TEXAS A&M TENNESSEE FLORIDA TENNESSEE FLORIDA ARKANSAS LSU TENNESSEE FLORIDA S IN THE SEC TOURNAME Opponent vs. Vanderbilt	2/10/18 SEC Date 1/26/2: 1/12/1: 2/6/2: 2/15/14 3/7/20 2/27/7/2 2/12/19 2/6/18 1/20/18 NT Date 3/15/13
RI (101-70) RICTORY MARG largin (Score) 85 (87-52) 84 (86-52) 81 (79-48) 82 (89-62) 84 (74-50) 82 (79-76) 82 (70-48) 82 (75-53) 80 (69-49) RICTORY MARG largin (Score) 86 (115-69) 89 (78-39)	ARKANSAS IN ON THE ROAD Opponent at Vanderbilt at South Carolina at Portland at South Carolina at LSU at LSU at Ole Miss at Alabama at Auburn at Georgia IN AT A NEUTRAL SITE Opponent vs. Arizona State	Date 1/29/19 2/4/12 11/19/10 2/13/16 2/6/10 1/28/12 12/29/16 1/17/15 1/19/13 1/15/19 Date 11/28/16	+15 (81-66) +13 (64-51) LOSS MARGINS Margin (Score) -34 (118-84) -30 (85-55) -22 (88-66) -20 (85-65) -19 (71-52) -19 (84-65) -18 (85-67) -17 (79-62) -17 (84-67) -17 (69-52) LOSS MARGINS Margin (Score)	vs. Western Kentucky vs. Cincinnati Opponent vs. Duke at Tennessee at Florida ALABAMA at Tennessee at Florida at LSU vs. Georgia Tech vs. UConn at Florida IN RUPP ARENA Opponent	3/15/12 3/21/15 Date 11/6/18 2/16/13 2/4/17 1/26/21 3/2/19 3/18/14 1/5/16 12/6/20 11/24/17 2/12/13 Date	-11 (76-65) -11 (85-74) LOSS MARGINS Margin (Score) -20 (85-65) -12 (83-71) -11 (82-71) -10 (69-59) -8 (81-73) -4 (71-67) -2 (73-71) -2 (61-59) -2 (66-64) LOSS MARGINS Margin (Score)	at Tennessee at Texas A&M S IN RUPP ARENA IN THE Opponent ALABAMA TEXAS A&M TENNESSEE FLORIDA TENNESSEE FLORIDA ARKANSAS LSU TENNESSEE FLORIDA S IN THE SEC TOURNAME Opponent	2/10/18 SEC Date 1/26/2: 1/12/1: 2/6/2: 2/15/14 3/7/20 2/27/14 2/12/19 2/6/18 1/20/18 NT Date
31 (101-70) ICTORY MARG largin (Score) 35 (87-52) 34 (86-52) 31 (79-48) 27 (89-62) 26 (81-55) 24 (74-50) 22 (70-48) 22 (75-53) 20 (69-49) ICTORY MARG largin (Score) 46 (115-69) 39 (78-39) 39 (83-44)	ARKANSAS IN ON THE ROAD Opponent at Vanderbilt at South Carolina at Portland at South Carolina at LSU at LSU at Ole Miss at Alabama at Auburn at Georgia IN AT A NEUTRAL SITE Opponent vs. Arizona State vs. West Virginia	Date 1/29/19 2/4/12 11/19/10 2/13/16 2/6/10 1/28/12 12/29/16 1/17/15 1/19/13 1/15/19 Date 11/28/16 3/26/15	+15 (81-66) +13 (64-51) LOSS MARGINS Margin (Score) -34 (118-84) -30 (85-55) -22 (88-66) -20 (85-65) -19 (71-52) -19 (84-65) -18 (85-67) -17 (79-62) -17 (84-67) -17 (69-52) LOSS MARGINS Margin (Score) -20 (85-65)	vs. Western Kentucky vs. Cincinnati Opponent vs. Duke at Tennessee at Florida ALABAMA at Tennessee at Florida at LSU vs. Georgia Tech vs. UConn at Florida IN RUPP ARENA Opponent ALABAMA	3/15/12 3/21/15 Date 11/6/18 2/16/13 2/4/17 1/26/21 3/2/19 3/18/14 1/5/16 12/6/20 11/24/17 2/12/13 Date 1/26/21	-11 (76-65) -11 (85-74) LOSS MARGINS Margin (Score) -20 (85-65) -12 (83-71) -11 (82-71) -10 (69-59) -8 (81-73) -4 (71-67) -2 (73-71) -2 (61-59) -2 (66-64) LOSS MARGINS Margin (Score) -16 (64-48)	at Tennessee at Texas A&M S IN RUPP ARENA IN THE Opponent ALABAMA TEXAS A&M TENNESSEE FLORIDA TENNESSEE FLORIDA ARKANSAS LSU TENNESSEE FLORIDA S IN THE SEC TOURNAME Opponent vs. Vanderbilt	2/10/18 SEC Date 1/26/2: 1/12/1: 2/6/2: 2/15/14 3/7/20 2/27/7/2 2/12/19 2/6/18 1/20/18 NT Date 3/15/13
31 (101-70) ILCTORY MARG largin (Score) 35 (87-52) 34 (86-52) 31 (79-48) 27 (89-62) 26 (81-55) 24 (74-50) 23 (99-76) 22 (70-48) 22 (75-53) 20 (69-49) ILCTORY MARG largin (Score) 46 (115-69) 39 (78-39) 39 (83-44) 38 (85-47)	ARKANSAS IN ON THE ROAD Opponent at Vanderbilt at South Carolina at Portland at South Carolina at LSU at Ole Miss at Alabama at Auburn at Georgia IN AT A NEUTRAL SITE Opponent vs. Arizona State vs. West Virginia vs. UCLA	Date 1/23/10 Date 1/29/19 2/4/12 11/19/10 2/13/16 2/6/10 1/28/12 12/29/16 1/17/15 1/19/13 1/15/19 Date 11/28/16 3/26/15 12/20/14 11/19/11	+15 (81-66) +13 (64-51) LOSS MARGINS Margin (Score) -34 (118-84) -30 (85-55) -22 (88-66) -20 (85-65) -19 (71-52) -19 (84-65) -18 (85-67) -17 (79-62) -17 (84-67) -17 (69-52) LOSS MARGINS Margin (Score) -20 (85-65) -12 (76-64)	vs. Western Kentucky vs. Cincinnati Opponent vs. Duke at Tennessee at Florida ALABAMA at Tennessee at Florida at LSU vs. Georgia Tech vs. UConn at Florida IN RUPP ARENA Opponent ALABAMA RICHMOND	3/15/12 3/21/15 Date 11/6/18 2/16/13 2/4/17 1/26/21 3/2/19 3/18/14 1/5/16 12/6/20 11/24/17 2/12/13 Date 1/26/21 11/29/20 1/12/13	-11 (76-65) -11 (85-74) LOSS MARGINS Margin (Score) -20 (85-65) -12 (83-71) -11 (82-71) -10 (69-59) -8 (81-73) -4 (71-67) -2 (73-71) -2 (61-59) -2 (66-64) LOSS MARGINS Margin (Score) -16 (64-48) -7 (71-64)	at Tennessee at Texas A&M S IN RUPP ARENA IN THE Opponent ALABAMA TEXAS A&M TENNESSEE FLORIDA TENNESSEE FLORIDA ARKANSAS LSU TENNESSEE FLORIDA S IN THE SEC TOURNAME Opponent vs. Vanderbilt vs. Vanderbilt vs. Tennessee	2/10/18 SEC Date 1/26/2: 1/12/1: 2/6/2: 2/15/14 3/7/20 2/27/2: 2/27/14 2/12/15 2/6/18 1/20/18 NT Date 3/15/1: 3/11/12 3/16/19
31 (101-70) ICTORY MARG largin (Score) 35 (87-52) 34 (86-52) 31 (79-48) 27 (89-62) 24 (74-50) 23 (99-76) 22 (70-48) 22 (75-53) 20 (69-49) ICTORY MARG largin (Score) 46 (115-69) 39 (78-39) 39 (83-44) 38 (85-47) 35 (79-44)	ARKANSAS IN ON THE ROAD Opponent at Vanderbilt at South Carolina at Portland at South Carolina at LSU at Ole Miss at Alabama at Auburn at Georgia IN AT A NEUTRAL SITE Opponent vs. Arizona State vs. West Virginia vs. UCLA vs. Penn State vs. Abilene Christian	Date 1/29/19 2/4/12 11/19/10 2/13/16 2/6/10 1/28/12 12/29/16 1/17/15 1/19/13 1/15/19 Date 11/28/16 3/26/15 12/20/14 11/19/11 3/21/19	+15 (81-66) +13 (64-51) LOSS MARGINS Margin (Score) -34 (118-84) -30 (85-55) -22 (88-66) -20 (85-65) -19 (71-52) -19 (84-65) -18 (85-67) -17 (79-62) -17 (84-67) -17 (69-52) LOSS MARGINS Margin (Score) -20 (85-65) -12 (76-64) -12 (83-71) -11 (82-71)	vs. Western Kentucky vs. Cincinnati Opponent vs. Duke at Tennessee at Florida ALABAMA at Tennessee at Florida at LSU vs. Georgia Tech vs. UConn at Florida IN RUPP ARENA Opponent ALABAMA RICHMOND TEXAS A&M TENNESSEE	3/15/12 3/21/15 Date 11/6/18 2/16/13 2/4/17 1/26/21 3/2/19 3/18/14 1/5/16 12/6/20 11/24/17 2/12/13 Date 1/26/21 11/29/20 1/12/13 2/6/21	-11 (76-65) -11 (85-74) LOSS MARGINS Margin (Score) -20 (85-65) -12 (83-71) -11 (82-71) -10 (69-59) -8 (81-73) -4 (71-67) -2 (73-71) -2 (61-59) -2 (66-64) LOSS MARGINS Margin (Score) -16 (64-48) -7 (71-64) -4 (82-78) -1 (74-73)	at Tennessee at Texas A&M S IN RUPP ARENA IN THE Opponent ALABAMA TEXAS A&M TENNESSEE FLORIDA ARKANSAS LSU TENNESSEE FLORIDA S IN THE SEC TOURNAME Opponent vs. Vanderbilt vs. Vanderbilt vs. Tennessee vs. Mississippi State	2/10/18 SEC Date 1/26/2: 1/12/1: 2/6/2: 2/15/14 3/7/20 2/27/2: 2/27/12 2/12/19 2/6/18 1/20/18 NT Date 3/15/1: 3/11/12 3/16/19 3/11/12
31 (101-70) ILCTORY MARG Margin (Score) 35 (87-52) 34 (86-52) 31 (79-48) 27 (89-62) 26 (81-55) 24 (74-50) 23 (99-76) 22 (70-48) 22 (75-53) 20 (69-49) ILCTORY MARG Margin (Score) 46 (115-69) 39 (78-39) 39 (83-44) 38 (85-47) 35 (79-44) 32 (72-40)	ARKANSAS IN ON THE ROAD Opponent at Vanderbilt at South Carolina at Portland at South Carolina at LSU at LSU at Ole Miss at Alabama at Auburn at Georgia IN AT A NEUTRAL SITE Opponent vs. Arizona State vs. West Virginia vs. UCLA vs. Penn State vs. Kansas	Date 1/29/19 2/4/12 11/19/10 2/13/16 2/6/10 1/28/12 12/29/16 1/17/15 1/19/13 1/15/19 Date 11/28/16 3/26/15 12/20/14 11/19/11 3/21/19 11/18/14	+15 (81-66) +13 (64-51) LOSS MARGINS Margin (Score) -34 (118-84) -30 (85-55) -22 (88-66) -20 (85-65) -19 (71-52) -19 (84-65) -17 (84-67) -17 (69-52) LOSS MARGINS Margin (Score) -20 (85-65) -12 (76-64) -12 (83-71) -11 (82-71) -10 (69-59)	vs. Western Kentucky vs. Cincinnati Opponent vs. Duke at Tennessee at Florida ALABAMA at Tennessee at Florida at LSU vs. Georgia Tech vs. UConn at Florida IN RUPP ARENA Opponent ALABAMA RICHMOND TEXAS A&M TENNESSEE FLORIDA	3/15/12 3/21/15 Date 11/6/18 2/16/13 2/4/17 1/26/21 3/2/19 3/18/14 1/5/16 12/6/20 11/24/17 2/12/13 Date 1/26/21 11/29/20 1/12/13 2/6/21 2/15/14	-11 (76-65) -11 (85-74) LOSS MARGINS Margin (Score) -20 (85-65) -12 (83-71) -11 (82-71) -10 (69-59) -8 (81-73) -4 (71-67) -4 (71-67) -2 (73-71) -2 (61-59) -2 (66-64) LOSS MARGINS Margin (Score) -16 (64-48) -7 (71-64) -4 (82-78)	at Tennessee at Texas A&M S IN RUPP ARENA IN THE Opponent ALABAMA TEXAS A&M TENNESSEE FLORIDA TENNESSEE FLORIDA ARKANSAS LSU TENNESSEE FLORIDA S IN THE SEC TOURNAME Opponent vs. Vanderbilt vs. Vanderbilt vs. Tennessee	2/10/18 SEC Date 1/26/2: 1/12/1: 2/6/2: 2/15/14 3/7/20 2/27/2: 2/27/14 2/12/15 2/6/18 1/20/18 NT Date 3/15/1: 3/11/12 3/16/19
31 (101-70) ICTORY MARG Margin (Score) 35 (87-52) 34 (86-52) 31 (79-48) 27 (89-62) 26 (81-55) 22 (70-48) 22 (70-48) 22 (75-53) 20 (69-49) ICTORY MARG Margin (Score) 46 (115-69) 39 (78-39) 39 (83-44) 38 (59-44) 31 (72-40) 30 (90-60)	ARKANSAS IN ON THE ROAD Opponent at Vanderbilt at South Carolina at Portland at South Carolina at LSU at LSU at LSU at Ole Miss at Alabama at Auburn at Georgia IN AT A NEUTRAL SITE Opponent vs. Arizona State vs. West Virginia vs. UCLA vs. Penn State vs. Abilene Christian vs. Kansas vs. Wake Forest	Date 1/29/19 2/4/12 11/19/10 2/13/16 2/6/10 1/28/12 12/29/16 1/17/15 1/19/13 1/15/19 Date 11/28/16 3/26/15 12/20/14 11/19/11 3/21/19 11/18/14 3/20/10	+15 (81-66) +13 (64-51) LOSS MARGINS Margin (Score) -34 (118-84) -30 (85-55) -22 (88-66) -20 (85-65) -19 (71-52) -19 (84-65) -18 (85-67) -17 (79-62) -17 (84-67) -17 (69-52) LOSS MARGINS Margin (Score) -20 (85-65) -12 (76-64) -12 (83-71) -11 (82-71) -10 (69-59) -9 (64-55)	vs. Western Kentucky vs. Cincinnati Opponent vs. Duke at Tennessee at Florida ALABAMA at Tennessee at Florida at LSU vs. Georgia Tech vs. UConn at Florida IN RUPP ARENA Opponent ALABAMA RICHMOND TEXAS A&M TENNESSEE FLORIDA BAYLOR	3/15/12 3/21/15 Date 11/6/18 2/16/13 2/4/17 1/26/21 3/2/19 3/18/14 1/5/16 12/6/20 11/24/17 2/12/13 Date 1/26/21 11/29/20 1/12/13 2/6/21 2/15/14 12/1/13	-11 (76-65) -11 (85-74) LOSS MARGINS Margin (Score) -20 (85-65) -12 (83-71) -10 (69-59) -8 (81-73) -4 (71-67) -2 (73-71) -2 (61-59) -2 (66-64) LOSS MARGINS Margin (Score) -16 (64-48) -7 (71-64) -4 (82-78) -1 (61-60)	at Tennessee at Texas A&M S IN RUPP ARENA IN THE Opponent ALABAMA TEXAS A&M TENNESSEE FLORIDA TENNESSEE FLORIDA ARKANSAS LSU TENNESSEE FLORIDA S IN THE SEC TOURNAME Opponent vs. Vanderbilt vs. Vanderbilt vs. Vanderbilt vs. Tennessee vs. Mississippi State vs. Florida	2/10/18 SEC Date 1/26/2: 1/12/1: 2/6/2: 2/15/14 3/7/20 2/27/12 2/12/19 2/6/18 1/20/18 NT Date 3/15/1: 3/11/1: 3/16/12 3/16/14
31 (101-70) ICTORY MARG In (Score) 35 (87-52) 34 (86-52) 31 (79-48) 27 (89-62) 26 (81-55) 24 (74-50) 22 (70-48) 22 (75-53) 20 (69-49) ICTORY MARG In (Score) 46 (115-69) 39 (78-39) 39 (83-44) 38 (85-47) 35 (79-44) 32 (72-40) 30 (90-60) 29 (100-71)	ARKANSAS IN ON THE ROAD Opponent at Vanderbilt at South Carolina at Portland at South Carolina at LSU at LSU at Ole Miss at Alabama at Auburn at Georgia IN AT A NEUTRAL SITE Opponent vs. Arizona State vs. West Virginia vs. UCLA vs. Penn State vs. Abilene Christian vs. Kansas vs. Wake Forest vs. ETSU	Date 1/29/19 2/4/12 11/19/10 2/13/16 2/6/10 1/28/12 12/29/16 1/17/15 1/19/13 1/15/19 Date 11/28/16 3/26/15 12/20/14 11/19/11 3/21/19 11/18/14 3/20/10 3/18/10	+15 (81-66) +13 (64-51) LOSS MARGINS Margin (Score) -34 (118-84) -30 (85-55) -22 (88-66) -20 (85-65) -19 (71-52) -19 (84-65) -18 (85-67) -17 (79-62) -17 (84-67) -17 (69-52) LOSS MARGINS Margin (Score) -20 (85-65) -12 (76-64) -12 (83-71) -11 (82-71) -10 (69-59) -9 (64-55) -8 (81-73)	vs. Western Kentucky vs. Cincinnati Opponent vs. Duke at Tennessee at Florida ALABAMA at Tennessee at Florida at LSU vs. Georgia Tech vs. UConn at Florida IN RUPP ARENA Opponent ALABAMA RICHMOND TEXAS A&M TENNESSEE FLORIDA BAYLOR TENNESSEE	3/15/12 3/21/15 Date 11/6/18 2/16/13 2/4/17 1/26/21 3/2/19 3/18/14 1/5/16 12/6/20 11/24/17 2/12/13 Date 1/26/21 11/29/20 1/12/13 2/6/21 2/15/14 12/1/13 3/7/20	-11 (76-65) -11 (85-74) LOSS MARGINS Margin (Score) -20 (85-65) -12 (83-71) -11 (82-71) -10 (69-59) -8 (81-73) -4 (71-67) -2 (73-71) -2 (61-59) -2 (66-64) LOSS MARGINS Margin (Score) -16 (64-48) -7 (71-64) -4 (82-78) -1 (74-73) -1 (61-60) LOSS MARGINS	at Tennessee at Texas A&M S IN RUPP ARENA IN THE Opponent ALABAMA TEXAS A&M TENNESSEE FLORIDA TENNESSEE FLORIDA ARKANSAS LSU TENNESSEE FLORIDA S IN THE SEC TOURNAME Opponent vs. Vanderbilt vs. Vanderbilt vs. Tennessee vs. Mississippi State vs. Florida S IN THE NCAA TOURNAM	2/10/18 SEC Date 1/26/2: 1/12/1: 2/6/2: 2/15/14 3/7/20 2/27/2: 2/27/14 2/12/19 2/6/18 1/20/18 NT Date 3/15/1: 3/16/14 3/11/2: 3/16/14
ILCTORY MARG largin (Score) 35 (87-52) 34 (86-52) 31 (79-48) 27 (89-62) 26 (81-55) 24 (74-50) 22 (70-48) 22 (75-53) 20 (69-49) ILCTORY MARG largin (Score) 46 (115-69) 39 (83-44) 38 (85-47) 35 (79-44) 32 (79-44) 32 (79-44) 33 (90-60) 29 (100-71) 29 (74-45)	ARKANSAS IN ON THE ROAD Opponent at Vanderbilt at South Carolina at Portland at South Carolina at LSU at LSU at Ole Miss at Alabama at Auburn at Georgia IN AT A NEUTRAL SITE Opponent vs. Arizona State vs. West Virginia vs. UCLA vs. Penn State vs. Abilene Christian vs. Kansas vs. Wake Forest vs. ETSU vs. Tennessee	Date 1/29/19 2/4/12 11/19/10 2/13/16 2/6/10 1/28/12 12/29/16 1/17/15 1/19/13 1/15/19 Date 11/28/16 3/26/15 12/20/14 11/19/11 3/21/19 11/18/14 3/20/10 3/18/10 3/13/10	+15 (81-66) +13 (64-51) LOSS MARGINS Margin (Score) -34 (118-84) -30 (85-55) -22 (88-66) -20 (85-65) -19 (71-52) -19 (84-65) -18 (85-67) -17 (79-62) -17 (84-67) -17 (69-52) LOSS MARGINS Margin (Score) -20 (85-65) -12 (76-64) -12 (83-71) -11 (82-71) -10 (69-59) -9 (64-55) -8 (81-73) -6 (79-73)	vs. Western Kentucky vs. Cincinnati Opponent vs. Duke at Tennessee at Florida ALABAMA at Tennessee at Florida at LSU vs. Georgia Tech vs. UConn at Florida IN RUPP ARENA Opponent ALABAMA RICHMOND TEXAS A&M TENNESSEE FLORIDA BAYLOR TENNESSEE KANSAS	3/15/12 3/21/15 Date 11/6/18 2/16/13 2/4/17 1/26/21 3/2/19 3/18/14 1/5/16 12/6/20 11/24/17 2/12/13 Date 1/26/21 11/29/20 1/12/13 2/6/21 2/15/14 12/1/13 3/7/20 1/28/17	-11 (76-65) -11 (85-74) LOSS MARGINS Margin (Score) -20 (85-65) -12 (83-71) -11 (82-71) -10 (69-59) -8 (81-73) -4 (71-67) -2 (73-71) -2 (61-59) -2 (66-64) LOSS MARGINS Margin (Score) -16 (64-48) -7 (71-64) -4 (82-78) -1 (74-73) -1 (61-60) LOSS MARGINS Margin (Score)	at Tennessee at Texas A&M S IN RUPP ARENA IN THE Opponent ALABAMA TEXAS A&M TENNESSEE FLORIDA ARKANSAS LSU TENNESSEE FLORIDA S IN THE SEC TOURNAME Opponent vs. Vanderbilt vs. Vanderbilt vs. Tennessee vs. Mississippi State vs. Florida S IN THE NCAA TOURNAM Opponent	2/10/18 SEC Date 1/26/2: 1/12/1: 2/6/2: 2/15/14 3/7/20 2/27/2: 2/27/14 2/12/15 2/6/18 1/20/18 NT Date 3/15/1: 3/11/12 3/16/19 3/11/2: 3/16/14 MENT Date Date Date Date Date Date Date Dat
31 (101-70) ICTORY MARG largin (Score) 35 (87-52) 34 (86-52) 31 (79-48) 27 (89-62) 26 (81-55) 24 (74-50) 22 (70-48) 22 (70-48) 22 (75-53) 20 (69-49) ICTORY MARG largin (Score) 46 (115-69) 39 (78-39) 39 (83-44) 38 (85-47) 35 (79-44) 32 (72-40) 30 (90-60) 29 (100-71) 29 (74-45) 28 (85-57)	IN ON THE ROAD Opponent at Vanderbilt at South Carolina at Portland at South Carolina at LSU at Ole Miss at Alabama at Auburn at Georgia IN AT A NEUTRAL SITE Opponent vs. Arizona State vs. West Virginia vs. UCLA vs. Penn State vs. Abilene Christian vs. Wake Forest vs. ETSU vs. Tennessee vs. Stony Brook	Date 1/29/19 2/4/12 11/19/10 2/13/16 2/6/10 1/28/12 12/29/16 1/17/15 1/19/13 1/15/19 Date 11/28/16 3/26/15 12/20/14 11/19/11 3/21/19 11/18/14 3/20/10 3/18/10 3/13/10 3/17/16	+15 (81-66) +13 (64-51) LOSS MARGINS Margin (Score) -34 (118-84) -30 (85-55) -22 (88-66) -20 (85-65) -19 (71-52) -19 (84-65) -18 (85-67) -17 (79-62) -17 (84-67) -17 (69-52) LOSS MARGINS Margin (Score) -20 (85-65) -12 (76-64) -12 (83-71) -11 (82-71) -10 (69-59) -9 (64-55) -8 (81-73) -6 (79-73) -5 (97-92)	vs. Western Kentucky vs. Cincinnati Opponent vs. Duke at Tennessee at Florida ALABAMA at Tennessee at Florida at LSU vs. Georgia Tech vs. UConn at Florida IN RUPP ARENA Opponent ALABAMA RICHMOND TEXAS A&M TENNESSEE FLORIDA BAYLOR TENNESSEE KANSAS UCLA	3/15/12 3/21/15 Date 11/6/18 2/16/13 2/4/17 1/26/21 3/2/19 3/18/14 1/5/16 12/6/20 11/24/17 2/12/13 Date 1/26/21 11/29/20 1/12/13 2/6/21 2/15/14 12/1/13 3/7/20 1/28/17 12/3/16	-11 (76-65) -11 (85-74) LOSS MARGINS Margin (Score) -20 (85-65) -12 (83-71) -11 (82-71) -10 (69-59) -8 (81-73) -4 (71-67) -2 (73-71) -2 (61-59) -2 (66-64) LOSS MARGINS Margin (Score) -16 (64-48) -7 (71-64) -4 (82-78) -1 (74-73) -1 (61-60) LOSS MARGINS Margin (Score) -7 (71-64)	at Tennessee at Texas A&M S IN RUPP ARENA IN THE Opponent ALABAMA TEXAS A&M TENNESSEE FLORIDA ARKANSAS LSU TENNESSEE FLORIDA S IN THE SEC TOURNAME Opponent VS. Vanderbilt VS. Vanderbilt VS. Tennessee VS. Mississippi State VS. Florida S IN THE NCAA TOURNAM Opponent VS. Wisconsin	2/10/18 SEC Date 1/26/2: 1/12/1: 2/6/2: 2/15/14 3/7/20 2/27/2: 2/27/14 2/12/15 2/6/18 1/20/18 NT Date 3/15/1: 3/11/12 3/16/14 MENT Date 4/4/15
31 (101-70) ICTORY MARG largin (Score) 35 (87-52) 34 (86-52) 31 (79-48) 27 (89-62) 26 (81-55) 24 (74-50) 22 (70-48) 22 (70-48) 22 (75-53) 20 (69-49) ICTORY MARG largin (Score) 46 (115-69) 39 (78-39) 39 (83-44) 38 (85-47) 35 (79-44) 32 (72-40) 30 (90-60) 29 (100-71) 29 (74-45) 28 (85-57)	ARKANSAS IN ON THE ROAD Opponent at Vanderbilt at South Carolina at Portland at South Carolina at LSU at LSU at Ole Miss at Alabama at Auburn at Georgia IN AT A NEUTRAL SITE Opponent vs. Arizona State vs. West Virginia vs. UCLA vs. Penn State vs. Abilene Christian vs. Kansas vs. Wake Forest vs. ETSU vs. Tennessee	Date 1/29/19 2/4/12 11/19/10 2/13/16 2/6/10 1/28/12 12/29/16 1/17/15 1/19/13 1/15/19 Date 11/28/16 3/26/15 12/20/14 11/19/11 3/21/19 11/18/14 3/20/10 3/18/10 3/13/10	+15 (81-66) +13 (64-51) LOSS MARGINS Margin (Score) -34 (118-84) -30 (85-55) -22 (88-66) -20 (85-65) -19 (71-52) -19 (84-65) -18 (85-67) -17 (79-62) -17 (84-67) -17 (69-52) LOSS MARGINS Margin (Score) -20 (85-65) -12 (76-64) -12 (83-71) -11 (82-71) -10 (69-59) -9 (64-55) -8 (81-73) -6 (79-73)	vs. Western Kentucky vs. Cincinnati Opponent vs. Duke at Tennessee at Florida ALABAMA at Tennessee at Florida at LSU vs. Georgia Tech vs. UConn at Florida IN RUPP ARENA Opponent ALABAMA RICHMOND TEXAS A&M TENNESSEE FLORIDA BAYLOR TENNESSEE KANSAS	3/15/12 3/21/15 Date 11/6/18 2/16/13 2/4/17 1/26/21 3/2/19 3/18/14 1/5/16 12/6/20 11/24/17 2/12/13 Date 1/26/21 11/29/20 1/12/13 2/6/21 2/15/14 12/1/13 3/7/20 1/28/17	-11 (76-65) -11 (85-74) LOSS MARGINS Margin (Score) -20 (85-65) -12 (83-71) -11 (82-71) -10 (69-59) -8 (81-73) -4 (71-67) -2 (73-71) -2 (61-59) -2 (66-64) LOSS MARGINS Margin (Score) -16 (64-48) -7 (71-64) -4 (82-78) -1 (74-73) -1 (61-60) LOSS MARGINS Margin (Score) -7 (71-64) -7 (71-64)	at Tennessee at Texas A&M S IN RUPP ARENA IN THE Opponent ALABAMA TEXAS A&M TENNESSEE FLORIDA ARKANSAS LSU TENNESSEE FLORIDA S IN THE SEC TOURNAME Opponent vs. Vanderbilt vs. Vanderbilt vs. Tennessee vs. Mississippi State vs. Florida S IN THE NCAA TOURNAM Opponent vs. Wisconsin vs. West Virginia	2/10/18 SEC Date 1/26/2: 1/12/13 2/6/2: 2/15/14 3/7/20 2/27/72 2/27/14 2/12/15 2/6/18 1/20/18 NT Date 3/15/13 3/11/12 3/16/14 MENT Date 4/4/15 3/27/10
31 (101-70) ICTORY MARG largin (Score) 35 (87-52) 34 (86-52) 31 (79-48) 27 (89-62) 26 (81-55) 22 (70-48) 22 (70-48) 22 (75-53) 20 (69-49) ICTORY MARG largin (Score) 36 (115-69) 39 (78-39) 39 (83-44) 38 (85-47) 35 (79-44) 32 (72-40) 30 (90-60) 29 (100-71) 29 (74-45) 28 (85-57) 26 (85-59)	IN ON THE ROAD Opponent at Vanderbilt at South Carolina at Portland at South Carolina at LSU at LSU at Ole Miss at Alabama at Auburn at Georgia IN AT A NEUTRAL SITE Opponent vs. Arizona State vs. West Virginia vs. UCLA vs. Penn State vs. Abilene Christian vs. Kansas vs. Wake Forest vs. ETSU vs. Tennessee vs. Stony Brook vs. Alabama	Date 1/29/19 2/4/12 11/19/10 2/13/16 2/6/10 1/28/12 12/29/16 1/17/15 1/19/13 1/15/19 Date 11/28/16 3/26/15 12/20/14 11/19/11 3/21/19 11/18/14 3/20/10 3/18/10 3/13/10 3/17/16 3/11/16	+15 (81-66) +13 (64-51) LOSS MARGINS Margin (Score) -34 (118-84) -30 (85-55) -22 (88-66) -20 (85-65) -19 (71-52) -19 (84-65) -17 (79-62) -17 (84-67) -17 (69-52) LOSS MARGINS Margin (Score) -20 (85-65) -12 (76-64) -12 (83-71) -11 (82-71) -10 (69-59) -9 (64-55) -8 (81-73) -6 (79-73) -5 (97-92) -4 (71-67)	vs. Western Kentucky vs. Cincinnati Opponent vs. Duke at Tennessee at Florida ALABAMA at Tennessee at Florida at LSU vs. Georgia Tech vs. UConn at Florida IN RUPP ARENA Opponent ALABAMA RICHMOND TEXAS A&M TENNESSEE FLORIDA BAYLOR TENNESSEE KANSAS UCLA FLORIDA	3/15/12 3/21/15 Date 11/6/18 2/16/13 2/4/17 1/26/21 3/2/19 3/18/14 1/5/16 12/6/20 11/24/17 2/12/13 Date 1/26/21 11/29/20 1/12/13 2/6/21 2/15/14 12/1/13 3/7/20 1/28/17 12/3/16	-11 (76-65) -11 (85-74) LOSS MARGINS Margin (Score) -20 (85-65) -12 (83-71) -11 (82-71) -10 (69-59) -8 (81-73) -4 (71-67) -2 (73-71) -2 (61-59) -2 (66-64) LOSS MARGINS Margin (Score) -16 (64-48) -7 (71-64) -4 (82-78) -1 (74-73) -1 (61-60) LOSS MARGINS Margin (Score) -7 (71-64) -7 (73-66) -7 (73-66) -6 (77-71)	at Tennessee at Texas A&M S IN RUPP ARENA IN THE Opponent ALABAMA TEXAS A&M TENNESSEE FLORIDA ARKANSAS LSU TENNESSEE FLORIDA S IN THE SEC TOURNAME Opponent vs. Vanderbilt vs. Vanderbilt vs. Tennessee vs. Mississippi State vs. Florida S IN THE NCAA TOURNAM Opponent vs. Wisconsin vs. West Virginia vs. Auburn	2/10/18 SEC Date 1/26/2: 1/12/1: 2/6/2: 2/15/14 3/7/20 2/27/14 2/12/19 2/6/18 1/20/18 NT Date 3/15/1: 3/11/1: 3/16/14 MENT Date 4/4/1! 3/27/11 3/31/12: 3/31/12: 3/31/13:
31 (101-70) (CTORY MARG largin (Score) 35 (87-52) 34 (86-52) 34 (86-52) 36 (79-48) 37 (89-62) 36 (81-55) 37 (99-76) 37 (99-76) 38 (99-76) 39 (70-48) 39 (70-48) 30 (69-49) (CTORY MARG largin (Score) 30 (115-69) 31 (83-44) 32 (72-40) 30 (90-60) 32 (70-74) 33 (85-57) 34 (85-57) 35 (85-59)	IN ON THE ROAD Opponent at Vanderbilt at South Carolina at Portland at South Carolina at LSU at Ole Miss at Alabama at Auburn at Georgia IN AT A NEUTRAL SITE Opponent vs. Arizona State vs. West Virginia vs. UCLA vs. Penn State vs. Abilene Christian vs. Wake Forest vs. ETSU vs. Tennessee vs. Stony Brook	Date 1/29/19 2/4/12 11/19/10 2/13/16 2/6/10 1/28/12 12/29/16 1/17/15 1/19/13 1/15/19 Date 11/28/16 3/26/15 12/20/14 11/19/11 3/21/19 11/18/14 3/20/10 3/18/10 3/13/10 3/17/16 3/11/16	+15 (81-66) +13 (64-51) LOSS MARGINS Margin (Score) -34 (118-84) -30 (85-55) -22 (88-66) -20 (85-65) -19 (71-52) -19 (84-65) -18 (85-67) -17 (79-62) -17 (84-67) -17 (69-52) LOSS MARGINS Margin (Score) -20 (85-65) -12 (76-64) -12 (83-71) -11 (82-71) -10 (69-59) -9 (64-55) -8 (81-73) -6 (79-73) -5 (97-92)	vs. Western Kentucky vs. Cincinnati Opponent vs. Duke at Tennessee at Florida ALABAMA at Tennessee at Florida at LSU vs. Georgia Tech vs. UConn at Florida IN RUPP ARENA Opponent ALABAMA RICHMOND TEXAS A&M TENNESSEE FLORIDA BAYLOR TENNESSEE KANSAS UCLA FLORIDA	3/15/12 3/21/15 Date 11/6/18 2/16/13 2/4/17 1/26/21 3/2/19 3/18/14 1/5/16 12/6/20 11/24/17 2/12/13 Date 1/26/21 11/29/20 1/12/13 2/6/21 2/15/14 12/1/13 3/7/20 1/28/17 12/3/16	-11 (76-65) -11 (85-74) LOSS MARGINS Margin (Score) -20 (85-65) -12 (83-71) -11 (82-71) -10 (69-59) -8 (81-73) -4 (71-67) -2 (73-71) -2 (61-59) -2 (66-64) LOSS MARGINS Margin (Score) -16 (64-48) -7 (71-64) -4 (82-78) -1 (74-73) -1 (61-60) LOSS MARGINS Margin (Score) -7 (71-64) -7 (71-64)	at Tennessee at Texas A&M S IN RUPP ARENA IN THE Opponent ALABAMA TEXAS A&M TENNESSEE FLORIDA ARKANSAS LSU TENNESSEE FLORIDA S IN THE SEC TOURNAME Opponent vs. Vanderbilt vs. Vanderbilt vs. Tennessee vs. Mississippi State vs. Florida S IN THE NCAA TOURNAM Opponent vs. Wisconsin vs. West Virginia	2/10/18 SEC Date 1/26/2: 1/12/13 2/6/2: 2/15/14 3/7/20 2/27/72 2/27/14 2/12/15 2/6/18 1/20/18 NT Date 3/15/13 3/11/12 3/16/14 MENT Date 4/4/15 3/27/10
RI (101-70) RICTORY MARG largin (Score) 83 (87-52) 84 (86-52) 81 (79-48) 827 (89-62) 84 (74-50) 82 (75-53) 82 (75-53) 82 (75-53) 83 (99-76) 84 (115-69) 85 (78-39) 89 (83-44) 88 (85-47) 80 (90-60) 89 (100-71) 89 (74-45) 88 (85-57) 86 (85-59)	IN ON THE ROAD Opponent at Vanderbilt at South Carolina at Portland at South Carolina at LSU at LSU at Ole Miss at Alabama at Auburn at Georgia IN AT A NEUTRAL SITE Opponent vs. Arizona State vs. West Virginia vs. UCLA vs. Penn State vs. Abilene Christian vs. Kansas vs. Wake Forest vs. ETSU vs. Tennessee vs. Stony Brook vs. Alabama	Date 1/29/19 2/4/12 11/19/10 2/13/16 2/6/10 1/28/12 12/29/16 1/17/15 1/19/13 1/15/19 Date 11/28/16 3/26/15 12/20/14 11/19/11 3/21/19 11/18/14 3/20/10 3/18/10 3/13/10 3/17/16 3/11/16	+15 (81-66) +13 (64-51) LOSS MARGINS Margin (Score) -34 (118-84) -30 (85-55) -22 (88-66) -20 (85-65) -19 (71-52) -19 (84-65) -17 (79-62) -17 (84-67) -17 (69-52) LOSS MARGINS Margin (Score) -20 (85-65) -12 (76-64) -12 (83-71) -11 (82-71) -10 (69-59) -9 (64-55) -8 (81-73) -6 (79-73) -5 (97-92) -4 (71-67)	vs. Western Kentucky vs. Cincinnati Opponent vs. Duke at Tennessee at Florida ALABAMA at Tennessee at Florida at LSU vs. Georgia Tech vs. UConn at Florida IN RUPP ARENA Opponent ALABAMA RICHMOND TEXAS A&M TENNESSEE FLORIDA BAYLOR TENNESSEE KANSAS UCLA FLORIDA	3/15/12 3/21/15 Date 11/6/18 2/16/13 2/4/17 1/26/21 3/2/19 3/18/14 1/5/16 12/6/20 11/24/17 2/12/13 Date 1/26/21 11/29/20 1/12/13 2/6/21 2/15/14 12/1/13 3/7/20 1/28/17 12/3/16	-11 (76-65) -11 (85-74) LOSS MARGINS Margin (Score) -20 (85-65) -12 (83-71) -11 (82-71) -10 (69-59) -8 (81-73) -4 (71-67) -2 (73-71) -2 (61-59) -2 (66-64) LOSS MARGINS Margin (Score) -16 (64-48) -7 (71-64) -4 (82-78) -1 (74-73) -1 (61-60) LOSS MARGINS Margin (Score) -7 (71-64) -7 (73-66) -7 (73-66) -6 (77-71)	at Tennessee at Texas A&M S IN RUPP ARENA IN THE Opponent ALABAMA TEXAS A&M TENNESSEE FLORIDA ARKANSAS LSU TENNESSEE FLORIDA S IN THE SEC TOURNAME Opponent vs. Vanderbilt vs. Vanderbilt vs. Tennessee vs. Mississippi State vs. Florida S IN THE NCAA TOURNAM Opponent vs. Wisconsin vs. West Virginia vs. Auburn	2/10/18 SEC Date 1/26/2: 1/12/1: 2/6/2: 2/15/14 3/7/20 2/27/14 2/12/19 2/6/18 1/20/18 NT Date 3/15/1: 3/11/1: 3/16/14 MENT Date 4/4/1! 3/27/11 3/31/12: 3/31/12: 3/31/13:
RI (101-70) RICTORY MARG largin (Score) 85 (87-52) 84 (86-52) 81 (79-48) 82 (89-62) 84 (74-50) 82 (70-48) 82 (75-53) 80 (69-49) RICTORY MARG largin (Score) 83 (83-44) 83 (85-47) 83 (72-40) 80 (90-60) 82 (72-40) 80 (90-60) 82 (74-45) 82 (85-57) 83 (85-57) 84 (85-59) RICTORY MARG largin (Score)	IN ON THE ROAD Opponent at Vanderbilt at South Carolina at Portland at South Carolina at LSU at LSU at Ole Miss at Alabama at Auburn at Georgia IN AT A NEUTRAL SITE Opponent vs. Arizona State vs. West Virginia vs. UCLA vs. Penn State vs. Abilene Christian vs. Kansas vs. Wake Forest vs. ETSU vs. Tennessee vs. Stony Brook vs. Alabama IN IN RUPP ARENA IN TH Opponent	Date 1/23/10 Date 1/29/19 2/4/12 11/19/10 2/13/16 2/6/10 1/28/12 12/29/16 1/17/15 1/19/13 1/15/19 Date 11/28/16 3/26/15 12/20/14 11/19/11 3/21/19 11/18/14 3/20/10 3/18/10 3/13/10 3/17/16 3/11/16 HE SEC Date	+15 (81-66) +13 (64-51) LOSS MARGINS Margin (Score) -34 (118-84) -30 (85-55) -22 (88-66) -20 (85-65) -19 (71-52) -19 (84-65) -18 (85-67) -17 (79-62) -17 (84-67) -17 (69-52) LOSS MARGINS Margin (Score) -20 (85-65) -12 (76-64) -12 (83-71) -11 (82-71) -10 (69-59) -9 (64-55) -8 (81-73) -6 (79-73) -5 (97-92) -4 (71-67) LOSS MARGINS Margin (Score)	vs. Western Kentucky vs. Cincinnati Opponent vs. Duke at Tennessee at Florida ALABAMA at Tennessee at Florida at LSU vs. Georgia Tech vs. UConn at Florida IN RUPP ARENA Opponent ALABAMA RICHMOND TEXAS A&M TENNESSEE FLORIDA BAYLOR TENNESSEE KANSAS UCLA FLORIDA IN SEC PLAY Opponent	3/15/12 3/21/15 Date 11/6/18 2/16/13 2/4/17 1/26/21 3/2/19 3/18/14 1/5/16 12/6/20 11/24/17 2/12/13 Date 1/26/21 11/29/20 1/12/13 2/6/21 2/15/14 12/1/13 3/7/20 1/28/17 12/3/16 2/27/21 Date	-11 (76-65) -11 (85-74) LOSS MARGINS Margin (Score) -20 (85-65) -12 (83-71) -11 (82-71) -10 (69-59) -8 (81-73) -4 (71-67) -2 (73-71) -2 (61-59) -2 (66-64) LOSS MARGINS Margin (Score) -16 (64-48) -7 (71-64) -4 (82-78) -1 (74-73) -1 (61-60) LOSS MARGINS Margin (Score) -7 (71-64) -7 (73-66) -6 (77-71) -6 (73-67) -6 (60-54)	at Tennessee at Texas A&M S IN RUPP ARENA IN THE Opponent ALABAMA TEXAS A&M TENNESSEE FLORIDA TENNESSEE FLORIDA ARKANSAS LSU TENNESSEE FLORIDA S IN THE SEC TOURNAME Opponent vs. Vanderbilt vs. Vanderbilt vs. Tennessee vs. Mississippi State vs. Florida S IN THE NCAA TOURNAM Opponent vs. Wisconsin vs. West Virginia vs. Auburn vs. Indiana vs. UConn	2/10/18 SEC Date 1/26/2: 1/12/1: 2/6/2: 2/15/14 3/7/20 2/27/2: 2/27/14 2/12/19 2/6/18 1/20/18 NT Date 3/15/1: 3/16/15 3/11/12 3/16/16 3/27/10 3/31/15 3/31/15 3/31/16 3/37/2014
31 (101-70) ICTORY MARG largin (Score) 35 (87-52) 34 (86-52) 31 (79-48) 27 (89-62) 26 (81-55) 24 (74-50) 23 (99-76) 22 (70-48) 22 (75-53) 20 (69-49) ICTORY MARG largin (Score) 46 (115-69) 39 (78-39) 39 (83-44) 38 (85-47) 35 (79-44) 32 (72-40) 38 (85-57) 29 (74-45) 28 (85-57) 26 (85-59) ICTORY MARG largin (Score) 49 (86-37)	IN ON THE ROAD Opponent at Vanderbilt at South Carolina at Portland at South Carolina at LSU at Ole Miss at Alabama at Auburn at Georgia IN AT A NEUTRAL SITE Opponent vs. Arizona State vs. West Virginia vs. UCLA vs. Penn State vs. Washe Forest vs. ETSU vs. Tennessee vs. Stony Brook vs. Alabama IN IN RUPP ARENA IN TI Opponent MISSOURI	Date 1/29/19 2/4/12 11/19/10 2/13/16 2/6/10 1/28/12 12/29/16 1/17/15 1/19/13 1/15/19 Date 11/28/16 3/26/15 12/20/14 11/19/11 3/21/19 11/18/14 3/20/10 3/18/10 3/13/10 3/17/16 3/11/16 HE SEC Date 1/13/15	+15 (81-66) +13 (64-51) LOSS MARGINS Margin (Score) -34 (118-84) -30 (85-55) -22 (88-66) -20 (85-65) -19 (71-52) -19 (84-65) -18 (85-67) -17 (79-62) -17 (84-67) -17 (69-52) LOSS MARGINS Margin (Score) -20 (85-65) -12 (76-64) -12 (83-71) -11 (82-71) -10 (69-59) -9 (64-55) -8 (81-73) -6 (79-73) -5 (97-92) -4 (71-67) LOSS MARGINS Margin (Score) -30 (85-55)	vs. Western Kentucky vs. Cincinnati Opponent vs. Duke at Tennessee at Florida ALABAMA at Tennessee at Florida at LSU vs. Georgia Tech vs. UConn at Florida IN RUPP ARENA Opponent ALABAMA RICHMOND TEXAS A&M TENNESSEE FLORIDA BAYLOR TENNESSEE KANSAS UCLA FLORIDA IN SEC PLAY Opponent at Tennessee	3/15/12 3/21/15 Date 11/6/18 2/16/13 2/4/17 1/26/21 3/2/19 3/18/14 1/5/16 12/6/20 11/24/17 2/12/13 Date 1/26/21 11/29/20 1/12/13 2/6/21 2/15/14 12/1/13 3/7/20 1/28/17 12/3/16 2/27/21 Date 2/16/13	-11 (76-65) -11 (85-74) LOSS MARGINS Margin (Score) -20 (85-65) -12 (83-71) -11 (82-71) -10 (69-59) -8 (81-73) -4 (71-67) -2 (73-71) -2 (61-59) -2 (66-64) LOSS MARGINS Margin (Score) -16 (64-48) -7 (71-64) -4 (82-78) -1 (74-73) -1 (61-60) LOSS MARGINS Margin (Score) -7 (71-64) -7 (73-66) -6 (77-71) -6 (73-67) -6 (60-54) -3 (61-58)	at Tennessee at Texas A&M S IN RUPP ARENA IN THE Opponent ALABAMA TEXAS A&M TENNESSEE FLORIDA ARKANSAS LSU TENNESSEE FLORIDA S IN THE SEC TOURNAME Opponent VS. Vanderbilt VS. Vanderbilt VS. Tennessee VS. Mississippi State VS. Florida S IN THE NCAA TOURNAM Opponent VS. Wisconsin VS. West Virginia VS. Auburn VS. Indiana VS. UConn VS. Kansas State	2/10/18 SEC Date 1/26/2: 1/12/13 2/6/2: 2/15/14 2/15/14 2/12/15 2/6/18 1/20/18 NT Date 3/15/13 3/11/12 3/16/14 MENT Date 4/4/19 3/27/11 3/19/16 3/17/2014 3/17/2014 3/17/2014 3/17/2014 3/2/18
RI (101-70) RICTORY MARG [Alargin (Score)] 85 (87-52) 84 (86-52) 83 (79-48) 87 (89-62) 82 (74-50) 82 (70-48) 82 (75-53) 80 (69-49) RICTORY MARG [Alargin (Score)] 83 (83-44) 84 (85-47) 85 (79-44) 82 (72-40) 80 (90-60) 89 (100-71) 89 (74-45) 88 (85-57) 88 (85-57) 89 (85-59) RICTORY MARG [Alargin (Score)] 90 (100-71) 91 (100-71) 92 (100-71) 93 (74-45) 94 (86-37) 95 (86-37) 96 (86-37) 97 (86-37) 98 (86-37) 98 (86-37) 98 (86-37) 98 (86-37) 99 (86-37) 99 (86-37) 99 (86-37) 99 (86-37) 99 (86-37) 99 (86-37) 90 (100-58)	IN ON THE ROAD Opponent at Vanderbilt at South Carolina at Portland at South Carolina at LSU at Ole Miss at Alabama at Auburn at Georgia IN AT A NEUTRAL SITE Opponent vs. Arizona State vs. West Virginia vs. UCLA vs. Penn State vs. Waster State vs. Abilene Christian vs. Wake Forest vs. ETSU vs. Tennessee vs. Stony Brook vs. Alabama IN IN RUPP ARENA IN TO Opponent MISSOURI TEXAS A&M	Date 1/29/19 2/4/12 11/19/10 2/13/16 2/6/10 1/28/12 12/29/16 1/17/15 1/19/13 1/15/19 Date 11/28/16 3/26/15 12/20/14 11/19/11 3/21/19 11/18/14 3/20/10 3/13/10 3/13/10 3/13/16 3/11/16 HE SEC Date 1/13/15 1/3/17	+15 (81-66) +13 (64-51) LOSS MARGINS Margin (Score) -34 (118-84) -30 (85-55) -22 (88-66) -20 (85-65) -19 (71-52) -19 (84-65) -18 (85-67) -17 (79-62) -17 (84-67) -17 (69-52) LOSS MARGINS Margin (Score) -20 (85-65) -12 (76-64) -12 (83-71) -10 (69-59) -9 (64-55) -8 (81-73) -6 (79-73) -5 (97-92) -4 (71-67) LOSS MARGINS Margin (Score) -30 (85-55) -22 (88-66)	vs. Western Kentucky vs. Cincinnati Opponent vs. Duke at Tennessee at Florida ALABAMA at Tennessee at Florida at LSU vs. Georgia Tech vs. UConn at Florida IN RUPP ARENA Opponent ALABAMA RICHMOND TEXAS A&M TENNESSEE FLORIDA BAYLOR TENNESSEE KANSAS UCLA FLORIDA IN SEC PLAY Opponent at Tennessee at Florida	3/15/12 3/21/15 Date 11/6/18 2/16/13 2/4/17 1/26/21 3/2/19 3/18/14 1/5/16 12/6/20 11/24/17 2/12/13 Date 1/26/21 11/29/20 1/12/13 2/6/21 2/15/14 12/1/13 3/7/20 1/28/17 12/3/16 2/27/21 Date 2/16/13 2/4/17	-11 (76-65) -11 (85-74) LOSS MARGINS Margin (Score) -20 (85-65) -12 (83-71) -11 (82-71) -10 (69-59) -8 (81-73) -4 (71-67) -2 (73-71) -2 (61-59) -2 (66-64) LOSS MARGINS Margin (Score) -16 (64-48) -7 (71-64) -4 (82-78) -1 (74-73) -1 (61-60) LOSS MARGINS Margin (Score) -7 (71-64) -7 (73-66) -6 (77-71) -6 (73-67) -6 (60-54) -3 (61-58) -3 (65-62)	at Tennessee at Texas A&M S IN RUPP ARENA IN THE Opponent ALABAMA TEXAS A&M TENNESSEE FLORIDA ARKANSAS LSU TENNESSEE FLORIDA S IN THE SEC TOURNAME Opponent VS. Vanderbilt VS. Vanderbilt VS. Vanderbilt VS. Tennessee VS. Mississippi State VS. Florida S IN THE NCAA TOURNAM Opponent VS. Wisconsin VS. West Virginia VS. Auburn VS. Indiana VS. UConn VS. Kansas State VS. North Carolina	2/10/18 SEC Date 1/26/2: 1/12/1: 2/6/2: 2/15/14 3/7/20 2/27/12 2/12/19 2/6/18 1/20/18 NT Date 3/15/1: 3/16/13 3/11/1: 3/16/14 3/27/10 3/3/1/13 3/19/16 3/19/16 3/12/18 3/19/16 3/12/18 3/16/11 3/19/16
31 (101-70) CCTORY MARG largin (Score) 35 (87-52) 34 (86-52) 34 (86-52) 36 (79-48) 37 (89-62) 38 (99-76) 39 (70-48) 30 (99-76) 30 (69-49) CCTORY MARG largin (Score) 39 (83-44) 38 (85-47) 35 (79-44) 36 (90-60) 39 (100-71) 39 (74-45) 38 (85-57) 38 (85-57) 39 (CTORY MARG largin (Score) 39 (74-45) 39 (83-37) 30 (100-78) 30 (100-71) 31 (100-78) 32 (100-58) 33 (82-44)	IN ON THE ROAD Opponent at Vanderbilt at South Carolina at Portland at South Carolina at LSU at LSU at LSU at Ole Miss at Alabama at Auburn at Georgia IN AT A NEUTRAL SITE Opponent vs. Arizona State vs. West Virginia vs. UCLA vs. Penn State vs. Wake Forest vs. ETSU vs. Tennessee vs. Stony Brook vs. Alabama IN IN RUPP ARENA IN TH Opponent MISSOURI TEXAS A&M LSU	Date 1/29/19 2/4/12 11/19/10 2/13/16 2/6/10 1/28/12 12/29/16 1/17/15 1/19/13 1/15/19 Date 11/28/16 3/26/15 12/20/14 11/19/11 3/21/19 11/18/14 3/20/10 3/18/10 3/13/10 3/17/16 3/11/16 HE SEC Date 1/13/15 1/3/17 1/15/11	+15 (81-66) +13 (64-51) LOSS MARGINS Margin (Score) -34 (118-84) -30 (85-55) -22 (88-66) -20 (85-65) -19 (71-52) -19 (84-65) -17 (84-67) -17 (79-62) -17 (84-67) -17 (69-52) LOSS MARGINS Margin (Score) -20 (85-65) -12 (76-64) -12 (83-71) -11 (82-71) -10 (69-59) -9 (64-55) -8 (81-73) -6 (79-73) -5 (97-92) -4 (71-67) LOSS MARGINS Margin (Score) -30 (85-55) -22 (88-66) -20 (85-65)	vs. Western Kentucky vs. Cincinnati Opponent vs. Duke at Tennessee at Florida ALABAMA at Tennessee at Florida at LSU vs. Georgia Tech vs. UConn at Florida IN RUPP ARENA Opponent ALABAMA RICHMOND TEXAS A&M TENNESSEE FLORIDA BAYLOR TENNESSEE KANSAS UCLA FLORIDA IN SEC PLAY Opponent at Tennessee at Florida ALABAMA	3/15/12 3/21/15 Date 11/6/18 2/16/13 2/4/17 1/26/21 3/2/19 3/18/14 1/5/16 12/6/20 11/24/17 2/12/13 Date 1/26/21 11/29/20 1/12/13 2/6/21 2/15/14 12/1/13 3/7/20 1/28/17 12/3/16 2/27/21 Date 2/16/13 2/4/17 1/26/21	-11 (76-65) -11 (85-74) LOSS MARGINS Margin (Score) -20 (85-65) -12 (83-71) -11 (82-71) -10 (69-59) -8 (81-73) -4 (71-67) -2 (73-71) -2 (61-59) -2 (66-64) LOSS MARGINS Margin (Score) -16 (64-48) -7 (71-64) -4 (82-78) -1 (74-73) -1 (61-60) LOSS MARGINS Margin (Score) -7 (71-64) -7 (73-66) -6 (77-71) -6 (73-67) -6 (60-54) -3 (61-58)	at Tennessee at Texas A&M S IN RUPP ARENA IN THE Opponent ALABAMA TEXAS A&M TENNESSEE FLORIDA ARKANSAS LSU TENNESSEE FLORIDA S IN THE SEC TOURNAME Opponent VS. Vanderbilt VS. Vanderbilt VS. Tennessee VS. Mississippi State VS. Florida S IN THE NCAA TOURNAM Opponent VS. Wisconsin VS. West Virginia VS. Auburn VS. Indiana VS. UConn VS. Kansas State	2/10/18 SEC Date 1/26/2: 1/12/13 2/6/2: 2/15/14 3/7/20 2/27/7/2 2/12/19 2/6/18 1/20/18 NT Date 3/15/13 3/11/12 3/16/14 MENT Date 4/4/13 3/27/10 3/31/19 3/7/2014 3/22/18 3/26/13
31 (101-70) ICTORY MARG largin (Score) 35 (87-52) 34 (86-52) 31 (79-48) 27 (89-62) 26 (81-55) 22 (70-48) 22 (70-48) 22 (75-53) 20 (69-49) ICTORY MARG largin (Score) 46 (115-69) 39 (78-39) 39 (83-44) 35 (79-44) 32 (72-40) 30 (90-60) 29 (100-71) 29 (74-45) 28 (85-57) 26 (85-59) ICTORY MARG largin (Score) 49 (86-37) 49 (86-37) 42 (100-58) 38 (82-44) 35 (110-75)	ARKANSAS IN ON THE ROAD Opponent at Vanderbilt at South Carolina at Portland at South Carolina at LSU at LSU at LSU at Ole Miss at Alabama at Auburn at Georgia IN AT A NEUTRAL SITE Opponent vs. Arizona State vs. West Virginia vs. UCLA vs. Penn State vs. Abilene Christian vs. Kansas vs. Wake Forest vs. ETSU vs. Tennessee vs. Stony Brook vs. Alabama IN IN RUPP ARENA IN TI Opponent MISSOURI TEXAS A&M LSU AUBURN	Date 1/29/19 2/4/12 11/19/10 2/13/16 2/6/10 1/28/12 12/29/16 1/17/15 1/19/13 1/15/19 Date 11/28/16 3/26/15 12/20/14 11/19/11 3/21/19 11/18/14 3/20/10 3/18/10 3/13/10 3/17/16 3/11/16 HE SEC Date 1/3/17 1/15/11 2/21/15	+15 (81-66) +13 (64-51) LOSS MARGINS Margin (Score) -34 (118-84) -30 (85-55) -22 (88-66) -20 (85-65) -19 (71-52) -19 (84-67) -17 (79-62) -17 (84-67) -17 (69-52) LOSS MARGINS Margin (Score) -20 (85-65) -12 (76-64) -12 (83-71) -11 (82-71) -10 (69-59) -9 (64-55) -8 (81-73) -6 (79-73) -5 (97-92) -4 (71-67) LOSS MARGINS Margin (Score) -30 (85-55) -22 (88-66) -20 (85-65) -19 (71-52)	vs. Western Kentucky vs. Cincinnati Opponent vs. Duke at Tennessee at Florida ALABAMA at Tennessee at Florida at LSU vs. Georgia Tech vs. UConn at Florida IN RUPP ARENA Opponent ALABAMA RICHMOND TEXAS A&M TENNESSEE FLORIDA BAYLOR TENNESSEE KANSAS UCLA FLORIDA IN SEC PLAY Opponent at Tennessee at Florida ALABAMA at Tennessee	3/15/12 3/21/15 Date 11/6/18 2/16/13 2/4/17 1/26/21 3/2/19 3/18/14 1/5/16 12/6/20 11/24/17 2/12/13 Date 1/26/21 11/29/20 1/12/13 2/6/21 2/15/14 12/1/13 3/7/20 1/28/17 12/3/16 2/27/21 Date 2/16/13 2/4/17 1/26/21 3/2/19	-11 (76-65) -11 (85-74) LOSS MARGINS Margin (Score) -20 (85-65) -12 (83-71) -11 (82-71) -10 (69-59) -8 (81-73) -4 (71-67) -2 (73-71) -2 (61-59) -2 (66-64) LOSS MARGINS Margin (Score) -16 (64-48) -7 (71-64) -4 (82-78) -1 (74-73) -1 (61-60) LOSS MARGINS Margin (Score) -7 (71-64) -7 (73-66) -6 (77-71) -6 (73-67) -6 (60-54) -3 (61-58) -3 (65-62)	at Tennessee at Texas A&M S IN RUPP ARENA IN THE Opponent ALABAMA TEXAS A&M TENNESSEE FLORIDA ARKANSAS LSU TENNESSEE FLORIDA S IN THE SEC TOURNAME Opponent VS. Vanderbilt VS. Vanderbilt VS. Vanderbilt VS. Tennessee VS. Mississippi State VS. Florida S IN THE NCAA TOURNAM Opponent VS. Wisconsin VS. West Virginia VS. Auburn VS. Indiana VS. UConn VS. Kansas State VS. North Carolina	2/10/18 SEC Date 1/26/2: 1/12/1: 2/6/2: 2/15/14 3/7/20 2/27/2: 2/27/14 2/12/19 2/6/18 1/20/18 NT Date 3/15/1: 3/16/15 3/11/12 3/16/16 3/27/10 3/31/15 3/31/15 3/31/16 3/37/2014
31 (101-70) ICTORY MARG largin (Score) 35 (87-52) 34 (86-52) 31 (79-48) 27 (89-62) 26 (81-55) 24 (74-50) 22 (70-48) 22 (75-53) 20 (69-49) ICTORY MARG largin (Score) 39 (78-39) 39 (78-39) 39 (78-39) 39 (78-39) 39 (78-39) 39 (83-44) 38 (85-47) 30 (90-60) 29 (100-71) 29 (74-45) 28 (85-57) 26 (85-59) ICTORY MARG largin (Score) 49 (86-37) 42 (100-58) 38 (82-44) 35 (110-75) 34 (82-48)	ARKANSAS IN ON THE ROAD Opponent at Vanderbilt at South Carolina at Portland at South Carolina at LSU at LSU at Ole Miss at Alabama at Auburn at Georgia IN AT A NEUTRAL SITE Opponent vs. Arizona State vs. West Virginia vs. UCLA vs. Penn State vs. Abilene Christian vs. Kansas vs. Wake Forest vs. ETSU vs. Tennessee vs. Stony Brook vs. Alabama IN IN RUPP ARENA IN THO Opponent MISSOURI TEXAS A&M LSU AUBURN GEORGIA	Date 1/29/19 2/4/12 11/19/10 2/13/16 2/6/10 1/28/12 12/29/16 1/17/15 1/19/13 1/15/19 Date 11/28/16 3/26/15 12/20/14 11/19/11 3/21/19 11/18/14 3/20/10 3/18/10 3/13/10 3/17/16 3/11/16 HE SEC Date 1/13/15 1/3/17 1/15/11 2/21/15 2/9/16	+15 (81-66) +13 (64-51) LOSS MARGINS Margin (Score) -34 (118-84) -30 (85-55) -22 (88-66) -20 (85-65) -19 (71-52) -19 (84-65) -18 (85-67) -17 (79-62) -17 (84-67) -17 (69-52) LOSS MARGINS Margin (Score) -20 (85-65) -12 (76-64) -12 (83-71) -11 (82-71) -10 (69-59) -9 (64-55) -8 (81-73) -6 (79-73) -5 (97-92) -4 (71-67) LOSS MARGINS Margin (Score) -30 (85-55) -22 (88-66) -20 (85-65) -19 (71-52) -19 (84-65)	vs. Western Kentucky vs. Cincinnati Vs. Duke at Tennessee at Florida ALABAMA at Tennessee at Florida at LSU vs. Georgia Tech vs. UConn at Florida IN RUPP ARENA Opponent ALABAMA RICHMOND TEXAS A&M TENNESSEE FLORIDA BAYLOR TENNESSEE KANSAS UCLA FLORIDA IN SEC PLAY Opponent at Tennessee at Florida ALABAMA at Tennessee at Florida ALABAMA at Tennessee at Florida	3/15/12 3/21/15 Date 11/6/18 2/16/13 2/4/17 1/26/21 3/2/19 3/18/14 1/5/16 12/6/20 11/24/17 2/12/13 Date 1/26/21 11/29/20 1/12/13 2/6/21 2/15/14 12/1/13 3/7/20 1/28/17 12/3/16 2/27/21 Date 2/16/13 2/4/17 1/26/21 3/2/19 3/18/14	-11 (76-65) -11 (85-74) LOSS MARGINS Margin (Score) -20 (85-65) -12 (83-71) -11 (82-71) -10 (69-59) -8 (81-73) -4 (71-67) -2 (73-71) -2 (61-59) -2 (66-64) LOSS MARGINS Margin (Score) -16 (64-48) -7 (71-64) -4 (82-78) -1 (74-73) -1 (61-60) LOSS MARGINS Margin (Score) -7 (71-64) -7 (73-66) -6 (77-71) -6 (73-67) -6 (60-54) -3 (61-58) -3 (65-62)	at Tennessee at Texas A&M S IN RUPP ARENA IN THE Opponent ALABAMA TEXAS A&M TENNESSEE FLORIDA ARKANSAS LSU TENNESSEE FLORIDA S IN THE SEC TOURNAME Opponent VS. Vanderbilt VS. Vanderbilt VS. Vanderbilt VS. Tennessee VS. Mississippi State VS. Florida S IN THE NCAA TOURNAM Opponent VS. Wisconsin VS. West Virginia VS. Auburn VS. Indiana VS. UConn VS. Kansas State VS. North Carolina	2/10/18 SEC Date 1/26/2: 1/12/13 2/6/2: 2/15/14 3/7/20 2/27/7/2 2/12/19 2/6/18 1/20/18 NT Date 3/15/13 3/11/12 3/16/14 MENT Date 4/4/13 3/27/10 3/31/19 3/7/2014 3/22/18 3/26/13
31 (101-70) ICTORY MARG largin (Score) 35 (87-52) 34 (86-52) 31 (79-48) 27 (89-62) 26 (81-55) 24 (74-50) 22 (70-48) 22 (75-53) 20 (69-49) ICTORY MARG largin (Score) 46 (115-69) 39 (78-39) 39 (78-39) 39 (83-44) 38 (85-47) 35 (79-44) 32 (72-40) 30 (90-60) 29 (100-71) 29 (74-45) 28 (85-57) 26 (85-59) ICTORY MARG largin (Score) 49 (86-37) 42 (100-58) 38 (82-44) 35 (110-75) 34 (82-48)	ARKANSAS IN ON THE ROAD Opponent at Vanderbilt at South Carolina at Portland at South Carolina at LSU at LSU at LSU at Ole Miss at Alabama at Auburn at Georgia IN AT A NEUTRAL SITE Opponent vs. Arizona State vs. West Virginia vs. UCLA vs. Penn State vs. Abilene Christian vs. Kansas vs. Wake Forest vs. ETSU vs. Tennessee vs. Stony Brook vs. Alabama IN IN RUPP ARENA IN TI Opponent MISSOURI TEXAS A&M LSU AUBURN	Date 1/29/19 2/4/12 11/19/10 2/13/16 2/6/10 1/28/12 12/29/16 1/17/15 1/19/13 1/15/19 Date 11/28/16 3/26/15 12/20/14 11/19/11 3/21/19 11/18/14 3/20/10 3/18/10 3/13/10 3/17/16 3/11/16 HE SEC Date 1/3/17 1/15/11 2/21/15	+15 (81-66) +13 (64-51) LOSS MARGINS Margin (Score) -34 (118-84) -30 (85-55) -22 (88-66) -20 (85-65) -19 (71-52) -19 (84-67) -17 (79-62) -17 (84-67) -17 (69-52) LOSS MARGINS Margin (Score) -20 (85-65) -12 (76-64) -12 (83-71) -11 (82-71) -10 (69-59) -9 (64-55) -8 (81-73) -6 (79-73) -5 (97-92) -4 (71-67) LOSS MARGINS Margin (Score) -30 (85-55) -22 (88-66) -20 (85-65) -19 (71-52)	vs. Western Kentucky vs. Cincinnati Opponent vs. Duke at Tennessee at Florida ALABAMA at Tennessee at Florida at LSU vs. Georgia Tech vs. UConn at Florida IN RUPP ARENA Opponent ALABAMA RICHMOND TEXAS A&M TENNESSEE FLORIDA BAYLOR TENNESSEE KANSAS UCLA FLORIDA IN SEC PLAY Opponent at Tennessee at Florida ALABAMA at Tennessee	3/15/12 3/21/15 Date 11/6/18 2/16/13 2/4/17 1/26/21 3/2/19 3/18/14 1/5/16 12/6/20 11/24/17 2/12/13 Date 1/26/21 11/29/20 1/12/13 2/6/21 2/15/14 12/1/13 3/7/20 1/28/17 12/3/16 2/27/21 Date 2/16/13 2/4/17 1/26/21 3/2/19	-11 (76-65) -11 (85-74) LOSS MARGINS Margin (Score) -20 (85-65) -12 (83-71) -11 (82-71) -10 (69-59) -8 (81-73) -4 (71-67) -2 (73-71) -2 (61-59) -2 (66-64) LOSS MARGINS Margin (Score) -16 (64-48) -7 (71-64) -4 (82-78) -1 (74-73) -1 (61-60) LOSS MARGINS Margin (Score) -7 (71-64) -7 (73-66) -6 (77-71) -6 (73-67) -6 (60-54) -3 (61-58) -3 (65-62)	at Tennessee at Texas A&M S IN RUPP ARENA IN THE Opponent ALABAMA TEXAS A&M TENNESSEE FLORIDA ARKANSAS LSU TENNESSEE FLORIDA S IN THE SEC TOURNAME Opponent VS. Vanderbilt VS. Vanderbilt VS. Vanderbilt VS. Tennessee VS. Mississippi State VS. Florida S IN THE NCAA TOURNAM Opponent VS. Wisconsin VS. West Virginia VS. Auburn VS. Indiana VS. UConn VS. Kansas State VS. North Carolina	2/10/18 SEC Date 1/26/2: 1/12/13 2/6/2: 2/15/14 3/7/20 2/27/7/2 2/12/19 2/6/18 1/20/18 NT Date 3/15/13 3/11/12 3/16/14 MENT Date 4/4/13 3/27/10 3/31/19 3/7/2014 3/22/18 3/26/13
31 (101-70) ACTORY MARG Largin (Score) 35 (87-52) 34 (86-52) 31 (79-48) 27 (89-62) 23 (99-76) 22 (70-48) 22 (75-53) 20 (69-49) ACTORY MARG Largin (Score) 46 (115-69) 39 (78-39) 38 (85-47) 35 (79-44) 32 (72-40) 38 (85-57) 26 (85-59) ACTORY MARG Largin (Score) 19 (100-71) 29 (74-45) 28 (85-57) 26 (85-59) ACTORY MARG Largin (Score) 39 (88-37) 42 (100-58) 38 (82-44) 38 (82-44) 38 (82-44) 38 (82-44) 38 (82-44) 38 (82-44) 38 (82-44) 38 (82-44) 38 (82-44) 38 (82-44) 38 (82-44) 38 (82-44) 38 (82-44) 38 (82-44) 38 (82-44) 38 (82-44) 38 (82-44) 38 (82-44) 38 (82-44) 38 (82-48)	IN ON THE ROAD Opponent at Vanderbilt at South Carolina at Portland at South Carolina at LSU at Ole Miss at Alabama at Auburn at Georgia IN AT A NEUTRAL SITE Opponent vs. Arizona State vs. West Virginia vs. UCLA vs. Penn State vs. Wast Virginia vs. Wast Virginia vs. Wast Porest vs. Kansas vs. Wake Forest vs. ETSU vs. Tennessee vs. Stony Brook vs. Alabama IN IN RUPP ARENA IN TI Opponent MISSOURI TEXAS A&M LSU AUBURN GEORGIA MISSOURI	Date 1/29/19 2/4/12 11/19/10 2/13/16 2/6/10 1/28/12 12/29/16 1/17/15 1/19/13 1/15/19 Date 11/28/16 3/26/15 12/20/14 11/19/11 3/21/19 11/18/14 3/20/10 3/18/10 3/13/10 3/17/16 3/11/16 HE SEC Date 1/13/15 1/3/17 1/15/11 2/21/15 2/9/16 1/27/16	+15 (81-66) +13 (64-51) LOSS MARGINS Margin (Score) -34 (118-84) -30 (85-55) -22 (88-66) -20 (85-65) -19 (71-52) -19 (84-65) -18 (85-67) -17 (79-62) -17 (84-67) -17 (69-52) LOSS MARGINS Margin (Score) -20 (85-65) -12 (76-64) -12 (83-71) -11 (82-71) -10 (69-59) -9 (64-55) -8 (81-73) -6 (79-73) -5 (97-92) -4 (71-67) LOSS MARGINS Margin (Score) -30 (85-55) -22 (88-66) -20 (85-65) -19 (71-52) -19 (84-65) -18 (85-67)	vs. Western Kentucky vs. Cincinnati Opponent vs. Duke at Tennessee at Florida ALABAMA at Tennessee at Florida at LSU vs. Georgia Tech vs. UConn at Florida IN RUPP ARENA Opponent ALABAMA RICHMOND TEXAS A&M TENNESSEE FLORIDA BAYLOR TENNESSEE KANSAS UCLA FLORIDA IN SEC PLAY Opponent at Tennessee at Florida ALABAMA at Tennessee at Florida ALABAMA at Tennessee at Florida ALABAMA	3/15/12 3/21/15 Date 11/6/18 2/16/13 2/4/17 1/26/21 3/2/19 3/18/14 1/5/16 12/6/20 11/24/17 2/12/13 Date 1/26/21 11/29/20 1/12/13 2/6/21 2/15/14 12/1/13 3/7/20 1/28/17 12/3/16 2/27/21 Date 2/16/13 2/4/17 1/26/21 3/2/19 3/18/14 1/5/16	-11 (76-65) -11 (85-74) LOSS MARGINS Margin (Score) -20 (85-65) -12 (83-71) -11 (82-71) -10 (69-59) -8 (81-73) -4 (71-67) -2 (73-71) -2 (61-59) -2 (66-64) LOSS MARGINS Margin (Score) -16 (64-48) -7 (71-64) -4 (82-78) -1 (74-73) -1 (61-60) LOSS MARGINS Margin (Score) -7 (71-64) -7 (73-66) -6 (77-71) -6 (73-67) -6 (60-54) -3 (61-58) -3 (65-62)	at Tennessee at Texas A&M S IN RUPP ARENA IN THE Opponent ALABAMA TEXAS A&M TENNESSEE FLORIDA ARKANSAS LSU TENNESSEE FLORIDA S IN THE SEC TOURNAME Opponent VS. Vanderbilt VS. Vanderbilt VS. Vanderbilt VS. Tennessee VS. Mississippi State VS. Florida S IN THE NCAA TOURNAM Opponent VS. Wisconsin VS. West Virginia VS. Auburn VS. Indiana VS. UConn VS. Kansas State VS. North Carolina	2/10/18 SEC Date 1/26/2: 1/12/13 2/6/2: 2/15/14 3/7/20 2/27/7/2 2/12/19 2/6/18 1/20/18 NT Date 3/15/13 3/11/12 3/16/14 MENT Date 4/4/13 3/27/10 3/31/19 3/7/2014 3/22/18 3/26/13
31 (101-70) ACTORY MARG Jargin (Score) 35 (87-52) 34 (86-52) 31 (79-48) 27 (89-62) 24 (74-50) 22 (70-48) 22 (70-48) 22 (75-53) 20 (69-49) ACTORY MARG Jargin (Score) 36 (115-69) 39 (78-39) 38 (85-47) 35 (79-44) 36 (79-44) 37 (79-44) 38 (85-57) 39 (86-37) 40 (100-58) 41 (100-58) 43 (82-44) 43 (82-48) 44 (88-54) 45 (77-43)	IN ON THE ROAD Opponent at Vanderbilt at South Carolina at Portland at South Carolina at LSU at Ole Miss at Alabama at Auburn at Georgia IN AT A NEUTRAL SITE Opponent vs. Arizona State vs. West Virginia vs. UCLA vs. Penn State vs. Wast Virginia vs. Waste Forest vs. ETSU vs. Tennessee vs. Stony Brook vs. Alabama IN IN RUPP ARENA IN TO Opponent MISSOURI TEXAS A&M LSU AUBURN GEORGIA MISSOURI SOUTH CAROLINA	Date 1/29/19 2/4/12 11/19/10 2/13/16 2/6/10 1/28/12 12/29/16 1/17/15 1/19/13 1/15/19 Date 11/28/16 3/26/15 12/20/14 11/19/11 3/21/19 11/18/14 3/20/10 3/18/10 3/13/10 3/17/16 3/11/16 HE SEC Date 1/13/15 1/3/17 1/15/11 2/21/15 2/9/16 1/27/16 2/14/15	+15 (81-66) +13 (64-51) LOSS MARGINS Margin (Score) -34 (118-84) -30 (85-55) -22 (88-66) -20 (85-65) -19 (71-52) -19 (84-65) -18 (85-67) -17 (79-62) -17 (84-67) -17 (69-52) LOSS MARGINS Margin (Score) -20 (85-65) -12 (76-64) -12 (83-71) -10 (69-59) -9 (64-55) -8 (81-73) -6 (79-73) -5 (97-92) -4 (71-67) LOSS MARGINS Margin (Score) -20 (85-65) -12 (83-66) -20 (85-65) -19 (85	vs. Western Kentucky vs. Cincinnati Opponent vs. Duke at Tennessee at Florida ALABAMA at Tennessee at Florida at LSU vs. Georgia Tech vs. UConn at Florida IN RUPP ARENA Opponent ALABAMA RICHMOND TEXAS A&M TENNESSEE FLORIDA BAYLOR TENNESSEE FLORIDA BAYLOR TENNESSEE KANSAS UCLA FLORIDA IN SEC PLAY Opponent at Tennessee at Florida ALABAMA at Tennessee at Florida at LSU at Florida	3/15/12 3/21/15 Date 11/6/18 2/16/13 2/4/17 1/26/21 3/2/19 3/18/14 1/5/16 12/6/20 11/24/17 2/12/13 Date 1/26/21 11/29/20 1/12/13 2/6/21 2/15/14 12/1/13 3/7/20 1/28/17 12/3/16 2/27/21 Date 2/16/13 2/4/17 1/26/21 3/2/19 3/18/14 1/5/16 2/12/13	-11 (76-65) -11 (85-74) LOSS MARGINS Margin (Score) -20 (85-65) -12 (83-71) -11 (82-71) -10 (69-59) -8 (81-73) -4 (71-67) -2 (73-71) -2 (61-59) -2 (66-64) LOSS MARGINS Margin (Score) -16 (64-48) -7 (71-64) -4 (82-78) -1 (74-73) -1 (61-60) LOSS MARGINS Margin (Score) -7 (71-64) -7 (73-66) -6 (77-71) -6 (73-67) -6 (60-54) -3 (61-58) -3 (65-62)	at Tennessee at Texas A&M S IN RUPP ARENA IN THE Opponent ALABAMA TEXAS A&M TENNESSEE FLORIDA ARKANSAS LSU TENNESSEE FLORIDA S IN THE SEC TOURNAME Opponent VS. Vanderbilt VS. Vanderbilt VS. Vanderbilt VS. Tennessee VS. Mississippi State VS. Florida S IN THE NCAA TOURNAM Opponent VS. Wisconsin VS. West Virginia VS. Auburn VS. Indiana VS. UConn VS. Kansas State VS. North Carolina	2/10/18 SEC Date 1/26/2: 1/12/13 2/6/2: 2/15/14 3/7/20 2/27/7/2 2/12/19 2/6/18 1/20/18 NT Date 3/15/13 3/11/12 3/16/14 MENT Date 4/4/13 3/27/10 3/31/19 3/7/2014 3/22/18 3/26/13
31 (101-70) ICTORY MARG largin (Score) 35 (87-52) 34 (86-52) 31 (79-48) 27 (89-62) 26 (81-55) 22 (70-48) 22 (70-48) 22 (75-53) 20 (69-49) ICTORY MARG largin (Score) 46 (115-69) 39 (78-39) 38 (85-47) 35 (79-44) 32 (72-40) 30 (90-60) 29 (100-71) 29 (74-45) 28 (85-57) 26 (85-59) ICTORY MARG largin (Score) 49 (86-37) 42 (100-58) 38 (82-44) 35 (110-75) 34 (82-48) 34 (88-54) 34 (77-43) 31 (90-59)	IN ON THE ROAD Opponent at Vanderbilt at South Carolina at Portland at South Carolina at LSU at LSU at Ole Miss at Alabama at Auburn at Georgia IN AT A NEUTRAL SITE Opponent vs. Arizona State vs. West Virginia vs. UCLA vs. Penn State vs. Wake Forest vs. ETSU vs. Tennessee vs. Stony Brook vs. Alabama IN IN RUPP ARENA IN THO Opponent MISSOURI TEXAS A&M LSU AUBURN GEORGIA MISSOURI SOUTH CAROLINA SOUTH CAROLINA	Date 1/29/19 2/4/12 11/19/10 2/13/16 2/6/10 1/28/12 12/29/16 1/17/15 1/19/13 1/15/19 Date 11/28/16 3/26/15 12/20/14 11/19/11 3/21/19 11/18/14 3/20/10 3/18/10 3/13/10 3/17/16 3/11/16 HE SEC Date 1/3/15 1/3/17 1/15/11 2/21/15 2/9/16 1/27/16 2/14/15 2/19/11	+15 (81-66) +13 (64-51) LOSS MARGINS Margin (Score) -34 (118-84) -30 (85-55) -22 (88-66) -20 (85-65) -19 (71-52) -19 (84-65) -17 (84-67) -17 (69-52) LOSS MARGINS Margin (Score) -20 (85-65) -12 (76-64) -12 (83-71) -11 (82-71) -10 (69-59) -9 (64-55) -8 (81-73) -6 (79-73) -5 (97-92) -4 (71-67) LOSS MARGINS Margin (Score) -30 (85-65) -19 (71-52) -10 (85-65) -19 (85-65) -19 (71-52) -19 (84-65) -18 (85-67) -17 (69-52) -13 (80-67)	vs. Western Kentucky vs. Cincinnati Opponent vs. Duke at Tennessee at Florida ALABAMA at Tennessee at Florida at LSU vs. Georgia Tech vs. UConn at Florida IN RUPP ARENA Opponent ALABAMA RICHMOND TEXAS A&M TENNESSEE FLORIDA BAYLOR TENNESSEE KANSAS UCLA FLORIDA IN SEC PLAY Opponent at Tennessee at Florida ALABAMA at Tennessee at Florida at LSU at Florida at LSU at Florida	3/15/12 3/21/15 Date 11/6/18 2/16/13 2/4/17 1/26/21 3/2/19 3/18/14 1/5/16 12/6/20 11/24/17 2/12/13 Date 1/26/21 11/29/20 1/12/13 2/6/21 2/15/14 12/1/13 3/7/20 1/28/17 12/3/16 2/27/21 Date 2/16/13 2/4/17 1/26/21 3/2/19 3/18/14 1/5/16 2/12/13 3/3/18	-11 (76-65) -11 (85-74) LOSS MARGINS Margin (Score) -20 (85-65) -12 (83-71) -11 (82-71) -10 (69-59) -8 (81-73) -4 (71-67) -2 (73-71) -2 (61-59) -2 (66-64) LOSS MARGINS Margin (Score) -16 (64-48) -7 (71-64) -4 (82-78) -1 (74-73) -1 (61-60) LOSS MARGINS Margin (Score) -7 (71-64) -7 (73-66) -6 (77-71) -6 (73-67) -6 (60-54) -3 (61-58) -3 (65-62)	at Tennessee at Texas A&M S IN RUPP ARENA IN THE Opponent ALABAMA TEXAS A&M TENNESSEE FLORIDA ARKANSAS LSU TENNESSEE FLORIDA S IN THE SEC TOURNAME Opponent VS. Vanderbilt VS. Vanderbilt VS. Vanderbilt VS. Tennessee VS. Mississippi State VS. Florida S IN THE NCAA TOURNAM Opponent VS. Wisconsin VS. West Virginia VS. Auburn VS. Indiana VS. UConn VS. Kansas State VS. North Carolina	2/10/18 SEC Date 1/26/2: 1/12/13 2/6/2: 2/15/14 3/7/20 2/27/7/2 2/12/19 2/6/18 1/20/18 NT Date 3/15/13 3/11/12 3/16/14 MENT Date 4/4/13 3/27/10 3/31/19 3/7/2014 3/22/18 3/26/13
Argin (Score) 35 (87-52) 34 (86-52) 31 (79-48) 22 (789-62) 26 (81-55) 24 (74-50) 23 (99-76) 22 (70-48) 22 (75-53) 20 (69-49) (ICTORY MARG Argin (Score) 46 (115-69) 39 (78-39) 39 (83-44) 38 (85-47) 35 (79-44) 32 (72-40) 30 (90-60) 29 (100-71) 29 (74-45) 28 (85-57) 26 (85-59)	IN ON THE ROAD Opponent at Vanderbilt at South Carolina at Portland at South Carolina at LSU at Ole Miss at Alabama at Auburn at Georgia IN AT A NEUTRAL SITE Opponent vs. Arizona State vs. West Virginia vs. UCLA vs. Penn State vs. Wast Virginia vs. Waste Forest vs. ETSU vs. Tennessee vs. Stony Brook vs. Alabama IN IN RUPP ARENA IN TO Opponent MISSOURI TEXAS A&M LSU AUBURN GEORGIA MISSOURI SOUTH CAROLINA	Date 1/29/19 2/4/12 11/19/10 2/13/16 2/6/10 1/28/12 12/29/16 1/17/15 1/19/13 1/15/19 Date 11/28/16 3/26/15 12/20/14 11/19/11 3/21/19 11/18/14 3/20/10 3/18/10 3/13/10 3/17/16 3/11/16 HE SEC Date 1/13/15 1/3/17 1/15/11 2/21/15 2/9/16 1/27/16 2/14/15	+15 (81-66) +13 (64-51) LOSS MARGINS Margin (Score) -34 (118-84) -30 (85-55) -22 (88-66) -20 (85-65) -19 (71-52) -19 (84-65) -18 (85-67) -17 (79-62) -17 (84-67) -17 (69-52) LOSS MARGINS Margin (Score) -20 (85-65) -12 (76-64) -12 (83-71) -10 (69-59) -9 (64-55) -8 (81-73) -6 (79-73) -5 (97-92) -4 (71-67) LOSS MARGINS Margin (Score) -20 (85-65) -12 (83-66) -20 (85-65) -19 (85	vs. Western Kentucky vs. Cincinnati Opponent vs. Duke at Tennessee at Florida ALABAMA at Tennessee at Florida at LSU vs. Georgia Tech vs. UConn at Florida IN RUPP ARENA Opponent ALABAMA RICHMOND TEXAS A&M TENNESSEE FLORIDA BAYLOR TENNESSEE FLORIDA BAYLOR TENNESSEE KANSAS UCLA FLORIDA IN SEC PLAY Opponent at Tennessee at Florida ALABAMA at Tennessee at Florida at LSU at Florida	3/15/12 3/21/15 Date 11/6/18 2/16/13 2/4/17 1/26/21 3/2/19 3/18/14 1/5/16 12/6/20 11/24/17 2/12/13 Date 1/26/21 11/29/20 1/12/13 2/6/21 2/15/14 12/1/13 3/7/20 1/28/17 12/3/16 2/27/21 Date 2/16/13 2/4/17 1/26/21 3/2/19 3/18/14 1/5/16 2/12/13	-11 (76-65) -11 (85-74) LOSS MARGINS Margin (Score) -20 (85-65) -12 (83-71) -11 (82-71) -10 (69-59) -8 (81-73) -4 (71-67) -2 (73-71) -2 (61-59) -2 (66-64) LOSS MARGINS Margin (Score) -16 (64-48) -7 (71-64) -4 (82-78) -1 (74-73) -1 (61-60) LOSS MARGINS Margin (Score) -7 (71-64) -7 (73-66) -6 (77-71) -6 (73-67) -6 (60-54) -3 (61-58) -3 (65-62)	at Tennessee at Texas A&M S IN RUPP ARENA IN THE Opponent ALABAMA TEXAS A&M TENNESSEE FLORIDA ARKANSAS LSU TENNESSEE FLORIDA S IN THE SEC TOURNAME Opponent VS. Vanderbilt VS. Vanderbilt VS. Vanderbilt VS. Tennessee VS. Mississippi State VS. Florida S IN THE NCAA TOURNAM Opponent VS. Wisconsin VS. West Virginia VS. Auburn VS. Indiana VS. UConn VS. Kansas State VS. North Carolina	2/10/18 SEC Date 1/26/2: 1/12/13 2/6/2: 2/15/14 3/7/20 2/27/7/2 2/12/19 2/6/18 1/20/18 NT Date 3/15/13 3/11/12 3/16/14 MENT Date 4/4/13 3/27/10 3/31/19 3/7/2014 3/22/18 3/26/13



KENTUCKY X









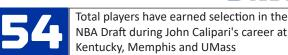












Players during Calipari's 12 seasons at UK have been selected in the NBA Draft, the most of any coach in that time period

First-round selections during Calipari's tenure at Kentucky, including 21 lottery selections

Players on a 2021-22 NBA opening-day roster, six more than the next-closest school

All-Star selections former Calipari players have earned in the NBA

Billion dollars Calipari's all-time players have earned in NBA contracts alone, including nearly \$3 billion at Kentucky

Wildcats have been selected No. 1 overall in the Calipari era at UK (John Wall, Anthony Davis and Karl-Anthony Towns)

Percentage of the 70 players who finished their college careers at Kentucky under Calipari who were selected in the NBA Draft



NBA LEADERS

Points Per Game

Points Per Game

1. Kevin Durant (Nets) - 28.9

12. Anthony Davis (Lakers) - 24.2

16. Karl-Anthony Towns (Timberw
117. Devin Booker (Suns) - 22.9

19. Tyler Herro (Heat) - 21.9

20. Shai Gilpeous Alexander (Thu

20. Shai Gilgeous-Alexander (Thunder) - 21.6











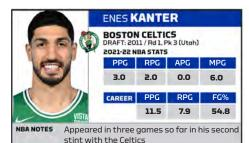




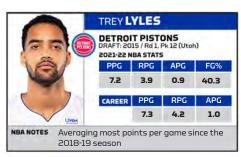
KENTUCKY X SINBA





































JACOB **TOPPIN**

Junior | Forward | 6-9 | 200 lbs | Brooklyn, N.Y. | University of Rhode Island





@JtoppinO @ @jtoppin_O

♂ @jtoppin | <a>! @jtoppin_21



2021-22 SEASON/CAREER HIGHS* **Points** Season 4, vs. Duke (11/9/21) Career 16, at Vanderbilt (2/17/21) Rebounds Season 6, vs. Duke (11/9/21) 8, RICHMOND (1/5/20) Career **Field Goals** 2, vs. Duke (11/9/21) Season Career 5, 4x, last at Vanderbilt (2/17/21) Field Goals Attempted 6, vs. Duke (11/9/21) Season 11, vs. LSU (11/24/19) Career

3-Point Field Goals

Season

3, ALABAMA (11/15/19) Career 3-Point Field Goals Attempted

4, 3x, last at Fordham (2/26/20) Career

Free Throws Season

6, FLORIDA (2/27/21) Career

Free Throws Attempted

Season

Career 8, FLORIDA (2/27/21)

Assists

Season 1, vs. Duke (11/9/21)

Career 3, at Fordham (2/26/20)

Steals Season

Career 3, at Ole Miss (3/2/21)

Blocked Shots Season

Career 1, 18x, last SOUTH CAROLINA (3/6/21)

Minutes Played

23. vs. Duke (11/9/21) Season Career 32, at Fordham (2/26/20)

MISCELLANEOUS	2021-22	CAREER*
Dunks	0	23
Double-Figure		
Scoring Games	0	9
Double-Figure		
Rebounding Games	0	0
Games With		
Double-Double	0	0
Games Led UK		
in Scoring	0	0
Games Led UK		
in Rebounding	0	2
Games Led UK		
in Assists	0	2
Games Led UK		
in Steals	0	1
Games Led UK		
in Blocks	0	5
Games With		
3+ Assists	0	1
Games With		
3+ Blocks	0	0
Games With		
3+ Steals	0	1
Games With		
3+ Three-Pointers	0	1
*includes Rhode Island	statistics	

- Played 23 minutes vs. No. 9/9 Duke and contributed four points and six rebounds
- Calipari: "Jacob is jumping into the rotation because of his energy, not how he played. The
- Originally planned to redshirt for the 2020-21 season but was granted immediate eligibility
 - Made a greater impact as the 2020-21 season progressed and averaged 7.7 points and
 - Recorded a career-high 16 points at Vanderbilt
 - Solid three-game stretch (Dec. 26 Jan. 5) vs. Louisville, Mississippi State and Vander-
 - and Vanderbilt
- Won the 2021 Big Blue Madness slam dunk competition
- Transferred from Rhode Island following the 2019-20 season
- Top maximum vertical on the team with at 42.5 inches
- Immediate contributor as a freshman with Rhode Island, helping the team to a 21-9 record and 13-5 mark in the Atlantic 10
 - Appeared in all 30 games as a freshman
 - Averaged 5.1 points and 3.9 rebounds per game
 - Scored in double figures five times and made 13 3-pointers
 - Started and scored nine points, grabbed six rebounds, had three assists and hit the game-winning free throws with 6.6 seconds left in a 76-75 win at Fordham
 - Scored 12 points with eight rebounds against Richmond
- Averaged 15.6 points and 8.8 rebounds for Woodstock Academy his senior season
- Unranked prospect who received his first offer six months before signing a national letter of intent

• Did not play in the last two games with a right shoulder injury, which also kept him out of the Blue-White Game and first exhibition game. He is day-to-day

- energy, the toughness, the attacking -- he's playing"
- and became a key contributor off the bench
 - 4.4 rebounds in 23.0 minutes over the final seven regular-season games
 - bilt, where he averaged 7.3 points and 5.3 rebounds over those three games
 - Three of his four double-figure scoring games were on the road, at Louisville, Auburn

BIO BLAST

Birthday: May 8

Parents: Roni and Obadiah Toppin

Major: Communication

Secret talent ...

Can play the piano

Did you know ...

His favorite food is Italian

Need to know ...

Younger brother of 2020 National Player of the Year, Obi Toppin

Game-By-Game Statistics

Opponent	Date	GS	Min	FG-A	Pct.	3FG-A	Pct.	FT-A	Pct.	Off-Def-Tot	PF	Ast	то	Blk	Stl	Pts
vs. #9/9 Duke	11/9/21		23	2-6	.333	0-0	.000	0-0	.000	2-4-6	4	1	0	0	0	4
ROBERT MORRIS	11/12/21			DNP -	Injury											
MOUNT ST. MARY'S	5 11/16/21			DNP -	Injury											

	Career Statistics															
Year	GP-GS	Min-Avg	FG-FGA	Pct	3FG-FGA	Pct	FT-FTA	Pct	Off-Def-Tot-Avg	PF-FO	Ast	то	Blk	Stl	Pts	Avg
2019-20	30-3	556-18.5	55-129	.426	13-53	.245	29-45	.644	42-75-117-3.9	63-0	15	17	12	11	152	5.1
2020-21	24-2	412-17.2	44-99	.444	4-13	.308	32-41	.780	22-63-85-3.5	26-0	16	20	6	11	124	5.2
2021-22	1-0	23-23.0	2-6	.333	0-0	.000	0-0	.000	2-4-6-6.0	4-0	1	0	0	0	4	4.0
TOTAL	55-5	991-18.0	101-234	.432	17-66	.258	61-86	.709	66-142-208-3.8	93-0	32	37	18	22	280	5.1

CJ **FREDRICK**

RS Junior | Guard | 6-3 | 190 lbs | Cincinnati | University of Iowa

@cj fredrick | @ @cj fredrick5

2021-22 SEASON/CAREER HIGHS Points Season 23, at Minnesota (12/25/20) Career Rebounds Season Career 5, ORAL ROBERTS (11/15/19) Field Goals Season Career 8, NORTH CAROLINA (12/8/20) Field Goals Attempted Season 12, 2x, last at Minnesota (12/25/20) Career 3-Point Field Goals Season

3-Point Field Goals Attempted Season

Career

Career

5, 5x, last at Vanderbilt (2/17/21)

5, 3x, last at Minnesota (12/25/20)

Free Throws Season

6, 2x, last MICHIGAN (1/17/20) Career

Free Throws Attempted

Season

8, vs. Cincinnati (12/21/19) Career

Assists Season

6, SOUTHERN (11/27/20) Career

Steals

Season

Career 2, 5x, last NORTH CAROLINA (12/8/20)

Blocked Shots Season

Career 1, 9x, last vs. Grand Canyon (3/20/21)

Minutes Played

Season

Career 39, at Minnesota (12/25/20)

MISCELLANEOUS	2021-22	CAREER*	
Dunks	0	0	
Double-Figure			
Scoring Games	0	19	
Double-Figure			
Rebounding Games	0	0	
Games With			
Double-Double	0	0	
Games Led UK			
in Scoring	0	4	
Games Led UK			
in Rebounding	0	0	
Games Led UK			
in Assists	0	5	
Games Led UK			
in Steals	0	7	
Games Led UK			
in Blocks	0	3	
Games With			
3+ Assists	0	21	
Games With			
3+ Blocks	0	0	
Games With			
3+ Steals	0	0	
Games With			
3+ Three-Pointers	0	12	
*includes Iowa statistics	S		

- Transferred from Iowa following the 2020-21 season
- Likely to miss the 2021-22 season after undergoing surgery in mid-November to repair a left hamstring injury
- Before the injury, was entering the season as the nation's leading returner in career 3-point field-goal percentage (46.6%) with a minimum of 150 attempts
- Won the 2021 Big Blue Madness 3-point contest
- Started all 27 games he appeared in for Iowa in 2020-21 and averaged 7.5 points and 1.9 assists per game
 - Made three or 3-pointers in six games
 - Shot 47.4% from 3, the second-best clip by a sophomore in program history
 - Posted a 5.2 assist-to-turnover ratio
- Won the Iowa Men's Basketball Big Ten Sportsmanship Award
- Scored a career-high 23 points with a career-high five 3-pointers at Minnesota
- Recorded 21 points and a career-high five treys in a win vs. North Carolina
- Made the All-Big Ten Freshman Team as a redshirt freshman in 2019-20
 - One of only three players nationally and the only player from a major conference dating back to 1993 with 65 or more assists, 32 or fewer turnovers and 46% shooting clip or better from 3-point range
 - Averaged 10.2 points and 2.8 assists per game
 - Scored in double figures in 13 games with three games of 21 points
- 2018 Kentucky Gatorade Player of the Year out of Covington Catholic High School in Northern Kentucky
 - Set Covington Catholic's single-season records for points, field goals, 3-pointers
- Led Covington Catholic to the 2018 Kentucky High School Athletic Association state
 - Earned KHSAA Sweet Sixteen MVP honors after averaging 27.8 points during the state title run

BIO BLAST

Birthday: July 10

Parents: Chuck and Laura Fredrick

Major: Community and leadership

development

La Familia ...

Has six first- or second-degree family members who played NCAA Division I or Division II sports (basketball, football or baseball)

Homecoming...

Won the 2018 Kentucky High School Athletic Association state title in Rupp Arena

Game-By-Game Statistics Pct. 3FG-A Pct. Off-Def-Tot PF Opponent FG-A vs. Duke 11/9/21 DNP - Injury ROBERT MORRIS DNP - Injury 11/12/21 MOUNT ST. MARY'S 11/16/21 DNP - Injury

	Career Statistics															
Year	GP-GS	Min-Avg	FG-FGA	Pct	3FG-FGA	Pct	FT-FTA	Pct	Off-Def-Tot-Avg	PF-FO	Ast	то	Blk	Stl	Pts	Avg
2019-20	25-25	715-29.8	87-180	.483	47-102	.461	35-44	.795	16-32-48-1.9	43-0	69	32	5	17	256	10.2
2020-21	27-27	666-24.7	72-152	.474	36-76	.474	23-34	.676	5-24-29-1.1	25-0	52	10	4	10	203	7.5
TOTAL	53-53	1,381-26.1	159-332	.479	83-178	.466	58-78	.744	21-56-77-1.5	68-0	121	42	9	27	459	8.8

SAHVIR WHEELER

Junior | Guard | 5-9 | 180 lbs | Houston | University of Georgia









2021-22	SEASON/CAREER	Highs

Points	
Season	16, vs. Duke (11/9/21)
Career	27, at Florida (2/20/21)

Rebounds

Season 3, vs. Duke (11/9/21) Career 11, LSU (2/23/21)

Field Goals

Season 6, 2x, last MT. ST. MARY'S (11/16/21) 9, 2x, last at Florida (2/20/21) Career

Field Goals Attempted

Season 15, vs. Duke (11/9/21) Career 18, 2x, last AUBURN (1/13/21)

3-Point Field Goals

Season 2, vs. Duke (11/9/21) 3, 2x, last at LSU (1/6/21) Career

3-Point Field Goals Attempted Season 3, vs. Duke (11/9/21) Career 8, at LSU (1/6/21)

Free Throws

2, vs. Duke (11/9/21) Season Career 8, at Florida (2/20/21)

Free Throws Attempted

2, vs. Duke (11/9/21) Season 11, OLE MISS (1/30/21) Career

Assists

12, ROBERT MORRIS (11/12/21) Season Career

13, 2x, last vs. Missouri (3/11/21)

Steals

3. ROBERT MORRIS (11/12/21) Season

Career 5, at Florida (2/20/21) **Blocked Shots**

Season

1, at South Carolina (1/27/21) Career

Minutes Played

38, vs. Duke (11/9/21) Season Career 42, ALABAMA (2/8/20)

MISCELLANEOUS	2021-22	CAREER*	
Dunks	0	0	
Double-Figure			
Scoring Games	2	35	
Double-Figure			
Rebounding Games	0	1	
Games With			
Double-Double	1	9	
Games Led UK			
in Scoring	0	7	
Games Led UK			
in Rebounding	0	2	
Games Led UK			
in Assists	3	51	
Games Led UK			
in Steals	3	18	
Games Led UK			
in Blocks	0	1	
Games With			
3+ Assists	3	52	
Games With			
3+ Blocks	0	0	
Games With			
3+ Steals	1	10	
Games With			
3+ Three-Pointers	0	2	
*includes Georgia sta	atistics		

- Leads the nation with 10.0 assists per game through games on Nov. 16
- His 30 assists are the most through three games to start a Kentucky career
- Posted 12 assists with no turnovers vs. Robert Morris
- Double-double against No. 9/9 Duke with 16 points and 10 assists, the second-most dimes in a UK debut, trailing only De'Aaron Fox, who opened with 12
- Transferred from Georgia following the 2020-21 season
- Preseason All-SEC First Team pick by the league's media and coaches
- Bob Cousy Award preseason watch list for the nation's top point guard
- Among all returners in college basketball, ranked sixth in career assists per game (5.82)
- Sensational sophomore season at Georgia, where he started all 26 games and averaged 14.0 points, 7.4 assists and 3.8 rebounds per game
 - Set Georgia's single-season assists record with 193 dimes, breaking the previous mark by 24 assists despite a shortened season
 - Led the Southeastern Conference in assists per game and assist-to-turnover ratio
 - Ranked fifth nationally in assists per game
 - 22 double-figure scoring games and eight double-doubles
 - Posted the program's first-ever triple-double with 14 points, 13 assists and 11 rebounds vs. LSU late in the season
 - Dished out an SEC Tournament record 13 assists against Missouri
- · Scored a career-high 27 points with a career-best five steals at Florida
- Appeared in all 31 games as a freshman at Georgia with 17 starts
- Set the program's freshman assists record with 139 dimes
 - Averaged 9.0 points, 4.5 assists and 2.5 rebounds per game
 - 11 double-figure scoring games
- Two-time high school state champion out of Houston Christian High School in Houston
 - School's all-time leader in assists and steals
 - School record holder for points in a game, assists and 3-pointers
 - Co-MVP of the 2019 Big Baller Brand All-America Game
- Best shuttle run on the team at 2.57 seconds

_	RIGHT
	140.40

BIO BLAST

Birthday: Jan. 17

Parents: Teddy and Jacqueline

Wheeler

Major: Communication

Small frame, big hops ... Despite standing just 5-foot-9, he

can dunk

Why No. 2 ...

It was the first number he received in any sport

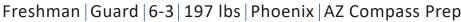
Pregame routine ...

Taking a shower before leaving for the arena and listening to music

Game-By-Game Statistics 3FG-A Off-Def-Tot PF Blk Stl Pts Opponent Date GS Min FG-A Pct. Pct. FT-A Pct. TO Ast vs. #9/9 Duke 11/9/21 38 400 .667 1.000 0-3-3 10 16 6 - 152-3 2-2 7 0 1 ROBERT MORRIS 11/12/21 23 2-7 .286 500 1-0-1 3 1-2 0-0 .000 12 0 0 5 MOUNT ST. MARY'S 11/16/21 29 6-11 .545 .000 0-0 .000 1-0-1 4 0 2 0-1 8 12

	Career Statistics															
Year	GP-GS	Min-Avg	FG-FGA	Pct	3FG-FGA	Pct	FT-FTA	Pct	Off-Def-Tot-Avg	PF-FO	Ast	то	Blk	Stl	Pts	Avg
2019-20	31-17	846-27.3	103-218	.472	16-50	.320	58-83	.699	17-59-76-2.5	85-1	139	91	0	26	280	9.0
2020-21	26-26	906-34.8	135-338	.399	18-80	.225	76-103	.738	18-82-100-3.8	70-3	193	115	1	44	364	14.0
2021-22	3-3	90-30.5	14-33	.424	3-6	.500	2-2	1.000	2-3-5-1.7	9-0	30	8	0	6	33	11.0
TOTAL	60-46	1842-30.7	252-589	.428	37-136	.272	136-188	.723	37-144-181-3.0	164-4	362	214	1	76	677	11.3

TYTY **WASHINGTON JR.**





@tytywashington3 🔯 @tytywashington3 🕏 @tytywashington3

2021-22 Season/Career Highs								
Points								
Season	16, MOUNT ST. MARY'S (11/16/21)							
Career	16, MOUNT ST. MARY'S (11/16/21)							
Rebounds								

3, 2x, last MT. ST. MARY'S (11/16/21) Season 3, 2x, last MT. ST. MARY'S (11/16/21) Career Field Goals

7, MOUNT ST. MARY'S (11/16/21) Season 7, MOUNT ST. MARY'S (11/16/21) Career

Field Goals Attempted

Season 14, vs. Duke (11/9/21) Career 14, vs. Duke (11/9/21)

3-Point Field Goals

2, MOUNT ST. MARY'S (11/16/21) Season 2, MOUNT ST. MARY'S (11/16/21) Career

3-Point Field Goals Attempted

Season 3, MOUNT ST. MARY'S (11/16/21) 3, MOUNT ST. MARY'S (11/16/21) Career

Free Throws

3, vs. Duke (11/9/21) Season Career 3, vs. Duke (11/9/21)

Free Throws Attempted

Season 4, vs. Duke (11/9/21) Career 4, vs. Duke (11/9/21)

Assists

Season 3, 2x, last MT. ST. MARY'S (11/16/21) Career 3, 2x, last MT. ST. MARY'S (11/16/21)

Steals

1, 3x, last MT. ST. MARY'S (11/16/21) Season 1, 3x, last MT. ST. MARY'S (11/16/21) Career

Blocked Shots

Season Career Minutes Played

33. ROBERT MORRIS (11/12/21) Season 33, ROBERT MORRIS (11/12/21) Career

MISCELLANEOUS	2021-22	CAREER
Dunks	0	0
Double-Figure		
Scoring Games	2	2
Double-Figure		
Rebounding Games	0	0
Games With		
Double-Double	0	0
Games Led UK		
in Scoring	0	0
Games Led UK		
in Rebounding	0	0
Games Led UK		
in Assists	0	0
Games Led UK		
in Steals	1	1
Games Led UK		
in Blocks	0	0
Games With		
3+ Assists	2	2
Games With		
3+ Blocks	0	0
Games With		
3+ Steals	0	0
Games With		
3+ Three-Pointers	0	0

- Had his best game as a Wildcat thus far with 16 points on 7-of-12 shooting and a pair of 3s in the win over Mount St. Mary's
- Scored 10 points on 5-of-10 shooting in the win vs. Robert Morris
- Recorded nine points and three assists in his collegiate debut against No. 9/9 Duke
- Averaged a team-high 16.5 points per game in UK's two exhibition games and made all six of his attempts from 3. He also contributed 4.0 assists per game and 2.5 boards
 - Tied for the team lead with 15 points and six assists against Miles College and sunk all three of his 3-point attempts
- Tied for the team high with 18 points in the exhibition game vs. Kentucky Wesleyan, going 7 of 9 from the floor and 3 of 3 from 3-point range
- On preseason watch lists for the Naismith Trophy, the Wooden Award and the Lute Olson Award, all presented to the national player of the year
- Playing for both teams, combined for 24 points and a game-high-tying 10 assists in the Blue-White Game
 - Was 3 of 5 from the 3-point line
 - · Also had a game-high three steals
- Consensus five-star prospect
- Ranked as high as the No. 14 overall player by Rivals and ESPN and second at his position by ESPN in the final 2021 high school rankings
- MaxPreps Arizona Player of the Year
- Averaged 24.0 points, 7.0 assists and 6.0 rebounds per game for AZ Compass Prep, which finished 30-2 during his senior season
 - · Connected on 48% of his shots, including 41% from 3-point range
- Selected for the 2021 Iverson Roundball Classic
 - · Scored a game-high 22 points and won the 3-point contest
- Named to the All-Tournament Team at GEICO Nationals

BIO BLAST

Birthday: Nov. 15

Parents: Felicia Caldwell and Tyrone Washington Sr.

Major: Community and leadership development

Why No. 3 ...

Because it was Allen Iverson's number

Favorite former UK player ...

Devin Booker, who plays for Washington's hometown Phoenix Suns

Drop a beat ...

Off-the-court talents include rapping

Game-By-Game Statistics Pct. Pct. Off-Def-Tot PF Opponent Date Min FG-A 3FG-A Pct. то vs. #9/9 Duke 11/9/21 28 3-14 .214 0-2 .000 3-4 .750 3 0 0 9 ROBERT MORRIS 11/12/21 500 33 5-10 0-1 .000 0-0 .000 0-3-3 1 10 MOUNT ST. MARY'S 11/16/21 29 7-12 583 2-3 667 0-0 .000 0-3-3 3 4 0 1 16

	Career Statistics															
Year	GP-GS	Min-Avg	FG-FGA	Pct	3FG-FGA	Pct	FT-FTA	Pct	Off-Def-Tot-Avg	PF-FO	Ast	то	Blk	Stl	Pts	Avg
2021-22	3-3	90-30.0	15-36	.417	2-6	.333	3-4	.750	0-7-7-2.3	6-0	8	6	0	3	35	11.7
TOTAL	3-3	90-30.0	15-36	.417	2-6	.333	3-4	.750	0-7-7-2.3	6-0	8	6	0	3	35	11.7

DAIMION COLLINS

Freshman | Forward | 6-9 | 202 lbs | Atlanta, Texas | Atlanta High School







🔼 @daimion	C
------------	---

2021-22 SEASON/CAREER HIGHS Points Season 14. ROBERT MORRIS (11/12/21)

14, ROBERT MORRIS (11/12/21) Career

Rebounds

Season 6, ROBERT MORRIS (11/12/21) 6, ROBERT MORRIS (11/12/21) Career

Field Goals

7, ROBERT MORRIS (11/12/21) Season 7, ROBERT MORRIS (11/12/21) Career

Field Goals Attempted

8, ROBERT MORRIS (11/12/21) Season Career 8, ROBERT MORRIS (11/12/21)

3-Point Field Goals Season Career

3-Point Field Goals Attempted

1, ROBERT MORRIS (11/12/21) Season 1, ROBERT MORRIS (11/12/21) Career

Free Throws

2, MOUNT ST. MARY'S (11/16/21) Season Career 2, MOUNT ST. MARY'S (11/16/21)

Free Throws Attempted

2, MOUNT ST. MARY'S (11/16/21) Season Career 2, MOUNT ST. MARY'S (11/16/21)

Assists

3. ROBERT MORRIS (11/12/21) Season

3, ROBERT MORRIS (11/12/21) Career

Steals

Season 1, 2x, last MT. ST. MARY'S (11/16/21) Career 1, 2x, last MT. ST. MARY'S (11/16/21)

Blocked Shots

4, ROBERT MORRIS (11/12/21) Season 4, ROBERT MORRIS (11/12/21) Career

Minutes Played

21, ROBERT MORRIS (11/12/21) Season 21, ROBERT MORRIS (11/12/21) Career

MISCELLANEOUS	2021-22	CAREER
Dunks	5	5
Double-Figure		
Scoring Games	1	1
Double-Figure		
Rebounding Games	0	0
Games With		
Double-Double	0	0
Games Led UK		
in Scoring	0	0
Games Led UK		
in Rebounding	0	0
Games Led UK		
in Assists	0	0
Games Led UK		
in Steals	0	0
Games Led UK		
in Blocks	1	1
Games With		
3+ Assists	1	1
Games With		
3+ Blocks	1	1
Games With		
3+ Steals	0	0
Games With		
3+ Three-Pointers	0	0

- Breakthrough game with 14 points on 7-of-8 shooting in 21 minutes vs. Robert Morris
 - Scored 10 points in the final seven minutes, including four of his game-high five dunks
 - Also blocked four shots and dished out three assists
 - · "He needs to play," Calipari said of the performance
- · Scored 22 points and made 3 of 4 from long range in the Blue-White Game Consensus five-star prospect
- Ranked the No. 13 overall player in the 2021 signing class by 247Sports
- Averaged 35.2 points, 14.4 rebounds, 7.0 assists and 6.2 blocks per game for Atlanta High School his senior season
- Texas Gatorade Player of the Year
- MaxPreps Texas Player of the Year
- MaxPreps All-America First Team, Naismith All-America Third Team and Sports Illustrated All-America Third Team honors
- Named to the McDonald's All America Game, the Jordan Brand Classic roster and the Allen Iverson Roundball Classic
- Won the AAU Peach Jam title
- Top wingspan on the team at 7-foot-5 and second-best maximum vertical at 42 inches



BIO BLAST

Birthday: Oct. 28

Parents: Benjamin Jr. and Kimberly Collins

Major: Agricultural economics

Right at home in Kentucky ... Enjoys riding horses

Favorite food ...

Soul food

Favorite player ...

Kevin Durant, who played for Collins' home-state school at the University of Texas

	Game-By-Game Statistics															
Opponent	Date	GS	Min	FG-A	Pct.	3FG-A	Pct.	FT-A	Pct.	Off-Def-Tot	PF	Ast	то	Blk	Stl	Pts
vs. #9/9 Duke	11/9/21		2	0-0	.000	0-0	.000	0-0	.000	0-0-0	1	0	1	0	0	0
ROBERT MORRIS	11/12/21		21	7-8	.875	0-1	.000	0-0	.000	2-4-6	1	3	3	4	1	14
MOUNT ST. MARY'S	11/16/21		15	0-2	.000	0-0	.000	2-2	1.000	0-2-2	2	0	0	1	1	2

	Career Statistics															
Year	GP-GS	Min-Avg	FG-FGA	Pct	3FG-FGA	Pct	FT-FTA	Pct	Off-Def-Tot-Avg	PF-FO	Ast	то	Blk	Stl	Pts	Avg
2021-22	3-0	37-12.3	7-10	.700	0-1	.000	2-2	1.000	2-6-8-2.7	4-0	3	4	5	2	16	5.3
TOTAL	3-0	37-12.3	7-10	.700	0-1	.000	2-2	1.000	2-6-8-2.7	4-0	3	4	5	2	16	5.3

DAVION MINTZ

Graduate | Guard | 6-3 | 195 lbs | Charlotte, N.C. | Creighton University

@deemintz1 © @davion

	_
505	1-22 SEASON/CAREER HIGHS*
Points	
Season	13, ROBERT MORRIS (11/12/21)
Career	21, 2x, last FLORIDA (2/27/21)
Rebounds	S
Season	4, ROBERT MORRIS (11/12/21)
Career	9, VILLANOVA (2/24/18)
Field Goa	ls
Season	4, ROBERT MORRIS (11/12/21)
Career	8, MARQUETTE (1/9/19)
Field Goa	Is Attempted
Season	7, vs. Duke (11/9/21)
Career	14, 3x, last, FLORIDA (2/27/21)
3-Point Fi	eld Goals
Season	4, ROBERT MORRIS (11/12/21)
Career	6, SOUTH CAROLINA (3/6/21)
3-Point Fi	eld Goals Attempted
Season	5, ROBERT MORRIS (11/12/21)
Career	11, SOUTH CAROLINA (3/6/21)
Free Thro	ws
Season	1, ROBERT MORRIS (11/12/21)
Career	7, MARQUETTE (1/21/17)
Free Thro	ws Attempted

- 2, ROBERT MORRIS (11/12/21) Season 10, vs. UCLA (11/20/17) Career Assists
- Season 2, ROBERT MORRIS (11/12/21) 8, 3x, last vs. Mississippi St. (3/11/21) Career Steals
- 6, at Marquette (3/3/19) Career **Blocked Shots** Season

Season

- Career 2, vs. Loyola Chicago (3/19/19) Minutes Played
- 21, vs. Duke (11/9/21) Season 45, at Villanova (2/6/19) Career

MISCELLANEOUS	2021-22	CAREER*
Dunks	0	12
Double-Figure		
Scoring Games	1	42
Double-Figure		
Rebounding Games	0	0
Games With		
Double-Double	0	0
Games Led UK		
in Scoring	0	10
Games Led UK		
in Rebounding	0	4
Games Led UK		
in Assists	0	29
Games Led UK		
in Steals	0	24
Games Led UK		
in Blocks	0	7
Games With		
3+ Assists	0	52
Games With		
3+ Blocks	0	0
Games With		
3+ Steals	0	4
Games With		
3+ Three-Pointers	1	15
*includes Creighton st	atistics	

- Caught fire in the second half vs. Robert Morris with four 3-pointers to finish with 13 points
- Kentucky's leading scorer and most consistent player during the 2020-21 season, his first at
 - First Wildcat to return to school after leading the team in scoring average the previous season since Randolph Morris led the 2005-06 squad and came back for the 2006-07
 - Was one of three of three team captains
 - Finished as the team's leading scorer -- by a point -- with 288 points and an 11.5
 - Led the team in assists with 77 dimes and a 3.1 average
 - Also led Kentucky with 56 3-pointers, including 29 of 64 over the last eight games
 - Scored in double figures in six straight games to close the season, averaging 16.7 points per game during the stretch with a combined 24 3-pointers
 - Dished out 23 assists over the final three games in a more prominent role at point guard, including a career-high-tying eight at Ole Miss and vs. Mississippi State in the
- Graduate transfer who redshirted for Creighton's 2019-20 Big East championship team that finished 24-7 after battling ankle injuries throughout the season
- Appeared in 97 career games with 79 starts at Creighton
 - In 2018-19, started all 35 games in the backcourt, averaging 9.7 points, 3.0 assists and 3.0 rebounds in 28.8 minutes per game
 - Ranked second on the team with 40 steals, third with 60 free throws and fourth with
 - Poured in a career-high 21 points and made 5 of 8 trifectas vs. No. 21 Marquette
 - As a sophomore, started all but one game at point guard and averaged 6.1 points, 3.2 rebounds and a team-high 3.1 assists per game
 - Led the Big East and ranked 15th nationally in assist-to-turnover ratio and also led the Big East in assist-to-turnover ratio in league play only



BIO BLAST

Birthday: June 30

Parents: Sean and Sandy Mintz

Major: Graduate degree in kinesiology and health promotion

Why No. 10 ...

Because it means complete and is one of his favorite numbers

Sweet tooth ...

Has to have dessert every day

What's playing pregame ...

Listens to Eric Thomas, a hip-hop motivational preacher, R&B, gospel

	Game-By-Game Statistics															
Opponent	Date	GS	Min	FG-A	Pct.	3FG-A	Pct.	FT-A	Pct.	Off-Def-Tot	PF	Ast	то	Blk	Stl	Pts
vs. #9/9 Duke	11/9/21		21	2-7	.286	1-3	.333	0-0	.000	0-1-1	3	0	0	0	0	5
ROBERT MORRIS	11/12/21		20	4-5	.800	4-5	.800	1-2	.500	0-4-4	0	2	1	0	0	13
MOUNT ST. MARY'S	11/16/21		17	0-3	.000	0-1	.000	0-0	.000	1-1-2	2	1	2	0	0	0

	Career Statistics															
Year	GP-GS	Min-Avg	FG-FGA	Pct	3FG-FGA	Pct	FT-FTA	Pct	Off-Def-Tot-Avg	PF-FO	Ast	то	Blk	Stl	Pts	Avg
2016-17	29-12	354-12.2	30-78	.385	9-25	.360	26-33	.788	1-31-32-1.1	35-0	52	34	4	15	95	3.3
2017-18	33-32	696-21.1	61-151	.404	19-54	.352	60-82	.732	8-96-104.32	44-1	102	36	3	14	201	6.1
2018-19	35-35	1009-28.8	119-286	.416	43-124	.347	60-83	.723	18-87-105-3.0	70-0	105	76	4	40	341	9.7
2020-21	25-21	769-30.8	96-242	.397	56-148	.378	40-61	.656	19-60-79-3.2	49-1	77	47	5	25	288	11.5
2021-22	3-0	58-20.5	6-15	.400	5-9	.556	1-2	.500	1-6-7-2.3	5-0	3	3	0	0	18	6.0
TOTAL	125-100	2886-23.1	312-772	.404	132-360	.367	187-261	.716	47-280-327-2.6	203-2	339	196	16	94	943	7.5

DONTAIE ALLEN

RS-Sophomore | Guard | 6-6 | 205 lbs | Falmouth, Ky. | Pendleton County High School



@DontaieAllen11

🗸 @dontaieallen11 🔀 @dontaie allen11

_	
505	1-22 SEASON/CAREER HIGHS
Points	
Season	8, ROBERT MORRIS (11/12/21)
Career	23, 2x, last vs. Mississippi St. (3/11/21)
Rebounds	1
Season	1, ROBERT MORRIS (11/12/21)
Career	6, ALABAMA (1/12/21)
Field Goal	ls
Season	3, ROBERT MORRIS (11/12/21)
Career	8, 2x, last vs. Mississippi St. (3/11/21)
Field Goal	s Attempted

5, ROBERT MORRIS (11/12/21) Season

Career 15, vs. Mississippi State (3/11/21) 3-Point Field Goals

2, ROBERT MORRIS (11/12/21) Season Career 7, at Mississippi State (1/2/21)

3-Point Field Goals Attempted

4, ROBERT MORRIS (11/12/21) Season Career 13, vs. Mississippi State (3/11/21)

Free Throws Season

4, VANDERBILT (1/5/21) Career

Free Throws Attempted

Season

4, VANDERBILT (1/5/21) Career

Assists Season

2, 2x, last at Alabama (1/26/21) Career

1. 2x. last MT. ST. MARY'S (11/16/21)

Steals Season

Career 2, 3x, last vs. Mississippi St. (3/11/21)

Blocked Shots

2, ROBERT MORRIS (11/12/21) Season 2, ROBERT MORRIS (11/12/21) Career

Minutes Played

10, ROBERT MORRIS (11/12/21) Season 32, 2x, last VANDERBILT (1/5/21) Career

MISCELLANEOUS	2021-22	CAREER
Dunks	0	1
Double-Figure		
Scoring Games	0	4
Double-Figure		
Rebounding Games	0	0
Games With		
Double-Double	0	0
Games Led UK		
in Scoring	0	3
Games Led UK		
in Rebounding	0	1
Games Led UK		
in Assists	0	0
Games Led UK		
in Steals	0	4
Games Led UK		
in Blocks	0	1
Games With		
3+ Assists	0	0
Games With		
3+ Blocks	0	0
Games With		
3+ Steals	0	0
Games With		
3+ Three-Pointers	0	3

- Made his 2021-22 regular-season debut with two 3-pointers and eight points in the win vs. Robert Morris
- In his first season on the floor in a Kentucky uniform in 2020-21, became a spark off the bench for the Wildcats in key moments, especially in SEC play
 - Two most memorable performances came vs. Mississippi State, combining to score 46 points on 16-of-28 shooting with 13 3-pointers, leading UK to a double-overtime victory in the first game and nearly guiding the Wildcats to a double-digit comefrom-behind win in the SEC Tournament
 - After scoring a combined eight points in his previous nine appearances, recorded a career-high-tying 23 points on 8-of-15 shooting with six 3-pointers in the SEC Tournament loss to MSU
 - Named SEC Freshman of the Week on Jan. 4 after he enjoyed one of the all-time breakthrough performances with 23 points on 8-of-13 shooting, including 7 of 11 from 3, to fuel a nine-point comeback at Mississippi State, all career highs
 - Played just one minute over the previous three games and 20 career minutes
 - · Just the sixth freshman in school history to make seven or more treys in a game
- Redshirted his freshman year after suffering a torn ACL in his left knee during his senior high school season, limiting his final year to just 13 games
- Became the first in-state signee for Kentucky since 2013
- 18th player in program history to earn Kentucky Mr. Basketball honors
- Concluded high school career with 3,255 points, 11th all-time in state history
- Averaged 42.9 points and 14.2 boards per game during his senior season
 - Dropped 50 or more points in six of his first 12 games
- Averaged 31.8 points and 11.4 rebounds per game during his junior season
 - Shot 59.1% from the floor and 39.6% from 3-point range
- Great size and frame, including an 86.5-inch wingspan and a team-high hand width of 11.5 inches

BIO BLAST

Birthday: Nov. 5

Parents: April and Tony Thomas

Major: Communication

Most prized possession ...

His shoe collection

Why No. 11 ...

Because it's his favorite number,

No. 1, twice

Favorite tattoo ... The one of him on his left shoulder

sitting on a basketball

	Game-By-Game Statistics															
Opponent	Date	GS	Min	FG-A	Pct.	3FG-A	Pct.	FT-A	Pct.	Off-Def-Tot	PF	Ast	то	Blk	Stl	Pts
vs. #9/9 Duke	11/9/21			DNP -	Coach's	Decision										
ROBERT MORRIS	11/12/21		10	3-5	.600	2-4	.500	0-0	.000	0-1-1	0	1	0	2	0	8
MOUNT ST. MARY'S	11/16/21		9	1-3	.333	0-1	.000	0-0	.000	0-0-0	1	1	0	0	0	2
	,,							- 0								_

	Career Statistics															
Year	GP-GS	Min-Avg	FG-FGA	Pct	3FG-FGA	Pct	FT-FTA	Pct	Off-Def-Tot-Avg	PF-FO	Ast	то	Blk	Stl	Pts	Avg
2020-21	22-1	309-14.0	39-100	.390	31-78	.397	9-14	.643	5-29-34-1.5	16-0	6	17	6	8	118	5.4
2021-22	2-0	19-9.5	4-8	.500	2-5	.400	0-0	.000	0-1-1-0.5	1-0	2	0	2	0	10	5.0
TOTAL	24-1	328-13.7	43-108	.398	33-83	.398	9-14	.643	5-30-35-1.5	17-0	8	17	8	8	128	5.3

KEION BROOKS JR.

Junior | Forward | 6-7 | 210 lbs | Fort Wayne, Ind. | La Lumiere School







@KeionB 12 | @ @keionb | \(\bar{\mathcal{O}} \) @swvggy key

2021-22 Season/Career Highs

Points

Season 13. ROBERT MORRIS (11/12/21) Career 23, TENNESSEE (2/6/21)

Rebounds

7, MOUNT ST. MARY'S (11/16/21) Season Career

14, at Tennessee (2/20/21)

Field Goals

5, ROBERT MORRIS (11/12/21) Season Career 8, 2x, last at Ole Miss (3/2/21)

Field Goals Attempted

10, 2x, last ROBERT MORRIS (11/12/21) Season 16, TENNESSEE (2/6/21) Career

3-Point Field Goals

Season 1. 2x. last ROBERT MORRIS (11/12/21) 2, 2x, last at Missouri (2/3/21) Career

3-Point Field Goals Attempted

4, ROBERT MORRIS (11/12/21) 4, 3x, last ROBERT MORRIS (11/12/21) Career

Free Throws

2, 2x, last MT. ST. MARY'S (11/16/21) Season

7, TENNESSEE (2/6/21) Career

Free Throws Attempted 3, ROBERT MORRIS (11/12/21)

Season 8, TENNESSEE (2/6/21) Career

Assists

1. MOUNT ST. MARY'S (11/16/21) Season

Career 5, at Vanderbilt (2/17/21)

Steals Season

2, 4x, last AUBURN (2/13/21) Career

Blocked Shots

Season 1, 2x, last MT. ST. MARY'S (11/16/21)

Career 4, at Vanderbilt (2/17/21)

Minutes Played

25, MOUNT ST. MARY'S (11/16/21) Season 35, TENNESSEE (2/6/21) Career

MISCELLANEOUS	2021-22	CAREER
Dunks	1	21
Double-Figure		
Scoring Games	2	18
Double-Figure		
Rebounding Games	0	2
Games With		
Double-Double	0	2
Games Led UK		
in Scoring	0	2
Games Led UK		
in Rebounding	0	9
Games Led UK		
in Assists	0	3
Games Led UK		
in Steals	0	2
Games Led UK		
in Blocks	0	6
Games With		
3+ Assists	0	4
Games With		
3+ Blocks	0	1
Games With		
3+ Steals	0	0
Games With		
3+ Three-Pointers	0	0

- Morris)
- Preseason All-SEC Second Team pick by the league's media and coaches
- On the preseason watch list for the Naismith Trophy, awarded by the Atlanta Tipoff Club to the national player of the year
- Averaged 12.0 points with four total 3-pointers in the two exhibition games
- "Way better, way more skilled," John Calipari said of the junior's start to the season
- Key leader on the team and one of three captains during the 2021-22 season
- tor as a sophomore
 - Totaled career highs in virtually every major statistical category, including points (10.3) and rebounds (6.8) per game, the latter of which led the team
 - Scored in double figures in 11 of 16 games played
 - 10 points and career-high 14 rebounds in the upset win at No. 19/20 Tennessee
 - Career day in the home game vs. No. 11/10 Tennessee with 23 points and 11 rebounds for his first career double-double
 - Became the third player in the John Calipari era with at least 23 points and at least 10 rebounds off the bench
- Major impact with 12 points, team-high-tying six boards, and team- and career-high four assists at Florida on just two days of practice after being medically cleared
- Played in all 31 games with six starts and five double-figure scoring games as a freshman Played a then-career-high 27 minutes in the 18-point comeback at Florida, posting his
 - fifth double-figure scoring game of the season with 10 points, and two 3-pointers Emerged as a spark in the games at Arkansas and vs. Georgia, posting 10 points and seven rebounds vs. the Razorbacks and eight points and five rebounds vs. the Bulldogs, igniting game-changing runs in both games
- Underrated athlete with a 37-inch maximum vertical and a 7-foot-1 wingspan
- Averaged 20.1 points and 7.5 rebounds per game for La Lumiere School, which appeared in the GEICO High School Nationals

Back-to-back games with double-figure scoring, (10 vs. Mount St. Mary's and 13 vs. Robert

- Despite missing the first nine games in 2020-21 with a left leg injury, was a major contribu-

Birthday: Aug. 7

Parents: Sarita and Keion Brooks Sr

BIO BLAST

Major: Communication

Did you know ...

He tested at a 12th-grade reading level when he was in the fourth

Make a difference ...

Member of the NABC Player Development Coalition and the SEC Council on Racial Equality and Social Justice

Game-By-Game Statistics

Opponent	Date	GS	Min	FG-A	Pct.	3FG-A	Pct.	FT-A	Pct.	Off-Def-Tot	PF	Ast	то	Blk	Stl	Pts
vs. #9/9 Duke	11/9/21	*	17	4-10	.400	1-3	.333	0-0	.000	1-2-3	2	0	2	0	0	9
ROBERT MORRIS	11/12/21	*	24	5-10	.500	1-4	.250	2-3	.667	0-1-1	0	0	2	1	0	13
MOUNT ST. MARY'S	11/16/21	*	25	4-9	.444	0-0	.000	2-2	1.000	2-5-7	1	1	1	1	0	10



BRENNAN CANADA

Junior | Forward | 6-6 | 198 lbs | Mount Sterling, Ky. | George Rogers Clark High School







@brennanc14

2021-22 Season/Career Highs

Points Season

Career Rebounds Season Career

Season Career

Field Goals

- **Field Goals Attempted** Season
- Career 3-Point Field Goals Season
- Career 3-Point Field Goals Attempted
- Season Career
- Free Throws Season Career
- Free Throws Attempted
- Season Career Assists Season
- Career Steals Season
- Career 1, SOUTH CAROLINA (3/6/21)
- Blocked Shots Season
- Career Minutes Played
- 2, MOUNT ST. MARY'S (11/16/21) Season 2. 2x. last MT. ST. MARY'S (11/16/21)

Career 2, 2x, last I	VII. SI. MARY	5 (11/16/2	(1)
MISCELLANEOUS	2021-22	CAREER	
Dunks	0	0	
Double-Figure			
Scoring Games	0	0	
Double-Figure			
Rebounding Games	0	0	
Games With			
Double-Double	0	0	
Games Led UK			
in Scoring	0	0	
Games Led UK			
in Rebounding	0	0	
Games Led UK			
in Assists	0	0	
Games Led UK			
in Steals	0	0	
Games Led UK			
in Blocks	0	0	
Games With			
3+ Assists	0	0	
Games With			
3+ Blocks	0	0	
Games With			
3+ Steals	0	0	
Games With			
3+ Three-Pointers	0	0	

- Saw two minutes of action in the win over Mount St. Mary's
- Played a minute in the win vs. Robert Morris
- Appeared in two games in 2020-21
 - Logged two minutes vs. South Carolina and recorded his first career steal
- Played in four games in his first season
- Made first appearance as a Wildcat in regular-season action vs. Eastern Kentucky
- Capped his high school career with 1,371 career points and 776 rebounds
 - Two-year captain
 - Named an All-10th Region First Team selection
 - Averaged 15.0 points and 9.5 rebounds per game as a senior
 - 13 double-doubles
 - Double-digit scorer over his final three seasons
 - Three-time All-District Team selection and a three-time All-District Tournament Team pick
 - Team claimed two District 40 titles
 - 10th Region runners-up in 2019



BIO BLAST

Birthday: July 15

Parents: Melissa and Lynn Canada

Major: Communication

I'll be your hero ...

His definition of a hero is someone who you can rely on and follow

Fan of the Wildcats ...

Born in Lexington, Ky., and cheered for the Wildcats growing up. De'Aaron Fox is his favorite former Wildcat

Giving back ...

Participated in Big Brothers, Big

Game-By-Game Statistics															
Date	GS	Min	FG-A	Pct.	3FG-A	Pct.	FT-A	Pct.	Off-Def-Tot	PF	Ast	то	Blk	Stl	Pt
11/9/21			DNP -	Coach's	Decision										
11/12/21		1	0-0	.000	0-0	.000	0-0	.000	0-0-0	0	0	0	0	0	0
11/16/21		2	0-0	.000	0-0	.000	0-0	.000	0-0-0	0	0	0	0	0	0
	11/9/21	11/9/21 11/12/21	11/9/21 11/12/21 1	Date GS Min FG-A 11/9/21 DNP - 11/12/21 1 0-0	Date GS Min FG-A Pct. 11/9/21 DNP - Coach's 11/12/21 1 0-0 .000	Date GS Min FG-A Pct. 3FG-A 11/9/21 DNP - Coach's Decision 11/12/21 1 0-0 .000 0-0	Date GS Min FG-A Pct. 3FG-A Pct. 11/9/21 DNP - Coach's Decision 11/12/21 1 0-0 .000 0-0 .000	Date GS Min FG-A Pct. 3FG-A Pct. FT-A 11/9/21 DNP - Coach's Decision Technique 1000 0-0 0.000 0.000 0-0 0.000	11/9/21 DNP - Coach's Decision 11/12/21 1 0-0 .000 0-0 .000 0-0 .000	Date GS Min FG-A Pct. 3FG-A Pct. FT-A Pct. Off-Def-Tot 11/9/21 DNP - Coach's Decision 11/12/21 1 0-0 .000 0-0 .000 0-0 .000 0-0	Date GS Min FG-A Pct. 3FG-A Pct. FT-A Pct. Off-Def-Tot PF 11/9/21 DNP - Coach's Decision Transport of the coach of the	Date GS Min FG-A Pct. 3FG-A Pct. FT-A Pct. Off-Def-Tot PF Ast 11/9/21 DNP - Coach's Decision 5000 0-0 0.000 0-0 0.000 0-0-0 0	Date GS Min FG-A Pct. 3FG-A Pct. FT-A Pct. Off-Def-Tot PF Ast TO 11/9/21 11/12/21 1 0-0 .000 0-0 .000 0-0 .000 0-0-0 0<	Date GS Min FG-A Pct. 3FG-A Pct. FT-A Pct. Off-Def-Tot PF Ast TO Blk 11/9/21 DNP - Coach's Decision - - - 0-0 0-0 0 0 0-0-0 0	Date GS Min FG-A Pct. 3FG-A Pct. FT-A Pct. Off-Def-Tot PF Ast TO Blk \$1 11/9/21 DNP - Coach's Decision V V 0-0 0.00 0-0 0.00 0-0-0 0<

	Career Statistics															
Year	GP-GS	Min-Avg	FG-FGA	Pct	3FG-FGA	Pct	FT-FTA	Pct	Off-Def-Tot-Avg	PF-FO	Ast	то	Blk	Stl	Pts	Avg
2019-20	4-0	3-0.8	0-0	.000	0-0	.000	0-0	.000	0-0-0-0.0	0-0	0	1	0	0	0	0.0
2020-21	2-0	3-1.5	0-0	.000	0-0	.000	0-0	.000	0-0-0-0.0	0-0	0	2	0	1	0	0.0
2021-22	2-0	3-1.5	0-0	.000	0-0	.000	0-0	.000	0-0-0-0.0	0-0	0	0	0	0	0	0.0
TOTAL	8-0	9-1.1	0-0	.000	0-0	.000	0-0	.000	0-0-0-0.0	0-0	0	3	0	1	0	0.0

ZAN **PAYNE**

RS-Junior G/F 6-4 215 lbs Lexington, Ky. Lexington Catholic High School



@young_payne2321

2021-22 SEASON/CAREER HIGHS

Points

Season 4, MOUNT ST. MARY'S (11/16/21) Career 4, MOUNT ST. MARY'S (11/16/21)

Rebounds

Season

Career 2, SOUTH CAROLINA (3/6/21)

Field Goals

Season 1, MOUNT ST. MARY'S (11/16/21) Career 1, 2x, last MT. ST. MARY'S (11/16/21)

Field Goals Attempted

 Season
 1, MOUNT ST. MARY'S (11/16/21)

 Career
 2, SOUTH CAROLINA (3/6/21)

3-Point Field Goals

Season -Career -

3-Point Field Goals Attempted

Season -

Career

Free Throws

Season 2, MOUNT ST. MARY'S (11/16/21)

Career 2, MOUNT ST. MARY'S (11/16/21)

Free Throws Attempted

Season 2, MOUNT ST. MARY'S (11/16/21)

Career 2, MOUNT ST. MARY'S (11/16/21)

Assists Season

Career

Steals

Season 1, MOUNT ST. MARY'S (11/16/21)

Career 1, MOUNT ST. MARY'S (11/16/21)

Blocked Shots Season -

Career -Minutes Played

Career

Season 2, MOUNT ST. MARY'S (11/16/21)

3, SOUTH CAROLINA (3/6/21)

MISCELLANEOUS	2021-22	CAREER
Dunks	0	0
Double-Figure		
Scoring Games	0	0
Double-Figure		
Rebounding Games	0	0
Games With		
Double-Double	0	0
Games Led UK		
in Scoring	0	0
Games Led UK		
in Rebounding	0	0
Games Led UK		
in Assists	0	0
Games Led UK		
in Steals	0	0
Games Led UK		
in Blocks	0	0
Games With		
3+ Assists	0	0
Games With		
3+ Blocks	0	0
Games With		
3+ Steals	0	0
Games With		
3+ Three-Pointers	0	0

- Recorded a career-high four points and a steal in the win over Mount St. Mary's
- Played a minute in the win vs. Robert Morris
- Graduated in August with a degree in communication
- Appeared in two games in 2020-21 after missing the first two seasons from a knee injury suffered in high school
 - Played three minutes vs. South Carolina in the regular-season finale and scored his first points and grabbed his first two rebounds
 - Made his collegiate debut with a minute of action against Morehead Stat, his first action in any official game -- high school or college -- since February 2018
- Spent his first two seasons as Wildcat rehabbing his knee after suffering an injury during his senior season in high school. Took a medical redshirt in his first season
- A highly-productive player out of Lexington Catholic. Scored 1,282 career points, which ranks 14th all-time in program history
 - Also collected 934 career rebounds, which ranks fourth all-time in school history
 - Three-year starter in high school
 - Averaged 19.3 points and 8.7 rebounds a game as a senior at Lexington Catholic



BIO BLAST

Birthday: March 23

Parents: Michelle and Kenny Payne

Degree: With a degree already in hand, he is now pursuing an undergraduate certificate in business and economics

Hitting the books ...

Three-time selection to the All-SEC Academic Team and a three-time Dean's List member

Gamer ...

A video game player, his favorites are NBA2K and Fortnite

Game-By-Game Statistics Opponent Date GS Min FG-A Pct. 3FG-A Pct. FT-A Pct. Off-Def-Tot PF Blk Stl vs. #9/9 Duke 11/9/21 DNP - Coach's Decision ROBERT MORRIS 11/12/21 0-0-0 MOUNT ST. MARY'S 11/16/21 2 1-1 1.000 0-0 .000 2-2 1.000 0-0-0 0 0 0 0 1 4

							Career :	Statis	tics							
Year	GP-GS	Min-Avg	FG-FGA	Pct	3FG-FGA	Pct	FT-FTA	Pct	Off-Def-Tot-Avg	PF-FO	Ast	то	Blk	Stl	Pts	Avg
2020-21	2-0	4-2.0	1-2	.500	0-0	.000	0-0	.000	1-1-2-1.0	0-0	0	0	0	0	2	1.0
2021-22	2-0	3-1.5	1-1	1.000	0-0	.000	2-2	1.000	0-0-0-0.0	0-0	0	0	0	1	4	2.0
TOTAL	4-0	7-1.8	2-3	.667	0-0	.000	2-2	1.000	1-1-2-0.5	0-0	0	0	0	1	6	1.5

BRYCE HOPKINS

Freshman | Forward | 6-6 | 220 lbs | Oak Park, III. | Fenwick High School



@BryceHopkins @ @brycehopkins

2021-22 Season/Career Highs

Points Season

4, ROBERT MORRIS (11/12/21) 4, ROBERT MORRIS (11/12/21)

Career Rebounds

Season 2, ROBERT MORRIS (11/12/21) 2, ROBERT MORRIS (11/12/21) Career

Field Goals

2, ROBERT MORRIS (11/12/21) Season 2, ROBERT MORRIS (11/12/21) Career

Field Goals Attempted

4, MOUNT ST. MARY'S (11/16/21) Season

Career 4, MOUNT ST. MARY'S (11/16/21)

3-Point Field Goals

Season

Career

3-Point Field Goals Attempted

1, MOUNT ST. MARY'S (11/16/21) Season 1, MOUNT ST. MARY'S (11/16/21) Career

Free Throws

Season Career

Free Throws Attempted

Season Career

Assists Season

Career Steals

Season 1, MOUNT ST. MARY'S (11/16/21) Career

1, MOUNT ST. MARY'S (11/16/21)

Blocked Shots

1, MOUNT ST. MARY'S (11/16/21) Season 1, MOUNT ST. MARY'S (11/16/21) Career

Minutes Played

14, MOUNT ST. MARY'S (11/16/21) Season 14, MOUNT ST. MARY'S (11/16/21) Career

MISCELLANEOUS	2021-22	CAREER	
Dunks	0	0	
Double-Figure			
Scoring Games	0	0	
Double-Figure			
Rebounding Games	0	0	
Games With			
Double-Double	0	0	
Games Led UK			
in Scoring	0	0	
Games Led UK			
in Rebounding	0	0	
Games Led UK			
in Assists	0	0	
Games Led UK			
in Steals	0	0	
Games Led UK			
in Blocks	0	0	
Games With			
3+ Assists	0	0	
Games With			
3+ Blocks	0	0	
Games With			
3+ Steals	0	0	
Games With			
3+ Three-Pointers	0	0	

- · Contributed a block, a steal and two points vs. Mount St. Mary's
- Scored his first career points (four) in 12 minutes in the win vs. Robert Morris
- Recorded 18 points and nine rebounds in the Blue-White Game
- Considered a four-star prospect
- Consensus top-50 recruit in the class of 2021 and ranked as high as No. 33 overall by
- Drawn rave reviews in the preseason from coaches and teammates for his skills and physicality
- Averaged 24.4 points, 12.5 rebounds, 3.0 assists, 1.8 steals and 1.5 blocks per game as for Fenwick High School in his senior season
- MaxPreps Illinois Player of the Year
- Tabbed to the Chicago Land Prep Hoops All-State First Team
- Two-time Chicago League Player of the Year
- Named to the Jordan Brand Classic and the Allen Iverson Roundball Classic



BIO BLAST

Birthday: Sept. 7

Parents: Karen and Clyde Hopkins

Major: Communication

In the genes ...

Father played basketball at Tennessee Tech

Why No. 23 ...

Because of Michael Jordan and

LeBron James

Best basketball memory ...

Committing to Kentucky

	Game-By-Game Statistics															
Opponent	Date	GS	Min	FG-A	Pct.	3FG-A	Pct.	FT-A	Pct.	Off-Def-Tot	PF	Ast	то	Blk	Stl	Pts
vs. #9/9 Duke	11/9/21		2	0-1	.000	0-0	.000	0-0	.000	0-0-0	0	0	0	0	0	0
ROBERT MORRIS	11/12/21		12	2-3	.667	0-0	.000	0-0	.000	0-2-2	1	0	1	0	0	4
MOUNT ST. MARY'S	11/16/21		14	1-4	.250	0-1	.000	0-0	.000	0-1-1	2	0	0	1	1	2

	Career Statistics															
Year	GP-GS	Min-Avg	FG-FGA	Pct	3FG-FGA	Pct	FT-FTA	Pct	Off-Def-Tot-Avg	PF-FO	Ast	то	Blk	Stl	Pts	Avg
2021-22	3-0	29-9.7	3-8	.375	0-1	.000	0-0	.000	0-3-3-1.0	3-0	0	1	1	1	6	2.0
TOTAL	3-0	29-9.7	3-8	.375	0-1	.000	0-0	.000	0-3-3-1.0	3-0	0	1	1	1	6	2.0

KAREEM WATKINS

Sophomore | Guard | 5-8 | 170 lbs | Camden, N.J. | Kingsway Regional High School



@stink_cvp

202	1-22 Season/Career Highs
Points	
Season	-
Career	-
Rebounds	
Season	1, MOUNT ST. MARY'S (11/16/21)
Career	1, MOUNT ST. MARY'S (11/16/21)
Field Goals	i
Season	-
Career	-
Field Goals	Attempted
Season	-
Career	-
3-Point Fie	ld Goals
Season	-
Career	-
3-Point Fie	ld Goals Attempted
Season	-
Career	-
Free Throv	vs
Season	-
Career	-
Free Throv	vs Attempted
Season	-
Career	-
Assists	
Season	-
Career	-
Steals	
Season	-
Career	-
Blocked Sh	ots
Season	-
Career	-
Minutes Pl	ayed
Season	2, MOUNT ST. MARY'S (11/16/21)
Career	2, 2x, last MT. ST. MARY'S (11/16/21)

MISCELLANEOUS 2021-22 CAREER Dunks Double-Figure Scoring Games Double-Figure Rebounding Games Games With Double-Double Games Led UK in Scoring Games Led UK in Rebounding Games Led UK in Assists 0 Games Led UK in Steals Games Led UK in Blocks 0 Games With 3+ Assists 0 Games With 3+ Blocks Games With 3+ Steals 0 Games With 3+ Three-Pointers

- Hauled in his first career rebound in two minutes of the win vs. Mount St. Mary's
- Played a minute in the win vs. Robert Morris
- Saw his first career action with two minutes vs. South Carolina in 2020-21
- Appeared in all 26 games for Kingsway Regional High School during his senior season
 - Averaged 8.7 points per game and notched 11 double-figure scoring efforts
 - Knocked down multiple 3-pointers in 12 games
 - Scored a season-high 19 points on six made 3s with four assists against Woodstown
 - Also posted 16 points, five rebounds and four assists at Clearview and recorded 15 points, six boards and five dimes vs. Cumberland
 - Dished out four or more assists in 14 games
 - Produced three or more steals in 10 games
- Helped advance Kingsway to the 2020 NJSIAA Group 4 Championship field of 64
- With a 38.5-inch vertical, can dunk despite his size



BIO BLAST

Birthday: Feb. 3

Parents: Syreeta Brittingham and

Dajuan Wagner

Major: Finance

Hidden talent ... Can juggle

Pregame playlist ...

Listens to NBA YoungBoy, Polo G

and Lil Durk

La Familia ...

Stepson of Dajuan Wagner, John Calipari's first one-and-done player

at Memphis

	Game-By-Game Statistics															
Opponent	Date	GS	Min	FG-A	Pct.	3FG-A	Pct.	FT-A	Pct.	Off-Def-Tot	PF	Ast	то	Blk	Stl	Pts
vs. #9/9 Duke	11/9/21			DNP -	Coach's	Decision										
ROBERT MORRIS	11/12/21		1	0-0	.000	0-0	.000	0-0	.000	0-0-0	0	0	0	0	0	0
MOUNT ST. MARY'S	11/16/21		2	0-0	.000	0-0	.000	0-0	.000	0-1-1	1	0	2	0	0	0

	Career Statistics															
Year	GP-GS	Min-Avg	FG-FGA	Pct	3FG-FGA	Pct	FT-FTA	Pct	Off-Def-Tot-Avg	PF-FO	Ast	то	Blk	Stl	Pts	Avg
2020-21	1-0	2-2.0	0-0	.000	0-0	.000	0-0	.000	0-0-0-0.0	0-0	0	0	0	0	0	0.0
2021-22	2-0	3-1.5	0-0	.000	0-0	.000	0-0	.000	0-1-1-0.5	1-0	0	2	0	0	0	0.0
TOTAL	3-0	5-1.7	0-0	.000	0-0	.000	0-0	.000	0-1-1-0.3	1-0	0	2	0	0	0	0.0

KELLAN GRADY

Graduate | Guard | 6-5 | 205 lbs | Boston | Davidson College



@KellanGrady31 @ @kellangrady31

2021-22 SEASON/CAREER HIGHS*

Points

Season 19, ROBERT MORRIS (11/12/21) Career 39, at St. Bonaventure (2/27/18)

Rebounds

Season 2, 2x, last MT. ST. MARY'S (11/16/21) Career 10, VS. Marquette (11/28/19)

Field Goals

 Season
 7, ROBERT MORRIS (11/12/21)

 Career
 12, 2x, last LIPSCOMB (3/9/19)

Field Goals Attempted

Season 11, ROBERT MORRIS (11/12/21) Career 26, at St. Bonaventure (2/27/18)

3-Point Field Goals

Season 4, ROBERT MORRIS (11/12/21)
Career 7, 3x, last SOUTHERN VIRGINIA (2/19/21)

3-Point Field Goals AttemptedSeason 7, vs. Duke (11/9/21)

Career 14, at St. Boneventure (2/27/18)

Free Throws

Season 1, ROBERT MORRIS (11/12/21)
Career 16, at St. Bonaventure (2/27/18)

Free Throws Attempted

Season 1, ROBERT MORRIS (11/12/21)
Career 16, at St. Bonaventure (2/27/18)

Assists

Season 1, ROBERT MORRIS (11/12/21)

Career 6, NEVADA (11/19/19)

Steals

Season 3, ROBERT MORRIS (11/12/21)
Career 4, 2x, last vs. NEVADA (11/19/19)

Blocked Shots Season -

Career 2, vs. Northeastern (11/24/18)

Minutes Played

Season 31, vs. Duke (11/9/21)

Career 57, at George Washington (1/29/20)

MISCELLANEOUS	2021-22	CAREER*
Dunks	0	36
Double-Figure		
Scoring Games	1	97
Double-Figure		
Rebounding Games	0	1
Games With		
Double-Double	0	1
Games Led UK		
in Scoring	1	52
Games Led UK		
in Rebounding	0	15
Games Led UK		
in Assists	0	18
Games Led UK		
in Steals	3	44
Games Led UK		
in Blocks	0	11
Games With		
3+ Assists	0	44
Games With		
3+ Blocks	0	0
Games With		
3+ Steals	1	12
Games With		
3+ Three-Pointers	2	45
*includes Davidson stati	stics	

- Has a team-high nine 3-pointers and is making them at a 56.3% clip
- Scored a game-high 19 points with four 3-pointers in the win vs. Robert Morris
- Graduate transfer from Davidson
- Preseason All-SEC Second Team pick by the league's media and coaches
- On preseason watch lists for the Naismith Trophy, the Wooden Award and the Lute Olson Award, all presented to the national player of the year
- Jerry West Award preseason watch list for the country's top shooting guard
- Sixth player in Davidson history with 2,000 career points
- Entered the 2021-22 season with the second-most points in the nation
- Averaged more than 17 points per game in all four seasons at Davidson
- All-Atlantic 10 Team all four seasons, including first-team honors his senior, sophomore years
- Averaged 17.1 points, 4.6 rebounds and 2.4 assists per game while starting in all 22 games in his senior season
 - Made three or more 3s in 11 outings
 - Recorded 32 points and six boards against George Mason
- Averaged 17.2 points per game, which ranked fifth in the league, in 2019-20
 - Averaged 18.0 points per game against league foes
 - Recorded his first-career double-double with 28 points and 10 rebounds against Marquette
- Ranked third in the league with 17.3 points per game
 - · Topped double digits in 22 games, including 13 20-point efforts
 - Three-time Atlantic 10 Player of the Week
 - Sunk five or more 3s in five outings
- Named the Atlantic 10 Rookie of the Year in his freshman season after averaging 18.0 points per game on 50.1% shooting
 - Five-time Atlantic 10 Rookie of the Week
 - Second freshman in school history to begin his career with consecutive 20-point outings
 - Made 73 3-pointers, including at least four treys in eight games
- Led Northfield Mount Hermon to the 2015 Massachusetts Division I state title and the 2016 New England Championship

31

BIO BLAST

Birthday: Sept. 11

Parents: Danielle and Rob Grady

Major: Undergraduate certificate in business and economics

Social justice leader ...

Launched CARE, a social justice initiative aimed at raising awareness about racial injustice and to promote and create change in equality

Leadership runs in the family ...Grandmother is Sophia Theresa
Williams-de Bruyn, a former South
African anti-apartheid activist

Game-By-Game Statistics

Opponent	Date	GS	Min	FG-A	Pct.	3FG-A	Pct.	FT-A	Pct.	Off-Def-Tot	PF	Ast	то	Blk	Stl	Pts
vs. #9/9 Duke	11/9/21	*	31	3-8	.375	3-7	.429	0-0	.000	0-2-2	0	0	0	0	1	9
ROBERT MORRIS	11/12/21	*	24	7-11	.636	4-6	.667	1-1	1.000	0-0-0	0	1	0	0	3	19
MOUNT ST. MARY'S	11/16/21	*	23	3-5	.600	2-3	.667	0-0	.000	1-1-2	0	0	0	0	2	8

	Career Statistics															
Year	GP-GS	Min-Avg	FG-FGA	Pct	3FG-FGA	Pct	FT-FTA	Pct	Off-Def-Tot-Avg	PF-FO	Ast	то	Blk	Stl	Pts	Avg
2017-18	33-32	1163-35.2	219-437	.501	73-196	.372	82-102	.804	23-85-108-3.3	68-0	64	32	3	27	593	18.0
2018-19	30-30	1127-37.6	194-430	.451	58-170	.341	72-98	.735	12-122-134-4.5	46-0	57	50	5	31	518	17.3
2019-20	30-29	1074-35.8	185-400	.463	51-137	.372	94-118	.797	17-110-127-4.2	55-1	75	63	5	35	515	17.2
2020-21	22-22	756-34.4	136-289	.471	58-152	.382	46-68	.676	9-93-102-4.6	26-0	52	35	5	17	376	17.1
2021-22	3-3	78-27.5	13-24	.542	9-16	.563	1-1	1.000	1-3-4-1.3	0-0	1	0	0	6	36	12.0
TOTAL	118-116	4198-35.6	747-1580	.473	249-671	.371	295-387	.762	61-412-473-4.0	195-1	249	180	18	116	2038	17.3

OSCAR **TSHIEBWE**

Junior Forward 6-9 255 lbs Lubumbashi, Democratic Republic of the Congo West Virginia University



@0scartshiebwe34@0scartshiebwe4

2021-22 Season/Career Highs*

Points

Season 24, MOUNT ST. MARY'S (11/16/21) Career 24, MOUNT ST. MARY'S (11/16/21)

Rebounds

 Season
 20, 2x, last ROBERT MORRIS (11/12/21)

 Career
 20, 2x, last ROBERT MORRIS (11/12/21)

Field Goals

Season 11, MOUNT ST. MARY'S (11/16/21) Career 11, MOUNT ST. MARY'S (11/16/21)

Field Goals Attempted

Season 14, 2x, last MT. ST. MARY'S (11/16/21) Career 16, at Oklahoma (2/8/20)

3-Point Field Goals

Season -

3-Point Field Goals Attempted

Season -Career -

Free Throws

Season 4, ROBERT MORRIS (11/12/21) Career 9, vs. Wichita State (11/27/19)

Free Throws Attempted

Season 6, ROBERT MORRIS (11/12/21)
Career 13, vs. Wichita State (11/27/19)

Assists

Season 3, ROBERT MORRIS (11/12/21)
Career 3, 2x, last ROBERT MORRIS (11/12/21)

Steals

Season 1, 2x, last MT. ST. MARY'S (11/16/21) Career 3, 2x, last vs. Texas Tech (1/29/20)

Blocked Shots

Season 3, 2x, last MT. ST. MARY'S (11/16/21)
Career 4, TEXAS TECH (1/11/20)

Minutes Played

Season 33, MOUNT ST. MARY'S (11/16/21) Career 36, vs. Wichita State (11/27/19)

MISCELLANEOUS	2021-22	CAREER
Dunks	5	36
Double-Figure		
Scoring Games	3	27
Double-Figure		
Rebounding Games	3	18
Games With		
Double-Double	3	15
Games Led UK		
in Scoring	2	12
Games Led UK		
in Rebounding	3	23
Games Led UK		
in Assists	0	0
Games Led UK		
in Steals	1	19
Games Led UK		
in Blocks	2	13
Games With		
3+ Assists	1	2
Games With		
3+ Blocks	2	5
Games With		
3+ Steals	0	2
Games With		
3+ Three-Pointers	0	0
*includes West Virgini	a statistics	

© @oscar_tshiebwe │ ♂ @(

Leads the country in rebounding with 18.7 boards per game

Also leads the team in scoring with 18.3 points per game

- Tallied a career-high 24 points on 11-of-14 shooting while adding 16 boards and three blocks vs.
 Mount St. Mary's
- Has 56 rebounds through three games, the most by a UK player to start a career
 - Third most rebounds of any college basketball player through the first three games of the season over the last 25 years
- His 20 rebounds vs. Robert Morris tied for a UK Rupp Arena record
- Dominant in his UK debut with 17 points and a career-high 20 rebounds to register his 13th career double-double vs. No. 9/9 Duke. He also added two blocks and a steal
 - In addition to setting the Champions Classic record for rebounds, he also set the UK record for most boards in a Wildcat debut and set a Calipari era record high
- Offensive rebounding 33.6% of all misses
- Preseason All-SEC Second Team pick by the league's coaches and media
- Kareem Abdul-Jabbar preseason watch list for nation's best center
- Transferred to Kentucky in mid-January after a season and a half at West Virginia
 - Joined the team in early February but was not eligible for competition for the 2020-21 season under previous NCAA transfer rules; did practice with the team
- Appeared in 10 games his sophomore season and averaged 8.5 points and 7.8 rebounds
 Two double-doubles in 2020-21
- Named to the 2019-20 All-Big 12 Conference Second Team and Big 12 All-Freshman Team in his first season in college
 - Started all 31 games as a freshman and led the team in scoring (11.2 points per game) and rebounding (9.3 boards per game)
 - Led WVU as a freshman with 19 games in double figures and 10 double-doubles
 - First in the Big 12 in offensive rebounds per game (4.1) and second in rebounds per game (9.3) as a freshman
 - Led the country in offensive rebounding percentage (19.0%) in 2019-20
- Tallied 1,480 career points at Kennedy Catholic High School
 - Selected for McDonald's All American Game and Nike Hoop Summit in 2019
 - Two-time Pennsylvania state champion
 - 2019 Gatorade Pennsylvania Player of the Year after averaging 23.2 points as a senior

♂ @Oscartshiebwe34



BIO BLAST

Birthday: Nov. 27

Parents: Kaya Rosalie and the late Mbuyi Tshiebwe

Major: Communication

Did you know ...

He moved to the United States when he was 16 and had not seen his family in person since then until this past summer

He chose 34 because ...

His favorite big man of all-time is Hakeem Olajuwon, who wore No. 34 throughout his Hall of Fame

Game-By-Game Statistics*

Opponent	Date	GS	Min	FG-A	Pct.	3FG-A	Pct.	FT-A	Pct.	Off-Def-Tot	PF	Ast	TO	Blk	Stl	Pts
vs. #9/9 Duke	11/9/21	*	29	8-14	.571	0-0	.000	1-1	1.000	12-8-20	3	1	2	2	1	17
ROBERT MORRIS	11/12/21	*	29	5-11	.455	0-0	.000	4-6	.667	10-10-20	2	3	1	3	0	14
MOUNT ST. MARY'S	11/16/21	*	33	11-14	.786	0-0	.000	2-2	1.000	5-11-16	2	1	2	3	1	24

	Career Statistics															
Year	GP-GS	Min-Avg	FG-FGA	Pct	3FG-FGA	Pct	FT-FTA	Pct	Off-Def-Tot-Avg	PF-FO	Ast	то	Blk	Stl	Pts	Avg
2019-20	31-31	717-23.1	123-223	.552	0-0	.000	102-144	.708	128-159-287-9.3	85-1	11	53	32	23	348	11.2
2020-21	10-10	200-20.0	34-65	.523	0-0	.000	17-28	.607	38-40-78-7.8	25-1	7	12	4	4	85	8.5
2021-22	3-3	91-29.0	24-39	.615	0-0	.000	7-9	.778	27-29-56-18.7	7-0	5	5	8	2	55	18.3
TOTAL	44-44	1008-22.9	181-327	.554	0-0	.000	126-181	.696	193-228-421-9.6	117-2	23	70	44	29	488	11.1

LANCE WARE

Sophomore | Forward | 6-9 | 225 lbs | Camden, N.J. | Camden High School



@lanceware12 @lance.ware

2021-22 Season/Career Highs Points 2, vs. Duke (11/9/21) Season Career 8, at Missouri (2/3/21) Rebounds Season 2, vs. Duke (11/9/21) 13, at Mississippi State (1/2/21) Career Field Goals 1, vs. Duke (11/9/21) Season Career 3, 2x, last at Missouri (2/3/21) Field Goals Attempted 2, vs. Duke (11/9/21) Season Career 5, at Louisville (12/26/20)

3-Point Field Goals Attempted

Season Career Free Throws Season

Season

Career

3-Point Field Goals

3, at Alabama (1/26/21) Career

Free Throws Attempted

Season

Career 5, at Louisville (12/26/20)

Assists Season

Career 4, at Mississippi State (1/2/21)

Steals Season

Career

2, vs. North Carolina (12/19/20)

Blocked Shots Season

1, vs. Duke (11/9/21) 3, at Missouri (2/3/21) Career

Minutes Played

Season 9, vs. Duke (11/9/21) 35, at Mississippi State (1/2/21) Career

MISCELLANEOUS	2021-22	CAREER	
Dunks	0	3	
Double-Figure	0		_
Scoring Games	0	0	
Double-Figure			
0	0	2	
Rebounding Games Games With			_
	0	0	
Double-Double	0	0	
Games Led UK			
in Scoring	0	0	
Games Led UK			
in Rebounding	0	2	
Games Led UK			
in Assists	0	0	
Games Led UK			
in Steals	0	1	
Games Led UK			
in Blocks	0	2	
Games With			
3+ Assists	0	1	
Games With			
3+ Blocks	0	1	
Games With			
3+ Steals	0	0	
Games With			
3+ Three-Pointers	0	0	

- Did not play vs. Mount St. Mary's with an ankle injury
- Played nine tough minutes for the Wildcats against No. 9/9 Duke. He contributed two points, two rebounds and a blocked shot
- Went toe to toe with Oscar Tshiebwe for most of the Blue-White Game and held his own with 20 points and 10 rebounds
- Key reserve for the Wildcats who added physicality and quality rebounding in his freshman season
 - Appeared in 21 games with three starts
 - Enjoyed a season-best performance at Missouri with eight points, 10 rebounds and a career-high three blocks in 29 minutes
 - Seven points in the win vs. LSU
 - Instrumental in the nine-point comeback at Mississippi State with a career-high 13 rebounds, a career-high four assists and four points in a career-high 35 minutes
 - Solid breakthrough performance vs. North Carolina, scoring his first field goals in addition to seven rebounds in 21 minutes
- Averaged 11.8 points, 7.9 rebounds, 1.3 assists, 1.4 steals and 1.3 blocks at Camden High School, which won its final 25 games
 - Named the NJ.com Player of the Year and was a NJ.com All-State First Team
 - Averaged 14.4 points, 6.4 rebounds and 2.4 blocks per game
 - Four-star prospect ranked as high as No. 36 in the 2020 class by Rivals
 - Selected to the Allen Iverson Roundball Classic
- 7-foot-1 wingspan and 6.7% body fat



BIO BLAST

Birthday: Feb. 8

Parents: Monique Ripka and Stephen Ware

Major: Undeclared/exploratory studies in agriculture

Why No. 55 ...

Because it is unique

Rival motivation ...

Began pursuing basketball as a future career after meeting and training with Louisville great Pervis Ellison in middle school

Game-By-Game Statistics Off-Def-Tot PF Opponent Date GS Min FG-A Pct. 3FG-A Pct. Pct. Stl vs. #9/9 Duke 11/9/21 1-2 500 0-0 .000 0-0 .000 1-1-2 0 ROBERT MORRIS 11/12/21 0-0 .000 .000 0-0 0-0-0 0 0 0-0 .000 0 MOUNT ST. MARY'S 11/16/21 DNP - Injury

							Career :	Statis	tics							
Year	GP-GS	Min-Avg	FG-FGA	Pct	3FG-FGA	Pct	FT-FTA	Pct	Off-Def-Tot-Avg	PF-FO	Ast	то	Blk	Stl	Pts	Avg
2020-21	21-3	253-12.0	13-32	.406	0-0	.000	15-27	.556	24-39-63-3.0	41-1	8	19	11	6	41	2.0
2021-22	2-0	10-5.0	1-2	.500	0-0	.000	0-0	.000	1-1-2-1.0	2-0	0	1	1	0	2	1.0
TOTAL	23-3	263-11.4	14-34	.412	0-0	.000	15-27	.556	25-40-65-2.8	43-1	8	20	12	6	43	1.9

BOX SCORES

GAME ONE#9/9 DUKE 79, #10/11 KENTUCKY 71

| Control Equation | Four | Fo

lotais		31-€	0 1-12 16-23	8 2/	35	15	20 79	8	9	a	0	3
								Te	chnic	al	Fouls:	:NC
	KEN	DUK	Points from	KE	N DL	IK	Dec. to				corina	,
Biggest lead	1 (2 nd 18:33)	15 (2 nd 9:19)	Turnovers	7	1		Perio	151			TOT	4
Best Scoring Run	11(2 nd 6:07)	8(2 nd 13:56)		31	3 4	8		+	+-	_	71	1
Lead Changes		B	Second Char	nce 1	3 8	l l	KEN	35	38	5	71	
Times Tied		3	Fast Breaks	7	1	3	DUK	39	4	,	79	1
Time with Lead	02:07	35:24	Bench	1	1 5	•	DUK	35	-40	1	15	

#10/11 KENTUCKY 100, ROBERT MORRIS 60 Catal damental the flow- Flat Robert Morris at Kentucky Amendment

	200															Of	ticials	: Terri	Wyme	r, Owen !	Short, Kei	th Patterso
lober	rt Morris - 60		Rec	cord: 0-3																		
				FG	3P	FT		bour		Fou		TP	AS 1	τo	ST	Blo		+/-			ng By P	
	Name		Min	M-A	M-A	M-A		DR '			D				٠.		BA		1 st	FG%	12-30	40.09
2	Kahliel Spear	F	30:07	5-14	0-2	0-0		6	8			10		0	0	2	3	-28		3PT%	4-12	33.39
35	Justin Winston	F	13:53	3-6	3-6	0-0		0	1		0	9	0	1	0	0	1	-17		FT%	2-2	1009
1	Michael Green III	G	31:26	5-11	2-5	0-0	0	1	1			12		3	3	0	1	-30	2***	FG%	11-31	35.59
3	Rasheem Dunn	G	23:52	1-5	0-0	5-6		0	0		3	7		3	0	0	0	-30		3PT%	3-10	30.09
5	Enoch Cheeks	G	20:18	1-4	0-1	0-0	0	2	2		1	2		2	2	0	2	-25		FT%	5-6	83.39
21	Matt Mayers		24:13	3-5	0-0	0-0	3	3	6		0	6		0	0	1	1	-20	GN	FG%	23-61	37.79
11	Jaron Williams		22:41	1-5	0-3	2-2	0	1	1		1	4		4	0	0	0	-24	Ш	3PT%	7-22	31.89
31	Ferron Flavors Jr.		21:36	2-7	1-3	0-0	0	1	1		0	5	1	1	2	0	1	-15	Ш	FT%	7-8	87.55
4	Mattia Acunzo		11:14	2-4	1-2	0-0	0	1	1		1	5		0	0	0	1	-15		Dead	Ball Reb	ounds: 1
12	Chase Cook		00:40	0-0	0-0	0-0	0	0	0	0	0	0	0	0	0	0	0	4				
Tear	n						1	2	3		Т	0		0								
Tota	ils icky - 100		Rec	23-61 ord: 1-		7-8						60		14 chn	7 ical	3 Foul	10 ls::N	-40 ONE				
Tota	ucky - 100			ord: 1-	1 3P	FT	R	ebou	inds	For	ıls		Te	chn	ical	Foul	ls::N	ONE			ng By P	
Tota Centu	icky - 100 Name		Min	FG M-A	3P M-A	FT M-7	Ri	ebou	inds TOT	For	als FD	TP	Te AS	TO	ST	Blc Bs	s::N	one		FG%	19-34	55.91
Tota Centu NO.	Name Keion Brooks Jr.		Min 23:28	FG M-A 5-10	3P M-A 1-4	FT M-7	Ri on	ebou t pr	inds TOT	For	uls FD	TP	AS 0	TO 2	ST 0	Blc BS	ocks BA	+/- 19		FG% 3PT%	19-34 4-12	55.95 33.35
Tota Centu NO.	Name Keion Brooks Jr. Oscar Tshiebwe	F	Min 23:28 29:04	FG M-A 5-10 5-11	3P M-A 1-4 0-0	FT 8-7 2-3 4-6	Ri on	ebou 1 1 1 10	nds TOT 1 20	For pr 0 2	als FD 3	TP 13 14	AS 0 3	TO 2 1	ST 0	Blc BS 1 3	ocks BA 0	+/- 19 30		FG%	19-34	55.95 33.35
Tota Centu NO.	Name Keion Brooks Jr. Oscar Tshiebwe Sahvir Wheeler	G	Min 23:28 29:04 23:23	FG M-A 5-10 5-11 2-7	3P M-A 1-4 0-0 1-2	FT 8-7 2-3 4-6 0-0	Ri on 3 0 10 1	1 10 0	1 20 1	For PF 0 2 2	als FD 3 3	TP 13 14 5	AS 0 3 12	TO 2 1 0	ST 0 0 3	Blo BS 1 3 0	ocks BA 0 1	+/- 19 30 27	1st	FG% 3PT%	19-34 4-12	55.99 33.39 57.19
NO. 12 34 2 3	Name Keion Brooks Jr. Oscar Tshiebwe Sativir Wheeler TyTy Washington Jr.	G G	Min 23:28 29:04 23:23 32:37	FG M-A 5-10 5-11 2-7 5-10	3P M-A 1-4 0-0 1-2 0-1	FT 8-7 2-3 4-6 0-0	Ri on 8 0 10 1 0 0	1 10 0 3	1 20 1 3	For 0 2 2 2 2	als #D 3 3 2	TP 13 14 5	AS 0 3 12 2	TO 2 1 0 2	ST 0 0 3	Blo BS 1 3 0	ocks BA 0 1 0 2	+/- 19 30 27 41	1st	FG% 3PT% FT%	19-34 4-12 4-7	55.99 33.39 57.19 58.39
NO. 12 34 2 3	Name Keion Brooks Jr. Oscar Tshiebwe Sahvir Wheeler TyTy Washington Jr. Keltan Grady	G	Min 23:28 29:04 23:23 32:37 24:40	FG M-A 5-10 5-11 2-7 5-10 7-11	3P M-A 1-4 0-0 1-2 0-1 4-6	2-3 4-6 0-0 1-1	Ri OR 10 1 0 0 0 0	1 10 0 0 3 0	1 20 1 3 0	0 2 2 2	3 3 2 0	TP 13 14 5 10 19	AS 0 3 12 2	TO 2 1 0 2 0	ST 0 0 3 1 3	Blc BS 1 3 0 0	ocks BA 0 1 0 2	+/- 19 30 27 41 30	1st	FG% 3PT% FT% FG%	19-34 4-12 4-7 21-36	55.91 33.31 57.11 58.31 72.71
NO. 12 34 2 3 31 4	Name Keion Brooks Jr. Oscar Tshiebwe Sahwir Wheeler Ty Ty Washington Jr. Kellan Grady Daimion Collins	G G	Min 23:28 29:04 23:23 32:37 24:40 20:57	FG M-A 5-10 5-11 2-7 5-10 7-11 7-8	3P M-A 1-4 0-0 1-2 0-1 4-6 0-1	2-3 4-6 0-0 1-1	Ri on 3 0 1 0 0 0 0 2	1 10 0 3 0 4	1 20 1 3 0 6	For pr 0 2 2 2 0 1	3 3 2 0 1 0	TP 13 14 5 10 19 14	AS 0 3 12 2 1 3	TO 2 1 0 2 0 3	ST 0 0 3 1 3 1	Blc 85 1 3 0 0 4	0 1 0 2 0	+/- 19 30 27 41 30 33	1 st	FG% 3PT% FT% FG% 3PT%	19-34 4-12 4-7 21-36 8-11	55.99 33.39 57.19 58.39 72.79 809
NO. 12 34 2 3 31 4 10	Name Keion Brooks Jr. Oscar Tshiebwe Sahvir Wheeler TyTy Washington Jr. Kellan Grady Daimion Collins Davion Mintz	G G	Min 23:28 29:04 23:23 32:37 24:40 20:57 20:15	FG M-A 5-10 5-11 2-7 5-10 7-11 7-8 4-5	3P M-A 1-4 0-0 1-2 0-1 4-6 0-1 4-5	FT 8-7 2-3 4-6 0-0 1-1 0-0 1-2	Ri on 10 0 0 0 2 0 2 0	1 10 10 0 3 0 4 4	1 20 1 3 0 6 4	0 2 2 2	3 3 2 0	TP 13 14 5 10 19	AS 0 3 12 2 1 3 2	TO 2 1 0 2 0	ST 0 0 3 1 3 1 0	Blc BS 1 3 0 0	ocks BA 0 1 0 2	+/- 19 30 27 41 30	1 st	FG% 3PT% FT% FG% 3PT% FT%	19-34 4-12 4-7 21-36 8-11 4-5	55.99 33.39 57.19 58.39 72.79 809 57.19
NO. 12 34 2 3 31 4 10 23	Name Keion Brooks Jr. Oscar Tshiebwe Sahvir Wheeler TyTy Washington Jr. Kellan Grady Damion Collins Davion Mintz Bryce Hopkins	G G	Min 23:28 29:04 23:23 32:37 24:40 20:57 20:15 12:29	FG M-A 5-10 5-11 2-7 5-10 7-11 7-8 4-5 2-3	3P M-A 1-4 0-0 1-2 0-1 4-6 0-1 4-5 0-0	FT M-A 2-3 4-6 0-0 1-1 0-0 1-2 0-0	Ri on 0 0 0 0 0 0 0 0 0 0 0 0 0 0 0 0 0 0	1 10 10 0 3 0 4 4 4 2	1 20 1 3 0 6 4 2	PF 0 2 2 2 0 1 0 1	3 3 2 0 1 0 2 1	TP 13 14 5 10 19 14 13 4	AS 0 3 12 2 1 3 2 0	TO 2 1 0 2 0 3 1 1	ST 0 0 3 1 3 1 0 0	Blc 85 1 3 0 0 4 0 0	0 1 0 2 0 0 0	+/- 19 30 27 41 30 33 21 4	1 st	FG% 3PT% FT% FG% 3PT% FT%	19-34 4-12 4-7 21-36 8-11 4-5 40-70	55.99 33.39 57.19 58.39 72.79 809 57.19 52.29
NO. 12 34 2 3 31 4 10 23 55	Name Keion Brooks Jr. Oscar Tshiebwe Sahvir Wheeler TyTy Washington Jr. Kellan Grady Damion Colins Davion Mintz Bryce Hopkins Lance Ware	G G	Min 23:28 29:04 23:23 32:37 24:40 20:57 20:15 12:29 01:24	5-10 5-11 2-7 5-10 7-11 7-8 4-5 2-3 0-0	3P M-A 1-4 0-0 1-2 0-1 4-6 0-1 4-5 0-0 0-0	2-3 4-6 0-0 1-1 0-0 1-2 0-0	Ri on 0 0 0 0 0 0 0 0 0 0 0	1 0 10 0 3 0 4 4 2 0	1 20 1 3 0 6 4 2 0	For 0 2 2 2 0 1 0 1 0 0	3 3 2 0 1 0 2 1 0	TP 13 14 5 10 19 14 13 4 0	AS 0 3 12 2 1 3 2	TO 2 1 0 2 0 3 1 1 0 0	ST 0 0 3 1 3 1 0 0 0 0	Bic 85 1 3 0 0 0 0 4 0 0 0 0	0 1 0 2 0 0 0 0 0 0 0 0	+/- 19 30 27 41 30 33 21 4 0	1 st	FG% 3PT% FG% 3PT% FT% FG% 3PT% FT%	19-34 4-12 4-7 21-36 8-11 4-5 40-70 12-23	55.91 33.31 57.11 58.31 72.71 801 57.11 52.21 66.71
NO. 12 34 2 3 31 4 10 23 55 11	Name Keion Brooks Jr. Oscar Tshiebwe Sahwi Wheeler TyTy Washington Jr. Kellan Grady Dawinin Collins Davion Mintz Bryce Hopkins Lance Ware Dontaie Allen	G G	Min 23:28 29:04 23:23 32:37 24:40 20:57 20:15 12:29 01:24 09:43	5-10 5-11 2-7 5-10 7-11 7-8 4-5 2-3 0-0 3-5	3P M-A 1-4 0-0 1-2 0-1 4-6 0-1 4-5 0-0 0-0 2-4	FT M-J 2-5 4-6 0-0 0-0 1-2 0-0 0-0 0-0	Rick on 10 0 0 0 0 0 0 0 0 0 0 0 0 0 0 0 0 0 0	1 10 10 0 3 0 4 4 2 0 1	1 20 1 3 0 6 4 2 0 1	PF 0 2 2 2 0 1 0 1 0 0 0	3 3 2 0 1 0 2 1 0 0	TP 13 14 5 10 19 14 13 4 0 8	AS 0 3 12 2 1 3 2 0 0	TO 2 1 0 2 0 3 1 1 0 0 0	ST 0 0 3 1 3 1 0 0 0 0 0	Bic 85 1 3 0 0 0 4 0 0 0 0 2	0 1 0 0 0 0 0 0 0 0 0 0 0 0 0 0 0 0 0 0	+/- 19 30 27 41 30 33 21 4 0 7	1 st	FG% 3PT% FG% 3PT% FT% FG% 3PT% FT%	19-34 4-12 4-7 21-36 8-11 4-5 40-70 12-23 8-12	55.99 33.39 57.19 58.39 72.79 809 57.19 52.29 66.79
NO. 12 34 2 3 31 4 10 23 55 11	Name Keion Brocks Jr. Oscar Tshiebwe Sahvir Wheeler TyTy Washington Jr. Kellan Grady Daimion Collins Davion Mintz Bryce Hopkins Lance Ware Dontale Allen Brennan Canada	G G	Min 23:28 29:04 23:23 32:37 24:40 20:57 20:15 12:29 01:24 09:43 00:40	FG M-A 5-10 5-11 2-7 5-10 7-11 7-8 4-5 2-3 0-0 3-5 0-0	3P M-A 0-0 1-2 0-1 4-6 0-1 4-5 0-0 0-0 2-4 0-0	FT 8-7 2-3 4-6 0-0 0-0 0-0 0-0 0-0 0-0 0-0 0-0 0-0 0	Ri on 0 0 0 0 0 0 0 0 0 0 0 0 0 0 0 0 0 0	1 10 10 0 3 0 4 4 2 0 1 0	1 20 1 3 0 6 4 2 0 1 0	PF 0 2 2 2 0 1 0 0 0 0 0 0	3 3 2 0 1 0 2 1 0 0 0	TP 13 14 5 10 19 14 13 4 0 8	AS 0 3 12 2 1 3 2 0 0 1 0 1 0	TO 2 1 0 2 0 3 1 1 0 0 0	ST 0 0 3 1 3 1 0 0 0 0 0 0	Bic 85 1 3 0 0 0 4 0 0 0 2 0	0 1 0 0 0 0 0 0 0 0 0 0 0 0 0 0 0 0 0 0	+/- 19 30 27 41 30 33 21 4 0 7 -4	1 st	FG% 3PT% FG% 3PT% FT% FG% 3PT% FT%	19-34 4-12 4-7 21-36 8-11 4-5 40-70 12-23 8-12	55.99 33.39 57.19 58.39 72.79 809 57.19 52.29 66.79
NO. 12 34 2 3 31 4 10 23 55 11 14 20	Name Keion Brooks Jr. Oscar Tshiebwe Sahvir Wheeler TyTy Washington Jr. Kellan Grady Dawion Mintz Bryce Hopkins Lance Ware Dontaie Allen Brennan Canada Zan Payne	G G	Min 23:28 29:04 23:23 32:37 24:40 20:57 20:15 12:29 01:24 09:43 00:40 00:40	FG M-A 5-10 5-11 2-7 5-10 7-11 7-8 4-5 2-3 0-0 3-5 0-0 0-0	3P M-A 1-4 0-0 1-2 0-1 4-6 0-1 4-5 0-0 0-0 2-4 0-0 0-0	FT M-J 2-5 4-6 0-C	Ri OR 0 0 0 0 0 0 0 0 0 0 0 0 0 0 0 0 0 0	1 10 0 0 3 0 4 4 2 0 1 0 0 0	1 20 1 3 0 6 4 2 0 1 0 0 0	For pr 0 2 2 2 0 1 0 0 0 0 0 0 0	3 3 2 0 1 0 2 1 0 0 0 0 0	TP 13 14 5 10 19 14 13 4 0 8 0 0	AS 0 3 12 2 1 3 2 0 0 0 1 0 0 0	TO 2 1 0 2 0 3 1 1 0 0 0 0 0	ST 0 0 3 1 3 1 0 0 0 0 0 0 0 0	Bic 85 1 3 0 0 0 4 0 0 0 2 0 0 0	0 0 0 0 0 0 0 0 0 0 0 0 0 0 0 0 0 0 0	+/- 19 30 27 41 30 33 21 4 0 7 -4 -4	1 st	FG% 3PT% FG% 3PT% FT% FG% 3PT% FT%	19-34 4-12 4-7 21-36 8-11 4-5 40-70 12-23 8-12	55.91 33.31 57.11 58.31 72.71 801 57.11 52.21 66.71
NO. 12 34 2 3 31 4 10 23 55 11 14 20 25	icky - 100 Keion Brocks Jr. Oscar Tshiebwe Sahvis Wheeler Tyfy Washington Jr. Kellan Grady Daminin Collins Davion Mintz Bryce Hopkins Lance Ware Dontaie Allen Brennan Canada Zan Payne	G G	Min 23:28 29:04 23:23 32:37 24:40 20:57 20:15 12:29 01:24 09:43 00:40	FG M-A 5-10 5-11 2-7 5-10 7-11 7-8 4-5 2-3 0-0 3-5 0-0	3P M-A 0-0 1-2 0-1 4-6 0-1 4-5 0-0 0-0 2-4 0-0	FT 8-7 2-3 4-6 0-0 0-0 0-0 0-0 0-0 0-0 0-0 0-0 0-0 0	Ri on 0 0 0 0 0 0 0 0 0 0 0 0 0 0 0 0 0 0	1 10 0 0 3 0 4 4 2 0 1 0 0 0 0	1 20 1 3 0 6 4 2 0 1 0 0 0	PF 0 2 2 2 0 1 0 0 0 0 0 0	3 3 2 0 1 0 2 1 0 0 0	TP 13 14 5 10 19 14 13 4 0 8 0 0	AS 0 3 12 2 1 3 2 0 0 1 0 1 0	TO 2 1 0 2 0 3 1 1 0 0 0 0 0 0	ST 0 0 3 1 3 1 0 0 0 0 0 0	Bic 85 1 3 0 0 0 4 0 0 0 2 0	0 1 0 0 0 0 0 0 0 0 0 0 0 0 0 0 0 0 0 0	+/- 19 30 27 41 30 33 21 4 0 7 -4	1 st	FG% 3PT% FG% 3PT% FT% FG% 3PT% FT%	19-34 4-12 4-7 21-36 8-11 4-5 40-70 12-23 8-12	55.91 33.31 57.11 58.31 72.71 801 57.11 52.21 66.71
NO. 12 34 2 3 31 4 10 23 55 11 14 20	icky - 100 Keion Brocks Jr. Oscar Tshiebwe Sahvis Wheeler Tyfy Washington Jr. Kellan Grady Daminin Collins Davion Mintz Bryce Hopkins Lance Ware Dontaie Allen Brennan Canada Zan Payne	G G	Min 23:28 29:04 23:23 32:37 24:40 20:57 20:15 12:29 01:24 09:43 00:40 00:40	FG M-A 5-10 5-11 2-7 5-10 7-11 7-8 4-5 2-3 0-0 3-5 0-0 0-0	3P M-A 1-4 0-0 1-2 0-1 4-6 0-1 4-5 0-0 0-0 2-4 0-0 0-0	FT 8-7 2-3 4-6 0-6 0-6 0-6 0-6 0-6 0-6 0-6 0-6 0-6 0	Rick on 0 1 1 0 0 0 0 0 0 0 0 0 0 0 0 0 0 0 0	1 10 0 0 3 0 4 4 2 0 0 0 0 0 4	1 20 1 3 0 6 4 2 0 1 0 0 0	PF 0 2 2 2 0 1 0 0 0 0 0 0 0	3 3 2 0 1 0 2 1 0 0 0 0 0	TP 13 14 5 10 19 14 13 4 0 8 0 0	AS 0 3 12 2 1 3 2 0 0 0 1 0 0 0	TO 2 1 0 2 0 3 1 1 0 0 0 0 0	ST 0 0 3 1 3 1 0 0 0 0 0 0 0 0	Bic 85 1 3 0 0 0 4 0 0 0 2 0 0 0	0 0 0 0 0 0 0 0 0 0 0 0 0 0 0 0 0 0 0	+/- 19 30 27 41 30 33 21 4 0 7 -4 -4	1 st	FG% 3PT% FG% 3PT% FT% FG% 3PT% FT%	19-34 4-12 4-7 21-36 8-11 4-5 40-70 12-23 8-12	55.99 33.39 57.19 58.39 72.79 809 57.19 52.29 66.79

GAME TWO

GAME THREE #13/11 KENTUCKY 80, MOUNT ST. MARY'S 55

						м							ucky	,							Attenda	
MC	A0.						1		1 Rupp 1-22 M													
			_													0	fficials	: Steve	in Anders	on, To	dd Austin,	Wesley
noun	t St. Mary's - 55		не	FG	3P	FT	B	tebo	unds	Fo	ule					Blo	cks		SI	hooti	na By Pi	eriod
NO.	Name		Min	M-A	M-A	M-A	o	R DR	тот	PF	FD	TP	AS	то	ST	BS	BA	+/-	1st Fi	G%	10-28	35.7
13	Mezie Offurun	n F	24:07	1-5	0-0	2-5	1	3	4	0	3	4	1	3	1	1	1	-30	38	PT%	3-10	30.0
22	Nana Opoku	F	30:45	2-4	0.0	0-0	0	2	2	3	1	4	3	1	0	3	0	-14	F	F%	4-5	80
42	Malik Jefferso	on F	27:22	2-8	0-0	0-0	4	0	4	1	0	4	1	2	1	1	1	-20	2 nd Fi	G%	8-25	32.0
5	Jalen Benjami	in G	24:35	3-8	1-5	4-4	0	2	2	0	5	11	2	3	0	0	0	-5	38	PT%	3.9	33.3
	Josh Reaves	G	20:37	4-9	3-7	0-0	0		0	1	0	11	0	2	0	0	0	-22	F	F%	9-16	56.3
2	Deandre Thon	nas	20:15	1-3	1-2	3-4	1	1	2	0	2	6	1	1	1	0	1	-19	GM F	3%	18-53	34.0
1	Dakota Leffew		26:38	3-9	0-2	4-4	0	1	- 1	0	2	10	0	0	1	0	2	-9	38	PT%	6-19	31.6
24	Frantisek Bart	ton	13:21	0-2	0-0	0-0	0	2	2	0	0	0	0	1	1	1	1	-10	F	F%	13-21	61.9
3	Jaylin Gibson		08:50	1-4	1-3	0.2	0	1	- 1	1	3	3	0	0	0	0	0	8		Dead	Ball Rebo	ounds:
12	Jedy Cordilia		02:15	1-1	0.0	0-0	2	0	2	1	0	2	0	0	0	0	0	-2				
11	Elijah Elliott		01:15	0-0	0-0	0-2	0	0	0	0	1	0	0	1	2	0	0	-2				
Tean	n						4	1 3	7			0		2								
Tota	is			18-53	6-19	13-2	1 13	2 15	27	7	17	55	8	16	7	6	6	-25				
							_						т.		ieel	Ear	le:·N	ONE				
Contro	who - on		Do.	nord: 2.1																		
entu	icky - 80		Re	cord: 2-1	3P	FT	Re	hou	nds	For	(e				_	Blo	rks		SI	1005	na By Pi	eriod
	Name		Re			FT M-A		bou	nds тот		is FD	ΤP	AS	то	ST	Blo	cks BA	4.5-	SI 1st Fi		ng By Pi	
		Jr. F	Min	FG	3P							TP	AS 1	TO 1	ST 0			+/- 25	1st Fi			56.7
NO.	Name		Min 24:27	FG M-A	3P M-A	M-A	on	DR	тот	PF	FD		-	-		BS	BA		1 st Fi	G%	17-30	56.7 28.6
NO.	Name Keion Brooks	we F	Min 24:27 33:27	FG M-A 4-9	3P M-A 0-0	M-A 2-2	on 2	DR 5	тот 7	PF 1	FD 1	10	1	1	0	8S	BA 0	25	1 st Fi	G% PT% T%	17-30 2-7	56.7 28.6 100
NO. 12 34	Name Keion Brooks Oscar Tshieb	we F	Min 24:27 33:27 29:12	FG M-A 4-9 11-14	3P M-A 0-0 0-0	M-A 2-2 2-2	on 2 5	5 11	7 16	PF 1 2	1 2	10 24	1	1 2	0	1 3	0	25 26	1 st Fi 3F Fi 2 nd Fi	G% PT% T%	17-30 2-7 2-2	56.7 28.6 100 50.0
NO. 12 34 2 3	Name Keion Brooks Oscar Tshieb Sahvir Wheele	we F	Min 24:27 33:27 29:12 29:25	FG M-A 4-9 11-14 6-11	3P M-A 0-0 0-0 0-1	M-A 2-2 2-2 0-0	2 5 1	5 11 0	7 16 1	pr 1 2 4	1 2 1	10 24 12	1 1 8	1 2 1	0 1 2	1 3 0	0 0 1	25 26 32	1 st Fi 35 Fi 2 nd Fi 35	G% PT% T% G%	17-30 2-7 2-2 17-34	56.7 28.6 100 50.0 66.7
NO. 12 34 2 3	Name Keion Brooks Oscar Tshieb Sahvir Wheele TyTy Washing	we Fer G	Min 24:27 33:27 29:12 29:25	FG M-A 4-9 11-14 6-11 7-12	3P M-A 0-0 0-0 0-1 2-3	M-A 2-2 2-2 0-0 0-0	2 5 1 0	5 11 0 3	7 16 1 3	PF 1 2 4 2	1 2 1	10 24 12 16	1 8 3	1 2 1 4	0 1 2 1	1 3 0	0 0 1 2	25 26 32 13	1 st Fi 35 Fi 2 nd Fi 35	G% PT% T% G% PT% F%	17-30 2-7 2-2 17-34 2-3	56.7 28.6 100 50.0 66.7 100
NO. 12 34 2 3 3	Name Keion Brooks Oscar Tshieb Sahvir Wheele TyTy Washing Kellan Grady	we Fer G	Min 24:27 33:27 29:12 29:25 22:53	FG M-A 4-9 11-14 6-11 7-12 3-5	3P M-A 0-0 0-0 0-1 2-3 2-3	M-A 2-2 2-2 0-0 0-0 0-0	2 5 1 0	5 11 0 3 1	7 16 1 3 2	pr 1 2 4 2 0	1 2 1 1 0	10 24 12 16 8	1 1 8 3 0	1 2 1 4 0	0 1 2 1 2	1 3 0 0	0 0 1 2 0	25 26 32 13 24	1 st Fi 3F Fi 2 nd Fi 3F Fi GM Fi	G% PT% T% G% PT% F%	17-30 2-7 2-2 17-34 2-3 6-6	56.7 28.6 100 50.0 66.7 100 53.1
NO. 12 34 2 3 31 4	Name Keion Brooks Oscar Tshieb Sahvir Wheele TyTy Washing Kellan Grady Daimion Collin	we Fer G gton Jr. G ns	Min 24:27 33:27 29:12 29:25 22:53 15:47	FG M-A 4-9 11-14 6-11 7-12 3-5 0-2	3P M-A 0-0 0-0 0-1 2-3 2-3 0-0	8-A 2-2 2-2 0-0 0-0 0-0 2-2	0R 2 5 1 0 1 0	5 11 0 3 1 2	7 16 1 3 2 2	1 2 4 2 0 2	1 2 1 1 0	10 24 12 16 8 2	1 1 8 3 0	1 2 1 4 0	0 1 2 1 2	1 3 0 0 1	0 0 1 2 0	25 26 32 13 24 -5	1 st Fi 35 Fi 2 nd Fi 35 Fi GM F0	G% PT% F% G% PT% F%	17-30 2-7 2-2 17-34 2-3 6-6 34-64	56.7 28.6 100 50.0 66.7 100 53.1
NO. 12 34 2 3 31 4 10	Name Keion Brooks Oscar Tshieb Sahvir Wheele TyTy Washing Kellan Grady Daimion Collin Davion Mintz	we Fer G gton Jr. G ns	Min 24:27 33:27 29:12 29:25 22:53 15:47 17:01	FG M-A 4-9 11-14 6-11 7-12 3-5 0-2 0-3	3P M-A 0-0 0-0 0-1 2-3 2-3 0-0 0-1	M-A 2-2 2-2 0-0 0-0 0-0 2-2 0-0	0R 2 5 1 0 1 0 1	5 11 0 3 1 2	7 16 1 3 2 2 2	1 2 4 2 0 2 2	1 2 1 1 0 1	10 24 12 16 8 2	1 1 8 3 0 0	1 2 1 4 0 0 2	0 1 2 1 2 1 0	1 3 0 0 0 1	0 0 1 2 0 0	25 26 32 13 24 -5	1 st Fi 3F Fi 2 nd Fi 3F GM Fi 3F	G% PT% F% G% PT% F% G% PT%	17:30 2:7 2:2 17:34 2:3 6:6 34:64 4:10	56.7 28.6 100 50.0 66.7 100 53.1 40.0
NO. 12 34 2 3 31 4 10 23 11	Name Keion Brooks Oscar Tshiebi Sahvir Wheele TyTy Washing Kellan Grady Daimion Collin Davion Mintz Bryce Hopkins	we Fer G	Min 24:27 33:27 29:12 29:25 22:53 15:47 17:01 14:13	FG M-A 4-9 11-14 6-11 7-12 3-5 0-2 0-3 1-4	3P M-A 0-0 0-0 0-1 2-3 2-3 0-0 0-1 0-1	M-A 2-2 2-2 0-0 0-0 2-2 0-0 0-0	0R 2 5 1 0 1 0 1	5 11 0 3 1 2 1	7 16 1 3 2 2 2 1	1 2 4 2 0 2 2 2 2	1 2 1 1 0 1 0	10 24 12 16 8 2 0	1 1 8 3 0 0 1	1 2 1 4 0 0 2	0 1 2 1 2 1 0	1 3 0 0 1 0 1	0 0 1 2 0 0 2	25 26 32 13 24 -5 11	1 st Fi 3F Fi 2 nd Fi 3F GM Fi 3F	G% PT% F% G% PT% F% G% PT%	17-30 2-7 2-2 17-34 2-3 6-6 34-64 4-10 8-8	56.7 28.6 100 50.0 66.7 100 53.1 40.0
NO. 12 34 2 3 31 4 10 23 11	Name Keion Brooks Oscar Tshiebr Sahvir Wheele TyTy Washing Kellan Grady Daimion Collir Davion Mintz Bryce Hopkins Dontaie Allen	we Fer G	Min 24:27 33:27 29:12 29:25 22:53 15:47 17:01 14:13 08:32	FG M-A 4-9 11-14 6-11 7-12 3-5 0-2 0-3 1-4 1-3	3P M-A 0-0 0-0 0-1 2-3 2-3 0-0 0-1 0-1 0-1	M-A 2-2 2-2 0-0 0-0 2-2 0-0 0-0 0-0	0R 2 5 1 0 1 0 1 0 0	5 11 0 3 1 2 1 1 0	7 16 1 3 2 2 2 1 0	1 2 4 2 0 2 2 1	1 2 1 1 0 0 0 0 0	10 24 12 16 8 2 0 2 0 4	1 1 8 3 0 0 1 0	1 2 1 4 0 0 2 0	0 1 2 1 2 1 0 1	85 1 3 0 0 0 1 0	0 0 1 2 0 0 2 1	25 26 32 13 24 -5 11 -1	1 st Fi 3F Fi 2 nd Fi 3F GM Fi 3F	G% PT% F% G% PT% F% G% PT%	17-30 2-7 2-2 17-34 2-3 6-6 34-64 4-10 8-8	56.7 28.6 100 50.0 66.7 100 53.1 40.0
NO. 12 34 2 3 31 4 10 23 11 14 20	Name Keion Brooks Oscar Tshiebi Sahvir Wheele TyTy Washing Kellan Grady Daimion Collir Davion Mintz Bryce Hopkins Dontaie Allen Brennan Cana	we Fer Ggton Jr. G	Min 24:27 33:27 29:12 29:25 22:53 15:47 17:01 14:13 08:32 01:41	FG M-A 4-9 11-14 6-11 7-12 3-5 0-2 0-3 1-4 1-3 0-0	3P M-A 0-0 0-0 0-1 2-3 2-3 0-0 0-1 0-1 0-1 0-0	M-A 2-2 2-2 0-0 0-0 0-0 2-2 0-0 0-0 0-0	0R 2 5 1 0 1 0 1 0 0	5 11 0 3 1 2 1 1 0 0	7 16 1 3 2 2 2 1 0	1 2 4 2 0 2 2 1 0	1 2 1 1 0 1 0 0 0	10 24 12 16 8 2 0 2 2	1 1 8 3 0 0 1 0 1	1 2 1 4 0 0 2 0 0 0	0 1 2 1 2 1 0 1 0	85 1 3 0 0 1 0 1 0	0 0 1 2 0 0 2 1 0 0	25 26 32 13 24 -5 11 -1 0	1 st Fi 3F Fi 2 nd Fi 3F GM Fi 3F	G% PT% F% G% PT% F% G% PT%	17-30 2-7 2-2 17-34 2-3 6-6 34-64 4-10 8-8	56.7 28.6 100 50.0 66.7 100 53.1 40.0
NO. 12 34 2 3 31 4 10 23 11 14 20 25	Name Keion Brooks Oscar Tshieb Sahvir Wheele TyTy Washing Kellan Grady Daimion Collir Davion Mintz Bryce Hopkins Dontaie Allen Brennan Cana Zan Payne Kareem Watki	we Fer Ggton Jr. G	Min 24:27 33:27 29:12 29:25 22:53 15:47 17:01 14:13 08:32 01:41 01:41	FG M-A 4-9 11-14 6-11 7-12 3-5 0-2 0-3 1-4 1-3 0-0 1-1	3P M-A 0-0 0-1 2-3 2-3 0-0 0-1 0-1 0-1 0-0 0-0	8-A 2-2 2-2 0-0 0-0 2-2 0-0 0-0 0-0 0-0 2-2	0R 2 5 1 0 1 0 1 0 0 0 0 0	5 11 0 3 1 2 1 1 0 0	7 16 1 3 2 2 2 1 0 0	1 2 4 2 0 2 2 1 0 0	1 2 1 1 0 0 0 0	10 24 12 16 8 2 0 2 0 4	1 1 8 3 0 0 1 0 1 0	1 2 1 4 0 0 2 0 0 0 0	0 1 2 1 2 1 0 1 0 1	85 1 3 0 0 0 1 0 1 0 0	0 0 1 2 0 0 2 1 0 0 0	25 26 32 13 24 -5 11 -1 0 0	1 st Fi 3F Fi 2 nd Fi 3F GM Fi 3F	G% PT% F% G% PT% F% G% PT%	17-30 2-7 2-2 17-34 2-3 6-6 34-64 4-10 8-8	56.7 28.6 100 50.0 66.7 100 53.1 40.0
NO. 12 34 2 3 31 4 10 23 11 14 20	Name Keion Brooks Oscar Tshiebi Sahvir Wheele TyTy Washing Kellan Grady Daimion Collin Davion Mintz Bryce Hopkins Dontaie Allen Brennan Cana Zan Payne Kareem Watkin	we Fer Ggton Jr. G	Min 24:27 33:27 29:12 29:25 22:53 15:47 17:01 14:13 08:32 01:41 01:41	FG M-A 4-9 11-14 6-11 7-12 3-5 0-2 0-3 1-4 1-3 0-0 1-1	3P M-A 0-0 0-1 2-3 2-3 0-0 0-1 0-1 0-1 0-0 0-0	8-A 2-2 2-2 0-0 0-0 2-2 0-0 0-0 0-0 0-0 2-2	0R 2 5 1 0 1 0 0 0 0 0 0 0	5 11 0 3 1 2 1 1 0 0 0	7 16 1 3 2 2 2 2 1 0 0 0	1 2 4 2 0 2 2 1 0 0	1 2 1 1 0 0 0 0	10 24 12 16 8 2 0 2 2 0 4	1 1 8 3 0 0 1 0 1 0	1 2 1 4 0 0 2 0 0 0 0 2	0 1 2 1 2 1 0 1 0 1	85 1 3 0 0 0 1 0 1 0 0	0 0 1 2 0 0 2 1 0 0 0	25 26 32 13 24 -5 11 -1 0 0	1 st Fi 3F Fi 2 nd Fi 3F GM Fi 3F	G% PT% F% G% PT% F% G% PT%	17-30 2-7 2-2 17-34 2-3 6-6 34-64 4-10 8-8	56.7 28.6 100 50.0 66.7 100 53.1 40.0
NO. 12 34 2 3 31 4 10 23 11 14 20 25 Team	Name Keion Brooks Oscar Tshiebi Sahvir Wheele TyTy Washing Kellan Grady Daimion Collin Davion Mintz Bryce Hopkins Dontaie Allen Brennan Cana Zan Payne Kareem Watkin	we Fer Ggton Jr. G	Min 24:27 33:27 29:12 29:25 22:53 15:47 17:01 14:13 08:32 01:41 01:41	FG M-A 4-9 11-14 6-11 7-12 3-5 0-2 0-3 1-4 1-3 0-0 1-1 0-0	3P M-A 0-0 0-0 0-1 2-3 2-3 0-0 0-1 0-1 0-0 0-0	M-A 2-2 2-2 0-0 0-0 2-2 0-0 0-0 0-0 2-2 0-0	0R 2 5 1 0 1 0 0 0 0 0 0	5 11 0 3 1 2 1 1 0 0 0 1 1 2	7 16 1 3 2 2 2 2 1 0 0 0 1	PF 1 2 4 2 0 2 2 2 1 0 0 1	1 2 1 1 0 0 0 0	10 24 12 16 8 2 0 2 2 0 4 0	1 1 8 3 0 0 1 0 1 0 0 0	1 2 1 4 0 0 2 0 0 0 0 2 0 0	0 1 2 1 2 1 0 1 0 0 1 0	8S 1 3 0 0 0 0 1 0 0 0 0 0 0 0 0 0 0 0	BA 0 0 1 2 0 0 2 1 0 0 0 0	25 26 32 13 24 -5 11 -1 0 0 0	1 st Fi 3F Fi 2 nd Fi 3F GM Fi 3F	G% PT% F% G% PT% F% G% PT%	17-30 2-7 2-2 17-34 2-3 6-6 34-64 4-10 8-8	56.7 28.6 100 50.0 66.7 100 53.1 40.0
NO. 12 34 2 3 31 4 10 23 11 14 20 25 Team	Name Keion Brooks Oscar Tshiebi Sahvir Wheele TyTy Washing Kellan Grady Daimion Collin Davion Mintz Bryce Hopkins Dontaie Allen Brennan Cana Zan Payne Kareem Watkin	we Fer Ggton Jr. G	Min 24:27 33:27 29:12 29:25 22:53 15:47 17:01 14:13 08:32 01:41 01:41	FG M-A 4-9 11-14 6-11 7-12 3-5 0-2 0-3 1-4 1-3 0-0 1-1 0-0	3P M-A 0-0 0-0 0-1 2-3 2-3 0-0 0-1 0-1 0-1 0-0 0-0 0-0 0-0	M-A 2-2 2-2 0-0 0-0 0-0 0-0 0-0 0-0 0-0 2-2 0-0 8-8	OR 2 5 1 0 1 0 0 0 0 0 4 14	5 11 0 3 1 2 1 1 0 0 0 1 2 2 7	TOT 7 16 1 3 2 2 2 1 0 0 0 1 6 41	1 2 4 2 0 2 2 2 1 0 0 1	1 2 1 1 0 1 0 0 0 0 1 0 7	10 24 12 16 8 2 0 2 2 2 0 4 0	1 1 8 3 0 0 1 0 1 0 0 0	1 2 1 4 0 0 2 0 0 0 0 2 0 12 cchm	0 1 2 1 2 1 0 1 0 0 1 0 0	85 1 3 0 0 0 0 1 0 0 0 0 0 0 0 0 0 0 0 0 0 0 0	BA 0 0 1 2 0 0 2 1 0 0 0 0 1 2 0 0 0 0 1 0 0 0 0 0 0 0 0 0 0 0 0 0	25 26 32 13 24 -5 11 -1 0 0 0	1 st Fi 3F Fi 2 nd Fi 3F GM Fi 3F	G% PT% F% G% PT% F% G% PT%	17-30 2-7 2-2 17-34 2-3 6-6 34-64 4-10 8-8	56.7 28.6 100 50.0 66.7 100 53.1 40.0
NO. 12 34 2 3 31 4 10 23 11 14 20 25 Team	Name Keion Brooks Oscar Tshiebs Sahvir Wheels Sahvir Wheels John Grady Kellan Grady Daimion Collin Davion Mintz Bryce Hopkim Dontaia Allen Brennan Cans Zan Payne Kareem Watkin	we fer Ggton Jr. G	Min 24:27 33:27 29:12 29:25 22:53 15:47 17:01 14:13 08:32 01:41 01:41	FG M-A 4-9 11-14 6-11 7-12 3-5 0-2 0-3 1-4 1-3 0-0 1-1 0-0	3P M-A 0-0 0-0 0-1 2-3 2-3 0-0 0-1 0-1 0-1 0-0 0-0 0-0 0-0 0-0	M-A 2-2 2-2 0-0 0-0 0-0 0-0 0-0 0-0 0-0 0-0	OR 2 5 1 0 1 0 0 0 0 0 4 14 14	DR 5 11 0 3 1 2 1 1 0 0 0 1 1 2 27	7 16 1 3 2 2 2 1 0 0 0 1 6 41	1 2 4 2 0 2 2 2 1 0 0 1 17	1 2 1 1 0 1 0 0 0 0 0 7	10 24 12 16 8 2 0 2 2 0 4 0	1 1 8 3 0 0 1 0 0 1 0 0	1 2 1 4 0 0 2 0 0 0 0 2 0 12 schm	0 1 2 1 2 1 0 0 1 0 0 1 0 0 1 0	85 1 3 0 0 0 1 0 0 1 0 0 0 0 0 0 0 0 0 0 0	BA 0 0 1 2 0 0 2 1 0 0 0 0 1 2 0 0 0 0 1 0 0 0 0 0 0 0 0 0 0 0 0 0	25 26 32 13 24 -5 11 -1 0 0 0	1 st Fi 3F Fi 2 nd Fi 3F GM Fi 3F	G% PT% F% G% PT% F% G% PT%	17-30 2-7 2-2 17-34 2-3 6-6 34-64 4-10 8-8	56.7 28.6 100 50.0 66.7 100 53.1 40.0
NO. 12 34 2 3 31 4 10 23 11 14 20 25 Team	Name Keion Brooks Oscar Tshieb Sahvir Wheele Sahvir Wheele Dairmion Collin Davion Mintz Bryce Hopkin Brennan Cana Zan Payne Kareem Walkin Is sest lead	we fer Ggton Jr. Gons s s ada ins MSM 3 (1 st 17:32)	Min 24:27 33:27 29:12 29:25 22:53 15:47 17:01 14:13 08:32 01:41 01:41 UK*	FG M-A 4-9 11-14 6-11 7-12 3-5 0-2 0-3 1-4 1-3 0-0 1-1 0-0	3P M-A 0-0 0-0 0-1 2-3 2-3 0-0 0-1 0-1 0-1 0-0 0-0 0-0 0-0 0-0 0-0	M-A 2-2 2-2 0-0 0-0 0-0 0-0 0-0 0-0 0-0 0-0	OR 2 5 1 0 1 0 0 0 0 0 4 14 14	DR 5 11 0 3 1 2 1 1 0 0 0 1 2 27	7 16 1 3 2 2 2 1 0 0 0 1 6 41 ISM	PF 1 2 4 2 0 2 2 2 1 0 0 1 1 17 UKY 22	1 2 1 1 0 1 0 0 0 0 0 7	10 24 12 16 8 2 0 2 2 2 0 4 0	1 1 8 3 0 0 1 0 0 1 0 0	1 2 1 4 0 0 2 0 0 0 0 2 0 12 echn	0 1 2 1 2 1 0 1 0 0 1 0 0	85 1 3 0 0 0 0 1 0 0 0 0 0 0 0 0 0 0 0 0 0 0 0	BA 0 0 1 2 0 0 2 1 0 0 0 0 1 2 0 0 0 0 1 0 0 0 0 0 0 0 0 0 0 0 0 0	25 26 32 13 24 -5 11 -1 0 0 0	1 st Fi 3F Fi 2 nd Fi 3F GM Fi 3F	G% PT% F% G% PT% F% G% PT%	17-30 2-7 2-2 17-34 2-3 6-6 34-64 4-10 8-8	56.7 28.6 100 50.0 66.7 100 53.1 40.0
NO. 12 34 2 3 31 4 10 23 11 14 20 Team Total	Name Keion Brooks Oscar Tshieb Sahvi Wheeli TyTy Washing Kelan Grady Darimon Collin Davion Mintz Bryce Hopkins Dontala Allen Brennan Care Kareem Walk I I I I I I I I I I I I I I I I I I I	we fer Ggton Jr. Gons s s ada ins MSM 3 (1 st 17:32)	Min 24:27 33:27 29:12 29:25 22:53 15:47 17:01 14:13 08:32 01:41 01:41	FG M-A 4-9 11-14 6-11 7-12 3-5 0-2 0-3 1-4 1-3 0-0 1-1 0-0	3P M-A 0-0 0-0 0-1 2-3 2-3 0-0 0-1 0-1 0-1 0-0 0-0 0-0 0-0 0-0	M-A 2-2 2-2 0-0 0-0 0-0 0-0 0-0 0-0 0-0 2-2 0-0 0-0	OR 2 5 1 0 1 0 0 0 0 0 4 14 14 m	DR 5 11 0 3 1 2 1 1 0 0 0 1 2 27	7 16 1 3 2 2 2 1 0 0 0 1 6 41 ISM 15 16	1 2 4 2 0 2 2 2 1 0 0 1 1 17 UKY 22 46	1 2 1 1 0 0 0 0 0 1 0 7	10 24 12 16 8 2 0 2 2 2 0 4 0	1 1 8 3 0 0 1 0 1 0 0 0 0 T5 T6	1 2 1 4 0 0 2 0 0 0 0 2 0 12 schn	0 1 2 1 2 1 0 0 1 0 0 1 0 0 1 0	85 1 3 0 0 0 1 0 0 1 0 0 0 0 0 0 0 0 0 0 0	BA 0 0 1 1 2 0 0 0 2 1 0 0 0 0 0 0 1 1 0 0 0 0	25 26 32 13 24 -5 11 -1 0 0 0	1 st Fi 3F Fi 2 nd Fi 3F GM Fi 3F	G% PT% F% G% PT% F% G% PT%	17-30 2-7 2-2 17-34 2-3 6-6 34-64 4-10 8-8	56.7 28.6 100 50.0 66.7 100 53.1 40.0
NO. 12 34 2 3 31 4 10 23 11 14 20 25 Team Tota Bigg	Name Keion Brooks Oscar Tshieb Sahvir Wheele Sahvir Wheele Dairmion Collin Davion Mintz Bryce Hopkin Brennan Cana Zan Payne Kareem Walkin Is sest lead	we fer Ggton Jr. Gons s s ada ins MSM 3 (1 st 17:32)	Min 24:27 33:27 52:15:47 17:01 14:13 06:32 01:41	FG M-A 4-9 11-14 6-11 7-12 3-5 0-2 0-3 1-4 1-3 0-0 1-1 0-0	3P MA 0-0 0-0 0-1 2-3 2-3 0-0 0-1 0-1 0-1 0-0 0-0 0-0 0-0 0-0	8-8 8-8 8-8 8-8 8-8	0R 2 5 1 0 1 0 0 0 0 0 4 14	DR 5 11 0 3 1 2 1 1 0 0 0 1 2 27	7 16 1 3 2 2 2 1 0 0 0 1 6 41 ISM	PF 1 2 4 2 0 2 2 2 1 0 0 1 1 17 UKY 22	1 2 1 1 0 0 0 0 0 1 0 7	10 24 12 16 8 2 0 2 2 0 4 0 0 80	1 1 8 3 0 0 1 1 0 0 0 0 15 To	1 2 1 4 0 0 0 2 0 0 0 0 2 cohn	0 1 2 1 2 1 0 0 1 0 0 0 1 0 0 0	85 1 3 0 0 0 1 0 0 1 0 0 0 0 0 0 0 0 0 0 0	BA 0 0 1 2 0 0 2 1 0 0 0 0 0 0 0 0 0 0 0 0 0	25 26 32 13 24 -5 11 -1 0 0 0	1 st Fi 3F Fi 2 nd Fi 3F GM Fi 3F	G% PT% F% G% PT% F% G% PT%	17-30 2-7 2-2 17-34 2-3 6-6 34-64 4-10 8-8	56.7 28.6 100 50.0 66.7 100 53.1 40.0

GAME FOUR
RV/NR OHIO AT #13/11 KENTUCKY

GAME FIVE ALBANY AT KENTUCKY GAME SIX
NORTH FLORIDA AT KENTUCKY

GAME SEVEN
CENTRAL MICHIGAN AT KENTUCKY

GAME EIGHT SOUTHERN AT KENTUCKY GAME NINE
NOTRE DAME AT KENTUCKY





THE STAT CREW SYSTEM Kentucky Combined Team Statistics (as of Nov 16, 2021) All games



RECORD:	OVERALL	HOME	AWAY	NEUTRAL
ALL GAMES	2-1	2-0	0-0	0-1
CONFERENCE	0-0	0-0	0-0	0-0
NON-CONFERENCE	2-1	2-0	0-0	0-1

					Total		3-Poi	nt	F-Thr	OW		Rebou	ınds									
##	Player	gp-gs	min	avg	fg-fga	fg%	3fg-fga	3fg%	ft-fta	ft%	off	def	tot	avg	pf	dq	а	to	blk	stl	pts	avg
34	Oscar Tshiebwe	3-3	91	30.3	24-39	.615	0-0	.000	7-9	.778	27	29	56	18.7	7	0	5	5	8	2	55	18.3
31	Kellan Grady	3-3	78	26.0	13-24	.542	9-16	.563	1-1	1.000	1	3	4	1.3	0	0	1	0	0	6	36	12.0
03	TyTy Washington Jr.	3-3	90	30.0	15-36	.417	2-6	.333	3-4	.750	0	7	7	2.3	6	0	8	6	0	3	35	11.7
02	Sahvir Wheeler	3-3	90	30.0	14-33	.424	3-6	.500	2-2	1.000	2	3	5	1.7	9	0	30	8	0	6	33	11.0
12	Keion Brooks Jr.	3-3	66	22.0	13-29	.448	2-7	.286	4-5	.800	3	8	11	3.7	3	0	1	5	2	0	32	10.7
10	Davion Mintz	3-0	58	19.3	6-15	.400	5-9	.556	1-2	.500	1	6	7	2.3	5	0	3	3	0	0	18	6.0
04	Daimion Collins	3-0	37	12.3	7-10	.700	0-1	.000	2-2	1.000	2	6	8	2.7	4	0	3	4	5	2	16	5.3
11	Dontaie Allen	2-0	19	9.5	4-8	.500	2-5	.400	0-0	.000	0	1	1	0.5	1	0	2	0	2	0	10	5.0
00	Jacob Toppin	1-0	23	23.0	2-6	.333	0-0	.000	0-0	.000	2	4	6	6.0	4	0	1	0	0	0	4	4.0
23	Bryce Hopkins	3-0	29	9.7	3-8	.375	0-1	.000	0-0	.000	0	3	3	1.0	3	0	0	1	1	1	6	2.0
20	Zan Payne	2-0	3	1.5	1-1	1.000	0-0	.000	2-2	1.000	0	0	0	0.0	0	0	0	0	0	1	4	2.0
55	Lance Ware	2-0	10	5.0	1-2	.500	0-0	.000	0-0	.000	1	1	2	1.0	2	0	0	1	1	0	2	1.0
14	Brennan Canada	2-0	3	1.5	0-0	.000	0-0	.000	0-0	.000	0	0	0	0.0	0	0	0	0	0	0	0	0.0
25	Kareem Watkins	2-0	3	1.5	0-0	.000	0-0	.000	0-0	.000	0	1	1	0.5	1	0	0	2	0	0	0	0.0
	Team										8	9	17									
	Total	3	600		103-211	.488	23-51	.451	22-27	.815	47	81	128	42.7	45	0	54	35	19	21	251	83.7
	Opponents	3	600		72-174	.414	14-53	.264	36-52	.692	27	59	86	28.7	34	-	27	39	14	23	194	64.7

TEAM STATISTICS	UK	OPP
SCORING	251	194
Points per game	83.7	64.7
Scoring margin	+19.0	-
FIELD ĞOALŠ-ATT	103-211	72-174
Field goal pct	.488	.414
3 POIŇT FĠ-ATT	23-51	14-53
3-point FG pct	.451	.264
3-pt FG made per game	7.7	4.7
FREE THROWS-ATT	22-27	36-52
Free throw pct	.815	.692
F-Throws made per game	7.3	12.0
REBOUNDS	128	86
Rebounds per game	42.7	28.7
Rebounding margin	+14.0	-
ASSISTS	54	27
Assists per game	18.0	9.0
TURNOVERS	35	39
Turnovers per game	11.7	13.0
Turnover margin	+1.3	-
Assist/turnover ratio	1.5	0.7
STEALS	21	23
Steals per game	7.0	7.7
BLOCKS	19	14
Blocks per game	6.3	4.7
ATTENDANČE	36681	18132
Home games-Avg/Game	2-18340	0-0
Neutral site-Avg/Game	-	1-18132

Score by Periods	1st	2nd	Totals
Kentucky	119	132	251
Opponents	96	98	194

	Date	Opponent		Score	Att.
1	11/9/21	vs #9/9 Duke	L	71-79	18132
2	11/12/21	ROBERT MORRIS	W	100-60	18454
2	11/16/21	MOUNT ST. MARY'S	W	80-55	18227

^{1 =} Champions Classic (Madison Square Garden | New York) 2 = The Kentucky Classic (Rupp Arena | Lexington, Ky.) * = Conference game



THE STAT CREW SYSTEM Kentucky Team Game-by-Game Comparison (as of Nov 16, 2021) All games



Opponent	1st	2nd	Score	Mar	Total FG	FG Pct	3-Pointers	3FG Pct	Free Throws	FT Pct	Rebounds	Assist	T/Over	Block	Steal	Fouls
#9/9 Duke	35/39	36/40	71-79	(8)	29-77/31-60	.377/.517	7-18/1-12	.389/.083	6-7/16-23	.857/.696	44/35 +9	15/8	13/9	3/5	4/9	20/15
ROBERT MORRIS	46/30	54/30	100-60	+40	40-70/23-61	.571/.377	12-23/7-22	.522/.318	8-12/7-8	.667/.875	43/24 +19	24/11	10/14	10/3	8/7	8/12
MOUNT ST. MARY'S	38/27	42/28	80-55	+25	34-64/18-53	.531/.340	4-10/6-19	.400/.316	8-8/13-21	1000/.619	41/27 +14	15/8	12/16	6/6	9/7	17/7

Note: Game totals are displayed in the format TEAM/OPPONENT for each category