
KENTUCKY 2021-22 MEN'S BASKETBALL



SCHEDULE

55 ALL-AMERICANS | 134 NBA DRAFT PICKS 8 NATIONAL CHAMPIONSHIPS | MOST WINS IN COLLEGE BASKETBALL | 49 SEC TITLES | 31 SEC TOURNAMENT CHAMPIONSHIPS |

UALBANY (0-4) at #10/13 KENTUCKY (3-1)

Monday, Nov. 22 • 7 p.m. • Rupp Arena at Central Bank Center (20,500) • Lexington, Ky. #TGT #BuiltDifferent #LaFamilia • @KentuckyMBB 💙 🚯 🞯

THE MATCHUP

	Series Breakdown	Λ
	Overall - UK, 1-0	
	in Lexington - UK, 1-0	
	Calipari vs. UA - 1-0	
51	Killings vs. UK - 0-0	Ňe
	Current UK streak - W1	
		-

Dwayne Killings
Overall Record: 0-4
Record at UAlbany: 0-4
Overall Seasons: 1st
at UAlbany: 1st

BY THE NUMBERS

*on-court record

2,330	All-time victories, the most in the NCAA
49	SEC regular-season titles in program history
9	Upperclassmen on roster, most in Calipari era
4	Wildcats averaging double figures in points

TALE OF THE TAPE

UK	STAT	UA
82.0	Points Per Game	59.3
63.2	Opp. Pts. Per Game	70.3
45.2	Rebounds PG	30.8
+19.5	Rebound Margin	-6.5
17.0	Assists PG	8.5
5.3	Blocks PG	3.3
5.8	Steals PG	8.3
.487	FG Pct.	.394
.402	Opp. FG Pct.	.441
.388	3-Pt. FG Pct.	.278
.286	Opp. 3-Pt. FG Pct.	.308
.864	FT Pct.	.707

A UK WIN WOULD ...

- Be Kentucky's fourth straight
- Improve the Wildcats' record to 192-17 at home under John Calipari
- Be five straight victories at Rupp Arena dating back to last season
- Push Kentucky's record to 279-55 vs. Associated Press unranked competition under Calipari
- Keep the Wildcats a perfect 11-0 against teams comprising the American East

LAST GAME'S STARTERS





Second in the country with 8.5 assists per game | Preseason All-SEC First Team (media/coaches) | Bob Cousy Award preseason watch list | Led the SEC in assists per game (7.4) as a sophomore | Set Georgia's single-season assists mark



TYTY WASHINGTON JR. 6-3 • 197 • GUARD • FRESHMAN PHOENIX | AZ COMPASS PREP

SEC Freshman of the Week | Tied for team lead with 13.8 points per game | Posted 20 points, 12 rebounds and five assists in win over Ohio | Consensus five-star prospect | No. 14 overall player in 2021 class by Rivals and ESPN



KELLAN GRADY 6-5 • 205 • GUARD • GRADUATE BOSTON | DAVIDSON COLLEGE

Team-best nine 3s on 52.9% 3-point shooting | Preseason All-SEC Second Team (media/coaches) | Jerry West Award preseason watch list | Second-most returning points in college basketball (2.002) | Four-time All-Atlantic 10 pick



STATISTICAL LEADERS

UK Tshiebwe/Washington

UA Matt Cerruti

UA

UA

IIΔ

UA

UK

UΑ

UK

UA

UK Oscar Tshiebwe

Justin Neelv

UK Sahvir Wheeler

UK Grady/Wheeler

UK Oscar Tshiebwe

Three tied

UK Kellan Grady

UA Matt Cerruti

Daimion Collins

De'Vondre Perry

Jamel Horton

Jamel Horton

POINTS PER GAME

REBOUNDS PER GAME

ASSISTS PER GAME

STEALS PER GAME

BLOCKS PER GAME

3-POINTERS

FIELD-GOAL PERCENTAGE

FREE-THROW PERCENTAGE

KEION BROOKS JR. 6-7 • 210 • FORWARD • JUNIOR FORT WAYNE, IND. | LA LUMIERE SCHOOL

Double-figure scoring over the last three games, including 22 points vs. Ohio | Averaging 13.5 points, 4.8 rebounds per game | Preseason All-SEC Second Team (media/coaches) | Averaged 10.3 points, team-high 6.8 rebounds last season



13.8

12.3

16.5

6.3

8.5

2.5

1.5

1.8

2.0

0.8

9

9

727

500

1.000

1.000

OSCAR TSHIEBWE 6-9 • 255 • FORWARD • JUNIOR

LUBUMBASHI, D.R. OF THE CONGO | WEST VIRGINIA UNIV. Averaging team bests in points (13.8), rebounds (16.5) and blocks (2.0) | 20 rebounds vs. RMU set UK Rupp Arena record | Preseason All-SEC Second Team (media/coaches) | Kareem Abdul-Jabbar preseason watch list

NEED TO KNOW

Oscar Tshiebwe leads the nation in rebounding with 16.5 boards per game and in offensive rebounding percentage at 34.7%. He has grabbed double-figure boards in all four games

With an influx of transfers, key returners and an extra season of eligiblity due to the COVID-19 pandemic, this UK team returned more NCAA Division I minutes (13,385) than any other team in program history (minutes statistics through the 1964-65 season)

The Wildcats were picked to win the SEC regular-season title. UK has won 49 all-time regular-season SEC crowns and six under John Calipari

Tshiebwe, Keion Brooks Jr. and TyTy Washington Jr. were named to the All-Kentucky Classic Team. Tshiebwe was the MVP

Kentucky had a plus-36 rebounding margin against Ohio, the best mark in the Calipari era and the school's best since 1998

0	стов	ER			
29	10/11	-/-	^KENTUCKY WESLEYAN	SECN	W, 95-72
N	OVE	MBE	R		
5	10/11	-/-	^ MILES COLLEGE	SECN	W, 80-71
9	10/11	9/9	vs. Duke ¹	ESPN	L, 79-71
12	10/11	-/-	ROBERT MORRIS ²	SECN	W, 100-60
16	13/11	-/-	MOUNT ST. MARY'S ²	SECN	W, 80-55
19	13/11	RV/-	OHIO ²	SECN	W, 77-59
22	10/13	-/-	UALBANY	SECN+	7 p.m.
26	10/13	-/-	NORTH FLORIDA	SECN	7 p.m.
29	-/-	-/-	CENTRAL MICHIGAN	SECN+	7 p.m.
D	ECEN	/IBE	R		
7	-/-	-/-	SOUTHERN ³	SECN	7 p.m.
11	-/-	-/-	at Notre Dame	ESPN	5:15 p.m.
18	-/-	-/-	vs. Ohio State ⁴	CBS	5:15 p.m.
22	-/-	-/-	LOUISVILLE	ESPN	6 p.m.
29	-/-	-/-	MISSOURI*	SECN	7 p.m.
31	-/-	-/-	HIGH POINT	SECN	Noon
JA	ANUA	RY			
4	-/-	-/-	at LSU*	ESPN	7 p.m.
8	-/-	-/-	GEORGIA*	SECN	6 p.m.
11	-/-	-/-	at Vanderbilt*	ESPN/2	7 p.m.
15	-/-	-/-	TENNESSEE*	ESPN	1 p.m.
19	-/-	-/-	at Texas A&M*	SECN	8:30 p.m.
22	-/-	-/-	at Auburn*	CBS	1/1:30 p.m.
25	-/-	-/-	MISSISSIPPI STATE*	ESPN	9 p.m.
29	-/-	-/-	at Kansas⁵	ESPN	6 p.m.
F	EBRU	ARY			
2	-/-	-/-	VANDERBILT*	SECN	7 p.m.
5	-/-	-/-	at Alabama*	ESPN/2	8 p.m.
8	-/-	-/-	at South Carolina*	ESPN/2	7 p.m.
12	-/-	-/-	FLORIDA*	ESPN/2	4 p.m.
15	-/-	-/-	at Tennessee*	ESPN/2	9 p.m.
19	-/-	-/-	ALABAMA*	CBS	1 p.m.
23	-/-	-/-	LSU*	ESPN/2	9 p.m.
26	-/-	-/-	at Arkansas*	CBS	2 p.m.
IV	IARCI	H			
1	-/-	-/-	OLE MISS*	ESPN/2	7 p.m.
-					

All times Eastern | *SEC conference game | HOME GAMES IN CAPS | ^Exhibition Champions Classic (New York | Madison Square Garden)

² The Kentucky Classic (Rupp Arena | Lexington, Ky.)

³ Unity Series (Rupp Arena | Lexington, Ky.) CBS Sports Classic (T-Mobile Arena | Las Vegas)

-/- at Florida*

5 -/-

⁵ Big 12/SEC Challenge (Allen Fieldhouse | Lawrence, Kan.)

⁶ SEC Tournament (Bridgestone Arena | Nashville, Tenn.)

BROADCAST INFO

TELEVISION Play-by-play: Dave Neal Analyst: Joe Kleine

HOME RADIO Play-by play: Tom Leach Analyst: Mike Pratt

SATELLITE RADIO Sirus: 158 XM· 190 SXM App: 961

@KentuckvMBB



CBS

2 p.m.

Five tied

Three tied





TV CHART





POLLS, STATS, MEDIA INFO

2.2 Lun. 2.3 Lun. 2.3 Lun. 2.4			Week	ly Med	ia Sch	edule	all times	ET unless inc	licated otherwise
EXCIDENCIPIE TO THE POILSThe definition of the properties	22 Mon.	23 _{Tue.}	24 _{Wed} .	25TH	nu.	26 Fri.			
Fire Linde Scolated Press Top 2.5 USA Today Coaches Poll Team Ranking Image: Solate Sol	vs. UAlbany 7 p.m. SEC Network+ Rupp Arena	, John Calipari Show 7 p.m.	and players 11 a.m.	No media avail	ability				
VectorVectorVectorSect	Communicati	ons & PR Staff		The F	Polls		UK in the F	Rankin	igs
Rebunds the Using the U	Director Cell - 859.6 Email - eric. Deb Michael Associate D Cell - 859.5 Email - eric. Deb Michael Associate D Cell - 859.5 Email - deb. Medicalan CREDENTIAL REQUESTS Requests for single-game cred the deadline date and close fitw sportssystems.com/Kentucky. CREDENTIAL CRITERIA The University of Kentucky's or away even is determined by the following: Priority is given to o household reach/un Additional considera original content geom employees of the ou outlet and the journ Additional considera or other and, also is C Professionalism, wh conduct at games, p social media, etc. Being granted credentials at a request to meeting the criteria Being granted credentials at a right to deny or revoke credent dentialing also is dependent or INTERVIEW POLICES-GENER	19.0944 lindsey@uky.edu DOPCE irector 59.5781 .moore@uky.edu Formation entials will open 14 days prior to e days prior to game day online at decision to issue credentials to a of covering a UK basketball home ra variety of factors. They include utlets based on circulation size/ igue site visitors tion is based on amount of erated, number of full-time tlet, length of existence of the alist experience of the reporter(s) tcky media sessions, including rtunities and the intention/ability s at Kentucky both at home and considered ich includes is not limited to ress conferences, practices, on nother institution/event does not a for the University of Kentucky. one UK event does not guarantee the University of Kentucky. Set Low discretion. Cre- rs pace availability. EAL	Week of Nov 1. Gonzaga (55) 2. UCLA (5) 3. Purdue (1) 4. Kansas 5. Duke 6. Baylor 7. Villanova 8. Texas 9. Memphis T10. Kentucky 10. Alabama 12. Houston 13. Arkansas 14. Illinois 15. Tennessee 16. St. Bonaventure 17. Arizona 18. BYU 19. Auburn 20. Michigan 21. Seton Hall 22. UConn 23. Florida 24. Southern Cal 25. Xavier Receiving Votes: Oregon Virg State, North Carolina, Indiana Marquette, Colorado State, M Tech, Iowa, LSU, Florida State, M Tech, Iowa, LSU, Florida State, M	inia Tech, Ohio Michigan State, aryland, Texas Mississippi	Wee 1. Gonzaga 2. UCLA (2 3. Kansas 4. Purdue 5. Baylor 6. Duke 7. Villanov 8. Texas 9. Alabama 10. Memp 11. Houstoc 12. Arkans T13. Michi 15. Illinois 16. St. Bon 17. Tennes 18. BYU 19. Arizons 10. Seton I 20. Seton I 21. UConn 22. Auburn 23. Oregor 24. Florida 25. Souther Receiving voto Texas Tech, Mindiana, Mary quette, Loyola Utah State, W	ek of Nov. 22 (30) (30) a a a a bis in as icky gan aventure see a Hall i i rn Cal es: Ohio State, Texas Tech, chigan, North Carolina, Xavier, and, Florida State, Iowa, Mar- -Chicago, LSU, Colorado State, st Virginia, North Carolina, Take, rest Virginia, North Carolina, Virginia, Carolina, Virginia, Virginia, Virginia, North Carolina, Virginia, Vi	Category Stat Scoring 82.0 Scoring Defense 63.3 Scoring Margin +18. Free-Throw % .864 Field-Goal % .487 Field-Goal % .467 Steid FG % .388 3-Point FG % .388 3-Point FG % .286 Rebounding Margin +19. Blocks Per Game 5.3 Assists Per Game 7.0 Turnover Margin -1.5 Assist-to-TO Ratio -1.5 Def. Rebs. Per Game 2.88 Def. Rebs. Per Game 2.83 Def. Rebound % .782 Off. Rebound % .782 Obte-Doubles/Tshiebwe	Since 2 (1975) Since 2 (1975)	th [67th] th [100th] th [100th] th [57th] st [5th] th [57th] th [56rd] 2th [131st] th [56th] 4th [93rd] td [24th] st st [5th] th [57th] 4th [51st] 2th [258th] 3th [237th] th [54th] nd [13th] th [64th] nd [13th] th [64th] nd [13th] th [247th] SEC [NCAA] 7th [93rd] 1st [2nd] T4th [55th] 1st [25th] T3rd [T59th] T3rd [T59th] T3rd [T59th] T3th [15th] 1sth [27ch] 4th [269th] 13th 13th 13th 13th 13th 13th 13th
Team SEC Record Overall Record Games Back Alabama 0-0 (.000) 4-0 (1.000) - LSU 0-0 (.000) 4-0 (1.000) - LSU 0-0 (.000) 4-0 (1.000) - User retrieves, but her hy must be scene unders at least one dia. LSU 0-0 (.000) 4-0 (1.000) - Cortest Time TV Network Variable to all UK media. UK will accept requests for player Texas A&M 0-0 (.000) 3-0 (1.000) - Carch Lond Calipari will mee the media at least nee a week in the Memorial Coliseum Media Room. Arkansas 0-0 (.000) 3-0 (1.000) - FlereHone FLAYER INTERVIEWS Florida 0-0 (.000) 3-0 (1.000) - Tuesday, Nov. 23 Verticet by the physice karms and coach telephone numbers will not buic Relations Florida 0-0 (.000) 3-0 (1.000) - Hississippi State 0-0 (.000) 3-0 (1.000) - Tuesday, Nov. 23 Vedired state Vent normbers of the media Carceit and the coling off period, during which retries a cooling off period, during which retries a cooling off period, during which retries a cooling off period, during which retries acooling off period, during which retries acooling off period, during	staff members must be arrang and Public Relations office. Me or coach directly.	ed through the Communications dia should never contact a player		SEC Sta	ndinar		Rebounds Per Game/Tshiebwe	16.5 2.3	1st [1st] T14th [240th]
Alabama0-0 (.000)4-0 (1.000)-ContestTimeTV Networklosed to the media.LSU0-0 (.000)4-0 (1.000)-LSUD-0 (.000)-AlabamaD-0 (.000)AlabamaD-0 (.000)AlabamaD-0 (.000)AlabamaD-0 (.000)No.22No.22DNo.22DDD-No.24DDDDD-No.24DDDDDDDDDDDDDDDDD </th <th>other team quarters are private not permitted in these areas un university personnel.</th> <th>e team areas. Media members are iless accompanied by appropriate</th> <th></th> <th>SEC Record</th> <th>Overall F</th> <th></th> <th></th> <th>n the</th> <th></th>	other team quarters are private not permitted in these areas un university personnel.	e team areas. Media members are iless accompanied by appropriate		SEC Record	Overall F			n the	
layer interviews are conducted pregame weekly and will be valiable to all UK media. UK media. UK media. UK media WK mill acept requests for he media at least ince a week in the Memorial Coliseum Media Room.Texas A&M0-0 (.000)4-0 (1.000)-Albony at Kins W stochsmin2 p.m.SEC Network SC NetworkCalifornia vs. Biord availability.California vs. Beordia at least ince a week in the Memorial Coliseum Media Room.Tp.m.SEC NetworkSEC NetworkCalifornia vs. Florida cach John Calipari vill meet with members of the media at least ince a week in the Memorial Coliseum Media Room.Tp.m.SEC NetworkCalifornia vs. Florida calipari vill meet with members of the media at least ince a week in the Memorial Coliseum Media Room.Florida0-0 (.000)3-0 (1.000)-Auburn0-0 (.000)3-0 (1.000)-Tuesday, Nov. 23 Wofford at South Carolina7 p.m.SEC NetworkELEPHONE PLAYER INTERVIEWS liephone. The Communications and Public Relations iffice will arrange for telephone interviews are avange for telephone enterviews are avange for telephone interviews are avange for telephone interviews are avange for telephone interviews are avange for telephone interviews are avandled on a case-by-case basis.Sp.m.ESPN/2 2.30 p.m.ESPN/2 2.30 p.m.Sp.m.ESPN/2 2.30 p.m.Sp.m.SEC NetworkOlowing cach clajari conducti his postgame press onference while a player speaks to the UK Sports Network.O-0 (.000)3-1 (.750)-Thursday, Nov. 26 Tennessee Tech at TennesseeSp.m.SEC NetworkOlowing cach clajari conducti his postgame press onference while a				, ,	•		Contest		TV Network
Coach John Calipari will meet with members of the media at least nnce a week in the Memorial Coliseum Media Room.Auburn0-0 (.000)3-0 (1.000)-Calimonia vs. Runsas State9 pm.ESNPNEWSSame-day shoot-arounds are closed to the media.Florida0-0 (.000)3-0 (1.000)-Tuesday, Nov. 23Wofford at South Carolina7 p.m.SEC NetworkVient on members of the media.Florida0-0 (.000)3-0 (1.000)-Tuesday, Nov. 24UConn vs. Auburn2:30 p.m.ESNPNEWSVanders of the media.Mississippi State0-0 (.000)3-1 (.750)-Tursday, Nov. 25-Vanderbilt at Pittsburgh9 p.m.ACC Network9:30 p.m.ESPN/2Vanderbilt at Pittsburgh9 p.m.ACC NetworkVanderbilt retriews are handled on a case-by-case basis.Ole Miss0-0 (.000)3-1 (.750)Tursday, Nov. 25Nots of the red age and ress. Approximately 10 minutesMissouri0-0 (.000)2-1 (.667)-Tursday, Nov. 26AuburnSEC NetworkVanderbilt0-0 (.000)2-1 (.667)Mississipi Valley State at Ole Miss3 p.m.SEC NetworkAuburnSEC NetworkVanderbilt0-0 (.000)2-1 (.667)Mississipi Valley State at Ole Miss3 p.m.SEC NetworkAuburn	Player interviews are conduct available to all UK media. UK	will accept requests for player	Texas A&M	0-0 (.000)	4-0 (1.00	0) -	Texas A&M vs. Wisconsin <i>Albany at Kentucky</i> Virginia vs. Georgia Belmont at LSU	7 p.m. 7 p.m. 8 p.m.	SEC Network+ ESPNU SEC Network+
FIORIDA 0-0 (.000) 3-0 (1.000) - Wofford at South Carolina 7 p.m. SEC Network ELEPHONE PLAYER INTERVIEWS Mississippi State 0-0 (.000) 3-0 (1.000) - Wofford at South Carolina 7 p.m. SEC Network Mississippi State 0-0 (.000) 3-0 (1.000) - Wofford at South Carolina 7 p.m. SEC Network Visatis Individual player and coach telephone numbers will not be iven to members of the media. Mississippi State 0-0 (.000) 2-0 (1.000) - Wofford at South Carolina 7 p.m. SEC Network Visatis Individual player and coach telephone numbers will not be iven to members of the media. Mississippi State 0-0 (.000) 3-1 (.750) - UConn vs. Auburn 2:30 p.m. ESPN/2 Vanderbilt at Pittsburgh 9 p.m. ACC Network Ole Miss 0-0 (.000) 3-1 (.750) - Thursday, Nov. 25 Ole Miss 0-0 (.000) 3-1 (.750) - Mississippi State 9:30 p.m. CBS Sports Vonderbilt 0-0 (.000) 2-1 (.667) - Thursday, Nov. 26 Tennessee Tech at Tennesse 3 p.m. SEC Network Voinderbilt 0-0 (.000)				. ,					
Halss. Individual player and cost fuelephone numbers with not be soft media. Tennessee 0-0 (.000) 2-0 (1.000) - UConn vs. Auburn 2:30 p.m. ESPN View to members of the media. Vaderbilt at Pittsburgh 9 p.m. ACC Network View to members of the media. Vaderbilt at Pittsburgh 9 p.m. ACC Network View to members of the media. Vaderbilt at Pittsburgh 9 p.m. ACC Network View to members of the media. Vaderbilt at Pittsburgh 9 p.m. ACC Network View to members of the media. Vaderbilt at Pittsburgh 9 p.m. ACC Network View to members of the media. Vaderbilt at Pittsburgh 9 p.m. ACC Network View to members of the media. Vaderbilt at Pittsburgh 9 p.m. ACC Network View to members of the media. Vaderbilt at Pittsburgh 9 p.m. ACC Network View to members of the media. Vaderbilt 0-0 (.000) 3-1 (.750) - Thursday, Nov. 26 View to members of the media. Missouri 0-0 (.000) 2-1 (.667) - Thursday Valley State at Ole Miss 9 p.m. SEC Network Vollowing Coach Calipari conducts his postgame press Mi	TELEPHONE PLAYER INTERVI	IEWS		, ,	•		Wofford at South Carolina	7 p.m.	SEC Network+
Interview by the problem the cooling-off period, selected UK players Ole Miss 0-0 (.000) 3-1 (.750) - Alabama vs. lona 5 p.m. ESPN/2 Ole Miss 0-0 (.000) 3-1 (.750) - Alabama vs. lona 5 p.m. ESPN/2 Other special requests are handled on a case-by-case basis. South Carolina 0-0 (.000) 3-1 (.750) - Alabama vs. lona 5 p.m. CBS Sports Oling each game, there is a cooling-off period, during which ine the players shower and dress. Approximately 10 minutes for the game ends, Coach Calipari conducts his postgame press onference while a player speaks to the UK Sports Network. 3 p.m. SEC Network Ollowing Coach Calipari's press conference in the Rupp Arena therview room and the cooling-off period, selected UK players Georgia 0-0 (.000) 2-2 (.500) - North Florida at Kentucky 7 p.m. SEC Network All times Easter	basis. Individual player and coa given to members of the media Players are instructed not to co	ch telephone numbers will not be a. nduct interviews when contacted					UConn vs. Auburn Vanderbilt at Pittsburgh		ESPN ACC Network
OSTGAME INTERVIEWS Oldowing each game, there is a cooling-off period, during which ime the players shower and dress. Approximately 10 minutes for the game ends, Coach Calipari conducts his postgame press onference while a player speaks to the UK Sports Network. O-O (.000) 2-1 (.667) - Thursday, Nov. 26 Vanderbilt O-O (.000) 2-1 (.667) - Tennessee Tech at Tennessee 3 p.m. SEC Network ollowing Coach Calipari conducts his postgame press Vanderbilt O-O (.000) 2-1 (.667) - Morth Florida at Kentucky 7 p.m. SEC Network ollowing Coach Calipari's press conference in the Rupp Arena nerview room and the cooling-off period, selected UK players O-O (.000) 2-2 (.500) - Wichita State at Missouri 9 p.m. SEC Network	office will arrange for telephor venient for the student-athlete	ne interviews at a time most con-	Ole Miss	0-0 (.000)	3-1 (.750) -	Alabama vs. Iona		
Onlowing each game, there is a cooling-origination general dress. Approximately 10 minutes All times Easter Onlowing each game, there is a cooling-origination general dress. Approximately 10 minutes Approximately 10 minutes Mississippi Valley State at Ole Miss 4 p.m. SEC Network Penn State vs. LSU 7 p.m. Vanderbilt 0-0 (.000) 2-1 (.667) - North Florida at Kentucky 7 p.m. SEC Network Solowing Coach Calipari's press conference in the Rupp Arena Georgia 0-0 (.000) 2-2 (.500) - Nichtig Coach Calipari's press conference in the Rupp Arena All times Easter All times Easter All times Easter	POSTGAME INTERVIEWS	· .					-	3 n m	SEC Network
onowing Coach Caliparis press conference in the Kupp Arena All times Easter	Following each game, there is a time the players shower and a after the game ends, Coach Cal conference while a player spea	dress. Approximately 10 minutes ipari conducts his postgame press ks to the UK Sports Network.	Vanderbilt	0-0 (.000)	2-1 (.667) -	Mississippi Valley State at Ole Miss Penn State vs. LSU North Florida at Kentucky	4 p.m. 7 p.m. 7 p.m.	SEC Network+ CBS Sports <i>SEC Network</i>
	Following Coach Calipari's pre interview room and the coolin are available in the interview ro	g-off period, selected UK players	JEUIgia	0-0 (.000)	2-2 (.300) - through games on Nov. 19			All times Eastern

ב ה



Honoring the Cats

Keion Brooks Ir.

- Kentucky Classic All-Tournament Team
- Naismith Trophy Preseason Watch List
- Preseason All-SEC Second Team (Media/ Coaches)

Kellan Grady

- John R. Wooden Award Preseason Watch List
- Naismith Trophy Preseason Watch List
- Lute Olson Award Preseason Watch List
- Jerry West Award Preseason Watch List
- Preseason All-SEC Second Team (Media/ Coaches)

Oscar Tshiebwe

- Kentucky Classic MVP
- ESPN Preseason Top 25 List
- Kareem Abdul-Jabbar Award Preseason Watch List
- Preseason All-SEC Second Team (Media/ Coaches)

TyTy Washington Jr.

- SEC Freshman of the Week (Nov. 22)
- Kentucky Classic All-Tournament Team
- John R. Wooden Award Preseason Watch List
- Naismith Trophy Preseason Watch List
- Lute Olson Award Preseason Watch List 247Sports Preseason Freshman
- All-America Team

Sahvir Wheeler

- Bob Cousy Award Preseason Watch List
- Preseason All-SEC First Team (Media/ Coaches)

Miscellaneous Stats

Charges Drawn

Kellan Grady - 1 Jacob Toppin - 1 TyTy Washington Jr. - 1

First Sub

Daimion Collins - 3 Jacob Toppin - 1 5-Second Violations

Forced by Kentucky - 0 Forced by Opponent - 0

10-Second Violations Forced by Kentucky - 0

Forced by Opponent - 0

Shot-Clock Violations Forced by Kentucky - 3 Forced by Opponent - 2

Tipoffs (including OT) Won by Kentucky - 2 Won by Opponent - 2

3-Point Plays

Keion Brooks Jr. - 1 Kellan Grady - 1 Oscar Tshiebwe - 1 TvTv Washington Jr. - 1 Sahvir Wheeler - 1

4-Point Plays

Wildcats in Midst of Seven-Game Home Stand

- After limited attendance in 2020-21 due to the COVID-19 pandemic, Big Blue Nation will have plenty of opportunities to see the Wildcats in person over the next month with a seven-game home stand.
- Monday vs. UAlbany will mark the fourth game in that stretch after Kentucky opened the season in New York vs. Duke.
- The seven-game home stand is not all that uncommon in the John Calipari era and not even the longest home stretch. The 2014-15 and 2019-20 teams both played eight-game home stands. They were building blocks that led to Southeastern Conference regular-season championships. The presence of Big Blue Nation made a difference during Kentucky's strong second-half run vs. Ohio. Attendance was announced at a season-high 19.045
- "Just to be out there was like having like an extra player out there," Davion Mintz said. "These people really care about us and we can feel the energy and it just goes straight out to the court."
- UAlbany enters Monday in search of its first win after starting the season with four straight losses. Matt Cerruti and Justin Neely lead the Great Danes. Cerruti paces the squad in scoring at 12.3 points per game, while Neely leads in rebounding with 6.3 boards per game.
- The schools have met just one time before, a 78-65 win by the Wildcats at Rupp Arena on Nov. 13, 2015. UAlbany head coach Dwayne Killings played for Kentucky's Bruiser Flint in Flint's final season as the head coach at UMass, in the 2000-01 season, and was a ball boy for UMass when Calipari was the head coach in Amherst. Massachusetts.

Kentucky Rallies Past Ohio

- Keion Brooks Jr. wasn't surprised that Ohio challenged No. 13/11 Kentucky on Friday night. It took his 22-point game to spark the Wildcats to a 77-59 victory.
- "They're a good team," Brooks said of Ohio (3-1). "We expected them to be good and that was our focus coming into the game, this is a quality team and if we didn't play well, they can beat us. We knew they could beat us if we didn't come ready."
 - Kentucky coach John Calipari said it served as a learning experience for his squad.

"That team — I almost thought what in the world did I do, playing these guys," he said. "You need tune-ups, you need tune-up games and some teams only play tune-up games. We don't. We do have tune-ups and we have to have them on the schedule, but this game really showed us something.'

- Freshman guard TyTy Washington Jr. added career-highs with 20 points and 12 rebounds for Kentucky, while Davion Mintz scored 12 points and Sahvir Wheeler had 11
- Ben Vander Plas finished with a team-high 19 points and six rebounds for Ohio, followed by Jason Carter with 15 points and Mark Sears with 10
- The Wildcats used a big second half to fend off the Bobcats, who led for most of the first half. Brooks set the tone by scoring eight of the Wildcats' first 10 points after halftime.
- Kentucky was without leading scorer and rebounder Oscar Tshiebwe in the first half because he picked up two fouls in the first two minutes. But Kentucky outrebounded the Bobcats 26-19 in the first half and limited Ohio to just one shot on most possessions with 19 defensive rebounds.
- In Kentucky's first three games, Tshiebwe averaged 18.3 points and 18.7 rebounds per game, including 20 boards in each of the first two contests. On Friday, he did not score, but had 10 rebounds. "He (didn't care) about scoring," Calipari said. "He just goes (back in the game) and chases down balls."

Ohio (3-1) made five of its first six field goals and built a 22-14 lead before Kentucky rallied and led 40-38 at halftime.

The Bobcats made five 3-pointers in the first half, paced by Vander Plas' three 3-pointers and 13 first-half points. Ohio ranked 10th in the nation in 3-point field goals with an average of 12 per game in its first three games. The Bobcats made eight against the Wildcats.

- It was the final game for Kentucky in the Kentucky Classic, a multi-team event. The Wildcats went 3-0
- Tshiebwe, Brooks and Washington were named to the All-Kentucky Classic Team. Tshiebwe was tabbed the MVP after averaging 12.7 points and 15.3 rebounds during the three games, Brooks averaged 15.0 points and 5.3 rebounds, and Washington averaged 15.3 points and 6.0 rebounds during the event
- Kentucky dominated the rebounding 53-17 for a plus-36 margin, leading to a 17-6 advantage on second-chance points. The plus-36 margin was not only the most of the Calipari era, surpassing a plus-31 margin vs. NJIT on Nov. 14, 2015, it's the largest rebounding margin since the Wildcats outrebounded Vanderbilt by 39 (57-18) on Jan. 3, 1998, in a 71-62 win
- UK made 16 of 17 at the foul line
- Tied at 48 with 14:07 remaining, Kentucky went on a 29-9 run for a 77-57 lead. Ohio did not get a 2-point basket or free throw for 14 minutes before ending the game with a breakaway dunk
- · According to ESPN Stats & Info, Washington became the third Wildcat under Calipari to amass at least 20 points, at least 10 rebounds and at least five assists in a game, joining Isaiah Briscoe and James Young

'Big O' Making Big Impression on the Boards

When Oscar Tshiebwe told everyone before the season that his goal was to average 20 rebounds per game, it was understandable for everyone to chuckle and chalk it up to a little hyperbole.

- "We all laughed," teammate Davion Mintz said. "Like, c'mon man. Twenty rebounds?"
- Nobody -- most notably opponents -- is laughing now.

In his first two games, "Big O," as his teammates call him, snatched 20 rebounds vs. both No. 9/9 Duke and in the home-opening win against Robert Morris.

"Now, it's normal," Mintz said. "We're expecting him to get 20."

That might be a little unreasonable considering the attention the opposition is going to pay him after his start, but Tshiebwe's 16.5 rebounds per game leads the country. Bob Burrow's single-season record of 17.7 rebounds per game set during the 1954-55 season is officially something to watch as the season progresses.

"Everybody wants to do fancy, different things, but for me, rebounding means a lot," Tshiebwe said. "Rebounding can help your team to win the game. You give one more chance to your team. Since I figured it out, if I have to fight, I have to work for the rebound, I'm going to fight for that rebound like no one believes.'

Tshiebwe's focus on rebounding has paid dividends with second-chance scoring opportunities. He is tied for the team lead with a 13.8 scoring average despite going scoreless vs. Ohio because of a foul-plagued first half, and posted a double-doubles in the first three games.

- Some of Tshiebwe's absurd rebounding numbers include:
- His 56 rebounds in his first three games were the most by a Wildcat to start a career since at least 1956-57 (as far back as comprehensive box scores go)
- His 56 boards through the first three games were the third-most through three games over the past 25 seasons in all of college basketball, • behind only Kansas State's Michael Beasley (60, 2007) and Oklahoma's Blake Griffin (58, 2008)
- He is responsible for 36.5% of all of UK's rebounds thus far. Taking away team rebounds, that number jumps to 40.2%
 - · He became the first Wildcat with three straight double-doubles since PJ Washington did it in January and February of 2019 and the first UK



2021-22 Lead-Deficit Comparison

Opponent	Biggest Lead	Biggest Deficit	Biggest Run	Changes	Ties	Led	Trailed	Result
vs. Duke	1 (2nd)	15 (2nd)	11-0	8	2	2:07	35:46	L, 79-71
ROBERT MORRIS	44 (2nd)	-	11-0	0	0	39:43	0:00	W, 100-60
MOUNT ST. MARY	'S 31 (2nd)	3 (1st)	18-0	7	2	34:55	4:06	W, 80-55
ОНЮ	20 (2nd)	8 (1st)	9-0	6	8	17:09	17:05	W, 77-59
ALBANY								
NORTH FLORIDA								
CENTRAL MICHIG	AN							
SOUTHERN								
at Notre Dame								
vs. Ohio State								
LOUISVILLE								
MISSOURI*								
HIGH POINT								
at LSU*								
GEORGIA*								
at Vanderbilt*								
TENNESSEE*								
at Texas A&M*								
at Auburn*								
MISSISSIPPI STATE	*							
at Kansas								
VANDERBILT*								
at Alabama*								
at South Carolina	*							
FLORIDA*								
at Tennessee*								
ALABAMA*								
LSU*								
at Arkansas*								
OLE MISS*								
at Florida*								
BIGGEST/MOST	44	15	18-0	8	8	39:43	35:46	
TOTALS						93:54	56:57	

player with three straight to start a career since Julius Randle opened his Kentucky career with seven straight in the 2013-14 season

- With 24 points and 16 rebounds vs. Mount St. Mary's, he became the first Wildcat with at least 20 points and at least 15 rebounds in a game since Nick Richards posted 25 points and 15 boards vs. Fort Wayne on Nov. 22, 2017
- His 20 boards vs. Duke set a Champions Classic record and marked the most rebounds for any Wildcat in their debut
- When he snared 20 boards against Robert Morris, it tied for the most by a Kentucky player in Rupp Arena history (Chris Mills had 20 vs. Miami [Ohio] on Dec. 17, 1988, and Jared Prickett pulled down 20 vs. Arkansas on Feb. 9, 1994). Only LSU's Shaquille O'Neal has totaled more in Rupp Arena history. The Hall of Famer grabbed 21 boards vs. UK on Feb. 15, 1990.
- His 22 offensive rebounds tied Louisiana Tech's Paul Millsap for the most by an NCAA Division I player in any two-game span over the last 25 seasons
- He leads the nation in offensive rebounding percentage with a 34.7% clip. As a freshman in 2019-20 at West Virginia, Tshiebwe led the nation at 19.0%
- Despite sitting nearly the entire first half vs. Ohio with two early fouls, grabbed 10 boards in the second half to extend his double-digit rebounding streak to start the season to four games

Cleaning the Glass

With the aforementioned Oscar Tshiebwe leading the nation in rebounding, Kentucky is one of the top teams in the country on the boards.

Through games on Nov. 19, UK is fifth in the country in rebounding margin with a plus-19.5 average per game. The Wildcats have outrebounded all four of their opponents by at least nine boards in every game.

It's still very early in the season, but the best rebounding margin of the John Calipari era was plus-9.4 in 2013-14 and again in 2018-19.

Against Ohio, Kentucky outrebound the Bobcats by 36, the top rebounding margin of the Calipari era and the school's best since the Wildcats outrebounded Vanderbilt by 39 (57-18) on Jan. 3, 1998, in a 71-62 win

With Tshiebwe's nation-leading 34.7% offensive rebounding percentage, UK is 13th in the country in offensive rebounds per game with 16.5 per contest. The Wildcats have capitalized with the additional opportunities with 16.8 second-chance points per game.

And the Winner is ... Kentucky and Washington!

After earning Kentucky Classic All-Tournament team honors following a breakout week, TyTy Washington Jr. was named the Southeastern Conference Freshman of the Week on Monday. It is the first such honor of Washington's career, and the first accolade of the season for the Wildcats.

Washington averaged a team-high 18.0 points per game in two wins over Mount St. Mary's and Ohio. He also added 7.5 rebounds and 4.0 assists per game. The Phoenix native has increased his scoring output in every game of his career thus far.

Against Mount St. Mary's he poured in 16 points and drained two 3-pointers to go along with three assists. He followed that with 20 points and a gamehigh 12 rebounds for his first career double-double against Ohio. Washington dished out a career-high five assists and also recorded his first career block against the Bobcats.

According to ESPN Stats & Info, he is just the third player in the John Calipari era to record at least 20 points, at least 10 rebounds and at least five assists in a game, joining Isaiah Briscoe and James Young.

Washington's prowess on the boards helped UK to a plus-36 rebound margin against the Bobcats. That was the best for any Calipari-coached team and the best for a Kentucky team since a plus-39 margin on Jan. 3, 1998 against Vanderbilt.

Kentucky has dominated the weekly SEC awards under John Calipari. UK has won more SEC honors (111) than any school during the Calipari era, including 86 SEC Freshman of the Week honors and 25 SEC Player of the Week awards.

Wheeling and Dealing

The coaching staff challenged Sahvir Wheeler before the season to lead the nation in assists. It's early, but so far he's risen to the occasion.

Through games on Nov. 19 the Georgia transfer was second in the country with 8.5 assists per game. Wheeler dished out 10 in the opener vs. No. 9/9 Duke in the Champions Classic -- in addition to 15 points -- followed it up with 12 dimes in the win vs. Robert Morris and had eight assists and 12 points against Mount St. Mary's.

John Calipari will tell you he probably played Wheeler too many minutes in the opener vs. Duke. Wheeler clocked in 38 minutes that led to some late



miscues when he was fatigued. He ended up with seven turnovers vs. the Blue Devils with five in the second half, tainting what was otherwise a quality debut.

Wheeler cleaned up the mistakes in the regular-season home opener vs. Robert Morris with zero turnovers and had just one against Mount St. Mary's. Taking better care of the ball did nothing to slow down the attack of Wheeler.

"He's running it down your throat," Robert Morris head coach Andrew Toole said of the pressure Wheeler puts on defenses. "The way that he pushes the ball down the floor just encourages all those other guys to run so hard because he's so unselfish and he's able to get them shots early in the offense. ... He has such a good understanding of the pace, so as soon as there isn't anything there, he's able to organize and get into whatever action they're trying to execute. There were times in the game that even after a made basket where our guys were sprinting back as fast as they can just trying to keep up. It just adds an incredible amount of pressure to your transition defense. There's not many guys that can do what he does.'

Wheeler led the Southeastern Conference in assists per game and assist-to-turnover ratio last season at Georgia. His 193 assists in 2020-21 broke Georgia's previous single-season assists record by 24 dimes despite a shortened season.

He entered the season ranked sixth among all returners nationally in career assists per game. Wheeler was a preseason All-SEC First Team pick by both the league's media and coaches. He is also on the preseason watch list for the Bob Cousy Award, presented annually to the nation's top point guard by the Naismith Memorial Basketball Hall of Fame.

Fredrick Likely to Miss 2021-22 Season

Redshirt junior guard CJ Fredrick underwent surgery on Nov. 16 to repair a left hamstring injury and is likely to miss the remainder of the 2021-22 season.

"This news hurts so much because I love this team and we have a great group of guys." Fredrick said. "I have the best teammates, coaches, medical staff, friends and family that will get me back where I need to be. We have a very special team this season and I will do whatever I can to support the team. I am looking forward to working hard and being the player I want to be for next season. I appreciate all the support of Big Blue Nation during this difficult time. My journey looks a little different, but I will be back."

Fredrick, who transferred from Iowa following the 2020-21 year, entered this season as the nation's leading returner in career 3-point field-goal percentage (46.6%) with a minimum of 150 attempts.

"I really hate this for CJ," John Calipari said. "He worked so hard for us this summer and made such a positive impact on our team and our culture. He has been an unbelievable teammate. CJ has a bright future ahead of him, and after being evaluated by our medial staff and specialists, it was clear the best thing for CJ was to get this surgery done now and get him back on a path to getting back on the court at 100%. He's been great throughout this whole thing and is already itching to get this process going so he can get back to doing what he loves to do

The Cincinnati native made 83 3-pointers in two seasons at Iowa. Fredrick started all 27 games he appeared in for Iowa as redshirt sophomore in 2020-21 and averaged 7.5 points and 1.9 assists per game. He made three or more 3-pointers in six games, shot 47.4% from 3 - the second-best mark by a sophomore in program history - and posted a 5.2 assist-to-turnover ratio

Fredrick made the All-Big Ten Freshman Team as a redshirt freshman in 2019-20 after averaging 10.2 points and 2.8 assists per game. He made 47 of 102 from long range and was one of three players nationally and the only player from a major conference dating back to 1993 with 65 or more assists, 32 or fewer turnovers, and 46% shooting or better from 3.

Other Bumps and Bruises

Forward Jacob Toppin has missed the last three games with a shoulder injury and forward Lance Ware has not played in either of the last two with an ankle injury. Ware appeared in the home opener vs. Robert Morris but was limited.

Toppin and Ware are day-to-day.

"Hopefully they're getting closer," John Calipari said Thursday before the Ohio game. "They won't play if they don't practice."

One of the Most Experienced Squads in School History

This Kentucky team isn't just experienced by the standards of the usually green John Calipari era, it's historically experienced.

This group, stocked with transfers who played major minutes at other schools, key returners and only three freshmen, started the season with 13,385 total minutes at the NCAA Division I level. That is more than any team in the history of Kentucky basketball entering a season (minutes statistics available through the 1964-65 season).

Other metrics back up the experience. This team also returned 5,203 career points at the NCAA Division I level, the second most in school history. Only the 1995-96 national title team -- hailed as one of the greatest college basketball teams of all-time -- returned more with 5,232 points (that team, like the 2021-22 group, was aided by transfers with Derek Anderson and Mark Pope).

The 2021-22 squad had played in 541 Division I games entering the season, the most by a Kentucky team since the 2002-03 group returned 559 games to its roster.

This team is also rather long in the tooth. Using strictly years, the 2021-22 team averaged 20.7 years in age as of Nov. 1, 2021. The 2019-20 group had an average age of 19.5 years old. The 2021-22 mark is among the top 25 oldest teams in the country. If one factors in a player's down-to-the-day age (in other words, their age number plus days), this team's average age is actually 21.2 years old, as of Nov. 1, 2021.

It should be noted with all the experience boosts that college basketball is collectively older with the NCAA's COVID-19 additional season of eligibility. Davion Mintz and Kellan Grady are using an extra season for Kentucky. And Kentucky's experience does take a hit with the likely season-ending loss of redshirt junior CJ Fredrick (hamstring).

UK's roster features a sixth-year graduate, a fifth-year graduate, two redshirt juniors, five juniors, a redshirt sophomore, two sophomores, and three highly touted four- and five-star freshmen. Nine of the 15 players are juniors or above.

It is true that not all experience is equal. Experience in college basketball is not the same as experience at Kentucky.

But even by those standards, this is one of Calipari's most veteran groups. From just a UK returners standpoint, Calipari's squad will return 42.1% of its minutes, 41.9% of its scoring, 39.0% of the rebounds, 42.4% of the assists and 60.6% of the 3-pointers from a season ago. For comparison, the only two Calipari-coached Kentucky teams that returned more UK minutes and more points (in terms of percentages) than the 2021-22 team returns were the 2011-12 national championship squad and the 2014-15 Final Four team that started the season 38-0.

Mintz is the first Wildcat to return to school after leading the team in scoring average the previous season since Randolph Morris led the 2005-06 squad and came back to Kentucky for the 2006-07 season.

How big of a change is the returning experience for Calipari? All but one of his previous 12 teams at UK ranked in the bottom 20 nationally in Ken Pomeroy's experience rankings, including two teams that were dead last.

"When you have veterans, they're on time," Calipari said. "Without even saying anything, they lead. That's been fun. I haven't had many teams with veteran kind of players on it, so I kind of forget that it takes one thing off your plate."

All-Time Winningest Schools

WINS

2,330

2,325

2,296

2,219

1,946

1,942

1,932

1,913

1,889

1,872

		Measurables			All-Time Win
				Daimion Collins	SCHOOL
					1. Kentucky
State Farm					2. Kansas
		C. C			3. North Carolina
₩ ⋑¢ * ¥≀≍®©⊂					4. Duke
-		1 10 10 10 1 10 10 10 10 10 10 10 10 10		₩ \$ 8 8 8 8 4 p 8 4 p 9	5. Temple
					6. Syracuse
Wing Span	Max Vertical	Hand Width	2/4 Count Sprint	185-Pound Bench	7. UCLA
Wing Span			3/4-Court Sprint	165-Poulla Belich	8. Notre Dame
1. Daimion Collins - 7'5" 2. Oscar Tshiebwe - 7'4"	1. Jacob Toppin - 42.5" 2. Daimion Collins - 42.0"	1. Dontaie Allen - 11.5" 2. Oscar Tshiebwe - 10.75'	1. Davion Mintz - 2.81 2. Oscar Tshiebwe - 3.20	1. Oscar Tshiebwe - 16 reps 2. Davion Mintz - 15 reps	9. St. John's
3. Dontaie Allen - 7'2.50"	3. Davion Mintz - 39.0"	3. Keion Brooks Jr 10.5"	3. Sahvir Wheeler - 3.22	3. Kellan Grady - 13 reps	10. Indiana
T4. Keion Brooks Jr 7'1" T4. Lance Ware - 7'1"		4. Bryce Hopkins - 10.25" T5. Daimion Collins - 9.75"			
		T5. Kellan Grady - 9.75" T5. Jacob Toppin - 9.75"		T5. Kareem Watkins - 8 reps	
		T5. Lance Ware - 9.75"			

through games on Nov. 19

LOSSES

729

871

829

904

932

874

1,055

1,056

1,076

1,110



Transfer of Power

Kentucky has dominated the recruiting scene under John Calipari, ranking in the top three of every major national recruiting ranking until this past class.

UK's 2021 freshman haul is once again very good, but Calipari and his staff went a different route in restocking the roster for 2021-22: transfers.

With student-athletes in basketball now granted a one-time waiver to transfer without penalty, UK picked up three transfers in the offseason in Kellan Grady (graduate transfer), a 2,000-point scorer from Davidson, Sahvir Wheeler, Georgia's single-season assists leader, and CJ Fredrick, the Big Ten's top 3-point shooter over the last two seasons.

But those are just half of the transfers on the roster. Former All-Big 12 performer Oscar Tshiebwe transferred from West Virginia in the middle of last season and Kentucky returners Davion Mintz (Creighton) and Jacob Toppin (Rhode Island) changed schools before the 2020-21 season. Mintz was Kentucky's leading scorer last season and Toppin played major minutes. UK's six transfers are its most on a roster in school history.

Taking out Mintz and Toppin, who had already played minutes at Kentucky prior to the 2021-22 season, UK's four newest transfers (Fredrick, Grady, Tshiebwe and Wheeler) combined for 3,538 points at their previous stops. That's the seventh-biggest haul in the 2021-22 transfer class in the country.

Their production additions are significant nationally. Grady, with 2,002 career points, entered the season with the second-most points in college basketball on an active roster (only Antoine Davis from Detroit-Mercy, with 2,040, had more). Fredrick had the top 3-point percentage in the country among all players with at least 150 3-point attempts starting the 2021-22 year. And Wheeler ranked sixth among all returners nationally with 5.82 assists per game.

The transfers are making an immediate impact. Through games on Nov. 19, Tshiebwe led the country in rebounding with 16.5 boards per game and the Wildcats in scoring with a 13.8 average; Wheeler was second in the nation in assists with 8.5 dimes per contest; Grady is averaging 9.0 points per game and shooting 52.9% from long range; Mintz has five 3s on a 44.5% clip; and Toppin played well vs. Duke with four points and six rebounds but missed the last three games with a shoulder injury. Unfortunately the Wildcats will likely be without Fredrick for the rest of the season after undergoing surgery for a right hamstring injury.

The Rookies are Still Good

Although the influx of transfers has stolen the headlines of this Kentucky team, don't overlook the freshmen. Just like every John Calipari team at Kentucky, this freshman class is loaded, albeit a bit smaller in terms of total numbers.

UK's three freshmen were all consensus four- or five-star prospects and all were consensus top-50 signees.

Forward Daimion Collins, a 6-foot-9 pogo stick who has drawn comparisons to Isaiah Jackson -- a first-round pick in the 2021 NBA Draft -- was ranked as high as No. 13 by 247Sports. He showed his potential with 14 points and six rebounds in 21 minutes vs. Robert Morris. Guard TyTy Washington Jr. rose up the rankings late in the spring cycle and was tabbed the No. 14 overall player in the class by Rivals and ESPN. He has already shown an ability to score at all three levels and is averaging a team-high-tying 13.8 points per game, including a 20-points, 12-rebound, five-assist performance in a win vs. Ohio. He became just the third player in the Calipari era to post at least 20 points, at least 10 rebounds and at least five assists in a game, joining Isaiah Briscoe and James Young.

And forward Bryce Hopkins, ranked as high as No. 33 by ESPN, drew rave reviews from Calipari in the preseason for his skill level and toughness. In his first extended opportunity vs. Ohio, Hopkins stepped up with Kentucky's front court in foul trouble and contributed seven points and seven rebounds in 16 minutes.

The class ranked outside the top three in the major recruiting services for the first time in the Calipari era but only because of the smaller class size. Don't expect it to be the trend as UK is already in the hunt for the top class in 2022.

Kentucky Started Season in Top 10

For the 12th time in 13 seasons under head coach John Calipari, Kentucky began the season among the preseason top 10 in the Associated Press Top 25. The Wildcats were tabbed No. 10 for the second straight year. UK started the season No. 11 in the USA Today Coaches Poll.

Calipari has had a team ranked among the top 11 in the AP Top 25 in all 13 seasons at the helm, as voted on by a panel comprised of media members throughout the country.

With comprehensive records dating back to the 1980-81 season, the fewest wins in a prior season by a team in the preseason AP top 10 was Ohio State with 17 wins in 1990-91, according to STATS. Kentucky had nine last season.

UK Picked to Win SEC Title; Four Honored in Preseason

Bolstered by a collection of transfers and top-rated freshmen, as well as a core group of returners who combine to form the most experienced Kentucky team under the direction of 13th-year head coach John Calipari, the Wildcats were picked to win the 2022 Southeastern Conference title by the league's media.

UK was voted to win their seventh regular-season title under Calipari by the league's media members. Should Kentucky achieve the feat, it would mark the program's 50th overall regular-season title. No other school comes close, with LSU in second place with 11 SEC regular-season championships.

In addition to the preseason poll, four Wildcats were selected to the preseason All-SEC squads by both the media and the coaches. Junior guard Sahvir Wheeler was picked to the first team, while graduate student guard Kellan Grady and junior forwards Keion Brooks Jr. and Oscar Tshiebwe were tabbed to the second team. Brooks and Wheeler also received at least one vote for the preseason pick for SEC Player of the Year by the media.

It's the 16th time since the 1998-99 season the Wildcats are the overall preseason favorite. Calipari has directed his teams to regular-season SEC crowns in 2010, 2012, 2015, 2016, 2017

		U	K'S	Ke	cor	d VS	5. AF	' Ka	inke	ed U	pp	one	nts	an	d as	s an		Ka	nke	d U	ppo	ner	nt U	nde	r C			
														Op	pone	nt Ra	nk											
Kentucky (RK)	1	2	3	4	5	6	7	8	9	10	11	12	13	14	15	16	17	18	19	20	21	22	23	24	25	RV	NR	TOTAL
1	-	0-1	0-1	1-0	2-0	2-0	-	2-0	1-0	-	0-1	-	-	-	-	2-0	1-0	1-0	-	1-0	3-0	1-0	-	-	-	6-2	46-3	69-8
2	1-0	-	-	0-1	1-0	0-1	-	-	-	-	-	1-0	1-0	-	1-0	-	1-0	-	0-1	-	-	-	-	-	-	4-0	24-0	34-3
3	-	-	-	1-0	-	-	-	-	0-1	-	-	1-0	-	-	-	-	-	-	-	0-1	-	-	-	-	-	1-0	17-0	20-2
4	-	0-1	-	-	-	-	0-1	0-1	-	-	-	-	-	1-0	-	-	-	-	-	-	-	-	-	-	1-0	2-0	9-2	13-5
5	1-0	-	-	-	-	0-1	-	-	-	1-0	-	-	-	-	-	-	-	-	0-1	-	-	-	-	1-0	-	1-0	9-0	13-2
6	-	-	-	-	0-1	-	1-0	1-0	-	0-1	-	-	-	-	-	-	-	-	1-0	-	-	-	-	-	-	1-0	9-2	13-4
7	-	-	-	0-1	-	-	-	-	-	-	1-0	-	-	0-1	-	-	-	-	1-0	-	-	-	-	-	-	-	5-1	7-3
8	-	-	-	-	-	-	-	-	1-0	-	-	-	1-0	-	1-0	-	-	-	-	-	-	1-0	-	0-1	-	2-3	13-0	19-4
9	-	-	-	-	-	-	-	-	-	-	-	-	-	-	-	-	-	-	-	-	-	-	-	-	-	-	8-2	8-2
10	-	-	-	-	-	-	-	-	0-1	-	-	-	-	0-1	-	-	-	-	-	-	-	-	-	-	-	3-4	12-3	15-8
11	1-0	-	-	-	-	-	1-0	-	0-1	-	-	-	1-0	-	-	-	-	0-1	-	-	-	2-0	-	-	-	-	6-1	11-3
12	-	-	-	-	-	-	-	-	-	-	-	-	-	1-0	-	1-0	-	-	-	-	-	-	-	-	-	1-0	4-1	7-1
13	-	-	-	-	-	-	-	-	-	-	-	-	-	-	-	-	0-1	-	-	-	-	-	-	-	-	1-0	8-2	9-3
14	-	-	0-1	-	-	-	-	-	-	-	-	-	-	-	-	-	-	-	-	-	-	-	-	-	-	1-1	9-1	10-3
15	-	-	-	-	-	-	-	-	-	-	-	1-0	-	-	-	-	-	1-0	-	-	-	-	-	-	-	1-0	6-0	9-0
16	-	-	-	-	-	-	-	-	-	-	-	-	-	-	-	-	1-0	-	-	-	-	-	-	-	-	2-0	4-1	7-1
17	-	-	-	-	-	-	-	-	-	-	-	-	-	-	-	-	-	-	-	-	-	-	1-1	-	-	-	4-2	5-3
18	-	-	-	-	-	-	-	-	-	-	-	-	-	-	-	-	-	-	-	-	-	-	0-1	-	-	3-2	6-1	9-4
19	-	-	1-0	1-0	-	-	-	-	1-0	-	-	-	-	-	-	-	-	-	-	-	-	-	-	-	-	-	2-0	5-0
20	-	-	-	0-1	-	-	0-1	-	-	-	-	-	-	-	-	-	-	-	-	-	1-0	-	-	-	-	-	3-2	4-4
21	-	-	-	-	-	-	-	-	-	-	-	-	-	-	-	-	-	-	-	-	-	-	-	-	-	1-0	2-1	3-1
22	-	-	-	-	-	-	-	-	-	-	-	-	1-0	-	-	-	-	-	-	-	-	-	-	-	-	1-0	5-1	7-1
23	-	-	-	-	-	-	-	-	-	-	-	-	-	-	-	-	-	-	-	-	-	-	-	-	-	0-1	3-0	3-1
24	-	-	-	-	-	-	-	-	-	-	-	-	-	-	0-1	-	-	-	-	-	-	-	-	-	-	-	0-1	0-2
25	0-1	-	-	-	-	-	0-1	-	-	-	-	-	-	-	-	-	-	-	-	-	-	-	-	-	-	-	1-1	1-3
RV	0-1	1-0	-	-	1-0	-	2-0	-	-	0-1	-	1-0	1-0	-	-	-	-	0-1	-	-	-	-	-	-	-			
NR	-	-	-	0-1	-	-	-	-	0-1	-	1-1	-	-	-	-	1-0	-	0-1	1-0	-	-	0-1	-	-	-			
																											Total	301-71
TOTAL	3-2	1-2	1-2	3-4	4-1	2-2	4-3	3-1	3-4	1-2	2-2	4-0	5-0	2-2	2-1	4-0	3-1	2-3	3-2	1-1	4-0	4-1	1-2	1-1	1-0		Total	64-39

@KentuckvMBB

Points Per	Posse	ession
Game	Off. PPP	Def. PPP
vs. Duke	0.97	1.08
ROBERT MORRIS	1.39	0.83
MOUNT ST. MARY'S	1.21	0.83
OHIO	1.20	0.92
ALBANY		
NORTH FLORIDA		
CENTRAL MICHIGAN		
SOUTHERN		
at Notre Dame		
vs. Ohio State		
LOUISVILLE		
MISSOURI*		
HIGH POINT		
at LSU*		
GEORGIA*		
at Vanderbilt*		
TENNESSEE*		
at Texas A&M*		
at Auburn*		
MISSISSIPPI STATE*		
at Kansas		
VANDERBILT*		
at Alabama*		
at South Carolina*		
FLORIDA*		
at Tennessee*		
ALABAMA*		
LSU*		
at Arkansas*		
OLE MISS*		
at Florida*		

Overall

MSM

UK offensive high - 1.39 vs. ROBERT MORRIS UK offensive low - 0.97 vs. Duke Kentucky SEC offensive high -Kentucky SEC offensive low -UK nonconference offensive high - 1.39 vs. RMU UK nonconference offensive low - 0.97 vs. Duke

Opponent offensive high - 1.08, Duke Opponent offensive low - 0.83, RMU & MSM Opponent SEC offensive high -Opponent SEC offensive low -Opponent nonconference off. high - 1.08, Duke Opponent nonconference off. low - 0.83, RMU &

Clutch Free Throws

Free throws during a two-possession game (six points or less) at any point with 3:00 or less to play or overtime:

FTs	Pct.	
0-0	.000	

and 2020. Kentucky has claimed the SEC Tournament title six times under his direction in 2010, 2011, 2015, 2016, 2017 and 2018.

Last Season a 'Blip'

By just about every measure, the 2020-21 season was one of the worst in Kentucky's storied history. The winningest program in college basketball posted a 9-16 record, just the program's second losing record since 1927.

A perfect storm of COVID-19 complications, youth (UK was once again one of the most inexperienced teams in the country with only one scholarship returner), injuries (the Wildcats played just one game, the final one of the season, with its full complement of scholarship players), close losses (2-6 in one-possession games) and late-game breakdowns (Kentucky led in the second half in 12 of its 16 losses) led to a season that John Calipari took full responsibility for and deemed "unacceptable."

"We can put it on COVID, no summer ... new guys, Keion (Brooks Jr.) didn't play, blah, blah, blah -- it's still unacceptable," Calipari said.

Calipari went to work this offseason to ensure it never happens again.

The roster features seven newcomers (which includes last season's midseason addition of Oscar Tshiebwe), four of whom are transfers, and three highly touted freshmen. The additions feature a 2,000-point scorer (Kellan Grady from Davidson), the Southeastern Conference's top assists man from last season (Sahvir Wheeler from Georgia), the Big Ten's best 3-point shooter over the last two seasons (CJ Fredrick from Iowa) and an All-Big 12 performer (Tshiebwe).

Plus, UK brought back its 2020-21 leading scorer in Davion Mintz, a proven veteran in Brooks, and key 2020-21 contributors in Dontaie Allen, Jacob Toppin and Lance Ware.

Calipari also retooled his staff with the addition of Chin Coleman and the return of fan favorite Orlando Antigua, two of the best recruiters in the country.

"Last year is a blip," Calipari said. "That's so far behind me, what we went through. I learned from it, and you move on."

Despite the blip, UK remains the leader in college basketball under Calipari. Even with missing the NCAA Tournament last season, UK leads the country in NCAA Tournament wins, Sweet Sixteen appearances, Elite Eights and Final Four berths over the previous 12 seasons.

Roster Losses

Seven players are gone from last season's 2020-21 squad.

Isaiah Jackson and Brandon Boston Jr. were selected in the 2021 NBA Draft; Terrence Clarke died tragically in a car accident in April after declaring for the NBA Draft; Olivier Sarr plans to play professionally overseas; Devin Askew (Texas) and Cam'Ron Fletcher (Florida State) transferred; and Riley Welch graduated and is now graduate assistant on Kentucky's staff.

UK's bench will also look different with the departures of several assistants.

Tony Barbee accepted the head coaching position at Central Michigan and Joel Justus was hired as the top assistant under Bobby Hurley at Arizona State. The two were at Kentucky for seven seasons in assistant roles.

Longtime John Calipari right-hand man John Robic, who was an assistant of Calipari's for nearly 25 years at UMass, Memphis and Kentucky, has transitioned into an administrative role within the athletic department. Recruiting analyst Brady Kennedy departed for Arizona State.

Depth and Talent

With major additions via the transfer portal, the usual influx of talented freshmen and key returners back, this is one of John Calipari's deepest teams at Kentucky.

How will Calipari balance the minutes with a roster that could potentially go 11 deep?

"Yes, we do have depth," Calipari said. "So, now you have guys that are similar skills offensively. Who would you play now? They're very similar offensively. Who are you going to play? It's done in practice but how about who defends better, rebounds better, takes care of the ball better. Those guys get a leg up, and I keep telling them, 'You're competing with each other, yet I'll play as many deserve to play.'

"But I'm saying this again, folks: It's not communism. It is not communism. If I have to play 10, 11, 12, I would. It's not what I'd like to do, but it's not about me; it's about them. I've played 10 before. I'd rather not. I've played five before and six. Probably not enough, but I would do it if people separate as we go forward."

Through four games, no player is averaging more than 31.8 minutes per game. Seven players are averaging between 21.3 and 31.8.

Antigua, Coleman Highlight New-Look Bench

The Kentucky coaching staff underwent an offseason transformation with a familiar face in Orlando Antigua returning to the UK bench and another top assistant from Illinois in Chin Coleman coming on board. Calipari also created a new position, hiring TJ Beisner as director of player development.

Antigua, a key assistant in the first five seasons of the Calipari era at Kentucky, rejoined the program as associate coach. Coleman joined the staff after four seasons with Illinois.

Antigua and Coleman occupy two of the three on-court assistant coaching positions on the 2021-22 staff. Jai Lucas remains in the other assistant coaching position and Bruiser Flint was elevated to associate to the head coach. Both Lucas and Flint are in their second seasons at Kentucky.

During Antigua's first stint at Kentucky, featuring the 2009-10 season through the 2013-14 national runner-up run, UK compiled a 152-37 record (80.4%) with a national championship, three Final Four appearances, and two Southeastern Conference regular-season titles and two SEC Tournament crowns.

Known for his eye on the recruiting trail, Antigua helped UK pull in five straight top-ranked recruiting classes (Recruiting Services Consensus Index). In his initial season with the Wildcats, Antigua saw three of his signees drafted in the first round of the 2010 NBA Draft. He was a central figure in the 2010 and 2011 No. 1 classes, which led UK to its eighth national title in 2012 and its first since 1998.

Coleman spent the previous four seasons with Illinois. He was instrumental in the development of Ayo Dosunmu, one of the country's best point guards over the last three seasons. Under Coleman's guidance, Dosunmu raked in dozens of national and conference honors, including USA Today National Player of the Year, Bob Cousy Point Guard of the Year and NCAA Consensus All-America First Team honors. He averaged 20.1 points and 5.3 assists to lead Illinois to a No. 1 seed in the NCAA Tournament.

With Coleman on the bench, Illinois posted back-to-back 20win seasons the last two years for the first time since the 2012-13 and 2013-14 seasons and finished second in the Big Ten in 2021. With Coleman serving as a defensive coordinator in 2020-21, the Illini finished seventh in the country in the Ken Pomeroy's adjusted defensive rankings and hovered around the top spot for much of the season.

Beisner, who has more than 15 years of experience in media, communications and digital marketing, oversees the execution of all elements of the student-athlete's off-court experience, including primary areas of player welfare and branding.

In concert with Kentucky's brand and content team and the Kentucky Road initiative – Beisner leads and supports the Wildcats' brand-building strategy in the new Name, Image and Likeness era, monitors all changes in NCAA legislation and trends across college athletics to develop strategies and solutions to keep Kentucky at the forefront of college basketball, organizes and manages the program's community service involvement, provides support to players on non-basketball issues, and develops teamwide events focused on educating student-athletes on personal and career development.

Brad Calipari and Riley Welch also joined the staff as graduate assistants. They are involved in on-court activities with the Wildcats, including practices, individual workouts and film sessions.

Calipari played for the Wildcats from 2017-19 and was a part of a program that won 88 games, advanced to the Elite Eight twice, won an SEC regular-season championship and two SEC Tournament titles. He finished his collegiate career at Detroit Mercy where he saw action in 33 games over two seasons for the Titans. During the 2019-20 season, Calipari averaged 6.1 points per game and connected on 51 3-pointers.

A 2019 graduate of Kentucky with a degree in communication, Calipari earned his undergraduate degree in three years. He was





a two-time SEC Academic Honor Roll member. At Detroit Mercy he completed a master's degree in liberal studies in May of 2021.

Welch just concluded a two-year career with the Wildcats and graduated in May with an undergraduate degree in liberal studies. He appeared in 34 career games as a Division I player split between two years at Kentucky and one at UC Irvine. Welch also played one season at the College of the Desert where he averaged 8.2 points and 5.0 assists per game.

Wildcats Sign Four During Fall Signing Period

Even by John Calipari era standards, Kentucky 2022 signing class is shaping up to be one of the best in school history.

Skyy Clark, Chris Livingston, Shaedon Sharpe and Cason Wallace – all four consensus fivestar prospects in the class of 2022 – signed national letters of intent with UK.

Sharpe will enroll at Kentucky for the 2022 spring semester. Clarke, Livingston and Wallace will join the program for the 2022-23 season.

"I am really excited about this group," John Calipari said. "When you watch these guys play, the talent and upside is obvious, but what stands out to me about all four of them is how much they want this and want to be here. Their mentality and their drive separate them from their peers. They all wanted to play with one another and wanted the challenge of competing against the best every day. Big Blue Nation, I can't wait for you to meet this group and watch them play."

With the spring signing period still to go, UK is going to be in the mix for one of the top classes in the nation yet again. Rivals and 247Sports currently rank it as the top haul of the fall with four signees.

In every season but one of the Calipari era, the Wildcats have signed a top-three recruiting class according to the Recruiting Services Consensus Index, which tallies major recruiting rankings and plugs them into a formula to calculate a consensus ranking. With the fall additions, Kentucky has signed 66 top-50 recruits, 52 top-25 players and 29 top-10 players (according to Rivals) in what will now be Calipari's 14 recruiting classes at Kentucky.

The fall signing period concludes Wednesday. The spring signing period begins April 13. UK can only comment on prospects who have signed official paperwork with the university.

- Skyy Clark (Los Angeles): Point guard | 6-3, 195 pounds | No. 16 overall by ESPN, No. 18 by 247Sports, No. 21 by Rivals | Averaged 26.4 points, 4.7 rebounds and 3.5 assists in 11 games for Ensworth High School in Nashville, Tennessee, in 2020-21 as a junior before opting out for the remainder of the season due to the COVID-19 pandemic | First commitment in the 2022 class | Tore his ACL at the beginning of the summer after transferring to Montverde Academy in Florida but is expected to make a full recovery before arriving at Kentucky
- Chris Livingston (Akron, Ohio): Small forward | 6-7, 210 pounds | No. 5 overall by 247Sports, No. 8 by Rivals, No. 12 by ESPN | Averaged 31.1 points, 15.8 rebounds, 6.1 assists, 4.7 steals and 4.0 blocks for Buchtel High School in Akron, Ohio, in 2020-21 as a junior | 2021 Gatorade Ohio Player of the Year and MaxPreps Junior All-America First Team | Named MVP of the 2019 FIBA Americans U16 Championship after leading Team USA to a gold medal while averaging 14.8 points and 8.0 rebounds
- Shaedon Sharpe (London, Ontario): Shooting guard | 6-5, 195 pounds | No. 1 overall by Rivals, 247Sports and ESPN | Averaged 22.6 points, 5.8 rebounds, and 2.7 assists in the 2021 Nike Elite Youth Basketball League | If the rankings hold, would be the first consensus No. 1 prospect to sign with Kentucky since Nerlens Noel in 2012 | Will enroll at UK for the 2022 spring semester
- Cason Wallace (Dallas): Combo guard | 6-4, 180 pounds | No. 7 overall by 247Sports, No. 9 by ESPN and No. 10 by Rivals | Averaged 15.2 points, 6.9 rebounds, 4.8 assists, 1.4 blocks and 1.2 steals in the 2021 Nike EYBL | Led the NBPA Top 100 Camp in assists (5.0) and steals (3.0) per game while posting 10.3 points and 4.3 rebounds

S-E-C! S-E-C! S-E-C!

Kentucky is the Southeastern Conference's gold standard. Since the SEC's inception in 1932-33, the Wildcats are the most dominant team in the league, recording a 1,020-293 mark

(77.7%) in regular-season conference play. Only Alabama has won more than 800 regular-season SEC games and no other team owns a better winning percentage.

- UK has averaged 11.6 wins and only 3.3 losses per season in 88 seasons in the SEC
- Kentucky has won 49 SEC regular-season titles and 31 SEC Tournament championships
 The Wildcats have won 16 of the last 29 SEC Tournaments (the 2020 one was not
- played due to the COVID-19 pandemic)UK has captured at least a share of six of the last 12 SEC regular-season championships
- under John Calipari
- Kentucky has played in the championship game of the SEC Tournament in eight of Calipari's 12 seasons, winning six times
- UK won its 1,000th game in SEC regular-season action vs. Alabama on Jan. 11, 2020. Kansas has won 1,000 conference games when combining its records in the Big 6, Big 7, Big 8 and Big 12, but no other team in the country had won 1,000 or more regular-season league games in one conference alone
- Six teams made the 2021 NCAA Tournament field with Arkansas reaching the Elite Eight and Alabama making the Sweet Sixteen
- The SEC has had 21 NCAA Tournament selections over the last three tournaments, tied for the second most. Only the Atlantic Coast Conference (23) has had more
- The SEC went 7-6 in NCAA Tournament games in 2021. SEC teams are 73-43 (62.9%) in the NCAA tourney since 2012
- The league has advanced at least one team to the Elite Eight in nine of the last 11 tournaments and nine different SEC teams have advanced to the Sweet Sixteen in the last four NCAA Tournaments
- The SEC has held its own in the annual Big 12/SEC Challenge. The SEC leads 25-24 over the last five seasons in the yearly January showdown and won outright in 2021
- Eleven SEC schools ranked in the top 100 and six were in the top 50 in the final NCAA Evaluation Tool rankings The SEC's 101 quadrant 1 and quadrant 2 wins ranked second among all conferences
- Six SEC teams are in the Nov. 22 Associated Press Top 25. That's the most of any league

Cats Deliver the Knockout Punch

Kentucky is 289-12 (96.0%) in the John Calipari era when leading by at least 10 points at any time in the contest.

UK surrendered four such instances in 2020-21 (in 11 games) slightly waters down just how dominant Calipari teams have been with a sizable lead.

Nine of the 12 losses in the Calipari era are to conference opponents.

Perhaps most impressive of all is that 69.0% of games Calipari has coached in at Kentucky have produced 10-point leads at some point during the game for UK. The Wildcats have led by 10 points or more in a whopping 84.5% of Calipari's 342 career wins at Kentucky.

Hold Them to 55 Points, 40%

Defense has always been a recipe for success for the Wildcats under John Calipari. The special ingredient: 55 points. Kentucky is a perfect 80-0 under Calipari when holding the opponent to 55 points or fewer, including 1-0 this season.

The Wildcats are 191-9 (95.6%) under Calipari when limiting the opponent to 63 points or less. The 2020-21 season was a bit of an anomaly as UK was just 3-2 under the same circumstances. Five times last season UK lost despite holding teams to 66 points or less. Under Calipari, that had only occurred 12 times in 407 games prior to the 2020-21 season. UK is 3-0 this season in such circumstances.

Kentucky also fares well when it keeps the competition to 40% or less from the floor. UK is 212-24 (89.8%) vs. opponents under Calipari when its field-goal percentage is 40% or less. Kentucky is 3-0 this season when limiting an opponent to 40% or less.

Big-Game Cal, Cats

John Calipari's teams aren't just good against the best teams in the country, they're great. Not only does Kentucky own a 64-39 record (62.1%) vs. Associated Press Top 25 teams under John Calipari, UK is 7-4 when both teams are ranked in the AP top five.

All-time, Calipari is 13-8 when both teams are ranked in the AP top five. When both teams

	Lineup Comparison									
Most Frequent Lineups	Total Minutes	Points For	Points Against	+/-	+/- Per 40 Min.					
Wheeler, Washington, Brooks, Grady, Tshiebwe	32:01	73	49	+24	+29.98					
Wheeler, Washington, Brooks, Tshiebwe, Mintz	14:41	31	13	+18	+49.04					
Wheeler, Brooks, Grady, Tshiebwe, Mintz	8:09	21	13	+8	+39.26					
Washington, Brooks, Grady, Tshiebwe, Mintz	7:44	19	7	+12	+62.07					
Wheeler, Grady, Tshiebwe, Toppin, Mintz	7:18	12	11	+1	+5.48					
Wheeler, Washington, Grady, Tshiebwe, Collins	5:51	12	10	+2	+13.68					
Washington, Brooks, Grady, Mintz, Hopkins	5:49	12	11	+1	+6.88					
Wheeler, Washington, Grady, Tshiebwe, Toppin	4:53	8	7	+1	+8.19					
Washington, Collins, Mintz, Hopkins, Allen	4:03	7	6	+1	+9.88					
Wheeler, Washington, Brooks, Grady, Collins	4:01	6	10	-4	-39.83					



are ranked in the AP Top 25, Calipari's all-time record is 86-59, including a 55-31 mark at Kentucky. When both are ranked in the top 10 he has a 27-20 record, including 16-13 at UK.

By defeating top-ranked Michigan State to start the 2019-20 season, UK knocked off the No. 1 team in consecutive seasons for the first time in school history. Kentucky downed Tennessee on Feb. 19, 2019. With the win over MSU to begin 2019-20, the Wildcats have nine victories over the No. 1 team in 25 tries in program history.

Calipari improved to 6-4 vs. the No. 1 team in his career with the win vs. Michigan State, including 3-2 at Kentucky. According to ESPN, Calipari is the only coach with a winning (.600) percentage against No. 1 ranked teams with a minimum of 10 games faced against the No. 1.

Taking Care of Business

Kentucky's 64-39 record vs. opponents ranked in the Associated Press Top 25 in John Calipari's tenure is impressive, but the Wildcats' ability to beat all-comers can't be overlooked. Under Calipari, UK is 278-55 vs. unranked competition, an .835 winning percentage.

Always Efficient

According to Ken Pomeroy's calculations on kenpom.com, Kentucky teams under John Calipari have consistently ranked among the most efficient teams in the country per possession.

Season	Offense (Rank)	Defense (Rank)	Overall
2021-22	111.7 (11)	90.3 (26)	11th
2020-21	108.0 (84)	93.1 (35)	49th
2019-20	112.7 (24)	95.1 (52)	29th
2018-19	117.6 (14)	90.1 (8)	8th
2017-18	115.8 (24)	95.4 (22)	17th
2016-17	119.1 (12)	91.4 (7)	4th
2015-16	120.4 (5)	98.0 (53)	6th
2014-15	119.3 (5)	86.5 (2)	1st
2013-14	117.6 (10)	96.9 (41)	11th
2012-13	108.8 (42)	99.1 (129)	42nd
2011-12	122.9 (2)	88.2 (9)	1st
2010-11	118.1 (7)	90.4 (15)	6th
2009-10	116.1 (15)	86.2 (6)	3rd

through games on Nov. 19

Cats Don't Count on the 3

New rules that moved the 3-point line to the international basketball distance of 22 feet, 1.75 inches have had an impact on college basketball the last few seasons. The Wildcats, historically, under John Calipari have not been immune to the lower percentages.

Last season, Kentucky ranked in the bottom half nationally in 3-point field goals per game (ranked 255th with 6.4 per game) and 3-point scoring distribution (only 27.3% of UK's points came from 3s, ranked 266th). UK took 49 fewer 3-pointers than the opposition and made five or fewer 3-pointers in 12 of 25 games.

It is too early to make any grand conclusions about Kentucky's perimeter shooting, but so far UK is generating 23.8% of its points from beyond the arc and 24.7% of its attempts are from long range, currently the lowest in the Calipari era.

Led by Kellan Grady, who entered the season with a career 3-point field-goal percentage of 36.6%, has sunk 9 of 17 for a 52.9% clip thus far. Davion Mintz has chipped in with five makes on 45.5% shooting.

As a team, the Wildcats are connecting at a 38.8% rate. Although it is still very early, it should be noted the school record for 3-point percentage is 39.7% in 1995-96 when the Cats went 266 of 670 in 36 games.

Kentucky was expecting to add the nation's top 3-point shooter over the last two seasons (percentage with a minimum of 150 attempts) in Iowa transfer CJ Fredrick, but he is likely to miss the 2021-22 season after undergoing surgery to repair a left hamstring injury.

If you have followed Calipari's teams over the years, Kentucky has never relied on the 3-point shot. While teams nationally are taking more 3-point shots than ever before, UK has generally bucked the trend and played to the style that's best suited for that particular group.

The highest percentage of 3-point shots taken under Calipari was the 2010-11 Final Four team that lofted 32.4% of its shots from beyond the arc. No surprise, that team consisted of Brandon Knight and Doron Lamb on the perimeter. That team is also Calipari's top 3-point shooting team at Kentucky. The most attempts per game in the Calipari era was the 2016-17 squad that took 19.89 3-point shots per game.

Not relying on the 3 certainly hasn't hurt the Wildcats. UK is 10-3 all-time under Calipari when making one or fewer from long range.

Year	% of Attempts from 3	3-Point FG%
2009-10:	.313	.331 (lowest)

Result

Losses

Wins

2010-11:	.324 (highest)	.397 (highest)
2011-12:	.265	.378
2012-13:	.293	.346
2013-14:	.276	.332
2014-15:	.271	.349
2015-16:	.310	.366
2016-17:	.316	.353
2017-18:	.258	.357
2018-19:	.296	.354
2019-20	.266	.343
2020-21	.322	.336
2021-22	.247 (lowest)	.388

Taking Advantage of Free Points

Through games on Nov. 19, Kentucky was ranked fifth in the nation in free-throw percentage with an 86.4% success rate. It is still early in the season, but that would beat the John Calipari era high of 79.7% set during the 2019-20 season.

Kentucky has made at least 85.7% in three of its four games, including a 16-for-17 performance vs. Ohio.

The only issue so far is this team isn't getting to the line nearly as much as Calipari teams are accustomed to. The Wildcats are averaging just 11 attempts a game, fortunately capitalizing on 9.5 of them per game with the high percentage of makes so far, but each would easily be the lowest of Calipari's 13-season tenure.

Just 11.6% of Kentucky's points have come at the line, a number Calipari would certainly like to see go up. Only one other Calipari team has ever shot or made fewer free throws than the opposition in a season (the 2015-16 guard-heavy group), but this squad currently trails the opposition in both categories.

The 2013-14 squad averaged the most trips (28.7) and makes (19.5) per game under Calipari's tutelage. The low was the 2010-11 team, which attempted 20.8 free throws with 14.7 makes per contest.

Kentucky's Schedule Packs a Punch

Kentucky's schedule is always among the toughest in the country and this season will be no different.

UK's nonconference schedule opened with Duke in New York on Nov. 9 in the Champions Classic. It will also feature the inaugural Unity Series game vs. Southern on Dec. 7, a trip to Notre Dame on Dec. 11, Ohio State in Las Vegas on Dec. 18 in the CBS Sports Classic, Louisville at home on Dec. 22, the return of former UK coach Tubby Smith when High Point visits on Dec. 31, and a road game vs. Kansas on Jan. 29 in the Big 12/SEC Challenge.

The nonconference schedule will give way to the typically difficult SEC slate. UK will play its permanent home-and-away opponents of Florida, Tennessee and Vanderbilt twice, plus host and visit Alabama and LSU. The Wildcats will face the remaining eight SEC opponents once. The league has earned 21 berths in the last three NCAA Tournaments, tied for the second most in college basketball in that time period.

Seven Kentucky opponents are ranked in the Nov. 22 Associated Press Top 25. Nonconference opponents in Kansas (3), Duke (5) are among the top 10 teams. Ohio State and Ohio are receiving votes.

In addition to the Wildcats, the other Southeastern Conference programs ranking among the top 25 include Alabama (T10), Arkansas (13), Tennessee (15), Auburn (19) and Florida (23). Mississippi State and LSU are receiving votes.

Kentucky has already played one ranked foe in No. 9 Duke on Nov. 9. The Wildcats are slated to have nine additional matchups with ranked foes, with UK playing Alabama, Tennessee and Florida twice.

Four Players on National Watch Lists

Four Wildcats -- Kellan Grady, Oscar Tshiebwe, TyTy Washington Jr. and Sahvir Wheeler - are on major national watch lists to begin the season.

Grady and Washington are two of 40 players on the preseason watch list for the Lute Olson Award, awarded annually to the national player of the year by CollegeInsider.com. The duo is also on the Wooden Award preseason list for player of the year.

Three Wildcats are on preseason watch lists for the positional player of the year awards presented by the Naismith Memorial Basketball Hall of Fame preseason watch lists. Kentucky is one of 13 schools to have at least three players named to the preseason lists.

Wheeler is on the list for the Bob Cousy Award (best point guard), Grady is nominated for the Jerry West Award (best shooting guard) and Tshiebwe is among the nation's early favorites for the Kareem Abdul-Jabbar Award (best center).

Wins vs. Losses in 2021-22 Opp 3-Pt. FG% FG% 3-Pt. FG% FT% RPG APG TOPG BPG SPG PPG **Opp PPG** Opp. FG% .531 .362 .388 .865 45.7 17.7 12.3 6.0 6.3 85.7 58.0 .323 377 44.0 15.0 13.0 4.0 71.0 .508 389 .077 .857 3.0 79.0



@KentuckyMBB

UK Leads with 27 on NBA Opening-Day Rosters

The tipoff to the 2021-22 NBA season featured 27 players on NBA opening-day rosters (including two-way and inactive players) who played and finished their college basketball careers at Kentucky, more than any other college program in the country. Duke, with 21, was the only other school with more than 20 players in the NBA.

Of the 30 NBA franchises featuring a Wildcat, 17 have multiple UK players.

Arguably the two most visible and storied NBA franchises, the New York Knicks and the Los Angeles Lakers, have the most.

The Knicks – nicknamed the Kentucky Knicks by much of Big Blue Nation for UK's significant roster presence – remain the leader in NBA Wildcats with four. Former Kentucky stars Kevin Knox II (2018), Nerlens Noel (2013), Immanuel Quickley (2019-20) and Julius Randle (2014) call New York their professional home. A fifth player, Derrick Rose, also played for John Calipari but at Memphis (2008), and assistant coach Kenny Payne was a longtime UK assistant. All played prominent roles in the Knicks' run to the NBA Playoffs last season.

The Lakers are just behind the Knicks with three former Kentucky players in Anthony Davis (2012), Malik Monk (2017) and Rajon Rondo (2005-06). Davis and Rondo won NBA titles with the Lakers in 2020. Adding to the UK ties, is head coach Frank Vogel who is a Kentucky graduate and former Wildcat student manager and video coordinator.

Five other franchises – the Charlotte Hornets (Nick Richards [2018-20], PJ Washington [2018-19]), the Detroit Pistons (Hamidou Diallo [2017-18], Trey Lyles [2015]), the Los Angeles Clippers (Eric Bledsoe [2010], Brandon Boston Jr. [2021], the Miami Heat (Bam Adebayo [2017], Tyler Herro [2019]) and the Minnesota Timberwolves (Karl-Anthony Towns [2015], Jarred Vanderbilt [2018]) – opened the season with at least two Wildcats apiece.

Rondo, now in his 16th season, remains the most experienced Kentucky player in the league. He returned to the Lakers in the offseason for a second stint after playing with the Hawks and Clippers last season. Boston Jr. and Isaiah Jackson (2021) will be the youngest-tenured NBA Wildcats as rookies.

Of the 27 Wildcats on opening-day NBA rosters, John Calipari coached 26 of them. With Rose, a former Calipari player at Memphis, Calipari also coached 27 players on 2021-22 opening-day rosters.

More than 20 other Wildcats are slated to play in the NBA G League or play professionally overseas. Other notable alumni include, 1978 national champion Dwane Casey, who returns as head coach of the Detroit Pistons, and Pat Riley continues to serve as president of the Heat.

Kentucky has enjoyed unprecedented success at putting players in the NBA under Calipari. In the 12 previous seasons of the Calipari era, 43 players have been selected in the NBA Draft, more than any other school. Included in the recent run are 32 first-round picks, three No. 1 overall selections (Davis, Towns and John Wall [2010]) and 21 lottery selections.

Calipari's players have entered the league NBA-ready. His players have garnered 26 All-Star selections – all since 2010 – with Davis winning the game's MVP honor in 2017. Rose was named NBA MVP in 2011. Six of his players have been tabbed All-NBA (Rose, Wall, Davis, Towns, Randle and DeMarcus Cousins), three have been named NBA Rookie of the Year (Rose, Towns and Tyreke Evans), and 15 players from Calipari's first 11 teams at Kentucky have made the NBA All-Rookie teams. UK has produced more All-NBA players, more NBA All-Rookie and more NBA All-Defensive players than any other school in the Calipari era.

The 2020-21 season was another successful one for the former Kentucky stars. Randle was named the 2021 NBA Most Improved Player while Devin Booker (2015) achieved superstar status with a sensational run to the NBA Finals. Following the season, Adebayo, Booker and Keldon Johnson (2019) won gold medals with the U.S. Olympic Team at the Summer Games.

Using figures compiled by basketball-reference.com and spotrac.com, Calipari-coached players only (which includes Rose but not Rondo) have amassed nearly \$3.4 billion in career NBA contracts. In the 12 seasons Calipari has been the head coach at Kentucky, his players have totaled nearly \$3 billion in NBA contracts.

In the 2021-22 season alone, former UK players are slated to make nearly \$340 million. Calipari-coached players only (which includes Rose but not Rondo) will make about the same.

Calipari produced a top-10 pick in 11 straight drafts prior to 2020, a feat no other coach has ever accomplished. He has a streak of 14 consecutive drafts with a first-round pick. Calipari is the only coach in the history of the sport to have four players drafted No. 1 overall (Rose – 2008, Wall – 2010, Davis – 2012, Towns – 2015).

A breakdown of the Wildcats in the NBA can be found later in the notes.

Orlando "Tubby" Smith to Have Jersey Retired

Orlando "Tubby" Smith, who coached the University of Kentucky men's basketball program to the 1998 national championship and several Southeastern Conference titles, will have a jersey retired in his honor. The official ceremony will take place Dec. 31 during UK's home game against Smith's current squad, High Point University.

Smith was head coach of the Wildcats for 10 years, from the 1997-98 season through the 2006-07 campaign. His first team became known as the "Comeback Cats" after the Wildcats erased multiple double-digit deficits en route to a 35-4 record and UK's seventh national title.

Trailing Duke by 17 points, with less than 10 minutes to play in the South Regional final, the Wildcats stormed back to win 86-84. Down by 10 against Stanford in the second half of the NCAA semifinal, the Cats clawed back to force overtime and an eventual 86-85 victory. And, it wouldn't have been fitting if UK hadn't trailed Utah by 10 points at halftime of the title tilt, again rallying to take the trophy by a score of 78-69.

During his 10 seasons, Smith coached the Wildcats to at least 22 victories each season, totaling a 263-83 record (76.0%). His teams won five regular-season SEC championships and five SEC Tournament crowns, featuring a league title (regular season or tournament) in seven of his 10 years at UK. His teams advanced to the NCAA Tournament in all 10 seasons, including six trips to the Sweet Sixteen, and had a 23-9 record (71.9%) in the national playoffs.

Smith was three-time National Coach of the Year (1998, 2003, 2005) as well as a three-time SEC Coach of the Year selection while at UK. He also spent two seasons at UK as an assistant coach, 1989-90 and 1990-91, helping rebuild the program and achieving a 22-6 record and SEC-best 14-4 league mark during the 1991 campaign.

During his outstanding career, Smith also was head coach at Tulsa, Georgia, Minnesota, Texas Tech and Memphis before his current post at his alma mater. He enters the upcoming season with a career head-coaching record of 631-355.

Smith will be the 44th retired jersey to hang in the rafters of Rupp Arena, including fellow national championship coaches Adolph Rupp, Joe B. Hall and Rick Pitino.

Smith was elected by the Retired Jersey Subcommittee of the UK Athletics Hall of Fame Committee. The UK Athletics Hall of Fame was started in 2005 to recognize and honor persons whose participation and contributions enriched and strengthened the University's athletics program. There is a five-year waiting period, after leaving UK, to be eligible for inclusion into the Hall of Fame. Hall of Famers are eligible for jersey retirement five years after they have been elected to the Hall of Fame.

Best in the Bluegrass

Kentucky is 20-3 against in-state foes with John Calipari at the helm, including an 11-3 mark vs. Louisville.

Two of the victories over the Cardinals were during postseason play. The Wildcats have won all six meetings played inside Rupp Arena, including a 29-point win in 2017-18, the third-largest margin of victory in the history of the series. UofL's three wins are by a combined nine points.

Here is a list of the meetings between the state's two premier programs in the Calipari era:

- Jan. 2, 2010 UK won 71-62 at Rupp Arena
- Dec. 31, 2010 UK won 78-63 at the KFC Yum! Center
- Dec. 31, 2011 UK won 69-62 at Rupp Arena
- March 31, 2012 UK won 69-61 at the Superdome (NCAA Final Four in New Orleans)
- Dec. 29, 2012 Louisville won 80-77 at the KFC Yum! Center

Efficiency Stats in 2021-22								
Player	Minutes	Assist %	Effective FG %	True Shooting %	Usage %	Def. Reb. %	Off. Reb. %	True Reb. %
Dontaie Allen	25	12.8	.722	.722	16.9	8.7	0.0	4.5
Keion Brooks Jr.	103	1.6	.489	.530	27.8	13.7	6.8	10.4
Brennan Canada	3	0.0	.000	.000	0.0	0.0	0.0	0.0
Daimion Collins	44	10.6	.727	.758	17.0	14.8	5.3	10.2
CJ Fredrick	-	-	-	-	-	-	-	-
Kellan Grady	98	1.5	.673	.681	12.7	4.4	1.2	2.9
Bryce Hopkins	45	3.1	.458	.505	15.5	16.9	7.8	12.5
Davion Mintz	85	10.0	.568	.598	15.5	14.1	5.5	9.9
Zan Payne	3	0.0	1.000	1.064	29.5	0.0	0.0	0.0
Jacob Toppin	23	5.9	.333	.333	12.3	18.9	10.2	14.7
Oscar Tshiebwe	111	8.9	.571	.598	22.0	32.4	34.7	33.5
Lance Ware	10	0.0	.500	.500	14.1	10.9	11.7	11.3
TyTy Washington Jr.	127	15.9	.480	.509	23.7	14.6	1.8	8.4
Kareem Watkins	3	0.0	.000	.000	31.3	36.3	0.0	18.8
Sahvir Wheeler	120	42.0	.464	.498	21.6	6.3	3.9	5.2



- Dec. 28, 2013 UK won 73-66 at Rupp Arena
- March 28, 2014 UK won 74-69 at Lucas Oil Stadium (NCAA Sweet Sixteen in Indianapolis)
- Dec. 27, 2014 UK won 58-50 at the KFC Yum! Center
- Dec. 26, 2015 UK won 75-73 at Rupp Arena
- Dec. 21, 2016 Louisville won 73-70 at the KFC Yum! Center
- Dec. 29, 2017 UK won 90-61 at Rupp Arena
- Dec. 29, 2018 UK won 71-58 at the KFC Yum! Center
- Dec. 28, 2019 UK won 78-70 (OT) at Rupp Arena
- Dec. 26, 2020 Louisville won 62-59 at KFC Yum! Center

Success Rate

The Wildcats received an NCAA award in the spring of 2020 for placing in the top 10% of all men's basketball teams in the country in the NCAA's annual Academic Progress Rate. UK scored a 994 out of a possible 1,000.

It marked the sixth straight year the men's basketball team has received the award and the seventh time since 2009.

The APR provides a real-time look at a team's academic success by the progress of each student-athlete on scholarship. The APR measures academic eligibility, retention and graduation. The scores are a four-year composite, covering the 2015-16 through 2018-19 school years.

Every Division I sports team across the nation calculates its APR each academic year, similar to a report card. Scholarship student-athletes each semester earn one point for remaining eligible and one point for staying in school or graduating.

UK has received a perfect 1,000 mark in six of the last seven single-year APR rates that have been released (numbers were not released last year due to the COVID-19 pandemic). Teams scoring below 930 can face consequences intended to direct additional focus on academics. Those penalties can include practice restrictions and playing-season reductions.

The Wildcats routinely perform well in the classroom, including posting a 3.122 grade-point average in the 2020 fall semester.

Reconnecting with Big Blue Nation

One of John Calipari's main missions this summer was to reconnect his team with the Big Blue Nation.

The COVID-19 pandemic limited the Wildcats' interactions with fans during the 2020-21 season. Between reduced attendance at Rupp Arena (3,075 fans), no Big Blue Madness and considerable restrictions with various fan activities throughout the season, the 2020-21 group was deprived of one of the staples of the Kentucky program.

With many of the health and safety protocols scaled back this summer, Calipari made sure to take his team on the road and get in front of the Kentucky fan base.

While touring the state for its annual satellite camp tour, the Wildcats visited local community centers, regional health facilities and spent a morning at Fort Knox. Players and staff continued the touch points into the fall with visits throughout the state for ticket giveaways.

The motivation for Calipari is obviously to give back to the community, but it also benefits his players to see firsthand the role they play in the state.

"I want these players to realize the impact that they have in our state," Calipari said. "You understand that this is important to our state and it's about bringing people together, doing things to make a difference for people's lives, not trying to separate."

Three Inducted into UK Athletics Hall of Fame

Kentucky basketball greats Ron Mercer (1996-97), Wayne Turner (1996-99) and Nazr Mohammed (1996-98) were inducted into the UK Athletics Hall of Fame in early November.

Mercer and Turner were enshrined as a part of the 2020 class and Mohammed was a member of the 2021 class. The 2020 class was unable to be recognized last year due to the COVID-19 pandemic.

The UK Athletics Hall of Fame was started in 2005 to recognize and honor athletes, coaches and contributors whose participation and achievements enriched and strengthened the University's athletics program. The charter class included 88 individuals who had previously had their jersey retired by UK.

There is a five-year waiting period after leaving UK to be eligible for inclusion into the Hall of Fame. A committee consisting of Hall of Famers, media members, campus representatives and current coaches and administrators elects new inductees each year.

Mercer was a member of the 1996 national championship team as well as the 1997 national runner-up team. He was an NCAA Consensus All-America First Team member in 1997 and a two-time NCAA Tournament All-Final Four Team selection.

After making the Southeastern Conference All-Freshman Team in 1996, Mercer was one of the top players in college basketball in 1997. In that season, he was named the NCAA Tournament West Regional Most Outstanding Player, Southeastern Conference Player of the Year by both the league's coaches and the Associated Press, and the 1997 SEC Tournament MVP. Mercer scored 725 points in his sophomore season, at the time the fifth most in a season in program history

Mercer is a member of Kentucky's 1,000-point club (1,013). He declared for the 1997 NBA Draft after his sophomore season and was drafted sixth overall by the Boston Celtics.

He played eight seasons in the NBA.

Turner was a member of the 1996 and 1998 national championship teams as well as the 1997 national runner-up team. He finished his career as UK's and the NCAA's all-time games played leader with 151 games (now ranks second), UK's all-time steals leader with 238, and a member of UK's 1,000-point club (1,170).

During his career, Turner helped the Wildcats to two SEC regular-season championships and three SEC Tournament titles.

Turner was named to the 1997 NCAA Tournament All-West Regional Team, the 1998 NCAA Tournament All-South Region Most Outstanding Player and the 1998 SEC Tournament MVP. He was also selected for the All-SEC Third Team and the SEC All-Tournament Team in 1999. He played one season in the NBA.

Mohammed is a two-time national champion having played pivotal role on both the 1996 and 1998 teams. He was the second-leading scorer on the 35-4 squad that was dubbed the "Comeback Cats." He averaged 12 points, 7.2 rebounds and 1.9 blocks in 1998.

Mohammed was an All-SEC First Team selection in 1998 and was also named to the SEC All-Tournament Team after helping lead UK to a regular-season and tournament title.

Mohammed entered the NBA Draft following his junior season and was selected 29th overall by Utah. He played in more than 1,000 career NBA games. He scored nearly 6,000 points and hauled in nearly 5,000 rebounds during an 18-year career. Mohammed captured an NBA title in 2005 as a member of the San Antonio Spurs. He now serves as a scout for the Oklahoma City Thunder.

Rupp Arena Renovations Continue

Renovations at Rupp Arena at Central Bank Center are continuing and nearing completion. Originally announced when UK agreed to a new lease in December 2016, upper-level chairback seating and new club areas were installed to Rupp Arena for the 2019-20 season with construction ongoing for club areas, expanded concourses, an exterior refresh and a new facade to the building.

Construction is expected to be completed in the spring of 2022.

Two club areas for season ticket holders have opened along with the president's suite. Fans in these new clubs are able to enjoy first-class amenities before, during and after games. These new clubs are crucial to providing the funds necessary for both the new lease agreement and the ongoing renovation of Rupp Arena. A third club area will be available for the 2021-22 season. Club membership does not include a ticketed seat and club members may have seats throughout Rupp Arena. Season ticket holders may purchase club memberships to accompany their season ticket package.

Construction will continue on the exterior of Rupp Arena with new metal "skin" and bold new metal and glass exterior that will wrap around the expanded concourse. The expanded concourse will feature 43,000 square feet of additional room once completed. Rupp Arena is also getting a new 85-foot tall multi-story atrium as its grand entrance into the renovated concourse. A 75-foot climate-controlled pedestrian bridge will provide a direct connection for fans from the Hyatt lobby straight into the Rupp Arena concourse.

This latest phase of Rupp renovations comes on the heels of the addition of a new center-hung scoreboard, ribbon boards, new sound system and lighting that have created a more dynamic game experience in Rupp.

The chair-back seating that was installed for the 2019-20 season was undertaken in response to years of feedback from fans asking for more comfortable seating in the upper level. The seating was installed in sections 211-217 and 228-234.

After the seat renovations, Rupp Arena now seats 20,500.



KENTUCKY BY THE NUMBERS

Date	Opponent	Result	Points	Rebounds	Assists	Steals	Blocks
N. 9	vs. Duke ¹	L, 79-1	Tshiebwe - 17	Tshiebwe - 20 [^]	Wheeler - 10 [^]	Four tied - 1	Tshiebwe - 2
N. 12	ROBERT MORRIS²	W, 100-60	Grady - 19 [^]	Tshiebwe - 20 [^]	Wheeler - 12 [^]	Two tied - 3 [^]	Collins - 4 [^]
N. 16	MOUNT ST. MARY'S ²	W, 80-55	Tshiebwe - 24 [^]	Tshiebwe - 16 [^]	Wheeler - 8 [^]	Two tied - 2 [^]	Tshiebwe - 3 [^]
N. 19	OHIO ²	W, 77-59	Brooks - 22 [^]	Washington - 12 [^]	Washington - 5 [^]	Two tied - 1 [^]	Two tied - 1 [^]
N. 22	ALBANY						
N. 26	NORTH FLORIDA						
N. 29	CENTRAL MICHIGAN						
D. 7	SOUTHERN ³						
D. 11	at Notre Dame						
D. 18	vs. Ohio State⁴						
D. 22	LOUISVILLE						
D. 29	MISSOURI*						
D. 31	HIGH POINT						
J. 4	at LSU*						
J. 8	GEORGIA*						
J. 11	at Vanderbilt*						
J. 15	TENNESSEE*						
J. 19	at Texas A&M*						
J. 22	at Auburn*						
J. 25	MISSISSIPPI STATE*						
J. 29	at Kansas⁵						
F. 2	VANDERBILT*						
F. 5	at Alabama*						
F. 8	at South Carolina*						
F. 12	FLORIDA*						
F. 15	at Tennessee*						
F. 19	ALABAMA*						
F. 23	LSU*						
F. 26	at Arkansas*						
M. 1	OLE MISS*						
M. 5	at Florida*						

Times Led
Tshiebwe - 2
Brooks - 1
Collins - 1
Washington - 1
2

Comparing the Calipari Era

A look at the statistics throughout the John Calipari era through four games of the season ...

Year	FG%	Opp. FG%	3-Pt. FG%	FT%	RPG	Assists	TOs.	Blocks	Steals	Points	PPG	Record
2021-22	.487	.402	.388	.864	45.2	68	50	21	23	328	82.0	3-1
2020-21	.430	.398	.254	.692	40.5	47	73	22	23	269	67.3	1-3
2019-20	.439	.357	.213	.789	41.2	43	55	13	20	306	76.5	3-1
2018-19	.479	.465	.328	.769	43.2	58	58	22	24	343	85.8	3-1
2017-18	.460	.380	.377	.620	38.2	63	64	30	27	285	71.2	3-1
2016-17	.463	.372	.284	.718	39.0	67	48	33	35	342	85.5	4-0
2015-16	.494	.378	.276	.689	41.0	54	55	25	26	317	79.2	4-0
2014-15	.476	.307	.315	.637	43.2	69	46	37	32	317	79.2	4-0
2013-14	.489	.352	.292	.641	50.0	52	51	28	21	343	85.8	3-1
2012-13	.523	.385	.442	.689	34.0	59	48	29	27	322	80.5	3-1
2011-12	.534	.310	.431	.633	43.2	67	59	43	27	330	82.5	4-0
2010-11	.477	.379	.383	.566	44.2	49	47	30	25	317	79.2	4-0



MISCELLANEOUS STATS

V-L

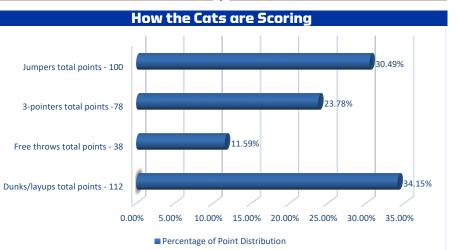
	(Game I	.eaders							Game	s With .			
No.	Name	Points	Rebounds	Blocks	Assists	Steals	10+ Pts	20+ Pts	10+ Rebs	3+ Assts	3+ Blks	3+ Stls	3+ 3s	Double-Double
0	Jacob Toppin*	0 (0)	0 (2)	0 (5)	0 (2)	0 (1)	0 (9)	0 (0)	0 (0)	0 (1)	0 (0)	0(1)	0(1)	0 (0)
1	CJ Fredrick*	0 (4)	0 (0)	0 (3)	0 (5)	0 (7)	0 (19)	0 (5)	0 (0)	0 (21)	0 (0)	0 (0)	0 (12)	0 (0)
2	Sahvir Wheeler	0 (7)	0 (2)	0(1)	3 (51)	3 (18)	3 (36)	0 (4)	0(1)	4 (53)	0 (0)	1 (10)	0 (2)	1 (9)
3	TyTy Washington Jr.	0 (0)	1 (1)	1 (1)	1 (1)	2 (2)	3 (3)	1 (1)	1 (1)	3 (3)	0 (0)	0 (0)	0 (0)	1 (1)
4	Daimion Collins	0 (0)	0 (0)	1(1)	0 (0)	0 (0)	1 (1)	0 (0)	0 (0)	1(1)	1(1)	0 (0)	0 (0)	0 (0)
10	Davion Mintz*	0 (10)	0 (4)	0 (7)	0 (29)	1 (25)	2 (43)	0 (3)	0 (0)	1 (53)	0 (0)	0 (4)	1 (15)	0 (0)
11	Dontaie Allen	0 (3)	0 (1)	0 (1)	0 (0)	0 (4)	0 (4)	0 (2)	0 (0)	0 (0)	0 (0)	0 (0)	0 (3)	0 (0)
12	Keion Brooks Jr.	1 (3)	0 (9)	1 (7)	0 (3)	0 (2)	3 (19)	1 (2)	0 (2)	0 (4)	0(1)	0 (0)	0 (0)	0 (2)
14	Brennan Canada	0 (0)	0 (0)	0 (0)	0 (0)	0 (0)	0 (0)	0 (0)	0 (0)	0 (0)	0 (0)	0 (0)	0 (0)	0 (0)
20	Zan Payne	0 (0)	0 (0)	0 (0)	0 (0)	0 (0)	0 (0)	0 (0)	0 (0)	0 (0)	0 (0)	0 (0)	0 (0)	0 (0)
23	Bryce Hopkins	0 (0)	0 (0)	0 (0)	0 (0)	0 (0)	0 (0)	0 (0)	0 (0)	0 (0)	0 (0)	0 (0)	0 (0)	0 (0)
25	Kareem Watkins	0 (0)	0 (0)	0 (0)	0 (0)	0 (0)	0 (0)	0 (0)	0 (0)	0 (0)	0 (0)	0 (0)	0 (0)	0 (0)
31	Kellan Grady*	1 (52)	0 (15)	0 (11)	0 (18)	3 (44)	1 (97)	0 (44)	0 (1)	0 (44)	0 (0)	1 (12)	2 (45)	0 (1)
34	Oscar Tschiebwe*	2 (12)	3 (23)	2 (13)	0 (0)	1 (19)	3 (27)	1 (3)	4 (19)	1 (2)	2 (5)	0 (2)	0 (0)	3 (15)
55	Lance Ware	0 (0)	0 (2)	0 (2)	0 (0)	0 (1)	0 (0)	0 (0)	0 (2)	0 (1)	0(1)	0 (0)	0 (0)	0 (0)
Car	eer total in (parentheses):	*includes pre	-UK career											

		Start	ing Line	eups		
Guard	Guard	G/F	Forward	Forward	Games	W
Wheeler	Washington	Grady	Brooks	Tshiebwe	4	3-

Starter	Games Started	Wins	Losses	
Brooks	4	3	1	
Grady	4	3	1	
Tshiebwe	4	3	1	
Washington	4	3	1	
Wheeler	4	3	1	

Streaks			Margin	6
JUEUKS			margin	
Overall	Won 3	Margin	Games Won	Games Lost
Unranked AP teams anywhere	Won 3	-		
Ranked AP teams anywhere	Lost 1	1		
Home	Won 4	-		
Home AP ranked teams	Lost 1	2		
Home AP unranked teams	Won 4	-		
Home SEC	Won 1	3		
Home nonconference	Won 3	-		
Home AP ranked SEC	Lost 1	4		
Home AP unranked SEC	Won 1	-		
Home AP ranked nonconference	Won 2	5		
Home AP unranked nonconference	Won 3			
Road	Lost 1	6		
Road AP ranked teams	Won 1			
Road AP unranked teams	Lost 1	7		
Road SEC	Lost 1			
Road nonconference	Lost 1	8		1
Road AP ranked SEC	Won 1	- 0		-
Road AP unranked SEC	Lost 1	9		
Road AP ranked nonconference	Won 2	- 3		
Road AP unranked nonconference	Lost 1	10		
Neutral	Lost 7	- 10		
Neutral AP ranked teams	Lost 4	11		
Neutral AP unranked teams	Lost 3	- 11		
Neutral SEC	Lost 3	12		
Neutral nonconference	Lost 6	- 12		
Neutral AP ranked SEC	Lost 2	13		
Neutral AP unranked SEC	Lost 1	- 13		
Neutral AP ranked nonconference	Lost 4	14		
Neutral AP unranked nonconference	Lost 2	14		
		15		
Active Consecutive Made Starts		- 13		
Keion Brooks Jr.	4	- 16		
Kellan Grady	4	- 10		
Oscar Tshiebwe	4	- 17		
TyTy Washington Jr.	4			
Sahvir Wheeler	4	- 18	1	
		10	-	
Active Consecutive Made Free Throws		- 19		
Keion Brooks Jr.	7	- 15		
Oscar Tshiebwe	5	- 20		
TyTy Washington Jr.	5	- 20		
Sahvir Wheeler	5	- 21		
Davion Mintz	3	_ 21		
Daimion Collins	2	- 22		
Bryce Hopkins	2	- 22		
Zan Payne	2	- 23		
Kellan Grady	1	- 25		
		24		
Active Consecutive Games with a 3-Pointer	2			
TyTy Washington Jr.	2	25+	2	
Dontaie Allen	1	- 231	-	
Bryce Hopkins	T	-		

	Kentu	icky's R	ecord When		
KENTUCKY RECORD	ALL	SEC	KENTUCKY RECORD	ALL	SE
Leading at halftime:	3-0	0-0	On CBS:	0-0	0-0
Tied at the half:	0-0	0-0	On TBS:	0-0	0-0
Trailing at halftime:	0-1	0-0	On ESPN/ESPN2/ESPNU:	0-1	0-0
Shoot 50% or better:	2-0	0-0	On SEC Network:	3-0	0-0
Shoot less than 50%:	1-1	0-0	On ESPN+/SEC Network+:	1-0	0-0
Shoot higher % than opp.:	3-0	0-0	vs. SEC at home:	0-0	0-0
Shoot lower % than opp.:	0-1	0-0	vs. SEC on road:	0-0	0-0
Opp. shoot worse than 50%:	3-0	0-0	Games vs. AP ranked opp.:	0-0	0-0
Opp. shoot 50% or higher:	0-1	0-0	Games following a loss:	1-0	0-
Score less than 60 points:	0-0	0-0	Games following a win:	2-0	0-
Score 60-69 points:	0-0	0-0	More points in the paint:	3-0	0-
Score 70-79 points:	1-1	0-0	Fewer or same points in the paint:	0-1	0-
Score 80-89 points:	1-0	0-0	More bench points than opp.:	2-1	0-
Score 90-99 points:	0-0	0-0	Fewer or same bench pts.:	1-0	0-
Score 100+ points:	1-0	0-0	More second-chance points:	3-1	0-
Opp. score less than 60 pts.:	2-0	0-0	Fewer or same second-chance pts.:	0-0	0-
Opp. score 60-69 pts.:	1-0	0-0	More points off TOs:	2-0	0-
Opp. score 70-79 pts.:	0-1	0-0	Fewer or same points off TOs:	1-1	0-
Opp. score 80-89 points:	0-0	0-0	On Monday:	0-0	0-
Opp. score 90-99 points:	0-0	0-0	On Tuesday:	1-1	0-
Opp. score 100+ points:	0-0	0-0	On Wednesday	0-0	0-
Outrebounded opponent:	3-1	0-0	On Thursday:	0-0	0-
Outrebounded by opponent:	0-0	0-0	On Friday:	2-0	0-
Equal number of rebounds:	0-0	0-0	On Saturday:	0-0	0-
Fewer turnovers than opp.:	2-0	0-0	On Sunday:	0-0	0-
Same turnovers as opp.:	0-0	0-0	In November	3-1	0-
More turnovers than opp.:	1-1	0-0	In December	0-0	0-
Make 8 or more 3-pointers:	1-0	0-0	In January	0-0	0-
Make 7 or fewer 3-pointers:	2-1	0-0	In February	0-0	0-
Games decided by 5 or fewer:	0-0	0-0	In March	0-0	0-
Overtime games:	0-0	0-0	In April	0-0	0-0





THE LAST TIME UK ...

INDIVIDUALS

SCORING

- Scored 25 points: Immanuel Quickley (30) at Texas A&M, 2/25/20
- Scored 30 points: Immanuel Quickley (30) at Texas A&M, 2/25/20
- Scored 35 Points: De'Aaron Fox (39) vs. UCLA, 3/24/17 Scored 40 points: Malik Monk (47) vs. North Carolina, 12/17/16
- Scored 45 points: Malik Monk (47) vs. North Carolina, 12/17/16
- Scored 50 points: Jodie Meeks (54) at Tennessee, 1/13/09 Scored 55 points: Never
- Two players had 20 points: Keion Brooks Jr. (22) and TyTy
- Washington Jr. (20) vs. OHIO, 11/19/21 Three players had 20 points: DeMarcus Cousins (27), John Wall (21), Patrick Patterson (20) vs. SAM HOUSTON STATE, 11/19/09
- Two players had 30 points: Patrick Patterson (33) and Jodie Meeks (32) vs. TENNESSEE STATE, 12/22/08
- Scored 20 points in two straight games: Immanuel Quickley (3), 2/18/20 - 2/25/20
- Scored 20 points in three straight games: Immanuel Quickley (3), 2/18/20 - 2/25/20
- Scored 20 points in four straight games: PJ Washington (4), 2/5/19 - 2/16/19
- Scored 20 points in five straight games: Jamal Murray (12), 2/2/16 - 3/12/16
- Scored 20 points in six straight games: Jamal Murray (12), 2/2/16 - 3/12/16
- Scored 20 points in seven straight games: Jamal Murray (12), 2/2/16 - 3/12/16
- Scored 20 points in eight straight games: Jamal Murray (12), 2/2/16 - 3/12/16
- Scored 20 points in nine straight games: Jamal Murray (12), 2/2/16 - 3/12/16
- Scored 20 points in 10 straight games: Jamal Murray (12), 2/2/16 - 3/12/16
- Scored 20 points in 11 straight games: Jamal Murray (12), 2/2/16 - 3/12/16
- Scored 20 points in 12 straight games: Jamal Murray (12), 2/2/16 - 3/12/16
- Scored 20 points in 15 straight games: Dan Issel (18), 12/1/69 - 2/7/70
- Scored 25 points in two straight games: Immanuel Quickley (2), 2/22/20-2/25/20
- Scored 25 points in three straight games: Tayshaun Prince (3), 3/11/01-3/17/01
- Scored 30 points in two straight games: Jodie Meeks vs. Appalachian State (46), 12/20/08; vs. TENNESSEE STATE (32), 12/22/08
- Scored 30 points in three straight games: Dan Issel (6) 2/14/70 - 3/2/70
- Scored in double figures in 10 straight games: Immanuel Quickley (20), 12/28/19-3/7/20
- Scored in double figures in 15 straight games: Immanuel Quickley (20), 12/28/19-3/7/20
- Scored in double figures in 20 straight games: Immanuel Quickley (20), 12/28/19-3/7/20
- Scored in double figures in 25 straight games: Malik Monk (30), 11/11/16-2/28/17
- Scored in double figures in 30 straight games: Malik Monk (30), 11/11/16-2/28/17
- Scored in double figures in 33 straight games: Jamal Murray (34), 11/17/15 3/19/16
- Scored in double figures in 34 straight games: Jamal Murray (34), 11/17/15 - 3/19/16
- Scored in double figures in 35 straight games: Kenny Walker (36), 11/14/85 - 3/22/86
- Five players scored in double figures: Kellan Grady (19), Daimion Collins (14), Oscar Tshiebwe (14), Keion Brooks Jr. (13), Davion Mintz (13), TyTy Washington Jr. (10) vs. ROB-ERT MORRIS, 11/12/21
- Six players scored in double figures: Kellan Grady (19), Daimion Collins (14), Oscar Tshiebwe (14), Keion Brooks Jr. (13), Davion Mintz (13), TyTy Washington Jr. (10) vs. ROBERT MORRIS, 11/12/21
- Seven players scored in double figures: Randolph Morris (17), Kelenna Azubuike (15), Patrick Sparks (14), Chuck Hayes (12), Rajon Rondo (11), Ravi Moss (10) and Ramel Bradley (10) vs. MISSISSIPPI STATE 2/19/05
- Four players with 15 or more points: Kevin Knox (22), Quade Green (18), Shai Gilgeous-Alexander (17), Wenyen Gabriel (15) vs. OLE MISS, 2/28/18

DOUBLE-DOUBLES

- Double-double: TyTy Washington Jr. (20 points, 12 rebounds) vs. OHIO, 11/19/21
- Triple-double: Isaiah Briscoe (19 points, 11 rebounds, 10 assists) at Ole Miss, 12/29/16

2021-22 Kentucky Men's Basketball

- 20-10 (rebs) game: TyTy Washington Jr. (20 points, 12 rebounds) vs. OHIO, 11/19/21
- 20-10 (assts) game: De'Aaron Fox (24 points, 10 assists) vs. North Carolina, 12/17/16 20-15 game: Oscar Tshiebwe (24 points, 16 rebounds) vs.
- MOUNT ST. MARY'S, 11/16/21
- 30-10 game: Tayshaun Prince (31 points, 11 rebounds) vs. NORTH CAROLINA, 12/9/01
- Back-to-back 20-10 games: PJ Washington (20 p, 13 r) vs. KANSAS, 1/26/19; (26 p, 12 r) at Vanderbilt, 1/29/19
- Three straight 20-10 games: Julius Randle (23 p, 16 r) vs. UNC ASHEVILLE, 11/8/13; (22 p, 14 r) vs. NORTERN KENTUCKY, 11/10/13; (27 p, 13 r) vs. Michigan State, 11/12/13
- Double-double in points and rebs.: TyTy Washington Jr. (20 points, 12 rebounds) vs. OHIO, 11/19/21
- Double-double in points and assists: Sahvir Wheeler (16 points, 10 assists) vs. Duke, 11/9/21
- Double-double in points and blocks: Never
- Double-double in points and steals: Never
- Double-double in two consecutive games: Oscar Tshiebwe (17 p, 20 r) vs. Duke, 11/9/21; (14 p, 20 r) vs. ROBERT MORRIS, 11/12/21, vs. MOUNT ST. MARY'S (24 p, 16 r), 11/16/21
- Double-double in three consecutive games: Oscar Tshiebwe (17 p, 20 r) vs. Duke, 11/9/21; (14 p, 20 r) vs. ROBERT MORRIS, 11/12/21, vs. MOUNT ST. MARY'S (24 p, 16 r), 11/16/21
- Double-double in four consecutive games: Julius Randle (4), 3/12/14 - 3/30/14
- Double-double in five consecutive games: Julius Randle (6), 2/27/14 - 3/15/14
- Double-double in six consecutive games: Julius Randle (6), 2/27/14 - 3/15/14
- Double-double in seven consecutive games: Julius Randle (7), 11/8/13 - 11/27/13
- Double-double in 10 consecutive games: Jim Andrews (10), 12/16/72 - 1/27/73
- Two players record double-doubles: Oscar Tshiebwe (17 points, 20 rebounds), Sahvir Wheeler (16 points, 10 assists) vs. Duke, 11/9/21
- Three players record double-doubles: PJ Washington (20 points, 13 rebounds), Reid Travis (18 points, 12 rebounds), Keldon Johnson (15 points, 10 rebounds) vs. KANSAS, 1/26/19
- Four players record double-doubles: Jack Givens (30 pts, 13 rebs), Kyle Macy (16 pts, 10 assts), Mike Phillips (22 pts, 18 rebs), Rick Robey (23 pts, 13 rebs) vs. SMU 11/26/77 Five players record double-doubles: Never

FIELD GOALS

- Made 12 FG in a game: EJ Montgomery (12) vs. FAIRLEIGH DICKINSON, 12/7/18
- Made 15 FG in a game: Malik Monk (18) vs. North Carolina, 12/17/16
- Made 16 FG in a game: Malik Monk (18) vs. North Carolina, 12/17/16
- Made 17 FG in a game: Malik Monk (18) vs. North Carolina, 12/17/16
- Made 18 FG in a game: Malik Monk (18) vs. North Carolina, 12/17/16
- Made 19 FG in a game: Dan Issel (19) at Alabama. 2/23/70
- Made 20 FG in a game: Dan Issel (23) at Ole Miss, 2/7/70
- Made 21 FG in a game: Dan Issel (23) at Ole Miss, 2/7/70 Made 22 FG in a game: Dan Issel (23) at Ole Miss, 2/7/70
- Made 23 FG in a game: Dan Issel (23) at Ole Miss, 2/7/70
- Made 24 FG in a game: Never
- Attempted 17 FG in a game: Keion Brooks Jr. (18) vs. OHIO, 11/19//21
- Attempted 18 FG in a game: Keion Brooks Jr. (18) vs. OHIO, 11/19//21
- Attempted 19 FG in a game: Brandon Boston Jr. (20) vs. RICH-MOND, 11/29/20
- Attempted 20 FG in a game: Brandon Boston Jr. (20) vs. RICH-MOND. 11/29/20
- Attempted 25 FG in a game: Malik Monk (28) vs. North Carolina, 12/17/16

3-POINTERS

- Made 5 3-pointers in a game: Dontaie Allen (6) vs. Mississippi State, 3/11/21
- Made 6 3-pointers in a game: Dontaie Allen (6) vs. Mississippi State, 3/11/21 Made 7 3-pointers in a game: Dontaie Allen (7) at Mississippi
- State, 1/2/21 Made 8 3-pointers in a game: Immanuel Quickley (8) at Texas
- A&M. 2/25/20 Made 9 3-pointers in a game: Jodie Meeks (10) at Tennessee. 1/13/09
- Made 10 3-pointers in a game: Jodie Meeks (10) at Tennessee, 1/13/09
- Made 11 3-pointers in a game: Never

- Two players made at least 5 3-pointers in a game: Davion Mintz (6), Brandon Boston Jr. (6) vs. SOUTH CAROLINA, 3/6/21
- Two players made at least 6 3-pointers in a game: Davion Mintz (6), Brandon Boston Jr. (6) vs. SOUTH CAROLINA, 3/6/21

Two players made at least 7 3-pointers in a game: Never Attempted 10 3-pointers in a game: Dontaie Allen (13) vs. Mississippi State, 3/11/21

- Attempted 15 3-pointers in a game: Jodie Meeks (15) at Tennessee, 1/13/09
- Attempted 16 3-pointers in a game: Derrick Miller (16) vs. LSU 2/15/90
- Attempted 17 3-pointers in a game: Derrick Miller (19) at Kansas 12/9/89
- Attempted 18 3-pointers in a game: Derrick Miller (19) at Kansas 12/9/89
- Attempted 19 3-pointers in a game: Derrick Miller (19) at Kansas 12/9/89

(20), 1/14/03 - 3/23/03

(20), 1/14/03 - 3/23/03

(20), 1/14/03 - 3/23/03

(29), 3/14/02 - 2/26/03

1/5/21

1/5/21

1/5/21

1/5/21

1/5/21

1/5/21

1/18/95

1/18/95

3/2/21

1/2/21

3/3/20

11/16/21

11/16/21

35 Rebs: Never

11/9/21 - 11/12/20

11/9/21 - 11/19/21

@KentuckyMBB

STATE, 2/12/79

STATE, 2/12/79

State, 3/22/18

Made 18 FT in a game: Never

Attempted 25 FT in a game: Never

- Attempted 20 3-pointers in a game: Never
- Made a 3-pointer in 10 straight games: Immanuel Quickley (11), 2/1/20 - 3/7/20
- Made a 3-pointer in 15 straight games: Jamal Murray (36), 11/13/15 - 3/19/16; Derek Willis (17), 1/12/16 - 3/17/16
- Made a 3-pointer in 20 straight games: Jamal Murray (36), 11/13/15 - 3/19/16
- Made a 3-pointer in 30 straight games: Jamal Murray (36), 11/13/15 - 3/19/16
- Made two 3-pointers in 10 straight games: Kevin Knox (11), 2/10/16 - 3/11/18 Made three 3-pointers in 10 straight games: Gerald Fitch

Made three 3-pointers in 15 straight games: Gerald Fitch

Made three 3-pointers in 20 straight games: Gerald Fitch

Made three 3-pointers in 25 straight games: Keith Bogans

Made 8 FT in a game: Olivier Sarr (8) at Ole Miss, 3/2/21 Made 9 FT in a game: Olivier Sarr (14) vs. VANDERBILT,

Made 10 FT in a game: Olivier Sarr (14) vs. VANDERBILT,

Made 11 FT in a game: Olivier Sarr (14) vs. VANDERBILT,

Made 12 FT in a game: Olivier Sarr (14) vs. VANDERBILT,

Made 13 FT in a game: Olivier Sarr (14) vs. VANDERBILT,

Made 14 FT in a game: Olivier Sarr (14) vs. VANDERBILT,

Made 15 FT in a game: Rodrick Rhodes (16) vs. Ole Miss,

Made 16 FT in a game: Rodrick Rhodes (16) vs. Ole Miss,

Attempted 10 FT in a game: Olivier Sarr (10) at Ole Miss,

Attempted 20 FT in a game: PJ Washington (20) vs. Kansas

Made 20 Straight FT: Immanuel Quickley (20), 2/22/20 -

Made 30 Straight FT: Tyler Herro (38), 2/16/19 - 3/29/19

15 Rebs: Oscar Tshiebwe (16) vs. MOUNT ST. MARY'S,

16 Rebs: Oscar Tshiebwe (16) vs. MOUNT ST. MARY'S,

25 Rebs: Mike Phillips (28) vs. TENNESSEE, 1/10/76

20+ Rebs in two consecutive games: Oscar Tshiebwe (2).

10+ Rebs in three consecutive games: Oscar Tshiebwe (4),

10+ Rebs in four consecutive games: Oscar Tshiebwe (4),

30 Rebs: Cotton Nash (30) vs. OLE MISS, 2/8/64

34 Rebs: Bob Burrow (34) vs. TEMPLE, 12/10/55

REBOUNDS

17 Rebs: Oscar Tshiebwe (20) vs. ROBERT MORRIS, 11/12/21

18 Rebs: Oscar Tshiebwe (20) vs. ROBERT MORRIS, 11/12/21 19 Rebs: Oscar Tshiebwe (20) vs. ROBERT MORRIS, 11/12/21

20 Rebs: Oscar Tshiebwe (20) vs. ROBERT MORRIS, 11/12/21

Made 17 FT in a game: Dwight Anderson (18) vs. MISSISSIPPI

Made 18 FT in a game: Dwight Anderson (18) vs. MISSISSIPPI

Attempted 15 FT in a game: Olivier Sarr (17) vs. VANDERBILT,

FREE THROWS

THE LAST TIME UK ...

11/9/21 - 11/19/21

- 10+ Rebs in five consecutive games: Julius Randle (10), 2/12/14 - 3/15/14
- 10+ Rebs in six consecutive games: Julius Randle (10), 2/12/14 - 3/15/14
- 10+ Rebs in seven consecutive games: Julius Randle (10), 2/12/14 - 3/15/14 10+ rebs in eight consecutive games: Julius Randle (10),
- 2/12/14 3/15/14
- 10+ rebs in nine consecutive games: Julius Randle (10), 2/12/14 - 3/15/14
- 10+ rebs in 10 consecutive games: Julius Randle (10), 2/12/14 - 3/15/14
- Two players had 10 rebounds: Isaiah Jackson (10), Lance Ware (10) at Missouri, 2/3/21
- Three players had 10 rebounds: Isaiah Jackson (14), Olivier Sarr (11), Brandon Boston Jr. vs. RICHMOND, 11/29/20

ASSISTS

- 6 assists: Sahvir Wheeler (8) vs. MOUNT ST. MARY'S, 11/16/21 7 assists: Sahvir Wheeler (8) vs. MOUNT ST. MARY'S, 11/16/21 8 assists: Sahvir Wheeler (8) vs. MOUNT ST. MARY'S, 11/16/21 9 assists: Sahvir Wheeler (12) vs. ROBERT MORRIS, 11/12/21 10 assists: Sahvir Wheeler (12) vs. ROBERT MORRIS, 11/12/21 **11 assists:** Sahvir Wheeler (12) vs. ROBERT MORRIS, 11/12/21 **12 assists:** Sahvir Wheeler (12) vs. ROBERT MORRIS, 11/12/21 13 assists: Tyler Ulis (14) vs. LSU, 3/5/16 14 assists: Tyler Ulis (14) vs. LSU, 3/5/16
- 15 assists: John Wall (16) vs. HARTFORD, 12/29/09
- 16 assists: John Wall (16) vs. HARTFORD, 12/29/09
- 17 assists: Never 5+ assists in four consecutive games: Ashton Hagans (17), 11/18/19 - 1/29/20
- 8+ assists in two consecutive games: Sahvir Wheeler (3), 11/9/21 - 11/16/21

BLOCKS

- 4 blocks: Daimion Collins (4) vs. ROBERT MORRIS, 11/12/21 5 blocks: Isaiah Jackson (7) vs. ALABAMA, 1/12/21
- 6 blocks: Isaiah Jackson (7) vs. ALABAMA, 1/12/21
- 7 blocks: Isaiah Jackson (7) vs. ALABAMA, 1/12/21
- 8 blocks: Isaiah Jackson (8) vs. Kansas, 12/1/20
- 9 blocks: Willie Cauley-Stein (9) vs. BOISE STATE, 12/10/13
- **10 blocks:** Nerlens Noel (12) at Ole Miss, 1/29/13 **11 blocks:** Nerlens Noel (12) at Ole Miss, 1/29/13
- 12 blocks: Nerlens Noel (12) at Ole Miss, 1/29/13
- 13 blocks: Never

STEALS

- 4 steals: Brandon Boston Jr. (4) vs. AUBURN, 2/13/21 5 steals: Ashton Hagans (5) vs. TEXAS A&M, 1/8/19 6 steals: Ashton Hagans (8) vs. North Carolina, 12/22/18 7 steals: Ashton Hagans (8) vs. North Carolina, 12/22/18 8 steals: Ashton Hagans (8) vs. North Carolina, 12/22/18 9 steals: Never
- 3+ steals in five consecutive games: Ashton Hagans (7), 12/22/18 - 1/19/19
- 3+ steals in 10 consecutive games: Never

MINUTES

Played every minute: Immanuel Quickley (40) at Arkansas, 1/18/20

- Played 40+ minutes: Devin Askew (43), Davion Mintz (41) at Mississippi State, 1/2/21
- Played more than 50 minutes: Patrick Patterson (50) vs. VAN-DERBILT, 1/12/08

FOULS

Fouled out: Isaiah Jackson vs. Mississippi State, 3/11/21 Two players fouled out: Isaiah Jackson and Davion Mintz at Vanderbilt. 2/17/21

- Three players fouled out: Terrence Clarke, Isaiah Jackson, Olivier Sarr, Lance Ware vs. North Carolina, 12/19/20
- Four players fouled out: Terrence Clarke, Isaiah Jackson, Olivier Sarr, Lance Ware vs. North Carolina, 12/19/20
- Technical foul: UK bench at Vanderbilt 2/17/21

TEAM

WINS/LOSSES

Won 10 straight games: 10, 1/8/19 - 2/9/19 Won 20 straight games: 38, 11/14/14 - 3/28/15 Won 30 straight games: 38, 11/14/14 - 3/28/15 Won 40 straight games: Never Lost consecutive games: 2, 3/11/21 - 11/9/21 Lost three straight games: 4, 1/26/21 - 2/9/21 Lost four straight games: 4, 1/26/21 - 2/9/21 Lost five straight games: 6, 11/29/20 - 12/26/20 Lost six straight games: 6, 11/29/20 - 12/26/20 Lost 10 straight games: Never

STARTS

- Started four freshmen: Devin Askew, Brandon Boston Jr., Ter-
- rence Clarke, Isaiah Jackson vs. Georgia Tech, 12/6/20 Started five freshmen: Hamidou Diallo, Shai Gilgeous-Alexander, Kevin Knox, Nick Richards, PJ Washington vs. Kansas State, 3/22/18

SCORING

Scored 90 or more points: 100 vs. ROBERT MORRIS,

- 11/12/21 (W, 100-60) Scored 90 or more points (SEC game): 92 vs. SOUTH CARO-LINA, 3/6/21 (W, 92-64)
- Scored 100 or more points: 100 vs. ROBERT MORRIS, 11/12/21 (W. 100-60)
- Scored 100 or more points (SEC game): 100 vs. TEXAS A&M, 1/3/17 (W, 100-58)
- Scored 110 or more points: 115 vs. Arizona State, 11/28/16 (W, 115-69)
- Scored 110 or more points (SEC game): 110 vs. AUBURN, 2/21/15 (W, 110-75)
- Scored 120 or more points: 120 at Vanderbilt, 2/7/96 (W. 120-81)
- Scored 120 or more points (SEC game): 120 at Vanderbilt, 2/7/96 (W, 120-81)
- Scored 130 or more points: 143 vs. Georgia, 2/27/56 (W, 143-66)
- Scored 140 or more points: 143 vs. Georgia. 2/27/56 (W. 143-66)
- Scored 150 or more points: Never
- Scored less than 50 points: 48 vs. Vanderbilt, 3/15/13 (L, 64-48)
- Scored 100 points in two consecutive games: vs. CLEVELAND STATE (11/23/16), vs. UT MARTIN (11/25/16), vs. Arizona State (11/28/16)
- Scored 100 Points in three consecutive games: vs. CLEVE-LAND STATE (11/23/16), vs. UT MARTIN (11/25/16), vs. Arizona State (11/28/16)
- Scored 100 points in consecutive SEC games: 2/27/56 -3/3/56

SHOOTING PERCENTAGES

Shot 70% from the field: .722 vs. MISSISSIPPI STATE, 2/15/86

- Shot 65% from the field: .667 vs. UIC, 11/26/17 Shot 30% or less from the field: .281 at Texas A&M (1/10/15) Allowed 50% shooting: .508 vs. Duke, 11/9/21 Allowed 60% shooting: .640 at Florida, 3/4/07 Allowed 30% or less shooting: .299 vs. Kansas, 12/1/20 (20-
- 67) Allowed 20% or less shooting: .197 vs. MONTANA STATE,
- 11/23/14 (12-61)

FREE THROWS

Shot 90% or better from FT line: 16-17 (.941) vs. OHIO, 11/19/21

Shot 100% from FT Line: 10-10 vs. FLORIDA, 2/22/20 Shot 50% or less from FT line: .500 (10-20) at Georgia, 1/7/20 Attempted 40 FT: vs. TENNESSEE STATE (41), 11/23/18 Attempted five or less FT: vs. SOUTH CAROLINA (4), 1/21/06 Made 30 FT: 31 vs. MISSISSIPPI STATE, 2/4/20 (31-36)

3-POINTERS

- Hit 0 3-pointers: 0 vs. RICHMOND, 11/29/20 (0-10) Hit 10 3-pointers: 12 vs. ROBERT MORRIS, 11/12/21 (12-23) Hit 11 3-pointers: 12 vs. ROBERT MORRIS, 11/12/21 (12-23) Hit 12 3-pointers: 12 vs. ROBERT MORRIS, 11/12/21 (12-23) Hit 13 3-pointers: 13 vs. SOUTH CAROLINA, 3/6/21 (13-27)
- Hit 14 3-pointers: 14 vs. ARKANSAS, 2/9/21 (14-26) Hit 15 3-pointers: 15 vs. GEORGIA, 3/1/12 (15-27)
- Hit 16 3-pointers: 16 vs. UNC ASHEVILLE, 12/23/96 (16-33) Hit 17 3-pointers: 20 vs. LSU, 3/4/95 (20-35) Hit 18 3-pointers: 20 vs. LSU, 3/4/95 (20-35)

- Hit 19 3-pointers: 20 vs. LSU, 3/4/95 (20-35)
- Hit 20 3-pointers: 20 vs. LSU, 3/4/95 (20-35)
- Hit 21 3-pointers: 21 vs. North Carolina, 12/27/89 (21-48) Hit 22 3-pointers: Never
 - SCORING MARGINS
- Won game by 50 points or more: 58 vs. MONTANA STATE (W, 86-28), 11/23/14
- Won game by 60 points or more: 62 vs. VANDERBILT (W, 106-44), 3/5/03
- Won game by 70 points or more: 74 vs. UT MARTIN (W, 124-50), 11/26/94
- Lost game by 20 points or more: 20 vs. ALABAMA (L, 85-65), 1/12/21
- Lost game by 30 points or more: 34 vs. Duke (L, 118-84), 11/6/18
- Lost game by 40 points or more: 41 at Vanderbilt (L, 93-52), 2/12/08
- Lost game by 50 points or more: 55 at Kansas (L, 150-95),



12/9/89

- Lost game by 60 points or more: 70 at Central (L. 87-17). 1/28/1910
- Lost game by 70 points or more: 70 at Central (L, 87-17), 1/28/1910
- Game decided by one point: vs. Mississippi State, 3/11/21 (1 74-73)Game decided by two or fewer points: vs. Mississippi State,
- 3/11/21 (L, 74-73) Game decided by three or fewer points: vs. Mississippi State,
- 3/11/21 (L, 74-73) Two consecutive games decided by one point: vs. NORTH
- CAROLINA (W, 73-72), 12/3/11; at Indiana (L, 73-72), 12/10/11
- Three consecutive games decided by one point: Never Two consecutive games decided by two or fewer points: Ar-
- kansas (L, 81-80), 2/9/21; Auburn (W, 82-80), 2/13/21 Three consecutive games decided by three or fewer points: at Auburn (L, 99-97 OT), 2/11/74, vs. TENNESSEE (W, 61-58), 2/16/74 and at Ole Miss (L, 61-60), 2/18/74

COMEBACKS

- Came back from 10-point deficit for win: 71-70 at Florida (3/7/20); Trailed by 18 at 59-41 (11:48 in 2nd)
- Came back from 11-point deficit for win: 71-70 at Florida (3/7/20); Trailed by 18 at 59-41 (11:48 in 2nd) Came back from 12-point deficit for win: 71-70 at Florida

Came back from 13-point deficit for win: 71-70 at Florida

Came back from 14-point deficit for win: 71-70 at Florida

Came back from 15-point deficit for win: 71-70 at Florida

Came back from 16-point deficit for win: 71-70 at Florida

Came back from 17-point deficit for win: 71-70 at Florida

Came back from 18-point deficit for win: 71-70 at Florida

Came back from 20-point deficit for win: 82-79 at Vanderbilt

REBOUNDS

OVERTIME GAMES

Played an overtime game: at Mississippi State, 1/2/21 (W,

Won an overtime game: at Mississippi State, 1/2/21 (W,

Lost an overtime game: vs. Auburn, 3/31/19 (L, 77-71 OT)

Played an SEC overtime game: at Mississippi State, 1/2/21

Won an SEC overtime game: at Mississippi State, 1/2/21 (W,

Lost an SEC overtime game: at Texas A&M, 2/20/16 (L, 79-77

Played an overtime game in SEC Tournament: vs. Texas A&M,

Won an overtime game in SEC Tournament: vs. Texas A&M,

Played an overtime game in NCAA Tournament: vs. Auburn,

Won an overtime game in NCAA Tournament: vs. St.

Lost an overtime game in NCAA Tournament: vs. Auburn, 3/31/19 (L, 77-71 OT)

Played three overtimes: vs. TEMPLE 12/7/57 (W, 85-83)

Played two consecutive overtime games: 1/6/15 vs. OLE

MISS (W, 89-86) and 1/10/15 at Texas A&M (70-64)

Played three consecutive overtime games: Never

Played two overtimes: at Mississippi State, 1/2/21 (W, 78-73

Bonaventure, 3/16/00 (W, 85-80 2OT)

Played four or moreovertimes: Never

Pulled down 50 rebounds: 53 (19-34) vs. OHIO, 11/19/21 Pulled down 55 rebounds: 59 (20-39) vs. Arizona State,

Pulled down 60 rebounds: 62 (19-43) vs. Morehead State,

(3/7/20); Trailed by 18 at 59-41 (11:48 in 2nd)

(3/7/20); Trailed by 18 at 59-41 (11:48 in 2nd)

(3/7/20); Trailed by 18 at 59-41 (11:48 in 2nd)

(3/7/20); Trailed by 18 at 59-41 (11:48 in 2nd)

(3/7/20); Trailed by 18 at 59-41 (11:48 in 2nd)

(3/7/20); Trailed by 18 at 59-41 (11:48 in 2nd)

(3/7/20); Trailed by 18 at 59-41 (11:48 in 2nd) Came back from 19-point deficit for win: 73-67 vs. Vanderbilt

(2/28/17); Trailed by 19 at 25-6 (8:03 in 1st)

(2/22/97); Trailed by 22 at 40-18 (3:51 in 1st) Came back from 30-point deficit for win: 99-95 at LSU

(2/15/94); Trailed by 31 at 68-37 (15:34 in 2nd) Came back from 31-point deficit for win: 99-95 at LSU

(2/15/94); Trailed by 31 at 68-37 (15:34 in 2nd)

11/28/16

12/16/95

78-73 2OT)

78-73 2OT)

78-73 2OT)

OT)

20T)

@KentuckyMBB

(W. 78-73 20T)

3/13/16 (W, 82-77 OT)

3/13/16 (W, 82-77 OT)

3/31/19 (L, 77-71 OT)

THE LAST TIME A UK OPPONENT ...

INDIVIDUALS

SCORING

Scored 25 points: Trevor Keels (25), Duke, 11/9/21 Scored 30 points: Bubba Parham (35), VMI, 11/21/18 Scored 35 Points: Bubba Parham (35), VMI, 11/21/18 Scored 40 points: Elston Turner (40), Texas A&M, 1/12/13 Scored 45 points: David Robinson (45), Navy, 1/25/87 Scored 50 points: Austin Carr (50), Notre Dame, 12/29/79

Scored 60 points: Pete Maravich (64), LSU, 2/21/70

Scored 65 points: Never

Two players had 20 points: Trevor Keels (25), Paolo Banchero (22), Duke, 11/9/21

Three players had 20 points: R.J. Barrett, Zion Williamson, Cam Reddish, Duke, 11/6/18

Two players had 30 points: Ronnie Henderson (36) and Claren Ceasar (32), LSU, 2/15/94

Five players scored in double figures: LSU, 2/18/20

FIELD GOALS

Made 15 FG in a game: David Robinson (17), Navy, 1/25/87 Made 16 FG in a game: David Robinson (17), Navy, 1/25/87

Made 17 FG in a game: David Robinson (17), Navy, 1/25/87 Made 17 FG in a game: David Robinson (17), Navy, 1/25/87

Made 18 FG in a game: Steve Downing (19), Indiana, 12/11/71

Made 19 FG in a game: Steve Downing (19), Indiana, 12/11/71 Made 20 FG in a game: Johnny Neumann (20), Ole Miss,

1/2/71 Made 21 FG in a game: Austin Carr (21), Notre Dame,

12/29/70

Made 22 FG in a game: Austin Carr (22). Notre Dame, 3/12/70 Made 23 FG in a game: Pete Maravich (23), LSU, 2/21/70 Made 24 FG in a game: Never

Attempted 17 FG in a game: Trevor Keels (18), Duke, 11/9/21

Attempted 18 FG in a game: Trevor Keels (18), Duke, 11/9/21

Attempted 19 FG in a game: Jermaine Couisnard (22), South Carolina. 1/15/20

Attempted 20 FG in a game: Jermaine Couisnard (22), South Carolina. 1/15/20

Attempted 25 FG in a game: R.J. Barrett (26), Duke, 11/6/18 Attempted 30 FG in a game: Freeman Williams (40), Portland

State, 12/16/17 Attempted 35 FG in a game: Freeman Williams (40), Portland State, 12/16/17

Attempted 40 FG in a game: Freeman Williams (40), Portland State, 12/16/17

Attempted 45 FG in a game: Johnny Neumann (50), Ole Miss, 1/2/71

Attempted 50 FG in a game: Johnny Neumann (50), Ole Miss, 1/2/71

Attempted 53 FG in a game: Pete Maravich (53), LSU, 2/22/69 Attempted 54 FG in a game: Never

3-POINTERS

Made 5 3-pointers in a game: Savion Flagg (5), Texas A&M, 2/25/20

Made 6 3-pointers in a game: Armoni Brooks (6), Houston, 3/29/19

Made 7 3-pointers in a game: Bubba Parham (10), VMI, 11/18/18

Made 8 3-pointers in a game: Bubba Parham (10), VMI, 11/18/18

Made 9 3-pointers in a game: Bubba Parham (10), VMI, 11/18/18

Made 10 3-pointers in a game: Bubba Parham (10), VMI, 11/18/18

Made 11 3-pointers in a game: Corey Allmond (11), Sam Houston State, 11/19/2009

Made 12 3-pointers in a game: Never

Attempted 10 3-pointers in a game: Santiago Vescovi (11), Tennessee, 2/8/20

- Attempted 15 3-pointers in a game: Bubba Parham (16), VMI, 11/18/18
- Attempted 16 3-pointers in a game: Bubba Parham (16), VMI, 11/18/18
- Attempted 17 3-pointers in a game: Chris Jackson (17), LSU, 2/15/90
- Attempted 18 3-pointers in a game: Jeff Boschee (18), Kansas, 3/14/99

Attempted 19 3-pointers in a game: Never

FREE THROWS

Made 10 FT in a game: John Fulkerson (10), Tennessee, 2/8/20

Made 11 FT in a game: Samir Doughty (14), Auburn, 2/1/20 Made 12 FT in a game: Samir Doughty (14), Auburn, 2/1/20 Made 13 FT in a game: Samir Doughty (14), Auburn, 2/1/20 Made 14 FT in a game: Samir Doughty (14), Auburn, 2/1/20 Made 15 FT in a game: Brenton Williams (15), South Carolina, 3/1/14

Made 16 FT in a game: Dan Cross (16), Florida, 2/18/95 Made 17 FT in a game: John Mengelt (17), Auburn, 3/2/70 Made 18 FT in a game: Pete Maravich (18), LSU, 2/21/70

Made 19 FT in a game: Never Attempted 15 FT in a game: Samir Doughty (15), Auburn,

2/1/20 Attempted 20 FT in a game: Harding McCaleb (25), Louisville,

2/22/16 Attempted 25 FT in a game: Harding McCaleb (25), Louisville,

2/22/16 Attempted 26 FT in a game: Never

REBOUNDS

15 Rebs: Dedric Lawson (15), Kansas, 1/26/19

16 Rebs: Kennedy Meeks (17), North Carolina, 3/26/17

17 Rebs: Kennedy Meeks (17), North Carolina, 3/26/17

18 Rebs: Sean May (19), North Carolina, 12/4/04 **19 Rebs:** Sean May (19), North Carolina, 12/4/04

20 Rebs: Andrew DeClercq (20), Florida, 1/18/94

25 Rebs: Leon Douglas (25), Alabama, 1/20/75

30 Rebs: Kenneth Stanley (30), USC, 12/4/61

- 31 Rebs: Never
- Two players had 10 rebounds: Desean Murray (11) and Anfernee McLemore (11), Auburn, 2/4/18 Three players had 10 rebounds: Craig Victor II (12), Tim Quar-

Three players had 10 rebounds: Craig Victor II (12), Tim Quarterman (10), Ben Simmons (10), LSU, 1/5/16

ASSISTS

10 assists: Tonny Trocha-Morelos (10), Texas A&M, 3/4/2017 11 assists: Dwyane Wade (11), Marquette, 3/29/03 12 assists: Edgar Padilla (12), UMass, 3/30/96 13 assists: Billy McCaffrey (14), Vanderbilt, 1/13/93 14 assists: Billy McCaffrey (14), Vanderbilt, 1/13/93 15 assists: Eric Richardson (15), Alabama, 2/4/84 16 assists: Never

BLOCKS

- 5 blocks: Dylan Disu (5), Vanderbilt, 1/29/20
- 6 blocks: Sagaba Konate (7), West Virginia, 1/27/18
- 7 blocks: Sagaba Konate (7), West Virginia, 1/27/18
- 8 blocks: Jarvis Varnado (10), Mississippi State, 1/15/08 9 blocks: Jarvis Varnado (10), Mississippi State, 1/15/08
- **10 blocks:** Jarvis Varnado (10), Mississippi State, 1/15/08
- **11 blocks:** Samaki Walker (11), Louisville, 1/1/95
- 12 blocks: Never

STEALS

5 steals: Ben Simmons (7), LSU, 3/5/16 6 steals: Ben Simmons (7), LSU, 3/5/16 7 steals: Ben Simmons (7), LSU, 3/5/16 8 steals: Never

TEAM

SCORING

Scored 90 or more points: 118, Duke, 11/6/18 (L, 118-84) Scored 90 or more points (SEC game): 90, Georgia, 3/4/09 (L, 90-85)

- Scored 100 or more points: 118, Duke, 11/6/18 (L, 118-84) Scored 100 or more points (SEC game): 101, Arakansas, 2/10/93 (L, 101-94)
- Scored 110 or more points: 118, Duke, 11/6/18 (L, 118-84) Scored 110 or more points (SEC game): 110, Vanderbilt,
- 3/4/67 (L, 110-94)
- Scored 120 or more points: 121, North Carolina, 12/27/89 (L, 121-110)
- Scored 120 or more points (SEC game): Never
- Scored 130 or more points: 150, Kansas, 12/9/89 (L, 150-95) Scored 140 or more points: 150, Kansas, 12/9/89 (L, 150-95)
- Scored 140 of more points: 150, Kansas, 12/9/89 (L, 150-95) Scored 150 or more points: 150, Kansas, 12/9/89 (L, 150-95)
- Scored 160 or more points: Never
- Scored less than 50 points: 49, Eastern Kentucky, 11/8/19 (W, 91-49)
- Scored less than 50 points (SEC game): 48, South Carolina, 2/5/19 (W, 76-48)
- Scored less than 40 points: 39, West Virginia, 3/26/15 (W, 78-39)
- Scored less than 40 points (SEC game): 37, Missouri, 1/13/15 (W, 86-37)
- Scored less than 30 points: 28, Montana State, 11/23/14 (W, 86-28)
- Scored less than 30 points (SEC game): 26, Georgia Tech, 1/28/46 (W, 86-37)
- Scored less than 20 points: 18, Western Ontario, 12/10/49 (W. 90-21)
- Scored less than 20 points (SEC game): 18, Alabama, 2/10/40

(W, 46-18)

11/8/19 (16-64)

11/23/14 (12-61)

11/12/19

not recorded prior to 1947)

Made 20 or more 3-pointers: Never

Scored less than 10 points: 9, Tulane, 12/21/34 (W, 39-9) Scored less than 10 points (SEC game): Never Scored less than 5 points: Never

SHOOTING PERCENTAGES

Shot 10% or less from the field: Never (shooting percentages

3-Pointers

Attempted 30 or more 3-pointers: 31, Utah Valley, 11/18/19

FREE THROWS

Shot 50% or less from FT line: .450 (9-20), Louisville, 12/28/19

REBOUNDS

Shot 90% or better from FT line: 92.3 (12-13), Evansville,

Shot 70% from the field: Never Shot 60% from the field: .640, Florida, 3/4/07 Shot 50% from the field: .508, Duke, 11/9/21 Shot 30% or less from the field: .250, Eastern Kentucky,

Shot 20% or less from the field: .197, Montana State,

Made 10 or more 3-pointer: 10, Texas A&M, 2/25/20

Made 15 or more 3-pointers: 19, VMI, 11/18/18

Made zero 3-pointers: 0, Auburn, 1/19/13 (0-15)

Shot 100% from FT Line: 5-5, VMI, 11/18/18

Attempted 40 FT: 44, Auburn, 2/1/20 (33-44)

Made 30 FT: 33, Auburn, 2/1/20 (33-44)

@KentuckvMBB

Attempted five or less FT: 5, UAB, 11/29/19 (2-5)

Pulled down 50 rebounds: 54 (17-37), Florida, 2/4/17

Pulled down 20 offensive rebounds: 23, LSU, 2/18/20

RUPP ARENA AT CENTRAL BANK CENTER

Year-by-Year Records Season W-L Percetange 2021-22 3-0 1.000 2020-21 5-6 .455 2019-20 16-2 .889 2018-19 17-1 .944 2017-18 16-2 889 2016-17 15-2 .882 2015-16 17-0 1.000 2014-15 19-0 1 000 2013-14 16-2 .889 2012-13 16-2 .889 2011-12 18-0 1 000 15-0 2010-11 1.000 2009-10 18-0 1.000 2008-09 12-6 .667 14-4 2007-08 778 2006-07 14-2 875 2005-06 10-5 .667 2004-05 14-1 .933 2003-04 11-2 846 2002-03 12-1 .923 2001-02 12-3 .800 2000-01 .917 11-1 1999-2000 14-0 1 000 1998-99 12-1 .923 1997-98 9-3 .750 1996-97 12-1 .923 13-0 1.000 1995-96 1994-95 12-1 .923 1993-94 13-1 .929 1992-93 16-0 1.000 15-2 .882 1991-92 1990-91 13-0 1.000 1989-90 13-2 .867 1988-89 8-6 .571 14-2 1987-88 .875 13-2 1986-87 .867 1985-86 18-0 1.000 1984-85 11-3 786 1983-84 16-0 1.000 1982-83 14-1 933 1981-82 15-1 .938 15-0 1980-81 1.000 1979-80 12-3 .800 1978-79 11-4 .733

Total	618-77		.889	
Year Opened:		19	976	
First Game:		N	Nov. 27, 1976	
All-Time Record:		6	618-77 (88.9)	
Record Under Calipari:		19	191-17 (91.8)	
Capacity:		20	0,500	
Record Crowd:			4,479 (1/20/10)	
Longest Win Stre	ak:	54	4 (11/9/10-12/1/12)	

4

16-0

12-2

1.000

.857

1977-78

1976-77

Current Win Streak:

Cats Rock at Rupp

The Wildcats are 618-77 (88.9%) in Rupp Arena. Among the most notable marks of dominance as the nation's toughest venue to play include:

- School record 54-game winning streak to begin the John Calipari era
- Kentucky is 336-46 (89.0%) in regular-season SEC games in Rupp
- The Wildcats set a program home record of 19 wins in 2014-15
- UK has gone undefeated at home in five of Calipari's 12 seasons Kentucky has a perfect mark in 13 of Rupp Arena's 45 seasons
- 600 Wins at Rupp in Record Time

With a victory over Fairleigh Dickinson on Dec. 7, 2019, Kentucky reached the 600-win mark at Rupp Arena faster than any other program in NCAA Division I level history. UK needed just 670 games to reach win No. 600 in Rupp Arena.

It took UCLA, which previously owned the fastest pace to 600 wins, 689 games in Pauley Pavilion. Only one other team, Kansas, achieved win No. 600 in fewer than 700 games at its home venue. The Jayhawks reached the significant win in their 699th game.

Cal Owns Longest Win Streaks in Rupp

With UK's 2011-12 season-opening victory over Marist, UK head coach John Calipari recorded his 34th consecutive win in Rupp Arena as UK's head coach. It broke former UK head coach Rick Pitino's longest streak of 33 games in the venue.

The winning streak reached as long as 54 games. Calipari didn't suffer his first loss in Rupp Arena until losing to Baylor in his fourth season, in 2012-13. The 54-game run, however, was his longest career home winning streak. He also had the second-longest streak in the arena as the Cats won 42 straight from March 4, 2014 to Nov. 25, 2016.

New Chairbacks, Fewer Seats

After receiving a \$16 million upgrade over the 2014-15 and 2015-16 seasons that enhanced the fan experience with the likes of a new Daktronics center-hung scoreboard, ribbons boards, new corner video boards and a new audio system. Rupp Arena is undergoing an additional transformation as a part of UK's new leasing agreement with the Lexington Center.

Chair-back seating in the upper-level sideline was installed in sections 211-217 and 228-234 for the 2019-20 season. Club areas are available to season ticket holders.

The new seating reduced Rupp Arena's capacity to 20,500.

Pack the House

Until reducing capacity for the 2019-20 season, Kentucky had led the nation in average home attendance in 20 of 24 seasons. That number included a Rupp Arena record of 24,110 in John Calipari's first season (2009-10) as head coach.

Kentucky averaged 20,160 fans during the 2019-20 season, the first season with a reduced capacity at 20,500. UK averaged 23,000-plus fans in seven of Calipari's first 10 seasons.

The Top-Ranked Team at Home

Kentucky has lost just four times at home as the Associated Press topranked team in the history of the program and just three times in Rupp Arena. Prior to the losses to Evansville (Nov. 12) and UCLA (Dec. 3, 2016), the other two losses came by just one point.

The Wildcats are 54-3 all-time as the AP No. 1 team in Rupp Arena since its opening in 1976. The first loss was to Auburn, 53-52, on Jan. 9, 1988.

Coach Cal in Rupp Arena

It's been downright difficult to beat Kentucky in Rupp Arena during the John Calipari era. UK is 191-17 (91.8%) in Rupp Arena under Calipari.

- Kentucky is 22-6 (78.6%) vs. Associated Press Top 25 opponents in Rupp in the Calipari era
- UK is 169-11 (93.9%) vs. AP unranked teams in Rupp under Calipari
- The Wildcats are 98-6 (94.2%) at home vs. nonconference foes under Calipari
- Calipari notched his 100th career win in Rupp Arena as Kentucky's coach with the Wildcats' 110-75 rout of Auburn on Feb. 21, 2014. It took Calipari 104 games to reach the century mark, the fastest of any UK coach

Cal Passes Hall for Rupp Record

With a 101-70 victory over Cleveland State on Nov. 23. 2016. John Calipari passed former UK head coach Joe B. Hall for most wins in Rupp Arena. Calipari currently has 191 wins inside the historic venue. Hall won 122.

2021-22 Opponent Breakdown

Robert Morris (Nov. 12) All-time games in Rupp Arena: 3 UK record in Rupp vs. RMU: 3-0 Last time in Rupp Arena: UK, 100-60 (11/12/21)

Mount St. Mary's (Nov. 16) All-time games in Rupp Arena: 2 UK record in Rupp vs. MSM: 2-0 Last time in Rupp Arena: UK, 80-55 (11/16/21)

Ohio (Nov. 19)

All-time games in Rupp Arena: 3 UK record in Rupp vs. OU: 3-0 Last time in Rupp Arena: UK, 77-59 (11/19/21)

Albany (Nov. 22)

All-time games in Rupp Arena: 1 UK record in Rupp vs. UA: 1-0 Last time in Rupp Arena: UK, 78-65 (11/13/15)

North Florida (Nov. 26)

All-time games in Rupp Arena: 0 UK record in Rupp vs. UNF: 0-0 Last time in Rupp Arena: First meeting

Central Michigan (Nov. 29)

All-time games in Rupp Arena: 1 UK record in Rupp vs. CMU: 1-0 Last time in Rupp Arena: UK, 84-52 (12/29/08)

Southern (Dec. 7)

All-time games in Rupp Arena: 0 UK record in Rupp vs. SU: 0-0 Last time in Rupp Arena: First meeting

Louisville (Dec. 22)

All-time games in Rupp Arena: 20 UK record in Rupp vs. UL: 16-4 Last time in Rupp Arena: UK, 78-70^{or} (12/28/19)

Missouri (Dec. 29)

All-time games in Rupp Arena: 5 UK record in Rupp vs. UM: 5-0 Last time in Rupp Arena: UK, 71-59 (1/4/20)

High Point (Dec. 31)

All-time games in Rupp Arena: 3 UK record in Rupp vs. HPU: 3-0 Last time in Rupp Arena: UK, 75-55 (11/29/05)

Georgia (Jan. 8)

All-time games in Rupp Arena: 40 UK record in Rupp vs. UGA: 37-4 Last time in Rupp Arena: UK, 89-79 (1/21/20)

Tennessee (Jan. 15)

All-time games in Rupp Arena: 45 UK record in Rupp vs. UT: 38-7 Last time in Rupp Arena: UT, 82-71 (2/6/21)

Mississippi State (Jan. 25)

All-time games in Rupp Arena: 31 UK record in Rupp vs. MSU: 29-2 Last time in Rupp Arena: UK, 80-72 (2/4/20)

Vanderbilt (Feb. 2)

All-time games in Rupp Arena: 43 UK record in Rupp vs. VU: 41-2 Last time in Rupp Arena: UK, 77-74 (1/5/21)

Florida (Feb. 12)

All-time games in Rupp Arena: 45 UK record in Rupp vs. UF: 36-9 Last time in Rupp Arena: UF, 71-67 (2/27/21)

Alabama (Feb. 19)

All-time games in Rupp Arena: 33 UK record in Rupp vs. UA: 27-6 Last time in Rupp Arena: UA, 85-65 (1/12/21)

LSU (Feb. 23)

All-time games in Rupp Arena: 33 UK record in Rupp vs. LSU: 27-6 Last time in Rupp Arena: UK, 82-69 (1/23/21)

Ole Miss (March 1)

All-time games in Rupp Arena: 32 UK record in Rupp vs. OM: 31-1 Last time in Rupp Arena: UK, 67-62 (2/15/20)



Through 12

Record: 64-39 (.621)

Record: 64	+-39 (.621)	
vs. No. 9 Duke	Nov. 9, 2021	L, 79-71
at No. 19 Tennessee	Feb. 20, 2021	W, 70-55
vs. No. 11 TENNESSEE at No. 18 Missouri	Feb. 6, 2021 Feb. 3, 2021	L, 82-71 L, 75-70
at No. 9 Alabama	Jan. 26, 2021	L, 70-59
vs. No. 22 North Carolina (Cleveland) vs. No. 7 Kansas (Indianapolis)	Dec. 19, 2020 Dec. 1, 2020	L, 75-63 L, 65-62
vs. No. 15 AUBURN	Feb. 29, 2020	W, 73-66
at No. 17 Auburn	Feb. 1, 2020	L. 75-66
at No. 18 Texas Tech vs. No. 3 LOUISVILLE	Jan. 25, 2020 Dec. 28, 2019	W, 78-76 ^{от} W, 78-70 ^{от}
vs. No. 5 Ohio State (Las Vegas)	Dec. 21, 2019	L, 71-65
vs. No. 1 Michigan State (New York)	Nov. 5, 2019	W, 69-62 L ,77-71 ^{0T}
vs. No. 14 Auburn (NCAAT) vs. No. 11 Houston (NCAAT)	March 31, 2019 March 29, 2019	W, 62-58
vs. No. 19 Wofford (NCAAT)	March 23, 2019	W, 62-56
vs. No. 8 Tennessee (SECT) at No. 7 Tennessee	March 16, 2019 March 2, 2019	L, 82-78 L, 71-52
vs. No. 1 TENNESSEE	Feb. 16, 2019	W, 86-69
vs. No. 19 LSU	Feb. 13, 2019 Jan. 26, 2019	L. 73-71
vs. No. 9 KANSAS vs. No. 22 MISSISSIPPI STATE	Jan. 26, 2019 Jan. 22, 2019	W, 71-63 W, 76-55
at No. 14 Auburn	Jan. 22, 2019 Jan. 19, 2019	W, 76-55 W, 82-80
vs. No. 9 North Carolina (Chicago) vs. No. 4 Duke (Indianapolis)	Dec. 22, 2018 Nov. 6, 2018	W, 80-72 L, 118-84
vs. No. 13 Tennessee (SECT)	March 11, 2018	W, 77-72
at No. 10 Auburn	Feb. 14, 2018	L, 76-66
vs. No. 15 TENNESSEE at No. 7 West Virginia	Feb. 6, 2018 Jan. 27, 2018	L, 61-59 W, 83-76
at No. 23 Tennessee	Jan. 6, 2018	L, 76-65
vs. No. 4 Kansas (Chicago) vs. No. 6 North Carolina (NCAAT)	Nov. 14, 2017	L, 65-61 L, 75-73
vs. No. 8 UCLA (NCAAT)	March 26, 2017 March 24, 2017	W, 86-75
vs. No. 19 Wichita State (NCAAT)	March 19, 2017	W, 65-62
vs. No. 13 FLORIDA at No. 24 Florida	Feb. 25, 2017 Feb. 4, 2017	W, 76-66 L, 88-66
vs. No. 2 KANSAS	Jan. 28, 2017	L, 79-73
vs. No. 24 SOUTH CAROLINA	Jan. 21, 2017	W, 85-69 L, 73-70
at No. 10 Louisville vs. No. 7 North Carolina (Las Vegas)	Dec. 21, 2016 Dec. 17, 2016	W, 103-100
vs. No. 11 UCLA	Dec. 3, 2016	L, 97-92
vs. No. 13 Michigan State (New York) vs. No. 14 Indiana (NCAAT)	Nov. 15, 2016 March 19, 2016	W, 69-48 L, 73-67
vs. No. 17 Texas A&M (SECT)	March 13, 2016	W, 82-77
at No. 4 Kansas	Jan. 30, 2016	L, 90-84
vs. No. 16 LOUISVILLE vs. No. 5 Duke (Chicago)	Dec. 27, 2015 Nov. 17, 2015	W, 75-73 W, 74-63
vs. No. 3 Wisconsin (NCAAT)	April 4, 2015	L, 71-64
vs. No. 8 Notre Dame (NCAAT) vs. No. 20 West Virginia (NCAAT)	March 28, 2015 March 26, 2015	W, 68-66
vs. No. 21 Arkansas (SECT)	March 26, 2015 March 15, 2015	W, 78-39 W, 78-63
vs. No. 18 ARKANSAS	Feb. 28, 2015	W, 84-67
at No. 4 Louisville vs. No. 21 NORTH CAROLINA	Dec. 27, 2014 Dec. 13, 2014	W, 58-50 W, 84-70
vs. No. 6 TEXAS	Dec. 5, 2014	W, 63-51
vs. No. 5 Kansas (Indianapolis) vs. No. 18 UConn (NCAAT)	Nov. 18, 2014 April 7, 2014	W, 72-40 L, 60-54
vs. No. 12 Wisconsin (NCAAT)	April 5, 2014	W, 74-73
vs. No. 7 Michigan (NCAAT)	March 30, 3014	W, 75-72
vs. No. 5 Louisville (NCAAT) vs. No. 2 Wichita State (NCAAT)	March 28, 2014 March 23, 2014	W, 74-69 W, 78-76
vs. No. 1 Florida (SECT)	March 16, 2014	L, 61-60
at No. 1 Florida vs. No. 3 FLORIDA	March 8, 2014	L, 84-65 L, 69-59
vs. No. 4 LOUISVILLE	Feb. 15, 2014 Dec. 28, 2013	W, 73-66
at No. 18 North Carolina	Dec. 14, 2013	L, 82-77
vs. No. 20 Baylor (Dallas) vs. No. 2 Michigan State (Chicago)	Dec. 6, 2013 Nov. 12, 2013	L, 67-62 L, 78-74
vs. No. 11 FLORIDA	March 9, 2013	W, 61-57
at No. 7 Florida at No. 16 Ole Miss	Feb. 12, 2013 Jan. 29, 2013	L, 69-52 W, 87-74
at No. 4 Louisville	Dec. 29, 2013	L, 80-77
vs. No. 9 Duke (Atlanta)	Nov. 13, 2012	L, 80-77 L, 75-68
vs. No. 6 Kansas (NCAAT) vs. No. 17 Louisville (NCAAT)	April 2, 2012 March 31, 2012	W, 67-59 W. 69-61
vs. No. 9 Baylor (NCAAT)	March 25, 2012	W, 82-70
vs. No. 16 Indiana (NCAAT)	March 23, 2012	W, 87-71
vs. No. 22 Florida (SECT) at No. 16 Florida	March 10, 2012 March 4, 2012	W, 74-71 W, 74-59
vs. No. 8 FLORIDA	Feb. 7, 2012	W, 78-58
vs. No. 4 LOUISVILLE vs. No. 5 NORTH CAROLINA	Dec. 31, 2011 Dec. 3, 2011	W, 69-62 W 73-72
vs. No. 12 Kansas (New York)	Dec. 3, 2011 Nov. 15, 2011	W, 73-72 W, 75-65
vs. No. 9 UConn (NCAAT) vs. No. 7 North Carolina (NCAAT)	April 2, 2011	L, 56-55 W, 76-69
vs. No. 1 Ohio State (NCAAT)	March 27, 2011 March 25, 2011	W, 62-69
vs. No. 22 West Virginia (NCAAT)	March 19, 2011	W, 71-63
vs. No. 12 Florida (SECT) vs. No. 21 VANDERBILT	March 13, 2011 March 1, 2011	W, 70-54 W, 68-66
vs. No. 13 FLORIDA	Feb. 26, 2011	W, 76-68
at No. 21 Vanderbilt	Feb. 12, 2011	L, 81-77
at No. 22 Louisville vs. No. 23 Notre Dame (Louisville)	Dec. 31, 2010 Dec. 8, 2010	W, 78-63 W, 72-58 W, 74-67
vs. No. 13 Washington (Maui)	Nov. 23, 2010	W, 74-67
vs. No. 6 West Virginia (NCAAT) vs. No. 15 Tennessee (SECT)	March 27, 2010 March 13, 2010	L, 73-66 W, 74-45
at No. 19 Tennessee	Feb. 27, 2010	L, 74-65
at No. 17 Vanderbilt	Feb. 20, 2010	W, 58-56
vs. No. 12 TENNESSEE vs. No. 25 OLE MISS	Feb. 13, 2010 Feb. 2, 2010	W, 73-62 W, 85-75
vs. No. 21 VANDERBILT	Jan. 30, 2010	W, 85-72
vs. No. 14 UConn (New York) vs. No. 10 NORTH CAROLINA	Dec. 9, 2009 Dec. 5, 2009	W, 64-61 W, 68-66
S. NO. 10 NORTH CAROLINA	300. 3, 2003	vv, 00-00

Calipari's Record at Kentucky ...

vs. No. 1	3-2	vs. Top 25	64-39
vs. Top 3	5-6	Home	22-6
vs. Top 5	12-11	Away	9-15
vs. Top 10	25-23	Neutral	33-18
vs. Top 15	40-28	SEC Tourney	6-2
vs. Top 20	53-35	NCAA Tourney	17-7

UK vs. AP Ranked Foes Under Cal Calipari Ahead of the Pack at Kentucky

Through 12 seasons at Kentucky, John Calipari's time in Lexington has been every bit as successful -- and more -- as fans hoped it would when he agreed to become the head coach at Kentucky in the spring of 2009.

By just about every measure, he is the most successful coach in college basketball during the last decade-plus. Among schools who have been to at least two Elite Eights and a Final Four since 2009-10, Calipari ranks:

- First in NCAA Tournament wins (31)
- First in Final Four appearances (four)
- First in Elite Eight appearances (seven)
- First in Sweet Sixteen appearances (eight)
- Second in league tournament titles (six)
- Third in wins (339)
- Third in regular-season conference titles (six)
- Third in NCAA titles (one)

First-Ballot Hall of Famer

Kentucky men's basketball coach John Calipari joined basketball's fraternity of legends in September 2015 after being elected to the Naismith Memorial Basketball Hall of Fame on the first ballot.

Calipari joined an elite group of basketball players and coaches in the Naismith Hall of Fame, considered to be one of the ultimate honors in the sport. The Class of 2015 included Calipari, Dick Bevetta, Wildcat Louie Dampier, Lindsay Gaze, Tom Heinsohn, John Isaacs, Spencer Haywood, Lisa Leslie, Dikembe Mutombo, George Raveling and JoJo White.

Calipari was inducted in Springfield, Massachusetts. Nearly 70 former players joined him on stage during his acceptance speech.

Coach Cal Immortalized at UMass with Statue Unveiling

John Calipari's Hall of Fame rise began at UMass, and the school honored his program's breakthrough in the 1990s by unveiling a statue of Calipari on the Amherst campus in September.

Calipari was one of four icons synonymous with UMass basketball to earn the honor. Calipari's statue was unveiled next to Marcus Camby, Julius Erving and the late Jack Learnan outside the Mullins Center.

At UMass, Calipari led the Minutemen to a 193-71 on-court record in his eight seasons as head coach from 1989-96. His .731 career winning percentage remains the best in school history, and he ranks second all-time at UMass in victories with 193.

Calipari led UMass to five straight NCAA Tournament appearances from 1992 to1996 after UMass had gone to the NCAAs only once in the first 81 years of the program. His Minutemen made the Atlantic 10's first and only Final Four appearance during the 1996 season, during which they went 35-2 overall and spent 10 weeks ranked No. 1 in the nation. Following the 1996 season, Calipari was named National Coach of the Year by the National Association of Basketball Coaches, The Sporting News and Naismith.

UMass won five straight Atlantic 10 Conference regular-season and tournament titles under Calipari from 1992 to 1996, becoming only the second team in NCAA history to win its conference championships in the regular season and postseason for five consecutive years.

A three-time Atlantic 10 Coach of the Year selection in 1992, 1993 and 1996, Calipari coached a National Player of the Year (Marcus Camby, 1996), two First Team All-Americans (Lou Roe, 1995; Camby, 1996), three Atlantic 10 Players of the Year (Harper Williams, 1992; Roe, 1995; Camby, 1996) and a total of 24 All-Atlantic 10 selections during his eight seasons at UMass.

Calipari's 1996 Final Four Team was also inducted into the UMass Athletics Hall of Fame.

Coach Cal Court

Not only did John Calipari have a statue erected in his honor this past offseason, the court at Clarion -- Calipari's alma mater -- is now named after the Hall of Famer. The court in Tippin Gymnasium was officially renamed the John V. Calipari Court in September and will be known as Coach Cal Court.

Like many coaches, Calipari began his career in basketball on the court as a player. He he was a star high school basketball player at Moon High School in Western Pennsylvania under another Clarion graduate Joe Sacco. Calipari started his college playing career at UNC Wilmington before transferring to Clarion in 1981, helping the Golden Eagles reach their first NCAA Division II Tournament in program history that year.

Under legendary head coach Joe DeGregorio, Clarion went 23-6 and reached the East Region championship game. Calipari was a key member of Clarion's 1981-82 team that started the season 7-0 and ranked third in Division II at one point.

Calipari has remained close with the program throughout his career.

Calipari Named Coach of the Decade

Underscored by more victories than any other coach or program in his first 10 seasons at the helm at Kentucky, more Final Four appearances, a record number of NBA Draft picks, and the 2012 national championship, John Calipari was named the College Basketball Coach of the Decade by Sporting News in January 2020.

In a piece penned by national writer Mike DeCourcy, Sporting News credited Calipari for changing the college basketball landscape. Detailing Calipari's success – what DeCourcy described as a "college basketball revolution" – DeCourcy wrote that "no one defined the 2010s in the same way as Calipari ... nor achieved the same degree of consistent success."

In an era where kids can enter the NBA Draft at 19 years old, Calipari masterfully balances the priority of players' long-term professional dreams with individual and team development, leading to on-court success that no other team has matched.

"I knew we were going to make the program — and I said it at the press conference — it was going to be a players-first program," Calipari told Sporting News. "We were going to make decisions based on them and their needs. And it's not just about the name on the front. It'll be about the name on the back. That's how we're going to do this."

Calipari Receives Guardians of the Game Award

John Calipari was one of eight coaches to receive the National Association of Basketball Coaches' Guardians of the Game Pillar Awards in 2021 for his work with the John McLendon Minority Leadership Initiative.

The Guardians of the Game Pillar Awards represent the NABC's core values of advocacy, education, inclusion and leadership. Calipari was one of three coaches, alongside Harvard head coach Tommy Amaker and South Carolina head coach Frank Martin, who received the award for inclusion.

Calipari, Amaker and Martin were honored for leading and launching the McLendon Minority Leadership Initiative, a coachdriven initiative to provide minorities a jump-start to their careers through practical experiences, opportunities to build their



UK vs. AP Ranked Foes Under Cal

Record as AP Top-Ranked Coach Since 2009-10

Coach	Schools	Records
1. John Calipari	Kentucky	69-8
2. Mark Few	Gonzaga	59-5
3. Mike Krzyzewski	Duke	53-11
4. Bill Self	Kansas	46-9
5. Jay Wright	Villanova	28-6
6. Jim Boeheim	Syracuse	15-4
7. Tom Crean	Indiana	14-3
8. Thad Matta	Ohio State	13-2
9. Sean Miller	Arizona	12-1
10. Tom Izzo	Michigan State	12-4

Record as AP Top-Ranked Coach Active

Coach	Schools	Records	L
1. Mike Krzyzewski	Duke	219-35	9
2. John Calipari	UK, Memphis, UMass	110-13	(
Mark Few	Gonzaga	59-5	L
4. Bill Self	Kansas	48-10	4
5. Bruce Weber	Illinois	30-2	H
6. Jay Wright	Villanova	28-6	
7. Jim Boeheim	Syracuse	24-5	L
8. Bob Huggins	Cincinnati	20-4	1
9. Tom Izzo	Michigan State	15-5	
10. Tom Crean	Indiana	14-3	4

through games on Nov. 19

All-Time Cali	parı Dra	ft Picks
Player (School)	Round	Year (Overall)
Bam Adebayo (UK)	First	2017 (14)
Eric Bledsoe (UK)	First	2010 (18)
Devin Booker (UK)	First	2015 (13)
Brandon Boston Jr. (UK)	Second	2021 (51)
Antonio Burks (MEM)	Second	2004 (36)
Marcus Camby (UMASS)	First	1996 (2)
Rodney Carney (MEM)	First	2006 (16)
DeMarcus Cousins (UK)	First	2010 (5)
Willie Cauley-Stein (UK)	First	2015 (6)
Anthony Davis (UK)	First	2012 (1)
Hamidou Diallo (UK)	Second	2018 (45)
Joey Dorsey (MEM)	Second	2008 (33)
C. Douglas-Roberts (MEM)	Second	2008 (40)
Robert Dozier (MEM)	Second	2009 (60)
Tyreke Evans (MEM)	First	2009 (4)
De'Aaron Fox (UK)	First	2017 (5)
S. Gilgeous-Alexander (UK)	First	2018 (11)
Archie Goodwin (UK)	First	2013 (29)
Josh Harrellson (UK)	Second	2011 (45)
Andrew Harrison (UK)	Second	2015 (44)
Tyler Herro (UK)	First	2019 (13)
Isaiah Jackson (UK)	First	2021 (22)
Dakari Johnson (UK)	Second	2015 (48)
Keldon Johnson (UK)	First	2019 (29)
Terrence Jones (UK)	First	2012 (18)
Enes Kanter (UK)	First	2011 (3)
Michael Kidd-Gilchrist (UK)	First	2012 (2)
Brandon Knight (UK)	First	2011 (8)
Kevin Knox (UK)	First	2018 (9)
Skal Labissière (UK)	First	2016 (28)
Doron Lamb (UK)	Second	2012 (42)
DeAndre Liggins (UK)	Second	2011 (53)
Trey Lyles (UK)	First	2015 (12)
Tyrese Maxey (UK)	First	2020 (21)
Darius Miller (UK)	Second	2012 (46)
Malik Monk (UK)	First	2017 (11)
Jamal Murray (UK) Nerlens Noel (UK)	First First	<u>2016 (7)</u> 2013 (6)
Daniel Orton (UK)	First	2013 (0) 2010 (29)
Patrick Patterson (UK)	First	2010 (29)
Immanuel Quickley (UK)	First	2020 (25)
Julius Randle (UK)	First	2014 (7)
Nick Richards (UK)	Second	2014 (7)
Lou Roe (UMass)	Second	1995 (30)
Derrick Rose (MEM)	First	2008 (1)
Marquis Teague (UK)	First	2012 (29)
Karl-Anthony Towns (UK)	First	2012 (25)
Tyler Ulis (UK)	Second	2016 (34)
Jarred Vanderbilt (UK)	Second	2018 (41)
Dajuan Wagner (MEM)	First	2002 (6)
John Wall (UK)	First	2010 (1)
PJ Washington (UK)	First	2019 (12)
Shawne Williams (MEM)	First	2006 (17)
James Young (UK)	First	2014 (17)

network, and instilling the values of John McLendon: integrity, education, leadership and mentorship.

Calipari spearheaded the MLI after watching the nation confront issues of social injustice and racial inequality. He recruited Amaker and Martin, both members of the NABC Committee on Racial Reconciliation, to join him to make change on college campuses and present opportunities for minorities. His idea was to recruit minority candidates, known as MLI Future Leaders, and provide access and opportunity with real-world experience and networking platforms designed to elevate talented young women and men of color.

The initiative has drawn more than 80 coaches nationally from basketball, football and baseball across the country to serve as both MLI Ambassadors and be the primary source of funding.

In the first year of the initiative, more than 30 Future Leaders were hired at institutions and organizations and more than 20 landed full-time positions after a year in the program. In the early stages of year two, more than 40 Future Leaders are working at universities and college-driven sports organizations across the country. Nearly \$4 million has been raised in funding for the initiative.

Moving Up the Kentucky Career Wins, Games Coached List

With an 80-53 victory vs. Auburn on Feb. 23, 2019, John Calipari moved past Joe B. Hall for the second-most wins in program history. Calipari trails only the legendary Adolph Rupp (876 wins) for the most wins at UK and earned win No. 300 at Ole Miss on March 5, 2019. When Calipari tied Hall with his 297th win at Missouri on Feb. 19, 2019, he did so 32 games faster than Hall and just two games slower than Rupp.

Although he's still climbing the charts, he's doing it nearly as fast as anyone else in NCAA history. With the aforementioned win over Ole Miss, Calipari became the fourth-fastest coach to 300 wins (369 games) at one program in NCAA history. Only Bill Self (358 games at Kansas), Claire Bee (359 games at Long Island) and Rupp (366 at UK) got there faster.

Calipari also passed Hall for the second-most coached games at UK. Hall's 13-year career with the Wildcats ended with his 397th game. Calipari and Kentucky's win over Mississippi State on Feb. 4, 2020, marked his 398th career game at the UK helm. Rupp is first in games coached with a 41-season tenure spanning 1,066 career games.

Calipari Coaches in 1,000th Career Game

John Calipari coached in his 1,000th career game on Jan. 2, 2021, vs. Mississippi State. He was 777-223 (77.7%) after his 1,000th game with stops at Kentucky, Memphis and UMass. He just entered his 13th season at Kentucky, the longest stop of his 29 seasons

UK Collegiate Awards Under Calipari

All-America Honors (NCAA Recognized) DeMarcus Cousins (2010) AP (1), NABC (2), USBWA (2), SN (2) All-SEC John Wall (2010) AP (1), NABC (1), USBWA (1), SN (1) John Wall (2010) Terrence Jones (2011) Anthony Davis (2012) Brandon Knight (2011) Anthony Davis (2012) AP (1), NABC (1), USBWA (1), SN (1) Michael Kidd-Gilchrist (2012) USBWA (2), SN (2), AP (3), NABC (3) Terrence Jones (2012) Doron Lamb (2012) Julius Randle (2014) AP (3), NABC (3) Nerlens Noel (2013) Julius Randle (2014) James Young (2014) Willie Cauley-Stein (2015) Devin Booker (2015) Willie Cauley-Stein (2015) Aaron Harrison (2015) AP (1), NABC (1), USBWA (1), SN (1) Karl-Anthony Towns (2015) AP (2), NABC (2), SN (3) Bam Adebayo (2017) De'Aaron Fox (2017) Malik Monk (2017) Jamal Murray (2016) AP (3) Tyler Ulis (2016) AP (1), SN (1), USBWA (2), NABC (2) Shai G.-Alexander (2018) Kevin Knox (2018) Tyler Herro (2019) Keldon Johnson (2019) PJ Washington (2019) Tyrese Maxey (2020) Malik Monk (2017) SN (2), USBWA (2), NABC (2), AP (2) PJ Washington (2019) SN (3), USBWA (3), NABC (3), AP (3) SEC Player of the Year SEC All-Defensive Tea Patrick Patterson John Wall 2010 (Coaches/AP) Anthony Davis Tyler Ulis Malik Monk 2012 (Coaches/AP) 2016 (Coaches/AP) 2017 (AP) **DeAndre Liggins** Anthony Davis Michael Kidd-Gilchrist Immanuel Quickley 2020 (Coaches) Nerlens Noel Willie Cauley-Stein Willie Cauley-Stein SEC Defensive Player of the Year 2012 (Coaches) 2013 (Coaches) 2015 (Coaches) Anthony Davis Nerlens Noel Tvler Ulis Nerlens Noel Willie Cauley-Stein Ashton Hagans Ashton Hagans Nick Richards Tyler Ulis 2016 (Coaches Ashton Hagans (shared) 2019 (Coaches iah Jackson SEC Freshman(Coaches)/Newcomer (AP) of the Year DeMarcus Cousins Eric Bledsoe DeMarcus Cousins 2010 (Coaches) 2010 (Coaches) 2010 (AP) 2011 (Coaches/AP) 2012 (Coaches/AP) 2013 (Coaches/AP) 2014 (Coaches/AP) 2015 (Coaches/AP) John Wall Terrence Jones John Wall Brandon Knight Anthony Davis Terrence Jones Doron Lamb Anthony Davis Michael Kidd-Gilchrist Nerlens Noel Julius Randle Karl-Anthony Towns 2017 (Coaches/AP) 2018 (Coaches) 2019 (AP) Malik Monk Willie Cauley-Stein Kevin Knox Archie Goodwin Tyler Herro Nerlens Noel Keldon Johnson 2019 (Coaches) Alex Poythress Julius Rand SEC Sixth Man of the Year James Young Darius Miller Kyle Wiltjer 2012 (Coaches) Devin Booke 2013 (Coaches) Trey Lyles Karl-Anthony Towns Devin Booker 2015 (Coaches

CoSIDA Academic All-America Alex Poythress (2nd) 2016 Tyler Ulis Jamal Murray Bam Adebayo DeMarcus Cousins (2010) 1st (Coaches/AP) Patrick Patterson (2010) 1st (Coaches)/2nd (AP) 1st (Coaches/AP) 1st (Coaches/AP) 1st (Coaches)/2nd (AP) 1st (Coaches/AP) Mike Kidd-Gilchrist (2012) 1st (Coaches/AP) 2nd (Coaches/AP) 2nd (Coaches) 1st (Coaches/AP) 1st (Coaches/AP) 2nd (Coaches) 2nd (Coaches) 1st (Coaches/AP) 2nd (Coaches/AP) Karl-Anthony Towns (2015) 1st (Coaches/AP) Jamal Murray (2016) 1st (Coaches/AP) Tyler Ulis (2016) 1st (Coaches/AP) 2nd (Coaches/AP 1st (Coaches/AP) 1st (Coaches/AP) 2nd (Coaches) 1st (Coaches) 2nd (Coaches) 2nd (Coaches 1st (Coaches/AP) 2nd (Coaches) Nick Richards (2020) 1st (Coaches/AP) Immanuel Quickley (2020) 1st (Coaches/AP) 2010 2011 2013 2014 2015 2016 2019 2020 2021 Coaches' SEC All-Freshma Team 2010 2010 2010 2011 2011 2012 2013 2013 2013 2013 2014 2014 2015

De'Aaron Fox Malik Monk Shai Gilgeous-Alexander Kevin Knox Tyler Herro Keldon Johnson Tyrese Maxey Isaiah Jackson	2017 2017 2018 2018 2019 2019 2020 2020 2021
NCAA Final Four Team Anthony Davis (MVP) Michael Kidd-Gilchrist Doron Lamb Julius Randle James Young	2012 2012 2012 2014 2014
NCAA All-Regional DeMarcus Cousins John Wall Josh Harrellson Brandon Knight (MVP) DeAndre Liggins M. Kidd-Gilchrist (MVP) Anthony Davis Doron Lamb Aaron Harrison Marcus Lee Julius Randle (MVP) Willie Cauley-Stein Andrew Harrison Karl-Anthony Towns (MVP) De'Aaron Fox Isaac Humphries Tyler Herro PJ Washington	2010 2010 2011 2011 2012 2012 2012 2014 2014
SEC All-Tournament Team John Wall (MVP) Eric Bledsoe DeMarcus Cousins Darius Miller (MVP) Brandon Knight Josh Harrellson Anthony Davis Terrence Jones Aaron Harrison Julius Randle Willie Cauley-Stein (MVP) Aaron Harrison Jamal Murray Tyler Ulis (MVP) Bam Adebayo De'Aaron Fox (MVP) Dominique Hawkins Wenyen Gabriel Shai GAlexander (MVP) Kevin Knox	2010 2010 2011 2011 2012 2012 2014 2014

2015 2016

2017



2015

2015

as a college head coach.

Calipari remains the only coach in NCAA history with at least 189 victories at three different schools and is the second-winningest coach in school history. Only two Division I coaches posted more wins through their first 1,000 career games than Calipari.

Most Wins Through First 1,000 Games

Adolph Rupp - 824 Roy Williams - 790 John Calipari - 777 Dean Smith - 776

700 Victories and Counting

With Kentucky's win over UIC on Nov. 26, 2017, John Calipari reached 700 on-court wins. At the time he was one of just 41 coaches, regardless of NCAA level of classification, to reach that barrier. Only 29 coaches have done it with at least 10 seasons at the Division I level.

Calipari became the fourth-fastest coach to 700 on-court wins ever at 894 games. Only Adolph Rupp (836 games), Jerry Tarkanian (876 games) and Roy Williams (879 games) did it faster.

Calipari Unrivaled in Conference

John Calipari has won 16 league regular-season championships (including six Southeastern Conference titles) eight more than the next-closest coach in the SEC (Bruce Pearl, Ben Howland and Kermit Davis have eight). Calipari has won six SEC Tournament championships at Kentucky and owns 15 conference tournament titles in his career, 11 more than his closest competitors (Howland, Davis and Nate Oats).

Calipari has tallied a 367-116 (76.0%) all-time record within conference play as a head coach and owns a 159-50 (76.1%) record since joining the SEC.

Although he's been publicly outspoken against conference tournaments -- only because he doesn't favor playing three or more games on consecutive days to win the tournament -- his teams have gotten up for them. Calipari's teams at UMass, Memphis and Kentucky have been to 19 conference championship games in his career, winning a remarkable 15 of them. Calipari is 57-13 (81.4%) all-time in conference tournaments, including 23-5 (82.1%) at UK. Calipari ranks fourth in SEC Tournament wins.

Calipari in Elite Company with Conference Championships

When Kentucky clinched a share of the 2017 Southeastern Conference championship, John Calipari became the first NCAA Division I coach to lead three different programs (UMass, Memphis, Kentucky) to five on-court regular-season league titles five different times. He won the Atlantic 10 at the helm of UMass in 1992, '93, '94, '95 and '96, Memphis claimed the Conference USA crown in 2004, '06, '07, '08 and '09, and Kentucky has captured the SEC six times in 2010, '12, '15, '16, '17 and '20.

Perhaps more impressive is that Calipari has 31 combined regular-season and tournament championships after clinching the SEC regular-season crown in 2020. That trails only Mark Few of Gonzaga (36 titles) among all active coaches. All-time, Calipari trails only the great Adolph Rupp (41) and Few.

There's No Place Like Home

John Calipari-coached teams have posted an all-time record of 430-49 (89.8%) record at home in his stops at UMass, Memphis and Kentucky. At UK, Coach Cal is 191-17 (91.8%) in Rupp Arena.

In five of Calipari's 12 complete seasons at Kentucky, the Wildcats have posted an undefeated record at home, including a school-record 19-0 mark during the 2014-15 season.

Calipari owns both of UK's longest winning streaks in the arena. He began his career at UK with a 54-game winning streak at Rupp Arena. It was the longest winning streak since the arena opened in 1976. With a win over Georgia on Feb. 9, 2016, he secured the second-longest streak in the storied building at 34 games (which ended at 42).

Coach		Streak (Yrs)		
1.	John Calipari	54 (2010-13)		
2.	John Calipari	42 (2014-17)		
3.	Rick Pitino	33 (1992-94)		
4.	Joe B. Hall	30 (1981-82)		
5.	Rick Pitino	27 (1995-97)		

Life Away From Home Isn't So Bad Either

As good as John Calipari's team's have been at home, they're pretty good in hostile environments on the road. Dating back to the 2005-06 season, Calipari has recorded a 112-53 (67.9%) record on the road. At neutral-site venues, Kentucky is 79-28 (73.8%) under Calipari.

Calipari at No. 1

John Calipari is one of just two coaches (Frank McGuire) to lead three programs to a No. 1 ranking in the Associated Press Top 25.

Calipari has led seven of his 13 UK teams to the No. 1 ranking and eight of his last 15 teams to the top (he's done it 10 times overall). When Coach Cal's teams are at the top, they're difficult to knock off:

- Calipari is 110-13 (89.4%) as the top-ranked Associated Press Top 25 coach in the country
- He's 69-8 (89.6%) when his team is atop the AP Top 25 as UK's head coach
- Calipari tallied a 32-4 mark at UMass at No. 1 and he was 9-1 at Memphis
- He (110) trails only Duke's Mike Krzyzewski (219) in active coaches with victories at No. 1
- Calipari has coached 123 career games as a No. 1 team, fourth most in NCAA history, trailing Krzyzewski (254), John Wooden (228) and Adolph Rupp (127)
- Among coaches who have owned a No. 1 ranking in at least 119 games, Calipari's winning percentage of 89.4% trails only Wooden (95.2%) and is ahead of active coach Krzyzewski (86.2%)

Recruiting Trail

The Wildcats have signed more top-25 players under John Calipari's than any other school. Nearly a quarter of all Rivals' top-10 prospects over the past 13 classes have signed with Coach Cal and the Cats. The following list is freshman signees only.

the Cats. The following list is freshman signees only.					ana
PLAYER (YEAR)	ESPN	RIVALS	247	мс) JB
Skyy Clark ('22)	16	21	18		
Chris Livingston ('22) Shaedon Sharpe ('22)	12 1	8 1	5 1		
Cason Wallace ('22)	9	10	7		
Daimion Collins ('21)	19	18	13	Y	Y
Bryce Hopkins ('21)	33 14	38 14	43 19		Y Y
TyTy Washington Jr. ('21) Devin Askew ('20)	26	33	37		Ŷ
Brandon Boston Jr. ('20)	7	5	6	Y	Ŷ
Terrence Clarke ('20)	10	8	10	Y	Y
Cam'Ron Fletcher ('20) Isaiah Jackson ('20)	61 34	49 28	80 34		Y
Lance Ware ('20)	46	36	43		
Kareem Watkins ('20)	NR@	NR@	NR@		
Dontaie Allen ('19)	NR	68	98		
Keion Brooks Jr. ('19) Brennan Canada ('19)	36 NR@	29 NR@	14 NR@		Y
Johnny Juzang ('19)	30	34	31		
Tyrese Maxey ('19)	13	10	10	Υ	Υ
Kahlil Whitney ('19)	12	14 13	11 12	Y	Y
Ashton Hagans ('18) Tyler Herro ('18)	20 30	36	38		Y
Keldon Johnson ('18)	7	15	18	Y	Ŷ
EJ Montgomery ('18)	14	11	6	Y	
Zan Payne ('18) Immanuel Quickley ('18)	NR 25	NR 22	NR 19	Y	
Jemarl Baker Jr. ('17)	66	82	90	'	
Hamidou Diallo ('17)	11~	10~	11		
Shai Gilgeous-Alexander ('17)	35	34	20		
Quade Green ('17) Kevin Knox (17)	24 10	22 10	33 18	Y Y	Y Y
Nick Richards ('17)	17	17	15	Ý	Ý
Jarred Vanderbilt ('17)	19	14	12	Y	Υ
PJ Washington ('17)	12	15 7	9	Y	Y Y
Bam Adebayo ('16) Brad Calipari ('16)	5 NR	/ NR	12 NR	Y	T
De'Aaron Fox ('16)	6	6	6	Υ	Υ
Wenyen Gabriel ('16)	14	13	14		Y
Sacha Killeya-Jones ('16) Malik Monk ('16)	24 9	24 9	25 10	Y Y	Y
Tai Wynyard ('16)	NR	NR	NR	'	'
Isaiah Briscoe ('15)	13	10	16	Υ	Υ
Jonny David ('15)	NR@	NR@	NR@		
Isaac Humphries ('15) Skal Labissière ('15)	49 2	NR^ 1	62 2		Y
Charles Matthews ('15)	42	48	74		Ŷ
Jamal Murray ('15)	NA^	9	10		
Devin Booker ('14) Trey Lyles ('14)	18 6	29 13	22 17	Y Y	Y Y
Karl-Anthony Towns ('14)	9	5	2	Ý	Ý
Tyler Ulis ('14)	25	21	20	Y	Υ
EJ Floreal ('13)	NR@		NR@		
Aaron Harrison ('13) Andrew Harrison ('13)	9 5	7 5	5 3	Y Y	Y Y
Dominique Hawkins ('13)	NR	NR	151		
Dakari Johnson ('13)	7	9	8	Y	Y
Marcus Lee ('13) Julius Randle ('13)	25 3	19 2	14 2	Y Y	Y Y
Derek Willis (13)	NR	115	2 58	'	'
James Young ('13)	8	11	10	Y	Υ
Archie Goodwin ('12)	15	14	18	Y	Y
Willie Cauley-Stein ('12) Nerlens Noel ('12)	40 1	40 2	47 1		Y
Alex Poythress ('12)	13	8	7	Y	Ý
Anthony Davis ('11)	1	2	1	Υ	Υ
Michael Kidd-Gilchrist ('11)	4 NR@	3	2	Y	Y
Sam Malone ('11) Brian Long ('11)	NR@	NR@ NR@	NR@ NR@		
Marquis Teague ('11)	8	5	6	Y	Υ
Kyle Wiltjer ('11)	19	22	21	Y	Y
Terrence Jones ('10) Enes Kanter ('10)	9 25	13 3	8* 3*	Y	Y
Brandon Knight ('10)	4	6	5 6*	Y	Y
Doron Lamb ('10)	29	21	28*	Ŷ	Ŷ
Jarrod Polson ('10)	NR@	NR@	NR*@		
Stacey Poole, Jr. ('10) Eric Bledsoe ('09)	51 NR	33 23	67* 37*		
DeMarcus Cousins ('09)	4	23	3*	Y	Y
Jon Hood ('09)	92	40	46*		
Daniel Orton ('09) John Wall ('09)	13 5	22 1	17* 2*		Y Y
	Э	T	2		T
Top-10 Players	25		28		
Top-25 Players	50 62		52 62		
Top-50 Players McDonald's All-Americans	62	66	63	38	
Jordan Brand Classic All-Americans					47

* Scout.com ranking | ~ final ranking in the 2017 class before early enrollment | ^ reclassified after final rankings were released @ originally joined team as walk-on

47



Jordan Brand Classic All-Americans

- Calipari is 6-4 vs. the AP top-ranked team in the land, including 3-2 at UK after defeating Michigan State in 2019-20
- According to ESPN, his 60.0% winning percentage against AP top-ranked teams is the best for any head coach

The Success Rate

John Calipari has graduated 100% of the players (23 of 23) who have been eligible to receive their diploma by the end of their senior years and exhausted their athletic eligibility. Of that group, Brad Calipari, current Wildcat Zan Payne, Patrick Patterson, Jarrod Polson, Alex Poythress completed their degrees in three years.

- In the NCAA's Academic Progress Rate, which measures eligibility, retention and graduation, Kentucky has posted a single-year Academic Progress Rate of 977 or higher in every season under Calipari, including a perfect 1,000 in six of the last seven single-year reports (numbers were not released last year due to the COVID-19 pandemic).
- UK's four-year composite score in the most recent report, which was released in May 2020, was a 994 out of 1,000, earning the team an NCAA academic award for the sixth year in a row for finishing in the top 10% of Division I men's basketball programs.
- The Wildcats routinely perform well in the classroom, including posting a 3.122 grade-point average in the 2020 fall semester.

Dream Maker

As someone who prides himself on helping young men reach their dreams, John Calipari has helped 54 players earn selection in the NBA Draft during his college coaching career, including 43 in his first 12 seasons at UK, more than any other coach.

- Four No. 1 overall selections (Derrick Rose, John Wall, Anthony Davis and Karl-Anthony Towns) during the nine drafts from 2008 to 2016. No other coach has more than three No. 1 picks
 - In 2010, five of his UK players were selected in the first round for the first time in NBA history
 - His six players in the 2012 and 2015 NBA drafts are the most in the two-round era
 - Churned out 43 NBA Draft picks, 32 first-rounders (more than the entire Big Ten during the same time span), three No. 1 selections, seven top-five picks and 21 lottery picks at Kentucky
 - Of the 70 players who have finished their college careers at Kentucky under Calipari (did not transfer or leave the program early), 43 have been selected in the NBA Draft, a 61.4% success rate. Another seven of those made the NBA, and the majority of the rest were walk-ons. This does not include the late Terrence Clarke
 - Of the 30 players at UK who have declared for the NBA Draft at the conclusion of their freshman seasons, 27 have been first-round picks. All previous players have played game in the NBA. He is 31 for 34 when including his players from Memphis. This does not include the late Terrence Clarke
 - Only coach to produce the top two picks in the same draft (2012, Davis and Michael Kidd-Gilchrist)
 - Produced a top-10 pick in 12 straight drafts from 2008-19, the only school to do so during that time period
 - Eight of his former players have been named NBA All-Stars (26 total and all since 2010), six have been tabbed All-NBA (11 times), three were named NBA Rookie of the Year, and 15 players from Calipari's first 11 teams at UK have made the NBA All-Rookie teams. Rose was named NBA MVP in 2011 and Davis won NBA All-Star MVP honors in 2017

Developing Talent

John Calipari hasn't just signed the best talent in the country while he's been at Kentucky; he's been the best at developing that talent and getting it ready for the next level.

Of the 40 top-25 Rivals.com players Kentucky has signed who did not transfer or leave the program early (and aren't still actively playing at UK), 34 were drafted and 26 were selected in the first round. But that's only half the story. Calipari's players don't just make it to the pros, they're better prepared than anyone else. The proof is in the numbers.

Entering the 2021-22 NBA season, Calipari's NBA pros had amassed nearly \$3.5 billion in career NBA contracts, which doesn't include endorsement deals and overseas contracts. Of his UK players in the NBA, they have nearly \$3 billion in career contracts.

There's more: Of UK's 21 lottery picks in the Calipari era, 18 have earned second contracts in the NBA with 11 of them cashing in on max contracts. Of the four who haven't earned second contracts, all have been drafted in the last four years and are still on their rookie deal. Since Calipari's first draft class, 33 lottery selections have earned max contracts in hte NBA. Eleven of those players are Kentucky alums. Duke (three), Georgetown (two) and Kansas (two) are the only other programs to have multiple lottery selections earn a max contract.

Double-Digit Win Streaks

John Calipari's teams have posted 19 streaks of 10 or more wins at Kentucky, Memphis and UMass, including six at UK. They have won 15 or more straight games nine times, 20 or more six times, 25 or more five times, and 30 or more once. Of course, the most famous streak was the 38-0 start during the 2014-15 season.

1. 38 Kentucky, 2014-15	6. 24 Kentucky, 2011-12	T10. 14 UMass, 1991-92	T16. 10 Kentucky, 2018-19
2. 27 Memphis, 2008-09	7. 19 Kentucky, 2009-10	T12. 12 Memphis, 2007-08	T16. 10 Kentucky, 2010-11
T3. 26 Memphis, 2007-08	8. 16 UMass, 1994-95	T12. 12 Memphis, 2002-03	T16. 10 Memphis, 2001-02
T3. 26 UMass, 1995-96	9. 15 Memphis, 2005-06	T12. 12 UMass, 1992-93	T16. 10 UMass, 1993-94
5. 25 Memphis, 2006-07	T10. 14 Kentucky, 2016-17	15. 11 Memphis, 2003-04	

Calipari Nearly Perfect vs. Former Assistants

John Calipari has made it known that he doesn't enjoy coaching against friends. That hasn't stopped him from winning anyway. Calipari is 17-1 all-time when coaching against former assistants. He suffered his first and only loss to a former assistant against former Memphis assistant Josh Pastner, now the head coach of Georgia Tech, on Dec. 6, 2020.

Orlando Antigua - 1-0	Tony Barbee - 8-0	Bruiser Flint - 2-0 Derek Kellogg - 1-0	
Chuck Martin - 2-0	Josh Pastner - 1-1	Steve Roccaforte - 2-0	

#LaFamilia NBA Awards

NBA Player of the Year Derrick Rose	2011	Karl-Anthony Towns (3rd) Anthony Davis (1st) John Wall (3rd)	2018 2017 2017	Eric Bledsoe (2nd) Tyreke Evans (1st) Derrick Rose (1st)	2011 2010 2010	Bam Adebayo Devin Booker Anthony Davis	2020 2020 2020	All-Star Game MVP Anthony Davis	2017
NBA Rookie of the Year Karl-Anthony Towns	2016	DeMarcus Cousins (2nd) Anthony Davis (1st)	2016 2015	Marcus Camby (1st)	1997	Anthony Davis Karl-Anthony Towns	2019 2019	Rising Stars Challenge MVP Jamal Murray	2017
Tyreke Evans Derrick Rose	2010 2009	DeMarcus Cousins (2nd) Derrick Rose (1st)	2015 2012	All-NBA Defensive Team Bam Adebayo (2nd)	2021	DeMarcus Cousins Anthony Davis	2018 2018	John Wall Tyreke Evans	2011 2010
NBA Defensive Player of the Marcus Camby	/ear 2007	Derrick Rose (1st) All-NBA Rookie Team	2011	Bam Adebayo (2nd) Anthony Davis (1st) Eric Bledsoe (2nd)	2020 2020 2020	Karl-Anthony Towns John Wall DeMarcus Cousins	2018 2018 2017	Slam Dunk Contest Winner Hamidou Diallo	2019
NBA Most Improved Player of		Immanuel Quickley (2nd) Tyler Herro (2nd)	2021 2020	Eric Bledsoe (1st) Anthony Davis (1st)	2019 2018	Anthony Davis John Wall	2017 2017	John Wall	2014
Julius Randle NBA Cares Community Assist	2021 Award	PJ Washington (2nd) Shai Gilgeous-Alexander (2nd) Jamal Murray (2nd)	2020 2019 2017	Anthony Davis (2nd) Anthony Davis (2nd) John Wall (2nd)	2017 2015 2015	DeMarcus Cousins Anthony Davis John Wall	2016 2016 2016	3-Point Contest Winner Devin Booker	2018
Devin Booker DeMarcus Cousins	2021 2017	Karl-Anthony Towns (1st) Devin Booker (1st)	2016 2016	Marcus Camby (1st) Marcus Camby (1st)	2008 2007	DeMarcus Cousins Anthony Davis	2015 2015	Skills Challenge Winner Bam Adebayo	2020
Offseason John Wall	2016	Willie Cauley-Stein (2nd) Nerlens Noel (1st) Anthony Davis (1st)	2016 2015 2013	Marcus Camby (2nd) Marcus Camby (2nd)	2006 2005	John Wall Anthony Davis John Wall	2015 2014 2014	Karl-Antony Towns Derrick Rose	2016 2009
All-NBA Team Julius Randle (2nd) Anthony Davis (1st) Anthony Davis (1st)	2021 2020 2018	Michael Kidd-Gilchrist (2nd) Brandon Knight (1st) DeMarcus Cousins (1st) John Wall (1st)	2013 2012 2011 2011	NBA All-Star Team Devin Booker Anthony Davis Julius Randle	2021 2021 2021	Derrick Rose Derrick Rose Derrick Rose	2012 2011 2010		



A "players-first" coach with a penchant for helping people reach their dreams, John Calipari, a Naismith Memorial Basketball Hall of Famer, has guided six teams to the Final Four, led one to a national championship and helped 54 players earn selection in the NBA Draft during his 30-year college coaching career.

Calipari guided Kentucky to its eighth national championship and his first national title in 2012. In becoming only the second coach in NCAA history to lead three different schools to the Final Four, he has racked up nearly 800 on-court victories, 20 NCAA Tournament on-court appearances, six Final Fours and numerous national coach of the year honors.

From UMass to Memphis and now Kentucky, Calipari's career has been successful throughout, but his most recent run in Lexington has been the best stretch of his career. During Calipari's first 12 seasons at UK, he has led all coaches in NCAA Tournament wins (31), Final Fours (four), Elite Eights (seven) and Sweet 16s (eight). He is in the top three in total wins (339) in that time span.

In 2015, Coach Cal led college basketball's first ever 38-0 team, and became one of just three coaches to make four Final Fours in a five-year span. At the end of the season, Calipari became the 96th coach to join the Naismith Memorial Basketball Hall of Fame.

While building a program out of obscurity at UMass, laying the foundation at Memphis and restoring luster at the sport's greatest program at Kentucky, he totaled the second-most wins in NCAA history in the first 20 years of a college coaching career.

Quite honestly, though, Calipari's on-court success overshadows a much more significant picture.

In his goal to lead a players-first program, he has helped more than 50 young men realize their dreams and reach the NBA level with 54 players earning NBA Draft selections, including a record five first-round draft picks in 2010. Two years later, six Wildcats heard their names called at the 2012 draft, the most in the two-round draft era. UK, with Calipari's help, would tie those six picks again in 2015, including a record-tying four lottery selections. His four No. 1 overall picks are more than any other coach, and he has had 43 players drafted during his first 12 years at Kentucky, including 32 first-round picks, more than the entire Big Ten combined in that time span.

Calipari's players have entered the league NBA-ready. His players have garnered 26 All-Star selections -- all since 2010 -- with Anthony Davis winning the game's MVP honor in 2017. Derrick Rose was named NBA MVP in 2011. Six of his players have been tabbed All-NBA (11 times), three have been named NBA Rookie of the Year and 15 players from Calipari's first 11 teams at Kentucky have made the NBA All-Rookie teams.

Much like he did at UMass, where his players graduated at nearly 80%, Calipari has stressed academics. Seventeen of his last 20 seniors at Memphis earned their bachelor's degrees, and all 23 players at UK who were eligible to graduate by the end of their senior years walked away with a diploma in hand, including five players who earned their degree in just three years, including redshirt junior Zan Payne who completed his degree in August. Calipari's teams routinely have posted a combined team grade-point average of 3.0 or better.

Calipari has raised millions of dollars to help the lives of those in need in the Commonwealth and beyond. He has had a particular passion to assist those impacted by natural disasters. For instance, in 2010, he used a telethon to raise more than \$1 million for victims of the devastating earthquake in Haiti. He followed that up with telethons in 2012, raising \$1 million for victims of Superstorm Sandy, and in 2017, for victims of Hurricane Harvey.

Calipari launched his foundation in 2012, and since then the foundation has worked with several key partners and donated more than \$1.5 million, a figure that does not include matching funds that have been contributed from individuals and corporations. In 2013, Calipari initiated hosting an annual alumni weekend around his basketball fantasy experience with the intent to raise money for charity. After generating \$350,000 for selected organizations and charities during the inaugural game, the weekend has generated millions of dollars for charity since its inception.

In 2019, when federal workers were without pay due to a government shutdown, he, his wife and his foundation assisted workers with financial help and grocery gift cards. He and his wife, Ellen, teamed up with Fayette County Public Schools to help families in need during the COVID-19 pandemic.

His latest efforts include spearheading the creation of the John McLendon Minority Leadership Initiative, a nationwide coach-driven initiative to provide minorities a jump-start to their careers through practical experiences, opportunities to build their network and instilling the values of John McLendon: integrity, education, leadership and mentorship. Participants in the initiative will be known as MLI Future Leaders.

In 2017, Coach Cal was named the head coach of the 2017 USA Basketball Men's U19 World Cup Team, which finished third at the 2017 FIBA U19 World Cup in Cairo.

Author of five books, including the New York Times Best Seller "Players First: Coaching from the Inside Out," Calipari is a master of communication and maximizing talent. He lives by the motto that "it's never a matter of how far you have fallen, but instead it's about how high you bounce back."



BIOGRAPHICAL INFORMATION

Date of Birth: Feb. 10, 1959 | Wife: Ellen Children: Erin, Megan, Brad

Education

Clarion State (1982)

Head Coaching Experience

University of Massachusetts (1989-96) New Jersey Nets (NBA) (1997-99) University of Memphis (2001-09) University of Kentucky (2010-present)

COACHING AWARDS

- 2021 NABC Guardians of the Game Pillar Award Inclusion
- NABC District 20 Coach of the Year
- USBWA District IV Coach of the Year
- 2020 SEC Coach of the Year (Coaches)
- 2019 The Sporting News Coach of the Decade
 2018 Naismith Hall of Fame 'Service Above Self'
- Honoree
- 2018 NABC Metropolitan Award
- 2015 Naismith Memorial Basketball Hall of Fame Inductee
- 2015 AP National Coach of the Year
- 2015 Naismith National Coach of the Year
- 2015 NABC National Coach of the Year
- 2015 The Sporting News National Coach of the Year
- 2015 Adolph Rupp National Coach of the Year
- 2015 SEC Coach of the Year (AP/Coaches)
- 2015 USBWA District IV Coach of the Year
- 2012 Nell & John Wooden Coach of the Year Leadership Award
- 2012 Naismith National Coach of the Year Finalist
- 2012 SEC Coach of the Year (AP/Coaches)
- 2010 Adolph Rupp National Coach of the Year
- 2010 Naismith National Coach of the Year Finalist
- 2010 SEC Coach of the Year (AP)
- 2010 Sporting News SEC Coach of the Year
- 2010 Yahoo! Sports SEC Coach of the Year
- 2010 USBWA District IV Coach of the Year
- 2009 NABC National Co-Coach of the Year
- 2009 Sports Illustrated National Coach of the Year
- 2009 Phelan National Coach of the Year
- 2009 Iba National Coach of the Year Finalist
- 2009 C-USA Coach of the Year
- 2008 Naismith National Coach of the Year
- 2008 C-USA Coach of the Year
- 2008 Iba National Coach of the Year Finalist
- 2008 Phelan National Coach of the Year Finalist
- 2007 Phelan National Coach of the Year Finalist
- 2007 USBWA District IV Coach of the Year
- 2007 Basketball Times South Region Coach of the Year
- 2006 C-USA Coach of the Year
- 2004 NABC District 7 Coach of the Year
- 1996 Naismith National Coach of the Year
- 1996 NABC National Coach of the Year
- 1996 The Sporting News National Coach of the Year
- 1996 Atlantic 10 Coach of the Year
- 1995 Naismith National Coach of the Year Finalist
- 1994 Naismith National Coach of the Year Finalist
- 1994 Atlantic 10 Coach of the Year
- 1993 USBWA District I Coach of the Year
- 1993 Atlantic 10 Coach of the Year
- 1992 Eastern Basketball Coach of the Year

NCAA DIVISION I ACTIVE WINNINGEST COACHES

(On-court by percentage - min. 10 yrs. at Division I level through the end of the 2020-21 season)

NO.	COACH/TEAM	YRS.	PCT.
1.	Mark Few	22	.836
2.	John Calipari	29	.771
3.	Bill Self	28	.766
4.	Mike Krzyzewski	46	.764
5.	Rick Pitino	33	.738

SINCE 2005-06 ...

Since the 2005-06 season, John Calipari's on-court record ranks him as the winningest coach. Totals through games on Nov. 19.

	Соасн	RECORD	
1.	John Calipari	479-108	
2.	Bill Self	478-102	
3.	Mark Few	474-88	
4.	Mike Krzyzewski	454-115	
5.	Roy Williams	433-148	

MISCELLANEOUS **ON-COURT RECORDS**

Overall On-Court Record:	787-234 (771)
March/April Record:	· · · ·
NCAAT Record:	56-19 (.747)
Record in Conference Games:	367-116 (.760)
Record in Conference Tournament	

- Calipari owns the NCAA's most single-season wins with 38, tying his own record (Memphis in '08 and UK in '12) in 2015 with 38 wins. He owns the most single-season wins at UMass, Memphis and UK
- · Calipari is the winningest coach in NCAA Division I history for a five-year span with 173 victories (2008-12)
- Calipari is the first coach in NCAA Division I history to record five straight on-court 30-win seasons. Memphis hit the 30-win plateau from 2006-09
- Calipari is one of only two coaches (Rick Pitino) to lead three different schools to a Final Four
- Calipari is one of only three coaches (John Wooden, Mike Kzryzewski) to go to four Final Fours in five seasons
- Calipari has advanced to the Sweet Sixteen in 12 of the last 15 NCAA Tournaments and the Elite Eight in 10 of the last 15
- Calipari started with a 54-0 record in Rupp Arena as head coach of the Wildcats
- Calipari has helped 43 players earn selection in the NBA Draft (32 first-round picks) over the last 12 seasons
- Calipari has more wins (327) in a 10-year period (2006-15) than any other coach in college basketball history
- Calipari is the fourth-fastest NCAA Division I men's basketball coach to reach 300 victories at a single school
- Calipari's 31 combined regular season and tournament league titles trail only Mark Few (37) of Gonzaga for the most among active coaches
- Calipari is the fourth-fastest coach to 700 on-court wins, behind Adolph Rupp, Jerry Tarkanian and Roy Williams
- Calipari has the second-most wins in school history, behind only Adolph Rupp
- Calipari's 31 NCAA Tournament wins are the most in school history. Rupp had 30

CAL IN CONFERENCE

	CONFERENCE	Tournament	Conference
SEC COACHES	CHAMPIONSHIPS	Championships	Coach of the Year
Nate Oats, Alabama	3	4	4
Eric Musselman, Arkansas	3	1	1
Bruce Pearl, Auburn	8	3	7
Michael White, Florida	3	0	3
Tom Crean, Georgia	3	0	3
John Calipari, Kentucky	16	15	10
Will Wade, LSU	2	0	1
Cuonzo Martin, Missouri	1	0	1
Kermit Davis, Ole Miss	8	4	7
Ben Howland, Mississippi State	8	4	3
Frank Martin, South Carolina	0	0	1
Rick Barnes, Tennessee	4	1	6
Buzz Williams, Texas A&M	1	0	2
Jerry Stackhouse, Vanderbilt	0	0	0
TOTALS	60	32	49

CALIPARI VS. ALL OPPONENTS

Abilene Christian1-0
Alabama17-6
Albany1-0
Arizona1-1
Arizona State2-1
Arkansas13-7
Arkansas-Little Rock3-0
Arkansas-Pine Bluff1-0
Arkansas State4-0
Auburn13-5
Austin Peay6-1
Baylor1-2
Belmont2-0
Boise State1-0
Boston
Boston College2-0
Bradley1-0
Bucknell1-0
Buffalo
BYU1-0
Cal State Northridge
Canisius1-0
Central Conn. St2-0
Charlotte
Chattanooga 2-0
Christian Brothers2-0
Cincinnati6-7
Cleveland State4-0
Coastal Carolina
Colorado1-1 Colorado State0-1
Columbia1-0 Connecticut2-5
Coppin State 1-0
Cornell
Dartmouth1-0
Davidson1-0
Dayton1-0
DePaul
Detroit1-0
Drexel2-0
Duke1-4
Duquesne 12-4
East Carolina7-0
East Tennessee State4-0
Eastern Kentucky4-0
Eastern Michigan2-0
Evansville0-1
Fairfield1-0
Fairleigh Dickinson1-0
Florida20-9
Florida State1-1
Florida Tech0-1
Fordham5-0
Fort Wayne1-0

Furman 1-0
George Mason 1-0
George Washington8-9
Georgetown2-1
Georgia19-3
Georgia Tech 2-2
Gonzaga4-0
Grand Canyon 1-0
Hampton
Hartford2-0
Harvard2-0
Hofstra 1-0
Holy Cross4-1
Houston17-3
Howard1-0
Illinois1-1
Illinois State1-0
Indiana3-2
lowa0-1
Iowa State2-0
Jackson State
Kansas4-7
Kansas State2-1
Keene State1-0
Keene State
La Salle
Lafayette (Pa.)1-0
Lamar
LIU-Brooklyn1-0
Lipscomb1-0
Long Beach State1-0
Louisiana Tech1-1
Louisville17-8
Loyola1-0
Lowell
LSU13-3
Manhattan2-0
Marist2-0
Marquette3-1
Marshall6-0
Maryland5-3
Massachusetts1-0
Memphis1-0
Miami (Fla.)0-1
Miami (Ohio)2-0
Michigan1-0
Michigan State3-1
Middle Tennessee3-0
Milwaukee 1-0
Mississippi State16-1
Mississippi Valley St1-0
Missouri10-4
Monmouth2-0
Montana State1-0

Mount St. Mary's	
Murray State	1-0
Nevada	
New Hampshire	5-0
New Mexico	1-0
New Orleans	1-0
NJIT	
North Carolina	
North Carolina State	
North Dakota	
North Texas	
Northeastern	
Northern Kentucky	
Northwestern State	
Notre Dame	
Oakland	
Ohio	
Ohio State	1-3
Oklahoma	
Oklahoma State	0-2
Old Dominion	
Ole Miss	
Oral Roberts	
Oregon State	
Pennsylvania	
Penn State	
Pepperdine	
Pittsburgh	
Portland	
Princeton	
Providence	
Purdue	
Radford	
Rhode Island	. 16-2
Rice	4-0
Richmond	1-1
Rider	1-0
Robert Morris	
Rutgers	
Saint Louis	
Sam Houston State	
Samford	
Santa Clara	
Savannah State	
Seton Hall	
Siena	
SMU	
South Carolina	
Southern Cal	
South Connecticut	
Southeastern Louisiana.	
Southern Illinois	1-0
Southern Miss	.15-4
Southwest Texas St	
St. Bonaventure	
st. sonuventure	· - / -

St. John's1-0
St. Joseph's 15-5
St. Mary's1-0
St. Peter's1-0
Stanford3-2
Stephen F. Austin1-0
Stony Brook1-0
Syracuse
TCU
Temple
Tennessee
Tennessee State1-0
Tennessee Tech1-0
Texas
Texas A&M10-3
Texas Tech1-0
Towson State1-0
Troy1-0
Tulane
Tulsa11-1
UAB15-3
UCF5-0
UCLA
UIC1-0
UNC Asheville 2-0
UNC Greensboro2-0
UNC Wilmington1-0
USF 10-1
Utah2-2
Utah Valley2-0
UTEP
UT Arlington3-0
UT Martin
Valparaiso1-0
Vanderbilt21-4
Vermont
Villanova2-0
Virginia0-1
Virginia Tech3-0
VMI1-0
Wake Forest2-1
Washington1-0
West Virginia13-7
Western Kentucky
Wichita State
Winthrop
Wisconsin 1-1
Wofford2-0
Wright State1-0
Xavier
Yale

Morehead State......3-0

INDIVIDUAL GAME RECORDS CAL ERA

MOST POINTS

Pts.	Player vs. Opponent	Date			
47	Malik Monk vs. North Carolina	12/17/16			
39	De'Aaron Fox vs. UCLA	3/24/17			
37	Malik Monk vs. GEORGIA	1/31/17			
35	Jamal Murray vs. FLORIDA	2/6/16			
35	Terrence Jones vs. AUBURN	1/11/11			
34	Kevin Knox at West Virginia	1/27/17			
34	Malik Monk at Ole Miss	12/29/16			
33	Malik Monk vs. FLORIDA	2/25/17			
33	Jamal Murray at Vanderbilt	2/27/16			
33	Jamal Murray vs. Ohio State	12/19/15			
32	Doron Lamb vs. WINTHROP	12/22/10			
30	Immanuel Quickley at Texas A&M	2/25/20			
30	Shai Gilgeous-Alexander vs. VANDERBILT	1/30/18			
30	Tyler Ulis vs. Texas A&M	3/13/16			
30	Brandon Knight vs. West Virginia	3/19/11			

SEC: 37, Malik Monk vs. GEORGIA, 1/31/17 Postseason: 39, De'Aaron Fox vs. UCLA, 3/24/17 SEC Tourney: 30, Tyler Ulis vs. Texas A&M, 3/13/16 NCAA Tourney: 39, De'Aaron Fox vs. UCLA, 3/24/17 Rupp Arena: 37, Malik Monk vs. GEORGIA, 1/31/17 Road: 34, Kevin Knox at West Virginia, 1/27/18 Neutral: 47, Malik Monk vs. North Carolina, 12/17/16 SEC Road: 34, Malik Monk vs. North Carolina, 12/17/16 Freshman: 47, Malik Monk vs. North Carolina, 12/17/16 Freshman: 47, Malik Monk vs. North Carolina, 12/17/16 Sophomore: 30, Immanuel Quickley at Texas A&M, 2/25/20 Junior: 27, Nick Richards vs. MISSISSIPPI STATE, 2/4/20 Senior: 25, Alex Poythress at Alabama, 1/19/16 Graduate: 24, Julius Mays vs. MISSOURI, 2/23/13 Opener: 36, Tyrese Maxey vs. Michigan State, 11/5/19 SEC Opener: 34, Malik Monk at Ole Mis, 12/29/16 **In some cases, the most recent occurrence is listed

MOST POINTS IN AN SEC GAME

Pts.	Player vs. Opponent	Date
37	Malik Monk vs. GEORGIA	1/31/17
35	Jamal Murray vs. FLORIDA	2/6/16
35	Terrence Jones vs. AUBURN	1/11/11
34	Malik Monk at Ole Miss	12/29/16
33	Malik Monk vs. FLORIDA	2/25/17
33	Jamal Murray at Vanderbilt	2/27/16
30	Immanuel Quickley at Texas A&M	2/25/20
30	Shai Gilgeous-Alexander vs. VANDERBILT	1/30/18
29	Tyler Herro vs. ARKANSAS	2/26/19
28	Jamal Murray vs. TENNESSEE	2/18/16
28	Anthony Davis vs. VANDERBILT	2/25/12
	T POINTS IN A HALF	
Pts.	Player vs. Opponent	Date
30	Malik Monk ² vs. FLORIDA	2/25/17
27	Malik Monk ¹ vs. North Carolina	12/17/16
27	Jamal Murray ² vs. Ohio State	12/19/15
25	Nick Richards ² vs. MISSISSIPPI STATE	2/4/20
24	De'Aaron Fox ² vs. UCLA	3/24/17
24	Malik Monk ¹ at Ole Miss	12/29/16
23	Malik Monk ² vs. GEORGIA	1/31/17
23	Julius Randle ² vs. Michigan State	11/12/13
22	Immanuel Quicklou? vs FLORIDA	2/22/20
	Immanuel Quickley ² vs. FLORIDA	
22	Terrence Jones ² vs. AUBURN	1/11/11 11/13/09

1 - First Half; 2 - Second Half

MOST POINTS OFF THE BENCH

Pts.	Player vs. Opponent	Date		
35	Terrence Jones vs. AUBURN	1/11/11		
32	Doron Lamb vs. WINTHROP	12/22/10		
28	PJ Washington vs. Auburn	3/31/19		
27	Malik Monk vs. VANDERBILT	2/28/17		
26	Tyrese Maxey vs. Michigan State	11/5/19		
26	Kyle Wiltjer at Ole Miss	1/29/13		
24	Shai Gilgeous-Alexander vs. LOUISVILLE	12/29/17		
24	Kyle Wiltjer vs. LOYOLA	12/22/11		
24	Doron Lamb at North Carolina	12/4/10		

MOST 3-POINTERS MADE

3s	Player vs. Opponent	Date
8	Immanuel Quickley at Texas A&M	2/25/20
8	Malik Monk vs. North Carolina	12/17/16
8	Jamal Murray vs. FLORIDA	2/6/16
8	Eric Bledsoe vs. ETSU	3/18/10
7	Dontaie Allen at Mississippi State	1/2/21
7	Wenyen Gabriel vs. Alabama	3/10/18
7	Malik Monk vs. GEORGIA	1/31/17
7	Malik Monk vs. Michigan State	11/15/16
7	Derek Willis vs. TENNESSEE	2/18/16
7	Jamal Murray vs. Ohio State	12/19/15
7	Kyle Wiltjer vs. LIPSCOMB	12/15/12
7	Kyle Wiltjer vs. LAFAYETTE	11/16/12
7	Doron Lamb vs. WINTHROP	12/22/10

MOST FREE THROWS

FTs	Player vs. Opponent	Date
14	Olivier Sarr vs. VANDERBILT	1/5/21
14	Immanuel Quickley vs. MISSISSIPPI STATE	2/4/20
14	Tyler Ulis at Arkansas	1/21/16
13	Nick Richards vs. MISSISSIPPI STATE	2/4/20
13	Keldon Johnson vs. TENNESSEE STATE	11/23/18
13	De'Aaron Fox vs. UCLA	3/24/17
13	Julius Randle at Ole Miss	2/18/14
13	Julius Randle vs. BELMONT	12/21/13

MOST REBOUNDS

Rebs	Player vs. Opponent	Date
20	Oscar Tshiebwe vs. ROBERT MORRIS	11/12/21
20	Oscar Tshiebwe vs. Duke	11/9/21
19	Nick Richards vs. SOUTHERN ILLINOIS	11/9/18
19	Michael Kidd-Gilchrist vs. LOUISVILLE	12/31/11
18	PJ Washington vs. VMI	11/18/18
18	Bam Adebayo vs. Northern Kentucky	3/17/17
18	Anthony Davis vs. CHATTANOOGA	12/17/11
18	DeMarcus Cousins vs. LOUISVILLE	1/2/10
18	Patrick Patterson vs. RIDER	11/21/09
18	DeMarcus Cousins vs. SAM HOUSTON ST.	11/19/09

SEC: 17, Keldon Johnson vs. AUBURN, 2/23/19 Postseason: 18, Bam Adebayo, vs. NKU, 3/17/17 SEC Tourney: 16, Julius Randle vs. LSU, 3/14/14 NCAA Tourney: 18, Bam Adebayo, vs. NKU, 3/17/17 Rupp Arena: 20, Oscar Tshiebwe vs. ROBERT MORRIS, 11/12/21 Road: 17, Terrence Jones at Washington, 11/23/10 Neutral: 20, Oscar Tshiebwe vs. Duke, 11/9/21 SEC Road: 15, Bam Adebayo at Missouri, 2/21/17 Ranked Opp.: 19, Oscar Tshiebwe vs. Duke, 11/9/21 Freshman: 19, M. Kidd-Gilchrist vs. LOUISVILLE, 12/31/11 Sophomore: 19, Nick Richards vs. SOUTHERN ILLINOIS, 11/9/18 Junior: 20, Oscar Tshiebwe vs. ROBERT MORRIS, 11/12/21 Senior: 14, Josh Harrellson at Arkansas, 2/23/11 Graduate: 12, Nate Sestina vs. UTAH VALLEY, 11/18/19 Opener: 20, Oscar Tshiebwe vs. Duke, 11/9/21 SEC Opener: 12, Willie Cauley-Stein vs. OLE MISS, 1/6/15 **In some cases, the most recent occurrence is listed

MOST OFFENSIVE REBOUNDS

Player vs. Opponent	Date
Oscar Tshiebwe vs. Duke	11/9/21
Oscar Tshiebwe vs. ROBERT MORRIS	11/12/21
Nick Richards vs. SOUTHERN ILLINOIS	11/9/18
Willie Cauley-Stein vs. ARKANSAS	2/27/14
DeMarcus Cousins vs. OLE MISS	2/2/10
Patrick Patterson vs. RIDER	11/21/09
Bam Adebayo vs. UT MARTIN	11/25/16
Dakari Johnson vs. GRAND CANYON	11/14/14
DeMarcus Cousins vs. VANDERBILT	1/30/10
Patrick Patterson at Indiana	12/12/09
DeMarcus Cousins vs. SAM HOUSTON ST.	11/19/09
	Oscar Tshiebwe vs. Duke Oscar Tshiebwe vs. ROBERT MORRIS Nick Richards vs. SOUTHERN ILLINOIS Willie Cauley-Stein vs. ARKANSAS DeMarcus Cousins vs. OLE MISS Patrick Patterson vs. RIDER Bam Adebayo vs. UT MARTIN Dakari Johnson vs. GRAND CANYON DeMarcus Cousins vs. VANDERBILT Patrick Patterson at Indiana

MOST DEFENSIVE REBOUNDS

Rebs	Player vs. Opponent	Date
15	Terrence Jones vs. Notre Dame	12/8/10
14	Keldon Johnson vs. AUBURN	2/23/19
14	DeMarcus Cousins vs. LOUISVILLE	1/2/10
13	Anthony Davis vs. LSU	3/9/12
13	Michael Kidd-Gilchrist vs. LOUISVILLE	12/31/11
13	Anthony Davis vs. CHATTANOOGA	12/17/11
13	Terrence Jones vs. Washington	11/23/10
MOST ASSISTS		
Assts.	Player vs. Opponent	Date

16	John Wall vs. HARTFORD	12/29/09
14	Tyler Ulis vs. LSU	3/5/16
14	John Wall vs. UNC Asheville	11/30/09
12	Sahvir Wheeler vs. ROBERT MORRIS	11/21/21
12	Ashton Hagans vs. UAB	11/29/19
12	Ashton Hagans vs. Tennessee	3/16/19
12	De'Aaron Fox vs. STEPHEN F. AUSTIN	11/11/16
12	Tyler Ulis at South Carolina	2/13/16

SEC: 14, Tyler Ulis vs. LSU, 3/5/16

Postseason: 12, Ashton Hagans vs. Tennessee, 3/16/19 SEC Tourney: 12, Ashton Hagans vs. Tennessee, 3/16/19 NCAA Tourney: 11, John Wall vs. ETSU, 3/18/10 Rupp Arena: 16, John Wall vs. HARTFORD, 12/29/09 Road: 12, Tyler Ulis, at South Carolina, 2/13/16 Neutral: 12, Ashton Hagans vs. Tennessee, 3/16/19 SEC Road: 12, Tyler Ulis, at South Carolina, 2/13/16 Ranked Opp.: 12, Ashton Hagans vs. Tennessee, 3/16/19 Freshman: 16, John Wall vs. HARTFORD, 12/29/09 Sophomore: 14, Tyler Ulis vs. LSU, 3/5/16 Junior: 12, Sahvir Wheeler vs. ROBERT MORRIS, 11/12/21 Senior: 9, Dominique Hawkins vs. UT MARTIN, 11/25/16 Graduate: 10, Julius Mays vs. LAFAYETTE, 11/16/12 Opener: 12, De'Aaron Fox vs. STEPHEN F. AUSTIN, 11/11/16 SEC Opener: 11, Isaiah Briscoe at Ole Miss, 12/29/16 **In some cases, the most recent occurrence is listed

MOST POINTS-REBOUNDS-ASSISTS

P-R-A	Player vs. Opponent	Date
49 (47-0-2)	Malik Monk vs. North Carolina	12/17/16
47 (27-17-3)	Terrence Jones vs. Notre Dame	12/8/10
46 (29-13-4)	PJ Washington vs. Seton Hall	12/8/18
46 (39-3-4)	De'Aaron Fox vs. UCLA	3/24/17
45 (29-13-3)	Terrence Jones vs. Oklahoma	11/22/10
45 (27-18-0)	DeMarcus Cousins vs. S. HOUSTON	
44 (24-19-1)	M. Kidd-Gilchrist vs. LOUISVILLE	12/31/11
43 (33-9-2)	Jamal Murray at Vanderbilt	2/27/16
43 (35-8-0)	Terrence Jones vs. AUBURN	1/11/11

MOST MINUTES WITHOUT A TURNOVER

Nerlens Noel at Alabama

Anthony Davis at South Carolina

Anthony Davis vs. ST. JOHN'S

Mins	. Player vs. Opponent	Date	
44	Reid Travis vs. Auburn	3/31/19	
44	Darius Miller at Arkansas	2/23/11	
41	Aaron Harrison vs. LSU	2/22/14	
40	Tyler Ulis vs. Duke	11/17/15	
40	Aaron Harrison vs. OLE MISS	1/6/15	
40	Alex Poythress vs. MISSOURI	2/23/13	
39	Nick Richards at Texas Tech	1/25/20	
39	Nerlens Noel vs. TEXAS A&M	1/12/13	
39	Ryan Harrow at Louisville	12/29/12	
39	Anthony Davis vs. ALABAMA	1/21/12	
39	Michael Kidd-Gilchrist vs. LOUISVILLE	12/31/11	
MOST BLOCKED SHOTS			
Blks.	Player vs. Opponent	Date	
12	Nerlens Noel at Ole Miss	1/29/13	
9	Willie Cauley-Stein vs. BOISE STATE	12/10/13	
9	Willie Cauley-Stein vs. Providence	12/1/13	
8	Isaiah Jackson vs. Kansas	12/1/20	

1/22/13

12/1/11

2/4/12

SEC: 12, Nerlens Noel at Ole Miss, 1/29/13 Postseason: 7, Anthony Davis vs. Western Kentucky, 3/15/12 SEC Tourney: 6, Anthony Davis vs. LSU, 3/11/12 NCAA Tourney: 7, Anthony Davis vs. Western Kentucky, 3/15/12 Rupp Arena: 9, Willie Cauley-Stein vs. BOISE STATE, 12/10/13 Road: 12, Nerlens Noel at Ole Miss, 1/29/13 Neutral: 8, Isaiah Jackson vs. Kansas, 12/1/20 SEC Road: 12, Nerlens Noel at Ole Miss, 1/29/13 Rreshman: 12, Nerlens Noel at Ole Miss, 1/29/13 Freshman: 12, Nerlens Noel at Ole Miss, 1/29/13 Sophomore: 9, Willie Cauley-Stein vs. BOISE STATE, 12/10/13 Junior: 7, Nick Richards vs. LAMAR, 11/24/19 Senior: 6, Josh Harrellson vs. PENN, 1/3/11 Graduate: 3, Nate Sestina at Vanderbilt, 2/11/20 Opener: 5, Anthony Davis vs. SOUTH CAROLINA, 1/7/12 **In some cases, the most recent occurrence is listed

MOST STEALS

8

8

8

Stls.	Player vs. Opponent	Date
8	Ashton Hagans vs. North Carolina	12/22/18
6	Tyler Ulis vs. OLE MISS	1/2/16
6	Willie Cauley-Stein vs. GEORGIA	1/25/14
6	Nerlens Noel vs. BAYLOR	12/1/12
6	John Wall vs. UConn	12/9/09
6	John Wall vs. UNC Asheville	11/30/09
5	Ashton Hagans vs. TEXAS A&M	1/8/19
5	Tyler Herro vs. MONMOUTH	11/28/18
5	Tyler Herro vs. NORTH DAKOTA	11/14/18
5	Shai Gilgeous-Alexander vs. Davidson	3/15/18
5	Malik Monk vs. UCLA	12/3/16
5	Aaron Harrison vs. ARKANSAS	2/28/15
5	Willie Cauley-Stein vs. Texas	12/5/14
5	DeAndre Liggins vs. TENNESSEE	2/8/11
5	Darius Miller at Portland	11/19/10

SEC: 6, Tyler Ulis vs. OLE MISS, 1/2/16 Postseason: 5, Shai Gilgeous-Alexander vs. Davidson, 3/14/10 SEC Tourney: 5, John Wall vs. Mississipsi State, 3/14/10 NCAA Tourney: 5, Shai Gilgeous-Alexander vs. Davidson, 3/14/10 Rupp Arena: 6, Tyler Ulis vs. OLE MISS, 1/2/16 Road: 5, Darius Miller at Portland, 11/19/10 Neutral: 8, Ashton Hagans vs. North Carolina, 12/22/18 SEC Road: 4, Ashton Hagans vs. North Carolina, 12/22/18 Freshman: 8, Ashton Hagans vs. North Carolina, 12/22/18 Sophomore: 6, Tyler Ulis vs. OLE MISS, 1/2/16 Junior: 5, Willie Cauley-Stein vs. TEXAS, 12/5/14 Senior: 4, Dominique Hawkins vs. Arkansas, 3/12/17 Graduate: 3, Kellan Grady vs. ROBERT MORRIS, 11/12/21 Opener: 6, Tyler Ulis vs. OLE MISS, 1/2/16 **In some cases, the most recent occurrence is listed



TEAM GAME RECORDS CAL ERA

MOS.	T FIELD GOALS	
FGs.	Opp.	Date
46	MARIST	11/11/11
44	vs. Arizona State	11/28/16
44	AUBURN	2/21/15
42	UIC	11/26/17
42	LIU BROOKLYN	11/23/12
41	UT MARTIN	11/25/16
41	HARTFORD	12/29/09
40	ROBERT MORRIS	11/12/21
40	vs. North Carolina	12/17/16
40	LAFAYETTE	11/16/12
FEWE	ST FIELD GOALS	
FEWE FGs.	ST FIELD GOALS Opp.	Date
		Date 3/2/19
FGs.	Opp.	
FGs. 14	Opp. at Tennessee	3/2/19
FGs. 14 14	Opp. at Tennessee at South Carolina	3/2/19 3/1/14
FGs. 14 14 16	Opp. at Tennessee at South Carolina vs. Kansas State	3/2/19 3/1/14 3/22/18
FGs. 14 14 16 16	Opp. at Tennessee at South Carolina vs. Kansas State ALABAMA	3/2/19 3/1/14 3/22/18 3/4/14
FGs. 14 14 16 16 17	Opp. at Tennessee at South Carolina vs. Kansas State ALABAMA GEORGIA	3/2/19 3/1/14 3/22/18 3/4/14 12/31/17
FGs. 14 14 16 16 17 17	Opp. at Tennessee at South Carolina vs. Kansas State ALABAMA GEORGIA LOUISVILLE	3/2/19 3/1/14 3/22/18 3/4/14 12/31/17 12/31/11
FGs. 14 14 16 16 17 17 17	Opp. at Tennessee at South Carolina vs. Kansas State ALABAMA GEORGIA LOUISVILLE at Auburn	3/2/19 3/1/14 3/22/18 3/4/14 12/31/17 12/31/11 2/12/14
FGs. 14 14 16 16 17 17 17 17	Opp. at Tennessee at South Carolina vs. Kansas State ALABAMA GEORGIA LOUISVILLE at Auburn vs. LSU	3/2/19 3/1/14 3/22/18 3/4/14 12/31/17 12/31/11 2/12/14 3/9/12

MOST FIELD-GOAL ATTEMPTS

at South Carolina

1/10/15 1/24/15

at Texas A&M

18

18

FGs.	Opp.	Date
84	vs. Arizona State	11/28/16
80	UCLA	12/3/16
77	vs. Duke	11/9/21
77	at Mississippi State	1/2/21
77	ARKANSAS	1/23/10
76	ARKANSAS	2/27/14
75	MARIST	11/11/11
74	at Ole Miss	12/29/16
74	vs. North Carolina	12/17/16
74	UT MARTIN	11/25/16

FEWEST FIELD-GOAL ATTEMPTS

FGs.	Орр.	Date
39	at South Carolina	1/24/15
40	at Robert Morris	3/19/13
41	ALABAMA	1/31/15
41	TENNESSEE	1/31/12
42	ARKANSAS	2/26/19
42	at Missouri	2/19/19
42	vs. Kansas State	3/22/18
42	vs. Alabama	3/10/18
42	FLORIDA	2/15/14
42	vs. Providence	12/1/13
42	vs. LSU	3/9/12
42	vs. Cleveland State	11/24/09

HIGHEST FIELD-GOAL PCT.

Орр.	Date
LIU BROOKLYN	11/23/12
UIC	11/26/17
AUBURN	2/21/15
LAFAYETTE	11/16/12
vs. Alabama	3/10/18
vs. Providence	12/1/13
SOUTH CAROLINA	2/5/13
MARIST	11/11/11
vs. Wake Forest	3/20/10
HARTFORD	12/29/09
	LIU BROOKLYN UIC AUBURN LAFAYETTE vs. Alabama vs. Providence SOUTH CAROLINA MARIST vs. Wake Forest

LOWEST FIELD-GOAL PCT.

Орр.	Date
at South Carolina	3/1/14
at Texas A&M	1/10/15
BAYLOR	12/1/12
LOUISVILLE	12/31/11
	at South Carolina at Texas A&M BAYLOR

.30	9	at ∆	uburn		2/12/14	
.31			lissouri		2/3/18	
.31			RGIA		12/31/17	
.31			ennesse	e	3/2/19	
.32	7	ALA	BAMA		3/4/14	
.33	9	vs. l	JConn		4/2/11	
		FRE	E THRO	WS		
FTs	i.	Opp			Date	
35			ndiana		3/23/12	
33 32			outh Cai		3/1/14 12/31/11	
32 31			SISSIPPI		2/4/20	
31			H VALLE		11/18/19	
31				D STATE	11/21/12	
31			IANA		12/11/10	
			REETH	ROWS		
FTs	i.	Орр			Date	
3			lississip	pi State	1/2/21	
3 4		ETSU	J RE DAN		11/17/17 12/12/20	
4			KE DAIV JConn	IE.	4/2/11	
4			IDERBIL	т	1/23/16	
5			Georgia	. '	3/9/18	
6		vs. D	-		11/9/21	
6			/lichigar	ı	3/30/14	
6			orida		2/12/13	
6		at A	labama		1/22/13	
6		vs. F	rinceto	n	3/17/11	
			E-THRC	w		
		ИРТ				
FT s		Opp	CASHEV		Date 11/8/13	
48 46			NOIS ST		11/8/13	
40			Baylor	AIL	3/25/12	
44			IANA		12/11/10	
43			orth Ca	rolina	12/14/13	
43			ISVILLE		12/31/11	
42		at So	outh Ca	rolina	3/1/14	
				ROW AT	TEMPTS	
FTs	i.	Opp			Date	
6 6			RE DAN		12/12/20 1/23/16	
7			Juke	.1	1/23/10	
8			лт. st. n	/ARY'S	11/16/21	
8			lississip		1/2/21	
10			IMOND		11/29/20	
10		FLO	RIDA		2/22/20	
10		vs. G	Georgia		3/9/18	
10		vs. V	Viscons	in	4/4/15	
				IROW P	CI. Date	
Pct		Opp	RIDA		2/22/20	
			RIDA		2/22/20	
			TIN PE	ΔY	12/19/09	
.96			anderbi		2/17/20	
.95		TEN	NESSEE		1/18/14	
.95	5	at Fl	orida		2/7/15	
.94	6	vs. I	ndiana		3/23/12	
.94	1	OHI	0		11/19/21	
.92	3	at Fl	orida		1/9/21	
.92				pi State	2/25/15	
mi	n. 10) atte	empts			
10	w/F	ст Е 1	REE.TH	ROW PO	т	
Pct		Орр			Date	
.20		ETSI			11/17/17	
.33			JConn		4/2/11	
.39	1	ETS	U		11/12/10	
.41			Vake Fo		3/20/10	
/13	5	at M	andorhi	l+	2/27/16	

.471	PROVIDENCE	11/30/14
.478	at Louisville	12/29/12
min. 1	0 attempts	
	3-POINTERS	
<u>3s.</u>	Opp.	Date
15	GEORGIA	3/1/12
15	vs.ETSU	3/18/10
14 14	ARKANSAS HARTFORD	2/9/21 12/29/09
14	SOUTH CAROLINA	3/6/21
13	TEXAS A&M	1/3/17
13	vs. Alabama	3/11/16
13	ETSU	11/12/10
10	2100	11/12/10
FEWE	ST 3-POINTERS	
3s.	Орр.	Date
0	RICHMOND	11/29/20
0	vs. Davidson	3/15/18
1	at Georgia	1/20/21
1	MISSISSIPPI STATE	2/4/20
1	GEORGIA	1/21/20
1	UTAH VALLEY	11/18/19
1	at South Carolina	1/16/18
1	at Vanderbilt	1/10/17
1	TEXAS	12/5/14
1	LSU	2/22/14
1	vs. LSU	3/9/12
1	TENNESSEE	1/31/12
1	vs. Alabama	3/12/10
		· c
	3-POINT ATTEMPT	
3s. 33	Opp. CHATTANOOGA	Date 12/17/11
33	vs. ETSU	3/18/10
33	ARKANSAS	1/23/10
32	vs. West Virginia	3/27/10
28	vs. Mississippi State	
28	vs. Arizona State	11/28/16
28	at Texas A&M	1/10/15
28	ALABAMA	3/4/14
28	vs. Vanderbilt	3/11/12
28	HARTFORD	12/29/09
FEWE	ST 3-POINT ATTEM	PTS
3s.	Орр.	Date
5	vs. Wisconsin	4/4/15
5	vs. Wisconsin	4/5/14
5	at Tennessee	1/14/12
6	vs. Davidson	3/15/18
6	FLORIDA	3/7/15
6	VANDERBILT	1/20/15
7	FLORIDA	3/10/19
7	at Missouri	1/29/15
7	PROVIDENCE	11/30/14
7	vs. Louisville	3/31/12
7	at Indiana	12/10/11
uncun		NTACE
	EST 3-POINT PERCE Opp.	Date
.700	at Florida	3/1/16
.692	DREXEL	12/21/09
.667	vs. Alabama	3/10/18
.667	AUSTIN PEAY	12/19/09
.636	vs. Michigan	3/30/14
.625	MISSOURI	2/24/18
.625	BOSTON	11/30/10
.615	at Florida	3/7/20
.600	ALABAMA	1/11/20
.600	FLORIDA	2/6/16
.600		2/7/12
	0 attempts	
	-	
	ST 3-POINT PERCEN	ITAGE
Pct.	Орр.	Date
000	RICHMOND	11/29/20

.000	vs. Davidson	3/15/18	
.077	at Georgia	1/20/21	
.077	vs. Alabama	3/12/10	
.083	UTAH VALLEY	11/18/19	
.083	TEXAS	12/5/14	
.091	OLE MISS	2/15/20	
.091	at South Carolina	1/16/18	
.091	at Tennessee	2/27/10	
.100	MISSISSIPPI STATE	2/4/20	
.100	at Missouri	2/3/18	
.100	TENNESSEE	1/31/12	
min. 10 attempts			
MOST REBOUNDS			

MOST REBOUNDS Rebs. Opp.

Rebs.	Opp.	Date
59	vs. Arizona State	11/28/16
59	ARKANSAS	1/23/10
57	LOUISVILLE	12/31/11
56	ROBERT MORRIS	11/17/13
54	RICHMOND	11/29/20
54	EASTERN KENTUCKY	11/8/19
54	NJIT	11/14/15
FEWE	ST REBOUNDS	

FEWEST REBOUNDS

Rebs.	Opp.	Date	
21	ALABAMA	1/31/15	
21	at Tennessee	2/16/13	
22	vs. Wisconsin	4/4/15	
23	UTAH	12/15/18	
24	GEORGIA	2/3/15	
24	NORTH CAROLINA	12/13/14	
24	TENNESSEE	1/18/14	
25	FLORIDA	2/27/21	
25	vs. Ohio State	12/21/19	
25	vs. Baylor	12/6/13	
25	at Robert Morris	3/19/13	

MOST OFFENSIVE REBOUNDS

101021	OFFENSIVE REDUU	ND5	
Rebs.	Орр.	Date	
26	ARKANSAS	2/27/14	
24	GRAND CANYON	11/14/14	
24	vs. West Virginia	3/27/10	
22	NJIT	11/14/15	
22	at Auburn	2/2/14	
22	ARKANSAS	1/23/10	
21	RICHMOND	11/29/20	
21	SOUTH CAROLINA	2/5/19	
21	at West Virginia	1/27/18	
21	VALPARAISO	12/7/16	
21	COLUMBIA	12/10/14	
21	at South Carolina	3/1/14	
21	BAYLOR	12/1/12	
21	at Indiana	12/12/09	
FEWE	ST OFFENSIVE REBO	UNDS	
Rebs.	Орр.	Date	
1	vs. Alabama	3/10/18	
3	at South Carolina	1/24/14	
4	at Ole Miss	3/5/19	
5	VANDERBILT	1/5/21	
5	vs. Michigan State	11/5/19	
5	GEORGIA	2/3/15	
5	ALABAMA	1/31/15	
5	MISSISSIPPI STATE	2/15/11	
5	GEORGIA	1/29/11	
MOST DEFENSIVE REBOUNDS			
Rebs.	Орр.	Date	
42	EASTERN KENTUCKY	11/8/19	

3	at South Carolina	1/24/14
4	at Ole Miss	3/5/19
5	VANDERBILT	1/5/21
5	vs. Michigan State	11/5/19
5	GEORGIA	2/3/15
5	ALABAMA	1/31/15
5	MISSISSIPPI STATE	2/15/11
5	GEORGIA	1/29/11
MOST	DEFENSIVE REBOU	NDS
101031	DEFENSIVE REDOO	1100
Rebs.	Opp.	Date
		Date
Rebs.	Орр.	Date
Rebs. 42	Opp. EASTERN KENTUCKY	Date 11/8/19
Rebs. 42 39	Opp. EASTERN KENTUCKY vs. Arizona State	Date 11/8/19 11/28/16 11/17/13
Rebs. 42 39 39	Opp. EASTERN KENTUCKY vs. Arizona State ROBERT MORRIS	Date 11/8/19 11/28/16 11/17/13
Rebs. 42 39 39 39 39	Opp. EASTERN KENTUCKY vs. Arizona State ROBERT MORRIS EASTERN MICHIGAT TROY vs. Hampton	Date 11/8/19 11/28/16 11/17/13 N 1/2/13 11/20/17 3/19/15
Rebs. 42 39 39 39 39 38	Opp. EASTERN KENTUCKY vs. Arizona State ROBERT MORRIS EASTERN MICHIGAN TROY	Date 11/8/19 11/28/16 11/17/13 N 1/2/13 11/20/17 3/19/15
Rebs. 42 39 39 39 39 38 38	Opp. EASTERN KENTUCKY vs. Arizona State ROBERT MORRIS EASTERN MICHIGAT TROY vs. Hampton	Date 11/8/19 11/28/16 11/17/13 N 1/2/13 11/20/17 3/19/15

.435 at Vanderbilt

.471 at Texas A&M

2/27/16

2/10/18

.000

RICHMOND

11/29/20

TEAM GAME RECORDS CAL ERA

FEWE	ST DEFENSIVE REBO	DUNDS
Rebs.	Opp.	Date
9	at Tennessee	2/16/13
13	NORTH CAROLINA	12/13/14
15	vs. Baylor	12/6/13
15	at Alabama	1/18/11
16	FLORIDA	2/27/21
16	at Florida	3/7/20
16	TENNESSEE	3/3/20
16	vs. Ohio State	
		12/21/19
16	UTAH	12/15/18
16	vs. Wisconsin	4/4/15
16	ALABAMA	1/31/15
16	TEXAS A&M	1/12/13
16	at Auburn	1/11/12
16	vs. UConn	11/24/10
HIGHI	ST REBOUND MAR	GIN
Mg.	Орр.	Date
+36	ОНІО	11/19/21
+31	NJIT	11/14/15
+30	NORTH DAKOTA	11/14/18
+30	GRAND CANYON	11/14/14
+29	EASTERN KENTUCKY	11/8/19
+29	SOUTHERN ILLINOIS	11/9/18
+28	NKU	11/10/13
+27	vs. Abilene Christian	3/21/19
+27	vs. Little Rock	1/3/12
+26	vs. Arizona State	11/28/16
+26	LOUISVILLE	12/31/11
LOWE	ST REBOUND MARG	SIN
Mg.	Opp.	Date
-25	at Florida	2/4/17
-18	at Tennessee	2/16/13
-16	vs. Mississippi State	3/11/21
-16	vs. Baylor	12/6/13
-16	vs. Maryland	11/9/12
-15	TENNESSEE	1/18/14
-14	at Ole Miss	3/2/21
-14	at Auburn	2/1/20
-14	at LSU	1/5/16
-13	VANDERBILT	1/5/21
15	VANDENDIEI	1/ 5/ 21
MOST	ASSISTS	
		Data
	Opp.	Date
33	vs. Arizona State	11/28/16
30	HARTFORD	12/29/09
28	LIU BROOKLYN	11/23/12
28	vs. UNC Asheville	11/30/09
25	CLEVELAND STATE	11/23/16
25	AUBURN	2/21/15
25	vs. UCLA	12/20/14
20		12/20/21
FFWF	ST ASSISTS	
		Data
Assts.		Date
5	RICHMOND	11/29/20
5	LSU	2/22/14
5	at Arkansas	3/2/13
6	at Louisville	12/26/20
6	EVANSVILLE	11/12/19
6	vs. Kansas State	3/22/18
6	at Florida	3/3/18
6	vs. Vanderbilt	3/15/13
6	VANDERBILT	3/1/11
0		5/1/11
More	TUDNOVEDC	
	TURNOVERS	. .
TOs.	Opp.	Date
24	MOREHEAD STATE	11/13/09
23	SAM HOUSTON ST.	11/19/09
22	ETSU	11/17/17
21	vs. Georgia Tech	12/6/20
21	RICHMOND	11/29/20
21	LOUISVILLE	12/31/11
21	vs. Old Dominion	11/20/11
21	NORTH CAROLINA	12/5/09
~ 1	NORTH CAROLINA	12/ 5/ 05

ST TURNOVERS		
Opp.	Date	
VANDERBILT	1/5/21	
at Georgia	3/3/15	
-		
at Vanderbilt		
ALABAMA	1/31/15	
_	Data	
-	11/24/19	
vs. UCLA	12/20/14	
at Ole Miss	1/29/13	
ARKANSAS	1/17/12	
vs. Kansas	11/15/11	
MARIST	11/11/11	
ST BLOCKS		
	Date	
at Florida		
	12/6/20	
vs. Wofford	3/23/19	
vs. Abilene Christian	3/21/19	
LSU	2/12/19	
SOUTH CAROLINA	2/5/19	
at Alabama	1/5/19	
vs. Georgia	3/9/18	
at Vanderbilt	1/10/17	
vs. Alabama	3/11/16	
at Florida	3/8/14	
	_	
	Date	
BOSTON	11/24/15	
NORTH CAROLINA	12/13/14	
PROVIDENCE	11/30/14	
LIPSCOMB	12/15/12	
PORTLAND	11/26/11	
vs. Cornell	3/25/10	
GEORGIA	1/9/10	
	1/9/10 11/30/09	
GEORGIA		
GEORGIA vs. UNC Asheville		
GEORGIA vs. UNC Asheville ST STEALS Opp. at Auburn	11/30/09 Date 2/1/20	
GEORGIA vs. UNC Asheville ST STEALS Opp. at Auburn vs. Baylor	11/30/09 Date 2/1/20 12/6/13	
GEORGIA vs. UNC Asheville ST STEALS Opp. at Auburn vs. Baylor ARKANSAS	11/30/09 Date 2/1/20 12/6/13 2/9/21	
GEORGIA vs. UNC Asheville ST STEALS Opp. at Auburn vs. Baylor ARKANSAS vs. Duke	11/30/09 Date 2/1/20 12/6/13 2/9/21 11/6/18	
GEORGIA vs. UNC Asheville ST STEALS Opp. at Auburn vs. Baylor ARKANSAS vs. Duke at West Virginia	11/30/09 Date 2/1/20 12/6/13 2/9/21 11/6/18 1/27/18	
GEORGIA vs. UNC Asheville ST STEALS Opp. at Auburn vs. Baylor ARKANSAS vs. Duke at West Virginia vs. Michigan State	Date 2/1/20 12/6/13 2/9/21 11/6/18 1/27/18 11/12/13	
GEORGIA vs. UNC Asheville ST STEALS Opp. at Auburn vs. Baylor ARKANSAS vs. Duke at West Virginia vs. Michigan State at Robert Morris	Date 2/1/20 12/6/13 2/9/21 11/6/18 1/27/18 11/2/13 3/19/13	
GEORGIA vs. UNC Asheville ST STEALS Opp. at Auburn vs. Baylor ARKANSAS vs. Duke at West Virginia vs. Michigan State	Date 2/1/20 12/6/13 2/9/21 11/6/18 1/27/18 11/12/13	
	VANDERBILT at Georgia at South Carolina ALABAMA COLUMBIA vs. Wisconsin PORTLAND vs. Mississippi State vs. Georgia at Vanderbilt ALABAMA BLOCKS Opp. ST. JOHN'S vs. Stony Brook at Georgia LAMAR vs. UCLA at Ole Miss ARKANSAS vs. Kansas MARIST ST BLOCKS Opp. at Florida vs. Georgia Tech vs. Georgia Tech vs. Georgia at Horida vs. Georgia at SU SOUTH CAROLINA at Alabama vs. Georgia at Vanderbilt vs. Adibama tu SOUTH CAROLINA at Alabama vs. Georgia at Vanderbilt vs. Ababama at SU WRIGHT STATE ALABAMA at ISU WRIGHT STATE ALABAMA at ISU VS. Wisconsin at Florida STEALS Opp. LAFAYETTE OLE MISS vs. UCON vs. North Carolina NORTH DAKOTA STEPHEN F. AUSIN BOSTON NORTH CAROLINA PROVIDENCE LIPSCOMB	Opp. Date VANDERBILT 1/5/21 at Georgia 3/3/15 at South Carolina 2/4/12 ALABAMA 2/23/16 COLUMBIA 12/10/14 vs. Wisconsin 4/5/14 PORTLAND 11/26/11 vs. Mississippi State 3/11/21 vs. Georgia 3/9/18 vs. Georgia 3/12/16 at Vanderbilt 2/27/16 ALABAMA 1/31/15 BLOCKS Opp. Opt. Date ST. JOHN'S 12/1/11 vs. Stony Brook 3/17/16 at Georgia 3/3/10 LAMAR 11/24/19 vs. UCLA 12/20/14 at Ole Miss 1/29/13 ARKANSAS 1/17/12 vs. Kasas 1/15/11 MARIST 11/11/11 ST BLOCKS Opp. Date at Florida 3/7/20 vs. Georgia T/27/20 vs. Georgia 3/9/18 12/5/19 at Alabama

MOST PERSONAL FOULS

Fls.	Орр.	Date
33	at Kansas	1/30/16
32	at South Carolina	1/16/18
31	at Arkansas	1/14/14
31	at North Carolina	12/14/13
30	vs. North Carolina	12/19/20
29	at Auburn	2/1/20
29	at Missouri	2/3/18
29	at South Carolina	3/1/14

FEWEST PERSONAL FOULS

Fls.	Opp.	Date
7	HARTFORD	12/29/09
8	ROBERT MORRIS	11/12/21
8	MONTANA STATE	11/23/14
8	LAFAYETTE	11/16/12
8	vs. Florida	3/10/12
8	vs. Princeton	3/17/11
8	WINTHROP	12/22/10
8	DREXEL	12/21/09
8	vs. UNC Asheville	11/30/09

KENTUCKY'S 100-POINT GAMES

Points (Score)	Opponent	Date
115 (115-69)	Arizona State	11/28/16
111 (111-76)	UT MARTIN	11/25/16
110 (110-75)	AUBURN	2/21/15
108 (108-58)	MARIST	11/11/11
107 (107-73)	UIC	11/26/17
105 (105-76)	UT ARLINGTON	11/19/13
104 (104-75)	LIU BROOKLYN	11/23/12
104 (104-61)	HARTFORD	12/29/09
103 (103-100)	vs. North Carolina	12/17/16
102 (102-90)	vs. Indiana	3/23/12
102 (102-92)	RIDER	11/21/09
101 (101-70)	CLEVELAND STATE	11/23/16
101 (101-49)	LAFAYETTE	11/16/12
101 (101-70)	ARKANSAS	1/23/10
100 (100-60)	ROBERT MORRIS	11/12/21
100 (100-58)	TEXAS A&M	1/3/17
100 (100-71)	ETSU	3/18/10

GAME MARGINS IN CAL ERA

argin (Score)	INS	Data	Margin (Score)	IN ON THE ROAD IN THE		LOSS MARGINS		Data
8 (86-28)	Opponent MONTANA STATE	Date 11/13/14	_ <u>Margin (Score)</u> +35 (87-52)	Opponent at Vanderbilt	Date 1/29/19	_ Margin (Score) -30 (85-55)	Opponent at Tennessee	Date 2/16/13
58 (86-28)							at Tennessee	
52 (101-49)	LAFAYETTE	11/16/12	+34 (86-52)	at South Carolina	2/4/12	-22 (88-66)	at Florida	2/4/17
50 (108-58)	MARIST	11/11/11	+27 (89-62)	at South Carolina	2/13/16	-19 (71-52)	at Tennessee	3/2/19
49 (86-37)	MISSOUI	1/13/15	+26 (81-55)	at LSU	2/6/10	-19 (84-65)	at Florida	3/18/14
48 (92-44)	UT ARLINGTON	11/25/14	+24 (74-50)	at LSU	1/28/12	-18 (85-67)	at LSU	1/5/16
48 (88-40)	RADFORD	11/23/11	+23)99-76)	at Ole Miss	12/29/16	-17 (69-52)	at Florida	2/12/13
46 (90-44)	MONMOUTH	11/28/18	+22 (70-48)	at Alabama	1/17/15	-14 (64-50)	at Notre Dame	11/29/12
46 (115-69)	vs. Arizona State	11/28/16	+22 (75-53)	at Auburn	1/19/13	-13 (80-67)	at Florida	3/3/18
44 (88-44)	DREXEL	12/21/09	+20 (69-49)	at Georgia	1/15/19	-13 (73-60)	at Arkansas	3/2/13
				-				
43 (104-61)	HARTFORD	12/29/09	+18 (76-58)	at Florida	1/9/21	-12 (74-62)	at Vanderbilt	2/27/16
			+18 (74-56)	at Mississippi State	2/25/15			
ICTORY MARG	IN IN RUPP ARENA		+18 (66-48)	at Tennessee	2/17/15	LOSS MARGINS	AT NEUTRAL SITES	
largin (Score)	Opponent	Date				Margin (Score)	Opponent	Date
58 (86-28)	MONTANA STATE	11/13/14	VICTORY MARG	IN IN THE SEC TOURNAM	IENT	-34 (118-84)	vs. Duke	11/6/18
52 (101-49)	LAFAYETTE	11/16/12	Margin (Score)	Opponent	Date	-17 (79-62)	vs. Georgia Tech	12/6/20
50 (108-58)	MARIST	11/11/11	+29 (74-45)		3/13/10		vs. UConn	11/24/17
				vs. Tennessee		-17 (84-67)		
49 (86-37)	MISSOURI	1/13/15	+26 (85-59)	vs. Alabama	3/11/16	-16 (64-48)	vs. Vanderbilt	3/15/13
48 (92-44)	UT ARLINGTON	11/25/14	+24 (91-67)	vs. Auburn	3/14/15	-12 (75-63)	vs. North Carolina	12/19/20
48 (88-40)	RADFORD	11/23/11	+23 (86-63)	vs. Alabama	3/10/18	-8 (79-71)	vs. Duke	11/9/21
						. ,		
46 (90-44)	MONMOUTH	11/28/18	+18 (73-55)	vs. Alabama	3/15/19	-8 (83-75)	vs. UCLA	12/23/17
44 (88-44)	DREXEL	12/21/09	+18 (85-67)	vs. LSU	3/14/14	-7 (74-67)	vs. Ohio State	12/19/15
43 (104-61)	HARTFORD	12/29/09	+17 (82-65)	vs. Arkansas	3/12/17	-7 (71-64)	vs. Wisconsin	4/4/15
	EASTERN KENTUCKY	11/8/19	+16 (70-54)	vs. Florida	3/13/11	-7 (75-68)	vs. Duke	11/13/12
42 (91-49)			· · · ·			. ,		
42 (100-58)	TEXAS A&M	1/3/17	+15 (78-63)	vs. Arkansas	3/15/15	-7 (71-64)	vs. Vanderbilt	3/11/12
			+15 (64-49)	vs. Florida	3/13/15	-7 (73-66)	vs. West Virginia	3/27/10
ICTORY MARG	IN IN SEC PLAY		· ·				-	-
largin (Score)	Opponent	Date	VICTORY MARG	IN IN THE NCAA TOURNA	MENT	LOSS MARGINS	ON THE ROAD IN THE SE	с
19 (86-37)	MISSOURI	1/13/15	Margin (Score)	Opponent	Date	Margin (Score)	Opponent	Date
42 (100-58)	TEXAS A&M	1/3/17	+39 (78-39)	vs. West Virginia	3/26/15	-22 (88-66)	at Florida	2/4/17
	LSU			0		· · ·		
38 (82-44)		1/15/11	+35 (79-44)	vs. Abilene Christian	3/21/19	-19 (71-52)	at Tennessee	3/2/19
35 (87-52)	at Vanderbilt	1/29/19	+30 (90-60)	vs. Wake Forest	3/20/10	-19 (84-65)	at Florida	3/18/14
35 (110-75)	AUBURN	2/21/15	+29 (100-71)	vs. ETSU	3/18/10	-18 (85-67)	at LSU	1/5/16
	GEORGIA	2/9/16	+28 (85-57)		3/17/16	-17 (69-52)	at Florida	2/12/13
34 (82-48)				vs. Stony Brook				
34 (88-54)	MISSOURI	1/27/16	+23 (79-56)	vs. Hampton	3/19/15	-13 (80-67)	at Florida	3/3/18
34 (77-43)	SOUTH CAROLINA	2/14/15	+20 (95-75)	vs. Buffalo	3/17/18	-13 (73-60)	at Arkansas	3/2/13
34 (86-52)	at South Carolina	2/4/12	+17 (62-45)	vs. Cornell	3/25/10	-12 (74-62)	at Vanderbilt	2/27/16
31 (90-59)	SOUTH CAROLINA	2/19/11	+16 (87-71)	vs. Iowa State	3/17/12	-11 (70-59)	at Alabama	1/26/21
31 (101-70)	ARKANSAS	1/23/10	+15 (81-66)	vs. Western Kentucky	3/15/12	-11 (76-65)	at Tennessee	1/6/18
			+13 (64-51)	vs. Cincinnati	3/21/15	-11 (85-74)	at Texas A&M	2/10/18
					-7 7 -	()		, , , -
ICTORY MARG	IN ON THE ROAD							
	IN ON THE ROAD	Date	LOSS MARGINS			LOSS MARGINS	IN RUPP ARENA IN THE	EC
1argin (Score)	Opponent	Date 1/29/19	_ LOSS MARGINS Margin (Score)	Opponent	Date		IN RUPP ARENA IN THE S	
1argin (Score) 35 (87-52)	Opponent at Vanderbilt	1/29/19	Margin (Score)	Opponent	Date	Margin (Score)	Opponent	Date
1argin (Score) 35 (87-52) 34 (86-52)	Opponent at Vanderbilt at South Carolina	1/29/19 2/4/12	Margin (Score) -34 (118-84)	vs. Duke	11/6/18	Margin (Score) -20 (85-65)	Opponent ALABAMA	Date 1/26/21
largin (Score) 35 (87-52) 34 (86-52)	Opponent at Vanderbilt	1/29/19	Margin (Score)		11/6/18 2/16/13	Margin (Score)	Opponent	Date
largin (Score) 35 (87-52) 34 (86-52) 31 (79-48)	Opponent at Vanderbilt at South Carolina	1/29/19 2/4/12	Margin (Score) -34 (118-84)	vs. Duke	11/6/18 2/16/13	Margin (Score) -20 (85-65)	Opponent ALABAMA	Date 1/26/21
1argin (Score) 35 (87-52) 34 (86-52) 31 (79-48) 27 (89-62)	Opponent at Vanderbilt at South Carolina at Portland at South Carolina	1/29/19 2/4/12 11/19/10 2/13/16		vs. Duke at Tennessee at Florida	11/6/18 2/16/13 2/4/17	Margin (Score) -20 (85-65) -12 (83-71) -11 (82-71)	Opponent ALABAMA TEXAS A&M TENNESSEE	Date 1/26/21 1/12/13 2/6/21
largin (Score) 35 (87-52) 34 (86-52) 31 (79-48) 27 (89-62) 26 (81-55)	Opponent at Vanderbilt at South Carolina at Portland at South Carolina at LSU	1/29/19 2/4/12 11/19/10 2/13/16 2/6/10	- Margin (Score) -34 (118-84) -30 (85-55) -22 (88-66) -20 (85-65)	vs. Duke at Tennessee at Florida ALABAMA	11/6/18 2/16/13 2/4/17 1/26/21	Margin (Score) -20 (85-65) -12 (83-71) -11 (82-71) -10 (69-59)	Opponent ALABAMA TEXAS A&M TENNESSEE FLORIDA	Date 1/26/21 1/12/13 2/6/21 2/15/14
Aargin (Score) 35 (87-52) 34 (86-52) 31 (79-48) 27 (89-62) 26 (81-55) 24 (74-50)	Opponent at Vanderbilt at South Carolina at Portland at South Carolina at LSU at LSU	1/29/19 2/4/12 11/19/10 2/13/16 2/6/10 1/28/12	Margin (Score) -34 (118-84) -30 (85-55) -22 (88-66) -20 (85-65) -19 (71-52)	vs. Duke at Tennessee at Florida ALABAMA at Tennessee	11/6/18 2/16/13 2/4/17 1/26/21 3/2/19	Margin (Score) -20 (85-65) -12 (83-71) -11 (82-71) -10 (69-59) -8 (81-73)	Opponent ALABAMA TEXAS A&M TENNESSEE FLORIDA TENNESSEE	Date 1/26/21 1/12/13 2/6/21 2/15/14 3/7/20
Aargin (Score) 35 (87-52) 34 (86-52) 31 (79-48) 27 (89-62) 26 (81-55) 24 (74-50)	Opponent at Vanderbilt at South Carolina at Portland at South Carolina at LSU	1/29/19 2/4/12 11/19/10 2/13/16 2/6/10	- Margin (Score) -34 (118-84) -30 (85-55) -22 (88-66) -20 (85-65)	vs. Duke at Tennessee at Florida ALABAMA	11/6/18 2/16/13 2/4/17 1/26/21	Margin (Score) -20 (85-65) -12 (83-71) -11 (82-71) -10 (69-59)	Opponent ALABAMA TEXAS A&M TENNESSEE FLORIDA	Date 1/26/21 1/12/13 2/6/21 2/15/14
Margin (Score) 35 (87-52) 34 (86-52) 31 (79-48) 27 (89-62) 26 (81-55) 24 (74-50) 23 (99-76)	Opponent at Vanderbilt at South Carolina at Portland at South Carolina at LSU at LSU at Ole Miss	1/29/19 2/4/12 11/19/10 2/13/16 2/6/10 1/28/12 12/29/16	Margin (Score) -34 (118-84) -30 (85-55) -22 (88-66) -20 (85-65) -19 (71-52) -19 (84-65)	vs. Duke at Tennessee at Florida ALABAMA at Tennessee at Florida	11/6/18 2/16/13 2/4/17 1/26/21 3/2/19 3/18/14	Margin (Score) -20 (85-65) -12 (83-71) -11 (82-71) -10 (69-59) -8 (81-73) -4 (71-67)	Opponent ALABAMA TEXAS A&M TENNESSEE FLORIDA TENNESSEE FLORIDA	Date 1/26/21 1/12/13 2/6/21 2/15/14 3/7/20 2/27/21
Margin (Score) 35 (87-52) 34 (86-52) 31 (79-48) 27 (89-62) 26 (81-55) 24 (74-50) 23 (99-76) 22 (70-48)	Opponent at Vanderbilt at South Carolina at Portland at South Carolina at LSU at LSU at Ole Miss at Alabama	1/29/19 2/4/12 11/19/10 2/13/16 2/6/10 1/28/12 12/29/16 1/17/15	Margin (Score) -34 (118-84) -30 (85-55) -22 (88-66) -20 (85-65) -19 (71-52) -19 (84-65) -18 (85-67)	vs. Duke at Tennessee at Florida ALABAMA at Tennessee at Florida at LSU	11/6/18 2/16/13 2/4/17 1/26/21 3/2/19 3/18/14 1/5/16	Margin (Score) -20 (85-65) -12 (83-71) -11 (82-71) -10 (69-59) -8 (81-73) -4 (71-67) -4 (71-67)	Opponent ALABAMA TEXAS A&M TENNESSEE FLORIDA TENNESSEE FLORIDA ARKANSAS	Date 1/26/21 1/12/13 2/6/21 2/15/14 3/7/20 2/27/21 2/27/14
Margin (Score) 35 (87-52) 34 (86-52) 31 (79-48) 27 (89-62) 26 (81-55) 24 (74-50) 23 (99-76) 22 (70-48)	Opponent at Vanderbilt at South Carolina at Portland at South Carolina at LSU at LSU at Ole Miss	1/29/19 2/4/12 11/19/10 2/13/16 2/6/10 1/28/12 12/29/16	Margin (Score) -34 (118-84) -30 (85-55) -22 (88-66) -20 (85-65) -19 (71-52) -19 (84-65)	vs. Duke at Tennessee at Florida ALABAMA at Tennessee at Florida	11/6/18 2/16/13 2/4/17 1/26/21 3/2/19 3/18/14	Margin (Score) -20 (85-65) -12 (83-71) -11 (82-71) -10 (69-59) -8 (81-73) -4 (71-67)	Opponent ALABAMA TEXAS A&M TENNESSEE FLORIDA TENNESSEE FLORIDA ARKANSAS LSU	Date 1/26/21 1/12/13 2/6/21 2/15/14 3/7/20 2/27/21 2/27/14 2/12/19
Margin (Score) 35 (87-52) 34 (86-52) 31 (79-48) 27 (89-62) 26 (81-55) 24 (74-50) 23 (99-76) 22 (70-48) 22 (75-53)	Opponent at Vanderbilt at South Carolina at Portland at South Carolina at LSU at LSU at Ole Miss at Alabama	1/29/19 2/4/12 11/19/10 2/13/16 2/6/10 1/28/12 12/29/16 1/17/15	Margin (Score) -34 (118-84) -30 (85-55) -22 (88-66) -20 (85-65) -19 (71-52) -19 (84-65) -18 (85-67)	vs. Duke at Tennessee at Florida ALABAMA at Tennessee at Florida at LSU	11/6/18 2/16/13 2/4/17 1/26/21 3/2/19 3/18/14 1/5/16 12/6/20 11/24/17	Margin (Score) -20 (85-65) -12 (83-71) -11 (82-71) -10 (69-59) -8 (81-73) -4 (71-67) -4 (71-67)	Opponent ALABAMA TEXAS A&M TENNESSEE FLORIDA TENNESSEE FLORIDA ARKANSAS	Date 1/26/21 1/12/13 2/6/21 2/15/14 3/7/20 2/27/21 2/27/14 2/12/19 2/6/18
largin (Score) 35 (87-52) 34 (86-52) 31 (79-48) 27 (89-62) 26 (81-55) 24 (74-50) 23 (99-76) 22 (70-48) 22 (75-53) 20 (69-49)	Opponent at Vanderbilt at South Carolina at Portland at South Carolina at LSU at LSU at Cle Miss at Alabama at Auburn at Georgia	1/29/19 2/4/12 11/19/10 2/13/16 2/6/10 1/28/12 12/29/16 1/17/15 1/19/13	Margin (Score) -34 (118-84) -30 (85-55) -22 (88-66) -20 (85-65) -19 (71-52) -19 (84-65) -18 (85-67) -17 (79-62) -19 (54-65)	vs. Duke at Tennessee at Florida ALABAMA at Tennessee at Florida at LSU vs. Georgia Tech	11/6/18 2/16/13 2/4/17 1/26/21 3/2/19 3/18/14 1/5/16 12/6/20	Margin (Score) -20 (85-65) -12 (83-71) -11 (82-71) -10 (69-59) -8 (81-73) -4 (71-67) -4 (71-67) -2 (73-71) -2 (73-71)	Opponent ALABAMA TEXAS A&M TENNESSEE FLORIDA TENNESSEE FLORIDA ARKANSAS LSU	Date 1/26/21 1/12/13 2/6/21 2/15/14 3/7/20 2/27/21 2/27/14 2/12/19
largin (Score) 35 (87-52) 34 (86-52) 31 (79-48) 27 (89-62) 26 (81-55) 24 (74-50) 23 (99-76) 22 (70-48) 22 (75-53) 20 (69-49) ICTORY MARG	Opponent at Vanderbilt at South Carolina at Portland at South Carolina at LSU at LSU at Ole Miss at Alabama at Auburn at Georgia	1/29/19 2/4/12 11/19/10 2/13/16 2/6/10 1/28/12 12/29/16 1/17/15 1/19/13 1/15/19	Margin (Score) -34 (118-84) -30 (85-55) -22 (88-66) -20 (85-65) -19 (71-52) -19 (84-65) -18 (85-67) -17 (79-62) -17 (84-67) -17 (69-52)	vs. Duke at Tennessee at Florida ALABAMA at Tennessee at Florida at LSU vs. Georgia Tech vs. UConn at Florida	11/6/18 2/16/13 2/4/17 1/26/21 3/2/19 3/18/14 1/5/16 12/6/20 11/24/17	Margin (Score) -20 (85-65) -12 (83-71) -10 (69-59) -8 (81-73) -4 (71-67) -4 (71-67) -2 (73-71) -2 (61-59) -2 (66-64)	Opponent ALABAMA TEXAS A&M TENNESSEE FLORIDA TENNESSEE FLORIDA ARKANSAS LSU TENNESSEE FLORIDA	Date 1/26/21 1/12/13 2/6/21 2/15/14 3/7/20 2/27/21 2/27/14 2/27/14 2/2/12/19 2/6/18 1/20/18
argin (Score) 35 (87-52) 44 (86-52) 31 (79-48) 27 (89-62) 26 (81-55) 24 (74-50) 23 (99-76) 22 (70-48) 22 (70-48) 22 (75-53) 20 (69-49) CTORY MARG argin (Score)	Opponent at Vanderbilt at South Carolina at Portland at South Carolina at LSU at LSU at Ole Miss at Alabama at Auburn at Georgia IN AT A NEUTRAL SITE Opponent	1/29/19 2/4/12 11/19/10 2/13/16 2/6/10 1/28/12 12/29/16 1/17/15 1/19/13 1/15/19 Date	Margin (Score) -34 (118-84) -30 (85-55) -22 (88-66) -20 (85-65) -19 (71-52) -19 (84-65) -18 (85-67) -17 (79-62) -17 (84-67) -17 (69-52) LOSS MARGINS	vs. Duke at Tennessee at Florida ALABAMA at Tennessee at Florida at LSU vs. Georgia Tech vs. UConn at Florida IN RUPP ARENA	11/6/18 2/16/13 2/4/17 1/26/21 3/2/19 3/18/14 1/5/16 12/6/20 11/24/17 2/12/13	Margin (Score) -20 (85-65) -12 (83-71) -11 (82-71) -10 (69-59) -8 (81-73) -4 (71-67) -4 (71-67) -2 (73-71) -2 (61-59) -2 (66-64) LOSS MARGINS	Opponent ALABAMA TEXAS A&M TENNESSEE FLORIDA TENNESSEE FLORIDA ARKANSAS LSU TENNESSEE FLORIDA IN THE SEC TOURNAMEN	Date 1/26/21 1/12/13 2/6/21 2/15/14 3/7/20 2/27/21 2/27/14 2/12/19 2/6/18 1/20/18
Itargin (Score) 35 (87-52) 34 (86-52) 31 (79-48) 27 (89-62) 26 (81-55) 24 (74-50) 23 (99-76) 22 (70-48) 22 (75-53) 20 (69-49) ICTORY MARG Iargin (Score) 46 (115-69)	Opponent at Vanderbilt at South Carolina at Portland at South Carolina at LSU at LSU at Ole Miss at Alabama at Auburn at Georgia IN AT A NEUTRAL SITE Opponent vs. Arizona State	1/29/19 2/4/12 11/19/10 2/13/16 2/6/10 1/28/12 12/29/16 1/17/15 1/19/13 1/15/19 Date 11/28/16	Margin (Score) -34 (118-84) -30 (85-55) -22 (88-66) -20 (85-65) -19 (71-52) -19 (84-65) -18 (85-67) -17 (79-62) -17 (84-67) -17 (69-52) LOSS MARGINS Margin (Score)	vs. Duke at Tennessee at Florida ALABAMA at Tennessee at Florida at LSU vs. Georgia Tech vs. UConn at Florida IN RUPP ARENA Opponent	11/6/18 2/16/13 2/4/17 1/26/21 3/2/19 3/18/14 1/5/16 12/6/20 11/24/17 2/12/13 Date	Margin (Score) -20 (85-65) -12 (83-71) -11 (82-71) -10 (69-59) -8 (81-73) -4 (71-67) -4 (71-67) -2 (73-71) -2 (61-59) -2 (66-64) LOSS MARGINS	Opponent ALABAMA TEXAS A&M TENNESSEE FLORIDA TENNESSEE FLORIDA ARKANSAS LSU TENNESSEE FLORIDA IN THE SEC TOURNAME! Opponent	Date 1/26/21 1/12/13 2/6/21 2/15/14 3/7/20 2/27/14 2/27/14 2/12/19 2/6/18 1/20/18 NT Date
largin (Score) 35 (87-52) 34 (86-52) 31 (79-48) 27 (89-62) 26 (81-55) 24 (74-50) 23 (99-76) 22 (70-48) 22 (75-53) 20 (69-49) ICTORY MARG largin (Score) 46 (115-69) 39 (78-39)	Opponent at Vanderbilt at South Carolina at Portland at South Carolina at LSU at LSU at Ole Miss at Alabama at Auburn at Georgia IN AT A NEUTRAL SITE Opponent vs. Arizona State vs. West Virginia	1/29/19 2/4/12 11/19/10 2/13/16 2/6/10 1/28/12 12/29/16 1/17/15 1/19/13 1/15/19 Date 11/28/16 3/26/15	Margin (Score) -34 (118-84) -30 (85-55) -22 (88-66) -20 (85-65) -19 (71-52) -19 (84-65) -18 (85-67) -17 (79-62) -17 (84-67) -17 (69-52) LOSS MARGINS Margin (Score) -20 (85-65)	vs. Duke at Tennessee at Florida ALABAMA at Tennessee at Florida at LSU vs. Georgia Tech vs. UConn at Florida IN RUPP ARENA Opponent ALABAMA	11/6/18 2/16/13 2/4/17 1/26/21 3/2/19 3/18/14 1/5/16 12/6/20 11/24/17 2/12/13 Date 1/26/21	Margin (Score) -20 (85-65) -12 (83-71) -11 (82-71) -10 (69-59) -8 (81-73) -4 (71-67) -4 (71-67) -2 (73-71) -2 (61-59) -2 (66-64) LOSS MARGINS Margin (Score) -16 (64-48)	Opponent ALABAMA TEXAS A&M TENNESSEE FLORIDA TENNESSEE FLORIDA ARKANSAS LSU TENNESSEE FLORIDA IN THE SEC TOURNAME! Opponent vs. Vanderbilt	Date 1/26/21 1/12/13 2/6/21 2/15/14 3/7/20 2/27/21 2/27/14 2/12/19 2/6/18 1/20/18 JT Date 3/15/13
Iargin (Score) 35 (87-52) 34 (86-52) 31 (79-48) 27 (89-62) 26 (81-55) 24 (74-50) 23 (99-76) 22 (70-48) 22 (75-53) 20 (69-49) ICTORY MARG Iargin (Score) 46 (115-69) 39 (78-39)	Opponent at Vanderbilt at South Carolina at Portland at South Carolina at LSU at LSU at Ole Miss at Alabama at Auburn at Georgia IN AT A NEUTRAL SITE Opponent vs. Arizona State	1/29/19 2/4/12 11/19/10 2/13/16 2/6/10 1/28/12 12/29/16 1/17/15 1/19/13 1/15/19 Date 11/28/16	Margin (Score) -34 (118-84) -30 (85-55) -22 (88-66) -20 (85-65) -19 (71-52) -19 (84-65) -18 (85-67) -17 (79-62) -17 (84-67) -17 (69-52) LOSS MARGINS Margin (Score)	vs. Duke at Tennessee at Florida ALABAMA at Tennessee at Florida at LSU vs. Georgia Tech vs. UConn at Florida IN RUPP ARENA Opponent	11/6/18 2/16/13 2/4/17 1/26/21 3/2/19 3/18/14 1/5/16 12/6/20 11/24/17 2/12/13 Date	Margin (Score) -20 (85-65) -12 (83-71) -11 (82-71) -10 (69-59) -8 (81-73) -4 (71-67) -4 (71-67) -2 (73-71) -2 (61-59) -2 (66-64) LOSS MARGINS	Opponent ALABAMA TEXAS A&M TENNESSEE FLORIDA TENNESSEE FLORIDA ARKANSAS LSU TENNESSEE FLORIDA IN THE SEC TOURNAME! Opponent	Date 1/26/21 1/12/13 2/6/21 2/15/14 3/7/20 2/27/14 2/27/14 2/12/19 2/6/18 1/20/18 NT Date
largin (Score) 35 (87-52) 34 (86-52) 31 (79-48) 27 (89-62) 26 (81-55) 24 (74-50) 23 (99-76) 22 (70-48) 22 (75-53) 20 (69-49) ICTORY MARG largin (Score) 39 (78-39) 39 (83-44)	Opponent at Vanderbilt at South Carolina at Portland at South Carolina at LSU at LSU at Ole Miss at Alabama at Auburn at Georgia IN AT A NEUTRAL SITE Opponent vs. Arizona State vs. West Virginia	1/29/19 2/4/12 11/19/10 2/13/16 2/6/10 1/28/12 12/29/16 1/17/15 1/19/13 1/15/19 Date 11/28/16 3/26/15 12/20/14	Margin (Score) -34 (118-84) -30 (85-55) -22 (88-66) -20 (85-65) -19 (71-52) -19 (84-65) -18 (85-67) -17 (79-62) -17 (84-67) -17 (69-52) LOSS MARGINS Margin (Score) -20 (85-65) -12 (76-64)	vs. Duke at Tennessee at Florida ALABAMA at Tennessee at Florida at LSU vs. Georgia Tech vs. UConn at Florida IN RUPP ARENA Opponent ALABAMA RICHMOND	11/6/18 2/16/13 2/4/17 1/26/21 3/2/19 3/18/14 1/5/16 12/6/20 11/24/17 2/12/13 Date 1/26/21 11/29/20	Margin (Score) -20 (85-65) -12 (83-71) -11 (82-71) -10 (69-59) -8 (81-73) -4 (71-67) -2 (73-71) -2 (61-59) -2 (66-64) LOSS MARGINS Margin (Score) -16 (64-48) -7 (71-64)	Opponent ALABAMA TEXAS A&M TENNESSEE FLORIDA TENNESSEE FLORIDA ARKANSAS LSU TENNESSEE FLORIDA IN THE SEC TOURNAME! Opponent vs. Vanderbilt vs. Vanderbilt	Date 1/26/21 1/12/13 2/6/21 2/15/14 3/7/20 2/27/21 2/27/14 2/27/14 2/12/19 2/6/18 1/20/18 NT Date 3/15/13 3/11/12
largin (Score) 35 (87-52) 34 (86-52) 31 (79-48) 27 (89-62) 26 (81-55) 24 (74-50) 23 (99-76) 22 (70-48) 22 (70-48) 22 (75-53) 20 (69-49) ICTORY MARG largin (Score) 46 (115-69) 39 (78-39) 39 (83-44) 38 (85-47)	Opponent at Vanderbilt at South Carolina at Portland at South Carolina at LSU at LSU at Ole Miss at Alabama at Alabama at Auburn at Georgia IN AT A NEUTRAL SITE Opponent vs. Arizona State vs. West Virginia vs. UCLA vs. Penn State	1/29/19 2/4/12 11/19/10 2/13/16 2/6/10 1/28/12 12/29/16 1/17/15 1/19/13 1/15/19 Date 11/28/16 3/26/15 12/20/14 11/19/11	 Margin (Score) -34 (118-84) -30 (85-55) -22 (88-66) -20 (85-65) -19 (71-52) -19 (84-65) -18 (85-67) -17 (79-62) -17 (69-52) LOSS MARGINS MARGINS MARGINS Margin (Score) -20 (85-65) -12 (75-64) -12 (83-71) 	vs. Duke at Tennessee at Florida ALABAMA at Tennessee at Florida at LSU vs. Georgia Tech vs. UConn at Florida IN RUPP ARENA Opponent ALABAMA RICHMOND TEXAS A&M	11/6/18 2/16/13 2/4/17 1/26/21 3/2/19 3/18/14 1/5/16 12/6/20 11/24/17 2/12/13 Date 1/26/21 11/29/20 1/12/13	Margin (Score) -20 (85-65) -12 (83-71) -10 (69-59) -8 (81-73) -4 (71-67) -4 (71-67) -2 (73-71) -2 (61-59) -2 (66-64) LOSS MARGINS Margin (Score) -16 (64-48) -7 (71-64) -4 (82-78)	Opponent ALABAMA TEXAS A&M TENNESSEE FLORIDA TENNESSEE FLORIDA ARKANSAS LSU TENNESSEE FLORIDA IN THE SEC TOURNAMEN Opponent vs. Vanderbilt vs. Vanderbilt vs. Tennessee	Date 1/26/21 1/12/13 2/6/21 2/15/14 3/7/20 2/27/14 2/27/14 2/27/14 2/27/14 2/27/14 2/6/18 1/20/18 1/20/18 JT Date 3/15/13 3/11/12 3/16/19
Itargin (Score) 35 (87-52) 34 (86-52) 31 (79-48) 27 (89-62) 26 (81-55) 24 (74-50) 23 (99-76) 22 (70-48) 22 (75-53) 20 (69-49) ICTORY MARG Iargin (Score) 46 (115-69) 39 (83-44) 38 (85-47) 35 (79-44)	Opponent at Vanderbilt at South Carolina at Portland at South Carolina at LSU at LSU at Ole Miss at Alabama at Auburn at Georgia IN AT A NEUTRAL SITE Opponent vs. Arizona State vs. West Virginia vs. UCLA vs. Penn State vs. Abilene Christian	1/29/19 2/4/12 11/19/10 2/13/16 2/6/10 1/28/12 12/29/16 1/17/15 1/19/13 1/15/19 Date 11/28/16 3/26/15 12/20/14 11/19/11 3/21/19	 Margin (Score) -34 (118-84) -30 (85-55) -22 (88-66) -20 (85-65) -19 (71-52) -19 (84-65) -18 (85-67) -17 (79-62) -17 (84-67) -17 (69-52) LOSS MARGINS Margin (Score) -20 (85-65) -12 (76-64) -12 (83-71) -11 (82-71) 	vs. Duke at Tennessee at Florida ALABAMA at Tennessee at Florida at LSU vs. Georgia Tech vs. UConn at Florida IN RUPP ARENA Opponent ALABAMA RICHMOND TEXAS A&M TENNESSEE	11/6/18 2/16/13 2/4/17 1/26/21 3/2/19 3/18/14 1/5/16 12/6/20 11/24/17 2/12/13 Date 1/26/21 11/29/20 1/12/13 2/6/21	Margin (Score) -20 (85-65) -12 (83-71) -11 (82-71) -10 (69-59) -8 (81-73) -4 (71-67) -4 (71-67) -2 (73-71) -2 (61-59) -2 (66-64) LOSS MARGINS Margin (Score) -16 (64-48) -7 (71-64) -4 (82-78) -1 (74-73)	Opponent ALABAMA TEXAS A&M TENNESSEE FLORIDA TENNESSEE FLORIDA ARKANSAS LSU TENNESSEE FLORIDA IN THE SEC TOURNAME! Opponent vs. Vanderbilt vs. Vanderbilt vs. Mississippi State	Date 1/26/21 1/12/13 2/6/21 2/15/14 3/7/20 2/27/14 2/27/14 2/27/14 2/27/14 2/27/14 2/27/14 2/27/14 2/27/14 2/27/14 2/27/14 2/27/14 2/27/14 2/27/14 2/5/13 3/15/13 3/11/12 3/16/19 3/11/21
Itargin (Score) 35 (87-52) 34 (86-52) 31 (79-48) 27 (89-62) 26 (81-55) 24 (74-50) 23 (99-76) 22 (70-48) 22 (75-53) 20 (69-49) ICTORY MARG Itargin (Score) 46 (115-69) 39 (83-44) 38 (85-47) 35 (79-44) 32 (72-40)	Opponent at Vanderbilt at South Carolina at Portland at South Carolina at LSU at LSU at Ole Miss at Alabama at Auburn at Georgia IN AT A NEUTRAL SITE Opponent vs. Arizona State vs. West Virginia vs. UCLA vs. Penn State vs. Abilene Christian vs. Kansas	1/29/19 2/4/12 11/19/10 2/13/16 2/6/10 1/28/12 12/29/16 1/17/15 1/19/13 1/15/19 Date 11/28/16 3/26/15 12/20/14 11/19/11 3/21/19 11/18/14	 Margin (Score) -34 (118-84) -30 (85-55) -22 (88-66) -20 (85-65) -19 (71-52) -19 (84-65) -18 (85-67) -17 (79-62) -17 (84-67) -17 (69-52) LOSS MARGINS Margin (Score) -20 (85-65) -12 (76-64) -12 (83-71) -11 (82-71) -10 (69-59) 	vs. Duke at Tennessee at Florida ALABAMA at Tennessee at Florida at LSU vs. Georgia Tech vs. UConn at Florida IN RUPP ARENA Opponent ALABAMA RICHMOND TEXAS A&M TENNESSEE FLORIDA	11/6/18 2/16/13 2/4/17 1/26/21 3/2/19 3/18/14 1/5/16 12/6/20 11/24/17 2/12/13 Date 1/26/21 11/29/20 1/12/13 2/6/21 2/15/14	Margin (Score) -20 (85-65) -12 (83-71) -10 (69-59) -8 (81-73) -4 (71-67) -4 (71-67) -2 (73-71) -2 (61-59) -2 (66-64) LOSS MARGINS Margin (Score) -16 (64-48) -7 (71-64) -4 (82-78)	Opponent ALABAMA TEXAS A&M TENNESSEE FLORIDA TENNESSEE FLORIDA ARKANSAS LSU TENNESSEE FLORIDA IN THE SEC TOURNAMEN Opponent vs. Vanderbilt vs. Vanderbilt vs. Tennessee	Date 1/26/21 1/12/13 2/6/21 2/15/14 3/7/20 2/27/14 2/27/14 2/27/14 2/27/14 2/27/14 2/6/18 1/20/18 1/20/18 JT Date 3/15/13 3/11/12 3/16/19
Margin (Score) 35 (87-52) 34 (86-52) 31 (79-48) 27 (89-62) 26 (81-55) 24 (74-50) 23 (99-76) 22 (70-48) 22 (75-53) 20 (69-49) YICTORY MARG Margin (Score) 46 (115-69) 39 (83-44) 38 (85-47) 35 (79-44) 32 (72-40)	Opponent at Vanderbilt at South Carolina at Portland at South Carolina at LSU at LSU at Ole Miss at Alabama at Auburn at Georgia IN AT A NEUTRAL SITE Opponent vs. Arizona State vs. West Virginia vs. UCLA vs. Penn State vs. Abilene Christian	1/29/19 2/4/12 11/19/10 2/13/16 2/6/10 1/28/12 12/29/16 1/17/15 1/19/13 1/15/19 Date 11/28/16 3/26/15 12/20/14 11/19/11 3/21/19	 Margin (Score) -34 (118-84) -30 (85-55) -22 (88-66) -20 (85-65) -19 (71-52) -19 (84-65) -18 (85-67) -17 (79-62) -17 (84-67) -17 (69-52) LOSS MARGINS Margin (Score) -20 (85-65) -12 (76-64) -12 (83-71) -11 (82-71) 	vs. Duke at Tennessee at Florida ALABAMA at Tennessee at Florida at LSU vs. Georgia Tech vs. UConn at Florida IN RUPP ARENA Opponent ALABAMA RICHMOND TEXAS A&M TENNESSEE	11/6/18 2/16/13 2/4/17 1/26/21 3/2/19 3/18/14 1/5/16 12/6/20 11/24/17 2/12/13 Date 1/26/21 11/29/20 1/12/13 2/6/21	Margin (Score) -20 (85-65) -12 (83-71) -11 (82-71) -10 (69-59) -8 (81-73) -4 (71-67) -4 (71-67) -2 (73-71) -2 (61-59) -2 (66-64) LOSS MARGINS Margin (Score) -16 (64-48) -7 (71-64) -4 (82-78) -1 (74-73)	Opponent ALABAMA TEXAS A&M TENNESSEE FLORIDA TENNESSEE FLORIDA ARKANSAS LSU TENNESSEE FLORIDA IN THE SEC TOURNAME! Opponent vs. Vanderbilt vs. Vanderbilt vs. Mississippi State	Date 1/26/21 1/12/13 2/6/21 2/15/14 3/7/20 2/27/14 2/27/14 2/27/14 2/27/14 2/27/14 2/27/14 2/27/14 2/27/14 2/27/14 2/27/14 2/27/14 2/27/14 2/27/14 2/5/13 3/15/13 3/11/12 3/16/19 3/11/21
Margin (Score) 35 (87-52) 34 (86-52) 31 (79-48) 27 (89-62) 26 (81-55) 24 (74-50) 23 (99-76) 22 (70-48) 22 (75-53) 20 (69-49) VICTORY MARG Margin (Score) 46 (115-69) 39 (78-39) 39 (83-44) 38 (85-47) 35 (79-44) 32 (72-40) 30 (90-60)	Opponent at Vanderbilt at South Carolina at Portland at South Carolina at LSU at LSU at Ole Miss at Alabama at Alabama at Auburn at Georgia IN AT A NEUTRAL SITE Opponent vs. Arizona State vs. West Virginia vs. UCLA vs. Penn State vs. Abilene Christian vs. Kansas vs. Wake Forest	1/29/19 2/4/12 11/19/10 2/13/16 2/6/10 1/28/12 12/29/16 1/17/15 1/19/13 1/15/19 Date 11/28/16 3/26/15 12/20/14 11/19/11 3/21/19 11/18/14 3/20/10	Margin (Score) -34 (118-84) -30 (85-55) -22 (88-66) -20 (85-65) -19 (71-52) -19 (84-65) -18 (85-67) -17 (79-62) -17 (84-67) -17 (69-52) -20 (85-65) -12 (76-64) -12 (76-64) -11 (82-71) -10 (69-59) -9 (64-55)	vs. Duke at Tennessee at Florida ALABAMA at Tennessee at Florida at LSU vs. Georgia Tech vs. UConn at Florida IN RUPP ARENA Opponent ALABAMA RICHMOND TEXAS A&M TENNESSEE FLORIDA BAYLOR	11/6/18 2/16/13 2/4/17 1/26/21 3/2/19 3/18/14 1/5/16 12/6/20 11/24/17 2/12/13 Date 1/26/21 11/29/20 1/12/13 2/6/21 2/15/14 12/1/13	Margin (Score) -20 (85-65) -12 (83-71) -11 (82-71) -10 (69-59) -8 (81-73) -4 (71-67) -2 (73-71) -2 (61-59) -2 (66-64) LOSS MARGINS Margin (Score) -16 (64-48) -7 (71-64) -4 (82-78) -1 (74-73) -1 (61-60)	Opponent ALABAMA TEXAS A&M TENNESSEE FLORIDA TENNESSEE FLORIDA ARKANSAS LSU TENNESSEE FLORIDA IN THE SEC TOURNAME! Opponent vs. Vanderbilt vs. Vanderbilt vs. Mississippi State	Date 1/26/21 1/12/13 2/6/21 2/15/14 3/7/20 2/27/14 2/27/14 2/27/14 2/27/14 2/27/14 2/27/14 2/27/14 2/6/18 1/20/18 3/15/13 3/15/13 3/15/13 3/11/12 3/16/14
Margin (Score) 35 (87-52) 34 (86-52) 31 (79-48) 27 (89-62) 26 (81-55) 24 (74-50) 23 (99-76) 22 (70-48) 22 (75-53) 20 (69-49) ICTORY MARG Margin (Score) 39 (78-39) 39 (83-44) 38 (85-47) 35 (79-44) 32 (72-40) 30 (90-60) 29 (100-71)	Opponent at Vanderbilt at South Carolina at Portland at South Carolina at LSU at LSU at Ole Miss at Alabama at Auburn at Georgia IN AT A NEUTRAL SITE Opponent vs. Arizona State vs. West Virginia vs. UCLA vs. Penn State vs. Abilene Christian vs. Kansas vs. Wake Forest vs. ETSU	1/29/19 2/4/12 11/19/10 2/13/16 2/6/10 1/28/12 12/29/16 1/17/15 1/19/13 1/15/19 Date 11/28/16 3/26/15 12/20/14 11/19/11 3/21/19 11/18/14 3/20/10 3/18/10	 Margin (Score) -34 (118-84) -30 (85-55) -22 (88-66) -20 (85-65) -19 (71-52) -19 (84-65) -18 (85-67) -17 (79-62) -17 (84-67) -17 (69-52) LOSS MARGINS Margin (Score) -20 (85-65) -12 (76-64) -12 (76-64) -12 (83-71) -10 (69-59) -9 (64-55) -8 (81-73) 	vs. Duke at Tennessee at Florida ALABAMA at Tennessee at Florida at LSU vs. Georgia Tech vs. UConn at Florida IN RUPP ARENA Opponent ALABAMA RICHMOND TEXAS A&M TENNESSEE FLORIDA BAYLOR TENNESSEE	11/6/18 2/16/13 2/4/17 1/26/21 3/2/19 3/18/14 1/5/16 12/6/20 11/24/17 2/12/13 Date 1/26/21 11/29/20 1/12/13 2/6/21 2/15/14 12/1/13 3/7/20	Margin (Score) -20 (85-65) -12 (83-71) -11 (82-71) -10 (69-59) -8 (81-73) -4 (71-67) -2 (73-71) -2 (61-59) -2 (66-64) LOSS MARGINS Margin (Score) -16 (64-48) -7 (71-64) -4 (82-78) -1 (74-73) -1 (61-60) LOSS MARGINS	Opponent ALABAMA TEXAS A&M TENNESSEE FLORIDA TENNESSEE FLORIDA ARKANSAS LSU TENNESSEE FLORIDA IN THE SEC TOURNAME! Opponent vs. Vanderbilt vs. Vanderbilt vs. Vanderbilt vs. Vanderbilt vs. Tennessee vs. Mississippi State vs. Florida	Date 1/26/21 1/12/13 2/6/21 2/15/14 3/7/20 2/27/14 2/27/14 2/12/19 2/6/18 1/20/18 VT Date 3/15/13 3/11/12 3/16/14 ENT
Iargin (Score) 35 (87-52) 34 (86-52) 31 (79-48) 27 (89-62) 26 (81-55) 24 (74-50) 23 (99-76) 22 (75-53) 20 (69-49) ICTORY MARG Iargin (Score) 46 (115-69) 39 (78-39) 39 (83-44) 38 (85-47) 35 (79-44) 32 (72-40) 30 (90-60) 29 (100-71) 29 (74-45)	Opponent at Vanderbilt at South Carolina at Portland at South Carolina at LSU at LSU at Ole Miss at Alabama at Alabama at Alaburn at Georgia IN AT A NEUTRAL SITE Opponent vs. Arizona State vs. West Virginia vs. UCLA vs. Penn State vs. Abilene Christian vs. Kansas vs. Wake Forest vs. Tennessee	1/29/19 2/4/12 11/19/10 2/13/16 2/6/10 1/28/12 12/29/16 1/17/15 1/19/13 1/15/19 Date 11/28/16 3/26/15 12/20/14 11/19/11 3/21/19 11/18/14 3/20/10 3/18/10 3/13/10	 Margin (Score) -34 (118-84) -30 (85-55) -22 (88-66) -20 (85-65) -19 (71-52) -19 (84-65) -18 (85-67) -17 (79-62) -17 (84-67) -17 (69-52) LOSS MARGINS MARGINS Margin (Score) -20 (85-65) -12 (76-64) -12 (83-71) -11 (82-71) -10 (69-59) -9 (64-55) -8 (81-73) -6 (79-73) 	vs. Duke at Tennessee at Florida ALABAMA at Tennessee at Florida at LSU vs. Georgia Tech vs. UConn at Florida IN RUPP ARENA Opponent ALABAMA RICHMOND TEXAS A&M TENNESSEE FLORIDA BAYLOR TENNESSEE KANSAS	11/6/18 2/16/13 2/4/17 1/26/21 3/2/19 3/18/14 1/5/16 12/6/20 11/24/17 2/12/13 Date 1/26/21 11/29/20 1/12/13 2/6/21 2/15/14 12/1/13 3/7/20 1/28/17	Margin (Score) -20 (85-65) -12 (83-71) -10 (69-59) -8 (81-73) -4 (71-67) -2 (73-71) -2 (61-59) -2 (66-64) LOSS MARGINS -16 (64-48) -7 (71-64) -4 (82-78) -1 (61-60) LOSS MARGINS Margin (Score)	Opponent ALABAMA TEXAS A&M TENNESSEE FLORIDA TENNESSEE FLORIDA ARKANSAS LSU TENNESSEE FLORIDA IN THE SEC TOURNAMEN Opponent vs. Vanderbilt vs. Vanderbilt vs. Tennessee vs. Mississippi State vs. Florida IN THE NCAA TOURNAM Opponent	Date 1/26/21 1/12/13 2/6/21 2/15/14 3/7/20 2/27/14 2/27/14 2/27/14 2/27/14 2/27/14 2/27/14 2/27/14 2/27/14 2/27/14 2/27/14 2/5/13 3/15/13 3/11/12 3/16/19 3/11/21 3/16/14 ENT Date
Itargin (Score) 35 (87-52) 34 (86-52) 31 (79-48) 27 (89-62) 26 (81-55) 24 (74-50) 23 (99-76) 22 (70-48) 22 (75-53) 20 (69-49) ICTORY MARG Iargin (Score) 46 (115-69) 39 (78-39) 39 (83-44) 38 (85-47) 35 (79-44) 32 (72-40) 30 (90-60) 29 (100-71) 29 (74-45) 28 (85-57)	Opponent at Vanderbilt at South Carolina at Portland at South Carolina at LSU at LSU at Ole Miss at Alabama at Alabama at Auburn at Georgia IN AT A NEUTRAL SITE Opponent vs. Arizona State vs. West Virginia vs. UCLA vs. Penn State vs. Abilene Christian vs. Kansas vs. Wake Forest vs. Kansas vs. Wake Forest vs. ETSU vs. Stony Brook	1/29/19 2/4/12 11/19/10 2/13/16 2/6/10 1/28/12 12/29/16 1/17/15 1/19/13 1/15/19 Date 11/28/16 3/26/15 12/20/14 11/19/11 3/21/19 11/18/14 3/20/10 3/18/10 3/13/10 3/17/16	 Margin (Score) -34 (118-84) -30 (85-55) -22 (88-66) -20 (85-65) -19 (71-52) -19 (84-65) -18 (85-67) -17 (79-62) -17 (84-67) -17 (69-52) LOSS MARGINS Margin (Score) -20 (85-65) -12 (76-64) -12 (76-64) -12 (83-71) -11 (82-71) -10 (69-55) -8 (81-73) -6 (79-73) -5 (97-92) 	vs. Duke at Tennessee at Florida ALABAMA at Tennessee at Florida at LSU vs. Georgia Tech vs. UConn at Florida IN RUPP ARENA Opponent ALABAMA RICHMOND TEXAS A&M TENNESSEE FLORIDA BAYLOR TENNESSEE KANSAS UCLA	11/6/18 2/16/13 2/4/17 1/26/21 3/2/19 3/18/14 1/5/16 12/6/20 11/24/17 2/12/13 Date 1/26/21 11/29/20 1/12/13 2/6/21 2/15/14 12/1/13 3/7/20 1/28/17 12/3/16	Margin (Score) -20 (85-65) -12 (83-71) -10 (69-59) -8 (81-73) -4 (71-67) -4 (71-67) -2 (73-71) -2 (61-59) -2 (66-64) LOSS MARGINS Margin (Score) -1 (74-73) -1 (61-60) LOSS MARGINS	Opponent ALABAMA TEXAS A&M TENNESSEE FLORIDA TENNESSEE FLORIDA ARKANSAS LSU TENNESSEE FLORIDA IN THE SEC TOURNAME! Opponent vs. Vanderbilt vs. Tennessee vs. Mississippi State vs. Florida IN THE NCAA TOURNAM Opponent vs. Wisconsin	Date 1/26/21 1/12/13 2/6/21 2/15/14 3/7/20 2/27/21 2/27/14 2/27/14 2/27/14 2/27/14 2/12/19 2/6/18 1/20/18 3/15/13 3/11/12 3/16/14 ENT Date 4/4/15
Itargin (Score) 35 (87-52) 36 (86-52) 31 (79-48) 27 (89-62) 26 (81-55) 24 (74-50) 23 (99-76) 22 (70-48) 22 (75-53) 20 (69-49) ICTORY MARG Iargin (Score) 46 (115-69) 39 (78-39) 39 (78-39) 39 (83-44) 38 (85-47) 35 (79-44) 32 (72-40) 30 (90-60) 29 (100-71) 29 (74-45) 28 (85-57)	Opponent at Vanderbilt at South Carolina at Portland at South Carolina at LSU at LSU at Ole Miss at Alabama at Alabama at Alaburn at Georgia IN AT A NEUTRAL SITE Opponent vs. Arizona State vs. West Virginia vs. UCLA vs. Penn State vs. Abilene Christian vs. Kansas vs. Wake Forest vs. Tennessee	1/29/19 2/4/12 11/19/10 2/13/16 2/6/10 1/28/12 12/29/16 1/17/15 1/19/13 1/15/19 Date 11/28/16 3/26/15 12/20/14 11/19/11 3/21/19 11/18/14 3/20/10 3/18/10 3/13/10	 Margin (Score) -34 (118-84) -30 (85-55) -22 (88-66) -20 (85-65) -19 (71-52) -19 (84-65) -18 (85-67) -17 (79-62) -17 (84-67) -17 (69-52) LOSS MARGINS MARGINS Margin (Score) -20 (85-65) -12 (76-64) -12 (83-71) -11 (82-71) -10 (69-59) -9 (64-55) -8 (81-73) -6 (79-73) 	vs. Duke at Tennessee at Florida ALABAMA at Tennessee at Florida at LSU vs. Georgia Tech vs. UConn at Florida IN RUPP ARENA Opponent ALABAMA RICHMOND TEXAS A&M TENNESSEE FLORIDA BAYLOR TENNESSEE KANSAS	11/6/18 2/16/13 2/4/17 1/26/21 3/2/19 3/18/14 1/5/16 12/6/20 11/24/17 2/12/13 Date 1/26/21 11/29/20 1/12/13 2/6/21 2/15/14 12/1/13 3/7/20 1/28/17	Margin (Score) -20 (85-65) -12 (83-71) -10 (69-59) -8 (81-73) -4 (71-67) -2 (73-71) -2 (61-59) -2 (66-64) LOSS MARGINS -16 (64-48) -7 (71-64) -4 (82-78) -1 (61-60) LOSS MARGINS Margin (Score)	Opponent ALABAMA TEXAS A&M TENNESSEE FLORIDA TENNESSEE FLORIDA ARKANSAS LSU TENNESSEE FLORIDA IN THE SEC TOURNAMEN Opponent vs. Vanderbilt vs. Vanderbilt vs. Tennessee vs. Mississippi State vs. Florida IN THE NCAA TOURNAM Opponent	Date 1/26/21 1/12/13 2/6/21 2/15/14 3/7/20 2/27/14 2/27/14 2/27/14 2/27/14 2/27/14 2/27/14 2/27/14 2/27/14 2/27/14 2/27/14 2/5/13 3/15/13 3/11/12 3/16/19 3/11/21 3/16/14 ENT Date
Itargin (Score) 35 (87-52) 34 (86-52) 31 (79-48) 27 (89-62) 26 (81-55) 24 (74-50) 23 (99-76) 22 (70-48) 22 (75-53) 20 (69-49) ICTORY MARG Iargin (Score) 46 (115-69) 39 (78-39) 39 (83-44) 38 (85-47) 35 (79-44) 32 (72-40) 30 (90-60) 29 (100-71) 29 (74-45) 28 (85-57)	Opponent at Vanderbilt at South Carolina at Portland at South Carolina at LSU at LSU at Ole Miss at Alabama at Alabama at Auburn at Georgia IN AT A NEUTRAL SITE Opponent vs. Arizona State vs. West Virginia vs. UCLA vs. Penn State vs. Abilene Christian vs. Kansas vs. Wake Forest vs. Kansas vs. Wake Forest vs. ETSU vs. Stony Brook	1/29/19 2/4/12 11/19/10 2/13/16 2/6/10 1/28/12 12/29/16 1/17/15 1/19/13 1/15/19 Date 11/28/16 3/26/15 12/20/14 11/19/11 3/21/19 11/18/14 3/20/10 3/18/10 3/13/10 3/17/16	 Margin (Score) -34 (118-84) -30 (85-55) -22 (88-66) -20 (85-65) -19 (71-52) -19 (84-65) -18 (85-67) -17 (79-62) -17 (84-67) -17 (69-52) LOSS MARGINS Margin (Score) -20 (85-65) -12 (76-64) -12 (76-64) -12 (83-71) -11 (82-71) -10 (69-55) -8 (81-73) -6 (79-73) -5 (97-92) 	vs. Duke at Tennessee at Florida ALABAMA at Tennessee at Florida at LSU vs. Georgia Tech vs. UConn at Florida IN RUPP ARENA Opponent ALABAMA RICHMOND TEXAS A&M TENNESSEE FLORIDA BAYLOR TENNESSEE KANSAS UCLA	11/6/18 2/16/13 2/4/17 1/26/21 3/2/19 3/18/14 1/5/16 12/6/20 11/24/17 2/12/13 Date 1/26/21 11/29/20 1/12/13 2/6/21 2/15/14 12/1/13 3/7/20 1/28/17 12/3/16	Margin (Score) -20 (85-65) -12 (83-71) -11 (82-71) -10 (69-59) -8 (81-73) -4 (71-67) -4 (71-67) -2 (73-71) -2 (61-59) -2 (66-64) LOSS MARGINS Margin (Score) -1 (61-60) LOSS MARGINS Margin (Score) -7 (71-64) -7 (73-66)	Opponent ALABAMA TEXAS A&M TENNESSEE FLORIDA TENNESSEE FLORIDA ARKANSAS LSU TENNESSEE FLORIDA IN THE SEC TOURNAMET Opponent vs. Vanderbilt vs. Vanderbilt vs. Tennessee vs. Mississippi State vs. Florida	Date 1/26/21 1/12/13 2/6/21 2/27/14 2/27/14 2/27/14 2/27/14 2/27/14 2/27/14 2/27/18 1/20/18 1/20/18 3/15/13 3/15/13 3/11/12 3/16/19 3/11/21 3/16/14 ENT Date 4/4/15 3/27/10
Itargin (Score) 35 (87-52) 34 (86-52) 31 (79-48) 27 (89-62) 26 (81-55) 24 (74-50) 23 (99-76) 22 (70-48) 22 (75-53) 20 (69-49) ICTORY MARG Iargin (Score) 46 (115-69) 39 (78-34) 38 (85-47) 35 (79-44) 32 (72-40) 30 (90-60) 29 (74-45) 28 (85-57) 26 (85-59)	Opponent at Vanderbilt at South Carolina at Portland at South Carolina at LSU at LSU at Ole Miss at Alabama at Auburn at Georgia IN AT A NEUTRAL SITE Opponent vs. Arizona State vs. West Virginia vs. UCLA vs. Penn State vs. Abilene Christian vs. Kansas vs. Wake Forest vs. ETSU vs. Tennessee vs. Stony Brook vs. Alabama	1/29/19 2/4/12 11/19/10 2/13/16 2/6/10 1/28/12 12/29/16 1/17/15 1/19/13 1/15/19 Date 11/28/16 3/26/15 12/20/14 11/19/11 3/21/19 11/18/14 3/20/10 3/18/10 3/13/10 3/17/16 3/11/16	 Margin (Score) -34 (118-84) -30 (85-55) -22 (88-66) -20 (85-65) -19 (71-52) -19 (84-65) -18 (85-67) -17 (79-62) -17 (84-67) -17 (69-52) LOSS MARGINS Margin (Score) -20 (85-65) -12 (76-64) -12 (83-71) -11 (82-71) -10 (69-59) -9 (64-55) -8 (81-73) -6 (79-73) -5 (97-92) -4 (71-67) 	vs. Duke at Tennessee at Florida ALABAMA at Tennessee at Florida at LSU vs. Georgia Tech vs. UConn at Florida IN RUPP ARENA Opponent ALABAMA RICHMOND TEXAS A&M TENNESSEE FLORIDA BAYLOR TENNESSEE KANSAS UCLA FLORIDA	11/6/18 2/16/13 2/4/17 1/26/21 3/2/19 3/18/14 1/5/16 12/6/20 11/24/17 2/12/13 Date 1/26/21 11/29/20 1/12/13 2/6/21 2/15/14 12/1/13 3/7/20 1/28/17 12/3/16	Margin (Score) -20 (85-65) -12 (83-71) -10 (69-59) -8 (81-73) -4 (71-67) -4 (71-67) -2 (73-71) -2 (61-59) -2 (66-64) LOSS MARGINS Margin (Score) -16 (64-48) -7 (71-64) -4 (82-78) -1 (61-60) LOSS MARGINS Margin (Score) -7 (71-64) -7 (73-66) -6 (77-71)	Opponent ALABAMA TEXAS A&M TENNESSEE FLORIDA TENNESSEE FLORIDA ARKANSAS LSU TENNESSEE FLORIDA IN THE SEC TOURNAMEI Opponent vs. Vanderbilt vs. Tennessee vs. Mississippi State vs. Florida IN THE NCAA TOURNAM Opponent vs. Wisconsin vs. West Virginia vs. Auburn	Date 1/26/21 1/12/13 2/6/21 2/15/14 3/7/20 2/27/14 2/27/14 2/27/14 2/27/18 1/20/18 1/20/18 1/20/18 3/15/13 3/15/13 3/15/14 ENT Date 4/4/15 3/27/10 3/31/19
largin (Score) 35 (87-52) 34 (86-52) 31 (79-48) 27 (89-62) 26 (81-55) 24 (74-50) 23 (99-76) 22 (70-48) 22 (70-48) 22 (75-53) 20 (69-49) ICTORY MARG 1argin (Score) 39 (83-44) 38 (85-47) 35 (79-44) 32 (72-40) 30 (90-60) 29 (100-71) 29 (74-45) 28 (85-57) 26 (85-59) ICTORY MARG	Opponent at Vanderbilt at South Carolina at Portland at South Carolina at LSU at LSU at Ole Miss at Alabama at Auburn at Georgia IN AT A NEUTRAL SITE Opponent vs. Arizona State vs. West Virginia vs. UCLA vs. Penn State vs. Abilene Christian vs. Kansas vs. Wake Forest vs. ETSU vs. Tennessee vs. Stony Brook vs. Alabama IN IN RUPP ARENA IN TH	1/29/19 2/4/12 11/19/10 2/13/16 2/6/10 1/28/12 12/29/16 1/17/15 1/19/13 1/15/19 Date 11/28/16 3/26/15 12/20/14 11/19/11 3/21/19 11/18/14 3/20/10 3/18/10 3/13/10 3/17/16 3/11/16 IE SEC	Margin (Score) -34 (118-84) -30 (85-55) -22 (88-66) -20 (85-65) -19 (71-52) -19 (84-65) -18 (85-67) -17 (79-62) -17 (84-67) -17 (69-52) LOSS MARGINS Margin (Score) -20 (85-65) -12 (76-64) -12 (83-71) -11 (82-71) -10 (69-59) -9 (64-55) -8 (81-73) -6 (79-73) -5 (97-92) -4 (71-67) LOSS MARGINS	vs. Duke at Tennessee at Florida ALABAMA at Tennessee at Florida at LSU vs. Georgia Tech vs. UConn at Florida IN RUPP ARENA Opponent ALABAMA RICHMOND TEXAS A&M TENNESSEE FLORIDA BAYLOR TENNESSEE KANSAS UCLA FLORIDA IN SEC PLAY	11/6/18 2/16/13 2/4/17 1/26/21 3/2/19 3/18/14 1/5/16 12/6/20 11/24/17 2/12/13 Date 1/26/21 11/29/20 1/12/13 2/6/21 2/15/14 12/1/13 3/7/20 1/28/17 12/3/16 2/27/21	Margin (Score) -20 (85-65) -12 (83-71) -11 (82-71) -10 (69-59) -8 (81-73) -4 (71-67) -2 (73-71) -2 (61-59) -2 (66-64) LOSS MARGINS Margin (Score) -16 (64-48) -7 (71-64) -4 (82-78) -1 (61-60) LOSS MARGINS Margin (Score) -7 (71-64) -7 (73-66) -6 (77-71) -6 (73-67)	Opponent ALABAMA TEXAS A&M TENNESSEE FLORIDA TENNESSEE FLORIDA ARKANSAS LSU TENNESSEE FLORIDA IN THE SEC TOURNAME! Opponent vs. Vanderbilt vs. Vanderbilt vs. Vanderbilt vs. Tennessee vs. Mississippi State vs. Florida IN THE NCAA TOURNAM Opponent vs. Wisconsin vs. West Virginia vs. Auburn vs. Indiana	Date 1/26/21 1/12/13 2/6/21 2/15/14 3/7/20 2/27/21 2/27/14 2/27/14 2/27/14 2/27/10 3/15/13 3/11/22 3/16/19 3/11/21 3/16/14 ENT Date 4/4/15 3/27/10 3/31/19 3/19/16
largin (Score) 35 (87-52) 34 (86-52) 31 (79-48) 27 (89-62) 26 (81-55) 24 (74-50) 23 (99-76) 22 (70-48) 22 (70-48) 22 (75-53) 20 (69-49) ICTORY MARG Iargin (Score) 39 (83-44) 38 (85-47) 39 (83-44) 38 (85-47) 35 (79-44) 32 (72-40) 30 (90-60) 29 (100-71) 29 (74-45) 28 (85-57) 26 (85-59) ICTORY MARG	Opponent at Vanderbilt at South Carolina at Portland at South Carolina at LSU at LSU at Ole Miss at Alabama at Auburn at Georgia IN AT A NEUTRAL SITE Opponent vs. Arizona State vs. West Virginia vs. UCLA vs. Penn State vs. Abilene Christian vs. Kansas vs. Wake Forest vs. ETSU vs. Tennessee vs. Stony Brook vs. Alabama	1/29/19 2/4/12 11/19/10 2/13/16 2/6/10 1/28/12 12/29/16 1/17/15 1/19/13 1/15/19 Date 11/28/16 3/26/15 12/20/14 11/19/11 3/21/19 11/18/14 3/20/10 3/18/10 3/13/10 3/17/16 3/11/16	 Margin (Score) -34 (118-84) -30 (85-55) -22 (88-66) -20 (85-65) -19 (71-52) -19 (84-65) -18 (85-67) -17 (79-62) -17 (84-67) -17 (69-52) LOSS MARGINS Margin (Score) -20 (85-65) -12 (76-64) -12 (83-71) -11 (82-71) -10 (69-59) -9 (64-55) -8 (81-73) -6 (79-73) -5 (97-92) -4 (71-67) 	vs. Duke at Tennessee at Florida ALABAMA at Tennessee at Florida at LSU vs. Georgia Tech vs. UConn at Florida IN RUPP ARENA Opponent ALABAMA RICHMOND TEXAS A&M TENNESSEE FLORIDA BAYLOR TENNESSEE KANSAS UCLA FLORIDA	11/6/18 2/16/13 2/4/17 1/26/21 3/2/19 3/18/14 1/5/16 12/6/20 11/24/17 2/12/13 Date 1/26/21 11/29/20 1/12/13 2/6/21 2/15/14 12/1/13 3/7/20 1/28/17 12/3/16 2/27/21 Date	Margin (Score) -20 (85-65) -12 (83-71) -10 (69-59) -8 (81-73) -4 (71-67) -4 (71-67) -2 (73-71) -2 (61-59) -2 (66-64) LOSS MARGINS Margin (Score) -16 (64-48) -7 (71-64) -4 (82-78) -1 (61-60) LOSS MARGINS Margin (Score) -7 (71-64) -7 (73-66) -6 (77-71)	Opponent ALABAMA TEXAS A&M TENNESSEE FLORIDA TENNESSEE FLORIDA ARKANSAS LSU TENNESSEE FLORIDA IN THE SEC TOURNAMEI Opponent vs. Vanderbilt vs. Tennessee vs. Mississippi State vs. Florida IN THE NCAA TOURNAM Opponent vs. Wisconsin vs. West Virginia vs. Auburn	Date 1/26/21 1/12/13 2/6/21 2/15/14 3/7/20 2/27/14 2/27/14 2/27/14 2/27/18 1/20/18 1/20/18 1/20/18 3/15/13 3/15/13 3/15/14 ENT Date 4/4/15 3/27/10 3/31/19
Iteragin (Score) 35 (87-52) 35 (87-52) 34 (86-52) 31 (79-48) 27 (89-62) 26 (81-55) 24 (74-50) 23 (99-76) 22 (75-53) 20 (69-49) ICTORY MARG Iargin (Score) 39 (78-39) 39 (78-39) 39 (78-39) 30 (90-60) 29 (100-71) 29 (74-45) 28 (85-57) 26 (85-59) ICTORY MARG	Opponent at Vanderbilt at South Carolina at Portland at South Carolina at LSU at LSU at Ole Miss at Alabama at Auburn at Georgia IN AT A NEUTRAL SITE Opponent vs. Arizona State vs. West Virginia vs. UCLA vs. Penn State vs. Abilene Christian vs. Kansas vs. Wake Forest vs. ETSU vs. Tennessee vs. Stony Brook vs. Alabama IN IN RUPP ARENA IN TH	1/29/19 2/4/12 11/19/10 2/13/16 2/6/10 1/28/12 12/29/16 1/17/15 1/19/13 1/15/19 Date 11/28/16 3/26/15 12/20/14 11/19/11 3/21/19 11/18/14 3/20/10 3/18/10 3/13/10 3/17/16 3/11/16 IE SEC	Margin (Score) -34 (118-84) -30 (85-55) -22 (88-66) -20 (85-65) -19 (71-52) -19 (84-65) -18 (85-67) -17 (79-62) -17 (84-67) -17 (69-52) LOSS MARGINS Margin (Score) -20 (85-65) -12 (76-64) -12 (83-71) -11 (82-71) -10 (69-59) -9 (64-55) -8 (81-73) -6 (79-73) -5 (97-92) -4 (71-67) LOSS MARGINS	vs. Duke at Tennessee at Florida ALABAMA at Tennessee at Florida at LSU vs. Georgia Tech vs. UConn at Florida IN RUPP ARENA Opponent ALABAMA RICHMOND TEXAS A&M TENNESSEE FLORIDA BAYLOR TENNESSEE KANSAS UCLA FLORIDA IN SEC PLAY	11/6/18 2/16/13 2/4/17 1/26/21 3/2/19 3/18/14 1/5/16 12/6/20 11/24/17 2/12/13 Date 1/26/21 11/29/20 1/12/13 2/6/21 2/15/14 12/1/13 3/7/20 1/28/17 12/3/16 2/27/21	Margin (Score) -20 (85-65) -12 (83-71) -11 (82-71) -10 (69-59) -8 (81-73) -4 (71-67) -2 (73-71) -2 (61-59) -2 (66-64) LOSS MARGINS Margin (Score) -16 (64-48) -7 (71-64) -4 (82-78) -1 (61-60) LOSS MARGINS Margin (Score) -7 (71-64) -7 (73-66) -6 (77-71) -6 (73-67)	Opponent ALABAMA TEXAS A&M TENNESSEE FLORIDA TENNESSEE FLORIDA ARKANSAS LSU TENNESSEE FLORIDA IN THE SEC TOURNAME! Opponent vs. Vanderbilt vs. Vanderbilt vs. Vanderbilt vs. Tennessee vs. Mississippi State vs. Florida IN THE NCAA TOURNAM Opponent vs. Wisconsin vs. West Virginia vs. Auburn vs. Indiana	Date 1/26/21 1/12/13 2/6/21 2/15/14 3/7/20 2/27/21 2/27/14 2/27/14 2/27/14 2/27/10 3/15/13 3/11/22 3/16/19 3/11/21 3/16/14 ENT Date 4/4/15 3/27/10 3/31/19 3/19/16
Iargin (Score) 35 (87-52) 34 (86-52) 31 (79-48) 27 (89-62) 26 (81-55) 24 (74-50) 23 (99-76) 22 (75-53) 20 (69-49) ICTORY MARG Iargin (Score) 46 (115-69) 39 (78-39) 39 (83-44) 38 (85-47) 32 (72-40) 30 (90-60) 29 (100-71) 29 (74-45) 28 (85-57) 26 (85-59) ICTORY MARG Iargin (Score) 49 (86-37)	Opponent at Vanderbilt at South Carolina at Portland at South Carolina at LSU at LSU at Ole Miss at Alabama at Alabama at Auburn at Georgia IN AT A NEUTRAL SITE Opponent vs. Arizona State vs. West Virginia vs. UCLA vs. Penn State vs. West Porest vs. Kansas vs. Wake Forest vs. ETSU vs. Tennessee vs. Stony Brook vs. Alabama IN IN RUPP ARENA IN TH Opponent MISSOURI	1/29/19 2/4/12 11/19/10 2/13/16 2/6/10 1/28/12 12/29/16 1/17/15 1/19/13 1/15/19 Date 11/28/16 3/26/15 12/20/14 11/19/11 3/21/19 11/18/14 3/20/10 3/18/10 3/13/10 3/17/16 3/11/16 HE SEC Date 1/13/15	Margin (Score) -34 (118-84) -30 (85-55) -22 (88-66) -20 (85-65) -19 (71-52) -19 (84-65) -18 (85-67) -17 (79-62) -17 (84-67) -17 (69-52) - LOSS MARGINS Margin (Score) -20 (85-65) -12 (76-64) -12 (83-71) -11 (82-71) -10 (69-59) -9 (64-55) -8 (81-73) -6 (79-73) -5 (97-92) -4 (71-67) LOSS MARGINS Margin (Score) -30 (85-55)	vs. Duke at Tennessee at Florida ALABAMA at Tennessee at Florida at LSU vs. Georgia Tech vs. UConn at Florida IN RUPP ARENA Opponent ALABAMA RICHMOND TEXAS A&M TENNESSEE FLORIDA BAYLOR TENNESSEE KANSAS UCLA FLORIDA IN SEC PLAY Opponent at Tennessee	11/6/18 2/16/13 2/4/17 1/26/21 3/2/19 3/18/14 1/5/16 12/6/20 11/24/17 2/12/13 Date 1/26/21 11/29/20 1/12/13 2/6/21 2/15/14 12/1/13 3/7/20 1/28/17 12/3/16 2/27/21 Date 2/16/13	Margin (Score) -20 (85-65) -12 (83-71) -10 (69-59) -8 (81-73) -4 (71-67) -4 (71-67) -2 (73-71) -2 (61-59) -2 (66-64) LOSS MARGINS Margin (Score) -16 (64-48) -7 (71-64) -4 (82-78) -1 (61-60) LOSS MARGINS Margin (Score) -7 (71-64) -7 (73-66) -6 (77-71) -6 (73-67) -6 (60-54) -3 (61-58)	Opponent ALABAMA TEXAS A&M TENNESSEE FLORIDA TENNESSEE FLORIDA ARKANSAS LSU TENNESSEE FLORIDA IN THE SEC TOURNAME Opponent vs. Vanderbilt vs. Vanderbilt vs. Tennessee vs. Mississippi State vs. Florida IN THE NCAA TOURNAM Opponent vs. Wisconsin vs. West Virginia vs. Auburn vs. Indiana vs. UConn vs. Kansas State	Date 1/26/21 1/12/13 2/6/21 2/15/14 3/7/20 2/27/14 2/27/14 2/27/14 2/27/14 2/27/14 2/27/14 2/27/14 3/15/13 3/11/12 3/16/19 3/11/21 3/16/14 ENT Date 4/4/15 3/27/10 3/31/19 3/19/16 3/7/2014 3/22/18
Iargin (Score) 35 (87-52) 34 (86-52) 31 (79-48) 27 (89-62) 26 (81-55) 24 (74-50) 23 (99-76) 22 (70-48) 22 (75-53) 20 (69-49) ICTORY MARG Iargin (Score) 46 (115-69) 39 (78-39) 39 (78-39) 39 (78-44) 32 (72-40) 30 (90-60) 29 (100-71) 29 (74-45) 28 (85-57) 26 (85-59) ICTORY MARG Iargin (Score) 49 (86-37) 42 (100-58)	Opponent at Vanderbilt at South Carolina at Portland at South Carolina at LSU at LSU at Ole Miss at Alabama at Auburn at Georgia IN AT A NEUTRAL SITE Opponent vs. Arizona State vs. West Virginia vs. UCLA vs. Penn State vs. West Virginia vs. UCLA vs. Penn State vs. Abilene Christian vs. Kansas vs. Wake Forest vs. ETSU vs. Tennessee vs. Stony Brook vs. Alabama IN IN RUPP ARENA IN TH Opponent MISSOURI TEXAS A&M	1/29/19 2/4/12 11/19/10 2/13/16 2/6/10 1/28/12 12/29/16 1/17/15 1/19/13 1/15/19 Date 11/28/16 3/26/15 12/20/14 11/19/11 3/21/19 11/18/14 3/20/10 3/13/10 3/13/10 3/13/10 3/17/16 3/11/16 HE SEC Date 1/13/15 1/3/17	Margin (Score) -34 (118-84) -30 (85-55) -22 (88-66) -20 (85-65) -19 (71-52) -19 (84-65) -18 (85-67) -17 (79-62) -17 (69-52) - -00 (85-65) -12 (76-64) -12 (83-71) -11 (82-71) -10 (69-59) -9 (64-55) -8 (81-73) -6 (79-73) -5 (97-92) -4 (71-67) LOSS MARGINS Margin (Score) -30 (85-55) -22 (88-66)	vs. Duke at Tennessee at Florida ALABAMA at Tennessee at Florida at LSU vs. Georgia Tech vs. UConn at Florida IN RUPP ARENA Opponent ALABAMA RICHMOND TEXAS A&M TENNESSEE FLORIDA BAYLOR TENNESSEE FLORIDA BAYLOR TENNESSEE KANSAS UCLA FLORIDA IN SEC PLAY Opponent at Tennessee at Florida	11/6/18 2/16/13 2/4/17 1/26/21 3/2/19 3/18/14 1/5/16 12/6/20 11/24/17 2/12/13 Date 1/26/21 11/29/20 1/12/13 2/6/21 2/15/14 12/1/13 3/7/20 1/28/17 12/3/16 2/27/21 Date 2/16/13 2/4/17	 Margin (Score) -20 (85-65) -12 (83-71) -11 (82-71) -0 (69-59) -8 (81-73) -4 (71-67) -4 (71-67) -2 (73-71) -2 (66-64) LOSS MARGINS I Margin (Score) -16 (64-48) -7 (71-64) -4 (82-78) -1 (61-60) LOSS MARGINS I Margin (Score) -7 (71-64) -7 (73-66) -6 (77-71) -6 (60-54) -3 (61-58) -3 (65-62) 	Opponent ALABAMA TEXAS A&M TENNESSEE FLORIDA TENNESSEE FLORIDA ARKANSAS LSU TENNESSEE FLORIDA IN THE SEC TOURNAMEI Opponent vs. Vanderbilt vs. Tennessee vs. Mississippi State vs. Florida IN THE NCAA TOURNAM Opponent vs. Wisconsin vs. West Virginia vs. Auburn vs. Indiana vs. UConn vs. Kansas State vs. North Carolina	Date 1/26/21 1/12/13 2/6/21 2/15/14 3/7/20 2/27/14 2/27/14 2/27/14 2/27/18 1/20/18 T Date 3/15/13 3/11/12 3/16/19 3/11/21 3/16/14 ENT Date 4/4/15 3/27/10 3/31/19 3/19/16 3/7/2014 3/22/18 3/26/17
Itargin (Score) 35 (87-52) 34 (86-52) 31 (79-48) 27 (89-62) 26 (81-55) 24 (74-50) 23 (99-76) 22 (70-48) 22 (75-53) 20 (69-49) ICTORY MARG Iargin (Score) 46 (115-69) 39 (78-39) 38 (85-47) 35 (79-44) 32 (72-40) 30 (90-60) 29 (100-71) 29 (74-45) 28 (85-57) 26 (85-59) ICTORY MARG Iargin (Score) 49 (86-37) 42 (100-58) 38 (82-44)	Opponent at Vanderbilt at South Carolina at Portland at South Carolina at LSU at LSU at Ole Miss at Alabama at Auburn at Georgia IN AT A NEUTRAL SITE Opponent vs. Arizona State vs. West Virginia vs. UCLA vs. Penn State vs. Abilene Christian vs. Kansas vs. Wake Forest vs. Abilene Christian vs. Kansas vs. Wake Forest vs. ETSU vs. Tennessee vs. Stony Brook vs. Alabama IN IN RUPP ARENA IN TH Opponent MISSOURI TEXAS A&M LSU	1/29/19 2/4/12 11/19/10 2/13/16 2/6/10 1/28/12 12/29/16 1/17/15 1/19/13 1/15/19 Date 11/28/16 3/26/15 12/20/14 11/19/11 3/21/19 11/18/14 3/20/10 3/18/10 3/13/10 3/17/16 3/11/16 HE SEC Date 1/13/15 1/3/17 1/15/11	 Margin (Score) -34 (118-84) -30 (85-55) -22 (88-66) -20 (85-65) -19 (71-52) -19 (84-65) -18 (85-67) -17 (79-62) -17 (84-67) -17 (69-52) LOSS MARGINS Margin (Score) -20 (85-65) -12 (76-64) -12 (83-71) -11 (82-71) -10 (69-59) -9 (64-55) -8 (81-73) -6 (79-73) -5 (97-92) -4 (71-67) LOSS MARGINS MARGINS Margin (Score) -30 (85-55) -22 (88-66) -20 (85-65) 	vs. Duke at Tennessee at Florida ALABAMA at Tennessee at Florida at LSU vs. Georgia Tech vs. UConn at Florida IN RUPP ARENA Opponent ALABAMA RICHMOND TEXAS A&M TENNESSEE FLORIDA BAYLOR TENNESSEE FLORIDA BAYLOR TENNESSEE KANSAS UCLA FLORIDA IN SEC PLAY Opponent at Tennessee at Florida ALABAMA	11/6/18 2/16/13 2/4/17 1/26/21 3/2/19 3/18/14 1/5/16 12/6/20 11/24/17 2/12/13 2/12/13 2/6/21 2/15/14 12/1/13 3/7/20 1/28/17 12/3/16 2/27/21 Date 2/16/13 2/4/17 1/26/21	Margin (Score) -20 (85-65) -12 (83-71) -10 (69-59) -8 (81-73) -4 (71-67) -4 (71-67) -2 (73-71) -2 (61-59) -2 (66-64) LOSS MARGINS Margin (Score) -16 (64-48) -7 (71-64) -4 (82-78) -1 (61-60) LOSS MARGINS Margin (Score) -7 (71-64) -7 (73-66) -6 (77-71) -6 (73-67) -6 (60-54) -3 (61-58)	Opponent ALABAMA TEXAS A&M TENNESSEE FLORIDA TENNESSEE FLORIDA ARKANSAS LSU TENNESSEE FLORIDA IN THE SEC TOURNAME Opponent vs. Vanderbilt vs. Vanderbilt vs. Tennessee vs. Mississippi State vs. Florida IN THE NCAA TOURNAM Opponent vs. Wisconsin vs. West Virginia vs. Auburn vs. Indiana vs. UConn vs. Kansas State	Date 1/26/21 1/12/13 2/6/21 2/15/14 3/7/20 2/27/14 2/27/14 2/27/14 2/27/14 2/27/14 2/27/14 2/27/14 3/15/13 3/11/12 3/16/19 3/11/21 3/16/14 ENT Date 4/4/15 3/27/10 3/31/19 3/19/16 3/7/2014 3/22/18
Itargin (Score) 35 (87-52) 34 (86-52) 31 (79-48) 27 (89-62) 26 (81-55) 24 (74-50) 23 (99-76) 22 (70-48) 22 (75-53) 20 (69-49) ICTORY MARG Iargin (Score) 46 (115-69) 39 (78-39) 38 (85-47) 35 (79-44) 32 (72-40) 30 (90-60) 29 (100-71) 29 (74-45) 28 (85-57) 26 (85-59) ICTORY MARG Iargin (Score) 49 (86-37) 42 (100-58) 38 (82-44)	Opponent at Vanderbilt at South Carolina at Portland at South Carolina at LSU at LSU at Ole Miss at Alabama at Auburn at Georgia IN AT A NEUTRAL SITE Opponent vs. Arizona State vs. West Virginia vs. UCLA vs. Penn State vs. West Virginia vs. UCLA vs. Penn State vs. Abilene Christian vs. Kansas vs. Wake Forest vs. ETSU vs. Tennessee vs. Stony Brook vs. Alabama IN IN RUPP ARENA IN TH Opponent MISSOURI TEXAS A&M	1/29/19 2/4/12 11/19/10 2/13/16 2/6/10 1/28/12 12/29/16 1/17/15 1/19/13 1/15/19 Date 11/28/16 3/26/15 12/20/14 11/19/11 3/21/19 11/18/14 3/20/10 3/13/10 3/13/10 3/13/10 3/17/16 3/11/16 HE SEC Date 1/13/15 1/3/17	Margin (Score) -34 (118-84) -30 (85-55) -22 (88-66) -20 (85-65) -19 (71-52) -19 (84-65) -18 (85-67) -17 (79-62) -17 (69-52) - -00 (85-65) -12 (76-64) -12 (83-71) -11 (82-71) -10 (69-59) -9 (64-55) -8 (81-73) -6 (79-73) -5 (97-92) -4 (71-67) LOSS MARGINS Margin (Score) -30 (85-55) -22 (88-66)	vs. Duke at Tennessee at Florida ALABAMA at Tennessee at Florida at LSU vs. Georgia Tech vs. UConn at Florida IN RUPP ARENA Opponent ALABAMA RICHMOND TEXAS A&M TENNESSEE FLORIDA BAYLOR TENNESSEE FLORIDA BAYLOR TENNESSEE KANSAS UCLA FLORIDA IN SEC PLAY Opponent at Tennessee at Florida	11/6/18 2/16/13 2/4/17 1/26/21 3/2/19 3/18/14 1/5/16 12/6/20 11/24/17 2/12/13 Date 1/26/21 11/29/20 1/12/13 2/6/21 2/15/14 12/1/13 3/7/20 1/28/17 12/3/16 2/27/21 Date 2/16/13 2/4/17	 Margin (Score) -20 (85-65) -12 (83-71) -11 (82-71) -0 (69-59) -8 (81-73) -4 (71-67) -4 (71-67) -2 (73-71) -2 (66-64) LOSS MARGINS I Margin (Score) -16 (64-48) -7 (71-64) -4 (82-78) -1 (61-60) LOSS MARGINS I Margin (Score) -7 (71-64) -7 (73-66) -6 (77-71) -6 (60-54) -3 (61-58) -3 (65-62) 	Opponent ALABAMA TEXAS A&M TENNESSEE FLORIDA TENNESSEE FLORIDA ARKANSAS LSU TENNESSEE FLORIDA IN THE SEC TOURNAMEI Opponent vs. Vanderbilt vs. Tennessee vs. Mississippi State vs. Florida IN THE NCAA TOURNAM Opponent vs. Wisconsin vs. West Virginia vs. Auburn vs. Indiana vs. UConn vs. Kansas State vs. North Carolina	Date 1/26/21 1/12/13 2/6/21 2/15/14 3/7/20 2/27/14 2/27/14 2/27/14 2/27/18 1/20/18 T Date 3/15/13 3/11/12 3/16/19 3/11/21 3/16/14 ENT Date 4/4/15 3/27/10 3/31/19 3/19/16 3/7/2014 3/22/18 3/26/17
Iargin (Score) 35 (87-52) 34 (86-52) 31 (79-48) 27 (89-62) 26 (81-55) 24 (74-50) 23 (99-76) 22 (70-48) 22 (70-48) 22 (75-53) 20 (69-49) ICTORY MARG Iargin (Score) 39 (83-44) 38 (85-47) 35 (79-44) 32 (72-40) 30 (90-60) 29 (100-71) 29 (74-45) 28 (85-57) 26 (85-59) ICTORY MARG Iargin (Score) 49 (86-37) 42 (100-58) 38 (82-44) 35 (110-75)	Opponent at Vanderbilt at South Carolina at Portland at South Carolina at LSU at LSU at LSU at Ole Miss at Alabama at Auburn at Georgia IN AT A NEUTRAL SITE Opponent vs. Arizona State vs. West Virginia vs. UCLA vs. Penn State vs. Abilene Christian vs. Kansas vs. Wake Forest vs. ETSU vs. Tennessee vs. Stony Brook vs. Alabama IN IN RUPP ARENA IN TH Opponent MISSOURI TEXAS A&M LSU AUBURN	1/29/19 2/4/12 11/19/10 2/13/16 2/6/10 1/28/12 12/29/16 1/17/15 1/19/13 1/15/19 Date 11/28/16 3/26/15 12/20/14 11/19/11 3/21/19 11/18/14 3/20/10 3/13/10 3/13/10 3/17/16 3/11/16 HE SEC Date 1/13/15 1/3/17 1/15/11 2/21/15	 Margin (Score) -34 (118-84) -30 (85-55) -22 (88-66) -20 (85-65) -19 (71-52) -19 (84-65) -18 (85-67) -17 (79-62) -17 (84-67) -17 (69-52) LOSS MARGINS Margin (Score) -20 (85-65) -12 (76-64) -12 (83-71) -11 (82-71) -10 (69-59) -9 (64-55) -8 (81-73) -6 (79-73) -5 (97-92) -4 (71-67) LOSS MARGINS Margin (Score) -30 (85-55) -22 (88-66) -20 (85-65) -19 (71-52) 	vs. Duke at Tennessee at Florida ALABAMA at Tennessee at Florida at LSU vs. Georgia Tech vs. UConn at Florida IN RUPP ARENA Opponent ALABAMA RICHMOND TEXAS A&M TENNESSEE FLORIDA BAYLOR TENNESSEE FLORIDA BAYLOR TENNESSEE KANSAS UCLA FLORIDA IN SEC PLAY Opponent at Tennessee at Florida ALABAMA at Tennessee	11/6/18 2/16/13 2/4/17 1/26/21 3/2/19 3/18/14 1/5/16 12/6/20 11/24/17 2/12/13 Date 1/26/21 11/29/20 1/12/13 2/15/14 12/1/13 3/7/20 1/28/17 12/3/16 2/27/21 Date 2/16/13 2/4/17 1/26/21 3/2/19	 Margin (Score) -20 (85-65) -12 (83-71) -11 (82-71) -0 (69-59) -8 (81-73) -4 (71-67) -4 (71-67) -2 (73-71) -2 (66-64) LOSS MARGINS I Margin (Score) -16 (64-48) -7 (71-64) -4 (82-78) -1 (61-60) LOSS MARGINS I Margin (Score) -7 (71-64) -7 (73-66) -6 (77-71) -6 (60-54) -3 (61-58) -3 (65-62) 	Opponent ALABAMA TEXAS A&M TENNESSEE FLORIDA TENNESSEE FLORIDA ARKANSAS LSU TENNESSEE FLORIDA IN THE SEC TOURNAMEI Opponent vs. Vanderbilt vs. Tennessee vs. Mississippi State vs. Florida IN THE NCAA TOURNAM Opponent vs. Wisconsin vs. West Virginia vs. Auburn vs. Indiana vs. UConn vs. Kansas State vs. North Carolina	Date 1/26/21 1/12/13 2/6/21 2/15/14 3/7/20 2/27/14 2/27/14 2/27/14 2/27/18 1/20/18 T Date 3/15/13 3/11/12 3/16/19 3/11/21 3/16/14 ENT Date 4/4/15 3/27/10 3/31/19 3/19/16 3/7/2014 3/22/18 3/26/17
Iargin (Score) 35 (87-52) 34 (86-52) 31 (79-48) 27 (89-62) 26 (81-55) 24 (74-50) 23 (99-76) 22 (75-53) 20 (69-49) ICTORY MARG Iargin (Score) 36 (15-69) 39 (78-39) 39 (83-44) 38 (85-47) 35 (79-44) 32 (72-40) 30 (90-60) 29 (100-71) 29 (74-45) 28 (85-57) 26 (85-59) ICTORY MARG Iargin (Score) 49 (86-37) 42 (100-58) 38 (82-44) 38 (82-44) 35 (110-75) 34 (82-48)	Opponent at Vanderbilt at South Carolina at Portland at South Carolina at LSU at LSU at LSU at Ole Miss at Alabama at Auburn at Georgia IN AT A NEUTRAL SITE Opponent vs. Arizona State vs. West Virginia vs. UCLA vs. Penn State vs. Abilene Christian vs. Kansas vs. Wake Forest vs. ETSU vs. Tennessee vs. Stony Brook vs. Alabama IN IN RUPP ARENA IN TH Opponent MISSOURI TEXAS A&M LSU AUBURN GEORGIA	1/29/19 2/4/12 11/19/10 2/13/16 2/6/10 1/28/12 12/29/16 1/17/15 1/19/13 1/15/19 Date 11/28/16 3/26/15 12/20/14 11/19/11 3/21/19 11/18/14 3/20/10 3/18/10 3/18/10 3/17/16 3/11/16 IE SEC Date 1/13/15 1/3/17 1/15/11 2/2/15 2/9/16	 Margin (Score) -34 (118-84) -30 (85-55) -22 (88-66) -20 (85-65) -19 (71-52) -19 (84-65) -18 (85-67) -17 (79-62) -17 (84-67) -17 (69-52) LOSS MARGINS Margin (Score) -20 (85-65) -12 (76-64) -12 (76-64) -12 (76-64) -12 (76-64) -12 (76-64) -10 (69-59) -9 (64-55) -8 (81-73) -6 (79-73) -5 (97-92) -4 (71-67) LOSS MARGINS Margin (Score) -30 (85-55) -22 (88-66) -20 (85-65) -19 (71-52) -19 (84-65) 	vs. Duke at Tennessee at Florida ALABAMA at Tennessee at Florida at LSU vs. Georgia Tech vs. UConn at Florida IN RUPP ARENA Opponent ALABAMA RICHMOND TEXAS A&M TENNESSEE FLORIDA BAYLOR TENNESSEE KANSAS UCLA FLORIDA IN SEC PLAY Opponent at Tennessee at Florida	11/6/18 2/16/13 2/4/17 1/26/21 3/2/19 3/18/14 1/5/16 12/6/20 11/24/17 2/12/13 Date 1/26/21 11/29/20 1/12/13 2/6/21 2/15/14 12/1/13 3/7/20 1/28/17 12/3/16 2/27/21 Date 2/16/13 2/4/17 1/26/21 3/2/19 3/18/14	 Margin (Score) -20 (85-65) -12 (83-71) -11 (82-71) -0 (69-59) -8 (81-73) -4 (71-67) -4 (71-67) -2 (73-71) -2 (66-64) LOSS MARGINS I Margin (Score) -16 (64-48) -7 (71-64) -4 (82-78) -1 (61-60) LOSS MARGINS I Margin (Score) -7 (71-64) -7 (73-66) -6 (77-71) -6 (60-54) -3 (61-58) -3 (65-62) 	Opponent ALABAMA TEXAS A&M TENNESSEE FLORIDA TENNESSEE FLORIDA ARKANSAS LSU TENNESSEE FLORIDA IN THE SEC TOURNAMEI Opponent vs. Vanderbilt vs. Tennessee vs. Mississippi State vs. Florida IN THE NCAA TOURNAM Opponent vs. Wisconsin vs. West Virginia vs. Auburn vs. Indiana vs. UConn vs. Kansas State vs. North Carolina	Date 1/26/21 1/12/13 2/6/21 2/15/14 3/7/20 2/27/14 2/27/14 2/27/14 2/27/18 1/20/18 T Date 3/15/13 3/11/12 3/16/19 3/11/21 3/16/14 ENT Date 4/4/15 3/27/10 3/31/19 3/19/16 3/7/2014 3/22/18 3/26/17
Iargin (Score) 35 (87-52) 34 (86-52) 31 (79-48) 27 (89-62) 26 (81-55) 24 (74-50) 23 (99-76) 22 (75-53) 20 (69-49) ICTORY MARG Iargin (Score) 46 (115-69) 39 (78-39) 39 (83-44) 38 (85-47) 35 (79-44) 32 (72-40) 30 (90-60) 29 (100-71) 29 (74-45) 28 (85-57) 26 (85-59) ICTORY MARG Iargin (Score) 49 (86-37) 42 (100-58) 38 (82-44) 38 (82-44) 35 (110-75) 34 (82-48)	Opponent at Vanderbilt at South Carolina at Portland at South Carolina at LSU at LSU at LSU at Ole Miss at Alabama at Auburn at Georgia IN AT A NEUTRAL SITE Opponent vs. Arizona State vs. West Virginia vs. UCLA vs. Penn State vs. Abilene Christian vs. Kansas vs. Wake Forest vs. ETSU vs. Tennessee vs. Stony Brook vs. Alabama IN IN RUPP ARENA IN TH Opponent MISSOURI TEXAS A&M LSU AUBURN	1/29/19 2/4/12 11/19/10 2/13/16 2/6/10 1/28/12 12/29/16 1/17/15 1/19/13 1/15/19 Date 11/28/16 3/26/15 12/20/14 11/19/11 3/21/19 11/18/14 3/20/10 3/13/10 3/13/10 3/17/16 3/11/16 HE SEC Date 1/13/15 1/3/17 1/15/11 2/21/15	 Margin (Score) -34 (118-84) -30 (85-55) -22 (88-66) -20 (85-65) -19 (71-52) -19 (84-65) -18 (85-67) -17 (79-62) -17 (84-67) -17 (69-52) LOSS MARGINS Margin (Score) -20 (85-65) -12 (76-64) -12 (83-71) -11 (82-71) -10 (69-59) -9 (64-55) -8 (81-73) -6 (79-73) -5 (97-92) -4 (71-67) LOSS MARGINS Margin (Score) -30 (85-55) -22 (88-66) -20 (85-65) -19 (71-52) 	vs. Duke at Tennessee at Florida ALABAMA at Tennessee at Florida at LSU vs. Georgia Tech vs. UConn at Florida IN RUPP ARENA Opponent ALABAMA RICHMOND TEXAS A&M TENNESSEE FLORIDA BAYLOR TENNESSEE FLORIDA BAYLOR TENNESSEE KANSAS UCLA FLORIDA IN SEC PLAY Opponent at Tennessee at Florida ALABAMA at Tennessee	11/6/18 2/16/13 2/4/17 1/26/21 3/2/19 3/18/14 1/5/16 12/6/20 11/24/17 2/12/13 Date 1/26/21 11/29/20 1/12/13 2/6/21 2/15/14 12/1/13 3/7/20 1/28/17 12/3/16 2/27/21 Date 2/16/13 2/4/17 1/26/21 3/2/19 3/18/14 1/5/16	 Margin (Score) -20 (85-65) -12 (83-71) -11 (82-71) -0 (69-59) -8 (81-73) -4 (71-67) -4 (71-67) -2 (73-71) -2 (66-64) LOSS MARGINS I Margin (Score) -16 (64-48) -7 (71-64) -4 (82-78) -1 (61-60) LOSS MARGINS I Margin (Score) -7 (71-64) -7 (73-66) -6 (77-71) -6 (60-54) -3 (61-58) -3 (65-62) 	Opponent ALABAMA TEXAS A&M TENNESSEE FLORIDA TENNESSEE FLORIDA ARKANSAS LSU TENNESSEE FLORIDA IN THE SEC TOURNAMEI Opponent vs. Vanderbilt vs. Tennessee vs. Mississippi State vs. Florida IN THE NCAA TOURNAM Opponent vs. Wisconsin vs. West Virginia vs. Auburn vs. Indiana vs. UConn vs. Kansas State vs. North Carolina	Date 1/26/21 1/12/13 2/6/21 2/15/14 3/7/20 2/27/14 2/27/14 2/27/14 2/27/18 1/20/18 T Date 3/15/13 3/11/12 3/16/19 3/11/21 3/16/14 ENT Date 4/4/15 3/27/10 3/31/19 3/19/16 3/7/2014 3/22/18 3/26/17
Iargin (Score) 35 (87-52) 34 (86-52) 31 (79-48) 27 (89-62) 26 (81-55) 24 (74-50) 23 (99-76) 22 (75-53) 20 (69-49) ICTORY MARG Iargin (Score) 46 (115-69) 39 (78-39) 39 (78-39) 39 (78-39) 30 (90-60) 29 (70-48) 20 (70-71) 29 (74-45) 28 (85-57) 26 (85-59) ICTORY MARG Iargin (Score) 49 (86-37) 42 (100-58) 38 (82-44) 35 (110-75) 34 (82-48) 34 (88-54)	Opponent at Vanderbilt at South Carolina at Portland at South Carolina at LSU at LSU at LSU at Ole Miss at Alabama at Auburn at Georgia IN AT A NEUTRAL SITE Opponent vs. Arizona State vs. West Virginia vs. UCLA vs. Penn State vs. Abilene Christian vs. Kansas vs. Wake Forest vs. ETSU vs. Tennessee vs. Stony Brook vs. Alabama IN IN RUPP ARENA IN TH Opponent MISSOURI TEXAS A&M LSU AUBURN GEORGIA	1/29/19 2/4/12 11/19/10 2/13/16 2/6/10 1/28/12 12/29/16 1/17/15 1/19/13 1/15/19 Date 11/28/16 3/26/15 12/20/14 11/19/11 3/21/19 11/18/14 3/20/10 3/18/10 3/13/10 3/17/16 3/11/16 HE SEC Date 1/13/15 1/3/17 1/15/11 2/21/15 2/9/16 1/27/16	 Margin (Score) -34 (118-84) -30 (85-55) -22 (88-66) -20 (85-65) -19 (71-52) -19 (84-65) -18 (85-67) -17 (79-62) -17 (84-67) -17 (69-52) LOSS MARGINS Margin (Score) -20 (85-65) -12 (76-64) -12 (76-64) -12 (76-64) -12 (76-64) -12 (76-64) -10 (69-59) -9 (64-55) -8 (81-73) -6 (79-73) -5 (97-92) -4 (71-67) LOSS MARGINS Margin (Score) -30 (85-55) -22 (88-66) -20 (85-65) -19 (71-52) -19 (84-65) 	vs. Duke at Tennessee at Florida ALABAMA at Tennessee at Florida at LSU vs. Georgia Tech vs. UConn at Florida IN RUPP ARENA Opponent ALABAMA RICHMOND TEXAS A&M TENNESSEE FLORIDA BAYLOR TENNESSEE KANSAS UCLA FLORIDA IN SEC PLAY Opponent at Tennessee at Florida	11/6/18 2/16/13 2/4/17 1/26/21 3/2/19 3/18/14 1/5/16 12/6/20 11/24/17 2/12/13 Date 1/26/21 11/29/20 1/12/13 2/6/21 2/15/14 12/1/13 3/7/20 1/28/17 12/3/16 2/27/21 Date 2/16/13 2/4/17 1/26/21 3/2/19 3/18/14 1/5/16	 Margin (Score) -20 (85-65) -12 (83-71) -11 (82-71) -0 (69-59) -8 (81-73) -4 (71-67) -4 (71-67) -2 (73-71) -2 (66-64) LOSS MARGINS I Margin (Score) -16 (64-48) -7 (71-64) -4 (82-78) -1 (61-60) LOSS MARGINS I Margin (Score) -7 (71-64) -7 (73-66) -6 (77-71) -6 (60-54) -3 (61-58) -3 (65-62) 	Opponent ALABAMA TEXAS A&M TENNESSEE FLORIDA TENNESSEE FLORIDA ARKANSAS LSU TENNESSEE FLORIDA IN THE SEC TOURNAMEI Opponent vs. Vanderbilt vs. Tennessee vs. Mississippi State vs. Florida IN THE NCAA TOURNAM Opponent vs. Wisconsin vs. West Virginia vs. Auburn vs. Indiana vs. UConn vs. Kansas State vs. North Carolina	Date 1/26/21 1/12/13 2/6/21 2/15/14 3/7/20 2/27/14 2/27/14 2/27/14 2/27/18 1/20/18 T Date 3/15/13 3/11/12 3/16/19 3/11/21 3/16/14 ENT Date 4/4/15 3/27/10 3/31/19 3/19/16 3/7/2014 3/22/18 3/26/17
Itargin (Score) 35 (87-52) 34 (86-52) 31 (79-48) 27 (89-62) 26 (81-55) 24 (74-50) 23 (99-76) 22 (75-53) 20 (69-49) ICTORY MARG Iargin (Score) 46 (115-69) 39 (78-39) 39 (78-39) 39 (78-34) 38 (85-47) 35 (79-44) 32 (72-40) 30 (90-60) 29 (100-71) 29 (74-45) 28 (85-57) 26 (85-59) ICTORY MARG Iargin (Score) 49 (86-37) 42 (100-58) 38 (82-44) 35 (110-75) 34 (82-48) 34 (88-54) 34 (77-43)	Opponent at Vanderbilt at South Carolina at Portland at South Carolina at LSU at LSU at LSU at Ole Miss at Alabama at Auburn at Georgia IN AT A NEUTRAL SITE Opponent vs. Arizona State vs. West Virginia vs. UCLA vs. Penn State vs. West Virginia vs. UCLA vs. Penn State vs. Abilene Christian vs. Kansas vs. Wake Forest vs. ETSU vs. Tennessee vs. Stony Brook vs. Alabama IN IN RUPP ARENA IN TH Opponent MISSOURI TEXAS A&M LSU AUBURN GEORGIA MISSOURI SOUTH CAROLINA	1/29/19 2/4/12 11/19/10 2/13/16 2/6/10 1/28/12 12/29/16 1/17/15 1/19/13 1/15/19 Date 11/28/16 3/26/15 12/20/14 11/19/11 3/21/19 11/18/14 3/20/10 3/13/10 3/13/10 3/13/10 3/17/16 3/11/16 IE SEC Date 1/13/15 1/3/17 1/15/11 2/21/15 2/9/16 1/27/16 2/14/15	 Margin (Score) -34 (118-84) -30 (85-55) -22 (88-66) -20 (85-65) -19 (71-52) -19 (84-65) -18 (85-67) -17 (79-62) -17 (84-67) -17 (69-52) LOSS MARGINS Margin (Score) -20 (85-65) -12 (76-64) -12 (76-64) -12 (83-71) -11 (82-71) -10 (69-59) -9 (64-55) -8 (81-73) -6 (79-73) -5 (97-92) -4 (71-67) LOSS MARGINS Margin (Score) -30 (85-55) -22 (88-66) -20 (85-65) -19 (84-65) -18 (85-67) -17 (69-52) 	vs. Duke at Tennessee at Florida ALABAMA at Tennessee at Florida at LSU vs. Georgia Tech vs. UConn at Florida IN RUPP ARENA Opponent ALABAMA RICHMOND TEXAS A&M TENNESSEE FLORIDA BAYLOR TENNESSEE FLORIDA BAYLOR TENNESSEE KANSAS UCLA FLORIDA IN SEC PLAY Opponent at Tennessee at Florida ALABAMA at Tennessee at Florida ALSU at Florida	11/6/18 2/16/13 2/4/17 1/26/21 3/2/19 3/18/14 1/5/16 12/6/20 11/24/17 2/12/13 Date 1/26/21 11/29/20 1/12/13 2/6/21 2/15/14 12/1/13 3/7/20 1/28/17 12/3/16 2/27/21 Date 2/16/13 2/4/17 1/26/21 3/2/19 3/18/14 1/5/16 2/12/13	 Margin (Score) -20 (85-65) -12 (83-71) -11 (82-71) -0 (69-59) -8 (81-73) -4 (71-67) -4 (71-67) -2 (73-71) -2 (66-64) LOSS MARGINS I Margin (Score) -16 (64-48) -7 (71-64) -4 (82-78) -1 (61-60) LOSS MARGINS I Margin (Score) -7 (71-64) -7 (73-66) -6 (77-71) -6 (60-54) -3 (61-58) -3 (65-62) 	Opponent ALABAMA TEXAS A&M TENNESSEE FLORIDA TENNESSEE FLORIDA ARKANSAS LSU TENNESSEE FLORIDA IN THE SEC TOURNAMEI Opponent vs. Vanderbilt vs. Tennessee vs. Mississippi State vs. Florida IN THE NCAA TOURNAM Opponent vs. Wisconsin vs. West Virginia vs. Auburn vs. Indiana vs. UConn vs. Kansas State vs. North Carolina	Date 1/26/21 1/12/13 2/6/21 2/15/14 3/7/20 2/27/14 2/27/14 2/27/14 2/27/18 1/20/18 T Date 3/15/13 3/11/12 3/16/19 3/11/21 3/16/14 ENT Date 4/4/15 3/27/10 3/31/19 3/19/16 3/7/2014 3/22/18 3/26/17
Itargin (Score) 35 (87-52) 34 (86-52) 31 (79-48) 27 (89-62) 26 (81-55) 24 (74-50) 23 (99-76) 22 (70-48) 22 (75-53) 20 (69-49) ICTORY MARG Iargin (Score) 46 (115-69) 39 (78-39) 39 (78-39) 39 (78-44) 32 (72-40) 30 (90-60) 29 (100-71) 29 (74-45) 28 (85-57) 26 (85-59) ICTORY MARG Iargin (Score) 49 (86-37) 42 (100-58) 38 (82-44) 35 (110-75) 34 (82-48) 34 (82-44) 35 (10-75) 34 (82-54) 34 (77-43) 31 (90-59)	Opponent at Vanderbilt at South Carolina at Portland at South Carolina at LSU at LSU at LSU at Ole Miss at Alabama at Auburn at Georgia IN AT A NEUTRAL SITE Opponent vs. Arizona State vs. West Virginia vs. UCLA vs. Penn State vs. West Virginia vs. Wake Forest vs. Abilene Christian vs. Kansas vs. Wake Forest vs. Alabama IN IN RUPP ARENA IN TH Opponent MISSOURI TEXAS A&M LSU AUBURN GEORGIA MISSOURI SOUTH CAROLINA	1/29/19 2/4/12 11/19/10 2/13/16 2/6/10 1/28/12 12/29/16 1/17/15 1/19/13 1/15/19 Date 11/28/16 3/26/15 12/20/14 11/19/11 3/21/19 11/18/14 3/20/10 3/13/10 3/13/10 3/17/16 3/11/16 HE SEC Date 1/13/15 1/3/17 1/15/11 2/21/15 2/9/16 2/14/15 2/19/11	 Margin (Score) -34 (118-84) -30 (85-55) -22 (88-66) -20 (85-65) -19 (71-52) -19 (84-65) -18 (85-67) -17 (79-62) -17 (84-67) -17 (69-52) LOSS MARGINS Margin (Score) -20 (85-65) -12 (76-64) -12 (83-71) -11 (82-71) -10 (69-59) -9 (64-55) -8 (81-73) -6 (79-73) -5 (97-92) -4 (71-67) LOSS MARGINS MARGINS MARGINS MARGINS (85-55) -22 (88-66) -20 (85-55) -19 (71-52) -19 (84-65) -18 (85-67) -17 (69-52) -13 (80-67) 	vs. Duke at Tennessee at Florida ALABAMA at Tennessee at Florida at LSU vs. Georgia Tech vs. UConn at Florida IN RUPP ARENA Opponent ALABAMA RICHMOND TEXAS A&M TENNESSEE FLORIDA BAYLOR TENNESSEE FLORIDA BAYLOR TENNESSEE KANSAS UCLA FLORIDA IN SEC PLAY Opponent at Tennessee at Florida ALABAMA at Tennessee at Florida at LSU at Florida at Florida at Florida	11/6/18 2/16/13 2/4/17 1/26/21 3/2/19 3/18/14 1/5/16 12/6/20 11/24/17 2/12/13 Date 1/26/21 11/29/20 1/12/13 2/6/21 2/15/14 12/1/13 3/7/20 1/28/17 12/3/16 2/27/21 Date 2/16/13 2/4/17 1/26/21 3/2/19 3/18/14 1/5/16 2/12/13 3/3/18	 Margin (Score) -20 (85-65) -12 (83-71) -11 (82-71) -0 (69-59) -8 (81-73) -4 (71-67) -4 (71-67) -2 (73-71) -2 (66-64) LOSS MARGINS I Margin (Score) -16 (64-48) -7 (71-64) -4 (82-78) -1 (61-60) LOSS MARGINS I Margin (Score) -7 (71-64) -7 (73-66) -6 (77-71) -6 (60-54) -3 (61-58) -3 (65-62) 	Opponent ALABAMA TEXAS A&M TENNESSEE FLORIDA TENNESSEE FLORIDA ARKANSAS LSU TENNESSEE FLORIDA IN THE SEC TOURNAMEI Opponent vs. Vanderbilt vs. Tennessee vs. Mississippi State vs. Florida IN THE NCAA TOURNAM Opponent vs. Wisconsin vs. West Virginia vs. Auburn vs. Indiana vs. UConn vs. Kansas State vs. North Carolina	Date 1/26/21 1/12/13 2/6/21 2/15/14 3/7/20 2/27/14 2/27/14 2/27/14 2/27/18 1/20/18 T Date 3/15/13 3/11/12 3/16/19 3/11/21 3/16/14 ENT Date 4/4/15 3/27/10 3/31/19 3/19/16 3/7/2014 3/22/18 3/26/17
Itargin (Score) 35 (87-52) 34 (86-52) 31 (79-48) 27 (89-62) 26 (81-55) 24 (74-50) 23 (99-76) 22 (70-48) 22 (70-48) 22 (75-53) 20 (69-49) ICTORY MARG Margin (Score) 39 (83-44) 38 (85-47) 35 (79-44) 32 (72-40) 30 (90-60) 29 (100-71) 29 (74-45) 28 (85-57) 26 (85-59) ICTORY MARG Margin (Score) 49 (86-37) 42 (100-58) 38 (82-44) 35 (110-75) 34 (82-48) 34 (77-43) 31 (90-59) 31 (101-70)	Opponent at Vanderbilt at South Carolina at Portland at South Carolina at LSU at LSU at LSU at Ole Miss at Alabama at Auburn at Georgia IN AT A NEUTRAL SITE Opponent vs. Arizona State vs. West Virginia vs. UCLA vs. Penn State vs. Abilene Christian vs. Kansas vs. Wake Forest vs. ETSU vs. Tennessee vs. Stony Brook vs. Alabama IN IN RUPP ARENA IN TH Opponent MISSOURI TEXAS A&M LSU AUBURN GEORGIA MISSOURI SOUTH CAROLINA ARKANSAS	1/29/19 2/4/12 11/19/10 2/13/16 2/6/10 1/28/12 12/29/16 1/17/15 1/19/13 1/15/19 Date 11/28/16 3/26/15 12/20/14 11/19/11 3/21/19 11/18/14 3/20/10 3/18/10 3/13/10 3/17/16 3/11/16 JE SEC Date 1/13/15 1/3/17 1/35/11 2/21/15 2/9/16 1/27/16 2/14/15 2/19/11 1/23/10	 Margin (Score) -34 (118-84) -30 (85-55) -22 (88-66) -20 (85-65) -19 (71-52) -19 (84-65) -18 (85-67) -17 (79-62) -17 (84-67) -17 (69-52) LOSS MARGINS Margin (Score) -20 (85-65) -12 (76-64) -12 (83-71) -10 (69-59) -9 (64-55) -8 (81-73) -6 (79-73) -5 (97-92) -4 (71-67) LOSS MARGINS Margin (Score) -30 (85-55) -22 (88-66) -20 (85-65) -19 (71-52) -19 (84-65) -18 (85-67) -17 (69-52) -13 (80-67) -13 (73-60) 	vs. Duke at Tennessee at Florida ALABAMA at Tennessee at Florida at LSU vs. Georgia Tech vs. UConn at Florida IN RUPP ARENA Opponent ALABAMA ALABAMA RICHMOND TEXAS A&M TENNESSEE FLORIDA BAYLOR TENNESSEE FLORIDA BAYLOR TENNESSEE FLORIDA BAYLOR TENNESSEE KANSAS UCLA FLORIDA IN SEC PLAY Opponent at Tennessee at Florida ALABAMA at Tennessee at Florida ALABAMA at Tennessee at Florida at LSU at Florida at Florida at Florida at Arkansas	11/6/18 2/16/13 2/4/17 1/26/21 3/2/19 3/18/14 1/5/16 12/6/20 11/24/17 2/12/13 2/6/21 11/29/20 1/12/13 2/6/21 2/15/14 12/1/13 3/7/20 1/28/17 12/3/16 2/27/21 Date 2/16/13 2/4/17 1/26/21 3/2/19 3/18/14 1/5/16 2/12/13 3/3/18 3/2/13	 Margin (Score) -20 (85-65) -12 (83-71) -11 (82-71) -0 (69-59) -8 (81-73) -4 (71-67) -4 (71-67) -2 (73-71) -2 (66-64) LOSS MARGINS I Margin (Score) -16 (64-48) -7 (71-64) -4 (82-78) -1 (61-60) LOSS MARGINS I Margin (Score) -7 (71-64) -7 (73-66) -6 (77-71) -6 (60-54) -3 (61-58) -3 (65-62) 	Opponent ALABAMA TEXAS A&M TENNESSEE FLORIDA TENNESSEE FLORIDA ARKANSAS LSU TENNESSEE FLORIDA IN THE SEC TOURNAMEI Opponent vs. Vanderbilt vs. Tennessee vs. Mississippi State vs. Florida IN THE NCAA TOURNAM Opponent vs. Wisconsin vs. West Virginia vs. Auburn vs. Indiana vs. UConn vs. Kansas State vs. North Carolina	Date 1/26/21 1/12/13 2/6/21 2/15/14 3/7/20 2/27/14 2/27/14 2/27/14 2/27/18 1/20/18 T Date 3/15/13 3/11/12 3/16/19 3/11/21 3/16/14 ENT Date 4/4/15 3/27/10 3/31/19 3/19/16 3/7/2014 3/22/18 3/26/17
Iargin (Score) 35 (87-52) 34 (86-52) 31 (79-48) 27 (89-62) 26 (81-55) 24 (74-50) 23 (99-76) 22 (70-48) 22 (75-53) 20 (69-49) ICTORY MARG Iargin (Score) 46 (115-69) 39 (78-39) 39 (78-39) 39 (78-44) 32 (72-40) 30 (90-60) 29 (100-71) 29 (74-45) 28 (85-57) 26 (85-59) ICTORY MARG Iargin (Score) 49 (86-37) 42 (100-58) 38 (82-44) 35 (110-75) 34 (82-48) 34 (85-54) 34 (77-43) 31 (90-59)	Opponent at Vanderbilt at South Carolina at Portland at South Carolina at LSU at LSU at LSU at Ole Miss at Alabama at Auburn at Georgia IN AT A NEUTRAL SITE Opponent vs. Arizona State vs. West Virginia vs. UCLA vs. Penn State vs. West Virginia vs. Wake Forest vs. Abilene Christian vs. Kansas vs. Wake Forest vs. Alabama IN IN RUPP ARENA IN TH Opponent MISSOURI TEXAS A&M LSU AUBURN GEORGIA MISSOURI SOUTH CAROLINA	1/29/19 2/4/12 11/19/10 2/13/16 2/6/10 1/28/12 12/29/16 1/17/15 1/19/13 1/15/19 Date 11/28/16 3/26/15 12/20/14 11/19/11 3/21/19 11/18/14 3/20/10 3/13/10 3/13/10 3/17/16 3/11/16 HE SEC Date 1/13/15 1/3/17 1/15/11 2/21/15 2/9/16 2/14/15 2/19/11	 Margin (Score) -34 (118-84) -30 (85-55) -22 (88-66) -20 (85-65) -19 (71-52) -19 (84-65) -18 (85-67) -17 (79-62) -17 (84-67) -17 (69-52) LOSS MARGINS Margin (Score) -20 (85-65) -12 (76-64) -12 (83-71) -11 (82-71) -10 (69-59) -9 (64-55) -8 (81-73) -6 (79-73) -5 (97-92) -4 (71-67) LOSS MARGINS MARGINS MARGINS MARGINS (85-55) -22 (88-66) -20 (85-55) -19 (71-52) -19 (84-65) -18 (85-67) -17 (69-52) -13 (80-67) 	vs. Duke at Tennessee at Florida ALABAMA at Tennessee at Florida at LSU vs. Georgia Tech vs. UConn at Florida IN RUPP ARENA Opponent ALABAMA RICHMOND TEXAS A&M TENNESSEE FLORIDA BAYLOR TENNESSEE FLORIDA BAYLOR TENNESSEE KANSAS UCLA FLORIDA IN SEC PLAY Opponent at Tennessee at Florida ALABAMA at Tennessee at Florida at LSU at Florida at Florida at Florida	11/6/18 2/16/13 2/4/17 1/26/21 3/2/19 3/18/14 1/5/16 12/6/20 11/24/17 2/12/13 Date 1/26/21 11/29/20 1/12/13 2/6/21 2/15/14 12/1/13 3/7/20 1/28/17 12/3/16 2/27/21 Date 2/16/13 2/4/17 1/26/21 3/2/19 3/18/14 1/5/16 2/12/13 3/3/18	 Margin (Score) -20 (85-65) -12 (83-71) -11 (82-71) -0 (69-59) -8 (81-73) -4 (71-67) -4 (71-67) -2 (73-71) -2 (66-64) LOSS MARGINS I Margin (Score) -16 (64-48) -7 (71-64) -4 (82-78) -1 (61-60) LOSS MARGINS I Margin (Score) -7 (71-64) -7 (73-66) -6 (77-71) -6 (60-54) -3 (61-58) -3 (65-62) 	Opponent ALABAMA TEXAS A&M TENNESSEE FLORIDA TENNESSEE FLORIDA ARKANSAS LSU TENNESSEE FLORIDA IN THE SEC TOURNAMEI Opponent vs. Vanderbilt vs. Tennessee vs. Mississippi State vs. Florida IN THE NCAA TOURNAM Opponent vs. Wisconsin vs. West Virginia vs. Auburn vs. Indiana vs. UConn vs. Kansas State vs. North Carolina	Date 1/26/21 1/12/13 2/6/21 2/15/14 3/7/20 2/27/14 2/27/14 2/27/14 2/27/18 1/20/18 T Date 3/15/13 3/11/12 3/16/19 3/11/21 3/16/14 ENT Date 4/4/15 3/27/10 3/31/19 3/19/16 3/7/2014 3/22/18 3/26/17
Iargin (Score) 35 (87-52) 35 (87-52) 34 (86-52) 31 (79-48) 27 (89-62) 26 (81-55) 24 (74-50) 23 (99-76) 22 (70-48) 22 (75-53) 20 (69-49) ICTORY MARG Iargin (Score) 39 (83-44) 38 (85-47) 35 (79-44) 32 (72-40) 30 (90-60) 29 (100-71) 29 (74-45) 28 (85-57) 26 (85-59) ICTORY MARG Iargin (Score) 49 (86-37) 42 (100-58) 38 (82-44) 35 (110-75) 34 (82-48) 34 (7-43) 31 (90-59) 31 (90-59) 31 (101-70)	Opponent at Vanderbilt at South Carolina at Portland at South Carolina at LSU at LSU at LSU at Ole Miss at Alabama at Auburn at Georgia IN AT A NEUTRAL SITE Opponent vs. Arizona State vs. West Virginia vs. UCLA vs. Penn State vs. Abilene Christian vs. Kansas vs. Wake Forest vs. ETSU vs. Tennessee vs. Stony Brook vs. Alabama IN IN RUPP ARENA IN TH Opponent MISSOURI TEXAS A&M LSU AUBURN GEORGIA MISSOURI SOUTH CAROLINA ARKANSAS	1/29/19 2/4/12 11/19/10 2/13/16 2/6/10 1/28/12 12/29/16 1/17/15 1/19/13 1/15/19 Date 11/28/16 3/26/15 12/20/14 11/19/11 3/21/19 11/18/14 3/20/10 3/18/10 3/13/10 3/17/16 3/11/16 JE SEC Date 1/13/15 1/3/17 1/35/11 2/21/15 2/9/16 1/27/16 2/14/15 2/19/11 1/23/10	 Margin (Score) -34 (118-84) -30 (85-55) -22 (88-66) -20 (85-65) -19 (71-52) -19 (84-65) -18 (85-67) -17 (79-62) -17 (84-67) -17 (69-52) LOSS MARGINS Margin (Score) -20 (85-65) -12 (76-64) -12 (83-71) -10 (69-59) -9 (64-55) -8 (81-73) -6 (79-73) -5 (97-92) -4 (71-67) LOSS MARGINS Margin (Score) -30 (85-55) -22 (88-66) -20 (85-65) -19 (71-52) -19 (84-65) -18 (85-67) -17 (69-52) -13 (80-67) -13 (73-60) 	vs. Duke at Tennessee at Florida ALABAMA at Tennessee at Florida at LSU vs. Georgia Tech vs. UConn at Florida IN RUPP ARENA Opponent ALABAMA ALABAMA RICHMOND TEXAS A&M TENNESSEE FLORIDA BAYLOR TENNESSEE FLORIDA BAYLOR TENNESSEE FLORIDA BAYLOR TENNESSEE KANSAS UCLA FLORIDA IN SEC PLAY Opponent at Tennessee at Florida ALABAMA at Tennessee at Florida ALABAMA at Tennessee at Florida at LSU at Florida at Florida at Florida at Arkansas	11/6/18 2/16/13 2/4/17 1/26/21 3/2/19 3/18/14 1/5/16 12/6/20 11/24/17 2/12/13 2/6/21 11/29/20 1/12/13 2/6/21 2/15/14 12/1/13 3/7/20 1/28/17 12/3/16 2/27/21 Date 2/16/13 2/4/17 1/26/21 3/2/19 3/18/14 1/5/16 2/12/13 3/3/18 3/2/13	 Margin (Score) -20 (85-65) -12 (83-71) -11 (82-71) -0 (69-59) -8 (81-73) -4 (71-67) -4 (71-67) -2 (73-71) -2 (66-64) LOSS MARGINS I Margin (Score) -16 (64-48) -7 (71-64) -4 (82-78) -1 (61-60) LOSS MARGINS I Margin (Score) -7 (71-64) -7 (73-66) -6 (77-71) -6 (60-54) -3 (61-58) -3 (65-62) 	Opponent ALABAMA TEXAS A&M TENNESSEE FLORIDA TENNESSEE FLORIDA ARKANSAS LSU TENNESSEE FLORIDA IN THE SEC TOURNAMEI Opponent vs. Vanderbilt vs. Tennessee vs. Mississippi State vs. Florida IN THE NCAA TOURNAM Opponent vs. Wisconsin vs. West Virginia vs. Auburn vs. Indiana vs. UConn vs. Kansas State vs. North Carolina	Date 1/26/21 1/12/13 2/6/21 2/15/14 3/7/20 2/27/14 2/27/14 2/27/14 2/27/18 1/20/18 T Date 3/15/13 3/11/12 3/16/19 3/11/21 3/16/14 ENT Date 4/4/15 3/27/10 3/31/19 3/19/16 3/7/2014 3/22/18 3/26/17



KENTUCKY 🔏 🔇 Total players have earned selection in the

selections

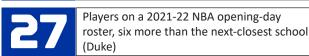


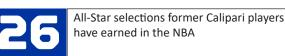
















Wildcats have been selected No. 1 overall in the Calipari era at UK (John Wall, Anthony Davis and Karl-Anthony Towns)

Billion dollars Calipari's all-time players have

earned in NBA contracts alone, including

nearly \$3 billion at Kentucky

NBA Draft during John Calipari's career at

Players during Calipari's 12 seasons at UK

have been selected in the NBA Draft, the


most of any coach in that time period

First-round selections during Calipari's

tenure at Kentucky, including 21 lottery

Kentucky, Memphis and UMass

Percentage of the 70 players who finished their college careers at Kentucky under Calipari who were selected in the NBA Draft

















the Week in 2020-21 season



NBA NOTES Selected 22nd overall in the 2021 NBA Draft







@KentuckvMBB

KENTUCKY, 🗡 🕻 NBA

	•	
ENES KANTER	KEVIN KNOX II	TREY LYLES
BOSTON CELTICS DRAFT: 2011 / Rd 1, Pk 3 (Utah) 2021-22 NBA STATS	NEW YORK KNICKS DRAFT: 2018 / Rd 1, Pk 9 (New York) 2021-22 NBA STATS	DETROIT PISTONS DRAFT: 2015 / Rd I, Pk 12 (Utoh) 2021-22 NBA STATS
PPG RPG APG MPG 2.8 3.6 0.4 9.4	PPG RPG APG MPG 0.3 0.7 0.3 2.3	PPG RPG APG SPG 6.8 3.7 0.9 0.4
CAREER PPG RPG FG%	CAREER PPG RPG APG 8.4 3.1 0.3	CAREER PPG RPG APG 7.2 4.2 1.0
NBA NOTES Appeared in five games so far in his second stint with the Celtics	NBA NOTES Appeared in three games so far in 2021-22	NBA NOTES Averaging most points per game since the 2018-19 season
TYRESE MAXEY	MALIK MONK	JAMAL MURRAY
PHILADELPHIA 76ERS DRAFT: 2020 / Rd 1, Pk 21 (Philadelphia)	LOS ANGELES LAKERS DRAFT: 2017/Rd 1. Pkt II (Chorlotte)	DENVER NUGGETS DRAFT: 2016 / Rd 1, Pk 7 (Denver)
2021-22 NBA STATS PPG RPG APG SPG	2021-22 NBA STATS PPG RPG APG SPG	2021-22 NBA STATS PPG RPG APG SPG
17.8 3.8 4.4 0.8 CAREER PPG RPG APG	8.8 2.0 2.1 0.5 CAREER PPG RPG APG	CAREER PPG APG RPG
10.0 2.1 2.5	bibigo 9.1 2.0 1.8	16.3 3.8 3.6
NBA NOTES Youngest player in 76ers history to score 30 or more in back-to-back games	NBA NOTES Scored in double figures in seven games, including 27 in a win over the Heat on Nov. 10	NBA NOTES Recovering from a torn ACL suffered on April 12 last season
NERLENS NOEL		JULIUS RANDLE
NEW YORK KNICKS DRAFT: 2013 / Rd J. Pk 6 (New Orleans)	NEW YORK KNICKS DRAFT: 2020 / Rd L, Pk 25 (0KC)	NEW YORK KNICKS DRAFT: 2014 / Rd. 1Pk 7 (LA Lakers)
2021-22 NBA STATS PPG RPG BPG SPG	2021-22 NBA STATS PPG RPG APG SPG	2021-22 NBA STATS PPG RPG APG BPG 1000 1000 1000 000
4.8 6.8 1.3 1.8 CAREER PPG BPG RPG	8.1 2.1 2.3 0.6 CAREER PPG RPG APG	19.8 10.0 5.0 0.9 CAREER PPG RPG APG
7.5 1.5 6.2		
NBA NOTES Signed a three-year extension with the Knicks in the offseason	NBA NOTES Made the NBA All-Rookie Second Team last season	NBA NOTES First-time All-Star and NBA's Most Improve Player in 2020-21
NICK RICHARDS	RAJON RONDO	KARL-ANTHONY TOWNS
CHARLOTTE HORNETS DRAFTED: 2020 / Rd 2, Pk 42 (New Orleans 2021-22 NBA STATS	DI COS ANGELES LAKERS DRAFTED: 2006 / Rd J, Pk 21 (Phoenix) 2021-22 NBA STATS	MINNESOTA TIMBERWOLVES DRAFTED: 2015 / Rd 1, Pk 1 (Minnesota) 2021-22 NBA STATS
PPG RPG BPG FG% 3.5 1.9 0.7 63.3	PPG RPG APG SPG	PPG RPG APG PER
CAREER PPG RPG FG%	3.6 2.2 4.0 0.9 CAREER PPG RPG APG	23.2 9.5 3.5 23.14 CAREER PPG RPG FG%
1.9 1.2 59.0	9.9 4.5 8.0	22.9 11.5 52.6
NBA NOTES Taken on an increased reserve role in his second season in the league	NBA NOTES Ranks fourth among active players in career assists	NBANOTES Since coming into the league in 2015-16, has the fouth-most 30/10 games
JARRED VANDERBILT	JOHN WALL	PJ WASHINGTON
MINNESOTA TIMBERWOLVES 2020 / Undrafted, Signed by Sacramento	HOUSTON ROCKETS DRAFT: 2010 / Rd1, Pk 1 (Washington)	CHARLOTTE HORNETS DRAFT: 2019/ Rd 1. Pk 12 (Charlotte)
2021-22 NBA STATS PPG RPG APG SPG	2021-22 NBA STATS PPG RPG APG SPG	PPG RPG APG FG%
5.0 6.4 0.9 1.1 CAREER PPG RPG SPG	CAREER PPG APG RPG	9.9 4.4 1.4 48.1 CAREER PPG RPG APG
4.3 4.6 0.8		
NBA NOTES Averaging career-high points and rebounds after signing a three-year deal	NBA NOTES Has not played this season while the fran-	NBA NOTES Named to the 2021 USA Men's Basketball

NBA NOTES Averaging career-high points and rebounds after signing a three-year deal

chise seeks a trade for the 12-year veteran

Select Team

JACOB TOPPIN

Junior | Forward | 6-9 | 200 lbs | Brooklyn, N.Y. | University of Rhode Island

💌 @Jtoppin0 | 🞯 @jtoppin_0 | 🗸 @jtoppin | 🔼 @jtoppin_21

BO21-22 SEASON/CAREER HIGHS* Points Season 4, vs. Duke (11/9/21) Career 16, at Vanderbilt (2/17/21) Rebounds Season Season 6, vs. Duke (11/9/21) Career 8, RICHMOND (1/5/20) Field Goals Season Season 2, vs. Duke (11/9/21) Career 5, 4x, last at Vanderbilt (2/17/21) Field Goals Season Season 6, vs. Duke (11/9/21) Career 11, vs. LSU (11/2/19) 3-Point Field Goals Season Season - Career 3, ALABAMA (11/15/19) 3-Point Field Goals Attempted Season Season - Career 4, 3x, last at Fordham (2/26/20) Free Throws Season Season - Career 6, FLORIDA (2/27/21)	 Did not play in the last three games with a right shoulder injury, which also kept him out of the Blue-White Game and first exhibition game. He is day-to-day Played 23 minutes vs. No. 9/9 Duke and contributed four points and six rebounds Calipari: "Jacob is jumping into the rotation because of his energy, not how he played. The energy, the toughness, the attacking he's playing" Originally planned to redshirt for the 2020-21 season but was granted immediate eligibility and became a key contributor off the bench Made a greater impact as the 2020-21 season progressed and averaged 7.7 points and 4.4 rebounds in 23.0 minutes over the final seven regular-season games Recorded a career-high 16 points at Vanderbilt Solid three-game stretch (Dec. 26 - Jan. 5) vs. Louisville, Mississippi State and Vanderbilt, where he averaged 7.3 points and 5.3 rebounds over those three games Three of his four double-figure scoring games were on the road, at Louisville, Auburn and Vanderbilt Won the 2021 Big Blue Madness slam dunk competition Transferred from Rhode Island following the 2019-20 season Top maximum vertical on the team with at 42.5 inches Immediate contributor as a freshman with Rhode Island, helping the team to a 21-9 record and 13-5 mark in the Atlantic 10 Appeared in all 30 games as a freshman Averaged 5.1 points and 3.9 rebounds per game Scored in double figures five times and made 13 3-pointers Started and scored nine points, grabbed six rebounds, had three assists and hit the
Season - Career 8, FLORIDA (2/27/21) Assists - Season 1, vs. Duke (11/9/21)	 Started and soled interpoints, grabbed six febounds, in a three assists and in the grame-winning free throws with 6.6 seconds left in a 76-75 win at Fordham Scored 12 points with eight rebounds against Richmond Averaged 15.6 points and 8.8 rebounds for Woodstock Academy his senior season
Career 3, at Fordham (2/26/20)	Unranked prospect who received his first offer six months before signing a national letter of intent
Steals Season -	
Career 3, at Ole Miss (3/2/21) Blocked Shots	Game-By-Game Statistics
Season -	Opponent Date GS Min FG-A Pct. 3FG-A Pct. FT-A Pct. Off-Def-Tot PF Ast TO Blk Stl Pts
Career 1, 18x, last SOUTH CAROLINA (3/6/21 Minutes Played	Opponent Date OS Nim Pote Stora Pote <
Minutes Played Season 23, vs. Duke (11/9/21)	vs. #9/9 Duke 11/9/21 23 2-6 .333 0-0 .000 0-0 2-4-6 4 1 0 0 4 ROBERT MORRIS 11/12/21 DNP - Injury
Minutes Played	vs. #9/9 Duke 11/9/21 23 2-6 .333 0-0 .000 0-0 .000 2-4-6 4 1 0 0 4 ROBERT MORRIS 11/12/21 DNP - Injury
Minutes Played Season 23, vs. Duke (11/9/21) Career 32, at Fordham (2/26/20) MISCELLANEOUS 2021-22 CAREER*	vs. #9/9 Duke 11/9/21 23 2-6 .333 0-0 .000 0-0 2-4-6 4 1 0 0 4 ROBERT MORRIS 11/12/21 DNP - Injury
Minutes Played Season 23, vs. Duke (11/9/21) Career 32, at Fordham (2/26/20) MISCELLANEOUS 2021-22 CAREER* Dunks 0 23	vs. #9/9 Duke 11/9/21 23 2-6 .333 0-0 .000 0-0 .000 2-4-6 4 1 0 0 4 ROBERT MORRIS 11/12/21 DNP - Injury
Minutes Played Season 23, vs. Duke (11/9/21) Career 32, at Fordham (2/26/20) MISCELLANEOUS 2021-22 CAREER*	vs. #9/9 Duke 11/9/21 23 2-6 .333 0-0 .000 0-0 .000 2-4-6 4 1 0 0 4 ROBERT MORRIS 11/12/21 DNP - Injury
Minutes Played Season 23, vs. Duke (11/9/21) Career 32, at Fordham (2/26/20) MiscelLaneous 2021-22 Career* Dunks 0 23 Double-Figure Scoring Games 0 9 Double-Figure 0 9	vs. #9/9 Duke 11/9/21 23 2-6 .333 0-0 .000 0-0 .000 2-4-6 4 1 0 0 4 ROBERT MORRIS 11/12/21 DNP - Injury
Minutes Played Season 23, vs. Duke (11/9/21) Career 32, at Fordham (2/26/20) MiscelLaneous 2021-22 CAREER* Dunks 0 23 Double-Figure Scoring Games 0 9 Double-Figure Rebounding Games 0 0	vs. #9/9 Duke 11/9/21 23 2-6 .333 0-0 .000 0-0 .000 2-4-6 4 1 0 0 4 ROBERT MORRIS 11/12/21 DNP - Injury
Minutes Played Season 23, vs. Duke (11/9/21) Career 32, at Fordham (2/26/20) MiscelLaneous 2021-22 Career* Dunks 0 23 Double-Figure Scoring Games 0 9 Double-Figure 0 9	vs. #9/9 Duke 11/9/21 23 2-6 .333 0-0 .000 0-0 .000 2-4-6 4 1 0 0 4 ROBERT MORRIS 11/12/21 DNP - Injury
Minutes Played Season 23, vs. Duke (11/9/21) Career 32, at Fordham (2/26/20) MiscelLaneous 2021-22 Career* Dunks 0 23 Double-Figure Scoring Games 0 9 Double-Figure Rebounding Games 0 0 Games With Double-Double 0 0 Games Led UK 0 0 0	vs. #9/9 Duke 11/9/21 23 2-6 .333 0-0 .000 0-0 .000 2-4-6 4 1 0 0 4 ROBERT MORRIS 11/12/21 DNP - Injury
Minutes Played Season 23, vs. Duke (11/9/21) Career 32, at Fordham (2/26/20) MiscelLaneous 2021-22 Career* Dunks 0 23 Double-Figure Scoring Games 0 9 Double-Figure Rebounding Games 0 0 Games With Double-Double 0 0 Games Led UK 0 0 0	vs. #9/9 Duke 11/9/21 23 2-6 .333 0-0 .000 0-0 .000 2-4-6 4 1 0 0 4 ROBERT MORRIS 11/12/21 DNP - Injury
Minutes Played Season 23, vs. Duke (11/9/21) Career 32, at Fordham (2/26/20) MiscelLaneous 2021-22 Career* Dunks 0 23 Double-Figure Scoring Games 0 9 Double-Figure Rebounding Games 0 0 Games With Double-Double 0 0 Games Led UK 0 0 0	vs. #9/9 Duke 11/9/21 23 2-6 .333 0-0 .000 0-0 .000 2-4-6 4 1 0 0 4 ROBERT MORRIS 11/12/21 DNP - Injury
Minutes Played Season 23, vs. Duke (11/9/21) Career 32, at Fordham (2/26/20) MiscelLaneous 2021-22 Career* Dunks 0 23 Double-Figure Scoring Games 0 9 Double-Figure Rebounding Games 0 0 Games With Double-Double 0 0 Games Led UK in Scoring 0 0	vs. #9/9 Duke 11/9/21 23 2-6 .333 0-0 .000 0-0 .000 2-4-6 4 1 0 0 4 ROBERT MORRIS 11/12/21 DNP - Injury
Minutes Played Season 23, vs. Duke (11/9/21) Career 32, at Fordham (2/26/20) Miscellaneous 2021-22 Career* Dunks 0 23 Double-Figure Scoring Games 0 9 Double-Figure Rebounding Games 0 0 Games With Double-Double 0 0 Games Led UK in Scoring 0 0 Games Led UK in Rebounding 0 2 Games Led UK 0 2 2 In Assists 0 2 2	vs. #9/9 Duke 11/9/21 23 2-6 .333 0-0 .000 0-0 .000 2-4-6 4 1 0 0 4 ROBERT MORRIS 11/12/21 DNP - Injury
Minutes Played Season 23, vs. Duke (11/9/21) Career 32, at Fordham (2/26/20) MiscelLaneous 2021-22 Career* Dunks 0 23 Double-Figure Scoring Games 0 9 Double-Figure Rebounding Games 0 0 Games With Double-Double 0 0 Games Led UK 0 0 0 Games Led UK 0 2 Games Led UK in Assists 0 2 Games Led UK in Assists 0 2 Games Led UK	vs. #9/9 Duke 11/9/21 23 2-6 .333 0-0 .000 0-0 .000 2-4-6 4 1 0 0 4 ROBERT MORRIS 11/12/21 DNP - Injury
Minutes Played Season 23, vs. Duke (11/9/21) Career 32, at Fordham (2/26/20) MiscelLaneous 2021-22 Career* Dunks 0 23 Double-Figure Scoring Games 0 9 Double-Figure Rebounding Games 0 0 Games With Double-Double 0 0 Games Led UK in Scoring 0 0 Games Led UK in Rebounding 0 2 Games Led UK 0 2 2 Massists 0 2 2	vs. #9/9 Duke 11/9/21 23 2-6 .333 0-0 .000 0-0 .000 2-4-6 4 1 0 0 4 ROBERT MORRIS 11/12/21 DNP - Injury
Minutes Played Season 23, vs. Duke (11/9/21) Career 32, at Fordham (2/26/20) MiscelLANEOUS 2021-22 CAREER* Dunks 0 23 Double-Figure Scoring Games 0 9 Double-Figure Rebounding Games 0 0 Games With 0 0 0 Games Led UK 0 0 0 in Rebounding 0 2 0 Games Led UK 0 2 0 in Rebounding 0 2 0 Games Led UK 0 2 0 in Rebounding 0 2 0 Games Led UK 0 2 0 in Assists 0 2 0 Games Led UK 0 1 1	vs. #9/9 Duke 11/9/21 23 2-6 .333 0-0 .000 0-0 .000 2-4-6 4 1 0 0 4 ROBERT MORRIS 11/12/21 DNP - Injury
Minutes Played Season 23, vs. Duke (11/9/21) Career 32, at Fordham (2/26/20) Miscellaneous 2021-22 Career* Dunks 0 23 Double-Figure Scoring Games 0 9 Double-Figure Rebounding Games 0 0 Games With 0 0 0 Games Led UK 0 0 0 in Rebounding 0 2 0 Games Led UK 0 2 0 in Rebounding 0 2 0 Games Led UK 0 2 0 in Assists 0 2 0 Games Led UK 0 1 0 in Steals 0 1 0 Games Led UK 0 1 0 in Steals 0 1 0 Games Led UK 0 5 0 in Blocks 0 5 0	vs. #9/9 Duke 11/9/21 23 2-6 .333 0-0 .000 0-0 .000 2-4-6 4 1 0 0 4 ROBERT MORRIS 11/12/21 DNP - Injury
Minutes Played Season 23, vs. Duke (11/9/21) Career 32, at Fordham (2/26/20) MISCELLANEOUS 2021-22 CAREER* Dunks 0 23 Double-Figure 5 5 Scoring Games 0 9 Double-Figure 0 0 Rebounding Games 0 0 Games With 0 0 Games Led UK 0 0 in Rebounding 0 2 Games Led UK 0 1 Games Led UK 0 1 Games Led UK 0 1 in Assists 0 2 Games Led UK 0 1 in Steals 0 1 Games Led UK 1 1 in Steals 0 5 Games With 3+ 4 5	vs. #9/9 Duke 11/9/21 23 2-6 .333 0-0 .000 0-0 .000 2-4-6 4 1 0 0 4 ROBERT MORRIS 11/12/21 DNP - Injury
Minutes Played Season 23, vs. Duke (11/9/21) Career 32, at Fordham (2/26/20) Miscellaneous 2021-22 Career* Dunks 0 23 Double-Figure Scoring Games 0 9 Double-Figure Rebounding Games 0 0 Games With 0 0 0 Games Led UK 0 0 0 in Rebounding 0 2 0 Games Led UK 0 2 0 in Rebounding 0 2 0 Games Led UK 0 2 0 in Assists 0 2 0 Games Led UK 0 1 0 in Steals 0 1 0 Games Led UK 0 1 0 in Steals 0 1 0 Games Led UK 0 5 0 in Blocks 0 5 0	vs. #9/9 Duke 11/9/21 23 2-6 .333 0-0 .000 0-0 .000 2-4-6 4 1 0 0 4 ROBERT MORRIS 11/12/21 DNP - Injury
Minutes Played Season 23, vs. Duke (11/9/21) Career 32, at Fordham (2/26/20) Miscellaneous 2021-22 CAREER* Dunks 0 23 Double-Figure Scoring Games 0 9 Double-Figure Rebounding Games 0 0 Games With Double-Double 0 0 Games Led UK 0 0 0 Games Led UK 0 2 Games Led UK in Assists 0 2 Games Led UK in Assists 0 1 Games Led UK in Blocks 0 5 Games Ukt in Blocks 0 5 Games With 3+ Assists 0 1 Games With	vs. #9/9 Duke 11/9/21 23 2-6 .333 0-0 .000 0-0 .000 2-4-6 4 1 0 0 4 ROBERT MORRIS 11/12/21 DNP - Injury
Minutes Played Season 23, vs. Duke (11/9/21) Career 32, at Fordham (2/26/20) MiscelLANEOUS 2021-22 CAREER* Dunks 0 23 Double-Figure Scoring Games 0 9 Double-Figure Rebounding Games 0 0 Games With 0 0 0 Games Led UK 0 0 0 in Rebounding 0 2 0 Games Led UK 0 0 0 Games Led UK 0 1 0 in Assists 0 2 0 0 Games Led UK 0 1 0 0 Games Led UK 0 1 0 1 Games With 3+ Assists 0 1 0 <t< td=""><td>vs. #9/9 Duke 11/9/21 23 2-6 .333 0-0 .000 0-0 .000 2-4-6 4 1 0 0 4 ROBERT MORRIS 11/12/21 DNP - Injury</td></t<>	vs. #9/9 Duke 11/9/21 23 2-6 .333 0-0 .000 0-0 .000 2-4-6 4 1 0 0 4 ROBERT MORRIS 11/12/21 DNP - Injury
Minutes Played Season 23, vs. Duke (11/9/21) Career 32, at Fordham (2/26/20) MiscelLaneous 2021-22 Career* Dunks 0 23 Double-Figure Scoring Games 0 9 Double-Figure Rebounding Games 0 0 Games With 0 0 0 Games Led UK 0 0 0 in Scoring 0 0 0 Games Led UK 0 1 0 in Assists 0 2 0 Games Led UK 0 1 0 in Assists 0 2 0 Games Led UK 0 1 0 in Steals 0 1 0 Games Led UK 0 5 0 in Blocks 0 5 0 1 Games With 3+ Assists 0 1 0 3+ Assists 0 0 0 0 Games With 3+ Assists 0 0 0	vs. #9/9 Duke 11/9/21 23 2-6 .333 0-0 .000 0-0 .000 2-4-6 4 1 0 0 4 ROBERT MORRIS 11/12/21 DNP - Injury

	Career Statistics															
Year	GP-GS	Min-Avg	FG-FGA	Pct	3FG-FGA	Pct	FT-FTA	Pct	Off-Def-Tot-Avg	PF-FO	Ast	то	Blk	Stl	Pts	Avg
2019-20	30-3	556-18.5	55-129	.426	13-53	.245	29-45	.644	42-75-117-3.9	63-0	15	17	12	11	152	5.1
2020-21	24-2	412-17.2	44-99	.444	4-13	.308	32-41	.780	22-63-85-3.5	26-0	16	20	6	11	124	5.2
2021-22	1-0	23-23.0	2-6	.333	0-0	.000	0-0	.000	2-4-6-6.0	4-0	1	0	0	0	4	4.0
TOTAL	55-5	991-18.0	101-234	.432	17-66	.258	61-86	.709	66-142-208-3.8	93-0	32	37	18	22	280	5.1



CJ FREDRICK

RS Junior | Guard | 6-3 | 190 lbs | Cincinnati | University of Iowa

♥ @cj_fredrick | ◎ @cj_fredrick5

2O21-22 SEASON/CAREER HIGHS Points Season - Career 23, at Minnesota (12/25/20) Rebounds - Season - Career 5, ORAL ROBERTS (11/15/19) Field Goals - Season - Career 8, NORTH CAROLINA (12/8/20) Field Goals - Career 8, NORTH CAROLINA (12/8/20) Field Goals - Career 12, 2x, last at Minnesota (12/25/20) 3-Point Field Goals - Season - Career 5, 3x, last at Minnesota (12/25/20) 3-Point Field Goals - Season - Career 5, 5x, last at Vanderbilt (2/17/21) Free Throws - Season - Career 6, 2x, last MICHIGAN (1/17/20) Free Throws - Season - Career 8, vs. Cincinnati (12/21/19) Assits - Season - Career 6, SOUTHERN (11/27/20) Steals <th> Transferred from lowa following the 2020-21 season Likely to miss the 2021-22 season after undergoing surgery in mid-November to repair a left hamstring injury Before the injury, was entering the season as the nation's leading returner in career 3-point field-goal percentage (46.6%) with a minimum of 150 attempts Won the 2021 Big Blue Madness 3-point contest Started all 27 games he appeared in for lowa in 2020-21 and averaged 7.5 points and 1.9 assists per game Made three or 3-pointers in six games Shot 47.4% from 3, the second-best clip by a sophomore in program history Posted a 5.2 assist-to-turnover ratio Won the lowa Men's Basketball Big Ten Sportsmanship Award Scored a career-high 23 points with a career-high five 3-pointers at Minnesota Recorded 21 points and a career-high five treys in a win vs. North Carolina Made the All-Big Ten Freshman Team as a redshirt freshman in 2019-20 One of only three players nationally and the only player from a major conference dating back to 1993 with 65 or more assists, 32 or fewer turnovers and 46% shooting clip or better from 3-point range Averaged 10.2 points and 2.8 assists per game Scored in double figures in 13 games with three games of 21 points 2018 Kentucky Gatorade Player of the Year out of Covington Catholic High School in Northern Kentucky Set Covington Catholic's single-season records for points, field goals, 3-pointers Led Covington Catholic to the 2018 Kentucky High School Athletic Association state title Earned KHSAA Sweet Sixteen MVP honors after averaging 27.8 points during the state title run </th> <th> BIO BLAST Birthday: July 10 Parents: Chuck and Laura Fredrick Major: Community and leadership development La Familia Has six first- or second-degree family members who played NCAA Division I or Division II sports (basketball, football or baseball) Homecoming Won the 2018 Kentucky High School Athletic Association state title in Rupp Arena </th>	 Transferred from lowa following the 2020-21 season Likely to miss the 2021-22 season after undergoing surgery in mid-November to repair a left hamstring injury Before the injury, was entering the season as the nation's leading returner in career 3-point field-goal percentage (46.6%) with a minimum of 150 attempts Won the 2021 Big Blue Madness 3-point contest Started all 27 games he appeared in for lowa in 2020-21 and averaged 7.5 points and 1.9 assists per game Made three or 3-pointers in six games Shot 47.4% from 3, the second-best clip by a sophomore in program history Posted a 5.2 assist-to-turnover ratio Won the lowa Men's Basketball Big Ten Sportsmanship Award Scored a career-high 23 points with a career-high five 3-pointers at Minnesota Recorded 21 points and a career-high five treys in a win vs. North Carolina Made the All-Big Ten Freshman Team as a redshirt freshman in 2019-20 One of only three players nationally and the only player from a major conference dating back to 1993 with 65 or more assists, 32 or fewer turnovers and 46% shooting clip or better from 3-point range Averaged 10.2 points and 2.8 assists per game Scored in double figures in 13 games with three games of 21 points 2018 Kentucky Gatorade Player of the Year out of Covington Catholic High School in Northern Kentucky Set Covington Catholic's single-season records for points, field goals, 3-pointers Led Covington Catholic to the 2018 Kentucky High School Athletic Association state title Earned KHSAA Sweet Sixteen MVP honors after averaging 27.8 points during the state title run 	 BIO BLAST Birthday: July 10 Parents: Chuck and Laura Fredrick Major: Community and leadership development La Familia Has six first- or second-degree family members who played NCAA Division I or Division II sports (basketball, football or baseball) Homecoming Won the 2018 Kentucky High School Athletic Association state title in Rupp Arena
Blocked Shots Season - Career 1, 9x, last vs. Grand Canyon (3/20/21)	Opponent Date GS Min FG-A Pct. 3FG-A Pct. FT-A Pct. Off-De	f-Tot PF Ast TO Blk Stl Pts
Minutes Played	vs. Duke 11/9/21 DNP - Injury	
-		
Season -	ROBERT MORRIS 11/12/21 DNP - Injury	
	ROBERT MORRIS 11/12/21 DNP - Injury MOUNT ST. MARY'S 11/16/21 DNP - Injury	
Season -	ROBERT MORRIS 11/12/21 DNP - Injury	
Season - Career 39, at Minnesota (12/25/20) MISCELLANEOUS 2021-22 CAREER* Dunks 0 0	ROBERT MORRIS 11/12/21 DNP - Injury MOUNT ST. MARY'S 11/16/21 DNP - Injury	
Season - Career 39, at Minnesota (12/25/20) MISCELLANEOUS 2021-22 CAREER* Dunks 0 0 Double-Figure	ROBERT MORRIS 11/12/21 DNP - Injury MOUNT ST. MARY'S 11/16/21 DNP - Injury	
Season - Career 39, at Minnesota (12/25/20) Miscellaneous 2021-22 Career* Dunks 0 0 Double-Figure 0 19	ROBERT MORRIS 11/12/21 DNP - Injury MOUNT ST. MARY'S 11/16/21 DNP - Injury	
Season - Career 39, at Minnesota (12/25/20) MISCELLANEOUS 2021-22 CAREER* Dunks 0 0 Double-Figure Scoring Games 0 19 Double-Figure	ROBERT MORRIS 11/12/21 DNP - Injury MOUNT ST. MARY'S 11/16/21 DNP - Injury	
Season - Career 39, at Minnesota (12/25/20) Miscellaneous 2021-22 Career* Dunks 0 0 Double-Figure 0 19 Double-Figure 0 19 Rebounding Games 0 0	ROBERT MORRIS 11/12/21 DNP - Injury MOUNT ST. MARY'S 11/16/21 DNP - Injury	
Season - Career 39, at Minnesota (12/25/20) MISCELLANEOUS 2021-22 CAREER* Dunks 0 0 Double-Figure Scoring Games 0 19 Double-Figure	ROBERT MORRIS 11/12/21 DNP - Injury MOUNT ST. MARY'S 11/16/21 DNP - Injury	
Season - Career 39, at Minnesota (12/25/20) MISCELLANEOUS 2021-22 CAREER* Dunks 0 0 Double-Figure Scoring Games 0 19 Double-Figure Rebounding Games 0 0 Games With	ROBERT MORRIS 11/12/21 DNP - Injury MOUNT ST. MARY'S 11/16/21 DNP - Injury	
Season - Career 39, at Minnesota (12/25/20) Miscellaneous 2021-22 CAREER* Dunks 0 0 Double-Figure 0 19 Double-Figure 0 0 Rebounding Games 0 0 Games With 0 0	ROBERT MORRIS 11/12/21 DNP - Injury MOUNT ST. MARY'S 11/16/21 DNP - Injury	
Season - Career 39, at Minnesota (12/25/20) MISCELLANEOUS 2021-22 CAREER* Dunks 0 0 Double-Figure Scoring Games 0 19 Double-Figure Rebounding Games 0 0 Games With Double-Double 0 0 Games Led UK in Scoring 0 4 Games Led UK	ROBERT MORRIS 11/12/21 DNP - Injury MOUNT ST. MARY'S 11/16/21 DNP - Injury	
Season - Career 39, at Minnesota (12/25/20) Miscellaneous 2021-22 Career* Dunks 0 0 Double-Figure 0 19 Scoring Games 0 19 Double-Figure 0 0 Rebounding Games 0 0 Games With 0 0 Double-Double 0 0 Games Led UK 0 4 Games Led UK 0 0 in Rebounding 0 0	ROBERT MORRIS 11/12/21 DNP - Injury MOUNT ST. MARY'S 11/16/21 DNP - Injury	
Season - Career 39, at Minnesota (12/25/20) MiscelLANEOUS 2021-22 CAREER* Dunks 0 0 Double-Figure 0 19 Double-Figure 0 0 Rebounding Games 0 0 Games With 0 0 Games Led UK 0 4 Games Led UK 0 0	ROBERT MORRIS 11/12/21 DNP - Injury MOUNT ST. MARY'S 11/16/21 DNP - Injury	
Season - Career 39, at Minnesota (12/25/20) MiscelLaneous 2021-22 Career* Dunks 0 0 Double-Figure 0 19 Double-Figure 0 0 Rebounding Games 0 0 Games With 0 0 Double-Double 0 0 Games Led UK 0 4 Games Led UK 0 0 In Rebounding 0 0 Games Led UK 1 1 In Assists 0 5	ROBERT MORRIS 11/12/21 DNP - Injury MOUNT ST. MARY'S 11/16/21 DNP - Injury	
Season - Career 39, at Minnesota (12/25/20) MiscelLaneous 2021-22 Career* Dunks 0 0 Double-Figure - - Scoring Games 0 19 Double-Figure - - Rebounding Games 0 0 Games With - - Double-Double 0 0 Games Led UK - - in Rebounding 0 0 Games Led UK - - in Assists 0 5 Games Led UK - -	ROBERT MORRIS 11/12/21 DNP - Injury MOUNT ST. MARY'S 11/16/21 DNP - Injury	
Season - Career 39, at Minnesota (12/25/20) MiscelLaneous 2021-22 Career* Dunks 0 0 Double-Figure Scoring Games 0 19 Double-Figure Rebounding Games 0 0 Games With 0 0 0 Double-Double 0 0 0 Games Led UK 0 4 0 in Rebounding 0 0 0 Games Led UK 0 5 0 in Assists 0 5 0 Games Led UK 0 7 0	ROBERT MORRIS 11/12/21 DNP - Injury MOUNT ST. MARY'S 11/16/21 DNP - Injury	
Season - Career 39, at Minnesota (12/25/20) Miscellaneous 2021-22 CAREER* Dunks 0 0 Double-Figure - - Scoring Games 0 19 Double-Figure - - Rebounding Games 0 0 Games With - - Double-Double 0 0 Games Led UK - - in Scoring 0 4 Games Led UK - - in Rebounding 0 0 Games Led UK - - in Assists 0 5 Games Led UK - - in Steals 0 7 Games Led UK - -	ROBERT MORRIS 11/12/21 DNP - Injury MOUNT ST. MARY'S 11/16/21 DNP - Injury	
Season - Career 39, at Minnesota (12/25/20) MiscelLaneous 2021-22 Career* Dunks 0 0 Double-Figure Scoring Games 0 19 Double-Figure Rebounding Games 0 0 Games With 0 0 0 Double-Double 0 0 0 Games Led UK 0 4 0 in Rebounding 0 0 0 Games Led UK 0 5 0 in Assists 0 5 0 Games Led UK 0 7 0	ROBERT MORRIS 11/12/21 DNP - Injury MOUNT ST. MARY'S 11/16/21 DNP - Injury	
Season - Career 39, at Minnesota (12/25/20) Miscellaneous 2021-22 CAREER* Dunks 0 0 Double-Figure - - Scoring Games 0 19 Double-Figure - - Rebounding Games 0 0 Games With - - Double-Double 0 0 Games Led UK - - in Scoring 0 4 Games Led UK - - in Assists 0 5 Games Led UK - - in Steals 0 7 Games Led UK - - in Steals 0 7 Games Led UK - - in Steals 0 7 Games Led UK - - in Steals 0 7 Games Led UK - - in Steals 0 3	ROBERT MORRIS 11/12/21 DNP - Injury MOUNT ST. MARY'S 11/16/21 DNP - Injury	
Season - Career 39, at Minnesota (12/25/20) Miscellaneous 2021-22 CAREER* Dunks 0 0 Double-Figure - - Scoring Games 0 19 Double-Figure - - Rebounding Games 0 0 Games With - - Double-Double 0 0 Games Led UK - - in Scoring 0 4 Games Led UK - - in Assists 0 5 Games Led UK - - in Assists 0 7 Games Led UK - - in Steals 0 7 Games Led UK - - in Steals 0 7 Games Led UK - - in Blocks 0 3 Games With - -	ROBERT MORRIS 11/12/21 DNP - Injury MOUNT ST. MARY'S 11/16/21 DNP - Injury	
Season - Career 39, at Minnesota (12/25/20) MiscelLANEOUS 2021-22 CAREER* Dunks 0 0 Double-Figure 0 19 Double-Figure 0 0 Rebounding Games 0 0 Games With 0 0 Games Led UK 0 0 Games Led UK 0 0 Games Led UK 0 5 Games Led UK 0 7 Games Led UK 0 7 Games Led UK 0 3 Games Led UK 0 3 <td< td=""><td>ROBERT MORRIS 11/12/21 DNP - Injury MOUNT ST. MARY'S 11/16/21 DNP - Injury</td><td></td></td<>	ROBERT MORRIS 11/12/21 DNP - Injury MOUNT ST. MARY'S 11/16/21 DNP - Injury	
Season - Career 39, at Minnesota (12/25/20) MiscelLaneous 2021-22 Career* Dunks 0 0 Double-Figure Scoring Games 0 19 Double-Figure Rebounding Games 0 0 Games With 0 0 0 Double-Double 0 0 0 Games Led UK 0 4 0 in Scoring 0 4 0 Games Led UK 0 0 0 in Assists 0 5 0 Games Led UK 0 7 0 in Steals 0 7 0 Games Led UK 0 3 0 in Steals 0 7 0 Games Led UK 0 3 0 in Steals 0 7 0 Games Led UK 0 3 0 in Steals 0 21 0 Games With 3+ Asists 0 0 3+ Blocks	ROBERT MORRIS 11/12/21 DNP - Injury MOUNT ST. MARY'S 11/16/21 DNP - Injury	
Season - Career 39, at Minnesota (12/25/20) MiscelLaneous 2021-22 Career* Dunks 0 0 Double-Figure Scoring Games 0 19 Double-Figure Rebounding Games 0 0 Games With 0 0 0 Games Led UK 0 0 0 in Assists 0 5 0 Games Led UK 0 7 0 in Steals 0 7 0 Games Led UK 0 3 0 in Steals 0 7 0 Games Led UK 0 3 0 in Blocks 0 3 0 Games With 3+ Assists 0 21 Games With 3+ Blocks 0 0 Games With 3+ Steals 0 0	ROBERT MORRIS 11/12/21 DNP - Injury MOUNT ST. MARY'S 11/16/21 DNP - Injury	
Season - Career 39, at Minnesota (12/25/20) MisCELLANEOUS 2021-22 CAREER* Dunks 0 0 Double-Figure - - Scoring Games 0 19 Double-Figure - - Rebounding Games 0 0 Games With - - Double-Double 0 0 Games Led UK - - in Scoring 0 4 Games Led UK - - in Assists 0 5 Games Led UK - - in Steals 0 7 Games Led UK - - in Steals 0 7 Games Led UK - - in Blocks 0 3 Games With - - 3+ Assists 0 21 Games With - - 3+ Blocks 0 0 Games With - - 3+ Steals	ROBERT MORRIS 11/12/21 DNP - Injury MOUNT ST. MARY'S 11/16/21 DNP - Injury	
Season - Career 39, at Minnesota (12/25/20) MiscelLaneous 2021-22 Career* Dunks 0 0 Double-Figure Scoring Games 0 19 Double-Figure Rebounding Games 0 0 Games With 0 0 0 Games Led UK 0 0 0 in Assists 0 5 0 Games Led UK 0 7 0 in Steals 0 7 0 Games Led UK 0 3 0 in Steals 0 7 0 Games Led UK 0 3 0 in Blocks 0 3 0 Games With 3+ Assists 0 21 Games With 3+ Blocks 0 0 Games With 3+ Steals 0 0	ROBERT MORRIS 11/12/21 DNP - Injury MOUNT ST. MARY'S 11/16/21 DNP - Injury	

	Career Statistics															
Year	GP-GS	Min-Avg	FG-FGA	Pct	3FG-FGA	Pct	FT-FTA	Pct	Off-Def-Tot-Avg	PF-FO	Ast	то	Blk	Stl	Pts	Avg
2019-20	25-25	715-29.8	87-180	.483	47-102	.461	35-44	.795	16-32-48-1.9	43-0	69	32	5	17	256	10.2
2020-21	27-27	666-24.7	72-152	.474	36-76	.474	23-34	.676	5-24-29-1.1	25-0	52	10	4	10	203	7.5
TOTAL	53-53	1,381-26.1	159-332	.479	83-178	.466	58-78	.744	21-56-77-1.5	68-0	121	42	9	27	459	8.8



SAHVIR WHEELER

Junior | Guard | 5-9 | 180 lbs | Houston | University of Georgia

💆 @sahvir_ 🛛 🞯 @sahvir_

	EASON/CAREE	R HIGHS	 Second in the r Posted 12 assis 				•			on Nov	<i>ı</i> . 19				Par	1000 M
Points			Double-double							cicto th	مدمدمه	d-most c	limos			1
	Duke (11/9/21)		in a UK debut,								e secon	u-most t	unies			
	-lorida (2/20/21)		Transferred fro													
Rebounds	2 (11 /10 /21)		Preseason All-S	0		0				naches						
,	D (11/19/21)		Bob Cousy Awa				•				d					
	J (2/23/21)		 Among all retu 									ime (5.8	2)			
Field Goals	ACT NAT CT MAD	1/5 /11 /16 /21)	 Sensational soj 				-					•				
	ast MT. ST. MARY		points, 7.4 assi				-			20 80	inco an	a areas				
	ast at Florida (2/2	20/21)	Set Georgi						3 dimes	hreaki	ng the r	revious	mark			-
Field Goals Attemp			-	ts despite				WICH IS	o unnes,	, breaki	ing the p	i c vious	mark		BIO	R
	Duke (11/9/21)	(12/21)	Led the So					te nor a	amo and	accict_t	o_turno	vor ratio			ыо	0
Career 18, 2x, 3-Point Field Goals	last AUBURN (1/	13/21)	Ranked fift						anne anu	assist-t	0-turno	veriatio	,	Birthda	v• lan	17
	(11/0/21)		22 double		'		0		-doubles					Dirtinuu	y. Juli.	1,
	ouke (11/9/21)	1)	 Posted the 	-			-				ccicto ar	nd 11 ro		Parents	: Teddy	ar
	ast at LSU (1/6/2	1)		. LSU late ii			pie-uou	DIE WILI	1 14 poin	IIS, 15 a	ssists ai	iu II ie-		Wheele	r	
3-Point Field Goals	•						cord 12	acciete	against N	Aiccouri						
	Ouke (11/9/21)		Dished out						•					Major:	Commi	Ini
	SU (1/6/21)		Scored a c	•							unua					
Free Throws	0 (11 /10 /24)		Appeared in al Set the pr	•										Small fr		
	D (11/19/21)		Set the pro	-										Despite can dun		ıR]
	orida (2/20/21)		Averaged 9				10 2.5 re	ebounds	s per gan	ie				can uuf		
Free Throws Attem	•		• 11 double											Why No	o. 2	
,	D (11/19/21)		Two-time high						Christiar	n High S	chool ir	i Housto	n	It was t		nu
	E MISS (1/30/21)		School's al											in any s		
Assists			 School rec 					-		ointers						
	BERT MORRIS (11		Co-MVP of					America	Game					Pregam		
	last vs. Missouri	(3/11/21)	Best shuttle ru	n on the te	am at	t 2.57 s	econds							Taking a		
Steals														the are	na and	Ist
	ERT MORRIS (11/	/12/21)														
	orida (2/20/21)						Ga	ime-E	By-Ga	me S	tatis	tics				
Blocked Shots																
Season -			Onnonart	Data	~	N.41	FC 4	Det	250.4	Det	FT 4	Det	045 0	(Tat D7	A	
	outh Carolina (1/2	27/21)	Opponent	Date	GS	Min	FG-A	Pct.	3FG-A	Pct.	FT-A	Pct.		f-Tot PF	Ast	_
Minutes Played			vs. #9/9 Duke	11/9/21	*	38	6-15	.400	2-3	.667	2-2	1.000	0-3-3	3	10	
Season 38, vs.	Duke (11/9/21)		ROBERT MORRIS	11/12/21	*	23	2-7	.286	1-2	.500	0-0	.000	1-0-1	2	12	(
Career 42, ALA	ABAMA (2/8/20)		MOUNT ST. MARY'S	11/16/21	*	29	6-11	.545	0-1	.000	0-0	.000	1-0-1	4	8	1
			RV/- OHIO	11/19/21		30	4-9	.444	0-1	.000	3-3	1.000	2-4-6	3	4	3
MISCELLANEOUS	2021-22	CAREER*														
Dunks	0	0														
Double-Figure																
Scoring Games	3	36														
Double-Figure																
Rebounding Games	0	1														
Games With																
Double-Double	1	9														
Games Led UK																
in Scoring	0	7														
Games Led UK	0															
in Rebounding	0	2														
Games Led UK	0	2														
in Assists	3	51														
	3	51														
Games Led UK	2	10														
in Steals	3	18														
Games Led UK	0	1														
in Blocks	0	1														
Games With																
3+ Assists	4	53														
Games With																
3+ Blocks	0	0														
Games With	0	0														
	0	010														
Games With																
Games With 3+ Steals	1															

3+ Three-Pointers *includes Georgia statistics

	Career Statistics															
Year	GP-GS	Min-Avg	FG-FGA	Pct	3FG-FGA	Pct	FT-FTA	Pct	Off-Def-Tot-Avg	PF-FO	Ast	то	Blk	Stl	Pts	Avg
2019-20	31-17	846-27.3	103-218	.472	16-50	.320	58-83	.699	17-59-76-2.5	85-1	139	91	0	26	280	9.0
2020-21	26-26	906-34.8	135-338	.399	18-80	.225	76-103	.738	18-82-100-3.8	70-3	193	115	1	44	364	14.0
2021-22	4-4	120-30.0	18-42	.429	3-7	.429	5-5	1.000	4-7-11-2.8	12-0	34	11	0	6	44	11.0
TOTAL	61-47	1872-30.7	256-598	.428	37-137	.270	139-191	.728	39-148-187-3.1	167-4	366	217	1	76	688	11.3



BLAST

L7

and Jacqueline

nication

ig hops ...

ng just 5-foot-9, he

umber he received

e ...

r before leaving for stening to music

> то 7

0 0 3 0 2 12

1

3 0

Blk Stl Pts

0

0 1 16

5

11



TYTY WASHINGTON JR.

Freshman | Guard | 6-3 | 197 Ibs | Phoenix | AZ Compass Prep

@tytywashington3 © @tytywash y

Points			
Season	20, OHIO (11	/19/21)	
Career	20, OHIO (11	/19/21)	
Rebounds			
Season	12 OHIO (11,		
Career	12 OHIO (11,	/19/21)	
Field Goals			
Season	8, OHIO (11/		
Career	8, OHIO (11/	19/21)	
Field Goals	•	(10/21)	
Season Career	15, OHIO (11 15, OHIO (11		
3-Point Fiel		/19/21)	
Season	2, MOUNT S	T MARY'S (11/16/21)
Career	2, MOUNT S		
	d Goals Atten		
Season	6, OHIO (11/	•	
Career	6, OHIO (11/		
Free Throw			
Season	3, 2x, last OF	IIO (11/19/2	21)
Career	3, 2x, last OF	IIO (11/19/2	21)
Free Throw	s Attempted		
Season	4, vs. Duke (2	11/9/21)	
Career	4, vs. Duke (2	11/9/21)	
Assists			
Season	5, OHIO (11/		
Career	5, OHIO (11/	19/21)	
Steals			
Season	1, 4x, last OF		
Career Blocked Sh	1, 4x, last O⊦	10 (11/19/2	(1)
Season	1, OHIO (11/	10/21)	
		19/21)	
Career	1 OHIO (11/	19/21)	
Career Minutes Pla	1, OHIO (11/ aved	19/21)	
Career Minutes Pla Season	ayed		
Minutes Pla		/19/21)	
Minutes Pla Season	yed 37, OHIO (11	/19/21)	
Minutes Pla Season	ayed 37, OHIO (11 37, OHIO (11	/19/21)	CAREER
Minutes Pla Season Career MISCELLAN Dunks	ayed 37, OHIO (11 37, OHIO (11 1EOUS	/19/21) /19/21)	Career 1
Minutes Pla Season Career MISCELLAN Dunks Double-Figu	ayed 37, OHIO (11 37, OHIO (11 12005 170	/19/21) /19/21) 2021-22 1	1
Minutes Pla Season Career MISCELLAN Dunks Double-Figu Scoring Gar	ayed 37, OHIO (11 37, OHIO (11 IEOUS Ire nes	/19/21) /19/21) 2021-22	
Minutes Pla Season Career MISCELLAN Dunks Double-Figu Scoring Gar Double-Figu	ayed 37, OHIO (11 37, OHIO (11 IEOUS ure nes ure	/19/21) /19/21) 2021-22 1 3	1
Minutes Pla Season Career MISCELLAN Dunks Double-Figu Scoring Gar Double-Figu Rebounding	ayed 37, OHIO (11 37, OHIO (11 IEOUS ure nes ure g Games	/19/21) /19/21) 2021-22 1	1
Minutes Pla Season Career MISCELLAN Dunks Double-Figu Scoring Gar Double-Figu Rebounding Games With	ayed 37, OHIO (11 37, OHIO (11 IEOUS Irre nes Irre g Games	/19/21) /19/21) 2021-22 1 3 1	1 3 1
Minutes Pla Season Career MISCELLAN Dunks Double-Figu Scoring Gar Double-Figu Rebounding Games With Double-Dou	ayed 37, OHIO (11 37, OHIO (11 IEOUS Jure nes Jure g Games n Juble	/19/21) /19/21) 2021-22 1 3	1
Minutes Pla Season Career MISCELLAN Duble-Figu Scoring Gar Double-Figu Rebounding Games Witl Double-Dou Games Led	ayed 37, OHIO (11 37, OHIO (11 IEOUS IIE IIE IIE IIE IIE IIE IIE II	/19/21) /19/21) 2021-22 1 3 1 1	1 3 1 1
Minutes Pla Season Career MISCELLAN Dunks Double-Figu Scoring Garn Games Witl Double-Dou Games Led in Scoring	ayed 37, OHIO (11 37, OHIO (11 IEOUS IIEOU	/19/21) /19/21) 2021-22 1 3 1	1 3 1
Minutes Pla Season Career MISCELLAN Dunks Double-Figu Rebounding Games Witl Double-Dou Games Led in Scoring Games Led	ayed 37, OHIO (11 37, OHIO (11 IEOUS ure ure g Games n uble UK UK	/19/21) /19/21) 2021-22 1 3 1 1	1 3 1 1
Minutes Pla Season Career MISCELLAN Dunks Double-Figu Scoring Garn Games Witl Double-Dou Games Led in Scoring	ayed 37, OHIO (11 37, OHIO (11 IEOUS Jure g Games h uble UK ing	/19/21) /19/21) 2021-22 1 3 1 1 1 0	1 3 1 1 0
Minutes Pla Season Career MISCELLAN Double-Figu Scoring Gar Double-Figu Games With Double-Dou Games Led in Scoring Games Led in Rebound	ayed 37, OHIO (11 37, OHIO (11 IEOUS Jure g Games h uble UK ing	/19/21) /19/21) 2021-22 1 3 1 1 1 0	1 3 1 1 0
Minutes Pla Season Career MISCELLAN Dunks Double-Figu Scoring Gar Double-Figu Games With Double-Dou Games Led in Rebound Games Led	ayed 37, OHIO (11 37, OHIO (11 IEOUS Irre nes arre g Games n bble UK UK ing UK	/19/21) /19/21) 2021-22 1 3 1 1 0 1	1 3 1 0 1
Minutes Pla Season Career MISCELLAN Dunks Double-Figu Scoring Gar Double-Figu Games With Double-Dou Games Led in Scoring Games Led in Rebound Games Led in Assists	ayed 37, OHIO (11 37, OHIO (11 IEOUS Irre nes arre g Games n bble UK UK ing UK	/19/21) /19/21) 2021-22 1 3 1 1 0 1	1 3 1 0 1
Minutes Pla Season Career MISCELLAN Dunks Double-Figu Scoring Gar Double-Figu Rebounding Games With Double-Dou Games Led in Scoring Games Led in Assists Games Led in Steals Games Led	ayed 37, OHIO (11 37, OHIO (11 IEOUS JIRE J	/19/21) /19/21) 2021-22 1 3 1 1 0 1 1 1	1 3 1 1 0 1 1 2
Minutes Pla Season Career MISCELLAN Dunks Double-Figu Rebounding Games Witl Double-Dou Games Led in Scoring Games Led in Assists Games Led in Steals Games Led in Steals Games Led in Steals	ayed 37, OHIO (11 37, OHIO (11 IEOUS Jare nes Jare Games N UK UK UK UK	/19/21) /19/21) 2021-22 1 3 1 1 0 1 1 1	1 3 1 1 0 1 1
Minutes Pla Season Career MISCELLAN Double-Figu Scoring Gar Double-Figu Rebounding Games With Double-Dou Games Led in Rebound Games Led in Assists Games Led in Steals Games Led in Steals Games Led in Blocks	ayed 37, OHIO (11 37, OHIO (11 IEOUS Jare nes Jare Games N UK UK UK UK	/19/21) /19/21) 2021-22 1 3 1 1 0 1 1 2 1 2 1	1 3 1 1 0 1 1 2 1
Minutes Pla Season Career MISCELLAN Dunks Double-Figu Scoring Gar Double-Figu Games With Double-Dou Games Led in Scoring Games Led in Assists Games Led in Assists Games Led in Blocks Games Vith 3+ Assists	ayed 37, OHIO (11 37, OHIO (11 IEOUS IIEOU	/19/21) /19/21) 2021-22 1 3 1 1 0 1 1 2	1 3 1 1 0 1 1 2
Minutes Pla Season Career MISCELLAN Dunks Double-Figu Scoring Gar Double-Figu Games With Double-Dou Games Led in Scoring Games Led in Rebound Games Led in Assists Games Led in Assists Games Led in Blocks Games Vith 3+ Assists Games With	ayed 37, OHIO (11 37, OHIO (11 IEOUS IIEOU	/19/21) /19/21) 2021-22 1 3 1 1 0 1 1 2 1 3 3	1 3 1 1 0 1 1 2 1 3
Minutes Pla Season Career MISCELLAN Dunks Double-Figu Scoring Gar Double-Figu Games With Double-Dou Games Led in Scoring Games Led in Assists Games Led in Assists Games Led in Steals Games Led in Blocks Games With 3+ Assists	ayed 37, OHIO (11 37, OHIO (11 IEOUS Irre nes arre g Games n bble UK UK UK UK UK	/19/21) /19/21) 2021-22 1 3 1 1 0 1 1 2 1 2 1	1 3 1 1 0 1 1 2 1
Minutes Pla Season Career MISCELLAN Dunks Double-Figu Scoring Gar Double-Figu Rebounding Games Wittl Double-Dou Games Led in Scoring Games Led in Assists Games Led in Assists Games Led in Steals Games Led in Steals Games Led in Blocks Games Wittl 3+ Assists Games Wittl 3+ Blocks	ayed 37, OHIO (11 37, OHIO (11 IEOUS Irre nes arre g Games n bble UK UK UK UK UK	/19/21) /19/21) 2021-22 1 3 1 1 1 0 1 1 2 1 2 1 3 3 0	1 3 1 1 0 1 1 2 1 3 0
Minutes Pla Season Career MISCELLAN Dunks Double-Figu Scoring Gar Double-Figu Games Witt Double-Dou Games Led in Scoring Games Led in Assists Games Led in Assists Games Led in Steals Games Led in Steals Games Led in Steals Games Witt 3+ Assists Games Witt 3+ Blocks Games Witt 3+ Steals	ayed 37, OHIO (11 37, OHIO (11 IEOUS IIRE I	/19/21) /19/21) 2021-22 1 3 1 1 0 1 1 2 1 3 3	1 3 1 1 0 1 1 2 1 3
Minutes Pla Season Career MISCELLAN Dunks Double-Figu Scoring Gar Double-Figu Rebounding Games Witt Double-Dou Games Led in Scoring Games Led in Assists Games Led in Assists Games Led in Steals Games Led in Steals Games Led in Steals Games Led Sames Led in Steals Games Witt 3+ Assists Games Witt 3+ Blocks	ayed 37, OHIO (11 37, OHIO (11 IEOUS JIRE UIR UK UK UK UK UK UK	/19/21) /19/21) 2021-22 1 3 1 1 1 0 1 1 2 1 2 1 3 3 0	1 3 1 1 0 1 1 2 1 3 0

2021-22 Season/Career Highs

J	@tytywashington3 & @tytywashington3	
•	 Named SEC Freshman of the Week for the week of Nov. 22 Tied for the team lead with a 13.8 scoring average Topped his previous career-high point total in every game Named to the All-Kentucky Classic Team after averaging 15.3 points and 6.0 rebounds in games vs. Ohio, Mount St. Mary's and Robert Morris Made 20 of 37 shots (54.1%) over the three games Sensational vs. Ohio with 20 points, a game-high 12 rebounds and a game-high five assists, becoming the third Wildcat under John Calipari with 20 points, 10 rebounds and five assists in a game (Isaiah Briscoe and James Young) Posted 16 points on 7-of-12 shooting and a pair of 3s in the win over Mount St. 	7
	Mary's	
	On preseason watch lists for the Naismith Trophy, the Wooden Award and the Lute Olson Award, all presented to the national player of the year Playing for both teams, combined for 24 points and a game-high-tying 10 assists in the	Birthday
	Blue-White Game • Was 3 of 5 from the 3-point line • Also had a game-high three steals	Parents Washing
	Consensus five-star prospect Ranked as high as the No. 14 overall player by Rivals and ESPN and second at his posi-	Major: (develop
	tion by ESPN in the final 2021 high school rankings MaxPreps Arizona Player of the Year Averaged 24.0 points, 7.0 assists and 6.0 rebounds per game for AZ Compass Prep,	Why No Because number
	 which finished 30-2 during his senior season Connected on 48% of his shots, including 41% from 3-point range Selected for the 2021 Iverson Roundball Classic Scored a game-high 22 points and won the 3-point contest 	Favorite Devin Bo ington's Arizona
•	Named to the All-Tournament Team at GEICO Nationals	First Ariz

Game-By-Game Statistics

Opponent	Date	GS	Min	FG-A	Pct.	3FG-A	Pct.	FT-A	Pct.	Off-Def-Tot	PF	Ast	то	Blk	Stl	Pts
vs. #9/9 Duke	11/9/21	*	28	3-14	.214	0-2	.000	3-4	.750	0-1-1	2	3	0	0	1	9
ROBERT MORRIS	11/12/21	*	33	5-10	.500	0-1	.000	0-0	.000	0-3-3	2	2	2	0	1	10
MOUNT ST. MARY'S	11/16/21	*	29	7-12	.583	2-3	.667	0-0	.000	0-3-3	2	3	4	0	1	16
RV/- OHIO	11/19/21	*	37	8-15	.533	1-6	.167	3-3	1.000	2-10-12	0	5	4	1	1	20

	Career Statistics															
Year	GP-GS	Min-Avg	FG-FGA	Pct	3FG-FGA	Pct	FT-FTA	Pct	Off-Def-Tot-Avg	PF-FO	Ast	то	Blk	Stl	Pts	Avg
2021-22	4-4	127-31.8	23-51	.451	3-12	.250	6-7	.857	2-17-190-4.8	6-0	13	10	1	4	55	13.8
TOTAL	4-4	127-31.8	23-51	.451	3-12	.250	6-7	.857	2-17-190-4.8	6-0	13	10	1	4	55	13.8



BIO BLAST

y: Nov. 15

Felicia Caldwell and Tyrone gton Sr.

Community and leadership ment

. 3 ...

it was Allen Iverson's

former UK player ...

ooker, who plays for Washhometown Phoenix Suns

first ...

zona native to play for UK

DAIMION COLLINS

Freshman | Forward | 6-9 | 202 Ibs | Atlanta, Texas | Atlanta High School



У @CollinsDaimion 🛛 💿 @daimionfrmetx 🛛 👌 @daimionfrmetx 🛛 🔼 @daimionc3

2021 Points			
Pointc	-22 SEASO	N/CAREE	R HIGHS
FOILS			
Season	14, ROBERT I	MORRIS (11	/12/21)
Career	14, ROBERT I	MORRIS (11	/12/21)
Rebounds			
Season	6, ROBERT M	IORRIS (11/	12/21)
Career	6, ROBERT M	IORRIS (11/	12/21)
Field Goals			
Season	7, ROBERT M	IORRIS (11/	12/21)
Career	7, ROBERT M	IORRIS (11/	12/21)
Field Goals	Attempted		
Season	8, ROBERT M	IORRIS (11/	12/21)
Career	8, ROBERT M	IORRIS (11/	12/21)
3-Point Fiel	d Goals		
Season	-		
Career	-		
3-Point Fiel	d Goals Atten	npted	
Season	1, ROBERT M	•	12/21)
Career	1, ROBERT M	• •	
Free Throw		- (/	
Season	2, MOUNT ST	T. MARY'S (11/16/21)
	2, MOUNT ST		
	s Attempted		,,,
Season	2, MOUNT ST	T MARY'S (11/16/21)
Career	2, MOUNT ST		
Assists	2,11001110		
Season	3, ROBERT M		12/21)
Career	3, ROBERT M		
Steals	S, ROBERT IN		12/21/
Season	1 2v Jact MT	T ST MAADV	'S (11/16/21)
Career			'S (11/16/21)
Blocked Sho		1. 31. WANT	3 (11/10/21)
Season	4, ROBERT M		12/21)
	4, ROBERT M	• •	
Minutes Pla			12/21)
Season	21, ROBERT I		(10)
		NOUVID (TT	
	21 DODEDT		
Career	21, ROBERT I	MORRIS (11	
			/12/21)
MISCELLAN		2021-22	/12/21) Career
Miscellan Dunks	IEOUS		/12/21)
Miscellan Dunks Double-Figu	IEOUS Jre	2021-22 6	/12/21) CAREER 6
Miscellan Dunks Double-Figu Scoring Gan	IEOUS Jre nes	2021-22	/12/21) Career
Miscellan Dunks Double-Figu Scoring Gan Double-Figu	IEOUS ure nes ure	2021-22 6 1	/12/21) CAREER 6 1
Miscellan Dunks Double-Figu Scoring Gan Double-Figu Rebounding	IEOUS ure nes ure g Games	2021-22 6	/12/21) CAREER 6
MISCELLAN Dunks Double-Figu Scoring Gan Double-Figu Rebounding Games With	IEOUS ure nes ure g Games	2021-22 6 1 0	(12/21) CAREER 6 1 0
MISCELLAN Dunks Double-Figu Scoring Gan Double-Figu Rebounding Games With Double-Dou	iEOUS ure ure g Games n uble	2021-22 6 1	/12/21) CAREER 6 1
MISCELLAN Dunks Double-Figu Scoring Gan Double-Figu Rebounding Games With Double-Dou Games Led	iEOUS ure ure g Games n uble	2021-22 6 1 0	/12/21) CAREER 6 1 0 0
MISCELLAN Dunks Double-Figu Scoring Gan Double-Figu Rebounding Games With Double-Dou Games Led in Scoring	IEOUS Jre Jre g Games h Jble UK	2021-22 6 1 0	(12/21) CAREER 6 1 0
MISCELLAN Dunks Double-Figu Scoring Gan Double-Figu Rebounding Games With Double-Dou Games Led in Scoring Games Led	IEOUS Jire nes Jire g Games n Jible UK UK	2021-22 6 1 0 0	/12/21) CAREER 6 1 0 0 0 0
MISCELLAN Dunks Double-Figu Scoring Gan Double-Figu Rebounding Games With Double-Dou Games Led in Scoring Games Led in Rebound	IEOUS Jire nes g Games n Jible UK UK	2021-22 6 1 0	/12/21) CAREER 6 1 0 0
MISCELLAN Dunks Double-Figu Scoring Gan Double-Figu Rebounding Games With Double-Dou Games Led in Scoring Games Led in Rebound Games Led	IEOUS Jire nes g Games n Jible UK UK	2021-22 6 1 0 0 0	/12/21) CAREER 6 1 0 0 0 0 0 0 0
Miscellan Dunks Double-Figu Scoring Gan Double-Figu Rebounding Games With Double-Dou Games Led in Scoring Games Led in Rebound Games Led in Assists	IEOUS Ire g Games n uble UK UK UK UK	2021-22 6 1 0 0	/12/21) CAREER 6 1 0 0 0 0
MISCELLAN Dunks Double-Figu Scoring Gam Double-Figu Rebounding Games With Double-Dou Games Led in Rebound Games Led in Assists Games Led	IEOUS Ire g Games n uble UK UK UK UK	2021-22 6 0 0 0 0	/12/21) CAREER 6 1 0 0 0 0 0 0 0 0 0 0
MISCELLAN Dunks Double-Figu Scoring Gam Double-Figu Rebounding Games With Double-Dou Games Led in Scoring Games Led in Assists Games Led in Steals	IEOUS Ire Games Ire Games UK UK UK UK UK	2021-22 6 1 0 0 0	/12/21) CAREER 6 1 0 0 0 0 0 0 0
MISCELLAN Dunks Double-Figu Scoring Garn Double-Figu Rebounding Games With Double-Dou Games Led in Scoring Games Led in Assists Games Led in Steals Games Led	IEOUS Ire Games Ire Games UK UK UK UK UK	2021-22 6 1 0 0 0 0 0 0	/12/21) CAREER 6 1 0 0 0 0 0 0 0 0 0 0 0 0
MISCELLAN Dunks Double-Figu Scoring Garn Rebounding Games With Double-Dou Games Led in Scoring Games Led in Assists Games Led in Steals Games Led in Steals Games Led in Steals	IEOUS Ire Games Games UK UK UK UK UK	2021-22 6 0 0 0 0	/12/21) CAREER 6 1 0 0 0 0 0 0 0 0 0 0
MISCELLAN Dunks Double-Figu Scoring Gan Double-Figu Rebounding Games With Double-Dou Games Led in Scoring Games Led in Assists Games Led in Steals Games Led in Slocks Games With	IEOUS Ire Games Games UK UK UK UK UK	2021-22 6 1 0 0 0 0 0 0 0 1	/12/21) CAREER 6 1 0 0 0 0 0 1 1 1 1 1 1 1
MISCELLAN Dunks Double-Figu Scoring Gan Double-Figu Rebounding Games With Double-Dou Games Led in Scoring Games Led in Assists Games Led in Steals Games Led in Steals Games Led in Blocks Games With 3+ Assists	IEOUS Ire nes Games n UK UK UK UK UK UK	2021-22 6 1 0 0 0 0 0 0	/12/21) CAREER 6 1 0 0 0 0 0 0 0 0 0 0 0 0
MISCELLAN Dunks Double-Figu Scoring Gan Double-Figu Rebounding Games With Double-Dou Games Led in Scoring Games Led in Rebound Games Led in Assists Games Led in Steals Games Led in Steals Games Led in Blocks Games With 3+ Assists Games With	IEOUS Ire nes Games n UK UK UK UK UK UK	2021-22 6 1 0 0 0 0 0 0 0 1	/12/21) CAREER 6 1 0 0 0 0 0 0 0 1 1 1
MISCELLAN Dunks Scoring Gam Double-Figu Rebounding Games With Double-Dou Games Led in Scoring Games Led in Assists Games Led in Steals Games Led in Steals Games Led in Blocks Games With 3+ Assists Games With 3+ Blocks	IEOUS IFE Games	2021-22 6 1 0 0 0 0 0 0 0 1	/12/21) CAREER 6 1 0 0 0 0 0 1 1 1 1 1 1 1
MISCELLAN Dunks Double-Figu Scoring Gan Double-Figu Rebounding Games With Double-Dou Games Led in Scoring Games Led in Rebound Games Led in Assists Games Led in Steals Games Led in Steals Games Led in Blocks Games With 3+ Assists Games With	IEOUS IFE Games	2021-22 6 1 0 0 0 0 0 0 0 1 1	/12/21) CAREER 6 1 0 0 0 0 0 0 0 1 1 1

0

0

0

0

3+ Steals

Games With 3+ Three-Pointers

• Breakthrough game with 14 points on 7-of-8 shooting in 21 minutes vs. Robert Morris
• Scored 10 points in the final seven minutes, including four of his game-high five
dunks
 Also blocked four shots and dished out three assists

- Also blocked four shots and dished out three assists
- "He needs to play," Calipari said of the performance
- Scored 22 points and made 3 of 4 from long range in the Blue-White Game
- Consensus five-star prospect
- Ranked the No. 13 overall player in the 2021 signing class by 247Sports
- Averaged 35.2 points, 14.4 rebounds, 7.0 assists and 6.2 blocks per game for Atlanta High School his senior season
- Texas Gatorade Player of the Year
- MaxPreps Texas Player of the Year
- MaxPreps All-America First Team, Naismith All-America Third Team and Sports Illustrated All-America Third Team honors
- Named to the McDonald's All America Game, the Jordan Brand Classic roster and the Allen Iverson Roundball Classic
- Won the AAU Peach Jam title
- Top wingspan on the team at 7-foot-5 and second-best maximum vertical at 42 inches



BIO BLAST

Birthday: Oct. 28

Parents: Benjamin Jr. and Kimberly Collins

Major: Agricultural economics

Right at home in Kentucky ... Enjoys riding horses

Favorite food ... Soul food

Favorite player ...

Kevin Durant, who played for Collins' home-state school at the University of Texas

Game-By-Game Statistics

Opponent	Date	GS	Min	FG-A	Pct.	3FG-A	Pct.	FT-A	Pct.	Off-Def-Tot	PF	Ast	то	Blk	Stl	Pts
vs. #9/9 Duke	11/9/21		2	0-0	.000	0-0	.000	0-0	.000	0-0-0	1	0	1	0	0	0
ROBERT MORRIS	11/12/21		21	7-8	.875	0-1	.000	0-0	.000	2-4-6	1	3	3	4	1	14
MOUNT ST. MARY'S	11/16/21		15	0-2	.000	0-0	.000	2-2	1.000	0-2-2	2	0	0	1	1	2
RV/- OHIO	11/19/21		7	1-1	1.000	0-0	.000	0-0	.000	0-0-0	3	0	0	0	0	2

	Career Statistics															
Year	GP-GS	Min-Avg	FG-FGA	Pct	3FG-FGA	Pct	FT-FTA	Pct	Off-Def-Tot-Avg	PF-FO	Ast	то	Blk	Stl	Pts	Avg
2021-22	4-0	44-11.0	8-11	.727	0-1	.000	2-2	1.000	2-6-8-2.0	7-0	3	4	5	2	18	4.5
TOTAL	4-0	44-11.0	8-11	.727	0-1	.000	2-2	1.000	2-6-8-2.0	7-0	3	4	5	2	18	4.5

DAVION MINTZ

Graduate Guard 6-3 195 lbs Charlotte, N.C. Creighton University

points

in a season-high 27 minutes in the win vs. Ohio

Was one of three of three team captains

SEC Tournament

43 3s

• Led UK in assists with 77 dimes and a 3.1 average

Appeared in 97 career games with 79 starts at Creighton

Big East in assist-to-turnover ratio in league play only

3.0 rebounds in 28.8 minutes per game

💆 @deemintzl 🛛 💿 @davion

2021	-22 SEASON/CAREER HIGHS*
Points	
Season	13, ROBERT MORRIS (11/12/21)
Career	21, 2x, last FLORIDA (2/27/21)
Rebounds	
Season	8, OHIO (11/19/21)
Career	9, VILLANOVA (2/24/18)
Field Goals	
Season	4, 2x, last OHIO (11/19/21)
Career	8, MARQUETTE (1/9/19)
Field Goals	Attempted
Season	7, 2x, last OHIO (11/19/21)
Career	14, 3x, last, FLORIDA (2/27/21)
3-Point Fie	ld Goals
Season	4, ROBERT MORRIS (11/12/21)
Career	6, SOUTH CAROLINA (3/6/21)
3-Point Fie	ld Goals Attempted
Season	5, ROBERT MORRIS (11/12/21)
Career	11, SOUTH CAROLINA (3/6/21)
Free Throw	/5
Season	4, OHIO (11/19/21)
Career	7, MARQUETTE (1/21/17)
Free Throw	vs Attempted
Season	5, OHIO (11/19/21)
Career	10, vs. UCLA (11/20/17)
Assists	
Season	3, OHIO (11/19/21)
Career	8, 3x, last vs. Mississippi St. (3/11/21)
Steals	
Season	1, OHIO (11/19/21)
Career	6, at Marquette (3/3/19)
Blocked Sh	ots
Season	-
Career	2, vs. Loyola Chicago (3/19/19)
Minutes Pl	ayed
Season	27, OHIO (11/19/21)
Career	45, at Villanova (2/6/19)

MISCELLANEOUS	2021-22	CAREER'
Dunks	0	12
Double-Figure		
Scoring Games	2	43
Double-Figure		
Rebounding Games	0	0
Games With		
Double-Double	0	0
Games Led UK		
n Scoring	0	10
Games Led UK		
n Rebounding	0	4
Games Led UK		
n Assists	0	29
Games Led UK		
n Steals	1	25
Games Led UK		
n Blocks	0	7
Games With		
3+ Assists	1	53
Games With		
8+ Blocks	0	0
Games With		
8+ Steals	0	4
Games With		
8+ Three-Pointers	1	15

	Career Statistics															
Year	GP-GS	Min-Avg	FG-FGA	Pct	3FG-FGA	Pct	FT-FTA	Pct	Off-Def-Tot-Avg	PF-FO	Ast	то	Blk	Stl	Pts	Avg
2016-17	29-12	354-12.2	30-78	.385	9-25	.360	26-33	.788	1-31-32-1.1	35-0	52	34	4	15	95	3.3
2017-18	33-32	696-21.1	61-151	.404	19-54	.352	60-82	.732	8-96-104.32	44-1	102	36	3	14	201	6.1
2018-19	35-35	1009-28.8	119-286	.416	43-124	.347	60-83	.723	18-87-105-3.0	70-0	105	76	4	40	341	9.7
2020-21	25-21	769-30.8	96-242	.397	56-148	.378	40-61	.656	19-60-79-3.2	49-1	77	47	5	25	288	11.5
2021-22	4-0	85-21.3	10-22	.455	5-11	.455	5-7	.714	4-11-15-3.8	5-0	6	3	0	1	30	7.5
TOTAL	126-100	2913-23.1	316-779	.406	132-362	.365	191-266	.718	50-285-335-2.7	203-2	342	196	16	95	955	7.6



BIO BLAST

Birthday: June 30

Parents: Sean and Sandy Mintz

Major: Graduate degree in kinesiology and health promotion

Why No. 10 ...

Because it means complete and is one of his favorite numbers

Sweet tooth ... Has to have dessert every day

What's playing pregame ...

Listens to Eric Thomas, a hip-hop motivational preacher, R&B, gospel

rebounds and a team-high 3.1 assists per game • Led the Big East and ranked 15th nationally in assist-to-turnover ratio and also led the

Best all-around game of the young season with 12 points, eight rebounds and three assists

Wildcats' leading scorer, most consistent player during the 2020-21 season, his first at UK
First player to return to UK after leading the team in scoring average the previous season since Randolph Morris led the 2005-06 squad and came back for the 2006-07 year

• Also led Kentucky with 56 3-pointers, including 29 of 64 over the last eight games

 Scored in double figures in six straight games to close the season, averaging 16.7 points per game during the stretch with a combined 24 3-pointers

 Dished out 23 assists over the final three games in a more prominent role at point guard, including a career-high-tying eight at Ole Miss and vs. Mississippi State in the

• In 2018-19, started all 35 games in the backcourt, averaging 9.7 points, 3.0 assists and

• Ranked second on the team with 40 steals, third with 60 free throws and fourth with

• As a sophomore, started all but one game at point guard and averaged 6.1 points, 3.2

• Poured in a career-high 21 points and made 5 of 8 trifectas vs. No. 21 Marquette

• Graduate transfer who redshirted for Creighton's 2019-20 Big East championship team

that finished 24-7 after battling ankle injuries throughout the season

• Caught fire in the second half vs. Robert Morris with four 3-pointers to finish with 13

• Team's leading scorer -- by a point -- with 288 points and an 11.5 average

Game-By-Game Statistics

Op	oponent	Date	GS	Min	FG-A	Pct.	3FG-A	Pct.	FT-A	Pct.	Off-Def-Tot	PF	Ast	то	Blk	Stl	Pts
VS.	. #9/9 Duke	11/9/21		21	2-7	.286	1-3	.333	0-0	.000	0-1-1	3	0	0	0	0	5
RC	BERT MORRIS	11/12/21		20	4-5	.800	4-5	.800	1-2	.500	0-4-4	0	2	1	0	0	13
M	OUNT ST. MARY'S	11/16/21		17	0-3	.000	0-1	.000	0-0	.000	1-1-2	2	1	2	0	0	0
RV	//- OHIO	11/19/21		27	4-7	.571	0-2	.000	4-5	.800	3-5-8	0	3	0	0	1	12



DONTAIE ALLEN

Games With 3+ Three-Pointers

0

3

RS-Sophomore | Guard | 6-6 | 205 lbs | Falmouth, Ky, | Pendleton County High School

		, 01203		i, ity. i t			courn	5,118	ii Seri	001					KE	NTUCKY			
🥑 @DontaieAller	n11	0	adontaiea	len11		M	onto	ieall	enl						-	2			
∂ @dontaiealler			adontaie_a													11	ţ.		
					lar	son do	but wit	h tura 2	naintar		iaht nai	nto in th			1	9 .	3		
2021-22 SEASON/CAP	REER	HIGHS	 Made his 20 vs. Robert N 	0	Idr-Sed	ison de	but wit	n two 3-	-pointer	s and ei	ignt poi	nts in tr	ie win		8		3		
Points Season 8, ROBERT MORRIS	(11/1)	2/21)	 In his first set 		e floor	⁻ in a Ke	entuckv	uniform	n in 2020	0-21. be	ecame a	spark o	off the		8	A.			
Career 23, 2x, last vs. Missis															-	1			
Rebounds	- 111	<u>- (-/ / / /</u>	Two mo	st memoral	ble pei	rformar	nces car	me vs. N	/ississip	pi State	, combi	ining to	score						
Season 1, 2x, last OHIO (11/	/19/21	L)		s on 16-of-											~		-		
Career 6, ALABAMA (1/12/	21)			n the first g					Wildcat	s to a d	ouble-d	igit con	ne-						
Field Goals				hind win in											-		Gay		
Season 3, ROBERT MORRIS Career 8, 2x, last vs. Mississ				er scoring a					•						E.		3		
Field Goals Attempted	siphi 2	<u>l. (5/11/21)</u>		career-hig				8-0f-15	shootin	g with s	ых 3-ро	inters ir	n the						_
Season 5, ROBERT MORRIS	(11/1)	2/21)	Named	Tournamer				an 1 aft	or ho or	aiovod	one of t	ha all ti	mo		BIO	BLA	ST		
Career 15, vs. Mississippi St				rough perfo															
3-Point Field Goals				to fuel a nir							<u>.</u>	•		Birthday	Nov.	5			
Season 2, ROBERT MORRIS				ed just one									utes	Parents:	∆nril a	ind To	ny Thi	omas	
Career 7, at Mississippi Stat	te (1/2	2/21)		the sixth fr			-		-					i urento.	7 prin c		iy i i i	onnas	
3-Point Field Goals Attempted	111/1-	2/21)	Redshirted h										0	Major:	Commu	nicati	on		
Season 4, ROBERT MORRIS Career 13, vs. Mississippi St			high school s	season, lim	iting h	is final	year to	just 13	games			-							
Free Throws		/11/21/	Became the	first in-stat	e signe	ee for K	entuck	y since 2	2013					Most pri His shoe			on		
Season -			18th player																
Career 4, VANDERBILT (1/5	5/21)		Concluded h	-			-					ory		Why No					
Free Throws Attempted			Averaged 42						-	senior s	eason			Because No. 1, tv		favori	te nu	mber,	
Season -	(04)		Dropped									_		110. 1, 10	nee				
Career 4, VANDERBILT (1/5	5/21)		 Averaged 31 Shot 59. 								r seasoi	n		Favorite					
Assists Season 1, 2x, last MT. ST. M	ΙΔΡΥ'ς	(11/16/21)									high ha	nd widt	h of	The one				should	er
JCd3011 1, 2A, 103C 1011. J1. 101				iu name, n	iciuuiii		J.J-IIICII	wingsp	an anu a	a teani-	ingii na		11 01	sitting or	i a bas	ketbai			
Career 2, 2x, last at Alabam	1a (1/2	(6/21)	11 5 inches																
Career 2, 2x, last at Alabam Steals	1a (1/2	26/21)	11.5 inches																
	1a (1/2	26/21)	_ 11.5 inches																
Steals							Ga	ıme-E	By-Ga	me S	tatis	tics							
Steals Season - Career 2, 3x, last vs. Mississ Blocked Shots	sippi S	t. (3/11/21)					Ga	ıme-B	By-Ga	me S	tatis	tics							
Steals Season - Career 2, 3x, last vs. Mississ Blocked Shots Season 2, ROBERT MORRIS	sippi S (11/12	t. (3/11/21) 2/21)		Date	GS	Min							Off-De	ef-Tot PF	Ast	то	Blk	Stl	Pts
Steals Season - Career 2, 3x, last vs. Mississ Blocked Shots Season 2, ROBERT MORRIS Career 2, ROBERT MORRIS	sippi S (11/12	t. (3/11/21) 2/21)	Opponent	Date	GS	Min	FG-A	Pct.	3FG-A	me S Pct.	tatis _{FT-A}	tics Pct.	Off-De	ef-Tot PF	Ast	то	Blk	Stl	Pts
Steals Season - Career 2, 3x, last vs. Mississ Blocked Shots Season 2, ROBERT MORRIS Career 2, ROBERT MORRIS Minutes Played	sippi S (11/12 (11/12	t. (3/11/21) 2/21) 2/21)	Opponent vs. #9/9 Duke	11/9/21			FG-A DNP -	Pct. Coach's	3FG-A Decision	Pct.	FT-A	Pct.							
Steals Season - Career 2, 3x, last vs. Mississ Blocked Shots Season 2, ROBERT MORRIS Career 2, ROBERT MORRIS	sippi S (11/12 (11/12 S (11/22	t. (3/11/21) 2/21) 2/21) 12/21)	Opponent vs. #9/9 Duke ROBERT MORRIS	11/9/21 11/12/21	L	10	FG-A DNP - 3-5	Pct. Coach's	3FG-A Decision 2-4	Pct.	FT-A	Pct.	0-1-1	0	1	0	2	0	8
Steals Season - Career 2, 3x, last vs. Mississ Blocked Shots Season 2, ROBERT MORRIS Career 2, ROBERT MORRIS Minutes Played Season 10, ROBERT MORRIS	sippi S (11/12 (11/12 S (11/22	t. (3/11/21) 2/21) 2/21) 12/21)	Opponent vs. #9/9 Duke ROBERT MORRIS MOUNT ST. MARY	11/9/21 11/12/21 "S 11/16/21	L L		FG-A DNP -	Pct. Coach's .600 .333	3FG-A Decision	Pct.	FT-A	Pct.							
Steals Season - Career 2, 3x, last vs. Mississ Blocked Shots Season 2, ROBERT MORRIS Career 2, ROBERT MORRIS Minutes Played Season 10, ROBERT MORRIS	sippi S (11/1; (11/1; S (11/; BILT (;	t. (3/11/21) 2/21) 2/21) 12/21)	Opponent vs. #9/9 Duke ROBERT MORRIS	11/9/21 11/12/21	L L	10 9	FG-A DNP - 3-5 1-3	Pct. Coach's	3FG-A Decision 2-4 0-1	Pct.	FT-A	Pct.	0-1-1 0-0-0	0	1	0	2	0	8 2
Steals Season - Career 2, 3x, last vs. Mississ Blocked Shots Season 2, ROBERT MORRIS Career 2, ROBERT MORRIS Minutes Played Season 10, ROBERT MORRIS Career 32, 2x, last VANDER MiscelLaneous 2021- Dunks 0	sippi S (11/1; (11/1; S (11/; BILT (;	t. (3/11/21) 2/21) 2/21) 12/21) 1/5/21)	Opponent vs. #9/9 Duke ROBERT MORRIS MOUNT ST. MARY	11/9/21 11/12/21 "S 11/16/21	L L	10 9	FG-A DNP - 3-5 1-3	Pct. Coach's .600 .333	3FG-A Decision 2-4 0-1	Pct.	FT-A	Pct.	0-1-1 0-0-0	0	1	0	2	0	8
Steals Season - Career 2, 3x, last vs. Mississ Blocked Shots Season 2, ROBERT MORRIS Career 2, ROBERT MORRIS Minutes Played Season 10, ROBERT MORRIS Career 32, 2x, last VANDER MiscelLANEOUS 2021- Dunks 0 Double-Figure	sippi S (11/1; (11/1; S (11/; BILT (;	t. (3/11/21) 2/21) 12/21) 12/21) 1/5/21) CAREER 1	Opponent vs. #9/9 Duke ROBERT MORRIS MOUNT ST. MARY	11/9/21 11/12/21 "S 11/16/21	L L	10 9	FG-A DNP - 3-5 1-3	Pct. Coach's .600 .333	3FG-A Decision 2-4 0-1	Pct.	FT-A	Pct.	0-1-1 0-0-0	0	1	0	2	0	8 2
Steals Season - Career 2, 3x, last vs. Mississ Blocked Shots - Season 2, ROBERT MORRIS Career 2, ROBERT MORRIS Minutes Played - Season 10, ROBERT MORRIS Career 32, 2x, last VANDER MiscelLANEOUS 2021- Dunks 0 Double-Figure - Scoring Games 0	sippi S (11/1; (11/1; S (11/; BILT (;	t. (3/11/21) 2/21) 2/21) 12/21) 1/5/21) CAREER	Opponent vs. #9/9 Duke ROBERT MORRIS MOUNT ST. MARY	11/9/21 11/12/21 "S 11/16/21	L L	10 9	FG-A DNP - 3-5 1-3	Pct. Coach's .600 .333	3FG-A Decision 2-4 0-1	Pct.	FT-A	Pct.	0-1-1 0-0-0	0	1	0	2	0	8 2
Steals Season - Career 2, 3x, last vs. Mississ Blocked Shots - Season 2, ROBERT MORRIS Career 2, ROBERT MORRIS Minutes Played - Season 10, ROBERT MORRIS Career 32, 2x, last VANDER MiscelLANEOUS 2021- Dunks 0 Double-Figure - Scoring Games 0 Double-Figure -	sippi S (11/1; (11/1; S (11/; BILT (;	t. (3/11/21) 2/21) 12/21) 1/5/21) Career 1 4	Opponent vs. #9/9 Duke ROBERT MORRIS MOUNT ST. MARY	11/9/21 11/12/21 "S 11/16/21	L L	10 9	FG-A DNP - 3-5 1-3	Pct. Coach's .600 .333	3FG-A Decision 2-4 0-1	Pct.	FT-A	Pct.	0-1-1 0-0-0	0	1	0	2	0	8 2
Steals Season - Career 2, 3x, last vs. Mississ Blocked Shots Season 2, ROBERT MORRIS Career 2, ROBERT MORRIS Minutes Played Season 10, ROBERT MORRIS Career 32, 2x, last VANDER Miscellaneous 2021- Dunks 0 Double-Figure Scoring Games 0 Double-Figure Rebounding Games 0	sippi S (11/1; (11/1; S (11/; BILT (;	t. (3/11/21) 2/21) 12/21) 12/21) 1/5/21) CAREER 1	Opponent vs. #9/9 Duke ROBERT MORRIS MOUNT ST. MARY	11/9/21 11/12/21 "S 11/16/21	L L	10 9	FG-A DNP - 3-5 1-3	Pct. Coach's .600 .333	3FG-A Decision 2-4 0-1	Pct.	FT-A	Pct.	0-1-1 0-0-0	0	1	0	2	0	8 2
Steals Season - Career 2, 3x, last vs. Mississ Blocked Shots - Season 2, ROBERT MORRIS Career 2, ROBERT MORRIS Minutes Played - Season 10, ROBERT MORRIS Career 32, 2x, last VANDER MiscelLANEOUS 2021- Dunks 0 Double-Figure - Scoring Games 0 Double-Figure -	sippi S (11/1; (11/1; S (11/; BILT (;	t. (3/11/21) 2/21) 12/21) 1/5/21) Career 1 4	Opponent vs. #9/9 Duke ROBERT MORRIS MOUNT ST. MARY	11/9/21 11/12/21 "S 11/16/21	L L	10 9	FG-A DNP - 3-5 1-3	Pct. Coach's .600 .333	3FG-A Decision 2-4 0-1	Pct.	FT-A	Pct.	0-1-1 0-0-0	0	1	0	2	0	8 2
Steals Season - Career 2, 3x, last vs. Mississ Blocked Shots - Season 2, ROBERT MORRIS Career 2, ROBERT MORRIS Career 2, ROBERT MORRIS Minutes Played - Season 10, ROBERT MORRIS Career 32, 2x, last VANDER MiscelLANEOUS 2021- Dunks 0 Double-Figure - Rebounding Games 0 Games With -	sippi S (11/1; (11/1; S (11/; BILT (;	t. (3/11/21) 2/21) 2/21) 12/21) 1/5/21) Career 1 4 0	Opponent vs. #9/9 Duke ROBERT MORRIS MOUNT ST. MARY	11/9/21 11/12/21 "S 11/16/21	L L	10 9	FG-A DNP - 3-5 1-3	Pct. Coach's .600 .333	3FG-A Decision 2-4 0-1	Pct.	FT-A	Pct.	0-1-1 0-0-0	0	1	0	2	0	8
Steals Season - Career 2, 3x, last vs. Mississ Blocked Shots - Season 2, ROBERT MORRIS Career 2, ROBERT MORRIS Career 2, ROBERT MORRIS Minutes Played Season 10, ROBERT MORRIS Career 32, 2x, last VANDER MiscelLaneous 2021- Dunks 0 Double-Figure - Scoring Games 0 Double-Figure - Rebounding Games 0 Games With - Double-Double 0 Games Led UK - in Scoring 0	sippi S (11/1; (11/1; S (11/; BILT (;	t. (3/11/21) 2/21) 2/21) 12/21) 1/5/21) Career 1 4 0	Opponent vs. #9/9 Duke ROBERT MORRIS MOUNT ST. MARY	11/9/21 11/12/21 "S 11/16/21	L L	10 9	FG-A DNP - 3-5 1-3	Pct. Coach's .600 .333	3FG-A Decision 2-4 0-1	Pct.	FT-A	Pct.	0-1-1 0-0-0	0	1	0	2	0	8
Steals Season - Career 2, 3x, last vs. Mississ Blocked Shots Season Season 2, ROBERT MORRIS Career 2, ROBERT MORRIS Career 2, ROBERT MORRIS Minutes Played Season 10, ROBERT MORRIS Career 32, 2x, last VANDER MiscelLANEOUS 2021- Dunks 0 Double-Figure Scoring Games Scoring Games 0 Games With 0 Double-Double 0 Games Led UK 0 Games Led UK 0	sippi S (11/1; (11/1; S (11/; BILT (;	t. (3/11/21) 2/21) 12/21) 1/5/21) CAREER 1 4 0 0 0 3	Opponent vs. #9/9 Duke ROBERT MORRIS MOUNT ST. MARY	11/9/21 11/12/21 "S 11/16/21	L L	10 9	FG-A DNP - 3-5 1-3	Pct. Coach's .600 .333	3FG-A Decision 2-4 0-1	Pct.	FT-A	Pct.	0-1-1 0-0-0	0	1	0	2	0	8 2
Steals Season - Career 2, 3x, last vs. Mississ Blocked Shots Season Season 2, ROBERT MORRIS Career 2, ROBERT MORRIS Career 2, ROBERT MORRIS Minutes Played Season 10, ROBERT MORRIS Career 32, 2x, last VANDER MiscelLANEOUS 2021- Dunks 0 Double-Figure Scoring Games Rebounding Games 0 Games With 0 Double-Double 0 Games Led UK 0 Games Led UK 0 In Rebounding 0	sippi S (11/1; (11/1; S (11/; BILT (;	t. (3/11/21) 2/21) 2/21) 12/21) 1/5/21) CAREER 1 4 0 0	Opponent vs. #9/9 Duke ROBERT MORRIS MOUNT ST. MARY	11/9/21 11/12/21 "S 11/16/21	L L	10 9	FG-A DNP - 3-5 1-3	Pct. Coach's .600 .333	3FG-A Decision 2-4 0-1	Pct.	FT-A	Pct.	0-1-1 0-0-0	0	1	0	2	0	8
Steals Season - Career 2, 3x, last vs. Mississ Blocked Shots - Season 2, ROBERT MORRIS Career 2, ROBERT MORRIS Career 2, ROBERT MORRIS Career 2, ROBERT MORRIS Career 32, 2x, last VANDER Season 10, ROBERT MORRIS Career 32, 2x, last VANDER Dunks 0 Double-Figure 2021- Scoring Games 0 Double-Figure 0 Rebounding Games 0 Games With 0 Double-Double 0 Games Led UK 0 Games Led UK 0 Games Led UK 0 Games Led UK 0	sippi S (11/1; (11/1; S (11/; BILT (;	t. (3/11/21) 2/21) 2/21) 12/21) 1/5/21) CAREER 1 4 0 0 0 3 1	Opponent vs. #9/9 Duke ROBERT MORRIS MOUNT ST. MARY	11/9/21 11/12/21 "S 11/16/21	L L	10 9	FG-A DNP - 3-5 1-3	Pct. Coach's .600 .333	3FG-A Decision 2-4 0-1	Pct.	FT-A	Pct.	0-1-1 0-0-0	0	1	0	2	0	8 2
Steals Season - Career 2, 3x, last vs. Mississ Blocked Shots - Season 2, ROBERT MORRIS Career 2, ROBERT MORRIS Career 2, ROBERT MORRIS Minutes Played - Season 10, ROBERT MORRIS Career 32, 2x, last VANDER MiscelLANEOUS 2021- Dunks 0 Double-Figure - Rebounding Games 0 Games With - Double-Double 0 Games Led UK - in Scoring 0 Games Led UK - in Rebounding 0 Games Led UK - in Assists 0	sippi S (11/1; (11/1; S (11/; BILT (;	t. (3/11/21) 2/21) 12/21) 1/5/21) CAREER 1 4 0 0 0 3	Opponent vs. #9/9 Duke ROBERT MORRIS MOUNT ST. MARY	11/9/21 11/12/21 "S 11/16/21	L L	10 9	FG-A DNP - 3-5 1-3	Pct. Coach's .600 .333	3FG-A Decision 2-4 0-1	Pct.	FT-A	Pct.	0-1-1 0-0-0	0	1	0	2	0	8 2
Steals Season - Career 2, 3x, last vs. Mississ Blocked Shots - Season 2, ROBERT MORRIS Career 2, ROBERT MORRIS Career 2, ROBERT MORRIS Career 2, ROBERT MORRIS Career 32, 2x, last VANDER Season 10, ROBERT MORRIS Career 32, 2x, last VANDER Dunks 0 Double-Figure 2021- Scoring Games 0 Double-Figure 0 Rebounding Games 0 Games With 0 Double-Double 0 Games Led UK 0 Games Led UK 0 Games Led UK 0 Games Led UK 0	sippi S (11/1; (11/1; S (11/; BILT (;	t. (3/11/21) 2/21) 2/21) 12/21) 1/5/21) CAREER 1 4 0 0 0 3 1	Opponent vs. #9/9 Duke ROBERT MORRIS MOUNT ST. MARY	11/9/21 11/12/21 "S 11/16/21	L L	10 9	FG-A DNP - 3-5 1-3	Pct. Coach's .600 .333	3FG-A Decision 2-4 0-1	Pct.	FT-A	Pct.	0-1-1 0-0-0	0	1	0	2	0	8 2
Steals Season - Career 2, 3x, last vs. Mississ Blocked Shots - Season 2, ROBERT MORRIS Career 2, ROBERT MORRIS Career 2, ROBERT MORRIS Minutes Played - Season 10, ROBERT MORRIS Career 32, 2x, last VANDER MiscelLANEOUS 2021- Dunks 0 Double-Figure - Rebounding Games 0 Games With - Double-Double 0 Games Led UK - in Rebounding 0 Games Led UK - in Assists 0 Games Led UK -	sippi S (11/1; (11/1; S (11/; BILT (;	t. (3/11/21) 2/21) 2/21) 12/21) 1/5/21) CAREER 1 4 0 0 3 1 1 0	Opponent vs. #9/9 Duke ROBERT MORRIS MOUNT ST. MARY	11/9/21 11/12/21 "S 11/16/21	L L	10 9	FG-A DNP - 3-5 1-3	Pct. Coach's .600 .333	3FG-A Decision 2-4 0-1	Pct.	FT-A	Pct.	0-1-1 0-0-0	0	1	0	2	0	8
Steals Season - Career 2, 3x, last vs. Mississ Blocked Shots - Season 2, ROBERT MORRIS Career 2, ROBERT MORRIS Career 2, ROBERT MORRIS Minutes Played - Season 10, ROBERT MORRIS Career 32, 2x, last VANDER Miscellaneous 2021- Dunks 0 Double-Figure - Scoring Games 0 Double-Figure - Rebounding Games 0 Games Led UK - in Rebounding 0 Games Led UK - in Assists 0	sippi S (11/1; (11/1; S (11/; BILT (;	t. (3/11/21) 2/21) 2/21) 12/21) 1/5/21) CAREER 1 4 0 0 3 1 1 0	Opponent vs. #9/9 Duke ROBERT MORRIS MOUNT ST. MARY	11/9/21 11/12/21 "S 11/16/21	L L	10 9	FG-A DNP - 3-5 1-3	Pct. Coach's .600 .333	3FG-A Decision 2-4 0-1	Pct.	FT-A	Pct.	0-1-1 0-0-0	0	1	0	2	0	8 2
Steals Season - Career 2, 3x, last vs. Mississ Blocked Shots Season Season 2, ROBERT MORRIS Career 2, ROBERT MORRIS Career 2, ROBERT MORRIS Minutes Played Season Season 10, ROBERT MORRIS Career 32, 2x, last VANDER MiscelLaneous 2021- Dunks 0 Double-Figure Scoring Games Scoring Games 0 Double-Figure Rebounding Games Games With 0 Double-Double 0 Games Led UK in Scoring in Assists 0 Games Led UK in Assists in Steals 0 Games Led UK in Blocks in Blocks 0	sippi S (11/1; (11/1; S (11/; BILT (;	t. (3/11/21) 2/21) 2/21) 12/21) 1/5/21) CAREER 1 4 0 0 3 1 0 4 1	Opponent vs. #9/9 Duke ROBERT MORRIS MOUNT ST. MARY	11/9/21 11/12/21 "S 11/16/21	L L	10 9	FG-A DNP - 3-5 1-3	Pct. Coach's .600 .333	3FG-A Decision 2-4 0-1	Pct.	FT-A	Pct.	0-1-1 0-0-0	0	1	0	2	0	8
Steals Season - Career 2, 3x, last vs. Mississ Blocked Shots Season 2, ROBERT MORRIS Season 2, ROBERT MORRIS Career 2, ROBERT MORRIS Career 2, ROBERT MORRIS Minutes Played Season 10, ROBERT MORRIS Career 32, 2x, last VANDER MiscelLANEOUS 2021- Dunks 0 Double-Figure Secoring Games Rebounding Games 0 Games With 0 Double-Fouring 0 Games Led UK 0 in Rebounding 0 Games Led UK 0 Games With 0 <	sippi S (11/1; (11/1; S (11/; BILT (;	t. (3/11/21) 2/21) 2/21) 12/21) 1/5/21) CAREER 1 4 0 0 3 1 0 4	Opponent vs. #9/9 Duke ROBERT MORRIS MOUNT ST. MARY	11/9/21 11/12/21 "S 11/16/21	L L	10 9	FG-A DNP - 3-5 1-3	Pct. Coach's .600 .333	3FG-A Decision 2-4 0-1	Pct.	FT-A	Pct.	0-1-1 0-0-0	0	1	0	2	0	8
Steals Season - Career 2, 3x, last vs. Mississ Blocked Shots Season 2, ROBERT MORRIS Season 2, ROBERT MORRIS Career 2, ROBERT MORRIS Career 2, ROBERT MORRIS Career 32, 2x, last VANDER MiscelLANEOUS 2021- Dunks 0 Double-Figure Rebounding Games Scoring Games 0 Double-Figure Rebounding Games Rebounding Games 0 Games Led UK in Scoring in Scoring 0 Games Led UK in Assists 0 Games Led UK in Assists 0 Games Led UK in Steals 0 Games Led UK in Blocks 0 Games With 3+ Assists 0 Games With	sippi S (11/1; (11/1; S (11/; BILT (;	t. (3/11/21) 2/21) 2/21) 12/21) 1/5/21) CAREER 1 4 0 0 3 1 0 4 1 0 4 1 0	Opponent vs. #9/9 Duke ROBERT MORRIS MOUNT ST. MARY	11/9/21 11/12/21 "S 11/16/21	L L	10 9	FG-A DNP - 3-5 1-3	Pct. Coach's .600 .333	3FG-A Decision 2-4 0-1	Pct.	FT-A	Pct.	0-1-1 0-0-0	0	1	0	2	0	8 2
Steals Season - Career 2, 3x, last vs. Mississ Blocked Shots Season 2, ROBERT MORRIS Season 2, ROBERT MORRIS Career 2, ROBERT MORRIS Career 2, ROBERT MORRIS Minutes Played Season 10, ROBERT MORRIS Career 32, 2x, last VANDER MiscelLANEOUS 2021- Dunks 0 Double-Figure Secoring Games Rebounding Games 0 Games With 0 Double-Fourle 0 Games Led UK in Rebounding in Assists 0 Games Led UK in Assists in Steals 0 Games Led UK in Steals in Steals 0 Games Led UK in Steals in Steals 0 Games Led UK in Steals in Steals 0 Games Led UK in Blocks in Blocks 0 Games With 3+ Assists <th>sippi S (11/1; (11/1; S (11/; BILT (;</th> <td>t. (3/11/21) 2/21) 2/21) 12/21) 1/5/21) CAREER 1 4 0 0 3 1 0 4 1</td> <td>Opponent vs. #9/9 Duke ROBERT MORRIS MOUNT ST. MARY</td> <td>11/9/21 11/12/21 "S 11/16/21</td> <td>L L</td> <td>10 9</td> <td>FG-A DNP - 3-5 1-3</td> <td>Pct. Coach's .600 .333</td> <td>3FG-A Decision 2-4 0-1</td> <td>Pct.</td> <td>FT-A</td> <td>Pct.</td> <td>0-1-1 0-0-0</td> <td>0</td> <td>1</td> <td>0</td> <td>2</td> <td>0</td> <td>8</td>	sippi S (11/1; (11/1; S (11/; BILT (;	t. (3/11/21) 2/21) 2/21) 12/21) 1/5/21) CAREER 1 4 0 0 3 1 0 4 1	Opponent vs. #9/9 Duke ROBERT MORRIS MOUNT ST. MARY	11/9/21 11/12/21 "S 11/16/21	L L	10 9	FG-A DNP - 3-5 1-3	Pct. Coach's .600 .333	3FG-A Decision 2-4 0-1	Pct.	FT-A	Pct.	0-1-1 0-0-0	0	1	0	2	0	8

							Career	Statis	tics							
Year	GP-GS	Min-Avg	FG-FGA	Pct	3FG-FGA	Pct	FT-FTA	Pct	Off-Def-Tot-Avg	PF-FO	Ast	то	Blk	Stl	Pts	Avg
2020-21	22-1	309-14.0	39-100	.390	31-78	.397	9-14	.643	5-29-34-1.5	16-0	6	17	6	8	118	5.4
2021-22	3-0	25-8.3	5-9	.556	3-6	.500	0-0	.000	0-2-2-0.7	1-0	2	0	2	0	13	4.3
TOTAL	25-1	344-13.8	44-109	.404	34-84	.405	9-14	.643	5-31-36-1.4	17-0	8	17	8	8	131	5.2

KEION BROOKS JR.

Junior Forward 6-7 210 lbs Fort Wayne, Ind. La Lumiere School

@KeionB_12 🞯 @keionb .

2021-22 SEASON/CAREER HIGHS Points Season 22, OHIO (11/19/21) Career 23, TENNESSEE (2/6/21) Rebounds 8, OHIO (11/19/21) Season Career 14, at Tennessee (2/20/21) Field Goals 9, OHIO (11/19/21) Season Career 9, OHIO (11/19/21) **Field Goals Attempted** 18, OHIO (11/19/21) Season Career 18, OHIO (11/19/21) **3-Point Field Goals** 1, 2x, last ROBERT MORRIS (11/12/21) Season Career 2, 2x, last at Missouri (2/3/21) 3-Point Field Goals Attempted 4, ROBERT MORRIS (11/12/21) Season 4, 3x, last ROBERT MORRIS (11/12/21) Career Free Throws 4, OHIO (11/19/21) Season 7, TENNESSEE (2/6/21) Career Free Throws Attempted 4, OHIO (11/19/21) Season Career 8, TENNESSEE (2/6/21) Assists 1, MOUNT ST. MARY'S (11/16/21) Season 5, at Vanderbilt (2/17/21) Career Steals Season 2, 4x, last AUBURN (2/13/21) Career Blocked Shots 1, 3x, last OHIO (11/19/21) Season Career 4, at Vanderbilt (2/17/21) **Minutes Played** 37, OHIO (11/19/21) Season Career 37, OHIO (11/19/21) MISCELLANEOUS 2021-22 CAREER Dunks 2 22 Double-Figure Scoring Games 3 19 Double-Figure Rebounding Games 0 2 Games With Double-Double 0 2 Games Led UK in Scoring 3 1 Games Led UK in Rebounding 0 9 Games Led UK in Assists 0 3 Games Led UK in Steals 0 2 Games Led UK in Blocks 1 7 Games With 3+ Assists 0 4

Games With 3+ Blocks

Games With 3+ Steals

Games With 3+ Three-Pointers 0

0

0

1

0

0

	aswy	ggy_i	key							
 Averaged 12 "Way better Key leader of Despite mis tributor as a Totaled (10.3) a Scored 10 poin Career of bounds Became 10 rebo Major in four ass Played in all Played a his fifth Emerge and sev 	er-high nine : ht games in d II-SEC Seconce cason watch I object of the way more sk in the team a sing the first is sophomore career highs in double figures to and career the third pla unds off the mpact with 1 sists at Florid 31 games wit a then-careeu double-figure das a spark i en rebounds s, igniting ga	shots en louble-fig d Team p list for the e year h four to cilled," Jo nd one c nine gar in virtua (6.8) pe ures in 1 r-high 14 bench 2 points a on just ith six sta r-high 27 re scorin in the ga vs. the F me-char	route to 2 gure scorin ick by the le Naismith tal 3-point of three can nes in 202 ally every i r game, th 1 of 16 gan rebounds e vs. No. 1 puble-dou he John Ca a, team-hig t two days arts and fi 7 minutes i g game of Razorback nging runs	2 points g league's n Trophy, ers in that i said of tains du 0-21 wit major state latter of mes play in the u 1/10 Ter- ble lipari erative of practive doubl n the 18 the sease sanasa an s and eig in both g	media an awarded a two exh the junio ring the 2 h a left le atistical c of which l ed poset win nessee w with at l ix boards ce after l e-figure s -point co on with 2 d vs. Ge ht points ;ames	d coach by the ibition r's start 2021-22 g injury ategory ed the at No. 2 ith 23 east 23 5, and t being m scoring mebac L0 poin orgia, p and fiv	Atlanta games to the s season y, was a y, includ team 19/20 Te points a s points a s points a s ant- an nedically games k at Flor ts, and t oosting 1 ye rebou	Tipoff Cl season major co ing poin ennessee nd 11 re and at le d career y clearec as a fresl ida, post :wo 3-pc 0 points inds vs. 1	ub to on- ts east high himan ting pinters	Birt Pare Maj Did He ti leve grac Mai Mer opn SEC Soci
			G	ame-	By-Ga	me S	tatis	tics		
Opponent	Date	GS N	/lin FG-/	A Pct.	3FG-A	Pct.	FT-A	Pct.	Off-De	f-Tot
vs. #9/9 Duke	11/9/21	* 1	.7 4-10	.400	1-3	.333	0-0	.000	1-2-3	
ROBERT MORRIS	11/12/21	* 2	4 5-10	.500	1-4	.250	2-3	.667	0-1-1	
MOUNT ST. MAR	Y'S 11/16/21	* 2	.5 4-9	.444	0-0	.000	2-2	1.000	2-5-7	
RV/- OHIO	11/19/21	* 3	9-18	.500	0-3	.000	4-4	1.000	3-5-8	



BIO BLAST

thday: Aug. 7

ents: Sarita and Keion Brooks Sr.

jor: Communication

you know ...

tested at a 12th-grade reading el when he was in the fourth de

ke a difference ...

PF Ast то

2 0 2 0 0 9

0 0 2 1 0 13

1 1 1 1

1 0 5 1 0 22

mber of the NABC Player Develnent Coalition and the Council on Racial Equality and ial Justice

Blk Stl Pts

						l	Career	5tatis	tics							
Year	GP-GS	Min-Avg	FG-FGA	Pct	3FG-FGA	Pct	FT-FTA	Pct	Off-Def-Tot-Avg	PF-FO	Ast	то	Blk	Stl	Pts	Avg
2019-20	31-6	470-15.2	58-123	.472	5-19	.263	17-27	.630	31-68-99-3.2	46-0	6	25	13	11	138	4.5
2020-21	16-3	375-23.4	64-145	.441	6-28	.214	31-39	.795	40-68-108-6.8	44-2	26	30	13	10	165	10.3
2021-22	4-4	103-25.8	22-47	.468	2-10	.200	8-9	.889	6-13-19-4.8	4-0	1	10	3	0	54	13.5
TOTAL	51-13	948-18.6	144-315	.457	13-57	.228	56-75	.747	77-149-226-4.4	94-2	33	65	29	21	357	7.0

BRENNAN CANADA BRENNAN CANADA Junior | Forward | 6-6 | 198 lbs | Mount Sterling, Ky. | George Rogers Clark High School

BREN Junior Forwar	d 6-6 19 Inc 14	8 lbs Mo		Ky. Geo					gh Scł @bi		anca	inad	а а		4				
2O21-22 SEA Points Season - Career - Rebounds - Season - Career - Field Goals - Season - Career - Season - Career - 3-Point Field Goals Season Career - 3-Point Field Goals Attempted Season Career - 3-Point Field Goals Attempted Season - Career - 3-Point Field Goals Attempted Season Career - Free Throws Season Season - Career - Free Throws Attempted Season Career - Free Throws Attempted Season Career - Free Throws Attempted Season - Career - Free Throws Attempted Season -	tempted	R HIGHS	 Saw two min Played a min Appeared in Logged t Played in fou Made fir Capped his h Two-year Named a Averaged 13 double Double-co Three-tir Team pic Team cla 10th Reg 	ute in the s two games wo minute r games in st appeara igh school r captain an All-10th d 15.0 poin le-doubles digit scorer me All-Dist k imed two	win vs s in 20 es vs. S his fir nce as caree Regio ts anc ts anc trict Te Distric	. Robe 20-21 South C rst seas a Wild r with d 9.5 re his fina am sel	rt Mori Carolina con dcat in 1,371 c Team s bound al three ection :les	ris a and rec regular areer po election s per gan s season:	season a bints and me as a	is first action v 1 776 re senior	rs. Easte ebound:	ern Ken [:] s	·	Birthda Parents Major: I'll be y His defi who you Fan of t Born in for the ' on Fox i	: Meliss Commu our her hition o u can re he Wild Lexingt Wildcat	15 sa anc inicati o f a he ly on dcats on, Ky s grov	I Lynn ion and fc v., and ving u	omeo Illow cheei p. De'	one red 'Aar-
Season - Career - Steals Season -														Giving I Particip Sisters		Big Br	rothers	s, Big	
Career 1, SOUTH Blocked Shots	CAROLINA (3/	6/21)					G	ame-E	3y-Ga	me S	tatis	tics							
Season -			Opponent	Date	GS	Min	FG-A	Pct.	3FG-A	Pct.	FT-A	Pct.	Off-De	f-Tot PF	Ast	то	Blk	Stl	Pts
Career - Minutes Played			vs. #9/9 Duke	11/9/21			-	· Coach's											
	T ST. MARY'S (2		ROBERT MORRIS	11/12/21		1	0-0	.000	0-0	.000	0-0	.000	0-0-0	0	0	0	0	0	0
	MT. ST. MARY		MOUNT ST. MARY	S 11/16/21		2	0-0	.000	0-0	.000	0-0	.000	0-0-0	0	0	0	0	0	0
Miscellaneous Dunks	2021-22 0	Career O	RV/- OHIO	11/19/21			DNP ·	- Coach's	Decision										
Double-Figure	0																		
Scoring Games	0	0																	
Double-Figure																			
Rebounding Games	0	0																	
Games With Double-Double	0	0																	
Games Led UK	0																		
in Scoring	0	0																	
Games Led UK																			
in Rebounding	0	0																	
Games Led UK	0	0																	
in Assists Games Led UK	0	0																	
in Steals	0	0																	
Games Led UK																			
in Blocks	0	0																	
Games With																			
3+ Assists	0	0																	
Games With 3+ Blocks	0	0																	
Games With	0	0																	
3+ Steals	0	0																	
Games With																			
3+ Three-Pointers	0	0																	
			1																

						I	Career	Statis	tics							
Year	GP-GS	Min-Avg	FG-FGA	Pct	3FG-FGA	Pct	FT-FTA	Pct	Off-Def-Tot-Avg	PF-FO	Ast	то	Blk	Stl	Pts	Avg
2019-20	4-0	3-0.8	0-0	.000	0-0	.000	0-0	.000	0-0-0-0.0	0-0	0	1	0	0	0	0.0
2020-21	2-0	3-1.5	0-0	.000	0-0	.000	0-0	.000	0-0-0-0.0	0-0	0	2	0	1	0	0.0
2021-22	2-0	3-1.5	0-0	.000	0-0	.000	0-0	.000	0-0-0-0.0	0-0	0	0	0	0	0	0.0
TOTAL	8-0	9-1.1	0-0	.000	0-0	.000	0-0	.000	0-0-0-0.0	0-0	0	3	0	1	0	0.0

ZAN PAYNE

RS-Junior G/F 6-4 215 lbs Lexington, Ky. Lexington Catholic High School

20

👻 @young_payne2321 | 🞯 @alexander.payne23 | 🕹 @ZanPaynepapi

Points			
Season	4, MOUNT ST	. MARY'S (1	1/16/21)
Career	4, MOUNT ST		
Rebounds	.,		
Season	-		
Career	2, SOUTH CA	ROLINA (3/	5/21)
Field Goals	2,000.000		0/22/
Season	1, MOUNT ST	MARY'S (1	1/16/21)
	1, 2x, last MT		
	Attempted		0 (11/ 10/ 21)
Season	1, MOUNT ST	MARY'S (1	1/16/21)
Career	2, SOUTH CA		
3-Point Fiel			0/22/
Season	-		
Career	_		
	ld Goals Atten	nted	
Season	-	ipreu	
Career	_		
Free Throw	-		
Season	2, MOUNT ST	MADV'S (1	1/16/21)
Career	2, MOUNT ST		
	s Attempted	. WANTS (11/10/21)
Season	2, MOUNT ST		11/16/21)
	2, MOUNT ST		
Career Assists	2, WOUNT S	. WARTS (.	11/10/21)
Season	-		
Career	-		
Steals			14 /4 C /24)
Season	1, MOUNT ST		
Career	1	. WARY S (.	11/16/21)
Blocked Sh	ots		
Season	-		
Career	-		
Minutes Pla	•		
Minutes Pla Season	2, MOUNT ST		
Minutes Pla	•		
Minutes Pla Season Career	2, MOUNT ST 3, SOUTH CA	ROLINA (3/	5/21)
Minutes Pla Season Career MISCELLAI	2, MOUNT ST 3, SOUTH CA	ROLINA (3/0	6/21) Career
Minutes Pla Season Career Miscellai Dunks	2, MOUNT ST 3, SOUTH CA	ROLINA (3/	5/21)
Minutes Pla Season Career MISCELLAN Dunks Double-Figu	2, MOUNT ST 3, SOUTH CA NEOUS	ROLINA (3/0 2021-22 0	6/21) Career 0
Minutes Pla Season Career MISCELLAI Dunks Double-Figu Scoring Gar	2, MOUNT ST 3, SOUTH CA NEOUS Jure mes	ROLINA (3/0	6/21) Career
Minutes Pli Season Career MISCELLAI Dunks Double-Figu Scoring Gar Double-Figu	2, MOUNT ST 3, SOUTH CA NEOUS ure mes ure	ROLINA (3/1 2021-22 0 0	5/21) Career 0
Minutes Pli Season Career MISCELLAI Dunks Double-Figu Scoring Gar Double-Figu Rebounding	2, MOUNT ST 3, SOUTH CA NEOUS ure mes ure g Games	ROLINA (3/0 2021-22 0	6/21) Career 0
Minutes Pli Season Career MISCELLAI Dunks Double-Figu Scoring Gar Double-Figu Rebounding Games Wit	2, MOUNT ST 3, SOUTH CA NEOUS ure nes ure g Games h	ROLINA (3/1 2021-22 0 0 0	5/21) Career 0 0 0
Minutes Pla Season Career MISCELLAN Double-Figu Scoring Gar Double-Figu Rebounding Games Wit Double-Dou	2, MOUNT ST 3, SOUTH CA VEOUS Ure nes ure <u>g Games</u> h uble	ROLINA (3/1 2021-22 0 0	5/21) Career 0
Minutes Pla Season Career MISCELLAN Double-Figu Scoring Gar Double-Figu Rebounding Games Wit Double-Dou Games Led	2, MOUNT ST 3, SOUTH CA VEOUS Ure nes ure <u>g Games</u> h uble	ROLINA (3/1 2021-22 0 0 0	5/21) CAREER 0 0 0 0 0 0 0 0 0 0 0 0 0
Minutes Pla Season Career MISCELLAI Dunks Double-Figg Scoring Gar Double-Figg Games Led in Scoring	2, MOUNT ST 3, SOUTH CA NEOUS ure gGames h uble UK	ROLINA (3/1 2021-22 0 0 0	5/21) Career 0 0 0
Minutes Pla Season Career MISCELLAI Dunks Double-Fig Scoring Gar Double-Fig Rebounding Games Wit Double-Dou Games Led in Scoring Games Led	2, MOUNT ST 3, SOUTH CA NEOUS Ure g Games h bble UK	ROLINA (3/1 2021-22 0 0 0	5/21) CAREER 0 0 0 0 0 0 0 0 0 0 0 0 0
Minutes Pla Season Career MISCELLAI Double-Figu Scoring Gar Double-Figu Rebounding Games Wit Double-Dou Games Led in Scoring Games Led in Rebound	2, MOUNT ST 3, SOUTH CA NEOUS ure g Games h bble UK UK ling	ROLINA (3/1 2021-22 0 0 0	5/21) CAREER 0 0 0 0 0 0 0 0 0 0 0 0 0
Minutes Pla Season Career MISCELLAI Dunks Double-Fig Scoring Gar Double-Fig Rebounding Games Wit Double-Dou Games Led in Scoring Games Led	2, MOUNT ST 3, SOUTH CA NEOUS ure g Games h bble UK UK ling	ROLINA (3/1 2021-22 0 0 0 0 0	5/21) CAREER 0 0 0 0 0 0 0 0 0 0 0 0 0
Minutes Pla Season Career MISCELLAI Double-Figu Scoring Gar Double-Figu Rebounding Games Wit Double-Dou Games Led in Scoring Games Led in Rebound	2, MOUNT ST 3, SOUTH CA NEOUS ure g Games h bble UK UK ling	ROLINA (3/1 2021-22 0 0 0 0 0	5/21) CAREER 0 0 0 0 0 0 0 0 0 0 0 0 0
Minutes Pla Season Career MISCELLAI Dunks Double-Figu Scoring Gar Double-Figu Rebounding Games Wit Double-Dou Games Led in Rebound Games Led	2, MOUNT ST 3, SOUTH CA VEOUS Jure g Games h Juble UK UK UK	ROLINA (3/1 2021-22 0 0 0 0 0 0	5/21) CAREER 0 0 0 0 0 0 0 0 0 0 0 0 0
Minutes Pla Season Career MISCELLAN Double-Figu Scoring Gar Double-Figu Rebounding Games Wit Double-Dou Games Led in Scoring Games Led in Assists Games Led in Assists	2, MOUNT ST 3, SOUTH CA VEOUS ure mes ure g Games h uble UK UK UK	ROLINA (3/1 2021-22 0 0 0 0 0 0	5/21) CAREER 0 0 0 0 0 0 0 0 0 0 0 0 0
Minutes Pli Season Career MISCELLAN Double-Figu Scoring Gar Double-Figu Rebounding Games Wit Double-Dou Games Led in Scoring Games Led in Assists Games Led	2, MOUNT ST 3, SOUTH CA VEOUS ure mes ure g Games h uble UK UK UK	ROLINA (3/1 2021-22 0 0 0 0 0 0 0 0	5/21) CAREER 0 0 0 0 0 0 0 0 0 0 0 0 0
Minutes Pla Season Career MISCELLAN Double-Figu Scoring Gar Double-Figu Rebounding Games Wit Double-Dou Games Led in Scoring Games Led in Assists Games Led in Assists	2, MOUNT ST 3, SOUTH CA VEOUS ure mes ure g Games h uble UK UK UK	ROLINA (3/1 2021-22 0 0 0 0 0 0 0 0	5/21) CAREER 0 0 0 0 0 0 0 0 0 0 0 0 0
Minutes Pla Season Career MISCELLAN Double-Figu Scoring Gar Double-Figu Rebounding Games Wit Double-Dou Games Led in Scoring Games Led in Assists Games Led in Steals Games Led	2, MOUNT ST 3, SOUTH CA HEOUS Jure g Games h Juble UK UK UK UK	ROLINA (3/1 2021-22 0 0 0 0 0 0 0 0 0 0	5/21) CAREER 0 0 0 0 0 0 0 0 0 0 0 0 0
Minutes Pla Season Career MISCELLAN Double-Figu Scoring Gar Double-Figu Rebounding Games Wit Double-Dou Games Led in Scoring Games Led in Assists Games Led in Steals Games Led in Steals	2, MOUNT ST 3, SOUTH CA HEOUS Jure g Games h Juble UK UK UK UK	ROLINA (3/1 2021-22 0 0 0 0 0 0 0 0 0 0	5/21) CAREER 0 0 0 0 0 0 0 0 0 0 0 0 0
Minutes Pla Season Career MISCELLAI Doubks Double-Figu Scoring Gar Double-Figu Rebounding Games Wit Double-Dou Games Led in Rebound Games Led in Assists Games Led in Steals Games Led in Steals Games Led in Blocks Games Wit	2, MOUNT ST 3, SOUTH CA veous ure g Games h uble UK UK UK UK UK	ROLINA (3/1 2021-22 0 0 0 0 0 0 0 0 0 0 0 0	5/21) CAREER 0 0 0 0 0 0 0 0 0 0 0 0 0
Minutes Pla Season Career MISCELLAI Dunks Double-Figu Scoring Gar Double-Figu Rebounding Games Wit Double-Dou Games Led in Scoring Games Led in Assists Games Led in Assists Games Led in Blocks Games Led Sames Sames S	2, MOUNT ST 3, SOUTH CA veous ure g Games h uble UK UK UK UK UK	ROLINA (3/1 2021-22 0 0 0 0 0 0 0 0 0 0 0 0	5/21) CAREER 0 0 0 0 0 0 0 0 0 0 0 0 0
Minutes Pla Season Career MISCELLAI Dunks Double-Figu Scoring Gar Double-Figu Rebounding Games Wit Double-Dou Games Led in Scoring Games Led in Rebound Games Led in Assists Games Led in Blocks Games Led in Blocks Games Wit 3+ Assists Games Wit	2, MOUNT ST 3, SOUTH CA VEOUS Jure mess Jure g Games h Juble UK UK UK UK UK h h	ROLINA (3/1 2021-22 0 0 0 0 0 0 0 0 0 0 0 0 0	5/21) CAREER 0 0 0 0 0 0 0 0 0 0 0 0 0
Minutes Pla Season Career MISCELLAN Dunks Double-Figu Scoring Gar Double-Figu Rebounding Games Wit Double-Dou Games Led in Scoring Games Led in Assists Games Led in Assists Games Led in Steals Games Led in Blocks Games Wit 3+ Assists	2, MOUNT ST 3, SOUTH CA VEOUS Jure mess Jure g Games h Juble UK UK UK UK UK h h	ROLINA (3/1 2021-22 0 0 0 0 0 0 0 0 0 0 0 0 0	5/21) CAREER 0 0 0 0 0 0 0 0 0 0 0 0 0
Minutes Pla Season Career MISCELLAN Dunks Double-Figu Scoring Gar Double-Figu Rebounding Games Wit Double-Dou Games Led in Scoring Games Led in Assists Games Led in Assists Games Led in Steals Games Led in Blocks Games Wit 3+ Assists Games Wit 3+ Blocks Games Wit	2, MOUNT ST 3, SOUTH CA VEOUS Jure mes Jure g Games h Juble UK UK UK UK UK	ROLINA (3/1 2021-22 0 0 0 0 0 0 0 0 0 0 0 0 0	5/21) CAREER 0 0 0 0 0 0 0 0 0 0 0 0 0

2021-22 Season/Career Highs	 Recorded a career-high four points and a steal in the win over Mount St. Mary's
Points	 Played a minute in the win vs. Robert Morris

- Graduated in August with a degree in communication
- Appeared in two games in 2020-21 after missing the first two seasons from a knee injury suffered in high school
 - Played three minutes vs. South Carolina in the regular-season finale and scored his first points and grabbed his first two rebounds
 - Made his collegiate debut with a minute of action against Morehead Stat, his first action in any official game -- high school or college -- since February 2018
- Spent his first two seasons as Wildcat rehabbing his knee after suffering an injury
- during his senior season in high school. Took a medical redshirt in his first seasonA highly-productive player out of Lexington Catholic. Scored 1,282 career points, which
 - ranks 14th all-time in program history
 - Also collected 934 career rebounds, which ranks fourth all-time in school history
 - Three-year starter in high school
 - Averaged 19.3 points and 8.7 rebounds a game as a senior at Lexington Catholic

Degree: With a degree already in hand, he is now pursuing an undergraduate certificate in business and economics

Parents: Michelle and Kenny Payne

Hitting the books ...

Birthday: March 23

Three-time selection to the All-SEC Academic Team and a three-time Dean's List member

Gamer ...

A video game player, his favorites are NBA2K and Fortnite

Game-By-Game Statistics

	Opponent	Date	GS	Min	FG-A	Pct.	3FG-A	Pct.	FT-A	Pct.	Off-Def-Tot	PF	Ast	то	Blk	Stl	Pts
_	vs. #9/9 Duke	11/9/21			DNP -	Coach's I	Decision							-			
	ROBERT MORRIS	11/12/21		1	0-0	.000	0-0	.000	0-0	.000	0-0-0	0	0	0	0	0	0
	MOUNT ST. MARY'S	11/16/21		2	1-1	1.000	0-0	.000	2-2	1.000	0-0-0	0	0	0	0	1	4
	RV/- OHIO	11/19/21			DNP -	Coach's I	Decision										

							Career	Statis	tics							
Year	GP-GS	Min-Avg	FG-FGA	Pct	3FG-FGA	Pct	FT-FTA	Pct	Off-Def-Tot-Avg	PF-FO	Ast	то	Blk	Stl	Pts	Avg
2020-21	2-0	4-2.0	1-2	.500	0-0	.000	0-0	.000	1-1-2-1.0	0-0	0	0	0	0	2	1.0
2021-22	2-0	3-1.5	1-1	1.000	0-0	.000	2-2	1.000	0-0-0-0.0	0-0	0	0	0	1	4	2.0
TOTAL	4-0	7-1.8	2-3	.667	0-0	.000	2-2	1.000	1-1-2-0.5	0-0	0	0	0	1	6	1.5



BRYCE HOPKINS

2021-22 SEASON/CAREER HIGHS

Freshman | Forward | 6-6 | 220 lbs | Oak Park, Ill. | Fenwick High School

У @BryceHopkins 🛛 🞯 @brycehopkins

Points				the win
Season	7, OHIO (11	1/19/21)		coming i
Career	7, OHIO (11			Scored h
Rebounds	7,0110(11	1/13/21/		Recorde
Season	7, OHIO (11	1/10/21)		Consider
Career	7, OHIO (11			
Field Goals	7,0110(11	1/13/21)		Consens
Season	2 Dry last C	DHIO (11/19/2	21)	ESPN
		• • •		Drawn ra
Career		DHIO (11/19/2	21)	_ physical
Field Goals			24)	 Average
Season		DHIO (11/19/2		for Fenw
Career		DHIO (11/19/2	21)	 MaxPrep
3-Point Fiel		(10 (0 1)		Tabbed
Season	1, OHIO (11			Two-tim
Career	1, OHIO (11			 Named t
	d Goals Atte			• Nameu
Season	2, OHIO (11			
Career	2, OHIO (11	1/19/21)		_
Free Throw				
Season	2, OHIO (11			
Career	2, OHIO (11	1/19/21)		
Free Throw	s Attempted	ł		
Season	2, OHIO (11	1/19/21)		
Career	2, OHIO (11	1/19/21)		
Assists				
Season	1, OHIO (11	1/19/21)		
Career	1, OHIO (11	1/19/21)		
Steals				
Season	1, MOUNT	ST. MARY'S (11/16/21)	
Career	1, MOUNT	ST. MARY'S (11/16/21)	
Blocked Sho				-
Season		ST. MARY'S (11/16/21)	
Season	1, MOUNT	ST. MARY'S (ST. MARY'S (Opponent
Season Career	1, MOUNT 1, MOUNT	ST. MARY'S (ST. MARY'S (_
Season Career Minutes Pla	1, MOUNT 1, MOUNT	ST. MARY'S (vs. #9/9 Duke
Season <u>Career</u> Minutes Pla Season	1, MOUNT 1, MOUNT ayed 16, OHIO (1	ST. MARY'S (11/19/21)		vs. #9/9 Duke ROBERT MOR
Season Career Minutes Pla	1, MOUNT 1, MOUNT	ST. MARY'S (11/19/21)		vs. #9/9 Duke ROBERT MOR MOUNT ST. N
Season Career Minutes Pla Season Career	1, MOUNT <u>1, MOUNT</u> ayed 16, OHIO (1 16, OHIO (1	ST. MARY'S (11/19/21) 11/19/21)	11/16/21)	vs. #9/9 Duke ROBERT MOR
Season Career Minutes Pla Season Career MISCELLAN	1, MOUNT <u>1, MOUNT</u> ayed 16, OHIO (1 16, OHIO (1	ST. MARY'S (11/19/21) 11/19/21) 2021-22	11/16/21) Career	vs. #9/9 Duke ROBERT MOR MOUNT ST. N
Season Career Minutes Pla Season Career Miscellan Dunks	1, MOUNT 1, MOUNT ayed 16, OHIO (1 16, OHIO (1 IEOUS	ST. MARY'S (11/19/21) 11/19/21)	11/16/21)	vs. #9/9 Duke ROBERT MOR MOUNT ST. N
Season Career Minutes Pla Season Career MISCELLAN Dunks Double-Figu	1, MOUNT 1, MOUNT ayed 16, OHIO (1 16, OHIO (1 16, OHIO (1 16, OHIO (1 16, OHIO (1) 16, OHIO	ST. MARY'S (11/19/21) 11/19/21) 2021-22 0	11/16/21) Career 0	vs. #9/9 Duke ROBERT MOR MOUNT ST. N
Season Career Minutes Pla Season Career MISCELLAN Dunks Double-Figu Scoring Gam	1, MOUNT 1, MOUNT ayed 16, OHIO (1 16, OHIO (1 16, OHIO (1 IEOUS	ST. MARY'S (11/19/21) 11/19/21) 2021-22	11/16/21) Career	vs. #9/9 Duke ROBERT MOR MOUNT ST. N
Season Career Minutes Pla Season Career MISCELLAN Dunks Double-Figu Scoring Gam Double-Figu	1, MOUNT 1, MOUNT ayed 16, OHIO (1 16, OHIO (1 16, OHIO (1 16, OHIO (1 16, OHIO (1 16, OHIO (1) 16, OHIO (1)	ST. MARY'S (11/19/21) 11/19/21) 2021-22 0 0	L 11/16/21) L AREER 0 0	vs. #9/9 Duke ROBERT MOR MOUNT ST. N
Season Career Minutes Pla Season Career MISCELLAN Dunks Double-Figu Scoring Gan Double-Figu Rebounding	1, MOUNT 1, MOUNT ayed 16, OHIO (1 16, OHIO (1 16, OHIO (1 16, OHIO (1 16, OHIO (1 16, OHIO (1) 16, OHIO (1)	ST. MARY'S (11/19/21) 11/19/21) 2021-22 0	11/16/21) Career 0	vs. #9/9 Duke ROBERT MOR MOUNT ST. N
Season Career Minutes Pla Season Career Miscellan Double-Figu Scoring Gan Double-Figu Rebounding Games With	1, MOUNT 1, MOUNT ayed 16, OHIO (1 16, O	ST. MARY'S (11/19/21) 11/19/21) 2021-22 0 0 0 0	CAREER 0 0 0	vs. #9/9 Duke ROBERT MOR MOUNT ST. N
Season Career Minutes Pla Season Career Miscellan Double-Figu Scoring Gam Double-Figu Rebounding Games With Double-Dou	1, MOUNT 1, MOUNT ayed 16, OHIO (1 16, OHI	ST. MARY'S (11/19/21) 11/19/21) 2021-22 0 0	L 1/16/21) L AREER 0 0	vs. #9/9 Duke ROBERT MOR MOUNT ST. N
Season Career Minutes Pla Season Career MISCELLAN Double-Figu Scoring Gam Double-Figu Rebounding Games With Double-Dou Games Led	1, MOUNT 1, MOUNT ayed 16, OHIO (1 16, OHI	ST. MARY'S (11/19/21) 11/19/21) 2021-22 0 0 0 0 0	CAREER 0 0 0 0 0	vs. #9/9 Duke ROBERT MOR MOUNT ST. N
Season Career Minutes Pla Season Career MISCELLAN Dunks Double-Figu Scoring Gam Double-Figu Games With Double-Dou Games Led in Scoring	1, MOUNT 1, MOUNT 1, MOUNT ayed 16, OHIO (1 16, OHIO (2 HEOUS HEO	ST. MARY'S (11/19/21) 11/19/21) 2021-22 0 0 0 0	CAREER 0 0 0	vs. #9/9 Duke ROBERT MOR MOUNT ST. N
Season Career Minutes Pla Season Career MISCELLAN Dunks Double-Figu Scoring Gam Double-Figu Rebounding Games With Double-Dou Games Led in Scoring Games Led	1, MOUNT 1, MOUNT 1, MOUNT ayed 16, OHIO (1 16, OHIO (2 16, OHIO	ST. MARY'S (11/19/21) 11/19/21) 2021-22 0 0 0 0 0 0 0 0	CAREER 0 0 0 0 0 0	vs. #9/9 Duke ROBERT MOR MOUNT ST. N
Season Career Minutes Pla Season Career MISCELLAN Dunks Double-Figu Scoring Gam Double-Figu Rebounding Games With Double-Dou Games Led in Scoring Games Led in Rebound	1, MOUNT 1, MOUNT 1, MOUNT ayed 16, OHIO (1 16, OHIO (2 16, OHIO	ST. MARY'S (11/19/21) 11/19/21) 2021-22 0 0 0 0 0	CAREER 0 0 0 0 0	vs. #9/9 Duke ROBERT MOR MOUNT ST. N
Season Career Minutes Pla Season Career Dunks Double-Figu Scoring Garn Double-Figu Rebounding Garnes With Double-Dou Games Led in Scoring Games Led	1, MOUNT 1, MOUNT 1, MOUNT ayed 16, OHIO (1 16, OHIO (2 16, OHIO	ST. MARY'S (11/19/21) 11/19/21) 2021-22 0 0 0 0 0 0 0 0 0 0 0	L11/16/21) CAREER 0 0 0 0 0 0 0 0 0 0	vs. #9/9 Duke ROBERT MOR MOUNT ST. N
Season Career Minutes Pla Season Career Dunks Double-Figu Scoring Gar Double-Figu Games With Double-Dou Games Led in Scoring Games Led in Rebound Games Led in Assists	1, MOUNT 1, MOUNT 1, MOUNT ayed 16, OHIO (1 16, OHIO	ST. MARY'S (11/19/21) 11/19/21) 2021-22 0 0 0 0 0 0 0 0	CAREER 0 0 0 0 0 0	vs. #9/9 Duke ROBERT MOR MOUNT ST. N
Season Career Minutes Pla Season Career MISCELLAN Dunks Double-Figu Scoring Gan Double-Figu Rebounding Games With Double-Dou Games Led in Scoring Games Led in Assists Games Led	1, MOUNT 1, MOUNT 1, MOUNT ayed 16, OHIO (1 16, OHIO	ST. MARY'S (11/19/21) 11/19/21) 2021-22 0 0 0 0 0 0 0 0 0 0 0 0 0	L11/16/21) CAREER 0 0 0 0 0 0 0 0 0 0 0 0 0 0 0 0 0 0	vs. #9/9 Duke ROBERT MOR MOUNT ST. N
Season Career Minutes Pla Season Career MISCELLAN Dunks Double-Figu Scoring Gan Double-Figu Rebounding Games Led in Rebound Games Led in Rebound Games Led in Assists Games Led in Assists	1, MOUNT 1, MOUNT 1, MOUNT ayed 16, OHIO (1 16, OHIO	ST. MARY'S (11/19/21) 11/19/21) 2021-22 0 0 0 0 0 0 0 0 0 0 0	L11/16/21) CAREER 0 0 0 0 0 0 0 0 0 0	vs. #9/9 Duke ROBERT MOR MOUNT ST. N
Season Career Minutes Pla Season Career MISCELLAN Double-Figu Scoring Gam Double-Figu Rebounding Games With Double-Dou Games Led in Rebound Games Led in Assists Games Led in Steals Games Led	1, MOUNT 1, MOUNT 1, MOUNT ayed 16, OHIO (1 16, OHIO	ST. MARY'S (11/19/21) 11/19/21) 2021-22 0 0 0 0 0 0 0 0 0 0 0 0 0	L11/16/21) CAREER 0 0 0 0 0 0 0 0 0 0 0 0 0 0 0 0 0 0	vs. #9/9 Duke ROBERT MOR MOUNT ST. N
Season Career Minutes Pla Season Career MISCELLAN Dunks Double-Figu Scoring Gam Double-Figu Rebounding Games With Double-Dou Games Led in Scoring Games Led in Rebound Games Led in Staists Games Led in Staists Games Led in Staists Games Led in Staists	1, MOUNT 1, MOUNT 1, MOUNT ayed 16, OHIO (1 16, OHIO (2 16, OHIO	ST. MARY'S (11/19/21) 11/19/21) 2021-22 0 0 0 0 0 0 0 0 0 0 0 0 0	L11/16/21) CAREER 0 0 0 0 0 0 0 0 0 0 0 0 0 0 0 0 0 0	vs. #9/9 Duke ROBERT MOR MOUNT ST. N
Season Career Minutes Pla Season Career MISCELLAN Double-Figu Scoring Gam Double-Figu Rebounding Games With Double-Dou Games Led in Rebound Games Led in Assists Games Led in Steals Games Led	1, MOUNT 1, MOUNT 1, MOUNT ayed 16, OHIO (1 16, OHIO (2 16, OHIO	ST. MARY'S (11/19/21) 11/19/21) 2021-22 0 0 0 0 0 0 0 0 0 0 0 0 0	L11/16/21) CAREER 0	vs. #9/9 Duke ROBERT MOR MOUNT ST. N
Season Career Minutes Pla Season Career MISCELLAN Dunks Double-Figu Scoring Gam Double-Figu Rebounding Games With Double-Dou Games Led in Scoring Games Led in Rebound Games Led in Staists Games Led in Staists Games Led in Staists Games Led in Staists	1, MOUNT 1, MOUNT 1, MOUNT ayed 16, OHIO (1 16, OHIO (2 16, OHIO	ST. MARY'S (11/19/21) 11/19/21) 2021-22 0 0 0 0 0 0 0 0 0 0 0 0 0	L11/16/21) CAREER 0	vs. #9/9 Duke ROBERT MOR MOUNT ST. N
Season Career Minutes Pla Season Career MISCELLAN Dunks Double-Figu Scoring Gam Double-Figu Rebounding Games With Double-Dou Games Led in Scoring Games Led in Steals Games Led in Steals Games Led in Steals Games Led in Blocks	1, MOUNT 1, MOUNT 1, MOUNT ayed 16, OHIO (1 16, OHIO (2 IEOUS I	ST. MARY'S (11/19/21) 11/19/21) 2021-22 0 0 0 0 0 0 0 0 0 0 0 0 0	L11/16/21)	vs. #9/9 Duke ROBERT MOR MOUNT ST. N
Season Career Minutes Pla Season Career MISCELLAN Dunks Double-Figu Scoring Gam Double-Figu Rebounding Games With Double-Dou Games Led in Rebound Games Led in Rebound Games Led in Assists Games Led in Steals Games Led in Steals Games Led in Steals Games Led Sames Led in Steals Games Led Sames Le	1, MOUNT 1, MOUNT 1, MOUNT ayed 16, OHIO (1 16, OHIO (2 IEOUS I	ST. MARY'S (11/19/21) 11/19/21) 2021-22 0 0 0 0 0 0 0 0 0 0 0 0 0	L11/16/21)	vs. #9/9 Duke ROBERT MOR MOUNT ST. N
Season Career Minutes Pla Season Career Dunks Double-Figu Scoring Gam Double-Figu Rebounding Games With Double-Dou Games Led in Scoring Games Led in Assists Games Led in Assists Games Led in Blocks Games With 3+ Assists Games With	1, MOUNT 1, MOUNT 1, MOUNT ayed 16, OHIO (1 16, OHIO	ST. MARY'S (11/19/21) 11/19/21) 2021-22 0 0 0 0 0 0 0 0 0 0 0 0 0	L11/16/21)	vs. #9/9 Duke ROBERT MOR MOUNT ST. N
Season Career Minutes Pla Season Career MISCELLAN Double-Figu Scoring Gar Double-Figu Rebounding Games With Double-Dou Games Led in Scoring Games Led in Rebound Games Led in Rebound Games Led in Steals Games Led in Steals Games Led in Steals Games Led in Blocks Games With 3+ Assists	1, MOUNT 1, MOUNT 1, MOUNT ayed 16, OHIO (1 16, OHIO	ST. MARY'S (11/19/21) 11/19/21) 2021-22 0 0 0 0 0 0 0 0 0 0 0 0 0	L11/16/21)	vs. #9/9 Duke ROBERT MOR MOUNT ST. N

0

0

3+ Three-Pointers

- With his front-court teammates in foul trouble, made the most of his opportunity in the win vs. Ohio with seven points and seven rebounds with most of his production coming in the critical first half when Oscar Tshiebwe was forced to the bench
 Scored his first career points (four) in 12 minutes in the win vs. Robert Morris
 - Recorded 18 points and nine rebounds in the Blue-White Game
- Considered a four-star prospect
- Consensus top-50 recruit in the class of 2021 and ranked as high as No. 33 overall by ESPN
- Drawn rave reviews in the preseason from coaches and teammates for his skills and physicality
- Averaged 24.4 points, 12.5 rebounds, 3.0 assists, 1.8 steals and 1.5 blocks per game as for Fenwick High School in his senior season
- MaxPreps Illinois Player of the Year
- Tabbed to the Chicago Land Prep Hoops All-State First Team
- Two-time Chicago League Player of the Year
- Named to the Jordan Brand Classic and the Allen Iverson Roundball Classic



BIO BLAST

Birthday: Sept. 7

Parents: Karen and Clyde Hopkins

Major: Communication

In the genes ...

Father played basketball at Tennessee Tech

Why No. 23 ...

Because of Michael Jordan and LeBron James

Best basketball memory ... Committing to Kentucky

Game-By-Game Statistics

	Opponent	Date	GS	Min	FG-A	Pct.	3FG-A	Pct.	FT-A	Pct.	Off-Def-Tot	PF	Ast	то	Blk	Stl	Pts
-	vs. #9/9 Duke	11/9/21		2	0-1	.000	0-0	.000	0-0	.000	0-0-0	0	0	0	0	0	0
	ROBERT MORRIS	11/12/21		12	2-3	.667	0-0	.000	0-0	.000	0-2-2	1	0	1	0	0	4
_	MOUNT ST. MARY'S	11/16/21		14	1-4	.250	0-1	.000	0-0	.000	0-1-1	2	0	0	1	1	2
	RV/- OHIO	11/19/21		16	2-4	.500	1-2	.500	2-2	1.000	3-4-7	1	1	1	0	0	7

							Career	Statis	tics							
Year	GP-GS	Min-Avg	FG-FGA	Pct	3FG-FGA	Pct	FT-FTA	Pct	Off-Def-Tot-Avg	PF-FO	Ast	то	Blk	Stl	Pts	Avg
2021-22	4-0	45-11.3	5-12	.417	1-3	.333	2-2	1.000	3-7-10-2.5	4-0	1	2	1	1	13	3.3
TOTAL	4-0	45-11.3	5-12	.417	1-3	.333	2-2	1.000	3-7-10-2.5	4-0	1	2	1	1	13	3.3

KAREEM WATKINS

Sophomore Guard 5-8 170 lbs Camden, N.J. Kingsway Regional High School

image: Comparison of the second se

	NT ST. MARY'S (: NT ST. MARY'S (: ed	11/16/21)	 Hauled in his f Played a minu Saw his first c: Appeared in a Averaged Knocked c Scored a s Also poster points, six Dished ou Produced Helped ac With a 38.5-in 	te in the areer action II 26 game 8.7 points down mul season-hig ed 16 points tooards a the four or three or dvance Kir	win vs. on with es for I s per g tiple 3 gh 19 p nts, five nd five more a more s ngsway	Rober h two i Kingsw ame al points e rebor e dimes issists teals in to the	t Morr minute ay Regind nd noto ers in 1 on six n unds ar s vs. Cu in 14 ga n 10 ga 2 2020	is s vs. So ional Hi ched 11 2 game nade 3s nd four mberla ames mes NJSIAA	uth Caro igh Schoo double- s s with for assists a ind Group 4	lina in ol durir figure s ur assis t Clear	2020-21 ag his se scoring e ts again view and	l nior sea efforts st Woo d record	ason dstown ded 15	Birthdar Parents Dajuan ' Major: I Hidden Pregam Listens t and Lil I La Fami Stepson Calipari' at Mem	y: Feb. : Syree Wagne Finance talent e playli co NBA Durk lia of Daju 's first co	ta Britt r Can ist Young uan W	inghar juggle Boy, Po agner,	olo G John	
Season - Career -							Ge	mo-	By-Ga	mo S	tatic	tice							
Blocked Shots							uu	e-i	by-uu	me s	cucis	LILS							
Season -																			
Career -			Opponent	Date	GS	Min	FG-A	Pct.	3FG-A	Pct.	FT-A	Pct.	Off-Def	-Tot PF	Ast	то	Blk	Stl	Pts
Minutes Played			vs. #9/9 Duke	11/9/21			DNP -	Coach's	Decision										
Season 2, MOUN	NT ST. MARY'S (2	11/16/21)	ROBERT MORRIS	11/12/21		1	0-0	.000	0-0	.000	0-0	.000	0-0-0	0	0	0	0	0	0
Career 2, 2x, las	t MT. ST. MARY	'S (11/16/21)	MOUNT ST. MARY'S	11/16/21		2	0-0	.000	0-0	.000	0-0	.000	0-1-1	1	0	2	0	0	0
			RV/- OHIO	11/19/21			DNP -	Coach's	Decision										
MISCELLANEOUS	2021-22	CAREER	,	11/10/11			5.0	couchis	Decloion										
Dunks	0	0																	
Double-Figure																			
Scoring Games	0	0																	
Double-Figure																			
Rebounding Games	0	0																	
Games With																			
Double-Double	0	0																	
Games Led UK	0	0																	
in Scoring Games Led UK	0	0																	
in Rebounding	0	0																	
Games Led UK	0	0																	
in Assists	0	0																	
Games Led UK	0																		
in Steals	0	0																	
Games Led UK	0																		
in Blocks	0	0																	
Games With																			
3+ Assists	0	0																	
Games With	-	-																	
3+ Blocks	0	0																	
Games With																			
3+ Steals	0	0																	
Games With																			

						l	Career	Statis	stics							
Year	GP-GS	Min-Avg	FG-FGA	Pct	3FG-FGA	Pct	FT-FTA	Pct	Off-Def-Tot-Avg	PF-FO	Ast	то	Blk	Stl	Pts	Avg
2020-21	1-0	2-2.0	0-0	.000	0-0	.000	0-0	.000	0-0-0-0.0	0-0	0	0	0	0	0	0.0
2021-22	2-0	3-1.5	0-0	.000	0-0	.000	0-0	.000	0-1-1-0.5	1-0	0	2	0	0	0	0.0
TOTAL	3-0	5-1.7	0-0	.000	0-0	.000	0-0	.000	0-1-1-0.3	1-0	0	2	0	0	0	0.0

KELLAN GRADY

2021-22 SEASON/CAREER HIGHS*

Graduate | Guard | 6-5 | 205 lbs | Boston | Davidson College

Graduate transfer from Davidson

his senior season

quette

У @KellanGrady31 🛛 🞯 @kellangrady31

Points	
Season	19, ROBERT MORRIS (11/12/21)
Career	39, at St. Bonaventure (2/27/18)
Rebounds	5
Season	2, 2x, last MT. ST. MARY'S (11/16/21)
Career	10, VS. Marquette (11/28/19)
Field Goa	ls
Season	7, ROBERT MORRIS (11/12/21)
Career	12, 2x, last LIPSCOMB (3/9/19)
Field Goa	ls Attempted
Season	11, ROBERT MORRIS (11/12/21)
Career	26, at St. Bonaventure (2/27/18)
3-Point Fi	
Season	4, ROBERT MORRIS (11/12/21)
Career	7, 3x, last SOUTHERN VIRGINIA (2/19/21)
3-Point Fi	eld Goals Attempted
Season	7, vs. Duke (11/9/21)
Career	14, at St. Boneventure (2/27/18)
Free Thro	WS
Season	1, ROBERT MORRIS (11/12/21)
Career	.,
Free Thro	ws Attempted
Season	1, ROBERT MORRIS (11/12/21)
Career	16, at St. Bonaventure (2/27/18)
Assists	
Season	1, ROBERT MORRIS (11/12/21)
Career	6, NEVADA (11/19/19)
Steals	
Season	3, ROBERT MORRIS (11/12/21)
Career	4, 2x, last vs. NEVADA (11/19/19)
Blocked S	hots
Season	-
Career	2, vs. Northeastern (11/24/18)
Minutes F	
Season	31, vs. Duke (11/9/21)
Career	57, at George Washington (1/29/20)

MISCELLANEOUS	2021-22	
Dunks	0	36
Double-Figure		
Scoring Games	1	97
Double-Figure		
Rebounding Games	0	1
Games With		
Double-Double	0	1
Games Led UK		
in Scoring	1	52
Games Led UK		
in Rebounding	0	15
Games Led UK		
in Assists	0	18
Games Led UK		
in Steals	3	44
Games Led UK		
in Blocks	0	11
Games With		
3+ Assists	0	44
Games With		
3+ Blocks	0	0
Games With		
3+ Steals	1	12
Games With		
3+ Three-Pointers	2	45
*includes Davidson sta	itistics	

						l	Career S	statis	tics							
Year	GP-GS	Min-Avg	FG-FGA	Pct	3FG-FGA	Pct	FT-FTA	Pct	Off-Def-Tot-Avg	PF-FO	Ast	то	Blk	Stl	Pts	Avg
2017-18	33-32	1163-35.2	219-437	.501	73-196	.372	82-102	.804	23-85-108-3.3	68-0	64	32	3	27	593	18.0
2018-19	30-30	1127-37.6	194-430	.451	58-170	.341	72-98	.735	12-122-134-4.5	46-0	57	50	5	31	518	17.3
2019-20	30-29	1074-35.8	185-400	.463	51-137	.372	94-118	.797	17-110-127-4.2	55-1	75	63	5	35	515	17.2
2020-21	22-22	756-34.4	136-289	.471	58-152	.382	46-68	.676	9-93-102-4.6	26-0	52	35	5	17	376	17.1
2021-22	4-4	98-24.5	13-26	.500	9-17	.529	1-1	1.000	1-4-5-1.3	0-0	1	0	0	6	36	9.0
TOTAL	119-117	4218-35.4	747-1582	.472	249-673	.370	295-387	.762	61-413-474-4.0	195-0	249	179	18	116	2038	17.1





BIO BLAST

Birthday: Sept. 11

Parents: Danielle and Rob Grady

Major: Undergraduate certificate in business and economics

Social justice leader ...

Launched CARE, a social justice initiative aimed at raising awareness about racial injustice and to promote and create change in equality

Leadership runs in the family ...

Grandmother is Sophia Theresa Williams-de Bruyn, a former South African anti-apartheid activist

Sunk five or more 3s in five outings Named the Atlantic 10 Rookie of the Year in his freshman season after averaging 18.0 points per game on 50.1% shooting

• Five-time Atlantic 10 Rookie of the Week

• Ranked third in the league with 17.3 points per game

• Three-time Atlantic 10 Player of the Week

• Has a team-high nine 3-pointers and is making them at a 52.9% clip

Award, all presented to the national player of the year

• Sixth player in Davidson history with 2,000 career points

Made three or more 3s in 11 outings

• Preseason All-SEC Second Team pick by the league's media and coaches

Entered the 2021-22 season with the second-most points in the nation
Averaged more than 17 points per game in all four seasons at Davidson

Recorded 32 points and six boards against George Mason
Averaged 17.2 points per game, which ranked fifth in the league, in 2019-20

• Topped double digits in 22 games, including 13 20-point efforts

• Averaged 18.0 points per game against league foes

· Jerry West Award preseason watch list for the country's top shooting guard

Scored a game-high 19 points with four 3-pointers in the win vs. Robert Morris

• On preseason watch lists for the Naismith Trophy, the Wooden Award and the Lute Olson

All-Atlantic 10 Team all four seasons, including first-team honors his senior, sophomore years
Averaged 17.1 points, 4.6 rebounds and 2.4 assists per game while starting in all 22 games in

• Recorded his first-career double-double with 28 points and 10 rebounds against Mar-

- Second freshman in school history to begin his career with consecutive 20-point outings Made 73 3-pointers, including at least four trevs in eight games
- Led Northfield Mount Hermon to the 2015 Massachusetts Division I state title and the 2016
- New England Championship

Game-By-Game Statistics

	Opponent	Date	GS	Min	FG-A	Pct.	3FG-A	Pct.	FT-A	Pct.	Off-Def-Tot	PF	Ast	то	Blk	Stl	Pts
	vs. #9/9 Duke	11/9/21	*	31	3-8	.375	3-7	.429	0-0	.000	0-2-2	0	0	0	0	1	9
l	ROBERT MORRIS	11/12/21	*	24	7-11	.636	4-6	.667	1-1	1.000	0-0-0	0	1	0	0	3	19
	MOUNT ST. MARY'S	11/16/21	*	23	3-5	.600	2-3	.667	0-0	.000	1-1-2	0	0	0	0	2	8
L	RV/- OHIO	11/19/21	*	20	0-2	.000	0-1	.000	0-0	.000	0-1-1	0	0	0	0	0	0

OSCAR TSHIEBWE

Games With 3+ Steals

Games With 3+ Three-Pointers

*includes West Virginia statistics

0

0

2

0

																-	1			
	Oscarts			🞯 @oscal	_tshie	bw	e	ያ ወ)Os	carts	shie	bwe	34		9	34				
	Oscarts																	72		
202	1-22 SEASO	N/CAREE	R Нісня*	Leads the count													5			
Points				 Also tied for the 10 rebounds in 			0			5	ontiro f	irct half i	n foul tro	ublo			-	3		
Season	24, MOUNT	ST. MARY'S	(11/16/21)	Tallied a career				-										1		
Career	24, MOUNT	ST. MARY'S	(11/16/21)	Has 56 rebound										y 3						
Rebounds	s			Third most	-	-								season						
Season	20, 2x, last R	OBERT MOR	RIS (11/12/21)		st 25 years	,	-0		1 / -											
Career	20, 2x, last R	OBERT MOR	RIS (11/12/21	His 20 rebound	s vs. Robert	Morris t	ied for	a UK Ru	pp Aren	a record										
Field Goal	ls			Dominant in his	UK debut w	/ith 17 p	oints a	nd a car	eer-high	20 rebou	nds to r	egister h	is 13th ca	reer	3	2		-		
Season	11, MOUNT	ST. MARY'S	(11/16/21)	double-double	vs. No. 9/9 🛛	Duke. He	e also a	dded tw	o blocks	and a ste	al				0			P.		
Career	11, MOUNT	ST. MARY'S	(11/16/21)	 In addition 								o set the	UK reco	rd for				- Carl		
Field Goal	Is Attempted				ds in a Wildo			et a Cali	oari era	record hig	;h			_						
Season	14, 2x, last N	IT. ST. MARY	"S (11/16/21)	Offensive rebou	-											BIO	BLA	ST		
Career	16, at Oklah	oma (2/8/2	0)	Preseason All-S		•	,	-			edia									
3-Point Fi	ield Goals		· · · · · · · · · · · · · · · · · · ·	Kareem Abdul-J	•									1	Birthday	Nov. 2	27			
Season	-			Transferred to I								-	20.24							
Career	-			 Joined the 					-			or the 20	020-21 se		Parents:			and t	the lat	e
-	ield Goals Atter	npted		under prev Appeared in 10	vious NCAA t							8 roha	ndc	1	۸buyi Ts	hiebwe	5			
Season	-			Appeared in 10 Two doubl	-	•			average	a ora hoiu	is allu /	.0 10000	1105	.	Anier		nicot	20		
Career	-			Named to the 2					nd Team	and Rig 1	2 All-Fr	eshman T	Feam in h		Major: (.ornmu	псад	JU		
Free Thro	ows			season in colleg		₆ 12 U	, increll		.a icaili	and big 1	- 7007110				Did you	know				
Season	4, ROBERT N	AORRIS (11)	/12/21)	Started all		a fresh	man ar	nd led th	e team i	n scoring	(11.2 pc	pints per	game) an		le move			at 16	and H	nad
Career	9, vs. Wichit	• •			g (9.3 board						(թ.		8==, =		not seer					
	ws Attempted		27/13/		as a freshma			es in dou	ble figu	res and 10) double	-doubles			hen unt					
Season	6, ROBERT N	AORRIS (11)	/12/21)	First in the										(9.3)						
Career	13, vs. Wich	• •		as a freshn	nan										le chos					
Assists	15, v3. vvici	110 51010 (1.	[/2//15/	Led the co							2019-20)			lis favor			of all-t	time is	<i>i</i>
Season	3, ROBERT N		/12/21)	 Tallied 1,480 ca 										1	lakeem	Olajuw	on			
Career	,		IS (11/12/21)	 Selected for 					nd Nike	Hoop Sur	nmit in	2019								
Steals	J, ZA, IdSt NO		13(11/12/21)	Two-time I	,										Vultilin le can s		v diffo	ront l	วกสมว	mor
	1 Dr. last M		10 111 110 121	 3.2-second 3/4- 	-court sprint	despite	massiv	ve frame						Ľ	ie call s	реакы	x unie	Tenti	angua	ges
Season			('S (11/16/21)																	
Career	3, 2x, last vs	. Texas Tech	1 (1/29/20)					Ga	me-E	<mark>ly-G</mark> ar	ne S	tatis	tics*							
Blocked S		T (T	10 100 100 100																	
Season			('S (11/16/21)	Opponent	Date	GS	Min	FG-A	Pct.	3FG-A	Pct.	FT-A	Pct.	Off-Def-T	ot DE	Ast	то	BIL	Stl	Pts
Career	4, TEXAS TE	CH (1/11/20))																	
Minutes P	•			vs. #9/9 Duke	11/9/21	*	29	8-14	.571	0-0	.000	1-1	1.000	12-8-20	3	1	2	2	1	17
Season	33, MOUNT			ROBERT MORRIS	11/12/21	*	29	5-11	.455	0-0	.000	4-6	.667	10-10-20	2	3	1	3	0	14
Career	36, vs. Wich	ita State (12	1/27/19)	MOUNT ST. MARY'	5 11/16/21	*	33	11-14	.786	0-0	.000	2-2	1.000	5-11-16	2	1	2	3	1	24
				RV/- OHIO	11/19/21	*	20	0-3	.000	0-0	.000	0-0	.000	6-4-10	2	1	1	0	0	0
MISCELL	ANEOUS	2021-22	CAREER																	
Dunks		5	36																	
Double-Fig	igure																			
Scoring Ga	ames		27																	
		3	27																	
Double-Fig		3																		
Double-Fi Reboundii		4	19																	
Reboundi	igure ing Games																			
Reboundii Games Wi	igure ing Games 'ith																			
Reboundii Games Wi Double-Do	igure ing Games 'ith ouble	4	19																	
Reboundii Games Wi Double-Do Games Lee	igure ing Games 'ith ouble ed UK	4	19 15																	
Reboundin Games Wi Double-Do Games Leo in Scoring	igure ing Games ith ouble ed UK	4	19																	
Reboundin Games Wi Double-Do Games Leo in Scoring Games Leo	igure ing Games iith ouble ed UK S d UK	4 3 2	19 15 12																	
Reboundii Games Wi Double-Do Games Lee in Scoring Games Lee in Reboun	igure ing Games fith ouble d UK g d UK nding	4	19 15																	
Reboundii Games Wi Double-Do Games Lee in Scoring Games Lee in Reboun Games Lee	igure ing Games fith ouble d UK g d UK nding ed UK	4 3 2 3	19 15 12 23																	
Reboundin Games Wi Double-Do Games Lee in Scoring Games Lee in Reboun Games Lee in Assists	igure ing Games /ith ouble ed UK g d UK ding ed UK	4 3 2	19 15 12																	
Reboundin Games Wi Double-Do Games Lee in Scoring Games Lee in Reboun Games Lee in Assists Games Lee	igure ing Games /ith ouble ed UK g d UK ding ed UK	4 3 2 3 0	19 15 12 23 0																	
Reboundin Games Wi Double-Do Games Lee in Scoring Games Lee in Reboun Games Lee in Assists Games Lee in Steals	igure ing Games /ith ouble d UK d UK d UK d UK	4 3 2 3	19 15 12 23																	
Reboundii Games Wi Double-Do Games Lee in Scoring Games Lee in Reboun Games Lee in Assists Games Lee in Steals Games Lee	igure ing Games /ith ouble d UK d UK d UK d UK	4 3 2 3 0 1	19 15 12 23 0 19																	
Reboundin Games Wi Double-Do Games Lei in Scoring Games Lei in Reboun Games Lei in Assists Games Lei in Steals Games Lei in Blocks	igure ing Games Vith ouble d UK d UK d UK d UK d UK	4 3 2 3 0	19 15 12 23 0																	
Rebounding Games Wi Double-Do Games Lee in Scoring Games Lee in Assists Games Lee in Steals Games Lee in Steals Games Lee in Blocks Games Wi	igure ing Games fith ouble d UK d UK d UK ed UK ed UK	4 3 2 3 0 1 2	19 15 12 23 0 19 13																	
Rebounding Games Wi Double-Do Games Lee in Scoring Games Lee in Assists Games Lee in Steals Games Lee in Steals Games Lee in Steals Games Lee in Blocks Games Wi 3+ Assists	igure ing Games fith ouble ed UK g d UK ed UK ed UK ed UK	4 3 2 3 0 1	19 15 12 23 0 19																	
Rebounding Games Wi Double-Do Games Lee in Scoring Games Lee in Assists Games Lee in Steals Games Lee in Steals Games Lee in Blocks Games Wi	igure ing Games /ith ouble ed UK sd UK ed UK ed UK ed UK	4 3 2 3 0 1 2	19 15 12 23 0 19 13																	

27

Pts 17

						I	Career 9	Statis	tics							
Year	GP-GS	Min-Avg	FG-FGA	Pct	3FG-FGA	Pct	FT-FTA	Pct	Off-Def-Tot-Avg	PF-FO	Ast	то	Blk	Stl	Pts	Avg
2019-20	31-31	717-23.1	123-223	.552	0-0	.000	102-144	.708	128-159-287-9.3	85-1	11	53	32	23	348	11.2
2020-21	10-10	200-20.0	34-65	.523	0-0	.000	17-28	.607	38-40-78-7.8	25-1	7	12	4	4	85	8.5
2021-22	4-4	111-27.8	24-42	.571	0-0	.000	7-9	.778	33-33-66-16.5	9-0	6	6	8	2	55	13.8
TOTAL	45-45	1028-22.8	181-330	.548	0-0	.000	126-181	.696	199-232-431-9.6	119-2	24	71	44	29	488	10.8

LANCE WARE

Sophomore Forward 6-9 225 lbs Camden, N.J. Camden High School

💆 @lanceware12 🛛 🞯 @lance.ware

1

0

0

0

0

0

3+ Blocks

Games With 3+ Steals

Games With 3+ Three-Pointers

Points Season 2, vs. Duke (11/9/21) Career 8, at Missouri (2/3/21) Rebounds Season Season 2, vs. Duke (11/9/21) Career 13, at Mississippi State (1/2/21) Field Goals Season Season 1, vs. Duke (11/9/21) Career 3, 2x, last at Missouri (2/3/21) Field Goals Attempted Season Season 2, vs. Duke (11/9/21) Career 3, 2x, last at Missouri (2/3/21) Field Goals Attempted Season Season 2, vs. Duke (11/9/21) Career 5, at Louisville (12/26/20) 3-Point Field Goals Attempted Season Season - Career - Gareer - Free Throws Season Season - Career 3, at Alabama (1/26/21) Free Throws Attempted Season - Career 5, at Louisville (12/26/20) Assists Season Season -<	 Went toe to to own with 20 Key reserve f freshman seater - Appearer - Enjoyed a career- Seven poor - Seven poor - Instrumer rebound: Solid bre addition Averaged 11. High School, Named t selection Averaged Four-star 	to ugh minute ebounds and toe with Osca points and 10 for the Wildca ason d in 21 games a season-bes high three bl bints in the wi ental in the ni s, a career-hig eakthrough pe to seven rebu as points, 7.9 which won it the NJ.com Plan d 14.4 points, r prospect rar to the Allen	s for the W a blocked ar Tshiebwo D rebounds ats who ad s with three t performa ocks in 29 in vs. LSU ne-point c gh four ass erformance ounds in 2 rebounds, s final 25 g ayer of the 6.4 reboun hked as hig lverson Ro	vildcats shot e for m s lded ph e starts ance at minute oomeba sists and e vs. No 1 minute 1.3 ass games e Year a inds and gh as No undball t	againsi ost of th ysicality Missou s ck at M d four p orth Car ces ists, 1.4 nd was d 2.4 blo b. 36 in Classic	t No. 9/9 he Blue- y and qu ri with e ississipp points in olina, sc 4 steals a a NJ.cor ocks per the 2020	Duke. White ality re ight po i State a caree oring h and 1.3 n All-St game Class	Game al boundir ints, 10 with a c er-high 3 is first f blocks a ate First	nd held ng in his rebour areer-h 5 minu ield goa at Cam t Team s	his ads and igh 13 tes als in	Paren Stephe Major studie Why N Becau Rival I Began future trainir		que Ri ared/e culture nique on g bask ifter m ouisvil	pka an explora etball a leeting le grea	as a and	vis
Career 2, vs. North Carolina (12/19/20) Blocked Shots Season 1, vs. Duke (11/9/21)				ևն	Ime-I	By-Ga	me S	τάτις	τιςς							
Career 3, at Missouri (2/3/21)	Opponent		GS Min	FG-A	Pct.	3FG-A	Pct.	FT-A	Pct.	Off-Def	-Tot Pl	F Ast	то	Blk	Stl	P
Minutes Played	vs. #9/9 Duke	11/9/21	9	1-2	.500	0-0	.000	0-0	.000	1-1-2	2		1	1	0	2
Season 9, vs. Duke (11/9/21) Career 35, at Mississippi State (1/2/21)	ROBERT MORRIS	11/12/21	1	0-0	.000	0-0	.000	0-0	.000	0-0-0	0	0	0	0	0	0
	MOUNT ST. MARY			DNP -												
MISCELLANEOUS2021-22CARREERDunks03Double-Figure	<u>RV/- OHIO</u>	11/19/21		DNP -	Injury											

Pts

							Career	Statis	itics							
Year	GP-GS	Min-Avg	FG-FGA	Pct	3FG-FGA	Pct	FT-FTA	Pct	Off-Def-Tot-Avg	PF-FO	Ast	то	Blk	Stl	Pts	Avg
2020-21	21-3	253-12.0	13-32	.406	0-0	.000	15-27	.556	24-39-63-3.0	41-1	8	19	11	6	41	2.0
2021-22	2-0	10-5.0	1-2	.500	0-0	.000	0-0	.000	1-1-2-1.0	2-0	0	1	1	0	2	1.0
TOTAL	23-3	263-11.4	14-34	.412	0-0	.000	15-27	.556	25-40-65-2.8	43-1	8	20	12	6	43	1.9

BOX SCORES

GAME ONE #9/9 DUKE 79, #10/11 KENTUCKY 71

NC	244)							Ker	sketba ntuci son Sq 1-22 Mi	y at	Duk	e New 1	-				Bry	ADAMS, LEE GA	Attends	nce: 18,13
Kentu	ucky - 71		Be	cord: 0-	1															
				FG	3P	FT	Re	bour	nds	Foul	s TI	PA	s то	ST	Blo	icks	+/-	Shooti	ng By Pi	riod
NO.	Name		Min	M-A	M-A	M-A	OR	DR	тот	PF F	• ''	PA	510	51	BS	BA	+/-	1 st FG%	13-41	31.7%
12	Keion Brooks			4-10	1-3	0-0	1	2	З	2				0	0	1	-3	3PT%	6-11	54.5%
34	Oscar Tshieb		28:58	8-14	0-0	1-1	12	8	20	3 :				1	2	1	1	FT%	34	75%
2	Sahvir Wheek			6-15	2-3	2.2	0	3	3	3 :				1	0	3	-8	2 nd FG%	16-36	44.4%
3	TyTy Washing			3-14	0-2	3-4	0	1	1	2 :				1	0	0	-5	3PT%	1.7	14.3%
31	Kellan Grady	G		3-8	3-7	0-0	0	2	2	0				1	0	0	0	FT%	3-3	100%
0	Jacob Toppin		23:20	2-6	0-0	0-0	2	4	6		3 4			0	0	0	-5	GM FG%	29-77	37.7%
4	Daimion Collin	15	01:25	0-0	0-0	0-0	0	0	0	1				0	0	0	-5	3PT%-	7-18	38.9%
10	Davion Mintz		20:52	2.7	1-3	0-0	0	1	1	3				0	0	0	-9	FT%	6-7	85.7%
23	Bryce Hopkin	s	02:29	0-1	0-0	0-0	0	0	0	0				0	0	0	-2	Dead	Ball Reb	runds: 2,
	Lance Ware		09:37	1-2	0-0	0-0	1	1	2	2 :				0	1	0	-4			
Tear	n				·	·	3	3	6		0		0		·		·			
Tota	ils			29-77	7-18	6.7	19	25	44	20 1	5 7	1 1	5 13	4	3	5	-8			
NO.	Name		Min	M-A	M-A	M-A	0	R DR	тот	PF	FD 1	rp 4	S TO	ST	BS	BA	+/-	1 st FG%	13-27	48.1%
0	Wendell Moon	e Jr. F	33:24	6-10	0-2	0-1	1	1 3	4	1	2 1	12	3 3	0	0	0		3PT%		12 5%
	Paolo Banche		31-29														1		1-8	
5		ro F	31:29	7-11	0-3	8-9	0) 7	7	2			0 1	2		0	-5	SP1% FT%	1-8 12-17	12.5%
	Mark Williams	C	17:46	2-3	0-0	1-2	2	2 4	7	2	7 2	22 5	0 1 0 0	2	0	0	-5 -5			
	Mark Williams Trevor Keels	G	17:46 33:27	2-3 10-18	0-0 1-4	1-2	2	2 4	7 6 1	232	7 2 4 2	22 5 25	0 1 0 3 2	2 2 3	0300	0 0 1	-5 -5 7	FT%	12-17	70.6%
15 1 3	Mark Williams Trevor Keels Jeremy Roach	G	17:46 33:27 36:33	2-3 10-18 3-8	0-0 1-4 0-0	1-2 4-6 0-1	2	2 4	7 6 1 7	2 3 2 2	7 2 2 4 2 2	22 5 25 6	0 1 0 0 3 2 1 2	2 2 3 2	030000000000000000000000000000000000000	0 0 1 2	-5 -5 7 12	FT% 2 ^{nd FG%}	12-17 18-33	70.6%
15 1 3	Mark Williams Trevor Keels	G	17:46 33:27 36:33 22:14	2-3 10-18 3-8 2-4	0-0 1-4 0-0 0-0	1-2 4-6 0-1 1-2	2	2 4	7 6 1 7 2	232	7 2 2 4 2 2 2	22 5 25 6 5	0 1 0 0 3 2 1 2 1 1	2 2 3 2 0	0300	0 0 1 2 0	-5 -5 7 12 13	FT% 2 nd FG% 3PT%	12-17 18-33 0-4	70.6% 54.5% 0.0%
15 1 3 12 13	Mark Williams Trevor Keels Jeremy Roact Theo John Joey Baker	G	17:46 33:27 36:33 22:14 11:35	2-3 10-18 3-8 2-4 0-2	0-0 1-4 0-0 0-0 0-1	1-2 4-6 0-1 1-2 2-2	1	2 4 0 1 1 6 1 1 1 1	7 6 1 7 2 2	2 3 2 2 3 1	7 2 2 4 2 2 2 1	22 5 25 6 5 2	0 1 0 0 3 2 1 2 1 1 0 0	2 2 3 2 0 0	0 3 0 2 0	0 0 1 2 0 0	-5 -5 7 12 13 9	FT% 2 nd FG% 3PT% FT% GM FG% 3PT%	12-17 18-33 0-4 4-6 31-60 1-12	70.6% 54.5% 0.0% 66.7% 51.7% 8.3%
15 1 3 12 13 21	Mark Williams Trevor Keels Jeremy Roach Theo John Joey Baker AJ Griffin	h G	17:46 33:27 36:33 22:14 11:35 10:36	2-3 10-18 3-8 2-4 0-2 1-3	0-0 1-4 0-0 0-0 0-1 0-1	1-2 4-6 0-1 1-2 2-2 0-0	2 0 1 1 1	2 4 0 1 1 6 1 1 1 1 0 2	7 6 1 7 2 2 2 2	2 3 2 2 3 1 1	7 2 4 2 2 1	22 5 25 6 5 2 2	0 1 0 0 3 2 1 2 1 1 0 0 0 0	2 2 3 2 0 0 0	030020000000000000000000000000000000000	0 0 1 2 0 0 0 0	-5 -5 7 12 13 9 9	FT% 2 nd FG% 3PT% FT% GM FG% 3PT% FT%	12-17 18-33 0-4 4-6 31-60 1-12 16-23	70.6% 54.5% 0.0% 66.7% 51.7% 8.3% 69.6%
15 1 3 12 13 21 2	Mark Williams Trevor Keels Jeremy Roacl Theo John Joey Baker AJ Griffin Jaylen Blakes	h G	17:46 33:27 36:33 22:14 11:35	2-3 10-18 3-8 2-4 0-2	0-0 1-4 0-0 0-0 0-1	1-2 4-6 0-1 1-2 2-2	2 0 1 1 1 1 0 0	2 4) 1 1 6 1 1 1 1) 2) 0	7 6 1 7 2 2 2 2 0	2 3 2 2 3 1	7 2 4 2 2 1 1 0	22 5 25 6 5 2 2 0	0 1 0 0 3 2 1 2 1 1 0 0 0 0 0 0 0 0	2 2 3 2 0 0	0 3 0 2 0	0 0 1 2 0 0	-5 -5 7 12 13 9	FT% 2 nd FG% 3PT% FT% GM FG% 3PT% FT%	12-17 18-33 0-4 4-6 31-60 1-12	70.6% 54.5% 0.0% 66.7% 51.7% 8.3% 69.6%
15 1 3 12 13 21 2 Tear	Mark Williams Trevor Keels Jeremy Roact Theo John Joey Baker AJ Griffin Jaylen Blakes m	h G	17:46 33:27 36:33 22:14 11:35 10:36	2-3 10-18 3-8 2-4 0-2 1-3 0-1	0-0 1-4 0-0 0-0 0-1 0-1 0-1	1-2 4-6 0-1 1-2 2-2 0-0 0-0		2 4) 1 1 6 1 1 1 1) 2) 0 2 2	7 6 1 7 2 2 2 2 2 0 4	2 3 2 2 3 1 1 0	7 2 4 2 2 1 0 0	22 5 6 5 2 2 2 0 0	0 1 0 0 3 2 1 2 1 1 0 0 0 0 0 0 0 0	2 2 3 2 0 0 0 0 0	0 3 0 2 0 0 0 0	0 0 1 2 0 0 0 0 0	-5 -5 7 12 13 9 9 -1	FT% 2 nd FG% 3PT% FT% GM FG% 3PT% FT%	12-17 18-33 0-4 4-6 31-60 1-12 16-23	70.6% 54.5% 0.0% 66.7% 51.7% 8.3% 69.6%
15 1 3 12 13 21 2	Mark Williams Trevor Keels Jeremy Roact Theo John Joey Baker AJ Griffin Jaylen Blakes m	h G	17:46 33:27 36:33 22:14 11:35 10:36	2-3 10-18 3-8 2-4 0-2 1-3	0-0 1-4 0-0 0-0 0-1 0-1 0-1	1-2 4-6 0-1 1-2 2-2 0-0 0-0		2 4) 1 1 6 1 1 1 1) 2) 0 2 2	7 6 1 7 2 2 2 2 2 0 4	2 3 2 2 3 1 1	7 2 4 2 2 1 0 0	22 5 6 5 2 2 2 0 0	0 1 0 0 3 2 1 2 1 1 0 0 0 0 0 0 0 0 8 9	2 2 3 2 0 0 0 0 9	0 3 0 0 2 0 0 0 0 5	0 0 1 2 0 0 0 0 3	-5 -5 7 12 13 9 9 -1 8	FT% 2 nd FG% 3PT% FT% GM FG% 3PT% FT% Dead	12-17 18-33 0-4 4-6 31-60 1-12 16-23	70.6% 54.5% 0.0% 66.7% 51.7% 8.3% 69.6%
15 1 3 12 13 21 2 Tear	Mark Williams Trevor Keels Jeremy Roact Theo John Joey Baker AJ Griffin Jaylen Blakes m	a C G h G	17:46 33:27 36:33 22:14 11:35 10:36 02:56	2-3 10-18 3-8 2-4 0-2 1-3 0-1 31-60	0-0 1-4 0-0 0-0 0-1 0-1 0-1	1-2 4-6 0-1 1-2 2-2 0-0 0-0		2 4) 1 1 6 1 1 1 1) 2) 0 2 2	7 6 1 7 2 2 2 2 2 0 4	2 3 2 2 3 1 1 0	7 2 4 2 2 1 0 0	22 5 6 5 2 2 2 0 0	0 1 0 0 3 2 1 2 1 1 0 0 0 0 0 0 0 0	2 2 3 2 0 0 0 0 9	0 3 0 0 2 0 0 0 0 5	0 0 1 2 0 0 0 0 3	-5 -5 7 12 13 9 9 -1 8	FT% 2nd FG% 3PT% FT% GM FG% 3PT% FT% Dead	12-17 18-33 0-4 4-6 31-60 1-12 16-23	70.6% 54.5% 0.0% 66.7% 51.7% 8.3% 69.6%
15 1 3 12 13 21 2 Tear	Mark Williams Trevor Keels Jeremy Roact Theo John Joey Baker Joy Baker Jaylen Blakes n	KEN	17:46 33:27 36:33 22:14 11:35 10:36 02:56	2-3 10-18 3-8 2-4 0-2 1-3 0-1 31-60 K	0-0 1-4 0-0 0-0 0-1 0-1 0-1 1-12 Point	1-2 4-6 0-1 1-2 2-2 0-0 0-0 16-2	1 1 1 2 3 8	2 4 0 1 1 6 1 1 1 1 0 2 0 0 2 2 3 27 KI	7 6 1 7 2 2 2 2 0 4 35	2 3 2 3 1 1 0 15	7 2 2 2 2 1 0 0 20 7	22 5 6 5 2 2 2 0 0 79	0 1 0 0 3 2 1 2 1 1 0 0 0 0 0 0 0 0 8 9	2 2 3 2 0 0 0 0 0 9 hical	0 3 0 2 0 0 0 0 5	0 0 1 2 0 0 0 0 0 3 1 5: N	-5 -5 7 12 13 9 9 -1 8	FT% 2nd FG% 3PT% FT% GM FG% 3PT% FT% Dead	12-17 18-33 0-4 4-6 31-60 1-12 16-23	70.6% 54.5% 0.0% 66.7% 51.7% 8.3% 69.6%
15 1 3 12 13 21 2 Tear Tota	Mark Williams Trevor Keels Jeremy Roaci Theo John Joy Baker AJ Griffin Jaylen Blakes m is	KEN 1 (2 nd 18:33)	17:46 33:27 36:33 22:14 11:35 10:36 02:56 02:56	2-3 10-18 3-8 2-4 0-2 1-3 0-1 31-60 K 9:19)	0-0 1-4 0-0 0-0 0-1 0-1 0-1 1-12 Point Turno	1-2 4-6 0-1 1-2 2-2 0-0 0-0 16-2	1 1 1 2 3 8	2 4 0 1 1 6 1 1 1 2 0 0 2 2 3 27 KI	7 6 1 7 2 2 2 2 0 4 35 7	2 3 2 2 3 1 1 1 0 15 UK	7 2 2 2 2 1 0 0 20 7	22 5 25 6 5 2 2 2 0 79	0 1 0 0 3 2 1 2 1 1 0 0 0 0 0 0 0 0 0 0 8 9 Tech	2 2 3 2 0 0 0 0 0 9 hical	0 3 0 2 0 0 0 0 5	0 0 1 2 0 0 0 0 0 3 1 5::N	-5 -5 7 12 13 9 9 -1 8	FT% 2nd FG% 3PT% FT% GM FG% 3PT% FT% Dead	12-17 18-33 0-4 4-6 31-60 1-12 16-23	70.6% 54.5% 0.0% 66.7% 51.7% 8.3% 69.6%
15 1 3 12 13 21 2 Tear Tota Bigg	Mark Williams Trevor Keels Jeremy Roact Theo John Joy Baker AJ Griffin Jaylen Blakes n als gest lead t Scoring Run	KEN 1 (2 nd 18:33) 11(2 nd 6:07)	17:46 33:27 36:33 22:14 11:35 10:36 02:56 DU 15 (2 nd 8(2 nd 1	2-3 10-18 3-8 2-4 0-2 1-3 0-1 31-60 K 9:19)	0-0 1-4 0-0 0-1 0-1 0-1 1-12 Point Turno Paint	1-2 4-6 0-1 1-2 2-2 0-0 0-0 16-2 s from	2 1 1 1 0 2 3 8	2 4 0 1 1 6 1 1 1 2 0 0 2 2 3 27 KI	7 6 1 7 2 2 2 2 2 2 0 4 35 7 8	2 3 2 2 3 1 1 1 0 15 UK	7 2 2 4 2 2 2 1 0 0 20 7	22 5 6 5 2 2 2 0 0 7 9	0 1 0 0 3 2 1 2 1 1 0 0 0 0 0 0 0 0 0 0 0 0 0 0 0 0 0 0	2 2 3 2 0 0 0 0 0 0 0 0 0 0 0 0 0 0 0 0	0 3 0 2 0 0 0 0 0 5 1 Fou	0 0 1 2 0 0 0 0 0 0 0 0 0 0 0 0 1 5::N	-5 -5 7 12 13 9 9 -1 8	FT% 2nd FG% 3PT% FT% GM FG% 3PT% FT% Dead	12-17 18-33 0-4 4-6 31-60 1-12 16-23	70.6% 54.5% 0.0% 66.7% 51.7% 8.3% 69.6%
15 1 3 12 13 21 2 Tear Tota Bigg Best	Mark Williams Trevor Keels Jeremy Roaci Theo John Joey Baker AJ Griffin Jaylen Blakes m als est lead Escoring Run d Changes	KEN 1 (2 nd 18:33) 11(2 nd 6:07) 8	17:46 33:27 36:33 22:14 11:35 10:36 02:56 DU 15 (2 nd 1	2-3 10-18 3-8 2-4 0-2 1-3 0-1 31-60 K 9:19) 3:56)	0-0 1-4 0-0 0-1 0-1 0-1 1-12 Point Turno Paint Secon	1-2 4-6 0-1 1-2 2-2 0-0 0-0 0-0 16-2 s from overs	11 11 12 23 3 8	2 4 1 6 1 1 1 6 1 1 1 2 0 0 2 2 3 27 KI 3 3 ce 1	7 6 1 7 2 2 2 2 0 4 35 8 8 6	2 3 2 2 3 1 1 0 15 UK 17 48 8	7 2 2 2 2 1 0 0 20 7	22 5 6 5 2 2 2 0 0 7 9	0 1 0 0 3 2 1 2 1 1 0 0 0 0 0 0 0 0 0 0 0 0 0 0 0 0 0 0	2 2 3 2 0 0 0 0 0 0 0 0 0 0 0 0 0 0 0 0	0 3 0 2 0 0 0 0 5 Fou	0 0 1 2 0 0 0 0 0 0 0 0 0 0 0 0 1 5::N	-5 -5 7 12 13 9 9 -1 8	FT% 2nd FG% 3PT% FT% GM FG% 3PT% FT% Dead	12-17 18-33 0-4 4-6 31-60 1-12 16-23	70.6% 54.5% 0.0% 66.7% 51.7% 8.3% 69.6%
15 1 3 12 13 21 2 Tear Tota Bigg Best	Mark Williams Trevor Keels Jeremy Roact Theo John Joy Baker AJ Griffin Jaylen Blakes n als gest lead t Scoring Run	KEN 1 (2 nd 18:33) 11(2 nd 6:07)	17:46 33:27 36:33 22:14 11:35 10:36 02:56 DU 15 (2 nd 1	2-3 10-18 3-8 2-4 0-2 1-3 0-1 31-60 K 9:19) 3:56)	0-0 1-4 0-0 0-1 0-1 0-1 1-12 Point Turno Paint	1-2 4-6 0-1 1-2 2-2 0-0 0-0 16-2 16-2 s from overs	11 11 12 23 3 8	2 4 0 1 1 6 1 1 1 2 0 0 2 2 3 27 KI	7 6 1 7 2 2 2 2 2 2 2 0 4 35 7 7 8 6 6 7	2 3 2 2 3 1 1 1 0 15 UK	7 2 2 4 2 2 2 1 0 0 20 7	22 5 6 5 2 2 2 0 0 0 0 0 0 0 0 0 0 0 0 0 0 0 0	0 1 0 0 3 2 1 2 1 1 0 0 0 0 0 0 0 0 0 0 0 0 0 0	2 2 3 2 0 0 0 0 0 0 0 0 0 0 0 0 0 0 0 0	0 3 0 2 0 0 0 0 0 5 1 Fou	0 0 1 2 0 0 0 0 0 0 0 0 0 1 5::N	-5 -5 7 12 13 9 9 -1 8	FT% 2nd FG% 3PT% FT% GM FG% 3PT% FT% Dead	12-17 18-33 0-4 4-6 31-60 1-12 16-23	70.6% 54.5% 0.0% 66.7% 51.7% 8.3% 69.6%

NC	'AA						Rot	oert	Morr Norr Pupp -22 M	is al Aren	Ke	entu	cky				Officials	: Terry	Wymer, Owen	Attend	ance: 18,454
lobe	rt Morris - 60		Re	cord: 0-														,			
	Name		Min	FG M-A	3P M-A	FT M-A	Rel	bour	Ids TOT	Fou	FD	ΤР	AS	то	ST	Blo	BA	+/-	Shooti 1#1 FG%	ng By P 12-30	eriod 40.0%
2	Kahiel Spear	-	MIN 30:07	M-A 5-14	M-A 0-2	M-A 0-0	2	6	R R	3	1	10	0	0	0	2	3	-28	1# FG% 3PT%	4.12	40.0%
35	Justin Winsto		13:53	3-6	3-6	0-0	1	0	0	2	0	9	0	1	0	0	1	-17	ET%	2.2	100%
1	Michael Gree		31-26	5-11	2-5	0-0	0	1	1	1	1	12	4	3	3	0	1	-30	and FRM	11.31	35.5%
3	Rasheem Du			1-5	0-0	5-6	0	0	0	0	3	7	2	3	0	0	0	-30	3PT%	3.10	30.0%
5	Enoch Cheek		20:18	1-4	0-1	0-0	0	2	2	0	1	2	2	2	2	0	2	-25	FT%	5-6	83.3%
21	Matt Mayers		24:13	3-5	0-0	0-0	3	3	6	1	0	6	0	0	0	1	1	-20	GM EQ%	23.61	37.7%
11	Jaron William	s	22:41	1-5	0-3	2-2	0	1	1	1	1	4	2	4	0	0	0	-24	3PT%	7.22	31.8%
31	Ferron Flavor	s Jr.	21:36	2.7	1-3	0-0	0	1	1	3	0	5	1	1	2	0	1	-15	FT%	7-8	87.5%
4	Mattia Acunz	0	11:14	2-4	1-2	0-0	0	1	1	1	1	5	0	0	0	0	1	-15	Dead	Ball Reb	ounds: 1,0
12	Chase Cook		00:40	0-0	0-0	0-0	0	0	0	0	0	0	0	0	0	0	0	4			
Tear	n						1	2	3			0		0							
Tota	ıls			23-61	7.22	7-8	7	17	24	12	8	60	11	14	7	3	10	-40			
																	uls::N	ONE			
Centu	icky - 100		Re	FG	1 3P	FT	в	eboi	inds	Fo	uls	-	1						Shooti	na By P	eriod
	icky - 100 Name		Re Min			FT M-A		ebou		Fo	uls FD	тр	AS	тс	ST		locks	4/•	Shooti 1#1 FG%	ng By P 19-34	eriod 55.9%
NO.		Jr. F		FG	3P		01	t DR				TP 13	AS 0	т 2	0 ST	BI	locks				
NO. 12	Name Keion Brooks Oscar Tshieb	we F	Min 23:28 29:04	FG M-A 5-10 5-11	3P M-A 1-4 0-0	M-A 2-3 4-6	01	1 100 100 100 100 100 100 100 100 100 1	тот 1 20	P# 0 2	FD 3	13 14	0	2	0	BI 81 1 3	locks s BA 0	+/- 19 30	1 st FG%	19-34	55.9%
NO. 12 34 2	Name Keion Brooks Oscar Tshieb Sahvir Wheel	we F er G	Min 23:28 29:04 23:23	FG M-A 5-10 5-11 2-7	3P M-A 1-4 0-0 1-2	M-A 2-3 4-6 0-0	01	1 DR	тот 1 20 1	0 2 2	7D 3 2	13 14 5	0 3 12	2 1 0	0 0 3	BI 81 1 3 0	locks s BA 0 1 0	+/- 19 30 27	1 ^{at} FG% 3PT%	19-34 4-12	55.9% 33.3%
NO. 12 34 2 3	Name Keion Brooks Oscar Tshieb Sahvir Wheel TyTy Washin	we F er G gton Jr. G	Min 23:28 29:04 23:23 32:37	FG M-A 5-10 5-11 2-7 5-10	3P M-A 1-4 0-0 1-2 0-1	M-A 2-3 4-6 0-0 0-0	01	1 10 10 0 10 3	тот 1 20 1 3	P# 0 2 2 2	FD 3 3 2 0	13 14 5 10	0 3 12 2	2 1 0 2	0 0 3 1	BI 1 3 0 0	0 1 0 2	+/- 19 30 27 41	1 st FG% 3PT% FT% 2 nd FG% 3PT%	19-34 4-12 4-7 21-36 8-11	55.9% 33.3% 57.1% 58.3% 72.7%
NO. 12 34 2 3 31	Name Keion Brocks Oscar Tshieb Sahvir Wheel TyTy Washin Kellan Grady	we F er G gton Jr. G G	Min 23:28 29:04 23:23 32:37 24:40	FG M-A 5-10 5-11 2-7 5-10 7-11	3P M-A 1-4 0-0 1-2 0-1 4-6	M-A 2-3 4-6 0-0 0-0 1-1	01 01 10 10 0 0	1 DR 0 10 0 3 0	тот 1 20 1 3 0	PF 0 2 2 2 0	FD 3 2 0 1	13 14 5 10 19	0 3 12 2 1	2 1 0 2 0	0 0 3 1 3	BI 51 1 3 0 0 0	0 1 0 2 0	+/- 19 30 27 41 30	1** FG% 3PT% FT% 2*** FG% 3PT% FT%	19-34 4-12 4-7 21-36 8-11 4-5	55.9% 33.3% 57.1% 58.3% 72.7% 80%
NO. 12 34 2 3 31 4	Name Keion Brooks Oscar Tshieb Sahvir Wheel TyTy Washin Kellan Grady Daimion Collin	we F er G gton Jr. G G	Min 23:28 29:04 23:23 32:37 24:40 20:57	FG M-A 5-10 5-11 2-7 5-10 7-11 7-8	3P M-A 1-4 0-0 1-2 0-1 4-6 0-1	M-A 2-3 4-6 0-0 0-0 1-1 0-0	0 10 10 10 0 0	1 DR 0 10 0 3 0 4	тот 1 20 1 3 0 6	PF 0 2 2 2 0 1	FD 3 2 0 1 0	13 14 5 10 19 14	0 3 12 2 1 3	2 1 0 2 0 3	0 0 3 1 3 1	BI 1 3 0 0 0 4	0 1 0 2 0	+/- 19 30 27 41 30 33	1** FG% 3PT% FT% 2*** FG% 3PT% FT% GM FG%	19-34 4-12 4-7 21-36 8-11 4-5 40-70	55.9% 33.3% 57.1% 58.3% 72.7% 80% 57.1%
NO. 12 34 2 3 31 4 10	Name Keion Brocks Oscar Tshieb Sahvir Wheel TyTy Washin Kellan Grady Daimion Collin Davion Mintz	wine F er G gton Jr. G ns	Min 23:28 29:04 23:23 32:37 24:40 20:57 20:15	FG M-A 5-10 5-11 2-7 5-10 7-11 7-8 4-5	3P M-A 1-4 0-0 1-2 0-1 4-6 0-1 4-5	M-A 2-3 4-6 0-0 0-0 1-1 0-0 1-2	0 10 10 0 0 2 0	1 DR 1 0 10 0 3 0 4 4 4	тот 1 20 1 3 0 6 4	Pf 2 2 2 0 1 0	FD 3 2 0 1 0 2	13 14 5 10 19 14 13	0 3 12 2 1 3 2	2 1 0 2 0 3 1	0 3 1 3 1 0	BI B1 1 3 0 0 0 4 0	0 1 0 2 0 0 0	+/- 19 30 27 41 30 33 21	1 ⁴¹ FG% 3PT% FT% 2 nd FG% 3PT% FT% GM FG% 3PT%	19-34 4-12 4-7 21-36 8-11 4-5 40-70 12-23	55.9% 33.3% 57.1% 58.3% 72.7% 80% 57.1% 52.2%
NO. 12 34 2 31 4 10 23	Name Keion Brooks Oscar Tshieb Sahvir Wheel TyTy Washin Kellan Grady Daimion Collin	wine F er G gton Jr. G ns	Min 23:28 29:04 23:23 32:37 24:40 20:57	FG M-A 5-10 5-11 2-7 5-10 7-11 7-8	3P M-A 1-4 0-0 1-2 0-1 4-6 0-1	M-A 2-3 4-6 0-0 0-0 1-1 0-0	0 10 10 0 0 2 0 0	1 DR 1 0 10 0 3 0 4 4 4 2	тот 1 20 1 3 0 6	PF 0 2 2 2 0 1 0 1 1	FD 3 2 0 1 0	13 14 5 10 19 14	0 3 12 2 1 3	2 1 0 2 0 3	0 0 3 1 3 1	BI 1 3 0 0 0 4	locks	+/- 19 30 27 41 30 33 21 4	1 ⁴¹ FG% 3PT% FT% 2 nd FG% 3PT% FT% GM FG% 3PT% FT%	19-34 4-12 4-7 21-36 8-11 4-5 40-70 12-23 8-12	55.9% 33.3% 57.1% 58.3% 72.7% 80% 57.1% 52.2% 66.7%
NO. 12 34 2 31 4 10 23 55	Name Keion Brocks Oscar Tshieb Sahvir Wheel TyTy Washin Kellan Grady Daimion Collis Davion Mintz Bryce Hopkin	wine F er G gton Jr. G ns	Min 23:28 29:04 23:23 32:37 24:40 20:57 20:15 12:29	FG M-A 5-10 5-11 2-7 5-10 7-11 7-8 4-5 2-3	3P M-A 1-4 0-0 1-2 0-1 4-6 0-1 4-5 0-0	M-A 2-3 4-6 0-0 1-1 1-2 0-0 1-2	01 0 10 10 0 0 0 0 0 0 0 0 0 0 0 0 0	1 10 0 10 0 3 0 4 4 4 2 0	тот 1 20 1 3 0 6 4 2	PF 0 2 2 2 0 1 0 1 0 1 0	FD 3 2 0 1 0 2 1	13 14 5 10 19 14 13 4 0	0 3 12 2 1 3 2 0 0	2 1 0 2 0 3 1 1 1 0	0 3 1 3 1 0 0	BI B1 1 3 0 0 0 4 0 0 0 0 0 0 0 0 0 0 0 0 0	locks BA 0 1 0 2 0 0 0 0 0 0 0 0 0 0 0 0 0	+/- 19 30 27 41 30 33 21 4 0	1 ⁴¹ FG% 3PT% FT% 2 nd FG% 3PT% FT% GM FG% 3PT% FT%	19-34 4-12 4-7 21-36 8-11 4-5 40-70 12-23 8-12	55.9% 33.3% 57.1% 58.3% 72.7% 80% 57.1% 52.2%
NO. 12 34 2 3 31 4 10 23 55 11	Name Keion Brooks Oscar Tshieb Satwir Wheel TyTy Washin Kellan Grady Daimion Collin Davion Mintz Bryce Hopkin Lance Ware	we F er G gton Jr. G ns	Min 23:28 29:04 23:23 32:37 24:40 20:57 20:15 12:29 01:24	FG M-A 5-10 5-11 2-7 5-10 7-11 7-8 4-5 2-3 0-0	3P M-A 1-4 0-0 1-2 0-1 4-6 0-1 4-5 0-0 0-0	M-A 2-3 4-6 0-0 0-0 1-1 0-0 1-2 0-0 0-0	0 10 10 10 0 0 0 0 0 0 0 0 0	1 DR 0 10 0 3 0 4 4 4 2 0 1	тот 1 20 1 3 0 6 4 2 0	PF 0 2 2 2 0 1 0 1 1	PD 3 3 2 0 1 0 2 1 0 2 1 0	13 14 5 10 19 14 13 4	0 3 12 2 1 3 2 0	2 1 0 2 0 3 1 1	0 3 1 3 1 0 0 0	BI 3 0 0 4 0 0	0 0 1 0 2 0 0 0 0 0 0 0 0 0 0 0 0 0	+/- 19 30 27 41 30 33 21 4	1 ⁴¹ FG% 3PT% FT% 2 nd FG% 3PT% FT% GM FG% 3PT% FT%	19-34 4-12 4-7 21-36 8-11 4-5 40-70 12-23 8-12	55.9% 33.3% 57.1% 58.3% 72.7% 80% 57.1% 52.2% 66.7%
NO. 12 34 2 3 31 4 10 23 55 11 14	Name Keion Brooks Oscar Tshieb Sahvir Wheel TyTy Washin Kellan Grady Daimion Collis Davion Mintz Bryce Hopkin Lance Ware Dontaie Allen	we F er G gton Jr. G ns	Min 23:28 29:04 23:23 32:37 24:40 20:57 20:15 12:29 01:24 09:43	FG M-A 5-10 5-11 2-7 5-10 7-11 7-8 4-5 2-3 0-0 3-5	3P M-A 1-4 0-0 1-2 0-1 4-6 0-1 4-5 0-0 0-0 0-0 2-4	M-A 2-3 4-6 0-0 0-0 1-1 0-0 1-2 0-0 0-0 0-0 0-0	0 10 10 10 0 0 0 0 0 0 0 0 0 0 0 0 0	1 DR 0 10 0 3 0 4 4 4 2 0 1 0	TOT 1 20 1 3 0 6 4 2 0 1	PF 0 2 2 2 0 1 0 1 0 1 0 0	FD 3 3 2 0 1 0 2 1 0 0 0 0 0 0 0 0 0 0 0 0 0 0	13 14 5 10 19 14 13 4 0 8	0 3 12 2 1 3 2 0 0 1	2 1 0 2 0 3 1 1 0 0	0 3 1 3 1 0 0 0 0	BI 1 3 0 0 0 0 4 0 0 2	0 0 1 0 2 0 0 0 0 0 0 0 0 0 0 0 0 0	+/- 19 30 27 41 30 33 21 4 0 7	1 ⁴¹ FG% 3PT% FT% 2 nd FG% 3PT% FT% GM FG% 3PT% FT%	19-34 4-12 4-7 21-36 8-11 4-5 40-70 12-23 8-12	55.9% 33.3% 57.1% 58.3% 72.7% 80% 57.1% 52.2% 66.7%
NO. 12 34 2 3 10 23 55 11 14 20	Name Keion Brooks Oscar Tshieb Sahvir Wheel TyTy Washin Kellan Grady Daimion Collin Davion Mintz Bryce Hopkin Lance Ware Dontaie Allen Brennan Cana	wwe F er G gton Jr. G ns s ada	Min 23:28 29:04 23:23 32:37 24:40 20:57 20:15 12:29 01:24 09:43 00:40	FG M-A 5-10 5-11 2-7 5-10 7-11 7-8 4-5 2-3 0-0 3-5 0-0	3P M-A 1-4 0-0 1-2 0-1 4-6 0-1 4-5 0-0 0-0 2-4 0-0	M-A 2-3 4-6 0-0 1-1 0-0 1-2 0-0 0-0 0-0 0-0 0-0	0 0 1 0 1	1 DR 1 DR 0 10 0 3 0 4 4 2 0 1 0 0 10 0 0 0 0 0 0 0 0	TOT 1 20 1 3 0 6 4 2 0 1 0 1 0 0 0 0 0 0 0	PF 0 2 2 2 0 1 0 1 0 0 0 0 0	FD 3 3 2 0 1 0 2 1 0 2 1 0 0 0 0 0	13 14 5 10 19 14 13 4 0 8 0 0 0	0 3 12 2 1 3 2 0 0 1 0	2 1 0 2 0 3 1 1 1 0 0 0 0 0 0 0	0 3 1 3 1 0 0 0 0 0	BI B1 3 0 0 0 0 4 0 0 0 2 0	0 1 0 1 0 2 0 0 0 0 0 0 0 0 0 0 0 0 0	+/- 19 30 27 41 30 33 21 4 0 7 -4	1 ⁴¹ FG% 3PT% FT% 2 nd FG% 3PT% FT% GM FG% 3PT% FT%	19-34 4-12 4-7 21-36 8-11 4-5 40-70 12-23 8-12	55.9% 33.3% 57.1% 58.3% 72.7% 80% 57.1% 52.2% 66.7%
NO. 12 34 2 3 12 34 2 31 4 10 23 55 11 14 20	Name Keion Brooks Oscar Tshieb Sahvir Wheel TyTy Washin Kellan Grady Daimion Colli Davion Mintz Bryce Hopkin Lance Ware Dontaie Allen Brennan Canz Zan Payne Kareem Watk	wwe F er G gton Jr. G ns s ada	Min 23:28 29:04 23:23 32:37 24:40 20:57 20:15 12:29 01:24 09:43 00:40 00:40	FG M-A 5-10 5-11 2-7 5-10 7-11 7-8 4-5 2-3 0-0 3-5 0-0 0-0 0-0 0-0	3P M-A 1-4 0-0 1-2 0-1 4-6 0-1 4-5 0-0 0-0 2-4 0-0 0-0 0-0 0-0 0-0 0-0	M-A 2-3 4-6 0-0 0-0 1-1 1-0 0-0 0-0 0-0 0-0 0-0 0-0	Image: constraint of the	1 DR 100 0 0 0 0 0 0 0 0 0 0 0 0 0 0 0 0 0	тот 1 20 1 3 0 6 4 2 0 1 0 0 1 0 0 5	PF 0 2 2 2 0 1 0 1 0 0 0 0 0 0	FD 3 3 2 0 1 0 2 1 0 2 1 0 0 0 0 0 0 0	13 14 5 10 19 14 13 4 0 8 0 0	0 3 12 2 1 3 2 0 0 1 0 0 0 0	2 1 0 2 0 3 1 1 1 0 0 0 0 0 0 0	0 3 1 3 1 0 0 0 0 0 0 0	BI B1 3 0 0 0 0 0 4 0 0 0 2 0 0 0	0 1 0 1 0 2 0 0 0 0 0 0 0 0 0 0 0 0 0	+/- 19 30 27 41 30 33 21 4 0 7 -4 -4 -4 -4	1 ⁴¹ FG% 3PT% FT% 2 nd FG% 3PT% FT% GM FG% 3PT% FT%	19-34 4-12 4-7 21-36 8-11 4-5 40-70 12-23 8-12	55.9% 33.3% 57.1% 58.3% 72.7% 80% 57.1% 52.2% 66.7%
NO. 12 34 2 31 4 10 23 55 11 14 20 25	Name Keion Brooks Oscar Tshieb Sahvir Wheel TyTy Washin Kellan Grady Daimion Colli Davion Mintz Bryce Hopkin Lance Ware Jance Hopkin Lance Ware Dontaie Allen Brennan Cana Zan Payne Kareem Watk n	wwe F er G gton Jr. G ns s ada	Min 23:28 29:04 23:23 32:37 24:40 20:57 20:15 12:29 01:24 09:43 00:40 00:40	FG M-A 5-10 5-11 2-7 5-10 7-11 7-8 4-5 2-3 0-0 3-5 0-0 0-0 0-0 0-0	3P M-A 1-4 0-0 1-2 0-1 4-6 0-1 4-5 0-0 0-0 2-4 0-0 0-0 0-0	M-A 2-3 4-6 0-0 0-0 1-1 1-0 0-0 0-0 0-0 0-0 0-0 0-0	Image: constraint of the	1 DR 1 DR 0 10 0 3 0 4 4 4 2 0 1 0 0 10 0 0 0 0 0 0 0 0	TOT 1 20 1 3 0 6 4 2 0 1 0 1 0 0 0 0 0 0 0 0 0 0 0 0 0	PF 0 2 2 2 0 1 0 1 0 0 0 0 0 0	FD 3 3 2 0 1 0 2 1 0 2 1 0 0 0 0 0 0 0	13 14 5 10 19 14 13 4 0 8 0 0 0	0 3 12 2 1 3 2 0 0 0 1 0 0	2 1 0 2 0 3 1 1 1 0 0 0 0 0 0 0	0 3 1 3 1 0 0 0 0 0 0 0	BI B1 3 0 0 0 0 0 4 0 0 0 2 0 0 0	locks s BA 0 1 0 2 0 0 0 0 0 0 0 0 0 0 0 0 0 0 0 0	+/* 19 30 27 41 30 33 21 4 0 7 -4 -4	1 ⁴¹ FG% 3PT% FT% 2 nd FG% 3PT% FT% GM FG% 3PT% FT%	19-34 4-12 4-7 21-36 8-11 4-5 40-70 12-23 8-12	55.9% 33.3% 57.1% 58.3% 72.7% 80% 57.1% 52.2% 66.7%
NO. 12 34 2 31 4 10 23 55 11 14 20 25 Tear	Name Keion Brooks Oscar Tshieb Sahvir Wheel TyTy Washin Kellan Grady Daimion Colli Davion Mintz Bryce Hopkin Lance Ware Jance Hopkin Lance Ware Dontaie Allen Brennan Cana Zan Payne Kareem Watk n	er G gton Jr. G ns s ada	Min 23:28 29:04 23:23 32:37 24:40 20:57 20:15 12:29 01:24 09:43 00:40 00:40 00:40	FG 5-10 5-11 2-7 5-10 7-11 7-8 4-5 2-3 0-0 3-5 0-0 0-0 0-0 0-0 40-70	3P M-A 1-4 0-0 1-2 0-1 4-6 0-1 4-5 0-0 0-0 2-4 0-0 0-0 0-0 0-0 0-0 0-0	M-A 2-3 4-6 0-0 0-0 1-1 1-0 0-0 0-0 0-0 0-0 0-0 0-0	Image: constraint of the	1 DR 100 0 0 0 0 0 0 0 0 0 0 0 0 0 0 0 0 0	тот 1 20 1 3 0 6 4 2 0 1 0 0 1 0 0 5	0 2 2 2 2 0 1 0 1 0 0 0 0 0 0	FD 3 2 0 1 0 2 1 0 0 0 0 0 0 0 0 0	13 14 5 10 19 14 13 4 0 8 0 0 0 0 0	0 3 12 2 1 3 2 0 0 0 1 0 0 0 0 24	2 1 0 2 0 3 1 1 1 0 0 0 0 0 0 0 0 0 0 0 0 0 0 0	0 0 3 1 3 1 3 1 0 0 0 0 0 0 0 0 0 0 0 0	BI 1 3 0 0 0 4 0 0 0 0 0 0 1 1 1 1 1 1 3 0 0 0 0 0 0 0 0 0 0 0 0 0	locks s BA 0 1 0 2 0 0 0 0 0 0 0 0 0 0 0 0 0 0 0 0	+/- 19 30 27 41 30 33 21 4 0 7 -4 -4 -4 40	1 ⁴¹ FG% 3PT% FT% 2 nd FG% 3PT% FT% GM FG% 3PT% FT%	19-34 4-12 4-7 21-36 8-11 4-5 40-70 12-23 8-12	55.9% 33.3% 57.1% 58.3% 72.7% 80% 57.1% 52.2% 66.7%
NO. 12 34 2 31 4 10 23 55 11 14 20 25 Tear Tota	Name Keion Brooks Oscar Tshieb Sahvir Wheel TyTy Washin Kellan Grady Daimion Calli Davion Minz Bavion Minz Bavion Minz Bavion Minz Daviate Allen Brennan Can Zan Payne Kareem Watk n	er G gton Jr. G ns s ada ins RMU	Min 23:28 29:04 23:23 32:37 24:40 20:57 20:15 12:29 01:24 09:43 00:40 00:40 00:40	FG 5-10 5-11 2-7 5-10 7-11 7-8 4-5 2-3 0-0 3-5 0-0 0-0 0-0 0-0 0-0 0-0	3P M-A 1-4 0-0 1-2 0-1 4-6 0-1 4-5 0-0 0-0 2-4 0-0 0-0 0-0 0-0 0-0 0-0	M-A 2-3 4-6 0-0 0-0 1-1 0-0 0-0 0-0 0-0 0-0 0-0 0-0	0 0 0 0 0 0 0 0 0 0 0 0 0 0 0 0 0 0 0	1 DR 100 0 0 0 0 0 0 0 0 0 0 0 0 0 0 0 0 0	TOT 1 20 1 3 0 6 4 2 0 1 0 0 0 0 5 43	0 2 2 2 2 0 1 0 1 0 0 0 0 0 0	FD 3 3 2 0 1 0 2 1 0 0 0 0 0 0 0 1 1 2 1 0 0 0 0 0 0 0 0 0 0 0 0 0	13 14 5 10 19 14 13 4 0 8 0 0 0 0 0 100	0 3 12 2 1 3 2 0 0 0 1 0 0 0 0 2 4 T	2 1 0 2 0 3 1 1 0 0 0 0 0 0 0 0 0 0 0 0 0 0 0 0	0 0 3 1 3 1 3 1 0 0 0 0 0 0 0 0 0 0 0 0	BI 3 0 0 0 0 0 0 0 0 0 0 0 0 0	locks BA 0 1 0 0 0 0 0 0 0 0 0 0 0 0 0	+/- 19 30 27 41 30 33 21 4 0 7 -4 -4 -4 40	1 ⁴¹ FG% 3PT% FT% 2 nd FG% 3PT% FT% GM FG% 3PT% FT%	19-34 4-12 4-7 21-36 8-11 4-5 40-70 12-23 8-12	55.9% 33.3% 57.1% 58.3% 72.7% 80% 57.1% 52.2% 66.7%
NO. 12 34 2 3 31 4 10 23 55 11 14 20 25 Tear Tota Bigg	Name Keion Brocks Oscar Tahieb Sahir Whoeb TyTy Washin, Kellan Grady Davion Mintz Bryce Hopkin Lance Ware Dontaie Allen Brennan Cam Zan Payne Kareem Watk n Is est lead	we F er G gton Jr. G ns s ada ada ins RMU 0 (1 ^{#1} 20:00) 4	Min 23:28 29:04 23:23 32:37 20:15 12:29 01:24 09:43 00:40 00:40 00:40 UKY	FG MA 5-10 5-11 2-7 5-10 7-11 2-7 5-10 7-11 7-8 4-5 2-3 0-0 0-0 0-0 0-0 0-0 0-0 0-0 0-0	3P M-A 1-4 0-0 1-2 0-1 4-6 0-1 4-5 0-0 0-0 0-0 0-0 0-0 12-23 12-23	M-A 2-3 4-6 0-0 0-0 1-1 0-0 0-0 0-0 0-0 0-0 0-0 0-0	0 0 0 0 0 0 0 0 0 0 0 0 0 0 0 0 0 0 0	t DR 1 0 10 0 3 0 4 4 2 0 1 0 0 0 0 4 4 2 0 0 1 0 0 0 0 4 4 2 0 0 0 4 4 2 0 0 0 0 4 4 2 0 0 0 0	TOT 1 20 1 3 0 6 4 2 0 1 0 6 4 2 0 1 0 6 4 2 0 1 3 0 6 4 2 0 5 4 3 0 0 6 4 2 0 0 1 1 1 1 1 1 1 1 1 1 1 1 1	0 2 2 2 0 1 0 1 0 0 0 0 0 8	FD 3 3 2 0 1 0 2 1 0 0 0 0 0 0 0 1 1 2 1 0 0 0 0 0 0 0 1 0 0 0 0 0 0 0 0 0 0 0 0 0	13 14 5 10 19 14 13 4 0 8 0 0 0 0 0	0 3 12 2 1 3 2 0 0 0 1 0 0 0 0 2 4 T	2 1 0 2 0 3 1 1 0 0 0 0 0 0 0 0 0 0 0 0 0 0 0 0	0 0 3 1 3 1 3 1 0 0 0 0 0 0 0 0 0 0 0 0	BI 3 0 0 0 0 0 0 0 0 0 0 0 0 0	locks BA 0 1 0 2 0 0 0 0 0 0 0 0 0 0 0 0 0 0 0 0	+/- 19 30 27 41 30 33 21 4 0 7 -4 -4 -4 40	1 ⁴¹ FG% 3PT% FT% 2 nd FG% 3PT% FT% GM FG% 3PT% FT%	19-34 4-12 4-7 21-36 8-11 4-5 40-70 12-23 8-12	55.9% 33.3% 57.1% 58.3% 72.7% 80% 57.1% 52.2% 66.7%
NO. 12 34 2 3 31 4 10 23 55 11 14 20 25 Tear Tota Bigg	Name Keion Brooks Oscar Tshieb Sahvir Wheel TyTy Washin Kellan Grady Daimion Calli Davion Minz Bavion Minz Bavion Minz Bavion Minz Daviate Allen Brennan Can Zan Payne Kareem Watk n	we F er G gton Jr. G ns s ada ada ins RMU 0 (1 ^{#1} 20:00) 4	Min 23:28 29:04 23:23 32:37 24:40 20:57 20:15 12:29 01:24 09:43 00:40 00:40 00:40	FG MA 5-10 5-11 2-7 5-10 7-11 2-7 5-10 7-11 7-8 4-5 2-3 0-0 0-0 0-0 0-0 0-0 0-0 0-0 0-0	3P M-A 1-4 0-0 1-2 0-1 4-6 0-1 4-5 0-0 0-0 0-0 0-0 0-0 12-23 Points	M-A 2-3 4-6 0-0 0-0 1-1 0-0 0-0 0-0 0-0 0-0 0-0 0-0	0 0 0 0 0 0 0 0 0 0 0 0 0 0 0 0 0 0 0	R DR 1 1 0 1 0 0 3 0 4 4 2 0 1 0 0 0 4 4 2 0 1 0 0 0 4 4 4 2 0 0 0 1 0 0 0 0 0 0 0 0 0 0 0 0 0	TOT 1 20 1 3 0 6 4 2 0 1 0 6 4 2 0 1 0 6 4 2 0 0 5 5 4 3 0 0 0 0 0 0 0 0 0 0 0 0 0	0 2 2 2 2 0 1 0 1 0 0 0 0 0 0 8	FD 3 3 2 0 1 0 2 1 0 0 0 0 0 0 12 Pe	13 14 5 10 19 14 13 4 0 8 0 0 0 0 0 100	0 3 12 2 1 3 2 2 0 0 1 3 2 2 0 0 1 0 0 0 1 0 0 0 2 4 T T 5	2 1 0 2 0 3 1 1 0 0 0 0 0 0 0 0 0 0 0 0 0	0 0 3 1 3 1 0 0 0 0 0 0 0 0 0 0 0 0 0	BI B1 3 0 0 0 0 0 0 0 0 0 0 0 0 0	locks BA 0 1 0 1 0 0 0 0 0 0 0 0 0 0 0 0 0	+/- 19 30 27 41 30 33 21 4 0 7 -4 -4 -4 40	1 ⁴¹ FG% 3PT% FT% 2 nd FG% 3PT% FT% GM FG% 3PT% FT%	19-34 4-12 4-7 21-36 8-11 4-5 40-70 12-23 8-12	55.9% 33.3% 57.1% 58.3% 72.7% 80% 57.1% 52.2% 66.7%
NO. 12 34 2 3 31 4 10 23 55 11 14 20 25 11 14 20 25 11 14 20 8 10 12 10 10 10 10 10 10 10 10 10 10	Name Keion Brocks Oscar Tahieb Sahir Whoeb TyTy Washin, Kellan Grady Davion Mintz Bryce Hopkin Lance Ware Dontaie Allen Brennan Cam Zan Payne Kareem Watk n Is est lead	we F er G gton Jr. G ns s ada ada ins RMU 0 (1 ^{#1} 20:00) 4	Min 23:28 29:04 23:23 32:37 20:15 12:29 01:24 09:43 00:40 00:40 00:40 UKY	FG MA 5-10 5-11 2-7 5-10 5-10 5-11 2-7 5-10 5-10 5-10 5-10 0-1 0-0 0-0 0-0 0-0 0-0 0-0	3P 8A 1-4 0-0 1-2 0-1 4-6 0-1 4-5 0-0 0-0 0-0 0-0 0-0 0-0 0-0 0-0 0-0 0	8-12 	0 0 0 0 0 0 0 0 0 0 0 0 0 0 0 0 0 0 0	1 00 0 10 0 3 0 4 4 4 2 0 0 1 1 0 0 0 4 4 2 9 1 0 0 0 4 4 2 9 9 9 2 8	1 20 1 3 0 6 4 2 0 0 0 5 43 UUU 43 43	0 2 2 2 2 0 1 0 1 0 0 0 0 0 0 0 8 8	FD 3 3 2 0 1 0 2 1 0 0 0 0 0 0 12 Pe	13 14 5 10 19 14 13 4 0 8 0 0 0 0 0 100	0 3 12 2 1 3 2 0 0 1 0 0 0 1 0 0 0 2 4 T byl	2 1 0 2 0 3 1 1 0 0 0 0 0 0 0 0 0 0 0 0 0	0 0 3 1 3 1 0 0 0 0 0 0 0 0 0 0 0 0 0	BI BI 3 0 0 0 0 0 0 0 0 0 0 0 0 0	locks BA 0 1 0 1 0 0 0 0 0 0 0 0 0 0 0 0 0	+/- 19 30 27 41 30 33 21 4 0 7 -4 -4 -4 40	1 ⁴¹ FG% 3PT% FT% 2 nd FG% 3PT% FT% GM FG% 3PT% FT%	19-34 4-12 4-7 21-36 8-11 4-5 40-70 12-23 8-12	55.9% 33.3% 57.1% 58.3% 72.7% 80% 57.1% 52.2% 66.7%
NO. 12 34 2 3 31 4 10 23 55 11 14 20 25 Tear Tota Bigg	Name Keion Brocks Oscar Tshieb Sahvir Wheel YTY Washing Davion Mintz Barion Collin Davion Mintz Brone Ware Dontaie Allen Brennan Can Zan Payne Kareem Walk n Is	we F er G gton Jr. G ns G st ada ins G 11 st 20.000 G 5(1 st 6.27) 1	Min 23:28 29:04 23:23 32:37 20:15 12:29 01:24 09:43 00:40 00:40 00:40 UKY	FG MA 5-10 5-11 2-7 5-10 7-11 7-8 4-5 2-3 0-0 0-0 0-0 0-0 0-0 40-70 40-70	3P 8A 1-4 0-0 1-2 0-1 4-6 0-1 4-6 0-1 4-5 0-0 0-0 0-0 0-0 0-0 0-0 0-0 0-0 0-0 0	8-12 2-3 4-6 0-0 0-0 1-1 0-0 0-0 0-0 0-0 0-0	000 1 00 1 10 1 10 1 0 1 0 1 0 1	1 00 0 10 0 3 0 4 4 4 2 0 0 1 1 0 0 0 4 4 2 9 1 0 0 0 4 4 2 9 9 9 2 8	1 20 1 3 0 6 4 2 0 0 0 0 5 43 UUU 1 1 20 1 3 0 6 4 2 0 0 5 4 4 2 0 0 0 1 1 1 1 1 1 1 1 1 1 1 1 1	0 2 2 2 2 0 1 0 1 0 0 0 0 0 0 0 0 0 8 8 8	FD 3 3 2 0 1 0 2 1 0 0 0 0 0 0 0 0 0 0 0 0 0	13 14 5 10 19 14 13 4 0 8 0 0 0 0 0 100	0 3 12 2 1 3 2 2 0 0 1 3 2 2 0 0 1 0 0 0 1 0 0 0 2 4 T T 5	2 1 0 2 0 3 1 1 0 0 0 0 0 0 0 0 0 0 0 0 0 0 0 0	0 0 3 1 3 1 0 0 0 0 0 0 0 0 0 0 0 0 0	BI B1 3 0 0 0 0 0 0 0 0 0 0 0 0 0	locks s BA 0 1 0 0 0 0 0 0 0 0 0 0 0 0 0	+/- 19 30 27 41 30 33 21 4 0 7 -4 -4 -4 40	1 ⁴¹ FG% 3PT% FT% 2 nd FG% 3PT% FT% GM FG% 3PT% FT%	19-34 4-12 4-7 21-36 8-11 4-5 40-70 12-23 8-12	55.9% 33.3% 57.1% 58.3% 72.7% 80% 57.1% 52.2% 66.7%

GAME TWO #10/11 KENTUCKY 100, ROBERT MORRIS 60

				Ū				E 0,					_	-		т.	. N	1 <i>P</i>	RY'	5 5	5
-	aa,						lour	al Bask I t St. I 1/16/21 I 2021-3	Mary Lupp A	's a	t Ke	entu	ucky	,		0	fficials	a: Stev	en Anderson, To	Game Di Attend	me: 7:00 PM anation: 2:13 ance: 18,227 Wesley Ford
Moun	t St. Mary's - 55		не	FG	3P	FT	B	ebour	ds	Fou	ds					Blo	cks		Shooti	na By P	eriod
NO.	Name		Min	M-A	M-A	M-A		DR '			PD.	TP	AS	то	ST	BS	BA	+/-	1#1 FG%	10-28	35.7%
13	Mezie Offurum	F	24:07	1.5	0.0	2.5	1	3	4	0	3	4	1	3	1	1	1	-30	3PT%	3-10	30.0%
22	Nana Opoku	F	30:45	2-4	0-0	0-0	0	2	2	3	1	4	3	1	0	3	0	-14	FT%	4.5	80%
42	Malik Jefferson	F	27:22	2-8	0-0	0-0	4	0	4	1	0	4	1	2	1	1	1	-20	2 nd EG%	8-25	32.0%
5	Jalen Benjamin	G	24:35	3-8	1-5	4-4	0	2	2	0	5	11	2	3	0	0	0	-5	3PT%	3.9	33.3%
	Josh Reaves	G	20:37	4-9	3-7	0-0	0	0	0			11	0	2	0	0	0	-22	FT%	9-16	56.3%
			20:15	1-3	1-2	3-4	1	1	2		2	6	1	1	1	0	1	-19	GM FG%	18-53	34.0%
	Dakota Leffew		26:38	3-9	0-2	4-4	0	1	1			10	0	0	1	0	2	-9	3PT%	6-19	31.6%
			13:21	0-2	0-0	0-0	0				0	0	0	1	1	1	1	-10	FT%	13-21	61.9%
	Jaylin Gibson		08:50	1-4	1-3	0-2	0		1		3	3	0	0	0	0	0	8	Dead	Ball Reb	ounds: 4, 1
	Jedy Cordilia		02:15	1-1	0-0	0-0	2		2		0	2	0	0	0	0	0	-2			
	Elijah Elliott		01:15	0-0	0-0	0-2	0	0	0	0	1	0	0	1	2	0	0	-2			
Tean																					
				10.50	0.40		4	3	7		47	0	0	2	7	0		05			
1013				18-53	6-19	13-2			7 27	7	17	0 55	8	16	7	6	6	-25			
	ls					13-2				7	17			16				-25 IONE			
				cord: 2-1	1		1 13	2 15	27			55	Те	16 echr	ical	Fou	Is::N		Shoot	nn By P	eriori
Centu	ls					13-2 FT M-A	1 13	bound	27 Is	7 Foul	s .	55	Те	16		Fou			Shooti 1#1 FG%	ng By P 17-30	eriod 56.7%
Centu NO.	ls icky - 80	F	Re	cord: 2-1 FG	3P	FT	1 13	bound	27 15 F	Foul	s .	55	Те	16 echr	ical	Fou	ls::N	IONE			
NO.	is icky - 80 Name	F	Re Min	FG M-A	3P M-A	FT M-A	1 12 Re	bound br Tr	27 15 F 57 F	Foul	1 1	55 TP	Te	16 echr	st 0	Fou Blo BS	IS::N	+/•	1 st FG%	17-30	56.7%
NO. 12 34	ls icky - 80 Name Keion Brooks Jr.	F F G	Re Min 24:27	FG M-A 4-9 11-14 6-11	ЗР м-а 0-0	FT M-A 2-2	Re on 2	bound br Tr 5	27 15 F 57 F 6 :	Foul PF F	s . 1	55 10	Te AS 1	16 echr TO 1	st 0	Fou Blo BS	IS::N BA 0	+/• 25	1 st FG% 3PT%	17-30 2-7	56.7% 28.6%
NO. 12 34 2 3	Is key - 80 Name Keion Brooks Jr. Oscar Tshiebwe Sahvir Wheeler TyTy Washington	G Jr. G	Re 24:27 33:27 29:12 29:25	FG M-A 4-9 11-14 6-11 7-12	3P M-A 0-0 0-1 2-3	FT 8-A 2-2 2-2 0-0 0-0	Re on 2 5 1 0	bound br Tr 5 11 1 0 3	27 57 6 1 3	Foul PF F 1 2 4 2	1 2 1 1 1 1 1 1 1 1 1 1 1 1 1 1 1 1 1 1	55 10 24 12 16	Te AS 1 1 8 3	16 echr 1 2 1 4	0 1 2	Blc 85 1 3 0	ls::N bcks BA 0 1 2	+/- 25 26 32 13	1#1 FG% 3PT% FT%	17-30 2-7 2-2	56.7% 28.6% 100%
NO. 12 34 2 3 31	Is Name Keion Brooks Jr. Oscar Tshiebwe Sahvir Wheeler TyTy Washington Kellan Grady	G	Re Min 24:27 33:27 29:12 29:25 22:53	FG M-A 4-9 11-14 6-11 7-12 3-5	3P M-A 0-0 0-1 2-3 2-3	FT M-A 2-2 2-2 0-0 0-0 0-0	1 12 0R 2 5 1 0 1	bound br T 5 11 1 0 3 1	27 57 6 1 2 1	Foul PF F 1 2 2 2 0 0	1 2 1 1 1 1 1 1 1 1 1 1 1 1 1 1 1 1 1 1	55 10 24 12 16 8	To AS 1 1 8 3 0	16 schr 1 2 1 4 0	5T 0 1 2 1 2	Fou Blo BS 1 3 0 0 0 0	Is::N BA 0 0 1 2 0	+/+ 25 26 32 13 24	1 st FG% 3PT% FT% 2 nd FG%	17-30 2-7 2-2 17-34	56.7% 28.6% 100% 50.0%
NO. 12 34 2 3 31 4	Is Name Keion Brooks Jr. Oscar Tshiebwe Sahvir Wheeler TyTy Washingtom Kellan Grady Daimion Collins	G Jr. G	Re 24:27 33:27 29:12 29:25 22:53 15:47	FG M-A 4-9 11-14 6-11 7-12 3-5 0-2	3P M-A 0-0 0-1 2-3 2-3 0-0	FT N-A 2-2 2-2 0-0 0-0 0-0 2-2	Re 0R 2 5 1 0 1 0	bound brance	27 15 1 2 1 1 1 2 1 1 1 1 1 1 1 1 1 1 1 1 1	Foul PF F 1 2 2 2 4 2 0 0 2	1 2 1 1 1 1 1	55 10 24 12 16 8 2	AS 1 1 8 3 0 0	16 echr 1 2 1 4 0 0	0 1 2 1 2	Fou Blo BS 1 3 0 0 0 1 1	0 0 1 2 0 0	+/- 25 26 32 13 24 -5	1#1 FG% 3PT% FT% 2 nd FG% 3PT% FT% GM FG%	17-30 2-7 2-2 17-34 2-3	56.7% 28.6% 100% 50.0% 66.7% 100% 53.1%
NO. 12 34 2 31 4 10	Is Name Keion Brooks Jr. Oscar Tshiebwe Sahvir Wheeler TyTy Washington Kellan Grady Daimion Collins Davion Mintz	G Jr. G	Re 24:27 33:27 29:12 29:25 22:53 15:47 17:01	FG M-A 4-9 11-14 6-11 7-12 3-5 0-2 0-3	3P M-A 0-0 0-1 2-3 2-3 0-0 0-1	FT M-A 2-2 2-2 0-0 0-0 0-0 2-2 0-0	Re ont 2 5 1 0 1 0	bound bound br to 5 11 1 0 3 1 2 1	27 15 1 2 1 1 1 1 1 1 1 1 1 1 1 1 1	Foul PF F 1 2 4 2 0 0 2 2 0 2 0 0 1 2 1 1 1 1 1 1 1 1 1 1 1 1 1	is . 1221 1100 1100	55 10 24 12 16 8 2 0	Te AS 1 1 8 3 0 0 1	16 echr 1 2 1 4 0 2	st 0 1 2 1 2 1 0	Fou Blo BS 1 3 0 0 1 0 1 0	Is::N BA 0 1 2 0 0 2	+/- 25 26 32 13 24 -5 11	1#1 FG% 3PT% FT% 2 nd FG% 3PT% FT%	17-30 2-7 2-2 17-34 2-3 6-6	56.7% 28.6% 100% 50.0% 66.7% 100% 53.1% 40.0%
NO. 12 34 2 31 4 10 23	ls Name Keion Brooks Jr. Oscar Tshiebwe Sahvir Wheeler Sahvir Wheeler YiTy Washington Kellan Grady Dairnion Collins Davion Mintz Bavion Mintz	G Jr. G	Re 24:27 33:27 29:12 29:25 22:53 15:47 17:01 14:13	FG M-A 4-9 11-14 6-11 7-12 3-5 0-2 0-3 1-4	3P M-A 0-0 0-1 2-3 2-3 0-0 0-1 0-1	FT M-A 2-2 2-2 0-0 0-0 0-0 2-2 0-0 0-0	Re on 2 5 1 0 1 0 1 0	bound bound br th 5 11 1 0 3 1 1 1 1 1	227 15 1 1 1 1 1 1 1 1 1 1 1 1 1	Foul PF F 1 2 2 4 2 2 0 2 0 2 0 2 0	is . 11 11 11 11 00 11 00 00	55 10 24 12 16 8 2 0 2	AS 1 1 3 0 0 1 0	16 echr 1 2 1 4 0 2 0 2 0	st 0 1 2 1 2 1 0 1	Fou Blo BS 1 3 0 0 1 0 0 0 1 0 1 0 1 0 1 0 1 0 1 0 1 0 1 0 1 0 1 0 1 0 1 0 1 0 1 1 0 0 1 0 1 0 1 0 1 0 1 0 1 0 1 0 1 0 1 0 1 0 1 0 1 0 1 0 1 0 1 0 1 0 1 1 1 0 1 1 1 1 1 1 1 1 1 1 1 1 1	Is::N BA 0 0 1 2 0 0 2 1	+/- 25 26 32 13 24 -5 11 -1	1** FG% 3PT% FT% 2*** FG% 3PT% FT% GM FG% 3PT% FT%	17.30 2.7 2.2 17.34 2.3 6.6 34.64 4.10 8.8	56.7% 28.6% 100% 50.0% 66.7% 100% 53.1% 40.0%
NO. 12 34 2 3 31 4 10 23 11	Is Name Keion Brooks Jr. Oscar Tshiebwe Sahvir Wheeler TyTy Washington Kellan Grady Darimon Collins Davion Mintz Bryce Hopkins Dontaie Allen	G Jr. G	Re 24:27 33:27 29:12 29:25 22:53 15:47 17:01 14:13 08:32	FG M-A 4-9 11-14 6-11 7-12 3-5 0-2 0-3 1-4 1-3	3P M-A 0-0 0-1 2-3 2-3 0-0 0-1 0-1 0-1	FT M-A 2-2 2-2 0-0 0-0 0-0 2-2 0-0 0-0	Re on 2 5 1 0 1 0 1 0 0 0 0	bound br Tr 5 11 1 0 3 1 1 1 1 0 0	227 15 1 1 2 1 2 2 1 2 2 1 2 2 1 2 2 1 2 2 1 2 2 1 2 2 1 2 2 1 2 2 2 2 2 2 2 2 2 2 2 2 2	Foul pr r 1 2 2 4 2 2 0 0 2 1 1 1 2 2 1 2 1 2 1 2 1 2 2 1 2 1 2 2 1 1 1 1 1 1 1 1 1 1 1 1 1	ls - 10 11 12 11 11 10 0 0 0 0	55 10 24 12 16 8 2 0 2 2 2	To AS 1 1 1 8 3 0 0 1 0 1 0 1	16 echr 1 2 1 4 0 2 0 0 0	st 0 1 2 1 2 1 0 1 0 1 0	Blc Blc BS 1 3 0 0 1 0 1 0 1 0 1 0 1 0 1 0 1 0 1 0 0 1 0 0 1 0 0 0 1 0 0 0 0 0 0 0 0 0 0 0 0 0	Is::N BA 0 0 1 2 0 0 2 1 0 2 1 0 0 2 1 0 0 2 1 0 0 0 1 0 0 0 1 0 0 0 0 0 0 0 0 0 0 0 0 0	+/- 25 26 32 13 24 -5 11 -1 0	1** FG% 3PT% FT% 2*** FG% 3PT% FT% GM FG% 3PT% FT%	17.30 2.7 2.2 17.34 2.3 6.6 34.64 4.10 8.8	56.7% 28.6% 100% 50.0% 66.7% 100% 53.1% 40.0%
NO. 12 34 2 31 4 10 23 11 14	Is Name Keion Brooks Jr. Oscar Tshiebwe Sahvir Wheeler Sahvir Wheeler YIY Washington Kellan Grady Dairnion Collins Davion Mirts Bryce Hopkins Dontaie Allen Brennan Canada	G Jr. G	Re 24:27 33:27 29:12 29:25 22:53 15:47 17:01 14:13 08:32 01:41	FG M-A 4-9 11-14 6-11 7-12 3-5 0-2 0-3 1-4 1-3 0-0	3P M-A 0-0 0-1 2-3 2-3 0-0 0-1 0-1 0-1 0-1 0-0	FT 12-2 2-2 2-2 2-2 0-0 0-0 0-0 0-0	Re 0R 2 5 1 0 1 0 1 0 0 0 0 0 0	bound brain 10 11 1 2 1 1 0 0 0	227 15 1 5 7 6 1 - - - - - - - - - - - - -	Foul pr r 1 2 4 2 0 0 0 2 2 0 1 0 0 0 0 1 0 0 0 0 0 0 0 0 0 0 0 0 0	is - 1 2 2 1 1 1 0 1 0 0 0 0 0 0	55 10 24 12 16 8 2 0 2 2 0	AS 1 1 1 8 3 0 0 1 1 1 1 0 1 0 1 1 1 1 1 1 1 1 1 1 1 1 1	16 echr 1 2 1 4 0 2 0 0 0 0 0	5T 0 1 2 1 2 1 0 1 0 0 0	Blc Blc Blc 0 0 1 0 0 1 0 0 1 0 0 1 0 0 0 1 0 0 0 0 0 0 0 0 0 0 0 0 0	Is::N BA 0 0 1 2 0 0 2 1 0 0 2 1 0 0 0	+/- 25 26 32 13 24 -5 11 -1 0 0	1** FG% 3PT% FT% 2*** FG% 3PT% FT% GM FG% 3PT% FT%	17.30 2.7 2.2 17.34 2.3 6.6 34.64 4.10 8.8	56.7% 28.6% 100% 50.0% 66.7% 100% 53.1% 40.0%
NO. 12 34 2 31 4 10 23 11 14 20	Is cky - 80 Name Keion Brooks Jr. Oscar Tshiebwe Sahvir Wheeler Sahvir Wheeler Sahvir Wheeler Sahvir Oscillator Barrion Collins Davion Mintz Bryce Hopkins Dontale Allen Brennan Canada Zan Payne	G Jr. G	Re 24:27 33:27 29:12 29:25 22:53 15:47 17:01 14:13 08:32 01:41 01:41	FG M-A 4-9 11-14 6-11 7-12 3-5 0-2 0-3 1-4 1-3 0-0 1-1	3P M-A 0-0 0-1 2-3 2-3 0-0 0-1 0-1 0-1 0-1 0-0 0-0	FT 8-A 2-2 2-2 2-2 2-2 0-0 0-0 0-0 0-0 0-0 0-0	Re on 2 5 1 0 1 0 1 0 0 0 0 0 0 0	bound bound brain bound brain bound brain bound brain brain bound brain br	227 15 1 77 76 1 2 1 2 2 1 2 1 1 2 1 1 1 1 1 1 1 1 1 1 1 1 1	Foul pr r 1 2 2 4 2 2 0 0 0 1 0 0 0 0 0 0 0 0 0 0 0 0 0	is - 1 2 1 1 1 0 0 0 0 1 1 1 1 0 0 0 1 1 1 1 1 1 1 1 1 1 1 1 1	55 TP 10 24 12 16 8 2 0 2 0 4	AS 1 1 1 8 3 0 0 1 0 1 0 1 0 0	16 echr 1 2 1 4 0 2 0 0 0 0 0 0 0	ST 0 1 2 1 2 1 0 1 0 1 0 1 0 1	Blc Blc Blc 0 0 0 1 0 0 1 0 0 0 0 0 0 0 0 0 0 0 0 0	0 0 0 0 1 2 0 0 2 1 0 0 2 1 0 0 0 2 0 0 0 0	+/- 25 26 32 13 24 -5 11 -1 0 0 0	1** FG% 3PT% FT% 2*** FG% 3PT% FT% GM FG% 3PT% FT%	17.30 2.7 2.2 17.34 2.3 6.6 34.64 4.10 8.8	56.7% 28.6% 100% 50.0% 66.7% 100% 53.1% 40.0%
NO. 12 34 2 3 11 10 23 11 14 20 25	Is Name Keion Brocks Jr. Oscar Tshiebwe Sahvir Wheeler TyTy Washington Kelan Grady Daimion Collins Davion Mintz Bryce Hopkins Dontaia Allen Brennan Canada Zan Payne Kareem Watkins	G Jr. G	Re 24:27 33:27 29:12 29:25 22:53 15:47 17:01 14:13 08:32 01:41	FG M-A 4-9 11-14 6-11 7-12 3-5 0-2 0-3 1-4 1-3 0-0	3P M-A 0-0 0-1 2-3 2-3 0-0 0-1 0-1 0-1 0-1 0-0	FT 12-2 2-2 2-2 2-2 0-0 0-0 0-0 0-0	Re on 2 5 1 0 1 0 1 0 0 0 0 0 0 0	bound brance	227 15 1 77 6 2 1 2 2 2 2 1 2 2 1 2 1 1 1 1 1 1 1 1 1 1 1 1 1	Foul pr r 1 2 4 2 0 0 0 2 2 0 1 0 0 0 0 1 0 0 0 0 0 0 0 0 0 0 0 0 0	1 2 3 1 2 3 1 1 1 1 0 0 0 0 1 0 0 0 0 0 1 0	55 10 24 12 16 8 2 0 2 2 0 4 0 4 0	AS 1 1 1 8 3 0 0 1 1 1 1 0 1 0 1 1 0 1 1 1 1 1 1 1 1 1 1 1 1 1	16 echr 1 2 1 4 0 2 0 0 0 0 0 0 0 2	5T 0 1 2 1 2 1 0 1 0 0 0	Blc Blc Blc 0 0 1 0 0 1 0 0 1 0 0 1 0 0 0 1 0 0 0 0 0 0 0 0 0 0 0 0 0	Is::N BA 0 0 1 2 0 0 2 1 0 0 2 1 0 0 0	+/- 25 26 32 13 24 -5 11 -1 0 0	1** FG% 3PT% FT% 2*** FG% 3PT% FT% GM FG% 3PT% FT%	17.30 2.7 2.2 17.34 2.3 6.6 34.64 4.10 8.8	56.7% 28.6% 100% 50.0% 66.7% 100% 53.1% 40.0%
NO. 12 34 2 31 4 10 23 11 14 20 25 Tean	Is cky - 80 Name Keion Brocks Jr. Oscar Tshiebweie Sahvi Wheeler Sahvi Wheeler Sahvi Wheeler Davion Kintz Davion Mintz Davion Mintz Davion Mintz Davion Mintz Bryce Hopkins Dontaie Allen Brennan Canada Zan Payne Kareem Walkins n	G Jr. G	Re 24:27 33:27 29:12 29:25 22:53 15:47 17:01 14:13 08:32 01:41 01:41	Cord: 2-1 FG M-A 4-9 11-14 6-11 7-12 3-5 0-2 0-3 1-4 1-3 0-0 1-1 0-0	3P M-A 0-0 0-1 2-3 2-3 0-0 0-1 0-1 0-1 0-1 0-1 0-0 0-0	FT 8-A 2-2 2-2 2-2 0-0 0-0 0-0 0-0 0-0 0-0 0-0	Re or 2 5 1 0 1 0 1 0 1 0 0 0 0 0 0 0 0 0 0 0 0 0	bound brain the brain the brai	227 15 F 77 77 76 1 22 1 22 1 22 1 1 1 1 1 1 1 1 1 1 1 1 1	Foul PF F 1 2 2 4 2 0 0 2 0 1 0 0 1 0 0 1 0 0 0 1 1 2 2 0 0 0 0 0 0 0 0 0 0 0 0 0	ls - 12 - 1 - 1 - 1 - 0 - 0 - 0 - 0 - 0 - 0 - 0 - 0	55 TP 10 24 12 16 8 2 0 2 2 0 4 0 0 0 0 0	AS 1 1 1 3 0 0 1 0 1 0 1 0 0 0 0 0 0 0 0 0 0 0 0 0	16 echr 1 2 1 4 0 2 0 0 0 0 0 0 0 0 0 0 0 0 0 0 0 0 0	st 0 1 2 1 2 1 0 1 0 1 0 1 0 1 0 1 0 1 0 0 1 0 1 0 1 0 1 0 0 1 0 0 0 0 0 0 0 0 0 0 0 0 0	Blo Blo Blo Blo Blo Blo Blo Blo	Is::N BA 0 0 1 2 0 0 2 1 0 0 0 2 1 0 0 0 0 0 0 0	+/- 25 26 32 13 24 -5 11 -1 0 0 0 0 0	1** FG% 3PT% FT% 2*** FG% 3PT% FT% GM FG% 3PT% FT%	17.30 2.7 2.2 17.34 2.3 6.6 34.64 4.10 8.8	56.7% 28.6% 100% 50.0% 66.7% 100% 53.1% 40.0%
NO. 12 34 2 3 11 10 23 11 14 20 25	Is cky - 80 Name Keion Brocks Jr. Oscar Tshiebweie Sahvi Wheeler Sahvi Wheeler Sahvi Wheeler Davion Kintz Davion Mintz Davion Mintz Davion Mintz Davion Mintz Bryce Hopkins Dontaie Allen Brennan Canada Zan Payne Kareem Walkins n	G Jr. G	Re 24:27 33:27 29:12 29:25 22:53 15:47 17:01 14:13 08:32 01:41 01:41	FG M-A 4-9 11-14 6-11 7-12 3-5 0-2 0-3 1-4 1-3 0-0 1-1	3P M-A 0-0 0-1 2-3 2-3 0-0 0-1 0-1 0-1 0-1 0-1 0-0 0-0	FT 8-A 2-2 2-2 2-2 0-0 0-0 0-0 0-0 0-0 0-0 0-0	Re on 2 5 1 0 1 0 1 0 0 0 0 0 0 0	bound brain the brain the brai	227 15 1 1 7 1 7 2 1 2 1 2 1 2 1 2 1 1 1 1 1 1 1	Foul pr r 1 2 2 4 2 2 0 0 0 1 0 0 0 0 0 0 0 0 0 0 0 0 0	ls - 12 - 1 - 1 - 1 - 0 - 0 - 0 - 0 - 0 - 0 - 0 - 0	55 TP 10 24 12 16 8 2 0 2 2 0 4 0 0 0 0 0	AS 1 1 1 8 3 0 0 1 0 1 0 1 0 1 0 1 0 1 1 5 1 1 1 1 1 1 1 1 1 1 1 1 1	16 echr 1 2 1 4 0 2 0 0 0 0 0 0 0 0 0 1 2	st 0 1 2 1 2 1 0 1 0 1 0 1 0 0 1 0 9	Fou Blo Blo Blo Blo Blo Blo Blo Blo	Backs BA 0 0 1 2 0 0 2 1 0 0 2 1 0 0 0 0 0 0 0 0 0 0 0 0 0	+/- 25 26 32 13 24 -5 11 -1 0 0 0 0 25	1** FG% 3PT% FT% 2*** FG% 3PT% FT% GM FG% 3PT% FT%	17.30 2.7 2.2 17.34 2.3 6.6 34.64 4.10 8.8	56.7% 28.6% 100% 50.0% 66.7% 100% 53.1% 40.0%
NO. 12 34 2 31 4 10 23 11 14 20 25 Tean	Is scky - 80 Name Keion Brooks Jr. Oscar Tshiebwe Sahvi Wheeler TyTy Washington Kellan Grady Daimion Collins Bavion Nintz Bryce Hopkins Dontaie Allen Brennan Camada Zan Payne Kareem Watkins n Is	G	Re 24:27 33:27 29:12 29:25 22:53 15:47 17:01 14:13 08:32 01:41 01:41 01:41	FG M-A 4-9 11-14 6-11 7-12 3-5 0-2 0-3 1-4 1-3 0-0 1-1 0-0 34-64	3P M-A 0-0 0-1 2-3 2-3 0-0 0-1 0-1 0-1 0-1 0-1 0-0 0-0	FT 8-A 2-2 2-2 2-2 0-0 0-0 0-0 0-0 0-0 0-0 0-0	Re or 2 5 1 0 1 0 1 0 1 0 0 0 0 0 0 0 0 0 0 0 0 0	bound brain the brain the brai	227 15 F 77 77 77 77 77 77 77 77 77 7	Foul PF F 1 2 2 2 0 0 2 0 1 0 0 1 0 0 1 0 0 1 0 0 0 0 0 0 0 0 0 0 0 0 0	ls - 12 - 1 - 1 - 1 - 0 - 0 - 0 - 0 - 0 - 0 - 0 - 0	55 TP 10 24 12 16 8 2 0 2 2 0 4 0 0 0 0 0	AS 1 1 1 8 3 0 0 1 0 1 0 1 0 1 0 1 0 1 1 5 1 1 1 1 1 1 1 1 1 1 1 1 1	16 echr 1 2 1 4 0 2 0 0 0 0 0 0 0 0 0 1 2	st 0 1 2 1 2 1 0 1 0 1 0 1 0 0 1 0 9	Fou Blo Blo Blo Blo Blo Blo Blo Blo	Backs BA 0 0 1 2 0 0 2 1 0 0 2 1 0 0 0 0 0 0 0 0 0 0 0 0 0	+/- 25 26 32 13 24 -5 11 -1 0 0 0 0 0	1** FG% 3PT% FT% 2*** FG% 3PT% FT% GM FG% 3PT% FT%	17.30 2.7 2.2 17.34 2.3 6.6 34.64 4.10 8.8	56.7% 28.6% 100% 50.0% 66.7% 100% 53.1% 40.0%
NO. 12 34 2 31 4 10 23 11 14 20 25 Tean Tota	Is cky - 80 Name Keion Brooks Jr. Oscar Tshiebwe Sahvir Wheeler Daimion Collins Davion Miriz Bryce Hopkins Dariale Allen Dontale Allen Brennan Canada Zan Payne Kareem Watkins. n	G IJr. G G	Re 24:27 33:27 29:12 29:25 22:53 15:47 17:01 14:13 08:32 01:41	FG M-A 4-9 11-14 6-11 7-12 3-5 0-2 0-3 1-4 1-3 0-0 1-4 1-3 0-0 1-1 0-0 34-64	3P M-A 0-0 0-1 2-3 2-3 0-0 0-1 0-1 0-1 0-1 0-1 0-0 0-0	FT M-A 2-2 2-2 2-2 0-0 0-0 0-0 0-0 0-0 0-0 0-0	Re or 2 5 1 0 1 0 1 0 0 0 0 0 0 0 0 0 4 1 4	bound brain the brain the brai	Is I 57 7 66 3 1 3 2 1 3 1 1 1	Foul PF F 1 2 2 2 0 0 2 0 1 0 0 1 0 0 1 0 0 1 0 0 0 0 0 0 0 0 0 0 0 0 0	1 1 1 1 1 1 1 1 1 1 1 1 1 1 1 1 1 1 1	55 10 24 12 16 8 2 0 2 2 0 4 0 2 0 4 0 0 2 0 4 0 0 2 0 4 0 0 0 0 0 0 0 0 0 0 0 0 0	AS 1 1 1 8 3 0 1 0 1 0 1 0 1 0 1 0 1 1 1 7 7 7 7 7 7 7 7 7 7 7 7 7	16 echr 1 2 1 4 0 2 0 0 0 0 0 0 0 0 0 0 0 12 echr	st 0 1 2 1 2 1 0 1 0 1 0 0 1 0 0 1 0 0 1 0 0 1 0 0 1 0 0 1 2 1 2	Fou Blc Blc Blc Blc Blc Blc Blc Blc	Is::N	+/- 25 26 32 13 24 -5 11 -1 0 0 0 0 25	1** FG% 3PT% FT% 2*** FG% 3PT% FT% GM FG% 3PT% FT%	17.30 2.7 2.2 17.34 2.3 6.6 34.64 4.10 8.8	56.7% 28.6% 100% 50.0% 66.7% 100% 53.1% 40.0%
NO. 12 34 2 31 4 10 23 11 14 20 25 Tean Tota	Is cky - 80 Name Keion Brooks Jr. Oscar Tshiebwe Sahvir Wheeler Daimion Collins Davion Miriz Bryce Hopkins Dariale Allen Dontale Allen Brennan Canada Zan Payne Kareem Watkins. n	, Jr. G G MSM ¹⁴¹ 17:32) 3	Re 24:27 33:27 29:25 22:53 15:47 17:01 14:13 08:32 01:41 01:41 01:41 01:41 01:41	Coord: 2-1 FG M-A 4-9 11-14 6-11 7-12 3-5 0-2 0-3 1-4 1-3 0-0 1-1 0-0 34-64 Y (11:14)	3P M-A 0-0 0-0 0-1 2-3 2-3 0-0 0-1 0-1 0-1 0-1 0-1 0-0 0-0	FT M-A 2-2 2-2 2-2 0-0 0-0 0-0 0-0 0-0 0-0 0-0	Re or 2 5 1 0 1 0 1 0 0 0 0 0 0 0 0 0 0 0 0 0 0	bound bo	27 15 1 7 7 7 7 7 7 7 7 7 7 7 7 7	Foul PF F 2 2 2 0 2 0 2 0 1 0 1 0 1 0	1 1 1 1 1 1 1 1 1 1 1 1 1 1 1 1 1 1 1	55 10 24 12 16 8 2 0 2 2 0 4 0 2 0 4 0 0 2 0 4 0 0 2 0 4 0 0 0 0 0 0 0 0 0 0 0 0 0	AS 1 1 1 8 3 0 0 1 0 0 1 0 0 1 0 0 1 5 Te d by	16 echr 1 2 1 4 0 2 0 0 0 0 2 0 0 0 0 2 0 0 0 2 0 0 0 2 0 0 12 echr Per	st 0 1 2 1 2 1 0 1 0 1 0 0 1 0 0 1 0 0 1 0 0 1 0 0 1 0 0 1 2 1 2	Fou Blc Blc Blc Blc Blc Blc Blc Blc	Is::N BA 0 0 1 2 0 0 2 1 0 0 0 0 0 0 0 0 0 0 0 1 5 ::N	+/- 25 26 32 13 24 -5 11 -1 0 0 0 0 25	1** FG% 3PT% FT% 2*** FG% 3PT% FT% GM FG% 3PT% FT%	17.30 2.7 2.2 17.34 2.3 6.6 34.64 4.10 8.8	56.7% 28.6% 100% 50.0% 66.7% 100% 53.1% 40.0%
Kentu NO. 12 34 2 3 11 14 20 25 Tean Tota Bigg	Is key - 80 Name Keion Brocks Jr. Oscar Tshiebwe Sahvir Wheeler JyTy Washington Kellan Grady Darimoin Collins Davion Mintz Baronan Canada Zan Payne Kareem Watkins n Is est lead 3 (1)	, Jr. G G MSM ¹⁴¹ 17:32) 3	Re 24:27 33:27 29:12 29:25 22:53 15:47 17:01 14:13 08:32 01:41	Coord: 2-1 FG M-A 4-9 11-14 6-11 7-12 3-5 0-2 0-3 1-4 1-3 0-0 1-1 0-0 34-64 Y (11:14)	3P M-A 0-0 0-0 0-1 2-3 2-3 0-0 0-1 0-1 0-1 0-1 0-0 0-0 0-0 0-0 4-10 Point	FT M-A 2-2 2-2 2-2 0-0 0-0 0-0 0-0 0-0 0-0 0-0	Re or 2 5 1 0 1 0 1 0 0 0 0 0 0 0 0 0 0 0 0 0 0	bound bo	227 15 F 77 7 7 7 7 7 7 7 7 7 7 7 7	Foul PF F 1 2 2 4 2 2 0 2 0 2 0 1 0 0 0 1 0 1 0 1 0 1 0 1 0 1	1 2 2 2 2 2 2 2 2 2 2 2 2 2 2 2 2 2 2 2	55 10 24 12 16 8 2 0 2 2 0 4 0 0 2 2 0 4 0 0 80 80	Te AS 1 1 1 8 3 0 0 1 0 1 0 0 1 0 0 1 1 0 0 1 1 0 0 1 0 0 1 0 0 1 0 0 1 0 0 1 0 0 1 0 0 0 1 0 0 0 1 0 0 0 1 0 0 0 1 0 0 0 1 0 0 0 1 0 0 0 1 0 0 0 1 0 0 0 1 0 0 0 1 0 0 0 1 0 0 0 0 1 0 0 0 0 0 1 0 0 0 0 0 0 0 0 0 0 0 0 0	16 echr 1 2 1 4 0 2 0 0 0 2 0 0 0 2 0 0 12 echr Per st	ST 0 1 2 1 2 1 2 1 0 0 1 0 0 1 0 0 1 0 0 1 0 0 1 0 0 1 0 0 1 2 1 2	Fou Blo Blo Blo Blo Blo Blo Blo Blo	Is::N ocks BA 0 0 1 2 0 0 2 1 0 0 0 2 1 0 0 0 1 2 0 0 0 1 2 0 0 0 1 2 0 0 0 1 2 0 0 0 1 2 0 0 0 1 2 0 0 0 1 2 0 0 0 0 1 2 0 0 0 0 1 2 0 0 0 0 1 0 0 0 0 0 0 0 0 0 0 0 0 0	+/- 25 26 32 13 24 -5 11 -1 0 0 0 0 25	1** FG% 3PT% FT% 2*** FG% 3PT% FT% GM FG% 3PT% FT%	17.30 2.7 2.2 17.34 2.3 6.6 34.64 4.10 8.8	56.7% 28.6% 100% 50.0% 66.7% 100% 53.1% 40.0%
NO. 12 34 2 31 4 10 23 11 14 20 25 Tota Bigg Best	Is key - 80 Name Keion Brocks Jr. Oscar Tshiebwe Sahvir Wheeler JyTy Washington Kellan Grady Darimoin Collins Davion Mintz Baronan Canada Zan Payne Kareem Watkins n Is est lead 3 (1)	, Jr. G G MSM ¹⁴¹ 17:32) 3	Re 24:27 33:27 29:25 22:53 15:47 17:01 14:13 08:32 01:41 01:41 01:41 01:41 01:41	Coord: 2-1 FG M-A 4-9 11-14 6-11 7-12 3-5 0-2 0-3 1-4 1-3 0-0 1-1 0-0 34-64 Y (11:14)	3P M-A 0-0 0-1 2-3 2-3 0-0 0-1 0-1 0-1 0-1 0-0 0-0 0-0 0-0 4-10 Point Turn	FT 85-A 2-2 2-2 2-2 2-2 0-0 0-0 0-0 0-0 0-0 0-0	Re on 2 5 1 0 1 0 1 0 0 0 0 0 4 4 14	Instruction Instruction 2 15 0 1 1 2 1 1 0 1 1 2 1 1 1 2 1 1 2 1 1 2 1 1 2 1 1 1 2 1 1 1 2 1 1 1 2 1 1 1 2 1 1 1 2 1 1 1 2 1 1 1 2 1 1 1 2 1 1 1 2 1 1 1 1 1 1 1 1	Is I Is I 7 7 6 1 1 2 1 2 1 2 1 1 1 1 1 1 1 1 1 1 1 1 1 1 1 1 1 1	Foul PF F 1 2 2 4 2 2 0 2 0 2 0 2 0 1 0 0 0 1 0 1 0 KY 22	1 2 2 2 2 2 2 2 2 2 2 2 2 2 2 2 2 2 2 2	55 10 24 12 16 8 2 0 2 2 0 4 0 2 0 4 0 0 2 0 4 0 0 2 0 4 0 0 0 0 0 0 0 0 0 0 0 0 0	Te AS 1 1 1 8 3 0 0 1 0 1 0 0 1 0 0 1 1 0 0 1 1 0 0 1 0 0 1 0 0 1 0 0 1 0 0 1 0 0 1 0 0 0 1 0 0 0 1 0 0 0 1 0 0 0 1 0 0 0 1 0 0 0 1 0 0 0 1 0 0 0 1 0 0 0 1 0 0 0 1 0 0 0 1 0 0 0 0 1 0 0 0 0 0 0 1 0 0 0 0 0 0 0 0 0 0 0 0 0	16 echr 1 2 1 4 0 2 0 0 0 0 2 0 0 0 0 2 0 0 0 12 echr Per	ST 0 1 2 1 2 1 0 1 0 1 0 0 1 0 0 1 0 0 1 0 0 1 0 0 1 0 0 1 0 0 1 0 0 1 0 0 1 0 0 0 0 0 1 0	Fou Blo Blo Blo Blo Blo Blo Blo Blo	Is::N ocks BA 0 0 1 2 0 0 2 1 0 0 0 2 1 0 0 0 1 2 0 0 0 1 2 0 0 0 1 2 0 0 0 1 2 0 0 0 1 2 0 0 0 1 2 0 0 0 1 2 0 0 0 0 1 2 0 0 0 0 1 2 0 0 0 0 1 0 0 0 0 0 0 0 0 0 0 0 0 0	+/- 25 26 32 13 24 -5 11 -1 0 0 0 0 25	1** FG% 3PT% FT% 2*** FG% 3PT% FT% GM FG% 3PT% FT%	17.30 2.7 2.2 17.34 2.3 6.6 34.64 4.10 8.8	56.7% 28.6% 100% 50.0% 66.7% 100% 53.1% 40.0%
NO. 12 34 2 31 4 10 23 11 14 20 25 Tean Bigg Best	Is sky - 80 Name Knion Brooks Jr. Cocar: Taibibue Sahrir Wheeler Tylf Washington Kalan Grazy Daninol Collins Daninol Allen Broyce Hopkine Daninol Allen Broman Carnado Broyce Hopkine Sarrear Watkins Is Scoring Run Jg. Scoring Run Jg.	, Jr. G G MSM ¹⁴¹ 17:32) 3	Re Min 24:27 29:25 22:53 15:47 17:01 08:32 01:41	Coord: 2-1 FG M-A 4-9 11-14 6-11 7-12 3-5 0-2 0-3 1-4 1-3 0-0 1-1 0-0 34-64 Y (11:14)	3P M-A 0-0 0-0 0-1 2-3 2-3 0-0 0-1 0-1 0-1 0-1 0-1 0-0 0-0	FT 8-A 2-2 2-2 2-2 2-2 0-0 0-0 0-0 0-0	Re ort 2 5 1 0 1 0 1 0 0 0 0 0 0 0 0 4 14 m s	Instruction Instruction 2 15 0 1 1 2 1 1 0 1 1 2 1 1 0 1 1 2 1 1 2 1 1 1 2 1 1 1 2 1 1 1 2 1 1 1 2 1 1 1 2 1 1 1 2 1 1 1 2 1 1 1 2 1 1 1 2 1 1 1 2 1 1 1 1 1 1 1 1	Is I DT F 7 6 1 - 3 1 22 1 22 1 22 1 22 1 1 1 1 1 1 1 1 1 1 1 1 1 1 1 1 2 1 1 1 1	Foul pr r 1 2 2 2 0 0 2 2 0 1 0 0 1 1 1 2 2 0 0 1 1 2 2 0 0 0 1 1 2 2 0 0 0 1 1 1 2 2 1 2 2 0 0 0 0 0 0 0 0 0 0 0 0 0	1 1 1 1 1 1 1 1 1 1 1 1 1 1 1 1 1 1 1	55 10 24 12 16 8 2 0 2 2 0 4 0 0 2 2 0 4 0 0 80 80	AS 1 1 1 1 3 0 0 1 1 0 0 0 1 1 1 1 0 0 0 1 1 1 1 1 2 1 1 1 2 1 1 1 1 1 1 1 1 1 1 1 1 1	16 echr 1 2 1 4 0 2 0 0 0 2 0 0 0 2 0 0 12 echr Per st	ST 0 1 2 1 2 1 2 1 0 0 1 0 0 1 0 0 1 0 0 1 0 0 1 0 0 1 0 0 1 2 1 2	Fou Blo Blo Blo Blo Blo Blo Blo Blo	Is::N Is::N Is::N Is::N 0 0 1 2 0 0 1 2 0 0 2 1 0 0 0 0 0 0 1 2 0 0 0 1 2 0 0 0 1 2 0 0 0 1 2 0 0 0 0 0 1 2 0 0 0 0 0 0 0 0 0 0 0 0 0	+/- 25 26 32 13 24 -5 11 -1 0 0 0 0 25	1** FG% 3PT% FT% 2*** FG% 3PT% FT% GM FG% 3PT% FT%	17.30 2.7 2.2 17.34 2.3 6.6 34.64 4.10 8.8	56.7% 28.6% 100% 50.0% 66.7% 100% 53.1% 40.0%

	#13	3/1]	l K	EN				IE Y 7	-			11		JF	R I	DI	HI	0 5 9	9	
N	7 4 4		Re	cord: 3-	1	c	11	al Basket Ohio a /19/21 Ru 2021-22 I	Ke	ntue m, Le	singlo				01	ficials	c Antho	ny Jordan, Pab	Game Du Attenda	me: 7:00 PM anation: 1:46 ance: 19,045 Jason Baker
				FG	3P	FT		bounds		ouls	ΤР	AS	то	ST	Blo		+/-		ing By Pe	
NO.	Name Ben Roderick	F	Min 27:16	M-A 0-5	M-A 0-2	M-A 1-2	OR 0	DR TO	3	FD 1	1	1	0	1	85 0	8A 2	-1	1# FG% 3PT%	13-33	39.4%
5	Ren Vander Plas	F	39:16	8-15	3.7	0-0	2	4 6	2	1	19	3	0	1	0	0	-20	SP1%	7.10	41.7%
30	Jason Carter	F	34:19	7-16	1-3	0-0	2	3 5	1	3	15	0	1	1	1	0	-11	and FG%	9.27	33.3%
1	Mark Sears	G	34:28	2.11	0-1	6-7	0	1 1	0	3	10	5	2	1	0	0	-6	3PT%	3-12	25.0%
	Miles Brown	G	32:56	2-4	1-3	0-1	0	0 0	3	1	5	1	2	1	0	0	-19	FT%	0-0	0%
	Lunden McDay		18:47	1-4	1-3	0-0	0	0 0	2	0	3	0	0	0	0	0	-15	GM FG%	22-60	36.7%
22	Tommy Schmool	k	05:32	0-3	0-3	0-0	0	1 1	2	1	0	0	0	0	0	0	-12	3PT%	8-24	33.3%
23	AJ Clayton Sam Towns		06:25	2-2	2-2	0-0	0	1 1	0	0	6	0	0	0	0	0	-5	FT%	7-10	70.0%
11 Tea			01:01	0-0	0-0	0-0	0	0 0	0	0	0	0	0	0	0	0	-1	Dead	Ball Rebo	ounds: 2, 0
Tota				22-60	8-24	7.60		12 17		10	59	10	5	5	1	2	-18			
1013																				
					0.24	7.10	9	12 17	16	10	09				Eeu		ONIE			
Konte	10km - 77		Po			7.10	5	12 17	114	5 10	55				Fou		ONE			
Kenti	acky - 77		Re	cord: 3-		FT		ebound		ouls		т	echn	ical				Shoot	ing By Pe	eriod
	ucky - 77 . Name		Re Min	cord: 3-	1		Re		s F		1.00	т	echn			ls::N	+/*	Shool	ing By Pr 14-30	eriod 46.7%
NO. 12	Name Keion Brooks Jr.	F	Min 36:52	FG M-A 9-18	1 3Р м-а	FT M-A 4-4	Re on	ebound on to 5 8	S F	Fouls	TP	AS 0	TO 5	st 0	Blo BS	BA 0	+/-			
NO. 12 34	Name Keion Brooks Jr. Oscar Tshiebwe	F	Min 36:52 20:21	FG M-A 9-18 0-3	3P M-A 0-3 0-0	FT M-A 4-4 0-0	Re on 3 6	ebound pr to 5 8 4 1	S F	Fouls	222 0	0 1	TO 5 1	ST 0 0	Blo BS 1 0	Is:N BA 0 1	+/- 17 17	1 st FG% 3PT% FT%	14-30 2-10 10-11	46.7% 20.0% 90.9%
NO. 12 34 2	Name Keion Brocks Jr. Oscar Tshiebwe Sahvir Wheeler	F	Min 36:52 20:21 29:58	FG M-A 9-18 0-3 4-9	3P M-A 0-3 0-0 0-1	FT M-A 4-4 0-0 3-3	Re on 3 6 2	ebound 0 m TC 5 8 4 1 4 6	s F	Fouls F FE 1 2 2 1 3 2	222 0	AS 0 1 4	TO	ST 0 0	Blo 85 1 0 0	DCKS BA 0 1 0	+/- 17 17 9	1 ⁴⁴ FG% 3PT% FT% 2 nd FG%	14-30 2-10 10-11 15-30	46.7% 20.0% 90.9% 50.0%
NO. 12 34 2 3	Name Keion Brocks Jr. Oscar Tshiebwe Sahvir Wheeler TyTy Washingtor	F G 1 Jr. G	Min 36:52 20:21 29:58 36:56	9-18 0-3 4-9 8-15	3P M-A 0-3 0-0 0-1 1-6	FT M-A 4-4 0-0 3-3 3-3	Re on 3 6 2 2	ebound 5 8 4 1 4 6 10 1	s F T P 0 1 2 0	Fouls F FE 1 2 2 1 3 2 0 5	222 0 111 20	AS 0 1 4 5	TO	ST 0 0 1	Blo BS 1 0 0 1	0 1 0 0	+/- 17 17 9 21	1 ^{#1} FG% 3PT% FT% 2nd FG% 3PT%	14-30 2-10 10-11 15-30 1-6	46.7% 20.0% 90.9% 50.0% 16.7%
NO. 12 34 2 3 31	Name Keion Brooks Jr. Oscar Tshiebwe Sahvir Wheeler TyTy Washingtor Kellan Grady	F	Min 36:52 20:21 29:58 36:56 20:21	FG M-A 9-18 0-3 4-9 8-15 0-2	3P M-A 0-3 0-0 0-1 1-6 0-1	FT M-A 4-4 0-0 3-3 3-3 0-0	Re on 3 6 2 2 0	ebound 5 8 4 1 4 6 10 1: 1 1	S F	Fouls F FE 1 2 2 1 3 2 0 5 0 0	222 0 111 200 0	AS 0 1 4 5 0	echn 5 1 3 4 0	0 0 1	Blo BS 1 0 0 1 0	0 1 0 0 0 0	+/- 17 17 9 21 -9	1 ^{#1} FG% 3PT% FT% 2nd FG% 3PT% FT%	14-30 2-10 10-11 15-30 1-6 6-6	46.7% 20.0% 90.9% 50.0% 16.7% 100%
NO. 12 34 2 3 31 4	Name Keion Brooks Jr. Oscar Tshiebwe Sahvir Wheeler TyTy Washingtor Kellan Grady Daimion Collins	F G 1 Jr. G	Min 36:52 20:21 29:58 36:56 20:21 07:24	FG M-A 9-18 0-3 4-9 8-15 0-2 1-1	3P M-A 0-3 0-0 0-1 1-6 0-1 0-0	FT M-A 4-4 0-0 3-3 3-3 0-0 0-0	Re on 3 6 2 2 0 0	ebound 5 8 4 1 4 6 10 1: 1 1 0 0	s F 2 0 1 0	Fouls F FC 2 1 3 2 0 5 0 0 3 0	222 0 111 200 2	AS 0 1 4 5 0 0	TO 5 1 3 4 0 0	ST 0 0 1 0 0	Blo 85 1 0 0 1 0 1 0 0 0	0 0 0 0 0 0 0 0 0	+/- 17 17 9 21 -9 4	1 ⁴⁴ FG% 3PT% FT% 2nd FG% 3PT% FT% GM FG%	14-30 2-10 10-11 15-30 1-6 6-6 29-60	46.7% 20.0% 90.9% 50.0% 16.7% 100% 48.3%
NO. 12 34 2 3 31	Name Keion Brooks Jr. Oscar Tshiebwe Sahvir Wheeler TyTy Washingtor Kellan Grady	F G 1 Jr. G	Min 36:52 20:21 29:58 36:56 20:21	FG M-A 9-18 0-3 4-9 8-15 0-2	3P M-A 0-3 0-0 0-1 1-6 0-1	FT M-A 4-4 0-0 3-3 3-3 0-0	Re on 3 6 2 2 0	ebound 5 8 4 1 4 6 10 1: 1 1	s F P 2 0 1 0	Fouls F FE 2 1 3 2 0 5 0 0 3 0 1 1	222 0 111 200 0	AS 0 1 4 5 0 0 1	echn 5 1 3 4 0	0 0 1 0	Blo BS 1 0 0 1 0	0 1 0 0 0 0	+/- 17 17 9 21 -9	1 ^{#1} FG% 3PT% FT% 2nd FG% 3PT% FT%	14-30 2-10 10-11 15-30 1-6 6-6	46.7% 20.0% 90.9% 50.0% 16.7% 100%
NO. 12 34 2 31 4 23 10	Name Keion Brooks Jr. Oscar Tshiebwe Sahvir Wheeler TyTy Washingtor Keltan Grady Daimion Collins Bryce Hopkins	F G 1 Jr. G	Min 36:52 20:21 29:58 36:56 20:21 07:24 15:23	FG M-A 9-18 0-3 4-9 8-15 0-2 1-1 2-4	3P M-A 0-3 0-0 0-1 1-6 0-1 0-0 1-2	FT M-A 4-4 0-0 3-3 3-3 0-0 0-0 2-2	Re 08	ebound 5 8 4 1 4 6 10 1 1 1 0 0 4 7	s F P 2 0 1 0	Foul: F FE 2 1 3 2 0 5 0 0 3 0 1 1 0 2	22 0 11 20 0 2 7	AS 0 1 4 5 0 0 1	echn 5 1 3 4 0 1	ST 0 0 1 0 0 0 0	Ble BS 1 0 0 1 0 0 0 0 0 0	0 1 0 0 0 0 0 0 0 0 0 0 0 0 0 0 0 0 0 0	+/- 17 17 9 21 -9 4 -2	1 ⁴⁴ FG% 3PT% FT% 2 nd FG% 3PT% FT% GM FG% 3PT% FT%	14-30 2-10 10-11 15-30 1-6 6-6 29-60 3-16 16-17	46.7% 20.0% 90.9% 50.0% 16.7% 100% 48.3%
NO. 12 34 2 31 4 23 10	Name Keion Brooks Jr. Oscar Tshiebwe Satwir Wheeler TyTy Washingtor Keltan Grady Dairnion Collins Bryce Hopkins Davion Mintz Dontaie Allen	F G 1 Jr. G	Min 36:52 20:21 29:58 36:56 20:21 07:24 15:23 26:42	FG M-A 9-18 0-3 4-9 8-15 0-2 1-1 2-4 4-7	3P M-A 0-3 0-0 0-1 1-6 0-1 0-0 1-2 0-2	FT M-A 4-4 0-0 3-3 3-3 0-0 0-0 2-2 4-5	Re on 2 2 0 0 3 3	ebound 5 8 4 1 4 6 10 1 1 1 0 0 4 7 5 8	s F r p i : : i : : 2 (i : : i : i : i : i : i : i : i : i : i	Foul: F FE 2 1 3 2 0 5 0 0 3 0 1 1 0 2	222 0 11 20 0 2 7 12	AS 0 1 4 5 0 0 1 3	echn 5 1 3 4 0 0 1 0	ST 0 0 1 0 0 1 0 1	Blo BS 1 0 0 1 0 0 0 0 0 0	0 8A 0 1 0 0 0 0 0 0 0 0 0	+/- 17 17 9 21 -9 4 -2 24	1 ⁴⁴ FG% 3PT% FT% 2 nd FG% 3PT% FT% GM FG% 3PT% FT%	14-30 2-10 10-11 15-30 1-6 6-6 29-60 3-16 16-17	46.7% 20.0% 90.9% 50.0% 16.7% 100% 48.3% 18.8% 94.1%
NO. 12 34 2 3 31 4 23 10 11	Name Keion Brooks Jr. Oscar Tshiebwe Sahvir Wheeler TyTy Washingtor Kellan Grady Daimion Collins Bryce Hopkins Davison Mintz Dontaie Allen m	F G 1 Jr. G	Min 36:52 20:21 29:58 36:56 20:21 07:24 15:23 26:42	FG M-A 9-18 0-3 4-9 8-15 0-2 1-1 2-4 4-7	3P M-A 0-3 0-0 0-1 1-6 0-1 0-0 1-2 0-2 1-1	FT M-A 4-4 0-0 3-3 3-3 0-0 0-0 2-2 4-5	Re on 3 6 2 2 0 0 3 3 0 0	ebound	s F r p ; 2 ; 3 ; 3 ; 3 ; 3 ; 3 ; 3 ; 3 ; 3 ; 3 ; 3	Foul: F FE 2 1 3 2 0 5 0 0 3 0 1 1 0 2	TP 222 0 111 200 0 2 7 12 3 0	AS 0 1 4 5 0 0 1 3	echn 5 1 3 4 0 1 0 1 0 1	ST 0 0 1 0 0 1 0 1	Blo BS 1 0 0 1 0 0 0 0 0 0	0 8A 0 1 0 0 0 0 0 0 0 0 0	+/- 17 17 9 21 -9 4 -2 24	1 ⁴⁴ FG% 3PT% FT% 2 nd FG% 3PT% FT% GM FG% 3PT% FT%	14-30 2-10 10-11 15-30 1-6 6-6 29-60 3-16 16-17	46.7% 20.0% 90.9% 50.0% 16.7% 100% 48.3% 18.8% 94.1%
NO. 12 34 2 3 31 4 23 10 11 Tea	Name Keion Brooks Jr. Oscar Tshiebwe Sahvir Wheeler TyTy Washingtor Kellan Grady Daimion Collins Bryce Hopkins Davison Mintz Dontaie Allen m	F G 1 Jr. G	Min 36:52 20:21 29:58 36:56 20:21 07:24 15:23 26:42	eord: 3- FG M-A 9-18 0-3 4-9 8-15 0-2 1-1 2-4 4-7 1-1	3P M-A 0-3 0-0 0-1 1-6 0-1 0-0 1-2 0-2 1-1	FT M-A 4-4 0-0 3-3 3-3 0-0 0-0 2-2 4-5 0-0	Re on 3 6 2 2 0 0 3 3 0 0 0	ebound	s F r p ; 2 ; 3 ; 3 ; 3 ; 3 ; 3 ; 3 ; 3 ; 3 ; 3 ; 3	Fouls Fo	TP 222 0 111 200 0 2 7 12 3 0	AS 0 1 4 5 0 0 1 3 0 1 3 0	echn 5 1 3 4 0 0 1 0 0 1 1 0 0 0	ST 0 0 0 1 0 0 0 1 0 0 2	Blo ss 1 0 0 1 0 0 0 0 0 0 2	10000000000000000000000000000000000000	+/- 17 17 9 21 -9 4 -2 24 9	1 ⁴⁴ FG% 3PT% FT% 2 nd FG% 3PT% FT% GM FG% 3PT% FT%	14-30 2-10 10-11 15-30 1-6 6-6 29-60 3-16 16-17	46.7% 20.0% 90.9% 50.0% 16.7% 100% 48.3% 18.8% 94.1%
NO. 12 34 2 3 31 4 23 10 11 Tea	Name Keion Brocks Jr. Oscar Tshiebwe Sahwir Wheeler TyTy Washingtor Kellan Grady Daimion Collins Bryce Hopkins Davion Mintz Dontaie Allen m Is	F G 1 Jr. G	Min 36:52 20:21 29:58 36:56 20:21 07:24 15:23 26:42	eord: 3- FG M-A 9-18 0-3 4-9 8-15 0-2 1-1 2-4 4-7 1-1 29-60	3P M-A 0-3 0-0 0-1 1-6 0-1 0-0 1-2 0-2 1-1 3-16	FT M-A 4-4 0-0 3-3 3-3 0-0 0-0 2-2 4-5 0-0 16-17	Re on 3 6 2 2 0 0 3 3 0 0 0	ebound 5 8 4 1 4 6 10 1 1 1 1 1 0 0 4 7 5 8 1 1 0 0 34 5	s F p 2 0 2 0 0 1 0 1 0 1 0 1 0 1 0 1 0 1 0 1 0 1 0	Fouls Fo	TP 222 0 111 200 2 7 122 3 0 8 77	AS 0 1 4 5 0 0 1 3 0 1 1 3 0 1 14 T	echn 5 1 3 4 0 0 1 0 0 1 1 5 5 1 3 4 0 0 1 1 5 5 5 7 0 0 0 1 1 5 5 7 0 0 0 0 1 1 5 5 5 7 0 0 0 1 5 5 5 7 5 7 5 7 5 7 5 7 5 7 5 7 5 7 5	ST 0 0 0 1 0 0 0 0 1 0 0 0 1 0 0 0 1 0 0 0 1 0	Bld ess 1 0 0 1 0 0 0 0 0 0 0 0 0 0 0 0 0 0 0	Is::N BA 0 1 0 0 0 0 0 0 0 0 0 1 1 5::N	+/- 17 17 9 21 -9 4 -2 24 9	1 ⁴⁴ FG% 3PT% FT% 2 nd FG% 3PT% FT% GM FG% 3PT% FT%	14-30 2-10 10-11 15-30 1-6 6-6 29-60 3-16 16-17	46.7% 20.0% 90.9% 50.0% 16.7% 100% 48.3% 18.8% 94.1%
NO. 12 34 2 3 31 4 23 10 11 Tea Tota	Name Keion Brocks Jr. Oscar Tshiebwe Sahvir Wheeler TyT Washingtor Kellan Grady Damion Collins Bryce Hopkins Davion Mintz Dontaie Allen m als	OHU	Min 3652 20:21 29:58 36:56 20:21 07:24 15:23 26:42 06:03	eord: 3- FG 9-18 0-3 4-9 8-15 0-2 1-1 2-4 4-7 1-1 29-60	3P M-A 0-3 0-0 0-1 1-6 0-1 1-2 0-2 1-1 3-16 Points	FT M-A 0-0 3-3 3-3 0-0 0-0 2-2 4-5 0-0 16-17 sfrom	Re on 3 6 2 2 0 0 3 3 0 0 0	ebound 5 8 4 1 4 6 10 1 1 1 0 0 4 7 5 8 1 1 0 0 34 5	s F p 2 (1 (2 (1	Fouls Fo	TP 222 0 111 200 2 7 122 3 0 8 77	T AS 0 1 4 5 0 0 1 3 0 0 1 4 5 0 0 1 1 3 0 0 1 1 4 5 0 0 1 1 4 5 0 0 1 1 4 5 0 0 1 1 4 5 0 0 1 1 4 5 5 0 0 1 1 1 1 1 1 1 1 1 1 1 1 1 1 1 1	echn 5 TO 5 1 3 4 0 0 1 1 15 echn Perio	ST 0 0 0 1 0 0 0 1 0 0 0 1 0 0 1 0 0 0 1 0 0 0 1 0	Ble es 1 0 0 0 1 1 0 0 0 0 0 0 0 0 0 0 0 0 0 0	IS::N BA 0 1 0 0 0 0 0 0 1 IS::N	+/- 17 17 9 21 -9 4 -2 24 9	1 ⁴⁴ FG% 3PT% FT% 2 nd FG% 3PT% FT% GM FG% 3PT% FT%	14-30 2-10 10-11 15-30 1-6 6-6 29-60 3-16 16-17	46.7% 20.0% 90.9% 50.0% 16.7% 100% 48.3% 18.8% 94.1%
NO. 12 34 2 31 4 23 10 11 Tea Tota	Name Keion Brocks Jr. Oscar Tshiebwe Sahvir Wheeler TyTy Washingtor Kelan Grady Daimion Collins Bryce Hopkins Davison Mintz Dontaie Allen m as sest lead 8 (Р G n Jr. G G ОНU 1 [#] 12:51) (Min 36:52 20:21 29:58 36:56 20:21 07:24 15:23 26:42 06:03 UKY 20 (2 nd	9-18 9-18 0-3 4-9 8-15 0-2 1-1 2-4 4-7 1-1 29-60	1 3P M-A 0-3 0-0 0-1 1-6 0-1 0-0 1-2 0-2 1-1 3-16 Points Turno	FT M-A 0-0 3-3 3-3 0-0 0-0 2-2 4-5 0-0 16-17 sfrom	Re on 3 6 2 2 0 0 3 3 0 0 0	ebound 5 8 4 1 4 6 10 1 1 1 0 0 4 7 5 8 1 1 0 0 34 5 0HU	s F r p 1 2 (2 (1 2 (1 2 (1 2 (1 1 1 2 (1 1 1 2 (1 1 1 2 (1 1 1 1 1 1 1 1 1 1 1 1 1 1 1 1 1 1 1	Fouls Fo	TP 222 0 111 200 2 7 122 3 0 8 77	AS 0 1 4 5 0 0 1 3 0 1 1 3 0 1 14 T	echn 5 TO 5 1 3 4 0 0 1 1 15 echn Perio	ST 0 0 0 1 0 0 0 0 1 0 0 0 1 0 0 0 1 0 0 0 0 1 0	Bld ess 1 0 0 1 0 0 0 0 0 0 0 0 0 0 0 0 0 0 0	IS::N BA 0 1 0 0 0 0 0 0 1 IS::N	+/- 17 17 9 21 -9 4 -2 24 9	1 ⁴⁴ FG% 3PT% FT% 2 nd FG% 3PT% FT% GM FG% 3PT% FT%	14-30 2-10 10-11 15-30 1-6 6-6 29-60 3-16 16-17	46.7% 20.0% 90.9% 50.0% 16.7% 100% 48.3% 18.8% 94.1%
NO. 12 34 2 31 4 23 10 11 Teal Bigg Bes	Name Keion Brocks Jr. Oscar Tshiebwe Sahvir Wheeler TyTy Washingtor Kellan Grady Damion Collins Bryce Hopkins Davion Mints Davion Mints Dontaie Allen m als est lead 8 (cscoring Run 6)	G n Jr. G G 0HU 1 st 12:51) (st 16:41) (Min 3652 20:21 29:58 36:56 20:21 07:24 15:23 26:42 06:03	Coord: 3- FG 9-18 0-3 4-9 8-15 0-2 1-1 2-4 4-7 1-1 29-60 (10) (10) (12)	1 3P M-A 0-3 0-0 0-1 1-6 0-1 0-0 1-2 0-2 1-1 3-16 Points Turno Paint	FT M-A 0-0 3-3 3-3 0-0 0-0 2-2 4-5 0-0 16-17 sfrom	Re on 3 6 2 2 0 0 3 3 0 0 19	ebound 5 & 4 1 4 & 10 1 1 1 0 (4 7 5 & 1 1 0 (34 5 0 0 0 0 0 0 0 0 0 0 0 0 0	s F r p :	Fouls Fo	TP 222 0 111 200 2 7 122 3 0 8 77	T AS 0 1 4 5 0 0 1 3 0 0 1 4 5 0 0 1 1 3 0 0 1 1 4 5 0 0 1 1 4 5 0 0 1 1 4 5 0 0 1 1 4 5 0 0 1 1 4 5 5 0 0 1 1 1 1 1 1 1 1 1 1 1 1 1 1 1 1	echn 5 1 3 4 0 0 1 0 0 1 0 0 1 5 5 1 3 4 0 0 0 1 1 5 7 0 0 0 1 1 5 7 6 7 7 0 7 7 7 7 7 7 7 7 7 7 7 7 7 7 7	ST 0 0 0 1 0 0 0 1 0 0 0 1 0 0 0 1 0 0 0 1 0 0 0 0 1 0	Ble es 1 0 0 0 1 1 0 0 0 0 0 0 0 0 0 0 0 0 0 0	IS::N BA 0 1 0 0 0 0 0 0 1 IS::N	+/- 17 17 9 21 -9 4 -2 24 9	1 ⁴⁴ FG% 3PT% FT% 2 nd FG% 3PT% FT% GM FG% 3PT% FT%	14-30 2-10 10-11 15-30 1-6 6-6 29-60 3-16 16-17	46.7% 20.0% 90.9% 50.0% 16.7% 100% 48.3% 18.8% 94.1%
NO. 12 34 2 31 4 23 10 11 Teal Bigg Bes Leal	Name Keion Brocks Jr. Oscar Tshiebwe Sahvir Wheeler TyTy Washingtor Kelan Grady Daimion Collins Bryce Hopkins Davison Mintz Dontaie Allen m as sest lead 8 (Р G n Jr. G G ОНU 1 [#] 12:51) (Min 36:52 20:21 29:58 36:56 20:21 07:24 15:23 26:42 06:03 UKY 20 (2 nd	PG MA 9-18 0-3 4-9 8-15 0-2 1-1 2-4 4-7 1-1 29-60	1 3P M-A 0-3 0-0 0-1 1-6 0-1 1-6 0-1 1-2 0-2 1-1 3-16 Points Turno Paint Secon	FT MA 4-4 0-0 3-3 3-3 3-3 0-0 0-0 2-2 4-5 0-0 16-17 16-17 s from wers	Re on 3 6 2 2 0 0 3 3 0 0 19	ebound 5 8 4 1 4 6 10 1 1 1 0 0 4 7 5 8 1 1 0 0 34 5 0HU	s F r p 1 2 (1 2 (1 2 (1 2 (1 1 1 2 (1 1 1 2 (1 1 1 2 (1 1 1 1 1 1 1 1 1 1 1 1 1 1 1 1 1 1 1	Foul: 1 2 2 1 3 2 1 2 2 1 3 2 0 5 0 0 1 1 0 2 0 13 0 1	TP 222 0 111 200 0 2 7 7 122 3 0 0 177 123 3 0 0 177 200 0 11 200 2 7 7 12 3 0 0 11 1200 2 7 7 122 3 0 0 11 1200 122 1200 111 200 100 1	AS 0 1 4 5 0 0 1 3 0 1 1 3 0 1 1 4 5 0 0 1 1 3 0 1 1 4 5 0 0 1 1 3 0 0 1 1 3 0 0 1 3 0 0 1 3 0 0 1 3 0 0 1 1 3 0 0 1 1 3 0 0 1 1 3 0 0 1 1 1 4 5 1 1 1 4 5 1 1 4 5 1 1 1 1 1 1	TO 5 1 3 4 0 1 0 1 0 1 0 1 0 1 0 1 0 1 0 1 0 1 0 1 0 1 0 1 0 1 1 0 1 0 1 0 1 1 1 1 1 1 1 1 1 1 1 1 1 1 1 1 1	ST 0 0 0 1 0 0 0 1 0 0 0 1 0 0 0 1 0 0 0 1 0 0 0 1 0 0 0 1 0 0 0 0 1 0 0 0 0 1 0 0 0 0 1 1 0 0 0 0 1 1 0 0 0 0 0 1 1 0 0 0 0 0 1 1 0	Blo BS 1 0 0 1 0 0 0 0 0 0 0 0 0 0 0 0 0	IS::N BA 0 1 0 0 0 0 0 0 0 1 IS::N	+/- 17 17 9 21 -9 4 -2 24 9	1 ⁴⁴ FG% 3PT% FT% 2 nd FG% 3PT% FT% GM FG% 3PT% FT%	14-30 2-10 10-11 15-30 1-6 6-6 29-60 3-16 16-17	46.7% 20.0% 90.9% 50.0% 16.7% 100% 48.3% 18.8% 94.1%
NO. 12 34 2 3 10 11 Tea Tota Bigg Bes Lean Tim	Name Keion Brocks Jr. Oscar Tshiebwe Sahvir Wheeler TyTy Washingtor Kellan Grady Davion Mins Davion Mins Davion Mins Davion Mins Davion Mins Bryce Hopkins Davion Mins Mass Brote Allen als Scoring Run 6(: 4 Changes s Tied	OHU 1 st 12:51) 2 1 st 12:51) 2 1 st 16:41) 1 6	Min 36:52 20:21 29:58 36:56 20:21 07:24 15:23 26:42 06:03 UKY 20 (2 nd	PG MA 9-18 0-3 4-9 8-15 0-2 1-1 2-4 4-7 1-1 29-60	1 3P M-A 0-3 0-0 0-1 1-6 0-1 1-6 0-1 1-2 0-2 1-1 3-16 Points Turno Paint Secon	FT 8-A 4-4 0-0 3-3 3-3 0-0 0-0 2-2 4-5 0-0 16-17 16-17 16-17 16-17 16-17 16-17	Re on 3 6 2 2 0 0 3 3 0 0 19	ebound 5 8 4 1 4 6 10 1 1 1 0 0 4 7 5 8 1 1 0 0 34 5 0HU 1 15 18 6	s F p 2 0 1 2 0 1 2 0 0 0 0 0 0 0 0 0 0 0 0 0	Foul: 1 2 2 1 3 2 1 2 2 1 3 2 0 5 0 0 1 1 0 2 0 13 0 1	TP 222 0 111 200 2 7 122 3 0 7 12 3 0 77 12 3 0 77 12 3 0 77	T AS 0 1 4 5 0 0 1 3 0 1 1 3 0 1 1 4 5 0 0 1 1 3 0 0 1 1 3 0 0 1 1 3 0 0 1 1 3 0 0 1 1 3 1 0 1 1 1 4 1 5 1 1 1 1 1 1 1 1 1 1 1 1 1 1	TO 5 1 3 4 0 1 0 1 0 1 0 1 0 1 0 1 0 1 0 1 0 1 0 1 0 1 0 1 0 1 1 0 1 0 1 0 1 1 1 1 1 1 1 1 1 1 1 1 1 1 1 1 1	ST 0 0 0 1 0 0 1 0 0 0 1 0 0 0 1 0 0 0 1 0 0 0 0 1 0	Ble 85 1 0 0 0 0 0 0 0 0 0 0 0 0 0	IS::N BA 0 1 0 0 0 0 0 0 0 1 IS::N	+/- 17 17 9 21 -9 4 -2 24 9	1 ⁴⁴ FG% 3PT% FT% 2 nd FG% 3PT% FT% GM FG% 3PT% FT%	14-30 2-10 10-11 15-30 1-6 6-6 29-60 3-16 16-17	46.7% 20.0% 90.9% 50.0% 16.7% 100% 48.3% 18.8% 94.1%

GAME FIVE
UALBANY AT #10/13 KENTUCKY

GAME SIX NORTH FLORIDA AT #10/13 KENTUCKY

GAME SEVEN
CENTRAL MICHIGAN AT KENTUCKY

GAME EIGHT SOUTHERN AT KENTUCKY GAME NINE NOTRE DAME AT KENTUCKY





THE STAT CREW SYSTEM Kentucky Combined Team Statistics (as of Nov 20, 2021) All games



RECORD:	OVERALL	HOME	AWAY	NEUTRAL
ALL GAMES	3-1	3-0	0-0	0-1
CONFERENCE	0-0	0-0	0-0	0-0
NON-CONFERENCE	3-1	3-0	0-0	0-1

					Total		3-Poi	nt	F-Thro	w		Rebou	inds									
##	Player	gp-gs	min	avg	fg-fga	fg%	3fg-fga	3fg%	ft-fta	ft%	off	def	tot	avg	pf	dq	а	to	blk	stl	pts	avg
03	TyTy Washington Jr.	4-4	127	31.8	23-51	.451	3-12	.250	6-7	.857	2	17	19	4.8	6	0	13	10	1	4	55	13.8
34	Oscar Tshiebwe	4-4	111	27.8	24-42	.571	0-0	.000	7-9	.778	33	33	66	16.5	9	0	6	6	8	2	55	13.8
12	Keion Brooks Jr.	4-4	103	25.8	22-47	.468	2-10	.200	8-9	.889	6	13	19	4.8	4	0	1	10	3	0	54	13.5
02	Sahvir Wheeler	4-4	120	30.0	18-42	.429	3-7	.429	5-5	1.000	4	7	11	2.8	12	0	34	11	0	6	44	11.0
31	Kellan Grady	4-4	98	24.5	13-26	.500	9-17	.529	1-1	1.000	1	4	5	1.3	0	0	1	0	0	6	36	9.0
10	Davion Mintz	4-0	85	21.3	10-22	.455	5-11	.455	5-7	.714	4	11	15	3.8	5	0	6	3	0	1	30	7.5
04	Daimion Collins	4-0	44	11.0	8-11	.727	0-1	.000	2-2	1.000	2	6	8	2.0	7	0	3	4	5	2	18	4.5
11	Dontaie Allen	3-0	25	8.3	5-9	.556	3-6	.500	0-0	.000	0	2	2	0.7	1	0	2	0	2	0	13	4.3
00	Jacob Toppin	1-0	23	23.0	2-6	.333	0-0	.000	0-0	.000	2	4	6	6.0	4	0	1	0	0	0	4	4.0
23	Bryce Hopkins	4-0	45	11.3	5-12	.417	1-3	.333	2-2	1.000	3	7	10	2.5	4	0	1	2	1	1	13	3.3
20	Zan Payne	2-0	3	1.5	1-1	1.000	0-0	.000	2-2	1.000	0	0	0	0.0	0	0	0	0	0	1	4	2.0
55	Lance Ware	2-0	10	5.0	1-2	.500	0-0	.000	0-0	.000	1	1	2	1.0	2	0	0	1	1	0	2	1.0
14	Brennan Canada	2-0	3	1.5	0-0	.000	0-0	.000	0-0	.000	0	0	0	0.0	0	0	0	0	0	0	0	0.0
25	Kareem Watkins	2-0	3	1.5	0-0	.000	0-0	.000	0-0	.000	0	1	1	0.5	1	0	0	2	0	0	0	0.0
	Team										8	9	17					1				
	Total	4	800		132-271	.487	26-67	.388	38-44	.864	66	115	181	45.2	55	0	68	50	21	23	328	82.0
	Opponents	4	800		94-234	.402	22-77	.286	43-62	.694	32	71	103	25.8	47	-	37	44	15	28	253	63.2

TEAM STATISTICS	UK	OPP
SCORING	328	253
Points per game	82.0	63.2
Scoring margin	+18.8	-
FIELD GOALS-ATT	132-271	94-234
Field goal pct	.487	.402
3 POINT FG-ATT	26-67	22-77
3-point FG pct	.388	.286
3-pt FG made per game	6.5	5.5
FREE THROWS-ATT	38-44	43-62
Free throw pct	.864	.694
F-Throws made per game	9.5	10.8
REBOUNDS	181	103
Rebounds per game	45.2	25.8
Rebounding margin	+19.5	-
ASSISTS	68	37
Assists per game	17.0	9.3
TURNOVERŠ	50	44
Turnovers per game	12.5	11.0
Turnover margin	-1.5	-
Assist/turnover ratio	1.4	0.8
STEALS	23	28
Steals per game	5.8	7.0
BLOCKS	21	15
Blocks per game	5.3	3.8
ATTENDANČE	55726	18132
Home games-Avg/Game	3-18575	0-0
Neutral site-Avg/Game	-	1-18132
3		
Score by Periods 1st	2nd Totals	
Kentucky 159	169 328	
Opponents 134	119 253	

	Date	Opponent		Score	Att.
1	11/9/21	vs #9/9 Duke	L	71-79	18132
2	11/12/21	ROBERT MORRIS	W	100-60	18454
2	11/16/21	MOUNT ST. MARY'S	W	80-55	18227
2	11/19/21	RV/- OHIO	W	77-59	19045

1 = Champions Classic (Madison Square Garden | New York) 2 = The Kentucky Classic (Rupp Arena | Lexington, Ky.) * = Conference game



THE STAT CREW SYSTEM Kentucky Team Game-by-Game Comparison (as of Nov 19, 2021) All games



Opponent	1st	2nd	Score	Mar	Total FG	FG Pct	3-Pointers	3FG Pct	Free Throws	FT Pct	Rebounds	Assist	T/Over	Block	Steal	Fouls
#9/9 Duke	35/39	36/40	71-79	(8)	29-77/31-60	.377/.517	7-18/1-12	.389/.083	6-7/16-23	.857/.696	44/35 +9	15/8	13/9	3/5	4/9	20/15
ROBERT MORRIS	46/30	54/30	100-60	+40	40-70/23-61	.571/.377	12-23/7-22	.522/.318	8-12/7-8	.667/.875	43/24 +19	24/11	10/14	10/3	8/7	8/12
MOUNT ST. MARY'S	38/27	42/28	80-55	+25	34-64/18-53	.531/.340	4-10/6-19	.400/.316	8-8/13-21	1000/.619	41/27 +14	15/8	12/16	6/6	9/7	17/7
RV/- OHIO	40/38	37/21	77-59	+18	29-60/22-60	.483/.367	3-16/8-24	.188/.333	16-17/7-10	.941/.700	53/17 +36	14/10	15/5	2/1	2/5	10/13

Note: Game totals are displayed in the format TEAM/OPPONENT for each category