## S BRSKETBALL Kentucky Wildcats vs. La Salle Explorers Saturday, November 27 - 8:30 p.m. ET - SEC Network+ Memorial Coliseum (7,500) - Lexington, Ky.

UK Athletics Communication and Public Relations · (859) 257-3838 · www.UKathletics.com Evan Crane (wesley.crane@uky.edu) and Sommer Thomas (sommer.thomas@uky.edu)

TV - SEC Network+ PBP: Clay Ables Analyst: Christi Thomas

Ν

4

9

Radio - UK Sports Network PBP: Darren Headrick 98.5 FM (Lexington)

**IBB SCHEDULE** 

Live Stats kentucky.statbroadcast.com Password: mediaaccess2021 (home games only)

W, 95-51

W, 81-53

TBD

TBD

KENTUCKY

Tickets (home games) UKathleticstix.com Reserved - \$10 General Admission - \$8 Kids/Seniors - \$5

**Follow the Cats** Twitter: @KentuckyWBB Instagram: @KentuckyWBB Facebook: /KentuckyWBB

Record: 3-1, 0-0 SEC Home: 3-0 | Away: 0-1 | Neutral: 0-0 Ranking: 20 (AP)/17 (Coaches) Last Game: W, 92-47 vs. Winthrop (11/21) Head Coach: Kyra Elzy Alma Mater: Tennessee, 1999/2001 Overall: 21-10 (.677) (2nd season) at UK: 21-10 (.677) (2nd season)

KENTUCK

Record: 3-2, 0-0 A10 Home: 3-1 | Away: 0-1 | Neutral: 0-0 Ranking: not ranked Last Game: W, 73-52 vs. Lafayette (11/23) Head Coach: Mountain MacGillivray Alma Mater: Temple, 1996 Overall: 31-55 (.360) (3rd Season) at LSU: 31-55 (.360) (3rd Season)

#### **QUICK NOTES**

- Kentucky is in its 48th season with a 866-558 (.607) all-time record.
- The Wildcats got back in the win column last Sunday, dominating Winthrop with a 92-47 victory. UK jumped on the Eagles from the start, holding a large lead at halftime. Rhyne Howard was brilliant in the game, earning the third ever triple-double in program history with 22 points, 10 rebounds and 10 assists.
- Howard, Jada Walker, Dre'una Edwards and Robyn Benton are all averaging double-figure scoring this season. Howard is earning 20 points per game with 8.3 rebounds. Edwards is averaging 18.5 points and 5.8 rebounds per game while Benton has scored 10+ in all four games with 12.8 points per game. Walker is averaging 10.8 ppg.
- For the 13th time since 2007, UK began its season ranked or receiving votes in the national polls as the Associated Press tabbed Kentucky at No. 13 in its preseason poll. This marks the third straight season that Kentucky has started ranked in the top 15 of the AP Top 25. UK is currently No. 20 in the AP Top 25 and No. 17 in the Coaches' Top 25.
- Rhyne Howard entered the season as a preseason first-team All-American by the AP while league coaches and league media tabbed her the SEC Preseason Player of the Year. Howard is also on the Cheryl Miller Award, Wooden Award, Wade Trophy and Naismith Trophy Watch List.
- Howard has 1,735 career points which ranks sixth most in program history. She passed Maci Morris on the list vs. Indiana and needs 55 more points to tie Makayla Epps for fifth all-time at 1,790.
- In 46 years of women's basketball, Kentucky has 99 wins over ranked opponents. UK was 5-6 last season vs. ranked teams.
- Kentucky will be without senior guard Blair Green this season after she sustained a ruptured Achilles in a scrimmage in November.
- Kyra Elzy is the eighth head coach in program history and the first to lead the team to the NCAA Tournament in their first season. Elzy was named the WBCA Rookie Head Coach of the Year for her efforts. Elzy has been apart of some of the best seasons in program history, including the SEC Championship team in 2012. In nine years with Kentucky, the Wildcats have been to seven NCAA Tournament and had eight winning seasons. Elzy is the second coach in program history to win at least 20 of his/her first 30 games, joining Terry Hall.

| 2021-22 KENTUC       | KY WBB SCHEDU |
|----------------------|---------------|
| ovember 2021         |               |
| LEE UNIVERSITY [EXH] |               |
| PRESBYTERIAN         | SEC Network+  |

| -      |                            |              | ,         |
|--------|----------------------------|--------------|-----------|
| 11     | NORTH ALABAMA              | SEC Network+ | W, 98-56  |
| 14     | at #8/7 Indiana            | ESPN         | L, 88-67  |
| 21     | WINTHROP                   | SEC Network+ | W, 92-47  |
| 27     | LA SALLE                   | SEC Network+ | 8:30 p.m. |
|        |                            |              |           |
| Decem  | iber 2021                  |              |           |
| 1      | #19/23 WEST VIRGINIA^      | SEC Network+ | 7 p.m.    |
| 5      | MERRIMACK COLLEGE          | SEC Network+ | 2 p.m.    |
| 9      | RV/RV DEPAUL%              | SEC Network  | 7 p.m.    |
| 12     | at #6/6 Louisville&        | ESPN         | 1 p.m.    |
| 17     | MORGAN STATE               | SEC Network+ | 7 p.m.    |
| 19     | USC UPSTATE                | SEC Network+ | 2 p.m.    |
| 30     | at Auburn*                 | SEC Network+ | 8 p.m.    |
|        |                            |              |           |
| Januar | y 2022                     |              |           |
| 3      | MISSISSIPPI STATE*         | SEC Network  | 7 p.m.    |
| 6      | GEORGIA*                   | SEC Network+ | 7 p.m.    |
| 9      | at South Carolina*         | ESPN         | 1 p.m.    |
| 16     | at Tennessee*              | ESPN         | 3 p.m.    |
| 20     | FLORIDA*                   | SEC Network  | 7 p.m.    |
| 23     | OLE MISS*%                 | SEC Network  | Noon      |
| 27     | at Vanderbilt*             | TBD          | 8 p.m.    |
| 30     | at LSU*                    | SEC Network  | 2 p.m.    |
|        |                            |              |           |
| Februa | iry 2022                   |              |           |
| 6      | TEXAS A&M*                 | ESPN2        | Noon      |
| 10     | SOUTH CAROLINA*            | ESPN         | 7 p.m.    |
| 13     | at Alabama*                | SEC Network  | 2 p.m.    |
| 17     | VANDERBILT*                | SEC Network+ | 7 p.m.    |
| 20     | at Arkansas*               | SEC Network  | 2 p.m.    |
| 24     | at Missouri*               | SEC Network+ | 8 p.m.    |
| 27     | AUBURN*                    | SEC Network  | 4 p.m.    |
|        |                            |              |           |
| March  | /April 2022                |              |           |
| 2-6    | SEC Tournament (N1)        | SECN/ESPN    | TBD       |
| 18-21  | NCAA 1st & 2nd Rounds (N2) | ESPN         | TBD       |
|        |                            |              |           |

\* denotes SEC game; ^ denotes SEC/Big 12 Challenge; & denotes ESPN Jimmy V Classic; game times are EASTERN STANDARD TIME and subject to change due to TV selection; All home games are BOLD/ALL CAPS and will be played at Memorial Coliseum unless noted; % denotes game played at Rupp Arena; N1 -SEC Tournament - Nashville, Tennessee (Bridgestone Arena); N2 - NCAA First & Second Rounds – TBD; N3 – NCAA Regionals – Bridgeport, Connecticut (Webster Bank Arena), Greensboro, North Carolina (Greensboro Coliseum), Spokane, Washington (Spokane Veterans Memorial Arena), Wichita, Kansas (Intrust Bank Arena); N4 – NCAA Final Four – Minneapolis, Minnesota (Target Center)

**ESPN** 

ESPN

25-28 NCAA Regionals (N3)

1 & 3 NCAA Final Four (N4)



# IGMEN'S BRSKETBRLL KENTIICKY

BASKETBALL® WOMEN'S



# KENTUCKY.

# **2021-22 KENTUCKY WBB ROSTER**

|         | _ |   | - |
|---------|---|---|---|
| - 1 7 4 |   |   |   |
| - 1 4   |   | 1 |   |
|         |   |   |   |

#### Seniors (4)

Robyn Benton Blair Green Rhyne Howard Jazmine Massengill

#### Juniors (3)

Dre'una Edwards Olivia Owens Emma King

#### Sophomores (2)

Treasure Hunt Nyah Leveretter

#### Freshmen (2)

Kristen Crenshaw-Gill Jada Walker

|      | BY HEIGHT             |
|------|-----------------------|
| 5-7  | Jada Walker           |
| 5-9  | Kristen Crenshaw-Gill |
| 5-9  | Robyn Benton          |
| 5-10 | Emma King             |
| 6-0  | Blair Green           |
|      | Jazmine Massengill    |
| 6-2  | Rhyne Howard          |
|      | Dre'una Edwards       |
|      | Treasure Hunt         |
| 6-3  | Nyah Leveretter       |
| 6-4  | Olivia Owens          |

#### PRONUNCIATION

**DRE'UNA EDWARDS** (dre-ON-a)

RHYNE HOWARD (like RYAN)

#### NYAH LEVERETTER

(nigh(like high)-uh) (lev-er-RETT(like wet)-tur)

| No. | Name                  | Pos. | CI.   | Ht.  | Hometown/High School/Previous College         |
|-----|-----------------------|------|-------|------|---|
| 00  | Olivia Owens          | С    | R-Jr. | 6-4  | Albany, N.Y./Niskayuna HS/Maryland            |
| 1   | Robyn Benton          | G    | Sr.   | 5-9  | Conyers, Ga./Greater Atlanta Christian/Auburn |
| 3   | Jazmine Massengill    | G    | Sr.   | 6-0  | Chattanooga, Tenn./Hamilton Heights/Tennessee |
| 4   | Kristen Crenshaw-Gill | G    | Fr.   | 5-9  | Youngstown, Ohio/Valley Christian HS          |
| 5   | Blair Green           | G    | Sr.   | 6-0  | Harlan, Ky/Harlan County HS                   |
| 10  | Rhyne Howard          | G    | Sr.   | 6-2  | Cleveland, Tenn./Bradley Central HS           |
| 11  | Jada Walker           | G    | Fr.   | 5-7  | Richmond, Va./Henrico High School             |
| 12  | Treasure Hunt         | G    | Soph. | 6-2  | Chattanooga, Tenn./Hamilton Heights           |
| 21  | Nyah Leveretter       | F    | Soph. | 6-3  | Blythewood, S.C./Westwood HS                  |
| 34  | Emma King             | G    | Jr.   | 5-10 | Stanford, Ky./Lincoln County HS               |
| 44  | Dre'una Edwards       | F    | R-Jr. | 6-2  | Compton, Calif./Liberty HS/Utah               |
|     |                       |      |       |      |   |

NUMERICAL

|     | ALPHABETICAL          |      |       |      |   |  |  |  |  |
|-----|-----------------------|------|-------|------|---|--|--|--|--|
| No. | Name                  | Pos. | CI.   | Ht.  | Hometown/High School/Previous College         |  |  |  |  |
| 1   | Robyn Benton          | G    | Sr.   | 5-9  | Conyers, Ga./Greater Atlanta Christian/Auburn |  |  |  |  |
| 4   | Kristen Crenshaw-Gill | G    | Fr.   | 5-9  | Youngstown, Ohio/Valley Christian HS          |  |  |  |  |
| 44  | Dre'una Edwards       | F    | R-Jr. | 6-2  | Compton, Calif./Liberty HS/Utah               |  |  |  |  |
| 5   | Blair Green           | G    | Sr.   | 6-0  | Harlan, Ky/Harlan County HS                   |  |  |  |  |
| 10  | Rhyne Howard          | G    | Sr.   | 6-2  | Cleveland, Tenn./Bradley Central HS           |  |  |  |  |
| 12  | Treasure Hunt         | G    | Soph. | 6-2  | Chattanooga, Tenn./Hamilton Heights           |  |  |  |  |
| 34  | Emma King             | G    | Jr.   | 5-10 | Stanford, Ky./Lincoln County HS               |  |  |  |  |
| 21  | Nyah Leveretter       | F    | Soph. | 6-3  | Blythewood, S.C./Westwood HS                  |  |  |  |  |
| 3   | Jazmine Massengill    | G    | Sr.   | 6-0  | Chattanooga, Tenn./Hamilton Heights/Tennessee |  |  |  |  |
| 00  | Olivia Owens          | С    | R-Jr. | 6-4  | Albany, N.Y./Niskayuna HS/Maryland            |  |  |  |  |
| 11  | Jada Walker           | G    | Fr.   | 5-7  | Richmond, Va./Henrico High School             |  |  |  |  |

#### **Coaching Staff**

Head Coach: Kyra Elzy (Tennessee, 1999, 2001) – 2nd season, 10th at Kentucky Assoc. Head Coach: Niya Butts (Tennessee, 2000; Tennessee Tech, 2002) – 1st season, 11th at UK Assistant Coach: Amber Smith (Kentucky, 2011) – 4th season, 11th at UK (player/support staff) Assistant Coach: Gail Goestenkors (Saginaw Valley State, 1985) – 1st season

#### Support Staff

Assistant Athletics Director/Women's Basketball: Amy Tilley (Kentucky, 2007) Special Assistant to the Head Coach: Lin Dunn (UT Martin, 1969) Director of Player Development: Daniel Boice (Arizona, 2014, 2016) Assistant AD/Diversity, Equity and Inclusion/WBB Admin.: Tiffany Hayden (UK, 2001; UofL, 2009) Director of Recruiting: Aisha Foy (Radford, 2016; Southeast Missouri State, 2018) Recruiting Assistant: Kylie Thompson (Kentucky, 2017; Cincinnati, 2019) Coaching Video Coordinator: DeNesha Stallworth (Kentucky, 2013) Staff Support Associate: Carrie Marshall (Kentucky, 2003) Creative Director: Kim Troxall (SCAD, 1994) Academic Counselor: Passion Richardson (Kentucky, 1997; WKU, 2014) Senior Athletic Trainer: Courtney Jones (Purdue, 2001) Nutrition Coach: Monica Fowler (Kentucky, 2010) Team Physician: Dr. Robert Hosey (Virginia Tech, 1989) Strength & Conditioning Coach: Lee Taylor (Missouri Valley College, 2008) Sports Information Director: Evan Crane (Kentucky, 2010) Sports Information Director Assistant: Sommer Thomas (Penn State, 2021) Marketing Director: Kate Stoess (Louisville, 2006) Marketing Graduate Assistant: Tasa Leoso (Oregon, 2020) Equipment Manager: TBD Student Managers: JT Orem, Dashaun Williams, Ethan Howard, Declan Maloney





# 2021-22 RADIO/TELEVISION CHART



6-4 – R-Jr. – C Albany, N.Y. (Niskayuna HS/Maryland)



6-0 – Sr. – G Harlan County, Ky. (Harlan County HS)



6-3 – So. – F Blythewood, S.C. (Westwood HS)



Associate Head Coach (11th overall season at Kentucky)



5-9 – Sr. – G Conyers, Ga. (Greater Atlanta Christian/Auburn)



6-2 – Sr. – G Cleveland, Tenn. (Bradley Central HS)



5-10 – Jr. – G Stanford, Ky. (Lincoln County HS)



Assistant Coach (11th overall season at Kentucky)



6-0 – Sr. – G Chattanooga, Tenn. (Hamilton Heights Christian/Tenn.)



5-7 – Fr. – G Richmond, Va. (Bradley Central HS)



6-2 – R-Jr. – F Compton, Calif. (Liberty HS/Utah)



Assistant Coach (1st season at Kentucky)



5-9 – Fr. – G Youngstown, Ohio (Valley Christian HS)



6-2 – So. – G Chattanooga, Tenn. (Hamilton Heights Christian)



Head Coach (2nd season/10th overall at Kentucky)



Asst. AD/Director of Ops. (12th overall at UK)

# KENTUCKY. women's basketball



### OLIVIA OWENS · 6-4 · RS-JUNIOR · CENTER · ALBANY. N.Y.

- Played in 25 games with five starts, averaging 4.4 points and 2.8 rebounds per game last season.
- Scored 10 or more points twice during the 2020-21 season and led UK in rebounds three times and in blocks twice.
- Transfered to UK after two seasons at Maryland where she sat out her sophomore season due to medical issues. Played 16 games as a freshman.



### **ROBYN BENTON · 5-9 · SENIOR · GUARD · CONYERS, GA.**

- Has scored 10+ in all four games this season. Scored 11 at Indiana and hit a 3-pointer. Has a 3 in every game this season.
- Strong 2020-21 season, playing in 26 games and averaging 18.0 minutes per game.
- Averaged 6.6 points per game, hitting 23 3s and went 29-of-37 from the free-throw line.
- On her 21st birthday against Alabama at Rupp Arena, scored a season-high 15 points on 6-of-10 shooting, including three 3s in 23 minutes.



## JAZMINE MASSENGILL $\cdot$ 6-0 $\cdot$ SENIOR $\cdot$ GUARD $\cdot$ CHATTANOOGA TENN.

- Had seven assists in the opener vs. Presbyterian, adding eight points with four steals and two 3s made. Ranks 2nd nationally in ast-turnover ratio.
  - Played in 19 games with eight starts, averaging 5.1 points per game and 3.3 assists per game.
- Earned her first start for Kentucky against Tennessee at Rupp Arena, scoring 11 points on 4-of-7 shooting and an impressive 3-of-5 from long range, and added three assists, while all of her points and assists came in the second half.



### KRISTEN CRENSHAW-GILL · 5-9 · FRESHMAN · GUARD · YOUNGSTOWN, OHIO

- Saw her first career action vs. UNA, playing two minutes and hitting a 3-pointer.
- Came to the team during open tryouts in September 2021 and earned a spot on the team as a walk-on.
- Played high school basketball at Valley Christian High School in Youngstown, Ohio.



### BLAIR GREEN · 6-0 · SENIOR · GUARD · HARLAN COUNTY, KY.

- Will miss the 2021-22 season after sustaining a ruptured Achilles in UK's closed scrimmage vs. EKU in late October.
- Played in 27 games with 18 starts last season for the Wildcats, averaging 6.0 points per game.
- Hit 33 percent from long range (21-of-63) and scored 10 or more points seven times, 15 or more points three times and had one 20-point game.



### RHYNE HOWARD · 6-2 · SENIOR · GUARD · CLEVELAND, TENN.

- Third player in program history with a triple-double vs. Winthrop, scoring 22 points with 10 rebounds and 10 assists.
- Preseason SEC Player of the Year by league media and league coaches. Also preseason All-America first-team by the AP, Lindy's and The Athletic.
- Has scored 1,735 career points, which ranks sixth most all-time. To see her other career standings go to page 13.
- Averaged 20.7 points and 7.3 rebounds last season as the only player in the nation averaging those numbers along with 90 assists and 60 steals.



### JADA WALKER • 5-7 • FRESHMAN • GUARD • RICHMOND, VA.

- Performed like a veteran at Indiana, coming off the bench to score 16 points on 7-of-13 shooting with two steals. Has 10+ in three games.
- Strong game vs. UNA with 13 points, adding five assists, one steal and three rebounds. Provided UK with much-needed defensive energy.
- Energetic and talented point guard that should add immediate depth to the 2021-22 roster.
- Has made a huge impression on the team and staff so far and should see immediate minutes, especially with the injury to Blair Green.



### TREASURE HUNT · 6-1 · SOPHOMORE · GUARD · CHATTANOOGA TENN.

- Great start to the season with a career-high 18 points, adding nine rebounds and career-high five assists. Had career-high 10 boards vs. UNA.
- Strong improvement as her rookie season went on and finished the year playing her best basketball, seeing time in 15 games with one start.
- Played for 24 minutes against Florida in the second round of the SEC Tournament, scoring nine points of 4-of-8 shooting, while grabbing seven rebounds, leading the team with four assists and earning one block.



### NYAH LEVERETTER · 6-3 · SOPHOMORE · FORWARD · BLYTHEWOOD, S.C.

- Will miss an unspecified amount of time with a non-COVID related illness and did not play in the season opener.
- Played 14 games, averaging 6.7 minutes per game last season.
- Led Kentucky against Marshall, grabbing a career-high eight boards.
- Scored a career-high seven points and recorded a career-high nine rebounds against Wofford.



#### EMMA KING · 5-10 · JUNIOR · GUARD · STANFORD, KY.

- Tied her career high with two field goals made vs. UNA, hitting a 3 and getting a steal and score. Had two blocks vs. UNA, which was a career-high.
- Made her first career start in 20-21 season opener against Murray State, playing for 16 minutes, with three assists, one rebound and one steal.
- Also started against Belmont with three rebounds and a steal.
- Scored against Idaho State in the NCAA Tournament, going 2-of-2 from the free-throw line.



## DRE'UNA EDWARDS · 6-2 · REDSHIRT-JUNIOR · FORWARD · COMPTON, CALIF.

- Continues to show she is a beast all over the floor with 27 points against UNA, adding five rebounds and two steals. Career-high 12 FGs vs. UNA.
- Scored 18 of her 20 points in the opener in the second half, adding six rebounds. Went 9-of-11 from the field in the game. Has 20+ in three games.
- Impressed playing her first action as a Wildcat, playing in 27 games with 11 starts, averaging 9.7 points per game and 6.1 rebounds per game.
- Hit 12 3s during the year and had 21 blocks and 24 steals while scoring 10 or more points 12 times during the year, including 15 or more six times.



### NATIONAL POLLS

|         | NATIONAL TOLLS              |     |
|---------|-----------------------------|-----|
|         | THE ASSOCIATED PRESS TOP 25 |     |
| 1       | South Carolina(30)          | 6-0 |
| 2       | Maryland                    | 6-0 |
| 3       | UConn                       | 3-1 |
| 4       | Indiana                     | 4-0 |
| 5       | NC State                    | 4-1 |
| 6       | Baylor                      | 3-1 |
| 7       | Stanford                    | 3-1 |
| 8       | Iowa                        | 4-0 |
| 9       | Arizona                     | 4-0 |
| 10      | Louisville                  | 3-1 |
| 11      | Tennessee                   | 4-0 |
| 12      | Michigan                    | 5-0 |
| 13      | Iowa State                  | 4-0 |
| 14      | Texas                       | 3-1 |
| 15      | Oregon                      | 3-2 |
| 16      | Oregon State                | 3-0 |
| 17      | Florida State               | 4-0 |
| 18      | South Florida               | 4-2 |
| 19      | UCLA                        | 3-0 |
| 20      | Kentucky                    | 3-1 |
| 21      | Ohio State                  | 3-0 |
| 22      | West Virginia               | 3-0 |
| 23      | Texas A&M                   | 4-0 |
| 24      | Virginia Tech               | 5-0 |
| 25      | Florida Gulf Coast          | 5-0 |
| - · · · |                             | -   |

Other UK opps receiving votes: Georgia 54, Arkansas 6, DePaul 6

### USA TODAY/COACHES PRESEASON TOP 25

| 1          | South Carolina(31)                    | 6-0      |
|------------|---------------------------------------|----------|
| 2          | UConn                                 | 3-1      |
| 3          | Maryland                              | 6-0      |
| 4          | NC State                              | 4-1      |
| 5          | Stanford(1)                           | 3-1      |
| 6          | Indiana                               | 4-0      |
| 7          | Louisville                            | 3-1      |
| 8          | Baylor                                | 3-1      |
| 9          | Michigan                              | 5-0      |
| 10         | Tennessee                             | 4-0      |
| 11         | Iowa                                  | 4-0      |
| 12         | Arizona                               | 4-0      |
| 13         | Oregon                                | 3-2      |
| 14         | Iowa State                            | 4-0      |
| 15         | UCLA                                  | 3-0      |
| 16         | Texas                                 | 3-1      |
| 17         | Kentucky                              | 3-1      |
| 18         | Texas A&M                             | 4-0      |
| 19         | Oregon State                          | 3-0      |
| 20         | South Florida                         | 4-2      |
| 21         | Georgia                               | 4-0      |
| 22         | Florida State                         | 4-0      |
| 23         | West Virginia                         | 3-0      |
| 24         | Ohio State                            | 3-0      |
| 25         | Georgia Tech                          | 4-1      |
| Other UK o | opps receiving votes: Ole Miss 3, Arl | kansas 2 |

|           | WEEK-BY-WEEK |         |
|-----------|--------------|---------|
| DATE      | AP           | COACHES |
| Preseason | 13           | 13      |
| Nov. 16   | 19           | n/a     |
| Nov. 23   | 20           | 17      |
| Nov. 30   |              |         |
| Dec. 7    |              |         |
| Dec. 14   |              |         |
| Dec. 21   |              |         |
| Dec. 28   |              |         |
| Jan. 4    |              |         |
| Jan. 11   |              |         |
| Jan. 18   |              |         |
| Jan. 25   |              |         |
| Feb. 1    |              |         |
| Feb. 8    |              |         |
| Feb. 15   |              |         |
| Feb. 22   |              |         |
| March 2   |              |         |
| March 9   |              |         |

# **BY THE BIG BLUE NUMBERS**

career points for Rhyne Howard, ranking 6th all-time at UK

wins in Kentucky Women's Basketball history

number of wins for Kentucky inside Memorial Coliseum

3-pointers hit by the 2020-21 team, which ranked fifth most in program history in a season.

percent graduation rate for four-year players under Coach Elzy at Kentucky

years of collegiate coaching experience as a full-time assistant or head coach for Elzy, Butts, Goestenkors and Smith combined

wins by Kyra Elzy as head coach of the Kentucky Wildcats

straight semesters with a overall team GPA above a 3.0

turnovers per game in 2020-21 which was top-25 nationally in fewest turnovers

straight seasons ranking top 25 in national attendance

NCAA Tournament appearances since 2009-10 season

Kyra Elzy is the eighth head coach in Kentucky WBB history.

# EN'S BASKETBA

#### **KENTUCKY'S RECORD WHEN...**

Ш

SEC 0-0

0-0 0-0 0-0

0-0 0-0

0-0

0-0

0-0 0-0 0-0

0-0 0-0 0-0

0-0 0-0

0-0

0-0

0-0 0-0 0-0

0-0 0-0

0-0

0-0 0-0

0-0

0-0 0-0 0-0

0-0 0-0

0-0

0-0 0-0

0-0 0-0

0-0

0-0

0-0 0-0 0-0

0-0 0-0

0-0

0-0 0-0

0-0

0-0

0-0

0-0 0-0 0-0

0-0

0-0 0-0

0-0

0-0 0-0

0-0

0-0 0-0

0-0

0-0

0-0

0-0

0-0 0-0

0-0 0-0

0-0

0-0

0-0 0-0

0-0

0-0 0-0

0-0 0-0

0-0

0-0 0-0

0-0 0-0

0-0

| RENTOCKT 5 RECORD I   |            |
|---|------------|
|   | ALL        |
| Leading or tied at halftime   | 3-0<br>0-1 |
| Trailing at halftime<br>Shoot 50 percent or higher                      | 2-0        |
| Shoot 60 percent or higher  | 0-0        |
| Shoot less than 50 percent  | 1-1        |
| Shoot higher percentage than opp.                                       | 3-0        |
| Shoot lower percentage than opp   | 0-1        |
| Opp. shoot worse than 50 percent  | 3-0        |
| Opp. shoot 50 percent or higher   | 0-1        |
| Opp. shoot 60 percent or higher   | 0-0        |
| Score less than 60 points   | 0-0<br>3-1 |
| Score 60 or more points<br>Score 70 or more points                      | 3-1        |
| Score 80 or more points   | 3-0        |
| Score 90 or more points   | 2-0        |
| Score 100 or more points  | 0-0        |
| Opp. score 30 or less points  | 0-0        |
| Opp. score 40 or less points  | 0-0        |
| Opp. score 50 or less points  | 1-0        |
| Opp. score 60 or less points  | 3-0        |
| Opp. score 70 or less points  | 3-1<br>3-1 |
| Opp. score 80 or less points<br>Opp. score 60 or more points            | 0-1        |
| Opp. score 70 or more points  | 0-1        |
| Opp. score 80 or more points  | 0-1        |
| Opp. score 90 or more points  | 0-0        |
| Outrebound or same as opponent<br>Outrebounded by opponent              | 3-0        |
| Outrebounded by opponent  | 0-1        |
| Commit fewer turnovers than opp.  | 3-1        |
| Commit same turnovers as opp.   | 0-0        |
| Commit more turnovers than opp.   | 0-0        |
| Commit single digit turnovers<br>Force 20 or more turnovers             | 1-0<br>3-0 |
| Force 25 or more turnovers  | 0-0        |
| Make 6 or more 3-pointers   | 2-0        |
| Make 5 or fewer 3-pointers  | 1-1        |
| Opp. make 6 or more 3-pointers  | 2-1        |
| Opp. make 5 or fewer 3-pointers   | 1-0        |
| Game decided by 10 pts or less:<br>Game decided by 1-5 pts:             | 0-0        |
| Game decided by 1-5 pts:  | 0-0        |
| Game decided by 6-10 pts:   | 0-0        |
| Game decided by 11-15 pts:<br>Game decided by 16+ pts:                  | 0-0        |
| Game decided by 16+ pts:  | 3-1        |
| Overtime games:   | 0-0<br>3-1 |
| Televised games:<br>SEC Network+  | 3-1        |
| ESPNU   | 0-0        |
| ESPN2   | 0-0        |
| ESPN  | 0-1        |
| SEC Network   | 0-0        |
| FloHoops  | 0-0        |
| ACC Network Extra   | 0-0        |
| Games vs. AP ranked opponents:  | 0-1        |
| Games vs. AP Top 10   | 0-1        |
| Games following a loss:   | 1-0<br>1-1 |
| Games following a win:<br>More points in the paint than opp.:           | 3-0        |
| Fewer points in the paint than opp.:                                    | 0-1        |
| Same points in the paint than opp.:                                     | 0-0        |
| More points off turnovers:  | 3-0        |
| Fewer points off turnovers:   | 0-1        |
| Same points off turnovers:  | 0-0        |
| More bench points than opp.:  | 2-1        |
| Fewer bench points than opp.:   | 1-0        |
| Same bench points as opp.:  | 0-0<br>3-0 |
| More 2nd-chance points than opp.:<br>Fewer 2nd-chance points than opp.: | 0-1        |
| Same 2nd-chance points as opp.:   | 0-0        |
| One UK player scores 10+:   | 0-0        |
| Two UK players score 10+:   | 0-0        |
| Three UK players score 10+  | 0-1        |
| Four UK players score 10+:  | 2-0        |
| Five UK players score 10+:  | 1-0        |
| Six UK players score 10+:   | 0-0        |
| Seven UK players score 10+:   | 0-0        |
| Eight UK players score 10+:   | 0-0        |
| On Monday:  | 0-0<br>1-0 |
| On Tuesday:<br>On Wednesday:  | 0-0        |
| On Thursday:  | 1-0        |
| On Friday:  | 0-0        |
| On Saturday:  | 0-0        |
| On Sunday:  | 1-1        |
| In November:  | 3-1        |
| In December:  | 0-0        |
| In January:   | 0-0        |
| In February:  | 0-0        |
| In March:   | 0-0        |
| In April:   | 0-0        |
|   |            |

| GAME NOTES  |
|---|
| SERIES HISTORY VS. LA SALLE   |
| <ul> <li>This is the first-ever meeting between Kentucky and La Salle in women's basketball.</li> </ul>   |
| SERIES HISTORY VS. CURRENT ALIGNMENT OF THE A-10  |
| • Kentucky is 20-7 all-time against teams that make up the current alignment of the A-10.   |
| • UK is 13-4 vs. Dayton, 2-0 vs. Duquesne, 1-2 vs. George Washington, 2-0 vs. UMass, 1-0 vs.  |
| Rhode Island and 1-1 vs. VCU.   |
| • La Salle is the only A-10 team that UK is scheduled to play this season. The last time UK   |
| played a team from the A-10 was Rhode Island on Dec. 6, 2018 earning a 75-52 win.   |
| FOUR-QUARTER EFFORT VS. WINTHROP  |
| Kentucky put together its best performance of the year against Winthrop last weekend,   |
| earning a 92-47 victory over the Eagles. The Wildcats jumped on WU from the start, scoring  |
| 50 points in the first half and never looked back.  |
| • Kentucky dominated every aspect of the game, outrebounding WU 43-32 with a 52-20 edge   |
| in paint points and 27-6 advantage in second-chance points. UK forced the Eagles into 28  |
| turnovers and scored 36 points off those miscues. Meanwhile, UK turned the ball over just   |
| 11 times and allowed just four points off those errors.   |
| • Five Wildcats were in double-figures in the game for the first time this season. Kentucky hit 10 3s in the game, which was a season high as well. |
| to ss in the game, which was a season high as well.   |
| HOWARD ADDS TRIPLE-DOUBLE TO HER ILLUSTRIOUS CAREER HONORS  |
| • Kentucky's Rhyne Howard has pretty much accomplished everything possible during her   |
| career and is on pace to have her name planted inside the top 10 of almost every career   |
| record at Kentucky. Against Winthrop on Nov. 21, she added her name to a very short list  |
| becoming the third player in program history to record a triple-double.   |
| • Howard scored 22 points against the Eagles with 10 rebounds and 10 assists, adding five   |
| steals and four 3s. The guard became the first player since Makayla Epps on Nov. 18, 2015.  |
| Leslie Nichols recorded the first triple-double in school history in 1986.  |
| HISTORIC REBOUNDING NIGHT FOR UK VS. NORTH ALABAMA  |
| • Kentucky's second-half surge against North Alabama was large part due to UK's dominance   |
| inside. After just 18 paint points in the first half, UK recorded 40 in the second half. The 58   |
| paint points were a season high for UK.   |
| • Kentucky had 30 second-chance points in the game, which was the most for a UK team since  |
| also having 30 on Nov. 19, 2014 vs. Morehead State.   |
| • UK's 24 offensive rebounds was its most since it had 24 vs. Alabama State on Nov. 7, 2018.  |
| SECOND HALF PROPELS CATS IN SEASON OPENER   |
| The first 20 minutes of basketball for Kentucky in 2021-22 was not what Kyra Elzy or anyone   |
| expected. Kentucky found itself trailing for most of the first half and faced a double-digit  |
| deficit several times. But as so often happens, Rhyne Howard made an incredible play with   |
| a halfcourt 3 at the buzzer at halftime to give UK its first lead of the game. Kentucky would   |
| never look back from there rolling to a 81-53 victory over Presbyterian.  |
|   |

- Kentucky picked up right where they left off after Howard's 3, scoring the first 19 points of the quarter. The run was part of an overall 22-0 run for Kentucky, which was Kentucky's largest since scoring 24 straight vs. Jackson State on Nov. 29, 2015. UK held Presbyterian scoreless for the first 5:52 of the second half and without a field goal for the first 6:58 of the third quarter. The Wildcats outscored Presbyterian 29-6 in the third quarter overall.
- The Wildcats dished out 26 assists in the game, which was the most for a Kentucky team in a game since 27 vs. Western Carolina on Dec. 18, 2018. Kentucky had 50 points in the paint in the game, which was its most in a game since 50 against Belmont last season on Nov. 29, 2020. UK also had a 39-9 advantage in points off turnovers in the game.
- Senior guard Rhyne Howard scored 15 points with four rebounds, seven assists, four steals and one block. She played a game-high 34 minutes. Redshirt junior Dre'una Edwards scored 20 points with six rebounds. Edwards was 9-of-11 from the field and 2-of-2 from the freethrow line. It was the fourth career time she has led UK in scoring in her career.
- Sophomore wing Treasure Hunt had a career day for Kentucky, scoring 19 points with nine • rebounds, five assists and a block. Hunt went 7-of-11 from the field in the game. Her 20 points, seven field-goals made, nine rebounds and five assists were career highs.

# KENTUCKY.

#### **KENTUCKY RETURNS MAJORITY OF 2020-21 ROSTER**

- Kentucky returns nine players from last year's roster, including three starters. Those numbers did take a hit when guard Blair Green sustained a torn Achilles in UK's closed scrimmage vs. EKU and will miss the entire 2021-22 season.
- The returners are headlined by 2020-21 consensus All-America First Team honoree Rhyne Howard. Howard averaged 20.7 points per game last season, adding 7.3 rebounds per game and a team-best 91 assists. Kentucky's third- and fourth-leading scorers also return in Dre'una Edwards and Robyn Benton. Point guard Jazmine Massengill, who missed the first half of the season due to NCAA transfer rules after finishing second on the team in assists per game. In all, UK returns 70% of its scoring, 3-pointers made and assists, while it brings back 63% of its rebounding and 58% of its steals.
- Also returning and expected to see expanded minutes are Treasure Hunt, Nyah Leveretter, Olivia Owens and Emma King. Hunt really came into her own at the end of the 2020-21 season, while Leveretter has added strength and experience and should help in the post. Owens is the big UK has sought the past few years and appears poised for a good season. King should see expanded minutes, especially with the injury to Green as she is instant offense.

#### ELZY TAKES FULL ADVANTAGE OF 2021 OFFSEASON

- Nearly every coach in the country has talked about losing the summer of 2020 to help build their teams last season. Kyra Elzy has made sure to make the most of that this offseason as the Wildcats have been very intentional about developing on and off the court.
- The first part was on-court development. Elzy hired Kentucky's first-ever women's basketball only strength coach in Lee Taylor, who is a well-respected women's basketball strength coach in the nation. The hire has paid off as across the board the Wildcats are in the best shapes of their lives and the players have raved about the work they have put in with Coach Taylor. Coach Elzy has been pleased with what she has seen and excited about how it could translate onto the floor.
- The second part was team building, which the Wildcats felt they missed out on last offseason. That has been corrected and then some in 2021 as Elzy has taken the team to countless team building events. First, the team went to Red River Gorge to hike and enjoy a day together in one of Kentucky's most beautiful landscapes. The team also went on a surprise trip to Fort Campbell, where they gave up their cell phones for the weekend and came together in a unique way.

#### WILDCATS LOOKING TO CONTINUE 3-POINT SHOOTING

- Kentucky shot 34.6 percent from 3 last season which ranked top 50 nationally. The Wildcats
  hit 195 3-pointers overall in 27 games, which ranked fifth most in program history. Since
  Elzy came back to Lexington in the spring of 2016, the Wildcats have posted a top-10 performance in program history in 3s made every year, including a school-record 252 in 2019-20.
- Elzy wants the Wildcats to play fast and with some impressive sharp-shooters on the roster, the Wildcats can be expected to make the top-10 of 3s made again this season.
- UK returns 70 percent of its made 3s from last season, including Rhyne Howard. Howard ranks top-five in program history in 3s made, 3s attempted and 3-point field-goal percentage. Last season, Howard hit 56 3s in 24 games for a 37.3 percentage.
- Also returning is Robyn Benton, who hit 23 3-pointers along with Jazmine Massengill, who hits 13 and Treasure Hunt, who hit 10.

#### KENTUCKY RANKED NO. 20 IN AP, NO. 17 USA TODAY/WBCA TOP 25

- For the 13th time since 2007, Kentucky started its season ranked or receiving votes in the national polls This marks the third straight season that Kentucky has started ranked in the top 15 of the AP Top 25. UK was No. 11 last season and No. 13 in 2019-20. UK has finished its season ranked in the top 25 of both major listings 11 of the last 12 seasons.
- UK is currently No. 17 in the USA Today/WBCA Top 25 and No. 20 in the AP Top 25.
- UK has been ranked 57 straight weeks the 10th longest active streak in the nation.

#### TOUGH SCHEDULE AWAITS WILDCATS

- Kentucky is scheduled to play 9 games this season against teams that are ranked or receiving votes in the AP Top 25. Those opponents are: No. 1 South Carolina (twice), No. 10 Louisville, No. 11 Tennessee, No. 22 West Virginia, No. 24 Texas A&M and Georgia, Arkansas and DePaul, who are all receiving votes.
- UK is 0-1 this season with a loss at No. 8 Indiana.

#### KENTUCKY UNDER COACH ELZY

| (2021-Present) T<br>Home Games 1                                      | otal       |
|---|------------|
|   |            |
| Memorial Coliseum 1   |            |
| Rupp Arena<br>Road Games  |            |
| Neutral Sites   |            |
| SEC Games:  |            |
| Home  |            |
| Road<br>Regular season, non-conference1                               |            |
| Home  | 9-0        |
| Road  |            |
| Neutral   |            |
| vs. ranked teams in non-conference                                    |            |
| SEC Tournament<br>NCAA Tournament                                     |            |
| Leading or tied at halftime   |            |
| Trailing at halftime  | 2-6        |
| Shoot 50 percent or higher  | 8-0        |
| Shoot less than 50 percent  |            |
| Shoot higher percentage than opp 1<br>Shoot lower percentage than opp |            |
| Shooting same percentage as opp                                       |            |
| Opp. shoots worse than 50 percent 2                                   | 0-7        |
| Opp. shoots 50 percent or higher                                      | 1-3        |
| Score fewer than 60 points  |            |
| Score 60 or more points   | 1-8<br>0_3 |
| Score 80 or more points   | .0-1       |
| Score 90 or more points   | 4-0        |
| Score 100 or more points  |            |
| Opp. scores 30 or fewer points<br>Opp. scores 40 or fewer points      |            |
| Opp. scores 50 or fewer points  | 5-0        |
| Opp. scores 60 or fewer points 1                                      | 2-0        |
| Opp. scores 70 or fewer points 1                                      | .7-1       |
| Opp. scores 80 or fewer points  | 1-6        |
| Opp. scores 70 or more points   |            |
| Opp. scores 80 or more points   | 2-3        |
| Opp. scores 90 or more points   |            |
| Outrebounds or same as opponent 1<br>Outrebounded by opponent         |            |
| Commits fewer turnovers than opp                                      |            |
| Commits same turnovers as opp   | 0-0        |
| Commits more turnovers than opp                                       |            |
| Force 30 or more turnovers<br>Makes 6 or more 3-pointers              |            |
| Makes 5 or fewer 3-pointers   | 4-5        |
| Game decided by 10 pts or fewer:                                      |            |
| Game decided by 1-5 pts:<br>Game decided by 6-10 pts:                 | 4-3        |
| Game decided by 8-10 pts.   | 4-0        |
| Game decided by 16+ pts:  | 8-4        |
| Overtime games  | 1-0        |
| Televised games   |            |
| Games vs. top 10 ranked opponents                                     |            |
| Games following a loss  | 8-1        |
| Games following a win1  |            |
| More points in the paint than opp                                     | 1-0        |
| Same points in the paint than opp.                                    |            |
| More bench points than opp 1  | 5-8        |
| Fewer bench points than opp   |            |
| Same bench points as opp<br>More 2nd-chance points than opp           | 2-0        |
| Fewer 2nd-chance points than opp                                      | 9-5        |
| Same 2nd-chance points as opp   | 2-0        |
| On Monday<br>On Tuesday   |            |
| On Wednesday  |            |
| On Thursday   | 8-2        |
| On Friday   |            |
| On Saturday<br>On Sunday  |            |
| In November   |            |
| In December   |            |
| In January  |            |
| In February<br>In March   |            |
| In April  |            |
|   |            |



# KENTUCKY



#### SEC STANDINGS (11/26)

| Team               | SEC | Pct.           | All        |
|--------------------|-----|----------------|------------|
| Georgia            | 0-0 | .000           | 4-0        |
| Mississippi State  | 0-0 | .000           | 5-0        |
| Missouri           | 0-0 | .000           | 5-0        |
| South Carolina     | 0-0 | .000           | 6-0        |
| Tennessee          | 0-0 | .000           | 4-0        |
| Texas A&M          | 0-0 | .000           | 5-0        |
| Arkansas           | 0-0 | .000           | 4-1        |
| Ole Miss           | 0-0 | .000           | 4-1        |
| Kentucky           | 0-0 | .000           | 3-1        |
| Florida            | 0-0 | .000           | 4-2        |
| LSU                | 0-0 | .000           | 3-1        |
| Vanderbilt         | 0-0 | .000           | 3-3        |
| Alabama            | 0-0 | .000           | 3-2        |
| Auburn             | 0-0 | .000           | 2-3        |
| # Desular sesses a |     | • Terrane en e | ut also us |

# - Regular season champions; ^ - Tournament champions

#### CAREER DOUBLE-DOUBLES

#### RHYNE HOWARD: 19 CAREER (2 SEASON)

2021-22 (2) 20 points 10 robound

20 points, 10 rebounds vs. N. Alabama, 11-11-21 22 pts, 10 rebs, 10 assists vs. Winthrop, 11-21-21\*\*\*

2020-21 (6)

- 18 points, 12 rebounds at DePaul, 12-16-20
- 24 points, 10 rebounds vs. Arkansas, 12-31-20
- 33 points, 10 rebounds at Miss. State, 1-3-21
- 22 points, 10 rebounds vs. Missouri, 1-31-21 26 points, 10 rebounds at Ole Miss, 2-4-21
- 21 points, 16 rebounds vs. Ole Miss, 2-28-21
- 2019-20 (6)
- 14 points, 11 rebounds vs. Mount St. Mary's, 11-5-19
- 13 points, 11 rebounds at Virginia, 11-16-19
- 22 points, 11 rebounds vs. Texas A&M, 1-17-20
- 26 points, 12 rebounds at LSU, 1-19-20
- 26 points, 10 rebounds vs. Miss. State, 2-16-20 24 points, 11 rebounds vs. South Carolina, 2-23-20
- 2018-19 (5)
- 25 points, 12 rebounds vs. North Carolina, 11-24-18
- 17 points, 10 rebounds vs. Morehead State, 11-28-18
- 25 points, 10 rebounds at Louisville, 12-09-18
- 20 points, 11 rebounds vs. Ole Miss, 1-13-19 18 points, 14 rebounds vs. Arkansas, 2-17-19

#### DRE'UNA EDWARDS: 11 CAREER (O SEASON) 2020-21 (4)

27 points, 15 rebounds vs. Belmont, 11-29-20 16 points, 12 rebounds at Kansas State, 12-3-20 14 points, 10 rebounds vs. Indiana, 12-6-20 18 points, 11 rebounds at DePaul, 12-16-20 2018-19 (7) at Utah

\*\*\* denotes triple-double

#### KENTUCKY PICKED TO FINISH 4TH BY LEAGUE MEDIA, 5TH BY LEAGUE MEDIA

• A panel of league media voted the Wildcats to finish fourth in the SEC this season in the annual preseason poll, while all 14 league coaches voted the Wildcats to finish fifth.

#### HOWARD NAMED PRESEASON ALL-SEC BY MEDIA, COACHES

- Senior guard Rhyne Howard has been tabbed the Preseason SEC Player of the Year and Preseason All-SEC First Team by league media and league coaches.
- This is the second straight season that Howard has been the preseason player of the year by league media and league coaches. She has also been first team All-SEC each of the last two seasons.

#### HOWARD EARNS PRESEASON ALL-AMERICA

 Rhyne Howard, who was a consensus first-team All-American last season, starts where she left off last season as she was named a first-team preseason All-America honoree by the Associated Press. She has also earned preseason All-America honors from Lindy's Sports and The Athletic. The preseason honors join a lengthy list of praise for Howard, who recently was tabbed the SEC Preseason Player of the Year by league coaches and league media.

#### HOWARD NAMED TO SEVERAL PRESEASON WATCH LISTS

• Rhyne Howard has been tabbed to the Cheryl Miller Award Preseson Watch List, Wooden Award Preseason Watch List, Wade Trophy Preseason Watch List and Naismith Trophy Preseason Watch List. Howard was a finalist for those awards last season.

#### RHYNE HOWARD LEAVING HER LEGACY AT KENTUCKY

- Rhyne Howard is out to show yet again that she is the best player in college basketball.
- Her junior season was one for the record books at Kentucky, earning first-team All-America honors from the Associated Press, WBCA, USBWA and Wooden Award. She was one of four
- finalists for the WBCA Wade Trophy, one of five finalists for the John R. Wooden Award, one of four finalists for the 2021 Naismith Trophy and a finalist for the 2021 Cheryl Miller Award. For the second year in a row, SEC coaches named Howard the SEC Player of the Year, while she earned All-SEC First Team honors for the third straight season.
- Howard who was the only player in the nation in 2020-21 to average over 20 points per game with at least 7.3 rebounds per game, 90 assists and 60 steals – had a great junior season for the Wildcats, averaging 20.7 points per game with 7.3 rebounds per game. She hit a team-best 56 3-pointers and had 91 assists, 61 steals and 19 blocks. Although her scoring average was two points less than it was in 2019-20, Howard showed she is an all-around player and not just a scorer, upping her rebounds per game, assists per game and steals per game average from both her freshman and sophomore seasons.
- The native of Cleveland, Tennessee, played 24 games last season with nearly half of those coming against top-25 ranked opponents. In those games, Howard showed she is the best player in the country with impressive numbers. In 11 games against ranked opponents, Howard averaged 22.3 points per game, hitting 47.1 percent from the field and 39.7 percent from 3 with 6.7 rebounds per game and 3.0 assists per game. Howard had four 30+ scoring games during the season with three coming against top-25 ranked teams.
- One of her best performances of the year was when she scored 33 points at No. 12 Mississippi State, hitting four 3s with 10 rebounds and six assists. She scored 25 points in the fourth quarter and overtime against the Bulldogs, scoring 25 of UK's last 31 points, including 10 of 14 in overtime. Other impressive performances on the biggest stage include 32 points with seven rebounds, three assists and two steals against No. 5 South Carolina and 24 points with four 3s, 10 rebounds and four assists against No. 10 Arkansas. She also posted 22 points against No. 13 Indiana and at No. 8 Texas A&M. Howard took over for Kentucky at No. 17 Georgia with 27 points, four rebounds, four steals, two assists and went 4-of-4 from 3 and then followed with a 33-point performance against the Bulldogs in the SEC Tournament.
- For her career, Howard has scored 1,735 career points sitting sixth in UK history in points scored. She needs 55 more to tie Makayla Epps for fifth. Howard ranks second in school history in career scoring average at 19.9, while she is seventh in field-goals made with 606, third in career 3s made with 223 and third in career 3-point field-goal percentage at 38.2. She is also fourth in UK history in steals per game at 2.356.
- In 87 career games, Howard has ...
  - Hit at least one 3 in 77 career games, including four times this season.
  - Made three or more 3s in 38 career games, including once this season.
  - Made five or more 3s in 12 career games.
  - Scored 10+ points in 78 career game, including four this season.
  - Scored 15+ points in 63 career games, including four this season.

# F. N T 111. K

- Scored 20+ points in 47 career games, including three times this season.
- Scored 25+ points in 26 career games.
- Scored 30+ points in 7 career games.
- Led UK in scoring in 56 career games, including twice this season.
- Led UK in rebounding in 48 career games, including three times this season.
- Led UK in assists in 32 career games, including three times this season.
- Led UK in steals in 35 career games, including four times this season.
- Led UK in blocks in 34 career games, including three times this season.
- Has 19 career double-doubles, including two times this season.
- Has one triple-double, coming this season.

#### **RHYNE HOWARD VS. RANKED TEAMS**

| • Rhyne Howard is at her best against top teams. Below is a look all-time vs. ranked teams. |    |    |      |      |      |      |     |     |     |     |       |
|---|----|----|------|------|------|------|-----|-----|-----|-----|-------|
|   | GP | GS | Min  | FG%  | 3PT% | FT%  | R/G | A/G | STL | BLK | PTS/G |
| 2021-22   | 1  | 1  | 40   | .500 | .333 | .750 | 9.0 | 2.0 | 2   | 1   | 23.0  |
| 2020-21   | 11 | 11 | 36.3 | .471 | .397 | .772 | 6.7 | 3.0 | 28  | 9   | 22.3  |
| 2019-20   | 8  | 8  | 35.1 | .395 | .319 | .762 | 7.6 | 2.8 | 12  | 8   | 26.4  |
| 2018-19   | 10 | 10 | 30.4 | .422 | .358 | .607 | 5.6 | 1.7 | 21  | 4   | 15.0  |
| TOTALS  | 30 | 30 | 34.1 | .433 | .356 | .737 | 6.7 | 2.5 | 63  | 22  | 21.0  |

#### MASSENGILL NAMED TO NANCY LIEBERMAN AWARD PRESEASON WATCH LIST

- Jazmine Massengill has been tabbed one of 20 players nationally to the 2022 Nancy Lieberman Award Preseason Watch List, which annually seeks to honor the top point guard in women's NCAA Division I college basketball.
- The Naismith Memorial Basketball Hall of Fame and the Women's Basketball Coaches Association task a national committee of top college basketball personnel to determine the watch list of 20 candidates. To be considered for this prestigious award, candidates exhibit the floor leadership, playmaking and ball-handling skills of Class of 1996 Hall-of-Famer Nancy Lieberman. The award is in its 23rd year.
- The winner of the 2022 Nancy Lieberman Award will be presented on a to be determined date, along with the other four members of the Women's Starting Five. Additional awards being presented include the Ann Meyers Drysdale Shooting Guard Award, the Cheryl Miller Small Forward Award, the Katrina McClain Power Forward Award and the Lisa Leslie Center Award, in addition to the Men's Starting Five.
- Massengill will be looked at to lead the Wildcats from the point guard position this season. The native of Chattanooga, Tenn., is in her second season with Kentucky and played in 19 games last season with eight starts. The guard averaged 5.1 points and 3.3 assists per game with three or more assists in nine games. She led Kentucky in assists six times during the season.
- Massengill made her Kentucky debut against Wofford on Dec. 19 after missing the first half of the season due to NCAA transfer rules. In her debut, she played 18 minutes with a 3-pointer, two assists and a steal. In Kentucky's SEC opener against top-20 ranked Arkansas, Massengill scored five points with three assists and three blocks. She had seven assists against Auburn and played her best game against Tennessee at Rupp Arena, scoring 11 points, including 3-of-5 from long range with three assists. She recorded a season-high 10 assists against Florida, adding nine points.
- She came to Kentucky last offseason after spending two years at Tennessee, where she was a key reserve her freshman season and a starter her sophomore season. The 6-foot guard averaged 6.5 points per game, 4.7 rebounds per game and 4.1 assists per game as a sophomore, hitting 40 percent from the field and tripled her output from long range after hitting only a handful of 3s as a freshman. Massengill finished second on the team with 128 assists while adding 23 blocks and 27 steals in 2019-20.

#### **BLAIR GREEN TO MISS 2021-22 SEASON DUE TO TORN ACHILLES**

- Blair Green sustained a ruptured Achilles during UK's closed scrimmage vs. EKU on Saturday (Oct. 30) and will miss the 2021-22 season.
- Coach Elzy released the news later that day and said in a statement at the time: "This has been an emotional day for our program. Blair, her teammates and everyone in this program are hurting as we wrap our minds around potentially losing her for the season before it begins. Blair Green exemplifies what being a Kentucky women's basketball player is all about. Although it appears we have lost her on the court, her leadership off the court will still have an impact on our team this season. We will be here to support her through this and make sure she comes out better on the other side. I ask that Big Blue Nation fills her and her family with love and support right now."



|          |                                      | <b></b> ®            |
|----------|--------------------------------------|----------------------|
| 5        | 0-POINT SCORING G                    | AMES                 |
| RHYNE H  | OWARD                                | 47                   |
| 29       | vs. Southern                         | 11/11/18             |
| 20       | vs. UCLA                             | 11/23/18             |
| 25       | vs. North Carolina                   | 11/24/18             |
| 25       | at Louisville                        | 12/09/18             |
| 25       | vs. Murray State                     | 12/21/18             |
| 20       | vs. Ole Miss                         | 1/13/19              |
| 21       | at Texas A&M                         | 1/27/19              |
| 23       | at Alabama                           | 2/11/19              |
| 25       | vs. Missouri                         | 3/8/19               |
| 21       | at NC State                          | 3/25/19              |
| 24       | vs. Stetson                          | 11/13/19             |
| 24       | vs. Morehead State                   | 11/21/19             |
| 27       | vs. Grambling State                  | 11/26/19             |
| 29       | vs. Charlotte                        | 12/04/19             |
| 30       | vs. Samford                          | 12/08/19             |
| 26       | vs. Louisville                       | 12/15/19             |
| 29       | at California                        | 12/21/19             |
| 28       | at South Carolina                    | 01/02/20             |
| 37       | vs. Tennessee                        | 01/05/20             |
| 43       | at Alabama                           | 01/09/20             |
| 22       | at Florida                           | 01/12/20             |
| 24       | vs. Texas A&M                        | 01/16/20             |
| 26       | at LSU                               | 01/19/20             |
| 20<br>26 | at Arkansas                          | 02/09/20             |
| 26       | vs. Mississippi State<br>at Ole Miss | 02/16/20<br>02/20/20 |
| 21       | vs. South Carolina                   | 02/20/20             |
| 24<br>25 | vs. Georgia                          | 02/23/20             |
| 25       | at Vanderbilt                        | 03/01/20             |
| 20       | vs. Tennessee                        | 03/06/20             |
| 24       | vs. Mississippi State                | 03/07/20             |
| 22       | vs. Indiana                          | 12/06/20             |
| 24       | vs. Arkansas                         | 12/31/20             |
| 33       | at Mississippi State                 | 01/03/21             |
| 22       | at Texas A&M                         | 01/07/21             |
| 32       | vs. South Carolina                   | 01/10/21             |
| 22       | vs. Missouri                         | 01/31/21             |
| 26       | at Ole Miss                          | 02/04/21             |
| 31       | at Florida                           | 02/15/21             |
| 27       | at Georgia                           | 02/25/21             |
| 21       | vs. Ole Miss                         | 02/28/21             |
| 27       | vs. Florida                          | 03/04/21             |
| 33       | vs. Georgia                          | 03/05/21             |
| 28       | vs. Iowa                             | 3/23/21              |
| 20       | vs. North Alabama                    | 11/11/21             |
| 23       | at Indiana                           | 11/14/21             |
| 22       | vs. Winthrop                         | 11/21/21             |
|          | •                                    |                      |
|          | EDWARDS                              | 4                    |
| 27       | vs. Belmont                          | 11/29/20             |
| 20       | vs. Presbyterian                     | 11/10/21             |
| 27       | vs. North Alabama                    | 11/11/21             |
| 20       | vs. Winthrop                         | 11/21/21             |
| BLAIR GF | REEN                                 | 1                    |
| 22       | vs. Vanderbilt                       | 1/17/21              |
|          |                                      |                      |
|          |                                      |                      |
|          |                                      |                      |
|          |                                      |                      |
|          |                                      |                      |





|                         |                   | STARTI   | NG LINEUP | RECORDS |       |          |
|-------------------------|-------------------|----------|-----------|---------|-------|----------|
| Team                    | G                 | G        | G         | F       | F/C   | Result   |
| Lee [EXH]               | Massengill        | King     | Howard    | Edwards | Owens | W, 95-51 |
| Presbyterian            | Massengill        | King     | Howard    | Edwards | Owens | W, 81-53 |
| N. Alabama              | Massengill        | Benton   | Howard    | Edwards | Hunt  | W, 98-56 |
| Indiana                 | Massengill        | Benton   | Howard    | Edwards | Hunt  | L, 88-67 |
| Winthrop                | Massengill        | Benton   | Howard    | Edwards | Hunt  | W, 92-47 |
| La Salle                |                   |          |           |         |       |          |
| West Virginia           |                   |          |           |         |       |          |
| Merrimack               |                   |          |           |         |       |          |
| DePaul                  |                   |          |           |         |       |          |
| Louisville              |                   |          |           |         |       |          |
| Morgan State            |                   |          |           |         |       |          |
| USC Upstate             |                   |          |           |         |       |          |
| Auburn                  |                   |          |           |         |       |          |
| Miss. State             |                   |          |           |         |       |          |
| Georgia                 |                   |          |           |         |       |          |
| S. Carolina             |                   |          |           |         |       |          |
| Tennessee               |                   |          |           |         |       |          |
| Florida                 |                   |          |           |         |       |          |
| Ole Miss                |                   |          |           |         |       |          |
| Vandy                   |                   |          |           |         |       |          |
| LSU                     |                   |          |           |         |       |          |
| Texas A&M               |                   |          |           |         |       |          |
| S. Carolina             |                   |          |           |         |       |          |
| Alabama                 |                   |          |           |         |       |          |
| Vandy                   |                   |          |           |         |       |          |
| Arkansas                |                   |          |           |         |       |          |
| Missouri                |                   |          |           |         |       |          |
| Auburn                  |                   |          |           |         |       |          |
| Record by Line          | ups:              |          |           |         |       |          |
| 1.                      | Massengill        | King     | Howard    | Edwards | Owens | 1-0      |
| 2.                      | Massengill        | Benton   | Howard    | Edwards | Hunt  | 2-1      |
| <b>bold</b> indicates l | ast starting line | eup used |           |         |       |          |

#### COMEBACK CATS

Last season, UK used a come-from-behind effort to defeat Indiana. It tied the 12th-largest comeback in program history.

#### **BIGGEST COMEBACKS**

4.

7.

- 1. -19 Miami (Ohio), 53-34, 16:27 in second half, (won, 77-71) 11/21/00
- 2. -18 Miami (Ohio), 14:35 in second half, (won, 108-102, OT) 12/21/02
- -18 Middle Tenn., 31-13, 3:54 in first half, (won, 68-66) 1/8/89
  - -17 Oregon State, 38-21, 2:29 in first half (won 73-70) 11/25/04
    - -17 WKU, 30-47, 17:09 in second half, (won 76-63) 12/22/03
    - -17 Villanova, 19-2, 11:52 in first half (won 63-54) 12/29/96
  - -16 Louisville, 32-16, 6:44 in first half (won 77-68) 12/7/14
  - -16 South Carolina, 30-46 in second half, (won, 78-74) 2/14/13
    - -16 Vanderbilt, 53-37, 11:19 in second half (won, 74-68) 1/6/89
  - -16 Ole Miss, 24-8, 6:51 in first half (won, 69-61) 2/8/07
- 11. -15 Mississippi State, 54-39, 15:18 in second half (won, 76-67) 3/6/15
- 12. -14 Baylor, 40-26, 18:31 in the second half (won, 74-64) 11/17/14
  - -14 Louisville, 21-7, 11:16 in first half (won 69-64) 12/1/13
  - -14 Louisville, 35-21, 15:08 in second half (won, 48-47) 2/2/12
  - -14 Florida, 20-6, 12:46 in first half (won, 71-67) 3/2/12
  - -14 Mississippi St., 40-26, 18:52 in second half, (won, 76-65) 3/6/10
  - -14 Xavier, 40-26, 18:49 in second half (won, 67-62) 3/24/05
  - -14 Toledo, 32-18, 5:43 in second half (won, 85-76) 3/24/90
  - -14 Auburn, 22-8, 8:36 in first half (won 91-90 2OT) 2/2/86
  - -14 Indiana, 28-14, 6:44 in second quarter (won 72-68) 12/6/2020

#### 2021-22 HONORS

#### RHYNE HOWARD

- Cheryl Miller Award Preseason Watch List
- Wooden Award Preseason Watch List
- Wade Trophy Preseason Watch List
- Naismith Trophy Preseason Watch List
- SEC Preseason Player of the Year (coaches and media)
- SEC Preseason All-SEC First Team (coaches and media)
   AP First-Team Preseason All-American (unanimous)

#### JAZMINE MASSENGILL

Nancy Lieberman Award Preseason Watch List

# KENTUCKY.

#### JADA WALKER IMPRESSES IN EARLY GOING

- Kentucky's lone scholarship true freshman Jada Walker has made a huge impact on the team already this season and is expected to see significant playing time as the season progresses. Walker is a talented and energetic point guard that plays the game hard and the right way as she is a coach's daughter.
- Walker was a four-star guard by ESPN.com and ranked as the 18th-best guard in the 2021 class. She had a breakout junior season at Henrico High School averaging 26.3 points with 5.9 steals per game, hitting 54 percent from the field. She led the Warriors to the Class 5 Region B championship and a berth in the state tournament in 2020.

#### SECOND-YEAR TRANSFERS FEELING RIGHT AT HOME

- Olivia Owens, Robyn Benton and Jazmine Massengill all transfered to Kentucky during the height of the 2020 COVID-19 pandemic and did not get a summer with their teammates to mesh together. They also had to wait for the NCAA to decide their eligibility status. Owens' approval came before the season started while Benton's was days before the season and Massengill's not until December.
- Now with a full year under their belts and a majority of the roster back, all three are feeling way more at home and comfortable wearing the Blue and White and taking on their roles.
- Massengill may benefit the most as it was a tough transition last season to step in midseason and be asked to be the starting point guard. This season, that role has been Massengill's from the start and she is thriving running the Wildcats' offense.
- Benton has goals to be one of the conference's best defensive players this season and her work this offseason has paid off in that regard. She seems poised for a big season both offensively and defensively.
- Owens fought for time last season behind senior leaders KeKe McKinney and Tatyana Wyatt, but both have moved on and Owens seems to get a majority of the time at the five position. She worked hard this offseason on her conditioning and strength and should have a strong season as the Wildcats' center.

#### **#ELZYERA IS HERE TO STAY**

- It was a successful first season for the Kentucky women's basketball program under head coach Kyra Elzy, who became the first UK women's basketball head coach to lead his or her team to the NCAA Tournament in their first season at the helm.
- During the 2020-21 season, Kentucky defeated five ranked opponents, including back-toback against top-15 teams for the first time since 2013. The two wins led Elzy to be named the espnW National Coach of the Week and the United States Basketball Writers Association tabbed UK its first-ever team of the week. UK was one of 10 teams in the nation to have four wins against top-25 NCAA NET teams entering the tournament.

#### THE MAGIC "80"

• UK holds a remarkable 367-25 (.936) record since 1974 when scoring 80 points or more. The last loss came at DePaul on Dec. 16, 2020 when the Cats fell 86-82. UK is 3-0 this year.

#### **UK IN OVERTIME**

• UK is 31-27 all-time in overtime games, including 1-0 under Elzy.

#### **KENTUCKY ALL-TIME**

• Kentucky is 866-558 (.607) in its 48th year of varsity competition.

#### **KENTUCKY ALL-TIME AT HOME**

- UK is 503-178 all-time at home (.735). Kentucky is 473-161 (.746) all-time in Memorial Coliseum and 30-19 (.612) all-time in Rupp Arena.
- If you do the math, you will notice UK's losses in Memorial Coliseum and Rupp Arena are 2 more than UK has home losses. That reason is UK's NCAA Tournament Sweet 16 game vs. Washington at Rupp Arena on March 25, 2016 and its NCAA Tournament game vs. Indiana on March 18, 1983 at Memorial Coliseum cannot count towards UK's home record.

#### CATS SHINE IN THE CLASSROOM

• Kyra Elzy has put an emphasis on academics since arriving on campus as an assistant coach several years ago. The Wildcats have had a 3.0 team GPA or better each of the last 16 semesters. In nine season with Coach Elzy on staff, UK has a 100% graduation rate among four-year players. UK had a 3.253 team GPA in the fall of 2020 and a 3.390 in the spring of 2021.

#### UK IN NCAA/SEC STATS TEAM (AS OF 11/26)

| 10                                   | AIVI (AS ( | OF 11/2   | 20)            |            |
|--------------------------------------|------------|-----------|----------------|------------|
| Category                             | NCAA Ra    | ank :     | SEC Rank       | Stat       |
| Ast/TO Ratio                         | 5          |           | 1              | 1.65       |
| Assists                              | 74         |           | 4              | 76         |
| Asts/game                            | 19         |           | 1              | 19.0       |
| Blocks                               | 130        |           | 10             | 16         |
| Blks/game                            | 92         |           | 7              | 4.0        |
|                                      |            |           |                |            |
| Fewest Fouls                         | 96         |           | 5              | 66         |
| Fewest TOs                           | 17         |           | 1              | 46         |
| FG%                                  | 18         |           | 2              | 48.8       |
| FG% defense                          | 266        |           | 14             | 42.3       |
| FT Attempts                          | 212        |           | 14             | 67         |
| FT Made                              | 289        |           | 14             | 35         |
| FT%                                  | 345        |           | 14             | 52.2       |
| O-Rebs/game                          | 26         |           | 4              | 16.8       |
|                                      |            |           | -              |            |
| Fouls/game                           | 142        |           | 7              | 16.5       |
| Reb. margin                          | 83         |           | 9              | 6.2        |
| Rebounds                             | 242        |           | 14             | 155        |
| Rebs/game                            | 157        |           | 11             | 38.75      |
| Scoring Def.                         | 150        |           | 12             | 61.0       |
| Scoring Margin                       | 29         |           | 3              | 23.5       |
| Scoring Off.                         | 18         |           | 1              | 84.5       |
| Steals                               | 106        |           | 5              | 44         |
|                                      |            |           | 2              |            |
| Steals/game                          | 48         |           |                | 11.0       |
| 3FG% Def.                            | 276        |           | 12             | 33.8       |
| 3FG made                             | 181        |           | 8              | 25         |
| 3FG/game                             | 144        |           | 6              | 6.2        |
| 3FG%                                 | 92         |           | 5              | 34.2       |
| TO margin                            | 5          |           | 1              | 10.50      |
| TOs Forced                           | 41         |           | 1              | 22.00      |
| TOs/game                             | 9          |           | 3              | 11.5       |
| W-L%                                 | 83         |           | 9              | 75.0       |
| INDIVIDUAL                           |            | NCAA      | SEC            | STAT       |
| Ast/TO Ratio - Mas                   | sengill    | 2         | 1              | 8.0        |
| Howard<br>Assists- Howard            |            | 41<br>110 | 7              | 3.33<br>20 |
| Asts/gm- Howard                      |            | 58        | 5              | 5.0        |
| Massengill                           |            | 152       | 8              | 4.0        |
| Dbl-dbl - Howard                     |            | 31        | 3              | 2          |
| FG Made - Edward<br>Howard           | S          | 55<br>78  | 2<br>5         | 33<br>2    |
| FG% - Edwards                        |            | 31        | 2              | 62.3       |
| Howard                               |            | 130       | 7              | 50.8       |
| Benton                               |            | 206       | 9              | 45.5       |
| Points - Howard                      |            | 101       | 10             | 80         |
| Edwards<br>Points/gm - Howar         | ď          | 149<br>30 | <u>12</u><br>3 | 74<br>20.0 |
| Edwards                              | ~          | 56        | 5              | 18.5       |
| Rebs/gm - Howard                     |            | 122       | 9              | 8.2        |
| Hunt                                 |            | 135       | 11             | 8.0        |
| Steals - Howard<br>Steals/gm - Howar | d          | 42        | 3              | 14<br>3.5  |
| Benton                               | 4          | 100       | 5              | 2.50       |
| Triple-Doubles- Ho                   | ward       | 1         | 1              | 1          |
|                                      |            |           |                | _          |



# KENTUCKY.

#### **STAT SUPERLATIVES**

Here are some UK career statistical superlatives among current players:

#### Most Games Played for UK:

90 Blair Green 87 Rhyne Howard

Most Games Started: 87 Rhyne Howard

**Consecutive Games Started:** 18 Rhyne Howard

#### Games with Double-Figure Scoring:

|                    | <u>2021-22</u> | Career |
|--------------------|----------------|--------|
| Rhyne Howard       | 4              | 78     |
| Dre'una Edwards    | 3              | 34     |
| Blair Green        | 0              | 17     |
| Robyn Benton       | 4              | 11     |
| Treasure Hunt      | 2              | 4      |
| Olivia Owens       | 0              | 2      |
| Jazmine Massengill | 0              | 1      |
| Jada Walker        | 3              | 3      |

### Current Streak of Consecutive Games Played

with Double-Figure Scoring: 11 by Rhyne Howard 4 by Robyn Benton

3 by Jada Walker

1 by Dre'una Edwards

#### Games with Double-Figure Rebounding:

|                 | <u>2021-22</u> | Career |
|-----------------|----------------|--------|
| Rhyne Howard    | 2              | 20     |
| Dre'una Edwards | 0              | 5      |

#### Consecutive Games with Double-Figure Rebounding:

1 by Rhyne Howard

#### Games with a Double-Double:

|                 | 2021-22 | Career |
|-----------------|---------|--------|
| Rhyne Howard    | 2       | 19     |
| Dre'una Edwards | 0       | 4      |

**Consecutive Games with Double-Double:** n/a

| <b>40-point games:</b>   | <u>2021-22</u> | <u>Career</u> |  |  |  |
|--|----------------|---------------|--|--|--|
| Rhyne Howard   | 0              | 1             |  |  |  |
| <b>30-point games:</b>   | <u>2021-22</u> | Career        |  |  |  |
| Rhyne Howard   | 0              | 7             |  |  |  |
| Chasity Patterson  | 0              | 2             |  |  |  |
| <b>20-point games:</b>   | 2021-22        | <u>Career</u> |  |  |  |
| Rhyne Howard   | 3              | 47            |  |  |  |
| Dre'una Edwards  | 3              | 4             |  |  |  |
| Blair Green  | 0              | 1             |  |  |  |
| Consecutive 20-point games:<br>3 by Rhyne Howard<br>1 by Dre'una Edwards |                |               |  |  |  |

#### Consecutive Games with a 3-pointer:

8 by Rhyne Howard

- 4 by Robyn Benton
- 3 by Dre'una Edwards
- 1 by Massengill, Walker

#### Consecutive Games with at least one steal:

9 by Rhyne Howard 3 by Treasure Hunt

- 2 by Robyn Benton, Jada Walker
- 1 by King, Massengill

#### EIGHT CATS PLAYING OVERSEAS

• Kentucky women's basketball currently has eight alumnae who signed professional contracts to play overseas for the 2020-21 season.

- Chasity Patterson is playing in Greece.
- Bria Goss, Taylor Murray and Sabrina Haines are playing in Sweden.
- Evelyn Akhator and Janee Thompson are playing in France.
- Jennifer O'Neill is playing in Russia.

#### **11 STRAIGHT YEARS TOP 20 IN ATTENDANCE**

• Kentucky has averaged 4,500 or more fans every year since 2009-10. The 2020-21 season not included due to COVID-19 attendance restrictions. The Wildcats have continuously pushed the school's attendance numbers to new altitudes in the last 12 seasons. Kentucky was involved in two of the top-25 most attended games in the nation during the 2019-20 season, including 11,256 fans vs. Louisville at Rupp Arena which ranked 23rd.

#### ELZY CONTINUES SEC WIN CHALLENGE FOR WE BACK PACK

• For the 10th season, UK interim head coach Kyra Elzy and her husband Dexter, are leading the SEC Win Challenge to help raise awareness and funds for Alzheimer's research through the Pat Summitt Foundation. The 2019-20 SEC Win Challenge raised over \$25,000 for the foundation.







### CATS IN THE RECORD BOOKS

| CATS IN                         | N THE R         | ECORD BOOKS                  |
|---------------------------------|-----------------|------------------------------|
| IND. CAREER RECO                | RDS             | 1,000 POINT CLUB             |
| SCORING AVERAGE                 |                 | 1. Valerie Still, 2,763      |
| 1. Valerie Still                | 23.2            | 2. A'dia Mathies, 2,014      |
| 2. RHYNE HOWARD                 | 19.9            | 3. Victoria Dunlap, 1,846    |
| 3. Leslie Nichols               | 18.2            | 4. Leslie Nichols, 1,797     |
| 4. Pam Browning                 | 14.9            | 5. Makayla Epps, 1,790       |
| 5. A'dia Mathies                | 14.4            | 6. RHYNE HOWARD, 1,735       |
|                                 |                 | 7. Maci Morris, 1,692        |
| FIELD GOALS MADE                |                 | 8. Samantha Mahoney, 1,601   |
| 1. Valerie Still                | 1,118           | 9. Pam Browning, 1,598       |
| 2. Leslie Nichols               | 757             | 10. Sara Potts, 1,563        |
| 3. A'dia Mathies                | 712             | 11. Sarah Elliott, 1,502     |
| 4. Victoria Dunlap              | 696             | 12. Elisabeth Lukschu, 1,48  |
| 5. Makayla Epps                 | 668             | 13. Selia "SeSe" Helm, 1,48  |
| 6. Sarah Elliott                | 657             | 14. Stacey Reed, 1,482       |
| 7. Rhyne Howard                 | 606             | 15. Jennifer O'Neill, 1,449  |
| 8. Maci Morris                  | 598             | 16. Tiffany Wait, 1,445      |
| 9. SeSe Helm                    | 590             | 17. Jodie Whitaker, 1,433    |
|                                 |                 |                              |
| 10. Elisabeth Lukschu           | 586             | 18. Taylor Murray, 1,359     |
|                                 |                 | 19. Kristi Cushenberry, 1,35 |
| 3-POINT FIELD GOALS N           |                 | 20. Belitta Croley, 1,339    |
| 1. Sara Potts                   | 271             | 21. Bria Goss, 1,318         |
| 2. Maci Morris                  | 252             | 22. Stacy McIntyre, 1,215    |
| 3. RHYNE HOWARD                 | 223             | 23. Maria Donhoff, 1,187     |
| 4. Jennifer O'Neill             | 197             | 24. LaTonya McDole, 1,180    |
| 5. A'dia Mathies                | 177             | 25. Lea Wise, 1,179          |
|                                 |                 | 26. Patty Jo Hedges, 1,176   |
| 3-POINT FIELD GOALS A           |                 | 27. Jocelyn Mills, 1,170     |
| 1. Sara Potts                   | 719             | 28. Karen Mosley, 1,135      |
| <ol><li>Maci Morris</li></ol>   | 613             | 29. Janet Timperman, 1,080   |
| 3. RHYNE HOWARD                 | 584             | 30. Tedra Eberhart, 1,071    |
| 4. Jennifer O'Neill             | 564             | 31. Kim Denkins, 1,057       |
| 5. Stacey Reed                  | 548             | 32. Debbie Miller, 1,031     |
|                                 |                 | 33. Laura Meadows, 1,024     |
| 3-PT FG % (MIN. 200 AT          | т.)             | Janee Thompson, 1,024        |
| <ol> <li>Maci Morris</li> </ol> | 41.1            | 35. Sandy Harding, 1,023     |
| 2. Kristi Cushenberry           | 39.7            |                              |
| 3. RHYNE HOWARD                 | 38.2            |                              |
| 4. Sara Potts                   | 37.7            |                              |
| 5. Keyla Snowden                | 36.9            |                              |
| STEALS PER GAME (MIN.           | 75)             |                              |
| 1. Stacey Reed                  | 2.710           |                              |
| 2. Leslie Nichols               | 2.504           |                              |
| 3. Rita Adams                   | 2.427           |                              |
| 4. RHYNE HOWARD                 | 2.356           |                              |
| 5. Victoria Dunlap              | 2.310           |                              |
| 6. A'dia Mathies                | 2.286           |                              |
| 7. Patty Jo Hedges              | 2.266           |                              |
| DOUBLE-DOUBLES                  |                 |                              |
| 1. Valerie Still                | 66              |                              |
| 2. Leslie Nichols               | 33              |                              |
| 3. Evelyn Akhator               | 31              |                              |
| Victoria Dunlap                 | 31              |                              |
| 5. Jocelyn Mills                | 22              |                              |
|                                 | 20              |                              |
| ,                               |                 |                              |
| 6. Kim Denkins                  | 20              |                              |
| ,                               | 20<br><b>19</b> |                              |

# KENTUCKY.



### WHEN WAS THE LAST TIME ...

#### SCORING

- A player scored 40+ points: 43, Rhyne Howard, at Alabama, 1-9-20 A player scored 30+ points: 33, Rhyne Howard vs. Georgia, 3-5-21
- A player scored 25+ points: 27, Dre'una Edwards vs. UNA, 11-11-21
- A player scored 20+ points: 22, Rhyne Howard vs. Winthrop, 11-21-21
- Player came off the bench to score 20 or more points: 32, Chasity Patterson at Arkansas, 2-9-20
- Two players score 20 or more points in a game: 20, Dre'una Edwards; 22, Rhyne Howard vs. Winthrop, 11-21-21
- Three players had 20 or more points in a game: vs. Morehead St., 11-18-15 (28, Alexis Jennings; 22, Janee Thompson; 21 Makayla Epps) Two players score 30 points or more in a game: n/a
- A player record five or more consecutive 20-plus point games: 8 by Rhyne Howard (20 at Arkansas, 2-9-20; 26 vs. MSU, 2-16-20; 21 at Ole Miss, 2-20-20; 24 vs. SC, 2-23-20; 25 vs. UGA, 2-27-20; 26 at VU, 3-1-20; 24 vs. Tennessee, 3-6-20; 26 vs. Miss. St., 3-7-20)
- A player record four or more consecutive 20-plus point games: 4 by Rhyne Howard (27 at Georgia, 2-25-21; 21 vs. Ole Miss, 2-28-21; 27 vs. Florida, 3-4-21; 33 vs. Georgia, 3-5-21)
- A player record three or more consecutive 20-plus point games: 3 by Rhyne Howard (20 vs. UNA, 11-11-21; 23 at Indiana, 11-14-21; 22 vs. Winthrop, 11-21-21)
- A player record back-to-back 20-plus point games: 3 by Rhyne Howard (20 vs. UNA, 11-11-21; 23 at Indiana, 11-14-21; 22 vs. Winthrop, 11-21-21)
- A player record four or more consecutive 25-plus point games: 5 by Rhyne Howard (26 vs. UofL, 12-15-19; 29 at Cal, 12-21-19; 28 at South Carolina, 1-2-20; 37 vs. Tennessee, 1-5-20; 43 at Alabama, 1-9-20)
- A player record back-to-back 30-plus point games: Rhyne Howard 37 vs. Tennessee, 1-5-20; 43 at Alabama, 1-9-20
- A player score 15 or more points in the 1st half: 16, Rhyne Howard vs. Florida, 3-4-21
- A player score 15 or more points in the 2nd half and OT: 20, Dre'una Edwards vs. UNA, 11-11-21
- A player score 20+ points in the 1st half: 20, Dre'una Edwards vs. UNA, 11-11-21
- A player score 20+ points in the 2nd half and OT: 21, Rhyne Howard vs. Iowa, 3-23-21
- A player hit a last-second shot to win the game: Rhyne Howard at Cal, 12-21-19 (hit the game-winning basket with 3.2 remaining in the contest to put Kentucky up 63-61)
- A freshman score 25 points or more: 25, Rhyne Howard vs. Missouri, 3-8-19
- All five starters in double figures: vs. Oklahoma, 3-21-16 No player scored in double figures: vs. LSU, 1-16-03

#### DOUBLE-DOUBLES

- A player record a double-double: Rhyne Howard (22pts/10rebs/10asts), vs. Winthrop, 11-21-21
- (22pts/10febs/10dsts), Vs. Wintirop, 11-21-21
- **10-20 Game:** Evelyn Akhator (14pts/23rebs), vs. Ohio State, 3-19-17 **20-20 Game:** Valerie Still (42 pts/20 rbs) vs. Charleston, 12-19-82
- **20-20 Game:** Valene Still (42 pts/2010s) vs. Charlestoll, 12-13-82 **20-10 Game:** Rhyne Howard (22pts/10rebs/10asts), vs. Winthrop,
- 11-21-21
- 30-10 Game: Rhyne Howard (33 pts/10 rbs) at Miss. St., 1-3-21
- More than one player with a double-double in the same game: Dre'una Edwards (18pts/11rebs) and Rhyne Howard (18pts/12rebs) at DePaul, 12-16-20
- Three players with a double-double in the same game: Alexis Jennings (28pts/13rebs), Evelyn Akhator (12pts, 16rebs), Makayla Epps (21pts, 11rebs,12asts) vs. Morehead State, 11-18-15
- A player record back-to-back double-doubles: Rhyne Howard (22pts/10rebs) vs. Mizzou, 1-31-21; (26pts/10rebs) at Ole Miss, 2-4-21

- More than one player record back-to-back double-doubles: Victoria Dunlap (11 pts/12 rbs) and Eleia Roddy (13 pts/10 rbs) vs. NCAT, 1-1-09; Victoria Dunlap (20 pts/15 rbs) and Eleia Roddy (11 pts/10
- rbs) vs. Miami (Ohio), 1-3-09 Double-Double in Points and Rebs: Rhyne Howard
- (22pts/10rebs/10asts), vs. Winthrop, 11-21-21 Double-Double in Points and Assists: Rhyne Howard
- (22pts/10rebs/10asts), vs. Winthrop, 11-21-21
- Double-Double in Points and Blocks: n/a
- Double-Double in Points and Steals: Chasity Patterson (17pts/10stls) vs. Wofford, 12-19-30
- A player record four or more consecutive double-doubles: 5 by Evelyn Akhator (10pts/14rebs) vs. Washington, 3-25-16, (18pts/10rebs) vs. Miami, 11-11-16, (28pts/13rebs) vs. Albany, 11-12-16, (17pts/11rebs) vs. New Hampshire, 11-17-16, (12pts/14rebs) at Colorado, 11-19-16
- A player record five or more consecutive double-doubles: 5 by Evelyn Akhator (10pts/14rebs) vs. Washington, 3-25-16, (18pts/10rebs) vs. Miami, 11-11-16, (28pts/13rebs) vs. Albany, 11-12-16, (17pts/11rebs) vs. New Hampshire, 11-17-16, (12pts/14rebs) at Colorado, 11-19-16
- A player record a triple-double in a game: (2nd in school history) Makayla Epps, vs. Morehead State, (21pts, 12ast, 11 rebs) 11-18-15
- A player record a perfect game (at least five FGs made): Makayla Epps vs. Middle Tennessee, 12-12-14 (6-of-6 FGs)
- 5 or more players score in double figures: 5 at Ole Miss (2-20-20) -Howard (21), Green (10), Patterson (15), Haines (15), Roper (10)
- 6 or more players score in double figures: 6 vs. WCU (12-18-18) Wyatt (16), Morris (13), Howard (18), Murray (11), Paschal (11), Roper (12)
- 7 or more players score in double figures: 8 vs. Lipscomb (11-21-13) - Stallworth (14), Walker (10), Thompson (16), Goss (18), Evans (12), O'Neill (11), Pinkett (15), Harper (12)

#### FIELD GOALS

Made 12 FG in a game: 12, Dre'una Edwards vs. UNA, 11-11-21 Made 13 FG in a game: 13, Rhyne Howard vs. Georgia, 3-5-21 Made 14 FG in a game: 14, Rhyne Howard at Alabama, 1-9-20 Made 15 FG in a game: 18, Makayla Epps vs. Mississippi State, 1-12-15 Made 16 FG in a game: 18, Makayla Epps vs. Mississippi State, 1-12-15 Made 17 FG in a game: 18, Makayla Epps vs. Mississippi State, 1-12-15 Made 18 FG in a game: 18, Makayla Epps vs. Mississippi State, 1-12-15

#### FIELD GOALS ATTEMPTED

Attempted 29 FG in a game: 30, Makayla Epps vs. Miss. State, 1-12-15 Attempted 28 FG in a game: 30, Makayla Epps vs. Miss. State, 1-12-15 Attempted 27 FG in a game: 27, Rhyne Howard vs. Tennessee, 1-5-20 Attempted 26 FG in a game: 26, Rhyne Howard at Ole Miss, 2-4-21 Attempted 25 FG in a game: 25, Rhyne Howard vs. Ole Miss, 2-28-21 Attempted 24 FG in a game: 24, Rhyne Howard vs. Georgia, 3-5-21 Attempted 23 FG in a game: 24, Rhyne Howard vs. Georgia, 3-5-21 Attempted 22 FG in a game: 24, Rhyne Howard vs. Georgia, 3-5-21 Attempted 22 FG in a game: 24, Rhyne Howard vs. Georgia, 3-5-21 Attempted 22 FG in a game: 21, Rhyne Howard vs. Iowa, 3-23-21 Attempted 20 FG in a game: 21, Rhyne Howard vs. Iowa, 3-23-21

#### THREE-POINTERS

A player with 5 in a game: 5, Rhyne Howard vs. Iowa, 3-23-20 A player with 6 in a game: \*7, Rhyne Howard at Alabama, 1-9-20 A player with 7 in a game: \*7, Rhyne Howard at Alabama, 1-9-20 Attempted 10 or more in a game: 11, Rhyne Howard at VU, 3-1-20 Made 7+ in back-to-back games: \*7, Rhyne Howard at Alabama, 1-9-20

#### FREE THROWS

Made 10 FT in a game: 10, Rhyne Howard at Ole Miss, 2-4-21

# KENTUCKY.



#### WHEN WAS THE LAST TIME ...

#### MINUTES

Made 11 FT in a game: 12, Chasity Patterson vs. Murray St., 11-25-20 Made 12+ FT in a game: 12, Chasity Patterson vs. Murray St., 11-25-20 Attempted 10 FT in a game: 11, Rhyne Howard vs. Ole Miss, 2-28-21 Attempted 11 FT in a game: 11, Rhyne Howard vs. Ole Miss, 2-28-21 Attempted 12 FT in a game: 14, Rhyne Howard at Ole Miss, 2-4-21 Attempted 15+ FTs in a game: 15, Makayla Epps vs. Miami,11-11-16 Hit 100% (10+ attempts): Jaida Roper, 02-27-20 (11-11) vs. Georgia

#### REBOUNDS

A player with 10+ rebounds: 10, Rhyne Howard vs. Winthrop, 11-21-21
A player with 11+ rebounds: 16, Rhyne Howard vs. Ole Miss, 2-28-21
A player with 12+ rebounds: 16, Rhyne Howard vs. Ole Miss, 2-28-21
A player with 13+ rebounds: 16, Rhyne Howard vs. Ole Miss, 2-28-21
A player with 13+ rebounds: 16, Rhyne Howard vs. Ole Miss, 2-28-21
A player with 15+ rebounds: 16, Rhyne Howard vs. Ole Miss, 2-28-21
A player with 15+ rebounds: 16, Rhyne Howard vs. Ole Miss, 2-28-21
A player with 15+ rebounds: 16, Rhyne Howard vs. Ole Miss, 2-28-21
A player with 16+ rebounds: 16, Rhyne Howard vs. Ole Miss, 2-28-21
A player with 16+ rebounds: 16, Rhyne Howard vs. Ole Miss, 2-28-21
A player with 16+ rebounds: 16, Rhyne Howard vs. Ole Miss, 2-28-21
A player with 16+ rebounds: 23, Evelyn Akhator vs. Ohio St., 3-19-17
A player with 19+ rebounds: 23, Evelyn Akhator vs. Ohio St., 3-19-17
A player with 20+ rebounds: 23, Evelyn Akhator vs. Ohio St., 3-19-17
A player with 21+ rebounds: 23, Evelyn Akhator vs. Ohio St., 3-19-17
A player with 25+ rebounds: 23, Evelyn Akhator vs. Ohio St., 3-19-17
A player with 25+ rebounds: 27, Valerie Still vs. National College, 2-9-82
A player with back-to-back games with 15+ rebounds: Evelyn Akhator 15 rebs at Alabama (1-12-17); 16 rebs vs. Georgia (1-15-17)

- **10+ Rebs in 3 consecutive games:** 3, Dre'una Edwards (11-29-20 12-6-20)
- **10+ Rebs in four consecutive games:** 5, Evelyn Akhator (3-25-16 11-19-16)
- 10+ Rebs in five consecutive games: 5, Evelyn Akhator (3-25-16 11-19-16)
- 10+ Rebs in six consecutive games: 7, Eleia Roddy (2008)

Two players grab 10+ rebounds in a game: 10, Rhyne Howard and 10, Treasure Hunt vs. UNA, 11-11-21

Three players grab 10+ rebounds in a game: 16, Akhator; 13, Jennings; 11, Epps vs. Morehead State, 11-18-15

#### ASSISTS

- A player with 8+ assists in a game: 10, Rhyne Howard, vs. Winthrop, 11-21-21
- A player with 9+ assists in a game: 10, Rhyne Howard, vs. Winthrop, 11-21-21
- A player with 10+ assists in a game: 10, Rhyne Howard, vs. Winthrop, 11-21-21
- A player with 11+ assists in a game: 11, Taylor Murray vs. UF, 2-19-17
- A player with 12+ assists in a game: 12, Makayla Epps vs. Morehead State, 11-18-15

#### BLOCKS

- A player with 5 or more blocks in a game: 5, KeKe McKinney vs. Alabama, 1-6-20
- A player with 6 or more blocks in a game: 6, Alexis Jennings vs. Oklahoma, 3-21-16
- A player with 7 or more blocks in a game: \*7, DeNesha Stallworth vs. Texas A&M, 2-18-13

#### STEALS

A player with 5 steals in a game: 5, Howard & Benton vs. Winthrop, 11-21-21 A player with 6 steals in a game: 6, Rhyne Howard vs. Iowa, 3-23-21 A player with 7 steals in a game: 7, Rhyne Howard vs. Tennessee, 2-11-21 A player with 8 steals in a game: 10, Chasity Patterson vs. Wofford, 12-19-20 A player with 9 steals in a game: 10, Chasity Patterson vs. Wofford, 12-19-20 A player with 10 steals in a game: 10, Chasity Patterson vs. Wofford, 12-19-20 A player with 10 steals in a game: 10, Chasity Patterson vs. Wofford, 12-19-20 A player with 11 or more steals in a game: \*11, Leslie Nichols vs. Louisville, 2-14-86 Played every minute of a game: 40 Rhyne Howard at Indiana, 11-14-21
Played over 40 minutes: 44, Taylor Murray vs. Missouri, 3-8-19
Played over 45 minutes: 45, Makayla Epps & Makenzie Cann at Louisville, 12-4-16

Played over 50 minutes: 51, Kastine Evans vs. Baylor - 4OT, 12-6-13

#### FOULS

Four or more UK players foul out in a game: Jennifer Humphrey, Sarah Elliott, Chanté Bowman, Brittany Edelen vs. Louisville, 12-3-06

#### THE LAST TIME KENTUCKY...

Won a game by 20 or more pts: +45 (92-47) vs. Winthrop, 11-21-21 Won an SEC game by 20 or more pts: +21 (86-65) vs. Tennessee, 3-6-20 Won a game by 30 or more pts: +45 (92-47) vs. Winthrop, 11-21-21 Won an SEC game by 30 or more pts: +42 (94-52) at Ole Miss, 2-20-20 Won a game by 40 or more pts: +45 (92-47) vs. Winthrop, 11-21-21 Won an SEC game by 40 or more points: +42 (94-52) at Ole Miss, 2-20-20 Won a game by 50 or more pts: +61 (98-37) vs. Wofford, 12/19/20 Won an SEC game by 50 or more pts: +61 (98-37) vs. Wofford, 12/19/20 Won an SEC game by 50 or more pts: +61 (98-37) vs. Wofford, 12/19/20 Won a game by 60 or more pts: +61 (98-37) vs. Wofford, 12/19/20 Won a game by 60 or more pts: +75 (100-25) vs. Jacksonville St.,11-15-11 Scored 100 pts or more in a game: 100 vs. Evansville, 12-5-17 Scored 100 pts or more in an SEC game: 108 vs. Ole Miss, 2-13-14 Scored 90 points or more in a game: 92 vs. Winthrop, 11-21-21

11-10-13; 103 vs. Georgia Southern, 11-13-13; 96 vs. Central Michigan, 11-17-13

Scored 90 points or more in four straight games: 4 - 96 vs. Wagner, 11-10-13; 103 vs. Georgia Southern, 11-13-13; 96 vs. Central Michigan, 11-17-13, 116 vs. Lipscomb 11-12-13

Scored 80 points or more in a game: 98 vs. UNA, 11-11-21 Scored 50 points or more in the first half: 50 vs. Winthrop, 11-21-21 Scored 50 points or more in the second half: 63 vs. UNA, 11-11-21 Scored 60 points or more in first half: 60 vs. Grambling, 12-29-13 Scored 60 points or more in second half: 63 vs. UNA, 11-11-21 Lost a game by 20 or more points: -21 (88-67) at Indiana, 11-14-21 Lost a game by 30 or more points: -30 (93-63) vs. South Carolina, 3-5-16 Lost a game by 40 or more points: -44 (39-83) vs. Tennessee, 1-27-2001 Lost an SEC game by 40 or more points: -72 (38-110) vs. Tennessee, 1-27-011 Lost a game by 50 or more points: -72 (38-110) vs. Tennessee, 1-21-01 Lost a game by 70 or more points: -72 (38-110) vs. Tennessee, 1-21-01 Allowed 100 points: 103 by Arkansas, 2-3-20 Allowed 90 or more points: 99 by South Carolina, 1-2-20

Scored fewer than 50 points: 50 at Virginia, 11-16-19 Scored fewer than 40 points: 36 vs. LSU, 12-18-2005 Scored fewer than 25 points in a half: 20 (1st) at Georgia, 3-5-21 Scored fewer than 20 points in a half: 20 (1st) at Georgia, 3-5-21 Held opponent to 50 points or fewer: 37 vs. Wofford, 12-19-20 Held opponent to 40 points or fewer: 37 vs. Wofford, 12-19-20 Held opponent to 30 points or fewer: 24 by Jackson St., 11-29-15 Held opponent to 20 pts or fewer in the 1st half: 18 vs. Missouri, 1-31-21 Held opponent to 20 pts or fewer in the 2nd half: 16 vs. Presby., 11-9-21 Held SEC opp. to 20 pts or fewer in the 1st half: 18 vs. Missouri, 1-31-21 Held an opponent to 10 points or fewer in the first half: \*9 by

Charleston Southern, 12-10-04

Held an opponent to 10 points or fewer in the second half: \*7 by Jackson St., 11-29-15

Won a game after trailing at the half: Indiana, 12-6-20 (36-23) Won a game after trailing 10+ at the half: Indiana, 12-6-20 (36-23) Won an SEC game after trailing at the half: at Tenn., 1-5-20 (33-35) Won after trailing at the half at home: vs. Indiana, 12-6-20 (36-23)

# KENTUCKY

Had 15 or more steals in a game: 16 vs. Winthrop, 11-21-21 Had 20 or more steals in a game: 23 vs. Alabama State, 11-7-18



#### WHEN WAS THE LAST TIME ...

Won after trailing at the half on the road: at K-State, 12-3-20 (27-25) Had 25 or more steals in a game: \*28 vs. West Virginia, 12-12-93 Scored 100 or more points and lost: n/a Opponent had 15 or more steals in a game: 17 by LSU, 1-17-19 Scored 80 points or more and lost: at DePaul, 12-16-20 (86-82) Forced 30 or more turnovers in a game: 33 vs. Wofford, 12-19-20 Scored 50 points or fewer and won: 50 at Virginia, 11-16-19 Forced 30 or more turnovers in an SEC game: 31 vs. Tennessee, 3-3-13 Game decided by one point: vs. Louisville, 12-15-19 (L, 67-66) Forced 40 or more turnovers in a game: 43 vs. Alabama State, 11-7-18 Game decided by two points: at Cal, 12-21-19 (63-61) Committed 30 or more turnovers in a game: 30 at Florida, 1-31-16 Game decided by three points: at Virginia, 11-16-19 (50-47) Committed 30 or more turnovers and won: 34 vs. Green Bay, 3-19-12 Shot 50 percent or better vs. non-conference opponent: 51.3% (40-Committed five turnovers or fewer: 5 vs. NC State, 3-25-19 of-78) vs. UNA, 11-11-21 Committed 10 turnovers or fewer in a non-con game: 10 vs. Wofford, Shot 50% or better vs. SEC opponent: 53.7% (36-of-67) at Florida, 2-15-21 12-19-20 Shot 50 percent or better in consecutive games: Committed 10 turnovers or fewer in an SEC game: 9 at Florida, 2-15-21 52.3% (34-of-65) vs. Presbyterian, 11-9-21 Opponent committed fewer than 10 turnovers: 9 by Indiana, 12-6-20; 9 51.3% (40-of-78) vs. UNA, 11-11-21 by Alabama, 1-28-21 Shot 55 percent or better: 56.7 vs. Austin Peay, 12-1-19 Attempted 40 FT: 42 vs. Tennessee St., 3-20-15 Shot 60 percent or better: 64.7 vs. Alabama, 1-25-18 Attempted fewer than five FT: 4 vs. South Carolina, 1-13-11 Shot 70 percent or higher in a half: 71.4 (1st half) vs. Middle Tenn., Made 30 FT: 31 vs. Tennessee St., 3-20-15 12-15-18 Made 40 FT: 49\* vs. Baylor, 12-6-13 Shot 60 percent or higher from 3: 60.0 vs. Middle Tenn., 12-15-18 Hit 100 percent from the free-throw line (min. 10 made): \*12-of-12 vs. Missouri, 1-13-13 Shot 30 percent or lower: 28.6 at Tennessee, (18-of-63), 1-24-21 Shot 20 percent or lower: 20.0 vs. Georgia, (12-of-60), 3-02-07 Won an overtime game: at Miss. State, 1-3-21, (92-86) (A) 10T Shot 15% or lower in a half: 13.6 (1st half) vs. USC (3-of-22), 3-2-08 Lost an overtime game: vs. Missouri, 3-8-19 (70-68) (N) 10T Held an opponent to lower than 30 percent: 28.3% (13-of-46) by Played a double-overtime game: vs. Miss. State, 2-12-15 (92-90) (H) Wofford, 12-19-20 Played a triple-overtime game: vs. Baylor, 12-6-13 (133-130) (N) 40T Held an opponent to lower than 20 percent: 15.6% (7-of-45) Played a quadruple-overtime game: vs. Baylor, 12-6-13 (133-130) (N) 4OT by Jackson State, 11-29-15 Started three freshmen in a game: (Evans, Conwright, Drake) vs. UTC, 12-11-10 Held an opponent to lower than 15 percent in a half: 8.5% (1st half) Started four freshmen in a game: (Mendeng, Helm, Hawthorne, vs. Wofford, 12-19-20 Opponent shot 50 percent or better: 54.2% by Indiana (32-59), 11-14-21 Stoglin) vs. Tennessee, 1-27-2001 Opponent shot 60 percent or better: 61.0% by SC (36-of-59), 1-2-20 Defeated a Top-5 opponent: 2-23-17 - #22/rv UK 78 - #3/2 vs. Miss. Opponent shot 50 percent or better in consecutive games: Two State 75 (OT) (H) straight - Florida, 58.0% (29-of-50), 1-31-16; South Carolina, 52.0% Defeated a Top-10 opponent: 12-31-20 - #13/11 UK 75 - vs. #10/10 (26-of-50), 2-4-16 Arkansas 64 (H) Did not hit a 3-pointer: vs. Missouri, 3-8-19 (0-of-16) Defeated a Top-25 opponent: 2-25-21- #19/17 UK 62 - vs. #17/18 Held opponent without a 3-pointer: South Carolina, 12-23-20 (0-of-5) Georgia 58 (A) Held consecutive opponents without a 3-pointer: Delaware State, Defeated a Top-25 non-conference opponent at home: 12-6-20 -11-10-12 (0-of-0) and Baylor, 11-13-12 (0-3) #11/13 UK 72 - #13/15 Indiana 68 (H) Opponent hit 10 or more 3-pointers: 10 by Iowa, 3-23-20 Defeated a Top-25 non-conference opponent on the road: 11-15-15 -#17/18 UK 68 - #15/15 Arizona State 64 (A) Hit 10 or more 3-pointers: 10 vs. Winthrop, 11-21-21 Hit 11 or more 3-pointers: 14 at Miss. State, 1-3-21 Defeated a Top-25 opponent at a neutral site: 11-22-18 - #rv UK 85 -Hit 12 or more 3-pointers: 14 at Miss. State, 1-3-21 #17 vs. USF 63 (N) - 2018 Paradise Jam Hit 13 or more 3-pointers: 14 at Miss. State, 1-3-21 Defeated a Top-10 SEC opponent at home: 2-11-21 - #20/18 UK 71 -Hit 16 or more 3-pointers: \*16 at Alabama, 1-9-20 vs. #16/19 Tennessee 64 (H) Hit 10+ 3s in three straight games: \*Four straight - Charlotte 10 Defeated a Top-25 SEC opponent at home: 12-31-20 - #13/11 UK 75 -(12/04), Samford 11 (12/08), Winthrop 13 (12/11), UofL (12/15) vs. #10/10 Arkansas 56 (H) Pulled down 60 or more rebounds: \*67 vs. Morehead State, 11-18-15 Defeated a Top-25 opponent on the road: 2-25-21- #19/17 UK 62 - vs. Pulled down 65 or more rebounds: \*67 vs. Morehead State, 11-18-15 #17/18 Georgia 58 (A) Had 20 or more Reb. than Opp: 23 vs. UNA, 11-11-21 (50-27) Defeated a Top-25 SEC opponent on the road: 1-3-21- #13/11 UK 92 -Had 30 or more assists in a game: 32 vs. Morehead St., 11-18-15 vs. #12/13 Mississippi State 86 (A) Had 20 or more assists in a game: 25 vs. Winthrop, 11-21-21 Defeated a Top-10 opponent on the road: 12-7-14 - UK 77 - #7/7 Had 20 or more assists in three straight games: 4 - 32 vs. Morehead Louisville 68 (A) St.,11-18-15; 24 vs. Colorado 11-22-15; 26 vs. Eastern Michigan Defeated a Top-10 SEC opponent on the road: 2-16-14 - UK 75 - #8/8 11-25-15; 22 vs. Jackson State 11-29-15 Tennessee 71 (A) Had 20 or more assists in four straight games: 32 vs. Morehead St., Was defeated by an unranked opp. (while ranked) at home: vs. 11-18-15; 24 vs. Colorado 11-22-15; 26 vs. Eastern Michigan 11-25-Ole Miss (73-69), 2-28-21 (#19/17) 15; 22 vs. Jackson State 11-29-15 Was defeated by an unranked opp. (while ranked) on the road: Had 20 or more assists in five straight games: 26 vs. Louisville at Ole Miss (60-72), 2-4-21 (#15/14) (2/23/82); 25 vs. Alabama (2/26/82); 29 vs. LSU (2/27/82), 27 vs. Was defeated by an unranked opp. (while ranked) at a neutral site: Tennessee (2/28/82) and 24 vs. Illinois (3/14/82) vs. Iowa (86-72), 3-23-21 (#18/19) Had 19 or more blocks in a game: \*19 vs. North Carolina A&T, 12-6-05 \* Denotes a school record Had 10 or more blocks in a game: 10 vs. Evansville, 12-5-17 Opponent had 10 or more blocks in a game: 10 vs. S.Carolina, 1-10-21



#### TOP-10 HOME GAMES ATTENDANCES INCLUDES RUPP ARENA)

|     |        | LUDES KUPP AKEI |          |
|-----|--------|-----------------|----------|
| 1.  | 23,705 | Duke !          | 12/22/13 |
| 2.  | 22,075 | Baylor !        | 11/17/14 |
| 3.  | 18,488 | DePaul !        | 12/07/12 |
| 4.  | 17,150 | Duke !          | 12/20/15 |
| 5.  | 14,508 | Duke !          | 12/08/11 |
| 6.  | 14,425 | Louisville !    | 12/10/15 |
| 7.  | 13,689 | Tennessee !     | 01/26/06 |
| 8.  | 10,622 | Old Dominion    | 02/05/83 |
| 9.  | 10,390 | Rutgers !       | 01/12/80 |
| 10. | 10,192 | Louisville !    | 12/28/06 |

# TOP-10 MEMORIAL

|     | LULI   | SEUMAIIENDANL   | ES   |
|-----|--|---|--|
| 1.  | 10,622                                       | Old Dominion  | 02/06/83   |
| 2.  | 8,429  | Tennessee   | 01/29/04   |
| 3.  | 8,223  | Auburn  | 02/18/83   |
| 4.  | 8,200  | Tennessee   | 02/09/83   |
| 5.  | 8,130  | Tennessee   | 01/23/00   |
| 6.  | 7,965  | Tennessee   | 03/03/13   |
| 7.  | 7,963  | Louisville  | 12/11/13   |
| 8.  | 7,961  | Tennessee   | 01/12/12   |
| 9.  | 7,951  | Louisville  | 12/04/11   |
| 10. | 7,888  | Florida   | 01/22/12   |
|     | 2.<br>3.<br>4.<br>5.<br>6.<br>7.<br>8.<br>9. | 1.       10,622         2.       8,429         3.       8,223         4.       8,200         5.       8,130         6.       7,965         7.       7,963         8.       7,961         9.       7,951 | 2.       8,429       Tennessee         3.       8,223       Auburn         4.       8,200       Tennessee         5.       8,130       Tennessee         6.       7,965       Tennessee         7.       7,963       Louisville         8.       7,961       Tennessee         9.       7,951       Louisville |

#### HOME COURT WINNING STREAKS (INCLUDES RUPP ARENA)

| Games | Began  | Ended  |
|-------|--|--|
| 34    | Feb. 13, 2011                                      | Feb. 3, 2013   |
| 30    | Feb. 12, 1980                                      | Jan. 31, 1982  |
| 25    | March 19, 2009                                     | Jan. 9, 2010   |
| 19    | Feb. 23, 1982                                      | Feb. 9, 1983   |
| 14    | Jan. 31, 1990                                      | Jan. 27, 1991  |
| 13    | Jan. 30, 1984                                      | Jan. 13, 1985  |
| 13    | March 2, 2014                                      | Jan. 29, 2015  |
| 11    | Feb. 7, 1987                                       | Jan. 7, 1988   |
| 11    | Feb. 10, 1979                                      | Feb. 2, 1980   |
| ). 10 | Nov. 19, 2004                                      | Jan. 27, 2005  |
|       | 34<br>30<br>25<br>19<br>14<br>13<br>13<br>11<br>11 | 34         Feb. 13, 2011           30         Feb. 12, 1980           25         March 19, 2009           19         Feb. 23, 1982           14         Jan. 31, 1990           13         Jan. 30, 1984           13         March 2, 2014           11         Feb. 7, 1987           11         Feb. 10, 1979 |

#### KENTUCKY ATTENDANCE AVERAGES LAST 15 YEARS

|            |          | - LAJ   15   1  |         |
|------------|----------|-----------------|---------|
| Year       | Total    | (Games) Rank    | Avg. PG |
| 2003-04    | 72,533   | (14 games) 16th | 5,182   |
| 2004-05    | 90,663   | (19 games) 20th | 4,772   |
| 2005-06    | 77,411   | (15 games) 20th | 5,161   |
| 2006-07    | 87,943   | (15 games) 13th | 5,863   |
| 2007-08    | 85,769   | (18 games) 23rd | 4,756   |
| 2008-09    | 75,194   | (17 games) 21st | 4,423   |
| 2009-10    | 95,615   | (17 games) 14th | 5,624   |
| 2010-11    | 95,453   | (15 games) 11th | 6,364   |
| 2011-12    | 113,068  | (18 games) 13th | 6,282   |
| 2012-13    | 104,447  | (17 games) 11th | 6,144   |
| 2013-14    | 121,089* | (18 games) 9th  | 6,727*  |
| 2014-15    | 108,436  | (17 games) 8th  | 6,379   |
| 2015-16    | 116,164  | (18 games) 8th  | 6,454   |
| 2016-17    | 104,252  | (20 games) 14th | 5,213   |
| 2017-18    | 82,984   | (16 games) 15th | 5,187   |
| 2018-19    | 85,807   | (18 games) 18th | 4,767   |
| 2019-20    | 80,853   | (17 games) 19th | 4,756   |
| * - SCHOOL | RECORD   |                 |         |
|            |          |                 |         |



# Memorial Coliseum (8,000)

- The Coliseum covers an entire city block and has as much space as a seven-story office building. It currently has a capacity of 8,000.
- The Coliseum was built in 1950 and serves as a memorial to every Kentuckian who lost their life serving their country.
- A massive new LED video board spanning approximately 1,800 square feet with dimensions of 30 feet by 60 feet was installed in Memorial Coliseum in 2018.
- Wildcat fans are passionate about their basketball, that's why UK has ranked in the nation's top 20 and in the SEC's top four in attendance 11 straight years.
- UK averaged 5,186 fans per game in 2017-18 which ranked 15th nationally.
- UK drew 116,164 fans for its home games in 2015-16 the second-highest total attendance in school history.



# Rupp Arena (23,500)

- Rupp Arena is entering its 45th season.
- An awesome structure in sight and scope, the arena is divided into two seating areas. The lower level features 10,000 cushioned theater seats while the upper arena has new chairback seats on the sidelines. The latter can be visually isolated to provide more natural setting for small shows.
- The Wildcats command an exclusive and updated state-of-the-art locker room, while other amenities include six team-size dressing rooms and eight smaller units.
- In 2013-14, UK set the new single-game attendance record when 23,706 fans saw UK face No. 2 Duke in Rupp Arena on Dec. 22, 2013. The attendance marked the largest crowd ever to see a college women's hoops game in the Commonwealth the previous mark was 22,152 for the first Kentucky-Louisville game played in the KFC Yum! Center on Dec. 5, 2010.
- In 2015-16, Kentucky packed 17,150 fans in Rupp Arena on Dec. 20 against Duke, which was the fourth-largest home crowd in program history. On Dec. 10, the Wildcats had 14,425 fans at the historic arena, which was the sixth-largest home crowd in school history.



#### ENTUCK K WOMEN'S BASKETBALL

1

Opponent



| WOMEN'S BASKETI                       | BALL       |  |                                |                 |                 |             |             | <b>_</b> • |
|---------------------------------------|------------|--|--------------------------------|-----------------|-----------------|-------------|-------------|------------|
|                                       |            | MISCELLANEOUS AN                               | <b>ID SPECIALTY S</b>          | TATS            |                 |             |             |            |
| LEADING SCORER                        |            | LARGEST HALFTIME LEAD                          |                                |                 |                 | TATC        |             |            |
| Dre'una Edwards                       | 2          | vs. Winthrop 28                                |                                |                 | ECIALTY S       |             | <b>C</b>    |            |
| Rhyne Howard                          | 2          | vs. whithop 20                                 | PP - Points in the pa          |                 |                 | overs; 2nd  | - Secona-cr | iance poi  |
| initylic Howard                       | 2          | LARGEST HALFTIME LEAD (SEC)                    | FB - Fast break poin           | its; BP - Bench | points          |             |             |            |
| LEADING REBOUNDER                     |            | n/a  |                                | KENT            |                 |             |             |            |
| Treasure Hunt                         | 2          | i y a  | Opponent                       | PP              | UCKY/OPF<br>POT | 2nd         | FB          | BP         |
| Rhyne Howard                          | 2          | LARGEST HALFTIME DEFICIT                       | Presbyterian                   | 50/26           | 39/9            | 17/6        | 14/4        | 34/18      |
| ,                                     | _          | at Indiana 6                                   | N. Alabama                     | 58/22           | 27/10           | 30/4        | 14/4        | 28/8       |
| LEADER IN ASSISTS                     |            |  | Indiana                        | 34/44           | 12/13           | 13/20       | 8/14        | 18/4       |
| Jazmine Massengill                    | 2          | LARGEST HALFTIME DEFICIT (SEC)                 | Winthrop                       | 52/20           | 36/4            | 27/6        | 19/4        | 18/26      |
| Rhyne Howard                          | 3          | n/a  | La Salle                       | 52/20           | 30/1            | 2770        | 10/1        |            |
| Jada Walker                           | 1          |  | West Virginia                  |                 |                 |             |             |            |
|                                       |            | LARGEST UK LEAD                                | Merrimack                      |                 |                 |             |             |            |
| CHARGES DRAWN                         |            | vs. Winthrop 53                                | DePaul                         |                 |                 |             |             |            |
| Kentucky                              | 3          |  | Louisville                     |                 |                 |             |             |            |
| Rhyne Howard                          | 1          | LARGEST UK WIN                                 | Morgan State                   |                 |                 |             |             |            |
| Robyn Benton                          | 1          | vs. Winthrop 45                                | USC Upstate                    |                 |                 |             |             |            |
| Jada Walker                           | 1          |  | Auburn                         |                 |                 |             |             |            |
| Opponent                              | 5          | LARGEST UK WIN (SEC)                           | Miss. State                    |                 |                 |             |             |            |
|                                       |            | n/a  | Georgia                        |                 |                 |             |             |            |
| <b>10-SEC. BACKCOURT VIOLATION</b>    | FORCED     |  | S. Carolina                    |                 |                 |             |             |            |
| Kentucky                              | 2          | LARGEST UK DEFICIT                             | Tennessee                      |                 |                 |             |             |            |
| Opponent                              | 0          | vs. Indiana 22                                 | Florida                        |                 |                 |             |             |            |
|                                       |            |  | Ole Miss                       |                 |                 |             |             |            |
| 5-SEC. OUT-OF-BOUNDS CALLS            |            | LARGEST UK DEFICIT (SEC)                       | Vandy                          |                 |                 |             |             |            |
| Kentucky                              | 0          | n/a  | LSU                            |                 |                 |             |             |            |
| Opponent                              | 0          |  | Texas A&M                      |                 |                 |             |             |            |
|                                       |            | LARGEST UK LOSS                                | S. Carolina                    |                 |                 |             |             |            |
| SHOT CLOCK VIOLATIONS F               |            | vs. Indiana 22                                 | Alabama                        |                 |                 |             |             |            |
| Kentucky                              | 1          |  | Vandy                          |                 |                 |             |             |            |
| Opponent                              | 1          | LARGEST UK LOSS (SEC)                          | <u>Arkansas</u><br>Missouri    |                 |                 |             |             |            |
| 20-POINT SCORING GAMES                |            | n/a  | <u>Missouri</u><br>Auburn      |                 |                 |             |             |            |
|                                       | 3          |  | Total                          | 194/112         | 114/36          | 87/36       | 55/26       | 98/56      |
| Dre'una Edwards                       | 3          | MOST CONSECUTIVE POINTS                        | Iotai                          | 194/112         | 114/30          | 87/30       | 55/20       | 56/50      |
| Rhyne Howard                          | 5          | vs. Presbyterian 22                            | СШТСН                          | FREE THROW      |                 |             |             | 15         |
| 30-POINT SCORING GAMES                |            | MOST CONSECUTIVE POINTS (SEC)                  |                                | ninutes of regu |                 |             |             |            |
| n/a                                   |            | n/a  | Player                         |                 | FT-FTA          | o rentine n | Pct.        | . Barrie)  |
| ny a                                  |            | 17 a   |                                |                 |                 |             |             |            |
| 40-POINT SCORING GAMES                |            | MOST CONSECUTIVE OPP. POINTS<br>vs. Indiana 11 | TOTAL                          |                 | 0-0             |             | .000        |            |
|                                       |            |  |                                |                 |                 |             |             |            |
| DOUBLE-FIGURE SCORING G               |            | MOST CONSECUTIVE OPP. PTS (SEC)                |                                |                 |                 |             |             |            |
| Dre'una Edwards                       | 3          | n/a  |                                |                 |                 |             |             |            |
| Rhyne Howard<br>Robyn Benton          | 3<br>3     |  |                                |                 |                 |             |             |            |
| Treasure Hunt                         | 3          | LARGEST LEAD IN 1ST HALF<br>vs. UNA 10         |                                |                 |                 |             |             |            |
| Jada Walker                           | 2          | VS. UNA 10                                     |                                |                 |                 |             |             |            |
| Jaua Walker                           | Z          | LARGEST DEFICIT IN 1ST HALF                    |                                |                 |                 |             |             |            |
| DOUBLE-FIGURE REBOUND<br>Rhyne Howard | GAMES<br>2 | vs. Presbyterian 12                            |                                |                 |                 |             |             |            |
| Treasure Hunt                         | 1          | LARGEST LEAD IN 2ND HALF                       | IARGEST BOAD CO                |                 |                 |             |             |            |
|                                       | -          | vs. UNA 42                                     | LARGEST ROAD CR<br>vs. Indiana | <u>53</u>       | 24              |             |             |            |
| 20-PLUS REBOUNDING GAN                | 1ES        |  | vs. IIIUIdild                  | 53              | 74              |             |             |            |
| n/a                                   |            | LARGEST DEFICIT IN 2ND HALF                    |                                |                 |                 |             |             |            |
|                                       |            | vs. Indiana 22                                 |                                |                 |                 |             |             |            |
| SEASON DOUBLE-DOUBLES                 |            |  |                                |                 |                 |             |             |            |
| n/a                                   |            | LARGEST LEAD IN LOSS                           |                                |                 |                 |             |             |            |
|                                       |            | vs. Indiana 4                                  |                                |                 |                 |             |             |            |
| TECHNICAL FOULS                       |            |  |                                |                 |                 |             |             |            |
| Kentucky                              | 1          | LARGEST 1ST HALF DEFICIT IN WIN                |                                |                 |                 |             |             |            |
| Jazmine Massengill                    | 1          | vs. Presbyterian 12                            |                                |                 |                 |             |             |            |
| Opponent                              | 1          |  |                                |                 |                 |             |             |            |
|                                       |            | LARGEST 2ND HALF DEFICIT IN WIN                |                                |                 |                 |             |             |            |
| UK'S FIRST SUBSTITUTION               |            | n/a  |                                |                 |                 |             |             |            |
| Treasure Hunt                         | 1          |  |                                |                 |                 |             |             |            |
| Jada Walker                           | 3          | LARGEST 1ST HALF DEFICIT IN SEC WIN            |                                |                 |                 |             |             |            |
|                                       |            | n/a  |                                |                 |                 |             |             |            |
| FIRST TO SCORE                        |            |  |                                |                 |                 |             |             |            |
| Treasure Hunt                         | 3          | LARGEST 2ND HALF DEFICIT IN SEC WIN            |                                |                 |                 |             |             |            |
| Rhyne Howard                          | 1          | n/a  |                                |                 |                 |             |             |            |
|                                       |            |  |                                |                 |                 |             |             |            |
| JUMP BALLS CONTROLLED                 |            | LONGEST WINNING STREAK                         |                                |                 |                 |             |             |            |
| Kentucky                              | 4          | Nov. 9 - Nov. 11 2                             |                                |                 |                 |             |             |            |
| Olivia Owens                          | 1          |  |                                |                 |                 |             |             |            |
| Dre'una Edwards                       | 3          | LONGEST SEC WINNING STREAK                     |                                |                 |                 |             |             |            |
| Opponent                              | 0          | n/a  |                                |                 |                 |             |             |            |
|                                       |            |  |                                |                 |                 |             |             |            |
| RUNS OF 10 OR BETTER                  |            | LONGEST LOSING STREAK                          |                                |                 |                 |             |             |            |
| Kentucky                              | 4          | n/a  |                                |                 |                 |             |             |            |
| Opponent                              | 1          |  |                                |                 |                 |             |             |            |

# Head Coach **KYRA ELZY**





- WBCA Rookie Coach of the Year in 2021 after becoming the first UK head coach to lead their team to the NCAA Tournament in their first season at the helm.
- Named espnW National Coach of the Week on January 4, 2021, after back-to-back top-12 wins to start conference action (then-No. 10 Arkansas and then-No. 12 Mississippi State). It marked the first time Kentucky has ever earned back-to-back wins against teams ranked in the top-12 of the AP poll.
- Became the eighth head coach in UK women's basketball history as UK AD Mitch Barnhart named her head coach on Dec. 14, 2020 following the retirement of Matthew Mitchell.
- Has been a huge key to the program's success the last 13 years as she has spent 10 seasons on the Kentucky staff. Started as assistant coach from 2008-2010 then associate head coach 2010-2012. Returned to UK in 2016 as the associate head coach.
- In her nine years at Kentucky, the Wildcats have been to the NCAA Tournament seven times, including two NCAA Elite Eights. UK won the SEC Regular Season Championship in 2012 only its second in program history. UK has had a winning season in eight of those nine season, including six 20-win seasons and six 10+ wins in league play.
- At Kentucky, Elzy has coached three SEC Players of the Year (Victoria Dunlap, A'dia Mathies, Rhyne Howard), three SEC Freshman of the Year (A'dia Mathies, Bria Goss, Rhyne Howard), one SEC Defensive Player of the Year (Victoria Dunlap), two SEC 6th Woman of the Year (Keyla Snowden, Chasity Patterson), two SEC Scholar-Athletes of the Year (Alyssa Rice, Maci Morris) and her players have earned 40 All-SEC honors overall.
- Elzy married Dexter Lander in August 2012 and the couple have one son Jackson, who was born in 2016.

#### **DID YOU KNOW?**

- Kyra Elzy is in the Kentucky High School Basketball Hall of Fame for her storied career at Oldham County High School. During her high school days, she was a two-time All-American selection by Parade Magazine and Street & Smith and considered by some to be the best high school basketball player in Kentucky history. She led her Oldham County team to two KHSAA regional titles and a semifinal appearance in the 1993 KHSAA Sweet 16. Overall, she scored 3,000 points with 1,700 rebounds, 449 assists and 516 steals over a stellar career.
- An all-around athlete, Kyra also saw success in cross country and track and field where she was a state champion in the 400-meter dash as a junior in high school.
- Elzy holds a bachelor's degree in psychology from Tennessee in 1999 and a master's degree in cultural studies and education with an emphasis in sports psychology from UT in 2001.
- As a student-athlete at UT from 1996-2001, Elzy's game excelled under Hall of Famer Pat Summitt. A four-year letterwinner, Elzy was a member of two national championship teams (1997, 1998), a national runner-up squad (2000), four SEC regular-season championships (1998, 1999, 2000, 2001) and three SEC Tournament titles (1998, 1999, 2000).
- During her time in Knoxville, she played in 126 games and earned the Holly Warlick Defensive Player of the Year award in 1997 and the Unsung Hero Award in 1998. Elzy became just the fifth freshman in Tennessee history to start her first game as a Lady Vol when she started at guard in the 1996-97 season opener against Austin Peay. She also earned another distinction during her playing career, becoming the first UT player to earn her master's degree while still playing.

#### KYRA ELZY YEAR-BY-YEAR AS HEAD COACH

| Year    | School   | Position   | Record      | SEC |       |
|---------|----------|------------|-------------|-----|-------|
| 2021-22 | Kentucky | Head Coach | 3-1         | 0-0 |       |
| 2020-21 | Kentucky | Head Coach | 18-9        | 9-6 | SEC 1 |
| Total   | at UK    | Head Coach | 21-10 (.67) | 7)  |       |
|         | vs. SEC  | Head Coach | 9-6 (.6)    |     |       |
|         | Overall  | Head Coach | 21-10 (.67) | 7)  |       |
|         |          |            |             |     |       |



### KYRA ELZY YEAR-BY-YEAR AS ASSISTANT COACH

| Year    | School    | Position             | Record     | SEC/ | Conf. Postseason                         |
|---------|-----------|----------------------|------------|------|--|
| 2019-20 | Kentucky  | Associate Head Coach | 22-8       | 10-6 | SEC Tournament SF/NCAA canceled          |
| 2018-19 | Kentucky  | Associate Head Coach | 25-8       | 11-5 | SEC Tournament QF/NCAA 2nd Rd.           |
| 2017-18 | Kentucky  | Associate Head Coach | 15-17      | 6-10 | SEC Tournament QF                        |
| 2016-17 | Kentucky  | Associate Head Coach | 22-11      | 11-5 | SEC Tournament SF/NCAA 2nd Rd.           |
| 2015-16 | Tennessee | Associate Head Coach | 22-14      | 8-8  | NCAA Elite Eight                         |
| 2014-15 | Tennessee | Assistant Coach      | 30-6       | 15-1 | SEC Reg. Season Champ./NCAA Elite Eight  |
| 2013-14 | Tennessee | Assistant Coach      | 29-6       | 13-3 | SEC Tournament Champ./NCAA Sweet 16      |
| 2012-13 | Tennessee | Assistant Coach      | 27-8       | 14-3 | SEC Reg. Season Champ./NCAA Elite Eight  |
| 2011-12 | Kentucky  | Associate Head Coach | 28-7       | 13-3 | SEC Reg. Season Champ./NCAA Elite Eight  |
| 2010-11 | Kentucky  | Associate Head Coach | 25-9       | 11-5 | SEC Tournament Finals/NCAA 2nd Rd.       |
| 2009-10 | Kentucky  | Assistant Coach      | 28-8       | 11-5 | SEC Tournament Finals/NCAA Elite Eight   |
| 2008-09 | Kentucky  | Assistant Coach      | 16-16      | 5-9  | WNIT Second Round                        |
| 2007-08 | Kansas    | Assistant Coach      | 17-16      | 4-12 | WNIT Third Round                         |
| 2006-07 | Kansas    | Assistant Coach      | 11-20      | 4-12 | Big 12 Tournament 2nd Rd.                |
| 2005-06 | Kansas    | Assistant Coach      | 17-13      | 5-11 | WNIT First Round                         |
| 2004-05 | Kansas    | Assistant Coach      | 12-16      | 5-11 | Big 12 Tournament 1st Rd.                |
| 2003-04 | WKU       | Assistant Coach      | 20-14      | 12-2 | Sun Belt Tourn. Runner-up/WNIT Third Rd. |
| 2002-03 | WKU       | Assistant Coach      | 22-9       | 12-2 | Sun Belt Tourn. Champ./NCAA 1st Rd.      |
| Total   | at UK     | Assistant Coach      | 181-94 (.6 | 58)  |  |
|         | Overall   | Assistant Coach      | 388-206 (. | 653) |  |





# **ROBYN BENTON** #1 • GUARD • SR • 5-9

# CONYERS, GA./GREATER ATLANTA CHRISTIAN/AUBURN

#### 2021-22 (SENIOR)

Goal is to make the All-SEC Defensive Team this season ... Tied for the most steals in game vs. Presbyterian with 4 ... Has scored 10 or more points in every game this season and hit a 3 in every game this season ... Tied for most steals in game vs. Winthrop and notched fourth straight game with over 10 points.



iamrobynnnn



#### IAmRobynnnn

| EXTRA STATS    |       |        |  |  |  |
|----------------|-------|--------|--|--|--|
| :              | 21-22 | Career |  |  |  |
| 10+ Points     | 4     | 31     |  |  |  |
| 15+ Points     | 0     | 6      |  |  |  |
| 20+ Points     | 0     | 1      |  |  |  |
| 25+ Points     | 0     | 0      |  |  |  |
| 30+ Points     | 0     | 0      |  |  |  |
| 35+ Points     | 0     | 0      |  |  |  |
| 40+ Points     | 0     | 0      |  |  |  |
| Made 3+ 3FG    | 0     | 8      |  |  |  |
| 10+ Rebs       | 0     | 0      |  |  |  |
| Double-dbls    | 0     | 0      |  |  |  |
| 3+ Assists     | 1     | 12     |  |  |  |
| 2+ Steals      | 2     | 32     |  |  |  |
| Led UK in Pts  | 0     | 0      |  |  |  |
| Led UK in Reb  | s 0   | 0      |  |  |  |
| Led UK in Asts | 0     | 2      |  |  |  |
| Led UK in Stls | 2     | 6      |  |  |  |
| Led UK in Blks | 1     | 1      |  |  |  |

| C               | AREER HIGHS                                 |
|-----------------|---|
| POINTS:         | 23 at Missouri, 02/27/20                    |
| FGM:            | 7 at Missouri, 02/27/20                     |
| FGA:            | 17 at South Carolina, 02/13/20              |
| FTM:            | 8 at Alabama, 02/9/20                       |
| FTA:            | 8 vs. Tennessee, 03/1/20                    |
| 3FGM:           | 5 AT ELON, 12/22/18                         |
| 3FGA:           | 8 (2x) last vs. Ole Miss, 01/23/20          |
| O-REBOUNDS:     | 4 (5x) last vs. South Carolina, 02/13/20    |
| D-REBOUNDS:     | 5 AT DEPAUL, 12/16/20                       |
| TOTAL REBOUNDS: | 7 ат Аlabama, 02/9/20                       |
| Assists:        | 4 vs. Belmont, 11/29/20                     |
| BLOCKS:         | 2 (2x) last vs. Mississippi State, 02/20/20 |
| STEALS:         | 6 (2x) last vs. Vanderbilt, 02/2/20         |
| MINUTES:        | 38 vs. Mississippi State, 02/20/20          |

|                 | SEASON HIGHS                        |
|-----------------|-------------------------------------|
| POINTS:         | 14 (2x) last vs. Winthrop, 11/21/21 |
| FGM:            | 6 vs. Winthrop, 11/21/21            |
| FGA:            | 15 vs. Winthrop, 11/21/21           |
| FTM:            | 3 vs. North Alabama, 11/11/21       |
| FTA:            | 4(2x) last vs. Indiana, 11/14/21    |
| 3FGM:           | 2 vs. Winthrop, 11/21/21            |
| <u>3FGA:</u>    | 5 vs. Winthrop, 11/21/21            |
| O-REBOUNDS:     | 2(2x) last vs. Indiana, 11/14/21    |
| D-REBOUNDS:     | 4 vs. North Alabama, 11/11/21       |
| TOTAL REBOUNDS: | 5 vs. North Alabama, 11/11/21       |
| Assists:        | 3 vs. PC, 11/09/21                  |
| BLOCKS:         | 1 (2x) last vs. Indiana, 11/14/21   |
| STEALS:         | 5 vs. Winthrop, 11/21/21            |
| MINUTES:        | 35 vs. North Alabama, 11/11/21      |

| -       | , -   |       |           |         |      |          |      |         |      |     |      |       |     |       |    |    |     |     |     |      |
|---------|-------|-------|-----------|---------|------|----------|------|---------|------|-----|------|-------|-----|-------|----|----|-----|-----|-----|------|
|         |       |       |           | Field G | oals | 3-Poi    | nt   | F-Thro  | ws   |     | Rebo | ounds | 5   |       |    |    |     |     | Sco | ring |
| SEASON  | TEAM  | GP-GS | MIN/AVG   | FG-FGA  | FG%  | 3FG-3FGA | 3FG% | FT-FTA  | FT%  | OFF | DEF  | тот   | AVG | PF-FO | Α  | то | BLK | STL | PTS | AVG  |
| 2018-19 | AUB   | 32-0  | 454/14.2  | 64-167  | .383 | 35-94    | .372 | 24-34   | .706 | 16  | 26   | 42    | 1.3 | 41-0  | 18 | 15 | 3   | 34  | 187 | 5.8  |
| 2019-20 | AUB   | 20-14 | 532/26.6  | 66-200  | .330 | 27-85    | .318 | 43-51   | .843 | 35  | 22   | 57    | 2.9 | 44-0  | 28 | 34 | 10  | 56  | 202 | 10.1 |
| 2020-21 | UK    | 26-0  | 468/18.0  | 60-158  | .380 | 23-76    | .303 | 29-37   | .784 | 22  | 42   | 64    | 2.5 | 39-0  | 27 | 32 | 6   | 23  | 172 | 6.6  |
| 2021-22 | UK    | 4-3   | 121/30.3  | 20-44   | .455 | 5-11     | .455 | 6-10    | .600 | 6   | 9    | 15    | 3.8 | 7-0   | 8  | 5  | 2   | 10  | 51  | 12.8 |
| TOTAL F | OR UK | 30-3  | 589/19.6  | 80-202  | .396 | 28-87    | .322 | 35-47   | .745 | 28  | 51   | 79    | 2.6 | 46-0  | 35 | 37 | 8   | 33  | 223 | 7.4  |
| тот/    | ۹L    | 82-17 | 1574/19.2 | 210-569 | .369 | 90-266   | .338 | 102-132 | .773 | 79  | 99   | 178   | 2.2 | 131-0 | 81 | 86 | 21  | 123 | 612 | 7.5  |



# **BRE'UNA EDWARDS** #44 • FORWARD • R5-JR • 6-2

# COMPTON, CALIF./LIBERTY HS/UTAH

#### 2021-22 (REDSHIRT JUNIOR)

Has worked hard this offseason and is in elite shape and poised for a strong season ... Led Kentucky in points with 20 in game vs. Presbyterian and in game vs. North Alabama with 27 ... Tied career high for points in a single game with 27 vs. North Alabama ... Scored 20+ points in three of four games this season.



mullah2dree

## 🔰 IhoopDrea44

| EXTRA STATS |
|-------------|
|-------------|

|                | 21-22 | Career |
|----------------|-------|--------|
| 10+ Points     | 3     | 34     |
| 15+ Points     | 3     | 17     |
| 20+ Points     | 3     | 7      |
| 25+ Points     | 1     | 2      |
| Made 3+ 3FG    | i 0   | -      |
| 10+ Rebs       | 0     | 12     |
| Double-dbls    | 0     | 11     |
| 3+ Assists     | 0     | 7      |
| 2+ Steals      | 1     | 18     |
| Led UK in Pts  | 2     | 5      |
| Led UK in Reb  | os O  | 7      |
| Led UK in Ast  | s 0   | 2      |
| Led UK in Stls | 0     | 2      |
| Led UK in Blk  | s 0   | 9      |
|                |       |        |

|                 | CAREER HIGHS                            |
|-----------------|---|
| POINTS:         | 27(2x) last vs. North Alabama, 11/11/21 |
| FGM:            | 12 vs. North Alabama, 11/11/21          |
| FGA:            | 19 vs. Belmont, 11/29/20                |
| FTM:            | 9 vs. UCLA, 02/10/19                    |
| FTA:            | 9 vs. UCLA, 02/10/19                    |
| <u>3FGM:</u>    | 2(3x) last vs. Iowa, 03/23/21           |
| 3FGA:           | 4(2x) last vs. North Alabama, 11/11/21  |
| O-REBOUNDS:     | 8 vs. BYU, 12/08/18                     |
| D-REBOUNDS:     | 11 vs. Arizona, 01/06/19                |
| TOTAL REBOUNDS: | 15(2x) last vs. Belmont, 11/29/20       |
| Assists:        | 5(2x) last at DePaul, 12/16/20          |
| BLOCKS:         | 4(2x) last vs. Vanderbilt, 01/17/21     |
| STEALS:         | 4 (2x) last at Kansas State, 12/03/20   |
| Minutes:        | 35 (2x) last at Kansas State, 12/03/20  |

|                 | SEASON HIGHS                           |
|-----------------|--|
| POINTS:         | 27 vs. North Alabama, 11/11/21         |
| FGM:            | 12 vs. North Alabama, 11/11/21         |
| FGA:            | 18 vs. North Alabama, 11/11/21         |
| FTM:            | 2(2x) last vs. North Alabama, 11/11/21 |
| FTA:            | 4 vs. North Alabama, 11/11/21          |
| 3FGM:           | 1(2x) last vs. Indiana, 11/14/21       |
| 3FGA:           | 4 vs. North Alabama, 11/11/21          |
| O-REBOUNDS:     | 4 (2x) last vs. Winthrop, 11/21/21     |
| D-REBOUNDS:     | 5 vs. Indiana, 11/14/21                |
| TOTAL REBOUNDS: | 7 vs. Winthrop, 11/21/21               |
| Assists:        | 1 vs. North Alabama, 11/11/21          |
| BLOCKS:         | N/A                                    |
| STEALS:         | 2 vs. North Alabama, 11/11/21          |
| Minutes:        | 26 (2x) last vs. Winthrop, 11/21/21    |

|         |       |       |           | Field G | oals | 3-Poir   | nt   | F-Thre | ows  | Rebounds |     |     |     |       |    |     |     |     |     | Scoring |  |  |
|---------|-------|-------|-----------|---------|------|----------|------|--------|------|----------|-----|-----|-----|-------|----|-----|-----|-----|-----|---------|--|--|
| SEASON  | TEAM  | GP-GS | MIN/AVG   | FG-FGA  | FG%  | 3FG-3FGA | 3FG% | FT-FTA | FT%  | OFF      | DEF | тот | AVG | PF-FO | Α  | то  | BLK | STL | PTS | AVG     |  |  |
| 2018-19 | Utah  | 26-26 | 595/22.9  | 128-237 | .540 | 0-1      | .000 | 45-59  | .763 | 66       | 109 | 175 | 6.7 | 63-0  | 36 | 58  | 29  | 40  | 301 | 11.6    |  |  |
| 2020-21 | UK    | 27-11 | 531/19.7  | 108-233 | .464 | 12-29    | .414 | 35-55  | .636 | 52       | 112 | 164 | 6.1 | 69-1  | 32 | 45  | 21  | 24  | 263 | 9.7     |  |  |
| 2021-22 | UK    | 4-4   | 101/25.2  | 33-53   | .623 | 3-10     | .300 | 5-8    | .625 | 11       | 12  | 23  | 5.8 | 10-0  | 2  | 9   | 0   | 3   | 74  | 18.5    |  |  |
| TOTAL F | OR UK | 31-15 | 632/20.4  | 141-286 | .493 | 15-39    | .385 | 40-63  | .635 | 63       | 124 | 187 | 6.0 | 79-1  | 34 | 54  | 21  | 27  | 337 | 10.9    |  |  |
| тоти    | AL    | 57-41 | 1227/21.5 | 269-523 | .514 | 15-40    | .375 | 85-122 | .697 | 129      | 233 | 362 | 6.4 | 142-1 | 70 | 112 | 50  | 67  | 638 | 11.2    |  |  |



# **BLAIR GREEN** #5 • GUARD • SR • 6-0

# HARLAN COUNTY, KY./HARLAN COUNTY HS

#### 2021-22 (SENIOR)

Sustained a ruptured Achilles in Kentucky's closed scrimmage vs. EKU this preseason and will miss the 2021-22 season.



**O** blair.green5



greenblair32

| EXTRA S        | ΓΑΤ  | 'S     |
|----------------|------|--------|
| 21             | L-22 | Career |
| 10+ Points     | 0    | 17     |
| 15+ Points     | 0    | 3      |
| 20+ Points     | 0    | 1      |
| Made 3+ 3FG    | 0    | 4      |
| 10+ Rebs       | 0    | -      |
| Double-dbls    | 0    | -      |
| 3+ Assists     | 0    | 7      |
| 2+ Steals      | 0    | 10     |
| Led UK in Pts  | 0    | 3      |
| Led UK in Rebs | 0    | 1      |
| Led UK in Asts | 0    | 4      |
| Led UK in Stls | 0    | 4      |
| Led UK in Blks | 0    | 10     |
|                |      |        |

|                 | CAREER HIGHS                          |
|-----------------|---------------------------------------|
| POINTS:         | 22 vs. Vanderbilt, 01/17/21           |
| FGM:            | 8 vs. Marshall, 12/09/20              |
| FGA:            | 13(2x) last vs. Marshall, 12/09/20    |
| FTM:            | 5 vs. Morehead, 11/21/19              |
| FTA:            | 8 vs. Morehead, 11/21/19              |
| 3FGM:           | 4 vs. Vanderbilt, 01/17/21            |
| 3FGA:           | 5(6x) last vs. Vanderbilt, 01/17/21   |
| O-REBOUNDS:     | 3(3x) last vs. Murray State, 11/25/20 |
| D-REBOUNDS:     | 5 at Missouri, 01/30/20               |
| TOTAL REBOUNDS: | 7 at Missouri, 01/30/20               |
| Assists:        | 5 ат Аlabama, 01/9/20                 |
| BLOCKS:         | 3 vs. Arkansas, 12/31/20              |
| STEALS:         | 3 (2x) last at Missouri, 01/30/20     |
| MINUTES:        | 39 vs. Vanderbilt, 01/17/21           |

| SEASON HIGHS    |      |
|-----------------|------|
| POINTS:         | N/A  |
| FGM:            | N/A  |
| FGA:            | N/A  |
| FTM:            | N/A  |
| FTA:            | N/A  |
| 3FGM:           | N/A  |
| 3FGA:           | N/A  |
| O-REBOUNDS:     | N/A  |
| D-REBOUNDS:     | N/A  |
| TOTAL REBOUNDS: | N/A  |
| Assists:        | N/A  |
| BLOCKS:         | N/A  |
| STEALS:         | N/A  |
| MINUTES:        | N/A_ |

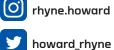
|         |      |       |           | Field G | oals | 3-Poir   | nt   | F-Thr  | ows  | Rebounds |     |     |     |       |    | Scoring |     |     |     |     |
|---------|------|-------|-----------|---------|------|----------|------|--------|------|----------|-----|-----|-----|-------|----|---------|-----|-----|-----|-----|
| SEASON  | TEAM | GP-GS | MIN/AVG   | FG-FGA  | FG%  | 3FG-3FGA | 3FG% | FT-FTA | FT%  | OFF      | DEF | TOT | AVG | PF-FO | Α  | то      | BLK | STL | PTS | AVG |
| 2018-19 | UK   | 33-0  | 581/17.6  | 72-169  | .426 | 16-44    | .364 | 15-17  | .882 | 14       | 52  | 66  | 2.0 | 48-1  | 13 | 41      | 8   | 20  | 175 | 5.3 |
| 2019-20 | UK   | 30-7  | 577/19.2  | 66-176  | .375 | 22-70    | .314 | 19-29  | .655 | 24       | 41  | 65  | 2.2 | 44-0  | 30 | 23      | 6   | 17  | 173 | 5.8 |
| 2020-21 | UK   | 27-18 | 553/20.5  | 63-143  | .441 | 21-63    | .333 | 15-18  | .833 | 9        | 34  | 43  | 1.6 | 23-0  | 27 | 24      | 7   | 9   | 162 | 6.0 |
| тот/    | AL   | 90-25 | 1711/19.0 | 201-488 | .412 | 59-177   | .333 | 49-64  | .766 | 47       | 127 | 174 | 1.9 | 115-1 | 70 | 88      | 21  | 46  | 510 | 5.7 |



# **RHYNE HOWARD** #10 · GUARD · SR · 6-2

## **CLEVELAND, TENN./BRADLEY CENTRAL HS**

- 2021-22 AP Preseason First-Team All-American
- 2021-22 SEC Preseason Player of the Year (league coaches and league media)
- 2021-22 All-SEC Preseason First Team (league coaches and league media)
- 2021-22 Preseason All-American (Lindy's, The Athletic)
- Cheryl Miller, Wooden Award, Wade Trophy, Naismith Trophy Preseason Watch Lists



#### 2021-22 (SENIOR)

Poised for a great final season for the Wildcats as coaches say she is in the best shape of her life and motivated more than previous seasons ... Tied for most assists and steals for Kentucky with seven assists and four steals in game vs. Presbyterian ... Earned 18th career double-double in game vs. North Alabama ... Surpassed Maci Morris for the 6th-most points scored all time for Kentucky women's basketball with 1,713 after game against Indiana ... Recorded first career triple-double in game against Winthrop with 20 points, 10 rebounds and 10 assists.

### EXTRA STATS ...

|               | 21-22 | Career |
|---------------|-------|--------|
| 10+ Points    | 4     | 76     |
| 15+ Points    | 4     | 63     |
| 20+ Points    | 3     | 47     |
| 25+ Points    | 0     | 26     |
| 30+ Points    | 0     | 7      |
| 35+ Points    | 0     | 2      |
| 40+ Points    | 0     | 1      |
| Made 3+ 3FG   | i 1   | 38     |
| 10+ Rebs      | 2     | 20     |
| Double-dbls   | 2     | 19     |
| 3+ Assists    | 2     | 40     |
| 2+ Steals     | 4     | 55     |
| Led UK in Pts | 2     | 56     |
| Led UK in Rel | os 3  | 49     |
| Led UK in Ast | s 2   | 32     |
| Led UK in Stl | 5 3   | 34     |
| Led UK in Blk | s 2   | 35     |

| (               | CAREER HIGHS                           |
|-----------------|--|
| POINTS:         | 43 AT ALABAMA, 01/9/20                 |
| FGM:            | 14 ат Аlabama, 01/9/20                 |
| FGA:            | 27 vs. Tennessee, 01/5/20              |
| FTM:            | 12 vs. South Carolina, 02/23/20        |
| FTA:            | 14(2x) last at Ole Miss, 02/04/21      |
| <u>3FGM:</u>    | 7(3x) last at Alabama, 01/9/20         |
| <u>3FGA:</u>    | 14 AT LSU, 01/19/20                    |
| O-REBOUNDS:     | 8(2x) last vs. Ole Miss, 02/28/21      |
| D-REBOUNDS:     | 8(5x) last vs. Ole Miss, 02/28/21      |
| TOTAL REBOUNDS: | 16 vs. Ole Miss, 02/28/21              |
| Assists:        | 10 vs. Winthrop, 11/21/21              |
| BLOCKS:         | 3(5x) last vs. North Alabama, 11/11/21 |
| STEALS:         | 7(2x) last vs. Tennessee, 02/11/21     |
| MINUTES:        | 40 vs. Mississippi State, 03/7/20      |

|                 | SEASON HIGHS                        |
|-----------------|-------------------------------------|
| POINTS:         | 23 vs. Indiana, 11/14/21            |
| FGM:            | 9 vs. Indiana, 11/14/21             |
| FGA:            | 18 vs. Indiana, 11/14/21            |
| FTM:            | 3 (2x) last vs. Indiana, 11/14/21   |
| FTA:            | 4(3x) last vs. Indiana, 11/14/21    |
| 3FGM:           | 4 vs. Winthrop, 11/21/21            |
| 3FGA:           | 8 vs. Winthrop, 11/21/21            |
| O-REBOUNDS:     | 4 vs. North Alabama, 11/11/21       |
| D-REBOUNDS:     | 6 (3x) last vs. Winthrop, 11/21/21  |
| TOTAL REBOUNDS: | 10 (2x) last vs. Winthrop, 11/21/21 |
| Assists:        | 10 vs. Winthrop, 11/21/21           |
| BLOCKS:         | 3 vs. North Alabama, 11/11/21       |
| STEALS:         | 5 vs. Winthrop, 11/21/21            |
| MINUTES:        | 39 vs. Indiana, 11/14/21            |

|         |      |       |           | Field Go | als  | 3-Poi    | nt   | F-Thro  | ws   | Rebounds |     |     |     |       | Scoring |     |     |     |      |      |
|---------|------|-------|-----------|----------|------|----------|------|---------|------|----------|-----|-----|-----|-------|---------|-----|-----|-----|------|------|
| SEASON  | TEAM | GP-GS | MIN/AVG   | FG-FGA   | FG%  | 3FG-3FGA | 3FG% | FT-FTA  | FT%  | OFF      | DEF | тот | AVG | PF-FO | Α       | то  | BLK | STL | PTS  | AVG  |
| 2018-19 | UK   | 32-32 | 990/30.9  | 190-426  | .446 | 74-191   | .387 | 71-105  | .676 | 81       | 131 | 212 | 6.6 | 86-2  | 75      | 78  | 22  | 68  | 525  | 16.4 |
| 2019-20 | UK   | 27-27 | 844/31.2  | 212-490  | .433 | 84-220   | .382 | 125-158 | .791 | 63       | 112 | 175 | 6.5 | 68-0  | 66      | 60  | 29  | 62  | 633  | 23.4 |
| 2020-21 | UK   | 24-24 | 835/34.8  | 173-390  | .444 | 56-150   | .373 | 95-122  | .779 | 59       | 115 | 174 | 7.3 | 63-0  | 91      | 51  | 19  | 61  | 497  | 20.7 |
| 2021-22 | UK   | 4-4   | 132/33.1  | 31-61    | .508 | 9-23     | .391 | 9-15    | .600 | 12       | 21  | 33  | 8.3 | 9-0   | 20      | 6   | 5   | 14  | 80   | 20.0 |
| тот     | AL   | 87-87 | 2801/32.2 | 606-1367 | .443 | 223-584  | .382 | 300-400 | .750 | 215      | 379 | 594 | 6.8 | 226-2 | 252     | 195 | 75  | 205 | 1735 | 19.9 |



# **TREASURE HUNT** #12 • GUARD • SOPH. • 6-2

# CHATTANOOGA, TENN./HAMILTON HEIGHTS CHRISTIAN ACADEMY

#### 2021-22 (SOPHOMORE)

Has spent time this offseason working with the posts as she could play more of a stretch-4 and provide UK with matchup problems with her ability to play inside and out ... Scored a career-high 18 points in game vs. Presbyterian along with a career-high in rebounds with nine.



mixxedkidd.\_\_



#### treasurehunt34

| EXTRA S        | TAT   | 'S     |
|----------------|-------|--------|
| 2              | 21-22 | Career |
| 10+ Points     | 2     | 4      |
| 15+ Points     | 1     | 1      |
| 20+ Points     | 0     | 0      |
| 25+ Points     | 0     | 0      |
| 30+ Points     | 0     | 0      |
| 35+ Points     | 0     | 0      |
| 40+ Points     | 0     | 0      |
| Made 3+ 3FG    | 0     | 0      |
| 10+ Rebs       | 0     | 0      |
| Double-dbls    | 0     | 0      |
| 3+ Assists     | 2     | 3      |
| 2+ Steals      | 0     | 0      |
| Led UK in Pts  | 0     | 0      |
| Led UK in Rebs | 5 1   | 1      |
| Led UK in Asts | 0     | 1      |
| Led UK in Stls | 0     | 1      |
| Led UK in Blks | 0     | 1      |

|                 | CAREER HIGHS                          |
|-----------------|---------------------------------------|
| POINTS:         | 18 vs. Presbyterian, 11/09/21         |
| FGM:            | 7 vs. Presbyterian, 11/09/21          |
| FGA:            | 12 vs. Winthrop, 11/21/21             |
| FTM:            | 4(2x) last vs. Presbyterian, 11/09/21 |
| FTA:            | 9 vs. Presbyterian, 11/09/21          |
| 3FGM:           | 2(3x) last vs. Georgia, 03/05/21      |
| 3FGA:           | 7 vs. Vanderbilt, 01/17/21            |
| O-REBOUNDS:     | 7 vs. North Alabama, 11/11/21         |
| D-REBOUNDS:     | 7 vs. Florida, 03/04/21               |
| TOTAL REBOUNDS: | 10 vs. North Alabama, 11/11/21        |
| Assists:        | 5 vs. Presbyterian, 11/09/21          |
| BLOCKS:         | 2 vs. Vanderbilt, 01/17/21            |
| STEALS:         | 2 vs. Florida, 03/04/21               |
| MINUTES:        | 35 vs. Vanderbilt, 01/17/21           |

| S               | EASON HIGHS                        |
|-----------------|------------------------------------|
| POINTS:         | 18 vs. PC, 11/09/21                |
| FGM:            | 7 vs. PC, 11/09/21                 |
| FGA:            | 12 vs. Winthrop, 11/21/21          |
| FTM:            | 4 vs. PC, 11/09/21                 |
| FTA:            | 9 vs. PC, 11/09/21                 |
| 3FGM:           | N/A                                |
| 3FGA:           | 2(3x) last vs. Winthrop, 11/21/21  |
| O-REBOUNDS:     | 7 vs. North Alabama, 11/11/21      |
| D-REBOUNDS:     | 6 (2x) last vs. Winthrop, 11/21/21 |
| TOTAL REBOUNDS: | 10 vs. North Alabama, 11/11/21     |
| Assists:        | 5 vs. PC, 11/09/21                 |
| BLOCKS:         | 1 vs. PC, 11/09/21                 |
| STEALS:         | 1 (3x) last vs. Winthrop, 11/21/21 |
| MINUTES:        | 32 vs. PC, 11/09/21                |

|         |      |       |          | Field G | ioals | 3-Poir   | nt   | F-Thr  | ows  |     | Rebo | unds | 5   |       |    |    |     |     | Sco | ring |
|---------|------|-------|----------|---------|-------|----------|------|--------|------|-----|------|------|-----|-------|----|----|-----|-----|-----|------|
| SEASON  | TEAM | GP-GS | MIN/AVG  | FG-FGA  | FG%   | 3FG-3FGA | 3FG% | FT-FTA | FT%  | OFF | DEF  | тот  | AVG | PF-FO | Α  | то | BLK | STL | PTS | AVG  |
| 2020-21 | UK   | 15-1  | 195/13.0 | 21-62   | .339  | 10-32    | .313 | 4-6    | .667 | 10  | 22   | 32   | 2.1 | 16-0  | 10 | 13 | 5   | 4   | 56  | 3.7  |
| 2021-22 | UK   | 4-3   | 113/28.3 | 14-37   | .378  | 0-8      | .000 | 7-22   | .318 | 15  | 17   | 32   | 8.0 | 5-0   | 11 | 9  | 1   | 3   | 35  | 8.8  |
| тот     | AL   | 19-4  | 308/16.2 | 35-99   | .354  | 10-40    | .250 | 11-28  | .393 | 25  | 39   | 64   | 3.4 | 21-0  | 21 | 22 | 6   | 7   | 91  | 4.8  |



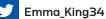
# **EMMA KING** #34 • GUARD • JR • 5-10 **STANFORD, KY./LINCOLN COUNTY HS**

### 2021-22 (JUNIOR)

Could be looked at more this year with the injury to Blair Green to provide instant offense from long range .. Earned her first two career blocks in game against North Alabama.



Emma\_King34



| EXTRA 5        | TAT    | 5      |
|----------------|--------|--------|
| 21             | L-22 ( | Career |
| 10+ Points     | 0      | 0      |
| 15+ Points     | 0      | 0      |
| 20+ Points     | 0      | 0      |
| 25+ Points     | 0      | 0      |
| 30+ Points     | 0      | 0      |
| 35+ Points     | 0      | 0      |
| 40+ Points     | 0      | 0      |
| Made 3+ 3FG    | 0      | 0      |
| 10+ Rebs       | 0      | 0      |
| Double-dbls    | 0      | 0      |
| 3+ Assists     | 1      | 2      |
| 2+ Steals      | 0      | 0      |
| Led UK in Pts  | 0      | 0      |
| Led UK in Rebs | 0      | 0      |
| Led UK in Asts | 0      | 1      |
| Led UK in Stls | 0      | 0      |
| Led UK in Blks | 0      | 0      |

|                 | CAREER HIGHS                           |
|-----------------|--|
| POINTS:         | 7 vs. Mount St. Mary's, 11/05/19       |
| FGM:            | 2(2x) last vs. North Alabama, 11/11/21 |
| FGA:            | 6 vs. Murray State, 11/25/20           |
| FTM:            | 2 vs. Idaho State, 03/21/21            |
| FTA:            | 2(3x) last vs. Idaho State, 03/21/21   |
| 3FGM:           | 2 vs. Mount St. Mary's, 11/05/19       |
| 3FGA:           | 5 vs. Mount St. Mary's, 11/05/19       |
| O-REBOUNDS:     | N/A                                    |
| D-REBOUNDS:     | 3 vs. Belmont, 11/29/20                |
| TOTAL REBOUNDS: | 3 vs. Belmont, 11/29/20                |
| Assists:        | 3(2x) last vs. North Alabama, 11/11/21 |
| BLOCKS:         | 2 vs. North Alabama, 11/11/21          |
| STEALS:         | 1(6x) last vs. Winthrop, 11/21/21      |
| MINUTES:        | 17 vs. Winthrop, 12/11/19              |

|                 | SEASON HIGHS                       |
|-----------------|------------------------------------|
| POINTS:         | 5 vs. North Alabama, 11/11/21      |
| FGM:            | 2 vs. North Alabama, 11/11/21      |
| FGA:            | 4 vs. PC, 11/09/21                 |
| FTM:            | N/A                                |
| FTA:            | N/A                                |
| 3FGM:           | 1 vs. North Alabama, 11/11/21      |
| 3FGA:           | 3 vs. North Alabama, 11/11/21      |
| O-REBOUNDS:     | N/A                                |
| D-REBOUNDS:     | 2 (2x) last vs. Winthrop, 11/21/21 |
| TOTAL REBOUNDS: | 2 (2x) last vs. Winthrop, 11/21/21 |
| Assists:        | 3 vs. North Alabama, 11/11/21      |
| BLOCKS:         | 2 vs. North Alabama, 11/11/21      |
| STEALS:         | 1 (2x) lat vs. Winthrop, 11/21/21  |
| MINUTES:        | 17 vs. North Alabama, 11/11/21     |

|         |      |       |         | Field G | ioals | 3-Poir   | nt   | F-Thr  | ows   |     | Rebo | unds | 5   |       |    |    |     |     | Sco | ring |
|---------|------|-------|---------|---------|-------|----------|------|--------|-------|-----|------|------|-----|-------|----|----|-----|-----|-----|------|
| SEASON  | TEAM | GP-GS | MIN/AVG | FG-FGA  | FG%   | 3FG-3FGA | 3FG% | FT-FTA | FT%   | OFF | DEF  | тот  | AVG | PF-FO | Α  | то | BLK | STL | PTS | AVG  |
| 2019-20 | UK   | 15-0  | 105/7.0 | 7-31    | .226  | 4-19     | .211 | 3-5    | .600  | 0   | 3    | 3    | 0.2 | 11-0  | 6  | 4  | 0   | 2   | 21  | 1.4  |
| 2020-21 | UK   | 5-2   | 44/8.8  | 0-12    | .000  | 0-4      | .000 | 2-2    | 1.000 | 0   | 5    | 5    | 1.0 | 5-0   | 5  | 4  | 0   | 2   | 2   | 0.4  |
| 2021-22 | UK   | 4-1   | 52/13.1 | 3-12    | .250  | 1-6      | .167 | 0-0    | .000  | 0   | 4    | 4    | 1.0 | 6-0   | 6  | 4  | 2   | 2   | 7   | 1.8  |
| тот     | AL   | 24-3  | 202/8.4 | 10-55   | .182  | 5-29     | .172 | 5-7    | .714  | 0   | 12   | 12   | 0.5 | 22-0  | 17 | 12 | 2   | 6   | 30  | 1.3  |



# **NYAH LEVERETTER** #21 • FORWARD • SOPH • 6-3

## **BLYTHEWOOD, S.C./WESTWOOD HS**

#### 2021-22 (SOPHOMORE)

Has added much-needed strength and should be a big factor for Kentucky off the bench in the post this season ... Was announced on Nov. 9 that she will miss an unspecified amount of time with a non-COVID related illness.



nyahh.levv



Led UK in Blks

| EXTRA S        | TAT  | 'S     |
|----------------|------|--------|
| 2              | 1-22 | Career |
| 10+ Points     | 0    | 0      |
| 15+ Points     | 0    | 0      |
| 20+ Points     | 0    | 0      |
| 25+ Points     | 0    | 0      |
| 30+ Points     | 0    | 0      |
| 35+ Points     | 0    | 0      |
| 40+ Points     | 0    | 0      |
| Made 3+ 3FG    | 0    | 0      |
| 10+ Rebs       | 0    | 0      |
| Double-dbls    | 0    | 0      |
| 3+ Assists     | 0    | 0      |
| 2+ Steals      | 0    | 0      |
| Led UK in Pts  | 0    | 0      |
| Led UK in Rebs | 0    | 2      |
| Led UK in Asts | 0    | 0      |
| Led UK in Stls | 0    | 0      |
|                |      |        |

|                 | CAREER HIGHS                     |
|-----------------|----------------------------------|
| POINTS:         | 7 vs. Wofford, 12/19/20          |
| FGM:            | 2(2x) last vs. Wofford, 12/19/20 |
| FGA:            | 8 vs. Wofford, 12/19/20          |
| FTM:            | 3 vs. Wofford, 12/19/20          |
| FTA:            | 5 vs. Wofford, 12/19/20          |
| 3FGM:           | N/A                              |
| 3FGA:           | N/A                              |
| O-REBOUNDS:     | 7 vs. Wofford, 12/19/20          |
| D-REBOUNDS:     | 4 vs. Marshall, 12/09/20         |
| TOTAL REBOUNDS: | 9 vs. Wofford, 12/19/20          |
| Assists:        | 1 vs. Vanderbilt, 01/17/21       |
| BLOCKS:         | 2 vs. Murray State, 11/25/20     |
| STEALS:         | N/A                              |
| MINUTES:        | 22 vs. Marshall, 12/09/20        |

1

0

| SEASON HIGHS    |      |
|-----------------|------|
| POINTS:         | N/A  |
| FGM:            | N/A  |
| FGA:            | N/A  |
| FTM:            | N/A  |
| FTA:            | N/A  |
| 3FGM:           | N/A  |
| 3FGA:           | N/A  |
| O-REBOUNDS:     | N/A  |
| D-REBOUNDS:     | N/A  |
| TOTAL REBOUNDS: | N/A  |
| Assists:        | N/A  |
| BLOCKS:         | N/A  |
| STEALS:         | N/A  |
| MINUTES:        | N/A_ |

|         |      |       |         | Field G | ioals | 3-Poir   | nt   | F-Thr  | ows  |     | Rebo | unds | 5   |       |   |    |     |     | Sco | ring |
|---------|------|-------|---------|---------|-------|----------|------|--------|------|-----|------|------|-----|-------|---|----|-----|-----|-----|------|
| SEASON  | TEAM | GP-GS | MIN/AVG | FG-FGA  | FG%   | 3FG-3FGA | 3FG% | FT-FTA | FT%  | OFF | DEF  | тот  | AVG | PF-FO | A | то | BLK | STL | PTS | AVG  |
| 2020-21 | UK   | 14-0  | 94/6.7  | 5-14    | .357  | 0-0      | .000 | 4-9    | .444 | 14  | 12   | 26   | 1.9 | 14-0  | 1 | 5  | 3   | 0   | 14  | 1.0  |
| TOT     | ۹L   | 14-0  | 94/6.7  | 5-14    | .357  | 0-0      | .000 | 4-9    | .444 | 14  | 12   | 26   | 1.9 | 14-0  | 1 | 5  | 3   | 0   | 14  | 1.0  |



# JAZMINE MASSENGILL #3 • GUARD • SR • 6-0

# CHATTANOOGA, TENN./HAMILTON HEIGHTS/TENNESSEE

#### 2021-22 (SENIOR)

Poised for a great season as the starting point guard and has taken the step she needed to take to be a team leader ... Tied for most assists (seven) and steals (four) in game vs. Presbyterian.



jaz.mass



jazmine\_mass

| EXTRA          | 5TAT  | 'S     |
|----------------|-------|--------|
|                | 21-22 | Career |
| 10+ Points     | 0     | 4      |
| 15+ Points     | 0     | 0      |
| 20+ Points     | 0     | 0      |
| 25+ Points     | 0     | 0      |
| 30+ Points     | 0     | 0      |
| 35+ Points     | 0     | 0      |
| 40+ Points     | 0     | 0      |
| Made 3+ 3FG    | 0     | 1      |
| 10+ Rebs       | 0     | 0      |
| Double-dbls    | 0     | 0      |
| 3+ Assists     | 2     | 16     |
| 2+ Steals      | 1     | 14     |
| Led UK in Pts  | 0     | 0      |
| Led UK in Reb  | os 0  | 0      |
| Led UK in Ast  | s 1   | 7      |
| Led UK in Stls | 1     | 1      |

Led UK in Blks

3

0

|                 | CAREER HIGHS                          | SEASON HIGHS                                 |
|-----------------|---------------------------------------|--|
| POINTS:         | 16 vs. Colorado State, 12/11/19       | POINTS: 8 vs. PC, 11/09/2                    |
| FGM:            | 7 vs. Colorado State, 12/11/19        | FGM: 3(3x) LAST VS. WINTHROP, 11/21/2        |
| FGA:            | 13 vs. Texas, 12/08/19                | FGA: 6 vs. PC, 11/09/2                       |
| FTM:            | 6 vs. LSU, 01/27/19                   | FTM: N                                       |
| FTA:            | 8 vs. Stetson, 11/19/19               | FTA: N                                       |
| 3FGM:           | 3 vs. Tennessee, 02/11/21             | 3FGM: 2 vs. PC, 11/09/2                      |
| 3FGA:           | 6 AT UCONN, 01/23/20                  | 3FGA: 3 vs. PC, 11/09/2                      |
| O-REBOUNDS:     | 4 vs. Presbyterian, 11/11/18          | O-REBOUNDS: 4 VS. NORTH ALABAMA, 11/11/2     |
| D-REBOUNDS:     | 12 AT NOTRE DAME, 11/11/19            | D-REBOUNDS: 4 vs. WINTHROP, 11/21/2          |
| TOTAL REBOUNDS: | 13 AT NOTRE DAME, 11/11/19            | TOTAL REBOUNDS: 7 VS. NORTH ALABAMA, 11/11/2 |
| Assists:        | 12 vs. Missouri, 01/2/20              | Assists: 7 vs. PC, 11/09/2                   |
| BLOCKS:         | 5 vs. ETSU, 12/21/18                  | BLOCKS: 2 VS. NORTH ALABAMA, 11/11/2         |
| STEALS:         | 4(2x) last vs. Presbyterian, 11/09/21 | STEALS: 4 vs. PC, 11/09/2                    |
| MINUTES:        | 38 vs. Mississippi State, 02/6/21     | MINUTES: 33 VS. INDIANA, 11/14/2             |
|                 | Field Goals 3-Point                   | F-Throws Rebounds Scorin                     |

|         |       |       |           | Field G | oals | 3-Poir   | nt   | F-Thr  | ows  |     | Rebo | unds |     |       |     |     |     |     | Sco | ring |
|---------|-------|-------|-----------|---------|------|----------|------|--------|------|-----|------|------|-----|-------|-----|-----|-----|-----|-----|------|
| SEASON  | TEAM  | GP-GS | MIN/AVG   | FG-FGA  | FG%  | 3FG-3FGA | 3FG% | FT-FTA | FT%  | OFF | DEF  | тот  | AVG | PF-FO | Α   | то  | BLK | STL | PTS | AVG  |
| 2018-19 | UT    | 32-1  | 570/17.8  | 44-132  | .333 | 4-26     | .154 | 16-30  | .533 | 44  | 65   | 109  | 3.4 | 26-0  | 42  | 30  | 14  | 27  | 108 | 3.4  |
| 2019-20 | UT    | 31-30 | 877/28.3  | 77-193  | .399 | 15-53    | .283 | 34-45  | .756 | 26  | 119  | 145  | 4.7 | 32-0  | 128 | 49  | 23  | 27  | 203 | 6.5  |
| 2020-21 | UK    | 19-8  | 458/24.1  | 38-101  | .376 | 13-35    | .371 | 8-13   | .615 | 12  | 38   | 50   | 2.6 | 29-0  | 62  | 27  | 10  | 17  | 97  | 5.1  |
| 2021-22 | UK    | 4-4   | 119/29.9  | 11-20   | .550 | 4-6      | .667 | 0-0    | .000 | 6   | 9    | 15   | 3.8 | 7-0   | 16  | 2   | 2   | 5   | 26  | 6.5  |
| TOTAL F | OR UK | 23-12 | 577/25.1  | 49-121  | .405 | 17-41    | .415 | 8-13   | .615 | 18  | 47   | 65   | 2.8 | 36-0  | 78  | 29  | 12  | 22  | 123 | 5.3  |
| тот     | AL    | 86-43 | 2023/23.5 | 170-446 | .381 | 36-120   | .300 | 58-88  | .659 | 88  | 231  | 319  | 3.7 | 94-0  | 248 | 108 | 49  | 76  | 434 | 5.0  |



# **OLIVIA OWENS** #00 • CENTER • R5-JR • 6-4

# ALBANY, N.Y./NISKAYUNA HS/MARYLAND

### 2021-22 (REDSHIRT JUNIOR)

Will be a big factor for Kentucky in the post this season and has taken big steps both offensively and defensively in the post ... Got single-game career high in assists with two in game against North Alabama.



liv35\_oo

| EXTRA S        | <b>FATS</b> |       |
|----------------|-------------|-------|
| 21             | -22 C       | areer |
| 10+ Points     | 0           | 2     |
| 15+ Points     | 0           | 0     |
| 20+ Points     | 0           | 0     |
| 25+ Points     | 0           | 0     |
| 30+ Points     | 0           | 0     |
| 35+ Points     | 0           | 0     |
| 40+ Points     | 0           | 0     |
| Made 3+ 3FG    | 0           | 0     |
| 10+ Rebs       | 0           | 0     |
| Double-dbls    | 0           | 0     |
| 3+ Assists     | 0           | 0     |
| 2+ Steals      | 0           | 0     |
| Led UK in Pts  | 0           | 0     |
| Led UK in Rebs | 0           | 3     |
| Led UK in Asts | 0           | 0     |
| Led UK in Stls | 0           | 0     |
| Led UK in Blks | 2           | 4     |

|                 | CAREER HIGHS                              | SEA             | 50N HIGHS                      |
|-----------------|---|-----------------|--------------------------------|
| POINTS:         | 10(2x) last vs. Wofford, 12/19/20         | POINTS:         | 7 vs. North Alabama, 11/1      |
| FGM:            | 4(3x) last vs. Arkansas, 12/31/20         | FGM:            | 3 (2x) last vs. Winthrop, 11/2 |
| FGA:            | 7(3x) last at Tennessee, 01/24/21         | FGA:            | 6 (2x) last vs. Winthrop, 11/2 |
| FTM:            | 4 vs. Idaho State, 03/21/21               | FTM:            | 1 vs. North Alabama, 11/1      |
| FTA:            | 5 vs. Idaho State, 03/21/21               | FTA:            | 2 vs. North Alabama, 11/1      |
| 3FGM:           | N/A                                       | <u>3FGM:</u>    |                                |
| 3FGA:           | 1(2x) last vs. South Carolina, 01/10/21   | <u>3FGA:</u>    |                                |
| O-REBOUNDS:     | 4 (2x) last vs. Winthrop, 11/21/21        | O-REBOUNDS:     | 4 vs. Winthrop, 11/2           |
| D-REBOUNDS:     | 8 vs. Murray State, 11/25/20              | D-REBOUNDS:     | 2 vs. North Alabama, 11/1      |
| TOTAL REBOUNDS: | 9(2x) last vs. Wofford, 12/19/20          | TOTAL REBOUNDS: | 5 vs. North Alabama, 11/1      |
| Assists:        | 2 vs. North Alabama, 11/11/21             | Assists:        | 2 vs. North Alabama, 11/1      |
| BLOCKS:         | 2 (2x) vs. Winthrop, 11/21/21             | BLOCKS:         | 2 vs. Winthrop, 11/2           |
| STEALS:         | 1(5x) last vs. Idaho State, 03/21/21      | STEALS:         | 1 vs. PC, 11/0                 |
| MINUTES:        | 21(2x) last at Mississippi State, 01/3/21 | MINUTES:        | 21 vs. Winthrop, 11/2          |

|          |       |       |          | Field G | ioals | 3-Poi    | nt   | F-Thr  | ows  |     | Rebo | ounds | 5   |       |   |    |     |     | Sco | ring |
|----------|-------|-------|----------|---------|-------|----------|------|--------|------|-----|------|-------|-----|-------|---|----|-----|-----|-----|------|
| SEASON   | TEAM  | GP-GS | MIN/AVG  | FG-FGA  | FG%   | 3FG-3FGA | 3FG% | FT-FTA | FT%  | OFF | DEF  | тот   | AVG | PF-FO | Α | то | BLK | STL | PTS | AVG  |
| 2018-19  | MD    | 16-0  | 67/4.2   | 11-20   | .550  | 0-0      | .000 | 2-5    | .400 | 8   | 12   | 20    | 1.3 | 24-1  | 1 | 8  | 2   | 2   | 24  | 1.5  |
| 2020-21  | UK    | 25-5  | 307/12.3 | 45-94   | .479  | 0-3      | .000 | 19-31  | .613 | 19  | 50   | 69    | 2.8 | 48-1  | 5 | 36 | 4   | 3   | 109 | 4.4  |
| 2021-22  | UK    | 4-1   | 59/14.8  | 9-19    | .474  | 0-0      | .000 | 1-2    | .500 | 8   | 3    | 11    | 2.8 | 13-0  | 2 | 5  | 3   | 1   | 19  | 4.8  |
| TOTAL FO | OR UK | 29-6  | 367/12.6 | 54-113  | .478  | 0-3      | .000 | 20-33  | .606 | 27  | 53   | 80    | 2.8 | 61-1  | 7 | 41 | 7   | 4   | 128 | 4.4  |
| тоти     | ۹L    | 45-6  | 434/9.6  | 65-133  | .489  | 0-3      | .000 | 22-38  | .579 | 35  | 65   | 100   | 2.2 | 85-2  | 8 | 49 | 9   | 6   | 152 | 3.4  |



# **JADA WALKER** #11 • GUARD • FR • 5-7

# **RICHMOND, VA./HENRICO HIGH SCHOOL**

#### 2021-22 (FRESHMAN)

Has impressed since arriving on campus and should have a huge impact on the team this season ... Scored first ever 10+ point game in second career game vs. North Alabama ... Scored first 15+ point game in third career game against Indiana.



jadawallker



# 

| EXIRAS         | DIAI  | S      |
|----------------|-------|--------|
|                | 21-22 | Career |
| 10+ Points     | 3     | 3      |
| 15+ Points     | 1     | 1      |
| 20+ Points     | 0     | 0      |
| 25+ Points     | 0     | 0      |
| 30+ Points     | 0     | 0      |
| 35+ Points     | 0     | 0      |
| 40+ Points     | 0     | 0      |
| Made 3+ 3FG    | 0     | 0      |
| 10+ Rebs       | 0     | 0      |
| Double-dbls    | 0     | 0      |
| 3+ Assists     | 2     | 2      |
| 2+ Steals      | 2     | 2      |
| Led UK in Pts  | 0     | 0      |
| Led UK in Reb  | s 0   | 0      |
| Led UK in Asts | 5 1   | 1      |
| Led UK in Stls | 1     | 1      |
| Led UK in Blks | 1     | 1      |

|                 | CAREER HIGHS                       |
|-----------------|------------------------------------|
| POINTS:         | 16 vs. Indiana, 11/14/21           |
| FGM:            | 7 vs. Indiana, 11/14/21            |
| FGA:            | 13 vs. Indiana, 11/14/21           |
| FTM:            | 3 vs. North Alabama, 11/11/21      |
| FTA:            | 3 (2x) last vs. Indiana, 11/14/21  |
| <u>3FGM:</u>    | 2 vs. Winthrop, 11/21/21           |
| 3FGA:           | 4 vs. Winthrop, 11/21/21           |
| O-REBOUNDS:     | 1 (2x) last vs. Indiana, 11/14/21  |
| D-REBOUNDS:     | 3 vs. North Alabama, 11/11/21      |
| TOTAL REBOUNDS: | 3 (2x) last vs. Winthrop, 11/21/21 |
| Assists:        | 5 vs. North Alabama, 11/11/21      |
| BLOCKS:         | 1 vs. Indiana, 11/14/21            |
| STEALS:         | 3 vs. Winthrop, 11/21/21           |
| MINUTES:        | 26 vs. Indiana, 11/14/21           |

|                 | SEASON HIGHS                       |
|-----------------|------------------------------------|
| POINTS:         | 16 vs. Indiana, 11/14/21           |
| FGM:            | 7 vs. Indiana, 11/14/21            |
| FGA:            | 13 vs. Indiana, 11/14/21           |
| FTM:            | 3 vs. North Alabama, 11/11/21      |
| FTA:            | 3 (2x) last vs. Indiana, 11/14/21  |
| 3FGM:           | 2 vs. Winthrop, 11/21/21           |
| 3FGA:           | 4 vs. Winthrop, 11/21/21           |
| O-REBOUNDS:     | 1 (2x) last vs. Indiana, 11/14/21  |
| D-REBOUNDS:     | 3 vs. North Alabama, 11/11/21      |
| TOTAL REBOUNDS: | 3 (2x) last vs. Winthrop, 11/21/21 |
| Assists:        | 5 vs. North Alabama, 11/11/21      |
| BLOCKS:         | 1 vs. Indiana, 11/14/21            |
| STEALS:         | 3 vs. Winthrop, 11/21/21           |
| Minutes:        | 26 vs. Indiana, 11/14/21           |

|         |      |       |         | Field G | oals | 3-Poi    | nt   | F-Thr  | ows  | Reb    | ounds | 5   |       |    |      |     |     | Sco | oring |
|---------|------|-------|---------|---------|------|----------|------|--------|------|--------|-------|-----|-------|----|------|-----|-----|-----|-------|
| SEASON  | TEAM | GP-GS | MIN/AVG | FG-FGA  | FG%  | 3FG-3FGA | 3FG% | FT-FTA | FT%  | OFF DE | тот   | AVG | PF-FO | Α  | TO I | BLK | STL | PTS | AVG   |
| 2021-22 | UK   | 4-0   | 94/23.5 | 17-38   | .447 | 2-8      | .250 | 7-10   | .700 | 4 5    | 9     | 2.3 | 9-0   | 11 | 5    | 1   | 6   | 43  | 10.8  |
| тот     | AL   | 4-0   | 94/23.5 | 17-38   | .447 | 2-8      | .250 | 7-10   | .700 | 4 5    | 9     | 2.3 | 9-0   | 11 | 5    | 1   | 6   | 43  | 10.8  |



# **KRISTEN CRENSHAW-GILL** #4 • GUARD • FR • 5-9

# YOUNGSTOWN, OHIO/ VALLEY CHRISTIAN HS

#### 2021-22 (FRESHMAN)

Walked onto the team in October after open try-outs.



**O** KristenCGill



| KristenCGill |  |
|--------------|--|
|              |  |

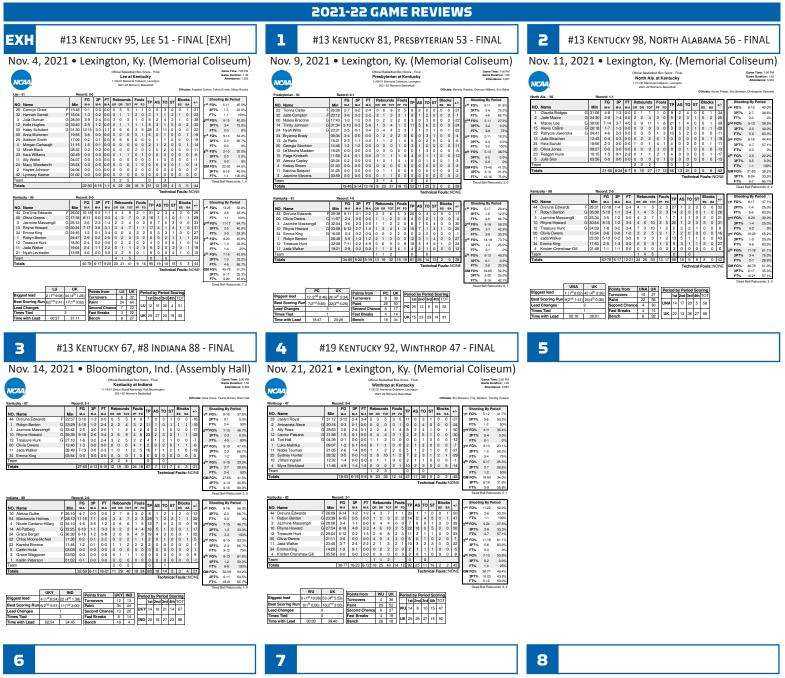
| EXTRA         | STAT  | 'S     |
|---------------|-------|--------|
|               | 21-22 | Career |
| 10+ Points    | 0     | 0      |
| 15+ Points    | 0     | 0      |
| 20+ Points    | 0     | 0      |
| 25+ Points    | 0     | 0      |
| 30+ Points    | 0     | 0      |
| 35+ Points    | 0     | 0      |
| 40+ Points    | 0     | 0      |
| Made 3+ 3FG   | 6 0   | 0      |
| 10+ Rebs      | 0     | 0      |
| Double-dbls   | 0     | 0      |
| 3+ Assists    | 0     | 0      |
| 2+ Steals     | 0     | 0      |
| Led UK in Pts | 0     | 0      |
| Led UK in Re  | bs 0  | 0      |
| Led UK in Ast | ts O  | 0      |
| Led UK in Stl | s 0   | 0      |
| Led UK in Blk | s 0   | 0      |

| (               | AREER HIGHS                   |
|-----------------|-------------------------------|
| POINTS:         | 3 vs. North Alabama, 11/11/21 |
| FGM:            | 1 vs. North Alabama, 11/11/21 |
| FGA:            | 1 vs. North Alabama, 11/11/21 |
| FTM:            | N/A                           |
| FTA:            | N/A                           |
| 3FGM:           | 1 vs. North Alabama, 11/11/21 |
| 3FGA:           | 1 vs. North Alabama, 11/11/21 |
| O-REBOUNDS:     | N/A                           |
| D-REBOUNDS:     | N/A                           |
| TOTAL REBOUNDS: | N/A                           |
| Assists:        | N/A                           |
| BLOCKS:         | N/A                           |
| STEALS:         | N/A                           |
| MINUTES:        | 5 vs. WINTHROP, 11/21/21      |

| SI              | ASON HIGHS                    |
|-----------------|-------------------------------|
| POINTS:         | 3 vs. North Alabama, 11/11/21 |
| FGM:            | 1 vs. North Alabama, 11/11/21 |
| FGA:            | 1 vs. North Alabama, 11/11/21 |
| FTM:            | N/A                           |
| FTA:            | N/A                           |
| 3FGM:           | 1 vs. North Alabama, 11/11/21 |
| 3FGA:           | 1 vs. North Alabama, 11/11/21 |
| O-REBOUNDS:     | N/A                           |
| D-REBOUNDS:     | N/A                           |
| TOTAL REBOUNDS: | N/A                           |
| Assists:        | N/A                           |
| BLOCKS:         | N/A                           |
| STEALS:         | N/A                           |
| Minutes:        | 5 vs. WINTHROP, 11/21/21      |

|         | SEASON TEAM GP-GS MIN/AV |       |         |        | Goals | 3-Point  |       | F-Throws |      | F   | Rebo | unds    |       | Scoring |       |     |       |     |
|---------|--------------------------|-------|---------|--------|-------|----------|-------|----------|------|-----|------|---------|-------|---------|-------|-----|-------|-----|
| SEASON  | TEAM                     | GP-GS | MIN/AVG | FG-FGA | FG%   | 3FG-3FGA | 3FG%  | FT-FTA   | FT%  | OFF | DEF  | ΤΟΤ Ανά | PF-FO | A TO    | ) BLK | STL | PTS A | VG  |
| 2021-22 | UK                       | 2-0   | 8/3.8   | 1-1    | 1.000 | 1-1      | 1.000 | 0-0      | .000 | 0   | 0    | 0.0     | 0-0   | 0 1     | 0     | 0   | 3     | 1.5 |
| тот     | AL                       | 2-0   | 8/3.8   | 1-1    | 1.000 | 1-1      | 1.000 | 0-0      | .000 | 0   | 0    | 0 0.0   | 0-0   | 0 1     | 0     | 0   | 3 1   | 1.5 |

# KENTUCKY WOMEN'S BASKETBALL





### 2021-22 Kentucky Women's Basketball Combined Team Statistics All games

| Game Records   |         |      |      |         | Score by Periods |     |     |     |     |    |     |
|----------------|---------|------|------|---------|------------------|-----|-----|-----|-----|----|-----|
| Record         | Overall | Home | Away | Neutral | Team             | 1st | 2nd | 3rd | 4th | ОТ | тот |
| ALL GAMES      | 3-1     | 3-0  | 0-1  | 0-0     |                  | 70  | -   |     | 70  | 0  | -   |
| CONFERENCE     | 0-0     | 0-0  | 0-0  | 0-0     | Kentucky         | /6  | 79  | -   | 70  | 0  | 338 |
| NON-CONFERENCE | 3-1     | 3-0  | 0-1  | 0-0     | Opponents        | 73  | 55  | 63  | 53  | 0  | 244 |

#### Team Box Score

| No  | Player                 |       |        |      |         |       | Total    |       |        | 3-Poi | nt  | F-Th | row | Rebounds |    |    |    |    |     |     |     |      |  |  |  |
|-----|------------------------|-------|--------|------|---------|-------|----------|-------|--------|-------|-----|------|-----|----------|----|----|----|----|-----|-----|-----|------|--|--|--|
| NO. | riayei                 | GP-GS | MIN    | AVG  | FG-FGA  | FG%   | 3FG-3FGA | 3FG%  | FT-FTA | FT%   | OFF | DEF  | тот | AVG      | PF | DQ | Α  | то | BLK | STL | PTS | AVG  |  |  |  |
| 10  | HOWARD, Rhyne          | 4-4   | 132:26 | 33.1 | 31-61   | .508  | 9-23     | .391  | 9-15   | .600  | 12  | 21   | 33  | 8.3      | 9  | 0  | 20 | 6  | 5   | 14  | 80  | 20.0 |  |  |  |
| 44  | EDWARDS, Dre'una       | 4-4   | 100:55 | 25.2 | 33-53   | .623  | 3-10     | .300  | 5-8    | .625  | 11  | 12   | 23  | 5.8      | 10 | 0  | 2  | 9  | 0   | 3   | 74  | 18.5 |  |  |  |
| 1   | BENTON, Robyn          | 4-3   | 121:04 | 30.3 | 20-44   | .455  | 5-11     | .455  | 6-10   | .600  | 6   | 9    | 15  | 3.8      | 7  | 0  | 8  | 5  | 2   | 10  | 51  | 12.8 |  |  |  |
| 11  | WALKER, Jada           | 4-0   | 93:54  | 23.5 | 17-38   | .447  | 2-8      | .250  | 7-10   | .700  | 4   | 5    | 9   | 2.3      | 9  | 0  | 11 | 5  | 1   | 6   | 43  | 10.8 |  |  |  |
| 12  | HUNT, Treasure         | 4-3   | 113:01 | 28.3 | 14-37   | .378  | 0-8      | .000  | 7-22   | .318  | 15  | 17   | 32  | 8.0      | 5  | 0  | 11 | 9  | 1   | 3   | 35  | 8.8  |  |  |  |
| 3   | MASSENGILL, Jazmine    | 4-4   | 119:28 | 29.9 | 11-20   | .550  | 4-6      | .667  | 0-0    | .000  | 6   | 9    | 15  | 3.8      | 7  | 0  | 16 | 2  | 2   | 5   | 26  | 6.5  |  |  |  |
| 00  | OWENS, Olivia          | 4-1   | 59:22  | 14.8 | 9-19    | .474  | 0-0      | .000  | 1-2    | .500  | 8   | 3    | 11  | 2.8      | 13 | 0  | 2  | 5  | 3   | 1   | 19  | 4.8  |  |  |  |
| 34  | KING, Emma             | 4-1   | 52:12  | 13.1 | 3-12    | .250  | 1-6      | .167  | 0-0    | .000  | 0   | 4    | 4   | 1.0      | 6  | 0  | 6  | 4  | 2   | 2   | 7   | 1.8  |  |  |  |
| 4   | CRENSHAW-GILL, Kristen | 2-0   | 07:38  | 3.8  | 1-1     | 1.000 | 1-1      | 1.000 | 0-0    | .000  | 0   | 0    | 0   | 0.0      | 0  | 0  | 0  | 1  | 0   | 0   | 3   | 1.5  |  |  |  |
| Tea | im                     |       |        |      |         |       |          |       |        |       | 5   | 8    | 13  |          |    |    |    |    |     |     |     |      |  |  |  |
| Tot | al                     | 4     | 800    |      | 139-285 | .488  | 25-73    | .342  | 35-67  | .522  | 67  | 88   | 155 | 38.8     | 66 | 0  | 76 | 46 | 16  | 44  | 338 | 84.5 |  |  |  |
| Op  | ponents                | 4     | 800    |      | 90-213  | .423  | 23-68    | .338  | 41-53  | .774  | 37  | 93   | 130 | 32.5     | 66 | 0  | 53 | 88 | 5   | 17  | 244 | 61.0 |  |  |  |

#### **Team Statistics**

|                        | UK      | OPP    |
|------------------------|---------|--------|
| Scoring                | 338     | 244    |
| Points per game        | 84.5    | 61.0   |
| Scoring margin         | +23.5   | -      |
| Field goals-att        | 139-285 | 90-213 |
| Field goal pct         | .488    | .423   |
| 3 point fg-att         | 25-73   | 23-68  |
| 3-point FG pct         | .342    | .338   |
| 3-pt FG made per game  | 6.3     | 5.8    |
| Free throws-att        | 35-67   | 41-53  |
| Free throw pct         | .522    | .774   |
| F-Throws made per game | 8.8     | 10.3   |
| Rebounds               | 155     | 130    |
| Rebounds per game      | 38.8    | 32.5   |
| Rebounding margin      | +6.3    | -      |
| Assists                | 76      | 53     |
| Assists per game       | 19.0    | 13.3   |
| Turnovers              | 46      | 88     |
| Turnovers per game     | 11.5    | 22.0   |
| Turnover margin        | +10.5   | -      |
| Assist/turnover ratio  | 1.7     | 0.6    |
| Steals                 | 44      | 17     |
| Steals per game        | 11.0    | 4.3    |
| Blocks                 | 16      | 5      |
| Blocks per game        | 4.0     | 1.3    |
| Winning streak         | 1       | -      |
| Home win streak        | 3       | -      |
| Attendance             | 10352   | 5394   |
| Home games-Avg/Game    | 3-3451  | 1-5394 |
| Neutral site-Avg/Game  | -       | 0-0    |

#### **Team Results**

| Date       | Opponent     |   | Score | Att. |
|------------|--------------|---|-------|------|
| 11/09/2021 | Presbyterian | W | 81-53 | 3321 |
| 11/11/2021 | North Ala.   | w | 98-56 | 3444 |
| 11/14/2021 | at Indiana   | L | 67-88 | 5394 |
| 11/21/2021 | Winthrop     | W | 92-47 | 3587 |





## 2021-22 Kentucky Women's Basketball Team Game-by-Game All games

|              |            |         | Tota    | I    | 3-Pointers |      | Free throws |      |     |     |     |      |    |    |    |     |     |     |      |
|--------------|------------|---------|---------|------|------------|------|-------------|------|-----|-----|-----|------|----|----|----|-----|-----|-----|------|
| Opponent     | Date       | Score   | FG-FGA  | РСТ  | 3FG-3FGA   | РСТ  | FT-FTA      | РСТ  | OFF | DEF | тот | AVG  | PF | Α  | то | BLK | STL | PTS | AVG  |
| Presbyterian | 11/09/2021 | 81-53 W | 34-65   | .523 | 5-20       | .250 | 8-19        | .421 | 13  | 19  | 32  | 32.0 | 15 | 26 | 14 | 2   | 13  | 81  | 81.0 |
| North Ala.   | 11/11/2021 | 98-56 W | 40-78   | .513 | 6-17       | .353 | 12-21       | .571 | 24  | 26  | 50  | 41.0 | 13 | 18 | 9  | 8   | 8   | 98  | 89.5 |
| at Indiana   | 11/14/2021 | 67-88 L | 27-65   | .415 | 4-13       | .308 | 9-15        | .600 | 12  | 18  | 30  | 37.3 | 24 | 7  | 12 | 4   | 7   | 67  | 82.0 |
| Winthrop     | 11/21/2021 | 92-47 W | 38-77   | .494 | 10-23      | .435 | 6-12        | .500 | 18  | 25  | 43  | 38.8 | 14 | 25 | 11 | 2   | 16  | 92  | 84.5 |
| Total        |            | 338     | 139-285 | .488 | 25-73      | .342 | 35-67       | .522 | 67  | 88  | 155 | 38.8 | 66 | 76 | 46 | 16  | 44  | 338 | 84.5 |
| Opponents    |            | 244     | 90-213  | .423 | 23-68      | .338 | 41-53       | .774 | 37  | 93  | 130 | 32.5 | 66 | 53 | 88 | 5   | 17  | 244 | 61.0 |

## Kentucky Averages

| Games<br>Played | Points/<br>game | FG Pct | 3FG<br>Pct | FT Pct | Rebounds/<br>game | Assists/<br>game | Turnovers/<br>game | Assist/Turnover<br>ratio | Steals/<br>game | Blocks/<br>game |
|-----------------|-----------------|--------|------------|--------|-------------------|------------------|--------------------|--------------------------|-----------------|-----------------|
| 4               | 84.5            | 48.8   | 34.2       | 52.2   | 38.8              | 19.0             | 11.5               | 1.7                      | 11.0            | 4.0             |





## 2021-22 Kentucky Women's Basketball Opponents Game-by-Game All games

|              |            |       | Tota | ıl      | 3-Pointers |          | Free throws |        | Rebounds |     |     |     |      |    |    |    |     |     |     |      |
|--------------|------------|-------|------|---------|------------|----------|-------------|--------|----------|-----|-----|-----|------|----|----|----|-----|-----|-----|------|
| Opponent     | Date       | Score |      | FG-FGA  | РСТ        | 3FG-3FGA | РСТ         | FT-FTA | РСТ      | OFF | DEF | тот | AVG  | PF | Α  | то | BLK | STL | PTS | AVG  |
| Presbyterian | 11/09/2021 | 81-53 | W    | 19-46   | .413       | 3-14     | .214        | 12-16  | .750     | 8   | 23  | 31  | 31.0 | 19 | 11 | 25 | 0   | 5   | 53  | 53.0 |
| North Ala.   | 11/11/2021 | 98-56 | W    | 21-55   | .382       | 8-24     | .333        | 6-7    | .857     | 9   | 18  | 27  | 29.0 | 17 | 13 | 21 | 0   | 2   | 56  | 54.5 |
| at Indiana   | 11/14/2021 | 67-88 | L    | 32-59   | .542       | 6-11     | .545        | 18-21  | .857     | 11  | 29  | 40  | 32.7 | 18 | 18 | 14 | 3   | 5   | 88  | 65.7 |
| Winthrop     | 11/21/2021 | 92-47 | W    | 18-53   | .340       | 6-19     | .316        | 5-9    | .556     | 9   | 23  | 32  | 32.5 | 12 | 11 | 28 | 2   | 5   | 47  | 61.0 |
| Total        |            | 244   |      | 90-213  | .423       | 23-68    | .338        | 41-53  | .774     | 37  | 93  | 130 | 32.5 | 66 | 53 | 88 | 5   | 17  | 244 | 61.0 |
| Kentucky     |            | 338   |      | 139-285 | .488       | 25-73    | .342        | 35-67  | .522     | 67  | 88  | 155 | 38.8 | 66 | 76 | 46 | 16  | 44  | 338 | 84.5 |

## **Opponents Averages**

| Games<br>Played | Points/<br>game | FG Pct | 3FG<br>Pct | FT Pct | Rebounds/<br>game | Assists/<br>game | Turnovers/<br>game | Assist/Turnover<br>ratio | Steals/<br>game | Blocks/<br>game |
|-----------------|-----------------|--------|------------|--------|-------------------|------------------|--------------------|--------------------------|-----------------|-----------------|
| 4               | 61.0            | 42.3   | 33.8       | 77.4   | 32.5              | 13.3             | 22.0               | 0.6                      | 4.3             | 1.3             |

