

KENTUCKY





MISSOURI (6-6, 0-0) at #18/17 KENTUCKY (9-2, 0-0)

Wednesday, Dec. 29 • 7 p.m. ET • Rupp Arena at Central Bank Center (20,500) • Lexington, Ky. #TGT #BuiltDifferent #LaFamilia • @KentuckyMBB 🕥 🚹 🎯

THE MATCHUP



John Calipari	Cuonzo Martin
Overall Record: 793-235*	Overall Record: 258-183
Record at UK: 348-95	Record at Mizzou: 72-62
Overall Seasons: 30th	Overall Seasons: 14th
at Kentucky: 13th	at Missouri: 5th

*on-court record

BY THE NUMBERS

2 226	Αl
E,330	m

ll-time victories, the ost in the NCAA

49

SEC regular-season titles in program history

28

Tshiebwe's Rupp Arena record rebounds vs. WKU

UK's rebounding margin, the nation's best mark

TALE OF THE TAPE

UK	STAT	MIZ
83.3	Points Per Game	67.5
62.0	Opp. Pts. Per Game	69.7
44.5	Rebounds PG	37.2
+17.1	Rebound Margin	+4.3
17.6	Assists PG	11.0
5.3	Blocks PG	4.0
6.6	Steals PG	7.4
.495	FG Pct.	.411
.391	Opp. FG Pct.	.454
.333	3-Pt. FG Pct.	.247
.272	Opp. 3-Pt. FG Pct.	.388
.737	FT Pct.	.714

A UK WIN WOULD ...

- Move Kentucky to 9-0 at Rupp Arena this season
- Be the Wildcats' 10th straight at home dating back to last season
- Improve UK's record to 69-19 all-time in SEC openers
- Be Kentucky's 11th in 13 SEC openers under Calipari and 12th in 13 SEC home openers
- Move UK to 285-56 vs. AP unranked competition under Calipari
- Mark the Wildcats' 10th in the last 11 games

LAST GAME'S STARTERS



SAHVIR WHEELER

5-9 • 180 • GUARD • JUNIOR HOUSTON | UNIVERSITY OF GEORGIA

Second in the country with 7.7 assists per game | Recorded 26 points, eight assists, four steals vs. UNC | Career-high 14 assists vs. North Florida | Dec. 20 SEC Player of the Week | Bob Cousy Award preseason watch list



TYTY WASHINGTON JR.

6-3 • 197 • GUARD • FRESHMAN PHOENIX | AZ COMPASS PREP

Two-time SEC Freshman of the Week | Averaging 13.9 points and 3.6 assists per game | Three 20-point outings | Scored in double figures in eight games | 20 assists over the last three games | Shooting 49.2% from the field



KELLAN GRADY

6-5 • 205 • GUARD • GRADUATE **BOSTON | DAVIDSON COLLEGE**

Team-best 29 3s on 47.5% 3-point shooting | Made 16 of 30 treys over the last four | Averaging 11.2 points per game | Jerry West Award preseason watch list Second-most returning points in college basketball



KEION BROOKS JR.

6-7 • 210 • FORWARD • JUNIOR FORT WAYNE, IND. | LA LUMIERE SCHOOL

Averaging 10.9 points and 4.3 rebounds per game | Shooting 46.9% on the season | Posted 22 points and eight rebounds vs. Ohio | Scored in double figures in six games



OSCAR TSHIEBWE 6-9 • 255 • FORWARD • JUNIOR

LUBUMBASHI, D.R. OF THE CONGO I WEST VIRGINIA UNIV.

Reigning USBWA National Player of the Week and Co-SEC Player of the Week Leads nation in rebounds per game (15.5) | UK Rupp Arena record 28 boards vs. Western Kentucky | Team-best 16.1 scoring average | Nine double-doubles

STATISTICAL LEADERS

	POINTS PER GAN	ΛE			
UK	Oscar Tshiebwe	16.1			
MIZ	14.8				
	REBOUNDS PER GA	AME			
UK	Oscar Tshiebwe	15.5			
MIZ	Kobe Brown	8.9			
	ASSISTS PER GAR	ME			
UK	Sahvir Wheeler	7.7			
MIZ	Kobe Brown	2.3			
	STEALS PER GAN	ΛE			
UK	Tshiebwe/Wheeler	1.5			
MIZ	Kobe Brown	1.8			
BLOCKS PER GAME					
UK	Oscar Tshiebwe	1.6			
MIZ	Trevon Brazile	2.8			
	3-POINTERS				
UK	Kellan Grady	29			
MIZ	Jarron Coleman	12			
FIELD-GOAL PERCENTAGE (min. 30 att.)					
UK	Oscar Tshiebwe	.649			
MIZ	Kobe Brown	.529			
FR	EE-THROW PERCENTA	GE (min. 15 att.)			
UK	Sahvir Wheeler	.895			

NEED TO KNOW

Oscar Tshiebwe grabbed a Rupp Arena record 28 rebounds vs. Western Kentucky, breaking Shaquille O'Neal's previous mark of 21. Tshiebwe's 28 boards were more than WKU's team and the most by a Wildcat since 1976

Through games on Dec. 22, Tshiebwe led the nation in rebounding (15.5) and offensive rebounding percentage (24.0%) and ranked second in double-doubles (nine). He has double-figure boards in all but one game

Tshiebwe was named the Oscar Robertson National Player of the Week on Tuesday by the USBWA. He was also tabbed co-SEC Player of the Week, and TyTy Washington Jr. was named SEC Freshman of the Week on Monday

Through games on Dec. 22, Sahvir Wheeler ranked second in the country with 7.7 assists per game

The "Kentucky United" initiative has generated more than \$4.7 million in relief for victims of the Western Kentucky tornadoes



All times Eastern | *SEC conference game | HOME GAMES IN CAPS | ^Exhibition

- Champions Classic (New York | Madison Square Garden)
- ² The Kentucky Classic (Rupp Arena | Lexington, Ky.)

at Florida*

³ Unity Series (Rupp Arena | Lexington, Ky.)
⁴ CBS Sports Classic (T-Mobile Arena | Las Vegas)

SCHEDULE

13/11 -/-

10/13 -/-

10/13 -/-

9/10 -/-

DECEMBER

JANUARY

26

29

11

11

15

19

29 10/11 -/- ^KENTUCKY WESLEYAN

10/11 -/- ^MILES COLLEGE

UALBANY

ROBERT MORRIS

NORTH FLORIDA

CENTRAL MICHIGAN

WESTERN KENTUCKY

MOUNT ST. MARY'S

10/11 9/9 vs. Duke1

13/11 RV/- OHIO2

10/12 -/- SOUTHERN3

18/17 -/- MISSOURI*

31 18/17 -/- HIGH POINT

10/12 -/- at Notre Dame

21/21 RV/RV vs. North Carolina⁴

at LSU*

GEORGIA*

at Vanderbilt*

TENNESSEE*

SECN

SECN

ESPN

SECN

SECN

SECN

SECN+

SECN

SFCN+

SECN

ESPN

CBS

ESPN

SECN

SECN

ESPN

SECN

ESPN/2

ESPN

SECN

W. 95-72

W. 80-71

L, 79-71

W, 100-60

W, 80-55

W, 77-59

W, 88-61

W. 86-52

W 85-57

W, 76-64

L. 66-62

W. 98-69

W, 95-60

7 p.m.

Noon

7 p.m.

6 p.m.

7 p.m.

1 p.m.

2 p.m.

OCTOBER

- ⁵ Big 12/SEC Challenge (Allen Fieldhouse | Lawrence, Kan.) ⁶ SEC Tournament (Bridgestone Arena | Nashville, Tenn.)

BROADCAST INFO

TELEVISION

Play-by-play: Kevin Fitzgerald Analyst: Dane Bradshaw

HOME RADIO

Play-by play: Tom Leach Analyst: Mike Pratt

SATELLITE RADIO

Sirus: 85 XM: 192 SXM App: 963



CBS





MIZ Sean Durugrodon

TV CHART



JACOB TOPPIN

Junior
Forward
6-9 | 200
Brooklyn, N.Y.
Univ. of Rhode Island

@ @Jtoppin0
@ @jtoppin_0



CJ FREDRICK

RS Junior
Guard
6-3 | 190
Cincinnati
University of Iowa
© @cj_fredrick
© @cj_fredrick5



SAHVIR WHEELER

Junior
Guard
5-9 | 180
Houston
University of Georgia

@ @sahvir_
(sah-VEER)



TYTY
WASHINGTON JR

Freshman
Guard
6-3 | 197
Phoenix
AZ Compass Prep
© @tytywashington3
© @tytywashington3



DAIMION COLLINS

Freshman
Forward
6-9 | 202
Atlanta, Texas
Atlanta High School
© @CollinsDaimion
© @daimionfrmetx



Davion Mintz

Graduate
Guard
6-3 | 195
Charlotte, N.C.
Creighton University
@deemintz1
@ @davion

(mints)



DONTAIE ALLEN

RS Sophomore
Guard
6-6 | 205
Falmouth, Ky.
Pendleton County HS
© @dontaieallen11
© @dontaieallen11



KEION BROOKS JR

Junior
Forward
6-7 | 210
Fort Wayne, Ind.
La Lumiere School

 Ø (KeionB_12
 @ (WeionB_12)



BRENNAN CANADA

Junior
Forward
6-6 | 198
Mount Sterling, Ky.
George Rogers Clark HS

@ @brennanc14

@ @brennanc14

@brennanc14



ZAN PAYNE

R5 Junior
Guard/Forward
6-4 | 215
Lexington, Ky.
Lexington Catholic HS
@oyoung_payne2321
@@alexander.payne23



BRYCE HOPKINS

Freshman
Forward
6-6 | 220
Oak Park, III.
Fenwick High School
© @BryceHopkins
© @brycehopkins



KAREEM WATKINS

Sophomore
Guard
5-8 | 170
Camden, N.J.
Kingsway Regional HS
© @stink_cvp



KELLAN GRADY



OSCAR
TSHIEBWE

Junior
Forward
6-9 | 255
Lubumbashi, D.R. of the Cong
West Virginia Univ.
© @Oscartshiebwe34
© @oscar_tshiebwe
(SHEE-bway)



LANCE WARE

Sophomore
Forward
6-9 | 225
Camden, N.J.
Camden High School

@lance.ware



JOHN CALIPARI

Head Coach
13th Season

✓ @UKCoachCalipari

⊙ @ukcoachcalipari

☐ @UKCoachCalipari

(cal-uh-PEAR-ee)



BRUISER FLINT

Assoc. to the HC
Second season at UK
First season as associate
to the head coach
@ @bruflint14



ORLANDO ANTIGUA

Associate Coach
Sixth season at UK
First season as associate
@ @CoachAntigua
@ @coachantigua



CHIN COLEMAN

Assistant Coach
First season at UK
First season as assistant



JAI LUCAS

Assistant Coach/
Recruiting Coord.
Second season at UK
econd season as assistant
@@coach/Luc
@@jai.luc
(jay)

Alphabetical Roster

	Alphabetical Rostel						
No.	NAME	Pos.	Нт.	WT.	CL.	HOMETOWN (PREVIOUS SCHOOL)	
11	Dontaie Allen	G	6-6	205	RS-So.	Falmouth, Ky. (Pendleton County HS)	
12	Keion Brooks Jr.	F	6-7	210	Jr.	Fort Wayne, Ind. (La Lumiere HS)	
14	Brennan Canada	F	6-6	198	Jr.	Mount Sterling, Ky. (George Rogers Clark HS)	
4	Daimion Collins	F	6-9	202	Fr.	Atlanta, Texas (Atlanta HS)	
1	CJ Fredrick	G	6-3	190	RS-Jr.	Cincinnati (University of Iowa)	
31	Kellan Grady	G	6-5	205	Gr.	Boston (Davidson University)	
23	Bryce Hopkins	F	6-6	220	Fr.	Oak Park, III. (Fenwick HS)	
10	Davion Mintz	G	6-3	195	Gr.	Charlotte, N.C. (Creighton University)	
21	Zan Payne	G/F	6-4	215	RS-Jr.	Lexington, Ky. (Lexington Catholic HS)	
0	Jacob Toppin	F	6-9	200	Jr.	Brooklyn, N.Y. (University of Rhode Island)	
34	Oscar Tshiebwe	F	6-9	255	Jr.	Lubumbashi, Democratic Republic of the Congo	
						(West Virginia University)	
55	Lance Ware	F	6-9	225	So.	Camden, N.J. (Camden HS)	
3	TyTy Washington Jr.	G	6-3	197	Fr.	Phoenix (AZ Compass Prep)	
25	Kareem Watkins	G	5-8	170	So.	Camden, N.J. (Kingsway Regional HS)	
2	Sahvir Wheeler	G	5-9	180	Jr.	Houston (University of Georgia)	

On the Bench

Head Coach: John Calipari (Clarion, 1982)

Associate to the Head Coach: James "Bruiser" Flint (St. Joseph's, 1987)

Associate Coach: Orlando Antigua (Pittsburgh, 1995)

Assistant Coaches: Ronald "Chin" Coleman (Lamar, 1997), Jai Lucas

(Texas, 2011)

Assoc. AD/Basketball Operations: Chris Woolard (UCLA, 1997)
Director of Player Development: TJ Beisner (Kentucky, 2008)
Director of Basketball Admin.: Will Barton (Kentucky, 2013)
Strength and Conditioning Coach: Robert Harris (Kentucky State,

Head Athletic Trainer: Geoffrey Staton (North Carolina, 2007)

Equipment Manager: Mark Evans (Kentucky, 2013)

Graduate Assistant Coaches: Brad Calipari (Kentucky, 2019), Riley Welch (Kentucky, 2021)

POLLS, STATS, MEDIA INFO

Weekly Media Schedule

Media opportunity: Calipari, players | Virtual | 11 a.m.

vs. Missouri | 7 p.m. Rupp Arena | SEC Network

Practice: 2:30 p.m.

No media availability

High Point | Noon Rupp Arena | ESPN

Player off day

No media availability

2 Sun.

Practice: 2:30 p.m.

No media availability

all times ET unless indicated otherwise 3 Mon.

Practice: 2:30 p.m.

John Calipari Show UK Sports Network | 6 p.m.

Communications & PR Staff



Eric Lindsey

Director

Cell - 859.619.0944

Email - eric.lindsey@uky.edu



Deb Moore

Associate Director Cell - 859.559.5781

Email - deb.moore@uky.edu

Media Information

CREDENTIAL REQUESTS

Requests for single-game credentials will open **14** days prior to the deadline date and close **five** days prior to game day online at sportssystems.com/Kentucky.

CREDENTIAL CRITERIA

The University of Kentucky's decision to issue credentials to a media outlet for the purposes of covering a UK basketball home or away event is determined by a variety of factors. They include the following:

- Priority is given to outlets based on circulation size/ household reach/unique site visitors Additional consideration is based on amount of
- original content generated, number of full-time employees of the outlet, length of existence of the outlet and the journalist experience of the reporter(s) Attendance at Kentucky media sessions, including
- Olympic sport opportunities and the intention/ability to cover all 22 sports at Kentucky both at home and on the road, also is considered Professionalism, which includes is not limited to
- conduct at games, press conferences, practices, on social media, etc.

Being granted credentials at another institution/event does not equate to meeting the criteria for the University of Kentucky. Being granted credentials for one UK event does not guarantee approval for other UK events. The University of Kentucky has the right to deny or revoke credentials under its own discretion. Credentialing also is dependent on space availability.

INTERVIEW POLICIES-GENERAL

All interviews with University of Kentucky basketball players or staff members must be arranged through the Communications and Public Relations office. Media should never contact a player or coach directly

The Wildcat Coal Lodge, dormitories, team locker rooms and other team quarters are private team areas. Media members are not permitted in these areas unless accompanied by appropriate university personnel.

PRACTICE/PRESS CONFERENCES

Other than announced exceptions, UK basketball practices are closed to the media.

Player interviews are conducted pregame weekly and will be available to all UK media. UK will accept requests for player interviews, but they must be submitted 24 hours prior to the scheduled availability.

Coach John Calinari will meet with members of the media at least once a week in the Memorial Coliseum Media Room

Game-day shoot-arounds are closed to the media

TELEPHONE PLAYER INTERVIEWS

Telephone interviews are available to the media on a call-back basis. Individual player and coach telephone numbers will not be given to members of the media.

Players are instructed not to conduct interviews when contacted directly by telephone. The Communications and Public Relations office will arrange for telephone interviews at a time most convenient for the student-athlete.

Other special requests are handled on a case-by-case basis.

POSTGAME INTERVIEWS

Following each game, there is a cooling-off period, during which time the players shower and dress. Approximately 10 minutes after the game ends, Coach Calipari conducts his postgame press conference while a player speaks to the UK Sports Network.

Following Coach Calipari's press conference in the Rupp Arena interview room and the cooling-off period, selected UK players are available in the interview room.

The Polls

Associated Press Top 25 Week of Dec. 27

- 1. Baylor (61)
- 2. Duke
- Purdue 3.
- 4. Gonzaga
- 5. UCLA
- 6. Kansas
- 7. Southern Cal
- Iowa State
- 9. Arizona
- 10. Michigan State
- 11. Auburn
- 12. Houston
- 13. Ohio State
- 14. Tennessee
- 15. Seton Hall
- 16. LSU
- 17. Texas
- 18. Kentucky
- 19. Alabama
- 20. Colorado State
- 21. Providence
- 22. Villanova 23. Xavier
- 24. Wisconsin
- 25. Texas Tech

Receiving Votes: Illinois, Oklahoma, West Virginia, Loyola Chicago, UConn, Michigan, Colorado, San Francisco, Wake Forest, David-son, Iowa, Memphis, Creighton, Minnesota

USA Today Coaches Poll Week of Dec. 27

- 1. Baylor (32)
- 2. Duke
- 3. Purdue
- 4. Gonzaga
- 5. UCLA
- 6. Kansas
- 7. Arizona
- 8. Iowa State
- 9. Southern Cal
- 10. Michigan State
- 11. Auburn
- 12. Ohio State
- 13. Seton Hall
- 14. Houston
- 15. Tennessee
- 16. LSU

17. Kentucky

- 18. Texas
- 19. Alabama
- 20. Colorado State
- 21. Providence
- 22. Villanova 23. Wisconsin
- 24. Xavier
- 25. Texas Tech

Receiving Votes: West Virginia, Arkansas, Illinois, UConn, Oklahoma, Loyola Chicago, Wake Forest, Minnesota, Michigan, San Francisco, Saint Mary's, Florida, Indiana

UK in the Rankings

Team Rankings

Category	Stat	SEC [NCAA]
Scoring	83.27	1st [13th]
Scoring Defense	62.0	6th [57th]
Scoring Margin	+21.27	2nd [8th]
Free-Throw %	.737	4th [93rd]
Field-Goal %	.495	1st [15th]
Field-Goal % Def.	.391	6th [52nd]
3-Point FG %	.333	6th [193rd]
3-Point FG % Def.	.272	2nd [20th]
Rebounds Per Game	44.45	1st [1st]
Opponent Rebs. Per Game	27.36	1st
Rebounding Margin	+17.09	1st [1st]
Blocks Per Game	5.27	5th [32nd]
Assists Per Game	17.64	2nd [16th]
Steals Per Game	6.64	13th [205th]
Turnover Margin	+0.27	12th [191st]
Assist-to-TO Ratio	+1.46	3rd [27th]
Off. Rebs. Per Game	15.64	1st [2nd]
Def. Rebs. Per Game	28.82	3rd [30th]
Def. Rebound %	.771	3rd
Off. Rebound %	.454	1st
3-Point FG Per Game	6.27	13th [274th]

Individual Rankings

Category/Player	Stat	SEC [NCAA]
Assist-to-TO Ratio/Wheeler	2.43	6th [60th]
Assist-to-TO Ratio/Washington	2.11	10th [97th]
Assists Per Game/Wheeler	7.3	1st [2nd]
Assists Per Game/Washington	3.64	11th [196th]
Blocks Per Game/Tshiebwe	1.64	4th [81st]
Blocks Per Game/Collins	1.45	6th [110th]
Def. Rebs. Per Game/Tshiebwe	9.64	1st [2nd]
Double-Doubles/Tshiebwe	9	1st [2nd]
Double-Doubles/Wheeler	2	T8th [127th]
Double-Doubles/Washington	1	T17th [258th]
ield-Goal Pct./Tshiebwe	.649	1st [7th]
ield-Goal Pct./Washington	.492	5th [137th]
Minutes Per Game/Washington	31.05	10th
Minutes Per Game/Wheeler	31.00	11th
Off. Rebs. Per Game/Tshiebwe	5.82	1st [1st]
Points Per Game/Tshiebwe	16.09	7th [149th]
Points Per Game/Washington	13.91	14th [313th]
Rebounds Per Game/Tshiebwe	15.45	1st [1st]
3-Point FGs Per Game/Grady	2.64	3rd [85th]
3-Point FG Pct./Grady	.475	1st [15th]

through games on Dec. 22

SEC Standings

Team	SEC Record	Overall Record	Games Back
LSU	0-0 (.000)	12-0 (1.000)	-
Auburn	0-0 (.000)	11-1 (.917)	-
Arkansas	0-0 (.000)	10-2 (.833)	-
Texas A&M	0-0 (.000)	10-2 (.833)	-
Kentucky	0-0 (.000)	9-2 (.818)	-
Tennessee	0-0 (.000)	9-2 (.818)	-
Alabama	0-0 (.000)	9-3 (.750)	-
Florida	0-0 (.000)	9-3 (.750)	-
Mississippi State	0-0 (.000)	9-3 (.750)	-
South Carolina	0-0 (.000)	9-3 (.750)	-
Ole Miss	0-0 (.000)	8-4 (.667)	-
Vanderbilt	0-0 (.000)	8-4 (.667)	-
Missouri	0-0 (.000)	6-6 (.500)	-
Georgia	0-0 (.000)	5-7 (.417)	-

through games on Dec. 26

Upcoming in the SEC

Dec. 29 - Jan. 5

Contest	Time	I V Network		
Wednesday, Dec. 29				
USC Upstate at South Carolina	3 p.m.	SEC Network+		
Florida at Ole Miss	5 p.m.	SEC Network		
Gardner-Webb at Georgia	7 p.m.	SEC Network+		
LSU at Auburn	7 p.m.	ESPNU		
Missouri at Kentucky	7 p.m.	SEC Network		
Central Arkansas at Texas A&M	8 p.m.	SEC Network+		
Arkansas at Mississippi State	9 p.m.	SEC Network		
Tennessee at Alabama	9 p.m.	ESPN2		
Friday, Dec. 31				
High Point at Kentucky	Noon	SEC Network		
Tuesday, Jan. 4				
Auburn at South Carolina	6:30 p.m.	SEC Network		
	_	ECDAIII		
Texas A&M at Georgia	7 p.m.	ESPNU		
Texas A&M at Georgia Kentucky at LSU	7 p.m. 7 p.m.	ESPNU ESPN		

SEC Network All times Eastern

ESPN/2/U

SEC Network

7 p.m.

7 p.m.

9 p.m.



2021-22 Kentucky Men's Basketball

Wednesday, Jan. 5 Ole Miss at Tennessee

Alabama at Florida

Mississippi State at Missouri

Quick Facts

GENERAL INFORMATION

Location: Lexington, Ky.
Enrollment: 31,800
Founded: 1865
Colors: Blue and White

Nickname: Wildcats
Conference: Southeastern Conference
All-Time Record: 2,336-730-1 (76.2%)

Arena: Rupp Arena (20,500)

Rupp Arena Record: 623-77 (89.0%) - 46th season NCAA Championships: 8 (1948, '49, '51, '58, '78,

'96, '98, 2012)

NCAA Runners-Up: 4 (1966, '75, '97, 2014)

NCAA Tournament Record: 129-52 (71.3%)
Last NCAAT Appearance: 2019, Elite Eight

President: Dr. Eli Capilouto (Alabama, 1971)

Athletics Director: Mitch Barnhart (Ottawa, 1981)

MBB Administrator: Kevin Sergent (UNC, 2004)
Head Coach: John Calipari (Clarion, 1982)

Calipari On-Court Record: 793-235 (77.1%)

Calipari UK Record: 348-95 (78.6%)
Athletics Phone Number: 859.257.8000

Starters Returning/Lost: 1/4
Players Returning/Lost: 8/7

Honoring the Cats

Keion Brooks Jr.

- Kentucky Classic All-Tournament Team
- · Naismith Trophy Preseason Watch List
- Preseason All-SEC Second Team (Media/Coaches)

Kellan Grady

- John R. Wooden Award Preseason Watch List
- Naismith Trophy Preseason Watch List
- Lute Olson Award Preseason Watch List
- Jerry West Award Preseason Watch List
- Preseason All-SEC Second Team (Media/Coaches)

Oscar Tshiebwe

- USBWA Oscar Robertson National Player of the Week (Dec. 28)
- SEC Co-Player of the Week (Dec. 27)
- NCAA March Madness National Player of the Week (Dec. 27)
- Kentucky Classic MVP
- ESPN Preseason Top 25 List
- Kareem Abdul-Jabbar Award Preseason Watch List
- Preseason All-SEC Second Team (Media/Coaches)

TyTy Washington Jr.

- SEC Freshman of the Week (Dec. 27)
- SEC Freshman of the Week (Nov. 22)
 Kentucky Classic All-Tournament Team
- John R. Wooden Award Preseason Watch List
- John R. Wooden Award Preseason Watch List
- Naismith Trophy Preseason Watch List
- Lute Olson Award Preseason Watch List
- 247Sports Preseason Freshman All-America Team

Sahvir Wheeler

- SEC Player of the Week (Dec. 20)
- NCAA March Madness National Player of the Week (Dec. 20)
- Bob Cousy Award Preseason Watch List
- Preseason All-SEC First Team (Media/Coaches)

A New Season Begins

Kentucky will open Southeastern Conference action on Wednesday with a home contest against Missouri. The Wildcats are the most dominating team in league history with an all-time record of 1,020-293 mark (77.7%) in regular-season conference play. Only Alabama has won more than 800 regular-season SEC games and no other team owns a better winning percentage.

UK has averaged 11.6 wins and only 3.3 losses per season in 88 seasons in the SEC. The Wildcats have been equally dominating in the SEC Tournament with 31 crowns, the most of any team.

Expectations are aplenty and UK was once again voted to win their seventh regular-season title under John Calipari by the league's media members in the preseason. Should Kentucky achieve the feat, it would mark the program's 50th overall regular-season title. No other school comes close, with LSU in second place with 11 SEC regular-season championships.

Kentucky is 10-2 in the opening game of the SEC season under Calipari and 11-1 in the first home league opener. UK is 68-19 all-time in SEC openers, including winning 78-73 over Mississippi State in double overtime a season ago.

The fight for title No. 50 will be one of the toughest to date as the SEC is widely-regarded as the best conference in the country in 2021-22. Five teams are ranked in the Associated Press Top 25, six teams are rated among the top 50 of the NET rankings and eight are listed among the top 50 in KenPom.com's latest rankings.

Up first for the Wildcats is Missouri. Kentucky is 13-2 all-time against the Tigers, including 7-0 when the game is played in Lexington. Kobe Brown leads the way for Missouri with an average of 14.8 points per game. He's also the team's leading rebounder with 8.9 boards per outing.

Missouri head coach Cuonzo Martin will miss the game vs. UK after testing positive for COVID-19. Assistant coach Cornell Mann will act as head coach of the game.

Oscar Tshiebwe Breaks Rupp Arena Rebounding Record as Cats Roll Past Western Kentucky

As teammate Kellan Grady strung together long jumpers, Oscar Tshiebwe outrebounded Western Kentucky all by himself on a record-breaking night that supplanted Hall of Famer Shaquille O'Neal.

Grady made six 3-pointers and scored a season-high 23 points, Tshiebwe grabbed a Rupp Arena-record 28 rebounds and No. 20/18 Kentucky used an 18-2 second-half run to blow out the Hilltoppers 95-60 on Wednesday.

"Coach wanted me to shoot, my teammates (were) pressing me to shoot the ball and make shots," said Grady, who struggled from outside just a few games ago. "And ultimately, I believed in myself as well."

TyTy Washington Jr. added 20 points and Jacob Toppin scored 12 as the Wildcats (9-2) routed their second consecutive substitute opponent. The in-state Hilltoppers (8-5) were added Monday after the postponement of Kentucky's scheduled matchup against archrival Louisville because of positive COVID-19 tests within the Cardinals' program. The Wildcats thumped North Carolina 98-69 last week in Las Vegas after Ohio State had to pull out of the game.

Kentucky coach John Calipari wasn't shy with his praise.

"I've got a very, very smart basketball team," said Calipari, whose team totaled 27 assists. "And, this is crazy, I've got some older guys that understand how to be engaged, how to be laser focused. They know because they play. I got some young guys that are still learning, but I've got a veteran group."

Josh Anderson scored 18 points and Camron Justice had 13 for WKU, which was coming off an 82-72 victory over Louisville.

Kentucky's schedule switch also required adjusting to 7-foot-5 WKU center Jamarion Sharp -- college basketball's tallest player -- which it did behind Grady's outside shooting and Tshiebwe's dominance on the boards.

Grady went 6 of 9 from long range and 7 of 10 overall for his best performance since transferring from Davidson. Tshiebwe scored 14 points and topped his previous Kentucky-player Rupp Arena mark of 20 boards against Robert Morris midway through the second half. His 21st rebound tied O'Neal's record with LSU against the Wildcats on Feb. 15, 1990, with the 22nd following soon after and then some.

Tshiebwe flirted with 30 before being pulled with 2:06 remaining as the Wildcats owned the glass 50-27. He acknowledged several rounds of cheers before sitting down for the final minutes.

"That's amazing, to get 28 rebounds in a game," the nation's rebounding leader said. "It is a blessing and I just want to give all the glory to God because I don't think I can do that on my own. It is something great, you work harder and everything is going to be so easy."

WKU pulled to 37-33 early in the second half before Grady scored 11 points during the decisive run that broke open the game. Kentucky made 38 of 68 from the field (55.9%) and held the 'Toppers to 32.8% shooting in the first meeting between the schools since its 2012 NCAA championship run.

"Sometimes you've just got to say the other team was better," WKU coach Rick Stansbury said. "And they were better in every area. Again, I don't have any answers for everything they did. But I just know when they play like that, they were the best team in America todav."

- Tshiebwe's 28 rebounds tied for the sixth-most rebounds in UK history and the most in more than 45 years, when Mike Phillips corralled 28 caroms in an overtime game vs. Tennessee on Jan. 10, 1976. They were the most for a Wildcat in a regulation-length game in more than 52 years, when Dan Issel grabbed 29 rebounds vs. LSU on Feb. 22, 1969. According to STATS, his 28 rebounds are the most in Division I college basketball since Kendall Gray from Delaware State recorded 30 at Coppin State on March 5, 2015, and they tied for the fourth-most rebounds in Division I college basketball dating back to the 1996-97 season
- Kentucky limited Western Kentucky to 60 points. UK is 195-9 under Calipari when holding the opponent to 63 points or fewer, including 7-0 this season
- The Wildcats led by as many as 35 points. UK is 295-12 in the John Calipari era when leading by at least 10 points at any time in the contest
- Kentucky scored 95 points in consecutive games for the first time since Dec. 29, 2016, and Jan. 3 and 7, 2017, when the Wildcats scored at least 95 against Ole Miss, Texas A&M and Arkansas, respectively
- UK has scored 58 points in the second half in consecutive games, also doing so Saturday vs. North Carolina
- The Wildcats made 38 of 68 shots (55.9%), the fifth time this season they have shot 50% or better and the second consecutive game. They are 5-0 this season when making 50% or better from the floor and 9-0 when outshooting their opponent
- With Kellan Grady making 6 of 9 from long range, UK was 9 of 20 from 3. Nine treys are the second most this season for the Wildcats (12 vs. Robert Morris)
- UK is 17 of 35 from 3 over the last two games after shooting 2 for 19 at Notre Dame
- Of Kentucky's 38 field goals, 27 were assisted. It was the Wildcats' second straight game with at least 20 assists and the fourth overall. The 27 assists are the fifth most in the Calipari era and most since recording 33 vs. Arizona State on Nov. 28, 2016
- Led by Oscar Tshiebwe's 28 rebounds, UK outrebounded WKU 50-27. The nation's No. 1 rebounding margin team has outrebounded their opponent by at least plus-14 in all nine wins this season
- With Grady and TyTy Washington Jr. each reaching the 20-point barrier, there has been a different player to reach the 20-point mark over the last three games (Washington and Grady tonight, Wheeler vs. North Carolina and Tshiebwe at Notre Dame)



2021-22		
	FIGIT COM	narican

Opponent	Biggest Lead	Biggest Deficit	Biggest Run	Changes	Ties	Led	Trailed	Result
vs. Duke	1 (2nd)	15 (2nd)	11-0	8	2	2:07	35:46	L, 79-71
ROBERT MORRIS	44 (2nd)	-	11-0	0	0	39:43	0:00	W, 100-60
MOUNT ST. MARY'S	31 (2nd)	3 (1st)	18-0	7	2	34:55	4:06	W, 80-55
OHIO	20 (2nd)	8 (1st)	9-0	6	8	17:09	17:05	W, 77-59
ALBANY	26 (2nd)	1 (1st)	10-0	2	0	38:46	0:12	W, 86-61
NORTH FLORIDA	37 (2nd)	5 (1st)	10-0	2	3	28:44	8:24	W, 86-52
CENTRAL MICHIGA	N 34 (2nd)	1 (1st)	16-0	2	0	38:50	0:18	W, 85-57
SOUTHERN	14 (2nd)	7 (1st)	9-0	6	5	27:01	10:04	W, 76-64
at Notre Dame	5 (2nd)	5 (2nd)	6-0	15	7	26:10	7:59	L, 66-62
vs. North Carolina	35 (2nd)	2 (1st)	10-0	1	1	38:10	0:14	W, 98-69
WESTERN KY.	35 (2nd)	1 (1st)	15-0	4	1	38:25	0:25	W, 95-60
MISSOURI*								
HIGH POINT								
at LSU*								
GEORGIA*								
at Vanderbilt*								
TENNESSEE*								
at Texas A&M*								
at Auburn*								
MISSISSIPPI STATE*	•							
at Kansas								
VANDERBILT*								
at Alabama*								
at South Carolina*								
FLORIDA*								
at Tennessee*								
ALABAMA*								
LSU*								
at Arkansas*								
OLE MISS*								
at Florida*								
BIGGEST/MOST	44	15	18-0	15	8	39:43	35:46	
TOTALS						330:00	83:33	

Tshiebwe Named USBWA National Player of the Week

Oscar Tshiebwe's historic rebounding performance vs. Western Kentucky earned the junior forward Oscar Robertson National Player of the Week honors from the U.S. Basketball Writers Association on Tuesday.

Tshiebwe is the seventh UK player to win the Oscar Robertson Player of the Week award since its inception during the 2009-10 season. He is the first since Nick Richards claimed the honor on Dec. 31, 2019. Other UK honorees include PJ Washington (2018-19), Kevin Knox (2017-18), Malik Monk (2016-17), Julius Randle (2013-14) and Doron Lamb (2010-11). Anthony Davis won the Oscar Robertson National Player of the Year honor in 2012.

Tshiebwe is coming off one of the all-time greatest rebounding performances in school history. The West Virginia transfer set a Rupp Arena record with 28 rebounds, breaking the previous mark of 21 set by Shaquille O'Neal (Feb. 15. 1990).

It tied for the sixth-most rebounds in UK history and the most in more than 45 years, when Mike Phillips corralled 28 caroms in an overtime game vs. Tennessee on Jan. 10, 1976. The 28 rebounds were also the most for a Wildcat in a regulation-length game in more than 52 years, when Dan Issel grabbed 29 rebounds vs. LSU on Feb. 22. 1969.

According to STATS, Tshiebwe's 28 rebounds are the most in Division I college basketball since Kendall Gray from Delaware State recorded 30 at Coppin State on March 5, 2015, and it tied for the fourth-most rebounds in Division I college basketball dating back to the 1996-97 season.

Tshiebwe had more rebounds than Western Kentucky's entire team (27). He also added 14 points to notch his ninth double-double of 2021-22.

The Oscar Robertson Player of the Week honor culminates with the Oscar Robertson Trophy, awarded to the national player of the Year by the USBWA at the end of the season. It bears the name and image of Cincinnati Hall of Famer and two-time USBWA Player of the Year Oscar Robertson. It is the nation's oldest player of the year award and the only one named after a former player. Robertson was the first NBA player to average a triple-double, was an NBA champion (1971) and NBA MVP (1964) and was a two-time USBWA College Player of the Year selection (1959, 1960).

Kentucky Dominates SEC Weekly Awards

Oscar Tshiebwe and TyTy Washington Jr. were named SEC Player and Freshman of the Week, respectively on Monday.

Tshiebwe had a record-breaking day with 28 rebounds and 14 points, while Washington scored 20 points and reached the plateau for the third time this season in the 95-60 win over Western Kentucky.

Kentucky swept the SEC Weekly honors for the first time this season. It is the first time two UK players have earned weekly honors since Immanuel Quickley and Tyrese Maxey were named Player and Freshman of the Week, respectively, on Jan. 13, 2020.

The Wildcats have now earned four honors this season. Sahvir Wheeler won SEC Player of the Week a week ago following his 26-point effort against North Carolina in the CBS Sports Classic. This is the second time this season Washington has claimed the Freshman of the Week honor. He was also recognized on Nov. 22 after averaging a team-high 18.0 points per game in wins over Mount St. Mary's and Ohio.

Kentucky has dominated the weekly SEC awards with John Calipari at the helm. UK has won more weekly SEC honors (114) than any other school during the Calipari era, including 87 SEC Freshman of the Week honors and 27 SEC Player of the Week awards.

'Big O' Making Big Impression on the Boards

When Oscar Tshiebwe told everyone before the season that his goal was to average 20 rebounds per game, it was understandable for everyone to chuckle and chalk it up to a little hyperbole.

"We all laughed," teammate Davion Mintz said. "Like, c'mon man. Twenty rebounds?"

Nobody -- most notably opponents -- is laughing now.

In his first two games, "Big O," as his teammates call him, snatched 20 rebounds vs. both No. 9/9 Duke and in the home-opening win against Robert Morris.

"Now, it's normal," Mintz said. "We're expecting him to get 20."

It seems unreasonable considering the attention the opposition is paying him, but he has grabbed at least 20 rebounds in three games and then upped the ante with 28 boards against Western Kentucky, which features the tallest player in college basketball at 7-foot-5.

"I think you can call me a beast for a little bit," Tshiebwe said after the WKU game. "I don't think I qualify as a machine yet. If Coach Cal let me go for those two rebounds, then if I go out with 30, maybe you can call me a machine. Right now, probably call me a beast."

Machine, beast, whatever way you slice it, what Tshiebwe is doing on the



boards is historic.

Tshiebwe's 15.5 rebounds per game leads the country. The last player in school history to average 14.0 boards per game in a season at Kentucky was Ed Beck with 14.1 in the 1956-57 season. Bob Burrow's owns the Kentucky single-season record of 17.7 rebounds per game, which was set during the 1954-55 season. The last player in Division I to average at least 16.0 boards per game for a season was Monti Davis from Tennessee State in 1978-79 with 16.2.

Only two players under John Calipari have averaged double-figure rebounds for a season: Anthony Davis (2012) and Julius Randle (2014) both hauled in 10.4 per game.

"Everybody wants to do fancy, different things, but for me, rebounding means a lot," Tshiebwe said. "Rebounding can help your team to win the game. You give one more chance to your team. Since I figured it out, if I have to fight, I have to work for the rebound, I'm going to fight for that rebound like no one believes."

Tshiebwe's focus on rebounding has paid dividends with second-chance scoring opportunities. He is also contributing a team-best 16.1 points per game (despite going scoreless vs. Ohio because of a foul-plagued first half) with nine double-doubles, ranked second in the country

Tshiebwe is more than just a rebounding force. He has scored at least 20 points in four games, including a career-high 25 points at Notre Dame on an effective 11-of-14 shooting night. He was the first UK player to register three straight games of 20 or more points since Immanuel Quickley in February of 2020. He was also the first Wildcat to score at least 25 points in a game since Quickley had 30 at Texas A&M on Feb. 25, 2020, before Sahvir Wheeler did it the very next game.

Tshiebwe is currently leading the Wildcats in points per game (16.1), rebounds per game (15.5), blocks per game (1.6) and field-goal percentage (64.9%). Since the 1978-79 season, only four Wildcats have led the team in those four categories (minimum 130 field-goal attempts) in a single season (Kenny Walker in 1984-85 and 1985-86, Jamaal Magloire in 1999-2000, Randolph Morris in 2006-07, and Anthony Davis in 2011-12).

Some of Tshiebwe's absurd rebounding numbers include:

- His 28 rebounds against Western Kentucky set a Rupp Arena record, breaking the previous mark of 21 set by Shaquille O'Neal (Feb. 15, 1990)
- It tied for the sixth-most rebounds in UK history and the most in more than 45 years, when Mike Phillips corralled 28 caroms in an overtime game vs. Tennessee on Jan.
- The 28 rebounds marked the most for a Wildcat in a regulation-length game in more than 52 years, when Dan Issel grabbed 29 rebounds vs. LSU on Feb. 22, 1969
- According to STATS, his 28 rebounds are the most in Division I college basketball since Kendall Gray from Delaware State recorded 30 at Coppin State on March 5, 2015 and tied for the fourth-most rebounds in Division I college basketball dating back to the 1996-97 season
- Tshiebwe had more rebounds than Western Kentucky's entire team (27)
- His 80 rebounds through the first five games were the most by a Southeastern Conference player in any five-game span since Ben Simmons during the 2015-16 season
- His 56 rebounds in his first three games were the most by a Wildcat to start a career since at least 1956-57 (as far back as comprehensive box scores go)
- His 56 boards through the first three games were the third-most through three games over the past 25 seasons in all of college basketball, behind only Kansas State's Michael Beasley (60, 2007) and Oklahoma's Blake Griffin (58, 2008)
- He is responsible for 34.8% of all of UK's rebounds thus far. Taking away team rebounds, that number jumps to 38.2%
- He is the first Wildcat with four straight double-doubles since Randle had four straight in March 2014
- With 24 points and 16 rebounds vs. Mount St. Mary's, he became the first Wildcat with

- at least 20 points and at least 15 rebounds in a game since Nick Richards posted 25 points and 15 boards vs. Fort Wayne on Nov. 22, 2017. With 20 points and 16 rebounds against Central Michigan, he's now already achieved the 20-15 mark twice this season
- His 20 boards vs. Duke set a Champions Classic record and marked the most rebounds for any Wildcat in their debut
- His 22 offensive rebounds tied Louisiana Tech's Paul Millsap for the most by an NCAA Division I player in any two-game span over the last 25 seasons
- · He leads the nation in offensive rebounding percentage with a 24.0% clip. As a freshman in 2019-20 at West Virginia, Tshiebwe led the nation at 19.0%. The best offensive rebounding percentage dating back to the 2003-04 season is 23.6% by DeJuan Blair from Pitt in 2008-09
- He is the first UK player with eight straight games with double-figure rebounding since Randle enjoyed a 10-game streak in 2013-14

Washington Playing Like the Next Great Calipari Guard

When TyTy Washington Jr. opened the season with a 3-for-14 shooting performance in Madison Square Garden vs. Duke, John Calipari took responsibility for the position he put his freshman guard in on the big stage in New York in his first career game.

"TyTy played the way he did because we kind of wanted him to," Calipari said. "You're supposed to be a guy that can go get baskets, so I will take responsibility for some of the plays that he made."

That Calipari put that much on Washington's shoulders speaks volumes of the faith the UK head coach has in his first-year guard. And Washington has rewarded that belief with the resiliency one would typically see from a veteran, not a freshman.

In Kentucky's nine victories, Washington is averaging a team-high 15.3 points per game. He is shooting 53.3% from the field, 41.2% from behind the arc and 83.3% from the line in victories. He has scored in double figures in eight of the nine wins with nine points in the dominating victory over North Carolina. In those wins, Washington is also second on the team in assists per game (3.6) and rebounds per game (4.9).

In the two losses, Washington's averages dip down to 7.5 points and 1.0 rebounds per game, giving credence to the notion that as Washington goes, so does Kentucky.

Overall, the consensus five-star prospect is second on the team with 13.3 points per game. Despite Kentucky's success with freshmen in the Calipari era, a freshman has not led the Wildcats in total points for the season since Kevin Knox in 2017-18.

Washington's ability to affect the game in more ways than just scoring is what has impressed the most so far. Against Ohio, he added 12 rebounds and five assists to his 20-point total to become just the third player in the Calipari era (Isajah Briscoe and James Young) with at least 20 points, at least 10 rebounds and at least five assists in the same game.

Washington has a savviness to his game that is veteran like. He can score with the best of them and has three 20-point games. But he also ranks in the top 100 nationally with a 2.11 assist-to-turnover ratio.

He has hit two 3-pointers in five games, dished out at least three assists in eight games -including 20 over the last four contests -- and against North Florida he recorded a career-high

Washington is a two-time Southeastern Conference Freshman of the Week award winner,

UK Picked to Win SEC Title; Four Honored in Preseason

Bolstered by a collection of transfers and top-rated freshmen, as well as a core group of returners who combine to form the most experienced Kentucky team under the direction of 13th-year head coach John Calipari, the Wildcats were picked to win the 2022 Southeastern Conference title by the league's media.

Measurables **Daimion Collins** State Farm ◎ ◆ ② ★ 4 ± € 8 ● 8 + 10 ● ★ 4 4 4 4

Wing Span

Max Vertical

Hand Width

3/4-Court Sprint 185-Pound Bench

1. Daimion Collins - 7'5" 3. Dontaie Allen - 7'2.50" T4. Lance Ware - 7'1"

1. Jacob Toppin - 42.5"

1. Dontaie Allen - 11.5" 3. Davion Mintz - 39.0" 3. Keion Brooks Jr. - 10.5"

T5. Kellan Grady - 9.75" T5. Jacob Toppin - 9.75 T5. Lance Ware - 9.75'

1. Davion Mintz - 2.81 1. Oscar Tshiebwe - 16 reps 2. Oscar Tshiebwe - 7'4" 2. Daimion Collins - 42.0" 2. Oscar Tshiebwe - 10.75" 2. Oscar Tshiebwe - 3.20 2. Davion Mintz - 15 reps 3. Sahvir Wheeler - 3.22 3. Kellan Grady - 13 reps T4. Keion Brooks Jr. - 7'1" 4. Kareem Watkins - 38.5" 4. Bryce Hopkins - 10.25" T4. Daimion Collins - 3.29 4. Sahvir Wheeler - 11 reps

5. Sahvir Wheeler - 38.0" T5. Daimion Collins - 9.75" T4. Kareem Watkins - 3.29 T5. Lance Ware - 8 reps T5. Kareem Watkins - 8 reps

SCHOOL	WINS	LOSSES
1. Kentucky	2,336	729
2. Kansas	2,332	872
3. North Carolina	2,303	832
4. Duke	2,225	905
5. Temple	1,952	1,112
6. Syracuse	1,945	937
7. UCLA	1,936	875
8. Notre Dame	1,921	1,060
9. St. John's	1,895	1,058
10. Indiana	1,879	1,078

All-Time Winningest Schools

through games on Dec. 22



UK was voted to win their seventh regular-season title under Calipari by the league's media members. Should Kentucky achieve the feat, it would mark the program's 50th overall regular-season title. No other school comes close, with LSU in second place with 11 SEC regular-season championships.

In addition to the preseason poll, four Wildcats were selected to the preseason All-SEC squads by both the media and the coaches. Junior guard Sahvir Wheeler was picked to the first team, while graduate student guard Kellan Grady and junior forwards Keion Brooks Jr. and Oscar Tshiebwe were tabbed to the second team. Brooks and Wheeler also received at least one vote for the preseason pick for SEC Player of the Year by the media.

It's the 16th time since the 1998-99 season the Wildcats are the overall preseason favorite. Calipari has directed his teams to regular-season SEC crowns in 2010, 2012, 2015, 2016, 2017 and 2020. Kentucky has claimed the SEC Tournament title six times under his direction in 2010, 2011, 2015, 2016, 2017 and 2018.

S-E-C! S-E-C! S-E-C!

Kentucky is the Southeastern Conference's gold standard. Since the SEC's inception in 1932-33, the Wildcats are the most dominant team in the league, recording a 1,020-293 mark (77.7%) in regular-season conference play. Only Alabama has won more than 800 regular-season SEC games and no other team owns a better winning percentage.

- UK has averaged 11.6 wins and only 3.3 losses per season in 88 seasons in the SEC
- Kentucky has won 49 SEC regular-season titles and 31 SEC Tournament championships
- The Wildcats have won 16 of the last 29 SEC Tournaments (the 2020 one was not played due to the COVID-19 pandemic)
- UK has captured at least a share of six of the last 12 SEC regular-season championships under John Calipari
- Kentucky has played in the championship game of the SEC Tournament in eight of Calipari's 12 seasons, winning six times
- UK won its 1,000th game in SEC regular-season action vs. Alabama on Jan. 11, 2020.
 Kansas has won 1,000 conference games when combining its records in the Big 6, Big 7,
 Big 8 and Big 12, but no other team in the country had won 1,000 or more regular-season league games in one conference alone
- Six teams made the 2021 NCAA Tournament field with Arkansas reaching the Elite Eight and Alabama making the Sweet Sixteen
- The SEC has had 21 NCAA Tournament selections over the last three tournaments, tied for the second most. Only the Atlantic Coast Conference (23) has had more
- The SEC went 7-6 in NCAA Tournament games in 2021. SEC teams are 73-43 (62.9%) in the NCAA tourney since 2012
- The league has advanced at least one team to the Elite Eight in nine of the last 11 tournaments and nine different SEC teams have advanced to the Sweet Sixteen in the

last four NCAA Tournaments

- The SEC has held its own in the annual Big 12/SEC Challenge. The SEC leads 25-24 over the last five seasons in the yearly January showdown and won outright in 2021
- Five SEC teams are in the Dec. 27 Associated Press Top 25, tied for the most of any league in the country
- Ten SEC teams are ranked in the top 100 of Dec. 25 NCAA Evaluation Tool rankings

'Kentucky United' Telethon Raises Millions

In immediate response to the devastating tornadoes that tore through Western Kentucky on Dec. 10 and 11, the University of Kentucky athletic department, along with JMI Sports and WLEX-TV, produced a "Kentucky United for Tornado Relief" telethon that helped generate more than \$3 million (with matching funds) to assist victims of the storms. One hundred percent of the proceeds will go to the American Red Cross to aid in the relief efforts in Kentucky and to benefit the victims of the catastrophic event.

With donations still coming in at the conclusion of the telethon, a \$100,000 donation from proceeds from the Western Kentucky game and an online portal open through the end of December, the tabulation is well over \$4.7 million.

Tickets in the 200 level are available for this week's games against Missouri and High Point with full proceeds going to the American Red Cross to benefit the Kentucky United tornado disaster relief funds. Those tickets can be purchased at bit.ly/32x4B6O.

Every head coach who was in Lexington during the broadcast of the telethon volunteered his or her time. The coaches teamed with UK student-athletes, who took time off during exam week to handle the multitude of telephone calls.

"On an incredible night, the Big Blue Nation and all of Kentucky continue to show the special bond that exists throughout the people of the Commonwealth," said Mitch Barnhart, UK Director of Athletics. "As relief organizations and volunteers continue to help rebuild the lives of so many, we are thankful to all who contributed to the telethon, the volunteers who made it happen, the American Red Cross, WLEX and JMI Sports. When you raise more than \$3 million in four hours through the hearts of wonderful people who care so deeply about those who are hurting, it's really special.

"We will continue to find ways to help rebuild, restore, heal and return stronger than before. Our hearts extend this hope and promise to the people of Western Kentucky."

In addition to Calipari and his wife, Ellen, contributing to the cause, several former players also provided support, including Bam Adebayo (2017), Eric Bledsoe (2010), Devin Booker (2015), Willie Cauley-Stein (2013-15), DeMarcus Cousins (2010), Enes Freedom (2011), Tyrese Maxey (2020), Malik Monk (2017), Jamal Murray (2016), Julius Randle (2014), Karl-Anthony Towns (2015) and John Wall (2010).

Ohio State head men's basketball head coach Chris Holtmann, a native of nearby Nicholasville, Kentucky, called in to announce a \$50,000 donation. UK was originally scheduled to play OSU in the CBS Sports Classic but the matchup was canceled due to COVID-19 results in the

UK's Record vs. AP Ranked Opponents and as an AP Ranked Opponent Under Cal Opponent Rank 2 15 20 TOTAL Kentucky (RK) 1 8 9 10 14 16 17 19 21 22 24 25 RV NR 1-0 2-0 2-0 0-1 0-1 2-0 1-0 0-1 2-0 1-0 1-0 _ 1-0 3-0 1-0 6-2 46-3 69-8 1-0 0-1 1-0 0-1 1-0 1-0 1-0 1-0 0-1 4-0 24-0 34-3 3 1-0 0-1 1-0 0-1 1-0 17-0 20-2 0-1 0-1 0-1 1-0 1-0 2-0 9-2 13-5 1-0 0-1 1-0 0-1 1-0 1-0 9-0 13-2 0-1 1-0 1-0 _ 0-1 1-0 1-0 9-2 13-4 0-1 1-0 0-11-0 5-1 7-3 1-0 1-0 1-0 2-3 13-0 19-4 9-2 9-2 0-1 0-1 3-4 15-3 18-9 10 1-0 1-0 1-0 0-1 2-0 6-1 11-3 1-0 1-0 12 1-0 4-1 7-1 0-1 1-0 8-2 13 9-3 0-1 1-1 9-1 10-3 15 1-0 1-0 1-0 6-0 9-0 16 1-0 2-0 4-1 7-1 17 1-1 4-2 5-3 3-2 18 0-1 6-1 9-4 19 1-0 1-0 1-0 2-0 5-0 20 0 - 10 - 11-0 4-2 5-4 2-0 2-1 4-1 21 1-0 22 1-0 5-1 7-1 23 0-1 3-0 3-1 24 0-1 0-1 0-2 25 0-1 0-1 1-1 1-3 RV 0 - 11-0 1-0 2-0 0 - 11-0 1-0 $\Omega - 1$ NR 0-1 1-1 Total 307-72 TOTAL 3-2 1-2 1-2 3-4 4-1 2-2 4-3 3-1 3-4 1-2 2-2 4-0 5-0 2-2 2-1 4-0 3-1 2-3 3-2 1-1 4-0 4-1 1-2 1-1 1-0 Total 64-39



Points Per Possession

Pullics Pel	LOSSES	931011
Game	Off. PPP	Def. PPP
vs. Duke	0.97	1.08
ROBERT MORRIS	1.39	0.83
MOUNT ST. MARY'S	1.21	0.83
OHIO	1.20	0.92
ALBANY	1.18	0.84
NORTH FLORIDA	1.09	0.66
CENTRAL MICHIGAN	1.25	0.84
SOUTHERN	1.13	0.96
at Notre Dame	1.00	1.06
vs. North Carolina	1.36	0.96
WESTERN KENTUCKY	1.27	0.80
MISSOURI*		
HIGH POINT		
at LSU*		
GEORGIA*		
at Vanderbilt*		
TENNESSEE*		
at Texas A&M*		
at Auburn*		
MISSISSIPPI STATE*		
at Kansas		
VANDERBILT*		
at Alabama*		
at South Carolina*		
FLORIDA*		
at Tennessee*		
ALABAMA*		
LSU*		
at Arkansas*		
OLE MISS*		
at Florida*		

Overall

UK offensive high - 1.39 vs. ROBERT MORRIS
UK offensive low - 0.97 vs. Duke
Kentucky SEC offensive high Kentucky SEC offensive low -

UK nonconference offensive high - 1.39 vs. RMU UK nonconference offensive low - 0.97 vs. Duke

Opponent offensive high - 1.08, Duke
Opponent offensive low - 0.66, NORTH FLORIDA
Opponent SEC offensive high -

Opponent SEC offensive low -

Opponent nonconference off. high - 1.08, Duke
Opponent nonconference off. low - 0.66, NORTH
FLORIDA

Clutch Free Throws

Free throws during a two-possession game (six points or less) at any point with 3:00 or less to play or overtime:

FTs	Pct.
1-1	1.000
1-1	1.000
	1-1

Ohio State program.. Additional notable contributions came from lowa Hawkeyes' head football coach Kirk Ferentz and Steve Hogan the CEO of the Citrus Bowl. The Wildcats will play the Hawkeyes in the Citrus Bowl on Jan. 1.

Kentucky United was broadcast by WLEX-TV, with assistance from JMI Sports, as University of Kentucky Athletics hosted the event at the Kentucky Farm Bureau Recruiting Room at Kroger Field.

Spearheaded by Calipari, UK has held three previous telethons to assist with natural disasters. In 2010, Kentucky and Calipari used a telethon to raise more than \$1 million for victims of the devastating earthquake in Haiti. UK followed that up with another telethon in 2012 that generated \$1 million for victims of Superstorm Sandy, and again in 2017 following Hurricane Harvey that devastated the city of Houston. Calipari also helped raise funds for West Liberty, Kentucky, after tornadoes ravaged the town in 2012.

Calipari Deliver Shoes to Western Kentucky

John Calipari, UK Athletics Director Mitch Barnhart, and former players Jack "Goose" Givens and Darius Miller joined Kentucky Gov. Andy Beshear and Lt. Gov. Jacqueline Coleman in Western Kentucky on Dec. 19 to hand out shoes to Kentucky residents displaced by the devastating tornadoes that tore through the region on Dec. 10 and 11.

The shoes were provided by Samaritan's Feet, an organization that provides shoes in need. Samaritan's Feet CEO Manny Ohonme also made the trip to deliver the shoes.

Approximately 5,000 pairs of shoes were on site for the two stops at Lake Barkley and Pennyrile state parks with another 5,000 expected to arrive soon after.

Beshear said on Dec. 19 that 944 people were being house by the state after their homes were affected by the tornadoes. Nearly all seven state parks were at capacity as of that Friday.

"The damage in the area is obvious and devastating, but buildings can be rebuilt," Calipari said of the visit. "Our focus right now is on the people in that area and the enormous toll this has take on them. How can we lift spirits and let people know we care for them and are there for them."

Tubby Smith to Have Jersey Retired on Friday

Orlando "Tubby" Smith, who coached the University of Kentucky men's basketball program to the 1998 national championship and several Southeastern Conference titles, will have a jersey retired in his honor. The official ceremony will take place Dec. 31 during UK's home game against Smith's current squad, High Point University.

Smith was head coach of the Wildcats for 10 years, from the 1997-98 season through the 2006-07 campaign. His first team became known as the "Comeback Cats" after the Wildcats erased multiple double-digit deficits en route to a 35-4 record and UK's seventh national title.

Trailing Duke by 17 points, with less than 10 minutes to play in the South Regional final, the Wildcats stormed back to win 86-84. Down by 10 against Stanford in the second half of the NCAA semifinal, the Cats clawed back to force overtime and an eventual 86-85 victory. And, it wouldn't have been fitting if UK hadn't trailed Utah by 10 points at halftime of the title tilt, again rallying to take the trophy by a score of 78-69.

During his 10 seasons, Smith coached the Wildcats to at least 22 victories each season, totaling a 263-83 record (76.0%). His teams won five regular-season SEC championships and five SEC Tournament crowns, featuring a league title (regular season or tournament) in seven of his 10 years at UK. His teams advanced to the NCAA Tournament in all 10 seasons, including six trips to the Sweet Sixteen, and had a 23-9 record (71.9%) in the national playoffs.

Smith was three-time National Coach of the Year (1998, 2003, 2005) as well as a three-time SEC Coach of the Year selection while at UK. He also spent two seasons at UK as an assistant coach, 1989-90 and 1990-91, helping rebuild the program and achieving a 22-6 record and SEC-best 14-4 league mark during the 1991 campaign.

During his outstanding career, Smith also was head coach at Tulsa, Georgia, Minnesota, Texas Tech and Memphis before his current post at his alma mater. He enters the upcoming season with a career head-coaching record of 631-355.

Smith will be the 44th retired jersey to hang in the rafters of Rupp Arena, including fellow national championship coaches Adolph Rupp, Joe B. Hall and Rick Pitino.

Smith was elected by the Retired Jersey Subcommittee of the

UK Athletics Hall of Fame Committee. The UK Athletics Hall of Fame was started in 2005 to recognize and honor persons whose participation and contributions enriched and strengthened the University's athletics program. There is a five-year waiting period, after leaving UK, to be eligible for inclusion into the Hall of Fame. Hall of Famers are eligible for jersey retirement five years after they have been elected to the Hall of Fame.

Cleaning the Glass

With the aforementioned Oscar Tshiebwe leading the nation in rebounding, Kentucky is one of the top teams in the country on the boards

Through games on Dec. 22, Kentucky is first in the country in rebounding margin (plus-17.1 per game) and total rebounds per game (44.5) and second in offensive per game (15.6). The Wildcats have outrebounded 10 of their 11 opponents by at least nine boards.

It's still early in the season, but the best rebounding margin of the John Calipari era was plus-9.4 in 2013-14 and again in 2018-19.

Against Ohio, Kentucky outrebounded the Bobcats by 36, the top rebounding margin of the Calipari era and the school's best since the Wildcats outrebounded Vanderbilt by 39 (57-18) on Jan. 3, 1998, in a 71-62 win. Perhaps more impressive was the plus-18 advantage vs. a bigger, taller North Carolina team that entered its matchup with Kentucky on Dec. 18 ranked 13th in the country in rebounding margin.

With Tshiebwe's nation-leading 24.0% offensive rebounding percentage, UK is first in the country in offensive rebounding percentage (45.4%) through games on Dec. 26, according to KenPom.com. The Wildcats have capitalized with the additional opportunities with 15.5 second-chance points per game.

Wheeling and Dealing

The coaching staff challenged Sahvir Wheeler before the season to lead the nation in assists. It's early, but so far he's risen to the occasion.

Through games on Dec. 22, the Georgia transfer ranked second in the country with 7.7 assists per game. Three times he has dished out double-digit assists, including a career-high 14 in the win vs. North Florida.

"He's running it down your throat," Robert Morris head coach Andrew Toole said of the pressure Wheeler puts on defenses. "The way that he pushes the ball down the floor just encourages all those other guys to run so hard because he's so unselfish and he's able to get them shots early in the offense. ... He has such a good understanding of the pace, so as soon as there isn't anything there, he's able to organize and get into whatever action they're trying to execute. There were times in the game that even after a made basket where our guys were sprinting back as fast as they can just trying to keep up. It just adds an incredible amount of pressure to your transition defense. There's not many guys that can do what he

Wheeler led the Southeastern Conference in assists per game and assist-to-turnover ratio last season at Georgia. His 193 assists in 2020-21 broke Georgia's previous single-season assists record by 24 dimes despite a shortened season.

Wheeler's current rate of 7.7 assists per game is ahead of Tyler Ulis' 7.03 average when he set the UK single-season assists record in 2015-16 with 246 dimes. He entered the season ranked sixth among all returners nationally in career assists per game.

It might surprise some to learn that the guy most responsible for setting up his teammates to score also has the best scoring performance of the season. That would be a sensational 26-point performance vs. North Carolina in the CBS Sports Classic.

How the preseason All-SEC First Team and Bob Cousy Award candidate did it was even more impressive. Just a week removed from going 0 for 5 at Notre Dame, a game in which the Fighting Irish backed off Wheeler and dared him to shoot, Wheeler bounced back with a 12-for-15 shooting night vs. The Tar Heels. Even when UNC tried to back off, Wheeler continued to drive the ball, probe the defense and eventually get to the rim. His 26 points were one off a career high.

Adding eight assists and a season-high four steals, Wheeler -- according to BigBlueHistory.net -- is the first player in school history post at least 26 points, at least eight assists and at least four steals in the same game.



Calipari was more impressed with Wheeler's leadership than any sort of response Wheeler made after the Notre Dame game.

"Lead us," Calipari said he told Wheeler. "If you're playing great, lead us and get everybody involved. If you're not making shots or you're a little confused, lead us. Lead. That's what he did."

Mr. 2000

Kellan Grady entered his final season of college basketball having already achieved a lot. He was a 2,000-point scorer and a four-time All-Atlantic 10 recipient and averaged at least 17.0 points per game in every season while at Davidson.

He elected to use his final season of eligibility to challenge himself against the best of the best every day in practice at Kentucky. That challenge was evident early in preseason when Grady was missing open shots and attributed it to the new speed and pace at which his new team was asking him to play at.

"It took a couple of weeks to just settle in and be more efficient as a shot maker and as a decision maker," Grady said in the preseason. "In hindsight, I'm glad I went through two or three weeks of growing pains and having to overcome some adversity and just settling and trusting the process."

Throughout the opening month of the season, Grady was still finding his way. He had just two double-figure scoring efforts in the team's first nine games, including going scoreless against Ohio.

But, after a collective 2-for-19 outing from 3-point range in a loss at Notre Dame, Grady and John Calipari spent a little time together with the head coach demanding more from his most seasoned veteran.

"He and I went to the gym and I worked with him. I took him out at North Carolina," Calipari said. "He passed up on two shots, you're out."

Grady received the message loud and clear.

Over the last two games -- both dominating wins for the Wildcats -- Grady has made 11 of 16 (68.8%) from long range and is averaging 20.5 points per game.

"I realized quickly in the first half against Carolina that if I'm open, regardless of whether it's 26 on the shot clock or six on the shot clock, I'm supposed to shoot it," Grady said following UK's win over Western Kentucky. "So that was really all I needed to hear. I guess I kind of should have known that already, but it's great to have a coach that believes in you and wants you to shoot."

Grady is one of four players in a Power Five conference averaging at least 10 points per game, shooting 47% or better from 3-point range with at least five 3-point attempts per game, and having connected on at least 20 3s for the season. Illinois' Jacob Grandison, Syracuse's Joseph Girard III and Kansas' Ochai Agbaji are the others.

With a season-high 23 points against Western Kentucky, Grady has scored in double figures in 100 career games. According to a recent survey of NCAA teams, he is one of just three active players with at least 100 double-figure scoring efforts.

The Boston native is also nearing in on a historic career milestone. He is nine rebounds shy of reaching the 2,000-point, 500-rebound, 250-assist milestone.

Grady's current rate of 47.5% from long range would rank sixth all-time in UK single-season history. Cameron Mills has the record with 53.2% (42 of 79) in 1996-97. Doron Lamb's 48.6% (38 of 68) in 2010-11 is the best single-season mark under Calipari.

Time to Hone In

After a fast and furious start to open the season, the quantity of games eases up in December, giving way to an important opportunity for more time on the practice court.

After playing seven games in 21 days to begin the season, the Wildcats are in a stretch where they are playing just six games in a 32-day period.

What does that all mean? More practice opportunities and more time for John Calipari to really get his hands on this team. This is usually the time of the season when Calipari's teams make the biggest development because Calipari particularly enjoys being able to work in practice for a week, play a game, evaluate, and then return to practice for a week to continue to build.

Learning will be at its peak with the start of what Calipari likes to call "Camp Cal." During this time period, when there are no restrictions on practice hours and the players are free of academic responsibilities, the Wildcats often practice two times a day and sometimes even

three if one includes a workout session with strength and conditioning coach Robert Harris. With no responsibilities outside of practice, Calipari likes the team to be together focusing on basketball for as much of the break as possible.

In between practices, Calipari will sometimes have the players over to his house to eat and rest. In the evenings, the team will go out together to eat most nights. The team will basically eat, sleep and drink basketball during Camp Cal -- something the Wildcats were unable to do a season ago with the COVID-19 pandemic rampant.

The season-ending results clearly show the improvement of Calipari's teams in December. As successful as Calipari's teams have been in the nonconference portion of their schedule every season, UK has won six regular-season Southeastern Conference titles in 12 seasons under Calipari and another six SEC Tournament championships.

Camp Cal will commence with the first day of classes beginning on Jan. 10, which is about a week earlier than normal.

Milestones Approaching Worth Watching

Several Wildcats are approaching career milestones:

- Head coach John Calipari needs seven wins to reach on-court victory No. 800
- Davion Mintz needs 19 more points to become a 1,000-point collegiate scorer
- Kellan Grady needs nine more rebounds to reach 500 career rebounds
- Sahvir Wheeler needs 83 more assists for 500 in his career

Transfer of Power

Kentucky has dominated the recruiting scene under John Calipari, ranking in the top three of every major national recruiting ranking until this past class.

UK's 2021 freshman haul is once again very good, but Calipari and his staff went a different route in restocking the roster for 2021-22: transfers.

With student-athletes in basketball now granted a one-time waiver to transfer without penalty, UK picked up three transfers in the offseason in Kellan Grady (graduate transfer), a 2,000-point scorer from Davidson, Sahvir Wheeler, Georgia's single-season assists leader, and CJ Fredrick, the Big Ten's top 3-point shooter over the last two seasons.

But those are just half of the transfers on the roster. Former All-Big 12 performer Oscar Tshiebwe transferred from West Virginia in the middle of last season and Kentucky returners Davion Mintz (Creighton) and Jacob Toppin (Rhode Island) changed schools before the 2020-21 season. Mintz was Kentucky's leading scorer last season and Toppin played major minutes. UK's six transfers are its most on a roster in school history.

Taking out Mintz and Toppin, who had already played minutes at Kentucky prior to the 2021-22 season, UK's four newest transfers (Fredrick, Grady, Tshiebwe and Wheeler) combined for 3,538 points at their previous stops. That's the seventh-biggest haul in the 2021-22 transfer class in the country.

Their production additions are significant nationally. Grady, with 2,002 career points, entered the season with the second-most points in college basketball on an active roster (only Antoine Davis from Detroit-Mercy, with 2,040, had more). Fredrick had the top 3-point percentage in the country among all players with at least 150 3-point attempts starting the 2021-22 year. And Wheeler ranked sixth among returners nationally with 5.82 assists per game.

The transfers have made a big impact through the first third of the regular season. Through games on Dec. 22, Tshiebwe led the country in rebounding with 15.5 boards per game and paced the Wildcats in scoring with 16.1 points per game; Wheeler was second in the nation in assists with 7.7 dimes per contest; Grady is averaging 11.2 points per game and shooting 47.5% from long range; Mintz has provided steady defense and depth in the back court; and Toppin's versatility has been on display since returning from an early season right shoulder injury.

Unfortunately the Wildcats will likely be without Fredrick for the rest of the season after undergoing surgery for a right hamstring injury.

The Rookies are Still Good

Although the influx of transfers has stolen the headlines of this Kentucky team, don't overlook the freshmen. Just like every John Calipari team at Kentucky, this freshman class is loaded, albeit a bit smaller in terms of total numbers.

UK's three freshmen were all consensus four- or five-star prospects and all were consensus

Lineup Comparison											
Most Frequent Lineups	Total Minutes	Points For	Points Against	+/-	+/- Per 40 Min.						
Wheeler, Washington, Brooks, Grady, Tshiebwe	92:10	201	138	+63	+27.34						
Wheeler, Washington, Grady, Tshiebwe, Toppin	32:51	82	46	+36	+43.84						
Washington, Brooks, Grady, Tshiebwe, Mintz	24:55	56	39	+17	+27.29						
Wheeler, Washington, Grady, Tshiebwe, Collins	22:41	55	37	+18	+31.74						
Wheeler, Washington, Brooks, Tshiebwe, Mintz	16:56	37	14	+23	+55.43						
Wheeler, Washington, Brooks, Grady, Collins	13:04	24	27	-3	-9.18						
Wheeler, Brooks, Grady, Tshiebwe, Mintz	11:21	23	21	+2	+7.05						
Wheeler, Grady, Tshiebwe, Toppin, Mintz	9:42	16	11	+5	+20.62						
Washington, Grady, Tshiebwe, Toppin, Mintz	9:32	23	12	+10	+7.05						
Wheeler, Washington, Tshiebwe, Collins, Allen	6:59	25	9	+16	+91.65						



top-50 signees.

Forward Daimion Collins, a 6-foot-9 pogo stick who has drawn comparisons to Isaiah Jackson -- a first-round pick in the 2021 NBA Draft -- was ranked as high as No. 13 by 247Sports. He has shown his potential with three games of eight or more points and three games with three or more blocks.

Guard TyTy Washington Jr. rose up the rankings late in the spring cycle and was tabbed the No. 14 overall player in the class by Rivals and ESPN. He has displayed an ability to score at all three levels and is averaging 13.9 points per game, including a 20-point, 12-rebound, five-assist performance in a win vs. Ohio. He became just the third player in the Calipari era to post at least 20 points, at least 10 rebounds and at least five assists in a game, joining Isaiah Briscoe and James Young.

Washington has scored in double figures in eight of 11 games and has combined for 20 assists over the last four contests. He is shooting better than 50% excluding the season opener.

And forward Bryce Hopkins, ranked as high as No. 33 by ESPN, drew rave reviews from Calipari in the preseason for his skill level and toughness. In his first extended opportunity vs. Ohio, Hopkins stepped up with Kentucky's front court in foul trouble and contributed seven points and seven rebounds in 16 minutes. He scored seven points in eight minutes vs. North Florida.

The class ranked outside the top three in the major recruiting services for the first time in the Calipari era but only because of the smaller class size. Don't expect it to be the trend as UK is already in the hunt for the top class in 2022.

Always Efficient

According to Ken Pomeroy's calculations on kenpom.com, Kentucky teams under John Calipari have consistently ranked among the most efficient teams in the country per possession.

Season	Offense (Rank)	Defense (Rank)	Overall
2021-22	114.5 (11)	91.1 (30)	11th
2020-21	108.0 (84)	93.1 (35)	49th
2019-20	112.7 (24)	95.1 (52)	29th
2018-19	117.6 (14)	90.1 (8)	8th
2017-18	115.8 (24)	95.4 (22)	17th
2016-17	119.1 (12)	91.4 (7)	4th
2015-16	120.4 (5)	98.0 (53)	6th
2014-15	119.3 (5)	86.5 (2)	1st
2013-14	117.6 (10)	96.9 (41)	11th
2012-13	108.8 (42)	99.1 (129)	42nd
2011-12	122.9 (2)	88.2 (9)	1st
2010-11	118.1 (7)	90.4 (15)	6th
2009-10	116.1 (15)	86.2 (6)	3rd

through games on Dec. 22

Cats Deliver the Knockout Punch

Kentucky is 295-12 (96.1%) in the John Calipari era when leading by at least 10 points at any time in the contest.

UK surrendered four such instances in 2020-21 (in 11 games) that slightly waters down just how dominant Calipari teams have been with a sizable lead.

Nine of the 12 losses in the Calipari era are to conference opponents.

Perhaps most impressive of all is that 69.3% of games Calipari has coached in at Kentucky have produced 10-point leads at some point during the game for UK. The Wildcats have led by 10 points or more in a whopping 84.8% of Calipari's 348 career wins at Kentucky.

Hold Them to 55 Points, 40%

Defense has always been a recipe for success for the Wildcats under John Calipari. The special ingredient: 55 points. Kentucky is a perfect 81-0 under Calipari when holding the opponent to 55 points or fewer, including 2-0 this season.

The Wildcats are 195-9 (95.6%) under Calipari when limiting the opponent to 63 points or less. The 2020-21 season was a bit of an anomaly as UK was just 3-2 under the same circumstances. Five times last season UK lost despite holding teams to 66 points or less. Under Calipari, that had only occurred 12 times in 407 games prior to the 2020-21 season. UK is 7-0 this season in such circumstances.

Kentucky also fares well when it keeps the competition to 40% or less from the floor. UK is 215-24 (90.0%) vs. opponents under Calipari when its field-goal percentage is 40% or less. Kentucky is 6-0 this season when limiting an opponent to 40% or less.

Big-Game Cal, Cats

John Calipari's teams aren't just good against the best teams in the country, they're great. Not only does Kentucky own a 64-39 record (62.1%) vs. Associated Press Top 25 teams under

John Calipari, UK is 7-4 when both teams are ranked in the AP top five.

All-time, Calipari is 13-8 when both teams are ranked in the AP top five. When both teams are ranked in the AP Top 25, Calipari's all-time record is 86-59, including a 55-31 mark at Kentucky. When both are ranked in the top 10 he has a 27-20 record, including 16-13 at UK.

By defeating top-ranked Michigan State to start the 2019-20 season, UK knocked off the No. 1 team in consecutive seasons for the first time in school history. Kentucky downed Tennessee on Feb. 19, 2019. With the win over MSU to begin 2019-20, the Wildcats have nine victories over the No. 1 team in 25 tries in program history.

Calipari improved to 6-4 vs. the No. 1 team in his career with the win vs. Michigan State, including 3-2 at Kentucky. According to ESPN, Calipari is the only coach with a winning (.600) percentage against No. 1 ranked teams with a minimum of 10 games faced against the No. 1.

Taking Care of Business

Kentucky's 64-39 record vs. opponents ranked in the Associated Press Top 25 in John Calipari's tenure is impressive, but the Wildcats' ability to beat all-comers can't be overlooked. Under Calipari, UK is 284-56 vs. unranked competition, 83.5%.

Cats Don't Count on the 3

Kentucky has never been reliant on the 3 under John Calipari. Even with more shooters at their disposal, this season is not an exception.

So far UK is generating 22.6% of its points from beyond the arc, which is ranked 343rd in the country (through games on Dec. 26), and 28.3% of its attempts are from long range.

Kentucky's perimeter shooting is led by Kellan Grady, who has sunk 29 of 61 for a 47.5% clip thus far. TyTy Washington Jr. has added 14 treys. As a team, the Wildcats are connecting at a 33.3% rate, which is one of the lowest 3-point field-goal percentages under Calipari.

UK was expecting to add the nation's top 3-point shooter over the last two seasons (percentage with a minimum of 150 attempts) in lowa transfer CJ Fredrick, but he is likely to miss the 2021-22 season after undergoing surgery to repair a left hamstring injury.

Even without Fredrick, this should be a team more than capable of sinking the 3-point shot. Grady has hit 269 3-pointers in his career, Davion Mintz has made 136, Washington has sunk a trey in eight of 11 games, and Dontaie Allen shot 39.7% from long range last season. This group has shown signs of being able to make them in a flurry. The Wildcats made 52.2% against Robert Morris with 12 makes and have made 17 of 35 (48.6%) over the last two games.

If you have followed Calipari's teams over the years, Kentucky has never relied on the 3-point shot. While teams nationally are taking more 3-point shots than ever before, UK has generally bucked the trend and played to the style that's best suited for that particular group.

The highest percentage of 3-point shots taken under Calipari was the 2010-11 Final Four team that lofted 32.4% of its shots from beyond the arc. No surprise, that team consisted of Brandon Knight and Doron Lamb on the perimeter. That team is also Calipari's top 3-point shooting team at Kentucky. The most attempts per game in the Calipari era was the 2016-17 squad that took 19.89 3-point shots per game.

Not relying on the 3 certainly hasn't hurt the Wildcats. UK is 10-3 all-time under Calipari when making one or fewer from long range. Kentucky has made at least three in 10 of 11 games, with just two made 3-pointers at Notre Dame.

Year	% of Attempts from 3	3-Point FG%
2009-10:	.313	.331 (lowest)
2010-11:	.324 (highest)	.397 (highest)
2011-12:	.265	.378
2012-13:	.293	.346
2013-14:	.276	.332
2014-15:	.271 (lowest)	.349
2015-16:	.310	.366
2016-17:	.316	.353
2017-18:	.258	.357
2018-19:	.296	.354
2019-20	.266	.343
2020-21	.322	.336
2021-22	.283	.333

Kentucky's Schedule Packs a Punch

Kentucky's schedule is always among the toughest in the country and this season will be

UK's nonconference schedule has already featured Duke in New York in the Champions Classic, a road date at Notre Dame and vs. North Carolina in Las Vegas in the CBS Sports Classic. The Wildcats hosted in-state foe Western Kentucky and will host former UK coach Tubby Smith and High Point on Friday. Nonconference action concludes with a road game vs. Kansas on Jan. 29 in the Big 12/SEC Challenge.

	Wins vs. Losses in 2021-22											
Result	FG%	Opp. FG%	3-Pt. FG%	Opp 3-Pt. FG%	FT%	RPG	APG	TOPG	BPG	SPG	PPG	Opp PPG
Wins	.513	.370	.353	.279	.738	46.3	18.9	12.8	5.7	7.1	87.0	59.7
Losses	.409	.491	.243	.235	.727	36.0	12.0	9.0	3.5	4.5	66.5	72.5

The nonconference schedule will give way to the typically difficult Southeastern Conference slate. UK will play its permanent home-and-away opponents of Florida, Tennessee and Vanderbilt twice, plus host and visit Alabama and LSU. The Wildcats will face the remaining eight SEC opponents once. The league has earned 21 berths in the last three NCAA Tournaments, tied for the second most in college basketball in that time period.

Six Kentucky opponents are ranked in the Dec. 27 Associated Press Top 25. Nonconference opponents in Duke (2) and Kansas (6) are among the ranked teams.

In addition to the Wildcats, the other SEC programs ranking among the top 25 include Auburn (11), Tennessee (14), LSU (16) and Alabama (19).

Kentucky has already played one ranked foe in Duke on Nov. 9. The Wildcats are slated for eight additional matchups vs. ranked foes, with UK playing Alabama, LSU and Tennessee twice.

One of the Most Experienced Squads in School History

This Kentucky team isn't just experienced by the standards of the usually green John Calipari era, it's historically experienced.

This group, stocked with transfers who played major minutes at other schools, key returners and only three freshmen, started the season with 13,385 total minutes at the NCAA Division I level. That is more than any team in the history of Kentucky basketball entering a season (minutes statistics available through the 1964-65 season).

Other metrics back up the experience. This team also returned 5,203 career points at the NCAA Division I level, the second most in school history. Only the 1995-96 national title team -- hailed as one of the greatest college basketball teams of all-time -- returned more with 5,232 points (that team, like 2021-22, was aided by transfers with Derek Anderson and Mark Pope).

The 2021-22 squad had played in 541 Division I games entering the season, the most by a Kentucky team since the 2002-03 group returned 559 games to its roster.

This team is also rather long in the tooth. Using strictly years, the 2021-22 team averaged 20.7 years in age as of Nov. 1, 2021. The 2019-20 group had an average age of 19.5 years old. The 2021-22 mark is among the top 25 oldest teams in the country. If one factors in a player's down-to-the-day age (in other words, their age number plus days), this team's average age is actually 21.2 years old, as of Nov. 1, 2021.

It should be noted with all the experience boosts that college basketball is collectively older with the NCAA's COVID-19 additional season of eligibility. Davion Mintz and Kellan Grady are using an extra season for Kentucky. And Kentucky's experience does take a hit with the likely season-ending loss of redshirt junior CJ Fredrick (hamstring).

UK's roster features a sixth-year graduate, a fifth-year graduate, two redshirt juniors, five juniors, a redshirt sophomore, two sophomores, and three highly touted four- and five-star freshmen. Nine of the 15 players are juniors or above.

It is true that not all experience is equal. Experience in college basketball is not the same as experience at Kentucky.

But even by those standards, this is one of Calipari's most veteran groups. From just a UK returners standpoint, Calipari's squad will return 42.1% of its minutes, 41.9% of its scoring, 39.0% of the rebounds, 42.4% of the assists and 60.6% of the 3-pointers from a season ago. For comparison, the only two Calipari-coached Kentucky teams that returned more UK minutes and more points (in terms of percentages) than the 2021-22 team returns were the 2011-12 national championship squad and the 2014-15 Final Four team that started the season 38-0.

Mintz is the first Wildcat to return to school after leading the team in scoring average the previous season since Randolph Morris led the 2005-06 squad and came back to Kentucky for the 2006-07 season.

How big of a change is the returning experience for Calipari? All but one of his previous 12 teams at UK ranked in the bottom 20 nationally in Ken Pomeroy's experience rankings, including two teams that were dead last.

Despite that experience, the Wildcats only rank 250th in the country according to KenPom. com in terms of experience this season as of Dec. 27.

"When you have veterans, they're on time," Calipari said. "Without even saying anything,

they lead. That's been fun. I haven't had many teams with veteran kind of players on it, so I kind of forget that it takes one thing off your plate."

Fredrick Likely to Miss 2021-22 Season

Redshirt junior guard CJ Fredrick underwent surgery on Nov. 16 to repair a left hamstring injury and is likely to miss the remainder of the 2021-22 season.

"This news hurts so much because I love this team and we have a great group of guys," Fredrick said. "I have the best teammates, coaches, medical staff, friends and family that will get me back where I need to be. We have a very special team this season and I will do whatever I can to support the team. I am looking forward to working hard and being the player I want to be for next season. I appreciate all the support of Big Blue Nation during this difficult time. My journey looks a little different, but I will be back."

Fredrick, who transferred from lowa following the 2020-21 year, entered this season as the nation's leading returner in career 3-point field-goal percentage (46.6%) with a minimum of 150 attempts.

"I really hate this for CJ," John Calipari said. "He worked so hard for us this summer and made such a positive impact on our team and our culture. He has been an unbelievable teammate. CJ has a bright future ahead of him, and after being evaluated by our medial staff and specialists, it was clear the best thing for CJ was to get this surgery done now and get him back on a path to getting back on the court at 100%. He's been great throughout this whole thing and is already itching to get this process going so he can get back to doing what he loves to do."

The Cincinnati native made 83 3-pointers in two seasons at Iowa. Fredrick started all 27 games he appeared in as a redshirt sophomore in 2020-21 and averaged 7.5 points and 1.9 assists per game. He made three or more treys in six games, shot 47.4% from 3 – the second-best mark by a sophomore in program history – and posted a 5.2 assist-to-turnover ratio.

Fredrick made the All-Big Ten Freshman Team as a redshirt freshman in 2019-20 after averaging 10.2 points and 2.8 assists per game. He made 47 of 102 from long range and was one of three players nationally and the only player from a major conference dating back to 1993 with 65 or more assists, 32 or fewer turnovers, and 46% shooting or better from 3.

Four Players on National Watch Lists

Four Wildcats -- Kellan Grady, Oscar Tshiebwe, TyTy Washington Jr. and Sahvir Wheeler -- were on major national watch lists to begin the season.

Grady and Washington were two of 40 players on the preseason watch list for the Lute Olson Award, awarded annually to the national player of the year by CollegeInsider.com. The duo is also on the Wooden Award preseason list for player of the year.

Three Wildcats were on preseason watch lists for the positional player of the year awards presented by the Naismith Memorial Basketball Hall of Fame preseason watch lists. Kentucky is one of 13 schools to have at least three players named to the preseason lists.

Wheeler is on the list for the Bob Cousy Award (best point guard), Grady is nominated for the Jerry West Award (best shooting guard) and Tshiebwe is among the nation's early favorites for the Kareem Abdul-Jabbar Award (best center).

Best in the Bluegrass

Kentucky is 21-3 against in-state foes with John Calipari at the helm, including an 11-3 mark vs. Louisville.

Two of the victories over the Cardinals were during postseason play. The Wildcats have won all six meetings played inside Rupp Arena, including a 29-point win in 2017-18, the third-largest margin of victory in the history of the series. UofL's three wins are by a combined nine points.

Here is a list of the meetings between the state's two premier programs in the Calipari era: $\frac{1}{2} \left(\frac{1}{2} \right) = \frac{1}{2} \left(\frac{1}{2} \right) \left$

• Jan. 2, 2010 - UK won 71-62 at Rupp Arena

Efficiency Stats											
Player	Minutes	Assist %	Effective FG %	True Shooting %	Usage %	Def. Reb. %	Off. Reb. %	True Reb. %			
Dontaie Allen	79	11.8	.421	.453	25.5	19.3	4.4	12.1			
Keion Brooks Jr.	232	2.1	.484	.514	24.7	13.8	6.5	10.3			
Brennan Canada	9	18.5	.667	.667	15.6	0.0	12.9	6.2			
Daimion Collins	130	3.5	.629	.655	18.0	13.2	11.6	12.4			
CJ Fredrick	-	-	-	-	-	-	-	-			
Kellan Grady	315	5.6	.676	.681	14.0	6.8	0.7	3.9			
Bryce Hopkins	101	5.8	.485	.503	19.8	13.8	12.6	13.2			
Davion Mintz	164	10.1	.418	.481	18.7	11.1	7.1	9.2			
Zan Payne	9	0.0	.333	.436	35.8	23.8	0.0	12.4			
Jacob Toppin	120	15.5	.484	.516	16.0	13.4	8.7	11.1			
Oscar Tshiebwe	274	7.8	.667	.686	23.2	33.0	24.9	29.1			
Lance Ware	40	3.4	.500	.463	14.9	13.6	8.7	11.2			
TyTy Washington Jr.	306	17.5	.522	.545	21.4	12.1	3.8	8.1			
Kareem Watkins	9	27.0	.000	.000	15.6	23.8	12.9	18.6			
Sahvir Wheeler	342	36.7	.486	.524	20.6	5.6	3.4	4.6			



- Dec. 31, 2010 UK won 78-63 at the KFC Yum! Center
- Dec. 31, 2011 UK won 69-62 at Rupp Arena
- March 31, 2012 UK won 69-61 at the Superdome (NCAA Final Four in New Orleans)
- Dec. 29, 2012 Louisville won 80-77 at the KFC Yum! Center
- Dec. 28, 2013 UK won 73-66 at Rupp Arena
- March 28, 2014 UK won 74-69 at Lucas Oil Stadium (NCAA Sweet Sixteen in Indianapolis)
- Dec. 27, 2014 UK won 58-50 at the KFC Yum! Center
- Dec. 26, 2015 UK won 75-73 at Rupp Arena
- Dec. 21, 2016 Louisville won 73-70 at the KFC Yum! Center
- Dec. 29, 2017 UK won 90-61 at Rupp Arena
- Dec. 29, 2018 UK won 71-58 at the KFC Yum! Center
- Dec. 28, 2019 UK won 78-70 (OT) at Rupp Arena
- Dec. 26, 2020 Louisville won 62-59 at KFC Yum! Center

UK Leads with 27 on NBA Opening-Day Rosters

The tipoff to the 2021-22 NBA season featured 27 players on NBA opening-day rosters (including two-way and inactive players) who played and finished their college basketball careers at Kentucky, more than any other college program in the country. Duke, with 21, was the only other school with more than 20 players in the NBA.

With recent call-ups, the number had ballooned to 32 players on NBA rosters at the end of December.

Of the 30 NBA franchises featuring a Wildcat to start the season, 17 had multiple UK players.

Arguably the two most visible and storied NBA franchises, the New York Knicks and the Los Angeles Lakers, have the most.

The Knicks – nicknamed the Kentucky Knicks by much of Big Blue Nation for UK's significant roster presence – remain the leader in NBA Wildcats with four. Former Kentucky stars Kevin Knox II (2018), Nerlens Noel (2013), Immanuel Quickley (2019-20) and Julius Randle (2014) call New York their professional home. A fifth player, Derrick Rose, also played for John Calipari but at Memphis (2008), and assistant coach Kenny Payne was a longtime UK assistant. All played prominent roles in the Knicks' run to the NBA Playoffs last season.

The Lakers are just behind the Knicks with three former Kentucky players in Anthony Davis (2012), Malik Monk (2017) and Rajon Rondo (2005-06). Davis and Rondo won NBA titles with the Lakers in 2020. Adding to the UK ties, is head coach Frank Vogel who is a Kentucky graduate and former Wildcat student manager and video coordinator.

Five other franchises – the Charlotte Hornets (Nick Richards [2018-20], PJ Washington [2018-19]), the Detroit Pistons (Hamidou Diallo [2017-18], Trey Lyles [2015]), the Los Angeles Clippers (Eric Bledsoe [2010], Brandon Boston Jr. [2021], the Miami Heat (Bam Adebayo [2017], Tyler Herro [2019]) and the Minnesota Timberwolves (Karl-Anthony Towns [2015], Jarred Vanderbilt [2018]) – opened the season with at least two Wildcats apiece.

Rondo, now in his 16th season, remains the most experienced Kentucky player in the league. He returned to the Lakers in the offseason for a second stint after playing with the Hawks and Clippers last season. Boston Jr. and Isaiah Jackson (2021) will be the youngest-tenured NBA Wildcats as rookies.

Of the 27 Wildcats on opening-day NBA rosters, John Calipari coached 26 of them. With Rose, a former Calipari player at Memphis, Calipari also coached 27 players on 2021-22 opening-day rosters.

More than 20 other Wildcats are slated to play in the NBA G League or play professionally overseas. Other notable alumni include, 1978 national champion Dwane Casey, who returns as head coach of the Detroit Pistons, and Pat Riley continues to serve as president of the Heat.

Kentucky has enjoyed unprecedented success at putting players in the NBA under Calipari. In the 12 previous seasons of the Calipari era, 43 players have been selected in the NBA Draft, more than any other school. Included in the recent run are 32 first-round picks, three No. 1 overall selections (Davis, Towns and John Wall [2010]) and 21 lottery selections.

Calipari's players have entered the league NBA-ready. His players have garnered 26 All-Star selections — all since 2010 — with Davis winning the game's MVP honor in 2017. Rose was named NBA MVP in 2011. Six of his players have been tabbed All-NBA (Rose, Wall, Davis, Towns, Randle and DeMarcus Cousins), three have been named NBA Rookie of the Year (Rose, Towns and Tyreke Evans), and 15 players from Calipari's first 11 teams at Kentucky have made the NBA All-Rookie teams. UK has produced more All-NBA players, more NBA All-Rookie and more NBA All-Defensive players than any other school in the Calipari era.

The 2020-21 season was another successful one for the former Kentucky stars. Randle was named the 2021 NBA Most Improved Player while Devin Booker (2015) achieved superstar status with a sensational run to the NBA Finals. Following the season, Adebayo, Booker and Keldon Johnson (2019) won gold medals with the U.S. Olympic Team at the Summer Games.

Using figures compiled by basketball-reference.com and spotrac.com, Calipari-coached players only (which includes Rose but not Rondo) have amassed nearly \$3.4 billion in career NBA contracts. In the 12 seasons Calipari has been the head coach at Kentucky, his players have totaled nearly \$3 billion in NBA contracts.

In the 2021-22 season alone, former UK players are slated to make nearly \$340 million. Calipari-coached players only (which includes Rose but not Rondo) will make about the same.

Calipari produced a top-10 pick in 11 straight drafts prior to 2020, a feat no other coach has ever accomplished. He has a streak of 14 consecutive drafts with a first-round pick. Calipari is the only coach in the history of the sport to have four players drafted No. 1 overall (Rose – 2008, Wall – 2010, Davis – 2012, Towns – 2015).

A breakdown of the Wildcats in the NBA can be found later in the notes.

Kentucky, Southern Unite for Unity Series

Kentucky's meeting with Southern was about more than just basketball.

The Dec. 7 matchup marked the first in five consecutive seasons of matchups between UK and institutions from the Southwestern Athletic Conference, which is made up of historically black colleges and universities. The annual series is called the Unity Series. The games will seek to raise awareness of the missions of the HBCUs and to raise funds to provide opportunities for students at their institutions.

This year's programming featured several events to provide educational opportunities for the teams and students at the two institutions, networking and community engagement.

The week began with a joint trip the National Underground Railroad Freedom Museum in Cincinnati on Dec. 5. Players, coaches and staff from both UK and Southern met at the Freedom Museum and received a guided tour. The museum was established in 2004 to reveal stories of freedom's heroes – from the era of the Underground Railroad to contemporary times – and to challenge and inspire people to take courageous steps for freedom.

On the day before the game, the UK Healthcare John Calipari Show featured Southern head coach and UK Athletics Hall of Famer Sean Woods alongside Calipari. While the show was on the air, the Wildcats and Jaguars enjoyed a team meal together at Malone's.

Prior to the radio show, TJ Beisner, UK men's basketball's director of player development, met with the Southern players to outline trends regarding Name, Image and Likeness and provided coaching on personal branding and development.

"The way this world is right now, we need all to find a way to help one another," Woods said. "I think that's what this whole deal was all about. I'm just so thankful that Cal gave me the call first to do this because it was totally awesome."

At Tuesday's game, 150 tickets were provided to three Lexington elementary schools identified by UK's Diversity Advocacy Council, who distributed them to students who are excelling in their classroom and school community.

Prior to the game, minority students currently enrolled at UK had the opportunity to meet with UK Athletics employees and gain foundational knowledge about the athletics department, the structure, its different units, and background information on the skill sets and personalities that might fit into those different areas. It was an opportunity for students to network with athletics department staff and learn more about the internship opportunities they may be interested in applying for in the future.

Later, the Unity Series will bring together faculty from the University of Kentucky's Sport Leadership Graduate Program and leaders from the Southern University and UK athletics departments for a virtual panel for all UK and SWAC undergraduate students interested in careers in college and professional athletics. The panel will discuss trends, hiring practices and cycles, internships, and any other topics and questions raised by students.

Also, the University of Kentucky's Stuckert Career Center, which provides comprehensive career development programming, resources and services to the UK student body, will partner with SWAC institutions to provide shared resources and support to students throughout the SWAC and at LIK

As a part of the Unity Series, in partnership with the John McLendon Leadership Initiative – a coach-driven initiative to provide minorities a jump-start to their careers through practical experiences, opportunities to build their network, and instilling the values of John McLendon: integrity, education, leadership and mentorship – a position for a future leader will be created at the SWAC office in Birmingham, Alabama. The position will be funded by the University of Kentucky. Calipari spearheaded the MLI in conjunction with the Harvard men's basketball head coach Tommy Amaker, South Carolina head coach Frank Martin and the National Association of Collegiate Directors of Athletics in the summer of 2020.

Wildcats Sign Four During Fall Signing Period

Even by John Calipari era standards, Kentucky 2022 signing class is shaping up to be one of the best in school history.

Skyy Clark, Chris Livingston, Shaedon Sharpe and Cason Wallace – all four consensus five-star prospects in the class of 2022 – signed national letters of intent with UK.

Sharpe will enroll at Kentucky for the 2022 spring semester. Clarke, Livingston and Wallace will join the program for the 2022-23 season.

"I am really excited about this group," John Calipari said. "When you watch these guys play, the talent and upside is obvious, but what stands out to me about all four of them is how much they want this and want to be here. Their mentality and their drive separate them from their peers. They all wanted to play with one another and wanted the challenge of competing against the best every day. Big Blue Nation, I can't wait for you to meet this group and watch them play."

With the spring signing period still to go, UK is going to be in the mix for one of the top classes in the nation yet again. Rivals and 247Sports currently rank it as the top haul of the fall with four signees.

In every season but one of the Calipari era, the Wildcats have signed a top-three recruiting class according to the Recruiting Services Consensus Index, which tallies major recruiting rankings and plugs them into a formula to calculate a consensus ranking. With the fall additions, Kentucky has signed 66 top-50 recruits, 52 top-25 players and 29 top-10 players (according to Rivals) in what will now be Calipari's 14 recruiting classes at Kentucky.

The spring signing period begins April 13. UK can only comment on prospects who have signed official paperwork with the university.



- Skyy Clark (Los Angeles): Point guard | 6-3, 195 pounds | No. 16 overall by ESPN, No. 18 by 247Sports, No. 21 by Rivals | Averaged 26.4 points, 4.7 rebounds and 3.5 assists in 11 games for Ensworth High School in Nashville, Tennessee, in 2020-21 as a junior before opting out for the remainder of the season due to the COVID-19 pandemic | First commitment in the 2022 class | Tore his ACL at the beginning of the summer after transferring to Montverde Academy in Florida but is expected to make a full recovery before arriving at Kentucky
- Chris Livingston (Akron, Ohio): Small forward | 6-7, 210 pounds | No. 5 overall by 247Sports, No. 8 by Rivals, No. 12 by ESPN | Averaged 31.1 points, 15.8 rebounds, 6.1 assists, 4.7 steals and 4.0 blocks for Buchtel High School in Akron, Ohio, in 2020-21 as a junior | 2021 Gatorade Ohio Player of the Year and MaxPreps Junior All-America First Team | Named MVP of the 2019 FIBA Americans U16 Championship after leading Team USA to a gold medal while averaging 14.8 points and 8.0 rebounds
- Shaedon Sharpe (London, Ontario): Shooting guard | 6-5, 195 pounds | No. 1 overall
 by Rivals, 247Sports and ESPN | Averaged 22.6 points, 5.8 rebounds, and 2.7 assists
 in the 2021 Nike Elite Youth Basketball League | If the rankings hold, would be the
 first consensus No. 1 prospect to sign with Kentucky since Nerlens Noel in 2012 | Will
 enroll at UK for the 2022 spring semester
- Cason Wallace (Dallas): Combo guard | 6-4, 180 pounds | No. 7 overall by 247Sports,
 No. 9 by ESPN and No. 10 by Rivals | Averaged 15.2 points, 6.9 rebounds, 4.8 assists,
 1.4 blocks and 1.2 steals in the 2021 Nike EYBL | Led the NBPA Top 100 Camp in assists (5.0) and steals (3.0) per game while posting 10.3 points and 4.3 rebounds

Reconnecting with Big Blue Nation and Giving Back

One of John Calipari's main missions this summer was to reconnect his team with the Big Blue Nation.

The COVID-19 pandemic limited the Wildcats' interactions with fans during the 2020-21 season. Between reduced attendance at Rupp Arena (3,075 fans), no Big Blue Madness and considerable restrictions with various fan activities throughout the season, the 2020-21 group was deprived of one of the staples of the Kentucky program.

With many of the health and safety protocols scaled back this summer, Calipari made sure to take his team on the road and get in front of the Kentucky fan base.

While touring the state for its annual satellite camp tour, the Wildcats visited local community centers, regional health facilities and spent a morning at Fort Knox. Players and staff continued the touch points into the fall with visits throughout the state for ticket giveaways.

The motivation for Calipari is obviously to give back to the community, but it also benefits his players to see firsthand the role they play in the state.

"I want these players to realize the impact that they have in our state," Calipari said. "You understand that this is important to our state and it's about bringing people together, doing things to make a difference for people's lives, not trying to separate."

In addition to the focus this summer, Calipari's Wildcats were able to return to doing two staples over the holidays.

Wildcats Give Back for the Holidays

In good times and tough times alike, Kentucky's commitment to servant leadership didn't waver this holiday season

Dating back to his time at Memphis, John Calipari has worked with local businesses to partner and help families (usually around 10-12 families) in need for the holidays. Families are identified by local leaders and are uplifted with gifts, gift cards, food for the holidays, a new mattress and even rent checks. In a typical year, there is a reception inside with a holiday meal and Christmas carols sung by the players.

The COVID-19 pandemic has forced Calipari and his team to get a little creative these past two years, but the event has continued on.

To practice social distancing and to continue to mitigate the coronavirus, the reception was held outdoors this year on the back porch of the Wildcat Coal Lodge. The Christmas carols continued — from a distance — as the players sang as the families watched from the back porch. Players, with personal protection equipment on, delivered the gifts and food to the trunks of the vehicles.

Local businesses Kroger, Tempur-Pedic, Kentucky Branded, and Lundy's assisted with the gifts and food this year.

Additionally, during Thanksgiving, the Wildcats served Thanksgiving dinner and handed out posters and T-shirts to residents at the Salvation Army.

Antigua, Coleman Highlight New-Look Bench

The Kentucky coaching staff underwent an offseason transformation with a familiar face in Orlando Antigua returning to the UK bench and another top assistant from Illinois in Chin Coleman coming on board. Calipari also created a new position, hiring TJ Beisner as director of player development.

Antigua, a key assistant in the first five seasons of the Calipari era at Kentucky, rejoined the program as associate coach. Coleman joined the staff after four seasons with Illinois.

Antigua and Coleman occupy two of the three on-court assistant coaching positions on

the 2021-22 staff. Jai Lucas remains in the other assistant coaching position and Bruiser Flint was elevated to associate to the head coach. Both Lucas and Flint are in their second seasons at Kentucky.

During Antigua's first stint at Kentucky, featuring the 2009-10 season through the 2013-14 national runner-up run, UK compiled a 152-37 record (80.4%) with a national champion-ship, three Final Four appearances, and two Southeastern Conference regular-season titles and two SEC Tournament crowns.

Known for his eye on the recruiting trail, Antigua helped UK pull in five straight topranked recruiting classes (Recruiting Services Consensus Index). In his initial season with the Wildcats, Antigua saw three of his signees drafted in the first round of the 2010 NBA Draft. He was a central figure in the 2010 and 2011 No. 1 classes, which led UK to its eighth national title in 2012 and its first since 1998.

Coleman spent the previous four seasons with Illinois. He was instrumental in the development of Ayo Dosunmu, one of the country's best point guards over the last three seasons. Under Coleman's guidance, Dosunmu raked in dozens of national and conference honors, including USA Today National Player of the Year, Bob Cousy Point Guard of the Year and NCAA Consensus All-America First Team honors. He averaged 20.1 points and 5.3 assists to lead Illinois to a No. 1 seed in the NCAA Tournament.

With Coleman on the bench, Illinois posted back-to-back 20-win seasons the last two years for the first time since the 2012-13 and 2013-14 seasons and finished second in the Big Ten in 2021. With Coleman serving as a defensive coordinator in 2020-21, the Illini finished seventh in the country in the Ken Pomeroy's adjusted defensive rankings and hovered around the top spot for much of the season.

Beisner, who has more than 15 years of experience in media, communications and digital marketing, oversees the execution of all elements of the student-athlete's off-court experience, including primary areas of player welfare and branding.

In concert with Kentucky's brand and content team and the Kentucky Road initiative — Beisner leads and supports the Wildcats' brand-building strategy in the new Name, Image and Likeness era, monitors all changes in NCAA legislation and trends across college athletics to develop strategies and solutions to keep Kentucky at the forefront of college basketball, organizes and manages the program's community service involvement, provides support to players on non-basketball issues, and develops team-wide events focused on educating student-athletes on personal and career development.

Brad Calipari and Riley Welch also joined the staff as graduate assistants. They are involved in on-court activities with the Wildcats, including practices, individual workouts and film sessions.

Calipari played for the Wildcats from 2017-19 and was a part of a program that won 88 games, advanced to the Elite Eight twice, won an SEC regular-season championship and two SEC Tournament titles. He finished his collegiate career at Detroit Mercy where he saw action in 33 games over two seasons for the Titans. During the 2019-20 season, Calipari averaged 6.1 points per game and connected on 51 3-pointers.

A 2019 graduate of Kentucky with a degree in communication, Calipari earned his undergraduate degree in three years. He was a two-time SEC Academic Honor Roll member. At Detroit Mercy he completed a master's degree in liberal studies in May of 2021.

Welch just concluded a two-year career with the Wildcats and graduated in May with an undergraduate degree in liberal studies. He appeared in 34 career games as a Division I player split between two years at Kentucky and one at UC Irvine. Welch also played one season at the College of the Desert where he averaged 8.2 points and 5.0 assists per game.

Lucas Tabbed 'Rising Star' in the Athletic's '40 Under 40' List

Jai Lucas was ranked by the Athletic as one of the most influential people in college basketball younger than 40 years old.

The "40 Under 40" list is comprised of figures of all ranks, head coaches, assistants included and contributors to the game. The list is intended to "spotlight not only the most visible candidates (head coaches, broadcasters, players), but also a wide array of assistant coaches, writers, executives, administrators, bloggers, numbers crunchers and power brokers who give the sport its texture and flavor — and who themselves have a bright future."

Lucas, 32 years old, is in his second season as an assistant coach and the recruiting coordinator for UK.

Seth Davis, managing editor of the Athletic, headed up the list wrote that Lucas "brings an invaluable pedigree to the job. ... Lucas brings youthful energy to the gym and the recruiting trail, and his value to the program will only increase as he acquires more experience."

A former McDonald's High School All American and now a highly respected coach, Lucas joined the staff as a recruiting coordinator in August of 2020 and was quickly transitioned into a full-time assistant coaching role for the 2020-21 season.

As an assistant, Lucas has been tasked with taking a lead role in Kentucky's recruiting efforts while filling the traditional on-court roles of an assistant, including helping with game and practice preparation and playing a key role in player development through practice and individual workouts. Additionally, as recruiting coordinator, he manages official and unofficial visits and is responsible for the recruiting strategy for the program.

Success Rate

The Wildcats received an NCAA award in the spring of 2020 for placing in the top 10% of all men's basketball teams in the country in the NCAA's annual Academic Progress Rate. UK scored a 994 out of a possible 1,000.



It marked the sixth straight year the men's basketball team has received the award and the seventh time since 2009.

The APR provides a real-time look at a team's academic success by the progress of each student-athlete on scholarship. The APR measures academic eligibility, retention and graduation. The scores are a four-year composite, covering the 2015-16 through 2018-19 school years.

Every Division I sports team across the nation calculates its APR each academic year, similar to a report card. Scholarship student-athletes each semester earn one point for remaining eligible and one point for staying in school or graduating.

UK has received a perfect 1,000 mark in six of the last seven single-year APR rates that have been released (numbers were not released last year due to the COVID-19 pandemic). Teams scoring below 930 can face consequences intended to direct additional focus on academics. Those penalties can include practice restrictions and playing-season reductions.

The Wildcats routinely perform well in the classroom, including posting a $3.122\,\mathrm{grade}$ -point average in the 2020 fall semester.

Three Inducted into UK Athletics Hall of Fame

Kentucky basketball greats Ron Mercer (1996-97), Wayne Turner (1996-99) and Nazr Mohammed (1996-98) were inducted into the UK Athletics Hall of Fame in early November.

Mercer and Turner were enshrined as a part of the 2020 class and Mohammed was a member of the 2021 class. The 2020 class was unable to be recognized last year due to the COVID-19 pandemic.

The UK Athletics Hall of Fame was started in 2005 to recognize and honor athletes, coaches and contributors whose participation and achievements enriched and strengthened the University's athletics program. The charter class included 88 individuals who had previously had their jersey retired by UK.

There is a five-year waiting period after leaving UK to be eligible for inclusion into the Hall of Fame. A committee consisting of Hall of Famers, media members, campus representatives and current coaches and administrators elects new inductees each year.

Mercer was a member of the 1996 national championship team as well as the 1997 national runner-up team. He was an NCAA Consensus All-America First Team member in 1997 and a two-time NCAA Tournament All-Final Four Team selection.

After making the Southeastern Conference All-Freshman Team in 1996, Mercer was one of the top players in college basketball in 1997. In that season, he was named the NCAA Tournament West Regional Most Outstanding Player, Southeastern Conference Player of the Year by both the league's coaches and the Associated Press, and the 1997 SEC Tournament MVP. Mercer scored 725 points in his sophomore season, at the time the fifth most in a season in program history

Mercer is a member of Kentucky's 1,000-point club (1,013). He declared for the 1997 NBA Draft after his sophomore season and was drafted sixth overall by the Boston Celtics. He played eight seasons in the NBA.

Turner was a member of the 1996 and 1998 national championship teams as well as the 1997 national runner-up team. He finished his career as UK's and the NCAA's all-time games played leader with 151 games (now ranks second), UK's all-time steals leader with 238, and a member of UK's 1,000-point club (1,170).

During his career, Turner helped the Wildcats to two SEC regular-season championships and three SEC Tournament titles.

Turner was named to the 1997 NCAA Tournament All-West Regional Team, the 1998 NCAA Tournament All-South Region Most Outstanding Player and the 1998 SEC Tournament MVP. He was also selected for the All-SEC Third Team and the SEC All-Tournament Team in 1999. He played one season in the NBA.

Mohammed is a two-time national champion having played pivotal role on both the 1996 and 1998 teams. He was the second-leading scorer on the 35-4 squad that was dubbed the "Comeback Cats." He averaged 12 points, 7.2 rebounds and 1.9 blocks in 1998.

Mohammed was an All-SEC First Team selection in 1998 and was also named to the SEC All-Tournament Team after helping lead UK to a regular-season and tournament title.

Mohammed entered the NBA Draft following his junior season and was selected 29th overall by Utah. He played in more than 1,000 career NBA games. He scored nearly 6,000 points and hauled in nearly 5,000 rebounds during an 18-year career. Mohammed captured an NBA title in 2005 as a member of the San Antonio Spurs. He now serves as a scout for the Oklahoma City Thunder.

Rupp Arena Renovations Continue

Renovations at Rupp Arena at Central Bank Center are continuing and nearing completion.

Originally announced when UK agreed to a new lease in December 2016, upper-level chairback seating and new club areas were installed to Rupp Arena for the 2019-20 season with construction ongoing for club areas, expanded concourses, an exterior refresh and a new facade to the building.

Construction is expected to be completed in the spring of 2022.

Two club areas for season ticket holders have opened along with the president's suite. Fans in these new clubs are able to enjoy first-class amenities before, during and after games. These new clubs are crucial to providing the funds necessary for both the new lease agreement and the ongoing renovation of Rupp Arena. A third club area will be available for the 2021-22 season. Club membership does not include a ticketed seat and club members may have seats throughout Rupp Arena. Season ticket holders may purchase club memberships to accompany

their season ticket package.

Construction will continue on the exterior of Rupp Arena with new metal "skin" and bold new metal and glass exterior that will wrap around the expanded concourse. The expanded concourse will feature 43,000 square feet of additional room once completed. Rupp Arena is also getting a new 85-foot tall multi-story atrium as its grand entrance into the renovated concourse. A 75-foot climate-controlled pedestrian bridge will provide a direct connection for fans from the Hyatt lobby straight into the Rupp Arena concourse.

This latest phase of Rupp renovations comes on the heels of the addition of a new center-hung scoreboard, ribbon boards, new sound system and lighting that have created a more dynamic game experience in Rupp.

The chair-back seating that was installed for the 2019-20 season was undertaken in response to years of feedback from fans asking for more comfortable seating in the upper level. The seating was installed in sections 211-217 and 228-234.

After the seat renovations, Rupp Arena now seats 20,500.



KENTUCKY BY THE NUMBERS

Date	Opponent	Result	Points	Rebounds	Assists	Steals	Blocks
N. 9	vs. Duke¹	L, 79-1	Tshiebwe - 17	Tshiebwe - 20 [^]	Wheeler - 10 [^]	Four tied - 1	Tshiebwe - 2
N. 12	ROBERT MORRIS ²	W, 100-60	Grady - 19 [^]	Tshiebwe - 20 [^]	Wheeler - 12 [^]	Two tied - 3 [^]	Collins - 4 [^]
N. 16	MOUNT ST. MARY'S ²	W, 80-55	Tshiebwe - 24 [^]	Tshiebwe - 16 [^]	Wheeler - 8 [^]	Two tied - 2 [^]	Tshiebwe - 3 [^]
N. 19	OHIO ²	W, 77-59	Brooks - 22 [^]	Washington - 12 [^]	Washington - 5 [^]	Two tied - 1 [^]	Two tied - 1 [^]
N. 22	ALBANY	W, 86-61	Washington - 20 [^]	Tshiebwe - 14 [^]	Wheeler - 7	Three tied - 1 [^]	Collins - 3 [^]
N. 26	NORTH FLORIDA	W, 86-52	Two tied - 14 [^]	Tshiebwe - 16 [^]	Wheeler - 14 [^]	Washington - 4 [^]	Tshiebwe -2 [^]
N. 29	CENTRAL MICHIGAN	W, 85-57	Tshiebwe - 20 [^]	Tshiebwe - 16 [^]	Wheeler - 6 [^]	Tshiebwe - 3 [^]	Three tied - 1 [^]
D. 7	SOUTHERN ³	W, 76-64	Tshiebwe - 23 [^]	Tshiebwe - 11 [^]	Wheeler - 6 [^]	Two tied - 2	Two tied - 4 [^]
D. 11	at Notre Dame	L, 66-62	Tshiebwe - 25 [^]	Two tied - 7 [^]	Washington - 5 [^]	Tshiebwe - 3 [^]	Tshiebwe - 2 [^]
D. 18	vs. North Carolina⁴	W, 98-69	Wheeler - 26 [^]	Tshiebwe - 12 [^]	Wheeler - 8 [^]	Wheeler - 4 [^]	Two tied - 1 [^]
D. 22	WESTERN KENTUCKY	W, 95-60	Grady - 23 [^]	Tshiebwe - 28 [^]	Wheeler - 8 [^]	Tshiebwe - 3 [^]	Collins - 2
D. 29	MISSOURI*						
D. 31	HIGH POINT						
J. 4	at LSU*						
J. 8	GEORGIA*						
J. 11	at Vanderbilt*						
J. 15	TENNESSEE*						
J. 19	at Texas A&M*						
J. 22	at Auburn*						
J. 25	MISSISSIPPI STATE*						
J. 29	at Kansas⁵						
F. 2	VANDERBILT*						
F. 5	at Alabama*						
F. 8	at South Carolina*						
F. 12	FLORIDA*						
F. 15	at Tennessee*						
F. 19	ALABAMA*						
F. 23	LSU*						
F. 26	at Arkansas*						
M. 1	OLE MISS*						
M. 5	at Florida*						

All home games in BOLD CAPS	Times Led				
*SEC game, ^game high					
1 - Champions Classic (Madison Square Garden New York)	Tshiebwe - 5	Tshiebwe - 10	Wheeler - 9	Tshiebwe - 6	Tshiebwe - 6
2 - The Kentucky Classic (Rupp Arena Lexington, Ky.)	Grady - 2	Brooks - 1	Washington - 2	Wheeler - 5	Collins - 4
3 - Unity Series (Rupp Arena Lexington, Ky.)	Washington - 2	Washington - 1		Grady - 3	Ware - 2
4 - CBS Sports Classic (T-Mobile Arena Las Vegas)	Allen - 1	_		Washington - 3	Brooks - 1
5 - Big 12/SEC Challenge (Allen Fieldhouse Lawrence, Kan.)	Brooks - 1			Allen - 1	Toppin - 1
	Wheeler - 1			Brooks - 1	Washington - 1
				Mintz - 1	Wheeler - 1
				I	I

				Co	omparin	g the Cali	pari Erc					
A look at t	A look at the statistics throughout the John Calipari era through 11 games of the season											
Year	FG%	Opp. FG%	3-Pt. FG%	FT%	RPG	Assists	TOs.	Blocks	Steals	Points	PPG	Record
2021-22	.495	.391	.333	.737	44.5	194	133	58	73	916	83.3	9-2
2020-21	.420	.410	.303	.704	38.7	126	164	70	72	750	68.2	4-7
2019-20	.464	.385	.278	.785	37.5	171	138	47	60	819	74.5	8-3
2018-19	.491	.428	.366	.748	39.8	164	161	62	70	926	84.6	9-2
2017-18	.495	.405	.360	.680	39.7	180	165	66	74	888	80.7	9-2
2016-17	.490	.398	.342	.686	43.3	219	125	78	78	1047	95.2	10-1
2015-16	.471	.399	.297	.674	40.7	152	141	68	74	862	78.4	9-2
2014-15	.473	.304	.293	.663	41.1	183	123	91	94	838	76.2	11-0
2013-14	.475	.372	.326	.670	44.3	138	149	85	47	885	80.5	8-3
2012-13	.490	.377	.356	.647	38.8	180	135	87	88	863	78.5	8-3
2011-12	.496	.343	.375	.682	41.6	162	137	107	88	900	81.8	10-1
2010-11	.454	.380	.416	.680	41.0	139	120	72	66	875	79.5	9-2
2009-10	.498	.385	.400	.683	42.3	174	184	89	79	893	81.2	11-0



MISCELLANEOUS STATS

		Game l	.eaders							Game	s With .			
No.	Name	Points	Rebounds	Blocks	Assists	Steals	10+ Pts	20+ Pts	10+ Rebs	3+ Assts	3+ Blks	3+ Stls	3+ 3s	Double-Double
0	Jacob Toppin*	0 (0)	0 (2)	1 (6)	0 (2)	0 (1)	1 (10)	0 (0)	0 (0)	2 (3)	1 (1)	0 (1)	0 (1)	0 (0)
1	CJ Fredrick*	0 (4)	0 (0)	0 (3)	0 (5)	0 (7)	0 (19)	0 (5)	0 (0)	0 (21)	0 (0)	0 (0)	0 (12)	0 (0)
2	Sahvir Wheeler	1 (8)	0 (2)	1 (2)	9 (57)	5 (20)	6 (39)	1 (5)	0 (1)	10 (59)	0 (0)	2 (11)	0 (2)	2 (10)
3	TyTy Washington Jr.	2 (2)	1 (1)	1 (1)	2 (2)	3 (3)	8 (8)	3 (3)	1 (1)	8 (8)	0 (0)	1 (1)	1 (1)	1 (1)
4	Daimion Collins	0 (0)	0 (0)	4 (4)	0 (0)	0 (0)	2 (2)	0 (0)	0 (0)	1 (1)	3 (3)	0 (0)	0 (0)	0 (0)
10	Davion Mintz*	0 (10)	0 (4)	0 (7)	0 (29)	1 (25)	2 (43)	0 (3)	0 (0)	2 (54)	0 (0)	0 (4)	1 (15)	0 (0)
11	Dontaie Allen	1 (4)	0 (1)	0 (1)	0 (0)	1 (5)	1 (5)	0 (2)	0 (0)	0 (0)	0 (0)	0 (0)	0 (3)	0 (0)
12	Keion Brooks Jr.	1 (3)	1 (10)	1 (7)	0 (3)	1 (3)	6 (22)	1 (2)	0 (2)	0 (4)	0 (1)	0 (0)	0 (0)	0 (2)
14	Brennan Canada	0 (0)	0 (0)	0 (0)	0 (0)	0 (0)	0 (0)	0 (0)	0 (0)	0 (0)	0 (0)	0 (0)	0 (0)	0 (0)
20	Zan Payne	0 (0)	0 (0)	0 (0)	0 (0)	0 (0)	0 (0)	0 (0)	0 (0)	0 (0)	0 (0)	0 (0)	0 (0)	0 (0)
23	Bryce Hopkins	0 (0)	0 (0)	0 (0)	0 (0)	0 (0)	0 (0)	0 (0)	0 (0)	1 (1)	0 (0)	0 (0)	0 (0)	0 (0)
25	Kareem Watkins	0 (0)	0 (0)	0 (0)	0 (0)	0 (0)	0 (0)	0 (0)	0 (0)	0 (0)	0 (0)	0 (0)	0 (0)	0 (0)
31	Kellan Grady*	2 (53)	0 (15)	0 (11)	0 (18)	3 (44)	4 (100)	1 (45)	0 (1)	2 (46)	0 (0)	1 (12)	6 (49)	0 (1)
34	Oscar Tschiebwe*	5 (15)	10 (30)	6 (17)	0 (0)	6 (24)	10 (34)	4 (6)	10 (25)	1 (2)	3 (6)	3 (5)	0 (0)	9 (21)
55	Lance Ware	0 (0)	0 (2)	2 (4)	0 (0)	0 (1)	0 (0)	0 (0)	0 (2)	0 (1)	0 (1)	0 (0)	0 (0)	0 (0)

Career total in (parentheses); *includes pre-UK career

		Starti	ing Line	eups		
Guard	Guard	G/F	Forward	Forward	Games	W-L
Wheeler	Washington	Grady	Brooks	Tshiebwe	10	8-2
Wheeler	Washington	Grady	Collins	Tshiebwe	1	1-0

Starter	Games Started	Wins	Losses
Grady	11	9	2
Tshiebwe	11	9	2
Washington	11	9	2
Wheeler	11	9	2
Brooks	10	8	2
Collins	1	1	0
Wheeler Brooks	11	9 9 8 1	2 2 2 0

11	9	2	
11	9	2	
10	8	2	
1	1	0	

Streaks	
Overall	Won 2
Unranked AP teams anywhere	Won 2
Ranked AP teams anywhere	Lost 1
	Won 9
Home AP ranked teams	Lost 1
Home AP unranked teams	Won 9
Home SEC	Won 1
Home nonconference	Won 8
Home AP ranked SEC	Lost 1
Home AP unranked SEC	Won 1
Home AP ranked nonconference	Won 2
Home AP unranked nonconference	Won 8
Road	Lost 2
Road AP ranked teams	Won 1
Road AP unranked teams	Lost 2
Road SEC	Lost 1
Road nonconference	Lost 2
Road AP ranked SEC	Won 1
Road AP unranked SEC	Lost 1
Road AP ranked nonconference	Won 2
Road AP unranked nonconference	Lost 2
Neutral	Won 1
Neutral AP ranked teams	Lost 4
Neutral AP unranked teams	Won 1
Neutral SEC	Lost 3
Neutral nonconference	Won 1
Neutral AP ranked SEC	Lost 2
Neutral AP unranked SEC	Lost 1
Neutral AP ranked nonconference	Lost 4
Neutral AP unranked nonconference	Won 1
Treation in annualized Horiconterence	*******
Active Consecutive Made Starts	
Kellan Grady	11

Active Consecutive Made Starts	
Kellan Grady 11	
Oscar Tshiebwe 11	
TyTy Washington Jr. 11	
Sahvir Wheeler 11	
Keion Brooks Jr. 10	

Active Consecutive Made Free Throws	
Dontaie Allen	4
Sahvir Wheeler	3
Zan Payne	2
TyTy Washington Jr.	2
Keion Brooks Jr.	2
Davion Mintz	2
Jacob Toppin	2
Oscar Tshiebwe	2

Active Consecutive Games with a 3-Pointer	
Kellan Grady	5
Davion Mintz	2
TyTy Washington Jr.	2

	_		
.v	scel		

Charges Drawn

TyTy Washington Jr. - 3 Sahvir Wheeler - 3 Kellan Grady - 2 Jacob Toppin - 1 Oscar Tshiebwe - 1

First Sub

Daimion Collins - 6 Jacob Toppin - 4 Davion Mintz - 2

5-Second Violations

Forced by Kentucky - 0 Forced by Opponent - 0

10-Second Violations

Forced by Kentucky - 1 Forced by Opponent - 0

Shot-Clock Violtions

Forced by Kentucky - 7 Forced by Opponent - 2

Tipoffs (including OT)

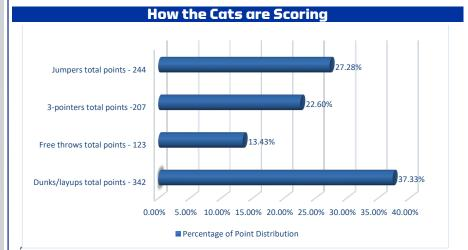
Won by Kentucky - 6 Won by Opponent - 5

3-Point Plays

Oscar Tshiebwe - 6 Keion Brooks Jr. - 3 Kellan Grady - 1 Davion Mintz - 1 TyTy Washington Jr. - 1 Sahvir Wheeler - 1

KENTUCKY RECORD	ALL	SEC
Leading at halftime:	9-1	0-0
Tied at the half:	0-0	0-0
Trailing at halftime:	0-1	0-0
Shoot 50% or better:	5-0	0-0
Shoot less than 50%:	4-2	0-0
Shoot higher % than opp.:	9-0	0-0
Shoot lower % than opp.:	0-2	0-0
Opp. shoot worse than 50%:	9-1	0-0
Opp. shoot 50% or higher:	0-1	0-0
Score less than 60 points:	0-0	0-0
Score 60-69 points:	0-1	0-0
Score 70-79 points:	2-1	0-0
Score 80-89 points:	4-0	0-0
Score 90-99 points:	2-0	0-0
Score 100+ points:	1-0	0-0
Opp. score less than 60 pts.:	4-0	0-0
Opp. score 60-69 pts.:	5-1	0-0
Opp. score 70-79 pts.:	0-1	0-0
Opp. score 80-89 points:	0-0	0-0
Opp. score 90-99 points:	0-0	0-0
Opp. score 100+ points:	0-0	0-0
Outrebounded opponent:	9-1	0-0
Outrebounded by opponent:	0-1	0-0
Equal number of rebounds:	0-0	0-0
Fewer turnovers than opp.:	5-1	0-0
Same turnovers as opp.:	0-0	0-0
More turnovers than opp.:	4-1	0-0
Make 8 or more 3-pointers:	3-0	0-0
Make 7 or fewer 3-pointers:	6-2	0-0
Games decided by 5 or fewer:	0-1	0-0
Overtime games:	0-0	0-0

Kentu	icky's Re	ecord When		
ALL	SEC	KENTUCKY RECORD	ALL	SEC
9-1	0-0	On CBS:	1-0	0-0
0-0	0-0	On TBS:	0-0	0-0
0-1	0-0	On ESPN/ESPN2/ESPNU:	1-2	0-0
5-0	0-0	On SEC Network:	5-0	0-0
4-2	0-0	On ESPN+/SEC Network+:	2-0	0-0
9-0	0-0	vs. SEC at home:	0-0	0-0
0-2	0-0	vs. SEC on road:	0-0	0-0
9-1	0-0	Games vs. AP ranked opp.:	0-0	0-0
0-1	0-0	Games following a loss:	2-0	0-0
0-0	0-0	Games following a win:	7-1	0-0
0-1	0-0	More points in the paint:	9-0	0-0
2-1	0-0	Fewer or same points in the paint:	0-2	0-0
4-0	0-0	More bench points than opp.:	5-1	0-0
2-0	0-0	Fewer or same bench pts.:	4-1	0-0
1-0	0-0	More second-chance points:	9-1	0-0
4-0	0-0	Fewer or same second-chance pts.:	0-1	0-0
5-1	0-0	More points off TOs:	5-1	0-0
0-1	0-0	Fewer or same points off TOs:	4-1	0-0
0-0	0-0	On Monday:	2-0	0-0
0-0	0-0	On Tuesday:	2-1	0-0
0-0	0-0	On Wednesday	1-0	0-0
9-1	0-0	On Thursday:	0-0	0-0
0-1	0-0	On Friday:	3-0	0-0
0-0	0-0	On Saturday:	1-1	0-0
5-1	0-0	On Sunday:	0-0	0-0
0-0	0-0	In November	6-1	0-0
4-1	0-0	In December	3-1	0-0
3-0	0-0	In January	0-0	0-0
6-2	0-0	In February	0-0	0-0
0-1	0-0	In March	0-0	0-0
0-0	0-0	In April	0-0	0-0



	Dunk Tracker	
Player	Dunks in 2021-22	Dunks in Career
Oscar Tschiebwe	14	45
Kellan Grady	0	36
Jacob Toppin	8	31
Keion Brooks Jr.	7	27
Daimion Collins	16	16
Davion Mintz	0	12
Lance Ware	1	4
Dontaie Allen	2	3
Bryce Hopkins	1	1
TyTy Washington Jr.	1	1

Fast F	acts
Shooting Percentage	.495
Avg. Assists Per Game	17.6
Points Off Turnovers	16.2
Second-Chance Points	15.5
Points in the Paint	39.8
Fast Break Points	13.7
Bench Points	20.1
Points Per Possession	1.186
Avg. Time of Possession	16.5

First Points of the Game							
Player Brooks	Dunk/Layup	Jumper 3	3PT	FT			
Collins Grady	1		1				
Tshiebwe	2	1					
Washington	1	1		1			



THE LAST TIME UK ...

INDIVIDUALS

SCORING

- Scored 25 points: Sahvir Wheeler (26) vs. North Carolina, 12/18/21
- Scored 30 points: Immanuel Quickley (30) at Texas A&M, 2/25/20
- Scored 35 Points: De'Aaron Fox (39) vs. UCLA, 3/24/17 Scored 40 points: Malik Monk (47) vs. North Carolina,
- Scored 45 points: Malik Monk (47) vs. North Carolina, 12/17/16
- Scored 50 points: Jodie Meeks (54) at Tennessee, 1/13/09 Scored 55 points: Never
- Two players had 20 points: Kellan Grady (23) and TyTy Washington Jr. (20) vs. WESTERN KENTUCKY, 12/22/21
- Three players had 20 points: DeMarcus Cousins (27), John Wall (21), Patrick Patterson (20) vs. SAM HOUSTON STATE, 11/19/09
- Two players had 30 points: Patrick Patterson (33) and Jodie Meeks (32) vs. TENNESSEE STATE, 12/22/08
- Scored 20 points in two straight games: Oscar Tshiebwe (3), 11/29/21 12/11/21
- Scored 20 points in three straight games: Oscar Tshiebwe (3), 11/29/21 12/11/21
- Scored 20 points in four straight games: PJ Washington (4), 2/5/19 2/16/19
- Scored 20 points in five straight games: Jamal Murray (12), 2/2/16 3/12/16
- Scored 20 points in six straight games: Jamal Murray (12), 2/2/16 3/12/16
- Scored 20 points in seven straight games: Jamal Murray (12), 2/2/16 3/12/16
- Scored 20 points in eight straight games: Jamal Murray (12), 2/2/16 3/12/16
- Scored 20 points in nine straight games: Jamal Murray (12), 2/2/16 3/12/16
- Scored 20 points in 10 straight games: Jamal Murray (12), 2/2/16 3/12/16
- **Scored 20 points in 11 straight games:** Jamal Murray (12), 2/2/16 3/12/16
- Scored 20 points in 12 straight games: Jamal Murray (12), 2/2/16 3/12/16
- Scored 20 points in 15 straight games: Dan Issel (18), 12/1/69 2/7/70
- Scored 25 points in two straight games: Immanuel Quickley (2), 2/22/20-2/25/20
- Scored 25 points in three straight games: Tayshaun Prince (3), 3/11/01-3/17/01
- Scored 30 points in two straight games: Jodie Meeks vs. Appalachian State (46), 12/20/08; vs. TENNESSEE STATE (32), 12/22/08
- Scored 30 points in three straight games: Dan Issel (6) 2/14/70 3/2/70
- Scored in double figures in 10 straight games: Immanuel Quickley (20), 12/28/19-3/7/20
- Scored in double figures in 15 straight games: Immanuel Quickley (20), 12/28/19-3/7/20
 Scored in double figures in 20 straight games: Immanuel
- Quickley (20), 12/28/19-3/7/20 Scored in double figures in 25 straight games: Malik Monk
- (30), 11/11/16-2/28/17
- Scored in double figures in 30 straight games: Malik Monk (30), 11/11/16-2/28/17
 Scored in double figures in 33 straight games: Jamal Murray
- (34), 11/17/15 3/19/16 Scored in double figures in 34 straight games: Jamal Murray
- (34), 11/17/15 3/19/16
 Scored in double figures in 35 straight games: Kenny Walker
- Scored in double figures in 35 straight games: Kenny Walke (36), 11/14/85 3/22/86
- Five players scored in double figures: TyTy Washington Jr. (14), Dontaie Allen (14), Sahvir Wheeler (12), Oscar Tshiebwe (12), Daimion Collins (12) vs. NORTH FLORIDA, 11/26/21
- Six players scored in double figures: Kellan Grady (19), Daimion Collins (14), Oscar Tshiebwe (14), Keion Brooks Jr. (13), Davion Mintz (13), TyTy Washington Jr. (10) vs. ROBERT MORRIS, 11/12/21
- Seven players scored in double figures: Randolph Morris (17), Kelenna Azubuike (15), Patrick Sparks (14), Chuck Hayes (12), Rajon Rondo (11), Ravi Moss (10) and Ramel Bradley (10) vs. MISSISSIPPI STATE 2/19/05
- Four players with 15 or more points: Kevin Knox (22), Quade Green (18), Shai Gilgeous-Alexander (17), Wenyen Gabriel (15) vs. OLE MISS, 2/28/18

DOUBLE-DOUBLES

- Double-double: Oscar Tshiebwe (14 points, 28 rebounds) vs. WESTERN KENTUCKY, 12/22/21
- **Triple-double:** Isaiah Briscoe (19 points, 11 rebounds, 10 assists) at Ole Miss, 12/29/16
- 20-10 (rebs) game: Oscar Tshiebwe (23 points, 11 rebounds)

- vs SOUTHERN 12/7/21
- 20-10 (assts) game: De'Aaron Fox (24 points, 10 assists) vs. North Carolina, 12/17/16
- 20-15 game: Oscar Tshiebwe (20 points, 16 rebounds) vs. CENTRAL MICHIGAN, 11/29/21
- **30-10 game:** Tayshaun Prince (31 points, 11 rebounds) vs. NORTH CAROLINA, 12/9/01
- **Back-to-back 20-10 games:** Oscar Tshiebwe (20 p, 16 r) vs. CENTRAL MICHIGAN, 12/9/21; (23 p, 11 r) vs. SOUTHERN, 12/7/21
- Three straight 20-10 games: Julius Randle (23 p., 16 r) vs. UNC ASHEVILLE, 11/8/13; (22 p., 14 r) vs. NORTERN KENTUCKY, 11/10/13: (27 p., 13 r) vs. Michigan State, 11/12/13
- 11/10/13; (27 p, 13 r) vs. Michigan State, 11/12/13

 Double-double in points and rebs.: Oscar Tshiebwe (14 points, 28 rebounds) vs. WESTERN KENTUCKY, 12/22/21
- Double-double in points and assists: Sahvir Wheeler (12 points, 14 assists) vs. NORTH FLORIDA, 11/26/21
- Double-double in points and blocks: Never
- Double-double in points and steals: Never
- **Double-double in two consecutive games:** Oscar Tshiebwe (2) 12/19/21 12/22/21
- Double-double in three consecutive games: Oscar Tshiebwe (4) 11/22/21 12/7/21
- **Double-double in four consecutive games:** Oscar Tshiebwe (4) 11/22/21 12/7/21
- **Double-double in five consecutive games:** Julius Randle (6), 2/27/14 3/15/14
- **Double-double in six consecutive games:** Julius Randle (6), 2/27/14 3/15/14
- **Double-double in seven consecutive games:** Julius Randle (7), 11/8/13 11/27/13
- Double-double in 10 consecutive games: Jim Andrews (10), 12/16/72 1/27/73
- **Two players record double-doubles:** Oscar Tshiebwe (12 points, 16 rebounds), Sahvir Wheeler (12 points, 14 assists) vs. NORTH FLORIDA, 11/26/21
- Three players record double-doubles: PJ Washington (20 points, 13 rebounds), Reid Travis (18 points, 12 rebounds), Keldon Johnson (15 points, 10 rebounds) vs. KANSAS, 1/26/19
- Four players record double-doubles: Jack Givens (30 pts, 13 rebs), Kyle Macy (16 pts, 10 assts), Mike Phillips (22 pts, 18 rebs), Rick Robey (23 pts, 13 rebs) vs. SMU 11/26/77
- Five players record double-doubles: Never

FIELD GOALS

- Made 12 FG in a game: Sahvir Wheeler (12) vs. North Carolina, 12/18/21
- Made 15 FG in a game: Malik Monk (18) vs. North Carolina, 12/17/16
- Made 16 FG in a game: Malik Monk (18) vs. North Carolina, 12/17/16
- Made 17 FG in a game: Malik Monk (18) vs. North Carolina, 12/17/16
- Made 18 FG in a game: Malik Monk (18) vs. North Carolina, 12/17/16

 Made 19 FG in a game: Dan Issel (19) at Alabama, 2/23/70
- Made 20 FG in a game: Dan Issel (13) at Alabama, 2/23/70
- Made 21 FG in a game: Dan Issel (23) at Ole Miss, 2/7/70 Made 22 FG in a game: Dan Issel (23) at Ole Miss, 2/7/70
- Made 23 FG in a game: Dan Issel (23) at Ole Miss, 2/7/70 Made 24 FG in a game: Never
- Attempted 17 FG in a game: Keion Brooks Jr. (18) vs. OHIO, 11/19//21
- Attempted 18 FG in a game: Keion Brooks Jr. (18) vs. OHIO, 11/19//21
- Attempted 19 FG in a game: Brandon Boston Jr. (20) vs. RICH-MOND, 11/29/20
- Attempted 20 FG in a game: Brandon Boston Jr. (20) vs. RICH-MOND, 11/29/20
- Attempted 25 FG in a game: Malik Monk (28) vs. North Carolina, 12/17/16

3-POINTERS

- Made 5 3-pointers in a game: Kellan Grady (7) vs. WESTERN KENTUCKY, 12/22/21
- Made 6 3-pointers in a game: Kellan Grady (7) vs. WESTERN KENTUCKY, 12/22/21
- Made 7 3-pointers in a game: Kellan Grady (7) vs. WESTERN KENTUCKY 12/22/21
- Made 8 3-pointers in a game: Immanuel Quickley (8) at Texas A&M, 2/25/20
- Made 9 3-pointers in a game: Jodie Meeks (10) at Tennessee, 1/13/09
- Made 10 3-pointers in a game: Jodie Meeks (10) at Tennessee. 1/13/09
- Made 11 3-pointers in a game: Never
- Two players made at least 5 3-pointers in a game: Davion Mintz (6), Brandon Boston Jr. (6) vs. SOUTH CAROLINA, 3/6/21
- Two players made at least 6 3-pointers in a game: Davion Mintz (6), Brandon Boston Jr. (6) vs. SOUTH CAROLINA, 3/6/21

- Two players made at least 7 3-pointers in a game: Never Attempted 10 3-pointers in a game: Dontaie Allen (13) vs. Mississippi State, 3/11/21
- Attempted 15 3-pointers in a game: Jodie Meeks (15) at Tennessee, 1/13/09
- Attempted 16 3-pointers in a game: Derrick Miller (16) vs. LSU 2/15/90
- Attempted 17 3-pointers in a game: Derrick Miller (19) at Kansas 12/9/89
- Attempted 18 3-pointers in a game: Derrick Miller (19) at Kansas 12/9/89
- Attempted 19 3-pointers in a game: Derrick Miller (19) at Kansas 12/9/89
- Attempted 20 3-pointers in a game: Never
- Made a 3-pointer in 10 straight games: Immanuel Quickley (11), 2/1/20 3/7/20
- Made a 3-pointer in 15 straight games: Jamal Murray (36), 11/13/15 3/19/16; Derek Willis (17), 1/12/16 3/17/16 Made a 3-pointer in 20 straight games: Jamal Murray (36), 11/13/15 3/19/16
- Made a 3-pointer in 30 straight games: Jamal Murray (36), 11/13/15 3/19/16
- Made two 3-pointers in 10 straight games: Kevin Knox (11), 2/10/16 3/11/18

 Made three 3-pointers in 10 straight games: Gerald Fitch
- Made three 3-pointers in 10 straight games: Gerald Fitch (20), 1/14/03 3/23/03
- Made three 3-pointers in 15 straight games: Gerald Fitch (20), 1/14/03 3/23/03
- Made three 3-pointers in 20 straight games: Gerald Fitch (20), 1/14/03 3/23/03
- **Made three 3-pointers in 25 straight games:** Keith Bogans (29), 3/14/02 2/26/03

FREE THROWS

- Made 8 FT in a game: Oscar Tshiebwe (8) vs. CENTRAL MICH-IGAN, 11/29/21
- Made 9 FT in a game: Olivier Sarr (14) vs. VANDERBILT,
- Made 10 FT in a game: Olivier Sarr (14) vs. VANDERBILT, 1/5/21
- Made 11 FT in a game: Olivier Sarr (14) vs. VANDERBILT,
- Made 12 FT in a game: Olivier Sarr (14) vs. VANDERBILT, 1/5/21
- 1/5/21 Made 13 FT in a game: Olivier Sarr (14) vs. VANDERBILT,
- 1/5/21

 Made 14 FT in a game: Olivier Sarr (14) vs. VANDERBILT,
 1/5/21
- Made 15 FT in a game: Rodrick Rhodes (16) vs. Ole Miss, 1/18/95
- Made 16 FT in a game: Rodrick Rhodes (16) vs. Ole Miss, 1/18/95
- Made 17 FT in a game: Dwight Anderson (18) vs. MISSISSIPPI STATE, 2/12/79 Made 18 FT in a game: Dwight Anderson (18) vs. MISSISSIPPI
- Made 18 FT in a game: Dwight Anderson (18) vs. MISSISSII STATE, 2/12/79
- Made 18 FT in a game: Never
 Attempted 10 FT in a game: Oscar Tshiebwe (11) vs. CENTRAL
 MICHIGAN, 11/29/21
- Attempted 15 FT in a game: Olivier Sarr (17) vs. VANDERBILT,
- Attempted 20 FT in a game: PJ Washington (20) vs. Kansas State, 3/22/18
- Attempted 25 FT in a game: Never

 Made 20 Straight FT: Immanuel Quickley (20), 2/22/20 -
- 3/3/20 Made 30 Straight FT: Tyler Herro (38), 2/16/19 - 3/29/19

REBOUNDS

- **15 Rebs:** Oscar Tshiebwe (28) vs. WESTERN KENTUCKY, 12/22/21
- 20 Rebs: Oscar Tshiebwe (28) vs. WESTERN KENTUCKY, 12/22/21
- 25 Rebs: Oscar Tshiebwe (28) vs. WESTERN KENTUCKY, 12/22/21
- 26 Rebs: Oscar Tshiebwe (28) vs. WESTERN KENTUCKY, 12/22/21
 27 Rebs: Oscar Tshiebwe (28) vs. WESTERN KENTUCKY,
- 12/22/21
 28 Rebs: Oscar Tshiebwe (28) vs. WESTERN KENTUCKY,
- 12/22/21 **30 Rebs:** Cotton Nash (30) vs. OLE MISS, 2/8/64
- **34 Rebs:** Bob Burrow (34) vs. TEMPLE, 12/10/55
- **34 Rebs:** Bob Bt **35 Rebs:** Never
- 20+ Rebs in two consecutive games: Oscar Tshiebwe (2), 11/9/21 - 11/12/21
- 10+ Rebs in three consecutive games: Oscar Tshiebwe (8), 11/9/21 12/7/21
- 10+ Rebs in four consecutive games: Oscar Tshiebwe (8), 11/9/21 - 12/7/21 10+ Rebs in five consecutive games: Oscar Tshiebwe (8),
- 11/9/21 12/7/21 10+ Rebs in six consecutive games: Oscar Tshiebwe (8),
 - @KentuckyMBB

THE LAST TIME UK ...

10+ Rebs in seven consecutive games: Oscar Tshiebwe (8), 11/9/21 - 12/7/21

10+ rebs in eight consecutive games: Oscar Tshiebwe (8), 11/9/21 - 12/7/21

10+ rebs in nine consecutive games: Julius Randle (10), 2/12/14 - 3/15/14

10+ rebs in 10 consecutive games: Julius Randle (10), 2/12/14

Two players had 10 rebounds: Isaiah Jackson (10), Lance Ware (10) at Missouri, 2/3/21

Three players had 10 rebounds: Isaiah Jackson (14), Oliv-

ier Sarr (11), Brandon Boston Jr. (10) vs. RICHMOND, 11/29/20

ASSISTS

6 assists: Sahvir Wheeler (8), TyTy Washington Jr. (6), Jacob Toppin (6) vs. WESTERN KENTUCKY, 12/22/21

7 assists: Sahvir Wheeler (8) vs. WESTERN KENTUCKY, 12/22/21

8 assists: Sahvir Wheeler (8) vs. WESTERN KENTUCKY. 12/22/21

9 assists: Sahvir Wheeler (14) vs. NORTH FLORIDA, 11/26/21 10 assists: Sahvir Wheeler (14) vs. NORTH FLORIDA, 11/26/21 11 assists: Sahvir Wheeler (14) vs. NORTH FLORIDA, 11/26/21

12 assists: Sahvir Wheeler (14) vs. NORTH FLORIDA, 11/26/21 13 assists: Sahvir Wheeler (14) vs. NORTH FLORIDA, 11/26/21

14 assists: Sahvir Wheeler (14) vs. NORTH FLORIDA, 11/26/21 15 assists: John Wall (16) vs. HARTFORD, 12/29/09

16 assists: John Wall (16) vs. HARTFORD, 12/29/09 17 assists: Never

5+ assists in four consecutive games: Sahvir Wheeler (4), 11/22/21 - 12/7/21

8+ assists in two consecutive games: Sahvir Wheeler (2), 12/19/21 - 12/22/21

BLOCKS

4 blocks: Jacob Toppin (4), Oscar Tshiebwe (4) vs. SOUTHERN,

5 blocks: Isaiah Jackson (7) vs. ALABAMA, 1/12/21

6 blocks: Isaiah Jackson (7) vs. ALABAMA, 1/12/21 7 blocks: Isaiah Jackson (7) vs. ALABAMA, 1/12/21

8 blocks: Isaiah Jackson (8) vs. Kansas, 12/1/20 9 blocks: Willie Cauley-Stein (9) vs. BOISE STATE, 12/10/13

10 blocks: Nerlens Noel (12) at Ole Miss, 1/29/13

11 blocks: Nerlens Noel (12) at Ole Miss, 1/29/13 **12 blocks:** Nerlens Noel (12) at Ole Miss, 1/29/13

13 blocks: Never

STEALS

4 steals: Sahvir Wheeler (4) vs. North Carolina 12/18/21 5 steals: Ashton Hagans (5) vs. TEXAS A&M, 1/8/19 6 steals: Ashton Hagans (8) vs. North Carolina, 12/22/18 7 steals: Ashton Hagans (8) vs. North Carolina, 12/22/18

8 steals: Ashton Hagans (8) vs. North Carolina, 12/22/18 9 steals: Never

3+ steals in five consecutive games: Ashton Hagans (7), 12/22/18 - 1/19/19

3+ steals in 10 consecutive games: Never

MINUTES

Played every minute: Immanuel Quickley (40) at Arkansas,

Played 40+ minutes: Devin Askew (43), Davion Mintz (41) at Mississippi State, 1/2/21

Played more than 50 minutes: Patrick Patterson (50) vs. VAN-DERBILT, 1/12/08

FOULS

Fouled out: Isaiah Jackson vs. Mississippi State, 3/11/21 Two players fouled out: Isaiah Jackson and Davion Mintz at Vanderbilt, 2/17/21

Three players fouled out: Terrence Clarke, Isaiah Jackson, Olivier Sarr, Lance Ware vs. North Carolina, 12/19/20

Four players fouled out: Terrence Clarke, Isaiah Jackson, Olivier Sarr, Lance Ware vs. North Carolina, 12/19/20 Technical foul: UK bench at Vanderbilt 2/17/21

TEAM

WINS/LOSSES Won 10 straight games: 10, 1/8/19 - 2/9/19 Won 20 straight games: 38, 11/14/14 - 3/28/15 Won 30 straight games: 38, 11/14/14 - 3/28/15 Won 40 straight games: Never Lost consecutive games: 2, 3/11/21 - 11/9/21 Lost three straight games: 4, 1/26/21 - 2/9/21 Lost four straight games: 4, 1/26/21 - 2/9/21 Lost five straight games: 6, 11/29/20 - 12/26/20 Lost six straight games: 6, 11/29/20 - 12/26/20 Lost 10 straight games: Never

Started four freshmen: Devin Askew, Brandon Boston Jr., Terrence Clarke, Isaiah Jackson vs. Georgia Tech, 12/6/20 Started five freshmen: Hamidou Diallo, Shai Gilgeous-Alex-

ander, Kevin Knox, Nick Richards, PJ Washington vs. Kansas State, 3/22/18

SCORING

Scored 90 or more points: 95 vs. WESTERN KENTUCKY, 12/22/21 (W, 95-60)

Scored 90 or more points (SEC game): 92 vs. SOUTH CARO-LINA, 3/6/21 (W, 92-64)

Scored 100 or more points: 100 vs. ROBERT MORRIS, 11/12/21 (W, 100-60)

Scored 100 or more points (SEC game): 100 vs. TEXAS A&M, 1/3/17 (W, 100-58)

Scored 110 or more points: 115 vs. Arizona State, 11/28/16 (W, 115-69)

Scored 110 or more points (SEC game): 110 vs. AUBURN, 2/21/15 (W, 110-75)

Scored 120 or more points: 120 at Vanderbilt, 2/7/96 (W, 120-81)

Scored 120 or more points (SEC game): 120 at Vanderbilt, 2/7/96 (W, 120-81)

Scored 130 or more points: 143 vs. Georgia, 2/27/56 (W, 143-66)

Scored 140 or more points: 143 vs. Georgia, 2/27/56 (W, 143-66)

Scored 150 or more points: Never

Scored less than 50 points: 48 vs. Vanderbilt, 3/15/13 (L,

Scored 100 points in two consecutive games: vs. CLEVELAND STATE (11/23/16), vs. UT MARTIN (11/25/16), vs. Arizona State (11/28/16)

Scored 100 Points in three consecutive games: vs. CLEVE-LAND STATE (11/23/16), vs. UT MARTIN (11/25/16), vs. Arizona State (11/28/16)

Scored 100 points in consecutive SEC games: 2/27/56 -

SHOOTING PERCENTAGES

Shot 70% from the field: .722 (39-54) vs. MISSISSIPPI STATE, 2/15/86

Shot 65% from the field: .667 (42-63) vs. UIC, 11/26/17 Shot 30% or less from the field: .281 (18-64) at Texas A&M (1/10/15)

Allowed 50% shooting: .508 (31-60) vs. Duke, 11/9/21 Allowed 60% shooting: .640 (32-50) at Florida, 3/4/07 Allowed 30% or less shooting: .299 (20-67) vs. Kansas,

Allowed 20% or less shooting: .197 (12-61) vs. MONTANA STATE, 11/23/14

FREE THROWS

Shot 90% or better from FT line: .941 (16-17) vs. OHIO, 11/19/21

Shot 100% from FT Line: 10-10 vs. FLORIDA, 2/22/20 Shot 50% or less from FT line: .500 (10-20) at Georgia, 1/7/20 Attempted 40 FT: 41 (27-41) vs. TENNESSEE STATE, 11/23/18 Attempted five or less FT: 4 (2-4) vs. SOUTH CAROLINA,

Made 30 FT: 31 (31-36) vs. MISSISSIPPI STATE. 2/4/20

3-POINTERS

Hit 0 3-pointers: 0 (0-10) vs. RICHMOND, 11/29/20 Hit 10 3-pointers: 12 (12-23) vs. ROBERT MORRIS, 11/12/21 Hit 11 3-pointers: 12 (12-23) vs. ROBERT MORRIS, 11/12/21 Hit 12 3-pointers: 12 (12-23) vs. ROBERT MORRIS, 11/12/21 Hit 13 3-pointers: 13 (13-27) vs. SOUTH CAROLINA, 3/6/21 Hit 14 3-pointers: 14 (14-26) vs. ARKANSAS, 2/9/21 Hit 15 3-pointers: 15 (15-27) vs. GEORGIA, 3/1/12 Hit 16 3-pointers: 16 (16-33) vs. UNC ASHEVILLE, 12/23/96 Hit 17 3-pointers: 20 (20-35) vs. LSU, 3/4/95 Hit 18 3-pointers: 20 (20-35) vs. LSU, 3/4/95

Hit 19 3-pointers: 20 (20-35) vs. LSU, 3/4/95

Hit 20 3-pointers: 20 (20-35) vs. LSU, 3/4/95

Hit 21 3-pointers: 21 (21-48) vs. North Carolina, 12/27/89

Hit 22 3-pointers: Never

SCORING MARGINS

Won game by 50 points or more: 58 vs. MONTANA STATE (W, 86-28), 11/23/14

Won game by 60 points or more: 62 vs. VANDERBILT (W, 106-44), 3/5/03

Won game by 70 points or more: 74 vs. UT MARTIN (W, 124-50), 11/26/94

Lost game by 20 points or more: 20 vs. ALABAMA (L, 85-65), 1/12/21

Lost game by 30 points or more: 34 vs. Duke (L, 118-84),

Lost game by 40 points or more: 41 at Vanderbilt (L, 93-52), 2/12/08

Lost game by 50 points or more: 55 at Kansas (L, 150-95), 12/9/89

Lost game by 60 points or more: 70 at Central (L, 87-17), 1/28/1910

Lost game by 70 points or more: 70 at Central (L, 87-17), 1/28/1910

Game decided by one point: vs. Mississippi State, 3/11/21 (L, 74-73)

Game decided by two or fewer points: vs. Mississippi State, 3/11/21 (L, 74-73)

Game decided by three or fewer points: vs. Mississippi State, 3/11/21 (L, 74-73)

Two consecutive games decided by one point: vs. NORTH CAROLINA (W, 73-72), 12/3/11; at Indiana (L, 73-72),

12/10/11 Three consecutive games decided by one point: Never Two consecutive games decided by two or fewer points: Ar-

kansas (L, 81-80), 2/9/21; Auburn (W, 82-80), 2/13/21 Three consecutive games decided by three or fewer points: at Auburn (L, 99-97 OT), 2/11/74, vs. TENNESSEE (W, 61-58), 2/16/74 and at Ole Miss (L, 61-60), 2/18/74

COMEBACKS

Came back from 10-point deficit for win: 71-70 at Florida

(3/7/20); Trailed by 18 at 59-41 (11:48 in 2nd)

Came back from 11-point deficit for win: 71-70 at Florida (3/7/20); Trailed by 18 at 59-41 (11:48 in 2nd)

Came back from 12-point deficit for win: 71-70 at Florida (3/7/20); Trailed by 18 at 59-41 (11:48 in 2nd) Came back from 13-point deficit for win: 71-70 at Florida

(3/7/20); Trailed by 18 at 59-41 (11:48 in 2nd)

Came back from 14-point deficit for win: 71-70 at Florida

(3/7/20); Trailed by 18 at 59-41 (11:48 in 2nd) Came back from 15-point deficit for win: 71-70 at Florida

(3/7/20); Trailed by 18 at 59-41 (11:48 in 2nd) Came back from 16-point deficit for win: 71-70 at Florida (3/7/20); Trailed by 18 at 59-41 (11:48 in 2nd)

Came back from 17-point deficit for win: 71-70 at Florida

(3/7/20); Trailed by 18 at 59-41 (11:48 in 2nd) Came back from 18-point deficit for win: 71-70 at Florida

(3/7/20); Trailed by 18 at 59-41 (11:48 in 2nd)

Came back from 19-point deficit for win: 73-67 vs. Vanderbilt (2/28/17); Trailed by 19 at 25-6 (8:03 in 1st)

Came back from 20-point deficit for win: 82-79 at Vanderbilt (2/22/97); Trailed by 22 at 40-18 (3:51 in 1st)

Came back from 30-point deficit for win: 99-95 at LSU (2/15/94); Trailed by 31 at 68-37 (15:34 in 2nd) Came back from 31-point deficit for win: 99-95 at LSU (2/15/94); Trailed by 31 at 68-37 (15:34 in 2nd)

REBOUNDS

Pulled down 50 rebounds: 50 (16-34) vs. WESTERN KEN-TUCKY, 12/22/21

Pulled down 55 rebounds: 59 (20-39) vs. Arizona State, 11/28/16

Pulled down 60 rebounds: 62 (19-43) vs. Morehead State, 12/16/95

OVERTIME GAMES

Played an overtime game: at Mississippi State, 1/2/21 (W, 78-73 2OT)

Won an overtime game: at Mississippi State, 1/2/21 (W, 78-73 2OT)

Lost an overtime game: vs. Auburn, 3/31/19 (L, 77-71 OT) Played an SEC overtime game: at Mississippi State, 1/2/21 (W, 78-73 2OT)

Won an SEC overtime game: at Mississippi State, 1/2/21 (W, 78-73 2OT)

Lost an SEC overtime game: at Texas A&M, 2/20/16 (L, 79-77 Played an overtime game in SEC Tournament: vs. Texas A&M,

3/13/16 (W, 82-77 OT) Won an overtime game in SEC Tournament: vs. Texas A&M,

3/13/16 (W, 82-77 OT) Played an overtime game in NCAA Tournament: vs. Auburn,

3/31/19 (L, 77-71 OT) Won an overtime game in NCAA Tournament: vs. St. Bonaventure, 3/16/00 (W, 85-80 2OT)

Lost an overtime game in NCAA Tournament: vs. Auburn, 3/31/19 (L, 77-71 OT)

Played two overtimes: at Mississippi State, 1/2/21 (W, 78-73

Played three overtimes: vs. TEMPLE 12/7/57 (W, 85-83) Played four or moreovertimes: Never

Played two consecutive overtime games: 1/6/15 vs. OLE MISS (W, 89-86) and 1/10/15 at Texas A&M (70-64) Played three consecutive overtime games: Never



THE LAST TIME A UK OPPONENT ...

INDIVIDUALS

SCORING

Scored 25 points: Trevor Keels (25), Duke, 11/9/21 Scored 30 points: Bubba Parham (35), VMI, 11/21/18 Scored 35 Points: Bubba Parham (35), VMI, 11/21/18 Scored 40 points: Elston Turner (40), TEXAS A&M, 1/12/13 Scored 45 points: David Robinson (45), Navy, 1/25/87 Scored 50 points: Austin Carr (50), Notre Dame, 12/29/79 Scored 60 points: Pete Maravich (64), LSU, 2/21/70

Scored 65 points: Never Two players had 20 points: Trevor Keels (25), Paolo Banchero (22), Duke, 11/9/21

Three players had 20 points: R.J. Barrett, Zion Williamson, Cam Reddish, Duke, 11/6/18

Two players had 30 points: Ronnie Henderson (36) and Claren Ceasar (32), LSU, 2/15/94

Five players scored in double figures: LSU, 2/18/20

FIELD GOALS

Made 15 FG in a game: David Robinson (17), NAVY, 1/25/87 Made 16 FG in a game: David Robinson (17), NAVY, 1/25/87 Made 17 FG in a game: David Robinson (17), NAVY, 1/25/87 Made 18 FG in a game: Steve Downing (19), Indiana, 12/11/71 Made 19 FG in a game: Steve Downing (19), Indiana, 12/11/71 Made 20 FG in a game: Johnny Neumann (20), Ole Miss,

Made 21 FG in a game: Austin Carr (21), Notre Dame, 12/29/70

Made 22 FG in a game: Austin Carr (22), Notre Dame, 3/12/70 Made 23 FG in a game: Pete Maravich (23), LSU, 2/21/70 Made 24 FG in a game: Never

Attempted 17 FG in a game: Camron Justice (17), WESTERN KENTUCKY, 12/22/21

Attempted 18 FG in a game: Trevor Keels (18), Duke, 11/9/21 Attempted 19 FG in a game: Jermaine Couisnard (22), South Carolina, 1/15/20

Attempted 20 FG in a game: Jermaine Couisnard (22), South Carolina, 1/15/20

Attempted 25 FG in a game: R.J. Barrett (26), Duke, 11/6/18 Attempted 30 FG in a game: Freeman Williams (40), Portland

Attempted 35 FG in a game: Freeman Williams (40), PORT-LAND STATE, 12/16/77

Attempted 40 FG in a game: Freeman Williams (40), PORT-LAND STATE, 12/16/77

Attempted 45 FG in a game: Johnny Neumann (50), Ole Miss,

Attempted 50 FG in a game: Johnny Neumann (50), Ole Miss,

Attempted 53 FG in a game: Pete Maravich (53), LSU, 2/22/69 Attempted 54 FG in a game: Never

3-POINTERS

Made 5 3-pointers in a game: Savion Flagg (5), Texas A&M, 2/25/20

Made 6 3-pointers in a game: Armoni Brooks (6), Houston,

Made 7 3-pointers in a game: Bubba Parham (10), VMI, 11/18/18

Made 8 3-pointers in a game: Bubba Parham (10), VMI, 11/18/18 Made 9 3-pointers in a game: Bubba Parham (10), VMI,

11/18/18 Made 10 3-pointers in a game: Bubba Parham (10), VMI,

11/18/18

Made 11 3-pointers in a game: Corey Allmond (11), Sam Houston State, 11/19/2009

Made 12 3-pointers in a game: Never

Attempted 10 3-pointers in a game: Carter Hendricksen (10), NORTH FLORIDA, 11/26/21

Attempted 15 3-pointers in a game: Bubba Parham (16), VMI, 11/18/18

Attempted 16 3-pointers in a game: Bubba Parham (16), VMI, 11/18/18

Attempted 17 3-pointers in a game: Chris Jackson (17), LSU,

Attempted 18 3-pointers in a game: Jeff Boschee (18), Kansas, 3/14/99

Attempted 19 3-pointers in a game: Never

FREE THROWS

Made 10 FT in a game: John Fulkerson (10), Tennessee, 2/8/20 Made 11 FT in a game: Samir Doughty (14), Auburn, 2/1/20

Made 12 FT in a game: Samir Doughty (14), Auburn, 2/1/20 Made 13 FT in a game: Samir Doughty (14), Auburn, 2/1/20 Made 14 FT in a game: Samir Doughty (14), Auburn, 2/1/20

Made 16 FT in a game: Dan Cross (16), FLORIDA, 2/18/95 Made 17 FT in a game: John Mengelt (17), AUBURN, 3/2/70 Made 18 FT in a game: Pete Maravich (18), LSU, 2/21/70

Made 19 FT in a game: Never Attempted 15 FT in a game: Samir Doughty (15), Auburn,

Attempted 20 FT in a game: Harding McCaleb (25), Louisville, 2/22/1916

Attempted 25 FT in a game: Harding McCaleb (25), Louisville, 2/22/1916

Attempted 26 FT in a game: Never

REBOUNDS 15 Rebs: Dedric Lawson (15), KANSAS, 1/26/19 16 Rebs: Kennedy Meeks (17), North Carolina, 3/26/17 17 Rebs: Kennedy Meeks (17), North Carolina, 3/26/17 18 Rebs: Sean May (19), North Carolina, 12/4/04 19 Rebs: Sean May (19), North Carolina, 12/4/04 20 Rebs: Andrew DeClercq (20), Florida, 1/18/94 25 Rebs: Leon Douglas (25), ALABAMA, 1/20/75 30 Rebs: Kenneth Stanley (30), SOUTHERN CAL, 12/4/61

31 Rebs: Never Two players had 10 rebounds: Desean Murray (11) and Anfernee McLemore (11), Auburn, 2/14/18

Three players had 10 rebounds: Craig Victor II (12), Tim Quarterman (10), Ben Simmons (10), LSU, 1/5/16

ASSISTS

10 assists: Tonny Trocha-Morelos (10), Texas A&M, 3/4/2017 11 assists: Dwyane Wade (11), Marquette, 3/29/03 12 assists: Edgar Padilla (12), UMass, 3/30/96 13 assists: Billy McCaffrey (14), Vanderbilt, 1/13/93

14 assists: Billy McCaffrey (14), Vanderbilt, 1/13/93 15 assists: Eric Richardson (15), Alabama, 2/4/84

16 assists: Never

BLOCKS

5 blocks: Jamarion Sharp (7), WESTERN KENTUCKY, 12/22/21 6 blocks: Jamarion Sharp (7), WESTERN KENTUCKY, 12/22/21 7 blocks: Jamarion Sharp (7), WESTERN KENTUCKY, 12/22/21 8 blocks: Jarvis Varnado (10), Mississippi State, 1/15/08 9 blocks: Jarvis Varnado (10), Mississippi State, 1/15/08 10 blocks: Jarvis Varnado (10), Mississippi State, 1/15/08 11 blocks: Samaki Walker (11), Louisville, 1/1/95 12 blocks: Never

STEALS

5 steals: Ben Simmons (7), LSU, 3/5/16 6 steals: Ben Simmons (7), LSU, 3/5/16 7 steals: Ben Simmons (7), LSU, 3/5/16 8 steals: Never

TEAM

SCORING

Scored 90 or more points: 118, Duke, 11/6/18 (L, 118-84) Scored 90 or more points (SEC game): 90, Georgia, 3/4/09 (L, 90-85)

Scored 100 or more points: 118, Duke, 11/6/18 (L, 118-84) Scored 100 or more points (SEC game): 101, Arakansas, 2/10/93 (L, 101-94)

Scored 110 or more points: 118, Duke, 11/6/18 (L, 118-84) Scored 110 or more points (SEC game): 110, Vanderbilt, 3/4/67 (L, 110-94)

Scored 120 or more points: 121, North Carolina, 12/27/89 (L, 121-110)

Scored 120 or more points (SEC game): Never

Scored 130 or more points: 150, Kansas, 12/9/89 (L, 150-95) Scored 140 or more points: 150, Kansas, 12/9/89 (L, 150-95)

Scored 150 or more points: 150, Kansas, 12/9/89 (L, 150-95)

Scored 160 or more points: Never Scored less than 50 points: 49, EASTERN KENTUCKY, 11/8/19

(W, 91-49) Scored less than 50 points (SEC game): 48, SOUTH CARO-LINA, 2/5/19 (W, 76-48)

Scored less than 40 points: 39, West Virginia, 3/26/15 (W,

Scored less than 40 points (SEC game): 37, MISSOURI, 1/13/15 (W, 86-37)

Scored less than 30 points: 28, MONTANA STATE, 11/23/14 (W, 86-28) Scored less than 30 points (SEC game): 26, GEORGIA TECH,

1/28/46 (W. 86-37) Scored less than 20 points: 18, WESTERN ONTARIO, 12/10/49 (W, 90-21)

Scored less than 20 points (SEC game): 18, ALABAMA, 2/10/40 (W, 46-18)

Scored less than 10 points: 9, Tulane, 12/21/34 (W, 39-9) Scored less than 10 points (SEC game): Never

Scored less than 5 points: Neve

SHOOTING PERCENTAGES

Shot 70% from the field: Never

Shot 60% from the field: .640 (32-50), Florida, 3/4/07 Shot 50% from the field: .508 (31-60), Duke, 11/9/21 Shot 30% or less from the field: .250 (16-64), EASTERN KEN-TUCKY, 11/8/19

Shot 20% or less from the field: .197 (12-61), MONTANA STATE, 11/23/14

Shot 10% or less from the field: Never (shooting percentages not recorded prior to 1947)

3-Pointers

Made 10 or more 3-pointers: 10 (10-22), Texas A&M, 2/25/20 Made 15 or more 3-pointers: 19 (19-38), VMI, 11/18/18

Made 20 or more 3-pointers: Never

Made zero 3-pointers: 0 (0-15), Auburn, 1/19/13

Attempted 30 or more 3-pointers: 31 (7-31), NORTH FLORIDA, 11/18/19

FREE THROWS

Shot 90% or better from FT line: 91.7 (11-12), SOUTHERN, 12/7/21

Shot 100% from FT Line: 5-5, VMI, 11/18/18 Shot 50% or less from FT line: .462 (6-13), UALBANY,

Attempted 40 FT: 44 (33-44), Auburn, 2/1/20 Attempted five or less FT: 2 (1-2), NORTH FLORIDA, 11/26/21 Made 30 FT: 33 (33-44), Auburn, 2/1/20

REBOUNDS

Pulled down 50 rebounds: 54 (17-37), Florida, 2/4/17 Pulled down 20 offensive rebounds: 23, LSU, 2/18/20



RUPP ARENA AT CENTRAL BANK CENTER

Year-by-Year Records Percetange 2021-22 8-0 1.000 2020-21 5-6 .455 2019-20 16-2 .889 2018-19 17-1 944 2017-18 16-2 889 2016-17 15-2 .882 2015-16 17-0 1.000 2014-15 19-0 1 000 2013-14 16-2 .889 2012-13 16-2 .889 2011-12 18-0 1 000 15-0 2010-11 1.000 2009-10 18-0 1.000 2008-09 12-6 .667 14-4 2007-08 778 2006-07 14-2 .875 2005-06 10-5 .667 2004-05 14-1 .933 2003-04 11-2 846 2002-03 12-1 .923 2001-02 12-3 .800 2000-01 11-1 .917 1999-2000 14-0 1 000 1998-99 12-1 .923 1997-98 9-3 .750 1996-97 12-1 .923 1995-96 13-0 1.000 1994-95 12-1 .923 1993-94 13-1 .929 1992-93 16-0 1.000 15-2 .882 1991-92 1990-91 13-0 1.000 1989-90 13-2 .867 1988-89 8-6 .571 14-2 1987-88 .875 13-2 1986-87 .867 1985-86 18-0 1.000 1984-85 11-3 786 16-0 1983-84 1.000 1982-83 14-1 .933 1981-82 15-1 .938 1980-81 15-0 1.000 1979-80 12-3 .800 1978-79 11-4 .733 1977-78 16-0 1.000 1976-77 12-2 .857 Total 623-77 .890

 Year Opened:
 1976

 First Game:
 Nov. 27, 1976

 All-Time Record:
 623-77 (89.0%)

 Record Under Calipari:
 196-17 (92.0%)

 Capacity:
 20,500

 Record Crowd:
 24,479 (1/20/10)

 Longest Win Streak:
 54 (11/9/10-12/1/12)

 Current Win Streak:
 9

Cats Rock at Rupp

The Wildcats are 623-77 (89.0%) in Rupp Arena. Among the most notable marks of dominance as the nation's toughest venue to play include:

- School record 54-game winning streak to begin the John Calipari era
- Kentucky is 336-46 (89.0%) in regular-season SEC games in Rupp
- The Wildcats set a program home record of 19 wins in 2014-15
- UK has gone undefeated at home in five of Calipari's 12 seasons
- Kentucky has a perfect mark in 13 of Rupp Arena's 45 seasons

600 Wins at Rupp in Record Time

With a victory over Fairleigh Dickinson on Dec. 7, 2019, Kentucky reached the 600-win mark at Rupp Arena faster than any other program in NCAA Division I level history. UK needed just 670 games to reach win No. 600 in Rupp Arena.

It took UCLA, which previously owned the fastest pace to 600 wins, 689 games in Pauley Pavilion. Only one other team, Kansas, achieved win No. 600 in fewer than 700 games at its home venue. The Jayhawks reached the significant win in their 699th game.

Cal Owns Longest Win Streaks in Rupp

With UK's 2011-12 season-opening victory over Marist, UK head coach John Calipari recorded his 34th consecutive win in Rupp Arena as UK's head coach. It broke former UK head coach Rick Pitino's longest streak of 33 games in the venue.

The winning streak reached as long as 54 games. Calipari didn't suffer his first loss in Rupp Arena until losing to Baylor in his fourth season, in 2012-13. The 54-game run, however, was his longest career home winning streak. He also had the second-longest streak in the arena as the Cats won 42 straight from March 4, 2014 to Nov. 25, 2016.

New Chairbacks, Fewer Seats

After receiving a \$16 million upgrade over the 2014-15 and 2015-16 seasons that enhanced the fan experience with the likes of a new Daktronics center-hung scoreboard, ribbons boards, new corner video boards and a new audio system, Rupp Arena is undergoing an additional transformation as a part of UK's new leasing agreement with the Lexington Center.

Chair-back seating in the upper-level sideline was installed in sections 211-217 and 228-234 for the 2019-20 season. Club areas are available to season ticket holders.

The new seating reduced Rupp Arena's capacity to 20,500.

Pack the House

Until reducing capacity for the 2019-20 season, Kentucky had led the nation in average home attendance in 20 of 24 seasons. That number included a Rupp Arena record of 24,110 in John Calipari's first season (2009-10) as head coach.

Kentucky averaged 20,160 fans during the 2019-20 season, the first season with a reduced capacity at 20,500. UK averaged 23,000-plus fans in seven of Calipari's first 10 seasons.

The Top-Ranked Team at Home

Kentucky has lost just four times at home as the Associated Press topranked team in the history of the program and just three times in Rupp Arena. Prior to the losses to Evansville (Nov. 12) and UCLA (Dec. 3, 2016), the other two losses came by just one point.

The Wildcats are 54-3 all-time as the AP No. 1 team in Rupp Arena since its opening in 1976. The first loss was to Auburn, 53-52, on Jan. 9, 1988.

Coach Cal in Rupp Arena

It's been downright difficult to beat Kentucky in Rupp Arena during the John Calipari era. UK is 196-17 (92.0%) in Rupp Arena under Calipari.

- Kentucky is 22-6 (78.6%) vs. Associated Press Top 25 opponents in Rupp in the Calipari era
- UK is 174-11 (94.1%) vs. AP unranked teams in Rupp under Calipari
- The Wildcats are 103-6 (94.5%) at home vs. nonconference foes under Calipari
- Calipari notched his 100th career win in Rupp Arena as Kentucky's coach with the Wildcats' 110-75 rout of Auburn on Feb. 21, 2014.
 It took Calipari 104 games to reach the century mark, the fastest of any UK coach

Cal Passes Hall for Rupp Record

With a 101-70 victory over Cleveland State on Nov. 23, 2016, John Calipari passed former UK head coach Joe B. Hall for most wins in Rupp Arena. Calipari currently has 196 wins inside the historic venue. Hall won 122.

2021-22 Opponent Breakdown

Robert Morris (Nov. 12)

All-time games in Rupp Arena: 3 UK record in Rupp vs. RMU: 3-0 Last time in Rupp Arena: UK, 100-60 (11/12/21)

Mount St. Mary's (Nov. 16)

All-time games in Rupp Arena: 2 UK record in Rupp vs. MSM: 2-0 Last time in Rupp Arena: UK, 80-55 (11/16/21)

Ohio (Nov. 19)

All-time games in Rupp Arena: 3 UK record in Rupp vs. OU: 3-0 Last time in Rupp Arena: UK, 77-59 (11/19/21)

Albany (Nov. 22)

All-time games in Rupp Arena: 2 UK record in Rupp vs. UA: 2-0 Last time in Rupp Arena: UK, 86-61 (11/22/21)

North Florida (Nov. 26)

All-time games in Rupp Arena: 1 UK record in Rupp vs. UNF: 1-0 Last time in Rupp Arena: UK, 86-52 (11/26/21)

Central Michigan (Nov. 29)

All-time games in Rupp Arena: 2 UK record in Rupp vs. CMU: 2-0 Last time in Rupp Arena: UK, 85-57 (11/29/21)

Southern (Dec. 7)

All-time games in Rupp Arena: 1 UK record in Rupp vs. SU: 1-0 Last time in Rupp Arena: UK, 76-64 (12/7/21)

Western Kentucky (Dec. 22)

All-time games in Rupp Arena: 3 UK record in Rupp vs. WKU: 2-1 Last time in Rupp Arena: UK, 95-60 (12/22/21)

Missouri (Dec. 29)

All-time games in Rupp Arena: 5 UK record in Rupp vs. UM: 5-0 Last time in Rupp Arena: UK, 71-59 (1/4/20)

High Point (Dec. 31)

All-time games in Rupp Arena: 3 UK record in Rupp vs. HPU: 3-0 Last time in Rupp Arena: UK, 75-55 (11/29/05)

Georgia (Jan. 8)

All-time games in Rupp Arena: 40 UK record in Rupp vs. UGA: 37-4 Last time in Rupp Arena: UK, 89-79 (1/21/20)

Tennessee (Jan. 15)

All-time games in Rupp Arena: 45 UK record in Rupp vs. UT: 38-7 Last time in Rupp Arena: UT, 82-71 (2/6/21)

Mississippi State (Jan. 25)

All-time games in Rupp Arena: 31 UK record in Rupp vs. MSU: 29-2 Last time in Rupp Arena: UK, 80-72 (2/4/20)

Vanderbilt (Feb. 2)

All-time games in Rupp Arena: 43 UK record in Rupp vs. VU: 41-2 Last time in Rupp Arena: UK, 77-74 (1/5/21)

Florida (Feb. 12)

UK record in Rupp Arena: 45 UK record in Rupp vs. UF: 36-9 Last time in Rupp Arena: UF, 71-67 (2/27/21)

Alabama (Feb. 19)

All-time games in Rupp Arena: 33 UK record in Rupp vs. UA: 27-6 Last time in Rupp Arena: UA, 85-65 (1/12/21)

LSU (Feb. 23)

All-time games in Rupp Arena: 33 UK record in Rupp vs. LSU: 27-6 Last time in Rupp Arena: UK, 82-69 (1/23/21)

Ole Miss (March 1)

All-time games in Rupp Arena: 32 UK record in Rupp vs. OM: 31-1 Last time in Rupp Arena: UK, 67-62 (2/15/20)



Record: 64-39 (.621)					
vs. No. 9 Duke	Nov. 9, 2021	L, 79-71			
at No. 19 Tennessee	Feb. 20, 2021	W, 70-55			
vs. No. 11 TENNESSEE at No. 18 Missouri	Feb. 6, 2021 Feb. 3, 2021	L, 82-71 L, 75-70			
at No. 9 Alabama	Jan. 26, 2021	L, 70-59			
vs. No. 22 North Carolina (Cleveland) vs. No. 7 Kansas (Indianapolis)	Dec. 19, 2020 Dec. 1, 2020	L, 75-63 L, 65-62			
vs. No. 15 AUBURN	Dec. 1, 2020 Feb. 29, 2020	W, 73-66			
at No. 17 Auburn at No. 18 Texas Tech	Feb. 1, 2020 Jan. 25, 2020	L, 75-66 W, 78-76 ^{ot}			
vs. No. 3 LOUISVILLE	Dec. 28, 2019	W, 78-70°T			
vs. No. 5 Ohio State (Las Vegas)	Dec. 21, 2019	L, 71-65			
vs. No. 1 Michigan State (New York) vs. No. 14 Auburn (NCAAT)	Nov. 5, 2019 March 31, 2019	W, 69-62 L ,77-71 ⁰¹			
vs. No. 11 Houston (NCAAT)	March 29, 2019	W, 62-58			
vs. No. 19 Wofford (NCAAT)	March 23, 2019 March 16, 2019	W, 62-56 L, 82-78			
vs. No. 8 Tennessee (SECT) at No. 7 Tennessee	March 2, 2019	L, 71-52			
vs. No. 1 TENNESSEE vs. No. 19 LSU	Feb. 16, 2019 Feb. 13, 2019	W, 86-69 L, 73-71			
vs. No. 9 KANSAS	Jan. 26, 2019	W, 71-63			
vs. No. 22 MISSISSIPPI STATE	Jan. 22, 2019	W, 76-55			
at No. 14 Auburn vs. No. 9 North Carolina (Chicago)	Jan. 19, 2019 Dec. 22, 2018	W, 82-80 W, 80-72			
vs. No. 4 Duke (Indianapolis)	Nov. 6, 2018 March 11, 2018 Feb. 14, 2018	L, 118-84			
vs. No. 13 Tennessee (SECT) at No. 10 Auburn	Feb. 14, 2018	W, 77-72 L, 76-66			
vs. No. 15 TENNESSEE	Feb. 14, 2018 Feb. 6, 2018 Jan. 27, 2018 Jan. 6, 2018	L, 61-59			
at No. 7 West Virginia at No. 23 Tennessee	Jan. 27, 2018 Jan. 6, 2018	W, 83-76 L, 76-65			
vs. No. 4 Kansas (Chicago)	Nov. 14, 2017	L, 65-61			
vs. No. 6 North Carolina (NCAAT) vs. No. 8 UCLA (NCAAT)		L, 75-73 W, 86-75			
vs. No. 19 Wichita State (NCAAT)	March 24, 2017 March 19, 2017	W, 65-62			
vs. No. 13 FLORIDA at No. 24 Florida	Feb. 25, 2017	W, 76-66 L, 88-66			
vs. No. 2 KANSAS	Feb. 4, 2017 Jan. 28, 2017	L, 79-73			
vs. No. 24 SOUTH CAROLINA	Jan. 21, 2017 Dec. 21, 2016	W, 85-69			
at No. 10 Louisville vs. No. 7 North Carolina (Las Vegas)	Dec. 21, 2016 Dec. 17, 2016	L, 73-70 W, 103-100			
vs. No. 11 UCLA	Dec. 3, 2016	L, 97-92			
vs. No. 13 Michigan State (New York) vs. No. 14 Indiana (NCAAT)	Nov. 15, 2016 March 19, 2016	W, 69-48 L, 73-67			
vs. No. 17 Texas A&M (SECT)	March 13, 2016	W, 82-77			
at No. 4 Kansas vs. No. 16 LOUISVILLE	Jan. 30, 2016 Dec. 27, 2015	L, 90-84 W, 75-73			
vs. No. 5 Duke (Chicago)	Nov. 17, 2015	W, 74-63			
vs. No. 3 Wisconsin (NCAAT)	April 4, 2015 March 28, 2015	L, 71-64			
vs. No. 8 Notre Dame (NCAAT) vs. No. 20 West Virginia (NCAAT)	March 26, 2015	W, 68-66 W, 78-39			
vs. No. 21 Arkansas (SECT)	March 15, 2015	W, 78-63			
vs. No. 18 ARKANSAS at No. 4 Louisville	Feb. 28, 2015 Dec. 27, 2014	W, 84-67 W, 58-50			
vs. No. 21 NORTH CAROLINA	Dec. 13, 2014	W, 84-70			
vs. No. 6 TEXAS vs. No. 5 Kansas (Indianapolis)	Dec. 5, 2014 Nov. 18, 2014	W, 63-51 W, 72-40			
vs. No. 18 UConn (NCAAT)	April 7, 2014	L, 60-54			
vs. No. 12 Wisconsin (NCAAT) vs. No. 7 Michigan (NCAAT)	April 7, 2014 April 5, 2014 March 30, 3014	W, 74-73 W, 75-72			
vs. No. 5 Louisville (NCAAT)	March 28, 2014	W, 74-69			
vs. No. 2 Wichita State (NCAAT) vs. No. 1 Florida (SECT)	March 23, 2014 March 16, 2014	W, 78-76 L, 61-60			
at No. 1 Florida	March 8, 2014	L, 84-65			
vs. No. 3 FLORIDA vs. No. 4 LOUISVILLE	Feb. 15, 2014	L, 69-59 W, 73-66			
at No. 18 North Carolina	Dec. 28, 2013 Dec. 14, 2013	L, 82-77			
vs. No. 20 Baylor (Dallas)	Dec. 6, 2013	L, 67-62			
vs. No. 2 Michigan State (Chicago) vs. No. 11 FLORIDA	Nov. 12, 2013 March 9, 2013	L, 78-74 W, 61-57			
at No. 7 Florida	Feb. 12, 2013	L, 69-52			
at No. 16 Ole Miss at No. 4 Louisville	Jan. 29, 2013 Dec. 29, 2012	W, 87-74 L, 80-77			
vs. No. 9 Duke (Atlanta)	Nov. 13, 2012	L, 75-68			
vs. No. 6 Kansas (NCAAT) vs. No. 17 Louisville (NCAAT)	April 2, 2012 March 31, 2012	W, 67-59 W, 69-61			
vs. No. 9 Baylor (NCAAT)	March 25, 2012	W, 82-70			
vs. No. 16 Indiana (NCAAT) vs. No. 22 Florida (SECT)	March 23, 2012 March 10, 2012	W, 87-71 W 74-71			
at No. 16 Florida	March 4, 2012	W, 74-71 W, 74-59			
vs. No. 8 FLORIDA vs. No. 4 LOUISVILLE	Feb. 7, 2012 Dec. 31, 2011	W, 78-58 W, 69-62			
vs. No. 5 NORTH CAROLINA	Dec. 3, 2011	W, 73-72			
vs. No. 12 Kansas (New York)	Nov. 15, 2011	W, 75-65			
vs. No. 9 UConn (NCAAT) vs. No. 7 North Carolina (NCAAT)	April 2, 2011 March 27, 2011	L, 56-55 W, 76-69			
vs. No. 1 Ohio State (NCAAT)	March 25, 2011	W, 62-60			
vs. No. 22 West Virginia (NCAAT) vs. No. 12 Florida (SECT)	March 19, 2011 March 13, 2011	W, 71-63 W, 70-54 W, 68-66			
vs. No. 12 Florida (SECT) vs. No. 21 VANDERBILT	March 1, 2011	W, 68-66			
vs. No. 13 FLORIDA at No. 21 Vanderbilt	Feb. 26, 2011 Feb. 12, 2011	W, 76-68 L, 81-77			
at No. 22 Louisville	Dec. 31, 2010	W, 78-63			
vs. No. 23 Notre Dame (Louisville) vs. No. 13 Washington (Maui)	Dec. 8, 2010 Nov. 23, 2010	W, 72-58 W, 74-67			
vs. No. 6 West Virginia (NCAAT)	March 27, 2010	L, 73-66			
vs. No. 15 Tennessee (SECT)	March 13, 2010	W, 74-45			
at No. 19 Tennessee at No. 17 Vanderbilt	Feb. 27, 2010 Feb. 20, 2010	L, 74-65 W, 58-56			
vs. No. 12 TENNESSEE	Feb. 13, 2010	W, 58-56 W, 73-62			
vs. No. 25 OLE MISS vs. No. 21 VANDERBILT	Feb. 2, 2010 Jan. 30, 2010	W, 85-75 W, 85-72			
vs. No. 14 UConn (New York)	Dec. 9, 2009	W, 64-61			
vs. No. 10 NORTH CAROLINA	Dec. 5, 2009	W, 68-66			

Calipari's Record at Kentucky ...

vs. No. 1	3-2	vs. Top 25	64-39
vs. Top 3	5-6	Home	22-6
vs. Top 5	12-11	Away	9-15
vs. Top 10	25-23	Neutral	33-18
vs. Top 15	40-28	SEC Tourney	6-2
vs. Top 20	53-35	NCAA Tourney	17-7

vs. AP Ranked Foes Under Cal Calipari Ahead of the Pack at Kentucky

Through 12 seasons at Kentucky, John Calipari's time in Lexington has been every bit as successful -- and more -- as fans hoped it would when he agreed to become the head coach at Kentucky in the spring of 2009.

By just about every measure, he is the most successful coach in college basketball during the last decade-plus. Among schools who have been to at least two Elite Eights and a Final Four since 2009-10, Calipari ranks:

- First in NCAA Tournament wins (31)
- First in Final Four appearances (four)
- First in Elite Eight appearances (seven)
- First in Sweet Sixteen appearances (eight)
- Second in league tournament titles (six)
- Third in wins (339)
- Third in regular-season conference titles (six)
- Third in NCAA titles (one)

First-Ballot Hall of Famer

Kentucky men's basketball coach John Calipari joined basketball's fraternity of legends in September 2015 after being elected to the Naismith Memorial Basketball Hall of Fame on the first ballot.

Calipari joined an elite group of basketball players and coaches in the Naismith Hall of Fame, considered to be one of the ultimate honors in the sport. The Class of 2015 included Calipari, Dick Bevetta, Wildcat Louie Dampier, Lindsay Gaze, Tom Heinsohn, John Isaacs, Spencer Haywood, Lisa Leslie, Dikembe Mutombo, George Raveling and JoJo White.

Calipari was inducted in Springfield, Massachusetts. Nearly 70 former players joined him on stage during his acceptance speech.

Coach Cal Immortalized at UMass with Statue Unveiling

John Calipari's Hall of Fame rise began at UMass, and the school honored his program's breakthrough in the 1990s by unveiling a statue of Calipari on the Amherst campus in September.

Calipari was one of four icons synonymous with UMass basketball to earn the honor. Calipari's statue was unveiled next to Marcus Camby, Julius Erving and the late Jack Leaman outside the Mullins Center.

At UMass, Calipari led the Minutemen to a 193-71 on-court record in his eight seasons as head coach from 1989-96. His .731 career winning percentage remains the best in school history, and he ranks second all-time at UMass in victories with 193.

Calipari led UMass to five straight NCAA Tournament appearances from 1992 to 1996 after UMass had gone to the NCAAs only once in the first 81 years of the program. His Minutemen made the Atlantic 10's first and only Final Four appearance during the 1996 season, during which they went 35-2 overall and spent 10 weeks ranked No. 1 in the nation. Following the 1996 season, Calipari was named National Coach of the Year by the National Association of Basketball Coaches, The Sporting News and Naismith.

UMass won five straight Atlantic 10 Conference regular-season and tournament titles under Calipari from 1992 to 1996, becoming only the second team in NCAA history to win its conference championships in the regular season and postseason for five consecutive years.

A three-time Atlantic 10 Coach of the Year selection in 1992, 1993 and 1996, Calipari coached a National Player of the Year (Marcus Camby, 1996), two First Team All-Americans (Lou Roe, 1995; Camby, 1996), three Atlantic 10 Players of the Year (Harper Williams, 1992; Roe, 1995; Camby, 1996) and a total of 24 All-Atlantic 10 selections during his eight seasons at UMass.

Calipari's 1996 Final Four Team was also inducted into the UMass Athletics Hall of Fame.

Coach Cal Court

Not only did John Calipari have a statue erected in his honor this past offseason, the court at Clarion -- Calipari's alma mater -- is now named after the Hall of Famer. The court in Tippin Gymnasium was officially renamed the John V. Calipari Court in September and will be known as Coach Cal Court.

Like many coaches, Calipari began his career in basketball on the court as a player. He he was a star high school basketball player at Moon High School in Western Pennsylvania under another Clarion graduate Joe Sacco. Calipari started his college playing career at UNC Wilmington before transferring to Clarion in 1981, helping the Golden Eagles reach their first NCAA Division II Tournament in program history that year.

Under legendary head coach Joe DeGregorio, Clarion went 23-6 and reached the East Region championship game. Calipari was a key member of Clarion's 1981-82 team that started the season 7-0 and ranked third in Division II at one point.

Calipari has remained close with the program throughout his career.

Calipari Named Coach of the Decade

Underscored by more victories than any other coach or program in his first 10 seasons at the helm at Kentucky, more Final Four appearances, a record number of NBA Draft picks, and the 2012 national championship, John Calipari was named the College Basketball Coach of the Decade by Sporting News in January 2020.

In a piece penned by national writer Mike DeCourcy, Sporting News credited Calipari for changing the college basketball landscape. Detailing Calipari's success - what DeCourcy described as a "college basketball revolution" - DeCourcy wrote that "no one defined the 2010s in the same way as Calipari ... nor achieved the same degree of consistent success."

In an era where kids can enter the NBA Draft at 19 years old, Calipari masterfully balances the priority of players' long-term professional dreams with individual and team development, leading to on-court success that no other team has matched.

"I knew we were going to make the program — and I said it at the press conference — it was going to be a players-first program," Calipari told Sporting News. "We were going to make decisions based on them and their needs. And it's not just about the name on the front. It'll be about the name on the back. That's how we're going to do this."

Calipari Receives Guardians of the Game Award

John Calipari was one of eight coaches to receive the National Association of Basketball Coaches' Guardians of the Game Pillar Awards in 2021 for his work with the John McLendon Minority Leadership Initiative.

The Guardians of the Game Pillar Awards represent the NABC's core values of advocacy, education, inclusion and leadership. Calipari was one of three coaches, alongside Harvard head coach Tommy Amaker and South Carolina head coach Frank Martin, who received the award for inclusion.

Calipari, Amaker and Martin were honored for leading and launching the McLendon Minority Leadership Initiative, a coachdriven initiative to provide minorities a jump-start to their careers through practical experiences, opportunities to build their



UK vs. AP Ranked Foes Under Cal

Record as AP Top-Ranked Coach Since 2009-10

Coach	Schools	Records
1. John Calipari	Kentucky	69-8
2. Mark Few	Gonzaga	61-6
3. Mike Krzyzewski	Duke	53-12
4. Bill Self	Kansas	46-9
5. Jay Wright	Villanova	28-6
6. Jim Boeheim	Syracuse	15-4
7. Tom Crean	Indiana	14-3
8. Thad Matta	Ohio State	13-2
9. Sean Miller	Arizona	12-1
10. Scott Drew	Baylor	12-2

Record as AP Top-Ranked Coach Active

Coach	Schools	Records
1. Mike Krzyzewski	Duke	219-36
2. John Calipari	UK, Memphis, UMass	110-13
3. Mark Few	Gonzaga	61-6
4. Bill Self	Kansas	48-10
5. Bruce Weber	Illinois	30-2
6. Jay Wright	Villanova	28-6
7. Jim Boeheim	Syracuse	24-5
8. Bob Huggins	Cincinnati	20-4
9. Tom Izzo	Michigan State	15-5
10. Tom Crean	Indiana	14-3
11. Scott Drew	Baylor	12-2

through games on Dec. 22

All-Time Calipari Draft Picks

All-Time Calip	ari Draft	t Picks
Player (School)	Round	Year (Overall)
Bam Adebayo (UK)	First	2017 (14)
Eric Bledsoe (UK)	First	2010 (18)
Devin Booker (UK)	First	2015 (13)
Brandon Boston Jr. (UK)	Second	2021 (51)
Antonio Burks (MEM)	Second	2004 (36)
Marcus Camby (UMASS)	First	1996 (2)
Rodney Carney (MEM)	First	2006 (16)
DeMarcus Cousins (UK)	First	2010 (5)
Willie Cauley-Stein (UK)	First	2015 (6)
Anthony Davis (UK)	First	2012 (1)
Hamidou Diallo (UK)	Second	2018 (45)
Joey Dorsey (MEM)	Second	2008 (33)
C. Douglas-Roberts (MEM)	Second	2008 (40)
Robert Dozier (MEM)	Second	2009 (60)
Tyreke Evans (MEM)	First	2009 (4)
De'Aaron Fox (UK)	First	2017 (5)
S. Gilgeous-Alexander (UK)	First	2018 (11)
Archie Goodwin (UK)	First	2013 (29)
Josh Harrellson (UK)	Second	2011 (45)
Andrew Harrison (UK)	Second	2015 (44)
Tyler Herro (UK)	First	2019 (13)
Isaiah Jackson (UK)	First	2021 (22)
Dakari Johnson (UK)	Second	2015 (48)
Keldon Johnson (UK)	First	2019 (29)
Terrence Jones (UK)	First	2012 (18)
Enes Kanter (UK)	First	2011 (3)
Michael Kidd-Gilchrist (UK)	First	2012 (2)
Brandon Knight (UK)	First	2011 (8)
Kevin Knox (UK)	First	2018 (9)
Skal Labissière (UK)	First	2016 (28)
Doron Lamb (UK)	Second	2012 (42)
DeAndre Liggins (UK)	Second	2011 (53)
Trey Lyles (UK)	First	2015 (12)
Tyrese Maxey (UK)	First	2020 (21)
Darius Miller (UK)	Second	2012 (46)
Malik Monk (UK)	First	2017 (11)
Jamal Murray (UK)	First	2016 (7)
Nerlens Noel (UK)	First	2013 (6)
Daniel Orton (UK)	First	2010 (29)
Patrick Patterson (UK)	First	2010 (14)
Immanuel Quickley (UK)	First	2020 (25)
Julius Randle (UK)	First	2014 (7)
Nick Richards (UK)	Second	2020 (42)
Lou Roe (UMass)	Second	1995 (30)
Derrick Rose (MEM)	First	2008 (1)
Marquis Teague (UK)	First	2012 (29)
Karl-Anthony Towns (UK)	First	2015 (1)
Tyler Ulis (UK)	Second	2016 (34)
Jarred Vanderbilt (UK)	Second	2018 (41)
Dajuan Wagner (MEM)	First	2002 (6)
John Wall (UK)	First	2010 (1)
PJ Washington (UK)	First	2019 (12)
Shawne Williams (MEM)	First	2006 (17)
James Young (UK)	First	2014 (17)

network, and instilling the values of John McLendon: integrity, education, leadership and mentorship.

Calipari spearheaded the MLI after watching the nation confront issues of social injustice and racial inequality. He recruited Amaker and Martin, both members of the NABC Committee on Racial Reconciliation, to join him to make change on college campuses and present opportunities for minorities. His idea was to recruit minority candidates, known as MLI Future Leaders, and provide access and opportunity with real-world experience and networking platforms designed to elevate talented young women and men of color.

The initiative has drawn more than 80 coaches nationally from basketball, football and baseball across the country to serve as both MLI Ambassadors and be the primary source of funding.

In the first year of the initiative, more than 30 Future Leaders were hired at institutions and organizations and more than 20 landed full-time positions after a year in the program. In the early stages of year two, more than 40 Future Leaders are working at universities and college-driven sports organizations across the country. Nearly \$4 million has been raised in funding for the initiative.

Moving Up the Kentucky Career Wins, Games Coached List

With an 80-53 victory vs. Auburn on Feb. 23, 2019, John Calipari moved past Joe B. Hall for the second-most wins in program history. Calipari trails only the legendary Adolph Rupp (876 wins) for the most wins at UK and earned win No. 300 at Ole Miss on March 5, 2019. When Calipari tied Hall with his 297th win at Missouri on Feb. 19, 2019, he did so 32 games faster than Hall and just two games slower than Rupp.

Although he's still climbing the charts, he's doing it nearly as fast as anyone else in NCAA history. With the aforementioned win over Ole Miss, Calipari became the fourth-fastest coach to 300 wins (369 games) at one program in NCAA history. Only Bill Self (358 games at Kansas), Claire Bee (359 games at Long Island) and Rupp (366 at UK) got there faster.

Calipari also passed Hall for the second-most coached games at UK. Hall's 13-year career with the Wildcats ended with his 397th game. Calipari and Kentucky's win over Mississippi State on Feb. 4, 2020, marked his 398th career game at the UK helm. Rupp is first in games coached with a 41-season tenure spanning 1,066 career games.

Calipari Coaches in 1,000th Career Game

All-America Honors (NCAA Recognized)

John Calipari coached in his 1,000th career game on Jan. 2, 2021, vs. Mississippi State. He was 777-223 (77.7%) after his 1,000th game with stops at Kentucky, Memphis and UMass. He just entered his 13th season at Kentucky, the longest stop of his 29 seasons

UK Collegiate Awards Under Calipari

2015

I	All-America Honors (NC		Alan Bankharan (2 and)		Tyler Olls	2015
ı	DeMarcus Cousins (2010		Alex Poythress (2nd) 2	2016	Jamal Murray	2016
ı	AP (1), NABC (2), USBWA	(2), SN (2)			Bam Adebayo	2017
ı			All-SEC		De'Aaron Fox	2017
ı	John Wall (2010)		DeMarcus Cousins (2010)		Malik Monk	2017
ı	AP (1), NABC (1), USBWA	(1), SN (1)	Patrick Patterson (2010)	1st (Coaches)/2nd (AP)	Shai Gilgeous-Alexander	2018
ı			John Wall (2010)	1st (Coaches/AP)	Kevin Knox	2018
ı	Anthony Davis (2012)		Terrence Jones (2011)	1st (Coaches/AP)	Tyler Herro	2019
ı	AP (1), NABC (1), USBWA	(1), SN (1)	Brandon Knight (2011)	1st (Coaches)/2nd (AP)	Keldon Johnson	2019
ı	() - ()	. , , - , ,	Anthony Davis (2012)	1st (Coaches/AP)	Tyrese Maxey	2020
ı	Michael Kidd-Gilchrist (20	112)	Mike Kidd-Gilchrist (2012)	1st (Coaches/AP)	Isaiah Jackson	2021
ı	USBWA (2), SN (2), AP (3),		Terrence Jones (2012)	2nd (Coaches/AP)	isaian sackson	2022
ı	035007 (2), 310 (2), 711 (3),	, NADE (S)	Doron Lamb (2012)	2nd (Coaches)	NCAA Final Four Team	
ı	Julius Dandla (2014)			1st (Coaches/AP)		2012
ı	Julius Randle (2014)		Nerlens Noel (2013)		Anthony Davis (MVP)	
ı	AP (3), NABC (3)		Julius Randle (2014)	1st (Coaches/AP)	Michael Kidd-Gilchrist	2012
l			James Young (2014)	2nd (Coaches)	Doron Lamb	2012
ı	Willie Cauley-Stein (2015)		Devin Booker (2015)	2nd (Coaches)	Julius Randle	2014
ı	AP (1), NABC (1), USBWA	(1), SN (1)	Willie Cauley-Stein (2015)	1st (Coaches/AP)	James Young	2014
ı			Aaron Harrison (2015)	2nd (Coaches/AP)		
ı	Karl-Anthony Towns (201	5)	Karl-Anthony Towns (2015	5) 1st (Coaches/AP)	NCAA All-Regional	
١	AP (2), NABC (2), SN (3)		Jamal Murray (2016)	1st (Coaches/AP)	DeMarcus Cousins	2010
۱			Tyler Ulis (2016)	1st (Coaches/AP)	John Wall	2010
ı	Jamal Murray (2016)		Bam Adebayo (2017)	2nd (Coaches/AP	Josh Harrellson	2011
ı	AP (3)		De'Aaron Fox (2017)	1st (Coaches/AP)	Brandon Knight (MVP)	2011
ı	, (S)		Malik Monk (2017)	1st (Coaches/AP)	DeAndre Liggins	2011
ı	Tyler Ulis (2016)		Shai GAlexander (2018)	2nd (Coaches)	M. Kidd-Gilchrist (MVP)	2012
ı		NARC (2)			Anthony Davis	2012
ı	AP (1), SN (1), USBWA (2),	, NABC (2)	Kevin Knox (2018)	1st (Coaches)		
ı			Tyler Herro (2019)	2nd (Coaches)	Doron Lamb	2012
ı	Malik Monk (2017)		Keldon Johnson (2019)	2nd (Coaches	Aaron Harrison	2014
ı	SN (2), USBWA (2), NABC	(2), AP (2)	PJ Washington (2019)	1st (Coaches/AP)	Marcus Lee	2014
ı			Tyrese Maxey (2020)	2nd (Coaches)	Julius Randle (MVP)	2014
ı	PJ Washington (2019)		Nick Richards (2020)	1st (Coaches/AP)	Willie Cauley-Stein	2015
ı	SN (3), USBWA (3), NABC	(3), AP (3)	Immanuel Quickley (2020)) 1st (Coaches/AP)	Andrew Harrison	2015
ı					Karl-Anthony Towns (MVP)	2015
ı	SEC Player of the Year		SEC All-Defensive Team		De'Aaron Fox	2017
ı	John Wall	2010 (Coaches/AP)	Patrick Patterson	2010	Isaac Humphries	2017
ı	Anthony Davis	2012 (Coaches/AP)	DeAndre Liggins	2011	Tyler Herro	2019
ı	Tyler Ulis	2016 (Coaches/AP)	Anthony Davis	2012	PJ Washington	2019
ı	Malik Monk	2017 (AP)	Michael Kidd-Gilchrist	2012	13 Washington	2023
ı	Immanuel Quickley	2020 (Coaches)	Nerlens Noel	2012	SEC All-Tournament Team	
ı	Illillalidel Quickley	2020 (Coaches)		2013	John Wall (MVP)	2010
ı	CEC Defending Diament	Ab - W	Willie Cauley-Stein			2010
ı	SEC Defensive Player of		Willie Cauley-Stein	2015	Eric Bledsoe	2010
ı	Anthony Davis	2012 (Coaches)	Tyler Ulis	2016	DeMarcus Cousins	2010
ı	Nerlens Noel	2013 (Coaches)	Ashton Hagans	2019	Darius Miller (MVP)	2011
ı	Willie Cauley-Stein	2015 (Coaches)	Ashton Hagans	2020	Brandon Knight	2011
ı	Tyler Ulis	2016 (Coaches)	Nick Richards	2020	Josh Harrellson	2011
ı	Ashton Hagans (shared)	2019 (Coaches)	Isaiah Jackson	2021	Anthony Davis	2012
ı					Terrence Jones	2012
ı	SEC Freshman(Coaches)	/Newcomer (AP) of	Coaches' SEC All-Freshma	an Team	Aaron Harrison	2014
ı	the Year		Eric Bledsoe	2010	Julius Randle	2014
ı	DeMarcus Cousins	2010 (Coaches)	DeMarcus Cousins	2010	Willie Cauley-Stein (MVP)	2015
ı	John Wall	2010 (Coaches)	John Wall	2010	Aaron Harrison	2015
ı	Terrence Jones	2011 (Coaches/AP)	Brandon Knight	2010	Andrew Harrison	2015
ı						
ı	Anthony Davis	2012 (Coaches/AP)	Terrence Jones	2011	Jamal Murray	2016
ı	Nerlens Noel	2013 (Coaches/AP)	Doron Lamb	2011	Tyler Ulis (MVP)	2016
ı	Julius Randle	2014 (Coaches/AP)	Anthony Davis	2012	Bam Adebayo	2017
ı	Karl-Anthony Towns	2015 (Coaches/AP)	Michael Kidd-Gilchrist	2012	De'Aaron Fox (MVP)	2017
ı	Malik Monk	2017 (Coaches/AP)	Willie Cauley-Stein	2013	Dominique Hawkins	2017
ı	Kevin Knox	2018 (Coaches)	Archie Goodwin	2013	Wenyen Gabriel	2018
I	Tyler Herro	2019 (AP)	Nerlens Noel	2013	Shai GAlexander (MVP)	2018
ı	Keldon Johnson	2019 (Coaches)	Alex Poythress	2013	Kevin Knox	2018
ı		, ,	Julius Randle	2014		
ı	SEC Sixth Man of the Ye	par	James Young	2014		
ı	Darius Miller	2012 (Coaches)	Devin Booker	2014		



Trey Lyles Karl-Anthony Towns

as a college head coach.

Calipari remains the only coach in NCAA history with at least 189 victories at three different schools and is the second-winningest coach in school history. Only two Division I coaches posted more wins through their first 1,000 career games than Calipari.

Most Wins Through First 1,000 Games

Adolph Rupp - 824 Roy Williams - 790 John Calipari - 777 Dean Smith - 776

700 Victories and Counting

With Kentucky's win over UIC on Nov. 26, 2017, John Calipari reached 700 on-court wins. At the time he was one of just 41 coaches, regardless of NCAA level of classification, to reach that barrier. Only 29 coaches have done it with at least 10 seasons at the Division I level.

Calipari became the fourth-fastest coach to 700 on-court wins ever at 894 games. Only Adolph Rupp (836 games), Jerry Tarkanian (876 games) and Roy Williams (879 games) did it faster.

Calipari Unrivaled in Conference

John Calipari has won 16 league regular-season championships (including six Southeastern Conference titles) eight more than the next-closest coach in the SEC (Bruce Pearl, Ben Howland and Kermit Davis have eight). Calipari has won six SEC Tournament championships at Kentucky and owns 15 conference tournament titles in his career, 11 more than his closest competitors (Howland, Davis and Nate Oats).

Calipari has tallied a 367-116 (76.0%) all-time record within conference play as a head coach and owns a 159-50 (76.1%) record since joining the SEC.

Although he's been publicly outspoken against conference tournaments -- only because he doesn't favor playing three or more games on consecutive days to win the tournament -- his teams have gotten up for them. Calipari's teams at UMass, Memphis and Kentucky have been to 19 conference championship games in his career, winning a remarkable 15 of them. Calipari is 57-13 (81.4%) all-time in conference tournaments, including 23-5 (82.1%) at UK. Calipari ranks fourth in SEC Tournament wins.

Calipari in Elite Company with Conference Championships

When Kentucky clinched a share of the 2017 Southeastern Conference championship, John Calipari became the first NCAA Division I coach to lead three different programs (UMass, Memphis, Kentucky) to five on-court regular-season league titles five different times. He won the Atlantic 10 at the helm of UMass in 1992, '93, '94, '95 and '96, Memphis claimed the Conference USA crown in 2004, '06, '07, '08 and '09, and Kentucky has captured the SEC six times in 2010, '12, '15, '16, '17 and '20

Perhaps more impressive is that Calipari has 31 combined regular-season and tournament championships after clinching the SEC regular-season crown in 2020. That trails only Mark Few of Gonzaga (36 titles) among all active coaches. All-time, Calipari trails only the great Adolph Rupp (41) and Few.

There's No Place Like Home

John Calipari-coached teams have posted an all-time record of 435-49 (89.9%) record at home in his stops at UMass, Memphis and Kentucky. At UK, Coach Cal is 196-17 (92.0%) in Rupp Arena.

In five of Calipari's 12 complete seasons at Kentucky, the Wildcats have posted an undefeated record at home, including a school-record 19-0 mark during the 2014-15 season.

Calipari owns both of UK's longest winning streaks in the arena. He began his career at UK with a 54-game winning streak at Rupp Arena. It was the longest winning streak since the arena opened in 1976. With a win over Georgia on Feb. 9, 2016, he secured the second-longest streak in the storied building at 34 games (which ended at 42).

	Coach	Streak (Yrs)
1.	John Calipari	54 (2010-13)
2.	John Calipari	42 (2014-17)
3.	Rick Pitino	33 (1992-94)
4.	Joe B. Hall	30 (1981-82)
5.	Rick Pitino	27 (1995-97)

Life Away From Home Isn't So Bad Either

As good as John Calipari's team's have been at home, they're pretty good in hostile environments on the road. Dating back to the 2005-06 season, Calipari has recorded a 112-54 (67.5%) record on the road. At neutral-site venues, Kentucky is 80-28 (74.1%) under Calipari.

Calipari at No. 1

John Calipari is one of just two coaches (Frank McGuire) to lead three programs to a No. 1 ranking in the Associated Press Top 25.

Calipari has led seven of his 13 UK teams to the No. 1 ranking and eight of his last 15 teams to the top (he's done it 10 times overall). When Coach Cal's teams are at the top, they're difficult to knock off:

- Calipari is 110-13 (89.4%) as the top-ranked Associated Press Top 25 coach in the country
- He's 69-8 (89.6%) when his team is atop the AP Top 25 as UK's head coach
- Calipari tallied a 32-4 mark at UMass at No. 1 and he was 9-1 at Memphis
- He (110) trails only Duke's Mike Krzyzewski (219) in active coaches with victories at No. 1
- Calipari has coached 123 career games as a No. 1 team, fourth most in NCAA history, trailing Krzyzewski (255), John Wooden (228) and Adolph Rupp (127)
- Among coaches who have owned a No. 1 ranking in at least 119 games, Calipari's winning percentage of 89.4% trails
 only Wooden (95.2%) and is ahead of active coach Krzyzewski (85.8%)

Recruiting Trail

The Wildcats have signed more top-25 players under John Calipari's than any other school. Nearly a quarter of all Rivals' top-10 prospects over the past 13 classes have signed with Coach Cal and the Cats. The following list is freshman signees only.

DIAVED (VEAD)				NACI	S ID
PLAYER (YEAR) Skyy Clark ('22)	ESPN 16	RIVALS 21	18	MCI) JR
Chris Livingston ('22)	12	8	5		
Shaedon Sharpe ('22) Cason Wallace ('22)	1 9	1 10	1 7		
Daimion Collins ('21)	19	18	13	Υ	Υ
Bryce Hopkins ('21)	33	38	43		Υ
TyTy Washington Jr. ('21) Devin Askew ('20)	14 26	14 33	19 37		Y Y
Brandon Boston Jr. ('20)	7	5	6	Υ	Ý
Terrence Clarke ('20)	10	8	10	Υ	Υ
Cam'Ron Fletcher ('20) Isaiah Jackson ('20)	61 34	49 28	80 34		Υ
Lance Ware ('20)	46	36	43		
Kareem Watkins ('20)	NR@	NR@	NR@		
Dontaie Allen ('19)	NR 36	68 29	98 14		Υ
Keion Brooks Jr. ('19) Brennan Canada ('19)	NR@	NR@	NR@		ī
Johnny Juzang ('19)	30	34	31		
Tyrese Maxey ('19)	13 12	10 14	10 11	Y	Y
Kahlil Whitney ('19) Ashton Hagans ('18)	20	13	12	'	
Tyler Herro ('18)	30	36	38		Υ
Keldon Johnson (*18)	7	15	18	Y	Υ
EJ Montgomery ('18) Zan Payne ('18)	14 NR	11 NR	6 NR	Υ	
Immanuel Quickley ('18)	25	22	19	Υ	
Jemarl Baker Jr. ('17)	66	82	90		
Hamidou Diallo ('17) Shai Gilgeous-Alexander ('17)	11~ 35	10~ 34	11 20		
Quade Green ('17)	24	22	33	Υ	Υ
Kevin Knox (17)	10	10	18	Υ	Υ
Nick Richards ('17)	17	17	15	Y	Y
Jarred Vanderbilt ('17) PJ Washington ('17)	19 12	14 15	12 9	Y	Y
Bam Adebayo ('16)	5	7	12	Ÿ	Ý
Brad Calipari ('16)	NR	NR	NR		
De'Aaron Fox ('16) Wenyen Gabriel ('16)	6 14	6 13	6 14	Υ	Y Y
Sacha Killeya-Jones ('16)	24	24	25	Υ	
Malik Monk ('16)	9	9	10	Υ	Υ
Tai Wynyard ('16)	NR 12	NR 10	NR 16	Υ	V
Isaiah Briscoe ('15) Jonny David ('15)	13 NR@	10 NR@	16 NR@	ī	Υ
Isaac Humphries ('15)	49	NR^	62		
Skal Labissière ('15)	2	1	2		Υ
Charles Matthews ('15) Jamal Murray ('15)	42 NA^	48 9	74 10		Υ
Devin Booker ('14)	18	29	22	Υ	Υ
Trey Lyles ('14)	6	13	17	Y	Υ
Karl-Anthony Towns ('14) Tyler Ulis ('14)	9 25	5 21	2 20	Y	Y Y
EJ Floreal ('13)	NR@	NR@	NR@	•	•
Aaron Harrison ('13)	9	7	5	Υ	Υ
Andrew Harrison (*13)	5 NR	5 NR	3 151	Υ	Υ
Dominique Hawkins ('13) Dakari Johnson ('13)	7	9	8	Υ	Υ
Marcus Lee ('13)	25	19	14	Υ	Υ
Julius Randle ('13)	3	2	2	Υ	Υ
Derek Willis ('13) James Young ('13)	NR 8	115 11	58 10	Υ	Υ
Archie Goodwin ('12)	15	14	18	Y	Ý
Willie Cauley-Stein ('12)	40	40	47		.,
Nerlens Noel ('12) Alex Poythress ('12)	1 13	2	1 7	Υ	Y Y
Anthony Davis ('11)	1	2	1	Ÿ	Ý
Michael Kidd-Gilchrist ('11)	4	3	2	Υ	Υ
Sam Malone ('11) Brian Long ('11)	NR@ NR@	NR@ NR@	NR@ NR@		
Marquis Teague ('11)	8	5	6	Υ	Υ
Kyle Wiltjer ('11)	19	22	21	Υ	Υ
Terrence Jones ('10)	9 25	13 3	8* 3*	Υ	Υ
Enes Kanter ('10) Brandon Knight ('10)	25 4	6	6*	Υ	Υ
Doron Lamb ('10)	29	21	28*	Υ	Υ
Jarrod Polson ('10)	NR@	NR@	NR*@		
Stacey Poole, Jr. ('10) Eric Bledsoe ('09)	51 NR	33 23	67* 37*		
DeMarcus Cousins ('09)	4	2	3*	Υ	Υ
Jon Hood ('09)	92	40	46*		.,
Daniel Orton ('09) John Wall ('09)	13 5	22 1	17* 2*		Y Y
55 ******(05)	J	_	-		'
Top-10 Players	25	28	28		
Top-25 Players Top-50 Players	50 62	52 66	52 63		
McDonald's All-Americans	-			38	
Jordan Brand Classic All-Americans					47

* Scout.com ranking | $^{\sim}$ final ranking in the 2017 class before early enrollment | $^{\sim}$ reclassified after final rankings were released @ originally joined team as walk-on



- Calipari is 6-4 vs. the AP top-ranked team in the land, including 3-2 at UK after defeating Michigan State in 2019-20
- According to ESPN, his 60.0% winning percentage against AP top-ranked teams is the best for any head coach

The Success Rate

John Calipari has graduated 100% of the players (23 of 23) who have been eligible to receive their diploma by the end of their senior years and exhausted their athletic eligibility. Of that group, Brad Calipari, current Wildcat Zan Payne, Patrick Patterson, Jarrod Polson, Alex Poythress completed their degrees in three years.

In the NCAA's Academic Progress Rate, which measures eligibility, retention and graduation, Kentucky has posted a single-year Academic Progress Rate of 977 or higher in every season under Calipari, including a perfect 1,000 in six of the last seven single-year reports (numbers were not released last year due to the COVID-19 pandemic).

UK's four-year composite score in the most recent report, which was released in May 2020, was a 994 out of 1,000, earning the team an NCAA academic award for the sixth year in a row for finishing in the top 10% of Division I men's basketball programs.

The Wildcats routinely perform well in the classroom, including posting a 3.122 grade-point average in the 2020 fall semester.

Dream Maker

As someone who prides himself on helping young men reach their dreams, John Calipari has helped 54 players earn selection in the NBA Draft during his college coaching career, including 43 in his first 12 seasons at UK, more than any other coach.

- Four No. 1 overall selections (Derrick Rose, John Wall, Anthony Davis and Karl-Anthony Towns) during the nine drafts from 2008 to 2016. No other coach has more than three No. 1 picks
- In 2010, five of his UK players were selected in the first round for the first time in NBA history
- His six players in the 2012 and 2015 NBA drafts are the most in the two-round era
- Churned out 43 NBA Draft picks, 32 first-rounders (more than the entire Big Ten during the same time span), three No. 1 selections, seven top-five picks and 21 lottery picks at Kentucky
- Of the 61 full-time scholarship players who have finished their college careers at Kentucky under Calipari (did not transfer or leave the program early), 43 have been selected in the NBA Draft, a 70.5% success rate. Another seven of those made the NBA. This does not include the late Terrence Clarke
- Of the 30 players at UK who have declared for the NBA Draft at the conclusion of their freshman seasons, 27 have been first-round picks. All previous players have played game in the NBA. He is 31 for 34 when including his players from Memphis. This does not include the late Terrence Clarke
- Only coach to produce the top two picks in the same draft (2012, Davis and Michael Kidd-Gilchrist)
- · Produced a top-10 pick in 12 straight drafts from 2008-19, the only school to do so during that time period
- Eight of his former players have been named NBA All-Stars (26 total and all since 2010), six have been tabbed All-NBA (11 times), three were named NBA Rookie of the Year, and 15 players from Calipari's first 11 teams at UK have made the NBA All-Rookie teams. Rose was named NBA MVP in 2011 and Davis won NBA All-Star MVP honors in 2017

Developing Talent

John Calipari hasn't just signed the best talent in the country while he's been at Kentucky; he's been the best at developing that talent and getting it ready for the next level.

Of the 40 top-25 Rivals.com players Kentucky has signed who did not transfer or leave the program early (and aren't still actively playing at UK), 34 were drafted and 26 were selected in the first round. But that's only half the story. Calipari's players don't just make it to the pros, they're better prepared than anyone else. The proof is in the numbers.

Entering the 2021-22 NBA season, Calipari's NBA pros had amassed nearly \$3.5 billion in career NBA contracts, which doesn't include endorsement deals and overseas contracts. Of his UK players in the NBA, they have nearly \$3 billion in career contracts.

There's more: Of UK's 21 lottery picks in the Calipari era, 18 have earned second contracts in the NBA with 11 of them cashing in on max contracts. Of the four who haven't earned second contracts, all have been drafted in the last four years and are still on their rookie deal. Since Calipari's first draft class, 33 lottery selections have earned max contracts in the NBA. Eleven of those players are Kentucky alums. Duke (three), Georgetown (two) and Kansas (two) are the only other programs to have multiple lottery selections earn a max contract.

Double-Digit Win Streaks

John Calipari's teams have posted 19 streaks of 10 or more wins at Kentucky, Memphis and UMass, including six at UK. They have won 15 or more straight games nine times, 20 or more six times, 25 or more five times, and 30 or more once. Of course, the most famous streak was the 38-0 start during the 2014-15 season.

1. 38 Kentucky, 2014-15	6. 24 Kentucky, 2011-12	T10. 14 UMass, 1991-92	T16. 10 Kentucky, 2018-19
2. 27 Memphis, 2008-09	7. 19 Kentucky, 2009-10	T12. 12 Memphis, 2007-08	T16. 10 Kentucky, 2010-11
T3. 26 Memphis, 2007-08	8. 16 UMass, 1994-95	T12. 12 Memphis, 2002-03	T16. 10 Memphis, 2001-02
T3. 26 UMass, 1995-96	9. 15 Memphis, 2005-06	T12. 12 UMass, 1992-93	T16. 10 UMass, 1993-94
5. 25 Memphis, 2006-07	T10. 14 Kentucky, 2016-17	15. 11 Memphis, 2003-04	

Calipari Nearly Perfect vs. Former Assistants

John Calipari has made it known that he doesn't enjoy coaching against friends. That hasn't stopped him from winning anyway. Calipari is 18-1 all-time when coaching against former assistants with a win over Tony Barbee and Central Michigan on Nov. 26, 2021. He suffered his first and only loss to a former assistant against former Memphis assistant Josh Pastner, now the head coach of Georgia Tech, on Dec. 6, 2020.

Orlando Antigua - 1-0 Tony Barbee - 9-0 Bruiser Flint - 2-0 Derek Kellogg - 1-0 Chuck Martin - 2-0 Josh Pastner - 1-1 Steve Roccaforte - 2-0

#LaFamilia NBA Awards									
NBA Player of the Year Derrick Rose	2011	Karl-Anthony Towns (3rd) Anthony Davis (1st)	2018 2017	Eric Bledsoe (2nd) Tyreke Evans (1st)	2011 2010	Bam Adebayo Devin Booker	2020 2020	All-Star Game MVP Anthony Davis	2017
Dellick Rose	2011	John Wall (3rd)	2017	Derrick Rose (1st)	2010	Anthony Davis	2020	Anthony Davis	2017
NBA Rookie of the Year		DeMarcus Cousins (2nd)	2016	Marcus Camby (1st)	1997	Anthony Davis	2019	Rising Stars Challenge MVP	
Karl-Anthony Towns	2016	Anthony Davis (1st)	2015			Karl-Anthony Towns	2019	Jamal Murray	2017
Tyreke Evans	2010	DeMarcus Cousins (2nd)	2015	All-NBA Defensive Team		DeMarcus Cousins	2018	John Wall	2011
Derrick Rose	2009	Derrick Rose (1st)	2012	Bam Adebayo (2nd)	2021	Anthony Davis	2018	Tyreke Evans	2010
		Derrick Rose (1st)	2011	Bam Adebayo (2nd)	2020	Karl-Anthony Towns	2018		
NBA Defensive Player of the Y				Anthony Davis (1st)	2020	John Wall	2018	Slam Dunk Contest Winner	
Marcus Camby	2007	All-NBA Rookie Team	2024	Eric Bledsoe (2nd)	2020	DeMarcus Cousins	2017	Hamidou Diallo	2019
NDA March Income of Discome of	Cal W	Immanuel Quickley (2nd)	2021 2020	Eric Bledsoe (1st)	2019	Anthony Davis	2017	John Wall	2014
NBA Most Improved Player of Julius Randle	2021	Tyler Herro (2nd) PJ Washington (2nd)	2020	Anthony Davis (1st) Anthony Davis (2nd)	2018 2017	John Wall DeMarcus Cousins	2017 2016	3-Point Contest Winner	
Julius Randie	2021	Shai Gilgeous-Alexander (2nd)	2020	Anthony Davis (2nd)	2017	Anthony Davis	2016	Devin Booker	2018
NBA Cares Community Assist	Award	Jamal Murray (2nd)	2013	John Wall (2nd)	2015	John Wall	2016	Deviii bookei	2010
Devin Booker	2021	Karl-Anthony Towns (1st)	2016	Marcus Camby (1st)	2008	DeMarcus Cousins	2015	Skills Challenge Winner	
DeMarcus Cousins	2017	Devin Booker (1st)	2016	Marcus Camby (1st)	2007	Anthony Davis	2015	Bam Adebayo	2020
Offseason		Willie Cauley-Stein (2nd)	2016	Marcus Camby (2nd)	2006	John Wall	2015	Karl-Antony Towns	2016
John Wall	2016	Nerlens Noel (1st)	2015	Marcus Camby (2nd)	2005	Anthony Davis	2014	Derrick Rose	2009
		Anthony Davis (1st)	2013			John Wall	2014		
All-NBA Team		Michael Kidd-Gilchrist (2nd)	2013	NBA All-Star Team		Derrick Rose	2012		
Julius Randle (2nd)	2021	Brandon Knight (1st)	2012	Devin Booker	2021	Derrick Rose	2011		
Anthony Davis (1st)	2020	DeMarcus Cousins (1st)	2011	Anthony Davis	2021	Derrick Rose	2010		
Anthony Davis (1st)	2018	John Wall (1st)	2011	Julius Randle	2021				

A "players-first" coach with a penchant for helping people reach their dreams, John Calipari, a Naismith Memorial Basketball Hall of Famer, has guided six teams to the Final Four, led one to a national championship and helped 54 players earn selection in the NBA Draft during his 30-year college coaching career.

Calipari guided Kentucky to its eighth national championship and his first national title in 2012. In becoming only the second coach in NCAA history to lead three different schools to the Final Four, he has racked up nearly 800 on-court victories, 20 NCAA Tournament on-court appearances, six Final Fours and numerous national coach of the year honors.

From UMass to Memphis and now Kentucky, Calipari's career has been successful throughout, but his most recent run in Lexington has been the best stretch of his career. During Calipari's first 12 seasons at UK, he has led all coaches in NCAA Tournament wins (31), Final Fours (four), Elite Eights (seven) and Sweet 16s (eight). He is in the top three in total wins (339) in that time span.

In 2015, Coach Cal led college basketball's first ever 38-0 team, and became one of just three coaches to make four Final Fours in a five-year span. At the end of the season, Calipari became the 96th coach to join the Naismith Memorial Basketball Hall of Fame.

While building a program out of obscurity at UMass, laying the foundation at Memphis and restoring luster at the sport's greatest program at Kentucky, he totaled the second-most wins in NCAA history in the first 20 years of a college coaching career.

Quite honestly, though, Calipari's on-court success overshadows a much more significant picture.

In his goal to lead a players-first program, he has helped more than 50 young men realize their dreams and reach the NBA level with 54 players earning NBA Draft selections, including a record five first-round draft picks in 2010. Two years later, six Wildcats heard their names called at the 2012 draft, the most in the two-round draft era. UK, with Calipari's help, would tie those six picks again in 2015, including a record-tying four lottery selections. His four No. 1 overall picks are more than any other coach, and he has had 43 players drafted during his first 12 years at Kentucky, including 32 first-round picks, more than the entire Big Ten combined in that time span.

Calipari's players have entered the league NBA-ready. His players have garnered 26 All-Star selections -- all since 2010 -- with Anthony Davis winning the game's MVP honor in 2017. Derrick Rose was named NBA MVP in 2011. Six of his players have been tabbed All-NBA (11 times), three have been named NBA Rookie of the Year and 15 players from Calipari's first 11 teams at Kentucky have made the NBA All-Rookie teams.

Much like he did at UMass, where his players graduated at nearly 80%, Calipari has stressed academics. Seventeen of his last 20 seniors at Memphis earned their bachelor's degrees, and all 23 players at UK who were eligible to graduate by the end of their senior years walked away with a diploma in hand, including five players who earned their degree in just three years, including redshirt junior Zan Payne who completed his degree in August. Calipari's teams routinely have posted a combined team grade-point average of 3.0 or better.

Calipari has raised millions of dollars to help the lives of those in need in the Commonwealth and beyond. He has had a particular passion to assist those impacted by natural disasters. For instance, in 2010, he used a telethon to raise more than \$1 million for victims of the devastating earthquake in Haiti. He followed that up with telethons in 2012, raising \$1 million for victims of Superstorm Sandy, in 2017 for victims of Hurricane Harvey, and played a leading role in the "Kentucky United for Tornado Relief" telethon that is expected to reach \$5 million at the end of December's online portal.

Calipari launched his foundation in 2012, and since then the foundation has worked with several key partners and donated more than \$1.5 million, a figure that does not include matching funds that have been contributed from individuals and corporations. In 2013, Calipari initiated hosting an annual alumni weekend around his basketball fantasy experience with the intent to raise money for charity. After generating \$350,000 for selected organizations and charities during the inaugural game, the weekend has generated millions of dollars for charity since its inception.

In 2019, when federal workers were without pay due to a government shutdown, he, his wife and his foundation assisted workers with financial help and grocery gift cards. He and his wife, Ellen, teamed up with Fayette County Public Schools to help families in need during the COVID-19 pandemic.

His latest efforts include spearheading the creation of the John McLendon Minority Leadership Initiative, a nation-wide coach-driven initiative to provide minorities a jump-start to their careers through practical experiences, opportunities to build their network and instilling the values of John McLendon: integrity, education, leadership and mentorship. Participants in the initiative will be known as MLI Future Leaders.

In 2017, Coach Cal was named the head coach of the 2017 USA Basketball Men's U19 World Cup Team, which finished third at the 2017 FIBA U19 World Cup in Cairo.

Author of five books, including the New York Times Best Seller "Players First: Coaching from the Inside Out," Calipari is a master of communication and maximizing talent. He lives by the motto that "it's never a matter of how far you have fallen, but instead it's about how high you bounce back."



BIOGRAPHICAL INFORMATION

Date of Birth: Feb. 10, 1959 | Wife: Ellen

Children: Erin, Megan, Brad

Education

Clarion State (1982)

Head Coaching Experience

University of Massachusetts (1989-96) New Jersey Nets (NBA) (1997-99) University of Memphis (2001-09) University of Kentucky (2010-present)

COACHING AWARDS

- 2021 NABC Guardians of the Game Pillar Award Inclusion
- NABC District 20 Coach of the Year
- . USBWA District IV Coach of the Year
- 2020 SEC Coach of the Year (Coaches)
- 2019 The Sporting News Coach of the Decade
- 2018 Naismith Hall of Fame 'Service Above Self'
- 2018 NABC Metropolitan Award
- 2015 Naismith Memorial Basketball Hall of Fame Inductee
- 2015 AP National Coach of the Year
- 2015 Naismith National Coach of the Year
- 2015 NABC National Coach of the Year
- 2015 The Sporting News National Coach of the Year
- 2015 Adolph Rupp National Coach of the Year
- 2015 SEC Coach of the Year (AP/Coaches)
- 2015 USBWA District IV Coach of the Year
- 2012 Nell & John Wooden Coach of the Year Leadership Award
- 2012 Naismith National Coach of the Year Finalist
- 2012 SEC Coach of the Year (AP/Coaches)
- 2010 Adolph Rupp National Coach of the Year
- 2010 Naismith National Coach of the Year Finalist
- 2010 SEC Coach of the Year (AP)
- 2010 Sporting News SEC Coach of the Year
- 2010 Yahoo! Sports SEC Coach of the Year
- 2010 USBWA District IV Coach of the Year
- 2010 OSBWA District W Coach of the Year
 2009 NABC National Co-Coach of the Year
- 2009 Sports Illustrated National Coach of the Year
- 2009 Phelan National Coach of the Year
- 2009 Iba National Coach of the Year Finalist
- 2009 C-USA Coach of the Year
- 2008 Naismith National Coach of the Year
- 2008 C-USA Coach of the Year
- 2008 Iba National Coach of the Year Finalist
- 2008 Phelan National Coach of the Year Finalist
- 2007 Phelan National Coach of the Year Finalist
- 2007 USBWA District IV Coach of the Year
 2007 Basketball Times South Region Coach of the Year
- 2006 C-USA Coach of the Year
- 2004 NABC District 7 Coach of the Year
- 1996 Naismith National Coach of the Year
- 1996 NABC National Coach of the Year
- 1996 The Sporting News National Coach of the Year
- 1996 Atlantic 10 Coach of the Year
- 1995 Naismith National Coach of the Year Finalist
- 1994 Naismith National Coach of the Year Finalist
- 1994 Atlantic 10 Coach of the Year
- 1993 USBWA District I Coach of the Year
- 1993 Atlantic 10 Coach of the Year
- 1992 Eastern Basketball Coach of the Year



NCAA DIVISION I ACTIVE WINNINGEST COACHES

(On-court by percentage - min. 10 yrs. at Division I level through the end of the 2020-21 season)

NO.	COACH/TEAM	YRS.	PCT.
1.	Mark Few	22	.836
2.	John Calipari	29	.771
3.	Bill Self	28	.766
4.	Mike Krzyzewski	46	.764
5.	Rick Pitino	33	.738

SINCE 2005-06 ...

Since the 2005-06 season, John Calipari's on-court record ranks him as the winningest coach. Totals through games on Dec. 22.

	СОАСН	RECORD
1.	John Calipari	485-109
2.	Bill Self	484-103
3.	Mark Few	481-90
4.	Mike Krzyzewski	460-116
5.	Roy Williams	433-148

MISCELLANEOUS ON-COURT RECORDS

Overall On-Court Record:	793-235 (.771)
March/April Record:	164-53 (.756)
NCAAT Record:	56-19 (.747)
Record in Conference Games:	367-116 (.760)
Record in Conference Tournament:	57-13 (.814)

- Calipari owns the NCAA's most single-season wins with 38, tying his own record (Memphis in '08 and UK in '12) in 2015 with 38 wins. He owns the most single-season wins at UMass. Memphis and UK
- Calipari is the winningest coach in NCAA Division I history for a five-year span with 173 victories (2008-12)
- Calipari is the first coach in NCAA Division I history to record five straight on-court 30-win seasons. Memphis hit the 30-win plateau from 2006-09
- Calipari is one of only two coaches (Rick Pitino) to lead three different schools to a Final Four
- Calipari is one of only three coaches (John Wooden, Mike Kzryzewski) to go to four Final Fours in five seasons
- Calipari has advanced to the Sweet Sixteen in 12 of the last 15 NCAA Tournaments and the Elite Eight in 10 of the last 15
- Calipari started with a 54-0 record in Rupp Arena as head coach of the Wildcats
- Calipari has helped 43 players earn selection in the NBA Draft (32 first-round picks) over the last 12 seasons
- Calipari has more wins (327) in a 10-year period (2006-15) than any other coach in college basketball history
- Calipari is the fourth-fastest NCAA Division I men's basketball coach to reach 300 victories at a single school
- Calipari's 31 combined regular season and tournament league titles trail only Mark Few (37) of Gonzaga for the most among active coaches
- Calipari is the fourth-fastest coach to 700 on-court wins,
- behind Adolph Rupp, Jerry Tarkanian and Roy Williams
 Calipari has the second-most wins in school history, behind only Adolph Rupp
- Calipari's 31 NCAA Tournament wins are the most in school history. Rupp had 30

CAL IN CONFERENCE

	CONFERENCE	Tournament	Conference
SEC COACHES	CHAMPIONSHIPS	Championships	Coach of the Year
Nate Oats, Alabama	3	4	4
Eric Musselman, Arkansas	3	1	1
Bruce Pearl, Auburn	8	3	7
Michael White, Florida	3	0	3
Tom Crean, Georgia	3	0	3
John Calipari, Kentucky	16	15	10
Will Wade, LSU	2	0	1
Cuonzo Martin, Missouri	1	0	1
Kermit Davis, Ole Miss	8	4	7
Ben Howland, Mississippi State	8	4	3
Frank Martin, South Carolina	0	0	1
Rick Barnes, Tennessee	4	1	6
Buzz Williams, Texas A&M	1	0	2
Jerry Stackhouse, Vanderbilt	0	0	0
TOTALS	60	32	49

CALIPARI VS. ALL OPPONENTS

Abilene Christian1-0
Alabama17-6
Albany2-0
Arizona1-1
Arizona State2-1
Arkansas 13-7
Arkansas-Little Rock3-0
Arkansas-Pine Bluff1-0
Arkansas State4-0
Auburn13-5
Austin Peay6-1
Baylor1-2
Belmont2-0
Boise State1-0
Boston7-1
Boston College2-0
Bradley1-0
Bucknell 1-0
Buffalo 3-0
BYU1-0
Cal State Northridge1-0
Canisius1-0
Central Conn. St2-0
Central Michigan1-0
Charlotte2-3
Chattanooga2-0
Christian Brothers2-0
Cincinnati6-7
Cleveland State4-0
Coastal Carolina1-0
Colorado1-1
Colorado State0-1
Columbia1-0
Connecticut2-5
Coppin State1-0
Cornell1-0
Dartmouth1-0
Davidson1-0
Dayton 1-0 DePaul 4-2
Detroit 1-0 Drexel 2-0
Duke1-4
Duke1-4 Duguesne12-4
East Carolina7-0
East Tennessee State4-0
Eastern Kentucky4-0
Eastern Michigan2-0
Evansville0-1
Fairfield1-0
Fairleigh Dickinson1-0
Florida20-9
Florida State1-1
Florida Tech0-1
Fordham F.O.

Fort Wayne1-0
Furman 1-0
George Mason1-0
George Washington8-9
Georgetown2-1
Georgia19-3
Georgia Tech2-2
Gonzaga4-0
Grand Canyon1-0
Hampton1-0
Hartford2-0
Harvard2-0
Hofstra1-0
Holy Cross4-1
Houston17-3
Howard1-0
Illinois1-1
Illinois State1-0
Indiana3-2
lowa0-1
lowa State2-0
Jackson State2-0
Kansas4-7
Kansas State2-1
Keene State1-0
Kentucky2-4
La Salle3-0
Lafayette (Pa.)1-0
Lamar5-0
LIU-Brooklyn1-0
Lipscomb1-0
Long Beach State1-0
Louisiana Tech1-1
Louisville17-8
Loyola1-0
Lowell2-1
LSU13-3
Manhattan2-0
Marist2-0
Marquette3-1
Marshall6-0
Maryland5-3
Massachusetts1-0
Memphis1-0
Miami (Fla.)0-1
Miami (Ohio)2-0
Michigan1-0
Michigan State3-1
Middle Tennessee3-0
Milwaukee1-0
Mississippi State16-1
Mississippi Valley St1-0
Missouri10-4
Monmouth2-0
Montana State1-0

Morehead State	3-0
Mount St. Mary's	2-0
Murray State	1-0
Nevada	1-0
New Hampshire	5-0
New Mexico	
New Orleans	1-0
NJIT	1-0
North Carolina	8-4
North Carolina State	1-0
North Dakota	1-0
North Florida	
North Texas	
Northeastern	
Northern Kentucky	2-0
Northwestern State	
Notre Dame	
Oakland	
Ohio	
Ohio State	1 2
Oklahoma	
Oklahoma State	
Old Dominion	∪-∠ 2 ∩
Ole Miss	16 5
Oral Roberts	
Oregon State	
Pennsylvania	I-U
Penn State	0-د
Pepperdine	
Pittsburgh	I-U
Portland	
Princeton	
Providence	
Purdue	
Puldue	Z-I
Radford	I-U
Rhode Island	. 10-2
Rice	4-0
Richmond	1-1
Rider Robert Morris	
Rutgers	. 11-4
Saint Louis	
Sam Houston State	
Samford	
Santa Clara	
Savannah State	
Seton Hall	
Siena	4-0
SMU	7-0
South Carolina	
Southern	
Southern Cal	
South Connecticut	
Southeastern Louisiana.	3-0
Southern Illinois	1-0

outhern Miss	
outhwest Texas St	
t. Bonaventure	
t. John's	1-0
t. Joseph's	. 15-5
t. Mary's	
t. Peter's	
tanford	
tephen F. Austin	
tony Brook	
yracuse	
CU	
emple	
ennessee	
ennessee State	
ennessee Tech	
exas	
exas A&M	10-3
exas Tech	1-0
owson State	1-0
roy	1-0
ulane	
ulsa	
AB	
CF	
CLA	
IC	
NC A discustilla	1-0
NC Asheville	
NC Greensboro	
NC Wilmington	
SF	
tah	
tah Valley	
TEP	
T Arlington	3-0
T Martin	5-0
alparaiso	1-0
anderbilt	
ermont	3-0
illanova	
irginia	0-1
irginia irginia Tech	
irginia Tech	3-0
irginia Tech MI	3-0 1-0
irginia Tech MI/ake Forest/ake	3-0 1-0 2-1
irginia Tech MI /ake Forest /ashington	3-0 1-0 2-1 1-0
irginia TechMI/ake Forest/ake Forest/ashington/est Virginia	3-0 1-0 2-1 1-0
irginia Tech	3-0 1-0 2-1 1-0 13-7 3-0
irginia Tech	3-0 2-1 1-0 13-7 3-0
irginia Tech MI/Jake Forest Jashington Jest Virginia Jestern Kentucky Jichita State	3-0 2-1 1-0 13-7 3-0 2-0
irginia Tech	3-0 1-0 2-1 1-0 13-7 3-0 2-0 3-0
irginia Tech	3-0 1-0 2-1 1-0 13-7 3-0 2-0 3-0 1-1
irginia Tech MI	3-01-02-11-013-73-02-03-01-12-01-0
irginia Tech	3-01-02-11-013-73-02-03-01-12-01-0
irginia Tech MI	3-01-02-11-013-73-02-03-01-12-01-0
irginia Tech MI	3-01-02-11-013-73-02-03-01-12-01-0

15-/



NDIVIDUAL GAME RECORDS CAL ERA

MOST POINTS			
Pts.	Player vs. Opponent	Date	
47	Malik Monk vs. North Carolina	12/17/16	
39	De'Aaron Fox vs. UCLA	3/24/17	
37	Malik Monk vs. GEORGIA	1/31/17	
35	Jamal Murray vs. FLORIDA	2/6/16	
35	Terrence Jones vs. AUBURN	1/11/11	
34	Kevin Knox at West Virginia	1/27/17	
34	Malik Monk at Ole Miss	12/29/16	
33	Malik Monk vs. FLORIDA	2/25/17	
33	Jamal Murray at Vanderbilt	2/27/16	
33	Jamal Murray vs. Ohio State	12/19/15	
32	Doron Lamb vs. WINTHROP	12/22/10	
30	Immanuel Quickley at Texas A&M	2/25/20	
30	Shai Gilgeous-Alexander vs. VANDERBILT	1/30/18	
30	Tyler Ulis vs. Texas A&M	3/13/16	
30	Brandon Knight vs. West Virginia	3/19/11	

SEC: 37 Malik Monk vs. GEORGIA 1/31/17 Postseason: 39, De'Aaron Fox vs. UCLA, 3/24/17 SEC Tourney: 30, Tyler Ulis vs. Texas A&M, 3/13/16 NCAA Tourney: 39, De'Aaron Fox vs. UCLA, 3/24/17 Rupp Arena: 37, Malik Monk vs. GEORGIA, 1/31/17 Road: 34, Kevin Knox at West Virginia, 1/27/18 Neutral: 47, Malik Monk vs. North Carolina, 12/17/16 SEC Road: 34, Malik Monk at Ole Miss, 12/29/16 Ranked Opp.: 47, Malik Monk vs. North Carolina, 12/17/16 Freshman: 47, Malik Monk vs. North Carolina, 12/17/16 Sophomore: 30, Immanuel Quickley at Texas A&M, 2/25/20 Junior: 27, Nick Richards vs. MISSISSIPPI STATE, 2/4/20 Senior: 25, Alex Poythress at Alabama, 1/19/16 Graduate: 24, Julius Mays vs. MISSOURI, 2/23/13 Opener: 26, Tyrese Maxey vs. Michigan State, 11/5/19 SEC Opener: 34, Malik Monk at Ole Mis, 12/29/16 **In some cases, the most recent occurrence is listed

MOST POINTS IN AN SEC GAME

Pts.	Player vs. Opponent	Date
37	Malik Monk vs. GEORGIA	1/31/17
35	Jamal Murray vs. FLORIDA	2/6/16
35	Terrence Jones vs. AUBURN	1/11/11
34	Malik Monk at Ole Miss	12/29/16
33	Malik Monk vs. FLORIDA	2/25/17
33	Jamal Murray at Vanderbilt	2/27/16
30	Immanuel Quickley at Texas A&M	2/25/20
30	Shai Gilgeous-Alexander vs. VANDERBILT	1/30/18
29	Tyler Herro vs. ARKANSAS	2/26/19
28	Jamal Murray vs. TENNESSEE	2/18/16
28	Anthony Davis vs. VANDERBILT	2/25/12

MOST POINTS IN A HALF

Pts.	Player vs. Opponent	Date
30	Malik Monk ² vs. FLORIDA	2/25/17
27	Malik Monk ¹ vs. North Carolina	12/17/16
27	Jamal Murray ² vs. Ohio State	12/19/15
25	Nick Richards ² vs. MISSISSIPPI STATE	2/4/20
24	De'Aaron Fox ² vs. UCLA	3/24/17
24	Malik Monk ¹ at Ole Miss	12/29/16
23	Malik Monk ² vs. GEORGIA	1/31/17
23	Julius Randle ² vs. Michigan State	11/12/13
22	Immanuel Quickley ² vs. FLORIDA	2/22/20
22	Terrence Jones ² vs. AUBURN	1/11/11
22	Eric Bledsoe ² vs. MOREHEAD STATE	11/13/09
	1 - First Half; 2 - Second Half	

MOST POINTS OFF THE BENCH

Pts.	Player vs. Opponent	Date
35	Terrence Jones vs. AUBURN	1/11/11
32	Doron Lamb vs. WINTHROP	12/22/10
28	PJ Washington vs. Auburn	3/31/19
27	Malik Monk vs. VANDERBILT	2/28/17
26	Tyrese Maxey vs. Michigan State	11/5/19
26	Kyle Wiltjer at Ole Miss	1/29/13
24	Shai Gilgeous-Alexander vs. LOUISVILLE	12/29/17
24	Kyle Wiltjer vs. LOYOLA	12/22/11
24	Doron Lamb at North Carolina	12/4/10

MOST 3-POINTERS MADE

MIOST STORTERS MADE			
3s	Player vs. Opponent	Date	
8	Immanuel Quickley at Texas A&M	2/25/20	
8	Malik Monk vs. North Carolina	12/17/16	
8	Jamal Murray vs. FLORIDA	2/6/16	
8	Eric Bledsoe vs. ETSU	3/18/10	
7	Dontaie Allen at Mississippi State	1/2/21	
7	Wenyen Gabriel vs. Alabama	3/10/18	
7	Malik Monk vs. GEORGIA	1/31/17	
7	Malik Monk vs. Michigan State	11/15/16	
7	Derek Willis vs. TENNESSEE	2/18/16	
7	Jamal Murray vs. Ohio State	12/19/15	
7	Kyle Wiltjer vs. LIPSCOMB	12/15/12	
7	Kyle Wiltjer vs. LAFAYETTE	11/16/12	
7	Doron Lamb vs. WINTHROP	12/22/10	

FTs	Player vs. Opponent	Date
14	Olivier Sarr vs. VANDERBILT	1/5/21
14	Immanuel Quickley vs. MISSISSIPPI STATE	2/4/20
14	Tyler Ulis at Arkansas	1/21/16
13	Nick Richards vs. MISSISSIPPI STATE	2/4/20
13	Keldon Johnson vs. TENNESSEE STATE	11/23/18
13	De'Aaron Fox vs. UCLA	3/24/17
13	Julius Randle at Ole Miss	2/18/14
13	Julius Randle vs. BELMONT	12/21/13

MOST REBOUNDS

Rebs	Player vs. Opponent	Date	
28	Oscar Tshiebwe vs. WESTERN KENTUCKY	12/22/21	
20	Oscar Tshiebwe vs. ROBERT MORRIS	11/12/21	
20	Oscar Tshiebwe vs. Duke	11/9/21	
19	Nick Richards vs. SOUTHERN ILLINOIS	11/9/18	
19	Michael Kidd-Gilchrist vs. LOUISVILLE	12/31/11	
18	PJ Washington vs. VMI	11/18/18	
18	Bam Adebayo vs. Northern Kentucky	3/17/17	
18	Anthony Davis vs. CHATTANOOGA	12/17/11	
18	DeMarcus Cousins vs. LOUISVILLE	1/2/10	
18	Patrick Patterson vs. RIDER	11/21/09	
18	DeMarcus Cousins vs. SAM HOUSTON ST.	11/19/09	

SEC: 17, Keldon Johnson vs. AUBURN, 2/23/19 Postseason: 18, Bam Adebayo, vs. Northern Kentucky, 3/17/17 SEC Tourney: 16, Julius Randle vs. LSU, 3/14/14 NCAA Tourney: 18, Bam Adebayo, vs. Northern Kentucky, 3/17/17 Rupp Arena: 28, Oscar Tshiebwe, vs. WESTERN KENTUCKY, 12/22/21 Road: 17, Terrence Jones at Washington, 11/23/10 Neutral: 20, Oscar Tshiebwe vs. Duke, 11/9/21 SEC Road: 15, Bam Adebayo at Missouri, 2/21/17 Ranked Opp.: 19, Oscar Tshiebwe vs. Duke, 11/9/21 Freshman: 19, M. Kidd-Gilchrist vs. LOUISVILLE, 12/31/11
Sophomore: 19, Nick Richards vs. SOUTHERN ILLINOIS, 11/9/18
Junior: 28, Oscar Tshiebwe, vs. WESTERN KENTUCKY, 12/22/21

Senior: 14, Josh Harrellson at Arkansas, 2/23/11 Graduate: 12, Nate Sestina vs. UTAH VALLEY, 11/18/19 Opener: 20. Oscar Tshiebwe vs. Duke. 11/9/21 SEC Opener: 12, Willie Cauley-Stein vs. OLE MISS, 1/6/15

**In some cases, the most recent occurrence is listed

MOST OFFENSIVE REBOUNDS

Rebs	Player vs. Opponent	Date
12	Oscar Tshiebwe vs. Duke	11/9/21
10	Oscar Tshiebwe vs. ROBERT MORRIS	11/12/21
9	Nick Richards vs. SOUTHERN ILLINOIS	11/9/18
9	Willie Cauley-Stein vs. ARKANSAS	2/27/14
9	DeMarcus Cousins vs. OLE MISS	2/2/10
9	Patrick Patterson vs. RIDER	11/21/09

MOST DEFENSIVE REBOUNDS

Rebs	Player vs. Opponent	Date
23	Oscar Tshiebwe vs. WESTERN KENTUCKY	12/22/21
15	Terrence Jones vs. Notre Dame	12/8/10
14	Keldon Johnson vs. AUBURN	2/23/19
14	DeMarcus Cousins vs. LOUISVILLE	1/2/10
13	Anthony Davis vs. LSU	3/9/12
13	Michael Kidd-Gilchrist vs. LOUISVILLE	12/31/11
13	Anthony Davis vs. CHATTANOOGA	12/17/11
13	Terrence Jones vs. Washington	11/23/10
	•	

MOST ASSISTS

Assts.	Player vs. Opponent	Date
16	John Wall vs. HARTFORD	12/29/09
14	Sahvir Wheeler vs. NORTH FLORIDA	11/26/21
14	Tyler Ulis vs. LSU	3/5/16
14	John Wall vs. UNC Asheville	11/30/09
12	Sahvir Wheeler vs. ROBERT MORRIS	11/21/21
12	Ashton Hagans vs. UAB	11/29/19
12	Ashton Hagans vs. Tennessee	3/16/19
12	De'Aaron Fox vs. STEPHEN F. AUSTIN	11/11/16
12	Tyler Ulis at South Carolina	2/13/16

SEC: 14, Tyler Ulis vs. LSU, 3/5/16 Postseason: 12, Ashton Hagans vs. Tennessee, 3/16/19

SEC Tourney: 12, Ashton Hagans vs. Tennessee, 3/16/19 NCAA Tourney: 11, John Wall vs. ETSU, 3/18/10 Rupp Arena: 16, John Wall vs. HARTFORD, 12/29/09 Road: 12, Tyler Ulis, at South Carolina, 2/13/16 Neutral: 12, Ashton Hagans vs. Tennessee, 3/16/19 SEC Road: 12, Tyler Ulis, at South Carolina, 2/13/16 Ranked Opp.: 12, Ashton Hagans vs. Tennessee, 3/16/19 Freshman: 16, John Wall vs. HARTFORD, 12/29/09 Sophomore: 14, Tyler Ulis vs. LSU, 3/5/16 Junior: 14, Sahvir Wheeler vs. NORTH FLORIDA, 11/26/21 Senior: 9, Dominique Hawkins vs. UT MARTIN, 11/25/16 Graduate: 10, Julius Mays vs. LAFAYETTE, 11/16/12 Opener: 12, De'Aaron Fox vs. STEPHEN F. AUSTIN, 11/11/16 SEC Opener: 11, Isaiah Briscoe at Ole Miss, 12/29/16 *In some cases, the most recent occurrence is listed

MOST POINTS-REBOUNDS-ASSISTS

P-R-A	Player vs. Opponent	Date
49 (47-0-2)	Malik Monk vs. North Carolina	12/17/16
47 (27-17-3)	Terrence Jones vs. Notre Dame	12/8/10
46 (29-13-4)	PJ Washington vs. Seton Hall	12/8/18
46 (39-3-4)	De'Aaron Fox vs. UCLA	3/24/17
45 (29-13-3)	Terrence Jones vs. Oklahoma	11/22/10
45 (27-18-0)	DeMarcus Cousins vs. S. HOUSTON	11/19/09
44 (24-19-1)	M. Kidd-Gilchrist vs. LOUISVILLE	12/31/11
43 (33-9-2)	Jamal Murray at Vanderbilt	2/27/16
43 (35-8-0)	Terrence Jones vs. AUBURN	1/11/11

MOST MINUTES WITHOUT A TURNOVER

Mins.	Player vs. Opponent	Date
44	Reid Travis vs. Auburn	3/31/19
44	Darius Miller at Arkansas	2/23/11
41	Aaron Harrison vs. LSU	2/22/14
40	Tyler Ulis vs. Duke	11/17/15
40	Aaron Harrison vs. OLE MISS	1/6/15
40	Alex Poythress vs. MISSOURI	2/23/13
39	Nick Richards at Texas Tech	1/25/20
39	Nerlens Noel vs. TEXAS A&M	1/12/13
39	Ryan Harrow at Louisville	12/29/12
39	Anthony Davis vs. ALABAMA	1/21/12
39	Michael Kidd-Gilchrist vs. LOUISVILLE	12/31/11

MOST BLOCKED SHOTS

Blks.	Player vs. Opponent	Date
12	Nerlens Noel at Ole Miss	1/29/13
9	Willie Cauley-Stein vs. BOISE STATE	12/10/13
9	Willie Cauley-Stein vs. Providence	12/1/13
8	Isaiah Jackson vs. Kansas	12/1/20
8	Nerlens Noel at Alabama	1/22/13
8	Anthony Davis at South Carolina	2/4/12
8	Anthony Davis vs. ST. JOHN'S	12/1/11

SEC: 12, Nerlens Noel at Ole Miss, 1/29/13

Postseason: 7, Anthony Davis vs. Western Kentucky, 3/15/12

SEC Tourney: 6, Anthony Davis vs. LSU, 3/11/12 NCAA Tourney: 7, Anthony Davis vs. Western Kentucky, 3/15/12 Rupp Arena: 9, Willie Cauley-Stein vs. BOISE STATE, 12/10/13

Road: 12, Nerlens Noel at Ole Miss, 1/29/13 Neutral: 8, Isaiah Jackson vs. Kansas, 12/1/20 SEC Road: 12, Nerlens Noel at Ole Miss, 1/29/13

Ranked Opp.: 12, Nerlens Noel at Ole Miss, 1/29/13 Freshman: 12, Nerlens Noel at Ole Miss, 1/29/13

Sophomore: 9, Willie Cauley-Stein vs. BOISE STATE, 12/10/13 Junior: 7, Nick Richards vs. LAMAR, 11/24/19 Senior: 6, Josh Harrellson vs. PENN. 1/3/11

Graduate: 3, Nate Sestina at Vanderbilt, 2/11/20 Opener: 5, Anthony Davis vs. MARIST, 11/11/11 SEC Opener: 7, Anthony Davis vs. SOUTH CAROLINA, 1/7/12

*In some cases, the most recent occurrence is listed

MOST STEALS

Stls.	Player vs. Opponent	Date	
8	Ashton Hagans vs. North Carolina	12/22/18	
6	Tyler Ulis vs. OLE MISS	1/2/16	
6	Willie Cauley-Stein vs. GEORGIA	1/25/14	
6	Nerlens Noel vs. BAYLOR	12/1/12	
6	John Wall vs. UConn	12/9/09	
6	John Wall vs. UNC Asheville	11/30/09	
5	Ashton Hagans vs. TEXAS A&M	1/8/19	
5	Tyler Herro vs. MONMOUTH	11/28/18	
5	Tyler Herro vs. NORTH DAKOTA	11/14/18	
5	Shai Gilgeous-Alexander vs. Davidson	3/15/18	
5	Malik Monk vs. UCLA	12/3/16	
5	Aaron Harrison vs. ARKANSAS	2/28/15	
5	Willie Cauley-Stein vs. Texas	12/5/14	
5	DeAndre Liggins vs. TENNESSEE	2/8/11	
5	Darius Miller at Portland	11/19/10	

SEC: 6, Tyler Ulis vs. OLE MISS, 1/2/16

Postseason: 5, Shai Gilgeous-Alexander vs. Davidson, 3/14/10 SEC Tourney: 5, John Wall vs. Mississippi State, 3/14/10

NCAA Tourney: 5, Shai Gilgeous-Alexander vs. Davidson, 3/14/10 Rupp Arena: 6, Tyler Ulis vs. OLE MISS, 1/2/16

Road: 5, Darius Miller at Portland, 11/19/10 Neutral: 8. Ashton Hagans vs. North Carolina, 12/22/18 SEC Road: 4, Ashton Hagans at Georgia, 1/7/20

Ranked Opp.: 8, Ashton Hagans vs. North Carolina, 12/22/18

Freshman: 8, Ashton Hagans vs. North Carolina, 12/22/18 Sophomore: 6, Tyler Ulis vs. OLE MISS, 1/2/16 Junior: 5, Willie Cauley-Stein vs. TEXAS, 12/5/14

Senior: 4, Dominique Hawkins vs. Arkansas, 3/12/17

Graduate: 3, Kellan Grady vs. ROBERT MORRIS, 11/12/21 **Opener:** 4, Knox/Gilgeous-Alexander vs. UTAH VALLEY, 11/10/17 SEC Opener: 6, Tyler Ulis vs. OLE MISS, 1/2/16

*In some cases, the most recent occurrence is listed



TEAM GAME RECORDS CAL ERA

MOST FIELD GOALS			
	FGs.	Орр.	Date
	46	MARIST	11/11/11
	44	vs. Arizona State	11/28/16
	44	AUBURN	2/21/15
	42	UIC	11/26/17
	42	LIU BROOKLYN	11/23/12
	41	UT MARTIN	11/25/16
	41	HARTFORD	12/29/09
	40	ROBERT MORRIS	11/12/21
	40	vs. North Carolina	12/17/16
	40	ΙΔΕΔΥΕΤΤΕ	11/16/12

FEWEST FIELD GOALS

FGs.	Орр.	Date
14	at Tennessee	3/2/19
14	at South Carolina	3/1/14
16	vs. Kansas State	3/22/18
16	ALABAMA	3/4/14
17	GEORGIA	12/31/17
17	LOUISVILLE	12/31/11
17	at Auburn	2/12/14
18	vs. LSU	3/9/12
18	vs. Vanderbilt	3/15/13
18	vs. Florida	3/16/14
18	vs. UConn	4/7/14
18	at Texas A&M	1/10/15
18	at South Carolina	1/24/15

MOST FIELD-GOAL ATTEMPTS

FGs.	Орр.	Date
84	vs. Arizona State	11/28/16
80	UCLA	12/3/16
78	NORTH FLORIDA	11/26/21
77	vs. Duke	11/9/21
77	at Mississippi State	1/2/21
77	ARKANSAS	1/23/10
76	ARKANSAS	2/27/14
75	MARIST	11/11/11
74	at Ole Miss	12/29/16
74	vs. North Carolina	12/17/16
74	UT MARTIN	11/25/16

FEWEST FIELD-GOAL ATTEMPTS

FGs.	Орр.	Date
39	at South Carolina	1/24/15
40	at Robert Morris	3/19/13
41	ALABAMA	1/31/15
41	TENNESSEE	1/31/12
42	ARKANSAS	2/26/19
42	at Missouri	2/19/19
42	vs. Kansas State	3/22/18
42	vs. Alabama	3/10/18
42	FLORIDA	2/15/14
42	vs. Providence	12/1/13
42	vs. LSU	3/9/12
42	vs. Cleveland State	11/24/09

HIGHEST FIELD-GOAL PCT.

Pct.	Орр.	Date
.677	LIU BROOKLYN	11/23/12
.667	UIC	11/26/17
.647	AUBURN	2/21/15
.645	LAFAYETTE	11/16/12
.643	vs. Alabama	3/10/18
.643	vs. Providence	12/1/13
.614	SOUTH CAROLINA	2/5/13
.613	MARIST	11/11/11
.603	vs. Wake Forest	3/20/10
.603	HARTFORD	12/29/09

LOWEST FIELD-GOAL PCT.

Pct.	Орр.	Date	
.269	at South Carolina	3/1/14	
.281	at Texas A&M	1/10/15	
296	BAYLOR .	12/1/12	

.298	LOUISVILLE	12/31/11
.309	at Auburn	2/12/14
.313	at Missouri	2/3/18
.315	GEORGIA	12/31/17
.318	at Tennessee	3/2/19
.327	ALABAMA	3/4/14
339	vs UConn	4/2/11

MOST FREE THROWS

FTs.	Орр.	Date	
35	vs. Indiana	3/23/12	
33	at South Carolina	3/1/14	
32	LOUISVILLE	12/31/11	
31	MISSISSIPPI STATE	2/4/20	
31	UTAH VALLEY	11/18/19	
31	MOREHEAD STATE	11/21/12	
31	INDIANA	12/11/10	

FEWEST FREE THROWS

FTs.	Орр.	Date
3	at Mississippi State	1/2/21
3	ETSU	11/17/17
4	NOTRE DAME	12/12/20
4	vs. UConn	4/2/11
4	VANDERBILT	1/23/16
5	vs. Georgia	3/9/18
6	NORTH FLORIDA	11/26/21
6	vs. Duke	11/9/21
6	vs. Michigan	3/30/14
6	at Florida	2/12/13
6	at Alabama	1/22/13
6	vs. Princeton	3/17/11

MOST FREE-THROW ATTEMPTS

FTs.	Орр.	Date
48	UNC ASHEVILLE	11/8/13
46	ILLINOIS STATE	11/30/15
44	vs. Baylor	3/25/12
44	INDIANA	12/11/10
43	at North Carolina	12/14/13
43	LOUISVILLE	12/31/11
42	at South Carolina	3/1/14

FEWEST FREE-THROW ATTEMPTS

FTs.	Орр.	Date	
6	NOTRE DAME	12/12/20	
6	VANDERBILT	1/23/16	
7	vs. Duke	11/9/21	
8	vs. MT. ST. MARY'S	11/16/21	
8	at Mississippi State	1/2/21	
9	NORTH FLORIDA	11/26/21	
10	RICHMOND	11/29/20	
10	FLORIDA	2/22/20	
10	vs. Georgia	3/9/18	
10	vs. Wisconsin	4/4/15	

HIGHEST FREE-THROW PCT.

Pct.	Орр.	Date	
1.000	FLORIDA	2/22/20	
1.000	FLORIDA	2/7/12	
1.000	AUSTIN PEAY	12/19/09	
.960	at Vanderbilt	2/17/20	
.958	TENNESSEE	1/18/14	
.955	at Florida	2/7/15	
.946	vs. Indiana	3/23/12	
.941	OHIO	11/19/21	
.923	at Florida	1/9/21	
.923	at Mississippi State	2/25/15	
min. 10 attempts			

LOWEST FREE-THROW PCT

PCL.	Opp.	Date
.200	ETSU	11/17/17
.333	vs. UConn	4/2/11
.391	ETSU	11/12/10
.412	vs. Wake Forest	3/20/10

.435	at Vanderbilt	2/27/16
.471	at Texas A&M	2/10/18
.471	PROVIDENCE	11/30/14
.478	at Louisville	12/29/12
min. 10 attempts		

MOST 3-POINTERS

3s.	Орр.	Date
15	GEORGIA	3/1/12
15	vs. ETSU	3/18/10
14	ARKANSAS	2/9/21
14	HARTFORD	12/29/09
13	SOUTH CAROLINA	3/6/21
13	TEXAS A&M	1/3/17
13	vs. Alabama	3/11/16
13	ETSU	11/12/10

FEWEST 3-POINTERS

TEWEST ST CHILLENS		
3s.	Орр.	Date
0	RICHMOND	11/29/20
0	vs. Davidson	3/15/18
1	at Georgia	1/20/21
1	MISSISSIPPI STATE	2/4/20
1	GEORGIA	1/21/20
1	UTAH VALLEY	11/18/19
1	at South Carolina	1/16/18
1	at Vanderbilt	1/10/17
1	TEXAS	12/5/14
1	LSU	2/22/14
1	vs. LSU	3/9/12
1	TENNESSEE	1/31/12
1	vs. Alabama	3/12/10

MOST 3-POINT ATTEMPTS

MOSI	3-POINT ATTEMPT	5
3s.	Орр.	Date
33	CHATTANOOGA	12/17/11
33	vs. ETSU	3/18/10
33	ARKANSAS	1/23/10
32	vs. West Virginia	3/27/10
28	vs. Mississippi State	3/11/21
28	vs. Arizona State	11/28/16
28	at Texas A&M	1/10/15
28	ALABAMA	3/4/14
28	vs. Vanderbilt	3/11/12
28	HARTFORD	12/29/09

FEWEST 3-POINT ATTEMPTS

	LOI O I OIII AI IL	
3s.	Орр.	Date
5	vs. Wisconsin	4/4/15
5	vs. Wisconsin	4/5/14
5	at Tennessee	1/14/12
6	vs. Davidson	3/15/18
6	FLORIDA	3/7/15
6	VANDERBILT	1/20/15
7	FLORIDA	3/10/19
7	at Missouri	1/29/15
7	PROVIDENCE	11/30/14
7	vs. Louisville	3/31/12
7	at Indiana	12/10/11

HIGHEST 3-POINT PERCENTAGE

Pct.	Орр.	Date
.700	at Florida	3/1/16
.692	DREXEL	12/21/09
.667	vs. Alabama	3/10/18
.667	AUSTIN PEAY	12/19/09
.636	vs. Michigan	3/30/14
.625	MISSOURI	2/24/18
.625	BOSTON	11/30/10
.615	at Florida	3/7/20
.600	ALABAMA	1/11/20
.600	FLORIDA	2/6/16
.600	FLORIDA	2/7/12
min. 1	10 attempts	

LOWEST 3-POINT PERCENTAGE

Pct.	Орр.	Date
.000	RICHMOND	11/29/20
.000	vs. Davidson	3/15/18
.077	at Georgia	1/20/21
.077	vs. Alabama	3/12/10
.083	UTAH VALLEY	11/18/19
.083	TEXAS	12/5/14
.091	OLE MISS	2/15/20
.091	at South Carolina	1/16/18
.091	at Tennessee	2/27/10
.100	MISSISSIPPI STATE	2/4/20
.100	at Missouri	2/3/18
.100	TENNESSEE	1/31/12
min. 10 attempts		

MOST REBOUNDS

Rebs.	Орр.	Date
59	vs. Arizona State	11/28/16
59	ARKANSAS	1/23/10
57	LOUISVILLE	12/31/11
56	ROBERT MORRIS	11/17/13
54	RICHMOND	11/29/20
54	EASTERN KENTUCKY	11/8/19
54	NJIT	11/14/15
54 54	RICHMOND EASTERN KENTUCKY	11/29/20 11/8/19

FEWEST REBOUNDS

	Rebs.	Орр.	Date
	21	ALABAMA	1/31/15
	21	at Tennessee	2/16/13
	22	vs. Wisconsin	4/4/15
	23	UTAH	12/15/18
	24	GEORGIA	2/3/15
	24	NORTH CAROLINA	12/13/14
	24	TENNESSEE	1/18/14
	25	FLORIDA	2/27/21
	25	vs. Ohio State	12/21/19
	25	vs. Baylor	12/6/13
	25	at Robert Morris	3/19/13

MOST OFFENSIVE REBOUNDS

Rebs.	Орр.	Date
26	ARKANSAS	2/27/14
24	GRAND CANYON	11/14/14
24	vs. West Virginia	3/27/10
22	NJIT	11/14/15
22	at Auburn	2/2/14
22	ARKANSAS	1/23/10
21	RICHMOND	11/29/20
21	SOUTH CAROLINA	2/5/19
21	at West Virginia	1/27/18
21	VALPARAISO	12/7/16
21	COLUMBIA	12/10/14
21	at South Carolina	3/1/14
21	BAYLOR	12/1/12
21	at Indiana	12/12/09

FEWEST OFFENSIVE REBOUNDS

Rebs.	Орр.	Date
1	vs. Alabama	3/10/18
3	at South Carolina	1/24/14
4	at Ole Miss	3/5/19
5	at Notre Dame	12/11/21
5	VANDERBILT	1/5/21
5	vs. Michigan State	11/5/19
5	GEORGIA	2/3/15
5	ALABAMA	1/31/15
5	MISSISSIPPI STATE	2/15/11
5	GEORGIA	1/29/11

MOST DEFENSIVE REBOUNDS

Rebs.	Opp.	Date
42	EASTERN KENTUCKY	11/8/19
39	vs. Arizona State	11/28/16
39	ROBERT MORRIS	11/17/13
39	EASTERN MICHIGAN	N 1/2/13



TEAM GAME RECORDS CAL ERA

38	TROY	11/20/17
38	vs. Hampton	3/19/15
38	EASTERN KENTUCKY	12/7/14
38	vs. Cleveland State	11/24/09

FEWEST DEFENSIVE REBOUNDS

Rebs.	Орр.	Date
9	at Tennessee	2/16/13
13	NORTH CAROLINA	12/13/14
15	vs. Baylor	12/6/13
15	at Alabama	1/18/11
16	FLORIDA	2/27/21
16	at Florida	3/7/20
16	TENNESSEE	3/3/20
16	vs. Ohio State	12/21/19
16	UTAH	12/15/18
16	vs. Wisconsin	4/4/15
16	ALABAMA	1/31/15
16	TEXAS A&M	1/12/13
16	at Auburn	1/11/12
16	vs. UConn	11/24/10

HIGHEST REBOUND MARGIN

Mg.	Орр.	Date
+36	OHIO	11/19/21
+31	NJIT	11/14/15
+30	NORTH DAKOTA	11/14/18
+30	GRAND CANYON	11/14/14
+29	EASTERN KENTUCKY	11/8/19
+29	SOUTHERN ILLINOIS	11/9/18
+28	NKU	11/10/13
+27	vs. Abilene Christian	3/21/19
+27	vs. Little Rock	1/3/12
+26	vs. Arizona State	11/28/16
+26	LOUISVILLE	12/31/11

LOWEST REBOUND MARGIN

Mg.	Орр.	Date	
-25	at Florida	2/4/1 7	
-18	at Tennessee	2/16/13	
-16	vs. Mississippi State	3/11/21	
-16	vs. Baylor	12/6/13	
-16	vs. Maryland	11/9/12	
-15	TENNESSEE	1/18/14	
-14	at Ole Miss	3/2/21	
-14	at Auburn	2/1/20	
-14	at LSU	1/5/16	
-13	VANDERBILT	1/5/21	

Date

MOST ASSISTS Assts. Opp.

33	vs. Arizona State	11/28/16
30	HARTFORD	12/29/09
28	LIU BROOKLYN	11/23/12
28	vs. UNC Asheville	11/30/09
27	WESTERN KENTUCKY	12/22/21
25	CLEVELAND STATE	11/23/16
25	AUBURN	2/21/15
25	vs. UCLA	12/20/14

FEWEST ASSISTS

FEWEST ASSISTS			
Assts.	Орр.	Date	
5	RICHMOND	11/29/20	
5	LSU	2/22/14	
5	at Arkansas	3/2/13	
6	at Louisville	12/26/20	
6	EVANSVILLE	11/12/19	
6	vs. Kansas State	3/22/18	
6	at Florida	3/3/18	
6	vs. Vanderbilt	3/15/13	
6	VANDERBILT	3/1/11	

MOST TURNOVERS

TOs.	Орр.	Date
24	MOREHEAD STATE	11/13/09
23	SAM HOUSTON ST.	11/19/09

22	ETSU	11/17/17
21	vs. Georgia Tech	12/6/20
21	RICHMOND	11/29/20
21	LOUISVILLE	12/31/11
21	vs. Old Dominion	11/20/11
21	NORTH CAROLINA	12/5/09

FEWEST TURNOVERS

TOs.	Орр.	Date
2	VANDERBILT	1/5/21
3	at Georgia	3/3/15
3	at South Carolina	2/4/12
4	ALABAMA	2/23/16
4	COLUMBIA	12/10/14
4	vs. Wisconsin	4/5/14
4	PORTLAND	11/26/11
5	at Notre Dame	12/11/21
5	vs. Mississippi State	3/11/21
5	vs. Georgia	3/9/18
5	vs. Georgia	3/12/16
5	at Vanderbilt	2/27/16
5	ALABAMA	1/31/15

MOST BLOCKS

Blks.	Орр.	Date	
18	ST. JOHN'S	12/1/11	
15	vs. Stony Brook	3/17/16	
14	at Georgia	3/3/10	
13	LAMAR	11/24/19	
13	vs. UCLA	12/20/14	
13	at Ole Miss	1/29/13	
13	ARKANSAS	1/17/12	
13	vs. Kansas	11/15/11	
13	MARIST	11/11/11	

FEWEST BLOCKS

FEWEST BLOCKS			
Blks.	Орр.	Date	
0	at Florida	3/7/20	
1	vs. Georgia Tech	12/6/20	
1	vs. Wofford	3/23/19	
1	vs. Abilene Christian	3/21/19	
1	LSU	2/12/19	
1	SOUTH CAROLINA	2/5/19	
1	at Alabama	1/5/19	
1	vs. Georgia	3/9/18	
1	at Vanderbilt	1/10/17	
1	vs. Alabama	3/11/16	
1	at LSU	1/5/16	
1	WRIGHT STATE	11/20/15	
1	ALABAMA	1/31/15	
1	at Missouri	1/29/15	
1	vs. Wisconsin	4/5/14	
1	at Florida	3/8/14	

MOST STEALS

Stls.	Орр.	Date	
15	LAFAYETTE	11/16/12	
13	NORTH FLORIDA	11/26/21	
13	OLE MISS	1/2/16	
13	vs. UConn	12/9/09	
12	vs. North Carolina	12/22/18	
12	NORTH DAKOTA	11/14/18	
12	STEPHEN F. AUSTIN	11/11/16	
12	BOSTON	11/24/15	
12	NORTH CAROLINA	12/13/14	
12	PROVIDENCE	11/30/14	
12	LIPSCOMB	12/15/12	
12	PORTLAND	11/26/11	
12	vs. Cornell	3/25/10	
12	GEORGIA	1/9/10	
12	vs. UNC Asheville	11/30/09	

FEWEST STEALS

Stls.	Opp.	Date
0	at Auburn	2/1/20
0	vs. Baylor	12/6/13

L	ARKANSAS	2/9/21
L	vs. Duke	11/6/18
L	at West Virginia	1/27/18
L	vs. Michigan State	11/12/13
L	at Robert Morris	3/19/13
L	vs. West Virginia	3/19/11
L	FLORIDA	2/26/11

MOST PERSONAL FOULS

Fls.	Орр.	Date	
33	at Kansas	1/30/16	
32	at South Carolina	1/16/18	
31	at Arkansas	1/14/14	
31	at North Carolina	12/14/13	
30	vs. North Carolina	12/19/20	
29	at Auburn	2/1/20	
29	at Missouri	2/3/18	
29	at South Carolina	3/1/14	

FEWEST PERSONAL FOULS

Fls.	Орр.	Date					
7	NORTH FLORIDA	11/22/21					
7	HARTFORD	12/29/09					
8	ROBERT MORRIS	11/12/21					
8	MONTANA STATE	11/23/14					
8	LAFAYETTE	11/16/12					
8	vs. Florida	3/10/12					
8	vs. Princeton	3/17/11					
8	WINTHROP	12/22/10					
8	DREXEL	12/21/09					
8	vs. UNC Asheville	11/30/09					

KENTUCKY'S 100-POINT GAMES

Points (Score)	Opponent	Date
115 (115-69)	Arizona State	11/28/16
111 (111-76)	UT MARTIN	11/25/16
110 (110-75)	AUBURN	2/21/15
108 (108-58)	MARIST	11/11/11
107 (107-73)	UIC	11/26/17
105 (105-76)	UT ARLINGTON	11/19/13
104 (104-75)	LIU BROOKLYN	11/23/12
104 (104-61)	HARTFORD	12/29/09
103 (103-100)	vs. North Carolina	12/17/16
102 (102-90)	vs. Indiana	3/23/12
102 (102-92)	RIDER	11/21/09
101 (101-70)	CLEVELAND STATE	11/23/16
101 (101-49)	LAFAYETTE	11/16/12
101 (101-70)	ARKANSAS	1/23/10
100 (100-60)	ROBERT MORRIS	11/12/21
100 (100-58)	TEXAS A&M	1/3/17
100 (100-71)	ETSU	3/18/10



GAME MARGINS IN CAL ERA

/ICTORY MARG Margin (Score)	GINS Opponent	Date	VICTORY MARG Margin (Score)	IN ON THE ROAD IN THE S Opponent	SEC Date	LOSS MARGINS Margin (Score)	ON THE ROAD Opponent	Date
58 (86-28)	MONTANA STATE	11/13/14	+35 (87-52)	at Vanderbilt	1/29/19	-30 (85-55)	at Tennessee	2/16/13
52 (101-49)	LAFAYETTE	11/16/12	+34 (86-52)	at South Carolina	2/4/12	-22 (88-66)	at Florida	2/4/1
50 (108-58)	MARIST	11/11/11	+27 (89-62)	at South Carolina	2/13/16	-19 (71-52)	at Tennessee	3/2/19
9 (86-37)	MISSOUI	1/13/15	+26 (81-55)	at LSU	2/6/10	-19 (84-65)	at Florida	3/18/14
						, ,		
8 (92-44)	UT ARLINGTON	11/25/14	+24 (74-50)	at LSU	1/28/12	-18 (85-67)	at LSU	1/5/16
8 (88-40)	RADFORD	11/23/11	+23)99-76)	at Ole Miss	12/29/16	-17 (69-52)	at Florida	2/12/13
16 (90-44)	MONMOUTH	11/28/18	+22 (70-48)	at Alabama	1/17/15	-14 (64-50)	at Notre Dame	11/29/12
16 (115-69)	vs. Arizona State	11/28/16	+22 (75-53)	at Auburn	1/19/13	-13 (80-67)	at Florida	3/3/18
14 (88-44)	DREXEL	12/21/09	+20 (69-49)	at Georgia	1/15/19	-13 (73-60)	at Arkansas	3/2/13
43 (104-61)	HARTFORD	12/29/09	+18 (76-58)	at Florida	1/9/21	-12 (74-62)	at Vanderbilt	2/27/16
.0 (10 : 01)		12/25/05	+18 (74-56)	at Mississippi State	2/25/15	12 (7 . 02)	at variations	2/2//2
CTORY MARG	SIN IN RUPP ARENA		+18 (66-48)	at Tennessee	2/17/15	LOSS MARGINS	S AT NEUTRAL SITES	
argin (Score)	Opponent	Date	110 (00 40)	at icilicisee	2/1//13	Margin (Score)	Opponent	Date
58 (86-28)	MONTANA STATE	11/13/14	VICTORY MARG	IN IN THE SEC TOURNAM	ENT	-34 (118-84)	vs. Duke	11/6/18
52 (101-49)	LAFAYETTE	1=1/16/12	Margin (Score)	Opponent	Date	-17 (79-62)	vs. Georgia Tech	12/6/20
50 (108-58)	MARIST	11/11/11	+29 (74-45)	vs. Tennessee	3/13/10	-17 (84-67)	vs. UConn	11/24/17
		1/13/15	+26 (85-59)	vs. Alabama	3/13/10	, ,	vs. Vanderbilt	3/15/13
19 (86-37)	MISSOURI					-16 (64-48)		
18 (92-44)	UT ARLINGTON	11/25/14	+24 (91-67)	vs. Auburn	3/14/15	-12 (75-63)	vs. North Carolina	12/19/20
18 (88-40)	RADFORD	11/23/11	+23 (86-63)	vs. Alabama	3/10/18	-8 (79-71)	vs. Duke	11/9/2
16 (90-44)	MONMOUTH	11/28/18	+18 (73-55)	vs. Alabama	3/15/19	-8 (83-75)	vs. UCLA	12/23/17
4 (88-44)	DREXEL	12/21/09	+18 (85-67)	vs. LSU	3/14/14	-7 (74-67)	vs. Ohio State	12/19/1
13 (104-61)	HARTFORD	12/29/09	+17 (82-65)	vs. Arkansas	3/12/17	-7 (71-64)	vs. Wisconsin	4/4/15
				vs. Florida		, ,		
12 (91-49)	EASTERN KENTUCKY	11/8/19	+16 (70-54)		3/13/11	-7 (75-68)	vs. Duke	11/13/12
42 (100-58)	TEXAS A&M	1/3/17	+15 (78-63)	vs. Arkansas	3/15/15	-7 (71-64)	vs. Vanderbilt	3/11/12
			+15 (64-49)	vs. Florida	3/13/15	-7 (73-66)	vs. West Virginia	3/27/10
	SIN IN SEC PLAY							
argin (Score)	Opponent	Date	_	IN IN THE NCAA TOURNA			ON THE ROAD IN THE SE	
19 (86-37)	MISSOURI	1/13/15	Margin (Score)	Opponent	Date	Margin (Score)	Opponent	Date
42 (100-58)	TEXAS A&M	1/3/17	+39 (78-39)	vs. West Virginia	3/26/15	-22 (88-66)	at Florida	2/4/17
38 (82-44)	LSU	1/15/11	+35 (79-44)	vs. Abilene Christian	3/21/19	-19 (71-52)	at Tennessee	3/2/19
35 (87-52)	at Vanderbilt	1/29/19	+30 (90-60)	vs. Wake Forest	3/20/10	-19 (84-65)	at Florida	3/18/14
35 (110-75)	AUBURN	2/21/15	+29 (100-71)	vs. ETSU	3/18/10	-18 (85-67)	at LSU	1/5/16
	GEORGIA	2/9/16			3/17/16			2/12/13
34 (82-48)			+28 (85-57)	vs. Stony Brook		-17 (69-52)	at Florida	
34 (88-54)	MISSOURI	1/27/16	+23 (79-56)	vs. Hampton	3/19/15	-13 (80-67)	at Florida	3/3/18
34 (77-43)	SOUTH CAROLINA	2/14/15	+20 (95-75)	vs. Buffalo	3/17/18	-13 (73-60)	at Arkansas	3/2/13
34 (86-52)	at South Carolina	2/4/12	+17 (62-45)	vs. Cornell	3/25/10	-12 (74-62)	at Vanderbilt	2/27/16
31 (90-59)	SOUTH CAROLINA	2/19/11	+16 (87-71)	vs. Iowa State	3/17/12	-11 (70-59)	at Alabama	1/26/23
31 (101-70)	ARKANSAS	1/23/10	+15 (81-66)	vs. Western Kentucky	3/15/12	-11 (76-65)	at Tennessee	1/6/18
31 (101 70)	AMANJAJ	1/25/10	+13 (64-51)	vs. Cincinnati	3/21/15	-11 (85-74)	at Texas A&M	2/10/18
ICTORY MARG	SIN ON THE ROAD		113 (04 31)	vs. ciricimiati	3/21/13	11 (03 74)	at icaas Activi	2/10/10
largin (Score)	Opponent	Date	LOSS MARGINS			LOSS MARGINS	S IN RUPP ARENA IN THE	SEC
35 (87-52)	at Vanderbilt	1/29/19	Margin (Score)	Opponent	Date	Margin (Score)	Opponent	Date
34 (86-52)	at South Carolina	2/4/12	-34 (118-84)	vs. Duke	11/6/18	-20 (85-65)	ALABAMA	1/26/23
	at Portland	11/19/10	-30 (85-55)	at Tennessee	2/16/13	-12 (83-71)	TEXAS A&M	1/12/13
21 /70 /0\	at Portianu					, ,		
		2/13/16	-22 (88-66)	at Florida	2/4/17	-11 (82-71)	TENNESSEE	2/6/2:
27 (89-62)	at South Carolina				1/26/21	-10 (69-59)	FLORIDA	2/15/14
27 (89-62)	at South Carolina at LSU	2/6/10	-20 (85-65)	ALABAMA		-10 (05-33)		3/7/20
27 (89-62) 26 (81-55)				at Tennessee	3/2/19	-8 (81-73)	TENNESSEE	
27 (89-62) 26 (81-55) 24 (74-50)	at LSU at LSU	2/6/10 1/28/12	-20 (85-65) -19 (71-52)	at Tennessee		-8 (81-73)		
27 (89-62) 26 (81-55) 24 (74-50) 23 (99-76)	at LSU at LSU at Ole Miss	2/6/10 1/28/12 12/29/16	-20 (85-65) -19 (71-52) -19 (84-65)	at Tennessee at Florida	3/18/14	-8 (81-73) -4 (71-67)	FLORIDA	2/27/2
27 (89-62) 26 (81-55) 24 (74-50) 23 (99-76) 22 (70-48)	at LSU at LSU at Ole Miss at Alabama	2/6/10 1/28/12 12/29/16 1/17/15	-20 (85-65) -19 (71-52) -19 (84-65) -18 (85-67)	at Tennessee at Florida at LSU	3/18/14 1/5/16	-8 (81-73) -4 (71-67) -4 (71-67)	FLORIDA ARKANSAS	2/27/22 2/27/14
27 (89-62) 26 (81-55) 24 (74-50) 23 (99-76) 22 (70-48) 22 (75-53)	at LSU at LSU at Ole Miss at Alabama at Auburn	2/6/10 1/28/12 12/29/16 1/17/15 1/19/13	-20 (85-65) -19 (71-52) -19 (84-65) -18 (85-67) -17 (79-62)	at Tennessee at Florida at LSU vs. Georgia Tech	3/18/14 1/5/16 12/6/20	-8 (81-73) -4 (71-67) -4 (71-67) -2 (73-71)	FLORIDA ARKANSAS LSU	2/27/22 2/27/14 2/12/19
27 (89-62) 26 (81-55) 24 (74-50) 23 (99-76) 22 (70-48) 22 (75-53)	at LSU at LSU at Ole Miss at Alabama	2/6/10 1/28/12 12/29/16 1/17/15	-20 (85-65) -19 (71-52) -19 (84-65) -18 (85-67) -17 (79-62) -17 (84-67)	at Tennessee at Florida at LSU vs. Georgia Tech vs. UConn	3/18/14 1/5/16 12/6/20 11/24/17	-8 (81-73) -4 (71-67) -4 (71-67) -2 (73-71) -2 (61-59)	FLORIDA ARKANSAS LSU TENNESSEE	2/27/22 2/27/14 2/12/19 2/6/18
27 (89-62) 26 (81-55) 24 (74-50) 23 (99-76) 22 (70-48) 22 (75-53)	at LSU at LSU at Ole Miss at Alabama at Auburn	2/6/10 1/28/12 12/29/16 1/17/15 1/19/13	-20 (85-65) -19 (71-52) -19 (84-65) -18 (85-67) -17 (79-62)	at Tennessee at Florida at LSU vs. Georgia Tech	3/18/14 1/5/16 12/6/20	-8 (81-73) -4 (71-67) -4 (71-67) -2 (73-71)	FLORIDA ARKANSAS LSU	2/27/22 2/27/14 2/12/19
27 (89-62) 26 (81-55) 24 (74-50) 23 (99-76) 22 (70-48) 20 (69-49)	at LSU at LSU at Ole Miss at Alabama at Auburn at Georgia	2/6/10 1/28/12 12/29/16 1/17/15 1/19/13 1/15/19	-20 (85-65) -19 (71-52) -19 (84-65) -18 (85-67) -17 (79-62) -17 (84-67) -17 (69-52)	at Tennessee at Florida at LSU vs. Georgia Tech vs. UConn at Florida	3/18/14 1/5/16 12/6/20 11/24/17	-8 (81-73) -4 (71-67) -4 (71-67) -2 (73-71) -2 (61-59) -2 (66-64)	FLORIDA ARKANSAS LSU TENNESSEE FLORIDA	2/27/2: 2/27/14 2/12/19 2/6/18 1/20/18
27 (89-62) 26 (81-55) 24 (74-50) 23 (99-76) 22 (70-48) 22 (75-53) 20 (69-49) ACTORY MARG largin (Score)	at LSU at LSU at Ole Miss at Alabama at Auburn at Georgia SIN AT A NEUTRAL SITE Opponent	2/6/10 1/28/12 12/29/16 1/17/15 1/19/13 1/15/19	-20 (85-65) -19 (71-52) -19 (84-65) -18 (85-67) -17 (79-62) -17 (84-67) -17 (69-52) LOSS MARGINS	at Tennessee at Florida at LSU vs. Georgia Tech vs. UConn at Florida	3/18/14 1/5/16 12/6/20 11/24/17 2/12/13	-8 (81-73) -4 (71-67) -4 (71-67) -2 (73-71) -2 (61-59) -2 (66-64) LOSS MARGINS	FLORIDA ARKANSAS LSU TENNESSEE FLORIDA S IN THE SEC TOURNAME	2/27/2: 2/27/14 2/12/19 2/6/18 1/20/18
27 (89-62) 26 (81-55) 24 (74-50) 23 (99-76) 22 (70-48) 20 (69-49) ICTORY MARG largin (Score) 46 (115-69)	at LSU at LSU at Ole Miss at Alabama at Auburn at Georgia SIN AT A NEUTRAL SITE Opponent vs. Arizona State	2/6/10 1/28/12 12/29/16 1/17/15 1/19/13 1/15/19 Date 11/28/16	-20 (85-65) -19 (71-52) -19 (84-65) -18 (85-67) -17 (79-62) -17 (84-67) -17 (69-52) LOSS MARGINS Margin (Score)	at Tennessee at Florida at LSU vs. Georgia Tech vs. UConn at Florida IN RUPP ARENA Opponent	3/18/14 1/5/16 12/6/20 11/24/17 2/12/13	-8 (81-73) -4 (71-67) -4 (71-67) -2 (73-71) -2 (61-59) -2 (66-64) LOSS MARGINS Margin (Score)	FLORIDA ARKANSAS LSU TENNESSEE FLORIDA S IN THE SEC TOURNAMEI Opponent	2/27/2: 2/27/14 2/12/19 2/6/18 1/20/18 NT
27 (89-62) 26 (81-55) 24 (74-50) 23 (99-76) 22 (70-48) 22 (75-53) 20 (69-49) 30 (69-49) 40 (115-69) 39 (78-39)	at LSU at LSU at Ole Miss at Alabama at Auburn at Georgia SIN AT A NEUTRAL SITE Opponent vs. Arizona State vs. West Virginia	2/6/10 1/28/12 12/29/16 1/17/15 1/19/13 1/15/19 Date 11/28/16 3/26/15	-20 (85-65) -19 (71-52) -19 (84-65) -18 (85-67) -17 (79-62) -17 (84-67) -17 (69-52) LOSS MARGINS Margin (Score) -20 (85-65)	at Tennessee at Florida at LSU vs. Georgia Tech vs. UConn at Florida IN RUPP ARENA Opponent ALABAMA	3/18/14 1/5/16 12/6/20 11/24/17 2/12/13 Date 1/26/21	-8 (81-73) -4 (71-67) -4 (71-67) -2 (73-71) -2 (61-59) -2 (66-64) LOSS MARGINS Margin (Score) -16 (64-48)	FLORIDA ARKANSAS LSU TENNESSEE FLORIDA 5 IN THE SEC TOURNAME Opponent vs. Vanderbilt	2/27/2: 2/27/14 2/12/19 2/6/18 1/20/18 NT Date 3/15/1:
27 (89-62) 26 (81-55) 24 (74-50) 22 (99-76) 22 (75-53) 20 (69-49) ICTORY MARG largin (Score) 46 (115-69) 39 (78-39)	at LSU at LSU at Ole Miss at Alabama at Auburn at Georgia SIN AT A NEUTRAL SITE Opponent vs. Arizona State	2/6/10 1/28/12 12/29/16 1/17/15 1/19/13 1/15/19 Date 11/28/16	-20 (85-65) -19 (71-52) -19 (84-65) -18 (85-67) -17 (79-62) -17 (84-67) -17 (69-52) LOSS MARGINS Margin (Score)	at Tennessee at Florida at LSU vs. Georgia Tech vs. UConn at Florida IN RUPP ARENA Opponent	3/18/14 1/5/16 12/6/20 11/24/17 2/12/13	-8 (81-73) -4 (71-67) -4 (71-67) -2 (73-71) -2 (61-59) -2 (66-64) LOSS MARGINS Margin (Score)	FLORIDA ARKANSAS LSU TENNESSEE FLORIDA S IN THE SEC TOURNAMEI Opponent	2/27/2: 2/27/14 2/12/19 2/6/18 1/20/18 NT
27 (89-62) 26 (81-55) 24 (74-50) 23 (99-76) 22 (70-48) 22 (75-53) 20 (69-49) ACTORY MARG largin (Score) 46 (115-69) 39 (78-39) 39 (83-44)	at LSU at LSU at Ole Miss at Alabama at Auburn at Georgia SIN AT A NEUTRAL SITE Opponent vs. Arizona State vs. West Virginia vs. UCLA	2/6/10 1/28/12 12/29/16 1/17/15 1/19/13 1/15/19 Date 11/28/16 3/26/15 12/20/14	-20 (85-65) -19 (71-52) -19 (84-65) -18 (85-67) -17 (79-62) -17 (84-67) -17 (69-52) LOSS MARGINS Margin (Score) -20 (85-65) -12 (76-64)	at Tennessee at Florida at LSU vs. Georgia Tech vs. UConn at Florida IN RUPP ARENA Opponent ALABAMA	3/18/14 1/5/16 12/6/20 11/24/17 2/12/13 Date 1/26/21	-8 (81-73) -4 (71-67) -4 (71-67) -2 (73-71) -2 (61-59) -2 (66-64) LOSS MARGINS Margin (Score) -16 (64-48) -7 (71-64)	FLORIDA ARKANSAS LSU TENNESSEE FLORIDA 5 IN THE SEC TOURNAME Opponent vs. Vanderbilt vs. Vanderbilt	2/27/2: 2/27/14 2/12/19 2/6/18 1/20/18 NT Date 3/15/1: 3/11/17
27 (89-62) 26 (81-55) 24 (74-50) 23 (99-76) 22 (70-48) 22 (75-53) 20 (69-49) ICTORY MARG largin (Score) 46 (115-69) 39 (78-39) 39 (83-44) 38 (85-47)	at LSU at LSU at Ole Miss at Alabama at Auburn at Georgia SIN AT A NEUTRAL SITE Opponent vs. Arizona State vs. West Virginia vs. UCLA vs. Penn State	2/6/10 1/28/12 12/29/16 1/17/15 1/19/13 1/15/19 Date 11/28/16 3/26/15 12/20/14 11/19/11	-20 (85-65) -19 (71-52) -19 (84-65) -18 (85-67) -17 (79-62) -17 (84-67) -17 (69-52) LOSS MARGINS Margin (Score) -20 (85-65) -12 (76-64) -12 (83-71)	at Tennessee at Florida at LSU vs. Georgia Tech vs. UConn at Florida IN RUPP ARENA Opponent ALABAMA RICHMOND TEXAS A&M	3/18/14 1/5/16 12/6/20 11/24/17 2/12/13 Date 1/26/21 11/29/20 1/12/13	-8 (81-73) -4 (71-67) -4 (71-67) -2 (73-71) -2 (61-59) -2 (66-64) LOSS MARGINS Margin (Score) -16 (64-48) -7 (71-64) -4 (82-78)	FLORIDA ARKANSAS LSU TENNESSEE FLORIDA 5 IN THE SEC TOURNAME Opponent vs. Vanderbilt vs. Vanderbilt vs. Tennessee	2/27/2: 2/27/14 2/12/19 2/6/18 1/20/18 NT Date 3/15/1: 3/11/12
27 (89-62) 26 (81-55) 24 (74-50) 23 (99-76) 22 (70-48) 22 (75-53) 20 (69-49) ICTORY MARG largin (Score) 46 (115-69) 39 (78-39) 39 (83-44) 38 (85-47) 35 (79-44)	at LSU at LSU at Ole Miss at Alabama at Auburn at Georgia SIN AT A NEUTRAL SITE Opponent vs. Arizona State vs. West Virginia vs. UCLA vs. Penn State vs. Abilene Christian	2/6/10 1/28/12 12/29/16 1/17/15 1/19/13 1/15/19 Date 11/28/16 3/26/15 12/20/14 11/19/11 3/21/19	-20 (85-65) -19 (71-52) -19 (84-65) -18 (85-67) -17 (79-62) -17 (84-67) -17 (69-52) LOSS MARGINS Margin (Score) -20 (85-65) -12 (76-64) -12 (83-71) -11 (82-71)	at Tennessee at Florida at LSU vs. Georgia Tech vs. UConn at Florida IN RUPP ARENA Opponent ALABAMA RICHMOND TEXAS A&M TENNESSEE	3/18/14 1/5/16 12/6/20 11/24/17 2/12/13 Date 1/26/21 11/29/20 1/12/13 2/6/21	-8 (81-73) -4 (71-67) -4 (71-67) -2 (73-71) -2 (61-59) -2 (66-64) LOSS MARGINS Margin (Score) -16 (64-48) -7 (71-64) -4 (82-78) -1 (74-73)	FLORIDA ARKANSAS LSU TENNESSEE FLORIDA 5 IN THE SEC TOURNAME Opponent vs. Vanderbilt vs. Vanderbilt vs. Tennessee vs. Mississippi State	2/27/2: 2/27/14 2/12/19 2/6/18 1/20/18 NT Date 3/15/1: 3/11/1: 3/16/19 3/11/2:
27 (89-62) 26 (81-55) 24 (74-50) 23 (99-76) 22 (70-48) 22 (75-53) 20 (69-49) ICTORY MARG largin (Score) 46 (115-69) 39 (83-44) 38 (85-47) 35 (79-44) 32 (72-40)	at LSU at LSU at Ole Miss at Alabama at Auburn at Georgia SIN AT A NEUTRAL SITE Opponent vs. Arizona State vs. West Virginia vs. UCLA vs. Penn State vs. Abilene Christian vs. Kansas	2/6/10 1/28/12 12/29/16 1/17/15 1/19/13 1/15/19 Date 11/28/16 3/26/15 12/20/14 11/19/11 3/21/19 11/18/14	-20 (85-65) -19 (71-52) -19 (84-65) -18 (85-67) -17 (79-62) -17 (84-67) -17 (69-52) LOSS MARGINS Margin (Score) -20 (85-65) -12 (76-64) -12 (83-71) -11 (82-71) -10 (69-59)	at Tennessee at Florida at LSU vs. Georgia Tech vs. UConn at Florida IN RUPP ARENA Opponent ALABAMA RICHMOND TEXAS A&M TENNESSEE FLORIDA	3/18/14 1/5/16 12/6/20 11/24/17 2/12/13 Date 1/26/21 11/29/20 1/12/13 2/6/21 2/15/14	-8 (81-73) -4 (71-67) -4 (71-67) -2 (73-71) -2 (61-59) -2 (66-64) LOSS MARGINS Margin (Score) -16 (64-48) -7 (71-64) -4 (82-78)	FLORIDA ARKANSAS LSU TENNESSEE FLORIDA 5 IN THE SEC TOURNAME Opponent vs. Vanderbilt vs. Vanderbilt vs. Tennessee	2/27/2: 2/27/14 2/12/19 2/6/18 1/20/18 NT Date 3/15/1: 3/11/12
27 (89-62) 26 (81-55) 24 (74-50) 22 (70-48) 22 (75-53) 20 (69-49) ICTORY MARG largin (Score) 46 (115-69) 39 (78-39) 39 (83-44) 38 (85-47) 35 (79-44) 32 (72-40) 30 (90-60)	at LSU at LSU at LSU at Ole Miss at Alabama at Auburn at Georgia SIN AT A NEUTRAL SITE Opponent vs. Arizona State vs. West Virginia vs. UCLA vs. Penn State vs. Abilene Christian vs. Kansas vs. Wake Forest	2/6/10 1/28/12 12/29/16 1/17/15 1/19/13 1/15/19 Date 11/28/16 3/26/15 12/20/14 11/19/11 3/21/19 11/18/14 3/20/10	-20 (85-65) -19 (71-52) -19 (84-65) -18 (85-67) -17 (79-62) -17 (84-67) -17 (69-52) LOSS MARGINS Margin (Score) -20 (85-65) -12 (76-64) -12 (83-71) -11 (82-71) -10 (69-59) -9 (64-55)	at Tennessee at Florida at LSU vs. Georgia Tech vs. UConn at Florida IN RUPP ARENA Opponent ALABAMA RICHMOND TEXAS A&M TENNESSEE FLORIDA BAYLOR	3/18/14 1/5/16 12/6/20 11/24/17 2/12/13 Date 1/26/21 11/29/20 1/12/13 2/6/21 2/15/14 12/1/13	-8 (81-73) -4 (71-67) -4 (71-67) -2 (73-71) -2 (61-59) -2 (66-64) LOSS MARGINS Margin (Score) -16 (64-48) -7 (71-64) -4 (82-78) -1 (74-73) -1 (61-60)	FLORIDA ARKANSAS LSU TENNESSEE FLORIDA SIN THE SEC TOURNAME Opponent vs. Vanderbilt vs. Vanderbilt vs. Tennessee vs. Mississippi State vs. Florida	2/27/2: 2/27/12 2/12/15 2/6/18 1/20/18 NT Date 3/15/1: 3/11/1: 3/16/12 3/16/14
27 (89-62) 26 (81-55) 24 (74-50) 22 (70-48) 22 (75-53) 20 (69-49) ICTORY MARG largin (Score) 46 (115-69) 39 (78-39) 39 (83-44) 38 (85-47) 35 (79-44) 32 (72-40) 30 (90-60)	at LSU at LSU at Ole Miss at Alabama at Auburn at Georgia SIN AT A NEUTRAL SITE Opponent vs. Arizona State vs. West Virginia vs. UCLA vs. Penn State vs. Abilene Christian vs. Kansas	2/6/10 1/28/12 12/29/16 1/17/15 1/19/13 1/15/19 Date 11/28/16 3/26/15 12/20/14 11/19/11 3/21/19 11/18/14 3/20/10 12/18/21	-20 (85-65) -19 (71-52) -19 (84-65) -18 (85-67) -17 (79-62) -17 (84-67) -17 (69-52) LOSS MARGINS Margin (Score) -20 (85-65) -12 (76-64) -12 (83-71) -11 (82-71) -10 (69-59)	at Tennessee at Florida at LSU vs. Georgia Tech vs. UConn at Florida IN RUPP ARENA Opponent ALABAMA RICHMOND TEXAS A&M TENNESSEE FLORIDA	3/18/14 1/5/16 12/6/20 11/24/17 2/12/13 Date 1/26/21 11/29/20 1/12/13 2/6/21 2/15/14	-8 (81-73) -4 (71-67) -4 (71-67) -2 (73-71) -2 (61-59) -2 (66-64) LOSS MARGINS Margin (Score) -16 (64-48) -7 (71-64) -4 (82-78) -1 (74-73) -1 (61-60)	FLORIDA ARKANSAS LSU TENNESSEE FLORIDA 5 IN THE SEC TOURNAME Opponent vs. Vanderbilt vs. Vanderbilt vs. Tennessee vs. Mississippi State	2/27/2: 2/27/12 2/12/15 2/6/18 1/20/18 NT Date 3/15/1: 3/11/1: 3/16/12 3/16/14
27 (89-62) 26 (81-55) 24 (74-50) 22 (70-48) 22 (75-53) 20 (69-49) ICTORY MARG Argin (Score) 46 (115-69) 39 (78-39) 39 (83-44) 38 (85-47) 32 (72-40) 30 (90-60) 29 (98-69)	at LSU at LSU at LSU at Ole Miss at Alabama at Auburn at Georgia SIN AT A NEUTRAL SITE Opponent vs. Arizona State vs. West Virginia vs. UCLA vs. Penn State vs. Abilene Christian vs. Kansas vs. Wake Forest	2/6/10 1/28/12 12/29/16 1/17/15 1/19/13 1/15/19 Date 11/28/16 3/26/15 12/20/14 11/19/11 3/21/19 11/18/14 3/20/10	-20 (85-65) -19 (71-52) -19 (84-65) -18 (85-67) -17 (79-62) -17 (84-67) -17 (69-52) LOSS MARGINS Margin (Score) -20 (85-65) -12 (76-64) -12 (83-71) -11 (82-71) -10 (69-59) -9 (64-55)	at Tennessee at Florida at LSU vs. Georgia Tech vs. UConn at Florida IN RUPP ARENA Opponent ALABAMA RICHMOND TEXAS A&M TENNESSEE FLORIDA BAYLOR	3/18/14 1/5/16 12/6/20 11/24/17 2/12/13 Date 1/26/21 11/29/20 1/12/13 2/6/21 2/15/14 12/1/13	-8 (81-73) -4 (71-67) -4 (71-67) -2 (73-71) -2 (61-59) -2 (66-64) LOSS MARGINS Margin (Score) -16 (64-48) -7 (71-64) -4 (82-78) -1 (74-73) -1 (61-60)	FLORIDA ARKANSAS LSU TENNESSEE FLORIDA SIN THE SEC TOURNAME Opponent vs. Vanderbilt vs. Vanderbilt vs. Tennessee vs. Mississippi State vs. Florida	2/27/2: 2/27/12 2/12/15 2/6/18 1/20/18 NT Date 3/15/1: 3/11/1: 3/16/12 3/16/14
27 (89-62) 26 (81-55) 24 (74-50) 23 (99-76) 22 (70-48) 22 (75-53) 20 (69-49) ICTORY MARG largin (Score) 46 (115-69) 39 (78-39) 39 (83-44) 38 (85-47) 35 (79-44) 32 (72-40) 30 (90-60) 29 (98-69) 29 (100-71)	at LSU at LSU at LSU at Ole Miss at Alabama at Auburn at Georgia SIN AT A NEUTRAL SITE Opponent vs. Arizona State vs. West Virginia vs. UCLA vs. Penn State vs. Abilene Christian vs. Kansas vs. Wake Forest vs. North Carolina vs. ETSU	2/6/10 1/28/12 12/29/16 1/17/15 1/19/13 1/15/19 Date 11/28/16 3/26/15 12/20/14 11/19/11 3/21/19 11/18/14 3/20/10 12/18/21 3/18/10	-20 (85-65) -19 (71-52) -19 (84-65) -18 (85-67) -17 (79-62) -17 (84-67) -17 (69-52) LOSS MARGINS Margin (Score) -20 (85-65) -12 (76-64) -12 (83-71) -11 (82-71) -10 (69-59) -9 (64-55) -8 (81-73) -6 (79-73)	at Tennessee at Florida at LSU vs. Georgia Tech vs. UConn at Florida IN RUPP ARENA Opponent ALABAMA RICHMOND TEXAS A&M TENNESSEE FLORIDA BAYLOR TENNESSEE KANSAS	3/18/14 1/5/16 12/6/20 11/24/17 2/12/13 Date 1/26/21 11/29/20 1/12/13 2/6/21 2/15/14 12/1/13 3/7/20 1/28/17	-8 (81-73) -4 (71-67) -4 (71-67) -2 (73-71) -2 (61-59) -2 (66-64) LOSS MARGINS Margin (Score) -16 (64-48) -7 (71-64) -4 (82-78) -1 (74-73) -1 (61-60) LOSS MARGINS Margin (Score)	FLORIDA ARKANSAS LSU TENNESSEE FLORIDA 5 IN THE SEC TOURNAME Opponent vs. Vanderbilt vs. Vanderbilt vs. Tennessee vs. Mississippi State vs. Florida 5 IN THE NCAA TOURNAM Opponent	2/27/2: 2/27/1- 2/12/12 2/6/13 1/20/13 NT Date 3/15/1: 3/11/1: 3/16/13 3/11/2: 3/16/14 TENT Date
27 (89-62) 26 (81-55) 24 (74-50) 23 (99-76) 22 (70-48) 22 (75-53) 20 (69-49) ICTORY MARG largin (Score) 46 (115-69) 39 (78-39) 39 (83-44) 38 (85-47) 35 (79-44) 32 (72-40) 30 (90-60) 29 (98-69) 29 (100-71) 29 (74-45)	at LSU at LSU at Ole Miss at Alabama at Auburn at Georgia SIN AT A NEUTRAL SITE Opponent vs. Arizona State vs. West Virginia vs. UCLA vs. Penn State vs. Abilene Christian vs. Wake Forest vs. North Carolina vs. ETSU vs. Tennessee	2/6/10 1/28/12 12/29/16 1/17/15 1/19/13 1/15/19 Date 11/28/16 3/26/15 12/20/14 11/19/11 3/21/19 11/18/14 3/20/10 12/18/21 3/18/10 3/13/10	-20 (85-65) -19 (71-52) -19 (84-65) -18 (85-67) -17 (79-62) -17 (84-67) -17 (69-52) LOSS MARGINS Margin (Score) -20 (85-65) -12 (76-64) -12 (83-71) -11 (82-71) -10 (69-59) -9 (64-55) -8 (81-73) -6 (79-73) -5 (97-92)	at Tennessee at Florida at LSU vs. Georgia Tech vs. UConn at Florida IN RUPP ARENA Opponent ALABAMA RICHMOND TEXAS A&M TENNESSEE FLORIDA BAYLOR TENNESSEE KANSAS UCLA	3/18/14 1/5/16 12/6/20 11/24/17 2/12/13 Date 1/26/21 11/29/20 1/12/13 2/6/21 2/15/14 12/1/13 3/7/20 1/28/17 12/3/16	-8 (81-73) -4 (71-67) -4 (71-67) -2 (73-71) -2 (61-59) -2 (66-64) LOSS MARGINS Margin (Score) -16 (64-48) -7 (71-64) -4 (82-78) -1 (74-73) -1 (61-60) LOSS MARGINS Margin (Score) -7 (71-64)	FLORIDA ARKANSAS LSU TENNESSEE FLORIDA 5 IN THE SEC TOURNAMED Opponent VS. Vanderbilt VS. Vanderbilt VS. Tennessee VS. Mississippi State VS. Florida 5 IN THE NCAA TOURNAM Opponent VS. Wisconsin	2/27/2: 2/27/1- 2/12/19 2/6/18 1/20/18 NT Date 3/15/1: 3/11/1: 3/16/19 3/11/2: 3/16/14 MENT Date 4/4/19
27 (89-62) 26 (81-55) 24 (74-50) 23 (99-76) 23 (99-76) 22 (70-48) 22 (75-53) 20 (69-49) ACTORY MARG (argin (Score) 16 (115-69) 29 (78-39) 39 (83-44) 38 (85-47) 35 (79-44) 32 (72-40) 30 (90-60) 29 (98-69) 29 (100-71) 29 (74-45)	at LSU at LSU at LSU at Ole Miss at Alabama at Auburn at Georgia SIN AT A NEUTRAL SITE Opponent vs. Arizona State vs. West Virginia vs. UCLA vs. Penn State vs. Abilene Christian vs. Kansas vs. Wake Forest vs. North Carolina vs. ETSU	2/6/10 1/28/12 12/29/16 1/17/15 1/19/13 1/15/19 Date 11/28/16 3/26/15 12/20/14 11/19/11 3/21/19 11/18/14 3/20/10 12/18/21 3/18/10	-20 (85-65) -19 (71-52) -19 (84-65) -18 (85-67) -17 (79-62) -17 (84-67) -17 (69-52) LOSS MARGINS Margin (Score) -20 (85-65) -12 (76-64) -12 (83-71) -11 (82-71) -10 (69-59) -9 (64-55) -8 (81-73) -6 (79-73)	at Tennessee at Florida at LSU vs. Georgia Tech vs. UConn at Florida IN RUPP ARENA Opponent ALABAMA RICHMOND TEXAS A&M TENNESSEE FLORIDA BAYLOR TENNESSEE KANSAS	3/18/14 1/5/16 12/6/20 11/24/17 2/12/13 Date 1/26/21 11/29/20 1/12/13 2/6/21 2/15/14 12/1/13 3/7/20 1/28/17	-8 (81-73) -4 (71-67) -4 (71-67) -2 (73-71) -2 (61-59) -2 (66-64) LOSS MARGINS Margin (Score) -16 (64-48) -7 (71-64) -4 (82-78) -1 (74-73) -1 (61-60) LOSS MARGINS Margin (Score) -7 (71-64) -7 (73-66)	FLORIDA ARKANSAS LSU TENNESSEE FLORIDA SIN THE SEC TOURNAMED Opponent vs. Vanderbilt vs. Vanderbilt vs. Tennessee vs. Mississippi State vs. Florida SIN THE NCAA TOURNAM Opponent vs. Wisconsin vs. West Virginia	2/27/2: 2/27/1- 2/12/15 2/6/18 1/20/18 NT Date 3/15/1: 3/16/15 3/11/2: 3/16/16 MENT Date 4/4/1: 3/27/10
27 (89-62) 26 (81-55) 24 (74-50) 23 (99-76) 22 (75-53) 20 (69-49) 21 (75-53) 20 (69-49) 22 (75-60) 23 (78-39) 24 (78-39) 25 (78-39) 26 (38-44) 27 (72-40) 28 (85-47) 29 (100-71) 29 (74-45) 28 (85-57)	at LSU at LSU at LSU at Ole Miss at Alabama at Auburn at Georgia SIN AT A NEUTRAL SITE Opponent vs. Arizona State vs. West Virginia vs. UCLA vs. Penn State vs. Abilene Christian vs. Kansas vs. Wake Forest vs. North Carolina vs. ETSU vs. Tennessee vs. Stony Brook	2/6/10 1/28/12 12/29/16 1/17/15 1/19/13 1/15/19 Date 11/28/16 3/26/15 12/20/14 11/19/11 3/21/19 11/18/14 3/20/10 12/18/21 3/18/10 3/13/10 3/17/16	-20 (85-65) -19 (71-52) -19 (84-65) -18 (85-67) -17 (79-62) -17 (84-67) -17 (69-52) LOSS MARGINS Margin (Score) -20 (85-65) -12 (76-64) -12 (83-71) -11 (82-71) -10 (69-59) -9 (64-55) -8 (81-73) -6 (79-73) -5 (97-92) -4 (71-67)	at Tennessee at Florida at LSU vs. Georgia Tech vs. UConn at Florida IN RUPP ARENA Opponent ALABAMA RICHMOND TEXAS A&M TENNESSEE FLORIDA BAYLOR TENNESSEE KANSAS UCLA FLORIDA	3/18/14 1/5/16 12/6/20 11/24/17 2/12/13 Date 1/26/21 11/29/20 1/12/13 2/6/21 2/15/14 12/1/13 3/7/20 1/28/17 12/3/16	-8 (81-73) -4 (71-67) -4 (71-67) -2 (73-71) -2 (61-59) -2 (66-64) LOSS MARGINS Margin (Score) -16 (64-48) -7 (71-64) -4 (82-78) -1 (74-73) -1 (61-60) LOSS MARGINS Margin (Score) -7 (71-64) -7 (73-66) -6 (77-71)	FLORIDA ARKANSAS LSU TENNESSEE FLORIDA S IN THE SEC TOURNAME Opponent vs. Vanderbilt vs. Vanderbilt vs. Tennessee vs. Mississippi State vs. Florida S IN THE NCAA TOURNAM Opponent vs. Wisconsin vs. West Virginia vs. Auburn	2/27/2: 2/27/1- 2/12/15 2/6/18 1/20/18 NT Date 3/15/1: 3/11/1: 3/16/15 3/11/2: 3/16/14 1ENT Date 4/4/1: 3/27/11 3/3/1/12
27 (89-62) 26 (81-55) 24 (74-50) 24 (74-50) 25 (70-48) 26 (75-53) 27 (69-49) CCTORY MARG argin (Score) 29 (78-39) 29 (78-39) 29 (78-39) 39 (83-44) 38 (85-47) 39 (90-60) 39 (98-69) 39 (100-71) 39 (74-45) 38 (85-57)	at LSU at LSU at LSU at Ole Miss at Alabama at Auburn at Georgia SIN AT A NEUTRAL SITE Opponent vs. Arizona State vs. West Virginia vs. UCLA vs. Penn State vs. Abilene Christian vs. Kansas vs. Wake Forest vs. North Carolina vs. ETSU vs. Tennessee vs. Stony Brook	2/6/10 1/28/12 12/29/16 1/17/15 1/19/13 1/15/19 Date 11/28/16 3/26/15 12/20/14 11/19/11 3/21/19 11/18/14 3/20/10 12/18/21 3/18/10 3/13/10 3/17/16 HE SEC	-20 (85-65) -19 (71-52) -19 (84-65) -18 (85-67) -17 (79-62) -17 (84-67) -17 (69-52) LOSS MARGINS Margin (Score) -20 (85-65) -12 (76-64) -12 (83-71) -11 (82-71) -10 (69-59) -9 (64-55) -8 (81-73) -6 (79-73) -5 (97-92) -4 (71-67) LOSS MARGINS	at Tennessee at Florida at LSU vs. Georgia Tech vs. UConn at Florida IN RUPP ARENA Opponent ALABAMA RICHMOND TEXAS A&M TENNESSEE FLORIDA BAYLOR TENNESSEE KANSAS UCLA FLORIDA IN SEC PLAY	3/18/14 1/5/16 12/6/20 11/24/17 2/12/13 Date 1/26/21 11/29/20 1/12/13 2/6/21 2/15/14 12/1/13 3/7/20 1/28/17 12/3/16 2/27/21	-8 (81-73) -4 (71-67) -4 (71-67) -2 (73-71) -2 (61-59) -2 (66-64) LOSS MARGINS Margin (Score) -16 (64-48) -7 (71-64) -4 (82-78) -1 (61-60) LOSS MARGINS Margin (Score) -7 (71-64) -7 (73-66) -6 (77-71) -6 (73-67)	FLORIDA ARKANSAS LSU TENNESSEE FLORIDA S IN THE SEC TOURNAME Opponent vs. Vanderbilt vs. Vanderbilt vs. Tennessee vs. Mississippi State vs. Florida S IN THE NCAA TOURNAM Opponent vs. Wisconsin vs. West Virginia vs. Auburn vs. Indiana	2/27/2: 2/27/1- 2/12/15 2/6/18 1/20/18 NT Date 3/15/1: 3/11/1: 3/16/14 MENT Date 4/4/1! 3/27/11 3/31/19 3/19/16
27 (89-62) 26 (81-55) 24 (74-50) 24 (74-50) 22 (70-48) 22 (75-53) 20 (69-49) ICTORY MARG largin (Score) 39 (78-39) 39 (83-44) 38 (85-47) 35 (79-44) 30 (90-60) 29 (98-69) 29 (100-71) 29 (74-45) 28 (85-57) ICTORY MARG largin (Score)	at LSU at LSU at LSU at Ole Miss at Alabama at Auburn at Georgia SIN AT A NEUTRAL SITE Opponent vs. Arizona State vs. West Virginia vs. UCLA vs. Penn State vs. Abilene Christian vs. Kansas vs. Wake Forest vs. North Carolina vs. ETSU vs. Tennessee vs. Stony Brook SIN IN RUPP ARENA IN TO Opponent	2/6/10 1/28/12 12/29/16 1/17/15 1/19/13 1/15/19 Date 11/28/16 3/26/15 12/20/14 11/19/11 3/21/19 11/18/14 3/20/10 12/18/21 3/18/10 3/13/10 3/17/16 HE SEC Date	-20 (85-65) -19 (71-52) -19 (84-65) -18 (85-67) -17 (79-62) -17 (84-67) -17 (69-52) LOSS MARGINS Margin (Score) -20 (85-65) -12 (76-64) -12 (83-71) -11 (82-71) -10 (69-59) -9 (64-55) -8 (81-73) -6 (79-73) -5 (97-92) -4 (71-67) LOSS MARGINS Margin (Score)	at Tennessee at Florida at LSU vs. Georgia Tech vs. UConn at Florida IN RUPP ARENA Opponent ALABAMA RICHMOND TEXAS A&M TENNESSEE FLORIDA BAYLOR TENNESSEE KANSAS UCLA FLORIDA IN SEC PLAY Opponent	3/18/14 1/5/16 12/6/20 11/24/17 2/12/13 Date 1/26/21 11/29/20 1/12/13 2/6/21 2/15/14 12/1/13 3/7/20 1/28/17 12/3/16 2/27/21	-8 (81-73) -4 (71-67) -4 (71-67) -2 (73-71) -2 (61-59) -2 (66-64) LOSS MARGINS Margin (Score) -16 (64-48) -7 (71-64) -4 (82-78) -1 (74-73) -1 (61-60) LOSS MARGINS Margin (Score) -7 (71-64) -7 (73-66) -6 (77-71) -6 (73-67) -6 (60-54)	FLORIDA ARKANSAS LSU TENNESSEE FLORIDA S IN THE SEC TOURNAME Opponent vs. Vanderbilt vs. Vanderbilt vs. Tennessee vs. Mississippi State vs. Florida S IN THE NCAA TOURNAM Opponent vs. Wisconsin vs. West Virginia vs. Auburn vs. Indiana vs. UConn	2/27/2: 2/27/14 2/12/15 2/6/18 1/20/18 NT Date 3/15/1: 3/11/1: 3/16/14 3/11/2: 3/16/14 MENT Date 4/4/1! 3/27/10 3/31/15 3/19/16 3/7/2014
27 (89-62) 26 (81-55) 24 (74-50) 24 (74-50) 22 (70-48) 22 (75-53) 20 (69-49) ICTORY MARG largin (Score) 39 (78-39) 39 (83-44) 38 (85-47) 35 (79-44) 30 (90-60) 29 (98-69) 29 (100-71) 29 (74-45) 28 (85-57) ICTORY MARG largin (Score)	at LSU at LSU at LSU at Ole Miss at Alabama at Auburn at Georgia SIN AT A NEUTRAL SITE Opponent vs. Arizona State vs. West Virginia vs. UCLA vs. Penn State vs. Abilene Christian vs. Kansas vs. Wake Forest vs. North Carolina vs. ETSU vs. Tennessee vs. Stony Brook	2/6/10 1/28/12 12/29/16 1/17/15 1/19/13 1/15/19 Date 11/28/16 3/26/15 12/20/14 11/19/11 3/21/19 11/18/14 3/20/10 12/18/21 3/18/10 3/13/10 3/17/16 HE SEC	-20 (85-65) -19 (71-52) -19 (84-65) -18 (85-67) -17 (79-62) -17 (84-67) -17 (69-52) LOSS MARGINS Margin (Score) -20 (85-65) -12 (76-64) -12 (83-71) -11 (82-71) -10 (69-59) -9 (64-55) -8 (81-73) -6 (79-73) -5 (97-92) -4 (71-67) LOSS MARGINS	at Tennessee at Florida at LSU vs. Georgia Tech vs. UConn at Florida IN RUPP ARENA Opponent ALABAMA RICHMOND TEXAS A&M TENNESSEE FLORIDA BAYLOR TENNESSEE KANSAS UCLA FLORIDA IN SEC PLAY	3/18/14 1/5/16 12/6/20 11/24/17 2/12/13 Date 1/26/21 11/29/20 1/12/13 2/6/21 2/15/14 12/1/13 3/7/20 1/28/17 12/3/16 2/27/21	-8 (81-73) -4 (71-67) -4 (71-67) -2 (73-71) -2 (61-59) -2 (66-64) LOSS MARGINS Margin (Score) -16 (64-48) -7 (71-64) -4 (82-78) -1 (61-60) LOSS MARGINS Margin (Score) -7 (71-64) -7 (73-66) -6 (77-71) -6 (73-67)	FLORIDA ARKANSAS LSU TENNESSEE FLORIDA S IN THE SEC TOURNAME Opponent vs. Vanderbilt vs. Vanderbilt vs. Tennessee vs. Mississippi State vs. Florida S IN THE NCAA TOURNAM Opponent vs. Wisconsin vs. West Virginia vs. Auburn vs. Indiana	2/27/2: 2/27/1- 2/12/15 2/6/18 1/20/18 NT Date 3/15/1: 3/11/1: 3/16/14 MENT Date 4/4/1! 3/27/11 3/31/19 3/19/16
27 (89-62) 26 (81-55) 24 (74-50) 23 (99-76) 22 (70-48) 22 (75-53) 20 (69-49) ICTORY MARG largin (Score) 46 (115-69) 39 (78-39) 39 (83-44) 38 (85-47) 35 (79-44) 30 (90-60) 29 (98-69) 29 (100-71) 29 (74-45) 28 (85-57) ICTORY MARG largin (Score) 49 (86-37)	at LSU at LSU at LSU at Ole Miss at Alabama at Auburn at Georgia SIN AT A NEUTRAL SITE Opponent vs. Arizona State vs. West Virginia vs. UCLA vs. Penn State vs. Abilene Christian vs. Kansas vs. Wake Forest vs. North Carolina vs. ETSU vs. Tennessee vs. Stony Brook SIN IN RUPP ARENA IN T Opponent MISSOURI	2/6/10 1/28/12 12/29/16 1/17/15 1/19/13 1/15/19 Date 11/28/16 3/26/15 12/20/14 11/19/11 3/21/19 11/18/14 3/20/10 12/18/21 3/18/10 3/13/10 3/17/16 HE SEC Date 1/13/15	-20 (85-65) -19 (71-52) -19 (84-65) -18 (85-67) -17 (79-62) -17 (84-67) -17 (69-52) LOSS MARGINS Margin (Score) -20 (85-65) -12 (76-64) -12 (83-71) -11 (82-71) -10 (69-59) -9 (64-55) -8 (81-73) -6 (79-73) -5 (97-92) -4 (71-67) LOSS MARGINS Margin (Score) -30 (85-55)	at Tennessee at Florida at LSU vs. Georgia Tech vs. UConn at Florida IN RUPP ARENA Opponent ALABAMA RICHMOND TEXAS A&M TENNESSEE FLORIDA BAYLOR TENNESSEE KANSAS UCLA FLORIDA IN SEC PLAY Opponent at Tennessee	3/18/14 1/5/16 12/6/20 11/24/17 2/12/13 Date 1/26/21 11/29/20 1/12/13 2/6/21 2/15/14 12/1/13 3/7/20 1/28/17 12/3/16 2/27/21	-8 (81-73) -4 (71-67) -4 (71-67) -2 (73-71) -2 (61-59) -2 (66-64) LOSS MARGINS	FLORIDA ARKANSAS LSU TENNESSEE FLORIDA 5 IN THE SEC TOURNAMED Opponent VS. Vanderbilt VS. Tennessee VS. Mississippi State VS. Florida 5 IN THE NCAA TOURNAM Opponent VS. Wisconsin VS. West Virginia VS. Auburn VS. Indiana VS. UConn VS. Kansas State	2/27/2: 2/27/1- 2/12/19 2/6/18 1/20/18 NT Date 3/15/1: 3/16/19 3/11/2: 3/16/14 MENT Date 4/4/1! 3/27/11 3/3/19/16 3/7/2014 3/2/18
27 (89-62) 26 (81-55) 24 (74-50) 23 (99-76) 23 (99-76) 22 (70-48) 22 (75-53) 20 (69-49) ACTORY MARG (argin (Score) 16 (115-69) 29 (78-39) 39 (83-44) 38 (85-47) 35 (79-44) 36 (90-60) 39 (98-69) 29 (100-71) 29 (74-45) 28 (85-57) ACTORY MARG (argin (Score) 19 (86-37) 12 (100-58)	at LSU at LSU at LSU at Ole Miss at Alabama at Auburn at Georgia SIN AT A NEUTRAL SITE Opponent vs. Arizona State vs. West Virginia vs. UCLA vs. Penn State vs. Abilene Christian vs. Kansas vs. Wake Forest vs. North Carolina vs. ETSU vs. Tennessee vs. Stony Brook SIN IN RUPP ARENA IN T Opponent MISSOURI TEXAS A&M	2/6/10 1/28/12 12/29/16 1/17/15 1/19/13 1/15/19 Date 11/28/16 3/26/15 12/20/14 11/19/11 3/21/19 11/18/14 3/20/10 12/18/21 3/18/10 3/13/10 3/17/16 HE SEC Date 1/13/15 1/3/17	-20 (85-65) -19 (71-52) -19 (84-65) -18 (85-67) -17 (79-62) -17 (84-67) -17 (69-52) LOSS MARGINS Margin (Score) -20 (85-65) -12 (76-64) -12 (83-71) -11 (82-71) -10 (69-59) -9 (64-55) -8 (81-73) -6 (79-73) -5 (97-92) -4 (71-67) LOSS MARGINS Margin (Score) -30 (85-55) -22 (88-66)	at Tennessee at Florida at LSU vs. Georgia Tech vs. UConn at Florida IN RUPP ARENA Opponent ALABAMA RICHMOND TEXAS A&M TENNESSEE FLORIDA BAYLOR TENNESSEE KANSAS UCLA FLORIDA IN SEC PLAY Opponent at Tennessee at Florida	3/18/14 1/5/16 12/6/20 11/24/17 2/12/13 Date 1/26/21 11/29/20 1/12/13 2/6/21 2/15/14 12/1/13 3/7/20 1/28/17 12/3/16 2/27/21 Date 2/16/13 2/4/17	-8 (81-73) -4 (71-67) -4 (71-67) -2 (73-71) -2 (61-59) -2 (66-64) LOSS MARGINS Margin (Score) -16 (64-48) -7 (71-64) -4 (82-78) -1 (74-73) -1 (61-60) LOSS MARGINS Margin (Score) -7 (71-64) -7 (73-66) -6 (77-71) -6 (73-67) -6 (60-54) -3 (61-58) -3 (65-62)	FLORIDA ARKANSAS LSU TENNESSEE FLORIDA S IN THE SEC TOURNAME Opponent vs. Vanderbilt vs. Vanderbilt vs. Tennessee vs. Mississippi State vs. Florida S IN THE NCAA TOURNAM Opponent vs. Wisconsin vs. West Virginia vs. Auburn vs. Indiana vs. UConn vs. Kansas State vs. North Carolina	2/27/2: 2/27/1- 2/12/19 2/6/18 1/20/18 NT Date 3/15/13 3/16/14 3/11/2: 3/16/14 MENT Date 4/4/19 3/27/10 3/31/19 3/7/201- 3/22/14 3/26/13
27 (89-62) 26 (81-55) 24 (74-50) 23 (99-76) 22 (70-48) 22 (75-53) 20 (69-49) ICTORY MARG largin (Score) 46 (115-69) 39 (78-39) 39 (83-44) 38 (85-47) 35 (79-44) 32 (72-40) 30 (90-60) 29 (98-69) 29 (100-71) 29 (74-45) 28 (85-57) ICTORY MARG largin (Score) 49 (86-37) 42 (100-58) 38 (82-44)	at LSU at LSU at LSU at LSU at Ole Miss at Alabama at Auburn at Georgia SIN AT A NEUTRAL SITE Opponent vs. Arizona State vs. West Virginia vs. UCLA vs. Penn State vs. Abilene Christian vs. Kansas vs. Wake Forest vs. North Carolina vs. ETSU vs. Tennessee vs. Stony Brook SIN IN RUPP ARENA IN T Opponent MISSOURI TEXAS A&M LSU	2/6/10 1/28/12 12/29/16 1/17/15 1/19/13 1/15/19 Date 11/28/16 3/26/15 12/20/14 11/19/11 3/21/19 11/18/14 3/20/10 12/18/21 3/18/10 3/13/10 3/17/16 HE SEC Date 1/13/15 1/3/17 1/15/11	-20 (85-65) -19 (71-52) -19 (84-65) -18 (85-67) -17 (79-62) -17 (84-67) -17 (69-52) LOSS MARGINS Margin (Score) -20 (85-65) -12 (76-64) -12 (83-71) -11 (82-71) -10 (69-59) -9 (64-55) -8 (81-73) -6 (79-73) -5 (97-92) -4 (71-67) LOSS MARGINS Margin (Score) -30 (85-55) -22 (88-66) -20 (85-65)	at Tennessee at Florida at LSU vs. Georgia Tech vs. UConn at Florida IN RUPP ARENA Opponent ALABAMA RICHMOND TEXAS A&M TENNESSEE FLORIDA BAYLOR TENNESSEE KANSAS UCLA FLORIDA IN SEC PLAY Opponent at Tennessee at Florida ALABAMA	3/18/14 1/5/16 12/6/20 11/24/17 2/12/13 Date 1/26/21 11/29/20 1/12/13 2/6/21 2/15/14 12/1/13 3/7/20 1/28/17 12/3/16 2/27/21 Date 2/16/13 2/4/17 1/26/21	-8 (81-73) -4 (71-67) -4 (71-67) -2 (73-71) -2 (61-59) -2 (66-64) LOSS MARGINS	FLORIDA ARKANSAS LSU TENNESSEE FLORIDA 5 IN THE SEC TOURNAMED Opponent VS. Vanderbilt VS. Tennessee VS. Mississippi State VS. Florida 5 IN THE NCAA TOURNAM Opponent VS. Wisconsin VS. West Virginia VS. Auburn VS. Indiana VS. UConn VS. Kansas State	2/27/2: 2/27/1- 2/12/19 2/6/18 1/20/18 NT Date 3/15/1: 3/16/19 3/11/2: 3/16/14 MENT Date 4/4/1! 3/27/11 3/3/19/16 3/7/2014 3/2/18
27 (89-62) 26 (81-55) 24 (74-50) 24 (74-50) 22 (70-48) 22 (75-53) 20 (69-49) ICTORY MARG largin (Score) 39 (78-39) 39 (83-44) 38 (85-47) 30 (90-60) 29 (98-69) 29 (100-71) 29 (74-45) 28 (85-57) ICTORY MARG largin (Score) 49 (86-37) 49 (86-37) 49 (86-37) 42 (100-58) 48 (82-44) 48 (81-55)	at LSU at LSU at LSU at Ole Miss at Alabama at Auburn at Georgia SIN AT A NEUTRAL SITE Opponent vs. Arizona State vs. West Virginia vs. UCLA vs. Penn State vs. Abilene Christian vs. Kansas vs. Wake Forest vs. North Carolina vs. ETSU vs. Tennessee vs. Stony Brook SIN IN RUPP ARENA IN TOPponent MISSOURI TEXAS A&M LSU AUBURN	2/6/10 1/28/12 12/29/16 1/17/15 1/19/13 1/15/19 Date 11/28/16 3/26/15 12/20/14 11/19/11 3/21/19 11/18/14 3/20/10 12/18/21 3/18/10 3/13/10 3/17/16 HE SEC Date 1/13/15 1/3/17 1/15/11 2/21/15	-20 (85-65) -19 (71-52) -19 (84-65) -18 (85-67) -17 (79-62) -17 (84-67) -17 (69-52) LOSS MARGINS Margin (Score) -20 (85-65) -12 (76-64) -12 (83-71) -10 (69-59) -9 (64-55) -8 (81-73) -6 (79-73) -5 (97-92) -4 (71-67) LOSS MARGINS Margin (Score) -30 (85-55) -22 (88-66) -20 (85-65) -19 (71-52)	at Tennessee at Florida at LSU vs. Georgia Tech vs. UConn at Florida IN RUPP ARENA Opponent ALABAMA RICHMOND TEXAS A&M TENNESSEE FLORIDA BAYLOR TENNESSEE KANSAS UCLA FLORIDA IN SEC PLAY Opponent at Tennessee at Florida ALABAMA at Tennessee	3/18/14 1/5/16 12/6/20 11/24/17 2/12/13 Date 1/26/21 11/29/20 1/12/13 2/6/21 2/15/14 12/1/13 3/7/20 1/28/17 12/3/16 2/27/21 Date 2/16/13 2/4/17 1/26/21 3/2/19	-8 (81-73) -4 (71-67) -4 (71-67) -2 (73-71) -2 (61-59) -2 (66-64) LOSS MARGINS Margin (Score) -16 (64-48) -7 (71-64) -4 (82-78) -1 (74-73) -1 (61-60) LOSS MARGINS Margin (Score) -7 (71-64) -7 (73-66) -6 (77-71) -6 (73-67) -6 (60-54) -3 (61-58) -3 (65-62)	FLORIDA ARKANSAS LSU TENNESSEE FLORIDA S IN THE SEC TOURNAME Opponent vs. Vanderbilt vs. Vanderbilt vs. Tennessee vs. Mississippi State vs. Florida S IN THE NCAA TOURNAM Opponent vs. Wisconsin vs. West Virginia vs. Auburn vs. Indiana vs. UConn vs. Kansas State vs. North Carolina	2/27/2: 2/27/1- 2/12/19 2/6/18 1/20/18 NT Date 3/15/13 3/16/14 3/11/2: 3/16/14 MENT Date 4/4/19 3/27/10 3/31/19 3/7/201- 3/22/14 3/26/13
27 (89-62) 26 (81-55) 24 (74-50) 24 (74-50) 22 (70-48) 22 (75-53) 20 (69-49) ICTORY MARG largin (Score) 39 (78-39) 39 (83-44) 38 (85-47) 30 (90-60) 29 (98-69) 29 (100-71) 29 (74-45) 28 (85-57) ICTORY MARG largin (Score) 49 (86-37) 49 (86-37) 49 (86-37) 42 (100-58) 48 (82-44) 48 (81-55)	at LSU at LSU at LSU at LSU at Ole Miss at Alabama at Auburn at Georgia SIN AT A NEUTRAL SITE Opponent vs. Arizona State vs. West Virginia vs. UCLA vs. Penn State vs. Abilene Christian vs. Kansas vs. Wake Forest vs. North Carolina vs. ETSU vs. Tennessee vs. Stony Brook SIN IN RUPP ARENA IN T Opponent MISSOURI TEXAS A&M LSU	2/6/10 1/28/12 12/29/16 1/17/15 1/19/13 1/15/19 Date 11/28/16 3/26/15 12/20/14 11/19/11 3/21/19 11/18/14 3/20/10 12/18/21 3/18/10 3/13/10 3/17/16 HE SEC Date 1/13/15 1/3/17 1/15/11 2/21/15 2/9/16	-20 (85-65) -19 (71-52) -19 (84-65) -18 (85-67) -17 (79-62) -17 (84-67) -17 (69-52) LOSS MARGINS Margin (Score) -20 (85-65) -12 (76-64) -12 (83-71) -11 (82-71) -10 (69-59) -9 (64-55) -8 (81-73) -6 (79-73) -5 (97-92) -4 (71-67) LOSS MARGINS Margin (Score) -30 (85-55) -22 (88-66) -20 (85-65) -19 (71-52) -19 (84-65)	at Tennessee at Florida at LSU vs. Georgia Tech vs. UConn at Florida IN RUPP ARENA Opponent ALABAMA RICHMOND TEXAS A&M TENNESSEE FLORIDA BAYLOR TENNESSEE KANSAS UCLA FLORIDA IN SEC PLAY Opponent at Tennessee at Florida ALABAMA at Tennessee at Florida	3/18/14 1/5/16 12/6/20 11/24/17 2/12/13 Date 1/26/21 11/29/20 1/12/13 2/6/21 2/15/14 12/1/13 3/7/20 1/28/17 12/3/16 2/27/21 Date 2/16/13 2/4/17 1/26/21 3/2/19 3/18/14	-8 (81-73) -4 (71-67) -4 (71-67) -2 (73-71) -2 (61-59) -2 (66-64) LOSS MARGINS Margin (Score) -16 (64-48) -7 (71-64) -4 (82-78) -1 (74-73) -1 (61-60) LOSS MARGINS Margin (Score) -7 (71-64) -7 (73-66) -6 (77-71) -6 (73-67) -6 (60-54) -3 (61-58) -3 (65-62)	FLORIDA ARKANSAS LSU TENNESSEE FLORIDA S IN THE SEC TOURNAME Opponent vs. Vanderbilt vs. Vanderbilt vs. Tennessee vs. Mississippi State vs. Florida S IN THE NCAA TOURNAM Opponent vs. Wisconsin vs. West Virginia vs. Auburn vs. Indiana vs. UConn vs. Kansas State vs. North Carolina	2/27/2: 2/27/1- 2/12/19 2/6/18 1/20/18 NT Date 3/15/13 3/16/14 3/11/2: 3/16/14 MENT Date 4/4/19 3/27/10 3/31/19 3/7/201- 3/22/14 3/26/13
27 (89-62) 26 (81-55) 24 (74-50) 24 (74-50) 22 (70-48) 22 (75-53) 20 (69-49) ICTORY MARG largin (Score) 39 (83-44) 38 (85-47) 30 (90-60) 29 (98-69) 29 (100-71) 29 (74-45) 28 (85-57) ICTORY MARG largin (Score) 49 (86-37) 42 (100-58) 38 (82-44) 35 (110-75) 34 (82-48)	at LSU at LSU at LSU at Ole Miss at Alabama at Auburn at Georgia SIN AT A NEUTRAL SITE Opponent vs. Arizona State vs. West Virginia vs. UCLA vs. Penn State vs. Abilene Christian vs. Kansas vs. Wake Forest vs. North Carolina vs. ETSU vs. Tennessee vs. Stony Brook SIN IN RUPP ARENA IN TOPponent MISSOURI TEXAS A&M LSU AUBURN	2/6/10 1/28/12 12/29/16 1/17/15 1/19/13 1/15/19 Date 11/28/16 3/26/15 12/20/14 11/19/11 3/21/19 11/18/14 3/20/10 12/18/21 3/18/10 3/13/10 3/17/16 HE SEC Date 1/13/15 1/3/17 1/15/11 2/21/15	-20 (85-65) -19 (71-52) -19 (84-65) -18 (85-67) -17 (79-62) -17 (84-67) -17 (69-52) LOSS MARGINS Margin (Score) -20 (85-65) -12 (76-64) -12 (83-71) -10 (69-59) -9 (64-55) -8 (81-73) -6 (79-73) -5 (97-92) -4 (71-67) LOSS MARGINS Margin (Score) -30 (85-55) -22 (88-66) -20 (85-65) -19 (71-52)	at Tennessee at Florida at LSU vs. Georgia Tech vs. UConn at Florida IN RUPP ARENA Opponent ALABAMA RICHMOND TEXAS A&M TENNESSEE FLORIDA BAYLOR TENNESSEE KANSAS UCLA FLORIDA IN SEC PLAY Opponent at Tennessee at Florida ALABAMA at Tennessee	3/18/14 1/5/16 12/6/20 11/24/17 2/12/13 Date 1/26/21 11/29/20 1/12/13 2/6/21 2/15/14 12/1/13 3/7/20 1/28/17 12/3/16 2/27/21 Date 2/16/13 2/4/17 1/26/21 3/2/19	-8 (81-73) -4 (71-67) -4 (71-67) -2 (73-71) -2 (61-59) -2 (66-64) LOSS MARGINS Margin (Score) -16 (64-48) -7 (71-64) -4 (82-78) -1 (74-73) -1 (61-60) LOSS MARGINS Margin (Score) -7 (71-64) -7 (73-66) -6 (77-71) -6 (73-67) -6 (60-54) -3 (61-58) -3 (65-62)	FLORIDA ARKANSAS LSU TENNESSEE FLORIDA S IN THE SEC TOURNAME Opponent vs. Vanderbilt vs. Vanderbilt vs. Tennessee vs. Mississippi State vs. Florida S IN THE NCAA TOURNAM Opponent vs. Wisconsin vs. West Virginia vs. Auburn vs. Indiana vs. UConn vs. Kansas State vs. North Carolina	2/27/2: 2/27/1- 2/12/19 2/6/18 1/20/18 NT Date 3/15/13 3/16/14 3/11/2: 3/16/14 MENT Date 4/4/19 3/27/10 3/31/19 3/7/201- 3/22/14 3/26/13
27 (89-62) 26 (81-55) 24 (74-50) 24 (74-50) 22 (70-48) 22 (75-53) 20 (69-49) ICTORY MARG largin (Score) 39 (83-44) 38 (85-47) 35 (79-44) 30 (90-60) 29 (98-69) 29 (100-71) 29 (74-45) 28 (85-57) ICTORY MARG largin (Score) 49 (86-37) 42 (100-58) 48 (82-44) 48 (88-54) 54 (88-54)	at LSU at LSU at LSU at CSU at LSU at Ole Miss at Alabama at Auburn at Georgia SIN AT A NEUTRAL SITE Opponent VS. Arizona State VS. West Virginia VS. UCLA VS. Penn State VS. Abilene Christian VS. Kansas VS. Wake Forest VS. North Carolina VS. ETSU VS. Tennessee VS. Stony Brook SIN IN RUPP ARENA IN T Opponent MISSOURI TEXAS A&M LSU AUBURN GEORGIA MISSOURI	2/6/10 1/28/12 12/29/16 1/17/15 1/19/13 1/15/19 Date 11/28/16 3/26/15 12/20/14 11/19/11 3/21/19 11/18/14 3/20/10 12/18/21 3/18/10 3/13/10 3/17/16 HE SEC Date 1/13/15 1/3/17 1/15/11 2/21/15 2/9/16 1/27/16	-20 (85-65) -19 (71-52) -19 (84-65) -18 (85-67) -17 (79-62) -17 (84-67) -17 (69-52) LOSS MARGINS Margin (Score) -20 (85-65) -12 (76-64) -12 (83-71) -11 (82-71) -10 (69-59) -9 (64-55) -8 (81-73) -6 (79-73) -5 (97-92) -4 (71-67) LOSS MARGINS Margin (Score) -30 (85-55) -22 (88-66) -20 (85-65) -19 (71-52) -19 (84-65) -18 (85-67)	at Tennessee at Florida at LSU vs. Georgia Tech vs. UConn at Florida IN RUPP ARENA Opponent ALABAMA RICHMOND TEXAS A&M TENNESSEE FLORIDA BAYLOR TENNESSEE KANSAS UCLA FLORIDA IN SEC PLAY Opponent at Tennessee at Florida ALABAMA at Tennessee at Florida at LSU	3/18/14 1/5/16 12/6/20 11/24/17 2/12/13 Date 1/26/21 11/29/20 1/12/13 2/6/21 2/15/14 12/1/13 3/7/20 1/28/17 12/3/16 2/27/21 Date 2/16/13 2/4/17 1/26/21 3/2/19 3/18/14 1/5/16	-8 (81-73) -4 (71-67) -4 (71-67) -2 (73-71) -2 (61-59) -2 (66-64) LOSS MARGINS Margin (Score) -16 (64-48) -7 (71-64) -4 (82-78) -1 (74-73) -1 (61-60) LOSS MARGINS Margin (Score) -7 (71-64) -7 (73-66) -6 (77-71) -6 (73-67) -6 (60-54) -3 (61-58) -3 (65-62)	FLORIDA ARKANSAS LSU TENNESSEE FLORIDA S IN THE SEC TOURNAME Opponent vs. Vanderbilt vs. Vanderbilt vs. Tennessee vs. Mississippi State vs. Florida S IN THE NCAA TOURNAM Opponent vs. Wisconsin vs. West Virginia vs. Auburn vs. Indiana vs. UConn vs. Kansas State vs. North Carolina	2/27/2: 2/27/1- 2/12/19 2/6/18 1/20/18 NT Date 3/15/13 3/16/14 3/11/2: 3/16/14 MENT Date 4/4/19 3/27/10 3/31/19 3/7/201- 3/22/14 3/26/13
27 (89-62) 26 (81-55) 24 (74-50) 23 (99-76) 23 (99-76) 22 (70-48) 22 (75-53) 20 (69-49) ACTORY MARG (argin (Score) 19 (78-39) 39 (83-44) 38 (85-47) 35 (79-44) 30 (90-60) 29 (100-71) 29 (74-45) 38 (85-57) ACTORY MARG (argin (Score) 19 (86-37) 12 (100-58) 38 (82-44) 38 (82-44) 38 (82-44) 39 (83-54) 39 (83-63) 30 (90-60) 30 (90-60) 31 (90-60) 32 (70-71) 33 (80-71) 34 (80-87) 35 (110-75) 36 (80-87) 37 (100-58) 38 (82-44) 39 (83-54)	at LSU at LSU at LSU at CSU at CSU at CSU at Ole Miss at Alabama at Auburn at Georgia SIN AT A NEUTRAL SITE Opponent VS. Arizona State VS. West Virginia VS. UCLA VS. Penn State VS. Abilene Christian VS. Kansas VS. Wake Forest VS. North Carolina VS. ETSU VS. Tennessee VS. Stony Brook SIN IN RUPP ARENA IN T Opponent MISSOURI TEXAS A&M LSU AUBURN GEORGIA MISSOURI SOUTH CAROLINA	2/6/10 1/28/12 12/29/16 1/17/15 1/19/13 1/15/19 Date 11/28/16 3/26/15 12/20/14 11/19/11 3/21/19 11/18/14 3/20/10 12/18/21 3/18/10 3/13/10 3/17/16 HE SEC Date 1/13/15 1/3/17 1/15/11 2/21/15 2/9/16 1/27/16 2/14/15	-20 (85-65) -19 (71-52) -19 (84-65) -18 (85-67) -17 (79-62) -17 (84-67) -17 (69-52) LOSS MARGINS Margin (Score) -20 (85-65) -12 (76-64) -12 (83-71) -11 (82-71) -10 (69-59) -9 (64-55) -8 (81-73) -6 (79-73) -5 (97-92) -4 (71-67) LOSS MARGINS Margin (Score) -30 (85-55) -22 (88-66) -20 (85-65) -19 (71-52) -19 (84-65) -18 (85-67) -17 (69-52)	at Tennessee at Florida at LSU vs. Georgia Tech vs. UConn at Florida IN RUPP ARENA Opponent ALABAMA RICHMOND TEXAS A&M TENNESSEE FLORIDA BAYLOR TENNESSEE KANSAS UCLA FLORIDA IN SEC PLAY Opponent at Tennessee at Florida ALABAMA at Tennessee at Florida at LSU at Florida	3/18/14 1/5/16 12/6/20 11/24/17 2/12/13 Date 1/26/21 11/29/20 1/12/13 2/6/21 2/15/14 12/1/13 3/7/20 1/28/17 12/3/16 2/27/21 Date 2/16/13 2/4/17 1/26/21 3/2/19 3/18/14 1/5/16 2/12/13	-8 (81-73) -4 (71-67) -4 (71-67) -2 (73-71) -2 (61-59) -2 (66-64) LOSS MARGINS Margin (Score) -16 (64-48) -7 (71-64) -4 (82-78) -1 (74-73) -1 (61-60) LOSS MARGINS Margin (Score) -7 (71-64) -7 (73-66) -6 (77-71) -6 (73-67) -6 (60-54) -3 (61-58) -3 (65-62)	FLORIDA ARKANSAS LSU TENNESSEE FLORIDA S IN THE SEC TOURNAME Opponent vs. Vanderbilt vs. Vanderbilt vs. Tennessee vs. Mississippi State vs. Florida S IN THE NCAA TOURNAM Opponent vs. Wisconsin vs. West Virginia vs. Auburn vs. Indiana vs. UConn vs. Kansas State vs. North Carolina	2/27/2: 2/27/1- 2/12/19 2/6/18 1/20/18 NT Date 3/15/13 3/16/14 3/11/2: 3/16/14 MENT Date 4/4/19 3/27/10 3/31/19 3/7/201- 3/22/14 3/26/13
27 (89-62) 26 (81-55) 24 (74-50) 23 (99-76) 22 (70-48) 22 (75-53) 20 (69-49) ICTORY MARG largin (Score) 46 (115-69) 39 (78-39) 39 (83-44) 35 (79-44) 32 (72-40) 30 (90-60) 29 (98-69) 29 (100-71) 29 (74-45) 28 (85-57) ICTORY MARG largin (Score) 49 (86-37) 42 (100-58) 38 (82-44) 35 (110-75) 34 (82-48) 34 (77-43) 31 (90-59)	at LSU at LSU at LSU at LSU at Ole Miss at Alabama at Auburn at Georgia SIN AT A NEUTRAL SITE Opponent vs. Arizona State vs. West Virginia vs. UCLA vs. Penn State vs. Abilene Christian vs. Kansas vs. Wake Forest vs. North Carolina vs. ETSU vs. Tennessee vs. Stony Brook SIN IN RUPP ARENA IN T Opponent MISSOURI TEXAS A&M LSU AUBURN GEORGIA MISSOURI SOUTH CAROLINA SOUTH CAROLINA	2/6/10 1/28/12 12/29/16 1/17/15 1/19/13 1/15/19 Date 11/28/16 3/26/15 12/20/14 11/19/11 3/21/19 11/18/14 3/20/10 12/18/21 3/18/10 3/13/10 3/17/16 HE SEC Date 1/13/15 1/3/17 1/15/11 2/21/15 2/9/16 1/27/16 2/14/15 2/19/11	-20 (85-65) -19 (71-52) -19 (84-65) -18 (85-67) -17 (79-62) -17 (84-67) -17 (69-52) LOSS MARGINS Margin (Score) -20 (85-65) -12 (76-64) -12 (83-71) -11 (82-71) -10 (69-59) -9 (64-55) -8 (81-73) -6 (79-73) -5 (97-92) -4 (71-67) LOSS MARGINS Margin (Score) -30 (85-55) -22 (88-66) -20 (85-65) -19 (71-52) -19 (84-65) -18 (85-67) -17 (69-52) -13 (80-67)	at Tennessee at Florida at LSU vs. Georgia Tech vs. UConn at Florida IN RUPP ARENA Opponent ALABAMA RICHMOND TEXAS A&M TENNESSEE FLORIDA BAYLOR TENNESSEE KANSAS UCLA FLORIDA IN SEC PLAY Opponent at Tennessee at Florida ALABAMA at Tennessee at Florida at LSU at Florida at LSU at Florida at Florida at Florida at Florida at Florida	3/18/14 1/5/16 12/6/20 11/24/17 2/12/13 Date 1/26/21 11/29/20 1/12/13 2/6/21 2/15/14 12/1/13 3/7/20 1/28/17 12/3/16 2/27/21 Date 2/16/13 2/4/17 1/26/21 3/2/19 3/18/14 1/5/16 2/12/13 3/3/18	-8 (81-73) -4 (71-67) -4 (71-67) -2 (73-71) -2 (61-59) -2 (66-64) LOSS MARGINS Margin (Score) -16 (64-48) -7 (71-64) -4 (82-78) -1 (74-73) -1 (61-60) LOSS MARGINS Margin (Score) -7 (71-64) -7 (73-66) -6 (77-71) -6 (73-67) -6 (60-54) -3 (61-58) -3 (65-62)	FLORIDA ARKANSAS LSU TENNESSEE FLORIDA S IN THE SEC TOURNAME Opponent vs. Vanderbilt vs. Vanderbilt vs. Tennessee vs. Mississippi State vs. Florida S IN THE NCAA TOURNAM Opponent vs. Wisconsin vs. West Virginia vs. Auburn vs. Indiana vs. UConn vs. Kansas State vs. North Carolina	2/27/2: 2/27/1- 2/12/19 2/6/18 1/20/18 NT Date 3/15/13 3/16/14 3/11/2: 3/16/14 MENT Date 4/4/19 3/27/10 3/31/19 3/7/201- 3/22/14 3/26/13
27 (89-62) 26 (81-55) 24 (74-50) 24 (74-50) 22 (79-48) 22 (75-53) 20 (69-49) ICTORY MARG largin (Score) 46 (115-69) 39 (78-39) 39 (83-44) 38 (85-47) 35 (79-44) 30 (90-60) 29 (98-69) 29 (100-71) 29 (74-45) 28 (85-57) ICTORY MARG largin (Score) 49 (86-37) 42 (100-58) 38 (82-44) 35 (110-75) 34 (82-48) 34 (77-43) 31 (90-59) 31 (101-70)	at LSU at LSU at LSU at Ole Miss at Alabama at Auburn at Georgia SIN AT A NEUTRAL SITE Opponent vs. Arizona State vs. West Virginia vs. UCLA vs. Penn State vs. Abilene Christian vs. Kansas vs. Wake Forest vs. North Carolina vs. ETSU vs. Tennessee vs. Stony Brook SIN IN RUPP ARENA IN TOPponent MISSOURI TEXAS A&M LSU AUBURN GEORGIA MISSOURI SOUTH CAROLINA SOUTH CAROLINA ARKANSAS	2/6/10 1/28/12 12/29/16 1/17/15 1/19/13 1/15/19 Date 11/28/16 3/26/15 12/20/14 11/19/11 3/21/19 11/18/14 3/20/10 12/18/21 3/18/10 3/17/16 HE SEC Date 1/13/15 1/3/17 1/15/11 2/21/15 2/9/16 1/27/16 2/14/15 2/19/11 1/23/10	-20 (85-65) -19 (71-52) -19 (84-65) -18 (85-67) -17 (79-62) -17 (84-67) -17 (69-52) LOSS MARGINS Margin (Score) -20 (85-65) -12 (76-64) -12 (83-71) -10 (69-59) -9 (64-55) -8 (81-73) -6 (79-73) -5 (97-92) -4 (71-67) LOSS MARGINS Margin (Score) -30 (85-55) -22 (88-66) -20 (85-65) -19 (71-52) -19 (84-65) -18 (85-67) -17 (69-52) -13 (80-67) -13 (73-60)	at Tennessee at Florida at LSU vs. Georgia Tech vs. UConn at Florida IN RUPP ARENA Opponent ALABAMA RICHMOND TEXAS A&M TENNESSEE FLORIDA BAYLOR TENNESSEE KANSAS UCLA FLORIDA IN SEC PLAY Opponent at Tennessee at Florida ALABAMA at Tennessee at Florida at LSU at Florida	3/18/14 1/5/16 12/6/20 11/24/17 2/12/13 Date 1/26/21 11/29/20 1/12/13 2/6/21 2/15/14 12/1/13 3/7/20 1/28/17 12/3/16 2/27/21 Date 2/16/13 2/4/17 1/26/21 3/2/19 3/18/14 1/5/16 2/12/13 3/3/18 3/2/13	-8 (81-73) -4 (71-67) -4 (71-67) -2 (73-71) -2 (61-59) -2 (66-64) LOSS MARGINS Margin (Score) -16 (64-48) -7 (71-64) -4 (82-78) -1 (74-73) -1 (61-60) LOSS MARGINS Margin (Score) -7 (71-64) -7 (73-66) -6 (77-71) -6 (73-67) -6 (60-54) -3 (61-58) -3 (65-62)	FLORIDA ARKANSAS LSU TENNESSEE FLORIDA S IN THE SEC TOURNAME Opponent vs. Vanderbilt vs. Vanderbilt vs. Tennessee vs. Mississippi State vs. Florida S IN THE NCAA TOURNAM Opponent vs. Wisconsin vs. West Virginia vs. Auburn vs. Indiana vs. UConn vs. Kansas State vs. North Carolina	2/27/2: 2/27/1- 2/12/19 2/6/18 1/20/18 NT Date 3/15/13 3/16/14 3/11/2: 3/16/14 MENT Date 4/4/19 3/27/10 3/31/19 3/7/201- 3/22/14 3/26/13
Aargin (Score) 46 (115-69) 39 (78-39) 39 (83-44) 38 (85-47) 35 (79-44) 32 (72-40) 30 (90-60) 29 (98-69) 29 (74-45) 28 (85-57)	at LSU at LSU at LSU at LSU at Ole Miss at Alabama at Auburn at Georgia SIN AT A NEUTRAL SITE Opponent vs. Arizona State vs. West Virginia vs. UCLA vs. Penn State vs. Abilene Christian vs. Kansas vs. Wake Forest vs. North Carolina vs. ETSU vs. Tennessee vs. Stony Brook SIN IN RUPP ARENA IN T Opponent MISSOURI TEXAS A&M LSU AUBURN GEORGIA MISSOURI SOUTH CAROLINA SOUTH CAROLINA	2/6/10 1/28/12 12/29/16 1/17/15 1/19/13 1/15/19 Date 11/28/16 3/26/15 12/20/14 11/19/11 3/21/19 11/18/14 3/20/10 12/18/21 3/18/10 3/13/10 3/17/16 HE SEC Date 1/13/15 1/3/17 1/15/11 2/21/15 2/9/16 1/27/16 2/14/15 2/19/11	-20 (85-65) -19 (71-52) -19 (84-65) -18 (85-67) -17 (79-62) -17 (84-67) -17 (69-52) LOSS MARGINS Margin (Score) -20 (85-65) -12 (76-64) -12 (83-71) -11 (82-71) -10 (69-59) -9 (64-55) -8 (81-73) -6 (79-73) -5 (97-92) -4 (71-67) LOSS MARGINS Margin (Score) -30 (85-55) -22 (88-66) -20 (85-65) -19 (71-52) -19 (84-65) -18 (85-67) -17 (69-52) -13 (80-67)	at Tennessee at Florida at LSU vs. Georgia Tech vs. UConn at Florida IN RUPP ARENA Opponent ALABAMA RICHMOND TEXAS A&M TENNESSEE FLORIDA BAYLOR TENNESSEE KANSAS UCLA FLORIDA IN SEC PLAY Opponent at Tennessee at Florida ALABAMA at Tennessee at Florida at LSU at Florida at LSU at Florida at Florida at Florida at Florida at Florida	3/18/14 1/5/16 12/6/20 11/24/17 2/12/13 Date 1/26/21 11/29/20 1/12/13 2/6/21 2/15/14 12/1/13 3/7/20 1/28/17 12/3/16 2/27/21 Date 2/16/13 2/4/17 1/26/21 3/2/19 3/18/14 1/5/16 2/12/13 3/3/18	-8 (81-73) -4 (71-67) -4 (71-67) -2 (73-71) -2 (61-59) -2 (66-64) LOSS MARGINS Margin (Score) -16 (64-48) -7 (71-64) -4 (82-78) -1 (74-73) -1 (61-60) LOSS MARGINS Margin (Score) -7 (71-64) -7 (73-66) -6 (77-71) -6 (73-67) -6 (60-54) -3 (61-58) -3 (65-62)	FLORIDA ARKANSAS LSU TENNESSEE FLORIDA S IN THE SEC TOURNAME Opponent vs. Vanderbilt vs. Vanderbilt vs. Tennessee vs. Mississippi State vs. Florida S IN THE NCAA TOURNAM Opponent vs. Wisconsin vs. West Virginia vs. Auburn vs. Indiana vs. UConn vs. Kansas State vs. North Carolina	2/27/2: 2/27/1- 2/12/19 2/6/18 1/20/18 NT Date 3/15/13 3/16/14 3/11/2: 3/16/14 MENT Date 4/4/19 3/27/10 3/31/19 3/7/201- 3/22/14 3/26/13



KENTUCKY. X




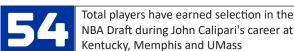












Players during Calipari's 12 seasons at UK have been selected in the NBA Draft, the most of any coach in that time period

First-round selections during Calipari's tenure at Kentucky, including 21 lottery selections

Players on a 2021-22 NBA opening-day roster, six more than the next-closest school (Duke)

All-Star selections former Calipari players have earned in the NBA

Billion dollars Calipari's all-time players have earned in NBA contracts alone, including nearly \$3 billion at Kentucky

Wildcats have been selected No. 1 overall in the Calipari era at UK (John Wall, Anthony Davis and Karl-Anthony Towns)

Percentage of the 70 players who finished their college careers at Kentucky under Calipari who were selected in the NBA Draft

NBA LEADERS Points Per Game 1. Kevin Durant (Nets) - 29.7. 11. Karl-Anthony Towns (Timberwolves) - 24.5 13. Anthony Dowis (Lakers) - 23.3 16. Devin Booker (Suns) - 22.8 17. Shai Gilgeous-Alexander (Thunder) - 22.5 19. De Alexan Fer (Wisters) - 11.01 20. De'Aaron Fox (Kings) - 21.0 Rebounds Per Game 1. Rudy Gobert (Jazz) - 14.9 1. Myles Turner (Pacers) - 2.8 4. Anthony Davis (Lakers) - 2.0 Steals Per Game 1. Gary Trent Jr. (Raptors) - 2.2 17. Jarred Vanderbilt (Timberwolves) - 1.5 Field-Goal Percentage 1. Rudy Gobert (Jazz) - .713 20. Anthony Davis (Lakers) - .521 1. Cody Martin (Hornets) - .507 2. Keldon Johnson (Spurs) - .476 13. PJ Washington (Hornets) - .430 15. Karl-Anthony Towns (Timberwolves) - .426 18. Devin Booker (Suns) - .419 Minutes Per Game **Double-Doubles** 1. Rudy Gobert (Jazz) - 26 T10. Julius Randle (Knicks) - 15 T10. Karl-Anthony Towns (Timberwolves) - 15 T18. Anthony Davis (Lakers) - 13 Triple-Doubles 1. Westbrook/Jokic/Murray - 6 T9. Shai Gilgeous-Alexander (Thunder) - 1 1. Nikola Jokic (Nuggets) - 33.33 12. Karl-Anthony Towns (Timberwolves) - 23.57 13. Anthony Davis (Lakers) - 23.49







Stats are through games on Dec. 26 | Top-20 ranking



(8.8) per game in the month of December













KENTUCKY X SINBA







MIAMI HEAT

5051-55 NBW 2 IM12							
PPG	RPG	APG	FG%				
20.2	4.9	3.9	44.3				
CAREER	PPG	RPG	APG				
	15.5	4.6	3.0				

Leads the NBA in scoring average of players

off the bench





KELDON JOHNSON SAN ANTONIO SPURS 2021-22 NBA STATS PPG RPG 6.6 1.7 0.9 5.8 1.6


Won a gold medal with Team USA at the 2020 Olympics in Tokyo

BRANDON KNIGHT DALLAS MAVERICKS 2021-22 NBA STATS

PPG	RPG	APG	MPG
6.0	2.0	1.5	15.0
CAREER	PPG	RPG	APG
	14.0	3.1	4.0

Signed with Dallas on a 10-day contract after more than a year out of the league







TYRESE MAXEY

PHILADELPHIA 76ERS

5051-55 NBA 21412							
PPG	RPG	APG	SPG				
16.9	3.4	4.6	0.8				
CAREER	DDC.	RPG	APG				
CAREER	114	I I I	AIG				
	10.9	2.3	2.8				

Averaged 19.4 points and 5.7 assists per game in November







JAMAL MURRAY

DENVER NUGGETS

~	2021-25 N		;	,
	PPG	RPG	APG	SPG
	CAREER	PPG	APG	RPG
		16.3	3.8	3.6

Recovering from a torn ACL suffered on April 12 last season



























JACOB TOPPIN

Junior Forward 6-9 200 lbs Brooklyn, N.Y. University of Rhode Island











202	1-22 Season/Career Highs*
Points	
Season	12, WESTERN KENTUCKY (12/22/21)
Career	16, at Vanderbilt (2/17/21)
Rebounds	:
Season	6, 2x, last SOUTHERN (12/7/21)
Career	8, RICHMOND (1/5/20)
Field Goal	ls
Season	5, WESTERN KENTUCKY (12/22/21)
Career	5, 5x, last WKU (12/22/21)
Field Goal	s Attempted
Season	9, WESTERN KENTUCKY (12/22/21)
Career	11, vs. LSU (11/24/19)
3-Point Fi	eld Goals
Season	-
Career	3, ALABAMA (11/15/19)
3-Point Fi	eld Goals Attempted
Season	1, at Notre Dame (12/11/21)

4, 3x, last at Fordham (2/26/20) Free Throws 3, vs. North Carolina (12/18/21) Season Career

6, FLORIDA (2/27/21) Free Throws Attempted 4. vs. North Carolina (12/18/21) Season

Career

8, FLORIDA (2/27/21) Career Assists 6. WESTERN KENTUCKY (12/22/21)

Season 6, WESTERN KENTUCKY (12/22/21) Career Steals

1, 3x, last WKU (12/22/21) Season Career 3, at Ole Miss (3/2/21) **Blocked Shots**

4, SOUTHERN (12/7/21) Season Career 4, SOUTHERN (12/7/21)

Minutes Played 24, WESTERN KENTUCKY (12/22/21) Season Career 32, at Fordham (2/26/20)

MISCELLANEOUS	2021-22	CAREER*
Dunks	8	31
Double-Figure		
Scoring Games	1	10
Double-Figure		
Rebounding Games	0	0
Games With		
Double-Double	0	0
Games Led UK		
in Scoring	0	0
Games Led UK		
in Rebounding	0	2
Games Led UK		
in Assists	0	2
Games Led UK		
in Steals	0	1
Games Led UK		
in Blocks	1	6
Games With		
3+ Assists	2	3
Games With		
3+ Blocks	1	1
Games With		
3+ Steals	0	1
Games With		
3+ Three-Pointers	0	1
*includes Rhode Island	statistics	

- · Scored a season-high 12 points with a career-high six assists in win vs. Western Kentucky
- Scored seven points on 3-of-3 shooting against Central Michigan
- Missed four games in November with a right shoulder injury
- Played 23 minutes vs. No. 9/9 Duke and contributed four points and six rebounds

Had seven points and three assists in 20 minutes in the win vs. North Carolina

- Originally planned to redshirt for the 2020-21 season but was granted immediate eligibility and became a key contributor off the bench
 - Made a greater impact as the 2020-21 season progressed and averaged 7.7 points and 4.4 rebounds in 23.0 minutes over the final seven regular-season games
 - Recorded a career-high 16 points at Vanderbilt
 - Solid three-game stretch (Dec. 26 Jan. 5) vs. Louisville, Mississippi State and Vanderbilt, where he averaged 7.3 points and 5.3 rebounds over those three games
 - Three of his four double-figure scoring games were on the road, at Louisville, Auburn and Vanderbilt
- Won the 2021 Big Blue Madness slam dunk competition
- Transferred from Rhode Island following the 2019-20 season
- Top maximum vertical on the team with at 42.5 inches
- Immediate contributor as a freshman with Rhode Island, helping the team to a 21-9 record and 13-5 mark in the Atlantic 10
 - Appeared in all 30 games as a freshman
 - Averaged 5.1 points and 3.9 rebounds per game
 - Scored in double figures five times and made 13 3-pointers
 - Started and scored nine points, grabbed six rebounds, had three assists and hit the game-winning free throws with 6.6 seconds left in a 76-75 win at Fordham
 - Scored 12 points with eight rebounds against Richmond
- Averaged 15.6 points and 8.8 rebounds for Woodstock Academy his senior season
- Unranked prospect who received his first offer six months before signing a national letter of intent



BIO BLAST

Birthday: May 8

Parents: Roni and Obadiah Toppin

Major: Communication

Secret talent ... Can play the piano

Did you know ... His favorite food is Italian

Need to know ...

Younger brother of 2020 National Player of the Year, Obi Toppin

Game-By-Game Statistics Off-Def-Tot PF Opponent Date Min FG-A Pct. 3FG-A Pct. Pct. Stl vs. #9/9 Duke 11/9/21 2-6 .333 .000 .000 2-4-6 ROBERT MORRIS DNP - Injury 11/12/21 MOUNT ST. MARY'S 11/16/21 DNP - Injury DNP - Injury RV/- OHIO 11/19/21 DNP - Injury UALBANY 11/22/21 NORTH FLORIDA 11/26/21 10 1-3 .333 0-0 .000 1-2 500 0-2-2 0 1 3 CENTRAL MICHIGAN 11/29/21 14 3-3 1.000 0-0 .000 1-2 500 0-1-1 0 0 1 1 SOUTHERN 12/7/21 21 1-4 .250 0-0 .000 0-0 .000 2-4-6 0 1 2 at Notre Dame 12/11/21 8 1-2 .500 0-1 .000 0-0 .000 1-0-1 0 0 0 0 1 vs. RV/RV UNC 12/18/21 20 2-4 .500 0-0 .000 3-4 .750 2-3-5 0 3 0 0 0 WESTERN KENTUCKY 12/22/21 0-0 2-3 24 5-9 556 000 667 2-1-3

	Career Statistics															
Year	GP-GS	Min-Avg	FG-FGA	Pct	3FG-FGA	Pct	FT-FTA	Pct	Off-Def-Tot-Avg	PF-FO	Ast	то	Blk	Stl	Pts	Avg
2019-20	30-3	556-18.5	55-129	.426	13-53	.245	29-45	.644	42-75-117-3.9	63-0	15	17	12	11	152	5.1
2020-21	24-2	412-17.2	44-99	.444	4-13	.308	32-41	.780	22-63-85-3.5	26-0	16	20	6	11	124	5.2
2021-22	7-0	120-17.1	115-31	.484	0-1	.000	7-11	.636	9-15-24-3.4	7-0	13	5	5	3	37	5.3
TOTAL	61-5	1088-17.8	114-259	.440	17-67	.254	68-97	.701	73-153-226-3.7	96-0	44	42	23	25	313	5.1

CJ **FREDRICK**

RS Junior | Guard | 6-3 | 190 lbs | Cincinnati | University of Iowa

@cj_fredrick © @cj_fredrick5

2021	L-22 SEASON/CAREER HIGHS
Points	
Season	-
Career	23, at Minnesota (12/25/20)
Rebounds	
Season	-
Career	5, ORAL ROBERTS (11/15/19)
Field Goals	
Season	-
Career	8, NORTH CAROLINA (12/8/20)
Field Goals	Attempted
Season	-
Career	12, 2x, last at Minnesota (12/25/20)
3-Point Fiel	d Goals
Season	-
Career	5, 3x, last at Minnesota (12/25/20)
3-Point Fiel	d Goals Attempted
Season	-
Career	5, 5x, last at Vanderbilt (2/17/21)

Season 6, 2x, last MICHIGAN (1/17/20) Career

Free Throws Attempted Season

Free Throws

Career 8, vs. Cincinnati (12/21/19) Assists Season

6, SOUTHERN (11/27/20) Career Steals

Season Career 2, 5x, last NORTH CAROLINA (12/8/20) **Blocked Shots**

Season Career 1, 9x, last vs. Grand Canyon (3/20/21)

Minutes Played Season Career 39, at Minnesota (12/25/20)

MISCELLANEOUS	2021-22	CAREER*
Dunks	0	0
Double-Figure		
Scoring Games	0	19
Double-Figure		
Rebounding Games	0	0
Games With		
Double-Double	0	0
Games Led UK		
in Scoring	0	4
Games Led UK		
in Rebounding	0	0
Games Led UK		
in Assists	0	5
Games Led UK		
in Steals	0	7
Games Led UK		
in Blocks	0	3
Games With		
3+ Assists	0	21
Games With		
3+ Blocks	0	0
Games With		
3+ Steals	0	0
Games With		
3+ Three-Pointers	0	12
*includes Iowa statistic	s	

- Transferred from Iowa following the 2020-21 season
- Likely to miss the 2021-22 season after undergoing surgery in mid-November to repair a left hamstring injury
- Before the injury, was entering the season as the nation's leading returner in career 3-point field-goal percentage (46.6%) with a minimum of 150 attempts
- Won the 2021 Big Blue Madness 3-point contest
- Started all 27 games he appeared in for Iowa in 2020-21 and averaged 7.5 points and 1.9 assists per game
 - Made three or 3-pointers in six games
 - Shot 47.4% from 3, the second-best clip by a sophomore in program history
 - Posted a 5.2 assist-to-turnover ratio
 - Won the Iowa Men's Basketball Big Ten Sportsmanship Award
 - Scored a career-high 23 points with a career-high five 3-pointers at Minnesota
 - Recorded 21 points and a career-high five treys in a win vs. North Carolina
- Made the All-Big Ten Freshman Team as a redshirt freshman in 2019-20
 - One of only three players nationally and the only player from a major conference dating back to 1993 with 65 or more assists, 32 or fewer turnovers and 46% shooting clip or better from 3-point range
 - Averaged 10.2 points and 2.8 assists per game
 - Scored in double figures in 13 games with three games of 21 points
- 2018 Kentucky Gatorade Player of the Year out of Covington Catholic High School in Northern Kentucky
 - Set Covington Catholic's single-season records for points, field goals, 3-pointers
- Led Covington Catholic to the 2018 Kentucky High School Athletic Association state
 - Earned KHSAA Sweet Sixteen MVP honors after averaging 27.8 points during the state title run



BIO BLAST

Birthday: July 10

Parents: Chuck and Laura Fredrick

Major: Community and leadership

development

La Familia ...

Has six first- or second-degree family members who played NCAA Division I or Division II sports (basketball, football or baseball)

Homecoming...

Won the 2018 Kentucky High School Athletic Association state title in Rupp Arena

Game-By-Game Statistics Pct. 3FG-A Pct. Off-Def-Tot PF Ast TO Blk Stl Pts Opponent FG-A FT-A vs. Duke 11/9/21 DNP - Injury ROBERT MORRIS 11/12/21 DNP - Injury MOUNT ST. MARY'S 11/16/21 DNP - Injury **RV/- OHIO** DNP - Injury 11/19/21 **UALBANY** 11/22/21 DNP - Injury NORTH FLORIDA 11/26/21 DNP - Injury CENTRAL MICHIGAN 11/29/21 DNP - Injury SOUTHERN 12/7/21 DNP - Injury DNP - Injury at Notre Dame 12/11/21 vs. RV/RV UNC 12/18/21 DNP - Injury WESTERN KENTUCKY 12/22/21 DNP - Injury

	Career Statistics															
Year	GP-GS	Min-Avg	FG-FGA	Pct	3FG-FGA	Pct	FT-FTA	Pct	Off-Def-Tot-Avg	PF-FO	Ast	то	Blk	Stl	Pts	Avg
2019-20	25-25	715-29.8	87-180	.483	47-102	.461	35-44	.795	16-32-48-1.9	43-0	69	32	5	17	256	10.2
2020-21	27-27	666-24.7	72-152	.474	36-76	.474	23-34	.676	5-24-29-1.1	25-0	52	10	4	10	203	7.5
TOTAL	53-53	1,381-26.1	159-332	.479	83-178	.466	58-78	.744	21-56-77-1.5	68-0	121	42	9	27	459	8.8

SAHVIR WHEELER

Junior | Guard | 5-9 | 180 lbs | Houston | University of Georgia











202	2021-22 Season/Career Highs										
Points											
Points Season	26, vs. North Carolina (12/18/21)										
Career	27, at Florida (2/20/21)										
Rebounds											

Season 6, OHIO (11/19/21) Career 11, LSU (2/23/21)

Field Goals

Season 12, vs. North Carolina (12/18/21) 12, vs. North Carolina (12/18/21) Career

Field Goals Attempted

Season 15, 2x, last vs. North Carolina (12/18/21) Career 18, 2x, last AUBURN (1/13/21)

3-Point Field Goals

Season 2. vs. Duke (11/9/21) 3, 2x, last at LSU (1/6/21) Career 3-Point Field Goals Attempted

3, 2x, last CENTRAL MICH. (11/29/21) Season Career 8, at LSU (1/6/21)

Free Throws

5, UALBANY (11/22/21) Season 8, at Florida (2/20/21) Career

Free Throws Attempted

6, UALBANY (11/22/21) Season 11, OLE MISS (1/30/21) Career

Assists

14, NORTH FLORIDA (11/26/21) Season Career 14, NORTH FLORIDA (11/26/21)

Steals

4. vs. North Carolina (12/18/21) Season Career 5, at Florida (2/20/21)

Blocked Shots

Season 1, CENTRAL MICHIGAN (11/29/21) 1, 2x, last CENTRAL MICH. (11/29/21) Career

Minutes Played

39, UALBANY (11/22/21) Season Career 42, ALABAMA (2/8/20)

MISCELLANEOUS	2021-22	CAREER*
Dunks	0	0
Double-Figure		
Scoring Games	6	39
Double-Figure		
Rebounding Games	0	1
Games With		
Double-Double	2	10
Games Led UK		
in Scoring	1	8
Games Led UK		
in Rebounding	0	2
Games Led UK		
in Assists	9	57
Games Led UK		
in Steals	5	20
Games Led UK		
in Blocks	1	2
Games With		
3+ Assists	10	59
Games With		
3+ Blocks	0	0
Games With		
3+ Steals	2	11
Games With		
3+ Three-Pointers	0	2
*includes Georgia sta	atistics	

- Named SEC Player of the Week and NCAA March Madness Nation! Player of the Week on Dec. 20 after he bounced back from an 0-for-5 game vs. Notre Dame with a 26-point (season high), eight-assist and four-steal (season high) performance in the win vs. North Carolina
 - Made 12 for 15 from the floor
- Second in the nation with 7.7 assists per game through games on Dec. 22
- Scored in double figures in six games
- Dished out a career-high 14 assists to go along with 12 points in the win vs. North Florida
- Posted 12 assists with no turnovers vs. Robert Morris
- Double-double against No. 9/9 Duke with 16 points and 10 assists, the second-most dimes in a UK debut, trailing only De'Aaron Fox, who opened with 12
- Transferred from Georgia following the 2020-21 season
- Preseason All-SEC First Team pick by the league's media and coaches
- Bob Cousy Award preseason watch list for the nation's top point guard
- Sensational sophomore season at Georgia, where he started all 26 games and averaged 14.0 points, 7.4 assists and 3.8 rebounds per game
 - Set Georgia's single-season assists record with 193 dimes, breaking the previous mark by 24 assists despite a shortened season
 - Led the Southeastern Conference in assists per game and assist-to-turnover ratio
 - Ranked fifth nationally in assists per game
 - 22 double-figure scoring games and eight double-doubles
 - Posted the program's first-ever triple-double with 14 points, 13 assists and 11 rebounds vs. LSU late in the season
 - Dished out an SEC Tournament record 13 assists against Missouri
- Scored a career-high 27 points with a career-best five steals at Florida
- Appeared in all 31 games as a freshman at Georgia with 17 starts
 - Set the program's freshman assists record with 139 dimes
 - Averaged 9.0 points, 4.5 assists and 2.5 rebounds per game
 - 11 double-figure scoring games
- Two-time high school state champion out of Houston Christian High School in Houston
 - School's all-time leader in assists and steals
 - School record holder for points in a game, assists and 3-pointers
 - Co-MVP of the 2019 Big Baller Brand All-America Game



BIO BLAST

Birthday: Jan. 17

Parents: Teddy and Jacqueline

Wheeler

Major: Communication

Small frame, big hops ...

Despite standing just 5-foot-9, he can dunk

Why No. 2 ...

It was the first number he received in any sport

Pregame routine ...

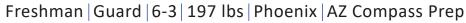
Taking a shower before leaving for the arena and listening to music

Game-By-Game Statistics

Opponent	Date	GS	Min	FG-A	Pct.	3FG-A	Pct.	FT-A	Pct.	Off-Def-Tot	PF	Ast	то	Blk	Stl	Pts
vs. #9/9 Duke	11/9/21	*	38	6-15	.400	2-3	.667	2-2	1.000	0-3-3	3	10	7	0	1	16
ROBERT MORRIS	11/12/21	*	23	2-7	.286	1-2	.500	0-0	.000	1-0-1	2	12	0	0	3	5
MOUNT ST. MARY'S	11/16/21	*	29	6-11	.545	0-1	.000	0-0	.000	1-0-1	4	8	1	0	2	12
RV/- OHIO	11/19/21	*	30	4-9	.444	0-1	.000	3-3	1.000	2-4-6	3	4	3	0	0	11
UALBANY	11/22/21	*	39	5-12	.417	0-2	.000	5-6	.833	1-3-4	2	7	5	0	1	15
NORTH FLORIDA	11/26/21	*	36	6-12	.500	0-2	.000	0-0	.000	2-2-4	2	14	3	0	2	12
CENTRAL MICHIGAN	11/29/21	*	29	3-8	.375	1-3	.333	0-0	.000	0-0-0	2	6	3	1	2	7
SOUTHERN	12/7/21	*	33	3-7	.429	0-2	.000	2-2	1.000	1-3-4	3	6	5	0	1	8
at Notre Dame	12/11/21	*	29	0-5	.000	0-2	.000	3-4	.750	0-2-2	3	2	2	0	0	3
vs. RV/RV UNC	12/18/21	*	32	12-15	.800	0-0	.000	2-2	1.000	2-1-3	3	8	2	0	4	26
WESTERN KENTUCKY	12/22/21	*	24	3-6	.500	0-1	.000	0-0	.000	0-0-0	4	8	4	0	0	6

	Career Statistics															
Year	GP-GS	Min-Avg	FG-FGA	Pct	3FG-FGA	Pct	FT-FTA	Pct	Off-Def-Tot-Avg	PF-FO	Ast	то	Blk	Stl	Pts	Avg
2019-20	31-17	846-27.3	103-218	.472	16-50	.320	58-83	.699	17-59-76-2.5	85-1	139	91	0	26	280	9.0
2020-21	26-26	906-34.8	135-338	.399	18-80	.225	76-103	.738	18-82-100-3.8	70-3	193	115	1	44	364	14.0
2021-22	11-11	342-31.1	50-107	.467	4-19	.211	17-19	.895	10-18-28-2.5	31-0	85	35	1	16	121	11.0
TOTAL	68-54	2094-30.8	288-663	.434	38-149	.255	151-205	.737	45-159-204-3.0	186-4	417	241	2	86	765	11.3

TYTY **WASHINGTON JR.**





@tytywashington3 © @tytywashington3 **♂** @tytywashington3

2021-22 SEASON/CAREER HIGHS Points

Season 20, 3x, last WKU (12/22/21) 20, 3x, last WKU (12/22/21) Career

Rebounds

12, OHIO (11/19/21) Season 12, OHIO (11/19/21) Career

Field Goals

9, WESTERN KENTUCKY (12/22/21) Season 9, WESTERN KENTUCKY (12/22/21) Career

Field Goals Attempted

Season 15, OHIO (11/19/21) Career 15, OHIO (11/19/21)

3-Point Field Goals

3, CENTRAL MICHIGAN (11/29/21) Season 3, CENTRAL MICHIGAN (11/29/21) Career

3-Point Field Goals Attempted

Season 6, OHIO (11/19/21) 6, OHIO (11/19/21) Career

Free Throws

4, UALBANY (11/22/21) Season Career 4, UALBANY (11/22/21)

Free Throws Attempted

5. UALBANY (11/22/21) Season

5, UALBANY (11/22/21) Career

Assists Season

6, WESTERN KENTUCKY (12/22/21) Career 6, WESTERN KENTUCKY (12/22/21)

Steals

4, NORTH FLORIDA (11/26/21) Season 4, NORTH FLORIDA (11/26/21) Career

Blocked Shots

Season 2, UALBANY (11/22/21) Career 2, UALBANY (11/22/21)

Minutes Played

38. UALBANY (11/22/21) Season 38, UALBANY (11/22/21) Career

MISCELLANEOUS	2021-22	CAREER	
Dunks	1	1	
Double-Figure			
Scoring Games	8	8	
Double-Figure			
Rebounding Games	1	1	
Games With			
Double-Double	1	1	
Games Led UK			
in Scoring	2	2	
Games Led UK			
in Rebounding	1	1	
Games Led UK			
in Assists	2	2	
Games Led UK			
in Steals	3	3	
Games Led UK			
in Blocks	1	1	
Games With			
3+ Assists	8	8	
Games With			
3+ Blocks	0	0	
Games With			
3+ Steals	1	1	
Games With			
3+ Three-Pointers	1	1	

- Two-time SEC Freshman of the Week
- Second on the team at 13.9 points per game with eight double-figure scoring performances
- Career-high-tying 20 points with a career-best six assists in win vs. Western Kentucky
- Shooting 49.2% on the season and shooting better than 50% excluding the season opener Hit a 3-pointer in eight of the last nine games with a career-best three vs. Central Michigan
- Named to the All-Kentucky Classic Team after averaging 15.3 points and 6.0 rebounds in games vs. Ohio, Mount St. Mary's and Robert Morris
 - Sensational vs. Ohio with 20 points, a game-high 12 rebounds and a game-high five assists, becoming the third Wildcat under John Calipari with 20 points, 10 rebounds and five assists in a game (Isaiah Briscoe and James Young)
- · Posted 16 points on 7-of-12 shooting and a pair of 3s in the win over Mount St. Mary's
- Calipari on Washington: "He's comfortable in his own skin. He's comfortable with who he is
- On preseason watch lists for the Naismith Trophy, the Wooden Award and the Lute Olson Award, all presented to the national player of the year
- Playing for both teams, combined for 24 points and a game-high-tying 10 assists in the Blue-White Game
 - Was 3 of 5 from the 3-point line
 - · Also had a game-high three steals
- Consensus five-star prospect
- Ranked as high as the No. 14 overall player by Rivals and ESPN and second at his position by ESPN in the final 2021 high school rankings
- MaxPreps Arizona Player of the Year
 - Averaged 24.0 points, 7.0 assists and 6.0 rebounds per game for AZ Compass Prep, which finished 30-2 during his senior season
 - · Connected on 48% of his shots, including 41% from 3-point range
 - Selected for the 2021 Iverson Roundball Classic
 - Scored a game-high 22 points and won the 3-point contest
 - Named to the All-Tournament Team at GEICO Nationals



BIO BLAST

Birthday: Nov. 15

Parents: Felicia Caldwell and Tyrone Washington Sr.

Major: Community and leadership development

Why No. 3 ...

Because it was Allen Iverson's number

Favorite former UK player ...

Devin Booker, who plays for Washington's hometown Phoenix Suns

Arizona first ...

First Arizona native to play for UK

Game-By-Game Statistics

Opponent	Date	GS	Min	FG-A	Pct.	3FG-A	Pct.	FT-A	Pct.	Off-Def-Tot	PF	Ast	то	Blk	Stl	Pts
vs. #9/9 Duke	11/9/21	*	28	3-14	.214	0-2	.000	3-4	.750	0-1-1	2	3	0	0	1	9
ROBERT MORRIS	11/12/21	*	33	5-10	.500	0-1	.000	0-0	.000	0-3-3	2	2	2	0	1	10
MOUNT ST. MARY'S	11/16/21	*	29	7-12	.583	2-3	.667	0-0	.000	0-3-3	2	3	4	0	1	16
RV/- OHIO	11/19/21	*	37	8-15	.533	1-6	.167	3-3	1.000	2-10-12	0	5	4	1	1	20
UALBANY	11/22/21	*	38	7-14	.500	2-3	.667	4-5	.800	2-4-6	2	3	2	2	0	20
NORTH FLORIDA	11/26/21	*	35	6-13	.462	2-5	.400	0-0	.000	0-5-5	0	2	0	0	4	14
CENTRAL MICHIGAN	11/29/21	*	27	6-11	.545	3-5	.600	0-0	.000	2-4-6	1	2	0	0	0	15
SOUTHERN	12/7/21	*	26	5-10	.500	1-3	.333	3-4	.750	2-1-3	2	5	2	0	1	14
at Notre Dame	12/11/21	*	33	3-7	.429	0-1	.000	0-0	.000	0-1-1	2	5	2	0	0	6
vs. RV/RV UNC	12/18/21	*	20	4-9	.444	1-3	.333	0-0	.000	2-2-4	1	4	1	0	2	9
WESTERN KENTUCKY	12/22/21	*	35	9-13	.692	2-5	.400	0-0	.000	1-1-2	3	6	2	0	0	20

	Career Statistics															
Year	GP-GS	Min-Avg	FG-FGA	Pct	3FG-FGA	Pct	FT-FTA	Pct	Off-Def-Tot-Avg	PF-FO	Ast	то	Blk	Stl	Pts	Avg
2021-22	11-11	341-31.0	63-128	.492	14-37	.378	13-16	.813	11-35-46-4.2	17-0	40	19	3	11	153	13.9
TOTAL	11-11	341-31.0	63-128	.492	14-37	.378	13-16	.813	11-35-46-4.2	17-0	40	19	3	11	153	13.9

DAIMION COLLINS

Freshman | Forward | 6-9 | 202 lbs | Atlanta, Texas | Atlanta High School



@CollinsDaimion | O @daimionfrmetx



2021-22 SEASON/CAREER HIGHS Points Season 14. ROBERT MORRIS (11/12/21) 14, ROBERT MORRIS (11/12/21) Career Rebounds

Season 6, 3x, last SOUTHERN (12/7/21) 6, 3x, last SOUTHERN (12/7/21) Career

Field Goals

7, ROBERT MORRIS (11/12/21) Season 7, ROBERT MORRIS (11/12/21) Career

Field Goals Attempted

10, NORTH FLORIDA (11/26/21) Season Career 10, NORTH FLORIDA (11/26/21)

3-Point Field Goals Season Career

3-Point Field Goals Attempted

2, NORTH FLORIDA (11/26/21) Season 2, NORTH FLORIDA (11/26/21)) Career

Free Throws

3, CENTRAL MICHIGAN (11/29/21) Season 3, CENTRAL MICHIGAN (11/29/21) Career

Free Throws Attempted

4, CENTRAL MICHIGAN (11/29/21) Season Career 4, CENTRAL MICHIGAN (11/29/21)

Assists

3. ROBERT MORRIS (11/12/21) Season 3, ROBERT MORRIS (11/12/21) Career

Steals

Season 1, 5x, last vs. North Carolina (12/18/21) 1, 5x, last vs. North Carolina (12/18/21) Career

Blocked Shots

4, ROBERT MORRIS (11/12/21) Season 4, ROBERT MORRIS (11/12/21) Career

Minutes Played

25, NORTH FLORIDA (11/26/21) Season 25, NORTH FLORIDA (11/26/21) Career

MISCELLANEOUS	2021-22	CAREER
Dunks	16	16
Double-Figure		
Scoring Games	2	2
Double-Figure		
Rebounding Games	0	0
Games With		
Double-Double	0	0
Games Led UK		
in Scoring	0	0
Games Led UK		
in Rebounding	0	0
Games Led UK		
in Assists	0	0
Games Led UK		
in Steals	0	0
Games Led UK		
in Blocks	4	4
Games With		
3+ Assists	1	1
Games With		
3+ Blocks	3	3
Games With		
3+ Steals	0	0
Games With		
3+ Three-Pointers	0	0

- Solid game vs. Southern with eight points, six rebounds and three blocks in 17 minutes
- Scored 12 points on 6-of-10 shooting to go along with a career-high-tying six rebounds in his first career start vs. North Florida
- Posted six points, three rebounds and a game-high three blocks in the win over UAlba-
- Breakthrough game with 14 points on 7-of-8 shooting in 21 minutes vs. Robert Morris
 - Scored 10 points in the final seven minutes, including four of his game-high five
 - Also blocked four shots and dished out three assists
 - "He needs to play," Calipari said of the performance
- Consensus five-star prospect
- Ranked the No. 13 overall player in the 2021 signing class by 247Sports
- Averaged 35.2 points, 14.4 rebounds, 7.0 assists and 6.2 blocks per game for Atlanta High School his senior season
- Texas Gatorade Player of the Year
- MaxPreps Texas Player of the Year
- MaxPreps All-America First Team, Naismith All-America Third Team and Sports Illustrated All-America Third Team honors
- Named to the McDonald's All America Game, the Jordan Brand Classic roster and the Allen Iverson Roundball Classic
- · Won the AAU Peach Jam title
- Top wingspan on the team at 7-foot-5 and second-best maximum vertical at 42 inches



BIO BLAST

Birthday: Oct. 28

Parents: Benjamin Jr. and Kimberly Collins

Major: Agricultural economics

Right at home in Kentucky ... Enjoys riding horses

Favorite food ...

Soul food

Favorite player ...

Kevin Durant, who played for Collins' home-state school at the University of Texas

Game-By-Game Statistics																
Opponent	Date	GS	Min	FG-A	Pct.	3FG-A	Pct.	FT-A	Pct.	Off-Def-Tot	PF	Ast	то	Blk	Stl	Pt
vs. #9/9 Duke	11/9/21		1	0-0	.000	0-0	.000	0-0	.000	0-0-0	1	0	1	0	0	0
ROBERT MORRIS	11/12/21		21	7-8	.875	0-1	.000	0-0	.000	2-4-6	1	3	3	4	1	14
MOUNT ST. MARY'S	11/16/21		15	0-2	.000	0-0	.000	2-2	1.000	0-2-2	2	0	0	1	1	2
RV/- OHIO	11/19/21		7	1-1	1.000	0-0	.000	0-0	.000	0-0-0	3	0	0	0	0	2
UALBANY	11/22/21		17	2-3	.667	0-0	.000	2-2	1.000	1-2-3	4	0	1	3	0	6
NORTH FLORIDA	11/26/21	*	25	6-10	.600	0-2	.000	0-0	.000	4-2-6	2	0	3	1	0	12
CENTRAL MICHIGAN	11/29/21		13	0-1	.000	0-0	.000	3-4	.750	2-1-3	4	0	0	0	1	3
SOUTHERN	12/7/21		17	4-5	.800	0-0	.000	0-1	.000	3-3-6	2	0	0	3	1	8
at Notre Dame	12/11/21		3	0-0	.000	0-0	.000	0-0	.000	0-0-0	1	0	0	1	0	0
vs. RV/RV UNC	12/18/21		5	0-3	.000	0-0	.000	0-0	.000	1-0-1	1	0	2	1	1	0
WESTERN KENTUCKY	12/22/21		6	2-2	1.000	0-0	.000	0-0	.000	0-2-2	2	0	1	2	0	4

							Career :	Statis	itics							
Year	GP-GS	Min-Avg	FG-FGA	Pct	3FG-FGA	Pct	FT-FTA	Pct	Off-Def-Tot-Avg	PF-FO	Ast	то	Blk	Stl	Pts	Avg
2021-22	11-1	130-11.8	22-35	.629	0-3	.000	7-9	.778	13-16-29-2.6	23-0	3	11	16	5	51	4.6
TOTAL	11-1	130-11.8	22-35	.629	0-3	.000	7-9	.778	13-16-29-2.6	23-0	3	11	16	5	51	4.6

DAVION MINTZ

Graduate | Guard | 6-3 | 195 lbs | Charlotte, N.C. | Creighton University

@deemintz1 0 @davion

	DEADON, CANCELL THUMS
Points	
Season	13, ROBERT MORRIS (11/12/21)
Career	21, 2x, last FLORIDA (2/27/21)
Rebounds	

2021-22 SEASON/CAREER HIGHS*

8, OHIO (11/19/21) Season Career 9, VILLANOVA (2/24/18)

Field Goals

4, 2x, last OHIO (11/19/21) Season Career 8, MARQUETTE (1/9/19) Field Goals Attempted

Season 9, SOUTHERN (12/7/21)

Career 14, 3x, last, FLORIDA (2/27/21)

3-Point Field Goals

4, ROBERT MORRIS (11/12/21) Season 6, SOUTH CAROLINA (3/6/21) Career

3-Point Field Goals Attempted 7, SOUTHERN (12/7/21) Season Career 11, SOUTH CAROLINA (3/6/21)

Free Throws

4. OHIO (11/19/21) Season 7, MARQUETTE (1/21/17) Career

Free Throws Attempted

5, 2x, last SOUTHERN (12/7/21) Season Career 10, vs. UCLA (11/20/17)

Assists

Season 3, 2x, last WKU (12/22/21)

8, 3x, last vs. Mississippi St. (3/11/21) Career Steals

1, 2x, last WKU (12/22/21) Season Career 6, at Marquette (3/3/19)

Blocked Shots

1, WESTERN KENTUCKY (12/22/21) Season Career 2, vs. Loyola Chicago (3/19/19)

Minutes Played

27, 2x, last vs. North Carolina (12/18/21) Season 45, at Villanova (2/6/19) Career

MISCELLANEOUS	2021-22	CAREER*
Dunks	0	12
Double-Figure		
Scoring Games	2	43
Double-Figure		
Rebounding Games	0	0
Games With		
Double-Double	0	0
Games Led UK		
in Scoring	0	10
Games Led UK		
in Rebounding	0	4
Games Led UK		
in Assists	0	29
Games Led UK		
in Steals	1	25
Games Led UK		
in Blocks	0	7
Games With		
3+ Assists	2	54
Games With		
3+ Blocks	0	0
Games With		
3+ Steals	0	4
Games With		
3+ Three-Pointers	1	15
*includes Creighton st	atistics	

- Best all-around game of the young season with 12 points, eight rebounds and three assists in a season-high 27 minutes in the win vs. Ohio
- Caught fire in the second half vs. Robert Morris with four 3s to finish with 13 points
- Wildcats' leading scorer, most consistent player during the 2020-21 season, his first at UK
 - First player to return to UK after leading the team in scoring average the previous season since Randolph Morris led the 2005-06 squad and came back for the 2006-07
 - Was one of three of three team captains
 - Team's leading scorer -- by a point -- with 288 points and an 11.5 average
 - Led UK in assists with 77 dimes and a 3.1 average
 - Also led Kentucky with 56 3-pointers, including 29 of 64 over the last eight games
 - Scored in double figures in six straight games to close the season, averaging 16.7 points per game during the stretch with a combined 24 3-pointers
 - Dished out 23 assists over the final three games in a more prominent role at point guard, including a career-high-tying eight at Ole Miss and vs. Mississippi State in the SEC Tournament
- Graduate transfer who redshirted for Creighton's 2019-20 Big East championship team that finished 24-7 after battling ankle injuries throughout the season
- Appeared in 97 career games with 79 starts at Creighton
 - In 2018-19, started all 35 games in the backcourt, averaging 9.7 points, 3.0 assists and 3.0 rebounds in 28.8 minutes per game
 - Ranked second on the team with 40 steals, third with 60 free throws and fourth with
 - Poured in a career-high 21 points and made 5 of 8 trifectas vs. No. 21 Marquette
 - As a sophomore, started all but one game at point guard and averaged 6.1 points, 3.2 rebounds and a team-high 3.1 assists per game
 - Led the Big East and ranked 15th nationally in assist-to-turnover ratio and also led the Big East in assist-to-turnover ratio in league play only



BIO BLAST

Birthday: June 30

Parents: Sean and Sandy Mintz

Major: Graduate degree in kinesiology and health promotion

Why No. 10 ...

Because it means complete and is one of his favorite numbers

Sweet tooth ...

Has to have dessert every day

What's playing pregame ...

Listens to Fric Thomas, a hip-hop motivational preacher, R&B, gospel

	Game-By-Game Statistics															
Opponent	Date	GS	Min	FG-A	Pct.	3FG-A	Pct.	FT-A	Pct.	Off-Def-Tot	PF	Ast	то	Blk	Stl	Pt
vs. #9/9 Duke	11/9/21		21	2-7	.286	1-3	.333	0-0	.000	0-1-1	3	0	0	0	0	5
ROBERT MORRIS	11/12/21		20	4-5	.800	4-5	.800	1-2	.500	0-4-4	0	2	1	0	0	13
MOUNT ST. MARY'S	11/16/21		17	0-3	.000	0-1	.000	0-0	.000	1-1-2	2	1	2	0	0	0
RV/- OHIO	11/19/21		27	4-7	.571	0-2	.000	4-5	.800	3-5-8	0	3	0	0	1	12
UALBANY	11/22/21			DNP -	Illness											
NORTH FLORIDA	11/26/21			DNP -	Illness											
CENTRAL MICHIGAN	11/29/21			DNP -	Illness											
SOUTHERN	12/7/21		16	2-9	.222	2-7	.286	3-5	.600	3-2-5	0	1	2	0	0	9
at Notre Dame	12/11/21		18	2-7	.286	0-5	.000	2-3	.667	1-3-4	1	0	0	0	0	6
vs. RV/RV UNC	12/18/21		27	1-7	.143	1-4	.250	3-4	.750	1-0-1	2	2	0	0	0	6
WESTERN KENTUCKY	12/22/21		18	1-4	.250	1-3	.333	2-2	1.000	1-1-2	1	3	2	1	1	5

							Career S	Statis	tics							
Year	GP-GS	Min-Avg	FG-FGA	Pct	3FG-FGA	Pct	FT-FTA	Pct	Off-Def-Tot-Avg	PF-FO	Ast	то	Blk	Stl	Pts	Avg
2016-17	29-12	354-12.2	30-78	.385	9-25	.360	26-33	.788	1-31-32-1.1	35-0	52	34	4	15	95	3.3
2017-18	33-32	696-21.1	61-151	.404	19-54	.352	60-82	.732	8-96-104.32	44-1	102	36	3	14	201	6.1
2018-19	35-35	1009-28.8	119-286	.416	43-124	.347	60-83	.723	18-87-105-3.0	70-0	105	76	4	40	341	9.7
2020-21	25-21	769-30.8	96-242	.397	56-148	.378	40-61	.656	19-60-79-3.2	49-1	77	47	5	25	288	11.5
2021-22	8-0	164-20.5	16-49	.327	9-30	.300	15-21	.714	10-17-27-3.4	9-0	12	7	1	2	56	7.0
TOTAL	130-100	2992-23.0	322-806	.400	136-381	.357	201-280	.718	56-291-347-2.7	207-2	348	200	17	96	981	7.5

DONTAIE ALLEN

RS-Sophomore | Guard | 6-6 | 205 lbs | Falmouth, Ky. | Pendleton County High School



@DontaieAllen11 @dontaieallen11

adontaie allen11

o adontaieallen 11 adontaieallen 1

2021-22 Season/Career Highs

Points 14. NORTH FLORIDA (11/26/21) Season Career 23, 2x, last vs. Mississippi St. (3/11/21)

Rehounds

Season 7, NORTH FLORIDA (11/26/21) 7, NORTH FLORIDA (11/26/21) Career

Field Goals

5, NORTH FLORIDA (11/26/21) Season Career 8, 2x, last vs. Mississippi St. (3/11/21)

Field Goals Attempted

12, NORTH FLORIDA (11/26/21) Season 15, vs. Mississippi State (3/11/21) Career

3-Point Field Goals

2. 2x. last NORTH FLORIDA (11/26/21) Season Career 7, at Mississippi State (1/2/21)

3-Point Field Goals Attempted

8, NORTH FLORIDA (11/26/21) Season Career 13, vs. Mississippi State (3/11/21)

Free Throws

2, 2x, last CENTRAL MICH. (11/29/21) Season

4, VANDERBILT (1/5/21) Career

Free Throws Attempted

2, 2x, last CENTRAL MICH. (11/29/21) Season Career 4, VANDERBILT (1/5/21)

Assists

2. NORTH FLORIDA (11/26/21) Season 2, 3x, last NORTH FLORIDA (11/26/21) Career

Steals

Season 1. 2x. last NORTH FLORIDA (11/26/21) Career 2, 3x, last vs. Mississippi St. (3/11/21)

Blocked Shots

2, ROBERT MORRIS (11/12/21) Season 2, ROBERT MORRIS (11/12/21) Career

Minutes Played

Season 19, 2x, last CENTRAL MICH. (11/29/21) 32, 2x, last VANDERBILT (1/5/21) Career

MISCELLANEOUS	2021-22	CAREER
Dunks	2	3
Double-Figure		
Scoring Games	1	5
Double-Figure		
Rebounding Games	0	0
Games With		
Double-Double	0	0
Games Led UK		
in Scoring	1	4
Games Led UK		
in Rebounding	0	1
Games Led UK		
in Assists	0	0
Games Led UK		
in Steals	1	5
Games Led UK		
in Blocks	0	1
Games With		
3+ Assists	0	0
Games With		
3+ Blocks	0	0
Games With		
3+ Steals	0	0
Games With		
3+ Three-Pointers	0	3

- Scored a season-high 14 points and grabbed a career-high seven boards vs. North Florida
- Made his 2021-22 regular-season debut with two 3-pointers and eight points in the win vs. Robert Morris
- In his first season on the floor in a Kentucky uniform in 2020-21, became a spark off the bench for the Wildcats in key moments, especially in SEC play
 - Two most memorable performances came vs. Mississippi State, combining to score 46 points on 16-of-28 shooting with 13 3-pointers, leading UK to a double-overtime victory in the first game and nearly guiding the Wildcats to a double-digit comefrom-behind win in the SEC Tournament
 - · After scoring a combined eight points in his previous nine appearances, recorded a career-high-tying 23 points on 8-of-15 shooting with six 3-pointers in the SEC Tournament loss to MSU
 - Named SEC Freshman of the Week on Jan. 4 after he enjoyed one of the all-time breakthrough performances with 23 points on 8-of-13 shooting, including 7 of 11 from 3, to fuel a nine-point comeback at Mississippi State, all career highs
 - Played just one minute over the previous three games and 20 career minutes • Just the sixth freshman in school history to make seven or more treys in a game
- Redshirted his freshman year after suffering a torn ACL in his left knee during his senior high school season, limiting his final year to just 13 games
- · Became the first in-state signee for Kentucky since 2013
- 18th player in program history to earn Kentucky Mr. Basketball honors
- Concluded high school career with 3,255 points, 11th all-time in state history
- Averaged 42.9 points and 14.2 boards per game during his senior season
 - Dropped 50 or more points in six of his first 12 games
- Averaged 31.8 points and 11.4 rebounds per game during his junior season
- Shot 59.1% from the floor and 39.6% from 3-point range
- Great size and frame, including an 86.5-inch wingspan and a team-high hand width of 11.5 inches



BIO BLAST

Birthday: Nov. 5

Parents: April and Tony Thomas

Major: Communication

Most prized possession ...

His shoe collection

Why No. 11 ... Because it's his favorite number,

No. 1, twice

Favorite tattoo ...

The one of him on his left shoulder sitting on a basketball

Game-By-Game Statistics															
Date	GS	Min	FG-A	Pct.	3FG-A	Pct.	FT-A	Pct.	Off-Def-Tot	PF	Ast	то	Blk	Stl	Pt
1/9/21			DNP -	Coach's [Decision										
.1/12/21		10	3-5	.600	2-4	.500	0-0	.000	0-1-1	0	1	0	2	0	8
1/16/21		9	1-3	.333	0-1	.000	0-0	.000	0-0-0	1	1	0	0	0	2
1/19/21		6	1-1	1.000	1-1	1.000	0-0	.000	0-1-1	0	0	0	0	0	3
1/22/21		13	0-5	.000	0-5	.000	0-0	.000	0-2-2	0	1	1	0	1	0
.1/26/21		19	5-12	.417	2-8	.250	2-2	1.000	1-6-7	1	2	0	0	1	14
1/29/21		19	3-11	.273	1-7	.143	2-2	1.000	2-4-6	1	1	1	0	0	9
.2/7/21		3	0-1	.000	0-1	.000	0-0	.000	0-0-0	1	0	1	0	0	0
.2/11/21			DNP -	Coach's [Decision										
.2/18/21			DNP -	Coach's [Decision										
2/22/21			DNP -	Injury											
	1/9/21 1/12/21 1/16/21 1/19/21 1/22/21 1/26/21 1/29/21 2/7/21 2/11/21 2/18/21	1/9/21 1/12/21 1/16/21 1/19/21 1/22/21 1/26/21 1/29/21 2/7/21 2/11/21 2/18/21	1/9/21 1/12/21 1/16/21 9 1/19/21 6 1/22/21 13 1/26/21 19 1/29/21 19 2/7/21 3 2/11/21 2/18/21	1/9/21 DNP - 1/1/2/21 10 3-5 1/1/6/21 9 1-3 1/19/21 6 1-1 1/22/21 13 0-5 1/26/21 19 5-12 1/29/21 19 3-11 2/7/21 3 0-1 2/11/21 DNP - 1/2/18/21 DNP - 1/2	1/9/21 DNP - Coach's I 1/12/21 10 3-5 .600 1/16/21 9 1-3 .333 1/19/21 6 1-1 1.000 1/22/21 13 0-5 .000 1/26/21 19 5-12 .417 1/29/21 19 3-11 .273 2/7/21 3 0-1 .000 2/11/21 DNP - Coach's I DNP - Coach's I	1/9/21 DNP - Coach's Decision 1/12/21 10 3-5 .600 2-4 1/16/21 9 1-3 .333 0-1 1/19/21 6 1-1 1.000 1-1 1/22/21 13 0-5 .000 0-5 1/26/21 19 5-12 .417 2-8 1/29/21 19 3-11 .273 1-7 2/7/21 3 0-1 .000 0-1 2/11/21 DNP - Coach's Decision 2/18/21 DNP - Coach's Decision	1/9/21 DNP - Coach's Decision 1/12/21 10 3-5 .600 2-4 .500 1/16/21 9 1-3 .333 0-1 .000 1/19/21 6 1-1 1.000 1-1 1.000 1/22/21 13 0-5 .000 0-5 .000 1/26/21 19 5-12 .417 2-8 .250 1/29/21 19 3-11 .273 1-7 .143 2/7/21 3 0-1 .000 0-1 .000 2/11/21 DNP - Coach's Decision	1/9/21 DNP - Coach's Decision 1/12/21 10 3-5 .600 2-4 .500 0-0 1/16/21 9 1-3 .333 0-1 .000 0-0 1/19/21 6 1-1 1.000 1-1 1.000 0-0 1/22/21 13 0-5 .000 0-5 .000 0-0 1/26/21 19 5-12 .417 2-8 .250 2-2 1/29/21 19 3-11 .273 1-7 .143 2-2 2/7/21 3 0-1 .000 0-1 .000 0-0 2/11/21 DNP - Coach's Decision	1/9/21 DNP - Coach's Decision 1/12/21 10 3-5 .600 2-4 .500 0-0 .000 1/16/21 9 1-3 .333 0-1 .000 0-0 .000 1/19/21 6 1-1 1.000 1-1 1.000 0-0 .000 1/22/21 13 0-5 .000 0-5 .000 0-0 .000 1/26/21 19 5-12 .417 2-8 .250 2-2 1.000 1/29/21 19 3-11 .273 1-7 .143 2-2 1.000 2/7/21 3 0-1 .000 0-1 .000 0-0 .000 2/11/21 DNP - Coach's Decision DNP - Coach's Decision	1/9/21 DNP - Coach's Decision 1/12/21 10 3-5 .600 2-4 .500 0-0 .000 0-1-1 1/16/21 9 1-3 .333 0-1 .000 0-0 .000 0-0-0 1/19/21 6 1-1 1.000 1-1 1.000 0-0 .000 0-1-1 1/22/21 13 0-5 .000 0-5 .000 0-0 .000 0-2-2 1/26/21 19 5-12 .417 2-8 .250 2-2 1.000 1-6-7 1/29/21 19 3-11 .273 1-7 .143 2-2 1.000 2-4-6 2/7/21 3 0-1 .000 0-1 .000 0-0 .000 0-0-0 2/11/21 DNP - Coach's Decision	1/9/21 DNP - Coach's Decision 1/12/21 10 3-5 .600 2-4 .500 0-0 .000 0-1-1 0 1/16/21 9 1-3 .333 0-1 .000 0-0 .000 0-0-0 1 1/19/21 6 1-1 1.000 1-1 1.000 0-0 .000 0-1-1 0 1/22/21 13 0-5 .000 0-5 .000 0-0 .000 0-2-2 0 1/26/21 19 5-12 .417 2-8 .250 2-2 1.000 1-6-7 1 1/29/21 19 3-11 .273 1-7 .143 2-2 1.000 2-4-6 1 2/7/21 3 0-1 .000 0-1 .000 0-0 .000 0-0-0 1 2/11/21 DNP - Coach's Decision	1/9/21 DNP - Coach's Decision 1/12/21 10 3-5 .600 2-4 .500 0-0 .000 0-1-1 0 1 1/16/21 9 1-3 .333 0-1 .000 0-0 .000 0-0-0 1 1 1/19/21 6 1-1 1.000 1-1 1.000 0-0 .000 0-1-1 0 0 1/22/21 13 0-5 .000 0-5 .000 0-0 .000 0-2-2 0 1 1/26/21 19 5-12 .417 2-8 .250 2-2 1.000 1-6-7 1 2 1/29/21 19 3-11 .273 1-7 .143 2-2 1.000 2-4-6 1 1 2/7/21 3 0-1 .000 0-1 .000 0-0 .000 0-0-0 1 0 2/11/21 DNP - Coach's Decision	1/9/21 DNP - Coach's Decision 1/12/21 10 3-5 .600 2-4 .500 0-0 .000 0-1-1 0 1 0 1/16/21 9 1-3 .333 0-1 .000 0-0 .000 0-0-0 1 1 0 1/19/21 6 1-1 1.000 1-1 1.000 0-0 .000 0-1-1 0 0 1/22/21 13 0-5 .000 0-5 .000 0-0 .000 0-2-2 0 1 1 1/26/21 19 5-12 .417 2-8 .250 2-2 1.000 1-6-7 1 2 0 1/29/21 19 3-11 .273 1-7 .143 2-2 1.000 2-4-6 1 1 1 2/7/21 3 0-1 .000 0-1 .000 0-0 .000 0-0-0 1 0 1 2/11/21 DNP - Coach's Decision	1/9/21 DNP - Coach's Decision 1/12/21 10 3-5 .600 2-4 .500 0-0 .000 0-1-1 0 1 0 2 1/16/21 9 1-3 .333 0-1 .000 0-0 .000 0-0-0 1 1 0 0 1/19/21 6 1-1 1.000 1-1 1.000 0-0 .000 0-1-1 0 0 0 1/22/21 13 0-5 .000 0-5 .000 0-0 .000 0-2-2 0 1 1 0 1/26/21 19 5-12 .417 2-8 .250 2-2 1.000 1-6-7 1 2 0 0 1/29/21 19 3-11 .273 1-7 .143 2-2 1.000 2-4-6 1 1 1 0 2/7/21 3 0-1 .000 0-1 .000 0-0 .000 0-0-0 1 0 1 0 2/11/21 DNP - Coach's Decision	1/9/21 DNP - Coach's Decision 1/12/21 10 3-5 .600 2-4 .500 0-0 .000 0-1-1 0 1 0 2 0 1/16/21 9 1-3 .333 0-1 .000 0-0 .000 0-0-0 1 1 0 0 0 1/19/21 6 1-1 1.000 1-1 1.000 0-0 .000 0-1-1 0 0 0 0 1/22/21 13 0-5 .000 0-5 .000 0-0 .000 0-2-2 0 1 1 0 1 1/26/21 19 5-12 .417 2-8 .250 2-2 1.000 1-6-7 1 2 0 0 1 1/29/21 19 3-11 .273 1-7 .143 2-2 1.000 2-4-6 1 1 1 0 0 2/7/21 3 0-1 .000 0-1 .000 0-0 .000 0-0-0 1 0 1 0 0 2/11/21 DNP - Coach's Decision

	Career Statistics															
Year	GP-GS	Min-Avg	FG-FGA	Pct	3FG-FGA	Pct	FT-FTA	Pct	Off-Def-Tot-Avg	PF-FO	Ast	то	Blk	Stl	Pts	Avg
2020-21	22-1	309-14.0	39-100	.390	31-78	.397	9-14	.643	5-29-34-1.5	16-0	6	17	6	8	118	5.4
2021-22	7-0	79-11.3	13-38	.342	6-27	.222	4-4	1.000	3-14-17-2.4	4-0	6	3	2	2	36	5.1
TOTAL	29-1	388-13.4	52-138	.377	37-105	.352	13-18	.722	8-43-51-1.8	20-0	12	20	8	10	154	5.3

KEION BROOKS JR.

Junior | Forward | 6-7 | 210 lbs | Fort Wayne, Ind. | La Lumiere School









2021-22 SEASON/CAREER HIGHS

Points

Season 22, OHIO (11/19/21) Career 23, TENNESSEE (2/6/21)

Rebounds

8, 2x, last UALBANY (11/22/21) Season

Career 14, at Tennessee (2/20/21)

Field Goals

9, OHIO (11/19/21) Season Career 9, OHIO (11/19/21)

Field Goals Attempted

18. OHIO (11/19/21) Season 18, OHIO (11/19/21) Career

3-Point Field Goals

Season 1, 3x, last CENTRAL MICH. (11/29/21)

2, 2x, last at Missouri (2/3/21) Career

3-Point Field Goals Attempted

4, ROBERT MORRIS (11/12/21) 4, 3x, last ROBERT MORRIS (11/12/21) Career

Free Throws

4, OHIO (11/19/21) Season

Career 7, TENNESSEE (2/6/21)

Free Throws Attempted

4. 3x. last at Notre Dame (12/11/21) Season

8, TENNESSEE (2/6/21) Career

Assists

2. WESTERN KENTUCKY (12/22/21) Season

Career 5, at Vanderbilt (2/17/21)

Steals Season Career

2, SOUTHERN (12/7/21)

2, 5x, last SOUTHERN (12/7/21)

Blocked Shots

Season 2, UALBANY (11/22/21) Career 4, at Vanderbilt (2/17/21)

Minutes Played

37, OHIO (11/19/21) Season 37, OHIO (11/19/21) Career

MISCELLANEOUS	2021-22	CAREER
Dunks	7	27
Double-Figure		
Scoring Games	6	22
Double-Figure		
Rebounding Games	0	2
Games With		
Double-Double	0	2
Games Led UK		
in Scoring	1	3
Games Led UK		
in Rebounding	1	10
Games Led UK		
in Assists	0	3
Games Led UK		
in Steals	1	3
Games Led UK		
in Blocks	1	7
Games With		
3+ Assists	0	4
Games With		
3+ Blocks	0	1
Games With		
3+ Steals	0	0
Games With		
3+ Three-Pointers	0	0

- Averaging a career-high 10.9 points per game
- Posted 12 points, seven rebounds, and added a block and steal at Notre Dame
- Made a career-high nine shots en route to 22 points, plus eight boards, in the win vs. Ohio
- Preseason All-SEC Second Team pick by the league's media and coaches
- On the preseason watch list for the Naismith Trophy, awarded by the Atlanta Tipoff Club to the national player of the year
- "Way better, way more skilled," John Calipari said of the junior's start to the season
- Key leader on the team and one of three captains during the 2021-22 season
- Despite missing the first nine games in 2020-21 with a left leg injury, was a major contrib-
 - Totaled career highs in virtually every major statistical category, including points (10.3) and rebounds (6.8) per game, the latter of which led the team
 - Scored in double figures in 11 of 16 games played
 - 10 points and career-high 14 rebounds in the upset win at No. 19/20 Tennessee
 - Career day in the home game vs. No. 11/10 Tennessee with 23 points and 11 rebounds for his first career double-double
 - Became the third player in the John Calipari era with at least 23 points and at least 10 rebounds off the bench
- Major impact with 12 points, team-high-tying six boards, and team- and career-high four assists at Florida on just two days of practice after being medically cleared
- Played in all 31 games with six starts and five double-figure scoring games as a freshman
 - Played a then-career-high 27 minutes in the 18-point comeback at Florida, posting his fifth double-figure scoring game of the season with 10 points, and two 3-pointers
- Emerged as a spark in the games at Arkansas and vs. Georgia, posting 10 points and seven rebounds vs. the Razorbacks and eight points and five rebounds vs. the Bulldogs, igniting game-changing runs in both games
- Underrated athlete with a 37-inch maximum vertical and a 7-foot-1 wingspan



BIO BLAST

Birthday: Aug. 7

Parents: Sarita and Keion Brooks Sr

Major: Communication

Did you know ...

He tested at a 12th-grade reading level when he was in the fourth

Make a difference ...

Member of the NABC Player Development Coalition and the SEC Council on Racial Equality and Social Justice

Opponent	Date	GS	Min	FG-A	Pct.	3FG-A	Pct.	FT-A	Pct.	Off-Def-Tot	PF	Ast	то	Blk	Stl	Pt
vs. #9/9 Duke	11/9/21	*	17	4-10	.400	1-3	.333	0-0	.000	1-2-3	2	0	2	0	0	9
ROBERT MORRIS	11/12/21	*	24	5-10	.500	1-4	.250	2-3	.667	0-1-1	0	0	2	1	0	13
MOUNT ST. MARY'S	11/16/21	*	25	4-9	.444	0-0	.000	2-2	1.000	2-5-7	1	1	1	1	0	10
RV/- OHIO	11/19/21	*	37	9-18	.500	0-3	.000	4-4	1.000	3-5-8	1	0	5	1	0	22
UALBANY	11/22/21	*	29	7-11	.636	0-0	.000	3-4	.750	2-6-8	0	0	2	2	0	17
NORTH FLORIDA	11/26/21			DNP - I	Ilness											
CENTRAL MICHIGAN	11/29/21	*	17	3-10	.300	1-2	.500	2-3	.667	2-2-4	1	0	0	0	1	9
SOUTHERN	12/7/21	*	20	1-3	.333	0-0	.000	0-2	.000	0-1-1	1	0	1	1	2	2
at Notre Dame	12/11/21	*	32	5-10	.500	0-1	.000	2-4	.500	0-7-7	1	0	0	1	1	12
vs. RV/RV UNC	12/18/21	*	18	5-10	.500	0-0	.000	0-0	.000	2-1-3	2	0	0	0	0	10
WESTERN KENTUCKY	12/22/21	*	13	2-5	.400	0-0	.000	1-1	1.000	1-0-1	4	2	3	0	0	5

Game-Ry-Game Statistics

	Career Statistics															
Year	GP-GS	Min-Avg	FG-FGA	Pct	3FG-FGA	Pct	FT-FTA	Pct	Off-Def-Tot-Avg	PF-FO	Ast	то	Blk	Stl	Pts	Avg
2019-20	31-6	470-15.2	58-123	.472	5-19	.263	17-27	.630	31-68-99-3.2	46-0	6	25	13	11	138	4.5
2020-21	16-3	375-23.4	64-145	.441	6-28	.214	31-39	.795	40-68-108-6.8	44-2	26	30	13	10	165	10.3
2021-22	10-10	232-23.2	45-96	.469	3-13	.231	16-23	.696	13-30-43-4.3	13-0	3	16	7	4	109	10.9
TOTAL	57-19	1077-18.9	167-364	.459	14-60	.233	64-89	.719	84-166-250-4.4	103-2	35	71	33	25	412	7.2

BRENNAN CANADA

Junior | Forward | 6-6 | 198 lbs | Mount Sterling, Ky. | George Rogers Clark High School





♂ @brennancanada

@brennanc14

2021-22 SEASON/CAREER HIGHS

Points

Season 2, 2x, last WKU (12/22/21)

Career 2, 2x, last WKU (12/22/21)

Rebounds

Season 1, CENTRAL MICHIGAN (11/29/21) 1, CENTRAL MICHIGAN (11/29/21) Career

Field Goals

1, 2x, last WKU (12/22/21) Season 1, 2x, last WKU (12/22/21) Career

Field Goals Attempted

2, WESTERN KENTUCKY (12/22/21) Season Career 2, WESTERN KENTUCKY (12/22/21)

3-Point Field Goals

Season Career

3-Point Field Goals Attempted

Season 1, WESTERN KENTUCKY (12/22/21) 1, WESTERN KENTUCKY (12/22/21) Career

Free Throws

Season Career

Free Throws Attempted

Season Career Assists

1, UALBANY (11/22/21) Season 1, UALBANY (11/22/21) Career

Steals Season

Career 1, SOUTH CAROLINA (3/6/21)

Blocked Shots Season

Career Minutes Played

2, 2x, last WKU (12/22/21) Season

2, 3x, last WKU (12/22/21) Career

M		_
MISCELLANEOUS	2021-22	CAREER
Dunks	0	0
Double-Figure		
Scoring Games	0	0
Double-Figure		
Rebounding Games	0	0
Games With		
Double-Double	0	0
Games Led UK		
in Scoring	0	0
Games Led UK		
in Rebounding	0	0
Games Led UK		
in Assists	0	0
Games Led UK		
in Steals	0	0
Games Led UK		
in Blocks	0	0
Games With		
3+ Assists	0	0
Games With		
3+ Blocks	0	0
Games With		
3+ Steals	0	0
Games With		
3+ Three-Pointers	0	0

- Had a bucket in the win over Western Kentucky in two minutes of action
- Scored his first career points off an offensive rebound and put back in the win over Central Michigan
- Registered his first career assist in a minute of the win over UAlbany
- Appeared in two games in 2020-21
- Logged two minutes vs. South Carolina and recorded his first career steal
- Played in four games in his first season
 - Made first appearance as a Wildcat in regular-season action vs. Eastern Kentucky
- Capped his high school career with 1,371 career points and 776 rebounds
 - Two-year captain
 - Named an All-10th Region First Team selection
 - Averaged 15.0 points and 9.5 rebounds per game as a senior
 - 13 double-doubles
 - Double-digit scorer over his final three seasons
 - Three-time All-District Team selection and a three-time All-District Tournament Team pick
 - Team claimed two District 40 titles
 - 10th Region runners-up in 2019



Birthday: July 15

Parents: Melissa and Lynn Canada

Major: Communication

I'll be your hero ...

His definition of a hero is someone who you can rely on and follow

Fan of the Wildcats ...

Born in Lexington, Ky., and cheered for the Wildcats growing up. De'Aaron Fox is his favorite former Wildcat

Giving back ...

Participated in Big Brothers, Big

Game-By-Game Statistics

Opponent	Date	GS	Min	FG-A	Pct.	3FG-A	Pct.	FT-A	Pct.	Off-Def-Tot	PF	Ast	то	Blk	Stl	Pts
vs. #9/9 Duke	11/9/21			DNP -	Coach's	Decision										
ROBERT MORRIS	11/12/21		1	0-0	.000	0-0	.000	0-0	.000	0-0-0	0	0	0	0	0	0
MOUNT ST. MARY'S	11/16/21		2	0-0	.000	0-0	.000	0-0	.000	0-0-0	0	0	0	0	0	0
RV/- OHIO	11/19/21			DNP -	Coach's	Decision										
UALBANY	11/22/21		1	0-0	.000	0-0	.000	0-0	.000	0-0-0	0	1	0	0	0	0
NORTH FLORIDA	11/26/21		1	0-0	.000	0-0	.000	0-0	.000	0-0-0	0	0	0	0	0	0
CENTRAL MICHIGAN	11/29/21		1	1-1	1.000	0-0	.000	0-0	.000	1-0-1	0	0	0	0	0	2
SOUTHERN	12/7/21			DNP -	Coach's	Decision										
at Notre Dame	12/11/21			DNP -	Coach's	Decision										
vs. RV/RV UNC	12/18/21		1	0-0	.000	0-0	.000	0-0	.000	0-0-0	0	0	0	0	0	0
WESTERN KENTUCKY	12/22/21		2	1-2	.500	0-1	.000	0-0	.000	0-0-0	0	0	0	0	0	2

	Career Statistics															
Year	GP-GS	Min-Avg	FG-FGA	Pct	3FG-FGA	Pct	FT-FTA	Pct	Off-Def-Tot-Avg	PF-FO	Ast	то	Blk	Stl	Pts	Avg
2019-20	4-0	3-0.8	0-0	.000	0-0	.000	0-0	.000	0-0-0-0.0	0-0	0	1	0	0	0	0.0
2020-21	2-0	3-1.5	0-0	.000	0-0	.000	0-0	.000	0-0-0-0.0	0-0	0	2	0	1	0	0.0
2021-22	7-0	9-1.3	2-3	.667	0-1	.000	0-0	.000	1-0-1-0.1	0-0	1	0	0	0	4	0.6
TOTAL	13-0	15-1.1	2-3	.667	0-1	.000	0-0	.000	1-0-1-0.1	0-0	1	3	0	1	4	0.3

ZAN **PAYNE**

RS-Junior G/F 6-4 215 lbs Lexington, Ky. Lexington Catholic High School



@young payne2321

2021-22 Season/Career Highs

Points

Season 4. MOUNT ST. MARY'S (11/16/21) Career 4, MOUNT ST. MARY'S (11/16/21)

Rebounds

Season 2, WESTERN KENTUCKY (12/22/21) 2, 2x, last WKU (12/22/21) Career

Field Goals

1, 2x, last WKU (12/22/21) Season 1, 3x, last WKU (12/22/21) Career

Field Goals Attempted

2, 2x, last WKU (12/22/21) Season Career 2, 3x, last WKU (12/22/21)

3-Point Field Goals

Season

Career

3-Point Field Goals Attempted

Season 1. 3x. last WKU (12/22/21) 1, 3x, last WKU (12/22/21) Career

Free Throws

Season 2, MOUNT ST. MARY'S (11/16/21) 2, MOUNT ST. MARY'S (11/16/21) Career

Free Throws Attempted

Season 2, MOUNT ST. MARY'S (11/16/21) 2, MOUNT ST. MARY'S (11/16/21) Career

Assists Season

Career

Steals

1. MOUNT ST. MARY'S (11/16/21) Season Career 1, MOUNT ST. MARY'S (11/16/21)

Blocked Shots

Season Career

Minutes Played

2, 2x, last WKU (12/22/21) 3, SOUTH CAROLINA (3/6/21) Career

MISCELLANEOUS	2021-22	CAREER
Dunks	0	0
Double-Figure		
Scoring Games	0	0
Double-Figure		
Rebounding Games	0	0
Games With		
Double-Double	0	0
Games Led UK		
in Scoring	0	0
Games Led UK		
in Rebounding	0	0
Games Led UK		
in Assists	0	0
Games Led UK		
in Steals	0	0
Games Led UK		
in Blocks	0	0
Games With		
3+ Assists	0	0
Games With		
3+ Blocks	0	0
Games With		
3+ Steals	0	0
Games With		
3+ Three-Pointers	0	0

- · Scored two points and hauled in a pair of rebounds in two minutes of the win over Western Kentucky
- Recorded a career-high four points and a steal in the win over Mount St. Mary's
- Graduated in August with a degree in communication
- Appeared in two games in 2020-21 after missing the first two seasons from a knee injury suffered in high school
 - Played three minutes vs. South Carolina in the regular-season finale and scored his first points and grabbed his first two rebounds
 - Made his collegiate debut with a minute of action against Morehead Stat, his first action in any official game -- high school or college -- since February 2018
- · Spent his first two seasons as Wildcat rehabbing his knee after suffering an injury during his senior season in high school. Took a medical redshirt in his first season
- A highly-productive player out of Lexington Catholic. Scored 1,282 career points, which ranks 14th all-time in program history
 - Also collected 934 career rebounds, which ranks fourth all-time in school history
 - Three-year starter in high school
 - Averaged 19.3 points and 8.7 rebounds a game as a senior at Lexington Catholic



BIO BLAST

Birthday: March 23

Parents: Michelle and Kenny Payne

Degree: With a degree already in hand, he is now pursuing an undergraduate certificate in business and economics

Hitting the books ...

Three-time selection to the All-SEC Academic Team and a three-time Dean's List member

Gamer ...

A video game player, his favorites are NBA2K and Fortnite

-					Ga	me-B	By-Gai	me S	tatis	tics							
	Opponent	Date	GS	Min	FG-A	Pct.	3FG-A	Pct.	FT-A	Pct.	Off-Def-Tot	PF	Ast	то	Blk	Stl	Pts
	vs. #9/9 Duke	11/9/21			DNP - 0	Coach's [Decision										
	ROBERT MORRIS	11/12/21		1	0-0	.000	0-0	.000	0-0	.000	0-0-0	0	0	0	0	0	0
-	MOUNT ST. MARY'S	11/16/21		2	1-1	1.000	0-0	.000	2-2	1.000	0-0-0	0	0	0	0	1	4
	RV/- OHIO	11/19/21			DNP - 0	Coach's [Decision										
	UALBANY	11/22/21		1	0-0	.000	0-0	.000	0-0	.000	0-0-0	0	0	0	0	0	0
-	NORTH FLORIDA	11/26/21		1	0-2	.000	0-1	.000	0-0	.000	0-0-0	0	0	0	0	0	0
	CENTRAL MICHIGAN	11/29/21		1	0-1	.000	0-1	.000	0-0	.000	0-0-0	0	0	0	0	0	0
	SOUTHERN	12/7/21			DNP - 0	Coach's [Decision										
	at Notre Dame	12/11/21			DNP - 0	Coach's [Decision										
	vs. RV/RV UNC	12/18/21		1	0-0	.000	0-0	.000	0-0	.000	0-0-0	1	0	0	0	0	0
	WESTERN KENTUCKY	12/22/21		2	1-2	.500	0-1	.000	0-0	.000	0-2-2	0	0	0	0	0	2

	Career Statistics															
Year	GP-GS	Min-Avg	FG-FGA	Pct	3FG-FGA	Pct	FT-FTA	Pct	Off-Def-Tot-Avg	PF-FO	Ast	то	Blk	Stl	Pts	Avg
2020-21	2-0	4-2.0	1-2	.500	0-0	.000	0-0	.000	1-1-2-1.0	0-0	0	0	0	0	2	1.0
2021-22	7-0	9-1.3	2-6	.333	0-3	.000	2-2	1.000	0-2-2-0.3	1-0	0	0	0	1	6	0.9
TOTAL	9-0	13-1.4	3-8	.375	0-3	.000	2-2	1.000	1-3-4-0.4	1-0	0	0	0	1	8	0.9

BRYCE **HOPKINS**

Freshman | Forward | 6-6 | 220 lbs | Oak Park, III. | Fenwick High School



@BryceHopkins @ @brycehopkins

2021-22 Season/Career Highs Points

7, 2x, last NORTH FLORIDA (11/26/21) Season 7, 2x, last NORTH FLORIDA (11/26/21) Career

Rebounds 7, OHIO (11/19/21) Season

7, OHIO (11/19/21) Career

Field Goals

3, CENTRAL MICHIGAN (11/29/21) Season Career 3, CENTRAL MICHIGAN (11/29/21)

Field Goals Attempted

9, CENTRAL MICHIGAN (11/29/21) Season Career 9, CENTRAL MICHIGAN (11/29/21)

3-Point Field Goals

2. NORTH FLORIDA (11/26/21) Season 2, NORTH FLORIDA (11/26/21) Career

3-Point Field Goals Attempted

Season 3, 2x, last CENTRAL MICH. (11/29/21) 3, 2x, last CENTRAL MICH. (11/29/21) Career

Free Throws

2, OHIO (11/19/21) Season 2, OHIO (11/19/21) Career

Free Throws Attempted

2, 2x, last NORTH FLORIDA (11/26/21) Season 2, 2x, last NORTH FLORIDA (11/26/21) Career Assists

Season

3. CENTRAL MICHIGAN (11/29/21) 3, CENTRAL MICHIGAN (11/29/21) Career

Steals

Season 1, 2x, last vs. North Carolina (12/18/21) Career 1, 2x, last vs. North Carolina (12/18/21)

Blocked Shots

1, 2x, last UALBANY (11/22/21) Season 1, 2x, last UALBANY (11/22/21) Career

Minutes Played

17, CENTRAL MICHIGAN (11/29/21) Season 17, CENTRAL MICHIGAN (11/29/21) Career

MISCELLANEOUS	2021-22	CAREER
Dunks	1	1
Double-Figure		
Scoring Games	0	0
Double-Figure		
Rebounding Games	0	0
Games With		
Double-Double	0	0
Games Led UK		
in Scoring	0	0
Games Led UK		
in Rebounding	0	0
Games Led UK		
in Assists	0	0
Games Led UK		
in Steals	0	0
Games Led UK		
in Blocks	0	0
Games With		
3+ Assists	1	1
Games With		
3+ Blocks	0	0
Games With		
3+ Steals	0	0
Games With		
3+ Three-Pointers	0	0

- · Scored five points, including his first career dunk, in nine minutes against North Caro-
- Contributed six points, four rebounds and three assists against Central Michigan
- Tied his career high with seven points, including two 3-pointers, in eight minutes vs.
- With his front-court teammates in foul trouble, made the most of his opportunity in the win vs. Ohio with seven points and seven rebounds with most of his production coming in the critical first half when Oscar Tshiebwe was forced to the bench
- Scored his first career points (four) in 12 minutes in the win vs. Robert Morris
- Recorded 18 points and nine rebounds in the Blue-White Game
- Considered a four-star prospect
- Consensus top-50 recruit in the class of 2021 and ranked as high as No. 33 overall by **ESPN**
- Drawn rave reviews in the preseason from coaches and teammates for his skills and physicality
- Averaged 24.4 points, 12.5 rebounds, 3.0 assists, 1.8 steals and 1.5 blocks per game as for Fenwick High School in his senior season
- MaxPreps Illinois Player of the Year

WESTERN KENTUCKY 12/22/21

- Tabbed to the Chicago Land Prep Hoops All-State First Team
- Two-time Chicago League Player of the Year
- Named to the Jordan Brand Classic and the Allen Iverson Roundball Classic

5

1-3

.333

0-0



BIO BLAST

Birthday: Sept. 7

Parents: Karen and Clyde Hopkins

Major: Communication

In the genes ...

Father played basketball at Tennessee Tech

Why No. 23 ...

Because of Michael Jordan and

LeBron James

Best basketball memory ... Committing to Kentucky

Game-By-Game Statistics Off-Def-Tot PF Opponent Date GS Min FG-A Pct. 3FG-A Pct. FT-A Pct. Ast TO Blk Stl 0 0 vs. #9/9 Duke 11/9/21 0-1 .000 0-0 .000 0-0 .000 0-0-0 0 0 **ROBERT MORRIS** 11/12/21 .000 0-0 0 0 12 2-3 .667 0-0 .000 0-2-2 0 MOUNT ST. MARY'S 11/16/21 14 1-4 .250 0-1 .000 0-0 .000 0-1-1 0 0 1 **RV/- OHIO** 11/19/21 16 2-4 500 1-2 500 2-2 1 000 3-4-7 1 1 1 0 0 UALBANY 10 0-0 .000 0-0 0 11/22/21 1-1 1.000 .000 1-2-3 0 0 1 1 NORTH FLORIDA 11/26/21 8 2-3 .667 2-3 .667 1-2 .500 1-1-2 0 0 0 CENTRAL MICHIGAN 11/29/21 17 .333 0-3 0 3 0 0 **SOUTHERN** 12/7/21 0-0 .000 0-0 .000 0-0 .000 0-0-0 0 0 0 0 5 0 at Notre Dame 12/11/21 0-2 .000 0-2 .000 0-0 .0000-0-0 0 0 0 0 vs. RV/RV UNC 12/18/21 9 0 1 2-3 1-1 1.000 0-0 0-2-2 0 .667 .000

.000

0-0

.000

3-0-3

0 0 0 0

	Career Statistics															
Year	GP-GS	Min-Avg	FG-FGA	Pct	3FG-FGA	Pct	FT-FTA	Pct	Off-Def-Tot-Avg	PF-FO	Ast	то	Blk	Stl	Pts	Avg
2021-22	11-0	101-9.2	14-33	.424	4-12	.333	3-4	.750	11-13-24-2.2	6-0	4	8	2	2	35	3.2
TOTAL	11-0	101-9.2	14-33	.424	4-12	.333	3-4	.750	11-13-24-2.2	6-0	4	8	2	2	35	3.2

KAREEM WATKINS

Sophomore | Guard | 5-8 | 170 lbs | Camden, N.J. | Kingsway Regional High School





2021-22 SEASON/CAREER HIGHS Points Season Career Rebounds 1, 3x, last CENTRAL MICH. (11/29/21) Season Career 1, 3x, last CENTRAL MICH. (11/29/21) Field Goals

Season Career

Field Goals Attempted

Season 1, CENTRAL MICHIGAN (11/29/21) 1, CENTRAL MICHIGAN (11/29/21) Career 3-Point Field Goals

Season Career

3-Point Field Goals Attempted Season

Career Free Throws Season Career

Free Throws Attempted Season

Career Assists

Season 1, 2x, last WKU (12/22/21) 1, 2x, last WKU (12/22/21) Career

Steals Season

1, NORTH FLORIDA (11/26/21) Career 1, NORTH FLORIDA (11/26/21)

Blocked Shots Season Career Minutes Played

2, 2x, last WKU (12/22/21) Season 2, 3x, last WKU (12/22/21) Career

MISCELLANEOUS	2021-22	CAREER
Dunks	0	0
Double-Figure		
Scoring Games	0	0
Double-Figure		
Rebounding Games	0	0
Games With		
Double-Double	0	0
Games Led UK		
in Scoring	0	0
Games Led UK		
in Rebounding	0	0
Games Led UK		
in Assists	0	0
Games Led UK		
in Steals	0	0
Games Led UK		
in Blocks	0	0
Games With		
3+ Assists	0	0
Games With		
3+ Blocks	0	0
Games With		
3+ Steals	0	0
Games With		
3+ Three-Pointers	0	0

- Dished out an assist in two minutes of the win over Western Kentucky
- Recorded his first career assist and first career steal in a minute vs. North Florida
- Hauled in his first career rebound in two minutes of the win vs. Mount St. Mary's. Also had a rebound in a minute of action against Central Michigan
- Saw his first career action with two minutes vs. South Carolina in 2020-21
- Appeared in all 26 games for Kingsway Regional High School during his senior season
 - Averaged 8.7 points per game and notched 11 double-figure scoring efforts
 - Knocked down multiple 3-pointers in 12 games
 - Scored a season-high 19 points on six made 3s with four assists against Woodstown
 - Also posted 16 points, five rebounds and four assists at Clearview and recorded 15 points, six boards and five dimes vs. Cumberland
 - Dished out four or more assists in 14 games
 - Produced three or more steals in 10 games
 - Helped advance Kingsway to the 2020 NJSIAA Group 4 Championship field of 64
- With a 38.5-inch vertical, can dunk despite his size



BIO BLAST

Birthday: Feb. 3

Parents: Syreeta Brittingham and

Dajuan Wagner

Major: Finance

Hidden talent ... Can juggle

Pregame playlist ...

Listens to NBA YoungBoy, Polo G

and Lil Durk

La Familia ...

Stepson of Dajuan Wagner, John Calipari's first one-and-done player at Memphis

				Ga	ıme-t	3y-Ga	me 5	tatis	tics							
Opponent	Date	GS	Min	FG-A	Pct.	3FG-A	Pct.	FT-A	Pct.	Off-Def-Tot	PF	Ast	то	Blk	Stl	Pt
vs. #9/9 Duke	11/9/21			DNP -	Coach's	Decision										
ROBERT MORRIS	11/12/21		1	0-0	.000	0-0	.000	0-0	.000	0-0-0	0	0	0	0	0	0
MOUNT ST. MARY'S	11/16/21		2	0-0	.000	0-0	.000	0-0	.000	0-1-1	1	0	2	0	0	0
RV/- OHIO	11/19/21			DNP -	Coach's	Decision										
UALBANY	11/22/21		1	0-0	.000	0-0	.000	0-0	.000	0-0-0	1	0	0	0	0	0
NORTH FLORIDA	11/26/21		1	0-0	.000	0-0	.000	0-0	.000	1-0-1	0	1	0	0	1	0
CENTRAL MICHIGAN	11/29/21		1	0-1	.000	0-0	.000	0-0	.000	0-1-1	0	0	0	0	0	0
SOUTHERN	12/7/21			DNP -	Coach's	Decision										
at Notre Dame	12/11/21			DNP -	Coach's	Decision										
vs. RV/RV UNC	12/18/21		1	0-0	.000	0-0	.000	0-0	.000	0-0-0	0	0	0	0	0	0
WESTERN KENTUCKY	12/22/21		2	0-0	.000	0-0	.000	0-0	.000	0-0-0	0	1	0	0	0	0

							Career	Statis	tics							
Year	GP-GS	Min-Avg	FG-FGA	Pct	3FG-FGA	Pct	FT-FTA	Pct	Off-Def-Tot-Avg	PF-FO	Ast	то	Blk	Stl	Pts	Avg
2020-21	1-0	2-2.0	0-0	.000	0-0	.000	0-0	.000	0-0-0-0.0	0-0	0	0	0	0	0	0.0
2021-22	7-0	9-1.3	0-1	.000	0-0	.000	0-0	.000	1-2-3-0.4	2-0	2	2	0	1	0	0.0
TOTAL	8-0	11-1.4	0-1	.000	0-0	.000	0-0	.000	1-2-3-0.4	2-0	2	2	0	1	0	0.0

KELLAN GRADY

Graduate | Guard | 6-5 | 205 lbs | Boston | Davidson College



@KellanGrady31 @ @kellangrady31

2021-22 SEASON/CAREER HIGHS*

Points

Season 23. WESTERN KENTUCKY (12/22/21) Career 39, at St. Bonaventure (2/27/18)

Rebounds

6, vs. North Carolina (12/18/21) Season Career 10, VS. Marquette (11/28/19)

Field Goals

7, 2x, last WKU (12/22/21) Season 12, 2x, last LIPSCOMB (3/9/19) Career Field Goals Attempted

11, 2x, last NORTH FLORIDA (11/26/21) Season Career 26, at St. Bonaventure (2/27/18)

3-Point Field Goals

6, WESTERN KENTUCKY (12/22/21) Season 7, 3x, last SOUTHERN VIRGINIA (2/19/21) Career

3-Point Field Goals Attempted

9, WESTERN KENTUCKY (12/22/21) Season Career 14, at St. Boneventure (2/27/18)

Free Throws

Season 3, 2x, last WKU (12/22/21) Career 16, at St. Bonaventure (2/27/18)

Free Throws Attempted

5, WESTERN KENTUCKY (12/22/21) Season Career 16, at St. Bonaventure (2/27/18)

Assists

Season 3. 2x. last SOUTHERN (12/7/21) 6, NEVADA (11/19/19) Career

Steals

Season 3. ROBERT MORRIS (11/12/21) 4, 2x, last vs. NEVADA (11/19/19) Career

Blocked Shots Season

Career 2, vs. Northeastern (11/24/18)

Minutes Played

35, 2x, last at Notre Dame (12/11/21) Season Career 57, at George Washington (1/29/20)

MISCELLANEOUS	2021-22	CAREER*
Dunks	0	36
Double-Figure	-	30
Scoring Games	4	100
Double-Figure		
Rebounding Games	0	1
Games With		
Double-Double	0	1
Games Led UK	<u> </u>	
in Scoring	2	53
Games Led UK		
in Rebounding	0	15
Games Led UK		
in Assists	0	18
Games Led UK		
in Steals	3	44
Games Led UK		
in Blocks	0	11
Games With		
3+ Assists	2	46
Games With		
3+ Blocks	0	0
Games With		
3+ Steals	1	12
Games With		
3+ Three-Pointers	6	49
*includes Davidson statist	tics	

- Made a team-high 29 3-pointers and is making them at a 47.5% clip
 - · Sunk 11 of 16 (68.8%) over the last two games
- Scored a season-high 23 points with a season-best six 3-pointers in the win over Western Kentucky for the 100th career double-figure scoring effort of his career
- Scored 18 points with five 3-pointers to go along with a season-high six rebounds in the North Carolina win
- Chipped in with 14 points, including three 3-pointers, in the win over UAlbany
- Scored a game-high 19 points with four 3-pointers in the win vs. Robert Morris
- · Graduate transfer from Davidson
 - Preseason All-SEC Second Team pick by the league's media and coaches
 - On preseason watch lists for the Naismith Trophy, the Wooden Award and the Lute Olson Award, all presented to the national player of the year
 - Jerry West Award preseason watch list for the country's top shooting guard
- Sixth player in Davidson history with 2,000 career points
- Entered the 2021-22 season with the second-most points in the nation
- Averaged more than 17 points per game in all four seasons at Davidson
- All-Atlantic 10 Team all four seasons, including first-team honors his senior, sophomore years
- Averaged 17.1 points, 4.6 rebounds and 2.4 assists per game in his senior season
 - Made three or more 3s in 11 outings
 - Recorded 32 points and six boards against George Mason
- Averaged 17.2 points per game, which ranked fifth in the league, in 2019-20
- Averaged 18.0 points per game against league foes
- Recorded his first-career double-double with 28 points and 10 rebounds against Marquette
- · Ranked third in the league with 17.3 points per game
 - Topped double digits in 22 games, including 13 20-point efforts
 - Three-time Atlantic 10 Player of the Week
 - Sunk five or more 3s in five outings
- · Named the Atlantic 10 Rookie of the Year in his freshman season after averaging 18.0 points per game on 50.1% shooting
 - Five-time Atlantic 10 Rookie of the Week
 - Second freshman in school history to begin his career with consecutive 20-point outings
 - Made 73 3-pointers, including at least four treys in eight games
- Led Northfield Mount Hermon to the 2015 Massachusetts Division I state title and hte 2016 New England Championship

BIO BLAST

Birthday: Sept. 11

Parents: Danielle and Rob Grady

Major: Undergraduate certificate in business and economics

Social justice leader ...

Launched CARE, a social justice initiative aimed at raising awareness about racial injustice and to promote and create change in equality

Leadership runs in the family ... Grandmother is Sophia Theresa

Williams-de Bruyn, a former South African anti-apartheid activist

Game-By-Game Statistics

Opponent	Date	GS	Min	FG-A	Pct.	3FG-A	Pct.	FT-A	Pct.	Off-Def-Tot	PF	Ast	то	Blk	Stl	Pts
vs. #9/9 Duke	11/9/21	*	31	3-8	.375	3-7	.429	0-0	.000	0-2-2	0	0	0	0	1	9
ROBERT MORRIS	11/12/21	*	24	7-11	.636	4-6	.667	1-1	1.000	0-0-0	0	1	0	0	3	19
MOUNT ST. MARY'S	11/16/21	*	23	3-5	.600	2-3	.667	0-0	.000	1-1-2	0	0	0	0	2	8
RV/- OHIO	11/19/21	*	20	0-2	.000	0-1	.000	0-0	.000	0-1-1	0	0	0	0	0	0
UALBANY	11/22/21	*	29	4-7	.571	3-5	.600	3-4	.750	0-2-2	2	1	1	0	0	14
NORTH FLORIDA	11/26/21	*	25	4-11	.364	0-4	.000	0-0	.000	0-1-1	0	1	0	0	2	8
CENTRAL MICHIGAN	11/29/21	*	28	3-8	.375	1-5	.200	0-0	.000	0-1-1	0	3	1	0	2	7
SOUTHERN	12/7/21	*	35	3-7	.429	3-7	.429	0-0	.000	0-0-0	0	3	1	0	0	9
at Notre Dame	12/11/21	*	35	3-8	.375	2-7	.286	0-0	.000	0-4-4	1	1	0	0	0	8
vs. RV/RV UNC	12/18/21	*	31	6-8	.750	5-7	.714	1-2	.500	0-6-6	1	1	1	0	0	18
WESTERN KENTUCKY	12/22/21	*	34	7-10	.700	6-9	.667	3-5	.600	1-2-3	0	1	0	0	0	23

	Career Statistics															
Year	GP-GS	Min-Avg	FG-FGA	Pct	3FG-FGA	Pct	FT-FTA	Pct	Off-Def-Tot-Avg	PF-FO	Ast	то	Blk	Stl	Pts	Avg
2017-18	33-32	1163-35.2	219-437	.501	73-196	.372	82-102	.804	23-85-108-3.3	68-0	64	32	3	27	593	18.0
2018-19	30-30	1127-37.6	194-430	.451	58-170	.341	72-98	.735	12-122-134-4.5	46-0	57	50	5	31	518	17.3
2019-20	30-29	1074-35.8	185-400	.463	51-138	.370	94-118	.797	16-110-126-4.2	55-0	75	62	5	35	515	17.2
2020-21	22-22	756-34.4	136-289	.471	58-152	.382	46-68	.676	9-93-102-4.6	26-0	52	35	5	17	376	17.1
2021-22	11-11	315-28.6	43-85	.506	29-61	.475	8-12	.667	2-20-22-2.0	4-0	12	4	0	10	123	11.2
TOTAL	126-124	4435-35.2	777-1641	.473	269-717	.375	302-398	.759	62-429-491-3.9	199-0	260	183	18	120	2125	16.9

OSCAR **TSHIEBWE**

Junior Forward 6-9 255 lbs Lubumbashi, Democratic Republic of the Congo West Virginia University



@Oscartshiebwe34

@Oscartshiebwe4

2021-22 Season/Career Highs*

Points

Season 25, at Notre Dame (12/11/21)

Career 25, at Notre Dame (12/11/21)

Rebounds

28. WESTERN KENTUCKY (12/22/21) Season 28, WESTERN KENTUCKY (12/22/21) Career

Field Goals

Season 11. 2x. last at Notre Dame (12/11/21) Career 11, 2x, last at Notre Dame (12/11/21)

Field Goals Attempted

14, 3x, last at Notre Dame (12/11/21) Season 16, at Oklahoma (2/8/20) Career

3-Point Field Goals

Season Career

3-Point Field Goals Attempted

Season Career

Free Throws

8. CENTRAL MICHIGAN (11/29/21) Season Career 9, vs. Wichita State (11/27/19)

Free Throws Attempted

Season 11, CENTRAL MICHIGAN (11/29/21) 13, vs. Wichita State (11/27/19) Career

Assists

Season 3, ROBERT MORRIS (11/12/21) 3, 2x, last ROBERT MORRIS (11/12/21) Career

Steals

3, 3x, last WKU (12/22/21) Season Career 3, 5x, last WKU (12/22/21)

Blocked Shots

4. SOUTHERN (12/7/21) Season Career 4, 2x, last SOUTHERN (12/7/21)

Minutes Played

37, at Notre Dame (12/11/21) Season 37, at Notre Dame (12/11/21) Career

14	45
10	
10	
	34
10	25
9	21
5	15
10	30
0	0
6	24
6	17
1	2
3	6
3	5
0	0
a statistics	
	10 9 5 10 0 6 6 1 3 3

J @0scartshiebwe34

- Reigning USBWA National Player of the Week, NCAA March Madness National Player of the Week and SEC Co-Player
- Leads the country in rebounding (15.5), offensive rebounds per game (5.8) and offensive rebounding percentage (24.0%) through games on Dec. 22
- Leads UK with 16.1 points per game and has four 20-point efforts
 - · First UK player with three straight 20-point games since Immanuel Quickley in February 2020
- Scored a career-high 25 points on 78.6% shooting (11 of 14) at Notre Dame
- Ranks second in the country with nine double-doubles through games on Dec. 22
 - First Wildcat with four straight double-doubles since Julius Randle's four in March 2014
- Shooting a team-best 64.9% from the floor
- Set a Rupp Arena record with 28 rebounds in the win over Western Kentucky, more than WKU's entire team (27)
 - It tied for the sixth-most rebounds in UK history and the most in more than 45 years, when Mike Phillips corralled 28 caroms in an overtime game vs. Tennessee on Jan. 10, 1976. It is the most for a Wildcat in a regular tion-length game in more than 52 years, when Dan Issel grabbed 29 rebounds vs. LSU on February 22, 1969
 - According to STATS, his 28 rebounds are the most in Division I college basketball since Kendall Gray from Delaware State recorded 30 at Coppin State on March 5, 2015
- It is tied for the fourth-most rebounds in Division I college basketball dating back to the 1996-97 season Has three games with at least 20 points and at least 10 rebounds, the first UK player with at least three of those
- games since PJ Washington had four in the 2018-19 season
- Dominant in his UK debut with 17 points and a career-high 20 rebounds vs. No. 9/9 Duke
 - In addition to setting the Champions Classic record for rebounds, he also set the UK record for most boards in a Wildcat debut and set a Calipari era record high
- Preseason All-SEC Second Team pick by the league's coaches and media
- Kareem Abdul-Jabbar preseason watch list for nation's best cente
- Transferred to Kentucky in mid-January after a season and a half at West Virginia
 - Joined the team in early February but was not eligible for competition for the 2020-21 season under previous NCAA transfer rules; did practice with the team
- Appeared in 10 games his sophomore season and averaged 8.5 points and 7.8 rebounds
- Named to the 2019-20 All-Big 12 Conference Second Team and Big 12 All-Freshman Team in his first season
 - Led the team in scoring (11.2 points per game) and rebounding (9.3 boards per game)
 - Led WVU as a freshman with 19 games in double figures and 10 double-doubles
 - First in the Big 12 in offensive rebounds per game (4.1) and second in rebounds per game (9.3)
- Led the country in offensive rebounding percentage (19.0%) in 2019-20
- Two-time Pennsylvania state champion with 1,480 career points at Kennedy Catholic High School
 - Selected for McDonald's All American Game and Nike Hoop Summit in 2019
- 3.2-second 3/4-court sprint despite massive frame



BIO BLAST

Birthday: Nov. 27

Parents: Kaya Rosalie and the late Mbuvi Tshiebwe

Major: Communication

Did vou know ...

He moved to the U.S. at 16 and had not seen his family in person since then until this past summer

He chose 34 because ...

His favorite big man of all-time is Hakeem Olajuwon

Multilingual ...

He can speak six different languages

Game-By-Game Statistics*

Opponent	Date	GS	Min	FG-A	Pct.	3FG-A	Pct.	FT-A	Pct.	Off-Def-Tot	PF	Ast	то	Blk	Stl	Pts
vs. #9/9 Duke	11/9/21	*	29	8-14	.571	0-0	.000	1-1	1.000	12-8-20	3	1	2	2	1	17
ROBERT MORRIS	11/12/21	*	29	5-11	.455	0-0	.000	4-6	.667	10-10-20	2	3	1	3	0	14
MOUNT ST. MARY'S	11/16/21	*	33	11-14	.786	0-0	.000	2-2	1.000	5-11-16	2	1	2	3	1	24
RV/- OHIO	11/19/21	*	20	0-3	.000	0-0	.000	0-0	.000	6-4-10	2	1	1	0	0	0
UALBANY	11/22/21	*	22	6-6	1.000	0-0	.000	0-1	.000	3-11-14	4	0	4	0	1	12
NORTH FLORIDA	11/26/21	*	32	5-9	.556	0-0	.000	2-3	.667	5-11-16	1	2	3	2	2	12
CENTRAL MICHIGAN	11/29/21	*	26	6-8	.750	0-0	.000	8-11	.727	7-9-16	3	0	0	1	3	20
SOUTHERN	12/7/21	*	24	9-11	.818	0-0	.000	5-7	.714	4-7-11	4	2	0	4	2	23
at Notre Dame	12/11/21	*	37	11-14	.786	0-0	.000	3-4	.750	3-4-7	1	1	1	2	3	25
vs. RV/RV UNC	12/18/21	*	22	7-12	.583	0-0	.000	2-3	.667	4-8-12	4	1	2	0	0	16
WESTERN KENTUCKY	12/22/21	*	35	6-12	.500	0-0	.000	2-2	1.000	5-23-28	1	0	2	1	3	14

							Career S	Statis	tics							
Year	GP-GS	Min-Avg	FG-FGA	Pct	3FG-FGA	Pct	FT-FTA	Pct	Off-Def-Tot-Avg	PF-FO	Ast	то	Blk	Stl	Pts	Avg
2019-20	31-31	717-23.1	123-223	.552	0-0	.000	102-144	.708	128-159-287-9.3	85-1	11	53	32	23	348	11.2
2020-21	10-10	200-20.0	34-65	.523	0-0	.000	17-28	.607	38-40-78-7.8	25-1	7	12	4	4	85	8.5
2021-22	11-11	309-28.1	74-114	.649	0-0	.000	29-40	.725	64-106-170-15.5	27-0	12	18	18	16	177	16.1
TOTAL	52-52	1226-23.6	231-402	.575	0-0	.000	148-212	.698	230-305-535-10.3	137-2	30	83	54	43	610	11.7

LANCE WARE

Sophomore | Forward | 6-9 | 225 lbs | Camden, N.J. | Camden High School



@lanceware55 @lance.ware

2021	-22 Season/Career Highs
Points	
Season	4, NORTH FLORIDA (11/26/21)
Career	8, at Missouri (2/3/21)
Rebounds	
Season	4, vs. North Carolina (12/18/21)
Career	13, at Mississippi State (1/2/21)
Field Goals	
Season	2, NORTH FLORIDA (11/26/21)
Career	3, 2x, last at Missouri (2/3/21)
Field Goals	Attempted
Season	3, NORTH FLORIDA (11/26/21)
Career	5, at Louisville (12/26/20)
3-Point Field	d Goals
Season	-
Career	-
3-Point Field	d Goals Attempted

- Season Career Free Throws
- 1, 2x, last vs. North Carolina (12/18/21) Season
- 3, at Alabama (1/26/21) Career

Free Throws Attempted

- 2, 3x, last vs. North Carolina (12/18/21) Season Career 5, at Louisville (12/26/20)
- Assists 1. vs. North Carolina (12/18/21) Season
- Career 4, at Mississippi State (1/2/21) Steals
- Season Career
- 2, vs. North Carolina (12/19/20) **Blocked Shots**
- 1, 3x, last vs. North Carolina (12/18/21) Season
- 3, at Missouri (2/3/21) Career Minutes Played
- 13, vs. North Carolina (12/18/21) Season 35, at Mississippi State (1/2/21) Career

MISCELLANEOUS	2021-22	CAREER
Dunks	1	4
Double-Figure		
Scoring Games	0	0
Double-Figure		
Rebounding Games	0	2
Games With		
Double-Double	0	0
Games Led UK		
in Scoring	0	0
Games Led UK		
in Rebounding	0	2
Games Led UK		
in Assists	0	0
Games Led UK		
in Steals	0	1
Games Led UK		
in Blocks	2	4
Games With		
3+ Assists	0	1
Games With		
3+ Blocks	0	1
Games With		
3+ Steals	0	0
Games With		
3+ Three-Pointers	0	0

- · Grabbed four rebounds in a season-high 13 minutes in the victory vs. North Carolina
- Returned vs. North Florida after missing the preivous three games with an ankle injury
- Played nine tough minutes for the Wildcats against No. 9/9 Duke. He contributed two points, two rebounds and a blocked shot
- Key reserve for the Wildcats who added physicality and quality rebounding in his
 - Appeared in 21 games with three starts
 - Enjoyed a season-best performance at Missouri with eight points, 10 rebounds and a career-high three blocks in 29 minutes
 - Seven points in the win vs. LSU
 - Instrumental in the nine-point comeback at Mississippi State with a career-high 13 rebounds, a career-high four assists and four points in a career-high 35 minutes
 - Solid breakthrough performance vs. North Carolina, scoring his first field goals in addition to seven rebounds in 21 minutes
- Averaged 11.8 points, 7.9 rebounds, 1.3 assists, 1.4 steals and 1.3 blocks at Camden High School, which won its final 25 games
 - Named the NJ.com Player of the Year and was a NJ.com All-State First Team
 - Averaged 14.4 points, 6.4 rebounds and 2.4 blocks per game
 - Four-star prospect ranked as high as No. 36 in the 2020 class by Rivals
 - · Selected to the Allen Iverson Roundball Classic
- 7-foot-1 wingspan and 6.7% body fat



BIO BLAST

Birthday: Feb. 8

Parents: Monique Ripka and Stephen Ware

Major: Undeclared/exploratory studies in agriculture

Why No. 55 ...

Because it is unique

Rival motivation ...

Began pursuing basketball as a future career after meeting and training with Louisville great Pervis Ellison in middle school

Game-By-Game Statistics Off-Def-Tot PF Opponent Date GS Min FG-A Pct. 3FG-A Pct. Pct. Ast TO Stl 500 vs. #9/9 Duke 11/9/21 1-2 0-0 .000 0-0 .000 1-1-2 0 0 ROBERT MORRIS 11/12/21 0-0 .000 .000 0-0 .000 0-0-0 0 0 0-0 MOUNT ST. MARY'S 11/16/21 DNP - Injury RV/- OHIO 11/19/21 DNP - Injury UALBANY 11/22/21 DNP - Injury NORTH FLORIDA 11/26/21 2-3 .667 0-0 .000 0-0 .000 0-1-1 CENTRAL MICHIGAN 11/29/21 0 0-0 .000 0-0 0-2 0-1-1 0 0 **SOUTHERN** 12/7/21 0-0 .000 0-0 .000 .500 0-0-0 0 at Notre Dame 12/11/21 vs. RV/RV UNC 12/18/21 2-2-4 .000 1-2 .500 0 0-1 .000 0-0 WESTERN KENTUCKY 12/22/21 DNP - Coach's Decision

							Career :	Statis	tics							
Year	GP-GS	Min-Avg	FG-FGA	Pct	3FG-FGA	Pct	FT-FTA	Pct	Off-Def-Tot-Avg	PF-FO	Ast	то	Blk	Stl	Pts	Avg
2020-21	21-3	253-12.0	13-32	.406	0-0	.000	15-27	.556	24-39-63-3.0	41-1	8	19	11	6	41	2.0
2021-22	6-0	40-6.7	3-6	.500	0-0	.000	2-6	.333	3-5-8-1.3	9-0	1	4	3	0	8	1.3
TOTAL	27-3	293-10.9	16-38	.421	0-0	.000	17-33	.515	27-44-71-2.6	50-1	9	23	14	6	49	1.8

BOX SCORES

GAME ONE #9/9 DUKE 79, #10/11 KENTUCKY 71



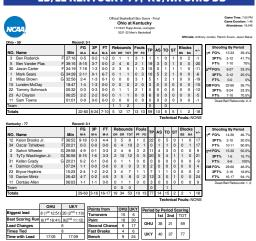
GAME TWO #10/11 KENTUCKY 100, ROBERT MORRIS 60

NC	a.a.						Rot	pert I	Morri Flupp -22 Me	S al	Ke	entuc	cky			01	ficials	: Terry	Wymer, Ower		unation: 3.0 lance: 18,45 th Patterson
Robert	Morris - 60		Re	cord: 0	2														,		-
				FG	3P	FT		bour		Fot		TP	ΔS	ro	ST	Blo		+/-		ling By P	
NO. N			Min	M-A	M-A	M-A	on				FD			•	•	BS	BA		1st FG%	12-30	40.0%
	Kahliel Spear	F		5-14	0-2	0-0	2	6	8	3	1	10	0	0	0	2	3	-28	3PT%		33.3%
	Justin Winstor		13:53	3-6	3-6	0-0	1	0	1	2	0	9	0	1	0	0	1	-17	FT%	2-2	100%
	Michael Green			5-11	2-5	0-0	0	1	1	1	1	12	4	3	3	0	1	-30	2 nd FG%	11-31	35.5%
	Rasheem Dur Fnoch Cheeks			1-5	0-0	5-6	0	0	0	0	3	7	2	3	0	0	0	-30 -25	3PT%		30.0%
		s G		3-5	0-1	0-0	0	3	6		1	6					1	-20	FT%	5-6	83.3%
	Matt Mayers Jaron Williams		24:13	1-5	0-0	2-2	3	3	1	1	0	4	2	0	0	1	0	-20	GM FG%	23-61	37.7%
	Ferron Flavor		21:36	2-7		0-0		1	1	3		5	1		2	0	1		3PT%	7.22	31.8% 87.5%
	Herron Hiavon Mattia Acunzo		11:14	2-7	1-3	0-0	0	1	1	1	0	5	0	1 0	0	0	1	-15 -15	FT%		87.5% nunds: 1.0
	Chase Cook	,	00:40	0-0	0-0	0-0	0	0	0	0	0	0	0	0	0	0	0	4	Dea	3 Ball Heb	ounds: 1,0
Team	Chase Cook		00.40	0.0	0.0	0.0	1	2	3	0	v	0	0	0	U	0	U	4			
Totals				22.01	7-22	7-8	-			12	8		11	14	7	3	10	-40			
lotais				23-61	1-22	7-8	/	17	24	12	8	60									
				cond: 1														ONE			
entuci	ky - 100		не	FG FG	3P	FT	В	lebou	inds	Fo	uls	70		70		Blo	ocks	ONE	Shoo	ling By P	eriod
NO. N	Name		Min	FG M-A	3P M-A	M-A	o	R DR		PF	FD	ΤP	AS	то	ST	Blo BS	ocks BA	+/-	Shoo 1st FG%	ling By P	eriod 55.9%
NO. N	Name Keion Brooks		Min 23:28	FG M-A 5-10	3P M-A 1-4	M-A	01	n on	тот	PF 0	FD 3	TP	0	2	0	88	ocks	+/- 19	1st FG% 3PT%	19-34 4-12	55.9% 33.3%
NO. N 12 K 34 C	Name Keion Brooks Oscar Tshieby	we F	Min 23:28 29:04	FG M-A 5-10 5-11	3P M-A 1-4 0-0	M-A 2-3 4-6	01	n pn 1	1 20	0 2	3	13	0	2	0	1 3	BA 0	+/- 19 30	1#1 FG% 3PT% FT%	19-34	55.9%
NO. N 12 k 34 C 2 S	Name Keion Brooks Oscar Tshieby Sahvir Wheele	we F	Min 23:28 29:04 23:23	FG M-A 5-10 5-11 2-7	3P M-A 1-4 0-0 1-2	M-A 2-3 4-6 0-0	10	n pn 1 0 10 0	101 20 1	0 2 2	3 3 2	13 14 5	0 3 12	2 1 0	0 0 3	1 3 0	DCKS BA 0 1	+/- 19 30 27	1 st FG% 3PT% FT% 2 nd FG%	19-34 4-12 4-7 21-36	55.9% 33.3% 57.1% 58.3%
NO. N 12 K 34 C 2 S 3 T	Name Keion Brooks Oscar Tshieb Sahvir Wheele Ty Ty Washing	we F er G gton Jr. G	Min 23:28 29:04 23:23 32:37	FG M-A 5-10 5-11 2-7 5-10	3P M-A 1-4 0-0 1-2 0-1	2-3 4-6 0-0 0-0	01 10 1	0 10 0 0 1 3	1 20 1 3	0 2 2 2	3 3 2 0	13 14 5 10	0 3 12 2	2 1 0 2	0 3 1	1 3 0 0	0 1 0 2	+/- 19 30 27 41	1 st FG% 3PT% FT% 2 nd FG% 3PT%	19-34 4-12 4-7 21-36 8-11	55.9% 33.3% 57.1% 58.3% 72.7%
NO. N 12 H 34 C 2 S 3 T 31 H	Name Keion Brooks Oscar Tshieb Sahvir Wheele FyTy Washing Kellan Grady	we F er G gton Jr. G	Min 23:28 29:04 23:23 32:37 24:40	FG M-A 5-10 5-11 2-7 5-10 7-11	3P M-A 1-4 0-0 1-2 0-1 4-6	8-A 2-3 4-6 0-0 1-1	01 01 10 10 10 00	0 10 0 10 0 3	1 20 1 3 0	0 2 2 2 0	3 3 2 0	13 14 5 10 19	0 3 12 2 1	2 1 0 2 0	0 0 3 1 3	1 3 0 0	0 1 0 2 0	+/- 19 30 27 41 30	1st FG% 3PT% FT% 2nd FG% 3PT% FT%	19-34 4-12 4-7 21-36 8-11 4-5	55.9% 33.3% 57.1% 58.3% 72.7% 80%
NO. N 12 K 34 C 2 S 3 T 31 K	Name Keion Brooks Oscar Tshieby Sahvir Wheele FyTy Washing Kellan Grady Daimion Collin	we F er G gton Jr. G	Min 23:28 29:04 23:23 32:37 24:40 20:57	FG M-A 5-10 5-11 2-7 5-10 7-11 7-8	3P M-A 1-4 0-0 1-2 0-1 4-6 0-1	M-A 2-3 4-6 0-0 0-0 1-1	01 10 10 10 0 0	0 10 0 10 0 3 1 0	1 20 1 3 0 6	0 2 2 2 0 1	3 3 2 0 1	13 14 5 10 19 14	0 3 12 2 1	2 1 0 2 0 3	0 0 3 1 3 1	1 3 0 0 0 4	0 1 0 2 0	+/- 19 30 27 41 30 33	1st FG% 3PT% FT% 2nd FG% 3PT% FT% GM FG%	19-34 4-12 4-7 21-36 8-11 4-5 40-70	55.9% 33.3% 57.1% 58.3% 72.7% 80% 57.1%
NO. N 12 k 34 C 2 S 3 T 31 k 4 E 10 E	Name Keion Brooks Oscar Tshieby Sahvir Wheele FyTy Washing Kellan Grady Daimion Collin Davion Mintz	we F sr G gton Jr. G G	Min 23:28 29:04 23:23 32:37 24:40 20:57 20:15	FG M-A 5-10 5-11 2-7 5-10 7-11 7-8 4-5	3P M-A 1-4 0-0 1-2 0-1 4-6 0-1 4-5	M-A 2-3 4-6 0-0 0-0 1-1 0-0 1-2	01 10 10 10 10 00 00 00 00	0 10 0 10 0 1 3 1 0 1 4 4 1 4	1 20 1 3 0 6 4	0 2 2 2 0 1	3 3 2 0 1 0 2	13 14 5 10 19 14 13	0 3 12 2 1 3 2	2 1 0 2 0 3 1	0 0 3 1 3	1 3 0 0 0 4 0	0 1 0 2 0 0	+/- 19 30 27 41 30 33 21	1# FG% 3PT% FT% 2*d FG% 3PT% FT% GM FG% 3PT%	19-34 4-12 4-7 21-36 8-11 4-5 40-70 12-23	55.9% 33.3% 57.1% 58.3% 72.7% 80% 57.1% 52.2%
NO. N 12 k 34 C 2 S 3 T 31 k 4 E 10 E 23 E	Name Keion Brooks: Dscar Tshieby Sahvir Wheele FyTy Washing Kellan Grady Daimion Collin Davion Mintz Bryce Hopkins	we F sr G gton Jr. G G	Min 23:28 29:04 23:23 32:37 24:40 20:57 20:15 12:29	FG M-A 5-10 5-11 2-7 5-10 7-11 7-8 4-5 2-3	3P M-A 1-4 0-0 1-2 0-1 4-6 0-1 4-5 0-0	M-A 2-3 4-6 0-0 0-0 1-1 0-0 1-2	0 10 10 0 0 0 0 0 0 0 0 0 0 0 0 0 0 0 0	0 10 0 10 0 3 1 3 1 0 2 4 1 4	101 20 1 3 0 6 4 2	0 2 2 2 0 1 0	3 3 2 0 1 0 2	13 14 5 10 19 14 13 4	0 3 12 2 1 3 2 0	2 1 0 2 0 3 1	0 0 3 1 3 1 0	1 3 0 0 0 4 0 0 0	0 1 0 2 0 0 0	+/- 19 30 27 41 30 33 21 4	1st FG% 3PT% FT% 2std FG% 3PT% FT% GM FG% 3PT% FT%	19-34 4-12 4-7 21-36 8-11 4-5 40-70 12-23 8-12	55.9% 33.3% 57.1% 58.3% 72.7% 80% 57.1% 52.2% 66.7%
NO. N 12 K 34 C 2 S 3 T 31 K 4 E 10 E 23 E 55 L	Name Keion Brooks Oscar Tshiebi Sahvir Wheele FyTy Washing Kellan Grady Daimion Collin Davion Mintz Bryce Hopkins ance Ware	we F sr G gton Jr. G G	Min 23:28 29:04 23:23 32:37 24:40 20:57 20:15 12:29 01:24	FG M-A 5-10 5-11 2-7 5-10 7-11 7-8 4-5 2-3 0-0	3P M-A 1-4 0-0 1-2 0-1 4-6 0-1 4-5 0-0 0-0	95-A 2-3 4-6 0-0 0-0 1-1 0-0 1-2 0-0 0-0	01 00 00 00 00 00 00 00 00 00 00 00 00 0	0 10 0 10 0 3 1 0 1 4 1 4 1 4	1 20 1 3 0 6 4 2 0	0 2 2 2 0 1 0 1	3 3 2 0 1 0 2	13 14 5 10 19 14 13 4 0	0 3 12 2 1 3 2 0	2 1 0 2 0 3 1 1	0 0 3 1 3 1 0 0	1 3 0 0 0 4 0 0	0 1 0 2 0 0 0 0	+/- 19 30 27 41 30 33 21 4	1st FG% 3PT% FT% 2std FG% 3PT% FT% GM FG% 3PT% FT%	19-34 4-12 4-7 21-36 8-11 4-5 40-70 12-23 8-12	55.9% 33.3% 57.1% 58.3% 72.7% 80% 57.1% 52.2%
NO. N 12 K 34 C 2 S 3 T 31 K 4 E 10 E 23 E 55 L	Name Keion Brooks: Oscar Tshieby Sahvir Wheele IfyTy Washing Kellan Grady Daimion Collin Davion Mintz Bryce Hopkins ance Ware Dontaie Allen	we F F G pton Jr. G G	Min 23:28 29:04 23:23 32:37 24:40 20:57 20:15 12:29 01:24 09:43	FG M-A 5-10 5-11 2-7 5-10 7-11 7-8 4-5 2-3 0-0 3-5	3P M-A 1-4 0-0 1-2 0-1 4-6 0-1 4-5 0-0 0-0 2-4	86-A 2-3 4-6 0-0 0-0 1-1 0-0 1-2 0-0 0-0	01 00 00 00 00 00 00 00 00 00 00 00 00 0	0 10 0 10 0 3 1 0 2 4 1 4 0 2	1 20 1 3 0 6 4 2 0 1	0 2 2 2 0 1 0 1 0	3 3 2 0 1 0 2 1 0	13 14 5 10 19 14 13 4 0 8	0 3 12 2 1 3 2 0 0	2 1 0 2 0 3 1 1 0 0	0 0 3 1 3 1 0 0 0 0	1 3 0 0 0 0 4 0 0 0 0 2	0 1 0 2 0 0 0 0 0 0 0 0	+/- 19 30 27 41 30 33 21 4 0 7	1st FG% 3PT% FT% 2std FG% 3PT% FT% GM FG% 3PT% FT%	19-34 4-12 4-7 21-36 8-11 4-5 40-70 12-23 8-12	55.9% 33.3% 57.1% 58.3% 72.7% 80% 57.1% 52.2% 66.7%
NO. N 12 k 34 C 2 S 3 T 31 k 4 E 10 E 23 E 55 L 11 E	Name Keion Brooks Dscar Tshieby Sahvir Wheele FyTy Washing Kellan Grady Daimion Collin Davion Mintz Bryce Hopkins ance Ware Dontaie Allen Brennan Cana	we F F G pton Jr. G G	Min 23:28 29:04 23:23 32:37 24:40 20:57 20:15 12:29 01:24	FG M-A 5-10 5-11 2-7 5-10 7-11 7-8 4-5 2-3 0-0	3P M-A 1-4 0-0 1-2 0-1 4-6 0-1 4-5 0-0 0-0	95-A 2-3 4-6 0-0 0-0 1-1 0-0 1-2 0-0 0-0	00 00 00 00 00 00 00 00 00 00 00 00 00	0 10 0 10 0 3 1 3 1 0 2 4 1 4 0 2 1 0	1 20 1 3 0 6 4 2 0	PF 0 2 2 2 0 1 0 0 0 0	3 3 2 0 1 0 2 1 0 0	13 14 5 10 19 14 13 4 0 8 0	0 3 12 2 1 3 2 0 0	2 1 0 2 0 3 1 1 0 0 0	0 0 3 1 3 1 0 0 0 0 0	85 1 3 0 0 0 4 0 0 0 2	0 1 0 2 0 0 0 0 0 0 0 0 0 0 0 0 0 0 0 0	+/- 19 30 27 41 30 33 21 4 0 7	1st FG% 3PT% FT% 2std FG% 3PT% FT% GM FG% 3PT% FT%	19-34 4-12 4-7 21-36 8-11 4-5 40-70 12-23 8-12	55.9% 33.3% 57.1% 58.3% 72.7% 80% 57.1% 52.2% 66.7%
NO. N 12 k 34 C 2 S 3 T 31 k 4 E 10 E 23 E 55 L 11 E 14 E 20 Z	Name Keion Brooks: Oscar Tshieby Sahvir Wheele IfyTy Washing Kellan Grady Daimion Collin Davion Mintz Bryce Hopkins ance Ware Dontaie Allen	we F ar G gton Jr. G G ss	Min 23:28 29:04 23:23 32:37 24:40 20:57 20:15 12:29 01:24 09:43 00:40	FG M-A 5-10 5-11 2-7 5-10 7-11 7-8 4-5 2-3 0-0 3-5 0-0	3P M-A 1-4 0-0 1-2 0-1 4-6 0-1 4-5 0-0 0-0 2-4 0-0 0-0	86-A 2-3 4-6 0-0 0-0 1-1 0-0 0-0 0-0 0-0	000 000 000 000 000 000 000 000 000 00	0 10 0 10 0 3 1 0 2 4 4 4 0 2 1 0 1 0	1 20 1 3 0 6 4 2 0 1 0 0	0 2 2 2 0 1 0 1 0	3 3 2 0 1 0 2 1 0	13 14 5 10 19 14 13 4 0 8	0 3 12 2 1 3 2 0 0	2 1 0 2 0 3 1 1 0 0	0 0 3 1 3 1 0 0 0 0	1 3 0 0 0 0 4 0 0 0 0 2	0 1 0 2 0 0 0 0 0 0 0 0	+/- 19 30 27 41 30 33 21 4 0 7 -4 -4	1st FG% 3PT% FT% 2std FG% 3PT% FT% GM FG% 3PT% FT%	19-34 4-12 4-7 21-36 8-11 4-5 40-70 12-23 8-12	55.9% 33.3% 57.1% 58.3% 72.7% 80% 57.1% 52.2% 66.7%
NO. N 12 k 34 C 2 S 3 T 31 k 4 E 10 E 23 E 55 L 11 E 14 E 20 Z	Name Keion Brocks: Oscar Tshiebs Sahvir Wheele FyTy Washing Kellan Grady Davion Mintz Bryce Hopkins Jance Ware Oontale Allen Grennan Cana Zan Payne	we F ar G gton Jr. G G ss	Min 23:28 29:04 23:23 32:37 24:40 20:57 20:15 12:29 01:24 09:43 00:40 00:40	FG M-A 5-10 5-11 2-7 5-10 7-11 7-8 4-5 2-3 0-0 3-5 0-0 0-0	3P M-A 1-4 0-0 1-2 0-1 4-6 0-1 4-5 0-0 0-0 2-4 0-0	M-A 2-3 4-6 0-0 0-0 1-1 0-0 1-2 0-0 0-0 0-0	000 000 000 000 000 000 000 000 000 00	0 10 0 10 0 1 3 1 0 1 4 1 4 1 0 2 1 0 0 1 0 0 1 0 0 1 0 0 1 0 0 1 0 0 1 0 0 1 0 0 1 0 0 1 0 0 1 0 0 1 0 0 1 0 0 1 0 0 1 0 0 1 0 0 0 1 0 0 0 0 1 0	1 20 1 3 0 6 4 2 0 1 0 0 0	PF 0 2 2 2 0 1 0 0 0 0 0	3 3 2 0 1 0 2 1 0 0 0 0	13 14 5 10 19 14 13 4 0 8 0	0 3 12 2 1 3 2 0 0 1	2 1 0 2 0 3 1 1 0 0 0 0	0 0 3 1 3 1 0 0 0 0	85 1 3 0 0 0 4 0 0 0 2 0 0	0 1 0 0 0 0 0 0 0 0 0 0 0 0 0 0 0 0 0 0	+/- 19 30 27 41 30 33 21 4 0 7	1st FG% 3PT% FT% 2std FG% 3PT% FT% GM FG% 3PT% FT%	19-34 4-12 4-7 21-36 8-11 4-5 40-70 12-23 8-12	55.9% 33.3% 57.1% 58.3% 72.7% 80% 57.1% 52.2% 66.7%
34 C 2 S 3 T 31 K 4 E 10 E 23 E 55 L 11 E 20 Z 25 K	Name Ceion Brooks Dscar Tshiebs Sahvir Wheele FyTy Washing Cellan Grady Daimion Collin Davion Mintz Bryce Hopkins Lance Ware Contaie Allen Brennan Cana Zan Payne Kareem Watki	we F ar G gton Jr. G G ss	Min 23:28 29:04 23:23 32:37 24:40 20:57 20:15 12:29 01:24 09:43 00:40 00:40	FG M-A 5-10 5-11 2-7 5-10 7-11 7-8 4-5 2-3 0-0 3-5 0-0 0-0	3P M-A 1-4 0-0 1-2 0-1 4-6 0-1 4-5 0-0 0-0 2-4 0-0 0-0	M-A 2-3 4-6 0-0 0-0 1-1 0-0 0-0 0-0 0-0 0-0 0-0	000000000000000000000000000000000000000	0 10 0 0 0 0 0 0 0 0 0 0 0 0 0 0 0 0 0	1 20 1 3 0 6 4 2 0 1 0 0 0 0	PF 0 2 2 2 0 1 0 0 0 0 0	3 3 2 0 1 0 2 1 0 0 0 0	13 14 5 10 19 14 13 4 0 8 0 0	0 3 12 2 1 3 2 0 0 1	2 1 0 2 0 3 1 1 0 0 0 0 0	0 0 3 1 3 1 0 0 0 0	85 1 3 0 0 0 4 0 0 0 2 0 0	0 1 0 0 0 0 0 0 0 0 0 0 0 0 0 0 0 0 0 0	+/- 19 30 27 41 30 33 21 4 0 7 -4 -4	1st FG% 3PT% FT% 2std FG% 3PT% FT% GM FG% 3PT% FT%	19-34 4-12 4-7 21-36 8-11 4-5 40-70 12-23 8-12	55.9% 33.3% 57.1% 58.3% 72.7% 80% 57.1% 52.2% 66.7%
NO.	Name Ceion Brooks Dscar Tshiebs Sahvir Wheele FyTy Washing Cellan Grady Daimion Collin Davion Mintz Bryce Hopkins Lance Ware Contaie Allen Brennan Cana Zan Payne Kareem Watki	we F ar G gton Jr. G G ss	Min 23:28 29:04 23:23 32:37 24:40 20:57 20:15 12:29 01:24 09:43 00:40 00:40	FG M-A 5-10 5-11 2-7 5-10 7-11 7-8 4-5 2-3 0-0 3-5 0-0 0-0	3P M-A 1-4 0-0 1-2 0-1 4-6 0-1 4-5 0-0 0-0 2-4 0-0 0-0	M-A 2-3 4-6 0-0 0-0 1-1 0-0 0-0 0-0 0-0 0-0 0-0	000000000000000000000000000000000000000	R DR	1 20 1 3 0 6 4 2 0 1 0 0 0 5	0 2 2 2 0 1 0 0 0 0 0 0	3 3 2 0 1 0 2 1 0 0 0 0	13 14 5 10 19 14 13 4 0 8 0 0 0	0 3 12 2 1 3 2 0 0 0 1 0 0	2 1 0 2 0 3 1 1 0 0 0 0 0 0	0 0 3 1 3 1 0 0 0 0 0	85 1 3 0 0 0 4 0 0 0 2 0 0	0 1 0 0 0 0 0 0 0 0 0 0 0 0 0 0 0 0 0 0	4/- 19 30 27 41 30 33 21 4 0 7 -4 -4 -4	1st FG% 3PT% FT% 2std FG% 3PT% FT% GM FG% 3PT% FT%	19-34 4-12 4-7 21-36 8-11 4-5 40-70 12-23 8-12	55.9% 33.3% 57.1% 58.3% 72.7% 80% 57.1% 52.2% 66.7%
NO.	Name Ceion Brooks Dscar Tshiebs Sahvir Wheele FyTy Washing Cellan Grady Daimion Collin Davion Mintz Bryce Hopkins Lance Ware Contaie Allen Brennan Cana Zan Payne Kareem Watki	we F ar G gton Jr. G G ss	Min 23:28 29:04 23:23 32:37 24:40 20:57 20:15 12:29 01:24 09:43 00:40 00:40	FG M-A 5-10 5-11 2-7 5-10 7-11 7-8 4-5 2-3 0-0 3-5 0-0 0-0 0-0	3P M-A 1-4 0-0 1-2 0-1 4-6 0-1 4-5 0-0 0-0 2-4 0-0 0-0 12-23	M-A 2-3 4-6 0-0 0-0 1-1 0-0 1-2 0-0 0-0 0-0 0-0 0-0 0-0	01 00 00 00 00 00 00 00 00 00 00 00 00 0	R DR	101 1 20 1 3 0 6 4 2 0 1 0 0 0 0 5 43	0 2 2 2 0 1 0 0 0 0 0	3 3 2 0 1 0 0 0 0 0 0 0 0 0 0 0 0 0 0 0 0 0	13 14 5 10 19 14 13 4 0 0 0 0	0 3 12 2 1 3 2 0 0 1 0 0 0	2 1 0 2 0 3 1 1 0 0 0 0 0 0 0 0 0	0 0 3 1 3 1 0 0 0 0 0 0	1 3 0 0 0 0 4 0 0 0 0 0 0 0 0 0 0 0 0 0 0	0 1 0 2 0 0 0 0 0 0 0 0 0 0 0 0 0 0 0 0	4/- 19 30 27 41 30 33 21 4 0 7 -4 -4 -4	1st FG% 3PT% FT% 2std FG% 3PT% FT% GM FG% 3PT% FT%	19-34 4-12 4-7 21-36 8-11 4-5 40-70 12-23 8-12	55.9% 33.3% 57.1% 58.3% 72.7% 80% 57.1% 52.2% 66.7%
NO.	Name Ceion Brocks Dscar Tshiebs Sahvir Wheele Yi Yi Washing Kellan Grady Jamion Colin Davion Mintz Bryce Hopkina Annoe Ware Dontaie Allen Grennan Cana Zan Payne Karem Watkin S	we F F G gton Jr. G G ss s	Min 23:28 29:04 23:23 32:37 24:40 20:57 20:15 12:29 01:24 09:43 00:40 00:40	FG M-A 5-10 5-11 2-7 5-10 7-11 7-8 4-5 2-3 0-0 3-5 0-0 0-0 0-0 40-70	3P M-A 1-4 0-0 1-2 0-1 4-6 0-1 4-5 0-0 0-0 2-4 0-0 0-0	M-A 2-3 4-6 0-0 0-0 1-1 0-0 1-2 0-0 0-0 0-0 0-0 0-0 0-0 0-0 0-0 0-0 0	01 00 00 00 00 00 00 00 00 00 00 00 00 0	R DR	101 1 20 1 3 0 6 4 2 0 1 0 0 0 0 5 43	0 2 2 2 0 1 0 0 0 0 0 0 8	3 3 2 0 1 0 0 0 0 0 0 0 0 0 0 0 0 0 0 0 0 0	13 14 5 10 19 14 13 4 0 0 0 0 0	0 3 12 2 1 3 2 0 0 0 1 0 0 0	2 1 0 2 0 3 1 1 0 0 0 0 0 0 0 0 0 0 0 0 0 0 0 0	0 0 3 1 3 1 0 0 0 0 0 0 0 0 0 0 0 0 0 0	85 1 3 0 0 0 0 4 0 0 0 2 0 0 0 Fou	0 1 0 2 0 0 0 0 0 0 0 0 0 0 0 0 0 0 0 0	4/- 19 30 27 41 30 33 21 4 0 7 -4 -4 -4	1st FG% 3PT% FT% 2std FG% 3PT% FT% GM FG% 3PT% FT%	19-34 4-12 4-7 21-36 8-11 4-5 40-70 12-23 8-12	55.9% 33.3% 57.1% 58.3% 72.7% 80% 57.1% 52.2% 66.7%
NO.	Name Ceion Brocks Dscar Tshiebs Sahvir Wheele Yi Yi Washing Kellan Grady Jamion Colin Davion Mintz Bryce Hopkina Annoe Ware Dontaie Allen Grennan Cana Zan Payne Karem Watkin S	we F G G G G G G G G G G G G G G G G G G	Min 23:28 29:04 23:23 32:37 24:40 20:57 20:15 12:29 01:24 09:43 00:40 00:40	FG MA 5-10 5-11 2-7 5-10 7-11 7-8 4-5 2-3 0-0 3-5 0-0 0-0 0-0 140-70	3P M-A 1-4 0-0 1-2 0-1 4-6 0-1 4-5 0-0 0-0 2-4 0-0 0-0 12-23	M-A 2-3 4-6 0-0 0-0 1-1 0-0 1-2 0-0 0-0 0-0 0-0 0-0 0-0 0-0 0-0 0-0 0	01 00 00 00 00 00 00 00 00 00 00 00 00 0	R DR	1 20 1 3 0 6 4 4 2 0 0 1 1 0 0 0 5 43	0 2 2 2 0 1 0 0 0 0 0 0 0 8	3 3 2 0 1 0 0 2 1 0 0 0 0 0 0 12 Pe	13 14 5 10 19 14 13 4 0 0 0 0	0 3 12 2 1 3 2 0 0 0 1 0 0 0	2 1 0 2 0 3 1 1 0 0 0 0 0 0 0 0 0 0 0 0 0 0 0 0	0 0 3 1 3 1 0 0 0 0 0 0 0	85 1 3 0 0 0 0 4 0 0 0 0 2 0 0 0 0 0 0 0 0 0 0	0 1 0 2 0 0 0 0 0 0 0 0 0 0 0 0 0 0 0 0	4/- 19 30 27 41 30 33 21 4 0 7 -4 -4 -4	1st FG% 3PT% FT% 2std FG% 3PT% FT% GM FG% 3PT% FT%	19-34 4-12 4-7 21-36 8-11 4-5 40-70 12-23 8-12	55.9% 33.3% 57.1% 58.3% 72.7% 80% 57.1% 52.2% 66.7%
NO.	Name Keion Brooks Sear Tehleb Satvir Wheele Fy Ty Washing Kellan Grady Damino Collin Davion Mintz Jayoe Hopkins Jayoe Hopkins Jayoe Mare Jance Ware Jare Mareman Cana Zan Payne Kareem Waskin Searem Searem Searem Sea	we F S S S S S S S S S S S S S S S S S S	Min 23:28 29:04 23:23 32:37 24:40 20:57 20:15 12:29 01:24 09:43 00:40 00:40 00:40	FG MA 5-10 5-11 2-7 5-10 5-11 7-8 4-5 2-3 0-0 0-0 0-0 0-0 0-0 0-0 0-0 0-0 0-0 0	3P M-A 1-4 0-0 1-2 0-1 4-6 0-1 4-5 0-0 0-0 0-0 12-23 Points Turno	8-12 8-12 8-12 8-12 8-12	01 00 00 00 00 00 00 00 00 00 00 00 00 0	R DR	1 20 1 3 0 6 4 4 2 0 0 1 0 0 0 5 43	0 2 2 2 0 1 0 0 0 0 0 0 8 8	3 3 2 0 1 0 0 2 1 0 0 0 0 0 0 12 Pe	13 14 5 10 19 14 13 4 0 0 0 0 0	0 3 12 2 1 3 2 0 0 0 1 0 0 0	2 1 0 2 0 3 1 1 0 0 0 0 0 0 0 0 0 0 0 0 0 0 0 0	0 0 3 1 3 1 0 0 0 0 0 0 0 0 0 0 0 0 0 0	85 1 3 0 0 0 0 4 0 0 0 0 2 0 0 0 0 Four corir	0 1 0 2 0 0 0 0 0 0 0 0 0 0 0 0 0 0 0 0	4/- 19 30 27 41 30 33 21 4 0 7 -4 -4 -4	1st FG% 3PT% FT% 2std FG% 3PT% FT% GM FG% 3PT% FT%	19-34 4-12 4-7 21-36 8-11 4-5 40-70 12-23 8-12	55.9% 33.3% 57.1% 58.3% 72.7% 80% 57.1% 52.2% 66.7%
NO.	Name Geion Brooks. Seart Schiebs Seart Schiebs Sahvir Wheele Fy Ty Washing Geltan Grady Damisin Collin Davion Mintz Byge Hopkins Jance Ware Donate Allen Grennan Cana Zan Payne Gareem Watki stead Scoring Run Changes	we F G G G G G G G G G G G G G G G G G G	Min 23:28 29:04 23:23 32:37 24:40 20:57 20:15 12:29 01:24 09:43 00:40 00:40 00:40	FG MA 5-10 5-11 2-7 5-10 5-11 7-8 4-5 2-3 0-0 0-0 0-0 0-0 (20.39) (523)	3P M-A 1-4 0-0 1-2 0-1 4-6 0-1 4-5 0-0 0-0 0-0 12-23 Points Turno Paint	8-12 8-12 8-12 8-12 8-12	0 0 0 0 0 0 0 0 0 0 0 0 0 0 0 0 0 0 0	R DR	1 20 1 3 0 6 4 2 0 1 0 0 0 5 43 UU	0 2 2 2 0 1 0 0 0 0 0 0 0 8 8	90 0 0 0 0 0 Pe	13 14 5 10 19 14 13 4 0 0 0 0	0 3 12 2 1 3 2 0 0 0 1 0 0 0	2 1 0 2 0 3 1 1 0 0 0 0 0 0 0 0 0 0 0 0 0 0 0 0	0 0 3 1 3 1 0 0 0 0 0 0 0	85 1 3 0 0 0 0 4 0 0 0 0 2 0 0 0 0 0 0 0 0 0 0	0 1 0 0 0 0 0 0 0 0 0 0 0 0 0 0 0 0 0 0	4/- 19 30 27 41 30 33 21 4 0 7 -4 -4 -4	1st FG% 3PT% FT% 2std FG% 3PT% FT% GM FG% 3PT% FT%	19-34 4-12 4-7 21-36 8-11 4-5 40-70 12-23 8-12	55.9% 33.3% 57.1% 58.3% 72.7% 80% 57.1% 52.2% 66.7%

GAME THREE #13/11 KENTUCKY 80, MOUNT ST. MARY'S 55

NC	YAA							t St.	Mar Mar Rupp 22 Me	y's Aren	at k	ent	uck	,							Attend	aration: 2:1 ance: 18,22
	it St. Marv's - 55			ord: 1-3												0	Hicial	s: Stev	an And	derson, To	dd Austin,	Wesley For
woun	IL DI. Mary S - DD		ne	FG.	3P	FT	R	ebou	inds	Fo	nls					Blo	cks			Shooti	na By P	eriod
NO.	Name		Min	M-A	M-A	M-A	on	DR	тот	PF	FD	TP	AS	то	ST	BS	BA	+/-	180	FG%	10-28	35.7%
13	Mezie Offurum	F	24:07	1-5	0-0	2-5	1	3	4	0	3	4	1	3	1	1	1	-30		3PT%	3-10	30.0%
22	Nana Opoku	F	30:45	2-4	0-0	0-0	0	2	2	3	1	4	3	1	0	3	0	-14		FT%	4-5	80%
42	Malik Jefferson	F	27:22	2-8	0-0	0-0	4	0	4	1	0	4	1	2	1	1	1	-20	200	FG%	8-25	32.0%
5	Jalen Benjamin	G	24:35	3-8	1-5	4-4	0	2	2	0	5	11	2	3	0	0	0	-5		3PT%	3.9	33.3%
23	Josh Reaves	G	20:37	4-9	3-7	0-0	0	0	0	1	0	11	0	2	0	0	0	-22		FT%	9-16	56.3%
2	Deandre Thomas		20:15	1-3	1-2	3-4	1	1	2	0	2	6	1	1	1	0	1	-19	GM	I FG%	18-53	34.0%
1	Dakota Leffew		26:38	3-9	0-2	4-4	0	1	1	0	2	10	0	0	1	0	2	-9		3PT%	6-19	31.6%
24			13:21	0-2	0-0	0-0	0	2	2	0	0	0	0	1	1	1	1	-10		FT%	13-21	61.9%
3	Jaylin Gibson		08:50	1-4	1-3	0.2	0	1	1	1	3	3	0	0	0	0	0	8	_	Dead	Ball Reb	ounds: 4, 1
	Jedy Cordilia		02:15	1-1	0-0	0-0	2	0	2	1	0	2	0	0	0	0	0	-2				
11	Elijah Elliott		01:15	0-0	0-0	0-2	0	0	0	0	1	0	0	1	2	0	0	-2				
Tear	n						4	3	7			0		2								
Tota	ıls			18-53	6-19	13-21	12	15	27	7	17	55	8	16	7	66	6	-25				
Kentu	ucky - 80		Res	ord: 2-1	3P	FT	Ret	bour	ıds	For	ıls	_				Blo	cks			Shooti	ng By P	eriod
	ucky - 80 Name		Res			FT M-A			ids TOT		ıls FD	TP	AS	то	ST	Blo	cks BA	+/-	1st		ng By P 17-30	eriod 56.7%
		F		FG	3P							TP	AS 1	TO	ST 0			+/- 25	1st			
NO.	Name Keion Brooks Jr. Oscar Tshiebwe	F	Min 24:27 33:27	FG M-A	3P M-A	M-A 2-2 2-2	on 2	5 11	тот	PF 1 2	1 2	10 24	1	-	0	1 3	0 0	25 26	jat	FG%	17-30	56.7%
NO.	Name Keion Brooks Jr. Oscar Tshiebwe Sahvir Wheeler	F	Min 24:27 33:27 29:12	FG M-A 4-9 11-14 6-11	3P M-A 0-0 0-0 0-1	M-A 2-2 2-2 0-0	2 5 1	5 11 0	7 16 1	PF 1 2 4	FD 1	10 24 12	1 1 8	1 2 1	0 1 2	1 3 0	0 0 1	25 26 32	ľ	FG% 3PT%	17-30 2-7	56.7% 28.6%
NO. 12 34	Name Keion Brooks Jr. Oscar Tshiebwe	G G	Min 24:27 33:27 29:12 29:25	FG M-A 4-9 11-14	3P M-A 0-0 0-0 0-1 2-3	M-A 2-2 2-2 0-0 0-0	on 2 5	5 11	7 16 1 3	1 2 4 2	1 2 1	10 24 12 16	1 8 3	1 2 1 4	0 1 2 1	1 3 0	0 0 1 2	25 26 32 13	ľ	FG% 3PT% FT%	17-30 2-7 2-2	56.7% 28.6% 100%
NO. 12 34 2	Name Keion Brooks Jr. Oscar Tshiebwe Sahvir Wheeler TyTy Washington Jr Kellan Grady	F	Min 24:27 33:27 29:12 29:25 22:53	FG M-A 4-9 11-14 6-11 7-12 3-5	3P M-A 0-0 0-0 0-1 2-3 2-3	M-A 2-2 2-2 0-0 0-0 0-0	2 5 1 0	5 11 0 3	7 16 1 3 2	1 2 4 2 0	1 2 1 1 0	10 24 12 16 8	1 8 3 0	1 2 1 4 0	0 1 2 1 2	1 3 0 0	0 0 1 2 0	25 26 32 13 24	ľ	FG% 3PT% FT% FG%	17:30 2:7 2:2 17:34	56.7% 28.6% 100% 50.0%
NO. 12 34 2 3 31 4	Name Keion Brooks Jr. Oscar Tshiebwe Sahvir Wheeler TyTy Washington Jr Kellan Grady Daimion Collins	G G	Min 24:27 33:27 29:12 29:25 22:53 15:47	FG M-A 4-9 11-14 6-11 7-12 3-5 0-2	3P M-A 0-0 0-0 0-1 2-3 2-3 0-0	M-A 2-2 2-2 0-0 0-0 0-0 2-2	2 5 1 0 1	5 11 0 3 1	7 16 1 3 2 2	1 2 4 2 0 2	1 2 1 1 0 1	10 24 12 16 8 2	1 1 8 3 0	1 2 1 4 0	0 1 2 1 2	1 3 0 0 1	0 0 1 2 0	25 26 32 13 24 -5	2 ⁿ¹	FG% 3PT% FT% 4 FG% 3PT%	17:30 2:7 2:2 17:34 2:3	56.7% 28.6% 100% 50.0% 66.7%
NO. 12 34 2 3 31 4 10	Name Keion Brooks Jr. Oscar Tshiebwe Sahvir Wheeler TyTy Washington Jr Kellan Grady Daimion Collins Davion Mintz	G G	Min 24:27 33:27 29:12 29:25 22:53 15:47 17:01	FG M-A 4-9 11-14 6-11 7-12 3-5 0-2 0-3	3P M-A 0-0 0-0 0-1 2-3 2-3 0-0 0-1	8-A 2-2 2-2 0-0 0-0 0-0 2-2 0-0	2 5 1 0 1 0	5 11 0 3 1 2	7 16 1 3 2 2	1 2 4 2 0 2 2	1 2 1 1 0 1 0	10 24 12 16 8 2 0	1 1 8 3 0 0 1	1 2 1 4 0 0	0 1 2 1 2 1 0	1 3 0 0 0 1	0 0 1 2 0 0 2	25 26 32 13 24 -5 11	2 ⁿ¹	FG% 3PT% FT% 4 FG% 3PT% FT% 4 FG% 3PT%	17-30 2-7 2-2 17-34 2-3 6-6 34-64 4-10	56.7% 28.6% 100% 50.0% 66.7% 100% 53.1% 40.0%
NO. 12 34 2 3 31 4 10 23	Name Keion Brooks Jr. Oscar Tshiebwe Sathvir Wheeler TyTy Washington Jr Kellan Grady Daimion Collins Davion Mintz Bryce Hopkins	G G	Min 24:27 33:27 29:12 29:25 22:53 15:47 17:01 14:13	FG M-A 4-9 11-14 6-11 7-12 3-5 0-2 0-3 1-4	3P M-A 0-0 0-0 0-1 2-3 2-3 0-0 0-1 0-1	8-A 2-2 2-2 0-0 0-0 0-0 2-2 0-0	0R 2 5 1 0 1 0 1	5 11 0 3 1 2 1	7 16 1 3 2 2 2	1 2 4 2 0 2 2 2	1 2 1 1 0 1 0 0	10 24 12 16 8 2 0 2	1 1 8 3 0 0 1 0	1 2 1 4 0 0 2	0 1 2 1 2 1 0	85 1 3 0 0 0 1 0	0 0 1 2 0 0 2	25 26 32 13 24 -5 11	2 ⁿ¹	FG% 3PT% FT% FG% 3PT% FT% 4 FG% 3PT% FT%	17:30 2:7 2:2 17:34 2:3 6:6 34:64 4:10 8:8	56.7% 28.6% 100% 50.0% 66.7% 100% 53.1% 40.0%
NO. 12 34 2 3 31 4 10 23 11	Name Keion Brooks Jr. Oscar Tshiebwe Sahvir Wheeler TyTy Washington Jr Kellan Grady Daimion Collins Davion Mintz Bryce Hopkins Dontaie Allen	G G	Min 24:27 33:27 29:12 29:25 22:53 15:47 17:01 14:13 08:32	FG M-A 4-9 11-14 6-11 7-12 3-5 0-2 0-3 1-4 1-3	3P M-A 0-0 0-0 0-1 2-3 2-3 0-0 0-1 0-1 0-1	8-A 2-2 2-2 0-0 0-0 2-2 0-0 0-0 0-0	0R 2 5 1 0 1 0 1 0 0	5 11 0 3 1 2 1 1	7 16 1 3 2 2 2 1 0	1 2 4 2 0 2 2 1	1 2 1 1 0 1 0 0	10 24 12 16 8 2 0 2	1 1 8 3 0 0 1 0 1	1 2 1 4 0 0 2 0	0 1 2 1 2 1 0 1	85 1 3 0 0 0 1 0	0 0 1 2 0 0 2 1 0	25 26 32 13 24 -5 11 -1	2 ⁿ¹	FG% 3PT% FT% FG% 3PT% FT% 4 FG% 3PT% FT%	17:30 2:7 2:2 17:34 2:3 6:6 34:64 4:10 8:8	56.7% 28.6% 100% 50.0% 66.7% 100% 53.1% 40.0%
NO. 12 34 2 3 31 4 10 23 11 14	Name Keion Brooks Jr. Oscar Tshiebwe Sahvir Wheeler TyTy Washington Jr Kellan Grady Davinon Collins Davion Mintz Bryce Hopkins Dontale Allen Brennan Canada	G G	Min 24:27 33:27 29:12 29:25 22:53 15:47 17:01 14:13 08:32 01:41	FG M-A 4-9 11-14 6-11 7-12 3-5 0-2 0-3 1-4 1-3 0-0	3P M-A 0-0 0-1 2-3 2-3 0-0 0-1 0-1 0-1 0-0	M-A 2-2 2-2 0-0 0-0 0-0 2-2 0-0 0-0 0-0	2 5 1 0 1 0 1 0 0 0	5 11 0 3 1 2 1 1 0 0	7 16 1 3 2 2 2 1 0	1 2 4 2 0 2 2 2 1 0	1 2 1 1 0 1 0 0 0 0 0	10 24 12 16 8 2 0 2 2	1 1 8 3 0 0 1 0	1 2 1 4 0 0 2 0 0	0 1 2 1 2 1 0 1 0	85 1 3 0 0 0 1 0 1 0	0 0 1 2 0 0 2 1 0 0	25 26 32 13 24 -5 11 -1 0	2 ⁿ¹	FG% 3PT% FT% FG% 3PT% FT% 4 FG% 3PT% FT%	17:30 2:7 2:2 17:34 2:3 6:6 34:64 4:10 8:8	56.7% 28.6% 100% 50.0% 66.7% 100% 53.1% 40.0%
NO. 12 34 2 3 31 4 10 23 11 14 20	Name Keion Brooks Jr. Oscar Tshiebwe Sahvir Wheeler TyTy Washington Jr Kelian Grady Daimion Collins Davion Mintz Bryce Hopkins Dontaie Allen Brennan Canada Zan Payne	G G	Min 24:27 33:27 29:12 29:25 22:53 15:47 17:01 14:13 08:32 01:41 01:41	FG M-A 4-9 11-14 6-11 7-12 3-5 0-2 0-3 1-4 1-3 0-0 1-1	3P M-A 0-0 0-0 0-1 2-3 2-3 0-0 0-1 0-1 0-1 0-0 0-0	M-A 2-2 2-2 0-0 0-0 2-2 0-0 0-0 0-0 0-0 2-2	2 5 1 0 1 0 1 0 0 0 0	5 11 0 3 1 2 1 1 0 0	7 16 1 3 2 2 2 1 0 0	1 2 4 2 0 2 2 2 1 0 0	1 2 1 1 0 1 0 0 0 0	10 24 12 16 8 2 0 2 2 0 4	1 1 8 3 0 0 1 0 1 0	1 2 1 4 0 0 2 0 0 0	0 1 2 1 2 1 0 1 0 1	85 1 3 0 0 0 1 0 1 0 0	0 0 1 2 0 0 2 1 0 0 0 2	25 26 32 13 24 -5 11 -1 0	2 ⁿ¹	FG% 3PT% FT% FG% 3PT% FT% 4 FG% 3PT% FT%	17:30 2:7 2:2 17:34 2:3 6:6 34:64 4:10 8:8	56.7% 28.6% 100% 50.0% 66.7% 100% 53.1% 40.0%
NO. 12 34 2 3 31 4 10 23 11 14 20 25	Name Keion Brooks Jr. Oscar Tshiebwe Sahvir Wheeler TyTy Washington Jr Kellan Grady Daimion Collins Davion Mintz Bryce Hopkins Dontaia Allen Brennan Canada Zan Payne Kareem Watkins	G G	Min 24:27 33:27 29:12 29:25 22:53 15:47 17:01 14:13 08:32 01:41	FG M-A 4-9 11-14 6-11 7-12 3-5 0-2 0-3 1-4 1-3 0-0	3P M-A 0-0 0-1 2-3 2-3 0-0 0-1 0-1 0-1 0-0	M-A 2-2 2-2 0-0 0-0 0-0 2-2 0-0 0-0 0-0	0R 2 5 1 0 1 0 1 0 0 0 0 0 0	5 11 0 3 1 2 1 1 0 0 0	7 16 1 3 2 2 2 1 0 0 0	1 2 4 2 0 2 2 2 1 0	1 2 1 1 0 1 0 0 0 0 0	10 24 12 16 8 2 0 2 2 0 4	1 1 8 3 0 0 1 0	1 2 1 4 0 0 2 0 0 0 0 0 0 0	0 1 2 1 2 1 0 1 0	85 1 3 0 0 0 1 0 1 0	0 0 1 2 0 0 2 1 0 0	25 26 32 13 24 -5 11 -1 0	2 ⁿ¹	FG% 3PT% FT% FG% 3PT% FT% 4 FG% 3PT% FT%	17:30 2:7 2:2 17:34 2:3 6:6 34:64 4:10 8:8	56.7% 28.6% 100% 50.0% 66.7% 100% 53.1% 40.0%
NO. 12 34 2 3 31 4 10 23 11 14 20 25 Tear	Name Keion Brooks Jr. Oscar Tshiebwe Sahvir Wheeler TyTy Washington Jr Kellan Grady Daimion Collins Davion Mintz Bryce Hopkins Dontaie Allen Brennan Canada Zan Payne Kareem Watkins	G G	Min 24:27 33:27 29:12 29:25 22:53 15:47 17:01 14:13 08:32 01:41 01:41	FG M-A 4-9 11-14 6-11 7-12 3-5 0-2 0-3 1-4 1-3 0-0 1-1 0-0	3P M-A 0-0 0-1 2-3 2-3 0-0 0-1 0-1 0-1 0-0 0-0	M-A 2-2 2-2 0-0 0-0 2-2 0-0 0-0 0-0 2-2 0-0	0R 2 5 1 0 1 0 1 0 0 0 0 0 0 4	5 11 0 3 1 2 1 1 0 0 0 0	7 16 1 3 2 2 2 2 1 0 0 0	1 2 4 2 0 2 2 2 1 0 0 1	1 2 1 1 0 1 0 0 0 0 0 1 0 0	10 24 12 16 8 2 0 2 2 0 4 0	1 1 8 3 0 0 1 0 1 0 0	1 2 1 4 0 0 2 0 0 0 0 0 0 0 0	0 1 2 1 2 1 0 1 0 0	8S 1 3 0 0 0 1 0 1 0 0 0 0 0	BA 0 0 1 2 0 0 0 2 1 0 0 0 0 0	25 26 32 13 24 -5 11 -1 0 0	2 ⁿ¹	FG% 3PT% FT% FG% 3PT% FT% 4 FG% 3PT% FT%	17:30 2:7 2:2 17:34 2:3 6:6 34:64 4:10 8:8	56.7% 28.6% 100% 50.0% 66.7% 100% 53.1% 40.0%
NO. 12 34 2 3 31 4 10 23 11 14 20 25	Name Keion Brooks Jr. Oscar Tshiebwe Sahvir Wheeler TyTy Washington Jr Kellan Grady Daimion Collins Davion Mintz Bryce Hopkins Dontaie Allen Brennan Canada Zan Payne Kareem Watkins	G G	Min 24:27 33:27 29:12 29:25 22:53 15:47 17:01 14:13 08:32 01:41 01:41	FG M-A 4-9 11-14 6-11 7-12 3-5 0-2 0-3 1-4 1-3 0-0 1-1	3P M-A 0-0 0-0 0-1 2-3 2-3 0-0 0-1 0-1 0-1 0-0 0-0	M-A 2-2 2-2 0-0 0-0 2-2 0-0 0-0 0-0 2-2 0-0	0R 2 5 1 0 1 0 1 0 0 0 0 0 4	5 11 0 3 1 2 1 1 0 0 0 0	7 16 1 3 2 2 2 2 1 0 0 0	1 2 4 2 0 2 2 2 1 0 0	1 2 1 1 0 1 0 0 0 0	10 24 12 16 8 2 0 2 2 0 4	1 1 8 3 0 0 1 0 1 0 0 0	1 2 1 4 0 0 2 0 0 0 0 0 2 0 0	0 1 2 1 2 1 0 1 0 0 1	8S 1 3 0 0 0 0 1 0 0 0 0 0 0 0 0 0 0 0 0 0	BA 0 0 0 1 2 0 0 0 2 1 0 0 0 0 0 6	25 26 32 13 24 -5 11 -1 0 0 0	2 ⁿ¹	FG% 3PT% FT% FG% 3PT% FT% 4 FG% 3PT% FT%	17:30 2:7 2:2 17:34 2:3 6:6 34:64 4:10 8:8	56.7% 28.6% 100% 50.0% 66.7% 100% 53.1% 40.0%
NO. 12 34 2 3 31 4 10 23 11 14 20 25 Tear	Name Keion Brooks Jr. Oscar Tshebwe Sahvi Wheeler TyTy Washington Jr. Kellan Grady Davinom Collins Davion Mintz Bryce Hopkins Dontlas Allen Berenan Canada Zan Payne Kareem Walkins n	G: G	Min 24:27 33:27 29:12 29:25 22:53 15:47 17:01 14:13 08:32 01:41 01:41	FG M-A 4-9 11-14 6-11 7-12 3-5 0-2 0-3 1-4 1-3 0-0 1-1 0-0	3P M-A 0-0 0-1 2-3 2-3 0-0 0-1 0-1 0-0 0-0 0-0	M-A 2-2 2-2 0-0 0-0 2-2 0-0 0-0 0-0 2-2 0-0	0R 2 5 1 0 1 0 1 0 0 0 0 0 0 4	5 11 0 3 1 2 1 1 0 0 0 0	7 16 1 3 2 2 2 2 1 0 0 0	1 2 4 2 0 2 2 2 1 0 0 1	1 2 1 1 0 1 0 0 0 0 0 1 0 0	10 24 12 16 8 2 0 2 2 0 4 0	1 1 8 3 0 0 1 0 1 0 0 0	1 2 1 4 0 0 2 0 0 0 0 0 2 0 0	0 1 2 1 2 1 0 1 0 0 1	8S 1 3 0 0 0 0 1 0 0 0 0 0 0 0 0 0 0 0 0 0	BA 0 0 0 1 2 0 0 0 2 1 0 0 0 0 0 6	25 26 32 13 24 -5 11 -1 0 0	2 ⁿ¹	FG% 3PT% FT% FG% 3PT% FT% 4 FG% 3PT% FT%	17:30 2:7 2:2 17:34 2:3 6:6 34:64 4:10 8:8	56.7% 28.6% 100% 50.0% 66.7% 100% 53.1% 40.0%
NO. 12 34 2 3 31 4 10 23 11 14 20 25 Tear	Name Keien Brooks Jr. Keien Brooks Jr. Coscar Tahisbur Sahvir Wheeler TyTy Washington Jr. Keilan Grady Davinon Collins Davinon Mirtz Bryce Hopkins Dontaise Allen Brennan Canada Kareem Walkins MS	G G	Min 24:27 33:27 29:12 29:25 22:53 15:47 17:01 14:13 08:32 01:41 01:41 01:41	FG M-A 4-9 11-14 6-11 7-12 3-5 0-2 0-3 1-4 1-3 0-0 1-1 0-0	3P M-A 0-0 0-1 2-3 2-3 0-0 0-1 0-1 0-0 0-0 0-0	M-A 2-2 2-2 0-0 0-0 0-0 2-2 0-0 0-0 0-0 2-2 0-0	OR 2 5 1 0 1 0 0 0 0 0 0 4 14	5 11 0 3 1 2 1 1 0 0 0 0	7 16 1 3 2 2 2 1 0 0 0 1 6 41	1 2 4 2 0 2 2 2 1 0 0 1	1 2 1 1 0 0 0 0 0 1 0 7	10 24 12 16 8 2 0 2 2 0 4 0 0	1 1 1 8 3 0 0 1 0 1 0 0 0 0	1 2 1 4 0 0 2 0 0 0 0 2 0 12 eschr	0 1 2 1 2 1 0 1 0 0 1 0	85 1 3 0 0 0 0 1 0 0 0 0 0 0 0 0 0 0 0 0 0 0 0	8A 0 0 1 1 2 0 0 2 1 0 0 0 0 2 1 0 0 0 0 0	25 26 32 13 24 -5 11 -1 0 0 0	2 ⁿ¹	FG% 3PT% FT% FG% 3PT% FT% 4 FG% 3PT% FT%	17:30 2:7 2:2 17:34 2:3 6:6 34:64 4:10 8:8	56.7% 28.6% 100% 50.0% 66.7% 100% 53.1% 40.0%
NO. 12 34 2 3 31 4 10 23 11 14 20 25 Tear	Name Keien Brooks Jr. Keien Brooks Jr. Coscar Tahisbur Sahvir Wheeler TyTy Washington Jr. Keilan Grady Davinon Collins Davinon Mirtz Bryce Hopkins Dontaise Allen Brennan Canada Kareem Walkins MS	G G G	Min 24:27 33:27 29:12 29:25 22:53 15:47 17:01 14:13 08:32 01:41 01:41 01:41	FG M-A 4-9 11-14 6-11 7-12 3-5 0-2 0-3 1-4 1-3 0-0 1-1 0-0	3P M-A 0-0 0-0 0-1 2-3 2-3 0-0 0-1 0-1 0-0 0-0 0-0 0-0 0-1 0-1	M-A 2-2 2-2 0-0 0-0 0-0 2-2 0-0 0-0 0-0 2-2 0-0	OR 2 5 1 0 1 0 0 0 0 0 4 14	DR 5 5 11 0 3 1 2 1 1 0 0 1 2 27	7 7 16 1 3 2 2 2 2 1 0 0 0 1 6 41	1 2 4 2 0 2 2 2 1 0 0 1 17	1 2 1 1 0 0 0 0 0 1 0 7	10 24 12 16 8 2 0 2 2 0 4 0 0	1 1 8 3 0 0 1 1 0 0 0 0 T T T ad by	1 2 1 4 0 0 2 0 0 0 0 2 0 12 echr	0 1 2 1 2 1 0 0 1 0 0 1 0	85 1 3 0 0 0 1 0 0 1 0 0 0 0 0 0 0 0 0 0 0	BA 0 0 1 2 0 0 2 1 0 0 0 0 0 1 0 0 0 0 0 0 0 0 0 0 0 0 0	25 26 32 13 24 -5 11 -1 0 0 0	2 ⁿ¹	FG% 3PT% FT% FG% 3PT% FT% 4 FG% 3PT% FT%	17:30 2:7 2:2 17:34 2:3 6:6 34:64 4:10 8:8	56.7% 28.6% 100% 50.0% 66.7% 100% 53.1% 40.0%
NO. 12 34 2 3 31 4 10 23 11 14 20 25 Tear	Name Keien Brooks Jr. Keien Brooks Jr. Coscar Tahisbur Sahvir Wheeler TyTy Washington Jr. Keilan Grady Davinon Collins Davinon Mirtz Bryce Hopkins Dontaise Allen Brennan Canada Kareem Walkins MS	G G G	Min 24:27 33:27 29:12 29:25 22:53 15:47 17:01 14:13 08:32 01:41 01:41 01:41	FG M-A 4-9 11-14 6-11 7-12 3-5 0-2 0-3 1-4 1-3 0-0 1-1 0-0	3P M-A 0-0 0-0 0-1 2-3 2-3 0-0 0-1 0-1 0-0 0-0 0-0 0-0 0-1 0-1	M-A 2-2 2-2 0-0 0-0 0-0 2-2 0-0 0-0 0-0 0-0	OR 2 5 1 0 1 0 0 0 0 0 0 4 14	DR 5 5 11 0 3 1 2 1 1 0 0 0 1 2 27	7 16 1 3 2 2 2 2 1 0 0 0 1 6 41	1 2 4 2 0 2 2 2 1 0 0 1 17	1 2 1 1 0 0 0 0 0 1 0 7	10 24 12 16 8 2 0 2 2 2 0 4 0 0	1 1 8 3 0 0 1 0 0 1 1 0 0 0 0 1 15 T	1 2 1 4 0 0 2 0 0 0 0 2 0 12 echr	0 1 2 1 2 1 0 1 0 0 1 0 0 1 0	85 1 3 0 0 0 1 0 0 1 0 0 0 0 0 0 0 0 0 0 0	BA 0 0 1 2 0 0 2 1 0 0 0 0 2 1 0 0 0 0 0 0	25 26 32 13 24 -5 11 -1 0 0 0	2 ⁿ¹	FG% 3PT% FT% FG% 3PT% FT% 4 FG% 3PT% FT%	17:30 2:7 2:2 17:34 2:3 6:6 34:64 4:10 8:8	56.7% 28.6% 100% 50.0% 66.7% 100% 53.1% 40.0%
NO. 12 34 2 3 31 4 10 23 11 14 20 7 Tear Tota	Name Keion Brooks Jr. Oscar Tshebwe Sahvir Wheeler TyTy Washington Jr. Kellan Grady Davinon Collins Davinon Mintz Bryce Hopkins Dontais Allen Berennan Canada Zan Payre Kareem Walkins Is Iss Jest lead 3 (†**	G G G	Min 24:27 33:27 29:12 29:25 22:53 15:47 17:01 14:13 08:32 01:41 01:41 01:41	FG M-A 4-9 11-14 6-11 7-12 3-5 0-2 0-3 1-4 1-3 0-0 1-1 0-0	3P M-A 0-0 0-0 0-1 2-3 0-0 0-1 0-1 0-0 0-0 0-0 0-0 0-0	M-A 2-2 2-2 0-0 0-0 0-0 2-2 0-0 0-0 0-0 0-0	OR 2 5 1 0 1 0 0 1 0 0 0 0 0 4 14 14	DR 5 5 11 0 3 1 2 1 1 0 0 0 1 2 27	7 16 1 3 2 2 2 2 1 0 0 0 1 6 41	1 2 4 2 0 2 2 2 1 0 0 1 17	1 2 1 1 0 0 0 0 0 1 0 7	10 24 12 16 8 2 0 2 2 0 4 0 0	1 1 8 3 0 0 1 0 0 1 1 0 0 0 0 1 15 T	1 2 1 4 0 0 2 0 0 0 0 2 0 12 echr	0 1 2 1 2 1 0 0 1 0 0 1 0	85 1 3 0 0 0 1 0 0 1 0 0 0 0 0 0 0 0 0 0 0	BA 0 0 1 2 0 0 2 1 0 0 0 0 2 1 0 0 0 0 0 0	25 26 32 13 24 -5 11 -1 0 0 0	2 ⁿ¹	FG% 3PT% FT% FG% 3PT% FT% 4 FG% 3PT% FT%	17:30 2:7 2:2 17:34 2:3 6:6 34:64 4:10 8:8	56.7% 28.6% 100% 50.0% 66.7% 100% 53.1% 40.0%
NO. 12 34 2 3 31 4 10 23 11 14 20 7 Tear Tota Bigg	Name Keion Brooks Jr. Oscar Tshiebwe Sahvir Wheeler TyTy Washingto Jr Kellan Grady Jaminen Collins Davion Minte Bryce Hopkins Dominen Collins Davion Minte Breman Canada Zan Payne Kareem Watkins Is MS MS Scoring Run 9(2 rd Scoring Run 9(2 rd Scoring Run 9(2 rd Scoring Run 9(2 rd	G G G	Min 24:27 33:27 29:12 29:15 29:25 22:53 15:47 17:01 14:13 08:32 01:41 01:41 01:41 01:41	FG M-A 4-9 11-14 6-11 7-12 3-5 0-2 0-3 1-4 1-3 0-0 1-1 0-0	3P M-A 0-0 0-0 0-1 2-3 0-0 0-1 0-1 0-0 0-0 0-0 0-0 0-0	M-A 2-2 2-2 0-0 0-0 0-0 0-0 0-0 0-0 0-0 0-0	0R 2 5 1 0 1 0 1 0 0 0 0 0 0 4 14 mm	5 11 0 3 1 2 1 1 0 0 0 0 1 2 2 7	77 16 1 3 2 2 2 2 1 0 0 0 1 6 41	PF 1 2 4 2 0 2 2 2 1 0 0 1 17 17 17 17	1 2 1 1 0 0 0 0 0 1 0 7	10 24 12 16 8 2 0 2 2 2 0 4 0 0	1 1 8 3 0 0 0 1 0 0 0 0 0 0 0 0 0 0 0 0 0 0 0	1 2 1 4 0 0 2 0 0 0 0 2 0 12 echr	0 1 2 1 2 1 0 1 0 0 1 0 0 1 0	85 1 3 0 0 0 1 0 0 1 0 0 0 0 0 0 0 0 0 0 0	BA 0 0 1 2 0 0 2 1 0 0 0 0 1 0 0 0 0 1 0 0 0 0 0 0 0 0 0 0 0 0 0	25 26 32 13 24 -5 11 -1 0 0 0	2 ⁿ¹	FG% 3PT% FT% FG% 3PT% FT% 4 FG% 3PT% FT%	17:30 2:7 2:2 17:34 2:3 6:6 34:64 4:10 8:8	56.7% 28.6% 100% 50.0% 66.7% 100% 53.1% 40.0%

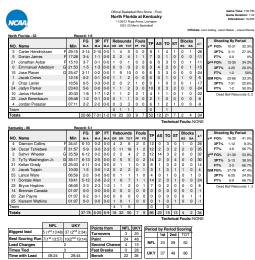
GAME FOUR #13/11 KENTUCKY 77, RV/NR OHIO 59



GAME FIVE #10/13 KENTUCKY 86, UALBANY 61

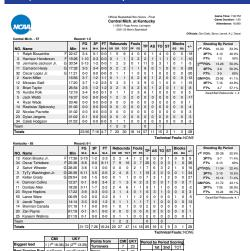
N	ZAĄ						Alb	any ((NY) Rupp A 22 Meri	at P	ent	uck								Game Du Attenda	me: 7:00 PN ration: 2:00 mce: 18,20
Ilbar	ny (NY) - 61		р,	ecord: 0												Officia	alac M	ike Nar	nce, Vladimir Voy	and-Tadal,	Owen Short
-	19 (1417-01			FG	3P	FT	Rel	houn	ds II	Fou	ė	-				Blo	oks		Shooti	na By Pe	eriod
NΩ	Name		Min	M-A	M-A	M-A	OR	DR T		7F 1		P	AS	то	ST	BS	BA	+/-	1 st FG%	12-34	35.3%
2	De'Vondre Pe	rrv	F 31:56	7-16	3-6	1-2	3	2	5	1	4 1	8	1	1	3	0	1	-15	3PT%	4.13	30.8%
24	Paul Newman		18:28	1-2	0-0	0-1	0	1	1	2		2	0	1	2	0	1	-6	FT%	0.0	0%
3	Trey Hutches	on (26:11	4-8	2.5	2-2	1	2	3	1	2 1	2	0	1	1	0	0	-16	and FG%	12,38	33 3%
5	Jamel Horton			3-11	1-3	0-2	1	2	3	4		7	8	3	3	0	3	-10	3PT%	3-12	25.0%
20	Matt Cerruti		25:14	2-8	1-4	0-0	1	0	1	5	0 1	5	0	1	0	0	1	-8	FT%	6-13	46.2%
4	Jarvis Doles		14:52	2-8	0.2	1-2	1	1				5	0	0	0	0	1	-15	GM FG%	24.70	34.3%
12	Justin Neely		13:53	2-6	0.2	0-0	1	1	2	2	1 4	4	1	2	0	0	0	-15	3PT%	7-25	28.0%
25	Luke Fizulich		04:40	0-1	0-1	1-2	0	0	0	1	1	1	0	0	0	0	0	-5	FT%	6-13	46.2%
10	Aaron Reddisi	h	11:09	0-5	0.2	1-2	2	2	4	1	1	1	0	0	0	0	1	-20	Dead	Rall Rely	unds: 4.3
0	Ny'Mire Little		14:21	2-4	0-0	0-0	0	0	0	1	1 4	4	0	1	0	0	0	-10			
11	Tairi Ketner		03:35	1-1	0-0	0-0	0	0	0	0	0 :	2	0	0	0	0	0	-2			
30	Chuck Chame	noion	02:27	0-0	0-0	0-0	0	0	0	1	0 0	0	0	0	0	0	0	-3			
ca	m						3	0	3			0		0				_			
ot:	nie			24-70	7-25	6-13	13	11 :	24	19 :	5 6	31	10	10	9	0	8	-25			
enti	ucky - 86		Re	ecord: 4	4								10	scnn	nicai	rou	15:::1	ONE			
				FG	3P	FT	Re	bou	nds	For	ıls .		ΔS	τo		Blo	ocks		Shooti	ng By Pe	ariod
	Name		Min	M-A	M-A	M-A	on		тот		FD	TP				85	BA	+/-	1st FG%	16-27	59.3%
12	Keion Brooks		F 29:06	7-11	0-0	3-4	2	6	8	0		17	0	2	0	2	0	30	3PT%	2-6	33.3%
34	Oscar Tshieb		F 22:55	6-6	0-0	0-1	3	11	14	4		12	0	4	1	0	0	19	FT%	3-6	50%
2	Sahvir Wheeld			5-12	0-2	5-6	1	3	4	2		15	7	5	1	0	0	28	2nd FG%	16-32	50.0%
3	TyTy Washing			7-14	2-3	4-5	2	4	6	2		20	3	2	0	2	0	18	3PT%	3-9	33.3%
31	Kellan Grady	-		4-7	3-5	3-4	0	2	2	2		14	1	1	0	0	0	16	FT%	14-16	87.5%
4	Daimion Collin		17:38		0-0	2-2	1	2	3	4		6	0	1	0	3	0	2	GM FG%	32-59	54.2%
23	Bryce Hopkins	\$	09:41	1-1	0-0	0-0	1	2	3	0		2	0	1	0	1	0	-3	3PT%	5-15	33.3%
11	Dontaie Allen		13:10	0-5	0-5	0-0	0	2	2	0		0	1	1	1	0	0	9	FT%	17-22	77.3%
14	Brennan Cana	ada	00:40		0-0	0-0	0	0	0	0		0	1	0	0	0	0	2	Dead	Ball Rebo	unds: 5, 1
20	Zan Payne		00:40	0-0	0-0	0-0	0	0	0	0		0	0	0	0	0	0	2			
25	Kareem Watk	ins	00:40	0-0	0-0	0-0	0	0	0	1		0	0	0	0	0	0	2			
ea							3	3	6			0		0							
ot	nis			32-59	5-15	17-22	13	35	48	15	19	86	13	17	3	8	0	25			
													Te	chn	ical	Fou	ls::N	ONE			
		ALB	UK	_		s from		ALB	UK	Y	Peri	iod	by F	erio	d S	corir	g				
_	gest lead		26 (2 nd		Turno	wers		14	13			Ť	1st			TO					
	t Scoring Run	6(2 nd 7:22)	10(1 st 8		Paint			28	36		ΔΙ	B	28	3	12	61	1				
	d Changes		2	_		nd Cha	nce	9	13		AL		20	L	~	01	_				
	es Tied																				

GAME SIX #10/13 KENTUCKY 86, NORTH FLORIDA 52



						Tec	hnical	Fouls:	:NON
NFL	UKY	l							
	and	Points from	NFL		Period	by Pr	eriod S	coring	
5 (1**13:48)	37 (2" 2:34)	Turnovers	3	20		1st	2nd	TOT	
7(1st 13:57)	10(2 nd 19:14)	Paint	24	48	-				
	2	Second Chance	4	15	NFL	23	29	52	
	3	Fast Breaks	0	28	1111/11	0.7		-00	
08:24	28:44	Bench	22	28	UKT	3/	49	86	
	5 (1 st 13:48) 7(1 st 13:57)	5 (1 st 13:48) 37 (2 nd 2:34) 7(1 st 13:57) 10(2 nd 19:14) 2 3	5 (1st 13:48) 37 (2 nd 2:34) Turnovers 7 (1st 13:57) 10(2 nd 19:14) Paint 2 Paint Second Chance Fast Breaks	5 (1st 13:48) 37 (2sd 2:34) 7 (1st 13:57) 10(2sd 19:14) 7 (1st 13:57) 2 Paint 24 Second Chance 4 Fast Breaks 0	5 (1st 13.48) 37 (2sd 2.34) Turnovers 3 20 7 (1st 13.57) 10(2sd 19.14) Paint 24 48 8 econd Chance 4 15 7 as Breaks 0 28	5 (1 st 13:48) 37 (2 st 2:34)	NFL UKY Points from NFL UKY	NFL UKY Points from NFL UKY For 13-46 37 (2 ²⁴ 2-34) Turnovers 3 20 1st 2nd 2nd	5 (1 st 13-48) 37 (2 rd 2-34) F(1 st 13-57) 10(2 rd 19-14) Points from NPL UKY Period by Period Scoring T(1 st 13-57) 10(2 rd 19-14) Period by Period Scoring T(1 st 13-57) 10(2 rd 19-14) Period by Period Scoring T(1 st 13-57) Period by Period By Period Scoring T(1 st 13-57) Period By Period By Period By Period By Period By Per

GAME SEVEN #9/10 KENTUCKY 85, CENTRAL MICHIGAN 57



GAME EIGHT #10/12 KENTUCKY 76, SOUTHERN 64

Official Basketball Box Score - Final Southern U. at Kentucky

M	24										ı, Lee											
								2021	22 Men	ris Bi	uskett	ball				Offic	date: 1	Tony C	ree	ne, Steven A	Inderson, F	Patrick E
outh	iern U 64		Re	cord: 3			_					_			_			_				
				FG	3P	FT		bou			uls	ΤP	AS	то	ST		cks	+/-	Ш		ing By P	
	Name Terrell William		Min	M-A 3-5	M-A	M-A		DR			FD	_				85	BA		ľ	at FG%	12-31	38.7
0					1-2	0-0	1	1	2	3	0	7	1	2	0	0	1	-4	Ш	3PT% FT%	3-5 7-7	60.0
12	Damien Sears	: F		1-4	0-0	1-1	0	3	3	3	2	6	0	1 2	3	1	1	-8	П			100
	P.J. Byrd				0-2			2									0	-8	Ιř	nd FG%	12-27	44.4
5	Jayden Saddle Tyrone Lyons		35:41	9-17		0-0	1	3	4	3	5	18 12	6	3	1	2	5	-10 -20	Ш	3PT%	2-8	25.0
35			25:08	4-12	1-2	3-4		1											ш	FT%	4-5	809
2	J'Quan Ewing		21:53	1-3	0-0	0-0	3	3	6	3	2	2	0	0	2	1	1	-2	۱ĸ	3M FG%	24-58	41.4
22	Brion Whitley		27:49	4-9	3-6	3-3	0	2	2	1	2	14	0	0	1	0	2	-4	Н	3PT%	5-13	38.5
4	Isaiah Rollins		10:01	0-2	0-1	0-0	0	1	1	2	0	0	2	0	0	0	0	7	L	FT%	11-12	91.7
30	Brendon Brook	ks	04:42	0-0	0-0	0-0	0	0	0	0	0	0	0	1	0	0	0	-11		Dead	Ball Reb	ounds: 2
Tear							3	0	3			0		1								
Tota	is			24-58	5-13	11-12	9	16	25	22	14	64	10	13	8	4	12	-12				
													Te	chn	ical	Foul	ls::N	ONE				
Centu	ску - 76		Re	cord: 7-		ET	D.	har	ndo	E	uda				_	DI	aka			Shoot	ina Dv D	orlad
				FG	3P	FT		bou			uls	ΤP	AS	то	ST		cks	4/-	Ιſ		ing By P	
NO.	Name		Min	FG M-A	3P M-A	M-A	on	DR	тот	PF	FD				-	88	BA		Į	at FG%	15-31	48.4
NO.	Name Keion Brooks		Min 19:49	FG M-A	3P M-A 0-0	M-A 0-2	OR O	DR 1	тот	pr 1	FD 1	2	0	1	2	85 1	0	0		at FG% 3PT%	15-31 5-14	48.4°
NO. 12 34	Name Keion Brooks Oscar Tshiebi	we F	Min 19:49 24:37	FG M-A 1-3 9-11	3P M-A 0-0 0-0	M-A 0-2 5-7	0 4	DR 1 7	1 1	PF 1 4	1 6	2 23	0 2	1 0	2	1 4	0 1	0	ľ	st FG% 3PT% FT%	15-31 5-14 3-7	48.4 35.7 42.9
NO. 12 34 2	Name Keion Brooks Oscar Tshieb Sahvir Wheele	we F	Min 19:49 24:37 32:52	FG M-A 1-3 9-11 3-7	3P M-A 0-0 0-0 0-2	M-A 0-2 5-7 2-2	0 4 1	1 7 3	1 1 11 4	1 4 3	1 6 2	2 23 8	0 2 6	1 0 5	2 2 1	1 4 0	0 1 2	0 10 14	ľ	at FG% 3PT% FT% and FG%	15-31 5-14 3-7 13-26	48.4 35.7 42.9 50.0
NO. 12 34 2 3	Name Keion Brooks Oscar Tshiebi Sahvir Wheele TyTy Washing	we F er G gton Jr. G	Min 19:49 24:37 32:52 26:27	FG M-A 1-3 9-11 3-7 5-10	3P M-A 0-0 0-0 0-2 1-3	M-A 0-2 5-7 2-2 3-4	0 4 1 2	1 7 3 1	1 11 4 3	1 4 3 2	1 6 2 3	2 23 8 14	0 2 6 5	1 0 5 2	2 1 1	1 4 0 0	0 1 2 0	0 10 14 5	ľ	at FG% 3PT% FT% Prd FG% 3PT%	15-31 5-14 3-7 13-26 1-6	48.4 35.7 42.9 50.0 16.7
NO. 12 34 2 3 31	Name Keion Brooks Oscar Tshiebi Sahvir Wheele TyTy Washing Kellan Grady	we F er G gton Jr. G	Min 19:49 24:37 32:52 26:27 34:43	FG M-A 1-3 9-11 3-7 5-10 3-7	3P M-A 0-0 0-0 0-2 1-3 3-7	M-A 0-2 5-7 2-2 3-4 0-0	0 4 1 2	1 7 3 1 0	1 11 4 3 0	1 4 3 2 0	1 6 2 3 2	2 23 8 14 9	0 2 6 5 3	1 0 5 2 1	2 2 1 1 0	1 4 0 0	0 1 2 0 0	0 10 14 5 5		at FG% 3PT% FT% and FG% 3PT% FT%	15-31 5-14 3-7 13-26 1-6 11-16	48.4 35.7 42.9 50.0 16.7 68.8
NO. 12 34 2 3 31 4	Name Keion Brooks Oscar Tshiebs Sahvir Wheele TyTy Washing Kellan Grady Daimion Collin	we F er G gton Jr. G	Min 19:49 24:37 32:52 26:27 34:43 16:31	FG M-A 1-3 9-11 3-7 5-10 3-7 4-5	3P M-A 0-0 0-0 0-2 1-3 3-7 0-0	M-A 0-2 5-7 2-2 3-4 0-0 0-1	0 4 1 2 0 3	1 7 3 1 0 3	1 11 4 3 0 6	1 4 3 2 0 2	1 6 2 3 2 3	2 23 8 14 9 8	0 2 6 5 3 0	1 0 5 2 1 0	2 2 1 1 0 1	1 4 0 0 0 3	0 1 2 0 0	0 10 14 5 5		PT FG% 3PT% FT% P rd FG% 3PT% FT% 3M FG%	15-31 5-14 3-7 13-26 1-6 11-16 28-57	48.4° 35.7° 42.9° 50.0° 16.7° 68.8°
NO. 12 34 2 3 31 4 0	Name Keion Brooks Oscar Tshiebi Sahvir Wheele TyTy Washing Kellan Grady Daimion Collin Jacob Toppin	we F er G gton Jr. G	Min 19:49 24:37 32:52 26:27 34:43 16:31 21:16	FG MA 1-3 9-11 3-7 5-10 3-7 4-5 1-4	3P M-A 0-0 0-0 0-2 1-3 3-7 0-0 0-0	M-A 0-2 5-7 2-2 3-4 0-0 0-1 0-0	0 4 1 2 0 3 2	1 7 3 1 0 3 4	1 11 4 3 0 6 6	1 4 3 2 0 2	1 6 2 3 2 3 1	2 23 8 14 9 8	0 2 6 5 3	1 0 5 2 1 0 2	2 2 1 1 0 1 0	1 4 0 0 0 3 4	0 1 2 0 0 1 0	0 10 14 5 5 6 13		PF FG% 3PT% FT% P rd FG% 3PT% FT% 3M FG% 3PT%	15-31 5-14 3-7 13-26 1-6 11-16 28-57 6-20	48.4 35.7 42.9 50.0 16.7 68.8 49.1 30.0
NO. 12 34 2 3 31 4 0	Name Keion Brooks Oscar Tshiebs Sahvir Wheels TyTy Washing Kellan Grady Daimion Collin Jacob Toppin Davion Mintz	we F er G gton Jr. G	Min 19:49 24:37 32:52 26:27 34:43 16:31 21:16 16:05	FG M-A 1-3 9-11 3-7 5-10 3-7 4-5 1-4 2-9	3P M-A 0-0 0-0 0-2 1-3 3-7 0-0 0-0 2-7	M-A 0-2 5-7 2-2 3-4 0-0 0-1 0-0 3-5	0 4 1 2 0 3 2 3	1 7 3 1 0 3 4 2	1 11 4 3 0 6 6 5	1 4 3 2 0 2 0	1 6 2 3 2 3 1 3	2 23 8 14 9 8 2	0 2 6 5 3 0 1	1 0 5 2 1 0 2 2	2 1 1 0 1 0	1 4 0 0 0 3 4 0	0 1 2 0 0 1 0 0	0 10 14 5 5 6 13 8		PF FG% 3PT% FT% PF FG% 3PT% FT% 3M FG% 3PT% FT%	15-31 5-14 3-7 13-26 1-6 11-16 28-57 6-20 14-23	48.4° 35.7° 42.9° 50.0° 16.7° 68.8° 49.1° 30.0°
NO. 12 34 2 3 31 4 0 10 55	Name Keion Brooks Oscar Tshiebs Sahvir Wheele TyTy Washing Kellan Grady Daimion Collin Jacob Toppin Davion Mintz Lance Ware	we F er G gton Jr. G	Min 19:49 24:37 32:52 26:27 34:43 16:31 21:16 16:05 02:31	FG M-A 1-3 9-11 3-7 5-10 3-7 4-5 1-4 2-9 0-0	3P M-A 0-0 0-0 0-2 1-3 3-7 0-0 0-0 2-7 0-0	M-A 0-2 5-7 2-2 3-4 0-0 0-1 0-0 3-5 1-2	0 4 1 2 0 3 2 3 0	1 7 3 1 0 3 4 2 0	1 11 4 3 0 6 6 5	1 4 3 2 0 2 0 1	1 6 2 3 2 3 1 3	2 23 8 14 9 8 2 9	0 2 6 5 3 0 1 1	1 0 5 2 1 0 2 2 1	2 2 1 1 0 1 0 0 0	85 1 4 0 0 0 3 4 0 0	0 1 2 0 0 1 0 0 0	0 10 14 5 6 13 8 -1		PF FG% 3PT% FT% PF FG% 3PT% FT% 3M FG% 3PT% FT%	15-31 5-14 3-7 13-26 1-6 11-16 28-57 6-20	48.4° 35.7° 42.9° 50.0° 16.7° 68.8° 49.1° 30.0°
NO. 12 34 2 3 31 4 0 10 55	Name Keion Brooks Oscar Tshiebi Sahvir Wheele TyTy Washing Kellan Grady Daimion Collin Jacob Toppin Davion Mintz Lance Ware Dontaie Allen	we F er G gton Jr. G G	Min 19:49 24:37 32:52 26:27 34:43 16:31 21:16 16:05 02:31 02:43	FG M-A 1-3 9-11 3-7 5-10 3-7 4-5 1-4 2-9 0-0 0-1	3P M-A 0-0 0-0 0-2 1-3 3-7 0-0 0-0 2-7 0-0 0-1	M-A 0-2 5-7 2-2 3-4 0-0 0-1 0-0 3-5 1-2 0-0	0 4 1 2 0 3 2 3 0 0	1 7 3 1 0 3 4 2 0	1 11 4 3 0 6 6 5 0	1 4 3 2 0 2 0 1 1	1 6 2 3 2 3 1 3 1	2 23 8 14 9 8 2 9 1	0 2 6 5 3 0 1 1 0	1 0 5 2 1 0 2 2 1 1	2 2 1 1 0 1 0 0 0	1 4 0 0 0 3 4 0 0 0 0	0 1 2 0 0 1 0 0 0 0	0 10 14 5 6 13 8 -1 3		PF FG% 3PT% FT% PF FG% 3PT% FT% 3M FG% 3PT% FT%	15-31 5-14 3-7 13-26 1-6 11-16 28-57 6-20 14-23	48.4° 35.7° 42.9° 50.0° 16.7° 68.8° 49.1° 30.0°
NO. 12 34 2 3 31 4 0 10 55 11 23	Name Keion Brooks Oscar Tshieble Sahvir Wheele TyTy Washing Kellan Grady Daimion Collin Jacob Toppin Davion Mintz Lance Ware Dontaie Allen Bryce Hopkins	we F er G gton Jr. G G	Min 19:49 24:37 32:52 26:27 34:43 16:31 21:16 16:05 02:31	FG M-A 1-3 9-11 3-7 5-10 3-7 4-5 1-4 2-9 0-0	3P M-A 0-0 0-0 0-2 1-3 3-7 0-0 0-0 2-7 0-0	M-A 0-2 5-7 2-2 3-4 0-0 0-1 0-0 3-5 1-2	0 4 1 2 0 3 2 3 0 0 0	1 7 3 1 0 3 4 2 0 0	1 11 4 3 0 6 6 6 5 0	1 4 3 2 0 2 0 1	1 6 2 3 2 3 1 3	2 23 8 14 9 8 2 9 1 0	0 2 6 5 3 0 1 1	1 0 5 2 1 0 2 2 1 1 0	2 2 1 1 0 1 0 0 0	85 1 4 0 0 0 3 4 0 0	0 1 2 0 0 1 0 0 0	0 10 14 5 6 13 8 -1		PF FG% 3PT% FT% PF FG% 3PT% FT% 3M FG% 3PT% FT%	15-31 5-14 3-7 13-26 1-6 11-16 28-57 6-20 14-23	48.4° 35.7° 42.9° 50.0° 16.7° 68.8° 49.1° 30.0°
NO. 12 34 2 3 31 4 0 10 55 11 23 Tear	Name Keion Brooks Oscar Tshiebs Sahvir Wheele TyTy Washing Kellan Grady Daimion Collin Jacob Toppin Davion Mintz Lance Ware Dontaie Allen Bryce Hopkins	we F er G gton Jr. G G	Min 19:49 24:37 32:52 26:27 34:43 16:31 21:16 16:05 02:31 02:43	FG M-A 1-3 9-11 3-7 5-10 3-7 4-5 1-4 2-9 0-0 0-1 0-0	3P M-A 0-0 0-2 1-3 3-7 0-0 0-0 2-7 0-0 0-1 0-0	M-A 0-2 5-7 2-2 3-4 0-0 0-1 0-0 3-5 1-2 0-0 0-0	0 4 1 2 0 3 2 3 0 0 0 2	1 7 3 1 0 3 4 2 0	1 11 4 3 0 6 6 5 0	1 4 3 2 0 2 0 0 1 1 0	1 6 2 3 2 3 1 3 1	2 23 8 14 9 8 2 9 1 0 0	0 2 6 5 3 0 1 1 0 0	1 0 5 2 1 0 2 2 1 1 0 0	2 2 1 1 0 1 0 0 0	85 1 4 0 0 0 3 4 0 0 0 0	8A 0 1 2 0 0 1 0 0 0 0 0 0 0 0	0 10 14 5 6 13 8 -1 3		PF FG% 3PT% FT% PF FG% 3PT% FT% 3M FG% 3PT% FT%	15-31 5-14 3-7 13-26 1-6 11-16 28-57 6-20 14-23	48.4° 35.7° 42.9° 50.0° 16.7° 68.8° 49.1° 30.0°
NO. 12 34 2 3 31 4 0 10 55 11 23	Name Keion Brooks Oscar Tshiebs Sahvir Wheele TyTy Washing Kellan Grady Daimion Collin Jacob Toppin Davion Mintz Lance Ware Dontaie Allen Bryce Hopkins	we F er G gton Jr. G G	Min 19:49 24:37 32:52 26:27 34:43 16:31 21:16 16:05 02:31 02:43	FG M-A 1-3 9-11 3-7 5-10 3-7 4-5 1-4 2-9 0-0 0-1 0-0	3P M-A 0-0 0-2 1-3 3-7 0-0 0-0 2-7 0-0 0-1 0-0	M-A 0-2 5-7 2-2 3-4 0-0 0-1 0-0 3-5 1-2 0-0	0 4 1 2 0 3 2 3 0 0 0	1 7 3 1 0 3 4 2 0 0 0 0	1 11 4 3 0 6 6 6 5 0 0	1 4 3 2 0 2 0 1 1	1 6 2 3 2 3 1 3 1 0 0	2 23 8 14 9 8 2 9 1 0	0 2 6 5 3 0 1 1 0 0	1 0 5 2 1 0 2 2 1 1 0 0 1 0 1 0 1 1 0 1 1 1 0 1 1 1 1	2 2 1 1 0 1 0 0 0 0	85 1 4 0 0 0 3 4 0 0 0 0 0	BA 0 1 2 0 0 0 1 0 0 0 0 0 0 0 0 0 0 0 0 0	0 10 14 5 6 13 8 -1 3 -3	9	PF FG% 3PT% FT% PF FG% 3PT% FT% 3M FG% 3PT% FT%	15-31 5-14 3-7 13-26 1-6 11-16 28-57 6-20 14-23	48.4° 35.7° 42.9° 50.0° 16.7° 68.8° 49.1° 30.0°
NO. 12 34 2 3 31 4 0 10 55 11 23 Tear	Name Keion Brooks Oscar Tshiebs Sahvir Wheele TyTy Washing Kellan Grady Daimion Collin Jacob Toppin Davion Mintz Lance Ware Dontaie Allen Bryce Hopkins	we F er G gton Jr. G G	Min 19:49 24:37 32:52 26:27 34:43 16:31 21:16 16:05 02:31 02:43 02:26	FG M-A 1-3 9-11 3-7 5-10 3-7 4-5 1-4 2-9 0-0 0-1 0-0	3P M-A 0-0 0-2 1-3 3-7 0-0 0-0 2-7 0-0 0-1 0-0	M-A 0-2 5-7 2-2 3-4 0-0 0-1 0-0 3-5 1-2 0-0 0-0	0 4 1 2 0 3 2 3 0 0 0 2	1 7 3 1 0 3 4 2 0 0 0 0 3 24	1 11 4 3 0 6 6 6 5 0 0 0 5	1 4 3 2 0 2 0 1 1 0	1 6 2 3 2 3 1 3 1 0 0 0	2 23 8 14 9 8 2 9 1 0 0 76	0 2 6 5 3 0 1 1 0 0 0	1 0 5 2 1 0 2 2 1 1 0 0 15 echn	2 2 1 1 0 1 0 0 0 0 0	1 4 0 0 0 3 4 0 0 0 0 Foul	8A 0 1 2 0 0 0 1 0 0 0 0 0 0 0 0 0 0 0 0 0	0 10 14 5 6 13 8 -1 3 -3	9	PF FG% 3PT% FT% PF FG% 3PT% FT% 3M FG% 3PT% FT%	15-31 5-14 3-7 13-26 1-6 11-16 28-57 6-20 14-23	48.4° 35.7° 42.9° 50.0° 16.7° 68.8° 49.1° 30.0°
NO. 12 34 2 3 31 4 0 10 55 11 23 Tear	Name Keion Brooks Oscar Tshiebs Sahvir Wheele TyTy Washing Kellan Grady Daimion Collin Jacob Toppin Davion Mintz Lance Ware Dontaie Allen Bryce Hopkins Is	we Fer Grand	Min 19:49 24:37 32:52 26:27 34:43 16:31 21:16 16:05 02:31 02:43 02:26	FG M-A 1-3 9-11 3-7 5-10 3-7 4-5 1-4 2-9 0-0 0-1 0-0	3P M-A 0-0 0-0 0-2 1-3 3-7 0-0 0-2 2-7 0-0 0-1 0-0	M-A 0-2 5-7 2-2 3-4 0-0 0-1 0-0 3-5 1-2 0-0 0-0	0 4 1 2 0 3 2 3 0 0 0 2	1 7 3 1 0 3 4 2 0 0 0 3 24 SOI	101 11 4 3 0 6 6 5 0 0 0 5 41	1 4 3 2 0 2 0 0 1 1 0 14	1 6 2 3 2 3 1 3 1 0 0 0	2 23 8 14 9 8 2 9 1 0 0 76	0 2 6 5 3 0 1 1 0 0 0 0 18 Te	1 0 5 2 1 0 2 2 1 1 0 0 15 echn	2 2 1 1 0 0 0 0 0 0 7	1 4 0 0 0 0 3 4 0 0 0 0 0 Foul	8A 0 1 2 0 0 0 1 0 0 0 0 0 0 0 0 0 0 0	0 10 14 5 6 13 8 -1 3 -3	9	PF FG% 3PT% FT% PF FG% 3PT% FT% 3M FG% 3PT% FT%	15-31 5-14 3-7 13-26 1-6 11-16 28-57 6-20 14-23	48.4 35.7 42.9 50.0 16.7 68.8 49.1 30.0 60.9
NO. 12 34 2 3 31 4 0 10 55 11 23 Tear	Name Keion Brooks Oscar Tshiebs Sahvir Wheele TyTy Washing Kellan Grady Daimion Collin Davion Mintz Lance Ware Dontaie Allen Byce Hopkins Is	we Fer Grand	Min 19:49 24:37 32:52 26:27 34:43 16:31 6:31 6:36 16:05 02:31 02:43 02:26	FG M-A 1-3 9-11 3-7 5-10 3-7 4-5 1-4 2-9 0-0 0-1 0-0 28-57	3P M-A 0-0 0-0 0-2 1-3 3-7 0-0 0-0 2-7 0-0 0-1 0-0	M-A 0-2 5-7 2-2 3-4 0-0 0-1 0-0 3-5 1-2 0-0 0-0	0 4 1 2 0 3 2 3 0 0 0 2	1 7 3 1 0 3 4 2 0 0 0 0 3 24	1 11 4 3 0 6 6 6 5 0 0 0 5 41 1!	1 4 3 2 0 2 0 0 1 1 0 14	1 6 2 3 2 3 1 3 1 0 0 0	2 23 8 14 9 8 2 9 1 0 0 0 76	0 2 6 5 3 0 1 1 0 0 0	1 0 5 2 1 0 2 2 1 1 0 0 15 echn	2 2 1 1 0 0 0 0 0 0 7	1 4 0 0 0 3 4 0 0 0 0 Foul	8A 0 1 2 0 0 0 1 0 0 0 0 0 0 0 0 0 0 0	0 10 14 5 6 13 8 -1 3 -3	9	PF FG% 3PT% FT% PF FG% 3PT% FT% 3M FG% 3PT% FT%	15-31 5-14 3-7 13-26 1-6 11-16 28-57 6-20 14-23	48.4 35.7 42.9 50.0 16.7 68.8 49.1 30.0 60.9
NO. 12 34 2 3 31 4 0 10 55 11 23 Tear Tota	Name Keion Brooks Oscar Tshiebs Sahvir Wheele TyTy Washing Kellan Grady Daimion Collin Davion Mintz Lance Ware Dontaie Allen Byce Hopkins Is	we Fer Grand	Min 19:49 24:37 32:52 26:27 34:43 16:31 6:16:05 02:31 02:43 02:26 UKY	FG MA 1-3 9-11 3-7 5-10 3-7 4-5 1-4 2-9 0-0 0-1 0-0 28-57	3P M-A 0-0 0-0 0-2 1-3 3-7 0-0 0-0 2-7 0-0 0-1 0-0 0-2 1-3 7-7 0-0 0-1 0-0 0-1 0-0 0-1 0-0 0-1 0-0 0-1 0-0 0-1 0-1	M-A 0-2 5-7 2-2 3-4 0-0 0-1 0-0 3-5 1-2 0-0 0-0	0 4 1 2 0 3 2 3 0 0 0 2 17	1 7 3 1 0 3 4 2 0 0 0 3 24 SOU	101 11 4 3 0 6 6 5 0 0 0 5 41	1 4 3 2 0 2 0 0 1 1 1 0 1 4 4 4 4 4 4 4 4 4 4 4 4 4	1 6 2 3 2 3 1 3 1 0 0 0	2 23 8 14 9 8 2 9 1 0 0 76	0 2 6 5 3 0 1 1 0 0 0 0 18 Te	1 0 5 2 1 0 2 2 1 1 0 0 15 echn	2 2 1 1 0 0 0 0 0 0 0	1 4 0 0 0 0 3 4 0 0 0 0 0 Foul	8A 0 1 2 0 0 0 1 0 0 0 0 0 0 0 0 0 0 0	0 10 14 5 6 13 8 -1 3 -3	9	PF FG% 3PT% FT% PF FG% 3PT% FT% 3M FG% 3PT% FT%	15-31 5-14 3-7 13-26 1-6 11-16 28-57 6-20 14-23	48.4° 35.7° 42.9° 50.0° 16.7° 68.8° 49.1° 30.0°
NO. 12 34 2 3 31 4 0 10 55 11 23 Tear Tota	Name Keion Brooks Oscar Tshiebs Sahvir Wheele TyTy Washing Kellan Grady Daimion Collin Jacob Toppin Davion Mintz Lance Ware Dontaie Alen Bryce Hopkins Is sest lead Scoring Run	we F G gton Jr. G G S S S S S S S S S S S S S S S S S	Min 19:49 24:37 32:52 26:27 34:43 16:31 21:16 16:05 02:31 02:43 02:26 UKY	FG M-A 1-3 9-11 3-7 5-10 3-7 4-5 1-4 2-9 0-0 0-1 0-0 28-57	3P M-A 0-0 0-0 0-2 1-3 3-7 0-0 0-0 2-7 0-0 0-1 0-0 0-1 0-0 0-1 0-0 0-1 0-0 0-1 0-1	M-A 0-2 5-7 2-2 3-4 0-0 0-1 0-0 3-5 1-2 0-0 0-0	0 4 1 2 0 3 2 3 0 0 0 2 17	1 7 3 1 0 3 4 2 0 0 0 0 3 24 SOU	1 11 4 3 0 6 6 6 5 0 0 0 5 41 1! 3	1 4 3 2 0 0 1 1 1 0 1 4 4 3 4 4 3 4 4 3 4 4 4 4 4 4 4 4 4 4	1 6 2 3 2 3 1 3 1 0 0 0 Per Si	2 23 8 14 9 8 2 9 1 0 0 0 76	0 2 6 5 3 0 1 1 0 0 0	1 0 5 2 1 0 2 2 1 1 0 0 15 echn	2 2 1 1 0 0 0 0 0 0 0 0 0	1 4 0 0 0 0 3 4 0 0 0 0 Foul TOT	8A 0 1 2 0 0 0 1 0 0 0 0 0 0 0 0 0 0 0	0 10 14 5 6 13 8 -1 3 -3	9	PF FG% 3PT% FT% PF FG% 3PT% FT% 3M FG% 3PT% FT%	15-31 5-14 3-7 13-26 1-6 11-16 28-57 6-20 14-23	48.4° 35.7° 42.9° 50.0° 16.7° 68.8° 49.1° 30.0°

GAME NINE NOTRE DAME 66, #10/12 KENTUCKY 62

Game Duration: 2: Attendance: 18,9		заа				1:		Kei	ntuc	ky at lion at the	ne Joys	re D	ame		ame						Game Di Atten	dance: 8,2
derson, Patrick Eva		ucky - 62		Do.	cord: 7	,											0	ffick	dac f	on Groover, A.,	I. Desaid,	Chuck Jon
ng By Period		outry - ou			FG	3P	FT			unds	Fou		rp .	AS 1	'n	. T	Block		ı,f-	Shooti	ng By P	eriod
12-31 38.7%		. Name		Min	M-A	M-A	M-A			TOT	PF I	FD		43 1	٥	"	BS B	^		1 ⁸¹ FG%	15-31	48.4%
3-5 60.0%	12				5-10	0-1	2-4	0		7			12	0		1	1 (-5	3PT%	0-10	0.0%
7-7 100%		Oscar Tshieb			11-14	0-0	3-4	3		7			25	1			2 (-1	FT%	0.0	0%
2-27 44.4%	2	Sahvir Wheel			0-5	0-2	3-4	0		2			3				0 (-2	2nd FG%	10-24	41.7%
2-8 25.0%		TyTy Washin			3-7	0-1	0-0	0		1							0 (-1	3PT%	2.9	22.2%
4-5 80%		Kellan Grady	G		3-8	2-7	0-0	0		4			8				0 0		-3	FT%	10-15	66.7%
4-58 41.4%	10	Davion Mintz		17:56	2-7	0-5	2-3	1		4	1					0	0 0		-5	GM FG%	25-55	45.5%
5-13 38.5%	4	Daimion Collin	15	02:35	0-0	0-0	0-0	0		0							1 (-3	3PT%	2-19	10.59
1-12 91.7%	0	Jacob Toppin		08:12	1-2	0-1	0-0	1		- 1		0			0		0 (1	FT%	10-15	66.7%
Rebounds: 2,	23	Bryce Hopkin	s	05:12	0-2	0-2	0-0	0		0	0	0	0	0	0	0	0 ()	-1	Dead	Ball Reb	ounds: 4,
	Tea	m						0	2	2			0		0							
										28	10		32	9	5							
	Tota	nis			25-55	2-19	10-1	5 5	23	28	10	14	32	9	0	5	4 ()	-4			
	Tota	als Dame - 66		Re	25-55 cord: 4		10-15	5 5	23	28	10	14	32		_	_	4 I	_	•			
By Period	Tota			Re			10-15	Rel	bour	nds	Foul	s -		Tec	hnic	al F	ouls:	NC	NE		ng By P	eriod
	Tot: Notre	Dame - 66		Min	FG M-A	4 3P M-A	FT M-A	Rel	bour	nds тот	Foul:	s -	РА	Tec	hnic o s	al F	ouls: Block	NC s	•	1st FG%	ng By P 12-28	
5-31 48.4%	Notre NO 14	Dame - 66 Name Nate Laszew		Min 29:22	FG M-A 3-8	3P M-A	FT M-A 0-0	Rel on	bour on 2	nds TOT	Foul:	s T	РА	S T	nnic O S	T E	Block	NC s	NE	1 ⁸¹ FG% 3PT%	12-28 4-13	42.99 30.89
5-31 48.4% 5-14 35.7%	Notre NO 14	Dame - 66 Name Nate Laszew Paul Atkinsor	Jr. F	Min 29:22 27:34	FG M-A 3-8 5-8	3P M-A 1-5 0-0	FT M-A 0-0 0-0	Rel on 1	bour	nds TOT 3 6	Foul:	s T	PA	Tec	D S	T E	Block	NC s	NE -4 3	1st FG%	12-28	42.99 30.89
5-31 48.4% 5-14 35.7% 3-7 42.9%	Notre NO 14 20 0	Name Nate Laszew Paul Atkinsor Blake Wesley	Jr. F	Min 29:22 27:34 29:47	FG M-A 3-8 5-8 6-12	3P M-A 1-5 0-0 2-5	FT M-A 0-0 0-0	Rel on 1 3	bour pr 2 3	3 6 4	Foul:	ts T	P A	Tec	D S	T E	Block is B	NC s	NE -4 3 5	1 ⁸¹ FG% 3PT%	12-28 4-13	42.99 30.89 09
5-31 48.4% 5-14 35.7% 3-7 42.9% 3-26 50.0%	Notre NO 14 20	Name Nate Laszew Paul Atkinsor Blake Wesley Cormac Ryar	Jr. F	Min 29:22 27:34 29:47 30:58	FG M-A 3-8 5-8 6-12 3-4	3P M-A 1-5 0-0 2-5 1-2	FT M-A 0-0 0-0 0-0	Rel or 1 3 0	bour pr 2 3 4 5	3 6 4 5	Foul: 2 1 3 1 3 2 2 2	to T	P A	Tec	D S	T E	Block is a 0 (0 0 1	NC s	NE -4 3	1 st FG% 3PT% FT%	12-28 4-13 0-0	42.99 30.89 09 50.09
5-31 48.4% 5-14 35.7% 3-7 42.9% 3-26 50.0% 1-6 16.7%	Notro NO 14 20 0 5 23	Name Nate Laszew Paul Atkinsor Blake Wesley Cormac Ryar	Jr. F	Min 29:22 27:34 29:47 30:58 32:57	FG M-A 3-8 5-8 6-12 3-4 5-9	3P M-A 1-5 0-0 2-5 1-2 1-2	FT M-A 0-0 0-0	Rel on 1 3 0 0	2 3 4 5	3 6 4 5	Foul: 2 1 3 1 3 2 2 2 3 2	ts T	P A	Tec	D S	T E	Block is 8 0 (0 0 1 0 (0	NC s	NE -4 3 5	1 ⁸¹ FG% 3PT% FT% 2 nd FG%	12-28 4-13 0-0 14-28	42.99 30.89 09 50.09 33.39
5-31 48.4% 5-14 35.7% 3-7 42.9% 3-26 50.0% 1-6 16.7% 1-16 68.8%	Notre NO 14 20 0 5	Name Nate Laszew Paul Atkinsor Blake Wesley Cormac Ryar	Jr. F	Min 29:22 27:34 29:47 30:58	FG M-A 3-8 5-8 6-12 3-4	3P M-A 1-5 0-0 2-5 1-2	FT M-A 0-0 0-0 0-0	Rel or 1 3 0	bour pr 2 3 4 5	3 6 4 5	Foul: 2 1 3 1 3 2 2 2	ts T	P A	Tec	D S	T E	Block is 8 0 (0 0 1 0 (0	NC s	NE -4 3 5	1 ⁸¹ FG% 3PT% FT% 2 nd FG% 3PT%	12-28 4-13 0-0 14-28 3-9	42.99 30.89 09 50.09 33.39 87.59
5-31 48.4% 5-14 35.7% 3-7 42.9% 3-26 50.0% 1-6 16.7% 1-16 68.8% 8-57 49.1%	Notro NO 14 20 0 5 23	Name Nate Laszew Paul Atkinsor Blake Wesley Cormac Ryar Dane Goodwi	Jr. F G n G n G	Min 29:22 27:34 29:47 30:58 32:57	FG M-A 3-8 5-8 6-12 3-4 5-9	3P M-A 1-5 0-0 2-5 1-2 1-2	FT M-A 0-0 0-0 0-0 0-0 3-4	Rel on 1 3 0 0	2 3 4 5	3 6 4 5	Foul: 2 1 3 1 3 2 2 2 3 2	ts T	P A	Tec	D S	T E	Block is 8 0 (0 0 1 0 (0 0 1	NC S	NE -4 3 5 1	1 ^{at} FG% 3PT% FT% 2 nd FG% 3PT% FT%	12-28 4-13 0-0 14-28 3-9 7-8	42.9% 30.8% 0% 50.0% 33.3%
5-31 48.4% i-14 35.7% 3-7 42.9% 3-26 50.0% 1-6 16.7% 1-16 68.8% 3-57 49.1% i-20 30.0%	Notro NO 14 20 0 5 23 2	Dame - 66 Name Nate Laszew. Paul Atkinsor Blake Wesley Cormac Ryar Dane Goodwi Trey Wertz Prentiss Hubi	Jr. F G n G n G	Min 29:22 27:34 29:47 30:58 32:57 29:04	FG M-A 3-8 5-8 6-12 3-4 5-9 3-9	3P M-A 1-5 0-0 2-5 1-2 1-2 2-4	FT M-A 0-0 0-0 0-0 0-0 3-4 4-4	Rel on 1 3 0 0 0	2 3 4 5 6 2	3 6 4 5 6 2	Foul: 2 1 3 1 3 2 2 2 3 2 0 2	ts T	P A	Tec	D S	T E	Block is 8 0 (0 0 1 0 (0 0 1	NC S	NE -4 3 5 1 1	1 ^{at} FG% 3PT% FT% 2 nd FG% 3PT% FT% GM FG%	12-28 4-13 0-0 14-28 3-9 7-8 26-56	42.9% 30.8% 0% 50.0% 33.3% 87.5% 46.4% 31.8%
5-31 48.4% 5-14 35.7% 3-7 42.9% 3-26 50.0% 1-16 16.7% 1-16 68.8% 8-57 49.1% 3-20 30.0% 4-23 60.9%	Notre NO 14 20 0 5 23 2 3 Tess	Name - 66 Nate Laszew Paul Atkinsor Blake Wesley Cormac Ryar Dane Goodwittrey Wertz Prentiss Hublin	Jr. F G n G n G	Min 29:22 27:34 29:47 30:58 32:57 29:04	FG M-A 3-8 5-8 6-12 3-4 5-9 3-9	3P M-A 1-5 0-0 2-5 1-2 1-2 2-4 0-4	FT M-A 0-0 0-0 0-0 3-4 4-4 0-0	Rel on 1 3 0 0 0 0 0 0	2 3 4 5 6 2 3	3 6 4 5 6 2 3	Foul: 2 1 3 1 3 2 2 2 3 2 0 2	to T 1 1 1 1 1 1 1 2 1 1 2 1 1 2 1 1 2 1 1 2 1 1 2 1 1 2 1 1 2 1 1 2 1 1 2 1 1 2 1 1 2 1	P A ::	Tec	hnic	T E	Block is 8 0 (0 0 1 0 0 0 1 0 0	S I	NE -4 3 5 1 1	1 ⁸¹ FG% 3PT% FT% 2 nd FG% 3PT% FT% GM FG% 3PT% FT%	12-28 4-13 0-0 14-28 3-9 7-8 26-56 7-22 7-8	42.99 30.89 09 50.09 33.39 87.59 46.49 31.89 87.59
5-31 48.49 5-14 35.79 3-7 42.99 3-26 50.09 1-6 16.79 1-16 68.89 8-57 49.19 6-20 30.09 4-23 60.99	Notre NO 14 20 0 5 23 2 3 Tess	Name - 66 Nate Laszew Paul Atkinsor Blake Wesley Cormac Ryar Dane Goodwittrey Wertz Prentiss Hublin	Jr. F G n G n G	Min 29:22 27:34 29:47 30:58 32:57 29:04 20:18	FG M-A 3-8 5-8 6-12 3-4 5-9 3-9 1-6	3P M-A 1-5 0-0 2-5 1-2 1-2 2-4 0-4	FT M-A 0-0 0-0 0-0 3-4 4-4 0-0	Rel on 1 3 0 0 0 0 0 0	2 3 4 5 6 2 3	3 6 4 5 6 2 3	Foul: 2 1 3 1 3 2 2 2 3 2 0 2	to T 1 1 1 1 1 1 1 2 1 1 2 1 1 2 1 1 2 1 1 2 1 1 2 1 1 2 1 1 2 1 1 2 1 1 2 1 1 2 1 1 2 1	P A ::	Tec	hnic	T E	Block is 8 0 (0 0 1 0 0 0 1 0 0	NC S A	NE -4 3 5 1 1 11 3	1 ⁸¹ FG% 3PT% FT% 2 nd FG% 3PT% FT% GM FG% 3PT% FT%	12-28 4-13 0-0 14-28 3-9 7-8 26-56 7-22 7-8	42.9% 30.8% 0% 50.0% 33.3% 87.5% 46.4% 31.8% 87.5%
5-31 48.49 5-14 35.79 3-7 42.99 3-26 50.09 1-6 16.79 1-16 68.89 8-57 49.19 6-20 30.09 4-23 60.99	Notre NO 14 20 0 5 23 2 3 Tesa Tota	Dame - 66 Name Nate Laszew Paul Atkinsor Blake Wesley Cormac Ryar Dane Goodwi Trey Wertz Prentiss Hublin	Jr. F G n G	Min 29:22 27:34 29:47 30:58 32:57 29:04 20:18	FG M-A 3-8 5-8 6-12 3-4 5-9 3-9 1-6	3P M-A 1-5 0-0 2-5 1-2 1-2 2-4 0-4	FT M-A 0-0 0-0 0-0 3-4 4-4 0-0	Rel on 1 3 0 0 0 0 0 0 7	2 3 4 5 6 2 3	3 6 4 5 6 2 3	Foul: 2 1 3 1 3 2 2 2 2 3 3 2 0 2 1 1 0	T T T T T T T T T T T T T T T T T T T	P A : : : : : : : : : : : : : : : : : :	Tec	bnic D S	T E E	ouls: Block ss 8 0 (0 0 1 0 1 0 1 0 0 0 0 0 0 0 0 0 0 0 0 0	NC S A	NE -4 3 5 1 1 11 3	1 ⁸¹ FG% 3PT% FT% 2 nd FG% 3PT% FT% GM FG% 3PT% FT%	12-28 4-13 0-0 14-28 3-9 7-8 26-56 7-22 7-8	42.9% 30.8% 0% 50.0% 33.3% 87.5% 46.4% 31.8% 87.5%
5-31 48.49 5-14 35.79 3-7 42.99 3-26 50.09 1-6 16.79 1-16 68.89 8-57 49.19 6-20 30.09 4-23 60.99	Notres NO 14 20 0 5 23 2 2 3 Team Total	Name - 66 Name Nate Laszew. Paul Atkinsor Blake Wesley Cormac Ryar Dane Goodwi Trey Wertz Prentiss Hublin als	F. F. G.	Min 29:22 27:34 29:47 30:58 32:57 29:04 20:18	3-8 5-8 6-12 3-4 5-9 1-6	4 3P M-A 1-5 0-0 2-5 1-2 1-2 2-4 0-4	FT M-A 0-0 0-0 0-0 0-0 3-4 4-4 0-0	Rel on 1 3 0 0 0 0 0 0 7	2 3 4 5 6 2 3 1	3 6 4 5 6 2 3 4	Foul: 2 1 3 1 3 2 2 2 2 3 3 2 0 2 1 1 0	T T T T T T T T T T T T T T T T T T T	P A 1 1 1 1 1 1 1 1 1 1 1 1 1 1 1 1 1 1	Tec S T 0	hnic	T E E	Block	NC S A	NE -4 3 5 1 1 11 3	1 ⁸¹ FG% 3PT% FT% 2 nd FG% 3PT% FT% GM FG% 3PT% FT%	12-28 4-13 0-0 14-28 3-9 7-8 26-56 7-22 7-8	42.9% 30.8% 0% 50.0% 33.3% 87.5% 46.4% 31.8% 87.5%
5-31 48.49 5-14 35.79 3-7 42.99 3-26 50.09 1-6 16.79 1-16 68.89 8-57 49.19 6-20 30.09 4-23 60.99	Notres NO 14 20 0 5 23 2 2 3 Team Total	Dame - 66 Name Nate Laszew Paul Atkinsor Blake Wesley Cormac Ryar Dane Goodwi Trey Wertz Prentiss Hublin	Jr. F G in G S KEN 5 (2 nd 8:07) 5	Min 29:22 27:34 29:47 30:58 32:57 29:04 20:18	3-8 5-8 6-12 3-4 5-9 3-9 1-6	3P M-A 1-5 0-0 2-5 1-2 1-2 2-4 0-4	FT M-A 0-0 0-0 0-0 0-0 3-4 4-4 0-0	Rel on 1 3 0 0 0 0 0 0 7	2 3 4 5 6 2 3 1	3 6 4 5 6 2 3 4 33	Foul: 2 1 1 3 1 2 2 2 2 3 3 2 2 0 2 1 1 0	T 1 1 1 1 1 1 1 1 1 1 1 1 1 1 1 1 1 1 1	P A	Tec S T O 33 34 4 4 Tec Peri	hnic D S S S S S S S S S S S S S S S S S S S	T E E	Blocks 8 8 0 0 0 0 1 0 0 1 0 0 0 0 0 0 0 0 0 0	NC S A	NE -4 3 5 1 1 11 3	1 ⁸¹ FG% 3PT% FT% 2 nd FG% 3PT% FT% GM FG% 3PT% FT%	12-28 4-13 0-0 14-28 3-9 7-8 26-56 7-22 7-8	42.9% 30.8% 0% 50.0% 33.3% 87.5% 46.4% 31.8% 87.5%
5-31 48.49 5-14 35.79 3-7 42.99 3-26 50.09 1-6 16.79 1-16 68.89 8-57 49.19 6-20 30.09 4-23 60.99	Notres NO 144 20 0 5 5 23 3 Team Total	Name - 66 Name Nate Laszew. Paul Atkinsor Blake Wesley Cormac Ryar Dane Goodwi Trey Wertz Prentiss Hublin als	F. F. G.	Min 29:22 27:34 30:58 32:57 29:04 20:18 UND (2 nd 3:5 3(2 nd 3:5	3-8 5-8 6-12 3-4 5-9 1-6 26-56	3P M-A 1-5 0-0 2-5 1-2 1-2 2-4 0-4 0-4	FT M-A 0-0 0-0 0-0 0-0 3-4 4-4 0-0	Rel on 1 3 0 0 0 0 0 0 3 7	2 3 4 5 6 2 3 1 26 KEN 9	3 6 4 5 6 2 3 4 33 UNE	Foul: 2 1 1 3 1 2 2 2 2 3 3 2 2 0 2 1 1 0	T T T T T T T T T T T T T T T T T T T	P A 1 1 1 1 1 1 1 1 1 1 1 1 1 1 1 1 1 1	Tec S T O 33 34 4 4 Tec Peri	hnic	T E	Blocks 8 8 0 0 0 0 1 0 0 1 0 0 0 0 0 0 0 0 0 0	NC S A	NE -4 3 5 1 1 11 3	1 ⁸¹ FG% 3PT% FT% 2 nd FG% 3PT% FT% GM FG% 3PT% FT%	12-28 4-13 0-0 14-28 3-9 7-8 26-56 7-22 7-8	42.9% 30.8% 0% 50.0% 33.3% 87.5% 46.4% 31.8% 87.5%
5-14 35.7% 3-7 42.9% 13-26 50.0% 1-6 16.7% 11-16 68.8% 28-57 49.1% 6-20 30.0%	Notres Notes	Name - 66 Name - Name	F. G.	Min 29:22 27:34 30:58 32:57 29:04 20:18 UND (2 nd 3:5 3(2 nd 3:5	5-8 6-12 3-4 5-9 1-6 26-56 FG T T T T T T T T T T T T T T T T T T	4 3P M-A 1-5 0-0 2-5 1-2 1-2 2-4 0-4 0-4 7-22 oints furnower	FT M-A 0-0 0-0 0-0 0-0 3-4 4-4 0-0 7-8	Rel on 1 3 0 0 0 0 0 0 3 7	2 3 4 5 6 2 3 1 26	3 6 4 5 6 2 3 4 33 UNIC	Foul: 2 1 3 1 3 2 2 2 3 3 2 1 1 0	T 1 1 1 1 1 1 1 1 1 1 1 1 1 1 1 1 1 1 1	P A	Tec S T O 33 33 44 22 55 Tec Peri	hnic D S S S S S S S S S S S S S S S S S S S	T E E	DO 0 100 000 000 000 000 000 000 000 000	NC S A	NE -4 3 5 1 1 11 3	1 ⁸¹ FG% 3PT% FT% 2 nd FG% 3PT% FT% GM FG% 3PT% FT%	12-28 4-13 0-0 14-28 3-9 7-8 26-56 7-22 7-8	42.9% 30.8% 0% 50.0% 33.3% 87.5% 46.4%




BOX SCORES

GAME 10 #21/21 KENTUCKY 98, RV/RV NORTH CAROLINA 69

GAME 11 #20/18 KENTUCKY 95, WESTERN KENTUCKY 60

GAME 12 MISSOURI at #18/17 KENTUCKY



													Te	chn	ical	Fou	ls::N	ONE			
Cente	icky - 98		Re	cord: 84	2																
				FG	3P	FT	Re	bou	ınds	Fo	uls	3		то		Blo	cks	+/-	Shooti	ng By Po	eriod
NO.	Name		Min	M-A	M-A	M-A	on	DR	TOT	PF	FD	IP	AS	10	51	85	BA	+/-	1st FG%	15-36	41.79
12	Keion Brooks Jr.	F	17:59	5-10	0-0	0-0	2	1	3	2	0	10	0	0	0	0	0	17	3PT%	3-7	42.99
34	Oscar Tshiebwe	F	22:17	7-12	0-0	2-3	4	8	12	4	3	16	1	2	0	0	0	33	FT%	7-9	77.8%
2	Sahvir Wheeler	G	31:43	12-15	0-0	2-2	2	1	3	3	2	26	8	2	4	0	0	26	2 nd FG%	24-36	66.7%
3	TyTy Washington Jr.	G	19:51	4-9	1-3	0-0	2	2	4	1	1	9	4	1	2	0	0	19	3PT%	5-8	62.5%
31	Kellan Grady	G	30:52	6-8	5-7	1-2	0	6	6	1	1	18	1	1	0	0	0	25	FT%	5-8	62.5%
0	Jacob Toppin		20:20	2-4	0-0	3-4	2	3	5	0	2	7	3	0	0	0	0	17	GM FG%	39-72	54.2%
10	Davion Mintz		26:22	1-7	1-4	3-4	1	0	1	2	3	6	2	0	0	0	1	23	3PT%	8-15	53.3%
4	Daimion Collins		05:00	0-3	0-0	0-0	1	0	1	1	0	0	0	2	1	1	1	-2	FT%	12-17	70.6%
23	Bryce Hopkins		09:46	2-3	1-1	0-0	0	2	2	2	0	5	0	0	1	0	1	2	Dead	Ball Rebo	ounds: 1.
55	Lance Ware		13:41	0-1	0-0	1-2	2	2	4	4	1	1	1	1	0	1	0	-3			
14	Brennan Canada		00:43	0-0	0-0	0-0	0	0	0	0	0	0	0	0	0	0	0	-4			
20	Zan Payne		00:43	0-0	0-0	0-0	0	0	0	1	0	0	0	0	0	0	0	-4			
25	Kareem Watkins		00:43	0-0	0-0	0-0	0	0	0	0	0	0	0	0	0	0	0	-4			
Tear	n						1	2	3			0		0							
Tota	ls			39-72	8-15	12-17	17	27	44	21	13	98	20	9	8	2	3	29			
													Te	chn	ical	Foul	s::N	ONE			
	UNC		KEN			. from	_		olve	_							_				

55 Lance Ware		13:41	0-1	0-0	1-2	2 :	2	4								0	-3
14 Brennan Can	ada	00:43	0-0	0-0	0-0	0	0	0	0	0	0	0	0	0	0	0	-4
20 Zan Payne		00:43	0-0	0-0	0-0	0	0	0	1	0	0	0	0	0	0	0	-4
25 Kareem Watk	ins	00:43	0-0	0-0	0-0	0	0	0	0	0	0	0	0	0	0	0	-4
Team		-		•		1 :	2	3			0		0				
Totals			39-72	2 8-15	12-17	17 2	27	44	21	13	98	20	9	8	2	3	29
	UNC	KEN		Deinte	o from	- 10	INC	lve		_						_	IONE
Biggest lead			_	Points			JNC			Per	riod	by P	erio	d Sc	orin	g	IONE
00	2 (1 st 18:24)	35 (2 nd 1	20)	Turno		Ť	14	2	2	Per	riod			d Sc		g	IONE
Biggest lead Best Scoring Run	2 (1 st 18:24)	35 (2 nd 1	20)			Ť			2	Е		by P	erio 2n	d So	orin	g	IONI
00	2 (1 st 18:24)	35 (2 nd 1	20)	Turno Paint		Ī	14	2	2	Е	riod	by P	erio	d So	orin	g	IONI
Best Scoring Run	2 (1 st 18:24)	35 (2 nd 1	20)	Turno Paint	vers	ce	14 36	5	2 4 5	UI		by P	erio 2n	d So	orin	g	IONI

Weste	ern Ky 60		Re	cord: 8-			_		_		_	_	_	_	_	_		_	_			
				FG	3P	FT		bour		Fou		TP	AS	то	ST		cks	+/-			ng By P	
	Name		Min	M-A	M-A	M-A	OR		OT		FD				1	BS	BA		110	FG%	11-32	34.49
	Jairus Hamilton			2-6	0-2	3-6	0	0	0	3	3	7	0	5	2	0	0	-11	Ш	3PT%	1-9	11.19
	Jamarion Shar		24:28	3-4	0-0	2-3	3	3	6	2	4	8	0	0	0	7	0	-20	ш	FT%	5-6	83.39
	Luke Frampton			1-6	0-5	2-2	0	4	4	2	1	4	0	1	1	0	0	-29	2 ⁿ⁰	FG%	10-32	31.39
	Dayvion McKn			2-14	0-0	2-2	4	4	8	1	1	6	4	5	3	0	2	-33	Ш	3PT%	2-11	18.29
	Camron Justice			5-17	1-7	2-2	0	3	3	2	5	13	0	0	2	0	1	-24		FT%	10-13	76.99
4	Josh Anderson		31:06	6-11	2-4	4-4	0	1	1	3	3	18	1	1	4	0	0	-23	GN	IFG%	21-64	32.89
0	Darrius Miles		09:58	2-5	0-1	0-0	2	0	2	2	0	4	0	0	0	0	1	-16	Ш	3PT%	3-20	15.09
	Sherman Brasi		06:30	0-1	0-1	0-0	0	1	1		0	0	0	0	0	0	0	-13	ш	FT%	15-19	78.99
	Noah Stansbur	у	02:05	0-0	0-0	0-0	0	0	0	0	0	0	0	0	0	0	0	-2		Dead	Ball Reb	ounds: 2
32	Bailey Conrad		01:39	0-0	0-0	0-0	0	0	0	0	0	0	0	0	0	0	0	-4				
Tean	n						1	1	2			0		0								
Tota	-		Re	21-64 cord: 9-		15-19 FT	10		27	15 Fou		60		12 echn		Fou	4 ls::N	-35 ONE		Shooti	ng By P	eriod
Tota	ils		Re	cord: 9-	2		10	17 bour	27	For				12 echn		Fou	ls::N		jst	Shooti FG%	ing By Pi	
Tota Kentu NO.	uls ucky - 95	r. F	Min	cord: 9	2 3P	FT	10	17 bour	27 ds	Fou	ıls	60	Te	12 echn	ical	Fou	ls::N	ONE	įst			48.49
Tota Kentu NO.	ucky - 95 Name		Min	Cord: 9- FG M-A	2 3P M-A	FT M-A	10 Re	bour on 1	ds or	Fou	ıls FD	60 TP	AS	12 echn	ST	Fou Blo	ls::N	e/-	int	FG%	15-31	48.49 57.19
NO.	ucky - 95 Name Keion Brooks J	e F	Min 13:28	FG M-A 2-5	2 3P M-A 0-0	FT M-A 1-1	Re on	bour on 1	ds or	Fou pr 4	ils FD	60 TP	AS 2	12 echn TO	ST 0	Blo BS 0	cks BA	+/- 0	ľ	FG% 3PT%	15-31 4-7	48.49 57.19 609
NO.	ucky - 95 Name Keion Brooks J Oscar Tshiebw	e F	Min 13:28 34:05 24:06	FG M-A 2-5 6-12	3P M-A 0-0 0-0	FT M-A 1-1 2-2	Re on 1	bour pa : 0 23	27 ds or 1 28	Fou PF 4	1 3 1 2	60 TP 5	AS 2 0	TO 3 2	ST 0 3	Blo es 0	cks BA 2 3	+/- 0 35 24 29	ľ	FG% 3PT% FT%	15-31 4-7 3-5	48.49 57.19 609 62.29
NO. 12 34 2 3 31	Name Keion Brooks J Oscar Tshiebw Sahvir Wheelingt Kellan Grady	e F	Min 13:28 34:05 24:06 34:59 34:04	cord: 9- FG M-A 2-5 6-12 3-6 9-13 7-10	2 3P M-A 0-0 0-0 0-1 2-5 6-9	FT M-A 1-1 2-2 0-0 0-0 3-5	10 Re on 1 5 0 1	0 23 0 1 2	27 ds or 1 28 0 2	FoL PF 4 1 4 3 0	1 3 1 2 3	5 14 6 20 23	AS 2 0 8 6 1	12 echn 3 2 4 2 0	ST 0 3 0 0	Blo 85 0 1 0 0	ls::N cks BA 2 3	+/- 0 35 24 29 30	ľ	FG% 3PT% FT% FG%	15-31 4-7 3-5 23-37	48.49 57.19 609 62.29 38.59
NO. 12 34 2 3 31	ocky - 95 Name Keion Brooks J Oscar Tshiebw Sahvir Wheeler TyTy Washingt	e F G	Min 13:28 34:05 24:06 34:59	cord: 9- FG M-A 2-5 6-12 3-6 9-13	2 3P M-A 0-0 0-0 0-1 2-5	FT M-A 1-1 2-2 0-0 0-0	10 Re on 1 5 0	17 bour pn 1 0 23 0	27 ds or 1 28 0 2	For 4 1 4 3	1 3 1 2	5 14 6 20	AS 2 0 8 6	TO 3 2 4 2	ST 0 3 0	Blo BS 0 1 0	cks BA 2 3 1	+/- 0 35 24 29	2 ^{nc}	FG% 3PT% FT% FG% 3PT%	15-31 4-7 3-5 23-37 5-13	48.49 57.19 609 62.29 38.59 87.59
NO. 12 34 2 3 31 0 4	Name Keion Brooks J Oscar Tshiebw Sahvir Wheeler TyTy Washingt Kellan Grady Jacob Toppin Daimion Colline	e F G on Jr. G	Min 13:28 34:05 24:06 34:59 34:04 24:22 05:55	FG M-A 2-5 6-12 3-6 9-13 7-10 5-9 2-2	3P M-A 0-0 0-0 0-1 2-5 6-9 0-0 0-0	FT M-A 1-1 2-2 0-0 0-0 3-5 2-3 0-0	10 Record 1 5 0 1 1 2 0	17 bour 0 23 0 1 2	ds or 1 28 0 2 3 3	FOL PF 4 1 4 3 0 2 2	11 3 1 2 3 3 0	TP 5 14 6 20 23 12 4	AS 2 0 8 6 1 6 0	TO 3 2 4 2 0 0 1	ST 0 3 0 0 1 0 0	Blo 85 0 1 0 0 0 0 2	0 0 0 0 0	+/- 0 35 24 29 30 33 0	2 ^{nc}	FG% 3PT% FT% FG% 3PT% FT%	15-31 4-7 3-5 23-37 5-13 7-8	48.49 57.19 609 62.29 38.59 87.59
NO. 12 34 2 3 31 0 4	Name Keion Brooks J Oscar Tshiebw Sahvir Wheeler TyTy Washingt Kellan Grady Jacob Toppin	e F G on Jr. G	Min 13:28 34:05 24:06 34:59 34:04 24:22	FG M-A 2-5 6-12 3-6 9-13 7-10 5-9	3P M-A 0-0 0-0 0-1 2-5 6-9 0-0	FT M-A 1-1 2-2 0-0 0-0 3-5 2-3	10 Re on 1 5 0 1 1 2	17 bour 0 23 0 1 2	27 ds or 1 28 0 2 3 3	FOL PF 4 1 4 3 0 2	1 3 1 2 3 3	5 14 6 20 23 12	AS 2 0 8 6 1 6	12 echn 3 2 4 2 0	ST 0 3 0 0 0 1	Blo 85 0 1 0 0 0	cks BA 2 3 1 0 0	+/- 0 35 24 29 30 33	2 ^{nc}	FG% SPT% FT% FG% SPT% FT%	15-31 4-7 3-5 23-37 5-13 7-8 38-68	48.45 57.15 605 62.25 38.55 87.55 55.95 45.05
NO. 12 34 2 3 31 0 4 10 23	Name Keion Brooks J Oscar Tshiebw Sahvir Wheeler TyTy Washingt Kellan Grady Jacob Toppin Daimion Colline Davion Mintz Bryce Hopkins	e F G on Jr. G	Min 13:28 34:05 24:06 34:59 34:04 24:22 05:55 18:33 05:31	cord: 9- FG M-A 2-5 6-12 3-6 9-13 7-10 5-9 2-2 1-4 1-3	3P M-A 0-0 0-0 0-1 2-5 6-9 0-0 0-0	FT M-A 1-1 2-2 0-0 0-0 3-5 2-3 0-0	10 Record 1 5 0 1 1 2 0	17 bour 0 23 0 1 2	ds or 1 28 0 2 3 3	For 4 1 4 3 0 2 2 1 0	1 3 1 2 3 3 0 2 0	5 14 6 20 23 12 4 5 2	AS 2 0 8 6 1 6 0 3 0	TO 3 2 4 2 0 0 1 2 2 2	ST 0 3 0 0 0 1 1 0 1 0	Blo 85 0 1 0 0 0 0 2 1	0 0 0 0 0	+/- 0 35 24 29 30 33 0	2 ^{nc}	FG% FT% FG% 3PT% FT% FG% 3PT% FG% 3PT% FT%	15-31 4-7 3-5 23-37 5-13 7-8 38-68 9-20	48.45 57.15 605 62.25 38.55 87.55 55.95 45.05 76.95
NO. 12 34 2 3 31 0 4 10 23	Name Keion Brooks J Oscar Tshiebw Sahvir Wheeler Kelan Grady Jacob Toppin Daimion Colline	e F G on Jr. G	Min 13:28 34:05 24:06 34:59 34:04 24:22 05:55 18:33	cord: 9- FG M-A 2-5 6-12 3-6 9-13 7-10 5-9 2-2 1-4	3P M-A 0-0 0-0 0-1 2-5 6-9 0-0 0-0 1-3	FT M-A 1-1 2-2 0-0 0-0 3-5 2-3 0-0 2-2	10 OR 1 5 0 1 1 2 0 1	17 bour 0 23 0 1 2 1 2	ds or 1 28 0 2 3 3 2 2 2	For 4 1 4 3 0 2 2 1 0	1 3 1 2 3 3 0 2	5 14 6 20 23 12 4 5	AS 2 0 8 6 1 6 0 3	TO 3 2 4 2 0 0 1 2	ST 0 3 0 0 1 0 1	Bio 85 0 1 0 0 0 0 2	2 3 1 0 0 1 0	+/- 0 35 24 29 30 33 0 22	2 ^{nc}	FG% FT% FG% 3PT% FT% FG% 3PT% FG% 3PT% FT%	15-31 4-7 3-5 23-37 5-13 7-8 38-68 9-20 10-13	48.45 57.15 605 62.25 38.55 87.55 55.95 45.05 76.95
NO. 12 34 2 3 31 0 4 10 23 14 20	Name Keion Brooks J Oscar Tshiebw Sahvir Wheeler Ty Ty Washingly Jacob Toppin Daimion Colline Davion Mintz Bryce Hopkins Brennan Canae	e F G on Jr. G G	Min 13:28 34:05 24:06 34:59 34:04 24:22 05:55 18:33 05:31 01:39 01:39	eord: 9- FG M-A 2-5 6-12 3-6 9-13 7-10 5-9 2-2 1-4 1-3 1-2	2 3P M-A 0-0 0-0 0-1 2-5 6-9 0-0 0-0 1-3 0-0 0-1 0-1	FT M-A 1-1 2-2 0-0 0-0 3-5 2-3 0-0 2-2 0-0 0-0 0-0	10 Recon 1 5 0 1 1 1 2 0 1 3 0 0 0	0 23 0 1 2 1 2 1 0 0 2 2 1 2 2	27 ds or 1 28 0 2 3 3 2 2 3	For 4 1 4 3 0 2 2 1 0 0 0	1 3 1 2 3 3 0 0 0 0 0	5 14 6 20 23 12 4 5 2 2 2	AS 2 0 8 6 1 6 0 3 0	TO 3 2 4 2 0 0 1 2 2 0 0 0	ST 0 3 0 0 0 1 0 0 0 0 0 0 0 0 0 0 0 0 0 0	Bic 85 0 1 0 0 0 0 2 1 0 0 0 0 0 0 0 0 0 0 0 0	Is::N	+/- 0 35 24 29 30 33 0 22 -10	2 ^{nc}	FG% FT% FG% 3PT% FT% FG% 3PT% FG% 3PT% FT%	15-31 4-7 3-5 23-37 5-13 7-8 38-68 9-20 10-13	48.45 57.15 605 62.25 38.55 87.55 55.95 45.05 76.95
NO. 12 34 2 3 31 0 4 10 23 14 20	Name Keion Brooks J Oscar Tshiebw Sahvir Wheeler TyTy Washingt Kellan Grady Jacob Topin Daimion Colline Davion Mintz Bryce Hopkins Brennan Canac	e F G on Jr. G G	Min 13:28 34:05 24:06 34:59 34:04 24:22 05:55 18:33 05:31 01:39	eord: 9- FG M-A 2-5 6-12 3-6 9-13 7-10 5-9 2-2 1-4 1-3 1-2	2 3P M-A 0-0 0-0 0-1 2-5 6-9 0-0 0-0 1-3 0-0 0-1	FT M-A 1-1 2-2 0-0 0-0 3-5 2-3 0-0 2-2 0-0 0-0	10 Recon 1 5 0 1 1 1 2 0 1 3 0	0 23 0 1 2 1 2 1 0 0 0	27 ds or 1 28 0 2 3 3 2 2 3 0	For 4 1 4 3 0 2 2 1 0 0 0	1 3 1 2 3 3 0 2 0 0	TP 5 14 6 20 23 12 4 5 2 2	AS 2 0 8 6 1 6 0 3 0 0 0	TO 3 2 4 2 0 0 1 2 2 0 0	ST 0 3 0 0 0 1 0 0 0 0 0 0 0 0 0 0 0 0 0 0	Bic 85 0 1 0 0 0 0 2 1 0 0 0		+/- 0 35 24 29 30 33 0 22 -10 4	2 ^{nc}	FG% FT% FG% 3PT% FT% FG% 3PT% FG% 3PT% FT%	15-31 4-7 3-5 23-37 5-13 7-8 38-68 9-20 10-13	48.45 57.15 605 62.25 38.55 87.55 55.95 45.05 76.95
NO. 12 34 2 3 31 0 4 10 23 14 20	Name Keion Brooks J Oscar Tshiebw Sahrir Wheeler Ty Ty Washingt Kellan Grappi Daimion Colline Davion Mintz Brennan Canac Zan Payne Kareem Watkir	e F G on Jr. G G	Min 13:28 34:05 24:06 34:59 34:04 24:22 05:55 18:33 05:31 01:39 01:39	eord: 9- FG M-A 2-5 6-12 3-6 9-13 7-10 5-9 2-2 1-4 1-3 1-2	2 3P M-A 0-0 0-0 0-1 2-5 6-9 0-0 0-0 1-3 0-0 0-1 0-1	FT M-A 1-1 2-2 0-0 0-0 3-5 2-3 0-0 2-2 0-0 0-0 0-0	10 Recon 1 5 0 1 1 1 2 0 1 3 0 0 0	0 23 0 1 2 1 2 1 0 0 2 2 1 2 2	27 ds or 1 28 0 2 3 3 2 2 2 3 0 2 2	For 4 1 4 3 0 2 2 1 0 0 0	1 3 1 2 3 3 0 0 0 0 0	5 14 6 20 23 12 4 5 2 2 2	AS 2 0 8 6 1 6 0 3 0 0 0	TO 3 2 4 2 0 0 1 2 2 0 0 0	ST 0 3 0 0 0 1 0 0 0 0 0 0 0 0 0 0 0 0 0 0	Bic 85 0 1 0 0 0 0 2 1 0 0 0 0 0 0 0 0 0 0 0 0	Is::N	+/- 0 35 24 29 30 33 0 22 -10 4 4	2 ^{nc}	FG% FT% FG% 3PT% FT% FG% 3PT% FG% 3PT% FT%	15-31 4-7 3-5 23-37 5-13 7-8 38-68 9-20 10-13	48.45 57.15 605 62.25 38.55 87.55 55.95 45.05 76.95

GAME 13
HIGH POINT at #20/18 KENTUCKY

GAME 14 KENTUCKY at LSU

GAME 15 GEORGIA at KENTUCKY

GAME 16 KENTUCKY at VANDERBILT GAME 17
TENNESSEE at KENTUCKY

GAME 18 KENTUCKY at TEXAS A&M





THE STAT CREW SYSTEM Kentucky Combined Team Statistics (as of Dec 22, 2021) All games



RECORD:	OVERALL	HOME	AWAY	NEUTRAL
ALL GAMES	9-2	8-0	0-1	1-1
CONFERENCE	0-0	0-0	0-0	0-0
NON-CONFERENCE	9-2	8-0	0-1	1-1

					Total		3-Poi	nt	F-Thro	W		Rebou	ınds									
##	Player	gp-gs	min	avg	fg-fga	fg%	3fg-fga	3fg%	ft-fta	ft%	off	def	tot	avg	pf	dq	а	to	blk	stl	pts	avg
34	Oscar Tshiebwe	11-11	309	28.1	74-114	.649	0-0	.000	29-40	.725	64	106	170	15.5	27	0	12	18	18	16	177	16.1
03	TyTy Washington Jr.	11-11	341	31.0	63-128	.492	14-37	.378	13-16	.813	11	35	46	4.2	17	0	40	19	3	11	153	13.9
31	Kellan Grady	11-11	315	28.6	43-85	.506	29-61	.475	8-12	.667	2	20	22	2.0	4	0	12	4	0	10	123	11.2
02	Sahvir Wheeler	11-11	342	31.1	50-107	.467	4-19	.211	17-19	.895	10	18	28	2.5	31	0	85	35	1	16	121	11.0
12	Keion Brooks Jr.	10-10	232	23.2	45-96	.469	3-13	.231	16-23	.696	13	30	43	4.3	13	0	3	16	7	4	109	10.9
10	Davion Mintz	8-0	164	20.5	16-49	.327	9-30	.300	15-21	.714	10	17	27	3.4	9	0	12	7	1	2	56	7.0
00	Jacob Toppin	7-0	120	17.1	15-31	.484	0-1	.000	7-11	.636	9	15	24	3.4	7	0	13	5	5	3	37	5.3
11	Dontaie Allen	7-0	79	11.3	13-38	.342	6-27	.222	4-4	1.000	3	14	17	2.4	4	0	6	3	2	2	36	5.1
04	Daimion Collins	11-1	130	11.8	22-35	.629	0-3	.000	7-9	.778	13	16	29	2.6	23	0	3	11	16	5	51	4.6
23	Bryce Hopkins	11-0	101	9.2	14-33	.424	4-12	.333	3-4	.750	11	13	24	2.2	6	0	4	8	2	2	35	3.2
55	Lance Ware	6-0	40	6.7	3-6	.500	0-0	.000	2-6	.333	3	5	8	1.3	9	0	1	4	3	0	8	1.3
20	Zan Payne	7-0	9	1.3	2-6	.333	0-3	.000	2-2	1.000	0	2	2	0.3	1	0	0	0	0	1	6	0.9
14	Brennan Canada	7-0	9	1.3	2-3	.667	0-1	.000	0-0	.000	1	0	1	0.1	0	0	1	0	0	0	4	0.6
25	Kareem Watkins	7-0	9	1.3	0-1	.000	0-0	.000	0-0	.000	1	2	3	0.4	2	0	2	2	0	1	0	0.0
	Team										21	24	45					1				
	Total	11	2200		362-732	.495	69-207	.333	123-167	.737	172	317	489	44.5	153	0	194	133	58	73	916	83.3
	Opponents	11	2200		257-657	.391	59-217	.272	109-151	.722	94	207	301	27.4	157	-	109	136	32	73	682	62.0

TEAM STATISTICS	UK	OPP
SCORING	916	682
Points per game	83.3	62.0
Scoring margin	+21.3	-
FIELD ĞOALŠ-ATT	362-732	257-657
Field goal pct	.495	.391
3 POINT FG-ATT	69-207	59-217
3-point FG pct	.333	.272
3-pt FG made per game	6.3	5.4
FREE THROWS-ATT	123-167	109-151
Free throw pct	.737	.722
F-Throws made per game	11.2	9.9
REBOUNDS	489	301
Rebounds per game	44.5	27.4
Rebounding margin	+17.1	-
ASSISTS	194	109
Assists per game	17.6	9.9
TURNOVERS	133	136
Turnovers per game	12.1	12.4
Turnover margin	+0.3	-
Assist/turnover ratio	1.5	8.0
STEALS	73	73
Steals per game	6.6	6.6
BLOCKS	58	32
Blocks per game	5.3	2.9
ATTENDANCE	150525	38532
Home games-Avg/Game	8-18816	1-8283
Neutral site-Avg/Game	-	2-15124

Score by Periods	1st	2nd	Totals
Kentucky	429	487	916
Opponents	329	353	682

	Date	Opponent		Score	Att.
1	11/9/21	vs #9/9 Duke	L	71-79	18132
2	11/12/21	ROBERT MORRIS	W	100-60	18454
2	11/16/21	MOUNT ST. MARY'S	W	80-55	18227
2	11/19/21	RV/- OHIO	W	77-59	19045
	11/22/21	UALBANY	W	86-61	18201
	11/26/21	NORTH FLORIDA	W	86-52	19350
	11/29/21	CENTRAL MICHIGAN	W	85-57	18080
3	12/7/21	SOUTHERN	W	76-64	18947
	12/11/21	at Notre Dame	L	62-66	8283
4	12/18/21	vs RV/RV North Carolina	W	98-69	12117
	12/22/21	WESTERN KENTUCKY	W	95-60	20221

^{1 =} Champions Classic (Madison Square Garden | New York) 2 = The Kentucky Classic (Rupp Arena | Lexington, Ky.) 3 = Unity Series (Rupp Arena | Lexington, Ky.) 4 = CBS Sports Classic (T-Mobile Arena | Las Vegas) * = Conference game



THE STAT CREW SYSTEM Kentucky Team Game-by-Game Comparison (as of Dec 22, 2021) All games



Opponent	1st	2nd	Score	Mar	Total FG	FG Pct	3-Pointers	3FG Pct	Free Throws	FT Pct	Rebo	unds	Assist	T/Over	Block	Steal	Fouls
#9/9 Duke	35/39	36/40	71-79	(8)	29-77/31-60	.377/.517	7-18/1-12	.389/.083	6-7/16-23	.857/.696	44/35	+9	15/8	13/9	3/5	4/9	20/15
ROBERT MORRIS	46/30	54/30	100-60	+40	40-70/23-61	.571/.377	12-23/7-22	.522/.318	8-12/7-8	.667/.875	43/24	+19	24/11	10/14	10/3	8/7	8/12
MOUNT ST. MARY'S	38/27	42/28	80-55	+25	34-64/18-53	.531/.340	4-10/6-19	.400/.316	8-8/13-21	1000/.619	41/27	+14	15/8	12/16	6/6	9/7	17/7
RV/- OHIO	40/38	37/21	77-59	+18	29-60/22-60	.483/.367	3-16/8-24	.188/.333	16-17/7-10	.941/.700	53/17	+36	14/10	15/5	2/1	2/5	10/13
UALBANY	37/28	49/33	86-61	+25	32-59/24-70	.542/.343	5-15/7-25	.333/.280	17-22/6-13	.773/.462	48/24	+24	13/10	17/10	8/0	3/9	15/19
NORTH FLORIDA	37/23	49/29	86-52	+34	37-78/22-66	.474/.333	6-25/7-31	.240/.226	6-9/1-2	.667/.500	50/33	+17	23/12	15/21	4/2	13/7	7/9
CENTRAL MICHIGAN	51/25	34/32	85-57	+28	31-72/23-56	.431/.411	7-26/7-16	.269/.438	16-24/4-7	.667/.571	47/30	+17	16/11	6/15	3/1	9/2	14/18
SOUTHERN	38/34	38/30	76-64	+12	28-57/24-58	.491/.414	6-20/5-13	.300/.385	14-23/11-12	.609/.917	41/25	+16	18/10	15/13	12/4	7/8	14/22
Notre Dame	30/28	32/38	62-66	(4)	25-55/26-56	.455/.464	2-19/7-22	.105/.318	10-15/7-8	.667/.875	28/33	(5)	9/15	5/9	4/0	5/3	10/14
RV/RV North Carolina	40/29	58/40	98-69	+29	39-72/23-53	.542/.434	8-15/1-13	.533/.077	12-17/22-28	.706/.786	44/26	+18	20/9	9/12	2/3	8/4	21/13
WESTERN KENTUCKY	37/28	58/32	95-60	+35	38-68/21-64	.559/.328	9-20/3-20	.450/.150	10-13/15-19	.769/.789	50/27	+23	27/5	16/12	4/7	5/12	17/15

Note: Game totals are displayed in the format TEAM/OPPONENT for each category