

WKUSports.com

WKU (8-4) At **#20/18 kentucky** (8-2)

Wednesday, Dec. 22 | 5 p.m. (CT) | Lexington, Ky. Rupp Arena (23,500)

• Randy Lee (pxp), Hal Schmitt (analysis)

WATCH ESPN • Karl Ravech (pxp), Chris Spatola (analysis)

LIVE STATS Sidearm Stats

NOVEMBER (4-3)

1	Campbellsville (EXH)	W, 82-61
5	Univ. of the Cumberlands (EXH)	W, 88-59
9	Alabama State	W, 79-74
12	vs. Minnesota (1)	L, 73-69
14	vs. South Carolina (1)	L, 75-64
19	at #11/16 Memphis	L, 74-62
24	Alabama A&M	W, 88-62
27	UT Martin	W, 81-66
30	Rhodes College	W, 105-35
DECEN	MBER (4-1)	
4	Eastern Kentucky	W, 85-80
8	Buffalo	L, 77-67
11	vs. Ole Miss (2)	W, 71-48
14	Centre College	W, 90-52
18	Louisville	W, 82-72
22	at #20/18 Kentucky	5 p.m. CT
30	at Southern Miss*	7 p.m. CT
JANU/	ARY (0-0)	
1	at Louisiana Tech*	1 p.m. CT
8	FIU*	2 p.m. CT
13	Rice*	8 p.m. CT
15	North Texas*	3 p.m. CT
20	at Florida Atlantic*	6 p.m. CT
22	at FIU*	6 p.m. CT
27	UAB*	8 p.m. CT
29	Middle Tennessee*	2 p.m. CT
	JARY (0-0)	
3	at Charlotte*	6 p.m. CT
5	at Old Dominion*	6 p.m. CT
10	Florida Atlantic*	7 p.m. CT
13	at UTSA*	12 p.m. CT
17	Charlotte*	7 p.m. CT
19	Old Dominion*	6 p.m. CT
26	at Middle Tennessee*	6 p.m. CT
	H (0-0)	
2	at Marshall*	6 p.m. CT
5	Marshall*	2 p.m. CT

KENTUCKY BASKETBALL

2021-22 GAME NOTES

MEDIA CONTACT: Zach Greenwell, Senior Associate Athletic Director • zach.greenwell@wku.edu • (270) 668-4716 SECONDARY CONTACT: Dana Brown, Media Relations Coordinator • dana.brown667@topper.wku.edu • (317) 752-6161

KEY **pages**

Page 2 | Streaks/Standings Page 3 | Roster/Coaching Staff Page 4 | Last Series Meeting Page 10 | Chasing Record Book Page 12 | Last Time It Happened Page 13-14 | Rick Stansbury

Pgs. 15-30 | Player Bios **Page 43** | 2021-22 Stats **Page 44** | Radio/TV Roster

THE TIP-OFF

WKU Hilltopper Basketball will play a newly scheduled game against in-state foe Kentucky at 5 p.m. CT Wednesday in Lexington, Ky. The game will air on ESPN.

The Hilltoppers have won three straight games, including an 82-72 home win over Louisville – UK's previously scheduled opponent – on Saturday. The Wildcats routed North Carolina 98-69 on Saturday in Las Vegas.

WKU is 2-4 all-time against Kentucky, although the two haven't met in the regular season since 2001 – and only three times ever in the regular season. WKU head coach Rick Stansbury is 4-13 in his career against the Wildcats.



TOP STORYLINES

- WKU's last game against Kentucky came in the 2012 NCAA Tournament. The top-ranked Wildcats won that game 81-66 and went on to win the national championship. The last meeting before that was on Nov. 15, 2001, when WKU upset fourth-ranked Kentucky 64-52 in Rupp Arena.
- WKU is 30-49 all-time against the current SEC membership, while head coach Rick Stansbury a longtime head coach at Mississippi State – is 144-117 in his career against the SEC. WKU has won a game against a SEC foe each of the last four years and is 4-1 in that span vs. the SEC, winning at Arkansas in 2018, at home against the Razorbacks in 2019, at Alabama in 2020, and against Ole Miss in Atlanta on Dec. 11. The Hilltoppers are 11-8 against Power Five opponents in the last five years, with double-digit wins over Ole Miss and Louisville since Dec. 11 of this season alone.
- WKU junior center **Jamarion Sharp** is the tallest player in college basketball at 7 feet, 5 inches. He's also the tallest player in the history of the Hilltopper program. Sharp leads the nation in blocks percentage (19.7%), total blocks (58) and blocks per game (4.8). | More info pg. 7
- Since entering the starting lineup eight games ago, **Jamarion Sharp** is averaging 10.3 points, 8.9 rebounds and 6.0 blocks per game while shooting 37 of 48 (77.1%) from the field.
- Sophomore guard **Dayvion McKnight** is the only player in the country averaging at least 14 points, six rebounds, six assists and two steals per game this season.

Both Jamarion Sharp and Dayvion McKnight have recorded triple-doubles this season. More info pg. 7

WKU HILLTOPPERS

2021-22 Record	8-4
Ranking	NR
2021-22 NCAA NET	121
Last Game	W, 82-72 vs. Louisville
Head Coach	Rick Stansbury
Career Record	404-230 (20th season)
Record at School	111-64 (Sixth season)
Leading Scorer	Jairus Hamilton (16.5 ppg)
Leading Rebounde	r Jamarion Sharp (7.8 rpg)
Leading Assists	Dayvion McKnight (6.4 apg)

#20/18 KENTUCKY WILDCATS

2021-22 Record	8-2				
Ranking	20/18				
2021-22 NCAA NET	32				
Last Game	W, 98-69 vs. North Carolina				
Head Coach	John Calipari				
Career Record	791-235 (30th season)				
Record at School	346-95 (13th season)				
Leading Scorer	Oscar Tshiebwe (16.3 ppg)				
Leading Rebounder	Oscar Tshiebwe (14.2 rpg)				
Leading Assists	Sahvir Wheeler (7.7 apg)				

Í

(*) Conference USA Game

(1) Asheville Championship (Asheville, N.C.)(2) Holiday Hoopsgiving (Atlanta)

Scan the QR Code or visit link below to access guide at WKUSports.com

2021-22 DIGITAL MEDIA GUIDE

https://goto.ps/21MBBGuide

WORKING CREDENTIALS: To request credentials, please contact Senior Associate AD Zach Greenwell or Media Relations Coordinator Dana Brown. All requests should be made as early as possible and should be limited to working press only. Space on the E.A. Diddle Arena press row is limited, and a media/photo work room is available on the ground level just off the arena floor for credentialed media members.

Credentials will be screened and issued on a priority basis, with national publications, daily newspapers, wire services, originating radio and television networks, television tape crews and student newspapers from WKU and the visiting school receiving top priority. Requests from weekly newspapers, internet publications and radio stations that cover WKU and the visiting team may be honored on a space-available basis.

Spouses, dates, equipment carriers and non-working members of the media are restricted from press row, sidelines and interview areas. Any abuse of a credential to a WKU athletic event will result in the immediate removal of the media member from the event as well as the agency losing credential privileges for the remainder of the season.

MEDIA WILL CALL: Credentials may be picked up on gameday at the Media Will Call located at Gate 2 of E.A. Diddle Arena. Please be mindful that parking is done by a list and parking passes will not be issued, so please request parking at the same time.

PHOTOGRAPHERS: Credentials for photographers will be issued on the basis of circulation, with priority granted to agencies covering the participating schools on a regular basis. Credentials will not be issued to freelance photographers unless they are employed by a reputable publication or the media relations office of the participating schools. Per NCAA rule, images or likeness of current student-athletes may not be sold, distributed or used for commercial purposes.

RADIO COVERAGE: Radio broadcast permission must be obtained in advance, along with press row reservations, from Zach Greenwell. WKU maintains courtesy ethernet and phone lines for schools who can provide reciprocal

arrangements for the Hilltopper Sports Network. ISDN lines will not be available in Diddle Arena this season.

BASELINE AREAS: Access to the baselines is reserved for photographers/ videographers. Seating on the baselines is extremely limited, and several spots will be marked and reserved for season credential holders. Media must remain within the six spots on each baseline, away from the areas around the goals and stairs, and outside the team bench areas. Those who do not adhere to these policies will be asked to move or leave the building.

RECRUITS: Per NCAA rule, media are not permitted to have contact with a prospect or family members of a prospect during their visit (official or unofficial) to campus, including prospects in attendance at practice or games. Contact includes in-person conversations, phone calls, text messages, emails, social media, etc.

GAMEDAY SERVICES: Games will be largely paperless, with in-game statistics and game notes made available online instead of in printed form. Printed final box scores will be available. Media guides and flipcards will still be provided in print on a limited basis. WKU offers live stats for media members through StatBroadcast (wku.statbroadcast.com), with all other materials online at WKUSports.com.

POSTGAME INTERVIEWS: Head coach Rick Stansbury and select players will hold a postgame news conference with the media in the Paul Just Media Center at E.A. Diddle Arena. Interviews with the visiting team can be coordinated with the visiting SID unless it is predetermined that the visiting team will also come to the media room.

WEEKLY PRESS CONFERENCE: Head coach Rick Stansbury will hold a press conference for credentialed media during the week when the team schedule allows, usually on a weekly basis. Select players may also be available at the weekly press conference. Contact Zach Greenwell or Dana Brown for any inquiries about the weekly press conference schedule.

COVID-19 PROTOCOL: WKU Athletics will follow University guidelines as it relates to COVID-19 health and safety.

> (thru 12/20) CATEGORY

Scoring Offense Scoring Defense

Scoring Margin

Free Throw %

Field Goal %

FG% Defense

3-Point FG%

3-Pt. FG% Def.

Reb. Offense

Reb. Defense

Reb. Margin

Offensive Rebs.

Defensive Rebs.

Blocked Shots

Assists

Steals

TO Margin

A/TO Ratio

Minutes Plaved

3-Point FG Made t-8th (7.5)

WKU IN 2021-22 C-USA STATISTICS

TEAM

5th (78.6)

6th (65.7)

2nd (12.9)

9th (.702)

1st (.482)

2nd (.382)

t-6th (.333)

4th (.313)

3rd (38.3)

11th (36.9)

8th (1.4)

12th (8.9)

1st (29.4)

2nd (6.6)

2nd (16.6)

2nd (9.3)

6th (2.3)

5th (1.2)

2021-22 C-USA WEEKLY AWARDS

PLAYERS

N/A

Hamilton (5th, 16.5)

Justice (7th , .806)

Justice (t-9th, 2.1)

Sharp (t-14th, 1.8)

McKnight (1st, 6.4)

Anderson (3rd, 2.4)

McKnight (10th, 1.6)

McKnight (3rd, 34.7)

Sharp (4th, 6.0)

Sharp (1st, 4.8)

Sharp (5th, 7.8)

McKnight (3rd, .530)

CURRENT WKU STREAKS

Last Loss: 12/08/11 vs. BuffaloAt E.A. Diddle ArenaW2Last Loss: 12/08/11 vs. BuffaloOn the RoadL2Last Win: 01/24/21 at Middle TennesseeNeutral SitesW1Last Loss: 11/14/21 vs. South Carolinavs. Ranked OpponentsL4Last Win: 12/29/19 vs. #15/16 WisconsinNonconference (Home)W2Last Loss: 12/08/11 vs. BuffaloNonconference (Road/Neutral)W1Last Loss: 11/19/21 at MemphisConference USAL1Last Win: 03/12/21 vs. UABConference USA (Home)W1Last Loss: 03/05/21 vs. Old DominionConference USA (Road or Neutral)L1Last Win: 03/12/21 vs. UABGames Allowing 75 or Fewer PointsLast Miss: 12/08/21 vs. BuffaloGames with a 15-Point Scorer14Last Miss: 03/13/21 vs. North TexasGames with a 3-Point FG1,081Last Miss: 12/08/21 vs. BuffaloGames with a 3-Point FG1,081Last Miss: 03/13/87 vs. West VirginiaW20Last Loss: 12/21/19 at Rhode Island (82)When Scoring 80+ PointsWhen Scoring 100+ PointsW21Last Loss: 02/13/16 vs. Marshall (93, OT)When Scoring 100+ Points	All Games	W3
Last Loss: 12/08/11 vs. BuffaloOn the RoadL2Last Win: 01/24/21 at Middle TennesseeNeutral SitesW1Last Loss: 11/14/21 vs. South Carolinavs. Ranked OpponentsL4Last Win: 12/29/19 vs. #15/16 WisconsinNonconference (Home)W2Last Loss: 12/08/11 vs. BuffaloNonconference (Road/Neutral)W1Last Loss: 11/19/21 at MemphisConference USAL1Last Win: 03/12/21 vs. UABConference USA (Home)W1Last Loss: 03/05/21 vs. Old DominionConference USA (Road or Neutral)L1Last Win: 03/12/21 vs. UABGames Allowing 75 or Fewer PointsLast Miss: 12/08/21 vs. BuffaloGames with a 15-Point Scorer14Last Miss: 03/13/21 vs. North TexasGames with a 15-Point Scorer14Last Miss: 03/13/21 vs. BuffaloGames with a 3-Point FG1,081Last Miss: 03/13/87 vs. West VirginiaWhen Scoring 90+ PointsW20Last Loss: 12/21/19 at Rhode Island (82)When Scoring 100+ PointsW21Last Loss: 02/13/16 vs. Marshall (93, OT)	Last Loss: 12/08/11 vs. Buffalo	
On the RoadL2Last Win: 01/24/21 at Middle TennesseeNeutral SitesW1Last Loss: 11/14/21 vs. South Carolinavs. Ranked OpponentsL4Last Win: 12/29/19 vs. #15/16 WisconsinNonconference (Home)W2Last Loss: 12/08/11 vs. BuffaloNonconference (Road/Neutral)Last Loss: 11/19/21 at MemphisConference USAL1Last Win: 03/12/21 vs. UABConference USA (Home)W1Last Loss: 03/05/21 vs. Old DominionConference USA (Road or Neutral)L1Last Win: 03/12/21 vs. UABGames Allowing 75 or Fewer PointsJast Miss: 12/08/21 vs. BuffaloGames with a 15-Point Scorer14Last Miss: 03/13/21 vs. North TexasGames with a 15-Point Scorer14Last Miss: 03/13/21 vs. BuffaloGames with a 3-Point FG1,081Last Miss: 03/13/87 vs. West VirginiaWhen Scoring 80+ PointsW20Last Loss: 12/21/19 at Rhode Island (82)When Scoring 100+ PointsW21Last Loss: 02/13/16 vs. Marshall (93, OT)	At E.A. Diddle Arena	W2
Last Win: 01/24/21 at Middle TennesseeNeutral SitesW1Last Loss: 11/14/21 vs. South Carolinavs. Ranked OpponentsL4Last Win: 12/29/19 vs. #15/16 WisconsinNonconference (Home)W2Last Loss: 12/08/11 vs. BuffaloNonconference (Road/Neutral)W1Last Loss: 11/19/21 at MemphisConference USAL1Last Win: 03/12/21 vs. UABConference USA (Home)W1Last Loss: 03/05/21 vs. Old DominionConference USA (Road or Neutral)L1Last Win: 03/12/21 vs. UABGames Allowing 75 or Fewer Points3Last Miss: 12/08/21 vs. BuffaloGames with a 15-Point Scorer14Last Miss: 03/13/21 vs. North TexasGames with a 15-Point Scorer14Last Miss: 03/13/21 vs. BuffaloGames with a 3-Point FG1,081Last Miss: 03/13/87 vs. West VirginiaWhen Scoring 80+ PointsW20Last Loss: 12/21/19 at Rhode Island (82)When Scoring 100+ PointsW21Last Loss: 02/13/16 vs. Marshall (93, OT)	Last Loss: 12/08/11 vs. Buffalo	
Neutral SitesW1Last Loss: 11/14/21 vs. South Carolinavs. Ranked OpponentsL4Last Win: 12/29/19 vs. #15/16 WisconsinNonconference (Home)W2Last Loss: 12/08/11 vs. BuffaloNonconference (Road/Neutral)W1Last Loss: 11/19/21 at MemphisConference USAL1Last Win: 03/12/21 vs. UABConference USA (Home)W1Last Loss: 03/05/21 vs. Old DominionConference USA (Road or Neutral)L1Last Win: 03/12/21 vs. UABGames Allowing 75 or Fewer Points3Last Miss: 12/08/21 vs. BuffaloGames with a 15-Point Scorer14Last Miss: 03/13/21 vs. North TexasGames with a 15-Point Scorer14Last Miss: 03/13/21 vs. BuffaloGames with a 3-Point FG1,081Last Miss: 03/13/87 vs. West VirginiaWhen Scoring 80+ PointsW20Last Loss: 12/21/19 at Rhode Island (82)When Scoring 100+ PointsW21Last Loss: 02/13/16 vs. Marshall (93, OT)	On the Road	L2
Last Loss: 11/14/21 vs. South Carolinavs. Ranked OpponentsL4Last Win: 12/29/19 vs. #15/16 WisconsinNonconference (Home)W2Last Loss: 12/08/11 vs. BuffaloNonconference (Road/Neutral)W1Last Loss: 11/19/21 at MemphisConference USAL1Last Win: 03/12/21 vs. UABConference USA (Home)W1Last Loss: 03/05/21 vs. Old DominionConference USA (Road or Neutral)L1Last Win: 03/12/21 vs. UABGames Allowing 75 or Fewer PointsLast Miss: 12/08/21 vs. BuffaloGames with a 15-Point Scorer14Last Miss: 03/13/21 vs. North TexasGames with a 15-Point Scorer14Last Miss: 03/13/21 vs. BuffaloGames with a 3-Point FG1,081Last Miss: 12/08/21 vs. BuffaloGames with a 3-Point FG1,081Last Miss: 03/13/87 vs. West VirginiaWhen Scoring 80+ PointsW20Last Loss: 12/21/19 at Rhode Island (82)When Scoring 90+ PointsW21Last Loss: 02/13/16 vs. Marshall (93, OT)When Scoring 100+ PointsW9	Last Win: 01/24/21 at Middle Tennessee	
vs. Ranked OpponentsL4Last Win: 12/29/19 vs. #15/16 WisconsinNonconference (Home)W2Last Loss: 12/08/11 vs. BuffaloNonconference (Road/Neutral)W1Last Loss: 11/19/21 at MemphisConference USAL1Last Win: 03/12/21 vs. UABConference USA (Home)W1Last Loss: 03/05/21 vs. Old DominionConference USA (Road or Neutral)L1Last Win: 03/12/21 vs. UABGames Allowing 75 or Fewer PointsGames with a 15-Point Scorer14Last Miss: 03/13/21 vs. North TexasGames with a 15-Point Scorer14Last Miss: 03/13/21 vs. North TexasGames with a 3-Point FG1,081Last Miss: 03/13/87 vs. West VirginiaWhen Scoring 80+ PointsW20Last Loss: 12/21/19 at Rhode Island (82)When Scoring 90+ PointsW21Last Loss: 02/13/16 vs. Marshall (93, OT)When Scoring 100+ PointsW9	Neutral Sites	W1
Last Win: 12/29/19 vs. #15/16 WisconsinNonconference (Home)W2Last Loss: 12/08/11 vs. BuffaloNonconference (Road/Neutral)W1Last Loss: 11/19/21 at MemphisConference USAL1Last Win: 03/12/21 vs. UABConference USA (Home)W1Last Loss: 03/05/21 vs. Old DominionConference USA (Road or Neutral)L1Last Win: 03/12/21 vs. UABGames Allowing 75 or Fewer PointsLast Miss: 12/08/21 vs. BuffaloGames with a 15-Point ScorerHLast Miss: 03/13/21 vs. North TexasGames with a 15-Point FGLast Miss: 03/13/87 vs. West VirginiaWhen Scoring 80+ PointsWhen Scoring 90+ PointsLast Loss: 02/13/16 vs. Marshall (93, OT)When Scoring 100+ PointsW9	Last Loss: 11/14/21 vs. South Carolina	
Nonconference (Home)W2Last Loss: 12/08/11 vs. BuffaloNonconference (Road/Neutral)W1Last Loss: 11/19/21 at MemphisConference USALast Win: 03/12/21 vs. UABConference USA (Home)W1Last Loss: 03/05/21 vs. Old DominionConference USA (Road or Neutral)Last Win: 03/12/21 vs. UABGames Allowing 75 or Fewer PointsLast Miss: 12/08/21 vs. BuffaloGames with a 15-Point ScorerGames with a 15-Point Scorer14Last Miss: 03/13/21 vs. North TexasGames with a 3-Point FGLast Miss: 03/13/87 vs. West VirginiaWhen Scoring 90+ PointsW20Last Loss: 12/21/19 at Rhode Island (82)When Scoring 90+ PointsW21Last Loss: 02/13/16 vs. Marshall (93, OT)When Scoring 100+ PointsW9	vs. Ranked Opponents	L4
Last Loss: 12/08/11 vs. BuffaloNonconference (Road/Neutral)W1Last Loss: 11/19/21 at MemphisConference USAL1Last Win: 03/12/21 vs. UABConference USA (Home)W1Last Loss: 03/05/21 vs. Old DominionConference USA (Road or Neutral)L1Last Win: 03/12/21 vs. UABGames Allowing 75 or Fewer PointsLast Miss: 12/08/21 vs. BuffaloGames with a 15-Point ScorerGames with a 15-Point ScorerLast Miss: 03/13/21 vs. North TexasGames with a 15-Point FGLast Miss: 12/08/21 vs. BuffaloGames with a 3-Point FGLast Miss: 03/13/87 vs. West VirginiaWhen Scoring 80+ PointsW20Last Loss: 12/21/19 at Rhode Island (82)When Scoring 90+ PointsW21Last Loss: 02/13/16 vs. Marshall (93, OT)When Scoring 100+ PointsW9	Last Win: 12/29/19 vs. #15/16 Wisconsin	
Nonconference (Road/Neutral)W1Last Loss: 11/19/21 at MemphisConference USAL1Last Win: 03/12/21 vs. UABConference USA (Home)W1Last Loss: 03/05/21 vs. Old DominionConference USA (Road or Neutral)L1Last Win: 03/12/21 vs. UABGames Allowing 75 or Fewer PointsLast Miss: 12/08/21 vs. BuffaloGames with a 15-Point ScorerGames with a 15-Point ScorerLast Miss: 03/13/21 vs. North TexasGames with a 15-Point FGGames with a 3-Point FGLast Miss: 12/08/21 vs. BuffaloGames with a 3-Point FGLast Miss: 03/13/87 vs. West VirginiaWhen Scoring 80+ PointsW20Last Loss: 12/21/19 at Rhode Island (82)When Scoring 90+ PointsW21Last Loss: 02/13/16 vs. Marshall (93, OT)When Scoring 100+ PointsW9	Nonconference (Home)	W2
Last Loss: 11/19/21 at MemphisConference USAL1Last Win: 03/12/21 vs. UABConference USA (Home)W1Last Loss: 03/05/21 vs. Old DominionConference USA (Road or Neutral)L1Last Win: 03/12/21 vs. UABGames Allowing 75 or Fewer PointsGames with a 15-Point Scorer14Last Miss: 03/13/21 vs. North TexasGames with a 15-Point Scorer14Last Miss: 03/13/21 vs. North TexasGames with a 3-Point FG1,081Last Miss: 12/08/21 vs. BuffaloGames with a 3-Point FG1,081Last Miss: 03/13/87 vs. West VirginiaWhen Scoring 80+ PointsW20Last Loss: 12/21/19 at Rhode Island (82)When Scoring 90+ PointsW21Last Loss: 02/13/16 vs. Marshall (93, OT)When Scoring 100+ PointsW9	Last Loss: 12/08/11 vs. Buffalo	
Conference USAL1Last Win: 03/12/21 vs. UABConference USA (Home)W1Last Loss: 03/05/21 vs. Old DominionConference USA (Road or Neutral)L1Last Win: 03/12/21 vs. UABGames Allowing 75 or Fewer Points3Last Miss: 12/08/21 vs. BuffaloGames with a 15-Point Scorer14Last Miss: 03/13/21 vs. North TexasGames with a 15-Point Scorer14Last Miss: 03/13/21 vs. North TexasGames with a S-Point FG1,081Last Miss: 03/13/87 vs. West VirginiaWhen Scoring 80+ PointsW20Last Loss: 12/21/19 at Rhode Island (82)When Scoring 90+ PointsW21Last Loss: 02/13/16 vs. Marshall (93, OT)When Scoring 100+ PointsW9	Nonconference (Road/Neutral)	W1
Last Win: 03/12/21 vs. UAB Conference USA (Home) W1 Last Loss: 03/05/21 vs. Old Dominion Conference USA (Road or Neutral) L1 Last Win: 03/12/21 vs. UAB Games Allowing 75 or Fewer Points Last Miss: 12/08/21 vs. Buffalo Games with a 15-Point Scorer 14 Last Miss: 03/13/21 vs. North Texas Games with a 15-Point Scorer 14 Last Miss: 03/13/21 vs. North Texas Games with a 15-Point Scorer 14 Last Miss: 03/13/21 vs. North Texas Games with a S-Point FG 1,081 Last Miss: 03/13/87 vs. West Virginia When Scoring 80+ Points W20 Last Loss: 12/21/19 at Rhode Island (82) When Scoring 90+ Points W21 Last Loss: 02/13/16 vs. Marshall (93, OT) When Scoring 100+ Points W9	Last Loss: 11/19/21 at Memphis	
Conference USA (Home)W1Last Loss: 03/05/21 vs. Old DominionConference USA (Road or Neutral)L1Last Win: 03/12/21 vs. UABGames Allowing 75 or Fewer Points3Last Miss: 12/08/21 vs. BuffaloGames with a 15-Point Scorer14Last Miss: 03/13/21 vs. North TexasGames with an Even/Pos. Assist-to-TO Ratio 3Last Miss: 12/08/21 vs. BuffaloGames with a 3-Point FGGames with a 3-Point FGLast Miss: 03/13/87 vs. West VirginiaWhen Scoring 80+ PointsW20Last Loss: 12/21/19 at Rhode Island (82)When Scoring 90+ PointsW21Last Loss: 02/13/16 vs. Marshall (93, OT)When Scoring 100+ PointsW9	Conference USA	L1
Last Loss: 03/05/21 vs. Old DominionConference USA (Road or Neutral)L1Last Win: 03/12/21 vs. UABGames Allowing 75 or Fewer PointsJast Miss: 12/08/21 vs. BuffaloGames with a 15-Point Scorer14Last Miss: 03/13/21 vs. North TexasGames with a 15-Point Scorer14Last Miss: 03/13/21 vs. North TexasGames with a Even/Pos. Assist-to-TO Ratio 3Last Miss: 12/08/21 vs. BuffaloGames with a 3-Point FG1,081Last Miss: 03/13/87 vs. West VirginiaWhen Scoring 80+ PointsW20Last Loss: 12/21/19 at Rhode Island (82)When Scoring 90+ PointsW21Last Loss: 02/13/16 vs. Marshall (93, OT)When Scoring 100+ PointsW9	Last Win: 03/12/21 vs. UAB	
Conference USA (Road or Neutral)L1Last Win: 03/12/21 vs. UABGames Allowing 75 or Fewer PointsLast Miss: 12/08/21 vs. BuffaloGames with a 15-Point Scorer14Last Miss: 03/13/21 vs. North TexasGames with a Even/Pos. Assist-to-TO Ratio 3Last Miss: 12/08/21 vs. BuffaloGames with a S-Point FG1,081Last Miss: 03/13/87 vs. West VirginiaWhen Scoring 80+ PointsW20Last Loss: 12/21/19 at Rhode Island (82)When Scoring 90+ PointsW21Last Loss: 02/13/16 vs. Marshall (93, OT)When Scoring 100+ PointsW9	Conference USA (Home)	W1
Last Win: 03/12/21 vs. UABGames Allowing 75 or Fewer Points3Last Miss: 12/08/21 vs. BuffaloGames with a 15-Point Scorer14Last Miss: 03/13/21 vs. North TexasGames with an Even/Pos. Assist-to-TO Ratio 3Last Miss: 12/08/21 vs. BuffaloGames with a 3-Point FG1,081Last Miss: 03/13/87 vs. West VirginiaWhen Scoring 80+ PointsW20Last Loss: 12/21/19 at Rhode Island (82)When Scoring 90+ PointsW21Last Loss: 02/13/16 vs. Marshall (93, OT)When Scoring 100+ PointsW9	Last Loss: 03/05/21 vs. Old Dominion	
Games Allowing 75 or Fewer Points3Last Miss: 12/08/21 vs. BuffaloGames with a 15-Point Scorer14Last Miss: 03/13/21 vs. North TexasGames with an Even/Pos. Assist-to-TO Ratio3Last Miss: 12/08/21 vs. BuffaloGames with a 3-Point FG1,081Last Miss: 03/13/87 vs. West VirginiaWhen Scoring 80+ PointsW20Last Loss: 12/21/19 at Rhode Island (82)When Scoring 90+ PointsW21Last Loss: 02/13/16 vs. Marshall (93, OT)When Scoring 100+ PointsW9	Conference USA (Road or Neutral)	L1
Last Miss: 12/08/21 vs. BuffaloGames with a 15-Point Scorer14Last Miss: 03/13/21 vs. North TexasGames with an Even/Pos. Assist-to-TO Ratio 3Last Miss: 12/08/21 vs. BuffaloGames with a 3-Point FG1,081Last Miss: 03/13/87 vs. West VirginiaWhen Scoring 80+ PointsW20Last Loss: 12/21/19 at Rhode Island (82)When Scoring 90+ PointsW21Last Loss: 02/13/16 vs. Marshall (93, OT)When Scoring 100+ PointsW9	Last Win: 03/12/21 vs. UAB	
Games with a 15-Point Scorer 14 Last Miss: 03/13/21 vs. North Texas 14 Games with an Even/Pos. Assist-to-TO Ratio 3 Last Miss: 12/08/21 vs. Buffalo 3 Games with a 3-Point FG 1,081 Last Miss: 03/13/87 vs. West Virginia 14 When Scoring 80+ Points W20 Last Loss: 12/21/19 at Rhode Island (82) 12 When Scoring 90+ Points W21 Last Loss: 02/13/16 vs. Marshall (93, OT) 14 When Scoring 100+ Points W9		3
Last Miss: 03/13/21 vs. North Texas Games with an Even/Pos. Assist-to-TO Ratio 3 Last Miss: 12/08/21 vs. Buffalo Games with a 3-Point FG 1,081 Last Miss: 03/13/87 vs. West Virginia When Scoring 80+ Points W20 Last Loss: 12/21/19 at Rhode Island (82) When Scoring 90+ Points W21 Last Loss: 02/13/16 vs. Marshall (93, OT) When Scoring 100+ Points W9	Last Miss: 12/08/21 vs. Buffalo	
Games with an Even/Pos. Assist-to-TO Ratio 3 Last Miss: 12/08/21 vs. Buffalo Games with a 3-Point FG 1,081 Last Miss: 03/13/87 vs. West Virginia When Scoring 80+ Points W20 Last Loss: 12/21/19 at Rhode Island (82) When Scoring 90+ Points W21 Last Loss: 02/13/16 vs. Marshall (93, OT) When Scoring 100+ Points W9	Games with a 15-Point Scorer	14
Last Miss: 12/08/21 vs. Buffalo Games with a 3-Point FG 1,081 Last Miss: 03/13/87 vs. West Virginia 1081 When Scoring 80+ Points W20 Last Loss: 12/21/19 at Rhode Island (82) 1081 When Scoring 90+ Points W21 Last Loss: 02/13/16 vs. Marshall (93, OT) 109 When Scoring 100+ Points W9		
Games with a 3-Point FG 1,081 Last Miss: 03/13/87 vs. West Virginia W20 When Scoring 80+ Points W20 Last Loss: 12/21/19 at Rhode Island (82) W10 When Scoring 90+ Points W21 Last Loss: 02/13/16 vs. Marshall (93, OT) W99	Games with an Even/Pos. Assist-to-TO R	latio 3
Last Miss: 03/13/87 vs. West Virginia When Scoring 80+ Points W20 Last Loss: 12/21/19 at Rhode Island (82) When Scoring 90+ Points W21 Last Loss: 02/13/16 vs. Marshall (93, OT) When Scoring 100+ Points W9	Last Miss: 12/08/21 vs. Buffalo	
When Scoring 80+ Points W20 Last Loss: 12/21/19 at Rhode Island (82) When Scoring 90+ Points W21 Last Loss: 02/13/16 vs. Marshall (93, OT) When Scoring 100+ Points W9	Games with a 3-Point FG	1,081
Last Loss: 12/21/19 at Rhode Island (82) When Scoring 90+ Points W21 Last Loss: 02/13/16 vs. Marshall (93, OT) When Scoring 100+ Points W9	Last Miss: 03/13/87 vs. West Virginia	
When Scoring 90+ Points W21 Last Loss: 02/13/16 vs. Marshall (93, OT) Wens Scoring 100+ Points W9	When Scoring 80+ Points	W20
Last Loss: 02/13/16 vs. Marshall (93, OT) When Scoring 100+ Points W9	Last Loss: 12/21/19 at Rhode Island (82)	
When Scoring 100+ Points W9		W21
······	Last Loss: 02/13/16 vs. Marshall (93, OT)	
Last Loss: 01/29/04 vs. LaLafayette (110-102)	-	
	Last Loss: 01/29/04 vs. LaLafayette (110-1	102)

A. Marshall 0-0 .000 7-5 .583 Florida Atlantic 0-0 .000 7-5 .583 6. Charlotte 0-0 .000 7-5 .583 6. Charlotte 0-0 .000 5-5 .500 7. Old Dominion 0-0 .000 5-7 .417 West Division .	2()21-22 C-US		ANDING USA	-	12/20) erall
1. Middle Tenn. 0-0 .000 9-3 .750 2. FIU 0-0 .000 8-3 .727 3. WKU 0-0 .000 8-4 .667 4. Marshall 0-0 .000 7-5 .583 Florida Atlantic 0-0 .000 7-5 .583 6. Charlotte 0-0 .000 5-5 .500 7. Old Dominion 0-0 .000 5-7 .417 West Division 1. UAB 0-0 .000 8-3 .727 3. North Texas 0-0 .000 7-3 .700 4. Rice 0-0 .000 7-4 .636 5. UTEP 0-0 .000 6-4 .600			W-L	РСТ	W-L	РСТ
2. FIU 0-0 .000 8-3 .727 3. WKU 0-0 .000 8-4 .667 4. Marshall 0-0 .000 7-5 .583 Florida Atlantic 0-0 .000 7-5 .583 6. Charlotte 0-0 .000 5-5 .500 7. Old Dominion 0-0 .000 5-7 .417 West Division 1. UAB 0-0 .000 9-3 .750 2. Louisiana Tech 0-0 .000 8-3 .727 3. North Texas 0-0 .000 7-3 .700 4. Rice 0-0 .000 7-4 .636 5. UTEP 0-0 .000 6-4 .600	Ea	st Division				
3. WKU 0-0 .000 8-4 .667 4. Marshall 0-0 .000 7-5 .583 Florida Atlantic 0-0 .000 7-5 .583 6. Charlotte 0-0 .000 5-5 .500 7. Old Dominion 0-0 .000 5-7 .417 West Division .	1.	Middle Tenn.	0-0	.000	9-3	.750
A. Marshall 0-0 .000 7-5 .583 Florida Atlantic 0-0 .000 7-5 .583 6. Charlotte 0-0 .000 7-5 .583 6. Charlotte 0-0 .000 5-5 .500 7. Old Dominion 0-0 .000 5-7 .417 West Division .	2.	FIU	0-0	.000	8-3	.727
Florida Atlantic 0-0 .000 7-5 .583 6. Charlotte 0-0 .000 5-5 .500 7. Old Dominion 0-0 .000 5-7 .417 West Division .000 9-3 .750 2. Louisiana Tech 0-0 .000 8-3 .727 3. North Texas 0-0 .000 7-3 .700 4. Rice 0-0 .000 7-4 .636 5. UTEP 0-0 .000 6-4 .600	3.	WKU	0-0	.000	8-4	.667
6. Charlotte 0-0 .000 5-5 .500 7. Old Dominion 0-0 .000 5-7 .417 West Division 1. UAB 0-0 .000 9-3 .750 2. Louisiana Tech 0-0 .000 8-3 .727 3. North Texas 0-0 .000 7-3 .700 4. Rice 0-0 .000 7-4 .636 5. UTEP 0-0 .000 6-4 .600	4.	Marshall	0-0	.000	7-5	.583
7. Old Dominion 0-0 .000 5-7 .417 West Division		Florida Atlantic	0-0	.000	7-5	.583
West Division 1. UAB 0-0 .000 9-3 .750 2. Louisiana Tech 0-0 .000 8-3 .727 3. North Texas 0-0 .000 7-3 .700 4. Rice 0-0 .000 7-4 .636 5. UTEP 0-0 .000 6-4 .600	6.	Charlotte	0-0	.000	5-5	.500
1. UAB 0-0 .000 9-3 .750 2. Louisiana Tech 0-0 .000 8-3 .727 3. North Texas 0-0 .000 7-3 .700 4. Rice 0-0 .000 7-4 .636 5. UTEP 0-0 .000 6-4 .600	7.	Old Dominion	0-0	.000	5-7	.417
2. Louisiana Tech 0-0 .000 8-3 .727 3. North Texas 0-0 .000 7-3 .700 4. Rice 0-0 .000 7-4 .636 5. UTEP 0-0 .000 6-4 .600	We	est Division				
3. North Texas 0-0 .000 7-3 .700 4. Rice 0-0 .000 7-4 .636 5. UTEP 0-0 .000 6-4 .600	1.	UAB	0-0	.000	9-3	.750
4. Rice 0-0 .000 7-4 .636 5. UTEP 0-0 .000 6-4 .600	2.	Louisiana Tech	0-0	.000	8-3	.727
5. UTEP 0-0 .000 6-4 .600	3.	North Texas	0-0	.000	7-3	.700
	4.	Rice	0-0	.000	7-4	.636
	5.	UTEP	0-0	.000	6-4	.600
6. UTSA 0-0 .000 6-5 .545	6.	UTSA	0-0	.000	6-5	.545
7. Southern Miss 0-0 .000 4-7 .364	7.	Southern Miss	0-0	.000	4-7	.364

WKU'S 2021-22 C-USA PRESEASON

PRESEASON TEAM Jahmir Young, Charlotte Tavion Kinsey, Marshall Kenneth Lofton, LA Tech Josh Anderson, WKU Quincy Olivari, Rice Tyler Stevenson, USM Tavin Lovan, UAB Souley Boom, UTEP Thomas Bell, North Texas Kalu Ezikpe, Old Dominion 10. UTEP Isaiah Crawford, LA Tech

COACHES POLL
1. UAB (8)
2. Louisiana Tech (6)
3. WKU
4. Marshall
5. Old Dominion
6. North Texas
7. Charlotte
8. Rice

9. Florida Atlantic

Nov. 15 – Dayvion McKnight, Player of the Week Dec. 20 - Camron Justice, Player of the Week

12. Southern Miss 13. FIU 14. Middle Tennessee

11. UTSA

TEAM ROSTER

NO	NAME	POS	HT	WТ	YR	EXP
0	Darrius Miles	С	6-10	295	So.	TR
1	Jaylen Butz	F	6-9	230	R-Sr.	TR
2	Keith Williams	G	6-5	215	5th-Sr.	TR
3	Jairus Hamilton	F	6-8	230	Sr.	TR
4	Josh Anderson	G	6-6	190	5th-Sr.	4L
5	Noah Stansbury	G	6-0	170	R-Fr.	RS
10	Elijah Hughey	G	6-4	200	Fr.	HS
12	Tyler Olden	G	5-11	210	Fr.	HS
13	Sherman Brashear	G	6-5	180	So.	TR
14	Luke Frampton	G	6-5	205	R-Sr.	1L
15	Zion Harmon	G	5-11	170	Fr.	HS
20	Dayvion McKnight	G	6-1	195	So.	1L
32	Bailey Conrad	F	6-7	220	So.	1L
33	Jamarion Sharp	С	7-5	225	Jr.	TR
50	Isaiah Cozart	F	6-7	240	Jr.	2L
55	Camron Justice	G	6-3	185	Gr-Sr.	1L

PRONUNCIATION GUIDE

PLAYER NAME Sherman Brashear Jaylen Butz Isaiah Cozart Jairus Hamilton Elijah Hughey Dayvion McKnight Jamarion Sharp Hennssy Auriantal PRONUNCIATION bruh-SHEER "Butts" CO-zart JARE-ee-us HUE-ee DAY-vee-on juh-MAHR-ee-ON

HEN-see | or-ree-AN-tuhl

COACHING AND SUPPORT STAFF

Head Coach Associate Head Coach Assistant Coach Assistant Coach Director of Basketball Operations Associate Director of Basketball Ops Graduate Assistant Graduate Assistant Strength and Conditioning Coach Athletic Trainer

NAME Rick Stansbury Phil Cunningham Hennssy Auriantal Marcus Grant Talvis Franklin Martin Cross Jacob Hayslip Evan Stack Duane Hall

John Erwin

ALMA MATER (YEAR)

Campbellsville (1981) Campbellsville (1990) Wisconsin (1999) Mississippi State (1995) Mississippi State (2007) WKU (2015) WKU (2020) WKU (2020) WKU (2020) WKU (1996) UT-Arlington (2007)

COACHING AND SUPPORT STAFF

YEAR IN ROLE

Sixth Season Third Season Fourth Season Third Season Sixth Season Second Season Second Season Eighth Season Fifth Season



Head Coach Rick Stansbury



Associate Head Coach Phil Cunningham



Graduate Assistant Jacob Hayslip



Assistant Coach Assistant Coach Hennssy Auriantal Marcus Grant



Evan Stack



Director of Ops Talvis Franklin



Athletic Trainer John Erwin



Assoc. Dir. of Ops Martin Cross



HOMETOWN (PREVIOUS SCHOOL) Oak Cliff, Texas (Odessa College) Fort Wayne, Ind. (DePaul) Brooklyn, N.Y. (Cincinnati) Charlotte, N.C. (Maryland)

Baton Rouge, La. (Madison Prep Academy) Bowling Green, Ky. (Greenwood HS) Dallas, Texas (Lancaster HS)

Scottsdale, Ariz. (Hillcrest Prep Academy)

Washington, D.C. (Marshall County HS)

Dallas, Texas (Panola College) Poca, W.Va. (Davidson)

Shelbyville, Ky. (Collins HS)

NOTE ON COVID-19 ELIGIBLITY CHANGES

Players are listed as though eligibility progressed normally in 2020-21. Extra seasons of eligibility granted due to the COVID-19 pandemic will be noted when that extra season is utilized following a player's regular senior season. More information about eligibility is available on each player's bio page in the game notes.

Duane Hall

THE LAST TIME OUT



December 18, 2021

Louisville at WKU

E.A. Diddle Arena Bowling Green, Ky.



WKU led wire-to-wire Saturday against in-state rival Louisville, earning the program's first-ever win over the Cardinals in E.A. Diddle Arena with a convincing 82-72 victory.

The Hilltoppers shot 50% from the field and dominated the free throw line, making 25 of 31 from the stripe while the Cardinals netted just 5 of 7. The emotional win in front of 7,053 fans also came one week after the devastating tornadoes that rocked Bowling Green and the region.

Graduate senior guard Camron Justice scored a career-high 25 points and made 5 of 7 shots from 3-point range.

Jamarion Sharp controlled the paint with 14 points, eight rebounds and four blocks, while Dayion McKnight added 13 points, nine assists and five rebounds.

LAST MEETING VS. KENTUCKY

#1 KENTUCKY 81, WKU 66 MARCH 15, 2012 LOUISVILLE, KY. (NCAA TOURNAMENT)

Terrence Jones had 22 points and 10 rebounds, and Anthony Davis had 16 points, nine rebounds and seven blocks as top-ranked Kentucky defeated WKU 81-66 in the second round of the NCAA Tournament.

T.J. Price led four WKU players in double figures with 21 points.

The Wildcats built a 19-point halftime lead that the Hilltoppers couldn't overcome, although they did outscore Kentucky by four in the second half.

WKU 9: #1 Kentucky Dy15/12 6:50 PM at Louisville, Ky, (RFC Yuni Center) WKU 66 • 16-19 WKU 66 • 16-19 Total 3-Ptr Rebounds # Player FG-FGA [FT-FTA Off Def Tot [PF TP A TO Bik Still 45 Fant, George f 6 - 14 0 - 1 - 1 1 3 3 4 2 1 1 0 1 0 3 45 Grodon, Derrick g 6 - 11 0 - 1 0 - 0 0 0 3 1 2 1 2 0 1 1 0 0 3 45 Grodon, Derrick g 6 - 11 3 - 7 6 - 7 1 3 4 5 2 1 0 0 0 0 0 0 40 Crook, Jamail g 1 - 6 0 - 0 0 - 0 1 - 2 1 3 2 3 2 2 0 0 1 52 Price, TJ. G 0 0 0 0 0 0 1 0 1 0 0 0 0 0 0 0 0 0 0 40 Crook, Jamail g 1 - 6 0 - 0 0 - 0 0 0 0 0 1 0 1 0 0 0 0 0 0 0	03/15/12 6:50 PM at Louisville, Ky. (KFC Yuml Center) Total 3-Ptr Rebounds * Player Total 3-Ptr Rebounds * Player Total 3-Ptr Rebounds 2 Akol, Teeng 6 6.1 0 <th <="" colspan="2" th="" th<=""><th>$\begin{array}{cccc} 0 & 3 \\ 1 & 0 \\ 0 & 0 \\ 0 & 1 \\ 0 & 0 \\ 0 & 0 \\ 1 & 1 \\ 0 & 0 \\ 0 & 0 \\ 0 & 1 \\ \end{array}$</th><th>0 1 0 0 0 1 0 0 0 0 0 0 0</th><th>1 1 2 0 2 1 0 0</th><th>0 1 0 2 0 0</th><th>13 2 12 3 21</th><th>PF 2 1</th><th>ls Tot</th><th>Yum! (bound:</th><th>(KFC</th><th></th><th>PM at Loui</th><th></th><th>03/1</th><th></th><th>No.</th></th>	<th>$\begin{array}{cccc} 0 & 3 \\ 1 & 0 \\ 0 & 0 \\ 0 & 1 \\ 0 & 0 \\ 0 & 0 \\ 1 & 1 \\ 0 & 0 \\ 0 & 0 \\ 0 & 1 \\ \end{array}$</th> <th>0 1 0 0 0 1 0 0 0 0 0 0 0</th> <th>1 1 2 0 2 1 0 0</th> <th>0 1 0 2 0 0</th> <th>13 2 12 3 21</th> <th>PF 2 1</th> <th>ls Tot</th> <th>Yum! (bound:</th> <th>(KFC</th> <th></th> <th>PM at Loui</th> <th></th> <th>03/1</th> <th></th> <th>No.</th>		$\begin{array}{cccc} 0 & 3 \\ 1 & 0 \\ 0 & 0 \\ 0 & 1 \\ 0 & 0 \\ 0 & 0 \\ 1 & 1 \\ 0 & 0 \\ 0 & 0 \\ 0 & 1 \\ \end{array}$	0 1 0 0 0 1 0 0 0 0 0 0 0	1 1 2 0 2 1 0 0	0 1 0 2 0 0	13 2 12 3 21	PF 2 1	ls Tot	Yum! (bound:	(KFC		PM at Loui		03/1		No.
$ \begin{array}{c c c c c c c c c c c c c c c c c c c $	$ \begin{array}{c c c c c c c c c c c c c c c c c c c $	$\begin{array}{cccc} 0 & 3 \\ 1 & 0 \\ 0 & 0 \\ 0 & 1 \\ 0 & 0 \\ 0 & 0 \\ 1 & 1 \\ 0 & 0 \\ 0 & 0 \\ 0 & 1 \\ \end{array}$	0 1 0 0 0 1 0 0 0 0 0 0 0	1 1 2 0 2 1 0 0	0 1 0 2 0 0	13 2 12 3 21	2 1 1	ot 4	Def T									
# Player FG-FGA FC-FGA FC-FTA Off Def Tot PF A TO BIK Still 4 Fant, Gorge f 6-14 0-0 1-1 3 4 2 1.2 0 1 0 0 3 4 1.2 0 1 0 0 3 4 2 1.2 0 1 0 0 3 4 1.2 0 1 0 0 0 3 4 1 1 0 0 0 3 4 1 1 0 0 0 0 1 1 1 0 <th>$\begin{array}{c c c c c c c c c c c c c c c c c c c$</th> <th>$\begin{array}{cccc} 0 & 3 \\ 1 & 0 \\ 0 & 0 \\ 0 & 1 \\ 0 & 0 \\ 0 & 0 \\ 1 & 1 \\ 0 & 0 \\ 0 & 0 \\ 0 & 1 \\ \end{array}$</th> <th>0 1 0 0 0 1 0 0 0 0 0 0 0</th> <th>1 1 2 0 2 1 0 0</th> <th>0 1 0 2 0 0</th> <th>13 2 12 3 21</th> <th>2 1 1</th> <th>ot 4</th> <th>Def T</th> <th></th> <th></th> <th></th> <th></th> <th></th> <th>KU 66 • 16-19</th> <th>NK</th>	$\begin{array}{c c c c c c c c c c c c c c c c c c c $	$\begin{array}{cccc} 0 & 3 \\ 1 & 0 \\ 0 & 0 \\ 0 & 1 \\ 0 & 0 \\ 0 & 0 \\ 1 & 1 \\ 0 & 0 \\ 0 & 0 \\ 0 & 1 \\ \end{array}$	0 1 0 0 0 1 0 0 0 0 0 0 0	1 1 2 0 2 1 0 0	0 1 0 2 0 0	13 2 12 3 21	2 1 1	ot 4	Def T						KU 66 • 16-19	NK		
$ \begin{array}{cccccccccccccccccccccccccccccccccccc$	$ \begin{array}{cccccccccccccccccccccccccccccccccccc$	$\begin{array}{cccc} 0 & 3 \\ 1 & 0 \\ 0 & 0 \\ 0 & 1 \\ 0 & 0 \\ 0 & 0 \\ 1 & 1 \\ 0 & 0 \\ 0 & 0 \\ 0 & 1 \\ \end{array}$	0 1 0 0 0 1 0 0 0 0 0 0 0	1 1 2 0 2 1 0 0	0 1 0 2 0 0	13 2 12 3 21	2 1 1	4										
$\begin{array}{c c c c c c c c c c c c c c c c c c c $	$ \begin{array}{cccccccccccccccccccccccccccccccccccc$	$\begin{array}{cccc} 1 & 0 \\ 0 & 0 \\ 0 & 1 \\ 0 & 0 \\ 0 & 0 \\ 1 & 1 \\ 0 & 0 \\ 0 & 0 \\ 0 & 1 \\ \end{array}$	1 0 0 0 1 0 0 0 0 0 0 0	1 0 2 0 2 1 0 0	1 0 2 0	2 12 3 21	1			Off	FT-FTA	FG-FGA	FG-FGA		Player	#		
	s Gordon, Derrick g 6-11 0-1 0-0 0 5 5 1 1.2 0 0 4 Crook, Jamal g 6-11 0-7 1 3 4 2 2 2 Price, T.J. g 6-11 3-7 6-7 1 3 4 5 21 0 0 0 1 2 2 2 2 6 0 0 0 0 0 0 1 2 2 2 0 2 0 2 0 2 0 2 0 2 0 2 0 2 0 2 0 2 0 2 0 </td <td>0 0 0 1 0 0 0 0 1 1 0 0 0 0 0 0 0 0 0 1</td> <td>000000000000000000000000000000000000000</td> <td>0 2 0 2 1 0 0 0 0</td> <td>0 2 0 0 0</td> <td>12 3 21</td> <td>1</td> <td>3</td> <td></td> <td></td> <td></td> <td></td> <td></td> <td>f</td> <td></td> <td></td>	0 0 0 1 0 0 0 0 1 1 0 0 0 0 0 0 0 0 0 1	000000000000000000000000000000000000000	0 2 0 2 1 0 0 0 0	0 2 0 0 0	12 3 21	1	3						f				
$\begin{array}{c c c c c c c c c c c c c c c c c c c $	i4 Crock, Jamal 0 1-6 0-0 1-2 1 2 3 2 1 3 6 7 6 7 6 7 6 7 7 6 7 1 0	0 1 0 0 1 1 0 0 1 1 0 0 0 0 0 0 0 1	0 0 1 0 0 0 0 0	2 0 2 1 0 0	2 0 0	3 21			3					С				
$\begin{array}{c c c c c c c c c c c c c c c c c c c $	12 Price, T.J. 9 6-11 3-7 6-7 1 3 4 5 21 0 0 0 Anvigbo, Kene 1-1 0-0 0 0 0 0 1 2 0 2 0 2 0 2 0 2 0 2 0 2 0 2 0 2 0 2 0 2 0 2 0 2 0 2 0 2 0 2 0 2 0 2 0	0 0 0 0 1 1 0 0 0 0 0 1	001100000000000000000000000000000000000	0 2 1 0 0	0	21	2	5	5				6-11	g				
$\begin{array}{c c c c c c c c c c c c c c c c c c c $	00 Anylipbo, Kene 1-1 0-0 0-0 0 0 1 2 0 30 McDonald, Kahili 4-11 3-6 2-4 0 3 3 1 3 1 3 1 5 1 11 Sheldon, Spence 0-0 0-0 0 <td>0 0 1 1 0 0 0 0 0 1</td> <td>0 1 0 0 0 0 0 0</td> <td>2 1 0 0</td> <td>0</td> <td></td> <td></td> <td></td> <td></td> <td>1</td> <td>1-2</td> <td>0-0</td> <td>1-6</td> <td>g</td> <td>Crook, Jamal</td> <td>4</td>	0 0 1 1 0 0 0 0 0 1	0 1 0 0 0 0 0 0	2 1 0 0	0					1	1-2	0-0	1-6	g	Crook, Jamal	4		
33 MCDorald, Kahlil 4-11 3-6 2-4 0 3 2 1.3 5 1 1 1 13 Sheldon, Spence 0-0 0-0 0-0 0	33 McDonaid, Kahili 4-11 3-6 2-4 0 3 3 2 13 5 10 Sheldon, Spence 0-0 0-0 0-0 0<	$ \begin{array}{ccc} 1 & 1 \\ 0 & 0 \\ 0 & 0 \\ 0 & 1 \end{array} $	1 0 0 0	1 0 0		2	5	4	3	1	6-7	3-7	6-11	g	Price, T.J.	2		
$\begin{array}{c c c c c c c c c c c c c c c c c c c $	$ \begin{array}{c c c c c c c c c c c c c c c c c c c $	0 0 0 0 0 1	000000000000000000000000000000000000000	0	5		1		0	0	0-0	0-0	1-1		Anyigbo, Kene	0		
is Akamune, O'Karo 0-1 0-0 0-2 2 0 1 0 <td>is Akamune, O'Karo 0-1 0-0 0-2 2 0 2 1 0<td>0 0 0 1</td><td>0</td><td>Ō</td><td></td><td>13</td><td>2</td><td>3</td><td>3</td><td>0</td><td>2-4</td><td>3-6</td><td>4-11</td><td></td><td>McDonald, Kahlil</td><td>3</td></td>	is Akamune, O'Karo 0-1 0-0 0-2 2 0 2 1 0 <td>0 0 0 1</td> <td>0</td> <td>Ō</td> <td></td> <td>13</td> <td>2</td> <td>3</td> <td>3</td> <td>0</td> <td>2-4</td> <td>3-6</td> <td>4-11</td> <td></td> <td>McDonald, Kahlil</td> <td>3</td>	0 0 0 1	0	Ō		13	2	3	3	0	2-4	3-6	4-11		McDonald, Kahlil	3		
15 Akamune, O'Karo 0-1 0-0 0-0 0-0 0-0 0-1 1 1 0	is Akamune, O'Karo 0-1 0-0 0-2 2 0 2 1 0 <td>0 1</td> <td>0</td> <td></td> <td>0</td> <td>0</td> <td>0</td> <td></td> <td>0</td> <td>0</td> <td>0-0</td> <td>0-0</td> <td>0-0</td> <td></td> <td></td> <td></td>	0 1	0		0	0	0		0	0	0-0	0-0	0-0					
21: Snipes, Nigel 0-0 0-0 0-0 1 0 0 0 1 0 <td>21 Shipes, Nigel 0-0 0-0 0-0 1 0 1 0 0 1 1 2010, Vinny 0-1 0-0 0-0 1 1 2 4 0 2 2 Team 25-63 6-15 10-16 10 20 30 19 66 10 10 FG % 1st Haif: 12-3 23.% 24 34.% Game: 25-63 6-15 10.16 10 20 30 19 66 10 10 FG % 1st Haif: 12-3 23.% 24 34.% Game: 25-63 30 19 66 10 10 FG % 1st Haif: 2-7 2.6% 20.% Game: 5-63 39.7% 36.%<</td> <td></td> <td>0</td> <td>1</td> <td>õ</td> <td>Õ</td> <td></td> <td></td> <td>õ</td> <td>2</td> <td>0-2</td> <td>0-0</td> <td>0-1</td> <td></td> <td></td> <td></td>	21 Shipes, Nigel 0-0 0-0 0-0 1 0 1 0 0 1 1 2010, Vinny 0-1 0-0 0-0 1 1 2 4 0 2 2 Team 25-63 6-15 10-16 10 20 30 19 66 10 10 FG % 1st Haif: 12-3 23.% 24 34.% Game: 25-63 6-15 10.16 10 20 30 19 66 10 10 FG % 1st Haif: 12-3 23.% 24 34.% Game: 25-63 30 19 66 10 10 FG % 1st Haif: 2-7 2.6% 20.% Game: 5-63 39.7% 36.%<		0	1	õ	Õ			õ	2	0-2	0-0	0-1					
11 Zolico, Vinny Team 0-1 0-0 0 1 1 1 2 4 0 2 2 0 0 Totals Z5-63 6-15 10-16 10 20 30 19 66 10 10 2 2 0 0 36% is tikelit 10-22 3.3% Z5-63 3-76 Game: 563 3-76 0 8 0 8 6 0 0 2 2 0 0 36% is tikelit 2-7 28.6% 20.4haft 5-34 4.4% Game: 5-563 3-76 Game: 6-16 62.5% 5 5 5 5 5 5 6 7 6 6 6 6 6 6 6 6 6 6 6 6 6 6 6 7 6 6 7 9 16 3 0 7 1 32 Dass, Ferrence f 9-13 1-2 3-3 2 8 10 2 2 1 1 1 1 1 1 1 1 1 1 1 1 1 1 1 1	11 Zolico, Vinny 0-1 0-0 0-0 1 1 2 4 0 2 2 Team 7 25-63 6-15 10-16 10 20 30 19 66 10 10 FG % 1st Half 10-32 31.3% 2nd half 15-31 48.4% Game: 25-63 39.7% FG % 1st Half 2-7 2.86% 2nd half 4.8 50.0% Game: 51-63 40.0%	0 0			0	0	0		0	1	0-0	0-0	0-0					
Team 3 0 1 1 1 1 1 1 1 1	Team 3 3 3 Totals 25-63 6-15 10-16 10 20 30 19 66 10 10 FG % 1st Half: 10-32 31.3% 2nd half: 15-31 48.4% Game: 25-63 39.7% FG % 1st Half: 2-7 28.6% 2nd half: 4-5 0.0% Game: 51-63 40.9%				2		4		1	1		0-0	0-1					
Totals 22-63 6-15 10-16 10 20 19 66 10 10 2 6 76% hight hift: 10-32 31.3% 2nd haff: 15-31 48.4% Gene: 26-63 30.7% Defended Defended <td< th=""><td>Totals 25-63 6-15 10-16 10 20 30 19 66 10 10 FG % 1st Half: 10-32 31.3% 2nd half: 15-31 48.4% Game: 25-63 39.7% SFG % 1st Half: 2-7 28.6% 2nd half: 4-8 50.0% Game: 54.0%</td><td></td><td></td><td>_</td><td>-</td><td></td><td></td><td></td><td>0</td><td></td><td></td><td></td><td></td><td></td><td></td><td></td></td<>	Totals 25-63 6-15 10-16 10 20 30 19 66 10 10 FG % 1st Half: 10-32 31.3% 2nd half: 15-31 48.4% Game: 25-63 39.7% SFG % 1st Half: 2-7 28.6% 2nd half: 4-8 50.0% Game: 54.0%			_	-				0									
FG % 1st Half: 10-32 31.3% 2nd half: 15-31 48.4% Game: 25-63 39.7% FG % 1st Half: 2-7 22.66% 2nd half: 4-8 50.0% Game: 6-15 40.0% Re FG % 1st Half: 2-7 22.66% 2nd half: 4-8 50.0% Game: 6-15 40.0% Re #1 Kentucky 81 • 33-2 Total 3-Ptr Rebounds F TP A TO Bik Still #4 Kentucky 81 • 33-2 Total 3-Ptr Rebounds F TP A TO Bik Still #4 Kidd-Glichrist, M. f 9-13 1-2 3-3 2 8 10 2 22 2 1 0 10 #3 Dense, Terrence f 9-13 1-2 3-3 2 8 10 2 22 2 1 0 10 #3 Dense, Terrence f 9-13 1-2 3-3 2 8 10 2 2 1 0 0 1 0 0 0 1 0 0 0 1	FG % 1st Half: 10-32 31.3% 2nd half: 15-31 48.4% Game: 25-63 39.7% 3FG % 1st Half: 2-7 28.6% 2nd half: 4-8 50.0% Game: 6-15 40.0%	2 6	2	10	10	66	19		20 3	10	10-16	6-15	25-63					
3 Jones, Terrence f 9-13 1-2 3-3 2 8 I0 2 2 2 1 0 1 4 Kidd-Gilchrist, M. f 4-8 0-1 1-3 1 6 7 3 9 2 2 1 0 1 0 Davis, Anthony f 5-8 0-0 6-8 2 7 9 0 6 3 0 7 1 0 Lamb, Doron g 7-12 2-4 0-0 1 3 4 2 16 0 3 0 0 5 Teague, Marquis g 3-7 0-1 6-8 0 2 2 1 0 <t< th=""><th>Total 3-Ptr Rebounds</th><th></th><th></th><th></th><th></th><th></th><th></th><th></th><th></th><th></th><th></th><th></th><th></th><th>2</th><th>1 Kentucky 81 • 33-2</th><th>1</th></t<>	Total 3-Ptr Rebounds													2	1 Kentucky 81 • 33-2	1		
$ \begin{array}{cccccccccccccccccccccccccccccccccccc$	FG-FGA FG-FGA FT-FTA Off Def Tot PF TP A TO	3lk Stl	Blk	то	А	TP	PF	ot	Def T	Off I	FT-FTA	FG-FGA	FG-FGA		Player			
$ \begin{array}{c ccccccccccccccccccccccccccccccccccc$	3 Jones, Terrence f 9-13 1-2 3-3 2 8 10 2 22 2 1	0 1	0	1	2	22	2	10	8 1	2	3-3	1-2	9-13	f	Jones, Terrence	3		
20 Lamb, Doron g 7-12 2-4 0-0 1 3 4 2 16 0 3 0 25 Teague, Marquis g 3-7 0-1 6-8 0 2 2 1 12 4 3 0 0 25 Teague, Marquis g 3-7 0-1 6-8 0 2 2 1 12 4 3 0 0 10 Miller, Darius 2-4 0-0 2-3 1 3 4 3 0 0 0	14 Kidd-Gilchrist, M. f 4-8 0-1 1-3 1 6 7 3 9 2 2	1 0	1	2	2	9		7	6	1	1-3	0-1	4-8	f		4		
word Lamb, Doron g 7-12 2-4 0-0 1 3 4 2 16 0 3 0 transb partial g 3-7 0-1 6-8 0 2 2 1 12 4 3 0 0 transb Darius 2-4 0-0 2-3 1 3 4 3 0 0 0 m Miller, Darius 2-4 0-0 2-3 1 3 4 3 0 0 0	23 Davis, Anthony f 5-8 0-0 6-8 2 7 9 0 16 3 0	7 1	7	0	3	16	0	9	7	2	6-8	0-0	5-8	f	Davis, Anthony	3		
D1 Miller, Darius 2-4 0-0 2-3 1 3 4 3 6 3 0 0 0		0 0	0	3	0	16	2	4	3	1	0-0	2-4	7-12	q		0		
D1 Miller, Darius 2-4 0-0 2-3 1 3 4 3 6 3 0 0 0	25 Teague, Marguis g 3-7 0-1 6-8 0 2 2 1 12 4 3	0 0	0	3	4	12	1	2	2	0	6-8	0-1	3-7	a	Teague, Marguis	5		
		0 0	0	0	3	6	3	4	3	1	2-3	0-0	2-4	-				
	os Polson, Jarrod 0-0 0-0 0-0 0 0 0 0 0 0 0 0	0 0	0	0	0	0	0	0	0	0	0-0	0-0	0-0			5		
10 Beckham, Twany 0-0 0-0 0-0 0 0 0 0 0 0 0 0 0 0		0 0	0	0	Ő	Ō	0		Ō	Ō	0-0	0-0	0-0					
30 Vargas, Eloy 0-0 0-0 0-0 1 0 1 0 0 0 0 0 0			Õ	Õ						1	0-0	0-0	0-0					
				0					0	0	0-0	0-0	0-0					
	22 Long, Brian 0-0 0-0 0-0 0 0 0 0 0 0 0		-	5	5		-											
	2 Long, Brian 0-0 0-0 0-0 0						1.4									3		
	32 Long, Brian 0-0 0-0 0-0 0 0 0 0 0 0 0	1 0	1	3				0	0	0	0-0	0-2	0-2		Wiltier, Kyle			

NOTES ON THE **PROGRAM**

CHAMPIONS CLIMB HERE

With a 60-57 win over Old Dominion on March 6, 2021, WKU claimed the C-USA East Division championship and the best overall winning percentage in the league. It was the Hilltoppers' 43rd regular-season conference title and first since 2009. Only Kansas and Kentucky have won more regular season conference titles.

Most Regular Season Conference Titles in NCAA History

Team	Titles	Conferences Won
Kansas	62	MVC, Big 8, Big 12
Kentucky	51	Southern, SEC
WKU	43	KIAC, OVC, Sun Belt, Conference USA
North Carolina	41	Southern, ACC
Penn	39	EIBL, Ivy
UCLA	37	Pac-12
Connecticut	34	Yankee, Big East, American
Princeton	33	EIBL, Ivy
Cincinnati	30	Buckeye, MAC, MVC, Metro, Great Mid,
		C-USA, Big East, American
Utah	30	Rocky Mtn., Mtn. Sts., WAC, MWC, Pac-12

PROGRAM PRESTIGE

Entering the 2021-22 season, WKU ranked third in NCAA history in regular-season league titles (43), seventh in 20-win seasons (47), eighth in all-time winning percentage (.660) and 15th in all-time victories (1,836). WKU joins Kentucky, North Carolina, Kansas and UCLA as the only programs in the top 10 for both winning percentage and conference championships.

20-WIN SEASONS

WKU claimed the 47th 20-win season in program history with the win over UAB in the 2021 C-USA Tournament semifinals. Only Kentucky, North Carolina, Duke, Louisville, UCLA and Kansas have more 20-win seasons in NCAA history. It was also the 14th 20-win season in Rick Stansbury's 19 seasons as a head coach.

Most 20-Win Seasons in NCAA History

Team	20-Win Seasons	Last Time
1. Kentucky	64	2019-20
2. North Carolina	61	2018-19
3. Duke	55	2019-20
4. UCLA	52	2020-21
5. Kansas	50	2020-21
6. Louisville	48	2019-20
7. WKU	47	2020-21

OVERPOWERING THE POWER FIVE

Since the start of the 2017-18 season, WKU is 11-8 against Power Five teams and 3-3 vs. ranked Power Five teams. The Hilltoppers had seven total wins against teams from the Power Five conferences from 2007-08 to 2016-17. Among that 11-8 mark vs. the Power Five, 15 of 19 games have been away from Diddle Arena: four home games, seven true road games and eight neutral-site games.

WKU's Power Five Wins in Last Five Seasons

WKU 82, Louisville, 72 - Dec. 18, 2021 (Bowling Green, Ky.)

WKU 71, Ole Miss 48 - Dec. 11, 2021 (Atlanta, Ga.)

WKU 73, Alabama 71 - Dec. 19, 2020 (Tuscaloosa, Ala.)

WKU 86, Arkansas 79 (OT) - Dec. 7, 2019 (Bowling Green, Ky.)

WKU 83, #15/16 Wisconsin 76 - Dec. 29, 2018 (Bowling Green, Ky.)

WKU 78, Arkansas 77 - Dec. 8, 2018 (Fayetteville, Ark.)

WKU 63, RV/#13 West Virginia 57 - Nov. 16, 2018 (Myrtle Beach Invitational)

WKU 92, Oklahoma State 84 - March 21, 2018 (NIT, Stillwater, Okla.)

WKU 79, USC 75 - March 19, 2018 (NIT, Los Angeles)

WKU 79, Boston College 62 - March 13, 2018 (NIT, Bowling Green, Ky.)

WKU 77, #18/16 Purdue 73 - Nov. 23, 2017 (Battle 4 Atlantis, Bahamas)

CONSISTENT WINNERS

WKU is one of 14 programs in the nation to have won at least 20 games in each of the last four seasons. The Hilltoppers' 88 total wins across the last four seasons are the most of any school in Conference USA. WKU is also one of 18 schools in the nation to appear in its league's last three championship games.

Most Wins in Conference USA Since 2017-18 (entering 2021-22)

Team	Total Wins
WKU	88
Louisiana Tech	82
UAB	81
Marshall	80
Old Dominion	79
North Texas	79
UTSA	65
FIU	62
Florida Atlantic	59
Southern Miss	53
Rice	50
Middle Tennessee	49
UTEP	48
Charlotte	39

Teams With at Least 20 Wins in Each of Last Four Seasons Nationally

Team	Total Wins
Belmont	103
Creighton	87
Gonzaga	127
Houston	111
Kansas	106
Liberty	104
Loyola Chicago	99
Memphis	84
Ohio State	88
Oregon	93
San Diego State	96
UC Santa Barbara	88
UNC Greensboro	99
WKU	88

Teams to Appear in Last Three Conference Championship Games

reams to Appear in East milee conterence enampionship dar			
Team	Conference		
Belmont	Ohio Valley		
Buffalo	MAC		
Cincinnati	American		
Colgate	Patriot		
Eastern Washington	Big Sky		
Georgia State	Sun Belt		
Gonzaga	West Coast		
Grand Canyon	WAC		
Houston	American		
lona	MAAC		
Liberty	Atlantic Sun		
New Mexico State	WAC		
North Dakota State	Summit		
San Diego State	Mountain West		
Texas Southern	SWAC		
UC Irvine	Big West		
Utah State	Mountain West		
WKU	Conference USA		

UPSET-MINDED

Since the start of the 2017-18 season, WKU has gone 3-7 against top-25 teams. From 2010-11 to 2016-17, the Hilltoppers went 1-12 against ranked opponents.

WKU vs. Ranked Opponents Since the Start of the 2017-18 Season

Date	Opponent and Result		
11/22/17	L, 66-58 vs. #5/3 Villanova (eventual national champion)		
11/23/17	W, 77-73 vs. #18/16 Purdue		
03/01/18	L, 82-64 at #24/23 Middle Tennessee		
11/06/18	L, 73-55 at #25/24 Washington		
11/16/18	W, 63-57 vs. RV/#13 West Virginia		
12/29/18	W, 83-75 vs. #15/16 Wisconsin		
11/29/19	L, 71-54 vs. #2 Louisville		
11/27/20	L, 70-64 vs. #15 West Virginia		
2/25/21	L, 81-57 vs. #12/10 Houston		
11/19/21	L, 74-62 at #11/16 Memphis		

DOMINATING THE FREE-THROW LINE

In Rick Stansbury's six seasons at the helm, WKU has shot 1,291 more total free throws than its opponents. The Hilltoppers made 74 more free throws in 2020-21 than their opponents even attempted, which led the country. Wright State was in second with 34 more made than opponent attempts, and only 14 schools in the nation were positive in that category.

Differential Between Made Free Throws vs. Opponent Attempts (2020-21)				
Team	Free Throws Made	Opp. Attempts	Differential	
WKU	457	383	+74	
Wright State	368	334	+34	
Portland	330	297	+33	
Appalachian State	426	394	+32	
Miami	350	318	+32	
Charlotte	354	326	+28	
Oakland	435	412	+23	
Loyola Chicago	373	356	+17	
Radford	380	367	+13	
West Virginia	489	481	+8	
Gonzaga	513	505	+8	
Lipscomb	348	340	+8	

STANSBURY'S CALLING CARD

Winning the free-throw war has been a staple of Rick Stansbury's coaching philosophy for his entire career. During his 20 seasons as a head coach, his teams have shot 3,101 more total free throws than their opponents and attempted more than their opponents in every single season.

WKU's Free Throw Dominance Since 2017-18

Season	Free Throws Made	Opp. Attempts	Differential
2021-22	151	114	+37
2020-21	457	383	+74
2019-20	527	392	+135
2018-19	524	522	+2
2017-18	441	467	+78

BY A WIDE MARGIN

WKU's 105-35 victory over Rhodes College on Nov. 30 was its largest margin of victory ever against a college team in the program's 103-year history. Although the Hilltoppers had a 103-7 win over Adairville – an independent community school – in 1922, the true previous record was a 66-point win over Tampa in the 1966-67 season.

Largest Margin of Victory in WKU Hilltopper Basketball History

Date	Opponent	Score	Differential
Jan. 10, 1923	Adairville Independent	103-7	96
Nov. 30, 2021	Rhodes College	105-35	70
Dec. 10, 1966	Tampa	123-57	66
Feb. 10, 1943	Campbellsville	86-24	64
Dec. 15, 2001	West Alabama	103-40	63
Dec. 12, 1942	Lindsey Wilson	74-15	59
Jan. 31, 1953	Tampa	117-58	59
Jan. 11, 1944	718 Tank Battalion	73-15	58

NO POINTS FOR YOU

WKU's 35 points allowed Tuesday against Rhodes College tied for the fourth fewest allowed by the program since joining the Ohio Valley Conference in 1948. It was the fewest points the Hilltoppers have allowed overall since holding Asbury to 29 points on Jan. 3, 2001, which is a Diddle Arena record.

Fewest Points Allowed in a Game since Joining Ohio Valley Conference in 1948

Date	Opponent	Score
Jan. 3, 2001	Asbury	W, 81-29
Feb. 4, 1982	Eastern Kentucky	W, 61-34
Dec. 9, 1948	Emporia State	W, 61-34
Nov. 30, 2021	Rhodes College	W, 105-35
Jan. 17, 1966	Morehead State	W, 45-35
Jan. 8, 1949	Berea	W, 77-36
Dec. 1, 1984	Livingston (Ala.)	W, 78-38
Nov. 25, 1983	Georgia State	W, 61-39

NON-CONFERENCE TESTS

The Hilltoppers currently have seven non-conference opponents on the 2021-22 schedule ranked in the KenPom Top 105: Kentucky (14) Memphis (31), Louisville (50), Minnesota (71) Buffalo (80), Ole Miss (92) and South Carolina (104). The combined record of the four teams WKU has lost to is 29-12.



Former WKU standout Charles Bassey with coach Doc Rivers after being drafted by the Philadelphia 76ers in the 2021 NBA Draft

BASSEY JOINS THE LEAGUE

Charles Bassey became the 46th NBA Draft pick in WKU Hilltopper Basketball history in July when he was selected by the Philadelphia 76ers with the 53rd overall pick in the second round of the 2021 NBA Draft. Bassey is the first Hilltopper to be selected in the draft since Jeremy Evans was chosen by the Utah Jazz with the 55th overall pick in 2010. He's the highest Hilltopper draft pick since Courtney Lee went to the Orlando Magic with the 22nd overall pick in 2008. Bassey was named an All-American by several outlets after the 2020-21 campaign, including USBWA (Third Team), USA TODAY (Third Team), Basketball Times (Second Team) and Lute Olson Award. He was also chosen as an honorable mention All-American by The Associated Press. The big man was also a finalist for Kareem Abdul-Jabbar Center of the Year and a semifinalist for Naismith Defensive Player of the Year. He also became the fourth player in Conference USA history to win the league's Player of the Year and Defensive Player of the Year honors in the same season, joining the likes of Dwyane Wade and Kenyon Martin.

HILLTOPPERS IN THE NBA: wkusports.com/NBA

PIPELINE TO THE PROS

The Hilltoppers have had 46 NBA Draft picks in program history, which ties for the 41st-most among all institutions. Out of 65 Power Five schools, WKU ranks ahead of 32 of them in all-time draft picks. Charles Bassey is the 10th NBA Draft pick recruited and coached by WKU head coach Rick Stansbury during his time as an assistant or head coach at WKU, Texas A&M and Mississippi State. The Hilltoppers also have upwards of 20 former players currently competing in pro ball overseas. In five seasons at the helm at WKU, 13 of Stansbury's 16 outgoing players (seniors who completed eligibility and Bassey) have had the opportunity to play professional basketball, with 12 still actively playing. One of the other three, Carson Williams, signed a NFL contract upon graduation last spring.



HISTORIC WIN OVER LOUISVILLE

WKU's 82-72 win over Louisville on Dec. 18 snapped a nine-game losing streak to the Cardinals. It was the Hilltoppers' first win in eight tries against the Cardinals at Diddle Arena since the venue opened in 1963.

HOOPSGIVING ROUT

WKU's 71-48 win over Ole Miss on Dec. 11 was the fewest points WKU has allowed to an opponent from the current SEC membership in 75 years, since beating Vanderbilt 45-32 on Jan. 23, 1946. It was just the sixth time since 2010 that Ole Miss has been held to less than 50 points, and it was only the fourth time in that span that the Rebels have been held to less than 28% shooting.

TURNING OVER THE TIGERS

WKU recorded 19 steals at No. 11/16 Memphis on Nov. 19, its most in a game since grabbing 19 against Lamar on Dec. 27, 1997. It marked the first time since 2013 that a team has recorded at least 19 steals against an AP Top 25 team. It was the first time WKU has forced 25-plus turnovers since Nov. 10, 2012 at Southern Miss, and it was also just the 12th time since 2010 that an AP Top 25 team has been forced into at least 26 turnovers.

FRIENDLY CONFINES

WKU is 65-15 (.813) at Diddle Arena under head coach Rick Stansbury. The Tops are 638-178 all-time at Diddle Arena for a .782 winning percentage. WKU recorded the 600th all-time victory in Diddle Arena against Tennessee State on Dec. 1, 2018.

TOPS PICKED THIRD IN PRESEASON POLL

The Hilltoppers were picked to finish third in Conference USA in the league's preseason poll. It's the first time the team has not been the conference favorite since 2017-18. WKU was selected as the highest-ranking East Division team as UAB picked up eight first-place votes and Louisiana Tech collected six.

TOURNAMENT TESTED

WKU has advanced to at least the semifinals of its league tournament in 14 of the last 16 tournaments played. The team is 27-8 with four championships in the last 13 conference tournaments overall. The Hilltoppers' 23 NCAA Tournament appearances are six more than the next closest Conference USA school (UTEP, 17), and as many as the eight league schools with the fewest appearances combined.

CBS SPORTS RANKS WKU NO. 21 ALL-TIME COLLEGE HOOPS TEAM

CBS Sports released its list of the Greatest College Basketball Programs Ever in 2020, ranking the Hilltoppers 21st. CBS Sports relied on a formula that helped quantify wins and losses, NCAA Tournament success, conference dominance, NIT titles (because of early significance), and the cultivation of NBA talent.

NOTES ON THE HILLTOPPERS

WHERE ARE THEY FROM?

WKU's 2021-22 roster represents eight states/districts – Indiana, Kentucky, Louisiana, New York, North Carolina, Texas, Washington D.C. and West Virginia. The Hilltoppers have five players on the 2021-22 roster from the state of Kentucky. WKU's 2019-20 roster featured seven Kentuckians, the program's most since 1980-81. In 2020-21, the roster had six Kentuckians.

JUSTICE IS SERVED ANOTHER SEASON

Graduate senior guard **Camron Justice** received an additional year of eligibility on Nov. 10, largely from a combination of a hardship waiver stemming from his injury-related departure from Vanderbilt, as well as a previous COVID year he didn't utilize. Justice last played for WKU in the 2019-20 season. He took a sales job after graduation, but returned in summer 2021 as a graduate assistant for WKU in basketball academics.

UNUSUAL HONEYMOON

Three days after getting cleared to play, **Camron Justice** got married to his nowwife Kaylee on Saturday, Nov. 13. Justice got married at 4:30 p.m. Saturday in Pikeville, Ky., then played Sunday at 4 p.m. for the Hilltoppers against South Carolina in Asheville, three hours from the wedding site. Justice played 17 minutes and hit one 3-pointer in the game.

TYING THE KNOT

Camron Justice gives the Hilltoppers two married players on the 2021-22 roster. Redshirt senior guard **Luke Frampton** married his wife Reagan last year before the season after transferring from Davidson.

A FLAWLESS TRIPLE-DOUBLE

Sophomore guard Dayvion McKnight recorded his first triple-double against Centre College on Dec. 14 with 11 points, 10 rebounds, 10 assists and no turnovers. It was just the 14th time since 2010 that a player has recorded a tripledouble without a turnover. Other players on that list include Draymond Green, Fred VanFleet and R.J. Barrett.

DOUBLE TRIPLE-DOUBLES

WKU is the first team in the country since 2017-18 to have two different players, Dayvion McKnight and Jamarion Sharp, record a triple-double in the same season. WKU has two of the seven total triple-doubles in the country this year.

FRAMPTON COMES ALIVE

After making 1 of 19 3-pointers (11%) in the first three games, redshirt senior guard Luke Frampton has made 24 of 54 3s (44.4%) in the last nine games.

ANDERSON BACK FOR YEAR FIVE

Fifth-year senior Josh Anderson is returning for an extra year of eligibility afforded by the NCAA due to the COVID-19 pandemic. Anderson could become the first player in program history to letter in five seasons for the Hilltoppers. Anderson is ranked 29th on WKU's all-time scoring list with 1,235 career points, as well as fourth in career steals with 190.

THE HUMAN HIGHLIGHT REEL

Senior Josh Anderson is no stranger to SportsCenter. His highlight-reel dunks have been featured on the SC Top 10 at least seven times in his career, including the No. 1 play for his dunk against Alabama State on Nov. 9. The Tops as a whole have been featured at least 10 times in the last four-plus years.

DUNKIN' TOPS

Since the 2009-10 season, Josh Anderson is second among all Hilltoppers with 97 career dunks, behind only Charles Bassey (131). The Hilltoppers' 3.8 dunks per game in 2020-21 were their most since at least 2009.

Most Career Dunks by Hilltoppers Since 2009-10

Name	Total Dunks
Charles Bassey	131
Josh Anderson	97
Justin Johnson	94
Ben Lawson	74
George Fant	64
Dwight Coleby	63

ANDERSON STEALS THE SHOW

Josh Anderson had a career-high six steals against Memphis on Nov. 19. It was the most steals by a Hilltopper since Darius Thompson tallied six at Austin Peay in December 2017, and it's just the third time since 2010 that a Hilltopper has recorded six steals.

ADDED DOSE OF EXPERIENCE

WKU added a major influx of experience with Division I transfers Keith Williams (Cincinnati), Jairus Hamilton (Maryland) and Jaylen Butz (DePaul). The trio had played a combined 6,514 career minutes and scored 2,388 points at the college level entering the 2021-22 season.

PROVEN SCORING

Entering the 2021-22 season, the Hilltoppers had seven players who have scored a combined 4,315 career Division I points, including five players with at least 592 points each. Between those same seven players, the Hilltoppers had also played a combined 12,110 minutes against D-I competition.

Top Career D-I Point Totals Among Active Hilltoppers (through Dec. 20)

Name	Points
Josh Anderson	1,235
Keith Williams	1,156
Camron Justice	1,119
Jairus Hamilton	777
Luke Frampton	707
Jaylen Butz	688

JAMARION STAYS SHARP VS. MEMPHIS

Jamarion Sharp had six points, seven rebounds, five blocks and four steals against Memphis on Nov. 19. Sharp is just the 12th player since 2010 and the second since 2017 to record a game with those stats.

SHARP STANDS ABOVE THE REST

At 7-foot-5, junior center Jamarion Sharp - ranked the No. 3 junior college player in the country - is the tallest player in Division I basketball this season and the tallest player in the history of Hilltopper Basketball, surpassing 7-2 Nathan Smith, who played for WKU in 2015-16.

Tallest Players in College Basketball in 2021-22

Name	School	Height
Jamarion Sharp	WKU	7-5
Zach Edey	Purdue	7-4
Matt Van Komen	Saint Mary's	7-4
Riley Sorn	Washington	7-4
Connor Vanover	Arkansas	7-4
Jasper Reinalda	Montana State	7-3
Jordan Wilmore	Missouri	7-3

SHARP'S TRIPLE-DOUBLE AND BLOCKS RECORD

Jamarion Sharp recorded the third triple-double in program history against Alabama A&M on Nov. 24 with 10 points, 12 rebounds and 10 assists. The last triple-double by a Hilltopper was by Darius Thompson at Marshall on Jan. 6, 2018. Orlando Mendez-Valdez recorded the first in 2009. With 10 blocks, Sharp also broke the WKU individual single-game record for blocks in a game formally held by Elgrace Wilborn and Chris Marcus, who each had nine. Sharp's triple-double of points, rebounds and blocks is just the 18th of its kind in Division I men's basketball since 2010, and the first since 2019. He also became just the third player in the last 25 seasons to record a triple-double in his first career start.

Players to Record Triple-Double in First Career Start in Last 25 Seasons

Jamarion Sharp	WKU	Nov. 24, 2021
DeAndre Jones	Central Arkansas	Jan. 6, 2018
Chris Thomas	Notre Dame	Nov. 16, 2001

Notre Dame Nov. 16, 2001

NOTES ON THE COACHING STAFF

CLOSING OUT WINS

In Rick Stansbury's six seasons as the Hilltoppers' head coach, WKU is 95-7 when leading with five minutes to play. The first such loss was against Utah in the 2018 NIT Semifinals, and the most recent loss was vs. North Texas on March 13 in the C-USA title game.

HOME-COURT ADVANTAGE

Rick Stansbury's teams have been outstanding on their own turf, boasting a winning percentage at home of 78 percent overall - and 87 percent in nonconference play – during his 20 seasons at the helm at Mississippi State and WKU. Stansbury has won at least 10 home games in each of his first 19 seasons as a head coach, and the Hilltoppers are 30-5 at home against nonconference opponents under Stansbury. Stansbury is 6-3 at home in postseason play.

STANSBURY'S HOME RECORD AS HEAD COACH

Season	Non-conference	League	Postseason	Overall
WKU (Six se	easons)			
2021-22	7-1	0-0	0-0	7-1
2020-21	4-0	7-2	0-0	11-2
2019-20	4-1	8-1	0-0	12-2
2018-19	4-1	6-3	0-0	10-4
2017-18	5-2	8-1	1-0	14-3
2016-17	5-0	6-3	0-0	11-3
Mississippi	State (14 seasons)			
2011-12	9-1	6-2	0-1	15-4
2010-11	7-2	5-3	0-0	12-5
2009-10	6-1	6-2	1-1	13-4
2008-09	8-2	5-3	0-0	13-5
2007-08	5-2	7-1	0-0	12-3
2006-07	7-1	6-2	3-0	16-3
2005-06	6-2	5-3	0-0	11-5
2004-05	5-0	6-2	0-0	11-2
2003-04	6-0	6-2	0-0	12-2
2002-03	5-1	7-1	0-0	12-2
2001-02	6-0	7-1	0-0	13-1
2000-01	6-1	6-2	1-1	13-4
1999-00	6-0	4-4	0-0	10-4
<u>1998-99</u>	6-0	6-2	0-0	12-2
Overall	117-18 (.867)	117-40 (.745)	6-3 (.667)	240-65 (.787)

TOP-LEVEL TALENT

Stansbury has signed seven top-20 recruiting classes during his time as a head coach, including his first two classes at WKU and five at Mississippi State.

LIKE FATHER, LIKE SON

Stansbury's son, **Noah Stansbury**, will be a redshirt freshman guard this year. The Stansburys are one of 23 father-son/coach-player combos in Division I this season.

Father-Son Coach-Player Combos in Division I This Season

Tather-Son Coach-Flayer Combos in Division Frins Season			
	School	Head Coach	Son
	Arizona State	Bobby Hurley	Bob Hurley
	Boise State	Leon Rice	Max Rice
	UConn	Dan Hurley	Andrew Hurley
	Detroit Mercy	Mike Davis	Antoine Davis
	Drake	Darian DeVries	Tucker DeVries
	Illinois-Chicago	Luke Yaklich	Griffin Yaklich
	lowa	Fran McCaffery	Connor/Patrick McCaffery
	Liberty	Ritchie McKay	Gabriel McKay
	Memphis	Penny Hardaway	Jayden Hardaway
	Michigan	Juwan Howard	Jace Howard
	Michigan State	Tom Izzo	Steven Izzo
	Milwaukee	Pat Baldwin	Patrick Baldwin Jr.
	Miss. Valley State	Lindsey Hunter	Caleb Hunter
	Nebraska	Fred Hoiberg	Sam Hoiberg
	Oklahoma	Porter Moser	Jacob Moser
	South Carolina	Frank Martin	Brandon Martin
	South Carolina State	Antonio Madlock	Antonio Madlock Jr.
	USC Upstate	Dave Dickerson	Dave Dickerson III
	Southern	Sean Woods	DeSean Woods
	Syracuse	Jim Boeheim	Buddy/Jimmy Boeheim
	Texas Southern	Johnny Jones	John Jones
	Utah State	Ryan Odom	Connor Odom
	Western Illinois	Rob Jeter III	Rob Jeter IV
	WKU	Rick Stansbury	Noah Stansbury
	Wright State	Scott Nagy	TJ Nagy

BEATING THE BEST

WKU's victory over No. 15 Wisconsin on Dec. 29, 2018, was the 24th win over an AP ranked opponent in head coach Rick Stansbury's career. Fifteen of those wins came over a ranked foe on the road or at a neutral site.

STANSBURY'S WINS OVER AP RANKED OPPONENTS

2005-06 WKU None 2019-20 2004-05 None 2018-19 None 2003-04 No. 15 Wisconsin - 12/29-18 - H No. 17 - Florida - 1/21/04 - A 2017-18 No. 18 Purdue - 11/23/17 - N No. 25 - South Carolina - 2/11/04 - A 2016-17 2002-03 None No. 13 - Xavier - 12/14/02 - N MISSISSIPPI STATE No. 5 - Oklahoma - 12/28/02 - N 2001-02 2011-12 No. 6 Kentucky – 1/5/02 – H No. 19 Texas A&M - 11/17/11 - N No. 5 Alabama – 2/9/02 – H No. 15 Arizona - 11/18/11 - N No. 11 Florida - 3/8/02 - N 2010-11 No. 8 Alabama - 3/10/02 - N No. 24 Florida - 1/29/11 - H 2000-01 2009-10 No. 12 Arizona - 12/30/00 - A No. 14 Ole Miss – 1/9/10 - A No. 19 Ole Miss - 1/27/01 - H No. 20 Vanderbilt – 3/13/10 – N No. 18 Alabama – 2/7/01 – H 2008-09 No. 19 Kentucky - 2/3/09 - A 1999-00 No. 20 - LSU - 3/14/09 - N None 2007-08 1998-99 No. 25 Florida – 1/30/99 – H No. 17 - Ole Miss - 1/26/08 - H No. 18 Tennessee - 3/5/99 - N 2006-07 No. 17 - Vanderbilt - 2/21/07 - H

TOURNAMENT TIME

In Stansbury's 35 previous seasons as a head coach or assistant coach, his teams have gone to the postseason 20 times, with top-five seeds in the NCAA Tournament six times. The Bulldogs reached the postseason 11 times in Stansbury's 14 seasons as a head coach at Mississippi State.

THE BAND IS BACK TOGETHER

Associate HC **Phil Cunningham** was an assistant for Rick Stansbury for 12 years at Mississippi State from 2000-12. WKU assistant coach **Marcus Grant** was on Stansbury's staff at MSU for eight years. After that, he was associate HC on Cunningham's staff at Troy from 2013-19. WKU director of ops **Talvis Franklin** spent 10 years under Stansbury at MSU in several roles, as well as a support staffer at Troy under Cunningham.

FAMILY TRADITION

Stansbury's connection to The Hill goes back well before his hiring as head coach to his great uncle, Edgar B. Stansbury, a 1994 WKU Athletics Hall of Famer as a three-sport athlete (baseball, basketball, football), football assistant coach under W.L. "Gander" Terry, and Director of Athletics in 1946 after serving his country in World War II. The concourse inside E.A. Diddle Arena is named in E.B. Stansbury's honor.

SEC SUCCESS

Rick Stansbury, a longtime SEC head coach, has continued his success against the league at WKU. The Hilltoppers are 4-2 against SEC competition under Stansbury and have won a game against the league in each of the last four seasons – vs. Ole Miss in Atlanta on Dec. 11, at Alabama in 2020 and twice over Arkansas (at home in 2019 and on road in 2018).

MOST VALUABLE TALKER



Dayvion McKnight poses with the Most Valuable Talker chain after winning the first-ever award against Alabama A&M on Nov. 24

Following the win over Alabama A&M on Nov. 24, the Hilltoppers debuted the "Most Valuable Talker" award, given to the player who brought the most energy through communication and talking on the court in victories. The winner of the award earns the Dunking Big Red MVT chain, which is worn after the game, including in media interviews if necessary.

MOST VALUABLE TALKER AWARD WINNERS

Alabama A&M (Nov. 24) – Dayvion McKnight UT Martin (Nov. 27) – Jairus Hamilton Rhodes College (Nov. 30) – Noah Stansbury Eastern Kentucky (Dec. 4) – Camron Justice Ole Miss (Dec. 11) – Jamarion Sharp Centre College (Dec. 14) – Dayvion McKnight Louisville (Dec. 18) – Camron Justice



THE STREAK

WKU SURPASSES 1,000 STRAIGHT GAMES WITH A MADE 3-POINTER

ELITE COMPANY

WKU became just the fifth team in NCAA history to reach 1,000 straight games with a made 3-pointer at Rice on Feb. 7, 2019. Kentucky was the first program to hit the benchmark on Feb. 11, 2017. The Wildcats' streak eventually ended at 1,047 games and has since been passed by UNLV.

CURRENT ACTIVE STREAKS

WKU is fourth in the nation among active streaks of consecutive games with a 3-pointer at 1,081 straight contests. UNLV has the longest streak in history, followed by Duke. Vanderbilt fell out of second place on the list after failing to make a 3-pointer against Tennessee on Jan. 18, 2020. Arkansas reached the milestone one game behind the Hilltoppers.

Longest Active Streaks of Consecutive Games with a Made 3-pointer (thru 12/20)

Team	Current Streak
1. UNLV	1,142 games
2. Duke	1,125 games
3. Arkansas	1,086 games
4. WKU	1,081 games

TOP MARKSMEN

Most Career 3-Pointers in WKU History

1.	T.J. Price, 2012-15	286
2.	Anthony Winchester, 2003-06	247
3.	Courtney Lee, 2005-08	245
4.	A.J. Slaughter, 2007-10	211
5.	Michael Fraliex, 1993-96	205
6.	Orlando Mendez-Valdez, 2006-09	197
7.	Ty Rogers, 2005-08	193
8.	Mike Wells, 2001-04	179
9.	Chris Harrison-Docks, 2014-16 (2.5 seasons)	158
10.	Patrick Sparks, 2002-03 (two seasons)	155

HOW IT ALL STARTED

WKU's streak of consecutive games with a 3-pointer began on March 15, 1987, in a second-round NCAA Tournament game against Syracuse. After failing to make a 3-pointer in an opening-round victory over West Virginia, the Hilltoppers' Kurk Lee sank three 3s against the Orange to start a streak that has lasted nearly 32 years.

HOW IT REACHED 1,000

Jared Savage hit WKU's first 3-pointer at the 16:38 mark at Rice on Feb. 7, 2019, the first of 10 3s for the Hilltoppers in the double-overtime victory.

CLOSE CALLS

Getting at least one 3-pointer in every game since 1987 hasn't always come easy for the Hilltoppers. In fact, they've had 20 games during the streak in which they've only hit one 3-pointer, including the Louisville game last season. Two of those games came in 2017-18, with both going to the second half before WKU hit its first 3-pointer. The most close calls came in 1987-88 and 1992-93, in which the Hilltoppers netted just one long-range shot in four games both years.

DOWN TO THE FINAL MINUTE

WKU had to wait until the final minute to make its first 3-pointer against Denver on Jan. 6, 2011. The Hilltoppers played 39 minutes and 9 seconds before Kahlil McDonald sank the team's only 3 of the game.

THE BIGGEST 3-POINTER IN SCHOOL HISTORY

There's no doubt about the most significant 3-pointer in WKU history. In the first round of the 2008 NCAA Tournament, the 12th-seeded Hilltoppers went to overtime with fifth-seeded Drake. With WKU trailing by one, Rogers knocked down a 26-footer for the win in what has become one of the most iconic shots in NCAA Tournament history. The Hilltoppers went on to advance to the Sweet 16 after defeating San Diego in the second round. Rogers' shot won the ESPY Award that year for Best Finish.

CHASING THE WKU RECORD BOOKS

INDIVIDUAL

CAREER 1.000-POINT SCORERS

	REER 1,000-POINT SCORERS	2 2 2 0
1.	Jim McDaniels, 1969-71	2,238
	Courtney Lee, 2005-08	2,238
3.	Ralph Crosthwaite, 1955, '57-59	2,076
4.	Tom Marshall, 1951-54	1,909
5.	Taveion Hollingsworth, 2018-21	1,896
5.	Brett McNeal, 1986-89	1,856
7.	T.J. Price, 2012-15	1,782
8.	Johnny Britt, 1973-76	1,765
9.	Kannard Johnson, 1984-87	1,738
10.	Anthony Winchester, 2003-06	1,732
11.	Justin Johnson, 2014-present	1,715
12.	Bobby Rascoe, 1960-62	1,687
13.	Clem Haskins, 1965-67	1,680
14.	Chris Robinson, 1993-96	1,656
15.	George Fant, 2012-15	1,621
16.	A.J. Slaughter, 2007-10	1,581
17.	Steffphon Pettigrew, 2008-11	1,544
18.	Art Spoelstra, 1952-54	1,510
19.	Charlie Osborne, 1959-61	1,359
20.	Craig McCormick, 1979-82	1,354
21.	Tellis Frank, 1984-87	1,323
22.	Darel Carrier, 1962-64	1,318
23.	Chuck Rawlings, 1973-76	1,314
24.	Tony Wilson, 1980-83	1,305
25.	Wayne Chapman, 1966-68	1,292
26.	Roland Shelton, 1987-90	1,269
27.	Darnell Mee, 1991-93	1,253
28.	Mike Wells, 2001-04	1,245
29.	Josh Anderson, 2018-present	1,235
30.	Forest "Frosty" Able, 1953-55	1,221
31.	Bobby Jones, 1981-84	1,211
32.	Owen Lawson, 1956-58	1,206
33.	Michael Fraliex, 1993-96	1,205
34.	David Boyden, 2000-03	1,167
35.	Sergio Kerusch, 2009-11	1,164
36.	Dwight Smith, 1965-67	1,142
50.	Charles Bassey, 2019-21	1,142
00	Jim Rose, 1969-71	1,133
38. 39.		1,123
39. 40.	Jack Turner, 1949-51, '54	
	Mike Prince, 1977-80	1,120
41.	Darrin Horn, 1992-95	1,115
42.	Chris Marcus, 2000-03	1,113
43.	Bob Lavoy, 1948-50	1,071
44.	Orlando Mendez-Valdez, 2006-09	1,067
45.	Jeremy Evans, 2007-10	1,065
46.	Bobby Jackson, 1961-63	1,060
47.	Derek Robinson, 1999-02	1,038
48.	Gene Rhodes, 1949-52	1,029
49.	Carlisle Towery, 1938-40*	1,010
	Bob Daniels, 1954-57	1,010
51.	Don "Duck" Ray, 1942-43, '47-48	1,006
	John Oldham, 1943, '47-49	1,006

CAREER GAMES STARTED

1.	Taveion Hollingsworth, 2018-21	131	
2.	Jeremy Evans, 2007-08	130	
3.	Courtney Lee, 2005-08	127	
4.	David Boyden, 2000-03	123	
5.	George Fant, 2012-15	122	
6.	Kannard Johnson, 1984-87	118	
7.	Clarence Martin, 1983-87	113	
8.	T.J. Price, 2012-15	109	
9.	Bobby Jones, 1981-84	101	
10.	Steffphon Pettigrew, 2008-11	97	
	Josh Anderson, 2018-present	79	

CAREER MINUTES PLAYED

Jamal Crook, 2010-13

	KEER MINUTES PLATED		
1.	Taveion Hollingsworth, 2018-21	4,524	
2.	Courtney Lee, 2005-08	3,957	
3.	T.J. Price, 2012-15	3,881	
4.	Kannard Johnson, 1984-87	3,801	
5.	Justin Johnson, 2014-18	3,785	
6.	Brett McNeal, 1986-89	3,714	
7.	George Fant, 2012-15	3,671	
8.	Steffphon Pettigrew, 2008-11	3,621	
9.	Anthony Winchester, 2003-06	3,581	
10.	A.J. Slaughter, 2007-10	3,550	
	Josh Anderson, 2018-present	3,271	
CA	REER GAMES PLAYED		
1.	Lynn Cole, 1951-55	141	
2.	Steffphon Pettigrew, 2008-11	136	
3.	A.J. Slaughter, 2007-10	135	
	Justin Johnson, 2014-18	135	
5.	Jeremy Evans, 2007-10	134	
6.	Ty Rogers, 2005-08	131	
7.	Taveion Hollingsworth, 2018-present	130	
8.	George Fant, 2012-15	129	-
9.	Courtney Lee, 2005-08	127	
	Boris Siakam, 2005-08	127	
	Orlando Mendez-Valdez, 2006-09	127	
	Josh Anderson, 2018-present	123	
		.20	
CA	REER STEALS		
1.	Darnell Mee, 1991-93	259	
2.	Courtney Lee, 2005-08	242	
3.	Chris Robinson, 1993-96	203	
4.	Josh Anderson, 2018-present	190	
5.	A.J. Slaughter, 2007-10	169	
6.	Taveion Hollingsworth, 2018-21	155	
7.	Brett McNeal, 1986-89	148	
8.	Darius Hall, 1992-95	146	
9.	Darrin Horn, 1992-95	139	
10.	Mark Bell, 1992-93	135	
<u>11.</u>	Bobby Jones, 1981-84	134	
<u>12.</u>	Derek Robinson, 1999-2002	124	



124

MISCELLANEOUS STATS	2021-22	CAREER
10+ POINT GAMES		(WKU)
Jairus Hamilton Dayvion McKnight	11 9	11 12
Camron Justice	9 7	23
Josh Anderson	6	66
Luke Frampton	5	11
Jamarion Sharp Jaylen Butz	4 3	4 3
Sherman Brashear	3	3
20+ POINT GAMES Jairus Hamilton	3	3
Dayvion McKnight	2	3
Sherman Brashear	1	1
Camron Justice	1	3
Josh Anderson Luke Frampton	0	4 1
Luke Hampton	0	I
30+ POINT GAMES Dayvion McKnight	1	1
40+ POINT GAMES		
10+ REBOUND GAMES		
Jairus Hamilton	3 2	3 2
Jamarion Sharp Josh Anderson	2	2
Dayvion McKnight	1	1
DOUBLE-DOUBLES		
Jairus Hamilton	3	3
Jamarion Sharp	2	2
Josh Anderson	1 1	2 1
Dayvion McKnight	I	I
TRIPLE-DOUBLES		
Jamarion Sharp	1	1
Dayvion McKnight	1	1
GAMES LED WKU IN SCORING		
Jairus Hamilton	3	3
Dayvion McKnight Josh Anderson	3 2	3 15
Camron Justice	2	4
Sherman Brashear	1	1
Jamarion Sharp Luke Frampton	1 0	1
	0	I
GAMES LED WKU IN REBOUNDING	4	
Dayvion McKnight Jamarion Sharp	4 4	4 4
Jairus Hamilton	4	4
Josh Anderson	1	4
Jaylen Butz Camron Justice	1 0	1
Camon Justice	0	I
GAMES LED WKU IN ASSISTS		
Dayvion McKnight Josh Anderson	10 1	28 12
Camron Justice	1	4
Luke Frampton	1	1
GAMES LED WKU IN BLOCKED SHOTS		
Jamarion Sharp	12	12
Josh Anderson	2	22
Jaylen Butz	1	1
Dayvion McKnight Isaiah Cozart	0 0	11 4
	-	
GAMES LED WKU IN STEALS Josh Anderson	5	53
Camron Justice	4	9
Dayvion McKnight	4	7
Luke Frampton Jairus Hamilton	1 1	4 1
Sherman Brashear	1	1
Isaiah Cozart	0	2

WKU BY SITUATION IN	N RECEN	T YEARS	1		UNDER
CATEGORY	2018-19		2020-21	2021-22	
All games	20-14	20-10	21-8	8-4	111-64
Conference games	11-7	13-5	11-3	0-0	58-28
Non-con/postseason games Home	9-6 10-4	7-5 12-2	10-5 11-2	8-4 7-1	53-35 65-15
Away	6-8	6-6	5-3	0-1	30-35
Neutral site	4-2	2-2	5-3	1-2	16-14
vs. Power Five opponents	3-1	1-1	1-2	2-2	11-10
vs. Ranked opponents	2-1 18-13	0-1 20-9	0-2 21-6	0-1 8-3	3-8 108-55
vs. Unranked opponents Winning the tip	13-7	8-3	21-6 17-6	8-5 7-3	78-37
Losing the tip	7-7	12-7	4-2	1-1	33-27
Scoring first	15-6	8-5	14-5	5-1	70-32
Opponent scores first	5-8	12-5	7-3	3-3	41-32
Leading at halftime Trailing at halftime	11-7 9-6	13-3 6-7	15-2 6-6	6-0 2-3	80-16 29-45
Tied at halftime	0-1	1-0	0-0	0-1	2-3
Leading with 5:00 to play	17-2	15-2	20-2	7-0	95-7
Trailing with 5:00 to play	3-12	4-7	1-5	1-4	14-55
Tied with 5:00 to play In overtime	0-0 2-1	1-1 3-2	0-1 0-2	0-0 0-0	2-2 6-5
Games decided by ≤ 3 pts.	2-1 4-3	2-3	0-2 7-1	0-0	0-5 19-11
Games decided by 4-10 pts.	9-8	11-5	6-5	3-2	41-31
Games decided by 11+ pts.	7-3	7-2	8-2	5-2	51-22
Shooting 50% or higher	7-2	9-0	5-1	7-0	52-6
Shooting 40-49% Shooting less than 40%	11-7 2-5	10-7 1-3	14-3 2-4	1-2 0-2	49-33 10-25
Opp. shooting 50% or higher	1-3	1-3	1-1	0-2	5-17
Opp. shooting 40-49%	9-9	16-6	11-6	3-4	61-37
Opp. shooting less than 40%	10-2	3-1	9-1	5-0	45-10
Make more 3FG than opp.	4-1	10-3	5-1	2-1	36-12
Make fewer 3FG than opp. 3FG made are even	11-12 5-1	8-6 2-1	16-7 0-0	5-3 1-0	64-48 11-4
Attempt more FT than opp.	17-7	19-6	18-3	7-3	99-36
Attempt fewer FT than opp.	3-7	1-4	3-3	1-1	12-26
FT attempts are even	0-0	0-0	0-2	0-0	0-2
More rebounds than opp.	14-5	12-1	19-4	7-0	83-18
Fewer rebounds than opp. Rebounds are even	4-9 2-0	8-9 0-0	2-3 0-1	0-4 1-0	24-43 4-3
More assists than opp.	9-4	8-1	14-3	4-0	57-13
Fewer assists than opp.	10-10	10-9	5-5	3-4	43-49
Assists are even	1-0	2-0	2-0	1-0	11-2
Commit more TOs than opp. Commit fewer TOs than opp.	9-10 10-3	6-1 14-7	11-6 9-1	4-0 4-4	51-35 56-23
Turnovers are even	10-5	0-2	9-1 1-1	4-4 0-0	3-6
Scoring 100+ points	0-0	1-0	0-0	1-0	5-0
Scoring 90-99 points	2-0	5-0	3-0	1-0	15-0
Scoring 80-89 points	4-1	3-2	6-0	4-0	27-7
Scoring 70-79 points Scoring 60-69 points	8-4 6-5	5-4 6-3	4-1 8-3	2-1 0-3	36-17 27-22
Scoring fewer than 60 points	0-4	0-1	0-4	0-0	1-18
Allowing 100+ points	0-0	0-0	0-0	0-0	0-1
Allowing 90-99 points	0-0	1-0	0-0	0-0	3-3
Allowing 80-89 points	2-4	3-1	2-1	1-0	12-14
Allowing 70-79 points Allowing 60-69 points	6-4 5-6	5-8 9-1	3-5 12-2	2-4 2-0	22-28 49-15
Allowing fewer than 60 pts.	7-0	2-0	4-0	3-0	25-2
Following a win	12-8	12-7	15-7	5-2	70-40
Following a loss	8-6	8-3	6-1	3-2	40-24
More bench points than opp. Fewer bench pts. than opp.	6-2 14-12	6-0 12-10	13-3 8-5	3-3 5-1	51-15 57-49
Bench points are even	14-12 0-0	2-0	8-5 0-0	5-1 0-0	57-49 3-0
in November	3-3	6-2	2-1	4-3	23-15
in December	4-3	1-3	5-1	4-1	23-14
in January	5-4	7-2	6-2	0-0	27-13
in February in March	5-2 3-2	5-2 1-1	3-1 5-3	0-0 0-0	22-11 16-11
on Monday	3-2 1-0	2-0	5-3 1-0	0-0	16-11 6-0
on Tuesday	0-1	1-1	1-1	3-0	7-5
on Wednesday	0-3	1-0	2-0	1-1	11-9
on Thursday	8-1	5-2	3-2	0-0	28-10
on Friday on Saturday	2-0 8-7	1-2 10-4	5-2 4-3	0-2 4-0	11-8 40-26
on Sunday	8-7 1-2	10-4 0-1	4-3 5-0	4-0 0-1	40-26 8-5
	• ~	v 1		v 1	

THE LAST TIME IT HAPPENED

A W///II TE A M.

Final Associated Press Poll (No. 22) 02/22/21 Received votes in a national poll 02/22/21 Won 5+ straight 01/15/21 - 02/13/21 (6) Won 5+ straight 01/10/08 - 02/16/08 (11) Uon 15+ straight 01/03/02 - 03/05/02 (15) Won 15+ straight 12/31/11 - 01/15/12 (00/67 (21) Lost 5+ straight 12/23/11 - 01/15/12 (00/67 (21) Scored 100 pts on the road 02/15/18 (W) 102-94 at North Texas (OT) 50/06 (10) Scored 100 pts and lost 01/29/04 (U) 110-102 vs. Louisana-Lafayette Allowed 100 pts and won Allowed 100 pts and won 12/03/73 Allowed 100 pts and won <td< th=""><th>Was ranked Final Associated Press Poll (No. 22) Received votes in a national poll Associated Press Poll (RV) Played a ranked team</th><th></th></td<>	Was ranked Final Associated Press Poll (No. 22) Received votes in a national poll Associated Press Poll (RV) Played a ranked team	
Received votes in a national poll 02/22/21 Associated Press Poll (RV) Played a ranked team 11/19/21 Beat a ranked team 12/29/18 (W) 83-76 vs. No. 15/16 Wisconsin 01/15/21 - 02/13/21 (6) Won 5+ straight 01/15/21 - 02/13/21 (6) Won 5+ straight 01/15/21 - 02/13/21 (6) Won 20+ straight 12/29/18 Won 20+ straight 12/31/11 - 01/15/12 (5) Scored 100 pts 11/30/21 (W) 102-94 at North Fexas (OT) 5 Scored 100 pts and lost 01/29/04 (U) 101-02 vs. Louisiana-Lafayette 01/02/17/18 Allowed 100 pts at home 12/21/10 Allowed 100 pts and lost 01/29/04 (U) 101-73 at UAB 11/25/16 (U) 101-10 at Arkanasa 2021 201/12/11/21 (W) 102-32 vs. Centre College 2021 30-point win 12/14/21 (W) 102-32 vs. Centre College 2014 202/14 - (W) 104-62 vs. Mice Lloyd (Ky) Colle	Received votes in a national poll Associated Press Poll (RV)	2007-08
Associated Press Poll (RV) Played a ranked team 11/19/21 (),74-62 at No. 11/16 Memphis Beat a ranked team 12/29118 Won 19 + straight 01/103/02 - 03/05/08 (11) Won 19 + straight 01/103/02 - 03/05/08 (11) Won 19 + straight 12/03/66 - 02/20/67 (21) Won 19 + straight 12/03/16 - 02/20/67 (21) Won 29 + straight 12/03/16 - 02/20/67 (21) Won 29 + straight 12/03/16 - 02/20/67 (21) Scored 100 pts on the road 02/15/18 Corred 100 pts and lost 01/2904 (U) 105-35 vs. Rhodes College Scored 100 pts and lost 01/2904 Allowed 100 pts and lost 01/2904 Allowed 100 pts at home 12/20/10 (U) 110-73 at UAB Allowed 100 pts at home 12/20/10 (U) 114-82 vs. 28 2 Louisville Allowed 100 pts at home 12/10/373 (W) 102-100 at Arkansas Scored fower than 50 pts 12/14/21 (W) 102-30 vs. Centre College Scored 100 pts vs. Spescia (Ky) 12/21/14 (W) 20-52 vs. Centre College 320-point win 12/27/14 (W) 20-52 vs. Centre College 320-point win 12/27/14 (W) 20-52 vs. Centre College 320-point win 12/27/14 (W) 20-42 vs. Brescia (Ky) 12/27/14 (W) 20-42 vs. Brescia	Associated Press Poll (RV)	02/22/21
(L) 24-22 at No. 11/16 Memphis Beat a ranked team 12/29/18 Won 35-76 vs. No. 15/16 Wisconsin 01/15/21 - 02/13/21 (6) Won 10+ straight 01/10/08 - 02/16/08 (11) Won 10+ straight 01/03/02 - 03/05/02 (15) Won 20+ straight 12/03/66 - 02/20/67 (21) Lost 5+ straight 12/31/11 - 01/15/12 (5) Scored 100 pts 11/30/21 (W) 102-39 x. Shodes College 01/29/04 Scored 100 pts on the road 02/15/18 (W) 102-94 at North Texas (OT) 03/03/18 Cored 100 pts and lost 03/03/18 (L) 101-102 vs. Louisiana-Lafayette 11/22/10 (L) 11-42 vs. A25 Louisville 11/25/16 (L) 11-42 vs. A25 Louisville 11/25/16 (L) 86-47 vs. Washington 12/11/21 M(V) 12-100 at Arkansas 2021 12/14/21 · (W) 71-48 vs. Ole Miss 2021 21/24/21 · (W) 90-52 vs. Centre College 2024 21/24/21 · (W) 90-52 vs. Centre College 2014 12/27/14 · (W) 89-42 vs. Brescia (Ky.) 12/27/14 · (W) 89-42 vs. Brescia (Ky.) 12/27/14 · (W) 89-42 vs. Stelec Loyd (Ky.) College 2014	Played a ranked team	•=/==/
Beat anked team 12/29/18 (W) 83-76 vs. No. 15/16 Wisconsin 01/15/21 - 02/13/21 (6) Won 5 + straight 01/15/21 - 02/13/21 (6) Won 5 + straight 01/10/08 - 02/16/08 (11) Uwn 15 + straight 12/03/66 - 02/20/67 (21) Lost 5 + straight 12/03/66 - 02/20/67 (21) Lost 5 + straight 12/31/11 - 01/15/12 (5) Scored 100 pts on the road 02/15/18 (W) 102-94 at North Texas (OT) 01/19/04 Scored 100 pts on the road 02/15/18 (U) 10-10 20: Louisiana-Lafayette 01/29/04 Allowed 100 pts at home 12/22/10 (U) 10-12 vs. Louisiana-Lafayette 11/20/373 Allowed 100 pts and won 12/03/73 (W) 102-100 at Arkanasa 2021 Scored fewer than 50 pts 11/21/121 (W) 10-148 vs. 01e Miss 2021 12/11/21 (W) 71-48 vs. 01e Miss 2021 12/14/21 (W) 90-52 vs. Centre College 2014 12/22/14 (W) 89-42 vs. Brescia (Ky.) 2014 12/22/14 (W) 105-35 vs. Rhodes College 11/30/21 (W) 105-35 vs. Rhodes College 2014		11/19/21
Win 33-76 vs. No. 15/16 Wisconsin 01/15/21 - 02/13/21 (6) Won 74 straight 01/15/21 - 02/13/21 (6) Won 74 straight 01/03/02 - 03/05/02 (15) Won 20+ straight 12/03/66 - 02/20/67 (21) Lost 5+ straight 12/03/16 - 02/20/67 (21) Lost 5+ straight 12/03/17 (10/08 - 02/16/08 (11) Scored 100 pts 11/30/21 V(1) 105-35 vs. Rhodes College 02/15/18 Scored 100 pts and lost 01/12/9/04 (U) 101-102 vs. Louisiana-Lafayette 01/12/9/04 Allowed 100 pts and host 03/03/18 (U) 110-12 vs. Louisiana-Lafayette 01/12/9/04 Allowed 100 pts at home 12/03/73 (W) 102-100 at Arkansas 50/11/25/16 Allowed 100 pts and won 12/03/73 (W) 102-100 at Arkansas 2021 12/1/21 (W) 104-12 vs. Ole Miss 2021 12/1/21 (W) 104-82 vs. Ole Miss 2021 12/1/1/21 11/10/11 2014 12/2/14 (W) 104-62 vs. Alice Lloyd (Ky) College 2014 12/2/14 (W) 104-62 vs. Alice Lloyd (Ky) College 2014 12/2/14 (W) 104-62 vs. Alice Lloyd (Ky) College		
Won 5+ straight 01/15/21 - 02/13/21 (6) Won 10+ straight 01/10/08 - 02/16/08 (11) Won 15+ straight 12/03/06 - 02/20/67 (21) Lost 5+ straight 12/03/06 - 02/20/67 (21) Lost 5+ straight 12/03/06 - 02/20/67 (21) Lost 5+ straight 12/03/06 - 02/20/67 (21) Scored 100 pts on the road 02/15/18 (W) 102-34 at North Texas (OT) Scored 100 pts and lost Scored 100 pts and lost 01/29/04 (L) 110-102 vs. Louisiana-Lafayette Allowed 100 pts and won Allowed 100 pts and won 12/20/73 Scored 100 pts and won 12/20/73 Scored four thans 50 pts 11/25/16 Allowed 100 pts and won 12/10/21 VD) 1-48 vs. Ole Miss 2021 12/1/121 (W) 10-48 vs. Ole Miss 2021 12/1/121 (W) 91-48 vs. Ole Miss 2014 12/2/14 vs. Ole Miss 2014 12/2/14 (W) 90-52 vs. Centre College 2014 20/2/14 (W) 104-52 vs. Alice Lloyd (Ky.) College 40-point win 12/2/14 (W) 104-62 vs. Alice Lloyd (Ky.) College 50-point vin 12/2/14 (W) 104-62 vs. Alice Lloyd (Ky.) College <td></td> <td>12/29/18</td>		12/29/18
Won 10+ straight 01/10/08 - 02/16/08 (11) Won 15+ straight 01/03/02 - 03/05/02 (15) Won 20+ straight 12/03/66 - 02/20/67 (21) Lost 5+ straight 12/31/11 - 01/15/12 (5) Scored 100 pts 11/30/21 (W) 105-35 vs. Rhodes College 02/15/18 Scored 100 pts on the road 02/15/18 (W) 102-94 At North Texas (0T) 30/03/18 Scored 100 pts and lost 01/29/04 (L) 110-102 vs. Louisiana-Lafayette Allowed 100 pts Allowed 100 pts at home 12/22/10 (L) 114-82 vs. #25 Louisville 11/25/16 Allowed 100 pts at Arkansas 11/25/16 (L) 86-47 vs. Washington 11/21/121 (W) 102-100 at Arkansas 2021 Scored fewer than 50 pts 12/11/21 (W) 10-48 vs. Ole Miss 2021 Back-to-back 20-point wins 2021 12/11/21 · (W) 71-48 vs. Ole Miss 2014 12/27/14 · (W) 89-42 vs. Brescia (Ky.) 2014 12/27/14 · (W) 89-42 vs. Brescia (Ky.) 2014 12/27/14 · (W) 89-42 vs. Alice Lloyd (Ky.) College 30-point win 12/27/14		01/15/21 - 02/13/21 (6)
Won 15+ straight 01/03/02 - 03/05/02 (15) Won 20+ straight 12/03/66 - 02/20/67 (21) Lost 5+ straight 12/31/11 - 01/15/12 (5) Scored 100 pts 11/30/21 (W) 105-35 vs. Rhodes College 02/15/18 Scored 100 pts and lost 01/29/04 (L) 10-102 vs. Louisiana-Lafayette 03/03/18 Allowed 100 pts and lost 03/03/18 (L) 10-17.31 L/AB 11/25/16 Allowed 100 pts and won 12/2/2/10 (L) 11-4.32 vs. #25 Louisville 11/25/16 Allowed 100 pts and won 12/03/73 Scored four thansas 2021 Scored four than 50 pts 12/11/21 (W) 71-48 vs. Ole Miss 2021 12/11/21 (W) 71-48 vs. Ole Miss 2021 12/11/21 (W) 71-48 vs. Centre College 2014 12/29/14 - (W) 89-42 vs. Centre College 2014 12/29/14 - (W) 89-42 vs. Centre College 2014 12/29/14 - (W) 10-52 vs. Centre College 2014 12/29/14 - (W) 10-52 vs. Rhodes College 2014 12/29/14 - (W) 10-52 vs. Rhodes College 2014 12/29/14 - (W) 10-52 vs. Rhodes C	-	
Lost 5+ straight 12/31/11 - 01/15/12 (5) Scored 100 pts 11/30/21 (W) 105-35 vs. Rhodes College 02/15/18 Scored 100 pts on the road 02/15/18 (W) 102-39 vs. Rhodes College 01/29/04 (L) 101-02 vs. Louisiana-Lafayette 01/29/04 Allowed 100 pts 03/03/18 (L) 101-73 at UAB 03/03/18 Allowed 100 pts and won 12/20/373 (W) 102-30 at Arkanasa 5 Scored four than 50 pts 11/25/16 (L) 18-82 vs. Washington 12/11/21 Allowed fewer than 50 pts 12/11/21 (W) 71-48 vs. Cole Miss 2021 12/14/21 (W) 91-48 vs. Cole Miss 2021 12/14/21 (W) 91-48 vs. Cole Miss 2014 12/27/14 (W) 89-42 vs. Strescia (Ky.) 2014 12/27/14 (W) 89-42 vs. Rices (Ky.) 2014 12/29/14 (W) 104-62 vs. Alice Lloyd (Ky.) College 2014 20-point win 11/30/21 (W) 105-35 vs. Rhodes College 2014 21/29/14 (W) 89-42 vs. Strescia (Ky.) 21/29/14 21/29/14 (W) 104-62 vs. Alice Lloyd (Ky.) College 2014 <td>Won 15+ straight</td> <td></td>	Won 15+ straight	
Scored 100 pts 11/30/21 (W) 105-35 vs. Rhodes College 22/15/18 Scored 100 pts on the road 02/15/18 Scored 100 pts and lost 01/29/04 (U) 101-20 vs. Louislana-Lafayette 33/03/18 Allowed 100 pts at home 12/22/10 (U) 101-73 at UAB 31/03/18 Allowed 100 pts at home 12/22/10 (U) 102-100 at Arkansas 11/25/16 Scored fewer than 50 pts 11/25/16 (U) 86-47 vs. Washington 2021 Allowed 100 pts 2 vs. Centre College 30-001 30-point wins 2021 12/11/21 · (W) 90-52 vs. Centre College 2014 21/27/14 · (W) 90-52 vs. Centre College 2014 20/27/11/4 · (W) 90-52 vs. Centre College 2014 20/27/11/4 · (W) 104-62 vs. Alice Lloyd (Ky.) College 40-point wins 20/27/20 · (W) 104-53 vs. Rhodes College 2014 20/27/20 · (W) 104-52 vs. Alice Lloyd (Ky.) College 50-point win <td>Won 20+ straight</td> <td>12/03/66 - 02/20/67 (21)</td>	Won 20+ straight	12/03/66 - 02/20/67 (21)
(W) 105-35 vs. Rhodes College 02/15/18 Scored 100 pts on the road 02/15/18 (W) 102-94 At North Texas (OT) 01/29/04 Allowed 100 pts 03/03/18 Allowed 100 pts 03/03/18 (L) 101-73 at UAB 12/22/10 Allowed 100 pts at home 12/23/17 (U) 102-94 x 25 Louisville 11/25/16 Allowed 100 pts and won 12/17/31 (W) 102-100 at Arkansas Scored fewer than 50 pts 11/25/16 (U) 21-48 vs. Washington 12/11/21 1/17/21 Allowed fewer than 50 pts 12/11/21 1/1/17/14 (W) 91-48 vs. Ole Miss 2021 12/11/21 (W) 71-48 vs. Ole Miss 2021 12/14/21 (W) 90-52 vs. Centre College 2014 12/29/14 - (W) 89-42 vs. Brescia (Ky.) 2014 12/29/14 - (W) 104-62 vs. Alice Lloyd (Ky.) College 11/30/21 (W) 105-35 vs. Rhodes College 2014 20-point win 11/30/21 (W) 105-35 vs. Rhodes College 2014 20-point win 11/30/21 (W) 105-35 vs. Rhodes College 2014 20-point win 11/30/21 (W) 105-35 vs. Rhode	Lost 5+ straight	
Scored 100 pts on the road 02/15/18 (W) 102-94 at North Texas (OT) 01/29/04 Correct 100 pts and lost 01/29/04 (L) 101-102 vs. Louisiana-Lafayette 03/03/18 Allowed 100 pts 03/03/18 (L) 101-73 at UAB 03/03/18 Allowed 100 pts at home 12/22/10 (L) 114-82 vs. #25 Louisville 11/25/16 Allowed 100 pts and won 12/03/73 (W) 102-100 at Arkansas Scored fewer than 50 pts Scored Fewer than 50 pts 11/15/16 (L) 86-47 vs. Washington 2021 12/11/21 - (W) 71-48 vs. Ole Miss 2021 12/11/21 - (W) 90-52 vs. Centre College 2021 30-point win 2014 12/27/14 - (W) 89-42 vs. Brescia (Ky.) 2014 12/27/14 - (W) 89-42 vs. Brescia (Ky.) 2014 12/27/14 - (W) 104-62 vs. Alice Lloyd (Ky.) College 30-point win 12/27/14 - (W) 89-42 vs. Brescia (Ky.) 2014 12/27/14 - (W) 104-62 vs. Alice Lloyd (Ky.) College 30-point vin (W) 105-35 vs. Rhodes College 30-point Vin 30-point vin 11/30/21 (W)	•	11/30/21
(W) 102-94 at North Texas (OT) Scored 100 pts and lost 01/29/04 (U) 110-120 vs. Louisiana-Lafayette 03/03/18 (L) 101-73 at UAB 01/22/10 Allowed 100 pts at home 12/22/10 (U) 102-100 pts at home 12/22/10 (U) 102-100 pts at dwon 12/203/73 (W) 102-100 at Arkansas 2021 Scored fewer than 50 pts 12/11/21 (W) 71-48 vs. Ole Miss 2021 Back-to-back 20-point wins 2021 12/11/21 · (W) 90-52 vs. Centre College 2021 Back-to-back 30-point wins 2014 12/27/14 · (W) 90-52 vs. Centre College 12/21/21 WU) 90-52 vs. Centre College 11/30/21 WU) 105-35 vs. Rhodes College 11/30/21 WU) 105-35 vs. Rhodes College 50-point win 12/27/14 · (W) 89-42 vs. Brescia (Ky.) 11/30/21 WU) 105-35 vs. Rhodes College 50-point win 12/27/14 · (W) 89-42 vs. Brescia (Ky.) 11/30/21 WU) 105-35 vs. Rhodes College 2014 12/27/14 · (W) 89-42 vs. Brescia (Ky.) 11/30/21 WU) 105-35 vs. Rhodes College 30-point win 10/201 (W) 105-35 vs. Rhodes Coll		02/15/19
Scored 100 pts and lost 01/29/04 (L) 110-102 vs. Louisiana-Lafayette 03/03/18 Allowed 100 pts 03/03/18 Allowed 100 pts and won 12/2/2/10 Allowed 100 pts and won 12/03/73 (W) 102-100 at Arkansas 20/07/73 Scored fewer than 50 pts 11/25/16 (L) 86-47 vs. Washington 12/11/21 Allowed fewer than 50 pts 12/11/21 (W) 71-48 vs. Ole Miss 2021 12/11/21 · (W) 71-48 vs. Ole Miss 2021 12/11/21 · (W) 90-52 vs. Centre College 30-point win Back-to-back 30-point wins 2014 12/27/14 · (W) 90-52 vs. Centre College 30-point win 12/27/14 · (W) 90-52 vs. Rescia (Ky.) 2014 12/27/14 · (W) 90-52 vs. Rescia (Ky.) 2014 12/27/14 · (W) 104-62 vs. Alice Lloyd (Ky.) College 40-point win (W) 105-35 vs. Rhodes College 30-point win 11/30/21 (W) 105-35 vs. Rhodes College 60-point win 11/30/21 (W) 105-35 vs. Rhodes College 30-point win (U) 61-57 vs. North Texas 03/13/21 (U) 80-47 vs.	•	02/13/18
(L) 110-102 vs. Louisiana-Lafayette Allowed 100 pts (03/03/18) (L) 101-73 at UA8 Allowed 100 pts at home 12/22/10 (L) 114-82 vs. #25 Louisville Allowed 100 pts and won 12/03/73 (W) 102-100 at Arkansas Scored fewer than 50 pts 11/25/16 (U) 86-47 vs. Washington Allowed fewer than 50 pts 12/11/21 (W) 91-48 vs. Ole Miss Back-to-back 20-point wins 2021 12/11/21 · (W) 90-52 vs. Centre College Back-to-back 30-point wins 2014 12/27/14 · (W) 90-52 vs. Centre College Back-to-back 30-point wins 2014 12/29/14 · (W) 190-52 vs. Centre College Back-to-back 30-point wins 2014 12/29/14 · (W) 189-42 vs. Brescia (Ky.) 12/29/14 · (W) 189-42 vs. Brescia (Ky.) 12/29/14 · (W) 189-42 vs. Brescia (Ky.) 12/29/14 · (W) 104-62 vs. Alice Lloyd (Ky.) College Back-to-back 40-point wins 2014 12/27/14 · (W) 104-62 vs. Alice Lloyd (Ky.) College 50-point win 11/30/21 (W) 105-35 vs. Rhodes College 50-point win 21/22/14 · (W) 13/20 × 3. Alice Lloyd (Ky.) College 50-point win 21/20/17 · (W) 13/20 × 3. Alice Lloyd (Ky.) College 50-point win 21/20/17 · (W) 13/20 × 3. Alice Lloyd (Ky.) College 50-point win 21/30/21 (W) 105-35 vs. Rhodes College 50-point win 21/30/21 (W) 105-65 vs. North Texas 50-point vs. Alto Gonzaga 50-point 400 pt figures 50/30/20 (W) 95-91 (CT) vs. Louisiana Tech 50/30/20 (W) 95-91 (01/29/04
(L) 101-73 at UAB Allowed 100 pts at home 12/2/2/10 (J) 114-82 vs. #25 Louisville Allowed 100 pts and won 12/03/73 (W) 102-100 at Arkansas Scored fewer than 50 pts 11/25/16 (L) 86-47 vs. Washington 2021 Allowed fewer than 50 pts 12/11/21 (W) 71-48 vs. Ole Miss Back-to-back 20-point wins 2021 12/11/21 · (W) 90-52 vs. Centre College 2021 12/11/21 · (W) 90-52 vs. Centre College 2021 12/12/21 · (W) 90-52 vs. Centre College 2021 12/12/21 · (W) 90-52 vs. Centre College 2021 12/27/14 · (W) 89-42 vs. Brescia (Ky.) 12/29/14 · (W) 104-62 vs. Alice Lloyd (Ky.) College 40 40-point win 11/30/21 (W) 105-35 vs. Rhodes College 2021 Back-to-back 40-point wins 2014 12/29/14 · (W) 104-62 vs. Alice Lloyd (Ky.) College 50 50-point win 11/30/21 (W) 105-35 vs. Rhodes College 50 50-point win 11/30/21 (W) 105-35 vs. Rhodes College 70 50-point win 11/30/21 (W) 105-35 vs. Rhodes College 70 70-point win 71/30/21 (W) 105-35 vs. Rhodes College 70 70-point vin 71/30/21 (W) 105-35 vs. Rhodes College 70 70-point vin 71/30/21 W) 70-78 at UALR 70 70-point vin 71/30/21	-	
Allowed 100 pts at home 12/22/10 (L) 114-82 vs. #25 Louisville Allowed 100 pts and won 12/03/73 (W) 102-100 at Arkansas Scored fewer than 50 pts 11/25/16 (U) 86-47 vs. Washington Allowed fewer than 50 pts 12/11/21 (W) 71-48 vs. Ole Miss 2021 12/11/21 - (W) 90-52 vs. Centre College 2020 30-point win 2021 2021 12/12/21 - (W) 90-52 vs. Centre College 2020 Back-to-back 30-point wins 2021 12/29/14 - (W) 104-62 vs. Alice Lloyd (Ky.) College 2020 40-point win 2021 2021 12/27/14 - (W) 104-62 vs. Alice Lloyd (Ky.) College 2020 50-point win 2021 12/27/14 - (W) 80-42 vs. Brescia (Ky.) 12/29/14 - (W) 104-62 vs. Alice Lloyd (Ky.) College 2020 50-point win 2021 12/27/14 - (W) 104-62 vs. Alice Lloyd (Ky.) College 2020 50-point win 11/30/21 (W) 105-35 vs. Rhodes College 2020 50-point win 11/30/21 (W) 105-35 vs. Rhodes College 2020 30-point los 11/25/16 (L) 86-47 vs. Washington 11/25/16 (L) 86-47 vs. Washington 20207/19 (W) 22-85 (207) at Rice 2020 02/27/20 - (W) 95-91 (07) vs. Jacksonville 2020 02/27/20 - (W) 95-91		03/03/18
(L) 114-82 vs. #25 Louisville Allowed 100 pts and won 12/03/73 KW) 102-100 at Arkansas 11/25/16 Scored fewer than 50 pts 11/25/16 (L) 86-47 vs. Washington 12/11/21 Allowed fewer than 50 pts 12/11/21 W0) 71-48 vs. Ole Miss 2021 12/11/21 · (W) 71-48 vs. Ole Miss 2021 30-point win 12/14/21 (W) 90-52 vs. Centre College 30-point wins Back-to-back 30-point wins 2014 12/27/14 · (W) 90-52 vs. Clectre College 11/30/21 W0) 105-35 vs. Rhodes College 11/30/21 W0) 105-35 vs. Rhodes College 2014 12/27/14 · (W) 104-62 vs. Alice Lloyd (Ky.) College 11/30/21 W0) 105-35 vs. Rhodes College 11/30/21 W0) 105-35 vs. Rhodes College 11/30/21 W0) 105-35 vs. Rhodes College 03/13/21 (U) 105-35 vs. Rhodes College 03/13/21 (U) 61-57 vs. North Texas 11/25/16 (U) 80-42 vs. Nice Lloyd (Ky.) College 2020 20-point win 11/30/21 (W) 105-35 vs. Rhodes College 03/13/21 (U) 105-35 vs. Rhodes College 03/20/20		
Allowed 100 pts and won 12/03/73 (W) 102-100 at Arkansas 11/25/16 Scored fewer than 50 pts 11/25/16 (U) 86-47 vs. Washington 12/11/21 (W) 71-48 vs. Ole Miss 2021 Back-to-back 20-point wins 2021 12/11/21 · (W) 71-48 vs. Ole Miss 12/11/21 (W) 90-52 vs. Centre College 30-point win 30-point win 12/14/21 (W) 90-52 vs. Centre College 30-point wins Back-to-back 30-point wins 2014 12/29/14 · (W) 89-42 vs. Brescia (Ky.) 12/29/14 · (W) 104-62 vs. Alice Lloyd (Ky.) College 40-point win 11/30/21 (W) 105-35 vs. Rhodes College 11/30/21 60-point win 11/30/21 (W) 105-35 vs. Rhodes College 11/30/21 (W) 105-35 vs. Rhodes College 11/30/21 (W) 105-35 vs. Rhodes College 03/13/21 (W) 105-35 vs. Rhodes College 02/07/19 0W) 105-35 vs. Rhodes College	•	12/22/10
(W) 102-100 at Arkansas Scored fewer than 50 pts 11/25/16 (L) 86-47 vs. Washington 12/11/21 (W) 71-48 vs. Ole Miss 2021 Back-to-back 20-point wins 2021 12/11/21 - (W) 71-48 vs. Ole Miss 12/11/21 (W) 90-52 vs. Centre College 2021 Back-to-back 30-point wins 2014 12/27/14 - (W) 104-62 vs. Alice Lloyd (Ky.) College 40-point win (W) 105-35 vs. Rhodes College 2014 Back-to-back 40-point wins 2014 12/27/14 - (W) 104-62 vs. Alice Lloyd (Ky.) College 40-point win (W) 105-35 vs. Rhodes College 2014 12/27/14 - (W) 104-62 vs. Alice Lloyd (Ky.) College 50-point win (W) 105-35 vs. Rhodes College 11/30/21 (W) 105-35 vs. Rhodes College 70-point win (W) 105-35 vs. Rhodes College 11/30/21 (W) 105-35 vs. Rhodes College 03/13/21 (L) 61-57 vs. North Texas 03/13/21 (L) 61-57 vs. North Texas 2020 Played in a 20T game 02/07/19 (W) 92-85 (20T) at Rice 2020 Played in a 30T game 03/13/21 (U) 76-74 (30T) vs. Jacksonvil		12/03/73
Scored fewer than 50 pts 11/25/16 (L) 86-47 vs. Washington 12/11/21 MIlowed fewer than 50 pts 12/11/21 (W) 71-48 vs. Ole Miss 2021 32/1/121 · (W) 90-52 vs. Centre College 2021 30-point win 12/11/21 (W) 90-52 vs. Centre College 2014 31/2/17/14 · (W) 89-42 vs. Brescia (Ky.) 12/27/14 · (W) 89-42 vs. Brescia (Ky.) 12/27/14 · (W) 89-42 vs. Brescia (Ky.) 11/30/21 (W) 105-35 vs. Rhodes College 2014 Back-to-back 40-point wins 2014 12/29/14 · (W) 104-62 vs. Alice Lloyd (Ky.) College 2014 12/29/14 · (W) 104-62 vs. Alice Lloyd (Ky.) College 50-point win 11/29/14 · (W) 104-62 vs. Alice Lloyd (Ky.) College 50-point win (W) 105-35 vs. Rhodes College 11/30/21 (W) 105-35 vs. Rhodes College 30-point win (W) 105-35 vs. Rhodes College 30-point win <td< td=""><td>(W) 102-100 at Arkansas</td><td>12/03/73</td></td<>	(W) 102-100 at Arkansas	12/03/73
Allowed fewer than 50 pts 12/11/21 (W) 71-48 vs. Ole Miss 2021 Back-to-back 20-point wins 2021 12/11/21 - (W) 71-48 vs. Ole Miss 2021 12/11/21 - (W) 90-52 vs. Centre College 30-point win 12/14/21 (W) 90-52 vs. Centre College 30-point wins 2014 12/27/14 - (W) 90-52 vs. Brescia (Ky.) 2014 12/27/14 · (W) 104-62 vs. Brescia (Ky.) 12/29/14 - (W) 104-62 vs. Alice Lloyd (Ky.) College 40-point wins 2014 12/29/14 - (W) 104-62 vs. Alice Lloyd (Ky.) College 50-point win 11/30/21 (W) 105-35 vs. Rhodes College 11/30/21 11/30/21 (W) 105-35 vs. Rhodes College 03/0-point tos 11/30/21 30-point toss 11/25/16 11/30/21 (W) 105-35 vs. Rhodes College 03/07/19 03/13/21 (L) 61-57 vs. North Texas 02/07/19 03/13/21 (L) 61-57 vs. North Texas 02/07/19		11/25/16
(W) 71-48 vs. Ole Miss 2021 Back-to-back 20-point wins 2021 12/11/21 - (W) 90-52 vs. Centre College 30-point win 30-point win 12/14/21 (W) 90-52 vs. Centre College 2014 30-point win 2014 12/27/14 - (W) 89-42 vs. Brescia (Ky.) 2014 12/27/14 - (W) 89-42 vs. Alice Lloyd (Ky.) College 40-point win 40-point win 11/30/21 (W) 105-35 vs. Rhodes College Back-to-back 40-point wins 2014 12/27/14 - (W) 89-42 vs. Brescia (Ky.) 12/27/14 - (W) 104-62 vs. Alice Lloyd (Ky.) College 50-point win 10/30/21 (W) 105-35 vs. Rhodes College 60-point win 11/30/21 (W) 105-35 vs. Rhodes College 11/30/21 (W) 105-35 vs. Rhodes College 11/30/21 (W) 105-35 vs. Rhodes College 03/13/21 (U) 66-57 vs. North Texas 11/30/21 Played in OT game 03/13/21 (U) 61-57 vs. North Texas 03/13/21 Played in a 20T game 01/19/84 (U) 76-74 (30T) vs. Jacksonville 2020 Played in back-to-back OT games		
Back-to-back 20-point wins 2021 12/11/21 · (W) 90-52 vs. Centre College 12/14/21 30-point win 12/14/21 (W) 90-52 vs. Centre College 2014 30-point win 12/14/21 (W) 90-52 vs. Centre College 2014 30-point wins 2014 12/27/14 · (W) 89-42 vs. Brescia (Ky.) 12/29/14 · (W) 104-62 vs. Alice Lloyd (Ky.) College 40-point win 11/30/21 (W) 105-35 vs. Rhodes College 30-point wins 50-point win 2014 12/27/14 · (W) 89-42 vs. Brescia (Ky.) 12/29/14 · (W) 104-62 vs. Alice Lloyd (Ky.) College 50-point win 11/30/21 (W) 105-35 vs. Rhodes College 03/13/21 (U) 61-57 vs. North Texas 11/25/16 (U) 64-7 vs. Washington 11/25/16 (U) 64-7 vs. North Texas 02/07/19 Played in a 2OT game 02/07/19 (W) 29-85 (2OT) at Rice 02/07/19 Played in back-to-back OT games	•	12/11/21
12/11/21 • (W) 71-48 vs. Ole Miss 12/14/21 • (W) 90-52 vs. Centre College 30-point win 12/14/21 (W) 90-52 vs. Centre College Back-to-back 30-point wins 2014 12/27/14 • (W) 89-42 vs. Brescia (Ky.) 12/29/14 • (W) 104-62 vs. Alice Lloyd (Ky.) College Back-to-back 40-point wins 2014 12/27/14 • (W) 89-42 vs. Brescia (Ky.) 12/29/14 • (W) 104-62 vs. Alice Lloyd (Ky.) College 50-point win 11/30/21 (W) 105-35 vs. Rhodes College 50-point win 11/25/16 (L) 86-47 vs. Washington 11/25/16 (L) 86-47 vs. North Texas 11/25/16 (L) 61-57 vs. North Texas 11/29/19 (W) 92-85 (2OT) at Rice 11/29/19 (W) 92-85 (2OT) at Rice 11/29/19 (U) 76-74 (3OT) vs. Jacksonville 11/29/19 (U) 76-74 (3OT) vs. Jacksonville 11/20/10 11/20/10 11/20/10 11/20/10 11/20/10 11/20/10 11/20/10 11/20/10 11/20/10 11/20/10 11/20/10 11/20/10 11/20/10 11/20/10 11/20/10 11/20/10 11/20/10 11/20/10 11/20/10 11/20/10 11/20/10 11/20/10 11/20/10 11/20/10 11/20/10 11/20/10 11/20/10 11/20/10 11/20/10 11/20/10 11/20/10 11/20/10 11/20/10 11/20/10 11/20/10 11/20/10 11/20/10 11/20/10 11/20/10 11/20/10 11/20/10 11/20/10 11/20/10 11/20/10 11/20/10 11/20/10 11/20/10 11/20/10 11/20/10 11/20/10 11/20/10 11/20/10 11/20/10 11/20/10 11/20/10 11/20/10 11/20/10 11/20/10 11/20/10 11/20/10 11/20/10 11/20/10 11/20/10 11/20/10 11/20/10 11/20/10 11/20/10		2021
12/14/21 • (W) 90-52 vs. Centre College 30-point win 12/14/21 (W) 90-52 vs. Centre College 2014 12/27/14 • (W) 89-42 vs. Brescia (Ky.) 2014 12/29/14 • (W) 104-62 vs. Alice Lloyd (Ky.) College 40-point win 40-point win 11/30/21 (W) 105-35 vs. Rhodes College 2014 12/27/14 • (W) 89-42 vs. Brescia (Ky.) 11/30/21 (W) 105-35 vs. Rhodes College 50-point win 50-point win 11/30/21 (W) 105-35 vs. Rhodes College 60-point win 60-point win 11/30/21 (W) 105-35 vs. Rhodes College 11/30/21 (W) 105-35 vs. Rhodes College 11/30/21 (W) 105-35 vs. Rhodes College 30-point win 70-point win 11/30/21 (W) 105-35 vs. Rhodes College 30-point loss (L) 86-47 vs. Washington 11/25/16 (L) 86-47 vs. North Texas Played in a 2OT game 92/207/20 (W) 92-91 (OT) vs. Louisiana Tech 02/07/19 03/01/20 · (L) 78-72 (OT) at North Texas 02/08/14 WOn on "last second" shot 03/21/09 0/2 0/2 0/2 0/2 0/2 0/2 0/2 0/2 0/2 0/2 02/08/14 W) 79-78	•	2021
30-point win 12/14/21 (W) 90-52 vs. Centre College 2014 Back-to-back 30-point wins 2014 12/27/14. (W) 89-42 vs. Brescia (Ky.) 11/30/21 (W) 105-35 vs. Rhodes College 11/30/21 Back-to-back 40-point wins 2014 12/27/14. (W) 89-42 vs. Brescia (Ky.) 2014 12/27/14. (W) 104-62 vs. Alice Lloyd (Ky.) College 2014 12/27/14. (W) 104-62 vs. Alice Lloyd (Ky.) College 50-point win 12/29/14. (W) 104-62 vs. Alice Lloyd (Ky.) College 50-point win 60-point win 11/30/21 (W) 105-35 vs. Rhodes College 03/13/21 (W) 105-35 vs. Rhodes College 03/13/21 (W) 105-35 vs. Rhodes College 02/07/19 (W) 105-35 vs. Rhodes College 02/07/19 (W) 92-85 (20T) at Rice 11/25/16 (L) 66-74 (30T) vs. Jacksonville 02/07/19 Played in a 30T game 02/07/19 (W) 92-91 (OT) vs. Lousiana Tech 03/01/20 · (L) 78-72 (OT) a		
Back-to-back 30-point wins 2014 12/27/14 · (W) 89-42 vs. Brescia (Ky.) 12/29/14 · (W) 104-62 vs. Alice Lloyd (Ky.) College 40-point win 11/30/21 (W) 105-35 vs. Rhodes College 11/30/21 Back-to-back 40-point wins 2014 12/27/14 · (W) 89-42 vs. Brescia (Ky.) 11/30/21 12/29/14 · (W) 104-62 vs. Alice Lloyd (Ky.) College 50-point win 11/30/21 (W) 105-35 vs. Rhodes College 03/13/21 (U) 84-7 vs. Washington 11/25/16 Played in OT game 02/07/19 (W) 92-85 (2OT) at Rice 11/9/84 (L) 76-74 (3OT) vs. Jacksonville 11/9/84 Played in a 3OT game 02/07/19 (W) 79-78 at UALR 02/08/14 Trency Jackson hit a 28-footer with 0:00.0 left in regulation 03/21/09 (L) 83-81 in NCAA Tournament vs. #10 Gonzaga 03/21/09 Demetri Goodson hit 6-footer at 0:00.9 12/18/21 <		12/14/21
12/27/14 • (W) 89-42 vs. Brescia (Ky.) 12/29/14 • (W) 104-62 vs. Alice Lloyd (Ky.) College 40-point win 11/30/21 (W) 105-35 vs. Rhodes College 2014 Back-to-back 40-point wins 2014 12/27/14 • (W) 89-42 vs. Brescia (Ky.) 11/30/21 12/29/14 • (W) 104-62 vs. Alice Lloyd (Ky.) College 50-point win 50-point win 11/30/21 (W) 105-35 vs. Rhodes College 30-point loss 10 - point win 11/30/21 (W) 105-35 vs. Rhodes College 30-point loss 10 - game 03/13/21 (L) 86-47 vs. Washington 11/25/16 Played in OT game 02/07/19 (W) 92-85 (2OT) at Rice Played in a 30T game Played in a 30T game 01/19/84 (L) 76-74 (3OT) vs. Jacksonville 2020 02/27/20 • (W) 95-91 (OT) vs. Louisiana Tech 03/21/09 (U) 79-78 at UALR 03/21/09 Trency Jackson hit a 28-footer with 0:00.0 left in regulation		
12/29/14 • (W) 104-62 vs. Alice Lloyd (Ky.) College 40-point win 11/30/21 (W) 105-35 vs. Rhodes College 2014 Back-to-back 40-point wins 2014 12/27/14 • (W) 89-42 vs. Brescia (Ky.) 11/20/21 (W) 105-35 vs. Rhodes College 11/30/21 50-point win 11/30/21 (W) 105-35 vs. Rhodes College 11/30/21 (W) 105-35 vs. Rhodes College 11/30/21 (W) 105-35 vs. Rhodes College 30-point win 70-point win 11/30/21 (W) 105-35 vs. Rhodes College 30-point loss 11/25/16 11/25/16 (L) 86-47 vs. Washington 11/25/16 Played in OT game 02/07/19 (W) 92-85 (20T) at Rice 91 Played in a 20T game 02/07/19 (W) 92-85 (20T) at Rice 92 Played in a 30T game 01/19/84 (L) 76-74 (30T) vs. Jacksonville 92 Played in back-to-back OT games 2020 02/27/20 • (W) 95-91 (0T) vs. Louisiana Tech 03/01/20 03/01/20 • (L) 78-72 (0T) at North Texas 03/21/09 Won on "last second" shot 03/21/09 (L) 83-81 in		2014
40-point win 11/30/21 (W) 105-35 vs. Rhodes College 2014 Back-to-back 40-point wins 2014 12/27/14 · (W) 89-42 vs. Brescia (Ky.) 12/29/14 · (W) 104-62 vs. Alice Lloyd (Ky.) College 50-point win 11/30/21 (W) 105-35 vs. Rhodes College 03/07/12 30-point loss 11/25/16 (L) 86-47 vs. Washington 11/25/16 Played in OT game 03/13/21 (W) 92-85 (2OT) at Rice 02/07/19 Played in a 2OT game 02/07/19 (W) 92-85 (2OT) at Rice 01/19/84 (L) 76-74 (3OT) vs. Jacksonville 2020 Played in a 3OT game 02/08/14 (W) 79-78 at UALR 03/01/20 · (L) 78-72 (OT) at North Texas Won on "last second" shot 02/08/14 (W) 79-78 at UALR 03/21/09 Trency Jackson hit a 28-footer with 0:00.0 left in regulation 03/21/09 Lost on "last second" shot 03/21/09 U) 83-81 in NCA		
(W) 105-35 vs. Rhodes College Back-to-back 40-point wins 2014 12/27/14 · (W) 89-42 vs. Brescia (Ky.) 12/29/14 · (W) 104-62 vs. Alice Lloyd (Ky.) College 50-point win 11/30/21 (W) 105-35 vs. Rhodes College 11/25/16 (L) 86-47 vs. Washington 11/25/16 Played in OT game 03/13/21 (L) 61-57 vs. North Texas 03/13/21 Played in a 2OT game 02/07/19 (W) 92-85 (20T) at Rice 01/19/84 (L) 76-74 (30T) vs. Jacksonville Played in back-to-back OT games 02/27/20 · (W) 95-91 (OT) vs. Louisiana Tech 03/01/20 · (L) 78-72 (OT) at North Texas Won on "last second" shot 02/08/14 (W) 79-78 at UALR 03/21/09 Trency Jackson hit a 28-footer with 0:00.0 left in regulation 03/21/09 Lost on "last second" shot 03/21/09 (U) 83-81 in NCAA Tournament vs. #10 Gonzaga 03/21/09 Demetri Goodson hit 6-footer at 0:00.9 14d 5 players in double figures 03/07/20 (W) 91-85 at FIU Had 6 play		11/30/21
Back-to-back 40-point wins 2014 12/27/14 • (W) 89-42 vs. Brescia (Ky.) 12/29/14 • (W) 104-62 vs. Alice Lloyd (Ky.) College 50-point win 11/30/21 (W) 105-35 vs. Rhodes College 11/30/21 60-point win 11/30/21 (W) 105-35 vs. Rhodes College 03/13/21 (W) 105-35 vs. North Texas 02/07/19 Played in OT game 02/07/19 (W) 92-85 (2OT) at Rice 01/19/84 (L) 76-74 (3OT) vs. Jacksonville 2020 Played in back-to-back OT games 2020 02/27/20 · (W) 95-91 (OT) vs. Louisiana Tech 03/01/20 03/01/20 · (L) 78-72 (OT) at North Texas 02/08/14 W0 79-78 at UALR Trency Jackson hit a 28-footer with 0:00.0 left in regulation Lost on "last second" shot	•	11/50/21
12/29/14 • (W) 104-62 vs. Alice Lloyd (Ky.) College 50-point win 11/30/21 (W) 105-35 vs. Rhodes College 11/25/16 (L) 86-47 vs. Washington 11/25/16 Played in OT game 03/13/21 (L) 61-57 vs. North Texas 02/07/19 Played in a 2OT game 02/07/19 (W) 92-85 (2OT) at Rice 01/19/84 (L) 76-74 (3OT) vs. Jacksonville 2020 Played in back-to-back OT games 2020 02/27/20 · (W) 95-91 (OT) vs. Louisiana Tech 03/01/20 · (L) 78-72 (OT) at North Texas Won on "last second" shot 02/08/14 (W) 79-78 at UALR 03/21/09 Trency Jackson hit a 28-footer with 0:00.0 left in regulation 03/21/09 Lost on "last second" shot 03/21/09 (L) 83-81 in NCAA Tournament vs. #10 Gonzaga 03/07/20 Demetri Goodson hit 6-footer at 0:00.9 12/18/21 Had 5 players in double figures 03/07/		2014
50-point win 11/30/21 (W) 105-35 vs. Rhodes College 11/25/16 (L) 86-47 vs. Washington Played in OT game Played in a 2OT game 03/13/21 (L) 61-57 vs. North Texas 02/07/19 Played in a 3OT game 01/19/84 (L) 76-74 (30T) vs. Jacksonville 2020 Played in back-to-back OT games 2020 02/27/20 · (W) 95-91 (OT) vs. Louisiana Tech 03/01/20 · (L) 78-72 (OT) at North Texas Won on "last second" shot 02/08/14 (W) 79-78 at UALR 02/08/14 Trency Jackson hit a 28-footer with 0:00.0 left in regulation 03/21/09 Lost on "last second" shot 03/21/09 (L) 83-81 in NCAA Tournament vs. #10 Gonzaga 03/07/20 Demetri Goodson hit 6-footer at 0:00.9 12/18/21 Had 5 players in double figures 03/07/20 (W) 91-85 at FIU <td< td=""><td></td><td></td></td<>		
(W) 105-35 vs. Rhodes College 60-point win 11/30/21(W) 105-35 vs. Rhodes College11/30/21(W) 105-35 vs. Rhodes College30-point loss 30-point loss 11/25/16(L) 86-47 vs. Washington03/13/21Played in OT game03/13/21(L) 61-57 vs. North Texas02/07/19Played in a 2OT game02/07/19(W) 92-85 (2OT) at Rice01/19/84Played in back-to-back OT games02/0702/27/20 • (W) 95-91 (OT) vs. Louisiana Tech03/01/20 • (L) 78-72 (OT) at North TexasWon on "last second" shot02/08/14(W) 79-78 at UALR03/21/09Trency Jackson hit a 28-footer with 0:00.0 left in regulation03/21/09Lost on "last second" shot03/21/09(L) 83-81 in NCAA Tournament vs. #10 Gonzaga03/21/09Demetri Goodson hit 6-footer at 0:00.912/18/21Had 5 players in double figures03/07/20(W) 91-85 at FIU03/07/20Had 7 players in double figures11/18/19(W) 109-66 vs. Campbellsville12/08/93		
60-point win 11/30/21 (W) 105-35 vs. Rhodes College 11/30/21 (W) 105-35 vs. Rhodes College 30-point loss 30-point loss 11/25/16 (L) 86-47 vs. Washington 03/13/21 Played in OT game 03/13/21 (L) 61-57 vs. North Texas 02/07/19 Played in a 2OT game 02/07/19 (W) 92-85 (2OT) at Rice 01/19/84 Played in a 3OT game 01/19/84 (L) 76-74 (3OT) vs. Jacksonville 2020 02/27/20 • (W) 95-91 (OT) vs. Louisiana Tech 03/01/20 • (L) 78-72 (OT) at North Texas Won on "last second" shot 02/08/14 (W) 79-78 at UALR 03/21/09 Trency Jackson hit a 28-footer with 0:00.0 left in regulation 03/21/09 Lost on "last second" shot 03/21/09 L(W) 82-72 vs. Louisville 12/18/21 Wa 8-81 in NCAA Tournament vs. #10 Gonzaga 03/07/20 Demetri Goodson hit 6-footer at 0:00.9 12/18/21 Wa 8-72 vs. Louisville 03/07/20 Had 5 players in double figures 03/07/20 (W) 91-85 at FIU 03/07/20 Had 7 players in double figures 11/18/19 (W)	•	11/30/21
(W)105-35 vs. Rhodes College70-point win11/30/21(W)105-35 vs. Rhodes College30-point loss11/25/16(L)86-47 vs. WashingtonPlayed in OT game03/13/21(L)61-57 vs. North TexasPlayed in a 2OT game02/07/19(W)92-85 (2OT) at RicePlayed in a 3OT game01/19/84(L)76-74 (3OT) vs. JacksonvillePlayed in back-to-back OT games202002/27/20 • (W)95-91 (OT) vs. Louisiana Tech03/01/20 • (L)78-72 (OT) at North TexasWon on "last second" shot02/08/14(W)79-78 at UALRTrency Jackson hit a 28-footer with 0:00.0 left in regulationLost on "last second" shot03/21/09(L)83-81 in NCAA Tournament vs. #10 GonzagaDemetri Goodson hit 6-footer at 0:00.9Had 5 players in double figures03/07/20(W) 91-85 at FIU11/18/19Had 7 players in double figures11/18/19(W) 109-66 vs. Campbellsville12/08/93		11/30/21
70-point win 11/30/21 (W) 105-35 vs. Rhodes College 30-point loss 11/25/16 30-point loss 11/25/16 (L) 86-47 vs. Washington 03/13/21 Played in OT game 03/13/21 (L) 61-57 vs. North Texas 02/07/19 Played in a 2OT game 02/07/19 (W) 92-85 (2OT) at Rice 01/19/84 (L) 76-74 (3OT) vs. Jacksonville 01/19/84 Played in back-to-back OT games 2020 02/27/20 • (W) 95-91 (OT) vs. Louisiana Tech 03/01/20 • (L) 78-72 (OT) at North Texas Won on "last second" shot 02/08/14 (W) 79-78 at UALR 03/21/09 Trency Jackson hit a 28-footer with 0:00.0 left in regulation 03/21/09 Lost on "last second" shot 03/21/09 (L) 83-81 in NCAA Tournament vs. #10 Gonzaga 03/21/09 Demetri Goodson hit 6-footer at 0:00.9 12/18/21 Had 5 players in double figures 03/07/20 (W) 91-85 at FIU 03/07/20 Had 7 players in double figures 11/18/19 (W) 109-66 vs. Campbellsville 12/08/93		11/00/21
30-point loss11/25/16(L) 86-47 vs. Washington03/13/21Played in OT game03/13/21(L) 61-57 vs. North Texas02/07/19Played in a 2OT game02/07/19(W) 92-85 (2OT) at Rice01/19/84(L) 76-74 (3OT) vs. Jacksonville01/19/84Played in back-to-back OT games02/0202/27/20 • (W) 95-91 (OT) vs. Louisiana Tech02/07/1203/01/20 • (L) 78-72 (OT) at North Texas02/08/14Won on "last second" shot02/08/14(W) 79-78 at UALR03/21/09Trency Jackson hit a 28-footer with 0:00.0 left in regulation03/21/09Lost on "last second" shot03/21/09(L) 83-81 in NCAA Tournament vs. #10 Gonzaga03/21/09Demetri Goodson hit 6-footer at 0:00.912/18/21Had 5 players in double figures03/07/20(W) 91-85 at FIU03/07/20Had 7 players in double figures11/18/19(W) 109-66 vs. Campbellsville12/08/93		11/30/21
(L) 86-47 vs. WashingtonPlayed in OT game03/13/21(L) 61-57 vs. North Texas02/07/19Played in a 2OT game02/07/19(W) 92-85 (2OT) at Rice01/19/84Played in a 3OT game01/19/84(L) 76-74 (3OT) vs. Jacksonville2020Played in back-to-back OT games202002/27/20 • (W) 95-91 (OT) vs. Louisiana Tech03/01/20 • (L) 78-72 (OT) at North TexasWon on "last second" shot02/08/14(W) 79-78 at UALR03/21/09Trency Jackson hit a 28-footer with 0:00.0 left in regulationLost on "last second" shot03/21/09(L) 83-81 in NCAA Tournament vs. #10 Gonzaga03/21/09Demetri Goodson hit 6-footer at 0:00.912/18/21Had 5 players in double figures03/07/20(W) 91-85 at FlU11/18/19Had 7 players in double figures11/18/19(W) 109-66 vs. Campbellsville12/08/93		
Played in OT game03/13/21(L) 61-57 vs. North TexasPlayed in a 2OT game02/07/19(W) 92-85 (2OT) at RicePlayed in a 3OT game01/19/84(L) 76-74 (3OT) vs. Jacksonville01/19/84Played in back-to-back OT games202002/27/20 • (W) 95-91 (OT) vs. Louisiana Tech03/01/20 • (L) 78-72 (OT) at North TexasWon on "last second" shot02/08/14(W) 79-78 at UALR02/08/14Trency Jackson hit a 28-footer with 0:00.0 left in regulation03/21/09Lost on "last second" shot03/21/09(L) 83-81 in NCAA Tournament vs. #10 Gonzaga03/21/09Demetri Goodson hit 6-footer at 0:00.912/18/21Had 5 players in double figures03/07/20(W) 91-85 at FIU11/18/19Had 7 players in double figures11/18/19(W) 109-66 vs. Campbellsville12/08/93	•	11/25/16
(L) 61-57 vs. North TexasPlayed in a 2OT game02/07/19(W) 92-85 (2OT) at Rice01/19/84Played in a 3OT game01/19/84(L) 76-74 (3OT) vs. Jacksonville2020Played in back-to-back OT games202002/27/20 • (W) 95-91 (OT) vs. Louisiana Tech03/01/20 • (L) 78-72 (OT) at North TexasWon on "last second" shot02/08/14(W) 79-78 at UALR02/08/14Trency Jackson hit a 28-footer with 0:00.0 left in regulationLost on "last second" shot03/21/09(L) 83-81 in NCAA Tournament vs. #10 Gonzaga03/21/09Demetri Goodson hit 6-footer at 0:00.912/18/21Had 5 players in double figures03/07/20(W) 91-85 at FlU11/18/19Had 7 players in double figures11/18/19(W) 109-66 vs. Campbellsville12/08/93		02/12/21
Played in a 20T game02/07/19(W) 92-85 (2OT) at RicePlayed in a 30T game01/19/84(L) 76-74 (3OT) vs. Jacksonville01/19/84Played in back-to-back OT games202002/27/20 • (W) 95-91 (OT) vs. Louisiana Tech03/01/20 • (L) 78-72 (OT) at North TexasWon on "last second" shot02/08/14(W) 79-78 at UALR02/08/14Trency Jackson hit a 28-footer with 0:00.0 left in regulation03/21/09Lost on "last second" shot03/21/09(L) 83-81 in NCAA Tournament vs. #10 Gonzaga03/21/09Demetri Goodson hit 6-footer at 0:00.912/18/21Had 5 players in double figures03/07/20(W) 91-85 at FIU03/07/20Had 7 players in double figures11/18/19(W) 109-66 vs. Campbellsville12/08/93		V3/13/21
(W) 92-85 (2OT) at RicePlayed in a 3OT game01/19/84(L) 76-74 (3OT) vs. Jacksonville2020Played in back-to-back OT games202002/27/20 • (W) 95-91 (OT) vs. Louisiana Tech03/01/20 • (L) 78-72 (OT) at North TexasWon on "last second" shot02/08/14(W) 79-78 at UALR02/08/14Trency Jackson hit a 28-footer with 0:00.0 left in regulation03/21/09Lost on "last second" shot03/21/09(L) 83-81 in NCAA Tournament vs. #10 Gonzaga03/21/09Demetri Goodson hit 6-footer at 0:00.912/18/21Had 5 players in double figures03/07/20(W) 91-85 at FIU03/07/20Had 7 players in double figures11/18/19(W) 109-66 vs. Campbellsville12/08/93		02/07/19
(L) 76-74 (3OT) vs. JacksonvillePlayed in back-to-back OT games202002/27/20 • (W) 95-91 (OT) vs. Louisiana Tech03/01/20 • (L) 78-72 (OT) at North TexasWon on "last second" shot02/08/14(W) 79-78 at UALR02/08/14Trency Jackson hit a 28-footer with 0:00.0 left in regulation03/21/09Lost on "last second" shot03/21/09(L) 83-81 in NCAA Tournament vs. #10 Gonzaga03/21/09Demetri Goodson hit 6-footer at 0:00.912/18/21Had 5 players in double figures03/07/20(W) 91-85 at FlU03/07/20Had 7 players in double figures11/18/19(W) 109-66 vs. Campbellsville12/08/93		
Played in back-to-back OT games202002/27/20 • (W) 95-91 (OT) vs. Louisiana Tech03/01/20 • (L) 78-72 (OT) at North TexasWon on "last second" shot02/08/14(W) 79-78 at UALR02/08/14Trency Jackson hit a 28-footer with 0:00.0 left in regulation03/21/09Lost on "last second" shot03/21/09(L) 83-81 in NCAA Tournament vs. #10 Gonzaga03/21/09Demetri Goodson hit 6-footer at 0:00.912/18/21Had 5 players in double figures12/18/21(W) 82-72 vs. Louisville03/07/20Had 7 players in double figures11/18/19(W) 109-66 vs. Campbellsville12/08/93		01/19/84
02/27/20 • (W) 95-91 (OT) vs. Louisiana Tech 03/01/20 • (L) 78-72 (OT) at North Texas Won on "last second" shot (W) 79-78 at UALR Trency Jackson hit a 28-footer with 0:00.0 left in regulation Lost on "last second" shot (L) 83-81 in NCAA Tournament vs. #10 Gonzaga Demetri Goodson hit 6-footer at 0:00.9 Had 5 players in double figures (W) 82-72 vs. Louisville Had 6 players in double figures (W) 91-85 at FIU Had 7 players in double figures (W) 109-66 vs. Campbellsville Had 8 players in double figures (D) 109-66 vs. Campbellsville		
03/01/20 • (L) 78-72 (OT) at North TexasWon on "last second" shot02/08/14(W) 79-78 at UALRTrency Jackson hit a 28-footer with 0:00.0 left in regulationLost on "last second" shot03/21/09(L) 83-81 in NCAA Tournament vs. #10 Gonzaga03/21/09Demetri Goodson hit 6-footer at 0:00.912/18/21Had 5 players in double figures12/18/21(W) 82-72 vs. Louisville03/07/20Had 6 players in double figures03/07/20(W) 91-85 at FIU11/18/19Had 7 players in double figures11/18/19(W) 109-66 vs. Campbellsville12/08/93	, , , , , , , , , , , , , , , , , , , ,	2020
Won on "last second" shot02/08/14(W) 79-78 at UALRTrency Jackson hit a 28-footer with 0:00.0 left in regulationLost on "last second" shot03/21/09(L) 83-81 in NCAA Tournament vs. #10 Gonzaga03/21/09Demetri Goodson hit 6-footer at 0:00.912/18/21Had 5 players in double figures03/07/20(W) 82-72 vs. Louisville03/07/20Had 6 players in double figures03/07/20(W) 91-85 at FIU11/18/19(W) 109-66 vs. Campbellsville12/08/93		
(W) 79-78 at UALR Trency Jackson hit a 28-footer with 0:00.0 left in regulation Lost on "last second" shot 03/21/09 (L) 83-81 in NCAA Tournament vs. #10 Gonzaga 03/21/09 Demetri Goodson hit 6-footer at 0:00.9 12/18/21 (W) 82-72 vs. Louisville 03/07/20 Had 6 players in double figures 03/07/20 (W) 91-85 at FlU 11/18/19 (W) 109-66 vs. Campbellsville 12/08/93		02/08/14
Lost on "last second" shot03/21/09(L) 83-81 in NCAA Tournament vs. #10 GonzagaDemetri Goodson hit 6-footer at 0:00.9Had 5 players in double figures12/18/21(W) 82-72 vs. Louisville03/07/20Had 6 players in double figures03/07/20(W) 91-85 at FlU11/18/19Had 7 players in double figures11/18/19(W) 109-66 vs. Campbellsville12/08/93		,-3,++
(L) 83-81 in NCAA Tournament vs. #10 Gonzaga Demetri Goodson hit 6-footer at 0:00.9 Had 5 players in double figures 12/18/21 (W) 82-72 vs. Louisville 03/07/20 Had 6 players in double figures 03/07/20 (W) 91-85 at FlU 11/18/19 Had 7 players in double figures 11/18/19 (W) 109-66 vs. Campbellsville 12/08/93		
Demetri Goodson hit 6-footer at 0:00.9 Had 5 players in double figures 12/18/21 (W) 82-72 vs. Louisville Had 6 players in double figures 03/07/20 (W) 91-85 at FIU Had 7 players in double figures 11/18/19 (W) 109-66 vs. Campbellsville Had 8 players in double figures 12/08/93		03/21/09
Had 5 players in double figures12/18/21(W) 82-72 vs. Louisville03/07/20Had 6 players in double figures03/07/20(W) 91-85 at FIU11/18/19Had 7 players in double figures11/18/19(W) 109-66 vs. Campbellsville12/08/93		
(W) 82-72 vs. Louisville Had 6 players in double figures 03/07/20 (W) 91-85 at FIU 11/18/19 Had 7 players in double figures 11/18/19 (W) 109-66 vs. Campbellsville 12/08/93	(L) 83-81 in NCAA Tournament vs. #10 Gonzaga	17/10/71
Had 6 players in double figures03/07/20(W) 91-85 at FIU11/18/19Had 7 players in double figures11/18/19(W) 109-66 vs. Campbellsville12/08/93Had 8 players in double figures12/08/93	(L) 83-81 in NCAA Tournament vs. #10 Gonzaga Demetri Goodson hit 6-footer at 0:00.9	12/10/21
(W) 91-85 at FIU Had 7 players in double figures 11/18/19 (W) 109-66 vs. Campbellsville 12/08/93 Had 8 players in double figures 12/08/93	(L) 83-81 in NCAA Tournament vs. #10 Gonzaga Demetri Goodson hit 6-footer at 0:00.9 Had 5 players in double figures	
(W) 109-66 vs. Campbellsville Had 8 players in double figures 12/08/93	(L) 83-81 in NCAA Tournament vs. #10 Gonzaga Demetri Goodson hit 6-footer at 0:00.9 Had 5 players in double figures (W) 82-72 vs. Louisville	03/07/20
Had 8 players in double figures12/08/93	(L) 83-81 in NCAA Tournament vs. #10 Gonzaga Demetri Goodson hit 6-footer at 0:00.9 Had 5 players in double figures (W) 82-72 vs. Louisville Had 6 players in double figures	03/07/20
	(L) 83-81 in NCAA Tournament vs. #10 Gonzaga Demetri Goodson hit 6-footer at 0:00.9 Had 5 players in double figures (W) 82-72 vs. Louisville Had 6 players in double figures (W) 91-85 at FIU Had 7 players in double figures	
	(L) 83-81 in NCAA Tournament vs. #10 Gonzaga Demetri Goodson hit 6-footer at 0:00.9 Had 5 players in double figures (W) 82-72 vs. Louisville Had 6 players in double figures (W) 91-85 at FIU Had 7 players in double figures (W) 109-66 vs. Campbellsville	11/18/19

Had 2 double-figure rebounders	12/14/2
Jairus Hamilton (11) and Dayvion McKnight (10) vs. Centre College Had two 20-point scorers	11/30/2
Jairus Hamilton (24) and Sherman Brashear (20) vs. Rhodes College	
Had three 20-point scorers	11/13/0
(W) 88-67 vs. Kentucky Wesleyan	
Had two 25-point scorers Tavaian Hallingsworth (20) and Darius Thempson (20) at North Tav	02/15/1
Taveion Hollingsworth (30) and Darius Thompson (28) at North Tex. Had 10+ 3FGs	11/30/2
12-of-33 vs. Rhodes College	11/30/2
Held opponent under 35.0% shooting	12/14/2
28.2% (20-for-71) vs. Centre College	
Committed fewer than 10 TOs	12/14/2
6 vs. Centre College Committed fewer than 5 TOs	03/17/2
4 vs. Saint Mary's	03/17/2
Committed 25+ TOs	11/19/2
25 at No. 11/16 Memphis	
Forced 25+ TOs	11/19/2
26 at No. 11/16 Memphis Shot 60% from the field	11/18/1
61.5% vs. Campbellsville	11/10/1
Shot 70% from the field	02/24/8
71.1% vs. UAB	
Shot 90% from FT line (min. 10)	03/11/2
96% (24-of-25) vs. UTSA	
A WKU INDIVIDUAL:	
Scored 25 pts	12/18/2
Camron Justice (25) vs. Louisville	12/10/2
Scored 30 pts	11/12/2
Dayvion McKnight (34) vs. Minnesota	
Scored 40 pts	02/27/2
Taveion Hollingsworth (43) vs. Louisiana Tech Scored 50 pts	01/30/6
Clem Haskins (55) vs. Middle Tennessee	01/30/0
Had 15 rebounds	03/25/2
Charles Bassey (16) vs. Old Dominion	
Had 20 rebounds	11/25/0
Chris Marcus (21) vs. Tennessee State Had 25 rebounds	03/07/7
Granville Bunton (27) at Morehead State	03/07/7
Had 20 pts and 10 rebs	11/27/2
Jairus Hamilton (24 pts, 11 rebs) vs. UT Martin	
Had 10 assists	12/14/2
Dayvion McKnight (10) vs. Centre College	12/14/2
Had 5 blocks Jamarion Sharp (6) vs. Centre College	12/14/2
Had 5 steals	11/30/2
Camron Justice (5) vs. Rhodes College	
Had a double-double	12/18/2
Josh Anderson (13 pts, 10 rebs) vs. Louisville	
Two players had a double-double	12/14/2
Hamilton (17 pts, 11 rebs) and McKnight (11 pts, 10 rebs, 10 asts) vs Had a triple-double	12/14/2
Dayvion McKnight (11 pts, 10 rebs, 10 asts) vs. Centre College	12/14/2
AN OPPOSING INDIVIDUAL:	
Scored 30 pts	03/11/2
Keaton Wallace, UTSA (30) Scored 40 pts	11/15/1
Jomaru Brown, Eastern Kentucky (41)	11/13/1
Had 15 rebounds	11/19/2
Jalen Duren, Memphis (19)	
Had 20 rebounds	12/07/0
Cuthbert Victor, Murray State (20)	
Had 20 pts and 10 rebs	11/19/2
Jalen Duren, Memphis (22 pts, 19 rebs) Had 10 assists	03/17/2
	JJ, 17/2
Tommy Kuhse, Saint Mary's (11) Had a double-double Devontae Blanton, Eastern Kentucky (14 pts, 10 rbs)	12/04/2



HEAD COACH RICK STANSBURY

CAREER RECORD: 404-230 (20TH SEASON) RECORD AT WKU: 111-64 (SIXTH SEASON)

With 404 career wins and 13 postseason trips as a head coach to his credit, Rick Stansbury is the 15th head men's basketball coach at Western Kentucky University. Stansbury was hired to lead the WKU program on March 28, 2016.

Stansbury has led the Hilltoppers to four straight 20-win seasons and appearances in the last three Conference USA Tournament title games played. Over the last four seasons, WKU has 12 wins against opponents from the top seven leagues, a 9-6 record against Power Five programs and three wins against top-25 foes.

WKU is 1 of 14 schools in the country – less than 4% of all Division I teams – to win at least 20 games in each of the last four seasons.

The program's 88 wins over the last four seasons are the most in Conference USA, and WKU is also 1 of 18 schools in the country to make its league's last three tournament title games.

The Hilltoppers battled through the COVID-19 pandemic in 2020-21 to finish 21-8 and win the Conference USA East Division championship while also boasting the top winning percentage in the league. It was WKU's first regular season title since 2009. Other highlights included wins over Memphis and Alabama, another trip to the C-USA title game and a second-round appearance in the NIT.

WKU went 20-10 under Stansbury's guidance in 2019-20 and was set to be the No. 2 seed in the 2020 Conference USA Tournament before it was canceled due to the COVID-19 pandemic.

In the 2018-19 season, the Hilltoppers finished 20-14 and earned the No. 2 seed in C-USA. WKU sold out of general season tickets for the first time since E.A. Diddle Arena opened in 1963 and averaged 5,809 fans per game, the highest average attendance since the venue's renovation in 2002.

In Stansbury's second season in 2017-18, the Hilltoppers finished 27-11 – their most wins since the 2007-08 season and the most wins in the state of Kentucky that year – and advanced to the semifinals of the NIT for the first time since 1954. WKU finished the season 4-2 against Power 5 conference teams and was one of four teams in the nation – including the only non-Power 5 – to register wins over opponents from each of the ACC, SEC, Pac-12 and Big Ten conferences.

The season was the 10th in WKU history with at least 27 wins, and the 27 victories tied for the most in a season for Stansbury, who also won 27 games in 2001-02 at Mississippi State.

In Stansbury's five seasons at the helm, the Hilltoppers are a combined 58-14 inside E.A. Diddle Arena. Stansbury has never registered less than 10 home wins in a season as a head coach. He has a 78.5 percent winning percentage overall in home games at the helm, including an 86.6 percent clip in nonconference contests.

Stansbury, a Battletown, Ky., native and Campbellsville University Class of 2003 Hall of Famer, came to The Hill following two years at 2015-16 Southeastern Conference

THE STANSBURY FILE

PERSONAL Born: Dec. 23, 1959 Hometown: Battletown, Ky. Wife: Meo Children: Isaac, Noah, Luke

COACHING CAREER

1981-82: Campbellsville (student assistant)
1983-84: Cumberlands (graduate assistant)
1985-90: Austin Peay (assistant coach)
1990-94: Mississippi State (assistant coach)
1994-98: Mississippi State (assoc. head coach)
1998-2012: Mississippi State (head coach)
2014-15: Texas A&M (assistant coach)
2015-16: Texas A&M (associate head coach)
2016-Present: WKU (head coach)

regular season champion Texas A&M, which included a run to the 2016 NCAA Sweet 16.

In his 35 seasons as a head coach or an assistant coach, Stansbury's teams have gone to the postseason 20 times, with Top 5 seeds in the NCAA Tournament in 2016 (3), 2004 (2), 2003 (5), 2002 (3), 1996 (5) and 1995 (5) and in the NIT in 2021 (4), 2018 (4), 2012 (4), 2010 (1), and 2007 (1).

The veteran head coach made his name over a 22-year run at Mississippi State, including the final 14 as head coach (1999-2012), where he compiled a career record of 293-166 (.638), led the Bulldogs to the postseason 11 times – with six NCAA appearances – and became Mississippi State's all-time wins leader in the process.

In his two seasons in College Station, working for head coach Billy Kennedy, Stansbury helped the Aggie coaching staff sign a consensus top-10 recruiting class, a class regarded as one of the best in school history, in 2015. In the 2015-16 campaign, with Stansbury serving as associate head coach, the Aggies set a school record for wins with 28 after a 21-12 campaign and third-place SEC finish in his first season. Texas A&M's run to the Sweet 16 was the deepest the Aggies have advanced in the tournament in program history.

During Stansbury's final 10 years leading Mississippi State, only Kentucky won more SEC championships than his eight, and over his entire 14-year run at the helm, only Kentucky and Florida won more games. His 293 career victories were the 10th-most in SEC history. The Bulldogs won the SEC tournament in 2002 and 2009, the overall SEC championship in 2004 and dominated the league's Western Division during Stansbury's tenure, winning the side in 2003, 2004, 2007, 2008 and 2010.

His teams were also postseason regulars, appearing in the NCAA Tournament or NIT in 11 of his 14 seasons as MSU's head coach, including trips to the NCAA Tournament in four consecutive seasons (2002-2005) and consecutive appearances in 2008 and 2009 with NIT trips in 1999, 2001, 2007, 2010 and 2012. Including his time as an assistant, Mississippi State went to the postseason 15 times in 22 seasons.

Seven Bulldogs earned All-America honors, 23 were named All-SEC (11 first teamers), and he posted 20 or more

CAREER RECORD BY OPPONENT 2021-22 OPPONENTS IN BOLD

2021-22 OF FOREINE		
ТЕАМ	W-L	РСТ
AKRON	0-2	.000
ALABAMA ALABAMA A&M	17-14 5-0	.549 1.000
UAB	5-0 6-4	.600
ALABAMA STATE	5-0	1.000
APPALACHIAN STATE	1-0	1.000
ARIZONA	2-1	.667
ARKANSAS ARKANSAS-PINE BLUFF	18-14 2-0	.563 1.000
ARKANSAS STATE	2-0	1.000
AUBURN	16-12	.571
AUSTIN PEAY	3-0 0-1	1.000
BAYLOR BELMONT	0-1 1-4	.000 .200
BETHUNE-COOKMAN	1-0	1.000
BIRMINGHAM-SOUTHERN	1-0	1.000
BOSTON COLLEGE	1-0	1.000
BOWLING GREEN BRADLEY	0-1 1-0	.000 1.000
BUFFALO	0-1	.000
BUTLER	0-1	.000
CALIFORNIA	0-1	.000
CAMPBELLSVILLE CENTENARY	1-0 4-0	1.000 1.000
CENTRE COLLEGE	1-0	1.000
CHARLOTTE	8-4	.667
CHATTANOOGA	1-0	1.000
CINCINNATI CLEMSON	0-2 0-2	.000 .000
COLORADO STATE	0-1	.000
DEPAUL	1-0	1.000
DETROIT MERCY DUKE	2-1 0-1	.667 .000
EAST TENNESSEE STATE	0-1	.000
EASTERN KENTUCKY	5-1	.800
FAIRFIELD	1-0	1.000
FAIRLEIGH DICKINSON FLORIDA	1-0 8-9	1.000 .471
FLORIDA A&M	2-0	1.000
FLORIDA ATLANTIC	4-2	.667
FIU FLORIDA STATE	5-2 1-1	.714
FORDHAM	1-0	.500 1.000
GARDNER-WEBB	1-0	1.000
GEORGE MASON	1-1	.500
GEORGIA GEORGIA STATE	9-9 2-0	.500 1.000
HAWAII	0-1	.000
HOLY CROSS	1-0	1.000
HOUSTON	2-1	.667
IDAHO ILLINOIS-CHICAGO	1-0 1-0	1.000 1.000
ILLINOIS STATE	1-0	1.000
INDIANA STATE	2-1	.667
JACKSON STATE JACKSONVILLE	2-0 1-0	1.000 1.000
JACKSONVILLE STATE	5-0	1.000
KENTUCKY	4-13	.235
KENTUCKY WESLEYAN	1-0	1.000
LAFAYETTE LIBERTY	1-0 1-0	1.000 1.000
LITTLE ROCK	3-0	1.000
LOUISIANA-LAFAYETTE	3-2	.600
LOUISIANA-MONROE LSU	4-0 18-13	1.000 .581
LOUISIANA TECH	7-4	.581 .636
LOUISVILLE	1-2	.333
LOYOLA MARYMOUNT	2-0	1.000
MARSHALL MASSACHUSETTS	7-4 0-1	.636 .000
MCNEESE STATE	5-0	1.000
MEMPHIS	1-2	.333
MIAMI (FLA.) MIAMI-OHIO	1-1 0-1	.500 .000
MIDDLE TENNESSEE	4-4	.000 .500
MINNESOTA	0-1	.000
MISSISSIPPI VALLEY STATE MISSOURI	4-0 1-2	1.000 .333
	1 2	ددد.

CAREER RECORD BY OPPONENT 2021-22 OPPONENTS IN BOLD

TEAM	W-L	РСТ
MISSOURI-KANSAS CITY	1-0	1.000
MISSOURI STATE	0-2	.000
MONMOUTH	1-0	1.000
MONTANA STATE	1-1	.500
MURRAY STATE	1-0	1.000
NEW ORLEANS	4-0	1.000
NICHOLLS	6-0	1.000
NORTH ALABAMA	1-0	1.000
NORTH CAROLINA	0-1	.000
NORTH CAROLINA A&T	2-0	1.000
NORTHERN IOWA	1-0	1.000
NORTH TEXAS	6-2	.750
NORTHWESTERN	1-0	1.000
NORTHWESTERN STATE	2-1	.667
OHIO	1-1	.500
OKLAHOMA	1-0	1.000
OKLAHOMA STATE	1-0	1.000
OLD DOMINION	6-6	.500
OLE MISS	22-8	.733
OREGON	1-0	1.000
PITTSBURGH	1-0	1.000
PURDUE	1-0	1.000
RHODE ISLAND	1-1	.500
RHODES COLLEGE	1-0	1.000
RICE	6-0	1.000
RICHMOND	2-2	.500
RIDER	0-1	.000
RUTGERS	0-1	.000
SAINT MARY'S (CALIF.)	3-2	.600
SAM HOUSTON STATE	1-0	1.000
SAN DIEGO	2-1	.667
SANTA CLARA	2-0	1.000
SMU	1-0	1.000
SOUTH ALABAMA	7-1	.875
SOUTH CAROLINA	12-6	.667
SOUTH CAROLINA STATE	1-0	1.000
SOUTHEASTERN LOUISIANA	5-1	.833
SOUTHERN ILLINOIS	0-1	.000
SOUTHERN MISS	7-0	1.000
STANFORD	1-1	.500
ST. BONAVENTURE	2-0	1.000
SYRACUSE	0-1	.000
TENNESSEE	7-9	.438
TENNESSEE-MARTIN	6-0	1.000
TENNESSEE STATE	2-0	1.000
TENNESSEE TECH	2-0	1.000
TEXAS	0-2	.000
TEXAS A&M	1-0	1.000
TEXAS A&M-CORPUS CHRISTI	2-0	1.000
TEXAS-PAN AMERICAN	1-0	1.000
TEXASTECH	0-1	.000
TROY	3-1	.750
TULANE	3-0	1.000
TULSA	0-1	.000
UCF	0-1	.000
UC IRVINE	1-0	1.000
UCLA	1-0	1.000
UNLV	0-1	.000
USC	1-0	1.000
UTAH	0-1	.000
UTAH STATE	1-0	1.000
UTEP	4-0	1.000
UTSA	4-3	.571
VALPARAISO	1-1	.500
VANDERBILT	11-8	.579
	0-1	
VILLANOVA		.000
VIRGINIA TECH	1-1	.500
WASHINGTON	0-3	.000
WASHINGTON STATE	0-2	.000
WEST VIRGINIA	2-2	.500
WESTERN KENTUCKY		.750
WISCONSIN	3-1	
		.500
	1-1	.500
WINTHROP	1-1 0-1	.000
	1-1 0-1 2-1	.000 .667
WINTHROP	1-1 0-1	.000
WINTHROP WRIGHT STATE XAVIER	1-1 0-1 2-1 3-1	.000 .667 .750
WINTHROP WRIGHT STATE	1-1 0-1 2-1	.000 .667

wins in 10 seasons during his 14-year run as head coach. Prior to Stansbury taking over as head coach, MSU had just seven postseason tournament appearances and won at least 20 games just seven times in the school's previous 86 years of basketball competition.

Stansbury has been a winner in every capacity.

Off the court, Stansbury's program graduated players at a rate never before seen at Mississippi State. Over his time as head coach, only Vanderbilt had a higher graduation rate in the SEC, and the Bulldogs were third in the SEC with 41 academic honorees in 14 years. Fans also came out in droves in Starkville to watch Stansbury's Bulldogs play. Of the Top 30 most attended games in MSU history, 26 came during Stansbury's run as head coach including all of the Top 10. He was the only coach in MSU history to average more than 10,000 fans per game in SEC play (2003-04/10,209), and his Bulldogs played in front of an average of over 7,000 fans per night in six of his 14 seasons as head coach.

Stansbury also brings to The Hill a national reputation of success as evidenced by his 2004 SEC Associated Press Coach of the Year, finalist for National Coach of the Year, and District 17 NABC Coach of the Year awards. During the 2003-04 season, Stansbury's Bulldogs ranked as high as No. 4 in the AP poll and finished No. 8 that year, their third consecutive Top 25 finish in the final AP poll.

As a recruiter, Stansbury is no stranger to sending players to the NBA ranks. Since 1996, Stansbury has helped guide nine players to the NBA, including Erick Dampier, the 10th overall pick in the 1996 Draft. Other pros under his tutelage include Mario Austin, Derrick Zimmerman, Jarvis Varnado and Rodney Hood.

Stansbury's WKU recruiting class for 2018-19 was ranked No. 19 in the country by Rivals and No. 27 by 247Sports. His 2017-18 class was ranked in the top 10 nationally by every major recruiting outlet and was the program's first top-25 class in the modern recruiting era.

WKU was one of nine programs with back-to-back top-20 recruiting classes as ranked by Rivals in 2017 and 2018, along with Duke, Kentucky, UCLA, Oregon, Kansas, North Carolina, Texas and Michigan State.

NBA scouts have always had their eyes on his programs. WKU hosted the first two preseason Pro Days in program history in 2018 and 2019, with more than 20 NBA scouts in attendance and double-digit scouts at most games.

Over a nine-year period in Starkville (2003-11), Stansbury signed five different top-20 recruiting classes. His 2005 class was rated the sixth-best nationally by Rivals.com while his final class in the spring of 2011 was No. 12 nationally by the outlet. The Class of 2015 at Texas A&M was rated No. 8 nationally by Rivals.com.

Before going to Starkville, Stansbury spent six seasons as Va. The couple has three sons, Isaac, Noah and Luke.

HEAD COACHING RECORD

1998-99: Mississippi State	20 124
1999-00: Mississippi State	14-16
2000-01: Mississippi State	18-13^
2001-02: Mississippi State	27-8*#
2002-03: Mississippi State	21-10*%
2003-04: Mississippi State	26-4*%
2004-05: Mississippi State	
2005-06: Mississippi State	15-15
2006-07: Mississippi State	21-14^%
2007-08: Mississippi State	23-11*%
2008-09: Mississippi State	23-13*#
2009-10: Mississippi State	24-12^%
2010-11: Mississippi State	17-14
2011-12: Mississippi State	21-12^
2016-17: WKU	15-17
2017-18: WKU	27-11^
2018-19: WKU	20-14
2019-20: WKU	20-10
2020-21: WKU	21-8^&
2021-22: WKU	8-4

404-230 (.637)

(*) NCAA Tournament appearance (^) NIT appearance (#) SEC Tournament champions (%) SEC Western Conference champions (&) Conference USA East Division champions

an assistant at Austin Peay State University in Clarksville, Tenn. Working alongside the late Lake Kelly, APSU recorded three consecutive winning seasons including an Ohio Valley Conference tournament championship and NCAA Tournament second-round berth in 1986-87.

His 16-year career as an assistant prior to the MSU head coaching post began at his alma mater, Campbellsville, during the 1981-82 season as he worked toward earning a double major in business and physical education. He then moved on to work for Randy Vernon at Cumberland in Williamsburg, where he earned his master's in Business Education. In 1983-84, the team went 31-5 and earned a second-round appearance in the NAIA Tournament. In October 1999, Stansbury was honored by the Campbellsville Alumni Association as a proud recipient of the school's Distinguished Alumni Award.

Stansbury's connection to The Hill goes back well before his hiring as head coach to his great uncle, Edgar B. Stansbury, a 1994 WKU Athletics Hall of Famer as a threesport athlete (baseball, basketball, football), football assistant coach under W.L. "Gander" Terry, and Director of Athletics in 1946 after serving his country in World War II. The concourse inside E.A. Diddle Arena is named in E.B. Stansbury's honor.

Stansbury is married to the former Meo Mellen of Roanoke, Va. The couple has three sons, Isaac, Noah and Luke.

STANSBURY'S COACHING ACCOLADES CHAMPIONSHIPS SEC WESTERN CONFERENCE CHAMPIONSHIPS (2003, 2004, 2007, 2008, 2010) SEC TOURNAMENT CHAMPIONS (2002, 2009) • OVERALL SEC CHAMPION (2004) SEC TOURNAMENT CHAMPIONS (2002, 2009) • OVERALL SEC CHAMPION (2004) CONFERENCE USA EAST DIVISION CHAMPIONSHIPS (2021) POSTSEASON EXPERIENCE AS HEAD COACH • NCAA (2002, 2003, 2004, 2005, 2008, 2009) • NIT (1999, 2001, 2007, 2010, 2012, 2018, 2021) AS ASSISTANT • NCAA (1987, 1991, 1995 - SWEET 16, 1996 - FINAL FOUR, 2016 - SWEET 16) • NIT (1990, 1994) AWARDS

DISTRICT 17 NABC COACH OF THE YEAR (2004)

• SEC COACH OF THE YEAR (2004)



#0 DARRIUS MILES SOPHOMORE | CENTER | 6-10 | 295 | TR

OAK CLIFF, TEXAS (ODESSA COLLEGE)

Years at WKU: 1 | Years in college : 2 | Eligibility remaining: 4

SEASON/CAREER HIGHS AT WKU

0

0

Same

Same

POINTS

Season

Career

Season

Career

REBOUNDS

FIELD GOALS

																							Contain
Opp.	GS	Min	FG	A	Pct	366	Δ	Pct	FT	۵	Pct	0	D	Т	P	FF	-0	A	то	В	s	Pts	Season (Career Same
	05		14	^	i.u	510	~			~		v			•		•	^	10	U	5	10	FIELD GOALS ATTEMPTED
ALABAMA STATE		DNP																					Season (
vs. Minnesota		DNP																					Career Same
vs. South Carolina		DNP																					THREE-POINT FIELD GOALS Season
at Memphis		DNP																					Career Same
ALABAMA A&M		DNP																					THREE-POINT FIELD GOALS ATTEMPTED
UT MARTIN		DNP																					Season (
																							Career Same
RHODES COLLEGE		DNP																					Season
EKU		DNP																					Career Same
BUFFALO		DNP																					FREE THROWS ATTEMPTED
vs. Ole Miss		DNP																					Season (
CENTRE		DNP																					Career Same
																							Season
LOUISVILLE		DNP																					Career Same
at Kentucky																							BLOCKED SHOTS
at Southern Miss*																							Season (Career Same
at Louisiana Tech*																							STEALS
FIU*																							Season (
RICE*																							Career Same MINUTES PLAYED
																							Season (
NORTH TEXAS*																							Career Same
at FAU*																							
at FIU*																							QUICK-HITTERS
UAB*																							Transferred to WKU from Odessa in summe
MIDDLE TENN.*																							2021 and was immediately eligibile
at Charlotte*																							Played one semester at Odessa College and ap peared in 17 games
at Old Dominion*																							• Shot 61.1% from the field in his freshman seasor
																							Scored a season-high 12 points against Loyalty
FAU*																							College Prep
at UTSA*																							Played prep ball at Faith Family Academy in Dal las
CHARLOTTE*																							Rated a three-star prospect by 247Sports
OLD DOMINION*																							Majoring in sport management
at Middle Tenn.*																							
at Marshall*																							

CAREE	R ST	ATI	STIC	S																					
Year	GP	GS	Min	Avg	FG	FGA	Pct	3FG	FGA	Pct	FT	FTA	Pct	0ff	Def	Tot	Avg	PF	FO	Ast	T0	Blk	Stl	Pts	Avg
ODESSA COL	LEGE																								
2020-21	17	1	N/A	N/A	22	36	.611	0	0	.000	4	7	.571	9	13	22	1.3	17	0	2	14	6	1	48	2.8
WKU																									
2021-22																									
WKU TOTAL																									

MARSHALL*



#1 JAYLEN BUTZ RS SENIOR | FORWARD | 6-9 | 230 | TR

FORT WAYNE, IND. (DEPAUL)

Years at WKU: 1 | Years in college : 5 | Eligibility remaining: 1

)pp.	GS	Min	FG	A	Pct	3FG	A	Pct	FT	A	Pct	0	D	T	PF	FO	A	T0	B	S	Pts
ABAMA STATE	*	27	5	7	.714	0	0	.000	2	3	.667	2	4	6	2	0	0	1	0	0	12
s. Minnesota	*	19	2	3	.667	0	0	.000	1	2	.500	1	0	1	2	0	0	3	0	1	5
s. South Carolina	*	23	4	9	.444	0	1	.000	2	5	.400	2	4	6	3	0	1	2	1	3	10
t Memphis	*	11	0	2	.000	0	0	.000	0	0	.000	1	0	1	3	0	0	1	0	1	0
LABAMA A&M		DNP																			
JT MARTIN		DNP																			
RHODES COLLEGE		17	6	10	.600	0	1	.000	1	4	.250	3	3	6	1	0	0	2	0	2	13
KU		12	1	2	.500	0	0	.000	0	0	.000	0	1	1	1	0	0	1	1	0	2
BUFFALO		7	1	2	.500	0	0	.000	0	0	.000	0	1	1	0	0	0	0	0	1	2
rs. Ole Miss		9	1	3	.333	0	0	.000	0	0	.000	1	0	1	0	0	0	1	0	0	2
ENTRE		11	3	6	.500	0	0	.000	0	0	.000	1	4	5	0	0	2	1	1	1	6
OUISVILLE		DNP																			
t Kentucky																					
t Southern Miss*																					
t Louisiana Tech*																					
U*																					
ICE*																					
ORTH TEXAS*																					
t FAU*																					
t FIU*																					
AB*																					
IIDDLE TENN.*																					
Charlotte*																					
t Old Dominion*																					
AU*																					
t UTSA*																					
HARLOTTE*																					
LD DOMINION*																					
t Middle Tenn.*																					
Marshall*																					
ARSHALL*																					

SEASO	N/CAREER HIGHS AT WKU
POINTS	
Season	13, vs. Rhodes College, 11/30/21
Career	Same
REBOUN	DS
Season	6, 3x, last vs. Rhodes College, 11/30/21
Career	Same
FIELD G	DALS
Season	6, vs. Rhodes College, 11/30/21
Career	Same
FIELD G	DALS ATTEMPTED
Season	10, vs. Rhodes College, 11/30/21
Career	Same
THREE-P	OINT FIELD GOALS
Season	0
Career	Same
THREE-P	OINT FIELD GOALS ATTEMPTED
Season	1, 2x, last vs. Rhodes College, 11/30/21
Career	Same
FREE TH	ROWS
Season	2, 2x, last vs. South Carolina, 11/14/21
Career	Same
FREE TH	ROWS ATTEMPTED
Season	5, vs. South Carolina, 11/14/21
Career	Same
ASSISTS	
Season	2, vs. Centre College, 12/14/21
Career	Same
BLOCKE	D SHOTS
Season	1, 2x, last vs. Centre College, 12/14/21
Career	Same
STEALS	
Season	3, vs. South Carolina, 11/14/21
Career	Same
MINUTE	S PLAYED
Season	27, vs. Alabama State, 11/9/21
Career	Same

QUICK IIIIIENS
· Had 12 points and six rebounds in WKU debu
against Alabama State on Nov. 9
• Transferred to WKU from DePaul in summe
2021 and was immediately eligible
• Played three seasons for the Blue Demons ap
pearing in 89 games with 47 career starts
 Started in all 31 games as a junior while average
ing 10.1 points and 5.4 rebnds per game
• Ranks third in DePaul history with a 598.9% field
goal percentage (257 of 436)
· Only player in DePaul program history with a
least three games of at least five field goals with
out a messed shot, accomplishing the feat five
times
 As a junior, ranked third across the Big East in
field goal percentage and 11th in offensive re
bounds
· Led North Side High School in Fort Wayne, Ind
to its first Indiana state title game appearance
since 1965
 Named an Indiana All-Star
• Rated a three-star prospect out of high school

CAREE	R S1	ITATI	STIC	5																					
Year	GP	GS	Min	Avg	FG	FGA	Pct	3FG	FGA	Pct	FT	FTA	Pct	0ff	Def	Tot	Avg	PF	FO	Ast	T0	Blk	Stl	Pts	Avg
DEPAUL																									
2017-18	23	3	273	11.9	32	52	.615	0	0	.000	16	33	.485	40	56	96	4.2	49	1	8	19	12	5	80	3.5
2018-19	35	13	800	22.9	98	170	.576	0	0	.000	47	84	.560	73	127	200	5.7	75	0	39	45	7	20	243	6.9
2019-20	31	31	846	27.3	127	214	.593	0	1	.000	59	118	.500	65	101	166	5.4	75	1	25	69	21	36	313	10.1
WKU																									
2021-22	9	4	136	15.1	23	44	.523	0	2	.000	6	14	.429	11	17	28	3.1	12	0	3	12	3	9	52	5.8
TOTAL	98	51	2,054	21.0	280	480	.583	0	3	.000	128	249	.514	189	301	490	5.0	211	2	75	145	53	70	688	7.0
IUIAL	98	51	2,054	21.0	280	480	.583	U	3	.000	128	249	.514	189	301	490	5.0	211	2	75	145	53	/0	688	7.



#2 KEITH WILLIAMS FIFTH YEAR | GUARD | 6-5 | 215 | TR

BROOKLYN, N.Y. (CINCINNATI)

Years at WKU: 1 | Years in college : 5 | Eligibility remaining: 1

SEASON/CAREER HIGHS AT WKU

0

0

Same

Same

POINTS

Season

Career

Season

Career

REBOUNDS

FIELD GOALS

																							Season 0
Opp.	GS	Min	FG	A	Pct	3FG	A	Pct	FT	A	Pct	0	D	т	PF	FO	A	T0	В	S	F	Pts	Career Same
ALABAMA STATE		DNP																					FIELD GOALS ATTEMPTED
																							Season 0
vs. Minnesota		DNP																					Career Same THREE-POINT FIELD GOALS
vs. South Carolina		DNP																					Season 0
at Memphis		DNP																					Career Same
Alabama A&M		DNP																					THREE-POINT FIELD GOALS ATTEMPTED
																							Season 0
UT MARTIN		DNP																					Career Same
RHODES COLLEGE		DNP																					FREE THROWS Season 0
EKU		DNP																					Career Same
BUFFALO		DNP																					FREE THROWS ATTEMPTED
																							Season 0
vs. Ole Miss		DNP																					Career Same
CENTRE		DNP																					ASSISTS
LOUISVILLE		DNP																					Season 0 Career Same
at Kentucky																							BLOCKED SHOTS
,																							Season 0
at Southern Miss*																							Career Same
at Louisiana Tech*																							STEALS
FIU*																							Season 0 Career Same
RICE*																							MINUTES PLAYED
																							Season 0
NORTH TEXAS*																							Career Same
at FAU*																							
at FIU*																							QUICK-HITTERS
UAB*																							Sitting out while awaiting clarity from the NCAA
																							on his eligibility
MIDDLE TENN.*																							Transferred to WKU from Cincinnati in summer
at Charlotte*																							2021 with one year of eligibility remaining
at Old Dominion*																							• Helped lead the Bearcats to American Athletic Conference regular season championships (2018,
FAU*																							2020), two AAC tournament titles (2018, 2019) and
at UTSA*																							two NCAA Tournament appearances (2018, 2019)
																							Increased his scoring average each year at Cincin-
CHARLOTTE*																							nati and finished his career there with 1,156 points,
OLD DOMINION*																							good for 35th on the Bearcats all-time scoring list • Named to the Second Team All-AAC averaging
at Middle Tenn.*																							14.3 points, 4.1 rebounds and 2.5 assists
at Marshall*																							• Rated a four-star prospect by Rivals.com and
																							247Sports out of Bishop Loughlin Memorial HS
MARSHALL*																							Named to the 2017 All-New York City Player of
																							the Year and Catholic High School Athletic Asso-
																							ciation Class AA Most Valuable Player • Graduated from Cincinnati with bachelor's de-
																							gree in criminal justice
																							Pursuing graduate certificate from WKU in orga-
																							nizational leadership
		_								_				_					_		_		
CAREER S	STAT	FIST	ICS																				

LANEE	וכח	AII	SHC:)																					
Year	GP	GS	Min	Avg	FG	FGA	Pct	3FG	FGA	Pct	FT	FTA	Pct	0ff	Def	Tot	Avg	PF	FO	Ast	TO	Blk	Stl	Pts	Avg
CINCINNATI																									
2017-18	33	0	325	9.8	40	104	.385	4	27	.148	17	32	.531	15	25	40	1.2	23	0	14	27	5	15	101	3.1
2018-19	35	32	908	25.9	130	288	.451	21	76	.276	65	92	.707	45	64	111	3.2	84	1	38	50	31	39	346	9.9
2019-20	30	29	867	28.9	136	313	.435	27	79	.342	80	101	.792	44	95	139	4.6	87	5	47	51	28	37	379	12.6
2020-21	23	22	629	27.4	113	284	.398	25	80	.313	79	121	.653	35	60	95	4.1	63	3	58	51	16	27	330	14.3
WKU																									
2021-22																									
TOTAL	121	83	2,729	22.6	419	989	.424	77	262	.294	241	346	.697	140	245	385	3.2	257	9	157	179	80	118	1,156	9.6



#3 JAIRUS HAMILTON SENIOR | FORWARD | 6-8 | 230 | TR

CHARLOTTE, N.C. (MARYLAND)

Years at WKU: 1 | Years in college : 4 | Eligibility remaining: 2

Орр.	GS	Min	FG	A	Pct	3FG	A	Pct	FT	A	Pct	0	D	T	PF	FO	A	то	B	S	Pts
ALABAMA STATE	*	35	7	12	.583	3	6	.500	4	6	.667	1	0	1	4	0	1	5	0	2	21
rs. Minnesota	*	31	5	14	.357	2	6	.333	0	2	.000	1	5	6	5	1	0	2	1	0	12
rs. South Carolina	*	33	5	11	.455	2	6	.333	1	3	.333	2	4	6	1	0	0	4	0	3	13
at Memphis	*	32	5	16	.313	2	8	.250	2	2	1.000	1	1	2	4	0	1	6	1	1	14
ALABAMA A&M	*	25	6	9	.667	1	2	.500	2	2	1.000	3	2	5	0	0	3	3	0	0	15
UT MARTIN	*	36	8	15	.533	1	3	.333	7	10	.700	3	8	11	2	0	2	2	0	1	24
RHODES COLLEGE	*	21	11	13	.846	1	1	1.000	1	1	1.000	0	6	6	3	0	3	1	0	1	24
EKU		DNP																			
BUFFALO		31	7	15	.467	1	5	.200	0	0	.000	1	3	4	2	0	2	2	0	1	15
vs. Ole Miss	*	29	4	15	.267	1	4	.250	4	4	1.000	3	9	12	1	0	4	1	1	0	13
CENTRE	*	24	8	14	.571	0	2	.000	1	2	.500	0	11	11	2	0	3	0	0	1	17
LOUISVILLE	*	33	4	10	.400	2	7	.286	3	5	.600	2	5	7	2	0	3	4	0	0	13
it Kentucky																					
nt Southern Miss*																					
nt Louisiana Tech*																					
IU*																					
RICE*																					
IORTH TEXAS*																					
it FAU*																					
nt FIU*																					
JAB*																					
AIDDLE TENN.*																					
t Charlotte*																					
t Old Dominion*																					
AU*																					
t UTSA*																					
HARLOTTE*																					
LD DOMINION*																					
t Middle Tenn.*																					
t Marshall*																					
ARSHALL*																					

SEASON/CAREER HIGHS AT WKU POINTS Season 24, 2x, last vs. Rhodes College, 11/30/21 Career Same REBOUNDS Season 12, vs. Ole Miss, 12/11/21 Career Same FIELD GOALS 11, vs. Rhodes College, 11/30/21 Season areer Same IELD GOALS ATTEMPTED 16, at Memphis, 11/19/21 eason areer Same HREE-POINT FIELD GOALS 3, vs. Alabama State, 11/9/21 eason Same areer HREE-POINT FIELD GOALS ATTEMPTED eason 8, at Memphis, 11/19/21 areer Same **REE THROWS** 7, vs. UT Martin, 11/27/21 eason areer Same REE THROWS ATTEMPTED 10, vs. UT Martin, 11/27/21 eason areer Same SSISTS 4, vs. Ole Miss, 12/11/21 eason areer Same LOCKED SHOTS 1, 3x, last vs. Ole Miss, 12/11/21 eason areer Same TEALS 3, vs. South Carolina, 11/14/21 eason areer Same **MINUTES PLAYED** 36, vs. UT Martin, 11/27/21 eason Same areer

• Tallied 13 points, 12 rebounds and four blocks against Ole Miss on Dec. 11
• Scored career-high 24 points in back-to-back
games vs. UT Martin and Rhodes in November
 Scored 21 points in WKU debut on Nov. 9
Transferred to WKU form Maryland in summer
2021 and was immediately eligible
• Appeared in all 31 games for the Terrapins in
2020-21 while averaging 6.5 points and 2.4 re-
bounds per game
 Shot 43% from the 3-point line including a 56% mark over the final 10 games of the season
• Played first two seasons at Boston College
• Averaged 9.5 points and 4.3 rebounds while
making 20 starts as a sophomore in 2019-20
• Averaged 5.6 points and four rebounds with
eight starts in 30 games as a freshman in 2018-19
• Finished as Cannon HS's No. 2 all-time leading
scorer with 2,574 career points in three varsity
seasons
 Was a consensus top-100 prospect out of HS
 Majoring in interdisciplinary studies

CAREE	R S1	ITA TI	STIC:	5																					
Year	GP	GS	Min	Avg	FG	FGA	Pct	3FG	FGA	Pct	FT	FTA	Pct	0ff	Def	Tot	Avg	PF	FO	Ast	T0	Blk	Stl	Pts	Avg
BOSTON CO	LLEGE																								
2018-19	30	8	617	20.6	59	147	.401	20	67	.299	29	45	.644	34	86	120	4.0	60	1	23	51	5	8	167	5.6
2019-20	24	20	619	25.8	86	201	.428	25	89	.281	31	40	.775	26	76	102	4.3	57	3	22	38	4	12	228	9.5
MARYLAND)																								
2020-21	31	5	634	20.5	66	147	.449	37	86	.430	32	49	.653	10	63	73	2.4	64	1	21	23	3	9	201	6.5
WKU																									
2021-22	11	10	331	30.1	70	144	.486	16	50	.320	25	37	.676	17	54	71	6.5	26	1	22	30	3	10	181	16.5
TOTAL	96	43	2,201	22.9	281	639	.440	98	292	.336	117	171	.684	87	279	366	3.8	207	6	88	142	15	39	777	8.1



19

#4 JOSH ANDERSON FIFTH YEAR | GUARD | 6-6 | 190 | 4L

BATON ROUGE, LA. (MADISON PREP ACAD.)


Years at WKU: 5 | Years in college : 5 | Eligibility remaining: 1

		-																			
Орр.	GS	Min	FG	A	Pct		A	Pct	FT	A	Pct	0	D	т	PF	FO	A	то	B	S	Pts
ALABAMA STATE	*	40	4	14	.286	0	3	.000	4	7	.571	3	4	7	2	0	1	2	2	3	12
vs. Minnesota	*	37	2	8	.250	1	3	.333	2	2	1.000	0	5	5	3	0	2	0	0	2	7
vs. South Carolina	*	37	5	7	.714	2	3	.667	4	4	1.000	1	3	4	3	0	2	0	1	2	16
at Memphis	*	26	3	6	.500	1	2	.500	0	2	.000	0	1	1	3	0	1	3	0	6	7
ALABAMA A&M	*	30	4	12	.333	1	2	.500	2	2	1.000	3	3	6	3	0	9	1	0	3	11
UT MARTIN	*	28	1	4	.250	0	2	.000	0	0	.000	1	3	4	4	0	3	2	1	0	2
RHODES COLLEGE		DNP																			
EKU		DNP																			
BUFFALO		DNP																			
vs. Ole Miss		19	5	5	1.000	3	3	1.000	0	0	.000	0	2	2	2	0	2	1	1	0	13
CENTRE		19	8	11	.727	0	2	.000	2	2	1.000	0	2	2	2	0	2	0	0	4	18
LOUISVILLE		24	3	5	.600	1	1	1.000	6	8	.750	0	10	10	0	0	0	1	0	2	13
at Kentucky																					
at Southern Miss*																					
at Louisiana Tech*																					
FIU*																					
RICE*																					
NORTH TEXAS*																					
at FAU*																					
at FIU*																					
UAB*																					
MIDDLE TENN.*																					
at Charlotte*																					
at Old Dominion*																					
FAU*																					
at UTSA*																					
CHARLOTTE*																					
OLD DOMINION*																					
at Middle Tenn.*																					
at Marshall*																					
MARSHALL*																					

SEASON/CA	REER HIGHS AT WKU
POINTS	
Season	18, vs. Centre College, 12/14/21
Career	25, vs. Marshall, 01/21/19
REBOUNDS	
Season	10, vs. Louisville, 12/18/21
Career	10, 2x, last vs. Louisville, 12/18/21
FIELD GOALS	· · ·
Season	8, vs. Centre College, 12/14/21
Career	10, 2x, last at Rice, 02/07/19
FIELD GOALS	ATTEMPTED
Season	14, vs. Alabama State, 11/9/21
Career	21, at Rice, 02/07/19
THREE-POINT	FIELD GOALS
Season	3, last vs. Ole Miss, 12/11/21
Career	3, 2x, last vs. Ole Miss, 12/11/21
THREE-POINT	FIELD GOALS ATTEMPTED
Season	3, 4x, last vs. Ole Miss, 12/11/21
Career	5, 2x, last vs. UAB, 02/16/19
FREE THROWS	
Season	6, vs. Louisville, 12/18/21
Career	9, 2x, last vs. Marshall, 01/15/21
FREE THROWS	ATTEMPTED
Season	8, vs. Louisville, 12/18/21
Career 12, 2x, l	ast at Eastern Kentucky, 11/15/19
ASSISTS	
Season	9, vs. Alabama A&M, 11/24/21
Career	Same
BLOCKED SHO	TS
Season	2, vs. Alabama State, 11/9/21
Career	3, vs. Louisiana Tech, 02/27/20
STEALS	
Season	6, at Memphis, 11/19/21
Career	Same
MINUTES PLAY	
Season	40, vs. Alabama State, 11/9/21
Career	43, at Rice, 02/07/19

• Had his second career double-double with 13
points and 10 rebounds vs. Louisville on Dec. 18
• Tallied career-high nine assists with 11 points
and three steals against Alabama A&M on Nov. 24
Grabbed career-high six steals at No. 11 Mem-
phis on Nov. 19
Had No. 1 play on SportsCenter with dunk
against Alabama State on Nov. 9
 Named to 2021 C-USA All-Defensive Team
• Finished the 2020-21 season 36th on WKU's all-
time scoring list with 1,136 points and fifth on
WKU's career steals list with 168 steals
• Reached 1,000 career points with 12 second-
half points against Louisiana Tech on Jan. 8, 2021
• Teamed up with Charles Bassey to be top dunking
duo in the nation with 92 dunks between the pair
• Has appeared on SportsCenter Top 10 plays at
least seven times in four seasons for his dunks
• Led Madison Prep to its third straight state title
and its fourth championship game appearance
• Ranked a consensus four-star prospect across all
outlets and ranked in the top 60 nationally
• Majoring in interdisciplinary studies, with
emphasis in health and minor in athletic coaching

CAREE	R ST	ATI	STIC	5																					
Year	GP	GS	Min	Avg	FG	FGA	Pct	3FG	FGA	Pct	FT	FTA	Pct	0ff	Def	Tot	Avg	PF	FO	Ast	T0	Blk	Stl	Pts	Avg
2017-18	23	3	390	17.0	63	114	.553	1	7	.143	43	73	.589	19	39	58	2.5	50	1	17	19	8	23	170	7.4
2018-19	34	28	1,015	29.9	152	322	.472	15	52	.288	93	131	.710	39	102	141	4.1	93	5	59	74	23	59	412	12.1
2019-20	30	16	847	28.2	96	207	.464	12	46	.261	99	129	.767	27	100	127	4.2	83	0	39	52	31	37	303	10.1
2020-21	27	26	762	28.2	82	180	.456	19	57	.333	68	81	.840	19	87	106	3.9	59	2	31	49	13	49	251	9.3
2021-22	9	6	261	29.0	35	72	.486	9	21	.429	20	27	.741	8	33	41	4.6	22	0	22	10	5	22	99	11.0
TOTAL	123	79	3,271	26.6	428	895	.478	56	183	.306	323	441	.732	112	361	473	3.8	307	8	168	204	80	190	1,235	10.0



20

#5 NOAH STANSBURY RS-FRESHMAN | GUARD | 6-0 | 170 | RS

BOWLING GREEN, KY. (GREENWOOD HS)

Years at WKU: 2 | Years in college : 2 | Eligibility remaining: 4

Opp.	GS	Min	FG	A	Pct	3FG	A	Pct	FT	A	Pct	0	D	т	PF	FO	A	TO	В	S	Pts
ALABAMA STATE		1	0	0	.000	0	0	.000	0	0	.000	0	1	1	0	0	0	1	0	0	0
vs. Minnesota		4	0	0	.000	0	0	.000	0	0	.000	0	0	0	0	0	0	0	0	0	0
vs. South Carolina		DNP																			
at Memphis		DNP																			
ALABAMA A&M		4	0	0	.000	0	0	.000	0	0	.000	0	1	1	0	0	1	0	0	0	0
UT MARTIN		DNP																			
RHODES COLLEGE		23	0	2	.000	0	2	.000	0	0	.000	0	4	4	3	0	7	1	0	1	0
EKU		14	0	1	.000	0	1	.000	0	0	.000	0	2	2	1	0	0	1	0	0	0
BUFFALO		3	0	0	.000	0	0	.000	0	0	.000	0	0	0	0	0	0	0	0	0	0
vs. Ole Miss		1	0	0	.000	0	0	.000	0	0	.000	0	0	0	1	0	0	1	0	0	0
CENTRE		16	0	2	.000	0	2	.000	0	0	.000	0	1	1	3	0	0	0	0	0	0
LOUISVILLE		DNP																			
at Kentucky																					
at Southern Miss*																					
at Louisiana Tech*																					
FIU*																					
RICE*																					
NORTH TEXAS*																					
at FAU*																					
at FIU*																					
UAB*																					
MIDDLE TENN.*																					
at Charlotte*																					
at Old Dominion*																					
FAU*																					
at UTSA*																					
CHARLOTTE*																					
OLD DOMINION*																					
at Middle Tenn.*																					
at Marshall*																					
MARSHALL*																					

SEASO	N/CAREER HIGHS AT WKU
POINTS	
Season	0
Career	Same
REBOUNI	DS
Season	4, vs. Rhodes College, 11/30/21
Career	Same
FIELD GC	DALS
Season	0
Career	Same
FIELD GC	DALS ATTEMPTED
Season	2, 2x, last vs. Centre College, 12/14/21
Career	Same
THREE-P	OINT FIELD GOALS
Season	0
Career	Same
THREE-P	OINT FIELD GOALS ATTEMPTED
Season	2, 2x, last vs. Centre College, 12/14/21
Career	Same
FREE THE	ROWS
Season	0
Career	Same
FREE THE	ROWS ATTEMPTED
Season	0
Career	Same
ASSISTS	
Season	7, vs. Rhodes College, 11/30/21
Career	Same
BLOCKED	O SHOTS
Season	0
Career	Same
STEALS	
Season	1, vs. Rhodes College, 11/30/21
Career	Same
MINUTES	5 PLAYED
Season	23, vs. Rhodes College, 11/30/21
Career	Same

- Handed out a career-high seven assists in 23 minutes against Rhodes College on Nov. 30
- Made WKU debut with one rebound in one ninute against Alabama State on Nov. 9
- Redshirted his true freshman season in 2020-21
 Previously in 2021 class but reclassified into 2020
- Averaged 12.2 points and 3.9 rebounds per game as a junior in 2019-20 at Greenwood High School in Bowling Green, Ky.
- Made 78 of 207 3-point attempts (37.7 percent) and 58 of 68 free throws (85.3 percent)
- Had season high of 28 points in district game against South Warren with seven made 3s
- Previously named All-District 14 performer
- Son of WKU head coach Rick Stansbury
- Majoring in sport management

CAREE	R S1		STIC	S																					
Year	GP	GS	Min	Avg	FG	FGA	Pct	3FG	FGA	Pct	FT	FTA	Pct	0ff	Def	Tot	Avg	PF	FO	Ast	T0	Blk	Stl	Pts	Avg
2020-21	Sat o	out fres	hman ye	ar as a reds	shirt																				
2021-22	8	0	66	8.2	0	5	.000	0	5	.000	0	0	.000	0	9	9	1.1	8	0	8	4	0	1	0	0.0
TOTAL	8	0	66	8.2	0	5	.000	0	5	.000	0	0	.000	0	9	9	1.1	8	0	8	4	0	1	0	0.0

47 20-WIN SEASONS | 43 CONFERENCE CHAMPIONSHIPS | 23 NCAA TOURNAMENTS | 1,844 ALL-TIME WINS | 46 NBA DRAFT PICKS

	#10 ELIJAH HUGHEY FRESHMAN GUARD 6-4 200 HS DALLAS, TEXAS (LANCASTER HS) Years at WKU: 1 Years in college : 1 Eligibility remaining: 4	SEASON/CAREER HIGHS AT WKU POINTS Season 0 Career Same REBOUNDS 0 Season 0 Career Same REBOUNDS 0 Career Same
		FIELD GOALS
		Season 0
Opp. G	S Min FG A Pct 3FG A Pct FT A Pct O D T PF FO A TO B S	Pts Career Same
ALABAMA STATE	DNP	FIELD GOALS ATTEMPTED
		Season 0 Career Same
vs. Minnesota	DNP	THREE-POINT FIELD GOALS
vs. South Carolina	DNP	Season 0
at Memphis	DNP	Career Same
Alabama a&m	DNP	THREE-POINT FIELD GOALS ATTEMPTED
		Season 0
UT MARTIN	DNP	Career Same
RHODES COLLEGE	DNP	FREE THROWS Season 0
EKU	DNP	Career Same
BUFFALO	DNP	FREE THROWS ATTEMPTED
		Season 0
vs. Ole Miss	DNP	Career Same
CENTRE	DNP	ASSISTS
LOUISVILLE	DNP	Season 0 Career Same
at Kontucky		BLOCKED SHOTS
at Kentucky		Season 0
at Southern Miss*		Career Same
at Louisiana Tech*		STEALS
FIU*		Season 0
RICE*		Career Same MINUTES PLAYED
		Season 0
NORTH TEXAS*		Career Same
at FAU*		
at FIU*		QUICK-HITTERS
UAB*		• Averaged 11.6 points, 4.3 rebounds and 1.6
		steals per game as a senior at Lancaster HS
MIDDLE TENN.*		• Played for one of the top teams in Texas that
at Charlotte*		finished 26-5 and undefeated 16-0 in district play
at Old Dominion*		• Shot 49% from the field and 40% from the
FAU*		3-point line Named to the District 12-5A First Team and TABC
		All-Region
at UTSA*		Averaged 17 points and five rebounds as a ju-
CHARLOTTE*		nior at West Mesquite HS
OLD DOMINION*		Majoring in management
at Middle Tenn.*		
at Marshall*		

MARSHALL*



22

#12 TYLER OLDEN

FRESHMAN | GUARD | 5-11 | 210 SCOTTSDALE, ARIZ. (HILLCREST PREP)

Years at WKU: 1 | Years in college : 1 | Eligibility remaining: 4

UT MARTIN DNP RHODES COLLEGE 4 2 4 .500 0 0 .00 0	ts
vs. South Carolina DNP	
at Memphis DNP ALABAMA A&M 1 0 0 .000 0 .00 0 0 .00 0 0 .00 0	
ALABAMA A&M 1 0 0 0.00 0 0.00 0 0 0.00 0 0 0.0 0 <td></td>	
UT MARTIN DNP RHODES COLLEGE 4 .0 2 4 .00 0 .00 0	
RHODES COLLEGE 4 2 4 .500 2 4 .500 0	0
EKU DNP	
BUFFALO DNP Image: Normal content of the second c	6
vs. Ole Miss DNP CENTRE 3 0 3 .000 0 0 .000 0 1 1 0 0 0 0 0 LOUISVILLE DNP V V V V V V V V V V 0 <td></td>	
CENTRE 3 0 3 .000 0 3 .000 0 0 1 1 0 0 0 0 0 0 LOUISVILLE DNP - - - - - - - - 0<	
LOUISVILLE DNP at Kentucky at Southern Miss*	
at Kentucky at Southern Miss* at Louisiana Tech* FIU* RICE*	0
at Southern Miss* at Louisiana Tech* FIU* RICE*	
at Louisiana Tech* FIU* RICE*	
FIU* RICE*	
RICE*	
NORTH TEXAS*	
at FAU*	
at FIU*	
UAB*	
MIDDLE TENN.*	
at Charlotte*	
at Old Dominion*	
FAU*	
at UTSA*	
CHARLOTTE*	
OLD DOMINION*	
at Middle Tenn.*	
at Marshall*	
MARSHALL*	

SEASON/CA	REER HIGHS AT WKU
	Cive Dhades Callege 11/20/21
Season	6, vs. Rhodes College, 11/30/21 Same
Career REBOUNDS	Sallie
Season	1, vs. Centre College, 12/14/21
Career	Same
FIELD GOALS	Same
Season	2, vs. Rhodes College, 11/30/21
Career	Same
FIELD GOALS A	
Season	4, vs. Rhodes College, 11/30/21
Career	4, vs. Milodes college, 11/30/21 Same
THREE-POINT F	
Season	2, vs. Rhodes College, 11/30/21
Career	Same
Season	4, vs. Rhodes College, 11/30/21
Career	4, VS. Knodes conege, 11/50/21 Same
FREETHROWS	Sume
Season	0
Career	Same
FREETHROWS	
Season	0
Career	Same
ASSISTS	Sume
Season	0
Career	Same
BLOCKED SHOT	
Season	0
Career	Same
STEALS	
Season	0
Career	Same
MINUTES PLAY	ED
Season	4, vs. Rhodes College, 11/30/21
Career	Same

QUICK-HITTERS

Scored his first college points on two 3-pointers against Rhodes College on Nov. 30
Made his college debut in one minute against Alabama A&M on Nov. 24
Played three seasons on the varsity team at

Hilcrest Prep in Phoenix Played in 39 contests over his career and scored

- 1 points per game
- Added 1.1 assists and 2.7 boards per game
- Previously played at Chaparral HS in Scottsdale
- Majoring in finance

CAREE	R ST	ATI	STIC	5																					
Year	GP	GS	Min	Avg	FG	FGA	Pct	3FG	FGA	Pct	FT	FTA	Pct	0ff	Def	Tot	Avg	PF	F0	Ast	T0	Blk	Stl	Pts	Avg
2021-22	3	0	8	2.7	2	7	.286	2	7	.286	0	0	.000	0	1	1	0.3	0	0	0	0	0	0	6	2.0
TOTAL	3	0	8	2.7	2	7	.286	2	7	.286	0	0	.000	0	1	1	0.3	0	0	0	0	0	0	6	2.0



#13 SHERMAN BRASHEAR SOPHOMORE | GUARD | 6-5 | 180 | TR

DALLAS, TEXAS (PANOLA COLLEGE) *Years at WKU: 1 | Years in college : 2 | Eligibility remaining: 4*

Opp.	GS	Min	FG	A	Pct	3FG	A	Pct	FT	A	Pct	0	D	T	PF	FO	A	TO	В	s	Pts
ALABAMA STATE		8	2	2	1.000	2	2	1.000	0	0	.000	0	2	2	1	0	0	2	0	0	6
vs. Minnesota		15	1	3	.333	1	3	.333	0	0	.000	0	1	1	1	0	1	0	0	0	3
vs. South Carolina		5	0	2	.000	0	1	.000	0	0	.000	1	0	1	1	0	1	0	0	0	0
at Memphis		2	0	1	.000	0	1	.000	0	0	.000	0	0	0	1	0	0	0	0	0	0
ALABAMA A&M		18	5	10	.500	4	8	.500	4	4	1.000	0	2	2	0	0	0	1	0	1	18
UT MARTIN		3	0	0	.000	0	0	.000	0	0	.000	0	0	0	0	0	0	0	0	0	0
RHODES COLLEGE		24	7	13	.538	2	8	.250	4	5	.800	2	4	6	1	0	2	1	0	1	20
EKU	*	30	4	11	.363	3	7	.429	2	3	.666	1	6	7	1	0	0	3	0	2	13
BUFFALO	*	17	1	2	.500	0	1	.000	0	0	.000	1	3	4	0	0	0	0	0	0	2
vs. Ole Miss		6	0	2	.000	0	2	.000	0	0	.000	0	0	0	0	0	0	0	0	0	0
CENTRE		16	2	6	.333	1	5	.200	0	0	.000	0	3	3	3	0	0	1	0	0	5
LOUISVILLE		3	0	0	.000	0	0	.000	0	0	.000	0	0	0	0	0	1	0	0	0	0
at Kentucky																					
at Southern Miss*																					
at Louisiana Tech*																					
FIU*																					
RICE*																					
NORTH TEXAS*																					
at FAU*																					
at FIU*																					
UAB*																					
MIDDLE TENN.*																					
at Charlotte*																					
at Old Dominion*																					
FAU*																					
at UTSA*																					
CHARLOTTE*																					
OLD DOMINION*																					
at Middle Tenn.*																					
at Marshall*																					
MARSHALL*																					

SEASO POINTS	N/CAREER HIGHS AT WKU
Season	20, vs. Rhodes College, 11/30/21
Career	Same
REBOUN	
Season	7, vs. Eastern Kentucky, 12/04/21
Career	Same
FIELD GO	
Season	7, vs. Rhodes College, 11/30/21
Career	Same
FIELD G	DALS ATTEMPTED
Season	13, vs. Rhodes College, 11/30/21
Career	Same
THREE-P	OINT FIELD GOALS
Season	4, vs. Alabama A&M, 11/24/21
Career	Same
THREE-P	OINT FIELD GOALS ATTEMPTED
Season	8, 2x, last vs. Rhodes College, 11/30/21
Career	Same
FREE TH	ROWS
Season	4, 2x, last vs. Rhodes College, 11/30/21
Career	Same
FREE TH	ROWS ATTEMPTED
Season	5, vs. Rhodes College, 11/30/21
Career	Same
ASSISTS	
Season	2, vs. Rhodes College, 11/30/21
Career	Same
BLOCKE	D SHOTS
Season	0
Career	Same
STEALS	
Season	2, vs. Eastern Kentucky, 12/04/21
Career	Same
	S PLAYED
Season	30, vs. Eastern Kentucky, 12/04/21
Career	Same

QUICK-HITTERS

• Earned his first start as a Hilltopper against Eastern Kentucky on Dec. 4 with 13 points and 7 rebounds

• Scored career-high 20 points with six rebounds in 24 minutes against Rhodes College on Nov. 30 • Scored 18 points with four made 3s in 18 min-

utes against Alabama A&M on Nov. 24 • Made both of his 3-point attempts for six points

in WKU debut against Alabama State on Nov. 9

Transferred to WKU from Panola College in summer 2021

Played one season at Panola in Carthage, Texas

Appeared in 17 games with eight starts

• Averaged 11 points and 6.2 rebounds while shooting 36.4% from behind the arc (43 of 118)

• Had a season-high 24 points against Lamar State College, making 6 of 11 3-point shots in the process

• Named the tournament MVP of the JA48 junior college event in June 2021 after averaging 23 points per game and shooting 47.6% from long range

CAREE	R ST	ITATI	STIC	S																					
Year	GP	GS	Min	Avg	FG	FGA	Pct	3FG	FGA	Pct	FT	FTA	Pct	0ff	Def	Tot	Avg	PF	FO	Ast	TO	Blk	Stl	Pts	Avg
PANOLA COL	LEGE			-													-								-
2020-21	17	8	N/A	N/A	66	160	.413	43	118	.364	12	15	.800	31	74	105	6.2	22	0	10	17	6	7	187	11.0
WKU																									
2021-22	12	2	148	12.3	22	52	.423	13	38	.342	10	12	.833	5	21	26	2.2	9	0	5	8	0	4	67	5.6
WKU TOTAL	12	2	148	12.3	22	52	.423	13	38	.342	10	12	.833	5	21	26	2.2	9	0	5	8	0	4	67	5.6



#14 LUKE FRAMPTON RS SENIOR | GUARD | 6-5 | 200 | 1L

POCA, W.VA. (DAVIDSON) Years at WKU: 2 | Years in college : 5 | Eligibility remaining: 2

0pp.	GS	Min	FG	A	Pct	3FG	A	Pct	FT	A	Pct	0	D	T	PF	FO	A	T0	B	S	Pts
ALABAMA STATE	*	37	2	11	.182	0	7	.000	1	2	.500	0	1	1	2	0	4	1	0	2	5
rs. Minnesota	*	34	2	9	.222	0	5	.000	0	0	.000	1	4	5	2	0	2	3	0	0	4
rs. South Carolina	*	32	3	10	.300	1	7	.143	2	2	1.000	1	0	1	4	0	3	1	0	3	9
at Memphis	*	33	2	9	.222	2	7	.286	0	0	.000	0	5	5	2	0	4	1	0	0	6
ALABAMA A&M	*	30	4	8	.500	3	6	.500	1	2	.500	1	2	3	3	0	5	5	0	0	12
UT MARTIN	*	39	5	11	.455	3	7	.429	3	3	1.000	0	3	3	0	0	0	3	0	0	16
RHODES COLLEGE	*	20	6	8	.750	6	8	.750	0	0	.000	1	1	2	2	0	2	0	1	2	18
KU	*	37	4	10	.400	3	7	.429	2	2	1.000	1	2	3	1	0	3	0	0	1	13
BUFFALO	*	32	2	7	.286	1	5	.200	2	2	1.000	0	2	2	2	0	3	2	0	0	7
rs. Ole Miss	*	37	5	6	.833	2	3	.667	0	0	.000	1	3	4	2	0	3	0	0	2	12
ENTRE	*	31	3	10	.300	3	9	.333	0	0	.000	0	3	3	0	0	0	2	0	0	9
OUISVILLE	*	30	1	4	.250	1	2	.500	1	2	.500	2	0	2	0	0	0	2	0	2	4
t Kentucky																					
t Southern Miss*																					
: Louisiana Tech*																					
U*																					
ICE*																					
ORTH TEXAS*																					
FAU*																					
FIU*																					
AB*																					
IDDLE TENN.*																					
Charlotte*																					
Old Dominion*																					
U*																					
UTSA*																					
IARLOTTE*																					
D DOMINION*																					
Middle Tenn.*																					
Marshall*																					
ARSHALL*																					

SEASON/CAREER HIGHS AT WKU POINTS Season 18, vs. Rhodes College, 11/30/21 Career 22, vs. Tennessee Tech, 12/22/20 REBOUNDS Season 5, 2x, last at Memphis, 11/19/21 Career 5, 3x, last at Memphis, 11/19/21 FIELD GOALS 6, vs. Rhodes College, 11/30/21 Season 6, 2x, last vs. Rhodes College, 11/30/21 **GOALS ATTEMPTED** 11, 2x, last vs. UT Martin, 11/27/21 n 12, vs. Mississippi Valley State, 12/06/20 E-POINT FIELD GOALS 6, vs. Rhodes College, 11/30/21 n 6, 2x, last vs. Rhodes College, 11/30/21 E-POINT FIELD GOALS ATTEMPTED n 9, vs. Centre College, 12/14/21 9, 3x, last vs. Centre College, 12/14/21 THROWS 3, vs. UT Martin, 11/27/21 n 5, vs. Northern Iowa, 11/25/20 THROWS ATTEMPTED 3, vs. UT Martin, 11/27/21 n 5, 2x, last vs. Saint Mary's, 03/17/21 STS 5, vs. Alabama A&M, 11/24/21 n 6, vs. Rice, 02/12/21 KED SHOTS 1, vs. Rhodes College, 11/30/21 n Same LS 3, vs. South Carolina, 11/14/21 n Same TES PLAYED 39, vs. UT Martin, 11/27/21 n Same

CK-HITTERS

VUICA-IIIIIILAS
• Made 6 of 8 3-pointers for 18 points against
Rhodes College on Nov. 30
Scored season-high 16 points with three 3s in
career-high 39 minutes vs. UT Martin on Nov. 27
• Hit 6 of 9 3-pointers for a season-high 22 points
and five rebounds vs. Tennessee Tech on Dec. 22,
2020; named C-USA Player of the Week on Dec. 28
Transferred to WKU in the summer of 2020 and
was granted immediate eligibility by the NCAA
Started all 39 games played for Davidson, in-
cluding all 34 as a redshirt freshman
Played in just five games in 2019-20 before
taking personal leave of absence, averaging 9.8
points and shooting 48 percent from 3
Averaged 10.3 points as redshirt freshman in
2018-19 while netting 100 of 266 3s
• Led Atlantic 10 in both 3-pointers made and
3-pointers per game (2.9)
Just second player in Davidson history to hit 100
3-pointers in a season, along with Stephen Curry
Majoring in Interdisciplinary Studies with an
emphasis in Social and Behavioral Science

CAREE	R ST	ATI	STIC	5																					
Year	GP	GS	Min	Avg	FG	FGA	Pct	3FG	FGA	Pct	FT	FTA	Pct	0ff	Def	Tot	Avg	PF	FO	Ast	TO	Blk	Stl	Pts	Avg
DAVIDSON																									
2017-18	Sat o	ut due	to injury																						
2018-19	34	34	1,049	30.9	113	298	.379	100	266	.376	25	38	.658	14	94	108	3.2	87	1	69	34	11	29	351	10.3
2019-20	5	5	134	26.8	16	37	.432	14	29	.483	3	3	1.000	0	15	15	3.0	7	0	7	4	1	4	49	9.8
WKU																									
2020-21	26	1	4528	20.3	58	141	.421	51	124	.411	25	29	.862	6	41	47	1.8	43	0	31	28	1	12	192	7.4
2021-22	12	12	391	32.6	39	103	.379	25	73	.342	12	15	.800	8	26	34	2.8	21	0	29	20	1	12	115	9.6
TOTAL	77	52	2,108	27.4	226	579	.390	190	492	.386	65	85	.765	28	176	204	2.6	158	1	136	86	14	57	707	9.2



#15 ZION HARMON FRESHMAN | GUARD | 5-11 | 170 | HS

WASHINGTON, D.C. (MARSHALL COUNTY HS)

SEASON/CAREER HIGHS AT WKU

0

0

Same

Same

POINTS Season

Career

Season

Career

REBOUNDS

FIELD GOALS

Majoring in sport management

Years at WKU: 1 | Years in college : 1 | Eligibility remaining: 4

																								Season 0
Opp.	GS	Min	FG	A	Pct	3FG	A	Pct	FT	A	Pct	0	D	Т	T P	PF	FO	A	то	В	s	Р	ts	Career Same
ALABAMA STATE		DNP																					-	FIELD GOALS ATTEMPTED
ALADAMA STATE																								Season 0
vs. Minnesota		DNP																						Career Same THREE-POINT FIELD GOALS
vs. South Carolina		DNP																						Season 0
at Memphis		DNP																						Career Same
·																								THREE-POINT FIELD GOALS ATTEMPTED
ALABAMA A&M		DNP																						Season 0
UT MARTIN		DNP																						Career Same
RHODES COLLEGE		DNP																						FREE THROWS Season 0
EKU		DNP																						Career Same
BUFFALO		DNP																						FREE THROWS ATTEMPTED
																								Season 0
vs. Ole Miss		DNP																						Career Same
CENTRE		DNP																						ASSISTS
LOUISVILLE		DNP																						Season 0 Career Same
		5.11																						Career Same BLOCKED SHOTS
at Kentucky																								Season 0
at Southern Miss*																								Career Same
at Louisiana Tech*																								STEALS
FIU*																								Season 0
																								Career Same MINUTES PLAYED
RICE*																								Season 0
NORTH TEXAS*																								Career Same
at FAU*																								
at FIU*																								QUICK-HITTERS
UAB*																								• Averaged 22.3 points per game in his senior
																								year at Marshall County (Ky.) HS that was short-
MIDDLE TENN.*																								ened due to injury
at Charlotte*																								•Averaged 25.4 points, 5.2 assists, 3.3 rebounds
at Old Dominion*																								and 1.4 steals as a junior
FAU*																								• Ranked sixth in the state of Kentucky in scoring as a junior, as well as ninth in 3-pointers made
																								and free-throw percentage
at UTSA*																								Named 2018 MaxPreps National Freshman of
CHARLOTTE*																								the Year at Adair County HS where he averaged
OLD DOMINION*																								32.7 points, 7.8 assists and 3.4 rebounds
at Middle Tenn.*																								• Won state championship in 2017 at an eighth-
																								grader at Bowling Green HS • Ranked a consensus four-star recruit and a top-
at Marshall*																								50 prospect in the country by ESPN
MARSHALL*																								• Competed for USA Basketball in recent years,
																								winning a gold medal with the 2017 USA Men's
																								U16 National Team in teh FIBA Americas U16
																								Championship Majaring in constant

CAREER STATISTICS GP GS Min Avg Year FG FGA Pct 3FG FGA Pct FT FTA Pct 0ff Def Tot Avg PF FO Ast TO Blk Stl Pts Avg 2021-22 TOTAL



26

#20 DAYVION MCKNIGHT SOPHOMORE | GUARD | 6-1 | 195 | 1L

SHELBYVILLE, KY. (COLLINS HS)

Years at WKU: 2 | Years in college : 2 | Eligibility remaining: 4

	GS	Min	FG	A	Pct	3FG	A	Pct	FT	A	Pct	0	D	T	PF	FO	A	T0	B	S	Pts
ALABAMA STATE	*	40	6	12	.500	1	1	1.000	6	9	.667	1	4	5	0	0	6	5	0	2	19
vs. Minnesota	*	39	10	16	.625	1	2	.500	13	14	.929	2	7	9	1	0	4	0	0	4	34
vs. South Carolina	*	35	4	13	.308	0	1	.000	3	3	1.000	2	4	6	2	0	5	7	0	4	11
at Memphis	*	38	4	8	.500	0	0	.000	3	7	.429	5	3	8	1	0	4	10	0	5	11
ALABAMA A&M	*	34	2	4	.500	0	0	.000	0	0	.000	2	5	7	2	0	5	3	0	0	4
UT MARTIN	*	37	6	10	.600	1	1	1.000	3	3	1.000	0	5	5	3	0	6	6	0	1	16
RHODES COLLEGE	*	22	1	4	.250	0	2	.000	0	0	.000	1	7	8	1	0	10	3	0	1	2
EKU	*	38	8	11	.727	0	0	.000	6	8	.750	0	5	5	3	0	3	2	0	0	22
BUFFALO	*	39	9	15	.600	0	0	.000	0	0	.000	2	1	3	1	0	4	4	0	2	18
vs. Ole Miss	*	34	4	8	.500	0	2	.000	0	1	.000	0	8	8	2	0	11	4	0	4	8
CENTRE	*	26	5	7	.714	1	1	1.000	0	0	.000	1	9	10	0	0	10	0	0	2	11
LOUISVILLE	*	36	3	9	.333	0	1	.000	7	8	.875	0	5	5	3	0	9	3	0	0	13
at Kentucky																					
at Southern Miss*																					
at Louisiana Tech*																					
FIU*																					
RICE*																					
NORTH TEXAS*																					
at FAU*																					
at FIU*																					
UAB*																					
MIDDLE TENN.*																					
at Charlotte*																					
at Old Dominion*																					
FAU*																					
at UTSA*																					
CHARLOTTE*																					
OLD DOMINION*																					
CHARLOTTE* OLD DOMINION* at Middle Tenn.* at Marshall*																					

	N/CAREER HIGHS AT WKU
POINTS	
Season	34, vs. Minnesota, 11/12/21
Career	Same
REBOUN	
Season	10, vs. Centre College, 12/14/21
Career	Same
FIELD GO	
Season	10, vs. Minnesota, 11/12/21
Career	Same
FIELD GO	DALS ATTEMPTED
Season	16, vs. Minnesota, 11/12/21
Career	Same
THREE-P	OINT FIELD GOALS
Season	1, 4x, last vs. Centre College, 12/14/21
Career	2, vs. Rice, 02/13/21
THREE-P	OINT FIELD GOALS ATTEMPTED
Season	2, 3x, last vs. Ole Miss, 12/11/21
Career	3, vs. Rice, 02/12/21
FREE TH	ROWS
Season	13, vs. Minnesota, 11/12/21
Career	Same
FREE TH	ROWS ATTEMPTED
Season	14, vs. Minnesota, 11/12/21
Career	Same
ASSISTS	
Season	11, vs. Ole Miss, 12/11/21
Career	Same
BLOCKE	D SHOTS
Season	0
Career	2, vs. UAB, 03/12/21
STEALS	
Season	5, at Memphis, 11/19/21
Career	Same
MINUTE	S PLAYED
Season	40, vs. Alabama State, 11/9/21
Career	Same

QUICK-HITTERS
Recorded first career triple-double with 11
points, 10 rebounds and 10 assists in just 26 min-
utes against Centre College on Dec. 14
• Filled stat sheet with eight points, 11 assists,
eight rebounds and four steals vs. Ole Miss
 Named C-USA Player of the Week on Nov. 15
Had career-high 34 points, nine rebounds, four
steals, four assists vs. Minnesota on Nov. 12
Named to C-USA All-Tournament Team
Named to Conference USA All-Freshman Team
Had 13 points, nine assists, three steals and two
blocks vs. UAB on March 12 in C-USA semis
Made his first career start vs. LA Tech on 1/8/21
Scored 21 points with four rebounds, three
steals and three assists in college debut against
Northern Iowa on Nov. 25. 2020
 Named 2020 Kentucky Mr. Basketball after standout senior season at Collins High School
 Averaged 20 points and 8.1 rebounds per game
while leading the Titans to 27-7 record and 8th
Region championship
 Finished high school career as Collins' all-time
leader in points (1,897), rebounds (1,040), assists
(600) and steals (329)
• Averaged 17 points and 10.4 rebounds as a ju-
nior and chosen as second team all-state pick
Majoring in Sport Management
J. J. J. H. S. Serreite

CAREE	R S1	ITA TI	STIC	S																					
Year	GP	GS	Min	Avg	FG	FGA	Pct	3FG	FGA	Pct	FT	FTA	Pct	0ff	Def	Tot	Avg	PF	FO	Ast	T0	Blk	Stl	Pts	Avg
2020-21	29	17	713	24.6	57	150	.380	4	22	.182	49	60	.817	22	82	104	3.6	61	0	111	61	7	28	167	5.8
2021-22	12	12	416	34.7	62	117	.530	4	11	.364	41	53	.774	16	63	79	6.6	18	0	77	47	0	25	169	14.1
TOTAL	41	29	1,128	27.5	119	267	.446	8	33	.242	90	113	.796	38	145	183	4.5	79	0	188	108	7	53	336	8.2



27

#32 BAILEY CONRAD

SOPHOMORE | FORWARD | 6-7 | 220 | 1L CORYDON, IND. (CHRISTIAN ACAD. OF INDIANA) Years at WKU: 2 | Years in college : 2 | Eligibility remaining: 4

)pp.	GS	Min	FG	A	Pct	3FG	A	Pct	FT	A	Pct	0	D	т	PF	FO	A	T0	В	S	Pts
LABAMA STATE		DNP																			
s. Minnesota		DNP																			
s. South Carolina		DNP																			
t Memphis		DNP																			
LABAMA A&M		2	0	0	.000	0	0	.000	0	1	.000	0	1	1	0	0	0	1	0	0	0
JT MARTIN		DNP																			
HODES COLLEGE		15	1	6	.167	0	5	.000	0	0	.000	0	3	3	1	0	0	0	0	1	2
KU		DNP																			
UFFALO		DNP																			
s. Ole Miss		1	0	0	.000	0	0	.000	0	0	.000	0	0	0	0	0	0	0	0	0	0
ENTRE		3	0	1	.000	0	0	.000	0	0	.000	0	0	0	0	0	0	0	0	0	0
OUISVILLE		DNP																			
t Kentucky																					
t Southern Miss*																					
t Louisiana Tech*																					
IU*																					
ICE*																					
IORTH TEXAS*																					
t FAU*																					
t FIU*																					
IAB*																					
NIDDLE TENN.*																					
t Charlotte*																					
t Old Dominion*																					
AU*																					
t UTSA*																					
HARLOTTE*																					
LD DOMINION*																					
t Middle Tenn.*																					
t Marshall*																					
IARSHALL*																					

SEASON/CAREER HIGHS AT WKU POINTS Season 2, vs. Rhodes College, 11/30/21 Career Same REBOUNDS Season 3, vs. Rhodes College, 11/30/21 Career Same **FIELD GOALS** 1, vs. Rhodes College, 11/30/21 Season areer Same **ELD GOALS ATTEMPTED** 6, vs. Rhodes College, 11/30/21 eason areer Same HREE-POINT FIELD GOALS 0 eason areer Same HREE-POINT FIELD GOALS ATTEMPTED eason 5, vs. Rhodes College, 11/30/21 areer Same **REE THROWS** 0 eason areer Same **REE THROWS ATTEMPTED** 0 eason Same areer SSISTS 0 eason areer Same LOCKED SHOTS 0 eason areer Same TEALS 1, vs. Rhodes College, 11/30/21 eason 1, 2x, last vs. Rhodes College, 11/30/21 areer **IINUTES PLAYED** eason 15, vs. Rhodes College, 11/30/21 Same areer

QUICK-HITTERS

Scored his first career basket with three rebounds in 15 minutes against Rhodes College on Nov. 30
Played two minutes and grabbed a rebound against Alabama A&M on Nov. 24

Made his college debut against Mississippi
 Valley State on 12/6/20 and grabbed one steal

• Averaged 18.3 points, 9.6 rebounds, 3.5 assists and 2.2 blocks as a senior at Christian Academy of Indiana

Shot 50.4 percent from the field, 47 percent from 3 and 70 percent from the free-throw line
Competed in two regionals and was a two-time All-Sectional Team member

 Named Courier Journal Player of the Year finalist, IBCA Small School All-State and IBCA Academic All-State Honorable Mention

Scored more than 1,000 points in his career
Named to the IBCA Top 100 as a junior and received invite to the NCAA Basketball Academy

Major is currently undeclared

CAREE	R ST	TATI	STIC	S																					
Year	GP	GS	Min	Avg	FG	FGA	Pct	3FG	FGA	Pct	FT	FTA	Pct	Off	Def	Tot	Avg	PF	FO	Ast	T0	Blk	Stl	Pts	Avg
2020-21	5	0	5	1.0	0	0	.000	0	0	.000	0	0	.000	0	0	0	0.0	1	0	0	0	0	1	0	0.0
2021-22	4	0	23	5.7	1	7	.143	0	5	.000	0	1	.000	0	4	4	1.0	1	0	0	1	0	1	2	0.5
TOTAL	9	0	27	3.0	1	7	.143	0	5	.000	0	1	.000	0	4	4	0.4	2	0	0	1	0	2	2	0.2



#33 JAMARION SHARP JUNIOR | CENTER | 7-5 | 235 | TR

HOPKINSVILLE, KY. (JOHN A. LOGAN COLLEGE)


Years at WKU: 1 | Years in college : 3 | Eligibility remaining: 3

Opp.	GS	Min	FG	A	Pct	3FG	A	Pct	FT	A	Pct	0	D	т	PF	FO	A	TO	B	S	Pts
ALABAMA STATE		13	2	6	.333	0	0	.000	0	3	.000	4	4	8	2	0	1	0	2	0	4
vs. Minnesota		21	2	3	.667	0	0	.000	0	0	.000	1	5	6	2	0	0	1	2	1	4
vs. South Carolina		17	1	2	.500	0	0	.000	0	1	.000	1	1	2	1	0	0	1	1	1	2
at Memphis		28	3	6	.500	0	0	.000	0	2	.000	5	2	7	4	0	0	1	5	4	6
ALABAMA A&M	*	27	5	5	1.000	0	0	.000	0	1	.000	1	11	12	2	0	0	4	10	0	10
UT MARTIN	*	29	3	4	.750	0	0	.000	0	0	.000	3	6	9	1	0	0	1	6	0	6
RHODES COLLEGE	*	17	2	3	.667	0	0	.000	0	0	.000	0	5	5	0	0	0	1	7	1	4
EKU	*	33	7	7	1.000	0	0	.000	3	5	.000	4	10	14	0	0	1	1	4	0	17
BUFFALO	*	33	4	7	.571	0	0	.000	1	2	.500	1	7	8	1	0	0	1	5	0	9
vs. Ole Miss	*	30	8	10	.800	0	0	.000	0	0	.000	0	9	9	1	0	0	0	6	0	16
CENTRE	*	20	2	4	.500	0	0	.000	2	2	1.000	1	5	6	0	0	0	1	6	0	6
LOUISVILLE	*	36	6	8	.750	0	0	.000	2	2	1.000	1	7	8	2	0	0	2	4	1	14
at Kentucky																					
at Southern Miss*																					
at Louisiana Tech*																					
FIU*																					
RICE*																					
NORTH TEXAS*																					
at FAU*																					
at FIU*																					
UAB*																					
MIDDLE TENN.*																					
at Charlotte*																					
at Old Dominion*																					
FAU*																					
at UTSA*																					
CHARLOTTE*																					
OLD DOMINION*																					
at Middle Tenn.*																					
at Marshall*																					
MARSHALL*																					

SEASON/C	AREER HIGHS AT WKU
Season	17, vs. Eastern Kentucky, 12/04/21
Career	Same
REBOUNDS	
Season	14, vs. Eastern Kentucky, 12/04/21
Career	Same
FIELD GOALS	5
Season	8, vs. Ole Miss, 12/11/21
Career	Same
FIELD GOALS	5 ATTEMPTED
Season	10, vs. Ole Miss, 12/11/21
Career	Same
THREE-POIN	T FIELD GOALS
Season	0
Career	Same
THREE-POIN	T FIELD GOALS ATTEMPTED
Season	0
Career	Same
FREE THROW	/S
Season	3, vs. Eastern Kentucky, 12/04/21
Career	Same
FREE THROW	/S ATTEMPTED
Season	5, vs. Eastern Kentucky, 12/04/21
Career	Same
ASSISTS	
Season 1, x2	last vs. Eastern Kentucky, 12/04/21
Career	Same
BLOCKED SH	OTS
Season	10, vs. Alabama A&M, 11/24/21
Career	Same
STEALS	
Season	4, at Memphis, 11/19/21
Career	Same
MINUTES PL	
Season	33, 2x, last vs. Buffalo, 12/08/21
Career	Same

QUICK-IIII I LINJ
Notched a double-double of 17 points and 14
rebounds, shooting a perfect 7 of 7 against East-
ern Kentucky on Dec. 4
• Recorded third triple-double in program his-
tory with 10 points, 12 rebounds and 10 blocks
against Alabama A&M on Nov. 24
 Set new WKU single-game record for blocks with 10 against Alabama A&M
• Tallied six points, seven rebounds, five blocks
and four steals at No. 11 Memphis on Nov. 19
• On record as the tallest player in D-I basketball
this season at 7-foot-5; also the tallest player in
Hilltopper Basketball history
• Transferred to WKU in summer 2021 from John
A. Logan College
• Averaged 7.7 points, 7.3 rebounds and 5.8
blocks as a sophomore at Logan College
• Averaged 5.5 points, 5.0 rebounds and 3.7 blocks
as a freshman, shooting 64.1% from the field
• Helped Logan finish undefeated in conference
play for the first time in school history and tally a
28-5 overall record
• Ranked a four-star prospect and the top junior
college player in the nation by 247Sports

CARE	CAREER STATISTICS																								
Year	GP	GS	Min	Avg	FG	FGA	Pct	3FG	FGA	Pct	FT	FTA	Pct	Off	Def	Tot	Avg	PF	FO	Ast	T0	Blk	Stl	Pts	Avg
JOHN A.	JOHN A. LOGAN COLLEGE																								
2019-20	33	13	N/A	N/A	82	128	.641	0	1	.000	19	50	.380	58	108	166	5.0	68	0	6	20	121	9	183	5.5
2020-21	24	16	N/A	N/A	76	136	.559	1	2	.500	32	55	.582	54	122	176	7.3	53	0	16	41	140	5	185	7.7
WKU																									
2021-22	12	8	304	25.4	45	65	.692	0	0	.000	8	18	.444	22	72	94	7.8	16	0	2	14	58	9	98	8.2
WKU TOT	AL 12	8	304	25.4	45	65	.692	0	0	.000	8	18	.444	22	72	94	7.8	16	0	2	14	58	9	98	8.2



29

#50 ISAIAH COZART

JUNIOR | FORWARD | 6-7 | 235 | 2L **RICHMOND, KY. (MADISON CENTRAL HS)** Years at WKU: 3 | Years in college : 3 | Eligibility remaining: 3


																						Season
Opp.	GS	Min	FG	A	Pct	3FG	A	Pct	FT	A	Pct	0	D	T	PF	FO	A	T0	В	S	Pts	Career FIELD GC
ALABAMA STATE		DNP																				Season
vs. Minnesota		DNP																				Career
vs. South Carolina		DNP																				THREE-P Season
at Memphis		DNP																				Career
•			4	4	1 000	٥	0	000	1	h	500	2	2	r	0	0	٥	0	1	0	9	THREE-P
ALABAMA A&M		13	4		1.000	0	0	.000	1		.500	2	3	5	0	0	0	0	1			Season
UT MARTIN		2	0	1		0	0	.000	0	0	.000	0	1	1	0	0	0	0	1	0	0	Career FREE THE
RHODES COLLEGE		16	2	3	.667	0	0	.000	1	3	.333	2	2	4	0	0	0	0	3	1	5	Season
EKU		DNP																				Career
BUFFALO		DNP																				FREE THE Season
vs. Ole Miss		1	0	0	.000	0	0	.000	0	0	.000	0	0	0	0	0	0	0	0	0	0	Career
CENTRE		9	3	3	1.000	0	0	.000	2	2	1.000	1	2	3	0	0	0	0	3	0	8	ASSISTS
LOUISVILLE		4	0	0	.000	0	0	.000	0	0	.000	0	0	0	1	0	0	0	0	0	0	Season Career
		7	Ū	v	.000	Ū	v	.000	U	v	.000	Ū	v	v		Ū	U	v	v	Ū	U	BLOCKE
at Kentucky																						Season
at Southern Miss*																						Career STEALS
at Louisiana Tech*																						Season
FIU*																						Career
RICE*																						MINUTES
NORTH TEXAS*																						Season Career
at FAU*																						
at FIU*																						QUICK-
UAB*																						Scored
																						bounds a
MIDDLE TENN.*																						Scored c
at Charlotte*																						with fourScored
at Old Dominion*																						rebounds
FAU*																						on Dec. 1
at UTSA*																						Scored of against M
CHARLOTTE*																						Made a
OLD DOMINION*																						2019-20 a
at Middle Tenn.*																						Average
																						game; ha • Set a car
at Marshall*																						on March
MARSHALL*																						Scored I
																						against Te • Average
																						and one
																						Central H
																						Named Player of
																						Player of Basketbal
																						Finished
																						rebounds

SEASO POINTS	N/CAREER HIGHS AT WKU
Season	9, vs. Alabama A&M, 11/24/21
Career	Same
REBOUN	
Season	5, vs. Alabama A&M, 11/24/21
Career	5, 2x, last vs. Alabama A&M, 11/24/21
FIELD G	
Season	4, vs. Alabama A&M, 11/24/21
Career	Same
FIELD G	OALS ATTEMPTED
Season	4, vs. Alabama A&M, 11/24/21
Career	5, vs. Tennessee Tech, 12/22/20
THREE-F	POINT FIELD GOALS
Season	0
Career	Same
THREE-P	POINT FIELD GOALS ATTEMPTED
Season	0
Career	Same
FREE TH	ROWS
Season	2, vs. Centre College, 12/14/21
Career	Same
FREE TH	ROWS ATTEMPTED
Season	3, vs. Rhodes College, 11/30/21
Career	Same
ASSISTS	
Season	1, vs. Rice, 02/13/21
Career	Same
BLOCKE	D SHOTS
Season	3, 2x, last vs. Centre College, 12/14/21
Career	Same
STEALS	
Season	, ,
Career	1, 3x, last vs. Rhodes College, 11/30/21
MINUTE	S PLAYED
Season	16, vs. Rhodes College, 11/30/21
Career	Same

IITTFRS

QUICK-TITTERS
Scored career-high nine points with five re-
bounds against Alabama A&M on Nov. 24
 Scored career-high six points on 3-of-3 shooting
with four rebounds against FIU on Feb. 28, 2021
 Scored on an alley-oop and grabbed four
rebounds in nine minutes against Rhode Island
on Dec. 13, 2020
Scored career-high four points in four minutes
against Mississippi Valley State on Dec. 6, 2020
Made appearances in 19 games for WKU in
2019-20 and averaged 4.7 minutes per contest
Averaged 0.7 points and 0.9 rebounds per
game; had five blocks and two steals
Set a career high with 13 minutes played at FIU
on March 7, 2020
 Scored his first college basket on a jump hook
against Tennessee Tech on Nov. 5, 2019
Averaged 20 points, 12.2 rebounds, 5.8 blocks
and one assist per game as senior for Madison
Central High School in Richmond, Ky.
Named Gatorade Kentucky Boys Basketball
Player of the Year and a finalist for Kentucky Mr.
Basketball
• Finished his prep career with 1,575 points, 1,268
rebounds and a state-record 716 blocked shots
Majoring in computer science

CARE	ER ST	TATI	STIC	S																					
Year	GP	GS	Min	Avg	FG	FGA	Pct	3FG	FGA	Pct	FT	FTA	Pct	0ff	Def	Tot	Avg	PF	FO	Ast	TO	Blk	Stl	Pts	Avg
2019-20	19	0	89	4.7	7	13	.538	0	0	.000	0	0	.000	5	12	17	0.9	16	0	0	3	5	2	14	0.7
2020-21	11	0	66	6.0	9	14	.643	0	0	.000	0	0	.000	8	14	22	2.0	9	0	1	3	5	1	18	1.6
2021-22	6	0	45	7.5	9	11	.818	0	0	.000	4	7	.571	5	8	13	2.2	1	0	0	0	8	1	22	3.7
TOTAL	36	0	199	5.5	25	38	.658	0	0	.000	4	7	.571	18	34	52	1.4	26	0	1	6	18	4	54	1.5



#55 CAMRON JUSTICE

GRADUATE SENIOR | GUARD | 6-3 | 185 | 1L

HINDMAN, KY. (IUPUI)

Years at WKU: 3 | Years in college : 6 | Eligibility remaining: 1

Opp.	GS	Min	FG	A	Pct	3FG	A	Pct	FT	A	Pct	0	D	т	PF	FO	A	T0	В	S	Pts	
ALABAMA STATE		DNP																				
vs. Minnesota		DNP																				
vs. South Carolina		17	1	6	.167	1	5	.200	0	1	.000	0	0	0	0	0	0	2	0	1	3	
at Memphis		29	7	13	.538	4	8	.500	0	0	.000	1	2	3	1	0	3	3	1	2	18	
ALABAMA A&M		18	3	7	.429	3	7	.429	0	0	.000	0	2	2	0	0	4	1	0	1	9	
UT MARTIN		26	6	12	.500	2	6	.333	3	3	1.000	0	2	2	0	0	4	0	0	1	17	
RHODES COLLEGE	*	20	3	6	.500	1	2	.500	4	6	.667	0	2	2	1	0	3	2	0	5	11	
EKU	*	36	5	14	.357	1	6	.167	7	8	.875	0	3	3	2	0	6	3	0	0	18	9
BUFFALO	*	38	4	12	.333	1	6	.167	5	7	.714	0	3	3	3	0	0	2	0	3	14	
vs. Ole Miss	*	32	3	10	.300	1	5	.200	0	0	.000	0	3	3	0	0	2	3	0	0	7	
CENTRE	*	23	4	9	.444	2	6	.333	0	0	.000	0	0	0	1	0	6	1	0	3	10	
LOUISVILLE	*	33	7	12	.583	5	7	.714	6	6	1.000	0	3	3	2	0	3	2	0	2	25	
at Kentucky																						
at Southern Miss*																						
at Louisiana Tech*																						1
FIU*																						
RICE*																						Ī
NORTH TEXAS*																						
at FAU*																						-
at FIU*																						
UAB*																						
MIDDLE TENN.*																						•
at Charlotte*																						\
at Old Dominion*																						ā
FAU*																						0
at UTSA*																						•
CHARLOTTE*																						
OLD DOMINION*																						5
at Middle Tenn.*																						ā
at Marshall*																						•
MARSHALL*																						
																						r

SEASO	N/CAREER HIGHS AT WKU
POINTS	
Season	25, vs. Louisville, 12/18/21
Career	Same
REBOUN	DS
Season	3, 5x, last vs. Louisville, 12/18/21
Career	7, vs. North Texas, 01/02/20
FIELD GO	DALS
Season	7, 2x, last vs. Louisville, 12/18/21
Career	8, vs. Austin Peay, 11/09/19
FIELD GO	DALS ATTEMPTED
Season	14, Eastern Kentucky, 12/04/21
Career 14	4, 4x, last vs. Eastern Kentucky, 12/04/21
THREE-P	OINT FIELD GOALS
Season	5, vs. Louisville, 12/18/21
Career	6, vs. Fordham, 11/25/19
THREE-P	OINT FIELD GOALS ATTEMPTED
Season	8, at Memphis, 11/19/21
Career	10, vs. Southern Miss, 02/08/20
FREE TH	ROWS
Season	7, vs. Eastern Kentucky, 12/04/21
Career	Same
FREE TH	ROWS ATTEMPTED
Season	8, vs. Eastern Kentucky, 12/04/21
Career	Same
ASSISTS	
Season	6, 2x, last vs. Centre College, 12/14/21
Career	Same
BLOCKE	
Season	1, at Memphis, 11/19/21
Career	1, 2x, last at Memphis, 11/19/21
STEALS	
Season	5, vs. Rhodes College, 11/30/21
Career	Same
	S PLAYED
Season	38, vs. Buffalo, 12/08/21
Career	38, 2x, last vs. Buffalo, 12/08/21

QUICK-HITTERS

 Scored career-high 25 points with five 3-pointers against Louisville on Dec. 18 • Played his first game since the 2019-20 season vs. South Carolina in Asheville on Nov. 14, one day after getting married in Pikeville, KY • Granted an additional year of eligibility by NCAA on Nov. 10 and immediately eligible · Previously worked as graduate assistant in WKU basketball academics since summer 2021 · Last competed for the Hilltoppers in 2019-20 season cut short by COVID-19 pandemic; averaged 10.1 points and made 48 3-pointers in 2019-20 as a graduate transfer from IUPUI • Averaged 18.6 points, 3.2 rebounds and 2.9 assists per game as a redshirt junior at IUPUI · Named both Kentucky Mr. Basketball and Gatorade Player of the Year in 2015

• Finished his prep career ranked third in Kentucky high school history in career points (3,588)

CAREE	R ST	ATI	STIC	5																					
Year	GP	GS	Min	Avg	FG	FGA	Pct	3FG	FGA	Pct	FT	FTA	Pct	0ff	Def	Tot	Avg	PF	FO	Ast	T0	Blk	Stl	Pts	Avg
VANDERBIL	.T																								
2015-16	27	0	258	9.6	31	75	.413	21	54	.389	5	6	.833	2	25	27	1.0	28	0	9	14	0	9	88	3.3
2016-17	7	0	65	9.3	4	16	.250	1	8	.125	3	6	.500	9	6	6	0.9	5	0	7	4	0	3	12	1.7
IUPUI																									
2017-18																									
2018-19	33	33	1,078	32.7	195	459	.425	90	256	.352	135	158	.854	11	95	106	3.2	72	2	95	84	1	43	615	18.6
WKU																									
2019-20	27	18	744	27.6	87	233	.373	48	146	.329	50	64	.781	4	64	68	2.5	45	1	37	53	1	19	272	10.1
2020-21	Did n	ot play	after gra	aduation																					
2021-22	10	6	271	27.1	43	101	.426	21	58	.362	25	31	.806	1	20	21	2.1	10	0	31	19	1	18	132	13.2
TOTAL	104	57	2,419	23.3	360	884	.407	181	522	.347	218	265	.823	18	210	228	2.2	160	3	179	174	3	92	1,119	10.8

HILLTOPPER IMG SPORTS NETWORK

The Hilltoppers can be heard on the radio on 13 different stations throughout the Commonwealth of Kentucky, which reaches over 1.5 million potential listeners. • WHOP-AM (1230) Hopkinsville

• WXVW-FM (96.1) Louisville

.

WXVW-AM (1450) Louisville

WPKY-AM (1580) Princeton

WTLO-AM (1480) Somerset

* denotes flagship station

WTTL-FM (1310) Madisonville

- WKLX-FM (100.7) Bowling Green*
- WIEL-FM (106.1) Elizabethtown •
- WIEL-AM (1400) Elizabethtown .
- WFKN-AM (1220) Franklin
- WCDS-AM (1230) Glasgow
- WXAM-AM (1430) Hodgenville
- WHOP-FM (95.3) Hopkinsville

GAME-BY-GAME HIGHLIGHTS

NOVEMBER 1, 2021 | WKU 82, CAMPBELLSVILLE 61 (EXH) | BOWLING GREEN, KY.

- Jairus Hamilton led WKU in his Hilltopper debut with 19 points, 14 rebounds and five made 3-pointers
- Dayvion McKnight scored 17 points with four assists
- Jamarion Sharp added 14 points, seven rebounds and three blocks in 17 bench minutes
- WKU outscored Campbellsville 40-20 in the paint and outrebounded the Tigers 50-36

NOVEMBER 5, 2021 | WKU 88, CUMBERLANDS 59 (EXH) | BOWLING GREEN, KY.

- · Jairus Hamilton led WKU with 22 points and 11 rebounds, including four 3-pointers
- Dayvion McKnight nearly had a triple-double with 16 points, 11 assists and nine rebounds
- WKU outscored Cumberlands 42-10 in the paint and shot 52.2% from the field
- The Hilltoppers held Cumberlands to 29.2% shooting for the game

NOVEMBER 9, 2021 | WKU 79, ALABAMA STATE 74 | BOWLING GREEN, KY.

- WKU used a late 9-0 run to rally from a deficit as large as 14 in the first half
- Jairus Hamilton led the Hilltoppers with 21 points and three made 3-pointers
- Dayvion McKnight tallied 19 points, six assists and five rebounds
- · Josh Anderson had the No. 1 play on SportsCenter with a dunk over Trace Young in the first half

NOVEMBER 12, 2021 | MINNESOTA 73, WKU 69 | ASHEVILLE, N.C.

- Dayvion McKnight had a career-high 34 points, nine rebounds, four steals and four assists
- McKnight scored 28 points in the second half, including 22 in the final 9:30
- WKU rallied from a 16-point deficit in the second half to make it a three-point game with the ball in the final minute
- Minnesota made 12 3-pointers, including five from Jamison Battle

NOVEMBER 14, 2021 | SOUTH CAROLINA 75, WKU 64 | ASHEVILLE, N.C.

- South Carolina outrebounded the Hilltoppers 46-28
- WKU came back to tie the game at 35-all in the second half before the Gamecocks pulled away
- The Hilltoppers forced 24 turnovers and recorded 17 steals, their most in a game in 20 years
- Josh Anderson led WKU with 16 points

NOVEMBER 19, 2021 | NO. 11/16 MEMPHIS 74, WKU 62 | MEMPHIS, TENN.

- WKU led by 10 in the first half and by two in the second half before Memphis pulled away
- · Camron Justice scored a team-high 18 points off the bench with four made 3-pointers
- Jalen Duren led Memphis with 22 points, 19 rebounds and five blocks
- The Hilltoppers forced 26 turnovers and recorded 19 steals, their most since 1997

NOVEMBER 24, 2021 | WKU 88, ALABAMA A&M 62 | BOWLING GREEN, KY.

- Jamarion Sharp recorded the third triple-double in program history with 10 points, 12 rebounds and a program-record 10 blocks
- Sherman Brashear led WKU in scoring with 18 points off the bench and four made 3s
- The Hilltoppers shot 56% from the field and tallied 27 assists on 33 made baskets
- WKU outrebounded Alabama A&M 49-31 and tallied 11 blocks

NOVEMBER 27, 2021 | WKU 81, UT MARTIN 66 | BOWLING GREEN, KY.

- Jairus Hamilton led WKU with a double-double with a career-high 24 points and 11 rebounds
- Camron Justice scored 17 points off the bench, along with four assists and no turnovers
- WKU made 16 of 19 free throws, including 9 of 12 in the second half
- The Hilltoppers outrebounded UT Martin 40-30 and outscored them in the paint 38-20

NOVEMBER 30, 2021 | WKU 105, RHODES COLLEGE 35 | BOWLING GREEN, KY.

- WKU recorded the largest margin of victory against a college team in the program's 103-year history
- The Hilltoppers recorded their fewest points allowed in a game since 2001
- WKU shot 56.9% from the field with 27 assists, 16 steals and 11 blocks
- Jairus Hamilton led five Hilltoppers in double figures with 24 points

DECEMBER 4, 2021 | WKU 85, EASTERN KENTUCKY 80 | BOWLING GREEN, KY.

- WKU had all five starters in double figure scoring for the first time since March 7, 2020
- WKU shot 51.8% from the field with a 76.9% mark from the charity stripe
- Jamarion Sharp logged a double-double with 17 points and 14 rebounds, shooting a perfect 7 of 7 from the floor
- Eastern Kentucky broke the E.A. Diddle Arena record for 3-pointers made (18) and 3-pointers attempted (51)
 - 47 20-WIN SEASONS | 43 CONFERENCE CHAMPIONSHIPS | 23 NCAA TOURNAMENTS | 1,844 ALL-TIME WINS | 46 NBA DRAFT PICKS

GAME-BY-GAME HIGHLIGHTS (continued)

DECEMBER 8, 2021 | BUFFALO 77, WKU 67 | BOWLING GREEN, KY.

- Buffalo made 13 3-pointers and outrebounded WKU 42-28 with 17 offensive boards
- Dayvion McKnight led WKU with 18 points and four assists
- Jairus Hamilton had 15 points off the bench in his return from a back injury
- The Bulls pulled away in the second half with an 11-0 after the game was tied at 52-all

DECEMBER 11, 2021 | WKU 71, OLE MISS 48 | ATLANTA, GA.

- WKU held Ole Miss to 27.4% shooting while shooting 50.8% from the floor itself
- •The Hilltoppers outrebounded the Rebels 42-30 and outscored them in the paint 38-12
- Jamarion Sharp led WKU with 16 points, nine rebounds and six blocks
- · Josh Anderson scored 13 points on 3-of-3 shooting from long range in his return from COVID-19 protocols

DECEMBER 14, 2021 | WKU 90, CENTRE COLLEGE 52 | BOWLING GREEN, KY.

WKU shot 50% from the field while holding Centre College to 28.2%

- The Hilltoppers opened the game on a 37-4 run over the first 14 minutes
- WKU racked up 23 assists with just six turnovers
- Dayvion McKnight recorded his first career triple-double with 11 points, 10 rebounds and 10 assists

DECEMBER 18, 2021 | WKU 82, LOUISVILLE 72 | BOWLING GREEN, KY.

- WKU snapped a nine-game losing streak to Louisville and earned its first win ever over the Cardinals in Diddle Arena
- Camron Justice scored 25 points, including 18 in the first half, with five made 3-pointers
- Dayvion McKnight scored 13 points and handed out nine assists with five rebounds
- The Hilltoppers shot 50% from the field and made 25 of 31 free throws to Louisville's 5 of 7

2021-22 RESULTS

DATE	OPPONENT	SCORE	ATTENDANCE	WKU HIGH POINTS	WKU HIGH REBOUNDS	OPP HIGH POINTS
11/9	ALABAMA STATE	W, 79-74	4,023	J. Hamilton (21)	J. Sharp (8)	Trace Young (23)
11/12	vs. Minnesota	L, 73-69	2,296	D. McKnight (34)	D. McKnight (9)	Jamison Battle (20)
11/14	vs. South Carolina	L, 75-64	2,362	J. Anderson (16)	Butz/Hamilton/McKnight (6)	Carter/Couisnard (16)
11/19	at Memphis	L, 74-62	13,375	C. Justice (18)	D. McKnight (8)	Jalen Duren (22)
11/24	ALABAMA A&M	W, 88-62	3,152	S. Brashear (18)	J. Sharp (12)	Garrett Hicks (21)
11/27	UT MARTIN	W, 81-66	2,927	J. Hamilton (24)	J. Hamilton (11)	Darius Simmons (21)
11/30	RHODES COLLEGE	W, 105-35	2,737	J. Hamilton (24)	D. McKnight (8)	Seth Aeschliman (6)
12/4	EASTERN KENTUCKY	W, 85-80	4,249	D. McKnight (22)	J. Sharp (14)	Cooper Robb (21)
12/8	BUFFALO	L, 77-67	3,689	D. McKnight (18)	J. Sharp (8)	Josh Mballa (19)
12/11	vs. Ole Miss	W, 71-48	6,157	J. Sharp (16)	J. Hamilton (12)	Jarkel Joiner (13)
12/14	CENTRE	W, 90-52	3,240	J. Anderson (18)	J. Hamilton (11)	Smith/Baughman (8)
12/18	LOUISVILLE	W, 82-72	7,053	C. Justice (25)	J. Anderson (10)	Noah Locke (20)
12/22	at Kentucky					
12/30	at Southern Miss*					
1/1	at Louisiana Tech*					
1/8	FIU*					
1/13	RICE*					
1/15	NORTH TEXAS*					
1/20	at Florida Atlantic*					
1/22	at FIU*					
1/27	UAB*					
1/29	MIDDLE TENNESSEE*					
2/3	at Charlotte*					
2/5	at Old Dominion*					
2/10	FLORIDA ATLANTIC*					
2/13	at UTSA*					
2/17	CHARLOTTE*					
2/19	OLD DOMINION*					
2/26	at Middle Tennessee*					
3/2	at Marshall*					
3/5	MARSHALL*					

2021-22 GAME-BY-GAME STARTING LINEUPS

DATE	OPPONENT	G	G	G	G/F	F/C	RECORD*
11/9	ALABAMA STATE	McKnight	Frampton	Anderson	Hamilton	Butz	1-0
11/12	vs. Minnesota	McKnight	Frampton	Anderson	Hamilton	Butz	1-1
11/14	vs. South Carolina	McKnight	Frampton	Anderson	Hamilton	Butz	1-2
11/19	at Memphis	McKnight	Frampton	Anderson	Hamilton	Butz	1-3
11/24	ALABAMA A&M	McKnight	Frampton	Anderson	Hamilton	Sharp	1-0
11/27	UT MARTIN	McKnight	Frampton	Anderson	Hamilton	Sharp	2-0
11/30	RHODES COLLEGE	McKnight	Frampton	Justice	Hamilton	Sharp	1-0
12/4	EASTERN KENTUCKY	McKnight	Frampton	Justice	Brashear	Sharp	1-0
12/8	BUFFALO	McKnight	Frampton	Justice	Brashear	Sharp	1-1
12/11	vs. Ole Miss	McKnight	Frampton	Justice	Hamilton	Sharp	2-0
12/14	CENTRE COLLEGE	McKnight	Frampton	Justice	Hamilton	Sharp	3-0
12/18	LOUISVILLE	McKnight	Frampton	Justice	Hamilton	Sharp	4-0
12/22	at Kentucky						
12/30	at Southern Miss*						
1/1	at Louisiana Tech*						
1/8	FIU*						
1/13	RICE*						
1/15	NORTH TEXAS*						
1/20	at Florida Atlantic*						
1/22	at FIU*						
1/27	UAB*						
1/29	MIDDLE TENNESSEE*						
2/3	at Charlotte*						
2/5	at Old Dominion*						
2/10	FLORIDA ATLANTIC*						
2/13	at UTSA*						
2/17	CHARLOTTE*						
2/19	OLD DOMINION*						
2/26	at Middle Tennessee*						
3/2	at Marshall*						
3/5	MARSHALL*						

(*) running count of WKU's record with listed lineup

2021-22 GAME-BY-GAME COMPARISON

DATE	OPPONENT	FGM-A/%	3FG-A/%	FTM-A/%	OR-DR-TOT	PF	AST	то	BK	STL	PTS
11/9	WKU	28-64/.438	6-19/.316	17-30/.567	14-23-27	13	13	17	4	9	79
	ALABAMA STATE	28-58/.483	9-22/.409	9-11/.818	8-29-37	27	14	23	5	5	74
11/12	WKU	24-56/.429	5-19/.263	16-20/.800	6-28-34	16	9	10	3	8	69
11/24	vs. Minnesota	24-59/.407	12-31/.387	13-18/.722	9-30-39	15	11	12	1	7	73
11/24	WKU	23-60/.383	6-24/.250 9-27/.333	12-19/.632	10-18-28	15	12	18	3	17	64
11/19	vs. South Carolina WKU	<u>26-57/.456</u> 24-61/.393	9-26/.346	<u>14-18/.778</u> 5-13/.385	<u>13-33-46</u> 14-16-30	<u>16</u> 20	<u>15</u> 13	24 25	<u>5</u> 7	<u>12</u> 19	<u>75</u> 62
11/19	at Memphis	28-60/.457	2-16/.125	16-22/.727	16-28-44	17	15	25	6	15	74
11/24	WKU	33-59/.559	12-25/.460	10-14/.714	13-36-49	10	27	20	11	5	88
	ALABAMA A&M	25-75/.333	6-22/.273	6-7/.857	15-16-31	16	10	11	4	12	62
11/27	WKU	29-57/.509	7-19/.368	16-19/.842	8-32-40	10	15	14	8	3	81
	UT MARTIN	26-66/.394	13-32/.406	1-1/1.000	8-22-30	22	15	11	2	4	66
11/30	WKU	41-72/.569	12-33/.364	11-19/.579	10-40-50	13	27	11	11	16	105
	RHODES COLLEGE	15-64/.234	3-32/.094	2-5/.400	11-24-35	17	6	24	0	4	35
12/4	WKU	29-56/.528	7-21/.333	20-36/.769	8-30-38	9	13	12	5	12	85
12/0	EASTERN KENTUCKY	29-71/.408	18-51/.353	4-7/.571	14-23-37	22	20	13	1	7	80
12/8	WKU	28-60/.467	3-17/.176	8-11/.727	7-21-28	9	9	12	5	7	67
12/11	BUFFALO WKU	<u>31-68/.456</u> 30-59/.508	<u>13-33/.394</u> 7-19/.368	<u>2-4/.500</u> 4-5/.800	<u>17-25-42</u> 7-35-42	<u>14</u> 9	<u>16</u> 22	<u>16</u> 12	3	<u>6</u> 7	<u>77</u> 71
12/11	vs. Ole Miss	17-62/.274	7-27/.259	7-9/.778	10-20-30	9	11	12	1	5	48
12/14	WKU	38-76/.500	7-30/.233	7-8/.875	5-42-47	11	23	6	10	11	90
12/11	CENTRE	20-71/.282	11-42/.262	1-5/.200	11-33-44	11	12	18	1	5	52
12/18	WKU	24-48/.500	9-18/.500	25-31/.806	5-32-37	10	16	14	4	7	82
	LOUISVILLE	27-64/.422	13-36/.361	5-7/.714	6-22-28	21	17	10	1	6	72
12/22	WKU										
	at Kentucky										
12/30	WKU										
	at Southern Miss*										
1/1	WKU										
1/8	at Louisiana Tech* WKU										
1/0	FIU*										
1/13	WKU										
1713	RICE*										
1/15	WKU										
	NORTH TEXAS*										
1/20	WKU										
	at Florida Atlantic*										
1/22	WKU										
1/07	at FIU*										
1/27	WKU UAB*										
1/29	WKU										
1/29	MIDDLE TENNESSEE*										
2/3	WKU										
_, -	at Charlotte*										
2/5	WKU										
	at Old Dominion*										
2/10	WKU										
	FLORIDA ATLANTIC*										
2/13	WKU										
2/17	at UTSA*										
2/17	WKU CLIADLOTTE*										
2/19	CHARLOTTE* WKU										
2/19	OLD DOMINION*										
2/26	WKU										
_, _ v	at Middle Tennessee*										
3/2	WKU										
	at Marshall*										
3/5	WKU										
	MARSHALL										

2021-22 SPECIALTY STATS (LISTED: WKU-OPPONENT)

DATE	OPPONENT	IN PAINT	OFF TO	SECOND	FAST BREAK	BENCH	LARGEST LEAD	LARGEST DEFICIT	LEAD CHANGES	TIES
11/9	ALABAMA STATE	38-26	25-15	16-7	16-9	10-31	7	14	3	4
11/12	vs. Minnesota	34-10	11-13	6-7	5-1	7-0	None	16	0	1
11/14	vs. South Carolina	28-34	23-23	5-11	20-20	5-26	3	15	3	4
11/19	at Memphis	24-48	25-27	7-20	15-12	24-23	10	12	6	5
11/24	ALABAMA A&M	38-30	11-16	9-14	26-10	36-15	26	2	1	1
11/27	UT MARTIN	38-20	18-20	12-7	7-7	17-24	15	8	10	3
11/30	RHODES COLLEGE	58-18	30-2	16-9	36-5	46-28	70	None	0	0
12/4	EASTERN KENTUCKY	36-20	14-17	7-6	19-10	2-18	8	7	13	10
12/8	BUFFALO	44-32	13-12	4-13	17-9	17-11	8	12	6	5
12/11	vs. Ole Miss	38-12	11-4	8-11	7-5	15-19	25	None	0	2
12/14	CENTRE COLLEGE	48-16	24-2	4-3	30-7	37-25	46	None	0	0
12/18	LOUISVILLE	26-22	14-21	3-6	13-12	13-31	15	None	0	0
12/22	at Kentucky									
12/30	at Southern Miss*									
1/1	at Louisiana Tech*									
1/8	FIU*									
1/13	RICE*									
1/15	NORTH TEXAS*									
1/20	at Florida Atlantic*									
1/22	at FIU*									
1/27	UAB*									
1/29	MIDDLE TENNESSEE*									
2/3	at Charlotte*									
2/5	at Old Dominion*									
2/10	FLORIDA ATLANTIC*									
2/13	at UTSA*									
2/17	CHARLOTTE*									
2/19	OLD DOMINION*									
2/26	at Middle Tennessee*									
3/2	at Marshall*									
3/5	MARSHALL*									

2021-22 TEAM SUPERLATIVES

WKU	HIGHS	LOWS
Points	105 (vs. Rhodes College, 11/30)	62 (at Memphis, 11/19)
First-half points	51 (vs. Rhodes College, 11/30)	23 (vs. Minnesota, 11/12)
Second-half points	54 (vs. Rhodes College, 11/30)	24 (at Memphis, 11/19)
Overtime points		
Winning margin	70 (vs. Rhodes College, 11/30)	5 (2 times)
Field goals	41 (vs. Rhodes College, 11/30)	23 (vs. South Carolina, 11/14)
Field goals attempted	76 (vs. Centre College, 12/14)	48 (vs. Louisville, 12/18)
Field goal percentage	.569 (vs. Rhodes College, 11/30)	.383 (vs. South Carolina, 11/14)
3-point field goals	12 (2 times)	3 (vs. Buffalo, 12/8)
3-point field goals attempted	33 (vs. Rhodes College, 11/30)	17 (vs. Buffalo, 12/8)
3-point field goal percentage	.500 (vs. Louisville, 12/18)	.176 (vs. Buffalo, 12/8)
Free throws	25 (vs. Louisville, 12/18)	4 (vs. Ole Miss, 12/11)
Free throws attempted	31 (vs. Louisville, 12/18)	5 (vs. Ole Miss, 12/11)
Free throw percentage	.842 (vs. UT Martin, 11/27)	.385 (at Memphis, 11/19)
Rebounds	50 (vs. Rhodes College, 11/30)	28 (2 times)
Offensive rebounds	14 (2 times)	5 (2 times)
Defensive rebounds	42 (vs. Centre College, 12/14)	16 (at Memphis, 11/19)
Personal fouls	20 (at Memphis, 11/19)	9 (3 times)
Assists	27 (2 times)	9 (2 times)
Turnovers	25 (at Memphis, 11/19)	6 (vs. Centre College, 12/14)
Blocked shots	11 (2 times)	3 (2 times)
Steals	19 (at Memphis, 11/19)	3 (2 times)

OPPONENTS	HIGHS	LOWS
Points	80 (vs. Eastern Kentucky 12/4)	35 (vs. Rhodes College, 11/30)
First-half points	40 (vs. Buffalo, 12/8)	15 (vs. Rhodes College, 11/30)
Second-half points	44 (vs. South Carolina, 11/14)	20 (vs. Rhodes College, 11/30)
Overtime points		
Winning margin	12 (at Memphis, 11/19)	4 (vs. Minnesota, 11/12)
Field goals	31 (vs. Buffalo, 12/8)	15 (vs. Rhodes College, 11/30)
Field goals attempted	75 (vs. Alabama A&M, 11/24)	57 (vs. South Carolina, 11/14)
Field goal percentage	.483 (vs. Alabama State, 11/9)	.234 (vs. Rhodes College, 11/30)
3-point field goals	18 (vs. vs. Eastern Kentucky, 12/4)	2 (at Memphis, 11/19)
3-point field goals attempted	51 (vs. Eastern Kentucky, 12/4)	16 (at Memphis, 11/19)
3-point field goal percentage	.409 (vs. Alabama State, 11/9)	.094 (vs. Rhodes College, 11/30)
Free throws	16 (at Memphis, 11/19)	1 (2 times)
Free throws attempted	22 (at Memphis, 11/19)	1 (vs. UT Martin, 11/27)
Free throw percentage	1.000 (vs. UT Martin, 11/27)	.200 (vs. Centre College, 12/14)
Rebounds	46 (vs. South Carolina, 11/14)	28 (vs. Louisville, 12/18)
Offensive rebounds	17 (vs. Buffalo, 12/8)	6 (vs. Louisville, 12/18)
Defensive rebounds	33 (2 times)	16 (vs. Alabama A&M, 11/24)
Personal fouls	27 (vs. Alabama State, 11/9)	9 (vs. Ole Miss, 12/11)
Assists	20 (vs. Eastern Kentucky 12/4)	6 (vs. Rhodes College, 11/30)
Turnovers	26 (at Memphis, 11/19)	10 (2 times)
Blocked shots	6 (at Memphis, 11/19)	0 (vs. Rhodes College, 11/30)
Steals	15 (at Memphis, 11/19)	4 (2 times)

2021-22 INDIVIDUAL SUPERLATIVES WKU HIGHS

Points	34 (McKnight vs. Minnesota, 11/12)
Field goals	11 (Hamilton vs. Rhodes College, 11/30)
Field goals attempted	16 (2 times)
Field goal percentage (min. 6 att.)	1.000 [7-7] (Sharp vs. Eastern Kentucky, 12/4)
3-point field goals	6 (Frampton vs. Rhodes College, 11/30)
3-point field goals attempted	9 (Frampton vs. Centre College, 12/14)
3-point field goal percentage (min. 4 att.)	.750 [6-8] (Frampton vs. Rhodes College, 11/30)
Free throws	13 (McKnight vs. Minnesota, 11/12)
Free throws attempted	14 (McKnight vs. Minnesota, 11/12)
Free throw percentage (min. 6 att.)	1.000 [6-6] (Justice vs. Louisville, 12/18)
Rebounds	14 (Sharp vs. Eastern Kentucky, 12/4)
Assists	11 (McKnight vs. Ole Miss, 12/11)
Turnovers	10 (McKnight at Memphis, 11/19)
Blocked shots	10 (Sharp vs. Alabama A&M, 11/24)
Steals	6 (Anderson at Memphis, 11/19)
Minutes	40 (2 times)

OPPONENT HIGHS

Points	23 (Trace Young, [Alabama State], 11/9)
Field goals	9 (Trace Young, [Alabama State], 11/9)
Field goals attempted	19 (KJ Simon, [UT Martin], 11/27)
Field goal percentage (min. 6 att.)	.667 [8-12] (Jalen Duren, [Memphis], 11/19)
3-point field goals	7 [7-14] (Cooper Robb, [Eastern Kentucky], 12/4)
3-point field goals attempted	14 (Cooper Robb, [Eastern Kentucky], 12/4)
3-point field goal percentage (min. 4 att.)	.625 [5-8] (Darius Simmons, [UT Martin], 11/27)
Free throws	8 (Devin Carter, [South Carolina], 11/14)
Free throws attempted	9 (Jalen Duren, [Memphis], 11/19)
Free throw percentage (min. 6 att.)	1.000 [8-8] (Devin Carter, [South Carolina], 11/14)
Rebounds	19 (Jalen Duren, [Memphis], 11/19)
Assists	7 (Ronaldo Segu, [Buffalo], 12/8)
Turnovers	9 (Jermaine Couisnard, [South Carolina], 11/14)
Blocked shots	5 (Jalen Duren, [Memphis], 11/19)
Steals	5 (Jarrod West, [Louisville], 12/18)
Minutes	40 (Jamison Battle, [Minnesota], 11/12)

WKU'S TOP INDIVIDUAL GAMES

Points	
1. Dayvion McKnight vs. Minnesota	
2. Camron Justice vs. Louisville	
3. Jairus Hamilton vs. UT Martin	
Jairus Hamilton vs. Rhodes College 5. Dayvion McKnight vs. Eastern Kentucky	
 Dayvion Mickinght vs. Eastern Kentucky Jairus Hamilton vs. Alabama State 	
 Janua Hamilton VS. Alabarna State Sherman Brashear vs. Rhodes College 	
8. Dayvion McKnight vs. Alabama State	
9. Camron Justice vs. Eastern Kentucky	
Camron Justice at Memphis	. 18
Sherman Brashear vs. Alabama A&M	
Luke Frampton vs. Rhodes College	. 18
Dayvion McKnight vs. Buffalo	
Josh Anderson vs. Centre College	. 18
Rebounds	
1. Jamarion Sharp vs. Eastern Kentucky	. 14
2. Jamarion Sharp vs. Alabama A&M	. 12
Jairus Hamilton vs. Ole Miss	. 12
4. Jairus Hamilton vs. UT Martin	
Jairus Hamilton vs. Centre College	
6. Dayvion McKnight vs. Centre College	
Josh Anderson vs. Louisville 8. Dayvion McKnight vs. Minnesota	
Jamarion Sharp vs. UT Martin	
Jamarion Sharp vs. Ole Miss	
Assists	
1. Dayvion McKnight vs. Ole Miss	
2. Dayvion McKnight vs. Rhodes College	
Dayvion McKnight vs. Centre College	
4. Josh Anderson vs. Alabama A&M Dayvion McKnight vs. Louisville	
Dayvion McKnight vs. Louisville	9
Blocked Shots	
DIOCKEU JIIOUS	
1. Jamarion Sharp vs. Alabama A&M	. 10
 Jamarion Sharp vs. Alabama A&M Jamarion Sharp vs. Rhodes College 	7
 Jamarion Sharp vs. Alabama A&M Jamarion Sharp vs. Rhodes College Jamarion Sharp vs. UT Martin 	7 6
 Jamarion Sharp vs. Alabama A&M Jamarion Sharp vs. Rhodes College Jamarion Sharp vs. UT Martin	7 6 6
 Jamarion Sharp vs. Alabama A&M Jamarion Sharp vs. Rhodes College Jamarion Sharp vs. UT Martin 	7 6 6
 Jamarion Sharp vs. Alabama A&M Jamarion Sharp vs. Rhodes College	7 6 6
 Jamarion Sharp vs. Alabama A&M Jamarion Sharp vs. Rhodes College Jamarion Sharp vs. UT Martin Jamarion Sharp vs. Ole Miss Jamarion Sharp vs. Centre College 	7 6 6 6
 Jamarion Sharp vs. Alabama A&M	7 6 6 6
 Jamarion Sharp vs. Alabama A&M	7 6 6 6 5
 Jamarion Sharp vs. Alabama A&M	7 6 6 6 5 5 4
 Jamarion Sharp vs. Alabama A&M	7 6 6 5 5 5 4
 Jamarion Sharp vs. Alabama A&M	7 6 6 6 5 5 5 4 4
 Jamarion Sharp vs. Alabama A&M	7 6 6 5 5 4 4 4
 Jamarion Sharp vs. Alabama A&M	7 6 6 5 5 4 4 4
 Jamarion Sharp vs. Alabama A&M	7 6 6 5 5 5 4 4 4 4
 Jamarion Sharp vs. Alabama A&M	7 6 6 6 5 4 4 4 4
 Jamarion Sharp vs. Alabama A&M	7 6 6 6 6
 Jamarion Sharp vs. Alabama A&M	7 6 6 5 4 4 4 4 40 39
 Jamarion Sharp vs. Alabama A&M	7 6 6 6 6
 Jamarion Sharp vs. Alabama A&M	7 6 6 6 6 6
 Jamarion Sharp vs. Alabama A&M	7 6 6 6 6
 Jamarion Sharp vs. Alabama A&M	7 6 6 6 6
 Jamarion Sharp vs. Alabama A&M	7 6 6 6 6
 Jamarion Sharp vs. Alabama A&M	7 6 6 6
 Jamarion Sharp vs. Alabama A&M	7 6 6 6 6
 Jamarion Sharp vs. Alabama A&M	7 6 6 6
 Jamarion Sharp vs. Alabama A&M	7 6 6 6
 Jamarion Sharp vs. Alabama A&M	7 6 6 6
 Jamarion Sharp vs. Alabama A&M	7 6 6 6

EXHIBITION 1

Nov. 1, 2021 • WKU 82, Campbellsville 61

E.A. Diddle Arena • Bowling Green, Ky.

E)	KU				C	Car	npb 01/21 E	ball Box S ellsville A. Diddle 121-22 Me	at V Arena	Ves Bow	tern ling G	١Ky				Offic	ials:G	arv Maxwe	al. Ste	Game Atte	Time: 7:00 Duration: 1 ndance: 3, Brent Ham
am	pbellsville - 61																				
	Name		Min	FG M-A	3P M-A	FT M-A	Rel	IOUNDS	Fo	uls FD	ΤР	AS	то	ST	Blo	CKS BA	+/-	SI 1 st F		9-35	eriod 25.7%
0	Jace Wallace	F		1-12	0-3	1-2		5 5	2	2	3	3	1	0	0	2	-24		97%	3-13	23.1%
23	Jarius Kev	F	28:46	1-12	0-2	0-0	1	3 4	2	0	2	0	4	2	0	2	-24		1%	2-7	28.6%
1	Ross Rvan	C		3-7	0-2	0-0		79	2	0	6	0	0	0	0	0	-20	2nd Fe	3%	14-34	41.2%
2	Keaston Brow			5-10	2-4	0-0	2	0 2	1	1	12	1	0	2	0	0	-24	~ 3F	т%	8-19	42.1%
2	Pevton Brough			4-14	4-8	0-5	0	3 3	1	3	12	2	1	2	0	0	-24		1%	2-5	40%
4	Cameron Car		18:11	2-2	1-1	1-2	0	6 6	1	1	6	2	1	0	0	0	3	GMF	3%	23-69	33.3%
22	Sam Weining	moai	15:59	2-2	2-4	0-0	1	1 2	2	0	6	1	0	0	0	0	5	3F	•т%	11-32	34.4%
15	Malachi De So	116.3	19:37	4-8	1-5	2-3	0	3 3	1	3	11	1	2	1	0	0	-7	FI	۳%	4-12	33.3%
24	Lincoln Bush	038	01:05	0-1	0-0	0-0	-	0 0	0	0	0	0	0	0	0	1	-4		Dead	Ball Reb	ounds:4,
14	Javaughn Smi	th	11:26	0-2	0-0	0-0		0 0	1	0	0	0	1	0	1	0	4				
11	Cameron Willi		04:55	1-2	1-2	0-0	-	0 0	0	0	3	0	0	0	0	0	3				
[ear		3	04.55	1-2	1-2	0-0	1	1 2		0	0	0	0	0	0	0	5				
ota				23-69	11-32	4-12		29 36	13	10	61	10	10	7	1	5	-21				
1014	315			23-09	11-32	4-12	1 .	19 30	13	10	01	10	10	1		5	-21				
Vest	em Ky 82											T	echr	nical			IONE				
	em Ky 82 . Name		Min	FG M-A	3P M-A	FT M-A		iounds DR TOT	Fo	uls FD	ТР	_		nical ST	Fou Blo BS		IONE +/-	SI 1 st Fi		ng By P 15-34	
		F					OR				TP	_			Blo	cks		1 st F		15-34 4-13	44.1% 30.8%
NO.	. Name		21:38	M-A	M-A	M-A	OR 0	OR TOT	PF	FD		AS	то	ST	Blo BS	cks BA	+/-	1 st Fi 3F	3%	15-34	44.1% 30.8%
NO . 1	. Name Jaylen Butz	n F	21:38 29:41	M-A 4-9	M-A 0-1	M-A 0-0	OR 0	DR TOT	PF 1	FD 1	8	AS	то 4	ST 0	Blo BS 0	Cks BA	+/- 24	1 st Fi 3F	3% PT% F%	15-34 4-13	44.1% 30.8% 37.5%
NO. 1 3 4	. Name Jaylen Butz Jairus Hamilto	n F n G	21:38 29:41 27:45	M-A 4-9 7-11	M-A 0-1 5-6	M-A 0-0 0-2	0R 0 0	DR TOT 10 10 14 14	PF 1	FD 1	8 19	AS 2	TO 4 2	ST 0	Blo BS 0	Cks BA 0 0	+/- 24 22	1 st F(3F F ¹ 2 nd F(3F	3% PT% F% 3% PT%	15-34 4-13 3-8 17-32 6-13	44.1% 30.8% 37.5% 53.1% 46.2%
NO . 1 3 4 14	. Name Jaylen Butz Jairus Hamilto Josh Anderson	n F n G n G	21:38 29:41 27:45 35:17	M-A 4-9 7-11 3-8	M-A 0-1 5-6 1-3	M-A 0-0 0-2 3-5	0R 0 1	DR TOT 10 10 14 14 2 3	PF 1 1 1 1	FD 1 1 3	8 19 10	AS 2 1	TO 4 2 0	ST 0 0	Blo BS 0 0 1	cks BA 0 0 0	+/- 24 22 30	1 st F(3F 2 nd F(3F F	3% PT% F% 3% PT% F%	15-34 4-13 3-8 17-32 6-13 5-6	44.1% 30.8% 37.5% 53.1% 46.2% 83.3%
NO. 1 3 4	. Name Jaylen Butz Jairus Hamilto Josh Anderson Luke Frampto	n F n G n G	21:38 29:41 27:45 35:17	M-A 4-9 7-11 3-8 3-10	M-A 0-1 5-6 1-3 3-7	M-A 0-0 0-2 3-5 0-0	0R 0 1 0	DR TOT 10 10 14 14 2 3 2 2	PF 1 1 1 0	FD 1 1 3 0	8 19 10 9	AS 2 1 4	TO 4 2 0 1	ST 0 0 3	Blo BS 0 0 1 0	cks BA 0 0 0 0	+/- 24 22 30 19	1 st F(3F 2 nd F(3F 5 GM F(GM F(5% PT% F% 5% PT% F% 5%	15-34 4-13 3-8 17-32 6-13 5-6 32-66	44.1% 30.8% 37.5% 53.1% 46.2% 83.3% 48.5%
1 3 4 14 20	Name Jaylen Butz Jairus Hamilto Josh Anderson Luke Frampto Dayvion McKr	n F n G n G ight G ry	21:38 29:41 27:45 35:17 30:58	M-A 4-9 7-11 3-8 3-10 7-11	M-A 0-1 5-6 1-3 3-7 1-4	M-A 0-0 0-2 3-5 0-0 2-2	0R 0 1 0	DR TOT 10 10 14 14 2 3 2 2 4 4	PF 1 1 1 0 3	FD 1 3 0 4	8 19 10 9 17	AS 2 1 4 4 4	TO 4 2 0 1 4	ST 0 0 3 0	Blo BS 0 0 1 0 0	cks BA 0 0 0 0	+/- 24 22 30 19 28	1 st F(3F 2 nd F(3F 6M F(3F 3F	3% PT% F% 3% PT% F% 3% PT%	15-34 4-13 3-8 17-32 6-13 5-6 32-66 10-26	44.1% 30.8% 37.5% 53.1% 46.2% 83.3% 48.5% 38.5%
1 3 4 14 20 5 13	Name Jaylen Butz Jairus Hamilto Josh Anderson Luke Frampto Dayvion McKr Noah Stansbu	n F n G n G ight G ry shear	21:38 29:41 27:45 35:17 30:58 13:45	M-A 4-9 7-11 3-8 3-10 7-11 0-1	M-A 0-1 5-6 1-3 3-7 1-4 0-1	M-A 0-0 0-2 3-5 0-0 2-2 0-0	0R 0 1 0 0 0 3	DR TOT 10 10 14 14 2 3 2 2 4 4 2 2	PF 1 1 1 0 3 1	FD 1 1 3 0 4 0	8 19 10 9 17 0	AS 2 1 1 4 4 0	TO 4 2 0 1 4 1 4	ST 0 0 3 0 1	Blo BS 0 0 1 0 0 0 0 0	cks BA 0 0 0 0 0 0	+/- 24 22 30 19 28 -5	1 st F(3F 2 nd F(3F GM F(3F F)	3% PT% F% 3% PT% 5% PT% F%	15-34 4-13 3-8 17-32 6-13 5-6 32-66 10-26 8-14	44.1% 30.8% 37.5% 53.1% 46.2% 83.3% 48.5% 38.5% 57.1%
NO. 1 3 4 14 20 5 13 33	Name Jaylen Butz Jairus Hamilto Josh Anderson Luke Frampto Dayvion McKr Noah Stansbu Sherman Bras	n F n G n G ight G ry shear	21:38 29:41 27:45 35:17 30:58 13:45 17:57	M-A 4-9 7-11 3-8 3-10 7-11 0-1 1-8	M-A 0-1 5-6 1-3 3-7 1-4 0-1 0-4	M-A 0-0 0-2 3-5 0-0 2-2 0-0 1-2	OR 0 1 0 0 0 3 3	DR TOT 10 10 14 14 2 3 2 2 4 4 2 2 4 4 2 2 2 5	PF 1 1 1 0 3 1 2	FD 1 1 3 0 4 0 2	8 19 10 9 17 0 3	AS 2 1 1 4 0 1	TO 4 2 0 1 4 1 1	ST 0 0 3 0 1 0	Blo BS 0 0 1 0 0 0 0 0	cks BA 0 0 0 0 0 0 1	+/- 24 22 30 19 28 -5 -11	1 st F(3F 2 nd F(3F GM F(3F F)	3% 7% 7% 3% 7% 3% 7% 7%	15-34 4-13 3-8 17-32 6-13 5-6 32-66 10-26 8-14	44.1% 30.8% 37.5% 53.1% 46.2% 83.3% 48.5% 38.5% 57.1%
NO. 1 3 4 14 20 5	Name Jaylen Butz Jairus Hamilto Josh Andersoi Luke Frampto Dayvion McKr Noah Stansbu Sherman Bras Jamarion Sha Isaiah Cozart	n F n G n G ight G ry shear	21:38 29:41 27:45 35:17 30:58 13:45 17:57 17:07	M-A 4-9 7-11 3-8 3-10 7-11 0-1 1-8 6-7	M-A 0-1 5-6 1-3 3-7 1-4 0-1 0-4 0-0	M-A 0-0 0-2 3-5 0-0 2-2 0-0 1-2 2-3	0R 0 1 0 0 0 3 3 0	DR TOT 10 10 14 14 2 3 2 2 4 4 2 2 4 4 2 2 4 4 2 5 4 7	PF 1 1 1 1 0 3 1 2 1	FD 1 1 3 0 4 0 2 2	8 19 10 9 17 0 3 14	AS 2 1 1 4 4 0 1 0	TO 4 2 0 1 4 1 1 1 0	ST 0 0 3 0 1 0	Blo BS 0 0 1 0 0 0 0 0 3	Cks BA 0 0 0 0 0 0 0 1 0	+/- 24 22 30 19 28 -5 -11 5	1 st F(3F 2 nd F(3F GM F(3F F)	3% 7% 7% 3% 7% 3% 7% 7%	15-34 4-13 3-8 17-32 6-13 5-6 32-66 10-26 8-14	44.1% 30.8% 37.5% 53.1% 46.2% 83.3% 48.5% 38.5% 57.1%
NO. 1 3 4 14 20 5 13 33 50 32	Name Jaylen Butz Jairus Hamilto Josh Anderson Luke Frampto Dayvion McKr Noah Stansbu Sherman Bras Jamarion Sha Isaiah Cozart Bailey Conrad	n F n G n G ight G ry shear	21:38 29:41 27:45 35:17 30:58 13:45 17:57 17:07 03:56	M-A 4-9 7-11 3-8 3-10 7-11 0-1 1-8 6-7 1-1	M-A 0-1 5-6 1-3 3-7 1-4 0-1 0-4 0-0 0-0	M-A 0-0 0-2 3-5 0-0 2-2 0-0 1-2 2-3 0-0	0R 0 1 0 0 0 3 3 0	DR TOT 10 10 14 14 2 3 2 2 4 4 2 2 4 4 2 5 4 7 1 1	PF 1 1 1 0 3 1 2 1 0	FD 1 1 3 0 4 0 2 2 0	8 19 10 9 17 0 3 14 2	AS 2 1 4 4 0 1 0 0	TO 4 2 0 1 4 1 1 0 0	ST 0 0 3 0 1 0 0 0	Blo BS 0 0 1 0 0 0 0 0 3 1	Cks BA 0 0 0 0 0 0 1 0 0	+/- 24 22 30 19 28 -5 -11 5 -5 -5	1 st F(3F 2 nd F(3F GM F(3F F)	3% 7% 7% 3% 7% 3% 7% 7%	15-34 4-13 3-8 17-32 6-13 5-6 32-66 10-26 8-14	44.1% 30.8% 37.5% 53.1% 46.2% 83.3% 48.5% 38.5% 57.1%
NO. 1 3 4 14 20 5 13 33 50	Name Jaylen Butz Jairus Hamilto Josh Anderson Luke Frampto Dayvion McKr Noah Stansbu Sherman Bras Jamarion Sha Isaiah Cozart Bailey Conrad m	n F n G n G ight G ry shear	21:38 29:41 27:45 35:17 30:58 13:45 17:57 17:07 03:56	M-A 4-9 7-11 3-8 3-10 7-11 0-1 1-8 6-7 1-1	M-A 0-1 5-6 1-3 3-7 1-4 0-1 0-4 0-0 0-0	M-A 0-0 0-2 3-5 0-0 2-2 0-0 1-2 2-3 0-0	OR 0 1 0 0 0 3 3 0 0 0 0	OR TOT 10 10 14 14 2 3 2 2 4 4 2 2 5 4 7 1 1 0	PF 1 1 1 0 3 1 2 1 0 0 0	FD 1 1 3 0 4 0 2 2 0	8 19 10 9 17 0 3 14 2 0	AS 2 1 4 4 0 1 0 0	TO 4 2 0 1 4 1 1 0 0 0 0	ST 0 0 3 0 1 0 0 0	Blo BS 0 0 1 0 0 0 0 0 3 1	Cks BA 0 0 0 0 0 0 1 0 0	+/- 24 22 30 19 28 -5 -11 5 -5 -5	1 st F(3F 2 nd F(3F GM F(3F F)	3% PT% F% 3% PT% 5% PT% F%	15-34 4-13 3-8 17-32 6-13 5-6 32-66 10-26 8-14	44.1% 30.8% 37.5% 53.1% 46.2% 83.3%
NO. 1 3 4 14 20 5 13 33 50 32 Fear	Name Jaylen Butz Jairus Hamilto Josh Anderson Luke Frampto Dayvion McKr Noah Stansbu Sherman Bras Jamarion Sha Isaiah Cozart Bailey Conrad m	n F n G n G ight G ry shear	21:38 29:41 27:45 35:17 30:58 13:45 17:57 17:07 03:56	M-A 4-9 7-11 3-8 3-10 7-11 0-1 1-8 6-7 1-1 0-0	M-A 0-1 5-6 1-3 3-7 1-4 0-1 0-4 0-0 0-0 0-0 0-0	M-A 0-0 0-2 3-5 0-0 2-2 0-0 1-2 2-3 0-0 0-0	OR 0 1 0 0 0 3 3 0 0 0 0	DR TOT 10 10 14 14 2 3 2 2 4 4 2 2 5 4 4 7 1 1 0 0 2 2	PF 1 1 1 0 3 1 2 1 0 0 0	FD 1 1 3 0 4 0 2 2 0 0 0	8 19 10 9 17 0 3 14 2 0 0	AS 2 1 1 4 4 0 1 0 0 0 13	TO 4 2 0 1 4 1 1 1 0 0 0 0 0 13	ST 0 0 0 3 0 1 0 0 0 0 0 0 4	Blo BS 0 0 1 0 0 0 0 0 0 0 3 1 0 5	cks BA 0 0 0 0 0 0 1 0 0 0 1 1 1	+/- 24 22 30 19 28 -5 -11 5 -5 -2	1 st F(3F 2 nd F(3F GM F(3F F)	3% PT% F% 3% PT% 5% PT% F%	15-34 4-13 3-8 17-32 6-13 5-6 32-66 10-26 8-14	44.1% 30.8% 37.5% 53.1% 46.2% 83.3% 48.5% 38.5% 57.1%
NO. 1 3 4 14 20 5 13 33 50 32 Tear	Name Jaylen Butz Jairus Hamilto Josh Andersoi Luke Frampto Dayvion McKr Noah Stansbu Sherman Bras Jamarion Sha Jamarion Sh	n F n G n G iight G ry shear rp	21:38 29:41 27:45 35:17 30:58 13:45 17:57 17:07 03:56 01:56	M-A 4-9 7-11 3-8 3-10 7-11 1-8 6-7 1-1 0-0 32-66 KU	M-A 0-1 5-6 1-3 3-7 1-4 0-1 0-4 0-0 0-0 0-0 0-0 10-26	M-A 0-0 0-2 3-5 0-0 2-2 0-0 1-2 2-3 0-0 0-0 8-14	OR 0 0 1 0 0 0 3 3 0 0 0 0 7 7	DR TOT 10 10 14 14 2 3 2 2 4 4 2 2 5 4 4 7 1 1 0 0 2 2	PF 1 1 1 1 0 3 1 2 1 0 0 0 10	FD 1 1 3 0 4 0 2 2 0 0 0 13	8 19 10 9 17 0 3 14 2 0 0 82	AS 2 1 1 4 4 0 1 0 0 0 13 T	TO 4 2 0 1 4 1 1 0 0 0 0 0 13 echr	ST 0 0 0 3 0 1 0 0 0 0 0 0 0 4 hical	Blo BS 0 0 1 0 0 0 0 0 0 3 1 0 5 Fou	Cks BA 0 0 0 0 0 0 0 0 1 0 0 0 1 1 0 0 0 1	+/- 24 22 30 19 28 -5 -11 5 -5 -2 21 IONE	1 st F(3F 2 nd F(3F GM F(3F F)	3% PT% F% 3% PT% 5% PT% F%	15-34 4-13 3-8 17-32 6-13 5-6 32-66 10-26 8-14	44.1% 30.8% 37.5% 53.1% 46.2% 83.3% 48.5% 38.5% 57.1%
NO. 1 3 4 14 20 5 13 33 50 32 Tota	Name Jaylen Butz Jairus Hamilto Josh Anderson Luke Frampto Dayvion McKr Noah Stansbu Sherman Bras Jamarion Sha Isaiah Cozart Bailey Conrad m	n F n G n G ight G shear rp	21:38 29:41 27:45 35:17 30:58 13:45 17:57 17:07 03:56 01:56	M-A 4-9 7-11 3-8 3-10 7-11 1-8 6-7 1-1 0-0 32-66 KU	M-A 0-1 5-6 1-3 3-7 1-4 0-1 0-4 0-0 0-0 0-0 0-0 10-26	M-A 0-0 0-2 3-5 0-0 2-2 0-0 1-2 2-3 0-0 0-0	OR 0 1 0 0 0 0 3 3 0 0 0 0 0 7 7	DR TOT 10 10 14 14 2 3 2 2 4 4 2 2 5 4 7 1 1 1 0 0 2 2 13 50	PF 1 1 1 1 0 3 1 2 1 0 0 0 10	FD 1 1 3 0 4 0 2 2 0 0 13	8 19 10 9 17 0 3 14 2 0 0 82	AS 2 1 1 4 4 0 1 0 0 0 13 T	TO 4 2 0 1 4 1 1 0 0 0 0 13 echr	ST 0 0 0 3 0 1 0 0 0 0 0 0 0 4 4 Perio	Blo BS 0 1 0 0 0 0 0 0 3 1 0 5 Fou	Cks BA 0 0 0 0 0 0 0 1 0 0 0 0 1 1 0 0 0 0 0	+/- 24 22 30 19 28 -5 -11 5 -5 -2 21 IONE	1 st F(3F 2 nd F(3F GM F(3F F)	3% PT% F% 3% PT% 5% PT% F%	15-34 4-13 3-8 17-32 6-13 5-6 32-66 10-26 8-14	44.1% 30.8% 37.5% 53.1% 46.2% 83.3% 48.5% 38.5% 57.1%
1 3 4 14 20 5 13 33 50 32 ear ota	Name Jaylen Butz Jairus Hamilto Josh Andersoi Luke Frampto Dayvion McKr Noah Stansbu Sherman Bras Jamarion Sha Jamarion Sh	n F n G n G iight G ry shear rp 4 (1 st 15:36)	21:38 29:41 27:45 35:17 30:58 13:45 17:57 17:07 03:56 01:56	M-A 4-9 7-11 3-8 3-10 7-11 0-1 1-8 6-7 1-1 0-0 32-66 KU 4 12:49)	M-A 0-1 5-6 1-3 3-7 1-4 0-1 0-4 0-0 0-0 0-0 0-0 10-26	M-A 0-0 0-2 3-5 0-0 2-2 0-0 1-2 2-3 0-0 0-0 0-0 8-14	OR 0 1 0 0 0 0 3 3 0 0 0 0 0 7 7	DR TOT 10 10 14 14 2 3 2 2 4 4 2 2 4 4 2 2 4 7 1 1 0 0 2 2 13 50	PF 1 1 1 1 1 0 3 1 2 1 0 0 0 10	FD 1 1 1 3 0 4 0 2 2 0 0 13 13	8 19 10 9 17 0 3 14 2 0 0 82 Pe	AS 2 1 1 4 4 0 1 0 0 0 13 To riod	TO 4 2 0 1 4 1 1 0 0 0 0 13 echr by P 1st	ST 0 0 0 0 0 0 0 0 0 0 0 0 0	Blo BS 0 0 1 0 0 0 0 0 0 0 0 3 1 0 5 Fou d Sc nd	cks BA 0 0 0 0 0 0 1 0 0 0 1 0 0 0 1 0 0 0 1 0 0 0 0 1 0	+/- 24 22 30 19 28 -5 -11 5 -5 -2 21 IONE	1 st F(3F 2 nd F(3F GM F(3F F)	3% PT% F% 3% PT% 5% PT% F%	15-34 4-13 3-8 17-32 6-13 5-6 32-66 10-26 8-14	44.1% 30.8% 37.5% 53.1% 46.2% 83.3% 48.5% 38.5% 57.1%
NO. 1 3 4 14 20 5 13 33 50 32 Tear Fota Bigg Bes	Name Jaylen Butz Jairus Hamilto Josh Andersoo Luke Frampto Dayvion McKr Noah Stansbu Sherman Bras Jamarion Sha Isailah Cozart Bailey Conrad m als gest lead	n F n G n G ry shear rp CAM 4 (1 st 15:36) 9 (2 nd 9:06)	21:38 29:41 27:45 35:17 30:58 13:45 17:57 17:07 03:56 01:56 01:56	M-A 4-9 7-11 3-8 3-10 7-11 0-1 1-8 6-7 1-1 0-0 32-66 KU 4 12:49)	M-A 0-1 5-6 1-3 3-7 1-4 0-1 0-4 0-0 0-0 0-0 0-0 10-26 Poin Tur Pain	M-A 0-0 0-2 3-5 0-0 2-2 0-0 1-2 2-3 0-0 0-0 0-0 8-14	OR 0 0 1 0 0 0 0 0 0 0 0 0 7 7	DR TOT 10 10 14 14 2 2 4 4 2 2 4 4 2 2 4 7 1 1 0 0 2 2 13 50 CAM 4 20	PF 1 1 1 1 1 0 3 1 2 1 0 0 0 10 WK 14	FD 1 1 3 0 4 0 2 2 0 0 13 13	8 19 10 9 17 0 3 14 2 0 0 82 Pe	AS 2 1 1 4 4 0 1 0 0 0 13 T	TO 4 2 0 1 4 1 1 0 0 0 0 13 echr	ST 0 0 0 0 0 0 0 0 0 0 0 0 0	Blo BS 0 1 0 0 0 0 0 0 3 1 0 5 Fou	Cks BA 0 0 0 0 0 0 0 0 1 0 0 0 0 1 1 0 0 0 0	+/- 24 22 30 19 28 -5 -11 5 -5 -2 21 IONE	1 st F(3F 2 nd F(3F GM F(3F F)	3% 7% 7% 3% 7% 3% 7% 7%	15-34 4-13 3-8 17-32 6-13 5-6 32-66 10-26 8-14	44.1% 30.8% 37.5% 53.1% 46.2% 83.3% 48.5% 38.5% 57.1%
NO. 1 3 4 14 20 5 13 33 50 32 Fear Fota Bigg Bes	Name Jaylen Butz Jairus Hamilto Josh Anderson Luke Frampto Dayvion McKr Noah Stansbu Sherman Bras Jamarion Sha Isaiah Cozart Bailey Conrad m als gest lead t Scoring Run	n F n G n G ight G ry shear rp <u>CAM</u> <u>4 (1 st 15:36)</u> 9 (2 rd 9:06)	21:38 29:41 27:45 35:17 30:58 13:45 17:57 17:07 03:56 01:56 01:56	M-A 4-9 7-11 3-8 3-10 7-11 0-1 1-8 6-7 1-1 0-0 32-66 KU 4 12:49)	M-A 0-1 5-6 1-3 3-7 1-4 0-1 0-4 0-0 0-0 0-0 0-0 10-26 Poin Tur Pain Sec	M-A 0-0 0-2 3-5 0-0 2-2 2-3 0-0 1-2 2-3 0-0 0-0 8-14 8-14	OR 0 0 1 0 0 0 3 3 0 0 0 0 7 - - - - - - - - - - - - -	DR TOT 10 10 14 14 2 2 4 4 2 2 4 4 2 2 4 7 1 1 0 0 2 2 13 50 CAM 4 20	PF 1 1 1 1 1 0 3 1 2 1 0 0 10 WK 40	FD 1 1 3 0 4 0 2 2 0 0 13 U 4 0 1 1 3 0 4 0 2 1 1 3 0 4 0 2 1 1 3 0 1 1 3 0 1 1 3 0 1 1 1 1 1 1 1 1	8 19 10 9 17 0 3 14 2 0 0 82 Pe	AS 2 1 1 4 4 0 1 0 0 0 13 To riod	TO 4 2 0 1 4 1 1 0 0 0 0 13 echr by P 1st	ST 0 0 0 3 0 1 0 0 0 0 0 4 mical Serio 2 1 3 3	Blo BS 0 0 1 0 0 0 0 0 0 0 0 3 1 0 5 Fou d Sc nd	cks BA 0 0 0 0 0 0 1 0 0 0 1 0 0 0 1 1 0 0 0 1 0 0 0 0 1 0	+/- 24 22 30 19 28 -5 -11 5 -5 -2 21 IONE	1 st F(3F 2 nd F(3F GM F(3F F)	3% 7% 7% 3% 7% 3% 7% 7%	15-34 4-13 3-8 17-32 6-13 5-6 32-66 10-26 8-14	44.1% 30.8% 37.5% 53.1% 46.2% 83.3% 48.5% 38.5% 57.1%

						E>	۲V		BIT	10	N	2										
				v. 5, 2 A. Di						·)				
						Cum	ber	EA.	ketbal İs (K Diddle / -22 Mer	Y) a Arena	t W	este	ern k	(y.			a	ficials:	Craig M	unley, Cl	Game Atte	Time: 7:00 PM Duration: 1:36 ndance: 3,425 n, Blake Harris
Cumb	perlands (KY) - 59		Re	cord: 0			-			1-		-						<u> </u>	_			
				FG	3P	FT			Inds		uls	ΤР	AS	то	ST	Blo		+/-			ng By P	
	Name		Min	M-A	M-A	M-A			TOT	PF	FD					BS	BA		1 st F		12-34	35.3%
25	Austin Hall	F	15:35	0-5	0-3	0-0	2	2	4	1	0	0	2	0	0	1	1	-11		PT%	8-20 0-0	40.0% 0%
1	Jahi Hinson	G		0-6	0-3	0-0	1	1	2	1	1	0	0	1	1	0	0	-20				- / -
2	Kahlil Davis	G	17:30	0-4	0-3	6-6	0	2	2	1	3	6	2	1	0	0	1	-17	2 ^{nd F}		7-31	22.6%
10	Isaiah Payton	G		3-8	3-7	0-0	1	2	3	0	1	9	2	1	1	0	1	-30		PT%	4-17 9-13	23.5% 69.2%
11	Steven Fitzgerald	G		2-11	1-4	0-0	0	3	3	3	1	5	0	2	1	0	0	-14	GMF		9-13	69.2% 29.2%
5	Lamar Harris		12:22	2-6	0-0	0-0	0	3	3	0	1	4	1	0	0	1	1	-10		·G% PT%	19-65	29.2% 32.4%
12	Matt Cromer		26:36	1-4	1-4	1-3	1	6	7	0	1	4	3	4	1	0	0	-15		P1%	9-13	32.4% 69.2%
30	J.J. Ramey		26:09	6-10	4-7	0-0	1	2	3	1	1	16	1	0	1	1	0	-15		.,.		09.2%
3	Kamari Kenemore		19:33	3-8	3-6	2-4	0	3	3	1	2	11	2	3	0	1	1	-5		Dead	Ball Reb	ounds: 2, 0
23	Isaiah Thompson		12:03	2-3	0-0	0-0	2	0	2	2	1	4	0	1	0	0	1	-8				
Tear	n						3	0	3			0		2								
Tota	als			19-65	12-37	9-13	11	24	35	10	12	59	13	15	5	4	6	-29				
										-			т	echr	nical	Fou	Is: N	IONE				
West	ern Kv 88		R	ecord: 0	-0																	
				FG	3P	FT	Re	bou	Inds	Fo	uls					Blo	ocks		S	hooti	ng By P	eriod
NO.	Name		Min	M-A	M-A	M-A	OR	DR	TOT	PF	FD	ΤР	AS	то	ST	BS	BA	+/-	1st F	G%	18-33	54.5%
1	Javlen Butz	F	18:00	6-12	0-0	0-0	3	6	9	2	1	12	0	1	0	0	1	22	3	PT%	4-9	44.4%
3	Jairus Hamilton	F	27:22	7-11	4-6	4-6	4	7	11	0	5	22	0	1	0	1	0	32	F	т%	1-4	25%
4	Josh Anderson	G	29:55	5-9	0-2	0-0	1	0	1	0	0	10	0	1	5	0	0	20	2nd F	G%	17-34	50.0%
14	Luke Frampton	G	30:12	3-9	3-7	0-0	0	2	2	1	0	9	1	2	1	0	0	27	3	PT%	7-15	46.7%
20	Dayvion McKnight	G	32.54	7-13	0-1	2-2	1	8	9	2	1	16	11	4	0	1	3	28	F	т%	6-8	75%
5	Noah Stansbury		15:47	0-1	0-1	0-0	0	2	2	3	0	0	1	0	1	0	0	-1	GM F	G%	35-67	52.2%
13	Sherman Brashear		17:57	3-6	2-5	1-2	0	2	2	0	1	9	0	0	0	0	0	0		PT%	11-24	45.8%
33	Jamarion Sharp		18:21	2-4	0-0	0-2	0	4	4	2	2	4	0	3	0	4	0	5	F	•Т%	7-12	58.3%
32	Bailey Conrad		03:39	0-0	0-0	0-2	0	0	0	0	0	0	0	0	0	0	0	2		Dead	Ball Reb	ounds: 2, 0
50	Isaiah Cozart		03:39	0-0	0-0	0-0	0	1	1	1	0	0	0	0	0	0	0	2				
12	Tyler Olden		01:07	1-1	1-1	0-0	ō	0	0	1	õ	3	0	0	0	ŏ	0	4				
30	Elijah Hughey		01:07	1-1	1-1	0-0	0	1	1	0	0	3	0	0	0	0	0	4				
L		-					-	-	- ÷-	۲°			<u> </u>					1 ' I				

10 88 13 12 7

СМВ 32 27 59

WKU 41 47 88

Period by Period Scoring 1st 2nd TOT

4 29

-24 7-12 11 37 48 12

 Points from
 CMB
 WKU

 Turnovers
 6
 16

 Paint
 10
 42

 Second Chance
 11
 8

 Fast Breaks
 9
 15

 Bench
 9
 15

6

9 15 39 19

Team Totals

Biggest lead

Lead Changes Times Tied

Time with Lead

01:07 1-1 1-1 0-0 0 1 0 0 0 0 0 0 0 4

38:20

Bench

CMB WKU

1 (1 st 8:43) 29 (2 nd 0:16) Best Scoring Run 9 (1 st 13:21) 17 (2 nd 10:38)

00:21

35-67

GAME 2

Nov. 12, 2021 · Minnesota 73, WKU 69 Harrah's Cherokee Center • Asheville, N.C.

NO. Na 1 Ja 3 Ja	aylen Butz		Re	FG	4												0	fficials	: Bo Borosk	o, Ne	in Ninole,	Amy
1 Ja 3 Ja	aylen Butz				3P	FT	De	bou	ada	Fo	ula					Blo	aka	_	C 14	ooti	ng By Pe	wie.
1 Ja 3 Ja	aylen Butz		Min	M-A	M-A	M-A		DR		PF		ΤР	AS	то	ST		BA	+/-	1 st FG		10-28	310
3 Ja		F			0-0	1-2	1	0	1	2	2	5	0	3	1	0	0	-10	3P		2-10	2
4 Jo	airus Hamilton				2-6	0-2	1	5	6	5	2	12	0	2	0	1	0	6	FT'		1-3	3
	sh Anderson	G	36:52	2-8	1-3	2-2	0	5	5	3	2	7	2	0	2	0	0	-2	2nd FG	%	14-28	5
14 Lu	ike Frampton	G		2-9	0-5	0-0	1	4	5	2	0	4	2	3	0	0	0	-5	3P		3-9	3
	ayvion McKni			10-16	1-2	13-14	2	7	9	1	8	34	4	0	4	0	1	-1	FT		15-17	8
33 Ja	amarion Sharp	Ĵ.	20:44	2-3	0-0	0-0	1	5	6	2	0	4	0	1	1	2	0	6	GM FG	%	24-56	4
5 N	oah Stansbur	/	03:53	0-0	0-0	0-0	0	0	0	0	1	0	0	0	0	0	0	-6	3P	т%	5-19	2
13 SH	herman Brash	iear	15:16	1-3	1-3	0-0	0	1	1	1	0	3	1	0	0	0	0	-8	FT	%	16-20	8
Feam				·			0	1	1			0		1					L D	ead	Ball Rebo	ound
fotals				24-56	5-19	16-20	6	28	34	16	15	69	9	10	8	3	1	-4				
linneso	ta - 73		Re	FG	0 3P	FT	B	ehoi	unds	E	ouls	1	r	_		Blo	cks		Sh	ooti	ng By Pe	ario
NO. Na	ame		Min	M-A	M-A	M-A	1.11		тот		FD	TP	AS	то	ST	BS	BA	+/	1 st FG		12-31	3
1 Er	ric Curry	F	31:53	5-10	0-0	1-2	2	5	7	3	1	11	3	1	1	1	1	1	3P	т%	8-20	4
10 Ja	mison Battle	F	40:00	5-13	5-12	5-6	0	6	6	1	4	20	2	3	1	0	0	4	FT	%	3-4	
0 Pa	ayton Willis	G	35:35	7-16	3-9	2-4	0	6	6	4	3	19	1	4	2	0	0	3	2nd FG	%	12-28	4
12 Lu	ke Loewe	G	37:44	2-5	0-2	1-2	2	1	3	4	2	5	5	1	0	0	0	3	3P	т%	4-11	3
20 E.	J. Stephens	G	34:49	5-13	4-7	4-4	1	4	5	0	5	18	0	2	2	0	1	8	FT	%	10-14	7
	harlie Daniels		08:07	0-1	0-0	0-0	0	1	1	0	0	0	0	0	1	0	1	3	GM FG	%	24-59	4
15 Cł			11:52	0-1	0-1	0-0	1	2	3	3	1	0	0	1	0	0	0	-2	3P	т%	12-31	3
	ean Suther l in						3	5	8	1		0		0					FT	%	13-18	7
	ean Sutherlin		_	_																		
24 Se	ean Suther l in			24-59	12-31	13-18	9	30	39	15	5 16	73	11	12	7	1	3	4	D	ead	Ball Rebo	ound
24 Se Feam	ean Sutherlin	wĸu	UN								5 16	73	_		<u> </u>			4 ONE	D	ead	Ball Rebo	ounc
24 Se Feam		WKU	UN	4	Poin	ts from		30		15 JM 13	1_		Te	chn	ical		s::N	· ·	D	ead	Ball Rebo	ounc

			Points from	WKU	UM	Period	Period by Period Scoring				
Biggest lead	0 (1 st 20:00)	16 (2 nd 14:36)	Turnovers	11	13		1st	2nd	TOT		
Best Scoring Run	8(1 st 3:09)	9(1 st 15:55)	Paint	34	10						
Lead Changes		0	Second Chance	6	7	WKU	23	46	69		
Times Tied		1	Fast Breaks	5	1	UM	35	38	73		
Time with Lead	00:00	39:27	Bench	7	0	OW	35	30	/3		

GAME 1

Nov. 9, 2021 • WKU 79, Alabama State 74 E.A. Diddle Arena • Bowling Green, Ky.

NC	744					A	laba	E.A.		at V Aren	Ves a, Bo	tern wing	Final Ky. Green							Game Du	ime: 7:00 P uration: 2: dance: 4,0
Alaba	ma St 74			cord: 0													Off	icials:	Kevin Mathis, Ja	mes Hicks	, Grant Tyl
Alaba	ima St 74		не	FG	-1 3P	FT	Pol	our	nde	Fo	ule					Blo	cke		Shooti	ing By Pe	oriod
NO.	Name		Min	M-A	M-A	M-A		DR '		PF		ΤР	AS	то	ST	BS	BA	+/-	1 st FG%	15-31	48.4%
0	Trace Young	F	39:03	9-16	3-8	2-2	0	9	9	3	3	23	1	5	1	1	0	-6	3PT%	5-12	41.7%
2	Jordan O'Neal	F	28:52	3-4	0-0	0-0	2	2	4	5	3	6	0	2	1	2	0	-1	FT%	1-2	50%
3	Gerald Liddell	F	23:34	2-5	2-2	0-0	1	7	8	5	0	6	3	3	0	0	0	9	2nd FG%	13-27	48.1%
4	E.J. Clark	G	06:03	0-0	0-0	0-0	0	0	0	1	0	0	0	1	0	0	0	-7	3PT%	4-10	40.0%
20	Kenny Strawbr	idge G	28:08	4-8	0-1	0-1	2	2	4	3	3	8	5	2	0	0	0	-3	FT%	8-9	88.9%
40	Isaiah Range		30:11	6-13	2-6	0-0	0	4	4	3	0	14	2	6	0	1	1	1	GM EG%	28-58	48.3%
10	Michael Barber	r	08:47	0-1	0-0	1-2	0	1	1	3	1	1	0	0	3	1	1	-3	3PT%	9-22	40.9%
5	Juan Reyna		22:38	4-8	2-5	6-6	0	1	1	2	2	16	0	3	0	0	0	-14	FT%	9-11	81.8%
1	DJ Jackson		11:14	0-2	0-0	0-0	0	1	1	2	0	0	3	1	0	0	1	-1	Dead	Ball Reb	ounds: 1. (
11	Javme Mitchel	1	01:30	0-1	0-0	0-0	0	0	0	0	0	0	0	0	0	0	1	0			
Tear	n						3	2	5	-		0		0							
Tota	ls			28-58	9-22	9-11	8	29	37	27	12	74	14	23	5	5	4	-5			
Veste	ern Ky 79		Re	cord: 1									т	echr	nical			IONE			
				FG	3P	FT		bou		1.1	ouls	TP	AS	то	ST		ocks	+/-		ng By Pe	
	Name		Min	M-A	M-A	M-A		DR		PF					-	BS	BA		1 st FG%	13-27	48.1%
1	Jaylen Butz	F	27:20	5-7	0-0	2-3	2	4	6	2	3	12	0	1	0	0	1	2	3PT%	2-8	25.0%
3	Jairus Hamiltor		34:55	7-12	3-6	4-6	1	0	1	4	3	21	1	5	2	0	0	3	FT%	3-10	30%
4	Josh Anderson		39:44	4-14	0-3	4-7	3	4	7	2	8	12	1	2	3	2	1	6	2 nd FG%	15-37	40.5%
14	Luke Frampton		36:46	2-11	0-7	1-2	0	1	1	2	3	5	4	1	2	0	1	-2	3PT%	4-11	36.4%
20	Dayvion McKn		39:44	6-12	1-1	6-9	1	4	5	0	6	19	6	5	2	0	1	6	FT%	14-20	70%
5	Noah Stansbur		00:45	0-0	0-0	0-0	0	1	1	0	0	0	0	1	0	0	0	-1	GM FG%	28-64	43.8%
13	Sherman Brash		08:06	2-2	2-2	0-0	0	2	2	1	0	6	0	2	0	0	0	8	3PT%	6-19	31.6%
33	Jamarion Shar	р	12:40	2-6	0-0	0-3	4	4	8	2	4	4	1	0	0	2	1	3	FT%	17-30	56.7%
Tear	n						3	3	6			0		0					Dead	Ball Rebo	ounds: 6, 0
Tota	ls			28-64	6-19	17-30	14	23	37	13	27	79	13	17	9	4	5	5			
											Te	chn	ical I	Foul	s:Ha	milto	on 2 ⁿ	d0:09			
	T	ASU	WKU	J						_											
				<u> </u>	Points	from		ASU	WH	(U)	Pe	riod	by F	Perio	d Sc	orin	a				

 ASU
 WKU
 Points from
 ASU |WKU

 14 (1^{at} 5:13) 7 (2^{ad} 1:30)
 Turnovers
 15
 25

 an 12(1^{at} 1:39) (2^{ad} 8:39)
 Paint
 26
 38

 Second Chance
 7
 16

 3
 Second Chance
 7
 16

 32:42
 05:32
 Bench
 31
 10
 Biggest lead Period by Period Scoring 1st 2nd TOT Best Scoring Run 12(1st 13:39) 9(2nd 8:39) **ASU** 36 38 74 Lead Changes
 Times Tied
 4
 Fast Breaks

 Time with Lead
 32:42
 05:32
 Bench
 WKU 31 48 79

39 47 20-WIN SEASONS | 43 CONFERENCE CHAMPIONSHIPS | 23 NCAA TOURNAMENTS | 1,844 ALL-TIME WINS | 46 NBA DRAFT PICKS

GAME 3

Nov. 14, 2021 • South Carolina 75, WKU 64 Harrah's Cherokee Center • Asheville, N.C.

NC	ZAA					We	ster 4/21 F	l Bask ' n Ky tarrah' 2021-2	y. at 's Che	So	uth Cen	Car ter, A	olina				Officia	als: Ter	ry Ogli	esby, Am	Game D	me: 5:00 Pl aration: 1:5 Byron Jarre
Veste	ern Ky 64		Re	cord: 1-	2																	
				FG	3P	FT		bour		Fo		ΤР	AS	то	ST	Blo		+/-			ng By P	
NO.	Name		Min	M-A	M-A	M-A		DR			FD			-	-	BS	BA		1 st	FG%	9-29	31.0%
1	Jaylen Butz	F		4-9	0-1	2-5	2	4	6	3	3	10	1	2	3	1	0	9		3PT%	3-12	25.0%
3	Jairus Hamilton	F	33:01	5-11	2-6	1-3	2	4	6	1	2	13	0	4	3	0	1	-9		FT%	3-9	33.3%
4	Josh Anderson	G	37:17	5-7	2-3	4-4	1	3	4	3	3	16	2	0	2	1	0	-6	2nd	FG%	14-31	45.2%
14	Luke Frampton	G	31:43	3-10	1-7	2-2	1	0	1	4	1	9	3	1	3	0	1	-12		3PT%	3-12	25.0%
20	Dayvion McKnight	G	35:32	4-13	0-1	3-3	2	4	6	2	4	11	5	7	4	0	2	-5		FT%	9-10	90%
33	Jamarion Sharp		17:21	1-2	0-0	0-1	1	1	2	1	1	2	0	1	1	1	0	-20	GM	FG%	23-60	38.3%
25	Camron Justice		17:02	1-6	1-5	0-1	0	0	0	0	1	з	0	2	1	0	0	-6	-	3PT%	6-24	25.0%
13	Sherman Brashear		05:25	0-2	0-1	0-0	1	0	1	1	1	0	1	0	0	0	1	-6		FT%	12-19	63.2%
Tear	n						0	2	2			0		1					-	Dead	Ball Reb	ounds: 1. 1
Tota	ls			23-60	6-24	12-19	10	18	28	15	16	64	12	18	17	3	5	-11				
	-								-•									ONE				
														-	icai	i oui	3	ONL				
South	n Carolina - 75		Re	cord: 2-	<u> </u>	FT				5.0						DI	-		_	Cheef	ne Du D	
				FG	3P	FT		bou			uls	ΤР	AS	то	ST		cks	+/-			ng By P	
NO.	Name		Min	FG M-A	3P M-A	M-A	OR	DR	тот	PF	FD		-		-	BS	BA	+/-	1 st	FG%	12-28	42.9%
NO. 15	Name Wildens Leveque	F	Min 26:16	FG M-A 4-4	3P M-A 0-0	M-A 0-2	OR 4	DR 7	тот 11	PF 4	FD 3	8	1	1	3	BS 0	ва 0	2	1 st	FG% 3PT%	12-28 5-15	42.9% 33.3%
NO. 15 33	Name Wildens Leveque Josh Gray	C	Min 26:16 14:22	FG M-A 4-4 1-4	3P M-A 0-0 0-1	M-A 0-2 2-2	OR 4 3	DR 7 1	тот 11 4	PF 4 1	FD 3 1	8 4	1	1	3 0	вs 0 1	ва 0 1	2 -3	Ĺ	FG% 3PT% FT%	12-28 5-15 2-5	42.9% 33.3% 40%
NO. 15 33 0	Name Wildens Leveque Josh Gray James Reese V	G	Min 26:16 14:22 35:41	FG M-A 4-4 1-4 5-11	3P M-A 0-0 0-1 4-9	M-A 0-2 2-2 0-0	OR 4 3 1	DR 7 1 2	тот 11 4 3	PF 4 1	FD 3 1	8 4 14	1 1 3	1 1 0	3 0 4	BS 0 1 0	ва 0 1 0	2 -3 0	Ĺ	FG% 3PT% FT% FG%	12-28 5-15 2-5 14-29	42.9% 33.3% 40% 48.3%
NO. 15 33 0 5	Name Wildens Leveque Josh Gray James Reese V Jermaine Couisnard	G	Min 26:16 14:22 35:41 23:52	FG M-A 4-4 1-4 5-11 5-9	3P M-A 0-0 0-1 4-9 3-6	M-A 0-2 2-2 0-0 3-4	OR 4 3 1 0	DR 7 1 2 7	тот 11 4 3 7	PF 4 1 1	FD 3 1 1 4	8 4 14 16	1 1 3 1	1 1 0 9	3 0 4 0	BS 0 1 0 0	BA 0 1 0 0	2 -3 0 13	Ĺ	FG% 3PT% FT% FG% 3PT%	12-28 5-15 2-5 14-29 4-12	42.9% 33.3% 40% 48.3% 33.3%
NO. 15 33 0 5 10	Name Wildens Leveque Josh Gray James Reese V Jermaine Couisnard Erik Stevenson	G	Min 26:16 14:22 35:41 23:52 21:38	FG M-A 4-4 1-4 5-11 5-9 3-12	3P M-A 0-0 0-1 4-9 3-6 1-8	M-A 0-2 2-2 0-0 3-4 0-0	OR 4 3 1 0	DR 7 1 2 7 2	тот 11 4 3 7 3	PF 4 1 1 3	FD 3 1 1 4 0	8 4 14 16 7	1 1 3 1 1	1 1 0 9 2	3 0 4 0	BS 0 1 0 0 2	BA 0 1 0 0 1	2 -3 0 13 16	2 nd	FG% 3PT% FT% FG% 3PT% FT%	12-28 5-15 2-5 14-29 4-12 12-13	42.9% 33.3% 40% 48.3% 33.3% 92.3%
NO. 15 33 0 5 10 1	Name Wildens Leveque Josh Gray James Reese V Jermaine Couisnard Erik Stevenson Jacobi Wright	G	Min 26:16 14:22 35:41 23:52 21:38 14:22	FG M-A 4-4 1-4 5-11 5-9 3-12 0-2	3P M-A 0-0 0-1 4-9 3-6 1-8 0-0	M-A 0-2 2-2 0-0 3-4 0-0 0-0	OR 4 3 1 0 1 0	DR 7 1 2 7 2 3	тот 11 4 3 7 3 3	PF 4 1 1 3 2	FD 3 1 1 4 0 0	8 4 14 16 7 0	1 1 3 1 1 2	1 1 0 9 2 2	3 0 4 0 1 0	BS 0 1 0 2 0	BA 0 1 0 0 1 0	2 -3 0 13 16 -1	2 nd	FG% 3PT% FT% FG% 3PT% FT% FG%	12-28 5-15 2-5 14-29 4-12 12-13 26-57	42.9% 33.3% 40% 48.3% 33.3% 92.3% 45.6%
NO. 15 33 0 5 10 1 55	Name Wildens Leveque Josh Gray James Reese V Jermaine Couisnard Erik Stevenson Jacobi Wright Ta'Quan Woodley	G	Min 26:16 14:22 35:41 23:52 21:38 14:22 09:02	FG M-A 4-4 1-4 5-11 5-9 3-12 0-2 0-1	3P M-A 0-0 0-1 4-9 3-6 1-8 0-0 0-0 0-0	M-A 0-2 2-2 0-0 3-4 0-0 0-0 1-2	OR 4 3 1 0 1 0 1	DR 7 1 2 7 2 3 1	TOT 11 4 3 7 3 3 2	PF 4 1 1 3 2 1	FD 3 1 1 4 0 0 1	8 4 14 16 7 0 1	1 1 3 1 1 2 0	1 1 0 9 2 2 2	3 0 4 0 1 0 1	BS 0 1 0 2 0 2	BA 0 1 0 0 1 0 0 0	2 -3 0 13 16 -1 2	2 nd	FG% 3PT% FT% 5G% 3PT% FG% 3PT%	12-28 5-15 2-5 14-29 4-12 12-13 26-57 9-27	42.9% 33.3% 40% 48.3% 33.3% 92.3% 45.6% 33.3%
NO. 15 33 0 5 10 1 55 23	Name Wildens Leveque Josh Gray James Reese V Jermaine Couisnard Erik Stevenson Jacobi Wright Ta'Quan Woodley Devin Carter	G	Min 26:16 14:22 35:41 23:52 21:38 14:22 09:02 26:09	FG M-A 4-4 1-4 5-11 5-9 3-12 0-2 0-1 4-10	3P M-A 0-0 0-1 4-9 3-6 1-8 0-0 0-0 0-2	M-A 0-2 2-2 0-0 3-4 0-0 0-0 1-2 8-8	OR 4 3 1 0 1 0 1 2	DR 7 1 2 7 2 3 1 6	TOT 11 4 3 7 3 3 2 8	PF 4 1 1 3 2 1 1 1 1 1 1 1 1 1 1 1 1 1 1 1 1	FD 3 1 1 4 0 0 1 5	8 4 14 16 7 0 1 16	1 1 3 1 1 2 0 4	1 1 9 2 2 2 3	3 0 4 0 1 0 1 1 1	BS 0 1 0 2 0 2 0 2 0	BA 0 1 0 0 1 0 0 1 0 0 1	2 -3 0 13 16 -1 2 10	2 nd	FG% 3PT% FT% FG% 3PT% FT% FG%	12-28 5-15 2-5 14-29 4-12 12-13 26-57	42.9% 33.3% 40% 48.3% 33.3% 92.3% 45.6%
NO. 15 33 0 5 10 1 55 23 14	Name Wildens Leveque Josh Gray James Reese V Jermaine Couisnard Erik Stevenson Jacobi Wright Ta'Quan Woodley	G	Min 26:16 14:22 35:41 23:52 21:38 14:22 09:02 26:09 17:42	FG M-A 4-4 1-4 5-11 5-9 3-12 0-2 0-1 4-10 3-3	3P M-A 0-0 0-1 4-9 3-6 1-8 0-0 0-0 0-2 1-1	M-A 0-2 2-2 0-0 3-4 0-0 0-0 1-2	OR 4 3 1 0 1 0 1 2 0	DR 7 1 2 7 2 3 1 6 3	TOT 11 4 3 7 3 3 2 8 3 3	PF 4 1 1 1 3 2 1 1 1 1 1 1 1 1 1 1 1 1 1 1 1	FD 3 1 1 4 0 0 1 5 0	8 4 14 16 7 0 1 16 7	1 1 3 1 1 2 0 4 2	1 1 0 9 2 2 2 3 1	3 0 4 0 1 0 1 1 1 2	BS 0 1 0 2 0 2	BA 0 1 0 0 1 0 0 1 0 1 0	2 -3 0 13 16 -1 2 10 5	2 nd	FG% 3PT% FT% 5G% 3PT% FG% 3PT% FT%	12-28 5-15 2-5 14-29 4-12 12-13 26-57 9-27 14-18	42.9% 33.3% 40% 48.3% 33.3% 92.3% 45.6% 33.3%
NO. 15 33 0 5 10 1 55 23 14 2	Name Wildens Leveque Josh Gray James Reese V Jarmaire Couisnard Erik Stevenson Jacobi Wright Ta'Quan Woodley Devin Carter Brandon Martin Chico Carter, Jr.	G	Min 26:16 14:22 35:41 23:52 21:38 14:22 09:02 26:09 17:42 01:46	FG M-A 4-4 1-4 5-11 5-9 3-12 0-2 0-1 4-10 3-3 0-0	3P M-A 0-0 0-1 4-9 3-6 1-8 0-0 0-0 0-0 0-2 1-1 0-0	M-A 0-2 2-2 0-0 3-4 0-0 0-0 1-2 8-8 0-0 0-0 0-0	OR 4 3 1 0 1 0 1 2 0 0	DR 7 1 2 7 2 3 1 6 3 0	TOT 11 4 3 7 3 3 2 8 3 0	PF 4 1 1 3 2 1 1 1 1 0	FD 3 1 1 4 0 0 1 5 0 0 0	8 4 14 16 7 0 1 16 7 0	1 1 3 1 1 2 0 4 2 0	1 1 0 9 2 2 2 3 1 1	3 0 4 0 1 0 1 1 2 0	BS 0 1 0 2 0 2 0 0 0 0 0 0	BA 0 1 0 1 0 1 0 0 1 0 0 1 0 0	2 -3 0 13 16 -1 2 10 5 -1	2 nd	FG% 3PT% FT% 5G% 3PT% FG% 3PT% FT%	12-28 5-15 2-5 14-29 4-12 12-13 26-57 9-27 14-18	42.9% 33.3% 40% 48.3% 33.3% 92.3% 45.6% 33.3% 77.8%
NO. 15 33 0 5 10 1 55 23 14	Name Wildens Leveque Josh Gray James Reese V Jermaine Coulsnard Erik Stevenson Jacobi Wright Ta'Quan Woodley Devin Carter Brandon Martin	G	Min 26:16 14:22 35:41 23:52 21:38 14:22 09:02 26:09 17:42	FG M-A 4-4 1-4 5-11 5-9 3-12 0-2 0-1 4-10 3-3	3P M-A 0-0 0-1 4-9 3-6 1-8 0-0 0-0 0-2 1-1	M-A 0-2 2-2 0-0 3-4 0-0 0-0 1-2 8-8 0-0	OR 4 3 1 0 1 0 1 2 0	DR 7 1 2 7 2 3 1 6 3	TOT 11 4 3 7 3 3 2 8 3 3	PF 4 1 1 1 3 2 1 1 1 1 1 1 1 1 1 1 1 1 1 1 1	FD 3 1 1 4 0 0 1 5 0	8 4 14 16 7 0 1 16 7 0 2	1 1 3 1 1 2 0 4 2	1 1 0 9 2 2 2 3 1 1 0	3 0 4 0 1 0 1 1 1 2	BS 0 1 0 2 0 2 0 0 0 0	BA 0 1 0 0 1 0 0 1 0 1 0	2 -3 0 13 16 -1 2 10 5	2 nd	FG% 3PT% FT% 5G% 3PT% FG% 3PT% FT%	12-28 5-15 2-5 14-29 4-12 12-13 26-57 9-27 14-18	42.9% 33.3% 40% 48.3% 33.3% 92.3% 45.6% 33.3% 77.8%
NO. 15 33 0 5 10 1 55 23 14 2	Name Wildens Leveque Josh Gray James Reese V Jermaine Coulsnard Erik Stevenson Jacobi Wright Ta'Quan Woodley Devin Carter Brandon Martin Chico Carter, Jr. Tre-Vaughn Minott	G	Min 26:16 14:22 35:41 23:52 21:38 14:22 09:02 26:09 17:42 01:46	FG M-A 4-4 1-4 5-11 5-9 3-12 0-2 0-1 4-10 3-3 0-0	3P M-A 0-0 0-1 4-9 3-6 1-8 0-0 0-0 0-0 0-2 1-1 0-0	M-A 0-2 2-2 0-0 3-4 0-0 0-0 1-2 8-8 0-0 0-0 0-0	OR 4 3 1 0 1 0 1 2 0 0	DR 7 1 2 7 2 3 1 6 3 0	TOT 11 4 3 7 3 3 2 8 3 0	PF 4 1 1 3 2 1 1 1 1 0	FD 3 1 1 4 0 0 1 5 0 0 0	8 4 14 16 7 0 1 16 7 0	1 1 3 1 1 2 0 4 2 0	1 1 0 9 2 2 2 3 1 1	3 0 4 0 1 0 1 1 2 0	BS 0 1 0 2 0 2 0 0 0 0 0 0	BA 0 1 0 1 0 1 0 0 1 0 0	2 -3 0 13 16 -1 2 10 5 -1	2 nd	FG% 3PT% FT% 5G% 3PT% FG% 3PT% FT%	12-28 5-15 2-5 14-29 4-12 12-13 26-57 9-27 14-18	42.9% 33.3% 40% 48.3% 33.3% 92.3% 45.6% 33.3% 77.8%
NO. 15 33 0 5 10 1 55 23 14 2 4	Name Wildens Leveque Josh Gray James Reese V James Reese V Jacobi Wright Ta'Quan Woodley Devin Carter Brandon Martin Chico Carter, Jr. Tre-Vaughn Minott n	G	Min 26:16 14:22 35:41 23:52 21:38 14:22 09:02 26:09 17:42 01:46	FG M-A 4-4 1-4 5-11 5-9 3-12 0-2 0-1 4-10 3-3 0-0	3P M-A 0-0 0-1 4-9 3-6 1-8 0-0 0-0 0-0 0-2 1-1 0-0	M-A 0-2 2-2 0-0 3-4 0-0 0-0 1-2 8-8 0-0 0-0 0-0	OR 4 3 1 0 1 0 1 2 0 0 1	DR 7 1 2 7 2 3 1 6 3 0	TOT 11 4 3 7 3 3 2 8 3 2 8 3 0 1	PF 4 1 1 3 2 1 1 1 1 0	FD 3 1 1 4 0 0 1 5 0 0 0	8 4 14 16 7 0 1 16 7 0 2	1 1 3 1 1 2 0 4 2 0	1 1 0 9 2 2 2 3 1 1 0	3 0 4 0 1 0 1 1 2 0	BS 0 1 0 2 0 2 0 0 0 0 0 0	BA 0 1 0 1 0 1 0 0 1 0 0	2 -3 0 13 16 -1 2 10 5 -1	2 nd	FG% 3PT% FT% 5G% 3PT% FG% 3PT% FT%	12-28 5-15 2-5 14-29 4-12 12-13 26-57 9-27 14-18	42.9% 33.3% 40% 48.3% 33.3% 92.3% 45.6% 33.3% 77.8%
NO. 15 33 0 5 10 1 55 23 14 2 4 Tear	Name Wildens Leveque Josh Gray James Reese V James Reese V Jacobi Wright Ta'Quan Woodley Devin Carter Brandon Martin Chico Carter, Jr. Tre-Vaughn Minott n	G	Min 26:16 14:22 35:41 23:52 21:38 14:22 09:02 26:09 17:42 01:46	FG M-A 4-4 1-4 5-11 5-9 3-12 0-2 0-1 4-10 3-3 0-0 1-1	3P M-A 0-0 0-1 4-9 3-6 1-8 0-0 0-0 0-2 1-1 0-0 0-0 0-2	M-A 0-2 2-2 0-0 3-4 0-0 0-0 1-2 8-8 0-0 0-0 0-0 0-0	OR 4 3 1 0 1 0 1 2 0 0 1 0 0 1 0 0 1 0 0 1 0 0 1 0 0 0 0 0 1 0 0 0 1 0 0 0 0 0 0 0 0 0 0 0 0 0	DR 7 1 2 7 2 3 1 6 3 0 0 0 1	TOT 11 4 3 7 3 2 8 3 0 1 1	PF 4 1 1 1 3 2 1 1 1 1 0 1	FD 3 1 1 4 0 0 1 5 0 0 0 0 0	8 4 14 16 7 0 1 16 7 0 2 0	1 1 3 1 1 2 0 4 2 0 0 0 15	1 1 9 2 2 2 2 3 1 1 0 2 2 4	3 0 4 0 1 1 0 1 1 2 0 0 0	BS 0 1 0 2 0 2 0 0 0 0 0 0 0 0 5	BA 0 1 0 0 1 0 0 1 0 0 0 0 0 0 3	2 -3 0 13 16 -1 2 10 5 -1 12	2 nd	FG% 3PT% FT% 5G% 3PT% FG% 3PT% FT%	12-28 5-15 2-5 14-29 4-12 12-13 26-57 9-27 14-18	42.9% 33.3% 40% 48.3% 33.3% 92.3% 45.6% 33.3% 77.8%
NO. 15 33 0 5 10 1 55 23 14 2 4 Tear	Name Wildens Leveque Josh Gray James Reese V Jermaine Couisnard Erik Stevenson Jacobi Wright Ta'Quan Woodley Davin Carter Brandon Martin Chico Carter, Jr. Tre-Vaughn Minott n Is	G	Min 26:16 14:22 35:41 23:52 21:38 14:22 09:02 26:09 17:42 01:46 09:10	FG M-A 4-4 1-4 5-11 5-9 3-12 0-2 0-1 4-10 3-3 0-0 1-1 26-57	3P M-A 0-0 0-1 4-9 3-6 1-8 0-0 0-0 0-2 1-1 0-0 0-0 0-2	M-A 0-2 2-2 0-0 3-4 0-0 0-0 1-2 8-8 0-0 0-0 0-0 0-0	OR 4 3 1 0 1 0 1 2 0 0 1 0 0 1 0 0 1 0 0 1 0 0 1 0 0 0 0 0 1 0 0 0 1 0 0 0 0 0 0 0 0 0 0 0 0 0	DR 7 1 2 7 2 3 1 6 3 0 0 0 1	TOT 11 4 3 7 3 2 8 3 0 1 1	PF 4 1 1 1 3 2 1 1 1 1 0 1	FD 3 1 1 4 0 0 1 5 0 0 0 0 0	8 4 14 16 7 0 1 16 7 0 2 0	1 1 3 1 1 2 0 4 2 0 0 0 15	1 1 9 2 2 2 2 3 1 1 0 2 2 4	3 0 4 0 1 1 0 1 1 2 0 0 0	BS 0 1 0 2 0 2 0 0 0 0 0 0 0 0 5	BA 0 1 0 0 1 0 0 1 0 0 0 0 0 0 3	2 -3 0 13 16 -1 2 10 5 -1 12	2 nd	FG% 3PT% FT% 5G% 3PT% FG% 3PT% FT%	12-28 5-15 2-5 14-29 4-12 12-13 26-57 9-27 14-18	42.9% 33.3% 40% 48.3% 33.3% 92.3% 45.6% 33.3% 77.8%
NO. 15 33 0 5 10 1 55 23 14 2 4 Tear Tota	Name Wildens Leveque Josh Gray Jamos Reese V Jernaine Coulsnard Erk Stevenson Jacobi Wright Ta'Uan Woodley Davin Carter Brandon Martin Chico Carter, Jr. Tre-Vaughn Minott n Sis	G	Min 26:16 14:22 35:41 23:52 21:38 14:22 09:02 26:09 17:42 01:46 09:10	FG M-A 4-4 1-4 5-11 5-9 3-12 0-2 0-1 4-10 3-3 0-0 1-1 26-57	3P M-A 0-0 0-1 4-9 3-6 1-8 0-0 0-0 0-2 1-1 0-0 0-0 9-27	M-A 0-2 2-2 0-0 3-4 0-0 0-0 1-2 8-8 0-0 0-0 0-0 0-0	OR 4 3 1 0 1 0 1 2 0 0 1 0 13	DR 7 1 2 7 2 3 1 6 3 0 0 0 1	TOT 11 4 3 7 3 2 8 3 2 8 3 0 1 1 46	PF 4 1 1 1 3 2 1 1 1 1 0 1 1 6	FD 3 1 1 4 0 0 1 5 0 0 0 1 5 1 5 0 0 0 1 5 0 0 0 1 5 0 0 0 0 0 1 1 5 0 0 1 1 5 1 1 1 1 1 1 1 1 1 1 1 1 1	8 4 14 16 7 0 1 16 7 0 2 0 75	1 1 3 1 1 2 0 4 2 0 0 0 15	1 1 0 9 2 2 2 2 3 1 1 0 2 2 4 echn	3 0 4 0 1 1 1 2 0 0 0 1 1 2 12 ical	BS 0 1 0 2 0 2 0 0 0 0 0 0 0 0 5 Foul	BA 0 1 0 0 1 0 0 1 0 0 0 0 0 0 3 5:::N	2 -3 0 13 16 -1 2 10 5 -1 12	2 nd	FG% 3PT% FT% 5G% 3PT% FG% 3PT% FT%	12-28 5-15 2-5 14-29 4-12 12-13 26-57 9-27 14-18	42.9% 33.3% 40% 48.3% 33.3% 92.3% 45.6% 33.3% 77.8%
NO. 15 33 0 5 10 1 55 23 14 2 4 Tear Tota Bigg	Name Wildens Leveque Josh Gray James Reese V Jermaine Couisenson Errk Stevenson Jacobi Wright Ta'Quan Woodley Devin Carter Brandon Martin Chioo Carter, Jr. Tre-Vaughn Minott Is Is Vest lead 3 (1st 1	C G G 8:28) 1	Min 26:16 14:22 35:41 23:52 21:38 14:22 09:02 26:09 17:42 01:46 09:10 USC 5 (2 nd e	FG M-A 4-4 1-4 5-11 5-9 3-12 0-2 0-1 4-10 3-3 0-0 1-1 26-57 26-57	3P M-A 0-0 0-1 4-9 3-6 1-8 0-0 0-0 0-2 1-1 0-0 0-0 9-27	M-A 0-2 2-2 0-0 3-4 0-0 0-0 1-2 8-8 0-0 0-0 0-0 0-0 14-18	OR 4 3 1 0 1 0 1 2 0 0 1 0 13	DR 7 1 2 7 2 3 1 6 3 0 0 0 1 33	TOT 11 4 3 7 3 2 8 3 2 8 3 0 1 1 46	PF 4 1 1 1 3 2 1 1 1 1 1 0 1 1 6 C	FD 3 1 1 4 0 0 1 5 0 0 0 1 5 1 5 0 0 0 1 5 0 0 0 1 5 0 0 0 0 0 1 1 5 0 0 1 1 5 1 1 1 1 1 1 1 1 1 1 1 1 1	8 4 14 16 7 0 1 16 7 0 2 0 75	1 1 3 1 1 2 0 4 2 0 0 0 15 Te	1 1 0 9 2 2 2 3 1 1 0 2 2 4 2 2 3 1 2 2 2 3 1 2 2 2 3 2 2 2 2 2 2 2 2 2 2 2 2 2	3 0 4 0 1 1 1 2 0 0 0 1 1 2 0 0 1 1 2 12 ical	BS 0 1 0 2 0 2 0 0 0 0 0 0 0 0 5 Foul	BA 0 1 0 0 1 0 0 1 0 0 0 0 0 0 3 s::N	2 -3 0 13 16 -1 2 10 5 -1 12	2 nd	FG% 3PT% FT% 5G% 3PT% FG% 3PT% FT%	12-28 5-15 2-5 14-29 4-12 12-13 26-57 9-27 14-18	42.9% 33.3% 40% 48.3% 33.3% 92.3% 45.6% 33.3% 77.8%
NO. 15 33 0 5 10 1 55 23 14 2 4 Tear Tota Bigg	Name Wildens Leveque Josh Gray Jamos Reese V Jernaine Coulsnard Erk Stevenson Jacobi Wright Ta'Uan Woodley Davin Carter Brandon Martin Chico Carter, Jr. Tre-Vaughn Minott n Sis	C G G 8:28) 1	Min 26:16 14:22 35:41 23:52 21:38 14:22 09:02 26:09 17:42 01:46 09:10	FG M-A 4-4 1-4 5-11 5-9 3-12 0-2 0-1 4-10 3-3 0-0 1-1 26-57 26-57	3P M-A 0-0 0-1 4-9 3-6 1-8 0-0 0-2 1-1 0-0 0-2 1-1 0-0 0-0 9-27 Points	M-A 0-2 2-2 0-0 3-4 0-0 0-0 1-2 8-8 0-0 0-0 0-0 0-0 14-18	OR 4 3 1 0 1 0 1 2 0 0 1 0 13	DR 7 1 2 7 2 3 1 6 3 0 0 0 1 33 WKU	TOT 11 4 3 7 3 2 8 3 0 1 1 46 J US	PF 4 1 1 1 2 1 1 1 1 1 0 1 1 6 C 3	FD 3 1 4 0 1 5 0 0 0 0 1 5 Pe	8 4 14 16 7 0 1 16 7 0 2 0 75	1 1 3 1 1 2 0 4 2 0 0 4 2 0 0 0 15 Te by F	1 1 0 9 2 2 2 3 1 1 0 2 24 Perio t 27 24	3 0 4 0 1 0 1 1 2 0 0 0 12 12 ical d So nd	BS 0 1 0 2 0 0 2 0 0 0 0 0 0 0 0 5 Foul	BA 0 1 0 0 1 0 0 1 0 0 0 0 0 0 3 s::N	2 -3 0 13 16 -1 2 10 5 -1 12	2 nd	FG% 3PT% FT% 5G% 3PT% FG% 3PT% FT%	12-28 5-15 2-5 14-29 4-12 12-13 26-57 9-27 14-18	42.9% 33.3% 40% 48.3% 33.3% 92.3% 45.6% 33.3% 77.8%
NO. 15 33 0 5 10 1 55 23 14 2 4 Tear Tota Bigg	Name Wildens Leveque Josh Gray James Reese V Jermaine Couisenson Errk Stevenson Jacobi Wright Ta'Quan Woodley Devin Carter Brandon Martin Chioo Carter, Jr. Tre-Vaughn Minott Is Is Vest lead 3 (1st 1	C G G 8:28) 1	Min 26:16 14:22 35:41 23:52 21:38 14:22 09:02 26:09 17:42 01:46 09:10 USC 5 (2 nd e	FG MA 4-4 1-4 5-9 3-12 0-2 0-1 4-10 3-3 0-0 1-1 26-57 56)	3P M-A 0-0 0-1 4-9 3-6 1-8 0-0 0-0 0-2 1-1 0-0 0-2 1-1 0-0 0-0 9-27 9-27 Points	M-A 0-2 2-2 0-0 3-4 0-0 0-0 1-2 8-8 0-0 0-0 0-0 0-0 14-18	OR 4 3 1 0 1 0 1 2 0 0 1 0 1 3 1 0 0 1 0 1 0 0 1 0 0 1 0 1 0 0 1 0 1 0 0 1 0 1 0 0 1 0 0 1 0 0 1 0 0 0 1 0 0 1 0 0 1 0 0 0 1 0 0 0 1 0 0 0 1 0 0 0 1 0 0 0 1 0 0 0 1 0 0 0 1 0 0 0 0 0 0 0 0 0 0 0 0 0	DR 7 1 2 7 2 3 1 6 3 0 0 0 1 33 33 WKU 23	TOT 11 4 3 7 3 2 8 3 0 1 1 46 J US 2	PF 4 1 1 1 2 1 1 1 1 0 1 1 0 1 1 6 6 6 7 3 4	FD 3 1 4 0 1 5 0 0 0 0 1 5 Pe	8 4 14 16 7 0 1 16 7 0 2 0 75	1 1 3 1 1 2 0 4 2 0 0 0 1 5 Te	1 1 0 9 2 2 2 3 1 1 0 2 24 Perio t 27 24	3 0 4 0 1 0 1 1 2 0 0 0 1 1 2 0 0 0 1 12 ical	BS 0 1 0 2 0 2 0 0 0 0 0 0 0 0 5 Foul	BA 0 1 0 0 1 0 0 1 0 0 0 0 0 0 3 s::N	2 -3 0 13 16 -1 2 10 5 -1 12	2 nd	FG% 3PT% FT% 5G% 3PT% FG% 3PT% FT%	12-28 5-15 2-5 14-29 4-12 12-13 26-57 9-27 14-18	42.9% 33.3% 40% 48.3% 33.3% 92.3% 45.6% 33.3% 77.8%
NO. 15 33 0 5 10 1 55 23 14 2 4 Tear Tota Bigg Besl Leac	Name Wildens Leveque Jach Gray Jams Rese V Jernaine Couisnad Firk Stevenson Jacobi Wright Ta'Quan Woodley Devin Carter Brandon Martin Chico Carter, Jr. Tre-Vaughn Minott n Is State	.U 8:28) 1 3:28)	Min 26:16 14:22 35:41 23:52 21:38 14:22 09:02 26:09 17:42 01:46 09:10 USC 5 (2 nd e	FG MA 4-4 1-4 5-11 5-9 3-12 0-2 0-1 4-10 3-3 0-0 1-1 26-57 26-57	3P M-A 0-0 0-1 4-9 3-6 1-8 0-0 0-2 1-1 0-0 0-2 1-1 0-0 0-0 9-27 9-27 Points Turno Paint Secor	MA 0-2 2-2 0-0 3-4 0-0 0-0 1-2 8-8 0-0 0-0 0-0 0-0 14-18 s from	OR 4 3 1 0 1 0 1 2 0 0 1 0 1 3 1 0 0 1 0 1 0 0 1 0 0 1 0 1 0 0 1 0 1 0 0 1 0 1 0 0 1 0 0 1 0 0 1 0 0 0 1 0 0 1 0 0 1 0 0 0 1 0 0 0 1 0 0 0 1 0 0 0 1 0 0 0 1 0 0 0 1 0 0 0 1 0 0 0 0 0 0 0 0 0 0 0 0 0	DR 7 1 2 7 2 3 1 6 3 0 0 0 1 33 0 0 1 33 23 28	TOT 11 4 3 7 3 2 8 3 0 1 1 46 J US 2 3 3	PF 4 1 1 1 2 1 1 1 1 1 1 1 1 1 1 1 1 1	FD 3 1 1 4 0 0 1 5 0 0 0 1 5 0 0 0 1 5 W	8 4 14 16 7 0 1 16 7 0 2 0 75	1 1 3 1 1 2 0 4 2 0 0 4 2 0 0 0 15 Te by F	1 1 0 9 2 2 2 3 1 1 0 2 2 3 1 1 0 2 2 4 Perio	3 0 4 0 1 0 1 1 2 0 0 0 12 12 ical d So nd	BS 0 1 0 2 0 0 2 0 0 0 0 0 0 0 0 5 Foul	BA 0 1 0 0 1 0 0 1 0 0 0 0 0 0 3 s::N	2 -3 0 13 16 -1 2 10 5 -1 12	2 nd	FG% 3PT% FT% 5G% 3PT% FG% 3PT% FT%	12-28 5-15 2-5 14-29 4-12 12-13 26-57 9-27 14-18	42.9% 33.3% 40% 48.3% 33.3% 92.3% 45.6% 33.3% 77.8%

GAME 4

Nov. 19, 2021 • #11/16 Memphis 74, WKU 62 FedEx Forum • Memphis, Tenn.

NC	TAA						We	ster 1/21 Fi	iketba n Ky edExFi -22 Me	. at	Men	mph phis,	nis		Offi	cials:	Doug	Shows,	, K.B. E	Burdett Jr.,	Game Du	me: 7:00 F iration: 1: ince: 13,3 /oyard-Ta
Neste	ern Ky 62		Re	cord: 1-	3																	
				FG	3P	FT		bour		Fou		ΤР	AS	то	ST	Blo		+/-			ng By Pe	eriod
NO.	Name		Min	M-A	M-A	M-A	OR	DR	тот	PF	FD		~ 3	10	51	BS	BA	T /-	1 st	FG%	15-27	55.6%
1	Jaylen Butz	F	10:36	0-2	0-0	0-0	1	0	1	3	1	0	0	1	1	0	0	-13		3PT%	5-12	41.79
3	Jairus Hamilto	on F	32:18	5-16	2-8	2-2	1	1	2	4	1	14	1	6	1	1	3	-12		FT%	3-7	42.99
4	Josh Anderso	n G	26:23	3-6	1-2	0-2	0	1	1	3	1	7	1	3	6	0	1	-14	2nd	FG%	9-34	26.5%
14	Luke Frampto	n G	33:11	2-9	2-7	0-0	0	5	5	2	5	6	4	1	0	0	0	-10		3PT%	4-14	28.69
20	Dayvion McK	night G	37:33	4-8	0-0	3-7	5	3	8	1	5	11	4	10	5	0	0	-17		FT%	2-6	33.39
33	Jamarion Sha	rp	28:09	3-6	0-0	0-2	5	2	7	4	2	6	0	1	4	5	0	4	GM	I FG%	24-61	39.39
55	Camron Justie	ce	29:23	7-13	4-8	0-0	1	2	3	1	1	18	3	3	2	1	2	-3		3PT%	9-26	34.69
13	Sherman Bras	shear	02:27	0-1	0-1	0-0	0	0	0	1	0	0	0	0	0	0	0	5		FT%	5-13	38.5%
Tear	n						1	2	3			0		0					·	Dead	Ball Rebo	ounds: 3
Tota	le			24-61	9-26	5-13	14	16	30	20	16	62	13	25	19	7	6	-12				
NO	Name		Min	FG M-A	3P M-A	FT M-A			Inds			ΤР	AS	то	ST		DCKS RA	+/-	1st		ng By Pe 15-27	
NO.	Name Emoni Bates	F	Min 30:44	M-A	M-A	FT M-A	OR	DR	Inds TOT	PF	FD		-	-		BS	BA		1 st	FG%	15-27	55.6
	Emoni Bates	F ams F	30:44	M-A 2-10	M-A 1-6	M-A 0-0	0R	DR 2	тот	PF 0		5	2	4	0	BS 0	ва 0	14	1 st			55.6° 14.3°
1			30:44	M-A	M-A	M-A	OR	DR	тот 4	PF	FD 0		-	-		BS	BA			FG% 3PT% FT%	15-27 1-7	55.69 14.39 77.89
1 12 2	Emoni Bates DeAndre Willia Jalen Duren	ams F C	30:44 19:57 31:16	M-A 2-10 6-11 8-12	M-A 1-6 0-4	M-A 0-0 1-2	0R 2 1	DR 2 7	тот 4 8	PF 0 3 3	FD 0 4	5 13 22	2 0 2	4 3 5	0 3 2	BS 0 0 5	BA 0 1	14 15 22		FG% 3PT% FT% FG%	15-27 1-7 7-9 13-33	55.6° 14.3° 77.8° 39.4°
1 12 2	Emoni Bates DeAndre Willia	ams F C G	30:44 19:57 31:16 24:12	M-A 2-10 6-11	M-A 1-6 0-4 0-0	M-A 0-0 1-2 6-9	0R 2 1 6	DR 2 7 13	тот 4 8 19	РF 0 3	FD 0 4 5	5 13	2 0	4	0	вs 0 0	ва 0 1	14 15		FG% 3PT% FT%	15-27 1-7 7-9	55.69 14.39 77.89 39.49
1 12 2 10	Emoni Bates DeAndre Willia Jalen Duren Alex Lomax	ams F C G les G	30:44 19:57 31:16 24:12	M-A 2-10 6-11 8-12 1-3	M-A 1-6 0-4 0-0 0-1	M-A 0-0 1-2 6-9 3-4	OR 2 1 6 1	DR 2 7 13 2	тот 4 8 19 3	PF 0 3 3 3	FD 0 4 5 2	5 13 22 5	2 0 2 4	4 3 5 6	0 3 2 4	BS 0 0 5 1	BA 0 1 1	14 15 22 17	2 nd	FG% 3PT% FT% FG% 3PT%	15-27 1-7 7-9 13-33 1-9	55.69 14.39 77.89 39.49 11.19 69.29
1 12 2 10 11	Emoni Bates DeAndre Willia Jalen Duren Alex Lomax Lester Quinon	ams F C G les G	30:44 19:57 31:16 24:12 26:47	M-A 2-10 6-11 8-12 1-3 2-4	M-A 1-6 0-4 0-0 0-1 0-2	M-A 0-0 1-2 6-9 3-4 2-2	OR 2 1 6 1 0	DR 2 7 13 2 1	тот 4 19 3 1	PF 0 3 3 3 0	FD 0 4 5 2 1	5 13 22 5 6	2 0 2 4 2	4 3 5 6 1	0 3 2 4 3	BS 0 5 1 0	BA 0 1 1 1 0	14 15 22 17 11	2 nd	FG% 3PT% FT% FG% 3PT% FT%	15-27 1-7 7-9 13-33 1-9 9-13	55.6 14.3 77.8 39.4 11.1 69.2 46.7
1 12 2 10 11 3	Emoni Bates DeAndre Willia Jalen Duren Alex Lomax Lester Quinon Landers Nolle	ams F C G les G y II	30:44 19:57 31:16 24:12 26:47 19:41	M-A 2-10 6-11 8-12 1-3 2-4 1-5	M-A 1-6 0-4 0-0 0-1 0-2 0-2	M-A 0-0 1-2 6-9 3-4 2-2 1-2	0R 2 1 6 1 0 0	DR 2 7 13 2 1 1	тот 4 8 19 3 1 1	PF 0 3 3 3 0 4	FD 0 4 5 2 1 0	5 13 22 5 6 3	2 0 2 4 2 0	4 3 5 6 1 2	0 3 2 4 3 1	BS 0 5 1 0 0	BA 0 1 1 1 0 1	14 15 22 17 11 -7	2 nd	FG% 3PT% FT% FG% 3PT% FT% FG%	15-27 1-7 7-9 13-33 1-9 9-13 28-60	55.69 14.39 77.89 39.49 11.19 69.29 46.79 12.59
1 12 2 10 11 3 20	Emoni Bates DeAndre Willia Jalen Duren Alex Lomax Lester Quinon Landers Nolle Josh Minott	ams F C G Nes G y II dridge	30:44 19:57 31:16 24:12 26:47 19:41 04:28	M-A 2-10 6-11 8-12 1-3 2-4 1-5 0-0	M-A 1-6 0-4 0-0 0-1 0-2 0-2 0-2 0-0	M-A 0-0 1-2 6-9 3-4 2-2 1-2 0-0	0R 2 1 6 1 0 0 0	DR 2 7 13 2 1 1 1 0	TOT 4 8 19 3 1 1 0	PF 0 3 3 3 0 4 0	FD 0 4 5 2 1 0 0	5 13 22 5 6 3 0	2 0 2 4 2 0 0	4 3 5 6 1 2 1	0 3 2 4 3 1 0	BS 0 5 1 0 0 0	BA 0 1 1 1 0 1 0	14 15 22 17 11 -7 -7	2 nd	FG% 3PT% FT% 4 FG% 3PT% FT% 3PT% 5T%	15-27 1-7 7-9 13-33 1-9 9-13 28-60 2-16	55.69 14.39 77.89 39.49 11.19 69.29 46.79 12.59 72.79
1 12 2 10 11 3 20 23	Emoni Bates DeAndre Willia Jalen Duren Alex Lomax Lester Quinon Landers Nolle Josh Minott Malcolm Dand	ams F C G Nes G y II dridge	30:44 19:57 31:16 24:12 26:47 19:41 04:28 12:12	M-A 2-10 6-11 8-12 1-3 2-4 1-5 0-0 2-6	M-A 1-6 0-4 0-0 0-1 0-2 0-2 0-2 0-0 0-0	M-A 0-0 1-2 6-9 3-4 2-2 1-2 0-0 0-0	0R 2 1 6 1 0 0 0 2	DR 2 7 13 2 1 1 0 0	TOT 4 8 19 3 1 1 0 2	PF 0 3 3 3 0 4 0 4 0 1	FD 0 4 5 2 1 0 0 1	5 13 22 5 6 3 0 4	2 0 2 4 2 0 0 0 1	4 3 5 6 1 2 1 1	0 3 2 4 3 1 0 0	BS 0 5 1 0 0 0 0 0	BA 0 1 1 1 0 1 0 3	14 15 22 17 11 -7 -7 -3	2 nd	FG% 3PT% FT% 4 FG% 3PT% FT% 3PT% 5T%	15-27 1-7 7-9 13-33 1-9 9-13 28-60 2-16 16-22	55.69 14.39 77.89 39.49 11.19 69.29 46.79 12.59 72.79
1 12 2 10 11 3 20 23 25	Emoni Bates DeAndre Willia Jalen Duren Alex Lomax Lester Quinon Landers Nolle Josh Minott Malcolm Dano Jayden Harda	ams F C G Nes G y II dridge tway	30:44 19:57 31:16 24:12 26:47 19:41 04:28 12:12 12:29	M-A 2-10 6-11 8-12 1-3 2-4 1-5 0-0 2-6 2-3	M-A 1-6 0-4 0-0 0-1 0-2 0-2 0-0 0-0 0-0 1-1	M-A 0-0 1-2 6-9 3-4 2-2 1-2 0-0 0-0 0-0 1-1	0R 2 1 6 1 0 0 0 2 0	DR 2 7 13 2 1 1 0 0 1	TOT 4 8 19 3 1 1 0 2 1	PF 0 3 3 3 0 4 0 4 0 1 0	FD 0 4 5 2 1 0 0 1 2	5 13 22 5 6 3 0 4 6	2 0 2 4 2 0 0 1 2	4 3 5 6 1 2 1 1 1	0 3 2 4 3 1 0 0 1	BS 0 5 1 0 0 0 0 0 0	BA 0 1 1 1 0 1 0 3 0	14 15 22 17 11 -7 -7 -3 7	2 nd	FG% 3PT% FT% 4 FG% 3PT% FT% 3PT% 5T%	15-27 1-7 7-9 13-33 1-9 9-13 28-60 2-16 16-22	55.69 14.39 77.89 39.49 11.19 69.29 46.79 12.59 72.79
1 12 2 10 11 3 20 23 25 14	Emoni Bates DeAndre Willia Jalen Duren Alex Lomax Lester Quinon Landers Nolle Josh Minott Malcolm Danc Jayden Harda Tyler Harris Earl Timberlał	ams F C G Nes G y II dridge tway	30:44 19:57 31:16 24:12 26:47 19:41 04:28 12:12 12:29 04:57	M-A 2-10 6-11 8-12 1-3 2-4 1-5 0-0 2-6 2-3 0-0	M-A 1-6 0-4 0-0 0-1 0-2 0-2 0-0 0-0 0-0 1-1 0-0	M-A 0-0 1-2 6-9 3-4 2-2 1-2 0-0 0-0 1-1 0-0	0R 2 1 6 1 0 0 0 2 0 0 0	DR 2 7 13 2 1 1 0 0 1 0	TOT 4 8 19 3 1 1 0 2 1 0 0	PF 0 3 3 3 0 4 0 1 0 1 0 0	FD 0 4 5 2 1 0 0 1 2 0	5 13 22 5 6 3 0 4 6 0	2 0 2 4 2 0 0 1 2 0	4 3 5 6 1 2 1 1 1 1 0	0 3 2 4 3 1 0 0 1 0	BS 0 5 1 0 0 0 0 0 0 0 0	BA 0 1 1 1 0 1 0 3 0 0 0	14 15 22 17 11 -7 -7 -3 7 -8	2 nd	FG% 3PT% FT% 4 FG% 3PT% FT% 3PT% 5T%	15-27 1-7 7-9 13-33 1-9 9-13 28-60 2-16 16-22	55.69 14.39 77.89 39.49 11.19 69.29 46.79 12.59 72.79
1 12 2 10 11 3 20 23 25 14 0	Emoni Bates DeAndre Willia Jalen Duren Alex Lomax Lester Quinon Landers Nolle Josh Minott Malcolm Dano Jayden Harda Tyler Harris Earl Timberlah	ams F C G Nes G y II dridge tway	30:44 19:57 31:16 24:12 26:47 19:41 04:28 12:12 12:29 04:57	M-A 2-10 6-11 8-12 1-3 2-4 1-5 0-0 2-6 2-3 0-0	M-A 1-6 0-4 0-0 0-1 0-2 0-2 0-0 0-0 0-0 1-1 0-0	M-A 0-0 1-2 6-9 3-4 2-2 1-2 0-0 0-0 1-1 0-0	OR 2 1 6 1 0 0 0 2 0 0 1	DR 2 7 13 2 1 1 1 0 0 1 0 1 0 1 0	TOT 4 8 19 3 1 1 0 2 1 0 2 1 0 2	PF 0 3 3 3 0 4 0 1 0 1 0 0	FD 0 4 5 2 1 0 0 1 2 0 3 3	5 13 22 5 6 3 0 4 6 0 10 0 74	2 0 2 4 2 0 0 1 2 0 2 2 15	4 3 5 6 1 2 1 1 1 1 0 2 0 26	0 3 2 4 3 1 0 0 1 0 1 1 1 5	BS 0 0 5 1 0 0 0 0 0 0 0 0 0 0 0 0 0	BA 0 1 1 1 0 1 0 3 0 0 0 0 0 7	14 15 22 17 11 -7 -7 -7 -3 7 -8 -1 12	2 nd	FG% 3PT% FT% 4 FG% 3PT% FT% 3PT% 5T%	15-27 1-7 7-9 13-33 1-9 9-13 28-60 2-16 16-22	55.69 14.39 77.89 39.49 11.19 69.29 46.79 12.59 72.79
1 12 2 10 11 3 20 23 25 14 0 Tear	Emoni Bates DeAndre Willia Jalen Duren Alex Lomax Lester Quinon Landers Nolle Josh Minott Malcolm Dano Jayden Harda Tyler Harris Earl Timberlah	ams F C G ees G y II dridge tway ke	30:44 19:57 31:16 24:12 26:47 19:41 04:28 12:12 12:29 04:57 13:17	M-A 2-10 6-11 8-12 1-3 2-4 1-5 0-0 2-6 2-3 0-0 4-6 28-60	M-A 1-6 0-4 0-0 0-1 0-2 0-2 0-0 0-0 1-1 0-0 0-0 0-0	M-A 0-0 1-2 6-9 3-4 2-2 1-2 0-0 0-0 0-0 1-1 0-0 2-2	OR 2 1 6 1 0 0 0 2 0 0 1 3	DR 2 7 13 2 1 1 1 0 0 1 0 1 0 1 0	TOT 4 8 19 3 1 1 0 2 1 0 2 3 3	PF 0 3 3 0 4 0 1 0 0 3	FD 0 4 5 2 1 0 0 1 2 0 3 3	5 13 22 5 6 3 0 4 6 0 10 0 74	2 0 2 4 2 0 0 1 2 0 2 2 15	4 3 5 6 1 2 1 1 1 1 0 2 0 26	0 3 2 4 3 1 0 0 1 0 1 1 1 5	BS 0 0 5 1 0 0 0 0 0 0 0 0 0 0 0 0 0	BA 0 1 1 1 0 1 0 3 0 0 0 0 0 7	14 15 22 17 11 -7 -7 -7 -3 7 -8 -1	2 nd	FG% 3PT% FT% 4 FG% 3PT% FT% 3PT% 5T%	15-27 1-7 7-9 13-33 1-9 9-13 28-60 2-16 16-22	55.69 14.39 77.89 39.49 11.19 69.29 46.79 12.59 72.79
1 12 2 10 11 3 20 23 25 14 0 Tear Tota	Emoni Bates DeAndre Willia Jalen Duren Alex Lomax Lester Quinon Landers Nolle Josh Minott Malcolm Danc Jayden Harda Tyler Harris Earl Timberlah n	ams F C G es G y II dridge tway ke WKU	30:44 19:57 31:16 24:12 26:47 19:41 04:28 12:12 12:29 04:57 13:17	M-A 2-10 6-11 8-12 1-3 2-4 1-5 0-0 2-6 2-3 0-0 4-6 28-60	M-A 1-6 0-4 0-0 0-1 0-2 0-2 0-0 0-0 1-1 0-0 0-0 1-1 0-0 2-16	M-A 0-0 1-2 6-9 3-4 2-2 1-2 0-0 0-0 0-0 1-1 0-0 2-2	OR 2 1 6 1 0 0 2 0 0 0 1 3 16	DR 2 7 13 2 1 1 0 0 1 0 1 0 28	TOT 4 8 19 3 1 1 0 2 1 0 2 3 3	PF 0 3 3 3 0 4 0 1 0 0 3 1 7	FD 0 4 5 2 1 0 0 1 2 0 3 3 18 Te	5 13 22 5 6 3 0 4 6 0 10 10 74	2 0 2 4 2 0 1 2 0 1 2 0 2 15	4 3 5 6 1 2 1 1 1 1 2 0 26	0 3 2 4 3 1 0 0 1 0 1 1 5 s:Wi	BS 0 5 1 0 0 0 0 0 0 0 0 0 0 0 0 0 0 0 0 0	BA 0 1 1 1 0 1 0 0 0 0 0 0 0 0 0 0	14 15 22 17 11 -7 -7 -7 -3 7 -8 -1 12	2 nd	FG% 3PT% FT% 4 FG% 3PT% FT% 3PT% 5T%	15-27 1-7 7-9 13-33 1-9 9-13 28-60 2-16 16-22	55.69 14.39 77.89 39.49 11.19 69.29 46.79 12.59 72.79
1 12 2 10 11 3 20 23 25 14 0 Tear Tota Bigg	Emoni Bates DeAndre Willis Jalen Duren Alex Lomax Lester Quinon Landers Nolle Josh Minott Malcolm Danc Jayden Harda Jayden Harda Tyler Harris Earl Timberlah n Ils	ams F C G es G y II dridge tway ke WKU 10 (1 st 8:00) (1	30:44 19:57 31:16 24:12 26:47 19:41 04:28 12:12 12:29 04:57 13:17 MEI 12 (2 nd	M-A 2-10 6-11 8-12 1-3 2-4 1-5 0-0 2-6 2-3 0-0 4-6 28-60 A 0:33)	M-A 1-6 0-4 0-0 0-1 0-2 0-2 0-0 0-0 1-1 0-0 0-0 1-1 0-0 2-16	M-A 0-0 1-2 6-9 3-4 2-2 1-2 0-0 0-0 1-1 0-0 2-2 16-22 s from	OR 2 1 6 1 0 0 2 0 0 0 1 3 16	DR 2 7 13 2 1 1 0 0 1 0 1 0 28 WK 28	TOT 4 8 19 3 1 1 0 2 1 0 2 3 44 KU M	PF 0 3 3 3 0 4 0 1 0 0 3 1 7	FD 0 4 5 2 1 0 0 1 2 0 3 3 18 Te	5 13 22 5 6 3 0 4 6 0 10 10 74	2 0 2 4 2 0 0 1 2 0 2 2 15	4 3 5 6 1 2 1 1 1 1 1 2 0 2 6 Foul	0 3 2 4 3 1 0 0 1 0 1 15 s:Wi	BS 0 5 1 0 0 0 0 0 0 0 0 0 0 0 0 0 0 0 0 0	BA 0 1 1 1 1 0 1 0 0 0 0 0 0 0 7 7 s 2 ⁿ	14 15 22 17 11 -7 -7 -7 -3 7 -8 -1 12	2 nd	FG% 3PT% FT% 4 FG% 3PT% FT% 3PT% 5T%	15-27 1-7 7-9 13-33 1-9 9-13 28-60 2-16 16-22	55.69 14.39 77.89 39.49 11.19 69.29 46.79 12.59 72.79
1 12 2 10 11 3 20 23 25 14 0 Tear Tota Bigg Besl	Emoni Bates DeAndre Willi Jalen Duren Alex Lomax Lester Quinom Landers Nolle Josh Minott Malcolm Danc Malcolm Danc Jayden Harda Tyler Harris Earl Timberlai n Is gest lead Scoring Run	ams F C G G S G Y II dridge tway Ke WKU 10 (1 st 8:00) 1 12(1 st 8:00) 1	30:44 19:57 31:16 24:12 26:47 19:41 04:28 12:12 12:29 04:57 13:17 13:17 MEI 12 (2 nd	M-A 2-10 6-11 8-12 1-3 2-4 1-5 0-0 2-6 2-3 0-0 4-6 28-60 A 0:33)	M-A 1-6 0-4 0-0 0-1 0-2 0-2 0-0 0-0 0-0 1-1 0-0 0-0 2-16 Point: Turno Paint	0-0 1-2 6-9 3-4 2-2 1-2 0-0 0-0 1-1 0-0 2-2 16-22 s from wers	OR 2 1 6 1 0 0 0 2 0 0 2 0 0 1 3 16	DR 2 7 13 2 1 1 0 0 1 0 1 0 28 WK 25 24 24 24 24	TOT 4 8 19 3 1 1 0 2 1 0 2 3 44 KU M KU M	PF 0 3 3 0 4 0 1 0 0 3 1 1 7 EM 27 48	FD 0 4 5 2 1 0 0 1 2 0 3 3 18 Te	5 13 22 5 6 3 0 4 6 0 10 0 74 74 echn	2 0 2 4 2 0 0 1 2 2 15 ical 4 0 2 15	4 3 5 6 1 2 1 1 1 1 1 0 2 0 26 Foul Peri	0 3 2 4 3 1 0 0 1 0 1 0 1 1 5 s:Wi	BS 0 5 1 0 0 0 0 0 0 0 0 0 0 0 0 0 0 0 0 0	BA 0 1 1 1 1 0 1 0 0 0 0 0 0 7 7 7 7 7 7 7	14 15 22 17 11 -7 -7 -7 -3 7 -8 -1 12	2 nd	FG% 3PT% FT% 4 FG% 3PT% FT% 3PT% 5T%	15-27 1-7 7-9 13-33 1-9 9-13 28-60 2-16 16-22	55.69 14.39 77.89 39.49 11.19 69.29 46.79 12.59 72.79
1 12 2 10 11 3 20 23 25 14 0 Tear Tota Bigg Best	Emoni Bates DeAndre Willi Jalen Duren Alex Lomax Lester Quinon Landers Nolles Josh Minott Malcolm Danc Jayden Hardis Earl Timberlah n Is est lead Scoring Run I Changes	ams F C G lees G y II dridge tway xe WKU 10 (1 st 8:00) 12(1 st 8:00)	30:44 19:57 31:16 24:12 26:47 19:41 04:28 12:12 12:29 04:57 13:17 13:17 MEI 12 (2 nd	M-A 2-10 6-11 8-12 1-3 2-4 1-5 0-0 2-6 2-3 0-0 4-6 28-60 A 0:33)	MA 1-6 0-4 0-0 0-1 0-2 0-2 0-0 0-0 0-0 1-1 0-0 0-0 2-16 Point: Turno Paint Secon	MA 0-0 1-2 6-9 3-4 2-2 1-2 0-0 0-0 0-0 0-0 1-1 0-0 0-2 2-2 16-22 s from overs	OR 2 1 6 1 0 0 0 2 0 0 1 3 16	DR 2 7 13 2 1 1 0 0 1 0 1 0 1 0 28 WK 28 24 7 7 7 7 7 13 2 1 1 0 0 1 1 1 1 1 1 1 1 1 1 1 1 1	TOT 4 8 19 3 1 1 0 2 3 1 1 0 2 3 44 KU M 5 5 5 4 4 5 5 5 5 5 5 5 5 5 5 5 5 5	PF 0 3 3 0 4 0 1 0 0 3 17 17 EM 27 48 20	FD 0 4 5 2 1 0 0 1 2 0 3 3 18 Te	5 13 22 5 6 3 0 4 6 0 10 10 74	2 0 2 4 2 0 0 1 2 2 15 ical 4 0 2 15	4 3 5 6 1 2 1 1 1 1 1 0 2 0 26 Foul Peri	0 3 2 4 3 1 0 0 1 0 1 1 5 s:Wi	BS 0 0 5 1 0 0 0 0 0 0 0 0 0 0 0 0 0 0 0 0	BA 0 1 1 1 1 0 1 0 0 0 0 0 0 7 7 7 7 7 7 7	14 15 22 17 11 -7 -7 -7 -3 7 -8 -1 12	2 nd	FG% 3PT% FT% 4 FG% 3PT% FT% 3PT% 5T%	15-27 1-7 7-9 13-33 1-9 9-13 28-60 2-16 16-22	55.69 14.39 77.89 39.49 11.19 69.29 46.79 12.59 72.79
1 12 2 10 11 3 20 23 25 14 0 Tear Tota Bigg Bess Lead Time	Emoni Bates DeAndre Willi Jalen Duren Alex Lomax Lester Quinom Landers Nolle Josh Minott Malcolm Danc Malcolm Danc Jayden Harda Tyler Harris Earl Timberlai n Is gest lead Scoring Run	ams F C G G S G Y II dridge tway Ke WKU 10 (1 st 8:00) 1 12(1 st 8:00) 1	30:44 19:57 31:16 24:12 26:47 19:41 04:28 12:12 12:29 04:57 13:17 13:17 MEI 12 (2 nd	MA 2-10 6-11 8-12 1-3 2-4 1-5 0-0 2-6 2-3 0-0 4-6 28-60 28-60 0 33) 4:09)	MA 1-6 0-4 0-0 0-1 0-2 0-2 0-0 0-0 0-0 1-1 0-0 0-0 2-16 Point: Turno Paint Secon	MA 0.0 1-2 6.9 3.4 2.2 1.2 0.0 0.1 0.0 0.0 0.0 0.0 1.1 0.0 1.1 0.0 1.1 0.0 1.1 0.0 1.1 0.0 1.1 0.0 1.1 0.0 1.1 0.0 0.1 1.1 0.0 1.1 0.0 1.1 0.0 1.1 0.0 1.1 0.0 1.1 0.0 1.1 0.2 2.2 3.5 1.6 2.2 3.5 1.1 0.2 <	OR 2 1 6 1 0 0 0 2 0 0 1 3 16	DR 2 7 13 2 1 1 0 0 1 0 1 0 28 WK 25 24 24	TOT 4 8 19 3 1 1 0 2 1 0 2 3 44 KU M KU M 5 5 5	PF 0 3 3 0 4 0 1 0 0 3 1 1 7 EM 27 48	FD 0 4 5 2 1 0 0 1 2 0 3 3 18 Te	5 13 22 5 6 3 0 4 6 0 10 0 74 74 echn	2 0 2 4 2 0 0 1 2 2 0 2 15 15 ical 1 5 1 1 3	4 3 5 6 1 2 1 1 1 1 1 2 0 26 Foul St 2 8	0 3 2 4 3 1 0 0 1 0 1 0 1 1 5 s:Wi	BS 0 5 1 0 0 0 0 0 0 0 0 0 0 0 0 0 0 0 0 0	BA 0 1 1 1 0 3 0 0 0 0 7 7 2 1 2	14 15 22 17 11 -7 -7 -7 -3 7 -8 -1 12	2 nd	FG% 3PT% FT% 4 FG% 3PT% FT% 3PT% 5T%	15-27 1-7 7-9 13-33 1-9 9-13 28-60 2-16 16-22	55.69 14.39 77.89 39.49 11.19 69.29 46.79 12.59 72.79

Nov. 27, 2021 • WKU 81, UT Martin 66 E.A. Diddle Arena • Bowling Green, Ky.

GAME 6

NC	'AA						UT	al Baske Martii 1 E.A. D 2021-2	n at ' liddle A	West rena, B	ern I	ζy.							Game Di Atteni	ne: 12:00 Pl aration: 1:5 dance: 2,92
пм	artin - 66		Po	cord: 3											0	fficial	s: Bil J	acobson, Andre	w Walton,	James Hick
)	arun - 00		ne	FG	3P	FT	Re	bound	ds I	ouls	тр	AS	то	ST	Blo	cks	+/-	Shooti	ng By P	eriod
NO.	Name		Min	M-A	M-A	M-A	OR	DR T	от и	F FD	IP	AS	10	51	BS	ва	+/-	1 st FG%	15-35	42.9%
0	KK Curry	1	26:56	1-7	0-0	1-1	1	4	5	31	3	2	2	1	1	3	-20	3PT%	8-16	50.0%
12	David Didenk	o I	31:04	5-13	5-12	0-0	1	4	5	31	15	4	2	0	0	1	-11	FT%	0-0	0%
1	Koby Jeffries	c	31:00	3-5	1-2	0-0	0			51	7	4	0	0	0	1	-9	2 nd FG%	11-31	35.5%
2	KJ Simon	0	33:31	6-19	0-3	0-0	3	3	6	2 4	12	3	5	2	1	3	-13	3PT%	5-16	31.3%
3	Mikel Henders	son (18:28	2-6	1-5	0-0	1	2	3	21	5	0	0	0	0	0	-13	FT%	1-1	100%
10	Darius Simmo	ons	31:32	8-13	5-8	0-0	0	0 1	0	1 1	21	2	1	0	0	0	-7	GM FG%	26-66	39.4%
21	Bernie Andre		08:48	0-0	0-0	0-0	0	2	2	1 0	0	0	1	1	0	0	-1	3PT%	13-32	40.6%
5	Chris Nix		02:45	0-0	0-0	0-0	0	2	2	2 0	0	0	0	0	0	0	0	FT%	1-1	100.0%
11	Grant Hurst		02:23	0-0	0-0	0-0	0	0	0	0 0	0	0	0	0	0	0	-2	Dead	Ball Reb	ounds: 0, 0
20	Josiah Morris		10:05	1-2	1-2	0-0	1	0	1	31	3	0	0	0	0	0	3			
	David Kamwa	anga	03:28	0-1	0-0	0-0	0	0	0	0 0	0	0	0	0	0	0	-2			
55											0		0							
55 Tear	n						1	3 .	4											
Tear Tota	ls			26-66		1-1	8	-		2 10	66	15 T	11	4 nical	2 Foul	8 Is::N	-15 ONE			
Tear Tota			Re	26-66 cord: 3 FG		1-1 FT	8	-	30 2	2 10	66	Т	11 echr	nical	Foul		ONE	Shooti	ng By P	eriod
Tear Tota Veste	ls		Re	cord: 3	-3		8 R	22 3 ebour	30 2		66 5	Т	11	nical	Foul	Is::N		Shooti 1 st FG%	ng By P 12-30	eriod 40.0%
Tear Tota Veste	ıls ern Ky 81		Min 35:57	cord: 3	-3 3P	FT	8 R	22 3	30 2 101s	Foul	66 7P 24	AS 2	11 echr TO 2	nical	Foul	ls::N	ONE +/- 17		12-30 3-10	
Tear Tota Veste NO. 3	ils ern Ky 81 Name	••••	Min 35:57	cord: 3 FG M-A	-3 3P M-A	FT M-A	8 Ri OR	22 3	30 2 nds тот	Foul:	66 TP 24	AS	11 echr 2 1	ST	Foul Blo BS	IS::N ocks BA	ONE +/-	1 st FG%	12-30	40.0%
Tear Tota Weste	ils ern Ky 81 Name Jairus Hamilto	arp (Min 35:57 29:20	cord: 3 FG M-A 8-15	-3 3P M-A 1-3	FT M-A 7-10	8 8 0R 3	22 3 ebour	30 2 nds тот 11	Foul: PF FI 2 8 1 2 4 0	66 5 TP 24 6	AS 2 0 3	11 echr 2 1 2	st 1	Foul Blc BS 0	IS::N	ONE +/- 17	1 st FG% 3PT%	12-30 3-10	40.0% 30.0%
Veste NO. 3 4	ls ern Ky 81 Name Jairus Hamilto Jamarion Sha	arp (on (Min 35:57 29:20 28:11	cord: 3 FG M-A 8-15 3-4	-3 M-A 1-3 0-0	FT M-A 7-10 0-0	8 8 0F 3 3	22 3 ebour DR 1 8 6	адо 2 пds тот 11 9	Foul: PF FI 2 8 1 2	66 5 TP 24 6	AS	11 echr 2 1	sT	Foul Blc BS 0 6	BA 0 0	+/- 17 3	1 st FG% 3PT% FT%	12-30 3-10 7-7	40.0% 30.0% 100%
Tear Tota NO. 3 33 4 14 20	Is ern Ky 81 Name Jairus Hamilto Jamarion Sha Josh Anderso Luke Frampto Dayvion McK	arp (on (on (inight (Min 35:57 29:20 28:11 38:42 37:00	cord: 3 FG M-A 8-15 3-4 1-4 5-11 6-10	+3 3P M-A 1-3 0-0 0-2 3-7 1-1	FT M-A 7-10 0-0 0-0 3-3 3-3	8 0F 3 3 1 0 0	22 3 ebour DR 5	11 11 9 4 3 5	Foul: PF FI 2 8 1 2 4 0 1 5 2 3	66 TP 24 6 2 16 16	AS 2 0 3 0 6	11 echr 2 1 2 3 6	ST 1 0 0 1	Foul BIC BS 0 6 1 0 0	0 0 0 0 0 1 0	+/- 17 3 17 15 18	1 st FG% 3PT% FT% 2 nd FG%	12-30 3-10 7-7 17-27	40.0% 30.0% 100% 63.0%
Tear Tota Weste NO. 3 3 3 3 4 14 20 55	Is Arn Ky 81 Name Jairus Hamilto Jamarion Sha Josh Andersco Luke Frampto Dayvion McK Camron Justi	arp (on (on (inight (ce	Min 35:57 29:20 28:11 38:42 37:00 25:37	cord: 3 FG M-A 8-15 3-4 1-4 5-11 6-10 6-12	-3 3P M-A 1-3 0-0 0-2 3-7 1-1 2-6	FT M-A 7-10 0-0 0-0 3-3 3-3 3-3	8 0F 3 3 1 0 0 0 0	22 3 ebour DR 1 8 6 3 3 5 2	111 30 111 9 4 3 5 2	Foul: PF FI 2 8 1 2 4 0 1 5 2 3 0 3	66 7P 24 6 2 16 16 16	AS 2 0 3 0 6 4	11 echr 2 1 2 3 6 0	ST 1 0 0 1 1	Foul Blc BS 0 6 1 0 0 0 0 0	0 0 0 0 0 1 0 0 0	+/- 17 3 17 15 18 8	1 st FG% 3PT% FT% 2 nd FG% 3PT%	12-30 3-10 7-7 17-27 4-9	40.0% 30.0% 100% 63.0% 44.4%
Vesta NO. 3 33 4 14 20 55 50	Is rn Ky 81 Name Jairus Hamilto Jamarion Sha Josh Anderso Luke Frampto Dayvion McK Camron Justi Isaiah Cozart	arp (on (on (night (ce	Min 35:57 29:20 28:11 38:42 37:00 25:37 02:13	cord: 3 FG M-A 8-15 3-4 1-4 5-11 6-10 6-12 0-1	-3 3P M-A 1-3 0-0 0-2 3-7 1-1 2-6 0-0	FT M-A 7-10 0-0 3-3 3-3 3-3 3-3 0-0	8 0F 3 3 1 0 0	22 3 ebour DR 5	nds TOT 11 9 4 3 5 2 1	Foul: PF FI 2 8 1 2 4 0 1 5 2 3 0 3 0 1	66 7P 24 6 2 16 16 16 17 0	AS 2 0 3 0 6 4 0	11 echr 2 1 2 3 6 0 0	ST 1 0 0 1 1 1 0	Foul BIC BS 0 6 1 0 0	0 0 0 0 0 1 0 0 1 0 1 0 0	+/- 17 3 17 15 18 8 0	1 st FG% 3PT% FT% 2 nd FG% 3PT% FT%	12-30 3-10 7-7 17-27 4-9 9-12	40.0% 30.0% 100% 63.0% 44.4% 75%
Tear Tota Weste NO. 3 3 3 3 4 14 20 55	Is Arn Ky 81 Name Jairus Hamilto Jamarion Sha Josh Andersco Luke Frampto Dayvion McK Camron Justi	arp (on (on (night (ce	Min 35:57 29:20 28:11 38:42 37:00 25:37	cord: 3 FG M-A 8-15 3-4 1-4 5-11 6-10 6-12	-3 3P M-A 1-3 0-0 0-2 3-7 1-1 2-6	FT M-A 7-10 0-0 0-0 3-3 3-3 3-3	8 0FR 3 3 3 1 0 0 0 0 0 0 0	22 3 ebour DR 3 8 6 3 5 2 1 0	a) 2 a) 2 a) 2 a) 2 b) 2 b) 3 b) 4 c) 4 c) 4 c) 4 c) 4 c) 4 c) 4 c) 4 c) 2 c) 4 c) 4 c) 2 c) 4 c) 4	Foul: PF FI 2 8 1 2 4 0 1 5 2 3 0 3	66 7 24 6 2 16 16 16 17 0 0	AS 2 0 3 0 6 4	11 TO 2 1 2 1 2 3 6 0 0 0 0	ST 1 0 0 1 1	Foul Blc BS 0 6 1 0 0 0 0 0	0 0 0 0 0 1 0 0 0	+/- 17 3 17 15 18 8	1 st FG% 3PT% FT% 2 nd FG% 3PT% FT% GM FG%	12-30 3-10 7-7 17-27 4-9 9-12 29-57	40.0% 30.0% 100% 63.0% 44.4% 75% 50.9%
Tear Tota Wester NO. 3 3 3 3 4 14 20 55 50	Is Is Name Jairus Hamilto Jamarion Sha Josh Anderso Luke Frampto Dayvion McK Camron Justi Isaiah Cozart Sherman Bras	arp (on (on (night (ce	Min 35:57 29:20 28:11 38:42 37:00 25:37 02:13	Cord: 3 FG M-A 8-15 3-4 1-4 5-11 6-10 6-12 0-1 0-0	-3 3P M-A 1-3 0-0 0-2 3-7 1-1 2-6 0-0 0-0 0-0	FT M-A 7-10 0-0 3-3 3-3 3-3 0-0 0-0	8 8 3 3 1 0 0 0 0 0 0 1	22 3 boun b b n n n n n n n n	all 2 ands ror 11 9 4 3 5 2 1 0 5 5	Foul: PF FI 2 8 1 2 4 0 1 5 2 3 0 3 0 1 0 0	66 7 24 6 2 16 16 16 16 17 0 0 0	AS 2 0 3 0 6 4 0	11 echr 2 1 2 3 6 0 0 0 0 0	hical ST 1 0 0 1 1 0 0	Foul BIC BS 0 6 1 0 0 0 1 0 1 0 0 1 0	BA 0 0 0 0 0 0 1 0 0 1 0 0 1 0	<pre>ONE +/- 17 3 17 15 18 8 0 -3</pre>	1 st FG% 3PT% FT% 2 nd FG% 3PT% FT% GM FG% 3PT% FT%	12-30 3-10 7-7 17-27 4-9 9-12 29-57 7-19 16-19	40.0% 30.0% 100% 63.0% 44.4% 75% 50.9% 36.8%
Tear Tota Weste NO. 3 33 4 14 20 55 50 13	Is Ame Jairus Hamilto Jairus Hamilto Jairu	arp (on (on (night (ce	Min 35:57 29:20 28:11 38:42 37:00 25:37 02:13	cord: 3 FG M-A 8-15 3-4 1-4 5-11 6-10 6-12 0-1	-3 3P M-A 1-3 0-0 0-2 3-7 1-1 2-6 0-0 0-0 0-0	FT M-A 7-10 0-0 3-3 3-3 3-3 3-3 0-0	8 0FR 3 3 3 1 0 0 0 0 0 0 0	22 3 DR 7 8 6 3 5 2 1 0 4	a) 2 a) 2 a) 2 a) 2 b) 2 b) 3 b) 4 c) 4 c) 4 c) 4 c) 4 c) 4 c) 4 c) 2 c) 4 c) 4 c) 2 c) 4 c) 4	Foul: PF FI 2 8 1 2 4 0 1 5 2 3 0 3 0 1	66 7 24 6 2 16 16 16 16 17 0 0 0	AS 2 0 3 0 6 4 0	11 TO 2 1 2 1 2 3 6 0 0 0 0	ST 1 0 0 1 1 1 0	Foul BS 0 6 1 0 0 0 0 1	0 0 0 0 0 1 0 0 1 0 1 0 0	+/- 17 3 17 15 18 8 0	1 st FG% 3PT% FT% 2 nd FG% 3PT% FT% GM FG% 3PT% FT%	12-30 3-10 7-7 17-27 4-9 9-12 29-57 7-19 16-19	40.0% 30.0% 100% 63.0% 44.4% 75% 50.9% 36.8% 84.2%
Tear Tota NO. 3 33 4 14 20 55 50 13 Tear	Is Ame Jairus Hamilto Jairus Hamilto Jairu	anp () on () inight () ce	Min 35:57 29:20 28:11 38:42 37:00 25:37 02:13 03:00	cord: 3 FG M-A 8-15 3-4 1-4 5-11 6-10 6-12 0-1 0-0 29-57	-3 3P M-A 1-3 0-0 0-2 3-7 1-1 2-6 0-0 0-0 0-0	FT M-A 7-10 0-0 3-3 3-3 3-3 0-0 0-0	8 8 3 3 1 0 0 0 0 0 0 1	22 3 DR 7 8 6 3 5 2 1 0 4	all 2 ands ror 11 9 4 3 5 2 1 0 5 5	Foul: PF FI 2 8 1 2 4 0 1 5 2 3 0 3 0 1 0 0	66 7 24 6 2 16 16 16 16 17 0 0 0	AS 2 0 3 0 6 4 0 0 15	11 echr 2 1 2 1 2 3 6 0 0 0 0 0 1 14	ST 1 0 0 1 1 0 0 1 1 0 0 3 3	Foul BIC BS 0 6 1 0 0 0 1 0 0 1 0 8	BA 0 0 0 0 0 1 0 0 1 0 0 1 0 0 2	<pre>ONE +/- 17 3 17 15 18 8 0 -3</pre>	1 st FG% 3PT% FT% 2 nd FG% 3PT% FT% GM FG% 3PT% FT%	12-30 3-10 7-7 17-27 4-9 9-12 29-57 7-19 16-19	40.0% 30.0% 100% 63.0% 44.4% 75% 50.9% 36.8% 84.2%
Tear Tota NO. 3 33 4 14 20 55 50 13 Tear	Is Ame Jairus Hamilto Jairus Hamilto Jairu	arp (on (on (night (ce	Min 35:57 29:20 28:11 38:42 37:00 25:37 02:13	cord: 3 FG M-A 8-15 3-4 1-4 5-11 6-10 6-12 0-1 0-0 29-57	-3 3P M-A 1-3 0-0 0-2 3-7 1-1 2-6 0-0 0-0 0-0	FT M-A 7-10 0-0 3-3 3-3 3-3 0-0 0-0 16-19	8 8 3 3 1 0 0 0 0 0 0 1	22 3 ebour B B 6 3 5 2 1 0 4 32	all 2 ands ror 11 9 4 3 5 2 1 0 5 5	Foul: PF FI 2 8 1 2 4 0 1 5 2 3 0 3 0 1 0 0 10 2	66 7P 24 6 2 16 16 16 16 17 0 0 0 2 81	AS 2 0 3 0 6 4 0 0 115	11 echr 2 1 2 3 6 0 0 0 0 1 4 echr	ST 1 0 0 1 1 0 0 1 1 0 0 3 mical	Bid Bid 0 6 1 0 0 1 0 7 1 0 8 Foul	BA 0 0 0 0 0 0 1 0 0 1 0 1 0 1 0 1 0 1 0 1 0 1 0 1 0 1 0 1 0 1 0 1 0 1 1 0 0 1 1 1 1 1 1 1 1 1 1 1 1 1	ONE +/- 17 3 17 15 18 8 0 -3	1 st FG% 3PT% FT% 2 nd FG% 3PT% FT% GM FG% 3PT% FT%	12-30 3-10 7-7 17-27 4-9 9-12 29-57 7-19 16-19	40.0% 30.0% 100% 63.0% 44.4% 75% 50.9% 36.8% 84.2%
Tear Tota NO. 3 33 4 14 20 55 50 13 Tear Tota	Is Ame Jairus Hamilto Jairus Hamilto Jairu	arp (on (night C ce shear	Min 35:57 29:20 28:11 38:42 37:00 25:37 02:13 03:00	cord: 3 FG M-A 8-15 3-4 1-4 5-11 6-10 6-12 0-1 0-0 29-57	-3 3P M-A 1-3 0-0 0-2 3-7 1-1 2-6 0-0 0-0 0-0 7-19	FT M-A 7-10 0-0 0-0 3-3 3-3 3-3 0-0 0-0 16-19	8 8 3 3 1 0 0 0 0 0 0 1	22 3 ebour B B 6 3 5 2 1 0 4 32	nds TOT 11 9 4 3 5 2 1 0 5 40	Foul: PF FI 2 8 1 2 4 0 1 5 2 3 0 3 0 1 0 0 10 2	66 7P 24 6 2 16 16 16 16 17 0 0 0 2 81	AS 2 0 3 0 6 4 0 0 15 To by F	11 echr 2 1 2 1 2 3 6 0 0 0 0 14 echr	ST 1 0 0 1 1 1 0 0 1 1 1 0 0 1 1 1 0 0 0 1 1 1 0 0 0 1 1 0 0 0 0 1 1 0 0 0 0 1 1 0	Blc BS 0 6 1 0 1 0 8 Foul	BA 0 0 0 0 0 0 1 0 0 1 0 0 1 0 0 1 0 0 1 0 0 1 0 0 1 0 0 1 0 0 1 0 0 0 1 0 0 0 1 0 0 0 1 0 0 0 0 1 1 0	ONE +/- 17 3 17 15 18 8 0 -3	1 st FG% 3PT% FT% 2 nd FG% 3PT% FT% GM FG% 3PT% FT%	12-30 3-10 7-7 17-27 4-9 9-12 29-57 7-19 16-19	40.0% 30.0% 100% 63.0% 44.4% 75% 50.9% 36.8% 84.2%
Tear Tota NO. 3 33 4 14 20 55 50 13 Tear Tota Bigg	Is n Ky 81 Jairus Hamilto Jairus Hamilto Jash Anderso Luke Frampto Dayvion McK Camron Justi Isaiah Cozart Sherman Bras n Is	arp () on () inight () ce shear UTM 8 (1 st 7:19)	Min 35:57 29:20 28:11 38:42 37:00 25:37 02:13 03:00 WKU	cord: 3 FG M-A 8-15 3-4 1-4 5-11 6-10 6-12 0-1 0-0 29-57 (31)	-3 3P M-A 1-3 0-0 0-2 3-7 1-1 2-6 0-0 0-0 0-0 7 7-19 Points 1	FT M-A 7-10 0-0 0-0 3-3 3-3 3-3 0-0 0-0 16-19	8 8 3 3 1 0 0 0 0 0 0 1	22 3 22 3 22 3 20 1 2 1 0 4 32 UTM	nds TOT 11 9 4 3 5 2 1 0 5 40 WKI	Foul: PF FI 2 & 1 2 2 3 0 3 0 1 0 0 10 2 10 2	66 7P 244 6 2 166 166 16 16 16 17 0 0 0 2 81	AS 2 0 3 0 6 4 0 0 15 To by F	11 TO 2 1 2 1 2 3 6 0 0 0 0 14 echr Perio 2 2 1 2 3 6 0 0 0 1 2 1 2 3 6 0 0 0 1 2 1 2 3 6 0 0 0 1 1 2 1 1 1 2 1 2 1 2 1 2 1 2 1 2 1 1 1 1 1 1 1 1 1 1 1 1 1	ST 1 0 0 1 1 1 0 0 1 1 1 0 0 1 1 1 0 0 0 1 1 1 0 0 0 1 1 1 0 0 0 1 1 1 0 0 0 0 1 1 1 0 0 0 0 1 1 1 0 0 0 0 0 1 1 1 0 0 0 0 0 0 0 1 1 1 0	Foul Blc BS 0 6 1 0 0 1 0 1 0 Foul S Foul TOT	BA 0 0 0 0 0 0 1 0 0 1 0 0 1 0 0 1 0 0 1 0 0 1 0 0 1 0 0 1 0 0 1 0 0 0 1 0 0 0 1 0 0 0 1 0 0 0 0 1 1 0	ONE +/- 17 3 17 15 18 8 0 -3	1 st FG% 3PT% FT% 2 nd FG% 3PT% FT% GM FG% 3PT% FT%	12-30 3-10 7-7 17-27 4-9 9-12 29-57 7-19 16-19	40.0% 30.0% 100% 63.0% 44.4% 75% 50.9% 36.8% 84.2%
Vesta NO. 3 3 3 3 4 14 20 55 50 13 Tear Tota Bigg Best	Is nrn Ky 81 Name Jairus Hamilitt Jamarion Shat Josh Anderso Luke Frampto Davion McK Camron Justii Isaiah Cozart Sherman Bras n Is Heat Isad	arp () on () inight () ce shear UTM 8 (1 st 7:19)	Min 35:57 29:20 328:11 338:42 337:00 25:37 02:13 03:00 WKU 5 (2 nd 0 10(2 nd 7	Cord: 3 FG M-A 8-15 3-4 1-4 5-11 6-12 0-1 0-0 29-57 (31) 23)	-3 3P M-A 1-3 0-0 0-2 3-7 1-1 2-6 0-0 0-0 0-0 7 7-19 Points 1 Turnove	FT M-A 7-10 0-0 3-3 3-3 3-3 0-0 0-0 16-19	8 8 0 0 0 0 0 0 0 0 0 0 0 0 0	22 3 22 3 20 4 20 4	nds TOT 11 9 4 3 5 2 1 0 5 40 WKI 18	Foul: PF FI 2 & 1 2 2 3 0 3 0 1 0 0 10 2 10 2	66 7P 24 6 2 16 16 16 16 17 0 0 0 2 81	AS 2 0 3 0 6 4 0 0 15 To by F	11 TO 2 1 2 1 2 3 6 0 0 0 0 14 echr Perio 2 2 2 1 2 3 6 0 0 0 1 2 2 3 6 0 0 0 1 2 2 3 6 0 0 0 1 2 1 2 3 6 0 0 0 1 2 1 2 1 2 1 2 3 6 0 0 0 1 1 2 1 1 2 1 1 1 2 1 2 1 2 1 2 1 2 1 2 1 1 1 1 1 1 1 1 1 1 1 1 1	ST 1 0 0 1 1 1 0 0 1 1 1 0 0 1 1 1 0 0 0 1 1 1 0 0 0 1 1 0 0 0 0 1 1 0 0 0 0 1 1 0	Blc BS 0 6 1 0 1 0 8 Foul	BA 0 0 0 0 0 0 1 0 0 1 0 0 1 0 0 1 0 0 1 0 0 1 0 0 1 0 0 1 0 0 1 0 0 0 1 0 0 0 1 0 0 0 1 0 0 0 0 1 1 0	ONE +/- 17 3 17 15 18 8 0 -3	1 st FG% 3PT% FT% 2 nd FG% 3PT% FT% GM FG% 3PT% FT%	12-30 3-10 7-7 17-27 4-9 9-12 29-57 7-19 16-19	40.0% 30.0% 100% 63.0% 44.4% 75% 50.9% 36.8% 84.2%
Vester NO. 3 33 4 14 20 55 55 13 Tear Tota Bigg Best	Is rn Ky 81 Name Jarius Hamilti Jamarion Sha Josh Anderso Luke Frampton Dayvion McK Gamron Justi Islaich Cozart Sherman Bras n Is Secring Run	arp () on () night () cc shear 8 (1 st 7:19) 8 (1 st 7:19)	Min 35:57 29:20 328:11 338:42 337:00 25:37 02:13 03:00 WKU 15 (2 nd 0 10(2 nd 7)	Cord: 3 FG M-A 8-15 3-4 1-4 5-11 6-12 0-1 0-0 29-57 (31) -23)	-3 3P M-A 1-3 0-0 0-2 3-7 1-1 2-6 0-0 0-0 0-0 (7-19) Points 1 Turnove Paint	FT M-A 7-10 0-0 3-3 3-3 3-3 0-0 0-0 16-19 16-19	8 8 0 0 0 0 0 0 0 0 0 0 0 0 0	22 3 ebour DR 6 3 3 5 2 1 0 4 32 UTM 20 20	Image: Note of the second se	Foul: PF FI 2 8 1 2 4 0 1 5 2 3 0 3 0 1 0 0 10 2 10 2 1 2 1 2 1 2 1 2 1 2 1 2 1 2 1	66 7P 244 6 2 166 166 16 16 16 17 0 0 0 2 81	AS 2 0 3 0 6 4 0 0 15 by F 1st	11 echr 2 1 2 3 6 0 0 0 0 0 14 echr 2 2 2 2 2 2 2 2 2 2 2 2 2	ST 1 0 0 1 1 1 0 0 1 1 1 0 0 1 1 1 0 0 0 1 1 1 0 0 0 1 1 1 0 0 0 1 1 1 0 0 0 0 1 1 1 0 0 0 0 1 1 1 0 0 0 0 0 1 1 1 0 0 0 0 0 0 0 1 1 1 0	Foul Blc BS 0 6 1 0 0 1 0 1 0 8 Foul corin TOT	BA 0 0 0 0 0 0 1 0 0 1 0 0 1 0 0 1 0 0 1 0 0 1 0 0 1 0 0 1 0 0 1 0 0 0 1 0 0 0 1 0 0 0 1 0 0 0 0 1 1 0	ONE +/- 17 3 17 15 18 8 0 -3	1 st FG% 3PT% FT% 2 nd FG% 3PT% FT% GM FG% 3PT% FT%	12-30 3-10 7-7 17-27 4-9 9-12 29-57 7-19 16-19	40.0% 30.0% 100% 63.0% 44.4% 75% 50.9% 36.8% 84.2%

GAME **5**

Nov. 24, 2021 • WKU 88, Alabama A&M E.A. Diddle Arena • Bowling Green, Ky.

40

No of the second	KU					Al	abar /24/21	I Basket na A& EA. Dido 2021-22	M at	t Wes ana, Bo	stern wling (Ky				c	Vificial	s: Barr	y Mathis, J	Game Atte	Time: 4:00 PM Duration: 1:49 ndance: 3,152 ton, Les Jones
Alaba	ama A&M - 62		Re	cord: 1	-4																
				FG	3P	FT		ounds		ouls	TP	AS	то	ST	Blo		+/-		Shootin		
NO.	. Name		Min	M-A	M-A	M-A	OR	DR TOT	PF	FD		~	10		BS	BA	.,-	1 ^s	t FG%	9-32	28.1%
5	Jalen Johnson	ı F	25:56	5-14	0-0	0-0	2	2 4	2	0	10	0	0	3	0	4	-18		3PT%	4-10	40.0%
34	EJ Williams	C	24:16	4-10	0-0	1-1	2	2 4	2	1	9	1	1	0	2	3	-17		FT%	3-3	100%
3	Cameron Tucl	ker G	29:14	3-6	1-2	0-0	0	2 2	0	1	7	1	5	0	0	0	-28	2 ⁿ	d FG%	16-43	37.2%
10	Garrett Hicks	G	36:15	8-16	5-11	0-0	0	2 2	1	2	21	3	1	4	0	1	-25		3PT%	2-12	16.7%
24	Eric Lee	G	21:24	0-6	0-3	0-0	3	1 4	4	0	0	2	1	1	2	0	-13		FT%	3-4	75%
15	Dailin Smith		20:22	3-10	0-2	3-4	2	3 5	2	4	9	1	1	2	0	3	-15	GI	AFG%	25-75	33.3%
23	Aniav Cortez		17:36	2-8	0-1	0-0	1	2 3	0	0	4	1	1	1	0	0	-7		3PT%	6-22	27.3%
11	Abba Lawal		04:29	0-0	0-0	0-0		0 0	1		0	0	0	0	0	0	-6		FT%	6-7	85.7%
0	DJ Fairley		04:56	0-0	0-0	0-0	-	1 1	1	1	0	0	1	1	0	0	3		Dead I	Ball Reb	ounds: 0, 0
13	Alec Hickman		06:17	0-5	0-3	0-0		0 0	1	0	0	0	0	0	0	0	-1				
12	Brandon Powe	sil.	06:50	0-0	0-0	2-2	-	0 1	2	1	2	1	0	0	0	0	-2				
4	Jabiri Smith	511	02:25	0-0	0-0	0-0		1 1	0	0	0	0	0	0	0	0	-1				
			02.20	0-0	0-0	0-0		0 4	0	0	0	0	0	0	0	0	-1				
Tear							· ·				-		-								
Tota	als			25-75	6-22	6-7	15	16 31	16	5 10	62	10	11	12	4	11	-26				
												т	echi	nical	Fou	IS: N	IONE				
West	em Ky 88		Re	ecord: 2	-				_												
				FG	3P	FT	R	eboun	ds	Foul	2				BI/	ocks			Shootir	na By Pi	priod
	Name											AS	TO	ST			+/-				
3			Min	M-A	M-A	M-A		RDRT		PF FI	5 16	~~~		-	BS	BA	+/-	1 ^s	FG%	18-26	69.2%
	Jairus Hamiltor		24:31	6-9	1-2	2-2	3	2	5	0 1	15	3	3	0	BS	ВА 1	16	1 ^{s'}	FG% 3PT%	18-26 8-11	69.2% 72.7%
33	Jamarion Shar	τp C	24:31 27:09	6-9 5-5	1-2 0-0	2-2 0-1	3	2 11	5	0 1	15 10	3	3	0	BS 0 10	ВА 1 0	16 13	Ľ	FG% 3PT% FT%	18-26 8-11 3-5	69.2% 72.7% 60%
33 4		np C	24:31 27:09 29:41	6-9	1-2	2-2	3	2 11 3	5 12 6	0 1 2 1 3 2	15 10 11	3 0 9	3 4 1	003	BS	BA 1 0 2	16	Ľ	FG% 3PT% FT% FG%	18-26 8-11 3-5 15-33	69.2% 72.7% 60% 45.5%
	Jamarion Shar	n G	24:31 27:09 29:41	6-9 5-5	1-2 0-0	2-2 0-1	3 1 3	2 11 3	5	0 1	15 10 11	3 0 9 5	3	0	BS 0 10	ВА 1 0	16 13	Ľ	FG% 3PT% FT% FG% 3PT%	18-26 8-11 3-5 15-33 4-14	69.2% 72.7% 60% 45.5% 28.6%
4	Jamarion Shar Josh Anderson	n G	24:31 27:09 29:41 29:36	6-9 5-5 4-12	1-2 0-0 1-2	2-2 0-1 2-2	3 1 3	2 11 3 2	5 12 6	0 1 2 1 3 2	15 10 11 11	3 0 9	3 4 1	003	BS 0 10 0	BA 1 0 2	16 13 17	2 ⁿ	FG% 3PT% FT% FG% 3PT% FT%	18-26 8-11 3-5 15-33 4-14 7-9	69.2% 72.7% 60% 45.5% 28.6% 77.8%
4 14	Jamarion Shar Josh Anderson Luke Framptor	np C n G n G ight G	24:31 27:09 29:41 29:36	6-9 5-5 4-12 4-8	1-2 0-0 1-2 3-6	2-2 0-1 2-2 1-2	3 1 3 1 2	2 11 3 2 5	5 12 6 3	0 1 2 1 3 2 3 3	15 10 11 11 12 12	3 0 9 5 5	3 4 1 5	0 0 3 0	BS 0 10 0 0	BA 1 0 2 1	16 13 17 16	2 ⁿ	FG% 3PT% FT% d FG% 3PT% FT% AFG%	18-26 8-11 3-5 15-33 4-14 7-9 33-59	69.2% 72.7% 60% 45.5% 28.6% 77.8% 55.9%
4 14 20	Jamarion Shar Josh Andersor Luke Framptor Dayvion McKn	np C n G n G ight G	24:31 27:09 29:41 29:36 33:38	6-9 5-5 4-12 4-8 2-4	1-2 0-0 1-2 3-6 0-0	2-2 0-1 2-2 1-2 0-0	3 1 3 1 2 0	2 11 3 2 5 2	5 12 6 3 7	0 1 2 1 3 2 3 3 2 2	15 10 11 11 12 12 14 18	3 0 9 5 5	3 4 1 5 3	0 0 3 0 0	BS 0 10 0 0 0	BA 1 0 2 1 0	16 13 17 16 26	2 ⁿ	FG% 3PT% FT% FG% 3PT% FT% AFG% 3PT%	18-26 8-11 3-5 15-33 4-14 7-9 33-59 12-25	69.2% 72.7% 60% 45.5% 28.6% 77.8% 55.9% 48.0%
4 14 20 13	Jamarion Shar Josh Andersor Luke Framptor Dayvion McKn Sherman Bras	n G n G ight G ihear	24:31 27:09 29:41 29:36 33:38 17:32	6-9 5-5 4-12 4-8 2-4 5-10	1-2 0-0 1-2 3-6 0-0 4-8	2-2 0-1 2-2 1-2 0-0 4-4	3 1 3 1 2 0	2 11 3 2 5 2 3	5 12 6 3 7 2 5	0 1 2 1 3 2 3 3 2 2 0 3	15 10 11 11 12 12 14 18 18 9	3 0 9 5 5 0	3 4 1 5 3 1	0 0 3 0 0 1	BS 0 10 0 0 0 0	BA 1 0 2 1 0 0	16 13 17 16 26 11	2 ⁿ	FG% 3PT% FT% FG% 3PT% FT% AFG% 3PT% FT%	18-26 8-11 3-5 15-33 4-14 7-9 33-59 12-25 10-14	69.2% 72.7% 60% 45.5% 28.6% 77.8% 55.9% 48.0% 71.4%
4 14 20 13 50	Jamarion Shar Josh Andersor Luke Framptor Dayvion McKn Sherman Bras Isaiah Cozart	rp C n G n G ight G ihear	24:31 27:09 29:41 29:36 33:38 17:32 12:51	6-9 5-5 4-12 4-8 2-4 5-10 4-4	1-2 0-0 1-2 3-6 0-0 4-8 0-0	2-2 0-1 2-2 1-2 0-0 4-4 1-2	3 1 3 1 2 0 2 0	2 11 3 2 5 2 3 2	5 12 6 3 7 2 5	0 1 2 1 3 2 3 3 2 2 0 3 0 2	15 10 11 11 12 12 14 18 18 9 9 9	3 9 5 5 0 0	3 4 1 5 3 1 0	0 0 3 0 0 1	BS 0 10 0 0 0 0 1	BA 1 2 1 0 0 0	16 13 17 16 26 11 13	2 ⁿ	FG% 3PT% FT% FG% 3PT% FT% AFG% 3PT% FT%	18-26 8-11 3-5 15-33 4-14 7-9 33-59 12-25 10-14	69.2% 72.7% 60% 45.5% 28.6% 77.8% 55.9% 48.0%
4 14 20 13 50 55 5 5	Jamarion Shar Josh Andersor Luke Framptor Dayvion McKn Sherman Bras Isaiah Cozart Camron Justic Noah Stansbur	rp C n G n G ight G ihear	24:31 27:09 29:41 29:36 33:38 17:32 12:51 17:38	6-9 5-5 4-12 4-8 2-4 5-10 4-4 3-7	1-2 0-0 1-2 3-6 0-0 4-8 0-0 3-7	2-2 0-1 2-2 1-2 0-0 4-4 1-2 0-0	3 1 3 1 2 0 2 0	2 11 3 2 5 2 3 2	5 12 6 3 7 2 5 2 1	0 1 2 1 3 2 3 3 2 2 0 3 0 2 0 1	15 10 11 11 12 12 14 18 18 9 9	3 9 5 5 0 0 4	3 4 1 5 3 1 0 1	0 0 3 0 0 1 0 1 0	BS 0 10 0 0 0 1 0	BA 1 0 2 1 0 0 0 0 0	16 13 17 16 26 11 13 11	2 ⁿ	FG% 3PT% FT% FG% 3PT% FT% AFG% 3PT% FT%	18-26 8-11 3-5 15-33 4-14 7-9 33-59 12-25 10-14	69.2% 72.7% 60% 45.5% 28.6% 77.8% 55.9% 48.0% 71.4%
4 14 20 13 50 55 5 32	Jamarion Shar Josh Andersor Luke Framptor Dayvion McKn Sherman Bras Isaiah Cozart Camron Justic Noah Stansbur Bailey Conrad	rp C n G n G ight G ihear	24:31 27:09 29:41 29:36 33:38 17:32 12:51 17:38 03:43 02:25	6-9 5-5 4-12 4-8 2-4 5-10 4-4 3-7 0-0 0-0	1-2 0-0 1-2 3-6 0-0 4-8 0-0 3-7 0-0 0-0 0-0	2-2 0-1 2-2 1-2 0-0 4-4 1-2 0-0 0-0 0-0	3 1 3 1 2 0 2 0 0 0 0 0	2 11 3 2 5 2 3 2 1 1	5 12 6 3 7 2 5 2 1 1	0 1 2 1 3 2 3 3 2 2 0 3 0 2 0 1 0 0 0 1	15 10 11 12 12 12 12 12 12 12 12 12 12 12 12	3 0 9 5 5 0 0 4 1 0	3 4 1 5 3 1 0 1 0 1 0	0 0 3 0 1 0 1 0 1 0 0	BS 0 10 0 0 0 0 1 0 0 0 0 0 0	BA 1 0 2 1 0 0 0 0 0 0 0 0 0 0	16 13 17 16 26 11 13 11 4 1	2 ⁿ	FG% 3PT% FT% FG% 3PT% FT% AFG% 3PT% FT%	18-26 8-11 3-5 15-33 4-14 7-9 33-59 12-25 10-14	69.2% 72.7% 60% 45.5% 28.6% 77.8% 55.9% 48.0% 71.4%
4 14 20 13 50 55 5 32 12	Jamarion Shar Josh Andersor Luke Framptor Dayvion McKn Sherman Bras Isaiah Cozart Camron Justic Noah Stansbu Bailey Conrad Tyler Olden	rp C n G n G ight G ihear	24:31 27:09 29:41 29:36 33:38 17:32 12:51 17:38 03:43	6-9 5-5 4-12 4-8 2-4 5-10 4-4 3-7 0-0	1-2 0-0 1-2 3-6 0-0 4-8 0-0 3-7 0-0	2-2 0-1 2-2 1-2 0-0 4-4 1-2 0-0 0-0	3 1 3 1 2 0 2 0 0 0 0 0 0 0 0 0 0 0 0 0 0 0 0	2 11 3 2 5 2 3 2 1 1 0	5 6 3 7 2 5 2 1 1 0	0 1 2 1 3 2 3 3 2 2 0 3 0 2 0 1 0 0	15 15 10 11 12 12 12 14 18 18 9 9 9 0 0 0 0 0	3 0 9 5 5 0 0 4 1	3 4 1 5 3 1 0 1 0 1 0	0 0 3 0 0 1 0 1 0 1 0	BS 0 10 0 0 0 1 1 0 0	BA 1 0 2 1 0 0 0 0 0 0 0 0	16 13 17 16 26 11 13 11 4	2 ⁿ	FG% 3PT% FT% FG% 3PT% FT% AFG% 3PT% FT%	18-26 8-11 3-5 15-33 4-14 7-9 33-59 12-25 10-14	69.2% 72.7% 60% 45.5% 28.6% 77.8% 55.9% 48.0% 71.4%
4 14 20 13 50 55 5 32 12 Tear	Jamarion Shar Josh Andersor Luke Framptor Dayvion McKn Sherman Bras Isaiah Cozart Camron Justic Noah Stansbu Bailey Conrad Tyler Olden m	rp C n G n G ight G ihear	24:31 27:09 29:41 29:36 33:38 17:32 12:51 17:38 03:43 02:25	6-9 5-5 4-12 4-8 2-4 5-10 4-4 3-7 0-0 0-0 0-0 0-0	1-2 0-0 1-2 3-6 0-0 4-8 0-0 3-7 0-0 0-0 0-0 0-0	2-2 0-1 2-2 1-2 0-0 4-4 1-2 0-0 0-0 0-0 0-1 0-0	3 1 2 0 2 0 0 0 0 0 0 0 1	2 11 3 2 5 2 3 2 1 1 0 4	5 12 6 3 7 2 5 5 2 2 1 1 1 1 0 5 5	0 1 2 1 3 2 3 3 2 2 0 3 0 2 0 1 0 0 0 1 0 0	15 10 11 12 12 14 18 18 9 9 9 0 0 0 0 0 0 0 0	3 9 5 5 0 0 4 1 0 0	3 4 1 5 3 1 0 1 0 1 0 1 0	0 0 3 0 0 1 0 1 0 0 0 0 0 0	BS 0 10 0 0 0 1 0 0 0 0 0 0 0 0	BA 1 0 2 1 0 0 0 0 0 0 0 0 0 0 0	16 13 17 16 26 11 13 11 4 1 2	2 ⁿ	FG% 3PT% FT% FG% 3PT% FT% AFG% 3PT% FT%	18-26 8-11 3-5 15-33 4-14 7-9 33-59 12-25 10-14	69.2% 72.7% 60% 45.5% 28.6% 77.8% 55.9% 48.0% 71.4%
4 14 20 13 50 55 5 32 12	Jamarion Shar Josh Andersor Luke Framptor Dayvion McKn Sherman Bras Isaiah Cozart Camron Justic Noah Stansbu Bailey Conrad Tyler Olden m	rp C n G n G ight G ihear	24:31 27:09 29:41 29:36 33:38 17:32 12:51 17:38 03:43 02:25	6-9 5-5 4-12 4-8 2-4 5-10 4-4 3-7 0-0 0-0	1-2 0-0 1-2 3-6 0-0 4-8 0-0 3-7 0-0 0-0 0-0	2-2 0-1 2-2 1-2 0-0 4-4 1-2 0-0 0-0 0-0	3 1 2 0 2 0 0 0 0 0 0 0 1	2 11 3 2 5 2 3 2 1 1 0 4	5 12 6 3 7 2 5 5 2 2 1 1 1 1 0 5 5	0 1 2 1 3 2 3 3 2 2 0 3 0 2 0 1 0 0 0 1	15 10 11 12 12 14 18 18 9 9 9 0 0 0 0 0 0 0 0	3 0 9 5 5 5 0 0 4 1 0 0 27	3 4 1 5 3 1 0 1 0 1 0 1 0 1 0 1 20	0 0 3 0 0 1 0 1 0 0 0 0 5	BS 0 10 0 0 0 1 0 0 0 0 0 0 1 1	BA 1 0 2 1 0 0 0 0 0 0 0 0 0 0 0 0 4	16 13 17 16 26 11 13 11 4 1 2 26	2 ⁿ GM	FG% 3PT% FT% FG% 3PT% FT% AFG% 3PT% FT%	18-26 8-11 3-5 15-33 4-14 7-9 33-59 12-25 10-14	69.2% 72.7% 60% 45.5% 28.6% 77.8% 55.9% 48.0% 71.4%
4 14 20 13 50 55 5 32 12 Tear	Jamarion Shar Josh Andersor Luke Framptor Dayvion McKn Sherman Bras Isaiah Cozart Camron Justic Noah Stansbu Bailey Conrad Tyler Olden m	rp C n G n G ight G ihear	24:31 27:09 29:41 29:36 33:38 17:32 12:51 17:38 03:43 02:25	6-9 5-5 4-12 4-8 2-4 5-10 4-4 3-7 0-0 0-0 0-0 0-0	1-2 0-0 1-2 3-6 0-0 4-8 0-0 3-7 0-0 0-0 0-0 0-0	2-2 0-1 2-2 1-2 0-0 4-4 1-2 0-0 0-0 0-0 0-1 0-0	3 1 2 0 2 0 0 0 0 0 0 0 1	2 11 3 2 5 2 3 2 1 1 0 4	5 12 6 3 7 2 5 5 2 2 1 1 1 1 0 5 5	0 1 2 1 3 2 3 3 2 2 0 3 0 2 0 1 0 0 0 1 0 0	15 10 11 12 12 14 18 18 9 9 9 0 0 0 0 0 0 0 0	3 0 9 5 5 5 0 0 4 1 0 0 27	3 4 1 5 3 1 0 1 0 1 0 1 0 1 0 1 20	0 0 3 0 0 1 0 1 0 0 0 0 5	BS 0 10 0 0 0 1 0 0 0 0 0 0 1 1	BA 1 0 2 1 0 0 0 0 0 0 0 0 0 0 0 0 4	16 13 17 16 26 11 13 11 4 1 2	2 ⁿ GM	FG% 3PT% FT% FG% 3PT% FT% AFG% 3PT% FT%	18-26 8-11 3-5 15-33 4-14 7-9 33-59 12-25 10-14	69.2% 72.7% 60% 45.5% 28.6% 77.8% 55.9% 48.0% 71.4%
4 14 20 13 50 55 5 32 12 Tear	Jamarion Shar Josh Andersor Luke Framptor Dayvion McKn Sherman Bras Isaiah Cozart Camron Justic Noah Stansbu Bailey Conrad Tyler Olden m	rp C n G n G ight G ihear	24:31 27:09 29:41 29:36 33:38 17:32 12:51 17:38 03:43 02:25 01:16	6-9 5-5 4-12 4-8 2-4 5-10 4-4 3-7 0-0 0-0 0-0 0-0	1-2 0-0 1-2 3-6 0-0 4-8 0-0 3-7 0-0 0-0 0-0 0-0 12-25	2-2 0-1 2-2 1-2 0-0 4-4 1-2 0-0 0-0 0-0 0-1 0-0	3 1 3 1 2 0 0 0 0 0 0 1 4 13 1 1 2 1 1 2 1 1 2 1 1 2 1 1 1 2 1 1 1 2 1 1 1 1 1 2 1 1 1 1 1 1 1 1 1 1 1 1 1	2 11 3 2 5 5 2 3 2 1 1 0 4 3 36	5 12 6 3 7 7 2 5 5 2 1 1 1 0 5 49	0 1 2 1 3 2 3 3 2 2 0 3 0 2 0 1 0 0 0 1 0 0 0 1 0 0	IF 15 10 1111 1111 <	3 0 9 5 5 0 4 1 0 0 27 T	3 4 1 5 3 1 0 1 0 1 0 1 0 1 20 ech	0 0 3 0 0 1 0 1 0 0 0 5 nical	BS 0 10 0 0 1 0 0 0 0 0 0 1 1 0 0 0 1 1 1 5 0	BA 1 0 2 1 0 0 0 0 0 0 0 0 0 0 0 0 0	16 13 17 16 26 11 13 11 4 1 2 26 ONE	2 ⁿ GM	FG% 3PT% FT% FG% 3PT% FT% AFG% 3PT% FT%	18-26 8-11 3-5 15-33 4-14 7-9 33-59 12-25 10-14	69.2% 72.7% 60% 45.5% 28.6% 77.8% 55.9% 48.0% 71.4%
4 14 20 13 50 55 5 32 12 Tear Tota	Jamarion Shar Josh Andersor Luke Framptor Dayvion McKn Sherman Bras Isaiah Cozart Camron Justic Noah Stansbu Bailey Conrad Tyler Olden m	AAM	24:31 27:09 29:41 29:36 33:38 17:32 12:51 17:38 03:43 02:25 01:16	6-9 5-5 4-12 4-8 2-4 5-10 4-4 3-7 0-0 0-0 0-0 0-0 333-59	1-2 0-0 1-2 3-6 0-0 4-8 0-0 3-7 0-0 0-0 0-0 0-0 12-25	2-2 0-1 2-2 1-2 0-0 4-4 1-2 0-0 0-0 0-0 0-1 0-0 10-1	3 1 3 1 2 0 0 0 0 0 0 0 0 0 1 1 4 1 3 0 0 0 0 0 0 0 0 0 0 0 0 0 0 0 0 0 0	2 11 3 2 5 5 2 3 2 1 1 1 0 4 3 36 4	5 12 6 3 7 2 5 2 1 1 0 5 1 9 M V	0 1 2 1 3 2 3 3 2 2 0 3 2 2 0 3 2 0 2 0 0 1 0 0 0 1 0 0 0 1 0 0 0 1 10 10	IF 15 10 1111 1111 <	3 0 9 5 5 0 4 1 0 0 27 T	3 4 1 5 3 1 0 1 0 1 0 1 0 1 0 1 0 0 1 0 0 1 0 0 1 0 0 1 0 0 0 1 0 0 0 1 0	0 0 3 0 1 0 1 0 1 0 0 1 0 0 0 5 5 nical	BS 0 10 0 0 10 0 0 1 0 0 0 0 0 0 0 0 0 0	BA 1 0 2 1 0 0 0 0 0 0 0 0 0 0 0 0 0	16 13 17 16 26 11 13 11 4 1 2 26 0NE	2 ⁿ GM	FG% 3PT% FT% FG% 3PT% FT% AFG% 3PT% FT%	18-26 8-11 3-5 15-33 4-14 7-9 33-59 12-25 10-14	69.2% 72.7% 60% 45.5% 28.6% 77.8% 55.9% 48.0% 71.4%
4 14 20 13 50 55 32 12 Tear Tota	Jamarion Shar Josh Andersor Luke Framptor Dayvion McKn Sherman Brass Isaiah Cozart Camron Justic Noah Stansbun Bailey Conrud Tyler Olden m als	n G n G ihear se ry AAM 2 (1 st 18:50)	24:31 27:09 29:41 29:36 33:38 17:32 12:51 17:38 03:43 02:25 01:16 WM 26 (2 ^r	6-9 5-5 4-12 4-8 2-4 5-10 4-4 3-7 0-0 0-0 0-0 0-0 33-59	1-2 0-0 1-2 3-6 0-0 4-8 0-0 3-7 0-0 0-0 0-0 0-0 12-25	2-2 0-1 2-2 1-2 0-0 4-4 1-2 0-0 0-0 0-0 0-0 0-0 10-1	3 1 3 1 2 0 0 0 0 0 0 0 0 0 1 1 4 1 3 0 0 0 0 0 0 0 0 0 0 0 0 0 0 0 0 0 0	2 11 3 2 5 2 3 2 1 1 0 4 3 36 4 1	5 12 6 3 7 2 5 2 1 1 1 0 5 49 M V 3 3	0 1 2 1 3 2 3 3 2 2 0 3 2 2 0 3 2 0 2 0 0 1 0 0 0 1 0 0 0 1 0 0 0 1 10 10	IF 15 10 1111 1111 <	3 0 9 5 5 0 4 1 0 0 27 T	3 4 1 5 3 1 0 1 0 1 0 1 0 1 20 ech	0 0 3 0 1 0 1 0 1 0 0 1 0 0 0 5 5 nical	BS 0 10 0 0 1 0 0 0 0 0 0 1 1 0 0 0 1 1 1 5 0	BA 1 0 2 1 0 0 0 0 0 0 0 0 0 0 0 0 0	16 13 17 16 26 11 13 11 4 1 2 26 0NE	2 ⁿ GM	FG% 3PT% FT% FG% 3PT% FT% AFG% 3PT% FT%	18-26 8-11 3-5 15-33 4-14 7-9 33-59 12-25 10-14	69.2% 72.7% 60% 45.5% 28.6% 77.8% 55.9% 48.0% 71.4%
4 14 20 13 50 55 5 32 12 Tear Tota Bigg	Jamarion Shar Josh Andersor Luke Framptor Dayvion McKn Sherman Bras Isaiah Cozart Camron Justic Noah Stansbu Bailey Conrad Tyler Olden m als gest lead t Scoring Run	Pp C n G ight G ight G ight G ry AAM 2 (1 st 18:50) 7 (2 nd 19:18)	24:31 27:09 29:41 29:36 33:38 17:32 12:51 17:38 03:43 02:25 01:16 W 26 (2 ^r 12 (1 ^s	6-9 5-5 4-12 4-8 2-4 5-10 4-4 3-7 0-0 0-0 0-0 0-0 33-59	1-2 0-0 1-2 3-6 0-0 4-8 0-0 3-7 0-0 0-0 0-0 0-0 12-25	2-2 0-1 2-2 1-2 0-0 4-4 1-2 0-0 0-0 0-0 0-1 0-0 0-1 10-1 10-1	3 1 3 1 2 0 0 0 0 0 0 0 0 0 0 0 0 0 0 0 0 0 0	2 11 3 2 5 2 3 2 1 1 0 4 3 36 4 1 3 3 6 4	5 12 6 3 7 2 5 2 1 1 1 0 5 49 M V 3 0 0	0 1 2 1 3 2 3 3 2 2 0 3 0 2 0 1 0 0 0 1 0 0 0 1 0 0 0 1 10 10 11 11 38	IP 15 100 15 100 111 12 14 12 14 12 14 12 12 12 12 13 18 19 9 10 0 <tr< td=""><td>3 0 9 5 5 0 4 1 0 0 27 T</td><td>3 4 1 5 3 1 0 1 0 1 0 1 0 1 0 1 0 0 1 0 0 1 0 0 1 0 0 1 0 0 0 1 0 0 0 1 0</td><td>0 0 3 0 1 0 1 0 0 1 0 0 5 mical Peric t 2</td><td>BS 0 10 0 0 10 0 0 1 0 0 0 0 0 0 0 0 0 0</td><td>BA 1 0 2 1 0 0 0 0 0 0 0 0 0 0 0 0 0</td><td>16 13 17 16 26 11 13 11 4 1 2 26 0NE</td><td>2ⁿ GM</td><td>FG% 3PT% FT% FG% 3PT% FT% AFG% 3PT% FT%</td><td>18-26 8-11 3-5 15-33 4-14 7-9 33-59 12-25 10-14</td><td>69.2% 72.7% 60% 45.5% 28.6% 77.8% 55.9% 48.0% 71.4%</td></tr<>	3 0 9 5 5 0 4 1 0 0 27 T	3 4 1 5 3 1 0 1 0 1 0 1 0 1 0 1 0 0 1 0 0 1 0 0 1 0 0 1 0 0 0 1 0 0 0 1 0	0 0 3 0 1 0 1 0 0 1 0 0 5 mical Peric t 2	BS 0 10 0 0 10 0 0 1 0 0 0 0 0 0 0 0 0 0	BA 1 0 2 1 0 0 0 0 0 0 0 0 0 0 0 0 0	16 13 17 16 26 11 13 11 4 1 2 26 0NE	2 ⁿ GM	FG% 3PT% FT% FG% 3PT% FT% AFG% 3PT% FT%	18-26 8-11 3-5 15-33 4-14 7-9 33-59 12-25 10-14	69.2% 72.7% 60% 45.5% 28.6% 77.8% 55.9% 48.0% 71.4%
4 14 20 13 50 55 5 32 12 Tear Tota Bigg Bess Leas	Jamarion Shar Josh Andersor Luke Framptor Dayvion McKn Sherman Brass Isaiah Cozart Camron Justic Noah Stansbuu Bailey Conrad Tyler Olden m als gest lead t Scoring Run d Changes	p C G G G G G G G G G G G G G G G G G G	24:31 27:09 29:41 29:36 33:38 17:32 12:51 17:38 03:43 02:25 01:16 01:16 02:6 (2 ^r 12 (1 ^s 1	6-9 5-5 4-12 4-8 2-4 5-10 4-4 3-7 0-0 0-0 0-0 0-0 33-59	1-2 0-0 1-2 3-6 0-0 4-8 0-0 4-8 0-0 3-7 0-0 0-0 0-0 0-0 12-25	2-2 0-1 2-2 1-2 0-0 4-4 1-2 0-0 0-0 0-0 0-1 0-0 0-1 0-0 10-1 10-1	3 1 2 2 3 3 1 2 2 0 0 0 0 0 0 0 0 0 0 0 0 0 0 0 0 0	2 11 3 2 5 2 3 2 1 1 0 4 3 36 4 1 1 3 1 0 4 1 1 3 1 1 1 1 1 1 1 1 1 1 1 1 1 1 1 1	5 12 6 3 7 2 5 2 1 1 1 0 5 19 M V 6 4	0 1 2 1 3 2 3 3 2 2 0 3 0 2 0 1 0 0 0 1 0 0 0 1 0 0 0 1 0 0 0 1 10 10 10 10 11 38 9	IP 15 100 15 100 111 12 14 12 14 12 14 12 12 12 12 13 18 19 9 10 0 <tr< td=""><td>3 0 9 5 5 5 5 0 0 4 1 0 0 4 1 0 0 277 T</td><td>3 4 1 5 3 1 0 1 0 1 0 1 0 1 0 1 20 echi s by F</td><td>0 0 3 0 1 0 1 0 0 1 0 0 5 mical Peric t 2</td><td>BS 0 10 0 0 0 1 0 0 0 0 0 0 0 0 0 0 0 0 0</td><td>BA 1 0 2 1 0 0 0 0 0 0 0 0 0 0 0 0 0</td><td>16 13 17 16 26 11 13 11 4 1 2 26 0NE</td><td>2ⁿ GM</td><td>FG% 3PT% FT% FG% 3PT% FT% AFG% 3PT% FT%</td><td>18-26 8-11 3-5 15-33 4-14 7-9 33-59 12-25 10-14</td><td>69.2% 72.7% 60% 45.5% 28.6% 77.8% 55.9% 48.0% 71.4%</td></tr<>	3 0 9 5 5 5 5 0 0 4 1 0 0 4 1 0 0 277 T	3 4 1 5 3 1 0 1 0 1 0 1 0 1 0 1 20 echi s by F	0 0 3 0 1 0 1 0 0 1 0 0 5 mical Peric t 2	BS 0 10 0 0 0 1 0 0 0 0 0 0 0 0 0 0 0 0 0	BA 1 0 2 1 0 0 0 0 0 0 0 0 0 0 0 0 0	16 13 17 16 26 11 13 11 4 1 2 26 0NE	2 ⁿ GM	FG% 3PT% FT% FG% 3PT% FT% AFG% 3PT% FT%	18-26 8-11 3-5 15-33 4-14 7-9 33-59 12-25 10-14	69.2% 72.7% 60% 45.5% 28.6% 77.8% 55.9% 48.0% 71.4%
4 14 20 13 55 5 32 12 Tear Tota Bigg Bess Lear	Jamarion Shar Josh Andersor Luke Framptor Dayvion McKn Sherman Bras Isaiah Cozart Camron Justic Noah Stansbu Bailey Conrad Tyler Olden m als gest lead t Scoring Run	p C G G G G G G G G G G G G G G G G G G	24:31 27:09 29:41 29:36 33:38 17:32 12:51 17:38 03:43 02:25 01:16 01:16 02:6 (2 ^r 12 (1 ^s 1	6-9 5-5 4-12 4-8 2-4 5-10 4-4 3-7 0-0 0-0 0-0 0-0 33-59	1-2 0-0 1-2 3-6 0-0 4-8 0-0 4-8 0-0 3-7 0-0 0-0 0-0 12-25 Poi 0 12-25 Fas	2-2 0-1 2-2 1-2 0-0 4-4 1-2 0-0 0-0 0-0 0-1 0-0 0-1 10-1 10-1	3 1 2 2 3 3 1 2 2 0 0 0 0 0 0 0 0 0 0 0 0 0 0 0 0 0	2 11 3 2 5 2 3 2 1 1 0 4 3 36 4 1 3 3 6 4	5 12 6 3 7 2 5 5 2 1 1 1 0 5 4 9 M V 6 3 7 2 2 1 1 1 0 5 5 5 2 2 1 1 1 0 5 5 5 5 5 2 2 1 1 1 1 0 5 5 5 5 5 5 5 5 5 5 5 5 5	0 1 2 1 3 2 3 3 2 2 0 3 0 2 0 1 0 0 0 1 0 0 0 1 0 0 0 1 10 10 11 11 38	IF 15 10 111 12 14 12 14 18 9 9 0	3 0 9 5 5 5 5 0 0 4 1 0 0 4 1 0 0 277 T	3 4 1 5 3 1 0 1 0 1 0 1 0 1 0 1 20 echi s by F	0 0 0 0 1 0 0 1 0 0 0 0 0 0 0 0 0 0 0 0	BS 0 10 0 0 0 1 0 0 0 0 0 0 0 0 0 0 0 0 0	BA 1 0 2 1 0 0 0 0 0 0 0 0 0 0 0 0 0	16 13 17 16 26 11 13 11 4 1 2 26 0NE	2 ⁿ GM	FG% 3PT% FT% FG% 3PT% FT% AFG% 3PT% FT%	18-26 8-11 3-5 15-33 4-14 7-9 33-59 12-25 10-14	69.2% 72.7% 60% 45.5% 28.6% 77.8% 55.9% 48.0% 71.4%

GAME **7**

Nov. 30, 2021 • WKU 105, Rhodes College 35

E.A. Diddle Arena • Bowling Green, Ky.

N N	KI						Rh	1 EA	sketbal es at 1 Diddle 1-22 Mei	Wes Arena,	Bowl	i Ky ling G					Offic	ials:K	ievin Ma	this, Mick	Game Atte	Time: 7:00 F Duration: 1:4 ndance: 2,73 ar, Mchael Kit
Rhod	es - 35		R	ecord: 3	-3																	
				FG	3P	FT	Re	bou	nds	Foul	s _			-	07	Blo	cks			Shooti	ng By P	eriod
NO.	Name		Min	M-A	M-A	M-A	OR	DR	TOT	PFF	D '	P A	AS 1	ю	ST	BS	BA	+/-	1 st	FG%	6-35	17.1%
3	Jayson Willian	ns F	13:50	0-2	0-1	0-0	1	0	1	1 1) (0	0	2	0	0	1	-31		3PT%	3-20	15.0%
22	Jalen Essick	F	14:19	0-5	0-2	0-0	1	0	1	1	1	0	0	1	0	0	2	-35		FT%	0-1	0%
0	Jefferson Wal	ker C	5 15:03	1-5	0-3	1-3	0	2	2	1	2	3	1	2	0	0	0	-28	2nd	FG%	9-29	31.0%
20	Koki Wiley	c	5 11:43	2-6	0-3	0-0	2	3	5	1	3 .	4	0	3	0	0	0	-35		3PT%	0-12	0.0%
25	Zavien William	ns C	05:42	0-3	0-2	0-0	2	0	2	1 (0	0	1	0	0	1	-17		FT%	2-4	50%
4	TJ Clayton		11:20	2-6	0-3	1-2	0	2	2	3	2	5	0	0	0	0	0	-14	GM	FG%	15-64	23.4%
5	Kevin Shen		22:02	2-4	1-2	0-0	1	1	2	2		5	1	2	0	0	1	-32		3PT%	3-32 2-5	9.4%
11	Mac James		12:31	2-3	1-2	0-0	0	0	0	0	1	5	0	1	0	0	0	-22		FT%		40.0%
23	Hayden Lame	у	16:20	0-7	0-7	0-0	0	2	2	2	1	0	0	1	1	0	0	-30		Dead	Ball Reb	ounds: 1, 0
24	Arness Georg	etown II	13:20	1-4	0-0	0-0	0	2	2	2	1	2	1	3	0	0	2	-22				
15	Seth Aeschlim	nan	14:40	3-8	0-0	0-0	1	3	4	1 (6	1	2	0	0	2	-13				
14	David Fitzgera	ald	13:20	0-4	0-3	0-0	1	3	4	1		0	1	1	0	0	1	-25				
1	Elijah White		13:48	0-1	0-1	0-0	0	1	1	1	1	0	0	3	1	0	0	-11				
2	Jeremiah Coo	k	17:53	1-5	1-3	0-0	0	4	4	0	1	3	1	2	2	0	1	-31				
	14 1 010 1		04:09	1-1	0-0	0-0	0	0	0	0		2	0	0	0	0	0	-4				
10	Kris O'Brien											_	_	_								
10 Tear							2	1	3			0		0								
	m			15-64	3-32	2-5	2	1 24	-	17 1	_	-	6 3	0 24	4	0	11	-70				
Tear	m			15-64	3-32	2-5	_	<u>.</u>	-	17 1	_	-	_	24				-70 IONE				
Tear Tota	m		R	15-64		2-5	_	<u>.</u>	-	17 1	_	-	_	24								
Tear Tota	m als		R			2-5 FT	11 R	24 24	35 unds	17 1	3 3	35	Te	24 echi	nical	Fou		IONE			ng By P	eriod
Tear Tota Nest	m als		R	ecord: 4	-3		11 R	24 24	35	Fo	3 3	-	_	24	nical	Fou	IS: N			FG%	21-37	56.8%
Tear Tota Vest	m als em Ky 105	n F	Min	ecord: 4	-3 3P	FT	11 R	24 Cebo	35 unds	Fo	3 3 JIS	35	Te	24 echi	nical	Fou	lls: N	IONE		FG% 3PT%	21-37 6-16	56.8% 37.5%
Tear Tota Vest	m als ern Ky 105 Name		Min 21:04	FG M-A	-3 3P M-A	FT M-A	11 R 0	24 Rebo	35 unds	Fo	3 3 IIS FD	35 TP	Te AS	24 echr	nical	Fou Blo BS	DCKS BA	ONE +/-	1 st	FG% 3PT% FT%	21-37 6-16 3-8	56.8% 37.5% 37.5%
Tear Tota NO. 3 33	m em Ky 105 Name Jairus Hamilto	rp C	Min 21:04 17:01	ecord: 4 FG M-A 11-13	-3 3P M-A 1-1	FT M-A 1-1	11 0 0	24 R DF 0 6	35 unds a TOT 6	For PF	3 3 IIS FD 1	35 TP 24	Te AS 3	24 echr TO	nical	Fou Blo BS 0	DCKS BA 0	+/-	1 st	FG% 3PT% FT% FG%	21-37 6-16 3-8 20-35	56.8% 37.5% 37.5% 57.1%
Tear Tota NO. 3 33	m als ern Ky 105 Name Jairus Hamilto Jamarion Shar	rp C n G	Min 21:04 17:01 20:26	FG M-A 11-13 2-3	-3 3P M-A 1-1 0-0	FT M-A 1-1 0-0	11 0 0 1	24 R DF 0 6 0 5	35 unds TOT 6 5	For PF 3 0	3 3 FD 1 0	35 TP 24 4	Te AS 3 0	24 echr 1 1	nical	Fou Blo BS 0 7	DCKS BA 0 0	+/- 53 37	1 st	FG% 3PT% FT% FG% 3PT%	21-37 6-16 3-8 20-35 6-17	56.8% 37.5% 37.5% 57.1% 35.3%
Tear Tota NO. 3 33 14 20	m em Ky 105 Name Jairus Hamilto Jamarion Shar Luke Framptor	rp C n G ight G	Min 21:04 17:01 20:26 21:39	FG M-A 11-13 2-3 6-8	-3 3P M-A 1-1 0-0 6-8	FT M-A 1-1 0-0 0-0	11 R 0 0 1 1 1	24 R DF 0 6 0 5 1 7	35 a ror 6 5 2 8	For PF 3 0 2	3 3 FD 1 0 1	TP 24 4 18	AS 3 0 2	24 echr 1 1 0	ST	Fou Blo BS 0 7 1	DCks BA 0 0 0	+/- 53 37 49	1 st 2 nd	FG% 3PT% FT% FG% 3PT% FT%	21-37 6-16 3-8 20-35 6-17 8-11	56.8% 37.5% 37.5% 57.1% 35.3% 72.7%
Tear Tota NO. 3 33 14 20	m em Ky 105 Name Jairus Hamilto Jamarion Shar Luke Framptor Dayvion McKn	rp C n G ight G	Min 21:04 17:01 20:26 21:39	FG M-A 11-13 2-3 6-8 1-4	-3 3P M-A 1-1 0-0 6-8 0-2	FT M-A 1-1 0-0 0-0 0-0	11 0 0 1 1 1 1 0	24 R DF 0 6 0 5 1 7 0 2	35 a TOT 6 5 2 8 2	For PF 3 0 2 1	3 3 FD 1 1 1 1	24 4 18 2	AS 3 0 2 10	24 echr 1 1 0 3	nical	Fou Bk BS 0 7 1 0	DCKS BA 0 0 0 0 0	+/- 53 37 49 49	1 st 2 nd	FG% 3PT% FT% FG% 3PT% FT% FG%	21-37 6-16 3-8 20-35 6-17 8-11 41-72	56.8% 37.5% 37.5% 57.1% 35.3% 72.7% 56.9%
Tear Tota NO. 3 33 14 20 55	m als em Ky 105 Name Jairus Hamilto Jamarion Shar Luke Framptor Dayvion McKn Camron Justic	n G n G ight G xe G	Min 21:04 17:01 20:26 21:39 19:53	FG M-A 11-13 2-3 6-8 1-4 3-6	-3 3P M-A 1-1 0-0 6-8 0-2 1-2	FT M-A 1-1 0-0 0-0 0-0 4-6	11 R 0 1 1 1 1 1 1 1 1 1 1 1 1 1	24 R DF 0 5 1 7 0 2 3 3	35 aunds a TOT 6 5 2 8 2 8 2 6	For PF 3 0 2 1 1	3 3 FD 1 1 1 3	TP 24 4 18 2 11	AS 3 0 2 10 3	24 echr 1 1 0 3 2	nical	Fou Blc BS 0 7 1 0 0 0	0 0 0 0 0 0 0 0 0 0 0 0 0 0 0 0 0 0 0	+/- 53 37 49 49 46	1 st 2 nd	FG% 3PT% FT% FG% 3PT% FG% 3PT%	21-37 6-16 3-8 20-35 6-17 8-11 41-72 12-33	56.8% 37.5% 37.5% 57.1% 35.3% 72.7% 56.9% 36.4%
Tear Tota NO. 3 33 14 20 55 1	m als em Ky 105 Name Jairus Hamilto Jamarion Shar Luke Framptor Dayvion McKn Dayvion McKn Jaylen Butz	rp C n G ight G xe G	Min 21:04 17:01 20:26 21:39 19:53 17:08	ecord: 4 FG M-A 11-13 2-3 6-8 1-4 3-6 6-10	-3 3P M-A 1-1 0-0 6-8 0-2 1-2 0-1	FT M-A 1-1 0-0 0-0 0-0 4-6 1-4	11 11 0 0 1 1 1 1 1 1 1 1 1 1 1 1 1 1 0 0 0 0 1 1 1	24 24 24 24 24 24 24 25 24 26 27 23 3 3 4 4	35 aunds a TOT 6 5 2 8 2 8 2 6	For PF 3 0 2 1 1 1	3 3 IIS FD 1 0 1 1 3 2	TP 24 4 18 2 11 13	AS 3 0 2 10 3 0	24 echr 1 1 0 3 2 2	nical	Fou Blc BS 0 7 1 0 0 0 0	0 0 0 0 0 0 0 0 0 0 0 0 0	+/- 53 37 49 49 46 24	1 st 2 nd	FG% 3PT% FT% FG% 3PT% FT% FT%	21-37 6-16 3-8 20-35 6-17 8-11 41-72 12-33 11-19	56.8% 37.5% 37.5% 57.1% 35.3% 72.7% 56.9% 36.4% 57.9%
Tear Tota NO. 3 33 14 20 55 1 5 5	m als em Ky 105 Name Jairus Hamilto Jamarion Shai Luke Frampton Dayvion McKn Camron Justic Jaylen Butz Noah Stansbu	rp C n G ight G xe G	Min 21:04 17:01 20:26 21:39 19:53 17:08 22:59	ecord: 4 FG M-A 11-13 2-3 6-8 1-4 3-6 6-10 0-2	-3 3P M-A 1-1 0-0 6-8 0-2 1-2 0-1 0-2	FT M-A 1-1 0-0 0-0 0-0 4-6 1-4 0-0	11 R 0 0 1 1 1 1 0 0 0 1 1 1 0 0 0 1 1 1 0 0 0 0 0 0 0 0 0 0 0 0 0	24 24 24 24 24 24 24 0 6 0 5 1 1 7 0 2 3 3 0 4 2 4 2 4	35 a TOT 6 5 2 8 2 6 4	Fo PF 3 0 2 1 1 1 3	3 3 FD 1 1 3 2 2	TP 24 4 18 2 11 13 0	AS 3 0 2 10 3 0 7	24 echr 1 1 1 0 3 2 2 1	nical	Fou Bld BS 0 7 1 0 0 0 0 0 0	0 0 0 0 0 0 0 0 0 0 0 0 0 0	+/- 53 37 49 49 46 24 32	1 st 2 nd	FG% 3PT% FT% FG% 3PT% FT% FT%	21-37 6-16 3-8 20-35 6-17 8-11 41-72 12-33 11-19	56.8% 37.5% 37.5% 57.1% 35.3% 72.7% 56.9% 36.4%
Tear Tota NO. 3 33 14 20 55 1 5 13	m als em Ky 105 Name Jairus Hamilto Jamarion Shan Luke Framptor Dayvion McKn Camron Justic Jaylen Butz Noah Stansbu Sherman Bras	rp C n G ight G xe G	Min 21:04 17:01 20:26 21:39 19:53 17:08 22:59 24:01	ecord: 4 FG M-A 11-13 2-3 6-8 1-4 3-6 6-10 0-2 7-13	-3 3P M-A 1-1 0-0 6-8 0-2 1-2 0-1 0-2 2-8	FT M-A 1-1 0-0 0-0 0-0 4-6 1-4 0-0 4-5	11 11 11 11 11 11 11 11 11 11 11 11 11	24 24 24 24 24 24 0 6 0 5 1 1 7 0 2 3 3 0 4 2 4 0 3 3 0 4 2 4 0 3 3 0 4 3 3 0 4 3 3 3 1 4 4 4 4 4 4 4 4 4 4 4 4 4	35 a TOT 6 5 2 8 2 6 4 6 3	For PF 3 0 2 1 1 1 3 1	3 3 IIS FD 1 1 1 3 2 3	TP 24 4 18 2 11 13 0 20	AS 3 0 2 10 3 0 7 2	24 echr 1 1 1 0 3 2 2 1 1	nical 1 1 2 1 5 2 1 1	Fou Blc BS 0 7 1 0 0 0 0 0 0 0	BA 0 0 0 0 0 0 0 0 0 0 0 0 0 0 0 0	+/- 53 37 49 49 46 24 32 25	1 st 2 nd	FG% 3PT% FT% FG% 3PT% FT% FT%	21-37 6-16 3-8 20-35 6-17 8-11 41-72 12-33 11-19	56.8% 37.5% 37.5% 57.1% 35.3% 72.7% 56.9% 36.4% 57.9%
Tear Tota NO. 3 33 14 20 55 1 5 13 32	m als em Ky 105 Name Jairus Hamilto Jamarion Shar Luke Framptor Dayvion McKin Camron Justic Jaylen Butz Noah Stansbu Sherman Bras Bailey Corrad	rp C n G ight G xe G	Min 21:04 17:01 20:26 21:39 19:53 17:08 22:59 24:01 15:29	ecord: 4 FG M-A 11-13 2-3 6-8 1-4 3-6 6-10 0-2 7-13 1-6	3P M-A 1-1 0-0 6-8 0-2 1-2 0-1 0-2 2-8 0-5	FT M-A 1-1 0-0 0-0 0-0 4-6 1-4 0-0 4-5 0-0	11 11 11 11 11 11 11 11 11 11	24 tebo R D F D F D C D C D D D D D D D D	35 a TOT 6 5 2 8 2 6 4 6 3	For PF 3 0 2 1 1 1 3 1 1 1 1	3 3 IIS FD 1 1 1 1 3 2 2 3 1	TP 24 4 18 2 11 13 0 20 2 2	AS 3 0 2 10 3 0 7 2 0	24 echi 1 1 1 0 3 2 2 1 1 0	Image: state	Fou Blc BS 0 7 1 0 0 0 0 0 0 0 0 0 0	IIS: N BA 0 0 0 0 0 0 0 0 0 0 0 0 0 0	+/- 53 37 49 49 46 24 32 25 10	1 st 2 nd	FG% 3PT% FT% FG% 3PT% FT% FT%	21-37 6-16 3-8 20-35 6-17 8-11 41-72 12-33 11-19	56.8% 37.5% 37.5% 57.1% 35.3% 72.7% 56.9% 36.4% 57.9%
Tear Tota West NO. 3 33 33 14 20 55 1 5 13 32 50	m em Ky 105 Name Jairus Hamilto Jamarion Shar Luke Frampton Dayvion McKn Camron Justic Jaylen Butz Noah Stansbu Sherman Bras Bailey Conrad Isaiah Cozart Tyler Olden	rp C n G ight G xe G	Min 21:04 17:01 20:26 21:39 19:53 17:08 22:59 24:01 15:29 16:11	FG M-A 11-13 2-3 6-8 1-4 3-6 6-10 0-2 7-13 1-6 2-3	3P M-A 1-1 0-0 6-8 0-2 1-2 0-1 0-2 2-8 0-5 0-0	FT M-A 1-1 0-0 0-0 4-6 1-4 0-0 4-5 0-0 1-3	11 11 11 11 11 11 11 11 11 11	24 tebo R D F D F D C D C D D D D D D D D	35 a TOT 6 5 2 8 2 8 2 6 4 6 3 4	For PF 3 0 2 1 1 1 3 1 1 0	3 3 FD 1 1 0 1 1 3 2 3 1 2 3 1 2	TP 24 4 18 2 11 13 0 20 2 5	AS 3 0 2 10 3 0 7 2 0 0 0	24 echi 1 1 1 0 3 2 2 1 1 0 0 0	ST 1 1 1 2 1 5 2 1 1 1 1 1 1 1 1 1 1 1 1 1 1 1 1	Fou Bld BS 0 7 1 0 0 0 0 0 0 0 0 0 3	IIS: N BA 0 0 0 0 0 0 0 0 0 0 0 0 0 0 0 0	+/- 53 37 49 46 24 32 25 10 21	1 st 2 nd	FG% 3PT% FT% FG% 3PT% FT% FT%	21-37 6-16 3-8 20-35 6-17 8-11 41-72 12-33 11-19	56.8% 37.5% 37.5% 57.1% 35.3% 72.7% 56.9% 36.4% 57.9%
Tear Tota West NO. 3 33 14 20 55 1 32 50 12	m als em Ky 105 Name Jairus Hamilto Jamarion Shai Luke Framptor Dayvion McKn Camron Justic Jaylen Butz Noah Stansbu Sherman Bras Bailey Conrad Isaiah Cozart Tyler Olden T	rp C n G ight G xe G	Min 21:04 17:01 20:26 21:39 19:53 17:08 22:59 24:01 15:29 16:11	FG M-A 11-13 2-3 6-8 1-4 3-6 6-10 0-2 7-13 1-6 2-3	3P M-A 1-1 0-0 6-8 0-2 1-2 0-1 0-2 2-8 0-5 0-0	FT M-A 1-1 0-0 0-0 4-6 1-4 0-0 4-5 0-0 1-3	11 11 0 0 1 1 1 0 0 0 1 0 0 0 0 0 0 0 0 0 0 0 0 0	24 24 24 24 24 24 24 24 24 24	35 35 0 0 0 0 0 0 0 0 0 0 0 0 0 0 0 0 0	For PF 3 0 2 1 1 1 3 1 1 0	3 3 FD 1 1 0 1 1 3 2 2 3 1 2 1 2 1	TP 24 4 18 2 11 13 0 20 2 5 6	AS 3 0 2 10 3 0 7 2 0 0 0	24 echr 1 1 1 0 3 2 2 1 1 0 0 0 0	ST 1 1 1 2 1 5 2 1 1 1 1 1 1 1 1 1 1 1 1 1 1 1 1	Fou Bld BS 0 7 1 0 0 0 0 0 0 0 0 0 3	IIS: N BA 0 0 0 0 0 0 0 0 0 0 0 0 0 0 0 0 0	+/- 53 37 49 46 24 32 25 10 21	1 st 2 nd	FG% 3PT% FT% FG% 3PT% FT% FT%	21-37 6-16 3-8 20-35 6-17 8-11 41-72 12-33 11-19	56.8% 37.5% 37.5% 57.1% 35.3% 72.7% 56.9% 36.4% 57.9%
Tear Tota NO. 3 3 3 3 3 3 1 4 20 55 1 5 1 3 2 55 1 3 2 50 12 Tear	m als em Ky 105 Name Jairus Hamilto Jamarion Shai Luke Framptor Dayvion McKn Camron Justic Jaylen Butz Noah Stansbu Sherman Bras Bailey Conrad Isaiah Cozart Tyler Olden T	rp C n G ight G xe G	Min 21:04 17:01 20:26 21:39 19:53 17:08 22:59 24:01 15:29 16:11	FG M-A 11-13 2-3 6-8 1-4 3-6 6-10 0-2 7-13 1-6 2-3 2-4	-3 3P M-A 1-1 0-0 6-8 0-2 1-2 0-1 0-2 2-8 0-5 0-0 2-4	FT M-A 1-1 0-0 0-0 0-0 4-6 1-4 0-0 4-5 0-0 0 1-3 0-0	11 11 0 0 1 1 1 0 0 0 1 0 0 0 0 0 0 0 0 0 0 0 0 0	24 24 24 24 24 24 24 24 24 24	35 35 0 0 0 0 0 0 0 0 0 0 0 0 0 0 0 0 0	For PF 3 0 2 1 1 1 1 3 1 1 0 0	3 3 FD 1 1 0 1 1 3 2 2 3 1 2 1 2 1	TP 24 4 18 2 11 13 0 20 2 5 6 0	AS 3 0 2 10 3 0 7 2 0 0 0 0 2 7 2 0 0 0 0 2 2 7 2 2 0 0 0 0 0 0 2 2 10 3 0 2 10 3 0 2 10 3 0 2 10 3 0 2 10 3 0 2 10 3 0 2 10 10 2 10 10 10 10 10 10 10 10 10 10	24 echi 1 1 1 0 3 2 2 1 1 0 0 0 0 0 11	ST 1 1 2 1 5 2 1	Bld B 0 7 1 0 0 0 0 0 0 0 1 1 1 1 1 1 1 1 1 1 1 1 1	Is: N BA 0 0 0 0 0 0 0 0 0 0 0 0 0 0 0 0 0 0	+/- 53 37 49 46 24 32 25 10 21 4	1 st 2 nd	FG% 3PT% FT% FG% 3PT% FT% FT%	21-37 6-16 3-8 20-35 6-17 8-11 41-72 12-33 11-19	56.8% 37.5% 37.5% 57.1% 35.3% 72.7% 56.9% 36.4% 57.9%
Tear Tota NO. 3 33 14 20 55 1 5 13 32 50 12 Tear	m als em Ky 105 Name Jairus Hamilto Jamarion Shai Luke Framptor Dayvion McKn Camron Justic Jaylen Butz Noah Stansbu Sherman Bras Bailey Conrad Isaiah Cozart Tyler Olden T	rp C n G ight G xe G	Min 21:04 17:01 20:26 21:39 19:53 17:08 22:59 24:01 15:29 16:11	ecord: 4 FG M-A 11-13 2-3 6-8 1-4 3-6 6-10 0-2 7-13 1-6 2-3 2-4 41-72	-3 3P M-A 1-1 0-0 6-8 0-2 1-2 0-1 0-2 2-8 0-5 0-0 2-4 12-33	FT M-A 1-1 0-0 0-0 0-0 4-6 1-4 0-0 4-5 0-0 1-3 0-0 1-3 0-0	11 11 0 0 0 1 1 1 0 0 0 0 0 0 0 0 0 0 0 0 0	24 24 24 24 24 24 24 24 24 24	35 35 6 5 2 8 2 6 4 6 3 4 6 3 4 0 50	For PF 3 0 2 1 1 1 1 3 1 1 0 0 1 3	3 3 IIS FD 1 0 1 1 0 1 1 3 2 2 3 1 2 1 1 7 1 1 1 1 1 1 1 1 1 1 1 1 1	TP 24 4 18 2 11 13 0 20 2 5 6 0 0 105	AS 3 0 2 10 3 0 7 2 0 0 0 0 27 Te	TO 1 1 1 1 1 2 2 1 1 1 0 0 0 0 1 11 echi	ST 1 1 1 2 1 5 2 1	Fou Bld BS 0 7 1 0 0 0 0 0 0 0 0 0 0 1 1 Fou	BA 0 0 0 0 0 0 0 0 0 0 0 0 0	+/- 53 37 49 49 46 24 32 25 10 21 4 70 ONE	1 st 2 nd	FG% 3PT% FT% FG% 3PT% FT% FT%	21-37 6-16 3-8 20-35 6-17 8-11 41-72 12-33 11-19	56.8% 37.5% 37.5% 57.1% 35.3% 72.7% 56.9% 36.4% 57.9%
Tear Tota NO. 3 33 14 20 55 13 32 50 12 Tear Tota	m is sem Ky 105 Name Jairus Hamilto Jamarion Shar Jamarion Shar Jamarion Shar Jamarion Shar Jamarion Shar Davion McKin Camron Justic Jariyen Butz Noah Stansbu Sherman Bras Bailey Conrad Isaley Conrad Isaley Conrad Isaley Conrad Isaley Conrad Shar Marking Shar Sha	rp C n G ight G re G ry shear RHO	Min 21:04 17:01 20:26 21:39 19:53 17:08 22:59 24:01 15:29 16:11 04:09 W	ecord: 4 FG M-A 11-13 2-3 6-8 1-4 3-6 6-10 0-2 7-13 1-6 2-3 2-4 41-72 KU	-3 3P M-A 1-1 0-0 6-8 0-2 1-2 0-1 0-2 2-8 0-0 0-2 2-4 12-33 Poi	FT M-A 1-1 0-0 0-0 0-0 4-6 1-4 0-0 4-5 0-0 1-3 0-0 1-3 0-0 11-1	11 11 0 0 1 1 1 1 0 0 1 1 0 0 1 0 0 1 0 0 0 1 1 0 0 0 0 0 0 0 0 0 0 0 0 0	24 24 24 24 24 24 24 24 24 24	35 35 1000000000000000000000000000000000	For PF 3 0 2 1 1 1 1 3 1 1 0 0 1 3 1 3 1 0 0 0 0 0 0	3 3 IIS FD 1 0 1 1 3 2 2 3 1 2 1 17 U	TP 24 4 18 2 11 13 0 20 2 5 6 0 0 105	AS 3 0 2 10 3 0 7 2 0 0 0 0 2 7 2 0 0 0 0 2 2 7 2 2 0 0 0 0 0 0 2 2 10 3 0 2 10 3 0 2 10 3 0 2 10 3 0 2 10 3 0 2 10 3 0 2 10 10 2 10 10 10 10 10 10 10 10 10 10	24 24 24 2 2 1 1 0 0 0 0 0 11 by F	ST 1 1 1 1 2 1 5 2 1 1 1 1 1 1 1 1 1 0 16 nical	Fou Bic Bic Bic Bic Bic Bic Bic Bic	BA 0 0 0 0 0 0 0 0 0 0 0 0 0	+/- 53 37 49 49 46 24 32 25 10 21 4 70 ONE	1 st 2 nd	FG% 3PT% FT% FG% 3PT% FT% FT%	21-37 6-16 3-8 20-35 6-17 8-11 41-72 12-33 11-19	56.8% 37.5% 37.5% 57.1% 35.3% 72.7% 56.9% 36.4% 57.9%
Tear Tota NO. 3 33 14 20 55 13 32 50 12 12 Tear Tota Bigg	m als em Ky 105 Name Jairus Hamilto Jayara Hamilto Jayara Hamilto Jayara Butz Noah Stansbu Sherman Bras Bailey Conrad Isaiah Cozart Tyler Olden m als	rp C n G ight G xe G ry shear RHO 0 (1 st 20:00)	Min 21:04 17:01 20:26 21:39 19:53 17:08 22:59 24:01 15:29 16:11 04:09 W 70 (2 ^r	ecord: 4 FG M-A 11-13 2-3 6-8 1-4 3-6 6-10 0-2 7-13 1-6 2-3 2-4 41-72 KU KU	-3 3P M-A 1-1 0-0 6-8 0-2 1-2 0-1 0-2 2-8 0-0 0-2 2-4 12-33 Poi Tui	FT M-A 1-1 0-0 0-0 0-0 4-6 1-4 0-0 4-5 0-0 1-3 0-0 1-3 0-0 11-1 11-1	11 11 0 0 1 1 1 1 0 0 1 1 0 0 1 0 0 1 0 0 0 1 1 0 0 0 0 0 0 0 0 0 0 0 0 0	24 24 24 24 24 24 24 24 24 24	35 35 1000 1000 1000 1000 1000 1000 1000	For PF 3 0 2 1 1 1 3 1 1 0 0 13 WK	3 3 IIS FD 1 0 1 1 3 2 2 3 1 2 1 2 1 1 17 U	TP 24 4 18 2 11 13 0 20 2 5 6 0 0 105	AS 3 0 2 10 3 0 7 2 0 0 0 0 27 Te	TO 1 1 1 1 1 2 2 1 1 1 0 0 0 0 1 11 echi	ST 1 1 1 1 2 1 5 2 1 1 1 1 1 1 1 1 1 0 16 nical	Fou Bld BS 0 7 1 0 0 0 0 0 0 0 0 0 0 1 1 Fou	Is: N BA 0 0 0 0 0 0 0 0 0 0 0 0 0 0 0 0 0 0	+/- 53 37 49 49 46 24 32 25 10 21 4 70 ONE	1 st 2 nd	FG% 3PT% FT% FG% 3PT% FT% FT%	21-37 6-16 3-8 20-35 6-17 8-11 41-72 12-33 11-19	56.8% 37.5% 37.5% 57.1% 35.3% 72.7% 56.9% 36.4% 57.9%
Tear Tota NO. 3 3 3 3 4 20 5 5 1 3 2 5 5 1 3 2 5 0 12 Tear Tota Bigg Bes	m sis em Ky 105 Jairus Hamilto Jairus Hamilto Jamarion Shar Luko Frampton Dayion Neki Camron Justic Jayanen Butz Neah Stansbu Sherman Bras Bailey Cornat Sherman Bras Bailey Cornat Bailey Cornat Nah Sansbu Sherman Bras Bailey Cornat Nah Sansbu Sherman Bras Bailey Cornat Nah Sherman Bras Bailey Cornat Nah Sherman Bras Bailey Cornat Sherman Bras Bailey Cornat Nah Sherman Bras Bailey Cornat Sherman Bras Bailey Cornat Sherm	n G ight G xe G ry shear RHO 0 (1 st 20:00)	Min 21:04 17:01 20:26 21:39 19:53 17:08 22:59 24:01 15:29 16:11 04:09 W 70 (2 ^r 20 (2 ⁿ)	ecord: 4 FG M-A 11-13 2-3 6-8 1-4 3-6 6-10 0-2 7-13 1-6 2-3 2-4 41-72 KU KU	3 3P M-A 1-1 0-0 6-8 0-2 1-2 2-8 0-1 0-2 2-8 0-5 0-0 2-4 Poi Tur Pai	FT M-A 1-1 0-0 0-0 0-0 0-0 4-6 1-4 0-0 4-5 0-0 1-3 0-0 1-3 0-0 1-3 0-0 1-3 0-0 1-1 1-1 1-1 1-1 1-1 1-1 1-1	11 R O O O O O O O O	24 24 24 24 26 20 20 20 20 20 20 20 20 20 20	35 35 707 6 5 2 8 2 6 4 6 3 4 6 3 4 6 3 4 0 50 8 8 2 6 8 2 6 8 2 8 2 6 6 4 9 50 8 8 2 8 2 8 8 2 8 8 2 8 8 2 8 8 2 8 8 2 8 8 8 9 8 9	For PF 3 0 2 1 1 1 1 1 1 1 0 0 13 WK 30 58	3 3 HD 1 0 1 1 3 2 2 3 1 2 1 17 U	TP 24 4 18 2 11 13 0 20 2 5 6 0 105	AS 3 0 2 10 3 0 7 2 0 0 0 0 27 Te	24 24 24 2 2 1 1 0 0 0 0 0 11 by F	ST 1 1 1 1 2 1 5 2 1	Fou Bic Bic Bic Bic Bic Bic Bic Bic	BA 0 0 0 0 0 0 0 0 0 0 0 0 0	+/- 53 37 49 49 46 24 32 25 10 21 4 70 ONE	1 st 2 nd	FG% 3PT% FT% FG% 3PT% FT% FT%	21-37 6-16 3-8 20-35 6-17 8-11 41-72 12-33 11-19	56.8% 37.5% 37.5% 57.1% 35.3% 72.7% 56.9% 36.4% 57.9%
Tear Tota NO. 3 3 3 3 1 4 20 5 5 1 3 2 5 5 1 3 2 5 0 12 Tear Tota Bigg Bess Leas	m als em Ky 105 Name Jairus Hamilto Jayara Hamilto Jayara Hamilto Jayara Butz Noah Stansbu Sherman Bras Bailey Conrad Isaiah Cozart Tyler Olden m als	rp C n G ight G xe G ry shear RHO 0 (1 st 20:00)	Min 21:04 17:01 20:26 21:39 19:53 17:08 22:59 24:01 15:29 16:11 04:09 W 70 (2 ^r	ecord: 4 FG M-A 11-13 2-3 6-8 1-4 3-6 6-10 0-2 7-13 1-6 2-3 2-4 41-72 KU KU	3 3P M-A 1-1 0-0 6-8 0-2 1-2 2-8 0-1 0-2 2-8 0-5 0-0 2-4 Poi Tu Pai See	FT M-A 1-1 0-0 0-0 0-0 4-6 1-4 0-0 4-5 0-0 1-3 0-0 1-3 0-0 11-1 11-1	11 11 0 0 0 1 1 1 0 0 0 1 0 0 0 0 0 0 0 0 0 0 0 0 0	24 24 24 24 26 20 20 20 20 20 20 20 20 20 20	35 35 1000 1000 1000 1000 1000 1000 1000	For PF 3 0 2 1 1 1 3 1 1 0 0 13 WK	3 3 HD 1 0 1 1 3 2 2 3 1 2 1 17 U	TP 24 4 18 2 11 13 0 20 2 5 6 0 105	Te AS 3 0 2 10 3 0 7 2 0 0 0 0 0 27 Te riod	TO 1 1 1 1 1 1 1 1 1 1 0 0 0 1 1 1 1 1 1 1 1 1 1 1 1 1	ST 1 1 1 1 2 1 5 2 1	Bit 88 0 7 1 0 0 0 0 0 0 0 0 0 0 0 0 0 0 0	Is: N BA 0 0 0 0 0 0 0 0 0 0 0 0 0 0 0 0 0 0	+/- 53 37 49 49 46 24 32 25 10 21 4 70 ONE	1 st 2 nd	FG% 3PT% FT% FG% 3PT% FT% FT%	21-37 6-16 3-8 20-35 6-17 8-11 41-72 12-33 11-19	56.8% 37.5% 37.5% 57.1% 35.3% 72.7% 56.9% 36.4% 57.9%

GAME 9

Dec. 8, 2021 • Buffalo 77, WKU 67 E.A. Diddle Arena • Bowling Green, Ky.

E	KU						Вι	IFA	sketba oat Diddle -22 Me	Nes Arena	Bov	N Ky					Offici	als: C	loug Sir	mons, Jon	Game Atte	Time: 7:00 PM Duration: 1:45 ndance: 3,689 Shane Staggs
Buffa	lo - 77		Re	cord: 5	-3																	
				FG	3P	FT	Re	ebou	inds	Fou	ıls	-	AS	70	0 .T	Blo	ocks			Shooti	ng By P	eriod
NO.	Name		Min	M-A	M-A	M-A	OR	DR	TOT	PF	FD	ΤР	AS	то	ST	BS	BA	+/-	150	FG%	17-34	50.0%
34	Josh Mballa	F	37:59	8-17	3-3	0-2	6	3	9	1	3	19	3	2	2	1	4	11		3PT%	6-15	40.0%
42	David Skogman	n C	22:29	3-6	0-3	0-0	3	3	6	2	0	6	0	3	0	1	1	-6		FT%	0-2	0%
4	Keishawn Brew	ton G	22:09	3-10	3-10	0-0	1	2	3	3	0	9	1	2	0	1	0	0	2 nd	FG%	14-34	41.2%
10	Ronaldo Segu	G	34:54	7-17	2-7	2-2	1	5	6	1	1	18	7	4	2	0	0	-5		3PT%	7-18	38.9%
33	Maceo Jack	G	25:24	5-10	4-8	0-0	0	1	1	3	0	14	2	1	0	0	0	5		FT%	2-2	100%
1	LaQuill Hardnet	t	19:25	1-3	0-0	0-0	1	2	3	3	0	2	1	0	1	0	0	16	GN	IFG%	31-68	45.6%
24	Tra'Von Fagan		30:32	3-3	1-1	0-0	4	4	8	1	5	7	1	0	1	0	0	16		3PT%	13-33	39.4%
2	Kidtrell Blocker		02:02	0-1	0-1	0-0	0	0	0	0	0	0	0	2	0	0	0	-2		FT%	2-4	50.0%
23	Jamon Bivens		05:06	1-1	0-0	0-0	0	0	0	0	0	2	1	0	0	0	0	15		Dead	Ball Reb	ounds: 1, 0
Tear	n						1	5	6			0		2								
Tota	als			31-68	13-33	3 2-4	17	25	42	14	9	77	16	16	6	3	5	10				
West	em Ky 67		R	cord: 5																		
				FG	-₄ 3P	FT	Re	bou	nds	Fou	ls	70	*0	70	07	Blo	cks			Shooti	ng By P	eriod
NO.	Name		Min			FT M-A			nds Tot	Fou PF		TΡ	AS	то	ST	Blo BS	cks BA	+/-	1 st	Shooti FG%	1 g By P 15-31	48.4%
NO. 33	Name Jamarion Sharp) C		FG	3P					PF		TP 9	AS 0	TO	ST 0			+/- -13	1 st	FG% 3PT%	15-31 2-9	48.4% 22.2%
-			Min 33:10	FG M-A	3P M-A	M-A	OR	DR	тот	PF 1	FD					BS	BA			FG% 3PT% FT%	15-31 2-9 3-5	48.4% 22.2% 60%
33	Jamarion Sharp		Min 33:10	FG M-A 4-7	3P M-A 0-0	M-A 1-2	0R 1	DR 7	тот 8	PF 1 0	FD 1	9	0	1	0	BS	BA	-13		FG% 3PT% FT% FG%	15-31 2-9 3-5 13-29	48.4% 22.2% 60% 44.8%
33 13	Jamarion Sharp Sherman Brash	near G G	Min 33:10 17:12	FG M-A 4-7 1-2	3P M-A 0-0 0-1	M-A 1-2 0-0	0R 1	DR 7 3	тот 8 4	PF 1 0 2	FD 1	9	0	1 0	0	BS 5	BA 0	-13 5		FG% 3PT% FT% FG% 3PT%	15-31 2-9 3-5 13-29 1-8	48.4% 22.2% 60% 44.8% 12.5%
33 13 14	Jamarion Sharp Sherman Brash Luke Frampton	near G G ght G	Min 33:10 17:12 32:21	FG M-A 4-7 1-2 2-7	3P M-A 0-0 0-1 1-5	M-A 1-2 0-0 2-2	0R 1 1 0	DR 7 3 2	тот 8 4 2	PF 1 0 2 1	FD 1 1 4	9 2 7	0 0 3	1 0 2	0 0 0	BS 5 0 0	BA 0 1 0	-13 5 -9	2 ^{nc}	FG% 3PT% FT% FG% 3PT% FT%	15-31 2-9 3-5 13-29 1-8 5-6	48.4% 22.2% 60% 44.8% 12.5% 83.3%
33 13 14 20	Jamarion Sharp Sherman Brash Luke Frampton Dayvion McKnig	near G G ght G e G	Min 33:10 17:12 32:21 38:31	FG M-A 4-7 1-2 2-7 9-15	3P M-A 0-0 0-1 1-5 0-0	M-A 1-2 0-0 2-2 0-0	0R 1 1 0 2	DR 7 3 2 1	TOT 8 4 2 3	PF 1 0 2 1 3	FD 1 1 4 0	9 2 7 18	0 0 3 4	1 0 2 4	0 0 0 2	BS 0 0 0	BA 0 1 0	-13 5 -9 -10	2 ^{nc}	FG% 3PT% FT% FG% 3PT% FT%	15-31 2-9 3-5 13-29 1-8 5-6 28-60	48.4% 22.2% 60% 44.8% 12.5% 83.3% 46.7%
33 13 14 20 55	Jamarion Sharp Sherman Brash Luke Frampton Dayvion McKnig Camron Justice	near G G ght G e G	Min 33:10 17:12 32:21 38:31 38:19	FG M-A 4-7 1-2 2-7 9-15 4-12	3P M-A 0-0 0-1 1-5 0-0 1-6	M-A 1-2 0-0 2-2 0-0 5-7	0R 1 1 0 2 0	DR 7 3 2 1 3	TOT 8 4 2 3 3	PF 1 0 2 1 3 2	FD 1 1 4 0 6	9 2 7 18 14	0 0 3 4 0	1 0 2 4 2	0 0 0 2 3	BS 0 0 0 0	BA 0 1 0 0 0	-13 5 -9 -10 -9	2 ^{nc}	FG% 3PT% FT% 3PT% FG% FT% FG% 3PT%	15-31 2-9 3-5 13-29 1-8 5-6 28-60 3-17	48.4% 22.2% 60% 44.8% 12.5% 83.3% 46.7% 17.6%
33 13 14 20 55 3	Jamarion Sharp Sherman Brash Luke Frampton Dayvion McKnig Camron Justice Jairus Hamilton	near G G ght G Ə G	Min 33:10 17:12 32:21 38:31 38:19 30:34	FG M-A 4-7 1-2 2-7 9-15 4-12 7-15	3P M-A 0-0 0-1 1-5 0-0 1-6 1-5	M-A 1-2 0-0 2-2 0-0 5-7 0-0	OR 1 1 0 2 0 1 0 0	DR 7 3 2 1 3 3 3 1 0	TOT 8 4 2 3 3 4 1 0	PF 1 0 2 1 3 2 0	HD 1 1 4 0 6 1	9 2 7 18 14 15 2 0	0 0 3 4 0 2	1 0 2 4 2 2 0 0	0 0 0 2 3 1	BS 0 0 0 0 0	BA 0 1 0 0 0 2	-13 5 -9 -10 -9 -16	2 ^{nc}	FG% 3PT% FT% FG% 3PT% FT% SPT% FT%	15-31 2-9 3-5 13-29 1-8 5-6 28-60 3-17 8-11	48.4% 22.2% 60% 44.8% 12.5% 83.3% 46.7% 17.6% 72.7%
33 13 14 20 55 3 1	Jamarion Sharp Sherman Brash Luke Frampton Dayvion McKnig Camron Justice Jairus Hamilton Jaylen Butz Noah Stansbury	near G G ght G Ə G	Min 33:10 17:12 32:21 38:31 38:19 30:34 06:50	FG M-A 4-7 1-2 2-7 9-15 4-12 7-15 1-2	3P M-A 0-0 0-1 1-5 0-0 1-6 1-5 0-0 0-0	M-A 1-2 0-0 2-2 0-0 5-7 0-0 0-0 0-0 0-0	0R 1 1 0 2 0 1 0	DR 7 3 2 1 3 3 3 1	TOT 8 4 2 3 3 4 1	PF 1 0 2 1 3 2 0	FD 1 1 4 0 6 1 0	9 2 7 18 14 15 2	0 0 3 4 0 2 0	1 0 2 4 2 2 0	0 0 2 3 1	BS 0 0 0 0 0 0	BA 0 1 0 0 0 2 0	-13 5 -9 -10 -9 -16 3	2 ^{nc}	FG% 3PT% FT% FG% 3PT% FT% SPT% FT%	15-31 2-9 3-5 13-29 1-8 5-6 28-60 3-17 8-11	48.4% 22.2% 60% 44.8% 12.5% 83.3% 46.7% 17.6%
33 13 14 20 55 3 1 5	Jamarion Sharp Sherman Brash Luke Frampton Dayvion McKnig Camron Justice Jairus Hamilton Jaylen Butz Noah Stansbury n	near G G ght G Ə G	Min 33:10 17:12 32:21 38:31 38:19 30:34 06:50	FG M-A 4-7 1-2 2-7 9-15 4-12 7-15 1-2	3P M-A 0-0 0-1 1-5 0-0 1-6 1-5 0-0 0-0	M-A 1-2 0-0 2-2 0-0 5-7 0-0 0-0	OR 1 1 0 2 0 1 0 0	DR 7 3 2 1 3 3 3 1 0	TOT 8 4 2 3 3 4 1 0	PF 1 0 2 1 3 2 0 0 0	FD 1 1 4 0 6 1 0	9 2 7 18 14 15 2 0	0 0 3 4 0 2 0	1 0 2 4 2 2 0 0	0 0 2 3 1	BS 0 0 0 0 0 0	BA 0 1 0 0 0 2 0	-13 5 -9 -10 -9 -16 3	2 ^{nc}	FG% 3PT% FT% FG% 3PT% FT% SPT% FT%	15-31 2-9 3-5 13-29 1-8 5-6 28-60 3-17 8-11	48.4% 22.2% 60% 44.8% 12.5% 83.3% 46.7% 17.6% 72.7%
33 13 14 20 55 3 1 5 Tear	Jamarion Sharp Sherman Brash Luke Frampton Dayvion McKnig Camron Justice Jairus Hamilton Jaylen Butz Noah Stansbury n	near G G ght G Ə G	Min 33:10 17:12 32:21 38:31 38:19 30:34 06:50	FG M-A 4-7 1-2 2-7 9-15 4-12 7-15 1-2 0-0	3P M-A 0-0 0-1 1-5 0-0 1-6 1-5 0-0 0-0	M-A 1-2 0-0 2-2 0-0 5-7 0-0 0-0 0-0 0-0	OR 1 1 0 2 0 1 0 0 2 2	DR 7 3 2 1 3 3 1 0 1	TOT 8 4 2 3 3 4 1 0 3	PF 1 0 2 1 3 2 0 0 0	FD 1 1 4 0 6 1 0 0 0	9 2 7 18 14 15 2 0 0	0 0 3 4 0 2 0 0 0 9	1 0 2 4 2 2 0 0 1 12	0 0 2 3 1 1 0 7	BS 5 0 0 0 0 0 0 0 0 0 0 5	BA 0 1 0 0 0 2 0 0	-13 5 -9 -10 -9 -16 3 -1 -10	2 nd GN	FG% 3PT% FT% FG% 3PT% FT% SPT% FT%	15-31 2-9 3-5 13-29 1-8 5-6 28-60 3-17 8-11	48.4% 22.2% 60% 44.8% 12.5% 83.3% 46.7% 17.6% 72.7%
33 13 14 20 55 3 1 5 Tear	Jamarion Sharp Sherman Brash Luke Frampton Dayvion McKnig Camron Justice Jairus Hamilton Jaylen Butz Noah Stansbury n	near G G ght G Ə G	Min 33:10 17:12 32:21 38:31 38:19 30:34 06:50 03:03	FG M-A 4-7 1-2 2-7 9-15 4-12 7-15 1-2 0-0	3P M-A 0-0 0-1 1-5 0-0 1-6 1-5 0-0 0-0 3-17	M-A 1-2 0-0 2-2 0-0 5-7 0-0 0-0 0-0 0-0 8-11	OR 1 1 0 2 0 1 0 0 2 7	DR 7 3 2 1 3 3 1 0 1	TOT 8 4 2 3 3 4 1 0 3 28	PF 1 0 2 1 3 2 0 0 9	FD 1 1 4 0 6 1 0 0 0 13	9 2 7 18 14 15 2 0 0 67	0 0 3 4 0 2 0 0 0 9	1 0 2 4 2 0 0 1 12 ech	0 0 2 3 1 1 0 7 7	BS 0 0 0 0 0 0 0 0 5 Fou	BA 0 1 0 0 2 0 0 0 3	-13 5 -9 -10 -9 -16 3 -1 -10 ONE	2 nd GN	FG% 3PT% FT% FG% 3PT% FT% SPT% FT%	15-31 2-9 3-5 13-29 1-8 5-6 28-60 3-17 8-11	48.4% 22.2% 60% 44.8% 12.5% 83.3% 46.7% 17.6% 72.7%
33 13 14 20 55 3 1 5 Tear Tot a	Jamarion Sharp Sherman Brash Luke Frampton Dayvion McKnig Camron Justice Jairus Hamilton Jaylen Butz Noah Stansbury m	near G G ght G a G y BUF	Min 33:10 17:12 32:21 38:31 38:19 30:34 06:50 03:03	FG M-A 4-7 1-2 2-7 9-15 4-12 7-15 1-2 0-0 28-60 KU	3P M-A 0-0 0-1 1-5 0-0 1-6 1-5 0-0 0-0 3-17 Poi	M-A 1-2 0-0 2-2 0-0 5-7 0-0 0-0 0-0 0-0 8-11 ints fr	0R 1 1 0 2 0 1 0 0 0 2 7 0	DR 7 3 2 1 3 3 1 0 1	TOT 8 4 2 3 3 4 1 0 3 28 BUF	PF 1 0 2 1 3 2 0 0 9	FD 1 1 4 0 6 1 0 0 0 1 3	9 2 7 18 14 15 2 0 0 67	0 0 3 4 0 2 0 0 0 9	1 0 2 4 2 2 0 0 1 12 ech	0 0 2 3 1 1 0 7 nical	85 5 0 0 0 0 0 0 0 0 0 0 0 5 Fou	BA 0 1 0 0 2 0 0 3 1 1 5: N	-13 5 -9 -10 -9 -16 3 -1 -10 ONE	2 nd GN	FG% 3PT% FT% FG% 3PT% FT% SPT% FT%	15-31 2-9 3-5 13-29 1-8 5-6 28-60 3-17 8-11	48.4% 22.2% 60% 44.8% 12.5% 83.3% 46.7% 17.6% 72.7%
33 13 14 20 55 3 1 5 Tear Tota Bigg	Jamarion Sharp Sherman Brash Luke Frampton Dayvion NcKnig Camron Justice Jairus Hamilton Jaylen Butz Noah Stansbury m als	near G G ght G b G y BUF 12 (2 nd 3:12)	Min 33:10 17:12 32:21 38:31 38:19 30:34 06:50 03:03	FG M-A 4-7 1-2 2-7 9-15 4-12 7-15 1-2 0-0 28-60 28-60 KU	3P M-A 0-0 0-1 1-5 0-0 1-6 1-5 0-0 0-0 3-17 Poi	M-A 1-2 0-0 2-2 0-0 5-7 0-0 0-0 0-0 0-0 8-11 ints fr	0R 1 1 0 2 0 1 0 0 0 2 7 0	DR 7 3 2 1 3 3 1 0 1	TOT 8 4 2 3 3 4 1 0 3 28 BUF 12	PF 1 0 2 1 3 2 0 0 9	FD 1 1 4 0 6 1 0 0 13	9 2 7 18 14 15 2 0 0 67	0 0 3 4 0 2 0 0 0 9	1 0 2 4 2 0 0 1 12 ech	0 0 2 3 1 1 0 7 nical	85 5 0 0 0 0 0 0 0 0 0 0 0 0 5 Fou	BA 0 1 0 0 2 0 0 0 3	-13 5 -9 -10 -9 -16 3 -1 -10 ONE	2 nd GN	FG% 3PT% FT% FG% 3PT% FT% SPT% FT%	15-31 2-9 3-5 13-29 1-8 5-6 28-60 3-17 8-11	48.4% 22.2% 60% 44.8% 12.5% 83.3% 46.7% 17.6% 72.7%
33 13 14 20 55 3 1 5 7 tear Tota Bigg Bes	Jamarion Sharp Sherman Brash Luke Frampton Dayvion McKnig Camron Justice Jairus Hamilton Jaylen Butz Noah Stansbury m	BUF 12 (2 nd 3:12) 1 (2 nd 10:34	Min 33:10 17:12 32:21 38:31 38:19 30:34 06:50 03:03	FG M-A 4-7 1-2 2-7 9-15 4-12 7-15 1-2 0-0 28-60 28-60 KU	3P M-A 0-0 0-1 1-5 0-0 1-6 1-5 0-0 0-0 3-17 3-17 Poi Tui Pai	M-A 1-2 0-0 2-2 0-0 5-7 0-0 0-0 0-0 0-0 8-11 ints fr	0R 1 1 0 2 0 1 0 0 1 0 0 2 7 om	DR 7 3 2 1 3 3 1 0 1 21	TOT 8 4 2 3 3 4 1 0 3 28 BUF	PF 1 0 2 1 3 2 0 0 9	FD 1 1 1 4 0 6 1 0 0 13 U 3 4	9 2 7 18 14 15 2 0 0 67	0 0 3 4 0 2 0 0 0 9	1 0 2 4 2 2 0 0 1 12 ech	0 0 2 3 1 1 0 7 7 nical	85 5 0 0 0 0 0 0 0 0 0 0 0 5 Fou	BA 0 1 0 0 2 0 0 3 1 1 5: N	-13 5 -9 -10 -9 -16 3 -1 -10 ONE	2 nd GN	FG% 3PT% FT% FG% 3PT% FT% SPT% FT%	15-31 2-9 3-5 13-29 1-8 5-6 28-60 3-17 8-11	48.4% 22.2% 60% 44.8% 12.5% 83.3% 46.7% 17.6% 72.7%
33 13 14 20 55 3 1 5 Tear Tota Bigg Bes Lea	Jamarion Sharp Sherman Brash Luke Frampton Dayvion NcKnig Camron Justice Jairus Hamitton Jaylen Butz Noah Stansbury m als gest lead t Scoring Run 1	BUF 12 (2 nd 3:12) 1 (2 nd 10:34	Min 33:10 17:12 32:21 38:31 38:19 30:34 06:50 03:03 8 (1 ^s) 8 (1 ^s)	FG M-A 4-7 1-2 2-7 9-15 4-12 7-15 1-2 0-0 28-60 28-60 KU	3P M-A 0-0 1-5 0-0 1-6 1-5 0-0 0-0 3-17 3-17 Poi Fui Pai Sec	M-A 1-2 0-0 2-2 0-0 5-7 0-0 0-0 0-0 0-0 8-11 ints fr rnove nt	0R 1 1 0 2 0 1 0 0 2 7 om rs	DR 7 3 2 1 3 3 1 0 1 21	TOT 8 4 2 3 3 4 1 0 3 28 BUF 12 32	PF 1 0 2 1 3 2 0 0 9 9 1 1 3 2 0 0 1 1 3 2 0 0 0 1 1 3 2 0 0 0 1 1 3 2 0 0 0 0 0 0 0 0 0 0 0 0 0	FD 1 1 4 0 6 1 0 0 0 13	9 2 7 18 14 15 2 0 0 67	0 0 3 4 0 2 0 0 9 9 T	1 0 2 4 2 2 0 0 1 12 echt by F	0 0 2 3 1 1 0 7 7 nical 2 9 eric 1 3	85 5 0 0 0 0 0 0 0 0 0 0 0 0 0 0 0 0 0 0	BA 0 1 0 0 0 0 0 0 0 0 0 0 0 0 0 0 0 0 0	-13 5 -9 -10 -9 -16 3 -1 -10 ONE	2 nd GN	FG% 3PT% FT% FG% 3PT% FT% SPT% FT%	15-31 2-9 3-5 13-29 1-8 5-6 28-60 3-17 8-11	48.4% 22.2% 60% 44.8% 12.5% 83.3% 46.7% 17.6% 72.7%

GAME 8

Dec. 4, 2021 • WKU 85, Eastern Kentucky 80 E.A. Diddle Arena • Bowling Green, Ky.

N N	KU					E	aste	ern P	ketball (y. af Xiddle A 22 Meni	t We	Bow	/ling (Ky.					Offici	ials:	: Bret Smith, T		ndance: 4,2 f, Steve Div
Easte	rn Ky 80		R	ecord: 5	-4																	
				FG	3P	FT	Re	bour	nds	Fou	ls .	тр	AS	то	ST	Blo	ocks	+/-	ΙT	Shootir	ng By Pe	
NO.	Name		Min	M-A	M-A	M-A	OR	DR	TOT	PF	FD	11	~5	10	31	BS	BA	+/-	1	1 st FG%	14-37	37.8%
3	Jannson William	ns F	30:27	4-10	2-7	0-0	2	5	7	5	1	10	0	3	2	1	1	-4		3PT%	9-23	39.1%
24	Michael Moreno	F	27:40	5-11	2-7	2-2	0	2	2	1	1	14	2	0	1	0	0	-5		FT%	1-3	33.3%
4	Curt Lewis	G	20:43	2-8	2-5	0-0	1	3	4	4	0	6	1	2	1	0	2	4	2	2nd FG%	15-34	44.1%
5	Cooper Robb	G	32:25	7-15	7-14	0-0	0	3	3	4	2	21	3	1	1	0	0	1		3PT%	9-28	32.1%
10	Braxton Beverly	G	32:02	3-10	3-10	2-5	3	1	4	1	5	11	6	2	2	0	0	-5		FT%	3-4	75%
14	Devontae Blanto	on	26:45	6-10	2-4	0-0	4	6	10	1	0	14	5	2	0	0	0	-5		GM FG%	29-71	40.8%
0	Russhard Cruick	kshank	07:58	0-0	0-0	0-0	0	0	0	1	0	0	2	1	0	0	0	0		3PT%	18-51	35.3%
11	Jomaru Brown		12:58	0-4	0-4	0-0	0	1	1	2	0	0	0	2	0	0	1	-12	L	FT%	4-7	57.1%
13	Tarig Balogun		03:22	0-0	0-0	0-0	0	1	1	0	0	0	1	0	0	0	0	4		Dead B	Ball Rebo	unds: 1, (
12	Michael Wardy		05:40	2-3	0-0	0-0	1	1	2	3	0	4	0	0	0	0	1	-3				
						1	3	0	3	-	-	0	-	0	-	-						
Tear																						
l ear				29-71	18-51	1 4-7	3 14	-	-	22	9	80	20	13	7	1	5	-5				
				29-71	18-51	1 4-7	-	-	-	22	9	80	20 T	13 ech		<u> </u>		-5				
Tota	lls		R	29-71		1 4-7	-	-	-	22	9	80				<u> </u>	5 J Is: N					
Tota			R			1 4-7	14	-	37	22 Fo			т	ech	nical	Fou		ONE		Shootir	ng By Pe	ariod
Tota Vest	lls		R	ecord: 5	-3		14	23	37		uls	80 TP		ech	nical	Fou	ıls: N		IΓ	Shootir 1 st FG%	ng By Pe 15-32	eriod 46.9%
Tota Vest	ern Ky 85	- C		ecord: 5	-3 3P	FT	14	23 ebou	37	Fo	uls		т	ech	nical	Fou	uls: N	ONE	IΓ			
Fota Vest	ern Ky 85 Name		Min 32:52	FG M-A	-3 3P M-A	FT M-A	14 Re OR	23 ebou	37 nds TOT	Fo PF	uls FD	тр	T AS	ech TO	nical ST	Fou Ble BS	JIS: N DCKS BA	ONE +/-	IΓ	1 st FG%	15-32	46.9%
Vest NO. 33	ern Ky 85 Name Jamarion Sharp		Min 32:52 30:01	FG M-A 7-7	-3 3P M-A 0-0	FT M-A 3-5	14 Re OR 4	23 23 28 200 200 200 200 200 200 200 200 200	37 nds TOT 14	Fo PF	uls FD 4	TP	T AS 1	TO 1	nical ST 0	Fou Ble BS 4	uls: N ocks BA 0	ONE +/- 8	1	1 st FG% 3PT%	15-32 2-9	46.9% 22.2%
Vest NO. 33 13	ern Ky 85 Name Jamarion Sharp Sherman Brashe Luke Frampton	ear G G	Min 32:52 30:01 37:22	ecord: 5 FG M-A 7-7 4-11	-3 3P M-A 0-0 3-7	FT M-A 3-5 2-3	14 0R 4 1	23 23 28 200 200 10 6	37 nds TOT 14 7	Fo PF 0	uls FD 4 3	TP 17 13	AS	TO 1 3	nical	Fou Ble BS 4 0	UIS: N DCKS BA 0 0	ONE +/- 8 10	1	1 st FG% 3PT% FT%	15-32 2-9 7-11	46.9% 22.2% 63.6% 58.3% 41.7%
Vest NO. 33 13 14	ern Ky 85 Name Jamarion Sharp Sherman Brashe	ear G G Iht G	Min 32:52 30:01 37:22 37:50	FG M-A 7-7 4-11 4-10	-3 3P M-A 0-0 3-7 3-7	FT M-A 3-5 2-3 2-2	14 0R 4 1	23 23 28 20 20 10 6 2	37 nds TOT 14 7 3	Fo PF 0 1 1 3	uls FD 4 3 3	TP 17 13 13	T AS 1 0 3	echi 1 3 0	nical	Fou Blo BS 4 0 0	DCks BA 0 1	ONE +/- 8 10 3	1	1 st FG% 3PT% FT% 2 nd FG%	15-32 2-9 7-11 14-24	46.9% 22.2% 63.6% 58.3%
Vest NO. 33 13 14 20	Is ern Ky 85 Name Jamarion Sharp Sherman Brashu Luke Frampton Dayvion McKnigi Camron Justice	ear G G Iht G	Min 32:52 30:01 37:22 37:50	FG M-A 7-7 4-11 4-10 8-11	-3 3P M-A 0-0 3-7 3-7 0-0	FT M-A 3-5 2-3 2-2 6-8	14 0R 4 1 1 0	23 23 200 200 10 6 2 5	37 nds TOT 14 7 3 5	Fo PF 0 1	HD 4 3 5	TP 17 13 13 22 18	T AS 1 0 3 3 6	TO 1 3 0 2	5T 0 2 1 0 0	Fou Blo BS 4 0 0 0	0 0 0 0 1 0 0	+/- 8 10 3 5	1	1 st FG% 3PT% FT% 2 nd FG% 3PT% FT% GM FG%	15-32 2-9 7-11 14-24 5-12	46.9% 22.2% 63.6% 58.3% 41.7% 86.7% 51.8%
Vest NO. 33 13 14 20 55	ern Ky 85 Name Jamarion Sharp Sherman Brashe Luke Frampton Dayvion McKnigl	ear G G ht G G	Min 32:52 30:01 37:22 37:50 35:51	FG M-A 7-7 4-11 4-10 8-11 5-14	-3 3P M-A 0-0 3-7 3-7 0-0 1-6	FT M-A 3-5 2-3 2-2 6-8 7-8	14 0R 4 1 1 0 0	23 23 200 200 10 6 2 5 3	37 nds TOT 14 7 3 5 3	Fo PF 0 1 1 3 2	4 3 5 6	TP 17 13 13 22	T AS 1 0 3 3	TO 1 3 0 2 3	nical ST 0 2 1 0	Fou Ble BS 4 0 0 0 0	0 0 0 0 0 1 0	ONE +/- 8 10 3 5 4	1	1 st FG% 3PT% FT% 2 nd FG% 3PT% FT% GM FG% 3PT%	15-32 2-9 7-11 14-24 5-12 13-15 29-56 7-21	46.9% 22.2% 63.6% 58.3% 41.7% 86.7% 51.8% 33.3%
Vest NO. 33 13 14 20 55 1	Is am Ky 85 Name Jamarion Sharp Sherman Brashu Luke Frampton Dayvion McKnigi Camron Justice Jaylen Butz Noah Stansbury	ear G G ht G G	Min 32:52 30:01 37:22 37:50 35:51 12:11	ecord: 5 FG M-A 7-7 4-11 4-10 8-11 5-14 1-2	-3 3P M-A 0-0 3-7 3-7 0-0 1-6 0-0	FT M-A 3-5 2-3 2-2 6-8 7-8 0-0	14 0R 4 1 1 0 0 0 0	23 23 20 20 20 10 6 2 5 3 1	37 nds TOT 14 7 3 5 3 1	Fo PF 0 1 1 3 2 1	HD 4 3 3 5 6 0	TP 17 13 13 22 18 2	T AS 1 0 3 6 0	TO 1 3 0 2 3 1	ST 0 2 1 0 0 0	For Black BS 4 0 0 0 0 1	0 0 0 0 1 0 0 0 0 0 0 0 0 0	ONE +/- 8 10 3 5 4 -1	1	1 st FG% 3PT% FT% 2 nd FG% 3PT% FT% GM FG% 3PT% FT%	15-32 2-9 7-11 14-24 5-12 13-15 29-56 7-21 20-26	46.9% 22.2% 63.6% 58.3% 41.7% 86.7% 51.8% 33.3% 76.9%
Vest NO. 33 13 14 20 55 1 5	arm Ky 85 Name Jamarion Sharp Sherman Brashu Luke Frampton Dayvion McKnigi Camron Justice Jaylen Butz Noah Stansbury n	ear G G ht G G	Min 32:52 30:01 37:22 37:50 35:51 12:11	ecord: 5 FG M-A 7-7 4-11 4-10 8-11 5-14 1-2 0-1	-3 3P M-A 0-0 3-7 3-7 0-0 1-6 0-0 0-1	FT M-A 3-5 2-3 2-2 6-8 7-8 0-0 0-0	14 Re OR 4 1 1 0 0 0 0 2	23 23 20 20 20 20 20 20 20 20 20 20	37 nds TOT 14 7 3 5 3 1 2	Fo PF 0 1 1 3 2 1 1	HD 4 3 3 5 6 0	TP 17 13 13 22 18 2 0	T AS 1 3 6 0 0	TO 1 3 0 2 3 1 1	ST 0 2 1 0 0 0 0	For Black BS 4 0 0 0 0 1	0 0 0 0 1 0 0 0 0 0 0 0 0 0	+/- 8 10 3 5 4 -1 -4	1	1 st FG% 3PT% FT% 2 nd FG% 3PT% FT% GM FG% 3PT% FT%	15-32 2-9 7-11 14-24 5-12 13-15 29-56 7-21 20-26	46.9% 22.2% 63.6% 58.3% 41.7% 86.7% 51.8% 33.3% 76.9%
NO. 33 13 14 20 55 1 5 7 Tear	arm Ky 85 Name Jamarion Sharp Sherman Brashu Luke Frampton Dayvion McKnigi Camron Justice Jaylen Butz Noah Stansbury n	ear G G ht G G	Min 32:52 30:01 37:22 37:50 35:51 12:11	ecord: 5 FG M-A 7-7 4-11 4-10 8-11 5-14 1-2	-3 3P M-A 0-0 3-7 3-7 0-0 1-6 0-0 0-1	FT M-A 3-5 2-3 2-2 6-8 7-8 0-0	14 Re OR 4 1 1 0 0 0 0 2	23 bou DR 10 6 2 5 3 1 2 1	37 nds TOT 14 7 3 5 3 1 2 3	Fo PF 0 1 1 3 2 1 1	uls FD 4 3 5 6 0 1	TP 17 13 13 22 18 2 0 0	T AS 1 0 3 3 6 0 0 1 3	TO 1 3 0 2 3 1 1 1 1 12	ST 0 2 1 0 0 0 0 0 3	For Ble 88 4 0 0 0 0 1 0 5	BA 0 0 1 0 0 0 0 0 0 0	ONE 8 10 3 5 4 -1 -4 5	1	1 st FG% 3PT% FT% 2 nd FG% 3PT% FT% GM FG% 3PT% FT%	15-32 2-9 7-11 14-24 5-12 13-15 29-56 7-21 20-26	46.9% 22.2% 63.6% 58.3% 41.7% 86.7% 51.8% 33.3% 76.9%
Vest NO. 33 13 14 20 55 1 5 7 Tear	arm Ky 85 Name Jamarion Sharp Sherman Brashu Luke Frampton Dayvion McKnigi Camron Justice Jaylen Butz Noah Stansbury n	ear G G ht G , G	Min 32:52 30:01 37:22 37:50 35:51 12:11 13:53	ecord: 5 FG M-A 7-7 4-11 4-10 8-11 5-14 1-2 0-1 29-56	-3 3P M-A 0-0 3-7 3-7 0-0 1-6 0-0 0-1	FT M-A 3-5 2-3 2-2 6-8 7-8 0-0 0-0	14 Re OR 4 1 1 0 0 0 0 2	23 bou DR 10 6 2 5 3 1 2 1	37 nds TOT 14 7 3 5 3 1 2 3	Fo PF 0 1 1 3 2 1 1	uls FD 4 3 5 6 0 1	TP 17 13 13 22 18 2 0 0	T AS 1 0 3 3 6 0 0 1 3	TO 1 3 0 2 3 1 1 1 1 12	ST 0 2 1 0 0 0 0 0 3	For Ble 88 4 0 0 0 0 1 0 5	US: N DCKS BA 0 0 1 0 0 0 0 0 0	ONE 8 10 3 5 4 -1 -4 5	1	1 st FG% 3PT% FT% 2 nd FG% 3PT% FT% GM FG% 3PT% FT%	15-32 2-9 7-11 14-24 5-12 13-15 29-56 7-21 20-26	46.9% 22.2% 63.6% 58.3% 41.7% 86.7% 51.8% 33.3% 76.9%
NO. 33 13 14 20 55 1 5 Tear Tota	is am Ky 85 Name Jamarion Sharp Sherman Brashe Luke Frampton Dayvion McKnig Camron Justice Jaylen Butz Noah Stansbury n Is	ear G G ht G , G , EKU	Min 32:52 30:01 37:22 37:50 35:51 12:11 13:53	ecord: 5 FG M-A 7-7 4-11 4-10 8-11 5-14 1-2 0-1 29-56 KU	-3 3P M-A 0-0 3-7 3-7 0-0 1-6 0-0 0-1 7-21	FT M-A 3-5 2-3 2-2 6-8 7-8 0-0 0-0	14 Re OR 4 1 1 0 0 0 0 2 8	23 23 28 20 10 6 2 5 3 1 2 1 30	nds TOT 14 7 3 5 3 1 2 3 38	Fo PF 0 1 1 3 2 1 1	uls FD 4 3 5 6 0 1 22	TP 17 13 13 22 18 2 0 0 85	T AS 1 0 3 3 6 0 0 1 3 7	TO 1 3 0 2 3 1 1 1 1 2 3 0 2 3 1 1 1 2 3 0 2 3 1 1 1 2 3 0 1 2 3 1 1 2 3 1 1 2 3 1 1 2 2 3 1 1 1 2 2 1 1 1 1	ST 0 2 1 0 0 0 0 0 3 nical	Fou Ble BS 4 0 0 0 0 1 0 5 Fou	BA 0 0 1 0 0 0 0 0 0 0	+/- 8 10 3 5 4 -1 -4 5 0NE	1	1 st FG% 3PT% FT% 2 nd FG% 3PT% FT% GM FG% 3PT% FT%	15-32 2-9 7-11 14-24 5-12 13-15 29-56 7-21 20-26	46.9% 22.2% 63.6% 58.3% 41.7% 86.7% 51.8% 33.3% 76.9%
Vesto NO. 33 13 14 20 55 1 5 7 Tear Tota Bigg	Is mr Ky 85 Name Jamarion Sharp Sherman Brashk Luke Frampton Dayvion McKnigi Camron Justice Jaylen Butz Noah Stansbury m Is gest lead 7	ear G G ht G , G , , , , , , , , , , , , , , , , ,	Min 32:52 30:01 37:22 37:50 35:51 12:11 13:53 W 8 (2 nd	ecord: 5 FG M-A 7-7 4-11 4-10 8-11 5-14 1-2 0-1 29-56 KU 10:36)	-3 3P M-A 0-0 3-7 3-7 0-0 1-6 0-0 0-1 7-21 Poi	FT M-A 3-5 2-3 2-2 6-8 7-8 0-0 0-0 0-0 20-26	14 Re OR 4 1 1 0 0 0 0 2 8 om	23 23 20 20 10 6 2 5 3 1 2 1 30 E	nds TOT 14 7 3 5 3 1 2 3 38	Fo PF 0 1 1 3 2 1 1 9	uls FD 4 3 5 6 0 1 22	TP 17 13 13 22 18 2 0 0 85	T AS 1 0 3 3 6 0 0 1 3 7	TO 1 3 0 2 3 1 1 1 1 2 3 0 2 3 1 1 1 2 3 0 2 3 1 1 1 2 3 0 1 2 3 1 1 2 3 1 1 2 3 1 1 2 2 3 1 1 1 2 2 1 1 1 1	ST 0 2 1 0 0 0 0 3 nical erio	Fou Bld BS 4 0 0 0 1 0 1 0 5 Fou d Sc	BA 0 0 0 1 0 0 0 0 0 0 0 0 0 0 0 0	+/- 8 10 3 5 4 -1 -4 5 0NE	1	1 st FG% 3PT% FT% 2 nd FG% 3PT% FT% GM FG% 3PT% FT%	15-32 2-9 7-11 14-24 5-12 13-15 29-56 7-21 20-26	46.9% 22.2% 63.6% 58.3% 41.7% 86.7% 51.8% 33.3% 76.9%
Vesto NO. 33 13 14 20 55 1 5 7 Tear Tota Bigg	is am Ky 85 Name Jamarion Sharp Sherman Brashe Luke Frampton Dayvion McKnig Camron Justice Jaylen Butz Noah Stansbury n Is	ear G G ht G , G , , , , , , , , , , , , , , , , ,	Min 32:52 30:01 37:22 37:50 35:51 12:11 13:53 W 8 (2 nd	ecord: 5 FG M-A 7-7 4-11 4-10 8-11 5-14 1-2 0-1 29-56 KU 10:36)	-3 3P M-A 0-0 3-7 3-7 0-0 1-6 0-0 0-1 7-21 Poi	FT M-A 3-5 2-3 2-2 6-8 7-8 0-0 0-0 20-26 20-26	14 Re OR 4 1 1 0 0 0 0 2 8 om	23 23 20 20 10 6 2 5 3 1 2 1 30 E	nds ror 14 7 3 5 3 1 2 3 38 KU	Fo PF 0 1 1 2 1 1 9 WK	uls FD 4 3 5 6 0 1 22	TP 17 13 13 22 18 2 0 0 85	AS 1 0 3 3 6 0 0 13 T iod	TO 1 3 0 2 3 1 1 1 12 echi by P 1st	st 0 2 1 0 0 0 0 0 0 0 0 0 0 0 0 0 0 0 0 0	Fou Ble BS 4 0 0 0 1 0 0 5 Fou d Sc d	0 0 0 0 0 0 0 0 0 0 0 0 0 0 0 0 0 0 0	+/- 8 10 3 5 4 -1 -4 5 0NE	1	1 st FG% 3PT% FT% 2 nd FG% 3PT% FT% GM FG% 3PT% FT%	15-32 2-9 7-11 14-24 5-12 13-15 29-56 7-21 20-26	46.9% 22.2% 63.6% 58.3% 41.7% 86.7% 51.8% 33.3% 76.9%
NO. 33 13 14 20 55 1 5 Tear Tota Bigg Best	Is mr Ky 85 Name Jamarion Sharp Sherman Brashk Luke Frampton Dayvion McKnigi Camron Justice Jaylen Butz Noah Stansbury m Is gest lead 7	ear G G ht G , G (1 st 16:48) (2 nd 17:27)	Min 32:52 30:01 37:22 37:50 35:51 12:11 13:53 W 8 (2 nd	ecord: 5 FG M-A 7-7 4-11 4-10 8-11 5-14 1-2 0-1 29-56 KU 10:36)	3 3P M-A 0-0 3-7 3-7 0-0 1-6 0-0 0-1 7-21 Poin Tur Pain	FT M-A 3-5 2-3 2-2 6-8 7-8 0-0 0-0 20-26 20-26	14 Re OR 4 1 1 0 0 0 0 2 8 0 0 0 0 2 8 0 0 0 0 0 0 0 0 0 0 0 0 0	23 23 23 20 10 6 2 5 3 1 2 1 30 E	nds tor 14 7 3 5 3 1 2 3 38 KU	Fo PF 0 1 1 3 2 1 1 9 WK 14	uls FD 4 3 5 6 0 1 22	TP 17 13 13 22 18 2 0 0 85	AS 1 0 3 3 6 0 0 13 T iod	echi 1 3 0 2 3 1 1 1 1 2 6 chi by P	ST 0 2 1 0 0 0 0 3 nical erio	Fou Ble BS 4 0 0 0 1 0 0 5 Fou d Sc d	0 0 0 0 0 0 0 0 0 0 0 0 0 0 0 0 0 0 0	+/- 8 10 3 5 4 -1 -4 5 0NE	1	1 st FG% 3PT% FT% 2 nd FG% 3PT% FT% GM FG% 3PT% FT%	15-32 2-9 7-11 14-24 5-12 13-15 29-56 7-21 20-26	46.9% 22.2% 63.6% 58.3% 41.7% 86.7% 51.8% 33.3% 76.9%
Vest NO. 33 13 14 20 55 1 5 Tear Tota Bigg Bess Lead	Is mr Ky 85 Name Jamarion Sharp Sherman Brashu Luke Frampton Daylon McKnigi Camron Justice Jaylen Butz Noah Stansbury n Is est lead 7 Scoring Run 8	ear G (ht G () (1 st 16:48) (2 nd 17:27) 1	Min 32:52 30:01 37:22 37:50 35:51 12:11 13:53 W 8 (2 nd 8 (2 nd 8 (1 st	ecord: 5 FG M-A 7-7 4-11 4-10 8-11 5-14 1-2 0-1 29-56 KU 10:36)	-3 3P M-A 0-0 3-7 3-7 0-0 1-6 0-0 0-1 7-21 Poin Tur Pain Sec	FT M-A 3-5 2-3 2-2 6-8 7-8 0-0 0-0 20-26 20-26 0-0 20-26 0-0 10 20-26 0-0 0-0	14 Re OR 4 1 1 0 0 0 0 2 8 0 0 0 0 2 8 0 C C C C C C C C C C C C C	23 23 23 20 10 6 2 5 3 1 2 1 30 E	nds tor 14 7 3 5 3 1 2 3 38 KU 17 20	Fo PF 0 1 1 3 2 1 1 9 WK 14 36	uls FD 4 3 5 6 0 1 22	TP 17 13 13 22 18 2 0 0 85 Per El	AS 1 0 3 3 6 0 0 13 T iod	TO 1 3 0 2 3 1 1 1 12 echi by P 1st	st 0 2 1 0 0 0 0 0 0 0 0 0 0 0 0 0 0 0 0 0	Fou Black Blac	0 0 0 0 0 0 0 0 0 0 0 0 0 0 0 0 0 0 0	+/- 8 10 3 5 4 -1 -4 5 0NE	1	1 st FG% 3PT% FT% 2 nd FG% 3PT% FT% GM FG% 3PT% FT%	15-32 2-9 7-11 14-24 5-12 13-15 29-56 7-21 20-26	46.9% 22.2% 63.6% 58.3% 41.7% 86.7% 51.8% 33.3%

GAME **10**

Dec. 11, 2021 • WKU 71, Ole Miss 48 E.A. Diddle Arena • Bowling Green, Ky.

PSG	IVINE						w	este /11/21	ern K State I 1-22 M	y.at	t Ole Arena	e Mi , Atlar	SS				Off	icials:	Anth	ony Jordan,	Game I Atter	Time: 8: Duration ndance: mer, Pat B
Vest	ern Ky 71		Re	cord: 6	-4												-			,		.,
NO.	Name		Min	FG M-A	3P M-A	FT M-A			unds. TOT		uls FD	ΤP	AS	то	ST	Blo BS	BA BA	+/-	1 ⁵	Shootir st FG%	ng By Po 14-30	46.7
3	Jairus Hamilton	F	29:29	4-15	1-4	4-4	3	9	12	1	2	13	4	1	0	1	1	19		3PT%	4-11	36.4
33	Jamarion Sharp	С	29:46	8-10	0-0	0-0	0	9	9	1	1	16	0	0	1	6	0	17		FT%	2-3	66.7
14	Luke Frampton	G	36:31	5-6	2-3	0-0	1	3	4	2	1	12	3	0	2	0	0	22	2	nd FG%	16-29	55.2
20	Dayvion McKnight	G	33:52	4-8	0-2	0-1	0	8	8	2	2	8	11	4	4	0	0	23		3PT%	3-8	37.5
55	Camron Justice	G	31:45	3-10	1-5	0-0	0	3	3	0	1	7	2	3	0	0	0	20		FT%	2-2	100
4	Josh Anderson		19:29	5-5	3-3	0-0	0	2	2	2	1	13	2	1	0	1	0	12	G	MFG%	30-59 7-19	50.8
1	Jaylen Butz		08:51	1-3	0-0	0-0	1	0	1	0	1	2	0	1	0	0	0	8		3PT% FT%	7-19 4-5	36.8 ⁴ 80.0 ⁴
13	Sherman Brashear		06:08	0-2	0-2	0-0	0	0	0	0	0	0	0	0	0	0	0	0	L		4-0 Ball Rebr	
5	Noah Stansbury		01:23	0-0	0-0	0-0	0	0	0	1	0	0	0	1	0	0	0	-2		Dead	Ball Rebo	ounas: 2
32	Bailey Conrad		01:23	0-0	0-0	0-0	0	0	0	0	0	0	0	0	0	0	0	-2				
50	Isaiah Cozart		01:23	0-0	0-0	0-0	0	0	0	0	0	0	0	0	0	0	0	-2				
							2	1	3			0		1								
Tear	n						2		3													
Tota	als			30-59	7-19	4-5	7	35	42	9	9	71	22	12 ech	7 nica	8 Fou	1 I IS: N	23 IONE				
Tota			Re	30-59 cord: 6		4-5	7	35	-	9 Fo	-	71	1	12 Tech	nica	-	ıls: N	IONE	Г	Shootir	ng By Pe	eriod
Tota Die N	als		Re	cord: 6	-3		7	35 ebou	42	Fo	-	-	_	12 Tech		Fou	ıls: N		15	Shootir st FG%	ng By Pi 7-29	24.1
Tota Die N	Als Aiss - 48	F		cord: 6	-3 3P	FT	7	35 ebou	42 Inds	Fo	uls	71	1	12 Tech	nica	Fou	ils: N cks	IONE	15	st FG% 3PT%	7-29 1-10	24.1 10.0
Tota Die N	filiss - 48 Name	F	Min	FG M-A	-3 3P M-A	FT M-A	7 Re OR	35 bou DR	42 Inds TOT	Fo	uls FD	71 TP	AS	12 Tech	nica ST	Blo BS	IS:N cks BA	ione +/-	Ľ	st FG% 3PT% FT%	7-29 1-10 4-4	24.1 10.0 100
Tota Die N NO. 4	Aliss - 48 Name Jaemyn Brakefield		Min 19:11 25:40	FG M-A 0-5	-3 3P M-A 0-2	FT M-A 0-0	7 Re OR	35 ebou DR 3	42 Inds TOT 3	Fo PF 0	uls FD 0	71 TP 0	AS 0	12 Tech TO 2	nica ST	Blo BS 1	IS: N Cks BA 1	+/- -21	Ľ	st FG% 3PT% FT% nd FG%	7-29 1-10 4-4 10-33	24.1 10.0 100 30.3
NO . 4 3	Aiss - 48 Name Jaemyn Brakefield Nysier Brooks	C	Min 19:11 25:40	FG M-A 0-5 4-7	-3 M-A 0-2 0-0	FT M-A 0-0 2-2	7 0R 0 1	35 25 0R 3 5	42 Inds TOT 3 6	Fo PF 0	uls FD 0 2	71 TP 0 10	AS 0 1	12 Tech TO 2 1	st 1 2	Blo BS 1 0	cks BA 1 2	+/- -21 -19	Ľ	st FG% 3PT% FT% nd FG% 3PT%	7-29 1-10 4-4 10-33 6-17	24.1 10.0 100 30.3 35.3
NO . 4 3	liss - 48 Name Jaemyn Brakefield Nysier Brooks Austin Crowley	C	Min 19:11 25:40 12:30	FG M-A 0-5 4-7 0-3	-3 M-A 0-2 0-0 0-1	FT M-A 0-0 2-2 0-0	7 0R 0 1 0	35 bou DR 3 5 2	42 inds TOT 3 6 2	Fo PF 0 0 0	uls FD 0 2 0	71 TP 0 10 0	AS 0 1 1	12 Tech TO 2 1 2	nica ST 1 2 0	Blo BS 1 0 0	cks BA 1 2 0	+/- -21 -19 -11	2	st FG% 3PT% FT% nd FG% 3PT% FT%	7-29 1-10 4-4 10-33 6-17 3-5	24.1 10.0 100 30.3 35.3 60
NO. 4 3 1 15	als fliss - 48 Name Jaemyn Brakefield Nysier Brooks Austin Crowley Luis Rodriguez	G	Min 19:11 25:40 12:30 27:51	Cord: 6 FG M-A 0-5 4-7 0-3 2-7	-3 3P M-A 0-2 0-0 0-1 2-5	FT M-A 0-0 2-2 0-0 0-0	7 0R 0 1 0	35 bou DR 3 5 2 1	42 Inds TOT 3 6 2 2	Fo PF 0 0 0 4	uls FD 0 2 0 1	71 71 0 10 0 6	AS 0 1 1 3	12 Tech 2 1 2 1	nica ST 1 2 0 0	Blo BS 1 0 0	cks BA 1 2 0 0	+/- -21 -19 -11	2	at FG% 3PT% FT% md FG% 3PT% FT% M FG%	7-29 1-10 4-4 10-33 6-17 3-5 17-62	24.1 10.0 100 30.3 35.3 60 27.4
NO. 4 3 1 15 24	Aiss - 48 Name Jaemyn Brakefield Nysier Brooks Austin Crowley Luis Rodriguez Jarkel Joiner	G	Min 19:11 25:40 12:30 27:51 35:12	FG M-A 0-5 4-7 0-3 2-7 4-13	-3 M-A 0-2 0-0 0-1 2-5 3-7	FT M-A 0-0 2-2 0-0 0-0 2-2	7 0R 0 1 0 1	35 bou DR 3 5 2 1 3	42 Inds TOT 3 6 2 2 4	Fo PF 0 0 0 4 2	FD 0 2 0 1	71 71 0 10 0 6 13	AS 0 1 3 1	12 Tech 2 1 2 1 0	nica ST 1 2 0 1	Blo BS 1 0 0 0	cks BA 1 2 0 2	+/- -21 -19 -11 -11 -19	2	at FG% 3PT% FT% ad FG% 3PT% FT% MFG% 3PT%	7-29 1-10 4-4 10-33 6-17 3-5 17-62 7-27	24.1 10.0 30.3 35.3 60 27.4 25.9
NO . 4 3 1 15 24 11	ils fiiss - 48 Name Jaemy Brakefield Nysier Brooks Austin Crowley Luis Rodriguez Jarkel Joiner Matthew Murrell	G	Min 19:11 25:40 12:30 27:51 35:12 25:12	FG M-A 0-5 4-7 0-3 2-7 4-13 1-6	-3 3P M-A 0-2 0-0 0-1 2-5 3-7 1-4	FT M-A 0-0 2-2 0-0 0-0 2-2 3-5	7 0R 0 1 0 1 1 1	35 bou DR 3 5 2 1 3 1	42 ands TOT 3 6 2 2 4 2 4 2	Fo PF 0 0 0 4 2 1	uls FD 0 2 0 1 1 3	71 71 0 10 0 6 13 6	AS 0 1 1 3 1 2	12 TO 2 1 2 1 0 2	ST 1 2 0 1 0 1 0	Blo BS 1 0 0 0 0 0	cks BA 1 2 0 2 0 2	+/- -21 -19 -11 -11 -19 -6	2	st FG% 3PT% FT% 3PT% FT% M FG% 3PT% FT%	7-29 1-10 4-4 10-33 6-17 3-5 17-62 7-27 7-9	24.19 10.09 30.39 35.39 609 27.49 25.99 77.89
NO. 1 1 15 24 11 14	Is Firs - 48 Name Jaemyn Brakefield Nysier Brooks Austin Crowley Luis Rodriguez Jarkel Joiner Matthew Murrell Tye Fagan	G	Min 19:11 25:40 12:30 27:51 35:12 25:12 24:42	Cord: 6 FG M-A 0-5 4-7 0-3 2-7 4-13 1-6 4-10	-3 3P M-A 0-2 0-0 0-1 2-5 3-7 1-4 1-5	FT M-A 0-0 2-2 0-0 0-0 2-2 3-5 0-0	7 0 0 1 0 1 1 1 3	35 DR 3 5 2 1 3 1 2 1 2	42 inds TOT 3 6 2 4 2 4 2 5	Fo PF 0 0 0 4 2 1 1	uls FD 0 2 0 1 1 3 1	71 71 0 10 6 13 6 9	AS 0 1 1 3 1 2 2	12 TO 2 1 2 1 0 2 0	nica ST 1 2 0 1 0 1 0	Blo BS 1 0 0 0 0 0 0 0 0 0 0 0	cks BA 1 2 0 2 0 1	+/- -21 -19 -11 -11 -19 -6 -13	2	st FG% 3PT% FT% 3PT% FT% M FG% 3PT% FT%	7-29 1-10 4-4 10-33 6-17 3-5 17-62 7-27	24.1 ¹ 10.0 ¹ 30.3 ² 35.3 ¹ 60 ¹ 27.4 ¹ 25.9 ¹ 77.8 ¹
NO. 4 3 1 15 24 11 14 23	Is Iss - 48 Jaemyn Brakefield Nysier Brooks Austin Crowley Luis Rodriguez Jarkel Joiner Matthew Murrell Tye Fagan Sammy Hunter	G	Min 19:11 25:40 12:30 27:51 35:12 25:12 24:42 20:54	FG M-A 0-5 4-7 0-3 2-7 4-13 1-6 4-10 1-7	-3 M-A 0-2 0-0 0-1 2-5 3-7 1-4 1-5 0-1	FT M-A 0-0 2-2 0-0 2-2 3-5 0-0 0-0 0-0	7 0 0 1 0 1 1 1 3 2	35 bbou DR 3 5 2 1 3 1 2 3 1 2 3	42 ands TOT 3 6 2 2 4 2 5 5	Fo PF 0 0 0 4 2 1 1 1	uls FD 0 2 0 1 1 3 1 0	71 71 0 10 0 6 13 6 9 2	AS 0 1 1 3 1 2 2 0	12 Tech 2 1 2 1 2 1 0 2 0 0	nica ST 1 2 0 0 1 0 0 0 0 0 0 0	Blo BS 1 0 0 0 0 0 0 0 0 0 0 0 0 0	cks BA 1 2 0 0 2 0 1 1	+/- -21 -19 -11 -11 -19 -6 -13 -10	2	st FG% 3PT% FT% 3PT% FT% M FG% 3PT% FT%	7-29 1-10 4-4 10-33 6-17 3-5 17-62 7-27 7-9	24.1 ¹ 10.0 ¹ 30.3 ² 35.3 ¹ 60 ¹ 27.4 ¹ 25.9 ¹ 77.8 ¹
NO. 1 15 24 11 14 23 5	Is Ites - 48 Name Jaemyn Brakefield Nysier Brooks Austin Crowley Luis Rodriguez Jarkel Joiner Matthew Murrell Tye Fagan Sammy Hunter James White	G	Min 19:11 25:40 12:30 27:51 35:12 25:12 24:42 20:54 06:02	FG M-A 0-5 4-7 0-3 2-7 4-13 1-6 4-10 1-7 0-3	3 M-A 0-2 0-0 0-1 2-5 3-7 1-4 1-5 0-1 0-2	FT M-A 0-0 2-2 0-0 0-0 2-2 3-5 0-0 0-0 0-0	7 0R 0 1 0 1 1 1 3 2 0	35 2 3 5 2 1 3 1 2 3 0	42 inds TOT 3 6 2 4 2 4 2 5 5 0	Fo PF 0 0 0 4 2 1 1 1 1 0	uls FD 0 2 0 1 1 3 1 0 1	71 71 0 10 0 6 13 6 9 2 0	AS 0 1 1 3 1 2 2 0 1	12 ech 2 1 2 1 2 1 0 2 0 0 0 0 0 0 0 0 0	nical ST 1 2 0 1 0 1 0 0 0 0 0 0	Blo BS 1 0 0 0 0 0 0 0 0 0 0 0 0 0	cks BA 1 2 0 0 2 0 1 1 1	+/- -21 -19 -11 -19 -6 -13 -10 -9	2	st FG% 3PT% FT% 3PT% FT% M FG% 3PT% FT%	7-29 1-10 4-4 10-33 6-17 3-5 17-62 7-27 7-9	24.1 ¹ 10.0 ¹ 30.3 ² 35.3 ¹ 60 ¹ 27.4 ¹ 25.9 ¹ 77.8 ¹
NO. 1 1 1 1 1 1 1 1 1 1 1 1 1	Its - 48 Name Jaemyn Brakefield Nysier Brooks Austin Crowley Luis Rodriguez Jarket Joiner Matthew Murrell Tye Fagan Sammy Hunter James White Grant Slatten John McBride	G	Min 19:11 25:40 12:30 27:51 35:12 25:12 24:42 20:54 06:02 01:23	Cord: 6 FG M-A 0-5 4-7 0-3 2-7 4-13 1-6 4-10 1-7 0-3 0-0	-3 M-A 0-2 0-0 0-1 2-5 3-7 1-4 1-5 0-1 0-2 0-0 0-0 0-0	FT M-A 0-0 2-2 3-5 0-0 0-0 0-0 0-0 0-0 0-0 0-0	7 0 0 1 0 1 1 1 3 2 0 0	35 bbou DR 3 5 2 1 3 1 2 3 0 0 0	42 ands TOT 3 6 2 2 4 2 5 5 0 0 0	Fo PF 0 0 0 4 2 1 1 1 1 0 0 0	uls FD 0 2 0 1 1 3 1 0 1 0 1 0	71 71 0 10 0 6 13 6 9 2 0 0 0	AS 0 1 1 1 2 2 0 1 0	12 ech TO 2 1 2 1 0 2 0 0 0 0 0 0 0	nical ST 1 2 0 0 1 0 0 0 0 0 0 0 1	Blo BS 1 0 0 0 0 0 0 0 0 0 0 0 0 0	cks BA 1 2 0 0 2 0 1 1 1 0 0 2 0 1 1 0 1 0 0 0 1 0 0 0 0 1 0 0 0 0 0 0 0 0 0 0 0 0 0	+/- -21 -19 -11 -11 -11 -19 -6 -13 -10 -9 2 2 2	2	st FG% 3PT% FT% 3PT% FT% M FG% 3PT% FT%	7-29 1-10 4-4 10-33 6-17 3-5 17-62 7-27 7-9	24.19 10.09 30.39 35.39 609 27.49 25.99 77.89
NO. 4 3 1 15 24 11 14 23 5 10 33	Its - 48 Name Jaenym Brakefield Nysier Brooks Austin Crowley Luis Rodriguez Jarkel Joiner Matthew Murrell Tye Fagan Sammy Hunter James White Grant Statten John McBride Th	G	Min 19:11 25:40 12:30 27:51 35:12 25:12 24:42 20:54 06:02 01:23	Cord: 6 FG M-A 0-5 4-7 0-3 2-7 4-13 1-6 4-10 1-7 0-3 0-0	3 M-A 0-2 0-0 0-1 2-5 3-7 1-4 1-5 0-1 0-2 0-0 0-0	FT M-A 0-0 2-2 0-0 0-0 2-2 3-5 0-0 0-0 0-0 0-0 0-0 0-0	7 0 0 1 0 1 1 1 3 2 0 0 1	35 2 1 3 1 2 3 1 2 3 0 0 0 0	42 Inds TOT 3 6 2 2 4 2 5 5 0 0 1	Fo PF 0 0 0 4 2 1 1 1 1 0 0 0	uls FD 0 2 0 1 1 3 1 0 1 0 1 0	71 71 0 10 0 6 13 6 9 2 0 0 2	AS 0 1 1 1 2 2 0 1 0	12 ech 2 1 2 1 2 1 0 2 0 0 0 0 0 0 0 0 0 0	nical ST 1 2 0 0 1 0 0 0 0 0 0 0 1	Blo BS 1 0 0 0 0 0 0 0 0 0 0 0 0 0	cks BA 1 2 0 0 2 0 1 1 1 0 0 2 0 1 1 0 1 0 0 0 1 0 0 0 0 1 0 0 0 0 0 0 0 0 0 0 0 0 0	+/- -21 -19 -11 -11 -19 -6 -13 -10 -9 2	2	st FG% 3PT% FT% 3PT% FT% M FG% 3PT% FT%	7-29 1-10 4-4 10-33 6-17 3-5 17-62 7-27 7-9	24.1 ¹ 10.0 ¹ 30.3 ² 35.3 ¹ 60 ¹ 27.4 ¹ 25.9 ¹ 77.8 ¹
Tota Die N NO. 4 3 1 15 24 11 14 23 5 10 33 Tear	Its - 48 Name Jaenym Brakefield Nysier Brooks Austin Crowley Luis Rodriguez Jarkel Joiner Matthew Murrell Tye Fagan Sammy Hunter James White Grant Statten John McBride Th	G	Min 19:11 25:40 12:30 27:51 35:12 25:12 24:42 20:54 06:02 01:23	FG M-A 0-5 4-7 0-3 2-7 4-13 1-6 4-10 1-7 0-3 0-0 1-1	-3 M-A 0-2 0-0 0-1 2-5 3-7 1-4 1-5 0-1 0-2 0-0 0-0 0-0	FT M-A 0-0 2-2 3-5 0-0 0-0 0-0 0-0 0-0 0-0 0-0	7 0 0 1 0 1 1 1 1 3 2 0 0 1 0 1 0	35 2 3 3 5 2 1 3 5 2 1 3 1 2 3 0 0 0 0 0 0 0	42 Inds TOT 3 6 2 4 2 4 2 5 5 0 0 1 0	Fo PF 0 0 0 4 2 1 1 1 1 0 0 0	uls FD 0 2 0 1 1 3 1 0 1 0 1 0 0	71 71 0 10 0 6 13 6 9 2 0 0 2 0 0 2 0	AS 0 1 1 3 1 2 2 0 1 0 0 1 0 0 1	12 ech 2 1 2 1 2 1 2 1 0 0 0 0 0 0 0 0 0 2	nica ST 1 2 0 0 1 0 0 0 0 1 0 0 5	Blo Blo BS 1 0 0 0 0 0 0 0 0 0 0 0 0 0	cks BA 1 2 0 0 2 0 1 1 1 1 0 0 8	+/- -21 -19 -11 -11 -13 -10 -9 2 2 -23	2	st FG% 3PT% FT% 3PT% FT% M FG% 3PT% FT%	7-29 1-10 4-4 10-33 6-17 3-5 17-62 7-27 7-9	24.19 10.09 30.39 35.39 609 27.49 25.99 77.89
Tota Die N NO. 4 3 1 15 24 11 14 23 5 10 33 Tear	Its - 48 Name Jaenym Brakefield Nysier Brooks Austin Crowley Luis Rodriguez Jarkel Joiner Matthew Murrell Tye Fagan Sammy Hunter James White Grant Statten John McBride Th	GG	Min 19:11 25:40 12:30 27:51 35:12 25:12 24:42 20:54 06:02 01:23	FG M-A 0-5 4-7 0-3 2-7 4-13 1-6 4-10 1-7 0-3 0-0 1-1 17-62	-3 M-A 0-2 0-0 0-1 2-5 3-7 1-4 1-5 0-1 0-2 0-0 0-0 0-0	FT M-A 0-0 2-2 0-0 0-0 2-2 3-5 0-0 0-0 0-0 0-0 0-0 7-9	7 0 0 1 0 1 1 1 3 2 0 0 1 0 1 0 10	35 DR 3 5 2 1 3 1 2 3 0 0 0 20	42 Inds TOT 3 6 2 4 2 4 2 5 5 0 0 1 0	Fo PF 0 0 0 4 2 1 1 1 1 0 0 0 9	FD 0 2 0 1 1 3 1 0 0 0 9	71 TP 0 10 0 6 13 6 9 2 0 0 2 0 0 2 0 48	AS 0 1 1 3 1 2 2 0 1 0 0 0 1 1 1 0 0 0	12 TO 2 1 2 1 2 1 0 2 0 0 0 0 0 0 0 2 10	nica ST 1 2 0 0 1 0 0 0 0 0 0 0 1 0 0 0 5 nica	Blo BS 1 0 0 0 0 0 0 0 0 0 0 0 0 0	cks BA 1 2 0 0 2 0 1 1 1 0 0 8 8 8	+/- -21 -19 -11 -11 -11 -19 -6 -13 -10 -9 2 2 -23 ONE	2	st FG% 3PT% FT% 3PT% FT% M FG% 3PT% FT%	7-29 1-10 4-4 10-33 6-17 3-5 17-62 7-27 7-9	24.19 10.09 30.39 35.39 609 27.49 25.99 77.89

Biggest leau	25 (2 ¹¹⁴ 1:42)	0 (1 * 20:00)	Turnovers	11	4		1st	2nd	TOT
Best Scoring Run	11 (1 st 6:16)	5 (1 st 0:51)	Paint	38	12				
Lead Changes	0)	Second Chance	8	11	WKU	34	37	71
Times Tied	2	2	Fast Breaks	7	5	Rebels	19	29	48
Time with Lead	37:07	00:00	Bench	15	19	Rebeis	19	29	40

GAME 11

Dec. 14, 2021 • WKU 90, Centre College 52

E.A. Diddle Arena • Bowling Green, Ky.

	KU						Ce	entre 1 EA.	sketba e at N Diddle -22 Me	Nes Arena	teri a, Bo	n Ky					a	ficials:	Gary Maxwel	Game Atte	Time: 7:00 Duration: 1 Indance: 3,2
Centr	e - 52		Re	cord: 4-	4																
				FG	3P	FT	Re	bou	Inds	Fo	ıls	-		70	07	Blo	ocks		Shoo	ting By P	eriod
NO.	Name		Min	M-A	M-A	M-A	OR	DR	TOT	PF	FD	TP	AS	то	ST	BS	BA	+/-	1st FG%	7-35	20.0%
1	Dustin Gerald	F	20:06	2-6	1-4	0-0	0	2	2	3	2	5	2	3	1	0	0	-21	3PT%	6 4-21	19.0%
3	RJ Smith	F	27:10	4-14	0-6	0-2	0	8	8	1	2	8	0	6	0	0	2	-37	FT%	0-3	0%
2	Jalen Williams	G	20:07	1-5	1-5	0-0	0	1	1	1	1	3	1	1	1	0	0	-20	2nd FG%	13-36	36.1%
5	Carter Baughman	G	27:24	3-12	2-9	0-1	0	3	3	1	2	8	4	2	0	0	1	-30	3PT%	6 7-21	33.3%
10	Chez Moore	G	27:46	1-10	1-3	0-0	3	5	8	0	0	3	0	3	1	1	3	-28	FT%	1-2	50%
23	Noah Ring	Ŭ	14:06	1-6	1-5	0-0	1	1	2	0	0	3	0	0	0	0	1	-15	GM FG%	20-71	28.2%
4	Drew Wilson		14:31	1-1	0-0	0-0	0	2	2	1	2	2	1	0	1	0	0	-23	3PT%	i 11-42	26.2%
20	Pete Knochelmann		05:58	0-2	0-0	0-0	0	0	0	1	0	0	0	0	0	0	1	-18	FT%	1-5	20.0%
12	Marshall Taylor		10:54	2-5	0-1	0-0	1	3	4	2	0	4	1	0	1	0	1	-17	Dea	d Ball Reb	ounds: 2, (
11	Blake Stewart		07:29	0-2	0-1	0-0	1	3	4	0	1	0	1	1	0	0	1	-3			
32	Jaxson Banks		10:26	2-3	2-3	0-0	0	0	0	1	0	6	1	1	0	0	0	-3			
33	Andy Blair		05:06	0-1	0-1	0-0	0	0	0	0	0	0	1	0	0	0	0	9			
30	Carson Wooldridge		03.00	2-2	2-2	0-0	0	0	0	0	0	6	0	1	0	0	0	4			
			03:21		1-2		1	2	3	0	-	4	0	0	-	-	0	· ·			
21	Tyler Bush		00:58	1-2	0-0	1-2	0	2	0	0	1	4	0	0	0	0	0	8			
42	Philippe N'Dia		00:00	0-0	0+0	0-0	4	3	7	U	U	0	U	0	U	U	0	4			
Fear															-						
Tota	als			20-71	11-42	1-5	11	33	44	11	11	52	12	18	5	1	10	-38			
Nest	em Ky 90												- 1	ech	nıcal	ΓΕΟι	ils: N	IONE			
	51111g: 55		Re	cord: 7-																	
				FG	3P	FT		bou		Fou		тр	AS	то	ST		ocks	+/-		ting By P	
NO.	Name		Min	FG M-A	3P M-A	M-A	OR	DR	TOT	PF	FD	TP				BS	BA	+/-	1 st FG%	19-37	51.4%
NO . 3	Name Jairus Hamilton	F	Min 23:56	FG M-A 8-14	3P M-A 0-2	M-A 1-2	OR 0	DR 11	тот 11	PF 2	FD 2	17	3	0	1	BS 0	ВА 0	36	1 st FG% 3PT%	19-37 6 7-18	51.4% 38.9%
NO.	Name	Ċ	Min 23:56 19:53	FG M-A 8-14 2-4	3P M-A 0-2 0-0	M-A 1-2 2-2	0R 0 1	DR 11 5	тот 11 6	PF 2 0	FD	17 6	3	0	1	BS	ВА 0 0	36 22	1 st FG% 3PT% FT%	19-37 6 7-18 3-4	51.4% 38.9% 75%
NO. 3 33 14	Name Jairus Hamilton Jamarion Sharp Luke Frampton	C	Min 23:56 19:53 30:30	FG M-A 8-14 2-4 3-10	3P M-A 0-2 0-0 3-9	M-A 1-2 2-2 0-0	0R 0 1 0	DR 11 5 3	TOT 11 6 3	PF 2 0	FD 2 1 1	17 6 9	3 0 0	0 1 2	1 0 0	BS 0 6 0	BA 0 0	36 22 36	1 st FG% 3PT% FT% 2 nd FG%	19-37 7-18 3-4 19-39	51.4% 38.9% 75% 48.7%
NO. 3 33	Name Jairus Hamilton Jamarion Sharp Luke Frampton Dayvion McKnight	Ċ	Min 23:56 19:53 30:30 25:43	FG M-A 8-14 2-4 3-10 5-7	3P M-A 0-2 0-0 3-9 1-1	M-A 1-2 2-2	0R 0 1 0 1	DR 11 5 3 9	TOT 11 6 3 10	PF 2 0	FD 2 1 1 2	17 6 9 11	3 0 0 10	0	1 0 0 2	BS 0 6	BA 0 0 0	36 22 36 31	1 st FG% 3PT% FT% 2 nd FG% 3PT%	19-37 6 7-18 3-4 19-39 6 0-12	51.4% 38.9% 75% 48.7% 0.0%
NO. 3 33 14	Name Jairus Hamilton Jamarion Sharp Luke Frampton Dayvion McKnight Camron Justice	C	Min 23:56 19:53 30:30 25:43 22:55	FG M-A 8-14 2-4 3-10 5-7 4-9	3P M-A 0-2 0-0 3-9 1-1 2-6	M-A 1-2 2-2 0-0 0-0 0-0	0R 0 1 0 1 0	DR 11 5 3 9 0	TOT 11 6 3 10 0	PF 2 0 0 1	FD 2 1 1 2 0	17 6 9 11 10	3 0 0 10 6	0 1 2 0 1	1 0 0	BS 0 6 0 0 0 0 0 0 0 0 0 0 0 0 0 0 0 0 0	BA 0 0 0 0 1	36 22 36 31 32	1 st FG% 3PT% FT% 2 nd FG% 3PT% FT%	19-37 7-18 3-4 19-39 0-12 4-4	51.4% 38.9% 75% 48.7% 0.0% 100%
NO. 3 33 14 20	Name Jairus Hamilton Jamarion Sharp Luke Frampton Dayvion McKnight	G	Min 23:56 19:53 30:30 25:43	FG M-A 8-14 2-4 3-10 5-7	3P M-A 0-2 0-0 3-9 1-1	M-A 1-2 2-2 0-0 0-0	0R 0 1 0 1	DR 11 5 3 9	TOT 11 6 3 10	PF 2 0 0	FD 2 1 1 2	17 6 9 11	3 0 10 6 2	0 1 2 0	1 0 0 2	BS 0 6 0 0	BA 0 0 0	36 22 36 31	1 st FG% 3PT% FT% 2 nd FG% 3PT% FT% GM FG%	19-37 7-18 3-4 19-39 0-12 4-4 38-76	51.4% 38.9% 75% 48.7% 0.0% 100% 50.0%
NO. 3 33 14 20 55	Name Jairus Hamilton Jamarion Sharp Luke Frampton Dayvion McKnight Camron Justice	G	Min 23:56 19:53 30:30 25:43 22:55	FG M-A 8-14 2-4 3-10 5-7 4-9	3P M-A 0-2 0-0 3-9 1-1 2-6	M-A 1-2 2-2 0-0 0-0 0-0	0R 0 1 0 1 0	DR 11 5 3 9 0	TOT 11 6 3 10 0	PF 2 0 0 0 1 2 0	PD 2 1 1 2 0 1 0 1 0	17 6 9 11 10 18 6	3 0 0 10 6	0 1 2 0 1	1 0 2 3	BS 0 6 0 0 0 0 0 0 0 0 0 0 0 0 0 0 0 0 0	BA 0 0 0 1 0 0 0	36 22 36 31 32 18 12	1 st FG% 3PT% FT% 2 nd FG% 3PT% FT% GM FG% 3PT%	19-37 7-18 3-4 19-39 0-12 4-4 38-76 7-30	51.4% 38.9% 75% 48.7% 0.0% 100% 50.0% 23.3%
NO. 3 33 14 20 55 4	Name Jairus Hamilton Jamarion Sharp Luke Frampton Dayvion McKnight Camron Justice Josh Anderson	G	Min 23:56 19:53 30:30 25:43 22:55 18:48	FG M-A 8-14 2-4 3-10 5-7 4-9 8-11	3P M-A 0-2 0-0 3-9 1-1 2-6 0-2	M-A 1-2 2-2 0-0 0-0 0-0 2-2	OR 0 1 0 1 0 0	DR 11 5 3 9 0 2	TOT 11 6 3 10 0 2	PF 2 0 0 1 2	FD 2 1 1 2 0 1 1	17 6 9 11 10 18	3 0 10 6 2	0 1 2 0 1 0	1 0 2 3 4	BS 0 6 0 0 0 0 0	BA 0 0 0 0 1 0	36 22 36 31 32 18	1 st FG% 3PT? FT% 2 nd FG% 3PT? FT% GM FG% 3PT? FT%	19-37 7-18 3-4 19-39 0-12 4-4 38-76 7-30 7-8	51.4% 38.9% 75% 48.7% 0.0% 50.0% 23.3% 87.5%
NO. 3 33 14 20 55 4 1	Name Jairus Hamilton Jamarion Sharp Luke Frampton Dayvion McKnight Camron Justice Josh Anderson Jaylen Butz	G	Min 23:56 19:53 30:30 25:43 22:55 18:48 11:26	FG M-A 8-14 2-4 3-10 5-7 4-9 8-11 3-6	3P M-A 0-2 0-0 3-9 1-1 2-6 0-2 0-0	M-A 1-2 2-2 0-0 0-0 0-0 2-2 0-0	OR 0 1 0 1 0 0 1	DR 11 5 3 9 0 2 4	TOT 11 6 3 10 0 2 5	PF 2 0 0 0 1 2 0	PD 2 1 1 2 0 1 0 1 0	17 6 9 11 10 18 6	3 0 10 6 2 2	0 1 2 0 1 0 1 0	1 0 2 3 4 1	BS 0 6 0 0 0 0 0 1	BA 0 0 0 1 0 0 0	36 22 36 31 32 18 12	1 st FG% 3PT? FT% 2 nd FG% 3PT? FT% GM FG% 3PT? FT%	19-37 7-18 3-4 19-39 0-12 4-4 38-76 7-30 7-8	51.4% 38.9% 75% 48.7% 0.0% 50.0% 23.3% 87.5%
NO. 33 14 20 55 4 1 5	Name Jairus Hamilton Jamarion Sharp Luke Frampton Dayvion McKnight Camron Justice Josh Anderson Jaylen Butz Noah Stansbury	G	Min 23:56 19:53 30:30 25:43 22:55 18:48 11:26 16:02	FG M-A 8-14 2-4 3-10 5-7 4-9 8-11 3-6 0-2	3P M-A 0-2 0-0 3-9 1-1 2-6 0-2 0-0 0-2	M-A 1-2 2-2 0-0 0-0 0-0 2-2 0-0 0-0 0-0	OR 0 1 0 1 0 0 1 0 1 0	DR 11 5 3 9 0 2 4 1	TOT 11 6 3 10 0 2 5 1	PF 2 0 0 1 2 0 3	FD 2 1 1 2 0 1 0 2	17 6 9 11 10 18 6 0	3 0 10 6 2 2 0	0 1 2 0 1 0 1 0	1 0 2 3 4 1 0	BS 0 6 0 0 0 0 1 0	BA 0 0 0 1 0 0 0 0 0 0	36 22 36 31 32 18 12 6	1 st FG% 3PT? FT% 2 nd FG% 3PT? FT% GM FG% 3PT? FT%	19-37 7-18 3-4 19-39 0-12 4-4 38-76 7-30 7-8	51.4% 38.9% 75% 48.7% 0.0% 100% 50.0% 23.3% 87.5%
NO. 3 33 14 20 55 4 1 5 13	Name Jairus Hamilton Jamarion Sharp Luke Frampton Dayvion McKnight Camron Justice Josh Anderson Jaylen Butz Noah Stansbury Sherman Brashear	G	Min 23:56 19:53 30:30 25:43 22:55 18:48 11:26 16:02 16:02	FG M-A 8-14 2-4 3-10 5-7 4-9 8-11 3-6 0-2 2-6	3P M-A 0-2 0-0 3-9 1-1 2-6 0-2 0-2 0-0 0-2 1-5	M-A 1-2 2-2 0-0 0-0 0-0 2-2 0-0 0-0 0-0 0-0 0	OR 0 1 0 1 0 0 1 0 0 1 0 0	DR 11 5 3 9 0 2 4 1 3	TOT 11 6 3 10 0 2 5 1 3	PF 2 0 0 1 2 0 3 3	FD 2 1 1 2 0 1 0 2 0 2 0	17 6 9 11 10 18 6 0 5	3 0 10 6 2 2 0 0	0 1 2 0 1 0 1 0 1 0	1 0 2 3 4 1 0 0	BS 0 0 0 0 0 0 1 0 0	BA 0 0 0 1 0 0 0 0 0 0	36 22 36 31 32 18 12 6 6	1 st FG% 3PT? FT% 2 nd FG% 3PT? FT% GM FG% 3PT? FT%	19-37 7-18 3-4 19-39 0-12 4-4 38-76 7-30 7-8	51.4% 38.9% 75% 48.7% 0.0% 100% 50.0% 23.3% 87.5%
NO. 3 33 14 20 55 4 1 5 13 50	Name Jairus Hamilton Jamarion Sharp Luke Frampton Dayvion McKnight Camron Justice Josh Anderson Jaylen Butz Noah Stansbury Sherman Brashear Isaiah Cozart	G	Min 23:56 19:53 30:30 25:43 22:55 18:48 11:26 16:02 16:02 16:02 08:41	FG M-A 8-14 2-4 3-10 5-7 4-9 8-11 3-6 0-2 2-6 3-3	3P M-A 0-2 0-0 3-9 1-1 2-6 0-2 0-2 0-0 0-2 1-5 0-0	M-A 1-2 2-2 0-0 0-0 0-0 2-2 0-0 0-0 0-0 0-0 0	OR 0 1 0 1 0 0 1 0 0 1 0	DR 11 5 3 9 0 2 4 1 3 2	TOT 11 6 3 10 0 2 5 1 3 3 3	PF 2 0 0 1 2 0 3 3 0	FD 2 1 1 2 0 1 0 2 0 2	17 6 9 11 10 18 6 0 5 8	3 0 10 6 2 2 0 0 0	0 1 2 0 1 0 1 0 1 0 1 0	1 0 2 3 4 1 0 0 0	BS 0 6 0 0 0 0 1 0 0 3	BA 0 0 0 1 0 0 0 0 0 0 0 0	36 22 36 31 32 18 12 6 6 4	1 st FG% 3PT? FT% 2 nd FG% 3PT? FT% GM FG% 3PT? FT%	19-37 7-18 3-4 19-39 0-12 4-4 38-76 7-30 7-8	51.4% 38.9% 75% 48.7% 0.0% 100% 50.0% 23.3% 87.5%
NO. 3 33 14 20 55 4 1 5 13 50 32 12	Name Jairus Hamilton Jamarion Sharp Luke Frampton Dayvion McKnight Camron Justice Josh Anderson Jaylen Butz Noah Stansbury Sherman Brashear Isaiah Cozrat Bailey Conrad Tyler Olden	G	Min 23:56 19:53 30:30 25:43 22:55 18:48 11:26 16:02 16:02 16:02 08:41 03:21	FG M-A 8-14 2-4 3-10 5-7 4-9 8-11 3-6 0-2 2-6 3-3 0-1	3P M-A 0-2 0-0 3-9 1-1 2-6 0-2 0-2 0-0 0-2 1-5 0-0 0-0 0-0	M-A 1-2 2-2 0-0 0-0 2-2 0-0 0-0 0-0 0-0 0-0 2-2 0-0 0-0	OR 0 1 0 1 0 0 1 0 0 1 0 0 1 0	DR 11 5 3 9 0 2 4 1 3 2 0	TOT 11 6 3 10 0 2 5 1 3 3 0	PF 2 0 0 1 2 0 3 3 0 0 0	FD 2 1 1 2 0 1 0 2 0 2 0 2 0	17 6 9 11 10 18 6 0 5 8 0	3 0 10 6 2 2 0 0 0 0 0	0 1 2 0 1 0 1 0 1 0 1 0 0	1 0 2 3 4 1 0 0 0 0 0	BS 0 0 0 0 0 0 1 0 0 3 0	BA 0 0 0 1 0 0 0 0 0 0 0 0 0 0	36 22 36 31 32 18 12 6 6 4 -8	1 st FG% 3PT? FT% 2 nd FG% 3PT? FT% GM FG% 3PT? FT%	19-37 7-18 3-4 19-39 0-12 4-4 38-76 7-30 7-8	51.4% 38.9% 75% 48.7% 0.0% 100% 50.0% 23.3% 87.5%
NO. 3 33 14 20 55 4 1 5 13 50 32 12	Name Jairus Hamilton Jamarion Sharp Luke Frampton Luke Frampton Dayvion McKnight Camron Justice Josh Anderson Jaylen Butz Noah Stansbury Sherman Brasheau Bailey Corrad Tyler Olden n	G	Min 23:56 19:53 30:30 25:43 22:55 18:48 11:26 16:02 16:02 16:02 08:41 03:21	FG M-A 8-14 2-4 3-10 5-7 4-9 8-11 3-6 0-2 2-6 3-3 0-1	3P M-A 0-2 0-0 3-9 1-1 2-6 0-2 0-2 0-0 0-2 1-5 0-0 0-0 0-0	M-A 1-2 2-2 0-0 0-0 2-2 0-0 0-0 0-0 0-0 0-0 2-2 0-0 0-0	OR 0 1 0 1 0 0 1 0 0 0 1 0 0 0 1 0 0 1	DR 11 5 3 9 0 2 4 1 3 2 0 1	TOT 11 6 3 10 0 2 5 1 3 3 0 1	PF 2 0 0 1 2 0 3 3 0 0 0 0 0 0 0 0 0 0 0 0 0 0 0 0	FD 2 1 1 2 0 1 0 2 0 2 0 2 0	17 6 9 11 10 18 6 0 5 8 0 0 0	3 0 10 6 2 2 0 0 0 0 0	0 1 2 0 1 0 1 0 1 0 1 0 0 0 0	1 0 2 3 4 1 0 0 0 0 0	BS 0 0 0 0 0 0 1 0 0 3 0	BA 0 0 0 1 0 0 0 0 0 0 0 0 0 0	36 22 36 31 32 18 12 6 6 4 -8	1 st FG% 3PT? FT% 2 nd FG% 3PT? FT% GM FG% 3PT? FT%	19-37 7-18 3-4 19-39 0-12 4-4 38-76 7-30 7-8	51.4% 38.9% 75% 48.7% 0.0% 100% 50.0% 23.3%
NO. 3 33 14 20 55 4 1 5 13 50 32 12 Tear	Name Jairus Hamilton Jamarion Sharp Luke Frampton Luke Frampton Dayvion McKnight Camron Justice Josh Anderson Jaylen Butz Noah Stansbury Sherman Brasheau Bailey Corrad Tyler Olden n	G	Min 23:56 19:53 30:30 25:43 22:55 18:48 11:26 16:02 16:02 16:02 08:41 03:21	FG M-A 8-14 2-4 3-10 5-7 4-9 8-11 3-6 0-2 2-6 3-3 0-1 0-3	3P M-A 0-2 0-0 3-9 1-1 2-6 0-2 0-2 0-0 0-2 1-5 0-0 0-0 0-0 0-3	M-A 1-2 2-2 0-0 0-0 2-2 0-0 0-0 0-0 0-0 2-2 0-0 0-0	OR 0 1 0 1 0 0 1 0 0 0 1 0 0 0 1 0 0 1	DR 11 5 3 9 0 2 4 1 3 2 0 1 1	TOT 11 6 3 10 0 2 5 1 3 3 0 1 2 2	PF 2 0 0 1 2 0 3 3 0 0 0 0 0 0 0 0 0 0 0 0 0 0 0 0	FD 2 1 1 2 0 1 0 2 0 2 0 0 0 0 0 0 0 0 0 0	17 6 9 11 10 18 6 0 5 8 0 0 0 0	3 0 10 6 2 2 0 0 0 0 0 0 0 0 2 3	0 1 2 0 1 0 1 0 1 0 1 0 0 0 0 0 6	1 0 2 3 4 1 0 0 0 0 0 0 0 1 1	BS 0 6 0 0 0 0 0 0 1 0 0 3 0 0 0 10	BA 0 0 0 0 1 0 0 0 0 0 0 0 0 0 0 1	36 22 36 31 32 18 12 6 6 4 -8 -5 38	1 st FG% 3PT? FT% 2 nd FG% 3PT? FT% GM FG% 3PT? FT%	19-37 7-18 3-4 19-39 0-12 4-4 38-76 7-30 7-8	51.4% 38.9% 75% 48.7% 0.0% 100% 50.0% 23.3% 87.5%
NO. 3 33 14 20 55 4 1 5 13 50 32 12 Tear	Name Jairus Hamilton Jamarion Sharp Luke Frampton Dayvion McKnight Camron Justice Josh Anderson Jayken Butz Noah Stansbury Sherman Brashear Jakan Corrad Tyler Oldon n Is	G	Min 23:56 19:53 30:30 25:43 22:55 18:48 11:26 16:02 16:02 16:02 08:41 03:21	FG M-A 8-14 2-4 3-10 5-7 4-9 8-11 3-6 0-2 2-6 3-3 0-1 0-3 38-76	3P M-A 0-2 0-0 3-9 1-1 2-6 0-2 0-2 0-0 0-2 1-5 0-0 0-2 1-5 0-0 0-3	M-A 1-2 2-2 0-0 0-0 0-0 0-0 0-0 0-0 0	OR 0 1 0 1 0 0 1 0 0 1 0 0 1 5	DR 11 5 3 9 0 2 4 1 3 2 0 1 1 42	TOT 11 6 3 10 0 2 5 1 3 3 0 1 2 47	PF 2 0 0 1 2 0 3 3 0 0 0 0 0 1 1	FD 2 1 1 2 0 1 0 2 0 2 0 0 111	17 6 9 11 10 18 6 0 5 8 0 0 0 90	3 0 10 6 2 2 0 0 0 0 0 0 0 0 23	0 1 2 0 1 0 1 0 1 0 1 0 0 0 0 0 6 cch	1 0 2 3 4 1 0 0 0 0 0 0 0 11	BS 0 6 0 0 0 0 1 0 0 3 0 0 0 10 10	BA 0 0 0 0 0 0 0 0 0 0 0 0 0 0 0 0 0 0 0	36 22 36 31 32 18 12 6 6 4 -8 -5 38 IONE	1 st FG% 3PT? FT% 2 nd FG% 3PT? FT% GM FG% 3PT? FT%	19-37 7-18 3-4 19-39 0-12 4-4 38-76 7-30 7-8	51.4% 38.9% 75% 48.7% 0.0% 100% 50.0% 23.3% 87.5%
NO. 3 33 14 20 55 4 1 5 13 50 32 12 Tear Tota	Name Jainus Hamilton Jamarion Sharp Luke Frampton Daykon McKnight Camron Justice Josh Anderson Jaykon Butz Noah Stansbury Noah Stansbury Sherman Brashear Isaieh Cocart Bailey Cornad Tyler Oldon n ts C	GGG	Min 23:56 19:53 30:30 25:43 22:55 18:48 11:26 16:02 16:02 08:41 03:21 02:43	FG M-A 8-14 2-4 3-10 5-7 4-9 8-11 3-6 0-2 2-6 3-3 0-1 0-3 38-76	3P M-A 0-2 0-0 3-9 1-1 2-6 0-2 0-0 0-2 1-5 0-0 0-2 1-5 0-0 0-3 7-30 Poir	M-A 1-2 2-2 0-0 0-0 0-0 0-0 0-0 0-0 0	OR 0 1 0 1 0 0 1 0 0 1 0 0 1 0 0 1 5 5	DR 11 5 3 9 0 2 4 1 3 2 0 1 1 42	TOT 11 6 3 10 0 2 5 1 3 0 1 2 47 CEN	PF 2 0 0 1 2 0 3 3 0 0 1 1 WK	FD 2 1 1 2 0 1 0 2 0 0 111	17 6 9 11 10 18 6 0 5 8 0 0 0 90	3 0 10 6 2 2 0 0 0 0 0 0 0 0 23	0 1 2 0 1 0 1 0 1 0 1 0 0 0 0 0 6 cch	1 0 2 3 4 1 0 0 0 0 0 0 0 11	BS 0 6 0 0 0 0 1 0 0 3 0 0 0 10 10	BA 0 0 0 0 1 0 0 0 0 0 0 0 0 0 0 1	36 22 36 31 32 18 12 6 6 4 -8 -5 38 IONE	1 st FG% 3PT? FT% 2 nd FG% 3PT? FT% GM FG% 3PT? FT%	19-37 7-18 3-4 19-39 0-12 4-4 38-76 7-30 7-8	51.4% 38.9% 75% 48.7% 0.0% 100% 50.0% 23.3% 87.5%
NO. 3 33 14 20 55 4 1 5 13 50 32 12 Tear Tota Bigg	Name Jairus Hamilton Jamaráno Sharp Luke Frampion Dayion McKnight Camron Justice Josh Anderson Jaylen Butz Noah Stansbury Sherman Brashear Isaiah Cozart Bailey Corrad Tyler Olden n Is Bailey Corrad Corrad gest Ioad 0 (1 st	EN (1 (1 (1) (1) (1) (1) (1) (1)	Min 23:56 19:53 30:30 25:43 22:55 18:48 11:26 16:02 16:02 08:41 03:21 02:43 WK 46 (2 ^{nc}	FG M-A 8-14 2-4 3-10 5-7 4-9 8-11 3-6 0-2 2-6 3-3 0-1 0-3 38-76 U 1 3-29)	3P M-A 0-2 0-0 3-9 1-1 2-6 0-2 0-0 0-2 1-5 0-0 0-2 1-5 0-0 0-3 7-30 7-30	M-A 1-2 2-2 0-0 0-0 0-0 0-0 0-0 0-0 0	OR 0 1 0 1 0 0 1 0 0 1 0 0 1 0 0 1 5 5	DR 11 5 3 9 0 2 4 1 3 2 0 1 1 42	Tor 11 6 3 10 0 2 5 1 3 0 1 2 47 CEN 2	PF 2 0 0 1 2 0 3 3 0 0 1 1 1 WK 2 4 2 4	FD 2 1 1 2 0 1 0 2 0 2 0 0 11	17 6 9 11 10 18 6 0 5 8 0 0 0 90	3 0 10 6 2 2 0 0 0 0 0 0 0 0 23	0 1 2 0 1 0 1 0 1 0 1 0 0 0 0 6 cech	1 0 2 3 4 1 0 0 0 0 0 0 0 11 11 nical	BS 0 0 0 0 0 0 1 0 0 0 1 0 0 3 0 0 0 1 0 1	BA 0 0 0 0 0 0 0 0 0 0 0 0 0 0 0 0 0 0 0	36 22 36 31 32 18 12 6 6 4 -8 -5 38 IONE	1 st FG% 3PT? FT% 2 nd FG% 3PT? FT% GM FG% 3PT? FT%	19-37 7-18 3-4 19-39 0-12 4-4 38-76 7-30 7-8	51.4% 38.9% 75% 48.7% 0.0% 100% 50.0% 23.3% 87.5%
NO. 3 33 14 20 55 4 1 5 32 12 Tear Tota Bigg	Name Jairus Hamilton Jamarion Sharp Luke Frampton Dayvion McKnight Camron Justice Josh Anderson Jaylen Butz Noah Stansbury Sherman Brasheuz Noah Stansbury Sherman Brasheuz Noah Stansbury Sherman Brasheuz Sherma Brasheuz Jansen J	EN ^t 20:00) ^{td} 1:42)	Min 23:56 19:53 30:30 25:43 22:55 18:48 11:26 16:02 16:02 16:02 08:41 02:43 03:21 02:43 WK	FG M-A 8-14 2-4 3-10 5-7 4-9 8-11 3-6 0-2 2-6 3-3 0-1 0-3 38-76 U 1 3-29)	3P M-A 0-2 0-0 3-9 1-1 2-6 0-2 0-0 0-2 1-5 0-0 0-2 1-5 0-0 0-0 3-3 7-30 7-30	M-A 1-2 2-2 0-0 0-0 0-0 2-2 0-0 0-0 0	OR 0 1 0 1 0 0 1 0 0 1 0 0 1 0 0 1 0 0 1 5 5	DR 11 5 3 9 0 2 4 1 3 2 0 1 1 42 42	Tor 11 6 3 10 0 2 5 1 3 0 1 2 47 CEN 2 16	PF 2 0 0 1 2 0 0 1 2 0 0 1 2 0 0 1 1 2 0 1 1 WK 2 4 4	FD 2 1 1 2 0 1 0 2 0 2 0 0 11	17 6 9 11 10 18 6 0 5 8 0 0 0 90 Pe	3 0 10 6 2 2 0 0 0 0 0 0 0 0 0 0 7 T	0 1 2 0 1 0 1 0 1 0 1 0 0 0 0 6 by P 1 st	1 0 2 3 4 1 0 0 0 0 0 0 0 0 0 0 11 11 nical verio	BS 0 0 0 0 0 0 0 0 1 0 0 0 3 0 0 0 1 0 0 0 1 0 0 0 1 0 0 0 0	BA 0 0 0 0 1 0 0 0 0 0 0 0 0 0 0 0 0 0 0	36 22 36 31 32 18 12 6 6 4 -8 -5 38 IONE	1 st FG% 3PT? FT% 2 nd FG% 3PT? FT% GM FG% 3PT? FT%	19-37 7-18 3-4 19-39 0-12 4-4 38-76 7-30 7-8	51.4% 38.9% 75% 48.7% 0.0% 100% 50.0% 23.3% 87.5%
NO. 3 33 14 20 55 4 1 5 13 50 32 12 Tear Tota Bigg Best	Name Jairus Hamilton Jairus Hamilton Jamarion Sharp Luke Frampton Daydon McKnight Camron Justice Josh Anderson Jaylen Butz Noah Stansbury Noah Stansbury Sherman Brashear Isaiah Cozrat Bailey Cornad Tyler Olden n C Scoring Run () (1 st C) C C C C C C C C C C C C C C C C C C	EN ¹⁴ 20:00) ¹⁰ 1:42)	Min 23:56 19:53 30:30 25:43 22:55 18:48 11:26 16:02 08:41 03:21 02:43 WKK 46 (2 ^{nc} 15 (1 st	FG M-A 8-14 2-4 3-10 5-7 4-9 8-11 3-6 0-2 2-6 3-3 0-1 0-3 38-76 U 1 3-29)	3P M-A 0-2 0-0 3-9 1-1 2-6 0-2 0-0 0-2 1-5 0-0 0-2 1-5 0-0 0-3 7-30 Poir Tur Pair Sec	M-A 1-2 2-2 0-0 0-0 0-0 0-0 0-0 0-0 0	OR 0 1 0 1 0 0 1 0 0 1 0 0 1 0 0 1 0 0 1 5 5 Char Char Char Char Char Char Char Char	DR 11 5 3 9 0 2 4 1 3 2 0 1 1 42 42	Tor 11 6 3 10 0 2 5 1 3 3 0 1 2 47 CEN 2 16 3	PF 2 0 0 1 2 0 3 3 0 0 0 1 1 1 WK 24 4 4 4 4 4	FD 2 1 1 2 0 1 0 2 0 2 0 0 11	17 6 9 11 10 18 6 0 5 8 0 0 0 90 Pe	3 0 10 6 2 2 0 0 0 0 0 0 0 0 23	0 1 2 0 1 0 1 0 1 0 0 0 0 0 0 6 ech	1 0 2 3 4 1 0 0 0 0 0 0 0 11 11 nical	BS 0 0 0 0 0 0 0 0 1 0 0 0 3 0 0 0 1 0 0 0 1 0 0 0 1 0 0 0 0	BA 0 0 0 0 0 0 0 0 0 0 0 0 0 0 0 0 0 0 0	36 22 36 31 32 18 12 6 6 4 -8 -5 38 IONE	1 st FG% 3PT? FT% 2 nd FG% 3PT? FT% GM FG% 3PT? FT%	19-37 7-18 3-4 19-39 0-12 4-4 38-76 7-30 7-8	51.4% 38.9% 75% 48.7% 0.0% 100% 50.0% 23.3% 87.5%
NO. 3 33 14 20 55 4 1 5 13 50 32 12 Tear Tota Bigg Best	Name Jairus Hamilton Jamarion Sharp Luke Frampton Dayion McKnight Camron Justice Josh Anderson Jaylen Butz Noah Stansburg Sherman Brashear Isalah Cozart Bailey Corrad Tyler Olden n Is C C correct Correct () (1 si C) () (1	EN ^t 20:00) ^{td} 1:42)	Min 23:56 19:53 30:30 25:43 22:55 18:48 11:26 16:02 08:41 03:21 02:43 WKK 46 (2 ^{nc} 15 (1 st	FG M-A 8-14 2-4 3-10 5-7 4-9 8-11 3-6 0-2 2-6 3-3 0-1 0-3 38-76 U U 4 3:29) 10:33)	3P M-A 0-2 0-0 3-9 1-1 2-6 0-2 0-0 0-2 1-5 0-0 0-2 1-5 0-0 0-3 7-30 Poir Tur Pair Sec	M-A 1-2 2-2 0-0 0-0 0-0 0-0 0-0 0-0 0	OR 0 1 0 1 0 0 1 0 0 1 0 0 1 0 0 1 0 0 1 5 5 Char Char Char Char Char Char Char Char	DR 11 5 3 9 0 2 4 1 3 2 0 1 1 42 42	Tor 11 6 3 10 0 2 5 1 3 0 1 2 47 CEN 2 16	PF 2 0 0 1 2 0 0 1 2 0 0 1 2 0 0 1 1 2 0 1 1 WK 2 4 4	FD 2 1 1 2 0 1 0 2 0 2 0 0 11 U	17 6 9 11 10 18 6 0 5 8 0 0 90 90 Pe	3 0 10 6 2 2 0 0 0 0 0 0 0 0 0 0 7 T	0 1 2 0 1 0 1 0 1 0 1 0 0 0 0 6 by P 1 st	1 0 2 3 4 1 0 0 0 0 0 0 0 0 0 0 11 11 nical verio	BS 0 0 0 0 0 0 0 0 0 0 0 0 0 0 0 0 0 0 0	BA 0 0 0 0 1 0 0 0 0 0 0 0 0 0 0 0 0 0 0	36 22 36 31 32 18 12 6 6 4 -8 -5 38 IONE	1 st FG% 3PT? FT% 2 nd FG% 3PT? FT% GM FG% 3PT? FT%	19-37 7-18 3-4 19-39 0-12 4-4 38-76 7-30 7-8	51.4% 38.9% 75% 48.7% 0.0% 100% 50.0% 23.3% 87.5%

GAME **12**

Dec. 18, 2021 • WKU 82, Louisville 72

E.A. Diddle Arena • Bowling Green, Ky.

NC	тад						Lou	I Basketb isville E.A. Didd 2021-22 M	at W	este 1a, Bo	ern H	(у.					Official	s: Les Jones, B	Game Du Attend	me: 1:30 P uration: 2:2 dance: 7,05 Brooks We
ouis	ville - 72		Re	cord: 7-	4															
				FG	3P	FT	Rel	oounds	Fo	uls	ΤР	AS	то	ST	Blo	cks	+/-	Shooti	ng By Po	eriod
NO.	Name		Min	M-A	M-A	M-A		DR TOT		FD		~5	10	51	BS	BA	T /-	1 st FG%	14-33	42.4%
14	Dre Davis	F		1-2	0-1	0-0	0	1 1	3	0	2	0	1	0	0	0	-11	3PT%	9-19	47.4%
24	Jae'Lyn Withe	ers F		0-4	0-1	1-2	0	6 6	2	2	1	2	0	0	0	2	7	FT%	0-0	0%
33	Matt Cross	F	29:31	4-9	2-7	0-1	1	2 3	4	2	10	0	3	1	0	0	-12	2 nd FG%	13-31	41.9%
0	Noah Locke	G	31:40	8-18	4-13	0-0	1	3 4	2	0	20	3	1	0	0	0	9	3PT%	4-17	23.5%
13	Jarrod West	G		3-6	2-4	0-0	0	1 1	3	0	8	4	1	5	0	0	-14	FT%	5-7	71.4%
10	Samuell Willia		12:47	1-4	0-0	0-0	2	2 4	1	1	2	1	1	0	0	0	-11	GM FG%	27-64	42.2%
11	Mason Faulkn		26:57	3-8	2-6	4-4	0	0 0	4	3	12	3	1	0	0	0	-2	3PT%	13-36	36.1%
21	Sydney Curry		03:19	0-1	0-0	0-0	1	1 2	0	0	0	0	0	0	0	0	-11	FT%	5-7	71.4%
3	El Ellis		16:32	3-8	3-4	0-0	0	1 1	2	1	9	3	1	0	0	2	-2	Dead	Ball Rebo	ounds: 1,
4	Roosevelt Wh	neeler	20:00	4-4	0-0	0-0	1	2 3	0	1	8	1	1	0	1	0	-3			
	n						0	3 3			0		0							
Tear																				
Tota	ls			27-64	13-36	5-7	•	22 28	21	10	72	17 Te	10 echr	6 lical	1 Foul	4 Is::N	-10 ONE			
Tota Veste	ern Ky 82			cord: 8-	4 3P	FT	6 Re	22 28	s F	ouls	і тр	т	echr	ical	Blo	ls::N	ONE		ng By Pe	
Tota Veste	ern Ky 82 Name		Min	cord: 8- FG M-A	4 ЗР м-а	FT M-A	6 Re OR	22 28 bound	S FO	ouls FD	ТР	T	TO	ical ST	Blo	IS::N	+/-	Shooti 1 st FG%	15-27	
Veste NO. 3	ern Ky 82 Name Jairus Hamilto		Min 33:23	cord: 8- FG M-A 4-10	4 3P M-A 2-7	FT M-A 3-5	6 Re OR 2	22 28 bound DR TO 5 7	s Fo	ouls FD	TP	T AS	TO 4	ST 0	Blc BS 0	IS::N DCKS BA 0	+/-	1 st FG% 3PT%	15-27 9-11	55.6% 81.8%
Veste NO. 3 33	nis ern Ky 82 Name Jairus Hamilto Jamarion Sha	ırp C	Min 33:23 36:20	cord: 8- FG M-A 4-10 6-8	4 M-A 2-7 0-0	FT M-A 3-5 2-2	6 0R 2 1	22 28 bound DR TO 5 7 7 8	s Fo	FD 5	13 14	T AS 3 0	TO 4 2	sT 0 1	Blc BS 0 4	Is::N BA 0 0	+/- 16 14	1 st FG%	15-27	55.6% 81.8%
Tota Veste NO. 3	n Ky 82 Name Jairus Hamilto Jamarion Sha Luke Frampto	urp C on G	Min 33:23 36:20 30:00	Cord: 8- FG M-A 4-10 6-8 1-4	4 M-A 2-7 0-0 1-2	FT M-A 3-5 2-2 1-2	6 0R 2 1 2	22 28 22 28 20 20 20 20 20 20 20 20 20 20	s Fe T PF 2 2	5 FD	13 14 4	AS 3 0 0	TO 4 2 2	iical ST 0 1 2	Blc BS 0 4 0	Is::N BA 0 0 0	+/- 16 14 9	1 st FG% 3PT%	15-27 9-11	55.69 81.89 87.59
Veste NO. 3 33 14 20	ern Ky 82 Name Jairus Hamilto Jamarion Sha Luke Frampto Dayvion McKi	np C n G night G	Min 33:23 36:20 30:00 36:11	FG M-A 4-10 6-8 1-4 3-9	4 M-A 2-7 0-0 1-2 0-1	FT M-A 3-5 2-2 1-2 7-8	6 0R 2 1 2 0	22 28 20 20 20 20 20 20 20 20 20 20	s Fo T PF 2 2 0	5 5 1 4	TP 13 14 4 13	T AS	TO 4 2 3	iical ST 0 1 2 0	Blc BS 0 4 0	BA 0 0 0 0	+/- 16 14 9 8	1 st FG% 3PT% FT%	15-27 9-11 7-8 9-21 0-7	55.69 81.89 87.59 42.99
Veste NO. 3 33 14 20 55	ern Ky 82 Name Jairus Hamilto Jamarion Sha Luke Frampto Dayvion McKi Camron Justio	night G ce G	Min 33:23 36:20 30:00 36:11 33:01	cord: 8- FG M-A 4-10 6-8 1-4 3-9 7-12	4 3P M-A 2-7 0-0 1-2 0-1 5-7	FT M-A 3-5 2-2 1-2 7-8 6-6	6 0R 2 1 2 0 0	22 28 20 20 20 20 20 20 20 20 20 20	s Fe T PF 2 2 0 3 2	5 5 1 1 4 5	13 14 4 13 25	T AS 3 0 9 3	TO 4 2 3 2	iical ST 0 1 2 0 2	Bic BS 0 4 0 0 0	0 0 0 0 0 1 0	+/- 16 14 9 8 -1	1 st FG% 3PT% FT% 2 nd FG%	15-27 9-11 7-8 9-21	55.69 81.89 87.59 42.99 0.09
NO. 3 33 14 20 55 4	arn Ky 82 Name Jairus Hamilto Jamarion Sha Luke Frampto Dayvion McKi Camron Justit Josh Anderso	night G ce G	Min 33:23 36:20 30:00 36:11 33:01 24:25	cord: 8- FG M-A 4-10 6-8 1-4 3-9 7-12 3-5	4 3P M-A 2-7 0-0 1-2 0-1 5-7 1-1	FT M-A 3-5 2-2 1-2 7-8 6-6 6-8	6 0R 2 1 2 0 0 0	22 28 25 7 7 8 0 2 5 5 3 3 10 10	s Fo T PF 2 2 0 3 2 0 0 0	5 FD 5 1 1 4 5 5	13 14 13 25 13	AS 3 0 9 3 0	TO 4 2 3 2 1	iical ST 0 1 2 0 2 2	Blc BS 0 4 0 0 0 0	DCks BA 0 0 0 1 0 0	+/- 16 14 9 8 -1 7	1 st FG% 3PT% FT% 2 nd FG% 3PT% FT% GM FG%	15-27 9-11 7-8 9-21 0-7	55.69 81.89 87.59 42.99 0.09 78.39
Veste NO. 3 33 14 20 55 4 50	Is ern Ky 82 Name Jairus Hamilto Jamarion Sha Luke Frampto Dayvion McKi Camron Justic Josh Anderso Isaiah Cozart	night G n G night G ce G xn	Min 33:23 36:20 30:00 36:11 33:01 24:25 03:40	Cord: 8- FG M-A 4-10 6-8 1-4 3-9 7-12 3-5 0-0	4 3P M-A 2-7 0-0 1-2 0-1 5-7 1-1 0-0	FT M-A 3-5 2-2 1-2 7-8 6-6 6-8 0-0	6 Re 0R 2 1 2 1 2 0 0 0 0 0 0	22 28 22 28 20 20 20 20 20 20 20 20 20 20	s Fo T PF 2 2 3 2 0 3 2 0 0	5 1 1 4 5 0	TP 13 14 4 13 25 13 0	T AS 3 0 9 3 0 0 0	TO 4 2 3 2 1 0	ical ST 0 1 2 0 2 2 0	Blc BS 0 4 0 0 0 0 0 0	0 0 0 0 0 1 0 0 0 0 0 0 0 0 0 0 0 0 0 0	+/- 16 14 9 8 -1 7 -4	1 st FG% 3PT% FT% 2 nd FG% 3PT% FT%	15-27 9-11 7-8 9-21 0-7 18-23	55.69 81.89 87.59 42.99 0.09 78.39 50.09
NO. 3 33 14 20 55 4	arn Ky 82 Name Jairus Hamilto Jamarion Sha Luke Frampto Dayvion McKi Camron Justit Josh Anderso	night G n G night G ce G xn	Min 33:23 36:20 30:00 36:11 33:01 24:25	cord: 8- FG M-A 4-10 6-8 1-4 3-9 7-12 3-5	4 3P M-A 2-7 0-0 1-2 0-1 5-7 1-1	FT M-A 3-5 2-2 1-2 7-8 6-6 6-8	6 Re 0R 2 1 2 1 2 0 0 0 0 0 0 0 0	22 28 22 28 25 7 3 3 10 10 0 0 0 0	s Fo T PF 2 2 3 2 0 3 2 0 0 1 1 0	5 FD 5 1 1 4 5 5	TP 13 14 4 13 25 13 0 0	AS 3 0 9 3 0	TO 4 2 3 2 1 0 0	iical ST 0 1 2 0 2 2	Blc BS 0 4 0 0 0 0	DCks BA 0 0 0 1 0 0	+/- 16 14 9 8 -1 7	1 st FG% 3PT% FT% 2 nd FG% 3PT% FT% GM FG%	15-27 9-11 7-8 9-21 0-7 18-23 24-48	55.6% 81.8% 87.5% 42.9% 0.0% 78.3% 50.0%
NO. 3 33 14 20 55 4 50	Is ern Ky 82 Name Jairus Hamilto Jamarion Sha Luke Frampto Dayvion McKi Camron Justi Josh Andersoo Isaiah Cozart Sherman Bras	night G n G night G ce G xn	Min 33:23 36:20 30:00 36:11 33:01 24:25 03:40	Cord: 8- FG M-A 4-10 6-8 1-4 3-9 7-12 3-5 0-0	4 3P M-A 2-7 0-0 1-2 0-1 5-7 1-1 0-0	FT M-A 3-5 2-2 1-2 7-8 6-6 6-8 0-0	6 Re 0R 2 1 2 1 2 0 0 0 0 0 0	22 28 22 28 20 20 20 20 20 20 20 20 20 20	s Fo T PF 2 2 3 2 0 3 2 0 0 1 1 0	5 1 1 4 5 0	TP 13 14 4 13 25 13 0	T AS 3 0 9 3 0 0 0	TO 4 2 3 2 1 0	ical ST 0 1 2 0 2 2 0	Blc BS 0 4 0 0 0 0 0 0	0 0 0 0 0 1 0 0 0 0 0 0 0 0 0 0 0 0 0 0	+/- 16 14 9 8 -1 7 -4	1 st FG% 3PT% FT% 2 nd FG% 3PT% FT% GM FG% 3PT% FT%	15-27 9-11 7-8 9-21 0-7 18-23 24-48 9-18 25-31	55.69 81.89 87.59 42.99 0.09 78.39 50.09 50.09 80.69
NO. 3 33 14 20 55 4 50 13	Is Is Name Jairus Hamilto Jamarion Sha Luke Frampto Dayvion McKi Camron Justio Josh Anderso Isaiah Cozart Sherman Brass m	night G n G night G ce G xn	Min 33:23 36:20 30:00 36:11 33:01 24:25 03:40	Cord: 8- FG M-A 4-10 6-8 1-4 3-9 7-12 3-5 0-0	4 3P M-A 2-7 0-0 1-2 0-1 5-7 1-1 0-0 0-0 0-0	FT M-A 3-5 2-2 1-2 7-8 6-6 6-8 0-0	6 Re 0R 2 1 2 1 2 0 0 0 0 0 0 0 0	22 28 22 28 25 7 3 3 10 10 0 0 0 0	s Fo T PF 2 2 0 3 2 0 0 1	5 1 1 4 5 0	TP 13 14 4 13 25 13 0 0	T AS 3 0 9 3 0 0 0	TO 4 2 3 2 1 0 0	ical ST 0 1 2 0 2 2 0	Blc BS 0 4 0 0 0 0 0 0	0 0 0 0 0 1 0 0 0 0 0 0 0 0 0 0 0 0 0 0	+/- 16 14 9 8 -1 7 -4	1 st FG% 3PT% FT% 2 nd FG% 3PT% FT% GM FG% 3PT% FT%	15-27 9-11 7-8 9-21 0-7 18-23 24-48 9-18 25-31	55.6% 81.8% 87.5% 42.9% 0.0% 78.3% 50.0% 80.6%
NO. 3 33 14 20 55 4 50 13 Tear	Is Is Name Jairus Hamilto Jamarion Sha Luke Frampto Dayvion McKi Camron Justio Josh Anderso Isaiah Cozart Sherman Brass m	night G n G night G ce G xn	Min 33:23 36:20 30:00 36:11 33:01 24:25 03:40	Cord: 8- FG M-A 4-10 6-8 1-4 3-9 7-12 3-5 0-0 0-0	4 3P M-A 2-7 0-0 1-2 0-1 5-7 1-1 0-0 0-0 0-0	FT M-A 3-5 2-2 1-2 7-8 6-6 6-8 0-0 0-0	6 Re or	22 28 25 7 7 8 0 2 5 5 3 3 10 10 0 0 0 0 2 2	s Fo T PF 2 2 0 3 2 0 0 1	5 5 1 4 5 5 0 0	TP 13 14 4 13 25 13 0 0	AS 3 0 9 3 0 0 1 1	TO 4 2 2 3 2 1 0 0 0 1 1 4	ical ST 0 1 2 2 0 0 0 7	Blc BS 0 4 0 0 0 0 0 0 0 0 0	Is::N ocks BA 0 0 0 1 0 0 0 0 1 1 1	<pre>>>>>>>>>>>>>>>>>>>>>>>>>>>>>>>>>>>></pre>	1 st FG% 3PT% FT% 2 nd FG% 3PT% FT% GM FG% 3PT% FT%	15-27 9-11 7-8 9-21 0-7 18-23 24-48 9-18 25-31	eriod 55.6% 81.8% 87.5% 42.9% 0.0% 78.3% 50.0% 50.0% 80.6% bunds: 3,
NO. 3 33 14 20 55 4 50 13 Tear	Is Is Name Jairus Hamilto Jamarion Sha Luke Frampto Dayvion McKu Camron Justio Josh Anderso Isaiah Cozart Sherman Brass m	night G n G night G ce G xn	Min 33:23 36:20 30:00 36:11 33:01 24:25 03:40	cord: 8- FG M-A 4-10 6-8 1-4 3-9 7-12 3-5 0-0 0-0 24-48	4 3P M-A 2-7 0-0 1-2 0-1 5-7 1-1 0-0 0-0 0-0	FT M-A 3-5 2-2 1-2 7-8 6-6 6-8 0-0 0-0 25-31	6 Re 0R 2 1 2 0 0 0 0 0 0 0 0 0 0 5	22 28 25 7 7 8 0 2 5 5 3 3 10 10 0 0 0 0 2 2	s F(T PF 2 2 2 0 3 2 2 0 0 0 1 0 7 10	5 5 1 4 5 0 0	TP 13 14 4 13 25 13 0 0 0 82	AS 3 0 9 3 0 0 1 1 16	TO 4 2 3 2 1 0 0 0 14 echr	iical ST 0 1 2 0 2 2 0 0 7 iical	Blc BS 0 4 0 0 0 0 0 0 0 0 0 4 Foul	BA 0 0 0 0 0 0 0 0 0 0 0 0 0 0 0 0 0 0 0	ONE +/- 16 14 9 8 -1 7 -4 1 10	1 st FG% 3PT% FT% 2 nd FG% 3PT% FT% GM FG% 3PT% FT%	15-27 9-11 7-8 9-21 0-7 18-23 24-48 9-18 25-31	55.6% 81.8% 87.5% 42.9% 0.0% 78.3% 50.0% 80.6%
NO. 3 33 14 20 55 4 50 13 Tear	Is Is Name Jairus Hamilto Jamarion Sha Luke Frampto Dayvion McKu Camron Justio Josh Anderso Isaiah Cozart Sherman Brass m	rrp C nn G night G ce G wn shear LOU	Min 33:23 36:20 30:00 36:11 33:01 24:25 03:40 03:00	cord: 8- FG M-A 4-10 6-8 1-4 3-9 7-12 3-5 0-0 0-0 24-48	4 3P M-A 2-7 0-0 1-2 0-1 5-7 1-1 0-0 0-0 9-18 Point	FT M-A 3-5 2-2 1-2 7-8 6-6 6-8 0-0 0-0 25-31	6 Re 0R 2 1 2 0 0 0 0 0 0 0 0 0 0 5	22 28 bound DR TO 5 7 7 8 0 2 5 5 3 3 10 10 0 0 0 0 2 2 32 3 LOU	s Fe T PF 2 2 2 0 3 2 2 0 1 1 0 7 10	5 5 1 4 5 0 0	TP 13 14 4 13 25 13 0 0 0 82	AS 3 0 9 3 0 1 16 Te ad by	TO 4 2 3 2 1 0 0 0 14 echr	ST 0 1 2 0 0 2 2 0 0 0 7 iical	Blc BS 0 4 0 0 0 0 0 0 0 0 4 Foul	IS::N BA 0 0 0 0 0 0 0 0 0 0 1 1 IS::N	ONE +/- 16 14 9 8 -1 7 -4 1 10	1 st FG% 3PT% FT% 2 nd FG% 3PT% FT% GM FG% 3PT% FT%	15-27 9-11 7-8 9-21 0-7 18-23 24-48 9-18 25-31	55.6% 81.8% 87.5% 42.9% 0.0% 78.3% 50.0% 80.6%
NO. 3 33 14 20 55 4 50 13 Tear Tota Bigg	is arr Ky 82 Name Jairus Hamilt Jairus Hamilt Jayanaion Sha Jayahon McK Camron Justi Josh Anderso Isaiah Cozart Sherman Bras m Is Isa	rrp C nn G night G ce G wn shear LOU	Min 33:23 36:20 30:00 36:11 33:01 24:25 03:40 03:00 WK	согd: 8- FG M-A 4-10 6-8 1-4 3-9 7-12 3-5 0-0 0-0 24-48 СU 4-453)	4 3P M-A 2-7 0-0 1-2 0-1 5-7 1-1 0-0 0-0 9-18	FT M-A 3-5 2-2 1-2 7-8 6-6 6-8 0-0 0-0 25-31	6 Re 0R 2 1 2 0 0 0 0 0 0 0 0 0 0 5	22 28 20 00 00 20 70 20 70	s F(T PF 2 2 2 0 3 2 2 0 0 0 1 0 7 10	5 5 1 4 5 0 0	TP 13 14 4 13 25 13 0 0 0 82 Peric	AS 3 0 0 9 3 0 1 16 16 16 1	TO 4 2 3 2 1 0 0 0 1 4 2 3 2 1 0 0 0 1 4 4 2 2 3 2 1 0 0 0 1 4 4 2 2 3 2 2 1 0 0 7 9 7 9 7 9 7 9 7 9 7 9 7 9 7 9 7 9	ST 0 1 2 0 2 2 0 0 0 7 iical	Blc BS 0 4 0 0 0 0 0 0 0 0 0 0 4 Foul	IS::N BA 0 0 0 0 1 0 0 0 1 1 IS::N ing DT	ONE +/- 16 14 9 8 -1 7 -4 1 10	1 st FG% 3PT% FT% 2 nd FG% 3PT% FT% GM FG% 3PT% FT%	15-27 9-11 7-8 9-21 0-7 18-23 24-48 9-18 25-31	55.69 81.89 87.59 42.99 0.09 78.39 50.09 50.09 80.69
NO. 3 333 14 20 55 4 50 13 Tear Bigg Best	is arr Ky 82 Name Jairus Hamilt Jairus Hamilt Jayanaion Sha Jayahon McK Camron Justi Josh Anderso Isaiah Cozart Sherman Bras m Is Isa	rrp C n G night G ce G n shear LOU 0 (1 st 20:00)	Min 33:23 36:20 30:00 36:11 33:01 24:25 03:40 03:00 WK 15 (2 nd 8(1 st)	согd: 8- FG M-A 4-10 6-8 1-4 3-9 7-12 3-5 0-0 0-0 24-48 СU 4-453)	4 3P M-A 2-7 0-0 1-2 0-1 5-7 1-1 0-0 0-0 9-18 Point Turno Paint	FT M-A 3-5 2-2 1-2 7-8 6-6 6-8 0-0 0-0 25-31	6 6 7 7 7 7 7 7 7 7 7 7 7 7 7 7 7 7 7 7	22 28 28 28 28 28 28 28 28 28 28	s Fe T PF 2 2 2 0 3 2 2 0 0 0 1 1 0 0 7 10 WKL 14	5 5 1 4 5 0 0	TP 13 14 4 13 25 13 0 0 0 82	AS 3 0 0 9 3 0 1 16 16 16 1	TO 4 2 3 2 1 0 0 0 14 echr	ST 0 1 2 0 0 2 2 0 0 0 7 iical	Blc BS 0 4 0 0 0 0 0 0 0 0 4 Foul	IS::N BA 0 0 0 0 1 0 0 0 1 1 IS::N ing DT	ONE +/- 16 14 9 8 -1 7 -4 1 10	1 st FG% 3PT% FT% 2 nd FG% 3PT% FT% GM FG% 3PT% FT%	15-27 9-11 7-8 9-21 0-7 18-23 24-48 9-18 25-31	55.6% 81.8% 87.5% 42.9% 0.0% 78.3% 50.0% 80.6%
NO. 3 3 3 14 20 55 4 50 13 Tear Tota Bigg Best Leac Leac	Is Frank Ky 82 Jainus Hamilto Jainus Hamilto Jainus Hamilto Jamarion Sha Jamarion Sha Jamarion Sha Josh Anderso Isaiah Cozart Sherman Bras Is Is Josh Lead Scoring Run	rp C n G night G ce G n shear <u>LOU</u> 0 (1 st 20:00) 10(2 nd 16:14)	Min 33:23 36:20 30:00 36:11 33:01 24:25 03:40 03:00 Wk 15 (2 nd 8(1 st)	согd: 8- FG M-A 4-10 6-8 1-4 3-9 7-12 3-5 0-0 0-0 24-48 СU 4-453)	4 3P M-A 2-7 0-0 1-2 0-1 5-7 1-1 0-0 0-0 9-18 Point Turno Paint	FT M-A 3-5 2-2 1-2 7-8 6-6 6-8 0-0 0-0 25-31 s from overs md Ch	6 6 7 7 7 7 7 7 7 7 7 7 7 7 7	22 28 28 28 28 28 28 28 28 28 28	s Fe T PF 2 2 2 2 3 2 2 0 0 0 1 1 0 0 1 0 7 10 WKU 14 26	5 5 1 4 5 0 0	TP 13 14 4 13 25 13 0 0 0 82 Peric	AS 3 0 9 3 0 1 16 16 16 11 10 1 1 3 1 1 3 1 1 1 1 1 1 1 1 1 1 1 1 1	TO 4 2 3 2 1 0 0 0 1 4 2 3 2 1 0 0 0 1 4 4 2 2 3 2 1 0 0 0 1 4 4 2 2 3 2 1 0 0 7 9 7 9 7 9 7 9 7 9 7 9 7 9 7 9 7 9	ST 0 1 2 0 2 2 0 0 0 7 iical	Blc BS 0 4 0 0 0 0 0 0 0 0 0 0 4 Foul	IS::N BA 0 0 0 0 0 0 0 1 IS::N Ing DT 2	ONE +/- 16 14 9 8 -1 7 -4 1 10	1 st FG% 3PT% FT% 2 nd FG% 3PT% FT% GM FG% 3PT% FT%	15-27 9-11 7-8 9-21 0-7 18-23 24-48 9-18 25-31	55.6% 81.8% 87.5% 42.9% 0.0% 78.3% 50.0% 80.6%

i	cal Fo	uls: NC
	riod S	coring
	2nd	TOT
	zna	101
	34	52
	40	00

2021-22 OVERALL SEASON STATISTICS

Game Records				Score by Periods							
Record	Overall	Home	Away	Neutral	Team	1st	2nd	ОТ	тот		
ALL GAMES	8-4	7-1	0-1	1-2	Western Ky.	450	493	0	943		
CONFERENCE	0-0	0-0	0-0	0-0	western ky.			0			
NON-CONFERENCE	8-4	7-1	0-1	1-2	Opponents	370	418	0	788		

Теа	m Box Score																					
Na	Disver			Total		3-Point		F-Throw		Rebounds												
NO.	Player	GP-GS	MIN	AVG	FG-FGA	FG%	3FG-3FGA	3FG%	FT-FTA	FT%	OFF	DEF	тот	AVG	PF	DQ	Α	то	BLK	STL	PTS	AVG
3	HAMILTON, Jairus	11-10	330:33	30.1	70-144	.486	16-50	.320	25-37	.676	17	54	71	6.5	26	1	22	30	3	10	181	16.5
20	MCKNIGHT, Dayvion	12-12	415:49	34.7	62-117	.530	4-11	.364	41-53	.774	16	63	79	6.6	18	0	77	47	0	25	169	14.1
55	JUSTICE, Camron	10-6	271:24	27.1	43-101	.426	21-58	.362	25-31	.806	1	20	21	2.1	10	0	31	19	1	18	132	13.2
4	ANDERSON, Josh	9-6	260:50	29.0	35-72	.486	9-21	.429	20-27	.741	8	33	41	4.6	22	0	22	10	5	22	99	11.0
14	FRAMPTON, Luke	12-12	391:05	32.6	39-103	.379	25-73	.342	12-15	.800	8	26	34	2.8	21	0	29	20	1	12	115	9.6
33	SHARP, Jamarion	12-8	304:25	25.4	45-65	.692	0-0	.000	8-18	.444	22	72	94	7.8	16	0	2	14	58	9	98	8.2
1	BUTZ, Jaylen	9-4	136:17	15.1	23-44	.523	0-2	.000	6-14	.429	11	17	28	3.1	12	0	3	12	3	9	52	5.8
13	BRASHEAR, Sherman	12-2	148:10	12.3	22-52	.423	13-38	.342	10-12	.833	5	21	26	2.2	9	0	5	8	0	4	67	5.6
50	COZART, Isaiah	6-0	44:59	7.5	9-11	.818	0-0	.000	4-7	.571	5	8	13	2.2	1	0	0	0	8	1	22	3.7
12	OLDEN, Tyler	3-0	08:08	2.7	2-7	.286	2-7	.286	0-0	.000	0	1	1	0.3	0	0	0	0	0	0	6	2.0
32	CONRAD, Bailey	4-0	22:38	5.7	1-7	.143	0-5	.000	0-1	.000	0	4	4	1.0	1	0	0	1	0	1	2	0.5
5	STANSBURY, Noah	8-0	65:41	8.2	0-5	.000	0-5	.000	0-0	.000	0	9	9	1.1	8	0	8	4	0	1	0	0.0
Теа	ım										14	25	39					6				
Tot	al	12	2400		351-728	.482	90-270	.333	151-215	.702	107	353	460	38.3	144	1	199	171	79	112	943	78.6
Op	ponents	12	2400		296-775	.382	116-371	.313	80-114	.702	138	305	443	36.9	207	4	162	198	30	88	788	65.7

Team Statistics

	WESTKY	OPP	Date	Oppor
Scoring	943	788	11/09/2021	Alabaı
Points per game	78.6	65.7	11/12/2021	vs Mir
Scoring margin	+12.9	-	11/14/2021	vs Sou
Field goals-att	351-728	296-775	11/19/2021	at Mei
Field goal pct	.482	.382	11/24/2021	Alaba
3 point fg-att	90-270	116-371	11/27/2021	UT Ma
3-point FG pct	.333	.313	11/30/2021	Rhode
3-pt FG made per game	7.5	9.7	12/04/2021	Easter
Free throws-att	151-215	80-114	12/08/2021	Buffal
Free throw pct	.702	.702	12/11/2021	vs Ole
F-Throws made per game	12.6	6.7	12/14/2021	Centre
Rebounds	460	443	12/18/2021	Louisv
Rebounds per game	38.3	36.9		
Rebounding margin	+1.4	-		
Assists	199	162		
Assists per game	16.6	13.5		
Turnovers	171	198		
Turnovers per game	14.3	16.5		
Turnover margin	+2.3	-		
Assist/turnover ratio	1.2	0.8		
Steals	112	88		
Steals per game	9.3	7.3		
Blocks	79	30		
Blocks per game	6.6	2.5		
Winning streak	3	-		
Home win streak	2	-		
Attendance	31070	13375		
Home games-Avg/Game	8-3884	1-13375		
Neutral site-Avg/Game		3-3605		





RADIO/TV GUIDE



0 | Darrius Miles So. | C | 6-10 | 295



1 | Jaylen Butz R-Sr. | F | 6-9 | 230




2 | Keith Williams 5th | G | 6-5 | 215




3 | Jairus Hamilton



4 | Josh Anderson 5th | G | 6-6 | 190



5 | Noah Stansbury R-Fr. |G|6-0|170




10 | Elijah Hughey Fr. | G | 6-4 | 200



12 | Tyler Olden Fr. |G| 5-11 | 210



13 | Sherman Brashear So. | G | 6-5 | 180




32 | Bailey Conrad So. | F | 6-7 | 220




14 | Luke Frampton R-Sr. | G | 6-5 | 205



33 | Jamarion Sharp Jr. | C | 7-5 | 235




15 | Zion Harmon Fr. | G | 5-11 | 170



50 | Isaiah Cozart Jr. | F | 6-7 | 240



20 | Dayvion McKnight So. | G | 6-1 | 195



55 | Camron Justice Gr-Sr. | G | 6-3 | 185