IOWA HAWKEYES

	(10-3, 7-2)	
9/4	#17 Indiana*	W, 34-6
9/11	at #9 Iowa State	W, 27-17
9/18	Kent State	W, 30-7
9/25	Colorado State	W, 24-14
10/1	at Maryland*	W, 51-14
10/9	#4 Penn State*	W, 23-20
10/16	Purdue*	L, 7-24
10/30	at Wisconsin*	L, 7-27
11/6	at Northwestern*	W, 17-12
11/13	Minnesota*	W, 27-22
11/20	Illinois*	W, 33-23
11/26	at Nebraska*	W, 28-21
12/4	vs. #2 Michigan^	L, 3-42
1/1	vs. #22 Kentucky	Noon/ABC
*B1G C	onference Game ^B1G	Title Game

KENTUCKY WILDCATS (9-3, 5-3)

10/16	at #1 Georgia*	L, 13-30
10/30	at Mississippi State*	L, 17-31
11/6	Tennessee*	L, 42-45
11/13	at Vanderbilt*	W, 34-17
•		
11/20	New Mexico State	W, 56-16
11/27	at Louisville	W, 52-21
1 /1	vs. #15 Iowa^	Noon/ABC
*****	anatawa Canfananaa Camaa	

*Southeastern Conference Game

2021 BIG TEN STANDINGS

WEST DIVISION

Team	Big Ten	Pct.	<u>Overall</u>	Pct.		
IOWA	7-2	.778	10-3	.769		
Wisconsin	6-3	.667	8-4	.667		
Minnesota	6-3	.667	8-4	.667		
Purdue	6-3	.667	8-4	.667		
Illinois	4-5	.444	5-7	.417		
Northwesterr	า 1-8	.111	3-9	.250		
Nebraska	1-8	.111	3-9	.250		
EAST DIVISIO	EAST DIVISION					
<u>Team</u>	<u>Big Ten</u>	Pct.	<u>Overall</u>	Pct.		
Michigan	8-1	.889	12-1	.923		

Michigan	8-1	.889	12-1	.923
Ohio State	8-1	.889	10-2	.833
Michigan State	7-2	.778	10-2	.667
Penn State	4-5	.444	7-5	.583
Maryland	3-6	.333	6-6	.500
Rutgers	2-7	.222	5-7	.417
Indiana	0-9	.000	2-10	.167

		IBALL KENTUCKY
130	IOWA HAWKEYES Record: 10-3, 7-2 AP Ranking: 15 Coaches Ranking: 17 CFP Ranking: 15 Head Coach: Kirk Ferentz Alma Mater: Connecticut Overall Record: 190-130 (26th yr) Record at Iowa: 178-109 (23rd yr)	THE SETTING Date: Saturday, Jan. 1, 2022 Location: Orlando, Florida Stadium: Camping World Stadium (65,194) Surface: AstroTurf RootZone 3D3 Kickoff: Noon (CT) Series: First Meeting TV: ABC Dave Pasch, play-by-play Dusty Dvoracek, analyst
¥.	KENTUCKY WILDCATS Record: 9-3, 5-3 AP Ranking: 22 Coaches Ranking: 25 CFP Ranking: 22 Head Coach: Mark Stoops Alma Mater: Iowa Overall Record: 58-53 (9th yr) Record at School: 58-53 (9th yr)	Tom Luginbill, reporter Radio: Hawkeye Radio Network / KRUI / ESPN Gary Dolphin, play-by-play Ed Podolak, color analyst Rob Brooks, sideline reporter Live Audio: hawkeyesports.com (Hawkeye All-Access) Live Stats: hawkeyesports.com Twitter: @ThelowaHawkeyes / @IowaFBLive
	1 ST &	
1 win low nine 2 C Ty stat 202	s as a member of the Big Ten Confe a to three straight bowl wins, tying it e bowl wins tie Barry Alvarez for sec /ler Linderbaum is the 12th Hawk us and the 28th Hawkeye to earn o	eye to earn unanimous consensus All-America consensus All-America status. Linderbaum is the as also selected as the 2021 Big Ten Conference
Iow seas the	a has won 15 straight games against son non-conference victories and th	he Year. non-conference opponents, including 12 regula nee bowl wins. The nonconference win streak is onconference loss was at the 2017 Outback Bow

lowa has three wins this season over ranked opponents (vs. #17 Indiana, 34-6; at #9 Iowa State, 27-17; vs. #4 Penn State, 23-20).

lowa is playing for a trophy for the sixth time this season. The Hawkeyes are 3-2 in trophy games this season and 25-6 in their last 31 trophy games (includes bowl games and conference championship games).

lowa leads the country with a school-record 24 interceptions and ranks third nationally in takeaways (30). The Hawkeyes have 88 interceptions since 2017, more than any team in the country.

LB/DB Dane Belton leads the B1G and ties for second in the NCAA lead with five interceptions. DB Riley Moss has four interceptions and DBs Matt Hankins and Jermari Harris have three interceptions. Eleven different Hawkeyes have at least one INT this season. Iowa is plus-19 in turnover margin in its 10 wins and minus-five in its three losses.

LB Jack Campbell leads the Hawkeyes and ranks second in the Big Ten with 129 tackles. He is the first Hawkeye to record 100 tackles in a single season since Josey Jewell, who had 100+ tackles each year from 2015-17 (126, 124, 136). Campbell has four double-digit tackle performances (11, 18, 17, 16) this season.

Charlie Jones is the Rodgers-Dwight Big Ten return specialists of the year. Jones ranks second in the Big Ten averaging 7.8 yards on a league-high 36 punt returns. He has returned 23 kickoffs for an average of 26.3 yards per return, No. 2 in the Big Ten.

TE Sam LaPorta leads lowa in receptions (46) and receiving yards (548). The last Hawkeye tight end to lead the team in receptions and receiving yards was T.J. Hockenson in 2018 (49-760). LaPorta had a team-high 27 receptions in 2020.



(Florida, 30-3).

Page 2

@HawkeyeFootball vs. Kentucky



- 7 SPENCER PETRAS | JR | 6-5 | 233 San Rafael, California (Marin Catholic)
- 18 career starts/24 career games played
- 13-5 record (.722) as starting QB, 7th in school history
- 17 straight starts prior to Week 10 vs. MINN (DNP)
- 3,263 career passing yards, 13th all-time • 2021 Johnny Unitas Golden Arm Watch List



- Greenwood Village, Colorado (Cherry Creek) • 3 career starts/11 career games played • First career start vs. MINN, career-high 206 yards • 2 passing TDs (72, 27), 1 rush TD (1) vs. MINN
 - 55-112, 636 yards in 2021 (2 TD, 2 INT) • 2020 Leadership Group as a freshman

8 ALEX PADILLA | SO | 6-1 | 197



25 GAVIN WILLIAMS | R-FR | 6-0 | 211 Altoona, Iowa (Dowling Catholic)

• 0 career starts/14 career games played • Iowa's leading rusher at B1G Championship Game • Tied career high 56 rushing yards at B1G Champ Game • 49 att., 207 rushing yards, both rank second on team • 7 receptions, 33 yards



LT

LG

79 JACK PLUMB | JR | 6-7 | 296 Green Bay, Wisconsin (Bay Port) • 8 career starts/33 career games played

- Started at RT Weeks 8-9, 12-13; started at LT 10-11
- 2 starts at RT in 2020
- 1 of 12 true freshmen to see action in 2018
- · Elementary Education major

64 KYLER SCHOTT | JR | 6-2 | 294

Coggon. Iowa (North Linn)

- 18 career starts/25 career games played
- Started Weeks 5-13 at LG
- Missed first two games of 2021 due to injury
- Appeared in one game (3 snaps) in 2018
- Redshirted in 2017 after joining team as a walk-on



65 TYLER LINDERBAUM | JR | 6-3 | 290

- Solon, Iowa (Solon)
- 34 career starts/36 career games played
- Rimington Trophy award winner
- Unanimous consensus All-American
- Rotary Lombardi finalist/Outland finalist • 34 straight starts at center (26-8 record)



77 CONNOR COLBY | FR | 6-6 | 298 Cedar Rapids, Iowa (Kennedy) • 10 career starts/13 career games played

- Starting RG Week 4-13, first career starts
- Freshman All-American (Maxwell Club)
- Sixth true freshman OL to start in Ferentz era
- · Sports and recreational management major



56 NICK DEJONG | SO | 6-6 | 292 Pella, Iowa (Pella)

- 9 career starts/21 career games played
- Starting RT Weeks 1-7, 10-11
- Redshirted in 2019, saw action in one game
- 1 of 8 true freshmen to see action in 2019
- · Joined team as a walk-on in 2019











RB

WR

K









- Bellevue, Nebraska (Bellevue West)
- 9 career starts/13 career games played
- First career reception was 43-yard TD in Week 4
- Averages 19.6 yards per reception (18 catches, 352 yards)
- Started Weeks 4, 6-13, 6th true fresh WR to start in Ferentz era
- Career-high five receptions Week 9 at Northwestern

89 NICO RAGAINI | JR | 6-0 | 191

- East Haven, Conn. (Notre Dame/Avon Old Farms Prep)
- 11 career starts/37 career games played
- 26 receptions, 331 yards, 1 TD in 2021
- Career-high 73 yards in Week 6 (1 TD)
- 46 receptions led team in '19
- Enrolled in 2018 spring and participated in spring practice

16 CHARLIE JONES | SR | 6-0 | 188

- Deerfield, Illinois (Deerfield)
- 10 career starts/21 career games played
- Big Ten Rodgers-Dwight Return Specialist of the Year
- Second in B1G averaging 7.8 yards on league-high 36 PR
- Second in B1G, averaging 26.3 yards per KO return
 - 100-yard KO return for TD Week 11 against Illinois

84 SAM LAPORTA | JR | 6-4 | 249

- Highland, Illinois (Highland)
- 18 career starts/33 career games played
- · Mackey Award preseason watch list
- Team leader in receptions (46), rec. yards (584)
- Career-high 7 receptions Week 3 (65 yards)
- Career-high 83 receiving yards Week 1 (5 receptions)

38 MONTE POTTEBAUM | JR | 6-1 | 246

Larchwood, Iowa (West Lyon)

- 7 career starts/33 career games played
- Moved to FB from LB in '19 fall camp
- 17 career rushing attempts (76 yards, 1 TD)
- 6 career receptions (45 yards)
- · Redshirted in '18 as a walk-on

4 LESHON WILLIAMS | R-FR | 5-10 | 205

- Chicago, Illinois (Richards)
- 0 career starts/2 career games played
- 11 carries, 27 yards
- Has not played since Week 5 at Maryland
- Career-high seven carries, 14 yards at Maryland

Career-high 6 catches, 43 yards receiving Week 5

• High school basketball and track & field letterwinner

• First career starts Week 11-13, 7th fresh WR to start in Ferentz era

10 ARLAND BRUCE IV | FR | 5-10 | 193 Olathe, Kansas (Ankeny/Olathe North)

• 3 career starts/13 career games played

10 CALEB SHUDAK | SR | 5-8 | 178

• 23-27 on FG attempts in 2021 (4-6 of 50+)

• Third-team All-American (Associated Press)

• Joined team as a walk-on in 2016 (redshirted)

Council Bluffs, Iowa (Lewis Central)

• 21 receptions, 185 receiving yards

• 3 TDs (2 rush, 1 receiving)

• 35 career games played

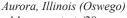
· Groza Award semifinalist



92 JOHN WAGGONER | JR | 6-5 | 266

- Des Moines, Iowa (Dowling)
- 13 career starts/27 career games played
- Started Weeks 1-13 (first career starts)
- 25 tackles, 2.0 sacks • 3.5 TFL, 3 PBU, 6 OBH
- 2020 Big Ten Distinguished Scholar
- 99 NOAH SHANNON | JR | 6-0 | 289



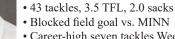


- 14 career starts/28 career games played
- 42 tackles, 3 QBH
- 58 career tackles, 1 forced fumble, 1 fumble recovery
- Career-high 6 tackles Week 7 vs. Purdue
- Enterprise Leadership major 85 LOGAN LEE | SO | 6-5 | 277

DT

DT





Orion, Illinois (Orion)

• Career-high seven tackles Week 6 vs. Penn State

97 ZACH VANVALKENBURG | SR | 6-4 | 267 Zeeland, Michigan (Zeeland West)

• 13 career starts/15 career games played

• Started Weeks 1-13 at DT (first career starts)

- 21 career starts/32 career games played
- 50 tackles, 3.5 sacks in 2021
- Team high 12.5 TFL and 8.0 QBH
- · Career-high 10 tackles, 3 TFL vs. Minnesota
- Lott IMPACT Trophy quarterfinalist



LB

DE

44 SETH BENSON | JR | 6-0 | 229

Sioux Falls, South Dakota (Washington)

- 20 career starts/36 career games played
- 95 tackles ranks second on the team
- 6.0 QBH, tied for third on team • First career interception Week 2
- 2021 Player Council

31 JACK CAMPBELL | JR | 6-5 | 243

- Cedar Falls, Iowa (Cedar Falls) • 14 career starts/28 career games played

4 DANE BELTON | JR | 6-1 | 205

• 43 tackles, 3.5 TFL and 5 INT

Tampa, Florida (Jesuit)

• First-team All-Big Ten

• 2021 Player Council

• Second-team All-American (FWAA)

• 25 career starts/29 career games played

- 129 tackles ranks second in B1G, fourth in nation • Four double-diget tackle games (18, 17, 16, 11)
- 2 INT (32-yard TD), 6 pass breakups and 2 FR (1 TD)

• 5 INT ties for second in NCAA (2 INT at NU Week 9)





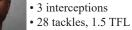
5 JESTIN JACOBS | SO | 6-4 | 236 Englewood, Ohio (Northmont)

- 8 career starts/17 career games played
- 49 tackles ranks fifth on the team
- Career-high eight tackles Week 4 vs. Colo. State
- Forced fumble at Iowa State (6yd TD return by IA)
- First career INT Week 6 vs. Penn State









- Career-high 7 tackles at Wisconsin in first career start
- · Enterprise leadership major



DE

91 LUKAS VAN NESS | R-FR | 6-5 | 264

Barrington, Illinois (Barrington)

33 RILEY MOSS | SR | 6-1 | 194

• 25 career starts/40 career games played

28 JACK KOERNER | JR | 6-0 | 204

• 31 career starts/45 career games played

• Honorable mention All-Big Ten in 2021

27 JERMARI HARRIS | SO | 6-1 | 185

• 5 career starts/20 career games played

• Second-team All-Big Ten in 2020

Chicago, Illinois (Montini Catholic)

• Third on team with 84 tackles, DNP Week 11

Des Moines, Iowa (Dowling)

• 2021 Player Council

• Four interceptions, tied for 11th in NCAA

· Big Ten Tatum-Woodson Defensive Back of the Year

· First-team All-American, Jim Thorpe Award semfinalist

• Two pick-sixes Week 1 (30, 55), 10 career INTs (3 TDs)

Ankeny, Iowa (Centennial)

- 0 career starts/13 career games played • 6.0 sacks (39 yards) ties for team lead
- Second on team with 7.5 TFL (36 yards)
- 29 tackles, 1 breakup, 3 QBH
- Freshman All-American (Maxwell Club)

13 JOE EVANS | JR | 6-2 | 248

Ames, Iowa (Ames)

- 0 career starts/29 career games played
- 6.0 sacks (39 yards) ties for team lead
- 32 tackles, 6.0 TFL, 6 QBH in 2021
- Career-high 5 tackles and 2 sacks Week 3 vs. Kent State
- Moved from LB to DE during '19 spring practice







Marshall, Minnesota (Marshall)

- 0 career starts/17 career games played
- 16 tackles, 2 QBH, 1 forced fumble in 2021
- Recorded 3 tackles in four games in 2020
- 1 of 8 true freshmen to see action in 2020 (redshirted)
- Three-year letterwinner in high school basketball

9 TORY TAYLOR | SO | 6-4 | 231

Melbourne, Australia (Haileybury College HS)

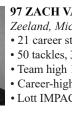
- First-team midseason All-American (The Athletic)
- 45.8 yards per punt, fourth in B1G; 76 punts second in NCAA
- All-Big Ten honorable mention
- Ray Guy Award semifinalist in 2021
- Big Ten Punter of the Year in 2020
















GENERAL INFORMATION

Location: Iowa City, Iowa Founded: 1847 Enrollment: 31,206 President: Barbara Wilson Director of Athletics: Gary Barta Conference: Big Ten (West Division) Nickname: Hawkeyes Mascot: Herky Colors: Black and Gold (PMS 116) First Year of Football: 1889 All-Time Record: 676-565-39 All-Time Bowl Record: 17-15-1 National Champions: 1921, '22 '56, '58, '60

STADIUM INFORMATION

Stadium: Kinnick Stadium Field: Duke Slater Field Opened: 1929 Capacity: 69,250 Playing Surface: Field Turf All-Time Record: 304-189-15

IOWA COACHES GAME DAY LOCATIONS

OFFENSE

Page 4

DEFENSE

Phil Parker (field)	De
Kelvin Bell (field)	D
Jay Niemann (booth)	Asst. D
Seth Wallace (field)	Asst. De

Def. Coord./DBs Defensive Line Asst. Defensive Line Asst. Def. Coord./LBs

Off. Coord./TE's

Quarterbacks

Running Backs

Wide Receivers

Offensive Line

SPECIAL TEAMS

LeVar Woods (field)

ST Coordinator

UI ATHLETIC COMMUNICATIONS

Office: (319) 335-9411

Director (Contact): Steve Roe

- E-Mail: steven-roe@uiowa.edu Associate (Secondary Contact): Matt Weitzel
- E-Mail: matthew-weitzel@uiowa.edu Associate: Chris Brewer
- E-Mail: ... christopher-brewer@uiowa.edu Associate: James Allan

E-Mail:james-allan@uiowa.edu Administrative Assistant: Rhonda Wetjen

E-Mail: rhonda-wetjen@uiowa.edu

Mailing Address: S300 Carver-Hawkeye Arena Iowa City, IA 52242-1020

IOWA TO MEET KENTUCKY AT VRBO CITRUS BOWL

The 15th-ranked University of Iowa football team will face No. 22 Kentucky in the 2022 Vrbo Citrus Bowl on Jan. 1 in Orlando, Florida. Kickoff is set for noon (CT) from Camping World Stadium and the game will be televised on ABC.

The Hawkeyes will be making their 34th bowl game appearance and their second Citrus Bowl appearance (formerly the Capital One Bowl). Iowa defeated No. 11 LSU, 30-25, on an improbable Drew Tate-to-Warren Holloway 56-yard touchdown pass as time expired on Jan. 1, 2005.

The Hawkeyes have won three straight bowl games and are 25-6 in their last 31 trophy games (includes bowl games). Iowa defeated Boston College, 27-20, at the 2017 Pinstripe Bowl; No. 18 Mississippi State, 27-22, at the 2019 Outback Bowl; and No. 22 USC, 49-24, at the 2019 Holiday Bowl. Iowa was scheduled to face Missouri at the 2020 Music City Bowl but the game was canceled due to COVID.

The Hawkeyes have never faced Kentucky in program history. Iowa is 6-5 all-time in bowl games against current Southeastern Conference opponents.

The Hawkeyes have been bowl-eligible 20 times in the last 21 seasons. Iowa head coach Kirk Ferentz is one bowl win shy of tying Joe Paterno (10) for most bowl wins as a member of the Big Ten Conference. Ferentz has a 9-8 bowl record and has led Iowa to three straight bowl wins, tying its longest such streak in program history. Ferentz's nine bowl wins tie Barry Alvarez for second in Big Ten history.

BIG TEN BOWL GAMES SINCE 2001

Iowa will play Kentucky at the 2021 VRBO Citrus Bowl on Jan. 1, 2022. The Hawkeyes have been bowl-eligible 20 times in the last 21 seasons. Iowa accepted an invitation to the 2020 Music City Bowl, but the game was canceled due to the COVID-19 pandemic.

lowa head coach Kirk Ferentz is one bowl win shy of tying Joe Paterno (10) for most bowl wins as a member of the Big Ten Conference. Ferentz has a 9-8 bowl record and has led lowa to three straight bowl wins, tying its longest such streak in program history. Ferentz's nine bowl wins tie Barry Alvarez for second in Big Ten history.

Seventeen coaches have won 10 or more bowl games in their career. Among active coaches, only Nick Saban (16), Mack Brown (14), Kyle Whittingham (11), Mike Gundy (10) and Dabo Swinney (10) have more bowl wins than Ferentz.

Since the 2001 season, only Ohio State (11) and Wisconsin (10) have more bowl wins (including FCS Playoffs and the BCS championship game), than Iowa. Iowa is 17-15-1 all-time in bowl games. The following are the records for Big Ten teams in bowl games since 2001:

Team	Record	Pct.	Team	Record	Pct.
Ohio State	11-9	.550	Nebraska	6-8	.429
IOWA	9-8	.529	Maryland	5-5	.500
Wisconsin	10-9	.526	Northwestern	5-7	.417
Penn State	8-8	.500	Purdue	4-6	.400
Michigan State	7-7	.500	Michigan	4-12	.250
Minnesota	7-7	.500	Illinois	2-4	.333
Rutgers	6-3	.667	Indiana	0-4	.000

SERIES HISTORY

lowa and Kentucky are meeting for the first time in program history. Iowa is 12-14 alltime against members of the SEC, and 6-5 in bowl games against current members of the SEC.



HEAD COACH KIRK FERENTZ

Kirk Ferentz (pronounced FAIR-rintz, rhymes with parents) is in his 23rd season as Moon Family Head Football Coach at Iowa. He is the dean of NCAA Division I football coaches and is Iowa's all-time winningest coach, surpassing Hayden Fry in 2019. His contract runs through the 2025 season.

- Named Big Ten Coach of the Year four times in his career (2002, 2004, 2009, 2015). Only Michigan's Bo Schembechler (6) has more conference coach of the year awards.
- Guided Iowa to Big Ten titles in 2002 and 2004, and Big Ten West Division titles in 2015 and 2021.
- Named Woody Hayes, Eddie Robinson, and Bobby Dodd Coach of the Year in 2015. Was a finalist for the Maxwell Football Club, Paul "Bear" Bryant Coach of the Year award.
- Ferentz is fourth all-time with 178 overall wins as a member of the Big Ten. He has 110 Big Ten wins, which ranks fourth all-time.
- Named the 2002 Associated Press and Walter Camp National Coach of the Year and AFCA Regional Coach of the Year.
- Iowa has made two BCS bowl appearances, including a 24-14 win in the 2010 FedEx Orange Bowl, and one CFP Bowl (2016).
- Iowa has played in 12 January bowl games with five January bowl victories (2004 Outback Bowl, 2005 Capital One Bowl, 2009 Outback Bowl, 2010 FedEx Orange Bowl, 2019 Outback Bowl).
- Iowa has posted a 169-88 (.657) overall mark and a 106-65 (.620) Big Ten record since 2001. Ferentz has placed in the top one-half of the conference 15 times, including Big Ten titles in 2002 and 2004, a second-place finish in 2009, and West Division titles in 2015 and 2021.
- At Iowa, Ferentz holds an overall record of 178-109 (.620) and a 110-79 (.582) mark in Big Ten games. He is Iowa's all-time winningest football coach with 178 wins. In 26 seasons as a college head coach, he holds a career mark of 190-130 (.594).
- The only Division I head coach to coach three sons at the same college. Brian, an assistant coach since 2012 and Iowa's offensive coordinator, was a Hawkeye letterman from 2003-05. James was a three-year starter on the Hawkeye offensive line before graduating in May, 2013. Steven was a senior offensive lineman in 2016.

FERENTZ COACHING RECORD AT IOWA (23rd year)

YEAR	OVERALL	(PCT)	BIG TEN	(PCT)	BOWL
2021	10-3	.769	7-2	.778	Citrus
2020	6-2	.750	6-2	.750	Music City
2019	10-3	.769	6-3	.667	Holiday
2018	9-4	.692	5-4	.556	Outback
2017	8-5	.615	4-5	.444	Pinstripe
2016	8-5	.615	6-3	.667	Outback
2015	12-2	.857	8-0	1.000	Rose
2014	7-6	.538	4-4	.500	TaxSlayer
2013	8-5	.615	5-3	.625	Outback
2012	4-8	.333	2-6	.250	
2011	7-6	.538	4-4	.500	Insight
2010	8-5	.615	4-4	.500	Insight
2009	11-2	.846	6-2	.750	Orange
2008	9-4	.692	5-3	.625	Outback
2007	6-6	.500	4-4	.500	
2006	6-7	.462	2-6	.250	Alamo
2005	7-5	.583	5-3	.625	Outback
2004	10-2	.833	7-1	.875	Citrus
2003	10-3	.769	5-3	.625	Outback
2002	11-2	.846	8-0	1.000	Orange
2001	7-5	.583	4-4	.500	Alamo
2000	3-9	.250	3-5	.375	
<u>1999</u>	1-10	.091	0-8	.000	
Overall	178-109	.620	110-79	.582	

FERENTZ AMONG BIG TEN'S BEST

Moon Family Head Football Coach Kirk Ferentz has 110 Big Ten wins as Iowa's head coach, the fourth most of any coach in Big Ten Conference history. The Hawkeyes defeated Penn State, 41-21, on Nov. 21, 2020, to earn Ferentz's 100th conference win.

Ferentz's 178 wins in all games coached as a member of the Big Ten Conference rank fourth all-time in league history. He is one of five coaches in Big Ten Conference history to win at least 150 games as a member of the Big Ten Conference. The top five include Woody Hayes (202), Amos Alonzo Stagg (199), Bo Schembechler (194), Ferentz (178) and Joe Paterno (162).

Ferentz (178-109) became Iowa's all-time winningest coach on Sept. 1, 2018. The Hawkeyes defeated Northern Illinois, 33-7. It was Ferentz's 144th win as Iowa's head coach, one more than his predecessor, Hayden Fry (143-89-6). Fry coached Iowa for 20 years (1979-98). Ferentz is in his 23rd season in 2021.

Both Ferentz (178, 110) and Fry (143, 96) rank in the top 10 in overall wins and Big Ten wins. Only Iowa and Michigan have two coaches ranked in the top 10 of both win categories (Bo Schembechler 194, 143; and Lloyd Carr 122, 81).

Iowa is the only school in the country to have just two head football coaches since 1979.

FERENTZ TOPS IN LONGEVITY

Kirk Ferentz is in his 23rd season as Iowa's head football coach in 2021. He is the longest tenured active head coach in college football. Ferentz was named Iowa head coach on Dec. 2, 1998. Among Big Ten coaches, only Pat Fitzgerald (2006) has been at his current school for 10 seasons or more. Iowa is the only school to have just two head football coaches since 1979.

Defensive coordinator Phil Parker is in his 23rd season on Iowa's staff, his 10th as defensive coordinator. He is the longest tenured defensive coordinator in FBS.

Quarterbacks coach Ken O'Keefe was on Ferentz's original coaching staff before he left for the NFL following the 2011 season. He returned to Iowa in 2017 to coach Iowa's guarterbacks.

Ferentz is the only Division I coach to coach three sons. Brian Ferentz, a former Hawkeye letterman and captain (2003-05), is in his 10th season on Iowa's coaching staff. James Ferentz was a three-year starter on the Hawkeye offensive line and a team captain before graduating in 2013. Steven was an offensive lineman and letterwinner in 2015 and 2016.

HAWKEYES OPENED 6-FOR-6

lowa opened the season with six straight wins for the third time in the Kirk Ferentz era. Iowa started 9-0 in 2009 and 12-0 in 2015.





OVERALL WINS (all games played as member of B1G)

	Coach, Team	Wins	Seasons	Years
1.	Woody Hayes, OSU	205	28	1951-78
2.	Amos Alonzo Stagg, CHI	199	37	1896-32
3.	Bo Schembechler, MICH	194	21	1969-89
4.	Kirk Ferentz, IOWA	178	22	1999-pr.
5.	Joe Paterno, PSU	162	19	1993-11
6.	Hayden Fry, IOWA	143	20	1979-98
7.	Henry Williams, MINN	136	22	1900-21
8.	Robert Zuppke, ILL	131	29	1913-41
9.	Lloyd Carr, MICH	122	13	1995-07
10.	Barry Alvarez, WIS	119	18	1990-05

BIG TEN CONFERENCE WINS

	Coach, Team	Wins	Seasons	Years
1.	Woody Hayes, OSU	153	28	1951-78
2.	Bo Schembechler, MICH	143	21	1969-89
3.	Amos Alonzo Stagg, CHI	115	37	1896-32
4.	Kirk Ferentz, IOWA	110	22	1999-pr.
5.	Hayden Fry, IOWA	96	20	1979-98
6.	Joe Paterno, PSU	95	19	1993-11
7.	Lloyd Carr, MICH	81	13	1995-07
8.	Robert Zuppke, ILL	76	29	1913-41
9.	Duffy Daugherty, MSU	72	19	1954-72
10.	John Cooper	70	13	1988-00

HAWKEYES UNDER FERENTZ

Overall 178-	109
vs. ranked teams33	8-47
vs. unranked teams144	-62
vs. Big Ten teams 110)-81
vs. Big Ten teams (home)61	31
vs. Big Ten teams (away)49	-48
vs. Big Ten teams (neutral)	.0-2
When rushing for 150 yards or more 110)-18
When rushing for 200 yards or more	9-6
When passing for 250 yards or more48	8-26
When passing for 300 yards or more1	.6-8
When Iowa player rushes for 100 yards99	-25
When opponent has 100-yard rusher24	-49
When opponent has 300-yard passer18	8-14
When scoring 30 points or more	7-9
When scoring 20 points or more	-44
When opponent scores 25 points or more19	9-64
When holding opponent to 10 pts or less6	8-2
When Iowa scores first135	-36
When Iowa leads at halftime142	2-28
When Iowa trails at halftime28	8-79
When game is tied at halftime	.9-5
When Iowa leads after 3 quarters150)-19
When Iowa trails after 3 quarters19	-84
When game is tied after 3 quarters	.9-6
Games decided by 11 points or more	3-38
Games decided by 10 points or less60)-56
Games decided by 7 points or less48	8-54
Games decided by 3 points or less22	-34
When Iowa has a positive turnover margin110)-25
When opponent has a positive turnover margin 24	1-57
When the turnover margin is equal40)-24
When returning a punt/kickoff for a score1	4-6
Overtime games	.7-5
When temperature is 50 degrees or above118	8-79
When temperature is below 50 degrees57	-27
When temperature is over 90 degrees	.5-4
When raining:1	5-9

KENTUCKY HEAD COACH MARK STOOPS

Kentucky head coach Mark Stoops is an Iowa graduate and was a Hawkeye football letterwinner from 1987-1989. He was a graduate assistant coach at Iowa from 1989-91. His brothers, Bob and Mike, are also University of Iowa graduates and former Hawkeye football players.

Mark Stoops will be the third Stoops brother to lead a college football program against his alma mater.

Iowa split a pair of games against Mike Stoops and the Arizona Wildcats in 2009 and 2010. Iowa defeated Arizona, 27-17, in Iowa City in 2009, and fell to the Wildcats, 34-27, in Tucson, Arizona, in 2010.

The Hawkeyes lost to Bob Stoops and the Oklahoma Sooners, 31-14, at the 2011 Insight Bowl in Tempe, Arizona.

TROPHY COLLECTION

Iowa is playing for a trophy for the sixth time this season. The Hawkeyes are 3-2 in trophy games this season and 25-6 in their last 31 trophy games (includes bowl games and conference championships). Iowa is undefeated in its last three bowl appearances. Iowa defeated Boston College, 27-20, at the 2017 Pinstripe Bowl; No. 18 Mississippi State, 27-22, at the 2019 Outback Bowl; and No. 22 USC, 49-24, at the 2019 Holiday Bowl. Iowa's 2020 Music City Bowl game was canceled.

Iowa is 22-5 in its last 27 rivalry trophy games (Iowa State, Minnesota, Nebraska, Wisconsin).

The Hawkeye defeated Nebraska 28-21 to capture the Heroes Trophy for the seventh straight year. Iowa retained possession of Floyd of Rosedale with a 27-22 win against Minnesota on Nov. 13. The Hawkeyes lost possession of the Heartland Trophy on Oct. 30 at Wisconsin. The Hawkeyes defeated No. 9 Iowa State, 27-17, on Sept. 11 to win the Iowa Corn Cy-Hawk Series game for the sixth consecutive time.

Trophy	Opponent	Date	Result	<u>Streak</u>
Cy-Hawk	at Iowa State	9/11	W, 27-17	lowa-6
Heartland	at Wisconsin	10/30	L, 7-27	Wisconsin-1
Floyd of Rosedale	vs. Minnesota	11/13	W, 27-22	lowa-7
Heroes	vs. Nebraska	11/26	W, 28-21	lowa-7

LINDERBAUM NAMED CONSENSUS ALL-AMERICAN, WINNER OF RIMINGTON TROPHY

C Tyler Linderbaum is the 12th Hawkeye to earn unanimous consensus All-America status. He was named first-team All-America by the Walter Camp Foundation, the Football Writers Association of America (FWAA), Associated Press, Sporting News, and AFCA.

Linderbaum is the 28th Hawkeye to earn consensus All-America status, while two of those players (OL Calvin Jones and LB Larry Station) earned the distinction in two separate seasons. Iowa football has had a consensus All-American in three straight seasons for the first time in program history.

Along with the consensus All-America status, Linderbaum received the Rimington Trophy, which is awarded to the nation's top center. He was a finalist for the Rotary Lombardi Award and the Outland Trophy. He was named the Rimington-Pace Offensive Lineman of the Year in the Big Ten, while earning first-team All-Big Ten honors for the second straight season.

Linderbaum has started 34 consecutive games at center for the Hawkeyes after playing as a defensive lineman as a true freshman. Iowa has posted a 26-8 record during that span. The Hawkeyes won their final six games in 2020 and began the 2021 season with six straight wins.

Linderbaum will be recognized at the Rimington Trophy banquet in Lincoln, Nebraska, on Jan. 15. He is the first Hawkeye to earn the Rimington Trophy. He was also a finalist in 2020. Austin Blythe (2015) and Bruce Nelson (2002) were previously finalists for the award.



IOWA CAREER RUSHING YARDS				
	Name	Att-Yards	Years	
1.	Sedrick Shaw	836-4,156	1993-96	
2.	Ladell Betts	831-3,686	1998-01	
3.	Albert Young	660-3,173	2004-07	
4.	Tavian Banks	505-2,977	1994-97	
5.	Akrum Wadley	536-2,872	2014-17	
6.	Fred Russell	514-2,760	2001-03	
7.	Mark Weisman	599-2,602	2012-14	
8.	Tony Stewart	532-2,562	1987-90	
9.	Owen Gill	489-2,556	1981-84	
10.	Tyler Goodson	533-2,551	2019-21	

NCAA INTERCEPTION LEADERS SINCE 2017

	<u>Name</u>	<u>Ints</u>	<u>TDs</u>
1.	IOWA	88	11
2.	App State	79	11
3.	Alabama	77	13
4.	Oregon	74	9
5.	Florida Atlantic	72	2
6.	Troy	70	10
	Clemson	70	7
8.	Wisconsin	69	9
9.	Louisiana Tech	67	15
	Cincinnatti	67	8
	UCF	67	7
	LSU	67	6

CAPTAINS BY WEEK

IND: Hankins, Koerner, Linderbaum, Petras
ISU: Hankins, Koerner, Linderbaum, Petras
KSU: Hankins, Kelly-Martin, Koerner, Linderbaum, Petras
CSU: Hankins, Koerner, Linderbaum, Petras
UMD: Campbell, Hankins, Koerner, Linderbaum, Petras
PSU: Hankins, Koerner, Linderbaum, Petras
PUR: Hankins, Koerner, Linderbaum, Petras
WIS: Hankins, Koerner, Linderbaum, Petras
MU: Hankins, Koerner, Linderbaum, Petras
MIS: Hankins, Koerner, Linderbaum, Petras
MIS: Hankins, Koerner, Linderbaum, Petras
MIN: Hankins, Campbell, Koerner, Linderbaum
NEB: Hankins, Campbell, Koerner, Linderbaum
MICH: Hankins, Campbell, Koerner, Linderbaum

IN THE RANKINGS

The Hawkeyes are ranked 15th in the AP poll, 17th in the Coaches Poll and 15th in the CFP rankings.

Iowa reached as high at No. 2 in the AP and Coaches polls this season, its highest ranking since Nov. 26, 1985 (#2). Iowa spent five weeks ranked No. 1 in 1985.

Iowa has three wins this season over ranked opponents (vs. #17 Indiana, 34-6; at #9 Iowa State, 27-17; vs. #4 Penn State, 23-20).

Iowa opened the 2021 season ranked 18th in the AP Poll. It marked the third straight season Iowa was ranked in the AP Top 25 preseason poll and its highest preseason appearance since being ranked 17th in 2016.

Iowa's first two opponents were ranked in the AP Top 25 (No. 17 Indiana, No. 9 Iowa State). It marked the fourth time in program history the Hawkeyes have opened a season against consecutive opponents ranked in the AP Top 25 (1960, 1973, 1974). The Hawkeyes started 2-0 in 1960, 1-1 in 1974 and 0-2 in 1973.

Iowa has been ranked in the AP Top 25 at least once in each of the last seven seasons, the third-longest streak in school history. Iowa finished the 2020 season ranked 15th in the Coaches Poll and 16th in the AP poll. It marked the 26th time in program history that Iowa finished the season ranked in the top 25. Iowa has finished ranked 15th or better in the AP poll six times in 22 completed seasons under head coach Kirk Ferentz. These are Iowa's most recent wins versus nationally-ranked opponents:

Home:	23-20 over #4 Penn State 10/9/21
	34-6 over #17 Indiana 9/4/21
	28-7 over #25 Wisconsin 12/12/20
Road:	27-17 over #9 Iowa State, 9/11/21
	40-10 over #20 Northwestern, 10/17/15
	10-6 over #18 Wisconsin, 10/3/15
Neutral:	49-24 over #22 USC, Holiday Bowl, 12/27/19
	27-22 over #18 Mississippi State, Outback Bowl, 1/1/19
	27-24 over #12 Missouri, Insight Bowl, 12/28/10

PETRAS AMONG ALL-TIME LEADERS

QB Spencer Petras started 17 consecutive games from the 2020 season opener through Week 9 of 2021. Petras's streak of consecutive starts was snapped when he did not play Nov. 13 against Minnesota due to injury.

Petras owns a 13-5 record (.722) as Iowa's starting quarterback, the seventh best winning percentage by a starting quarterback in program history. Iowa has scored 26.5 points per game in 18 Petras starts. He has 3,263 career passing yards, 13th all-time in program history.

Petras led lowa to 12 consecutive wins from 2020-21, winning the final six games of 2020 and the first six games of 2021. He was 194-324 with 17 touchdown passes, four interceptions and 2,226 passing yards during lowa's 12-game winning streak.

Petras matched his career-high with three touchdown passes and set a career-high with two rushing touchdowns Week 5 at Maryland. He became the first lowa quarterback with multiple passing touchdowns and multiple rushing touchdowns in a game since Brad Banks at Minnesota in 2002.

The Hawkeyes averaged 31.8 points per game in 2020, Petras' first year as starting quarterback. It marked Iowa's highest point per game total since 2002 (36.5). Iowa won its final six games in 2020, outscoring its opponents 214-83.



12. Gary Snook

13. Spencer Petras

@Hawke	yeFootball	vs.	Kentuck	у
--------	------------	-----	---------	---

	IOWA CAREER PASSING YARDS					
	Name	Yards	Years			
1.	Chuck Long	10,461	1981-85			
2.	Nate Stanley	8,302	2016-19			
3.	Drew Tate	8,292	2003-06			
4.	Ricky Stanzi	7,377	2007-10			
5.	Chuck Hartlieb	6,934	1986-88			
6.	Matt Rodgers	6,725	1988-91			
7.	Matt Sherman	6,399	1994-97			
8.	James Vandenberg	5,786	2009-12			
9.	C.J. Beathard	5,562	2013-16			
10.	Jake Rudock	4,819	2012-14			
11.	Kyle McCann	4,349	1998-01			

STARTING QB WINNING PERCENTAGE (min. 10 starts)

3,738

3.263

1963-65

2020-pr.

	Name	%	Years
1.	Brad Banks (11-3)	.846	2001-02
2.	Ricky Stanzi (27-8)	.771	2007-10
3.	Nathan Chandler (10-3)	.769	2002-03
4.	C.J. Beathard (22-8)	.733	2013-16
5.	Chuck Long (35-13)	.729	1981-85
6.	Spencer Petras (13-5)	.722	2020-pr.
7.	Gordy Bohannon (7-3)	.700	1979-81
8.	Matt Sherman (23-10)	.697	1994-97
9.	Nate Stanley (27-12)	.692	2016-19
10.	Chuck Hartlieb (21-10-3)	.677	1986-88

CAREER PUNT RETURN YARDS

	Name	RetYards	Years
1.	Tim Dwight	76-1,102	1994-97
2.	Peter Marciano	124-759	1986-89
3.	Andy Brodell	64-735	2005-08
4.	Ed Hinkel	62-696	2002-05
5.	Robert Smith	76-560	1983-86
6.	Kahlil Hill	45-556	1998-01
7.	Harold Jasper	76-532	1991-94
8.	Charlie Jones	56-503	2020-Pres.
9.	Desmond King	45-504	2014-16
10.	Ramon Ochoa	40-495	2000-03

PADILLA LEADS IOWA TO WIN IN FIRST CAREER STARTS

QB Alex Padilla led Iowa to two wins in his first two career starts (27-22 vs. Minnesota in Week 10; 33-23 vs. Illinois in Week 11).

Padilla made his first career start Week 10 against Minnesota and passed for careerhigh 206 passing yards. He ran for one touchdown (1) and threw for two (72, 27), both career firsts. He was 6-17 for 83 yards in his second career start, a Week 11 win against Illinois.

Padilla started Week 12 at Nebraska but was relieved at halftime with Iowa trailing 14-6. QB Spencer Petras started the second half and led Iowa to a 28-21 win.

Padilla entered the game Week 9 at Northwestern on Iowa's fourth drive, substituting for the injured Petras. Padilla finished the game with a then-career high 172 passing yards. He set career best in completions (18) and attempts (28). Padilla also relieved Petras after the opening drive of the second half at the Big Ten Championship game. He finished the game 10-15 for 38 yards and an interception.

Petras had started 17 straight games for the Hawkeyes before missing the Nov. 13 contest against Minnesota.

GOING THE OTHER WAY

lowa leads the country with a school-record 24 interceptions. The Hawkeyes have 88 interception since 2017, more than any team in the country. Eleven Hawkeyes have at least one interception this season. The last time lowa had 11 players with an interception in a single season was 1997 (14).

LB/DB Dane Belton is tied for second in the NCAA and shares the Big Ten lead with five interceptions. DB Riley Moss has four interceptions and DBs Matt Hankins and Jermari Harris have three interceptions.

Moss has two interceptions returned for a touchdown, both in Week 1. Jack Campbell returned an interception 32 yards for a touchdown against Illinois in Week 11.

Iowa combined for 10 interceptions in consecutive games against Maryland and Penn State, which ties Miami (2001) for second most over a two-game span over the last 25 years. Mississippi State had 11 in 2002.

Six different Hawkeyes intercepted a pass in Iowa's 51-14 win at Maryland, tying a school record for most players with an interception in a single game (vs. Wisconsin in 1982). The six interceptions are the most in a game since Iowa had a school-record seven interceptions vs. Wisconsin in 1982.

TRUE FRESHMEN STARTERS SINCE 1999

Since 1999, Kirk Ferentz's first year as lowa head coach, 31 true freshmen have started for the Hawkeyes.

SIU	ice 1999, Kirk Fereniz's first year as fowa nead coa	ich, 31 true freshmen have started for the Hawk
	2021 Connor Colby, OL (7 games) 2021 Keagan Johnson, WR (6 games) 2021 Arland Bruce IV, WR (2 games)	2012 Greg Garmon, RB (1 game) 2011 Jordan Canzeri, RB (1 game)
		2010 Marcus Coker, RB (2 games)
	2019 Tyler Goodson, RB (2 games) 2019 Dane Belton, DB (3 games)	2010 James Morris, LB (4 games)
	2019 Jack Campbell, LB (1 game) 2019 Sam LaPorta, TE (1 game)	2009 Brandon Wegher, RB (2 games)
		2007 Bryan Bulaga, LG (5 games)
	2018 Riley Moss, CB (6 games)	
	2018 Julius Brents, CB (5 games)	2006 Dominique Douglas, WR (11 games) 2006 A.J. Edds, LB (1 game)
	2017 Matt Hankins, FS (2 games)	
	2017 Ihmir Smith-Marsette, WR (3 games)	2003 Mike Jones, LG (7 games)
	2017 Tristan Wirfs, OL (7 RT, 1 LT)	2003 Champ Davis, FB (1 game)
	2016 Manny Rugamba, CB (3 games)	2000 Benny Sapp, CB (8 games)
		2000 Bob Sanders, SS (4 games)
	2015 Jerminic Smith, WR (2 games)	2000 Jonathan Babineaux, FB (3 games)
	2015 James Daniels, LG (2 games)	2000 Johaman Babineaux, 1 B (3 games)
		1999 Fred Barr, LB (6 games)
	2013 Matt VandeBerg, WR (2 games)	
	2013 Desmond King, CB (12 games)	



CAREER FG PERCENTAGE (SINCE 1979) (minimum 25 attempts)

	(initiation and accompto)					
	Name	FGM	FGA	PCT.		
1.	Keith Duncan (2016-20)	52	63	.825		
2.	Caleb Shudak (2016-21)	23	28	.821		
3.	Nate Kaeding (2000-03)	67	83	.807		
4.	Marshall Koehn (2014-15	28	36	.778		
5.	Miguel Recinos (2016-18)	29	38	.763		
6.	Mike Meyer (2010-13)	61	80	.763		
7.	Kyle Schlicher (2004-06)	51	67	.761		
8.	Daniel Murray (2007-09)	32	45	.711		
9.	Rob Houghtlin (1985-87)	54	80	.675		
10.	Zach Brommert (1995-98)	26	39	.667		

SINGLE SEASON FG PERCENTAGE (SINCE 1979) (minimum 15 attempts)

`			-	
	Name	FGM	FGA	PCT.
1.	Nate Kaeding (2003)	20	21	.952
2.	Nate Kaeding (2002)	21	24	.875
3.	Trent Mossbrucker (2008)	13	15	.867
4.	Keith Duncan (2019)	29	34	.853
5.	Caleb Shudak (2021)	23	27	.852
6.	Mike Meyer (2010)	14	17	.824
7.	Kyle Schlicher (2005)	17	21	.810
8.	Mike Meyer (2012)	17	21	.810
9.	Kyle Schlicher (2004)	21	26	.808
10.	Marshall Koehn (2015)	16	20	.800

IOWA CAREER SINGLE-SEASON SCORING

	Name	PTS	TD-PAT-FG	YEAR
1.	Shonn Greene	120	20-0-0	2008
	Nate Kaeding	120	0-57-21	2002
3.	Keith Duncan	119	0-32-29	2019
4.	Tavian Banks	114	19-0-0	1997
5.	Nate Kaeding	106	1-40-20	2003
6.	Rob Houghtlin	105	0-48-19	1985
7.	Rob Houghtlin	104	0-41-21	1987
8.	Caleb Shudak	103	0-34-23	2021
9.	Miguel Recinos	98	0-47-17	2018
10.	Mark Weisman	96	16-0-0	2014
	Dennis Mosely	96	16-0-0	1979

lowa has turned 30 turnovers into 92 points in 2021. The Hawkeyes' defense has scored 28 points (4 TDs and 2 safeties). Iowa's special teams have two touchdowns (one kickoff return, one blocked punt return).

lowa has had at least one interception return for a touchdown in each of the last 14 seasons and 19 of the last 21.

THAT'S NOT A PUNT... THAT'S A PUNT

Melbourne, Australia, native Tory Taylor ranks fourth in the Big Ten averaging 45.9 yards per punt. Taylor leads the Big Ten and ranks second nationally with 76 punts. He has 25 punts of 50 or more yards, including a career-long 69-yard punt at Iowa State in Week 2. Thirty-eight of his punts have been downed inside the 20 this season. Taylor was recognized as a first-team midseason All-American by The Athletic and was a semifinalist for the Ray Guy Award.

lowa owned the field position battle in each of its 10 wins. The Hawkeyes averaged 20plus yards better in field position three times (+20 vs. Penn State; +22 at Maryland; +22 at lowa State).

This season, Taylor has recorded three of the top nine single-game punting averages in the Ferentz era. Iowa's Week 2 punting average of 51.1 ranks No. 3 all-time in the Ferentz era. Its Week 1 punting average of 49.5 ranks No. 7 and the 49.0 average Week 8 ties for ninth.

Taylor was Big Ten Co-Special Teams Player of the Week following Iowa's win at Iowa State. He averaged 51.1 yards on eight punts. Five of his punts were downed inside the 20, while Iowa State had just one punt return.

In Iowa's 23-20 win over No. 4 Penn State, Taylor punted nine times, dropping six inside the 20, five inside the 10 and three punts inside the five.

Taylor was a semifinalist for the Ray Guy Award a midseason first-team All-America and honoree by The Athletic. He was one of 10 semifinalists for the Ray Guy Award and was named a first-team Freshman All-American by the FWAA in 2020.

RETURN TO SENDER

WR Charlie Jones ranks second in the Big Ten averaging 7.8 yards on a league-high 36 punt returns. He has returned 23 kickoffs for an average of 26.3 yards per return, No. 2 in the Big Ten. He returned a kickoff 100 yards for a touchdown Week 11 against Illinois.

Jones's 36 punt returns are the most by a Hawkeye in a single season since Andy Brodell returned 36 punts (10.6 average) in 2008. The school record for punt returns in a single season is 40 by Ramon Ochoa in 2003 (12.4 average).

Jones is one of three players in school history to score touchdowns on both kickoff and punt returns. (Jones returned a punt 54 yards for a touchdown vs. Michigan State in 2020). The others include C.J. Jones (100-yard kickoff, 65-yard punt) and Kahlil Hill (two kickoffs: 90, 88; two punts: 62, 57).

GOODSON DECLARES FOR NFL DRAFT

RB Tyler Goodson announced on Dec. 10 that he has completed his Hawkeye playing career and is declaring for the NFL Draft. Goodson started 13 games this season. If redshirt freshmen Gavin Williams or LeShon Williams start at the Citrus Bowl, it will mark the first time a Hawkeye running back made his first career start in a bowl game since Jordan Canzeri started as a freshman against Oklahoma at the 2011 Insight Bowl.

Goodson led Iowa's rushing attack with 1,151 yards on 156 attempts, both single-season career highs. His six rushing touchdowns rank ninth in the Big Ten. He is the first Hawkeye to rush for 1,000 yards in a single season since 2017 (Akrum Wadley, 1,109).

Goodson rushed for a career-high 156 yards in Iowa's Week 12 win at Nebraska. It was his ninth career 100-yard rushing game and his fourth this season. He's had four 100-yard rushing games this season (153, 141, 132, 156).

Goodson has 2,551 career rushing yards, 10th all-time in program history.

In Iowa's 23-19 win against No. 7 Minnesota in 2019, Goodson became the first true freshman to start at running back under Ferentz since 2012 (Greg Garmon). He was also the first true freshman to lead the team in single-season rushing in 2019 (638 yards).



- 178 Ferentz's career wins as Iowa's Iowa's all-time winningest football coach
- 100 Ferentz became the 12th coach to win 100 games at a Big Ten school (at MSU, 19-16 2OT, 10/13/12)
- 79 NFL Draft picks under Kirk Ferentz
- 62 Calvin Jones' retired number, one of two in school history
- 55 Hawkeyes who have played in the Super Bowl
- 34 Bowl games (17-15-1)
- 29 Players have combined to earn Academic All-America honors
- 28 **Consensus All-Americans** (13 under Kirk Ferentz)
- 26 Times finished a season ranked
- 25 First-team All-America honors under Ferentz
- 24 Heisman Trophy winner (1939) Nile Kinnick's retired number
- 20 First or second round NFL
- draft picks under Kirk Ferentz 17 **CFB Hall of Famers**
- 17 **Bowl Wins**
- 12
- School record 12 wins in 2015 11 **Big Ten Championships**
- 10 Former players recognized on Kinnick Stadium Wall of Honor
- 10 Players under Ferentz who have won national awards
- 9 Bowl wins under Kirk Ferentz
- 5 National Championships (1921, 1922, 1956, 1958, 1960)
- 5 Five times finished the year ranked in top 10 over the past 14 seasons
- 5 Former Hawkeyes in Pro Football Hall of Fame
- 4 Kirk Ferentz has been named B1G Coach of the Year
- 3 Three times won 11 games or more under Kirk Ferentz (2002, 2009, 2015)

ON THE AVERAGE DOWN PLAYS YARDS AVG. First Down 365 1,570 4.3 Second Down 282 1,402 5.0 Third Down 189 904 4.8 15 Fourth Down (-8) (0.5)**IOWA BY QUARTERS** QUARTER IOWA **OPPONENTS** First 46 68 Second 123 81 36 70 Third Fourth 69 67 OT 0 0 **POINTS OFF TURNOVERS** T/O Gained **Pts Scored** 30 92 lowa Opponents 16 41

FRESH LEGS

Three true freshmen have started at least one game this season. Since 1999, Kirk Ferentz's first season at Iowa, only 31 true freshmen have started for the Hawkeyes.

In Iowa's Week 4 win against Colorado State, OL Connor Colby started at RG and WR Keagan Johnson started at wide receiver. Colby was the first true freshman offensive lineman to start since Tristan Wirfs in 2017. Johnson was the first true freshman wide receiver to start since Ihmir Smith-Marsette in 2017.

WR Arland Bruce IV made his first career start Week 11 against Illinois. He had a careerlong 28-yard reception to set up a 2-yard touchdown rush in the second quarter. Johnson started the same game, marking the first time two true freshmen wide receivers started a game in the Ferentz era.

Colby and DL Lukas Van Ness were named Freshman All-American by the Maxwell Football Club. Van Ness ties for the team lead with 6.0 sacks and ranks second with 7.5 tackles-for-loss.

CELEBRATING #300

The Hawkeyes' 30-7 win against Kent State on Sept. 18 was their 300th win at Kinnick Stadium since the stadium opened in 1929. The first game played at Kinnick Stadium was Oct. 5, 1929, a 46-0 Hawkeye win against Monmouth. Iowa's 100th win at Kinnick was a 31-19 victory over Arizona on Oct. 4, 1969. The 200th win at Kinnick Stadium was a 44-19 victory against Miami, Ohio, on Sept. 8, 2001. Iowa became the seventh Big Ten school to celebrate at least 300 wins in its home stadium.

HAWKEYE HISTORY

lowa has played 1,280 games since beginning football in 1889. Iowa's overall record is 676-565-39 (.543). That includes a 420-224-16 (.647) record in home games, a 256-341-23 (.431) record in games away from Iowa City, a 348-385-25 (.476) mark in Big Ten games and a 304-189-15 (.612) record in Kinnick Stadium.

CAMPBELL EARNS ALL-AMERICA HONORS

LB Jack Campbell was named second-team All-American by the Football Writers Association of America (FWAA). Campbell leads Iowa with 129 tackles, including 53 solo tackles and 76 assists. He ranks second in the Big Ten and fourth in the country in tackles.

Campbell is the first Hawkeye to record 100 tackles in a single season since Josey Jewell, who had 100+ tackles each year from 2015-17 (126, 124, 136). Campbell has four double-digit tackle performances (11, 18, 17, 16) this season. He was named one of 16 semifinalists for the Dick Butkus Award.

CAREER 300/100-YARD PERFORMANCES | 2021 HAWKEYES

RB TYLER GO	DODSON (9)				
DATE	OPPONENT	ATT	YDS	TDs	LONG
11/29/19	at Nebraska	13	116	1	55
11/7/20	Michigan State	14	113	2	71
11/13/20	at Minnesota	20	142	2	45
11/27/20	Nebraska	30	111	0	13
12/12/20	Wisconsin	11	106	1	80
9/18/21	Kent State	22	153	3	46
11/6/21	at Northwestern	21	141	1	41
11/20/21	Illinois	27	132	0	23
11/26/21	at Nebraska	23	156	0	55
WR TYRONE	TRACY (1)				
DATE	OPPONENT	REC	YDS	TDs	LONG
11/9/19	at Wisconsin	5	130	1	75
WR CHARLIE	JONES (1)				
DATE	OPPONENT	REC	YDS	TDs	LONG
11/13/21	Minnesota	2	106	1	72



2021 STATISTICAL COMPARISON

	IOWA	KENTUCKY
Scoring Average	23.9	32.8
Scoring Defense	19.2	22.1
Rushing Yards	119.8	206.1
Passing Yards	177.7	225.0
Total Offense	297.5	431.1
Rushing Defense	113.8	117.8
Passing Defense	213.1	219.3
Total Defense	326.9	337.1
Punt Return Average	8.2	10.3
KO Return Average	26.0	16.7
Turnover Margin	+14	-13

PRONUNCIATION GUIDE

Head Coach Kirk Ferentz	FAIR-ints
Assistant Coach Brian Ferentz	FAIR-ints
96 Lucas Amaya	Ah-MAY-ah
94 Yahya Black	WHY-yay
1 Aaron Blom	
14 Brody Brecht	BRECK-t
15 Dallas Craddieth 45 Deontae Craig	CRAD-ith
45 Deontae Craig	dee-AUHN-tae
74 David Davidkov	DAVID-cough
17 Brenden Deasfernandes	_dee-EZ-fur-nan-dez
3 Cooper DeJean	DEE-jean
3 Cooper DeJean 56 Nick DeJong	dee-YOUNG
67 Gennings Dunker	Jennings
44 Luke Elkin	L-kin
69 Tyler Endres	AUN-drez
52 Asher Fahey	FAY-hee
90 Ryan Gersonde	gir-SAUN-day
41 Jaden Harrell	HAIR-uhl
27 Jermari Harris	jir-MAR-ee
20 Deavin Hilson	DEV-in
48 Ethan Hurkett	HERK-it
28 Jack Koerner	KERN-ir
86 Tommy Kujawa	KOO-yah-vuh
5 Joey Labas	LAY-bus
85 Luke Lachey	luh-SHAY
49 Andrew Lentsch	LENT-sch
59 Griffin Liddle	little
42 Denin Limouris	luh-MORE-us
48 Max Llewellyn	lou-WELL-un
48 Max Llewellyn 13 Henry Marchese 26 Kennen Marchese	mar-CASE
26 Kaevon Merriweather	KAY-VONN
53 Michael Myslinski	miss-LIN-ski
8 Alex Padilla	puh-DEE-ah
40 Turner Pallissard	PAL-is-ard
82 Johnny Pascuzzi	pa-SKEW-zee
7 Spencer Petras	PEE-tris
38 Monte Pottebaum	POT-uh-bomb
89 Nico Ragaini	ruh-GAIN-ee
64 Kyler Schott	SHOT
48 Bryce Schulte	
30 Quinn Schulte	SHUL-tee
43 Karson Sharar	
40 Josef Smith	JOSEPH
84 Austin Spiewak	
25 Kelby Telander	 TEA-land-ir
42 Zach Twedt	tweet
0 Diante Vines	dee-AUHN-tae
17 Wyatt Wegener	WEG-uh-nur
86 Jameson Witte	WHIT-ee
87 Elijah Yelverton	YELL-vir-ton

Campbell recorded his first interception of the season Week 11 against Illinois and returned it 32 yards for a touchdown. He had his second interception of the season at the Big Ten Championship Game. He also has six pass break-ups, two recovered fumbles, one caused fumble and 3.5 tackles for loss.

Campbell was named a second-team midseason All-American by The Athletic. He was the Bronko Nagurski national and Big Ten Conference Defensive Player of the Week following Iowa's win over Colorado State. He recorded a career-high 18 tackles against Colorado State. He had seven solo tackles and 11 assists and added three pass break-ups to go with his second fumble recovery of the season (touchdown at Iowa State).

HANKINS EARNS ALL-AMERICA RECOGNITION

DB Matt Hankins was named second-team All-America by the AFCA and Walter Camp Foundation. Hankins started 37 consecutive games in the Iowa secondary from 2018-21 before suffering a season-ending injury following the Hawkeyes' 27-22 victory over Minnesota. The Jim Thorpe Award semifinalist has three interceptions in 2021. He was named second-team All-Big Ten by league coaches and media, and the Associated Press.

The Lewisville, Texas, native was named Big Ten Co-Defensive Player of the Week, the Rose Bowl Game Big Ten Conference Player of the Week, the Bronko Nagurski National Defensive Player of the Week, and the Thorpe Award Player of the Week following Iowa's 23-20 win over No. 4 Penn State. Hankins had five tackles and a fourth quarter interception in Iowa's win over Penn State. He had two interceptions in Iowa's 27-17 win at No. 9 Iowa State.

MOSS EARNS ALL-AMERICA RECOGNITION

DB Riley Moss was named first-team All-America by the Sporting News, second-team All-America by the Football Writers Association of America (FWAA) and third-team All-America by the Associated Press.

Moss was named Tatum-Woodson Big Ten Defensive Back of the Year and earned firstteam All-Big Ten honors from league coaches and media. He is the fifth Hawkeye to earn the Tatum-Woodson award.

The Ankeny, Iowa, native ranks 11th in the country and third in the Big Ten with four interceptions. Moss had two interceptions returns for touchdowns in Iowa's opening win over Indiana. He is tied for 11th in career interceptions (10-239-3 TDs), is one of three players in program history with three interception returns for touchdowns and ranks second in career interception return yards.

SHUDAK EARNS ALL-AMERICA RECOGNITION

K Caleb Shudak was named third-team All-American by the Associated Press. Shudak connected on 23-27 field goals and all 34 PAT attempts in 2021, leading the Hawkeyes in scoring with 103 points, the eighth-best single season total in school history.

The Council Bluffs, Iowa, native connected on 4-6 attempts of 50 yards or more, including a career-long 51 yards on three occasions. Shudak connected on four field goal attempts in late season wins over Illinois and Nebraska and for the season was also 7-7 on field goals between 40-49 yards.

Shudak was named first-team All-Big Ten by league media and second-team by Big Ten coaches. He was the Big Ten Special Teams Player of the Week for his play at Nebraska, including 4-4 field goals in the 28-21 lowa victory.

While also handling kickoff duties for the third straight season Shudak recorded 41 touchbacks on 68 kicks.

Shudak was one of 20 semifinalists for the Lou Groza Collegiate Place-Kicker Award, presented by the Orange Bowl. Shudak joined the Iowa program as a walk-on. He is in his third season handling all kickoff duties for the Hawkeyes, and his first season handling field goal duties.



HAWKEYES IN THE NFL

Iowa football players have a long tradition of being well prepared for professional football following their college playing careers. Since 2010, 46 Hawkeyes have been selected in the NFL Draft. Today, 44 Hawkeyes are on NFL rosters (as of Dec. 6).



Former Hawkeye, Current NFL Team

C.J. Beathard, Jacksonville Jaguars Shaun Beyer, Denver Broncos Austin Blythe, Kansas City Chiefs Ike Boettger, Buffalo Bills Bryan Bulaga, Los Angeles Chargers James Daniels, Chicago Bears Mike Daniels, Cincinnati Bengals Carl Davis, New Englad Patriots Coy Cronk, Jacksonville Jaguars A.J. Epenesa, Buffalo Bills Noah Fant, Denver Broncos James Ferentz, New England Patriots Jake Gervase, Los Angeles Rams Chauncey Golston, Dallas Cowboys Jack Heflin, Green Bay Packers Parker Hesse, Atlanta Falcons Anthony Hitchens, Kansas City Chiefs T.J. Hockenson, Detroit Lions Amani Hooker, Tennessee Titans Micah Hyde, Buffalo Bills Alaric "AJ" Jackson, Los Angeles Rams Josh Jackson, Kansas City Chiefs Josey Jewell, Denver Broncos Jaleel Johnson, Houston Texans Desmond King, Houston Texans Christian Kirksey, Houston Texans George Kittle, San Francisco 49ers Casey Kreiter, New York Giants Greg Mabin, Tennessee Titans Anthony Nelson, Tampa Bay Buccaneers Matt Nelson, Detroit Lions Ben Niemann, Kansas City Chiefs Nick Niemann, Los Angeles Chargers Daviyon Nixon, Carolina Panthers Michael Ojemudia, Denver Broncos Riley Reiff, Cinncinatti Bengals Mekhi Sargent, Los Angeles Rams Brandon Scherff, Washington Football Team Brandon Smith, Dallas Cowboys Ihmir Smith-Marsette, Minnesota Vikings Geno Stone. Baltimore Ravens Barrington Wade, Denver Broncos Kristian Welch, Baltimore Ravens Tristan Wirfs, Tampa Bay Buccaneers

IOWA FOOTBALL AND THE NFL

- The Hawkeyes have had 199 former players in the NFL since 1999, Kirk Ferentz's first year as head coach (79 draft picks/120 free agents).
- Iowa football is tied for sixth in the nation with 34 active players on NFL rosters to start the 2021 season.
- Iowa and Florida lead all schools with five offensive tackles currently active in the NFL.
- Iowa is tied with Miami, Florida, Notre Dame, Penn State and Stanford with the most tight ends active in the NFL (4).
- At least one Iowa Hawkeye has been selected in every NFL Draft since 1978 (44 consecutive years).
- TE T.J. Hockenson (eighth overall, Detroit) and TE Noah Fant (20th overall, Denver) became the first tight ends from the same school to be drafted in the first round of a single NFL Draft (2019).
- OL Brandon Scherff (Washington) was named first-team All-Pro in 2020. TE T.J. Hockenson was named to the 2020 Pro Bowl.
- OL Brandon Scherff (Washington) and TE George Kittle (San Francisco) were named to the 2020 Pro Bowl.
- TE George Kittle (San Francisco) was a first-team All-Pro in 2019. OL Marshal Yanda (Baltimore) was named second-team All-Pro that same season.
- DB Desmond King (Los Angeles Chargers), LS Casey Kreiter (Denver), TE George Kittle (San Francisco), and OL Marshal Yanda (Baltimore) were named All-Pro in 2018.
- Over the past 20 years, 163-of-188 (87 percent) of Iowa's senior starters have been drafted in the NFL or signed NFL free agent contracts.
- Over the past 14 years, Iowa has had 53 NFL Draft picks, the third most in the Big Ten -- Ohio State (83), Michigan (63), Wisconsin (52).
- Iowa has had seven first round picks in the last 11 NFL drafts -- OL Bryan Bulaga, 2010; DE Adrian Clayborn, 2011; OL Riley Reiff, 2012; OL Brandon Scherff, 2015, TE T.J. Hockenson, TE Noah Fant, 2019; OL Tristan Wirfs, 2020.
- Iowa had six players drafted in the 2012 NFL Draft, which tied for the most in the Big Ten and tied for fourth in the country.
- Former Hawkeye Marshal Yanda (Baltimore OL) was an eight-time Pro-Bowler (2011-16, 2018, 2019) and was named NFL All-Pro in 2011, 2012, 2014, 2015, 2016, 2018, 2019. He retired following the 2019 season.
- In NFL 2011 regular season statistics, former Hawkeye linebackers Chad Greenway (Minnesota) and Pat Angerer (Indianapolis) finished third and fourth, respectively, in tackles. Greenway was named to the Pro Bowl in 2012 and 2013.
- Three former Hawkeyes were involved in the 2012 Super Bowl. DB Tyler Sash played for the Super Bowl champion New York Giants, while LB Jeff Tarpinian was on the injured reserve roster of the New England Patriots. Former Iowa center Brian Ferentz, now is his 10th year on staff and fifth as Iowa's offensive coordinator, was New England's tight ends coach.
- Former Iowa DB Sean Considine and OL Marshal Yanda won Super Bowl rings with the 2012 Baltimore Ravens in the 2013 Super Bowl.
- Former Iowa LB James Morris (injured reserve) earned a Super Bowl ring with the New England Patriots in 2015. Former TE Tony Moeaki played for the Seattle Seahawks in the same game.
- Former center James Ferentz was a member of the 2016 Super Bowl champion Denver Broncos.
- Former DT Jonathan Babineaux played for the Atlanta Falcons in Super Bowl LI. Former DE Adrian Clayborn and former DB Charles Godfrey were on the Atlanta injured reserve roster.
- Former OL Cole Croston was on the New England Patriots roster in Super Bowl LII. Former C James Ferentz and WR Riley McCarron were on the Patriots practice squad.
- Former DL Adrian Clayborn (active), OL James Ferentz, WR Riley McCarron (injured reserve), and OL Cole Croston (practice squad) earned Super Bowl rings as members of the New England Patriots in Super Bowl LIII.



NATIONAL RANKINGS

HAWKEYES IN THE POLLS

Date	AP	СР	S16	CFP
Pre.	18	18	RV	
9/7	10	12	13	
9/12	5	7	6	
9/19	5	6	5	
9/26	5	5	4	
10/3	3	3	3	
10/10	2	2	2	
10/17	11	11	11	
10/24	9	10	10	
10/31	19	16		
11/7	19	14	16	22
11/14	18	14		20
11/21	17	12		17
11/28	15	12	14	16
12/5	17	16	16	15

IOWA IN OVERTIME

lowa holds a 7-5 record in overtime games. Iowa won its first overtime contest, defeating Penn State 26-23 on Nov. 4, 2000, in State College, Pa. The Hawkeyes are 3-4 in single overtime, 3-0 in double overtime and 1-1 in triple overtime. Iowa is 2-2 in overtime in Kinnick Stadium and 5-3 in overtime road games. Following are Iowa's overtime games:

Date	Result	OT's	Opponent
11/4/00	W, 26-23	Double	at Penn State
9/28/02	W, 42-35	Single	at Penn State
10/22/05	L, 20-23	Single	vs. Michigan
9/09/06	W, 20-13	Triple	at Syracuse
10/27/07	W, 34-27	Double	vs. Michigan St.
11/14/09	L, 24-27	Single	at Ohio State
9/10/11	L, 41-44	Triple	at Iowa State
10/13/12	W, 19-16	Double	at Michigan St.
- / - /	,		

- Former LB Anthony Hitchens and LB Ben Niemann played for the Super Bowl champion Kansas City Chiefs in 2020. Former QB C.J. Beathard, TE George Kittle, and OL Ross Reynolds were on the NFC Champion San Francisco 49ers.
- Former OL Tristan Wirfs was the starting right tackle as a rookie for the 2021 Super Bowl champion Tampa Bay Buccaneers. Former DL Anthony Nelson was a reserve defensive end for the Bucs. Former LB Ben Niemann and LB Anthony Hitchens were on the AFC Champion Kansas City Chiefs.
- Entering the 2021 season, every lowa senior starting tight end (16) under Kirk Ferentz has been drafted in the NFL or signed by an NFL team. The NFL has employed 18 lowa tight ends since 1999 (11 drafted/7 free agents).
- All 11 members of Iowa's starting defensive unit in 2008 were either drafted or signed to NFL free agent contracts following the draft.

MOSS EARNS WEEKLY CONFERENCE AND NATIONAL HONORS

DB Riley Moss was named Walter Camp FBS National Defensive Player of the Week and Big Ten Conference Defensive Player of the Week following No. 18 Iowa's 34-6 win over No. 17 Indiana on Sept. 4.

Moss became just the third player in school history to return two interceptions for touchdowns in a single game. He had a 30-yard interception return to give Iowa a 14-0 advantage in the opening minutes of the game. Moss collected his second touchdown in the final minutes of the second quarter, returning the theft 55 yards for the score. Moss added one solo tackle and two pass break-ups against the Hoosiers as the Hawkeye defense allowed just 233 yards total offense.

Moss has 10 career interceptions for 239 yards, including three touchdown returns. The 10 thefts tie for 11th in program history, while his 239 return yards rank second among Iowa's career leaders (Tyler Sash, 392 yards). The three touchdowns tie Desmond King and Tom Knight for the most in school history.

Moss is the sixth Hawkeye to earn the Walter Camp national award, which is in its 18th year of being presented on a weekly basis to one offensive and one defensive player. Previous Hawkeye honorees include linebacker Chad Greenway (2004), linebacker Mike Klinkenborg (2006), linebacker Josey Jewell (2017), defensive back Josh Jackson (2017) and quarterback Nate Stanley (2018).

The weekly conference honor was the second of his career. He was named Big Ten Freshman of the Week in 2018 following a pair of interceptions at Minnesota.

TAYLOR NAMED B1G CO-SPECIAL TEAMS PLAYER OF THE WEEK

P Tory Taylor was named Big Ten Co-Special Teams Player of the Week following No. 10 Iowa's 27-17 win at No. 9 Iowa State on Sept. 11 in the Iowa Corn Cy-Hawk Series. He was also named to the Ray Guy Award's Ray's 8 list following Iowa's Week 2 win, following Iowa's win over Penn State, and after Iowa's game at Wisconsin.

Taylor earned the Big Ten honors after playing a key role in Iowa's 27-17 win at Iowa State. He averaged 51.1 yards on eight punts, with a long of 69 yards. Five of his punts were downing inside the 20, while Iowa State had just one punt return.

The Big Ten Player of the Week honor was a career first for Taylor. He was named a Ray Guy Award semifinalist on Nov. 10. He was also a semifinalist for the award in 2020. Taylor was the Eddleman-Fields Big Ten Conference Punter of the Year in 2020 while earning first-team All-Big Ten honors. He was named first-team Freshman All-America by the FWAA and second-team All-America by The Athletic.



2(021 IOWA STATIS	STICS		
CATEGORY Combined Kick Return Yds	INDIVIDUAL Charlie Jones	<u>STAT</u> 887	BIG TEN 1	<u>NCAA</u> 2
Field Goals Per Game	Caleb Shudak	1.8	1	4
Kickoff Return TDs	Charlie Jones	1	1	11
Total Interceptions Fumbles Recovered	Dane Belton	5 2	1 2	2 21
Interceptions Per Game	Jack Campbell Riley Moss/Dane Belton	0.4	2	7
Kickoff Return Avg	Charlie Jones	26.3	2	20
Punt Return TDs	Kyler Fisher	1	2	5
Punt Return Avg Field Goal Percentage	Charlie Jones Caleb Shudak	7.8 0.85	2 3	25 16
Total Tackles Per Game	Jack Campbell	9.9	3	10
Punting Avg	Tory Taylor	45.9	4	14
Rushing Yards	Tyler Goodson	1,151	4	22
Total Points Scored Rushing Yards Per Game	Caleb Shudak Tyler Goodson	103 88.5	6 7	29 39
Scoring	Caleb Shudak	7.9	7	45
Completions Per Game	Spencer Petras	13.3	9	90
Passing TDs	Spencer Petras Tyler Goodson	9 6	9 9	97 115
Rushing TDs Passing Yards Per Game	Spencer Petras	151.7	9 10	98
Passing Yards per Comp.	Spencer Petras	11.4	10	84
All Purpose	Tyler Goodson	107.9	11	63
Completion Percentage Passing Efficiency	Spencer Petras Spencer Petras	0.57 117.8	11 11	96 100
Passing Enclency Passing Yards	Spencer Petras	1,669	11	96
Sacks Per Game	Joe Evans/Lukas Van Ness	0.46	11	113
Total Offense Per Game	Spencer Petras	141.8	11	107
Yards per Pass Attempt Points Responsible For	Spencer Petras Caleb Shudak	6.5 103	11 12	98 106
Rush Yards Per Carry	Tyler Goodson	4.5	12	110
Points Resp. For Per Game		7.9	13	133
Receiving Yards	Sam LaPorta	548	17	175
Receptions Per Game	Sam LaPorta	3.5	21	176
CATECODY (TEANA)	CTAT			NCAA
CATEGORY (TEAM) Fewest Penalties	<u>53</u>	BIG TEN	N	
Fewest Penalties Fewest Penalties Per Gau	53	<u>BIG TEN</u> 1 1	<u>v</u>	8 8
Fewest Penalties Fewest Penalties Per Gau Fewest Penalty Yards	53 me 4.1 470	1 1 1	<u>v</u>	8 4 9
Fewest Penalties Fewest Penalties Per Gau Fewest Penalty Yards Fewest Penalty Yards Pen	53 me 4.1 470 r Game 36.2	1 1 1 1	<u>v</u>	8 4 9 7
Fewest Penalties Fewest Penalties Per Gau Fewest Penalty Yards Fewest Penalty Yards Pen Kickoff Return Avg	53 me 4.1 470	1 1 1	<u>v</u>	8 4 9
Fewest Penalties Fewest Penalties Per Gau Fewest Penalty Yards Fewest Penalty Yards Pen	53 me 4.1 470 r Game 36.2 26.0 24 Defense 108.9	1 1 1 1 1 1	<u>v</u>	8 4 9 7 14 1 4
Fewest Penalties Fewest Penalties Per Gau Fewest Penalty Yards Fewest Penalty Yards Peu Kickoff Return Avg Passes Intercepted Team Passing Efficiency I Turnover Margin Avg	53 me 4.1 470 r Game 36.2 26.0 24 Defense 108.9 1	1 1 1 1 1 1 1	<u>v</u>	8 4 9 7 14 1 4 3
Fewest Penalties Fewest Penalties Per Gau Fewest Penalty Yards Fewest Penalty Yards Pen Kickoff Return Avg Passes Intercepted Team Passing Efficiency I Turnover Margin Avg Turnovers Gained	53 me 4.1 470 r Game 36.2 26.0 24 Defense 108.9 1 29	1 1 1 1 1 1 1 1	<u>v</u>	8 4 9 7 14 1 4 3 2
Fewest Penalties Fewest Penalties Per Gau Fewest Penalty Yards Fewest Penalty Yards Peu Kickoff Return Avg Passes Intercepted Team Passing Efficiency I Turnover Margin Avg	53 me 4.1 470 r Game 36.2 26.0 24 Defense 108.9 1	1 1 1 1 1 1 2 3	<u>v</u>	8 4 9 7 14 1 4 3
Fewest Penalties Fewest Penalties Per Gat Fewest Penalty Yards Fewest Penalty Yards Pen Kickoff Return Avg Passes Intercepted Team Passing Efficiency I Turnover Margin Avg Turnovers Gained Defensive TDs Blocked Kicks Blocked Punts	53 me 4.1 470 r Game 36.2 26.0 24 Defense 108.9 1 29 4 2 2 1	1 1 1 1 1 1 2 3 3	<u>v</u>	8 4 9 7 14 1 4 3 2 6 29 32
Fewest Penalties Fewest Penalties Per Gar Fewest Penalty Yards Fewest Penalty Yards Per Kickoff Return Avg Passes Intercepted Team Passing Efficiency I Turnover Margin Avg Turnovers Gained Defensive TDs Blocked Kicks Blocked Punts Rushing Defense Avg	53 me 4.1 470 r Game 36.2 26.0 24 Defense 108.9 1 29 4 2 1 113.8	1 1 1 1 1 1 2 3 3 3	<u>u</u>	8 4 9 7 14 1 4 3 2 6 29 32 32 15
Fewest Penalties Fewest Penalties Per Gat Fewest Penalty Yards Fewest Penalty Yards Per Kickoff Return Avg Passes Intercepted Team Passing Efficiency I Turnover Margin Avg Turnovers Gained Defensive TDs Blocked Kicks Blocked Punts Rushing Defense Avg Passes Had Intercepted	53 me 4.1 470 56.2 26.0 24 Defense 108.9 1 29 4 2 1 1 113.8 8	1 1 1 1 1 1 1 2 3 3 3 4	<u>u</u>	8 4 9 7 14 1 4 3 2 6 29 32 32 32
Fewest Penalties Fewest Penalties Per Gar Fewest Penalty Yards Fewest Penalty Yards Per Kickoff Return Avg Passes Intercepted Team Passing Efficiency I Turnover Margin Avg Turnovers Gained Defensive TDs Blocked Kicks Blocked Punts Rushing Defense Avg	53 me 4.1 470 r Game 36.2 26.0 24 Defense 108.9 1 29 4 2 1 113.8	1 1 1 1 1 1 1 2 3 3 3 4 4	<u>v</u>	8 4 9 7 14 1 4 3 2 6 29 32 32 15
Fewest Penalties Fewest Penalties Per Gat Fewest Penalty Yards Fewest Penalty Yards Pen Kickoff Return Avg Passes Intercepted Team Passing Efficiency I Turnover Margin Avg Turnovers Gained Defensive TDs Blocked Kicks Blocked Kicks Blocked Punts Rushing Defense Avg Passes Had Intercepted Total Defense Kickoff Return Defense Punt Return Defense	53 me 4.1 470 r Game 36.2 26.0 24 Defense 108.9 1 29 4 2 2 1 113.8 8 326.8 17.3 3.8	1 1 1 1 1 1 1 2 3 3 4 4 5 5	<u>v</u>	8 4 9 7 14 1 4 3 2 6 29 32 15 32 15 32 19 15 20
Fewest Penalties Fewest Penalties Per Gat Fewest Penalty Yards Fewest Penalty Yards Per Kickoff Return Avg Passes Intercepted Team Passing Efficiency I Turnover Margin Avg Turnovers Gained Defensive TDs Blocked Kicks Blocked Punts Rushing Defense Avg Passes Had Intercepted Total Defense Kickoff Return Defense Punt Return Defense Scoring Defense	53 me 4.1 470 r Game 36.2 26.0 24 Defense 108.9 1 29 4 2 1 113.8 8 326.8 17.3 3.8 19.2	1 1 1 1 1 1 1 2 3 3 4 4 5 5	<u>v</u>	8 4 9 7 14 1 4 3 2 29 32 32 15 32 15 32 15 32 15 20 14
Fewest Penalties Fewest Penalties Per Gat Fewest Penalty Yards Fewest Penalty Yards Per Kickoff Return Avg Passes Intercepted Team Passing Efficiency I Turnover Margin Avg Turnovers Gained Defensive TDs Blocked Kicks Blocked Punts Rushing Defense Avg Passes Had Intercepted Total Defense Kickoff Return Defense Punt Return Defense Scoring Defense Time of Possession	53 me 4.1 470 r Game 36.2 26.0 24 Defense 108.9 1 29 4 2 1 113.8 8 326.8 17.3 3.8 19.2 30:33	1 1 1 1 1 1 1 1 1 2 3 3 4 4 5 5 5 5	<u>v</u>	8 4 9 7 14 1 4 3 29 32 15 32 19 15 20 14 44
Fewest Penalties Fewest Penalties Per Gat Fewest Penalty Yards Fewest Penalty Yards Per Kickoff Return Avg Passes Intercepted Team Passing Efficiency I Turnover Margin Avg Turnovers Gained Defensive TDs Blocked Kicks Blocked Punts Rushing Defense Avg Passes Had Intercepted Total Defense Kickoff Return Defense Punt Return Defense Scoring Defense	53 me 4.1 470 r Game 36.2 26.0 24 Defense 108.9 1 29 4 2 1 113.8 8 326.8 17.3 3.8 19.2	1 1 1 1 1 1 1 1 1 1 1 1 1 1 1 1 5 5 5 6 6	<u>u</u>	8 4 9 7 14 1 4 3 2 29 32 32 15 32 15 32 15 32 15 20 14
Fewest Penalties Fewest Penalties Per Gat Fewest Penalty Yards Fewest Penalty Yards Pen Kickoff Return Avg Passes Intercepted Team Passing Efficiency I Turnovers Gained Defensive TDs Blocked Kicks Blocked Punts Rushing Defense Avg Passes Had Intercepted Total Defense Kickoff Return Defense Punt Return Defense Scoring Defense Time of Possession First Downs Defense Net Punting Passing Yards Allowed Av	53 me 4.1 470 r Game 36.2 26.0 24 Defense 108.9 1 29 4 2 1 113.8 8 326.8 17.3 3.8 19.2 30:33 229 41.0 vg 213	1 1 1 1 1 1 1 1 1 1 1 1 1 1 1 1 1 1 1	<u>u</u>	8 4 9 7 14 1 4 3 2 29 32 15 32 15 32 15 20 14 44 33 340
Fewest Penalties Fewest Penalties Per Gat Fewest Penalty Yards Fewest Penalty Yards Per Kickoff Return Avg Passes Intercepted Team Passing Efficiency I Turnover Margin Avg Turnovers Gained Defensive TDs Blocked Kicks Blocked Punts Rushing Defense Avg Passes Had Intercepted Total Defense Kickoff Return Defense Scoring Defense Time of Possession First Downs Defense Net Punting Passing Yards Allowed Av 3rd Down Conversion Pc	53 me 4.1 470 r Game 36.2 26.0 24 Defense 108.9 1 29 4 2 1 113.8 8 326.8 17.3 3.8 19.2 30:33 229 41.0 vg 213 t Def. 0.37	1 1 1 1 1 1 1 1 1 1 1 1 1 1 1 1 1 1 1	<u>u</u>	8 4 9 7 14 1 4 3 29 32 15 32 19 15 200 14 44 39 33 340 40 42
Fewest Penalties Fewest Penalties Per Gat Fewest Penalty Yards Fewest Penalty Yards Pen Kickoff Return Avg Passes Intercepted Team Passing Efficiency I Turnover Margin Avg Turnovers Gained Defensive TDs Blocked Kicks Blocked Punts Rushing Defense Avg Passes Had Intercepted Total Defense Kickoff Return Defense Punt Return Defense Scoring Defense Time of Possession First Downs Defense Net Punting Passing Yards Allowed Av 3rd Down Conversion Pc 4th Down Conversion Pc	53 me 4.1 470 r Game 36.2 26.0 24 Defense 108.9 1 29 4 2 1 113.8 8 326.8 17.3 3.8 19.2 30:33 229 41.0 vg 213 t Def. 0.37	1 1 1 1 1 1 1 1 1 1 1 1 1 1 1 1 1 1 1	<u>u</u>	8 4 9 7 14 1 4 3 29 32 15 32 19 15 20 14 44 39 33 40 42 50
Fewest Penalties Fewest Penalties Per Gat Fewest Penalty Yards Fewest Penalty Yards Pen Kickoff Return Avg Passes Intercepted Team Passing Efficiency I Turnover Margin Avg Turnovers Gained Defensive TDs Blocked Kicks Blocked Kicks Blocked Punts Rushing Defense Avg Passes Had Intercepted Total Defense Kickoff Return Defense Punt Return Defense Scoring Defense Time of Possession First Downs Defense Net Punting Passing Yards Allowed Av 3rd Down Conversion Pc 4th Down Conversion Pc Punt Return Avg Passing Offense Per Gam	53 me 4.1 470 r Game 36.2 26.0 24 Defense 108.9 1 29 4 2 1 113.8 8 326.8 17.3 3.8 19.2 30:33 229 41.0 vg 213 t Def. 0.37 t Def. 0.37 t Def. 0.48 7.8 ne 177.7	1 1 1 1 1 1 1 1 1 1 1 1 1 1 1 1 1 1 1	<u>u</u>	8 4 9 7 14 1 4 2 6 29 32 15 32 15 32 15 32 15 32 15 32 15 32 15 32 32 15 32 50 55 110
Fewest Penalties Fewest Penalties Per Gat Fewest Penalty Yards Fewest Penalty Yards Pen Kickoff Return Avg Passes Intercepted Team Passing Efficiency I Turnovers Gained Defensive TDs Blocked Kicks Blocked Punts Rushing Defense Avg Passes Had Intercepted Total Defense Kickoff Return Defense Kickoff Return Defense Scoring Defense Time of Possession First Downs Defense Net Punting Passing Yards Allowed Av 3rd Down Conversion Pc 4th Down Conversion Pc Punt Return Avg Passing Offense Per Gam	53 me 4.1 470 r Game 36.2 26.0 24 Defense 108.9 1 29 4 2 1 113.8 8 326.8 17.3 3.8 19.2 30:33 229 41.0 vg 213 t Def. 0.37 t Def. 0.48 7.8 ne 177.7 1.9	1 1 1 1 1 1 1 1 1 1 1 1 1 1 2 3 3 4 4 5 5 5 6 6 6 6 7 7 7 8 8	<u>u</u>	8 4 9 7 14 1 3 2 9 32 15 32 19 15 200 14 44 39 333 40 42 50 75 110 83
Fewest Penalties Fewest Penalties Per Gat Fewest Penalty Yards Fewest Penalty Yards Pen Kickoff Return Avg Passes Intercepted Team Passing Efficiency I Turnover Margin Avg Turnovers Gained Defensive TDs Blocked Kicks Blocked Punts Rushing Defense Avg Passes Had Intercepted Total Defense Kickoff Return Defense Punt Return Defense Scoring Defense Time of Possession First Downs Defense Net Punting Passing Yards Allowed Ar 3rd Down Conversion Pc 4th Down Conversion Pc Punt Return Avg Passing Offense Per Gam Team Sacks Per Game Turnovers Lost	53 me 4.1 470 r Game 36.2 26.0 24 Defense 108.9 1 29 4 2 1 113.8 8 326.8 17.3 3.8 19.2 30:33 229 41.0 vg 213 t Def. 0.37 t Def. 0.48 7.8 ne 177.7 1.9 16	1 1 1 1 1 1 1 2 3 3 3 4 4 5 5 5 5 6 6 6 7 7 7 8 8 8	<u>u</u>	8 4 9 7 14 1 4 3 29 32 15 32 15 32 19 15 20 14 44 39 33 40 42 50 75 110 858
Fewest Penalties Fewest Penalties Per Gat Fewest Penalty Yards Fewest Penalty Yards Pen Kickoff Return Avg Passes Intercepted Team Passing Efficiency I Turnovers Gained Defensive TDs Blocked Kicks Blocked Punts Rushing Defense Avg Passes Had Intercepted Total Defense Kickoff Return Defense Kickoff Return Defense Scoring Defense Time of Possession First Downs Defense Net Punting Passing Yards Allowed Av 3rd Down Conversion Pc 4th Down Conversion Pc Punt Return Avg Passing Offense Per Gam	53 me 4.1 470 r Game 36.2 26.0 24 Defense 108.9 1 29 4 2 1 113.8 8 326.8 17.3 3.8 19.2 30:33 229 41.0 vg 213 t Def. 0.37 t Def. 0.48 7.8 ne 177.7 1.9 16	1 1 1 1 1 1 1 1 1 1 1 1 1 1 2 3 3 4 4 5 5 5 6 6 6 6 7 7 7 8 8	<u>u</u>	8 4 9 7 14 1 3 2 9 32 15 32 19 15 200 14 44 39 333 40 42 50 75 110 83
Fewest Penalties Fewest Penalties Per Gat Fewest Penalty Yards Fewest Penalty Yards Pen Kickoff Return Avg Passes Intercepted Team Passing Efficiency I Turnover Margin Avg Turnovers Gained Defensive TDs Blocked Kicks Blocked Punts Rushing Defense Avg Passes Had Intercepted Total Defense Kickoff Return Defense Punt Return Defense Scoring Defense Time of Possession First Downs Defense Net Punting Passing Yards Allowed Av 3rd Down Conversion Pc 4th Down Conversion Pc Punt Return Avg Passing Offense Per Gam Team Sacks Per Game Turnovers Lost Passing Yards per Comp. First Downs Offense Fumbles Recovered	53 me 4.1 470 r Game 36.2 26.0 24 Defense 108.9 1 29 4 2 1 113.8 8 326.8 17.3 3.8 19.2 30:33 229 41.0 vg 213 t Def. 0.37 t Def. 0.37 t Def. 0.48 7.8 ne 177.7 1.9 16 11.4 212 5	$\begin{matrix} 1 \\ 1 \\ 1 \\ 1 \\ 1 \\ 1 \\ 1 \\ 1 \\ 1 \\ 1 $	<u>u</u>	8 4 9 7 14 1 4 3 2 6 29 32 15 32 19 15 20 15 20 15 20 15 32 9 15 20 15 32 9 15 20 15 32 9 15 32 9 15 32 9 15 32 9 15 32 9 9 32 15 32 9 9 32 15 32 9 9 32 15 32 9 9 32 15 32 9 9 32 15 32 9 9 32 15 32 9 9 32 15 32 9 9 32 15 32 9 9 32 15 32 9 9 32 15 32 9 9 32 15 32 9 9 32 20 9 32 20 9 32 20 33 33 33 40 42 50 50 50 50 83 40 40 40 50 50 83 83 83 83 84 94 83 83 83 84 94 83 83 84 94 83 83 88 88 94 80 83 88 80 80 80 80 80 80 80 80 80 80 80 80
Fewest Penalties Fewest Penalties Per Gat Fewest Penalty Yards Fewest Penalty Yards Per Kickoff Return Avg Passes Intercepted Team Passing Efficiency I Turnover Margin Avg Turnovers Gained Defensive TDs Blocked Kicks Blocked Punts Rushing Defense Avg Passes Had Intercepted Total Defense Kickoff Return Defense Kickoff Return Defense Scoring Defense Time of Possession First Downs Defense Net Punting Passing Yards Allowed Av 3rd Down Conversion Pc 4th Down Conversion Pc Punt Return Avg Passing Offense Per Gam Team Sacks Per Game Turnovers Lost Passing Yards per Comp. First Downs Offense Fumbles Recovered Scoring Offense Avg	53 me 4.1 470 r Game 36.2 26.0 24 Defense 108.9 1 29 4 2 1 113.8 8 326.8 17.3 3.8 19.2 30:33 229 41.0 Vg 213 t Def. 0.37 t Def. 0.48 7.8 ne 177.7 1.9 16 11.4 212 5 23.9	$\begin{matrix} 1 \\ 1 \\ 1 \\ 1 \\ 1 \\ 1 \\ 1 \\ 1 \\ 2 \\ 3 \\ 3 \\ 4 \\ 4 \\ 5 \\ 5 \\ 5 \\ 6 \\ 6 \\ 6 \\ 7 \\ 7 \\ 7 \\ 8 \\ 8 \\ 9 \\ 10 \\ 10 \\ 10 \\ 10 \\ 10 \\ 10 \\ 10 $	<u>u</u>	8 4 9 7 14 1 4 3 2 9 32 15 32 19 15 200 14 44 39 33 30 42 50 75 110 83 58 94 109 83 58 94
Fewest Penalties Fewest Penalties Per Gat Fewest Penalty Yards Fewest Penalty Yards Pen Kickoff Return Avg Passes Intercepted Team Passing Efficiency I Turnover Margin Avg Turnovers Gained Defensive TDs Blocked Kicks Blocked Punts Rushing Defense Avg Passes Had Intercepted Total Defense Kickoff Return Defense Scoring Defense Time of Possession First Downs Defense Net Punting Passing Yards Allowed Av 3rd Down Conversion Pc 4th Down Conversion Pc 4th Down Conversion Pc 4th Down Conversion Pc Punt Return Avg Passing Yards Allowed Av 3rd Down Conversion Pc Funt Return Avg Passing Yards Per Gam Team Sacks Per Game Turnovers Lost Passing Yards per Comp. First Downs Offense Fumbles Recovered Scoring Offense Avg Team Passing Efficiency	53 me 4.1 470 r Game 36.2 26.0 24 Defense 108.9 1 29 4 2 1 113.8 8 326.8 17.3 3.8 19.2 30:33 229 41.0 vg 213 t Def. 0.37 t Def. 0.48 7.8 ne 177.7 1.9 16 11.4 212 5 23.9 111.6	$\begin{matrix} 1 \\ 1 \\ 1 \\ 1 \\ 1 \\ 1 \\ 1 \\ 1 \\ 2 \\ 3 \\ 3 \\ 4 \\ 4 \\ 5 \\ 5 \\ 5 \\ 6 \\ 6 \\ 6 \\ 7 \\ 7 \\ 7 \\ 8 \\ 8 \\ 9 \\ 10 \\ 10 \\ 10 \\ 10 \\ 10 \\ 10 \\ 10 $	<u>u</u>	8 4 9 7 14 1 4 3 29 32 15 32 19 15 20 14 44 39 33 40 42 50 75 110 83 58 94 109 84 95 117
Fewest Penalties Fewest Penalties Per Gat Fewest Penalty Yards Fewest Penalty Yards Per Kickoff Return Avg Passes Intercepted Team Passing Efficiency I Turnover Margin Avg Turnovers Gained Defensive TDs Blocked Kicks Blocked Punts Rushing Defense Avg Passes Had Intercepted Total Defense Kickoff Return Defense Kickoff Return Defense Scoring Defense Time of Possession First Downs Defense Net Punting Passing Yards Allowed Av 3rd Down Conversion Pc 4th Down Conversion Pc Punt Return Avg Passing Offense Per Gam Team Sacks Per Game Turnovers Lost Passing Yards per Comp. First Downs Offense Fumbles Recovered Scoring Offense Avg	53 me 4.1 470 r Game 36.2 26.0 24 Defense 108.9 1 29 4 2 1 113.8 8 326.8 17.3 3.8 19.2 30:33 229 41.0 vg 213 t Def. 0.37 t Def. 0.37 t Def. 0.37 t Def. 0.37 t Def. 0.48 7.8 ne 177.7 1.9 16 11.4 212 5 23.9 111.6 me 119.8	$\begin{matrix} 1 \\ 1 \\ 1 \\ 1 \\ 1 \\ 1 \\ 1 \\ 1 \\ 2 \\ 3 \\ 3 \\ 4 \\ 4 \\ 5 \\ 5 \\ 5 \\ 6 \\ 6 \\ 6 \\ 7 \\ 7 \\ 7 \\ 8 \\ 8 \\ 9 \\ 10 \\ 10 \\ 10 \\ 10 \\ 10 \\ 10 \\ 10 $	<u>v</u>	8 4 9 7 14 1 4 3 2 9 32 15 32 19 15 200 14 44 39 33 30 42 50 75 110 83 58 94 109 83 58 94
Fewest Penalties Fewest Penalties Per Gat Fewest Penalty Yards Fewest Penalty Yards Per Kickoff Return Avg Passes Intercepted Team Passing Efficiency I Turnovers Gained Defensive TDs Blocked Kicks Blocked Punts Rushing Defense Avg Passes Had Intercepted Total Defense Kickoff Return Defense Kickoff Return Defense Vint Return Defense Scoring Defense Time of Possession First Downs Defense Net Punting Passing Yards Allowed Av 3rd Down Conversion Pc 4th Down Conversion Pc Punt Return Avg Passing Offense Per Gam Team Sacks Per Game Turnovers Lost Passing Vards per Comp. First Downs Offense Fumbles Recovered Scoring Offense Per Gar Scoring Offense Per Gar Srd Down Conversion Pc	53 me 4.1 470 r Game 36.2 26.0 24 Defense 108.9 1 29 4 2 1 113.8 8 326.8 17.3 3.8 19.2 30:33 229 41.0 vg 213 t Def. 0.37 t Def. 0.48 7.8 t Def. 0.48 7.8 t Def. 11.4 212 5 5 23.9 111.6 me 119.8 t 0.34 0.54	$\begin{matrix} 1 \\ 1 \\ 1 \\ 1 \\ 1 \\ 1 \\ 1 \\ 2 \\ 3 \\ 3 \\ 4 \\ 4 \\ 5 \\ 5 \\ 5 \\ 6 \\ 6 \\ 6 \\ 7 \\ 7 \\ 7 \\ 8 \\ 8 \\ 9 \\ 10 \\ 10 \\ 10 \\ 11 \\ 12 \\ 12 \end{matrix}$	<u>u</u>	8 4 9 7 14 1 4 3 2 9 32 15 32 19 15 200 14 44 39 33 340 42 50 75 110 83 58 94 109 84 95 117 111 119
Fewest Penalties Fewest Penalty Pards Fewest Penalty Yards Fewest Penalty Yards Pen Kickoff Return Avg Passes Intercepted Team Passing Efficiency I Turnover Margin Avg Turnovers Gained Defensive TDs Blocked Kicks Blocked Punts Rushing Defense Avg Passes Had Intercepted Total Defense Kickoff Return Defense Funt Return Defense Scoring Defense Time of Possession First Downs Defense Net Punting Passing Yards Allowed Av 3rd Down Conversion Pc 4th Down Conversion Pc 4th Down Conversion Pc Punt Return Avg Passing Vards Allowed Av 3rd Down Soffense Per Gam Team Sacks Per Game Turnovers Lost Passing Vards per Comp. First Downs Offense Fumbles Recovered Scoring Offense Avg Team Passing Efficiency Rushing Offense Per Gar 3rd Down Conversion Pc Completion Percentage Fumbles Lost	53 me 4.1 470 r Game 36.2 26.0 24 Defense 108.9 1 29 4 2 1 113.8 8 326.8 17.3 3.8 19.2 30:33 229 41.0 vg 213 t Def. 0.37 t Def. 0.48 7.8 ne 177.7 1.9 16 11.4 212 5 23.9 111.6 me 119.8 t 0.34 0.54 8	$\begin{matrix} 1 \\ 1 \\ 1 \\ 1 \\ 1 \\ 1 \\ 1 \\ 1 \\ 2 \\ 3 \\ 3 \\ 4 \\ 4 \\ 5 \\ 5 \\ 5 \\ 6 \\ 6 \\ 6 \\ 7 \\ 7 \\ 7 \\ 8 \\ 8 \\ 9 \\ 10 \\ 10 \\ 11 \\ 12 \\ 12 \\ 12 \\ 12 \\ 12$	<u>v</u>	8 4 9 7 14 1 4 3 29 32 15 32 19 15 20 15 20 15 20 15 20 15 20 4 44 39 33 40 42 50 75 110 83 58 94 109 83 58 94 109 83 58 94 109 83 58 95 117 117 117 109 109 109 109 109 109 109 109 109 109
Fewest Penalties Fewest Penalties Per Gat Fewest Penalty Yards Fewest Penalty Yards Per Kickoff Return Avg Passes Intercepted Team Passing Efficiency I Turnovers Gained Defensive TDs Blocked Kicks Blocked Punts Rushing Defense Avg Passes Had Intercepted Total Defense Kickoff Return Defense Kickoff Return Defense Vint Return Defense Scoring Defense Time of Possession First Downs Defense Net Punting Passing Yards Allowed Av 3rd Down Conversion Pc 4th Down Conversion Pc Punt Return Avg Passing Offense Per Gam Team Sacks Per Game Turnovers Lost Passing Vards per Comp. First Downs Offense Fumbles Recovered Scoring Offense Per Gar Scoring Offense Per Gar Srd Down Conversion Pc	53 me 4.1 470 r Game 36.2 26.0 24 Defense 108.9 1 29 4 2 1 113.8 8 326.8 17.3 3.8 19.2 30:33 229 41.0 vg 213 t Def. 0.37 t Def. 0.48 7.8 ne 177.7 1.9 16 11.4 212 5 23.9 111.6 me 119.8 t 0.34 0.54 8	$\begin{matrix} 1 \\ 1 \\ 1 \\ 1 \\ 1 \\ 1 \\ 1 \\ 2 \\ 3 \\ 3 \\ 4 \\ 4 \\ 5 \\ 5 \\ 5 \\ 6 \\ 6 \\ 6 \\ 7 \\ 7 \\ 7 \\ 8 \\ 8 \\ 9 \\ 10 \\ 10 \\ 10 \\ 11 \\ 12 \\ 12 \end{matrix}$	<u>v</u>	8 4 9 7 14 1 4 3 2 9 32 15 32 19 15 200 14 44 39 33 340 42 50 75 110 83 58 94 109 84 95 117 111 119

CAMPBELL NAMED B1G DEFENSIVE PLAYER OF THE WEEK

LB Jack Campbell was named Big Ten Defensive Player of the Week following No. 5 Iowa's 24-14 win over Colorado State on Sept. 25. He was also named the Bronko Nagurski national Defensive Player of the Week.

Campbell led Iowa's defensive effort in the 24-14 win over Colorado State as the Hawkeyes rallied from a 14-7 halftime deficit. Campbell recovered a Colorado State fumble at the six-yard line in the third quarter, which led to Iowa scoring on the next play to tie the contest, 14-14.

Campbell recorded a career-high 18 tackles against Colorado State. He had seven solo tackles and 11 assists and added three pass break-ups to go with his second fumble recovery of the season (touchdown at Iowa State).

The Big Ten weekly honor was the first of Campbell's career.

HANKINS NAMED B1G DEFENSIVE PLAYER OF THE WEEK

DB Matt Hankins was named Big Ten Co-Defensive Player of the Week following No. 3 Iowa's 23-20 win over No. 4 Penn State on Oct. 9. He was also named Nagurski, Thorpe and Rose Bowl Game National Player of the Week following his Week 6 performance.

Hankins was credited with five tackles in Iowa's win over Penn State, including three solo stops and two assists, along with Iowa's fourth and final interception of the day. Hankins was credited with a solo tackle on a Penn State fourth-and-three attempt with 3:39 remaining, stopping a PSU drive that reached the Iowa 45-yardline.

Hankins then stopped Penn State's next possession with an interception on fourth down, his third of the season. Hankins had two interceptions earlier this season in Iowa's 27-17 win at No. 9 Iowa State.

The Big Ten weekly honor was the first of Hankins' career.

SHUDAK NAMED B1G SPECIAL TEAMS PLAYER OF THE WEEK

K Caleb Shudak was named Big Ten Conference Special Teams Player of the Week for his play in the Hawkeyes' 28-21 win at Nebraska on Nov. 26.

Shudak connected on all four field goal attempts against Nebraska, connecting from 51, 48, 36, and 44 yards. The four made field goals matches a career high, set the previous week in Iowa's 33-23 win over Illinois.

Shudak has made a career-long 51-yard field goal in three different games this season, including wins over Iowa State, Illinois, and Nebraska. For the season he has made 23-of-27 attempts with just one miss from less than 50 yards.

For the season, Shudak leads the Hawkeyes in scoring with 103 points, adding 34-of-34 PAT attempts to go with his 23 made field goals. Shudak's 103 points rank as the eighth-highest single season total in school history. He also handles kickoff duties, recording 41 touchbacks.

The Big Ten weekly honor was the first of Shudak's career.

IOWA STREAK HITS, ENDS AT 12

Iowa finished the 2020 season with six straight wins and opened the 2021 season with six consecutive wins. The Hawkeyes outscored those 12 opponents, 403-161, averaging 33.6 points per game offensively and allowing 13.4 ppg during the winning streak.



Red Zone Offense

Total Offense Per Game

4th Down Conversion Pct

Tackles for Loss Allowed

Sacks Allowed

0.73

297.5

0.33

7.31

2.5

13

13

13

14

14

121

88

123

121

121

2021 HONORS

Kirk Ferentz

Dodd Trophy Midseason Watch List Dodd Trophy Preseason Watch List

Phil Parker

Semifinalist for Broyles Award as top assistant coach

Dane Belton

Academic All-Big Ten First-team All-Big Ten by league coaches and media Second-team All-Big Ten by Associated Press Second-team All-Big Ten by Phil Steele College Sports Madness Big Ten Defensive Player of the Week vs. Northwestern

Seth Benson

Academic All-Big Ten Third-team All-Big Ten by Phil Steele Honorable mention All-Big Ten by league media Preseason third-team All-Big Ten by Phil Steele

Aaron Blom

Academic All-Big Ten

Jack Campbell

Academic All-Big Ten Second-team All-America by Football Writers Association of America Second-team All-America by Phil Steele First-team All-Big Ten by league media First-team All-Big Ten by Phil Steele Second-team All-Big Ten by Associated Press Third-team All-Big Ten by league coaches College Sports Madness Big Ten Defensive Player of the Week vs. Illinois Butkus Award Semifinalist Named second-team midseason All-America by The Athletic Bronko Nagurski national Defensive Player of the Week vs. Colorado State Big Ten Conference Defensive Player of the Week vs. Colorado State Preseason third-team All-Big Ten by Athlon Sports

Jeremy Chaplin Academic All-Big Ten

Connor Colby

Freshman All-America by the Maxwell Football Club Shaun Alexander Freshman of the Year Watch List

Max Cooper Academic All-Big Ten

Anu Dokun Academic All-Big Ten

Tyler Elsbury Academic All-Big Ten

Matt Fagan Academic All-Big Ten

Jackson Frericks Academic All-Big Ten

Tyler Goodson Third-team All-Big Ten by league media Honorable mention All-Big Ten by league coaches The 12-game win streak was Iowa's longest since opening the 2015 season with 12 straight wins. Iowa reached the Big Ten Championship game that season and accepted an invitation to the 2016 Rose Bowl game. The 12-game winning streak ranks fourth all-time in school history (20, 1920-23; 14, 1899-00; 13, 2008-09).

Iowa's 12-game streak including nine straight wins against Big Ten opponents (2020-21). It marked the second longest streak of consecutive Big Ten wins. Iowa won 10 straight from 2001-02.

NONCONFERENCE, NO PROBLEM

lowa has won 15 straight games against non-conference opponents, including 12 regular season non-conference victories and three bowl wins. The nonconference win streak is the longest in the country. Iowa's last nonconference loss was at the 2017 Outback Bowl (Florida, 30-3).

IOWA PLAYER COUNCIL GROUP

The University of Iowa football program's 2021 Player Council includes 16 student-athlete -- six seniors and 10 juniors. The purpose of the group is to assist in formulating policies and being involved in team decision-making throughout the year. Players were selected following coaching staff and player input.

The 2021 group consists of seniors Matt Hankins, Ivory Kelly-Martin, Jack Koerner, Kyler Schott, Caleb Shudak and Zach VanValkenburg, and juniors Dane Belton, Seth Benson, Jack Campbell, Joe Evans, Tyler Goodson, Sam LaPorta, Tyler Linderbaum, Kaevon Merriweather, Spencer Petras, and Tyrone Tracy, Jr.

BIG TEN PERFECTION

University of Iowa head coach Kirk Ferentz has twice navigated the Big Ten regular season schedule with an undefeated record. The Hawkeyes were 8-0 in 2002 and shared the Big Ten championship with Ohio State. The Hawkeyes were 8-0 in 2015, winning the Big Ten West Division title.

Since 1954, when the conference schedule expanded to seven games, only six Big Ten coaches, including Ferentz, have multiple undefeated Big Ten seasons.

Coach (School)	Record	Year
Duffy Daugherty (MSU)	7-0	1965
Duffy Daugherty (MSU)	7-0	1966
Kirk Ferentz (Iowa)	8-0	2002
Kirk Ferentz (Iowa)	8-0	2015
Woody Hayes (OSU)	7-0	1954
Woody Hayes (OSU)	7-0	1957
Woody Hayes (OSU)	7-0	1968
Woody Hayes (OSU)	7-0	1970
Woody Hayes (OSU)	8-0	1975
Urban Meyer (OSU)	8-0	2012
Urban Meyer (OSU)	8-0	2013
Urban Meyer (OSU)	8-0	2014
Bo Schembechler (Michigan)	8-0	1971
Bo Schembechler (Michigan)	8-0	1980
Bo Schembechler (Michigan)	8-0	1989
Jim Tressel (OSU)	8-0	2002
Jim Tressel (OSU)	8-0	2006



2021 HONORS

Named to CFPA National Performer of the Year Preseason Watch List Named to Doak Walker Award Preseason Watch List Named to Maxwell Award Preseason Watch List Preseason fourth-team All-America by Phil Steele Preseason fourth-team All-America by Athlon Sports Preseason first-team All-Big Ten by Athlon Sports Preseason first-team All-Big Ten by Phil Steele

Matt Hankins

Second-team All-America by Walter Camp Foundation Second-team All-America by American Football Coaches Association Third-team All-America by Phil Steele First-team All-Big Ten by Phil Steele Second-team All-Big Ten by league coaches and media Second-team All-Big Ten by Associated Press Semifinalist for Jim Thorpe Award Named first-team midseason All-America by CBSSports.com Named first-team midseason All-America by Associated Press Named second-team midseason All-America by The Athletic Bronko Nagurski national Defensive Player of the Week vs. Penn Sta Jim Thorpe Award national Player of the Week vs. Penn State Rose Bowl Game Big Ten Defensive Player of the Week vs. Penn Stat Big Ten Conference Co-Defensive Player of the Week vs. Penn State Jim Thorpe Award national Player of the Week vs. Iowa State Preseason second-team All-Big Ten by Athlon Sports

Thomas Hartlieb

Academic All-Big Ten

Jamison Heinz Academic All-Big Ten

Deuce Hogan Academic All-Big Ten

Ethan Hurkett Academic All-Big Ten

Cody Ince Academic All-Big Ten

Preseason second-team All-Big Ten by Athlon Sports Preseason second-team All-Big Ten by Phil Steele

Jack Johnson

Academic All-Big Ten

Charlie Jones

Rodgers-Dwight Big Ten Return Specialist of the Year First-team All-Big Ten by league coaches and media First-team All-Big Ten kick returner by Phil Steele Second-team All-Big Ten by Associated Press Fourth-team All-Big Ten punt returner by Phil Steele Preseason first-team All-Big Ten by Athlon Sports Preseason first-team All-Big Ten by Phil Steele

Logan Klemp Academic All-Big Ten

Jack Koerner

Honorable mention All-Big Ten by league coaches and media Preseason second-team All-Big Ten by Athlon Sports Preseason second-team All-Big Ten by Phil Steele

FIND THE NFL-ER

The Hawkeyes have had NFL talent on their offensive line in each of Kirk Ferentz's 22 seasons. Eighteen Iowa offensive linemen have been selected in the NFL Draft, including five in the first round. Former Hawkeye linemen under Ferentz have combined for 13 Pro Bowl appearances. Below is a list of players, by year, that played on the Hawkeyes' offensive line prior to joining the NFL.

	Year	Player I	NFL Service	2009 Bryan Bulaga 2010-pr	ſ.
	1999	Bruce Nelson	2003-05	2009 Kyle Calloway 2010	
	1999	Eric Steinbach	2003-11	2009 Adam Gettis 2012-19	Э
n	2000	Sam Aiello	2004	2009 Riley Reiff 2012-pr	ſ.
	2000	Robert Gallery	2004-11	2009 J. Vandervelde 2011-16	5
	2000	Bruce Nelson	2003-05	2010 James Ferentz 2014-pr	ſ.
	2000	David Porter	2003-04	2010 Adam Gettis 2012-19	Э
	2000	Eric Steinbach	2003-11	2010 Riley Reiff 2012-pr	ſ.
	2001	Robert Gallery	2004-11	2010 J. Vandervelde 2011-16	5
	2001	Bruce Nelson	2003-05	2010 Markus Zusevics 2012-13	3
ate	2001	David Porter	2003-04	2011 James Ferentz 2014-pr	ſ.
acc	2001	Eric Steinbach	2003-11	2011 Adam Gettis 2012-19	Э
ite	2002	Robert Gallery	2004-11	2011 Riley Reiff 2012-pr	ſ.
<u>)</u>	2002	Bruce Nelson	2003-05	2011 Brandon Scherff 2015-pr	ſ.
	2002	David Porter	2003-04	2011 Matt Tobin 2013-18	3
	2002	Eric Steinbach	2003-11	2011 Markus Zusevics 2012-13	3
	2003	Sam Aiello	2004	2012 Connor Boffeli 2014-15	5
	2003	Brian Ferentz	2007	2012 James Ferentz 2014-pr	ſ.
	2003	Robert Gallery	2004-11	2012 Austin Blythe 2016-pr	Γ.
	2003	Mike Jones	2007-08	2012 Andrew Donnal 2015-20)
	2003	Pete McMahon	2005-06	2012 Brandon Scherff 2015-pr	ſ.
	2003	Eric Rothwell	2004	2012 Matt Tobin 2013-18	3
	2004	Mike Elgin	2007-08	2013 Austin Blythe 2016-pr	Γ.
	2004	Brian Ferentz	2007	2013 Connor Boffeli 2014-15	5
	2004	Mike Jones	2007-08	2013 Brandon Scherff 2015-pr	ſ.
	2004	Pete McMahon	2005-06	2014 Austin Blythe 2016-pr	
	2005	Mike Elgin	2007-08	2014 Andrew Donnal 2015-20)
	2005	Brian Ferentz	2007	2014 Brandon Scherff 2015-pr	ſ.
	2005	Mike Jones	2007-08	2015 Austin Blythe 2016-pr	
	2005	Seth Olsen	2009-12	2015 Cole Croston 2017-19	9
	2005	Marshal Yanda	2007-19	2015 James Daniels 2018-pr	ſ.
	2006	Mike Elgin	2007-08	2016 Cole Croston 2017-19	9
	2006	Mike Jones	2007-08	2016 James Daniels 2018-pr	ſ.
	2006	Seth Olsen	2009-12	2017 James Daniels 2018-pr	ſ.
	2006	Marshal Yanda	2007-19	2017 Ike Boettger 2018-pr	Γ.
	2007	Bryan Bulaga	2010-pr.	2017 Tristan Wirfs 2020-pr	
	2007	Kyle Calloway	2010	2018 Keegan Render 2019-20)
	2007	Seth Olsen	2009-12	2018 Ross Reynolds 2019-pr	
	2007	J. Vandervelde	2011-16	2018 Tristan Wirfs 2020-pr	
		Rob Bruggeman	n 2009-11	2019 Alaric Jackson 2021-pr	
		Bryan Bulaga	2010-pr.	2019 Tristan Wirfs 2020-pr	
		Kyle Calloway	2010	2020 Cole Banwart 2021-pr	
	2008	Seth Olsen	2009-12	2020 Alaric Jackson 2021-pr	



2008 J. Vandervelde 2011-16

2021 HONORS

Luke Lachey

Academic All-Big Ten

Sam LaPorta

Second-team All-Big Ten by Phil Steele Third-team All-Big Ten by league coaches Honorable mention All-Big Ten by league media Named to Mackey Award Preseason Watch List Preseason third-team All-Big Ten by Athlon Sports Preseason third-team All-Big Ten by Phil Steele

Tyler Linderbaum

Academic All-Big Ten Recipient of 2021 Rimington Trophy Unanimous Consensus All-America First-team All-America by Sporting News First-team All-America by Walter Camp Foundation First-team All-America by American Football Coaches Association First-team All-America by Football Writers Association of America First-team All-America by Associated Press First-team All-America by Phil Steele Rimington-Pace Big Ten Offensive Lineman of the Year First-team All-Big Ten by league coaches and media First-team All-Big Ten by Associated Press First-team All-Big Ten by Phil Steele One of three finalists for Rimington Award One of three finalists for Outland Trophy One of four finalists for Lombardi Award First-team midseason All-America by Sporting News First-team midseason All-America by CBSSports.com First-team midseason All-America by Associated Press First-team midseason All-America by The Athletic **Big Ten Conference Preseason Honor List** Preseason first-team All-America by Associated Press Preseason first-team All-America by the Athletic Preseason first-team All-America by Sporting News Preseason first-team All-America by Phil Steele Preseason first-team All-America by Athlon Sports Preseason first-team All-Big Ten by Athlon Sports Preseason first-team All-Big Ten by Phil Steele

Kaevon Merriweather

Named to Wuerffel Trophy Preseason Watch List

Josiah Miamen Academic All-Big Ten

Academic All-Big I

Riley Moss

First-team All-America by Sporting News Second-team All-America by Football Writers Association of America Second-team All-America by Phil Steele Third-team All-America by Associated Press Tatum-Woodson Big Ten Conference Defensive Back of the Year First-team All-Big Ten by league coaches and media First-team All-Big Ten by Associated Press First-team All-Big Ten by Phil Steele Semifinalist for Jim Thorpe Award Named first-team midseason All-America by Sporting News Walter Camp National Defensive Player of the Week vs. Indiana Big Ten Conference Defensive Player of the Week vs. Indiana Preseason second-team All-Big Ten by Phil Steele Preseason third-team All-Big Ten by Athlon Sports

Alex Padilla

Academic All-Big Ten

BACK ON CAMPUS

Four former players are on the University of Iowa football staff in 2021. Brian Ferentz, a three-year letterman from 2003-05, is in his 10th year on staff, his fifth as offensive coordinator.

LeVar Woods, a three-year letterman from 1998-2000, is in his 14th year on the Iowa staff. Woods was named special teams coordinator in 2017. He coached tight ends from 2015-17 and linebackers from 2012-14. He rejoined the program as an administrative assistant in 2008.

Kelvin Bell joined the Iowa program as a defensive lineman in 2000, but had his career cut short due to injury. He returned to the program as a graduate assistant and served as director of on-campus recruiting from 2012-13. He was named recruiting coordinator and defensive assistant coach in February, 2016, and was named defensive line coach in 2019.

Ladell Betts joined the Iowa coaching staff as running backs coach in 2021. Betts is the second leading rushing in Iowa football history, rushing for 3,686 yards from 1998-2001. He is the only running back in school history to lead the team in rushing four straight years.

Former Hawkeyes Jason Manson and Sam Brincks lead Iowa's player development unit. Manson, the Hawkeyes' director of player development, was a two-year letterman as a quarterback and wide receiver in 2005 and 2006. Brincks is the assistant director of player development and a 2018 Iowa graduate. He played defensive tackle for the Hawkeyes from 2015-2018.

HAWKEYE LEGACIES

Iowa has five players on its 2021 roster whose father played for the Hawkeyes: LB Eric Epenesa (Epenesa, 1997), DE Joe Evans (Spence, 1989), DB Thomas Hartlieb (Jim, 1989-92), WR Henry Marchese (John, 1985), and LS Liam Reardon (Bill).

Epenesa is one of two players whose brothers played at Iowa: Eric (A.J. 2017-19) and FB Johnny Plewa (Macon in 2013-15).

Iowa has one set of the brothers on the team: TE Bryce Schulte and DB Quinn Schulte.

RB Max White is the great, great grandson of Max Hawkins, a member of University of Iowa's famed 'Ironmen" team in 1939 that included Iowa Heisman Trophy winner Nile Kinnick.

LS Austin Spiewak is the grandson of Gary Grouwinkel, who played for Iowa in the 1957 and 1959 Rose Bowl games.



Page 18

Spencer Petras

College Sports Madness Big Ten Offensive Player of the Week vs. Maryland

Named to Johnny Unitas Golden Arm Award Watch List

Nick Phelps Academic All-Big Ten

Monte Pottebaum Academic All-Big Ten

Liam Reardon Academic All-Big Ten

Mason Richman Academic All-Big Ten Honorable mention All-Big Ten by league coaches and Media

Kyler Schott

First-team All-Big Ten by Phil Steele Second-team All-Big Ten by league coaches Second-team All-Big Ten by Associated Press Third-team All-Big Ten by league media Named to Lombardi Award Preseason Watch List

Bryce Schulte Academic All-Big Ten

Quinn Schulte Academic All-Big Ten

Noah Shannon

Honorable mention All-Big Ten by league coaches and media

Caleb Shudak

Academic All-Big Ten

Third-team All-America by Associated Press Honorable mention All-America by Phil Steele First-team All-Big Ten by league media Second-team All-Big Ten by league coaches Second-team All-Big Ten by Associated Press Second-team All-Big Ten by Phil Steele Big Ten Conference Special Teams Player of the Week vs. Nebraska Semifinalist for Lou Groza Award

Josef Smith Academic All-Big Ten

Austin Spiewak Academic All-Big Ten

Louis Stec Academic All-Big Ten

Tory Taylor

Honorable mention All-Big Ten by league coaches and media Semifinalist for Ray Guy Award Named to Ray's 8 list vs. Wisconsin Named first-team midseason All-America by The Athletic Named to Ray's 8 list vs. Penn State Named to Ray's 8 list vs. Iowa State Big Ten Conference Co-Special Teams Player of the Week vs. Iowa State Named to Ray Guy Award Preseason Watch List Preseason first-team All-America by The Athletic Preseason first-team All-Big Ten by Athlon Sports Preseason first-team All-Big Ten by Phil Steele

IOWA PROGRAM NOTES

- The Hawkeyes earned bowl eligibility in 20 of the last 21 seasons. Iowa is 9-8 in bowl games since 2001. Only Ohio State (11) and Wisconsin (10) have more bowl wins among Big Ten teams since 2001. The Hawkeyes are 17-15-1 in 33 bowl games. Iowa has won five January bowl games under Ferentz.
- Iowa is the only school to have two head football coaches since 1979. Hayden Fry took over prior to the 1979 season and coached through the 1998 season, posting a record of 143-89-6. Current coach Kirk Ferentz (178-108) replaced Fry and is in his 23rd season in 2021. Ferentz also served as Iowa's offensive line coach from 1981-89 under Fry.
- Iowa won the Big Ten West Division title in 2021 and made its second appearance in the Big Ten Championship game. The Hawkeyes played in the Big Ten title game for the first time in program history on Dec. 5, 2015. Iowa earned Big Ten Conference championships in 2002 and 2004 and placed second in 2009. Iowa (8-0, 2002; 8-0, 2015) is one of three Big Ten teams to post a perfect mark in conference play since 1998 (BCS era), joining Michigan State (1) and Ohio State (5).
- Iowa has ranked in the top 10 in the final Associated Press and CNN/USA Today coaches polls five times since 2002, including a ranking of seventh in both polls at the conclusion of the 2009 season. Iowa ranked eighth in 2002, 2003 and 2004. The Hawkeyes finished 2015 ranked ninth in the AP poll and 10th in the USA Today Coaches Poll. In the Big Ten, only Ohio State has more top 10 finishes since 2002.
- Since 1936 when the first AP poll was released, Iowa has appeared in the poll 353 times, the fifth highest total in the Big Ten (Ohio State, Michigan, Wisconsin, and MSU). Iowa has been the top-ranked team in the country 11 times.
- Iowa set a school record with 12 wins in 2015. The Hawkeyes won 11 games in 2002 (11-2), and 2009 (11-2). In 2009, Iowa started 9-0 and won 10 regular season games for just the fourth time in school history.
- Iowa won 10 or more games in three consecutive years (2002-04) for the first time in school history.
- Kirk Ferentz has been named Big Ten Coach of the Year four times (2002, 2004, 2009, 2015) and was named National Coach of the Year in 2002 and 2015. Only Michigan's Bo Schembechler (6) has more conference coach of the year honors. Iowa's Hayden Fry and Penn State's Joe Paterno both won the award three times.
- Iowa has had 11 individual national award winners under head coach Kirk Ferentz. They include Brad Banks (2002 Davey O'Brien, Top Quarterback; 2002 Associated Press National Player of the Year); Dallas Clark (2002 Mackey, Top Tight End); Nate Kaeding (2002 Groza, Top Kicker); Robert Gallery (2003 Outland, Top Lineman); Shonn Greene (2008 Doak Walker, Top Running Back); Brandon Scherff (2014 Outland, Top Lineman), Desmond King (2015 Jim Thorpe), Josey Jewell (2017 Lott IMPACT), T.J. Hockenson (2018, Mackey, Top Tight End), (Tyler Linderbaum, Top Center).
- Iowa's offensive line earned the Joe Moore Award in 2016, an honor bestowed upon the top offensive line unit in the country.



Clayton Thurm Academic All-Big Ten

Lukas Van Ness

Academic All-Big Ten Freshman All-America by the Maxwell Football Club Shaun Alexander Freshman of the Year Watch List

Zach Van Valkenburg

Second-team All-Big Ten by league coaches and media Second-team All-Big Ten by Associated Press Third-team All-Big Ten by Phil Steele Lott IMPACT Trophy Quarterfinalist Named to Ted Hendricks Award Watch List Named to Lombardi Award Preseason Watch List Lott IMPACT Trophy preseason Watch List Preseason first-team All-Big Ten by Phil Steele Preseason second-team All-Big Ten by Athlon Sports

Diante Vines Academic All-Big Ten

Josh Volk Academic All-Big Ten

John Waggoner Academic All-Big Ten

Wyatt Wegener Academic All-Big Ten

Gavin Williams Academic All-Big Ten

Jameson Witte Academic All-Big Ten

Elijah Yelverton Academic All-Big Ten

- Iowa's football record in the 2000 decade was 80-45 (.640), a record that ranks as the best decade in Iowa football history, based on total wins. Iowa posted a record of 77-40-4 (.652) during the 1980's and the Hawkeyes were 62-53-2 (.538) in the 1990's. Iowa was 81-49 (.623) from 2010-19.
- Iowa had 47 wins from 2015-19, the most of any five-year period in school history.



FOOTE 34 Bowl Games 11 Big Ten Championships 30 Consensus All-America Honors 17 CFB Hall of Fame Inductees

Overall Conference Date Opponent Score Record Record Time Attend 1-0 Sept. 4 * #18 Indiana W, 34-6 1-0 3:14 68,166 Sept. 11 % at #9/10 Iowa State W, 27-17 2-0 1-0 3:25 61,500 Sept. 18 Kent State W, 30-7 3-0 1-0 3:04 61,932 Sept. 25 Colorado State W, 24-14 4-0 1-0 3:13 65,456 5-0 * at Maryland W, 51-14 2-0 3:37 45,527 Oct. 1 Oct. 9 * #4 Penn State W, 23-20 6-0 3-0 3:39 69,250 Oct. 16 * Purdue L, 7-24 6-1 3-1 3:40 69,250 3-2 Oct. 30 * at Wisconsin 6-2 3:24 74,209 L, 7-27 Nov. 6 * at Northwestern W, 17-12 7-2 4-2 3:29 38,141 * Minnesota Nov. 13 W, 27-22 8-2 5-2 3:26 69,250 Nov. 20 * Illinois W, 33-23 9-2 6-2 3:31 64,132 7-2 Nov. 26 * at Nebraska 86,541 W, 28-21 10-2 3:16 Dec. 4 ! vs. #2/3 Michigan L, 3-42 10-3 7-2 3:23 67,183 @ vs. #22 Kentucky Jan. 1

& Iowa Corn Cy-Hawk Series contest | * Big Ten Conference game | ! Big Ten Championship Game (Indianapolis) | @ VRBO Citrus Bowl (Orlando, Fla.)

ALL PURPOSE YARDS

Player	g	rush	rcv	pr	kr	ir	total	avg/g
Tyler Goodson	13	1151	247	0	5	0	1403	107.9
Charlie Jones	13	8	323	282	605	0	1218	93.7
Sam LaPorta	13	0	548	0	0	0	548	42.2
Keagan Johnson	13	8	352	0	0	0	360	27.7
Nico Ragaini	13	0	331	0	0	0	331	25.5
Ivory Kelly-Martin	10	190	32	0	81	0	303	30.3
Gavin Williams	13	207	33	0	18	0	258	19.8
Arland Bruce IV	13	44	185	0	0	0	229	17.6
Tyrone Tracy Jr.	13	33	106	0	0	0	139	10.7
Luke Lachey	12	0	106	0	0	0	106	8.8
Riley Moss	10	0	0	0	0	85	85	8.5
Monte Pottebaum	13	76	6	0	0	0	82	6.3
Quinn Schulte	10	0	0	0	0	42	42	4.2
Matt Hankins	10	0	0	0	0	41	41	4.1
Jack Campbell	13	0	0	0	0	33	33	2.5
Leshon Williams	2	27	0	0	0	0	27	13.5
Josiah Miamen	3	0	22	0	0	0	22	7.3
Cooper DeJean	6	0	0	0	20	0	20	3.3
Jack Koerner	13	0	0	0	0	18	18	1.4
Jackson Ritter	4	0	17	0	0	0	17	4.3
Kyler Fisher	12	0	0	14	0	0	14	1.2
Seth Benson	13	0	0	0	0	6	6	0.5
Max Cooper	4	0	2	3	0	0	5	1.3
Alex Padilla	9	-25	0	0	0	0	-25	-2.8
Spencer Petras	11	-109	0	0	0	0	-109	-9.9
Team	13	-52	0	-2	0	0	-54	-4.2





Team Statistics

	IOWA	OPP
Scoring	311	249
Points per game	23.9	19.2
Points Off Turnovers	82	38
First Downs	212	229
Rushing	80	85
Passing	112	124
Penalty	20	20
Rushing Yardage	1558	1480
Yards gained rushing	1972	1755
Yards lost rushing	414	275
Rushing attempts	477	461
Average per rush	3.3	3.2
Average per game	119.8	113.8
TDs Rushing	17	14
Passing Yardage	2310	2769
Comp-Att-Int	203-374-8	245-440-24
Average per pass	6.2	6.3
Average per catch	11.4	11.3
Average per game	177.7	213.0
TDs Passing	11	15
Total offense	3868	4249
Total plays	851	901
Average per play	4.5	4.7
Average per game	297.5	326.8
Kick returns: #-Yards	28-729	12-208
Punt returns: #-Yards	38-297	18-69
Int returns: #-Yards	24-225	8-70
Kick return average	26.0	17.3
Punt return average	7.8	3.8
Int return average	9.4	8.8
Fumbles-Lost	14-8	10-6
Penalties-Yards	53-470	84-703
Average per game	36.2	54.1
Punts-Yards	78-3488	77-3194
Average per punt	44.7	41.5
Net punt average	40.7	37.0
Kickoffs-Yards	69-4376	59-3487
Average per kick	63.4	59.1
Net kick average	40.5	35.0
Time of possession / game	30:33	28:50
3rd-down conversion	64/189	73/200
3rd-down pct	34%	37%
4rd-down conversion	5/15	12/25





2021-22 Iowa Football Overall Team Statistics All games

	IOWA	OPP
4rd-down pct	33%	48%
Sacks by-Yards	25-176	32-210
Misc Yards	0	0
Touchdowns scored	34	29
Field goals - attempts	23-27	16-19
On-Side kicks	0-0	0-0
Red-zone scores	(32-44) 73%	(35-39) 90%
Red-zone touchdowns	(18-44) 41%	(22-39) 56%
PAT-attempts	(34-34) 100%	(27-29) 93%
Attendance	467436	305918
Games / Avg per game	7/66777	5/61184
Neutral site games	-	1/67183

Score by Periods

Team	1st	2nd	3rd	4th	ОТ	тот
Iowa	49	120	67	75	0	311
Opponents	82	67	39	61	0	249





2021-22 Iowa Football Individual Statistics All games

Rushing

Player	gp	att	gain	loss	net	avg	td	lg	avg/g
Tyler Goodson	13	256	1254	103	1151	4.5	6	56	88.5
Gavin Williams	13	49	217	10	207	4.2	0	16	15.9
Spencer Petras	11	47	63	172	-109	-2.3	5	9	-9.9
Ivory Kelly-Martin	10	44	196	6	190	4.3	1	27	19.0
Alex Padilla	9	17	19	44	-25	-1.5	1	6	-2.8
Monte Pottebaum	13	15	76	0	76	5.1	1	26	5.8
Leshon Williams	2	11	28	1	27	2.5	0	8	13.5
Arland Bruce IV	13	8	48	4	44	5.5	2	13	3.4
Charlie Jones	13	7	26	18	8	1.1	0	7	0.6
Tyrone Tracy Jr.	13	7	33	0	33	4.7	1	7	2.5
Keagan Johnson	13	3	12	4	8	2.7	0	12	0.6
Team	13	13	0	52	-52	-4.0	0	0	-4.0
Total	13	477	1972	414	1558	3.3	17	56	119.8
Opponents	13	461	1755	275	1480	3.2	14	67	113.8

Passing

Player	gp	effic	comp-att-int	pct	yds	td	lg	avg/g
Spencer Petras	11	117.8	146-258-6	56.6	1669	9	67	151.7
Alex Padilla	9	99.1	55-112-2	49.1	636	2	72	70.7
Nico Ragaini	13	0.0	0-1-0	0.0	0	0	0	0.0
Deuce Hogan	1	116.8	1-1-0	100.0	2	0	2	2.0
Tory Taylor	13	125.2	1-1-0	100.0	3	0	3	0.2
Gavin Williams	13	0.0	0-1-0	0.0	0	0	0	0.0
Total	13	111.6	203-374-8	54.3	2310	11	72	177.7
Opponents	13	108.9	245-440-24	55.7	2769	15	75	213.0

Receiving

Player	gp	no.	yds	avg	td	lg	avg/g
Sam LaPorta	13	46	548	11.9	2	30	42.2
Tyler Goodson	13	31	247	8.0	1	67	19.0
Nico Ragaini	13	26	331	12.7	1	48	25.5
Charlie Jones	13	21	323	15.4	3	72	24.8
Arland Bruce IV	13	21	185	8.8	1	28	14.2
Keagan Johnson	13	18	352	19.6	2	49	27.1
Tyrone Tracy Jr.	13	15	106	7.1	1	14	8.2
Gavin Williams	13	7	33	4.7	0	11	2.5
Luke Lachey	12	6	106	17.7	0	27	8.8
Ivory Kelly-Martin	10	5	32	6.4	0	11	3.2
Monte Pottebaum	13	3	6	2.0	0	4	0.5
Jackson Ritter	4	2	17	8.5	0	9	4.3
Josiah Miamen	3	1	22	22.0	0	22	7.3
Max Cooper	4	1	2	2.0	0	2	0.5
Total	13	203	2310	11.4	11	72	177.7
Opponents	13	244	2763	11.3	15	75	212.5

Punt Returns

Player	no.	yds	avg	td	lg
Charlie Jones	36	282	7.8	0	41
Max Cooper	1	3	3.0	0	3
Total	38	297	7.8	1	41
Opponents	18	69	3.8	0	11

Interceptions

Player	no.	yds	avg	td	lg
Dane Belton	5	0	0.0	0	0
Riley Moss	4	85	21.3	2	55
Jermari Harris	3	0	0.0	0	0
Matt Hankins	3	41	13.7	0	41
Jack Koerner	2	18	9.0	0	18
Jack Campbell	2	33	16.5	1	32
Jestin Jacobs	1	0	0.0	0	0
Seth Benson	1	6	6.0	0	6
Kaevon Merriweather	1	0	0.0	0	0
Terry Roberts	1	0	0.0	0	0
Quinn Schulte	1	42	42.0	0	42
Total	24	225	9.4	3	55
Opponents	8	70	8.8	0	62

Kick Returns

Player	no.	yds	avg	td	lg
Charlie Jones	23	605	26.3	1	100
Ivory Kelly-Martin	2	81	40.5	0	67
Tyler Goodson	1	5	5.0	0	5
Gavin Williams	1	18	18.0	0	18
Cooper DeJean	1	20	20.0	0	20
Total	28	729	26.0	1	100
Opponents	12	208	17.3	0	32

Fumble Returns

Player	no.	yds	avg	td	lg
Total	0	6	0.0	1	6
Opponents	0	0	0.0	0	0





2021-22 Iowa Football **Individual Statistics** All games

2

2

1

38 25 0

15 19 18

				PAT	•					Player	g	plays	rush	pass	total	avg/g
Plaver	td	fg	kick	:		pass	dxp	saf	pts	Spencer Petras	9 11	305	-109	1669	1560	141.8
Caleb Shudak	-	23-27	34-34	-	-	-	-	-	103	Tyler Goodson	13	256	1151	0	1151	88.5
Tyler Goodson	7	-	-	-	-	-	-	-	42	Alex Padilla	9	129	-25	636	611	67.9
Spencer Petras	5	-	-	-	-	-	-	-	30	Gavin Williams	13	50	207	0	207	15.9
Charlie Jones	4	-	-	-	-	-	-	-	24	Ivory Kelly-Martin	10	44	190	0	190	19.0
Arland Bruce IV	3	-	-	-	-	-	-	-	18	Monte Pottebaum	13	15	76	0	76	5.8
Riley Moss	2	-	-	-	-	-	-	-	12	Arland Bruce IV	13	8	44	0	44	3.4
Tyrone Tracy Jr.	2	-	-	-	-	-	-	-	12	Tyrone Tracy Jr.	13	7	33	0	33	2.5
Jack Campbell	2	-	-	-	-	-	-	-	12	Leshon Williams	2	11	27	0	27	13.5
Sam LaPorta	2	-	-	-	-	-	-	-	12	Charlie Jones	13	7	8	0	8	0.6
Keagan Johnson	2	-	-	-	-	-	-	-	12	Keagan Johnson	13	3	8	0	8	0.6
Kyler Fisher	1	-	-	-	-	-	-	-	6	Tory Taylor	13	1	0	3	3	0.2
Alex Padilla	1	-	-	-	-	-	-	-	6	Deuce Hogan	1	1	0	2	2	2.0
Ivory Kelly-Martin	1	-	-	-	-	-	-	-	6	Team	13	0	-52	0	-52	-4.0
Monte Pottebaum	1	-	-	-	-	-	-	-	6	Total	13	851	1558	2310	3868	297.5
Nico Ragaini	1	-	-	-	-	-	-	-	6	Opponents	13	901	1480	2769	4249	326.8
Total	34	23-27	34-34	0	0	0	0	2	311							
Opponents	29	16-19	27-27	0	0	0	0	0	249	Punting Player no.						

Field Goals

Player	fg	pct.	01-19	20-29	30-39	40-49	50-99	lg l	olk
Caleb Shudak	23-27	85.2	0-0	5-6	7-8	7-7	4-6	51	0
Opponents	16-19	84.2	0-0	5-5	6-7	4-5	1-2	53	1

FG Sequence

Team Name	lowa	Opponents
Indiana	(41),(35)	(36),(41)
lowa St.	50	(23)
Maryland	(41)	
Penn St.	(34)	
Purdue	25	32,(31)
Minnesota	(50)	(20)
Michigan	33,(22)	
Illinois		(46)

Kickoffs

Team

Total Opponents

Tory Taylor

Player	no.	yds	avg	tb	ob	retn	net	ydln
Caleb Shudak	68	4311	63.4	41	1			
Total	69	4376	63.4	42	1	12	40.5	24
Opponents	59	3487	59.1	22	4	29	35	30

0.0

77 3194 41.5 64 3

45.9 69 11 24

3488 44.7 69 11 24 38 25

0 0 0 0 0

3488

76

2 0

78

Numbers in (parentheses) indicate field goal was made





2021-22 Iowa Football Overall Defense Statistics All games

Team Defense

					Sacks			se	Fumbles		blkd			
##	Player	gp	ua	а	tot	tfl/yds	no-yds	int-yds	brup	qbh	fr-yds	ff	kick	saf
31	Jack Campbell	13	53	76	129	3.5-12	1-6	2-33	6	6	2-6	1		
44	Seth Benson	13	49	46	95	5.5-22	2-17	1-6	3	7				
28	Jack Koerner	13	61	23	84	3-5		2-18	2					
97	Zach VanValkenburg	13	26	24	50	12.5-58	3.5-27			8				
5	Jestin Jacobs	13	31	18	49	0.5-1		1-0	2	2		1		
8	Matt Hankins	10	32	12	44	1-1		3-41	5					
85	Logan Lee	13	16	27	43	3.5-20	2-17		1	1	1-0		1	
4	Dane Belton	13	27	16	43	3-5		5-0	7	3				
99	Noah Shannon	13	19	23	42	1-12	1-12			3				
26	Kaevon Merriweather	13	27	12	39			1-0	4					
33	Riley Moss	10	33	3	36	2-3		4-85	5	1	1-0			
13	Joe Evans	13	15	17	32	6-39	6-39		1	6		1		
91	Lukas Van Ness	13	15	14	29	7.5-42	6-39		1	3				
27	Jermari Harris	12	19	9	28	1.5-3		3-0	2					
92	John Waggoner	13	14	11	25	3.5-7	2-4		3	6				
94	Yahya Black	13	7	9	16				2			1		
22	Terry Roberts	8	12	1	13			1-0	3					
45	Deontae Craig	10	4	8	12	2.5-18	1.5-15							
29	Sebastian Castro	12	4	1	5									
37	Kyler Fisher	12	3	2	5									
34	Jay Higgins	13	3	2	5						1-0			
13	Henry Marchese	12	1	3	4								1	
49	Ethan Hurkett	3	2	2	4	0.5-1				1				
50	Louie Stec	13	2	1	3	1-3								
3	Cooper DeJean	6	2	1	3									
23	Xavior Williams	10	2	1	3									
39	Luke Elkin	12	2		2								•	
84	Sam LaPorta	13	2		2									
7	Reggie Bracy	4		2	2									
30	Quinn Schulte	10	2		2			1-42						
16	Charlie Jones	13	1		1									
21	Ivory Kelly-Martin	10	1		1									
15	Tyler Goodson	13	1		1									
88	Isaiah Bruce	3	1		1									
6	Keagan Johnson	13	1		1									
40	Turner Pallissard	11	1		1									
25	Gavin Williams	13	1		1									
10	Arland Bruce IV	13		1	1									
15	Dallas Craddieth	4		1	1									
98	Chris Reames	3								1				
	Totals	13	492	366	858	58-252	25-176	24-225	47	48	5-6	4	2	2





2021-22 Iowa Football Overall Defense Statistics All games

				Tackles			Sacks	Pass o	defense	Fumbles	blkd	
##	Player	gp	ua	а	tot	tfl/yds	no-yds	int-yds	brup qb	n fr-yds ff	kick saf	
	Opponents	13	537	292	829	95-346	32-210	8-70	32 40	8-0 9	2 0	





Iowa Inside Opponent Red-Zone

				Times	Times	Total		Rush	Pass	FGs	F	ailed t	o se	core in	side	RZ
Date	Opponent		Score	In RZ	Scored	Pts	TDs	TDs	TDs	Made	FGA	Down	Int	Fumb	Half	Game
09/04/2021	Indiana	W	34-6	3	3	13	1	1	0	2	2	0	0	0	0	0
09/11/2021	at Iowa St.	W	27-17	2	2	10	1	1	0	1	1	0	0	0	0	0
09/18/2021	Kent St.	W	30-7	2	2	14	2	1	1	0	0	0	0	0	0	0
09/25/2021	Colorado St.	W	24-14	4	2	10	1	1	0	1	1	0	1	0	0	0
10/01/2021	at Maryland	W	51-14	8	7	41	5	3	2	2	2	1	0	0	0	0
10/09/2021	Penn St.	W	23-20	4	3	13	1	0	1	2	2	0	0	0	0	1
10/16/2021	Purdue	L	7-24	5	1	7	1	1	0	0	1	0	2	0	0	0
10/30/2021	at Wisconsin	L	7-27	1	1	7	1	1	0	0	0	0	0	0	0	0
11/06/2021	at Northwestern	W	17-12	3	3	17	2	2	0	1	1	0	0	0	0	0
11/13/2021	Minnesota	W	27-22	2	2	10	1	1	0	1	1	0	0	0	0	0
11/20/2021	Illinois	W	33-23	3	3	13	1	1	0	2	2	0	0	0	0	0
11/26/2021	at Nebraska	W	28-21	4	2	10	1	1	0	1	1	1	0	1	0	0
12/04/2021	vs Michigan	L	3-42	3	1	3	0	0	0	1	2	1	0	0	0	0
	Totals 32 of 44	(72	2.7%)	44	32	168	18	14	4	14	16	3	3	1	0	1

Opponents Inside Iowa Red-Zone

				Times	Times	Total		Rush	Pass	FGs	F	ailed t	o se	core in	side	RZ
Date	Opponent		Score	In RZ	Scored	Pts	TDs	TDs	TDs	Made	FGA	Down	Int	Fumb	Half	Game
09/04/2021	Indiana	W	34-6	2	2	6	0	0	0	2	2	0	0	0	0	0
09/11/2021	lowa St.	W	27-17	3	3	17	2	1	1	1	1	0	0	0	0	0
09/18/2021	Kent St.	W	30-7	1	0	0	0	0	0	0	0	0	0	1	0	0
09/25/2021	Colorado St.	W	24-14	2	2	14	2	1	1	0	0	0	0	0	0	0
10/01/2021	Maryland	W	51-14	2	2	14	2	0	2	0	0	0	0	0	0	0
10/09/2021	Penn St.	W	23-20	4	4	20	2	2	0	2	2	0	0	0	0	0
10/16/2021	Purdue	L	7-24	5	3	17	2	1	1	1	2	0	0	1	0	0
10/30/2021	Wisconsin	L	7-27	6	5	27	3	2	1	2	2	1	0	0	0	0
11/06/2021	Northwestern	W	17-12	2	2	6	0	0	0	2	2	0	0	0	0	0
11/13/2021	Minnesota	W	27-22	3	3	9	0	0	0	3	3	0	0	0	0	0
11/20/2021	Illinois	W	33-23	2	2	14	2	0	2	0	0	0	0	0	0	0
11/26/2021	Nebraska	W	28-21	3	3	21	3	3	0	0	0	0	0	0	0	0
12/04/2021	Michigan	L	3-42	4	4	28	4	3	1	0	0	0	0	0	0	0
	Totals 35 of 3	9 (8	89.7%)	39	35	193	22	13	9	13	14	1	0	2	0	0





2021-22 Iowa Football Overall Defense Statistics In Conference games

Team Defense

				Та	ckles		Sacks	Pass of	defens	se	Fumble	es	blkd
##	Player	gp	ua	а	tot	tfl/yds	no-yds	int-yds	brup	qbh	fr-yds	ff	kick saf
31	Jack Campbell	9	35	52	87	2-4		1-32	3	5			
44	Seth Benson	9	34	34	68	3-10	1-8		3	4		•	
28	Jack Koerner	9	40	18	58	2-4		2-18	2				
97	Zach VanValkenburg	9	17	16	33	7.5-31	2-14			6			
99	Noah Shannon	9	16	17	33	1-12	1-12			2			
8	Matt Hankins	7	24	8	32			1-0	4	•			
85	Logan Lee	9	10	21	31	1.5-11	1-10		1	1	1-0		1.
4	Dane Belton	9	17	13	30	2-4		5-0	6	3			
5	Jestin Jacobs	9	19	9	28	0.5-1		1-0	1	1			
26	Kaevon Merriweather	9	18	9	27			1-0	2	•			
27	Jermari Harris	9	16	9	25	0.5-1		2-0	2				
13	Joe Evans	9	11	11	22	3-30	3-30			4		1	
92	John Waggoner	9	9	9	18	1.5-3				3			
91	Lukas Van Ness	9	11	5	16	4-19	3-18			1			
33	Riley Moss	6	14	1	15	1-1		4-85	4	1			
22	Terry Roberts	4	8		8			1-0	2	•			
94	Yahya Black	9	3	5	8					•			
45	Deontae Craig	6	3	3	6	2-14	1-11						
29	Sebastian Castro	9	4	1	5					•			
37	Kyler Fisher	9	2	2	4								
34	Jay Higgins	9	2	1	3						1-0		
13	Henry Marchese	9	1	2	3					•			1.
49	Ethan Hurkett	1	1	2	3	0.5-1				1			
23	Xavior Williams	6	2		2								
7	Reggie Bracy	3		2	2					•			
30	Quinn Schulte	9	2		2			1-42					
3	Cooper DeJean	5	1	1	2								
84	Sam LaPorta	9	1		1					•			
6	Keagan Johnson	9	1		1					•			
40	Turner Pallissard	8	1		1								
25	Gavin Williams	9	1		1					•			
10	Arland Bruce IV	9		1	1								
15	Dallas Craddieth	2		1	1								
16	Charlie Jones	9	1		1								
50	Louie Stec	9		1	1								
39	Luke Elkin	8	1		1								
	Totals	9	326	254	580	32-146	12-103	19-177	30	32	2-0	1	2 1
	Opponents	9	382	176	558	68-251	24-148	6-7	26	24	7-0	7	1 0



Game-By-Game Statistics

A FOOTE 34 Bowl Games 11 Big Ten Championships 30 Consensus All-America Honors 17 CFB Hall of Fame Inductees Pen. First Passing Punts-Fum.-Rushing Pass. Total Score Downs Att-Net Yards Com.-Att.-Int Offense Yds. Game Avg. Lost Indiana 6 11 31-77 156 14-33-3 233 8-42.6 0-0 7-67 at lowa 34 18 36-158 145 13-28-0 303 6-49.5 2-2 2-20 Iowa 27 11 39-67 106 11-21-0 173 8-51.1 0-0 5-50 17 252 21 339 7-42.3 4-25 at Iowa State 27-87 24-43-3 1-1 7 17 41-79 185 264 7-31.6 1-1 6-47 Kent State 16-23-0 lowa 30 21 38-206 212 26-37-0 418 5-47.6 2-1 8-73 Colorado State 14 12 48-95 155 16-30-0 250 7-51.1 2-1 7-54 12 32-54 224 278 8-43.5 2-20 lowa 24 15-23-1 1-0 51 24 42-145 283 23-38-0 428 4-43.2 1-0 9-63 Iowa Maryland 14 14 17-97 174 21-37-6 271 5-42.8 10-82 1-1 Penn State 20 18 33-107 180 22-46-4 287 5-50.4 1-0 10-59 23 18 195 305 9-44.2 4-42 45-110 17-31-1 0-0 lowa Purdue 24 24 33-86 378 31-43-0 464 4-35.2 1-1 4-30 lowa 7 17 30-76 195 17-32-4 271 3-40.7 0-0 3-28 7 9 Iowa 30-24 132 12-25-0 156 7-49.0 3-3 2-12 27 16 48-166 104 11-22-0 270 7-39.6 0-0 3-23 Wisconsin 17 19 176 20-32-0 361 9-36.3 0-0 3-30 Iowa 38-185 Northwestern 12 20 31-93 270 25-44-3 363 7-34.6 0-0 9-70 Minnesota 22 23 216 15-33-0 409 5-50 50-189 4-36.0 1-0 27 12 25-71 206 11-24-0 277 5-45.6 1-1 3-30 Iowa 23 25-64 248 16-36-2 312 7-47.3 0-0 10-96 Illinois 11 Iowa 33 18 52-172 83 6-17-1 255 4-46.5 0-0 3-22 28 19 178 4-25 37-186 13-27-0 364 2-44.0 3-1 Iowa Nebraska 21 18 43-129 198 16-22-1 327 4-30.5 2-1 5-50 Michigan 42 21 34-211 250 461 5-51.0 0-0 4-50 18-28-2 3 lowa 15 33-104 175 19-38-1 279 4-41.4 1-0 8-41.4



34 Bowl Games 11 Big Ten Championships 30 Consensus All-America Honors 17 CFB Hall of Fame Inductees

MA FOOTB

Individual

Points **Rushing Attempts** Yards Rushing Pass Attempts Pass Completions Yards Passing Receptions Yards Receiving Yards Total Offense All-Purpose Yards Yards Punt Returns Yards Kickoff Returns Field Goals Made **Extra Points** Interceptions Tackles Sacks TFI's

Team Offense (Iowa highs)

Points **Rushing Attempts** Net Yards Rushing Pass Attempts Pass Completions Yards Passing Yards Total Offense **Total Plays First Downs**

Team Defense (Opponents lows)

Points **Rushing Attempts** Net Yards Rushing Pass Attempts Pass Completions Yards Passing Yards Total Offense **Total Plays First Downs**

Longest Plays

Run Reception Field Goal Interception Return **Fumble Return** Punt Return **Kickoff Return** Scoring drive Non-scoring drive

18, Tyler Goodson vs. Kent State, 9/18/21 27, Tyler Goodson vs. Illinois, 11/20/21 156, Tyler Goodson at Nebraska, 11/26/21 36 (25 completions), Spencer Petras vs. Kent State, 9/18/21 25 (36 att.), Spencer Petras vs. Kent State, 9/18/21 259 (21-of-30), Spencer Petras at Maryland, 10/1/21 7, Sam LaPorta vs. Kent State, 9/18/21 106, Charlie Jones vs. MInnesota, 11/13/21 244, Spencer Petras at Maryland, 10/1/21 183, Charlie Jones vs. MInnesota, 11/13/21 66, Charlie Jones vs. Colorado State, 9/25/21 144, Charlie Jones vs. Illinois, 11/20/21 4, Caleb Shudak, 2X, last at Nebraska, 11/26/21 6, Caleb Shudak at Maryland, 10/1/21 2, 3X, last Dane Belton at Northwestern, 11/6/21 18, Jack Campbell vs. Colorado State, 9/25/21 2.0, Lukas Van Ness vs. Kent State, 9/18/21 3.0, Zach VanValkenberg vs. MInnesota, 11/13/21

51 at Maryland, 10/1/21 52 vs. Illinois, 11/20/21 206 vs. Kent State, 9/18/21 38 (23 comp.) at Maryland, 10/1/21 26 (37 att.) vs. Kent State, 9/18/21 283 (23-of-38) at Maryland, 10/1/21 428 at Maryland, 10/1/21 80 at Maryland, 10/1/21 24 at Maryland, 10/1/21

6 vs. Indiana, 9/4/21 17 at Maryland, 10/1/21 64 vs. Illinois, 11/20/21 22, 2X (16 comp.) at Nebraska, 11/26/21 11 (22 att.) at Wisconsin, 10/30/21 104 (11-of-22) at Wisconsin, 10/30/21 233 vs. Indiana, 9/4/21 54 at Maryland, 10/1/21 11, 2X, last vs. Illinois, 11/20/21

Tyler Goodson vs. Indiana, 9/4/21 Charlie Jones vs. MInnesota, 11/13/21 Caleb Shudak, 3X, last at Nebraska, 11/26/21 Riley Moss vs. Indiana, 9/4/21 Jack Campbell at Iowa State, 9/11/21 Charlie Jones vs. Purdue, 10/16/21 Charlie Jones vs. Illinois, 11/20/21 95 (20 plays, 8:38) vs. Kent State, 9/18/21 74 (11 plays, 4:49) at Nebraska, 11/26/21



56 (TD)

72 (TD)

55 (TD)

6 (TD)

100 (TD)

51

41



34 Bowl Games 11 Big Ten Championships 30 Consensus All-America Honors 17 CFB Hall of Fame Inductees

A kickoff was returned for a TD... by lowa - - Charlie Jones (100 yards) vs. Illinois, 11/20/21 by an opponent - - Will Likely (100 yards), Maryland, 10/31/15 A punt was returned for a TD... by lowa - - Charlie Jones (returned 54 yards on PR), vs. Michigan State, 11/7/

A punt was returned for a TD... by Iowa - - Charlie Jones (returned 54 yards on PR), vs. Michigan State, 11/7/20 by Iowa - - Paki O'Meara (returned 42 yards after block), vs. Eastern Illinois, 9/4/10 by an opponent - - Christian McCaffrey (63 yards), Stanford, 1/1/16 by an opponent - - Tremaine McCollum (returned six yards after block), Florida, 1/2/06

Two punts were returned for a TD . . . by Iowa - - Kevonte Martin-Manley (83 and 63 yards), vs. Western Michigan, 9/21/13

A punt was blocked . . . by lowa - - Henry Marchese at Nebraska, 11/26/21 by an opponent - - Cornelius Johnson vs. Michigan, 12/4/21

A punt was blocked and returned for a TD... by Iowa -- Henry Marchese (block), Kyler Fisher (return TD) at Nebraska, 11/26/21 by an opponent -- Ryan Lewis (block), Pat Amara, Jr., return (TD) vs. Pittsburgh, 9/19/15

A field goal was blocked... by lowa - - Logan Lee vs. Minnesota, 11/13/21 by an opponent - - Rickey Neal vs. Northern Iowa, 9/15/18

An interception was returned for a TD . . . by Iowa - - Jack Campbell (32 yards), vs. Illinois, 11/20/21 by an opponent - - Chauncey Gardner, Jr., (58 yards), vs. Florida, 1/2/17

Two interceptions were returned for a TD . . . by Iowa (individual) - - Riley Moss (30 yards, 55 yards) vs. Indiana, 9/4/21 by Iowa (team) -- Josey Jewell (34 yards), Bo Bower (88 yards) vs. North Texas, 9/26/15

A fumble was returned for a TD... by Iowa - - Jack Campbell (6 yards) at Iowa State, 9/11/21 by an opponent - - Blake Dueitt (35 yards) vs. Ball State, 9/6/14

A blocked PAT attempt was returned for a score ... by lowa - - D.J. Johnson (99 yards), at Penn State, 9/28/02 by an opponent - - Jason Simmons (85 yards), at Ohio State, 11/2/91

A safety was scored . . . by lowa - - Intentional grounding, Lukas Van Ness sack at Nebraska, 11/26/21 by an opponent - - Shareef Miller TFL on Akrum Wadley rush vs. Penn State, 9/23/17

A player rushed for over 200 yards . . . by Iowa - - Akrum Wadley (26-204), at Northwestern, 10/17/15 by an opponent - - Jonathan Taylor (31-250), at Wisconsin, 11/9/19

lowa had two 100 yard receivers... T.J.Hockenson (4-107-2), Noah Fant (4-101-1), at Indiana, 10/13/18

A player passed for over 300 yards . . . by lowa - - Nate Stanley (308), vs. Illinois, 11/23/19 by an opponent - - Aidan O'Connell (375), vs. Purdue, 10/16/21

A player scored four TDs . . . by Iowa - - Akrum Wadley (4 rush), at Northwestern, 10/17/15 by an opponent - - Darnell Autry (3 rush, 1 rec.), Northwestern, 11/9/96

A team rushed for over 400 yards . . . by lowa - - vs. Tulsa (408 yards), 9/13/97 by an opponent - - Indiana (433 yards), 9/30/00

A team passed for over 400 yards ... by lowa - - vs. Indiana (426 yards), 10/23/99 by an opponent - - Purdue (458 yards), 10/15/16

A team gained over 600 yards of total offense ... by Iowa - - vs. Middle Tennessee (644 yards), 9/28/19 by an opponent - - Wisconsin (604 yards), 11/13/99

A team scored over 50 points . . . by lowa - - at Maryland (51 points), 10/1/21 by an opponent - - at Minnesota (51 points), 11/8/14

A team was held under 75 yards rushing . . . by Iowa - - vs. Wisconsin, 33-56 yards, 12/12/20 by an opponent - - vs. Illinois, 25-64 yards, 11/20/21

A team was held under 100 yards passing . . . by lowa - - Rutgers (47 yards), 9/7/19 by an opponent - - Illinois (83 yards), 11/20/21

A team was held at/under 200 yards of total offense . . . by lowa - - Rutgers (125 yards), 9/7/19 by an opponent - - at Wisconsin (156 yards), 10/30/21

lowa scored 3 or more non-offensive touchdowns . . . by lowa - - vs. Western Michigan (2 punts, 2 interceptions), 9/21/13

Iowa recovered an onside kick . . . by Iowa - - first quarter vs. Illinois, 10/7/17

125

LARGEST MARGINS

Iowa Victories

Opponent, YearScoreMaIowa Teachers, 191495-095	ar. 95
Iowa Teachers. 1914	95
	92
	91
	38
	76
	72
	72
	59
	58
	66
	64
	53
	53
	62
	52
	51
	51
	51
	50
	50
	59
	59
	58
	58
	58
	57
	56
	56
	56
	56
	56
	55
	55
	54
	54
	53
	53
	52
	51
	51
Northern Illinois, 1991 58-7	51

Iowa Defeats

Opponent, year Michigan, 1902 Illinois, 1902 Minnesota, 1903 Minnesota, 1916 Ohio State, 1950 Denver A.C., 1893 Nebraska, 1980 Michigan, 1971 Michigan, 1970 USC, 1976 Kansas, 1895 Minnesota, 1936 Notre Dame, 1967	0-107 0-80 0-75 0-67 21-83 0-58 0-57 7-63 0-55 0-55 0-55 0-55 0-54 0-52	Mar. 107 80 75 67 62 58 57 56 55 55 55 54 52 50
	6-56	

A FOOTB

34 Bowl Games 11 Big Ten Championships 30 Consensus All-America Honors 17 CFB Hall of Fame Inductees

OFFENSE

Opponent Indiana at Iowa State	WR Tracy, Jr. Tracy, Jr.	TE/WR LaPorta Ritter	LT Richman Richman	LG Ince Ince	C Linderbaum Linderbaum	RG Britt Britt	RT DeJong DeJong	QB Petras Petras	RB Goodson Goodson	FB/TE/WR Ragaini Pottebaum	WR/TE Jones Jones
Kent State Colorado State	Tracy, Jr.	LaPorta LaPorta	Richman Richman	Ince	Linderbaum Linderbaum	Britt Colby	DeJong	Petras	Goodson	Ragaini	Jones
at Maryland	Johnson Tracy, Jr.	LaPorta	Richman	Ince Schott	Linderbaum	Colby	DeJong DeJong	Petras Petras	Goodson Goodson	Lachey Pottebaum	Jones Ragaini
Penn State	Johnson	LaPorta	Richman	Schott	Linderbaum	Colby	DeJong	Petras	Goodson	Ragaini	Jones
Purdue	Johnson	LaPorta	Richman	Schott	Linderbaum	Colby	DeJong	Petras	Goodson	Ragaini	Jones
at Wisconsin	Johnson	LaPorta	Richman	Schott	Linderbaum	Colby	Plumb	Petras	Goodson	Ragaini	Jones
at Northwestern	Johnson	LaPorta	Richman	Schott	Linderbaum	Colby	Plumb	Petras	Goodson	Lachey	Jones
Minnesota	Johnson	LaPorta	DeJong	Schott	Linderbaum	Colby	Plumb	Padilla	Goodson	Lachey	Jones
Illinois	Johnson	LaPorta	DeJong	Schott	Linderbaum	Colby	Plumb	Padilla	Goodson	Pottebaum	Bruce IV
at Nebraska	Johnson	LaPorta	Richman	Schott	Linderbaum	Colby	Plumb	Padilla	Goodson	Pottebaum	Bruce IV
vs. Michigan	Johnson	LaPorta	Richman	Schott	Linderbaum	Colby	Plumb	Petras	Goodson	Pottebaum	Bruce IV
vs. Kentucky											
Consec. Starts	8	11	2	9	34	10	6	1	13	3	3
Career Starts	9	19	11	18	34	10	8	18	24	8	3
DEFENSE Opponent	RE	DT	DT	LE	WLB	MLB	LEO/CASH	СВ	СВ	SS	FS/LB
Indiana	VanValkenburg		Shannon	Waggoner		Campbell	Belton	Moss	Hankins	Merriweather	Koerner
			Shannon	Waggoner		Campbell	Jacobs	Moss	Hankins	Belton	Koerner
at Iowa State	VanValkenburg	Lee	Shannon								
at Iowa State Kent State	VanValkenburg VanValkenburg		Shannon	Waggoner		Campbell	Belton	Moss	Hankins	Merriweather	Koerner
	0	Lee			Benson	Campbell Campbell	Belton Jacobs	Moss Moss	Hankins Hankins	Merriweather Belton	Koerner Koerner
Kent State	VanValkenburg	Lee Lee	Shannon	Waggoner	Benson Benson	Campbell Campbell				Belton Merriweather	
Kent State Colorado State at Maryland Penn State	VanValkenburg VanValkenburg VanValkenburg VanValkenburg	Lee Lee Lee Lee	Shannon Shannon Shannon Shannon	Waggoner Waggoner Waggoner Waggoner	Benson Benson Benson Benson	Campbell Campbell Campbell	Jacobs Belton Jacobs	Moss Moss Moss	Hankins Hankins Hankins	Belton Merriweather Belton	Koerner Koerner Koerner
Kent State Colorado State at Maryland Penn State Purdue	VanValkenburg VanValkenburg VanValkenburg VanValkenburg VanValkenburg	Lee Lee Lee Lee Lee	Shannon Shannon Shannon Shannon Shannon	Waggoner Waggoner Waggoner Waggoner	Benson Benson Benson Benson Benson	Campbell Campbell Campbell Campbell	Jacobs Belton Jacobs Jacobs	Moss Moss Moss Roberts	Hankins Hankins Hankins Hankins	Belton Merriweather Belton Belton	Koerner Koerner Koerner Koerner
Kent State Colorado State at Maryland Penn State Purdue at Wisconsin	VanValkenburg VanValkenburg VanValkenburg VanValkenburg VanValkenburg VanValkenburg VanValkenburg	Lee Lee Lee Lee Lee Lee	Shannon Shannon Shannon Shannon Shannon Shannon	Waggoner Waggoner Waggoner Waggoner Waggoner	Benson Benson Benson Benson Benson	Campbell Campbell Campbell Campbell Campbell	Jacobs Belton Jacobs Jacobs Jacobs	Moss Moss Moss Roberts Harris	Hankins Hankins Hankins Hankins Hankins	Belton Merriweather Belton Belton Belton	Koerner Koerner Koerner Koerner Koerner
Kent State Colorado State at Maryland Penn State Purdue at Wisconsin at Northwestern	VanValkenburg VanValkenburg VanValkenburg VanValkenburg VanValkenburg VanValkenburg VanValkenburg VanValkenburg	Lee Lee Lee Lee Lee Lee Lee	Shannon Shannon Shannon Shannon Shannon Shannon	Waggoner Waggoner Waggoner Waggoner Waggoner Waggoner	Benson Benson Benson Benson Benson Benson	Campbell Campbell Campbell Campbell Campbell Campbell	Jacobs Belton Jacobs Jacobs Jacobs Jacobs	Moss Moss Moss Roberts Harris Harris	Hankins Hankins Hankins Hankins Hankins Hankins	Belton Merriweather Belton Belton Belton Belton	Koerner Koerner Koerner Koerner Koerner Koerner
Kent State Colorado State at Maryland Penn State Purdue at Wisconsin at Northwestern Minnesota	VanValkenburg VanValkenburg VanValkenburg VanValkenburg VanValkenburg VanValkenburg VanValkenburg VanValkenburg	Lee Lee Lee Lee Lee Lee Lee Lee	Shannon Shannon Shannon Shannon Shannon Shannon Shannon	Waggoner Waggoner Waggoner Waggoner Waggoner Waggoner Waggoner	Benson Benson Benson Benson Benson Benson Benson	Campbell Campbell Campbell Campbell Campbell Campbell Campbell	Jacobs Belton Jacobs Jacobs Jacobs Jacobs Belton	Moss Moss Moss Roberts Harris Harris Moss	Hankins Hankins Hankins Hankins Hankins Hankins Hankins	Belton Merriweather Belton Belton Belton Merriweather	Koerner Koerner Koerner Koerner Koerner Koerner Koerner
Kent State Colorado State at Maryland Penn State Purdue at Wisconsin at Northwestern Minnesota Illinois	VanValkenburg VanValkenburg VanValkenburg VanValkenburg VanValkenburg VanValkenburg VanValkenburg VanValkenburg VanValkenburg	Lee Lee Lee Lee Lee Lee Lee Lee Lee	Shannon Shannon Shannon Shannon Shannon Shannon Shannon Shannon	Waggoner Waggoner Waggoner Waggoner Waggoner Waggoner Waggoner Waggoner	Benson Benson Benson Benson Benson Benson Benson Benson	Campbell Campbell Campbell Campbell Campbell Campbell Campbell Campbell	Jacobs Belton Jacobs Jacobs Jacobs Jacobs Belton Jacobs	Moss Moss Roberts Harris Harris Moss Moss	Hankins Hankins Hankins Hankins Hankins Hankins Hankins Harris	Belton Merriweather Belton Belton Belton Merriweather Belton	Koerner Koerner Koerner Koerner Koerner Koerner Merriweather
Kent State Colorado State at Maryland Penn State Purdue at Wisconsin at Northwestern Minnesota Illinois at Nebraska	VanValkenburg VanValkenburg VanValkenburg VanValkenburg VanValkenburg VanValkenburg VanValkenburg VanValkenburg VanValkenburg VanValkenburg	Lee Lee Lee Lee Lee Lee Lee Lee Lee Lee	Shannon Shannon Shannon Shannon Shannon Shannon Shannon Shannon Shannon	Waggoner Waggoner Waggoner Waggoner Waggoner Waggoner Waggoner Waggoner Waggoner	Benson Benson Benson Benson Benson Benson Benson Benson	Campbell Campbell Campbell Campbell Campbell Campbell Campbell Campbell Campbell	Jacobs Belton Jacobs Jacobs Jacobs Jacobs Belton Jacobs Belton	Moss Moss Roberts Harris Harris Moss Moss Moss	Hankins Hankins Hankins Hankins Hankins Hankins Hankins Harris Harris	Belton Merriweather Belton Belton Belton Merriweather Belton Merriweather	Koerner Koerner Koerner Koerner Koerner Koerner Merriweather Koerner
Kent State Colorado State at Maryland Penn State Purdue at Wisconsin at Northwestern Minnesota Illinois	VanValkenburg VanValkenburg VanValkenburg VanValkenburg VanValkenburg VanValkenburg VanValkenburg VanValkenburg VanValkenburg	Lee Lee Lee Lee Lee Lee Lee Lee Lee Lee	Shannon Shannon Shannon Shannon Shannon Shannon Shannon Shannon	Waggoner Waggoner Waggoner Waggoner Waggoner Waggoner Waggoner Waggoner	Benson Benson Benson Benson Benson Benson Benson Benson	Campbell Campbell Campbell Campbell Campbell Campbell Campbell Campbell	Jacobs Belton Jacobs Jacobs Jacobs Jacobs Belton Jacobs	Moss Moss Roberts Harris Harris Moss Moss	Hankins Hankins Hankins Hankins Hankins Hankins Hankins Harris	Belton Merriweather Belton Belton Belton Merriweather Belton	Koerner Koerner Koerner Koerner Koerner Koerner Merriweather
Kent State Colorado State at Maryland Penn State Purdue at Wisconsin at Northwestern Minnesota Illinois at Nebraska vs. Michigan vs. Kentucky	VanValkenburg VanValkenburg VanValkenburg VanValkenburg VanValkenburg VanValkenburg VanValkenburg VanValkenburg VanValkenburg VanValkenburg VanValkenburg	Lee Lee Lee Lee Lee Lee Lee Lee Lee Lee	Shannon Shannon Shannon Shannon Shannon Shannon Shannon Shannon Shannon	Waggoner Waggoner Waggoner Waggoner Waggoner Waggoner Waggoner Waggoner Waggoner	Benson Benson Benson Benson Benson Benson Benson Benson Benson Benson	Campbell Campbell Campbell Campbell Campbell Campbell Campbell Campbell Campbell Campbell	Jacobs Belton Jacobs Jacobs Jacobs Jacobs Belton Belton Belton	Moss Moss Roberts Harris Harris Moss Moss Moss Moss	Hankins Hankins Hankins Hankins Hankins Hankins Harris Harris Harris	Belton Merriweather Belton Belton Belton Merriweather Belton Merriweather Merriweather	Koerner Koerner Koerner Koerner Koerner Merriweather Koerner Koerner
Kent State Colorado State at Maryland Penn State Purdue at Wisconsin at Northwestern Minnesota Illinois at Nebraska vs. Michigan	VanValkenburg VanValkenburg VanValkenburg VanValkenburg VanValkenburg VanValkenburg VanValkenburg VanValkenburg VanValkenburg VanValkenburg	Lee Lee Lee Lee Lee Lee Lee Lee Lee Lee	Shannon Shannon Shannon Shannon Shannon Shannon Shannon Shannon Shannon	Waggoner Waggoner Waggoner Waggoner Waggoner Waggoner Waggoner Waggoner Waggoner	Benson Benson Benson Benson Benson Benson Benson Benson	Campbell Campbell Campbell Campbell Campbell Campbell Campbell Campbell Campbell	Jacobs Belton Jacobs Jacobs Jacobs Jacobs Belton Jacobs Belton	Moss Moss Roberts Harris Harris Moss Moss Moss	Hankins Hankins Hankins Hankins Hankins Hankins Hankins Harris Harris	Belton Merriweather Belton Belton Belton Merriweather Belton Merriweather	Koerner Koerner Koerner Koerner Koerner Koerner Merriweather Koerner

Offense Ca	reer Starts	Offensive Line	Justin Britt (3)	Linebacker	Dane Belton (15)
Quarterback	Alex Padilla (3) Spencer Petras (18)		Connor Colby (10) Nick DeJong (9) Cody Ince (10)		Seth Benson (20) Jack Campbell (14) Jestin Jacobs (8)
Wide Receiver	Arland Bruce IV (3) Keagan Johnson (9) Charlie Jones (9) Jackson Ritter (1) Tyrone Tracy, Jr. (16)		Tyler Linderbaum (34) Jack Plumb (8) Mason Richman (11) Kyler Schott (18)	Defensive Back	Dane Belton (10) Matt Hankins (37) Jermari Harris (6) Jack Koerner (31)
	Nico Ragaini (10)	Defense Ca	reer Starts		Kaevon Merriweather (13) Riley Moss (24)
Running Back	Tyler Goodson (24) Ivory Kelly-Martin (6)	Defensive End	Zach VanValkenburg (21) John Waggoner (13)		Terry Roberts (1)
Fullback	Monte Pottebaum (8)	Defensive Line	Logan Lee (13)		
Tight End	Luke Lachey (3) Sam LaPorta (19)		Noah Shannon (14)		



lova footb

34 Bowl Games 11 Big Ten Championships 30 Consensus All-America Honors 17 CFB Hall of Fame Inductees

Indiana (4) 4 67 1:19 TD 1 Goodson, 56-yd. run 8 48 3:24 TD 2 Petras, 9-yd. run 8 21 1:12 FG 2 Shudak, 41-yarder 11 40 5:55 FG 4 Shudak, 35-yarder Iowa Avg. Drive 7.8 44.0 3:18 3:50 TD 2 Goodson, 4-yd. run at lowa State (4) 8 49 3:50 TD 2 Goodson, 4-yd. run 10 71 4:34 TD 2 Jones, 26-yard pass from Petras 4 8 1:27 FG 3 Shudak, 51-yarder 6 18 2:52 FG 4 Shudak, 22-yarder Iowa Avg. Drive 7.0 36.5 3:31 3:31 Kent State (4) 3 55 1:29 TD 1 Goodson, 46-yd. run 20 95 8:38 TD 2 LaPorta, 5-yard pass from Petras	Opponent	Plays	Yards	т.о.р.	Result	Qtr.	Play
8 21 1:12 FG 2 Shudak, 41-yarder 11 40 5:55 FG 4 Shudak, 35-yarder Iowa Avg. Drive 7.8 44.0 3:18 3:18 at lowa State (4) 8 49 3:50 TD 2 Goodson, 4-yd. run 10 71 4:34 TD 2 Jones, 26-yard pass from Petras 4 8 1:27 FG 3 Shudak, 51-yarder 6 18 2:52 FG 4 Shudak, 22-yarder Iowa Avg. Drive 7.0 36.5 3:31 3:31 Kent State (4) 3 55 1:29 TD 1 Goodson, 46-yd. run	Indiana (4)						
11 40 5:55 FG 4 Shudak, 35-yarder Iowa Avg. Drive 7.8 44.0 3:18 at Iowa State (4) 8 49 3:50 TD 2 Goodson, 4-yd. run 10 71 4:34 TD 2 Jones, 26-yard pass from Petras 4 8 1:27 FG 3 Shudak, 51-yarder 6 18 2:52 FG 4 Shudak, 22-yarder Iowa Avg. Drive 7.0 36.5 3:31 Year Kent State (4) 3 55 1:29 TD 1 Goodson, 46-yd. run			-	-			
Iowa Avg. Drive 7.8 44.0 3:18 at Iowa State (4) 8 49 3:50 TD 2 Goodson, 4-yd. run 10 71 4:34 TD 2 Jones, 26-yard pass from Petras 4 8 1:27 FG 3 Shudak, 51-yarder 6 18 2:52 FG 4 Shudak, 22-yarder Iowa Avg. Drive 7.0 36.5 3:31 State (4) 3 55 1:29 TD 1 Goodson, 46-yd. run							
at Iowa State (4) 8 49 3:50 TD 2 Goodson, 4-yd. run 10 71 4:34 TD 2 Jones, 26-yard pass from Petras 4 8 1:27 FG 3 Shudak, 51-yarder 6 18 2:52 FG 4 Shudak, 22-yarder Iowa Avg. Drive 7.0 36.5 3:31 Kent State (4) 3 55 1:29 TD 1 Goodson, 46-yd. run		11	40	5:55	FG	4	Shudak, 35-yarder
10 71 4:34 TD 2 Jones, 26-yard pass from Petras 4 8 1:27 FG 3 Shudak, 51-yarder 6 18 2:52 FG 4 Shudak, 22-yarder Iowa Avg. Drive 7.0 36.5 3:31 Kent State (4) 3 55 1:29 TD 1 Goodson, 46-yd. run	<u>Iowa Avg. Drive</u>	7.8	44.0	<u>3:18</u>			
4 8 1:27 FG 3 Shudak, 51-yarder 6 18 2:52 FG 4 Shudak, 22-yarder Iowa Avg. Drive 7.0 36.5 3:31 3:31 Kent State (4) 3 55 1:29 TD 1 Goodson, 46-yd. run	at Iowa State (4)	8	49	3:50	TD	2	Goodson, 4-yd. run
6 18 2:52 FG 4 Shudak, 22-yarder Iowa Avg. Drive 7.0 36.5 3:31 Kent State (4) 3 55 1:29 TD 1 Goodson, 46-yd. run							
<i>Iowa Avg. Drive</i> 7.0 36.5 3:31 Kent State (4) 3 55 1:29 TD 1 Goodson, 46-yd. run							
Kent State (4) 3 55 1:29 TD 1 Goodson, 46-yd. run		6	18	2:52	FG	4	Shudak, 22-yarder
Kent State (4) 3 55 1:29 TD 1 Goodson, 46-yd. run 20 95 8:38 TD 2 LaPorta. 5-yard pass from Petras	<u>Iowa Avg. Drive</u>	7.0	36.5	<u>3:31</u>			
20 95 8:38 TD 2 LaPorta, 5-vard pass from Petras	Kent State (4)	3	55	1:29	TD	1	Goodson, 46-yd. run
		20	95	8:38	TD	2	LaPorta, 5-yard pass from Petras
11 80 6:05 TD 3 Goodson, 35-yd. run							Goodson, 35-yd. run
4 64 1:30 TD 4 Goodson, 2-yd. run		4	64	1:30	TD	4	Goodson, 2-yd. run
<u>Iowa Avg. Drive 9.5 73.5 4:26</u>	<u>Iowa Avg. Drive</u>	9.5	73.5	<u>4:26</u>			
Colorado State (4) 5 87 1:53 TD 2 Johnson, 43-yard pass from Petras	Colorado State (4)	5	87	1:53	TD	2	Johnson, 43-yard pass from Petras
1 6 0:07 TD 3 Tracy, Jr., 6-yd. run		1	6	0:07	TD	3	Tracy, Jr., 6-yd. run
3 41 0:52 TD 3 LaPorta, 27-yard pass from Petras							
7 21 2:16 FG 4 Shudak, 45-yarder		7	21	2:16	FG	4	Shudak, 45-yarder
lowa Avg. Drive 4.0 38.8 1:07	<u>Iowa Avg. Drive</u>	4.0	38.8	1:07			
at Maryland (9) 7 27 2:00 FG 1 Shudak, 41-yarder	at Maryland (9)	7	27	2:00	FG	1	Shudak, 41-yarder
8 59 3:34 TD 2 Petras, 1-yd. run	, , ,		59	3:34	TD	2	Petras, 1-yd. run
2 10 0:43 TD 2 Bruce VI, 8-yard pass from Petras			10	0:43	TD		
6 26 2:57 TD 2 Petras, 1-yd. run							Petras, 1-yd. run
8 45 4:37 TD 2 Pottebaum, 2-yd. run							Pottebaum, 2-yd. run
9 46 3:50 FG 2 Shudak, 38-yarder							Shudak, 38-yarder
4 65 2:11 TD 3 Goodson, 67-yard pass from Petras 7 29 2:34 FG 3 Shudak, 32-yarder							Goodson, 67-yard pass from Petras
7 29 2:34 FG 3 Shudak, 32-yarder 11 82 6:39 TD 4 Tracy, Jr., 7-yard pass from Petras							
11 62 0.59 1D 4 Hacy, JL, 7-yaru pass hom Petras		11	02	0.59	TD	4	fracy, JL, 7-yard pass from Petras
<u>Iowa Avg. Drive 6.9 40.3 3:01</u>	<u>Iowa Avg. Drive</u>	6.9	40.3	<u>3:01</u>			
Penn State (5) 4 -8 1:26 FG 1 Shudak, 34-yarder	Penn State (5)	4			FG	1	
11 75 5:23 TD 2 Jones, 9-yard pass from Petras							
10 45 5:04 FG 3 Shudak, 48-yarder							
6 32 2:27 FG 4 Shudak, 36-yarder			-		-		
1 44 0:29 TD 4 Ragaini, 44-yard pass from Petras		1	44	0:29	ID	4	Ragaini, 44-yard pass from Petras

DRIVE ANALYSIS

Distance	lov	/a	Орро	nent
Length	TD	FG	TD	FG
(minus)				
0-9	1	4	1	3
10-19	1	1	0	0
20-29	1	5	1	0
30-39	0	3	4	1
40-49	6	7	1	5
50-59	5	2	1	1
60-69	3	0	4	4
70-79	5	1	10	1
80-89	5	0	6	1
90-99	1	0	1	0

GAME OPENING DRIVES

		lowa		O	opone	ent
Game	Pts	Plys	Yds	Pts	Plys	Yds
Indiana	7	4	67	0	3	4
at Iowa St.	0	3	7	0	3	1
Kent St.	0	6	17	0	3	8
Colorado St.	0	6	17	0	3	9
at Maryland	0	5	15	0	4	14
Penn St.	0	7	26	0	1	0
Purdue	0	4	36	0	7	25
at Wisconsin	0	3	3	0	9	27
at N'west.	0	5	9	0	3	7
Minnesota	3	10	39	0	3	5
Illinois	0	8	6	7	12	75
at Nebraska	0	11	74	7	12	75
vs. Michigan	0	10	59	0	3	8
vs. Kentuck	у					

SECOND HALF OPENING DRIVES									
	lowa								
Game	Pts	Plys	Yds	Pts	Plys	Yds			
Indiana	0	3	6	3	12	52			
at Iowa St.	0	3	-4	0	8	23			
Kent St.	0	3	5	0	7	40			
Colorado St.	0	4	29	0	3	6			
at Maryland	7	4	65	0	3	(-5)			
Penn St.	0	6	15	0	3	5			
Purdue	0	4	16	3	8	66			
at Wisconsin	0	3	6	0	3	2			
at N'west.	0	4	17	0	3	4			
Minnesota	0	3	2	0	5	14			
Illinois	3	11	42	0	3 (-11)			
at Nebraska	0	9	69	7	9	94			
vs. Michigan	0	6	16	7	10	82			
vs. Kentuck	У								

lowa Avg. Drive 6.4 37.6 3:21

	3rd Down and																														
IOWA Yards	ш	1611	VENIT	CSU	MD	DCII	PUR	14/16	NIM	MINN		NEB	1114	אוו	Total	OPPOI Yards	NENT IU	s ISU	KENT	C SU	MD	DCII	PUR	14/16	NIM	MINN I		EB	им	ик	Total
														UK																UK	
1-3	2-2	2-6	3-5	1-2	2-2	5-8	5-6	0-2	1-2	1-2	3-6	3-3	1-1		29-47	1-3	6-7	1-1	2-4	1-4	1-3	2-2	1-2	3-5	2-4	4-7 1	-3 4	-8	2-3		30-53
4-6	1-3	1-3	2-4	1-3	0-1	0-1	1-3	2-4	0-6	1-3	1-2	1-2	1-7		12-42	4-6	0-4	1-3	1-2	5-7	0-2	1-5	4-5	3-6	1-5	1-3 1	-6 2	-3	1-2		21-53
7-9	0-3	0-2	2-3	0-1	3-5	2-4	1-2	0-3	1-3	0-3	1-3	2-3	3-6		15-41	7-9	0-2	1-6	0-2	3-6	2-2	2-5	2-4	0-4	1-1	2-5 2	-4 0	-1	0-3		15-46
10-14	1-3	0-3	1-3	2-5	0-3	0-6	0-1	0-1	0-2	2-4	0-5	1-5	1-2		8-43	10-14	0-3	0-1	0-3	2-5	0-1	0-1	1-3	0-1	2-6	0-2 0	-2 0	-2	1-1		6-31
15+	0-1	1-1	0-1	0-2	0-2	0-0	0-1	0-3	0-1	0-0	0-0	0-1	0-3		1-16	15+	0-2	0-1	0-2	0-1	0-1	0-3	1-2	0-0	0-2	0-2 0	-1 0	-0	0-1		1-18
TOTALS	4-12	4-15	8-16	3-13	5-13	7-19	7-13	2-13	2-14	4-12	5-16	7-14	5-19		63-189	TOTALS	6-18	3-12	3-13	11-23	3-9	5-16	9-16	6-16	6-18	7-19 4	16 6-	14	4-10		73-201



youtube.com/gohawkstv

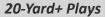
FOOTE

34 Bowl Games 11 Big Ten Championships 30 Consensus All-America Honors 17 CFB Hall of Fame Inductees

Purdue (1)	9	80	5:11	TD	2	Kelly-Martin, 3-yd. run
<u>Iowa Avg. Drive</u>	9.0	80.0	<u>5:11</u>			
at Wisconsin (1)	6	40	2:28	TD	3	Petras, 1-yard run
<u>Iowa Avg. Drive</u>	6.0	40.0	<u>2:28</u>			
at Northwestern (3) 6	58	1:54	TD	1	Goodson, 13-yard run
	, s 9	83	3:18	TD	2	Bruce IV, 10-yard run
	9	48	3:57	FG	3	Shudak, 25-yarder
<u>Iowa Avg. Drive</u>	8.0	63.0	<u>3:16</u>			
Minnesota (5)	10	39	3:47	FG	1	Shudak, 50-yarder
	9	73	3:35	TD	2	Padilla, 1-yard run
	1	72	0:11	TD	3	Jones, 72-yard pass from Padilla
	5	58	2:05	TD	4	Johnson, 27-yard pass from Padilla
	4	(-8)	1:37	FG	4	Shudak, 29-yarder
<u>lowa Avg. Drive</u>	5.8	46.8	2:07			
Illinois (5)	7	50	2:22	TD	2	Bruce IV, 2-yard run
	11	58	6:26	FG	2	Shudak, 51-yarder
	11	42	5:48	FG	3	Shudak, 48-yarder
	5	7	1:34	FG	4	Shudak, 29-yarder
	7	43	3:42	FG	4	Shudak, 30-yarder
<u>Iowa Avg. Drive</u>	8.2	40.0	<u>4:14</u>			
at Nebraska (5)	7	27	2:57	FG	2	Shudak, 51-yarder
	8	45	3:41	FG	2	Shudak, 48-yarder
	10	57	5:27	FG	3	Shudak, 36-yarder
	8	36	2:35	FG	4	Shudak, 44-yarder
	6	76	3:00	TD	4	Petras, 2-yard run
<u>Iowa Avg. Drive</u>	7.8	48.2	<u>3:32</u>			
vs. Michigan (1)	10	71	4:01	FG	1	Shudak, 22-yarder
lowa Avg. Drive	10.0	71.0	<u>4:01</u>			
Season Avg. (51)	7.2	46.0	3:31			

Plays: 20 (95 yards, 8:38) vs. Kent State, 9/18/21 Yards: 95 (20 plays, 8:38) vs. Kent State, 9/18/21 Time of Possession: 8:38 (20 plays, 95 yards) vs. Kent State, 9/18/21





A FOOTBA

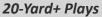
34 Bowl Games 11 Big Ten Championships 30 Consensus All-America Honors 17 CFB Hall of Fame Inductees

Yards	Туре	Player(s)	Opponent						
100	Kick Return	Charlie Jones	Illinois	B	Y LENGTH		BY PLAY	IYPE	
72	Pass	Alex Padilla to Charlie Jones	Minnesota	Yards	No.	TD	Туре	No.	TD
67	Kick Return	Ivory Kelly-Martin	Purdue	20-29	39	3	Rushing	14	3
67	Pass	Spencer Petras to Tyler Goodson	at Maryland	30-39	13	3	Passing	30	7
56	Run	Tyler Goodson	Indiana	40-49	11	3	U	3	0
55	Run	Tyler Goodson	at Nebraska	50-59	3	2	Punt Returns	-	
55	Interception	Riley Moss	Indiana	60-69	2	1	Kick Returns	18	1
49	Pass	Spencer Petras to Keagan Johnson	Colorado State	70-79	1	1	Int. Returns	5	3
48	Pass	Spencer Petras to Nico Ragaini	Kent State	80-89	0	0	Fumble Returns	0	0
46	Run	Tyler Goodson	Kent State	90+	1	1	Other	0	0
44	Kick Return	Charlie Jones	at Wisconsin	TOTAL	70	14	TOTAL	70	14
44	Pass	Spencer Petras to Nico Ragaini	Penn State	10//12	,,,	- •	101/12		
43	Pass	Spencer Petras to Keagan Johnson	Colorado State						
42	Pass	Spencer Petras to Keagan Johnson	Penn State		LOI	NGEST PI	LAYS OF 2021		
42	Interception	Quinn Schulte	at Maryland	RUSHING					
41	Run	Tyler Goodson	at Northwestern		ioodson vs. I	Indiana, 9/	4/21		
41	Punt Return	Charlie Jones	Purdue	00, 1,101 0			., ==		
41	Interception	Matt Hankins	at Iowa State	RUSHING	TOUCHDOW	/N			
38	Pass	Spencer Petras to Keagan Johnson	Purdue	56, Tyler G	ioodson vs. I	Indiana, 9/	4/21		
38	Kick Return	Charlie Jones	at Maryland						
38	Punt Return	Charlie Jones	Colorado State	RECEIVING	6				
36	Kick Return	Charlie Jones	Purdue	72, Charlie Jones vs. Minnesota, 11/13/21					
35	Run	Tyler Goodson	Kent State						
34	Pass	Alex Padilla to Charlie Jones	Minnesota	RECEIVING	6 TOUCHDO	WN			
34	Pass	Spencer Petras to Nico Ragaini	Colorado State	72, Charlie	Jones vs. M	linnesota,	11/13/21		
33	Kick Return	Charlie Jones	Indiana						
32	Interception	Jack Campbell	Illinois	PUNT RETURN					
32	Run	Tyler Goodson	Purdue	41, Charlie Jones vs. Purdue, 10/16/21					
31	Pass	Spencer Petras to Charlie Jones	at Maryland						
30	Pass	Alex Padilla to Sam LaPorta	at Nebraska	KICK RETU			120/24		
30	Interception	Riley Moss	Indiana	100, Charl	ie Jones vs. l	Illinois, 11/	20/21		
28	Pass	Alex Padilla to Arland Bruce IV	Illinois		TION RETUR	NI.			
27	Pass	Spencer Petras to Luke Lachey	at Nebraska		loss vs. India		1		
27	Pass	Alex Padilla to Keagan Johnson	Minnesota	55, Kiley W	1055 v5. 111016	alla, 5/4/2.	T		
27	Pass	Alex Padilla to Sam LaPorta	at Wisconsin	FUMBLE R	FTURN				
27	Run	Ivory Kelly-Martin	at Maryland		npbell at lov	wa State 9	/11/21		
27	Pass	Spencer Petras to Sam LaPorta	Colorado State	o, sack car		va State, S	/ /		
27	Run	Tyler Goodson	Colorado State	PUNT					
26	Run	Monte Pottebaum	at Nebraska		ylor at Iowa	State. 9/1	1/21		
26	Pass	Alex Padilla to Keagan Johnson	at Northwestern	,,	,		,		
26	Pass	Charlie Jones	at Iowa State	FIELD GOA	L				
25	Kick Return	Charlie Jones	at Nebraska	51, Caleb S	Shudak, 3X, I	last at Neb	raska, 11/26/21		
25	Kick Return	Charlie Jones	Minnesota		. ,				
25	Kick Return	Charlie Jones	Kent State						

GAME-BY-GAME LONGEST PLAYS

IOW	/A		OPI	PONENT	
Yds	Opponent	Player(s)	Yds	Opponent	Player(s)
56	Indiana	Tyler Goodson, rush (TD)	33	Indiana	Ty Fryfogle, reception
41	at Iowa State	Matt Hankins, interception return	49	at Iowa State	Darren Wilson, reception
48	Kent State	Nico Ragaini, reception	48	Kent State	Keshunn Abram, reception
49	Colorado State	Keagan Johnson, reception	62	Colorado State	Robert Floyd, interception return
67	at Maryland	Tyler Goodson, reception (TD)	38	at Maryland	Corey Dyches, reception
44	Penn State	Nico Ragaini, reception (TD)	30	Penn State	KeAndre Lambert-Smith, reception
67	Purdue	Ivory Kelly-Martin, kick return	60	Purdue	David Bell, reception
44	at Wisconsin	Charlie Jones, kick return	28	at Wisconsin	Braelon Allen, rush
41	at Northwestern	Tyler Goodson, rush	38	at Northwestern	Stephon Robinson, Jr., reception
72	Minnesota	Charlie Jones, reception (TD)	68	Minnesota	Chris Autman-Bell, reception (TD)
100	Illinois	Charlie Jones, kick return (TD)	45	Illinois	Pat Bryant, reception
55	at Nebraska	Tyler Goodson, rush	40	at Nebraska	Omar Manning, reception
22	vs. Michigan	Luke Lachey, reception	7 5	vs. Michigan	Roman Wilson, reception (TD)







34 Bowl Games 11 Big Ten Championships 30 Consensus All-America Honors 17 CFB Hall of Fame Inductees

24	Pass	Spencer Petras to Nico Ragaini	at Nebraska
24	Kick Return	Charlie Jones	Colorado State
24	Kick Return	Charlie Jones	at Iowa State
24	Punt Return	Charlie Jones	at Iowa State
24	Kick Return	Charlie Jones	Indiana
24	Pass	Spencer Petras to Sam LaPorta	Indiana
23	Run	Tyler Goodson	Illinois
23	Pass	Spencer Petras to Nico Ragaini	at Wisconsin
22	Pass	Spencer Petras to Luke Lachey	vs. Michigan
22	Kick Return	Charlie Jones	Illinois
22	Kick Return	Charlie Jones	Illinois
22	Run	Tyler Goodson	at Northwestern
22	Pass	Spencer Petras to Sam LaPorta	Purdue
22	Pass	Spencer Petras to Nico Ragaini	Penn State
22	Pass	Spencer Petras to Josiah Miamen	at Maryland
22	Pass	Spencer Petras to Tyler Goodson	Colorado State
22	Run	Ivory Kelly-Martin	Indiana
21	Pass	Spencer Petras to Sam LaPorta	vs. Michigan
21	Run	Tyler Goodson	Illinois
21	Kick Return	Charlies Jones	Minnesota
21	Kick Return	Charlie Jones	Colorado State
21	Pass	Spencer Petras to Sam LaPorta	at Iowa State
20	Pass	Spencer Petras to Sam LaPorta	at Nebraska
20	Kick Return	Cooper DeJean	at Wisconsin
20	Kick Return	Charlie Jones	Purdue
20	Run	Tyler Goodson	Penn State



@HawkeyeFootball vs. #22 Kentucky



34 Bowl Games 11 Big Ten Championships 30 Consensus All-America Honors 17 CFB Hall of Fame Inductees

IOWA BIG PLAYS										
	Rushir	ng		Passing				Special Tea	ams	
OPPONENT	20-29	30-39	40+	20-29	30-39	40-49	50+	FG BLK	ΧΡΤ Βικ	PUNT BLK
Indiana	1	0	1	1	0	0	0	0	0	0
at Iowa State	0	0	0	2	0	0	0	0	0	0
Kent State	0	1	1	0	0	1	0	0	0	0
Colorado State	1	0	0	2	1	2	0	0	0	0
at Maryland	1	0	0	1	1	0	1	0	0	0
Penn State	1	0	0	1	0	2	0	0	0	0
Purdue	0	1	0	1	1	0	0	0	0	0
at Wisconsin	0	0	0	2	0	0	0	0	0	0
at Northwestern	1	0	1	1	0	0	0	0	0	0
Minnesota	0	0	0	1	1	0	1	1	0	0
Illinois	2	0	0	1	0	0	0	0	0	0
at Nebraska	1	0	1	3	1	0	0	0	0	1
vs. Michigan	0	0	0	2	0	0	0	0	0	0
vs. Kentucky										
TOTALS	8	2	4	18	5	5	2	1	0	1

OPPONENT BIG PLAYS

	Rushi	ng		Passing				Special Te	ams	
Opponent	20-29	30-39	40+	20-29	30-39	40-49	50+	FG BLK	XPT BLK	PUNT BLK
Indiana	0	0	0	1	2	0	0	0	0	0
at Iowa State	0	0	0	1	0	1	0	0	0	0
Kent State	0	0	0	1	0	2	0	0	0	0
Colorado State	0	0	0	0	1	0	0	0	0	0
at Maryland	0	0	0	2	1	0	0	0	0	0
Penn State	1	0	0	0	1	0	0	0	0	0
Purdue	0	0	0	4	0	1	1	0	0	0
at Wisconsin	1	0	0	1	0	0	0	0	0	0
at Northwestern	1	0	0	2	3	0	0	0	0	1
Minnesota	0	0	0	1	1	0	1	0	0	0
Illinois	0	0	0	3	0	2	0	0	0	0
at Nebraska	1	0	0	3	0	1	0	0	0	0
vs. Michigan	1	0	1	2	1	0	1	0	0	1
vs. Kentucky										
TOTALS	5	0	1	21	10	7	3	0	0	2

TURNOVERS FORCED

	Iowa					Ор	ponent		
OPPONENT	FUM	INT	Τοτ	PTS OFF	MARGIN	FUM	INT	Тот	PTS OFF
Indiana	0	3	3	17	+1	2	0	2	0
at Iowa State	1	3	4	20	+4	0	0	0	0
Kent State	1	0	1	7		1	0	1	0
Colorado State	1	0	1	7		0	1	1	7
at Maryland	1	6	7	17	+7	0	0	0	0
Penn State	0	4	4	3	+3	0	1	1	7
Purdue	1	0	1	0	-3	0	4	4	0
at Wisconsin	0	0	0	0	-3	3	0	3	10
at Northwestern	0	3	3	7	+3	0	0	0	0
Minnesota	0	0	0	0	-1	1	0	0	3
Illinois	0	2	2	7	+1	0	1	1	0
at Nebraska	1	1	2	0	+1	1	0	1	7
vs. Michigan	0	2	2	0	+1	0	1	1	7
vs. Kentucky									
TOTALS	6	24	30	85	+14	8	8	16	41



DWA FOOTBAL

34 Bowl Games 11 Big Ten Championships 30 Consensus All-America Honors 17 CFB Hall of Fame Inductees

IOWA DRIVE CHARTS OPPONENT DRIVE CHARTS INDIANA INDIANA START Тіме **PLAYS-YDS** TOP RESULT QTR. START TIME PLAYS-YDS TOP RESULT OTR. IA 33 14:54 4-67 1:19 TOUCHDOWN 1st IU 25 13:35 3-4 0:50 Interception 1st 10:00 6-25 3-4 1:48 11125 12:45 2:45 IA 17 Punt Punt IA 24 4:24 5-15 2:18 Punt IU 32 8:12 9-49 3:44 FIELD GOAL IU 48 0:18 8-48 3:24 TOUCHDOWN IU 15 2:06 3-(-3) 1:48 Punt IA 26 5-20 IU 25 11.54 3:38 2nd 8:16 1:46 Punt 2nd 7-20 Punt IA 26 3:00 3-26 1:10 Fumble IU 20 6:30 6-16 3:30 Punt IU 44 1:12 8-21 1:12 FIELD GOAL IU 48 1:50 1-0 0:09 Interception 3rd IA 35 0:29 IU 25 2-9 Interception 8:39 3-6 1:00Punt 1:41 IA 26 5:49 9-31 4:02 Punt 3rd IU 25 15:00 12-52 6:21 FIELD GOAL FIELD GOAL IA 43 0:47 11-40 5:55 IU 20 7:39 3-6 1:50 Punt 4-46 3-5 1:00 4th IA 31 8:50 2:19Fumble IU 20 1:47 Punt IA 20 2:58 3-1 1:33 Punt 4th IU 25 9:52 3-4 1:02 Punt IU 23 6:31 6-20 Punt 3:33 IU 29 1:25 2-1 1:25 Half **IOWA STATE IOWA STATE** тор TOP PLAYS-YDS PLAYS-YDS START ΤΙΜΕ RESULT TIME RESULT QTR. QTR. START IA 27 15:00 3-7 1:29 1st ISU 8 13:31 1:00 Punt 1st Punt 3-1 IA 39 12:31 3-5 1:14 Punt ISU 6 11:17 5-14 2:48 Punt ISU 41 Missed FG **ISU 32** 11-63 5:28 FIELD GOAL 8:29 5-9 2:22 6:07 IA 25 0:39 6-19 3:28 2nd **ISU 10** 12:11 1-0 0:08 Interception Punt 2nd ISU 49 12:03 8-49 3:50 TOUCHDOWN ISU 25 8:13 6-19 2:38 Punt TOUCHDOWN 10-71 TOUCHDOWN IA 29 5:35 4:34 **ISU 25** 1:01 5-75 0:54IA 10 12:07 1:42 3rd ISU 25 15:00 8-23 2:53 3rd 3-(-4) Punt Punt **ISU 43** 8:12 5-2 2:56 Punt **ISU 25** 10:25 3-(-12) 2:13 Punt FIELD GOAL 4-(-8) **ISU 25** 4:23 1:27 ISU 6 5:16 1-0 0:08 Fumble ISU 22 0:45 6-18 2:52 FIELD GOAL ISU 25 5:08 2-1 0:45 Interception 4th IA 25 11:25 3-4 1:33 **ISU 25** 2:56 6-29 2:11 Interception Punt IA 34 8:19 3-1 1:52 Punt 4th **ISU 25** 12:53 3-4 1:28 Punt IA 49 3:26 3-6 1:40 Punt ISU 24 9:52 3-2 1:33 Punt IA 28 0:31 0:31 Half ISU 17 6:27 7-83 3:00 TOUCHDOWN 1 - (-1)**ISU 20** 1:46 8-52 1:15 Missed FG **KENT STATE KENT STATE** тор OTR. START TIME PLAYS-YDS RESULT QTR. START TIME PLAYS-YDS TOP RESULT IA 26 15:00 3:09 1st **KSU 25** 11:51 3-8 1:29 Punt 1st 6-17 Punt IA 38 10:22 3-(-6) 0:57 KSU 8 9:25 3-(-8) 1:22 SAFETY Punt TOUCHDOWN TOUCHDOWN **KSU 25** IA 45 8:03 3-55 1:29 6:34 5-75 1:34 IA 25 5:00 9-53 4:02 Fumble **KSU 22** 0:58 6-5 2:20 Punt 2nd IA 41 13:38 5-15 2:11 Punt 2nd **KSU 20** 11:27 7-46 2:30 Punt TOUCHDOWN **KSU 25** 0:00 IA 5 8:57 20-95 8:38 0:19 2-5 HALF 3rd IA 35 13:05 3-5 1:31 3rd **KSU 25** 15:00 7-40 1:55 Downs Punt IA 20 6:37 11-80 6:05 TOUCHDOWN **KSU 24** 11:34 15-75 4:57 Fumble **KSU 43** 14:12 4th 4-4 2:47Downs **KSU 16** 0:23 3-(-3) 1:11 Punt IA 10 9:37 3-8 2:05 Punt 4th KSU 39 11:25 4-1 1:48 Punt IA 36 5:37 4-64 1:30 TOUCHDOWN **KSU 25** 7:32 5-5 1:55 Punt IA 40 2:18 4-8 4:07 1:49 1:58 Downs **KSU 25** 3-6 Punt IA 48 0:20 1-5 0:00 Half **COLORADO STATE COLORADO STATE** START ΤΙΜΕ **PLAYS-YDS** TOP RESULT START TIME PLAYS-YDS TOP RESULT QTR. QTR. **CSU 32** 14:54 3-9 1:22 IA 20 13:32 3:47 Punt 1st Punt 1st 6-17 **CSU 26** 10-43 4-12 1:32 Punt 9:45 3:40 Downs IA 31 6:05 **CSU 10** 4:33 9-31 3:55 IA 13 0:38 5-87 1:53 TOUCHDOWN Punt 2nd **CSU 25** 13:45 6-21 3:34 Punt 2nd IA 7 10:11 3-6 2:14 Punt TOUCHDOWN 5-59 4:02 IA 35 7:57 9-35 IA 27 3:48 2:16 Interception IA 23 1:32 4-23 1:08 TOUCHDOWN IA 25 0:15 1-(-2) 0:00 3rd **CSU 15** 12:21 3-6 1:09 Punt 3rd IA 25 15:00 4-29 2:39 Punt 1:44 3-(-13) 1:04 Fumble IA 40 **CSU 19** 9:28 11:12 3-(-5) Punt **CSU 20** 8:12 3-2 1:19 Punt CSU 6 8:24 1-6 0:07 TOUCHDOWN IA 50 6:01 4-8 1:20 Downs CSU 41 6:53 3-41 0:52 TOUCHDOWN 3-7 6-19 2:05 CSU 1 2:3 2.48 Punt IA 42 4.41Punt 4th **CSU 25** 12:32 2:44 4th **CSU 48** 14:48 7-21 2:16 FIELD GOAL 6-13 Punt **CSU 24** 5:47 8-34 2:39 Downs IA 7 9:48 6-11 4:01 Punt IA 42 3:08 1:51 **CSU 20** 1:17 4-(-10) 0:23 Downs 3-(-3) Punt CSU 10 0:54 2-2 0:00



@HawkeyeFootball vs. #22 Kentucky

A FOOTB

34 Bowl Games 11 Big Ten Championships 30 Consensus All-America Honors 17 CFB Hall of Fame Inductees

MARYLAND Orr. Start 13.37 Ther. PLAYSYDS PLAYSYD TOP PLAYSYDS RESULT PLAYSYDS 14 13.37 5.37 2.32 PLAYSYDS TOP PLAYSYDS RESULT 14 13.37 5.37 2.32 PLAYSYDS TOP PLAYSYDS RESULT 14 13.37 5.37 7.36 7.37 PLAYSYDS TOUCHOOWN MD 34 1.03 7.99 8.69 3.22 TOUCHOOWN MD 34 2.04 1.02 0.14 1.02 0.14 1.02 0.14 1.02 0.14 1.02 0.14 1.02 0.14 1.02 0.14 1.02 <			IOW	A DRIVE CH	ARTS				OPPONI	ENT DRIVE	CHAR	rs
Gra. Stater Total PLAXS-ROS TOP RESUIT QTR. Stater Total PLATS-ROS Color PLATS-ROS PLATS-RO												
ist N-3 N-31 13.37 5-15 2.25 Punt Interception N-4 3.33 6-59 3.34 TOUCHOWN ND 19 11.2 5-16 1.55 Interception ND 14.47 3.33 6-59 3.34 TOUCHOWN ND 10 0.14 11.00			_			_			_	-		-
MD 50 9:16 7.27 2:00 FED GOAL MD 10 11:12 5:16 11:12 5:16 Interception MD 10 14:47 2:10 0:43 TOUCHOWN MD 13 7:04 0:10 0:14 0												
IA 41 33.31 8.59 33.4 TOUCHDOWN MD 31 7.39 8.69 33.2 TOUCHDOWN MD 25 13.50 6-26 2.57 TOUCHDOWN MD 35 5.33 3.4 (2) 1.0 (2) Interception MD 34 4.30 5.42 4.37 TOUCHDOWN MD 35 5.33 3.4 (2) D.20 Punt MA 3 1.030 5.42 2.37 TOUCHDOWN MD 35 5.33 3.4 (2) Punt A 8.3 1.130 3.0 0.25 Punt MD 25 3.53 5.51 1.00 Punt A A 7.29 2.44 PUNT MD 25 3.53 5.10 0.10 Interception A A 7.29 2.41 PUNT MD 25 1.00 1.0 PUNT A A 7.29 2.41 PUNT MD 25 1.00 1.0 PUNT A 5.33 PUNT PUNT PUNT PUNT<	lst						lst					
2nd MD 10 14.47 2-10 0-43 TOUCHDOWN 2nd MD 25 12.10 0.21 Interception MD 45 10.23 6-62 2.57 TOUCHDOWN MD 45 5.33 3-10 0.41 Interception MD 43 11.09 7-29 2.34 FELD GOAL MD 25 3.23 8-15 0.01 Interception MD 43 11.30 7-29 2.34 FELD GOAL MD 25 8.35 8-15 2.01 Interception MA 4 7.39 6.28 Punt MD 25 4.38 4-15 1.00 Interception MA 4 7.39 6.28 9.33 Punt MD 25 5.19 2.16 Punt MA 4 7.39 6.28 9.33 Punt MD 28 9.26 5.10 0.11 1.18 PUN 570 TOUCHOWN MA 5 13.23 A-4.5 1.37 Punt 5 1.37 Punt 5 1.37 Punt 5 1.31 PUN 50												
MD 26 I350 6-26 2:57 TOUCHDOWN MD 36 5:39 3:4(2) 1:10 0:26 Interception ard A:34 4:19 9:46 3:50 FIED GOAL MD 36 0:24 3:90 0:24 1:10 0:10 0:11 0:24 1:10 0:10 0:11 1:10 0:11 0:	and						and					
MD 45 10.33 8-45 4.37 TOUCHDOWN MD 36 5.39 3-42 3-20 Punt A13 15.00 4-65 2.11 TOUCHDOWN 3rd MD 18 5.27 1.20 Punt A18 5.57 1.142 6.33 TOUCHDOWN 4th MD 25 1.249 3-15 1.20 Punt A18 5.57 1.142 6.33 TOUCHDOWN 4th MD 25 1.249 3-15 1.00 Interception A18 5.77 1.420 6.33 Punt MD 28 3.56 1.90 0.14 1.81 1.00 Interception MD 14 3.42 4.40 2.24 Downs MD 18 2.12 ND 14 1.81 1.00 ND 14 1.82 7.00 NEEsur 11 P125 1.300 7.26 2.27 Punt ND 14 1.82 1.00 ND 14 1.00 ND 14 1.32 ND 14 1.32 ND 14 1.32 <td>ZIIU</td> <td></td> <td></td> <td></td> <td></td> <td></td> <td>2110</td> <td></td> <td></td> <td></td> <td></td> <td>•</td>	ZIIU						2110					•
In 34 Instant Mark Interception Mark												
ard IA 35 ISO0 4-65 2:11 TOUCHOWN 3rd MD 25 12:49 3/-(5) 1:40 Punt M IA 8 5:57 11-82 6:38 TOUCHOWN MD 25 8:35 8/-75 2:34 TOUCHOWN M IA 24 10:10 3:3 0:38 Punt MD 25 5:35 8/-75 1:32 TOUCHOWN M 14:24 10:10 3:30 0:23 Punt MD 25 1:4:18 4:15 1:00 Punt MD 13 1:2:42 4:0 2:2:4 Punt MD 14 1:18 2:3 1:00 Punt MD 14 1:3:5 1:3:7 7:6 2:21 Punt MD 14 1:18 7:0 7:0 Fill Fill 7:0 Fill 7:0 Fill 7:0 Fill 7:0 7:0 Fill 7:0 Fill 7:0 Fill 7:0 Fill 7:0 Fill 7:0 Fill 7:0												
MD 43 11.90 7-29 2:34 FILD GOAL MD 25 8:35 8:75 2:34 TOUCHDOWN Ath IA 40 13:18 3:30 DC3E Punt MD 25 8:18 4:15 1:00 Interception IA 4 7:29 6-28 3:33 Punt MD 23 3:56 1:00 1:16 2:16 Punt MD 13 1:220 5:31 6:210 Punt MD 13 1:220 5:16 2:10 Punt PENN 577E F Resur MD 14 1:18 2:10 0:11 HEIN FEIN	3rd						3rd					
IA 18 5.57 11.82 6.39 TOUCHDOWN 4th MD 25 14.15 1.00 Interception IA 24 10:10 3-0 0:25 Punt MD 14 1220 5.16 2:10 Punt MD 14 3-24 4-0 2:24 Downs MD 14 1:18 H3T MD 14 1:18 PSU 25 1:00 MD 14 1:18 H3T Ist SAT Tok PLX-XSTS TOP RESUT Tok PSU 25 1:00 PSU 25	0.0						0.0					
4th IA 40 13:18 3-3 0.58 Punt MD 13 12:20 5-16 2:10 Punt IA 4 7:29 6-28 3:33 Punt MD 22 3:56 1-0 0:14 Interception T IA 4 7:29 6-28 3:33 Punt MD 13 1:28 9:45 5:19 2:16 Punt T MD 13 1:20 F F F MD 13 1:28 5:16 2:10 Punt T Stam T F T F F T F							4th					
IA 4 7.29 6-28 3:33 Punt MB 12 2:55 1-0 0:14 Interception TR IA2 3:42 Downs MD 14 1:18 1:12 1:18 1:12 1:18 1:12 1:18 1:12 1:18 1:12 1:12 1:18 1:12 1:12 1:17 1:17 1:18 1:12 1:17 1:17 1:17 1:17 1:17 1:17 1:17 1:18 1:11 1:17 1:17 1:18 1:11 1:17 1:18 1:11 1:17 1:18 1:11 1:17 1:18 1:11 1:11 1:11 1:11 1:11 1:11 1:11 1:11 1:11 1:11 1:11 1:11	4th	IA 40		3-3		Punt		MD 13	12:20			
MD 14 3.42 4.0 2.24 Downs MD 14 1.18 2.7 1.18 Half PENN STATE PLAYS-VDS TOP RESULT PLAYS-VDS TOP RESULT PLAYS-VDS TOP RESULT 1st IA.25 15.30 7.46 2.21 Punt FIELD GOAL PSU 2 12.38 975 2.31 Interception IA.25 3.21 6-30 2.25 Punt PUCHOWN PSU 20 5.768 3.4-131 TOUCHOWN IA.35 1.175 5.36 9.24 0.49 Interception PSU 20 5.768 1.4-166 3.25 FIELD GOAL Add 5.31 3.36 5.45 3.56 Punt PSU 20 1.50 3.5 1.02 Punt PUCHOWN IA 45 0.33 -731 3.10 Punt PUR DUE PSU 20 1.58 3.4-19 1.28 Punt PSU 10 0.235 6-32 2.27 FIELD GOAL PSU 20 <td></td> <td>IA 24</td> <td>10:10</td> <td>3-0</td> <td>0:25</td> <td>Punt</td> <td></td> <td>MD 28</td> <td>9:45</td> <td>5-19</td> <td>2:16</td> <td>Punt</td>		IA 24	10:10	3-0	0:25	Punt		MD 28	9:45	5-19	2:16	Punt
PENN STUEPENN ST		IA 4	7:29	6-28		Punt		MD 32	3:56	1-0	0:14	Interception
Qrn. Start Time PLAN-YOS TOP RESULT 1st 1/3 5 15.00 7-26 2:21 Punt 1st PSU 2 1:230 1-0 0.050 Interception 1x1 1/3 5 8:33 2:4 0:337 Punt PSU 2 1:230 9-75 2:31 TOUCHDOWN 1/4 25 3:21 6:30 2:25 Punt PSU 2 1:08 9-75 2:31 TOUCHDOWN 2nd 1/4 25 1:31 3-8 0:54 Punt PSU 25 0:37 3-(61) 1:22 Punt 1/4 25 1:31 3-8 0:54 Punt PSU 25 0:37 3-(61) 1:24 Punt 1/4 25 6:40 1:04:45 5:04 FIELD GOAL PSU 25 0:37 3-(13) Punt 1/4 2 0:35 6:32 2:27 FIELD GOAL PSU 25 1:36 3-5 1:20 Punt PSU 25 1:42		MD 14	3:42	4-0	2:24	Downs		MD 14	1:18	2-7	1:18	Half
Qrn. Start Time PLAN-YOS TOP RESULT 1st 1/3.2 1.5.0 7-26 2:21 Punt 1st PSU 2 1:2.30 1-0 0:0.50 Interreption 1x1 1/3.2 8:3.37 2:4.4 0:4.9 1:3.77 Punt PSU 2 1:0.8 9-7.5 2:3.1 TOUCHDOWN 1/4 25 3:2.3 1:7.5 5:2.3 TOUCHDOWN 2:0 9.56 1:4.66 3:2.5 PEUI 60AL 1/4 25 1:3.1 3:8 0:54 Punt PSU 25 1:0.8 3:4.16 1:2.2 Punt 1/4 25 6:40 1:0.45 5:0.6 Punt PSU 25 1:3.0 9:1.2 0:3.7 3:4.81 0:3.7 Half 1/4 25 0:0.0 1:4.31 3:8 0:5.6 Punt PUNT <td></td> <td>Стате</td> <td></td> <td></td> <td></td> <td></td> <td></td> <td>TATE</td> <td></td> <td></td> <td></td> <td></td>		Стате						TATE				
Ist PA 25 15:00 7:26 2:21 Punt 1st PSU 2 1:233 1:0 0:05 Interception IA 25 8:37 3:(-3) 1:26 FIELD GOAL PSU 2 1:238 1:00 0:05 Interception IA 25 8:37 3:(-3) 1:26 FIELD GOAL PSU 2 7:00 6:28 1:21 Interception IA 25 1:21 6:30 2:25 Punt PSU 2 0:56 1:4:66 3:25 FIELD GOAL IA 36 5:46 6:22 3:35 Punt PSU 2 0:37 1:42 3:14 3rd IA 7 13:35 6:15 3:56 Punt 3rd PSU 2 0:37 1:42 1:142 <td< td=""><td></td><td></td><td>TIME</td><td>PLAVS-VDS</td><td>τορ</td><td>RESULT</td><td></td><td></td><td>TIME</td><td>PLAVS-VDS</td><td>тор</td><td>RESULT</td></td<>			TIME	PLAVS-VDS	τορ	RESULT			TIME	PLAVS-VDS	тор	RESULT
PSU 8 12:34 4-(8) 1:26 FIELD GOAL PSU 25 1:28 9-75 2:31 TOUCHDOWN IA 20 5:33 2-4 0:49 Interception IA 39 4:44 4:39 1:23 TOUCHDOWN IA 25 12:31 1:75 5:23 TOUCHDOWN 2nd PSU 25 7:08 3:-616 1:22 Punt IA 45 1:31 3:8 0:56 Punt PSU 25 1:08 3:-51 0:07 Haif IA 25 6:40 10:45 5:064 Punt PSU 25 1:36 3:5 1:28 Punt IA 25 6:40 10:45 5:04 FIELD GOAL PSU 25 1:36 3:5 1:28 Punt VIA 40 1:33 3:40 PUN PUN PSU 25 1:50 3:4 PUN PSU 25 1:36 3:1-19 PIELD GOAL VIA 45 3:39 3:4 PUN PUN PSU 25 1:36 3:1-19 1:37												
IA 25 8:37 3:4-(3) 1:37 Punt PSU 29 7:00 6:28 1:27 Interception IA 25 3:21 6:30 2:25 Punt PSU 20 0:56 14:66 3:25 FIEL 0GAL IA 36 5:46 6:22 3:35 Punt PSU 20 0:56 14:66 3:25 FIEL 0GAL IA 36 5:46 6:22 3:35 Punt PSU 21 0:37 3:4(8) 0:37 Haif 3rd IA 7 13:55 6:45 Punt PSU 22 1:36 3:55 1:50 PUnt IA 5 0:08 7:31 3:10 Punt PSU 12 0:37 3:4(8) 0:37 Haif PSU 44 6:35 1:44 0:09 TOUCHOWN PSU 25 6:28 8:30 0:37 Downs PSU 45 3:33 3:47 No PUnt PUNT PSU 25 6:30 3:46 NO 0:37 Downs PIND	150						130					
IA 20 5:33 2-4 0.49 Interception IA 39 4:44 4:39 1:23 TOUCHDOWN 2nd IA 25 3:21 1:75 5:23 TOUCHDOWN 2nd PSU 20 0:56 14-66 3:25 FIELD GOAL IA 45 1:31 3-8 0:54 Punt PSU 20 0:56 14-66 1:22 Punt IA 50 1:31 3-8 0:54 Punt PSU 20 0:37 3:68 0:37 Half IA 50 0:87 7:31 3:60 Punt PSU 20 0:36 3:51 1:59 Punt IA 50 0:37 6:42 2:27 FIELD GOAL PSU 25 1:50 3:51 1:44 0:31 3:50 1:32 Punt IA 45 3:39 3:4 1:09 Punt PSU 25 8:08 3:61 1:33 Punt IA 45 1:02 1:02 1:02 Punt PUSU 25 8:36 1:02 1:31												
IA AS 3:21 6-30 2:25 Punt PSU 20 0:56 14-66 3:25 FIED GOAL IA 36 5:46 6-22 3:35 Punt PSU 25 7:08 3:-116 1:22 Punt 3rd IA 13:55 6:15 3:56 Punt 3rd PSU 22 3:50 3:55 1:05 Punt 4th PSU 12 0:37 3:-08 7:31 3:10 Punt PSU 12 0:37 3:-55 1:28 Punt 4th PSU 25 0:38 3:-6 3:27 FIED GOAL PSU 11 1:58 3:3 1:39 Punt 4th PSU 40 0:33 3:-71 1:34 Punt PSU 12 0:37 8:30 1:37 Punt 1st IA 25 3:38 17-68 7:59 RSut PSU 8 0:39 4:3 0:37 Downs 1st IA 25 3:38 17-68 7:59 Punt Punt												
IA 36 5.46 6-22 3:35 Punt PSU 12 0:37 3-4 0.43 0.14 Interception 3rd IA 7 13:55 6-15 3:56 Punt 3rd PSU 12 0:37 3-4 0.37 3-4 0.937 3-4 0.937 3-4 0.937 3-4 0.937 3-4 0.937 3-4 0.937 3-4 0.937 3-4 0.937 3-5 1.05 Punt 4th PSU 34 6-33 1-44 0.09 TOUCHDOWN PSU 25 6.25 8-30 2.47 Downs PSU 40 2:13 3-4.71 1.34 Punt PSU 25 6.25 8-30 2.47 Downs PSU 10 0:02 1.21 0:02 Half Punt PSU 25 6.25 8-30 2.47 Downs 1A 25 13.33 1.727 0:02 Half PUR 30 1.317 7.25 2.36 Punt PUR 30 1.307 7.25 <		IA 25	3:21	6-30	2:25			PSU 20	0:56	14-66		FIELD GOAL
IA 36 5:46 6-22 3:35 Punt PSU 12 0:37 3-4 0.43 1:31:55 6-15 3:56 Punt PSU 12 0:37 3-4 0.93 1:31:55 0:10 9:11 0:35 1:05 Punt 4th PSU 30 0:35 0:35 0:35 0:37 3:68 3:5 1:28 Punt PSU 44 6:35 1:44 0:09 TOUCHDOWN PSU 32 9:50 1:14:38 3:3 1:28 Punt PSU 40 2:13 3:47 1:33 Punt PSU 25 6:25 8:30 2:47 Downs PSU 10 0:02 1:1-27 0:02 Half PSU 8 0:39 4:3 0:37 Downs PURDUE Top Resut Tiss PUR 30 1:33 Punt PUR 30 1:307 7:25 2:36 Punt 1st IA 25 1:03 1:167 Punt PUR 30 1:307 7:25 2:36 <t< td=""><td>2nd</td><td>IA 25</td><td>12:31</td><td>11-75</td><td>5:23</td><td>TOUCHDOWN</td><td>2nd</td><td>PSU 25</td><td>7:08</td><td>3-(-16)</td><td>1:22</td><td>Punt</td></t<>	2nd	IA 25	12:31	11-75	5:23	TOUCHDOWN	2nd	PSU 25	7:08	3-(-16)	1:22	Punt
3rd IA 7 13:55 6-15 3:56 Punt 3rd PSU 25 15:00 3:5 1:05 Punt IA 15 0:08 7-31 3:10 Punt PSU 32 9:59 11:42 3:19 Punt Ath 95U 44 6:35 1-44 0:09 TOUCHDOWN PSU 25 1:36 3:4 1:42 3:19 Punt PSU 44 6:35 1-44 0:09 TOUCHDOWN PSU 25 8:30 3:4 1:42 1:33 Punt PURDUE TO 1:34 Punt PSU 25 6:25 8:30 2:47 Downs PURDUE TO PLAS-YOS TOP RESUT PSU 8 0:39 4-3 0:37 Downs Ist IA 25 15:00 4-36 1:53 Interception PUR 33 8:4 10-67 4:56 TOUCHDOWN Ist IA 25 3:38 17-68 7:40 Miseel FG PUR 13 8:30 1:57		IA 36	5:46	6-22	3:35	Punt		PSU 3	2:11	2-5	0:40	Interception
IA IA ID ID <thid< th=""> ID ID ID<!--</td--><td></td><td>IA 45</td><td>1:31</td><td></td><td></td><td>Punt</td><td></td><td></td><td></td><td>3-(-8)</td><td></td><td>Half</td></thid<>		IA 45	1:31			Punt				3-(-8)		Half
IA IA 0:08 7-31 3:10 Punt Punt PSU 25 1:36 3-5 1:28 Punt 4th PSU 44 6:35 1:44 0:09 TOUCHDOWN 4th PSU 15 1:33 Punt PSU 44 6:35 1:44 0:09 TOUCHDOWN PSU 25 8:08 3-(19) 1:33 Punt PSU 10 0:02 1-(2) 0:02 Half PSU 8 0:39 4-3 0:37 Downs PURDUF Touch 4:38 1:60 4:36 1:53 Interception PUR 1:15 PUR 30 1:307 7:25 2:36 Punt 1:4 1:25 3:38 1:7.68 7:40 Missed F6 2:nd PUR 30 1:307 7:25 2:36 Punt 2:14 1:42 1:33 9:80 5:11 TOUCHDOWN 1:15 PUR 30 1:307 7:25 2:36 Punt 2:14 1:420 1:57 3:(10 1:07 <td>3rd</td> <td></td> <td></td> <td></td> <td></td> <td></td> <td>3rd</td> <td></td> <td></td> <td></td> <td></td> <td></td>	3rd						3rd					
4th h PSU 50 (A 4) 10:35 (A 5) 6-32 (A 4) 2:27 (A 4) FIEL DGOAL (A 4) 4th PSU 1 PSU 1 (A 5) 1:23 (A 4) Punt PUR PSU 40 2:13 (A 5) 3:39 (A 4) 3:31 (A 5) 1:34 (A 6) Punt Punt PSU 25 (A 6) 8:30 (A 7) 2:33 (A 7) Punt PUR Qra 5:30 (A 25) 3:4(-7) (A 20) 1:42 0:02 Haif PUR 0LE PUR 0												
PSU 44 6:35 1-44 0:09 TOUCHDOWN PSU 25 8:08 3-(1-9) 1:33 Punt PSU 40 2:13 3-(-7) 1:34 Punt PSU 25 6:25 8:30 2:47 Downs PSU 10 0:02 1-(-2) 0:02 Half PSU 8 2:38 4-0 0:25 Interception PURUE Time PLAYS-Y0S TOP RESULT Name PLAYS-Y0S TOP RESULT Ist PUR 3 8:34 10-67 4:56 PUNT 1A1 10:31 5-8 1:57 Punt PUR 38 13:4 10-67 4:56 PUNT 1A2 8:31 9-80 5:11 TOUCHDOWN Name PUR 38 10-67 4:56 TOUCHDOWN 1A1 10:23 8:14 11:03 PUR 19 11:13 8:30 8:66 3:46 FIELD 60AL 1A1 12:18 10:03 1:103 PUR 19 1:1:13 8:40 1:00												
IA 45 3:39 3:3 1:01 Punt PSU 25 6:25 8:30 2:47 Downs PSU 11 0:02 1:(-2) 0:02 1:erception PSU 8 0:33 4:0 0:25 Interception Qra. START Time PLAYS-VDS TOP Resurt PKU Time PLAYS-VDS TOP Resurt 1st IA 25 15:00 4:36 1:57 Punt START Time PLAYS-VDS TOP Resurt 1st 1A 20 8:31 9:60 5:11 TOUCHDOWN 13:4 10:67 4:56 TOUCHDOWN 1A 44 0:10 2:(-2) 0:10 Half Start TIME PUR 33 8:34 10:67 4:56 TOUCHDOWN 3rd IA 28 11:03 4:16 11:03 Punt 3rd PUR 13 3:42 3:01 TOUCHDOWN 4th PUR 12 2:37 1:01 1:57 Punt IA 46 0:29	4th						4th					
PSU 40 2:13 3-(-7) 1:34 Punt Half PSU 8 2:38 4-0 0:25 Interception Downs PURUE Function PSU 8 0:39 4-3 0:37 Downs Qrr. Start Time Purs-YDS Top Result Punt PURUE Punt 1st A 25 15:00 4-36 1:53 Interception Punt PURUE PURUE PURUE Purs-YDS TOP Result 2nd IA 20 8:31 9-80 5:11 TOUCHDOWN PUR 20 10:58 7-66 2:27 Missed FG 3rd IA 20 1:57 9-80 5:11 TOUCHDOWN PUR 20 10:58 7-66 2:27 Missed FG 3rd IA 20 1:57 9-10 1:173 Punt PUR 20 10:58 7-66 3:20 TOUCHDOWN 4th PUR 19 12:18 4-9 1:23 Punt PUR 13 3:42 3:20 1:05												
PSU 11 0:02 1-(-2) 0:02 Half PSU 8 0:39 4-3 0:37 Downs PURDUE CTP RESUT PLAYS-YDS TOP RESUT PURDUE CTP RESUT 15t 14 25 15:0 4-36 1:53 Interception FURD UE PUR 25 2:2 2:2 2:3 10-67 4:56 TOUCHDOWN 1A 14 10:31 5-8 1:57 Punt FURD UE PUR 20 10:58 7:66 2:27 Missed FG 2nd 1A 28 11:03 4:16 11:03 Punt PUR 20 10:58 7:66 2:27 Missed FG 3rd 1A 20 1:57 3-(-10) 1:57 Punt IA 46 0:29 7-46 3:00 TOUCHDOWN 4th PUR 19 12:18 4-9 12:18 Punt PUR 10 11:13 8-40 3:00 TOUCHDOWN PUR 42 2:37 1:0 2:37 Interception PUR 10												
PURDUEQTR. 1stSTART IA 25TIME 15:00PLAYS-YDSTOP 4:36RESULT Interception 1A 25START 1stTIME PUR 33PLAYS-YDS 3:38TOP 1:66RESULT2nd 1A 201A 208:319-805:11TOUCHDOWN HITOUCHDOWN HITOUCHDOWN PUR 337-662:27Missed FG TOUCHDOWN 2nd3rd 1A 201A 201:573:(10)1:57Punt 1:011:03Punt PUR 2010:587-662:27Missed FG TOUCHDOWN 2nd4th 1A 201:573:(10)1:57Punt 1:011:103Punt PUR 121:1338-663:46FIELD GOAL PUR 202001021:573:01TOUCHDOWN PUR 2011:138:305:43Punt PUR 204th 1A 101081:081:102PUR PUR 2011:138:305:43Punt PUR 204111411:287-71:33PuntPUR 2011:138:305:43Punt151A 4514:523:311:26Punt PUR 131:3269:274:46Punt151A 4514:523:311:26Punt11:3269:274:46Punt163:03-71:33PuntUW 2013:269:274:46Punt163:03-71:33PuntUW 2013:269:274:46Punt1714:18:302:0 <td></td> <td>•</td>												•
Qrr. Start Time PLAYS-YDS TOP RESULT Qrr. Start Time PLAYS-YDS TOP RESULT 1st IA 25 15:00 4-36 1:53 interception 1st PUR 30 13:07 7-25 2:36 Punt 1st PUR 30 13:07 7-25 2:36 Punt 1st PUR 30 13:07 7-25 2:36 Punt 1st PUR 30 13:07 7-25 2:36 Punt 1st PUR 30 13:07 7-25 2:36 Punt 1st PUR 30 3:34 10-67 3:01 TOUCHDOWN 1A 40 0:10 2-(-2) 0:10 Half 3rd PUR 20 14:53 8:66 3:46 FIELD GOAL 3rd IA 20 12:18 4-9 12:18 Downs 4th PUR 10 11:13 8:30 5:43 Punt 4th PUR 12 2:37 1-0 2:37 Interception PUR 7 <		10011	0.02	1 (2)	0.02	Tian		1500	0.55	+ 5	0.57	Downs
1st IA 25 15:00 4-36 1:57 Punt PUR 33 8:37 7-25 2:36 Punt IA 14 10:31 5-8 1:57 Punt PUR 33 8:34 10-67 4:56 TOUCHDOWN IA 25 3:38 17-68 7:40 Missed FG PUR 20 10:58 7-66 2:27 Missed FG 2nd IA 28 11:03 9-80 5:11 TOUCHDOWN PUR 20 10:53 8-66 3:46 FIELD GOAL 3rd IA 28 11:03 4-16 11:03 Punt PUR 15 8:39 15-85 6:42 Fumble 4th PUR 19 12:18 4-9 12:18 Downs 4th PUR 15 8:39 15-85 6:42 Fumble PUR 12 2:37 1-0 2:37 Interception PUR 13 3:42 3-2 1:05 Punt 1A 26 1:08 6-20 1:08 Interception PUR 13 3:26 9-27 4:46 Punt 1st IA 9 8:40 3-7 1:33 <td></td>												
IA 14 10:31 5-8 1:57 Punt Punt PUR 33 8:34 10-67 4:56 TOUCHDOWN IA 25 3:38 17-68 7:40 Missed FG 2nd PUR 20 10:58 7-66 2:27 Missed FG 3rd IA 20 8:31 9-80 5:11 TOUCHDOWN PUR 25 3:20 10-75 3:01 TOUCHDOWN 3rd IA 28 11:03 4-16 11:03 Punt PUR 15 8:39 15-85 6:42 Fumble 420 5:73 3:(-10) 157 Punt IA 46 0:29 7-46 3:00 TOUCHDOWN 4th PUR 19 12:18 4-9 12:18 Downs 4th PUR 10 11:13 8-30 5:43 Punt 1A 20 5:30 8-51 5:30 Interception PUR 13 3:42 3-2 1:05 Punt 1A 20 1:68 6-20 1:08 Interception PUR 7 2:31 3-55 FIELD GOAL 1A 16 3:03 3-7 1:33 Pu												
IA 25 3:38 17-68 7:40 Missed FG 2nd PUR 20 10:58 7-66 2:27 Missed FG 2nd IA 20 8:31 9-80 5:11 TOUCHDOWN PUR 25 3:20 10-75 3:01 TOUCHDOWN 3rd IA 28 11:03 4-16 11:03 Punt PUR 20 14:53 8-66 3:46 FIELD GOAL 4th PUR 19 12:18 4-9 12:18 Downs 4th PUR 10 11:13 8-30 5:43 Punt 4102 5:30 8-51 5:30 Interception PUR 7 2:31 3-5 1:05 Punt PUR 12 2:37 1-0 2:37 Interception PUR 7 2:31 3-5 1:23 Punt 11st IA 45 14:52 3-3 1:26 Punt 11st UW 30 1:3:26 9-27 4:46 Punt 1st IA 45 14:52 3-3 1:50 Punt	1st						1st					
2nd IA 20 8:31 9-80 5:11 TOUCHDOWN PUR 25 3:20 10-75 3:01 TOUCHDOWN 3rd IA 44 0:10 2-(-2) 0:10 Half Brain 10:03 4:66 3:46 FIELD GOAL 3rd IA 20 1:57 3-(-10) 1:57 Punt Brain 10:03 8:66 3:46 FIELD GOAL 4th PUR 10 12:18 A-9 12:18 Downs Haf6 0:29 7:46 3:00 TOUCHDOWN PUR 12 2:37 1-0 2:37 Interception PUR 13 3:42 3:2 1:05 Punt PUR 48 1:08 6-20 1:08 Interception PUR 7 2:31 3:5 1:23 Punt 1st IA 45 1:452 3:3 1:26 Punt 1:51 UW 35 7:07 8:65 3:59 TOUCHDOWN 1st IA 45 3:30 3-(-3) 1:50 Punt UW 35 7:07 8:65 3:59 TOUCHDOWN 1A 1 8:10 3:30 2-0 <t< td=""><td></td><td></td><td></td><td></td><td></td><td></td><td></td><td></td><td></td><td></td><td></td><td></td></t<>												
IA 44 0:10 2-(-2) 0:10 Half 3rd PUR 20 14:53 8-66 3:46 FIELD GOAL 3rd IA 28 11:03 4-16 11:03 Punt PUR 15 8:39 15-85 6:42 Fumble 4th PUR 19 12:18 4-9 12:18 Downs 4th PUR 10 11:13 8-30 5:43 Punt 4th PUR 12 2:37 1-0 2:37 Interception PUR 13 3:42 3-2 1:05 Punt PUR 48 10:88 6-20 1:08 Interception PUR 7 2:31 3-5 1:23 Punt Start TIME PLAYS-YDS TOP RESULT Start Start 1:33 Punt 1:35 7:07 8-65 3:59 TOUCHDOWN IA 1 8:30 3-(-13) 1:24 Fumble 2nd IA 8 10:49 4-7 2:19 Downs IA 1 8:30 2-0 0:46 Fumble IA 1 7:44 1-1 0:44 1:13 7:45	2						Zna					
3rd IA 28 11:03 4-16 11:03 Punt IA 20 1:57 3-(-10) 1:57 Punt IA 46 0:29 7-46 3:00 TOUCHDOWN 4th PUR 19 12:18 4-9 12:18 Downs Interception IA 46 0:29 7-46 3:00 TOUCHDOWN PUR 12 2:37 1-0 2:37 Interception PUR 13 3:42 3-2 1:05 Punt PUR 12 2:37 1-0 2:37 Interception PUR 13 3:42 3-2 1:05 Punt PUR 14 1:08 16:05 0:29 7.07 8.56 6:42 Fumble PUR 15 8:39 15:06 16:05 Punt 1:1:3 8:30 5:3 Punt 1st IA 45 14:52 3-3 1:50 Punt 1:1:4 1:1:3 7.45 3:55 FIELD GOAL 1st IA 16 3:03 3-(-3) 1:50 Punt IA 8 10:49 4-7 1:10 0:04 TOUCHDOWN UW 44 1:13	Zna						2 rd					
IA 20 1:57 3-(-10) 1:57 Punt IA 46 0:29 7-46 3:00 TOUCHDOWN 4th PUR 19 12:18 4-9 12:18 Downs Interception PUR 10 11:13 8-30 5:43 Punt PUR 12 2:37 1-0 2:37 Interception PUR 72 3:42 3-2 1:05 Punt Visconstr Visconstr Visconstr Visconstr Visconstr Start Time PLays-Yps TOP Result 1st IA 45 14:52 3-3 1:26 Punt 1:33 Punt UW 20 13:26 9-27 4:46 Punt 1st IA 45 14:52 3-3 1:26 Punt UW 20 13:26 9-27 4:46 Punt 1st IA 6 3:03 3-(-3) 1:50 Punt UW 44 1:13 7-45 3:55 FIELD GOAL 2nd IA 21 12:13 3-(-13) 1:24 Fumble IA 1 7:44 1-1 0:04 TOUCHDOWN IA 25	ard						Siu					
4th PUR 19 12:18 4-9 12:18 Downs 4th PUR 10 11:13 8-30 5:43 Punt 4th 20 5:30 8-51 5:30 Interception PUR 13 3:42 3-2 1:05 Punt PUR 12 2:37 1-0 2:37 Interception PUR 13 3:42 3-2 1:05 Punt PUR 48 1:08 0-20 1:08 Interception PUR 7 2:31 3-5 1:23 Punt Viscowsin Viscowsin Viscowsin Viscowsin Viscowsin Viscowsin Viscowsin Viscowsin PLays-Yps TOP Result 1st 1A 45 14:52 3-3 1:26 Punt UW 35 7:07 8-65 3:59 TOUCHDOWN 1A 16 3:03 3-(-13) 1:50 Punt UW 44 1:13 7-45 3:55 FIELD GOAL 2nd IA 25 7:40 3-6 1:23 Punt UW 44 1:13 7-45 3:59 PUUCHDOWN IA 25 7:40 3-6	JIU											
IA 20 5:30 8-51 5:30 Interception PUR 12 2:37 1-0 2:37 Interception PUR 48 1:08 6-20 1:08 Interception Wiscowstw 6-20 1:08 Interception QTR. START TIME PLAYS-YDS TOP RESULT 1st IA 45 14:52 3-3 1:26 Punt 1st IA 6 3:03 3-(-3) 1:50 Punt 1st IA 21 12:13 3-(-13) 1:24 Fumble 2nd IA 8 10:49 4-7 2:19 Downs IA 25 7:40 3-6 1:23 Punt IA 1 8:30 2-0 0:46 Fumble 2nd IA 8 10:49 4-7 2:19 Downs IA 25 7:51 6-12 1:56 Punt UW 26 6:57 7:27 FIELD GOAL IA 46 13:49 3-6 1:26 Punt UW 2 0:55 2-9 0:00 IA 25 7:16 6-12 1:5	4th						4th					
PUR 12 2:37 1-0 2:37 Interception WISCONSIN VISCONSIN VISCONSIN VISCONSIN VISCONSIN VISCONSIN VISCONSIN VISCONSIN VISCONSIN PLAYS-YDS TOP RESULT 1st IA 45 14:52 3-3 1:26 Punt 1st UW 20 13:26 9-27 4:46 Punt 1st IA 45 14:52 3-3 1:26 Punt 1st UW 20 13:26 9-27 4:46 Punt 2nd IA 21 12:13 3-(-13) 1:24 Fumble 2nd IA 8 10:49 4-7 2:19 Downs IA 25 7:40 3-6 1:23 Punt 1A 1 7:44 1-1 0:04 TOUCHDOWN IA 25 7:40 3-6 1:23 Punt IA 18 4:18 4-4 1:27 FIELD GOAL 3rd IA 46 13:49 3-6 1:26 Punt IA 48 10:49 6-20 2:28 TOUCHDOWN IA 36 7:26 7:24 3:33 Downs												
PUR 48 1:08 6-20 1:08 Interception WISCONSINE START TIME PLAYS-YDS TOP RESULT 1st IA 45 14:52 3-3 1:26 Punt 1st UW 20 13:26 9-27 4:46 Punt IA 9 8:40 3-7 1:33 Punt UW 35 7:07 8-65 3:59 TOUCHDOWN IA 16 3:03 3-(-13) 1:24 Fumble 2nd IA 8 10:49 4-7 2:19 Downs IA 1 8:30 2-0 0:46 Fumble 2nd IA 8 10:49 4-7 2:19 Downs IA 25 7:40 3-6 1:23 Punt UW 44 1:13 7-45 3:55 FIELD GOAL IA 25 7:40 3-6 1:23 Punt UW 16 6:17 7-24 1:59 Punt IA 25 7:40 3-6 1:26 Punt UW 2 0:55 2-9 0:												
QTR. START TIME PLAYS-YDS TOP RESULT QTR. START TIME PLAYS-YDS TOP RESULT 1st IA 45 14:52 3-3 1:26 Punt 1st UW 20 13:26 9-27 4:46 Punt IA 9 8:40 3-7 1:33 Punt UW 35 7:07 8-65 3:59 TOUCHDOWN IA 16 3:03 3-(-3) 1:50 Punt UW 44 1:13 7-45 3:55 FIELD GOAL 2nd IA 21 12:13 3-(-13) 1:24 Fumble 2nd IA 8 10:49 4-7 2:19 Downs IA 25 7:40 3-6 1:23 Punt IA 1 7:44 1-1 0:04 TOUCHDOWN IA 25 2:51 6-12 1:56 Punt IA 18 4:18 4-4 1:27 FIELD GOAL JW 40 10:49 6-40 2:28 TOUCHDOWN JW 2 0:55 2-9												
QTR. START TIME PLAYS-YDS TOP RESULT QTR. START TIME PLAYS-YDS TOP RESULT 1st IA 45 14:52 3-3 1:26 Punt 1st UW 20 13:26 9-27 4:46 Punt IA 9 8:40 3-7 1:33 Punt UW 35 7:07 8-65 3:59 TOUCHDOWN IA 16 3:03 3-(-3) 1:50 Punt UW 44 1:13 7-45 3:55 FIELD GOAL 2nd IA 21 12:13 3-(-13) 1:24 Fumble 2nd IA 8 10:49 4-7 2:19 Downs IA 25 7:40 3-6 1:23 Punt IA 1 7:44 1-1 0:04 TOUCHDOWN IA 25 2:51 6-12 1:56 Punt IA 18 4:18 4-4 1:27 FIELD GOAL JW 40 10:49 6-40 2:28 TOUCHDOWN JW 2 0:55 2-9	Musee						Musso					
1st IA 45 14:52 3-3 1:26 Punt 1st UW 20 13:26 9-27 4:46 Punt IA 9 8:40 3-7 1:33 Punt UW 35 7:07 8-65 3:59 TOUCHDOWN IA 16 3:03 3-(-3) 1:50 Punt UW 44 1:13 7-45 3:55 FIELD GOAL 2nd IA 21 12:13 3-(-13) 1:24 Fumble 2nd IA 8 10:49 4-7 2:19 Downs IA 1 8:30 2-0 0:46 Fumble 2nd IA 8 10:49 4-7 2:19 Downs IA 25 7:40 3-6 1:23 Punt UW 16 6:17 7-24 1:59 Punt IA 25 2:51 6-12 1:56 Punt UW 20 0:55 2-9 0:00 UW 40 10:49 6-40 2:28 TOUCHDOWN 3rd UW 21 14:56 3-2 1:07 Punt IA 36 7:26 7-24 3:33 Downs UW 22			TIME		TOP	PECIUT			Тіме		TOP	PECILIT
IA 9 8:40 3-7 1:33 Punt UW 35 7:07 8-65 3:59 TOUCHDOWN IA 16 3:03 3-(-3) 1:50 Punt UW 44 1:13 7-45 3:55 FIELD GOAL IA 1 8:30 2-0 0:46 Fumble 2nd IA 8 10:49 4-7 2:19 Downs IA 1 8:30 2-0 0:46 Fumble IA 1 7:44 1-1 0:04 TOUCHDOWN IA 25 7:40 3-6 1:23 Punt UW 16 6:17 7-24 1:59 Punt IA 25 2:51 6-12 1:56 Punt IA 18 4:18 4-4 1:27 FIELD GOAL JW 40 10:49 6-40 2:28 TOUCHDOWN 3rd UW 2 0:55 2-9 0:00 IA 36 7:26 7-24 3:33 Downs UW 12 12:23 3-1 1:34 Punt IA 36 7:26 7-24 3:33 Downs UW 25 8:21 3-1 1:34 Punt </td <td></td>												
IA 16 3:03 3-(-3) 1:50 Punt Punt IA 21 12:13 3-(-13) 1:24 Fumble Punt IA 8 10:49 4-7 2:19 Downs IA 1 8:30 2-0 0:46 Fumble IA 1 7:44 1-1 0:04 TOUCHDOWN IA 25 7:40 3-6 1:23 Punt IA 1 7:44 1-1 0:04 TOUCHDOWN IA 25 2:51 6-12 1:56 Punt IA 18 4:18 4-4 1:27 FIELD GOAL 3rd IA 46 13:49 3-6 1:26 Punt UW 2 0:55 2-9 0:00 UW 40 10:49 6-40 2:28 TOUCHDOWN 3rd UW 21 14:56 3-2 1:07 Punt IA 36 7:26 7-24 3:33 Downs UW 25 8:21 3-1 1:34 Punt 4th IA 23 12:46 6-38 1:58 Downs UW 25 8:21 3-1 0:55 Punt IA 15 <td>131</td> <td></td> <td></td> <td></td> <td></td> <td></td> <td>130</td> <td></td> <td></td> <td></td> <td></td> <td></td>	131						130					
2nd IA 21 12:13 3-(-13) 1:24 Fumble 2nd IA 8 10:49 4-7 2:19 Downs IA 1 8:30 2-0 0:46 Fumble IA 1 7:44 1-1 0:04 TOUCHDOWN IA 25 7:40 3-6 1:23 Punt IA 1 7:44 1-1 0:04 TOUCHDOWN IA 25 2:51 6-12 1:56 Punt IA 18 4:18 4-4 1:27 FIELD GOAL 3rd IA 46 13:49 3-6 1:26 Punt UW 2 0:55 2-9 0:00 UW 40 10:49 6-40 2:28 TOUCHDOWN 3rd UW 21 14:56 3-2 1:07 Punt IA 36 7:26 7-24 3:33 Downs UW 12 12:23 3-1 1:34 Punt IA 15 7:18 3-(-4) 1:36 Punt UW 40 3:53 11-60 5:59 TOUCHDOWN IA 23 3:24 7-48 2:28 Downs 4th UW 39 10												
IA 1 8:30 2-0 0:46 Fumble IA 1 7:44 1-1 0:04 TOUCHDOWN IA 25 7:40 3-6 1:23 Punt UW 16 6:17 7-24 1:59 Punt IA 25 2:51 6-12 1:56 Punt UW 16 6:17 7-24 1:59 Punt 3rd IA 46 13:49 3-6 1:26 Punt UW 2 0:55 2-9 0:00 UW 40 10:49 6-40 2:28 TOUCHDOWN 3rd UW 21 14:56 3-2 1:07 Punt IA 36 7:26 7-24 3:33 Downs UW 12 12:23 3-1 1:34 Punt 4th IA 23 12:46 6-38 1:58 Downs UW 25 8:21 3-1 0:55 Punt IA 15 7:18 3-(-4) 1:36 Punt UW 40 3:53 11-60 5:59 TOUCHDOWN IA 23 3:24 7-48 2:28 Downs 4th UW 39 10:48 5-16	2nd						2nd					
IA 25 7:40 3-6 1:23 Punt IX 25 7:40 1:59 Punt IA 25 2:51 6-12 1:56 Punt IA 18 4:18 4-4 1:27 FIELD GOAL 3rd IA 46 13:49 3-6 1:26 Punt UW 2 0:55 2-9 0:00 UW 40 10:49 6-40 2:28 TOUCHDOWN 3rd UW 21 14:56 3-2 1:07 Punt IA 36 7:26 7-24 3:33 Downs UW 12 12:23 3-1 1:34 Punt 4th IA 23 12:46 6-38 1:58 Downs UW 25 8:21 3-1 0:55 Punt IA 15 7:18 3-(-4) 1:36 Punt UW 40 3:53 11-60 5:59 TOUCHDOWN IA 23 3:24 7-48 2:28 Downs 4th UW 39 10:48 5-16 3:30 Punt UW 46 5:42 3-8 2:18 Punt 10:46 5:42 3-8 2:18	2110			. ,			2110					
IA 25 2:51 6-12 1:56 Punt IA 18 4:18 4-4 1:27 FIELD GOAL 3rd IA 46 13:49 3-6 1:26 Punt UW 2 0:55 2-9 0:00 UW 40 10:49 6-40 2:28 TOUCHDOWN 3rd UW 21 14:56 3-2 1:07 Punt IA 36 7:26 7-24 3:33 Downs UW 12 12:23 3-1 1:34 Punt 4th IA 23 12:46 6-38 1:58 Downs UW 25 8:21 3-1 0:55 Punt IA 15 7:18 3-(-4) 1:36 Punt UW 40 3:53 11-60 5:59 TOUCHDOWN IA 23 3:24 7-48 2:28 Downs 4th UW 39 10:48 5-16 3:30 Punt												
3rd IA 46 13:49 3-6 1:26 Punt UW 2 0:55 2-9 0:00 UW 40 10:49 6-40 2:28 TOUCHDOWN 3rd UW 21 14:56 3-2 1:07 Punt IA 36 7:26 7-24 3:33 Downs UW 12 12:23 3-1 1:34 Punt 4th IA 23 12:46 6-38 1:58 Downs UW 25 8:21 3-1 0:55 Punt IA 15 7:18 3-(-4) 1:36 Punt UW 40 3:53 11-60 5:59 TOUCHDOWN IA 23 3:24 7-48 2:28 Downs 4th UW 39 10:48 5-16 3:30 Punt UW 46 5:42 3-8 2:18 Punt												
UW 40 10:49 6-40 2:28 TOUCHDOWN 3rd UW 21 14:56 3-2 1:07 Punt 4th IA 36 7:26 7-24 3:33 Downs UW 12 12:23 3-1 1:34 Punt 4th IA 23 12:46 6-38 1:58 Downs UW 25 8:21 3-1 0:55 Punt IA 15 7:18 3-(-4) 1:36 Punt UW 40 3:53 11-60 5:59 TOUCHDOWN IA 23 3:24 7-48 2:28 Downs 4th UW 39 10:48 5-16 3:30 Punt UW 46 5:42 3-8 2:18 Punt 10:45 5:42 3-8 2:18 Punt	3rd											
IA 36 7:26 7-24 3:33 Downs UW 12 12:23 3-1 1:34 Punt 4th IA 23 12:46 6-38 1:58 Downs UW 25 8:21 3-1 0:55 Punt IA 15 7:18 3-(-4) 1:36 Punt UW 40 3:53 11-60 5:59 TOUCHDOWN IA 23 3:24 7-48 2:28 Downs 4th UW 39 10:48 5-16 3:30 Punt UW 46 5:42 3-8 2:18 Punt 10:46 5:42 3-8 2:18 Punt							3rd					
4th IA 23 12:46 6-38 1:58 Downs UW 25 8:21 3-1 0:55 Punt IA 15 7:18 3-(-4) 1:36 Punt UW 40 3:53 11-60 5:59 TOUCHDOWN IA 23 3:24 7-48 2:28 Downs 4th UW 39 10:48 5-16 3:30 Punt UW 46 5:42 3-8 2:18 Punt 10:45 5:42 3-8 2:18 Punt <td></td>												
IA 15 7:18 3-(-4) 1:36 Punt UW 40 3:53 11-60 5:59 TOUCHDOWN IA 23 3:24 7-48 2:28 Downs 4th UW 39 10:48 5-16 3:30 Punt UW 46 5:42 3-8 2:18 Punt	4th											
UW 46 5:42 3-8 2:18 Punt												
		IA 23	3:24	7-48	2:28	Downs	4th		10:48			Punt
UW29 0:56 2-(-3) 0:00							I					
								UW29	0:56	2-(-3)	0:00	



@HawkeyeFootball vs. #22 Kentucky

va footba

34 Bowl Games 11 Big Ten Championships 30 Consensus All-America Honors 17 CFB Hall of Fame Inductees

		IOWA	DRIVE CH	ARTS			(OPPONE	NT DRIVE	CHART	S
North	WESTERN					NORTH	WESTERN				
QTR.	START	Тіме	PLAYS-YDS	TOP	RESULT	QTR.	START	Тіме	PLAYS-YDS	TOP	RESULT
1st	IA 36	13:34	5-9	2:19	Punt	1st	NU 25	15:00	3-7	1:26	Punt
	IA 36	9:33	3-9	1:55	Punt		NU 20	11:15	7-13	1:42	Punt
	IA 15	4:56	3-8	1:19	Punt		NU 10	7:38	8-38	2:42	Punt
2	IA 42	2:16	6-58	1:54	TOUCHDOWN		NU 35	3:37	3-0	1:21	Punt
2nd	IA 17 IA 15	13:59 6:30	9-83 5-29	3:18 2:56	TOUCHDOWN Punt	2nd	NU 25 NU 25	0:22 10:41	4-10 10-23	1:23 4:11	Interception
	IA 15 IA 11	2:04	10-63	2:04	Half	2110	IA 9	3:34	4-5	1:23	Punt FIELD GOAL
3rd	IA 11 IA 22	14:53	4-17	2:16	Punt	3rd	NU 20	12:37	3-4	1:35	Punt
Jiu	IA 45	11:02	9-48	3:57	FIELD GOAL	510	NU 3	7:05	12-85	5:07	FIELD GOAL
	NU 48	1:58	3-5	1:28	Punt		NU 8	0:30	5-18	2:41	Punt
4th	IA 36	12:49	3-6	1:29	Punt	4th	NU 15	11:20	9-60	3:18	Interception
	IA 20	8:02	5-42	3:42	Punt	-	NU 15	4:20	8-85	1:59	TOUCHDOWN
	IA 20	2:15	3-4	0:24	Punt		NU 24	1:51	1-0	0:07	Interception
	NU 42	1:44	3-(-5)	1:44	Half						
MINNE	δοτα					MINNE	SOTA				
QTR.	START	Тіме	PLAYS-YDS	TOP	RESULT	QTR.	START	Тіме	PLAYS-YDS	ТОР	RESULT
1st	IA 29	13:36	10-39	3:47	FIELD GOAL	1st	MINN 25	15:00	3-5	1:24	Punt
	IA 27	2:07	9-73	3:35	TOUCHDOWN		MINN 25	9:49	15-73	7:42	FIELD GOAL
2nd	IA 24	9:41	3-4	0:58	Punt	2nd	MINN 25	13:32	6-15	3:51	Punt
	IA 17	5:22	3-29	1:05	Fumble		MINN 41		6-59	3:16	TOUCHDOWN
3rd	IA 18	14:54	3-2	0:49	Punt		IA 46	4:17	9-32	4:17	FIELD GOAL
	IA 28	12:02	1-72	0:11	TOUCHDOWN	3rd	MINN 28		5-14	2:03	Punt
4+1-	IA 17	6:09	3-0	1:25	Punt		MINN 25		11-64	5:37	FIELD GOAL
4th	IA 42	14:54 10:01	5-58 3-4	2:05	TOUCHDOWN	4+6	MINN 37		9-27 7-8	4:50	Missed FG
	IA 30 IA 25	5:28	5-4 7-14	1:33 2:20	Punt Punt	4th	MINN 25 MINN 18		7-8 5-82	2:48 3:00	Punt TOUCHDOWN
	MINN 3	2:18	4-(-8)	1:37	FIELD GOAL		MINN 10		4-(-7)	0:50	Downs
		2.10	4 (0)	1.57	HEED GOAL		MINN 29		7-17	0:39	Half
	~						c				
ILLINOI Qtr.	S Start	Тіме	PLAYS-YDS	ТОР	RESULT	QTR.	START	Тіме	PLAYS-YDS	ТОР	RESULT
1st	IA 22	8:31	8-6	3:50	Downs	1st	ILL 25	15:00	12-75	6:23	TOUCHDOWN
200	ILL 50	1:30	7-50	2:22	TOUCHDOWN		IA 28	4:41	4-0	1:21	FIELD GOAL
2nd	IA 9	13:07	11-58	6:26	FIELD GOAL		ILL 25	3:05	3-3	1:35	Punt
	IA 25	3:07	3-8	1:57	Punt	2nd	ILL 25	14:08	3-6	1:01	Punt
	ILL 41	0:54	4-2	0:16	Missed FG		ILL 25	6:41	8-48	3:28	FIELD GOAL
	IA 15	0:07	1-(-2)	0:07	Half		ILL 25	1:10	3-5	0:16	Interception
3rd	IA 28	15:00	11-42	5:48	FIELD GOAL		ILL 39	0:38	3-7	0:31	Punt
	IA 32	7:01	6-29	2:20	Punt	3rd	ILL 25	9:12	3-(-11)	2:11	Punt
4+6	IA 25	2:46	6-12	2:45	Punt		ILL 20	4:41	5-45	1:55	FIELD GOAL
4th	IA 37 ILL 17	14:33 11:27	3-(-3) 5-7	1:31 1:34	Punt FIELD GOAL	4th	ILL 5 ILL 7	0:01 13:02	3-1 3-8	0:28 1:35	Punt Punt
	IA 18	7:44	2-2	0:42	Interception	401	ILL 25	9:51	3-(-2)	2:07	Punt
	IA 46	5:37	7-43	3:42	FIELD GOAL		ILL 47	7:02	4-7	1:25	Downs
	ILL 44	0:31	1-(-2)	0:00	Half		ILL 25	1:55	2-0	0:19	Interception
			()				ILL 25	1:36	5-75	1:05	TOUCHDOWN
NEBRA	CKV					NEBRA	CKV				
QTR.	START	Тіме	PLAYS-YDS	ТОР	RESULT	QTR.	START	Тіме	PLAYS-YDS	ТОР	RESULT
1st	IA 25	9:18	11-74	4:49	Downs	1st	NEB 25	15:00	12-75	5:42	TOUCHDOWN
	NEB 48	2:39	4-9	2:16	Punt		NEB 1	4:29	3-3	1:50	Punt
2nd	IA 40	13:36	7-27	2:57	FIELD GOAL		NEB 20	0:23	3-8	1:47	Punt
	IA 25	4:20	8-45	3:41	FIELD GOAL	2nd	NEB 25	10:39	13-75	6:19	TOUCHDOWN
3rd	IA 25	15:00	9-69	4:48	Fumble		NEB 25	0:39	1-3	0:39	Half
	IA 25	5:54	10-57	5:27	FIELD GOAL	3rd	NEB 6	10:12	9-94	4:18	TOUCHDOWN
4th	IA 46	12:14	3-(-2)	1:37	Punt		NEB 25	0:27	3-2	1:11	Punt
	IA 38	9:49	8-36	2:35	FIELD GOAL	4th	NEB 25	14:16	4-29	2:02	Fumble
	IA 24	5:58	6-76	3:00	TOUCHDOWN Half	1	NEB 7 NEB 25	10:37 7:21	2-(-7) 3-4	0:41	Safety
	IA 2	0:43	2-3	0:43	11011		NEB 25 NEB 25	2:58	3-4 12-46	1:23 2:15	Punt Interception
							NLD ZJ	2.50	12-40	2.13	interception





FOOTB

IOWA DRIVE CHARTS								
Michigan								
QTR.	START	TIME	PLAYS-YDS	TOP	RESULT			
1st	IA 26	13:17	10-59	4:42	Missed FG			
	IA 25	6:38	3-4	1:01	Punt			
	IA 25	5:27	10-71	4:01	FIELD GOAL			
	IA 33	0:17	6-14	2:46	Punt			
2nd	IA 41	10:53	4-15	1:45	Punt			
	IA 45	7:30	3-6	2:30	Punt			
	IA 20	1:21	3-(-3)	0:30	Punt			
3rd	IA 25	15:00	6-16	1:33	Punt			
	IA 25	8:23	14-60	7:13	Downs			
4th	IA 23	14:02	4-13	1:13	Punt			
	IA 25	11:16	3-5	1:57	Punt			
	IA 25	5:24	3-6	1:03	Interception			
	IA 25	1:25	4-28	1:25	Half			

OPPONENT DRIVE CHARTS								
MICHIGAN								
QTR.	START	TIME	PLAYS-YDS	TOP	RESULT			
1st	UM 25	15:00	3-8	1:43	Punt			
	UM 20	8:35	4-80	1:57	TOUCHDOWN			
	UM 25	5:37	1-75	0:10	TOUCHDOWN			
	UM 25	1:26	3-32	1:09	Interception			
2nd	UM 8	12:31	3-5	1:38	Punt			
	UM 3	9:08	3-2	1:38	Punt			
	UM 9	5:00	8-31	3:39	Punt			
	UM 33	0:51	6-15	0:51	Interception			
3rd	UM 18	13:27	10-82	5:04	TOUCHDOWN			
	UM 15	1:10	3-(-2)	2:08	Punt			
4th	IA 36	12:49	4-36	1:33	TOUCHDOWN			
	UM 19	9:19	8-81	3:55	TOUCHDOWN			
	IA 36	4:21	6-36	2:56	TOUCHDOWN			





PASSING

Alex Padilla (So.)

Att: 28 at Northwestern (11/6/21) Comp: 18 at Northwestern (11/6/21) Yards: 206 vs. Minnesota (11/13/21) Long: 72 vs. Minnesota (11/13/21) TD: 2 vs. Minnesota (11/13/21)

Spencer Petras (Jr.)

Att: 50 vs. Northwestern (10/31/20) Comp: 26 vs. Northwestern (10/31/20) Yards: 265 at Purdue (10/24/20) Long: 67 at Maryland (10/1/21) TD: 3, 2X, last at Maryland (10/1/21)

Tory Taylor (So.)

Att: 1 vs. Kent State (9/18/21) Comp: 1 vs. Kent State (9/18/21) Yards: 3 vs. Kent State (9/18/21) Long: 3 vs. Kent State (9/18/21)

Gavin Williams (RS Fr.) Att: 1 vs. Michigan (12/4/21)

RUSHING

Arland Bruce VI (Fr.) Att: 5 vs. Illinois (11/20/21) Yards: 19 vs. Illinois (11/20/21) Long: 13, 2X, last vs. Illinois (11/20/21) TD: 1, 2X, last vs. Illinois (11/20/21)

Max Cooper (Sr.)

Att: 1 at Indiana (10/13/18) Yards: 9 at Indiana (10/13/18) Long: 9 at Indiana (10/13/18)

Keagan Johnson (Fr.)

Att: 1, 3X, last at Nebraska (11/26/21) Yards: 12 at Wisconsin (10/30/21) Long: 12 at Wisconsin (10/30/21)

Charlie Jones (Sr.)

Att: 2, 2X, last vs. Penn State (10/9/21) Yards: 38 vs. Michigan State (11/7/20) Long: 27 vs. Michigan State (11/7/20)

Ivory Kelly-Martin (Sr.)

Att: 24 vs. Maryland (10/20/18) Yards: 98 vs. Maryland (10/20/18) Long: 57 at Nebraska (11/24/17) TD: 2 vs. North Texas (9/16/17)

Alex Padilla (So.) Att: 6 vs. Illinois (11/20/21) Yards: 7 vs. Michigan State (11/7/20) Long: 6, 2X, last vs. Illinois (11/20/21) TD: 1 vs. Minnesota (11/13/21)

Turner Pallissard (Jr.) Att: 1 vs. MTSU (9/28/19)

Spencer Petras (Jr.) Att: 8, 2X, last at Wisconsin (10/30/21) Yards: 15 vs. Indiana (9/4/21) Long: 10 vs. Northwestern (10/31/20) TD: 2 at Maryland (10/1/21)

Monte Pottebaum (Jr.)

Att: 3, 3X, last at Wisconsin (10/30/21) Yards: 29 at Nebraska (11/26/21) Long: 26 at Nebraska (11/26/21) TD: 1 at Maryland (10/1/21)

Nico Ragaini (Jr.)

Att: 1, 2X, last at Minnesota (11/13/20) Yards: 2 vs. Miami, Ohio (8/31/19) Long: 2 vs. Miami, Ohio (8/31/19) TD: 1 at Minnesota (11/13/20)

Gavin Williams (RS Fr.) Att: 12 vs. Michigan (12/4/21) Yards: 56, 2X, last vs. Michigan (12/4/21) Long: 16 vs. Illinois (11/20/21)

Leshon Williams (RS Fr.) Att: 7 at Maryland (10/1/21) Yards: 14 at Maryland (10/1/21) Long: 8 vs. Kent State (9/18/21)

RECEIVING

Arland Bruce VI (Fr.)

Catches: 6 at Maryland (10/1/21) Yards: 45 vs. Illinois (11/20/21) Long: 28 vs. Illinois (11/20/21) TD: 1 at Maryland (10/1/21)

Max Cooper (Sr.)

Catches: 1, 5X, last at Maryland (10/1/21) Yards: 7 vs. UNI (9/15/18) Long: 7 vs. UNI (9/15/18)

Keagan Johnson (Fr.)

Catches: 5 at Northwestern (11/6/21) Yards: 92 vs. Colorado State (9/25/21) Long: 49 vs. Colorado State (9/25/21) TD: 1, 2X, last vs. Minnesota (11/13/21)

Charlie Jones (Sr.)

Catches: 3, 3X, last at Nebraska (11/26/21) Yards: 106 vs. Minnesota (11/13/21) Long: 72 vs. Minnesota (11/13/21) TD: 1, 3X, last vs. Minnesota (11/13/21)

Ivory Kelly-Martin (Sr.) Catches: 3 vs. Northwestern (11/10/18) Yards: 40 at Minnesota (10/6/18) TD: 1 vs. Illinois (10/7/17) Long: 25, 2X, last vs. Rutgers (9/7/19)

Alec Kritta (So.)

Catches: 1 vs. Michigan State (11/7/20) Yards: 12 vs. Michigan State (11/7/20) Long: 12 vs. Michigan State (11/7/20)

Luke Lachey (RS Fr.)

Catches: 2 vs. Penn State (10/9/21) Yards: 27 at Nebraska (11/26/21) Long: 27 at Nebraska (11/26/21)

Sam LaPorta (Jr.)

Catches: 7 vs. Kent State (9/18/21) Yards: 83 vs. Indiana (9/4/21)1 Long: 41 at Northwestern (10/26/19) TD: 1, 3X, last vs. Colorado State (9/25/21)

Monte Pottebaum (Jr.)

Catches: 2 vs. Kent State (9/18/21) Yards: 20 at Illinois (12/5/20) Long: 20 at Illinois (12/5/20)

Nico Ragaini (Jr.)

Catches: 7 vs. Penn State (10/12/19) Yards: 73 vs. Penn State (10/9/21) Long: 48 vs. Kent State (9/18/21) TD: 1, 3X, last vs. Penn State (10/9/21)

Jackson Ritter (So.)

Catches: 1, 2X, last vs. Kent State (9/18/21) Yards: 9 at Iowa State (9/11/21) Long: 9 at Iowa State (9/11/21)

Gavin Williams (RS Fr.)

Catches: 3 vs. Kent State (9/18/21) Yards: 16 at Nebraska (11/26/21) Long: 11 vs. Kent State (9/18/21)

DEFENSE

Dane Belton (Jr.)

Solo: 5, 2X, last vs. Wisconsin (12/12/20) Solo: 5, 2X, last vs. Purdue (10/16/21) Asst: 3, 4X, last vs. Penn State (10/9/21) Sack: 1 at Penn State (11/21/20) INT: 2 at Northwestern (11/6/21) TFL: 1.5 vs. Indiana (9/4/21) PB: 2, 2X, last vs. Illinois (11/20/21) FF: 1 at Penn State (11/21/20) QH: 2 vs. Penn State (10/9/21)

Seth Benson (Jr.)

Tackles: 13 vs. Northwestern (10/31/20) Solo: 10, 2X, last vs. Purdue (10/16/21) Asst: 8, 2X, last at Nebraska (11/26/21) Sack: 1, 4X, last vs. Michigan (12/4/21) INT: 1 at Iowa State (9/11/21) TFL: 1.5, 2X, last vs. Colorado State (9/25/21) QH: 2, 2X, last vs. Penn State (10/9/21) PB: 2 vs. Illinois (11/20/21)

Yahya Black (RS Fr.)

Tackles: 4 vs. Colorado State (9/25/21) Solo: 2 vs. Colorado State (9/25/21) Asst: 2, 3X, last at Wisconsin (10/30/21) TFL: 0.5 at Penn State (11/21/20) FF: 1 vs. Colorado State (9/25/21) PB: 1, 2X, last vs. Colorado State (9/25/21)

Reggie Bracy (So.) Tackles: 2, 3X, last vs. Indiana (9/4/21) Solo: 2 at Minnesota (11/13/20) Asst: 2 vs. Indiana (9/4/21) PB: 1 at Minnesota (11/13/20)

Arland Bruce IV (Fr.)

Tackles: 1 vs. Penn State (10/9/21) Asst: 1 vs. Penn State (10/9/21)

Isaiah Bruce (RS Fr.) Tackles: 1 vs. Kent State (9/18/21) Solo: 1 vs. Kent State (9/18/21)





Jack Campbell (Jr.)

Tackles: 18 vs. Colorado State (9/25/21) Solo: 7, 2X, last vs. Penn State (10/9/21) Asst: 14 at Nebraska (11/26/21) Sacks: 1 at Penn State (11/21/20) FFL: 2.0 vs. Nebraska (11/27/20) FF: 1, 2X, last vs. Kent State (9/18/21) FR: 1, 2X, last vs. Colorado State (9/25/21) Fumble TD: 1 at Iowa State (9/11/21) INT: 1, 3X, last vs. Michigan (12/4/21) INT TD: 1 vs. Illinois (11/20/21) QH: 2 vs. Purdue (10/16/21) PB: 3 vs. Wisconsin (12/12/20)

Sebastian Castro (So.)

Tackles: 3 at Maryland (10/1/21) Solo: 2 at Maryland (10/1/21) Asst: 1 at Maryland (10/1/21) FF: 1 at Maryland (10/1/21)

Max Cooper (Sr.) Tackles: 1 vs. UNI (9/15/18) Solo: 1 vs. UNI (9/15/18)

Dallas Craddieth (Jr.)

Tackles: 1 vs. Purdue (10/16/21) Asst: 1 vs. Purdue (10/16/21)

Deontae Craig (RS Fr.) Tackles: 3 vs. Michigan (12/4/21) Solo: 1, 4X, last at Northwestern (11/6/21) Asst.: 3 vs. Michigan (12/4/21) Sacks: 1 vs. Penn State (10/9/21) TFL: 1, 2X, last at Northwestern (11/6/21)

Cooper DeJean (Fr.)

Tackles: 2 vs. Illinois (11/20/21) Solo: 1 vs. Illinois (11/20/21) Asst: 1, 2X, last vs. Michigan (12/4/21)

Luke Elkin (Fr.)

Tackles: 1, 2X, last vs. Michigan (12/4/21) Solo: 1, 2X, last vs. Michigan (12/4/21)

Joe Evans (Jr.)

Tackles: 5 vs. Kent State (9/18/21) Solo: 3 vs. Kent State (9/18/21) Asst: 3, 2X, last vs. Minnesota (11/13/21) Sacks: 2 vs. Kent State (9/18/21) TFL: 2.0 vs. Kent State (9/18/21) QH: 3 vs. Michigan State (11/7/20) PB: 1, 2X, last at Iowa State (9/11/21) FF: 1 vs. Minnesota (11/13/21)

Kyler Fisher (So.)

Tackles: 1, 7X, last vs. Illinois (11/20/21) Solo: 1, 5X, last at Wisconsin (10/30/21) Asst: 1, 2X, last vs. Illinois (11/20/21) Punt Block TD: 1 at Nebraska (11/26/21)

Tyler Goodson (Jr.) Tackles: 1 vs. Colorado State (9/25/21) Solo: 1 vs. Colorado State (9/25/21)

Matt Hankins (Sr.)

Tackles: 11 vs. Purdue (10/19/19) Solo: 8 vs. Purdue (10/19/19) Asst: 4, 2X, last vs. Colorado State (9/25/21) TFL: 1, 2X, last vs. Colorado State (9/25/21) PB: 3 vs. Illinois (11/23/19) INT: 2 at Iowa State (9/11/21) QH: 1 at Nebraska (11/29/19)

Jermari Harris (So.)

Tackles: 7 at Wisconsin (10/30/21) Solo: 6 at Wisconsin (10/30/21) Asst: 2, 2X, last vs. Illinois (11/20/21) INT: 1, 3X, last vs. Michigan (12/4/21) TFL: 1.0 vs. Michigan (12/4/21) PB: 1, 2X, last at Northwestern (11/6/21)

Jay Higgins (So.)

Tackles: 2, 2X, last at Maryland (10/1/21) Solo: 2, 2X, last at Maryland (10/1/21) Asst: 1, 2X, last vs. Kent State (9/18/21) FR: 1 at Maryland (10/1/21)

Ethan Hurkett (RS Fr.)

Tackles: 3 vs. Indiana (9/4/21) Solo: 1, 2X, last vs. Kent State (9/18/21) Asst: 2 vs. Indiana (9/4/21) TFL: 0.5 vs. Indiana (9/4/21) QH: 1 vs. Indiana (9/4/21)

Jestin Jacobs (So.)

Tackles: 8, 2X, last vs. Colorado State (9/25/21) Solo: 4, 3X, last vs. Illinois (11/20/21) Asst: 5 vs. Kent State (9/18/21) TFL: 0.5 vs. Indiana (9/4/21) INT: 1 vs. Penn State (10/9/21) FF: 1 at Iowa State (9)11/21) QH: 1 vs. Illinois (11/20/21) PB: 1, 2X, last at Wisconsin (10/30/21)

Keagan Johnson (Fr.)

Tackles: 1 vs. Penn State (10/9/21) Solo: 1 vs. Penn State (10/9/21)

Charlie Jones (Sr.)

Tackles: 1 vs. Purdue (10/16/21) Solo: 1 vs. Purdue (10/16/21)

Ivory Kelly-Martin (Sr.)

Tackles: 2 at Penn State (11/21/20) Solo: 1, 6X, last vs. Colorado State (9/25/21) Asst: 1, 4X, last vs. Nebraska (11/27/20)

Logan Klemp (Jr.)

Tackles: 1 vs. Nebraska (11/27/20) Solo: 1 vs. Nebraska (11/27/20)

Jack Koerner (Sr.)

Tackles: 13, 2X, last at Purdue (10/24/20) Solo: 9, 2X, last at Wisconsin (10/30/21) Ast: 9 vs. Penn State (10/12/19) INT: 1, 6X, last vs. Penn State (10/9/21) FF: 1 at Michigan (10/5/19) TFL: 2 vs. Purdue (10/16/21) FR: 1, 2X, last vs. Illinois (11/23/19) PB: 2, 2X, last vs. Indiana (9/4/21) QH: 1 at Illinois (12/5/20) Block: 1 at Minnesota (11/13/20)

Sam LaPorta (Jr.)

Tackles: 1, 3X, last vs. Michigan (12/4/21) Solo: 1, 3X, last vs. Michigan (12/4/21)

Logan Lee (So.)

Tackles: 7 vs. Penn State (10/9/21) Solo: 3, 2X, last at Wisconsin (10/30/21) Asst: 4, 2X, last vs. Purdue (10/16/21) TFL: 1, 3X, last vs. Illinois (11/20/21) Sack: 1, 2X, last vs. Illinois (11/20/21) QH: 1 vs. Purdue (10/16/21) FR: 1 at Nebraska (11/26/21) PB: 1 vs. Minnesota (11/13/21) FG Block: 1 vs. Minnesota (11/13/21)

Tyler Linderbaum (Jr.)

Tackles: 1, 3X, last at Penn State (11/21/20) Solo: 1, 3X, last at Penn State (11/21/20)

Henry Marchese (Sr.) Tackles: 2, 2X, last vs. Illinois (11/20/21) Solo: 1 at Wisconsin (10/30/21) Asst: 2 vs. Illinois (11/20/21) Punt Block: 1 at Nebraska (11/26/21)

Kaevon Merriweather (Jr.)

Tackles: 6, 2X, last vs. Michigan (12/4/21) Solo: 5 vs. Michigan (12/4/21) Asst: 4 vs. Minnesota (11/13/21) INT: 1 at Maryland (10/1/21) PB: 1, 5X, last vs. Michigan (12/4/21)

Riley Moss (Sr.)

Tackles: 9 vs. Northwestern (10/31/20) Solo: 7, 2X, last at Iowa State (9/11/21) Asst: 3 at Illinois (12/5/20) TFL: 1, 3X, last at Maryland (10/1/21) INT: 2, 2X, last vs. Indiana (9/4/21) PB: 2, 2X, last vs. Indiana (9/4/21) INT TD: 2 vs. Indiana (9/4/21) FR: 1 vs. Kent State (9/18/21) QH: 1 at Nebraska (11/26/21)

Turner Pallissard (Jr.)

Tackles: 1 at Northwestern (11/6/21) Solo: 1 at Northwestern (11/6/21)

Monte Pottebaum (Jr.) Tackles: 1 at Illinois (12/5/20) Solo: 1 at Illinois (12/5/20)

Chris Reames (RS Fr.) QH: 1 vs. Colorado State (9/25/21)

Terry Roberts (Jr.)

Tackles: 5, 2X, last vs. Purdue (10/16/21) Solo: 4, 2X, last vs. Purdue (10/16/21) Asst: 2, 3X, last vs. Michigan State (11/7/20) INT: 1 at Maryland (10/1/21) FR: 1, 2X, last vs. Nebraska (11/27/20) PB: 1, 3X, last vs. Purdue (10/16/21)

Quinn Schulte (So.)

Tackles: 2 at Minnesota (11/13/20) Solo: 2 at Minnesota (11/13/20) INT: 1 at Maryland (10/1/21)





Noah Shannon (Jr.)

Tackles: 6 vs. Purdue (10/16/21) Solo: 5 at Northwestern (11/6/21) Asst: 4 vs. Penn State (10/9/21) Sack: 1 at Northwestern (11/6/21) TFL: 1 at Northwestern (11/6/21) FF: 1 vs. Rutgers (9/7/19) FR: 1 vs. Rutgers (9/7/19) PB: 1 at Penn State (11/21/20) QH: 1, 3X, last at Northwestern (11/6/21)

Caleb Shudak (Sr.)

Tackles: 1, 2X, last vs. Minnesota (11/16/19) Solo: 1, 2X, last vs. Minnesota (11/16/19)

Austin Spiewak (Sr.) Tackles: 1 at Illinois (12/5/20)

Solo: 1 at Illinois (12/5/20)

Louie Stec (So.)

Tackles: 1, 3X, last at Maryland (10/1/21) Solo: 1, 2X, last vs. Kent State (9/18/21) Asst: 1 at Maryland (10/1/21) TFL: 1 at Iowa State (9/11/21)

Mike Timm (Jr.)

Tackles: 3 vs. Michigan State (11/7/20) Solo: 2 vs. Michigan State (11/7/20) Asst: 1 vs. Michigan State (11/7/20)

Lukas Van Ness (RS Fr.)

Tackles: 7 vs. Kent State (9/18/21) Solo: 5 at Nebraska (11/26/21) Asst: 6 vs. Kent State (9/18/21) Sack: 2.0 vs. Kent State (9/18/21) TFL: 2.5 vs. Kent State (9/18/21) PB: 1 at Iowa State (9/11/21) QH: 1, 3X, vs. Michigan (12/4/21)

Zach VanValkenburg (Sr.)

Tackles: 10 vs. Minnesota (11/13/21) Solo: 6 vs. Minnesota (11/13/21) Asst: 5 vs. Northwestern (10/31/20) Sack: 3.0 at Minnesota (11/13/20) TFL: 3.0, 2X, last vs. Minnesota (11/13/21) FF: 1 vs. Northwestern (10/31/20) FR: 2 at Penn State (11/21/20) QH: 2, 2X, last at Northwestern (11/6/21)

John Waggoner (Jr.)

Tackles: 4, 2X, last vs. Purdue (10/16/21) Solo: 2, 5X, last at Northwestern (11/6/21) Asst: 2, 4X, last TFL: 1.5 vs. Indiana (9/4/21) Sack: 1, 3X, last vs. Colorado State (9/25/21) QH: 3 vs. Michigan (12/4/21) PB: 2 at Iowa State (9/11/21)

Gavin Williams (RS Fr.)

Tackles: 1 at Maryland (10/1/21) Solo: 1 at Maryland (10/1/21)

Xavier Williams (Sr.)

Tackles: 2 at Maryland (10/1/21) Asst: 2 at Maryland (10/1/21)

PUNT RETURNS

Max Cooper (Sr.)

Returns: 2 vs. USC, 12/27/19 Yards: 16 vs. Illinois (11/23/19) Long: 16 vs. Illinois (11/23/19)

Charlie Jones (Sr.)

Returns: 7 vs. Illinois (11/20/21) Yards: 105 vs. Michigan State (11/7/20) Long: 54 vs. Michigan State (11/7/20) TD: 1 vs. Michigan State (11/7/20)

Nico Ragaini (Jr.)

Returns: 4 at Michigan (10/5/19) Yards: 54 at Michigan (10/5/19) Long: 17 at Michigan (10/5/19)

KICKOFF RETURNS

Cooper DeJean (Fr.)

Returns: 1 at Wisconsin (10/30/21) Yards: 20 at Wisconsin (10/30/21) Long: 20 at Wisconsin (10/30/21)

Tyler Goodson (Jr.)

Returns: 1 at Northwestern (11/6/21) Yards: 5 at Northwestern (11/6/21) Long: 5 at Northwestern (11/6/21)

Charlie Jones (Sr.) Returns: 4 vs. Minnesota (11/13/21) Yards: 144 vs. Illinois (11/20/21) Long: 100 vs. Illinois (11/20/21) TD: 1 vs. Illinois (11/20/21)

Ivory Kelly-Martin (Sr.)

Sam LaPorta (Jr.)

Returns: 3, 3X, last at Wisconsin (11/11/17) Yards: 67, 2X, last vs. Purdue (10/16/21) Long: 67 vs. Purdue (10/16/21)

Returns: 1, 2X, last vs. Nebraska (11/27/20)

Monte Pottebaum (Jr.) Returns: 1 at Nebraska (11/29/19) Yards: 10 at Nebraska (11/29/19) Long: 10 at Nebraska (11/29/19)

Gavin Williams (RS Fr.)

Returns: 1 at Wisconsin (10/30/21) Yards: 18 at Wisconsin (10/30/21) Long: 18 at Wisconsin (10/30/21)

SPECIALISTS

Ryan Gersonde (Sr.)

Punts: 5, 2X, last vs. Minnesota (10/28/17) Yards: 263 at Northwestern (10/21/17) Avg.: 52.6 at Northwestern (10/21/17) Long: 61 at Northwestern (10/21/17)

Caleb Shudak (Sr.)

PATs: 6 at Maryland (10/1/21) PAT Attempts: 6 at Maryland (10/1/21) FG: 4, 2X, last at Nebraska (11/26/21) FGA: 5 vs. Illinois (11/20/21) Long: 51, 3X, last at Nebraska (11/26/21)

Tory Taylor (So.)

Punts: 9 vs. Penn State (10/9/21) Yards: 409 at Iowa State (9/11/21) Avg. 51.1 at Iowa State (9/11/21) Long: 69 at Iowa State (9/11/21)



@HawkeyeFootball vs. #22 Kentucky

Superlatives Under Coach Ferentz

34 Bowl Games 11 Big Ten Championships 30 Consensus All-America Honors 17 CFB Hall of Fame Inductees

A FOO

......

1.	63 at Illinois11-17-:	10
2.	62 vs. North Texas	
2.	62 vs. Northwestern	
4.	59 vs. Western Michigan9-21-2	
_	59 vs. Northwestern11-10-0	
6.	57 vs. Akron	
7.	56 vs. Ball State	
	56 vs. Buffalo	
		00
FEW	EST POINTS ALLOWED	
1.	0 at Northwestern10-26-2	
	0 vs. Rutgers	
	0 vs. Maryland	
	0 at Illinois	
	0 vs. Ball State9-26-2	
	0 vs. Minnesota11-21-0	
	0 at Minnesota	
	0 vs. Florida International	
	0 vs. Ball State	
	0 vs. Kent State9-1-0	
	0 vs. Northern Illinois9-18-9	99
1.	ST FIRST DOWNS 30 vs. Middle Tennessee9-28-:	10
1.	30 vs. Kent State	
3.	29 at Iowa State9-9-2	
	29 vs. Indiana9-30-0	
~	29 vs. Indiana 10-23-9	
6.	28 vs. North Texas	
	28 vs. Louisiana-Monroe	11
	28 vs. Ball State	10
	28 at Indiana10-11-0	
	28 vs. Minnesota11-19-0	
	28 vs. Buffalo9-6-0	03
FFW		73
FEW 1.	EST FIRST DOWNS ALLOWED	
1.	VEST FIRST DOWNS ALLOWED 5 vs. Rutgers9-7- 5 vs. Syracuse9-8-0	19 07
	/EST FIRST DOWNS ALLOWED 5 vs. Rutgers	19 07 10
1.	YEST FIRST DOWNS ALLOWED 9-7- 5 vs. Rutgers 9-8- 6 vs. Eastern Illinois 9-4- 6 at Minnesota 11-22-	19 07 10 08
1. 3.	VEST FIRST DOWNS ALLOWED 9-7- 5 vs. Rutgers 9-8- 5 vs. Syracuse 9-8- 6 vs. Eastern Illinois 9-4- 6 at Minnesota 11-22- 6 vs. Penn State 10-23-	19 07 10 08 04
1.	VEST FIRST DOWNS ALLOWED 9-7-7 5 vs. Rutgers 9-8-6 6 vs. Eastern Illinois 9-4-7 6 at Minnesota 11-22-6 6 vs. Penn State 10-23-7 7 vs. Maryland 10-20-7	19 07 10 08 04 18
1. 3. 6. 7.	VEST FIRST DOWNS ALLOWED 5 vs. Rutgers	19 07 10 08 04 18 10
1. 3. 6.	ZEST FIRST DOWNS ALLOWED 5 vs. Rutgers 9-7- 5 vs. Syracuse 9-8- 6 vs. Eastern Illinois 9-4- 6 at Minnesota 11-22- 6 vs. Penn State 10-23- 7 vs. Maryland 10-20- 8 vs. Ball State 9-26- 8 vs. Arizona 9-19- 9 at Purdue 9-27-	19 07 10 08 04 18 10 09 14
1. 3. 6. 7.	VEST FIRST DOWNS ALLOWED 5 vs. Rutgers 9-7-7 5 vs. Syracuse 9-8-6 6 vs. Eastern Illinois 9-4-7 6 at Minnesota 11-22-6 6 vs. Penn State 10-23-7 7 vs. Maryland 10-20-8 8 vs. Ball State 9-26-7 8 vs. Arizona 9-19-6 9 at Purdue 9-27-7 9 vs. Western Michigan 9-21-7	19 07 10 08 04 18 10 09 14
1. 3. 6. 7.	ZEST FIRST DOWNS ALLOWED 5 vs. Rutgers 9-7- 5 vs. Syracuse 9-8- 6 vs. Eastern Illinois 9-4- 6 at Minnesota 11-22- 6 vs. Penn State 10-23- 7 vs. Maryland 10-20- 8 vs. Ball State 9-26- 8 vs. Arizona 9-19- 9 at Purdue 9-27-	19 07 10 08 04 18 10 09 14 13 10
1. 3. 6. 7. 9.	VEST FIRST DOWNS ALLOWED 5 vs. Rutgers 9-7-7 5 vs. Syracuse 9-8-6 6 vs. Eastern Illinois 9-4-7 6 at Minnesota 11-22-6 6 vs. Penn State 10-23-6 7 vs. Maryland 10-20-7 8 vs. Ball State 9-26-7 8 vs. Arizona 9-19-6 9 at Purdue 9-27-7 9 vs. Western Michigan 9-21-7 9 vs. Georgia Tech 15-7 9 vs. Penn State 10-25-6	19 07 10 08 04 18 10 09 14 13 10
 1. 3. 6. 7. 9. 	VEST FIRST DOWNS ALLOWED 5 vs. Rutgers 9-7- 5 vs. Syracuse 9-8- 6 vs. Eastern Illinois 9-4- 6 at Minnesota 11-22- 6 vs. Penn State 10-23- 7 vs. Maryland 10-20- 8 vs. Ball State 9-26- 8 vs. Arizona 9-19- 9 at Purdue 9-27- 9 vs. Western Michigan 9-21- 9 vs. Georgia Tech 1-5- 9 vs. Penn State 10-25-0 ST RUSHING ATTEMPTS State	19 07 10 08 04 18 10 09 14 13 10 03
1. 3. 6. 7. 9.	VEST FIRST DOWNS ALLOWED 5 vs. Rutgers 9-7 5 vs. Syracuse 9-8 6 vs. Eastern Illinois 9-4 6 at Minnesota 11-22 6 vs. Penn State 10-23 7 vs. Maryland 10-20 8 vs. Ball State 9-26 8 vs. Arizona 9-19 9 vs. Western Michigan 9-27 9 vs. Georgia Tech 1-5 9 vs. Penn State 10-25-0 ST RUSHING ATTEMPTS 60 at Iowa State	19 07 10 08 04 18 10 09 14 13 10 03
 1. 3. 6. 7. 9. MO: 1. 	VEST FIRST DOWNS ALLOWED 5 vs. Rutgers 9-7 5 vs. Syracuse 9-8- 6 vs. Eastern Illinois 9-4- 6 at Minnesota 11-22- 6 vs. Penn State 10-23- 7 vs. Maryland 10-20- 8 vs. Ball State 9-26- 8 vs. Arizona 9-19- 9 at Purdue 9-27- 9 vs. Western Michigan 9-21- 9 vs. Georgia Tech 15 9 vs. Penn State 10-25- ST RUSHING ATTEMPTS 60 at Iowa State 9-14- 60 vs. Kent State 9-44-	19 07 10 08 04 18 10 09 14 13 10 03 13 04
 1. 3. 6. 7. 9. 	VEST FIRST DOWNS ALLOWED 5 vs. Rutgers 9-7 5 vs. Syracuse 9-8 6 vs. Eastern Illinois 9-4 6 at Minnesota 11-22 6 vs. Penn State 10-23 7 vs. Maryland 10-20 8 vs. Ball State 9-26 8 vs. Arizona 9-19 9 vs. Western Michigan 9-27 9 vs. Georgia Tech 1-5 9 vs. Penn State 10-25-0 ST RUSHING ATTEMPTS 60 at Iowa State	19 07 10 08 04 18 09 14 13 10 03 13 04
1. 3. 6. 7. 9. MO S	VEST FIRST DOWNS ALLOWED 5 vs. Rutgers 9-7 5 vs. Syracuse 9-8 6 vs. Eastern Illinois 9-4 6 at Minnesota 11-22 6 vs. Penn State 10-20 7 vs. Maryland 10-20 8 vs. Ball State 9-26 8 vs. Arizona 9-19 9 vs. Western Michigan 9-27 9 vs. Western Michigan 9-21 9 vs. Georgia Tech 1-5 9 vs. Penn State 10-25-0 ST RUSHING ATTEMPTS 60 at Iowa State 9-14 60 vs. Kent State 9-14 59 vs. North Texas 9-16 59 vs. North Michigan 9-21 59 vs. Western Michigan 9-21	19 07 10 08 04 10 09 14 13 00 13 04 17 01 13
1. 3. 6. 7. 9. 9. MO 9. 1. 3. 5.	VEST FIRST DOWNS ALLOWED 5 vs. Rutgers 9-7 5 vs. Syracuse 9-8 6 vs. Eastern Illinois 9-4 6 at Minnesota 11-22 6 vs. Penn State 10-23 7 vs. Maryland 10-20 8 vs. Ball State 9-26 8 vs. Arizona 9-19 9 at Purdue 9-27 9 vs. Western Michigan 9-27 9 vs. Georgia Tech 15 9 vs. Penn State 10-25-0 ST RUSHING ATTEMPTS 60 at Iowa State 9-14 60 vs. Kent State 9-46- 59 vs. North Texas 9-16- 59 vs. North Texas 9-16- 55 vs. Western Michigan 9-21- 58 vs. Western Michigan 9-21- 58 vs. Western Michigan 9-21-	19 07 10 08 10 09 14 10 03 13 04 17 01 13 13
1. 3. 6. 7. 9. MOS 1. 3. 5. 7.	VEST FIRST DOWNS ALLOWED 5 vs. Rutgers 9-7 5 vs. Syracuse 9-8- 6 vs. Eastern Illinois 9-4- 6 at Minnesota 11-22- 6 vs. Penn State 10-23- 7 vs. Maryland 10-20- 8 vs. Ball State 9-26- 8 vs. Arizona 9-19- 9 at Purdue 9-27- 9 vs. Western Michigan 9-21- 9 vs. Georgia Tech 15- 9 vs. Penn State 10-25- ST RUSHING ATTEMPTS 60 at Iowa State 60 vs. Kent State 9-14- 60 vs. Kent State 9-14- 59 vs. North Texas 9-16- 59 vs. North Texas 9-16- 59 vs. Western Michigan 9-21- 58 vs. Missouri State 9-7- 56 vs. Misnesota 11-16-	19 07 10 08 04 10 09 14 13 00 13 04 17 01 13 02
1. 3. 6. 7. 9. MO 1. 3. 5. 7. 8.	VEST FIRST DOWNS ALLOWED 5 vs. Rutgers	19 07 10 08 04 10 09 14 13 00 13 04 17 01 13 02 14
1. 3. 6. 7. 9. MOS 1. 3. 5. 7.	VEST FIRST DOWNS ALLOWED 5 vs. Rutgers 9-7- 5 vs. Syracuse 9-8- 6 vs. Eastern Illinois 9-4- 6 at Minnesota 11-22- 6 vs. Fastern Illinois 9-4- 6 at Minnesota 11-22- 6 vs. Penn State 10-20- 7 vs. Maryland 10-20- 8 vs. Ball State 9-26- 8 vs. Arizona 9-19- 9 at Purdue 9-27- 9 vs. Western Michigan 9-21- 9 vs. Georgia Tech 1-5- 9 vs. Penn State 10-25-0 ST RUSHING ATTEMPTS 60 at Iowa State 9-14- 60 vs. Kent State 9-46- 59 vs. North Texas 9-16- 59 vs. Northwestern 11-10- 58 vs. Missouri State 9-7- 58 vs. Missouri State 9-7- 55 at Illinois 11-15- 5	19 07 08 04 10 09 14 10 03 13 04 17 01 13 02 14 16
1. 3. 6. 7. 9. MO 1. 3. 5. 7. 8.	VEST FIRST DOWNS ALLOWED 5 vs. Rutgers 9-7- 5 vs. Syracuse 9-8- 6 vs. Eastern Illinois 9-4- 6 at Minnesota 11-22- 6 vs. Penn State 10-23- 7 vs. Maryland 10-20- 8 vs. Ball State 9-26- 8 vs. Arizona 9-19- 9 at Purdue 9-27- 9 vs. Western Michigan 9-21- 9 vs. Georgia Tech 15- 9 vs. Penn State 10-25-0 ST RUSHING ATTEMPTS 60 at Iowa State 9-14- 60 vs. Kent State 9-46- 59 vs. North Texas 9-16- 59 vs. North Texas 9-16- 59 vs. North Texas 9-16- 59 vs. North Texas 9-16- 55 at Illinois 11-10-0 58 vs. Missouri State 9-7- 56 vs. Minnesota 11-16-0 58 vs. Missouri State 9-7- 56 vs. Minnesota 11-16- 53 vs. Minnesota 11-15- 53 vs. Minnesota 11-17-0 52 vs. Illinois 11-17-0 52 vs. Minnesota 11-17-0 <td>19 07 108 110 110 111</td>	19 07 108 110 110 111
1. 3. 6. 7. 9. MOS 1. 3. 5. 7. 8. 9.	VEST FIRST DOWNS ALLOWED 5 vs. Rutgers 9-7- 5 vs. Syracuse 9-8- 6 vs. Eastern Illinois 9-4- 6 at Minnesota 11-22- 6 vs. Penn State 10-20- 7 vs. Maryland 10-20- 8 vs. Ball State 9-26- 8 vs. Arizona 9-19- 9 at Purdue 9-27- 9 vs. Western Michigan 9-21- 9 vs. Georgia Tech 1-5- 9 vs. Penn State 10-25- ST RUSHING ATTEMPTS 60 at Iowa State 9-14- 60 vs. Kent State 9-4- 59 vs. North Texas 9-16- 59 vs. North Texas 9-16- 59- 59- 59 vs. North Texas 9-16- 55- 59- 59 vs. North Texas 9-16- 55- 55- 51-16- 59 vs. North Texas 9-16- 55- 55- 55- 53- 11-10- 58 vs. Missouri State 9-7- 56- 55- 11-10- 55- 3- 11-11- 11-12- 53 vs. Minnesota 11-12- 53- 11-10- 15- <t< td=""><td>19 07 108 109 143 100 13 107 113 102 146 01 13 122 146 01 13 121 18</td></t<>	19 07 108 109 143 100 13 107 113 102 146 01 13 122 146 01 13 121 18
1. 3. 6. 7. 9. MOS 1. 3. 5. 7. 8. 9.	VEST FIRST DOWNS ALLOWED 5 vs. Rutgers 9-7- 5 vs. Syracuse 9-8- 6 vs. Eastern Illinois 9-4- 6 at Minnesota 11-22- 6 vs. Penn State 10-23- 7 vs. Maryland 10-20- 8 vs. Ball State 9-26- 8 vs. Arizona 9-19- 9 at Purdue 9-27- 9 vs. Western Michigan 9-21- 9 vs. Georgia Tech 15- 9 vs. Penn State 10-25-0 ST RUSHING ATTEMPTS 60 at Iowa State 9-14- 60 vs. Kent State 9-46- 59 vs. North Texas 9-16- 59 vs. North Texas 9-16- 59 vs. North Texas 9-16- 59 vs. North Texas 9-16- 55 at Illinois 11-10-0 58 vs. Missouri State 9-7- 56 vs. Minnesota 11-16-0 58 vs. Missouri State 9-7- 56 vs. Minnesota 11-16- 53 vs. Minnesota 11-15- 53 vs. Minnesota 11-17-0 52 vs. Illinois 11-17-0 52 vs. Minnesota 11-17-0 <td>19 07 108 109 143 100 13 107 113 102 146 01 13 122 146 01 13 121 18</td>	19 07 108 109 143 100 13 107 113 102 146 01 13 122 146 01 13 121 18
1. 3. 6. 7. 9. 9. MO 1. 3. 5. 7. 8. 9. 11.	VEST FIRST DOWNS ALLOWED 5 vs. Rutgers 9-7 5 vs. Syracuse 9-8 6 vs. Eastern Illinois 9-4 6 at Minnesota 11-22 6 vs. Penn State 10-23 7 vs. Maryland 10-20- 8 vs. Ball State 9-26 8 vs. Arizona 9-19 9 at Purdue 9-27 9 vs. Georgia Tech 15 9 vs. Penn State 10-25-0 ST RUSHING ATTEMPTS 60 at Iowa State 9-14 60 vs. Kent State 9-14 60 vs. Kent State 9-14 59 vs. North Texas 9-16 59 vs. North Western 11-10-0 58 vs. Western Michigan 9-21 56 vs. Missouri State 9-7 59 vs. North Texas 9-16 59 vs. Northwestern 11-10-0 58 vs. Western Michigan 9-21 58 vs. Missouri State 9-7 58 vs. Missouri State 9-7-5 56 vs. Minnesota 11-16-0 53 at Purdue 10-15- 53 at Purdue 10-15- 53 vs. Minnesota 11-17-0 53 vs. Minnesota 11-17-0 54	19 07 108 109 143 100 13 107 113 102 146 01 13 122 146 01 13 121 18
1. 3. 6. 7. 9. 9. MO 1. 3. 5. 7. 8. 9. 11.	VEST FIRST DOWNS ALLOWED 5 vs. Rutgers 9-7- 5 vs. Syracuse 9-8- 6 vs. Eastern Illinois 9-4- 6 at Minnesota 11-22- 6 vs. Penn State 10-20- 7 vs. Maryland 10-20- 8 vs. Ball State 9-26- 8 vs. Arizona 9-19- 9 at Purdue 9-27- 9 vs. Western Michigan 9-21- 9 vs. Georgia Tech 1-5- 9 vs. Penn State 10-25- ST RUSHING ATTEMPTS 60 at Iowa State 9-14- 60 vs. Kent State 9-4- 59 vs. North Texas 9-16- 59 vs. North Texas 9-16- 59- 59- 59 vs. North Texas 9-16- 55- 59- 59 vs. North Texas 9-16- 55- 55- 51-16- 59 vs. North Texas 9-16- 55- 55- 55- 53- 11-10- 58 vs. Missouri State 9-7- 56- 55- 11-10- 55- 3- 11-11- 11-12- 53 vs. Minnesota 11-12- 53- 11-10- 15- <t< td=""><td>19 07 10 08 04 13 09 14 13 07 13 04 17 01 13 02 14 16 01 13 13</td></t<>	19 07 10 08 04 13 09 14 13 07 13 04 17 01 13 02 14 16 01 13 13
1. 3. 6. 7. 9. MOS 1. 3. 5. 7. 8. 9. 111.	VEST FIRST DOWNS ALLOWED 5 vs. Rutgers 9-7- 5 vs. Syracuse 9-8- 6 vs. Eastern Illinois 9-4- 6 at Minnesota 11-22- 6 vs. Eastern Illinois 9-4- 6 at Minnesota 11-22- 6 vs. Penn State 10-20- 7 vs. Maryland 10-20- 8 vs. Ball State 9-26- 8 vs. Arizona 9-19- 9 at Purdue 9-27- 9 vs. Western Michigan 9-21- 9 vs. Georgia Tech 1-5- 9 vs. Penn State 10-25-0 ST RUSHING ATTEMPTS 60 at Iowa State 9-14- 60 vs. Kent State 9-44- 59 vs. North Texas 9-16- 59 vs. North Texas 9-16- 59 vs. North Texas 9-16- 59 vs. North Texas 9-16- 55 at Illinois 11-16-0 55 at Purdue 10-15- 53 at Purdue 10-15- 53 vs. Minnesota 11-16-0 55 at Illinois 11-121- 52 vs. Maryland 10-20- 12 10-10- 52 vs. Maryland 10-20- 12 10-20-	19 07 10 04 10 014 10 03 13 04 10 013 13 017 113 024 16 01 13 13 017 13 13 017 13 13 017 13 13 017 13 13 017 10 018 10 0 0 0
1. 3. 6. 7. 9. MO ² 1. 3. 5. 7. 8. 9. 11. FEW 1.	VEST FIRST DOWNS ALLOWED 5 vs. Rutgers 9-7 5 vs. Syracuse 9-8 6 vs. Eastern Illinois 9-4 6 at Minnesota 11-22 6 vs. Penn State 10-23 7 vs. Maryland 10-20 8 vs. Ball State 9-26 8 vs. Arizona 9-19 9 at Purdue 9-27 9 vs. Western Michigan 9-21 9 vs. Georgia Tech 15 9 vs. Penn State 10-25-0 ST RUSHING ATTEMPTS 60 at Iowa State 9-14 60 vs. Kent State 9-14 60 vs. Kent State 9-16 59 vs. North Texas 9-16 59 vs. North Western 11-10-0 58 vs. Western Michigan 9-21 58 vs. Missouri State 9-7- 56 vs. Minnesota 11-16-0 58 vs. Missouri State 9-7- 56 vs. Minnesota 11-16-0 53 at Purdue 10-15- 53 vs. Minnesota 11-17-0 54 ut Illinois 11-17-0 52 vs. Maryland 10-20- 52 at	19 07 108 04 109 141 100 131 141 101 132 141 152 152 161 113 113 113 113 113 113 113 113
1. 3. 6. 7. 9. MOS 1. 3. 5. 7. 8. 9. 111.	VEST FIRST DOWNS ALLOWED 5 vs. Rutgers	19 107 108 1109 1110 1110 1110 1110 11111 11111 11111 11111 11111 11111 11111 111111
1. 3. 6. 7. 9. MO 1. 3. 5. 7. 8. 9. 11. FEW 1. 4.	VEST FIRST DOWNS ALLOWED 5 vs. Rutgers 9-7- 5 vs. Syracuse 9-8- 6 vs. Eastern Illinois 9-4- 6 at Minnesota 11-22- 6 vs. Penn State 10-20- 7 vs. Maryland 10-20- 8 vs. Ball State 9-26- 8 vs. Arizona 9-19- 9 at Purdue 9-27- 9 vs. Western Michigan 9-21- 9 vs. Georgia Tech 1-5- 9 vs. Penn State 10-25- ST RUSHING ATTEMPTS 60 at Iowa State 9-14- 60 vs. Kent State 9-4- 59 vs. North Texas 9-16- 59 vs. North Texas 9-16- 59- 59- 59 vs. North Texas 9-16- 55- 53 at Purdue 10-15- 53 at Purdue 10-15- 53 at Purdue 10-15- 53 at Purdue 10-15- 52 vs. Minnesota 11-17- 52 vs. Minnesota 11-17- 52 vs. Minnesota 11-17- 53 at Purdue 10-15- 53 at Purdue 10-15- 11-21- 52 vs. Minnesota 11-121- 15- 11-21- 12-	19 107 108 1109 1110 1110 1110 1110 11111 11111 11111 11111 11111 11111 11111 111111
1. 3. 6. 7. 9. MO 1. 5. 7. 8. 9. 11. FEW 1.	VEST FIRST DOWNS ALLOWED 5 vs. Rutgers	197 108 109 113 103 1347 1132 146 113 172 199 19
1. 3. 6. 7. 9. MO 1. 3. 5. 7. 8. 9. 11. FEW 1. 4.	VEST FIRST DOWNS ALLOWED 5 vs. Rutgers	197 108 108 109 1100 134 11100 134 11100 134 11100 11100 11100
1. 3. 6. 7. 9. MOS 1. 3. 5. 7. 8. 9. 11. FEW 1. 4. 6.	VEST FIRST DOWNS ALLOWED 5 vs. Rutgers	197 1084 100 1100 1100 1101 1100

MOST RUSHING YARDS 376 vs. Akron8-31-02 1. 2. 365 at Purdue.....10-15-16 4. 318 at Purdue.....11-9-13 5. 313 at Nebraska 11-24-17 6. 7. 304 at Illinois.....11-15-14 301 vs. Illinois......10-1-05 8. 9. 300 vs. Utah State9-21-02 10. 298 vs. Missouri State9-7-13

FEWEST RUSHING YARDS ALLOWED

1.	-13 vs. Kent State	9-4-04
2.	6 vs. Northern Iowa	9-15-18
3.	7 at Minnesota	
4.	10 vs. Montana	9-2-06
5.	14 vs. Miami (Ohio)	9-7-02
6.	19 vs. Iowa State	
	19 vs. Wisconsin	
8.	22 vs. USC	12-27-19

MOST PASSES ATTEMPTED

1	61 vs. Indiana	10-23-99
2.	56 at Maryland	10-18-14
3.	55 vs. Ball State	9-6-14
	55 vs. Florida	1-1-06
5.	50 at Penn State	10-27-18
6.	51 vs. Northwestern	10-31-20
	51 vs. Minnesota	11-20-99
8.	48 vs. Pittsburgh	9-17-11
9.	47 vs. Michigan State	11-12-11
10.	46 vs. Michigan State	10-5-13
	46 vs. Purdue	

MOST PASSES COMPLETED

1.	36 vs. Indiana	9-30-99
2.	35 vs. Ball State	9-6-14
3.	32 at Maryland	
	32 vs. Florida	1-1-06
5.	31 vs. Northern Iowa	
	31 vs. Pittsburgh	
7.	30 vs. Indiana	9-30-00
8.	29 vs. Ohio State	
9.	28 vs. Minnesota	

FEWEST PASSES ATT., OPPONENT

1.	9 by Georgia Tech	1-5-10
2.	10 by Northwestern	
3.	13 by Nebraska	9-23-00
	13 by Iowa State	9-11-99
5.	14 by Wisconsin	
	14 by Minnesota	
	14 by Northwestern	
	14 by Nebraska	11-23-12
9.	15 by Nebraska	9-4-99
10.	16 by Maryland	
	16 by Northern Illinois	
	16 by Wisconsin	
	•	

FEWEST PASSES COMP., OPPONENT

1.	2 by Georgia Tech	1-5-10
2.	6 by Maryland	
	6 by Northern Illinois	9-1-12
	6 by Iowa State	9-11-99
5.	7 bý LSU	1-1-14
	7 by Indiana	
	7 by Northwestern	
	7 by Syracuse	
	7 by Buffalo	
10.	8 by Nebraska	
	8 by Ball State	
12.	9 by Minnesota	
	9 by Northwestern	
	9 by Maine	
	9 by Penn State	
	9 by Minnesota	

MOST PASSING YARDS 426 vs. Indiana 10-23-99 1. 399 vs. Pittsburgh......9-17-11 2. 3. 4. 5. 364 at Minnesota 11-18-06 6. 357 vs. Purdue 10-8-05

FEWEST PASSING YARDS ALLOWED

1.	12 vs. Georgia Tech	1-5-10
2.	47 vs. Rutgers	9-7-19
	47 vs. Maryland	10-20-18
4.	54 vs. Northern Illinois	9-1-12
5.	56 vs. Ball State	9-26-10
6.	58 vs. Buffalo	9-6-03
7.	63 vs. Nebraska	11-23-12
8.	72 at Purdue	9-27-14
9.	73 vs. Minnesota	11-20-04
10.	74 vs. Maryland	10-31-15
11.	75 vs. Northwestern	11-1-14
12.	79 vs. Syracuse	9-8-07
13.	82 at Illinois	11-17-18

MOST TOTAL OFFENSE

1.	644 vs. Middle Tennessee	9-28-19
2.	613 vs. Minnesota	
3.	602 vs. Northwestern	
4.	593 vs. Akron	8-31-02
5.	587 at Illinois	
6.	562 vs. Ball State	9-26-10
7.	552 vs. Indiana	
8.	546 at Minnesota	
9.	545 vs. Northern Iowa	

FEWEST TOTAL YARDS ALLOWED

1.	103 vs. Syracuse	
2.		
3.	112 vs. Ball State	
4.	115 vs. Maryland	
5.	125 vs. Rutgers	9-7-19
6.	134 at Minnesota	
7.	144 vs. Montana	9-2-06
	144 vs. Ball State	

PUNTING AVERAGE (MIN. OF 4)

1.	53.0 at Northwestern	
2.	51.5 vs. Western Michigan	9-9-00
3.	51.1 at Iowa State	
4.	51.0 vs. Arizona	9-19-09
5.	50.2 vs. Penn State	
6.	50.0 vs. Wisconsin	11-13-99
7.	49.5 vs. Indiana	9-4-21
8.	49.2 vs. LSU	1-1-05
9.	49.0 at Wisconsin	
	49.0 vs. Northwestern	
	49.0 vs. Miami (Ohio)	9-7-02

MOST TIME OF POSSESION

1.	41:53 vs. Kent State	9-4-04
2.	40:55 vs. Maryland	
3.	40:45 vs. North Texas	
4.	39:00 at Maryland	
5.	38:42 vs. Northern Illinois	
6.	38:27 vs. Michigan	
7.	38:18 vs. Missouri State	
8.	38:07 at Indiana	
9.	38:03 at Iowa State	9-14-13
10.	37:56 vs. Arizona	9-19-09
11.	37:38 vs. Rutgers	9-7-19
12.	37:37 at Minnesota	11-22-08
13.	37:36 vs. Nebraska	11-28-14

Bold denotes 2021

20 by Texas Tech......11-29-01



#17 INDIANA (0-1, 0-1) vs. #18 IOWA (1-0, 1-0) SATURDAY, SEPT. 4 2021 -- DUKE SLATER FIELD AT KINNICK STADIUM

	SATURDAY, SEPT. 4 2021 DUK					
	1	2	3	4	FINAL	
#17 INDIANA	3	0	3	0	6	
#18 IOWA	14	17	0	3	34	

ATTENDANCE: 68,166 TEMPERATURE: 72 DEGREES TIME OF GAME: 3:14

IOWA NOTES

lowa extended its winning streak to seven games. Iowa has outscored its last seven opponents, 248-89, averaging 35.4 points per game of-fensively and allowing 12.7 ppg during the winning streak.

The 34 points scored are the most in a Big Ten opener since scoring 42 at Penn State in 2002.

INDIVIDUAL NOTES

QB Spencer Petras is 91-158 (59.5) with 1,233 passing yards (176.1 ypg) during Iowa's seven-game winning streak. He has thrown eight touchdowns and two interceptions over the last seven games.

DB Riley Moss returned an interception 30 yards for a touchdown in the first quarter. Moss returned an interception 55 yards for a touchdown in the second quarter. The interceptions were No. 7 and 8 of his career. He has three career pick-sixes. Iowa has had at least one interception return for a touchdown in each of the last 14 seasons and 19 of the last 21.

DB Dane Belton recorded his first career interception.

QB Spencer Petras rushed for a touchdown in the second quarter. It was his fourth career rushing touchdown and the longest rushing touchdown of his career (9 yards).

Iowa had three offensive linemen make their first career start: LT Mason Richman, RG Justin Britt and RT Nick DeJong. Iowa DL John Waggoner and DL Logan Lee also made their first career starts. WR Charlie Jones made his first career start.

TE Sam LaPorta had a career-high 83 receiving yards.

Noah Shannon (4), John Waggoner (4), Jestin Jacobs (3), Logan Lee (3) and Ethan Hurkett (3) recorded career highs in tackles.

MISCELLANEOUS

Iowa has played 23 straight games without surrendering 25 points, the longest streak in the nation among Power 5 teams.

Iowa has won seven straight Big Ten games for the fifth time in the last 30 years. Iowa won eight straight conference games in 2015 and 2008, and seven straight in 2004 and 1991).

lowa has scored at least 25 points in each of its wins during its winning streak. It is the second time in school history lowa has scored 25 points or more in seven straight wins (2015, seven games).

Iowa and Indiana met as AP ranked opponents for the second time ever and the first time since 1991, when No. 10 Iowa defeated No. 25 Indiana, 38-21, at Kinnick Stadium.

SCORING SUMMARY

First Quarter

- IA -- Tyler Goodson, 56-yard rush (Shudak)
- IA -- Riley Moss, 30-yard INT (Shudak)
- IND -- Charles Campbell, 45-yard field goal

Second Quarter

- IA -- Spencer Petras, 9-yard rush (Shudak)
- IA -- Riley Moss, 55-yard INT (Shudak)
- IA -- Caleb Shudak, 41-yard field goal

Third Quarter

IND -- Charles Campbell, 41-yard field goal

Fouth Quarter

IA -- Caleb Shudak, 35-yard field goal

TEAM STATS

INDIANA	TEAM STATS	IOWA
11	First Downs	18
31-77	Rushes-Yards	36-158
156	Passing Yards	145
14-44-3	Com-Att-Int	13-28
64-233	Total Offense	64-303
8-42.6	Punts-Avg.	6-49.5
0-0	Fumbles-Lost	2-2
7-67	Penalties-Yards	2-20
32:04	Possession Time	27:56

INDIVIDUAL LEADERS

RUSHING:

IND: Carr 19-57; Childers 1-14 IOWA: Goodson 19-99 1 TD; Kelly-Martin 8-44

PASSING:

IND: Penix 14-31-156 0 TD, 3 INT IOWA: Petras 13-27-145, 0 TD, 0 INT

RECEIVING:

IND: Fryfogle 5-84, Hendershot 3-26 IOWA: LaPorta 5-83, Ragaini 2-21, Tracy 2-15

TACKLES:

IND: Anderson 7, Kramer 7, Layne 6 IOWA: Benson 10, Campbell 6, Koerner 5





#10 IOWA (2-0) at #9 IOWA STATE (1-1)	
SATURDAY. SEPT. 11 2021 JACK TRICE STADIUN	Л

		SATURDAY, SEPT. 11 20				
	1	2	3	4	FINAL	
#10 IOWA	0	14	10	3	27	
#9 IOWA STATE	3	7	0	7	17	

ATTENDANCE: 61,500 TEMPERATURE: 92 DEGREES TIME OF GAME: 3:25

IOWA NOTES

lowa has won its last eight games. The Hawkeyes have outscored their last eight opponents, 275-106, averaging 34.3 points per game offensively and allowing 13.3 ppg during the winning streak. Iowa has scored at least 25 points in each win.

QB Spencer Petras has led Iowa to eight consecutive wins. Petras is 116-204 with 1,339 passing yards during Iowa's eight-game winning streak. He has thrown nine touchdowns and two interceptions over the last seven games.

WR Charlie Jones set career highs in receptions (2) and yards (36). His 26-yard touchdown reception in the second quarter was a career first.

DB Matt Hankins had two interceptions, the fourth and fifth of his career.

P Tory Taylor's 69-yard punt in the third quarter was a career long.

LB Jack Campbell returned a fumble six yards for his first career touchdown. The last time Iowa returned a fumble for a touchdown was 2018 (A.J. Epenesa at Illinois). The fumble was caused by Jestin Jacobs, the first of his career. Campbell matched his career high with eight touchdowns.

LB Seth Benson's third-quarter interception was the first of his career.

K Caleb Shudak's 51-yard field goal in the third quarter was a career long.

Iowa had four takeaways today and zero turnovers. The last time Iowa turned the ball over against Iowa State was in 2015 (352 plays). Iowa has scored 37 points on seven turnovers this season.

lowa has won five straight games against ranked opponents dating back to 2019. The last time lowa won five straight against ranked opponents was a six-game stretch in 1960.

Today was lowa's highest ranked road win since defeating #5 Penn State, 21-10, in 2009.

lowa has won 13 straight non-conference games, including 10 regular season non-conference victories and three bowl wins. Iowa's last non-conference loss was at the 2017 Outback Bowl.

The Hawkeyes are 23-4 in their last 27 trophy games (includes bowl games) and 20-4 in their last 23 rivalry trophy games (Iowa State, Minnesota, Nebraska, Wisconsin). Iowa has won six straight against Iowa State, and five straight in Ames.

Iowa has won six straight in the series and five straight in Ames.

SCORING SUMMARY

First Quarter

ISU -- Connor Assalley, 23-yard field goal

Second Quarter

- IA -- Tylter Goodson, 4-yard rush (Shudak kick)
- IA -- Charlie Jones, 26-yard pass from Petras (Shudak)
- ISU -- Breece Hall, 4-yard rush (Mevis kick)

Third Quarter

- IA -- Jack Campbell, 6-yard fumble return (Shudak kick)
- IA -- Caleb Shudack, 51-yard field goal

Fouth Quarter

- IA -- Caleb Shudack, 22-yard field goal
- ISU -- Tarique Milton, 13-yard pass from Dekkers (Assalley kick)

IOWA	TEAM STATS	IOWA STATE
11	First Downs	21
39-67	Rushes-Yards	27-87
106	Passing Yards	252
11-21-0	Com-Att-Int	24-43-3
60-173	Total Offense	70-339
8-51.1	Punts-Avg.	7-42.3
0-0	Fumbles-Lost	1-1
5-50	Penalties-Yards	4-25
31:38	Possession Time	28:22

INDIVIDUAL LEADERS

RUSHING:

IOWA: Goodson 21-55 1 TD; Kelly-Martin 8-28 IOWA STATE: Hall 16-69 1 TD; Brock 3-15

PASSING:

IOWA: Petras 11--21-106, 1 TD, 0 INT IOWA STATE: Purdy 13-27-138 0 TD, 3 INT; Dekkers 11-16-114, 1 TD

RECEIVING:

IOWA: Jones 2-36 1TD; Tracy 2-12, Goodson 2-9 IOWA STATE: Kolar 4-34; Hall 4-24; Sanders 3-41

TACKLES:

IOWA: Campbell 8, Moss 8, VanValkenburg 6 IOWA STATE: Hummel 8, Rose 7, Petersen 7



EXALUMATOOTBALL

KENT STATE (1-2) at #5 IOWA (3-0)

				SATURDAY, SEPT. 18,		
	1	2	3	4	FINAL	
KENT STATE	7	0	0	0	7	
#5 IOWA	9	7	7	7	30	

ATTENDANCE: 61,932 TEMPERATURE: 82 DEGREES TIME OF GAME: 3:04

IOWA NOTES

Iowa (3-0) defeated Kent State (1-2), 30-7, on Saturday at Kinnick Stadium.

lowa has won its last nine games. The Hawkeyes have outscored their last eight opponents, 305-113, averaging 33.9 points per game offensively and allowing 12.6 ppg during the winning streak. Iowa has scored at least 25 points in each win.

QB Spencer Petras has led Iowa to nine consecutive wins. He was 25-36 for 209 yards passing today. The 25 completions are one shy of matching a career-high. Petras is 141-240 with 1,548 passing yards during Iowa's nine-game winning streak. He has thrown 10 touch-downs and two interceptions over the last nine games.

RB Tyler Goodson rushed 22 times for a career-high 153 yards and a career-high three touchdowns, the third-multi-touchdown game of his career. The last Hawkeye to rush for three touchdowns in a single game was Akrum Wadley in 2017 vs. Nebraska. Goodson recorded his sixth career 100-yard rushing yard game, his first this season.

RB Tyler Goodson has 11 rushing touchdowns in the last nine games. Goodson is averaging 105.8 yards per game (5.4 per carry) during lowa's nine-game winning streak.

TE Sam LaPorta had a team and career-high seven receptions. La-Porta's second-quarter touchdown was the second touchdown of his career.

DB Riley Moss's fumble recovery in the endzone was the first fumble recovery of his career.

lowa's defense registered seven sacks against Kent State, its high total since registering seven sacks against Northwestern in 2000. Lukas Van Ness recorded a career high in sacks (2) and tackles (7). DE Joe Evans recorded career highs in sacks (2) and tackles (5).

LB Jack Campbell had a game and career-high 11 tackles. Campbell added half a sack and forced a fumble at the goal line that was recovered by DB Riley Moss.

MISCELLANEOUS

The Hawkeyes won their 300th game at Kinnick Stadium since the stadium opened in 1929. The first game played at Kinnick Stadium was Oct. 5, 1929, a 46-0 Hawkeye win against Monmouth. Iowa's 100th win at Kinnick was a 31-19 victory over Arizona on Oct. 4, 1969. The 200th win at Kinnick Stadium was a 44-19 victory against Miami, Ohio, on Sept. 8, 2001. Iowa is seventh Big Ten school to celebrate at least 300 wins in its home stadium.

Iowa's first-quarter safety was the first safety for the Hawkeyes since 2018 (at Penn State).

SCORING SUMMARY

First Quarter

IA -- Safety, Iowa

2021 -- KINNICK STADIUM

IA -- Tyler Goodson, 46-yard rush (Shudak kick) KSU -- K. Abram 23-yard pass from D. Crum (Glass kick)

Second Quarter

IA -- Sam LaPorta 5-yard pass from Petras (Shudak kick)

Third Quarter

IA -- Tyler Goodson, 35-yard rush (Shudak kick)

Fouth Quarter

IA -- Tyler Goodson, 2-yard rush (Shudak kick)

KENT STATE	TEAM STATS	IOWA
17	First Downs	21
41-79	Rushes-Yards	38-206
185	Passing Yards	212
16-23-0	Com-Att-Int	26-37-0
64-264	Total Offense	75-418
7-31.6	Punts-Avg.	5-47.6
1-1	Fumbles-Lost	2-1
6-47	Penalties-Yards	8-73
23:22	Possession Time	36:22

INDIVIDUAL LEADERS

RUSHING:

KENT STATE: Marquez Cooper 10-38; Bryan Bradford 8-28 IOWA: Tyler Goodson 22-153; Ivory Kelly-Martin 1-19

PASSING:

KENT STATE: Dustin Crum 16-23-185, 1 TD, 0 INT IOWA: Spencer Petras 25-36-209, 1 TD, 0 INT

RECEIVING:

KENT STATE: Keshunn Abram, 6-138, 1 TD; Nykeim Johnson 5-28 IOWA: Sam LaPorta 7-65 1 TD; Tyrone Tracy, Jr 5-43

TACKLES:

KENT STATE: Adin Huntington 7, Dean Clark 5, Keith Sherald 5 IOWA: Campbell 11, Jacobs 8, Jack Koerner 7, Lukas Van Ness 7



MA FOOTBALL

COLORADO STATE (1-3) at #5 IOWA (4-0)								
SATURDAY, SEPT. 25, 2021 KINNICK STADIUM								
	1	2	3	4	FINAL	ATTENDANCE: 65,456		
COLORADO STATE	0	14	0	0	14	TEMPERATURE: 71 DEGREES		
#5 IOWA	0	7	14	3	24	TIME OF GAME: 3:13		

IOWA NOTES

lowa has won its last 10 games. The Hawkeyes have outscored their last 10 opponents, 329-127, averaging 32.9 points per game offensively and allowing 12.7 ppg during the winning streak.

INDIVIDUAL NOTES

QB Spencer Petras has led Iowa to 10 consecutive wins. He was 15-23 for 224 yards passing today. Petras is 156-263 with 1,772 passing yards during Iowa's 10-game winning streak. He has thrown 12 touch-downs and three interceptions over the last 10 games.

LB Jack Campbell had a career-high 18 tackles, the most by a Hawkeye since Anthony Hitchens had 19 tackles against Iowa State in 2012. It is his second straight week setting a career high in tackles. He had 11 against Kent State in Week 3. Campbell added two pass breakups and recovered a fumble that led to Iowa's game-tying touchdown.

Yahya Black (4), Noah Shannon (4) and Jestin Jacobs (8) tied their career highs in tackles. Logan Lee had a career-best five tackles.

WR Tyrone Tracy's rushing touchdown in the third quarter was the second rushing touchdown of his career (vs. USC at 2019 Holiday Bowl).

Two true freshmen made their first career starts today. OL Connor Colby started at RG. WR Keagan Johnson started at wide receiver. Colby is the first true freshman offensive lineman to start since Tristan Wirfs in 2017. Johnson is the first true freshman wide receiver to start since Ihmir Smith-Marsette in 2017.

WR Keagan Johnson's first career reception was a 43-yard touchdown from QB Spencer Petras. Johnson finished the game with two receptions for 92 yards and a touchdown.

Since 1999, Kirk Ferentz's first year as Iowa head coach, 30 true freshmen have started for the Hawkeyes.

lowa outscored Colorado State, 14-0, in the third quarter and has outscored its four opponents, 31-3, this season in the third quarter.

lowa scored a touchdown off of one takeaway today and has scored 51 points on nine takeaways this season.

lowa has won 15 straight nonconference games, including 12 regular season non-conference victories and three bowl wins. Iowa's last non-conference loss was at the 2017 Outback Bowl. The 15-game nonconference win streak is the longest in the nation.

Iowa has played 26 straight games without surrendering 25 points, the longest streak in the nation among Power 5 teams.

SCORING SUMMARY

First Quarter

IA -- Keagan Johnson, 43-yard pass from Petras (Shudak kick)

Second Quarter

CSU -- Todd Centeio, 10-yard touchdown rush (Camper kick) CSU -- Gary Williams, 3-yard pass from Centeio (Camper kick)

Third Quarter

IA -- Tyrone Tracy, 6-yard rush (Shudak kick) IA -- Sam LaPorta, 27-yard pass from Petras (Shudak kick)

Fouth Quarter

IA -- Caleb Shudak, 45-yard field goal

COLORADO STATE	TEAM STATS	IOWA
12	First Downs	12
48-95	Rushes-Yards	32-54
155	Passing Yards	224
16-30-0	Com-Att-Int	15-23-1
78-250	Total Offense	55-278
7-51.1	Punts-Avg.	8-43.5
2-1	Fumbles-Lost	1-0
7-54	Penalties-Yards	2-20
31:18	Possession Time	28:40

INDIVIDUAL LEADERS

RUSHING:

COLORADO STATE: Vivens 17-45; Centeio 17-19 IOWA: Goodson 18-57; Bruce 1-13; Tracy 2-10 1 TD

PASSING:

COLORADO STATE: Todd Centeio 16-30-155, 1 TD, 0 INT IOWA: Spencer Petras 15-23-224, 2 TD, 1 INT

RECEIVING:

COLORADO STATE: Trey McBride 6-59; E.J. Scott 2-51 IOWA: S. LaPorta 4-45 1 TD; T. Goodson 4-34; K. Johnson 2-92 1 TD

TACKLES:

COLORADO STATE: Patchan 7, D. Jackson 6, Howell 6 IOWA: Campbell 18, Benson 11, Jacobs 8, Hankins 8



#5 IOWA (5-0, 2-0) at MARYLAND (4-1, 1-1)

	FRIDAY, OCT. 1, 2021 MARYLAND STADIUM						
	1	2	3	4	FINAL		
#5 IOWA	3	31	10	7	51		
MARYLAND	7	0	7	0	14		

ATTENDANCE: 45,527 TEMPERATURE: 60 DEGREES TIME OF GAME: 3:37

IOWA NOTES

lowa has won 11 consecutive games. The Hawkeyes have outscored their last 11 opponents, 380-141, averaging 34.5 points per game offensively and allowing 12.8 ppg during the winning streak. Iowa has won 11 straight for the first time since opening the 2015 season with 12 straight wins. Iowa reached the Big Ten Championship game and accepted an invitation to the 2016 Rose Bowl game.

INDIVIDUAL NOTES

QB Spencer Petras improved to 11-2 as Iowa's starting quarterback, matching the best winning percentage by a starting quarterback in program history (Brad Banks, 11-2, .846).

QB Spencer Petras has led Iowa to 11 consecutive wins. He was 21-30 for 259 yards passing Friday. He matched his career-high with three touchdown passes and set a career-high with two touchdown rushes. Petras is 177-293 with 2,031 passing yards during Iowa's 11-game winning streak. He has thrown 15 touchdowns and three interceptions over the last 11 games.

QB Spencer Petras had two 1-yard touchdown rushes in the second quarter. He has three rushing touchdowns this season, five in his career (1, 3, 9, 1, 1). Friday was his first career multi-touchdown game. Petras is the first Iowa quarterback with multiple passing touchdowns and multiple rushing touchdowns in a single same game since Brad Banks in 2002 at Minnesota.

QB Spencer Petras connected with RB Tyler Goodson for a 67-yard touchdown in the third quarter. It was a career-long pass for Petras and a career-long reception for Goodson.

lowa scored 31 points in the second quarter, the most points scored in a single quarter since scoring 37 in the first quarter against Akron on Aug. 31, 2002. The 31 points scored in a Big Ten game are the most by a Hawkeye team since putting up 35 points on Illinois in the first quarter in 1985.

Six different Hawkeyes intercepted a pass Friday, tying a school record for most players with an interception in a single game (vs. Wisconsin in 1982). The six interceptions are the most in a game since Iowa had a school-record seven interceptions vs. Wisconsin in 1982. Iowa leads the Big Ten with 12 interceptions. Iowa has 76 interception since 2017, more than any team in the country.

Iowa had seven takeaways, its most in a single game single game since 1987 against Northwestern (8). The Hawkeye defense has scored 20 points this season (3 TDs and 1 safety).

lowa scored points following its first four takeaways, turning the four takeaways into 24 points. The Hawkeyes have scored 75 points on 16 takeaways this season.

SCORING SUMMARY

First Quarter

IA -- Caleb Shudak, 41-yard field goal

MD -- C. Okonkwo 9-yard pass from Tagovailoa (Petrino kick)

Second Quarter

- IA -- Spencer Petras, 1-yard rush (Shudak kick)
- IA -- Arland Bruce, 8-yard pass from Petras (Shudak kick)
- IA -- Spencer Petras, 1-yard rush (Shudak kick)
- IA -- Monte Pottebaum, 2-yard rush (Shudak kick)
- IA -- Caleb Shudak, 38-yard field goal

Third Quarter

- IA -- Tyler Goodson, 67-yard pass from Petras (Shudak kick)
- IA -- Caleb Shudak, 32-yard field goal
- MD -- R. Jarrett, 7-yard pass from Tagovailoa (Petrino kick)

Fouth Quarter

IA -- Tyron Tracy, 7-yard pass from Petras (Shudak kick)

TEAM STATS							
IOWA	TEAM STATS	MARYLAND					
24	First Downs	14					
42-145	Rushes-Yards	17-97					
283	Passing Yards	174					
23-38-0	Com-Att-Int	21-37-6					
80-428	Total Offense	54-271					
4-43.2	Punts-Avg.	5-42.8					
1-0	Fumbles-Lost	1-1					
9-63	Penalties-Yards	10-82					
39:00	Possession Time	21:00					

INDIVIDUAL LEADERS

RUSHING:

IOWA: Goodson 19-66; Kelly-Martin 8-62; Pettebaum 3-15 1TD MARYLAND: Tagovailoa 4-24; McDonald 5-23

PASSING:

IOWA: Spencer Petras 21-30-250, 3 TD, 0 INT MARYLAND: Tagovailoa 16-29-157, 2 TD, 5 INT

RECEIVING:

IOWA: Bruce IV 6-29, 1 TD; LaPorta 5-49; Jones 3-44 MARYLAND: Demus 4-61; Jarrett 4-11, 1 TD; Okonkwo 3-23, 1 TD

TACKLES:

IOWA: Moss 5; Jacobs 4; Merriweather 4; Campbell 3 MARYLAND: Mosley 6; Finau 5; Rose 5



SALL

#4 PENN STATE (5-1, 2-1) at #3 IOWA (6-0, 3-0) SATURDAY, OCT. 9, 2021 --KINNICK STADIUM 1 2 3 4 FINAL

	1	2	3	4	FINAL	
STATE	14	3	3	0	20	
	3	7	3	10	23	

ATTENDANCE: 69,250 TEMPERATURE: 82 DEGREES TIME OF GAME: 3:39

IOWA NOTES

#4 PENN S

#3 IOWA

lowa has won 12 consecutive games. The Hawkeyes have outscored their last 12 opponents, 403-161, averaging 33.6 points per game offensively and allowing 13.4 ppg during the winning streak. Iowa has won 12 straight for the first time since opening the 2015 season with 12 straight wins. Iowa reached the Big Ten Championship game and accepted an invitation to the 2016 Rose Bowl game.

lowa has won nine straight games against Big Ten opponents (2020-21) for the second time in program history (2001-02 (10).

QB Spencer Petras improved to 12-2 as Iowa's starting quarterback. He has the best winning percentage by a starting quarterback in program history (.857). QB Spencer Petras has led Iowa to 12 consecutive wins. He was 17-31 for 195 yards passing Saturday. Petras is 194-324 with 2,226 passing yards during Iowa's 12-game winning streak. He has thrown 17 touchdowns and four interceptions over the last 12 games.

LB/SS Jestin Jacobs's first-quarter interception was the first of his career. He is the ninth Hawkeye this season to record an interception.

FS Jack Koerner's first-quarter interception was his second in as many weeks, the sixth of his career.

DB Riley Moss had an interception in the second quarter, his fourth of the season. Moss has 10 career interceptions for 239 yards, including three touchdown returns. The 10 thefts tie for 11th in program history.

DB Matt Hankins fourth-quarter interception was his third of the season, sixth of his career.

WR Nico Ragaini's fourth-quarter touchdown (44 yards) was his first of the season and third of his career. Ragaini's team-high 73 yards receiving are a career best.

DT Logan Lee had a career-high seven tackles.

Iowa leads the country with 16 interceptions. The Hawkeyes have 79 interception since 2017, more than any team in the country.

The Hawkeyes have scored 78 points on 20 takeaways this season.

lowa has won six straight games against ranked opponents dating back to 2019. The last time lowa won six straight against ranked opponents was a six-game stretch in 1960.

lowa had four interceptions Saturday, extending its streak of consecutive games with an interception to six. Iowa has had at least three interceptions in a game four times this season.

SCORING SUMMARY

First Quarter

IA -- Caleb Shudak, 34-yard field goal

- PSU -- Noah Cain, 20-yard rush (Stout kick)
- PSU -- Sean Clifford, 4-yard touchdown rush (Stout kick)

Second Quarter

- PSU -- Jordan Stout, 32-yard field goal
- IA -- Charlie Jones, 9-yard pass from Petras (Shudak kick)

Third Quarter

PSU -- Jordan Stout, 44-yard field goal IA -- Caleb Shudak, 48-yard field goal

Fouth Quarter

- IA -- Caleb Shudak, 35-yard field goal
- IA -- Nico Ragaini, 44-yard pass from Petras (Shudak kick)

PENN STATE	TEAM STATS	IOWA
18	First Downs	18
33-107	Rushes-Yards	45-110
180	Passing Yards	195
22-46-4	Com-Att-Int	17-31-1
79-287	Total Offense	76-305
5-50.4	Punts-Avg.	9-44.2
1-0	Fumbles-Lost	0-0
10-59	Penalties-Yards	4-42
24:07	Possession Time	35:53

INDIVIDUAL LEADERS

RUSHING:

PSU: Clifford 3-36; Lee 10-30; Roberson 10-27 IOWA: Goodson 25-88; Kelly-Martin 5-15; Jones 2-14

PASSING:

PSU: Clifford 15-25-146, 0 TD, 2 INT; Roberson 7-21-34, 0 TD, 2 INT IOWA: Spencer Petras 17-31-195 2 TD, 1 INT

RECEIVING:

PSU: Dotson 8-48; Lambert-Smith 5-61; Washinton 3-26 IOWA: Ragaini 7-73, 1 TD; Jones 3-13 1 TD; Johnson 2-45

TACKLES:

PSU: Brooks 14; Brisker 9; Ebiketie 9 IOWA: Campbell 9; Koerner 7; Lee 7



IOWA FOOTBALL

PURDUE (4-2, 2-1) at #2 IOWA (6-1, 3-1)

Ш	SATURDAY, OCT. 16, 2021 KINNICK STADIUM							
Ш		1	2	3	4	FINAL		
Ш	PURDUE	7	7	3	7	24		
L	#2 IOWA	0	7	0	0	7		

ATTENDANCE: 69,250 TEMPERATURE: 61 DEGREES TIME OF GAME: 3:40

IOWA NOTES

Purdue snapped Iowa's streak of 12 consecutive overall wins and nine straight conference wins.

INDIVIDUAL NOTES

RB Tyler Goodson rushed 12 times for 68 yards. He has 1,986 career rushing yards (16th all-time). He is 14 yards shy of becoming the 16th player in program history to rush for 2,000 yards in a career.

RB Ivory Kelly-Martin's 3-yard touchdown rush in the second quarter was his first rushing touchdown since 2018 (at Purdue). He has six career rushing touchdowns.

DB Terry Roberts made his first career start and had a career-high five tackles. LB Seth Benson had a game-high 12 tackles, one short of his career high.

Iowa has played 29 straight games without surrendering 25 points, the longest streak in the nation among Power 5 teams. Purdue scored 24 points, the most by an Iowa opponent since the 2020 season opener (at Purdue).

Iowa had played 36 straight games without a double-digit defeat (2018 vs. Wisconsin, 28-17).

Iowa won the toss and elected to receive. The Hawkeyes have played 281 games under head coach Kirk Ferentz. Iowa has opened the game on offense 212 times (136-76). The Hawkeyes have opened the game on defense 69 times (38-31).

Purdue WR David Bell set a Kinnick Stadium record with 240 receiving yards (11 catches).

INSTANT REPLAY

- 1) Purdue first down (confirmed)
- 2) Purdue touchdown (reversed)
- 3) Iowa short of first down (confirmed)

UP NEXT

The Hawkeyes are idle next week and return to action Oct. 30 at Wisconsin. Kickoff for that game is 11 a.m. (CT).

SCORING SUMMARY

First Quarter

PU -- Aiden O'Connell, 6-yard touchdown rush (Fineran kick)

Second Quarter

IA -- Ivory Kelly-Martin, 3-yard rush (Shudak kick) PU -- TJ Shefield, 3-yard pass from "O'Connell (Fineran kick)

Third Quarter

PU -- Mitchel Fineran, 31-yard field goal

Fouth Quarter

PU -- David Bell, 21-yard pass from "O'Connell (Fineran kick)

PURDUE	TEAM STATS	IOWA
24	First Downs	17
33-86	Rushes-Yards	30-76
377	Passing Yards	195
31-43-0	Com-Att-Int	17-32-4
76-463	Total Offense	62-271
4-35.2	Punts-Avg.	3-40.7
1-1	Fumbles-Lost	0-0
4-30	Penalties-Yards	3-28
34:46	Possession Time	25:14

INDIVIDUAL LEADERS

RUSHING:

PU: Doerue 18-48; Plummer 5-20 IOWA: Goodson 12-68; Kelly-Martin 6-23 1 TD; Pottebaum 3-10

PASSING:

PU: O'Connell 30-40-375, 2 TD, 0 INT IOWA: Spencer Petras 17-32-195, 0 TD, 4 INT

RECEIVING:

PU: Bell 11-240, 1 TD; Sheffield 8-48 1 TD IOWA: LaPorta 5-61; Goodson 4-16; K. Johnson 2-50

TACKLES:

PU: Alexander 10; Grant 8; Jenkins 6 IOWA: Benson 12; Koerner 9; Campbell 9



MA FOOTBALL

#9 IOWA (6-2, 3-2) at WISCONSIN (5-3, 3-2)

SATURDAY, OCT. 30, 2021CAMP RANDALL ST						021CAMP RANDALL STADIUM
	1	2	3	4	FINAL	
#9 IOWA	0	0	7	0	7	
WISCONSIN	7	13	0	7	27	

ATTENDANCE: 74,209 TEMPERATURE: 51 DEGREES TIME OF GAME: 3:24

IOWA NOTES

DB Jermari Harris made his first career start and had a career-high seven tackles.

RB Tyler Goodson's 12-yard rush in the third quarter pushed him over 2,000 career rushing yards. Goodson has 2,013 career rushing yards, 15th all-time in program history. He is the 16th player in program history to rush for 2,000 yards in a career.

QB Spencer Petras's 23-yard completion to WR Nico Ragaini in the fourth quarter pushed him over 3,000 career passing yards. He has 3,020 career passing yards, 14th all-time in program history. He is the 14th player in program history to pass for 3,000 or more career yards.

RT Jack Plumb made his first start of the season.

Wisconsin snapped lowa's streak of six consecutive wins in rivalry trophy games. The Hawkeyes are 23-5 in their last 28 trophy games (includes bowl games) and 20-5 in their last 25 rivalry trophy games (lowa State, Minnesota, Nebraska, Wisconsin).

Wisconsin scored 27 points, snapping Iowa's streak of 29 straight games without surrendering 25 points, the longest streak in the nation among Power 5 teams. Iowa was 23-6 during the streak.

lowa won the toss and elected to receive. The Hawkeyes have played 282 games under head coach Kirk Ferentz. Iowa has opened the game on offense 213 times (136-77). The Hawkeyes have opened the game on defense 69 times (38-31).

The Hawkeyes return to action Nov. 6 at Northwestern. Kickoff for that game has not been announced.

SCORING SUMMARY

First Quarter

WIS -- Jake Ferguson, 4-yard pass from Mertz (Larsh kick)

Second Quarter

WIS -- Collin Larsh, 29-yard field goal WIS -- Mertz, 1-yard rush (Larsh kick) WIS -- Collin Larsh, 32-yard field goal

Third Quarter

IA -- Spencer Petras, 1-yard rush (Shudak kick)

Fouth Quarter

WIS -- Mertz, 1-yard rush (Larsh kick)

TEAM STATS						
	IOWA	TEAM STATS	WISCONSIN			
	9	First Downs	16			
	30-24	Rushes-Yards	48-166			
	132	Passing Yards	104			
	12-25-0	Com-Att-Int	11-22-0			
	55-156	Total Offense	70-270			
	7-49	Punts-Avg.	7-39.6			
	3-3	Fumbles-Lost	0-0			
	2-12	Penalties-Yards	3-23			
	24:13	Possession Time	33:41			

INDIVIDUAL LEADERS

RUSHING:

IOWA: Goodson 13-27; G. Williams 2-15; K. Johnson 1-12 WIS: Allen 20-104; Mellusi 19-48; Mertz 3-2, 2 TD

PASSING:

IOWA: Spencer Petras 9-19-93, 0 TD, 0 INT; Padilla 3-6-39, 0 TD, 0 INT WIS: Mertz 11-22-104, 1 TD, 0 INT

RECEIVING:

IOWA: LaPorta 3-44; Ragaini 3-35; K. Johnson 2-27 WIS: Davis III 5-59; Ferguson 3-13, 1 TD; Dike 1-22

TACKLES:

IOWA: Koerner 11; Campbell 9; Harris 7; Benson 7 WIS: Chenal 9; Sanborn 7; Herbig 6



#22 IOWA (7-2, 4-2) at NORTHWESTERN (3-6, 1-5) SATURDAY, NOV. 6, 2021 -- RYAN FIELD

S						
1	2	3	4	FINAL		
7	7	3	0	17		
0	3	3	6	12		
	1 7 0	1 2 7 7 0 3	1 2 3 7 7 3 0 3 3	1 2 3 4 7 7 3 0 0 3 3 6		

ATTENDANCE: 38,141 TEMPERATURE: 65 DEGREES TIME OF GAME: 3:29

IOWA NOTES

RB Tyler Goodson rushed 21 times for 141 yards, his seventh career 100-yard game. Goodson has been Iowa's leading rusher for 12 straight games, the longest streak by a Hawkeye since Shonn Greene led Iowa in rushing yards in 13 straight games in 2008. Goodson has 2,154 career rushing yards, 13th all-time in program history. He passed Dennis Mosely and Jordan Canzeri on Iowa's all-time career rushing list.

RB Tyler Goodson's 13-yard touchdown rush in the first quarter was his sixth rushing touchdown of the season and first since Week 3 vs. Kent State. Goodson had gone 94 carries without a touchdown, the longest stretch of his career.

WR Arland Bruce's 10-yard touchdown rush in the second quarter was his first career rushing touchdown and second career rushing attempt.

WR Keagan Johnson had a career-high five receptions.

DB Matt Hankins had five tackles, raising his career total to 202. He is the 76th player in program history to reach 200 or more career tackles.

DB Dane Belton's second-quarter interception was his third of the season. His fourth-quarter interception was his fourth of the season.

DB Jermari Harris recorded his first career interception. He is the 10th different Hawkeye this season to record an interception. The last time Iowa had 10 players with an interception in a single season was 2017.

QB Alex Padilla entered the game on Iowa's fourth drive of the game. Padilla finished the game with career highs in yards (172), completions (18) and attempts (28).

QB Spencer Petras made his 17th consecutive start but left the game after three drives.

RB Gavin Williams had a career-high 10 carries for a career-high 41 yards.

Iowa leads the country in interceptions (19). The Hawkeyes have 83 interception since 2017, more than any team in the country. Ten different Hawkeyes have at least one interception this season. Iowa is plus-18 in turnover margin in its six wins and minus-six in its two losses.

lowa won the toss and elected to defer. The Hawkeyes have played 283 games under head coach Kirk Ferentz. Iowa has opened the game on offense 213 times (136-77). The Hawkeyes have opened the game on defense 70 times (39-31).

SCORING SUMMARY

First Quarter

IA -- Tyler Goodson 13-yard rush (Shudak kick)

Second Quarter

IA -- Arland Bruce, 10-yard rush (Shudak kick) NU -- Charlie Kuhbander, 22-yard field goal

Third Quarter

IA -- Caleb Shudak, 25-yard field goal NU -- Charlie Kuhbander, 30-yard field goal

Fouth Quarter

NU -- Evan Hull, 31-yard pass from Marty, two-point try failed

	TEAM STATS	
IOWA	TEAM STATS	NU
19	First Downs	20
38-185	Rushes-Yards	31-93
176	Passing Yards	270
20-32-0	Com-Att-Int	25-44-3
70-361	Total Offense	75-363
9-36.3	Punts-Avg.	7-34.6
0-0	Fumbles-Lost	0-0
3-30	Penalties-Yards	9-70
31:05	Possession Time	28:55

INDIVIDUAL LEADERS

RUSHING:

IOWA: Goodson 21-141, 1 TD; Williams 10-41 NU: Hul 11-41; Robinson 3-37; Marty 13-14

PASSING:

IOWA: Spencer Petras 2-4-4 0 TD, 0 INT; Padilla 18-25-172 0 TD, 0 INT NU: Marty 25-44-270 1 TD, 3 INT

RECEIVING:

IOWA: Johnson 5-68; Bruce 3-30; Goodson 3-25; LaPorta 3-15 NU: Hull 6-89 1 TD; Washington 6-75; Robinson 5-64

TACKLES:

IOWA: Koerner 8; Benson 8; Campbell 7 NU: Bergin 10; Gallagher 9; Joseph 9



MA FOOTBALL

MINNESOTA (6-4, 4-3) at #20 IOWA (8-2, 5-2)							
	SATURDAY, NOV. 13, 2021 DUKE SLATER FIELD AT KINNICK STADIUM						
	1	2	3	4	FINAL	ATTENDANCE: 69,250	
MINNESOTA	3	10	3	6	22	TEMPERATURE: 37 DEGREES	
#20 IOWA	3	7	7	10	27	TIME OF GAME: 3:26	

IOWA NOTES

The Hawkeyes have won seven straight in the series and grabbed a 43-42-2 series lead with Floyd of Rosedale on the line. Iowa has won 17 of the last 21 meetings.

The Hawkeyes are 21-5 in their last 26 rivalry trophy games (Iowa State, Minnesota, Nebraska, Wisconsin).

DE Zach VanValkenburg had a career-high 10 tackles. With Iowa leading 24-22 and under four minutes left in the fourth quarter, Van-Valkenburg had a sack on second down and added QB hurry on third down, forcing a 4th-and-17. The sack was his third tackle-for-loss. His 3.0 TFL tied a career high set last year at Minnesota.

QB Alex Padilla made his first career start and finished the game with a career-high 206 passing yards. He ran for one touchdown (1) and threw for two (72, 27), both career firsts.

QB Spencer Petras did not start, snapping a streak of 17 consecutive starts.

WR Charlie Jones had a career-high 106 receiving yards, his first career 100-yard receiving game. Jones' 72-yard touchdown reception in the third quarter was a career long and the longest play of the season for lowa.

DB Riley Moss returned to the starting lineup after missing the last three weeks due to injury. He had two tackles.

DT Logan Lee blocked Minnesota's 53-yard field goal attempt on the first play of the fourth quarter. The last time Iowa blocked an opponent field goal was at Minnesota in 2020 (Jack Koerner).

WR Keagan Johnson's 27-yard touchdown reception in the fourth quarter was his second career touchdown reception.

RB Tyler Goodson rushed 18 times for 59 yards. Goodson has been lowa's leading rusher for 13 straight games, the longest streak by a Hawkeye since Shonn Greene led Iowa in rushing yards in 13 straight games in 2008. Goodson has 2,213 career rushing yards, 12th all-time in program history. He passed Eddie Phillips (2,177) on Iowa's all-time career rushing list.

SS Kaevon Merriweather had a career-high six tackles. LB Jack Campbell (17) and CB Matt Hankins (10) were one shy of matching their career bests.

Iowa has won at least five conference games in each of the last four years and in six of the last seven seasons.

SCORING SUMMARY

First Quarter

IA -- Caleb Shudak, 50-yard field goal MINN -- Matthew Trickett, 20-yard field goal

Second Quarter

IA -- Alex Padilla, 1-yard rush (Shudak kick) MINN -- Ko Kieft, 37-yard pass from Kramer (Trickett kick) MINN -- Matthew Trickett, 31-yard field goal

Third Quarter

IA -- Charlie Jones, 72-yard pass from Padilla (Shudak kick) MINN -- Matthew Trickett, 29-yard field goal

Fouth Quarter

IA -- Keagan Johnson, 27-yard pass from Padilla (Shudak kick)
 MINN -- Chris Atman-Bell, 68-yard pass from Morgan (2 pt att failed)
 IA -- Caleb Shudak, 29-yard field goal

	TEAM STATS	
MINN	TEAM STATS	IOWA
23	First Downs	12
50-189	Rushes-Yards	25-71
220	Passing Yards	206
15-33-0	Com-Att-Int	11-24-0
83-409	Total Offense	49-277
4-36.0	Punts-Avg.	5-45.6
1-0	Fumbles-Lost	1-1
5-50	Penalties-Yards	3-30
40:02	Possession Time	19:40

INDIVIDUAL LEADERS

RUSHING:

MINN: Thomas 29-126; Mar'Keise Irving 17-80 IOWA: Goodson 18-59; Tracy 1-5; Williams 1-4

PASSING:

MINN: Morgan 14-30-183 1 TD 0 INT; Kramer 1-1-37 1 TD IOWA: Padilla 11-24-206 2 TD 0 INT

RECEIVING:

MINN: Chris Autman-Bell 5-109 1 TD; Brown-Stephens 4-52 IOWA: LaPorta 3-34; Jones 2-106; Johnson 2-34 1 TD

TACKLES:

MINN: Gibbens 8; Sor-Marin 6; Nubin 5 IOWA: Campbell 17; Hankins 10; VanValkenburg 10



🔍 IOWA FOOTBALL

ILLINOIS (4-7, 3-5) at #17 IOWA (9-2, 6-2)

		:	SATURDA	Y, NOV. 2	20, 2021 DI	JKE SLATER FIELD AT KINNICK STADIUM
	1	2	3	4	FINAL	ATTENDANCE: 64,132
ILLINOIS	10	3	3	7	23	TEMPERATURE: 55 DEGREES
#17 IOWA	7	10	3	6	33	TIME OF GAME: 3:31

IOWA NOTES

WR Charlie Jones returned a kickoff 100 yards for a touchdown in the first quarter. The return ties a school record. He is this fourth player in program history to return a kickoff 100 yards for a touchdown. Jones's previous career long was 77 yards. The last Hawkeye to return a kickoff for a touchdown was Ihmir Smith-Marsette (98 yards vs. USC at 2019 Holiday Bowl).

WR Charlie Jones is just the third player in school history to return both a kickoff and a punt for touchdowns in a career. (Jones returned a punt 54 yards for a touchdown vs. Michigan State in 2020). The others include C.J. Jones (100 kickoff, 65 punt) and Kahlil Hill (two kickoffs: 90, 88; two punts: 62, 57).

RB Tyler Goodson rushed 27 times for 132 yards, his eighth career 100-yard game. Goodson has been Iowa's leading rusher for 14 straight games, the longest streak by a Hawkeye since Ladell Betts was Iowa's top rusher for 37 straight games from 1998-2001. Betts is now Iowa's running backs coach.

RB Tyler Goodson has 2,345 career rushing yards, 10th all-time in program history. He passed Shonn Greene (2,228) and Ronnie Harmon (2,271) on Iowa's all-time career rushing list.

WR Arland Bruce made his first career start. He is the 31st true freshman in the Ferentz era to start, and third this season (OL Connor Colby, WR Keagan Johnson). Bruce had a career-long 28-yard reception to set up a 2-yard touchdown rush in the second quarter. The touchdown was the third of his career (second rushing).

Iowa started two true freshman wide receivers in a game for the first time in the Ferentz era. WR Keagan Johnson made his seventh career start. WR Arland Bruce made his first career start.

K Caleb Shudak connected on a career-high four field goals (51, 48, 29, 32). Shudak tied his career-long with a 51-yard field goal in the second quarter. He has three field goals of 50-yards or better this season.

DB Dane Belton had an interception in the second quarter, his fifth of the year, best in the Big Ten.

LB Jack Campbell intercepted a pass and returned it 32 yards for a touchdown, his first of the season and second of his career.

Iowa leads the country in interceptions (21) and ranks third nationally in takeaways (26). The Hawkeyes have 85 interception since 2017, more than any team in the country. Eleven different Hawkeyes have at least one interception this season. Iowa is plus-18 in turnover margin in its nine wins and minus-six in its two losses.

DB Matt Hankins did not play. He had started 37 consecutive games.

SCORING SUMMARY

First Quarter

- ILL -- Luke Ford, 13-yard pass from Peters (McCourt kick)
- ILL -- McCourt, 46-yard field goal
- IA -- Charlie Jones, 100-yard kickoff return (Shudak kick)

Second Quarter

- IA -- Arlad Bruce, 2-yard touchdown rush (Shudak kick)
- IA -- Caleb Shudak, 51-yard field goal
- ILL -- James McCourt, 45-yard field goal

Third Quarter

- IA -- Caleb Shudak, 48-yard field goal
- ILL -- James McCourt, 53-yard field goal

Fouth Quarter

- IA -- Caleb Shudak, 29-yard field goal
- IA -- Caleb Shudak, 32-yard field goal
- ILL -- Isaiah Williams, 16-yard pass from Peters (McCourt)

	TEAM STATS	
	TEAM STATS	IOWA
11	First Downs	18
25-64	Rushes-Yards	52-172
248	Passing Yards	83
16-36-2	Com-Att-Int	6-18-1
61-312	Total Offense	70-255
7-47.3	Punts-Avg.	4-46.5
0-0	Fumbles-Lost	0-0
10-96	Penalties-Yards	3-22
25:42	Possession Time	34:01

INDIVIDUAL LEADERS

RUSHING:

ILL: Brown 13-42; Williams 2-17 IOWA: Goodson 27-132; Gavin Williams 10-56

PASSING:

ILL: Peters 16-36-248 2 TD 2 INT IOWA: Padilla 6-17-83 0 TD 1 INT

RECEIVING:

ILL: Washington 3-61; Ford 3-25 1 TD; Williams 2-36 1 TD IOWA: Bruce IV 2-45; Ragaini 2-20; Johnson 1-12

TACKLES:

ILL: Gay 10; Witherspoon 7; Newton 7; Joseph 6 IOWA: Campbell 8; Benson 7; Moss 5; Harris 4





	NEBRASKA (3-9, 1-8) at #16 IOWA (10-2, 7-2)						
				FRIDA	Y, NOV. 26	, 2021 MEMORIAL STADIUM	
	1	2	3	4	FINAL	ATTENDANCE: 86,541	
#16 IOWA	0	6	3	19	28	TEMPERATURE: 52 DEGREES	
NEBRASKA	7	7	7	0	21	TIME OF GAME: 3:47	
	1 0 7	2 6 7	3 3 7	4	FINAL	ATTENDANCE: 8 TEMPERATURE: 52 DEC	

IOWA NOTES

Iowa clinched a share of the Big Ten West Division title.

Iowa scored the final 22 points of the game and outscored the Huskers 19-0 in the fourth quarter. Iowa erased a 12-point fourth quarter deficit (trailed 21-9), its largest fourth-quarter deficit in a win since trailing by 14 points against Pittsburgh in 2011. The last double-digit fourth quarter deficit erased by Iowa in a win was in 2014 (trailed Ball State 13-3 entering the fourth).

lowa has won 19 conference games over the last three seasons, the most successful three-year stretch since lowa won 20 conference games from 2002-04. Iowa has won at least six conference games in three straight years for the first time under Kirk Ferentz (19 wins). The last time lowa won at least six conference games in three straight seasons was 1981-83 (19 wins).

lowa has won 10 games or more for the seventh time under head coach Kirk Ferentz (2002, 2003, 2004, 2009, 2015, 2019, 2021).

DB Jermari Harris intercepted Nebraska on its 2-yard line on the Huskers' final offensive play of the game. The interception is the second of the season for Harris and the 22nd of the season for Iowa. Iowa leads the country in interceptions (22). The Hawkeyes have 86 interception since 2017, more than any team in the country. Eleven different Hawkeyes have at least one interception this season. Iowa is plus-19 in turnover margin in its 10 wins and minus-six in its two losses.

RB Tyler Goodson rushed 23 times for a career-high 156 yards, his ninth career 100-yard game. Goodson has been Iowa's leading rusher for 15 straight games, the longest streak by a Hawkeye since Ladell Betts was Iowa's top rusher for 37 straight games from 1998-2001. Betts is now Iowa's running backs coach. Goodson has 2,501 career rushing yards, 10th all-time in program history.

RB Tyler Goodson has 1,101 rushing yards on 238 attempts, both single-season career highs. The last time a Hawkeye rushed for 1,000 yards in a single season was 2017 (Akrum Wadley, 1,109).

K Caleb Shudak was perfect on four field goals attempts today (51, 48, 36, 44), matching a career high set last week. Shudak connected on a 51-yard field goal in the second quarter, matching his career long. It was this third 51-yard field goal of the season.

K Caleb Shudak was good on both PAT attempts and scored 14 points today, raising his season total to 100, the eighth highest single season point total in school history.

LB Jack Campbell had a game-high 16 tackles, raising his season total to 124 (tied 28th in school history). Campbell has four double-digit tackle performances (11, 18, 17, 16) this season.

SCORING SUMMARY

First Quarter

NEB -- Logan Smothers, 2-yard rush (Contreraz kick)

Second Quarter

IA -- Caleb Shudak, 51-yard field goal NEB -- Jaquez Yant, 1-yard rush (Contreraz kick) IA -- Caleb Shudak, 48-yard field goal

Third Quarter

NEB -- Logan Smothers, 1-yard rush (Contreraz kick) IA -- Caleb Shudak, 36-yard field goal

Fouth Quarter

- IA -- Henry Marchese, 14-yard block punt return (Shudak kick)
- IA -- Safety, intentional grounding on Nebraska (sack by Van Ness)
- IA -- Caleb Shudak, 44-yard field goal
- IA -- Spencer Petras, 2-yard rush (Shudak kick)

	TEAM STATS	
IOWA	TEAM STATS	NEB
19	First Downs	18
37-186	Rushes-Yards	43-129
178	Passing Yards	198
13-27-0	Com-Att-Int	16-22-1
64-364	Total Offense	65-327
2-44.0	Punts-Avg.	4-122
3-1	Fumbles-Lost	2-1
4-25	Penalties-Yards	5-50
31:53	Possession Time	28:07

INDIVIDUAL LEADERS

RUSHING:

IOWA: Goodson 23-156; Pottebaum 2-29; Williams 6-10 NEB: Smothers 24-64; Yant 13-44; Belt 1-14

PASSING:

IOWA: Padilla 6-14-76 0 TD 0 INT; Petras 7-13-102 0 TD 0 INT NEB: Smothers 16-22-198 0 TD 1 INT

RECEIVING:

IOWA: LaPorta 3-61; Jones 3-31; Williams 2-16 NEB: Toure 6-67; Allen 2-55; Belt 2-10

TACKLES:

IOWA: Campbell 16; Benson 10; Koerner 7 NEB: Henrich 8; Reimer 7; Dismuke 7



IOWA FOOTBA

#2 MICHIGAN (12-1, 8-1) vs. #13 IOWA (10-3, 7-2) at BIG TEN CHAMPIONSHIP GAME

				SATUR	DAY, DEC.	4, 2021 LUCAS OIL STADIUM
	1	2	3	4	FINAL	
#2 MICHIGAN	14	0	7	21	42	
#13 IOWA	3	0	0	0	3	

ATTENDANCE: 67,183 TEMPERATURE: INDOOR TIME OF GAME: 3:23

IOWA NOTES

Michigan (12-1, 8-1) defeated Iowa (10-3, 7-2), 42-3, on Saturday at Lucas Oil Stadium at the 2021 Big Ten Championship Game.

Michigan snapped Iowa's streak of six straight wins against ranked opponents.

LB Jack Campbell intercepted Michigan in the first quarter and DB Jermari Harris intercepted Michigan on the final play of the second quarter. Campbell's interception tied the Iowa single season school record (23). Harris's interception set a new single-season school record (24).

RB Tyler Goodson had a career-best six receptions (28 yards).

RB Gavin Williams tied his career high with 56 yards rushing on a career-best 12 carries. Williams was Iowa's leading rusher, snapping RB Tyler Goodson's streak of 15 straight games as Iowa's leading rusher.

Iowa had two interceptions Saturday to raise its season total to a school-record 24. Iowa leads the country in interceptions (24). The Hawkeyes have 88 interception since 2017, more than any team in the country. Eleven different Hawkeyes have at least one interception this season. Four Hawkeyes have at least three interceptions this season (Belton 5, Moss 4, Hankins 3, Harris 3). The last time Iowa had four players with at least three interceptions in a single season was 2018 (Gervase 4, Hooker 4, Stone 4, Ojemudia 3).

Iowa is plus-19 in turnover margin in its 10 wins and minus-five in its three losses.

Iowa won the toss and elected to defer. The Hawkeyes have played 287 games under head coach Kirk Ferentz. Iowa has opened the game on offense 213 times (136-77). The Hawkeyes have opened the game on defense 74 times (42-32).

Attendance was 67,183, a Big Ten Championship Game record.

INSTANT REPLAY

Potential targeting foul on Michigan (no foul) 1)

SCORING SUMMARY

First Quarter

- UM -- Blake Corum, 67-yard rush (Moody kick)
- UM -- Roman Wilson, 75-yard pass from Edwards (Moody kick)
- IA -- Caleb Shudak 22-yard field goal

Second Quarter

Third Ouarter

UM -- Hassan Haskins, 4-yard rush (Moody kick)

Fourth Quarter

- UM -- Hassan Haskins, 1-yard rush (Moody kick)
- UM -- Erick All, 5-yard pass from McNamara (Moody kick)
- UM -- Donovan Edwards, 1-yard rush (Moody kick)

	TEAM STATS	
МІСН	TEAM STATS	IOWA
21	First Downs	15
34-211	Rushes-Yards	33-104
250	Passing Yards	175
18-28-2	Com-Att-Int	19-38-1
62-461	Total Offense	71-279
5-51.0	Punts-Avg.	8-41.4
0-0	Fumbles-Lost	1-0
4-50	Penalties-Yards	5-55
28:21	Possession Time	31:39

INDIVIDUAL LEADERS

RUSHING:

MICH: Corum 5-74 1 TD; Haskins 17-56 2 TD IOWA: Williams 12-56; Goodson 18-50

PASSING:

MICH: McNamara 16-24-169 1 TD 1 INT IOWA: Petras 9-22-137 0 TD 0 INT; Padilla 10-15-38 0 TD 1 INT

RECEIVING:

MICH: Haskins 3-22; Edwards 3-20; Wilson 2-82 1 TD IOWA: LaPorta 6-62; Goodson 6-28; Jones 2-41

TACKLES:

MICH: Ross 9; Hawkins 5; Gray 5; Hill 5 IOWA: Koerner 8; Merriweather 6; Benson 6



IOWA FOOTBALL

2021 Numerical Roster

No).	Name	Pos.	
0		Diante Vines		27
1		Aaron Blom		27
1		Nolan Donald		28
2	*	Ryan Gersonde		29
3		Cooper DeJean		29
4	**	Dane Belton ^		30
4		Leshon Williams		31
5	*	Jestin Jacobs		32
5		Joey Labas		32
6		Keagan Johnson		33
7	*	Reggie Bracy [^]	DR	34
7	*	Spencer Petras		34
	****	Matt Hankins		35
8	*	Alex Padilla		36
9	*	Tory Taylor ^	QD P	37
10		Arland Bruce, IV		38
10	**	Caleb Shudak		39
11		Connor Kapisak		39
11		AJ Lawson		40
12		Jaxon Rexroth		40
13	**	Joe Evans		41
13	***	Henry Marchese		42
14		Brody Brecht	WR	42
15	*	Dallas Craddieth		43
16		Jamison Heinz		44
16	*	Charlie Jones		45
17		Brenden Deasfernandes		45
17		Max White		46
18	*	Austin Spiewak		47
18		Alec Wick		48
19		Gaven Cooke		48
19	**	Max Cooper		49
20		Deavin Hilson		49
21		Thomas Hartlieb		50
21	***	Ivory Kelly-Martin		51
22	**			52
23		Xavior Williams		53
25		Kelby Telander		54
25		Gavin Williams		55
26	**	Kaevon Merriweather		
20			00	

No.	NamePos.
27	Jermari HarrisDB
27	Jack JohnsonWR
28 **	
29	Sebastian CastroDB
29	Jackson RitterWR
30	Quinn SchulteDB
31 *	
32	Eli MillerLB
32	Johnny PlewaFB
33 **	
34	Zach BrandRB
	* Jay Higgins ^LB
35	Justice SullivanLB
36	* Mike TimmLB
37	* Kyler FisherDB
38 *	
39	Luke ElkinLS
39	Eric EpenesaLB
40	* Turner PallissardFB
40	Josef SmithLB
41	Jaden HarrellLB
42	Denin Limouris TE/FB
42	Zach TwedtLB
43	Karson Sharar LB
44 *	Selli Denson LD
45	Deontae CraigDL
45	Nick Phelps P
46	Logan KlempLB
47	Wyatt WegenerLB
48	Max LlewellynDL
40	* Bryce SchulteTE
49	Ethan HurkettDL
49	Andrew LentschTE
50	Louie StecDT
51	Jeremiah Pittman DL
52	Asher FaheyOL
53	Michael MyslinskiOL
54	Matt FaganOL
55	Luke EmpenOL

No		NamePos.
56	*	Nick DeJongOL
57		Clayton ThurmOL
58		Taylor FoxOL
59		Griffin Liddle DL
63	*	Justin BrittOL
64	**	Kyler SchottOL
65	**	Tyler LinderbaumOL
66		Jeremy ChaplinOL
67		Gennings Dunker OL
69		Tyler EndresOL
70		Beau StephensOL
73	**	Cody InceOL
74		David DavidkovOL
75		Josh VolkOL
76		Tyler ElsburyOL
77		Connor ColbyOL
78		Mason RichmanOL
79	**	Jack PlumbOL
80		Brennan SweeneyDE
82		Johnny PascuzziTE
83		Jameson Witte DL
84	**	Sam LaPorta ^TE
85		Luke LacheyTE
85		Logan Lee DL
86		Jeff BowieDL
86		Tommy KujawaTE
87		Elijah YelvertonTE
88		Jackson Frericks
89	**	Nico RagainiWR
91		Lukas Van NessDL
92	**	John WaggonerDL
93		Anu DokunDE
94		Yahya Black DL
95		Logan JonesDL
96		
90 97		Lucas AmayaK Liam ReardonLS
97 97	**	Zach VanValkenburg DL
97 98		Chris ReamesDL
90 99	**	Noah ShannonDL
33		

* - - indicates letters won

Vrbo Citrus	Bow	l vs. Kentucky				@HawkeyeFootball Game Notes
	Ĵ	ΙΟΝ	7 A	F		DTBALL
34 Bowl Ga	ames	11 Big Ten Champ	pionships	30 Conse	ensus All-A	Americans 17 CFB Hall of Fame Inductees
<u>Offense</u>						
PosNo.		Name	Ht.	Wt.	Yr.	Hometown (Previous School)
WR6	*	Keagan Johnson ^	6-1	197	Fr.	Bellevue, Neb. (Bellevue West)
16 TE 84	**	Charlie Jones Sam LaPorta ^	6-0 6-4	188 249	Sr. Jr.	Deerfield, II. (Deerfield/Buffalo) Highland, III. (Highland)
85		Luke Lachey	6-6	245	#Fr.	Columbus, Ohio (Grandview)
LT 79	**	Jack Plumb	6-7	296	Jr.	Green Bay, Wis. (Bay Port)
78		Mason Richman	6-6	296	#Fr.	Leawood, Kan. (Blue Valley)
LG 64	**	Kyler Schott	6-2	294	Sr.	Coggon, Iowa (North Linn)
73	**	Cody Ince	6-4	282	Jr.	Luck, Wis. (Unity)
С 65	**	Tyler Linderbaum	6-3	290	Jr.	Solon, Iowa (Solon)
54		Matt Fagan	6-5	287	Jr.	Council Bluffs, Iowa (St. Albert)
RG 77		Connor Colby ^	6-6	298	Fr.	Cedar Rapids, Iowa (Kennedy)
63	*	Justin Britt	6-4	302	So.	Indianapolis, Ind. (Warren Central)
RT 56	*	Nick DeJong	6-6	292	So.	Pella, Iowa (Pella)
76		Tyler Elsbury	6-5	301	#Fr.	Byron, Ill. (Byron)
WR 89	**	Nico Ragaini	6-0	191	Jr.	East Haven, Conn. (Notre Dame/Avon Old Farms Prep)
10		Arland Bruce, IV	5-10	193	Fr.	Olathe, Kan. (Ankeny/Olathe North)
QB7	*	Spencer Petras	6-5	233	Jr.	San Rafael, Calif. (Marin Catholic)
8		Alex Padilla	6-1	197	So.	Greenwood Village, Co. (Cherry Creek)
RB 21	***	Ivory Kelly-Martin	5-10	200	Sr.	Plainfield, Ill. (Oswego East)
25		Gavin Williams	6-0	211	#Fr.	Altoona, Iowa (Dowling)
4 FB 38	**	Leshon Williams	5-10	205	#Fr.	Chicago, III. (Richards)
гв 38 40	*	Monte Pottebaum Turner Pallissard	6-1 6-0	246 245	Jr. Jr.	Larchwood, Iowa (West Lyon) Frankfort, III. (Lincoln-Way East)
40 PK 10	**	Caleb Shudak	5-8	178	Sr.	Council Bluffs, Iowa (Lewis Central)
1		Aaron Blom	5-11	190	#Fr.	Oskaloosa, Iowa (Oskaloosa)
<u>Defense</u>						
PosNo.		Name	Ht.	Wt.	Yr.	Hometown (Previous School)
LE 92	**	John Waggoner	6-5	266	Jr.	Des Moines, Iowa (Dowling)
13	**	Joe Evans	6-2	248	Jr.	Ames, Iowa (Ames)
LT 99 91	4.4.	Noah Shannon	6-0	289	Jr.	Aurora, III. (Oswego)
91 RT 85		Lukas Van Ness	6-5 6-5	264 277	#Fr. So.	Barrington, III. (Barrington) Orion, III. (Orion)
94		Logan Lee Yahya Black	6-5	287	#Fr.	Marshall, Minn. (Marshall)
RE 97	**	Zach VanValkenburg	6-4	267	Sr.	Zeeland, Mich. (Zeeland West)
45		Deontae Craig	6-3	263	#Fr.	Ft. Wayne, Ind. (Culver Academies)
Cash/Leo 4	**	Dane Belton ^	6-1	205	Jr.	Tampa Fla. (Jesuit)
5	*	Jestin Jacobs	6-4	236	So.	Englewood, Ohio (Northmont)
MLB 31	**	Jack Campbell ^	6-5	243	Jr.	Cedar Falls, Iowa (Cedar Falls)
34	*	Jay Higgins ^	6-2	227	So.	Indianapolis, Ind. (Brebeuf Jesuit Prep)
WLB 44	**	Seth Benson	6-0	229	Jr.	Sioux Falls, S.D. (Washington)
37	*	Kyler Fisher	5-11	225	So.	Farnhamville, Iowa (SE Valley)
LC 27		Jermari Harris	6-1	185	So.	Chicago, III. (Montini Catholic)
3		Cooper DeJean ^	6-1	203	Fr.	Odebolt, Iowa (OA-BCIG)
SS 26	**	Kaevon Merriweather	6-0	211	Jr.	Belleville, Mich. (Belleville)
29		Sebastian Castro	5-11	204	So.	Oak Lawn, Ill. (Richards)
FS 28	***	Jack Koerner	6-0	204	Sr.	Des Moines, Iowa (Dowling)
30	باد باد باد	Quinn Schulte	6-1	201	So.	Cedar Rapids, Iowa (Xavier)
RC 33	***	Riley Moss ^	6-1	194	Sr.	Ankeny, Iowa (Centennial)
23 PT9	*	Xavior Williams	5-11	192	Sr.	Burlington, Iowa (Notre Dame/Northern Iowa)
2	*	Tory Taylor ^ Ryan Gersonde	6-4 6-4	231 197	So. Sr	Melbourne, Australia (Haileybury College) Milwaukee, Wis. (Marquette)
<u>Specialists</u>						
PR 16	*	Charlie Jones	6-0	188	Sr.	Deerfield, Ill. (Deerfield/Buffalo)
19	**	Max Cooper	6-0	191	Sr.	Waukesha, Wis. (Catholic Memorial)
KOR 16	*	Charlie Jones	6-0	188	Sr.	Deerfield, III. (Deerfield/Buffalo)
25		Gavin Williams	6-0	211	#Fr.	Altoona, Íowa (Dowling)
Snaps 39		Luke Elkin	6-1	200	Fr.	Neenah, Wis. (Neenah)
18	*	Austin Spiewak	6-1	237	Sr.	Rolling Meadows, Ill. (Fremd)
Holder 2	*	Ryan Gersonde	6-4	197	Sr	Milwaukee, Wis. (Marquette)
9	*	Tory Taylor ^	6-4	231	So.	Melbourne, Australia (Haileybury College)

63

youtube.com/gohawkstv

- - Indicates redshirt freshman