





January 30 - 2 p.m. ET - SEC Network Pete Maravich Assembly Center (13,215) - Baton Rouge, La.

UK Athletics Communication and Public Relations · (859) 257-3838 · www.UKathletics.com Evan Crane (wesley.crane@uky.edu) and Sommer Thomas (sommer.thomas@uky.edu)



#### Radio - UK Sports Network PBP: Darren Headrick 630 AM (Lexington)

#### **Live Stats** kentucky.statbroadcast.com Password: mediaaccess2021 (home games only)

#### Tickets (home games) UKathleticstix.com Reserved - \$10 General Admission - \$8 Kids/Seniors - \$5

#### **Follow the Cats** Twitter: @KentuckyWBB Instagram: @KentuckyWBB Facebook: /KentuckyWBB

	2021-22 KENTUCKY WBB SCHEDULE							
November 2021								
4	LEE UNIVERSITY [EXH]		W, 95-51					
9	PRESBYTERIAN	SEC Network+	W, 81-53					
11	NORTH ALABAMA	SEC Network+	W, 98-56					
14	at #8/7 Indiana	ESPN	L, 88-67					
21	WINTHROP	SEC Network+	W, 92-47					
27	LA SALLE	SEC Network+	W, 74-52					
Decen	nber 2021							
1	RV/RV WEST VIRGINIA^	SEC Network+	W, 83-60					
5	MERRIMACK COLLEGE	SEC Network+	W, 90-56					
9	RV/NR DEPAUL%	SEC Network	L, 94-85					
12	at #7/5 Louisville&	ESPN	L, 64-58					
17	MORGAN STATE	SEC Network+	PPD					
19	USC UPSTATE	SEC Network+	W, 67-44					
			•					
Janua	ry 2022							
6	#15/14 GEORGIA*	SEC Network+	W, 84-76					
9	at #1/1 South Carolina*	ESPN	L, 74-54					
16	at #5/6 Tennessee*	ESPN	L, 84-58					
20	FLORIDA*	SEC Network	L, 77-52					
23	RV/RV OLE MISS*%	SEC Network	L, 63-54					
25	at Auburn*	SEC Network+	W, 67-55					
27	at Vanderbilt*	SEC Network+	L, 65-57					
30	at LSU*	SEC Network	2 p.m.					
Februa	ary 2022							
6	TEXAS A&M*	ESPN2	Noon					
10	SOUTH CAROLINA*	ESPN	7 p.m.					
13	at Alabama*	SEC Network	2 p.m.					
15	MISSISSIPPI STATE*	SEC Network+	6 p.m.					
17	VANDERBILT*	SEC Network+	7 p.m.					
20	at Arkansas*	SEC Network	2 p.m.					
24	at Missouri*	SEC Network+	8 p.m.					
27	AUBURN*	SEC Network	4 p.m.					

March/April 2022								
2-6	SEC Tournament (N1)	SECN/ESPN	TBD					
18-21	NCAA 1st & 2nd Rounds (N2)	ESPN	TBD					
25-28	NCAA Regionals (N3)	ESPN	TBD					
1 & 3	NCAA Final Four (N4)	ESPN	TBD					
·								
* denot	es SEC game; ^ denotes SEC/Big 12 (	Challenge; & denotes ESPN J	immy					
V Classi	c. game times are EASTERN STANDAL	OD TIME and subject to char	an a					

V Classic: game times are EASTERN STANDARD TIME and subject to change due to TV selection; All home games are BOLD/ALL CAPS and will be played at Memorial Coliseum unless noted; % denotes game played at Rupp Arena; N1 -SEC Tournament – Nashville, Tennessee (Bridgestone Arena); N2 – NCAA First & Second Rounds - TBD; N3 - NCAA Regionals - Bridgeport, Connecticut (Webster Bank Arena), Greensboro, North Carolina (Greensboro Coliseum), Spokane, Washington (Spokane Veterans Memorial Arena), Wichita, Kansas (Intrust Bank Arena); N4 - NCAA Final Four - Minneapolis, Minnesota (Target Center)



Record: 9-8, 2-5 SEC Home: 8-3 | Away: 1-5 | Neutral: 0-0 Ranking: not ranked (AP)/RV (Coaches) Last Game: L, 65-57 at Vanderbilt (1/27)

**Head Coach:** Kyra Elzy

Alma Mater: Tennessee, 1999/2001 Overall: 27-17 (.614) (2nd season) at UK: 27-17 (.614) (2nd season)



Record: 17-4, 5-3 SEC

Home: 10-2 | Away: 3-2 | Neutral: 4-0 Ranking: 12 (AP)/11 (Coaches) **Last Game:** L, 90-76 at Arkansas (1/27)

Head Coach: Kim Mulkev

Alma Mater: Louisiana Tech, 1984 Overall: 649-108 (.857) (22nd season) at LSU: 17-4 (.809) (First season)

#### **QUICK NOTES**

- Kentucky is in its 48th season with a 872-565 (.607) all-time record.
- UK earned its best win of the season vs. #15 Georgia on Jan. 6. The Wildcats are the only team this season to score 84+ points vs. UGA while its 48 paint points was the most UGA has allowed this year.
- Kentucky which is in the midst of playing four games in eight days is also in a stretch of being as shorthanded as any team in the nation due to injuries and a disciplinary matter. UK has played each of its last four games missing at least two starters and it missed three in its last game vs. Vandy. UK had just six players available vs. the Commodores.
- Four of UK's eighth losses have come with UK not full strength, missing at least one starter in each of those games and multiple starters in 3 games. The other 4 games were road games at top-6 ranked teams.
- Rhyne Howard scored her 2,000th point in UK's last game vs. Vandy, becoming the third-fastest Wildcat - men or women - to reach that threshold. She joins elite company with Dan Issel and Valerie Still as the only UK players to score 2,000 career points in 100 games or less.
- Howard has 2,000 career points and ranks third all-time in UK WBB history. She needs 16 more points to tie A'dia Mathies for second.
- Rhyne Howard entered the season as a preseason first-team All-American by the AP while league coaches and league media tabbed her the SEC Preseason Player of the Year. Howard is also on the Cheryl Miller Award, Wooden Award, Wade Trophy and Naismith Trophy Watch List. She has won back-to-back SEC Player of the Year honors.
- In 46 years of women's basketball, Kentucky has 100 wins over ranked opponents. UK is 1-4 vs. ranked teams this season with four games left vs. teams currently ranked or receiving votes in the AP Top 25.
- Kyra Elzy is the eighth head coach in program history and the first to lead the team to the NCAA Tournament in their first season. Elzy was named the WBCA Rookie Head Coach of the Year for her efforts. Elzy has been apart of some of the best seasons in program history, including the SEC Championship team in 2012. In nine years with Kentucky, the Wildcats have been to seven NCAA Tournament and had eight winning seasons. Elzy is the second coach in program history to win at least 20 of his/her first 30 games, joining Terry Hall.





## 2021-22 KENTUCKY WBB ROSTER

NUMERICAL								
No.	Name	Pos.	CI.	Ht.	Hometown/High School/Previous College			
00	Olivia Owens	С	R-Jr.	6-4	Albany, N.Y./Niskayuna HS/Maryland			
1	Robyn Benton	G	Sr.	5-9	Conyers, Ga./Greater Atlanta Christian/Auburn			
3	Jazmine Massengill	G	Sr.	6-0	Chattanooga, Tenn./Hamilton Heights/Tennessee			
4	Kristen Crenshaw-Gill	G	Fr.	5-9	Youngstown, Ohio/Valley Christian HS			
5	Blair Green	G	Sr.	6-0	Harlan, Ky/Harlan County HS			
10	Rhyne Howard	G	Sr.	6-2	Cleveland, Tenn./Bradley Central HS			
11	Jada Walker	G	Fr.	5-7	Richmond, Va./Henrico High School			
12	Treasure Hunt	G	Soph.	6-2	Chattanooga, Tenn./Hamilton Heights			
21	Nyah Leveretter	F	Soph.	6-3	Blythewood, S.C./Westwood HS			
34	Emma King	G	Jr.	5-10	Stanford, Ky./Lincoln County HS			
44	Dre'una Edwards	F	R-Jr.	6-2	Compton, Calif./Liberty HS/Utah			

	ALPHABETICAL								
No.	Name	Pos.	CI.	Ht.	Hometown/High School/Previous College				
1	Robyn Benton	G	Sr.	5-9	Conyers, Ga./Greater Atlanta Christian/Auburn				
4	Kristen Crenshaw-Gill	G	Fr.	5-9	Youngstown, Ohio/Valley Christian HS				
44	Dre'una Edwards	F	R-Jr.	6-2	Compton, Calif./Liberty HS/Utah				
5	Blair Green	G	Sr.	6-0	Harlan, Ky/Harlan County HS				
10	Rhyne Howard	G	Sr.	6-2	Cleveland, Tenn./Bradley Central HS				
12	Treasure Hunt	G	Soph.	6-2	Chattanooga, Tenn./Hamilton Heights				
34	Emma King	G	Jr.	5-10	Stanford, Ky./Lincoln County HS				
21	Nyah Leveretter	F	Soph.	6-3	Blythewood, S.C./Westwood HS				
3	Jazmine Massengill	G	Sr.	6-0	Chattanooga, Tenn./Hamilton Heights/Tennessee				
00	Olivia Owens	С	R-Jr.	6-4	Albany, N.Y./Niskayuna HS/Maryland				
11	Jada Walker	G	Fr.	5-7	Richmond, Va./Henrico High School				

#### **Coaching Staff**

Head Coach: Kyra Elzy (Tennessee, 1999, 2001) – 2nd season, 10th at Kentucky

Assoc. Head Coach: Niya Butts (Tennessee, 2000; Tennessee Tech, 2002) – 1st season, 11th at UK Assistant Coach: Amber Smith (Kentucky, 2011) – 4th season, 11th at UK (player/support staff)

Assistant Coach: Gail Goestenkors (Saginaw Valley State, 1985) – 1st season

#### **Support Staff**

Assistant Athletics Director/Women's Basketball: Amy Tilley (Kentucky, 2007)

Special Assistant to the Head Coach: Lin Dunn (UT Martin, 1969)
Director of Player Development: Daniel Boice (Arizona, 2014, 2016)

Assistant AD/Diversity, Equity and Inclusion/WBB Admin.: Tiffany Hayden (UK, 2001; UofL, 2009)

**Director of Recruiting:** Aisha Foy (Radford, 2016; Southeast Missouri State, 2018)

Recruiting Assistant: Kylie Thompson (Kentucky, 2017; Cincinnati, 2019) Coaching Video Coordinator: DeNesha Stallworth (Kentucky, 2013)

Staff Support Associate: Carrie Marshall (Kentucky, 2003)

Creative Director: Kim Troxall (SCAD, 1994)

Academic Counselor: Passion Richardson (Kentucky, 1997; WKU, 2014)

Senior Athletic Trainer: Courtney Jones (Purdue, 2001) Nutrition Coach: Monica Fowler (Kentucky, 2010) Team Physician: Dr. Robert Hosey (Virginia Tech, 1989)

Strength & Conditioning Coach: Lee Taylor (Missouri Valley College, 2008)

Sports Information Director: Evan Crane (Kentucky, 2010)

Sports Information Director Assistant: Sommer Thomas (Penn State, 2021)

Marketing Director: Kate Stoess (Louisville, 2006)

Marketing Graduate Assistant: Tasa Leoso (Oregon, 2020)

Equipment Manager: TBD

Student Managers: JT Orem, Dashaun Williams, Ethan Howard, Declan Maloney

#### **BY CLASS**

#### Seniors (4)

Robyn Benton Blair Green Rhyne Howard Jazmine Massengill

#### Juniors (3)

Dre'una Edwards Olivia Owens Emma King

#### Sophomores (2)

Treasure Hunt Nyah Leveretter

#### Freshmen (2)

Kristen Crenshaw-Gill Jada Walker

#### **BY HEIGHT**

5-7 Jada Walker
5-9Kristen Crenshaw-Gill
5-9Robyn Benton
5-10Emma King
6-0Blair Green
Jazmine Massengill
6-2Rhyne Howard
Dre'una Edwards
Treasure Hunt
6-3Nyah Leveretter
6-4 Olivia Owens

#### **PRONUNCIATION**

#### **DRE'UNA EDWARDS**

(dre-ON-a)

#### **RHYNE HOWARD**

(like RYAN)

#### **NYAH LEVERETTER**

(nigh(like high)-uh) (lev-er-RETT(like wet)-tur)





## **2021-22 RADIO/TELEVISION CHART**



6-4 — R-Jr. — C Albany, N.Y. (Niskayuna HS/Maryland)



5-9 — Sr. — G Conyers, Ga. (Greater Atlanta Christian/Auburn)



6-0 – Sr. – G Chattanooga, Tenn. (Hamilton Heights Christian/Tenn.)



5-9 – Fr. – G Youngstown, Ohio (Valley Christian HS)



6-0 – Sr. – G Harlan County, Ky. (Harlan County HS)



6-2 – Sr. – G Cleveland, Tenn. (Bradley Central HS)



5-7 – Fr. – G Richmond, Va. (Bradley Central HS)



6-2 – So. – G Chattanooga, Tenn. (Hamilton Heights Christian)



6-3 — So. — F Blythewood, S.C. (Westwood HS)



5-10 — Jr. — G Stanford, Ky. (Lincoln County HS)



6-2 – R-Jr. – F Compton, Calif. (Liberty HS/Utah)



Head Coach (2nd season/10th overall at Kentucky)



Associate Head Coach (11th overall season at Kentucky)



Assistant Coach (11th overall season at Kentucky)



Assistant Coach (1st season at Kentucky)



Asst. AD/Director of Ops. (12th overall at UK)







#### OLIVIA OWENS · 6-4 · RS-JUNIOR · CENTER · ALBANY, N.Y.

- · Had seven points and eight rebounds against USC Upstate in 20 minutes. Added a steal and a block against the Spartans.
- Strong 16 minutes against WVU with seven points and four rebounds, going 3-of-4 from the field.
- Played in 25 games with five starts, averaging 4.4 points and 2.8 rebounds per game last season.
- Scored 10 or more points twice during the 2020-21 season and led UK in rebounds three times and in blocks twice.
- Transfered to UK after two seasons at Maryland where she sat out her sophomore season due to medical issues. Played 16 games as a freshman.



#### **ROBYN BENTON · 5-9 · SENIOR · GUARD · CONYERS, GA.**

- Missed most of the Florida game and all of the Ole Miss, Auburn and Vandy games due to an ankle injury. Is listed day-to-day.
- · Continued her strong play against South Carolina, scoring 11 points with four rebounds. Had five points with four assists against UGA.
- Has scored 10+ in nine games this season. Scored 22 points against DePaul on 11-of-15 shooting with seven rebounds and four steals.
- Strong 2020-21 season, playing in 26 games and averaging 18.0 minutes per game.
- Averaged 6.6 points per game, hitting 23 3s and went 29-of-37 from the free-throw line.



#### JAZMINE MASSENGILL · 6-0 · SENIOR · GUARD · CHATTANOOGA TENN.

- Has scored 10 or more points in five of her last eight games, including 13 against Tennessee, going 6-of-11 from the field with a 3-pointer.
- Had 11 points with four assists against Auburn. Went 1-of-2 from long range in the game with the 3 coming at a big time for UK in the fourth quarter.
- Scored 10 points and went 2-of-2 from 3 against South Carolina, adding two assists, two steals and seven rebounds. Second in SEC in Ast-TO ratio.
   Played in 19 games with eight starts, averaging 5.1 points per game and 3.3 assists per game last season.
- Earned her first start for Kentucky against Tennessee at Rupp Arena, scoring 11 points on 4-of-7 shooting and an impressive 3-of-5 from long range.



#### KRISTEN CRENSHAW-GILL · 5-9 · FRESHMAN · GUARD · YOUNGSTOWN, OHIO

- Missed the last four games due to an ankle injury and is day-to-day.
- Saw her first career action vs. UNA, playing two minutes and hitting a 3-pointer.
- Came to the team during open tryouts in September 2021 and earned a spot on the team as a walk-on.
- Played high school basketball at Valley Christian High School in Youngstown, Ohio.



#### BLAIR GREEN · 6-0 · SENIOR · GUARD · HARLAN COUNTY, KY.

- Will miss the 2021-22 season after sustaining a ruptured Achilles in UK's closed scrimmage vs. EKU in late October.
- Played in 27 games with 18 starts last season for the Wildcats, averaging 6.0 points per game.
- Hit 33 percent from long range (21-of-63) and scored 10 or more points seven times, 15 or more points three times and had one 20-point game.



#### RHYNE HOWARD · 6-2 · SENIOR · GUARD · CLEVELAND, TENN.

- Scored 29 points against Auburn, including 17 in the fourth quarter to power UK to a win. Added nine rebounds and five 3s against the Tigers.
- Brilliant vs. UGA, scoring 30 points (17 in the 4Q). Scored UK's final 10 points, including 13 of UK's last 17 points. Was 5-of-5 from FT with 3 steals.
- With her 29 points scored vs. Auburn, Howard has now scored at least 24 points in a single game against all 13 SEC teams in her career.
- Third player in program history with a triple-double vs. Winthrop, scoring 22 points with 10 rebounds and 10 assists.
- Has scored 2,000 career points, which ranks third most all-time. To see her other career standings go to page 13.



#### JADA WALKER · 5-7 · FRESHMAN · GUARD · RICHMOND, VA.

- Provided UK with quality on-ball defense against Auburn even though her shot wasn't falling, earning a career-best five assists.
- Scored 15 points against Georgia, hitting a career-best three 3s in the game with two steals and an assist. Has scored 10+ in 10 games.
- Gave UK a spark against West Virginia, hitting a 3 and then getting a steal and a and-one in the second quarter. Had 18 points against DePaul.
- Performed like a veteran at Indiana, coming off the bench to score 16 points on 7-of-13 shooting with two steals.
- Strong game vs. UNA with 13 points, adding five assists, one steal and three rebounds. Provided UK with much-needed defensive energy.



#### TREASURE HUNT $\cdot$ 6-1 $\cdot$ SOPHOMORE $\cdot$ GUARD $\cdot$ CHATTANOOGA TENN.

- Missed the Vanderbilt game due to injury and is listed as day-to-day.
- Being asked to play more inside this season and went 4-of-7 vs. UGA with three rebounds, three assists and a block. Had 10 points against SC.
- Great start to the season with a career-high 18 points, adding nine rebounds and career-high five assists. Had career-high 10 boards vs. UNA.
- · Strong improvement as her rookie season went on and finished the year playing her best basketball, seeing time in 15 games with one start.



#### NYAH LEVERETTER · 6-3 · SOPHOMORE · FORWARD · BLYTHEWOOD. S.C.

- Career game against Vanderbitl with 7 points, five rebounds and career-high six blocks. Was 3-of-3 from the field with a steal.
- Played 27 minutes against Auburn with two points, three rebounds and two blocks. Her defense was huge for UK in the game.
- Played seven minutes against UGA with a steal and provided UK good post defense in her limited minutes.
- · Missed the first five games of the season due to a non-COVID illness. Played eight minutes vs. WVU with four rebounds.
- Played 14 games, averaging 6.7 minutes per game last season.



#### EMMA KING · 5-10 · JUNIOR · GUARD · STANFORD. KY.

- Career-high 28 minutes against Auburn, setting career highs in field-goals made with five, points with 10 and assists with three.
- Played 17 minutes against Ole Miss, going 2-of-2 from the field with five points, one rebound, one assist and one steal.
- Scored 7 points with 2 assists, going 3-of-5 from the field. Three FGs made were career high. Had two blocks vs. UNA, which was a career-high.
- Made her first career start in 20-21 season opener against Murray State, playing for 16 minutes, with three assists, one rebound and one steal.



#### DRE'UNA EDWARDS · 6-2 · REDSHIRT-JUNIOR · FORWARD · COMPTON. CALIF.

- Missed the Florida, Ole Miss, Auburn and Vandy games due to a disciplinary matter that is being handled internally.
- Went 7-of-12 from the field against UGA with 17 points and a team-best six rebounds. Had season-best five assists and added four blocks.
- · Had five straight double-doubles becoming first player since Evelyn Akhator in 2016 to accomplish the feat. Had 14pts, 14rebs at UofL.
- Continues to show she is a beast all over the floor with 27 points against UNA, adding five rebounds and two steals. Career-high 12 FGs vs. UNA.
   Scored 18 of her 20 points in the opener in the second half, adding six rebounds. Went 9-of-11 from the field in the game. Has 20+ in four games.





#### **NATIONAL POLLS**

	THE ASSOCIATED PRESS TOP 25	
1	South Carolina(29)	17-1
2	Stanford	14-3
3	NC State(1)	18-2
4	Tennessee	18-1
5	Louisville	16-2
6	Indiana	14-2
7	Michigan	16-2
8	Arizona	14-2
9	Texas	14-3
10	UConn	11-4
11	Baylor	13-4
12	LSU	17-3
13	Iowa State	16-3
14	Georgia Tech	15-4
15	Georgia	15-4
16	BYU	15-1
17	Maryland	13-6
18	Oklahoma	16-3
19	Oregon	11-5
20	Notre Dame	14-4
21	Duke	13-4
22	Ohio State	15-3
23	lowa	12-4
24	Ole Miss	17-2
25	Kansas State	15-4

Other UK opps receiving votes: Florida 12, DePaul 4, Missouri 2

#### **USA TODAY/COACHES PRESEASON TOP 25** South Carolina(31) 18-1 1 2 14-3 Stanford(1) 3 NC State 18-2 4 Louisville 16-2 5 Tennessee 18-1 6 Indiana 14-2 Michigan 17-2 8 Arizona 14-2 9 **UConn** 11-4 10 Texas 14-3 LSU 17-3 11 Georgia 12 15-4 13 Iowa State 16-3 14 Baylor 13-4 Maryland 15 13-6 16 BYU 16-1 17 Georgia Tech 15-4 18 Notre Dame 14-4 19 Ohio State 15-3 17-1 20 Florida Gulf Coast 21 Oklahoma 16-3 22 North Carolina 15-3 23 Duke 13-4 24 12-4 Iowa 25 Oregon 11-5

Other UK opps receiving votes: Ole Miss 69, Kentucky 26, Texas A&M 1, Florida 1

	WEEK-BY-WEEK	
DATE	AP	COACHES
Preseason	13	13
Nov. 16	19	n/a
Nov. 23	20	17
Nov. 30	16	18
Dec. 7	14	14
Dec. 14	19	19
Dec. 21	22	21
Dec. 28	20	20
Jan. 4	21	20
Jan. 11	19	20
Jan. 18	23	22
Jan. 25	NR	RV
Feb. 1		
Feb. 8		
Feb. 15		
Feb. 22		

March 2 March 9

## BY THE BIG BLUE NUMBERS

career points for Rhyne Howard, ranking 3rd all-time at UK

wins in Kentucky Women's Basketball history

number of wins for Kentucky inside Memorial Coliseum

3-pointers hit by the 2020-21 team, which ranked fifth most in program history in a season.

percent graduation rate for four-year players under Coach Elzy at Kentucky

years of collegiate coaching experience as a full-time assistant or head coach for Elzy, Butts, Goestenkors and Smith combined

wins by Kyra Elzy as head coach of the Kentucky Wildcats

straight semesters with a overall team GPA above a 3.0

turnovers per game in 2020-21 which was top-25 nationally in fewest turnovers

straight seasons ranking top 25 in national attendance

NCAA Tournament appearances since 2009-10 season

Kyra Elzy is the eighth head coach in Kentucky WBB history.





#### KENTUCKY'S RECORD WHEN ..

	KENTUCKY'S RECORD	WHEN.	
		ALL	SEC
	eading or tied at halftime	9-1 0-7	2-0 0-5
	railing at halftime noot 50 percent or higher	5-0	1-0
	noot 60 percent or higher	0-0	0-0
	noot less than 50 percent	4-8 9-2	1-5 2-2
	noot higher percentage than opp.	9-2 0-6	0-3
	pp. shoot worse than 50 percent	9-5	2-4
	pp. shoot 50 percent or higher	0-3 0-0	0-1 0-0
	pp. shoot 60 percent or higher core less than 60 points	0-6	0-0
Sc	core 60 or more points	9-2	2-0
	core 70 or more points core 80 or more points	7-1 6-1	1-0 1-0
	core 90 or more points	3-0	0-0
	core 100 or more points	0-0	0-0
	pp. score 30 or less points pp. score 40 or less points	0-0 0-0	0-0 0-0
	pp. score 50 or less points	2-0	0-0
	pp. score 60 or less points	8-0	1-0
	pp. score 70 or less points pp. score 80 or less points	8-4 9-6	1-2 2-4
	pp. score 60 or more points	2-9	1-5
	pp. score 70 or more points	1-5	1-4
	pp. score 80 or more points pp. score 90 or more points	0-3 0-1	0-1 0-0
0	utrebound or same as opponent	7-3	1-2
0	utrebounded by opponent	1-6	1-3
	ommit fewer turnovers than opp. ommit same turnovers as opp.	8-4 0-0	2-2 0-0
C	ommit more turnovers than opp.	1-4	0-3
	ommit single digit turnovers	1-0 5-2	0-0
	orce 20 or more turnovers orce 25 or more turnovers	5-2 0-0	0-1 0-0
N	lake 6 or more 3-pointers	6-1	1-1
	lake 5 or fewer 3-pointers	3-6 5-5	1-3 1-3
	pp. make 6 or more 3-pointers pp. make 5 or fewer 3-pointers	4-3	1-2
G	ame decided by 10 pts or less:	0-4	0-2
G	ame decided by 1-5 pts: ame decided by 6-10 pts:	0-0 1-3	0-0 1-1
G	ame decided by 11-15 pts:	1-0	1-0
G	ame decided by 16+ pts:	7-4	0-3
	vertime games: elevised games:	0-0 9-8	0-0 2-5
	SEC Network+	9-1	2-1
	ESPNU ESPN2	0-0 0-0	0-0 0-0
	ESPN	0-4	0-2
	SEC Network FloHoops	0-3 0-0	0-2 0-0
	ACC Network Extra	0-0	0-0
	ames vs. AP ranked opponents:	1-4	1-2
	ames vs. AP Top 10 ames following a loss:	0-4 3-4	0-2 1-3
	ames following a win:	5-4	1-2
	lore points in the paint than opp.:	9-0	2-0
	ewer points in the paint than opp.: ame points in the paint than opp.:	0-5 0-1	0-4 0-1
	lore points off turnovers:	9-2	2-2
	ewer points off turnovers:	0-5	0-2
	ame points off turnovers: lore bench points than opp.:	0-1 3-1	0-1 0-0
Fe	ewer bench points than opp.:	6-5	2-3
Sa	ame bench points as opp.: lore 2nd-chance points than opp.:	0-2 7-2	0-2 1-2
	ewer 2nd-chance points than opp.:	2-6	1-3
Sa	ame 2nd-chance points as opp.:	0-0	0-0
	ne UK player scores 10+: wo UK players score 10+:	0-1 0-2	0-1 0-2
	nree UK players score 10+	3-3	2-1
Fo	our UK players score 10+:	5-2	0-1
	ve UK players score 10+: x UK players score 10+:	1-0 0-0	0-0 0-0
	even UK players score 10+:	0-0	0-0
	ght UK players score 10+:	0-0	0-0
	n Monday: n Tuesday:	0-0 2-0	0-0 1-0
0	n Wednesday:	1-0	0-0
	n Thursday: n Friday:	2-3 0-0	1-2 0-0
	n Saturday:	1-0	0-0
	n Sunday:	3-4	0-2
	November: December:	4-1 3-2	0-0 0-0
In	January:	2-5	2-5
	February: March:	0-0 0-0	0-0 0-0
	April:	0-0	0-0
-1			

#### **GAME NOTES**

#### SERIES HISTORY VS. LSU

- Sunday is the 52nd all-time meeting between Kentucky and LSU in women's basketball with the Tigers holding a 34-17 all-time lead in the series.
- LSU leads in games played in Baton Rouge, 15-5. The Tigers won the last meeting in the PMAC, 65-59 on Jan. 19, 2020. That meeting was the last in the series.
- The two teams did not meet last year after the game was postponed due to COVID protocol and never rescheduled. It was the first time the two teams have not met since 1983.
- UK has won five of the last seven meetings and two of the last three.

#### MISS 2,000! RHYNE HOWARD JOINS ELITE COMPANY

- Dan Issel. Valerie Still. Rhyne Howard. The only three Wildcats to score 2,000 career points in 100 games or less. That is the elite company that the senior guard joined Thursday.
- Howard scored 25 points against the Commodores to record her 2,000th point. She went 8-of-17 from the field, 4-of-8 from 3 and 5-of-5 from the free-throw line. She added 10 rebounds and five steals with one assist and two blocks.
- Howard has been on a great run the last five games:
  - at Tennessee (1/16): 24 points, 5 rebounds, 4 steals, 3 assists, 1 3PFG
  - vs. Florida (1/20): 17 points, 10 rebounds, 3 assists, 3 blocks, 2 3PFG
  - vs. Ole Miss (1/23): 24 points, 10 rebounds, 3 blocks, 1 steal
  - at Auburn (1/25): 29 points, 9 rebounds, 3 steals, 5 3PFG
  - at Vanderbilt (1/27): 25 points, 10 rebounds, 5 steals, 2 blocks, 4 3PFG

#### RHYNE HOWARD LEADS A TEAM EFFORT IN WIN AT AUBURN

- Still shorthanded with only seven available players and really just six players in the second half due to an injury sustained to Treasure Hunt in the first half that limited her to just five minutes in the second half UK put together a solid performance on both sides of the ball to get back in the win column. UK defeated Auburn 67-55 thanks to a 26-15 fourth quarter.
- Although UK got production from all seven players, it was Rhyne Howard that turned it up in the fourth quarter to help power UK to the much-needed win. Howard scored 13 points in the first half and was held scoreless in the third quarter. Howard scored 17 points in the fourth quarter, going 4-of-7 from the field, 3-of-4 from 3 with four rebounds. Howard was also 6-of-6 from the free-throw line in the fourth quarter.
- That scoring spurt in the fourth quarter powered UK to end the game on a 17-2 run. UK went 8-of-14 from the field in the fourth quarter, hitting five of its last six field goals.
- Jazmine Massengill and Emma King scored in double figures. King had career-highs in minutes, field goals made and assists. Nyah Leveretter had two blocks, which was a career high. Jada Walker had a career-high five steals while Olivia Owens had seven rebounds and three blocks. UK won the paint points 24-22 and the rebounding margin 43-34.

#### **HOT SHOOTING COOLS FOR CATS**

- Kentucky entered its Jan. 9 game against South Carolina ranked fifth nationally and first in the SEC in field-goal percentage and 16th nationally and first in the league in scoring offense. But three straight offensive struggles changed those numbers drastically.
- Kentucky enters Sunday's game just over two weeks later ranked 66th in the nation and 5th in the SEC in field-goal percentage and 61st nationally and 7th in the SEC in scoring offense. UK's 3-point FG percentage is 176th nationally after ending 2020-21 ranked 51st.
- The win vs. Auburn showed signs of UK's offense being back in a rhythm. The Wildcats scored 60+ for the first time since its win vs. No. 15 Georgia and scored more than 20 in a quarter for the first time since the Georgia game.

#### SHORTHANDED WILDCATS TRYING TO BE RESILIENT

- Kentucky played the last two weeks with just seven available players. Last Thursday against
  Florida, Dre'una Edwards was unavailable due to a disciplinary matter, while Robyn Benton
  played just a few minutes before sustaining an ankle injury. Kristen Crenshaw-Gill was also
  out due to an ankle injury.
- Sunday against Ole Miss and Tuesday vs. Auburn, UK also just had seven players as Edwards, Benton and Crenshaw-Gill were all out for the same reasons.
- Thursday vs. Vanderbilt, all three were also out and Treasure Hunt didn't play due to injury leaving Kentucky with six available players for the game.
- In UK's eight losses, four have come with UK shorthanded and missing at least one starter while three of the four losses UK was missing multiple starters.
- UK's other four losses have came on the road against top-6 ranked teams in Indiana, Louisville, South Carolina and Tennessee.



#### **COVID CAUSES HAVOC ON UK'S SCHEDULE**

- UK has had several games PPD due to COVID. The Dec. 17 game vs. Morgan State was postponed due to COVID issues at Morgan State. That game is still up for a reschedule.
- UK's SEC opener vs. Auburn was postponed due to COVID issues with the Auburn program.
   UK made up that game on Jan. 25 and earned a win.
- UK's Jan. 3 game vs. Mississippi State was also postponed due to COVID issues within the
  UK program. That game had been rescheduled for Thursday, Jan. 13 at 7 p.m. in Lexington
  before COVID issues with Miss. State postponed it again. It is now scheduled for Feb. 15.
- UK is having to play four games in eight days to make up for all the postponements.

#### WILDCATS SHOW RESILIENCE IN FIRST GAME BACK, WIN VS. GEORGIA

- Resilience is one of the pillars of the Kentucky women's basketball program and the Wildcats showed plenty of that playing for the first time in over two weeks Thursday. UK had a limited roster in practice leading up to the game due to injuries and COVID protocols, but a full roster available for the game and earned a key 84-76 win over No. 15 Georgia.
- The win was Kentucky's first over a ranked team this season and the 100th in program history. It was the fifth win for Elzy over a ranked team, including her third vs. a top-15 team.
- It was the UK offense that powered the Wildcats to the win. Kentucky shot 52.2 percent from the field, including 59 percent from the field in the fourth quarter. Kentucky outscored Georgia 26-19 in the fourth quarter to secure the win, including a 7-0 run to end the game. UK hit four of its last five field goals in the game, while Georgia missing its last four shots and did not score the final 2:06 of the game.
- Kentucky's 84 points scored in the game were the most UGA has allowed an opponent this season. The previous high was 80 by NC State in overtime.
- UK's 48 paint points was the most UGA has allowed an opponent this season.

#### "SNOW" STOPPING RHYNE HOWARD VS. GEORGIA

- In an empty Memorial Coliseum, Rhyne Howard put Kentucky on her back and powered the Wildcats to a much-needed win over No. 15 Georgia on Jan. 6. With the city of Lexington receiving nearly 10 inches of snow its seventh-largest snow day ever UK Athletics decided to discourage fans to attending the game due to hazardous road conditions.
- Howard scored 30 points in the game, including 22 in the second half. She scored 17 points
  in the fourth quarter. On top of scoring UK's last 10 points in the game, she scored 13 of UK's
  last 17 points overall.
- With Kentucky up three points with just over a minute to go, Howard finished strongly at the rim and drew a foul, completing an and-one to all but clinch the UK win.

#### **EDWARDS EARNS FIFTH STRAIGHT DOUBLE-DOUBLE**

- With 11 points and 12 rebounds against USC Upstate, Dre'una Edwards recorded her fifth straight double-double to put her in exclusive company in program history.
- Edwards is the first UK player with five straight double-doubles since Evelyn Akhator had five straight across two seasons in 2016. Akhator did it with her last game in the 2015-16 and her first four games in 2016-17.
- Edwards is the first player to record five straight double-doubles in the same season since Eleia Roddy had seven straight in 2008-09.
- The double-double stretch stopped vs. UGA as Edwards recorded 17 points with six boards.
- The forward is having an incredible season for Kentucky, averaging 16.7 points and 8.0
  rebounds per game. She is hitting 53.8 percent from the field and leads UK with 15 blocks.
  She ranks fourth on the team with 24 assists.
- Edwards has not played since the Tennessee game due to a disciplinary matter.

#### WILDCATS BACK IN WIN COLUMN VS. USC UPSTATE

- Playing without starting shooting guard Robyn Benton, who was sidelined with an ankle injury, it was another slow start for Kentucky against a non-conference opponent at home as the Wildcats found themselves down 11 early in the second quarter to USC Upstate.
- UK bounced back in the second quarter by outscoring the Spartans 21-9 to go up 26-23 at halftime. It was the third quarter that powered UK to the win, outscoring Upstate 28-7.
- UK ended the third quarter on a 23-2 run. In that was a 18-0 run thanks to the strong play of Rhyne Howard. Howard went on a 7-0 run by herself and scored 13 of 15 points at one point. UK was helped by the free-throw line in the third quarter going 11-of-14.
- Kentucky shot 50 percent from the field in the second half, going 14-of-28, including 2-of-3
  from long range and 11-of-14 from the free-throw line.
- Kentucky had 19 assists on 25 made field goals in the game. All 19 of those assists came from the second quarter on as UK had no assists in the first quarter.

#### **KENTUCKY UNDER COACH ELZY**

(2021-Present) Home Games	Total
Memorial Coliseum	19-5
Rupp Arena	
Road Games	6-10
Neutral Sites	
SEC Games:	
Home	6-4
RoadRegular season, non-conference	5-7
Regular season, non-conference	14-4
Home	13-1
Road Neutral	
vs. ranked teams in non-conference	1-2
SEC Tournament	1-1
NCAA Tournament	1-1
Leading or tied at halftime	24-5
Trailing at halftime	2-12
Shoot 50 percent or higher	11-0
Shoot less than 50 percent	16-17
Shoot ligher percentage than opp	21-2
Shoot lower percentage than oppShooting same percentage as opp	U-U CT-0
Opp. shoots worse than 50 percent	26-12
Opp. shoots Worse than 50 percent	1-5
Opp. shoots 50 percent or higher Score fewer than 60 points	0-8
Score 60 or more points	27-8
Score 70 or more pointsScore 80 or more points	23-3
Score 80 or more points	13-2
Score 90 or more points	
Score 100 or more points Opp. scores 30 or fewer points	0-0
Opp. scores 40 or fewer points	
Opp. scores 50 or fewer points	
Opp. scores 60 or fewer points	17-0
Opp. scores 70 or fewer points	22-4
Opp. scores 80 or fewer points	27-11
Opp. scores 60 or more points	12-17
Opp. scores 70 or more points	
Opp. scores 80 or more points Opp. scores 90 or more points	2-5 ∩₋1
Outrebounds or same as opponent	18-5
Outrebounded by opponent	
Commits fewer turnovers than opp	18-9
Commits same turnovers as opp	0-0
Commits more turnovers than opp Force 30 or more turnovers	9-8
Makes 6 or more turnovers	2-0
Makes 5 or fewer 3-pointers	6-11
Makes 5 or fewer 3-pointers Game decided by 10 pts or fewer:	9-7
Game decided by 1-5 pts:	4-3
Game decided by 6-10 pts:	5-4
Game decided by 11-15 pts:	5-3
Game decided by 6-10 pts:  Game decided by 11-15 pts:  Game decided by 16+ pts:  Overtime games	12-7
Overπme games Televised games	1-0
Games vs. ranked opponents	
Games vs. top 10 ranked opponents	1-7
Games following a loss	
Games following a win	15-12
More points in the paint than opp	
Fewer points in the paint than opp	9-16
Same points in the paint than opp	1-1
More bench points than opp Fewer bench points than opp	16-8
Same bench points as opp	9-7 2-2
More 2nd-chance points than opp	
Fewer 2nd-chance points than opp	11-10
Same 2nd-chance points as opp	2-0
On Monday	
On Tuesday	
On Wednesday On Thursday	
On Friday	∂-5 ∩₋1
On Saturday	2-0
On Sunday	10-9
In November	6-1
In December	8-3
In January	0 0
In Fahruani	
	3-3
In February In March In April	3-3 2-2





#### SEC STANDINGS (1/28) <u>Team</u> SEC Pct. All South Carolina 7-1 .875 19-1 7-1 18-2 Tennessee .875 Ole Miss 5-2 .714 17-3 Florida 5-2 .714 15-5 LSU 5-3 .625 17-4 .571 15-4 Georgia 4-3 4-3 .571 14-6 Arkansas Missouri 4-4 .500 15-6 Mississippi State 3-4 .428 12-7 Kentucky 2-5 .285 9-8 Vanderbilt 2-5 .285 11-10 Alabama 2-6 .250 11-8

1-7 # - Regular season champions; ^ - Tournament cham-

1-6

.142

.125

11-8

9-10

#### **CAREER DOUBLE-DOUBLES**

#### RHYNE HOWARD: 22 CAREER (5 SEASON) 2021-22 (5)

Texas A&M

Auburn

20 points, 10 rebounds vs. N. Alabama, 11-11-21 22 pts, 10 rebs, 10 assists vs. Winthrop, 11-21-21\*\*\*

17 points, 10 rebounds vs. Florida, 1-20-22

24 points, 10 rebounds vs. Ole Miss, 1-23-22

25 points, 10 rebounds at Vanderbilt, 1-27-22 2020-21 (6)

18 points, 12 rebounds at DePaul, 12-16-20

24 points, 10 rebounds vs. Arkansas, 12-31-20

33 points, 10 rebounds at Miss. State, 1-3-21

22 points, 10 rebounds vs. Missouri, 1-31-21

26 points, 10 rebounds at Ole Miss, 2-4-21

21 points, 16 rebounds vs. Ole Miss, 2-28-21 2019-20 (6)

14 points, 11 rebounds vs. Mount St. Mary's, 11-5-19

13 points, 11 rebounds at Virginia, 11-16-19

22 points, 11 rebounds vs. Texas A&M, 1-17-20

26 points, 12 rebounds at LSU, 1-19-20

26 points, 10 rebounds vs. Miss. State, 2-16-20

24 points, 11 rebounds vs. South Carolina, 2-23-20 2018-19 (5)

25 points, 12 rebounds vs. North Carolina, 11-24-18

17 points, 10 rebounds vs. Morehead State, 11-28-18

25 points, 10 rebounds at Louisville, 12-09-18

20 points, 11 rebounds vs. Ole Miss, 1-13-19

18 points, 14 rebounds vs. Arkansas, 2-17-19

#### DRE'UNA EDWARDS: 16 CAREER (5 SEASON)

2021-22 (5)

22 points, 11 rebounds vs. La Salle, 11-27-21

19 points, 10 rebounds vs. WVU, 12-1-21

17 points, 11 rebounds vs. Merrimack, 12-5-21

14 points, 14 rebounds vs. UofL, 12-12-21

11 points, 12 rebounds vs. USC Upstate, 12-19-21 2020-21 (4)

27 points, 15 rebounds vs. Belmont, 11-29-20

16 points, 12 rebounds at Kansas State, 12-3-20 14 points, 10 rebounds vs. Indiana, 12-6-20

18 points, 11 rebounds at DePaul, 12-16-20

2018-19 (7) at Utah

\*\*\* denotes triple-double

#### **KEY STATS TELL THE TALE**

- In Kyra Elzy's short tenure as Kentucky's head coach, a few key stats help tell the tale on when the Wildcats have success.
- Kentucky is 11-0 under Kyra Elzy when it shoots 50 percent or better from the field. Conversely, Kentucky is 16-17 when it shoots under 50 percent. UK is 1-5 under Elzy when its opponent shots 50 percent or higher.
- UK is 23-4 under Kyra Elzy when it scores 70 or more points and 13-2 when it scores 80+.
- When Kentucky holds its opponents to 60 or fewer points under Kyra Elzy, it is 17-0 and 22-4 when it holds opponents to 70 points or less.
- Under Elzy, UK is 17-0 when it has more points in the paint and 9-15 when it has fewer.

#### CATS DISH OUT 30 ASSISTS VS. MERRIMACK

- For the fourth time this season, UK recorded 20 or more assists in a game, posting 30 against Merrimack. It was the first time UK has recorded 30 or more assists in a game since having 32 vs. Morehead State in November of 2015. UK had four total games last season of 20 or more assists, already hitting that number early on this season.
- · Kentucky has already dished out 25 or more assists in three games this season, which is the first time a UK team has accomplished that since the 1993-94 team had four games of 25 or more assists.

#### KENTUCKY DOMINATED WVU WITH TOTAL TEAM EFFORT

- Facing a much bigger WVU lineup, the Kentucky women's basketball team put together one of its better performances under Kyra Elzy with a 83-60 victory over WVU.
- Kentucky hit 11 3s in the game, which was a season high, and became the first non-conference team to score 83 or more points against WVU since Iowa in 2018. Rhyne Howard led all scorers with 27 points, hitting five 3s with seven rebounds, four assists and three steals. Dre'una Edwards scored 19 points with 10 rebounds, recording her second straight double-double. Freshman Jada Walker scored in double figures for the fifth straight game.
- Defensively, UK had its best performance, limiting WVU to 37.1 percent from the field and 4-of-11 from long range. Kentucky had 10 blocks in the game, which was a season high and the most for a UK team since December 2017.
- The Wildcats won the rebounding battle 43-28, including 13-9 in offensive rebounds. The Wildcats outscored WVU 21-5 in second-chance points and had a 32-30 edge in paint points.
- "They pounded us on the boards, and they were more physical. I'm very disappointed in our team, we just weren't physical with them. We didn't put a body on them, or keep them off the board. We gave them too many chances." - WVU Head Coach Mike Carey

#### EDWARDS' DOUBLE-DOUBLE POWERS CATS PAST LA SALLE

- Kentucky held an 18-point first half lead on La Salle, but could not put the Explorers away until the fourth quarter in a 74-52 win on Nov. 27. Dre'una Edwards was the star for the Wildcats, earning her first double-double of the season with 22 points and 11 rebounds. She added four assists and three blocks.
- Four Wildcats scored in double figures in the game with Rhyne Howard earning 18 points with six rebounds and three assists. Robyn Benton scored 17 points and went 3-of-3 from long range with seven rebounds. Jada Walker scored in double figures for the fourth straight game with 12 points and four assists. Jasmine Massengill had seven assists.

#### FOUR-QUARTER EFFORT VS. WINTHROP

- Kentucky put together a quality performance against Winthrop, earning a 92-47 victory over the Eagles. The Wildcats jumped on WU from the start, scoring 50 points in the first half and never looked back.
- Kentucky dominated every aspect of the game, outrebounding WU 43-32 with a 52-20 edge in paint points and 27-6 advantage in second-chance points. UK forced the Eagles into 28 turnovers and scored 36 points off those miscues. Meanwhile, UK turned the ball over just 11 times and allowed just four points off those errors.
- Five Wildcats were in double-figures in the game for the first time this season. Kentucky hit 10 3s in the game, which was a season high as well.

#### HOWARD ADDS TRIPLE-DOUBLE TO HER ILLUSTRIOUS CAREER HONORS

- · Kentucky's Rhyne Howard has pretty much accomplished everything possible during her career and is on pace to have her name planted inside the top 10 of almost every career record at Kentucky. Against Winthrop on Nov. 21, she added her name to a very short list becoming the third player in program history to record a triple-double.
- Howard scored 22 points against the Eagles with 10 rebounds and 10 assists, adding five





steals and four 3s. The guard became the first player since Makayla Epps on Nov. 18, 2015. Leslie Nichols recorded the first triple-double in school history in 1986.

#### HISTORIC REBOUNDING NIGHT FOR UK VS. NORTH ALABAMA

- Kentucky's second-half surge against North Alabama was large part due to UK's dominance inside. After just 18 paint points in the first half, UK recorded 40 in the second half. The 58 paint points were a season high for UK.
- Kentucky had 30 second-chance points in the game, which was the most for a UK team since also having 30 on Nov. 19, 2014 vs. Morehead State.
- UK's 24 offensive rebounds was its most since it had 24 vs. Alabama State on Nov. 7, 2018.

#### **SECOND HALF PROPELS CATS IN SEASON OPENER**

- The first 20 minutes of basketball for Kentucky in 2021-22 was not what Kyra Elzy or anyone expected. Kentucky found itself trailing for most of the first half and faced a double-digit deficit several times. But as so often happens, Rhyne Howard made an incredible play with a halfcourt 3 at the buzzer at halftime to give UK its first lead of the game. Kentucky would never look back from there rolling to a 81-53 victory over Presbyterian.
- Kentucky picked up right where they left off after Howard's 3, scoring the first 19 points of
  the quarter. The run was part of an overall 22-0 run for Kentucky, which was Kentucky's largest since scoring 24 straight vs. Jackson State on Nov. 29, 2015. UK held Presbyterian scoreless for the first 5:52 of the second half and without a field goal for the first 6:58 of the third
  quarter. The Wildcats outscored Presbyterian 29-6 in the third quarter overall.
- The Wildcats dished out 26 assists in the game, which was the most for a Kentucky team in a game since 27 vs. Western Carolina on Dec. 18, 2018. Kentucky had 50 points in the paint in the game, which was its most in a game since 50 against Belmont last season on Nov. 29, 2020. UK also had a 39-9 advantage in points off turnovers in the game.
- Senior guard Rhyne Howard scored 15 points with four rebounds, seven assists, four steals
  and one block. She played a game-high 34 minutes. Redshirt junior Dre'una Edwards scored
  20 points with six rebounds. Edwards was 9-of-11 from the field and 2-of-2 from the freethrow line. It was the fourth career time she has led UK in scoring in her career.
- Sophomore wing Treasure Hunt had a career day for Kentucky, scoring 19 points with nine rebounds, five assists and a block. Hunt went 7-of-11 from the field in the game. Her 20 points, seven field-goals made, nine rebounds and five assists were career highs.

#### **KENTUCKY RETURNED MAJORITY OF 2020-21 ROSTER**

- Kentucky returned nine players from last year's roster, including three starters. Those numbers did take a hit when guard Blair Green sustained a torn Achilles in UK's closed scrimmage vs. EKU and will miss the entire 2021-22 season.
- The returners are headlined by 2020-21 consensus All-America First Team honoree Rhyne Howard. Howard averaged 20.7 points per game last season, adding 7.3 rebounds per game and a team-best 91 assists. Kentucky's third- and fourth-leading scorers also return in Dre'una Edwards and Robyn Benton. Point guard Jazmine Massengill, who missed the first half of the season due to NCAA transfer rules after finishing second on the team in assists per game. In all, UK returned 70% of its scoring, 3-pointers made and assists, while it brought back 63% of its rebounding and 58% of its steals.
- Also returning were Treasure Hunt, Nyah Leveretter, Olivia Owens and Emma King. Hunt really came into her own at the end of the 2020-21 season, while Leveretter has added strength and experience and should help in the post. Owens is the big UK has sought the past few years and appears poised for a good season. King should see expanded minutes, especially with the injury to Green as she is instant offense.

#### **ELZY TAKES FULL ADVANTAGE OF 2021 OFFSEASON**

- Nearly every coach in the country has talked about losing the summer of 2020 to help build their teams last season. Kyra Elzy has made sure to make the most of that this offseason as the Wildcats have been very intentional about developing on and off the court.
- The first part was on-court development. Elzy hired Kentucky's first-ever women's basket-ball only strength coach in Lee Taylor, who is a well-respected women's basketball strength coach in the nation. The hire has paid off as across the board the Wildcats are in the best shapes of their lives and the players have raved about the work they have put in with Coach Taylor. Coach Elzy has been pleased with what she has seen and excited about how it could translate onto the floor.
- The second part was team building, which the Wildcats felt they missed out on last offseason. That has been corrected and then some in 2021 as Elzy has taken the team to countless team building events. First, the team went to Red River Gorge to hike and enjoy a day

20.5	ACINIT CCODING CAL	MEC
	OINT SCORING GAI	
RHYNE HOWA 29	vs. Southern	55 11/11/18
20	vs. UCLA	11/23/18
25	vs. North Carolina	11/24/18
25	at Louisville	12/09/18
25	vs. Murray State	12/21/18
20	vs. Ole Miss	01/13/19
21	at Texas A&M	01/27/19
23	at Alabama	02/11/19
25 21	vs. Missouri at NC State	03/08/19 03/25/19
24	vs. Stetson	11/13/19
24	vs. Morehead State	11/21/19
27	vs. Grambling State	11/26/19
29	vs. Charlotte	12/04/19
30	vs. Samford	12/08/19
26	vs. Louisville	12/15/19
29	at California	12/21/19
28	at South Carolina	01/02/20
37 43	vs. Tennessee at Alabama	01/05/20
43 22	at Florida	01/09/20 01/12/20
24	vs. Texas A&M	01/12/20
26	at LSU	01/19/20
20	at Arkansas	02/09/20
26	vs. Mississippi State	02/16/20
21	at Ole Miss	02/20/20
24	vs. South Carolina	02/23/20
25	vs. Georgia	02/27/20
26	at Vanderbilt	03/01/20
24 26	vs. Tennessee	03/06/20
20	vs. Mississippi State vs. Indiana	03/07/20 12/06/20
24	vs. Arkansas	12/31/20
33	at Mississippi State	01/03/21
22	at Texas A&M	01/07/21
32	vs. South Carolina	01/10/21
22	vs. Missouri	01/31/21
26	at Ole Miss	02/04/21
31	at Florida	02/15/21
27	at Georgia	02/25/21
21 27	vs. Ole Miss vs. Florida	02/28/21 03/04/21
33	vs. Georgia	03/04/21
28	vs. Iowa	03/03/21
20	vs. North Alabama	11/11/21
23	at Indiana	11/14/21
22	vs. Winthrop	11/21/21
27	vs. West Virginia	12/01/21
21	vs. Merrimack	12/05/21
22	vs. USC Upstate	12/19/21
30	vs. Georgia	01/06/22
24 24	at Tennessee vs. Ole Miss	01/16/22 01/23/22
24 29	at Auburn	01/25/22
25	at Vanderbilt	01/23/22
DRE'UNA ED\		5
27	vs. Belmont	11/29/20
20	vs. Presbyterian	11/10/21
27 20	vs. North Alabama vs. Winthrop	11/11/21 11/21/21
22	vs. La Salle	11/21/21
BLAIR GREEN	<u>.                                    </u>	1
22	vs. Vanderbilt	1/17/21
ROBYN BENT		12/0/21
22	vs. DePaul	12/9/21





STARTING LINEUP RECORDS						
Team	G	G	G	F	F/C	Result
Lee [EXH]	Massengill	King	Howard	Edwards	Owens	W, 95-51
Presbyterian	Massengill	King	Howard	Edwards	Owens	W, 81-53
N. Alabama	Massengill	Benton	Howard	Hunt	Edwards	W, 98-56
Indiana	Massengill	Benton	Howard	Hunt	Edwards	L, 88-67
Winthrop	Massengill	Benton	Howard	Hunt	Edwards	W, 92-47
La Salle	Massengill	Benton	Howard	Hunt	Edwards	W, 74-52
West Virginia	Massengill	Benton	Howard	Hunt	Edwards	W, 83-60
Merrimack	Massengill	Benton	Howard	Hunt	Edwards	W, 90-56
DePaul	Massengill	Walker	Benton	Howard	Hunt	L, 94-85
Louisville	Massengill	Benton	Howard	Hunt	Edwards	L, 64-58
USC Upstate	Massengill	Walker	Howard	Hunt	Edwards	W, 67-44
Georgia	Massengill	Walker	Howard	Hunt	Edwards	W, 84-76
S. Carolina	Massengill	Walker	Howard	Hunt	Edwards	L, 74-54
Tennessee	Massengill	Benton	Howard	Hunt	Edwards	L, 84-58
Florida	Massengill	Walker	Howard	Hunt	Owens	L, 77-52
Ole Miss	Massengill	Walker	Howard	Hunt	Owens	L, 63-54
Auburn	Massengill	Walker	Howard	Hunt	Owens	W, 67-55
Vandy	Massengill	Walker	Howard	Leveretter	Owens	L, 65-57
LSU						
Texas A&M						
S. Carolina						
Alabama						
Vandy						
Arkansas						
Missouri						
Auburn						
Record by Line	ups:					
1.	Massengill	King	Howard	Edwards	Owens	1-0
2.	Massengill	Benton	Howard	Hunt	Edwards	5-3
3.	Massengill	Walker	Benton	Howard	Hunt	0-1
4.	Massengill	Walker	Howard	Hunt	Edwards	2-1
5.	Massengill	Walker	Howard	Hunt	Owens	1-2
6.	Massengill	Walker	Howard	Leveretter	Owens	0-1
<b>bold</b> indicates last starting lineup used						

#### **COMEBACK CATS**

Last season, UK used a come-from-behind effort to defeat Indiana. It tied the 12th-largest comeback in program history.

#### **BIGGEST COMEBACKS**

- 1. -19 Miami (Ohio), 53-34, 16:27 in second half, (won, 77-71) 11/21/00
- 2. -18 Miami (Ohio), 14:35 in second half, (won, 108-102, OT) 12/21/02
  - -18 Middle Tenn., 31-13, 3:54 in first half, (won, 68-66) 1/8/89
- 4. -17 Oregon State, 38-21, 2:29 in first half (won 73-70) 11/25/04
  - -17 WKU, 30-47, 17:09 in second half, (won 76-63) 12/22/03
  - -17 Villanova, 19-2, 11:52 in first half (won 63-54) 12/29/96
- 7. -16 Louisville, 32-16, 6:44 in first half (won 77-68) 12/7/14
  - -16 South Carolina, 30-46 in second half, (won, 78-74) 2/14/13
  - -16 Vanderbilt, 53-37, 11:19 in second half (won, 74-68) 1/6/89
  - -16 Ole Miss, 24-8, 6:51 in first half (won, 69-61) 2/8/07
- 11. -15 Mississippi State, 54-39, 15:18 in second half (won, 76-67) 3/6/15
- 12. -14 Baylor, 40-26, 18:31 in the second half (won, 74-64) 11/17/14
  - -14 Louisville, 21-7, 11:16 in first half (won 69-64) 12/1/13
  - -14 Louisville, 35-21, 15:08 in second half (won, 48-47) 2/2/12
  - -14 Florida, 20-6, 12:46 in first half (won, 71-67) 3/2/12
  - -14 Mississippi St., 40-26, 18:52 in second half, (won, 76-65) 3/6/10
  - -14 Xavier, 40-26, 18:49 in second half (won, 67-62) 3/24/05
  - -14 Toledo, 32-18, 5:43 in second half (won, 85-76) 3/24/90 -14 Auburn, 22-8, 8:36 in first half (won 91-90 2OT) 2/2/86
  - -14 Indiana, 28-14, 6:44 in second quarter (won 72-68) 12/6/2020

2021-22 HONORS

#### **RHYNE HOWARD**

- Cheryl Miller Award Preseason Watch List
- Wooden Award Preseason Watch List
- Wade Trophy Preseason Watch List
- Naismith Trophy Preseason Watch List
   SEC Preseason Player of the Year (coaches and media)
- SEC Preseason All-SEC First Team (coaches and media)
- AP First-Team Preseason All-American (unanimous)
- Wooden Award Top 25 Midseason Watch List
- Naismith Women's Defensive POY Watch List

#### JAZMINE MASSENGILL

• Nancy Lieberman Award Preseason Watch List





together in one of Kentucky's most beautiful landscapes. The team also went on a surprise trip to Fort Campbell, where they gave up their cell phones for the weekend and came together in a unique way.

#### **TOUGH SCHEDULE AWAITS WILDCATS**

- Kentucky is scheduled to play three more games this season against teams that are ranked or receiving votes in the AP Top 25. Those opponents are: No. 1 South Carolina, No. 12 LSU and Missouri, who is receiving votes.
- UK is 2-6 this season against teams ranked or receiving votes with wins vs. WVU and UGA and loss at South Carolina, at Tennessee, at Indiana, at Louisville, vs. DePaul and Ole Miss.

#### HOWARD NAMED PRESEASON ALL-SEC BY MEDIA, COACHES

- Senior guard Rhyne Howard has been tabbed the Preseason SEC Player of the Year and Preseason All-SEC First Team by league media and league coaches.
- This is the second straight season that Howard has been the preseason player of the year by league media and league coaches. She has also been first team All-SEC each of the last two seasons.

#### **HOWARD EARNS PRESEASON ALL-AMERICA**

Rhyne Howard, who was a consensus first-team All-American last season, starts where she
left off last season as she was named a first-team preseason All-America honoree by the
Associated Press. She has also earned preseason All-America honors from Lindy's Sports and
The Athletic. The preseason honors join a lengthy list of praise for Howard, who recently was
tabbed the SEC Preseason Player of the Year by league coaches and league media.

#### **HOWARD NAMED TO SEVERAL WATCH LISTS**

- Rhyne Howard has been tabbed to the Cheryl Miller Award Preseson Watch List, Wooden Award Preseason Watch List, Wade Trophy Preseason Watch List and Naismith Trophy Preseason Watch List. Howard was a finalist for those awards last season.
- On Jan. 25, she was named to the Naismith Defensive Player of the Year Watch List.

#### RHYNE HOWARD LEAVING HER LEGACY AT KENTUCKY

- Rhyne Howard is showing once again that she is the best player in college basketball.
- Her junior season was one for the record books at Kentucky, earning first-team All-America
  honors from the Associated Press, WBCA, USBWA and Wooden Award. She was one of four
  finalists for the WBCA Wade Trophy, one of five finalists for the John R. Wooden Award, one
  of four finalists for the 2021 Naismith Trophy and a finalist for the 2021 Cheryl Miller Award.
  For the second year in a row, SEC coaches named Howard the SEC Player of the Year, while
  she earned All-SEC First Team honors for the third straight season.
- Howard who was the only player in the nation in 2020-21 to average over 20 points per game with at least 7.3 rebounds per game, 90 assists and 60 steals had a great junior season for the Wildcats, averaging 20.7 points per game with 7.3 rebounds per game. She hit a team-best 56 3-pointers and had 91 assists, 61 steals and 19 blocks. Although her scoring average was two points less than it was in 2019-20, Howard showed she is an all-around player and not just a scorer, upping her rebounds per game, assists per game and steals per game average from both her freshman and sophomore seasons.
- The native of Cleveland, Tennessee, played 24 games last season with nearly half of those coming against top-25 ranked opponents. In those games, Howard showed she is the best player in the country with impressive numbers. In 11 games against ranked opponents, Howard averaged 22.3 points per game, hitting 47.1 percent from the field and 39.7 percent from 3 with 6.7 rebounds per game and 3.0 assists per game. Howard had four 30+ scoring games during the season with three coming against top-25 ranked teams.
- For her career, Howard has scored 2,000 career points sitting third in UK history in points scored. She needs 14 more to tie A'dia Mathies for second. Howard ranks second in school history in career scoring average at 20.0, while she is fourth in field-goals made with 697, third in career 3s made with 245 and fourth in career 3-point field-goal percentage at 37.4. She is also fourth in UK history in steals per game at 2.420.
- In 100 career games, Howard has ...
  - Hit at least one 3 in 86 career games, including 13 times this season.
  - Made three or more 3s in 41 career games, including four this season.
  - Made five or more 3s in 14 career games, including twice this season.
  - Scored 10+ points in 89 career game, including 15 times this season.
  - Scored 15+ points in 73 career games, including 14 times this season.
  - Scored 20+ points in 55 career games, including 11 times this season.

UK IN I	NCAA/	SEC S	TATS	
	AM (AS			
Category	NCAA Ra	nk S	EC Rank	Stat
Ast/TO Ratio	55		6	1.06
Assists	102		11	260
Asts/game	49		3	15.3
Blocks	18		5	97
Blks/game	13		5	5.7
Fewest Fouls	81		1	257
Fewest TOs	73		3	246
FG%	66		5	43.3
FG% defense	248		13	41.4
FT Attempts	168		14	288
FT Made	200		14	189
FT%	293		11	65.6
Fouls/game	75		6	15.1
_	224		13	-1.4
Reb. margin Rebounds	223			
			14	616
Rebs/game	219		14	36.24
Scoring Def.	216		13	65.2
Scoring Margin	112		11	6.6
Scoring Off.	61		7	71.8
Steals	123		10	152
Steals/game	104		8	8.9
3FG% Def.	318		14	34.4
3FG made	227		9	88
3FG/game	224		9	5.2
3FG%	176		10	30.7
TO margin	37		4	4.35
TOs Forced	73		3	18.82
TOs/game	74		5	14.5
W-L%	175		12	52.9
INDIVIDUAL		NCAA	SEC	STAT
Ast/TO Ratio - Mass	engill	43	5	2.09
Howard		142	10	1.57
Assists- Massengill		138	10	67
Asts/gm- Massengil	I	136	8	3.9
Howard Blocks- Howard		213 118	13	3.4
Blocks/gm- Howard		122	12 12	1.35
FG Made - Howard		47	4	122
FG% - Howard		155	12	44.0
FT Made - Howard		61	8	70
FT% - Howard		125	5	79.5
Points - Howard Points/gm - Howard	1	31 21	2	345 20.3
Rebs/gm - Howard		202	12	7.2
Steals - Howard		16	3	51
Steals/gm - Howard		12	3	3.0
3PFG/gm- Howard		207	9	1.82
Triple-Doubles- Hov	vard	4	1	1





#### **STAT SUPERLATIVES**

Here are some UK career statistical superlatives among current players:

#### Most Games Played for UK:

100 Rhyne Howard 90 Blair Green

#### **Most Games Started:**

100 Rhyne Howard

#### **Consecutive Games Started:**

31 Rhyne Howard

#### **Games with Double-Figure Scoring:**

	2021-22	Career
Rhyne Howard	15	89
Dre'una Edwards	10	41
Blair Green	0	17
Robyn Benton	9	16
Treasure Hunt	5	7
Olivia Owens	0	2
Jazmine Massengill	6	7
Jada Walker	10	10
Emma King	1	1

## Current Streak of Consecutive Games Played with Double-Figure Scoring:

5 by Rhyne Howard

1 by Jada Walker

#### Games with Double-Figure Rebounding:

	<u> 2021-22</u>	<u> Career</u>
Rhyne Howard	5	23
Dre'una Edwards	5	10

## Consecutive Games with Double-Figure Rebounding:

1 by Rhyne Howard

#### Games with a Double-Double:

	2021-22	Career
Rhyne Howard	5	22
Dre'una Edwards	5	9

2021 22

#### Consecutive Games with Double-Double:

1 by Rhyne Howard

40 point games:

Rhyne Howard	0	<u>Career</u>
<b>30-point games:</b> Rhyne Howard Chasity Patterson	2021-22 1 0	Career 8 2
<b>20-point games:</b> Rhyne Howard Dre'una Edwards Blair Green	2021-22 11 4 0	<u>Career</u> 55 5 1
Robyn Benton	1	1

#### Consecutive 20-point games:

3 by Rhyne Howard

#### Consecutive Games with a 3-pointer:

2 by Rhyne Howard

1 by Emma King

#### Consecutive Games with at least one steal:

3 by Rhyne Howard

3 by Emma King

2 by Jazmine Massengill

1 by Nyah Leveretter

- Scored 25+ points in 30 career games, including four times this season.
- Scored 30+ points in 8 career games, including one this season.
- Led UK in scoring in 65 career games, including 11 times this season.
- Led UK in rebounding in 53 career games, including eight times this season.
- Led UK in assists in 36 career games, including seven times this season.
- Led UK in steals in 43 career games, including 12 times this season.
- Led UK in blocks in 39 career games, including eight times this season.
- Has 22 career double-doubles, including five this season.
- Has 1 triple double.

#### **RHYNE HOWARD VS. RANKED TEAMS**

• Rhyne Howard is at her best against top teams. Below is a look all-time vs. ranked teams.

	GP	Min	FG%	3PT%	FT%	R/G	AST	STL	BLK	PTS/G
2021-22	5	38.0	.430	.217	.696	6.8	14	13	7	18.8
2020-21	11	36.3	.471	.397	.772	6.7	33	28	9	22.3
2019-20	8	35.1	.395	.319	.762	7.6	28	12	8	26.4
2018-19	10	30.4	.422	.358	.607	5.6	17	21	4	15.0
TOTALS	34	34.5	.431	.341	.731	6.6	86	74	28	20.6

#### **BLAIR GREEN TO MISS 2021-22 SEASON DUE TO TORN ACHILLES**

- Blair Green sustained a ruptured Achilles during UK's closed scrimmage vs. EKU on Saturday (Oct. 30) and will miss the 2021-22 season.
- Coach Elzy released the news later that day and said in a statement at the time: "This has been an emotional day for our program. Blair, her teammates and everyone in this program are hurting as we wrap our minds around potentially losing her for the season before it begins. Blair Green exemplifies what being a Kentucky women's basketball player is all about. Although it appears we have lost her on the court, her leadership off the court will still have an impact on our team this season. We will be here to support her through this and make sure she comes out better on the other side. I ask that Big Blue Nation fills her and her family with love and support right now."

#### JADA WALKER IMPRESSES IN EARLY GOING

- Kentucky's lone scholarship true freshman Jada Walker has made a huge impact on the team already this season and is expected to see significant playing time as the season progresses. Walker is a talented and energetic point guard that plays the game hard and the right way as she is a coach's daughter.
- Walker was a four-star guard by ESPN.com and ranked as the 18th-best guard in the 2021 class. She had a breakout junior season at Henrico High School averaging 26.3 points with 5.9 steals per game, hitting 54 percent from the field. She led the Warriors to the Class 5 Region B championship and a berth in the state tournament in 2020.
- So far this season, Walker has been key for Kentucky averaging 10.1 points per game with 34 assists and 25 steals. She is 14-of-44 from 3 this season. Walker has scored 10 or more points in 10 games and 15 or more in three games.
- She recorded a career-high five steals against Auburn.

#### **#ELZYERA IS HERE TO STAY**

- It was a successful first season for the Kentucky women's basketball program under head coach Kyra Elzy, who became the first UK women's basketball head coach to lead his or her team to the NCAA Tournament in their first season at the helm.
- During the 2020-21 season, Kentucky defeated five ranked opponents, including back-to-back against top-15 teams for the first time since 2013. The two wins led Elzy to be named the espnW National Coach of the Week and the United States Basketball Writers Association tabbed UK its first-ever team of the week. UK was one of 10 teams in the nation to have four wins against top-25 NCAA NET teams entering the tournament.

#### THE MAGIC "80"

• UK holds a remarkable 370-26 (.934) record since 1974 when scoring 80 points or more. The last loss came vs. DePaul on Dec. 9, 2021 when the Cats fell 94-85. UK is 5-1 this year.

#### **UK IN OVERTIME**

• UK is 31-27 all-time in overtime games, including 1-0 under Elzy.

#### **KENTUCKY ALL-TIME**

• Kentucky is 872-565 (.607) in its 48th year of varsity competition.



#### **KENTUCKY ALL-TIME AT HOME**

- UK is 508-181 all-time at home (.737). Kentucky is 478-162 (.747) alltime in Memorial Coliseum and 30-21 (.588) all-time in Rupp Arena.
- If you do the math, you will notice UK's losses in Memorial Coliseum and Rupp Arena are 2 more than UK has home losses. That reason is UK's NCAA Tournament Sweet 16 game vs. Washington at Rupp Arena on March 25, 2016 and its NCAA Tournament game vs. Indiana on March 18, 1983 at Memorial Coliseum cannot count towards UK's home record.

#### CATS SHINE IN THE CLASSROOM

 Kyra Elzy has put an emphasis on academics since arriving on campus as an assistant coach several years ago. The Wildcats have had a 3.0 team GPA or better each of the last 17 semesters. In nine season with Coach Elzy on staff. UK has a 100% graduation rate among four-year players. UK had a 3.253 team GPA in the fall of 2020 and a 3.390 in the spring of 2021. UK had a 3.179 in the Fall of 2021.

#### **EIGHT CATS PLAYING OVERSEAS**

- Kentucky WBB currently has eight alumnae who signed professional contracts to play overseas for the 2020-21 season.
  - Chasity Patterson is playing in Greece.
  - Bria Goss, Taylor Murray and Sabrina Haines are playing in
  - Evelyn Akhator and Janee Thompson are playing in France.
  - · Jennifer O'Neill is playing in Russia.

#### 11 STRAIGHT YEARS TOP 20 IN ATTENDANCE

 Kentucky has averaged 4,500 or more fans every year since 2009-10. The 2020-21 season not included due to COVID-19 attendance restrictions. The Wildcats have continuously pushed the school's attendance numbers to new altitudes in the last 12 seasons. Kentucky was involved in two of the top-25 most attended games in the nation during the 2019-20 season, including 11,256 fans vs. Louisville at Rupp Arena which ranked 23rd.

#### ELZY CONTINUES SEC WIN CHALLENGE FOR WE BACK PACK

• For the 10th season, UK interim head coach Kyra Elzy and her husband Dexter, are leading the SEC Win Challenge to help raise awareness and funds for Alzheimer's research through the Pat Summitt Foundation. The 2019-20 SEC Win Challenge raised over \$25,000 for the foundation.

CATSI	N THE R	ECORD BOOKS
IND. CAREER RECO	RDS	1,000 POINT CLUB
SCORING AVERAGE		1. Valerie Still, 2,763
1. Valerie Still	23.2	2. A'dia Mathies, 2,014
2. RHYNE HOWARD	20.0	3. RHYNE HOWARD, 2,000
3. Leslie Nichols	18.2	4. Victoria Dunlap, 1,846
4. Pam Browning	14.9	5. Leslie Nichols, 1,797
5. A'dia Mathies	14.4	6. Makayla Epps, 1,790
		7. Maci Morris, 1,692
FIELD GOALS MADE		8. Samantha Mahoney, 1,601
1. Valerie Still	1,118	9. Pam Browning, 1,598
2. Leslie Nichols	757	10. Sara Potts, 1,563
3. A'dia Mathies	712	11. Sarah Elliott, 1,502
4. Rhyne Howard	697	12. Elisabeth Lukschu, 1,488
5. Victoria Dunlap	696	13. Selia "SeSe" Helm, 1,487
6. Makayla Epps	668	14. Stacey Reed, 1,482
7. Sarah Elliott	657	15. Jennifer O'Neill, 1,449
8. Maci Morris	598	16. Tiffany Wait, 1,445
9. SeSe Helm	590	17. Jodie Whitaker, 1,433
10. Elisabeth Lukschu	586	18. Taylor Murray, 1,359
		19. Kristi Cushenberry, 1,358
3-POINT FIELD GOALS	MADE	20. Belitta Croley, 1,339
1. Sara Potts	271	21. Bria Goss, 1,318
2. Maci Morris	252	22. Stacy McIntyre, 1,215
3. RHYNE HOWARD	245	23. Maria Donhoff, 1,187
4. Jennifer O'Neill	197	24. LaTonya McDole, 1,180
5. A'dia Mathies	177	25. Lea Wise, 1,179
		26. Patty Jo Hedges, 1,176
3-POINT FIELD GOALS		27. Jocelyn Mills, 1,170
1. Sara Potts	719	28. Karen Mosley, 1,135
2. RHYNE HOWARD	655	29. Janet Timperman, 1,080
3. Maci Morris	613	30. Tedra Eberhart, 1,071
4. Jennifer O'Neill	564	31. Kim Denkins, 1,057
5. Stacey Reed	548	32. Debbie Miller, 1,031
		33. Laura Meadows, 1,024
3-PT FG % (MIN. 200 A	-	Janee Thompson, 1,024
1. Maci Morris	41.1	35. Sandy Harding, 1,023
2. Kristi Cushenberry	39.7	
3. Sara Potts	37.7	

37.4

36.9

2.710

2.504

2.427

2.420

2.310

2.286

2.266

66

33

31

31

22

22

20

20

4. RHYNE HOWARD

**STEALS PER GAME (MIN. 75)** 

5. Keyla Snowden

1. Stacey Reed

3. Rita Adams

2. Leslie Nichols

4. RHYNE HOWARD

5. Victoria Dunlap

7. Patty Jo Hedges

**DOUBLE-DOUBLES** 1. Valerie Still

2. Leslie Nichols

6. Jocelyn Mills

7. Kim Denkins

3. Evelyn Akhator

Victoria Dunlap

5. RHYNE HOWARD

Samarie Walker

6. A'dia Mathies



#### WHEN WAS THE LAST TIME ...

#### **SCORING**

A player scored 40+ points: 43, Rhyne Howard, at Alabama, 1-9-20
A player scored 30+ points: 30, Rhyne Howard vs. Georgia, 1-6-22
A player scored 25+ points: 25, Rhyne Howard at Vanderbilt, 1-27-22
A player scored 20+ points: 25, Rhyne Howard at Vanderbilt, 1-27-22
Player came off the bench to score 20 or more points: 32, Chasity
Patterson at Arkansas, 2-9-20

Two players score 20 or more points in a game: 20, Dre'una Edwards; 22, Rhyne Howard vs. Winthrop, 11-21-21

Three players had 20 or more points in a game: vs. Morehead St., 11-18-15 (28, Alexis Jennings; 22, Janee Thompson; 21 Makayla Epps) Two players score 30 points or more in a game: n/a

A player record five or more consecutive 20-plus point games: 8 by Rhyne Howard (20 at Arkansas, 2-9-20; 26 vs. MSU, 2-16-20; 21 at Ole Miss, 2-20-20; 24 vs. SC, 2-23-20; 25 vs. UGA, 2-27-20; 26 at VU, 3-1-20; 24 vs. Tennessee, 3-6-20; 26 vs. Miss. St., 3-7-20)

A player record four or more consecutive 20-plus point games: 4 by Rhyne Howard (27 at Georgia, 2-25-21; 21 vs. Ole Miss, 2-28-21; 27 vs. Florida, 3-4-21; 33 vs. Georgia, 3-5-21)

A player record three or more consecutive 20-plus point games: 3 by Rhyne Howard (24 vs. Ole Miss, 1-23-22; 29 at Auburn, 1-25-22; 25 at Vanderbilt, 1-27-22)

A player record back-to-back 20-plus point games: 3 by Rhyne Howard (24 vs. Ole Miss, 1-23-22; 29 at Auburn, 1-25-22; 25 at Vanderbilt, 1-27-22)

A player record four or more consecutive 25-plus point games: 5 by Rhyne Howard (26 vs. UofL, 12-15-19; 29 at Cal, 12-21-19; 28 at South Carolina, 1-2-20; 37 vs. Tennessee, 1-5-20; 43 at Alabama, 1-9-20)

A player record back-to-back 30-plus point games: Rhyne Howard 37 vs. Tennessee, 1-5-20; 43 at Alabama, 1-9-20

A player score 20+ points in the 1st half: 20, Dre'una Edwards vs. UNA, 11-11-21

A player score 20+ points in the 2nd half and OT: 22, Rhyne Howard vs. Georgia, 1-6-22

A player hit a last-second shot to win the game: Rhyne Howard at Cal, 12-21-19 (hit the game-winning basket with 3.2 remaining in the contest to put Kentucky up 63-61)

A freshman score 25 points or more: 25, Rhyne Howard vs. Missouri, 3-8-19

All five starters in double figures: vs. Oklahoma, 3-21-16 No player scored in double figures: vs. LSU, 1-16-03

#### **DOUBLE-DOUBLES**

A player record a double-double: Rhyne Howard (25pts/10rebs), at Vanderbilt, 1-27-22

10-20 Game: Evelyn Akhator (14pts/23rebs), vs. Ohio State, 3-19-17
20-20 Game: Valerie Still (42 pts/20 rbs) vs. Charleston, 12-19-82
20-10 Game: Rhyne Howard (25pts/10rebs), at Vanderbilt, 1-27-22
30-10 Game: Rhyne Howard (33 pts/10 rbs) at Miss. St., 1-3-21
More than one player with a double-double in the same game:

Dre'una Edwards (18pts/11rebs) and Rhyne Howard
(18pts/12rebs) at DePaul, 12-16-20

Three players with a double-double in the same game: Alexis
Jennings (28pts/13rebs), Evelyn Akhator (12pts, 16rebs),
Makayla Epps (21pts, 11rebs,12asts) vs. Morehead State, 11-18-15

A player record back-to-back double-doubles: Rhyne Howard (24pts/10rebs) vs. Ole Miss, 1-23-22; (17pts/10rebs) vs. Florida, 1-20-22

More than one player record back-to-back double-doubles: Victoria Dunlap (11 pts/12 rbs) and Eleia Roddy (13 pts/10 rbs) vs. NCAT, 1-1-09; Victoria Dunlap (20 pts/15 rbs) and Eleia Roddy (11 pts/10 rbs) vs. Miami (Ohio), 1-3-09

**Double-Double in Points and Rebs:** Rhyne Howard (25pts/10rebs), at Vanderbilt, 1-27-22

Double-Double in Points and Assists: Rhyne Howard (22pts/10rebs/10asts), vs. Winthrop, 11-21-21

Double-Double in Points and Blocks: n/a

**Double-Double in Points and Steals:** Chasity Patterson (17pts/10stls) vs. Wofford, 12-19-30

A player record four or more consecutive double-doubles: 5 by Dre'una Edwards (11pts/12rebs) vs. SC Upstate, 12-19-21; (14pts/14rebs) vs. UofL, 12-12-21, (17pts/11rebs) vs. Merrimack, 12-5-21, (19pts/10rebs) vs. WVU, 12-1-21, (122pts/11rebs) vs. La Salle, 11-27-21

A player record five or more consecutive double-doubles: 5 by Dre'una Edwards (11pts/12rebs) vs. SC Upstate, 12-19-21; (14pts/14rebs) vs. UofL, 12-12-21, (17pts/11rebs) vs. Merrimack, 12-5-21, (19pts/10rebs) vs. WVU, 12-1-21, (122pts/11rebs) vs. La Salle, 11-27-21

A player record a triple-double in a game: (3rd in school history) Rhyne Howard, vs. Winthrop, (22pts, 10ast, 10 rebs) 11-21-21

A player record a perfect game (at least five FGs made): Makayla Epps vs. Middle Tennessee, 12-12-14 (6-of-6 FGs)

5 or more players score in double figures: 5 at Ole Miss (2-20-20) -Howard (21), Green (10), Patterson (15), Haines (15), Roper (10)

6 or more players score in double figures: 6 vs. WCU (12-18-18) - Wyatt (16), Morris (13), Howard (18), Murray (11), Paschal (11), Roper (12)

7 or more players score in double figures: 8 vs. Lipscomb (11-21-13) - Stallworth (14), Walker (10), Thompson (16), Goss (18), Evans (12), O'Neill (11), Pinkett (15), Harper (12)

#### **FIELD GOALS**

Made 12 FG in a game: 12, Rhyne Howard vs. Georgia, 1-6-22
Made 13 FG in a game: 13, Rhyne Howard vs. Georgia, 3-5-21
Made 14 FG in a game: 14, Rhyne Howard at Alabama, 1-9-20
Made 15 FG in a game: 18, Makayla Epps vs. Mississippi State, 1-12-15
Made 16 FG in a game: 18, Makayla Epps vs. Mississippi State, 1-12-15
Made 17 FG in a game: 18, Makayla Epps vs. Mississippi State, 1-12-15
Made 18 FG in a game: 18, Makayla Epps vs. Mississippi State, 1-12-15

#### FIELD GOALS ATTEMPTED

Attempted 29 FG in a game: 30, Makayla Epps vs. Miss. State, 1-12-15 Attempted 28 FG in a game: 30, Makayla Epps vs. Miss. State, 1-12-15 Attempted 27 FG in a game: 27, Rhyne Howard vs. Tennessee, 1-5-20 Attempted 26 FG in a game: 26, Rhyne Howard at Ole Miss, 2-4-21 Attempted 25 FG in a game: 25, Rhyne Howard vs. Ole Miss, 2-28-21 Attempted 24 FG in a game: 24, Rhyne Howard vs. Georgia, 3-5-21 Attempted 23 FG in a game: 23, Rhyne Howard vs. Ole Miss, 1-23-22 Attempted 22 FG in a game: 23, Rhyne Howard vs. Ole Miss, 1-23-22 Attempted 21 FG in a game: 21, Rhyne Howard at Auburn, 1-25-22 Attempted 20 FG in a game: 21, Rhyne Howard at Auburn, 1-25-22

#### **THREE-POINTERS**

A player with 5 in a game: 5, Rhyne Howard at Auburn, 1-25-22 A player with 6 in a game: \*7, Rhyne Howard at Alabama, 1-9-20 A player with 7 in a game: \*7, Rhyne Howard at Alabama, 1-9-20 Attempted 10 or more in a game: 12, Rhyne Howard at Auburn, 1-25-22 Made 7+ in back-to-back games: \*7, Rhyne Howard at Alabama, 1-9-20

#### **FREE THROWS**

Made 10 FT in a game: 10, Rhyne Howard at Ole Miss, 2-4-21
Made 11 FT in a game: 12, Chasity Patterson vs. Murray St., 11-25-20
Made 12+ FT in a game: 12, Chasity Patterson vs. Murray St., 11-25-20
Attempted 10 FT in a game: 10, Treasure Hunt vs. DePaul, 12-9-21
Attempted 11 FT in a game: 11, Rhyne Howard vs. Ole Miss, 2-28-21





#### WHEN WAS THE LAST TIME ...

Attempted 12 FT in a game: 14, Rhyne Howard at Ole Miss, 2-4-21 Attempted 15+ FTs in a game: 15, Makayla Epps vs. Miami,11-11-16 Hit 100% (10+ attempts): Jaida Roper, 02-27-20 (11-11) vs. Georgia

#### REBOUNDS

A player with 10+ rebounds: 10, Rhyne Howard at Vanderbilt 1-27-22 A player with 11+ rebounds: 12, Dre'una Edwards vs. SC Upstate, 12-19-21 A player with 12+ rebounds: 12, Dre'una Edwards vs. SC Upstate, 12-19-21 A player with 13+ rebounds: 16, Rhyne Howard vs. Ole Miss, 2-28-21 A player with 14+ rebounds: 16, Rhyne Howard vs. Ole Miss, 2-28-21 A player with 15+ rebounds: 16, Rhyne Howard vs. Ole Miss, 2-28-21 A player with 16+ rebounds: 16, Rhyne Howard vs. Ole Miss, 2-28-21 A player with 17+ rebounds: 23, Evelyn Akhator vs. Ohio St., 3-19-17 A player with 18+ rebounds: 23, Evelyn Akhator vs. Ohio St., 3-19-17 A player with 19+ rebounds: 23, Evelyn Akhator vs. Ohio St., 3-19-17 A player with 20+ rebounds: 23, Evelyn Akhator vs. Ohio St., 3-19-17 A player with 21+ rebounds: 23, Evelyn Akhator vs. Ohio St., 3-19-17 A player with 25+ rebounds: \*27, Valerie Still vs. National College, 2-9-82 A player with back-to-back games with 15+ rebounds: Evelyn Akhator 15 rebs at Alabama (1-12-17); 16 rebs vs. Georgia (1-15-17) 10+ Rebs in 3 consecutive games: 5, Dre'una Edwards (11-27 - Present) 10+ Rebs in four consecutive games: 5, Dre'una Edwards (11-27 - Present) **10+ Rebs in five consecutive games:** 5, Dre'una Edwards (11-27 - Present) 10+ Rebs in six consecutive games: 7, Eleia Roddy (2008) Two players grab 10+ rebounds in a game: 10, Rhyne Howard and 10, Treasure Hunt vs. UNA, 11-11-21

#### **ASSISTS**

A player with 8+ assists in a game: 8, Jazmine Massengill, vs. Merrimack, 12-5-21

11, Epps vs. Morehead State, 11-18-15

A player with 9+ assists in a game: 9, Jazmine Massengill, vs. WVU, 12-1-21

Three players grab 10+ rebounds in a game: 16, Akhator; 13, Jennings;

A player with 10+ assists in a game: 10, Rhyne Howard, vs. Winthrop,

A player with 11+ assists in a game: 11, Taylor Murray vs. UF, 2-19-17
A player with 12+ assists in a game: 12, Makayla Epps vs. Morehead
State, 11-18-15

#### **BLOCKS**

A player with 5 or more blocks in a game: 6, Nyah Leveretter at Vanderbilt, 1-27-22

A player with 6 or more blocks in a game: 6, Nyah Leveretter at Vanderbilt, 1-27-22

A player with 7 or more blocks in a game: \*7, DeNesha Stallworth vs. Texas A&M, 2-18-13

#### **STEALS**

A player with 5 steals in a game: 5, Rhyne Howard at Vanderbilt, 1-27-22
A player with 6 steals in a game: 6, Rhyne Howard vs. SC Upstate, 12-19-21
A player with 7 steals in a game: 7, Rhyne Howard vs. Tennessee, 2-11-21
A player with 8 steals in a game: 10, Chasity Patterson vs. Wofford, 12-19-20
A player with 9 steals in a game: 10, Chasity Patterson vs. Wofford, 12-19-20
A player with 10 steals in a game: 10, Chasity Patterson vs. Wofford, 12-19-20
A player with 11 or more steals in a game: \*11, Leslie Nichols vs.
Louisville, 2-14-86

#### **MINUTES**

Played every minute of a game: 40 Rhyne Howard at UofL, 12-12-21 Played over 40 minutes: 44, Taylor Murray vs. Missouri, 3-8-19 Played over 45 minutes: 45, Makayla Epps & Makenzie Cann at Louisville, 12-4-16

Played over 50 minutes: 51, Kastine Evans vs. Baylor - 40T, 12-6-13

#### **FOULS**

Four or more UK players foul out in a game: Jennifer Humphrey, Sarah Elliott, Chanté Bowman, Brittany Edelen vs. Louisville, 12-3-06

#### THE LAST TIME KENTUCKY...

Won a game by 20 or more pts: +23 (67-44) vs. SC Upstate, 12-19-21 Won an SEC game by 20 or more pts: +21 (86-65) vs. Tennessee, 3-6-20 Won a game by 30 or more pts: +34 (90-56) vs. Merrimack, 12-5-21 Won an SEC game by 30 or more pts: +42 (94-52) at Ole Miss, 2-20-20 Won a game by 40 or more pts: +45 (92-47) vs. Winthrop, 11-21-21 Won an SEC game by 40 or more points: +42 (94-52) at Ole Miss, 2-20-20 Won a game by 50 or more pts: +61 (98-37) vs. Wofford, 12/19/20 Won an SEC game by 50 or more pts: \*+53 (100-47) vs. Miss. St., 1-17-13 Won a game by 60 or more pts: +61 (98-37) vs. Wofford, 12/19/20 Won a game by 70 or more pts: +75 (100-25) vs. Jacksonville St.,11-15-11 Scored 100 pts or more in a game: 100 vs. Evansville, 12-5-17 Scored 100 pts or more in an SEC game: 108 vs. Ole Miss, 2-13-14 Scored 90 points or more in a game: 90 vs. Merrimack, 12-5-21 Scored 90 points or more in three straight games: 96 vs. Wagner, 11-10-13; 103 vs. Georgia Southern, 11-13-13; 96 vs. Central Michigan, 11-17-13

Scored 90 points or more in four straight games: 4 - 96 vs. Wagner, 11-10-13; 103 vs. Georgia Southern, 11-13-13; 96 vs. Central Michigan, 11-17-13, 116 vs. Lipscomb 11-12-13

Scored 80 points or more in a game: 84 vs. Georgia, 1-6-22
Scored 50 points or more in the first half: 50 vs. Winthrop, 11-21-21
Scored 50 points or more in the second half: 63 vs. UNA, 11-11-21
Scored 60 points or more in first half: 60 vs. Grambling, 12-29-13
Scored 60 points or more in second half: 63 vs. UNA, 11-11-21
Lost a game by 20 or more points: -25 (77-52) vs. Florida, 1-20-22
Lost a game by 30 or more points: -30 (93-63) vs. South Carolina, 3-5-16
Lost a game by 40 or more points: -44 (39-83) vs. Tennessee, 1-27-2001
Lost an SEC game by 40 or more points: -72 (38-110) vs. Tennessee, 1-21-01
Lost a game by 50 or more points: -72 (38-110) vs. Tennessee, 1-21-01
Lost a game by 70 or more points: -72 (38-110) vs. Tennessee, 1-21-01
Allowed 100 points: 103 by Arkansas, 2-3-20

Allowed 100 points: 103 by Arkansas, 2-3-20
Allowed 90 or more points: 94 by DePaul, 12-9-21
Scored fewer than 50 points: 50 at Virginia, 11-16-19
Scored fewer than 40 points: 36 vs. LSU, 12-18-2005
Scored fewer than 25 points in a half: 25 (1st) vs. Ole Miss, 1-23-22
Scored fewer than 20 points in a half: 20 (1st) at Georgia, 3-5-21
Held opponent to 50 points or fewer: 44 vs. SC Upstate, 12-19-21
Held opponent to 40 points or fewer: 44 vs. SC Upstate, 12-19-21
Held opponent to 30 points or fewer: 24 by Jackson St., 11-29-15
Held opponent to 20 pts or fewer in the 1st half: 18 vs. Missouri, 1-31-21
Held SEC opp. to 20 pts or fewer in the 1st half: 18 vs. Missouri, 1-31-21
Held an opponent to 10 points or fewer in the first half: \*9 by

Charleston Southern, 12-10-04

Held an opponent to 10 points or fewer in the second half: \*7 by

Jackson St., 11-29-15

Won a game after trailing at the half: Indiana, 12-6-20 (36-23) Won a game after trailing 10+ at the half: Indiana, 12-6-20 (36-23) Won an SEC game after trailing at the half: at Tenn., 1-5-20 (33-35) Won after trailing at the half at home: vs. Indiana, 12-6-20 (36-23) Won after trailing at the half on the road: at K-State, 12-3-20 (27-25) Scored 100 or more points and lost: n/a

Scored 80 points or more and lost: vs. DePaul, 12-9-21 (94-85) Scored 50 points or fewer and won: 50 at Virginia, 11-16-19 Game decided by one point: vs. Louisville, 12-15-19 (L, 67-66)





#### WHEN WAS THE LAST TIME ...

Game decided by two points: at Cal, 12-21-19 (63-61)

Game decided by three points: at Virginia, 11-16-19 (50-47)

Shot 50 percent or better vs. non-conference opponent: 53.7% (36of-64) vs. Merrimack, 12-5-21

Shot 50% or better vs. SEC opponent: 52.2% (35-of-67) vs. UGA, 1-6-22 Shot 50 percent or better in consecutive games:

50.9% (29-57), vs. WVU, 12-1-21; 53.7% (36-67), vs. Merrimack, 12-5-21

Shot 55 percent or better: 56.7 vs. Austin Peay, 12-1-19

Shot 60 percent or better: 64.7 vs. Alabama, 1-25-18

Shot 70 percent or higher in a half: 71.4 (1st half) vs. Middle Tenn., 12-15-18

Shot 60 percent or higher from 3: 60.0 vs. Middle Tenn., 12-15-18

**Shot 30 percent or lower:** 27.3 vs. Florida, (18-of-66), 1-20-22

**Shot 20 percent or lower:** 20.0 vs. Georgia, (12-of-60), 3-02-07

**Shot 15% or lower in a half:** 13.6 (1st half) vs. USC (3-of-22), 3-2-08 Held an opponent to lower than 30 percent: 29.2% (19-of-65) by

La Salle, 11-27-21

Held an opponent to lower than 20 percent: 15.6% (7-of-45) by Jackson State, 11-29-15

Held an opponent to lower than 15 percent in a half: 8.5% (1st half) vs. Wofford, 12-19-20

Opponent shot 50 percent or better: 51.3% by DePaul (39-76), 12-9-21 Opponent shot 60 percent or better: 61.0% by SC (36-of-59), 1-2-20

Opponent shot 50 percent or better in consecutive games: Two straight - Florida, 58.0% (29-of-50), 1-31-16; South Carolina, 52.0% (26-of-50), 2-4-16

**Did not hit a 3-pointer:** vs. DePaul, 12-9-21 (0-of-14)

Held opponent without a 3-pointer: South Carolina, 12-23-20 (0-of-5)

Held consecutive opponents without a 3-pointer: Delaware State,

11-10-12 (0-of-0) and Baylor, 11-13-12 (0-3)

Opponent hit 10 or more 3-pointers: 10 by lowa, 3-23-20

Hit 10 or more 3-pointers: 11 vs. WVU, 12-1-21 Hit 11 or more 3-pointers: 11 vs. WVU, 12-1-21

Hit 12 or more 3-pointers: 14 at Miss. State, 1-3-21

Hit 13 or more 3-pointers: 14 at Miss. State, 1-3-21

Hit 16 or more 3-pointers: \*16 at Alabama, 1-9-20

Hit 10+ 3s in three straight games: \*Four straight - Charlotte 10 (12/04), Samford 11 (12/08), Winthrop 13 (12/11), UofL (12/15)

Pulled down 60 or more rebounds: \*67 vs. Morehead State, 11-18-15 Pulled down 65 or more rebounds: \*67 vs. Morehead State, 11-18-15

Had 20 or more Reb. than Opp: 23 vs. UNA, 11-11-21 (50-27)

Had 30 or more assists in a game: 30 vs. Merrimack, 12-5-21

Had 20 or more assists in a game: 21 vs. WVU, 12-1-21

Had 20 or more assists in three straight games: 4 - 32 vs. Morehead St.,11-18-15; 24 vs. Colorado 11-22-15; 26 vs. Eastern Michigan

11-25-15; 22 vs. Jackson State 11-29-15

Had 20 or more assists in four straight games: 32 vs. Morehead St., 11-18-15; 24 vs. Colorado 11-22-15; 26 vs. Eastern Michigan 11-25-15; 22 vs. Jackson State 11-29-15

Had 20 or more assists in five straight games: 26 vs. Louisville (2/23/82); 25 vs. Alabama (2/26/82); 29 vs. LSU (2/27/82), 27 vs. Tennessee (2/28/82) and 24 vs. Illinois (3/14/82)

Had 19 or more blocks in a game: \*19 vs. North Carolina A&T, 12-6-05

Had 10 or more blocks in a game: 10 vs. WVU, 12-1-21 Opponent had 10 or more blocks in a game: 10 vs. S.Carolina, 1-10-21

Had 15 or more steals in a game: 16 vs. Winthrop, 11-21-21 Had 20 or more steals in a game: 23 vs. Alabama State, 11-7-18

Had 25 or more steals in a game: \*28 vs. West Virginia, 12-12-93

Opponent had 15 or more steals in a game: 17 by LSU, 1-17-19

Forced 30 or more turnovers in a game: 33 vs. Wofford, 12-19-20

Forced 30 or more turnovers in an SEC game: 31 vs. Tennessee, 3-3-13

Forced 40 or more turnovers in a game: 43 vs. Alabama State, 11-7-18

Committed 30 or more turnovers in a game: 30 at Florida, 1-31-16 Committed 30 or more turnovers and won: 34 vs. Green Bay, 3-19-12 Committed five turnovers or fewer: 5 vs. NC State, 3-25-19

Committed 10 turnovers or fewer in a non-con game: 10 vs. Wofford, 12-19-20

Committed 10 turnovers or fewer in an SEC game: 9 at Florida, 2-15-21 Opponent committed fewer than 10 turnovers: 9 by Indiana, 12-6-20; 9 by Alabama, 1-28-21

Attempted 40 FT: 42 vs. Tennessee St., 3-20-15

Attempted fewer than five FT: 4 vs. South Carolina, 1-13-11

Made 30 FT: 31 vs. Tennessee St., 3-20-15

Made 40 FT: 49\* vs. Baylor, 12-6-13

Hit 100 percent from the free-throw line (min. 10 made): \*12-of-12 vs. Missouri, 1-13-13

Won an overtime game: at Miss. State, 1-3-21, (92-86) (A) 10T Lost an overtime game: vs. Missouri, 3-8-19 (70-68) (N) 1OT

Played a double-overtime game: vs. Miss. State, 2-12-15 (92-90) (H) Played a triple-overtime game: vs. Baylor, 12-6-13 (133-130) (N) 4OT Played a quadruple-overtime game: vs. Baylor, 12-6-13 (133-130) (N) 4OT

Started three freshmen in a game: (Evans, Conwright, Drake) vs. UTC,

Started four freshmen in a game: (Mendeng, Helm, Hawthorne, Stoglin) vs. Tennessee, 1-27-2001

Defeated a Top-5 opponent: 2-23-17 - #22/rv UK 78 - #3/2 vs. Miss. State 75 (OT) (H)

**Defeated a Top-10 opponent:** 12-31-20 - #13/11 UK 75 - vs. #10/10 Arkansas 64 (H)

Defeated a Top-25 opponent: 1-6-22- #21/20 UK 84 - vs. #15/14 Georgia 76 (H)

Defeated a Top-25 non-conference opponent at home: 1-6-22 -#21/20 UK 84 - vs. #15/14 Georgia 76 (H)

Defeated a Top-25 non-conference opponent on the road: 11-15-15 -#17/18 UK 68 - #15/15 Arizona State 64 (A)

Defeated a Top-25 opponent at a neutral site: 11-22-18 - #rv UK 85 -#17 vs. USF 63 (N) - 2018 Paradise Jam

vs. #16/19 Tennessee 64 (H)

Defeated a Top-25 SEC opponent at home: 1-6-22- #21/20 UK 84 - vs. #15/14 Georgia 76 (H)

**Defeated a Top-25 opponent on the road:** 2-25-21- #19/17 UK 62 - vs. #17/18 Georgia 58 (A)

Defeated a Top-25 SEC opponent on the road: 1-3-21-#13/11 UK 92 vs. #12/13 Mississippi State 86 (A)

Defeated a Top-10 opponent on the road: 12-7-14 - UK 77 - #7/7 Louisville 68 (A)

Defeated a Top-10 SEC opponent on the road: 2-16-14 - UK 75 - #8/8 Tennessee 71 (A)

Was defeated by an unranked opp. (while ranked) at home: vs. Ole Miss (63-54), 1-23-22 (#23/22)

Was defeated by an unranked opp. (while ranked) on the road: at Ole Miss (60-72), 2-4-21 (#15/14)

Was defeated by an unranked opp. (while ranked) at a neutral site: vs. Iowa (86-72), 3-23-21 (#18/19)

\* Denotes a school record





# TOP-10 HOME GAMES ATTENDANCES (! INCLUDES RUPP ARENA)

1.	23,705	Duke!	12/22/13
2.	22,075	Baylor!	11/17/14
3.	18,488	DePaul!	12/07/12
4.	17,150	Duke!	12/20/15
5.	14,508	Duke!	12/08/11
6.	14,425	Louisville!	12/10/15
7.	13,689	Tennessee!	01/26/06
8.	10,622	Old Dominion	02/05/83
9.	10,390	Rutgers!	01/12/80
10.	10,192	Louisville!	12/28/06

# MEMORIAL COLUSION COLUMN TO THE PARTY OF TH

#### Memorial Coliseum (8.000)

- The Coliseum covers an entire city block and has as much space as a seven-story office building. It currently has a capacity of 8,000.
- The Coliseum was built in 1950 and serves as a memorial to every Kentuckian who lost their life serving their country.
- A massive new LED video board spanning approximately 1,800 square feet with dimensions of 30 feet by 60 feet was installed in Memorial Coliseum in 2018.
- Wildcat fans are passionate about their basketball, that's why UK has ranked in the nation's top 20 and in the SEC's top four in attendance 11 straight years.
- UK averaged 5,186 fans per game in 2017-18 which ranked 15th nationally.
- UK drew 116,164 fans for its home games in 2015-16 the second-highest total attendance in school history.

## TOP-10 MEMORIAL COLISEUM ATTENDANCES

1.	10,622	Old Dominion	02/06/83
2.	8,429	Tennessee	01/29/04
3.	8,223	Auburn	02/18/83
4.	8,200	Tennessee	02/09/83
5.	8,130	Tennessee	01/23/00
6.	7,965	Tennessee	03/03/13
7.	7,963	Louisville	12/11/13
8.	7,961	Tennessee	01/12/12
9.	7,951	Louisville	12/04/11
10.	7,888	Florida	01/22/12

# HOME COURT WINNING STREAKS (INCLUDES RUPP ARENA)

	Games	Began	Ended
1.	34	Feb. 13, 2011	Feb. 3, 2013
2	30	Feb. 12, 1980	Jan. 31, 1982
3.	25	March 19, 2009	Jan. 9, 2010
4.	19	Feb. 23, 1982	Feb. 9, 1983
5.	14	Jan. 31, 1990	Jan. 27, 1991
6.	13	Jan. 30, 1984	Jan. 13, 1985
	13	March 2, 2014	Jan. 29, 2015
8.	11	Feb. 7, 1987	Jan. 7, 1988
	11	Feb. 10, 1979	Feb. 2, 1980
10.	10	Nov. 19, 2004	Jan. 27, 2005



Year	Total	(Games) Rank	Avg. PG
2003-04	72,533	(14 games) 16th	5,182
2004-05	90,663	(19 games) 20th	4,772
2005-06	77,411	(15 games) 20th	5,161
2006-07	87,943	(15 games) 13th	5,863
2007-08	85,769	(18 games) 23rd	4,756
2008-09	75,194	(17 games) 21st	4,423
2009-10	95,615	(17 games) 14th	5,624
2010-11	95,453	(15 games) 11th	6,364
2011-12	113,068	(18 games) 13th	6,282
2012-13	104,447	(17 games) 11th	6,144
2013-14	121,089*	(18 games) 9th	6,727*
2014-15	108,436	(17 games) 8th	6,379
2015-16	116,164	(18 games) 8th	6,454
2016-17	104,252	(20 games) 14th	5,213
2017-18	82,984	(16 games) 15th	5,187
2018-19	85,807	(18 games) 18th	4,767
2019-20	80,853	(17 games) 19th	4,756
* - SCHOOI	RECORD		



## Rupp Arena (23,500)

- Rupp Arena is entering its 45th season.
- An awesome structure in sight and scope, the arena is divided into two seating
  areas. The lower level features 10,000 cushioned theater seats while the upper
  arena has new chairback seats on the sidelines. The latter can be visually isolated
  to provide more natural setting for small shows.
- The Wildcats command an exclusive and updated state-of-the-art locker room, while other amenities include six team-size dressing rooms and eight smaller units.
- In 2013-14, UK set the new single-game attendance record when 23,706 fans saw UK face No. 2 Duke in Rupp Arena on Dec. 22, 2013. The attendance marked the largest crowd ever to see a college women's hoops game in the Commonwealth the previous mark was 22,152 for the first Kentucky-Louisville game played in the KFC Yum! Center on Dec. 5, 2010.
- In 2015-16, Kentucky packed 17,150 fans in Rupp Arena on Dec. 20 against Duke, which was the fourth-largest home crowd in program history. On Dec. 10, the Wildcats had 14,425 fans at the historic arena, which was the sixth-largest home crowd in school history.



7

3

LARGEST DEFICIT IN 2ND HALF

at Tennessee

Jada Walker Robyn Benton

Olivia Owens



		MISCELLANE	DUS AN	ID SPECIALTY S	STATS
LEADING SCORER		Nyah Leveretter	3		
Rhyne Howard	11	Treasure Hunt	1	PP - Points in the p	aint POT
Dre'una Edwards	4	Emma King	1	FB - Fast break poi	-
Robyn Benton	2	FIRST TO SCORE		1 B Tast break por	110, 01
LEADING REBOUNDER		Rhyne Howard	6		к
Rhyne Howard	7	Jada Walker	3	Opponent	PI
Dre'una Edwards	6	Treasure Hunt	3	Presbyterian	50/
Treasure Hunt	4	Jazmine Massengill	2	N. Alabama	58/
Robyn Benton Olivia Owens	1 1	Dre'una Edwards Olivia Owens	1 1	Indiana	34/
Olivia Oweris	1	Nyah Leveretter	1	Winthrop	52/
LEADER IN ASSISTS		ityan zeverettei	-	<u>La Salle</u>	28/
Jazmine Massengill	9	JUMP BALLS CONTROLLED		West Virginia	32/
Rhyne Howard	7	Kentucky	8	Merrimack	52/
Dre'una Edwards Jada Walker	3 1	Olivia Owens Dre'una Edwards	2 6	DePaul	50/
Jaua Waikei	1	Opponent	9	Louisville	28/
CHARGES DRAWN		opponent .		USC Upstate	38/
Kentucky	16	RUNS OF 10 OR BETTER		Georgia	48/
Rhyne Howard	6	Kentucky	9	S. Carolina	22/
Emma King Jada Walker	5 2	Opponent	7	<u>Tennessee</u> Florida	28/ 16/
Robyn Benton	1	LARGEST HALFTIME LEAD		Ole Miss	16/ 24/
Jazmine Massengill	1	vs. Winthrop	28	Auburn	24/
Olivia Owens	1		_	Vandv	26/
Opponent	15	LARGEST HALFTIME LEAD (		LSU	
10-SEC. BACKCOURT VIOLATION	FORCED	at Auburn	6	Texas A&M	
Kentucky	4	LARGEST HALFTIME DEFICI	г	S. Carolina	
Opponent	1	at South Carolina	14	Alabama	
•				Vandy	
5-SEC. OUT-OF-BOUNDS CALLS		LARGEST HALFTIME DEFICI		Arkansas	
Kentucky	1 0	vs. Florida	18	Missouri	
Opponent	U	LARGEST UK LEAD		Auburn	
SHOT CLOCK VIOLATIONS F	ORCED	vs. Winthrop	53	Total	610/
Kentucky	8	·			
Opponent	7	LARGEST UK WIN	45		I FREE TH
20-POINT SCORING GAMES		vs. Winthrop	45	(final three i	ninutes of
Rhyne Howard	11	LARGEST UK WIN (SEC)		Player	
Dre'una Edwards	4	at Auburn	12	Rhyne Howard	
Robyn Benton	1			Jazmine Massengil	I
		LARGEST UK DEFICIT		TOTAL	
<b>30-POINT SCORING GAMES</b> Rhyne Howard	1	at Tennessee	31		
Kilylle Howard	1	LARGEST UK DEFICIT (SEC)			
40-POINT SCORING GAMES		at Tennessee	31		
n/a					
DOUBLE FIGURE COORSES	CAB450	LARGEST UK LOSS	26		
DOUBLE-FIGURE SCORING ( Rhyne Howard	<u>5AMES</u> 15	at Tennessee	26	LARGEST LEAD IN	LOSS
Dre'una Edwards	10	LARGEST UK LOSS (SEC)		at Tennessee	
Jada Walker	10	at Tennessee	26	LARGEST 1ST HAL	E DEFICIT
Robyn Benton	9			vs. Presbyterian	DEFFICIT
Jazmine Massengill	6	MOST CONSECUTIVE POINT		751 1 1 255 7 22 11 41 1	
Treasure Hunt	5 1	vs. Presbyterian	22	LARGEST 2ND HAL	F DEFICIT
Emma King	1	MOST CONSECUTIVE POINT	rs (SEC)	at Auburn	
DOUBLE-FIGURE REBOUND	GAMES	vs. Georgia	8	LARGEST 1ST HALF	DEELCIT IN
Dre'una Edwards	5	9		vs. Georgia	JEFICIT IIV
Rhyne Howard	5	MOST CONSECUTIVE OPP. I		v3. Gcorgia	
Treasure Hunt	1	vs. Indiana vs. Florida	11	LARGEST 2ND HALF	<b>DEFICIT IN</b>
20-PLUS REBOUNDING GAN	/FS	vs. Florida	11	at Auburn	
n/a		MOST CONSECUTIVE OPP. P	TS (SEC)	LONGEST MAINING	IC STREAM
•		vs. Florida	11	Nov. 9 - Nov. 11	OSIKEA
SEASON DOUBLE-DOUBLES				Nov. 21 - Dec. 9	
Dre'una Edwards	5	LARGEST LEAD IN 1ST HALF			
Rhyne Howard	5	vs. Winthrop	28	LONGEST SEC WIN	INING ST
TECHNICAL FOULS		LARGEST DEFICIT IN 1ST HA	LF	n/a	
Kentucky	1	vs. Florida	18	LONGEST LOSING	CTDEAU
Jazmine Massengill	1		-	Jan. 9-Jan. 23	JINEAN
		LABORET LEAD IN OND HALL	-		
Opponent	4	LARGEST LEAD IN 2ND HAL			
Opponent  UK'S FIRST SUBSTITUTION	4	vs. UNA	42	LARGEST ROAD C	ROWD

	SPECIALTY STATS									
PP - Points in the paint				Second-ch	ance points:					
FB - Fast break points;	•		,		,					
	KENTUCKY/OPPONENT									
Opponent	PP	POT	2nd	FB	BP					
Presbyterian	50/26	39/9	17/6	14/4	34/18					
N. Alabama	58/22	27/10	30/4	14/4	28/8					
Indiana	34/44	12/13	13/20	8/14	18/4					
Winthrop	52/20	36/4	27/6	19/4	18/26					
La Salle	28/18	14/8	4/13	9/0	13/21					
West Virginia	32/30	17/8	21/5	7/6	20/14					
Merrimack	52/20	38/6	12/9	23/9	21/24					
DePaul	50/62	16/22	12/1	16/11	10/16					
Louisville	28/32	9/21	6/8	6/8	8/18					
USC Upstate	38/26	38/13	12/8	12/0	10/22					
Georgia	48/44	20/14	4/8	13/10	7/16					
S. Carolina	22/54	13/8	15/12	10/6	15/15					
Tennessee	28/40	14/14	8/22	19/12	9/39					
Florida	16/40	16/15	8/12	6/6	2/25					
Ole Miss	24/34	11/20	12/9	3/7	6/15					
Auburn	24/22	13/5	13/7	4/5	14/15					
Vandy	26/26	9/23	13/16	10/10	9/9					
LSU										
Texas A&M										
S. Carolina										
Alabama										
Vandy										
Arkansas										
Missouri										
Auburn										
Total	610/560	342/213	227/166	193/116	242/305					
CLUTCH FR	EE THROW	/S - INDIVI	DUAL/SEA	SON TOTA	LS					
(final three mini	utes of regu	lation and	overtime in	a six-point	game)					
Player		FT-FTA		Pct.						
Rhyne Howard		3-3		1.000						
Jazmine Massengill		0-2		.000						
TOTAL		3-5		.600						

<b>LARGEST 1ST HALF DEFICIT IN</b>	WIN
vs. Presbyterian	12
LARGEST 2ND HALF DEFICIT IN	WIN
at Auburn	4
LARGEST 1ST HALF DEFICIT IN SEC vs. Georgia	6 6
LARGEST 2ND HALF DEFICIT IN SEC	WIN
at Auburn	4
LONGEST WINNING STREAK	
Nov. 9 - Nov. 11	2
Nov. 21 - Dec. 9	4
LONGEST SEC WINNING STREA	AK
n/a	
LONGEST LOSING STREAK	
Jan. 9-Jan. 23	4

at South Carolina

31

12,327

# Head Coach KYRA ELZY





#### @UKCoachLZ



- WBCA Rookie Coach of the Year in 2021 after becoming the first UK head coach to lead their team to the NCAA Tournament in their first season at the helm.
- Named espnW National Coach of the Week on January 4, 2021, after back-to-back top-12 wins to start conference action (then-No. 10 Arkansas and then-No. 12 Mississippi State). It marked the first time Kentucky has ever earned back-to-back wins against teams ranked in the top-12 of the AP poll.
- Became the eighth head coach in UK women's basketball history as UK AD Mitch Barnhart named her head coach on Dec. 14, 2020 following the retirement of Matthew Mitchell.
- Has been a huge key to the program's success the last 13 years as she has spent 10 seasons on the Kentucky staff. Started as assistant coach from 2008-2010 then associate head coach 2010-2012. Returned to UK in 2016 as the associate head coach.
- In her nine years at Kentucky, the Wildcats have been to the NCAA Tournament seven times, including two NCAA Elite Eights. UK won the SEC Regular Season Championship in 2012 only its second in program history. UK has had a winning season in eight of those nine season, including six 20-win seasons and six 10+ wins in league play.
- At Kentucky, Elzy has coached three SEC Players of the Year (Victoria Dunlap, A'dia Mathies, Rhyne Howard), three SEC Freshman of the Year (A'dia Mathies, Bria Goss, Rhyne Howard), one SEC Defensive Player of the Year (Victoria Dunlap), two SEC 6th Woman of the Year (Keyla Snowden, Chasity Patterson), two SEC Scholar-Athletes of the Year (Alyssa Rice, Maci Morris) and her players have earned 40 All-SEC honors overall.
- Elzy married Dexter Lander in August 2012 and the couple have one son Jackson, who was born in 2016.

#### **DID YOU KNOW?**

- Kyra Elzy is in the Kentucky High School Basketball Hall of Fame for her storied career at Oldham County High School. During her high school days, she was a two-time All-American selection by Parade Magazine and Street & Smith and considered by some to be the best high school basketball player in Kentucky history. She led her Oldham County team to two KHSAA regional titles and a semifinal appearance in the 1993 KHSAA Sweet 16. Overall, she scored 3,000 points with 1,700 rebounds, 449 assists and 516 steals over a stellar career.
- An all-around athlete, Kyra also saw success in cross country and track and field where she
  was a state champion in the 400-meter dash as a junior in high school.
- Elzy holds a bachelor's degree in psychology from Tennessee in 1999 and a master's degree
  in cultural studies and education with an emphasis in sports psychology from UT in 2001.
- As a student-athlete at UT from 1996-2001, Elzy's game excelled under Hall of Famer Pat Summitt. A four-year letterwinner, Elzy was a member of two national championship teams (1997, 1998), a national runner-up squad (2000), four SEC regular-season championships (1998, 1999, 2000, 2001) and three SEC Tournament titles (1998, 1999, 2000).
- During her time in Knoxville, she played in 126 games and earned the Holly Warlick
  Defensive Player of the Year award in 1997 and the Unsung Hero Award in 1998. Elzy
  became just the fifth freshman in Tennessee history to start her first game as a Lady Vol
  when she started at guard in the 1996-97 season opener against Austin Peay. She also
  earned another distinction during her playing career, becoming the first UT player to earn
  her master's degree while still playing.

#### KYRA ELZY YEAR-BY-YEAR AS HEAD COACH

Year	School	Position	Record	SEC	Postseason
2021-22	Kentucky	Head Coach	9-8	1-5	n/a
2020-21	Kentucky	Head Coach	18-9	9-6	SEC Tournament QF/NCAA Second Round
Total	at UK	<b>Head Coach</b>	27-17 (.614	l)	

vs. SEC Head Coach 11-11 (.500)
Overall Head Coach 27-17 (.614)

#### KYRA ELZY YEAR-BY-YEAR AS ASSISTANT COACH

		5 '		050/0	
Year	School	Position	Record	SEC/C	
2019-20	Kentucky	Associate Head Coach	22-8	10-6	SEC Tournament SF/NCAA canceled
2018-19	Kentucky	Associate Head Coach	25-8	11-5	SEC Tournament QF/NCAA 2nd Rd.
2017-18	Kentucky	Associate Head Coach	15-17	6-10	SEC Tournament QF
2016-17	Kentucky	Associate Head Coach	22-11	11-5	SEC Tournament SF/NCAA 2nd Rd.
2015-16	Tennessee	Associate Head Coach	22-14	8-8	NCAA Elite Eight
2014-15	Tennessee	Assistant Coach	30-6	15-1 9	SEC Reg. Season Champ./NCAA Elite Eight
2013-14	Tennessee	Assistant Coach	29-6	13-3	SEC Tournament Champ./NCAA Sweet 16
2012-13	Tennessee	Assistant Coach	27-8	14-3 9	SEC Reg. Season Champ./NCAA Elite Eight
2011-12	Kentucky	Associate Head Coach	28-7	13-3 9	SEC Reg. Season Champ./NCAA Elite Eight
2010-11	Kentucky	Associate Head Coach	25-9	11-5	SEC Tournament Finals/NCAA 2nd Rd.
2009-10	Kentucky	Assistant Coach	28-8	11-5	SEC Tournament Finals/NCAA Elite Eight
2008-09	Kentucky	Assistant Coach	16-16	5-9	WNIT Second Round
2007-08	Kansas	Assistant Coach	17-16	4-12	WNIT Third Round
2006-07	Kansas	Assistant Coach	11-20	4-12	Big 12 Tournament 2nd Rd.
2005-06	Kansas	Assistant Coach	17-13	5-11	WNIT First Round
2004-05	Kansas	Assistant Coach	12-16	5-11	Big 12 Tournament 1st Rd.
2003-04	WKU	Assistant Coach	20-14	12-2 9	Sun Belt Tourn. Runner-up/WNIT Third Rd.
2002-03	WKU	Assistant Coach	22-9	12-2	Sun Belt Tourn. Champ./NCAA 1st Rd.
Total	at UK	Assistant Coach	181-94 (.	658)	
	Overall	Assistant Coach	388-206	(.653)	





## **ROBYN BENTON**

#1 • GUARD • SR • 5-9

## **CONYERS, GA./GREATER ATLANTA CHRISTIAN/AUBURN**

#### 2021-22 (SENIOR)

Tied for the most steals in game vs. Presbyterian with 4 ... Has scored 10 or more points in every game this season and hit a 3 in every game this season ... Tied for most steals in game vs. Winthrop and notched fourth straight game with over 10 points ... Scored second-highest point total in her career in game vs. DePaul with 22 points ... Led Kentucky in points with 11 at South Carolina ... Has not played since injuring her ankle against Tennessee.



iamrobynnnn



IAmRobynnnn

EXTRA	STAT	'S
	21-22	Career
10+ Points	9	36
15+ Points	2	8
20+ Points	1	2
25+ Points	0	0
30+ Points	0	0
35+ Points	0	0
40+ Points	0	0
Made 3+ 3FG	1	9
10+ Rebs	0	0
Double-dbls	0	0
3+ Assists	3	14
2+ Steals	6	36
Led UK in Pts	2	2
Led UK in Rel	os O	0
Led UK in Ast	s 0	2
Led UK in Stls	4	8
Led UK in Blk	s 3	3

	CAREER HIGHS
POINTS:	23 AT MISSOURI, 02/27/20
FGM:	11 vs. DePaul, 12/09/21
FGA:	17 AT SOUTH CAROLINA, 02/13/20
FTM:	8 at Alabama, 02/9/20
FTA:	8 vs. Tennessee, 03/1/20
3FGM:	5 AT ELON, 12/22/18
3FGA:	8 (2x) last vs. Ole Miss, 01/23/20
O-REBOUNDS:	4 (5x) last vs. South Carolina, 02/13/20
D-REBOUNDS:	5 AT DEPAUL, 12/16/20
TOTAL REBOUNDS:	7 (2x) last vs. La Salle, 11/27/21
ASSISTS:	4 (2x) last vs. Georgia, 1/6/22
Вьоскя:	2 (3x) LAST VS. DEPAUL, 12/09/21
STEALS:	6 (2x) last vs. Vanderbilt, 2/2/20
MINUTES:	38 vs. Mississippi State, 2/20/20

	SEASON HIGHS
POINTS:	22 VS. DEPAUL, 12/09/21
FGM:	11 vs. DePaul, 12/09/21
FGA:	15 (2x) LAST VS. DEPAUL, 12/09/21
FTM:	3 vs. North Alabama, 11/11/21
FTA:	4(2x) last vs. Indiana, 11/14/21
3FGM:	3 vs. La Salle, 11/27/21
3FGA:	5 vs. Winthrop, 11/21/21
O-REBOUNDS:	5 vs. DePaul, 12/09/21
D-REBOUNDS:	4 (2X) LAST VS. LA SALLE, 11/27/21
TOTAL REBOUNDS:	7 (2x) LAST VS. DEPAUL, 12/09/21
ASSISTS:	4 vs. Georgia, 1/6/22_
BLOCKS:	2 vs. DePaul, 12/09/21_
STEALS:	5 vs. Winthrop, 11/21/21
MINUTES:	35 vs. North Alabama, 11/11/21

	, -	- ,																		
				Field G	oals	3-Poii	nt	F-Thro	ws	Rebounds								Scoring		
SEASON	TEAM	GP-GS	MIN/AVG	FG-FGA	FG%	3FG-3FGA	3FG%	FT-FTA	FT%	OFF	DEF	TOT	AVG	PF-FO	Α	то	BLK	STL	PTS	AVG
2018-19	AUB	32-0	454/14.2	64-167	.383	35-94	.372	24-34	.706	16	26	42	1.3	41-0	18	15	3	34	187	5.8
2019-20	AUB	20-14	532/26.6	66-200	.330	27-85	.318	43-51	.843	35	22	57	2.9	44-0	28	34	10	56	202	10.1
2020-21	UK	26-0	468/18.0	60-158	.380	23-76	.303	29-37	.784	22	42	64	2.5	39-0	27	32	6	23	172	6.6
2021-22	UK	13-9	341/26.3	55-115	.478	11-31	.355	14-20	.700	15	22	37	2.8	21-1	20	19	7	22	135	10.4
TOTAL F	OR UK	39-9	809/20.7	115-273	.421	34-107	.318	43-57	.754	37	64	101	2.6	60-1	47	51	13	45	307	7.9
тот	AL	91-23	1795/19.7	245-640	.383	96-286	.336	110-142	.775	88	112	200	2.2	145-1	93	100	26	135	696	7.6







## **DRE'UNA EDWARDS**

#44 • FORWARD • R5-JR • 6-2 COMPTON, CALIF./LIBERTY H5/UTAH

#### **2021-22 (REDSHIRT JUNIOR)**

Led Kentucky in points with 20 in game vs. Presbyterian and in game vs. North Alabama with 27 ... Tied career high for points in a single game with 27 vs. North Alabama ... Scored 20+ points in four of five games this season with 19.2 point average per game ... Earned first double-double of the season in game against La Salle ... Earned second double-double in a row with 19 points and 10 rebounds in West Virginia game ... Earned third double-double in a row with 17 points and 11 rebounds in game against Merrimack ... Played for fourth double-double in a row in game against Louisville with 14 points and a season-high 14 rebounds ... Got fifth double-double in a row with 11 points and 12 rebounds in win over USC Upstate ... Serving a suspension for displinary matters.

EXTRA S	TAT	'S
2:	1-22	Career
10+ Points	10	41
15+ Points	7	21
20+ Points	4	8
25+ Points	1	2
Made 3+ 3FG	1	1
10+ Rebs	5	17
Double-dbls	5	16
3+ Assists	5	12
2+ Steals	1	18
Led UK in Pts	4	7
Led UK in Rebs	5	12
Led UK in Asts	3	5
Led UK in Stls	0	2
Led UK in Blks	3	12

	CAREER HIGHS
POINTS:	27(2x) last vs. North Alabama, 11/11/21
FGM:	12 vs. North Alabama, 11/11/21
FGA:	19 vs. Belmont, 11/29/20
FTM:	9 vs. UCLA, 02/10/19
FTA:	9 vs. UCLA, 02/10/19
3FGM:	3 vs. West Virginia, 12/01/21
3FGA:	4(4x) lastat South carolina, 1/9/22
O-REBOUNDS:	8 vs. BYU, 12/08/18
D-REBOUNDS:	11 vs. Arizona, 01/06/19
TOTAL REBOUNDS:	15(2x) LAST VS. BELMONT, 11/29/20
ASSISTS:	5(3x) last vs. Georgia, 1/6/22
Вьоскя:	6 vs. West Virginia, 12/01/21
STEALS:	4 (2x) last at Kansas State, 12/03/20
MINUTES:	37 vs. Georgia, 1/6/22

	SEASON HIGHS
POINTS:	27 vs. North Alabama, 11/11/21
FGM:	12 vs. North Alabama, 11/11/21
FGA:	18 vs. North Alabama, 11/11/21
FTM:	4 vs. La Salle, 11/27/21
FTA:	4 (3x) last vs. Merrimack, 12/5/21
3FGM:	3 vs. West Virginia, 12/01/21
3FGA:	4 (3x) last at South carolina, 1/9/22
O-REBOUNDS:	6 vs. USC Upstate, 12/19/21
D-REBOUNDS:	9 vs. Louisville, 12/12/21
TOTAL REBOUNDS:	14 vs. Louisville, 12/12/21
ASSISTS:	5 vs. Georgia, 1/6/22
Вьоскя:	6 vs. West Virginia, 12/01/21
STEALS:	2 vs. North Alabama, 11/11/21
MINUTES:	37 vs. Georgia, 1/6/22

				Field G	oals	3-Poir	nt	F-Thro	ows Rebounds									Scoring		
SEASON	TEAM	GP-GS	MIN/AVG	FG-FGA	FG%	3FG-3FGA	3FG%	FT-FTA	FT%	OFF	DEF	TOT	AVG	PF-FO	Α	TO	BLK	STL	PTS	AVG
2018-19	Utah	26-26	595/22.9	128-237	.540	0-1	.000	45-59	.763	66	109	175	6.7	63-0	36	58	29	40	301	11.6
2020-21	UK	27-11	531/19.7	108-233	.464	12-29	.414	35-55	.636	52	112	164	6.1	69-1	32	45	21	24	263	9.7
2021-22	UK	12-12	361/30.1	81-152	.533	11-29	.379	18-27	.667	35	57	92	7.7	30-0	25	31	15	7	191	15.9
TOTAL F	OR UK	39-23	892/22.9	189-385	.491	23-58	.397	53-82	.646	87	169	256	6.6	99-1	57	76	36	31	454	11.6
TOT	AL.	65-49	1488/22.9	317-622	.510	23-59	.390	98-141	.695	153	278	431	6.6	162-1	93	134	65	71	755	11.6



# **BLAIR GREEN**

#5 • GUARD • SR • 6-0

HARLAN COUNTY, KY./HARLAN COUNTY HS

#### 2021-22 (SENIOR)

Sustained a ruptured Achilles in Kentucky's closed scrimmage vs. EKU this preseason and will miss the 2021-22 sea-



**O** blair.green5



greenblair32

EXTRA	STAT	'S
	21-22	Career
10+ Points	0	17
15+ Points	0	3
20+ Points	0	1
Made 3+ 3FG	0	4
10+ Rebs	0	-
Double-dbls	0	-
3+ Assists	0	7
2+ Steals	0	10
Led UK in Pts	0	3
Led UK in Rel	os O	1
Led UK in Ast	s 0	4
Led UK in Stls	0	4
Led UK in Blk	s 0	10

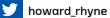
	CAREER HIGHS
POINTS:	22 vs. Vanderbilt, 01/17/21
FGM:	8 vs. Marshall, 12/09/20
FGA:	13(2x) LAST VS. MARSHALL, 12/09/20
FTM:	5 vs. Morehead, 11/21/19
FTA:	8 vs. Morehead, 11/21/19
3FGM:	4 vs. Vanderbilt, 01/17/21
3FGA:	5(6x) LAST VS. VANDERBILT, 01/17/21
O-REBOUNDS:	3(3x) last vs. Murray State, 11/25/20
D-REBOUNDS:	5 AT MISSOURI, 01/30/20
TOTAL REBOUNDS:	7 AT MISSOURI, 01/30/20
ASSISTS:	5 at Alabama, 01/9/20
BLOCKS:	3 vs. Arkansas, 12/31/20
STEALS:	3 (2x) LAST AT MISSOURI, 01/30/20
MINUTES:	39 vs. Vanderbilt, 01/17/21

SEASON HIGHS	
POINTS:	N/A
FGM:	N/A_
FGA:	N/A_
FTM:	N/A_
FTA:	N/A_
3FGM:	N/A_
3FGA:	N/A_
O-REBOUNDS:	N/A_
D-REBOUNDS:	N/A_
TOTAL REBOUNDS:	N/A_
ASSISTS:	N/A_
BLOCKS:	N/A_
STEALS:	N/A_
MINUTES:	N/A_

				Field G	oals	3-Poir	nt	F-Thr	ows	Rebounds				Scoring						
SEASON	TEAM	GP-GS	MIN/AVG	FG-FGA	FG%	3FG-3FGA	3FG%	FT-FTA	FT%	OFF	DEF	TOT	AVG	PF-FO	Α	то	BLK	STL	PTS	AVG
2018-19	UK	33-0	581/17.6	72-169	.426	16-44	.364	15-17	.882	14	52	66	2.0	48-1	13	41	8	20	175	5.3
2019-20	UK	30-7	577/19.2	66-176	.375	22-70	.314	19-29	.655	24	41	65	2.2	44-0	30	23	6	17	173	5.8
2020-21	UK	27-18	553/20.5	63-143	.441	21-63	.333	15-18	.833	9	34	43	1.6	23-0	27	24	7	9	162	6.0
TOT	AL	90-25	1711/19.0	201-488	.412	59-177	.333	49-64	.766	47	127	174	1.9	115-1	70	88	21	46	510	5.7







#### EXTRA STATS ...

LAINA	JIM	- ···
	21-22	Career
10+ Points	15	89
15+ Points	14	73
20+ Points	11	55
25+ Points	4	30
30+ Points	1	8
35+ Points	0	2
40+ Points	0	1
Made 3+ 3FG	i 4	41
10+ Rebs	5	23
Double-dbls	5	22
3+ Assists	7	45
2+ Steals	11	62
Led UK in Pts	11	65
Led UK in Rel	os 7	53
Led UK in Ast	s 6	36
Led UK in Stl	11	42
Led UK in Blk	s 9	42

## **RHYNE HOWARD**

#10 • GUARD • SR • 6-2

#### **CLEVELAND, TENN./BRADLEY CENTRAL HS**

- 2021-22 AP Preseason First-Team All-American
- 2021-22 SEC Preseason Player of the Year (league coaches and league media)
- 2021-22 All-SEC Preseason First Team (league coaches and league media)
- 2021-22 Preseason All-American (Lindy's, The Athletic)
- · Cheryl Miller, Wooden Award, Wade Trophy, Naismith Trophy Preseason Watch Lists
- Naismith Women's Defensive Player of the Year Watch List

#### 2021-22 (SENIOR)

Poised for a great final season for the Wildcats as coaches say she is in the best shape of her life and motivated more than previous seasons ... Tied for most assists and steals for Kentucky with seven assists and four steals in game vs. Presbyterian ... Earned 18th career double-double in game vs. North Alabama ... Surpassed Maci Morris for the 6th-most points scored all time for Kentucky women's basketball with 1,713 after game against Indiana ... Recorded first career triple-double in game against Winthrop with 20 points, 10 rebounds and 10 assists ... Surpassed Maci Morris, Makayla Epps and Leslie Nichols for the 4th-most points scored all time for Kentucky women's basketball with 1,799 after game against Merrimack ... Tied season-high single-game steals amount with six against USC Upstate ... Earned season-high in points with 30 in win over Georgia ... Surpassed Victoria Dunlap for the third-most points scored all time for Kentucky women's basketball with 1,872 after win against Georgia ... Led team in points and steals with 24 points and four steals in game against Tennessee ... Had her fourth double-double of the year vs. Ole Miss with 24 points and 10 rebounds ... After a 29-point, 9 rebound performance at Auburn, she has scored at least 24 points against every team in the SEC throughout her career ... Recorded a double-double with 25 points against Vanderbilt ... Against VU, she earned her 2,000th career point becoming the third player in program history with 2,000 points or more (A'dia Mathies, Valerie Still) ... Joins an exclusive club of Wildcats with Dan Issel and Valerie Still as the only players that have scored 2,000 career points in 100 games or less.

	CAREER HIGHS
POINTS:	43 AT ALABAMA, 01/9/20
FGM:	14 AT ALABAMA, 01/9/20
FGA:	27 vs. Tennessee, 01/5/20
FTM:	12 vs. South Carolina, 02/23/20
FTA:	14(2x) LAST AT OLE MISS, 02/04/21
3FGM:	7(3x) last at Alabama, 01/9/20
3FGA:	14 AT LSU, 01/19/20
O-REBOUNDS:	8(2x) last vs. Ole Miss, 02/28/21
D-REBOUNDS:	10 vs. Ole Miss, 1/23/22
TOTAL REBOUNDS:	16 vs. Ole Miss, 02/28/21
ASSISTS:	10 vs. Winthrop, 11/21/21
BLOCKS:	3 (7x) LAST VS. OLE MISS, 1/23/22
STEALS:	7(2x) last vs. Tennessee, 02/11/21
MINUTES:	40 vs. Mississippi State, 03/7/20

9	SEASON HIGHS
POINTS:	30 vs. Georgia, 1/6/22
FGM:	12 vs. Georgia, 1/6/22
FGA:	23 vs. Ole Miss, 1/23/22
FTM:	8 vs. West Virginia, 12/1/21
FTA:	10 vs. West Virginia, 12/1/21
3FGM:	5 (2x) last vs. Auburn, 1/25/22
3FGA:	12 vs. Auburn, 1/25/22
O-REBOUNDS:	4 vs. North Alabama, 11/11/21
D-REBOUNDS:	10 vs. Ole Miss, 1/23/22
TOTAL REBOUNDS:	10 (5x) last vs. Vanderbilt, 1/27/22
ASSISTS:	10 vs. Winthrop, 11/21/21
BLOCKS:	3 (3x) LAST VS. OLE MISS, 1/23/22
STEALS:	6 (2x) last vs. USC Upstate, 12/19/21
MINUTES:	39 (3x) last at Vanderbilt, 1/27/22

		•																		
				Field Go	oals	3-Poii	nt	F-Throws Rebounds								Scoi	ring			
SEASON	TEAM	GP-GS	MIN/AVG	FG-FGA	FG%	3FG-3FGA	3FG%	FT-FTA	FT%	OFF	DEF	TOT	AVG	PF-FO	Α	то	BLK	STL	PTS	AVG
2018-19	UK	32-32	990/30.9	190-426	.446	74-191	.387	71-105	.676	81	131	212	6.6	86-2	75	78	22	68	525	16.4
2019-20	UK	27-27	844/31.2	212-490	.433	84-220	.382	125-158	.791	63	112	175	6.5	68-0	66	60	29	62	633	23.4
2020-21	UK	24-24	835/34.8	173-390	.444	56-150	.373	95-122	.779	59	115	174	7.3	63-0	91	51	19	61	497	20.7
2021-22	UK	17-17	600/35.3	122-277	.440	31-94	.330	70-88	.795	32	90	122	7.2	43-0	58	37	23	51	345	20.3
TOTA	<b>AL</b>	100-100	3269/32.7	697-1583	.440	245-655	.374	361-473	.763	235	448	683	6.8	260-2	290	226	93	242	2000	20.0



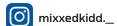
# TREASURE HUNT

#12 • GUARD • SOPH. • 6-2

## CHATTANOOGA, TENN./HAMILTON HEIGHTS CHRISTIAN ACADEMY

#### 2021-22 (SOPHOMORE)

Has spent time this offseason working with the posts as she could play more of a stretch-4 and provide UK with matchup problems with her ability to play inside and out ... Scored a career-high 18 points in game vs. Presbyterian along with a career-high in rebounds with nine ... Tied highest single-game scoring total in career history and made most free throws in a single game in her career in game vs. DePaul ... Led UK in points in game against Louisville with 14 ... Did not play vs. Vanderbilt due to an injury.





EXTRA 9	TAT	'S
7	21-22	Career
10+ Points	5	7
15+ Points	2	2
20+ Points	0	0
25+ Points	0	0
30+ Points	0	0
35+ Points	0	0
40+ Points	0	0
Made 3+ 3FG	0	0
10+ Rebs	0	0
Double-dbls	0	0
3+ Assists	3	4
2+ Steals	2	3
Led UK in Pts	1	1
Led UK in Reb	s 2	2
Led UK in Asts	0	1
Led UK in Stls	3	4
Led UK in Blks	1	2

	CAREER HIGHS
POINTS:	18 (2x) LAST VS. DEPAUL, 12/09/21
FGM:	7 vs. Presbyterian, 11/09/21
FGA:	14 vs. DePaul, 12/09/21
FTM:	8 vs. DePaul, 12/09/21
FTA:	10 vs. DePaul, 12/09/21
3FGM:	2(4x) last at South carolina, 1/9/22
3FGA:	7 vs. Vanderbilt, 01/17/21
O-REBOUNDS:	7 vs. North Alabama, 11/11/21
D-REBOUNDS:	7 vs. Florida, 03/04/21
TOTAL REBOUNDS:	10 vs. North Alabama, 11/11/21
ASSISTS:	5 vs. Presbyterian, 11/09/21
BLOCKS:	2 (3x) LAST VS. DEPAUL, 12/09/21
STEALS:	3 vs. Florida, 1/20/22
MINUTES:	35 vs. Vanderbilt, 01/17/21

	SEASON HIGHS
POINTS:	18 (2x) LAST VS. DEPAUL, 12/09/21
FGM:	7 vs. PC, 11/09/21
FGA:	14 vs. DePaul, 12/09/21
FTM:	8 vs. DePaul, 12/09/21
FTA:	10 vs. DePaul, 12/09/21
3FGM:	2 AT SOUTH CAROLINA, 1/9/22
3FGA:	5 AT SOUTH CAROLINA, 1/9/22
O-REBOUNDS:	7 vs. North Alabama, 11/11/21
D-REBOUNDS:	6 (2x) last vs. Winthrop, 11/21/21
TOTAL REBOUNDS:	10 vs. North Alabama, 11/11/21
ASSISTS:	5 vs. PC, 11/09/21
BLOCKS:	2 (2x) LAST VS. DEPAUL, 12/09/21
STEALS:	3 vs. Florida, 1/20/22
MINUTES:	33 vs. DePaul, 12/09/21

				Field G	ioals	3-Poii	nt	F-Thr	ows	Rebounds				Scoring						
SEASO	N TEAM	GP-GS	MIN/AVG	FG-FGA	FG%	3FG-3FGA	3FG%	FT-FTA	FT%	OFF	DEF	TOT	AVG	PF-FO	Α	то	BLK	STL	PTS	AVG
2020-23	l UK	15-1	195/13.0	21-62	.339	10-32	.313	4-6	.667	10	22	32	2.1	16-0	10	13	5	4	56	3.7
2021-22	2 UK	16-15	408/25.5	46-131	.351	5-34	.147	30-56	.536	36	53	89	5.6	21-0	25	28	9	12	127	7.9
TO	ΓAL	31-16	603/19.4	67-193	.347	15-66	.227	34-62	.548	46	75	121	3.9	37-0	35	41	14	16	183	5.9




## **EMMA KING**

#34 • GUARD • JR • 5-10 STANFORD, KY./LINCOLN COUNTY HS

#### 2021-22 (JUNIOR)

Could be looked at more this year with the injury to Blair Green to provide instant offense from long range .. Earned her first two career blocks in game against North Alabama ... Led UK in blocks with two in game against USC Upstate ... Earned or tied career bests in free throws made and attempted, defensive rebounds, total rebounds, assists, blocks and minutes played in game against USC Upstate ... Earned career best in points (10), rebounds and minutes against Auburn ... Played 27 minutes against Vanderbilt with nine points and hit a 3.





EXTRA :	STAT	'S
	21-22	Career
10+ Points	1	1
15+ Points	0	0
20+ Points	0	0
25+ Points	0	0
30+ Points	0	0
35+ Points	0	0
40+ Points	0	0
Made 3+ 3FG	0	0
10+ Rebs	0	0
Double-dbls	0	0
3+ Assists	2	3
2+ Steals	0	0
Led UK in Pts	0	0
Led UK in Reb	os O	0
Led UK in Ast	s 0	1
Led UK in Stls	1	1
Led UK in Blks	s 2	2

	CAREER HIGHS
POINTS:	10 vs. Auburn, 1/25/22
FGM:	5 vs. Auburn, 1/25/22
FGA:	13 vs. Auburn, 1/25/22
FTM:	2 vs. Idaho State, 03/21/21
FTA:	2(5x) last vs. USC Upstate, 12/19/21
3FGM:	2 vs. Mount St. Mary's, 11/05/19
3FGA:	8 AT VANDERBILT, 1/27/22
O-REBOUNDS:	2 AT VANDERBILT, 1/27/22
D-REBOUNDS:	3 (2x)LAST VS. AUBURN, 1/25/22
TOTAL REBOUNDS:	4 vs. Auburn, 1/25/22
ASSISTS:	3 (4x) last vs. Auburn, 1/25/22
BLOCKS:	2 (2x) last vs. USC Upstate, 12/19/21
STEALS:	1(8x) LAST VS. OLE MISS, 1/23/22
MINUTES:	28 vs. Auburn, 1/25/22

SE	ASON HIGHS
POINTS:	10 vs. Auburn, 1/25/22
FGM:	5 vs. Auburn, 1/25/22
FGA:	13 vs. Auburn, 1/25/22
FTM:	1 (3x) LAST VS. OLE MISS, 1/23/22
FTA:	2 (2x) LAST VS. USC UPSTATE, 12/19/21
3FGM:	1 vs. North Alabama, 11/11/21
3FGA:	8 AT VANDERBILT, 1/27/22
O-REBOUNDS:	2 AT VANDERBILT, 1/27/22
D-REBOUNDS:	3 vs. Auburn, 1/25/22
TOTAL REBOUNDS:	4 vs. Auburn, 1/25/22
ASSISTS:	3 (3x) last vs. Auburn, 1/25/22
BLOCKS:	2 (2x) LAST VS. USC UPSTATE, 12/19/21
STEALS:	1 (4x) LAST VS. OLE MISS, 1/23/22
MINUTES:	28 vs. Auburn, 1/25/22

					Field G	ioals	3-Poi	nt	F-Thi	ows	Rebounds									ring	
SI	EASON	TEAM	GP-GS	MIN/AVG	FG-FGA	FG%	3FG-3FGA	3FG%	FT-FTA	FT%	OFF	DEF	тот	AVG	PF-FO	Α	то	BLK	STL	PTS	AVG
2	019-20	UK	15-0	105/7.0	7-31	.226	4-19	.211	3-5	.600	0	3	3	0.2	11-0	6	4	0	2	21	1.4
2	020-21	UK	5-2	44/8.8	0-12	.000	0-4	.000	2-2	1.000	0	5	5	1.0	5-0	5	4	0	2	2	0.4
2	021-22	UK	14-1	218/15.6	19-57	.333	2-23	.087	3-5	.600	4	16	20	1.4	14-0	20	19	7	6	43	3.1
	TOTA	٩L	34-3	368/10.8	26-100	.260	6-46	.130	8-12	.667	4	24	28	8.0	30-0	31	27	7	10	66	1.9



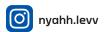
# **NYAH LEVERETTER**

#21 • FORWARD • SOPH • 6-3

**BLYTHEWOOD, S.C./WESTWOOD HS** 

#### 2021-22 (SOPHOMORE)

Has added much-needed strength and should be a big factor for Kentucky off the bench in the post this season ... Was announced on Nov. 9 that she will miss an unspecified amount of time with a non-COVID related illness ... Returned for the Cats in game against West Virginia, notching 4 rebounds ... Played a 30 minutes against Florida ... Played a career-high 37 minutes against Vanderbilt and earned her first career start ... Scored a career-high tying seven points against VU, going 3-of-3 from the field and added five rebounds and a career-best six blocks.





EXTRA	STAT	'S
	21-22	Career
10+ Points	0	0
15+ Points	0	0
20+ Points	0	0
25+ Points	0	0
30+ Points	0	0
35+ Points	0	0
40+ Points	0	0
Made 3+ 3FG	0	0
10+ Rebs	0	0
Double-dbls	0	0
3+ Assists	0	0
2+ Steals	0	0
Led UK in Pts	0	0
Led UK in Rel	os O	2
Led UK in Ast	s 0	0
Led UK in Stls	0	0
Led UK in Blk	s 1	2

	CAREER HIGHS
POINTS:	7, (2x), last at Vanderbilt, 1/27/22
FGM:	3 AT VANDERBILT, 1/27/22
FGA:	8 vs. Wofford, 12/19/20
FTM:	3 vs. Wofford, 12/19/20
FTA:	5 vs. Wofford, 12/19/20
3FGM:	N/A_
3FGA:	N/A
O-REBOUNDS:	7 vs. Wofford, 12/19/20
D-REBOUNDS:	4 (2x) last at Vanderbilt, 1/27/22
TOTAL REBOUNDS:	9 vs. Wofford, 12/19/20
ASSISTS:	1 (5x) last at Vanderbilt, 1/27/22
Вьоскя:	6 AT VANDERBILT, 1/27/22
STEALS:	1 (3x) last at Vanderbilt, 1/27/22
MINUTES:	37 AT VANDERBILT, 1/27/22

	SEASON HIGHS
POINTS:	7 AT VANDERBILT, 1/27/22
FGM:	3 AT VANDERBILT, 1/27/22
FGA:	3, (2x), last at Vanderbilt, 1/27/22
FTM:	2 (3x) last vs. Auburn, 1/25/22
FTA:	4 vs. USC Upstate, 12/19/21
3FGM:	N/A_
3FGA:	N/A_
O-REBOUNDS:	2 vs. USC Upstate, 12/19/21
D-REBOUNDS:	4 AT VANDERBILT, 1/27/22
TOTAL REBOUNDS:	5 AT VANDERBILT, 1/27/22
ASSISTS:	1 (5x) last at Vanderbilt, 1/27/22
BLOCKS:	6 AT VANDERBILT, 1/27/22
STEALS:	1 (3x) last at Vanderbilt, 1/27/22
MINUTES:	37 AT VANDERBILT, 1/27/22

		, , .																			
				Field G	ioals	3-Point		F-Throws		Rebounds									Scoring		
SEASON 1	ГЕАМ	GP-GS	MIN/AVG	FG-FGA	FG%	3FG-3FGA	3FG%	FT-FTA	FT%	OFF	DEF	TOT A	٩VG	PF-FO	Α	то	BLK	STL	PTS	AVG	
2020-21	UK	14-0	94/6.7	5-14	.357	0-0	.000	4-9	.444	14	12	26	1.9	14-0	1	5	3	0	14	1.0	
2021-22	UK	11-1	180/16.4	5-8	.625	0-0	.000	8-13	.615	10	16	26	2.4	17-0	4	10	12	3	18	1.6	
TOTA	L	25-1	274/11.0	10-22	.455	0-0	.000	12-22	.545	24	28	52	2.1	31-0	5	15	15	3	32	1.3	



# **JAZMINE MASSENGILL**

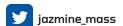
#3 • GUARD • SR • 6-0

## CHATTANOOGA, TENN./HAMILTON HEIGHTS/TENNESSEE

#### 2021-22 (SENIOR)

Poised for a great season as the starting point guard and has taken the step she needed to take to be a team leader ... Tied for most assists (seven) and steals (four) in game vs. Presbyterian. Scored in the double digits for the first time of her senior season and fifth time in her career with 13 points against Merrimack ... Scored over 10 points in three of the last four games including 13 at Tennessee ... Continued her scoring streak with 10 points against Florida, adding three rebounds, two assists and a steal ... Had six assists and seven rebounds vs. Vanderbilt.





EXTRA S	STAT	'S
	21-22	Career
10+ Points	6	11
15+ Points	0	0
20+ Points	0	0
25+ Points	0	0
30+ Points	0	0
35+ Points	0	0
40+ Points	0	0
Made 3+ 3FG	1	2
10+ Rebs	0	0
Double-dbls	0	0
3+ Assists	9	23
2+ Steals	7	20
Led UK in Pts	0	0
Led UK in Reb	s 0	0
Led UK in Asts	8	14
Led UK in Stls	2	2
Led UK in Blks	0	3

	CAREER HIGHS
POINTS:	16 vs. Colorado State, 12/11/19
FGM:	7 vs. Colorado State, 12/11/19
FGA:	13 vs. Texas, 12/08/19
FTM:	6 vs. LSU, 01/27/19
FTA:	8 vs. Stetson, 11/19/19
3FGM:	3 (2x) LAST VS. MERRIMACK, 12/05/21
3FGA:	6 AT UCONN, 01/23/20
O-REBOUNDS:	4 vs. Presbyterian, 11/11/18
D-REBOUNDS:	12 AT NOTRE DAME, 11/11/19
TOTAL REBOUNDS:	13 AT NOTRE DAME, 11/11/19
ASSISTS:	12 vs. Missouri, 01/02/20
BLOCKS:	5 vs. ETSU, 12/21/18
STEALS:	4 (3x) last vs. USC Upstate, 12/19/21
MINUTES:	38 vs. Mississippi State, 02/06/21

5	EASON HIGHS
POINTS:	13 (2x) last at Tennessee, 1/16/22
FGM:	6 AT TENNESSEE, 1/16/22
FGA:	11 AT TENNESSEE, 1/16/22
FTM:	3 vs. USC Upstate, 12/19/21
FTA:	4 vs. USC Upstate, 12/19/21
3FGM:	3 vs. Merrimack, 12/05/21
3FGA:	4 vs. Merrimack, 12/05/21
O-REBOUNDS:	4 vs. North Alabama, 11/11/21
D-REBOUNDS:	6 AT SOUTH CAROLINA, 1/9/22
TOTAL REBOUNDS:	7 (3x) last at Vanderbilt, 1/27/22
ASSISTS:	9 vs. West Virginia, 12/01/21
Вьоскя:	2 (2x) LAST VS. MERRIMACK, 12/05/21
STEALS:	4 (2x) LAST VS. USC UPSTATE, 12/19/21
MINUTES:	37 vs. Georgia, 1/6/22

				Field G	oals	3-Poi	nt	F-Thre	ows	Rebounds								Scoring		
SEASON	I TEAM	GP-GS	MIN/AVG	FG-FGA	FG%	3FG-3FGA	3FG%	FT-FTA	FT%	OFF	DEF	TOT	AVG	PF-FO	Α	то	BLK	STL	PTS	AVG
2018-19	UT	32-1	570/17.8	44-132	.333	4-26	.154	16-30	.533	44	65	109	3.4	26-0	42	30	14	27	108	3.4
2019-20	UT	31-30	877/28.3	77-193	.399	15-53	.283	34-45	.756	26	119	145	4.7	32-0	128	49	23	27	203	6.5
2020-21	UK	19-8	458/24.1	38-101	.376	13-35	.371	8-13	.615	12	38	50	2.6	29-0	62	27	10	17	97	5.1
2021-22	UK	17-17	564/33.2	49-111	.441	13-31	.419	11-21	.524	13	47	60	3.5	24-0	67	32	10	23	122	7.2
TOTAL F	OR UK	36-25	1022/28.4	87-212	.410	26-66	.394	19-34	.559	25	85	110	3.1	53-0	129	59	20	40	219	6.1
тот	AL	99-56	2468/24.9	208-537	.387	45-145	.310	69-109	.633	95	269	364	3.7	111-0	299	138	57	94	530	5.4



# **OLIVIA OWENS**

**#00 • CENTER • RS-JR • 6-4** 

#### **ALBANY, N.Y./NISKAYUNA HS/MARYLAND**

#### 2021-22 (REDSHIRT JUNIOR)

Will be a big factor for Kentucky in the post this season and has taken big steps both offensively and defensively in the post ... Got single-game career high in assists with two in game against North Alabama ... Earned single-game season high defensive rebounds and total rebounds amount at five and eight in game against USC Upstate.





liv35\_00

EXTRA S	STAT	'S
	21-22	Career
10+ Points	0	2
15+ Points	0	0
20+ Points	0	0
25+ Points	0	0
30+ Points	0	0
35+ Points	0	0
40+ Points	0	0
Made 3+ 3FG	0	0
10+ Rebs	0	0
Double-dbls	0	0
3+ Assists	0	0
2+ Steals	0	0
Led UK in Pts	0	0
Led UK in Reb	s 1	4
Led UK in Asts	0	0
Led UK in Stls	0	0
Led UK in Blks	3	5

	CAREER HIGHS
POINTS:	10(2x) last vs. Wofford, 12/19/20
FGM:	4(3x) last vs. Arkansas, 12/31/20
FGA:	7(4x) last at South carolina, 1/9/22
FTM:	4 vs. Idaho State, 03/21/21
FTA:	5 vs. Idaho State, 03/21/21
3FGM:	N/A
3FGA:	1(2x) LAST VS. SOUTH CAROLINA, 01/10/21
O-REBOUNDS:	4 (2x) last vs. Winthrop, 11/21/21
D-REBOUNDS:	8 vs. Murray State, 11/25/20
TOTAL REBOUNDS:	9(2x) last vs. Wofford, 12/19/20
ASSISTS:	2 vs. North Alabama, 11/11/21
BLOCKS:	3 vs. Auburn, 1/25/22
STEALS:	1(7x) last vs. USC Upstate, 12/19/21
MINUTES:	25 AT VANDERBILT, 1/27/22

	SEASON HIGHS
POINTS:	7 (3x) last vs. USC Upstate, 12/19/21
FGM:	3 (6x) LAST VS. USC UPSTATE, 12/19/21
FGA:	7 at South carolina, 1/9/22
FTM:	1 (4x) LAST VS. AUBURN, 1/25/22
FTA:	3 vs. USC UPSTATE, 12/19/21
3FGM:	N/A_
3FGA:	N/A_
O-REBOUNDS:	4 vs. Winthrop, 11/21/21
D-REBOUNDS:	6 AT TENNESSEE, 1/16/22
TOTAL REBOUNDS:	8 vs. USC Upstate, 12/19/21
ASSISTS:	2 vs. North Alabama, 11/11/21
BLOCKS:	3 vs. Auburn, 1/25/22
STEALS:	1 (3x) last at Tennessee, 1/16/22
MINUTES:	25 AT VANDERBILT, 1/27/22

				Field G	oals	3-Poir	F-Thr		Rebo	unds			Scoring							
SEASON	TEAM	GP-GS	MIN/AVG	FG-FGA	FG%	3FG-3FGA	3FG%	FT-FTA	FT%	OFF	DEF	TOT	AVG	PF-FO	Α	то	BLK	STL	PTS	AVG
2018-19	MD	16-0	67/4.2	11-20	.550	0-0	.000	2-5	.400	8	12	20	1.3	24-1	1	8	2	2	24	1.5
2020-21	UK	25-5	307/12.3	45-94	.479	0-3	.000	19-31	.613	19	50	69	2.8	48-1	5	36	4	3	109	4.4
2021-22	UK	17-5	260/15.3	29-70	.414	0-0	.000	6-14	.429	21	40	61	3.6	44-0	6	23	12	3	64	3.8
TOTAL F	OR UK	42-10	568/13.5	74-164	.451	0-3	.000	25-45	.556	40	90	130	3.1	92-1	11	59	16	6	173	4.1
TOT	ΔL	58-10	635/10.9	85-184	.462	0-3	.000	27-50	.540	48	102	150	2.6	116-2	12	67	18	8	197	3.4



## **JADA WALKER**

#11 • GUARD • FR • 5-7

#### RICHMOND, VA./HENRICO HIGH SCHOOL

#### 2021-22 (FRESHMAN)

Has impressed since arriving on campus and should have a huge impact on the team this season ... Scored first ever 10+ point game in second career game vs. North Alabama ... Scored first 15+ point game in third career game against Indiana ... Scored a career-high 18 points in game vs. DePaul ... Earned three 3-pointers in win over Georgia, her most 3-pointers in a game in her Kentucky career ... Had 12 points with two 3s, four rebounds, two assists and three steals against Florida ... Got a career-best amount of steals vs. Auburn with 5.





EXTRA	STAT	'S
	21-22	Career
10+ Points	10	10
15+ Points	3	3
20+ Points	0	0
25+ Points	0	0
30+ Points	0	0
35+ Points	0	0
40+ Points	0	0
Made 3+ 3FG	1	1
10+ Rebs	0	0
Double-dbls	0	0
3+ Assists	5	5
2+ Steals	8	8
Led UK in Pts	0	0
Led UK in Reb	os O	0
Led UK in Ast	s 1	1
Led UK in Stls	3	3
Led UK in Blks	s 1	1

	CAREER HIGHS
POINTS:	18 vs. DePaul, 12/09/21
FGM:	7 (2x) LAST VS. DEPAUL, 12/09/21
FGA:	18 vs. DePaul, 12/09/21
FTM:	5 vs. Ole Miss, 1/23/22
FTA:	6 (2x) last vs. Ole Miss, 1/23/22
3FGM:	3 vs. Georgia, 1/6/22
3FGA:	4 (5x) last vs. Florida, 1/20/22
O-REBOUNDS:	2(2x) last at South carolina, 1/9/22
D-REBOUNDS:	4 vs. West Virginia, 12/01/21
TOTAL REBOUNDS:	4 (3x) last at Florida, 1/20/22
ASSISTS:	5 vs. North Alabama, 11/11/21
BLOCKS:	1 (2x) last vs. USC Upstate, 12/19/21
STEALS:	5 vs. Auburn, 1/25/22
MINUTES:	34 at Vanderbilt, 1/27/22

	SEASON HIGHS
POINTS:	18 vs. DePaul, 12/09/21
FGM:	7 (2x) last vs. DePaul, 12/09/21
FGA:	18 vs. DePaul, 12/09/21
FTM:	5 vs. Ole Miss, 1/23/22
FTA:	6 (2x) last vs. Ole Miss, 1/23/22
3FGM:	3 vs. Georgia, 1/6/22
3FGA:	4 (5x) last vs. Florida, 1/20/22
O-REBOUNDS:	2(2x) last at South carolina, 1/9/22
D-REBOUNDS:	4 vs. West Virginia, 12/01/21
TOTAL REBOUNDS:	4 (3x) last at Florida, 1/20/22
ASSISTS:	5 vs. North Alabama, 11/11/21
BLOCKS:	1 (2x) last vs. USC Upstate, 12/19/21
STEALS:	5 vs. Auburn, 1/25/22
MINUTES:	34 AT VANDERBILT, 1/27/22

				Field G	oals	3-Poii	F-Thr	Rebounds					Scoring							
SEASON	TEAM	GP-GS	MIN/AVG	FG-FGA	FG%	3FG-3FGA	3FG%	FT-FTA	FT%	OFF D	EF	тот	AVG	PF-FO	Α	то	BLK	STL	PTS	AVG
2021-22	UK	17-8	450/26.4	65-164	.396	14-44	.318	28-42	.667	11	27	38	2.2	43-1	34	40	2	25	172	10.1
TOT	AL	17-8	450/26.4	65-164	.396	14-44	.318	28-42	.667	11 2	27	38	2.2	43-1	34	40	2	25	172	10.1



# **KRISTEN CRENSHAW-GILL**

#4 • GUARD • FR • 5-9

YOUNGSTOWN, OHIO/ VALLEY CHRISTIAN HS

#### 2021-22 (FRESHMAN)

Walked onto the team in October after open try-outs.



(iii) KristenCGill



KristenCGill

EXTRA	STAT	'S
	21-22	Career
10+ Points	0	0
15+ Points	0	0
20+ Points	0	0
25+ Points	0	0
30+ Points	0	0
35+ Points	0	0
40+ Points	0	0
Made 3+ 3FG	0	0
10+ Rebs	0	0
Double-dbls	0	0
3+ Assists	0	0
2+ Steals	0	0
Led UK in Pts	0	0
Led UK in Rek	os O	0
Led UK in Ast	s 0	0
Led UK in Stls	0	0
Led UK in Blk	s 0	0

	CAREER HIGHS
POINTS:	3 vs. North Alabama, 11/11/21
FGM:	1 vs. North Alabama, 11/11/21
FGA:	1 (3X) LAST VS. WEST VIRGINIA, 12/01/21
FTM:	1 vs. La Salle, 11/27/21
FTA:	2 VS. LA SALLE, 11/27/21
3FGM:	1 vs. North Alabama, 11/11/21
3FGA:	1 vs. North Alabama, 11/11/21
O-REBOUNDS:	N/A
D-REBOUNDS:	N/A
TOTAL REBOUNDS:	N/A
ASSISTS:	1 vs. Merrimack, 12/05/21
BLOCKS:	N/A
STEALS:	N/A
MINUTES:	5 vs. WINTHROP, 11/21/21

	SEASON HIGHS
POINTS:	3 vs. North Alabama, 11/11/21
FGM:	1 vs. North Alabama, 11/11/21
FGA:	1 (3X) LAST VS. WEST VIRGINIA, 12/01/21
FTM:	1 vs. La Salle, 11/27/21
FTA:	2 vs. La Salle, 11/27/21
3FGM:	1 vs. North Alabama, 11/11/21
3FGA:	1 vs. North Alabama, 11/11/21
O-REBOUNDS:	N/A_
D-REBOUNDS:	N/A
TOTAL REBOUNDS:	N/A
ASSISTS:	1 vs. Merrimack, 12/05/21
Вьоскя:	N/A_
STEALS:	N/A
MINUTES:	5 vs. WINTHROP, 11/21/21

					Field C	ioals	3-Poi	nt	F-Thr	ows	F	Rebo	unds					Scoring
	SEASON	TEAM	GP-GS	MIN/AVG	FG-FGA	FG%	3FG-3FGA	3FG%	FT-FTA	FT%	OFF	DEF	TOT AVG	PF-FO	A TO	) BLK	STL	PTS AVG
ĺ	2021-22	UK	6-0	17/2.9	1-4	.250	1-1	1.000	1-2	.500	0	0	0.0	0-0	1 :	1 0	0	4 0.7
	TOTA	4L	6-0	17/2.9	1-4	.250	1-1	1.000	1-2	.500	0	0	0.0	0-0	L 1	L O	0	4 0.7



**EXH** 

#13 KENTUCKY 95, LEE 51 - FINAL [EXH]

Nov. 4, 2021 • Lexington, Ky. (Memorial Coliseum)

NC	<b>744</b>						11.0	Le	e at femorie 22 Wo	Ker (Col	tuc	ky Lexir								Game Do	ime: 7:00 f uration: 1: dance: 1,5
.00 -	51		Be	cord: 0-0												Otti	cials:	Angelica	Suffren, Felicia	Grinter, N	Assy Broo
_	•		_	FG	3P	FT	Do	hou	nde	For	de					Rio	cke		Shooti	na By P	eriod
NO.	Name		Min	M-A	M-A	M-A	OR	DR	TOT	PF	FD	TP	AS	то	ST	BS	DA	+/-	1 <sup>st</sup> FG%	5-11	45.55
20	Camryn Grant	F	15:49	0-1	0-0	0-0	0	5	5	1	1	0	0	3	0	0	1	-21	3PT%	1-5	20.09
32	Hannah Garrett	F	16:04	1-3	0.2	0-0	0	1	1	2	0	2	1	1	2	1	0	-23	FT%	1-1	1009
3	Julia Duncan	G	28:39	3-9	2-4	0-0	3	0	3	1	0	8	2	4	2	1	0	-38	2 <sup>nd</sup> FG%	6.15	40.09
12	Halle Hughes	G	33:40	2-5	1-2	0-0	0	1	1	1	1	5	3	1	0	0	2	-35	3PT%	3.4	75.09
33	Haley Schubert	G	31:30	12-15	3-3	1-1	0	6	6	3	5	28	3	11	0	0	0	-22	FT%	0.0	01
00	Anna Muhonen		19:55	3-8	0.0	0-0	0	0	0	3	1	6	0	1	0	0	1	-19	and EGG.	9.14	64.39
25	Addison Smith		17:09	0.2	0-1	0-0	0	6	6	0	0	0	1	1	0	0	0	-19	39T%	2.3	66.7
4	Morgan Carbaugh		11:16	1-5	0-1	0-0	0	0	0	0	0	2	1	2	0	0	1	-14	FT%	0.0	0
13	Micah Black		08:32	0-2	0.2	0-0	0	0	0	2	0	0	0	2	0	0	0	-11	ath FRM	2.10	20.0
23	Kara Williams		02:49	0-0	0-0	0-0	0	1	1	0	1	0	0	0	0	0	0	-6	3PT%	0.3	0.0
11	Ally Welfel		04:07	0-0	0-0	0-0	0	0	0	0	0	0	1	0	0	0	0	-1	SP1%	0-3	0.0
24	Macy Woodworth		05:24	0-0	0-0	0-0	0	0	0	1	0	0	0	0	0	1	0	-4	GM FG%	22.50	44.05
2	Haylee Johnson		04:04	0-0	0.0	0-0	0	0	0	2	0	0	0	0	0	0	0	-7	39T%	6.15	40.09
42	Lynnsey Keener		01:02	0-0	0.0	0-0	0	0	0	0	0	0	0	0	0	0	0	0	FT%	1.1	100.0
Tear	n .						3	2	6	_		0		3						Ball Rebo	
Tota				22-50	6-15	1-1	6	22	28	16	9	51	12	29	4	3	6	-44	Dead	Dali Nebo	oungs: I
ent	ucky - 95		Res	ord: 0-0									Т	echr	ical	Fou	ls::N	ONE			
				FG	3P	FT			ınds		uls	TP	ΔS	TO	ST		icks	+/-		ng By P	
NO.	Name Dre'llna Edwards		Min	M-A	M-A	M-A		DR		2	FD					85	DA O		1 <sup>st</sup> FG%	13-25	52.09
			26:02	10-18	0-2	1-1	4		8		1	21	2	3	4	0		29	3PT%	2-6	33.39
00	Olivia Owens	С	17:18	8-11	0-0	0-3	4	3	7	0	2	16	1	1	0	1	1	29	FT%	1-1	100
3	Jazmine Massengill		25:12	3-6	2-3	1-4	2	2	4	0	2	9	7	0	3	0	0	33	2 <sup>nd</sup> FG%	11-17	64.7
10	Rhyne Howard		30:24	7-17	3-6	0-1	3	4	7	1	1	17	4	1	4	1	0	31	3PT%	2-5	40.0
34	Emma King	G	24:45	1-3	0-1	3-4	0	0	0	2	2	5	3	3	1	0	0	27	FT%	3-9	33.3
1	Robyn Benton		24:47	2-9	0.2	2-5	0	2	2	2	2	6	0	2	1	1	1	23	3rd FG%	9-20	45.0
12	Treasure Hunt		18:30	2-4	0.2	0-0	0	2	2	0	2	4	0	0	0	1	0	14	3PT%	1-3	33.3
11	Jada Walker		19:04	3-4	1-1	2-2	0	1	1	2	3	9	2	0	2	0	1	19	FT%	1-4	25
21	Nyah Leveretter		13:58	4-6	0-0	0.0	3	2	5	0	1	8	0	0	0	1	0	15	4th FG%	7-16	43.8
ear	n			40-78			4	- 1	5	L		0		0					3PT%	1-3	33.3
fota							20	21	41	9	16	95	19	10	15	5	3	44			

	LU	UK	Points from	LU	UK			by P			
Biggest lead	2 (1st 9:08)	44 (4 <sup>th</sup> 1:26)	Turnovers	6	32			2nd			
Best Scoring Run	6(2 <sup>nd</sup> 2:41)	17(1st 0:02)	Paint	24	64					4011	10
Lead Changes		3	Second Chance	7	22	LU	12	15	20	4	51
Times Tied		3	Fast Breaks	3	22	IIIV	20	27	20	10	O.F.
Time with Lead	00:37	37:11	Bench	8	27	UK	29	21	20	15	90

#13 KENTUCKY 67, #8 INDIANA 88 - FINAL

Nov. 14, 2021 • Bloomington, Ind. (Assembly Hall)

1 1	Ov. 17, 2	-0.		- 1	יוכ	,,	• •	•	שיי	,,,	U	٠,,		10	۸.	"	٦,	30	·	у	Iun
	244 15kv - 67		D.	oord: 2			21 5	Cen	tuck Skjed i 22 Wor	y at	Ind	liana	loomin	glon				Officials	c Gins Cross, I	Game Di Atten	ime: 5:00 P uration: 1:5 dance: 5,35 ter, Brian H
*****	icky - ur			FG	3P	FT	Re	bou	inds	Fo	uls	-		70		Blo	cks		Shoot	ing By P	eriod
NO.	Name		Min	M-A	M-A	M-A	on	DR	тот	PF	FD	TP	AS	то	ST	BS	BA	+/-	1 <sup>st</sup> FG%	6-16	37.5%
44	Dre'una Edwards	F	22:37	3-10	1-3	0-0	0	5	5	4	0	7	0	3	1	0	0	-16	3PT%	0-1	0.0%
1	Robyn Benton	G	33:29	4-10	1-2	2-4	2	2	4	3	2	11	1	0	1	1	1	-19	FT%	2-4	50%
3	Jazmine Massengill	G	33:42	2-5	0-0	0-0	1	1	2	4	2	4	2	1	0	0	0	-17	2 <sup>nd</sup> FG%	7-15	46.7%
10	Rhyne Howard	G	39:39	9-18	2-6	3-4	3	6	9	4	6	23	2	3	2	1	1	-22	3PT%	0.2	0.0%
12	Treasure Hunt	G	27:10	1-6	0-2	2-4	3	2	5	2	2	4	1	2	1	0	0	-7	FT%	4-5	80%
00	Olivia Owens		12:40	1-3	0-0	0-0	0	0	0	4	1	2	0	2	0	1	1	-6	and FG%	9.19	47.4%
11	Jada Walker		26:49	7-13	0-0	2-3	1	0	1	2	5	16	1	1	2	1	0	-18	3PT%	2-3	66.7%
34	Emma King		03:54	0-0	0-0	0-0	0	0	0	1	0	0	0	0	0	0	0	0	FT%	1-2	50%
Tear	n						2	2	4			0		0					4th FG%	5-15	33.3%
Tota	is			27-65	4-13	9-15	12	18	30	24	18	67	7	12	7	4	3	-21	3PT%	2.7	28.6%
				•									Т	echi	nical	Fou	ls::N	ONE	FT%	24	50%
																			GM FG%	27-65	41.5%
																			3PT%	4-13	30.8%
																			FT%	9-15	60.0%

				FG	3P	FT	Re	bou	inds	Fo	uls	3	AS			Blo	cks		Shoot	ing By P	eriod
NO.	Name		Min	M-A	M-A	M-A	on	DR	TOT	PF	FD	IP	AS	10	51	85	BA	+/-	1 <sup>st</sup> FG%	9-16	56.39
10	Aleksa Gulbe	F	36:10	4-7	0-0	0-0	2	7	9	3	0	8	1	2	1	2	0	12	3PT%	2-3	66.79
54	Mackenzie Holmes	F	28:12		1-1	6-6	3	4	7	2	3	29	1	2	2	1	1	22	FT%	0-0	09
4	Nicole Cardano-Hillary	G	34:10	4-6	3-5	1-2	0	6	6	1	5	12	7	4	2	0	0	19	2 <sup>nd</sup> FG%	7-15	46.79
14	Ali Patherg	G	33:25	6-10	1-1	3-3	0	2	2	4	4	16	5	1	0	0	1	17	3PT%	1-3	33.31
34	Grace Berger	G	36:38	6-16	1-2	6-8	3	6	9	4	9	19	4	3	0	0	1	22	FT%	3-3	1009
22	Chloe Moore-McNeil		11:36	0-2	0-1	2-2	0	2	2	1	1	2	0	1	0	0	1	5	and FG%	8-15	53.39
23	Kiandra Browne		11:48	1-2	0-1	0-0	1	1	2	2	2	2	0	0	0	0	0	-1	3PT%	2-3	66.79
	Cattin Hose		03:09	0-0	0-0	0-0	0	0	0	0	0	0	0	0	0	0	0	1	FT%	9-12	759
3	Grace Waggoner		03:50	0-0	0-0	0-0	0	1	1	1	0	0	0	0	0	0	0	9	4th FG%	8-13	61.59
1	Kaitlin Peterson		01:02	0-1	0-0	0-0	0	0	0	0	0	0	0	0	0	0	0	-1	3PT%	1.2	50.09
Tear	n						2	0	2			0		1					FT%	6-6	1009
Tota	ls			32-59	6-11	18-21	11	29	40	18	24	88	18	14	5	3	4	21	GM FG%	32-59	54.29
													To	chn	ical	Foul	s::N	ONE	3PT%	6-11	54.59
																			FT%	18-21	85.79

	UKY	IND		_	_						
Biggest lead			Points from	UKY	IND	Perio	od b	v Pe	riod	Sco	orina
		22 (4th 1:38)	Turnovers	12	13		1et	2nd	2rd	4th	TOT
Best Scoring Run	6(2 <sup>nd</sup> 5:51)	11(1 <sup>st</sup> 3:00)	Paint	34	44	-	-				
Lead Changes		1	Second Chance	13	20	UKY	14	18	21	14	67
Times Tied		3	Fast Breaks	8	14	IND	00		62		88
Time with Lead	02:54	34:45	Bench	18	4	IND	20	18	2/	23	88

#16 KENTUCKY 83, RV WEST VIRGINIA 60 - FINAL

Dec. 1, 2021 • Lexington, Kv. (Memorial Coliseum)

Name	CAA				v	Vest	Vir	ginis morial ( 2 Wom	at	Ker um.	tuc	ky			OI	Tictals	ı: Gira	Cross, Angelica	Game D Atten	ime: 7:00 uration: 1 dance: 3,5
Model   March   Model   Mode	st Virginia - 60	Bi									_					-to-	_		0-0	
12 Earney Marinez   F   2928   5-13   00   4-6   2   0   1   0   0   0   0   2   0   0   0   0   0	O Nama	Min									TP	AS	то	ST			+/-			43.89
14 Kart Niekas		F 29-52	5-13	0-0	4-6	2					14	3	3	0	0	4	-12	3PT%	3.5	60.09
0.0 July la Memirguary G 25:17 27 1 23 3 6 0 1 1 1 4 4 8 2 0 1 1 0 0 1 12 2 1 1 2 1 0 1 1 0 0 1 12 2 1 1 2 1 0 1 1 0 0 1 1 1 0 1 1 1 1		F 23:48	1-5	0-0	0-0	3	2	5	2	1	2	1	1	1	0	1		FT%	0.2	09
3 Krieho Danis G 2509 8-13 2-3 2-2 0 1 1 5 2 20 2 3 2 0 1 10 10 20 20 3 20 0 1 10 10 20 20 3 20 0 1 10 10 20 20 3 20 0 1 10 10 20 20 3 20 10 10 10 20 20 3 20 10 10 10 20 20 3 20 10 10 10 20 20 3 20 10 10 10 20 20 3 20 10 10 10 20 20 3 20 10 10 10 20 20 20 10 10 10 20 20 20 20 10 10 10 20 20 20 20 20 20 20 20 20 20 20 20 20	Javla Heminoway	G 25:17	2-7		3-6		1			4	8	2	0	1	0	0		and FG%	5.15	33.39
22 Bleston Ejerber   0000 312   00   00   0   2   2   0   0   1   1   0   0   1   2   2   7   6   6   6   6   6   6   6   6   6		G 25:39	8-13	2-3	2-2	0	1	1	5	2	20	2	3	2	0	1	-10	3PT%	0.1	0.09
22 A Name Gray	Madisen Smith	G 27:31	1-4	0-0	0-0	0	0	0	3	0	2	3	4	1	0	1	-13	FT%	4.4	100
11 3/3/19/2 (Juentley 22) 14	2 Blessing Ejiofor	08:03	1-2	0-0	0-0	0	2	2	1	0	2	1	1	0	0	1	-2	and FG%	6.14	42.9
5. Jasmine Carson   1746   24   15   00   1   2   2   1   5   1   0   0   0   0   1   1   2   5   5   5   5   5   5   5   5   5	1 A'riana Gray	14:38	2-5	0-0	1-2	1	1	2	2	1	5	0	2	0	0	1	-19	3PT%	1.1	100.0
28 Searces Service   2311   22   00   00   0   1   0   0   0   0   0	1 Ja'Naiya Quinerly	12:29	1-4	0-0	0-0	0	1	1	1	1	2	1	0	1	0	0	-10	FT%	1-3	33.39
20 Yemiyah Maris						1	1		2	1	5	1		0	0	0		4th FG%	5.17	29.4
Common	4 Savannah Samuel	13:11	0-2	0-0	0-0	0	1	1	0	0	0	1	0	1	0	1		3PT%	0.4	0.0
20045   23-62   4-11   10-10   9   19   20   22   15   60   15   15   7   0   10   20   20	0 Yemiyah Morris	01:46	0-1	0-0	0-0	0	0	0	0	0	0	0	0	0	0	0	-7	FT%	5.7	71.4
Technical Fouris NOTE   Fru   10.6	am					2	1	ε			0		1					GM EG%	23.62	37.1
	itals		23-62	4-11	10-16	9	19	28	22	15	60	15	15	7	0	10	-23	3PT%	4-11	36.4
No. Name			•		•							Tr	chn	ical	Four	le:-N	ONE	FT%	10-16	62.5
Fo   3P   Fr   Rebounds   Founds   Fo																		Dead	Ball Reb	ounds: 5
No. Name   Min   Max	ntucky - 83	Ri										_		_	_					
44 Dre'una Edwards F   \$2.95   8-15   3-4   0-2   3   7   10   3   3   9   2   4   1   6   0   22   3   97%. 2-6   1   Robyn Benton   6   17.55   1-1   0-0   2-2   0   1   1   3   1   4   2   3   2   0   0   4   F   1%   2-6   1   1   1   1   1   1   1   1   1											ΤP	AS	то	ST			+/-			
1 Robyn Benton G 17:55 1-1 0-0 2-2 0 1 1 3 1 4 2 3 2 0 0 4 FT% 2-2 3 Jazmine Massengill G 33:39 2-3 1-2 1-2 1 3 4 1 1 6 9 1 0 1 0 25 ged F0% 9-18														_						42.9
3 Jazmine Massengil G 33:39 2-3 1-2 1-2 1 3 4 1 1 6 9 1 0 1 0 25 2nd FG% 9-18								10		3										33.3
						0		- 1	3	-1			3		0					
10 Rhyne Howard G 34:07 7-14 5-7 8-10 2 5 7 1 7 27 4 3 3 0 0 18 3 3 7 5-7		G 33:39		5-7	8-10	1 2	5	4	11	1	27	9	1	3	0	0	18			50.0°

	WVII	UK		_							
Biggest lead				wvu	UK	Perio	d b	y Pe	riod	Scc	oring
00		26 (4 <sup>th</sup> 7:41)		8	17		1st	2nd	3rd	4th	TOT
Best Scoring Run	5(1st 7:03)	14(4 <sup>th</sup> 7:41)	Paint	30	32	wvII					
Lead Changes		6	Second Chance	5	21	WVU	17	14	14	15	60
Times Tied		4	Fast Breaks	6	7	UK	10	24	~	21	83
Time with Lead	05:15	30:56	Bench	14	20	OK	10	24	-22	21	63

#### **2021-22 GAME REVIEWS**

#13 KENTUCKY 81, PRESBYTERIAN 53 - FINAL

Nov. 9, 2021 • Lexington, Ky. (Memorial Coliseum)

_					_															
																			Game Du	ration: 1:
78.8																			Attend	lance: 3,3
A444																				
															Oms	cials:	Dever	y Roberts, Dem	oya William	, Eric Bak
syterian - 53		Re				_			_		_	_	_	_	_		_			
											TP	AS	то	ST			+/-			
														ï						81.8%
																				75.0%
																				66.7%
																				27.3%
																0				0.0%
	G													1		1			6-8	75%
														1				3rd FG%	2-11	18.2%
																		3PT%	0.3	0.0%
																		FT%	2.2	100%
																		4th FG%	5-13	38.5%
Paige Kindseth						0	1	1	1	0			1	1	0	0		3PT%	0.5	0.0%
					0-0	1		1	4						0	1		FT%	0.0	0%
					0-0	0	0	0	0	0				0	0	0		GM FG%	19.46	41.3%
					0-0	0	1	1	0	0				0	0	0		3PT%	3-14	21.4%
		00:59	0-0	0-0	0-0	0	1	1	0	0		0		0	0	0	-2	FT%	12-16	75.0%
m						3	1	4			0		0					Dead	Ball Rebo	unds: 3.1
uls			19-46	3-14	12-16	8	23	31	19	15	53	11	25	5	0	2	-28			
												Te	echn	ical	Foul	s::N	ONE			
ucky - 81		Re	cord: 1-	0																
			FG	3P	FT	Re	bou	nds	For	uls	***		**		Blo	cks		Shoot	ing By P	eriod
. Name		Min	M-A	M-A	M-A	OR	DR	TOT	PF	FD		AS	10	51	BS	DA		1 <sup>88</sup> FG%	5-17	29.4%
Dre'una Edwards	F	25:38	9-11	0-1	2-2	3	3	6	3	3	20	0	3	0	0	0	17	3PT%	1-8	12.5%
			2-4	0.0	0-0	1	1	2	3	0	4	0	2	1	0	0	-4	FT%	4-6	66.7%
Olivia Owens	C	11:57													0					
Jazmine Massengill	G	32:04	3-6	2-3	0-0	1	1	2	2	0	8	7	0	4	U	0	30	2 <sup>nd</sup> FG%	9-16	56.3%
	G			2·3 2·7	0-0	1	3	4	1	0	15	7	1	4	1	0	30 25	2 <sup>nd</sup> FG% 3PT%	9-16 3-7	
Jazmine Massengill Rhyne Howard Emma King	G	32:04	3-6 6-12 0-4	2·3 2·7 0·2	1-4	1 0		4	1 2	3	15	7			1 0	0	25 -1			42.9%
Jazmine Massengill Rhyne Howard	G	32:04 33:58	3-6 6-12	2·3 2·7 0·2 1·3	1-4 0-0 1-2	1 0 2	3	4	1 2 0	3 0 3	15 0 12	7 2 3	1	4	1	0	25 -1 27	3PT%	3-7	58.3% 42.9% 33.3% 73.7%
Jazmine Massengill Rhyne Howard Emma King	G	32:04 33:58 16:06	3-6 6-12 0-4	2·3 2·7 0·2	1-4		3	4	1 2	3	15	7	1 2	4	1 0	0	25 -1	3PT% FT%	3-7 2-6	42.9%
	ucky - 81  Name  Dre'una Edwards	Name Name Parket	Name	Name	Name	Name	Percent   Perc	Petably    Page   Page	Presbytefal  Proportion - 3  Record: 8-1  Re	Presplytration at 1   Presplytration at 1	Presylvation at Kornell Colora   Program State   Program State	Prespiration 1 According to 1 Triply Accordi	Name	Prespiration at Kennucky   Prespiration at Ken	Presylvation at Kentucky propriar - 32  Report 6-1  Re	Prespiration At Notice   Prespiration At Not	Petalystein at Restrictory   Petalystein at	Petalyperian at Kentucky   Petalyperian at Ken	Percepty   Percepty	Peeply period a 1   Kentucky   Peeply period a 1   Kentucky   Peeply period a 1   Kentucky   Peeply period a 1   Peeply peri

	PC	UK	Points from	PC	UK	-			_	_	_
Biggest lead	to total outer	on raffic on	Turnovers			Pe					oring
				9	39		1st	2nd	3rd	4th	TOT
Best Scoring Run	7(2 <sup>nd</sup> 9:46)	22(3 <sup>rd</sup> 4:26)		26	50	PC	oe.	12	4		53
Lead Changes	***	3	Second Chance	6	17	PU	25	12	ь	10	53
Times Tied			Fast Breaks	4	14			23	- 2		81
Times with I and	10-47	20.00	Danah	10	24	UK	15	23	29	14	81

#19 KENTUCKY 92, WINTHROP 47 - FINAL

Nov. 21, 2021 • Lexington, Ky. (Memorial Coliseum)

	AA,		Dav.	ord: 0.4			v	Vint	hrop demori	at I	Ken	tuck	y ngton			0	Ticials	c Bric B	wwton, Troy Wi		iration: 1 lance: 3,5
,,,,,,,,	10p - 40			FG	3P	FT	Re	bou	nds	Fo	uls		AS	**		Blo	cks	+/-	Shooti	ng By Pi	ariod
NO.	Name		Min	M-A	M-A	M-A	on	DR	TOT	PF	FD	IP	AS	10	51	85	DA	+/-	1st FG%	5-12	41.79
33	Jaelyn Royal	F	31:12	3-12	2-4	3-4	2	3	5	3	5	11	0	2	1	0	0	-37	3PT%	3-6	50.09
2	Antoaneta Alexe	G	20:16	0-3	0-1	0-0	0	0	0	0	1	0	0	4	0	0	0	-24	FT%	1-2	50
3	Ally Ross	G	28:53	3-6	2-4	0-1	2	2	4	1	4	8	2	4	1	0	1	-50	2nd FG%	4-11	38.4
12	Leonor Paisana	G	31:58	1-5		0-0	0	4	4	3	1	2	2	5	1	0	0	-30	3PT%	0.4	0.0
44	Tori Hall	G	04:39	0-1	0-0	0-0	1	1	2	0	0	0	0	1	0	0	0	-12	FT%	0-1	0
1	Luka Malinka		09:07	1-2	0-1	0-0	0	1	1	0	0	2	1	3	0	0	0	-7	and FG%	3-13	23.1
	Noble Tsumas		21:05	2-6	1-4	0-0	1	1	2	2	0	5	1	2	1	0	0	-21	3PT%	1-2	50.0
23	Sydney Hunter		28:32	3-5	0-0	1-2		8	10	1	2	7	2	3	1	2	1	-29	FT%	3-4	75
	J'Mani Ingram		12:32	1-4		0-0		1	1	0	0	2	1	1	0	0	0	-1	4th FG%	6-17	35.3
4	Myra Strickland		11:46	4-9	1-4	1-2	0	0	0	2	1	10	2	3	0	0	0	-14	3PT%	2.7	28.6
Fean	1						1	2	3			0		0					FT%	1-2	50
<b>Fota</b>	ls			18-53	6-19	5-9	9	23	32	12	14	47	11	28	5	2	2	-45	GM FG%	18-53	34.0
													1	echi	nical	Fou	ls::N	ONE	3PT%	6-19	31.6
																			FT%	5.9	55.6

			FG	3P	FT	Re	bou	nds	Fo	uls	TD	AS	т0	ет	Blo	icks	+/-	Г	Shooti	ng By Pi	ariod
NO.	Name	Min	M-A	M-A	M-A	OR	DR	TOT	PF	FD		AS	100	31	85	BA	+/*	120	FG%	11-22	50.0%
44		26:09		1-2	1-2	4	3	7	1	1	20	1	1	0	0	1	50		3PT%	2-6	33.3%
1		23:39	6-15	2-5	0-0	1	2	3	2	2	14	2	4	5	0	1	47		FT%	1-1	100%
3		28:08	3-4	1-1	0-0	0	4	4	0	0	7	6	0	1	0	0	39	20	FG%	9-24	37.5%
10	Rhyne Howard G	27:54	8-16	4-8	2-3	4	6	10	2	5	22	10	0	5	0	0	50		3PT%	3.9	33.3%
12	Treasure Hunt G	29:04	5-12	0-2	1-5	2	6	8	2	3	11	2	1	1	0	0	23		FT%	4-7	57.1%
00	Olivia Owens	21:11	3-6	0-0	0-0	4	0	4	3	0	6	0	1	0	2	0	7	300	FG%	11-18	61.1%
11	Jada Walker	23:45	3-7	2-4	2-2	2	1	3	2	1	10	3	2	3	0	0	22	Г	3PT%	5-6	83.3%
34	Emma King	14:20	1-3	0-1	0-0	0	2	2	2	0	2	1	1	1	0	0	-5		FT%	0.0	0%
4	Kristen Crenshaw-Gill	05:50	0-0	0-0	0-0	0	0	0	0	0	0	0	1	0	0	0	-8	412	FG%	7-13	53.8%
Tear	n					1	1	2			0		0					ľ	3PT%	0-2	0.0%
Tota	ıls		38-77	10-23	6-12	18	25	43	14	12	92	25	11	16	2	2	45		FT%	1-4	25%
												Te	chn	ical	Foul	ls::N	ONE	GI	A FG%	38-77	49.4%
																			3PT%	10-23	43.5%
																		L	FT%	6-12	50.0%
																		_	Deart	Rell Reh	unde 3.0

	WU	UK	-								
B11			Points from	wu	UK	Peri	od b	by Po	erioc	i Sci	oring
		53 (4 <sup>th</sup> 5:53)	Turnovers	4	36		1st	2nd	3rd	4th	TOT
Best Scoring Run	8(1 <sup>st</sup> 0:00)	16(2 <sup>nd</sup> 3:50)	Paint	20	52	wii		8			47
Lead Changes	- 1		Second Chance	6	27	WU	14	8	10	15	47
Times Tied	- 1		Fast Breaks	4	19	UK	or	or	27		92
Time with Lead	00:00	39:40	Bench	26	18	UK	25	25	2/	15	92

#16 KENTUCKY 90, MERRIMACK 56 - FINAL

	AA		_	ond: 2.5			N	lerri 15/21 I	maci Memori -22 Wo	k at	Ker	tuc Lexi	ky		0	Miciali	s: Troy	r Winder	rs, Stephanie Ba		uration: dance: 1
terni	macx - 56		Hec	FG.	3P	FT	R	shou	nds	Fo	uls					Blo	reks	$\overline{}$	Shooti	na By P	erind
NO.	Name		Min	M-A	M-A	M-A	OR	DR	тот		FD	TP	AS	то	ST	85	DA	+/-	1st FG%	5-15	33.
20	Teneisia Brown	F	17:11	2-6	0.0	0-0	3	3	6	5	0	4	3	3	0	0	1	-22	3PT%	2-7	28.
21	Mayson Kimball	F	28:31	7-20	3-8	0-1	0	4	4	4	2	17	1	8	1	0	2	-23	FT%	0-0	
22	Paige McCormick	F	25:04	1-4	0-1	0-0	0	1	1	4	1	2	0	3	1	0	0	-31	2 <sup>nd</sup> FG%	8-18	44.
1	Jayme DeCesare	G	26:00	0-0	0-0	0-0	1	3	4	1	2	0	7	1	0	0	0	-34	3PT%	3-7	42
10	Kate Mager	G	29:24	3-8	3-8	0-0	1	1	2	2	0	9	1	0	0	0	0	-43	FT%	0.0	
4	Carla Balague		19:23	2-3		0-0	0	5	5	0	1	5	2	2	0	1	1	-6	ord FG%	4-12	33.
14	Amaya Staton		16:56	3-4	0-0	2-2	0	4	4	3	3	8	0	2	2	1	0	-11	3PT%	2-7	28.
2	Diamond Christian		14:47	2-5	0.2	2-2	1	0	1	1	1	6	3	2	1	0	0	0	FT%	2-3	66.
5	Kaylee Thomas		19:52	2-6		0-0	2	2	4	0	1	5	1	2	0	0	0	-4	#h FG%	5-12	41.
3	Ava Owens		01:26	0-0		0-0	0	0	0	0	0	0	0	0	0	0	0	2	3PT%	1.4	25
11	Jada Powell		01:26	0-1	0-0	0-0	0	0	0	0	0	0	0	0	0	0	0	2	FT%	2-2	10
Tear	n						1	2	3	Π		0		4					GM FG%	22-57	38.
Tota	ls			22-57	8-25	4-5	9	25	34	20	11	56	18	27	5	2	4	-34	3PT%	8-25	32
													_	achi	ale al	Eou	de-N	IONE	FT%	4-5	80.

				FG	3P	FT	Re	bou	nds	Fo	uls	**	AS	**		Blo	cks	4/-	Shor	oting By P	eriod
NO.	Name		Min	M-A	M-A	M-A	OR	DR	TOT	PF	FD	IP	AS	10	51	BS	DA	+/-	1×1 FG%	8-16	50.09
44	Dre'una Edwards	F	27:30	7-13	0-0	3-4	4	7	11	2	4	17	3	2	1	0	0	42	3PT9	6 2-4	50.09
1	Robyn Benton		29:41	5-8	1-2	1-1	0	0	0	0	2	12	3	1	0	0	0	23	FT%	3-6	509
3	Jazmine Massengil	G	27:15	5-8	3-4	0-0	0	3	3	0	0	13	8	2	3	2	0	26	2 <sup>nd</sup> FG%	10-17	58.89
10	Rhyne Howard	G	31:30	7-13	0-4	7-7	1	5	6	1	7	21	7	1	6	1	0	36	3PT9	i 1-5	20.09
12	Treasure Hunt	G	16:49	3-5	0-1	0-2	0	2	2	0	1	6	2	1	1	0	0	14	FT%	4-5	809
11	Jada Walker		24:03	3-9	2-4	0.0	0	0	0	4	1	8	3	4	2	0	1	13	3rd FG%	8-17	47.19
00	Olivia Owens		15:37	3-6	0-0	0-0	1	3	4	3	2	6	1	1	0	1	1	11	3PT9	6 0-2	0.09
21	Nyah Leveretter		10:21	0-0	0-0	0-0	0	1	1	1	0	0	0	0	0	0	0	-5	FT%	3-3	1009
34	Emma King		14:48	3-5	0-2	1-2	0	1	1	0	3	7	2	0	0	0	0	13	ath FG%	10-17	58.85
4	Kristen Crenshaw-Gill		02:26	0-0	0-0	0-0	0	0	0	0	0	0	1	0	0	0	0	-3	3PTS		50.0
Fear	n				•	•	1	3	4			0		0					FT%		1009
ota	ls			36-67	6-17	12-16	7	25	32	11	20	90	30	12	13	4	2	34	GM FG%	36-67	53.79
													Te	chn	ical I	Foul	k::Ni	ONE	3PTS	6 6-17	35.3
																			FT%	12-16	75.0

	MC	UK									
			Points from	MC	UK	Dor	hoi	by P	ario	150	orin
		37 (4 <sup>th</sup> 3:33)	Turnovers	6	38			2nd			
Best Scoring Run	8(2 <sup>nd</sup> 7:15)	14(1 <sup>st</sup> 4:17)	Paint	20	52						
Lead Changes	-	0	Second Chance	9	12	MC	12	19	12	13	56
Times Tied		2	Fast Breaks	9	23	UK	21	ne	10	9	90
Time with Lead	00:00	38:13	Bench	24	21	JUK	21	20	19	25	90

#13 KENTUCKY 98, NORTH ALABAMA 56 - FINAL

Nov. 11, 2021 • Lexington, Ky. (Memorial Coliseum)

									1 AR												Attent	dance:
NC	<b>'AA</b>						11/1		Memoria .02 Wi-													
_																Ottici	ala: Ka	ren Pn	nato, E	ric Brewton	n, Christop	pher Sa
4orth	Ala 56		Re	cord: 1-																		
				FG	3P	FT					uls		ΔS	то	ST		ocks	+/-	ш		ng By P	
NO.	Name		Min	M-A				DR	TOT	PF					-	85	BA		12	FG%	6-15	40.
1	Claudia Bridges	G		4-8	1-3	0-0		- 1	1	1	0	9	2	4	0	0	1	-34	Ш	3PT%	2-7	28.
2	Jade Moore	G	24:30	2-8	1-4	0-0		2	4	2	0	5	2	3	1	0	2	-25	ш	FT%	0-0	
4	Macey Lee	G		7-14	3-7	4-5		9	11	1	6	21	1	4	0	0	1	-39	2"	d FG%	5-13	38.
15	Alexis Callins	G	26:18		1-3	0-0		0	0	3	0	3	3	3	1	0	1	-28	ш	3PT%	2.5	40.
22	Patrycia Jaworska	G	24:41	4-6	2-3	0-0	2	3	5	1	3	10	5	2	0	0	0	-11	Ш	FT%	5-6	83.
13	Julia Strachan		12:45	0-4	0.3	0-0	0	2	2	0	1	0	0	0	0	0	1	-19	32	FG%	8-18	44.
24	Hina Suzuki		18:56	2-3	0-0	0-0	1	0	1	4	1	4	0	2	0	0	1	-11	ш	3PT%	4.7	57.
20	Olivia Jones		09:27	0-0	0-0	0-0	0	0	0	3	0	0	0	1	0	0	0	-13	ш	FT%	0-0	
23	Reagan Hune		10:15	1-5	0-1	2-2	0	1	1	2	1	4	0	0	0	0	1	-17	42	FG%	2.9	22.
5	Julia Sion		03:56	0-0	0-0	0-0	0	0	0	0	1	0	0	0	0	0	0	-13	ш	3PT%	0.5	0.
Tear	n		•	•	•		2	0	2			0		2					11	FT%	1-1	10
Tota	ls			21-55	8-24	6-7	9	18	27	17	13	56	13	21	2	0	8	-42	GI	M FG%	21-55	38.
													1	ech	nical	l Fot	ils::N	IONE	1	3PT%	8-24	33.
																				FT%	6-7	85.
																				Dead	Ball Reb	ounds
Cembu	icky - 98		Re	cord: 24	)																	
				FG	3P	FT	T	Reb	ound:	s F	oul	5 Tr	AS	TC	len	BI	ocks	+/-	ΙГ		ng By P	
	Name		Min	M-A	M-A	M-A		OR D	я то			•				55			12	FG%	8-17	47.
44	Dre'una Edwards	F	26:31	12-18	14	2-4		4	1 5	- 1	2 3	27	1	2	2	0	0	32	11	3PT%	1-4	25.0

1	Robyn Benton	G	35:08	5-10	1-1	3-4	1	4	5	2	3	14	2	0	0	1	0	26	ı	FT%	5-6	83.3%
3	Jazmine Massengill		25:34	3-5	1-2	0-0	4	3	7	1	1	7	1	1	0	2	0	21	2 <sup>n</sup>	d FG%	6-20	30.0%
10	Rhyne Howard	G	30:54	8-15	1-2	3-4	4	6	10	2	5	20	1	2	3	3	0	31		3PT%	1-4	25.0%
12	Treasure Hunt	G	24:39	1-8	0-2	0-4	7	3	10	1	2	2	3	2	1	0	0	8		FT%	0-2	0%
00	Olivia Owens		13:34	3-6	0-0	1-2	3	2	5	3	1	7	2	0	0	0	0	16	3**	FG%	15-23	65.2%
11	Jada Walker		23:59	5-10	0-2	3-3	0	3	3	1	2	13	5	1	1	0	0	43	Г	3PT%	1-5	20.0%
34	Emma King		17:53	2-5	1-3	0-0	0	0	0	1	0	5	3	1	1	2	0	27	ı	FT%	5-6	83.3%
4	Kristen Crenshaw-Gill		01:48	1-1	1-1	0-0	0	0	0	0	0	3	0	0	0	0	0	6	411	FG%	11-18	61.1%
Tear	n						1	4	5			0		0					Г	3PT%	3-4	75.0%
Tota	ils			40.78	6-17	12-21	24	26	50	13	17	98	18	9	8	8	0	42		FT%	2-7	28.6%
													Te	chn	ical	Foul	s::N	ONE	GI	#FG%	40-78	51.3%
																			1	3PT%	6-17	35.3%
																			ı	FT%	12-21	57.1%
																				Dead I	Ball Rebo	unds: 3, 0

	UNA	UK	Points from	UNA	ш	-		_		_	
Biggest lead	1 (1st 8:02)	42 (4 <sup>th</sup> 0:36)	Turnovers	10	27	Peri					TOT
Best Scoring Run	9(2 <sup>nd</sup> 1:41)	24(4 <sup>th</sup> 0:36)	Paint	22	58	-	-				
Lead Changes		2	Second Chance	4	30	UNA	14	17	20	5	56
Times Tied		1	Fast Breaks	4	14	UK	22	10	20	27	98
Time with Lead	00:18	39:01	Bench	8	28	OK.	22	13	30	21	30

#20 KENTUCKY 74, LA SALLE 52 - FINAL

Nov. 27, 2021 • Lexington, Ky. (Memorial Coliseum)

	ДД. Ile - 52		Re	cord: 3-	3		11/22	a S	alle : lemoris 22 Wo	at K	ent	Lesin	y				Offic	olahe: K	aren Preato, Starr		uration: dance: 3,
				FG	3P	FT			ınds		uls	TP	AS	TΩ	ST		cks	+/-		ng By Pi	
	Name		Min	M-A	M-A	M-A			TOT		FD					85	BA		1st FG%	5-15	33.3
	Kayla Spruill	F	22:53	2-10	1-4	2-2	4	5	9	4	1	7	1	0	0	0	3	-20	3PT%	2-6	33.3
	Claire Jacobs	G	19:36	1-10	0-2	1-2	0	4	4	4	2	3	2	4	1	0	3	-9	FT%	2-2	100
12	Molly Masciantonio	G	27:27	0-4	0-1	2-2	0	2	2	1	3	2	2	1	1	0	0	-20	2nd FG%	6-12	50.0
21	Jaye Haynes	G	28:46	3-8	1-2	2-2	1	1	2	1	1	9	0	1	1	0	2	-17	3PT%	2-4	50.0
24	Amy Jacobs	G	27:02	4-13	2-7	0-0	2	1	3	4	0	10	0	3	2	1	0	-11	FT%	0-0	
1	Kenya Cote-Lysius		16:36	2-4	0-0	0-0	0	1	1	0	1	4	4	0	0	0	1	0	ord FG%	6-21	28.6
5	Christina Kline		13:22	1-3	0-1	0-0	1	3	4	0	0	2	1	2	0	0	0	-8	3PT%	2.7	28.6
20	Michelle Kozicki		17:07	2-6	0-1	0-0	4	3	7	3	4	4	2	4	0	0	0	-2	FT%	5-6	83.3
22	Jordon Lewis		14:59	3-4	1-1	0-0	1	0	1	2	0	7	0	0	0	0	0	-15	4th FG%	2.17	11.8
25	Julie Jekot		12:12	1-3	1-3	1-2	2	2	4	0	1	4	1	0	0	0	0	-8	3PT%	0.5	0.0
Tear	n						1	2	3	T		0		2		•			FT%	1-2	50
Tota	ls			19-65	6-22	8-10	16	24	40	20	13	52	13	17	5	1	9	-22	GM FG%	19-65	29.2
												Tasi	hnic	d Ec	ude-	Cons	s of	d9:44	3PT%	6-22	27.3

				FG	3P	FT	Re	bot	ınds	Fo	uls	3	• •	то		Blo	cks	+	IF
NO.	Name		Min	M-A	M-A	M-A	on	DR	тот	PF	FD	IP	AS	10	51	BS	BA	+/-	Н
44	Dre'una Edwards	F	35:59	8-11	2-3	4-4	5	6	11	3	7	22	4	1	0	3	0	18	Ш
1	Robyn Benton	G	30:45	6-12	3-3	2-2	3	4	7	0	1	17	0	2	1	1	0	14	Ш
3	Jazmine Massengill	G	31:17	1-3	0-1	0-2	0	5	5	0	1	2	7	2	1	1	0	26	Ŀ
10	Rhyne Howard	G	33:44	5-12	2-6	4-6	0	6	6	3	4	16	3	4	1	1	0	22	Ш
12	Treasure Hunt	G	11:30	1-6	0-2	2-3	0	1	1	0	2	4	0	1	0	0	0	7	Ш
00	Olivia Owens		14:03	0.2	0-0	0-0	1	4	5	3	0	0	0	0	0	2	0	7	Ц
11	Jada Walker		26:22	5-9	1-4	1-2	0	1	1	4	3	12	4	1	1	0	1	12	Ш
34	Emma King		14:25	0-3	0-0	0-0	0	1	1	0	0	0	1	0	0	1	0	4	Ш
4	Kristen Crenshaw-Gill		01:55	0-1	0-0	1-2	0	0	0	0	1	1	0	0	0	0	0	0	Ц
Tear	n		•				2	1	3			0		0		•			П
Tota	ls			26-59	8-19	14-21	11	29	40	13	19	74	19	11	4	9	1	22	Ш
							_			_			-				s::N	ONIE	ı

	LAU	UK	Points from	LAU	IIK	Peri		- 0			
Biggest lead		23 (4 <sup>th</sup> 1:39)	Turnovers	8	14			y Pe 2nd			
Best Scoring Run	10(2 <sup>nd</sup> 0:37)	14(4 <sup>th</sup> 1:39)	Paint	18	28			LING		401	
Lead Changes		1	Second Chance	13	4	LAU	14	14	19	5	52
Times Tied	-	0	Fast Breaks	0	9	UK	0.7	12			i
Time with Lead	03:00	36:45	Bench	21	13	UK	27	12	17	18	/4

#14 KENTUCKY 85, RV DEPAUL 94 - FINAL

	Dec.	9,	20	21	•	Le	Χ	in	gt	C	n	,	Κy	١.	(R	lu	p	0 /	٩re	na)	
NC	44						E	DeP	sketba aul a 1 Pupp 22 Wor	t K	entu	icky	,				Officia	la: Den	ise Brooks, 1	Game	Time: 7:00 l Duration: 2: endance: 4,9 n, Kaz Bever
)ePai	ıl - 94		Rei	cord: 84	2 3P	FT	Re	bou	inds	Fo	uls	_				Blo	cks		Sho	oting By	Period
NO.	Name		Min	M-A	M-A	M-A			тот			TP	AS	то	ST	BS	BA	+/-	1 <sup>st</sup> FG9		
	Aneesah Morrow	F	27:43	9-18	0-1	0-0	9	8	17	4	4	18	3	2	1	1	3	12	3PT		
	Deja Church		36:25	9-15	1-4	1-2	0	3	3	4	1	20	1	2	0	0	0	15	FT%		01
	Lexi Held	G		4-8	1-4	1-2	2	1	3	4	6	10	11	4	3	1	1	10	2 <sup>nd</sup> FG9	8-22	36.49
	Sonya Morris		26:10	6-11	1-2	0-0	0	2	2	4	2	13	4	4	3	0	0	1	3PT		
21	Darrione Rogers	G	36:25	6-12	3-8	2-2	3	6	9	2	2	17	5	4	0	0	0	15	FT%		87.59
	Kaitlyn Ammons		04:25	0-1	0-0	0-0	0	0	0	0	0	0	0	0	0	0	0	-9	3rd FG9	10-2	0 50.09
	Kierra Collier		16:46	2-3	1-2	3-4	2	1	3	3	3	8	1	2	0	0	0	11	3PT		
	Dee Bekelja		15:02	3-8	0-1	2-2	2	2	4	1	1	8	0	2	0	0	2	-10	FT%		509
Tean							1	4	5	_		0	_	0				_	4 <sup>th</sup> FG9	10-1	8 55.69
Tota	ls			39-76	7-22	9-12	19	27	46	22	19	94	25	20	7	2	6	9	3PT	6 0-3	0.0%
													- 1	echr	nical	Fou	is::N	ONE	FT%	1-2	509
																			GM FG9		
																			3PT		
																			FT%	9-12	75.0%

				FG	3P	FT	Re	bot	ınds	Fo	uls	TO	AS	т0	ет	Blo	cks	+/-
NO.	Name		Min	M-A	M-A	M-A	on	DR	TOT	PF	FD	"	МО	1.0	31	85	BA	***
1	Robyn Benton	G	34:43	11-15	0-4	0-0	5	2	7	2	2	22	1	3	4	2	0	0
3	Jazmine Massengil	G	36:23	2-8	0.2	1-1	1	2	3	2	2	5	5	3	0	0	0	-7
10	Rhyne Howard	G	29:58	3-9	0-2	6-6	0	3	3	4	4	12	1	3	3	2	1	1
11	Jada Walker	G	33:37	7-18	0-2	4-5	1	1	2	2	5	18	2	1	2	0	1	-4
12	Treasure Hunt	G	33:16	5-14	0-3	8-10	2	5	7	3	6	18	1	1	1	2	0	4
00	Olivia Owens		06:27	3-3	0-0	0.2	0	2	2	3	2	6	0	2	0	0	0	-11
21	Nyah Leveretter		13:20	0-0	0-0	2-2	0	2	2	0	1	2	1	0	0	0	0	-24
34	Emma King		12:16	1-3	0-1	0-0	1	1	2	3	0	2	0	1	1	0	0	-4
Tean	n						0	2	2			0		0				
Tota	ls			32-70	0-14	21-26	10	20	30	19	22	85	11	14	11	6	2	-9

	DU	UK	Points from	DU	UK	_		_	_	_	_
Biggest lead	12 (4th 8:13)	0 (45) 0 50)				Per	lod	by P	erioc	150	oring
				22	16		1st	2nd	3rd	4th	TOT
Best Scoring Run	10(3rd 8:02)	9(3 <sup>rd</sup> 9:28)	Paint	62	50	-					
Lead Changes	10	0	Second Chance	21	12	DU	24	24	25	21	94
Times Tied	7		Fast Breaks	11	16	UK	3	21	22	3	85
Time with Lead	29:14	07:28	Bench	16	10	UK	22	21	22	20	63

9

#### **2021-22 GAME REVIEWS**

#14 KENTUCKY 58, #7 LOUISVILLE 64 - FINAL

Dec. 12, 2021 • Louisville, Ky. (KFC Yum! Center)

	entucky - 58		Re	FG	3 3P	FT	D.	har	ınds	E	ula					Die	cks	_	_	Shooti	na By Pe	wind
NO.	Name		Min	M-A	M-A	M-A			TOT			TP	AS	то	ST	BS	BA	+/-	195	FG%	6-14	42.9%
44	Dre'una Edwards	F	36:19	6-14	0-2	2-3	5	9	14	2	2	14	4	7	0	1	3	-8	Г	3PT%	1-3	33.3%
1	Robyn Benton	G	34:47	5-12	1-3	2-2	0	1	1	5	2	13	2	1	0	0	3	-7		FT%	0.2	09
3	Jazmine Massengill	G	35:23	0-4	0-0	0-0	0	1	1	0	1	0	1	2	0	0	0	-7	2***	FG%	7-13	53.89
10	Rhyne Howard		39:30	3-13	1-6	2-4	1	6	7	4	4	9	2	2	0	2	0	-6		3PT%	2-3	66.79
12	Treasure Hunt	G	31:10	5-8	1-1	3-5	2	5	7	1	4	14	1	5	0	0	0	-4		FT%	4-8	509
11	Jada Walker		18:23	2-3	0-1	4-6	0	0	0	2	3	8	1	2	0	0	0	2	310	FG%	1-13	7.79
00	Olivia Owens		04:28	0-0	0-0	0-0	0	1	1	3	0	0	0	2	0	0	0	0	Г	3PT%	0-4	0.09
ear	n						3	3	6			0		0						FT%	4-4	1009
ota	ls			21-54	3-13	13-20	11	26	37	18	16	58	11	21	0	3	6	-6	411	FG%	7-14	50.0%
												Tecl	nnic	al Fo	nled	Coar	h 4 <sup>th</sup>	0:06		3PT%	0-3	0.09
																				FT%	5-6	83.39
																			GA	I FG%	21-54	38.99
																				3PT%	3-13	23.19
																			1	FT%	13-20	65.09

				FG	3P	FT	Re	hou	inds	Fo	ule					Ric	cks		Г	Shootii	ng By Po	eriod
NO.	Name		Min	M-A	M-A					PF		TΡ	AS	то	ST	BS	BA	+/-	12		7-19	36.89
44	Olivia Cochran	F	18:44	2-6	0-0	1-1	3	2	5	2	2	5	2	2	2	2	0	9	П	3PT%	2-3	66.79
10	Hailey Van Lith	G	32:31	5-11	1-2	2-2	0	4	4	2	3	13	1	6	2	0	0	11	П	FT%	3-4	759
14	Kianna Smith	G	28:28	4-11	1-4	0-1	2	2	4	5	3	9	0	0	0	0	1	4	21	nd FG%	6-17	35.39
21	Emily Engstler	G	34:49	2-8	0-1	0-0	1	9	10	4	1	4	2	2	2	2	0	5		3PT%	1-5	20.09
23	Chelsie Hall	G	32:31	5-10	1-2	4-6	1	1	2	3	4	15	1	3	1	0	1	6		FT%	0.0	09
22	Liz Dixon		06:53	1-4	0-0	0-0	2	1	3	0	0	2	0	0	0	1	1	-3	31	d FG%	5-16	31.39
2	Ahlana Smith		22:24	6-11	1-3	0-0	1	1	2	0	0	13	0	0	2	1	0	-2	Г	3PT%	1-4	25.09
5	Mykasa Robinson		19:34	1-2	0-0	1-2	2	3	5	2	3	3	3	0	1	0	0	1	П	FT%	1-2	509
11	Norika Konno		04:06	0-2	0-1	0-0	0	0	0	0	1	0	0	0	0	0	0	-1	a <sup>s</sup>	h FG%	8-13	61.59
Tean	n			•			1	1	2			0		0					Г	3PT%	0.1	0.09
Tota	is			26-65	4-13	8-12	13	24	37	18	17	64	9	13	10	6	3	6		FT%	4-6	66.79
							Te	chn	ical F	out	e:Ri	ohine	nn 2	nd <sub>6-5</sub>	17Cc	chra	n 2 <sup>nc</sup>	¹∩-27	G	M FG%	26-65	40.09
								••••						-					П	3PT%	4-13	30.89
																			П	FT%	8-12	66.79

	KEN	LOU	1	Points from	VEN	LOU				_		_	_
Biggest lead	2 (1st 9:05)	10 (2 <sup>rtd</sup> 8:14)	1	Turnowere	Q.	21	1						TOT
Best Scoring Run				Paint	28	32	ŀ		151	2na	3FQ	4tn	101
Lead Changes	O(E 1.00)	5		Second Chance		Ω.	þ	KEN	13	20	6	19	58
Times Tied		4		Fast Breaks	6	8	ŀ		_		-	-	
Time with Lead	02:39	34:14		Bench	8	18	ŀ	LOU	19	13	12	20	64

#21 KENTUCKY 54, #1 SOUTH CAROLINA 74 - FINAL

#### Jan. 9, 2022 • Columbia, S.C. (Colonial Life Arena)

	AA,		Re	cord: 8-	4 (1-1)		Cent 01/05	uck	skerbs y at Idonial 22 Wor	Sot Life /	rena.	Care Colu	olina				omi	state: D	ee Kar	tner, Kevi	Game Tir Game Du Attenda Petitel, J	ration: 1 noe: 12,3
				FG	3P	FT			inds	Fo	uls	ΤP	AS	то	ST		cks	+/-			ng By Pe	
	Name		Min	M-A	M-A	M-A		DR	TOT	PF	FD				ï	85	BA		111	FG%	7-21	33.39
	Dre'una Edwards	F	29:03	4-13	2-4	0-0	0	1	1	1	1	10	0	0	1	1	1	-7	Ш	3PT%	4-5	80.09
	Jazmine Massengill	G		4-7	2-2	0-0	1	6	7	1	1	10	2	3	2	1	0	-19	Ш	FT%	0-0	01
10	Rhyne Howard	G	37:13	2-14	0-3	5-8	2	6	8	2	5	9	6	1	2	2	0	-22	2***	FG%	4-14	28.6
11	Jada Walker	G	19:46	0-7	0-1	0-0	2	2	4	1	1	0	2	1	0	0	2	-14		3PT%	1-2	50.09
12	Treasure Hunt	G		4-10	2-5	0-0	0	4	4	2	0	10	1	1	2	0	2	-18		FT%	0.2	09
1	Robyn Benton		27:50	5-13	1-3	0-1	1	3	4	1	1	11	0	2	2	1	2	-5	ged	FG%	6-16	37.5
00	Olivia Owens		20:16	2-7	0-0	0-2	1	0	1	2	1	4	1	2	0	0	2	-10	Ш	3PT%	1.4	25.0
21	Nyah Leveretter		02:59	0.0	0-0	0-0	1	0	1	0	0	0	1	0	0	0	0	-5	Ш	FT%	1.4	25
Tean	1					_	5	2	7			0		0					ath	FG%	4-20	20.09
Tota	s			21-71	7-18	5-11	13	24	37	10	10	54	13	10	9	5	9	-20		3PT%	1-7	14.39
													Т	echr	ical	Fou	ls::N	ONE	1	FT%	4-5	809
																			GM	FG%	21-71	29.65
																			1	3PT%	7-18	38.9
																			1	FT%	5-11	45.5
																			_	04	Rall Rahn	

				FG	3P	FT	Re	bou	ınds	Fo	uls	TO	AS	TO	ет	Blo	cks	4	Sh	ooti	ng By Po	eriod
NO.	Name		Min	M-A	M-A	M-A	OR	DR	тот	PF	FD	IP	AS	10	51	85	BA	+/-	1 <sup>st</sup> FG	196	7-18	38.9
4	Aliyah Boston	F	28:23	9-12	0-1	0-0	1	14	15	0	1	18	2	0	0	5	0	18	3P	T%	1-6	16.7
5	Victaria Saxton	F	20:48	4-7	0-0	4-4	5	4	9	2	4	12	0	2	0	2	1	19	FT	%	3-4	75
1	Zia Cooke	G	29:10	8-15	1-3	2-2	1	0	1	0	1	19	3	2	1	0	1	13	2 <sup>nd</sup> FC	2%	11-22	50.0
3	Destanni Henderson	G	26:01	4-13	1-6	1-2	1	3	4	0	1	10	4	1	2	0	0	14	3P	T%	1-5	20.1
12	Brea Beal	G	17:07	0-3	0-2	0-0	1	3	4	2	0	0	1	0	0	0	0	12	FT	%	0.0	
23	Bree Hall		22:53	2-7	1-4	0-0	0	3	3	2	1	5	0	1	0	0	0	8	3 <sup>rd</sup> FC	2%	9-17	52
24	LeLe Grissett		10:49	0-1	0-0	2-4	1	0	1	1	2	2	0	1	1	0	1	0	3P	T%	1-4	25.
2	Eniya Russell		06:52	1-2	0-0	0.0	0	3	3	0	0	2	0	0	0	0	0	10	FI	%	4-6	66.
	Kamilla Cardoso		11:46	2-5	0-0	0-0	2	3	5	1	0	4	1	0	1	1	0	7	4th FC	2%	4-12	33.
	Saniya Rivers		14:23	1-4	0-1	0-0	0	2	2	1	0	2	0	2	0	1	2	1	38	T%.	0.2	0.
	Sania Feagin		06:11	0-0	0-0	0-0	0	4	4	1	0	0	0	2	0	0	0	-4	FI	×.	2-2	10
11	Destiny Littleton		03:34	0-0	0-0	0-0	0	0	0	0	0	0	0	1	0	0	0	2	GM FC		31.69	44.5
32	Elysa Wesolek		02:03	0-0	0-0	0-0	0	0	0	0	0	0	0	0	0	0	0	0	3P	T%	3-17	17.
Tean	n						3	1	4			0		0					FT	%	9-12	75.1
Tota	ls			31-69	3-17	9-12	15	40	55	10	10	74	11	12	5	9	5	20		Need	Ball Rebo	unds:
													Te	echn	ical	Foul	le::Ni	ONE				

	KEN	USC									
Biggest lead			Points from	KEN	USC	Peri	od b	v Pe	riod	Scc	rina
Biggest lead	5 (1 <sup>st</sup> 5:46)	25 (3 <sup>rd</sup> 2:18)	Turnovers	13	8	_	1et	2nd	2rd	4th	TOT
Best Scoring Run	9(4 <sup>th</sup> 5:59)	10(2 <sup>nd</sup> 1:20)	Paint	22	54	-					
Lead Changes		7	Second Chance	15	12	KEN	18	9	14	13	54
Times Tied		3	Fast Breaks	10	6	usc	10	23	23	10	74
Time with Lead	04:12	33:10	Bench	15	15	USC	10	23	23	10	/4

15 #23 KENTUCKY 54, OLE MISS 63 - FINAL

	Jan. 2	3,	20	22	•	Le	2>	۱i۲	ng	to	or	١,	Κy	/.	(F	≀u	p	р	Arer	na)	
NC	ZAA,						0	Die I	Aiss: 22 Rupp 22 Wo	at K	ent	uck	у							Game D	ne: 12:00 Pt uration: 2:0 dance: 5,20
Ole M	liss - 63		Res	ord: 17	2 15.	n										Of	ficials	: Beve	rly Roberts, Gi	na Cross, N	atasha Cam
			-	FG	3P	FT	Re	bou	nds	Fo	uls	ΤP	AS	TΩ	ST	Blo	ocks	+/-	Shoo	ting By P	eriod
NO.	Name		Min	M-A	M-A	M-A	on	DR	TOT	PF	FD		АЗ	10	31	85	BA	+/*	1 <sup>st</sup> FG%	7-19	36.8%
24	Madison Scott	F	30:13	5-8	0-0	0-0	2	5	7	3	1	10	2	4	0	0	1	14	3PT%	3-4	75.0%
0	Shakira Austin	C	26:55	10-18	0-0	4-4	2	6	8	5	4	24	2	1	0	2	0	18	FT%	1-1	100%
1	Lashonda Monk	G	21:23	3-11	0-0	4-6	1	2	3	4	5	10	3	0	2	0	2	10	2 <sup>nd</sup> FG%	5-19	26.3%
2	Mimi Reid	G	28:17	0-3	0-0	0-0	0	2	2	1	3	0	3	0	1	0	2	-3	3PT9	0.2	0.0%
3	Donnetta Johnson	G	15:17	2-3	0-0	0-0	0	0	0	1	1	4	0	1	0	0	0	2	FT%	0-0	0%
15	Angel Baker		28:27	1-8	0-0	1-2	2	3	5	2	2	3	5	2	2	0	1	12	3 <sup>rd</sup> FG%	7-14	50.0%
5	Snudda Collins		31:56	4-11	4-9	0-0	0	2	2	2	1	12	0	2	1	0	0	7	3PT9	6 1-1	100.0%
10	Destiny Salary		01:53	0-0	0-0	0-0	0	0	0	1	0	0	0	0	1	0	0	-1	FT%	3-4	75%
32	Caitlin McGee		08:11	0.3	0-0	0-0	2	0	2	0	0	0	0	0	0	0	1	-6	4 <sup>th</sup> FG%	6-13	46.2%
11	Iyanla Kitchens		07:28	0-0	0-0	0-0	2	0	2	2	0	0	0	1	0	0	0	-8	3PT9	0.2	0.0%
Tear	n						1	2	3			0		2					FT%	5-7	71.4%
Tota	ils			25-65	4-9	9-12	12	22	34	21	17	63	15	13	7	2	7	9	GM FG%	25-65	38.5%
													T	echi	ical	Fou	ls::N	ONE	3PT9	4-9	44.4%
																			FT%	9-12	75.0%
Contri	icky - 54		Do.	cord: 8-	714.4														Dea	d Ball Ret	ounds: 4, 0
CETTLO	icky - 54		- 110	FG	3P	FT	В	ebou	ınds	Fo	uls					Blo	cks		Shoo	tina By P	eriod
NO.	Name		Min	M-A	M-A	M-A	OF	DR	тот	PF	FD	TP	AS	то	ST	BS	BA	+/-	1 <sup>st</sup> FG%	5-11	45.5%
00	Olivia Owens	С	24:42	1-5	0-0	0-0	1	- 5	6	3	2	2	1	4	0	0	1	-7	3PT%	0.0	0.0%
3	Jazmine Massengill	G	32:58	3-6	0-0	0-2	1	1	2	4	2	6	2	1	0	1	0	-13	FT%	3-4	75%
10	Rhyne Howard	G	38:36	9-23	0-3	6-7	0	10	10	3	5	24	1	3	1	3	0	-11	2 <sup>nd</sup> FG%	3-15	20.0%
11																					
	Jada Walker	G	31:50	1-8	0-2	5-6	1	1	2	3	6	7	0	2	0	0	0	-3	3PT9	0.2	0.0%
12	Jada Walker Treasure Hunt														0	0	0	-3 -1	3PT9 FT%	6-10	0.0%
12		G	31:50	1-8	0-2	5-6	1	1	2	3	6	7	0	2							
21	Treasure Hunt	G	31:50 32:44	1-8	0-2 0-1	5-6 3-4	1 4	1 2	6	3	6	7	0	2	1	1	1	-1	FT%	6-10 7-11	63.6%
21 34	Treasure Hunt Nyah Leveretter Emma King	G	31:50 32:44 22:34	1-8 3-9 0-0	0-2 0-1 0-0	5-6 3-4 1-2	1 4 1	1 2 3	6 4	3 1 3	6 2 2	7 9 1	0 1 0	2 3 2	1	1 2	1	-1 -10	FT% 3rd FG%	6-10 7-11	60%
21	Treasure Hunt Nyah Leveretter Emma King	G	31:50 32:44 22:34	1-8 3-9 0-0	0-2 0-1 0-0	5-6 3-4 1-2	1 4 1 0	1 2 3 1	2 6 4	3 1 3	6 2 2 2	7 9 1 5	0 1 0	2 3 2 1	1	1 2	1	-1 -10	FT% 3 <sup>rd</sup> FG% 3PT9	6-10 7-11 0-1	60% 63.6% 0.0%
21 34 Tean	Treasure Hunt Nyah Leveretter Emma King	G	31:50 32:44 22:34	1-8 3-9 0-0 2-2	0-2 0-1 0-0 0-0	5-6 3-4 1-2 1-1	1 4 1 0 2	1 2 3 1	2 6 4 1	3 3 0	6 2 2 2	7 9 1 5	0 1 0 1	2 3 2 1 2	1 0 1	1 2 0	0 0	-1 -10 0	FT% 3 <sup>rd</sup> FG% 3PT9 FT% 4 <sup>th</sup> FG%	6-10 7-11 0-1 3-3 4-16	60% 63.6% 0.0% 100%
21 34 Tean	Treasure Hunt Nyah Leveretter Emma King	G	31:50 32:44 22:34	1-8 3-9 0-0 2-2	0-2 0-1 0-0 0-0	5-6 3-4 1-2 1-1	1 4 1 0 2	1 2 3 1	2 6 4 1	3 3 0	6 2 2 2	7 9 1 5	0 1 0 1	2 3 2 1 2	1 0 1	1 2 0	0 0	-1 -10 0	FT% 3 <sup>rd</sup> FG% 3PT9 FT% 4 <sup>th</sup> FG%	6-10 7-11 0-1 3-3 4-16	60% 63.6% 0.0% 100% 25.0%
21 34 Tean	Treasure Hunt Nyah Leveretter Emma King	G	31:50 32:44 22:34	1-8 3-9 0-0 2-2	0-2 0-1 0-0 0-0	5-6 3-4 1-2 1-1	1 4 1 0 2	1 2 3 1	2 6 4 1	3 3 0	6 2 2 2	7 9 1 5	0 1 0 1	2 3 2 1 2	1 0 1	1 2 0	0 0	-1 -10 0	FT% 3 <sup>rd</sup> FG% 3PT9 FT% 4 <sup>th</sup> FG% 3PT9	6-10 7-11 0-1 3-3 4-16 0-3	60% 63.6% 0.0% 100% 25.0% 0.0%
21 34 Tean	Treasure Hunt Nyah Leveretter Emma King	G	31:50 32:44 22:34	1-8 3-9 0-0 2-2	0-2 0-1 0-0 0-0	5-6 3-4 1-2 1-1	1 4 1 0 2	1 2 3 1	2 6 4 1	3 3 0	6 2 2 2	7 9 1 5	0 1 0 1	2 3 2 1 2	1 0 1	1 2 0	0 0	-1 -10 0	FT% 3 <sup>rd</sup> FG% 3PT9 FT% 4 <sup>th</sup> FG% 3PT9 FT%	6-10 7-11 0-1 3-3 4-16 0-3 4-5 19-53	60% 63.6% 0.0% 100% 25.0% 0.0%
21 34 Tean	Treasure Hunt Nyah Leveretter Emma King	G	31:50 32:44 22:34	1-8 3-9 0-0 2-2	0-2 0-1 0-0 0-0	5-6 3-4 1-2 1-1	1 4 1 0 2	1 2 3 1	2 6 4 1	3 3 0	6 2 2 2	7 9 1 5	0 1 0 1	2 3 2 1 2	1 0 1	1 2 0	0 0	-1 -10 0	FT% 3rd FG% 3PT9 FT% 4th FG% 3PT9 FT% GM FG%	6-10 7-11 0-1 3-3 4-16 0-3 4-5 19-53	60% 63.6% 0.0% 100% 25.0% 0.0% 80% 35.8%

	UM	UK									
			Points from	UM	UK	Per	hoi	hy D	ario	150	orina
		0 (1st 10:00)	Turnovers	20	11			2nd			
Best Scoring Run	11(1 <sup>st</sup> 4:16)	8(1st 2:05)	Paint	34	24	UM		10	18	47	-00
Lead Changes	_	0	Second Chance	9	12	UM	18	10	18	17	63
Times Tied	-	0	Fast Breaks	7	3	UK			17	40	
Time with Lead	38:44	00:00	Bench	15	6	UK	13	12	17	12	54

10 #19 KENTUCKY 67, USC UPSTATE 44 - FINAL

Dec. 19, 2021 • Lexington, Ky. (Memorial Coliseum)

JSCI	Upstate - 44		Re	ord: 8-3		_	_			_		_	_	_	_	_					
	Name		Min	FG MA	3P	FT			nds TOT	Fo	uls	TP	AS	то	ST	Blo	CKS	+/-	Shoot 1st FG%	ing By P	eriod 40
34	Molly Coleman	-		1-4	0-0	0-0	2	2	4	2	1	2	1	3	0	2	0	-5	1# FG%	2.3	4U 66
34	Dakota McCaughan		35:40	1-9	1-4	0-0	1	5	6	3	0	3	4	9	2	0	3	-25	3P1%	0.0	66
12	Jada Logan	G	36:56	3-5	0-0	0-0	1	6	7	2	2	6	1	4	1	0	0	-25	2 <sup>nd</sup> FG%	4.8	50
21	Terah Harness	G		4-10	3-8	0-0		2	2	4	2	11	0	2	0	0	1	-13	2PT%	0.4	50
35	Chellia Watson	G		0.3	0-1	0-0	1	1	2	1	1	0	2	0	1	0	0	2	5F1%	1.3	33
1	Deniisha Wilson		31:38	5-8	0-0	1-3	1	1	2	3	4	11	1	5	1	0	0	-26	and EG96	3.10	30
24	Hannah Roberts		12:32	3-4	1.2	0-0	0	2	2	4	0	7	1	2	0	0	0	-17	3PT%	1.4	25
33	AC Markham		04:39	0-1	0-0	0-0	0	0	0	0	0	0	0	0	0	0	1	2	5F1%	0.0	20
3	Takia Davis		12:29	2-4	0-0	0-0	1	2	3	1	1	4	0	0	1	2	1	-6	4th FG%	6.15	40
Tear	n		•	•		•	1	1	2			0		2					3PT%	2.4	50
Tota	ils			19-48	5-15	1-3	8	22	30	20	11	44	10	27	6	4	6	-23	FT%	0.0	
													- 1	echr	nical	Fou	ls::N	IONE	GM FG%	19-48	39
																			3PT%	5-15	33
																			FT%	1-3	33
																			Dead	Ball Rebo	ounds
				cord: 7-3						_					_	1		_			
Centu	іску - 67			2																	
Centu			Min	FG	3P	FT			ounds				AS	то	ST		ocks	+/-		ing By P	
NO.	Name	_	Min	M-A	M-A	M-A	0	R D	R TOT	P	FD	TF				88	BA	+/-	1st FG%	2-15	13
		F	Min 31:41 31:39				0	R D	R TOT	P			4 3	4 1	0 4			+/- 23 30			13

	USC	UK	Points from	USC	IIK	Peri				٥	of a c
Biggest lead	11 (2 <sup>nd</sup> 9:52)	30 (4th 4:11)		13	38	Peni		2nd			
Best Scoring Run	7(1 <sup>st</sup> 7:09)	18(3 <sup>rd</sup> 2:02)	Paint	26	38				31U	401	
Lead Changes		1	Second Chance	8	12	USC	14	9	7	14	44
Times Tied		1	Fast Breaks	0	12	UK	c	21	28	10	67
Time with Lead	15:27	22:58	Bench	22	10	JA	ľ	21	28	13	0/

13 #19 KENTUCKY 58, #5 TENNESSEE 84 - FINAL

## Jan. 16, 2022 • Knoxville, Tenn. (Thompson-Boling Arena)

NC	ZAA,					01/1	K	entu	cky son B 22 Wo	at T	enr	ess Kno	ee ville, T	enn.			Offic	siste: Fr	elicia	Grinter, Ma		aration: ance: 10,
Centu	icky - 58		Re	cord: 8-6															_			
			Min	FG M.A	3P M-A	FT M-A			nds TOT			TP	AS	то	ST	Blo	cks RA	4/-	I.	Shooti	ng By P	
	Name Dre'una Edwards	E	Min 29:42	M-A 3-7	0-3	1-2	OR	3	4	A.	2	7		3		0	0	-27	13	* FG% 3PT%	8-18	44.4
44	Robyn Benton	G	17:57	0-5		0-0	0	0	0	2	0	0	0	3	1	1	1	-18	П	3P1% FT%	1-4	25.0
2	Jazmine Massengill	G	34-55	6-11		0-0	0	1	1	2	0	13	1	3	2	0	0	-18	١.,	d FG%	4.12	33.5
10	Rhyne Howard	G		11-21		1-2	2	3	5	4	3	24	3	6	4	1	0	-29	-	3PT%	0.5	0.0
12	Treasure Hunt	G	24-53	2-7	1-4	0-0	2	4	6	2	2	5	1	1	0	0	1	-17		FT%	2.4	50
00	Olivia Owens	-	12:44	0-1	0-0	0-0	0	6	6	2	0	0	0	2	1	0	0	-3		d FR%	7.17	41.3
11	Jada Walker		19:42	2-3	1-2	2-4	0	1	1	0	2	7	2	3	0	0	0	-18	3	3PT%	2.7	28.6
21	Nyah Leveretter		12:41	0-0	0-0	0-0	1	0	1	1	1	0	0	0	1	0	0	-5	ı	FT%	0.0	200
34	Emma King		12:10	1-2	0-0	0-0	0	2	2	0	1	2	1	0	0	0	0	5	a1	h FG%	6-10	60.0
Tear	n						0	3	3			0		0					T.	3PT%	1-2	50.0
Tota	is			25-57	4-18	4-8	6	23	29	17	11	58	9	19	10	2	2	-26	ı	FT%	2-2	100
													1	ech	nical	Fou	ıls::N	ONE	G	M FG%	25-57	43.9
																			П	3PT%	4-18	22.3
																			L	FT%	4-8	50.
Fenni	essee - 84		Re	pord: 17	1 (6.0)														Ξ	Dead	Ball Reb	ounds
_			-	FG	3P	F	Т	Reb	ound	is I	Foul	s _				. BI	ocks		П	Shooti	ng By P	eriod
	Mama					1 .	. 1		. T			: (T	P A	SITO	וכונ			+/-	1.	d cov		- 00

enne	essee - 84			Re	cord: 1	7-1 (6-0)																	
					FG	3P	FT	Re	bou	ınds	Fo	uls	TD	40	то	от	Blo	cks	+/-	SI	tootir	ng By Po	riod
NO.	Name			Min	M-A	M-A	M-A	on	DR	TOT	PF	FD		но	10	31	BS	BA	+/-	1st FO	3%	5-21	23.89
2	Alexus Dye			22:46	4-10	0-1	1-1	3	4	7	1	-	9	2	2	2	1	0	11	3F	T%	1-5	20.09
20	Tamari Key		C	13:45	3-4	0-0	0-0	3	3	6	1	0	6	2	0	1	1	0	9	F	1%	0.0	09
4	Jordan Walke	r		23:54	3-8	1-3	3-3	0	6	6	0	7	10	2	3	0	0	1	21	2nd FI	3%	11-17	64.79
21	Tess Darby		G	18:32	3-8	3-6	0-0	0	1	1	0	0	9	2	0	1	0	0	16	38	PT%	4-4	100.09
25	Jordan Horsto	on	G	29:32	5-13	1-2	0-0	2	5	7	2	0	11	5	4	1	0	0	25	F	F%	1-1	1009
0	Brooklynn Mil	es		16:02	1-4	0-1	0-0	0	3	3	3	0	2	1	2	1	0	1	3	2 <sup>rd</sup> FI	3%	10-19	52.69
1	Sara Puckett			16:19	3-7	1-3	0-0	3	2	5	1	0	7	1	1	0	0	0	11	38	PT%	3-4	75.09
12	Rae Burrell			23:14	5-8	4-4	0-0	0	3	3	0	2	14	1	1	1	0	0	19	F	1%	3-5	609
13	Keyen Green			21:44	5-9	0-0	4-6	6	1	7	2	6	14	3	2	1	0	0	27	4th Fi	3%	6-17	35.39
5	Kaiya Wynn			04:21	0-1	0-0	2-2	0	0	0	1	1	2	0	1	1	0	0	-3	38	PT%	2.7	28.69
10	Jessie Rennie			03:17	0-0	0-0	0-0	0	1	1	0	0	0	0	0	0	0	0	-3	F	1%	6-6	1009
11	Karoline Stripl			03:17	0-2	0-0	0-0	0	0	0	0	0	0	0	0	0	0	0	-3	GM F	3%	32-74	43.29
31	Emily Saunde	rs		03:17	0-0	0-0	0-0	0	0	0	0	0	0	0	0	0	0	0	-3	38	7%	10-20	50.09
Tear								4	0	4			0		2					F	F%	10-12	83.39
Tota	ıls				32-74	10-20	10-12	21	29	50	11	17	84	19	18	9	2	2	26		Dead 8	Ball Rebo	unds: 0,
														Te	chn	ical	Foul	s::N	ONE				
		UKY	Г	TENN	100	oints fr		Ton	zvI.	TENN	1 6	_		_	_		_	_					
Bigg	est lead	6 (1st 1:26)	31	(4 <sup>th</sup> 43		urnove			4	14	4 1	Per			erio								
Best	Scoring Run	7(1 <sup>st</sup> 1·26)	91	3 <sup>rd</sup> 5:1		aint			8	40	╂		_	_	d 3r			_					
	d Changes	1,	7			econd	Chance		3	22	11	UK	11	7 1	0 1	6 1	5 5	8					

Biggest lead		31 (4 <sup>th</sup> 4:21)		UKY	TENN	Perio	d b	y Per	riod	Sco	ring
			Turnovers	14	14		1st	2nd	3rd	4th	TOT
Best Scoring Run	7(1 <sup>st</sup> 1:26)	9(3 <sup>rd</sup> 5:17)	Paint	28	40						
Lead Changes		7	Second Chance	8	22	UKY	17	10	16	15	58
Times Tied		4	Fast Breaks	19	12	TENN		0.7	00	00	
Time with I ead	07:30	28-53	Rench	q	39	IENN		27	20	20	84

16 KENTUCKY 67, AUBURN 55 - FINAL

Jan. 25	,												٠.						,	
NCAA						K 01/25	entu	kerbal ICKY Journ A Worn	at A	Aub Aub	um, A								Game D	ime: 7:00 uration: 1 dance: 1,
		_				2	021-2	2 Worm	en's	Baske	ribali			Officia	du: Fe	elicis G	rinter, l	Achael McConn	ell, Meado	w Overst
Kentucky - 67		He	FG	7 (2-4) 3P	FT		hou		10.	nle	_	_			l nı	neks	_	Chart	na By P	
NO. Name		Min	M-A	M-A	M-A		DR			rD.	TP	AS	то	ST	BIC	BA	+/-	1#1 FG%	8-17	47.1
00 Olivia Owens	С	22:08	2-6	0-0	1-2	2	5	7	3	1	5	0	2	0	3	2	5	3PT%	1-4	25.0
3 Jazmine Massengill	G	35:03	5-9	1-2	0-0	0	4	4	1	1	11	4	3	1	0	0	13	FT%	3.4	75
10 Rhyne Howard	G	39:00	9-21	5-12	6-6	3	6	9	3	9	29	2	2	3	0	0	10	and FG%	3-18	16.7
11 Jada Walker	G	28:38	2-10	1-3	1-2	1	2	3	3	3	6	2	2	5	0	0	17	3PT%	2-8	25.0
12 Treasure Hunt	G	19:24	1-6	0-0	0-0	4	3	7	1	0	2	0	0	0	0	0	5	FT%	1-2	50
21 Nyah Leveretter		27:30	1-1	0-0	2-2	1	2	3	3	1	4	1	0	0	2	0	7	3rd FG%	6-17	35.3
34 Emma King		28:17	5-13	0-4	0-0	1	3	4	2	0	10	3	2	1	0	1	3	3PT%	0-3	0.0
eam						4	2	6	П		0		0					FT%	0.0	
[otals				7.01	10-12	16	27	43	16	15	67	12	11	10	5	3	12	ath FG%	8.14	57.1
Ollid			25-66	7.52.1	10 12	10	21	43	10	10		Te	chn	ical			ONE	3PT% FT%	4-6 6-6	66.1
Out			25'00	7541	10 12	10	21	43	10	15		Te	echn	ical				3PT%		96.7 100 37.9 33.3
		Re				10	21	43	10	15		Te	echn	ical				3PT% FT% GM FG% 3PT% FT%	6-6 25-66 7-21	66.7 100 37.9 33.3 83.3
ubum - 55		Re	cord: 8-				bou			uls						ls: N	ONE	3PT% FT% GM FG% 3PT% FT% Dead	6-6 25-66 7-21 10-12	66.1 100 37.9 33.3 83.3 ounds:
ubum - 55		Re	cord: 8-	10 (0-7	,		bou		Fo		TP		TO		Fou	ls: N		3PT% FT% GM FG% 3PT% FT% Dead	6-6 25-66 7-21 10-12 Bell Reb	66. 10 37. 33. 83. ounds:
uburn - 55 NO. Name	С		cord: 8-	10 (0-7 3P	FT	Re	bou	nds	Fo	uls	TP 6				Fou	ls: N	ONE	3PT% FT% GM FG% 3PT% FT% Dead	6-6 25-66 7-21 10-12 Bell Reb	66.10 37.1 33.1 83.1 ounds: eriod 23.1
uburn - 55 NO. Name	C G	Min	FG	10 (0-7 3P M-A	FT M-A	Re	bou on 3	nds TOT	Fo pr 3 0	uls FD 2	6	<b>AS</b> 0 0	TO 3 0	ST 1 0	Blo ss 2	ls: N	one	3PT% FT% GM FG% 3PT% FT% Dead Shooti	6-6 25-66 7-21 10-12 Bell Reb ing By P 3-13	66.: 10: 37.! 33.: 83.: ounds: eriod 23.: 50.!
ubum - 55 NO. Name 51 Precious Johnson 2 Sania Wells 3 Annie Hughes	G	Min 22:44 18:03 35:11	FG M-A 3-5 1-5 2-10	10 (0-7 3P M-A 0-0 1-2 2-6	FT M-A 0-2 0-0 1-2	Re on 0	bou on 3 0 3	nds 101 14	Fo pr 3 0 2	uls FD 2 1 3	6 3 7	0 0 3	TO 3 0 2	ST 1 0 0	Blo ss 2 0	icks BA 1 2	+/- -17 -16 -12	3PT% FT% GM FG% 3PT% FT% Dead Shooti 1st FG% 3PT%	6-6 25-66 7-21 10-12 Bell Reb ing By P 3-13 2-4	66.: 10: 37.: 33.: 83.: ounds: eriod 23.: 50.: 10:
ubum - 55  NO. Name 51 Precious Johnson 2 Sania Wells 3 Annie Hughes 5 Alcha Codibaly	G	Min 22:44 18:03 35:11 36:05	FG M-A 3-5 1-5 2-10 4-12	10 (0-7 3P M-A 0-0 1-2 2-6 1-3	FT M-A 0-2 0-0 1-2 5-6	Re on 0	bou on 3	nds 101 3 1 4 11	Fo pr 3 0 2 4	uls FD 2 1 3 5	6 3 7 14	AS 0 0 3 2	TO 3 0	ST 1 0 0 4	Blo ss 2 0 0	ls:N	+/- -17 -16 -12	3PT% FT% GM FG% 3PT% FT% Dead Shooti 1 <sup>st</sup> FG% 3PT% FT%	6-6 25-66 7-21 10-12 Ball Reb ing By P 3-13 2-4 2-2	66.: 10: 37.: 33.: 83.: ounds: eriod 23.: 50.: 10: 30.:
ubum - 55  NO. Name 51 Precious Johnson 2 Sania Wells 3 Annie Hughes 5 Aicha Coulbaly 23 Honesty Soci-Grayson	G	Min 22:44 18:03 35:11 36:05 35:29	FG M-A 3-5 1-5 2-10 4-12 2-9	10 (0-7 3P M-A 0-0 1-2 2-6 1-3 2-5	FT M-A 0-2 0-0 1-2 5-6 4-4	Re on 0 1 1 3 1	500 mm 3 0 3 8 1 1	3 1 4 11 2	Fo pr 3 0 2 4 3	uls ro 2 1 3 5	6 3 7 14	0 0 3 2	TO 3 0 2 5	ST 1 0 0 4 0	Blo BS 2 0 0 1	ls:N	+/- -17 -16 -12 -12	3PT% FT% GM FG% 3PT% FT% Dead Shooti 1 <sup>st</sup> FG% 3PT% FT% 2 <sup>nd</sup> FG%	6-6 25-66 7-21 10-12 Ball Reb ing By P 3-13 2-4 2-2 4-13	66.: 100 37.! 33.: 83.: ounds: eriod 23.: 50.1 101 30.1 28.1
ubum - 55 NO. Name 51 Precious Johnson 2 Sania Wells 3 Annie Hughes 5 Aicha Coufbaly 23 Honesty Scott-Grayson 12 Marshaul Bosic	G	Min 22:44 18:03 35:11 36:05 35:29 15:09	FG M-A 3-5 1-5 2-10 4-12 2-9 2-4	10 (0-7 3P M-A 0-0 1-2 2-6 1-3 2-5 0-0	FT M-A 0-2 0-0 1-2 5-6 4-4 0-0	Re on 0 1 1 3 1 0	3 0 3 8 1	nds <u>TOT</u> 3 1 4 11 2 1	Fo pr 3 0 2 4 3 2	uls 2 1 3 5 3 0	6 3 7 14 10 4	0 0 3 2 0 4	TO 3 0 2 5 1	ST 0 0 4 0 1	Blo 85 2 0 0 1 0 0 0	ecks BA 1 2 0 1 0 0	+/- -17 -16 -12 -15 -5	3PT% FT% GM FG% 3PT% FT% Dead Shooti 1 <sup>st</sup> FG% 3PT% FT% 2 <sup>nd</sup> FG% 3PT%	6-6 25-66 7-21 10-12 Ball Reb ng By P 3-13 2-4 2-2 4-13 2-7	66.7 100 37.9 33.3 83.3 ounds: eriod 23.1 50.0 100 30.8 28.6 75
ubum - 55  NO. Name  15 Precious Johnson  2 Sania Welts  3 Annia Hughes  5 Alcha Stylicaly  12 Marshaum Boste  12 Marshaum Boste  14 Jafa Jordan	G	Min 22:44 18:03 35:11 36:05 35:29 15:09 17:16	3-5 1-5 2-10 4-12 2-9 2-4 4-7	10 (0-7 3P M-A 0-0 1-2 2-6 1-3 2-5 0-0 1-1	FT M-A 0-2 0-0 1-2 5-6 4-4 0-0 0-0	Re on 1 1 3 1 0 2	3 0 3 8 1 1 3	nds	FO PF 3 0 2 4 3 2 0	2 1 3 5 3 0 0	6 3 7 14 10 4 9	0 0 3 2 0 4 2	TO 3 0 2 5 1 1	ST 1 0 0 4 0 1 0	Blo 85 2 0 0 1 0 0 0 0	1 2 0 1 0 0 1	+/17 -16 -12 -12 -15 -5 5	3PT% FT% GM FG% 3PT% F5% Dead Shooti 1 <sup>81</sup> FG% 3PT% FT% 2 <sup>82</sup> FG% 3PT% 3 <sup>83</sup> FG% 3PT% 3 <sup>84</sup> FG% 3PT%	6-6 25-66 7-21 10-12 Bell Reb ing By P 3-13 2-4 2-2 4-13 2-7 3-4 6-12 1-2	66.7 100 37.9 33.3 83.3 ounds: eriod 23.1 50.0 100 30.8 28.6 79 50.0
wbum - 55 NO. Name 51 Precious Johnson 2 Sania Wells 3 Annie Hughes 5 Aicha Coufbaly 22 Honesty Scott-Grayson 12 Mar'shaun Bosic 14 Jala Jordan 0 Amoura Graves	G	Min 22:44 18:03 35:11 36:05 35:29 15:09 17:16 04:47	3-5 1-5 2-10 4-12 2-9 2-4 4-7 0-1	10 (0-7 3P M-A 0-0 1-2 2-6 1-3 2-5 0-0 1-1 0-1	FT M-A 0-2 0-0 1-2 5-6 4-4 0-0 0-0	Re on 1 1 3 1 0 2 0	0 3 8 1 1 3 1	3 1 4 11 2 1 5	FO PF 3 0 2 4 3 2 0 0	2 1 3 5 3 0 0	6 3 7 14 10 4 9	0 0 3 2 0 4 2 0	3 0 2 5 1 1 1	ST 0 0 4 0 1 0 0	Blo 85 2 0 0 1 0 0 0 0 0	1 2 0 1 0 0 1 0 0 1 0 0 0 1 0 0 0 0 0 0	+/17 -16 -12 -12 -15 -5 -5 -2	3PT% FT% GM FG% 3PT% Dead Shooti 1 <sup>81</sup> FG% 3PT% FT% 2 <sup>84</sup> FG% 3PT% FT% 3 <sup>84</sup> FG% 3PT% FT%	6-6 25-66 7-21 10-12 Ball Reb ing By P 3-13 2-4 2-2 4-13 2-7 3-4 6-12	98.7 100 37.9 33.3 83.3 ounds: eriod 23.1 50.0 100 30.8 28.6 75
ubum - 55  NO. Name 51 Precious Johnson 2 Sania Wells 3 Annie Hughes 5 Aicha Coulbaly 22 Honesty Soci-Origayen 12 Marshaun Bossic 14 Jafa Jordan 0 Amoura Graves 1 Xaria Wiggins	G	Min 22:44 18:03 35:11 36:05 35:29 15:09 17:16	3-5 1-5 2-10 4-12 2-9 2-4 4-7	10 (0-7 3P M-A 0-0 1-2 2-6 1-3 2-5 0-0 1-1	FT M-A 0-2 0-0 1-2 5-6 4-4 0-0 0-0	Re 0R 0 1 1 3 1 0 2 0 0	3 0 3 8 1 1 3 1 2	nds тот 3 1 4 11 2 1 5 1 2	FO PF 3 0 2 4 3 2 0	2 1 3 5 3 0 0	6 3 7 14 10 4 9 0 2	0 0 3 2 0 4 2	TO 3 0 2 5 1 1	ST 1 0 0 4 0 1 0	Blo 85 2 0 0 1 0 0 0 0	1 2 0 1 0 0 1	+/17 -16 -12 -12 -15 -5 5	3PT% FT% GM FG% 3PT% F5% Dead Shooti 1 <sup>81</sup> FG% 3PT% FT% 2 <sup>82</sup> FG% 3PT% 3 <sup>83</sup> FG% 3PT% 3 <sup>84</sup> FG% 3PT%	6-6 25-66 7-21 10-12 Bell Reb ing By P 3-13 2-4 2-2 4-13 2-7 3-4 6-12 1-2	66.1 100 37.5 33.3 83.3 ounds: eriod 23.1 50.0 30.8 28.6 75 50.0 66.1
ubum - 55 NO. Name 51 Precious Johnson 2 Sanis Wells 2 Sanis Wells 2 Sanis Wells 2 Horsest Scott Grayson 22 Horsesty Scott Grayson 24 Horsesty Scott Grayson 24 Jarda Jordan Amoura Graves 1 Xaria Wiggins Form	G	Min 22:44 18:03 35:11 36:05 35:29 15:09 17:16 04:47 15:16	3-5 1-5 2-10 4-12 2-9 2-4 4-7 0-1	10 (0-7 3P M-A 0-0 1-2 2-6 1-3 2-5 0-0 1-1 0-1	FT M-A 0-2 0-0 1-2 5-6 4-4 0-0 0-0 0-0 2-2	Re on 0 1 1 3 1 0 2 0 0 0 2	3 0 3 8 1 1 3 1 2	nds тот 3 1 4 11 2 1 5 1 2 4	Fo pr 3 0 2 4 3 2 0 0 1	uls FD 2 1 3 5 3 0 0 0 2	6 3 7 14 10 4 9 0 2	0 0 3 2 0 4 2 0 2	TO 3 0 2 5 1 1 1 0 1	ST 1 0 0 4 0 1 0 0 0 0	Blo 85 2 0 0 1 0 0 0 0	0 0 0 0 0 0 0 0 0 0 0 0 0 0 0 0 0 0 0	+/17 -16 -12 -12 -15 -5 5 2	3PT% FT% GM FG% 3PT% Dead Shooti 1 <sup>41</sup> FG% 3PT% 2 <sup>84</sup> FG% 3PT% 3PT% 5 <sup>84</sup> FG% 3PT% FT% 4 <sup>84</sup> FG% 3PT% FT%	8-6 25-66 7-21 10-12 Ball Reb 19 Py P 3-13 2-4 2-2 4-13 2-7 3-4 6-12 1-2 4-6 1-2 4-6 5-16 2-5	66.100 37.133.3 83.3 83.3 83.3 83.3 83.3 83.3 100 100 100 100 100 100 100 100 100 10
ubum - 55 NO. Name 51 Precious Johnson 2 Sanis Wells 2 Sanis Wells 2 Sanis Wells 2 Horsest Scott Grayson 22 Horsesty Scott Grayson 24 Horsesty Scott Grayson 24 Jarda Jordan Amoura Graves 1 Xaria Wiggins Form	G	Min 22:44 18:03 35:11 36:05 35:29 15:09 17:16 04:47 15:16	3-5 1-5 2-10 4-12 2-9 2-4 4-7 0-1	10 (0-7 3P M-A 0-0 1-2 2-6 1-3 2-5 0-0 1-1 0-1	FT M-A 0-2 0-0 1-2 5-6 4-4 0-0 0-0 0-0 2-2	Re 0R 0 1 1 3 1 0 2 0 0	3 0 3 8 1 1 3 1 2	nds тот 3 1 4 11 2 1 5 1 2	FO PF 3 0 2 4 3 2 0 0	uls FD 2 1 3 5 3 0 0 0 2	6 3 7 14 10 4 9 0 2	0 0 3 2 0 4 2 0	3 0 2 5 1 1 1	ST 0 0 4 0 1 0 0	Blo 85 2 0 0 1 0 0 0 0 0	1 2 0 1 0 0 1 0 0 1 0 0 0 1 0 0 0 0 0 0	+/17 -16 -12 -12 -15 -5 -5 -2	3PT% FT% GM FG% 3PT% FT% Dead Shooti 1 <sup>st</sup> FG% 3PT% FT% 2 <sup>nd</sup> FG% 3PT% FT% 4 <sup>th</sup> FG% 3PT% FT%	6-6 25-66 7-21 10-12 Bell Reb ing By P 3-13 2-4 2-2 4-13 2-7 3-4 6-12 1-2 4-6 5-16 2-5 3-4	66.1 100 37.9 33.3 83.3 83.3 83.3 83.3 83.3 90.0 100 30.8 79 50.0 66.7 90.0 90.7 90.7 90.7 90.7 90.7 90.7 90
wbum - 55 NO. Name 51 Precious Johnson 2 Sania Wells 3 Annie Hughes 5 Aicha Coufbaly 22 Honesty Scott-Grayson 12 Mar'shaun Bosic 14 Jala Jordan 0 Amoura Graves	G	Min 22:44 18:03 35:11 36:05 35:29 15:09 17:16 04:47 15:16	3-5 1-5 2-10 4-12 2-9 2-4 4-7 0-1	10 (0-7 3P M-A 0-0 1-2 2-6 1-3 2-5 0-0 1-1 0-1	FT M-A 0-2 0-0 1-2 5-6 4-4 0-0 0-0 0-0 2-2	Re on 0 1 1 3 1 0 2 0 0 0 2	3 0 3 8 1 1 3 1 2	nds тот 3 1 4 11 2 1 5 1 2 4	Fo pr 3 0 2 4 3 2 0 0 1	uls FD 2 1 3 5 3 0 0 0 2	6 3 7 14 10 4 9 0 2	0 0 3 2 0 4 2 0 2	TO 3 0 2 5 1 1 1 0 1 1 1 1 1	ST 1 0 0 4 0 1 0 0 0 0	Blo 85 2 0 0 1 0 0 0 0 0 0 3	1 2 0 1 0 0 0 5	+/17 -16 -12 -12 -15 -5 5 2	3PT% FT% OM FG% SPT% FG% 3PT% FG% 3PT% FG% 3PT% FG% 3PT% FF% 4 <sup>th</sup> FG% 3PT% FF% 4 <sup>th</sup> FG% 3PT% FF% AM FG% 3PT% FG% APT% FG% 3PT% FG% APT%	6-6 25-66 7-21 10-12 Bell Reb ing By P 3-13 2-4 2-2 4-13 2-7 3-4 6-12 1-2 4-6 5-16 2-5 3-4 18-54	66.1 1000 37.9 33.3 83.3 83.3 83.3 50.0 100 30.8 75 50.0 66.1 40.0 75 33.3
ubum - 55 NO. Name 51 Precious Johnson 2 Sanis Wells 2 Sanis Wells 2 Sanis Wells 2 Horsest Scott Grayson 22 Horsesty Scott Grayson 24 Horsesty Scott Grayson 24 Jarda Jordan Amoura Graves 1 Xaria Wiggins Form	G	Min 22:44 18:03 35:11 36:05 35:29 15:09 17:16 04:47 15:16	3-5 1-5 2-10 4-12 2-9 2-4 4-7 0-1	10 (0-7 3P M-A 0-0 1-2 2-6 1-3 2-5 0-0 1-1 0-1	FT M-A 0-2 0-0 1-2 5-6 4-4 0-0 0-0 0-0 2-2	Re on 0 1 1 3 1 0 2 0 0 0 2	3 0 3 8 1 1 3 1 2	nds тот 3 1 4 11 2 1 5 1 2 4	Fo pr 3 0 2 4 3 2 0 0 1	uls FD 2 1 3 5 3 0 0 0 2	6 3 7 14 10 4 9 0 2	0 0 3 2 0 4 2 0 2	3 0 2 5 1 1 1 0 1 1 1 1 1 1 1 1 1 1 1 1 1 1 1	ST 1 0 0 4 0 1 0 0 0 0	Blo 85 2 0 0 1 0 0 0 0 0 0 3	1 2 0 1 0 0 0 5	+/17 -16 -12 -15 -5 5 2 10	3PT% FT% GM FG% 3PT% FT% Dead Shooti 1 <sup>st</sup> FG% 3PT% FT% 2 <sup>nd</sup> FG% 3PT% FT% 4 <sup>th</sup> FG% 3PT% FT%	6-6 25-66 7-21 10-12 Bell Reb ing By P 3-13 2-4 2-2 4-13 2-7 3-4 6-12 1-2 4-6 5-16 2-5 3-4	66: 100 37: 33: 33: 33: 33: 33: 33: 33: 33: 33:

11

#21 KENTUCKY 84, #15 GEORGIA 76 - FINAL

#### Jan. 6, 2022 • Lexington, Ky. (Memorial Coliseum)

NC	74A						01/05/	22 M	gia a morial 12 Worn	Cols	eum,	Lesin									fance: 3,
Gens	1ia - 76		Re	cord: 12	s no	,										•	Officia	da: Be	verly Roberts, Br	ian Hall, Ka	rleena T
				FG	3P	FT	Re	bou			ouls		AS	TO	e T	Blo	cks	4/-		ing By Po	eriod
NO.	Name		Min	M-A	M-A	M-A	on	DR	TOT	PF	FD	IP	AS	10	51	85	BA	+/-	1st FG%	8-19	42.1
20	Jordan Isaacs	F	16:24	0-3	0-0	1-2	2	6	8	1	2	1	1	1	1	0	1	-1	3PT%	1-3	33.3
14	Jenna Staiti	C	35:29	9-17	0-2	8-8	1	7	8	2	7	26	1	0	0	2	2	-6	FT%	1-1	100
3	Sarah Ashlee Barker	G	28:04	3-8	2-5	0-0	1	6	7	3	1	8	4	2	0	0	1	2	2 <sup>nd</sup> FG%	6-11	54.5
4	Mikayla Coombs	G	36:09	4-7	0-0	3-4	2	1	3	3	2	11	1	0	4	2	0	-12	3PT%	1-2	50.0
23	Que Morrison	G	35:54	4-9	0-1	6-6	1	1	2	3	5	14	6	6	3	0	0	-8	FT%	4-6	66.7
35	Javyn Nicholson		18:49	4-7	0-0	0-0	2	1	3	0	0	8	0	2	0	0	1	0	3rd FG%	7-15	46.7
1	Chloe Chapman		09:29	0-1	0-0	0-0	0	1	1	0	0	0	1	3	0	0	0	0	3PT%	0-3	0.0
53	Jillian Hollingshead		08:45	1-2	0-0	0-0	0	0	0	1	0	2	1	2	0	0	1	-7	FT%	8-8	100
21	Reigan Richardson		10:57	3-6	0-2	0-0	0	2	2	1	0	6	0	2	0	0	1	-8	4th FG%	7-15	46.7
Tear	n						3	1	4			0		1					3PT%	0.2	0.0
Tota	ls			28-60	2-10	18-20	12	26	38	14	17	76	15	19	8	4	7	-8	FT%	5-5	100
													T	echr	ical	Fou	ls::N	IONE	GM FG%	28-60	46.79
																			3PT%	2-10	20.09
																			FT%	18-20	90.09
																			Dead	Ball Rebo	ounds: 2
Kenti	icky - 84		Re	cord: 8-																	
				EG	1 2D	ET	Da	hou	nde							RI	-be	1	Shooti	ing Ry Pa	boing

				FG	3P	FT	Re	bou	inds	Fo	uls	TD	AS	TO	от	Blo	cks	+/-	Shoot	ng l
NO.	. Name		Min	M-A	M-A	M-A	on	DR	TOT	PF	FD	IP	AS	10	51	85	BA	+/-	1st FG%	9-
44	Dre'una Edwards	F	37:25	7-12	0.2	3-4	0	6	6	4	2	17	5	1	0	4	0	13	3PT%	2
3	Jazmine Massengil	G	36:59	3-8	1-3	0.2	1	3	4	1	1	7	1	2	2	1	0	4	FT%	0
10	Rhyne Howard	G	37:48	12-20	1-4	5-5	2	3	5	2	6	30	1	3	3	1	1	6	2nd FG%	9.
11	Jada Walker	G	27:26	6-11	3-4	0-0	0	1	1	4	1	15	1	1	2	0	2	14	3PT%	0
12	Treasure Hunt	G	31:06	4-7	0-1	0-0	1	2	3	2	2	8	3	1	1	1	0	-4	FT%	- 1
00	Olivia Owens		03:55	1-4	0-0	0-0	0	1	1	2	0	2	0	1	0	0	1	0	ard FG%	7-
1	Robyn Benton		18:48	2-5	0-2	1-2	0	2	2	1	2	5	4	1	2	0	0	1	3PT%	1
21	Nyah Leveretter		06:33	0-0	0-0	0-0	0	0	0	1	0	0	0	0	1	0	0	6	FT%	4
Tear	m						1	1	2			0		1					4th FG%	10
Tota	nls			35-67	5-16	9-13	5	19	24	17	14	84	15	11	11	7	4	8	3PT%	2
													Te	chr	ical	Fou	ls::N	ONE	FT%	- 4
																			GM FG%	35
																			3PT%	5
																			FT%	9

	UG	UK									
			Points from	UG	UK	Per	hoi	hv P	erior	1 Sci	orina
Biggest lead	6 (1 <sup>st</sup> 8:05)	8 (2 <sup>nd</sup> 2:44)	Turnovers	14	20						TOT
Best Scoring Run	6(2 <sup>nd</sup> 8:08)	8(1 <sup>st</sup> 4:50)	Paint	44	48	_					
Lead Changes		9	Second Chance	8	4	UG	18	17	22	19	76
Times Tied		12	Fast Breaks	10	13		00	19		00	0.4
Time with Lead	07:22	26:24	Bench	16	7	UK	20	19	19	26	84

14 #23 KENTUCKY 52, FLORIDA 77 - FINAL

#### Jan. 20, 2022 • Lexington, Ky. (Memorial Coliseum)

	<b>744</b>			cord: 14			F	lorie	iketbal da at imorial 2 Wom	Ke	ntu	cky	-				Offic	late: P	ievin Pethtel, Kar	Game Ti Game Di Atten	d
rioric	W - 77		- PAG	FG	3P	FT	Be	bou	ınds	Fo	uls					Blo	cks		Shooti	na By P	
NO.	Name		Min	M-A	M-A	M-A	on	DR	TOT	PF	FD	TP	AS	10	ST	BS	BA	+/-	1 <sup>st</sup> FG%	7-17	
12	Jordyn Merritt	F	24:38	5-11	0-0	0-0	2	3	5	2	1	10	0	4	1	1	3	27	3PT%	2-8	
25	Faith Dut	F	14:40	2-4	0-0	0-0	2	2	4	2	0	4	0	0	0	4	0	18	FT%	4.4	
1	Kiara Smith	G	34:50	10-18	1-3	4-5	1	7	8	3	3	25	6	6	1	0	1	28	2 <sup>nd</sup> FG%	9-15	
4	Zipporah Broughton	G	28:49	5-11	1-4	2-2	1	6	7	3	2	13	5	4	3	2	0	18	3PT%	2-3	
15	Nina Rickards	G	23:00	0-2	0-0	0-0	2	6	8	2	0	0	1	2	0	1	1	12	FT%	4.4	
5	Alberte Rimdal		24:54	5-6	5-6	0-0	0	1	1	3	0	15	1	2	0	0	0	10	3rd FG%	6-14	
13	Floor Toonders		14:03	2-2	0-0	0-0	0	5	5	1	1	4	2	0	0	0	0	5	3PT%	3.4	
14	Kristina Moore		11:51	0-1	0-1	0-0	1	2	3	1	1	0	0	1	0	0	0	6	FT%	0.0	
00	Taliyah Wyche		03:53	0-0	0-0	0-0	0	1	1	1	0	0	1	1	0	1	0	1	4th FG%	8-12	
11	Emanuely de Oliveira		13:03	0-2	0-1	4-4	1	1	2	0	3	4	2	2	0	0	1	-3	3PT%	0.0	
20	Jeriah Warren		03:13	0-0	0-0	0-0	0	0	0	0	0	0	0	0	0	0	0	8	FT%	2-3	
2	Tatyana Wyche		03:06	1-1	0-0	0-0	0	0	0	0	0	2	0	0	0	0	0	-5	GM FG%	30-58	
Tear	n						2	2	4	L		0		0					3PT%	7-15	
Tota	is			30-58	7-15	10-11	12	36	48	18	11	77	18	22	5	9	6	25	FT%	10-11	

	acky - 52	_		FG	3P	FT	D.	.barr	nds	E.	ula					Die	cks	_
NO.	Name		Min	M-A	M-A				TOT				AS	то	ST	BS	BA	+/-
00	Olivia Owens	С	14:18	1-4	0-0	0-0	0	0	0	1	3	2	0	0	0	1	1	-15
3	Jazmine Massengill	G	36:06	3-10	0-1	4-4	0	3	3	2	2	10	2	3	1	0	0	-18
10	Rhyne Howard	G	37:01	7-21	2-6	1-2	3	7	10	2	3	17	3	1	0	3	3	-23
11	Jada Walker	G	33:04	4-13	2-4	2-4	1	3	4	1	5	12	2	3	3	0	3	-24
12	Treasure Hunt	G	26:53	2-13	0-5	5-6	3	3	6	1	3	9	1	3	3	1	1	-22
1	Robyn Benton		07:58	0-0	0-0	0-0	0	0	0	0	0	0	0	0	0	0	0	-1
21	Nyah Leveretter		30:33	1-3	0-0	0-0	2	0	2	4	0	2	0	2	0	1	1	-7
34	Emma King		14:07	0-2	0-2	0-0	0	0	0	0	2	0	0	1	0	0	0	-15
Tear	n						5	1	6			0		1				
Tota	ils			18-66	4-18	12-16	14	17	31	11	18	52	8	14	7	6	9	-25
													T	echr	ical	Fou	ls::N	ONE

	UF	UK	Points from	UF	UK			L D			orina
Biggest lead	29 (3 <sup>rd</sup> 4:49)	0 (1 <sup>st</sup> 10:00)	Turnovers	15	16	P					TOT
Best Scoring Run	11(3rd 8:34)	9(4 <sup>th</sup> 9:01)	Paint	40	16	Н					
Lead Changes	( )	0	Second Chance	12	8	U	F 20	24	15	18	77
Times Tied		1	Fast Breaks	6	6	١		40			52
Time with I and	27.46	00.00	Banch	ne.	2	Įυ	10	10	11	10	522

17 KENTUCKY 57, VANDERBILT 65 - FINAL

#### Jan. 27, 2022 • Nashville, Tenn. (Memorial Gymnasium)

	,						,					•								,		
NC	да						Ke	ntu 2 Me	sketbe icky a morial to 22 Wort	at V	and	lerb	ilt			0	Micial	s: Drise	G	arland, Karen	Game T Game D Atten	urati
Centu	cky - 57		Re	cord: 9-	8 (2-5)	FT	De	hor	unds	Eo	ude	_				Blo	cks			Shootii	na Du D	lorio
NO.	Name		Min	M-A	M-A	M-A			TOT				AS	то	ST		BA	+/-	Ш	1 <sup>st</sup> FG%	5-10	eric
21	Nyah Leveretter	F	37:09	3-3	0-0	1-1	1	4	5	2	1	7	1	4	1	6	0	-7	П	3PT%	0-4	
00	Olivia Owens	C	25:52	1-3	0-0	2-2	2	3	5	3	2	4	0	1	0	0	0	-7	П	FT%	5-6	
3	Jazmine Massengill	G	36:17	0-7	0-4	2-4	1	6	7	2	3	2	6	4	2	1	0	-2	Ц	2nd FG%	5-13	
10	Rhyne Howard		39:09		4-8	5-5	2	8	10	4	4	25	1	2	5	2	0	-9	П	3PT%	3-6	
11	Jada Walker	G	34:36	5-13	0-3	0-0	1	3	4	5	0	10	0	7	0	0	1	-15	П	FT%	0-0	
34	Emma King		26:57	4-12	1-8	0-0	2	1	3	1	0	9	2	5	1	2	0	0	Н	3rd FG%	6-17	3
Tean	1						6	2	8			0		2					П	3PT%	1-5	
Tota	ls.			21-55	5-23	10-12	15	27	42	17	10	57	10	25	9	11	1	-8	Ш	FT%	5.6	

				FG	3P	FT	Re	bou	nds	Fo	uls	TD	AS	TO	ет	Blo	cks	+
NO.	Name		Min	M-A	M-A	M-A	on	DR	TOT	PF	FD		МО	.0	31	85	BA	ľ
15	Brinae Alexander	F	37:56	9-19	6-11	2-3	3	2	5	2	4	26	3	2	0	0	3	1
50	Kaylon Smith	F	22:11	4-8	0-0	0-0	1	3	4	3	0	8	1	3	0	0	1	:
3	Jordyn Cambridge	G	39:09	4-9	0-2	1-2	0	3	3	3	3	9	6	6	8	1	0	1
12	Demi Washington	G	27:00	1-6	0-0	2-2	1	2	3	0	2	4	1	0	1	0	4	8
23	Iyana Moore	G	40:00	3-15	1-4	2-6	1	4	5	0	3	9	2	0	2	0	2	8
35	Sacha Washington		26:42	4-9	0-0	1-2	8	4	12	2	5	9	0	3	0	0	1	1
5	Yaubryon Chambers		04:07	0-0	0-0	0-0	0	0	0	0	0	0	0	0	0	0	0	ŀ
13	De'Mauri Flournoy		00:51	0-0	0-0	0-0	0	0	0	0	0	0	0	0	0	0	0	١.
21	Bella LaChance		02:04	0-0	0-0	0-0	0	0	0	0	0	0	0	0	0	0	0	ŀ
Tean	n			•			3	1	4			0		0				Ξ
Tota	ls			25-66	7-17	8-15	17	19	36	10	17	65	13	14	11	1	11	1

	KTY	VDY	Points from	KTY	venue	_					
Biggest lead		10 (3rd 6:57)		KIT		Peri	od b	ny Pe	riod	Sco	uring
			Turnovers	9	23		1st	2nd	3rd	4th	TO
Best Scoring Run	7(1 <sup>st</sup> 6:43)	8(1 <sup>st</sup> 4:40)	Paint	26	26	-					
Lead Changes		10	Second Chance	13	16	KTY	15	13	18	11	57
Times Tied		2	Fast Breaks	10	10	VDY	17	18	17	10	65
Time with Lead	04:41	34:01	Bench	9	9	VDI	"	10	17	13	65



## 2021-22 Kentucky Women's Basketball Combined Team Statistics All games

Page 1/1 as of Jan 28, 2022

Game Records

Record	Overall	Home	Away	Neutral
ALL GAMES	9-8	8-3	1-5	0-0
CONFERENCE	2-5	1-2	1-3	0-0
NON-CONFERENCE	7-3	7-1	0-2	0-0

Score by Periods

Team	1st	2nd	3rd	4th	ОТ	тот
Kentucky	299	284	334	304	0	1221
Opponents	285	280	290	253	0	1108

**Team Box Score** 

Na	Player				Total		3-Poi	nt	F-Thre	ow		Rebo	unds									
NO.	Player	GP-GS	MIN	AVG	FG-FGA	FG%	3FG-3FGA	3FG%	FT-FTA	FT%	OFF	DEF	TOT	AVG	PF	DQ	Α	то	BLK	STL	PTS	AVG
10	HOWARD, Rhyne	17-17	599:40	35.3	122-277	.440	31-94	.330	70-88	.795	32	90	122	7.2	43	0	58	37	23	51	345	20.3
44	EDWARDS, Dre'una	12-12	361:09	30.1	81-152	.533	11-29	.379	18-27	.667	35	57	92	7.7	30	0	25	31	15	7	191	15.9
1	BENTON, Robyn	13-9	341:27	26.3	55-115	.478	11-31	.355	14-20	.700	15	22	37	2.8	21	1	20	19	7	22	135	10.4
11	WALKER, Jada	17-8	449:39	26.4	65-164	.396	14-44	.318	28-42	.667	11	27	38	2.2	43	1	34	40	2	25	172	10.1
12	HUNT, Treasure	16-15	407:47	25.5	46-131	.351	5-34	.147	30-56	.536	36	53	89	5.6	21	0	25	28	9	12	127	7.9
3	MASSENGILL, Jazmine	17-17	564:04	33.2	49-111	.441	13-31	.419	11-21	.524	13	47	60	3.5	24	0	67	32	10	23	122	7.2
00	OWENS, Olivia	17-5	260:21	15.3	29-70	.414	0-0	.000	6-14	.429	21	40	61	3.6	44	0	6	23	12	3	64	3.8
34	KING, Emma	14-1	218:22	15.6	19-57	.333	2-23	.087	3-5	.600	4	16	20	1.4	14	0	20	19	7	6	43	3.1
21	LEVERETTER, Nyah	11-1	180:04	16.4	5-8	.625	0-0	.000	8-13	.615	10	16	26	2.4	17	0	4	10	12	3	18	1.6
4	CRENSHAW-GILL, Kristen	6-0	17:28	2.9	1-4	.250	1-1	1.000	1-2	.500	0	0	0	0.0	0	0	1	1	0	0	4	0.7
Tea	am										38	33	71					6				
To	tal	17	3400		472-1089	.433	88-287	.307	189-288	.656	215	401	616	36.2	257	2	260	246	97	152	1221	71.8
Op	ponents	17	3400		427-1032	.414	97-282	.344	157-209	.751	210	430	640	37.6	286	4	247	320	50	108	1108	65.2

#### **Team Statistics**

	UK	OPF
Scoring	1221	1108
Points per game	71.8	65.2
Scoring margin	+6.6	-
Field goals-att	472-1089	427-1032
Field goal pct	.433	.414
3 point fg-att	88-287	97-282
3-point FG pct	.307	.344
3-pt FG made per game	5.2	5.7
Free throws-att	189-288	157-209
Free throw pct	.656	.751
F-Throws made per game	11.1	9.2
Rebounds	616	640
Rebounds per game	36.2	37.6
Rebounding margin	-1.4	-
Assists	260	247
Assists per game	15.3	14.5
Turnovers	246	320
Turnovers per game	14.5	18.8
Turnover margin	+4.4	-
Assist/turnover ratio	1.1	0.8
Steals	152	108
Steals per game	8.9	6.4
Blocks	97	50
Blocks per game	5.7	2.9
Winning streak	0	-
Home win streak	0	-
Attendance	40879	43399
Home games-Avg/Game	11-3716	6-7233
Neutral site-Avg/Game	-	0-0

#### **Team Results**

ream Results				
Date	Opponent		Score	Att.
11/09/2021	Presbyterian	W	81-53	3321
11/11/2021	North Ala.	W	98-56	3444
11/14/2021	at Indiana	L	67-88	5394
11/21/2021	Winthrop	W	92-47	3587
11/27/2021	La Salle	W	74-52	3383
12/01/2021	West Virginia	W	83-60	3587
12/05/2021	Merrimack	W	90-56	3541
12/09/2021	DePaul	L	85-94	4906
12/12/2021	at Louisville	L	58-64	12167
12/19/2021	USC Upstate	W	67-44	3521
01/06/2022	Georgia	W	84-76	3013
01/09/2022	at South Carolina	L	54-74	12327
01/16/2022	at Tennessee	L	58-84	10012
01/20/2022	Florida	L	52-77	3372
01/23/2022	Ole Miss	L	54-63	5204
01/25/2022	at Auburn	W	67-55	1780
01/27/2022	at Vanderbilt	L	57-65	1719





#### 2021-22 Kentucky Women's Basketball Combined Team Statistics In Conference games

Page 1/1 as of Jan 28, 2022

**Game Records** 

Record	Overall	Home	Away	Neutral
ALL GAMES	2-5	1-2	1-3	0-0
CONFERENCE	2-5	1-2	1-3	0-0
NON-CONFERENCE	0-0	0-0	0-0	0-0

Score by Periods

l	Team	1st	2nd	3rd	4th	ОТ	TOT
l	Kentucky	119	82	107	118	0	426
l	Opponents	112	132	138	112	0	494

**Team Box Score** 

NI.	Diamer				Tota	ı	3-Poi	nt	F-Th	row		Rebo	ounds	5								
NO.	Player	GP-GS	MIN	AVG	FG-FGA	FG%	3FG-3FGA	3FG%	FT-FTA	FT%	OFF	DEF	TOT	AVG	PF	DQ	Α	то	BLK	STL	PTS	AVG
10	HOWARD, Rhyne	7-7	264:03	37.7	58-137	.423	13-40	.325	29-35	.829	14	43	57	8.1	20	0	17	18	12	18	158	22.6
44	EDWARDS, Dre'una	3-3	96:10	32.1	14-32	.438	2-9	.222	4-6	.667	1	10	11	3.7	9	0	6	4	5	2	34	11.3
3	MASSENGILL, Jazmine	7-7	248:59	35.6	24-58	.414	5-14	.357	6-12	.500	4	24	28	4.0	13	0	18	19	4	10	59	8.4
11	WALKER, Jada	7-6	195:01	27.9	20-65	.308	7-19	.368	10-16	.625	6	13	19	2.7	17	1	9	19	0	10	57	8.1
12	HUNT, Treasure	6-6	161:13	26.9	16-52	.308	3-16	.188	8-10	.800	14	18	32	5.3	9	0	7	9	3	7	43	7.2
34	KING, Emma	5-0	98:07	19.6	12-31	.387	1-14	.071	1-1	1.000	3	7	10	2.0	3	0	7	9	2	3	26	5.2
1	BENTON, Robyn	4-1	72:33	18.1	7-23	.304	1-8	.125	1-3	.333	1	5	6	1.5	4	0	4	4	2	5	16	4.0
00	OWENS, Olivia	7-4	123:55	17.7	8-30	.267	0-0	.000	3-6	.500	6	20	26	3.7	16	0	2	12	4	1	19	2.7
21	LEVERETTER, Nyah	7-1	139:59	20.0	5-7	.714	0-0	.000	4-5	.800	7	9	16	2.3	14	0	3	8	11	3	14	2.0
Tea	ım										23	12	35					6				
Tot	al	7	1400		164-435	.377	32-120	.267	66-94	.702	79	161	240	34.3	105	1	73	108	43	59	426	60.9
Ор	ponents	7	1400		189-446	.424	40-106	.377	76-98	.776	99	196	295	42.1	99	1	104	113	30	51	494	70.6

#### Team Statistics

	UK	OP
Scoring	426	494
Points per game	60.9	70.6
Scoring margin	-9.7	
Field goals-att	164-435	189-446
Field goal pct	.377	.424
3 point fg-att	32-120	40-106
3-point FG pct	.267	.377
3-pt FG made per game	4.6	5.7
Free throws-att	66-94	76-98
Free throw pct	.702	.776
F-Throws made per game	9.4	10.9
Rebounds	240	295
Rebounds per game	34.3	42.1
Rebounding margin	-7.9	
Assists	73	104
Assists per game	10.4	14.9
Turnovers	108	113
Turnovers per game	15.4	16.1
Turnover margin	+0.7	
Assist/turnover ratio	0.7	0.9
Steals	59	51
Steals per game	8.4	7.3
Blocks	43	30
Blocks per game	6.1	4.3
Winning streak	0	
Home win streak	0	
Attendance	11589	25838
Home games-Avg/Game	3-3863	4-6460
Neutral site-Avg/Game	-	0-0

#### **Team Results**

Date	Opponent		Score	Att.
01/06/2022	Georgia	W	84-76	3013
01/09/2022	at South Carolina	L	54-74	12327
01/16/2022	at Tennessee	L	58-84	10012
01/20/2022	Florida	L	52-77	3372
01/23/2022	Ole Miss	L	54-63	5204
01/25/2022	at Auburn	W	67-55	1780
01/27/2022	at Vanderbilt	L	57-65	1719





## 2021-22 Kentucky Women's Basketball Team Game-by-Game All games

Page 1/1 as of Jan 28, 2022

				Total		3-Pointe	ers	Free thr	ows		Rebo	unds								
Opponent	Date	Score		FG-FGA	PCT	3FG-3FGA	PCT	FT-FTA	PCT	OFF	DEF	тот	AVG	PF	Α	то	BLK	STL	PTS	AVG
Presbyterian	11/09/2021	81-53	W	34-65	.523	5-20	.250	8-19	.421	13	19	32	32.0	15	26	14	2	13	81	81.0
North Ala.	11/11/2021	98-56	W	40-78	.513	6-17	.353	12-21	.571	24	26	50	41.0	13	18	9	8	8	98	89.5
at Indiana	11/14/2021	67-88	L	27-65	.415	4-13	.308	9-15	.600	12	18	30	37.3	24	7	12	4	7	67	82.0
Winthrop	11/21/2021	92-47	W	38-77	.494	10-23	.435	6-12	.500	18	25	43	38.8	14	25	11	2	16	92	84.5
La Salle	11/27/2021	74-52	W	26-59	.441	8-19	.421	14-21	.667	11	29	40	39.0	13	19	11	9	4	74	82.4
West Virginia	12/01/2021	83-60	W	29-57	.509	11-19	.579	14-24	.583	13	30	43	39.7	15	21	19	10	7	83	82.5
Merrimack	12/05/2021	90-56	W	36-67	.537	6-17	.353	12-16	.750	7	25	32	38.6	11	30	12	4	13	90	83.6
DePaul	12/09/2021	85-94	L	32-70	.457	0-14	.000	21-26	.808	10	20	30	37.5	19	11	14	6	11	85	83.8
at Louisville	12/12/2021	58-64	L	21-54	.389	3-13	.231	13-20	.650	11	26	37	37.4	17	11	21	3	0	58	80.9
USC Upstate	12/19/2021	67-44	W	25-62	.403	3-12	.250	14-20	.700	17	22	39	37.6	11	19	15	6	14	67	79.5
Georgia	01/06/2022	84-76	W	35-67	.522	5-16	.313	9-13	.692	5	19	24	36.4	17	15	11	7	11	84	79.9
at South Carolina	01/09/2022	54-74	L	21-71	.296	7-18	.389	5-11	.455	13	24	37	36.4	10	13	10	5	9	54	77.8
at Tennessee	01/16/2022	58-84	L	25-57	.439	4-18	.222	4-8	.500	6	23	29	35.8	17	9	19	2	10	58	76.2
Florida	01/20/2022	52-77	L	18-66	.273	4-18	.222	12-16	.750	14	17	31	35.5	11	8	14	6	7	52	74.5
Ole Miss	01/23/2022	54-63	L	19-53	.358	0-6	.000	16-22	.727	10	24	34	35.4	17	6	18	7	3	54	73.1
at Auburn	01/25/2022	67-55	W	25-66	.379	7-21	.333	10-12	.833	16	27	43	35.9	16	12	11	5	10	67	72.8
at Vanderbilt	01/27/2022	57-65	L	21-55	.382	5-23	.217	10-12	.833	15	27	42	36.2	17	10	25	11	9	57	71.8
Total		1221		472-1089	.433	88-287	.307	189-288	.656	215	401	616	36.2	257	260	246	97	152	1221	71.8
Opponents		1108		427-1032	.414	97-282	.344	157-209	.751	210	430	640	37.6	286	247	320	50	108	1108	65.2

**Kentucky Averages** 

Games Played	Points/ game	FG Pct	3FG Pct	FT Pct	Rebounds/ game	Assists/ game	Turnovers/ game	Assist/Turnover ratio	Steals/ game	Blocks/ game
17	71.8	43.3	30.7	65.6	36.2	15.3	14.5	1.1	8.9	5.7





## 2021-22 Kentucky Women's Basketball Opponents Game-by-Game All games

Page 1/1 as of Jan 28, 2022

				Total		3-Pointe	ers	Free thr	ows		Rebo	unds	;							
Opponent	Date	Score		FG-FGA	PCT	3FG-3FGA	PCT	FT-FTA	PCT	OFF	DEF	тот	AVG	PF	Α	то	BLK	STL	PTS	AVG
Presbyterian	11/09/2021	81-53	W	19-46	.413	3-14	.214	12-16	.750	8	23	31	31.0	19	11	25	0	5	53	53.0
North Ala.	11/11/2021	98-56	W	21-55	.382	8-24	.333	6-7	.857	9	18	27	29.0	17	13	21	0	2	56	54.5
at Indiana	11/14/2021	67-88	L	32-59	.542	6-11	.545	18-21	.857	11	29	40	32.7	18	18	14	3	5	88	65.7
Winthrop	11/21/2021	92-47	W	18-53	.340	6-19	.316	5-9	.556	9	23	32	32.5	12	11	28	2	5	47	61.0
La Salle	11/27/2021	74-52	W	19-65	.292	6-22	.273	8-10	.800	16	24	40	34.0	19	13	17	1	5	52	59.2
West Virginia	12/01/2021	83-60	W	23-62	.371	4-11	.364	10-16	.625	9	19	28	33.0	22	15	15	0	7	60	59.3
Merrimack	12/05/2021	90-56	W	22-57	.386	8-25	.320	4-5	.800	9	25	34	33.1	20	18	27	2	5	56	58.9
DePaul	12/09/2021	85-94	L	39-76	.513	7-22	.318	9-12	.750	19	27	46	34.8	22	25	20	2	7	94	63.3
at Louisville	12/12/2021	58-64	L	26-65	.400	4-13	.308	8-12	.667	13	24	37	35.0	18	9	13	6	10	64	63.3
USC Upstate	12/19/2021	67-44	W	19-48	.396	5-15	.333	1-3	.333	8	22	30	34.5	20	10	27	4	6	44	61.4
Georgia	01/06/2022	84-76	W	28-60	.467	2-10	.200	18-20	.900	12	26	38	34.8	14	15	19	4	8	76	62.7
at South Carolina	01/09/2022	54-74	L	31-69	.449	3-17	.176	9-12	.750	15	40	55	36.5	10	11	12	9	5	74	63.7
at Tennessee	01/16/2022	58-84	L	32-74	.432	10-20	.500	10-12	.833	21	29	50	37.5	11	19	18	2	9	84	65.2
Florida	01/20/2022	52-77	L	30-58	.517	7-15	.467	10-11	.909	12	36	48	38.3	18	18	22	9	5	77	66.1
Ole Miss	01/23/2022	54-63	L	25-65	.385	4-9	.444	9-12	.750	12	22	34	38.0	21	15	13	2	7	63	65.9
at Auburn	01/25/2022	67-55	W	18-54	.333	7-18	.389	12-16	.750	10	24	34	37.8	15	13	15	3	6	55	65.2
at Vanderbilt	01/27/2022	57-65	L	25-66	.379	7-17	.412	8-15	.533	17	19	36	37.6	10	13	14	1	11	65	65.2
Total		1108		427-1032	.414	97-282	.344	157-209	.751	210	430	640	37.6	286	247	320	50	108	1108	65.2
Kentucky		1221		472-1089	.433	88-287	.307	189-288	.656	215	401	616	36.2	257	260	246	97	152	1221	71.8

## **Opponents Averages**

Games Played	Points/ game	FG Pct	3FG Pct	FT Pct	Rebounds/ game	Assists/ game	Turnovers/ game	Assist/Turnover ratio	Steals/ game	Blocks/ game
17	65.2	41.4	34.4	75.1	37.6	14.5	18.8	0.8	6.4	2.9

