

KENTUCKY







Saturday, Jan. 22 • 1 p.m. ET • Auburn Arena (9,121) • Auburn, Ala.

#TGT #BuiltDifferent #LaFamilia • @KentuckyMBB 🖸 🚯 📵

LAST GAME'S STARTERS



THE MATCHUP



John Calipari	Bruce Pearl
Overall Record: 799-236*	Overall Record: 384-192^
Record at UK: 354-96	Record at Auburn: 153-93
Overall Seasons: 30th	Overall Seasons: 27th
at Kentucky: 13th	at Auburn: 8th
*on-court record	^Division I wins

BY THE NUMBERS

2,342	All-time victories, the most in the NCAA
49	SEC regular-season titles in program history
7.6	Of 15 wins have been by

double figures

Straight opponents ranked or receiving votes

TALE OF THE TAPE

3

UK	STAT	AU
82.9	Points Per Game	80.7
62.8	Opp. Pts. Per Game	65.6
42.4	Rebounds PG	39.1
+13.7	Rebound Margin	+3.4
17.2	Assists PG	15.6
4.9	Blocks PG	8.4
7.0	Steals PG	9.8
.498	FG Pct.	.456
.399	Opp. FG Pct.	.386
.353	3-Pt. FG Pct.	.341
.297	Opp. 3-Pt. FG Pct.	.313
.732	FT Pct.	.721

A UK WIN WOULD ...

- Be Kentucky's third straight away from home and the fourth overall
- Improve UK to 165-51 in SEC action under Calipari
- Be Calipari's 800th career on-court victory
- Move the Wildcats' record to 66-40 against Associated Press Top 25 competition under Calipari
- Be the first in Auburn since 2019
- Move the Wildcats into a tie for first place in the SEC standings



2

SAHVIR WHEELER

5-9 • 180 • GUARD • JUNIOR HOUSTON | UNIVERSITY OF GEORGIA

Third in the country with 7.1 assists per game | Recorded 26 points, eight assists, four steals vs. UNC | Career-high 14 assists vs. North Florida | Dec. 20 SEC Player of the Week | Bob Cousy Award preseason watch list





TYTY WASHINGTON JR.

6-3 • 197 • GUARD • FRESHMAN PHOENIX | AZ COMPASS PREP

Five-time SEC Freshman of the Week | Set the school record with 17 assists vs. Georgia | Averaging 14.2 points and 4.6 assists per game | Four 20-point outings | Leads the SEC in assist-to-turnover ratio at 2.56





KELLAN GRADY

6-5 • 205 • GUARD • GRADUATE BOSTON | DAVIDSON COLLEGE

Team-best 49 3s on SEC-best 43.0% 3-point shooting | Made a career-high-tying seven 3s vs. High Point | Averaging 11.4 points per game | Jerry West Award preseason watch list | Second-most returning points in college basketball





KEION BROOKS JR.

6-7 • 210 • FORWARD • JUNIOR FORT WAYNE, IND. | LA LUMIERE SCHOOL

Averaging 10.4 points and 4.3 rebounds per game | Shooting 49.0% on the season | Posted 22 points and eight rebounds vs. Ohio | Scored in double figures in eight games



34

OSCAR TSHIEBWE

6-9 • 255 • FORWARD • JUNIOR LUBUMBASHI, D.R. OF THE CONGO I WEST VIRGINIA UNIV.

Leads nation in rebounds per game (14.8) | UK Rupp Arena record 28 boards vs. Western Kentucky | Team-best 16.1 scoring average | 12 double-doubles | On midseason watch lists for Wooden Award, Lute Olson, Sporting News

STATISTICAL LEADERS

	POINTS PER GAME			
UK	Oscar Tshiebwe	16.1		
AU	Jabari Smith	15.8		
	REBOUNDS PER GAN	ΜE		
UK	Oscar Tshiebwe	14.8		
AU	Walker Kessler	7.4		
	ASSISTS PER GAMI	E		
UK	Sahvir Wheeler	7.1		
AU	Wendell Green. Jr.	5.1		
	STEALS PER GAME			
UK	Oscar Tshiebwe	1.5		
AU	K.D. Johnson	2.3		
	BLOCKS PER GAME			
UK	Oscar Tshiebwe	1.5		
AU	Walker Kessler	4.3		
	3-POINTERS			
UK	Kellan Grady	49		
AU	Jabari Smith	40		
FIELD-GOAL PERCENTAGE (min. 40 att.)				
UK	Oscar Tshiebwe	.616		
AU	Walker Kessler	.608		
FREE-THROW PERCENTAGE (min. 15 att.)				

NEED TO KNOW

Through games on Jan. 19, Oscar Tshiebwe leads the country in rebounding (14.8), offensive rebounds per game (5.22), offensive rebound percentage (20.8) and defensive rebound percentage (35.4). He is third in the country with 12 double-doubles

Auburn is the highest-ranked opponent the Wildcats will have faced since defeating No. 1 Michigan State, 69-62, on Nov. 5, 2019. It will mark the highest ranked opponent on the road for UK since an 84-65 loss at No. 1 Florida on March 8, 2014

TyTy Washington Jr. is the first SEC player to win SEC Freshman of the Week four straight times since UK's Devin Booker in 2014-15

John Calipari is one win from reaching 800 on-court victories. He is looking to become the fourth-fastest coach to achieve the feat. Only Adolph Rupp (972), Roy Williams (1,012) and Dean Smith (1,029) will have achieved the feat faster

29 10/11 -/- ^KENTUCKY WESLEYAN

SCHEDULE

OCTOBER

N	OVEMBE	R		
5	10/11 -/-	^MILES COLLEGE	SECN	W, 80-71
9	10/11 9/9	vs. Duke ¹	ESPN	L, 79-71
12	10/11 -/-	ROBERT MORRIS ²	SECN	W, 100-60
16	13/11 -/-	MOUNT ST. MARY'S ²	SECN	W, 80-55
19	13/11 RV/-	OHIO ²	SECN	W, 77-59
22	10/13 -/-	UALBANY	SECN+	W, 88-61
26	10/13 -/-	NORTH FLORIDA	SECN	W, 86-52
29	9/10 -/-	CENTRAL MICHIGAN	SECN+	W, 85-57
D	ECEMBE	R		
7	10/12 -/-	SOUTHERN ³	SECN	W, 76-64
11	10/12 -/-	at Notre Dame	ESPN	L, 66-62
18	21/21 RV/RV	vs. North Carolina ⁴	CBS	W, 98-69
22	20/18 -/-	WESTERN KENTUCKY	ESPN	W, 95-60
29	18/17 -/-	MISSOURI*	SECN	W, 83-56
31	18/17 -/-	HIGH POINT	SECN	W, 92-48
JΑ	NUARY			
4	16/13 21/17	at LSU*	ESPN	L, 65-60
8	16/13 -/-	GEORGIA*	SECN	W, 92-77
11	18/17 -/-	at Vanderbilt*	ESPN	W, 78-66
15	18/17 22/23	TENNESSEE*	ESPN	W, 107-79
19	12/12 RV/RV	at Texas A&M*	SECN	W, 64-58
22	12/12 2/2	at Auburn*	CBS	1 p.m
25	-//-	MISSISSIPPI STATE*	ESPN	9 p.m
29	-//-	at Kansas ⁵	ESPN	6 p.m
FE	BRUARY			
2	-//-	VANDERBILT*	SECN	7 p.m
5	-//-	at Alabama*	ESPN/2	8 p.m

SECN

W, 95-72

All times Eastern | *SEC conference game | HOME GAMES IN CAPS | ^Exhibition

¹ Champions Classic (New York | Madison Square Garden)

at South Carolina*

FLORIDA*

at Tennessee

ALABAMA*

at Arkansas*

-/- OLE MISS*

-/-

-/- LSU*

-/-

12

15

19

23 -/-

26

MARCH

- ² The Kentucky Classic (Rupp Arena | Lexington, Ky.)
- ³ Unity Series (Rupp Arena | Lexington, Ky.)

at Florida*

- ⁴ CBS Sports Classic (T-Mobile Arena | Las Vegas)
- ⁵ Big 12/SEC Challenge (Allen Fieldhouse | Lawrence, Kan.)
 ⁶ SEC Tournament (Bridgestone Arena | Nashville, Tenn.)

BROADCAST INFO

TELEVISION

Play-by play: Brad Nessler Analyst: Bill Raftery Sideline: Gary Parrish



Play-by play: Tom Leach Analyst: Mike Pratt

SATELLITE RADIO

Sirus: 158 XM: 191 SXM App: 962



CBS SPORTS

ESPN/2

ESPN/2

ESPN/2

CBS

ESPN/2

CBS

ESPN/2

CBS

7 p.m.

4 p.m.

9 p.m.

1 p.m.

9 p.m.

2 p.m.

7 p.m.

2 p.m.





.880

UK Sahvir Wheeler

Wendell Green Jr.

TV CHAR1



JACOB TOPPIN

Junior **Forward** 6-9 | 200 Brooklyn, N.Y. Univ. of Rhode Island 🏏 @Jtoppin0 @jtoppin_0



FREDRICK

RS Junior Guard 6-3 | 190 Cincinnati University of Iowa @cj_fredrick @cj_fredrick5



SAHVIR WHEELER

Junior Guard 5-9 | 180 Houston University of Georgia y @sahvir_ @sahvir (sah-VEER)



NASHINGTON JR

Freshman

Guard

6-3 | 197

Phoenix

AZ Compass Prep

@tytywashington3

@tytywashington3

ΤγΤγ



Freshman **Forward** 6-9 | 202 Atlanta, Texas Atlanta High School @CollinsDaimion @daimionfrmetx



DAVION MINTZ

Graduate Guard 6-3 | 195 Charlotte, N.C. Creighton University gdeemintz1 @davion (mints)



DONTAIE ALLEN

RS Sophomore Guard 6-6 | 205 Falmouth, Ky. Pendleton County HS @DontaieAllen11 @dontaieallen11 @dontaieallen1



KEION BROOKS JR.

Junior **Forward** 6-7 | 210 Fort Wayne, Ind. La Lumiere School @keionb



BRENNAN CANADA

Junior **Forward** 6-6 | 198 Mount Sterling, Ky. eorge Rogers Clark HS

@brennanc14 @ @brennanc14

🚹 @brennanc14



ZAN PAYNE

RS Junior Guard/Forward 6-4 | 215 Lexington, Ky. Lexington Catholic HS @young_payne2321 @alexander.payne23



SHAEDON SHARPE

Freshman Guard 6-6 | 200 London, Ontario eam City Christian Acad @ShaedonSharpe @ShaedonSharpe



BRYCE HOPKINS

Freshman **Forward** 6-6 | 220 Oak Park, III. Fenwick High School @BryceHopkins @brycehopkins



KAREEM WATKINS

Sophomore Guard 5-8 | 170 Camden, N.J. Kingsway Regional HS @ @stink_cvp



KELLAN GRADY

Graduate Guard 6-5 | 205 Boston Davidson University @KellanGrady31 @kellangrady31



Oscar **TSHIEBWE**

Junior **Forward** 6-9 | 255 ubumbashi, D.R. of the Cons West Virginia Univ. @Oscartshiebwe34 @ @oscar tshiebwe (SHEE-bway)



WARE Sophomore **Forward** 6-9 | 225 Camden, N.J. Camden High School

✓ @lanceware12

@lance.ware



JOHN CALIPARI

Head Coach 13th Season @UKCoachCalipari @ukcoachcalipari @UKCoachCalipari

(cal-uh-PEAR-ee)



BRUISER FLINT

Assoc. to the HC Second season at UK First season as associate to the head coach 0 @bruflint14



ORLANDO ANTIGUA

Associate Coach Sixth season at UK First season as associate @CoachAntigua @coachantigua



CHIN COLEMAN

Assistant Coach First season at UK First season as assistant



JAI LUCAS

Assistant Coach/ Recruiting Coord. Second season at UK econd season as assistant @CoachJLuc @jai.luc (jay)

Alphabetical Roster

No.	NAME	Pos.	Нт.	WT.	CL.	HOMETOWN (PREVIOUS SCHOOL)
11	Dontaie Allen	G	6-6	205	RS-So.	Falmouth, Ky. (Pendleton County HS)
12	Keion Brooks Jr.	F	6-7	210	Jr.	Fort Wayne, Ind. (La Lumiere HS)
14	Brennan Canada	F	6-6	198	Jr.	Mount Sterling, Ky. (George Rogers Clark HS)
4	Daimion Collins	F	6-9	202	Fr.	Atlanta, Texas (Atlanta HS)
1	CJ Fredrick	G	6-3	190	RS-Jr.	Cincinnati (University of Iowa)
31	Kellan Grady	G	6-5	205	Gr.	Boston (Davidson University)
23	Bryce Hopkins	F	6-6	220	Fr.	Oak Park, III. (Fenwick HS)
10	Davion Mintz	G	6-3	195	Gr.	Charlotte, N.C. (Creighton University)
20	Zan Payne	G/F	6-4	215	RS-Jr.	Lexington, Ky. (Lexington Catholic HS)
21	Shaedon Sharpe	G	6-6	200	Fr	London, Ontario (Dream City Christian Academy)
0	Jacob Toppin	F	6-9	200	Jr.	Brooklyn, N.Y. (University of Rhode Island)
34	Oscar Tshiebwe	F	6-9	255	Jr.	Lubumbashi, Democratic Republic of the Congo
						(West Virginia University)
55	Lance Ware	F	6-9	225	So.	Camden, N.J. (Camden HS)
3	TyTy Washington Jr.	G	6-3	197	Fr.	Phoenix (AZ Compass Prep)
25	Kareem Watkins	G	5-8	170	So.	Camden, N.J. (Kingsway Regional HS)
2	Sahvir Wheeler	G	5-9	180	Jr.	Houston (University of Georgia)

On the Bench

Head Coach: John Calipari (Clarion, 1982)

Associate to the Head Coach: James "Bruiser" Flint (St. Joseph's, 1987)

Associate Coach: Orlando Antigua (Pittsburgh, 1995)

Assistant Coaches: Ronald "Chin" Coleman (Lamar, 1997), Jai Lucas

(Texas, 2011) Assoc. AD/Basketball Operations: Chris Woolard (UCLA, 1997)

Director of Player Development: TJ Beisner (Kentucky, 2008) Director of Basketball Admin.: Will Barton (Kentucky, 2013) Strength and Conditioning Coach: Robert Harris (Kentucky State,

Head Athletic Trainer: Geoffrey Staton (North Carolina, 2007)

Equipment Manager: Mark Evans (Kentucky, 2013)

Graduate Assistant Coaches: Brad Calipari (Kentucky, 2019), Riley Welch (Kentucky, 2021)

POLLS, STATS, MEDIA INFO

Weekly Media Schedule

all times ET unless indicated otherwise

Media availability: Calipari, players | 11 a.m. | Virtual

Travel to Auburn, Ala

at Auburn | 1 p.m. ET Auburn Arena | CBS

Practice: 2:30 p.m.

No media availability

Media availability: Assistant, player | 11 a.m. | Virtual

UK Sports Network | 6 p.m.

vs. Mississippi State 9 p.m. ET | Rupp Arena

No media availability

27 Thu.

Practice: 2:30 p.m

No media availability

Communications & PR Staff



Deb Moore

Associate Director Cell - 859.559.5781

Email - deb.moore@uky.edu

Media Information

CREDENTIAL REQUESTS

Requests for single-game credentials will open 14 days prior to the deadline date and close five days prior to game day online at sportssystems.com/Kentucky.

CREDENTIAL CRITERIA

The University of Kentucky's decision to issue credentials to a media outlet for the purposes of covering a UK basketball home or away event is determined by a variety of factors. They include the following:

- Priority is given to outlets based on circulation size/
- household reach/unique site visitors Additional consideration is based on amount of original content generated, number of full-time employees of the outlet, length of existence of the outlet and the journalist experience of the reporter(s)
- Attendance at Kentucky media sessions, including Olympic sport opportunities and the intention/ability to cover all 22 sports at Kentucky both at home and
- on the road, also is considered Professionalism, which includes is not limited to conduct at games, press conferences, practices, on social media, etc.

Being granted credentials at another institution/event does not being granted tredentials at indireit mistudin/jevent does not equate to meeting the criteria for the University of Kentucky. Being granted credentials for one UK event does not guarantee approval for other UK events. The University of Kentucky has the right to deny or revoke credentials under its own discretion. Credentialing also is dependent on space availability.

INTERVIEW POLICIES-GENERAL

All interviews with University of Kentucky basketball players or staff members must be arranged through the Communications and Public Relations office. Media should never contact a player or coach directly.

The Wildcat Coal Lodge, dormitories, team locker rooms and other team quarters are private team areas. Media members are not permitted in these areas unless accompanied by appropriate university personnel.

PRACTICE/PRESS CONFERENCES

Other than announced exceptions, UK basketball practices are closed to the media.

Player interviews are conducted pregame weekly and will be available to all UK media. UK will accept requests for player interviews, but they must be submitted 24 hours prior to the scheduled availability.

Coach John Calipari will meet with members of the media at least once a week in the Memorial Coliseum Media Room

Game-day shoot-arounds are closed to the media.

TELEPHONE PLAYER INTERVIEWS

Telephone interviews are available to the media on a call-back basis. Individual player and coach telephone numbers will not be given to members of the media.

Players are instructed not to conduct interviews when contacted directly by telephone. The Communications and Public Relations office will arrange for telephone interviews at a time most convenient for the student-athlete.

Other special requests are handled on a case-by-case basis.

POSTGAME INTERVIEWS

Following each game, there is a cooling-off period, during which time the players shower and dress. Approximately 10 minutes after the game ends, Coach Calipari conducts his postgame press conference while a player speaks to the UK Sports Network.

Following Coach Calipari's press conference in the Rupp Arena interview room and the cooling-off period, selected UK players are available in the interview room

The Polls

Associated Press Top 25 Week of Jan. 17

- 1. Gonzaga (25)
- 2. Auburn (36)
- 3. Arizona
- 4. Purdue
- 5. Baylor
- 6. Duke
- Kansas
- Wisconsin 8.
- 9. UCLA
- 10. Houston
- 11. Villanova
- 12. Kentucky
- 13. LSU
- 14. Michigan State
- 15. Iowa State
- 16. USC
- 17. Illinois 18. Texas Tech
- 19. Ohio State
- 20. Xavier
- 21. Providence
- 22. Loyola Chicago
- 23. Texas
- 24. Tennessee
- 25. UConn

Receiving Votes: Iowa, BYU, Davidson, Alabama, San Diego State, Miami, Oregon, West Virginia, Colorado State, Texas A&M, Oklahoma, TCU, North Carolina, Indiana

USA Today Coaches Poll Week of Jan. 17

- 1. Gonzaga (23)
- 2. Auburn (8)
- 3. Arizona (1)
- 4. Purdue
- 5. Duke
- 6. Baylor
- Kansas 8. Wisconsin
- 9. UCLA
- 10. Houston
- 11. Villanova
- 12. Kentucky
- 13. Michigan State
- 14. Iowa State
- 15. USC 16. LSU
- 17. Illinois
- 18. Ohio State
- 19. Texas Tech
- 20. Xavier
- 21. Providence 22. Texas
- 23. Colorado State
- 24. Loyola Chicago T25. Tennessee
- T25. UConn

Receiving Votes: Miami, Seton Hall, BYU, Alabama, Davidson, Texas A&M, Iowa, San Diego State, North Carolina, Indiana, SMU, Oregon, TCU, West Virginia, San Francisco, Oakland, Grand Canvon, Oklahoma, Murray State. Boise State

UK in the Rankings

Team Rankings

Category	Stat	SEC [NCAA]
Scoring	82.9	1st [7th]
Scoring Defense	62.8	2nd [39th]
Scoring Margin	+20.1	1st [3rd]
Free-Throw %	.732	3rd [98th]
Field-Goal %	.498	1st [9th]
Field-Goal % Def.	.399	4th [43rd]
3-Point FG %	.353	2nd [100th]
3-Point FG % Def.	.297	3rd [42nd]
Rebounds Per Game	42.39	1st [7th]
Opponent Rebs. Per Game	28.72	1st
Rebounding Margin	+13.7	1st [1st]
Blocks Per Game	4.9	5th [40th]
Assists Per Game	17.2	1st [14th]
Steals Per Game	7.0	12th [153rd]
Turnover Margin	+1.0	9th [145th]
Assist-to-TO Ratio	+1.44	1st [22nd]
Off. Rebs. Per Game	13.67	2nd [14th]
Def. Rebs. Per Game	28.72	1st [20th]
Def. Rebound %	.777	1st
Off. Rebound %	.400	1st
3-Point FG Per Game	6.6	10th [253rd]

Individual Rankings

Category/Player	Stat	SEC [NCAA]
Assist-to-TO Ratio/Washington	2.56	1st [33rd]
Assist-to-TO Ratio/Wheeler	2.19	4th [78th]
Assists Per Game/Wheeler	7.1	1st [3rd]
Assists Per Game/Washington	4.6	6th [75th]
Blocks Per Game/Tshiebwe	1.44	5th [102nd]
Blocks Per Game/Collins	1.12	12th [180th]
Def. Rebs. Per Game/Tshiebwe	9.61	1st [2nd]
Double-Doubles/Tshiebwe	12	1st [3rd]
Double-Doubles/Washington	2	11th [205th]
Double-Doubles/Wheeler	2	11th [205th]
Field-Goal Pct./Tshiebwe	.616	1st [10th]
Field-Goal Pct./Washington	.505	4th [94th]
Free-Throw Pct./Tshiebwe	.733	16th [287th]
Minutes Per Game/Washington	31.22	9th
Off. Rebs. Per Game/Tshiebwe	5.22	1st [1st]
Points Per Game/Tshiebwe	16.1	5th [146th]
Points Per Game/Washington	14.2	11th [309th]
Rebounds Per Game/Tshiebwe	14.8	1st [1st]
Steals Per Game/Tshiebwe	1.50	20th [228th]
Steals Per Game/Wheeler	1.44	26th [283rd]
3-Point FGs Per Game/Grady	2.72	3rd [62nd]
3-Point FG Pct./Grady	.430	1st [31st]

through games on Jan. 19

SEC Standings

T	CEC Deserved	0	C BI-
Team	SEC Record	Overall Record	Games Back
Auburn	6-0 (1.000)	17-1 (.944)	-
Kentucky	5-1 (.833)	15-3 (.833)	1.0
Texas A&M	4-1 (.800)	15-3 (.833)	1.5
Mississippi State	3-2 (.600)	12-5 (.706)	2.0
Alabama	3-3 (.500)	12-6 (.667)	3.0
Arkansas	3-3 (.500)	13-5 (.722)	3.0
LSU	3-3 (.500)	15-3 (.833)	3.0
Tennessee	3-3 (.500)	12-5 (.706)	3.0
Florida	2-3 (.400)	11-6 (.647)	3.5
Missouri	2-3 (.400)	8-9 (.471)	3.5
Vanderbilt	2-3 (.400)	10-7 (.588)	3.5
Ole Miss	1-4 (.200)	9-8 (.529)	4.5
South Carolina	1-4 (.200)	10-7 (.588)	4.5
Georgia	0-5 (.000)	5-13 (.278)	5.5

through games on Jan. 19

Upcoming in the SEC

Jan. 22-26

Contest	Time	TV Network
Saturday, Jan. 22		
Vanderbilt at Florida	1 p.m.	SEC Network
Kentucky at Auburn	1/1:30 p.m.	CBS
Georgia at South Carolina	3:30 p.m.	SEC Network
Ole Miss at Mississippi State	4 p.m.	ESPN/2/U
Missouri at Alabama	6 p.m.	SEC Network
LSU at Tennessee	6 p.m.	ESPN
Texas A&M at Arkansas	8:30 p.m.	SEC Network
Monday, Jan. 24		
Florida at Ole Miss	7 p.m.	SEC+
Tuesday, Jan. 25		
Alabama at Georgia	6:30 p.m.	SEC Network
Auburn at Missouri	8:30 p.m.	SEC Network
Mississippi State at Kentucky	9 p.m.	ESPN
Wednesday, Jan. 26		
Florida at Tennessee	6 p.m.	ESPN2
Arkansas at Ole Miss	7 p.m.	SEC Network
Vanderbilt at South Carolina	7 p.m.	ESPNU
Texas A&M at LSU	9 p.m.	SEC Network

All times Eastern



2021-22 Kentucky Men's Basketball

Quick Facts

GENERAL INFORMATION

Location: Lexington, Ky.
Enrollment: 31,800
Founded: 1865
Colors: Blue and White

Nickname: Wildcats

Conference: Southeastern Conference All-Time Record: 2,342-731-1 (76.2%)

Arena: Rupp Arena (20,500)

Rupp Arena Record: 627-77 (89.1%) - 46th season NCAA Championships: 8 (1948, '49, '51, '58, '78,

'96, '98, 2012)

NCAA Runners-Up: 4 (1966, '75, '97, 2014)

NCAA Tournament Record: 129-52 (71.3%)
Last NCAAT Appearance: 2019, Elite Eight

President: Dr. Eli Capilouto (Alabama, 1971)

Athletics Director: Mitch Barnhart (Ottawa, 1981)
MBB Administrator: Kevin Sergent (UNC, 2004)

Head Coach: John Calipari (Clarion, 1982)

Calipari On-Court Record: 799-236 (77.2%)

Calipari UK Record: 354-96 (78.7%)
Athletics Phone Number: 859.257.8000

Starters Returning/Lost: 1/4
Players Returning/Lost: 8/7

Honoring the Cats

Keion Brooks Jr.

- Kentucky Classic All-Tournament Team
- Naismith Trophy Preseason Watch List
- Preseason All-SEC Second Team (Media/Coaches)

Kellan Grady

- John R. Wooden Award Preseason Watch List
- Naismith Trophy Preseason Watch List
- Lute Olson Award Preseason Watch List
- Jerry West Award Preseason Watch List
- Preseason All-SEC Second Team (Media/Coaches)

Oscar Tshiebwe

- Sporting News Midseason First-Team All-America
- Lute Olson Award Midseason Watch List
- Wooden Award Midseason Top 25
- USBWA Oscar Robertson National Player of the Week (Dec. 28)
- SEC Co-Player of the Week (Dec. 27)
- Jay Bilas National Player of the Week (Dec. 27)
- NCAA March Madness National Player of the Week (Dec. 27)
- Kentucky Classic MVP
- ESPN Preseason Top 25 List
- Kareem Abdul-Jabbar Award Preseason Watch List
- Preseason All-SEC Second Team (Media/Coaches)

TyTy Washington Jr.

- CBS/USBWA National Freshman of the Week (Jan. 18)
- SEC Co-Freshman of the Week (Jan. 17)
- SEC Freshman of the Week (Jan. 10)
- SEC Co-Freshman of the Week (Jan. 3)
- SEC Freshman of the Week (Dec. 27)SEC Freshman of the Week (Nov. 22)
- Kentucky Classic All-Tournament Team
- John R. Wooden Award Preseason Watch List
- Naismith Trophy Preseason Watch List
- Lute Olson Award Preseason Watch List
- 247Sports Preseason Freshman All-America Team

Sahvir Wheeler

- SEC Player of the Week (Dec. 20)
- NCAA March Madness National Player of the Week (Dec. 20)
- Bob Cousy Award Preseason Watch List
- Preseason All-SEC First Team (Media/Coaches)

Up Next: Kentucky Completes Road Swing at No. 2/2 Auburn

Having won four in a row, and eight of its last nine, Kentucky (15-3, 5-1 SEC) concludes a two-game road swing Saturday at No. 2-ranked Auburn. Game time is 1 p.m. ET (noon CT in Auburn) and it will be televised by CBS.

The Wildcats are in the third of five games against opponents who had a combined record of 64-13 when that stretch began Jan. 15. Currently, Auburn is 17-1 overall and 6-0 in the conference.

Kentucky leads the all-time series, 96-22, including 31-17 at Auburn. However, AU has won the last two home matchups vs. UK and four of the last five.

Auburn is averaging more than 80 points per game with four players averaging in double figures. On the defensive end, AU is limiting opponents to 38.6 percent from the field and leading the nation in blocked shots with 8.4 rejections per contest.

Freshman forward Jabari Smith leads the team in scoring with 15.8 points per game and shoots 43 percent from 3-point territory. Sophomore center Walker Kessler averages 7.4 rebounds per game and is second in the nation in blocked shots with 77.

The Wildcats will take on their third straight opponent who is either ranked or received votes in the Associated Press Top 25. UK is set to take on its highest-ranked opponent since defeating No. 1 Michigan State, 69-62, on Nov. 5, 2019. It will mark the highest ranked opponent on the road for UK since an 84-65 loss at No. 1 Florida on March 8, 2014.

Cats Gut Out 'Ugly Win' in Hostile Environment

Wednesday night was simply not Kentucky's night. The Cats struggled all night at Texas A&M. They didn't shoot well. They didn't rebound well. They turned the ball over.

But, in the end, the Cats were able to scratch out a 64-58 win in front of the largest crowd to ever see a game at Reed Arena.

It was a gritty performance down the stretch by veterans Davion Mintz and Jacob Toppin, along with freshman TyTy Washington Jr.

"In a close game like this, the environment was crazy," Toppin said. "For us to stay together when they went on their runs, it's big.
Big time. It just shows the kind of group we are."

Kentucky head coach John Calipari has emphasized the last four minutes of the game to his team, and the Cats came through down the stretch.

"Down the stretch, we definitely made plays that won us the game," Toppin said. "We definitely played a lot better in the last four minutes. Coach has always emphasized the last four minutes of the game if we're in a close game situation, how we're going to finish. And I think we did a pretty well job of finishing the game. We still have some things we need to work on but that's just a part of basketball. So, we're going to go back to the drawing board, see what we need to fix and get better at it."

UK won despite a season-high 17 turnovers and tying a season low by shooting 36.2 percent. Mintz called it what it was.

"I'm just proud of this team, came away with a win, regardless of how ugly that was tonight," Mintz said. "We won, that's all that matters."

Calipari was pleased with how certain players were able to step up to help the Cats get over the hump on Wednesday.

"A couple of guys didn't play well. That's OK. You're not machines, you're not robots," Calipari said. "Other guys stepped in and played well. How about Jacob (Toppin) and how he played? How about Lance (Ware)? When Lance went in, when we needed him. And went in and, we ran an offense through him? Unbelievable. Then, what happened with TyTy (Washington Jr.), we were going to him, he turned it over twice. I took him out and said, 'Hey kid, in a big game, this is who you are? You can't make a play? You turn it over? You've got to prove, in this game, you can make baskets.' And I stuck him back in and went at him and he made two big hoops. He kind of bowed his neck and I was happy with that."

Calipari liked that his team showed a lot of fight despite shooting a low percentage.

"Is it 36 percent? That's even better," Calipari said. "That means you know you had to fight and you had to guard, you had to rebound or you had no chance of winning."

The Cats turned up the defense down the stretch. Leading 60-58, UK held TAMU scoreless for the final 2:47 of the game, covering five Aggie possessions. Toppin attributed that to one thing.

"Pride. I don't think we took pride in our defense in the first half," Toppin said. "We gave up a lot of straight-line drives and had a lot of turnovers that led to layups. The second half, we just brought it all together and played better basketball, to be honest."

It may not have been the prettiest win, but the Cats got it done on the road, facing numerous obstacles, on Wednesday.

MORE GAME NOTES

- 64 points scored is the fewest in a UK victory since a 62-58 win over Houston in the 2019 NCAA Tournament
- Kentucky didn't get its first lead until nine minutes left (49-48) and the final score was its largest lead of the game
- UK limited TAMU to 39.8% from the field and the Wildcats are 9-0 this season when keeping the opponent at 40% or less
- With TAMU shooting 4.5% from 3-point range (1 of 22), this was Kentucky's best 3-point field goal percentage defense ever in a game in which the opponent attempted at least 20 3-pointers
- UK trailed by as many as 13 in the first half and rallied to win. It was UK's largest comeback win since overcoming an 18-point deficit on the road at Florida on March 7, 2020 in the team's last regular-season game prior to the COVID-19 shutdown

Mintz Clutch Gene Resurfaces

Kentucky's wins last season often featured late-game heroics from Davion Mintz and the clutch gene resurfaced in UK's win at Texas

Playing before the largest crowd in Reed Arena history, despite a season-high 17 turnovers and season-low 36.2 shooting percentage, the Wildcats gutted out a 64-58 win with Mintz leading the way down the stretch.

With UK trailing 48-45 and less than 10 minutes to go, the fifth-year senior warmed to the task. Mintz made two free throws to bring UK closer, and a couple of minutes later, swished a 3-pointer to shove the Wildcats ahead 54-52. After A&M knotted the count, Mintz drove the lane and made a nifty feed for a Jacob Toppin dunk, giving the Wildcats a lead they would not relinquish.

Mintz kept the home team at bay with three defensive rebounds in the waning minutes. With 10 seconds remaining, and UK clinging to a three-point lead, he went to the free throw line. Facing an ocean of white-shirt-clad fans and immersed in a sea of sound, he calmly rattled in the front end of a 1-and-1 to seal the verdict.

"Big rebounds, big rebounds, and that's why I put him back in the game," Coach John Calilpari said of Mintz after the game. "I put him back in because I knew he'd do that. But that 3 in the corner out of the timeout, that was big. That kinda put everything on their heels. And I think it had our guys convinced 'oh we can win this.' I'm proud of him and how he's playing, he's doing all the little things."

"Honestly, I was just thinking about my team and my family," Mintz said of the final free throw. "A lot of thoughts were running through my head but I was just breathing and I was like 'Man, I got to do this for my family. I know they're back home, they're watching me and they're depending on me to make this shot'... Immediately as I was stepping up, all I heard was my teammates coming up to me – 'You're built for this, we believe in you' — and I felt like I had a responsibility to make that free throw."

A year ago in his first season at UK, Mintz made multiple clutch 3s late in games, including a go-ahead 3 with 34 seconds left in a



2021-22 Lead	l-Deficit C	omparison
--------------	-------------	-----------

Opponent	Biggest Lead	Biggest Deficit	Biggest Run	Changes	Ties	Led	Trailed	Result
vs. Duke	1 (2nd)	15 (2nd)	11-0	8	2	2:07	35:46	L, 79-71
ROBERT MORRIS	44 (2nd)	-	11-0	0	0	39:43	0:00	W, 100-60
MOUNT ST. MARY'S	31 (2nd)	3 (1st)	18-0	7	2	34:55	4:06	W, 80-55
OHIO	20 (2nd)	8 (1st)	9-0	6	8	17:09	17:05	W, 77-59
ALBANY	26 (2nd)	1 (1st)	10-0	2	0	38:46	0:12	W, 86-61
NORTH FLORIDA	37 (2nd)	5 (1st)	10-0	2	3	28:44	8:24	W, 86-52
CENTRAL MICHIGA	N 34 (2nd)	1 (1st)	16-0	2	0	38:50	0:18	W, 85-57
SOUTHERN	14 (2nd)	7 (1st)	9-0	6	5	27:01	10:04	W, 76-64
at Notre Dame	5 (2nd)	5 (2nd)	6-0	15	7	26:10	7:59	L, 66-62
vs. North Carolina	35 (2nd)	2 (1st)	10-0	1	1	38:10	0:14	W, 98-69
WESTERN KY.	35 (2nd)	1 (1st)	15-0	4	1	38:25	0:25	W, 95-60
MISSOURI*	27 (2nd)	1 (1st)	14-0	2	0	37:18	2:04	W, 83-56
HIGH POINT	45 (2nd)	-	17-0	0	2	38:41	0:00	W, 92-48
at LSU*	9 (2nd)	9 (2nd)	11-0	9	3	14:02	24:01	L, 65-60
GEORGIA*	22 (2nd)	6 (1st)	8-0	10	5	27:41	8:28	W, 92-77
at Vanderbilt*	28 (2nd)	-	14-0	0	1	39:11	0:00	W, 78-66
TENNESSEE*	32 (2nd)	2 (1st)	12-0	3	1	38:07	0:41	W, 107-79
at Texas A&M*	6 (2nd)	13 (1st)	9-0	5	5	8:09	26:22	W, 64-58
at Auburn*								
MISSISSIPPI STATE*	k							
at Kansas								
VANDERBILT*								
at Alabama*								
at South Carolina*	:							
FLORIDA*								
at Tennessee*								
ALABAMA*								
LSU*								
at Arkansas*								
OLE MISS*								
at Florida*								
BIGGEST/MOST	45	15	18-0	15	8	39:43	35:46	
TOTALS						532:09	145:09	

win vs. Auburn and the game-winning 3 with 47 seconds left in a home win vs. Vanderbilt.

As the first player in the John Calipari era at Kentucky to return to school after leading the team in scoring the year before, it was natural for some to heap big expectations on the back of Davion Mintz this season.

With an influx of talent and depth, Mintz was faced with a new role in 2021-22 off the bench. When he missed three games at the end of November with an illness and then struggled to make shots after, it would have been easy for Mintz to lose his confidence.

But not this five-year veteran.

Mintz remained steady in his approach, and it has really paid off recently. Mintz has scored nine or more points in six straight games and warmed up shooting the ball. He has made 25 of 50 shots over the six-game stretch (50%) and 14-31 (45.2%) from 3-point range. During those six contests, he is averaging 12.3 points per game.

"It had to pay off," Mintz said recently of coming out of an early season funk. "I have been working my tail off every day, every night, getting extra shots. Just working tirelessly. It can't rain forever. The sun has to come out eventually."

Mintz's recent revival was highlighted by a season-high 19 points vs. Georgia thanks to a season-best five 3-pointers. The game before, at LSU, Mintz scored 16 points to reach the 1,000-point barrier for his career.

Now up to 9.1 points per game with 24 3-pointers this season, the veteran's consistent approach clearly paid dividends.

"Missing the number of games I did miss, it was tough just getting a rhythm back," Mintz said. "I think it was more of a mental thing for me and just getting a groove back. And getting to my spots again. Then honestly, just confidence. Knowing that I'm a shooter, and the team, and coaches don't care how much I miss they just want me to keep shooting."

Midseason All-American and NPOY Candidate

At first Oscar Tshiebwe grabbed the nation's attention with historic rebounding numbers. Now he's making a run at national player of the year consideration with outstanding performances in all facets of the game.

Tshiebwe was named First-Team Midseason All-America by *The Sporting News* on Jan. 20 and it's easy to see why. Tshiebwe is not only averaging a double-double but doing so with a considerable margin — averaging a teambest 16.1 points and a nation-leading 14.8 rebounds per game. He is looking to become the first Division I player to average at least 15.0 points and at least 15.0 rebounds per game since Drake's Lewis Lloyd and Alcorn State's Larry Smith each did during the 1979-80 season, and the first Wildcat to do it since Bob Burrow tallied 19.1 points and 17.7 rebounds per game in 1954-55.

Setting records what seems like every other night, Tshiebwe has captivated the country with his relentless work ethic and never-ending fight to grab every rebound and loose ball

"There was actually a moment on the bench ... I was like, 'Yo, Oscar is really good.' It wasn't the fact we were surprised, but sometimes you've got to take the time to appreciate what somebody does," teammate Keion Brooks Jr. said after his latest eye-popping performance at Vanderbilt. "Oscar has been tremendous for us all year. He's playing exceptionally well."

When Tshiebwe told everyone before the season that his goal was to average 20 rebounds per game, it was understandable for everyone to chuckle and chalk it up to a little hyperbole.

Nobody -- most notably opponents -- is laughing now.

"Big O," as his teammates call him, now has four performances of 20 or more rebounds this season, including back-to-back outings to open the season and two straight vs. Western Kentucky and Missouri. No one else in the country (through games on Jan. 19) has more than one 20-rebound game.

"Now, it's normal," Mintz said. "We're expecting him to get 20."

It seems unreasonable to expect it on a night-in and night-out basis considering the attention the opposition is paying him, but Tshiebwe continues to raise the bar -- and it's not just rebounding now.

The latest eye-popping stretch was a combined 59 points and 30 rebounds in wins vs. Georgia and at Vanderbilt on Jan. 8 an 11. A game after posting 29 points and 17 rebounds vs. Georgia -- the first UK player with at least 29 points and at least 17 rebounds in a game since Jamal Mashburn totaled 38 points and 19 boards vs. Eastern Kentucky on Dec. 8, 1992 -- he went for 30 points and 13 rebounds at Vanderbilt. That marked the first 30-point, 10 rebound-game for a Wildcat since Patrick Patterson did it vs. Tennessee State on Dec. 22, 2008. The back-to-back performances also marked the first time a Kentucky player has scored at least 29 points in consecutive Southeastern Conference games since Kenny Walker in February 1985.

The uptick in scoring to go along with the dominating rebounding performances from the outset of the season has put Tshiebwe firmly into the discus-



sion for national player of the year. He is already on two midseason watch lists -- the John R. Wooden and Lute Olson awards -- for their respective national honors and earned national player of the week distinction from the U.S. Basketball Writers Association at NCAA March

Tshiebwe has been elite on the glass from the very beginning of the season. He set new records for the Champions Classic and UK debut with 20 boards vs. Duke in the season opener, nearly tied the Rupp Arena record with 20 rebounds in his first home game, and then shattered that Rupp record with 28 boards vs. Western Kentucky. That easily surpassed Shaquille O'Neal's previous mark of 21. It's worth noting Tshiebwe did that primarily against the tallest player in college basketball, Jamarion Sharp, who stands at 7-foot-5.

With 20 boards the following game against Missouri, his 48 boards tied for the most over a two-game span by any Division I player over the last 25 seasons (according to ESPN Stats & Info).

"I think you can call me a beast for a little bit," Tshiebwe said after the WKU game. "I don't think I qualify as a machine yet. If Coach Cal let me go for those two rebounds, then if I go out with 30, maybe you can call me a machine. Right now, probably call me a beast.'

Machine, beast, whatever way you slice it, what Tshiebwe is doing on the boards is historic. The last player in school history to average at least 14 boards per game in a season at Kentucky was Ed Beck with 14.1 in the 1956-57 season. Bob Burrow owns the Kentucky single-season record of 17.7 rebounds per game, which was set during the 1954-55 season. Only two players under John Calipari have averaged double-figure rebounds for a season: Anthony Davis (2012) and Julius Randle (2014) both hauled in 10.4 per game.

"Everybody wants to do fancy, different things, but for me, rebounding means a lot," Tshiebwe said. "Rebounding can help your team to win the game. You give one more chance to your team. Since I figured it out, if I have to fight, I have to work for the rebound, I'm going to fight for that rebound like no one believes."

Tshiebwe's focus on rebounding has paid dividends with second-chance scoring opportunities. He has scored at least 20 points in six games. He is the first UK player to register three straight games of 20 or more points since Immanuel Quickley in February of 2020 and is also the first Wildcat to score at least 30 points in a game since Quickley had 30 at Texas A&M on Feb. 25, 2020. Through games on Jan. 19, he was third in the country with 12 double-doubles.

Some more of Tshiebwe's absurd numbers that haven't already been mentioned:

- He is responsible for 35.0% of all of UK's rebounds thus far. Taking away team rebounds, that number jumps to 38.5%
- Tshiebwe's 28 rebounds vs. WKU tied for the sixth-most rebounds in UK history and the most in more than 45 years, when Mike Phillips corralled 28 caroms in an overtime game vs. Tennessee on Jan. 10, 1976
- The 28 rebounds marked the most for a Wildcat in a regulation-length game in more than 52 years, when Dan Issel grabbed 29 rebounds vs. LSU on Feb. 22, 1969
- According to STATS, his 28 rebounds vs. WKU are the most in Division I college basketball since Kendall Gray from Delaware State recorded 30 at Coppin State on March 5, 2015 and tied for the fourth-most rebounds in Division I college basketball dating back to the 1996-97 season
- Tshiebwe had more rebounds than Western Kentucky's entire team (27)
- His 80 rebounds through the first five games were the most by a Southeastern Conference player in any five-game span since Ben Simmons during the 2015-16 season
- His 56 rebounds in his first three games were the most by a Wildcat to start a career since at least 1956-57 (as far back as comprehensive box scores go)
- His 56 boards through the first three games were the third-most through three games over the past 25 seasons in all of college basketball, behind only Kansas State's Michael Beasley (60, 2007) and Oklahoma's Blake Griffin (58, 2008)
- He is the first Wildcat with four straight double-doubles since Randle had four straight

- in March 2014
- His 22 offensive rebounds in the first two games tied Louisiana Tech's Paul Millsap for the most by an NCAA Division I player in any two-game span over the last 25 seasons
- He is third in the nation in offensive rebounding percentage with a 21.0% clip. As a freshman in 2019-20 at West Virginia, Tshiebwe led the nation at 19.0%. The best offensive rebounding percentage dating back to the 2003-04 season is 23.6% by DeJuan Blair from Pitt in 2008-09
- Tshiebwe surpassed last season's rebounding leader, Isaiah Jackson, in total rebounds through 11 games with 170. It took Jackson 25 games to grab 165
- He is the first UK player with eight straight games with double-figure rebounding since Randle enjoyed a 10-game streak in 2013-14
- He is the first UK player with three games of at least 20 points and at least 15 rebounds since Kenny Walker did it five times in the 1984-85 season
- Tshiebwe is currently leading the Wildcats in points per game (16.1), rebounds per game (14.8), blocks per game (1.4) and field-goal percentage with a minimum of 20 attempts (61.6%). Since the 1978-79 season, only four Wildcats have led the team in those four categories (minimum 130 field-goal attempts) in a single season (Kenny Walker in 1984-85 and 1985-86, Jamaal Magloire in 1999-2000, Randolph Morris in 2006-07, and Anthony Davis in 2011-12)

Big-Game Cal, Cats

John Calipari's teams aren't just good against the best teams in the country, they're great. Not only does Kentucky own a 65-40 record (61.9%) vs. Associated Press Top 25 teams under John Calipari, UK is 7-4 when both teams are ranked in the AP top five.

All-time, Calipari is 13-8 when both teams are ranked in the AP top five. When both teams are ranked in the AP Top 25, Calipari's all-time record is 87-60, including a 56-32 mark at Kentucky. When both are ranked in the top 10 he has a 27-20 record, including 16-13 at UK.

By defeating top-ranked Michigan State to start the 2019-20 season, UK knocked off the No. 1 team in consecutive seasons for the first time in school history. Kentucky downed Tennessee on Feb. 19, 2019. With the win over MSU to begin 2019-20, the Wildcats have nine victories over the No. 1 team in 25 tries in program history.

Calipari improved to 6-4 vs. the No. 1 team in his career with the win vs. Michigan State. including 3-2 at Kentucky. According to ESPN, Calipari is the only coach with a winning (.600) percentage against No. 1 ranked teams with a minimum of 10 games faced against the No. 1.

The Cats are Winning Any Way They Can

As of Jan. 19 there were eight teams in the country that ranked in the top 20 in efficiency in both offensive and defensive rating per KenPom.com. The Wildcats with the fourth-ranked offense and the 19th-best defense are among the eight teams.

Gonzaga, Baylor, Houston, Villanova, Arizona, Auburn and UCLA are the others.

Following a two-possession win over Texas A&M, UK has now won in a variety of ways: double-digit wins, wins dominated by offensive brilliance, and ones where defense has made

This season the Wildcats have set a number of records both offensive and defensively:

- On Jan. 19, Texas A&M shot 4.5% from 3-point range (1 of 22) which marked UK's best 3-point field-goal percentage defense ever in a game in which the opponent attempted at least 20 3-pointers
- Kentucky's 107 points against Tennessee on Jan. 15 were the most against an AP Top 25 ranked team since scoring 107 against Vanderbilt on Jan. 4, 1994

SCHOOL

2. Kansas

4. Duke

7. UCLA

5. Temple

6. Syracuse

8. Notre Dame

9. St. John's

10. Indiana

1. Kentucky

3. North Carolina

- It was the most points Tennessee has ever yielded under head coach Rick Barnes
- Kentucky made 38 of 56 from the floor, 67.9% against the Volunteers. That marked the

All-Time Winningest Schools

WINS

2,342

2,338

2,306

2,228

1,955

1,949

1,939

1,926

1,897

1,882

Measurables **Daimion Collins** State Farm

Wing Span

Max Vertical

Hand Width

3/4-Court Sprint 185-Pound Bench

1. Daimion Collins - 7'5" 3. Dontaie Allen - 7'2.50" T4. Lance Ware - 7'1"

1. Jacob Toppin - 42.5"

1. Dontaie Allen - 11.5"

T5. Jacob Toppin - 9.75 T5. Lance Ware - 9.75'

T5. Kellan Grady - 9.75"

T5. Kareem Watkins - 8 reps

1. Davion Mintz - 2.81 1. Oscar Tshiebwe - 16 reps 2. Oscar Tshiebwe - 7'4" 2. Daimion Collins - 42.0" 2. Oscar Tshiebwe - 10.75" 2. Oscar Tshiebwe - 3.20 2. Davion Mintz - 15 reps 3. Davion Mintz - 39.0" 3. Keion Brooks Jr. - 10.5" 3. Sahvir Wheeler - 3.22 3. Kellan Grady - 13 reps T4. Keion Brooks Jr. - 7'1" 4. Kareem Watkins - 38.5" 4. Bryce Hopkins - 10.25" T4. Daimion Collins - 3.29 4. Sahvir Wheeler - 11 reps 5. Sahvir Wheeler - 38.0" T5. Daimion Collins - 9.75" T4. Kareem Watkins - 3.29 T5. Lance Ware - 8 reps

through games on Jan. 19

LOSSES

731

873

834

907

941

876

1,061

1,061

1,080

1,113



highest field-goal percentage in any game at UK under John Calipari

- UK became the first team to post a 60-60-90 shooting line in an SEC conference game over the last 25 seasons against Tennessee
- The Wildcats became only the second team in the nation this season to shoot at least 65% and 60% from 3 vs. a Division I oppponent when it turned the trick vs. Tennessee.
 It had only happened six times in SEC play since 1996-97 and only five times vs. a ranked foe since 1996-97
- The Wildcats have scored 90 or more in five games this season, the most since having five such games in 2017-18
- Kentucky held High Point to just 48 points on Dec. 31. It was the fewest points UK has allowed since holding Morehead State to 45 points on Nov. 25, 2020
- With 95 points against Western Kentucky and 98 against North Carolina, Kentucky scored 95 points in consecutive games for the first time since Dec. 29, 2016, and Jan. 3 and 7, 2017, when the Wildcats scored at least 95 against Ole Miss, Texas A&M and Arkansas, respectively
- Kentucky dominated the boards 53-17 for a plus-36 margin against Ohio on Nov. 19. It
 marked the largest rebounding margin of the Calipari era, surpassing a plus-31 margin
 vs. NJIT on Nov. 14, 2015
- It marked the largest rebounding margin since the Wildcats outrebounded Vanderbilt by 39 (57-18) on Jan. 3, 1998
- Kentucky reached the 100-point mark with 100 points in a win over Robert Morris on Nov. 12. It was the first time UK had hit the century mark since scoring 107 vs. UIC on Nov. 26, 2017

Washington Wins SEC FOW For Fifth Time

After scoring a career-high 28 points in the win over Tennessee, guard TyTy Washington Jr. notched another noteworthy accomplishment by winning Southeastern Conference Freshman of the Week for a fourth straight time on Jan. 17.

Washington is the first player in the SEC to win or share the honor in four straight weeks since former UK player Devin Booker won the freshman weekly award four straight times in the 2014-15 season. Coincidentally, that is also the last time a player in the league won SEC Freshman of the Week five times in one season, which Washington now has tied. He captured his first honor Nov. 22 before his current run of four straight. LSU's Cam Thomas won the award four times last season.

Washington began the week with 15 points four assists and four rebounds in the win at Vanderbilt and followed with the 28-point outburst against the Volunteers, adding five assists and three steals. For the week, Washington averaged 21.5 points, 4.5 assists and three rebounds.

The Wildcats have now earned seven SEC weekly awards this season and have won at least one honor in five consecutive weeks. Wheeler and Oscar Tshiebwe have each won SEC Player

of the Week once to go along with Washington's five SEC Freshman of the Week honors.

Kentucky has dominated the weekly SEC awards with John Calipari at the helm. UK has won more weekly SEC honors (117) than any other school during the Calipari era, including 90 SEC Freshman of the Week awards and 27 SEC Player of the Week honors.

Washington: 'The Silent Assassin'

With all the star-studded freshmen who have walked through the doors at Kentucky under John Calipari's direction, TyTy Washington Jr. is quietly having one of the best seasons of all of them

Washington is averaging 14.2 points, 4.6 assists and 4.2 rebounds per game, while shooting 50.5% from the field and 40.4% from 3-point range. The number of freshmen in the country averaging at least 13.0 points, at least 4.0 assists and at least 4.0 rebounds while shooting at 45% or better and 40% or better from the 3: just one, Washington. The total nationally regardless of class: six.

Even in that rare company and even after entering college as a consensus five-star prospect, Washington has slipped under the radar nationally to this point. His quiet efficiency has earned a nickname with his head coach.

"He's like the silent assassin," John Calipari said. "Quietly, he tiptoes in and gets 15 points and nine assists."

Washington has a savviness to his game that is veteran like. He can score with the best of them and has four 20-point games. He has posted double-doubles this season in both points and rebounds and points and assists, first Wildcat to do so since Ashton Hagans in the 2019-20 season.

When called upon to take the lead role as point guard, he goes and breaks a school record held by UK's first-ever No. 1 overall pick in the NBA Draft.

With starting point guard Sahvir Wheeler out vs. Georgia with a neck injury, Washington made his first start at point guard and put on a show. He scored 17 points and broke John Wall's single-game school record with 17 assists. Wall had 16 against Hartford on Dec. 29, 2009.

"I mean, John Wall, I watched him play, I watched a bunch of his highlights at Kentucky, I watched him in the NBA a lot," Washington said. "For me to go out there and break the record is exciting because a lot of other great point guards came here as well. I could be the one who said, 'You know, I went to Kentucky, I set the record.'"

The next game, again without Wheeler, Washington posted 15 points and four assists in a dominating win at Vanderbilt.

With the latest performances, Washington moved into first in the Southeastern Conference and 33rd nationally with a 2.56 assist-to-turnover ratio, through games on Jan. 19. He also is now sixth in the league and 75th overall with 4.8 assists per game.

Washington has been able to provide a little bit of everything to the Wildcats this season. He has hit multiple 3-pointers in eight games and dished out at least three assists in 13 games,

UK's Record vs. AP Ranked Opponents and as an AP Ranked Opponent Under Cal Opponent Rank 2 8 15 20 TOTAL Kentucky (RK) 1 9 10 11 14 16 17 21 22 24 25 RV NR 2-0 0-1 0-1 1-0 2-0 2-0 1-0 0-1 2-0 1-0 1-0 _ 1-0 3-0 1-0 6-2 46-3 69-8 1-0 0-1 1-0 0-1 1-0 1-0 1-0 0-1 4-0 24-0 34-3 1-0 3 1-0 0-1 1-0 0-1 1-0 17-0 20-2 0-1 0-1 0-1 1-0 1-0 2-0 9-2 13-5 1-0 0-1 1-0 0-1 1-0 1-0 9-0 13-2 0-1 1-0 1-0 _ 0-1 1-0 1-0 9-2 13-4 0-11-0 0-11-0 5-1 7-3 1-0 1-0 1-0 2-3 13-0 19-4 9-2 9-2 0-1 3-4 15-3 18-9 0 - 11-0 1-0 1-0 0-1 6-1 11-3 1-0 2-0 1-0 4-1 8-1 0-1 1-0 8-2 13 9-3 0-1 1-1 9-1 10-3 15 1-0 1-0 1-0 6-0 9-0 2-0 0-1 5-1 8-2 16 1-0 17 1-1 4-2 5-3 0-1 3-2 9-1 18 1-0 13-4 19 1-0 1-0 1-0 2-0 5-0 20 0 - 10 - 11-0 4-2 5-4 2-0 2-1 4-1 21 1-0 1-0 5-1 7-1 23 0-1 3-0 3-1 24 0-1 0-1 0-2 25 0-1 0-1 1-1 1-3 RV 0 - 11-0 1-0 2-0 0 - 11-0 1-0 Ω -1 NR 0-1 1-1 1-0 1-0 Total 313-73 3-2 1-2 1-2 3-4 4-1 2-2 4-3 3-1 3-4 1-2 2-2 4-0 5-0 2-2 2-1 4-0 3-1 2-3 3-2 1-1 TOTAL 4-1 5-1 1-2 1-1 1-0 Total 65-40

Points Per Possession

Points Per	LOSSE	:55IUN
Game	Off. PPP	Def. PPP
vs. Duke	0.97	1.08
ROBERT MORRIS	1.39	0.83
MOUNT ST. MARY'S	1.21	0.83
OHIO	1.20	0.92
ALBANY	1.18	0.84
NORTH FLORIDA	1.09	0.66
CENTRAL MICHIGAN	1.25	0.84
SOUTHERN	1.13	0.96
at Notre Dame	1.00	1.06
vs. North Carolina	1.36	0.96
WESTERN KENTUCKY	1.27	0.80
MISSOURI*	1.09	0.74
HIGH POINT	1.28	0.67
at LSU*	0.85	0.92
GEORGIA*	1.28	1.07
at Vanderbilt*	1.22	1.03
TENNESSEE*	1.47	1.08
at Texas A&M*	0.90	0.82
at Auburn*		
MISSISSIPPI STATE*		
at Kansas		
VANDERBILT*		
at Alabama*		
at South Carolina*		
FLORIDA*		
at Tennessee*		
ALABAMA*		
LSU*		
at Arkansas*		
OLE MISS*		
at Florida*		

Overall

UK offensive high - 1.47 vs. TENNESSEE
UK offensive low - 0.85 at LSU
Kentucky SEC offensive high - 1.47 vs. TENNESSEE
Kentucky SEC offensive low - 0.85 at LSU
UK nonconference offensive high - 1.39 vs. RMU
UK nonconference offensive low - 0.85 at LSU

Opponent offensive high - 1.08, 2x, last UT
Opponent offensive low - 0.66, NORTH FLORIDA
Opponent SEC offensive high - 1.08, TENNESSEE
Opponent SEC offensive low - 0.74, MISSOURI
Opponent nonconference off. high - 1.08, Duke
Opponent nonconference off. low - 0.66, NORTH
FLORIDA

Clutch Free Throws

Free throws during a two-possession game (six points or less) at any point with 3:00 or less to play or overtime:

including 62 over the last 11 contests.

"He is a play-making guard," Calipari said after the Georgia game. "Whether he is bringing it up or whether he is away from the ball, he is still a play-making guard who can shoot."

Washington's game is starting to get recognized as he just reeled in his fifth SEC Freshman of the Week honor. He is the first player in the SEC to win or share the honor in four straight weeks since former UK player Devin Booker won the freshman weekly award four straight times in the 2014-15 season. Coincidentally, that is also the last time a player in the league won SEC Freshman of the Week five times in one season, which Washington has now tied.

The Wildcats have been at their best when Washington is playing well. In Kentucky's 15 victories, he is averaging 15.7 points per game. Washington is shooting 54.5% from the field and 43.1% from behind the arc in victories. He has scored in double figures in 13 of 15 wins with nine points in the dominating victory over North Carolina and eight in the win at Texas A&M. In the 15 victories, Washington is also second on the team in assists per game (4.7) and in rebounds per game (4.5).

In the three losses, Washington's averages dip down to 6.7 points and 2.7 rebounds per game, giving credence to the notion that as Washington goes, so does Kentucky.

Cleaning the Glass

With the aforementioned Oscar Tshiebwe leading the nation in rebounding, Kentucky is one of the top teams in the country on the hoards

Through games on Jan. 19, Kentucky is first in the country in rebounding margin (plus-13.7 per game), seventh in total rebounds per game (42.4) and 14th in offensive boards per game (13.7). For comparison, the best rebounding margin of the John Calipari era was plus-9.4 in 2013-14 and again in 2018-19.

The Wildcats are 15-1 this season when winning the rebounding. UK has been at least plus-14 in 12 of the 15 victories.

Against Ohio, Kentucky outrebounded the Bobcats by 36, the top rebounding margin of the Calipari era and the school's best since the Wildcats outrebounded Vanderbilt by 39 (57-18) on Jan. 3, 1998, in a 71-62 win. Perhaps more impressive was the plus-18 advantage vs. a bigger, taller North Carolina team that entered its matchup with Kentucky on Dec. 18 ranked 13th in the country in rebounding margin.

With Tshiebwe's 20.8% offensive rebounding percentage, UK is second in the country in offensive rebounding percentage (40.0%) through games on Jan. 19, according to KenPom. The Wildcats have capitalized with the additional opportunities with 14.4 second-chance points per game.

Grady is Mr. 2,000

Kellan Grady entered his final season of college basketball having already achieved a lot. He was a 2,000-point scorer and a four-time All-Atlantic 10 recipient and averaged at least 17.0 points per game in every season while at Davidson.

He elected to use his final season of eligibility to challenge himself against the best of the best every day in practice at Kentucky. That challenge was evident early in preseason when Grady was missing open shots and attributed it to the new speed and pace at which his new team was asking him to play at.

"It took a couple of weeks to just settle in and be more efficient as a shot maker and as a decision maker," Grady said in the preseason. "In hindsight, I'm glad I went through two or three weeks of growing pains and having to overcome some adversity and just settling and trusting the process."

Throughout the opening month of the season, Grady was still finding his way. He had just two double-figure scoring efforts in the team's first nine games, including going scoreless against Ohio.

But, after the team's 2-for-19 outing from 3-point range in a loss at Notre Dame, Grady and John Calipari spent a little time together with the head coach demanding more from his most seasoned veteran.

"He and I went to the gym and I worked with him. I took him out at North Carolina," Calipari said. "He passed up on two shots, you're out."

Grady received the message loud and clear.

Over the last nine games, Grady has made 31 of 69 (44.9%) from long range and is averaging 13.8 points per game.

"I realized quickly in the first half against Carolina that if I'm open, regardless of whether it's 26 on the shot clock or six on the shot clock, I'm supposed to shoot it," Grady said following UK's win over Western Kentucky. "So that was really all I needed to hear. I guess I kind of should have known that already, but it's great to have a coach that believes in you and wants you to shoot."

For the season, Grady leads the Southeastern Conference and ranks 31st nationally with a 43.0% 3-point clip.

With a season-high-tying 23 points against Western Kentucky, Grady reached 100 career games scoring in double figures. He is one of just four active players with at least 100 double-figure scoring efforts.

The Boston native has posted impressive career numbers, including reaching the 2,000-point, 500-rebound, 250-assist milestone.

Grady's current rate of 43.0% from long range would rank fourth in UK single-season history. Travis Ford has the record with 52.9% (101 of 191) in 1992-93.

Wheeling and Dealing

The coaching staff challenged Sahvir Wheeler before the season to lead the nation in assists. So far, he's risen to the occasion.

Through games on Jan. 19, the Georgia transfer ranked third in the country with 7.1 assists per game. He has dished out double-digit assists three times this season -- including a career-high 14 in the win vs. North Florida -- at least eight assists eight times, and at least six assists in 12 games.

"He's running it down your throat," Robert Morris head coach Andrew Toole said of the pressure Wheeler puts on defenses. "The way that he pushes the ball down the floor just encourages all those other guys to run so hard because he's so unselfish and he's able to get them shots early in the offense. ... He has such a good understanding of the pace, so as soon as there isn't anything there, he's able to organize and get into whatever action they're trying to execute. There were times in the game that even after a made basket where our guys were sprinting back as fast as they can just trying to keep up. It just adds an incredible amount of pressure to your transition defense. There's not many guys that can do what he does "

Wheeler led the Southeastern Conference in assists per game and assist-to-turnover ratio last season at Georgia. His 193 assists in 2020-21 broke Georgia's previous single-season assists record by 24 dimes despite a shortened season.

Wheeler's current rate of 7.1 assists per game is ahead of Tyler Ulis' 7.03 average when he set the UK single-season assists record in 2015-16 with 246 dimes. He entered the season ranked sixth among all returners nationally in career assists per game.

It might surprise some to learn that the guy most responsible for setting up his teammates to score also is one of three Wildcats who have scored at least 25 points in a game this season. That would be a sensational 26-point performance vs. North Carolina in the CBS Sports Classic.

How the preseason All-SEC First Team and Bob Cousy Award candidate did it was even more impressive. Just a week removed from going 0 for 5 at Notre Dame, a game in which the Fighting Irish backed off Wheeler and dared him to shoot, Wheeler bounced back with a 12-for-15 shooting night vs. the Tar Heels. Even when UNC tried to back off, Wheeler continued to drive the ball, probe the defense and eventually get to the rim. His 26 points were one off a career high.

Adding eight assists and a season-high four steals, Wheeler -- according to BigBlueHistory.net -- became the first player in school history post at least 26 points, at least eight assists and at least four steals in the same game.

Calipari was more impressed with Wheeler's leadership than any sort of response Wheeler made after the Notre Dame game.

"Lead us," Calipari said he told Wheeler. "If you're playing great, lead us and get everybody involved. If you're not making shots or you're a little confused, lead us. Lead. That's what he did."

Wheeler played just four minutes at LSU on January 4 and missed the next two games with a neck injury, then bounced back with 21 points and eight assists in the win over Tennessee.



Sharpe Joins the Team

Shaedon Sharpe, originally a part of the 2022 signing class and the consensus No. 1 player in the 2022 class, has enrolled early at the University of Kentucky and is on campus.

Sharpe arrived the first week of January and is practicing with the team. His playing status for the remainder of the 2021-22 season has not been determined at this time.

"We will bring him along slow," John Calipari said in early January. "I want him in practice. I want to see him fly up and down the court and play that way and have that mentality. It takes time to teach it. I want to see if he can make shots when he's playing that fast and all that stuff. But he's not ready to be playing in games yet."

Calipari went a step further and said there isn't a current plan to play Sharpe this season. "If you ask me right now, my guess is he won't play, but you don't know what happens," Calipari said in early January. "I mean, we've had injury after injury, this happen and that happen. We're down to six, seven guys, I may tell him, 'Look, man, you've got to go in seven minutes a game. You've got to play some.' But, my hope is we're never there."

Sharpe will wear No. 21 this season. The London, Ontario, native measured in at 6-foot-6, 200 pounds upon arrival on campus.

Sharpe averaged 22.6 points, 5.8 rebounds, and 2.7 assists in the 2021 Nike Elite Youth Basketball League this past summer. If the rankings hold and Sharpe remains in the 2022 class, he would be the first consensus No. 1 prospect to sign with Kentucky since Nerlens Noel in 2012.

Milestones Approaching Worth Watching

Several Wildcats are approaching career milestones:

- Head coach John Calipari needs one win to reach on-court victory No. 800
- Mintz needs just one steal for 100 in a career
- Grady is 11 3-pointers away from 300 for his career
- · Sahvir Wheeler needs 54 more assists for 500 in his career
- · Wheeler is seven steals shy of 100 for a career

Better Than All The Rest

A number of Wildcats are league leaders in statistical categories and rank among the nation's best (through games on Jan. 19):

- Oscar Tshiebwe is first in the country in rebounds per game (14.8)
- Tshiebwe is first in the nation in offensive rebounds per game (5.2)
- Tshiebwe is first in the country in defensive rebound percentage (35.4%) and offensive rebound percentage (20.8%) according to KenPom.com
- Tshiebwe is first in the Southeastern Conference and second in the nation in defensive rebounds per game (9.6)
- Tshiebwe is first in the league and third in the country in double-doubles (12)
- Tshiebwe leads the SEC in field-goal percentage (61.6%) and ranks 10th in the nation in the category
- Tshiebwe ranks fifth in the league and 102nd overall in blocks per game (1.4)
- Tshiebwe is fifth in the league and 146th nationally with 16.1 points per game
- Sahvir Wheeler leads the SEC and ranks third in the country in assists per game (7.1)
- Wheeler is fourth in the league and 78th in the nation in assist-to-turnover ratio (2.19)
- TyTy Washington Jr. ranks first in the SEC and 33rd nationally in assist-to-turnover ratio (2.56)
- Washington is fourth in the league in field-goal percentage (50.5%) and 94th in the country
- Washington is sixth in the league and 75th in the country with 4.6 assists per game
- Kellan Grady is tops in the league in 3-point field-goal percentage (43.0%) and 31st nationally
- Grady is third in the SEC and 62nd overall with 2.7 3-pointers per game

UK Picked to Win SEC Title

Bolstered by a collection of transfers and top-rated freshmen, as well as a core group of returners who combine to form the most experienced Kentucky team under the direction of 13th-year head coach John Calipari, the Wildcats were picked to win the 2022 Southeastern Conference title by the league's media.

UK was voted to win their seventh regular-season title under Calipari by the league's media members. Should Kentucky achieve the feat, it would mark the program's 50th overall regular-season title. No other school comes close, with LSU in second place with 11 SEC regular-season championships.

In addition to the preseason poll, four Wildcats were selected to the preseason All-SEC squads by both the media and the coaches. Junior guard Sahvir Wheeler was picked to the first team, while graduate student guard Kellan Grady and junior forwards Keion Brooks Jr. and Oscar Tshiebwe were tabbed to the second team. Brooks and Wheeler also received at least one vote for the preseason pick for SEC Player of the Year by the media.

It's the 16th time since the 1998-99 season the Wildcats are the overall preseason favorite. Calipari has directed his teams to regular-season SEC crowns in 2010, 2012, 2015, 2016, 2017 and 2020. Kentucky has claimed the SEC Tournament title six times under his direction in 2010, 2011, 2015, 2016, 2017 and 2018.

S-E-C! S-E-C! S-E-C!

Kentucky is the Southeastern Conference's gold standard. Since the SEC's inception in 1932-33, the Wildcats are the most dominant team in the league, recording a 1,025-294 mark (77.7%) in regular-season conference play. Only Alabama has won more than 800 regular-season SEC games and no other team owns a better winning percentage.

- UK has averaged 11.6 wins and only 3.3 losses per season in 88 seasons in the SEC
- Kentucky has won 49 SEC regular-season titles and 31 SEC Tournament championships
- The Wildcats have won 16 of the last 29 SEC Tournaments (the 2020 one was not played due to the Covid-19 pandemic)
- UK has captured at least a share of six of the last 12 SEC regular-season championships under John Calipari
- Kentucky has played in the championship game of the SEC Tournament in eight of Calipari's 12 seasons, winning six times
- UK won its 1,000th game in SEC regular-season action vs. Alabama on Jan. 11, 2020.
 Kansas has won 1,000 conference games when combining its records in the Big 6, Big 7,
 Big 8 and Big 12, but no other team in the country had won 1,000 or more regular-season league games in one conference alone
- Six teams made the 2021 NCAA Tournament field with Arkansas reaching the Elite Eight and Alabama making the Sweet Sixteen
- The SEC has had 21 NCAA Tournament selections over the last three tournaments, tied for the second most. Only the Atlantic Coast Conference (23) has had more
- The SEC went 7-6 in NCAA Tournament games in 2021. SEC teams are 73-43 (62.9%) in the NCAA tourney since 2012
- The league has advanced at least one team to the Elite Eight in nine of the last 11 tournaments and nine different SEC teams have advanced to the Sweet Sixteen in the last four NCAA Tournaments
- The SEC has held its own in the annual Big 12/SEC Challenge. The SEC leads 25-24 over the last five seasons in the yearly January showdown and won outright in 2021
- Four SEC teams are in the Jan. 17 Associated Press Top 25, with two more receiving votes
- Ten SEC teams are ranked in the top 100 of the Jan. 19 NCAA Evaluation Tool rankings, five are in the top 25 and four are in the top 13

Transfer of Power

Kentucky has dominated the recruiting scene under John Calipari, ranking in the top three of every major national recruiting ranking until this past class.

UK's 2021 freshman haul is once again very good, but Calipari and his staff went a different route in restocking the roster for 2021-22: transfers.

With student-athletes in basketball now granted a one-time waiver to transfer without penalty, UK picked up three transfers in the offseason in Kellan Grady (graduate transfer), a 2,000-point scorer from Davidson, Sahvir Wheeler, Georgia's single-season assists leader, and lowa's CJ Fredrick, the Big Ten's top 3-point shooter over the last two seasons.

But those are just half of the transfers on the roster. Former All-Big 12 performer Oscar Tshiebwe transferred from West Virginia in the middle of last season and Kentucky returners Davion Mintz (Creighton) and Jacob Toppin (Rhode Island) changed schools before the 2020-

Lineup Comparison											
Most Frequent Lineups	Total Minutes	Points For	Points Against	+/-	+/- Per 40 Min.						
Wheeler, Washington, Brooks, Grady, Tshiebwe	144:18	335	211	+124	+34.37						
Washington, Brooks, Grady, Tshiebwe, Mintz	68:15	162	126	+36	+21.10						
Wheeler, Washington, Grady, Tshiebwe, Toppin	47:43	101	75	+26	+21.80						
Washington, Grady, Tshiebwe, Toppin, Mintz	39:14	91	52	+39	+39.76						
Wheeler, Washington, Grady, Tshiebwe, Collins	22:41	55	37	+18	+31.74						
Wheeler, Washington, Brooks, Tshiebwe, Mintz	20:50	45	26	+19	+36.48						
Wheeler, Grady, Tshiebwe, Toppin, Mintz	19:57	33	24	+9	+18.05						
Wheeler, Brooks, Grady, Tshiebwe, Mintz	19:08	33	27	+6	+12.54						
Wheeler, Washington, Brooks, Grady, Collins	13:04	24	27	-3	-9.18						
Wheeler, Washington, Tshiebwe, Toppin, Mintz	12:38	25	19	+6	+19.00						



21 season. Mintz was Kentucky's leading scorer last season and Toppin played major minutes. UK's six transfers are its most on a roster in school history.

Taking out Mintz and Toppin, who had already played minutes at Kentucky prior to the 2021-22 season, UK's four newest transfers (Fredrick, Grady, Tshiebwe and Wheeler) combined for 3,538 points at their previous stops. That's the seventh-biggest haul in the 2021-22 transfer class in the country.

Their production additions are significant nationally. Grady, with 2,002 career points, entered the season with the second-most points in college basketball on an active roster (only Antoine Davis from Detroit-Mercy, with 2,040, had more). Fredrick had the top 3-point percentage in the country among all players with at least 150 3-point attempts starting the 2021-22 year. And Wheeler ranked sixth among returners nationally with 5.82 assists per game.

The transfers have made a big impact thus far. Through games on Jan. 16, Tshiebwe led the country in rebounding with 14.9 boards per game and paces the Wildcats in scoring with 16.5 points per game; Wheeler was third in the nation in assists with 7.3 dimes per contest; Grady is averaging 11.8 points per game and shooting 45.7% from long range, which ranked 15th in the country; Mintz has made 13 of 23 3-pointers (56.5%) over the last four games; and Toppin's versatility and athleticism adds a key X-factor to the team.

Unfortunately the Wildcats will likely be without Fredrick for the rest of the season after undergoing surgery for a right hamstring injury.

Always Efficient

According to Ken Pomeroy's calculations on kenpom.com, Kentucky teams under John Calipari have consistently ranked among the most efficient teams in the country per possession.

Season	Offense (Rank)	Defense (Rank)	Overall
2021-22	119.3 (4)	92.1 (19)	3rd
2020-21	108.0 (84)	93.1 (35)	49th
2019-20	112.7 (24)	95.1 (52)	29th
2018-19	117.6 (14)	90.1 (8)	8th
2017-18	115.8 (24)	95.4 (22)	17th
2016-17	119.1 (12)	91.4 (7)	4th
2015-16	120.4 (5)	98.0 (53)	6th
2014-15	119.3 (5)	86.5 (2)	1st
2013-14	117.6 (10)	96.9 (41)	11th
2012-13	108.8 (42)	99.1 (129)	42nd
2011-12	122.9 (2)	88.2 (9)	1st
2010-11	118.1 (7)	90.4 (15)	6th
2009-10	116.1 (15)	86.2 (6)	3rd

through games on Jan. 19

Cats Deliver the Knockout Punch

Kentucky is 300-12 (96.2%) in the John Calipari era when leading by at least 10 points at any time in the contest.

Nine of the 12 losses in the Calipari era are to conference opponents.

Perhaps most impressive of all is that 69.3% of games Calipari has coached in at Kentucky have produced 10-point leads at some point during the game for UK. The Wildcats have led by 10 points or more in a whopping 84.7% of Calipari's 354 career wins at Kentucky.

The Rookies are Still Good

Although the influx of transfers has stolen the headlines of this Kentucky team, don't overlook the freshmen. Just like every John Calipari team at Kentucky, this freshman class is loaded, albeit a bit smaller in terms of total numbers.

UK's three freshmen were all consensus four- or five-star prospects and all were consensus top-50 signees and have all played a key role in the first half of the season.

Forward Daimion Collins, a 6-foot-9 pogo stick who has drawn comparisons to Isaiah Jackson -- a first-round pick in the 2021 NBA Draft -- was ranked as high as No. 13 by 247Sports. He has shown his potential with three games of eight or more points and three games with three or more blocks.

Guard TyTy Washington Jr. rose up the rankings late in the spring cycle and was tabbed the No. 14 overall player in the class by Rivals and ESPN. Averaging 14.5 points, 4.8 assists and 4.2 rebounds per game, he is playing like one of the best freshmen in the country. Washington has scored in double figures in 13 of 18 games, has combined for 62 assists over the last 11 contests and is shooting 50.5% from the floor. He also set a UK single-game record with 17 assists in the win over Georgia as he primarily played point guard filling in for the injured Sahvir Wheeler, and in the first following Wheeler's return, exploded for a career-high 28 points in a win over Tennessee.

And forward Bryce Hopkins, ranked as high as No. 33 by ESPN, drew rave reviews from Calipari in the preseason for his skill level and toughness. In his first extended opportunity vs.

Ohio, Hopkins stepped up with Kentucky's front court in foul trouble and contributed seven points and seven rebounds in 16 minutes. He scored seven points in eight minutes vs. North Florida.

Of course, none of that factors in midseason enrollee Shaedon Sharpe, who was the No. 1 overall player in the class of 2022. Sharpe decided to enroll at Kentucky in January. His playing status for the remainder of the 2021-22 season has not been determined at this time.

The class ranked outside the top three in the major recruiting services for the first time in the Calipari era but only because of the smaller class size. Don't expect it to be the trend as UK is already in the hunt for the top class in 2022.

Cats Don't Count on the 3

Kentucky has never been reliant on the 3 under John Calipari. Even with more shooters at their disposal, this season is not an exception.

So far UK is generating 23.9% of its points from beyond the arc, which is ranked 330th in the country (through games on Jan. 19), and 29.0% of its attempts are from long range.

Kentucky's perimeter shooting is led by Kellan Grady, who has sunk 49 of 114 for a 43.0% clip thus far, the best mark in the Southeastern Conference and 31st nationally through games on Jan. 19. Davion Mintz and TyTy Washington Jr. have 24 and 23 respectively, and Mintz has made 14 over the last five games. As a team, the Wildcats are connecting at a respectable 35 3% rate

UK was expecting to add the nation's top 3-point shooter over the last two seasons (percentage with a minimum of 150 attempts) in lowa transfer CJ Fredrick, but he is likely to miss the 2021-22 season after undergoing surgery to repair a left hamstring injury.

Even without Fredrick, this team has been capable of sinking the 3-point shot and shown signs of being able to make them in a flurry. The Wildcats made 52.2% against Robert Morris with 12 makes and made 17 of 35 (48.6%) vs. North Carolina and Western Kentucky. The Cats canned 11 of 18. a season-high 61.1 percent. vs. Tennessee.

If you have followed Calipari's teams over the years, Kentucky has never relied on the 3-point shot. While teams nationally are taking more 3-point shots than ever before, UK has generally bucked the trend and played to the style that's best suited for that particular group.

The highest percentage of 3-point shots taken under Calipari was the 2010-11 Final Four team that lofted 32.4% of its shots from beyond the arc. No surprise, that team consisted of Brandon Knight and Doron Lamb on the perimeter. That team is also Calipari's top 3-point shooting team at Kentucky. The most attempts per game in the Calipari era was the 2016-17 squad that took 19.89 3-point shots per game.

Not relying on the 3 certainly hasn't hurt the Wildcats. UK is 10-3 all-time under Calipari when making one or fewer from long range.

Year	% of Attempts from 3	3-Point FG%
2009-10:	.313	.331 (lowest)
2010-11:	.324 (highest)	.397 (highest)
2011-12:	.265	.378
2012-13:	.293	.346
2013-14:	.276	.332
2014-15:	.271 (lowest)	.349
2015-16:	.310	.366
2016-17:	.316	.353
2017-18:	.258	.357
2018-19:	.296	.354
2019-20	.266	.343
2020-21	.322	.336
2021-22	.290	.353

Hold Them to 55 Points, 40%

Defense has always been a recipe for success for the Wildcats under John Calipari. The special ingredient: 55 points. Kentucky is a perfect 82-0 under Calipari when holding the opponent to 55 points or fewer, including 3-0 this season.

The Wildcats are 198-9 (95.6%) under Calipari when limiting the opponent to 63 points or less, including 10-0 this season.

Kentucky also fares well when it keeps the competition to 40% or less from the floor. UK is 218-24 (90.1%) vs. opponents under Calipari when it s field-goal percentage is 40% or less. Kentucky is 9-0 this season when limiting an opponent to 40% or less.

Taking Care of Business

Kentucky's 65-40 record vs. opponents ranked in the Associated Press Top 25 in John Calipari's tenure is impressive, but the Wildcats' ability to beat all-comers can't be overlooked. Under Calipari, UK is 289-56 vs. unranked competition, 83.8%.

	Wins vs. Losses in 2021-22											
Result	FG%	Opp. FG%	3-Pt. FG%	Opp 3-Pt. FG%	FT%	RPG	APG	TOPG	BPG	SPG	PPG	Opp PPG
Wins	.518	.386	.370	.297	.751	43.5	18.3	12.2	5.0	7.3	86.6	61.4
Losses	.395	.468	.279	.298	.619	37.0	11.7	11.0	4.3	5.7	64.3	70.0

Kentucky's Schedule Packs a Punch

Kentucky's schedule is always among the toughest in the country and this season has been no different.

With just one more nonconference game to go, UK has played the likes of Duke in New York in the Champions Classic, at Notre Dame and a matchup vs. North Carolina in Las Vegas in the CBS Sports Classic. Nonconference action concludes with a road game at Kansas on Jan. 29 in the Big 12/SEC Challenge.

League play is expected to make the schedule even tougher. UK will play its permanent home-and-away opponents of Florida, Tennessee and Vanderbilt twice, plus host and visit Alabama and LSU. The Wildcats will face the remaining eight SEC opponents once. The league has earned 21 berths in the last three NCAA Tournaments, tied for the second most in college basketball in that time period.

Five Kentucky opponents are ranked in the Jan. 17 Associated Press Top 25. Nonconference opponents in Duke (6th) and Kansas (7th) are among the ranked teams.

In addition to the Wildcats, the other SEC programs ranking among the top 25 include Auburn (2), LSU (13) and Tennessee (24). Alabama and Texas A&M are receiving votes.

Kentucky has already played three ranked foes in Duke, LSU and Tennessee. The Wildcats are slated for four additional matchups vs. ranked foes.

One of the Most Experienced Squads in School History

This Kentucky team isn't just experienced by the standards of the usually green John Calipari era, it's historically experienced.

This group, stocked with transfers who played major minutes at other schools, key returners and only three freshmen, started the season with 13,385 total minutes at the NCAA Division I level. That is more than any team in the history of Kentucky basketball entering a season (minutes statistics available through the 1964-65 season).

Other metrics back up the experience. This team also returned 5,203 career points at the NCAA Division I level, the second most in school history. Only the 1995-96 national title team -- hailed as one of the greatest college basketball teams of all-time -- returned more with 5,232 points (that team, like 2021-22, was aided by transfers with Derek Anderson and Mark Pope).

The 2021-22 squad had played in 541 Division I games entering the season, the most by a Kentucky team since the 2002-03 group returned 559 games to its roster.

This team is also rather long in the tooth. Using strictly years, the 2021-22 team averaged 20.7 years in age as of Nov. 1, 2021. The 2019-20 group had an average age of 19.5 years old. The 2021-22 mark is among the top 25 oldest teams in the country. If one factors in a player's down-to-the-day age (in other words, their age number plus days), this team's average age is actually 21.2 years old, as of Nov. 1, 2021.

It should be noted with all the experience boosts that college basketball is collectively older with the NCAA's COVID-19 additional season of eligibility. Davion Mintz and Kellan Grady are using an extra season for Kentucky. And Kentucky's experience does take a hit with the likely season-ending loss of redshirt junior CJ Fredrick (hamstring).

Factoring in the midseason addition of Shaedon Sharpe, UK's roster features a sixth-year graduate, a fifth-year graduate, two redshirt juniors, five juniors, a redshirt sophomore, two sophomores, and four highly touted four- and five-star freshmen. Nine of the 16 players are juniors or above

It is true that not all experience is equal. Experience in college basketball is not the same as experience at Kentucky.

But even by those standards, this is one of Calipari's most veteran groups. From just a UK returners standpoint, Calipari's squad returned 42.1% of its minutes, 41.9% of its scoring, 39.0% of the rebounds, 42.4% of the assists and 60.6% of the 3-pointers from a season ago. For comparison, the only two Calipari-coached Kentucky teams that returned more UK minutes

and more points (in terms of percentages) than the 2021-22 team returns were the 2011-12 national championship squad and the 2014-15 Final Four team that started the season 38-0.

Mintz is the first Wildcat to return to school after leading the team in scoring average the previous season since Randolph Morris led the 2005-06 squad and came back to Kentucky for the 2006-07 season.

How big of a change is the returning experience for Calipari? All but one of his previous 12 teams at UK ranked in the bottom 20 nationally in Ken Pomeroy's experience rankings, including two teams that were dead last.

Despite that experience, the Wildcats only rank 232nd in the country, according to Ken-Pom.com, in terms of experience this season, through games on Jan. 12.

"When you have veterans, they're on time," Calipari said. "Without even saying anything, they lead. That's been fun. I haven't had many teams with veteran kind of players on it, so I kind of forget that it takes one thing off your plate."

Tshiebwe Wins National Honors After 28-Rebound Performance

Oscar Tshiebwe's historic rebounding performance vs. Western Kentucky earned the junior forward Oscar Robertson National Player of the Week honors from the U.S. Basketball Writers Association on Dec. 28.

Tshiebwe is the seventh UK player to win the Oscar Robertson Player of the Week award since its inception during the 2009-10 season. He is the first since Nick Richards claimed the honor on Dec. 31, 2019. Other UK honorees include PJ Washington (2018-19), Kevin Knox (2017-18), Malik Monk (2016-17), Julius Randle (2013-14) and Doron Lamb (2010-11). Anthony Davis won the Oscar Robertson National Player of the Year honor in 2012.

Tshiebwe was also named NCAA March Madness National Player of the Week on Dec. 27 after one of the all-time greatest rebounding performances in school history. The West Virginia transfer set a Rupp Arena record with 28 rebounds, breaking the previous mark of 21 set by Shaquille O'Neal (Feb. 15, 1990).

It tied for the sixth-most rebounds in UK history and the most in more than 45 years, when Mike Phillips corralled 28 caroms in an overtime game vs. Tennessee on Jan. 10, 1976. The 28 rebounds were also the most for a Wildcat in a regulation-length game in more than 52 years, when Dan Issel grabbed 29 rebounds vs. LSU on Feb. 22, 1969.

According to STATS, Tshiebwe's 28 rebounds are the most in Division I college basketball since Kendall Gray from Delaware State recorded 30 at Coppin State on March 5, 2015, and it tied for the fourth-most rebounds in Division I college basketball dating back to the 1996-97 season. Tshiebwe had more rebounds than Western Kentucky's entire team (27). He also added 14 points to notch his ninth double-double of 2021-22.

The Oscar Robertson Player of the Week honor culminates with the Oscar Robertson Trophy, awarded to the national player of the Year by the USBWA at the end of the season. It bears the name and image of Cincinnati Hall of Famer and two-time USBWA Player of the Year Oscar Robertson. It is the nation's oldest player of the year award and the only one named after a former player. Robertson was the first NBA player to average a triple-double, was an NBA champion (1971) and NBA MVP (1964) and was a two-time USBWA College Player of the Year selection (1959, 1960).

Best in the Bluegrass

Kentucky is 21-3 against in-state foes with John Calipari at the helm, including an 11-3 mark vs. Louisville.

Two of the victories over the Cardinals were during postseason play. The Wildcats have won all six meetings played inside Rupp Arena, including a 29-point win in 2017-18, the third-largest margin of victory in the history of the series. UofL's three wins are by a combined nine points.

Efficiency Stats												
##	Player	Min	AST%	EFG%	TS%	Usg%	DRB%	ORB%	TRB%			
03	TyTy Washington Jr.	562	23.5	.561	.580	21.4	11.4	3.3	7.5			
11	Allen, Dontaie	96	9.3	.364	.393	24.3	18.0	3.7	11.1			
12	Brooks Jr., Keion	389	5.4	.507	.540	22.3	14.2	6.6	10.6			
14	Canada, Brennan	13	13.4	.750	.750	14.7	0.0	9.0	4.3			
04	Daimion Collins	168	3.7	.600	.623	17.6	18.7	10.5	14.7			
31	Grady, Kellan	546	5.2	.623	.631	15.4	5.8	1.1	3.5			
23	Hopkins, Bryce	146	7.0	.466	.478	19.6	12.6	11.2	11.9			
10	Mintz, Davion	334	10.7	.523	.560	20.1	9.1	4.2	6.7			
20	Payne, Zan	13	0.0	.333	.515	32.2	16.7	0.0	8.7			
00	Jacob Toppin	240	13.0	.525	.576	15.9	15.3	7.8	11.7			
34	Tshiebwe, Oscar	529	5.2	.616	.648	22.7	35.4	20.8	28.4			
55	Ware, Lance	82	1.7	.727	.637	15.7	21.1	5.7	13.7			
25	Watkins, Kareem	13	19.1	.000	.000	14.7	16.7	9.0	13.0			
02	Sahvir Wheeler	469	36.9	.500	.535	21.2	5.5	2.7	4.2			

Here is a list of the meetings between the state's two premier programs in the Calipari era:

- Jan. 2, 2010 UK won 71-62 at Rupp Arena
- Dec. 31, 2010 UK won 78-63 at the KFC Yum! Center
- Dec. 31, 2011 UK won 69-62 at Rupp Arena
- March 31, 2012 UK won 69-61 at the Superdome (NCAA Final Four in New Orleans)
- Dec. 29, 2012 Louisville won 80-77 at the KFC Yum! Center
- Dec. 28, 2013 UK won 73-66 at Rupp Arena
- March 28, 2014 UK won 74-69 at Lucas Oil Stadium (NCAA Sweet Sixteen in Indianapolis)
- Dec. 27, 2014 UK won 58-50 at the KFC Yum! Center
- Dec. 26, 2015 UK won 75-73 at Rupp Arena
- Dec. 21, 2016 Louisville won 73-70 at the KFC Yum! Center
- Dec. 29, 2017 UK won 90-61 at Rupp Arena
- Dec. 29, 2018 UK won 71-58 at the KFC Yum! Center
- Dec. 28, 2019 UK won 78-70 (OT) at Rupp Arena
- Dec. 26, 2020 Louisville won 62-59 at KFC Yum! Center

UK Leads with 27 on NBA Opening-Day Rosters

The tipoff to the 2021-22 NBA season featured 27 players on NBA opening-day rosters (including two-way and inactive players) who played and finished their college basketball careers at Kentucky, more than any other college program in the country. Duke, with 21, was the only other school with more than 20 players in the NBA.

With call-ups throughout the season, the number has ballooned to 32 players who have appeared on an NBA roster in 2021-22.

Of the 30 NBA franchises featuring a Wildcat to start the season, 17 had multiple UK players to open the season

Arguably the two most visible and storied NBA franchises, the New York Knicks and the Los Angeles Lakers, started the season with the most.

The Knicks – nicknamed the Kentucky Knicks by much of Big Blue Nation for UK's significant roster presence – began the season as the leader in NBA Wildcats with four. Former Kentucky stars Kevin Knox II (2018), Nerlens Noel (2013), Immanuel Quickley (2019-20) and Julius Randle (2014) called New York their professional home at the start of the season. A fifth player, Derrick Rose, also played for John Calipari but at Memphis (2008), and assistant coach Kenny Payne was a longtime UK assistant. All played prominent roles in the Knicks' run to the NBA Playoffs last season.

The Lakers were just behind the Knicks with three former Kentucky players in Anthony Davis (2012), Malik Monk (2017) and Rajon Rondo (2005-06) to start the season. Davis and Rondo won NBA titles with the Lakers in 2020. Adding to the UK ties, is head coach Frank Vogel who is a Kentucky graduate and former Wildcat student manager and video coordinator.

Five other franchises – the Charlotte Hornets (Nick Richards [2018-20], PJ Washington [2018-19]), the Detroit Pistons (Hamidou Diallo [2017-18], Trey Lyles [2015]), the Los Angeles Clippers (Eric Bledsoe [2010], Brandon Boston Jr. [2021], the Miami Heat (Bam Adebayo [2017], Tyler Herro [2019]) and the Minnesota Timberwolves (Karl-Anthony Towns [2015], Jarred Vanderbilt [2018]) – opened the season with at least two Wildcats apiece.

Rondo, now in his 16th season, remains the most experienced Kentucky player in the league. Boston Jr. and Isaiah Jackson (2021) are the youngest-tenured NBA Wildcats as rookies.

Of the 27 Wildcats on opening-day NBA rosters, John Calipari coached 26 of them. With Rose, a former Calipari player at Memphis, Calipari also coached 27 players on 2021-22 opening-day rosters.

More than 20 other Wildcats are slated to play in the NBA G League or play professionally overseas. Other notable alumni include, 1978 national champion Dwane Casey, who returns as head coach of the Detroit Pistons, and Pat Riley continues to serve as president of the Heat.

Kentucky has enjoyed unprecedented success at putting players in the NBA under Calipari. In the 12 previous seasons of the Calipari era, 43 players have been selected in the NBA Draft, more than any other school. Included in the recent run are 32 first-round picks, three No. 1 overall selections (Davis, Towns and John Wall [2010]) and 21 lottery selections.

Calipari's players have entered the league NBA-ready. His players have garnered 26 All-Star selections – all since 2010 – with Davis winning the game's MVP honor in 2017. Rose was named NBA MVP in 2011. Six of his players have been tabbed All-NBA (Rose, Wall, Davis, Towns, Randle and DeMarcus Cousins), three have been named NBA Rookie of the Year (Rose, Towns and Tyreke Evans), and 15 players from Calipari's first 11 teams at Kentucky have made the NBA All-Rookie teams. UK has produced more All-NBA players, more NBA All-Rookie and more NBA All-Defensive players than any other school in the Calipari era.

The 2020-21 season was another successful one for the former Kentucky stars. Randle was named the 2021 NBA Most Improved Player while Devin Booker (2015) achieved superstar status with a sensational run to the NBA Finals. Following the season, Adebayo, Booker and Keldon Johnson (2019) won gold medals with the U.S. Olympic Team at the Summer Games.

Using figures compiled by basketball-reference.com and spotrac.com, Calipari-coached players only (which includes Rose but not Rondo) have amassed nearly \$3.4 billion in career NBA contracts. In the 12 seasons Calipari has been the head coach at Kentucky, his players have totaled nearly \$3 billion in NBA contracts.

In the 2021-22 season alone, former UK players are slated to make nearly \$340 million. Calipari-coached players only (which includes Rose but not Rondo) will make about the same. Calipari produced a top-10 pick in 11 straight drafts prior to 2020, a feat no other coach has

ever accomplished. He has a streak of 14 consecutive drafts with a first-round pick. Calipari is the only coach in the history of the sport to have four players drafted No. 1 overall (Rose – 2008, Wall – 2010, Davis – 2012, Towns – 2015).

A breakdown of the Wildcats in the NBA can be found later in the notes.

Orlando "Tubby" Smith Forever in Rupp Arena Rafters

Orlando "Tubby" Smith, who coached the University of Kentucky men's basketball program to the 1998 national championship and several Southeastern Conference titles, had a jersey retired in his honor before UK's game vs. Smith's current squad, High Point, on Dec. 31.

Smith was head coach of the Wildcats for 10 years, from the 1997-98 season through the 2006-07 campaign. His first team became known as the "Comeback Cats" after the Wildcats erased multiple double-digit deficits en route to a 35-4 record and UK's seventh national title.

Trailing Duke by 17 points, with less than 10 minutes to play in the South Regional final, the Wildcats stormed back to win 86-84. Down by 10 against Stanford in the second half of the NCAA semifinal, the Cats clawed back to force overtime and an eventual 86-85 victory. And, it wouldn't have been fitting if UK hadn't trailed Utah by 10 points at halftime of the title tilt, again rallying to take the trophy by a score of 78-69.

During his 10 seasons, Smith coached the Wildcats to at least 22 victories each season, totaling a 263-83 record (76.0%). His teams won five regular-season SEC championships and five SEC Tournament crowns, featuring a league title (regular season or tournament) in seven of his 10 years at UK. His teams advanced to the NCAA Tournament in all 10 seasons, including six trips to the Sweet Sixteen, and had a 23-9 record (71.9%) in the national playoffs.

Smith was three-time National Coach of the Year (1998, 2003, 2005) as well as a three-time SEC Coach of the Year selection while at UK. He also spent two seasons at UK as an assistant coach, 1989-90 and 1990-91, helping rebuild the program and achieving a 22-6 record and SEC-best 14-4 league mark during the 1991 campaign.

"The biggest thing is I want he and his wife and the kids to understand that this place, these fans, this school, this state, absolutely appreciates what he did while he coached here," John Calipari said.

During his outstanding career, Smith also was head coach at Tulsa, Georgia, Minnesota, Texas Tech and Memphis before his current post at his alma mater. He enters Friday's game with a head-coaching record of 637-361.

Smith is the 44th retired jersey to hang in the rafters of Rupp Arena, including fellow national championship coaches Adolph Rupp, Joe B. Hall and Rick Pitino.

Smith was elected by the Retired Jersey Subcommittee of the UK Athletics Hall of Fame Committee. The UK Athletics Hall of Fame was started in 2005 to recognize and honor persons whose participation and contributions enriched and strengthened the University's athletics program. There is a five-year waiting period, after leaving UK, to be eligible for inclusion into the Hall of Fame. Hall of Famers are eligible for jersey retirement five years after they have been elected to the Hall of Fame.

'Kentucky United' Relief Efforts Raise Millions

In immediate response to the devastating tornadoes that tore through Western Kentucky on Dec. 10 and 11, the University of Kentucky athletic department, along with JMI Sports and WLEX-TV, produced a "Kentucky United for Tornado Relief" telethon that helped generate more than \$3 million (with matching funds) to assist victims of the storms.

With an online portal that remained open through the rest of December and with a \$100,000 donation from proceeds, the tabulation reached more than \$5 million.

One hundred percent of the proceeds will go to the American Red Cross to aid in the relief efforts in Kentucky and to benefit the victims of the catastrophic event.

Every head coach who was in Lexington during the broadcast of the telethon volunteered his or her time. The coaches teamed with UK student-athletes, who took time off during exam week to handle the multitude of telephone calls.

In addition to Calipari and his wife, Ellen, contributing to the cause, several former players also provided support, including Bam Adebayo (2017), Eric Bledsoe (2010), Devin Booker (2015), Willie Cauley-Stein (2013-15), DeMarcus Cousins (2010), Enes Freedom (2011), Tyrese Maxey (2020), Malik Monk (2017), Jamal Murray (2016), Julius Randle (2014), Karl-Anthony Towns (2015) and John Wall (2010).

Spearheaded by Calipari, UK has held three previous telethons to assist with natural disasters. In 2010, Kentucky and Calipari used a telethon to raise more than \$1 million for victims of the devastating earthquake in Haiti. UK followed that up with another telethon in 2012 that generated \$1 million for victims of Superstorm Sandy, and again in 2017 following Hurricane Harvey that devastated the city of Houston. Calipari also helped raise funds for West Liberty, Kentucky, after tornadoes ravaged the town in 2012.

In addition to the telethon, Calipari, UK Athletics Director Mitch Barnhart, and former players Jack "Goose" Givens and Darius Miller joined Kentucky Gov. Andy Beshear and Lt. Gov. Jacqueline Coleman in Western Kentucky on Dec. 19 to hand out shoes to Kentucky residents displaced by the devastating tornadoes. The shoes were provided by Samaritan's Feet, an organization that provides shoes in need. Samaritan's Feet CEO Manny Ohonme also made the trip to deliver the shoes.

Approximately 5,000 pairs of shoes were on site for the two stops at Lake Barkley and Pennyrile state parks with another 5,000 expected to arrive soon after.

Beshear said on Dec. 19 that 944 people were being house by the state after their homes were affected by the tornadoes. Nearly all seven state parks were at capacity as of that Friday.

"The damage in the area is obvious and devastating, but buildings can be rebuilt," Calipari



said of the visit. "Our focus right now is on the people in that area and the enormous toll this has take on them. How can we lift spirits and let people know we care for them and are there for them."

Kentucky, Southern Unite for Unity Series

Kentucky's meeting with Southern was about more than just basketball.

The Dec. 7 matchup marked the first in five consecutive seasons of matchups between UK and institutions from the Southwestern Athletic Conference, which is made up of historically black colleges and universities. The annual series is called the Unity Series. The games will seek to raise awareness of the missions of the HBCUs and to raise funds to provide opportunities for students at their institutions.

This year's programming featured several events to provide educational opportunities for the teams and students at the two institutions, networking and community engagement.

The week began with a joint trip the National Underground Railroad Freedom Museum in Cincinnati on Dec. 5. Players, coaches and staff from both UK and Southern met at the Freedom Museum and received a guided tour. The museum was established in 2004 to reveal stories of freedom's heroes – from the era of the Underground Railroad to contemporary times – and to challenge and inspire people to take courageous steps for freedom.

On the day before the game, the UK Healthcare John Calipari Show featured Southern head coach and UK Athletics Hall of Famer Sean Woods alongside Calipari. While the show was on the air, the Wildcats and Jaguars enjoyed a team meal together at Malone's.

Prior to the radio show, TJ Beisner, UK men's basketball's director of player development, met with the Southern players to outline trends regarding Name, Image and Likeness and provided coaching on personal branding and development.

"The way this world is right now, we need all to find a way to help one another," Woods said. "I think that's what this whole deal was all about. I'm just so thankful that Cal gave me the call first to do this because it was totally awesome."

At the game, 150 tickets were provided to three Lexington elementary schools identified by UK's Diversity Advocacy Council, who distributed them to students who are excelling in their classroom and school community.

Prior to the game, minority students currently enrolled at UK had the opportunity to meet with UK Athletics employees and gain foundational knowledge about the athletics department, the structure, its different units, and background information on the skill sets and personalities that might fit into those different areas. It was an opportunity for students to network with athletics department staff and learn more about the internship opportunities they may be interested in applying for in the future.

Later, the Unity Series will bring together faculty from the University of Kentucky's Sport Leadership Graduate Program and leaders from the Southern University and UK athletics departments for a virtual panel for all UK and SWAC undergraduate students interested in careers in college and professional athletics. The panel will discuss trends, hiring practices and cycles, internships, and any other topics and questions raised by students.

Also, the University of Kentucky's Stuckert Career Center, which provides comprehensive career development programming, resources and services to the UK student body, will partner with SWAC institutions to provide shared resources and support to students throughout the SWAC and at UK.

As a part of the Unity Series, in partnership with the John McLendon Leadership Initiative — a coach-driven initiative to provide minorities a jump-start to their careers through practical experiences, opportunities to build their network, and instilling the values of John McLendon: integrity, education, leadership and mentorship — a position for a future leader will be created at the SWAC office in Birmingham, Alabama. The position will be funded by the University of Kentucky. Calipari spearheaded the MLI in conjunction with the Harvard men's basketball head coach Tommy Amaker, South Carolina head coach Frank Martin and the National Association of Collegiate Directors of Athletics in the summer of 2020.

Wildcats Sign Four During Fall Signing Period

Even by John Calipari era standards, Kentucky 2022 signing class is shaping up to be one of the best in school history.

Skyy Clark, Chris Livingston, Shaedon Sharpe and Cason Wallace – all four consensus fivestar prospects in the class of 2022 – signed national letters of intent with UK.

Sharpe enrolled at Kentucky for the 2022 spring semester and is now a part of the 2021-22 roster. Clarke, Livingston and Wallace will join the program for the 2022-23 season.

"I am really excited about this group," John Calipari said. "When you watch these guys play, the talent and upside is obvious, but what stands out to me about all four of them is how much they want this and want to be here. Their mentality and their drive separate them from their peers. They all wanted to play with one another and wanted the challenge of competing against the best every day. Big Blue Nation, I can't wait for you to meet this group and watch them play."

With the spring signing period still to go, UK is going to be in the mix for one of the top classes in the nation yet again. Rivals and 247Sports currently rank it as the top haul of the fall with four signees.

In every season but one of the Calipari era, the Wildcats have signed a top-three recruiting class according to the Recruiting Services Consensus Index, which tallies major recruiting rankings and plugs them into a formula to calculate a consensus ranking. With the fall additions, Kentucky has signed 66 top-50 recruits, 52 top-25 players and 29 top-10 players (according to Rivals) in what will now be Calipari's 14 recruiting classes at Kentucky.

The spring signing period begins April 13. UK can only comment on prospects who have signed official paperwork with the university.

- Skyy Clark (Los Angeles): Point guard | 6-3, 195 pounds | No. 16 overall by ESPN, No. 18 by 247Sports, No. 21 by Rivals | Named a candidate for the McDonald's All-American Game | Averaged 26.4 points, 4.7 rebounds and 3.5 assists in 11 games for Ensworth High School in Nashville, Tennessee, in 2020-21 as a junior before opting out for the remainder of the season due to the COVID-19 pandemic | First commitment in the 2022 class | Tore his ACL at the beginning of the summer after transferring to Montverde Academy in Florida but already has returned to action and is expected to make a full recovery before arriving at Kentucky
- Chris Livingston (Akron, Ohio): Small forward | 6-7, 210 pounds | No. 5 overall by 247Sports, No. 8 by Rivals, No. 12 by ESPN | Named a candidate for the McDonald's All-American Game | Naismith High School Boys Midseason Team | Averaged 31.1 points, 15.8 rebounds, 6.1 assists, 4.7 steals and 4.0 blocks for Buchtel High School in Akron, Ohio, in 2020-21 as a junior | 2021 Gatorade Ohio Player of the Year and MaxPreps Junior All-America First Team | Named MVP of the 2019 FIBA Americans U16 Championship after leading Team USA to a gold medal while averaging 14.8 points and 8.0 rebounds
- Shaedon Sharpe (London, Ontario): Shooting guard | 6-5, 195 pounds | No. 1 overall
 by Rivals, 247Sports and ESPN | Averaged 22.6 points, 5.8 rebounds, and 2.7 assists in
 the 2021 Nike Elite Youth Basketball League | If the rankings hold, would be the first
 consensus No. 1 prospect to sign with Kentucky since Nerlens Noel in 2012 | Enrolled
 at UK for the 2022 spring semester
- Cason Wallace (Dallas): Combo guard | 6-4, 180 pounds | No. 7 overall by 247Sports, No. 9 by ESPN and No. 10 by Rivals | Named a candidate for the McDonald's All-American Game | Naismith High School Boys Midseason Team | Averaged 15.2 points, 6.9 rebounds, 4.8 assists, 1.4 blocks and 1.2 steals in the 2021 Nike EYBL | Led the NBPA Top 100 Camp in assists (5.0) and steals (3.0) per game while posting 10.3 points and 4.3 rebounds

Reconnecting with Big Blue Nation and Giving Back

One of John Calipari's main missions this summer was to reconnect his team with the Big Blue Nation.

The COVID-19 pandemic limited the Wildcats' interactions with fans during the 2020-21 season. Between reduced attendance at Rupp Arena (3,075 fans), no Big Blue Madness and considerable restrictions with various fan activities throughout the season, the 2020-21 group was deprived of one of the staples of the Kentucky program.

With many of the health and safety protocols scaled back this summer, Calipari made sure to take his team on the road and get in front of the Kentucky fan base.

While touring the state for its annual satellite camp tour, the Wildcats visited local community centers, regional health facilities and spent a morning at Fort Knox. Players and staff continued the touch points into the fall with visits throughout the state for ticket giveaways.

The motivation for Calipari is obviously to give back to the community, but it also benefits his players to see firsthand the role they play in the state.

"I want these players to realize the impact that they have in our state," Calipari said. "You understand that this is important to our state and it's about bringing people together, doing things to make a difference for people's lives, not trying to separate."

In addition to the focus this summer, Calipari's Wildcats were able to return to doing two staples over the holidays.

Wildcats Give Back for the Holidays

In good times and tough times alike, Kentucky's commitment to servant leadership didn't waver this holiday season.

Dating back to his time at Memphis, John Calipari has worked with local businesses to partner and help families (usually around 10-12 families) in need for the holidays. Families are identified by local leaders and are uplifted with gifts, gift cards, food for the holidays, a new mattress and even rent checks. In a typical year, there is a reception inside with a holiday meal and Christmas carols sung by the players.

The COVID-19 pandemic has forced Calipari and his team to get a little creative these past two years, but the event has continued on.

To practice social distancing and to continue to mitigate the coronavirus, the reception was held outdoors this year on the back porch of the Wildcat Coal Lodge. The Christmas carols continued -- from a distance -- as the players sang as the families watched from the back porch. Players, with personal protection equipment on, delivered the gifts and food to the trunks of the vehicles.

Local businesses Kroger, Tempur-Pedic, Kentucky Branded, and Lundy's assisted with the gifts and food this year.

Additionally, during Thanksgiving, the Wildcats served Thanksgiving dinner and handed out posters and T-shirts to residents at the Salvation Army.



Antigua, Coleman Highlight New-Look Bench

The Kentucky coaching staff underwent an offseason transformation with a familiar face in Orlando Antigua returning to the UK bench and another top assistant from Illinois in Chin Coleman coming on board. Calipari also created a new position, hiring TJ Beisner as director of player development.

Antigua, a key assistant in the first five seasons of the Calipari era at Kentucky, rejoined the program as associate coach. Coleman joined the staff after four seasons with Illinois.

Antigua and Coleman occupy two of the three on-court assistant coaching positions on the 2021-22 staff. Jai Lucas remains in the other assistant coaching position and Bruiser Flint was elevated to associate to the head coach. Both Lucas and Flint are in their second seasons at Kentucky

During Antigua's first stint at Kentucky, featuring the 2009-10 season through the 2013-14 national runner-up run, UK compiled a 152-37 record (80.4%) with a national championship, three Final Four appearances, and two Southeastern Conference regular-season titles and two SEC Tournament crowns.

Known for his eye on the recruiting trail, Antigua helped UK pull in five straight topranked recruiting classes (Recruiting Services Consensus Index). In his initial season with the Wildcats, Antigua saw three of his signees drafted in the first round of the 2010 NBA Draft. He was a central figure in the 2010 and 2011 No. 1 classes, which led UK to its eighth national title in 2012 and its first since 1998.

Coleman spent the previous four seasons with Illinois. He was instrumental in the development of Ayo Dosunmu, one of the country's best point guards over the last three seasons. Under Coleman's guidance, Dosunmu raked in dozens of national and conference honors, including USA Today National Player of the Year, Bob Cousy Point Guard of the Year and NCAA Consensus All-America First Team honors. He averaged 20.1 points and 5.3 assists to lead Illinois to a No. 1 seed in the NCAA Tournament.

With Coleman on the bench, Illinois posted back-to-back 20-win seasons the last two years for the first time since the 2012-13 and 2013-14 seasons and finished second in the Big Ten in 2021. With Coleman serving as a defensive coordinator in 2020-21, the Illini finished seventh in the country in the Ken Pomeroy's adjusted defensive rankings and hovered around the top spot for much of the season.

Beisner, who has more than 15 years of experience in media, communications and digital marketing, oversees the execution of all elements of the student-athlete's off-court experience, including primary areas of player welfare and branding.

In concert with Kentucky's brand and content team and the Kentucky Road initiative — Beisner leads and supports the Wildcats' brand-building strategy in the new Name, Image and Likeness era, monitors all changes in NCAA legislation and trends across college athletics to develop strategies and solutions to keep Kentucky at the forefront of college basketball, organizes and manages the program's community service involvement, provides support to players on non-basketball issues, and develops team-wide events focused on educating student-athletes on personal and career development.

Brad Calipari and Riley Welch also joined the staff as graduate assistants. They are involved in on-court activities with the Wildcats, including practices, individual workouts and film sessions

Calipari played for the Wildcats from 2017-19 and was a part of a program that won 88 games, advanced to the Elite Eight twice, won an SEC regular-season championship and two SEC Tournament titles. He finished his collegiate career at Detroit Mercy where he saw action in 33 games over two seasons for the Titans. During the 2019-20 season, Calipari averaged 6.1 points per game and connected on 51 3-pointers.

A 2019 graduate of Kentucky with a degree in communication, Calipari earned his undergraduate degree in three years. He was a two-time SEC Academic Honor Roll member. At Detroit Mercy he completed a master's degree in liberal studies in May of 2021.

Welch just concluded a two-year career with the Wildcats and graduated in May with an undergraduate degree in liberal studies. He appeared in 34 career games as a Division I player split between two years at Kentucky and one at UC Irvine. Welch also played one season at the College of the Desert where he averaged 8.2 points and 5.0 assists per game.

Lucas Tabbed 'Rising Star' in the Athletic's '40 Under 40' List

Jai Lucas was ranked by the Athletic as one of the most influential people in college basket-ball younger than 40 years old.

The "40 Under 40" list is comprised of figures of all ranks, head coaches, assistants included and contributors to the game. The list is intended to "spotlight not only the most visible candidates (head coaches, broadcasters, players), but also a wide array of assistant coaches, writers, executives, administrators, bloggers, numbers crunchers and power brokers who give the sport its texture and flavor — and who themselves have a bright future."

Lucas, 32 years old, is in his second season as an assistant coach and the recruiting coordinator for UK.

Seth Davis, managing editor of the Athletic, headed up the list wrote that Lucas "brings an invaluable pedigree to the job. ... Lucas brings youthful energy to the gym and the recruiting trail, and his value to the program will only increase as he acquires more experience."

A former McDonald's High School All American and now a highly respected coach, Lucas joined the staff as a recruiting coordinator in August of 2020 and was quickly transitioned into a full-time assistant coaching role for the 2020-21 season.

As an assistant, Lucas has been tasked with taking a lead role in Kentucky's recruiting efforts while filling the traditional on-court roles of an assistant, including helping with game and practice preparation and playing a key role in player development through practice and

individual workouts. Additionally, as recruiting coordinator, he manages official and unofficial visits and is responsible for the recruiting strategy for the program.

Fredrick Likely to Miss 2021-22 Season

Redshirt junior guard CJ Fredrick underwent surgery on Nov. 16 to repair a left hamstring injury and is likely to miss the remainder of the 2021-22 season.

"This news hurts so much because I love this team and we have a great group of guys," Fredrick said. "I have the best teammates, coaches, medical staff, friends and family that will get me back where I need to be. We have a very special team this season and I will do whatever I can to support the team. I am looking forward to working hard and being the player I want to be for next season. I appreciate all the support of Big Blue Nation during this difficult time. My journey looks a little different, but I will be back."

Fredrick, who transferred from Iowa following the 2020-21 year, entered this season as the nation's leading returner in career 3-point field-goal percentage (46.6%) with a minimum of 150 attempts.

"I really hate this for CJ," John Calipari said. "He worked so hard for us this summer and made such a positive impact on our team and our culture. He has been an unbelievable teammate. CJ has a bright future ahead of him, and after being evaluated by our medial staff and specialists, it was clear the best thing for CJ was to get this surgery done now and get him back on a path to getting back on the court at 100%. He's been great throughout this whole thing and is already itching to get this process going so he can get back to doing what he loves to do."

The Cincinnati native made 83 3-pointers in two seasons at Iowa. Fredrick started all 27 games he appeared in as a redshirt sophomore in 2020-21 and averaged 7.5 points and 1.9 assists per game. He made three or more treys in six games, shot 47.4% from 3 – the second-best mark by a sophomore in program history – and posted a 5.2 assist-to-turnover ratio.

Fredrick made the All-Big Ten Freshman Team as a redshirt freshman in 2019-20 after averaging 10.2 points and 2.8 assists per game. He made 47 of 102 from long range and was one of three players nationally and the only player from a major conference dating back to 1993 with 65 or more assists, 32 or fewer turnovers, and 46% shooting or better from 3.

Wildcats Scoring Well in NCAA Academic Progress Rate

The Wildcats received an NCAA award in the spring of 2020 for placing in the top 10% of all men's basketball teams in the country in the NCAA's annual Academic Progress Rate. UK scored a 994 out of a possible 1.000.

It marked the sixth straight year the men's basketball team has received the award and the seventh time since 2009.

The APR provides a real-time look at a team's academic success by the progress of each student-athlete on scholarship. The APR measures academic eligibility, retention and graduation. The scores are a four-year composite, covering the 2015-16 through 2018-19 school years.

Every Division I sports team across the nation calculates its APR each academic year, similar to a report card. Scholarship student-athletes each semester earn one point for remaining eligible and one point for staying in school or graduating.

UK has received a perfect 1,000 mark in six of the last seven single-year APR rates that have been released (numbers were not released in 2021 due to the COVID-19 pandemic). Teams scoring below 930 can face consequences intended to direct additional focus on academics. Those penalties can include practice restrictions and playing-season reductions.

The Wildcats routinely perform well in the classroom, including posting a $3.122\,\mathrm{grade}$ -point average in the 2020 fall semester.

Three Inducted into UK Athletics Hall of Fame

Kentucky basketball greats Ron Mercer (1996-97), Wayne Turner (1996-99) and Nazr Mohammed (1996-98) were inducted into the UK Athletics Hall of Fame in early November.

Mercer and Turner were enshrined as a part of the 2020 class and Mohammed was a member of the 2021 class. The 2020 class was unable to be recognized last year due to the COVID-19 pandemic.

The UK Athletics Hall of Fame was started in 2005 to recognize and honor athletes, coaches and contributors whose participation and achievements enriched and strengthened the University's athletics program. The charter class included 88 individuals who had previously had their jersey retired by UK.

There is a five-year waiting period after leaving UK to be eligible for inclusion into the Hall of Fame. A committee consisting of Hall of Famers, media members, campus representatives and current coaches and administrators elects new inductees each year.

Mercer was a member of the 1996 national championship team as well as the 1997 national runner-up team. He was an NCAA Consensus All-America First Team member in 1997 and a two-time NCAA Tournament All-Final Four Team selection.

After making the Southeastern Conference All-Freshman Team in 1996, Mercer was one of the top players in college basketball in 1997. In that season, he was named the NCAA Tournament West Regional Most Outstanding Player, Southeastern Conference Player of the Year by both the league's coaches and the Associated Press, and the 1997 SEC Tournament MVP. Mercer scored 725 points in his sophomore season, at the time the fifth most in a season in program history

Mercer is a member of Kentucky's 1,000-point club (1,013). He declared for the 1997 NBA Draft after his sophomore season and was drafted sixth overall by the Boston Celtics. He



played eight seasons in the NBA

Turner was a member of the 1996 and 1998 national championship teams as well as the 1997 national runner-up team. He finished his career as UK's and the NCAA's all-time games played leader with 151 games (now ranks second), UK's all-time steals leader with 238, and a member of UK's 1,000-point club (1,170).

During his career, Turner helped the Wildcats to two SEC regular-season championships and three SEC Tournament titles.

Turner was named to the 1997 NCAA Tournament All-West Regional Team, the 1998 NCAA Tournament All-South Region Most Outstanding Player and the 1998 SEC Tournament MVP. He was also selected for the All-SEC Third Team and the SEC All-Tournament Team in 1999. He played one season in the NBA.

Mohammed is a two-time national champion having played pivotal role on both the 1996 and 1998 teams. He was the second-leading scorer on the 35-4 squad that was dubbed the "Comeback Cats." He averaged 12 points, 7.2 rebounds and 1.9 blocks in 1998.

Mohammed was an All-SEC First Team selection in 1998 and was also named to the SEC All-Tournament Team after helping lead UK to a regular-season and tournament title.

Mohammed entered the NBA Draft following his junior season and was selected 29th overall by Utah. He played in more than 1,000 career NBA games. He scored nearly 6,000 points and hauled in nearly 5,000 rebounds during an 18-year career. Mohammed captured an NBA title in 2005 as a member of the San Antonio Spurs. He now serves as a scout for the Oklahoma City Thunder.

Rupp Arena Renovations Continue

Renovations at Rupp Arena at Central Bank Center are continuing and nearing completion.

Originally announced when UK agreed to a new lease in December 2016, upper-level chairback seating and new club areas were installed to Rupp Arena for the 2019-20 season with construction ongoing for club areas, expanded concourses, an exterior refresh and a new facade to the building.

Construction is expected to be completed in the spring of 2022.

Two club areas for season ticket holders have opened along with the president's suite. Fans in these new clubs are able to enjoy first-class amenities before, during and after games. These new clubs are crucial to providing the funds necessary for both the new lease agreement and the ongoing renovation of Rupp Arena. A third club area will be available for the 2021-22 season. Club membership does not include a ticketed seat and club members may have seats throughout Rupp Arena. Season ticket holders may purchase club memberships to accompany their season ticket package.

Construction will continue on the exterior of Rupp Arena with new metal "skin" and bold new metal and glass exterior that will wrap around the expanded concourse. The expanded concourse will feature 43,000 square feet of additional room once completed. Rupp Arena is also getting a new 85-foot tall multi-story atrium as its grand entrance into the renovated concourse. A 75-foot climate-controlled pedestrian bridge will provide a direct connection for fans from the Hyatt lobby straight into the Rupp Arena concourse.

This latest phase of Rupp renovations comes on the heels of the addition of a new center-hung scoreboard, ribbon boards, new sound system and lighting that have created a more dynamic game experience in Rupp.

The chair-back seating that was installed for the 2019-20 season was undertaken in response to years of feedback from fans asking for more comfortable seating in the upper level. The seating was installed in sections 211-217 and 228-234.

After the seat renovations, Rupp Arena now seats 20,500



KENTUCKY BY THE NUMBERS

Date	Opponent	Result	Points	Rebounds	Assists	Steals	Blocks
N. 9	vs. Duke¹	L, 79-1	Tshiebwe - 17	Tshiebwe - 20 [^]	Wheeler - 10 [^]	Four tied - 1	Tshiebwe - 2
N. 12	ROBERT MORRIS ²	W, 100-60	Grady - 19 [^]	Tshiebwe - 20 [^]	Wheeler - 12 [^]	Two tied - 3 [^]	Collins - 4 [^]
N. 16	MOUNT ST. MARY'S ²	W, 80-55	Tshiebwe - 24 [^]	Tshiebwe - 16 [^]	Wheeler - 8 [^]	Two tied - 2 [^]	Tshiebwe - 3 [^]
N. 19	OHIO ²	W, 77-59	Brooks - 22 [^]	Washington - 12 [^]	Washington - 5 [^]	Two tied - 1 [^]	Two tied - 1 [^]
N. 22	ALBANY	W, 86-61	Washington - 20 [^]	Tshiebwe - 14 [^]	Wheeler - 7	Three tied - 1 [^]	Collins - 3 [^]
N. 26	NORTH FLORIDA	W, 86-52	Two tied - 14 [^]	Tshiebwe - 16 [^]	Wheeler - 14 [^]	Washington - 4 [^]	Tshiebwe -2 [^]
N. 29	CENTRAL MICHIGAN	W, 85-57	Tshiebwe - 20 [^]	Tshiebwe - 16 [^]	Wheeler - 6 [^]	Tshiebwe - 3 [^]	Three tied - 1 [^]
D. 7	SOUTHERN ³	W, 76-64	Tshiebwe - 23 [^]	Tshiebwe - 11 [^]	Wheeler - 6 [^]	Two tied - 2	Two tied - 4 [^]
D. 11	at Notre Dame	L, 66-62	Tshiebwe - 25 [^]	Two tied - 7 [^]	Washington - 5 [^]	Tshiebwe - 3 [^]	Tshiebwe - 2 [^]
D. 18	vs. North Carolina⁴	W, 98-69	Wheeler - 26 [^]	Tshiebwe - 12 [^]	Wheeler - 8 [^]	Wheeler - 4 [^]	Two tied - 1 [^]
D. 22	WESTERN KENTUCKY	W, 95-60	Grady - 23 [^]	Tshiebwe - 28 [^]	Wheeler - 8 [^]	Tshiebwe - 3 [^]	Collins - 2
D. 29	MISSOURI*	W, 83-56	Brooks - 17 [^]	Tshiebwe- 20 [^]	Wheeler - 9 [^]	Two tied - 2 [^]	Two tied - 2 [^]
D. 31	HIGH POINT	W, 92-48	Grady - 23 [^]	Two tied - 8 [^]	Washington - 9 [^]	Three tied - 2	Ware - 2 [^]
J. 4	at LSU*	L, 65-60	Mintz - 16 [^]	Tshiebwe - 13 [^]	Washington - 4 [^]	Three tied - 2	Six tied - 1
J. 8	GEORGIA*	W, 92-77	Tshiebwe - 29 [^]	Tshiebwe - 17 [^]	Washington - 17 [^]	Two tied - 2 [^]	Tshiebwe - 2 [^]
J. 11	at Vanderbilt*	W, 78-68	Tshiebwe - 30 [^]	Tshiebwe - 13 [^]	Washington - 4 [^]	Three tied - 1	Two tied - 1
J. 15	TENNESSEE*	W, 107-79	Washington - 28 [^]	Tshiebwe - 12 [^]	Wheeler - 8 [^]	Two tied - 3 [^]	Three tied - 1
J. 19	at Texas A&M*	W, 64-58	Wheeler - 12	Tshiebwe - 14 [^]	Wheeler - 4 [^]	Tshiebwe - 3 [^]	Tshiebwe - 3 [^]
J. 22	at Auburn*						
J. 25	MISSISSIPPI STATE*						
J. 29	at Kansas ⁵						
F. 2	VANDERBILT*						
F. 5	at Alabama*						
F. 8	at South Carolina*						
F. 12	FLORIDA*						
F. 15	at Tennessee*						
F. 19	ALABAMA*						
F. 23	LSU*						
F. 26	at Arkansas*						
M. 1	OLE MISS*						
M. 5	at Florida*						

All home games in BOLD CAPS *SEC game, ^game high	Times Led	Times Led	Times Led	Times Led	Times Led
1 - Champions Classic (Madison Square Garden New York) 2 - The Kentucky Classic (Rupp Arena Lexington, Ky.) 3 - Unity Series (Rupp Arena Lexington, Ky.) 4 - CBS Sports Classic (T-Mobile Arena Las Vegas) 5 - Big 12/SEC Challenge (Allen Fieldhouse Lawrence, Kan.)	Tshiebwe - 7 Grady - 3 Brooks - 2 Washington - 3 Wheeler - 2 Allen - 1 Mintz - 1	Tshiebwe - 17 Brooks - 1 Collins - 1 Washington - 1	Wheeler - 12 Washington - 6	Tshiebwe - 10 Wheeler - 7 Washington - 7 Grady - 6 Brooks - 2 Mintz - 2 Allen - 1 Toppin - 1	Tshiebwe - 10 Collins - 6 Brooks - 3 Toppin - 3 Ware - 3 Washington - 3 Canada - 1 Grady - 1 Mintz - 1 Wheeler - 1

	Comparing the Calipari Era											
A look at the	A look at the statistics throughout the John Calipari era through 18 games of the season											
Year	FG%	Opp. FG%	3-Pt. FG%	FT%	RPG	Assists	TOs.	Blocks	Steals	Points	PPG	Record
2021-22	.498	.399	.353	.732	42.4	310	216	88	126	1,492	82.9	15-3
2020-21	.416	.409	.318	.714	39.1	211	266	106	112	1,233	68.5	5-13
2019-20	.464	.387	.316	.767	38.6	661	230	93	96	1,362	75.7	14-4
2018-19	.486	.415	.357	.751	38.3	257	247	95	125	1,440	80.0	15-3
2017-18	.486	.408	.350	.678	38.1	258	254	98	113	1,399	77.7	14-4
2016-17	.496	.414	.357	.683	41.4	325	199	111	117	1,680	93.3	16-2
2015-16	.464	.409	.320	.667	39.8	242	227	102	115	1,394	77.4	14-4
2014-15	.457	.322	.358	.688	41.2	288	206	146	138	1,359	75.5	18-0
2013-14	.472	.389	.311	.672	43.0	223	229	121	79	1,434	79.7	14-4
2012-13	.484	.382	.363	.642	39.2	276	233	139	128	1,366	75.9	12-6
2011-12	.483	.356	.367	.716	40.7	245	240	164	125	1,427	79.3	17-1
2010-11	.460	.382	.408	.690	40.4	245	198	123	110	1,426	79.2	14-4
2009-10	.500	.385	.390	.686	41.3	291	272	130	132	1,479	82.2	18-0



MISCELLANEOUS STATS

		iame l	.eaders							Game	s With .			
No.	Name	Points	Rebounds	Blocks	Assists	Steals	10+ Pts	20+ Pts	10+ Rebs	3+ Assts	3+ Blks	3+ Stls	3+ 3s	Double-Double
0	Jacob Toppin*	0 (0)	0 (2)	3 (8)	0 (2)	1 (2)	2 (11)	0 (0)	0 (0)	3 (4)	1(1)	0 (1)	0 (1)	0 (0)
1	CJ Fredrick*	0 (4)	0 (0)	0 (3)	0 (5)	0 (7)	0 (19)	0 (5)	0 (0)	0 (21)	0 (0)	0 (0)	0 (12)	0 (0)
2	Sahvir Wheeler	2 (9)	0 (2)	1(2)	12 (60)	7 (22)	9 (42)	2 (6)	0 (1)	14 (63)	0 (0)	2 (11)	0 (2)	2 (10)
3	TyTy Washington Jr.	3 (3)	1 (1)	3 (3)	6 (6)	7 (7)	13 (13)	4 (4)	1 (1)	13 (13)	0 (0)	2 (2)	2 (2)	2 (2)
4	Daimion Collins	0 (0)	1 (1)	6 (6)	0 (0)	0 (0)	2 (2)	0 (0)	0 (0)	1(1)	3 (3)	0 (0)	0 (0)	0 (0)
10	Davion Mintz*	1 (11)	0 (4)	1 (8)	0 (29)	2 (26)	7 (48)	0 (3)	0 (0)	3 (55)	0 (0)	0 (4)	4 (18)	0 (0)
11	Dontaie Allen	1 (4)	0 (1)	0 (1)	0 (0)	1 (5)	1 (5)	0 (2)	0 (0)	0 (0)	0 (0)	0 (0)	0 (3)	0 (0)
12	Keion Brooks Jr.	2 (4)	1 (10)	3 (9)	0 (3)	2 (4)	8 (24)	1 (2)	0 (2)	1 (5)	0 (1)	0 (0)	0 (0)	0 (2)
14	Brennan Canada	0 (0)	0 (0)	1 (1)	0 (0)	0 (0)	0 (0)	0 (0)	0 (0)	0 (0)	0 (0)	0 (0)	0 (0)	0 (0)
20	Zan Payne	0 (0)	0 (0)	0 (0)	0 (0)	0 (0)	0 (0)	0 (0)	0 (0)	0 (0)	0 (0)	0 (0)	0 (0)	0 (0)
23	Bryce Hopkins	0 (0)	0 (0)	0 (0)	0 (0)	0 (0)	0 (0)	0 (0)	0 (0)	1 (1)	0 (0)	0 (0)	0 (0)	0 (0)
25	Kareem Watkins	0 (0)	0 (0)	0 (0)	0 (0)	0 (0)	0 (0)	0 (0)	0 (0)	0 (0)	0 (0)	0 (0)	0 (0)	0 (0)
31	Kellan Grady*	3 (54)	0 (15)	1 (12)	0 (18)	6 (47)	7 (103)	2 (46)	0 (1)	2 (46)	0 (0)	1 (12)	9 (52)	0 (1)
34	Oscar Tschiebwe*	7 (17)	17 (37)	10 (21)	0 (0)	10 (28)	14 (38)	6 (8)	16 (31)	1 (2)	4 (7)	5 (7)	0 (0)	12 (24)
55	Lance Ware	0 (0)	0 (2)	3 (5)	0 (0)	0 (1)	0 (0)	0 (0)	0 (2)	0 (1)	0 (1)	0 (0)	0 (0)	0 (0)

Career total in (parentheses); *includes pre-UK career

	Starting Lineups											
Guard	Guard	G/F	Forward	Forward	Games	W-L						
Wheeler	Washington	Grady	Brooks	Tshiebwe	15	12-3						
Washington	Mintz	Grady	Brooks	Tshiebwe	1	1-0						
Washington	Grady	Toppin	Brooks	Tshiebwe	1	1-0						
Wheeler	Washington	Grady	Collins	Tshiebwe	1	1-0						

Starter	Games Started	Wins	Losses
Grady	18	15	3
Tshiebwe	18	15	3
Washington	18	15	3
Brooks	17	14	3
Wheeler	16	13	3
Collins	1	1	0
Mintz	1	1	0
Toppin	1	1	0

reaks	Miscellaneous

Streuks			
Overall	Won 4		
Unranked AP teams anywhere	Won 7		
Ranked AP teams anywhere	Won 1		
Home	Won 13		
Home AP ranked teams	Won 1		
Home AP unranked teams	Won 12		
Home SEC	Won 4		
Home nonconference	Won 9		
Home AP ranked SEC	Won 1		
Home AP unranked SEC	Won 3		
Home AP ranked nonconference	Won 2		
Home AP unranked nonconference	Won 9		
Road	Won 2		
Road AP ranked teams	Lost 1		
Road AP unranked teams	Won 2		
Road SEC	Won 2		
Road nonconference	Lost 2		
Road AP ranked SEC	Lost 1		
Road AP unranked SEC	Won 2		
Road AP ranked nonconference	Won 2		
Road AP unranked nonconference	Lost 2		
Neutral	Won 1		
Neutral AP ranked teams	Lost 4		
Neutral AP unranked teams	Won 1		
Neutral SEC	Lost 3		
Neutral nonconference	Won 1		
Neutral AP ranked SEC	Lost 2		
Neutral AP unranked SEC	Lost 1		
Neutral AP ranked nonconference	Lost 4		
Neutral AP unranked nonconference	Won 1		
Active Consecutive Made Starts			

Kellan Grady	18	
Oscar Tshiebwe	18	ī
TyTy Washington Jr.	18	
Keion Brooks Jr.	17	
Sahvir Wheeler	16	
Active Consecutive Made Free Throws		
Cabuir Mhaalar	Г	

Sahvir Wheeler	5
Dontaie Allen	4
Zan Payne	4
Oscar Tshiebwe	4
Kellan Grady	2
TyTy Washington Jr.	2
Keion Brooks Jr.	1
Bryce Hopkins	1
Jacob Toppin	1

Active Consecutive Games with a 3-Pointer	
Kellan Grady	12
Davion Mintz	5
Sahvir Wheeler	2

ľΫ	15	ce	Щ	. 1	е	0	u	E

Ch	arg	ges	Dr	aw	n
	ΤνΤι	/ Wa	shi	ngto	on.

Sahvir Wheeler - 3 Kellan Grady - 2 Davion Mintz - 1 Jacob Toppin - 1

Oscar Tshiebwe - 1 First Sub

Jacob Toppin - 10 Daimion Collins - 6

Davion Mintz - 4 **5-Second Violations**

Forced by Kentucky - 0 Forced by Opponent - 0

10-Second Violations

Forced by Kentucky - 2 Forced by Opponent - 0

Shot-Clock Violtions

Forced by Kentucky - 9

Forced by Opponent - 5 **Tipoffs (including OT)**

Won by Kentucky - 10

Won by Opponent - 7

3-Point Plays

Oscar Tshiebwe - 8 TyTy Washington Jr. - 2 Keion Brooks Jr. - 3

Kellan Grady - 2

Davion Mintz - 1

Jacob Toppin - 1 Sahvir Wheeler - 1

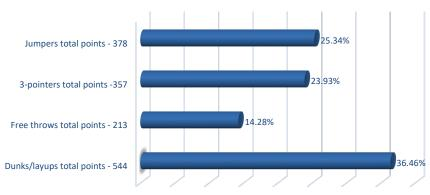
4-Point Plays

Kellan Grady - 1

	Rentu	CKy 5 F
KENTUCKY RECORD	ALL	SEC
Leading at halftime:	14-1	4-0
Tied at the half:	0-0	0-0
Trailing at halftime:	1-2	1-1
Shoot 50% or better:	9-0	3-0
Shoot less than 50%:	6-3	2-1
Shoot higher % than opp.:	14-0	4-0
Shoot lower % than opp.:	1-3	1-1
Opp. shoot worse than 50%:	14-2	4-1
Opp. shoot 50% or higher:	1-1	1-0
Score less than 60 points:	0-0	0-0
Score 60-69 points:	1-2	1-1
Score 70-79 points:	3-1	1-0
Score 80-89 points:	5-0	1-0
Score 90-99 points:	4-0	1-0
Score 100+ points:	2-0	1-0
Opp. score less than 60 pts.:	7-0	2-0
Opp. score 60-69 pts.:	6-2	1-1
Opp. score 70-79 pts.:	2-1	2-0
Opp. score 80-89 points:	0-0	0-0
Opp. score 90-99 points:	0-0	0-0
Opp. score 100+ points:	0-0	0-0
Outrebounded opponent:	15-1	5-0
Outrebounded by opponent:	0-1	0-0
Equal number of rebounds:	0-1	0-1
Fewer turnovers than opp.:	9-1	3-0
Same turnovers as opp.:	0-1	0-1
More turnovers than opp.:	6-1	2-0
Make 8 or more 3-pointers:	5-1	1-1
Make 7 or fewer 3-pointers:	10-2	4-0
Games decided by 5 or fewer:	0-2	0-1
Overtime games:	0-0	0-0

KENTUCKY RECORD ALL SEC On CBS: 1-0 0-0 On TSS: 0-0 0-0 On ESPN/ESPN2/ESPNU: 3-3 2-1 On SEC Network: 9-0 3-0 On ESPN+/SEC Network+: 2-0 0-0 vs. SEC at home: 3-0 3-0 vs. SEC on road: 2-1 2-1 Games vs. AP ranked opp.: 1-2 1-1 Games following a loss: 3-0 1-0 Games following a win: 12-2 4-1 More points in the paint: 14-0 4-0 Fewer or same points in the paint: 1-3 1-1 More bench points than opp.: 7-2 1-1 Fewer or same bench pts.: 8-1 4-0 More second-chance points: 14-1 4-0 Fewer or same second-chance pts.: 1-2 1-1 More points off TOs: 10-2 4-1 Fewer or same points off TOs: 10-2 4-1 Fewer or same points off TOs: 0-0 0-0 O	cord When		
On TBS: 0-0 0-0 On ESPN/ESPN2/ESPNU: 3-3 2-1 On SEC Network: 9-0 3-0 On ESPN+/SEC Network+: 2-0 0-0 vs. SEC at home: 3-0 3-0 vs. SEC on road: 2-1 2-1 Sames vs. AP ranked opp.: 1-2 1-1 Games following a loss: 3-0 1-0 Games so. AP ranked opp.: 1-2 4-1 More points in the paint: 14-0 4-0 Fewer or same points in the paint: 1-3 1-1 More bench points than opp.: 7-2 1-1 Fewer or same bench pts.: 8-1 4-0 More second-chance points: 14-1 4-0 Fewer or same second-chance pts.: 1-2 1-1 More points off TOs: 10-2 4-1 Fewer or same second-chance pts.: 1-2 1-1 More second-chance points: 10-2 4-1 Fewer or same points off TOs: 10-2 4-1 Fewer or same points off TOs: 0-0 0	KENTUCKY RECORD	ALL	SEC
On ESPN/ESPN2/ESPNU: 3-3 2-1 On SEC Network: 9-0 3-0 On ESPN+/SEC Network+: 2-0 0-0 vs. SEC and home: 3-0 3-0 vs. SEC on road: 2-1 2-1 Games vs. AP ranked opp.: 1-2 1-1 Games following a loss: 3-0 1-0 Games following a win: 12-2 4-1 More points in the paint: 14-0 4-0 Fewer or same points in the paint: 1-3 1-1 More bench points than opp.: 7-2 1-1 Fewer or same bench pts.: 8-1 4-0 More second-chance points: 14-1 4-0 Fewer or same second-chance pts.: 1-2 1-1 More second-chance points: 10-2 4-1 Fewer or same points off TOs: 10-2 4-1 Fewer or same points off TOs: 5-1 1-0 On Monday: 2-0 0-0 On Tuesday: 3-2 1-1 On Wednesday 3-0 2-0	On CBS:	1-0	0-0
On SEC Network: 9-0 3-0 On ESPN+/SEC Network+: 2-0 0-0 vs. SEC at home: 3-0 3-0 vs. SEC on road: 2-1 2-1 2-1 Games vs. AP ranked opp.: 1-2 1-1 Games following a loss: 3-0 1-0 Games following a win: 12-2 4-1 More points in the paint: 14-0 4-0 Fewer or same points in the paint: 1-3 1-1 More bench points than opp.: 7-2 1-1 Fewer or same bench pts.: 8-1 4-0 More second-chance points: 14-1 4-0 Fewer or same second-chance pts.: 1-2 1-1 More points off TOs: 10-2 4-1 Fewer or same points off TOs: 5-1 1-0 On Monday: 2-0 0-0 On Tuesday: 3-2 1-1 On Wednesday 3-0 2-0 On Thirday: 4-0 0-0 On Friday: 4-0 0-0 On Sturday:	On TBS:	0-0	0-0
On ESPN+/SEC Network+: 2-0 0-0 vs. SEC at home: 3-0 3-0 vs. SEC on road: 2-1 2-1 Games vs. AP ranked opp.: 1-2 1-1 Games following a loss: 3-0 1-0 Games following a win: 12-2 4-1 More points in the paint: 14-0 4-0 Fewer or same points in the paint: 1-3 1-1 More bench points than opp.: 7-2 1-1 Fewer or same bench pts.: 8-1 4-0 More second-chance points: 14-1 4-0 Fewer or same second-chance pts.: 1-2 1-1 More points off TOs: 10-2 4-1 Fewer or same points off TOs: 10-2 4-1 Fewer or same points off TOs: 10-2 4-1 On Monday: 2-0 0-0 On Tuesday: 3-2 1-1 On Wednesday 3-0 2-0 On Thursday: 0-0 0-0 On Friday: 4-0 0-0 On Saturd	On ESPN/ESPN2/ESPNU:	3-3	2-1
vs. SEC at home: 3-0 3-0 vs. SEC on road: 2-1 2-1 2-1 Games vs. AP ranked opp.: 1-2 1-1 1-0 1-0 Games following a loss: 3-0 1-0 4-0 1-0 4-0 1-0 4-0 1-0 4-0 1-0 4-0 1-0 4-0 1-0 4-0 1-0 4-0 1-0 4-0 1-0 1-0 4-0 1-0 1-0 1-0 1-1 1-0 1-0 1-1 1-0 1-0 1-1 1-0 1-1 1-0 1-1	On SEC Network:	9-0	3-0
vs. SEC on road: 2-1 2-1 Games vs. AP ranked opp.: 1-2 1-1 Games following a loss: 3-0 1-0 Games following a win: 12-2 4-1 More points in the paint: 14-0 4-0 Fewer or same points in the paint: 1-3 1-1 More bench points than opp.: 7-2 1-1 Fewer or same bench pts.: 8-1 4-0 More second-chance points: 14-1 4-0 Fewer or same second-chance pts.: 1-2 1-1 More points off TOs: 10-2 4-1 Fewer or same points off TOs: 5-1 1-0 On Monday: 2-0 0-0 On Tuesday: 3-2 1-1 On Wednesday 3-0 2-0 On Thursday: 0-0 0-0 On Friday: 4-0 0-0 On Sturday: 3-1 2-0 On Sunday: 0-0 0-0 In November 6-1 0-0 In January 4-1 <	On ESPN+/SEC Network+:	2-0	0-0
Games vs. AP ranked opp.: 1-2 1-1 Games following a loss: 3-0 1-0 Games following a win: 12-2 4-1 More points in the paint: 14-0 4-0 Fewer or same points in the paint: 1-3 1-1 More bench points than opp.: 7-2 1-1 Fewer or same bench pts.: 8-1 4-0 More second-chance points: 14-1 4-0 Fewer or same second-chance pts.: 1-2 1-1 More points off TOs: 10-2 4-1 Fewer or same points off TOs: 5-1 1-0 On Monday: 2-0 0-0 On Tuesday: 3-2 1-1 On Wednesday 3-0 2-0 On Thirday: 4-0 0-0 On Friday: 4-0 0-0 On Saturday: 3-1 2-0 On Sunday: 0-0 0-0 In November 6-1 0-0 In December 5-1 1-0 In January 4-1 4-	vs. SEC at home:	3-0	3-0
Games following a loss: 3-0 1-0 Games following a win: 12-2 4-1 More points in the paint: 14-0 4-0 Fewer or same points in the paint: 1-3 1-1 More bench points than opp.: 7-2 1-1 Fewer or same bench pts.: 8-1 4-0 More second-chance points: 14-1 4-0 Fewer or same second-chance pts.: 1-2 1-1 More points off TOs: 10-2 4-1 Fewer or same points off TOs: 5-1 1-0 On Monday: 2-0 0-0 On Tuesday: 3-2 1-1 On Thursday: 0-0 0-0 On Friday: 4-0 0-0 On Saturday: 3-1 2-0 On Sunday: 0-0 0-0 In November 6-1 0-0 In December 5-1 1-0 In January 4-1 4-1 In February 0-0 0-0 In March 0-0 0-0	vs. SEC on road:	2-1	2-1
Games following a win: 12-2 4-1 More points in the paint: 14-0 4-0 Fewer or same points in the paint: 1-3 1-1 More bench points than opp.: 7-2 1-1 Fewer or same bench pts.: 8-1 4-0 More second-chance points: 14-1 4-0 Fewer or same second-chance pts.: 1-2 1-1 More points off TOs: 10-2 4-1 Fewer or same points off TOs: 5-1 1-0 On Monday: 2-0 0-0 On Tuesday: 3-2 1-1 On Wednesday 3-0 2-0 On Thursday: 0-0 0-0 On Friday: 4-0 0-0 On Saturday: 3-1 2-0 On Sounday: 0-0 0-0 In November 6-1 0-0 In January 4-1 4-1 In February 0-0 0-0 In March 0-0 0-0	Games vs. AP ranked opp.:	1-2	1-1
More points in the paint: 14-0 4-0 Fewer or same points in the paint: 1-3 1-1 More bench points than opp.: 7-2 1-1 Fewer or same bench pts.: 8-1 4-0 More second-chance points: 14-1 4-0 Fewer or same second-chance pts.: 1-2 1-1 More points off TOs: 10-2 4-1 Fewer or same points off TOs: 5-1 1-0 On Monday: 2-0 0-0 On Tuesday: 3-2 1-1 On Wednesday 3-0 2-0 On Thursday: 0-0 0-0 On Friday: 4-0 0-0 On Sturday: 3-1 2-0 On Sunday: 0-0 0-0 In November 6-1 0-0 In December 5-1 1-0 In January 4-1 4-1 In February 0-0 0-0 In March 0-0 0-0	Games following a loss:	3-0	1-0
Fewer or same points in the paint: 1-3 1-1 More bench points than opp.: 7-2 1-1 Fewer or same bench pts.: 8-1 4-0 More second-chance points: 14-1 4-0 Fewer or same second-chance pts.: 1-2 1-1 More points off TOs: 10-2 4-1 Fewer or same second-chance pts.: 1-2 1-1 More points off TOs: 10-2 4-1 On Monday: 2-0 0-0 On Tuesday: 3-2 1-1 On Wednesday 3-0 2-0 On Thirday: 0-0 0-0 On Friday: 4-0 0-0 On Saturday: 3-1 2-0 On Sunday: 0-0 0-0 In November 6-1 0-0 In January 4-1 4-1 In February 0-0 0-0 In March 0-0 0-0	Games following a win:	12-2	4-1
More bench points than opp.: 7-2 1-1 Fewer or same bench pts.: 8-1 4-0 More second-chance points: 14-1 4-0 Fewer or same second-chance pts.: 1-2 1-1 More points off TOs: 10-2 4-1 Fewer or same points off TOs: 5-1 1-0 On Monday: 2-0 0-0 On Tuesday: 3-2 1-1 On Wednesday 3-0 2-0 On Thursday: 0-0 0-0 On Friday: 4-0 0-0 On Saturday: 3-1 2-0 On Sunday: 0-0 0-0 In November 6-1 0-0 In December 5-1 1-0 In January 4-1 4-1 In February 0-0 0-0 In March 0-0 0-0	More points in the paint:	14-0	4-0
Fewer or same bench pts.: 8-1 4-0 More second-chance points: 14-1 4-0 Fewer or same second-chance pts.: 1-2 1-1 More points off TOs: 10-2 4-1 Fewer or same points off TOs: 5-1 1-0 On Monday: 2-0 0-0 On Tuesday: 3-2 1-1 On Wednesday 3-0 2-0 On Thursday: 0-0 0-0 On Friday: 4-0 0-0 On Saturday: 3-1 2-0 On Sunday: 0-0 0-0 In November 6-1 0-0 In January 4-1 4-1 In February 0-0 0-0 In March 0-0 0-0	Fewer or same points in the paint:	1-3	1-1
More second-chance points: 14-1 4-0 Fewer or same second-chance pts.: 1-2 1-1 More points off TOs: 10-2 4-1 Fewer or same points off TOs: 5-1 1-0 On Monday: 2-0 0-0 On Tuesday: 3-2 1-1 On Wednesday 3-0 2-0 On Thursday: 0-0 0-0 On Friday: 4-0 0-0 On Saturday: 3-1 2-0 On Sunday: 0-0 0-0 In November 6-1 0-0 In December 5-1 1-0 In January 4-1 4-1 In February 0-0 0-0 In March 0-0 0-0	More bench points than opp.:	7-2	1-1
Fewer or same second-chance pts.: 1-2 1-1 More points off TOs: 10-2 4-1 Fewer or same points off TOs: 5-1 1-0 On Monday: 2-0 0-0 On Tuesday: 3-2 1-1 On Wednesday 3-0 2-0 On Thursday: 0-0 0-0 On Friday: 4-0 0-0 On Saturday: 3-1 2-0 On Sunday: 0-0 0-0 In November 6-1 0-0 In December 5-1 1-0 In January 4-1 4-1 In February 0-0 0-0 In March 0-0 0-0	Fewer or same bench pts.:	8-1	4-0
More points off TOs: 10-2 4-1 Fewer or same points off TOs: 5-1 1-0 On Monday: 2-0 0-0 On Tuesday: 3-2 1-1 On Wednesday 3-0 2-0 On Thursday: 0-0 0-0 On Friday: 4-0 0-0 On Saturday: 3-1 2-0 On Sunday: 0-0 0-0 In November 6-1 0-0 In December 5-1 1-0 In January 4-1 4-1 In February 0-0 0-0 In March 0-0 0-0	More second-chance points:	14-1	4-0
Fewer or same points off TOs: 5-1 1-0 On Monday: 2-0 0-0 On Tuesday: 3-2 1-1 On Wednesday 3-0 2-0 On Thursday: 0-0 0-0 On Friday: 4-0 0-0 On Saturday: 3-1 2-0 On Sunday: 0-0 0-0 In November 6-1 0-0 In December 5-1 1-0 In January 4-1 4-1 In February 0-0 0-0 In March 0-0 0-0	Fewer or same second-chance pts.:	1-2	1-1
On Monday: 2-0 0-0 On Tuesday: 3-2 1-1 On Wednesday 3-0 2-0 On Thursday: 0-0 0-0 On Friday: 4-0 0-0 On Saturday: 3-1 2-0 On Sunday: 0-0 0-0 In November 6-1 0-0 In December 5-1 1-0 In January 4-1 4-1 In February 0-0 0-0 In March 0-0 0-0	More points off TOs:	10-2	4-1
On Tuesday: 3-2 1-1 On Wednesday 3-0 2-0 On Thursday: 0-0 0-0 On Friday: 4-0 0-0 On Saturday: 3-1 2-0 On Sunday: 0-0 0-0 In November 6-1 0-0 In December 5-1 1-0 In January 4-1 4-1 In February 0-0 0-0 In March 0-0 0-0	Fewer or same points off TOs:	5-1	1-0
On Wednesday 3-0 2-0 On Thursday: 0-0 0-0 On Friday: 4-0 0-0 On Saturday: 3-1 2-0 On Sunday: 0-0 0-0 In November 6-1 0-0 In December 5-1 1-0 In January 4-1 4-1 In February 0-0 0-0 In March 0-0 0-0	On Monday:	2-0	0-0
On Thursday: 0-0 0-0 On Friday: 4-0 0-0 On Saturday: 3-1 2-0 On Sunday: 0-0 0-0 In November 6-1 0-0 In December 5-1 1-0 In January 4-1 4-1 In February 0-0 0-0 In March 0-0 0-0	On Tuesday:	3-2	1-1
On Friday: 4-0 0-0 On Saturday: 3-1 2-0 On Sunday: 0-0 0-0 In November 6-1 0-0 In December 5-1 1-0 In January 4-1 4-1 In February 0-0 0-0 In March 0-0 0-0	On Wednesday	3-0	2-0
On Saturday: 3-1 2-0 On Sunday: 0-0 0-0 In November 6-1 0-0 In December 5-1 1-0 In January 4-1 4-1 In February 0-0 0-0 In March 0-0 0-0	On Thursday:	0-0	0-0
On Sunday: 0-0 0-0 In November 6-1 0-0 In December 5-1 1-0 In January 4-1 4-1 In February 0-0 0-0 In March 0-0 0-0	On Friday:	4-0	0-0
In November 6-1 0-0 In December 5-1 1-0 In January 4-1 4-1 In February 0-0 0-0 In March 0-0 0-0	On Saturday:	3-1	2-0
In December 5-1 1-0 In January 4-1 4-1 In February 0-0 0-0 In March 0-0 0-0	On Sunday:	0-0	0-0
In January 4-1 4-1 In February 0-0 0-0 In March 0-0 0-0	In November	6-1	0-0
In February 0-0 0-0 In March 0-0 0-0	In December	5-1	1-0
In March 0-0 0-0	In January	4-1	4-1
	In February	0-0	0-0
In April 0-0 0-0	In March	0-0	0-0
	In April	0-0	0-0

How the Cats are Scoring



 $0.00\% \quad 5.00\% \quad 10.00\% \quad 15.00\% \quad 20.00\% \quad 25.00\% \quad 30.00\% \quad 35.00\% \quad 40.00\%$

■ Percentage of Point Distribution

	Dunk Tracker	
Player	Dunks in 2021-22	Dunks in Career
Oscar Tschiebwe	28	59
Kellan Grady	3	39
Jacob Toppin	16	39
Keion Brooks Jr.	15	35
Daimion Collins	19	19
Davion Mintz	2	14
Lance Ware	4	7
Dontaie Allen	2	3
Bryce Hopkins	1	1
TyTy Washington Jr.	1	1

Fast Fa	icts
Shooting Percentage	.498
Avg. Assists Per Game	17.2
Points Off Turnovers	17.2
Second-Chance Points	14.4
Points in the Paint	38.1
Fast Break Points	14.6
Bench Points	20.9
Points Per Possession	1.173
Avg. Time of Possession	16.4

First	Points of	the Go	ame	
Player	Dunk/Layup	Jumper	3PT	FT
Brooks	1	3		
Collins	1			
Grady			1	
Tshiebwe	2	2		
Washington	1	4	2	1



THE LAST TIME UK ...

INDIVIDUALS

SCORING

- Scored 25 points: TyTy Washington Jr. (28) TENNESSEE,
- Scored 30 points: Oscar Tshiebwe (30) at Vanderbilt, 1/11/22 Scored 35 Points: De'Aaron Fox (39) vs. UCLA, 3/24/17

Scored 40 points: Malik Monk (47) vs. North Carolina,

- Scored 45 points: Malik Monk (47) vs. North Carolina, 12/17/16
- Scored 50 points: Jodie Meeks (54) at Tennessee, 1/13/09 Scored 55 points: Never
- Two players had 20 points: TyTy Washington Jr. (28) and Sahvir Wheeler (21) vs. TENNESSEE, 1/15/22
- Three players had 20 points: DeMarcus Cousins (27), John Wall (21), Patrick Patterson (20) vs. SAM HOUSTON STATE, 11/19/09
- Two players had 30 points: Patrick Patterson (33) and Jodie Meeks (32) vs. TENNESSEE STATE, 12/22/08
- Scored 20 points in two straight games: Oscar Tshiebwe (2), 1/8/22 - 1/11/22
- Scored 20 points in three straight games: Oscar Tshiebwe (3), 11/29/21 12/11/21
- Scored 20 points in four straight games: PJ Washington (4), 2/5/19 - 2/16/19
- Scored 20 points in five straight games: Jamal Murray (12), 2/2/16 - 3/12/16
- Scored 20 points in six straight games: Jamal Murray (12), 2/2/16 - 3/12/16
- Scored 20 points in seven straight games: Jamal Murray (12), 2/2/16 - 3/12/16
- Scored 20 points in eight straight games: Jamal Murray (12), 2/2/16 - 3/12/16
- Scored 20 points in nine straight games: Jamal Murray (12), 2/2/16 - 3/12/16
- Scored 20 points in 10 straight games: Jamal Murray (12),
- 2/2/16 3/12/16 Scored 20 points in 11 straight games: Jamal Murray (12), 2/2/16 - 3/12/16
- Scored 20 points in 12 straight games: Jamal Murray (12),
- Scored 20 points in 15 straight games: Dan Issel (18), 12/1/69 - 2/7/70
- Scored 25 points in two straight games: Oscar Tshiebwe (2), 1/8/22 - 1/11/22
- Scored 25 points in three straight games: Tayshaun Prince (3), 3/11/01-3/17/01
- Scored 30 points in two straight games: Jodie Meeks vs Appalachian State (46), 12/20/08; vs. TENNESSEE STATE (32), 12/22/08
- Scored 30 points in three straight games: Dan Issel (6) 2/14/70 - 3/2/70
- Scored in double figures in 10 straight games: Immanuel Quickley (20), 12/28/19-3/7/20
- Scored in double figures in 15 straight games: Immanuel Quickley (20), 12/28/19-3/7/20
- Scored in double figures in 20 straight games: Immanuel Quickley (20), 12/28/19-3/7/20 Scored in double figures in 25 straight games: Malik Monk
- (30), 11/11/16-2/28/17 Scored in double figures in 30 straight games: Malik Monk
- (30), 11/11/16-2/28/17 Scored in double figures in 33 straight games: Jamal Murray
- (34), 11/17/15 3/19/16 Scored in double figures in 34 straight games: Jamal Murray
- (34), 11/17/15 3/19/16 Scored in double figures in 35 straight games: Kenny Walker
- (36), 11/14/85 3/22/86
- Five players scored in double figures: TyTy Washington Jr. (14), Dontaie Allen (14), Sahvir Wheeler (12), Oscar Tshiebwe (12), Daimion Collins (12) vs. NORTH FLORIDA,
- Six players scored in double figures: Kellan Grady (19), Daimion Collins (14), Oscar Tshiebwe (14), Keion Brooks Jr. (13), Davion Mintz (13), TyTy Washington Jr. (10) vs. ROBERT MORRIS, 11/12/21
- Seven players scored in double figures: Randolph Morris (17), Kelenna Azubuike (15), Patrick Sparks (14), Chuck Hayes (12), Rajon Rondo (11), Ravi Moss (10) and Ramel Bradley (10) vs. MISSISSIPPI STATE 2/19/05
- Four players with 15 or more points: Kevin Knox (22), Quade Green (18), Shai Gilgeous-Alexander (17), Wenyen Gabriel (15) vs. OLE MISS, 2/28/18

DOUBLE-DOUBLES

- Double-double: Oscar Tshiebwe (30 points, 13 rebounds) at Vanderbilt, 1/11/22
- Triple-double: Isaiah Briscoe (19 points, 11 rebounds, 10 assists) at Ole Miss. 12/29/16
- **20-10 (rebs) game:** Oscar Tshiebwe (30 points, 13 rebounds) at Vanderbilt, 1/11/22

- 20-10 (assts) game: De'Aaron Fox (24 points, 10 assists) vs. North Carolina, 12/17/16
- 20-15 game: Oscar Tshiebwe (29 points, 17 rebounds) vs. **GFORGIA 1/8/22**
- 20-20 game: Mike Phillips (26 points, 28 rebounds) vs. TEN-NESSEE, 1/10/76 30-10 game: Oscar Tshiebwe (30 points, 13 rebounds) at Van-
- derbilt, 1/11/22 Back-to-back 20-10 games: Oscar Tshiebwe (29 p, 17 r) vs.
- GEORGIA, 1/8/22; (30 p, 13 r) at Vanderbilt, 1/11/22 Three straight 20-10 games: Julius Randle (23 p, 16 r) vs. UNC ASHEVILLE, 11/8/13; (22 p, 14 r) vs. NORTERN KENTUCKY, 11/10/13; (27 p, 13 r) vs. Michigan State, 11/12/13
- Double-double in points and rebs.: Oscar Tshiebwe (30 points, 13 rebounds) at Vanderbilt, 1/11/22
- Double-double in points and assists: TyTy Washington Jr. (17 points, 17 assists) vs. GEORGIA, 1/8/22
- Double-double in points and blocks: Never Double-double in points and steals: Never
- **Double-double in two consecutive games:** Oscar Tshiebwe (29 p, 17 r) vs. GEORGIA, 1/8/22; (30 p, 13 r) at Vanderbilt,
- Double-double in three consecutive games: Oscar Tshiebwe (3) 12/19/21 - 12/29/21
- Double-double in four consecutive games: Oscar Tshiebwe (4) 11/22/21 - 12/7/21
- Double-double in five consecutive games: Julius Randle (6), 2/27/14 - 3/15/14
- Double-double in six consecutive games: Julius Randle (6), 2/27/14 - 3/15/14
- Double-double in seven consecutive games: Julius Randle (7), 11/8/13 - 11/27/13 Double-double in 10 consecutive games: Jim Andrews (10),
- 12/16/72 1/27/73 Two players record double-doubles: Oscar Tshiebwe (12 points, 16 rebounds), Sahvir Wheeler (12 points, 14 assists)
- vs. NORTH FLORIDA, 11/26/21 Three players record double-doubles: PJ Washington (20 points, 13 rebounds), Reid Travis (18 points, 12 rebounds), Keldon Johnson (15 points, 10 rebounds) vs. KANSAS, 1/26/19
- Four players record double-doubles: Jack Givens (30 pts, 13 rebs), Kyle Macy (16 pts, 10 assts), Mike Phillips (22 pts, 18 rebs), Rick Robey (23 pts, 13 rebs) vs. SMU 11/26/77
- Five players record double-doubles: Never

FIELD GOALS

- Made 12 FG in a game: Oscar Tshiebwe (13) vs. GEORGIA,
- Made 15 FG in a game: Malik Monk (18) vs. North Carolina, 12/17/16
- Made 16 FG in a game: Malik Monk (18) vs. North Carolina, 12/17/16
- Made 17 FG in a game: Malik Monk (18) vs. North Carolina, 12/17/16
- Made 18 FG in a game: Malik Monk (18) vs. North Carolina, 12/17/16
- Made 19 FG in a game: Dan Issel (19) at Alabama, 2/23/70 Made 20 FG in a game: Dan Issel (23) at Ole Miss, 2/7/70
- Made 21 FG in a game: Dan Issel (23) at Ole Miss, 2/7/70 Made 22 FG in a game: Dan Issel (23) at Ole Miss, 2/7/70
- Made 23 FG in a game: Dan Issel (23) at Ole Miss, 2/7/70 Made 24 FG in a game: Never
- Attempted 17 FG in a game: Oscar Tshiebwe (20) vs. GEOR-GIA, 1/8//22 Attempted 18 FG in a game: Oscar Tshiebwe (20) vs. GEOR-
- GIA, 1/8//22 Attempted 19 FG in a game: Oscar Tshiebwe (20) vs. GEOR-
- GIA, 1/8//22
- Attempted 20 FG in a game: Oscar Tshiebwe (20) vs. GEOR-GIA. 1/8//22
- Attempted 25 FG in a game: Malik Monk (28) vs. North Carolina. 12/17/16

3-POINTERS

- Made 5 3-pointers in a game: Davion Mintz (5) vs. GEORGIA, 1/8/22
- Made 6 3-pointers in a game: Kellan Grady (7) vs. HIGH POINT, 12/31/21
- Made 7 3-pointers in a game: Kellan Grady (7) vs. HIGH POINT 12/31/21
- Made 8 3-pointers in a game: Immanuel Quickley (8) at Texas A&M, 2/25/20
- Made 9 3-pointers in a game: Jodie Meeks (10) at Tennessee, 1/13/09 Made 10 3-pointers in a game: Jodie Meeks (10) at Tennessee, 1/13/09
- Made 11 3-pointers in a game: Never
- Two players made at least 5 3-pointers in a game: Davion Mintz (6), Brandon Boston Jr. (6) vs. SOUTH CAROLINA, 3/6/21
- Two players made at least 6 3-pointers in a game: Davion Mintz (6), Brandon Boston Jr. (6) vs. SOUTH CAROLINA,

3/6/21

- Two players made at least 7 3-pointers in a game: Never Attempted 10 3-pointers in a game: Kellan Grady (12) at LSU,
- Attempted 15 3-pointers in a game: Jodie Meeks (15) at Tennessee, 1/13/09
- Attempted 16 3-pointers in a game: Derrick Miller (16) vs. LSU 2/15/90
- Attempted 17 3-pointers in a game: Derrick Miller (19) at Kansas 12/9/89 Attempted 18 3-pointers in a game: Derrick Miller (19) at
- Attempted 19 3-pointers in a game: Derrick Miller (19) at Kansas 12/9/89
- Attempted 20 3-pointers in a game: Never
- Made a 3-pointer in 10 straight games: Kellan Grady (12), 11/29/21 - 1/19/22
- Made a 3-pointer in 15 straight games: Jamal Murray (36), 11/13/15 - 3/19/16; Derek Willis (17), 1/12/16 - 3/17/16
- Made a 3-pointer in 20 straight games: Jamal Murray (36), 11/13/15 - 3/19/16 Made a 3-pointer in 30 straight games: Jamal Murray (36),
- 11/13/15 3/19/16 Made two 3-pointers in 10 straight games: Kevin Knox (11),
- 2/10/16 3/11/18

 Made three 3-pointers in 10 straight games: Gerald Fitch
- (20), 1/14/03 3/23/03 Made three 3-pointers in 15 straight games: Gerald Fitch
- (20), 1/14/03 3/23/03
- Made three 3-pointers in 20 straight games: Gerald Fitch (20), 1/14/03 - 3/23/03
- Made three 3-pointers in 25 straight games: Keith Bogans (29), 3/14/02 - 2/26/03

FREE THROWS

- Made 8 FT in a game: Oscar Tshiebwe (8) at Vanderbilt, 1/11//22
- Made 9 FT in a game: Oscar Tshiebwe (9) vs. MISSOURI, 12/29/21
- Made 10 FT in a game: Olivier Sarr (14) vs. VANDERBILT, 1/5/21
- Made 11 FT in a game: Olivier Sarr (14) vs. VANDERBILT,
- Made 12 FT in a game: Olivier Sarr (14) vs. VANDERBILT, 1/5/21
- Made 13 FT in a game: Olivier Sarr (14) vs. VANDERBILT,
- Made 14 FT in a game: Olivier Sarr (14) vs. VANDERBILT,
- Made 15 FT in a game: Rodrick Rhodes (16) vs. Ole Miss. 1/18/95
- Made 16 FT in a game: Rodrick Rhodes (16) vs. Ole Miss, 1/18/95 Made 17 FT in a game: Dwight Anderson (18) vs. MISSISSIPPI
- STATE, 2/12/79 Made 18 FT in a game: Dwight Anderson (18) vs. MISSISSIPPI STATE, 2/12/79
- Made 18 FT in a game: Never Attempted 10 FT in a game: Oscar Tshiebwe (10) at Vanderbilt, 1/11//22
- Attempted 15 FT in a game: Olivier Sarr (17) vs. VANDERBILT, 1/2/21
- Attempted 20 FT in a game: PJ Washington (20) vs. Kansas State, 3/22/18
- Attempted 25 FT in a game: Never
- Made 20 Straight FT: Immanuel Quickley (20), 2/22/20 -
- Made 30 Straight FT: Tyler Herro (38), 2/16/19 3/29/19

REBOUNDS

- 15 Rebs: Oscar Tshiebwe (17) vs. GEORGIA, 1/8/22
- 20 Rebs: Oscar Tshiebwe (20) vs. MISSOURI, 12/29/21 25 Rebs: Oscar Tshiebwe (28) vs. WESTERN KENTUCKY,
- 12/22/21 26 Rebs: Oscar Tshiebwe (28) vs. WESTERN KENTUCKY, 12/22/21
- 27 Rebs: Oscar Tshiebwe (28) vs. WESTERN KENTUCKY,
- 12/22/21 28 Rebs: Oscar Tshiebwe (28) vs. WESTERN KENTUCKY, 12/22/21
- 30 Rebs: Cotton Nash (30) vs. OLE MISS, 2/8/64
- **34 Rebs:** Bob Burrow (34) vs. TEMPLE, 12/10/55
- 35 Rebs: Never
- 20+ Rebs in two consecutive games: Oscar Tshiebwe (2), 1/8/22 - 1/11/22
- 10+ Rebs in three consecutive games: Oscar Tshiebwe (5), 1/4/22 - 1/19/22
- 10+ Rebs in four consecutive games: Oscar Tshiebwe (5), 1/4/22 - 1/19/22
- 10+ Rebs in five consecutive games: Oscar Tshiebwe (5), 1/4/22 - 1/19/22
- 10+ Rebs in six consecutive games: Oscar Tshiebwe (8), 11/9/21 - 12/7/21



THE LAST TIME UK ...

- 10+ Rebs in seven consecutive games: Oscar Tshiebwe (8) 11/9/21 - 12/7/21
- 10+ rebs in eight consecutive games: Oscar Tshiebwe (8), 11/9/21 - 12/7/21
- 10+ rebs in nine consecutive games: Julius Randle (10), 2/12/14 - 3/15/14
- 10+ rebs in 10 consecutive games: Julius Randle (10), 2/12/14 - 3/15/14
- Two players had 10 rebounds: Isaiah Jackson (10), Lance
- Ware (10) at Missouri, 2/3/21

 Three players had 10 rebounds: Isaiah Jackson (14), Olivier Sarr (11), Brandon Boston Jr. (10) vs. RICHMOND, 11/29/20

ASSISTS

6 assists: TyTy Washington Jr. (17) vs. GEORGIA, 1/8/22 7 assists: TyTy Washington Jr. (17) vs. GEORGIA, 1/8/22 8 assists: TyTy Washington Jr. (17) vs. GEORGIA, 1/8/22 9 assists: TyTy Washington Jr. (17) vs. GEORGIA, 1/8/22 10 assists: TyTy Washington Jr. (17) vs. GEORGIA, 1/8/22 11 assists: TyTy Washington Jr. (17) vs. GEORGIA, 1/8/22 12 assists: TyTy Washington Jr. (17) vs. GEORGIA, 1/8/22 13 assists: TyTy Washington Jr. (17) vs. GEORGIA, 1/8/22 14 assists: TyTy Washington Jr. (17) vs. GEORGIA, 1/8/22 15 assists: TyTy Washington Jr. (17) vs. GEORGIA, 1/8/22 16 assists: TyTy Washington Jr. (17) vs. GEORGIA, 1/8/22 17 assists: TyTy Washington Jr. (17) vs. GEORGIA, 1/8/22 18 assists: Never

5+ assists in four consecutive games: Sahvir Wheeler (4), 12/18/21 - 12/31/21

8+ assists in two consecutive games: Sahvir Wheeler (3), 12/19/21 - 12/29/21

BLOCKS

4 blocks: Jacob Toppin (4), Oscar Tshiebwe (4) vs. SOUTHERN,

5 blocks: Isaiah Jackson (7) vs. ALABAMA, 1/12/21 6 blocks: Isaiah Jackson (7) vs. ALABAMA, 1/12/21 7 blocks: Isaiah Jackson (7) vs. ALABAMA, 1/12/21 8 blocks: Isaiah Jackson (8) vs. Kansas, 12/1/20 9 blocks: Willie Cauley-Stein (9) vs. BOISE STATE, 12/10/13 10 blocks: Nerlens Noel (12) at Ole Miss, 1/29/13 11 blocks: Nerlens Noel (12) at Ole Miss, 1/29/13 12 blocks: Nerlens Noel (12) at Ole Miss, 1/29/13

STEALS

13 blocks: Never

4 steals: Sahvir Wheeler (4) vs. North Carolina 12/18/21 5 steals: Ashton Hagans (5) vs. TEXAS A&M, 1/8/19 6 steals: Ashton Hagans (8) vs. North Carolina, 12/22/18 **7 steals:** Ashton Hagans (8) vs. North Carolina, 12/22/18 **8 steals:** Ashton Hagans (8) vs. North Carolina, 12/22/18 9 steals: Never

3+ steals in five consecutive games: Ashton Hagans (7), 12/22/18 - 1/19/19

3+ steals in 10 consecutive games: Never

MINUTES

Played every minute: Immanuel Quickley (40) at Arkansas, 1/18/20

Played 40+ minutes: Devin Askew (43), Davion Mintz (41) at Mississippi State, 1/2/21 Played more than 50 minutes: Patrick Patterson (50) vs. VAN-

DERBILT, 1/12/08

FOULS

Fouled out: Isaiah Jackson vs. Mississippi State, 3/11/21 Two players fouled out: Isaiah Jackson and Davion Mintz at Vanderbilt, 2/17/21

Three players fouled out: Terrence Clarke, Isaiah Jackson, Olivier Sarr, Lance Ware vs. North Carolina, 12/19/20 Four players fouled out: Terrence Clarke, Isaiah Jackson, Oliv-

ier Sarr, Lance Ware vs. North Carolina, 12/19/20 Technical foul: UK bench at Vanderbilt 2/17/21

TEAM

WINS/LOSSES

Won 10 straight games: 10, 1/8/19 - 2/9/19 Won 20 straight games: 38, 11/14/14 - 3/28/15 Won 30 straight games: 38, 11/14/14 - 3/28/15 Won 40 straight games: Never Lost consecutive games: 2, 3/11/21 - 11/9/21 Lost three straight games: 4, 1/26/21 - 2/9/21 Lost four straight games: 4, 1/26/21 - 2/9/21 Lost five straight games: 6, 11/29/20 - 12/26/20 Lost six straight games: 6, 11/29/20 - 12/26/20 Lost 10 straight games: Never

Started four freshmen: Devin Askew, Brandon Boston Jr., Terrence Clarke, Isaiah Jackson vs. Georgia Tech, 12/6/20 Started five freshmen: Hamidou Diallo, Shai Gilgeous-Alex-

ander, Kevin Knox, Nick Richards, PJ Washington vs. Kansas State, 3/22/18

SCORING

Scored 90 or more points: 107 vs. TENNESSEE, 1/15/22 (W, 107-79)

Scored 90 or more points (SEC game): 107 vs. TENNESSEE, 1/15/22 (W, 107-79)

Scored 100 or more points: 107 vs. TENNESSEE, 1/15/22 (W,

Scored 100 or more points (SEC game): 107 vs. TENNESSEE, 1/15/22 (W, 107-79)

Scored 110 or more points: 115 vs. Arizona State, 11/28/16 (W, 115-69)

Scored 110 or more points (SEC game): 110 vs. AUBURN, 2/21/15 (W, 110-75)

Scored 120 or more points: 120 at Vanderbilt, 2/7/96 (W, 120-81) Scored 120 or more points (SEC game): 120 at Vanderbilt,

2/7/96 (W, 120-81) Scored 130 or more points: 143 vs. Georgia, 2/27/56 (W,

143-66) Scored 140 or more points: 143 vs. Georgia, 2/27/56 (W,

143-66)

Scored 150 or more points: Never

Scored less than 50 points: 48 vs. Vanderbilt, 3/15/13 (L, 64-48)

Scored 100 points in two consecutive games: vs. CLEVELAND STATE (11/23/16), vs. UT MARTIN (11/25/16), vs. Arizona State (11/28/16)

Scored 100 Points in three consecutive games: vs. CLEVE-LAND STATE (11/23/16), vs. UT MARTIN (11/25/16), vs. Arizona State (11/28/16)

Scored 100 points in consecutive SEC games: 2/27/56 -

SHOOTING PERCENTAGES

Shot 70% from the field: .722 (39-54) vs. MISSISSIPPI STATE, 2/15/86

Shot 65% from the field: .679 (38-56) vs. TENNESSEE, 1/15/22 Shot 30% or less from the field: .281 (18-64) at Texas A&M (1/10/15)

Allowed 50% shooting: .534 (31-58) TENNESSEE, 1/15/22 Allowed 60% shooting: .640 (32-50) at Florida, 3/4/07 Allowed 30% or less shooting: .299 (20-67) vs. Kansas,

Allowed 20% or less shooting: .197 (12-61) vs. MONTANA STATE, 11/23/14

FREE THROWS

Shot 90% or better from FT line: .952 (20-21) vs. TENNESSEE, 1/15/22

Shot 100% from FT Line: 10-10 vs. FLORIDA, 2/22/20 Shot 50% or less from FT line: .500 (10-20) at Georgia, 1/7/20 Attempted 40 FT: 41 (27-41) vs. TENNESSEE STATE, 11/23/18 Attempted five or less FT: 4 (2-4) vs. SOUTH CAROLINA,

Made 30 FT: 31 (31-36) vs. MISSISSIPPI STATE. 2/4/20

Hit 0 3-pointers: 0 (0-10) vs. RICHMOND, 11/29/20

Hit 10 3-pointers: 11 (11-18) vs. TENNESSEE, 1/15/22

3-POINTERS

Hit 11 3-pointers: 11 (11-18) vs. TENNESSEE, 1/15/22 Hit 12 3-pointers: 12 (12-23) vs. ROBERT MORRIS, 11/12/21 Hit 13 3-pointers: 13 (13-27) vs. SOUTH CAROLINA, 3/6/21 Hit 14 3-pointers: 14 (14-26) vs. ARKANSAS, 2/9/21 Hit 15 3-pointers: 15 (15-27) vs. GEORGIA, 3/1/12 Hit 16 3-pointers: 16 (16-33) vs. UNC ASHEVILLE, 12/23/96 Hit 17 3-pointers: 20 (20-35) vs. LSU, 3/4/95 Hit 18 3-pointers: 20 (20-35) vs. LSU, 3/4/95 Hit 19 3-pointers: 20 (20-35) vs. LSU, 3/4/95 Hit 20 3-pointers: 20 (20-35) vs. LSU, 3/4/95 Hit 21 3-pointers: 21 (21-48) vs. North Carolina, 12/27/89 Hit 22 3-pointers: Never

SCORING MARGINS

Won game by 50 points or more: 58 vs. MONTANA STATE (W, 86-28), 11/23/14

Won game by 60 points or more: 62 vs. VANDERBILT (W, 106-44), 3/5/03

Won game by 70 points or more: 74 vs. UT MARTIN (W, 124-50), 11/26/94

Lost game by 20 points or more: 20 vs. ALABAMA (L, 85-65), 1/12/21

Lost game by 30 points or more: 34 vs. Duke (L, 118-84),

Lost game by 40 points or more: 41 at Vanderbilt (L, 93-52), 2/12/08

Lost game by 50 points or more: 55 at Kansas (L, 150-95), 12/9/89

Lost game by 60 points or more: 70 at Central (L, 87-17), 1/28/1910

Lost game by 70 points or more: 70 at Central (L, 87-17), 1/28/1910

Game decided by one point: vs. Mississippi State, 3/11/21 (L, 74-73)

Game decided by two or fewer points: vs. Mississippi State,

3/11/21 (L, 74-73)

Game decided by three or fewer points: vs. Mississippi State, 3/11/21 (L, 74-73) Two consecutive games decided by one point: vs. NORTH

CAROLINA (W, 73-72), 12/3/11; at Indiana (L, 73-72), 12/10/11

Three consecutive games decided by one point: Never Two consecutive games decided by two or fewer points: Arkansas (L, 81-80), 2/9/21; Auburn (W, 82-80), 2/13/21

Three consecutive games decided by three or fewer points: at Auburn (L, 99-97 OT), 2/11/74, vs. TENNESSEE (W, 61-58), 2/16/74 and at Ole Miss (L, 61-60), 2/18/74

COMEBACKS

Came back from 10-point deficit for win: 64-58 at Texas A&M

(1/19/22); Trailed by 13 at 29-16 (5:57 in 1st)

Came back from 11-point deficit for win: 64-58 at Texas A&M (1/19/22); Trailed by 13 at 29-16 (5:57 in 1st)

Came back from 12-point deficit for win: 64-58 at Texas A&M (1/19/22); Trailed by 13 at 29-16 (5:57 in 1st)

Came back from 13-point deficit for win: 64-58 at Texas A&M (1/19/22); Trailed by 13 at 29-16 (5:57 in 1st)

Came back from 14-point deficit for win: 71-70 at Florida

(3/7/20); Trailed by 18 at 59-41 (11:48 in 2nd)

Came back from 15-point deficit for win: 71-70 at Florida (3/7/20); Trailed by 18 at 59-41 (11:48 in 2nd)

Came back from 16-point deficit for win: 71-70 at Florida (3/7/20); Trailed by 18 at 59-41 (11:48 in 2nd)

Came back from 17-point deficit for win: 71-70 at Florida (3/7/20); Trailed by 18 at 59-41 (11:48 in 2nd)

Came back from 18-point deficit for win: 71-70 at Florida (3/7/20); Trailed by 18 at 59-41 (11:48 in 2nd)

Came back from 19-point deficit for win: 73-67 vs. Vanderbilt

(2/28/17); Trailed by 19 at 25-6 (8:03 in 1st)

Came back from 20-point deficit for win: 82-79 at Vanderbilt (2/22/97); Trailed by 22 at 40-18 (3:51 in 1st)

Came back from 30-point deficit for win: 99-95 at LSU (2/15/94); Trailed by 31 at 68-37 (15:34 in 2nd) Came back from 31-point deficit for win: 99-95 at LSU (2/15/94); Trailed by 31 at 68-37 (15:34 in 2nd)

REBOUNDS

Pulled down 50 rebounds: 50 (16-34) vs. WESTERN KEN-TUCKY, 12/22/21

Pulled down 55 rebounds: 59 (20-39) vs. Arizona State, 11/28/16

Pulled down 60 rebounds: 62 (19-43) vs. Morehead State, 12/16/95

OVERTIME GAMES

Played an overtime game: at Mississippi State, 1/2/21 (W, 78-73 2OT)

Won an overtime game: at Mississippi State, 1/2/21 (W, 78-73 2OT)

Lost an overtime game: vs. Auburn, 3/31/19 (L, 77-71 OT) Played an SEC overtime game: at Mississippi State, 1/2/21 (W, 78-73 2OT)

Won an SEC overtime game: at Mississippi State, 1/2/21 (W, 78-73 2OT)

Lost an SEC overtime game: at Texas A&M, 2/20/16 (L, 79-77

Played an overtime game in SEC Tournament: vs. Texas A&M, 3/13/16 (W, 82-77 OT)

Won an overtime game in SEC Tournament: vs. Texas A&M, 3/13/16 (W, 82-77 OT)

Played an overtime game in NCAA Tournament: vs. Auburn, 3/31/19 (L, 77-71 OT)

Won an overtime game in NCAA Tournament: vs. St. Bonaventure, 3/16/00 (W, 85-80 2OT)

Lost an overtime game in NCAA Tournament: vs. Auburn, 3/31/19 (L, 77-71 OT)

Played two overtimes: at Mississippi State, 1/2/21 (W, 78-73

Played three overtimes: vs. TEMPLE 12/7/57 (W, 85-83)

Played four or moreovertimes: Never Played two consecutive overtime games: 1/6/15 vs. OLE

MISS (W, 89-86) and 1/10/15 at Texas A&M (70-64) Played three consecutive overtime games: Never



THE LAST TIME A UK OPPONENT ...

INDIVIDUALS

SCORING

Scored 25 points: Scotty Pippen Jr. (32), Vanderbilt, 1/11/22 Scored 30 points: Scotty Pippen Jr. (32), Vanderbilt, 1/11/22 Scored 35 Points: Bubba Parham (35), VMI, 11/21/18 Scored 40 points: Elston Turner (40), TEXAS A&M, 1/12/13 Scored 45 points: David Robinson (45), Navy, 1/25/87 Scored 50 points: Austin Carr (50), Notre Dame, 12/29/79 Scored 60 points: Pete Maravich (64), LSU, 2/21/70 Scored 65 points: Never

Two players had 20 points: Trevor Keels (25), Paolo Banchero (22), Duke, 11/9/21

Three players had 20 points: R.J. Barrett, Zion Williamson, Cam Reddish, Duke, 11/6/18

Two players had 30 points: Ronnie Henderson (36) and Claren Ceasar (32), LSU, 2/15/94

Five players scored in double figures: LSU, 2/18/20

FIELD GOALS

Made 15 FG in a game: David Robinson (17), NAVY, 1/25/87
Made 16 FG in a game: David Robinson (17), NAVY, 1/25/87
Made 17 FG in a game: David Robinson (17), NAVY, 1/25/87
Made 18 FG in a game: Steve Downing (19), Indiana, 12/11/71
Made 19 FG in a game: Steve Downing (19), Indiana, 12/11/71
Made 20 FG in a game: Johnny Neumann (20), Ole Miss,
1/2/71

Made 21 FG in a game: Austin Carr (21), Notre Dame, 12/29/70

Made 22 FG in a game: Austin Carr (22), Notre Dame, 3/12/70 Made 23 FG in a game: Pete Maravich (23), LSU, 2/21/70 Made 24 FG in a game: Never

Attempted 17 FG in a game: Scotty Pippen Jr. (18), Vanderbilt, 1/11/22

Attempted 18 FG in a game: Scotty Pippen Jr. (18), Vanderbilt, 1/11/22

Attempted 19 FG in a game: Jermaine Couisnard (22), South Carolina. 1/15/20

Attempted 20 FG in a game: Jermaine Couisnard (22), South Carolina, 1/15/20

Attempted 25 FG in a game: R.J. Barrett (26), Duke, 11/6/18 Attempted 30 FG in a game: Freeman Williams (40), Portland State, 12/16/17

Attempted 35 FG in a game: Freeman Williams (40), PORT-LAND STATE, 12/16/77

Attempted 40 FG in a game: Freeman Williams (40), PORT-LAND STATE, 12/16/77

Attempted 45 FG in a game: Johnny Neumann (50), Ole Miss, 1/2/71

Attempted 50 FG in a game: Johnny Neumann (50), Ole Miss, 1/2/71

Attempted 53 FG in a game: Pete Maravich (53), LSU, 2/22/69 Attempted 54 FG in a game: Never

3-POINTERS

Made 5 3-pointers in a game: Scotty Pippen Jr. (6), Vanderbilt, 1/11/22

Made 6 3-pointers in a game: Scotty Pippen Jr. (6), Vanderbilt, 1/11/22

Made 7 3-pointers in a game: Bubba Parham (10), VMI, 11/18/18

Made 8 3-pointers in a game: Bubba Parham (10), VMI, 11/18/18

Made 9 3-pointers in a game: Bubba Parham (10), VMI, 11/18/18

Made 10 3-pointers in a game: Bubba Parham (10), VMI,

11/18/18
Made 11 2-pointers in a game: Corey Allmond (11) Sam

Made 11 3-pointers in a game: Corey Allmond (11), Sam Houston State, 11/19/2009

Made 12 3-pointers in a game: Never

Attempted 10 3-pointers in a game: Scotty Pippen Jr. (11), Vanderbilt, 1/11/22

Attempted 15 3-pointers in a game: Bubba Parham (16), VMI, 11/18/18

Attempted 16 3-pointers in a game: Bubba Parham (16), VMI, 11/18/18

Attempted 17 3-pointers in a game: Chris Jackson (17), LSU, 2/15/90

Attempted 18 3-pointers in a game: Jeff Boschee (18), Kansas, 3/14/99

Attempted 19 3-pointers in a game: Never

FREE THROWS

Made 10 FT in a game: John Fulkerson (10), Tennessee, 2/8/20

Made 11 FT in a game: Samir Doughty (14), Auburn, 2/1/20 Made 12 FT in a game: Samir Doughty (14), Auburn, 2/1/20 Made 13 FT in a game: Samir Doughty (14), Auburn, 2/1/20

Made 14 FT in a game: Samir Doughty (14), Auburn, 2/1/20 Made 15 FT in a game: Brenton Williams (15), South Carolina,

Made 16 FT in a game: Dan Cross (16), FLORIDA, 2/18/95 Made 17 FT in a game: John Mengelt (17), AUBURN, 3/2/70 Made 18 FT in a game: Pete Maravich (18), LSU, 2/21/70 Made 19 FT in a game: Never

Attempted 15 FT in a game: Samir Doughty (15), Auburn, 2/1/20

Attempted 20 FT in a game: Harding McCaleb (25), Louisville, 2/22/1916

Attempted 25 FT in a game: Harding McCaleb (25), Louisville, 2/22/1916

Attempted 26 FT in a game: Never

REBOUNDS

15 Rebs: Dedric Lawson (15), KANSAS, 1/26/19
16 Rebs: Kennedy Meeks (17), North Carolina, 3/26/17
17 Rebs: Kennedy Meeks (17), North Carolina, 3/26/17
18 Rebs: Sean May (19), North Carolina, 12/4/04
19 Rebs: Sean May (19), North Carolina, 12/4/04
20 Rebs: Andrew DeClercq (20), Florida, 1/18/94
25 Rebs: Leon Douglas (25), ALABAMA, 1/20/75
30 Rebs: Kenneth Stanley (30), SOUTHERN CAL, 12/4/61
31 Rebs: Never

Two players had 10 rebounds: Desean Murray (11) and Anfernee McLemore (11), Auburn, 2/14/18

Three players had 10 rebounds: Craig Victor II (12), Tim Quarterman (10), Ben Simmons (10), LSU, 1/5/16

ASSISTS

10 assists: Tonny Trocha-Morelos (10), Texas A&M, 3/4/2017
11 assists: Dwyane Wade (11), Marquette, 3/29/03
12 assists: Edgar Padilla (12), UMass, 3/30/96
13 assists: Billy McCaffrey (14), Vanderbilt, 1/13/93
14 assists: Billy McCaffrey (14), Vanderbilt, 1/13/93
15 assists: Eric Richardson (15), Alabama, 2/4/84
16 assists: Never

BLOCKS

5 blocks: Jamarion Sharp (7), WESTERN KENTUCKY, 12/22/21 6 blocks: Jamarion Sharp (7), WESTERN KENTUCKY, 12/22/21 7 blocks: Jamarion Sharp (7), WESTERN KENTUCKY, 12/22/21 8 blocks: Jarvis Varnado (10), Mississippi State, 1/15/08 9 blocks: Jarvis Varnado (10), Mississippi State, 1/15/08 10 blocks: Jarvis Varnado (10), Mississippi State, 1/15/08 11 blocks: Samaki Walker (11), Louisville, 1/1/95 12 blocks: Never

STEALS

5 steals: Ben Simmons (7), LSU, 3/5/16 6 steals: Ben Simmons (7), LSU, 3/5/16 7 steals: Ben Simmons (7), LSU, 3/5/16 8 steals: Never

TEAM

SCORING

Scored 90 or more points: 118, Duke, 11/6/18 (L, 118-84) Scored 90 or more points (SEC game): 90, Georgia, 3/4/09 (L, 90-85)

Scored 100 or more points: 118, Duke, 11/6/18 (L, 118-84) Scored 100 or more points (SEC game): 101, Arakansas, 2/10/93 (L, 101-94)

Scored 110 or more points: 118, Duke, 11/6/18 (L, 118-84) Scored 110 or more points (SEC game): 110, Vanderbilt, 3/4/67 (L, 110-94)

Scored 120 or more points: 121, North Carolina, 12/27/89 (L, 121-110)

Scored 120 or more points (SEC game): Never

Scored 130 or more points: 150, Kansas, 12/9/89 (L, 150-95) Scored 140 or more points: 150, Kansas, 12/9/89 (L, 150-95) Scored 150 or more points: 150, Kansas, 12/9/89 (L, 150-95) Scored 160 or more points: Never

Scored less than **50 points**: 48, HIGH POINT, 12/31/21 (W, 92-48)

Scored less than 50 points (SEC game): 48, SOUTH CARO-LINA, 2/5/19 (W, 76-48)

Scored less than 40 points: 39, West Virginia, 3/26/15 (W, 78-39)

Scored less than 40 points (SEC game): 37, MISSOURI, 1/13/15 (W, 86-37)

Scored less than 30 points: 28, MONTANA STATE, 11/23/14 (W, 86-28)

Scored less than **30** points (SEC game): 26, GEORGIA TECH, 1/28/46 (W, 86-37)

Scored less than 20 points: 18, WESTERN ONTARIO,

12/10/49 (W, 90-21)

Scored less than 20 points (SEC game): 18, ALABAMA, 2/10/40 (W, 46-18)

Scored less than 10 points: 9, Tulane, 12/21/34 (W, 39-9) Scored less than 10 points (SEC game): Never Scored less than 5 points: Never

SHOOTING PERCENTAGES

Shot 70% from the field: Never

Shot 60% from the field: .640 (32-50), Florida, 3/4/07 Shot 50% from the field: .534 (31-58), TENNESSEE, 1/15/22 Shot 30% or less from the field: .299 (20-67) vs. Kansas, 12/1/20

Shot 20% or less from the field: .197 (12-61), MONTANA STATE. 11/23/14

Shot 10% or less from the field: Never (shooting percentages not recorded prior to 1947)

3-Pointers

Made 10 or more 3-pointers: 11 (11-23), TENNESSEE, 1/15/22 Made 15 or more 3-pointers: 19 (19-38), VMI, 11/18/18

Made 20 or more 3-pointers: Never Made zero 3-pointers: 0 (0-15), Auburn, 1/19/13

Attempted 30 or more 3-pointers: 30 (12-30), Vanderbilt, 11/11/22

FREE THROWS

Shot 90% or better from FT line: 90.5 (19-21), GEORGIA, 1/8/22

Shot 100% from FT Line: 5-5, VMI, 11/18/18

Shot 50% or less from FT line: .385 (5-13), at Texas A&M, 1/19/22

Attempted 40 FT: 44 (33-44), Auburn, 2/1/20 Attempted five or less FT: 4 (2-4), HIGH POINT, 12/31/21 Made 30 FT: 33 (33-44), Auburn, 2/1/20

REBOUNDS

Pulled down 50 rebounds: 54 (17-37), Florida, 2/4/17 Pulled down 20 offensive rebounds: 23, LSU, 2/18/20



RUPP ARENA AT CENTRAL BANK CENTER

Year-by-Year Records Percetange 2021-22 12-0 1.000 2020-21 5-6 .455 2019-20 16-2 .889 2018-19 17-1 944 2017-18 16-2 889 2016-17 15-2 .882 2015-16 17-0 1.000 2014-15 19-0 1 000 2013-14 16-2 .889 2012-13 16-2 .889 2011-12 18-0 1 000 15-0 2010-11 1.000 2009-10 18-0 1.000 2008-09 12-6 .667 14-4 2007-08 778 2006-07 14-2 .875 2005-06 10-5 .667 2004-05 14-1 .933 2003-04 11-2 846 2002-03 12-1 .923 2001-02 12-3 .800 2000-01 11-1 .917 1999-2000 14-0 1 000 1998-99 12-1 .923 1997-98 9-3 .750 1996-97 12-1 .923 1995-96 13-0 1.000 1994-95 12-1 .923 1993-94 13-1 .929 1992-93 16-0 1.000 15-2 .882 1991-92 1990-91 13-0 1.000 1989-90 13-2 .867 1988-89 8-6 .571 14-2 1987-88 .875 13-2 1986-87 .867 1985-86 18-0 1.000 1984-85 11-3 786 16-0 1983-84 1.000 1982-83 14-1 .933 1981-82 15-1 .938 1980-81 15-0 1.000 1979-80 12-3 .800 1978-79 11-4 .733 1977-78 16-0 1.000 1976-77 12-2 .857 Total 627-77 .891

 Year Opened:
 1976

 First Game:
 Nov. 27, 1976

 All-Time Record:
 627-77 (89.1%)

 Record Under Calipari:
 200-17 (92.2%)

 Capacity:
 20,500

 Record Crowd:
 24,479 (1/20/10)

 Longest Win Streak:
 54 (11/9/10-12/1/12)

 Current Win Streak:
 13

Cats Rock at Rupp

The Wildcats are 627-77 (89.1%) in Rupp Arena. Among the most notable marks of dominance as the nation's toughest venue to play include:

- School record 54-game winning streak to begin the John Calipari era
- Kentucky is 339-46 (88.1%) in regular-season SEC games in Rupp
- The Wildcats set a program home record of 19 wins in 2014-15
- UK has gone undefeated at home in five of Calipari's 12 seasons
- Kentucky has a perfect mark in 13 of Rupp Arena's 45 seasons

600 Wins at Rupp in Record Time

With a victory over Fairleigh Dickinson on Dec. 7, 2019, Kentucky reached the 600-win mark at Rupp Arena faster than any other program in NCAA Division I level history. UK needed just 670 games to reach win No. 600 in Rupp Arena.

It took UCLA, which previously owned the fastest pace to 600 wins, 689 games in Pauley Pavilion. Only one other team, Kansas, achieved win No. 600 in fewer than 700 games at its home venue. The Jayhawks reached the significant win in their 699th game.

Cal Owns Longest Win Streaks in Rupp

With UK's 2011-12 season-opening victory over Marist, UK head coach John Calipari recorded his 34th consecutive win in Rupp Arena as UK's head coach. It broke former UK head coach Rick Pitino's longest streak of 33 games in the venue.

The winning streak reached as long as 54 games. Calipari didn't suffer his first loss in Rupp Arena until losing to Baylor in his fourth season, in 2012-13. The 54-game run, however, was his longest career home winning streak. He also had the second-longest streak in the arena as the Cats won 42 straight from March 4, 2014 to Nov. 25, 2016.

New Chairbacks, Fewer Seats

After receiving a \$16 million upgrade over the 2014-15 and 2015-16 seasons that enhanced the fan experience with the likes of a new Daktronics center-hung scoreboard, ribbons boards, new corner video boards and a new audio system, Rupp Arena is undergoing an additional transformation as a part of UK's new leasing agreement with the Lexington Center.

Chair-back seating in the upper-level sideline was installed in sections 211-217 and 228-234 for the 2019-20 season. Club areas are available to season ticket holders.

The new seating reduced Rupp Arena's capacity to 20,500.

Pack the House

Until reducing capacity for the 2019-20 season, Kentucky had led the nation in average home attendance in 20 of 24 seasons. That number included a Rupp Arena record of 24,110 in John Calipari's first season (2009-10) as head coach.

Kentucky averaged 20,160 fans during the 2019-20 season, the first season with a reduced capacity at 20,500. UK averaged 23,000-plus fans in seven of Calipari's first 10 seasons.

The Top-Ranked Team at Home

Kentucky has lost just four times at home as the Associated Press topranked team in the history of the program and just three times in Rupp Arena. Prior to the losses to Evansville (Nov. 12) and UCLA (Dec. 3, 2016), the other two losses came by just one point.

The Wildcats are 54-3 all-time as the AP No. 1 team in Rupp Arena since its opening in 1976. The first loss was to Auburn, 53-52, on Jan. 9, 1988.

Coach Cal in Rupp Arena

It's been downright difficult to beat Kentucky in Rupp Arena during the John Calipari era. UK is 200-17 (92.2%) in Rupp Arena under Calipari.

- Kentucky is 23-6 (79.3%) vs. Associated Press Top 25 opponents in Rupp in the Calipari era
- UK is 177-11 (94.1%) vs. AP unranked teams in Rupp under Calipari
- The Wildcats are 104-6 (94.5%) at home vs. nonconference foes under Calipari
- Calipari notched his 100th career win in Rupp Arena as Kentucky's coach with the Wildcats' 110-75 rout of Auburn on Feb. 21, 2014.
 It took Calipari 104 games to reach the century mark, the fastest of any UK coach

Cal Passes Hall for Rupp Record

With a 101-70 victory over Cleveland State on Nov. 23, 2016, John Calipari passed former UK head coach Joe B. Hall for most wins in Rupp Arena. Calipari currently has 200 wins inside the historic venue. Hall won 122.

2021-22 Opponent Breakdown

Robert Morris (Nov. 12)

All-time games in Rupp Arena: 3 UK record in Rupp vs. RMU: 3-0 Last time in Rupp Arena: UK, 100-60 (11/12/21)

Mount St. Mary's (Nov. 16)

All-time games in Rupp Aréna: 2 UK record in Rupp vs. MSM: 2-0 Last time in Rupp Arena: UK, 80-55 (11/16/21)

Ohio (Nov. 19)

All-time games in Rupp Arena: 3 UK record in Rupp vs. OU: 3-0 Last time in Rupp Arena: UK, 77-59 (11/19/21)

Albany (Nov. 22)

All-time games in Rupp Arena: 2 UK record in Rupp vs. UA: 2-0 Last time in Rupp Arena: UK, 86-61 (11/22/21)

North Florida (Nov. 26)

All-time games in Rupp Arena: 1 UK record in Rupp vs. UNF: 1-0 Last time in Rupp Arena: UK, 86-52 (11/26/21)

Central Michigan (Nov. 29)

All-time games in Rupp Arena: 2 UK record in Rupp vs. CMU: 2-0 Last time in Rupp Arena: UK, 85-57 (11/29/21)

Southern (Dec. 7)

All-time games in Rupp Arena: 1 UK record in Rupp vs. SU: 1-0 Last time in Rupp Arena: UK, 76-64 (12/7/21)

Western Kentucky (Dec. 22)

All-time games in Rupp Arena: 3 UK record in Rupp vs. WKU: 2-1 Last time in Rupp Arena: UK, 95-60 (12/22/21)

Missouri (Dec. 29)

All-time games in Rupp Arena: 6 UK record in Rupp vs. UM: 6-0 Last time in Rupp Arena: UK, 83-56 (12/29/21)

High Point (Dec. 31)

All-time games in Rupp Arena: 4 UK record in Rupp vs. HPU: 4-0 Last time in Rupp Arena: UK, 92-48 (12/31/21)

Georgia (Jan. 8)

All-time games in Rupp Arena: 42 UK record in Rupp vs. UGA: 38-4 Last time in Rupp Arena: UK, 92-77 (1/8/22)

Tennessee (Jan. 15)

All-time games in Rupp Arena: 46 UK record in Rupp vs. UT: 39-7 Last time in Rupp Arena: UK, 107-79 (1/15/22)

Mississippi State (Jan. 25)

All-time games in Rupp Arena: 31 UK record in Rupp vs. MSU: 29-2 Last time in Rupp Arena: UK, 80-72 (2/4/20)

Vanderbilt (Feb. 2)

All-time games in Rupp Arena: 43 UK record in Rupp vs. VU: 41-2 Last time in Rupp Arena: UK, 77-74 (1/5/21)

Florida (Feb. 12)

All-time games in Rupp Arena: 45 UK record in Rupp vs. UF: 36-9 Last time in Rupp Arena: UF, 71-67 (2/27/21)

Alabama (Feb. 19)

All-time games in Rupp Arena: 33 UK record in Rupp vs. UA: 27-6 Last time in Rupp Arena: UA, 85-65 (1/12/21)

LSU (Feb. 23)

All-time games in Rupp Arena: 33 UK record in Rupp vs. LSU: 27-6 Last time in Rupp Arena: UK, 82-69 (1/23/21)

Ole Miss (March 1)

All-time games in Rupp Arena: 32 UK record in Rupp vs. OM: 31-1 Last time in Rupp Arena: UK, 67-62 (2/15/20)



K vs. AP Ranked Foes Under Cal | Calipari Nearing 800 Career Victories

Record: 65	-40 (.619)	
vs. No. 22 Tennessee	Jan. 15, 2022	W, 107-79
at No. 21 LSU vs. No. 9 Duke	Jan. 4, 2022 Nov. 9, 2021	L, 65-60 L, 79-71
at No. 19 Tennessee vs. No. 11 TENNESSEE	Feb. 20, 2021 Feb. 6, 2021	W, 70-55 L, 82-71
at No. 18 Missouri	Feb. 3, 2021	L, 75-70
at No. 9 Alabama vs. No. 22 North Carolina (Cleveland)	Jan. 26, 2021 Dec. 19, 2020	L, 70-59 L, 75-63
vs. No. 7 Kansas (Indianapolis)	Dec. 1, 2020	L, 65-62
vs. No. 15 AUBURN at No. 17 Auburn	Feb. 29, 2020 Feb. 1, 2020	W, 73-66 L, 75-66
at No. 18 Texas Tech vs. No. 3 LOUISVILLE	Jan. 25. 2020	W, 78-76 ^{ot} W, 78-70 ^{ot}
vs. No. 5 Ohio State (Las Vegas)	Dec. 28, 2019 Dec. 21, 2019	L, 71-65
vs. No. 1 Michigan State (New York) vs. No. 14 Auburn (NCAAT)	Nov. 5, 2019 March 31, 2019	W, 69-62 L ,77-71 ^{0T}
vs. No. 11 Houston (NCAAT)	March 29, 2019	W, 62-58
vs. No. 19 Wofford (NCAAT) vs. No. 8 Tennessee (SECT)	March 23, 2019 March 16, 2019	W, 62-56 L, 82-78
at No. 7 Tennessee vs. No. 1 TENNESSEE	March 2, 2019 Feb. 16, 2019	L, 71-52 W, 86-69
vs. No. 19 LSU	Feb. 13, 2019 Jan. 26, 2019 Jan. 22, 2019 Jan. 19, 2019	L, 73-71
vs. No. 9 KANSAS vs. No. 22 MISSISSIPPI STATE	Jan. 26, 2019 Jan. 22, 2019	W, 71-63 W, 76-55
at No. 14 Auburn vs. No. 9 North Carolina (Chicago)	Jan. 19, 2019 Dec. 22, 2018	W, 82-80 W, 80-72
vs. No. 4 Duke (Indianapolis)	Nov. 6, 2018	L, 118-84
vs. No. 13 Tennessee (SECT) at No. 10 Auburn	March 11, 2018 Feb. 14, 2018	W, 77-72 L, 76-66
vs. No. 15 TENNESSEE	Feb. 6, 2018	L, 61-59
at No. 7 West Virginia at No. 23 Tennessee	Jan. 27, 2018 Jan. 6, 2018	W, 83-76 L, 76-65
vs. No. 4 Kansas (Chicago)	Nov. 14, 2017	L, 65-61 L, 75-73
vs. No. 6 North Carolina (NCAAT) vs. No. 8 UCLA (NCAAT)	March 26, 2017 March 24, 2017	W, 86-75
vs. No. 19 Wichita State (NCAAT) vs. No. 13 FLORIDA	March 19, 2017 Feb. 25, 2017	W, 65-62 W, 76-66
at No. 24 Florida	Feb. 4, 2017	L, 88-66
vs. No. 2 KANSAS vs. No. 24 SOUTH CAROLINA	Jan. 28, 2017 Jan. 21, 2017	L, 79-73 W, 85-69
at No. 10 Louisville	Dec. 21, 2016	L, 73-70
vs. No. 7 North Carolina (Las Vegas) vs. No. 11 UCLA	Dec. 17, 2016 Dec. 3, 2016 Nov. 15, 2016	W, 103-100 L, 97-92
vs. No. 13 Michigan State (New York) vs. No. 14 Indiana (NCAAT)	Nov. 15, 2016 March 19, 2016	W, 69-48 L, 73-67
vs. No. 17 Texas A&M (SECT)	March 13, 2016	W, 82-77
at No. 4 Kansas vs. No. 16 LOUISVILLE	Jan. 30, 2016 Dec. 27, 2015	L, 90-84 W, 75-73
vs. No. 5 Duke (Chicago)	Nov. 17, 2015	W, 74-63
vs. No. 3 Wisconsin (NCAAT) vs. No. 8 Notre Dame (NCAAT)	April 4, 2015 March 28, 2015	L, 71-64 W, 68-66
vs. No. 20 West Virginia (NCAAT) vs. No. 21 Arkansas (SECT)	March 26, 2015 March 15, 2015	W, 78-39 W 78-63
vs. No. 18 ARKANSAS	Feb. 28, 2015	W, 78-63 W, 84-67
at No. 4 Louisville vs. No. 21 NORTH CAROLINA	Dec. 27, 2014 Dec. 13, 2014	W, 58-50 W, 84-70
vs. No. 6 TEXAS vs. No. 5 Kansas (Indianapolis)	Dec. 5, 2014	W, 63-51 W, 72-40
vs. No. 18 UConn (NCAAT)	Nov. 18, 2014 April 7, 2014	L, 60-54
vs. No. 12 Wisconsin (NCAAT) vs. No. 7 Michigan (NCAAT)	April 5, 2014 March 30, 3014	W, 74-73 W, 75-72
vs. No. 5 Louisville (NCAAT)	March 28, 2014	W, 74-69 W, 78-76
vs. No. 2 Wichita State (NCAAT) vs. No. 1 Florida (SECT)	March 23, 2014 March 16, 2014	vv, 78-76 L, 61-60
at No. 1 Florida vs. No. 3 FLORIDA	March 8, 2014 Feb. 15, 2014	L, 84-65 L, 69-59
vs. No. 4 LOUISVILLE	Dec. 28, 2013	W, 73-66
at No. 18 North Carolina vs. No. 20 Baylor (Dallas)	Dec. 14, 2013 Dec. 6, 2013	L, 82-77 L, 67-62
vs. No. 2 Michigan State (Chicago)	Nov. 12, 2013	L, 78-74
vs. No. 11 FLORIDA at No. 7 Florida	March 9, 2013 Feb. 12, 2013	W, 61-57 L, 69-52
at No. 16 Ole Miss at No. 4 Louisville	Feb. 12, 2013 Jan. 29, 2013 Dec. 29, 2012	W, 87-74 L, 80-77
vs. No. 9 Duke (Atlanta)	Nov. 13, 2012	L, 75-68
vs. No. 6 Kansas (NCAAT) vs. No. 17 Louisville (NCAAT)	April 2, 2012 March 31, 2012	W, 67-59 W, 69-61
vs. No. 9 Baylor (NCAAT) vs. No. 16 Indiana (NCAAT)	March 25, 2012	W, 82-70
vs. No. 22 Florida (SECT)	March 23, 2012 March 10, 2012	W, 87-71 W, 74-71
at No. 16 Florida vs. No. 8 FLORIDA	March 4, 2012 Feb. 7, 2012	W, 74-59 W, 78-58
vs. No. 4 LOUISVILLE	Dec. 31, 2011 Dec. 3, 2011	W, 69-62 W, 73-72
vs. No. 5 NORTH CAROLINA vs. No. 12 Kansas (New York)	Dec. 3, 2011 Nov. 15, 2011	W, 73-72 W, 75-65
vs. No. 9 UConn (NCAAT) vs. No. 7 North Carolina (NCAAT)	April 2, 2011	L, 56-55 W, 76-69
vs. No. 1 Ohio State (NCAAT)	March 27, 2011 March 25, 2011	W, 62-60
vs. No. 22 West Virginia (NCAAT) vs. No. 12 Florida (SECT)	March 19, 2011 March 13, 2011	W, 71-63 W, 70-54
vs. No. 21 VANDERBILT	March 1, 2011	W, 68-66
vs. No. 13 FLORIDA at No. 21 Vanderbilt	Feb. 26, 2011 Feb. 12, 2011	W, 76-68 L, 81-77
at No. 22 Louisville	Feb. 12, 2011 Dec. 31, 2010 Dec. 8, 2010	W, 78-63 W, 72-58
vs. No. 23 Notre Dame (Louisville) vs. No. 13 Washington (Maui)	Nov. 23, 2010	W, 74-67
vs. No. 6 West Virginia (NCAAT) vs. No. 15 Tennessee (SECT)	March 27, 2010 March 13, 2010	L, 73-66 W, 74-45
at No. 19 Tennessee	Feb. 27, 2010	L, 74-65
at No. 17 Vanderbilt vs. No. 12 TENNESSEE	Feb. 20, 2010 Feb. 13, 2010	W, 58-56 W, 73-62
vs. No. 25 OLE MISS	Feb. 2, 2010 Jan. 30, 2010	W, 85-75
vs. No. 21 VANDERBILT vs. No. 14 UConn (New York)	Dec. 9, 2009	W, 85-72 W, 64-61
vs. No. 10 NORTH CAROLINA	Dec. 5, 2009	W, 68-66

Calipari's Record at Kentucky ...

vs. No. 1	3-2	vs. Top 25	65-40	
vs. Top 3	5-6	Home	23-6	
vs. Top 5	12-11	Away	9-16	
vs. Top 10	25-23	Neutral	33-18	
vs. Top 15	40-28	SEC Tourney	6-2	
vs. Top 20	53-35	NCAA Tourney	17-7	

With Kentucky's win over UIC on Nov. 26, 2017, John Calipari reached 700 on-court wins. At the time he was one of just 41 coaches, regardless of NCAA level of classification, to reach that barrier. Only 29 coaches have done it with at least 10 seasons at the Division Llevel.

Calipari became the fourth-fastest coach to 700 on-court wins ever at 894 games. Only Adolph Rupp (836 games), Jerry Tarkanian (876 games) and Roy Williams (879 games) did it faster.

Calipari is currently just one game away from 800 wins and in line to be the fourth fastest to 800 wins as well.

At Kentucky, Calipari owns the second-most wins in program history, trailing only the legendary Adolph Rupp, who led the Wildcats for 41 seasons and spanned 1,066 games.

Although Calipari is still climbing the charts, he is doing it nearly as fast as anyone else in NCAA history. When he and Kentucky defeated Ole Miss on March 5, 2019, Calipari became the fourth-fastest coach to 300 wins (369 games) at one program in NCAA history. Only Bill Self (358 games at Kansas), Claire Bee (359 games at Long Island) and Rupp (366 at UK) got there faster.

Calipari Ahead of the Pack at Kentucky

Through 12 seasons at Kentucky, John Calipari's time in Lexington has been every bit as successful -- and more -- as fans hoped it would when he agreed to become the head coach at Kentucky in the spring of 2009.

By just about every measure, he is the most successful coach in college basketball during the last decade-plus. Among schools who have been to at least two Elite Eights and a Final Four since 2009-10, Calipari ranks:

- First in NCAA Tournament wins (31)
- First in Final Four appearances (four)
- First in Elite Eight appearances (seven)
- First in Sweet Sixteen appearances (eight)
- Second in league tournament titles (six)
- Third in wins (339)
- · Third in regular-season conference titles (six)
- Third in NCAA titles (one)

First-Ballot Hall of Famer

Kentucky men's basketball coach John Calipari joined basketball's fraternity of legends in September 2015 after being elected to the Naismith Memorial Basketball Hall of Fame on the first ballot.

Calipari joined an elite group of basketball players and coaches in the Naismith Hall of Fame, considered to be one of the ultimate honors in the sport. The Class of 2015 included Calipari, Dick Bevetta, Wildcat Louie Dampier, Lindsay Gaze, Tom Heinsohn, John Isaacs, Spencer Haywood, Lisa Leslie, Dikembe Mutombo, George Raveling and JoJo White.

Calipari was inducted in Springfield, Massachusetts. Nearly 70 former players joined him on stage during his acceptance speech.

Coach Cal Immortalized at UMass with Statue Unveiling

John Calipari's Hall of Fame rise began at UMass, and the school honored his program's breakthrough in the 1990s by unveiling a statue of Calipari on the Amherst campus in September of 2021.

Calipari was one of four icons synonymous with UMass basketball to earn the honor. Calipari's statue was unveiled next to Marcus Camby, Julius Erving and the late Jack Leaman outside the Mullins Center.

At UMass, Calipari led the Minutemen to a 193-71 on-court record in his eight seasons as head coach from 1989-96. His .731 career winning percentage remains the best in school history, and he ranks second all-time at UMass in victories with 193.

Calipari led UMass to five straight NCAA Tournament appearances from 1992 to 1996 after UMass had gone to the NCAAs only once in the first 81 years of the program. His Minutemen made the Atlantic 10's first and only Final Four appearance during the 1996 season, during which they went 35-2 overall and spent 10 weeks ranked No. 1 in the nation. Following the 1996 season, Calipari was named National Coach of the Year by the National Association of Basketball Coaches, The Sporting News and Naismith.

UMass won five straight Atlantic 10 Conference regular-season and tournament titles under Calipari from 1992 to 1996, becoming only the second team in NCAA history to win its conference championships in the regular season and postseason for five consecutive years.

A three-time Atlantic 10 Coach of the Year selection in 1992, 1993 and 1996, Calipari coached a National Player of the Year (Marcus Camby, 1996), two First Team All-Americans (Lou Roe, 1995; Camby, 1996), three Atlantic 10 Players of the Year (Harper Williams, 1992; Roe, 1995; Camby, 1996) and a total of 24 All-Atlantic 10 selections during his eight seasons at UMass.

Calipari's 1996 Final Four Team was also inducted into the UMass Athletics Hall of Fame.

Coach Cal Court

Not only did John Calipari have a statue erected in his honor this past offseason, the court at Clarion -- Calipari's alma mater -- is now named after the Hall of Famer. The court in Tippin Gymnasium was officially renamed the John V. Calipari Court in September of 2021 and will be known as Coach Cal Court.

Like many coaches, Calipari began his career in basketball on the court as a player. He he was a star high school basketball player at Moon High School in Western Pennsylvania under another Clarion graduate Joe Sacco. Calipari started his college playing career at UNC Wilmington before transferring to Clarion in 1981, helping the Golden Eagles reach their first NCAA Division II Tournament in program history that year.

Under legendary head coach Joe DeGregorio, Clarion went 23-6 and reached the East Region championship game. Calipari was a key member of Clarion's 1981-82 team that started the season 7-0 and ranked third in Division II at one point.

Calipari has remained close with the program throughout his career.

Calipari Named Coach of the Decade

Underscored by more victories than any other coach or program in his first 10 seasons at the helm at Kentucky, more Final Four appearances, a record number of NBA Draft picks, and the 2012 national championship, John Calipari was named the College Basketball Coach of the Decade by Sporting News in January 2020.

In a piece penned by national writer Mike DeCourcy, Sporting News credited Calipari for changing the college basketball landscape. Detailing Calipari's success - what DeCourcy described as a "college basketball revolution" - DeCourcy wrote that "no one defined the 2010s in the same way as Calipari ... nor achieved the same degree of consistent success."

In an era where kids can enter the NBA Draft at 19 years old, Calipari masterfully balances the priority of players' long-term



UK vs. AP Ranked Foes Under Cal

Record as AP Top-Ranked Coach Since 2009-10

Schools	Records
Kentucky	69-8
Gonzaga	61-6
Duke	53-12
Kansas	46-9
Villanova	28-6
Baylor	16-4
Syracuse	15-4
Indiana	14-3
Ohio State	13-2
Arizona	12-1
	Kentucky Gonzaga Duke Kansas Villanova Baylor Syracuse Indiana Ohio State

Record as AP Top-Ranked Coach Active

Coach	Schools	Records
1. Mike Krzyzewski	Duke	219-36
2. John Calipari	UK, Memphis, UMass	110-13
3. Mark Few	Gonzaga	61-6
4. Bill Self	Kansas	48-10
5. Bruce Weber	Illinois	30-2
6. Jay Wright	Villanova	28-6
7. Jim Boeheim	Syracuse	24-5
8. Bob Huggins	Cincinnati	20-4
9. Scott Drew	Baylor	16-4
10. Tom Izzo	Michigan State	15-5

SEC Defensive Player of Anthony Davis Nerlens Noel Willie Cauley-Stein

the Year DeMarcus Cousins

John Wall Terrence Jones Anthony Davis Nerlens Noel Julius Randle Karl-Anthony Towns

Malik Monk Kevin Knox Tyler Herro Keldon Johnson

Devin Booker

SEC Sixth Man of the Year Darius Miller Kyle Wiltjer

Ashton Hagans (shared) 2019 (Coaches SEC Freshman(Coaches)/Newcomer (AP) of

professional dreams with individual and team development, leading to on-court success that no other team has matched.

"I knew we were going to make the program — and I said it at the press conference — it was going to be a players-first program," Calipari told Sporting News. "We were going to make decisions based on them and their needs. And it's not just about the name on the front. It'll be about the name on the back. That's how we're going to do this."

Calipari Receives Guardians of the Game Award

John Calipari was one of eight coaches to receive the National Association of Basketball Coaches' Guardians of the Game Pillar Awards in 2021 for his work with the John McLendon Minority Leadership Initiative

The Guardians of the Game Pillar Awards represent the NABC's core values of advocacy, education, inclusion and leadership. Calipari was one of three coaches, alongside Harvard head coach Tommy Amaker and South Carolina head coach Frank Martin, who received the award for inclusion.

Calipari, Amaker and Martin were honored for leading and launching the McLendon Minority Leadership Initiative, a coachdriven initiative to provide minorities a jump-start to their careers through practical experiences, opportunities to build their network, and instilling the values of John McLendon: integrity, education, leadership and mentorship.

Calipari spearheaded the MLI after watching the nation confront issues of social injustice and racial inequality. He recruited Amaker and Martin, both members of the NABC Committee on Racial Reconciliation, to join him to make change on college campuses and present opportunities for minorities. His idea was to recruit minority candidates, known as MLI Future Leaders, and provide access and opportunity with real-world experience and networking platforms designed to elevate talented young women and men of color.

The initiative has drawn more than 80 coaches nationally from basketball, football and baseball across the country to serve as both MLI Ambassadors and be the primary source of funding.

In the first year of the initiative, more than 30 Future Leaders were hired at institutions and organizations and more than 20 landed full-time positions after a year in the program. In the early stages of year two, more than 40 Future Leaders are working at universities and college-driven sports organizations across the country. Nearly \$4 million has been raised in funding for the initiative.

UK Collegiate Awards Under Calipari

	through games on Jan. 19		
All-Time Calipa	ari Draf	t Picks	
Player (School)	Round	Year (Overall)	
Bam Adebayo (UK)	First	2017 (14)	
Eric Bledsoe (UK)	First	2010 (18)	
Devin Booker (UK)	First	2015 (13)	
Brandon Boston Jr. (UK)	Second	2021 (51)	
Antonio Burks (MEM)	Second	2004 (36)	
Marcus Camby (UMASS)	First	1996 (2)	
Rodney Carney (MEM)	First	2006 (16)	
DeMarcus Cousins (UK)	First	2010 (5)	
Willie Cauley-Stein (UK)	First	2015 (6)	
Anthony Davis (UK)	First	2012 (1)	
Hamidou Diallo (UK)	Second	2018 (45)	
Joey Dorsey (MEM)	Second	2008 (33)	
C. Douglas-Roberts (MEM)	Second	2008 (40)	
Robert Dozier (MEM)	Second	2009 (60)	
Tyreke Evans (MEM)	First	2009 (4)	
De'Aaron Fox (UK)	First	2017 (5)	
S. Gilgeous-Alexander (UK)	First	2018 (11)	
Archie Goodwin (UK)	First	2013 (29)	
Josh Harrellson (UK)	Second	2011 (45)	
Andrew Harrison (UK)	Second	2015 (44)	
Tyler Herro (UK)	First	2019 (13)	
Isaiah Jackson (UK)	First	2021 (22)	
Dakari Johnson (UK)	Second	2015 (48)	
Keldon Johnson (UK)	First	2019 (29)	
Terrence Jones (UK)	First	2012 (18)	
Enes Kanter (UK)	First	2011 (3)	
Michael Kidd-Gilchrist (UK)	First	2012 (2)	
Brandon Knight (UK)	First	2011 (8)	
Kevin Knox (UK)	First	2018 (9)	
Skal Labissière (UK)	First	2016 (28)	
Doron Lamb (UK)	Second	2012 (42)	
DeAndre Liggins (UK)	Second	2011 (53)	
Trey Lyles (UK)	First	2015 (12)	
Tyrese Maxey (UK)	First	2020 (21)	
	Second	2012 (46)	
Malik Monk (UK)	First	2017 (11)	
Jamal Murray (UK)	First	2016 (7)	
Nerlens Noel (UK)	First	2013 (6)	
Daniel Orton (UK)	First	2010 (29)	
Patrick Patterson (UK)	First	2010 (14)	
	First	2020 (25)	
Julius Randle (UK)	First	2014 (7)	
Nick Richards (UK)	Second	2020 (42)	
Lou Roe (UMass)	Second	1995 (30)	
Derrick Rose (MEM)	First	2008 (1)	
Marquis Teague (UK)	First	2012 (29)	
Karl-Anthony Towns (UK)	First	2015 (1)	
Tyler Ulis (UK)	Second	2016 (34)	
Jarred Vanderbilt (UK)	Second	2018 (41)	
Dajuan Wagner (MEM)	First	2002 (6)	
John Wall (UK)	First	2010 (1)	
PJ Washington (UK)	First	2019 (12)	
Shawne Williams (MEM)	First	2006 (17)	
James Young (UK)	First	2014 (17)	
Julious I Ourib (Oily			

All-America Honors (NC DeMarcus Cousins (2010 AP (1), NABC (2), USBWA	0)	CoSIDA Academic All-Ame Alex Poythress (2nd) 2	erica 1016
John Wall (2010)	, , , ,	All-SEC DeMarcus Cousins (2010)	1st (Coaches/AP)
AP (1), NABC (1), USBWA Anthony Davis (2012)	(1), SN (1)	Patrick Patterson (2010) John Wall (2010) Terrence Jones (2011)	1st (Coaches)/2nd (AP 1st (Coaches/AP) 1st (Coaches/AP)
AP (1), NABC (1), USBWA		Brandon Knight (2011) Anthony Davis (2012)	1st (Coaches)/2nd (AP) 1st (Coaches/AP)
Michael Kidd-Gilchrist (20 USBWA (2), SN (2), AP (3),		Mike Kidd-Gilchrist (2012) Terrence Jones (2012) Doron Lamb (2012)	1st (Coaches/AP) 2nd (Coaches/AP) 2nd (Coaches)
Julius Randle (2014) AP (3), NABC (3)		Nerlens Noel (2013) Julius Randle (2014)	1st (Coaches/AP) 1st (Coaches/AP)
Willie Cauley-Stein (2015) AP (1), NABC (1), USBWA		James Young (2014) Devin Booker (2015) Willie Cauley-Stein (2015)	2nd (Coaches) 2nd (Coaches) 1st (Coaches/AP)
Karl-Anthony Towns (201	5)	Aaron Harrison (2015) Karl-Anthony Towns (2015)	
AP (2), NABC (2), SN (3) Jamal Murray (2016)		Jamal Murray (2016) Tyler Ulis (2016) Bam Adebayo (2017)	1st (Coaches/AP) 1st (Coaches/AP) 2nd (Coaches/AP
AP (3)		De'Aaron Fox (2017) Malik Monk (2017)	1st (Coaches/AP) 1st (Coaches/AP)
Tyler Ulis (2016) AP (1), SN (1), USBWA (2),	NABC (2)	Shai GAlexander (2018) Kevin Knox (2018) Tyler Herro (2019)	2nd (Coaches) 1st (Coaches) 2nd (Coaches)
Malik Monk (2017) SN (2), USBWA (2), NABC	(2), AP (2)	Keldon Johnson (2019) PJ Washington (2019)	2nd (Coaches 1st (Coaches/AP)
PJ Washington (2019) SN (3), USBWA (3), NABC	(3), AP (3)	Tyrese Maxey (2020) Nick Richards (2020) Immanuel Quickley (2020)	2nd (Coaches) 1st (Coaches/AP) 1st (Coaches/AP)
SEC Player of the Year John Wall	2010 (Coaches/AP)	SEC All-Defensive Team Patrick Patterson	2010
Anthony Davis	2012 (Coaches/AP)	DeAndre Liggins	2010
Tyler Ulis	2016 (Coaches/AP)	Anthony Davis	2012
Malik Monk Immanuel Quickley	2017 (AP) 2020 (Coaches)	Michael Kidd-Gilchrist Nerlens Noel	2012 2013
mindiaci Quickley	2020 (Couciles)	Willia Cauley-Stein	2013

Julius Pandlo (2014)	1st (Coaches/AP)	Michael Kidd-Gilchrist	2012
Julius Randle (2014)			
James Young (2014)	2nd (Coaches)	Doron Lamb Julius Randle	2012
Devin Booker (2015)	2nd (Coaches)		2014
Willie Cauley-Stein (2015)	1st (Coaches/AP)	James Young	2014
Aaron Harrison (2015)	2nd (Coaches/AP)		
Karl-Anthony Towns (2015)		NCAA All-Regional	
Jamal Murray (2016)	1st (Coaches/AP)	DeMarcus Cousins	2010
Tyler Ulis (2016)	1st (Coaches/AP)	John Wall	2010
Bam Adebayo (2017)	2nd (Coaches/AP	Josh Harrellson	2011
De'Aaron Fox (2017)	1st (Coaches/AP)	Brandon Knight (MVP)	2011
Malik Monk (2017)	1st (Coaches/AP)	DeAndre Liggins	2011
Shai GAlexander (2018)	2nd (Coaches)	M. Kidd-Gilchrist (MVP)	2012
Kevin Knox (2018)	1st (Coaches)	Anthony Davis	2012
Tyler Herro (2019)	2nd (Coaches)	Doron Lamb	2012
Keldon Johnson (2019)	2nd (Coaches	Aaron Harrison	2014
PJ Washington (2019)	1st (Coaches/AP)	Marcus Lee	2014
Tyrese Maxey (2020)	2nd (Coaches)	Julius Randle (MVP)	2014
Nick Richards (2020)	1st (Coaches/AP)	Willie Cauley-Stein	2015
Immanuel Quickley (2020)	1st (Coaches/AP)	Andrew Harrison	2015
	, ,	Karl-Anthony Towns (MVP)	2015
SEC All-Defensive Team		De'Aaron Fox	2017
Patrick Patterson	2010	Isaac Humphries	2017
DeAndre Liggins	2011	Tyler Herro	2019
Anthony Davis	2012	PJ Washington	2019
Michael Kidd-Gilchrist	2012		
Nerlens Noel	2013	SEC All-Tournament Team	
Willie Cauley-Stein	2014	John Wall (MVP)	2010
Willie Cauley-Stein	2015	Eric Bledsoe	2010
Tyler Ulis	2016	DeMarcus Cousins	2010
Ashton Hagans	2019	Darius Miller (MVP)	2011
Ashton Hagans	2020	Brandon Knight	2011
Nick Richards	2020	Josh Harrellson	2011
Isaiah Jackson	2021	Anthony Davis	2011
isaiaii jacksoii	2021	Terrence Jones	2012
Coaches' SEC All-Freshman	n Toom	Aaron Harrison	2012
Eric Bledsoe		Julius Randle	2014
DeMarcus Cousins	2010 2010	Willie Cauley-Stein (MVP)	2014
John Wall	2010	Aaron Harrison Andrew Harrison	2015 2015
Brandon Knight	2011		
Terrence Jones	2011	Jamal Murray	2016
Doron Lamb	2011	Tyler Ulis (MVP)	2016
Anthony Davis	2012	Bam Adebayo	2017
Michael Kidd-Gilchrist	2012	De'Aaron Fox (MVP)	2017
Willie Cauley-Stein	2013	Dominique Hawkins	2017
Archie Goodwin	2013	Wenyen Gabriel	2018
Nerlens Noel	2013	Shai GAlexander (MVP)	2018
Alex Poythress	2013	Kevin Knox	2018
Julius Randle	2014		
James Young	2014		
Devin Booker	2015		
Trey Lyles	2015		
Karl-Anthony Towns	2015		

Tyler Ulis Jamal Murray

Bam Adebayo De'Aaron Fox Malik Monk

Tyler Herro

Keldon Johnson Tyrese Maxey

Isaiah Jackson

Shai Gilgeous-Alexander Kevin Knox

NCAA Final Four Team

Anthony Davis (MVP)

2016

2017 2017

2017

2018 2018

2019

2019 2020

2021

2012



2012 (Coaches) 2013 (Coaches) 2015 (Coaches)

2010 (Coaches)

2010 (Coaches) 2010 (AP) 2011 (Coaches/AP) 2012 (Coaches/AP) 2013 (Coaches/AP) 2014 (Coaches/AP) 2015 (Coaches/AP)

2017 (Coaches/AP) 2018 (Coaches) 2019 (AP)

2019 (Coaches)

2012 (Coaches)

2015 (Coaches

Calipari Unrivaled in Conference

John Calipari has won 16 league regular-season championships (including six Southeastern Conference titles) eight more than the next-closest coach in the SEC (Bruce Pearl, Ben Howland and Kermit Davis have eight). Calipari has won six SEC Tournament championships at Kentucky and owns 15 conference tournament titles in his career, 11 more than his closest competitors (Howland, Davis and Nate Oats).

Calipari has tallied a 372-117 (76.1%) all-time record within conference play as a head coach and owns a 164-51 (76.3%) record since joining the SEC.

Although he's been publicly outspoken against conference tournaments -- only because he doesn't favor playing three or more games on consecutive days to win the tournament -- his teams have gotten up for them. Calipari's teams at UMass, Memphis and Kentucky have been to 19 conference championship games in his career, winning a remarkable 15 of them. Calipari is 57-13 (81.4%) all-time in conference tournaments, including 23-5 (82.1%) at UK. Calipari ranks fourth in SEC Tournament wins.

Calipari in Elite Company with Conference Championships

When Kentucky clinched a share of the 2017 Southeastern Conference championship, John Calipari became the first NCAA Division I coach to lead three different programs (UMass, Memphis, Kentucky) to five on-court regular-season league titles five different times. He won the Atlantic 10 at the helm of UMass in 1992, '93, '94, '95 and '96, Memphis claimed the Conference USA crown in 2004, '06, '07, '08 and '09, and Kentucky has captured the SEC six times in 2010, '12, '15, '16, '17 and '20.

Perhaps more impressive is that Calipari has 31 combined regular-season and tournament championships after clinching the SEC regular-season crown in 2020. That trails only Mark Few of Gonzaga (36 titles) among all active coaches. All-time, Calipari trails only the great Adolph Rupp (41) and Few.

There's No Place Like Home

John Calipari-coached teams have posted an all-time record of 439-49 (90.0%) record at home in his stops at UMass, Memphis and Kentucky. At UK, Coach Cal is 200-17 (92.2%) in Rupp Arena.

In five of Calipari's 12 complete seasons at Kentucky, the Wildcats have posted an undefeated record at home, including a school-record 19-0 mark during the 2014-15 season.

Calipari owns both of UK's longest winning streaks in the arena. He began his career at UK with a 54-game winning streak at Rupp Arena. It was the longest winning streak since the arena opened in 1976. With a win over Georgia on Feb. 9, 2016, he secured the second-longest streak in the storied building at 34 games (which ended at 42).

	Coach	Streak (Yrs)
1.	John Calipari	54 (2010-13)
2.	John Calipari	42 (2014-17)
3.	Rick Pitino	33 (1992-94)
4.	Joe B. Hall	30 (1981-82)
5.	Rick Pitino	27 (1995-97)

Life Away From Home Isn't So Bad Either

As good as John Calipari's team's have been at home, they're pretty good in hostile environments on the road. Dating back to the 2005-06 season, Calipari has recorded a 114-55 (67.5%) record on the road. At neutral-site venues, Kentucky is 80-28 (74.1%) under Calipari.

Calipari at No. 1

John Calipari is one of just two coaches (Frank McGuire) to lead three programs to a No. 1 ranking in the Associated Press

Calipari has led seven of his 13 UK teams to the No. 1 ranking and eight of his last 15 teams to the top (he's done it 10 times overall). When Coach Cal's teams are at the top, they're difficult to knock off:

- Calipari is 110-13 (89.4%) as the top-ranked Associated Press Top 25 coach in the country
- He's 69-8 (89.6%) when his team is atop the AP Top 25 as UK's head coach
- Calipari tallied a 32-4 mark at UMass at No. 1 and he was 9-1 at Memphis
- He (110) trails only Duke's Mike Krzyzewski (219) in active coaches with victories at No. 1
- Calipari has coached 123 career games as a No. 1 team, fourth most in NCAA history, trailing Krzyzewski (255), John Wooden (228) and Adolph Rupp (127)
- Among coaches who have owned a No. 1 ranking in at least 119 games, Calipari's winning percentage of 89.4% trails
 only Wooden (95.2%) and is ahead of active coach Krzyzewski (85.8%)
- Calipari is 6-4 vs. the AP top-ranked team in the land, including 3-2 at UK after defeating Michigan State in 2019-20
- According to ESPN, his 60.0% winning percentage against AP top-ranked teams is the best for any head coach

The Success Rate

John Calipari has graduated 100% of the players (23 of 23) who have been eligible to receive their diploma by the end of their senior years and exhausted their athletic eligibility. Of that group, Brad Calipari, current Wildcat Zan Payne, Patrick Patterson, Jarrod Polson and Alex Poythress completed their degrees in three years.

In the NCAA's Academic Progress Rate, which measures eligibility, retention and graduation, Kentucky has posted a single-year Academic Progress Rate of 977 or higher in every season under Calipari, including a perfect 1,000 in six of the last seven single-year reports (numbers were not released last year due to the COVID-19 pandemic).

UK's four-year composite score in the most recent report, which was released in May 2020, was a 994 out of 1,000, earning the team an NCAA academic award for the sixth year in a row for finishing in the top 10% of Division I men's basketball programs.

The Wildcats routinely perform well in the classroom, including posting a 3.122 grade-point average in the 2020 fall semester.

Recruiting Trail

The Wildcats have signed more top-25 players under John Calipari's than any other school. Nearly a quarter of all Rivals' top-10 prospects over the past 13 classes have signed with Coach Cal and the Cats. The following list is freshman signees only.

PLAYER (YEAR)	ESPN			MCD	ID
Skyy Clark ('22)	16	RIVALS 21	18	MCD	JD
Chris Livingston ('22)	12	8	5		
Shaedon Sharpe ('22) Cason Wallace ('22)	1 9	1 10	1 7		
Daimion Collins ('21)	19	18	13	Υ	Υ
Bryce Hopkins ('21)	33	38	43		Υ
TyTy Washington Jr. ('21)	14 26	14 33	19 37		Y Y
Devin Askew ('20) Brandon Boston Jr. ('20)	7	5 5	6	Υ	Y
Terrence Clarke ('20)	10	8	10	Υ	Υ
Cam'Ron Fletcher ('20)	61	49	80		v
Isaiah Jackson ('20) Lance Ware ('20)	34 46	28 36	34 43		Υ
Kareem Watkins ('20)	NR@	NR@	NR@		
Dontaie Allen ('19)	NR	68	98		.,
Keion Brooks Jr. ('19) Brennan Canada ('19)	36 NR@	29 NR@	14 NR@		Υ
Johnny Juzang ('19)	30	34	31		
Tyrese Maxey ('19)	13	10	10	Υ	Υ
Kahlil Whitney ('19)	12	14	11	Υ	Υ
Ashton Hagans ('18) Tyler Herro ('18)	20 30	13 36	12 38		Υ
Keldon Johnson ('18)	7	15	18	Υ	Ÿ
EJ Montgomery ('18)	14	11	6	Υ	
Zan Payne ('18)	NR	NR	NR 10	Υ	
Immanuel Quickley ('18) Jemarl Baker Jr. ('17)	25 66	22 82	19 90	ī	
Hamidou Diallo ('17)	11~	10~	11		
Shai Gilgeous-Alexander ('17)	35	34	20		
Quade Green ('17)	24 10	22 10	33 18	Y	Y Y
Kevin Knox (17) Nick Richards ('17)	17	17	15	Ϋ́	Y
Jarred Vanderbilt ('17)	19	14	12	Y	Y
PJ Washington ('17)	12	15	9	Υ	Υ
Bam Adebayo ('16) Brad Calipari ('16)	5 NR	7 NR	12 NR	Υ	Υ
De'Aaron Fox ('16)	6	6	6	Υ	Υ
Wenyen Gabriel ('16)	14	13	14		Υ
Sacha Killeya-Jones ('16)	24	24	25	Y	v
Malik Monk ('16) Tai Wynyard ('16)	9 NR	9 NR	10 NR	Υ	Υ
Isaiah Briscoe ('15)	13	10	16	Υ	Υ
Jonny David ('15)	NR@	NR@	NR@		
Isaac Humphries ('15)	49	NR^ 1	62		V
Skal Labissière ('15) Charles Matthews ('15)	2 42	48	2 74		Y Y
Jamal Murray ('15)	NA^	9	10		
Devin Booker ('14)	18	29	22	Υ	Υ
Trey Lyles ('14) Karl-Anthony Towns ('14)	6 9	13 5	17 2	Y	Y Y
Tyler Ulis ('14)	25	21	20	Ÿ	Ÿ
EJ Floreal ('13)	NR@	NR@	NR@		
Aaron Harrison (*13)	9 5	7	5	Y	Y Y
Andrew Harrison ('13) Dominique Hawkins ('13)	NR	5 NR	3 151	Υ	ī
Dakari Johnson ('13)	7	9	8	Υ	Υ
Marcus Lee ('13)	25	19	14	Υ	Υ
Julius Randle ('13) Derek Willis ('13)	3 NR	2 115	2 58	Υ	Υ
James Young ('13)	8	11	10	Υ	Υ
Archie Goodwin ('12)	15	14	18	Υ	Υ
Willie Cauley-Stein ('12)	40	40	47		v
Nerlens Noel ('12) Alex Poythress ('12)	1 13	2 8	1 7	Υ	Y Y
Anthony Davis ('11)	1	2	1	Y	Ÿ
Michael Kidd-Gilchrist ('11)	4	3	2	Υ	Υ
Sam Malone ('11)	NR@ NR@	NR@ NR@	NR@ NR@		
Brian Long ('11) Marquis Teague ('11)	8	5	6	Υ	Υ
Kyle Wiltjer ('11)	19	22	21	Υ	Υ
Terrence Jones ('10)	9	13	8*	Υ	Υ
Enes Kanter ('10) Brandon Knight ('10)	25 4	3 6	3* 6*	Υ	Υ
Doron Lamb ('10)	29	21	28*	Y	Ÿ
Jarrod Polson ('10)	NR@	NR@	NR*@		
Stacey Poole, Jr. ('10) Eric Bledsoe ('09)	51 NR	33 23	67* 37*		
DeMarcus Cousins ('09)	NK 4	23	3*	Υ	Υ
Jon Hood ('09)	92	40	46*		
Daniel Orton ('09)	13	22	17* 2*		Y Y
John Wall ('09)	5	1	2*		Y
Top-10 Players	25	28	28		
Top-25 Players	50	52	52		
Top-50 Players McDonald's All-Americans	62	66	63	38	
Jordan Brand Classic All-Americans					47

^{*} Scout.com ranking | ~ final ranking in the 2017 class before early enrollment | ^ reclassified after final rankings were released @ originally joined team as walk-on



Dream Maker

As someone who prides himself on helping young men reach their dreams, John Calipari has helped 54 players earn selection in the NBA Draft during his college coaching career, including 43 in his first 12 seasons at UK, more than any other coach.

- Four No. 1 overall selections (Derrick Rose, John Wall, Anthony Davis and Karl-Anthony Towns) during the nine drafts from 2008 to 2016. No other coach has more than three No. 1 picks
- In 2010, five of his UK players were selected in the first round for the first time in NBA history
- His six players in the 2012 and 2015 NBA drafts are the most in the two-round era
- Churned out 43 NBA Draft picks, 32 first-rounders (more than the entire Big Ten during the same time span), three No. 1 selections, seven top-five picks and 21 lottery picks at Kentucky
- Of the 61 full-time scholarship players who have finished their college careers at Kentucky under Calipari (did not transfer or leave the program early), 43 have been selected in the NBA Draft, a 70.5% success rate. Another seven of those made the NBA. This does not include the late Terrence Clarke
- Of the 30 players at UK who have declared for the NBA Draft at the conclusion of their freshman seasons, 27 have been first-round picks. All previous players have played game in the NBA. He is 31 for 34 when including his players from Memphis. This does not include the late Terrence Clarke
- · Only coach to produce the top two picks in the same draft (2012, Davis and Michael Kidd-Gilchrist)
- Produced a top-10 pick in 12 straight drafts from 2008-19, the only school to do so during that time period
- Eight of his former players have been named NBA All-Stars (26 total and all since 2010), six have been tabbed All-NBA (11 times), three were named NBA Rookie of the Year, and 15 players from Calipari's first 11 teams at UK have made the NBA All-Rookie teams. Rose was named NBA MVP in 2011 and Davis won NBA All-Star MVP honors in 2017

Developing Talent

John Calipari hasn't just signed the best talent in the country while he's been at Kentucky; he's been the best at developing that talent and getting it ready for the next level.

Of the 40 top-25 Rivals.com players Kentucky has signed who did not transfer or leave the program early (and aren't still actively playing at UK), 34 were drafted and 26 were selected in the first round. But that's only half the story. Calipari's players don't just make it to the pros, they're better prepared than anyone else. The proof is in the numbers.

Entering the 2021-22 NBA season, Calipari's NBA pros had amassed nearly \$3.5 billion in career NBA contracts, which doesn't include endorsement deals and overseas contracts. Of his UK players in the NBA, they have nearly \$3 billion in career contracts.

There's more: Of UK's 21 lottery picks in the Calipari era, 18 have earned second contracts in the NBA with 11 of them cashing in on max contracts. Of the four who haven't earned second contracts, all have been drafted in the last four years and are still on their rookie deal. Since Calipari's first draft class, 33 lottery selections have earned max contracts in the NBA. Eleven of those players are Kentucky alums. Duke (three), Georgetown (two) and Kansas (two) are the only other programs to have multiple lottery selections earn a max contract.

Double-Digit Win Streaks

John Calipari's teams have posted 19 streaks of 10 or more wins at Kentucky, Memphis and UMass, including six at UK. They have won 15 or more straight games nine times, 20 or more six times, 25 or more five times, and 30 or more once. Of course, the most famous streak was the 38-0 start during the 2014-15 season.

1. 38 Kentucky, 2014-15	6. 24 Kentucky, 2011-12	T10. 14 UMass, 1991-92	T16. 10 Kentucky, 2018-19
2. 27 Memphis, 2008-09	7. 19 Kentucky, 2009-10	T12. 12 Memphis, 2007-08	T16. 10 Kentucky, 2010-11
T3. 26 Memphis, 2007-08	8. 16 UMass, 1994-95	T12. 12 Memphis, 2002-03	T16. 10 Memphis, 2001-02
T3. 26 UMass, 1995-96	9. 15 Memphis, 2005-06	T12. 12 UMass, 1992-93	T16. 10 UMass, 1993-94
5. 25 Memphis, 2006-07	T10. 14 Kentucky, 2016-17	15. 11 Memphis, 2003-04	

Calipari Nearly Perfect vs. Former Assistants

John Calipari has made it known that he doesn't enjoy coaching against friends. That hasn't stopped him from winning anyway. Calipari is 18-1 all-time when coaching against former assistants with a win over Tony Barbee and Central Michigan on Nov. 26, 2021. He suffered his first and only loss to a former assistant against former Memphis assistant Josh Pastner, now the head coach of Georgia Tech. on Dec. 6, 2020.

Orlando Antigua - 1-0 Tony Barbee - 9-0
Bruiser Flint - 2-0 Derek Kellogg - 1-0
Chuck Martin - 2-0 Josh Pastner - 1-1
Steve Roccaforte - 2-0

2017
2017
MVP
2017
2011
2010
inner
2019 2014
2014
er
2018
er
2020
2016
2009
ne



A "players-first" coach with a penchant for helping people reach their dreams, John Calipari, a Naismith Memorial Basketball Hall of Famer, has guided six teams to the Final Four, led one to a national championship and helped 54 players earn selection in the NBA Draft during his 30-year college coaching career.

Calipari guided Kentucky to its eighth national championship and his first national title in 2012. In becoming only the second coach in NCAA history to lead three different schools to the Final Four, he has racked up nearly 800 on-court victories, 20 NCAA Tournament on-court appearances, six Final Fours and numerous national coach of the year honors.

From UMass to Memphis and now Kentucky, Calipari's career has been successful throughout, but his most recent run in Lexington has been the best stretch of his career. During Calipari's first 12 seasons at UK, he has led all coaches in NCAA Tournament wins (31), Final Fours (four), Elite Eights (seven) and Sweet 16s (eight). He is in the top three in total wins (339) in that time span.

In 2015, Coach Cal led college basketball's first ever 38-0 team, and became one of just three coaches to make four Final Fours in a five-year span. At the end of the season, Calipari became the 96th coach to join the Naismith Memorial Basketball Hall of Fame.

While building a program out of obscurity at UMass, laying the foundation at Memphis and restoring luster at the sport's greatest program at Kentucky, he totaled the second-most wins in NCAA history in the first 20 years of a college coaching career.

Quite honestly, though, Calipari's on-court success overshadows a much more significant picture.

In his goal to lead a players-first program, he has helped more than 50 young men realize their dreams and reach the NBA level with 54 players earning NBA Draft selections, including a record five first-round draft picks in 2010. Two years later, six Wildcats heard their names called at the 2012 draft, the most in the two-round draft era. UK, with Calipari's help, would tie those six picks again in 2015, including a record-tying four lottery selections. His four No. 1 overall picks are more than any other coach, and he has had 43 players drafted during his first 12 years at Kentucky, including 32 first-round picks, more than the entire Big Ten combined in that time span.

Calipari's players have entered the league NBA-ready. His players have garnered 26 All-Star selections -- all since 2010 -- with Anthony Davis winning the game's MVP honor in 2017. Derrick Rose was named NBA MVP in 2011. Six of his players have been tabbed All-NBA (11 times), three have been named NBA Rookie of the Year and 15 players from Calipari's first 11 teams at Kentucky have made the NBA All-Rookie teams.

Much like he did at UMass, where his players graduated at nearly 80%, Calipari has stressed academics. Seventeen of his last 20 seniors at Memphis earned their bachelor's degrees, and all 23 players at UK who were eligible to graduate by the end of their senior years walked away with a diploma in hand, including five players who earned their degree in just three years, including redshirt junior Zan Payne who completed his degree in August. Calipari's teams routinely have posted a combined team grade-point average of 3.0 or better.

Calipari has raised millions of dollars to help the lives of those in need in the Commonwealth and beyond. He has had a particular passion to assist those impacted by natural disasters. For instance, in 2010, he used a telethon to raise more than \$1 million for victims of the devastating earthquake in Haiti. He followed that up with telethons in 2012, raising \$1 million for victims of Superstorm Sandy, in 2017 for victims of Hurricane Harvey, and played a leading role in the "Kentucky United" efforts that generated more than \$5 million for victims of devastating tornadoes in Western Kentucky in 2021

Calipari launched his foundation in 2012, and since then the foundation has worked with several key partners and donated more than \$1.5 million, a figure that does not include matching funds that have been contributed from individuals and corporations. In 2013, Calipari initiated hosting an annual alumni weekend around his basketball fantasy experience with the intent to raise money for charity. After generating \$350,000 for selected organizations and charities during the inaugural game, the weekend has generated millions of dollars for charity since its inception.

In 2019, when federal workers were without pay due to a government shutdown, he, his wife and his foundation assisted workers with financial help and grocery gift cards. He and his wife, Ellen, teamed up with Fayette County Public Schools to help families in need during the COVID-19 pandemic.

His latest efforts include spearheading the creation of the John McLendon Minority Leadership Initiative, a nation-wide coach-driven initiative to provide minorities a jump-start to their careers through practical experiences, opportunities to build their network and instilling the values of John McLendon: integrity, education, leadership and mentorship. Participants in the initiative will be known as MLI Future Leaders.

in 2017, Coach Cal was named the head coach of the 2017 USA Basketball Men's U19 World Cup Team, which finished third at the 2017 FIBA U19 World Cup in Cairo.

Author of five books, including the New York Times Best Seller "Players First: Coaching from the Inside Out," Calipari is a master of communication and maximizing talent. He lives by the motto that "it's never a matter of how far you have fallen, but instead it's about how high you bounce back."



BIOGRAPHICAL INFORMATION

Date of Birth: Feb. 10, 1959 | Wife: Ellen

Children: Erin, Megan, Brad

Education

Clarion State (1982)

Head Coaching Experience

University of Massachusetts (1989-96) New Jersey Nets (NBA) (1997-99) University of Memphis (2001-09) University of Kentucky (2010-present)

COACHING AWARDS

- 2021 NABC Guardians of the Game Pillar Award Inclusion
- NABC District 20 Coach of the Year
- . USBWA District IV Coach of the Year
- 2020 SEC Coach of the Year (Coaches)
- 2019 The Sporting News Coach of the Decade
- 2018 Naismith Hall of Fame 'Service Above Self'
- 2018 NABC Metropolitan Award
- 2015 Naismith Memorial Basketball Hall of Fame Inductee
- 2015 AP National Coach of the Year
- 2015 Naismith National Coach of the Year
- 2015 NABC National Coach of the Year
- 2015 The Sporting News National Coach of the Year
- 2015 Adolph Rupp National Coach of the Year
- 2015 SEC Coach of the Year (AP/Coaches)
- 2015 USBWA District IV Coach of the Year
- 2012 Nell & John Wooden Coach of the Year Leadership Award
- 2012 Naismith National Coach of the Year Finalist
- 2012 SEC Coach of the Year (AP/Coaches)
- 2010 Adolph Rupp National Coach of the Year
- 2010 Naismith National Coach of the Year Finalist
- 2010 SEC Coach of the Year (AP)
- 2010 Sporting News SEC Coach of the Year
- 2010 Yahoo! Sports SEC Coach of the Year
- 2010 USBWA District IV Coach of the Year
- 2009 NABC National Co-Coach of the Year
- 2009 Sports Illustrated National Coach of the Year
- 2009 Phelan National Coach of the Year
- 2009 Iba National Coach of the Year Finalist
- 2009 C-USA Coach of the Year
- 2008 Naismith National Coach of the Year
- 2008 C-USA Coach of the Year
- 2008 Iba National Coach of the Year Finalist
- 2008 Phelan National Coach of the Year Finalist
- 2007 Phelan National Coach of the Year Finalist
- 2007 USBWA District IV Coach of the Year
- 2007 Basketball Times South Region Coach of the Year
- 2006 CLISA Coach of the Year
- 2006 C-USA Coach of the Year
- 2004 NABC District 7 Coach of the Year
- 1996 Naismith National Coach of the Year
- 1996 NABC National Coach of the Year
- 1996 The Sporting News National Coach of the Year
- 1996 Atlantic 10 Coach of the Year
- 1995 Naismith National Coach of the Year Finalist
- 1994 Naismith National Coach of the Year Finalist
- 1994 Atlantic 10 Coach of the Year
- 1993 USBWA District I Coach of the Year
- 1993 Atlantic 10 Coach of the Year
- 1992 Eastern Basketball Coach of the Year



NCAA DIVISION I ACTIVE WINNINGEST COACHES

(On-court by percentage - min. 10 yrs. at Division I level through the end of the 2020-21 season)

NO.	COACH/TEAM	YRS.	PCT.
1.	Mark Few	22	.836
2.	John Calipari	29	.771
3.	Bill Self	28	.766
4.	Mike Krzyzewski	46	.764
5.	Rick Pitino	33	.738

SINCE 2005-06...

Since the 2005-06 season, John Calipari's on-court record ranks him as the winningest coach. Totals through games on Jan. 19.

	Соасн	RECORD
1.	John Calipari	491-110
2.	Bill Self	490-104
3.	Mark Few	485-90
4.	Mike Krzyzewski	463-118
5.	Roy Williams	433-148

MISCELLANEOUS ON-COURT RECORDS

Overall On-Court Record:	799-236 (.772)
March/April Record:	164-53 (.756)
NCAAT Record:	56-19 (.747)
Record in Conference Games:	372-117 (.761)
Record in Conference Tournament:	:57-13 (.814)

- Calipari owns the NCAA's most single-season wins with 38, tying his own record (Memphis in '08 and UK in '12) in 2015 with 38 wins. He owns the most single-season wins at UMass. Memphis and UK
- Calipari is the winningest coach in NCAA Division I history for a five-year span with 173 victories (2008-12)
- Calipari is the first coach in NCAA Division I history to record five straight on-court 30-win seasons. Memphis hit the 30-win plateau from 2006-09
- Calipari is one of only two coaches (Rick Pitino) to lead three different schools to a Final Four
- Calipari is one of only three coaches (John Wooden, Mike Kzryzewski) to go to four Final Fours in five seasons
- Calipari has advanced to the Sweet Sixteen in 12 of the last 15 NCAA Tournaments and the Elite Eight in 10 of the last 15
- Calipari started with a 54-0 record in Rupp Arena as head coach of the Wildcats
- Calipari has helped 43 players earn selection in the NBA Draft (32 first-round picks) over the last 12 seasons
- Calipari has more wins (327) in a 10-year period (2006-15) than any other coach in college basketball history
- Calipari is the fourth-fastest NCAA Division I men's basketball coach to reach 300 victories at a single school
- Calipari's 31 combined regular season and tournament league titles trail only Mark Few (37) of Gonzaga for the most among active coaches
- Calipari is the fourth-fastest coach to 700 on-court wins,
- behind Adolph Rupp, Jerry Tarkanian and Roy Williams
 Calipari has the second-most wins in school history, behind only Adolph Rupp
- Calipari's 31 NCAA Tournament wins are the most in school history. Rupp had 30

CAL IN CONFERENCE

	CONFERENCE	Tournament	Conference
SEC COACHES	CHAMPIONSHIPS	Championships	Coach of the Year
Nate Oats, Alabama	3	4	4
Eric Musselman, Arkansas	3	1	1
Bruce Pearl, Auburn	8	3	7
Michael White, Florida	3	0	3
Tom Crean, Georgia	3	0	3
John Calipari, Kentucky	16	15	10
Will Wade, LSU	2	0	1
Cuonzo Martin, Missouri	1	0	1
Kermit Davis, Ole Miss	8	4	7
Ben Howland, Mississippi State	8	4	3
Frank Martin, South Carolina	0	0	1
Rick Barnes, Tennessee	4	1	6
Buzz Williams, Texas A&M	1	0	2
Jerry Stackhouse, Vanderbilt	0	0	0
TOTALS	60	32	49

CALIPARI VS. ALL OPPONENTS

Abilene Christian1-0
Alabama17-6
Albany2-0
Arizona1-1
Arizona State2-1
Arkansas
Arkansas-Little Rock3-0
Arkansas-Pine Bluff1-0
Arkansas State4-0
Auburn13-5
Austin Peay6-1
Baylor1-2
Belmont2-0
Boise State1-0
Boston7-1
Boston College2-0
Bradley1-0
Bucknell 1-0
Buffalo3-0
BYU1-0
Cal State Northridge 1-0
Canisius1-0
Central Conn. St2-0
Central Michigan1-0
Charlotte2-3
Chattanooga2-0
Christian Brothers2-0
Cincinnati6-7
Cleveland State4-0
Coastal Carolina1-0
Colorado1-1
Colorado State0-1
Columbia1-0
Connecticut2-5
Coppin State1-0
Cornell 1-0
Dartmouth1-0
Davidson1-0
Dayton1-0
DePaul4-2
Detroit1-0
Drexel2-0
Duke 1-4
Duquesne
East Carolina7-0
East Tennessee State 4-0
Eastern Kentucky4-0
Eastern Michigan2-0
Evansville0-1
Fairfield1-0
Fairleigh Dickinson1-0
Florida20-9
Florida State1-1
Florida Tech0-1
Fordham 5-0
Fort Wayne 1-0

urman1-0
George Mason1-0
George Washington8-9
Georgetown2-1
Georgia20-3
Georgia Tech2-2
Gonzaga4-0
Grand Canyon1-0
Hampton1-0
Hartford2-0
Harvard2-0
High Point1-0
Hofstra1-0
101Strd1-0
Holy Cross4-1
Houston17-3
Howard1-0
llinois1-1
llinois State1-0
ndiana3-2
owa0-1
owa State2-0
ackson State2-0
Kansas4-7
Kansas State2-1
Keene State1-0
Kentucky2-4
_a Salle3-0
_afayette (Pa.)1-0
_amar5-0
_IU-Brooklyn1-0
inscomh 1-0
_ipscomb1-0 _ong Beach State1-0
Louisiana Tech1-1
_ouisville17-8
_oyola1-0
owell2-1
SU13-4
Vlanhattan2-0
Marist2-0
Marquette3-1
Marshall6-0
Maryland 5-3
Massachusetts1-0
Memphis1-0
Miami (Fla.)0-1
Miami (Ohio)2-0
Michigan1-0
Michigan State3-1
Middle Tennessee3-0
Vilwaukee1-0
Viiwadkee1-0 Viississippi State16-1
Mississippi Valley St1-0
Vissouri11-4
Monmouth2-0
Montana State1-0
Morehead State3-0

T 5
Mount St. Mary's2-0
Murray State1-0
Nevada1-0
New Hampshire5-0
New Mexico1-0
New Orleans1-0
NJIT1-0
North Carolina8-4
North Carolina State1-0
North Dakota1-0
North Florida1-0
North Texas1-0
Northeastern3-1
Northern Kentucky2-0
Northwestern State1-0
Notre Dame2-3
Oakland1-0
Ohio1-0
Ohio State1-3
Oklahoma5-1
Oklahoma State0-2
Old Dominion2-0
Ole Miss16-5
Oral Roberts1-0
Oregon State1-0
Pennsylvania3-0
Penn State4-4
Pepperdine1-0
Pittsburgh2-1
Portland3-0
Princeton2-0
Providence3-1
Purdue2-1
Radford1-0
Rhode Island16-2 Rice4-0
Richmond1-1
Rider 1-0
Robert Morris2-1
Rutgers
Saint Louis4-3
Sam Houston State1-0
Samford3-0
Santa Clara1-0
Savannah State1-0
Seton Hall1-1
Siena4-0
SMU7-0
South Carolina 15-4
Southern1-0
Southern Cal2-0
South Connecticut1-0
Southeastern Louisiana 3-0
Southern Illinois1-0

St. Bonaventure	. 17-1
St. John's	1-0
St. Joseph's	
St. Mary's	1-0
St. Peter's	1-0
Stanford	3-2
Stephen F. Austin	
Stony Brook	
Syracuse	
TCU	7-1
Temple	13-11
Tennessee	
Tennessee State	
Tennessee Tech	
Texas	
Texas A&M	11-3
Texas Tech	
Towson State	1-N
Troy	
Tulane	16.0
Tulsa	
UAB	
UCF	
UCLA	
UIC	
UIC	1-0
UNC Asheville	2-0
UNC Greensboro	2-0
UNC Wilmington	
USF	
Utah	2-2
Utah Valley	2-0
UTEP	
UT Arlington	3-0
UT Martin	5-0
Valparaiso	1-0
Vanderbilt	. 22-4
Vermont	3-0
Villanova	2-0
Virginia	0-1
Virginia Tech	3-0
VMI	1-0
Wake Forest	2-1
Washington	1-0
West Virginia	. 13-7
Western Kentucky	
Wichita State	2-0
Winthrop	
Wisconsin	1-1
Wofford	2-0
Wright State	1-0
Xavier	2-2
Yale	1-0



Southern Miss 15-4

DIVIDUAL GAME RECORDS CAL

MOST POINTS			
Pts.	Player vs. Opponent	Date	
47	Malik Monk vs. North Carolina	12/17/16	
39	De'Aaron Fox vs. UCLA	3/24/17	
37	Malik Monk vs. GEORGIA	1/31/17	
35	Jamal Murray vs. FLORIDA	2/6/16	
35	Terrence Jones vs. AUBURN	1/11/11	
34	Kevin Knox at West Virginia	1/27/17	
34	Malik Monk at Ole Miss	12/29/16	
33	Malik Monk vs. FLORIDA	2/25/17	
33	Jamal Murray at Vanderbilt	2/27/16	
33	Jamal Murray vs. Ohio State	12/19/15	
32	Doron Lamb vs. WINTHROP	12/22/10	
30	Oscar Tshiebwe at Vanderbilt	1/11/22	
30	Immanuel Quickley at Texas A&M	2/25/20	
30	Shai Gilgeous-Alexander vs. VANDERBILT	1/30/18	
30	Tyler Ulis vs. Texas A&M	3/13/16	
30	Brandon Knight vs. West Virginia	3/19/11	

SEC: 37, Malik Monk vs. GEORGIA, 1/31/17 Postseason: 39, De'Aaron Fox vs. UCLA, 3/24/17 SEC Tourney: 30, Tyler Ulis vs. Texas A&M, 3/13/16 NCAA Tourney: 39, De'Aaron Fox vs. UCLA, 3/24/17 Rupp Arena: 37, Malik Monk vs. GEORGIA, 1/31/17 Road: 34, Kevin Knox at West Virginia, 1/27/18 Neutral: 47, Malik Monk vs. North Carolina, 12/17/16 Ranked Opp.: 47, Malik Monk vs. North Carolina, 12/17/16 Freshman: 47, Malik Monk vs. North Carolina, 12/17/16 Sophomore: 30, Immanuel Quickley at Texas A&M, 2/25/20 Junior: 30, Oscar Tshiebwe at Vanderbilt, 1/11/22 Senior: 25, Alex Poythress at Alabama, 1/19/16 Graduate: 24, Julius Mays vs. MISSOURI, 2/23/13 Opener: 26, Tyrese Maxey vs. Michigan State, 11/5/19 SEC Opener: 34, Malik Monk at Ole Mis, 12/29/16 **In some cases, the most recent occurrence is listed

MOST POINTS IN AN SEC GAME

Pts.	Player vs. Opponent	Date
37	Malik Monk vs. GEORGIA	1/31/17
35	Jamal Murray vs. FLORIDA	2/6/16
35	Terrence Jones vs. AUBURN	1/11/11
34	Malik Monk at Ole Miss	12/29/16
33	Malik Monk vs. FLORIDA	2/25/17
33	Jamal Murray at Vanderbilt	2/27/16
30	Oscar Tshiebwe at Vanderbilt	1/11/22
30	Immanuel Quickley at Texas A&M	2/25/20
30	Shai Gilgeous-Alexander vs. VANDERBILT	1/30/18
29	Oscar Tshiebwe vs. GEORGIA	1/8/22
29	Tyler Herro vs. ARKANSAS	2/26/19
28	TyTy Washington Jr. vs. TENNESSEE	1/15/22
28	Jamal Murray vs. TENNESSEE	2/18/16
28	Anthony Davis vs. VANDERBILT	2/25/12

MOST POINTS IN A HALF

Pts.	Player vs. Opponent	Date
30	Malik Monk ² vs. FLORIDA	2/25/17
27	Malik Monk ¹ vs. North Carolina	12/17/16
27	Jamal Murray ² vs. Ohio State	12/19/15
25	Nick Richards ² vs. MISSISSIPPI STATE	2/4/20
24	De'Aaron Fox ² vs. UCLA	3/24/17
24	Malik Monk ¹ at Ole Miss	12/29/16
23	Malik Monk ² vs. GEORGIA	1/31/17
23	Julius Randle ² vs. Michigan State	11/12/13
22	Immanuel Quickley ² vs. FLORIDA	2/22/20
22	Terrence Jones ² vs. AUBURN	1/11/11
22	Eric Bledsoe ² vs. MOREHEAD STATE	11/13/09
	1 - First Half; 2 - Second Half	

MOST POINTS OFF THE BENCH

Pts.	Player vs. Oppolient	Date
35	Terrence Jones vs. AUBURN	1/11/11
32	Doron Lamb vs. WINTHROP	12/22/10
28	PJ Washington vs. Auburn	3/31/19
27	Malik Monk vs. VANDERBILT	2/28/17
26	Tyrese Maxey vs. Michigan State	11/5/19
26	Kyle Wiltjer at Ole Miss	1/29/13
24	Shai Gilgeous-Alexander vs. LOUISVILLE	12/29/17
24	Kyle Wiltjer vs. LOYOLA	12/22/11
24	Doron Lamb at North Carolina	12/4/10

MOST 2-DOINTERS MADE

MOST 3-POINTERS MADE			
3s	Player vs. Opponent	Date	
8	Immanuel Quickley at Texas A&M	2/25/20	
8	Malik Monk vs. North Carolina	12/17/16	
8	Jamal Murray vs. FLORIDA	2/6/16	
8	Eric Bledsoe vs. ETSU	3/18/10	
7	Kellan Grady vs. HIGH POINT	12/31/21	
7	Dontaie Allen at Mississippi State	1/2/21	
7	Wenyen Gabriel vs. Alabama	3/10/18	
7	Malik Monk vs. GEORGIA	1/31/17	
7	Malik Monk vs. Michigan State	11/15/16	
7	Derek Willis vs. TENNESSEE	2/18/16	
7	Jamal Murray vs. Ohio State	12/19/15	
7	Kyle Wiltjer vs. LIPSCOMB	12/15/12	
7	Kyle Wiltjer vs. LAFAYETTE	11/16/12	
7	Doron Lamb vs. WINTHROP	12/22/10	

MOST FREE THROWS

FTs	Player vs. Opponent	Date
14	Olivier Sarr vs. VANDERBILT	1/5/21
14	Immanuel Quickley vs. MISSISSIPPI STATE	2/4/20
14	Tyler Ulis at Arkansas	1/21/16
13	Nick Richards vs. MISSISSIPPI STATE	2/4/20
13	Keldon Johnson vs. TENNESSEE STATE	11/23/18
13	De'Aaron Fox vs. UCLA	3/24/17
13	Julius Randle at Ole Miss	2/18/14
13	Julius Randle vs. BELMONT	12/21/13

MOS	T REBOUNDS	
Rebs	Player vs. Opponent	Date
28	Oscar Tshiebwe vs. WESTERN KENTUCKY	12/22/21
20	Oscar Tshiebwe vs. MISSOURI	12/29/21
20	Oscar Tshiebwe vs. ROBERT MORRIS	11/12/21
20	Oscar Tshiebwe vs. Duke	11/9/21
19	Nick Richards vs. SOUTHERN ILLINOIS	11/9/18
19	Michael Kidd-Gilchrist vs. LOUISVILLE	12/31/11
18	PJ Washington vs. VMI	11/18/18
18	Bam Adebayo vs. Northern Kentucky	3/17/17
18	Anthony Davis vs. CHATTANOOGA	12/17/11
18	DeMarcus Cousins vs. LOUISVILLE	1/2/10
18	Patrick Patterson vs. RIDER	11/21/09
18	DeMarcus Cousins vs. SAM HOUSTON ST.	11/19/09

Postseason: 18, Bam Adebayo, vs. Northern Kentucky, 3/17/17 SEC Tourney: 16, Julius Randle vs. LSU, 3/14/14 NCAA Tourney: 18, Bam Adebayo, vs. Northern Kentucky, 3/17/17 Rupp Arena: 28, Oscar Tshiebwe, vs. WESTERN KENTUCKY, 12/22/21 Road: 17, Terrence Jones at Washington, 11/23/10 Neutral: 20, Oscar Tshiebwe vs. Duke, 11/9/21 Ranked Opp.: 20, Oscar Tshiebwe vs. Duke, 11/9/21 Freshman: 19, M. Kidd-Gilchrist vs. LOUISVILLE, 12/31/11 Sophomore: 19, Nick Richards vs. SOUTHERN ILLINOIS, 11/9/18 Junior: 28, Oscar Tshiebwe, vs. WESTERN KENTUCKY, 12/22/21 Senior: 14, Josh Harrellson at Arkansas, 2/23/11 Graduate: 12, Nate Sestina vs. UTAH VALLEY, 11/18/19 Opener: 20, Oscar Tshiebwe vs. Duke, 11/9/21

SEC Opener: 20, Oscar Tshiebwe, vs. MISSOURI, 12/29/21
**In some cases, the most recent occurrence is listed

SEC: 20 Oscar Tshiehwe vs. MISSOURI 12/29/21

MOST OFFENSIVE REBOUNDS

Rebs	Player vs. Opponent	Date
12	Oscar Tshiebwe vs. Duke	11/9/21
10	Oscar Tshiebwe vs. ROBERT MORRIS	11/12/21
9	Nick Richards vs. SOUTHERN ILLINOIS	11/9/18
9	Willie Cauley-Stein vs. ARKANSAS	2/27/14
9	DeMarcus Cousins vs. OLE MISS	2/2/10
9	Patrick Patterson vs. RIDER	11/21/09

MOST DEFENSIVE REBOUNDS

Rebs	Player vs. Opponent	Date
23	Oscar Tshiebwe vs. WESTERN KENTUCKY	
15	Terrence Jones vs. Notre Dame	12/8/10
14	Keldon Johnson vs. AUBURN	2/23/19
14	DeMarcus Cousins vs. LOUISVILLE	1/2/10
13	Oscar Tshiebwe vs. MISSOURI	12/29/21
13	Anthony Davis vs. LSU	3/9/12
13	Michael Kidd-Gilchrist vs. LOUISVILLE	12/31/11
13	Anthony Davis vs. CHATTANOOGA	12/17/11
13	Terrence Jones vs. Washington	11/23/10

MOST ASSISTS

Assts.	Player vs. Opponent	Date
17	TyTy Washington Jr. vs. GEORGIA	1/8/22
16	John Wall vs. HARTFORD	12/29/09
14	Sahvir Wheeler vs. NORTH FLORIDA	11/26/21
14	Tyler Ulis vs. LSU	3/5/16
14	John Wall vs. UNC Asheville	11/30/09
12	Sahvir Wheeler vs. ROBERT MORRIS	11/21/21
12	Ashton Hagans vs. UAB	11/29/19
12	Ashton Hagans vs. Tennessee	3/16/19
12	De'Aaron Fox vs. STEPHEN F. AUSTIN	11/11/16
12	Tyler Ulis at South Carolina	2/13/16

SEC: 17, TyTy Washington Jr. vs. GEORGIA, 1/8/22 Postseason: 12, Ashton Hagans vs. Tennessee, 3/16/19 SEC Tourney: 12, Ashton Hagans vs. Tennessee, 3/16/19 NCAA Tourney: 11, John Wall vs. ETSU, 3/18/10
Rupp Arena: 17, TyTy Washington Jr. vs. GEORGIA, 1/8/22
Road: 12, Tyler Ulis, at South Carolina, 2/13/16
Neutral: 12, Ashton Hagans vs. Tennessee, 3/16/19 Ranked Opp.: 12, Ashton Hagans vs. Tennessee, 3/16/19 Freshman: 17, TyTy Washington Jr. vs. GEORGIA, 1/8/22 Sophomore: 14, Tyler Ulis vs. LSU, 3/5/16 Junior: 14, Sahvir Wheeler vs. NORTH FLORIDA, 11/26/21 Senior: 9, Dominique Hawkins vs. UT MARTIN, 11/25/16 Graduate: 10, Julius Mays vs. LAFAYETTE, 11/16/12 Opener: 12, De'Aaron Fox vs. STEPHEN F. AUSTIN, 11/11/16 SEC Opener: 11, Isaiah Briscoe at Ole Miss, 12/29/16 **In some cases, the most recent occurrence is listed

MOST POINTS-REBOUNDS-ASSISTS

P-R-A	Player vs. Opponent	Date	
49 (47-0-2)	Malik Monk vs. North Carolina	12/17/16	_
47 (29-17-1)	Oscar Tshiebwe vs. GEORGIA	1/8/22	
47 (27-17-3)	Terrence Jones vs. Notre Dame	12/8/10	
46 (29-13-4)	PJ Washington vs. Seton Hall	12/8/18	
46 (39-3-4)	De'Aaron Fox vs. UCLA	3/24/17	
45 (29-13-3)	Terrence Jones vs. Oklahoma	11/22/10	
44 (30-13-1)	Oscar Tshiebwe at Vanderbilt	1/11/22	
45 (27-18-0)	DeMarcus Cousins vs. S. HOUSTON		
44 (24-19-1)	M. Kidd-Gilchrist vs. LOUISVILLE	12/31/11	
43 (33-9-2)	Jamal Murray at Vanderbilt	2/27/16	
43 (35-8-0)	Terrence Jones vs. AUBURN	1/11/11	

MOST MINUTES WITHOUT A TURNOVER

Mins.	Player vs. Opponent	Date	
44	Reid Travis vs. Auburn	3/31/19	
44	Darius Miller at Arkansas	2/23/11	
41	Aaron Harrison vs. LSU	2/22/14	
40	Tyler Ulis vs. Duke	11/17/15	
40	Aaron Harrison vs. OLE MISS	1/6/15	
40	Alex Poythress vs. MISSOURI	2/23/13	
39	Oscar Tshiebwe vs. GEORGIA	1/8/22	
39	Nick Richards at Texas Tech	1/25/20	
39	Nerlens Noel vs. TEXAS A&M	1/12/13	
39	Ryan Harrow at Louisville	12/29/12	
39	Anthony Davis vs. ALABAMA	1/21/12	
39	Michael Kidd-Gilchrist vs. LOUISVILLE	12/31/11	

MOST BLOCKED SHOTS

Blks.	Player vs. Opponent	Date
12	Nerlens Noel at Ole Miss	1/29/13
9	Willie Cauley-Stein vs. BOISE STATE	12/10/13
9	Willie Cauley-Stein vs. Providence	12/1/13
8	Isaiah Jackson vs. Kansas	12/1/20
8	Nerlens Noel at Alabama	1/22/13
8	Anthony Davis at South Carolina	2/4/12
8	Anthony Davis vs. ST. JOHN'S	12/1/11

SEC: 12, Nerlens Noel at Ole Miss, 1/29/13

Postseason: 7, Anthony Davis vs. Western Kentucky, 3/15/12 SEC Tourney: 6, Anthony Davis vs. LSU, 3/11/12 NCAA Tourney: 7, Anthony Davis vs. Western Kentucky, 3/15/12

Rupp Arena: 9, Willie Cauley-Stein vs. BOISE STATE, 12/10/13

Road: 12, Nerlens Noel at Ole Miss, 1/29/13 Neutral: 8, Isaiah Jackson vs. Kansas, 12/1/20 Ranked Opp.: 12, Nerlens Noel at Ole Miss, 1/29/13 Freshman: 12, Nerlens Noel at Ole Miss, 1/29/13

Sophomore: 9, Willie Cauley-Stein vs. BOISE STATE, 12/10/13 Junior: 7, Nick Richards vs. LAMAR, 11/24/19 Senior: 6, Josh Harrellson vs. PENN, 1/3/11

Graduate: 3, Nate Sestina at Vanderbilt, 2/11/20 Opener: 5, Anthony Davis vs. MARIST, 11/11/11 SEC Opener: 7, Anthony Davis vs. SOUTH CAROLINA, 1/7/12

**In some cases, the most recent occurrence is listed

MOST STEALS

Stls.	Player vs. Opponent	Date
8	Ashton Hagans vs. North Carolina	12/22/18
6	Tyler Ulis vs. OLE MISS	1/2/16
6	Willie Cauley-Stein vs. GEORGIA	1/25/14
6	Nerlens Noel vs. BAYLOR	12/1/12
6	John Wall vs. UConn	12/9/09
6	John Wall vs. UNC Asheville	11/30/09
5	Ashton Hagans vs. TEXAS A&M	1/8/19
5	Tyler Herro vs. MONMOUTH	11/28/18
5	Tyler Herro vs. NORTH DAKOTA	11/14/18
5	Shai Gilgeous-Alexander vs. Davidson	3/15/18
5	Malik Monk vs. UCLA	12/3/16
5	Aaron Harrison vs. ARKANSAS	2/28/15
5	Willie Cauley-Stein vs. Texas	12/5/14
5	DeAndre Liggins vs. TENNESSEE	2/8/11
5	Darius Miller at Portland	11/19/10

SEC: 6 Tyler Ulis vs. OLF MISS 1/2/16

Postseason: 5, Shai Gilgeous-Alexander vs. Davidson, 3/14/10 SEC Tourney: 5, John Wall vs. Mississippi State, 3/14/10

NCAA Tourney: 5, Shai Gilgeous-Alexander vs. Davidson, 3/14/10 Rupp Arena: 6, Tyler Ulis vs. OLE MISS, 1/2/16 Road: 5, Darius Miller at Portland, 11/19/10

Neutral: 8, Ashton Hagans vs. North Carolina, 12/22/18 Ranked Opp.: 8, Ashton Hagans vs. North Carolina, 12/22/18 Freshman: 8, Ashton Hagans vs. North Carolina, 12/22/18

Sophomore: 6, Tyler Ulis vs. OLE MISS, 1/2/16

Junior: 5, Willie Cauley-Stein vs. TEXAS, 12/5/14 Senior: 4, Dominique Hawkins vs. Arkansas, 3/12/17 Graduate: 3, Kellan Grady vs. ROBERT MORRIS, 11/12/21 Opener: 4, Knox/Gilgeous-Alexander vs. UTAH VALLEY, 11/10/17

SEC Opener: 6, Tyler Ulis vs. OLE MISS, 1/2/16 *In some cases, the most recent occurrence is listed



TEAM GAME RECORDS CAL ERA

MOST FIELD GOALS				
FGs.	Орр.	Date		
46	MARIST	11/11/11		
44	vs. Arizona State	11/28/16		
44	AUBURN	2/21/15		
42	UIC	11/26/17		
42	LIU BROOKLYN	11/23/12		
41	UT MARTIN	11/25/16		
41	HARTFORD	12/29/09		
40	GEORGIA	1/8/22		
40	ROBERT MORRIS	11/12/21		
40	vs. North Carolina	12/17/16		
40	LAFAYETTE	11/16/12		

FEWEST FIELD GOALS

FGs.	Орр.	Date
14	at Tennessee	3/2/19
14	at South Carolina	3/1/14
16	vs. Kansas State	3/22/18
16	ALABAMA	3/4/14
17	GEORGIA	12/31/17
17	LOUISVILLE	12/31/11
17	at Auburn	2/12/14
18	vs. LSU	3/9/12
18	vs. Vanderbilt	3/15/13
18	vs. Florida	3/16/14
18	vs. UConn	4/7/14
18	at Texas A&M	1/10/15
18	at South Carolina	1/24/15

MOST FIELD-GOAL ATTEMPTS

FGs.	Орр.	Date
84	vs. Arizona State	11/28/16
80	UCLA	12/3/16
78	NORTH FLORIDA	11/26/21
77	vs. Duke	11/9/21
77	at Mississippi State	1/2/21
77	ARKANSAS	1/23/10
76	ARKANSAS	2/27/14
75	MARIST	11/11/11
74	at Ole Miss	12/29/16
74	vs. North Carolina	12/17/16
74	UT MARTIN	11/25/16

FEWEST FIELD-GOAL ATTEMPTS

FGs.	Орр.	Date
39	at South Carolina	1/24/15
40	at Robert Morris	3/19/13
41	ALABAMA	1/31/15
41	TENNESSEE	1/31/12
42	ARKANSAS	2/26/19
42	at Missouri	2/19/19
42	vs. Kansas State	3/22/18
42	vs. Alabama	3/10/18
42	FLORIDA	2/15/14
42	vs. Providence	12/1/13
42	vs. LSU	3/9/12
42	vs. Cleveland State	11/24/09

HIGHEST FIELD-GOAL PCT.

	MONEST TIELD COALT CIT		
Pct.	Орр.	Date	
.679	TENNESSEE	1/15/22	
.677	LIU BROOKLYN	11/23/12	
.667	UIC	11/26/17	
.647	AUBURN	2/21/15	
.645	LAFAYETTE	11/16/12	
.643	vs. Alabama	3/10/18	
.643	vs. Providence	12/1/13	
.614	SOUTH CAROLINA	2/5/13	
.613	MARIST	11/11/11	

LOWEST FIELD-GOAL PCT.

Pct.	Орр.	Date	
.269	at South Carolina	3/1/14	
.281	at Texas A&M	1/10/15	
296	BAYLOR	12/1/12	

.298	LOUISVILLE	12/31/11
.309	at Auburn	2/12/14
.313	at Missouri	2/3/18
.315	GEORGIA	12/31/17
.318	at Tennessee	3/2/19
.327	ALABAMA	3/4/14
.339	vs. UConn	4/2/11

MOST FREE THROWS

FTs.	Орр.	Date	
35	vs. Indiana	3/23/12	
33	at South Carolina	3/1/14	
32	LOUISVILLE	12/31/11	
31	MISSISSIPPI STATE	2/4/20	
31	UTAH VALLEY	11/18/19	
31	MOREHEAD STATE	11/21/12	
31	INDIANA	12/11/10	

FEWEST FREE THROWS

FTs.	Opp.	Date
3	at Mississippi State	1/2/21
3	ETSU	11/17/17
4	HIGH POINT	12/31/21
4	NOTRE DAME	12/12/20
4	vs. UConn	4/2/11
4	VANDERBILT	1/23/16
5	vs. Georgia	3/9/18
6	GEORGIA	1/8/22
6	NORTH FLORIDA	11/26/21
6	vs. Duke	11/9/21
6	vs. Michigan	3/30/14
6	at Florida	2/12/13
6	at Alabama	1/22/13
6	vs. Princeton	3/17/11

MOST FREE-THROW ATTEMPTS

Орр.	Date
UNC ASHEVILLE	11/8/13
ILLINOIS STATE	11/30/15
vs. Baylor	3/25/12
INDIANA	12/11/10
at North Carolina	12/14/13
LOUISVILLE	12/31/11
at South Carolina	3/1/14
	UNC ASHEVILLE ILLINOIS STATE vs. Baylor INDIANA at North Carolina LOUISVILLE

FEWEST FREE-THROW ATTEMPTS

FTs.	Орр.	Date
6	NOTRE DAME	12/12/20
6	VANDERBILT	1/23/16
7	GEORGIA	1/8/22
7	vs. Duke	11/9/21
8	HIGH POINT	12/31/21
8	vs. MT. ST. MARY'S	11/16/21
8	at Mississippi State	1/2/21
9	NORTH FLORIDA	11/26/21

HIGHEST FREE-THROW PCT.

Pct.	Орр.	Date	
1.000	FLORIDA	2/22/20	
1.000	FLORIDA	2/7/12	
1.000	AUSTIN PEAY	12/19/09	
.960	at Vanderbilt	2/17/20	
.958	TENNESSEE	1/18/14	
.955	at Florida	2/7/15	
.952	TENNESSEE	1/15/22	
.946	vs. Indiana	3/23/12	
.941	OHIO	11/19/21	
.923	at Florida	1/9/21	
.923	at Mississippi State	2/25/15	
min. 1	0 attempts		

LOWEST FREE-THROW PCT.

Pct.	Орр.	Date
.200	ETSU	11/17/17
.333	vs. UConn	4/2/11
.391	ETSU	11/12/10

.412	vs. Wake Forest	3/20/10
.435	at Vanderbilt	2/27/16
.471	at Texas A&M	2/10/18
.471	PROVIDENCE	11/30/14
.478	at Louisville	12/29/12
min. 1	10 attempts	

MOST 3-POINTERS

3s.	Орр.	Date	
15	GEORGIA	3/1/12	
15	vs. ETSU	3/18/10	
14	ARKANSAS	2/9/21	
14	HARTFORD	12/29/09	
13	SOUTH CAROLINA	3/6/21	
13	TEXAS A&M	1/3/17	
13	vs. Alabama	3/11/16	
13	ETSU	11/12/10	

FEWEST 3-POINTERS

I L W L J I J I O II W I L I I J			
3s.	Орр.	Date	
0	RICHMOND	11/29/20	
0	vs. Davidson	3/15/18	
1	at Georgia	1/20/21	
1	MISSISSIPPI STATE	2/4/20	
1	GEORGIA	1/21/20	
1	UTAH VALLEY	11/18/19	
1	at South Carolina	1/16/18	
1	at Vanderbilt	1/10/17	
1	TEXAS	12/5/14	
1	LSU	2/22/14	
1	vs. LSU	3/9/12	
1	TENNESSEE	1/31/12	
1	vs. Alabama	3/12/10	

MOST 3-POINT ATTEMPTS

IVIOST S'POINT ATTENIETS			
3s.	Орр.	Date	
33	CHATTANOOGA	12/17/11	
33	vs. ETSU	3/18/10	
33	ARKANSAS	1/23/10	
32	vs. West Virginia	3/27/10	
28	vs. Mississippi State	3/11/21	
28	vs. Arizona State	11/28/16	
28	at Texas A&M	1/10/15	
28	ALABAMA	3/4/14	
28	vs. Vanderbilt	3/11/12	
28	HARTFORD	12/29/09	

FEWEST 3-POINT ATTEMPTS

3s.	Орр.	Date
5	vs. Wisconsin	4/4/15
5	vs. Wisconsin	4/5/14
5	at Tennessee	1/14/12
6	vs. Davidson	3/15/18
6	FLORIDA	3/7/15
6	VANDERBILT	1/20/15
7	FLORIDA	3/10/19
7	at Missouri	1/29/15
7	PROVIDENCE	11/30/14
7	vs. Louisville	3/31/12
7	at Indiana	12/10/11

HIGHEST 3-POINT PERCENTAGE

Pct.	Орр.	Date
.700	at Florida	3/1/16
.692	DREXEL	12/21/09
.667	vs. Alabama	3/10/18
.667	AUSTIN PEAY	12/19/09
.636	vs. Michigan	3/30/14
.625	MISSOURI	2/24/18
.625	BOSTON	11/30/10
.615	at Florida	3/7/20
.611	TENNESSEE	1/15/22
min. 1	10 attempts	

LOWEST 3-POINT PERCENTAGE

Pct.	Орр.	Date
.000	RICHMOND	11/29/20
.000	vs. Davidson	3/15/18
.077	at Georgia	1/20/21
.077	vs. Alabama	3/12/10
.083	UTAH VALLEY	11/18/19
.083	TEXAS	12/5/14
.091	OLE MISS	2/15/20
.091	at South Carolina	1/16/18
.091	at Tennessee	2/27/10
.100	MISSISSIPPI STATE	2/4/20
.100	at Missouri	2/3/18
.100	TENNESSEE	1/31/12
min. 1	0 attempts	

MOST REBOUNDS

Rebs.	Орр.	Date
59	vs. Arizona State	11/28/16
59	ARKANSAS	1/23/10
57	LOUISVILLE	12/31/11
56	ROBERT MORRIS	11/17/13
54	RICHMOND	11/29/20
54	EASTERN KENTUCKY	11/8/19
54	NJIT	11/14/15

FEWEST REBOUNDS

Rebs.	Орр.	Date
21	ALABAMA	1/31/15
21	at Tennessee	2/16/13
22	vs. Wisconsin	4/4/15
23	UTAH	12/15/18
24	GEORGIA	2/3/15
24	NORTH CAROLINA	12/13/14
24	TENNESSEE	1/18/14
25	TENNESSEE	1/15/22
25	FLORIDA	2/27/21
25	vs. Ohio State	12/21/19
25	vs. Baylor	12/6/13
25	at Robert Morris	3/19/13

MOST OFFENSIVE REBOUNDS

Rebs.	Орр.	Date
26	ARKANSAS	2/27/14
24	GRAND CANYON	11/14/14
24	vs. West Virginia	3/27/10
22	NJIT	11/14/15
22	at Auburn	2/2/14
22	ARKANSAS	1/23/10
21	RICHMOND	11/29/20
21	SOUTH CAROLINA	2/5/19
21	at West Virginia	1/27/18
21	VALPARAISO	12/7/16
21	COLUMBIA	12/10/14
21	at South Carolina	3/1/14
21	BAYLOR	12/1/12
21	at Indiana	12/12/09

FEWEST OFFENSIVE REBOUNDS

Орр.	Date
vs. Alabama	3/10/18
at South Carolina	1/24/14
at Ole Miss	3/5/19
TENNESSEE	1/15/22
at Notre Dame	12/11/21
VANDERBILT	1/5/21
vs. Michigan State	11/5/19
GEORGIA	2/3/15
ALABAMA	1/31/15
MISSISSIPPI STATE	2/15/11
GEORGIA	1/29/11
	vs. Alabama at South Carolina at Ole Miss TENNESSEE at NOTRE Dame VANDERBILT vs. Michigan State GEORGIA ALABAMA MISSISSIPPI STATE

MOST DEFENSIVE REBOUNDS

Rebs.	Opp.	Date	
42	EASTERN KENTUCKY	11/8/19	
39	vs. Arizona State	11/28/16	



TEAM GAME RECORDS CAL ERA

39	ROBERT MORRIS	11/17/13
39	EASTERN MICHIGAN	N 1/2/13
38	TROY	11/20/17
38	vs. Hampton	3/19/15
38	EASTERN KENTUCKY	12/7/14
38	vs. Cleveland State	11/24/09

FEWEST DEFENSIVE REBOUNDS

Rebs.	Opp.	Date
9	at Tennessee	2/16/13
13	NORTH CAROLINA	12/13/14
15	vs. Baylor	12/6/13
15	at Alabama	1/18/11
16	FLORIDA	2/27/21
16	at Florida	3/7/20
16	TENNESSEE	3/3/20
16	vs. Ohio State	12/21/19
16	UTAH	12/15/18
16	vs. Wisconsin	4/4/15
16	ALABAMA	1/31/15
16	TEXAS A&M	1/12/13
16	at Auburn	1/11/12
16	vs. UConn	11/24/10

HIGHEST REBOUND MARGIN

Mg.	Opp.	Date
+36	OHIO	11/19/21
+31	NJIT	11/14/15
+30	NORTH DAKOTA	11/14/18
+30	GRAND CANYON	11/14/14
+29	EASTERN KENTUCKY	11/8/19
+29	SOUTHERN ILLINOIS	11/9/18
+28	NKU	11/10/13
+27	vs. Abilene Christian	3/21/19
+27	vs. Little Rock	1/3/12
+26	vs. Arizona State	11/28/16
+26	LOUISVILLE	12/31/11

LOWEST REBOUND MARGIN

Mg.	Opp.	Date
-25	at Florida	2/4/1 7
-18	at Tennessee	2/16/13
-16	vs. Mississippi State	3/11/21
-16	vs. Baylor	12/6/13
-16	vs. Maryland	11/9/12
-15	TENNESSEE	1/18/14
-14	at Ole Miss	3/2/21
-14	at Auburn	2/1/20
-14	at LSU	1/5/16
-13	VANDERBILT	1/5/21

Date

MOST ASSISTS

Assts.	Орр.	Date
33	vs. Arizona State	11/28/16
30	HARTFORD	12/29/09
28	LIU BROOKLYN	11/23/12
28	vs. UNC Asheville	11/30/09
27	WESTERN KENTUCKY	12/22/21
25	CLEVELAND STATE	11/23/16
25	AUBURN	2/21/15
25	vs. UCLA	12/20/14

FEWEST ASSISTS

Assts.	Opp.	Date	
5	RICHMOND	11/29/20	
5	LSU	2/22/14	
5	at Arkansas	3/2/13	
6	at Louisville	12/26/20	
6	EVANSVILLE	11/12/19	
6	vs. Kansas State	3/22/18	
6	at Florida	3/3/18	
6	vs. Vanderbilt	3/15/13	
6	VANDERBILT	3/1/11	

MOST TURNOVERS

TOs.	Opp.	Date
24	MOREHEAD STATE	11/13/09
23	SAM HOUSTON ST.	11/19/09
22	ETSU	11/17/17
21	vs. Georgia Tech	12/6/20
21	RICHMOND	11/29/20
21	LOUISVILLE	12/31/11
21	vs. Old Dominion	11/20/11
21	NORTH CAROLINA	12/5/09

FEWEST TURNOVERS

TENTEST TORRITOTERS		
TOs.	Орр.	Date
2	VANDERBILT	1/5/21
3	at Georgia	3/3/15
3	at South Carolina	2/4/12
4	ALABAMA	2/23/16
4	COLUMBIA	12/10/14
4	vs. Wisconsin	4/5/14
4	PORTLAND	11/26/11
5	at Notre Dame	12/11/21
5	vs. Mississippi State	3/11/21
5	vs. Georgia	3/9/18
5	vs. Georgia	3/12/16
5	at Vanderbilt	2/27/16
5	ALABAMA	1/31/15

MOST BLOCKS

IVIOS	BLOCKS	
Blks.	Орр.	Date
18	ST. JOHN'S	12/1/11
15	vs. Stony Brook	3/17/16
14	at Georgia	3/3/10
13	LAMAR	11/24/19
13	vs. UCLA	12/20/14
13	at Ole Miss	1/29/13
13	ARKANSAS	1/17/12
13	vs. Kansas	11/15/11
13	MARIST	11/11/11

FEWEST BLOCKS

FE VV E	SI BLUCKS	
Blks.	Орр.	Date
0	at Florida	3/7/20
1	vs. Georgia Tech	12/6/20
1	vs. Wofford	3/23/19
1	vs. Abilene Christian	3/21/19
1	LSU	2/12/19
1	SOUTH CAROLINA	2/5/19
1	at Alabama	1/5/19
1	vs. Georgia	3/9/18
1	at Vanderbilt	1/10/17
1	vs. Alabama	3/11/16
1	at LSU	1/5/16
1	WRIGHT STATE	11/20/15
1	ALABAMA	1/31/15
1	at Missouri	1/29/15
1	vs. Wisconsin	4/5/14
1	at Florida	3/8/14

MOST STEALS

Stls.	Орр.	Date
15	LAFAYETTE	11/16/12
13	NORTH FLORIDA	11/26/21
13	OLE MISS	1/2/16
13	vs. UConn	12/9/09
12	vs. North Carolina	12/22/18
12	NORTH DAKOTA	11/14/18
12	STEPHEN F. AUSTIN	11/11/16
12	BOSTON	11/24/15
12	NORTH CAROLINA	12/13/14
12	PROVIDENCE	11/30/14
12	LIPSCOMB	12/15/12
12	PORTLAND	11/26/11
12	vs. Cornell	3/25/10
12	GEORGIA	1/9/10
12	vs. UNC Asheville	11/30/09

FEWEST STEALS

Stls.	Орр.	Date	
0	at Auburn	2/1/20	
0	vs. Baylor	12/6/13	
1	ARKANSAS	2/9/21	
1	vs. Duke	11/6/18	
1	at West Virginia	1/27/18	
1	vs. Michigan State	11/12/13	
1	at Robert Morris	3/19/13	
1	vs. West Virginia	3/19/11	
1	FLORIDA	2/26/11	

MOST PERSONAL FOULS

Орр.	Date	
at Kansas	1/30/16	
at South Carolina	1/16/18	
at Arkansas	1/14/14	
at North Carolina	12/14/13	
vs. North Carolina	12/19/20	
at Auburn	2/1/20	
at Missouri	2/3/18	
at South Carolina	3/1/14	
	at Kansas at South Carolina at Arkansas at North Carolina vs. North Carolina at Auburn at Missouri	at Kansas 1/30/16 at South Carolina 1/16/18 at Arkansas 1/14/14 at North Carolina 12/14/13 vs. North Carolina 12/19/20 at Auburn 2/1/20 at Missouri 2/3/18

FEWEST PERSONAL FOULS

Fls.	Орр.	Date
5	HIGH POINT	12/31/21
7	NORTH FLORIDA	11/22/21
7	HARTFORD	12/29/09
8	ROBERT MORRIS	11/12/21
8	MONTANA STATE	11/23/14
8	LAFAYETTE	11/16/12
8	vs. Florida	3/10/12
8	vs. Princeton	3/17/11
8	WINTHROP	12/22/10
8	DREXEL	12/21/09
8	vs. UNC Asheville	11/30/09

KENTUCKY'S 100-POINT GAMES

Points (Score)	Opponent	Date
115 (115-69)	Arizona State	11/28/16
111 (111-76)	UT MARTIN	11/25/16
110 (110-75)	AUBURN	2/21/15
108 (108-58)	MARIST	11/11/11
107 (107-79)	TENNESSEE	1/15/22
107 (107-73)	UIC	11/26/17
105 (105-76)	UT ARLINGTON	11/19/13
104 (104-75)	LIU BROOKLYN	11/23/12
104 (104-61)	HARTFORD	12/29/09
103 (103-100)	vs. North Carolina	12/17/16
102 (102-90)	vs. Indiana	3/23/12
102 (102-92)	RIDER	11/21/09
101 (101-70)	CLEVELAND STATE	11/23/16
101 (101-49)	LAFAYETTE	11/16/12
101 (101-70)	ARKANSAS	1/23/10
100 (100-60)	ROBERT MORRIS	11/12/21
100 (100-58)	TEXAS A&M	1/3/17
100 (100-71)	ETSU	3/18/10



GAME MARGINS IN CAL ERA

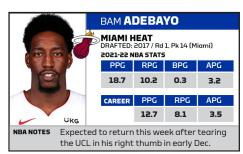
	LOSS MARGINS ON THE ROAD
Margin (Score) Opponent Date Margin (Score) Opponent Date	
+58 (86-28) MONTANA STATE 11/13/14 +35 (87-52) at Vanderbilt 1/29/19	-30 (85-55) at Tennessee 2/16/13
+52 (101-49) LAFAYETTE 11/16/12 +34 (86-52) at South Carolina 2/4/12	-22 (88-66) at Florida 2/4/17
+50 (108-58) MARIST 11/11/11 +27 (89-62) at South Carolina 2/13/16	-19 (71-52) at Tennessee 3/2/19
+49 (86-37) MISSOUI 1/13/15 +26 (81-55) at LSU 2/6/10	-19 (84-65) at Florida 3/18/14
+48 (92-44) UT ARLINGTON 11/25/14 +24 (74-50) at LSU 1/28/12	-18 (85-67) at LSU 1/5/16
+48 (88-40) RADFORD 11/23/11 +23)99-76) at Ole Miss 12/29/16	-17 (69-52) at Florida 2/12/13
+46 (90-44) MONMOUTH 11/28/18 +22 (70-48) at Alabama 1/17/15	-14 (64-50) at Notre Dame 11/29/12
+46 (115-69) vs. Arizona State 11/28/16 +22 (75-53) at Auburn 1/19/13	-13 (80-67) at Florida 3/3/18
+44 (92-48) HIGH POINT 12/31/21 +20 (69-49) at Georgia 1/15/19	-13 (73-60) at Arkansas 3/2/13
+44 (88-44) DREXEL 12/21/09 +18 (76-58) at Florida 1/9/21	-12 (74-62) at Vanderbilt 2/27/16
+18 (74-56) at Mississippi State 2/25/15	
VICTORY MARGIN IN RUPP ARENA +18 (66-48) at Tennessee 2/17/15	LOSS MARGINS AT NEUTRAL SITES
Margin (Score) Opponent Date	Margin (Score) Opponent Date
+58 (86-28) MONTANA STATE 11/13/14 VICTORY MARGIN IN THE SEC TOURNAMENT	-34 (118-84) vs. Duke 11/6/18
+52 (101-49) LAFAYETTE 1=1/16/12 <u>Margin (Score) Opponent Date</u>	-17 (79-62) vs. Georgia Tech 12/6/20
+50 (108-58) MARIST 11/11/11 +29 (74-45) vs. Tennessee 3/13/10	-17 (84-67) vs. UConn 11/24/17
+49 (86-37) MISSOURI 1/13/15 +26 (85-59) vs. Alabama 3/11/16	-16 (64-48) vs. Vanderbilt 3/15/13
+48 (92-44) UT ARLINGTON 11/25/14 +24 (91-67) vs. Auburn 3/14/15	-12 (75-63) vs. North Carolina 12/19/20
+48 (88-40) RADFORD 11/23/11 +23 (86-63) vs. Alabama 3/10/18	-8 (79-71) vs. Duke 11/9/21
+46 (90-44) MONMOUTH 11/28/18 +18 (73-55) vs. Alabama 3/15/19	-8 (83-75) vs. UCLA 12/23/17
+44 (92-48) HIGH POINT 12/31/21 +18 (85-67) vs. LSU 3/14/14	-7 (74-67) vs. Ohio State 12/19/15
+44 (88-44) DREXEL 12/21/09 +17 (82-65) vs. Arkansas 3/12/17	-7 (71-64) vs. Wisconsin 4/4/15
+43 (104-61) HARTFORD 12/29/09 +16 (70-54) vs. Florida 3/13/11	-7 (75-68) vs. Duke 11/13/12
+15 (78-63) vs. Arkansas 3/15/15	-7 (71-64) vs. Vanderbilt 3/11/12
VICTORY MARGIN IN SEC PLAY +15 (64-49) vs. Florida 3/13/15	-7 (73-66) vs. West Virginia 3/27/10
Margin (Score) Opponent Date	
+49 (86-37) MISSOURI 1/13/15 VICTORY MARGIN IN THE NCAA TOURNAMENT	LOSS MARGINS ON THE ROAD IN THE SEC
+42 (100-58) TEXAS A&M 1/3/17 <u>Margin (Score) Opponent Date</u>	Margin (Score) Opponent Date
+38 (82-44) LSU 1/15/11 +39 (78-39) vs. West Virginia 3/26/15	-22 (88-66) at Florida 2/4/17
+35 (87-52) at Vanderbilt 1/29/19 +35 (79-44) vs. Abilene Christian 3/21/19	-19 (71-52) at Tennessee 3/2/19
+35 (110-75) AUBURN 2/21/15 +30 (90-60) vs. Wake Forest 3/20/10	-19 (84-65) at Florida 3/18/14
+34 (82-48) GEORGIA 2/9/16 +29 (100-71) vs. ETSU 3/18/10	-18 (85-67) at LSU 1/5/16
+34 (88-54) MISSOURI 1/27/16 +28 (85-57) vs. Stony Brook 3/17/16	-17 (69-52) at Florida 2/12/13
+34 (77-43) SOUTH CAROLINA 2/14/15 +23 (79-56) vs. Hampton 3/19/15	-13 (80-67) at Florida 3/3/18
+34 (86-52) at South Carolina 2/4/12 +20 (95-75) vs. Buffalo 3/17/18	-13 (73-60) at Arkansas 3/2/13
+31 (90-59) SOUTH CAROLINA 2/19/11 +17 (62-45) vs. Cornell 3/25/10	-12 (74-62) at Vanderbilt 2/27/16
+31 (101-70) ARKANSAS 1/23/10 +16 (87-71) vs. lowa State 3/17/12	-11 (70-59) at Alabama 1/26/21
+15 (81-66) vs. Western Kentucky 3/15/12	-11 (76-65) at Tennessee 1/6/18
VICTORY MARGIN ON THE ROAD +13 (64-51) vs. Cincinnati 3/21/15	-11 (85-74) at Texas A&M 2/10/18
Margin (Score) Opponent Date	
+35 (87-52) at Vanderbilt 1/29/19 LOSS MARGINS	LOSS MARGINS IN RUPP ARENA IN THE SEC
+34 (86-52) at South Carolina 2/4/12 Margin (Score) Opponent Date	Margin (Score) Opponent Date
+34 (86-52) at South Carolina 2/4/12 <u>Margin (Score) Opponent Date</u> +31 (79-48) at Portland 11/19/10 -34 (118-84) vs. Duke 11/6/18	
	Margin (Score) Opponent Date
+31 (79-48) at Portland 11/19/10 -34 (118-84) vs. Duke 11/6/18	Margin (Score)
+31 (79-48) at Portland 11/19/10 -34 (118-84) vs. Duke 11/6/18 +27 (89-62) at South Carolina 2/13/16 -30 (85-55) at Tennessee 2/16/13	Margin (Score) Opponent Date -20 (85-65) ALABAMA 1/26/21 -12 (83-71) TEXAS A&M 1/12/13
+31 (79-48) at Portland 11/19/10 -34 (118-84) vs. Duke 11/6/18 +27 (89-62) at South Carolina 2/13/16 -30 (85-55) at Tennessee 2/16/13 +26 (81-55) at LSU 2/6/10 -22 (88-66) at Florida 2/4/17	Margin (Score) Opponent Date -20 (85-65) ALABAMA 1/26/21 -12 (83-71) TEXAS A&M 1/12/13 -11 (82-71) TENNESSEE 2/6/21
+31 (79-48) at Portland 11/19/10 -34 (118-84) vs. Duke 11/6/18 +27 (89-62) at South Carolina 2/13/16 -30 (85-55) at Tennessee 2/16/13 +26 (81-55) at LSU 2/6/10 -22 (88-66) at Florida 2/4/17 +24 (74-50) at LSU 1/28/12 -20 (85-65) ALABAMA 1/26/21 +23 (99-76) at Ole Miss 12/29/16 -19 (71-52) at Tennessee 3/2/19	Margin (Score) Opponent Date -20 (85-65) ALABAMA 1/26/21 -12 (83-71) TEXAS A&M 1/12/13 -11 (82-71) TENNESSEE 2/6/21 -10 (69-59) FLORIDA 2/15/14 -8 (81-73) TENNESSEE 3/7/20
+31 (79-48) at Portland 11/19/10 -34 (118-84) vs. Duke 11/6/18 +27 (89-62) at South Carolina 2/13/16 -30 (85-55) at Tennessee 2/16/13 +26 (81-55) at LSU 2/6/10 -22 (88-66) at Florida 2/4/17 +24 (74-50) at LSU 1/28/12 -20 (85-65) ALABAMA 1/26/21 +23 (99-76) at Ole Miss 12/29/16 -19 (71-52) at Tennessee 3/2/19 +22 (70-48) at Alabama 1/17/15 -19 (84-65) at Florida 3/18/14	Margin (Score) Opponent Date -20 (85-65) ALABAMA 1/26/21 -12 (83-71) TEXAS A&M 1/12/13 -11 (82-71) TENNESSEE 2/6/21 -10 (69-59) FLORIDA 2/15/14 -8 (81-73) TENNESSEE 3/7/20 -4 (71-67) FLORIDA 2/27/21
+31 (79-48) at Portland 11/19/10 -34 (118-84) vs. Duke 11/6/18 +27 (89-62) at South Carolina 2/13/16 -30 (85-55) at Tennessee 2/16/13 +26 (81-55) at LSU 2/6/10 -22 (88-66) at Florida 2/4/17 +24 (74-50) at LSU 1/28/12 -20 (85-65) ALABAMA 1/26/21 +23 (99-76) at Ole Miss 12/29/16 -19 (71-52) at Tennessee 3/2/19 +22 (70-48) at Alabama 1/17/15 -19 (84-65) at Florida 3/18/14 +22 (75-53) at Auburn 1/19/13 -18 (85-67) at LSU 1/5/16	Margin (Score) Opponent Date -20 (85-65) ALABAMA 1/26/21 -12 (83-71) TEXAS A&M 1/12/13 -11 (82-71) TENNESSEE 2/6/21 -10 (69-59) FLORIDA 2/15/14 -8 (81-73) TENNESSEE 3/7/20 -4 (71-67) FLORIDA 2/27/21 -4 (71-67) ARKANSAS 2/27/14
+31 (79-48) at Portland 11/19/10 -34 (118-84) vs. Duke 11/6/18 +27 (89-62) at South Carolina 2/13/16 -30 (85-55) at Tennessee 2/16/13 +26 (81-55) at LSU 2/6/10 -22 (88-66) at Florida 2/4/17 +24 (74-50) at LSU 1/28/12 -20 (85-65) ALABAMA 1/26/21 +23 (99-76) at Ole Miss 12/29/16 -19 (71-52) at Tennessee 3/2/19 +22 (70-48) at Alabama 1/17/15 -19 (84-65) at Florida 3/18/14 +22 (75-53) at Auburn 1/19/13 -18 (85-67) at LSU 1/5/16 +20 (69-49) at Georgia 1/15/19 -17 (79-62) vs. Georgia Tech 12/6/20	Margin (Score) Opponent Date -20 (85-65) ALABAMA 1/26/21 -12 (83-71) TEXAS A&M 1/12/13 -11 (82-71) TENNESSEE 2/6/21 -10 (69-59) FLORIDA 2/15/14 -8 (81-73) TENNESSEE 3/7/20 -4 (71-67) FLORIDA 2/27/21 -4 (71-67) ARKANSAS 2/27/14 -2 (73-71) LSU 2/12/19
+31 (79-48) at Portland 11/19/10 -34 (118-84) vs. Duke 11/6/18 +27 (89-62) at South Carolina 2/13/16 -30 (85-55) at Tennessee 2/16/13 +26 (81-55) at LSU 2/6/10 -22 (88-66) at Florida 2/4/17 +24 (74-50) at LSU 1/28/12 -20 (85-65) ALABAMA 1/26/21 +23 (99-76) at Ole Miss 12/29/16 -19 (71-52) at Tennessee 3/2/19 +22 (70-48) at Alabama 1/17/15 -19 (84-65) at Florida 3/18/14 +22 (75-53) at Auburn 1/19/13 -18 (85-67) at LSU 1/5/16 +20 (69-49) at Georgia 1/15/19 -17 (79-62) vs. Georgia Tech 12/6/20 -17 (84-67) vs. UConn 11/24/17	Margin (Score) Opponent Date -20 (85-65) ALABAMA 1/26/21 -12 (83-71) TEXAS A&M 1/12/13 -11 (82-71) TENNESSEE 2/6/21 -10 (69-59) FLORIDA 2/15/14 -8 (81-73) TENNESSEE 3/7/20 -4 (71-67) FLORIDA 2/27/21 -4 (71-67) ARKANSAS 2/27/14 -2 (73-71) LSU 2/12/19 -2 (61-59) TENNESSEE 2/6/18
+31 (79-48) at Portland 11/19/10 -34 (118-84) vs. Duke 11/6/18 +27 (89-62) at South Carolina 2/13/16 -30 (85-55) at Tennessee 2/16/13 +26 (81-55) at LSU 2/6/10 -22 (88-66) at Florida 2/4/17 +24 (74-50) at LSU 1/28/12 -20 (85-65) ALABAMA 1/26/21 +23 (99-76) at Ole Miss 12/29/16 -19 (71-52) at Tennessee 3/2/19 +22 (70-48) at Alabama 1/17/15 -19 (84-65) at Florida 3/18/14 +22 (75-53) at Auburn 1/19/13 -18 (85-67) at LSU 1/5/16 +20 (69-49) at Georgia 1/15/19 -17 (79-62) vs. Georgia Tech 12/6/20 VICTORY MARGIN AT A NEUTRAL SITE -17 (69-52) at Florida 2/12/13	Margin (Score) Opponent Date -20 (85-65) ALABAMA 1/26/21 -12 (83-71) TEXAS A&M 1/12/13 -11 (82-71) TENNESSEE 2/6/21 -10 (69-59) FLORIDA 2/15/14 -8 (81-73) TENNESSEE 3/7/20 -4 (71-67) FLORIDA 2/27/21 -4 (71-67) ARKANSAS 2/27/14 -2 (73-71) LSU 2/12/19
+31 (79-48) at Portland 11/19/10 -34 (118-84) vs. Duke 11/6/18 +27 (89-62) at South Carolina 2/13/16 -30 (85-55) at Tennessee 2/16/13 +26 (81-55) at LSU 2/6/10 -22 (88-66) at Florida 2/4/17 +24 (74-50) at LSU 1/28/12 -20 (85-65) ALABAMA 1/26/21 +23 (99-76) at Ole Miss 12/29/16 -19 (71-52) at Tennessee 3/2/19 +22 (70-48) at Alabama 1/17/15 -19 (84-65) at Florida 3/18/14 +22 (75-53) at Auburn 1/19/13 -18 (85-67) at LSU 1/5/16 +20 (69-49) at Georgia 1/15/19 -17 (79-62) vs. Georgia Tech 12/6/20 VICTORY MARGIN AT A NEUTRAL SITE -17 (69-52) at Florida 2/12/13 Margin (Score) Opponent Date	Margin (Score) Opponent Date -20 (85-65) ALABAMA 1/26/21 -12 (83-71) TEXAS A&M 1/12/13 -11 (82-71) TENNESSEE 2/6/21 -10 (69-59) FLORIDA 2/15/14 -8 (81-73) TENNESSEE 3/7/20 -4 (71-67) FLORIDA 2/27/21 -4 (71-67) ARKANSAS 2/27/14 -2 (73-71) LSU 2/12/19 -2 (61-59) TENNESSEE 2/6/18 -2 (66-64) FLORIDA 1/20/18
+31 (79-48) at Portland 11/19/10 -34 (118-84) vs. Duke 11/6/18 +27 (89-62) at South Carolina 2/13/16 -30 (85-55) at Tennessee 2/16/13 +26 (81-55) at LSU 2/6/10 -22 (88-66) at Florida 2/4/17 +24 (74-50) at LSU 1/28/12 -20 (85-65) ALABAMA 1/26/21 +23 (99-76) at Ole Miss 12/29/16 -19 (71-52) at Tennessee 3/2/19 +22 (70-48) at Alabama 1/17/15 -19 (84-65) at Florida 3/18/14 +22 (75-53) at Auburn 1/19/13 -18 (85-67) at LSU 1/5/16 +20 (69-49) at Georgia 1/15/19 -17 (79-62) vs. Georgia Tech 12/6/20 VICTORY MARGIN AT A NEUTRAL SITE 17 (69-52) at Florida 2/12/13 Margin (Score) Opponent Date 46 (115-69) vs. Arizona State 11/28/16 LOSS MARGINS IN RUPP ARENA	Margin (Score) Opponent Date -20 (85-65) ALABAMA 1/26/21 -12 (83-71) TEXAS A&M 1/12/13 -11 (82-71) TENNESSEE 2/6/21 -10 (69-59) FLORIDA 2/15/14 -8 (81-73) TENNESSEE 3/7/20 -4 (71-67) FLORIDA 2/27/21 -4 (71-67) ARKANSAS 2/27/14 -2 (73-71) LSU 2/12/19 -2 (61-59) TENNESSEE 2/6/18 -2 (66-64) FLORIDA 1/20/18
+31 (79-48) at Portland 11/19/10 -34 (118-84) vs. Duke 11/6/18 +27 (89-62) at South Carolina 2/13/16 -30 (85-55) at Tennessee 2/16/13 +26 (81-55) at LSU 2/6/10 -22 (88-66) at Florida 2/4/17 +24 (74-50) at LSU 1/28/12 -20 (85-65) ALABAMA 1/26/21 +23 (99-76) at Ole Miss 12/29/16 -19 (71-52) at Tennessee 3/2/19 +22 (70-48) at Alabama 1/17/15 -19 (84-65) at Florida 3/18/14 +22 (75-53) at Auburn 1/19/13 -18 (85-67) at LSU 1/5/16 +20 (69-49) at Georgia 1/15/19 -17 (79-62) vs. Georgia Tech 12/6/20 VICTORY MARGIN AT A NEUTRAL SITE 4-17 (69-52) at Florida 2/12/13 Margin (Score) Opponent Date 4-46 (115-69) vs. Arizona State 11/28/16 LOSS MARGINS IN RUPP ARENA 4-39 (78-39) vs. West Virginia 3/26/15 Margin (Score) Opponent Date	Margin (Score) Opponent Date -20 (85-65) ALABAMA 1/26/21 -12 (83-71) TEXAS A&M 1/12/13 -11 (82-71) TENNESSEE 2/6/21 -10 (69-59) FLORIDA 2/15/14 -8 (81-73) TENNESSEE 3/7/20 -4 (71-67) FLORIDA 2/27/21 -4 (71-67) ARKANSAS 2/27/14 -2 (73-71) LSU 2/12/19 -2 (61-59) TENNESSEE 2/6/18 -2 (66-64) FLORIDA 1/20/18 LOSS MARGINS IN THE SEC TOURNAMENT Margin (Score) Opponent Date
+31 (79-48) at Portland 11/19/10 -34 (118-84) vs. Duke 11/6/18 +27 (89-62) at South Carolina 2/13/16 -30 (85-55) at Tennessee 2/16/13 +26 (81-55) at LSU 2/6/10 -22 (88-66) at Florida 2/4/17 +24 (74-50) at LSU 1/28/12 -20 (85-65) ALABAMA 1/26/21 +23 (99-76) at Ole Miss 12/29/16 -19 (71-52) at Tennessee 3/2/19 +22 (70-48) at Alabama 1/17/15 -19 (84-65) at Florida 3/18/14 +22 (75-53) at Auburn 1/19/13 -18 (85-67) at LSU 1/5/16 +20 (69-49) at Georgia 1/15/19 -17 (79-62) vs. Georgia Tech 12/6/20 +7 (84-67) vs. UConn 11/24/17 VICTORY MARGIN AT A NEUTRAL SITE Margin (Score) Opponent Date +46 (115-69) vs. Arizona State 11/28/16 LOSS MARGINS IN RUPP ARENA +39 (78-39) vs. West Virginia 3/26/15 Margin (Score) Opponent Date +39 (83-44) vs. UCLA 12/20/14 -20 (85-65) ALABAMA 1/26/21	Margin (Score)
+31 (79-48) at Portland 11/19/10 -34 (118-84) vs. Duke 11/6/18 +27 (89-62) at South Carolina 2/13/16 -30 (85-55) at Tennessee 2/16/13 +26 (81-55) at LSU 2/6/10 -22 (88-66) at Florida 2/4/17 +24 (74-50) at LSU 1/28/12 -20 (85-65) ALABAMA 1/26/21 +23 (99-76) at Ole Miss 12/29/16 -19 (71-52) at Tennessee 3/2/19 +22 (70-48) at Alabama 1/17/15 -19 (84-65) at Florida 3/18/14 +22 (75-53) at Auburn 1/19/13 -18 (85-67) at LSU 1/5/16 +20 (69-49) at Georgia 1/15/19 -17 (79-62) vs. Georgia Tech 12/6/20 VICTORY MARGIN AT A NEUTRAL SITE 1/18/4-67) vs. UConn 11/24/17 VICTORY MARGIN AT A NEUTRAL SITE 1/28/16 LOSS MARGINS IN RUPP ARENA 1-39 (78-39) vs. West Virginia 3/26/15 Margin (Score) Opponent Date 1-39 (78-39) vs. UCLA 12/20/14 -20 (85-65) ALABAMA 1/26/21 +38 (85-47) vs. Penn State 11/19/11 -12 (76-64) RICHMOND 11/29/20	Margin (Score)
+31 (79-48) at Portland 11/19/10 -34 (118-84) vs. Duke 11/6/18 +27 (89-62) at South Carolina 2/13/16 -30 (85-55) at Tennessee 2/16/13 +26 (81-55) at LSU 2/6/10 -22 (88-66) at Florida 2/4/17 +24 (74-50) at LSU 1/28/12 -20 (85-65) ALABAMA 1/26/21 +23 (99-76) at Ole Miss 12/29/16 -19 (71-52) at Tennessee 3/2/19 +22 (70-48) at Alabama 1/17/15 -19 (84-65) at Florida 3/18/14 +22 (75-53) at Auburn 1/19/13 -18 (85-67) at LSU 1/5/16 +20 (69-49) at Georgia 1/15/19 -17 (79-62) vs. Georgia Tech 12/6/20 +17 (84-67) vs. UConn 11/24/17 VICTORY MARGIN AT A NEUTRAL SITE 1/128/16 LOSS MARGINS IN RUPP ARENA +39 (78-39) vs. West Virginia 3/26/15 Margin (Score) Opponent Date +46 (115-69) vs. UCLA 12/20/14 -20 (85-65) ALABAMA 1/26/21 +38 (85-47) vs. Penn State 11/19/11 -12 (76-64) RICHMOND 11/29/20 +35 (79-44) vs. Abilene Christian 3/21/19 -12 (83-71) TEXAS A&M 1/12/13	Margin (Score) Opponent Date
+31 (79-48) at Portland 11/19/10 -34 (118-84) vs. Duke 11/6/18 +27 (89-62) at South Carolina 2/13/16 -30 (85-55) at Tennessee 2/16/13 +26 (81-55) at LSU 2/6/10 -22 (88-66) at Florida 2/4/17 +24 (74-50) at LSU 1/28/12 -20 (85-65) ALABAMA 1/26/21 +23 (99-76) at Ole Miss 12/29/16 -19 (71-52) at Tennessee 3/2/19 +22 (70-48) at Alabama 1/17/15 -19 (84-65) at Florida 3/18/14 +22 (75-53) at Auburn 1/19/13 -18 (85-67) at LSU 1/5/16 +20 (69-49) at Georgia 1/15/19 -17 (79-62) vs. Georgia Tech 12/6/20 +77 (84-67) vs. UConn 11/24/17 VICTORY MARGIN AT A NEUTRAL SITE Margin (Score) Opponent Date +46 (115-69) vs. Arizona State 11/28/16 +39 (78-39) vs. West Virginia 3/26/15 Margin (Score) Opponent Date +39 (83-44) vs. UCLA 12/20/14 -20 (85-65) ALABAMA 1/26/21 +38 (85-47) vs. Penn State 11/19/11 -12 (76-64) RICHMOND 11/29/20 +35 (79-44) vs. Abilene Christian 3/21/19 -12 (83-71) TENNESSEE 2/6/21	Margin (Score) Opponent Date
+31 (79-48) at Portland 11/19/10 -34 (118-84) vs. Duke 11/6/18 +27 (89-62) at South Carolina 2/13/16 -30 (85-55) at Tennessee 2/16/13 +26 (81-55) at LSU 2/6/10 -22 (88-66) at Florida 2/4/17 +24 (74-50) at LSU 1/28/12 -20 (85-65) ALABAMA 1/26/21 +23 (99-76) at Ole Miss 12/29/16 -19 (71-52) at Tennessee 3/2/19 +22 (70-48) at Alabama 1/17/15 -19 (84-65) at Florida 3/18/14 +22 (75-53) at Auburn 1/19/13 -18 (85-67) at LSU 1/5/16 +20 (69-49) at Georgia 1/15/19 -17 (79-62) vs. Georgia Tech 12/6/20 +77 (84-67) vs. UConn 11/24/17 VICTORY MARGIN AT A NEUTRAL SITE 1/16 46 (115-69) vs. Arizona State 11/28/16 +39 (78-39) vs. West Virginia 3/26/15 Margin (Score) Opponent Date +39 (83-44) vs. UCLA 12/20/14 -20 (85-65) ALABAMA 1/26/21 +38 (85-47) vs. Penn State 11/19/11 -12 (76-64) RICHMOND 11/29/20 +35 (79-44) vs. Abilene Christian 3/21/19 -12 (83-71) TEXAS A&M 1/12/13 +32 (72-40) vs. Wake Forest 3/20/10 -10 (69-59) FLORIDA 2/15/14	Margin (Score) Opponent Date
+31 (79-48) at Portland 11/19/10 -34 (118-84) vs. Duke 11/6/18 +27 (89-62) at South Carolina 2/13/16 -30 (85-55) at Tennessee 2/16/13 +26 (81-55) at LSU 2/6/10 -22 (88-66) at Florida 2/4/17 +24 (74-50) at LSU 1/28/12 -20 (85-65) ALABAMA 1/26/21 +23 (99-76) at Ole Miss 12/29/16 -19 (71-52) at Tennessee 3/2/19 +22 (70-48) at Alabama 1/17/15 -19 (84-65) at Florida 3/18/14 +22 (75-53) at Auburn 1/19/13 -18 (85-67) at LSU 1/5/16 +20 (69-49) at Georgia 1/15/19 -17 (79-62) vs. Georgia Tech 12/6/20 +7 (84-67) vs. UConn 11/24/17 VICTORY MARGIN AT A NEUTRAL SITE 1/28/16 LOSS MARGINS IN RUPP ARENA +39 (78-39) vs. West Virginia 3/26/15 Margin (Score) Opponent Date +39 (83-44) vs. UCLA 12/20/14 -20 (85-65) ALABAMA 1/26/21 +38 (85-47) vs. Penn State 11/19/11 -12 (76-64) RICHMOND 11/29/20 +35 (79-44) vs. Abilene Christian 3/21/19 -12 (83-71) TEXAS A&M 1/12/13 +29 (98-69) vs. Wake Forest 3/20/10 -10 (69-59) FLORIDA 2/15/14 +29 (98-69) vs. North Carolina 12/18/21 -9 (64-55) BAYLOR 12/17/13	Margin (Score) Opponent Date -20 (85-65) ALABAMA 1/26/21 -12 (83-71) TEXAS A&M 1/12/13 -11 (82-71) TENNESSEE 2/6/21 -10 (69-59) FLORIDA 2/15/14 -8 (81-73) TENNESSEE 3/7/20 -4 (71-67) FLORIDA 2/27/21 -4 (71-67) ARKANSAS 2/27/14 -2 (73-71) LSU 2/12/19 -2 (61-59) TENNESSEE 2/6/18 -2 (66-64) FLORIDA 1/20/18 LOSS MARGINS IN THE SEC TOURNAMENT Margin (Score) Opponent Date -16 (64-48) vs. Vanderbilt 3/15/13 -7 (71-64) vs. Vanderbilt 3/11/21 -4 (82-78) vs. Tennessee 3/16/19 -1 (74-73) vs. Mississippi State 3/11/21 -1 (61-60) vs. Florida 3/16/14
+31 (79-48) at Portland 11/19/10 -34 (118-84) vs. Duke 11/6/18 +27 (89-62) at South Carolina 2/13/16 -30 (85-55) at Tennessee 2/16/13 +26 (81-55) at LSU 2/6/10 -22 (88-66) at Florida 2/4/17 +24 (74-50) at LSU 1/28/12 -20 (85-65) ALABAMA 1/26/21 +23 (99-76) at Ole Miss 12/29/16 -19 (71-52) at Tennessee 3/2/19 +22 (70-48) at Alabama 1/17/15 -19 (84-65) at Florida 3/18/14 +22 (75-53) at Auburn 1/19/13 -18 (85-67) at LSU 1/5/16 +20 (69-49) at Georgia 1/15/19 -17 (79-62) vs. Georgia Tech 12/6/20 **VICTORY MARGIN AT A NEUTRAL SITE 1/28/16 LOSS MARGINS IN RUPP ARENA +39 (78-39) vs. West Virginia 3/26/15 Margin (Score) Opponent Date +39 (83-44) vs. UCLA 12/20/14 -20 (85-65) ALABAMA 1/26/21 +38 (85-47) vs. Penn State 11/19/11 -12 (76-64) RICHMOND 11/29/20 +35 (79-44) vs. Abilene Christian 3/21/19 -12 (83-71) TEXAS A&M 1/12/13 +32 (72-40) vs. Wake Forest 3/20/10 -10 (69-59) FLORIDA 2/15/14 +29 (98-69) vs. North Carolina 12/18/21 -9 (64-55) BAYLOR 12/11/3 +29 (100-71) vs. ETSU 3/18/10 -8 (81-73) TENNESSEE 3/7/20	Margin (Score) Opponent Date
+31 (79-48) at Portland 11/19/10 -34 (118-84) vs. Duke 11/6/18 +27 (89-62) at South Carolina 2/13/16 -30 (85-55) at Tennessee 2/16/13 +26 (81-55) at LSU 2/6/10 -22 (88-66) at Florida 2/4/17 +24 (74-50) at LSU 1/28/12 -20 (85-65) ALABAMA 1/26/21 +23 (99-76) at Ole Miss 12/29/16 -19 (71-52) at Tennessee 3/2/19 +22 (70-48) at Alabama 1/17/15 -19 (84-65) at Florida 3/18/14 +22 (75-53) at Auburn 1/19/13 -18 (85-67) at LSU 1/5/16 +20 (69-49) at Georgia 1/15/19 -17 (79-62) vs. Georgia Tech 12/6/20 +77 (84-67) vs. UConn 11/24/17 VICTORY MARGIN AT A NEUTRAL SITE 1/28/16 -19 (79-52) at Florida 2/12/13 Margin (Score) Opponent Date 1/28/16 +39 (78-39) vs. West Virginia 3/26/15 Margin (Score) Opponent Date 1/29 (88-49) vs. UCLA 12/20/14 -20 (85-65) ALABAMA 1/26/21 +38 (85-47) vs. Penn State 11/19/11 -12 (76-64) RICHMOND 11/29/20 +35 (79-44) vs. Abilene Christian 3/21/19 -12 (83-71) TEXAS A&M 1/12/13 +32 (72-40) vs. Kansas 11/18/14 -11 (82-71) TENNESSEE 2/6/21 +39 (89-69) vs. North Carolina 12/18/21 -9 (64-55) BAYLOR 12/15/14 +29 (98-69) vs. North Carolina 12/18/21 -9 (64-55) BAYLOR 12/1/13 +29 (100-71) vs. ETSU 3/18/10 -8 (81-73) TENNESSEE 3/7/20 +29 (74-45) vs. Tennessee 3/13/10 -6 (79-73) KANSAS 1/28/17	Margin (Score) Opponent Date
+31 (79-48) at Portland 11/19/10 -34 (118-84) vs. Duke 11/6/18 +27 (89-62) at South Carolina 2/13/16 -30 (85-55) at Tennessee 2/16/13 +26 (81-55) at LSU 2/6/10 -22 (88-66) at Florida 2/4/17 +24 (74-50) at LSU 1/28/12 -20 (85-65) ALABAMA 1/26/21 +23 (99-76) at Ole Miss 12/29/16 -19 (71-52) at Tennessee 3/2/19 +22 (70-48) at Alabama 1/17/15 -19 (84-65) at Florida 3/18/14 +22 (75-53) at Auburn 1/19/13 -18 (85-67) at LSU 1/5/16 +20 (69-49) at Georgia 1/15/19 -17 (79-62) vs. Georgia Tech 12/6/20 +77 (84-67) vs. UConn 11/24/17 VICTORY MARGIN AT A NEUTRAL SITE Ariginia 3/26/15 Ariginia 3/26/20 Ariginia 3/26/20 Ariginia 3/26/20 Ariginia 3/26/20 Ariginia 3/26/20 Ariginia 3/26/20 Arigin	Margin (Score) Opponent Date
+31 (79-48) at Portland 11/19/10 -34 (118-84) vs. Duke 11/6/18 +27 (89-62) at South Carolina 2/13/16 -30 (85-55) at Tennessee 2/16/13 +26 (81-55) at LSU 2/6/10 -22 (88-66) at Florida 2/4/17 +24 (74-50) at LSU 1/28/12 -20 (85-65) ALABAMA 1/26/21 +23 (99-76) at Ole Miss 12/29/16 -19 (71-52) at Tennessee 3/2/19 +22 (70-48) at Alabama 1/17/15 -19 (84-65) at Florida 3/18/14 +22 (75-53) at Auburn 1/19/13 -18 (85-67) at LSU 1/5/16 +20 (69-49) at Georgia 1/15/19 -17 (79-62) vs. Georgia Tech 12/6/20 +77 (84-67) vs. UConn 11/24/17 VICTORY MARGIN AT A NEUTRAL SITE 46 (115-69) vs. Arizona State 11/28/16 +39 (78-39) vs. West Virginia 3/26/15 47 (19-52) at Florida 1/26/21 +38 (85-47) vs. Penn State 11/19/11 -12 (76-64) RICHMOND 11/29/20 +35 (79-44) vs. Abilene Christian 3/21/19 -12 (83-71) TENNESSEE 2/6/21 +30 (90-60) vs. Wake Forest 3/20/10 -10 (69-59) FLORIDA 2/15/14 +29 (100-71) vs. ETSU 3/18/10 -8 (81-73) TENNESSEE 3/7/20 +29 (74-45) vs. Stony Brook 3/17/16 -5 (97-92) UCLA 12/3/16 +28 (85-57) vs. Stony Brook 3/17/16 -5 (97-92) UCLA 12/3/16	Margin (Score) Opponent Date
+31 (79-48) at Portland 11/19/10 -34 (118-84) vs. Duke 11/6/18 +27 (89-62) at South Carolina 2/13/16 -30 (85-55) at Tennessee 2/16/13 +26 (81-55) at LSU 2/6/10 -22 (88-66) at Florida 2/4/17 +24 (74-50) at LSU 1/28/12 -20 (85-65) ALABAMA 1/26/21 +23 (99-76) at Ole Miss 12/29/16 -19 (71-52) at Tennessee 3/2/19 +22 (70-48) at Alabama 1/17/15 -19 (84-65) at Florida 3/18/14 +22 (75-53) at Auburn 1/19/13 -18 (85-67) at LSU 1/5/16 +20 (69-49) at Georgia 1/15/19 -17 (79-62) vs. Georgia Tech 12/6/20 +77 (84-67) vs. UConn 11/24/17 VICTORY MARGIN AT A NEUTRAL SITE 1/28/16 -17 (69-52) at Florida 2/12/13 Margin (Score) Opponent Date +46 (115-69) vs. Arizona State 11/28/16 -19 (83-44) vs. UCLA 12/20/14 -20 (85-65) ALABAMA 1/26/21 +38 (85-47) vs. Penn State 11/19/11 -12 (76-64) RICHMOND 11/29/20 +35 (79-44) vs. Abilene Christian 3/21/19 -12 (83-71) TEXAS A&M 1/22/13 +32 (72-40) vs. Kansas 11/18/14 -11 (82-71) TENNESSEE 2/6/21 +30 (90-60) vs. Wake Forest 3/20/10 -10 (69-59) FLORIDA 2/15/14 +29 (98-69) vs. North Carolina 12/18/21 -9 (64-55) BAYLOR 12/13/14 +29 (98-69) vs. North Carolina 12/18/21 -9 (64-55) BAYLOR 12/13/14 +29 (98-69) vs. Stony Brook 3/13/10 -6 (79-73) KANSAS 1/28/17 +28 (85-57) vs. Stony Brook 3/17/16 -5 (97-92) UCLA 12/3/16 +20 (CTORY MARGIN IN RUPP ARENA IN THE SEC	Margin (Score) Opponent Date
+31 (79-48) at Portland 11/19/10 -34 (118-84) vs. Duke 11/6/18 +27 (89-62) at South Carolina 2/13/16 -30 (85-55) at Tennessee 2/16/13 +26 (81-55) at LSU 2/6/10 -22 (88-66) at Florida 2/4/17 +24 (74-50) at LSU 1/28/12 -20 (85-65) ALABAMA 1/26/21 +23 (99-76) at Ole Miss 12/29/16 -19 (71-52) at Tennessee 3/2/19 +22 (70-48) at Alabama 1/17/15 -19 (84-65) at Florida 3/18/14 +22 (75-53) at Auburn 1/19/13 -18 (85-67) at LSU 1/5/16 +20 (69-49) at Georgia 1/15/19 -17 (79-62) vs. Georgia Tech 12/6/20 +36 (115-69) vs. Arizona State 11/28/16 -17 (69-52) at Florida 2/12/13 Margin (Score) Opponent Date +46 (115-69) vs. Arizona State 11/28/16 LOSS MARGINS IN RUPP ARENA +39 (78-39) vs. West Virginia 3/26/15 Margin (Score) Opponent Date +39 (83-44) vs. UCLA 12/20/14 -20 (85-65) ALABAMA 1/26/21 +38 (85-47) vs. Penn State 11/19/11 -12 (76-64) RICHMOND 11/29/20 +35 (79-44) vs. Abilene Christian 3/21/19 -12 (83-71) TEXAS A&M 1/12/13 +32 (72-40) vs. Kansas 11/18/14 -11 (82-71) TENNESSEE 2/6/21 +30 (90-60) vs. Wake Forest 3/20/10 -10 (69-59) FLORIDA 2/15/14 +29 (98-69) vs. North Carolina 12/18/21 -9 (64-55) BAYLOR 12/1/13 +29 (100-71) vs. ETSU 3/18/10 -8 (81-73) TENNESSEE 3/7/20 +29 (74-45) vs. Tennessee 3/13/10 -6 (79-73) KANSAS 1/28/17 +28 (85-57) vs. Stony Brook 3/17/16 -5 (97-92) UCLA 12/3/16 VICTORY MARGIN IN RUPP ARENA IN THE SEC Margin (Score) Opponent Date LOSS MARGINS IN SEC PLAY	Margin (Score) Opponent Date
#31 (79-48) at Portland 11/19/10 -34 (118-84) vs. Duke 11/6/18 #27 (89-62) at South Carolina 2/13/16 -30 (85-55) at Tennessee 2/16/13 #26 (81-55) at LSU 2/6/10 -22 (88-66) at Florida 2/4/17 #24 (74-50) at LSU 1/28/12 -20 (85-65) ALABAMA 1/26/21 #23 (99-76) at Ole Miss 12/29/16 -19 (71-52) at Tennessee 3/2/19 #22 (70-48) at Alabama 1/17/15 -19 (84-65) at Florida 3/18/14 #22 (75-53) at Auburn 1/19/13 -18 (85-67) at LSU 1/5/16 #20 (69-49) at Georgia 1/15/19 -17 (79-62) vs. Georgia Tech 12/6/20 #17 (84-67) vs. UConn 11/24/17 #26 (115-69) vs. Arizona State 11/28/16 #39 (83-44) vs. UCLA 12/20/14 -20 (85-65) ALABAMA 1/26/21 #38 (85-47) vs. Penn State 11/19/11 -12 (76-64) RICHMOND 11/29/20 #35 (79-44) vs. Abilene Christian 3/21/19 -12 (83-71) TEXAS A&M 1/12/13 #32 (72-40) vs. Kansas 11/18/14 -11 (82-71) TENNESSEE 2/6/21 #39 (98-69) vs. North Carolina 12/18/21 -9 (64-55) BAYLOR 2/15/14 #29 (98-69) vs. North Carolina 12/18/21 -9 (64-55) BAYLOR 2/15/14 #29 (98-69) vs. Stony Brook 3/17/16 -6 (79-73) KANSAS 1/28/17 #28 (85-57) vs. Stony Brook 3/17/16 -5 (97-92) UCLA 12/3/16 #29 (74-45) vs. Tennessee 3/13/10 -6 (79-73) KANSAS 1/28/17 #24 (86-37) MISSOURI 1/13/15 Margin (Score) Opponent Date **Margin (Score) Opponent Date **Margin (Score) Opponent Date **Margin (Score) Opponent Date **Margin (Score) Opponent Date **Margin (Score) Opponent Date **Margin (Score) Opponent Date **Margin (Score) Opponent Date **Margin (Score) Opponent Date **Margin (Score) Opponent Date **Margin (Score) Opponent Date **Margin (Score) Opponent Date	Margin (Score) Opponent Date -20 (85-65) ALABAMA 1/26/21 -12 (83-71) TEXAS A&M 1/12/13 -11 (82-71) TENNESSEE 2/6/21 -10 (69-59) FLORIDA 2/15/14 -8 (81-73) TENNESSEE 3/7/20 -4 (71-67) FLORIDA 2/27/21 -4 (71-67) FLORIDA 2/27/21 -2 (73-71) LSU 2/12/19 -2 (61-59) TENNESSEE 2/6/18 -2 (66-64) FLORIDA 1/20/18
#31 (79-48) at Portland 11/19/10	Margin (Score) Opponent Date -20 (85-65) ALABAMA 1/26/21 -12 (83-71) TEXAS A&M 1/12/13 -11 (82-71) TENNESSEE 2/6/21 -10 (69-59) FLORIDA 2/15/14 -8 (81-73) TENNESSEE 3/7/20 -4 (71-67) FLORIDA 2/27/21 -4 (71-67) ARKANSAS 2/27/14 -2 (73-71) LSU 2/12/19 -2 (61-59) TENNESSEE 2/6/18 -2 (66-64) FLORIDA 1/20/18
#31 (79-48) at Portland 11/19/10	Margin (Score) Opponent Date -20 (85-65) ALABAMA 1/26/21 -12 (83-71) TEXAS A&M 1/12/13 -11 (82-71) TENNESSEE 2/6/21 -10 (69-59) FLORIDA 2/15/14 -8 (81-73) TENNESSEE 3/7/20 -4 (71-67) FLORIDA 2/27/21 -4 (71-67) ARKANSAS 2/27/14 -2 (73-71) LSU 2/12/19 -2 (61-59) TENNESSEE 2/6/18 -2 (66-64) FLORIDA 1/20/18
#31 (79-48) at Portland 11/19/10	Margin (Score) Opponent Date -20 (85-65) ALABAMA 1/26/21 -12 (83-71) TEXAS A&M 1/12/13 -11 (82-71) TENNESSEE 2/6/21 -10 (69-59) FLORIDA 2/15/14 -8 (81-73) TENNESSEE 3/7/20 -4 (71-67) FLORIDA 2/27/21 -4 (71-67) ARKANSAS 2/27/14 -2 (73-71) LSU 2/12/19 -2 (61-59) TENNESSEE 2/6/18 -2 (66-64) FLORIDA 1/20/18
Hard	Margin (Score) Opponent Date -20 (85-65) ALABAMA 1/26/21 -12 (83-71) TEXAS A&M 1/12/13 -11 (82-71) TENNESSEE 2/6/21 -10 (69-59) FLORIDA 2/15/14 -8 (81-73) TENNESSEE 3/7/20 -4 (71-67) FLORIDA 2/27/21 -4 (71-67) ARKANSAS 2/27/14 -2 (73-71) LSU 2/12/19 -2 (61-59) TENNESSEE 2/6/18 -2 (66-64) FLORIDA 1/20/18
Hard	Margin (Score) Opponent Date -20 (85-65) ALABAMA 1/26/21 -12 (83-71) TEXAS A&M 1/12/13 -11 (82-71) TENNESSEE 2/6/21 -10 (69-59) FLORIDA 2/15/14 -8 (81-73) TENNESSEE 3/7/20 -4 (71-67) FLORIDA 2/27/21 -4 (71-67) ARKANSAS 2/27/14 -2 (73-71) LSU 2/12/19 -2 (61-59) TENNESSEE 2/6/18 -2 (66-64) FLORIDA 1/20/18
+31 (79-48) at Portland 11/19/10 -34 (118-84) vs. Duke 11/6/18 +27 (89-62) at South Carolina 2/13/16 -30 (85-55) at Tennessee 2/16/13 +26 (81-55) at LSU 2/6/10 -22 (88-66) at Florida 2/4/17 +24 (74-50) at LSU 1/28/12 -20 (85-65) ALABAMA 1/26/21 +23 (99-76) at Ole Miss 12/29/16 -19 (71-52) at Tennessee 3/2/19 +22 (70-48) at Alabama 1/17/15 -19 (84-65) at Florida 3/18/14 +22 (75-53) at Auburn 1/19/13 -18 (85-67) at LSU 1/5/16 +20 (69-49) at Georgia 1/15/19 -17 (79-62) vs. Georgia Tech 12/6/20 +26 (15-69) vs. Arizona State 11/28/16 LOSS MARGINS IN RUPP ARENA +39 (78-39) vs. West Virginia 3/26/15 Margin (Score) Opponent Date +39 (83-44) vs. UCLA 12/20/14 -20 (85-65) ALABAMA 1/26/21 +33 (85-47) vs. Penn State 11/19/11 -12 (76-64) RICHMOND 11/29/20 +35 (79-44) vs. Abilene Christian 3/21/19 -12 (83-71) TEXAS A&M 1/12/13 +29 (100-71) vs. Wake Forest 3/20/10 -10 (69-59) FLORIDA 2/15/14 +29 (98-69) vs. North Carolina 12/18/21 -9 (64-55) BAYLOR 12/1/13 +29 (100-71) vs. ETSU 3/18/10 -6 (79-73) KANSAS 1/28/17 +28 (85-57) vs. Stony Brook 3/17/16 -5 (97-92) UCLA 12/3/16 +29 (74-45) vs. Tennessee 3/13/10 -6 (79-73) KANSAS 1/28/17 +28 (85-57) vs. Stony Brook 3/17/16 -5 (97-92) UCLA 12/3/16 +49 (86-37) MISSOURI 1/13/15 Margin (Score) Opponent Date +49 (86-37) MISSOURI 1/13/15 -22 (88-66) at Florida 2/4/17 +35 (110-75) AUBURN 2/21/15 -20 (85-65) ALABAMA 1/26/21 +34 (88-54) MISSOURI 1/27/16 -19 (71-52) at Tennessee 3/21/19 +34 (88-54) MISSOURI 1/27/16 -19 (71-52) at Tennessee 3/21/19 +34 (88-54) MISSOURI 1/27/16 -19 (84-65) at Florida 2/4/17 +34 (88-54) MISSOURI 1/27/16 -19 (84-65) at Florida 3/18/14 +34 (77-43) SOUTH CAROLINA 2/14/15 -18 (85-67) at LSU 1/5/16	Margin (Score) Opponent Date -20 (85-65) ALABAMA 1/26/21 -12 (83-71) TEXAS A&M 1/12/13 -11 (82-71) TENNESSEE 2/6/21 -10 (69-59) FLORIDA 2/15/14 -8 (81-73) TENNESSEE 3/7/20 -4 (71-67) FLORIDA 2/27/21 -4 (71-67) ARKANSAS 2/27/14 -2 (73-71) LSU 2/12/19 -2 (61-59) TENNESSEE 2/6/18 -2 (66-64) FLORIDA 1/20/18
#31 (79-48) at Portland	Margin (Score) Opponent Date -20 (85-65) ALABAMA 1/26/21 -12 (83-71) TEXAS A&M 1/12/13 -11 (82-71) TENNESSEE 2/6/21 -10 (69-59) FLORIDA 2/15/14 -8 (81-73) TENNESSEE 3/7/20 -4 (71-67) FLORIDA 2/27/21 -4 (71-67) ARKANSAS 2/27/14 -2 (73-71) LSU 2/12/19 -2 (61-59) TENNESSEE 2/6/18 -2 (66-64) FLORIDA 1/20/18
#31 (79-48) at Portland 11/19/10	Margin (Score) Opponent Date -20 (85-65) ALABAMA 1/26/21 -12 (83-71) TEXAS A&M 1/12/13 -11 (82-71) TENNESSEE 2/6/21 -10 (69-59) FLORIDA 2/15/14 -8 (81-73) TENNESSEE 3/7/20 -4 (71-67) FLORIDA 2/27/21 -4 (71-67) ARKANSAS 2/27/14 -2 (73-71) LSU 2/12/19 -2 (61-59) TENNESSEE 2/6/18 -2 (66-64) FLORIDA 1/20/18
#31 (79-48) at Portland 11/19/10	Margin (Score) Opponent Date -20 (85-65) ALABAMA 1/26/21 -12 (83-71) TEXAS A&M 1/12/13 -11 (82-71) TENNESSEE 2/6/21 -10 (69-59) FLORIDA 2/15/14 -8 (81-73) TENNESSEE 3/7/20 -4 (71-67) FLORIDA 2/27/21 -4 (71-67) ARKANSAS 2/27/14 -2 (73-71) LSU 2/12/19 -2 (61-59) TENNESSEE 2/6/18 -2 (66-64) FLORIDA 1/20/18
+31 (79-48) at Portland 11/19/10	Margin (Score) Opponent Date -20 (85-65) ALABAMA 1/26/21 -12 (83-71) TEXAS A&M 1/12/13 -11 (82-71) TENNESSEE 2/6/21 -10 (69-59) FLORIDA 2/15/14 -8 (81-73) TENNESSEE 3/7/20 -4 (71-67) FLORIDA 2/27/21 -4 (71-67) ARKANSAS 2/27/14 -2 (73-71) LSU 2/12/19 -2 (61-59) TENNESSEE 2/6/18 -2 (66-64) FLORIDA 1/20/18



KENTUCKY. X

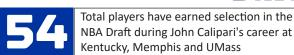












Players during Calipari's 12 seasons at UK have been selected in the NBA Draft, the most of any coach in that time period

First-round selections during Calipari's tenure at Kentucky, including 21 lottery selections

Players on a 2021-22 NBA opening-day roster, six more than the next-closest school

All-Star selections former Calipari players have earned in the NBA

Billion dollars Calipari's all-time players have earned in NBA contracts alone, including nearly \$3 billion at Kentucky

Wildcats have been selected No. 1 overall in the Calipari era at UK (John Wall, Anthony Davis and Karl-Anthony Towns)

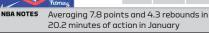
Percentage of the 70 players who finished their college careers at Kentucky under Calipari who were selected in the NBA Draft

Points Per Game 1. Kevin Durant (Nets) - 29.3 12. Karl-Anthony Towns (Timberwolves) - 24.6 15. Devin Booker (Suns) - 23.9 18. Shai Gilgeous-Alexander (Thunder) - 22.4 Rebounds Per Game 1. Rudy Gobert (Jazz) - 15.2 12. Julius Randle (Knicks) - 10.1 14. Karl-Anthony Towns (Timberwolves) - 9.3 18. Jarred Vanderbilt (Timberwolves) - 9.2 1. Myles Turner (Pacers) - 2.8 19. Karl-Anthony Towns (Timberwolves) - 1.2 Steals Per Game 1. Dejounte Murray (Spurs) - 2.1 15. Jarred Vanderbilt (Timberwolves) - 1.5 20. Tyrese Maxey (76ers) - .870 Field-Goal Percentage 1. Rudy Gobert (Jazz) - .713 17. Anthony Davis (Lakers) - .521 18. Karl-Anthony Towns (Timberwolves) - .520 20. Hamidou Diallo (Pistons) - .520 3-Point Field-Goal Percentage Minutes Per Game 1. Fred VanVleet (Raptors) - 37.9 8. Julius Randle (Knicks) - 35.6 14. Shai Gilgeous-Alexander (Thunder) - 34.9 15. Tyrese Maxey (76ers) - 34.9 T1. Gobert/Jokic - 32 T11. Julius Randle (Knicks) - 19 T17. Karl-Anthony Towns (Timberwolves) - 17 Triple-Doubles T1. Westbrook/Jokic - 9 T12. Shai Gilgeous-Alexander (Thunder) - 1 Player Efficiency Rating 1. Nikola Jokic (Nuggets) - 32.71 11. Karl-Anthony Towns (Timberwolves) - 24.03 stats are through games on Jan. 16 | Top-20 ranking

NBA LEADERS



the Week on Jan. 17





















KENTUCKY X SINBA



RPG

APG





MIAMI HEAT 2021-22 NBA STATS PPG RPG 38.8 15.9 3.1

Leads the NBA in scoring average of players off the bench



NBA NOTES Selected 22nd overall in the 2021 NBA Draft



KELDON JOHNSON SAN ANTONIO SPURS 2021-22 NBA STATS PPG RPG 149 6.4 1.7 0.8 5.8 1.6

Among the league leaders in 3-point field-goal percentage



BRANDON KNIGHT DALLAS MAVERICKS 2021-22 NBA STATS

PPU	RPU	APU	MPU
10.0	2.3	2.7	18.0
CAREER	PPG	RPG	APG
	14.0	3.1	4.0

Signed with Dallas on a 10-day contract after more than a year out of the league



NBA NOTES Traded to the Atlanta Hawks on Jan. 13



DETROIT PISTONS 2021-22 NBA STATS

NBA NOTES Averaging 14.1 points and 6.9 boards per game in 26.0 minutes per game in January



TYRESE MAXEY

PHILADELPHIA 76ERS

5051-55 NBW 21M12				
PPG	RPG	APG	SPG	
16.7	3.5	4.4	0.7	
CAREER	PPG	RPG	APG	
	11.2	2.3	2.9	

Scored 20 or more points in two of his last



MALIK MONK LOS ANGELES LAKERS DRAFT: 2017 / Rd 1, Pk 11 (Charle 2021-22 NBA STATS PPG RPG APG 3.0 CAREER PPG RPG

NBA NOTES Scored 20 or more points in six of his last 10



MYCHAL MULDER **ORLANDO MAGIC** 2020 / Undrafted, Signed by Golden State

2021-22 NBA STATS					
PPG	RPG	APG	MPG		
3.7	1.4	0.2	29.9		
CAREER	PPG	RPG	APG		
	5.7	1.3	0.5		

Signed a two-way deal with the Magic after two seasons with the Warriors



JAMAL MURRAY

DENVER NUGGETS

2021-22 NBA STATS				
	PPG	RPG	APG	SPG
	CAREER	PPG	APG	RPG
		16.3	3.8	3.6

Recovering from a torn ACL suffered on April 12 last season



NERLENS NOEL **NEW YORK KNICKS** DRAFT: 2013 / Rd 1. Pk 6 (New Orleans) 2021-22 NBA STATS

9.5

2.1

PPG	RPG	BPG	SPG
3.5	5.8	1.5	1.1
CAREER	PPG	BPG	RPG
	7.4	1.5	6.2

Signed a three-year extension with the Knicks in the offseason



IMMANUEL **QUICKLEY NEW YORK KNICKS** PPG RPG APG 2.4 2.6

Had a season-high 24 points with a career-high seven 3s on Dec. 16 vs. Rockets

CAREER PPG 11.0



JULIUS RANDLE

NEW YORK KNICKS

2021-22 NBA STATS				
PPG	RPG	APG	BPG	
19.1	10.1	5.0	0.6	
CAREER	PPG	RPG	APG	
	17.5	9.3	3.4	

NBA NOTES First-time All-Star and NBA's Most Improved Player in 2020-21



NICK RICHARDS CHARLOTTE HORNETS 2021-22 NBA STATS PPG RPG 0.6 68.5

Had a career-high 12 points on 5 of 5 from the floor and added five boards on Dec. 6




OLIVIER SARR OKLAHOMA CITY THUNDER 2021 / Undrafted, Signed by Oklahoma City

2.2

2021-22 NBA STATS				
PPG	RPG	BPG	MPG	
2.0	2.5	1.0	7.0	
CAREER	PPG	RPG	MPG	
	2.0	2.5	7.0	

NBA NOTES Scored four points and had five rebounds and two blocks in pro debut on Dec. 28



RAJON RONDO

CLEVELAND CAVALIERS

2021-22 NBA STATS				
PPG	RPG	APG	SPG	
4.1	2.9	3.9	0.7	
CAREER	PPG	RPG	APG	
	9.8	46	80	

NBA NOTES Traded to the Cavaliers, his ninth different franchise in 16 seasons in the league



KARL-ANTHONY TOWNS MINNESOTA TIMBERWOLVES

2021-22 NBA STATS PPG RPG 9.3 CAREER PPG RPG FG% 23.1 11.4

NBA NOTES Named the Western Conference Player of the Week on Dec. 20



JARRED VANDERBILT

MINNESOTA TIMBERWOLVES

122	2021-22 NBA STATS					
	PPG	RPG	APG	SPG		
	6.7	9.2	1.3	1.5		
	CAREER	PPG	RPG	SPG		
		4.9	5.8	1.0		

NBA NOTES Had 21 points and 19 rebounds - both career highs - in win over Rockets on Jan. 9



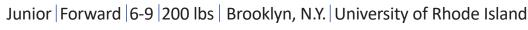






JACOB **TOPPIN**











2021-22 SEASON/CAREER HIGHS*

Points

Season 14, at LSU (1/4/22) Career 16, at Vanderbilt (2/17/21)

Rebounds

Season 8, at LSU (1/4/22) Career 8, 2x, last at LSU (1/4/22)

Field Goals

6, at LSU (1/4/22) Season Career 6, at LSU (1/4/22)

Field Goals Attempted

9. 2x. last at LSU (1/4/22) Season 11, vs. LSU (11/24/19) Career

3-Point Field Goals

Season

3, ALABAMA (11/15/19) Career 3-Point Field Goals Attempted

1, at Notre Dame (12/11/21) 4, 3x, last at Fordham (2/26/20) Career

Free Throws

3, 3x, last at Texas A&M (1/19/22) Season

Career 6, FLORIDA (2/27/21)

Free Throws Attempted

4. 2x. last at Texas A&M (1/19/22) Season

Career 8, FLORIDA (2/27/21)

Assists

6, WESTERN KENTUCKY (12/22/21) Season

Career 6, WESTERN KENTUCKY (12/22/21) Steals

Season

2, at LSU (1/4/22) Career 3, at Ole Miss (3/2/21)

Blocked Shots

Season 4, SOUTHERN (12/7/21) Career 4, SOUTHERN (12/7/21)

Minutes Played

27. at LSU (1/4/22) Season Career 32, at Fordham (2/26/20)

MISCELLANEOUS	2021-22	CAREER*
Dunks	16	39
Double-Figure		
Scoring Games	2	11
Double-Figure		
Rebounding Games	0	0
Games With		
Double-Double	0	0
Games Led UK		
in Scoring	0	0
Games Led UK		
in Rebounding	0	2
Games Led UK		
in Assists	0	2
Games Led UK		
in Steals	1	2
Games Led UK		
in Blocks	3	8
Games With		
3+ Assists	3	4
Games With		
3+ Blocks	1	1
Games With		
3+ Steals	0	1
Games With		
3+ Three-Pointers	0	1
*includes Rhode Island	d statistics	

- Provided a spark in the comeback win at Texas A&M with nine points, six rebounds, two assists, a block and a steal
- Best game as a Wildcat with 14 points and a career-high-tying eight rebounds at LSU
- Scored 12 points with a career-high six assists in win vs. Western Kentucky
- Had seven points and three assists in 20 minutes in the win vs. North Carolina
- Missed four games in November with a right shoulder injury
- Played 23 minutes vs. No. 9/9 Duke and contributed four points and six rebounds
- Originally planned to redshirt for the 2020-21 season but was granted immediate eligibility and became a key contributor off the bench
 - Made a greater impact as the 2020-21 season progressed and averaged 7.7 points and 4.4 rebounds in 23.0 minutes over the final seven regular-season games
 - Recorded a career-high 16 points at Vanderbilt
 - Solid three-game stretch (Dec. 26 Jan. 5) vs. Louisville, Mississippi State and Vanderbilt, where he averaged 7.3 points and 5.3 rebounds over those three games
 - Three of his four double-figure scoring games were on the road, at Louisville, Auburn and Vanderhilt
- Won the 2021 Big Blue Madness slam dunk competition
- Transferred from Rhode Island following the 2019-20 season
- Top maximum vertical on the team with at 42.5 inches
- Immediate contributor as a freshman with Rhode Island, helping the team to a 21-9 record and 13-5 mark in the Atlantic 10
 - · Appeared in all 30 games as a freshman
 - Averaged 5.1 points and 3.9 rebounds per game
 - Scored in double figures five times and made 13 3-pointers
 - Started and scored nine points, grabbed six rebounds, had three assists and hit the game-winning free throws with 6.6 seconds left in a 76-75 win at Fordham
 - Scored 12 points with eight rebounds against Richmond
- Averaged 15.6 points and 8.8 rebounds for Woodstock Academy his senior season
- Unranked prospect who received his first offer six months before signing a national letter of intent



BIO BLAST

Birthday: May 8

Parents: Roni and Obadiah Toppin

Major: Communication

Secret talent ...

Can play the piano

Did you know ... His favorite food is Italian

Need to know ...

Younger brother of 2020 National Player of the Year, Obi Toppin

Opponent	Date	GS	Min	FG-A	Pct.	3FG-A	Pct.	FT-A	Pct.	Off-Def-Tot	PF	Ast	то	Blk	Stl	Pt
vs. #9/9 Duke	11/9/21		23	2-6	.333	0-0	.000	0-0	.000	2-4-6	4	1	0	0	0	4
ROBERT MORRIS	11/12/21			DNP -	Injury											
MOUNT ST. MARY'S	11/16/21			DNP -	Injury											
RV/- OHIO	11/19/21			DNP -	Injury											
UALBANY	11/22/21			DNP -	Injury											
NORTH FLORIDA	11/26/21		10	1-3	.333	0-0	.000	1-2	.500	0-2-2	0	1	3	1	1	3
CENTRAL MICHIGAN	11/29/21		14	3-3	1.000	0-0	.000	1-2	.500	0-1-1	1	1	0	0	0	7
SOUTHERN	12/7/21		21	1-4	.250	0-0	.000	0-0	.000	2-4-6	0	1	2	4	0	2
at Notre Dame	12/11/21		8	1-2	.500	0-1	.000	0-0	.000	1-0-1	0	0	0	0	1	2
vs. RV/RV UNC	12/18/21		20	2-4	.500	0-0	.000	3-4	.750	2-3-5	0	3	0	0	0	7
WESTERN KENTUCKY	/ 12/22/21		24	5-9	.556	0-0	.000	2-3	.667	2-1-3	2	6	0	0	1	12
MISSOURI	12/29/21		11	1-2	.500	0-0	.000	2-2	1.000	0-1-1	2	0	2	0	1	4
HIGH POINT	12/31/21		10	2-2	1.000	0-0	.000	2-2	1.000	0-3-3	1	0	0	1	0	6
at #21/21 LSU	1/4/22		27	6-9	.667	0-0	.000	2-3	.667	2-6-8	2	2	0	1	2	14
GEORGIA	1/8/22	*	17	1-4	.250	0-0	.000	0-0	.000	0-2-2	0	0	1	0	0	2
at Vanderbilt	1/11/22		17	2-4	.500	0-0	.000	0-0	.000	1-4-5	1	3	0	0	0	4
#22/23 TENNESSEE	1/15/22		15	2-3	.667	0-0	.000	3-3	1.000	1-0-1	1	1	0	1	0	7
at RV/RV Texas A&N	1/19/22		23	3-6	.525	0-0	.000	3-4	.750	3-3-6	2	2	0	1	1	9

Game-By-Game Statistics

Career Statistics																
Year	GP-GS	Min-Avg	FG-FGA	Pct	3FG-FGA	Pct	FT-FTA	Pct	Off-Def-Tot-Avg	PF-FO	Ast	то	Blk	Stl	Pts	Avg
2019-20	30-3	556-18.5	55-129	.426	13-53	.245	29-45	.644	42-75-117-3.9	63-0	15	17	12	11	152	5.1
2020-21	24-2	412-17.2	44-99	.444	4-13	.308	32-41	.780	22-63-85-3.5	26-0	16	20	6	11	124	5.2
2021-22	14-1	240-17.1	32-61	.525	0-1	.000	19-25	.760	16-34-50-3.6	16-0	21	8	9	7	83	5.9
TOTAL	68-6	1208-17.8	131-289	.453	17-67	.254	80-111	.721	80-172-252-3.7	105-0	52	45	27	29	359	5.3

CJ FREDRICK

RS Junior | Guard | 6-3 | 190 lbs | Cincinnati | University of Iowa

@cj fredrick | @ @cj fredrick5

2021-22 SEASON/CAREER HIGHS Points Season 23, at Minnesota (12/25/20) Career Rebounds Season Career 5, ORAL ROBERTS (11/15/19) Field Goals Season 8, NORTH CAROLINA (12/8/20) Career **Field Goals Attempted**

Season 12, 2x, last at Minnesota (12/25/20)

Career 3-Point Field Goals

Season

5, 3x, last at Minnesota (12/25/20) Career 3-Point Field Goals Attempted

Season

Career 5, 5x, last at Vanderbilt (2/17/21)

Free Throws Season

6, 2x, last MICHIGAN (1/17/20) Career

Free Throws Attempted

Season 8, vs. Cincinnati (12/21/19)

Career Assists

Season 6, SOUTHERN (11/27/20) Career

Steals

Season

Career 2, 5x, last NORTH CAROLINA (12/8/20)

Blocked Shots Season

Career 1, 9x, last vs. Grand Canyon (3/20/21)

Minutes Played

Season Career 39, at Minnesota (12/25/20)

MISCELLANEOUS	2021-22	CAREER*	
Dunks	0	0	
Double-Figure			
Scoring Games	0	19	
Double-Figure			
Rebounding Games	0	0	
Games With			
Double-Double	0	0	
Games Led UK			
in Scoring	0	4	
Games Led UK			
in Rebounding	0	0	
Games Led UK			
in Assists	0	5	
Games Led UK			
in Steals	0	7	
Games Led UK			
in Blocks	0	3	
Games With			
3+ Assists	0	21	
Games With			
3+ Blocks	0	0	
Games With			
3+ Steals	0	0	
Games With			
3+ Three-Pointers	0	12	
*includes Iowa statistics	·		

- Transferred from Iowa following the 2020-21 season
- Likely to miss the 2021-22 season after undergoing surgery in mid-November to repair a left hamstring injury
- Before the injury, was entering the season as the nation's leading returner in career 3-point field-goal percentage (46.6%) with a minimum of 150 attempts
- Won the 2021 Big Blue Madness 3-point contest
- Started all 27 games he appeared in for Iowa in 2020-21 and averaged 7.5 points and 1.9 assists per game
 - Made three or 3-pointers in six games
 - Shot 47.4% from 3, the second-best clip by a sophomore in program history
 - Posted a 5.2 assist-to-turnover ratio
- Won the Iowa Men's Basketball Big Ten Sportsmanship Award
- Scored a career-high 23 points with a career-high five 3-pointers at Minnesota
- Recorded 21 points and a career-high five treys in a win vs. North Carolina
- Made the All-Big Ten Freshman Team as a redshirt freshman in 2019-20
 - · One of only three players nationally and the only player from a major conference dating back to 1993 with 65 or more assists, 32 or fewer turnovers and 46% shooting clip or better from 3-point range
 - Averaged 10.2 points and 2.8 assists per game
 - · Scored in double figures in 13 games with three games of 21 points
- 2018 Kentucky Gatorade Player of the Year out of Covington Catholic High School in Northern Kentucky
 - Set Covington Catholic's single-season records for points, field goals, 3-pointers
- Led Covington Catholic to the 2018 Kentucky High School Athletic Association state
 - Earned KHSAA Sweet Sixteen MVP honors after averaging 27.8 points during the state title run



BIO BLAST

Birthday: July 10

Parents: Chuck and Laura Fredrick

Major: Community and leadership development

La Familia ...

Has six first- or second-degree family members who played NCAA Division I or Division II sports (basketball, football or baseball)

Homecoming...

Won the 2018 Kentucky High School Athletic Association state title in Rupp Arena

Game-By-Game Statistics Off-Def-Tot PF Opponent FG-A Pct. 3FG-A Pct. FT-A vs. Duke 11/9/21 DNP - Injury ROBERT MORRIS 11/12/21 DNP - Injury MOUNT ST. MARY'S 11/16/21 DNP - Injury **RV/- OHIO** DNP - Injury 11/19/21 **UALBANY** 11/22/21 DNP - Injury NORTH FLORIDA 11/26/21 DNP - Injury CENTRAL MICHIGAN 11/29/21 DNP - Injury SOUTHERN 12/7/21 DNP - Injury at Notre Dame 12/11/21 DNP - Injury vs. RV/RV UNC DNP - Injury 12/18/21 WESTERN KENTUCKY 12/22/21 DNP - Injury MISSOURI 12/29/21 DNP - Injury HIGH POINT 12/31/21 DNP - Injury at #21/21 LSU 12/31/21 DNP - Injury GEORGIA 1/8/22 DNP - Injury at Vanderbilt 1/11/22 DNP - Injury #22/23 TENNESSEE 1/15/22 DNP - Injury at RV/RV Texas A&M 1/19/22 DNP - Injury

Career Statistics																
Year	GP-GS	Min-Avg	FG-FGA	Pct	3FG-FGA	Pct	FT-FTA	Pct	Off-Def-Tot-Avg	PF-FO	Ast	то	Blk	Stl	Pts	Avg
2019-20	25-25	715-29.8	87-180	.483	47-102	.461	35-44	.795	16-32-48-1.9	43-0	69	32	5	17	256	10.2
2020-21	27-27	666-24.7	72-152	.474	36-76	.474	23-34	.676	5-24-29-1.1	25-0	52	10	4	10	203	7.5
TOTAL	53-53	1,381-26.1	159-332	.479	83-178	.466	58-78	.744	21-56-77-1.5	68-0	121	42	9	27	459	8.8

SAHVIR WHEELER

Junior | Guard | 5-9 | 180 lbs | Houston | University of Georgia







26 vs. North Carolina (12/18/21) Season Career 27, at Florida (2/20/21)

Rebounds

Season 6, OHIO (11/19/21) Career 11, LSU (2/23/21)

Field Goals

Season 12, vs. North Carolina (12/18/21) Career 12, vs. North Carolina (12/18/21)

Field Goals Attempted

Season 15, 2x, last vs. North Carolina (12/18/21) Career 18, 2x, last AUBURN (1/13/21)

3-Point Field Goals

Season 2, 2x, last at Texas A&M (1/19/22) 3, 2x, last at LSU (1/6/21) Career

3-Point Field Goals Attempted

Season 3, 2x, last CENTRAL MICH. (11/29/21) Career 8, at LSU (1/6/21)

Free Throws

5, UALBANY (11/22/21) Season 8, at Florida (2/20/21) Career

Free Throws Attempted

6, UALBANY (11/22/21) Season

11, OLE MISS (1/30/21) Career

Assists

14, NORTH FLORIDA (11/26/21) Season Career 14, NORTH FLORIDA (11/26/21)

Steals

Season 4. vs. North Carolina (12/18/21) Career 5, at Florida (2/20/21)

Blocked Shots

1, CENTRAL MICHIGAN (11/29/21) Season 1, 2x, last CENTRAL MICH. (11/29/21) Career

Minutes Played

39, UALBANY (11/22/21) Season Career 42, ALABAMA (2/8/20)

MISCELLANEOUS	2021-22	CAREER*
Dunks	0	0
Double-Figure		
Scoring Games	9	42
Double-Figure		
Rebounding Games	0	1
Games With		
Double-Double	2	10
Games Led UK		
in Scoring	2	9
Games Led UK		
in Rebounding	0	2
Games Led UK		
in Assists	12	60
Games Led UK		
in Steals	7	22
Games Led UK		
in Blocks	1	2
Games With		
3+ Assists	14	63
Games With		
3+ Blocks	0	0
Games With		
3+ Steals	2	11
Games With		
3+ Three-Pointers	0	2
*includes Georgia sta	atistics	

- Returned from a two-game absense (neck injury suffered vs. LSU) to record 21 points and eight assits in the win vs. Tennessee
- Named SEC Player of the Week and NCAA March Madness Nationl Player of the Week on Dec. 20 with a 26-point (season high), eight-assist, four-steal (season high) performance in the win vs. North Carolina
- Third in the nation with 7.1 assists per game through games on Jan. 19
- Eight games with at least eight assists
- Dished out a career-high 14 assists to go along with 12 points in the win vs. North Florida
- Posted 12 assists with no turnovers vs. Robert Morris
- Double-double against No. 9/9 Duke with 16 points and 10 assists, the second-most dimes in a UK debut, trailing only De'Aaron Fox, who opened with 12
- Transferred from Georgia following the 2020-21 season
- Preseason All-SEC First Team pick by the league's media and coaches
- Bob Cousy Award preseason watch list for the nation's top point guard
- Sensational sophomore season at Georgia, where he started all 26 games and averaged 14.0 points, 7.4 assists and 3.8 rebounds per game
 - Set Georgia's single-season assists record with 193 dimes, breaking the previous mark by 24 assists despite a shortened season
 - Led the Southeastern Conference in assists per game and assist-to-turnover ratio
 - Ranked fifth nationally in assists per game
 - 22 double-figure scoring games and eight double-doubles
 - Posted the program's first-ever triple-double with 14 points, 13 assists and 11 rebounds vs. LSU late in the season
 - Dished out an SEC Tournament record 13 assists against Missouri
 - Scored a career-high 27 points with a career-best five steals at Florida
- Appeared in all 31 games as a freshman at Georgia with 17 starts
 - · Set the program's freshman assists record with 139 dimes
 - Averaged 9.0 points, 4.5 assists and 2.5 rebounds per game
- 11 double-figure scoring games
- Two-time high school state champion out of Houston Christian High School in Houston
 - · School's all-time leader in assists and steals
 - School record holder for points in a game, assists and 3-pointers
 - Co-MVP of the 2019 Big Baller Brand All-America Game
- Best shuttle run on the team at 2.57 seconds



BIO BLAST

Birthday: Jan. 17

Parents: Teddy and Jacqueline

Wheeler

Major: Communication

Small frame, big hops ...

Despite standing just 5-foot-9, he can dunk

Why No. 2 ...

It was the first number he received

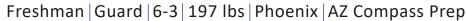
Pregame routine ...

Taking a shower before leaving for the arena and listening to music

Game-By-Game Statistics																
Opponent																Pt
vs. #9/9 Duke	11/9/21	*	38	6-15	.400	2-3	.667	2-2	1.000	0-3-3	3	10	7	0	1	16
ROBERT MORRIS	11/12/21	*	23	2-7	.286	1-2	.500	0-0	.000	1-0-1	2	12	0	0	3	5
MOUNT ST. MARY'S	11/16/21	*	29	6-11	.545	0-1	.000	0-0	.000	1-0-1	4	8	1	0	2	12
RV/- OHIO	11/19/21	*	30	4-9	.444	0-1	.000	3-3	1.000	2-4-6	3	4	3	0	0	11
UALBANY	11/22/21	*	39	5-12	.417	0-2	.000	5-6	.833	1-3-4	2	7	5	0	1	15
NORTH FLORIDA	11/26/21	*	36	6-12	.500	0-2	.000	0-0	.000	2-2-4	2	14	3	0	2	12
CENTRAL MICHIGAN	11/29/21	*	29	3-8	.375	1-3	.333	0-0	.000	0-0-0	2	6	3	1	2	7
SOUTHERN	12/7/21	*	33	3-7	.429	0-2	.000	2-2	1.000	1-3-4	3	6	5	0	1	8
at Notre Dame	12/11/21	*	29	0-5	.000	0-2	.000	3-4	.750	0-2-2	3	2	2	0	0	3
vs. RV/RV UNC	12/18/21	*	32	12-15	.800	0-0	.000	2-2	1.000	2-1-3	3	8	2	0	4	26
WESTERN KENTUCKY	12/22/21	*	24	3-6	.500	0-1	.000	0-0	.000	0-0-0	4	8	4	0	0	6
MISSOURI	12/29/21	*	36	5-12	.417	0-2	.000	1-2	.500	0-2-2	1	9	1	0	2	11
HIGH POINT	12/31/21	*	27	1-7	.143	0-2	.000	0-0	.000	1-1-2	1	7	4	0	2	2
at #21/21 LSU	1/4/22	*	4	0-1	.000	0-0	.000	0-0	.000	0-1-1	0	1	1	0	0	0
GEORGIA	1/8/22			DNP - I	njury											
at Vanderbilt	1/11/22			DNP - I	njury											
#22/23 TENNESSEE	1/15/22	*	28	8-10	.800	1-2	.500	4-4	1.000	0-2-2	3	8	3	0	2	21
at RV/RV Texas A&N	11/19/22	*	32	5-8	.625	2-2	1.000	0-0	.000	0-0-0	1	4	8	0	1	12

							Career S	Statis	tics							
Year	GP-GS	Min-Avg	FG-FGA	Pct	3FG-FGA	Pct	FT-FTA	Pct	Off-Def-Tot-Avg	PF-FO	Ast	то	Blk	Stl	Pts	Avg
2019-20	31-17	846-27.3	103-218	.472	16-50	.320	58-83	.699	17-59-76-2.5	85-1	139	91	0	26	280	9.0
2020-21	26-26	906-34.8	135-338	.399	18-80	.225	76-103	.738	18-82-100-3.8	70-3	193	115	1	44	364	14.0
2021-22	16-16	469-29.3	69-145	.476	7-27	.259	22-25	.880	11-24-35-2.2	37-0	114	52	1	23	167	10.4
TOTAL	73-59	2,221-30.4	307-701	.438	41-157	.261	156-211	.739	46-165-211-2.9	192-4	446	258	2	93	811	11.1

TYTY **WASHINGTON** JR.





@tytywashington3 © @tytywashington3 J @tytywashington3

2021-22 SEASON/CAREER HIGHS

Points Season

28, TENNESSEE (1/15/22) 28, TENNESSEE (1/15/22) Career

Rebounds

12, OHIO (11/19/21) Season 12, OHIO (11/19/21) Career

Field Goals

10, TENNESSEE (1/15/22) Season 10, TENNESSEE (1/15/22) Career

Field Goals Attempted

Season 15, OHIO (11/19/21) Career 15, OHIO (11/19/21)

3-Point Field Goals

3, 2x, last HIGH POINT (12/31/21) Season 3, 2x, last HIGH POINT (12/31/21) Career

3-Point Field Goals Attempted

Season 6, OHIO (11/19/21) 6, OHIO (11/19/21) Career

Free Throws

6, TENNESSEE (1/15/22) Season Career 6, TENNESSEE (1/15/22)

Free Throws Attempted

6. TENNESSEE (1/15/22) Season

6, TENNESSEE (1/15/22) Career

Assists

Season 17, GEORGIA (1/8/22) Career 17, GEORGIA (1/8/22)

Steals

4, NORTH FLORIDA (11/26/21) Season 4, NORTH FLORIDA (11/26/21) Career

Blocked Shots

Season 2, UALBANY (11/22/21) Career 2, UALBANY (11/22/21)

Minutes Played

38. UALBANY (11/22/21) Season 38, UALBANY (11/22/21) Career

MISCELLANEOUS	2021-22	CAREER	
Dunks	1	1	
Double-Figure			
Scoring Games	13	13	
Double-Figure			
Rebounding Games	1	1	
Games With			
Double-Double	2	2	
Games Led UK			
in Scoring	3	3	
Games Led UK			
in Rebounding	1	1	
Games Led UK			
in Assists	6	6	
Games Led UK			
in Steals	7	7	
Games Led UK			
in Blocks	3	3	
Games With			
3+ Assists	13	13	
Games With			
3+ Blocks	0	0	
Games With			
3+ Steals	2	2	
Games With			
3+ Three-Pointers	2	2	

- Scored a career-high 28 points on 10-of-13 shooting with five assists, two rebounds and three steals in the rout of No. 22/23 Tennessee
- Five-time SEC Freshman of the Week and first to win the award four straight times since Devin Booker in 2014-15
- Set a UK single-game record with 17 assists in primary point guard duties vs. Georgia and added 17 points
 - John Wall had the previous record with 16 vs. Hartford on Dec. 29, 2009
 - Tied for the seventh-most assists in SEC history
- Second on the team at 14.2 points per game with 13 double-figure scoring performances
 - Averaging 15.7 points, 4.7 assists and 4.5 rebounds per game in Kentucky's 15 wins
- Only freshman in the country averaging at least 13.0 points, at least 4.0 rebounds and at least 4.0 assists per game while shooting at least 45% from the floor and at least 40% from 3-point range
- Leads the SEC with a 2.56 assist-to-turnover ratio
- Had 20 points with six assists in win vs. Western Kentucky
- Had 15 points, nine assists and a career-high-tying three 3-pointers vs. High Point
- Shooting 50.5% on the season
- Hit a 3-pointer in 13 of the 18 games
- Named to the All-Kentucky Classic Team after averaging 15.3 points and 6.0 rebounds in games vs. Ohio, Mount St. Mary's and Robert Morris
 - Sensational vs. Ohio with 20 points, a game-high 12 rebounds and a game-high five assists, becoming the third Wildcat under John Calipari with 20 points, 10 rebounds and five assists in a game (Isaiah Briscoe and James Young)
 - Posted 16 points on 7-of-12 shooting and a pair of 3s in the win over Mount St. Mary's
- Calipari on Washington: "TyTy, he's like the silent assassin. Quietly, he tiptoes in and gets 15 points and
- Consensus five-star prospect
- Ranked as high as the No. 14 overall player by Rivals and ESPN and second at his position by ESPN in the final 2021 high school rankings
- MaxPreps Arizona Player of the Year
- Averaged 24.0 points, 7.0 assists and 6.0 rebounds per game for AZ Compass Prep, which finished 30-2 during his senior season
 - Connected on 48% of his shots, including 41% from 3-point range
- Selected for the 2021 Iverson Roundhall Classic
 - · Scored a game-high 22 points and won the 3-point contest
- Named to the All-Tournament Team at GEICO Nationals

BIO BLAST

Birthday: Nov. 15

Parents: Felicia Caldwell and Tyrone Washington Sr.

Major: Community and leadership

Why No. 3 ...

Because it was Allen Iverson's number

Favorite former UK player ...

Devin Booker, who plays for Washington's hometown Phoenix Suns

Arizona first ...

First Arizona native to play for UK

Opponent	Date	GS	Min	FG-A	Pct.	3FG-A	Pct.	FT-A	Pct.	Off-Def-Tot	PF	Ast	то	Blk	Stl	Pts
vs. #9/9 Duke	11/9/21	*	28	3-14	.214	0-2	.000	3-4	.750	0-1-1	2	3	0	0	1	9
ROBERT MORRIS	11/12/21	*	33	5-10	.500	0-1	.000	0-0	.000	0-3-3	2	2	2	0	1	10
MOUNT ST. MARY'S	11/16/21	*	29	7-12	.583	2-3	.667	0-0	.000	0-3-3	2	3	4	0	1	16
RV/- OHIO	11/19/21	*	37	8-15	.533	1-6	.167	3-3	1.000	2-10-12	0	5	4	1	1	20
UALBANY	11/22/21	*	38	7-14	.500	2-3	.667	4-5	.800	2-4-6	2	3	2	2	0	20
NORTH FLORIDA	11/26/21	*	35	6-13	.462	2-5	.400	0-0	.000	0-5-5	0	2	0	0	4	14
CENTRAL MICHIGAN	11/29/21	*	27	6-11	.545	3-5	.600	0-0	.000	2-4-6	1	2	0	0	0	15
SOUTHERN	12/7/21	*	26	5-10	.500	1-3	.333	3-4	.750	2-1-3	2	5	2	0	1	14
at Notre Dame	12/11/21	*	33	3-7	.429	0-1	.000	0-0	.000	0-1-1	2	5	2	0	0	6
vs. RV/RV UNC	12/18/21	*	20	4-9	.444	1-3	.333	0-0	.000	2-2-4	1	4	1	0	2	9
WESTERN KENTUCKY	12/22/21	*	35	9-13	.692	2-5	.400	0-0	.000	1-1-2	3	6	2	0	0	20
MISSOURI	12/29/21	*	30	6-13	.462	2-4	.500	0-0	.000	1-5-6	2	2	1	0	2	14
HIGH POINT	12/31/21	*	25	6-9	.667	3-5	.600	0-0	.000	0-2-2	1	9	1	0	1	15
at #21/21 LSU	1/4/22	*	33	2-9	.222	1-3	.333	0-0	.000	2-4-6	2	4	2	1	1	5
GEORGIA	1/8/22	*	37	8-13	.615	0-1	.000	1-1	1.000	1-4-5	2	17	2	0	2	17
at Vanderbilt	1/11/22	*	37	6-11	.545	1-2	.500	2-4	.500	0-4-4	1	4	3	1	1	15
#22/23 TENNESSEE	1/15/22	*	36	10-13	.769	2-4	.500	6-6	1.000	1-1-2	1	5	2	0	3	28
at RV/RV Texas A&N	11/19/22	*	23	3-10	.300	0-1	.000	2-4	.500	0-4-4	3	1	2	0	1	8

							Career !	Statis	tics							
Year	GP-GS	Min-Avg	FG-FGA	Pct	3FG-FGA	Pct	FT-FTA	Pct	Off-Def-Tot-Avg	PF-FO	Ast	то	Blk	Stl	Pts	Avg
2021-22	18-18	562-31.2	104-206	.505	23-57	.404	24-31	.774	16-59-75-4.2	29-0	82	32	5	22	255	14.2
TOTAL	18-18	562-31.2	104-206	.505	23-57	.404	24-31	.774	16-59-75-4.2	29-0	82	32	5	22	255	14.2

DAIMION COLLINS

Freshman | Forward | 6-9 | 202 lbs | Atlanta, Texas | Atlanta High School





@CollinsDaimion | 0 @daimionfrmetx





2021-22 SEASON/CAREER HIGHS Points

Season 14. ROBERT MORRIS (11/12/21) 14, ROBERT MORRIS (11/12/21) Career

Rehounds

Season 8, HIGH POINT (12/31/21) 8, HIGH POINT (12/31/21) Career

Field Goals

7, ROBERT MORRIS (11/12/21) Season 7, ROBERT MORRIS (11/12/21) Career

Field Goals Attempted

10, NORTH FLORIDA (11/26/21) Season 10, NORTH FLORIDA (11/26/21) Career

3-Point Field Goals Season

3-Point Field Goals Attempted

2, NORTH FLORIDA (11/26/21) Season 2, NORTH FLORIDA (11/26/21)) Career

Free Throws

Career

Season 3, CENTRAL MICHIGAN (11/29/21) 3, CENTRAL MICHIGAN (11/29/21) Career

Free Throws Attempted

4, CENTRAL MICHIGAN (11/29/21) Season Career 4, CENTRAL MICHIGAN (11/29/21)

Assists

3. ROBERT MORRIS (11/12/21) Season 3, ROBERT MORRIS (11/12/21) Career

Steals

Season 1. 6x. last at Texas A&M (1/19/22) 1, 6x, last at Texas A&M (1/19/22) Career

Blocked Shots

4, ROBERT MORRIS (11/12/21) Season 4, ROBERT MORRIS (11/12/21) Career

Minutes Played

25, NORTH FLORIDA (11/26/21) Season 25, NORTH FLORIDA (11/26/21) Career

MISCELLANEOUS	2021-22	CAREER
Dunks	19	19
Double-Figure		
Scoring Games	2	2
Double-Figure		
Rebounding Games	0	0
Games With		
Double-Double	0	0
Games Led UK		
in Scoring	0	0
Games Led UK		
in Rebounding	1	1
Games Led UK		
in Assists	0	0
Games Led UK		
in Steals	0	0
Games Led UK		
in Blocks	6	6
Games With		
3+ Assists	1	1
Games With		
3+ Blocks	3	3
Games With		
3+ Steals	0	0
Games With		
3+ Three-Pointers	0	0

- Recorded six points, a career-high eight rebounds and a block in 12 minutes of the win over High Point
- Solid game vs. Southern with eight points, six rebounds and three blocks in 17 minutes
- Scored 12 points on 6-of-10 shooting to go along with a career-high-tying six rebounds in his first career start vs. North Florida
- Posted six points, three rebounds and a game-high three blocks in the win vs. UAlbany
- Breakthrough game with 14 points on 7-of-8 shooting in 21 minutes vs. Robert Morris
 - Scored 10 points in the final seven minutes, including four of his game-high five
 - Also blocked four shots and dished out three assists
- Consensus five-star prospect
- Ranked the No. 13 overall player in the 2021 signing class by 247Sports
- Averaged 35.2 points, 14.4 rebounds, 7.0 assists and 6.2 blocks per game for Atlanta High School his senior season
- Texas Gatorade Player of the Year
- MaxPreps Texas Player of the Year
- MaxPreps All-America First Team, Naismith All-America Third Team and Sports Illustrated All-America Third Team honors
- Named to the McDonald's All America Game, the Jordan Brand Classic roster and the Allen Iverson Roundball Classic
- Won the AAU Peach Jam title
- Top wingspan on the team at 7-foot-5 and second-best maximum vertical at 42 inches



BIO BLAST

Birthday: Oct. 28

Parents: Benjamin Jr. and Kimberly

Collins

Major: Agricultural economics

Right at home in Kentucky ... Enjoys riding horses

Favorite food ...

Soul food

Favorite player ...

Kevin Durant, who played for Collins' home-state school at the University of Texas

Game-By-Game Statistics GS Min FG-A Off-Def-Tot PF TΩ Blk Stl Opponent Date Pct. 3FG-A Pct. FT-A Pct. Ast vs. #9/9 Duke 11/9/21 0-0 .000 0-0 .000 0-0 .000 0-0-0 0 0 0 ROBERT MORRIS 11/12/21 21 7-8 .875 0-1 .000 0-0 .000 2-4-6 3 3 1 14 MOUNT ST. MARY'S 11/16/21 15 0-2 .000 0-0 .000 2-2 1.000 0-2-2 0 0 1 RV/- OHIO 11/19/21 1-1 1.000 0-0 .000 0-0 .000 0-0-0 3 0 0 0 0 7 2 UALBANY 17 .000 4 11/22/21 2-3 .667 0-0 2-2 1.000 1-2-3 0 1 3 0 6 NORTH FLORIDA 11/26/21 25 6-10 .600 0-2 .000 0-0 .000 4-2-6 2 0 3 1 0 12 CENTRAL MICHIGAN 11/29/21 13 0-1 .000 0-0 .000 3-4 .750 2-1-3 4 0 0 0 1 3 **SOUTHERN** 12/7/21 17 4-5 .800 0-0 .000 0-1 .000 3-3-6 2 0 0 3 1 8 at Notre Dame 12/11/21 3 0-0 000 0-0 000 0-0 000 0 - 0 - 0Ω 0 1 Ω O vs. RV/RV UNC 12/18/21 0 - 3.000 0-0 .000 0-0 1-0-1 0 2 0 5 .000 1 WESTERN KENTUCKY 12/22/21 6 2-2 1.000 0-0 .000 0-0 .000 0-2-2 0 2 0 1 MISSOURI 12/29/21 5 1-1 1.000 0-0 .000 0-0 1-3-4 0 0 1 0 0 2 HIGH POINT 12/31/21 12 3-4 .750 0-0 .000 0-0 .000 1-7-8 0 1 0 6 1 1 .000 at #21/21 LSU 1/4/22 9 0-0 .000 0-0 .000 0-0 0-0-0 1 0 0 1 0 0 GEORGIA 1/8/22 DNP Coach's Decision at Vanderbilt 1/11/22 6 0-2 .000 0-0 .000 0-0 .000 0-2-2 0 0 0 1 1 1 #22/23 TENNESSEE 1/15/22 3 0-1 0-0 .000 0-0 0-1-1 0 0 0 0 0 0 at RV/RV Texas A&M 1/19/22 3 1-2 .500 0-0 .000 0-0 .000 0 - 0 - 02 0 0 0 1 2

							Career	Statis	tics							
Year	GP-GS	Min-Avg	FG-FGA	Pct	3FG-FGA	Pct	FT-FTA	Pct	Off-Def-Tot-Avg	PF-FO	Ast	то	Blk	Stl	Pts	Avg
2021-22	17-1	168-9.9	27-45	.600	0-3	.000	7-9	.778	15-29-44-2.6	28-0	4	13	19	6	61	3.6
TOTAL	17-1	168-9.9	27-45	.600	0-3	.000	7-9	.778	15-29-44-2.6	28-0	4	13	19	6	61	3.6

DAVION MINTZ

Graduate | Guard | 6-3 | 195 lbs | Charlotte, N.C. | Creighton University



@deemintz1 © @davion

2021-22 Season/Career Highs*

Points

19, GEORGIA (1/8/22) Season 21, 2x, last FLORIDA (2/27/21) Career

Rebounds

8, 2x, last at Texas A&M (1/19/22) Season

Career 9, VILLANOVA (2/24/18)

Field Goals

7. GEORGIA (1/8/22) Season 8, MARQUETTE (1/9/19) Career

Field Goals Attempted

12, at LSU (1/4/22) Season

Career 14, 3x, last, FLORIDA (2/27/21)

3-Point Field Goals

5, GEORGIA (1/8/22) Season

6, SOUTH CAROLINA (3/6/21) Career

3-Point Field Goals Attempted 8, at LSU (1/4/22) Season

11, SOUTH CAROLINA (3/6/21) Career

Free Throws

5. 2x. at Texas A&M (1/19/22) Season 7, MARQUETTE (1/21/17) Career

Free Throws Attempted

Season 7, at Texas A&M (1/19/22) Career 10, vs. UCLA (11/20/17)

Assists

3, 3x, last at Texas A&M (1/19/22) Season

Career 8, 3x, last vs. Mississippi St. (3/11/21)

Steals

Season 2, HIGH POINT (12/31/21)

Career 6, at Marquette (3/3/19)

Blocked Shots

1, 2x, last at LSU (1/4/22) Season Career 2, vs. Loyola Chicago (3/19/19)

Minutes Played

33, at Vanderbilt (1/11/22) Season Career 45, at Villanova (2/6/19)

MISCELLANEOUS	2021-22	CAREER*	
Dunks	2	14	
Double-Figure			
Scoring Games	7	48	
Double-Figure			
Rebounding Games	0	0	
Games With			
Double-Double	0	0	
Games Led UK			
in Scoring	1	11	
Games Led UK			
in Rebounding	0	4	
Games Led UK			
in Assists	0	29	
Games Led UK			
in Steals	2	26	
Games Led UK			
in Blocks	1	8	
Games With			
3+ Assists	3	55	
Games With			
3+ Blocks	0	0	
Games With			
3+ Steals	0	4	
Games With			
3+ Three-Pointers	4	18	
*includes Creighton st	atistics		

- Second on the team with 24 3-pointers
- Clutch against Texas A&M with 10 points, a season-high-tying eight rebounds and a go-ahead 3-pointer late in the second half to help the Wildcats pull off the comeback
- Had a season-high 19 points and a season-best five 3s in the win over Georgia
- Scored 16 points, including UK's final five points, in a close loss at LSU
- Logged 12 points, eight rebounds and three assists in 27 minutes in the win vs. Ohio
- Caught fire in the second half vs. Robert Morris with four 3s to finish with 13 points
- Wildcats' leading scorer, most consistent player during the 2020-21 season, his first at UK • First player to return to UK after leading the team in scoring average the previous season
- since Randolph Morris led the 2005-06 squad and came back for the 2006-07 year
 - Was one of three of three team captains
- Team's leading scorer -- by a point -- with 288 points and an 11.5 average
- Led UK in assists with 77 dimes and a 3.1 average
- Also led Kentucky with 56 3-pointers, including 29 of 64 over the last eight games
- Scored in double figures in six straight games to close the season, averaging 16.7 points per game during the stretch with a combined 24 3-pointers
- Dished out 23 assists over the final three games in a more prominent role at point guard. including a career-high-tying eight at Ole Miss and vs. Mississippi State in the SEC Tourna-
- Graduate transfer who redshirted for Creighton's 2019-20 Big East championship team that finished 24-7 after battling ankle injuries throughout the season
- Appeared in 97 career games with 79 starts at Creighton
 - In 2018-19, started all 35 games in the backcourt, averaging 9.7 points, 3.0 assists and 3.0 rebounds in 28.8 minutes per game
 - Ranked second on the team with 40 steals, third with 60 free throws and fourth with 43 3s
 - Poured in a career-high 21 points and made 5 of 8 trifectas vs. No. 21 Marquette
 - As a sophomore, started all but one game at point guard and averaged 6.1 points, 3.2 rebounds and a team-high 3.1 assists per game
 - Led the Big East and ranked 15th nationally in assist-to-turnover ratio and also led the Big East in assist-to-turnover ratio in league play only



BIO BLAST

Birthday: June 30

Parents: Sean and Sandy Mintz

Major: Graduate degree in kinesiology and health promotion

Why No. 10 ...

Because it means complete and is one of his favorite numbers

Sweet tooth ...

Has to have dessert every day

What's playing pregame ...

Listens to Fric Thomas, a hip-hop motivational preacher, R&B, gospel

Game-By-Game Statistics Opponent Date Min FG-A Pct. 3FG-A Pct. FT-A Pct. Off-Def-Tot PF Ast то Blk Stl vs. #9/9 Duke 11/9/21 21 2-7 .286 .333 0-0 .000 0-1-1 0 0 0 0 1-3 ROBERT MORRIS 11/12/21 20 .800 4-5 .800 1-2 .500 0-4-4 0 0 0 13 MOUNT ST. MARY'S 11/16/21 0 0 17 .000 0-1 .000 0-0 .000 1-1-2 0 RV/- OHIO 11/19/21 27 4-7 .571 0-2 .000 4-5 .800 3-5-8 0 3 0 0 1 12 **UALBANY** 11/22/21 DNP - Illness NORTH FLORIDA 11/26/21 DNP - Illness CENTRAL MICHIGAN 11/29/21 DNP - Illness SOUTHERN 12/7/21 16 2-9 .222 2-7 .286 3-5 .600 3-2-5 0 2 0 0 9 1 at Notre Dame 12/11/21 18 2-7 .286 0-5 .000 2-3 .667 1-3-4 1 0 0 0 0 6 vs. RV/RV UNC 12/18/21 27 1-7 .143 1-4 .250 3-4 .750 1-0-1 0 0 0 1-4 WESTERN KENTUCKY 12/22/21 18 .250 1-3 .333 2-2 1.000 1-1-2 3 1 1 5 7 MISSOURI 12/29/21 15 3-8 375 1-4 250 0-0 000 0 - 1 - 1Ω n 1 O 1 HIGH POINT 0-3 2 12/31/21 14 5-8 .625 .000 0-0 .000 0-1-1 0 0 10 at #21/21 LSU 1/4/22 27 4-12 .333 3-8 .375 5-6 .833 0-0-0 1 1 16 0-0-0 19 **GEORGIA** 1/8/22 30 7-10 .700 5-7 .714 0-0 .000 3 2 1 0 0 at Vanderbilt 1/11/22 33 3-8 .375 3-5 .600 0-1 .000 1-1-2 3 2 2 0 0 9 #22/23 TENNESSEE 21 4-5 2-3 0-0 10 1/15/22 .800 .667 .000 0-1-1 2 0 0 0 1 at RV/RV Texas A&M 1/19/22 30 2-7 .286 1-5 .200 .714 1-7-8 3 2 0 0 10

							Career S	statis	tics							
Year	GP-GS	Min-Avg	FG-FGA	Pct	3FG-FGA	Pct	FT-FTA	Pct	Off-Def-Tot-Avg	PF-FO	Ast	то	Blk	Stl	Pts	Avg
2016-17	29-12	354-12.2	30-78	.385	9-25	.360	26-33	.788	1-31-32-1.1	35-0	52	34	4	15	95	3.3
2017-18	33-32	696-21.1	61-151	.404	19-54	.352	60-82	.732	8-96-104.32	44-1	102	36	3	14	201	6.1
2018-19	35-35	1009-28.8	119-286	.416	43-124	.347	60-83	.723	18-87-105-3.0	70-0	105	76	4	40	341	9.7
2020-21	25-21	769-30.8	96-242	.397	56-148	.378	40-61	.656	19-60-79-3.2	49-1	77	47	5	25	288	11.5
2021-22	15-1	334-22.2	44-107	.411	24-65	.369	25-35	.714	12-28-40-2.7	18-0	24	18	2	5	137	9.1
TOTAL	137-101	3162-23.1	350-864	.405	151-416	.363	211-294	.718	58-302-360-2.6	216-2	360	211	18	99	1062	7.8

DONTAIE ALLEN

RS-Sophomore | Guard | 6-6 | 205 lbs | Falmouth, Ky. | Pendleton County High School



@DontaieAllen11 @dontaieallen11

adontaie allen11

o adontaieallen 11 adontaieallen 1

2021-22 Season/Career Highs

Points 14. NORTH FLORIDA (11/26/21) Season Career 23, 2x, last vs. Mississippi St. (3/11/21) Rehounds

Season 7, NORTH FLORIDA (11/26/21) 7, NORTH FLORIDA (11/26/21) Career

Field Goals

5, NORTH FLORIDA (11/26/21) Season Career 8, 2x, last vs. Mississippi St. (3/11/21)

Field Goals Attempted

12, NORTH FLORIDA (11/26/21) Season 15, vs. Mississippi State (3/11/21) Career

3-Point Field Goals

2. 2x. last NORTH FLORIDA (11/26/21) Season Career 7, at Mississippi State (1/2/21)

3-Point Field Goals Attempted

8, NORTH FLORIDA (11/26/21) Season Career 13, vs. Mississippi State (3/11/21)

Free Throws

2, 2x, last CENTRAL MICH. (11/29/21) Season 4, VANDERBILT (1/5/21) Career

Free Throws Attempted

2, 2x, last CENTRAL MICH. (11/29/21) Season Career 4, VANDERBILT (1/5/21)

Assists

2. NORTH FLORIDA (11/26/21) Season 2, 3x, last NORTH FLORIDA (11/26/21) Career

Steals

Season 1. 2x. last NORTH FLORIDA (11/26/21) Career 2, 3x, last vs. Mississippi St. (3/11/21)

Blocked Shots

2, ROBERT MORRIS (11/12/21) Season 2, ROBERT MORRIS (11/12/21) Career

Minutes Played

Season 19, 2x, last CENTRAL MICH. (11/29/21) 32, 2x, last VANDERBILT (1/5/21) Career

MISCELLANEOUS	2021-22	CAREER
Dunks	2	3
Double-Figure		
Scoring Games	1	5
Double-Figure		
Rebounding Games	0	0
Games With		
Double-Double	0	0
Games Led UK		
in Scoring	1	4
Games Led UK		
in Rebounding	0	1
Games Led UK		
in Assists	0	0
Games Led UK		
in Steals	1	5
Games Led UK		
in Blocks	0	1
Games With		
3+ Assists	0	0
Games With		
3+ Blocks	0	0
Games With		
3+ Steals	0	0
Games With		
3+ Three-Pointers	0	3

- Scored a season-high 14 points and grabbed a career-high seven boards vs. North Florida
- Made his 2021-22 regular-season debut with two 3-pointers and eight points in the win vs. Robert Morris
- In his first season on the floor in a Kentucky uniform in 2020-21, became a spark off the bench for the Wildcats in key moments, especially in SEC play
 - Two most memorable performances came vs. Mississippi State, combining to score 46 points on 16-of-28 shooting with 13 3-pointers, leading UK to a double-overtime victory in the first game and nearly guiding the Wildcats to a double-digit comefrom-behind win in the SEC Tournament
 - · After scoring a combined eight points in his previous nine appearances, recorded a career-high-tying 23 points on 8-of-15 shooting with six 3-pointers in the SEC Tournament loss to MSU
 - Named SEC Freshman of the Week on Jan. 4 after he enjoyed one of the all-time breakthrough performances with 23 points on 8-of-13 shooting, including 7 of 11 from 3, to fuel a nine-point comeback at Mississippi State, all career highs
 - Played just one minute over the previous three games and 20 career minutes • Just the sixth freshman in school history to make seven or more treys in a game
- Redshirted his freshman year after suffering a torn ACL in his left knee during his senior high school season, limiting his final year to just 13 games
- · Became the first in-state signee for Kentucky since 2013
- 18th player in program history to earn Kentucky Mr. Basketball honors
- Concluded high school career with 3,255 points, 11th all-time in state history
- Averaged 42.9 points and 14.2 boards per game during his senior season
 - Dropped 50 or more points in six of his first 12 games
- Averaged 31.8 points and 11.4 rebounds per game during his junior season
- Shot 59.1% from the floor and 39.6% from 3-point range
- Great size and frame, including an 86.5-inch wingspan and a team-high hand width of 11.5 inches



BIO BLAST

Birthday: Nov. 5

Parents: April and Tony Thomas

Major: Communication

Most prized possession ...

His shoe collection

Why No. 11 ...

Because it's his favorite number, No. 1, twice

Favorite tattoo ...

The one of him on his left shoulder sitting on a basketball

Opponent	Date	GS	Min	FG-A	Pct.	3FG-A	Pct.	FT-A	Pct.	Off-Def-Tot	PF	Ast	то	Blk	Stl	Pt
vs. #9/9 Duke	11/9/21			DNP -	Coach's	Decision										
ROBERT MORRIS	11/12/21		10	3-5	.600	2-4	.500	0-0	.000	0-1-1	0	1	0	2	0	8
MOUNT ST. MARY'S	11/16/21		9	1-3	.333	0-1	.000	0-0	.000	0-0-0	1	1	0	0	0	2
RV/- OHIO	11/19/21		6	1-1	1.000	1-1	1.000	0-0	.000	0-1-1	0	0	0	0	0	3
UALBANY	11/22/21		13	0-5	.000	0-5	.000	0-0	.000	0-2-2	0	1	1	0	1	0
NORTH FLORIDA	11/26/21		19	5-12	.417	2-8	.250	2-2	1.000	1-6-7	1	2	0	0	1	14
CENTRAL MICHIGAN	11/29/21		19	3-11	.273	1-7	.143	2-2	1.000	2-4-6	1	1	1	0	0	9
SOUTHERN	12/7/21		3	0-1	.000	0-1	.000	0-0	.000	0-0-0	1	0	1	0	0	0
at Notre Dame	12/11/21			DNP -	Coach's	Decision										
vs. RV/RV UNC	12/18/21			DNP -	Coach's	Decision										
WESTERN KENTUCKY	12/22/21			DNP -	Injury											
MISSOURI	12/29/21		2	0-1	.000	0-1	.000	0-0	.000	0-0-0	1	0	0	0	0	0
HIGH POINT	12/31/21		10	0-5	.000	0-4	.000	0-0	.000	0-2-2	0	0	0	0	0	0
at #21/21 LSU	1/4/22		3	0-0	.000	0-0	.000	0-0	.000	0-0-0	2	0	0	0	0	0
GEORGIA	1/8/22		1	0-0	.000	0-0	.000	0-0	.000	0-0-0	0	0	0	0	0	0
at Vanderbilt	1/11/22			DNP -	Coach's	Decision										
#22/23 TENNESSEE	1/15/22		1	0-0	.000	0-0	.000	0-0	.000	0-0-0	0	0	0	0	0	0
at RV/RV Texas A&N	11/19/22			DNP -	Coach's	Decision										

	Career Statistics															
Year	GP-GS	Min-Avg	FG-FGA	Pct	3FG-FGA	Pct	FT-FTA	Pct	Off-Def-Tot-Avg	PF-FO	Ast	то	Blk	Stl	Pts	Avg
2020-21	22-1	309-14.0	39-100	.390	31-78	.397	9-14	.643	5-29-34-1.5	16-0	6	17	6	8	118	5.4
2021-22	12-0	96-8.0	13-44	.295	6-32	.188	4-4	1.000	3-16-19-1.6	7-0	6	3	2	2	36	3.0
TOTAL	34-1	405-11.9	52-144	.361	37-110	.336	13-18	.722	8-45-53 -1.6	23-0	12	20	8	10	154	4.5

KEION BROOKS JR.

Junior | Forward | 6-7 | 210 lbs | Fort Wayne, Ind. | La Lumiere School









2021-22 Season/Career Highs

Points

Season 22, OHIO (11/19/21) Career 23, TENNESSEE (2/6/21)

Rebounds

Season 9. MISSOURI (12/29/21) Career 14, at Tennessee (2/20/21)

Field Goals

9, OHIO (11/19/21) Season Career 9, OHIO (11/19/21)

Field Goals Attempted

18. OHIO (11/19/21) Season 18, OHIO (11/19/21) Career

3-Point Field Goals

1. 5x. last TENNESSEE (1/15/22) Season 2, 2x, last at Missouri (2/3/21) Career

3-Point Field Goals Attempted

4, ROBERT MORRIS (11/12/21) 4, 3x, last ROBERT MORRIS (11/12/21) Career

Free Throws

4, OHIO (11/19/21) Season Career 7, TENNESSEE (2/6/21)

Free Throws Attempted

5. at Texas A&M (1/19/22) Season 8, TENNESSEE (2/6/21)

Career Assists

Season 3. HIGH POINT (12/31/21)

Career 5, at Vanderbilt (2/17/21)

Steals Season

2, SOUTHERN (12/7/21) 2, 5x, last SOUTHERN (12/7/21)

Career **Blocked Shots**

2, 2x, last MISSOURI (12/29/21) Season Career 4, at Vanderbilt (2/17/21)

Minutes Played

37, OHIO (11/19/21) Season 37, OHIO (11/19/21) Career

MISCELLANEOUS	2021-22	CAREER
Dunks	15	35
Double-Figure		
Scoring Games	8	24
Double-Figure		
Rebounding Games	0	2
Games With		
Double-Double	0	2
Games Led UK		
in Scoring	2	4
Games Led UK		
in Rebounding	1	10
Games Led UK		
in Assists	0	3
Games Led UK		
in Steals	2	4
Games Led UK		
in Blocks	3	9
Games With		
3+ Assists	1	5
Games With		
3+ Blocks	0	1
Games With		
3+ Steals	0	0
Games With		
3+ Three-Pointers	0	0

- Averaging a career-high 10.4 points per game and shooting 49.0%
- Logged his eighth double-figure scoring effort with 14 points in the win over Georgia
- Recorded 17 points and nine rebounds in the win vs. Missouri
- Posted nine points, seven boards and three assists in the win over High Point
- Made a career-high nine shots en route to 22 points, plus eight boards, in the win vs. Ohio
- Preseason All-SEC Second Team pick by the league's media and coaches
- "Way better, way more skilled," John Calipari said of the junior's start to the season
- Key leader on the team and one of three captains during the 2021-22 season
- Despite missing the first nine games in 2020-21 with a left leg injury, was a major contrib-
 - Totaled career highs in virtually every major statistical category, including points (10.3) and rebounds (6.8) per game, the latter of which led the team
 - Scored in double figures in 11 of 16 games played
 - 10 points and career-high 14 rebounds in the upset win at No. 19/20 Tennessee
 - Career day in the home game vs. No. 11/10 Tennessee with 23 points and 11 rebounds for his first career double-double
 - Became the third player in the John Calipari era with at least 23 points and at least 10 rebounds off the bench
 - Major impact with 12 points, team-high-tying six boards, and team- and career-high four assists at Florida on just two days of practice after being medically cleared
- Played in all 31 games with six starts and five double-figure scoring games as a freshman
 - Played a then-career-high 27 minutes in the 18-point comeback at Florida, posting his fifth double-figure scoring game of the season with 10 points, and two 3-pointers
- Emerged as a spark in the games at Arkansas and vs. Georgia, posting 10 points and seven rebounds vs. the Razorbacks and eight points and five rebounds vs. the Bulldogs, igniting game-changing runs in both games
- Underrated athlete with a 37-inch maximum vertical and a 7-foot-1 wingspan



BIO BLAST

Birthday: Aug. 7

Parents: Sarita and Keion Brooks Sr

Major: Communication

Did you know ...

He tested at a 12th-grade reading level when he was in the fourth

Make a difference ...

Member of the NABC Player Development Coalition and the SEC Council on Racial Equality and Social Justice

Opponent Date GS Min FG-A Pct. 3FG-A Pct. FT-A Pct. Off-Def-Tot PF Ast TO Blk Stl vs. #9/9 Duke 11/9/21 17 4-10 .400 1-3 .333 0-0 .000 1-2-3 0 2 0 0 9 ROBERT MORRIS 11/12/21 24 5-10 500 1-4 250 2-3 667 0-1-1 O 0 1 0 13 MOUNT ST. MARY'S 11/16/21 25 4-9 444 .000 1.000 2-5-7 0 10 0-02-2 1 1 1 1 **RV/- OHIO** 11/19/21 37 9-18 500 0-3 .000 4-4 1.000 3-5-8 1 0 5 1 0 22 UALBANY 11/22/21 7-11 .636 0-0.000 3-4 .7502-6-8 0 0 2 0 17 NORTH FLORIDA 11/26/21 DNP - Illness CENTRAL MICHIGAN 11/29/21 17 3-10 .300 1-2 500 2-3 .667 2-2-4 0 0 0 1 **SOUTHERN** 12/7/21 20 1-3 333 0-0 .000 0-2 .000 0-1-1 0 2 2 at Notre Dame 12/11/21 32 5-10 500 0-1 000 2-4 500 0-7-7 1 0 0 1 1 12 vs. RV/RV UNC 12/18/21 18 5-10 .500 0-0.000 0-0 .000 2-1-3 2 0 0 0 0 10 WESTERN KENTUCKY 12/22/21 400 .000 1.000 1-0-1 0 0 13 2-5 0-0 4 2 3 5 1-1 MISSOURI 12/29/21 27 .636 0-1 3-4 1 0 17 HIGH POINT 12/31/21 23 4-6 667 0-0 .000 .500 0 3 0 9 at #21/21 LSU 1/4/22 14 0 - 3.000 0-1 .000 2-2 1.000 1-2-3 0 0 1 Λ 2 **GEORGIA** 1/8/22 30 6-8 .750 0-0 .000 2-2 1.000 0-2-2 2 1 0 1 0 14 at Vanderbilt 1/11/22 23 4-7 .571 1-2 500 0-1 .000 3-2-5 2 0 0 9 3 1 #22/23 TENNESSEE 23 3-6 1.000 9 at RV/RV Texas A&M 1/19/22 17 2-8 .250 0-1 .000 3-5 .600 1-1-2 1 1 O 1

	Career Statistics															
Year	GP-GS	Min-Avg	FG-FGA	Pct	3FG-FGA	Pct	FT-FTA	Pct	Off-Def-Tot-Avg	PF-FO	Ast	то	Blk	Stl	Pts	Avg
2019-20	31-6	470-15.2	58-123	.472	5-19	.263	17-27	.630	31-68-99-3.2	46-0	6	25	13	11	138	4.5
2020-21	16-3	375-23.4	64-145	.441	6-28	.214	31-39	.795	40-68-108-6.8	44-2	26	30	13	10	165	10.3
2021-22	17-17	389-22.9	71-145	.490	5-19	.263	29-41	.707	22-51-73-4.3	20-0	13	19	13	8	176	10.4
TOTAL	64-26	1234-19.3	193-413	.467	16-66	.242	77-107	.720	93-187-280-4.4	110-2	45	74	39	29	479	7.5

BRENNAN CANADA

Junior | Forward | 6-6 | 198 lbs | Mount Sterling, Ky. | George Rogers Clark High School







@brennanc14

2021-22 SEASON/CAREER HIGHS Points

2. 3x. last HIGH POINT (12/31/21) Season Career 2, 3x, last HIGH POINT (12/31/21)

Rebounds

1, CENTRAL MICHIGAN (11/29/21) 1, CENTRAL MICHIGAN (11/29/21) Career

Field Goals

1, 3x, last HIGH POINT (12/31/21) Season 1, 3x, last HIGH POINT (12/31/21) Career

Field Goals Attempted

2, WESTERN KENTUCKY (12/22/21) Season Career 2, WESTERN KENTUCKY (12/22/21)

3-Point Field Goals

Season Career

3-Point Field Goals Attempted

1, WESTERN KENTUCKY (12/22/21) Season 1, WESTERN KENTUCKY (12/22/21) Career

Free Throws

Season Career

Free Throws Attempted

Season Career Assists

1, UALBANY (11/22/21) Season 1, UALBANY (11/22/21) Career

Steals Season

Career 1, SOUTH CAROLINA (3/6/21)

Blocked Shots

1, TENNESSEE (1/15/22) Season 1, TENNESSEE (1/15/22) Career Minutes Plaved

3, HIGH POINT (12/31/21) Season 3, HIGH POINT (12/31/21) Career

MISCELLANEOUS	2021-22	CAREER
Dunks	0	0
Double-Figure		
Scoring Games	0	0
Double-Figure		
Rebounding Games	0	0
Games With		
Double-Double	0	0
Games Led UK		
in Scoring	0	0
Games Led UK		
in Rebounding	0	0
Games Led UK		
in Assists	0	0
Games Led UK		
in Steals	0	0
Games Led UK		
in Blocks	1	1
Games With		
3+ Assists	0	0
Games With		
3+ Blocks	0	0
Games With		
3+ Steals	0	0
Games With		
3+ Three-Pointers	0	0

- Recorded his first career block in the win vs. No. 22/23 Tennessee
- Saw action in a career-high three minutes and scored on a layup in the win over High
- Had a bucket in the win over Western Kentucky in two minutes of action
- Scored his first career points off an offensive rebound and put back in the win over Central Michigan
- Registered his first career assist in a minute of the win over UAlbany
- Appeared in two games in 2020-21
 - Logged two minutes vs. South Carolina and recorded his first career steal
- Played in four games in his first season
 - Made first appearance as a Wildcat in regular-season action vs. Eastern Kentucky
- Capped his high school career with 1,371 career points and 776 rebounds
 - Two-year captain
 - Named an All-10th Region First Team selection
 - Averaged 15.0 points and 9.5 rebounds per game as a senior
 - 13 double-doubles
 - · Double-digit scorer over his final three seasons
 - Three-time All-District Team selection and a three-time All-District Tournament Team pick
 - Team claimed two District 40 titles
 - 10th Region runners-up in 2019



BIO BLAST

Birthday: July 15

Parents: Melissa and Lynn Canada

Major: Communication

I'll be your hero ...

His definition of a hero is someone who you can rely on and follow

Fan of the Wildcats ...

Born in Lexington, Ky., and cheered for the Wildcats growing up. De'Aaron Fox is his favorite former Wildcat

Giving back ...

Participated in Big Brothers, Big

Opponent	Date	GS	Min	FG-A	Pct.	3FG-A	Pct.	FT-A	Pct.	Off-Def-Tot	PF	Ast	то	Blk	Stl	Pts
vs. #9/9 Duke	11/9/21			DNP -	Coach's I	Decision										
ROBERT MORRIS	11/12/21		1	0-0	.000	0-0	.000	0-0	.000	0-0-0	0	0	0	0	0	0
MOUNT ST. MARY'S	11/16/21		2	0-0	.000	0-0	.000	0-0	.000	0-0-0	0	0	0	0	0	0
RV/- OHIO	11/19/21			DNP -	Coach's I	Decision										
UALBANY	11/22/21		1	0-0	.000	0-0	.000	0-0	.000	0-0-0	0	1	0	0	0	0
NORTH FLORIDA	11/26/21		1	0-0	.000	0-0	.000	0-0	.000	0-0-0	0	0	0	0	0	0
CENTRAL MICHIGAN	N 11/29/21		1	1-1	1.000	0-0	.000	0-0	.000	1-0-1	0	0	0	0	0	2
SOUTHERN					Coach's I	Decision										
at Notre Dame						Decision										
vs. RV/RV UNC	12/18/21		1	0-0	.000	0-0	.000	0-0	.000	0-0-0	0	0	0	0	0	0
WESTERN KENTUCK	WESTERN KENTUCKY 12/22/21 2				.500	0-1	.000	0-0	.000	0-0-0	0	0	0	0	0	2
MISSOURI	12/29/21			DNP -	Coach's I	Decision										
HIGH POINT	12/31/21		3	1-1	1.000	0-0	.000	0-0	.000	0-0-0	0	0	0	0	0	2
at #21/21 LSU	at #21/21 LSU 1/4/22				DNP - Coach's Decision											
GEORGIA 1/8/22				DNP -	Coach's I	Decision										
at Vanderbilt		DNP -	Coach's I	Decision												
#22/23 TENNESSEE	#22/23 TENNESSEE 1/15/22 1				.000	0-0	.000	0-0	.000	0-0-0	0	0	0	1	0	0
at RV/RV Texas A&N	at RV/RV Texas A&M 1/19/22				Coach's I	Decision										

	Career Statistics															
Year	GP-GS	Min-Avg	FG-FGA	Pct	3FG-FGA	Pct	FT-FTA	Pct	Off-Def-Tot-Avg	PF-FO	Ast	то	Blk	Stl	Pts	Avg
2019-20	4-0	3-0.8	0-0	.000	0-0	.000	0-0	.000	0-0-0-0.0	0-0	0	1	0	0	0	0.0
2020-21	2-0	3-1.5	0-0	.000	0-0	.000	0-0	.000	0-0-0-0.0	0-0	0	2	0	1	0	0.0
2021-22	9-0	13-1.4	3-4	.750	0-1	.000	0-0	.000	1-0-1-0.1	0-0	1	0	1	0	6	0.7
TOTAL	15-0	19-1.3	3-4	.750	0-1	.000	0-0	.000	1-0-1-0.1	0-0	1	3	1	1	6	0.4

ZAN **PAYNE**

RS-Junior G/F 6-4 215 lbs Lexington, Ky. Lexington Catholic High School



@young payne2321

2021-22 Season/Career Highs

Points

Season 4. MOUNT ST. MARY'S (11/16/21) Career 4, MOUNT ST. MARY'S (11/16/21)

Rebounds

Season 2. WESTERN KENTUCKY (12/22/21) 2, 2x, last WKU (12/22/21)

Career **Field Goals**

1, 2x, last WKU (12/22/21) Season 1. 3x. last WKU (12/22/21) Career

Field Goals Attempted

2, 2x, last WKU (12/22/21) Season Career 2, 3x, last WKU (12/22/21)

3-Point Field Goals

Season

Career

3-Point Field Goals Attempted

Season 1 3x last WKU (12/22/21) 1, 3x, last WKU (12/22/21) Career

Free Throws

Season 2, 2x, last TENNESSEE (1/15/22)

2, 2x, last TENNESSEE (1/15/22) Career

Free Throws Attempted

Season 2, 2x, last TENNESSEE (1/15/22) 2, 2x, last TENNESSEE (1/15/22) Career

Assists

Season Career

Steals

1. MOUNT ST. MARY'S (11/16/21) Season

1, MOUNT ST. MARY'S (11/16/21) Career

Blocked Shots Season

Career Minutes Played

3, HIGH POINT (12/31/21)

3, 2x, last HIGH POINT (12/31/21) Career

MISCELLANEOUS	2021-22	
Dunks	0	0
Double-Figure		
Scoring Games	0	0
Double-Figure		
Rebounding Games	0	0
Games With		
Double-Double	0	0
Games Led UK		
in Scoring	0	0
Games Led UK		
in Rebounding	0	0
Games Led UK		
in Assists	0	0
Games Led UK		
in Steals	0	0
Games Led UK		
in Blocks	0	0
Games With		
3+ Assists	0	0
Games With		
3+ Blocks	0	0
Games With		
3+ Steals	0	0
Games With		
3+ Three-Pointers	0	0

- Scored two points in the win over No. 22/23 Tennessee
- Appeared in a career-high-tying three minutes of the win over High Point
- Scored two points and hauled in a pair of rebounds in two minutes of the win over Western Kentucky
- Recorded a career-high four points and a steal in the win over Mount St. Mary's
- Graduated in August with a degree in communication
- Appeared in two games in 2020-21 after missing the first two seasons from a knee injury suffered in high school
 - · Played three minutes vs. South Carolina in the regular-season finale and scored his first points and grabbed his first two rebounds
 - Made his collegiate debut with a minute of action against Morehead Stat, his first action in any official game -- high school or college -- since February 2018
- Spent his first two seasons as Wildcat rehabbing his knee after suffering an injury during his senior season in high school. Took a medical redshirt in his first season
- A highly-productive player out of Lexington Catholic. Scored 1,282 career points, which ranks 14th all-time in program history
 - Also collected 934 career rebounds, which ranks fourth all-time in school history
 - · Three-year starter in high school
 - Averaged 19.3 points and 8.7 rebounds a game as a senior at Lexington Catholic



BIO BLAST

Birthday: March 23

Parents: Michelle and Kenny Payne

Degree: With a degree already in hand, he is now pursuing an undergraduate certificate in business and economics

Hitting the books ...

Three-time selection to the All-SEC Academic Team and a three-time Dean's List member

Gamer ...

A video game player, his favorites are NBA2K and Fortnite

Game-By-Game Statistics Opponent Date GS Min FG-A Pct. 3FG-A Pct. FT-A Pct. Off-Def-Tot PF Ast TO Blk Stl Pts vs. #9/9 Duke 11/9/21 DNP - Coach's Decision ROBERT MORRIS 11/12/21 .000 .000 0-0-0 MOUNT ST. MARY'S 11/16/21 2 1-1 1.000 0-0 .000 2-2 1.000 0-0-0 0 0 0 0 1 4 **RV/- OHIO** 11/19/21 DNP - Coach's Decision **UALBANY** 11/22/21 0-0 .000 0-0 .000 0-0 .000 0-0-0 0 0 0 0 0 0 1 NORTH FLORIDA 11/26/21 1 0-2 .000 0-1 .000 0-0 .000 0-0-0 0 0 0 0 0 0 CENTRAL MICHIGAN 11/29/21 1 0-1 .000 0-1 .000 0-0-0 0 0 0 0 0 **SOUTHERN** 12/7/21 DNP - Coach's Decision 12/11/21 at Notre Dame DNP - Coach's Decision 0-0-0 n n vs. RV/RV UNC 12/18/21 .000 0-0 .000 0-0 0-0 .000 WESTERN KENTUCKY 12/22/21 .500 0-1 .000 0-0 .000 0-2-2 0 0 0 0 1-2 MISSOURI 12/29/21 DNP - Coach's Decision HIGH POINT 12/31/21 3 0-0 .000 0-0 .000 0-0 .000 0-0-0 0 1 0 at #21/21 LSU 1/4/22 DNP - Coach's Decision **GFORGIA** 1/8/22 DNP - Coach's Decision 1/11/22 DNP - Coach's Decision #22/23 TENNESSEE 1/15/22 .000 1.000 0-0-0 0 0 at RV/RV Texas A&M 1/19/22 DNP - Coach's Decision

							Career	Statis	tics							
Year	GP-GS	Min-Avg	FG-FGA	Pct	3FG-FGA	Pct	FT-FTA	Pct	Off-Def-Tot-Avg	PF-FO	Ast	то	Blk	Stl	Pts	Avg
2020-21	2-0	4-2.0	1-2	.500	0-0	.000	0-0	.000	1-1-2-1.0	0-0	0	0	0	0	2	1.0
2021-22	9-0	13-1.4	2-6	.333	0-3	.000	4-4	1.000	0-2-2-0.2	1-0	0	1	0	1	8	0.9
TOTAL	11-0	17-1.5	3-8	.375	0-3	.000	4-4	1.000	1-3-4-0.4	1-0	0	1	0	1	10	0.9

SHAEDON **SHARPE**

Freshman | Guard | 6-6 | 200 lbs | London, Ontario | Dream City Christian Academy



@Shaedon.Sharpe 2021-22 Season/Career Highs Points Season Career Rebounds Season Career Field Goals Season Career Field Goals Attempted Season Career 3-Point Field Goals Season Career 3-Point Field Goals Attempted Season Career Free Throws Season Career Free Throws Attempted Season Career Assists Season Career Steals Season Career

Blocked Shots Season Career Minutes Played Season Career

0 0 0	0 0
0	
0	
	0
	0
0	
0	
	0
0	0
0	0
0	0
0	0
0	0
0	0
0	0
0	0
	0
	0

@ShaedonSharpe | @ @shaedonsharpe | & @Shaedon.Sharpe

- Midseason enrollee who joined the team in January
- Ranked the No. 1 overall prospect in the 2022 class by ESPN, Rivals and 247Sports prior to enrolling at Kentucky a semester early
 - He is the first No. 1 overall prospect to sign with the Wildcats since Nerlens Noel in
- Listed as the No. 1 shooting guard in the class by all three major recruiting services
- Averaged 22.6 points, 5.8 rebounds and 2.7 assists in the 2021 Nike Elite Youth Basketball League
 - Led the event in points scored and finished in the top five in 3-pointers made
- Calipari on Sharpe's playing status in early January: "We will bring him along slow. I want him in practice. I want to see him fly up and down the courty and play that way and have that mentality. It takes time to teach it. I want to see if he can make shots when he's playing that fast and all that stuff. But he's not ready to be playing in games yet."
- Attended the NBPA Top 100 camp and the Pangos All-American Camp
- Began his high school career at H.B. Beal Secondary School in his hometown and led his team to the Ontario Federation of School Athletic Associations Championship
- Finished his high school career at Dream City Christian Academic in Glendale, Arizona
- Averaged 21.4 points and six rebounds per game as a junior Represented Canada at the 2019 FIBA Under-16 Americas Championship in Brazil
 - Averaged 13 points, 3.7 boards and 2.3 assists as the team won a silver medal



BIO BLAST

Birthday: May 30

Parents: Julia Bell and Robert Sharpe

Oh, Canada!

Is the fourth Wildcat to hail from Canada during the Calipari era joining Shai Gilgeous-Alexander (2018), Mychal Mulder (2016-17) and Jamal Murray (2016)

In the family ...

Cousin, Dasan Brown, plays for the Toronto Blue Javs

Worldy connoisseur ...

Likes jerk chicken and reggae music

Opponent	Date	GS	Min	FG-A	Pct.	3FG-A	Pct.	FT-A	Pct.	Off-Def-Tot PF	Ast	то	Blk	Stl	Pts
GEORGIA	1/8/22			DNP -	Coach's	Decision									
at Vanderbilt	1/11/22			DNP -	Coach's	Decision									
#22/23 TENNESSEE	1/15/22			DNP -	Coach's	Decision									
at RV/RV Texas A&N	DNP -	Coach's	Decision												

							Career	Stati:	stics							
Year	GP-GS	Min-Avg	FG-FGA	Pct	3FG-FGA	Pct	FT-FTA	Pct	Off-Def-Tot-Avg	PF-FO	Ast	то	Blk	Stl	Pts	Avg
2021-22																
TOTAL																

BRYCE **HOPKINS**

Freshman | Forward | 6-6 | 220 lbs | Oak Park, III. | Fenwick High School



@BryceHopkins @ @brycehopkins

2021-22 Season/Career Highs Points 7, 2x, last NORTH FLORIDA (11/26/21) Season 7, 2x, last NORTH FLORIDA (11/26/21) Career Rebounds

Season 7, OHIO (11/19/21) 7, OHIO (11/19/21) Career

Field Goals

3, CENTRAL MICHIGAN (11/29/21) Season 3, CENTRAL MICHIGAN (11/29/21) Career

Field Goals Attempted

9, CENTRAL MICHIGAN (11/29/21) Season Career 9, CENTRAL MICHIGAN (11/29/21)

3-Point Field Goals

2, NORTH FLORIDA (11/26/21) Season 2, NORTH FLORIDA (11/26/21) Career

3-Point Field Goals Attempted

Season 3, 2x, last CENTRAL MICH. (11/29/21) 3, 2x, last CENTRAL MICH. (11/29/21) Career

Free Throws

2, OHIO (11/19/21) Season 2, OHIO (11/19/21) Career

Free Throws Attempted

2, 3x, last at Texas A&M (1/19/22) Season Career 2, 3x, last at Texas A&M (1/19/22)

Assists Season

3. CENTRAL MICHIGAN (11/29/21) 3, CENTRAL MICHIGAN (11/29/21) Career

Steals

Season 1, 4x, last GEORGIA (1/8/22) Career 1, 4x, last GEORGIA (1/8/22)

Blocked Shots

1, 2x, last ALBANY (11/22/21) Season 1, 2x, last ALBANY (11/22/21) Career

Minutes Played

17, CENTRAL MICHIGAN (11/29/21) Season 17, CENTRAL MICHIGAN (11/29/21) Career

MISCELLANEOUS	2021-22	CAREER	
Dunks	1	1	
Double-Figure			
Scoring Games	0	0	
Double-Figure			
Rebounding Games	0	0	
Games With			
Double-Double	0	0	
Games Led UK			
in Scoring	0	0	
Games Led UK			
in Rebounding	0	0	
Games Led UK			
in Assists	0	0	
Games Led UK			
in Steals	0	0	
Games Led UK			
in Blocks	0	0	
Games With			
3+ Assists	1	1	
Games With			
3+ Blocks	0	0	
Games With			
3+ Steals	0	0	
Games With			
3+ Three-Pointers	0	0	

- Played 15 minutes in the win at Vanderbilt, his most action since Nov. 29
- Scored five points, including his first career dunk, in nine minutes against North Caro-
- · Contributed six points, four rebounds and three assists against Central Michigan
- Tied his career high with seven points, including two 3-pointers, in eight minutes vs. North Florida
- With his front-court teammates in foul trouble, made the most of his opportunity in the win vs. Ohio with seven points and seven rebounds with most of his production coming in the critical first half when Oscar Tshiebwe was forced to the bench
- Scored his first career points (four) in 12 minutes in the win vs. Robert Morris
- Recorded 18 points and nine rebounds in the Blue-White Game
- Considered a four-star prospect
- Consensus top-50 recruit in the class of 2021 and ranked as high as No. 33 overall by **ESPN**
- Drawn rave reviews in the preseason from coaches and teammates for his skills and
- Averaged 24.4 points, 12.5 rebounds, 3.0 assists, 1.8 steals and 1.5 blocks per game as for Fenwick High School in his senior season
- MaxPreps Illinois Player of the Year
- Tabbed to the Chicago Land Prep Hoops All-State First Team
- Two-time Chicago League Player of the Year
- Named to the Jordan Brand Classic and the Allen Iverson Roundball Classic



BIO BLAST

Birthday: Sept. 7

Parents: Karen and Clyde Hopkins

Major: Communication

In the genes ..

Father played basketball at Tennessee Tech

Why No. 23 ...

Because of Michael Jordan and LeBron James

Best basketball memory ... Committing to Kentucky

Opponent	Date	GS	Min	FG-A	Pct.	3FG-A	Pct.	FT-A	Pct.	Off-Def-Tot	PF	Ast	то	Blk	Stl	Pts
vs. #9/9 Duke	11/9/21		3	0-1	.000	0-0	.000	0-0	.000	0-0-0	0	0	0	0	0	0
ROBERT MORRIS	11/12/21		12	2-3	.667	0-0	.000	0-0	.000	0-2-2	1	0	1	0	0	4
MOUNT ST. MARY'S	11/16/21		14	1-4	.250	0-1	.000	0-0	.000	0-1-1	2	0	0	1	1	2
RV/- OHIO	11/19/21		16	2-4	.500	1-2	.500	2-2	1.000	3-4-7	1	1	1	0	0	7
UALBANY	11/22/21		10	1-1	1.000	0-0	.000	0-0	.000	1-2-3	0	0	1	1	0	2
NORTH FLORIDA	11/26/21		8	2-3	.667	2-3	.667	1-2	.500	1-1-2	0	0	2	0	0	7
CENTRAL MICHIGAN	N 11/29/21		17	3-9	.333	0-3	.000	0-0	.000	3-1-4	0	3	1	0	0	6
SOUTHERN	12/7/21		2	0-0	.000	0-0	.000	0-0	.000	0-0-0	0	0	0	0	0	0
at Notre Dame	12/11/21		5	0-2	.000	0-2	.000	0-0	.000	0-0-0	0	0	0	0	0	0
vs. RV/RV UNC	12/18/21		9	2-3	.667	1-1	1.000	0-0	.000	0-2-2	2	0	0	0	1	5
WESTERN KENTUCKY	/ 12/22/21		5	1-3	.333	0-0	.000	0-0	.000	3-0-3	0	0	2	0	0	2
MISSOURI	12/29/21		5	1-2	.500	0-0	.000	0-0	.000	0-0-0	0	0	0	0	0	2
HIGH POINT	12/31/21		12	1-3	.333	0-2	.000	0-1	.000	0-0-0	0	1	1	0	1	2
at #21/21 LSU	1/4/22		2	0-1	.000	0-0	.000	0-0	.000	1-0-1	1	0	2	0	0	0
GEORGIA	1/8/22		6	0-1	.000	0-0	.000	0-0	.000	0-0-0	2	1	1	0	1	0
at Vanderbilt	1/11/22		15	1-2	.500	0-0	.000	0-0	.000	1-4-5	2	1	1	0	0	2
#22/23 TENNESSEE	1/15/22		4	1-1	1.000	1-1	1.000	0-0	.000	0-0-0	1	0	0	0	0	3
at RV/RV Texas A&N	Л 1/19/22		1	0-1	.000	0-0	.000	1-2	.500	1-0-1	0	0	0	0	0	1

	Career Statistics															
Year	GP-GS	Min-Avg	FG-FGA	Pct	3FG-FGA	Pct	FT-FTA	Pct	Off-Def-Tot-Avg	PF-FO	Ast	то	Blk	Stl	Pts	Avg
2021-22	18-0	146-8.1	18-44	.409	5-15	.333	4-7	.571	14-17-31-1.7	12-0	7	13	2	4	45	2.5
TOTAL	18-0	146-8.1	18-44	.409	5-15	.333	4-7	.571	14-17-31-1.7	12-0	7	13	2	4	45	2.5

KAREEM WATKINS

Sophomore | Guard | 5-8 | 170 lbs | Camden, N.J. | Kingsway Regional High School



astink cvp

2021-22 SEASON/CAREER HIGHS Points Season -

Career Rebounds

Season 1, 3x, last CENTRAL MICH. (11/29/21) Career 1, 3x, last CENTRAL MICH. (11/29/21)

Field Goals

Season -Career -

Field Goals Attempted

Season 1, CENTRAL MICHIGAN (11/29/21) Career 1, CENTRAL MICHIGAN (11/29/21)

3-Point Field Goals

Season -Career -

3-Point Field Goals Attempted

Season Career Free Throws
Season -

Free Throws Attempted

Season Career Assists

Career

Season 1, 2x, last WKU (12/22/21) Career 1, 2x, last WKU (12/22/21)

Steals

Season 1, 2x, last HIGH POINT (12/31/21) Career 1, 2x, last HIGH POINT (12/31/21)

Blocked Shots
Season Career Minutes Played

Season 3, HIGH POINT (12/31/21) Career 3, HIGH POINT (12/31/21)

M		_	
MISCELLANEOUS	2021-22		
Dunks	0	0	
Double-Figure			
Scoring Games	0	0	
Double-Figure			
Rebounding Games	0	0	
Games With			
Double-Double	0	0	
Games Led UK			
in Scoring	0	0	
Games Led UK			
in Rebounding	0	0	
Games Led UK			
in Assists	0	0	
Games Led UK			
in Steals	0	0	
Games Led UK			
in Blocks	0	0	
Games With			
3+ Assists	0	0	
Games With			
3+ Blocks	0	0	
Games With			
3+ Steals	0	0	
Games With			
3+ Three-Pointers	0	0	

- Had a steal in a career-high three minutes of the win over High Point
- Dished out an assist in two minutes of the win over Western Kentucky
- Recorded his first career assist and first career steal in a minute vs. North Florida
- Hauled in his first career rebound in two minutes of the win vs. Mount St. Mary's. Also had a rebound in a minute of action against Central Michigan
- Saw his first career action with two minutes vs. South Carolina in 2020-21
- Appeared in all 26 games for Kingsway Regional High School during his senior season
 - Averaged 8.7 points per game and notched 11 double-figure scoring efforts
 - Knocked down multiple 3-pointers in 12 games
 - Scored a season-high 19 points on six made 3s with four assists against Woodstown
 - Also posted 16 points, five rebounds and four assists at Clearview and recorded 15 points, six boards and five dimes vs. Cumberland
 - Dished out four or more assists in 14 games
 - Produced three or more steals in 10 games
 - Helped advance Kingsway to the 2020 NJSIAA Group 4 Championship field of 64
- With a 38.5-inch vertical, can dunk despite his size



BIO BLAST

Birthday: Feb. 3

Parents: Syreeta Brittingham and

Dajuan Wagner

Major: Finance

Hidden talent ... Can juggle

Pregame playlist ...

Listens to NBA YoungBoy, Polo G

and Lil Durk

La Familia ...

Stepson of Dajuan Wagner, John Calipari's first one-and-done player at Memphis

Game-By-Game Statistics																
Opponent	Date	GS	Min	FG-A	Pct.	3FG-A	Pct.	FT-A	Pct.	Off-Def-Tot	PF	Ast	то	Blk	Stl	Pts
vs. #9/9 Duke	11/9/21			DNP -	Coach's	Decision										
ROBERT MORRIS	11/12/21		1	0-0	.000	0-0	.000	0-0	.000	0-0-0	0	0	0	0	0	0
MOUNT ST. MARY'S	11/16/21		2	0-0	.000	0-0	.000	0-0	.000	0-1-1	1	0	2	0	0	0
RV/- OHIO	11/19/21			DNP -	Coach's	Decision										
UALBANY	11/22/21		1	0-0	.000	0-0	.000	0-0	.000	0-0-0	1	0	0	0	0	0
NORTH FLORIDA	11/26/21		1	0-0	.000	0-0	.000	0-0	.000	1-0-1	0	1	0	0	1	0
CENTRAL MICHIGAN	11/29/21		1	0-1	.000	0-0	.000	0-0	.000	0-1-1	0	0	0	0	0	0
SOUTHERN	12/7/21			DNP -	Coach's	Decision										
at Notre Dame	12/11/21			DNP -	Coach's	Decision										
vs. RV/RV UNC	12/18/21		1	0-0	.000	0-0	.000	0-0	.000	0-0-0	0	0	0	0	0	0
WESTERN KENTUCKY	12/22/21		2	0-0	.000	0-0	.000	0-0	.000	0-0-0	0	1	0	0	0	0
MISSOURI	12/29/21			DNP -	Coach's	Decision										
HIGH POINT	12/31/21		3	0-0	.000	0-0	.000	0-0	.000	0-0-0	0	0	0	0	1	0
at #21/21 LSU	1/4/22			DNP -	Coach's	Decision										
GEORGIA	1/8/22			DNP -	Coach's	Decision										
at Vanderbilt	1/11/22			DNP -	Coach's	Decision										
#22/23 TENNESSEE	1/15/22		1	0-0	.000	0-0	.000	0-0	.000	0-0-0	0	0	1	0	0	0
at RV/RV Texas A&N	DNP -	Coach's	Decision													

Camo-Ry-Camo Statistics

	Career Statistics															
Year	GP-GS	Min-Avg	FG-FGA	Pct	3FG-FGA	Pct	FT-FTA	Pct	Off-Def-Tot-Avg	PF-FO	Ast	то	Blk	Stl	Pts	Avg
2020-21	1-0	2-2.0	0-0	.000	0-0	.000	0-0	.000	0-0-0-0.0	0-0	0	0	0	0	0	0.0
2021-22	9-0	13-1.4	0-1	.000	0-0	.000	0-0	.000	1-2-3-0.3	2-0	2	3	0	2	0	0.0
TOTAL	10-0	15-1.5	0-1	.000	0-0	.000	0-0	.000	1-2-3-0.3	2-0	2	3	0	2	0	0.0

KELLAN GRADY

Graduate | Guard | 6-5 | 205 lbs | Boston | Davidson College



@KellanGrady31 @ @kellangrady31

2021-22 Season/Career Highs*

Points

Season 23, 2x, last HIGH POINT (12/31/21) Career 39, at St. Bonaventure (2/27/18)

Rebounds

Season 6, vs. North Carolina (12/18/21) Career 10, VS. Marquette (11/28/19)

Field Goals

Season 8, HIGH POINT (12/31/21)
Career 12, 2x, last LIPSCOMB (3/9/19)

Field Goals Attempted

Season 13, 2x, last GEORGIA (1/8/22) Career 26, at St. Bonaventure (2/27/18)

3-Point Field Goals

Season 7, HIGH POINT (12/31/21)
Career 7, 4x, last HIGH POINT (12/31/21)

3-Point Field Goals Attempted Season 12, at LSU (1/4/22)

Career 14, at St. Boneventure (2/27/18)

Free Throws

Season 3, 2x, last WKU (12/22/21) Career 16, at St. Bonaventure (2/27/18)

Free Throws Attempted

Season 5, WESTERN KENTUCKY (12/22/21)
Career 16, at St. Bonaventure (2/27/18)

Assists

Season 3, 2x, last SOUTHERN (12/7/21)

Career 6, NEVADA (11/19/19)

Steals Season

Career 4, 2x, last vs. NEVADA (11/19/19)

3. ROBERT MORRIS (11/12/21)

BIOCKED Shots

Season 1, 2x, last TENNESSEE (1/15/22) Career 2, vs. Northeastern (11/24/18)

Minutes Played

Season 39, 2x, last GEORGIA (1/8/22) Career 57, at George Washington (1/29/20)

MISCELLANEOUS	2021-22	CAREER*
Dunks	3	39
Double-Figure		
Scoring Games	7	103
Double-Figure		
Rebounding Games	0	1
Games With		
Double-Double	0	1
Games Led UK		
in Scoring	3	54
Games Led UK		
in Rebounding	0	15
Games Led UK		
in Assists	0	18
Games Led UK		
in Steals	6	47
Games Led UK		
in Blocks	1	12
Games With		
3+ Assists	2	46
Games With		
3+ Blocks	0	0
Games With		
3+ Steals	1	12
Games With		
3+ Three-Pointers	9	52
*includes Davidson sta	atistics	

- Made a team-high 49 3-pointers
- Shooting 43.0% from 3, ranked first in the SEC and 31st nationally through games on Jan. 19
- Matched his season high with 23 points on a career-high-tying seven 3s in the win over High Point
- Scored a season-high 23 points with six 3-pointers in the win over Western Kentucky
- 18 points with five 3-pointers to go along with a season-high six rebounds in the North Carolina win
 - Scored a game-high 19 points with four 3-pointers in the win vs. Robert Morris
- Nine games with at least three 3-pointers this season
- · Graduate transfer from Davidson
- Preseason All-SEC Second Team pick by the league's media and coaches
- Jerry West Award preseason watch list for the country's top shooting guard
- Sixth player in Davidson history with 2,000 career points
- Entered the 2021-22 season with the second-most points in the nation
- · Averaged more than 17 points per game in all four seasons at Davidson
- All-Atlantic 10 Team all four seasons, including first-team honors his senior, sophomore years
- Averaged 17.1 points, 4.6 rebounds and 2.4 assists per game in his senior season
 - Made three or more 3s in 11 outings
 - Recorded 32 points and six boards against George Mason
- Averaged 17.2 points per game, which ranked fifth in the league, in 2019-20
 - Averaged 18.0 points per game against league foes
 - Recorded his first-career double-double with 28 points and 10 rebounds against Marquette
- Ranked third in the league with 17.3 points per game
 - Topped double digits in 22 games, including 13 20-point efforts
 - Three-time Atlantic 10 Player of the Week
- Named the Atlantic 10 Rookie of the Year in his freshman season after averaging 18.0 points per game on 50.1% shooting
 - Five-time Atlantic 10 Rookie of the Week
 - Second freshman in school history to begin his career with consecutive 20-point outings
 - Made 73 3-pointers, including at least four treys in eight games
- Led Northfield Mount Hermon to the 2015 Massachusetts Division I state title and the 2016 New England Championship



BIO BLAST

Birthday: Sept. 11

Parents: Danielle and Rob Grady

Major: Undergraduate certificate in business and economics

Social justice leader ...

Launched CARE, a social justice initiative aimed at raising awareness about racial injustice and to promote and create change in equality

Leadership runs in the family ...Grandmother is Sophia Theresa Williams-de Bruyn, a former South

African anti-apartheid activist

Opponent	Date	GS	Min	FG-A	Pct.	3FG-A	Pct.	FT-A	Pct.	Off-Def-Tot	PF	Ast	то	Blk	Stl	Pts
vs. #9/9 Duke	11/9/21	*	31	3-8	.375	3-7	.429	0-0	.000	0-2-2	0	0	0	0	1	9
ROBERT MORRIS	11/12/21	*	24	7-11	.636	4-6	.667	1-1	1.000	0-0-0	0	1	0	0	3	19
MOUNT ST. MARY'S	11/16/21	*	23	3-5	.600	2-3	.667	0-0	.000	1-1-2	0	0	0	0	2	8
RV/- OHIO	11/19/21	*	20	0-2	.000	0-1	.000	0-0	.000	0-1-1	0	0	0	0	0	0
UALBANY	11/22/21	*	29	4-7	.571	3-5	.600	3-4	.750	0-2-2	2	1	1	0	0	14
NORTH FLORIDA	11/26/21	*	25	4-11	.364	0-4	.000	0-0	.000	0-1-1	0	1	0	0	2	8
CENTRAL MICHIGAN	11/29/21	*	28	3-8	.375	1-5	.200	0-0	.000	0-1-1	0	3	1	0	2	7
SOUTHERN	12/7/21	*	35	3-7	.429	3-7	.429	0-0	.000	0-0-0	0	3	1	0	0	9
at Notre Dame	12/11/21	*	35	3-8	.375	2-7	.286	0-0	.000	0-4-4	1	1	0	0	0	8
vs. RV/RV UNC	12/18/21	*	31	6-8	.750	5-7	.714	1-2	.500	0-6-6	1	1	1	0	0	18
WESTERN KENTUCKY	12/22/21	*	34	7-10	.700	6-9	.667	3-5	.600	1-2-3	0	1	0	0	0	23
MISSOURI	12/29/21	*	32	2-5	.400	2-5	.400	2-2	1.000	0-1-1	1	0	0	0	1	8
HIGH POINT	12/31/21	*	25	8-12	.667	7-10	.700	0-1	.000	1-3-4	0	0	1	1	2	23
at #21/21 LSU	1/4/22	*	39	4-13	.308	4-12	.333	1-2	.500	0-1-1	1	2	2	0	2	13
GEORGIA	1/8/22	*	39	4-13	.308	1-7	.143	0-0	.000	1-1-2	2	1	2	0	2	9
at Vanderbilt	1/11/22	*	35	4-9	.444	1-3	.333	0-0	.000	0-0-0	1	2	1	0	0	9
#22/23 TENNESSEE	1/15/22	*	27	5-8	.625	4-7	.571	2-2	1.000	0-1-1	1	1	2	1	0	16
at RV/RV Texas A&N	1/19/22	*	34	2-10	.200	1-9	.111	0-0	.000	1-2-3	3	1	1	0	0	5

	Career Statistics															
Year	GP-GS	Min-Avg	FG-FGA	Pct	3FG-FGA	Pct	FT-FTA	Pct	Off-Def-Tot-Avg	PF-FO	Ast	то	Blk	Stl	Pts	Avg
2017-18	33-32	1163-35.2	219-437	.501	73-196	.372	82-102	.804	23-85-108-3.3	68-0	64	32	3	27	593	18.0
2018-19	30-30	1127-37.6	194-430	.451	58-170	.341	72-98	.735	12-122-134-4.5	46-0	57	50	5	31	518	17.3
2019-20	30-29	1074-35.8	185-400	.463	51-138	.370	94-118	.797	16-110-126-4.2	55-0	75	62	5	35	515	17.2
2020-21	22-22	756-34.4	136-289	.471	58-152	.382	46-68	.676	9-93-102-4.6	26-0	52	35	5	17	376	17.1
2021-22	18-18	546-30.3	72-155	.465	49-114	.430	13-19	.684	5-29-34-1.9	13-0	19	13	2	17	206	11.4
TOTAL	133-131	L 4666-35.1	806-1711	.471	289-770	.375	307-405	.758	65-438-503-3.8	208-0	267	192	20	127	2208	16.6

OSCAR **TSHIEBWE**

Junior Forward 6-9 255 lbs Lubumbashi, Democratic Republic of the Congo West Virginia University



@0scartshiebwe34@0scartshiebwe4

2021-22 Season/Career Highs*

Points

Season 30, at Vanderbilt (1/11/22) Career 30, at Vanderbilt (1/11/22)

Rebounds

Season 28, WESTERN KENTUCKY (12/22/21)
Career 28, WESTERN KENTUCKY (12/22/21)

Field Goals

Season 13, GEORGIA (1/8/22) Career 13, GEORGIA (1/8/22)

Field Goals Attempted

Season 20, GEORGIA (1/8/22) Career 20, GEORGIA (1/8/22)

3-Point Field Goals

Season Career

3-Point Field Goals Attempted

Season -Career -

Free Throws

Season 9, MISSOURI (12/29/21)
Career 9, 2x, last MISSOURI (12/29/21)

Free Throws Attempted

Season 11, CENTRAL MICHIGAN (11/29/21) Career 13, vs. Wichita State (11/27/19)

Assists

Season 3, ROBERT MORRIS (11/12/21)
Career 3, 2x, last ROBERT MORRIS (11/12/21)

Steals

Season 3, 5x, last at Texas A&M (1/19/22) Career 3, 7x, last at Texas A&M (1/19/22)

Blocked Shots

Season 4, SOUTHERN (12/7/21)

Career 4, 2x, last SOUTHERN (12/7/21)

Minutes Played

Season 39, GEORGIA (1/8/22) Career 39, GEORGIA (1/8/22)

2021-22	CAREER	
28	59	
14	38	
16	31	
12	24	
7	17	
17	37	
0	0	
10	28	
10	21	
1	2	
4	7	
5	7	
0	0	
statistics		
	28 14 16 12 7 17 0 10 10 1 4 5	28 59 14 38 16 31 12 24 7 17 17 37 0 0 10 28 10 21 1 2 4 7 5 7 0 0

◎ @oscar_tshiebwe | ♂ @Oscartshiebwe34

- Leads the country in rebounding (14.8), offensive rebounds per game (5.2), offensive rebounding percentage (20.8%) and defensive rebounding percentage (35.4%) through games on Jan. 19
- Leads UK with 16.1 points per game and six 20 or more scoring efforts
- Ranks third in the nation with 12 double-doubles through games on Jan. 19
- Four 20-rebound performances this season
- Looking to become the first player to average at least 15 points and at least 15 rebounds per game since Drake's Lewis Lloyd (30.2 ppg, 15.0 rpg) and Alcorn State's Larry Smith (20.1 ppg, 15.1 rpg) did id in 1979-80
- Recorded a career-high 30 points and 13 rebounds at Vanderbilt, the first Wildcat with at least 30 points and at least 10 rebounds since Patrick Patterson had 33 points and 11 boards vs. Tennessee State on Dec. 22, 2008

in a game since Jamal Mashburn totaled 38 points and 19 boards vs. Eastern Kentucky on Dec. 8, 1992

- Posted 29 points and 17 rebounds vs. Georgia, the first UK player with at least 29 points and at least 17 rebounds
- Set a Rupp Arena record with 28 rebounds in the win over Western Kentucky, more than WKU's entire team (27)
 - It tied for the sixth-most rebounds in UK history and the most for a Wildcat in a regulation-length game in more than 52 years, when Dan Issel grabbed 29 rebounds vs. LSU on February 22, 1969
 - According to STATS, his 28 rebounds are the most in Division I college basketball since Kendall Gray from Delaware State recorded 30 at Coppin State on March 5, 2015
 - Named USBWA National Player of the Week, NCAA March Madness National Player of the Week and SEC Co-Player of the Week on Dec. 27 after the performance
- Dominant in his UK debut with 17 points and a career-high 20 rebounds vs. No. 9/9 Duke
 - In addition to setting the Champions Classic record for rebounds, he also set the UK record for most boards in a Wildcat debut and set a Calipari era record high
- First UK player with three games of at least 20 points and at least 15 rebounds since Kenny Walker did it five times in the 1984-85 season
- · Made the John R. Wooden Award and Lute Olson midseason watch lists for national player of the year
- Kareem Abdul-Jabbar preseason watch list for nation's best center
- Transferred to Kentucky in mid-January after a season and a half at West Virginia
 - Joined the team in early February but was not eligible for competition for the 2020-21 season under previous NCAA transfer rules; did practice with the team
- Appeared in 10 games his sophomore season and averaged 8.5 points and 7.8 rebounds
- Named to the 2019-20 All-Big 12 Conference Second Team and Big 12 All-Freshman Team in his first season
 - · Led the team in scoring (11.2 points per game) and rebounding (9.3 boards per game)
 - Led WVU as a freshman with 19 games in double figures and 10 double-doubles
 - First in the Big 12 in offensive rebounds per game (4.1) and second in rebounds per game (9.3)
 Led the country in offensive rebounding percentage (19.0%) in 2019-20
- Two-time Pennsylvania state champion with 1,480 career points at Kennedy Catholic High School



BIO BLAST

Birthday: Nov. 27

Parents: Kaya Rosalie and the late Mbuvi Tshiebwe

Maior: Communication

Did vou know ...

He moved to the U.S. at 16 and had not seen his family in person since then until this past summer

He chose 34 because ...

His favorite big man of all-time is Hakeem Olajuwon

Multilingual ...

He can speak six different languages

Opponent	Date	GS	Min	FG-A	Pct.	3FG-A	Pct.	FT-A	Pct.	Off-Def-Tot	PF	Ast	то	Blk	Stl	Pts
vs. #9/9 Duke	11/9/21	*	29	8-14	.571	0-0	.000	1-1	1.000	12-8-20	3	1	2	2	1	17
ROBERT MORRIS	11/12/21	*	29	5-11	.455	0-0	.000	4-6	.667	10-10-20	2	3	1	3	0	14
MOUNT ST. MARY'S	11/16/21	*	33	11-14	.786	0-0	.000	2-2	1.000	5-11-16	2	1	2	3	1	24
RV/- OHIO	11/19/21	*	20	0-3	.000	0-0	.000	0-0	.000	6-4-10	2	1	1	0	0	0
UALBANY	11/22/21	*	22	6-6	1.000	0-0	.000	0-1	.000	3-11-14	4	0	4	0	1	12
NORTH FLORIDA	11/26/21	*	32	5-9	.556	0-0	.000	2-3	.667	5-11-16	1	2	3	2	2	12
CENTRAL MICHIGAN	11/29/21	*	26	6-8	.750	0-0	.000	8-11	.727	7-9-16	3	0	0	1	3	20
SOUTHERN	12/7/21	*	24	9-11	.818	0-0	.000	5-7	.714	4-7-11	4	2	0	4	2	23
at Notre Dame	12/11/21	*	37	11-14	.786	0-0	.000	3-4	.750	3-4-7	1	1	1	2	3	25
vs. RV/RV UNC	12/18/21	*	22	7-12	.583	0-0	.000	2-3	.667	4-8-12	4	1	2	0	0	16
WESTERN KENTUCKY	12/22/21	*	35	6-12	.500	0-0	.000	2-2	1.000	5-23-28	1	0	2	1	3	14
MISSOURI	12/29/21	*	30	2-10	.200	0-0	.000	9-10	.900	7-13-20	4	0	4	2	1	13
HIGH POINT	12/31/21	*	25	7-8	.875	0-0	.000	1-2	.500	3-5-8	1	1	1	0	0	15
at #21/21 LSU	1/4/22	*	29	4-9	.444	0-0	.000	0-3	.000	4-9-13	2	0	2	1	2	8
GEORGIA	1/8/22	*	39	13-20	.650	0-0	.000	3-4	.750	5-12-17	4	1	0	2	1	29
at Vanderbilt	1/11/22	*	34	11-16	.688	0-0	.000	8-10	.800	2-11-13	2	1	0	0	1	30
#22/23 TENNESSEE	1/15/22	*	31	4-8	.500	0-0	.000	1-2	.500	3-9-12	2	0	2	0	3	9
at RV/RV Texas A&N	1 1/19/22	*	32	2-5	.400	0-0	.000	4-4	1.000	6-8-14	3	1	2	3	3	8

	Career Statistics															
Year	GP-GS	Min-Avg	FG-FGA	Pct	3FG-FGA	Pct	FT-FTA	Pct	Off-Def-Tot-Avg	PF-FO	Ast	то	Blk	Stl	Pts	Avg
2019-20	31-31	717-23.1	123-223	.552	0-0	.000	102-144	.708	128-159-287-9.3	85-1	11	53	32	23	348	11.2
2020-21	10-10	200-20.0	34-65	.523	0-0	.000	17-28	.607	38-40-78-7.8	25-1	7	12	4	4	85	8.5
2021-22	18-18	529-29.4	117-190	.616	0-0	.000	55-75	.733	94-173-267-14.8	45-0	16	29	26	27	289	16.1
TOTAL	59-59	1446-24.5	274-478	.573	0-0	.000	174-247	.704	260-372-632-10.7	155-2	34	94	62	54	722	12.2

LANCE WARE

Sophomore | Forward | 6-9 | 225 lbs | Camden, N.J. | Camden High School



@lanceware55 | @ @lance.ware

2021-22 Season/Career Highs Points 5. MISSOURI (12/29/21) Season Career 8, at Missouri (2/3/21) Rebounds 5, HIGH POINT (12/31/21) Season 13, at Mississippi State (1/2/21) Career Field Goals 2, NORTH FLORIDA (11/26/21) Season Career 3, 2x, last at Missouri (2/3/21)

- Field Goals Attempted 3, NORTH FLORIDA (11/26/21) Season Career 5, at Louisville (12/26/20)
- 3-Point Field Goals Season Career
- 3-Point Field Goals Attempted
- Season Career Free Throws
- 5, MISSOURI (12/29/21) Season 5, MISSOURI (12/29/21) Career
- Free Throws Attempted
- 6, MISSOURI (12/29/21) Season 6, MISSOURI (12/29/21) Career
- Assists 1. vs. North Carolina (12/18/21) Season
- 4, at Mississippi State (1/2/21) Career Steals
- Season
- Career 2, vs. North Carolina (12/19/20) **Blocked Shots**

1, 2x, last TENNESSEE (1/15/22)

- 2, HIGH POINT (12/31/21) Season
- 3, at Missouri (2/3/21) Career Minutes Played
- 13, 2x, last at LSU (1/4/22) Season Career 35, at Mississippi State (1/2/21)

MISCELLANEOUS	2021-22	CAREER
Dunks	4	7
Double-Figure		
Scoring Games	0	0
Double-Figure		
Rebounding Games	0	2
Games With		
Double-Double	0	0
Games Led UK		
in Scoring	0	0
Games Led UK		
in Rebounding	0	2
Games Led UK		
in Assists	0	0
Games Led UK		
in Steals	0	1
Games Led UK		
in Blocks	3	5
Games With		
3+ Assists	0	1
Games With		
3+ Blocks	0	1
Games With		
3+ Steals	0	0
Games With		
3+ Three-Pointers	0	0

- Scored a season-high five points -- all at the free-throw line -- in the victory over Missouri
- Grabbed four rebounds in a season-high 13 minutes in the victory vs. North Carolina
- Returned vs. North Florida after missing the preivous three games with an ankle injury
- Played nine tough minutes for the Wildcats against No. 9/9 Duke. He contributed two points, two rebounds and a blocked shot
- Key reserve for the Wildcats who added physicality and quality rebounding in his freshman season
 - Appeared in 21 games with three starts
 - Enjoyed a season-best performance at Missouri with eight points, 10 rebounds and a career-high three blocks in 29 minutes
 - Seven points in the win vs. LSU
 - Instrumental in the nine-point comeback at Mississippi State with a career-high 13 rebounds, a career-high four assists and four points in a career-high 35 minutes
 - Solid breakthrough performance vs. North Carolina, scoring his first field goals in addition to seven rebounds in 21 minutes
- Averaged 11.8 points, 7.9 rebounds, 1.3 assists, 1.4 steals and 1.3 blocks at Camden High School, which won its final 25 games
 - Named the NJ.com Player of the Year and was a NJ.com All-State First Team
 - Averaged 14.4 points, 6.4 rebounds and 2.4 blocks per game
 - Four-star prospect ranked as high as No. 36 in the 2020 class by Rivals
 - Selected to the Allen Iverson Roundball Classic
- 7-foot-1 wingspan and 6.7% body fat

at RV/RV Texas A&M 1/19/22



BIO BLAST

Birthday: Feb. 8

Parents: Monique Ripka and Stephen Ware

Major: Undeclared/exploratory studies in agriculture

Why No. 55 ...

Because it is unique

Rival motivation ...

Began pursuing basketball as a future career after meeting and training with Louisville great Pervis Ellison in middle school

Game-By-Game Statistics Off-Def-Tot PF Opponent Date GS Min FG-A Pct. 3FG-A Pct. Pct. Ast TO Blk Stl 500 vs. #9/9 Duke 11/9/21 1-2 0-0 .000 0-0 .000 1-1-2 0 0 ROBERT MORRIS 11/12/21 0-0 .000 .000 0-0 0-0-0 0 0 0 0-0 .000 0 MOUNT ST. MARY'S 11/16/21 DNP - Injury RV/- OHIO 11/19/21 DNP - Injury UALBANY 11/22/21 DNP - Injury NORTH FLORIDA 11/26/21 2-3 .667 0-0 .000 0-0 .000 0-1-1 1 0 0 CENTRAL MICHIGAN 11/29/21 0 0 0-0 .000 0-0 0-2 0-1-1 1 0 1 **SOUTHERN** 12/7/21 3 0-0 .000 0-0 .000 1-2 .500 0-0-0 0 0 0 at Notre Dame 12/11/21 vs. RV/RV UNC 13 2-2-4 4 1 0 12/18/21 .000 1-2 .500 0-1 .000 0-0 WESTERN KENTUCKY 12/22/21 DNP - Coach's Decision MISSOURI 12/29/21 7 0-0 .000 0-0 .000 5-6 .833 0-3-3 1 0 0 0 0 HIGH POINT 12/31/21 8 1-1 1 000 0-0 000 0-0 000 1-4-5 0 Ω 2 2 Ω 2 at #21/21 LSU 1/4/22 13 1-1 0-0 .000 0-4 .000 0-3-3 0 2 0 1.000 1 GEORGIA 1/8/22 1-1 1.000 0-0 .000 0-0 .000 0-0-0 0 0 0 1 1 1/11/22 DNP - Coach's Decision #22/23 TENNESSEE 1/15/22 8 1-1 1.000 .000 0-0 .000 0-1-1 0 0

							Career	Statis	tics							
Year	GP-GS	Min-Avg	FG-FGA	Pct	3FG-FGA	Pct	FT-FTA	Pct	Off-Def-Tot-Avg	PF-FO	Ast	то	Blk	Stl	Pts	Avg
2020-21	21-3	253-12.0	13-32	.406	0-0	.000	15-27	.556	24-39-63-3.0	41-1	8	19	11	6	41	2.0
2021-22	12-0	82-6.8	8-11	.727	0-0	.000	7-16	.438	4-16-20-1.7	17-0	1	9	6	2	23	1.9
TOTAL	33-3	335-10.2	21-43	.488	0-0	.000	22-43	.512	28-55-83-2.5	58-1	9	28	17	8	64	1.9

1-1

1.000

0-0

.000

0-0

.000

0-0-0

0 0 0 1 0

BOX SCORES

GAME ONE #9/9 DUKE 79, #10/11 KENTUCKY 71



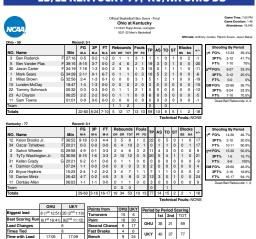
GAME TWO #10/11 KENTUCKY 100, ROBERT MORRIS 60

NC	a.a.						Rot	pert I	Morri Flupp -22 Me	S al	Ke	entuc	cky			01	ficials	: Terry	Wymer, Ower		unation: 3.0 lance: 18,45 th Patterson
Robert	Morris - 60		Re	cord: 0	2														,		-
				FG	3P	FT		bour		Fot		TP	ΔS	ro	ST	Blo		+/-		ling By P	
NO. N			Min	M-A	M-A	M-A	on				FD			_	•	BS	BA		1st FG%	12-30	40.0%
	Kahliel Spear	F		5-14	0-2	0-0	2	6	8	3	1	10	0	0	0	2	3	-28	3PT%		33.3%
	Justin Winstor		13:53	3-6	3-6	0-0	1	0	1	2	0	9	0	1	0	0	1	-17	FT%	2-2	100%
	Michael Green			5-11	2-5	0-0	0	1	1	1	1	12	4	3	3	0	1	-30	2 nd FG%	11-31	35.5%
	Rasheem Dur Fnoch Cheeks			1-5	0-0	5-6	0	0	0	0	3	7	2	3	0	0	0	-30 -25	3PT%		30.0%
		s G		3-5	0-1	0-0	0	3	6		1	6					1	-20	FT%	5-6	83.3%
	Matt Mayers Jaron Williams		24:13	1-5	0-0	2-2	3	3	1	1	0	4	2	0	0	1	0	-20	GM FG%	23-61	37.7%
	Ferron Flavor		21:36	2-7		0-0		1	1	3		5	1		2	0	1		3PT%	7.22	31.8% 87.5%
	Herron Hiavon Mattia Acunzo		11:14	2-7	1-3	0-0	0	1	1	1	0	5	0	1 0	0	0	1	-15 -15	FT%		87.5% nunds: 1.0
	Chase Cook	,	00:40	0-0	0-0	0-0	0	0	0	0	0	0	0	0	0	0	0	4	Dea	3 Ball Heb	ounds: 1,0
Team	Chase Cook		00.40	0.0	0.0	0.0	1	2	3	0	U	0	0	0	U	0	U	4			
Totals				22.01	7-22	7-8	_			12	8		11	14	7	3	10	-40			
lotais				23-61	1-22	7-8	/	17	24	12	8	60									
				cond: 1														ONE			
entuci	ky - 100		не	FG FG	3P	FT	В	lebou	ınds	Fo	uls	70		70		Blo	ocks	ONE	Shoo	ling By P	eriod
NO. N	Name		Min	FG M-A	3P M-A	M-A	o	R DR		PF	FD	ΤP	AS	то	ST	Blo BS	ocks BA	+/-	Shoo 1st FG%	ling By P	eriod 55.9%
NO. N	Name Keion Brooks		Min 23:28	FG M-A 5-10	3P M-A 1-4	M-A	01	n on	тот	PF 0	FD 3	TP	0	2	0	88	ocks	+/- 19	1st FG% 3PT%	19-34 4-12	55.9% 33.3%
NO. N 12 K 34 C	Name Keion Brooks Oscar Tshieb	we F	Min 23:28 29:04	FG M-A 5-10 5-11	3P M-A 1-4 0-0	M-A 2-3 4-6	01	n pn 1	1 20	0 2	3	13	0	2	0	1 3	BA 0	+/- 19 30	1#1 FG% 3PT% FT%	19-34	55.9%
NO. N 12 k 34 C 2 S	Name Keion Brooks Oscar Tshieby Sahvir Wheele	we F	Min 23:28 29:04 23:23	FG M-A 5-10 5-11 2-7	3P M-A 1-4 0-0 1-2	M-A 2-3 4-6 0-0	10	n pn 1 0 10 0	101 20 1	0 2 2	3 3 2	13 14 5	0 3 12	2 1 0	0 0 3	1 3 0	DCKS BA 0 1	+/- 19 30 27	1 st FG% 3PT% FT% 2 nd FG%	19-34 4-12 4-7 21-36	55.9% 33.3% 57.1% 58.3%
NO. N 12 K 34 C 2 S 3 T	Name Keion Brooks Oscar Tshieb Sahvir Wheele Ty Ty Washing	we F er G gton Jr. G	Min 23:28 29:04 23:23 32:37	FG M-A 5-10 5-11 2-7 5-10	3P M-A 1-4 0-0 1-2 0-1	2-3 4-6 0-0 0-0	01 10 1	0 10 0 0 0 3	1 20 1 3	0 2 2 2	3 3 2 0	13 14 5 10	0 3 12 2	2 1 0 2	0 3 1	1 3 0 0	0 1 0 2	+/- 19 30 27 41	1 st FG% 3PT% FT% 2 nd FG% 3PT%	19-34 4-12 4-7 21-36 8-11	55.9% 33.3% 57.1% 58.3% 72.7%
NO. N 12 K 34 C 2 S 3 T 31 K	Name Keion Brooks Oscar Tshieb Sahvir Wheele FyTy Washing Kellan Grady	we F er G gton Jr. G	Min 23:28 29:04 23:23 32:37 24:40	FG M-A 5-10 5-11 2-7 5-10 7-11	3P M-A 1-4 0-0 1-2 0-1 4-6	8-A 2-3 4-6 0-0 1-1	01 01 10 10 10 00	0 10 0 10 0 3	1 20 1 3 0	0 2 2 2 0	3 3 2 0	13 14 5 10 19	0 3 12 2 1	2 1 0 2 0	0 0 3 1 3	1 3 0 0	0 1 0 2 0	+/- 19 30 27 41 30	1st FG% 3PT% FT% 2nd FG% 3PT% FT%	19-34 4-12 4-7 21-36 8-11 4-5	55.9% 33.3% 57.1% 58.3% 72.7% 80%
NO. N 12 K 34 C 2 S 3 T 31 K	Name Keion Brooks Oscar Tshieby Sahvir Wheele FyTy Washing Kellan Grady Daimion Collin	we F er G gton Jr. G	Min 23:28 29:04 23:23 32:37 24:40 20:57	FG M-A 5-10 5-11 2-7 5-10 7-11 7-8	3P M-A 1-4 0-0 1-2 0-1 4-6 0-1	M-A 2-3 4-6 0-0 0-0 1-1	01 10 10 10 0 0	0 10 0 10 0 3 1 0	1 20 1 3 0 6	0 2 2 2 0 1	3 3 2 0 1	13 14 5 10 19 14	0 3 12 2 1	2 1 0 2 0 3	0 0 3 1 3 1	1 3 0 0 0 4	0 1 0 2 0	+/- 19 30 27 41 30 33	1st FG% 3PT% FT% 2nd FG% 3PT% FT% GM FG%	19-34 4-12 4-7 21-36 8-11 4-5 40-70	55.9% 33.3% 57.1% 58.3% 72.7% 80% 57.1%
NO. N 12 k 34 C 2 S 3 T 31 k 4 E 10 E	Name Keion Brooks Oscar Tshieby Sahvir Wheele FyTy Washing Kellan Grady Daimion Collin Davion Mintz	we F sr G gton Jr. G G	Min 23:28 29:04 23:23 32:37 24:40 20:57 20:15	FG M-A 5-10 5-11 2-7 5-10 7-11 7-8 4-5	3P M-A 1-4 0-0 1-2 0-1 4-6 0-1 4-5	M-A 2-3 4-6 0-0 0-0 1-1 0-0 1-2	01 10 10 10 10 00 00 00 00	0 10 0 10 0 1 3 1 0 1 4 4 1 4	1 20 1 3 0 6 4	0 2 2 2 0 1	3 3 2 0 1 0 2	13 14 5 10 19 14 13	0 3 12 2 1 3 2	2 1 0 2 0 3 1	0 0 3 1 3	1 3 0 0 0 4 0	0 1 0 2 0 0	+/- 19 30 27 41 30 33 21	1# FG% 3PT% FT% 2*d FG% 3PT% FT% GM FG% 3PT%	19-34 4-12 4-7 21-36 8-11 4-5 40-70 12-23	55.9% 33.3% 57.1% 58.3% 72.7% 80% 57.1% 52.2%
NO. N 12 k 34 C 2 S 3 T 31 k 4 E 10 E 23 E	Name Keion Brooks: Dscar Tshieby Sahvir Wheele FyTy Washing Kellan Grady Daimion Collin Davion Mintz Bryce Hopkins	we F sr G gton Jr. G G	Min 23:28 29:04 23:23 32:37 24:40 20:57 20:15 12:29	FG M-A 5-10 5-11 2-7 5-10 7-11 7-8 4-5 2-3	3P M-A 1-4 0-0 1-2 0-1 4-6 0-1 4-5 0-0	M-A 2-3 4-6 0-0 0-0 1-1 0-0 1-2	01 00 00 00 00 00 00 00 00 00 00 00 00 0	0 10 0 10 0 3 1 3 1 0 2 4 1 4	101 20 1 3 0 6 4 2	0 2 2 2 0 1 0	3 3 2 0 1 0 2	13 14 5 10 19 14 13 4	0 3 12 2 1 3 2 0	2 1 0 2 0 3 1	0 0 3 1 3 1 0	1 3 0 0 0 4 0 0 0	0 1 0 2 0 0 0	+/- 19 30 27 41 30 33 21 4	1st FG% 3PT% FT% 2std FG% 3PT% FT% GM FG% 3PT% FT%	19-34 4-12 4-7 21-36 8-11 4-5 40-70 12-23 8-12	55.9% 33.3% 57.1% 58.3% 72.7% 80% 57.1% 52.2% 66.7%
NO. N 12 K 34 C 2 S 3 T 31 K 4 E 10 E 23 E 55 L	Name Keion Brooks Oscar Tshiebi Sahvir Wheele FyTy Washing Kellan Grady Daimion Collin Davion Mintz Bryce Hopkins ance Ware	we F sr G gton Jr. G G	Min 23:28 29:04 23:23 32:37 24:40 20:57 20:15 12:29 01:24	FG M-A 5-10 5-11 2-7 5-10 7-11 7-8 4-5 2-3 0-0	3P M-A 1-4 0-0 1-2 0-1 4-6 0-1 4-5 0-0 0-0	95-A 2-3 4-6 0-0 0-0 1-1 0-0 1-2 0-0 0-0	01 00 00 00 00 00 00 00 00 00 00 00 00 0	0 10 0 10 0 3 1 0 1 4 1 4 1 4	1 20 1 3 0 6 4 2 0	0 2 2 2 0 1 0 1	3 3 2 0 1 0 2	13 14 5 10 19 14 13 4 0	0 3 12 2 1 3 2 0	2 1 0 2 0 3 1 1	0 0 3 1 3 1 0 0	1 3 0 0 0 4 0 0	0 1 0 2 0 0 0 0	+/- 19 30 27 41 30 33 21 4	1st FG% 3PT% FT% 2std FG% 3PT% FT% GM FG% 3PT% FT%	19-34 4-12 4-7 21-36 8-11 4-5 40-70 12-23 8-12	55.9% 33.3% 57.1% 58.3% 72.7% 80% 57.1% 52.2%
NO. N 12 K 34 C 2 S 3 T 31 K 4 E 10 E 23 E 55 L	Name Keion Brooks: Oscar Tshieby Sahvir Wheele IfyTy Washing Kellan Grady Daimion Collin Davion Mintz Bryce Hopkins ance Ware Dontaie Allen	we F F G pton Jr. G G	Min 23:28 29:04 23:23 32:37 24:40 20:57 20:15 12:29 01:24 09:43	FG M-A 5-10 5-11 2-7 5-10 7-11 7-8 4-5 2-3 0-0 3-5	3P M-A 1-4 0-0 1-2 0-1 4-6 0-1 4-5 0-0 0-0 2-4	86-A 2-3 4-6 0-0 0-0 1-1 0-0 1-2 0-0 0-0	01 00 00 00 00 00 00 00 00 00 00 00 00 0	0 10 0 10 0 3 1 0 2 4 1 4 0 2	1 20 1 3 0 6 4 2 0 1	0 2 2 2 0 1 0 1 0	3 3 2 0 1 0 2 1 0	13 14 5 10 19 14 13 4 0 8	0 3 12 2 1 3 2 0 0	2 1 0 2 0 3 1 1 0 0	0 0 3 1 3 1 0 0 0 0	1 3 0 0 0 0 4 0 0 0 0 2	0 1 0 2 0 0 0 0 0 0 0 0	+/- 19 30 27 41 30 33 21 4 0 7	1st FG% 3PT% FT% 2std FG% 3PT% FT% GM FG% 3PT% FT%	19-34 4-12 4-7 21-36 8-11 4-5 40-70 12-23 8-12	55.9% 33.3% 57.1% 58.3% 72.7% 80% 57.1% 52.2% 66.7%
NO. N 12 k 34 C 2 S 3 T 31 k 4 E 10 E 23 E 55 L 11 E	Name Keion Brooks Dscar Tshieby Sahvir Wheele FyTy Washing Kellan Grady Daimion Collin Davion Mintz Bryce Hopkins ance Ware Dontaie Allen Brennan Cana	we F F G pton Jr. G G	Min 23:28 29:04 23:23 32:37 24:40 20:57 20:15 12:29 01:24	FG M-A 5-10 5-11 2-7 5-10 7-11 7-8 4-5 2-3 0-0	3P M-A 1-4 0-0 1-2 0-1 4-6 0-1 4-5 0-0 0-0	95-A 2-3 4-6 0-0 0-0 1-1 0-0 1-2 0-0 0-0	00 00 00 00 00 00 00 00 00 00 00 00 00	0 10 0 10 0 3 1 3 1 0 2 4 1 4 0 2 1 0	1 20 1 3 0 6 4 2 0	PF 0 2 2 2 0 1 0 0 0 0	3 3 2 0 1 0 2 1 0 0	13 14 5 10 19 14 13 4 0 8 0	0 3 12 2 1 3 2 0 0	2 1 0 2 0 3 1 1 0 0 0	0 0 3 1 3 1 0 0 0 0 0	85 1 3 0 0 0 4 0 0 0 2	0 1 0 2 0 0 0 0 0 0 0 0 0 0 0 0 0 0 0 0	+/- 19 30 27 41 30 33 21 4 0 7	1st FG% 3PT% FT% 2std FG% 3PT% FT% GM FG% 3PT% FT%	19-34 4-12 4-7 21-36 8-11 4-5 40-70 12-23 8-12	55.9% 33.3% 57.1% 58.3% 72.7% 80% 57.1% 52.2% 66.7%
NO. N 12 k 34 C 2 S 3 T 31 k 4 E 10 E 23 E 55 L 11 E 14 E 20 Z	Name Keion Brooks: Oscar Tshieby Sahvir Wheele IfyTy Washing Kellan Grady Daimion Collin Davion Mintz Bryce Hopkins ance Ware Dontaie Allen	we F ar G gton Jr. G G ss	Min 23:28 29:04 23:23 32:37 24:40 20:57 20:15 12:29 01:24 09:43 00:40	FG M-A 5-10 5-11 2-7 5-10 7-11 7-8 4-5 2-3 0-0 3-5 0-0	3P M-A 1-4 0-0 1-2 0-1 4-6 0-1 4-5 0-0 0-0 2-4 0-0 0-0	86-A 2-3 4-6 0-0 0-0 1-1 0-0 0-0 0-0 0-0	000 000 000 000 000 000 000 000 000 00	0 10 0 10 0 3 1 0 2 4 4 4 0 2 1 0 1 0	1 20 1 3 0 6 4 2 0 1 0 0	0 2 2 2 0 1 0 1 0	3 3 2 0 1 0 2 1 0	13 14 5 10 19 14 13 4 0 8	0 3 12 2 1 3 2 0 0	2 1 0 2 0 3 1 1 0 0	0 0 3 1 3 1 0 0 0 0	1 3 0 0 0 0 4 0 0 0 0 2	0 1 0 2 0 0 0 0 0 0 0 0	+/- 19 30 27 41 30 33 21 4 0 7 -4 -4	1st FG% 3PT% FT% 2std FG% 3PT% FT% GM FG% 3PT% FT%	19-34 4-12 4-7 21-36 8-11 4-5 40-70 12-23 8-12	55.9% 33.3% 57.1% 58.3% 72.7% 80% 57.1% 52.2% 66.7%
NO. N 12 H 34 C 2 S 3 T 31 H 4 E 10 E 23 E 55 L 11 E 14 E 20 Z	Name Keion Brocks: Oscar Tshiebs Sahvir Wheele FyTy Washing Kellan Grady Davion Mintz Bryce Hopkins Jance Ware Oontale Allen Grennan Cana Zan Payne	we F ar G gton Jr. G G ss	Min 23:28 29:04 23:23 32:37 24:40 20:57 20:15 12:29 01:24 09:43 00:40 00:40	FG M-A 5-10 5-11 2-7 5-10 7-11 7-8 4-5 2-3 0-0 3-5 0-0 0-0	3P M-A 1-4 0-0 1-2 0-1 4-6 0-1 4-5 0-0 0-0 2-4 0-0	M-A 2-3 4-6 0-0 0-0 1-1 0-0 1-2 0-0 0-0 0-0	000 000 000 000 000 000 000 000 000 00	0 10 0 10 0 1 3 1 0 1 4 1 4 1 0 2 1 0 0 1 0 0 1 0 0 1 0 0 1 0 0 1 0 0 1 0 0 1 0 0 1 0 0 1 0 0 1 0 0 1 0 0 1 0 0 1 0 0 1 0 0 1 0 0 0 1 0 0 0 0 1 0	1 20 1 3 0 6 4 2 0 1 0 0 0	PF 0 2 2 2 0 1 0 0 0 0 0	3 3 2 0 1 0 2 1 0 0 0 0	13 14 5 10 19 14 13 4 0 8 0	0 3 12 2 1 3 2 0 0 1	2 1 0 2 0 3 1 1 0 0 0 0 0	0 0 3 1 3 1 0 0 0 0	85 1 3 0 0 0 4 0 0 0 2 0 0	0 1 0 0 0 0 0 0 0 0 0 0 0 0 0 0 0 0 0 0	+/- 19 30 27 41 30 33 21 4 0 7	1st FG% 3PT% FT% 2std FG% 3PT% FT% GM FG% 3PT% FT%	19-34 4-12 4-7 21-36 8-11 4-5 40-70 12-23 8-12	55.9% 33.3% 57.1% 58.3% 72.7% 80% 57.1% 52.2% 66.7%
34 C 2 S 3 T 31 K 4 E 10 E 23 E 55 L 11 E 20 Z 25 K	Name Ceion Brooks Dscar Tshiebs Sahvir Wheele FyTy Washing Cellan Grady Daimion Collin Davion Mintz Bryce Hopkins Lance Ware Contaie Allen Brennan Cana Zan Payne Kareem Watki	we F ar G gton Jr. G G ss	Min 23:28 29:04 23:23 32:37 24:40 20:57 20:15 12:29 01:24 09:43 00:40 00:40	FG M-A 5-10 5-11 2-7 5-10 7-11 7-8 4-5 2-3 0-0 3-5 0-0 0-0	3P M-A 1-4 0-0 1-2 0-1 4-6 0-1 4-5 0-0 0-0 2-4 0-0 0-0	M-A 2-3 4-6 0-0 0-0 1-1 0-0 0-0 0-0 0-0 0-0 0-0	000000000000000000000000000000000000000	0 10 0 0 0 0 0 0 0 0 0 0 0 0 0 0 0 0 0	1 20 1 3 0 6 4 2 0 1 0 0 0 0	PF 0 2 2 2 0 1 0 0 0 0 0	3 3 2 0 1 0 2 1 0 0 0 0	13 14 5 10 19 14 13 4 0 8 0 0	0 3 12 2 1 3 2 0 0 1	2 1 0 2 0 3 1 1 0 0 0 0 0	0 0 3 1 3 1 0 0 0 0	85 1 3 0 0 0 4 0 0 0 2 0 0	0 1 0 0 0 0 0 0 0 0 0 0 0 0 0 0 0 0 0 0	+/- 19 30 27 41 30 33 21 4 0 7 -4 -4	1st FG% 3PT% FT% 2std FG% 3PT% FT% GM FG% 3PT% FT%	19-34 4-12 4-7 21-36 8-11 4-5 40-70 12-23 8-12	55.9% 33.3% 57.1% 58.3% 72.7% 80% 57.1% 52.2% 66.7%
NO.	Name Ceion Brooks Dscar Tshiebs Sahvir Wheele FyTy Washing Cellan Grady Daimion Collin Davion Mintz Bryce Hopkins Lance Ware Contaie Allen Brennan Cana Zan Payne Kareem Watki	we F ar G gton Jr. G G ss	Min 23:28 29:04 23:23 32:37 24:40 20:57 20:15 12:29 01:24 09:43 00:40 00:40	FG M-A 5-10 5-11 2-7 5-10 7-11 7-8 4-5 2-3 0-0 3-5 0-0 0-0	3P M-A 1-4 0-0 1-2 0-1 4-6 0-1 4-5 0-0 0-0 2-4 0-0 0-0	M-A 2-3 4-6 0-0 0-0 1-1 0-0 0-0 0-0 0-0 0-0 0-0	000000000000000000000000000000000000000	R DR	1 20 1 3 0 6 4 2 0 1 0 0 0 5	0 2 2 2 0 1 0 0 0 0 0 0	3 3 2 0 1 0 2 1 0 0 0 0	13 14 5 10 19 14 13 4 0 8 0 0 0	0 3 12 2 1 3 2 0 0 0 1 0 0	2 1 0 2 0 3 1 1 0 0 0 0 0 0	0 0 3 1 3 1 0 0 0 0 0	85 1 3 0 0 0 4 0 0 0 2 0 0	0 1 0 0 0 0 0 0 0 0 0 0 0 0 0 0 0 0 0 0	4/- 19 30 27 41 30 33 21 4 0 7 -4 -4 -4	1st FG% 3PT% FT% 2std FG% 3PT% FT% GM FG% 3PT% FT%	19-34 4-12 4-7 21-36 8-11 4-5 40-70 12-23 8-12	55.9% 33.3% 57.1% 58.3% 72.7% 80% 57.1% 52.2% 66.7%
NO.	Name Ceion Brooks Dscar Tshiebs Sahvir Wheele FyTy Washing Cellan Grady Daimion Collin Davion Mintz Bryce Hopkins Lance Ware Contaie Allen Brennan Cana Zan Payne Kareem Watki	we F ar G gton Jr. G G ss	Min 23:28 29:04 23:23 32:37 24:40 20:57 20:15 12:29 01:24 09:43 00:40 00:40	FG M-A 5-10 5-11 2-7 5-10 7-11 7-8 4-5 2-3 0-0 3-5 0-0 0-0 0-0	3P M-A 1-4 0-0 1-2 0-1 4-6 0-1 4-5 0-0 0-0 2-4 0-0 0-0 12-23	M-A 2-3 4-6 0-0 0-0 1-1 0-0 1-2 0-0 0-0 0-0 0-0 0-0 0-0	01 00 00 00 00 00 00 00 00 00 00 00 00 0	R DR	101 1 20 1 3 0 6 4 2 0 1 0 0 0 0 5 43	0 2 2 2 0 1 0 0 0 0 0	3 3 2 0 1 0 0 0 0 0 0 0 0 0 0 0 0 0 0 0 0 0	13 14 5 10 19 14 13 4 0 0 0 0	0 3 12 2 1 3 2 0 0 1 0 0 0	2 1 0 2 0 3 1 1 0 0 0 0 0 0 0 0 0	0 0 3 1 3 1 0 0 0 0 0 0	1 3 0 0 0 0 4 0 0 0 0 0 0 0 0 0 0 0 0 0 0	0 1 0 2 0 0 0 0 0 0 0 0 0 0 0 0 0 0 0 0	4/- 19 30 27 41 30 33 21 4 0 7 -4 -4 -4	1st FG% 3PT% FT% 2std FG% 3PT% FT% GM FG% 3PT% FT%	19-34 4-12 4-7 21-36 8-11 4-5 40-70 12-23 8-12	55.9% 33.3% 57.1% 58.3% 72.7% 80% 57.1% 52.2% 66.7%
NO.	Name Ceion Brocks Dscar Tshiebs Sahvir Wheele Yi Yi Washing Kellan Grady Jamion Colin Davion Mintz Bryce Hopkina Annoe Ware Dontaie Allen Grennan Cana Zan Payne Karem Watkin S	we F F G gton Jr. G G ss s	Min 23:28 29:04 23:23 32:37 24:40 20:57 20:15 12:29 01:24 09:43 00:40 00:40	FG M-A 5-10 5-11 2-7 5-10 7-11 7-8 4-5 2-3 0-0 3-5 0-0 0-0 0-0 40-70	3P M-A 1-4 0-0 1-2 0-1 4-6 0-1 4-5 0-0 0-0 2-4 0-0 0-0	M-A 2-3 4-6 0-0 0-0 1-1 0-0 1-2 0-0 0-0 0-0 0-0 0-0 0-0 0-0 0-0 0-0 0	01 00 00 00 00 00 00 00 00 00 00 00 00 0	R DR	101 1 20 1 3 0 6 4 2 0 1 0 0 0 0 5 43	0 2 2 2 0 1 0 0 0 0 0 0 8	3 3 2 0 1 0 0 0 0 0 0 0 0 0 0 0 0 0 0 0 0 0	13 14 5 10 19 14 13 4 0 0 0 0	0 3 12 2 1 3 2 0 0 0 1 0 0 0	2 1 0 2 0 3 1 1 0 0 0 0 0 0 0 0 0 0 0 0 0 0 0 0	0 0 3 1 3 1 0 0 0 0 0 0 0 0 0 0 0 0 0 0	85 1 3 0 0 0 0 4 0 0 0 0 2 0 0 0 0 Four corir	0 1 0 2 0 0 0 0 0 0 0 0 0 0 0 0 0 0 0 0	4/- 19 30 27 41 30 33 21 4 0 7 -4 -4 -4	1st FG% 3PT% FT% 2std FG% 3PT% FT% GM FG% 3PT% FT%	19-34 4-12 4-7 21-36 8-11 4-5 40-70 12-23 8-12	55.9% 33.3% 57.1% 58.3% 72.7% 80% 57.1% 52.2% 66.7%
NO.	Name Ceion Brocks Dscar Tshiebs Sahvir Wheele Yi Yi Washing Kellan Grady Jamion Colin Davion Mintz Bryce Hopkina Annoe Ware Dontaie Allen Grennan Cana Zan Payne Karem Watkin S	we F G G G G G G G G G G G G G G G G G G	Min 23:28 29:04 23:23 32:37 24:40 20:57 20:15 12:29 01:24 09:43 00:40 00:40	FG MA 5-10 5-11 2-7 5-10 7-11 7-8 4-5 2-3 0-0 3-5 0-0 0-0 0-0 140-70	3P M-A 1-4 0-0 1-2 0-1 4-6 0-1 4-5 0-0 0-0 2-4 0-0 0-0 12-23	M-A 2-3 4-6 0-0 0-0 1-1 0-0 1-2 0-0 0-0 0-0 0-0 0-0 0-0 0-0 0-0 0-0 0	01 00 00 00 00 00 00 00 00 00 00 00 00 0	R DR	1 20 1 3 0 6 4 4 2 0 0 1 1 0 0 0 5 43	0 2 2 2 0 1 0 0 0 0 0 0 0 8	3 3 2 0 1 0 0 2 1 0 0 0 0 0 0 12 Pe	13 14 5 10 19 14 13 4 0 0 0 0	0 3 12 2 1 3 2 0 0 0 1 0 0 0	2 1 0 2 0 3 1 1 0 0 0 0 0 0 0 0 0 0 0 0 0 0 0 0	0 0 3 1 3 1 0 0 0 0 0 0 0	85 1 3 0 0 0 0 4 0 0 0 0 2 0 0 0 0 0 0 0 0 0 0	0 1 0 2 0 0 0 0 0 0 0 0 0 0 0 0 0 0 0 0	4/- 19 30 27 41 30 33 21 4 0 7 -4 -4 -4	1st FG% 3PT% FT% 2std FG% 3PT% FT% GM FG% 3PT% FT%	19-34 4-12 4-7 21-36 8-11 4-5 40-70 12-23 8-12	55.9% 33.3% 57.1% 58.3% 72.7% 80% 57.1% 52.2% 66.7%
NO.	Name Keion Brooks Sear Tehleb Sathvir Wheele Ky Ty Washing Kellan Grady Damino Collin Davion Mintz Jayoe Hopkins Jayoe Hopkins Jayoe Mare Jance Ware Jare Mareman Cana Zan Payne Kareem Waskin Searem Searem Searem Se	we F S S S S S S S S S S S S S S S S S S	Min 23:28 29:04 23:23 32:37 24:40 20:57 20:15 12:29 01:24 09:43 00:40 00:40 00:40	FG MA 5-10 5-11 2-7 5-10 5-11 7-8 4-5 2-3 0-0 0-0 0-0 0-0 0-0 0-0 0-0 0-0 0-0 0	3P M-A 1-4 0-0 1-2 0-1 4-6 0-1 4-5 0-0 0-0 0-0 12-23 Points Turno	8-12 8-12 8-12 8-12 8-12	01 00 00 00 00 00 00 00 00 00 00 00 00 0	R DR	1 20 1 3 0 6 4 4 2 0 0 1 0 0 0 5 43	0 2 2 2 0 1 0 0 0 0 0 0 8 8	3 3 2 0 1 0 0 2 1 0 0 0 0 0 0 12 Pe	13 14 5 10 19 14 13 4 0 0 0 0	0 3 12 2 1 3 2 0 0 0 1 0 0 0	2 1 0 2 0 3 1 1 0 0 0 0 0 0 0 0 0 0 0 0 0 0 0 0	0 0 3 1 3 1 0 0 0 0 0 0 0 0 0 0 0 0 0 0	85 1 3 0 0 0 0 4 0 0 0 0 2 0 0 0 0 Four corir	0 1 0 2 0 0 0 0 0 0 0 0 0 0 0 0 0 0 0 0	4/- 19 30 27 41 30 33 21 4 0 7 -4 -4 -4	1st FG% 3PT% FT% 2std FG% 3PT% FT% GM FG% 3PT% FT%	19-34 4-12 4-7 21-36 8-11 4-5 40-70 12-23 8-12	55.9% 33.3% 57.1% 58.3% 72.7% 80% 57.1% 52.2% 66.7%
NO.	Name Geion Brooks. Seart Schiebs Seart Schiebs Sahvir Wheele Fy Ty Washing Geltan Grady Damisin Collin Davion Mintz Byge Hopkins Jance Ware Donate Allen Grennan Cana Zan Payne Kareem Watki stead Scoring Run Changes	we F G G G G G G G G G G G G G G G G G G	Min 23:28 29:04 23:23 32:37 24:40 20:57 20:15 12:29 01:24 09:43 00:40 00:40 00:40	FG MA 5-10 5-11 2-7 5-10 5-11 7-8 4-5 2-3 0-0 0-0 0-0 0-0 (20.39) (523)	3P M-A 1-4 0-0 1-2 0-1 4-6 0-1 4-5 0-0 0-0 0-0 12-23 Points Turno Paint	8-12 8-12 8-12 8-12 8-12	0 0 0 0 0 0 0 0 0 0 0 0 0 0 0 0 0 0 0	R DR	1 20 1 3 0 6 4 2 0 1 0 0 0 5 43 UU	0 2 2 2 0 1 0 0 0 0 0 0 0 8 8	3 3 2 0 1 0 0 2 1 0 0 0 0 0 0 Pe	13 14 5 10 19 14 13 4 0 0 0 0	0 3 12 2 1 3 2 0 0 0 1 0 0 0	2 1 0 2 0 3 1 1 0 0 0 0 0 0 0 0 0 0 0 0 0 0 0 0	0 0 3 1 3 1 0 0 0 0 0 0 0	85 1 3 0 0 0 0 4 0 0 0 0 2 0 0 0 0 0 0 0 0 0 0	0 1 0 0 0 0 0 0 0 0 0 0 0 0 0 0 0 0 0 0	4/- 19 30 27 41 30 33 21 4 0 7 -4 -4 -4	1st FG% 3PT% FT% 2std FG% 3PT% FT% GM FG% 3PT% FT%	19-34 4-12 4-7 21-36 8-11 4-5 40-70 12-23 8-12	55.9% 33.3% 57.1% 58.3% 72.7% 80% 57.1% 52.2% 66.7%

GAME THREE #13/11 KENTUCKY 80, MOUNT ST. MARY'S 55

NC	YAA							t St.	Mar Mar Rupp 22 Me	y's Aren	at k	ent	uck	,							Attend	aration: 2:1 ance: 18,22
	it St. Marv's - 55			ord: 1-3												0	Hicial	s: Stev	an And	derson, To	dd Austin,	Wesley For
woun	IL DI. Mary S - DD		ne	FG.	3P	FT	R	ebou	inds	Fo	nls					Blo	cks			Shooti	na By P	eriod
NO.	Name		Min	M-A	M-A	M-A	on	DR	тот	PF	FD	TP	AS	то	ST	BS	BA	+/-	180	FG%	10-28	35.7%
13	Mezie Offurum	F	24:07	1-5	0-0	2-5	1	3	4	0	3	4	1	3	1	1	1	-30		3PT%	3-10	30.0%
22	Nana Opoku	F	30:45	2-4	0-0	0-0	0	2	2	3	1	4	3	1	0	3	0	-14		FT%	4-5	80%
42	Malik Jefferson	F	27:22	2-8	0-0	0-0	4	0	4	1	0	4	1	2	1	1	1	-20	200	FG%	8-25	32.0%
5	Jalen Benjamin	G	24:35	3-8	1-5	4-4	0	2	2	0	5	11	2	3	0	0	0	-5		3PT%	3.9	33.3%
23	Josh Reaves	G	20:37	4-9	3-7	0-0	0	0	0	1	0	11	0	2	0	0	0	-22		FT%	9-16	56.3%
2	Deandre Thomas		20:15	1-3	1-2	3-4	1	1	2	0	2	6	1	1	1	0	1	-19	GM	I FG%	18-53	34.0%
1	Dakota Leffew		26:38	3-9	0-2	4-4	0	1	1	0	2	10	0	0	1	0	2	-9		3PT%	6-19	31.6%
24			13:21	0-2	0-0	0-0	0	2	2	0	0	0	0	1	1	1	1	-10		FT%	13-21	61.9%
3	Jaylin Gibson		08:50	1-4	1-3	0.2	0	1	1	1	3	3	0	0	0	0	0	8	_	Dead	Ball Reb	ounds: 4, 1
	Jedy Cordilia		02:15	1-1	0-0	0-0	2	0	2	1	0	2	0	0	0	0	0	-2				
11	Elijah Elliott		01:15	0-0	0-0	0-2	0	0	0	0	1	0	0	1	2	0	0	-2				
Tear	n						4	3	7			0		2								
Tota	ıls			18-53	6-19	13-21	12	15	27	7	17	55	8	16	7	66	6	-25				
Kentu	ucky - 80		Res	ord: 2-1	3P	FT	Ret	bour	ıds	For	ıls	_				Blo	cks			Shooti	ng By P	eriod
	ucky - 80 Name		Res			FT M-A			ids TOT		ıls FD	TP	AS	то	ST	Blo	cks BA	+/-	1st		ng By P 17-30	eriod 56.7%
		F		FG	3P							TP	AS 1	TO	ST 0			+/- 25	1st			
NO.	Name Keion Brooks Jr. Oscar Tshiebwe	F	Min 24:27 33:27	FG M-A	3P M-A	M-A 2-2 2-2	on 2	5 11	тот	PF 1 2	1 2	10 24	1	-	0	1 3	0 0	25 26	jat	FG%	17-30	56.7%
NO.	Name Keion Brooks Jr. Oscar Tshiebwe Sahvir Wheeler	F	Min 24:27 33:27 29:12	FG M-A 4-9 11-14 6-11	3P M-A 0-0 0-0 0-1	M-A 2-2 2-2 0-0	2 5 1	5 11 0	7 16 1	PF 1 2 4	FD 1	10 24 12	1 1 8	1 2 1	0 1 2	1 3 0	0 0 1	25 26 32	ľ	FG% 3PT%	17-30 2-7	56.7% 28.6%
NO. 12 34	Name Keion Brooks Jr. Oscar Tshiebwe	G G	Min 24:27 33:27 29:12 29:25	FG M-A 4-9 11-14	3P M-A 0-0 0-0 0-1 2-3	M-A 2-2 2-2 0-0 0-0	on 2 5	5 11	7 16 1 3	1 2 4 2	1 2 1	10 24 12 16	1 8 3	1 2 1 4	0 1 2 1	1 3 0	0 0 1 2	25 26 32 13	ľ	FG% 3PT% FT%	17-30 2-7 2-2	56.7% 28.6% 100%
NO. 12 34 2	Name Keion Brooks Jr. Oscar Tshiebwe Sahvir Wheeler TyTy Washington Jr Kellan Grady	F	Min 24:27 33:27 29:12 29:25 22:53	FG M-A 4-9 11-14 6-11 7-12 3-5	3P M-A 0-0 0-0 0-1 2-3 2-3	M-A 2-2 2-2 0-0 0-0 0-0	2 5 1 0	5 11 0 3	7 16 1 3 2	1 2 4 2 0	1 2 1 1 0	10 24 12 16 8	1 8 3 0	1 2 1 4 0	0 1 2 1 2	1 3 0 0	0 0 1 2 0	25 26 32 13 24	ľ	FG% 3PT% FT% FG%	17:30 2:7 2:2 17:34	56.7% 28.6% 100% 50.0%
NO. 12 34 2 3 31 4	Name Keion Brooks Jr. Oscar Tshiebwe Sahvir Wheeler TyTy Washington Jr Kellan Grady Daimion Collins	G G	Min 24:27 33:27 29:12 29:25 22:53 15:47	FG M-A 4-9 11-14 6-11 7-12 3-5 0-2	3P M-A 0-0 0-0 0-1 2-3 2-3 0-0	M-A 2-2 2-2 0-0 0-0 0-0 2-2	2 5 1 0 1	5 11 0 3 1	7 16 1 3 2 2	1 2 4 2 0 2	1 2 1 1 0 1	10 24 12 16 8 2	1 1 8 3 0	1 2 1 4 0	0 1 2 1 2	1 3 0 0 1	0 0 1 2 0	25 26 32 13 24 -5	2 ⁿ¹	FG% 3PT% FT% 4 FG% 3PT%	17:30 2:7 2:2 17:34 2:3	56.7% 28.6% 100% 50.0% 66.7%
NO. 12 34 2 3 31 4 10	Name Keion Brooks Jr. Oscar Tshiebwe Sahvir Wheeler TyTy Washington Jr Kellan Grady Daimion Collins Davion Mintz	G G	Min 24:27 33:27 29:12 29:25 22:53 15:47 17:01	FG M-A 4-9 11-14 6-11 7-12 3-5 0-2 0-3	3P M-A 0-0 0-0 0-1 2-3 2-3 0-0 0-1	8-A 2-2 2-2 0-0 0-0 0-0 2-2 0-0	2 5 1 0 1 0	5 11 0 3 1 2	7 16 1 3 2 2	1 2 4 2 0 2 2	1 2 1 1 0 1 0	10 24 12 16 8 2 0	1 1 8 3 0 0 1	1 2 1 4 0 0	0 1 2 1 2 1 0	1 3 0 0 0 1	0 0 1 2 0 0 2	25 26 32 13 24 -5 11	2 ⁿ¹	FG% 3PT% FT% 4 FG% 3PT% FT% 4 FG% 3PT%	17-30 2-7 2-2 17-34 2-3 6-6 34-64 4-10	56.7% 28.6% 100% 50.0% 66.7% 100% 53.1% 40.0%
NO. 12 34 2 3 31 4 10 23	Name Keion Brooks Jr. Oscar Tshiebwe Sathvir Wheeler TyTy Washington Jr Kellan Grady Daimion Collins Davion Mintz Bryce Hopkins	G G	Min 24:27 33:27 29:12 29:25 22:53 15:47 17:01 14:13	FG M-A 4-9 11-14 6-11 7-12 3-5 0-2 0-3 1-4	3P M-A 0-0 0-0 0-1 2-3 2-3 0-0 0-1 0-1	8-A 2-2 2-2 0-0 0-0 0-0 2-2 0-0	0R 2 5 1 0 1 0 1	5 11 0 3 1 2 1	7 16 1 3 2 2 2	1 2 4 2 0 2 2 2	1 2 1 1 0 1 0 0	10 24 12 16 8 2 0 2	1 1 8 3 0 0 1 0	1 2 1 4 0 0 2	0 1 2 1 2 1 0	85 1 3 0 0 0 1 0	0 0 1 2 0 0 2	25 26 32 13 24 -5 11	2 ⁿ¹	FG% 3PT% FT% FG% 3PT% FT% 4 FG% 3PT% FT%	17:30 2:7 2:2 17:34 2:3 6:6 34:64 4:10 8:8	56.7% 28.6% 100% 50.0% 66.7% 100% 53.1% 40.0%
NO. 12 34 2 3 31 4 10 23 11	Name Keion Brooks Jr. Oscar Tshiebwe Sahvir Wheeler TyTy Washington Jr Kellan Grady Daimion Collins Davion Mintz Bryce Hopkins Dontaie Allen	G G	Min 24:27 33:27 29:12 29:25 22:53 15:47 17:01 14:13 08:32	FG M-A 4-9 11-14 6-11 7-12 3-5 0-2 0-3 1-4 1-3	3P M-A 0-0 0-0 0-1 2-3 2-3 0-0 0-1 0-1 0-1	8-A 2-2 2-2 0-0 0-0 2-2 0-0 0-0 0-0	0R 2 5 1 0 1 0 1 0	5 11 0 3 1 2 1 1	7 16 1 3 2 2 2 1 0	1 2 4 2 0 2 2 1	1 2 1 1 0 1 0 0	10 24 12 16 8 2 0 2	1 1 8 3 0 0 1 0 1	1 2 1 4 0 0 2 0	0 1 2 1 2 1 0 1	85 1 3 0 0 0 1 0	0 0 1 2 0 0 2 1 0	25 26 32 13 24 -5 11 -1	2 ⁿ¹	FG% 3PT% FT% FG% 3PT% FT% 4 FG% 3PT% FT%	17:30 2:7 2:2 17:34 2:3 6:6 34:64 4:10 8:8	56.7% 28.6% 100% 50.0% 66.7% 100% 53.1% 40.0%
NO. 12 34 2 3 31 4 10 23 11 14	Name Keion Brooks Jr. Oscar Tshiebwe Sahvir Wheeler TyTy Washington Jr Kellan Grady Davinon Collins Davion Mintz Bryce Hopkins Dontale Allen Brennan Canada	G G	Min 24:27 33:27 29:12 29:25 22:53 15:47 17:01 14:13 08:32 01:41	FG M-A 4-9 11-14 6-11 7-12 3-5 0-2 0-3 1-4 1-3 0-0	3P M-A 0-0 0-1 2-3 2-3 0-0 0-1 0-1 0-1 0-0	M-A 2-2 2-2 0-0 0-0 0-0 2-2 0-0 0-0 0-0	2 5 1 0 1 0 1 0 0 0	5 11 0 3 1 2 1 1 0 0	7 16 1 3 2 2 2 1 0	1 2 4 2 0 2 2 2 1 0	1 2 1 1 0 1 0 0 0	10 24 12 16 8 2 0 2 2	1 1 8 3 0 0 1 0	1 2 1 4 0 0 2 0 0	0 1 2 1 2 1 0 1 0	85 1 3 0 0 0 1 0 1	0 0 1 2 0 0 2 1 0 0	25 26 32 13 24 -5 11 -1 0	2 ⁿ¹	FG% 3PT% FT% FG% 3PT% FT% 4 FG% 3PT% FT%	17:30 2:7 2:2 17:34 2:3 6:6 34:64 4:10 8:8	56.7% 28.6% 100% 50.0% 66.7% 100% 53.1% 40.0%
NO. 12 34 2 3 31 4 10 23 11 14 20	Name Keion Brooks Jr. Oscar Tshiebwe Sahvir Wheeler TyTy Washington Jr Kelian Grady Daimion Collins Davion Mintz Bryce Hopkins Dontaie Allen Brennan Canada Zan Payne	G G	Min 24:27 33:27 29:12 29:25 22:53 15:47 17:01 14:13 08:32 01:41 01:41	FG M-A 4-9 11-14 6-11 7-12 3-5 0-2 0-3 1-4 1-3 0-0 1-1	3P M-A 0-0 0-0 0-1 2-3 2-3 0-0 0-1 0-1 0-1 0-0 0-0	M-A 2-2 2-2 0-0 0-0 2-2 0-0 0-0 0-0 0-0 2-2	2 5 1 0 1 0 1 0 0 0 0	5 11 0 3 1 2 1 1 0 0	7 16 1 3 2 2 2 1 0 0	1 2 4 2 0 2 2 2 1 0 0	1 2 1 1 0 1 0 0 0 0	10 24 12 16 8 2 0 2 2 0 4	1 1 8 3 0 0 1 0 1 0	1 2 1 4 0 0 2 0 0 0	0 1 2 1 2 1 0 1 0 1	85 1 3 0 0 0 1 0 1 0 0	0 0 1 2 0 0 2 1 0 0 0 2	25 26 32 13 24 -5 11 -1 0	2 ⁿ¹	FG% 3PT% FT% FG% 3PT% FT% 4 FG% 3PT% FT%	17:30 2:7 2:2 17:34 2:3 6:6 34:64 4:10 8:8	56.7% 28.6% 100% 50.0% 66.7% 100% 53.1% 40.0%
NO. 12 34 2 3 31 4 10 23 11 14 20 25	Name Keion Brooks Jr. Oscar Tshiebwe Sahvir Wheeler TyTy Washington Jr Kellan Grady Daimion Collins Davion Mintz Bryce Hopkins Dontaia Allen Brennan Canada Zan Payne Kareem Watkins	G G	Min 24:27 33:27 29:12 29:25 22:53 15:47 17:01 14:13 08:32 01:41	FG M-A 4-9 11-14 6-11 7-12 3-5 0-2 0-3 1-4 1-3 0-0	3P M-A 0-0 0-1 2-3 2-3 0-0 0-1 0-1 0-1 0-0	M-A 2-2 2-2 0-0 0-0 0-0 2-2 0-0 0-0 0-0	0R 2 5 1 0 1 0 1 0 0 0 0 0 0	5 11 0 3 1 2 1 1 0 0 0	7 16 1 3 2 2 2 1 0 0 0	1 2 4 2 0 2 2 2 1 0	1 2 1 1 0 1 0 0 0	10 24 12 16 8 2 0 2 2 0 4	1 1 8 3 0 0 1 0	1 2 1 4 0 0 2 0 0 0 0 0 0 0	0 1 2 1 2 1 0 1 0	85 1 3 0 0 0 1 0 1	0 0 1 2 0 0 2 1 0 0	25 26 32 13 24 -5 11 -1 0	2 ⁿ¹	FG% 3PT% FT% FG% 3PT% FT% 4 FG% 3PT% FT%	17:30 2:7 2:2 17:34 2:3 6:6 34:64 4:10 8:8	56.7% 28.6% 100% 50.0% 66.7% 100% 53.1% 40.0%
NO. 12 34 2 3 31 4 10 23 11 14 20 25 Tear	Name Keion Brooks Jr. Oscar Tshiebwe Sahvir Wheeler TyTy Washington Jr Kellan Grady Daimion Collins Davion Mintz Bryce Hopkins Dontaie Allen Brennan Canada Zan Payne Kareem Watkins	G G	Min 24:27 33:27 29:12 29:25 22:53 15:47 17:01 14:13 08:32 01:41 01:41	FG M-A 4-9 11-14 6-11 7-12 3-5 0-2 0-3 1-4 1-3 0-0 1-1 0-0	3P M-A 0-0 0-1 2-3 2-3 0-0 0-1 0-1 0-0 0-0 0-0	M-A 2-2 2-2 0-0 0-0 2-2 0-0 0-0 0-0 2-2 0-0	0R 2 5 1 0 1 0 1 0 0 0 0 0 4	5 11 0 3 1 2 1 1 0 0 0 0	7 16 1 3 2 2 2 2 1 0 0 0	1 2 4 2 0 2 2 2 1 0 0 1	1 2 1 1 0 1 0 0 0 0 0 1 0 0	10 24 12 16 8 2 0 2 2 0 4 0	1 1 8 3 0 0 1 0 1 0 0	1 2 1 4 0 0 2 0 0 0 0 0 0 0 0	0 1 2 1 2 1 0 1 0 0	8S 1 3 0 0 0 1 0 1 0 0 0 0 0	BA 0 0 1 2 0 0 0 2 1 0 0 0 0 0	25 26 32 13 24 -5 11 -1 0 0	2 ⁿ¹	FG% 3PT% FT% FG% 3PT% FT% 4 FG% 3PT% FT%	17:30 2:7 2:2 17:34 2:3 6:6 34:64 4:10 8:8	56.7% 28.6% 100% 50.0% 66.7% 100% 53.1% 40.0%
NO. 12 34 2 3 31 4 10 23 11 14 20 25	Name Keion Brooks Jr. Oscar Tshiebwe Sahvir Wheeler TyTy Washington Jr Kellan Grady Daimion Collins Davion Mintz Bryce Hopkins Dontaie Allen Brennan Canada Zan Payne Kareem Watkins	G G	Min 24:27 33:27 29:12 29:25 22:53 15:47 17:01 14:13 08:32 01:41 01:41	FG M-A 4-9 11-14 6-11 7-12 3-5 0-2 0-3 1-4 1-3 0-0 1-1	3P M-A 0-0 0-0 0-1 2-3 2-3 0-0 0-1 0-1 0-1 0-0 0-0	M-A 2-2 2-2 0-0 0-0 2-2 0-0 0-0 0-0 2-2 0-0	0R 2 5 1 0 1 0 1 0 0 0 0 0 4	5 11 0 3 1 2 1 1 0 0 0 0	7 16 1 3 2 2 2 2 1 0 0 0	1 2 4 2 0 2 2 2 1 0 0	1 2 1 1 0 1 0 0 0 0	10 24 12 16 8 2 0 2 2 0 4	1 1 8 3 0 0 1 0 1 0 0 0	1 2 1 4 0 0 2 0 0 0 0 0 2 0 0	0 1 2 1 2 1 0 1 0 0 1	8S 1 3 0 0 0 0 1 0 0 0 0 0 0 0 0 0 0 0	BA 0 0 0 1 2 0 0 0 2 1 0 0 0 0 0 6	25 26 32 13 24 -5 11 -1 0 0 0	2 ⁿ¹	FG% 3PT% FT% FG% 3PT% FT% 4 FG% 3PT% FT%	17:30 2:7 2:2 17:34 2:3 6:6 34:64 4:10 8:8	56.7% 28.6% 100% 50.0% 66.7% 100% 53.1% 40.0%
NO. 12 34 2 3 31 4 10 23 11 14 20 25 Tear	Name Keion Brooks Jr. Oscar Tshebwe Sahvi Wheeler TyTy Washington Jr. Kellan Grady Davinom Collins Davion Mintz Bryce Hopkins Dontlas Allen Berenan Canada Zan Payne Kareem Walkins n	G: G	Min 24:27 33:27 29:12 29:25 22:53 15:47 17:01 14:13 08:32 01:41 01:41	FG M-A 4-9 11-14 6-11 7-12 3-5 0-2 0-3 1-4 1-3 0-0 1-1 0-0	3P M-A 0-0 0-1 2-3 2-3 0-0 0-1 0-1 0-0 0-0 0-0	M-A 2-2 2-2 0-0 0-0 2-2 0-0 0-0 0-0 2-2 0-0	0R 2 5 1 0 1 0 1 0 0 0 0 0 4	5 11 0 3 1 2 1 1 0 0 0 0	7 16 1 3 2 2 2 2 1 0 0 0	1 2 4 2 0 2 2 2 1 0 0 1	1 2 1 1 0 1 0 0 0 0 0 1 0 0	10 24 12 16 8 2 0 2 2 0 4 0	1 1 8 3 0 0 1 0 1 0 0 0	1 2 1 4 0 0 2 0 0 0 0 0 2 0 0	0 1 2 1 2 1 0 1 0 0 1	8S 1 3 0 0 0 0 1 0 0 0 0 0 0 0 0 0 0 0	BA 0 0 0 1 2 0 0 0 2 1 0 0 0 0 0 6	25 26 32 13 24 -5 11 -1 0 0	2 ⁿ¹	FG% 3PT% FT% FG% 3PT% FT% 4 FG% 3PT% FT%	17:30 2:7 2:2 17:34 2:3 6:6 34:64 4:10 8:8	56.7% 28.6% 100% 50.0% 66.7% 100% 53.1% 40.0%
NO. 12 34 2 3 31 4 10 23 11 14 20 25 Tear	Name Keien Brooks Jr. Keien Brooks Jr. Coscar Tahisbur Sahvir Wheeler TyTy Washington Jr. Keilan Grady Davinon Collins Davion Mirtz Bryce Hopkins Dontaise Allen Brennan Canada Kareem Walkins MS	G G	Min 24:27 33:27 29:12 29:25 22:53 15:47 17:01 14:13 08:32 01:41 01:41 01:41	FG M-A 4-9 11-14 6-11 7-12 3-5 0-2 0-3 1-4 1-3 0-0 1-1 0-0	3P M-A 0-0 0-1 2-3 2-3 0-0 0-1 0-1 0-0 0-0 0-0	M-A 2-2 2-2 0-0 0-0 0-0 2-2 0-0 0-0 0-0 2-2 0-0	OR 2 5 1 0 1 0 0 0 0 0 0 4 14	5 11 0 3 1 2 1 1 0 0 0 0	7 16 1 3 2 2 2 1 0 0 0 1 6 41	1 2 4 2 0 2 2 2 1 0 0 1	1 2 1 1 0 0 0 0 0 1 0 7	10 24 12 16 8 2 0 2 2 0 4 0 0	1 1 1 8 3 0 0 1 0 1 0 0 0 0	1 2 1 4 0 0 2 0 0 0 0 2 0 12 eschr	0 1 2 1 2 1 0 1 0 0 1 0	85 1 3 0 0 0 0 1 0 0 0 0 0 0 0 0 0 0 0 0 0 0 0	8A 0 0 1 1 2 0 0 2 1 0 0 0 0 2 1 0 0 0 0 0	25 26 32 13 24 -5 11 -1 0 0 0	2 ⁿ¹	FG% 3PT% FT% FG% 3PT% FT% 4 FG% 3PT% FT%	17:30 2:7 2:2 17:34 2:3 6:6 34:64 4:10 8:8	56.7% 28.6% 100% 50.0% 66.7% 100% 53.1% 40.0%
NO. 12 34 2 3 31 4 10 23 11 14 20 25 Tear	Name Keien Brooks Jr. Keien Brooks Jr. Coscar Tahisbur Sahvir Wheeler TyTy Washington Jr. Keilan Grady Davinon Collins Davion Mirtz Bryce Hopkins Dontaise Allen Brennan Canada Kareem Walkins MS	G G G	Min 24:27 33:27 29:12 29:25 22:53 15:47 17:01 14:13 08:32 01:41 01:41 01:41	FG M-A 4-9 11-14 6-11 7-12 3-5 0-2 0-3 1-4 1-3 0-0 1-1 0-0	3P M-A 0-0 0-0 0-1 2-3 2-3 0-0 0-1 0-1 0-0 0-0 0-0 0-0 0-1 0-1	M-A 2-2 2-2 0-0 0-0 0-0 2-2 0-0 0-0 0-0 2-2 0-0	OR 2 5 1 0 1 0 0 0 0 0 0 4 14	DR 5 5 11 0 3 1 2 1 1 0 0 1 2 27	7 7 16 1 3 2 2 2 2 1 0 0 0 1 6 41	1 2 4 2 0 2 2 2 1 0 0 1 17	1 2 1 1 0 0 0 0 0 1 0 7	10 24 12 16 8 2 0 2 2 0 4 0 0	1 1 8 3 0 0 0 1 0 0 0 0 T T T T	1 2 1 4 0 0 2 0 0 0 0 2 0 12 echr	0 1 2 1 2 1 0 0 1 0 0 1 0	85 1 3 0 0 0 1 0 0 1 0 0 0 0 0 0 0 0 0 0 0	BA 0 0 1 2 0 0 2 1 0 0 0 0 0 1 0 0 0 0 0 0 0 0 0 0 0 0 0	25 26 32 13 24 -5 11 -1 0 0 0	2 ⁿ¹	FG% 3PT% FT% FG% 3PT% FT% 4 FG% 3PT% FT%	17:30 2:7 2:2 17:34 2:3 6:6 34:64 4:10 8:8	56.7% 28.6% 100% 50.0% 66.7% 100% 53.1% 40.0%
NO. 12 34 2 3 31 4 10 23 11 14 20 25 Tear	Name Keien Brooks Jr. Keien Brooks Jr. Coscar Tahisbur Sahvir Wheeler TyTy Washington Jr. Keilan Grady Davinon Collins Davion Mirtz Bryce Hopkins Dontaise Allen Brennan Canada Kareem Walkins MS	G G G	Min 24:27 33:27 29:12 29:25 22:53 15:47 17:01 14:13 08:32 01:41 01:41 01:41	FG M-A 4-9 11-14 6-11 7-12 3-5 0-2 0-3 1-4 1-3 0-0 1-1 0-0	3P M-A 0-0 0-0 0-1 2-3 2-3 0-0 0-1 0-1 0-0 0-0 0-0 0-0 0-1 0-1	M-A 2-2 2-2 0-0 0-0 0-0 2-2 0-0 0-0 0-0 0-0	OR 2 5 1 0 1 0 0 0 0 0 0 4 14	DR 5 5 11 0 3 1 2 1 1 0 0 0 1 2 27	7 16 1 3 2 2 2 2 1 0 0 0 1 6 41	1 2 4 2 0 2 2 2 1 0 0 1 17	1 2 1 1 0 0 0 0 0 1 0 7	10 24 12 16 8 2 0 2 2 2 0 4 0 0	1 1 8 3 0 0 1 0 0 1 1 0 0 0 0 1 15 T	1 2 1 4 0 0 2 0 0 0 0 2 0 12 echr	0 1 2 1 2 1 0 1 0 0 1 0 0 1 0	85 1 3 0 0 0 1 0 0 1 0 0 0 0 0 0 0 0 0 0 0	BA 0 0 1 2 0 0 2 1 0 0 0 0 2 1 0 0 0 0 0 0	25 26 32 13 24 -5 11 -1 0 0 0	2 ⁿ¹	FG% 3PT% FT% FG% 3PT% FT% 4 FG% 3PT% FT%	17:30 2:7 2:2 17:34 2:3 6:6 34:64 4:10 8:8	56.7% 28.6% 100% 50.0% 66.7% 100% 53.1% 40.0%
NO. 12 34 2 3 31 4 10 23 11 14 20 7 Tear Tota	Name Keion Brooks Jr. Oscar Tshebwe Sahvir Wheeler TyTy Washington Jr. Kellan Grady Davinon Collins Davinon Mintz Bryce Hopkins Dontais Allen Berennan Canada Zan Payre Kareem Walkins Is Iss Jest lead 3 (†**	G G G	Min 24:27 33:27 29:12 29:25 22:53 15:47 17:01 14:13 08:32 01:41 01:41 01:41	FG M-A 4-9 11-14 6-11 7-12 3-5 0-2 0-3 1-4 1-3 0-0 1-1 0-0	3P M-A 0-0 0-0 0-1 2-3 0-0 0-1 0-1 0-0 0-0 0-0 0-0 0-0	M-A 2-2 2-2 0-0 0-0 0-0 2-2 0-0 0-0 0-0 0-0	OR 2 5 1 0 1 0 0 1 0 0 0 0 0 4 14 14	DR 5 5 11 0 3 1 2 1 1 0 0 1 2 27	7 16 1 3 2 2 2 2 1 0 0 0 1 6 41	1 2 4 2 0 2 2 2 1 0 0 1 17	1 2 1 1 0 0 0 0 0 1 0 7	10 24 12 16 8 2 0 2 2 0 4 0 0	1 1 8 3 0 0 1 0 0 1 1 0 0 0 0 1 15 T	1 2 1 4 0 0 2 0 0 0 0 2 0 12 echr	0 1 2 1 2 1 0 0 1 0 0 1 0	85 1 3 0 0 0 1 0 0 1 0 0 0 0 0 0 0 0 0 0 0	BA 0 0 1 2 0 0 2 1 0 0 0 0 2 1 0 0 0 0 0 0	25 26 32 13 24 -5 11 -1 0 0 0	2 ⁿ¹	FG% 3PT% FT% FG% 3PT% FT% 4 FG% 3PT% FT%	17:30 2:7 2:2 17:34 2:3 6:6 34:64 4:10 8:8	56.7% 28.6% 100% 50.0% 66.7% 100% 53.1% 40.0%
NO. 12 34 2 3 31 4 10 23 11 14 20 7 Tear Tota Bigg	Name Keion Brooks Jr. Oscar Tshiebwe Sahvir Wheeler TyTy Washingto Jr Kellan Grady Jaminen Collins Davion Minte Bryce Hopkins Dominen Collins Davion Minte Breman Canada Zan Payne Kareem Watkins Is MS MS Scoring Run 9(2 rd Scoring Run 9(2 rd Scoring Run 9(2 rd Scoring Run 9(2 rd	G G G	Min 24:27 33:27 29:12 29:15 29:25 22:53 15:47 17:01 14:13 08:32 01:41 01:41 01:41 01:41	FG M-A 4-9 11-14 6-11 7-12 3-5 0-2 0-3 1-4 1-3 0-0 1-1 0-0	3P M-A 0-0 0-0 0-1 2-3 0-0 0-1 0-1 0-0 0-0 0-0 0-0 0-0	M-A 2-2 2-2 0-0 0-0 0-0 0-0 0-0 0-0 0-0 0-0	0R 2 5 1 0 1 0 1 0 0 0 0 0 0 4 14 mm	5 11 0 3 1 2 1 1 0 0 0 0 1 2 2 7	77 16 1 3 2 2 2 2 1 0 0 0 1 6 41	PF 1 2 4 2 0 2 2 2 1 0 0 1 17 17 17 17	1 2 1 1 0 0 0 0 0 1 0 7	10 24 12 16 8 2 0 2 2 2 0 4 0 0	1 1 8 3 0 0 0 1 0 0 0 0 0 0 0 0 0 0 0 0 0 0 0	1 2 1 4 0 0 2 0 0 0 0 2 0 12 echr	0 1 2 1 2 1 0 1 0 0 1 0 0 1 0	85 1 3 0 0 0 1 0 0 1 0 0 0 0 0 0 0 0 0 0 0	BA 0 0 1 2 0 0 2 1 0 0 0 0 1 0 0 0 0 1 0 0 0 0 0 0 0 0 0 0 0 0 0	25 26 32 13 24 -5 11 -1 0 0 0	2 ⁿ¹	FG% 3PT% FT% FG% 3PT% FT% 4 FG% 3PT% FT%	17:30 2:7 2:2 17:34 2:3 6:6 34:64 4:10 8:8	56.7% 28.6% 100% 50.0% 66.7% 100% 53.1% 40.0%

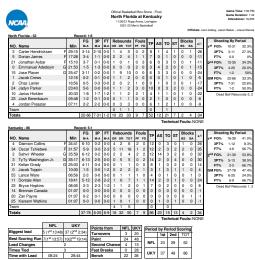
GAME FOUR #13/11 KENTUCKY 77, RV/NR OHIO 59



GAME FIVE #10/13 KENTUCKY 86, UALBANY 61

NC	'AA						Alb	22/21	(NY) Rupp 22 Me	at Arens	Ker	ntuc	ky							Game Di Attendo	ime: 7:00 PM uration: 2:00 ance: 18,201
llhar	ny (NY) - 61		Re	cord: 0-	5											Offici	als: Mi	te Nan	ce, Vladimir Voy	yard-Tadal,	Owen Short
	., (,		_	FG	3P	FT	Re	bour	nds	Foi	ıls					Blo	ocks		Shoot	ing By P	eriod
NO.	Name		Min	M-A	M-A	M-A	on	DR '	тот	PF	FD	TP	AS	то	ST	85	BA	+/-	1 st FG%	12-34	35.3%
2	De'Vondre Pe	rrv F	31:56	7-16	3-6	1-2	3	2	5	1	4	18	1	1	3	0	1	-15	3PT%	4-13	30.8%
24	Paul Newman	ı C	18:28	1-2	0-0	0-1	0	1	1	2	2	2	0	1	2	0	1	-6	FT%	0.0	0%
3	Trey Hutches	on G	26:11	4-8	2-5	2-2	1	2	3	1	2	12	0	1	1	0	0	-16	and FG%	12-36	33.3%
5	Jamel Horton	G	33:14	3-11	1-3	0-2	1	2	3	4	1	7	8	3	3	0	3	-10	3PT%	3-12	25.0%
20	Matt Cerruti	G	25:14	2-8	1-4	0-0	1	0	1	5	0	5	0	1	0	0	1	-8	FT%	6-13	46.2%
4	Jarvis Doles		14:52	2-8	0.2	1-2	1	1	2	0	2	5	0	0	0	0	1	-15	GM FG%	24-70	34.3%
12	Justin Neely		13:53	2-6	0.2	0-0	1	1	2	2	1	4	1	2	0	0	0	-15	3PT%	7-25	28.0%
25	Luke Fizulich		04:40	0-1	0-1	1-2	0	0	0	1	1	1	0	0	0	0	0	-5	FT%	6-13	46.2%
10	Aaron Reddisi	h	11:09	0-5	0.2	1-2	2	2	4	1	1	1	0	0	0	0	1	-20	Dead	Ball Reb	ounds: 4.3
0	Ny'Mire Little		14:21	2-4	0-0	0-0	0	0	0	1	1	4	0	1	0	0	0	-10			
11	Tairi Ketner		03:35	1-1	0-0	0-0	0	0	0	0	0	2	0	0	0	0	0	-2			
30	Chuck Champ	nion	02:27	0-0	0-0	0-0	0	0	0	1	0	0	0	0	0	0	0	-3			
car	m		•	•	•	•	3	0	3			0		0							
				24-70	7-25	6-13	13	11	24	19	15	61	10	10	9	0	8	-25			
	acky - 86		Re	cord: 4-	1							-	Т	echr	nical	Fou	ıls::N				
ent.	acky - 86			cord: 4-	1 3P	FT	R	ebou	inds	Fo	uls	TP	AS			Fou	ils::N			ing By P	
ent.	ucky - 86 . Name		Min	FG M-A	3P M-A	FT M-A	R	ebou	inds TOT	Fo	uls	TP	AS	то	ST	Fou Ble BS	ocks	e/-	1 st FG%	16-27	59.3%
ent. NO.	ucky - 86 Name Keion Brooks		Min 29:06	FG M-A 7-11	3P M-A	FT M-A 3-4	Ri on 2	ebou pa 6	inds TOT	Fc pr	uls FD	TP 17	AS 0	TO 2	ST	Ble BS 2	ocks BA	+/- 30	1 st FG% 3PT%	16-27 2-6	59.3% 33.3%
90. 12 34	. Name Keion Brooks Oscar Tshieb	we F	Min 29:06 22:55	FG M-A 7-11 6-6	3P M-A 0-0 0-0	FT M-A 3-4 0-1	R) on 2	ebou on 6	nds TOT 8	0 4	ro 2 3	TP 17 12	0 0	2 4	0 1	Ble BS	ocks BA 0	+/- 30 19	1 st FG% 3PT% FT%	16-27 2-6 3-6	59.3% 33.3% 50%
12 34 2	. Name Keion Brooks Oscar Tshieb Sahvir Wheek	we F	Min 29:06 22:55 38:34	FG M-A 7-11 6-6 5-12	3P M-A 0-0 0-0 0-2	FT M-A 3-4 0-1 5-6	R) 08 2 3	ebou on 6 11	nds тот 8 14	0 4 2	ro 2 3 7	TP 17 12 15	0 0 7	2 4 5	0 1	Bli BS 2 0 0	ocks BA 0 0	4/- 30 19 28	1 st FG% 3PT% FT% 2 nd FG%	16-27 2-6 3-6 16-32	59.3% 33.3% 50% 50.0%
12 34 2 3	. Name Keion Brooks Oscar Tshieb Sahvir Wheele TyTy Washing	we F er G gton Jr. G	Min 29:06 22:55 38:34 38:10	FG M-A 7-11 6-6 5-12 7-14	3P M-A 0-0 0-0 0-2 2-3	FT M-A 3-4 0-1 5-6 4-5	R) 08 2 3 1 2	6 11 3 4	14 4 6	0 4 2 2	2 3 7 4	TP 17 12 15 20	0 0 7 3	2 4 5	0 1 1	Bli ss 2 0 0 2	ocks BA 0 0 0	+/- 30 19 28 18	1 st FG% 3PT% FT% 2 nd FG% 3PT%	16-27 2-6 3-6 16-32 3-9	59.3% 33.3% 50% 50.0% 33.3%
12 34 2 3 31	. Name Keion Brooks Oscar Tshieb Sahvir Wheele TyTy Washing Kellan Grady	we F er G gton Jr. G	Min 29:06 22:55 38:34 38:10 28:46	FG M-A 7-11 6-6 5-12 7-14 4-7	3P M-A 0-0 0-0 0-2 2-3 3-5	FT M-A 3-4 0-1 5-6 4-5 3-4	R) on 2 3 1 2 0	6 11 3 4	8 14 4 6	0 4 2 2	2 3 7 4	17 12 15 20	0 0 7 3	2 4 5 2	0 1 1 0 0	Bli 85 2 0 0 2 0 0	ocks BA 0 0 0 0	4/- 30 19 28 18	1 st FG% 3PT% FT% 2 nd FG% 3PT% FT%	16-27 2-6 3-6 16-32 3-9 14-16	59.3% 33.3% 50% 50.0% 33.3% 87.5%
NO. 12 34 2 3 31 4	Name Keion Brooks Oscar Tshieb Sahvir Wheele Ty Ty Washing Kellan Grady Daimion Collin	we F er G gton Jr. G	Min 29:06 22:55 38:34 38:10 28:46 17:38	FG M-A 7-11 6-6 5-12 7-14 4-7 2-3	3P M-A 0-0 0-0 0-2 2-3 3-5 0-0	FT M-A 3-4 0-1 5-6 4-5 3-4 2-2	2 3 1 2 0	6 11 3 4 2	8 14 4 6 2 3	0 4 2 2 4	2 3 7 4 1 2	17 12 15 20 14 6	0 0 7 3 1	2 4 5 2 1	0 1 1 0 0	Bli 85 2 0 0 2 0 3	ocks BA 0 0 0 0	+/- 30 19 28 18 16 2	1 st FG% 3PT% FT% 2 nd FG% 3PT% FT% GM FG%	16-27 2-6 3-6 16-32 3-9 14-16 32-59	59.3% 33.3% 50% 50.0% 33.3% 87.5% 54.2%
12 34 2 3 31 4 23	Name Keion Brooks Oscar Tshieb Sahvir Wheels Kellan Grady Daimion Collir Bryce Hopkins	we F er G gton Jr. G	Min 29:06 22:55 38:34 38:10 28:46 17:38 09:41	FG M-A 7-11 6-6 5-12 7-14 4-7 2-3 1-1	3P MA 0-0 0-0 0-2 2-3 3-5 0-0 0-0	FT M-A 0-1 5-6 4-5 3-4 2-2 0-0	R) 2 3 1 2 0 1 1	6 11 3 4 2 2	8 14 4 6 2 3	0 4 2 2 2 4 0	2 3 7 4 1 2	17 12 15 20 14 6 2	0 0 7 3 1 0	2 4 5 2 1 1	0 1 1 0 0 0	Bli 88 2 0 0 2 0 3 1	ocks BA 0 0 0 0 0	+/- 30 19 28 18 16 2 -3	1 st FG% 3PT% FT% 2 nd FG% 3PT% FT% GM FG% 3PT%	16-27 2-6 3-6 16-32 3-9 14-16 32-59 5-15	59.3% 33.3% 50% 50.0% 33.3% 87.5% 54.2% 33.3%
12 34 2 3 31 4 23	Name Keion Brooks Oscar Tshieb Sahvir Wheele TyTy Washing Kellan Grady Daimion Collir Bryce Hopkins Dontaie Allen	we Fer G gton Jr. G G	Min 29:06 22:55 38:34 38:10 28:46 17:38 09:41 13:10	FG M-A 7-11 6-6 5-12 7-14 4-7 2-3 1-1 0-5	3P M-A 0-0 0-0 0-2 2-3 3-5 0-0 0-0 0-5	FT M-A 3-4 0-1 5-6 4-5 3-4 2-2 0-0 0-0	Rion 2 3 1 2 0 1 1 1 0	6 11 3 4 2 2 2 2	8 14 4 6 2 3 3	Fc pr 0 4 2 2 2 4 0 0	2 3 7 4 1 2 0	17 12 15 20 14 6 2	0 0 7 3 1 0 0	2 4 5 2 1 1	0 1 1 0 0 0 0	Bli 85 2 0 0 2 0 3 1 0	0 0 0 0 0 0 0 0 0 0 0 0 0 0 0 0 0 0 0	+/- 30 19 28 18 16 2 -3 9	1 st FG% 3PT% FT% 2 ^{sd} FG% 3PT% FT% GM FG% 3PT% FT%	16-27 2-6 3-6 16-32 3-9 14-16 32-59 5-15 17-22	59.3% 33.3% 50% 50.0% 33.3% 87.5% 54.2% 33.3% 77.3%
12 34 2 3 31 4 23 11	ucky - 86 Name Keion Brooks Oscar Tshieb Sahvir Wheele TyTy Washing Kellan Grady Daimion Collir Bryce Hopkin Dontaie Allonatae Brennan Cana	we Fer G gton Jr. G G	Min 29:06 22:55 38:34 38:10 28:46 17:38 09:41 13:10 00:40	FG M-A 7-11 6-6 5-12 7-14 4-7 2-3 1-1 0-5 0-0	3P M-A 0-0 0-0 0-2 2-3 3-5 0-0 0-0 0-5 0-0	FT M-A 3-4 0-1 5-6 4-5 3-4 2-2 0-0 0-0 0-0	R on 2 3 1 1 2 0 1 1 1 0 0 0	6 11 3 4 2 2 2 2	8 14 4 6 2 3 3 2 0	0 4 2 2 2 4 0 0	2 3 7 4 1 2 0 0	17 12 15 20 14 6 2 0	0 0 7 3 1 0 0 1	2 4 5 2 1 1 1 1	0 ST 0 1 1 0 0 0 0 0 1 0 0	Bli 85 2 0 0 0 2 0 3 1 0 0 0	0 0 0 0 0 0 0 0 0 0 0 0 0 0 0 0 0 0 0	+/- 30 19 28 18 16 2 -3 9	1 st FG% 3PT% FT% 2 ^{sd} FG% 3PT% FT% GM FG% 3PT% FT%	16-27 2-6 3-6 16-32 3-9 14-16 32-59 5-15 17-22	59.3% 33.3% 50% 50.0% 33.3% 87.5% 54.2% 33.3%
12 34 2 3 31 4 23 11 14 20	Name Keion Brooks Oscar Tshieb Sahvir Wheele TyTy Washing Kellan Grady Daimion Collir Bryce Hopkins Dontaie Allen	we Feer Ggton Jr. G	Min 29:06 22:55 38:34 38:10 28:46 17:38 09:41 13:10	7-11 6-6 5-12 7-14 4-7 2-3 1-1 0-5 0-0	3P M-A 0-0 0-0 0-2 2-3 3-5 0-0 0-0 0-5	FT M-A 3-4 0-1 5-6 4-5 3-4 2-2 0-0 0-0	R on 2 3 1 2 0 1 1 1 0 0 0 0	6 11 3 4 2 2 2 2 0 0	8 14 4 6 2 3 3 2 0 0	Fc pr 0 4 2 2 2 4 0 0	2 3 7 4 1 2 0	17 12 15 20 14 6 2	0 0 7 3 1 0 0	2 4 5 2 1 1	0 1 1 0 0 0 0	Bli 85 2 0 0 2 0 3 1 0	0 0 0 0 0 0 0 0 0 0 0 0 0 0 0 0 0 0 0	4/- 30 19 28 18 16 2 -3 9 2	1 st FG% 3PT% FT% 2 ^{sd} FG% 3PT% FT% GM FG% 3PT% FT%	16-27 2-6 3-6 16-32 3-9 14-16 32-59 5-15 17-22	59.3% 33.3% 50% 50.0% 33.3% 87.5% 54.2% 33.3% 77.3%
12 34 2 3 31 4 23 11 14 20 25	Name Keion Brooks Oscar Tshieb Sahvir Wheels TyTy Washin Kellan Grady Daimion Collin Bryce Hopkin Dontaie Allen Brennan Cane Zan Payne Kareem Watk	we Feer Ggton Jr. G	Min 29:06 22:55 38:34 38:10 28:46 17:38 09:41 13:10 00:40 00:40	FG M-A 7-11 6-6 5-12 7-14 4-7 2-3 1-1 0-5 0-0	3P MA 0-0 0-0 0-2 2-3 3-5 0-0 0-0 0-5 0-0	FT M-A 0-1 5-6 4-5 3-4 2-2 0-0 0-0 0-0 0-0	R on 2 3 1 1 2 0 1 1 1 0 0 0	6 11 3 4 2 2 2 2	8 14 4 6 2 3 3 2 0	Fc 0 4 2 2 2 4 0 0 0 0	2 3 7 4 1 2 0 0 0	177 12 15 20 14 6 2 0 0	AS 0 0 7 3 1 0 0 1 1 0	2 4 5 2 1 1 1 1 0	0 ST 0 1 1 0 0 0 0 1 0 0 0 0 0 0 0 0 0 0 0	Bli 85 2 0 0 0 2 0 3 1 0 0 0 0	0 0 0 0 0 0 0 0 0 0 0 0 0 0 0 0 0 0 0	+/- 30 19 28 18 16 2 -3 9	1 st FG% 3PT% FT% 2 ^{sd} FG% 3PT% FT% GM FG% 3PT% FT%	16-27 2-6 3-6 16-32 3-9 14-16 32-59 5-15 17-22	59.3% 33.3% 50% 50.0% 33.3% 87.5% 54.2% 33.3% 77.3%
NO. 12 34 2 3 31 4 23 11 14 20 25	Name Keion Brooks Oscar Tshieb Sahvir Wheela FyTy Washing Kellan Grady Daimion Colir Bryce Hopkins Dontaie Allen Brennan Cans Zan Payne Kareem Watk	we Feer Ggton Jr. G	Min 29:06 22:55 38:34 38:10 28:46 17:38 09:41 13:10 00:40 00:40	FG M-A 7-11 6-6 5-12 7-14 4-7 2-3 1-1 0-5 0-0 0-0 0-0	3P M-A 0-0 0-2 2-3 3-5 0-0 0-0 0-5 0-0 0-0	FT M-A 3-4 0-1 5-6 4-5 3-4 2-2 0-0 0-0 0-0 0-0	Room 2 3 1 2 0 1 1 1 0 0 0 0 0 3	6 11 3 4 2 2 2 2 0 0 0 3 3	100 mds 100 md	Fc pr 0 4 2 2 2 4 0 0 0 0 1	2 3 7 4 1 2 0 0 0 0 0 0	177 12 15 20 14 6 2 0 0 0 0	AS 0 0 7 3 1 0 0 1 1 0 0 0	2 4 5 2 1 1 1 1 0 0	ST 0 1 1 0 0 0 0 0 0 0 0 0 0 0 0 0 0 0 0	Bli 85 2 0 0 0 2 0 3 1 0 0 0 0 0 0	0 0 0 0 0 0 0 0 0 0 0 0 0 0 0 0 0 0 0	4/- 30 19 28 18 16 2 -3 9 2 2	1 st FG% 3PT% FT% 2 ^{sd} FG% 3PT% FT% GM FG% 3PT% FT%	16-27 2-6 3-6 16-32 3-9 14-16 32-59 5-15 17-22	59.3% 33.3% 50% 50.0% 33.3% 87.5% 54.2% 33.3% 77.3%
NO. 12 34 2 3 31 4 23 11 14 20 25	Name Keion Brooks Oscar Tshieb Sahvir Wheela FyTy Washing Kellan Grady Daimion Colir Bryce Hopkins Dontaie Allen Brennan Cans Zan Payne Kareem Watk	we Feer Ggton Jr. G	Min 29:06 22:55 38:34 38:10 28:46 17:38 09:41 13:10 00:40 00:40	FG M-A 7-11 6-6 5-12 7-14 4-7 2-3 1-1 0-5 0-0 0-0 0-0	3P M-A 0-0 0-2 2-3 3-5 0-0 0-0 0-5 0-0 0-0	FT M-A 0-1 5-6 4-5 3-4 2-2 0-0 0-0 0-0 0-0	Room 2 3 1 2 0 1 1 1 0 0 0 0 0 3	6 111 3 4 2 2 2 2 2 0 0 0 0	8 14 4 6 2 3 3 2 0 0 0 0	Fc 0 4 2 2 2 4 0 0 0 0	2 3 7 4 1 2 0 0 0 0 0 0	TP 17 12 15 20 14 6 2 0 0 0	AS 0 0 7 3 1 0 0 1 1 1 0 0	2 4 5 2 1 1 1 0 0 0 0	ST 0 1 1 0 0 0 0 0 0 0 0 0 0 0 0 0 0 0 0	Bli 88 2 0 0 2 0 3 1 0 0 0 0 0 0 8	0 0 0 0 0 0 0 0 0 0 0 0 0 0 0 0 0 0 0	4/- 30 19 28 18 16 2 -3 9 2 2 2 2	1 st FG% 3PT% FT% 2 ^{sd} FG% 3PT% FT% GM FG% 3PT% FT%	16-27 2-6 3-6 16-32 3-9 14-16 32-59 5-15 17-22	59.3% 33.3% 50% 50.0% 33.3% 87.5% 54.2% 33.3% 77.3%
NO. 12 34 2 3 31 4 23 11 14 20 25	Name Keion Brooks Oscar Tshieb Sahvir Wheela FyTy Washing Kellan Grady Daimion Colir Bryce Hopkins Dontaie Allen Brennan Cans Zan Payne Kareem Watk	we Feer Ggton Jr. G	Min 29:06 22:55 38:34 38:10 28:46 17:38 09:41 13:10 00:40 00:40	FG M-A 7-11 6-6 5-12 7-14 4-7 2-3 1-1 0-5 0-0 0-0 32-59	3P MA 0-0 0-2 2-3 3-5 0-0 0-5 0-0 0-0 0-0 0-0	FT M-A 3-4 0-1 5-6 4-5 3-4 2-2 2-0-0 0-0 0-0 0-0 17-22	Ri on 2 3 1 2 0 1 1 1 0 0 0 0 0 3 3 1 1 3	6 11 3 4 2 2 2 2 0 0 0 3 3 35	14 4 6 2 3 3 2 0 0 6 48	PF 0 4 2 2 2 4 0 0 0 1 1 15	2 3 7 4 1 2 0 0 0 0	177 12 15 20 14 6 2 0 0 0 0 0 86	AS 0 0 7 3 1 0 0 1 1 1 0 0 0 1 13 T	2 4 5 2 1 1 1 1 0 0 0 0 0 17 echr	0 ST 0 1 1 0 0 0 0 0 0 0 0 0 0 0 0 0 0 0 0	Bli 85 2 0 0 0 2 0 0 3 1 0 0 0 0 0 0 0 0 Four Brown	0 0 0 0 0 0 0 0 0 0 0 0 0 0 0 0 0 0 0	4/- 30 19 28 18 16 2 -3 9 2 2 2 2	1 st FG% 3PT% FT% 2 ^{sd} FG% 3PT% FT% GM FG% 3PT% FT%	16-27 2-6 3-6 16-32 3-9 14-16 32-59 5-15 17-22	59.3% 33.3% 50% 50.0% 33.3% 87.5% 54.2% 33.3% 77.3%
12 34 2 3 31 4 23 11 14 20 25	Name Keion Brooks Oscar Tshieb Sahvir Wheela FyTy Washing Kellan Grady Daimion Colir Bryce Hopkins Dontaie Allen Brennan Cans Zan Payne Kareem Watk	we Fer Ggton Jr. G	Min 29:06 22:55 38:34 38:10 28:46 17:38 09:41 13:10 00:40 00:40	FG M-A 7-11 6-6 5-12 7-14 4-7 1-1 0-5 0-0 0-0 0-0	3P MA 0-0 0-0 0-2 2-3 3-5 0-0 0-5 0-0 0-0 0-0 0-0	FT M-A 3-4 0-1 5-6 4-5 3-4 2-2 0-0 0-0 0-0 0-0 17-22	Ri on 2 3 1 2 0 1 1 1 0 0 0 0 0 3 3 1 1 3	6 11 3 4 2 2 2 2 0 0 0 3 3 5	8 14 4 6 2 3 3 2 0 0 0 6 48	Fc PF 0 4 2 2 2 4 0 0 0 1 1 15	2 3 7 4 1 2 0 0 0 0	177 12 15 20 14 6 2 0 0 0 0 0 86	AS 0 0 7 3 1 0 0 1 1 1 0 0 0 T	2 4 5 2 1 1 1 1 0 0 0 0 17 Perio	0 ST 0 1 1 0 0 0 0 0 0 0 0 0 0 0 0 0 0 0 0	Bli 8	ocks ba 0 0 0 0 0 0 0 0 0 0 ng	4/- 30 19 28 18 16 2 -3 9 2 2 2 2	1 st FG% 3PT% FT% 2 ^{sd} FG% 3PT% FT% GM FG% 3PT% FT%	16-27 2-6 3-6 16-32 3-9 14-16 32-59 5-15 17-22	59.3% 33.3% 50% 50.0% 33.3% 87.5% 54.2% 33.3% 77.3%
12 34 2 3 31 4 23 11 14 20 25 Tear	ucky - 86 Name Keion Brooks Cocar Tshieb Sahvir Wheele TyTy Washing Kellan Grady Daimion Colir Bryce Hopkin Bryce Hopkin Brennan Can Zan Päyne Kareem Wark m	we Fer Ggton Jr. Gens s ada ins ALB 1 (1 ²¹ 18:36)	Min 29:06 22:55 38:34 38:10 28:46 17:38 09:41 13:10 00:40 00:40 00:40	FG M-A 7-11 6-6 5-12 7-14 4-7 2-3 1-1 0-5 0-0 0-0 0-0	3P MA 0-0 0-2 2-3 3-5 0-0 0-5 0-0 0-0 0-0 0-0	FT M-A 3-4 0-1 5-6 4-5 3-4 2-2 0-0 0-0 0-0 0-0 17-22	Ri on 2 3 1 2 0 1 1 1 0 0 0 0 0 3 3 1 1 3	6 11 3 4 2 2 2 2 0 0 0 3 3 35	8 14 4 6 2 3 3 2 0 0 0 6 48	PF 0 4 2 2 2 4 0 0 0 1 1 15	19 Pe	17 12 15 20 14 6 2 0 0 0 0 86	AS 0 0 7 3 1 0 0 1 1 0 0 1 1 1 0 0 1 1 1 0 0 1 1 1 1 1 1 1 1 1 1 1 1 1	2 4 5 2 1 1 1 1 0 0 0 0 17 echr	0 ST 0 1 1 0 0 0 0 0 0 0 0 0 0 0 0 0 0 0 0	Bli 85 2 0 0 0 2 0 0 3 1 0 0 0 0 0 0 0 0 Four Brown	ocks ba 0 0 0 0 0 0 0 0 0 0 ng	4/- 30 19 28 18 16 2 -3 9 2 2 2 2	1 st FG% 3PT% FT% 2 ^{sd} FG% 3PT% FT% GM FG% 3PT% FT%	16-27 2-6 3-6 16-32 3-9 14-16 32-59 5-15 17-22	59.3% 33.3% 50% 50.0% 33.3% 87.5% 54.2% 33.3% 77.3%
12 34 2 3 31 4 23 11 14 20 25 Fear Fota	ucky - 86 Name Keien Brooks Coscar Tshieb Sahvir Wheele Tyfy Washing Kellan Grady Daimion Collin Bryce Hopkin Dontaie Allen Brennan Can Zan Payne Kareem Walk Brennan Can Jan Jan Jan Jan Jan Jan Jan Jan Jan J	we Fer Ggton Jr. Gens s ada ins ALB 1 (1 ²¹ 18:36)	Min 29:06 22:55 38:34 38:10 28:46 17:38 09:41 13:10 00:40 00:40 00:40	FG M-A 7-11 6-6 5-12 7-14 4-7 2-3 1-1 0-5 0-0 0-0 0-0 0-1 32-59	1 3P MA 0-0 0-0 0-2 2-3 3-5 0-0 0-5 0-0 0-0 0-0 0-0 D-0 D-0 D-0 D-0 D-0 D-0	FT M-A 3-4 0-1 5-6 4-5 3-4 2-2 0-0 0-0 0-0 0-0 17-22	R on 2 3 1 2 0 0 1 1 1 0 0 0 0 0 3 3 1 1 1 3	6 11 3 4 2 2 2 2 0 0 0 3 3 5 ALE	8 14 4 6 2 3 3 2 0 0 0 6 48	FC PF 0 4 2 2 2 4 0 0 0 1 1 15	19 Pe	177 12 15 20 14 6 2 0 0 0 0 0 86	AS 0 0 7 3 1 0 0 1 1 1 0 0 0 T	2 4 5 2 1 1 1 1 0 0 0 0 17 echr	0 ST 0 1 1 0 0 0 0 0 0 0 0 0 0 0 0 0 0 0 0	Bli 8	ocks	4/- 30 19 28 18 16 2 -3 9 2 2 2 2	1 st FG% 3PT% FT% 2 ^{sd} FG% 3PT% FT% GM FG% 3PT% FT%	16-27 2-6 3-6 16-32 3-9 14-16 32-59 5-15 17-22	59.3% 33.3% 50% 50.0% 33.3% 87.5% 54.2% 33.3% 77.3%
2 3 31 4 23 11 14 20 25 Fear Fota	Name Name Name Name Name Name Name Name	we Fer G gton Jr. G s s s ada ins ALB 1 (1 st 18:36): 6(2 nd 7:22)	Min 29:06 22:55 38:34 38:10 128:46 17:38 09:41 13:10 00:40 00:40 00:40 00:40 00:40	FG M-A 7-11 6-6 6-6 5-12 7-14 4-7 2-3 1-1 0-5 0-0 0-0 0-0 32-59	3P M-A 0-0 0-0 0-2 2-3 3-5 0-0 0-0 0-0 0-0 0-0 0-0 0-0 0-0 0-0 0	FT M-A 3-4 0-1 5-6 4-5 3-4 2-2 0-0 0-0 0-0 0-0 17-22	Room 2 3 1 2 0 1 1 0 0 0 3 2 13	6 11 3 4 2 2 2 2 0 0 0 3 3 35 ALE	8 14 4 6 2 3 3 2 0 0 0 6 48 UH	FC PF 0 4 2 2 2 4 0 0 0 0 1 1 15 CY 3 6 3 3 3	2 3 7 4 1 2 0 0 0 0 0	17 12 15 20 14 6 2 0 0 0 0 86	AS 0 0 7 3 1 0 0 1 1 0 0 1 1 1 0 0 1 1 1 0 0 1 1 1 1 1 1 1 1 1 1 1 1 1	2 4 5 2 1 1 1 1 0 0 0 0 0 17 rechr	ST 0 1 1 0 0 0 0 1 0 0 0 0 0 0 0 0 0 0 0	Bli 85 2 0 0 2 0 0 0 0 0 0	ocks	4/- 30 19 28 18 16 2 -3 9 2 2 2 2	1 st FG% 3PT% FT% 2 ^{sd} FG% 3PT% FT% GM FG% 3PT% FT%	16-27 2-6 3-6 16-32 3-9 14-16 32-59 5-15 17-22	59.3% 33.3% 50% 50.0% 33.3% 87.5% 54.2% 33.3% 77.3%

GAME SIX #10/13 KENTUCKY 86, NORTH FLORIDA 52



							100	nnica	Fours:
	NFL	UKY	Points from	NFL	UKY	Period	hy D	ariod 9	Cooring
Biggest lead	5 (1 st 13:48)	37 (2 nd 2:34)	Turnovers	3	20			2nd	TOT
Best Scoring Run	7(1st 13:57)	10(2 nd 19:14)	Paint	24	48				
Lead Changes		2	Second Chance	4	15	NFL	23	29	52
Times Tied		3	Fast Breaks	0	28	UKY	37	49	86
Time with Lead	08:24	28:44	Bench	22	28	UKT	3/	49	86

GAME SEVEN #9/10 KENTUCKY 85, CENTRAL MICHIGAN 57

VC44						Cent	Baskett ral Mic 29/21 Rup 20/21-22 I	h. a	t Ke	entu	cky						de: Don Dally, D		aration: 10,
Central Mich 57		Res	oord: 1-6	5												Onsoa	es: Don Day, II	jnon Jame	II, AJ. D
NO. Name		Min	FG M-A	3P M-A	FT M-A	Reb	ounds R TOT	Fo		TP	AS	то	ST	Blo	CKS DA	+/=	Shooti 1 st FG%	ng By Pi 10-30	eriod 33.3
1 Ralph Bissaintho		22:47	3-4	0-1	0.0	1 5		4	0	6	1	4	0	0	0	-18	3PT%	4-10	40.0
3 Harrison Hender		19:26	1-10	0.3	0.0	0 :		3	2	2	1	1	1	0	1	-10	FT%	1-2	50
10 Jermaine Jacks		30:54	5-13	1-2	0.0	1 2		0	1	11	5	3	1	0	1	-5	2 nd FG%	13-26	50.0
11 Cameron Healy	G		3-5	3-4	0.0	0 2		1	1	9	0	1	0	0	0	-28	3PT%	3-6	50.0
32 Oscar Lopez Jr.	. G	1121	0.0	0.0	0.0	0 :		1	0	0	1	0	0	0	0	-20	FT%	3-5	60
2 Kevin Miller		16:56	3-7	1-2	1-1	0 :		0	2	8	1	2	0	0	0	-12	GM FG%	23-56	41.1
12 Miroslav Staff		17:20	3-7	1-2	2-3	0 3		1	3	9	0	1	0	0	1	-15	3PT%	7-16	43.8
0 Brian Taylor		26:54	2-5	1.2	1-2	3 2		4	2	6	1	2	0	1	0	-8	FT%	4-7	57.1
15 Aundre Polk		12:19	3-4	0-0	0-1	0 '		2	3	6	1	0	0	0	0	5	Dead	Ball Rebo	ounds:1
5 Jack Webb		16:37	0-0	0.0	0.0	1 2		2	0	0	0	0	0	0	0	-17			
4 Ryan Wade		03:46	0.0	0.0	0.0	0 0		0	0	0	0	0	0	0	0	1			
14 Rastislav Sipkov		01:02	0.0	0.0	0.0	0 0		0	0	0	0	0	0	0	0	-4			
22 Nicolas Pavrette	2	01:02	0.0	0.0	0.0	0 0		0	0	0	0	0	0	0	0	-3			
23 Dylan Jergens		01:02	0-1	0.0	0.0	0 0	0 0	0	0	0	0	0	0	0	0	-3			
34 Caleb Hodgson		01:02	0.0	0.0	0-0	0 '		0	0	0	0	0	0	0	0	-3			
Team		01:02			-	1 2	2 3	Ĺ		0		1		0					
		01:02		7-16	-		2 3	18			11	1 15	2	1	3	-28			
Team Totals			23-56	7-16	-	1 2	2 3	Ĺ		0	11	1 15	2	1		-28			
Team			23-56 cord: 6-1	7-16	4-7	7 2	3 30	18	14	57	11	1 15	2	1 Fou	3 ls::N	-28			
Team Totals Sentucky - 85		Res	23-56 cord: 6-1 FG	7-16	4·7	7 2	2 3 3 30 bound	18	14 ouls	57	11 To	1 15 echr	2	1 Fou	3 ls::N	-28		ng By Pr	
Team Totals Sentucky - 85 NO. Name		Re	23-56 cord: 6-1 FG M-A	7-16 3P M-A	4-7 FT M-A	1 2 7 2 Re	2 3 3 30 bound on to	18 s F	14 louis	0 57	11 To	1 15 schr	2 nical	1 Fou	3 ls::N	-28 ONE	1 st FG%	20-38	52.6
Team Totals Sentucky - 85 NO. Name 12 Keion Brooks Jr.		Re: Min 17:36	23-56 cord: 6-1 FG M-A 3-10	7-16 3P M-A	4-7 FT M-A 2-3	7 2 Re on 2	2 3 3 30 bound on to 2 4	18 T P	14 ouls	0 57	11 To	1 15 schr	2 sical ST	fou Bli	3 ls::N ocks	-28 ONE +/-	1 st FG% 3PT%	20-38 5-7	52.6 71.4
Team Totals centucky - 85 NO. Name 12 Keion Brooks Jr. 34 Oscar Tshiebwe	. F	Min 17:36 25:38	23-56 FG M-A 3-10 6-8	7-16 3P M-A 1-2 0-0	4-7 8-11	7 2 Re on 2 7	2 3 3 30 bound on to 2 4 9 1	18 T P	14 ouls	0 57 TP 9 20	AS 0	1 15 echr	2 sical ST	Four Blins	3 ls::N ocks ocks	-28 ONE +/* 8 36	1 st FG% 3PT% FT%	20-38 5-7 6-10	52.6 71.4 60
Totals Sentucky - 85 NO. Name 12 Keion Brooks Jr. 34 Oscar Tshiebwe 2 Sahvir Wheeler	F G	Min 17:36 25:38 28:26	23-56 pord: 6- FG M-A 3-10 6-8 3-8	7-16 3P M-A 1-2 0-0 1-3	4-7 M-A 2-3 8-11 0-0	7 2 Re on 2 7 0	2 3 3 30 bound pa to 2 4 9 14 0 0	18 F T P	14 ouls r re 2 1 7	0 57 TP 9 20 7	11 To	TO 0 0 3	2 strical	Four Blins	3 ls::N ocks o 0 0	-28 ONE +/- 8 36 16	1 st FG% 3PT% FT% 2 nd FG%	20-38 5-7 6-10 11-34	52.6 71.4 60 32.4
Totals Centucky - 85 NO. Name 12 Keion Brooks Jr. 34 Oscar Tshiebwe 2 Sahvir Wheeler 3 TyTy Washingto	G G	Min 17:36 25:38 28:26 26:39	23-56 FG M-A 3-10 6-8 3-8 6-11	7-16 3P M-A 1-2 0-0 1-3 3-5	FT M-A 2-3 8-11 0-0 0-0	Re on 2 7 0 2	2 3 3 30 bound pr to 2 4 9 11 0 0 4 6	18 T P	14 ouls F F0	0 57 7 9 20 7	11 To AS	1 15 echr 0 0 3 0	ST 1 3 2 0	Four Blins 0 1 1 0	3 Is::N	-28 ONE +/- 8 36 16 34	1 st FG% 3PT% FT% 2 nd FG% 3PT%	20-38 5-7 6-10 11-34 2-19	52.6 71.4 60 32.4 10.5
Team Totals Sentucky - 85 NO. Name 12 Keion Brooks Jr. 34 Oscar Tshiebwe 2 Sahvir Wheeler 3 TyTy Washingto 31 Kellan Grady	F G	Min 17:36 25:38 28:26 26:39 28:04	23-56 FG M-A 3-10 6-8 3-8 6-11 3-8	7-16 3P M-A 1-2 0-0 1-3 3-5 1-5	4-7 M-A 2-3 8-11 0-0 0-0	Re on 2 7 0 2 0	bound pn to 2 4 9 14 0 0 4 6	18 F F F F F F F F F F F F F F F F F F F	14 coults r re 2 1 7 1 1	0 57 19 20 7 15 7	11 To AS 0 0 6 2 3	1 15 echr 0 0 3 0 1	2 strical 1 3 2 0 2	Blins 0 1 1 0 0	3 ls::N ocks 0 0 0 1	-28 ONE #/* 8 36 16 34 27	1 st FG% 3PT% FT% 2 nd FG% 3PT% FT%	20-38 5-7 6-10 11-34 2-19 10-14	52.6 71.4 60 32.4 10.5 71.4
Totals Centucky - 85 NO. Name 12 Kelon Brocks Jr. 34 Oscar Tshiebwe 2 Sahvir Wheeler 3 TyTy Washingto 31 Kellan Grady 4 Dalmion Collins	G G	Min 17:36 25:38 28:26 26:39 28:04 12:37	23-56 FG M-A 3-10 6-8 3-8 6-11 3-8 0-1	7-16 3P M-A 1-2 0-0 1-3 3-5 1-5 0-0	4-7 M-A 2-3 8-11 0-0 0-0 3-4	Re on 2 7 0 2 0 2 0 2	bound pr to 2 4 9 11 0 0 4 6 1 1	18 F T P 1 1 3 3 3 1 2 1 1 1 1 1 1 1 1 1 1 1 1 1	14 ouls	0 57 7 9 20 7 15 7 3	11 To AS 0 0 6 2 3 0	1 15 echr 0 0 3 0 1	2 sical 1 3 2 0 2	Blins 0 1 1 0 0	3 ls::N ocks 0 0 0 1 0	-28 ONE +/- 8 36 16 34 27 7	1 st FG% 3PT% FT% 2 nd FG% 3PT% FT% GM FG%	20-38 5-7 6-10 11-34 2-19 10-14 31-72	52.6 71.4 60 32.4 10.5 71.4 43.1
Team Totals Sentucky - 85 NO. Name 12 Keion Brooks Jr. 34 Oscar Tshiebwe 2 Sahvir Wheeling 31 Kelan Grady Kelan Grady 10 Jaminon Collins 11 Dortale Allen	G G	Min 17:36 25:38 28:26 26:39 28:04 12:37 18:28	23-56 FG M-A 3-10 6-8 3-8 6-11 3-8 0-1 3-11	7-16 3P M-A 1-2 0-0 1-3 3-5 1-5 0-0 1-7	4-7 M-A 2-3 8-11 0-0 0-0 3-4 2-2	Re on 2 7 0 2 0 2 2 2	bound bound box TO 2 4 9 11 0 0 4 6 1 1 1 3 4 6	18 F F F F F F F F F F F F F F F F F F F	14 2 1 1 1 1 1 1 1 1 1 1 1 1 1 1 1 1 1 1	0 57 9 20 7 15 7 3 9	11 To AS 0 0 6 2 3 0 1	1 15 echr 0 0 3 0 1 0	2 str 1 3 2 0 2 1 0	Blins 0 1 1 0 0 0 0 0	3 ls::N ecks 0 0 0 1 0 0	*/* ONE */* 8 36 16 34 27 7	1 st FG% 3PT% FT% 2 nd FG% 3PT% FT% GM FG% 3PT%	20-38 5-7 6-10 11-34 2-19 10-14 31-72 7-26	52.6 71.4 60 32.4 10.5 71.4 43.1 26.9
Team Totals NO. Name 12 Keion Brocks Jr. 34 Oscar Tshlebve 2 Sahvir Wheeler 3 TyTy Washingto 4 Daimlon Collins 11 Dortale Allen 23 Bryce Hopkins	G G	Min 17:36 25:38 28:26 26:39 28:04 12:37 18:28 17:22	23-56 FG M-A 3-10 6-8 3-8 6-11 3-8 0-1 3-9	7-16 3P 8-A 1-2 0-0 1-3 3-5 1-5 0-0 1-7 0-3	4-7 M-A 2-3 8-11 0-0 0-0 0-0 3-4 2-2 0-0	1 2 7 2 0 2 0 2 2 3	bound DR TO 2 4 9 14 0 0 4 6 1 1 1 3 4 6 1 4	18 F F F F F F F F F F F F F F F F F F F	14 ouls r re 2 1 7 1 1 0 0 1 2 1 1 1 1 1 1 1 1 1 1 1 1 1 1 1 1 1 1	0 57 TF 9 20 7 15 7 3 9 6	111 To AS 0 0 0 6 2 3 0 1 1 3	1 15 0 0 0 3 0 1 0 1 1	2 strical 1 3 2 0 2 1 0 0	1 Bli as 0 1 1 0 0 0 0 0 0 0 0	3 Is::N ocks oa 0 0 0 0 0 0 0 0 0 0 0 0 0 0 0 0 0 0	*/* 8 36 16 34 27 7 -2 3	1 st FG% 3PT% FT% 2 nd FG% 3PT% FT% GM FG% 3PT% FT%	20-38 5-7 6-10 11-34 2-19 10-14 31-72 7-26 16-24	52.6 71.4 60 32.4 10.5 71.4 43.1 26.9 66.7
Totals Kentucky - 85 NO. Name 12 Kelon Brooks Jr. 34 Oscar Tshiebwe 2 Sahiv Whosingto 31 Kelan Grady 4 Dalmion Collins 11 Dortale Allen 23 Bryce Hopkins 55 Lance Ware	G G	Min 17:36 25:38 28:26 26:39 28:04 12:37 18:28 17:22 06:59	23-56 FG M-A 3-10 6-8 3-8 6-11 3-8 0-1 3-9 0-0	7-16 3P M-A 1-2 0-0 1-3 3-5 1-5 0-0 1-7 0-3 0-0	4-7 M-A 2-3 8-11 0-0 0-0 3-4 2-2 0-0 0-2	Re on 2 7 0 2 0 2 2 3 0	bound bound box to 2 4 9 14 0 0 4 6 1 1 1 3 4 6 1 4 1 1	18 F F F F F F F F F F F F F F F F F F F	14 2 1 1 1 1 1 1 1 2	0 57 157 9 200 7 157 7 3 9 6 0	111 To AS	1 15 0 0 3 0 1 0 1 1 0	2 ST 1 3 2 0 2 1 0 0 0	1 Bit as 0 1 1 0 0 0 0 0 0 1 1	3 Is::N Ocks BA 0 0 0 1 1 0 0 0 0 0 0 0	-28 ONE +/- 8 36 16 34 27 7 -2 3 -5	1 st FG% 3PT% FT% 2 nd FG% 3PT% FT% GM FG% 3PT% FT%	20-38 5-7 6-10 11-34 2-19 10-14 31-72 7-26	52.6 71.4 60 32.4 10.5 71.4 43.1 26.9 66.7
Team Totals MO. Name 12 Kelon Brooks Jr. 31 Vision Brooks Jr. 32 Sahvi Whoeler 33 Tyly Washingto 31 Kelan Gravia 4 Dalmion Collins 11 Dortale Allen 23 Bryce Hopkins 55 Lance Ware 0 Jacob Toppin	G G	Min 17:36 25:38 28:26 28:39 28:39 12:37 18:28 17:22 06:59 14:14	23-56 FG M-A 3-10 6-8 3-8 6-11 3-8 0-1 3-11 3-9 0-0 3-3	7-16 3P 8-A 1-2 0-0 1-3 3-5 1-5 0-0 1-7 0-3 0-0 0-0	4-7 FT M-A 2-3 8-11 0-0 0-0 0-0 3-4 2-2 0-0 0-2 1-2	Record 2 7 0 2 2 2 3 0 0 0	bound bound br to 2 4 9 14 0 0 4 6 1 1 1 3 4 6 1 4 1 1	18 F F F F F F F F F F F F F F F F F F F	14 Oulst	0 57 17 9 200 7 15 7 3 9 6 0 7	11 To AS 0 0 0 6 2 3 0 0 1 3 0 0 1	1 15 0 0 3 0 1 0 1 1 0 0	2 ST 1 3 2 0 2 1 0 0 0 0	1 Bli as 0 1 1 0 0 0 0 0 1 1 0	3 Is::N Ocks BA 0 0 0 0 0 0 0 0 0 0 0 0 0 0 0 0 0 0	28 ONE 8 36 16 34 27 7 2 3 -5 13	1 st FG% 3PT% FT% 2 nd FG% 3PT% FT% GM FG% 3PT% FT%	20-38 5-7 6-10 11-34 2-19 10-14 31-72 7-26 16-24	52.6 71.4 60 32.4 10.5 71.4 43.1 26.9 66.7
Totals Totals NO. Name 12 Keion Brooks Jr. 12 Keion Brooks Jr. 2 Keion Brooks Jr. 3 Tyfy Washingto 31 Kellan Grady 11 Dontale Allan 11 Dontale Allan 12 Bryce Hopkins 15 Lance Ware 0 Jacob Toppin	G G	Min 17:36 25:38 28:26 28:39 28:39 12:37 18:28 17:22 06:59 14:14 01:19	23-56 FG M-A 3-10 6-8 3-8 6-11 3-8 0-1 3-11 3-9 0-0 3-3 1-1	7-16 3P M-A 1-2 0-0 1-3 3-5 1-5 0-0 1-7 0-3 0-0 0-0 0-0	#4-7 #4-7 #4-7 2-3 8-11 0-0 0-0 0-0 3-4 2-2 0-0 0-2 1-2 0-0	Record 2 7 0 2 0 2 2 3 0 0 1	bound on TO 2 4 6 1 1 1 3 4 6 6 1 1 1 1 1 0 1	18 F F F F F F F F F F F F F F F F F F F	14 14 2 2 1 1 1 1 1 1 1 1	0 57 9 20 7 15 7 3 9 6 0 7 2	111 To ASS 0 0 0 6 2 3 0 1 3 0 1 0 1 0	1 15 0 0 0 3 0 1 1 0 0 0 1 1 0 0	2 strical 1 3 2 0 2 1 0 0 0 0	1 Bli ss 0 1 1 1 0 0 0 0 0 1 1 0 0 0	3	28 ONE 8 36 16 34 27 7 -2 3 -5 13 1	1 st FG% 3PT% FT% 2 nd FG% 3PT% FT% GM FG% 3PT% FT%	20-38 5-7 6-10 11-34 2-19 10-14 31-72 7-26 16-24	52.6 71.4 60 32.4 10.5 71.4 43.1 26.9 66.7
Team Totals Non. Name 12 Keton Brooks Jr. 34 Osear Tshiebwe 2 Sahwi Whore 3 Tyly Washingto 31 Kelan Grady 4 Daimino Collins 11 Dortale Alten 12 Blyce Hopkins 55 Lance Ware 0 Jacob Toppin 14 Brennan Canads 15 Expensan Canads 2 Zan Paywe	G G G G	Min 17:36 25:38 28:26 26:39 28:04 12:37 18:28 17:22 16:59 14:14 01:19 01:19	23:56 FG M-A 3:10 6:8 3:8 6:11 3:8 0:1 3:11 3:9 0:0 3:3 1:1	7-16 8-A 1-2 0-0 1-3 3-5 1-5 0-0 1-7 0-3 0-0 0-0 0-0 0-1	#4-7 #4-7 2-3 8-11 0-0 0-0 0-0 3-4 2-2 0-0 0-2 1-2 0-0 0-0	Record 2 7 0 2 2 2 2 3 0 0 1 0	bound on TO 2 4 6 1 1 1 3 4 6 6 1 1 1 1 1 1 0 1 0 0 0	18 F F F F F F F F F F F F F F F F F F F	14 2 2 1 1 1 1 1 1 1 1	0 57 157 200 7 157 3 9 6 0 7 2	111 To ASS 0 0 0 6 2 3 0 0 1 3 0 0 1 0 0 0 0	1 15 0 0 0 3 0 1 1 0 0 0 0 0 0	2 sical 1 3 2 0 2 1 0 0 0 0 0 0 0	1 Bli ns 0 1 1 1 0 0 0 0 0 1 1 0 0 0 0 0 0 0 0	3 Is::N ocks n 0 0 0 0 0 0 0 0 0 0 0 0	28 ONE 8 36 16 34 27 7 -2 3 -5 13 1	1 st FG% 3PT% FT% 2 nd FG% 3PT% FT% GM FG% 3PT% FT%	20-38 5-7 6-10 11-34 2-19 10-14 31-72 7-26 16-24	52.6 71.4 60 32.4 10.5 71.4 43.1 26.9 66.7
Totals Totals NO. Name 12 Keion Brooks Jr. 12 Keion Brooks Jr. 2 Keion Brooks Jr. 3 Tyfy Washingto 31 Kellan Grady 11 Dontale Allan 11 Dontale Allan 12 Bryce Hopkins 15 Lance Ware 0 Jacob Toppin	G G G G	Min 17:36 25:38 28:26 28:39 28:39 12:37 18:28 17:22 06:59 14:14 01:19	23-56 FG M-A 3-10 6-8 3-8 6-11 3-8 0-1 3-11 3-9 0-0 3-3 1-1	7-16 3P M-A 1-2 0-0 1-3 3-5 1-5 0-0 1-7 0-3 0-0 0-0 0-0	#4-7 #4-7 #4-7 2-3 8-11 0-0 0-0 0-0 3-4 2-2 0-0 0-2 1-2 0-0	Record 2 7 0 2 0 2 2 3 0 0 1	bound on TO 2 4 6 1 1 1 3 4 6 6 1 1 1 1 1 0 1	18 F F F F F F F F F F F F F F F F F F F	14 2 2 1 1 1 1 1 1 1 1	0 57 9 20 7 15 7 3 9 6 0 7 2	111 To ASS 0 0 0 6 2 3 0 1 3 0 1 0 1 0	1 15 0 0 0 3 0 1 1 0 0 0 1 1 0 0	2 strical 1 3 2 0 2 1 0 0 0 0	1 Bli ss 0 1 1 1 0 0 0 0 0 1 1 0 0 0	3	28 ONE 8 36 16 34 27 7 -2 3 -5 13 1	1 st FG% 3PT% FT% 2 nd FG% 3PT% FT% GM FG% 3PT% FT%	20-38 5-7 6-10 11-34 2-19 10-14 31-72 7-26 16-24	52.6 71.4 60 32.4 10.5 71.4 43.1 26.9 66.7
Team Totals No. Name 12 Koton Brooks Jr. 34 Oscar Tshiebwe 2 Sahvi Wheeler 3 Tyfy Washingto 31 Kelan Grady 31 Kelan Grady 4 Dalmino Collins 11 Dortale Allen 12 Bryce Hopkins 55 Lance Ware 0 Jacob Toppi 14 Brennan Canads 20 Zan Payne 25 Kareem Walkins	G G G G	Min 17:36 25:38 28:26 26:39 28:04 12:37 18:28 17:22 16:59 14:14 01:19 01:19	23:56 FG M-A 3:10 6:8 3:8 6:11 3:8 0:1 3:11 3:9 0:0 3:3 1:1	7-16 8-A 1-2 0-0 1-3 3-5 1-5 0-0 1-7 0-3 0-0 0-0 0-0 0-1	### 4-7 ### 2-3 8-11 0-0 0-0 3-4 2-2 0-0 0-2 1-2 0-0 0-0 0-0	Record 2 7 0 2 2 2 3 0 0 1 1 0 0 1 1	bound bound box to 2 4 9 14 0 0 4 6 1 1 1 3 4 6 1 4 1 1 1 1 0 1 0 0 1 1	18 FF	14 14 2 2 1 1 1 1 2 2 1 1	0 57 157 9 200 7 157 7 3 9 6 0 0 7 2 0 0	111 To AS 0 0 0 6 2 3 0 0 1 3 0 0 1 0 0 0 0	1 15 0 0 0 3 0 1 1 0 0 0 0 0 0 0 0 0 0 0 0 0	2 sical 1 3 2 0 2 1 0 0 0 0 0 0 0	1 Bli ns 0 1 1 1 0 0 0 0 0 1 1 0 0 0 0 0 0 0 0	3 Is::N ocks n 0 0 0 0 0 0 0 0 0 0 0 0	28 ONE 8 36 16 34 27 7 -2 3 -5 13 1	1 st FG% 3PT% FT% 2 nd FG% 3PT% FT% GM FG% 3PT% FT%	20-38 5-7 6-10 11-34 2-19 10-14 31-72 7-26 16-24	52.6° 71.4° 60° 32.4° 10.5° 71.4° 43.1° 26.9° 66.7°
Team Totals Lentucky - 85 NO. Name J. Kelnon Brooks Jr. 34 Oscar Tahlebwe 2 Sahwi Wholing 31 Kylan Graer Tahlebwe 3 Tyly Washingto 31 Kelan Graer 3 Tyly Washingto 31 Kelan Graer 11 Dortale Allan 12 Bryce Hopkins 55 Lance Ware 0 Jacob Toppind 14 Brennan Canade 0 Jacob Toppind 14 Brennan Canade 25 Kareem Waskins 26 Kareem Waskins 26 Kareem Waskins	G G G G	Min 17:36 25:38 28:26 26:39 28:04 12:37 18:28 17:22 16:59 14:14 01:19 01:19	23-56 PG M-A 3-10 6-8 3-8 6-11 3-9 0-0 3-3 1-1 0-1	7-16 3P M-A 1-2 0-0 1-3 3-5 1-5 0-0 1-7 0-3 0-0 0-0 0-1 0-0	#4-7 #4-7 2-3 8-11 0-0 0-0 0-0 3-4 2-2 0-0 0-2 1-2 0-0 0-0	Record 2 7 0 2 2 2 3 0 0 1 1 0 0 1 1	bound	18 FF	14 14 2 2 1 1 1 1 2 2 1 1	0 57 157 9 20 7 15 7 3 9 6 0 7 2 0 0	111 To ASS 0 0 0 6 2 3 0 0 1 3 0 0 0 0 0 0 0 0 0 0 0 0 0 0 0	10000000000000000000000000000000000000	2 stical 1 3 2 0 0 0 0 0 0 0 0 0 0 0 0 0 0 0 0 0 0	1	3 Is::N Ocks BA O O O O O O O O O O O O O O O O O O	-28 ONE #/- 8 36 16 34 27 7 -2 3 -5 13 1 1 1	1 st FG% 3PT% FT% 2 nd FG% 3PT% FT% GM FG% 3PT% FT%	20-38 5-7 6-10 11-34 2-19 10-14 31-72 7-26 16-24	52.6 71.4 60 32.4 10.5 71.4 43.1 26.9 66.7

GAME EIGHT #10/12 KENTUCKY 76, SOUTHERN 64

Official Basketball Box Score - Final Southern U. at Kentucky

	24						12		Rupp . 22 Me												Attenda	
								202.	22 100		35460	-				Offic	data:	Tony	Greene,	Steven Ar	nderson, P	atrick Ev
South	nern U 64		Re	cord: 3	6 3P	_	_			_			_	_				_			na By Pi	
NO	Name		Min	FG M-A	M-A	FT M-A		bou pr			uls	ΤP	AS	то	ST	Blo	cks BA	+/-		FG%	12-31	38.79
0	Terrell William	s.lr F		3-5	1-2	0.0	1	1	2	3	0	7	1	2	0	0	1	-4	ł ľ'	3PT%	3-5	60.01
12				1-4	0-0	4-4	0	3	3	4	2	6	0	1	3	1	1	-8	Ш	FT%	7.7	1009
3	P.J. Byrd			2-6	0-0	1-1	0	2	2	3	3	5	1	2	1	0	0	-8	-24	FG%	12-27	44,49
5	Javden Saddl			9-17	0-0	0-0	1	3	4	3	0	18	6	3	1	0	2	-10	2	SPT%	2.8	25.09
35	Tyrone Lyons			4-12	1-2	3-4	i	1	2	3	5	12	0	3	0	2	5	-20	ш	FT%	4-5	809
2	J'Quan Ewing		21:53	1-3	0-0	0-0	3	3	6	3	2	2	0	0	2	1	1	-2	I I	FG%	24.58	41.49
22	Brion Whitley		27:49	4.9	3-6	3-3	0	2	2	1	2	14	0	0	1	0	2	-4	GN	3PT%	5-13	38.59
4	Isaiah Rollins		10:01	0-2	0-1	0-0	0	1	1	2	0	0	2	0	0	0	0	7	Ш	SP1%	11-12	91.79
30	Brendon Broo	lea.	04:42	0-2	0-0	0-0	0	0	0	0	0	0	0	1	0	0	0	-11	느		Ball Rebo	
Tear		N.S.	04.42	0.0	0.0	00	3	0	3	٥	0	0	٥	-	o	U	U		1	Dead	Ball Heb	ounds: 2,
Tota				24-58	F 40	44.40	9	16	25		14	64	10	13	8	4	12	-12	1			
100	lis			24-58	5-13	11-12	9	16	25	22	14	54							J			
	acky - 76			cord: 7									Te	chn	iical	Foul	Is::N	ONE				
OSTITU	ANY - 10		- "	FG	3Р	FT	R	ebou	inds	Fr	nule:					Ric	ocks		1 🗆	Shooti	ng By Pi	eriod
NO.	Name		Min	M-A	M-A	M-A	OR	DR	TOT	PF	FD	TP	AS	то	ST	BS		+/-	188	FG%	15-31	48.41
12	Keion Brooks	Jr. F	19:49	1-3	0-0	0-2	0	1	1	1	1	2	0	1	2	1	0	0	1 ľ	3PT%	5-14	35.79
34	Oscar Tshieb	we F	24:37	9-11	0-0	5-7	4	7	11	4	6	23	2	0	2	4	1	10	Ш	FT%	3-7	42.99
2	Sahvir Wheels			3-7	0-2	2-2	1	3	4	3	2	8	6	5	1	0	2	14	and	FG%	13,26	50.09
-																						
		nton Jr G	26:27	5-10	1.3	3-4	2	1	3	2	3	14	- 5		1			5		2DT%	1.0	16.79
31	TyTy Washing Kellan Grady	gton Jr. G		5-10 3-7	1-3	3-4 0-0	2	1 0	3	2	3	14 9	5	2	1	0	0	5		3PT%	1-6	
	Kellan Grady	G	34:43				0	0		0	2	9		1	0	0		5	OM.	FT%	11-16	68.89
31 4	Kellan Grady Daimion Collin	G	34:43 16:31	3-7	3-7 0-0	0-0	0	0	0	0		9	3	1	0		0	5	GM	FT%	11-16 28-57	68.89 49.19
31 4 0	Kellan Grady	G	34:43 16:31 21:16	3-7 4-5	3-7 0-0 0-0	0-0 0-1 0-0	0 3 2	0 3 4	6	0 2 0	3	9 8 2	3	1 0 2	0 1 0	0 3 4	1 0	5 6 13	GM	FT% FG% 3PT%	11-16 28-57 6-20	68.89 49.19 30.09
31 4 0	Kellan Grady Daimion Collin Jacob Toppin Davion Mintz	G	34:43 16:31 21:16 16:05	3-7 4-5 1-4	3-7 0-0	0-0 0-1 0-0 3-5	0	0	6	0 2 0 0	3	9 8 2 9	3 0 1	1	0 1 0	0 3 4 0	0	5 6 13 8	GM	FT% FG% 3PT% FT%	11-16 28-57 6-20 14-23	68.89 49.19 30.09 60.99
31 4 0 10 55	Kellan Grady Daimion Collin Jacob Toppin Davion Mintz Lance Ware	G	34:43 16:31 21:16 16:05 02:31	3-7 4-5 1-4 2-9 0-0	3-7 0-0 0-0 2-7 0-0	0-0 0-1 0-0 3-5 1-2	0 3 2 3 0	0 3 4 2 0	0 6 6 5 0	0 2 0 0	2 3 1 3 1	9 8 2 9 1	3 0 1 1 0	1 0 2 2 1	0 1 0 0	0 3 4 0 0	0 1 0 0 0	5 6 13 8 -1	GM	FT% FG% 3PT% FT%	11-16 28-57 6-20	16.79 68.89 49.19 30.09 60.99 ounds: 3,
31 4 0 10 55 11	Kellan Grady Daimion Collin Jacob Toppin Davion Mintz Lance Ware Dontaie Allen	G ns	34:43 16:31 21:16 16:05 02:31 02:43	3-7 4-5 1-4 2-9 0-0 0-1	3-7 0-0 0-0 2-7 0-0 0-1	0-0 0-1 0-0 3-5 1-2 0-0	0 3 2 3 0 0	0 3 4 2 0	0 6 6 5 0	0 0 0 1	2 3 1 3 1 0	9 8 2 9 1 0	3 0 1 1 0 0	1 0 2 2 1 1	0 0 0 0	0 3 4 0 0	0 1 0 0 0 0	5 6 13 8 -1 3	GM	FT% FG% 3PT% FT%	11-16 28-57 6-20 14-23	68.89 49.19 30.09 60.99
31 4 0 10 55	Kellan Grady Daimion Collin Jacob Toppin Davion Mintz Lance Ware Dontaie Allen Bryce Hopkin	G ns	34:43 16:31 21:16 16:05 02:31	3-7 4-5 1-4 2-9 0-0	3-7 0-0 0-0 2-7 0-0	0-0 0-1 0-0 3-5 1-2	0 3 2 3 0	0 3 4 2 0	0 6 6 5 0	0 2 0 0	2 3 1 3 1	9 8 2 9 1	3 0 1 1 0	1 0 2 2 1	0 1 0 0	0 3 4 0 0	0 1 0 0 0	5 6 13 8 -1	GM	FT% FG% 3PT% FT%	11-16 28-57 6-20 14-23	68.89 49.19 30.09 60.99
31 4 0 10 55 11 23	Kellan Grady Daimion Collin Jacob Toppin Davion Mintz Lance Ware Dontaie Allen Bryce Hopkin	G ns	34:43 16:31 21:16 16:05 02:31 02:43	3-7 4-5 1-4 2-9 0-0 0-1	3-7 0-0 0-0 2-7 0-0 0-1 0-0	0-0 0-1 0-0 3-5 1-2 0-0	3 2 3 0 0 0	0 3 4 2 0 0 0 3	0 6 6 5 0 0	0 0 0 1	2 3 1 3 1 0 0	9 8 2 9 1 0	3 0 1 1 0 0	1 0 2 2 1 1 0	0 0 0 0	0 3 4 0 0	0 1 0 0 0 0	5 6 13 8 -1 3	GM	FT% FG% 3PT% FT%	11-16 28-57 6-20 14-23	68.89 49.19 30.09 60.99
31 4 0 10 55 11 23 Tear	Kellan Grady Daimion Collin Jacob Toppin Davion Mintz Lance Ware Dontaie Allen Bryce Hopkin	G ns	34:43 16:31 21:16 16:05 02:31 02:43	3-7 4-5 1-4 2-9 0-0 0-1 0-0	3-7 0-0 0-0 2-7 0-0 0-1 0-0	0-0 0-1 0-0 3-5 1-2 0-0 0-0	0 3 2 3 0 0 0	0 3 4 2 0 0 0 3	0 6 6 5 0 0	0 0 0 1 1	2 3 1 3 1 0 0	9 8 2 9 1 0 0	3 0 1 1 0 0 0	1 0 2 2 1 1 0 0	0 0 0 0 0	0 3 4 0 0 0	0 1 0 0 0 0	5 6 13 8 -1 3 -3		FT% FG% 3PT% FT%	11-16 28-57 6-20 14-23	68.89 49.19 30.09 60.99
31 4 0 10 55 11 23 Tear	Kellan Grady Daimion Collin Jacob Toppin Davion Mintz Lance Ware Dontaie Allen Bryce Hopkin	G ns	34:43 16:31 21:16 16:05 02:31 02:43	3-7 4-5 1-4 2-9 0-0 0-1 0-0	3-7 0-0 0-0 2-7 0-0 0-1 0-0	0-0 0-1 0-0 3-5 1-2 0-0 0-0	0 3 2 3 0 0 0	0 3 4 2 0 0 0 3	0 6 6 5 0 0 0 5	0 2 0 0 1 1 0	2 3 1 3 1 0 0	9 8 2 9 1 0 0 76	3 0 1 1 0 0 0	1 0 2 2 1 1 0 0 15	0 1 0 0 0 0 7	0 3 4 0 0 0 0	0 0 0 0 0 0	5 6 13 8 -1 3 -3		FT% FG% 3PT% FT%	11-16 28-57 6-20 14-23	68.89 49.19 30.09 60.99
31 4 0 10 55 11 23 Tear	Kellan Grady Daimion Collin Jacob Toppin Davion Mintz Lance Ware Dontaie Allen Bryce Hopkin n	SOU	34:43 16:31 21:16 16:05 02:31 02:43 02:26	3-7 4-5 1-4 2-9 0-0 0-1 0-0 28-57	3-7 0-0 0-0 2-7 0-0 0-1 0-0 8-20	0-0 0-1 0-0 3-5 1-2 0-0 0-0	0 3 2 3 0 0 0	0 3 4 2 0 0 0 3 24	0 6 6 5 0 0 0 5 41	0 2 0 0 1 1 0	2 3 1 3 1 0 0	9 8 2 9 1 0 0 76	3 0 1 1 0 0 0 1 18 Te	1 0 2 2 1 1 0 0 15 echn	0 1 0 0 0 0 0 7	0 3 4 0 0 0 0 0 Foul	0 0 0 0 0 0 4	5 6 13 8 -1 3 -3		FT% FG% 3PT% FT%	11-16 28-57 6-20 14-23	68.89 49.19 30.09 60.99
31 4 0 10 55 11 23 Team	Kellan Grady Daimion Collin Jacob Toppin Davion Mintz Lance Ware Dontaie Allen Bryce Hopkin n	SOU	34:43 16:31 21:16 16:05 02:31 02:43 02:26	3-7 4-5 1-4 2-9 0-0 0-1 0-0 28-57	3-7 0-0 0-0 2-7 0-0 0-1 0-0	0-0 0-1 0-0 3-5 1-2 0-0 0-0	0 3 2 3 0 0 0	0 3 4 2 0 0 0 3	0 6 6 5 0 0 0 5	0 2 0 0 1 1 0	2 3 1 3 1 0 0	9 8 2 9 1 0 0 76	3 0 1 1 0 0 0 1 18 Te	1 0 2 2 1 1 0 0 15 echn	0 1 0 0 0 0 0 7 iical	0 3 4 0 0 0 0 0 Foul	0 0 0 0 0 0 4	5 6 13 8 -1 3 -3		FT% FG% 3PT% FT%	11-16 28-57 6-20 14-23	68.89 49.19 30.09 60.99
31 4 0 10 55 11 23 Tear Tota	Kellan Grady Daimion Collin Jacob Toppin Davion Mintz Lance Ware Dontaie Allen Bryce Hopkin n alls	SOU 7 (1 st 16:37)	34:43 16:31 21:16 16:05 02:31 02:43 02:26 UK' 4 (2 nd 9(1 st 2	3-7 4-5 1-4 2-9 0-0 0-1 0-0 28-57	3-7 0-0 0-0 2-7 0-0 0-1 0-0 6-20 Point: Turno	0-0 0-1 0-0 3-5 1-2 0-0 0-0	0 3 2 3 0 0 0 2 17	0 3 4 2 0 0 0 3 24	0 6 6 5 0 0 5 41	0 2 0 0 1 1 1 0	2 3 1 3 1 0 0	9 8 2 9 1 0 0 76	3 0 1 1 0 0 0 1 18 Te	1 0 2 2 1 1 0 0 15 echn	0 1 0 0 0 0 0 7 iical	0 3 4 0 0 0 0 0 Foul	0 0 0 0 0 0 4	5 6 13 8 -1 3 -3		FT% FG% 3PT% FT%	11-16 28-57 6-20 14-23	68.89 49.19 30.09 60.99
31 4 0 10 55 11 23 Team Tota Bigg Bess	Kellan Grady Daimion Collin Jacob Toppin Davion Mintz Lance Ware Dontaie Allen Bryce Hopkin n als gest lead	SOU 7 (1 st 16:37) 9(1 st 16:37)	34:43 16:31 21:16 16:05 02:31 02:43 02:26 UK' 14 (2 nd 9(1 st 2	3-7 4-5 1-4 2-9 0-0 0-1 0-0 28-57	3-7 0-0 0-0 2-7 0-0 0-1 0-0 8-20 Point: Turno Paint Secon	0-0 0-1 0-0 3-5 1-2 0-0 0-0	0 3 2 3 0 0 0 2 17	0 3 4 2 0 0 0 0 3 24	0 6 6 5 0 0 0 5 41	0 2 0 0 1 1 1 0 14	2 3 1 3 1 0 0	9 8 2 9 1 0 0 76	3 0 1 1 0 0 0 1 18 Te	1 0 2 2 1 1 0 0 15 echn	0 1 0 0 0 0 0 7 nical	0 3 4 0 0 0 0 0 Foul	0 0 0 0 0 0 1 1 1 1 1 1 1 1	5 6 13 8 -1 3 -3		FT% FG% 3PT% FT%	11-16 28-57 6-20 14-23	68.89 49.19 30.09 60.99

GAME NINE NOTRE DAME 66, #10/12 KENTUCKY 62

Game Du	ime: 7:00 PM uration: 2:01 ance: 18,947	NC	44				12	2/11/21	Kei	tuci	ky at	o Joyce	e Da	me	Dam							aration: 1: dance: 8,2
derson, Pt	Patrick Evans	Kentuc	Nov - 62		Do.	ord: 7	,											Offic	lafac f	on Groover, A.	I. Desaid, I	Chuck Jon
g By Po	eriod				ne	FG	3P	FT		ebou		Foul		AS	то	от	Blo		+/-		ng By Pi	eriod
12-31	38.7%	NO. I	Name		Min	M-A	M-A	M-A	08	DR	TOT	PF F	۰ ۱۰	AS	10	51	BS	BA	+/-	1st FG%	15-31	48.4%
-5	60.0%	12	Keion Brooks	Jr. F	31:48	5-10	0-1	2-4	0	7	7	1 5	5 12	0	0	1	1	0	-5	3PT%	0-10	0.09
-7	100%	34 (Oscar Tshiebi	we F	37:25	11-14	0-0	3-4	3	4	7	1 3	3 25	1	1	3	2	0	-1	FT%	0.0	09
-27	44.4%	2 :	Sahvir Wheeld	r G	28:38	0-5	0-2	3-4	0	2	2	3 3	3 3	2	2	0	0	0	-2	2nd FG%	10-24	41.75
	25.0%	3 .	TyTy Washing	ton Jr. G	33:26	3-7	0-1	0-0	0	1	1	2 1	1 6	5	2	0	0	0	-1	3PT%	2.9	22.29
-5	80%	31	Kellan Grady	G	34:48	3-8	2-7	0-0	0	4	4	1 (8 0	1	0	0	0	0	-3	FT%	10-15	66.79
-58	41.4%	10 1	Davion Mintz		17:56	2-7	0-5	2-3	1	3	4	1 2	2 6	0	0	0	0	0	-5	GM EG%	25.55	45.59
-13	38.5%	4 1	Daimion Collin	s	02:35	0-0	0-0	0-0	0	0	0	1 (0 0	0	0	0	1	0	-3	3PT%	2-19	10.59
-12	91.7%	0 .	Jacob Toppin		08:12	1-2	0-1	0-0	1	0	1	0 0	0 2	0	0	1	0	0	1	FT%	10-15	66.79
		23	Bryce Hopkins		05:12	0-2	0-2	0-0	0	0	0	0 0	0 0	0	0	0	0	0	-1	Dead	Ball Reb	ounds: 4
			/			_			+-	2	2	_	0	-	0			_			Diam Freib	ounus. 4,
PADE	ounds: 2, 2	Team																				
i nebi	ounds: 2, 2	Team				25.55	10.10	10.11	0			10.1						٥	,			
i Nebo	ounds: 2, 2	Total			Re	25-55 cord: 4-	4	10-1	5 5	23	28	10 1			5 echn	5 ical	4 Foul:	0 s::Ni	-4 ONE			
Ву Ро	eriod	Total:	S Dame - 66			ord: 4-	4 3P	FT	Rel	23 coun	28 ds	ouls	4 62	Т	echn		Fouls	s::Ni			ng By Pi	
By Po 6-31	eriod 48.4%	Notre I	Dame - 66		Min	FG M-A	4 3P M-A	FT M-A	Rel on	23 coun	28 ds I	ouls	4 62 TP	AS	TO	ical ST	Bloc Bs	s::Ni sks sa	#/-	1 st FG%	12-28	42.99
By Po 5-31 i-14	eriod 48.4% 35.7%	Notre E	Dame - 66 Name Nate Laszews		Min 29:22	FG M-A 3-8	3P M-A	FT M-A 0-0	Rel on	23 coun on 1	28 ds or	ouls F FD	4 62 TP	AS 0	TO 1	ST 0	Bloc BS 0	s::No	*/-	1 ⁸¹ FG% 3PT%	12-28 4-13	42.99 30.89
By Pc 5-31 i-14 3-7	eriod 48.4% 35.7% 42.9%	Notre I	Dame - 66 Name Nate Laszews Paul Atkinson	Jr. F	Min 29:22 27:34	FG M-A 3-8 5-8	3P M-A 1-5 0-0	FT M-A 0-0 0-0	Rel on 1	23 Doun DR 1	28 ds or 3 6	ouls F FD 2 1 3 1	4 62 TP 7	AS 0 3	TO 1	ST 0 0	Bloc BS 0	s::No sks sks ska 0	+/- -4 3	1 st FG% 3PT% FT%	12-28 4-13 0-0	42.99 30.89 09
By Pe 5-31 -14 5-7 5-26	eriod 48.4% 35.7% 42.9% 50.0%	Notre E NO. 14 20	Dame - 66 Name Nate Laszews Paul Atkinson Blake Wesley	Jr. F	Min 29:22 27:34 29:47	FG M-A 3-8 5-8 6-12	3P M-A 1-5 0-0 2-5	FT M-A 0-0 0-0	Rel on 1 3	23 20 20 20 3 4	28 ds 1 or 1 3 6 4	Fouls 7 F0 2 1 3 1 3 2	7 10 14	AS 0 3 3	TO 1 1	ST 0 0	Bloc BS 0 0	s::No sks sa 0 1	+/- -4 3 5	1 ⁸¹ FG% 3PT% FT% 2 nd FG%	12-28 4-13 0-0 14-28	42.99 30.89 09 50.09
By Po 5-31 i-14 3-7 3-26 1-6	eriod 48.4% 35.7% 42.9% 50.0% 16.7%	Notre E NO. 14 20 1 5	Dame - 66 Name Nate Laszews Paul Atkinson Blake Wesley Cormac Ryan	Jr. F G G	Min 29:22 27:34 29:47 30:58	FG M-A 3-8 5-8 6-12 3-4	3P M-A 1-5 0-0 2-5 1-2	FT M-A 0-0 0-0 0-0	Rel on 1 3 0	23 Doun DR 1 2 3 4 5	28 ds 1 or 3 6 4 5 5	Fouls F FD 2 1 3 1 3 2 2 2	TP 7 10 14 7	AS 0 3 3 4	TO 1 1 1 2	ST 0 0 1	Bloc ss 0 0 0	s::No sks ska 0 1 1	+/- -4 3 5	1 ⁸¹ FG% 3PT% FT% 2 nd FG% 3PT%	12-28 4-13 0-0 14-28 3-9	42.9% 30.8% 0% 50.0% 33.3%
By Pe 5-31 6-14 3-7 3-26 1-6 1-16	eriod 48.4% 35.7% 42.9% 50.0% 16.7% 68.8%	Notre D NO. 14 20 5 23	Dame - 66 Name Nate Laszews Paul Atkinson Blake Wesley Cormac Ryan Dane Goodwin	Jr. F G G	Min 29:22 27:34 29:47 30:58 32:57	FG M-A 3-8 5-8 6-12 3-4 5-9	3P M-A 1-5 0-0 2-5 1-2 1-2	FT M-A 0-0 0-0 0-0 0-0 3-4	Rel on 1 3 0 0	23 23 20 20 3 4 5 6	28 ds I	ouls 7 FD 2 1 3 1 3 2 2 2 3 2	7 10 14 7 14	AS 0 3 4 1	TO 1 1 1 2 1 1	ST 0 0 1 1 0 0	Bloc ss 0 0 0 0	0 1 1 0 1	+/- -4 3 5 1	1 ^{at} FG% 3PT% FT% 2 nd FG% 3PT% FT%	12-28 4-13 0-0 14-28 3-9 7-8	42.9% 30.8% 0% 50.0% 33.3% 87.5%
By Pe 5-31 i-14 3-7 3-26 1-6 1-16 3-57	eriod 48.4% 35.7% 42.9% 50.0% 16.7% 68.8% 49.1%	Notre E NO. 14 20 5 23 2	Name - 66 Name Nate Laszews Paul Atkinson Blake Wesley Cormac Ryan Dane Goodwi Trey Wertz	Jr. F G G	Min 29:22 27:34 29:47 30:58 32:57 29:04	FG M-A 3-8 5-8 6-12 3-4 5-9 3-9	3P M-A 1-5 0-0 2-5 1-2 1-2 2-4	FT M-A 0-0 0-0 0-0 0-0 3-4 4-4	Rel on 1 3 0 0 0	23 20 20 3 4 5 6 2	28 ds 1 or 1 3 6 4 5 6 2	Fouls F F0 2 1 3 1 3 2 2 2 3 2 0 2	7 10 14 7 14 12	AS 0 3 3 4 1 2	TO 1 1 1 2 1 1 1 1	ST 0 0 1 1 0 0 0	Bloc ss 0 0 0 0 0	0 1 1 0 1 1	+/- -4 3 5 1 1	1 ^{at} FG% 3PT% FT% 2 nd FG% 3PT% FT% GM FG%	12-28 4-13 0-0 14-28 3-9 7-8 26-56	42.99 30.89 09 50.09 33.39 87.59 46.49
3y Pc 31 14 7 426 -6 -16 457 20	eriod 48.4% 35.7% 42.9% 50.0% 16.7% 68.8% 49.1% 30.0%	Notre I NO. 14 20 5 23 2 3	Name - 66 Name Nate Laszews Paul Atkinson Blake Wesley Cormac Ryan Dane Goodwin Trey Wertz Prentiss Hubb	Jr. F G G	Min 29:22 27:34 29:47 30:58 32:57	FG M-A 3-8 5-8 6-12 3-4 5-9	3P M-A 1-5 0-0 2-5 1-2 1-2	FT M-A 0-0 0-0 0-0 0-0 3-4	Rel or 1 3 0 0 0 0	23 23 2 3 4 5 6 2 3	28 ds 1 or 1 3 6 4 5 6 2 3	Fouls 7 F0 2 1 3 1 3 2 2 2 3 2 0 2	TP 7 10 14 7 14 12 2	AS 0 3 4 1	TO 1 1 1 2 1 1 1 1 1	ST 0 0 1 1 0 0	Bloc ss 0 0 0 0	0 1 1 0 1	+/- -4 3 5 1	1 ^{at} FG% 3PT% FT% 2 nd FG% 3PT% FT% GM FG% 3PT%	12-28 4-13 0-0 14-28 3-9 7-8 26-56 7-22	42.99 30.89 09 50.09 33.39 87.59 46.49 31.89
By Pc 5-31 -14 3-7 3-26 1-6 1-16 3-57 -20 1-23	eriod 48.4% 35.7% 42.9% 50.0% 16.7% 68.8% 49.1% 30.0% 60.9%	Notre II NO. 14 20 0 5 23 2 3 Team	S Dame - 66 Name Nate Laszews Paul Atkinson Blake Wesley Cormac Ryan Dane Goodwii Trey Wertz Prentiss Hubb	Jr. F G G	Min 29:22 27:34 29:47 30:58 32:57 29:04	FG M-A 3-8 5-8 6-12 3-4 5-9 3-9 1-6	3P M-A 1-5 0-0 2-5 1-2 1-2 2-4 0-4	FT M-A 0-0 0-0 0-0 0-0 3-4 4-4 0-0	Rel on 1 3 0 0 0 0 0 0	23 DOURN TO 2 3 4 5 6 2 3 1	28 ds I or I s o	Fouls 2 1 3 1 3 2 2 2 3 2 0 2 1 0	7 10 14 7 14 12 2 0	AS 0 3 3 4 1 2 2	TO 1 1 2 1 1 1 1 1 1 1	ST 0 0 1 1 0 0 1	Bloc BS 0 0 0 0 0	s::No sks sa 0 1 1 0 1 1 0	*/4 -3 -5 -1 -1 -1 -3	1 ⁸¹ FG% 3PT% FT% 2 nd FG% 3PT% FT% GM FG% 3PT% FT%	12-28 4-13 0-0 14-28 3-9 7-8 26-56 7-22 7-8	42.9% 30.8% 0% 50.0% 33.3% 87.5% 46.4% 31.8% 87.5%
By Pe 5-31 5-14 3-7 3-26 1-6 1-16 3-57 1-20 4-23	eriod 48.4% 35.7% 42.9% 50.0% 16.7% 68.8% 49.1% 30.0%	Notre I NO. 14 20 5 23 2 3	S Dame - 66 Name Nate Laszews Paul Atkinson Blake Wesley Cormac Ryan Dane Goodwii Trey Wertz Prentiss Hubb	Jr. F G G	Min 29:22 27:34 29:47 30:58 32:57 29:04	FG M-A 3-8 5-8 6-12 3-4 5-9 3-9	3P M-A 1-5 0-0 2-5 1-2 1-2 2-4 0-4	FT M-A 0-0 0-0 0-0 0-0 3-4 4-4 0-0	Rel on 1 3 0 0 0 0 0 0	23 DOURN TO 2 3 4 5 6 2 3 1	28 ds I or I s o	Fouls F F0 2 1 3 1 3 2 2 2 3 2 0 2	7 10 14 7 14 12 2 0	AS 0 3 3 4 1 2 2 2	TO 1 1 1 2 1 1 1 1 9	ST 0 0 1 1 0 0 1 1 3	Bloc ss 0 0 0 0 0	5ks 8A 0 1 1 0 1 1 0	*/4 3 5 1 11 3	1 ⁸¹ FG% 3PT% FT% 2 nd FG% 3PT% FT% GM FG% 3PT% FT%	12-28 4-13 0-0 14-28 3-9 7-8 26-56 7-22 7-8	42.99 30.89 09 50.09 33.39 87.59 46.49 31.89 87.59
By Pe 5-31 5-14 3-7 3-26 1-6 1-16 3-57 1-20 4-23	eriod 48.4% 35.7% 42.9% 50.0% 16.7% 68.8% 49.1% 30.0% 60.9%	Notre II NO. 14 20 0 5 23 2 3 Team	S Dame - 66 Name Nate Laszews Paul Atkinson Blake Wesley Cormac Ryan Dane Goodwii Trey Wertz Prentiss Hubb	Jr. F G G	Min 29:22 27:34 29:47 30:58 32:57 29:04	3-8 5-8 6-12 3-4 5-9 3-9 1-6	3P M-A 1-5 0-0 2-5 1-2 1-2 2-4 0-4	FT M-A 0-0 0-0 0-0 3-4 4-4 0-0	Red on 1 3 0 0 0 0 0 3 7	23 23 20 3 4 5 6 6 2 3 1	28 dds 1	Fouls 1 1 3 1 2 2 2 2 3 3 2 2 1 0 4 10	7 10 14 7 14 12 2 0 666	AS 0 3 3 4 1 2 2 15 To	TO 1 1 1 2 1 1 1 1 9 echn	ST 0 0 1 1 0 0 1 1 3 ical	Blocos 0 0 0 0 0 0 0	5ks 8A 0 1 1 0 1 1 0	*/4 3 5 1 11 3	1 ⁸¹ FG% 3PT% FT% 2 nd FG% 3PT% FT% GM FG% 3PT% FT%	12-28 4-13 0-0 14-28 3-9 7-8 26-56 7-22 7-8	42.9% 30.8% 0% 50.0% 33.3% 87.5% 46.4% 31.8% 87.5%
By Pe 5-31 5-14 3-7 3-26 1-6 1-16 3-57 1-20 4-23	eriod 48.4% 35.7% 42.9% 50.0% 16.7% 68.8% 49.1% 30.0% 60.9%	Note E NO. 14 20 0 15 15 23 2 2 3 1 1 1 1 1 1 1 1 1	S Name - 66 Name Laszews Paul Atkinson Blake Wesley Cormac Ryain Trey Wertz Prentiss Hubb	Jr. F G G G G	Min 29:22 27:34 29:47 30:58 32:57 29:04 20:18	FG M-A 3-8 5-8 6-12 3-4 5-9 3-9 1-6	3P M-A 1-5 0-0 2-5 1-2 1-2 2-4 0-4 7-22	FT M-A 0-0 0-0 0-0 0-0 3-4 4-4 0-0	Red on 1 3 0 0 0 0 0 3 7	23 20 20 3 4 5 6 6 2 3 1	28 ds I oot I oo o	Fouls 1 1 3 1 2 1 3 1 3 2 2 2 2 3 3 2 1 0 4 10	7 10 14 7 14 12 2 0	AS 0 3 3 4 1 2 2 2 15 To	TO 1 1 1 2 1 1 1 9 echnological articles are articles articles are articles articles are articles articles are are	ST 0 0 1 1 1 0 0 1 1 3 ical	Bloces 0 0 0 0 0 0 Foulstring	5ks 8A 0 1 1 0 1 1 0	*/4 3 5 1 11 3	1 ⁸¹ FG% 3PT% FT% 2 nd FG% 3PT% FT% GM FG% 3PT% FT%	12-28 4-13 0-0 14-28 3-9 7-8 26-56 7-22 7-8	42.9% 30.8% 0% 50.0% 33.3% 87.5% 46.4% 31.8% 87.5%
By Pe 5-31 5-14 3-7 3-26 1-6 1-16 8-57 3-20 4-23	eriod 48.4% 35.7% 42.9% 50.0% 16.7% 68.8% 49.1% 30.0% 60.9%	Note In No. 14 20 0 15 17 23 2 2 3 17 17 18 18 18 18 18 18	S Name - 66 Name Nate Laszews Paul Atkinson Blake Wesley Cormac Ryan Dane Goodwin Trey Wertz Prentiss Hubb	Jr. F G G G G G G G G G G G G G G G G G G	Min 29:22 27:34 29:47 30:58 32:57 29:04 20:18 UND	5-8 6-12 3-4 5-9 3-9 1-6	3P M-A 1-5 0-0 2-5 1-2 1-2 2-4 0-4 7-22	FT M-A 0-0 0-0 0-0 0-0 3-4 4-4 0-0	Red on 1 3 0 0 0 0 0 3 7	23 DOUD T 2 3 4 5 6 2 3 1 1 226	28 ds 1 3 6 4 5 6 6 2 3 4 4 1 1 3 3 3 1 1 UND 8	Fouls	TP 7 10 14 7 14 12 2 0 1 66	AS 0 3 3 4 1 2 2 15 To by Pe	TO 1 1 1 2 1 1 1 1 9 eachm	ST 0 0 1 1 0 0 1 1 3 ical	Bloc BS 0 0 0 0 0 0 0 0 Foulstring	5ks 8A 0 1 1 0 1 1 0	*/4 3 5 1 11 3	1 ⁸¹ FG% 3PT% FT% 2 nd FG% 3PT% FT% GM FG% 3PT% FT%	12-28 4-13 0-0 14-28 3-9 7-8 26-56 7-22 7-8	42.9% 30.8% 0% 50.0% 33.3% 87.5% 46.4% 31.8% 87.5%
By Pe 5-31 5-14 3-7 3-26 1-6 1-16 3-57 1-20 4-23	eriod 48.4% 35.7% 42.9% 50.0% 16.7% 68.8% 49.1% 30.0% 60.9%	Notre E NO. 14 20 0 15 23 7 Team Total:	s Name - 66 Name Nate Laszews Paul Atkinson Blake Wesley Cormac Ryan Dane Goodwin Trey Wertz Prentiss Hubb set lead Scoring Run	Jr. F G G G G S S EM S 5 (2 nd 8:07) 5 6(1 st 15:07) 8	Min 29:22 27:34 29:47 30:58 32:57 29:04 20:18	3-8 5-8 6-12 3-4 5-9 1-6	3P M-A 1-5 0-0 2-5 1-2 1-2 2-4 0-4 7-22	FT M-A 0-0 0-0 0-0 0-0 3-4 4-4 0-0	Rel on 1 3 0 0 0 0 3 7	23 23 20 20 3 4 5 6 2 3 1 1 26 3	28 dds 1 3 3 6 4 4 5 6 6 2 3 3 4 4 4 5 8 38	Fouls 7 F0 13 1 1 3 2 2 2 2 3 3 2 2 1 0 4 10	7 10 14 7 14 12 2 0 666	AS 0 3 3 4 1 2 2 2 15 To	TO 1 1 1 2 1 1 1 9 echnological articles are articles articles are articles articles are articles articles are are	ST 0 0 1 1 0 0 1 1 3 ical	Bloces 0 0 0 0 0 0 Foulstring	5ks 8A 0 1 1 0 1 1 0	*/4 3 5 1 11 3	1 ⁸¹ FG% 3PT% FT% 2 nd FG% 3PT% FT% GM FG% 3PT% FT%	12-28 4-13 0-0 14-28 3-9 7-8 26-56 7-22 7-8	42.9% 30.8% 0% 50.0% 33.3% 87.5% 46.4% 31.8% 87.5%
By Pe 5-31 5-14 3-7 3-26 1-6 1-16 8-57 3-20 4-23	eriod 48.4% 35.7% 42.9% 50.0% 16.7% 68.8% 49.1% 30.0% 60.9%	Notre I NO. 14 20 1 5 23 1 2 2 3 Team Total: Bigge Best: Lead	s Name - 66 Name Name Nate Laszews Paul Atkinson Blake Wesley Cormac Ryan Dane Goodwin Trey Westz Prentiss Hubb st lead Scoring Run Changes	Jr. F G G G G G G G G G G G G G G G G G G	Min 29:22 27:34 29:47 30:58 32:57 29:04 20:18 UND	3-8 5-8 6-12 3-4 5-9 3-9 1-6 26-56	4 3P M-A 1-5 0-5 1-2 1-2 2-4 0-4 7-22 Dints fi urnove	FT M-A 0-0 0-0 0-0 0-0 3-4 4-4 0-0 7-8 Char	Rel on 1 3 0 0 0 0 3 7	23 20 20 20 20 20 20 20 20 20 20 20 20 20	28 dds 1 3 3 6 4 4 5 6 2 3 3 4 4 1 3 3 3 1 1 UND	Fouls # FD 2 1 3 1 1 3 2 2 2 2 3 2 2 1 0 4 10	7 10 14 7 14 12 2 0 66 EEN	AS 0 3 3 4 1 2 2 2 15 To by Pe 1st 30	TO 1 1 1 1 2 1 1 1 1 9 9 echnological 2nd 2nd 2nd 32	ST 0 0 0 1 1 0 0 0 1 1 3 ical	Bloc 85 0 0 0 0 0 0 0 0 0 0 0 0 T	5ks 8A 0 1 1 0 1 1 0	*/4 3 5 1 11 3	1 ⁸¹ FG% 3PT% FT% 2 nd FG% 3PT% FT% GM FG% 3PT% FT%	12-28 4-13 0-0 14-28 3-9 7-8 26-56 7-22 7-8	42.9% 30.8% 0% 50.0% 33.3% 87.5% 46.4% 31.8% 87.5%
By Pe 5-31 5-14 3-7 3-26 1-6 1-16 8-57 8-20 4-23	eriod 48.4% 35.7% 42.9% 50.0% 16.7% 68.8% 49.1% 30.0% 60.9%	Notre E NO. 14 20 5 23 Team Totals Bigge Best Lead Times	s Name - 66 Name Nate Laszews Paul Atkinson Blake Wesley Cormac Ryan Dane Goodwin Trey Wertz Prentiss Hubb set lead Scoring Run	Jr. F G G G G S S EM S 5 (2 nd 8:07) 5 6(1 st 15:07) 8	Min 29:22 27:34 29:47 30:58 32:57 29:04 20:18 UND	3-8 5-8 6-12 3-4 5-9 3-9 1-6 26-56	3P M-A 1-5 0-0 2-5 1-2 1-2 2-4 0-4 7-22	FT M-A 0-0 0-0 0-0 0-0 3-4 4-4 0-0 7-8 Char	Rel on 1 3 0 0 0 0 3 7	23 23 20 20 3 4 5 6 2 3 1 1 26 3	28 dds 1 3 3 6 4 4 5 6 6 2 3 3 4 4 4 5 8 38	Fouls # FD 2 1 3 1 1 3 2 2 2 2 3 2 2 1 0 4 10	TP 7 10 14 7 14 12 2 0 1 66	AS 0 3 3 4 1 2 2 15 To by Pe	TO 1 1 1 2 1 1 1 1 9 eachm	ST 0 0 0 1 1 0 0 0 1 1 3 ical	Bloc BS 0 0 0 0 0 0 0 0 Foulstring	5ks 8A 0 1 1 0 1 1 0	*/4 3 5 1 11 3	1 ⁸¹ FG% 3PT% FT% 2 nd FG% 3PT% FT% GM FG% 3PT% FT%	12-28 4-13 0-0 14-28 3-9 7-8 26-56 7-22 7-8	42.9% 30.8% 0% 50.0% 33.3% 87.5% 46.4%



BOX SCORES

GAME 10 #21/21 KENTUCKY 98, RV/RV NORTH CAROLINA 69

GAME 11 #20/18 KENTUCKY 95, WESTERN KENTUCKY 60

GAME 12 #18/17 KENTUCKY 83, MISSOURI 56



Tota	ils			23-53	1-13	22-28	6	20	26	13	21	8	ø	12	4	3	2	-29			
Centu	ucky - 98		Re	cord: 84	2								Te	echn	ical	Fou	ls::N	ONE			
				FG	3P	FT			ınds				ΔS	то	ST		cks	46		ng By Po	
NO.	. Name		Min	M-A	M-A	M-A	OR	DR	TOT	PF	FD				٠.	85	BA		1st FG%	15-36	41.7
12	Keion Brooks Jr.	F	17:59	5-10	0-0	0-0	2	1	3	2	0	10	0	0	0	0	0	17	3PT%	3-7	42.99
34	Oscar Tshiebwe		22:17	7-12	0-0	2-3	4	8	12	4	3	16	1	2	0	0	0	33	FT%	7-9	77.8
2	Sahvir Wheeler	G	31:43	12-15	0-0	2-2	2	1	3	3	2	26	8	2	4	0	0	26	2 nd FG%	24-36	66.7
3	TyTy Washington Jr.		19:51	4-9	1-3	0-0	2	2	4	1	1	9	4	1	2	0	0	19	3PT%	5-8	62.5
31	Kellan Grady	G	30:52	6-8	5-7	1-2	0	6	6	1	1	18	1	1	0	0	0	25	FT%	5-8	62.5
0	Jacob Toppin		20:20	2-4	0-0	3-4	2	3	5	0	2	7	3	0	0	0	0	17	GM FG%	39-72	54.2
10	Davion Mintz		26:22	1-7	1-4	3-4	1	0	1	2	3	6	2	0	0	0	1	23	3PT%	8-15	53.3
4	Daimion Collins		05:00	0-3	0-0	0-0	1	0	1	1	0	0	0	2	1	1	1	-2	FT%	12-17	70.6
23	Bryce Hopkins		09:46	2-3	1-1	0-0	0	2	2	2	0	5	0	0	1	0	1	2	Dead	Ball Rebo	ounds: 1
55	Lance Ware		13:41	0-1	0-0	1-2	2	2	4	4	1	1	1	1	0	1	0	-3			
14	Brennan Canada		00:43	0-0	0-0	0-0	0	0	0	0	0	0	0	0	0	0	0	-4			
	Zan Payne		00:43	0-0	0-0	0-0	0	0	0	1	0	0	0	0	0	0	0	-4			
25	Kareem Watkins		00:43	0-0	0-0	0-0	0	0	0	0	0	0	0	0	0	0	0	-4			
Tear	n						1	2	3			0		0							

							Te	chnica	l Fouls
	UNC	KEN	Points from	UNC	KEN	Period	hy P	riod 5	Scoring
				14	22			2nd	TOT
Best Scoring Run	6(1st 1:13)	10(1 st 12:11)	Paint	36	54	UNC	29	40	69
Lead Changes		1	Second Chance	6	15	UNC	29	40	69
Times Tied		1	Fast Breaks	11	14	KEN	40	58	98
Time with Lead	00:14	38:10	Bench	21	19	KEN	3	3	36

VC	AA.					,		22/21	Rupp Rupp 22 Me	Aren	s, Lex	ingto				0	fficials	s: Doug	Shows, Jo	e Linc	Attenda	ration: 2 noe: 20,3 ny Anders
Feste	ern Ky 60		Re	cord: 8	5 3P	FT	D.	hou	a da	E-	uls					DI.	ocks		G Is	ooti	na By Pe	riod
NO.	Name		Min	M.A	M.A	M-A			TOT	DF.		TP	AS	то	ST	BS.	RA	+/-	ast FG		11,32	34.49
3	Jainus Hamilton	F	19:12	2-6	0.2	3-6	0	0	0	3	3	7	0	5	2	0	0	-11	3P	T%.	1.9	11.1
33	Jamarion Sharp	C	24:28	3-4	0-0	2-3	3	3	6	2	4	8	0	0	0	7	0	-20	FT	%	5-6	83.3
	Luke Frampton	G	34:20	1-6	0-5	2-2	0	4	4	2	1	4	0	1	1	0	0	-29	and FG	96	10.32	31.3
20	Dayvion McKnight	G	37:55	2-14	0-0	2.2	4	4	8	1	1	6	4	5	3	0	2	-33	20	T%.	2.11	18.2
55	Camron Justice	G	32:47	5-17	1-7	2-2	0	3	3	2	5	13	0	0	2	0	1	-24	FT	96	10.13	78.9
4	Josh Anderson		31:06	6-11	2-4	4-4	0	1	1	3	3	18	1	1	4	0	0	-23	GM FG	86	21.64	32.8
0	Darrius Miles		09:58	2-5	0-1	0-0	2	0	2	2	0	4	0	0	0	0	1	-16	3P	T%.	3-20	15.0
13	Sherman Brashear		06:30	0-1	0-1	0-0	0	1	1	0	0	0	0	0	0	0	0	-13	FT	%	15-19	78.9
5	Noah Stansbury		02:05	0-0	0-0	0-0	0	0	0	0	0	0	0	0	0	0	0	-2		base	Ball Rebo	unds:
32	Bailey Conrad		01:39	0-0	0-0	0-0	0	0	0	0	0	0	0	0	0	0	0	-4				
Tean	n				•		1	1	2			0		0		•						
Tota	ls			21-64	3-20	15-19	10	17	27	15	17	60	5	12	12	7	4	-35				
	ls icky - 95		Re	21-64 cord: 9-	2							60				Fou	ls::N	-35 ONE				
Centu	icky - 95			cord: 9	2 3P	FT	Re	bou	nds	Fo	uls	60 TP	Te		ical	Fou	ils::N				ng By Pe	
Centu	icky - 95 Name		Min	FG M-A	2 3P M-A	FT M-A	Re	bou	nds тот	Fo	uls FD	TP	AS	TO	ST	Blo	ils::N	ONE	1 st FG	%	15-31	48.4
NO.	Name Keion Brooks Jr.	F	Min 13:28	FG M-A 2-5	3P M-A	FT M-A 1-1	Re on	bou on 0	nds TOT	Fo pr	uls FD	TP 5	AS 2	TO 3	ST 0	Blo BS	ds::N	+/- 0	1# FG 3P	% T%	15-31 4-7	48.4 57.1
NO. 12 34	Name Keion Brooks Jr. Oscar Tshiebwe	F	Min 13:28 34:05	FG M-A 2-5 6-12	3P M-A 0-0 0-0	FT M-A 1-1 2-2	Re on 1	on 0	nds TOT 1 28	Fo pr 4	uls FD 1	TP 5 14	AS 2 0	TO 3 2	ST 0 3	Blo BS 0	ils::N	+/- 0 35	1st FG 3P FT	% T% %	15-31 4-7 3-5	48.4 57.1 60
NO. 12 34 2	Name Keion Brooks Jr. Oscar Tshiebwe Sahvir Wheeler	F G	Min 13:28 34:05 24:06	FG M-A 2-5 6-12 3-6	3P M-A 0-0 0-0 0-1	FT M-A 1-1 2-2 0-0	Re on 1 5	0 23 0	nds 101 28 0	Fo pr 4 1	uls FD 1 3	TP 5 14 6	AS 2 0 8	TO 3 2 4	ST 0 3 0	Bio BS 0 1	ocks BA 2 3	0 35 24	1st FG 3P FT 2 nd FG	% T% %	15-31 4-7 3-5 23-37	48.4 57.1 60 62.2
NO. 12 34 2 3	Name Keion Brooks Jr. Oscar Tshiebwe Sahvir Wheeler Ty Ty Washington Jr.	F G	Min 13:28 34:05 24:06 34:59	FG M-A 2-5 6-12 3-6 9-13	3P M-A 0-0 0-0 0-1 2-5	FT M-A 1-1 2-2 0-0 0-0	Re on 1 5 0	0 23 0	nds 101 28 0 2	Fo pr 4 1 4 3	uls FD 1 3 1	TP 5 14 6 20	AS 2 0 8 6	TO 3 2 4 2	ST 0 3 0	Bic BS 0 1 0	ls:N bcks BA 2 3 1	0 35 24 29	1st FG 3P FT 2 nd FG 3P	% T% % %	15-31 4-7 3-5 23-37 5-13	48.4 57.1 60 62.2 38.5
NO. 12 34 2 3	Name Keion Brooks Jr. Oscar Tshiebwe Sahvir Wheeler TyTy Washington Jr. Kellan Grady	F G	Min 13:28 34:05 24:06 34:59 34:04	FG M-A 2-5 6-12 3-6 9-13 7-10	3P M-A 0-0 0-0 0-1 2-5 6-9	FT M-A 1-1 2-2 0-0 0-0 3-5	Re on 1 5 0 1	0 23 0 1	nds 101 28 0 2	Fo 97 4 1 4 3 0	uls 1 3 1 2 3	TP 5 14 6 20 23	2 0 8 6	TO 3 2 4 2 0	ST 0 3 0	Blc 85 0 1 0 0	ds:N	+/- 0 35 24 29 30	1 st FG 3P FT 2 nd FG 3P FT	% T% % % T%	15-31 4-7 3-5 23-37 5-13 7-8	48.4 57.1 60 62.2 38.5 87.5
NO. 12 34 2 3 31 0	Name Keion Brooks Jr. Oscar Tshiebwe Sahvir Wheeler Ty Ty Washington Jr. Kellan Grady Jacob Toppin	F G	Min 13:28 34:05 24:06 34:59 34:04 24:22	FG M-A 2-5 6-12 3-6 9-13 7-10 5-9	2 3P M-A 0-0 0-0 0-1 2-5 6-9 0-0	FT N-A 1-1 2-2 0-0 0-0 3-5 2-3	Re on 1 5 0 1 1 2	0 23 0 1 2	nds 101 28 0 2 3	Fo pr 4 1 4 3 0 2	uls 1 3 1 2 3	TP 5 14 6 20 23 12	AS 2 0 8 6 1 6	TO 3 2 4 2 0 0	ST 0 3 0 0 1	Bic 85 0 1 0 0 0	2 3 1 0 0	0 35 24 29 30 33	1st FG 3P FT 2 nd FG 3P FT GM FG	% T% % % T% T%	15-31 4-7 3-5 23-37 5-13 7-8 38-68	48.4 57.1 60 62.2 38.5 87.5
NO. 12 34 2 3 31 0 4	Name Keion Brooks Jr. Oscar Tshiebwe Sahvir Wheeler TyTy Washington Jr. Kellan Grady Jacob Toppin Daimion Collins	F G	Min 13:28 34:05 24:06 34:59 34:04 24:22 05:55	FG M-A 2-5 6-12 3-6 9-13 7-10 5-9 2-2	3P M-A 0-0 0-0 0-1 2-5 6-9 0-0 0-0	FT M-A 1-1 2-2 0-0 0-0 3-5 2-3 0-0	Re om 1 5 0 1 1 2	0 23 0 1 2	nds TOT 1 28 0 2 3 3 2	Fo pr 4 1 4 3 0 2 2	1 3 1 2 3 3 0	TP 5 14 6 20 23 12 4	AS 2 0 8 6 1 6 0	TO 3 2 4 2 0 0	ST 0 3 0 0 1 0 0	Bic 85 0 1 0 0 0 0	2 3 1 0 0 1	0NE 0 35 24 29 30 33 0	1 st FG 3P FT 2 nd FG 3P FT GM FG 3P	% T% % T% T% T%	15:31 4:7 3:5 23:37 5:13 7:8 38:68 9:20	48.4 57.1 60 62.2 38.5 87.5 55.9 45.0
NO. 12 34 2 3 31 0 4	Name Keion Brooks Jr. Oscar Tshiebwe Sahvir Wheeler Ty Ty Washington Jr. Kellan Grady Jacob Toppin	F G	Min 13:28 34:05 24:06 34:59 34:04 24:22	FG M-A 2-5 6-12 3-6 9-13 7-10 5-9	2 3P M-A 0-0 0-0 0-1 2-5 6-9 0-0	FT N-A 1-1 2-2 0-0 0-0 3-5 2-3	Re on 1 5 0 1 1 2	0 23 0 1 2	nds 101 28 0 2 3	Fo pr 4 1 4 3 0 2	uls 1 3 1 2 3	TP 5 14 6 20 23 12	AS 2 0 8 6 1 6	TO 3 2 4 2 0	ST 0 3 0 0 1	Bic 85 0 1 0 0 0	2 3 1 0 0	0 35 24 29 30 33	1st FG 3P FT 2 nd FG 3P FT GM FG 3P	% 7% % 7% 7% % 7%	15-31 4-7 3-5 23-37 5-13 7-8 38-68	48.4 57.1 60 62.2 38.5 87.5 55.9 45.0 76.9

Oscar Tshiebwe	F	34:05	6-12	0-0	2-2	5	23	28	1	3	14	0	2	3	1	3	35	FT%	3-5
Sahvir Wheeler	G	24:06	3-6	0-1	0-0	0	0	0	4	1	6	8	4	0	0	1	24	2 nd FG%	23-37
yTy Washington Jr.	G	34:59	9-13	2-5	0-0	1	1	2	3	2	20	6	2	0	0	0	29	3PT%	5-13
Cellan Grady	G	34:04	7-10	6-9	3-5	1	2	3	0	3	23	1	0	0	0	0	30	FT%	7-8
acob Toppin		24:22	5-9	0-0	2-3	2	1	3	2	3	12	6	0	1	0	1	33	GM FG%	38-68
Daimion Collins		05:55	2-2	0-0	0-0	0	2	2	2	0	4	0	1	0	2	0	0	3PT%	9-20
Davion Mintz		18:33	1-4	1-3	2-2	1	1	2	1	2	5	3	2	1	1	0	22	FT%	10-13
Bryce Hopkins		05:31	1-3	0-0	0-0	3	0	3	0	0	2	0	2	0	0	0	-10	Dead	Ball Rei
Brennan Canada		01:39	1-2	0-1	0-0	0	0	0	0	0	2	0	0	0	0	0	4		
an Payne		01:39	1-2	0-1	0-0	0	2	2	0	0	2	0	0	0	0	0	4		
Careem Watkins		01:39	0-0	0-0	0-0	0	0	0	0	0	0	1	0	0	0	0	4		
						2	2	4			0		0		•				
			38-68	9-20	10-13	16	34	50	17	15	95	27	16	5	4	7	35		
												T	echn	ical	Fou	ls::N	IONE	,	
Mark	_	111/1																	

							Tec	hnical	Fouls:
	WKY	UKU	Points from	WKY	UKU	Period	hu D	wind 6	andan.
Biggest lead		35 (2 ^{rtd} 0:24)		17	14			2nd	TOT
Best Scoring Run	7(1st 2:48)	15(2 nd 15:20)	Paint	32	44	wky	28	32	60
Lead Changes		4	Second Chance	12	16	WKY	28	32	60
Times Tied		1	Fast Breaks	10	16	UKU	27	58	95
Time with Lead	00:25	38:25	Bench	22	27	ONO	37	56	50

	ZAA) Seri - 56		Re	cord: 6-	7 (0-1)		N	liss	ouri : 11 Rupp 1-22 M	at K	ent	uck	y				0	Hickels	c Don Dally, Terr	Game Du Attendo	me: 7:00 f uration: 2: ance: 19,3 Byron Jan
				FG	3P	FT	Re	bou	ınds	Fo	uls	тр	AS	то	ет	Blo	ocks	4/-	Shooti	ng By Pi	eriod
NO.	Name		Min	M-A	M-A	M-A	OR	DR	TOT	PF	FD		~~		١٠.	85	BA	4,1	1 st FG%	12-35	34.39
23	Trevon Brazile	F	26:04	2-4	0-2	0-1	0	5	5	2	1	4	0	2	0	2	0	-15	3PT%	3-11	27.3%
24	Kobe Brown		23:44		0-3	2-2	0	3	3	4	1	6	1	1	1	1	0	-15	FT%	0-1	09
0	Anton Brookshire	G	11:33	1-3	0-2	0-0	0	3	3	0	1	2	1	1	0	0	0	-23	2 nd FG%	10-32	31.39
4	Javon Pickett	G	24:26	1-7	0-1	0-0	0	6	6	3	1	2	2	2	1	0	2	-27	3PT%	2-14	14.3%
12	DaJuan Gordon	G	21:58	4-10	0-1	0-0	1	3	4	5	2	8	0	2	0	0	1	-9	FT%	7-9	77.89
1	Amari Davis		23:59	3-10	1-2	3-4	1	1	2	3	4	10	1	0	1	0	0	-5	GM FG%	22-67	32.89
5	Jarron Coleman		24:55	4-9	2-6	0-0	1	4	5	1	1	10	3	5	0	0	0	0	3PT%	5-25	20.09
21	Ronnie DeGray III		25:09	3-6	1-4	1-1	3	1	4	2	1	8	1	1	0	0	0	-13	FT%	7-10	70.09
11	Yaya Keita		04:33	0-2	0-1	0-0	1	0	1	1	0	0	0	0	0	0	0	-9	Dead	Ball Rebo	ounds: 2,
2	Sean Durugordon		11:19	2-6	1-2	1-2	0	0	0	0	1	6	0	0	0	0	1	-13			
32	Jordan Wilmore		00:30	0-0	0-0	0-0	0	0	0	2	0	0	0	0	0	0	0	-2			
13	Kaleb Brown		01:50	0-1	0-1	0-0	0	0	0	0	0	0	0	0	0	0	0	-4			
Tear	n						2	0	2	T		0		0		•		•			
Tak	la.			20.07	EAE	7.10	Δ	200	26	25	10	50	0	14	2	2	- 4	277			

													Te	chn	ical	Foul	s::N	ONE				
Kenti	icky - 83		Re	cord: 10	0-2 (1-0	0																
				FG	3P	FT	Re	bou	inds	Fo	uls	TD	AS	TO	ет	Blo	cks	+/-		Shooti	ng By Pi	eriod
NO.	Name		Min	M-A	M-A	M-A	on	DR	TOT	PF	FD		но	10	31	85	BA	+/*	122	FG%	15-31	48.4
12	Keion Brooks J	r. I	27:03	7-11	0-1	3-4	2	7	9	1	3	17	1	1	0	2	0	31	Ш	3PT%	4-10	40.0
34	Oscar Tshiebw		30:01	2-10	0-0	9-10	7	13	20	4	6	13	0	4	1	2	1	11	Ш	FT%	10-12	83.3
2	Sahvir Wheeler		35:12	5-12	0.2	1-2	0	2	2	1	3	11	9	1	2	0	1	28	2 ^{md}	FG%	13-34	38.2
3	TyTy Washingt	on Jr. C	30:05	6-13	2-4	0-0	1	5	6	2	2	14	2	1	2	0	0	15		3PT%	1-7	14.3
31	Kellan Grady		32:54	2-5	2-5	2-2	0	1	1	1	1	8	0	0	1	0	0	22		FT%	12-14	85.7
0	Jacob Toppin		10:34	1-2	0-0	2-2	0	1	1	2	3	4	0	2	1	0	0	-6	GM	FG%	28-65	43.1
10	Davion Mintz		14:59	3-8	1-4	0-0	0	1	1	0	2	7	0	1	1	0	1	6	Ш	3PT%	5-17	29.4
4	Daimion Collins		05:00	1-1	0-0	0-0	1	3	4	0	0	2	0	1	0	0	0	6	Ш	FT%	22-26	84.6
23	Bryce Hopkins		05:00	1-2	0-0	0-0	0	0	0	0	0	2	0	0	0	0	0	6	_	Dead	Ball Rebo	ounds:
55	Lance Ware		07:22	0-0	0-0	5-6	0	3	3	1	3	5	0	0	0	0	0	12				
11	Dontaie Allen		01:50	0-1	0-1	0-0	0	0	0	1	0	0	0	0	0	0	0	4				
Tear	n		•		•	•	2	0	2			0		0		•		•				
Tota	ls			28-65	5-17	22-26	13	36	49	13	23	83	12	11	8	4	3	27				
													Te	chn	ical	Foul	s::N	ONE				
	Г	MOU	UK	Υ	D. L.		_		l.		_						_					
Biac	est lead	/1 ^{SE} 12-15\	on cond	0-10\	Point	s from		MC	UU	KY	Pe	riod	by I	Perio	od S	cori	ng					

MOU								
	UKY	Points from	MOU	UKY	Period	hy Pe	riod S	corino
		Turnovers	8	21				TOT
2(1st 12:15)	14(2 nd 3:00)	Paint	28	36				
- 2	2	Second Chance	7	16	MOU	27	29	56
()	Fast Breaks	10	25	111/3/			83
02:04	37:18	Bench	34	20	UKT	44	39	83
	2(1 st 12:15)	2(1 st 12:15) 14(2 nd 3:00) 2 0	(1 st 12:15) 27 (2 nd 0:10) Turnovers 2(1 st 12:15) 14(2 nd 3:00) Paint 2 Second Chance 6 Fast Breaks	(1st 12:15) 27 (2 nd 0:10) Turnovers 8 Paint 12:15) 14(2 nd 3:00) Paint 28 Second Chance 7 Fast Breaks 10	(1st 12:15) 27 (2sd 0:10) Turnovers 8 21 2 2 2 3:00 4 5 6 7 6 10 7 10 25 26 27 28 28 30 40 40 41 42 43 43 44 45 46 46 47 48 41 48 41 41 42 43 44 45 46 46 47 48 48 49 40 40 41 41 42 43 44 45 46 46 47 48 48 48 48 49 40	(1 st 12:15) 27 (2 nd 0:10) Turnovers 8 21 Paint 22:15) 14(2 nd 3:00) Paint 28 36 Second Chance 7 16 0 Fast Breaks 10 25	(1 st 12:15) 27 (2 ^{std} 0:10) Turnovers 8 21 1st 2 2 2 2 2 2 2 2 2	(1 st 12:15) 27 (2 rd 0:10) Turnovers 8 21 1st 2rd 2rd 2:10 2 2 2 3 6 MOU 27 2 2 2 2 2 2 2 2

GAME 13 #20/18 KENTUCKY 92, HIGH POINT 48

NC	д						Hi	d Basketi gh Poir (31/21 Rup 2021-22 I	t at	Ker ra, La	tuci	ky								instion: 1 ince: 19,
High	Point - 48		Bec	ord: 64	в											Offic	ale: Wi	Howard, Patric	k Evans, J	leb Hartri
_				FG	3P	FT		ounds	Fo		TP	AS	то	ST	Blo		+/-		ng By Pe	
	Name		Min	M-A	M-A	M-A	OR			го			_	٠.	DS	DA		1 st FG%	10-32	31.39
55	Zach Austin	F	31:59	5-10	2-4	0-0	1	5 6	0	0	12	1	2	3	1	0	-39	3PT%	5-14	35.79
10	Emmanuel Izunabor	С	17:43	3-5	0-0	0-0	0	2 2	1	1	6	0	0	0	1	0	-20	FT%	0.0	09
1	John-Michael Wright	G		5-16	2-6	0-0	0	6 6	2	1	12	3	8	0	0	3	-40	2nd FG%	9-29	31.09
2	Jaden House	G	31:00	3-14	2-8	0-0	2	2 4	0	1	8	2	1	0	0	2	-32	3PT%	3-9	33.39
5	Bryant Randleman	G		0-1	0-0	2-2	0	0 0	1	1	2	1	1	0	0	0	-23	FT%	2-4	509
4	Alex Holt		22:17	1-4	0-0	0-2	0	1 1	2	1	2	0	0	2	0	1	-24	GM FG%	19-61	31.19
22			18:57	0-2	0-0	0-0	0	2 2	1	0	0	0	0	1	0	0	-33	3PT%	8-23	34.89
23			06:50	0-2	0-0	0-0	1	2 3	2	0	0	0	2	0	0	0	-3	FT%	2-4	50.09
12			05:40	1-4	1-4	0-0	0	0 0	0	0	3	0	0	0	0	0	-3	Dead	Ball Rebo	unds: 2
24	Caleb Wright		02:43	1-2	1-1	0-0	0	1 1	0	0	3	0	0	0	0	0	-1			
31	AJ Hoynack		02:43	0-0	0-0	0-0	0	0 0	0	0	0	1	0	0	0	0	-1			
32	John-Michael Hughes		02:43	0-1	0-0	0-0	0	0 0	0	0	0	0	0	0	0	0	-1			
Tear	П												2							
							2	0 2			0									
Tota	ls			19-61	8-23	2-4		21 27	9	5	48	8	16	6	2	6	-44			
Tota	ils icky - 92		Rec	ord: 11	-2		6	21 27					16		Fou	ls::N				
Tota Kenti	icky - 92			ord: 11	-2 3P	FT	6 Re	21 27 bounds	F	ouls		Т	16	nical	Fou	ls::N			ng By Pe	
Tota Kentu NO.	icky - 92 Name		Min	FG M-A	-2 3P M-A	FT M-A	Re on	bounds	F	ouls FD	48 TP	AS	16 echi	ST	Fou Blo	ls::N	e/•	1st FG%	18-31	58.19
Tota Kentu NO.	Name Keion Brooks Jr.	F	Min 22:16	FG M-A 4-6	-2 3P M-A 0-0	FT 142	Re on 2	bounds	Fig.	ouls ro	48 TP	AS 3	TO 0	ST 1	Blo as	ls::N	#/* 31	1 st FG% 3PT%	18-31 4-11	58.19 36.49
NO.	Name Keion Brooks Jr. Oscar Tshiebwe	F	Min 22:16 25:04	FG M-A 4-6 7-8	-2 3P M-A 0-0 0-0	FT M-4	Re on 2	bounds on to 5 7 5 8	Fr pr	ouls ro	48 TP 9 15	AS 3	TO 0 1	ST 1 0	Bic ss 1	ls::N	+/- 31 31	1 st FG% 3PT% FT%	18-31 4-11 3-5	58.19 36.49 609
NO.	Name Keion Brooks Jr. Oscar Tshiebwe Sahvir Wheeler	F	Min 22:16 25:04 26:43	FG M-A 4-6 7-8 1-7	-2 3P M-A 0-0 0-0 0-2	FT M-4 1-2 1-2 0-0	6 Re on 2 3 1	bounds bounds 5 7 5 8 1 2	0 1 1	ouls FD 1 2	TP 9 15 2	AS 3 1 7	TO 0 1 4	ST 1 0 2	Blo ss 1 0	ls::N	+/- 31 31 34	1 st FG% 3PT% FT% 2 nd FG%	18-31 4-11 3-5 21-35	58.19 36.49 60:09
NO.	Name Keion Brooks Jr. Oscar Tshiebwe Sahvir Wheeler TyTy Washington Jr.	G G	Min 22:16 25:04 26:43 25:06	FG M-A 4-6 7-8 1-7 6-9	-2 3P M-A 0-0 0-0 0-2 3-5	FT M-2 1-2 1-2 0-0	8 on 2 3 1 0	bounds on To 5 7 5 8 1 2 2 2	0 1 1 1 1	1 2 1 0	TP 9 15 2 15	3 1 7 9	TO 0 1 4 1	ST 1 0 2 1	Bio BS 1 0 0	Is:N	+/- 31 31 34 33	1 st FG% 3PT% FT% 2 st FG% 3PT%	18-31 4-11 3-5 21-35 6-15	58.19 36.49 609 60.09 40.09
NO. 12 34 2 3 31	Name Keion Brooks Jr. Oscar Tshiebwe Sahvir Wheeler TyTy Washington Jr. Kelan Grady	F	Min 22:16 25:04 26:43 25:06 24:06	FG M-A 4-6 7-8 1-7 6-9 8-12	-2 3P M-A 0-0 0-0 0-2 3-5 7-10	FT M-J 1-2 1-2 0-0 0-0	8 Re on 2 3 1 0 1	bounds bounds box 10 5 7 5 8 1 2 2 2 3 4	0 1 1 1 0	ouls FD 1 2	TP 9 15 2 15 23	AS 3 1 7 9	16 echi 0 1 4 1	ST 1 0 2 1 2	Bic BS 1 0 0 1	Is: N EA 1 0 1 0	*/* 31 31 34 33 28	1# FG% 3PT% FT% 2md FG% 3PT% FT%	18-31 4-11 3-5 21-35 6-15 1-3	58.11 36.41 601 60.01 40.01 33.31
NO. 12 34 2 3 31 0	Name Keion Brooks Jr. Oscar Tshiebwe Sahvir Wheeler TyTy Washington Jr. Kellan Grady Jacob Toppin	G G	Min 22:16 25:04 26:43 25:06 24:06 09:40	FG M-A 4-6 7-8 1-7 6-9 8-12 2-2	-2 3P M-A 0-0 0-0 0-2 3-5 7-10 0-0	1-2 1-2 1-2 0-0 0-1 2-2	8 Re on 2 3 1 0 1 0	bounds bounds box TO 5 7 5 8 1 2 2 2 3 4 3 3	0 1 1 1 0 1	0 1 2 1 0 1 1 1	TP 9 15 2 15 23 6	3 1 7 9 0	TO 0 1 4 1 0	ST 1 0 2 1 2 0	Blc 85 1 0 0 0 1 1 1	Is:N	31 31 34 33 28	1# FG% 3PT% FT% 2nd FG% 3PT% FT% GM FG%	18-31 4-11 3-5 21-35 6-15 1-3 39-66	58.19 36.49 60.09 40.09 33.39 59.19
NO. 12 34 2 3 31 0 10	Name Keion Brooks Jr. Oscar Tshiebwe Sahvir Wheeler TyTy Washington Jr. Kelan Grady Jacob Toppin Davion Mintz	G G	Min 22:16 25:04 26:43 25:06 24:06 09:40 14:40	FG M-A 4-6 7-8 1-7 6-9 8-12 2-2 5-8	-2 3P M-A 0-0 0-0 0-2 3-5 7-10 0-0 0-3	1-2 1-2 0-0 0-1 2-2 0-0	8 Pro 0 Pro 1 Pro	bounds box to 5 7 5 8 1 2 2 2 3 4 3 3 1 1	0 1 1 1 0 1 0 0 1	1 2 1 0 1 1 1 1	TP 9 15 2 15 23 6 10	3 1 7 9 0 0	TO 0 1 4 1 1 0 1 1	ST 1 0 2 1 2 0 2	Bic ss 1 0 0 0 1 1 0	1 0 0 0 0 0 0	4/- 31 31 34 33 28 10	1st FG% 3PT% FT% 2nd FG% 3PT% FT% GM FG% 3PT%	18-31 4-11 3-5 21-35 6-15 1-3 39-66 10-26	58.15 36.45 605 60.05 40.05 33.35 59.15 38.55
NO. 12 34 2 3 31 0 10 55	Name Kelon Brooks Jr. Oscar Tshiebwe Sahvir Wheeler TyTy Washington Jr. Kelan Grady Jacob Toppin Davion Mintz Lance Ware	G G	Min 22:16 25:04 26:43 25:06 24:06 09:40 14:40 08:13	FG M-A 4-6 7-8 1-7 6-9 8-12 2-2 5-8 1-1	-2 3P M-A 0-0 0-0 0-2 3-5 7-10 0-0 0-3 0-0	FT M-3	Record 2 3 1 0 1 0 0 1 1	bounds pr to 5 7 5 8 1 2 2 2 3 4 3 3 1 1 4 5	0 1 1 1 0 0 0 0	1 2 1 0 1 1 1 1 0 0	TP 9 15 2 15 23 6 10 2	AS 3 1 7 9 0 0	TO 0 1 4 1 1 0 1 2	ST 1 0 2 1 2 0 2 0	Bic 85 1 0 0 0 1 1 1 0 2	1 0 1 0 0 0 0 0 0	+/- 31 31 34 33 28 10 11	1 ⁸¹ FG% 3PT% FT% 2 nd FG% 3PT% FT% GM FG% 3PT% FT%	18-31 4-11 3-5 21-35 6-15 1-3 39-66 10-26 4-8	58.1° 36.4° 60° 40.0° 33.3° 59.1° 38.5°
NO. 12 34 2 3 31 0 10 55 23	Name Keion Brooks Jr. Oscar Tshiebwe Sahvir Wheeler TyTy Washington Jr. Kellan Grady Jacob Toppin Davion Mintz Lance Ware Bryce Hopkins	G G	Min 22:16 25:04 26:43 25:06 24:06 09:40 14:40 08:13 12:39	FG M-A 4-6 7-8 1-7 6-9 8-12 2-2 5-8 1-1 1-3	-2 3P M-A 0-0 0-0 0-2 3-5 7-10 0-0 0-3 0-0 0-2	1-2 1-2 1-2 0-0 0-1 2-2 0-0 0-1	8 Record 2 3 1 0 0 1 1 0 0 1 1 0 0	bounds br 10 5 7 5 8 1 2 2 2 3 4 3 3 1 1 4 5 0 0	5 Fr pr 0 1 1 1 1 0 0 0 0 0	0 1 1 1 1 1 0 2	TP 9 15 2 15 23 6 10 2 2	3 1 7 9 0 1 0	TO 0 1 4 1 1 0 1 2 1	ST 1 0 2 1 2 0 2 0 1	Bic 85 1 0 0 0 1 1 0 2	1 0 0 0 0 0 0 0 0	+/- 31 31 34 33 28 10 11 4	1 ⁸¹ FG% 3PT% FT% 2 nd FG% 3PT% FT% GM FG% 3PT% FT%	18-31 4-11 3-5 21-35 6-15 1-3 39-66 10-26	58.1 36.4 60 60.0 40.0 33.3 59.1 38.5 50.0
NO. 12 34 2 3 31 0 10 55 23 4	Name Keion Brooks Jr. Oscar Tshiebwe Sahvir Wheeler TyTy Washington Jr. Kelan Grady Jacob Toppin Davion Mintz Lance Ware Bryce Hopkins Damion Collins	G G	Min 22:16 25:04 26:43 25:06 24:06 09:40 14:40 08:13 12:39 11:32	FG M-A 4-6 7-8 1-7 6-9 8-12 2-2 5-8 1-1 1-3 3-4	-2 3P M-A 0-0 0-0 0-2 3-5 7-10 0-0 0-3 0-0 0-2 0-0	FT M-4 1-2 1-2 0-0 0-1 2-2 0-0 0-1 0-1	Record 2 3 1 0 0 1 0 0 1 1 0 0 1 1	bounds br to 5 7 5 8 1 2 2 2 3 4 3 3 1 1 4 5 0 0 7 8	0 Fr PPP 0 1 1 1 1 0 0 1 1 0 0 0 0 1 1	0 1 1 1 1 0 2 0	TP 9 15 2 15 23 6 10 2 2 6	AS 3 1 7 9 0 0 1 0 1	TO 0 1 4 1 1 0 1 2 1 0 0	ST 1 0 2 1 2 0 2 0 1 0	Bic 85 1 0 0 0 1 1 1 0 2 0 1 1	1 0 0 0 0 0 0 0 0 0 0 0 0 0 0 0 0 0 0 0	4/- 31 31 34 33 28 10 11 4 15	1 ⁸¹ FG% 3PT% FT% 2 nd FG% 3PT% FT% GM FG% 3PT% FT%	18-31 4-11 3-5 21-35 6-15 1-3 39-66 10-26 4-8	58.1° 36.4° 60° 40.0° 33.3° 59.1° 38.5°
NO. 12 34 2 3 31 0 10 55 23 4 11	Name Keion Brooks Jr. Oscar Tshiebwe Sahvir Wheeler TyTy Washington Jr. Kelan Grady Jacob Toppin Davion Mintz Lance Ware Bryce Hopkins Daminon Collins Dontale Allen	G G	Min 22:16 25:04 26:43 25:06 24:06 09:40 14:40 08:13 12:39 11:32 10:16	FG M-A 4-6 7-8 1-7 6-9 8-12 2-2 5-8 1-1 1-3 3-4 0-5	-2 3P M-A 0-0 0-0 0-2 3-5 7-10 0-0 0-3 0-0 0-2 0-0 0-2	FTI M-4 1-2 1-2 0-0 0-1 2-2 0-0 0-1 0-0 0-0 0-0	Recom 2 3 1 0 0 1 0 1 0 1 0 0	bounds 5 7 5 8 1 2 2 2 3 4 3 1 4 5 0 0 7 8 2 2 2	5 Fr PFF 0 0 1 1 1 1 0 0 0 0 0 1 1 0 0 0	0 1 1 1 1 0 2 0 0 0	TP 9 15 2 15 23 6 10 2 2 6 0	AS 3 1 7 9 0 0 1 0 1 1 0	TO 0 1 4 1 1 0 0 1 2 1 0 0 0	ST 1 0 2 1 2 0 2 0 1 0 0 0	Bic as 1 0 0 0 1 1 0 2 0 1 0 0	1 0 0 0 0 0 0 0 0 0 0 0 0 0 0 0 0 0 0 0	*/* 31 31 34 33 28 10 11 4 15 11 9	1 ⁸¹ FG% 3PT% FT% 2 nd FG% 3PT% FT% GM FG% 3PT% FT%	18-31 4-11 3-5 21-35 6-15 1-3 39-66 10-26 4-8	58.1° 36.4° 60° 40.0° 33.3° 59.1° 38.5°
NO. 12 34 2 3 31 0 10 555 23 4 11 14	keky - 92 Kelon Brooks Jr. Oscar Tshiebwe Sahvir Wheeler TyTy Washington Jr. Kellan Grady Jacob Toppin Davion Mintz Lance Ware Bryce Hopkins Doratic Allen Borenan Canada	G G	Min 22:16 25:04 26:43 25:06 24:06 09:40 14:40 08:13 12:39 11:32 10:16 03:15	6-9 8-12 2-2 5-8 1-1 1-3 3-4 0-5 1-1	-2 3P M-A 0-0 0-2 3-5 7-10 0-0 0-3 0-0 0-2 0-0 0-4 0-0	FT M-4 1-2 1-2 0-0 0-0 0-0 0-0 0-0 0-0 0-0 0-0 0-0 0	Recom 2 3 1 0 0 1 1 0 0 1 0 0 0	bounds 5 7 5 8 1 2 2 2 3 4 3 3 1 1 4 5 0 0 7 8 2 2 0 0	0 1 1 1 1 0 0 0 0 1 1 0 0 0 0 0 0 0 0 0	0 1 1 1 1 1 0 2 0 0 0 0	TP 9 15 2 15 23 6 10 2 2 6 0 2	AS 3 1 7 9 0 0 1 0 1 1 0 0	TO 0 1 4 1 1 0 0 1 2 1 0 0 0 0	ST 1 0 2 1 2 0 1 0 0 0 0 0	Bic as 1 0 0 0 1 1 0 2 0 1 0 0 0 0 0 0 0 0 0 0	1 0 0 0 0 0 0 0 0 0 0 0 0 0 0 0 0 0 0 0	*/* 31 31 34 33 28 10 11 4 15 11	1 ⁸¹ FG% 3PT% FT% 2 nd FG% 3PT% FT% GM FG% 3PT% FT%	18-31 4-11 3-5 21-35 6-15 1-3 39-66 10-26 4-8	58.1° 36.4° 60° 40.0° 33.3° 59.1° 38.5°
NO. 12 34 2 3 31 0 10 555 23 4 11 14 20	Name Keion Brooks Jr. Oscar Tshiebwe Sahvir Whoelor TyTy Washington Jr. Kelan Grady Jacob Toppin Davion Mintz Lance Ware Bryce Hopkins Daimion Collins Dontate Allen Brennan Canada Zan Payne	G G	Min 22:16 25:04 26:43 25:06 24:06 09:40 14:40 08:13 12:39 11:32 10:16 03:15 03:15	6-9 8-12 2-2 5-8 1-1 1-3 3-4 0-5 1-1 0-0	-2 3P M-A 0-0 0-2 3-5 7-10 0-0 0-3 0-0 0-2 0-0 0-4 0-0 0-0	FT M-2 1-2 1-2 1-2 1-2 1-2 1-2 1-2 1-2 1-2 1	Recom 2 3 1 0 0 1 0 0 1 0 0 0 0	bounds but to 5 7 5 8 1 2 2 2 3 4 3 3 1 1 4 5 0 0 7 8 2 2 0 0 0 0	5 Fr PFF 0 0 1 1 1 1 0 0 0 0 0 0 0 0 0 0 0 0 0	1 2 1 0 1 1 1 1 0 2 0 0 0 0 0 0	TP 9 15 2 15 23 6 10 2 2 6 0 2 0	AS 3 1 7 9 0 0 1 1 0 0 0	TO 0 1 4 1 1 0 1 2 1 0 0 1 1 1 1 1 1 1 1 1 1 1 1	ST 1 0 2 1 2 0 2 0 1 0 0 0 0	Bic as 1 0 0 0 1 1 1 0 2 0 1 1 0 0 0 0 0 0 0	1 0 0 0 0 0 0 0 0 0 0 0 0 0 0 0 0 0 0 0	4/- 31 31 33 28 10 11 4 15 11 9 1	1 ⁸¹ FG% 3PT% FT% 2 nd FG% 3PT% FT% GM FG% 3PT% FT%	18-31 4-11 3-5 21-35 6-15 1-3 39-66 10-26 4-8	58.1° 36.4° 60° 40.0° 33.3° 59.1° 38.5°
NO. 12 34 2 3 31 0 10 55 23 4 11 14 20 25	Name Keion Brooks Jr. Oscar Taliebne Sahvir Wheeler TyTy Washington Jr. Kelan Grady Jacob Toppin Davion Mintz Lance Ware Domino Horlz Brook Hopkin Brown Allen Brown Allen Brown Allen Zan Payne Kareem Walkins	G G	Min 22:16 25:04 26:43 25:06 24:06 09:40 14:40 08:13 12:39 11:32 10:16 03:15	6-9 8-12 2-2 5-8 1-1 1-3 3-4 0-5 1-1	-2 3P M-A 0-0 0-2 3-5 7-10 0-0 0-3 0-0 0-2 0-0 0-4 0-0	FT M-4 1-2 1-2 0-0 0-0 0-0 0-0 0-0 0-0 0-0 0-0 0-0 0	Recommend 2	bounds bounds box to 5 7 5 8 1 2 2 2 3 4 3 3 1 1 4 5 0 0 7 8 2 2 0 0 0 0 0 0	0 1 1 1 1 0 0 0 0 1 1 0 0 0 0 0 0 0 0 0	0 1 1 1 1 1 0 2 0 0 0 0	TP 9 155 23 6 10 2 2 6 0 0 0 0	AS 3 1 7 9 0 0 1 0 1 1 0 0	TO 0 1 4 1 1 0 0 0 0 0 1 0 0 0 0 1 0 0 0 0	ST 1 0 2 1 2 0 1 0 0 0 0 0	Bic as 1 0 0 0 1 1 0 2 0 1 0 0 0 0 0 0 0 0 0 0	1 0 0 0 0 0 0 0 0 0 0 0 0 0 0 0 0 0 0 0	*/* 31 31 34 33 28 10 11 4 15 11	1 ⁸¹ FG% 3PT% FT% 2 nd FG% 3PT% FT% GM FG% 3PT% FT%	18-31 4-11 3-5 21-35 6-15 1-3 39-66 10-26 4-8	58.1° 36.4° 60° 40.0° 33.3° 59.1° 38.5°
NO. 12 34 2 3 31 0 10 555 23 4 11 14 20	Name Kaion Brooks Jr. Coscar Tahlabwe Sashvi Wheeler TyTy Washington Jr. Kelan Grady Jacob Toppin Davison Mintz Lance Ware Bryce Hopkins Damino Collins Domation Collins Domation Collins Event Allen Brownan Canada Zan Payne Kareem Walkins	G G	Min 22:16 25:04 26:43 25:06 24:06 09:40 14:40 08:13 12:39 11:32 10:16 03:15 03:15	6-9 8-12 2-2 5-8 1-1 1-3 3-4 0-5 1-1 0-0	-2 3P M-A 0-0 0-2 3-5 7-10 0-0 0-3 0-0 0-2 0-0 0-4 0-0 0-0	FT 1-2 1-2 1-2 0-0 0-1 1-2-2 0-0 0-1 0-0 0-0 0-0 0-0	Record 2 3 1 0 0 1 0 0 0 0 0 0 1 1	bounds but to 5 7 5 8 1 2 2 2 3 4 3 3 1 1 4 5 0 0 7 8 2 2 0 0 0 0	5 Fr PF 0 0 1 1 1 1 1 0 0 0 0 0 0 0 0 0 0	1 2 1 0 1 1 1 1 0 2 0 0 0 0 0 0	TP 9 15 2 15 23 6 10 2 2 6 0 2 0	AS 3 1 7 9 0 0 1 1 0 0 0	TO 0 1 4 1 1 0 1 2 1 0 0 1 1 1 1 1 1 1 1 1 1 1 1	ST 1 0 2 1 2 0 2 0 1 0 0 0 0	Bic as 1 0 0 0 1 1 1 0 2 0 1 1 0 0 0 0 0 0 0 0	1 0 0 0 0 0 0 0 0 0 0 0 0 0 0 0 0 0 0 0	4/- 31 31 33 28 10 11 4 15 11 9 1	1 ⁸¹ FG% 3PT% FT% 2 nd FG% 3PT% FT% GM FG% 3PT% FT%	18-31 4-11 3-5 21-35 6-15 1-3 39-66 10-26 4-8	58.1° 36.4° 60° 40.0° 33.3° 59.1° 38.5°

20 Zan Payne		03:15	0-0	0-0	0-0	0	0	0	0	0	0	0	1	0	0	0	1
25 Kareem Watk	ins	03:15	0-0	0-0	0-0	0	0	0	0	0	0	0	0	1	0	0	1
Team		•		•		1	2	3			0		0				
Totals			39-66	10-26	4-8	10	35	45	5	9	92	23	12	10	6	2	44
												Te	chn	ical	Foul	s::N	ON
	HPII	HKY	╸,				_	_	_	_						_	
Dinnet land	HPU	UKY		Points t			HPU			Pe	riod	by F	erio	d S	corin		
	0 (1 st 20:00)	45 (2 nd 7	:14)	Points 1 Turnow			HPU 7		KY	Pe	riod	by F			corin		
Biggest lead Best Scoring Run	0 (1 st 20:00)	45 (2 nd 7	:14)				7 12	1		F		1st	2:	nd	TOT		
	0 (1 st 20:00)	45 (2 nd 7	14) 14)	Turnow	ers	nce	7	1	8	F	riod			nd			
Best Scoring Run	0 (1 st 20:00)	45 (2 nd 7	':14) :14)	Turnov Paint	ers Cha	nce	7	4	8	н		1st	2:	ad 3	TOT		

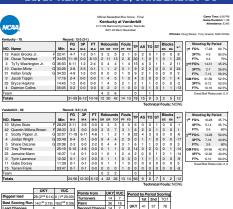
GAME 14 #21/21 LSU 65, #16/13 KENTUCKY 60

NC	ZAA						22 Ma	Mentu Kentu wavich A 2021-22	cky:	at L	SU er, Ba		uge			om	cists: .	Joe Lindsay, Mil	Attend	uration: 2 ance: 11,8
čentu	ucky - 60		Re	cord: 11																
				FG	3P	FT		bound		ouls	TP	AS	то	ST	Blo		+/-		ng By P	
	Name		Min	M-A	M-A	M-A		DR TO							BS	BA		1st FG%	12-36	33.3
12	Keion Brooks		14:16	0-3	0-1	2-2	1		3 1	3	2	0	0	0	1	1	-12	3PT%	1-11	9.1
34	Oscar Tshieb		28:37	4-9	0-0	0-3	4		3 2		8	0	2	2	1	1	-4	FT%	5-11	45.5
2	Sahvir Wheele		03:53	0-1	0-0	0-0	0	1 '			0	1	1	0	0	0	-5	2 nd FG%	9-22	40.9
3	TyTy Washing		32:48	2-9	1-3	0-0	2	4 (5	4	2	1	1	1	1	3PT%	7-13	53.8
31	Kellan Grady	G	39:13	4-13	4-12	1-2	0	1		3	13	2	2	2	0	1	-4	FT%	5-9	55.6
0	Jacob Toppin		27:16	6-9	0-0	2-3	2	6 8			14	2	0	2	1	0	5	GM FG%	21-58	36.2
10	Davion Mintz		28:06	4-12	3-8	5-6	0	0 0		3	16	2	4	0	1	0	6	3PT%	8-24	33.3
23	Bryce Hopkins	s	02:11	0-1	0-0	0-0	1	0		0	0	0	2	0	0	1	-2	FT%	10-20	50.0
55	Lance Ware		12:19	1-1	0-0	0-4	0	3 :			2	0	2	1	0	0	4	Dead	Ball Reb	ounds: 4
4	Daimion Collin	15	08:13	0-0	0-0	0-0	0	0 (0	0	0	0	0	1	0	-10			
11	Dontaie Allen		03:08	0-0	0-0	0-0	0	0 (2	0	0	0	0	0	0	0	-4			
Tear	n						1	2 ;			0		0							
Tota	ıls			21-58	8-24	10-20	11	28 3	9 15	20	60	11	15	8	6	5	-5			
Tota	ils			21-58	8-24	10-20	11	28 3	9 15	20	60						-5 ONE			
			Re	21-58 cord: 13			11	28 3	9 15	20	60									
su-	- 65							bound	s Fo	20 ouls		T	echn	ical	Fou		ONE		ng By P	eriod
SU -			Min	FG M-A	1 (1-1	FT M-A	Re	bound on to	s Fo	ouls	TP	AS		ST	Blo	ls::N		Shooti	ng By P 12-29	
SU -	- 65	F		cord: 13	3P	FT	Re	bound	s Fo	ouls		T	echn	ical	Fou	ls::N	ONE			41.4
SU -	65 Name		Min	FG M-A	3P M-A	FT M-A	Re	bound on to	s Fe	ouls	TP	AS	TO	ST	Blo	ls::N	e/e	1 st FG%	12-29	41.4 50.0
NO.	65 Name Darius Days		Min 29:06	FG M-A 3-12	3P M-A 3-11	FT M-A 0-0	Re on	bound on to	s Fe	ouls FD 0	TP 9	AS 2	TO 1	ST 0	Blo BS	cks BA	e/-	1*1 FG% 3PT%	12-29 5-10	41.4 50.0 60
NO.	. Name Darius Days Mwani Wiking	son F	Min 29:06 27:05 17:13	FG M-A 3-12 0-3	3P M-A 3-11 0-2	FT M-A 0-0 0-0	Re on 0	bound on to	2 2 3	ouls FD 0	TP 9 0	AS 2	TO 1	ST 0 2	Blo BS 0	ls::N	4/- 1 -4	1 ⁸¹ FG% 3PT% FT%	12-29 5-10 6-10	41.4 50.0 60 42.9
NO. 4 5 15	- 65 Name Darius Days Mwani Wiking Efton Reid	son F C ay G	Min 29:06 27:05 17:13 30:41	FG M-A 3-12 0-3 2-5	3P M-A 3-11 0-2 1-1	FT M-A 0-0 0-0 1-2	Re on 0 1	bound 7 7 5 6 4 4	2 2 3 5	0 1 2	TP 9 0 6	AS 2 1 0	TO 1 1	ST 0 2	Blo BS 0 0 3	ls::N	#/- 1 -4 -5	1 ⁸¹ FG% 3PT% FT% 2 nd FG%	12-29 5-10 6-10 12-28	41.4 50.0 60 42.9 30.8
NO. 4 5 15	- 65 Name Darius Days Mwani Wikins Efton Reid Brandon Murr	son F C ay G	Min 29:06 27:05 17:13 30:41	FG M-A 3-12 0-3 2-5 4-7	3P M-A 3-11 0-2 1-1 2-3	FT M-A 0-0 0-0 1-2 0-0	Re on 0 1 0 0	bound pr To 7 7 5 6 4 4 3 3	2 2 3 5 1	0 1 2 0	TP 9 0 6	AS 2 1 0 1	TO 1 1 1 3	ST 0 2 1	Blo BS 0 0 3	ls::N	+/- 1 -4 -5 8	1 ⁸¹ FG% 3PT% FT% 2 nd FG% 3PT%	12-29 5-10 6-10 12-28 4-13	41.4 50.0 60 42.9 30.8 40
NO. 4 5 15 0	- 65 Name Darius Days Mwani Wilkins Efton Reid Brandon Murr Xavier Pinson	son F C ay G	Min 29:06 27:05 17:13 30:41 27:57	FG M-A 3-12 0-3 2-5 4-7 5-11	3P M-A 3-11 0-2 1-1 2-3 1-3	FT M-A 0-0 0-0 1-2 0-0 0-2	Re 0 1 0 0 1	bound pr TC 7 7 7 5 6 4 4 3 3 3 4	2 2 3 5 1 3	0 1 2 0 2	TP 9 0 6 10	2 1 0 1 4	TO 1 1 1 3 4	ST 0 2 1 1 3	Blo BS 0 0 3 0	0 0 0 1 2	4/- 1 -4 -5 8 1	1 ⁸¹ FG% 3PT% FT% 2 nd FG% 3PT% FT%	12-29 5-10 6-10 12-28 4-13 2-5	41.4 50.0 60 42.9 30.8 40 42.1
NO. 4 5 15 0 1	- 65 Name Darius Days Mwani Wilkins Efton Reid Brandon Murr Xavier Pinson Eric Gaines	son F C ay G	Min 29:06 27:05 17:13 30:41 27:57 21:58	FG M-A 3-12 0-3 2-5 4-7 5-11 3-6	3P M-A 3-11 0-2 1-1 2-3 1-3 2-2	FT M-A 0-0 0-0 1-2 0-0 0-2 0-0	Re 0 1 0 0 1 0	bound pr TC 7 7 5 6 4 4 3 3 3 4 2 2	2 2 3 5 1 3	0 1 2 0 2 1	TP 9 0 6 10 11 8	AS 2 1 0 1 4 3	TO 1 1 1 3 4 3	ST 0 2 1 1 3 4	Blc 85 0 0 3 0 0	0 0 0 1 2	+/- 1 -4 -5 8 1	1 ⁸¹ FG% 3PT% FT% 2 nd FG% 3PT% FT% GM FG%	12-29 5-10 6-10 12-28 4-13 2-5 24-57	41.4 50.0 60 42.9 30.8 40 42.1 39.1
NO. 4 5 15 0 1 2	Name Darius Days Mwani Wikine Efton Reid Brandon Murr Xavier Pinson Eric Gaines Tari Eason	son F C raty G	Min 29:06 27:05 17:13 30:41 27:57 21:58 29:30	FG M-A 3-12 0-3 2-5 4-7 5-11 3-6 4-9	3-1 (1-1 3P M-A 3-11 0-2 1-1 2-3 1-3 2-2 0-1	FT M-A 0-0 0-0 1-2 0-0 0-2 0-0 5-7	Re OR 0 1 0 0 1 0 2	bound pr TC 7 7 5 6 4 4 3 3 3 4 2 2 4 6	2 2 3 5 1 1 3 2	0 1 2 0 2 1 6	TP 9 0 6 10 11 8 13	AS 2 1 0 1 4 3 3	TO 1 1 1 3 4 3 2	ST 0 2 1 1 3 4 0	Blc 85 0 0 3 0 0 0	0 0 0 1 2 2	+/- 1 -4 -5 8 1 14 7	1 ⁸¹ FG% 3PT% FT% 2 nd FG% 3PT% FT% GM FG% 3PT% FT%	12-29 5-10 6-10 12-28 4-13 2-5 24-57 9-23	41.4° 50.0° 60° 42.9° 30.8° 40° 42.1° 39.1° 53.3°
NO. 4 5 15 0 1 2 13 3	- 65 Name Darius Days Mwani Wiking Efton Reid Brandon Murr Xavier Pinson Eric Gaines Tari Eason Alex Fudge Justice William	son F C raty G	Min 29:06 27:05 17:13 30:41 27:57 21:58 29:30 10:52	FG M-A 3-12 0-3 2-5 4-7 5-11 3-6 4-9 2-2	3P M-A 3-11 0-2 1-1 2-3 1-3 2-2 0-1 0-0	FT M-A 0-0 0-0 1-2 0-0 0-2 0-0 5-7 1-2	Re on 0 1 0 0 1 0 2 1	bound pr TC 7 7 7 5 6 4 4 4 3 3 3 3 4 2 2 4 6 1 2	2 2 3 5 1 3 2 2 0	0 1 2 0 2 1 6 2	TP 9 0 6 10 11 8 13 5	AS 2 1 0 1 4 3 3 0	TO 1 1 1 3 4 3 2 0	ST 0 2 1 1 3 4 0 0	Blc BS 0 0 3 0 0 1 1	0 0 0 1 2 2 1	+/- 1 -4 -5 8 1 14 7	1 ⁸¹ FG% 3PT% FT% 2 nd FG% 3PT% FT% GM FG% 3PT% FT%	12-29 5-10 6-10 12-28 4-13 2-5 24-57 9-23 8-15	41.4° 50.0° 60° 42.9° 30.8° 40° 42.1° 39.1° 53.3°
NO. 4 5 15 0 1 2 13 3 11	Name Darius Days Mwani Wikine Efton Reid Brandon Murr Asvier Pinson Eric Gaines Tari Eason Alex Fudge Justice William	son F C raty G	Min 29:06 27:05 17:13 30:41 27:57 21:58 29:30 10:52	FG M-A 3-12 0-3 2-5 4-7 5-11 3-6 4-9 2-2	3-1 (1-1 3P M-A 3-11 0-2 1-1 2-3 1-3 2-2 0-1 0-0 0-0	FT M-A 0-0 0-0 1-2 0-0 0-2 0-0 5-7 1-2	Re on 0 1 0 0 1 0 2 1 0 0	bound pr TC 7 7 5 6 4 4 3 3 3 4 2 2 4 6 1 2 1 1	2 2 3 5 1 3 2 2 0	0 1 2 0 2 1 6 2 1	TP 9 0 6 10 11 8 13 5 3	AS 2 1 0 1 4 3 3 0	TO 1 1 1 3 4 3 2 0 0 0	ST 0 2 1 1 3 4 0 0	Blc BS 0 0 3 0 0 1 1	0 0 0 1 2 2 1	+/- 1 -4 -5 8 1 14 7	1 ⁸¹ FG% 3PT% FT% 2 nd FG% 3PT% FT% GM FG% 3PT% FT%	12-29 5-10 6-10 12-28 4-13 2-5 24-57 9-23 8-15	41.4° 50.0° 60° 42.9° 30.8° 40° 42.1° 39.1° 53.3°
NO. 4 5 15 0 1 2 13 3 11 Tear	Name Darius Days Mwani Wikine Efton Reid Brandon Murr Asvier Pinson Eric Gaines Tari Eason Alex Fudge Justice William	son F C raty G	Min 29:06 27:05 17:13 30:41 27:57 21:58 29:30 10:52	9-10-20 PG M-A 3-12 0-3 2-5 4-7 5-11 3-6 4-9 2-2 1-2	3-1 (1-1 3P M-A 3-11 0-2 1-1 2-3 1-3 2-2 0-1 0-0 0-0	FT M-A 0-0 0-0 1-2 0-0 0-2 0-0 5-7 1-2 1-2	Re on 0 1 0 0 1 0 2 1 0 3	bound pr TC 7 7 7 7 7 7 7 7 7 7 7 7 7 7 7 7 7 7 7	2 2 3 5 1 3 2 2 0	0 1 2 0 2 1 6 2 1	TP 9 0 6 10 11 8 13 5 3 0	AS 2 1 0 1 4 3 3 0 0 0	TO 1 1 1 3 4 3 2 0 0 15	ST 0 2 1 1 3 4 0 0 0 0	Bic 85 0 0 0 0 1 1 1 0	0 0 0 1 2 2 1 0 0 0	+/- 1 -4 -5 8 1 14 7 3 0	1 ⁸¹ FG% 3PT% FT% 2 nd FG% 3PT% FT% GM FG% 3PT% FT%	12-29 5-10 6-10 12-28 4-13 2-5 24-57 9-23 8-15	41.4° 50.0° 60° 42.9° 30.8° 40° 42.1° 39.1° 53.3°
NO. 4 5 15 0 1 2 13 3 11 Tear	Name Darius Days Mwani Wikine Efton Reid Brandon Murr Asvier Pinson Eric Gaines Tari Eason Alex Fudge Justice William	son F C raty G	Min 29:06 27:05 17:13 30:41 27:57 21:58 29:30 10:52	3-12 0-3 2-5 4-7 5-11 3-6 4-9 2-2 1-2	3-1 (1-1 3P M-A 3-11 0-2 1-1 2-3 1-3 2-2 0-1 0-0 0-0	FT M-A 0-0 0-0 1-2 0-0 0-2 0-0 5-7 1-2 1-2	Re on 1 0 0 1 0 2 1 0 3 8	bound pr TC 7 7 7 5 6 4 4 4 3 3 3 4 2 2 4 6 1 2 1 1 1 4 31 3	2 2 2 3 3 5 1 1 3 2 2 2 0 0 0 0 0 0 0 0 0 0 0 0 0 0 0 0	0 1 2 0 2 1 6 2 1 1 15	TP 9 0 6 10 11 8 13 5 3 0 65	AS 2 1 0 1 4 3 3 0 0 0 14 Te	TO 1 1 1 3 4 3 2 0 0 0 15 schn	ST 0 2 1 1 3 4 0 0 0 0 111 ical	Bic BS 0 0 3 0 0 0 1 1 0 0 5 Four	0 0 0 1 2 2 1 0 0 0 6 6 ls::N	+/- 1 -4 -5 8 1 14 7 3 0	1 ⁸¹ FG% 3PT% FT% 2 nd FG% 3PT% FT% GM FG% 3PT% FT%	12-29 5-10 6-10 12-28 4-13 2-5 24-57 9-23 8-15	41.4° 50.0° 60° 42.9° 30.8° 40° 42.1° 39.1° 53.3°
NO. 4 5 15 0 1 2 13 3 11 Tear	Name Darius Days Mwani Wikine Efton Reid Brandon Murr Xavier Pinson Eric Gaines Tari Eason Alex Fudge Justice William n	can F C C aty G G G	Min 29:06 27:05 17:13 30:41 27:57 21:58 29:30 10:52 05:38	3-12 0-3 2-5 4-7 5-11 3-6 4-9 2-2 1-2	3-1 (1-1 3P M-A 3-11 0-2 1-1 2-3 1-3 2-2 0-1 0-0 0-0	FT M-A 0-0 0-0 1-2 0-0 0-2 0-0 5-7 1-2 1-2	Re on 1 0 0 1 0 2 1 0 3 8	bound pr TC 7 7 7 5 6 4 4 6 3 3 4 2 2 2 4 6 1 2 1 1 1 4 31 3	2 2 3 3 5 1 1 3 2 2 0 0 ESU	0 1 2 0 2 1 6 2 1 1 15	TP 9 0 6 10 11 8 13 5 3 0	AS 2 1 0 1 4 3 3 0 0 0 Te	TO 1 1 1 3 4 3 2 0 0 0 15 Perio	ST 0 2 1 1 3 4 0 0 0 0 111 ical	Blc BS 0 0 3 0 0 1 1 0 5 Four icori	0 0 0 1 2 2 1 0 0 0 6 ls::N	+/- 1 -4 -5 8 1 14 7 3 0	1 ⁸¹ FG% 3PT% FT% 2 nd FG% 3PT% FT% GM FG% 3PT% FT%	12-29 5-10 6-10 12-28 4-13 2-5 24-57 9-23 8-15	41.4° 50.0° 60° 42.9° 30.8° 40° 42.1° 39.1° 53.3°
NO. 4 5 15 0 1 2 13 3 11 Tear	Name Darius Days Mwani Wikine Efton Reid Brandon Murr Xavier Pinson Alex Fudge Justice William n ales	son F C ay G ms UKY 9 (2 nd 13:06)	Min 29:06 27:05 17:13 30:41 27:57 21:58 29:30 10:52 05:38	3-12 0-3 2-5 4-7 5-11 3-6 4-9 2-2 1-2 24-57	1-1 (1-1 (1-1 (1-1 (1-1 (1-1 (1-1 (1-1	FT M-A 0-0 0-0 1-2 0-0 0-2 1-2 1-2 1-2 8-15	Re on 1 0 0 1 0 2 1 0 3 8	bound br To 7 7 5 6 4 4 3 3 3 4 2 2 4 6 1 1 1 4 31 3	2 2 3 3 5 1 1 3 2 2 0 0 15 15	0 1 2 0 2 1 6 2 1 1 15	TP 9 0 6 10 11 8 13 5 3 0 65	AS 2 1 0 1 4 3 3 0 0 0 14 Te	TO 1 1 1 3 4 3 2 0 0 0 15 Perio	ST 0 2 1 1 3 4 0 0 0 0 111 ical	Bic BS 0 0 3 0 0 0 1 1 0 0 5 Four	0 0 0 1 2 2 1 0 0 0 6 ls::N	+/- 1 -4 -5 8 1 14 7 3 0	1 ⁸¹ FG% 3PT% FT% 2 nd FG% 3PT% FT% GM FG% 3PT% FT%	12-29 5-10 6-10 12-28 4-13 2-5 24-57 9-23 8-15	41.4 50.0 60 42.9 30.8 40 42.1 39.1 53.3
NO. 4 5 15 0 1 2 13 3 11 Tear Tota	Name Darius Days Mwani Wilkine Efton Reid Brandon Murr Xavier Prison Eric Gaines Tari Eason Alex Fudge Justice William Isla	Son F C C Tay G G T T T T T T T T T T T T T T T T T T	Min 29:06 27:05 17:13 30:41 27:57 21:58 29:30 10:52 05:38	3-12 0-3 2-5 4-7 5-11 3-6 4-9 2-2 1-2 24-57	1-1 (1-1) 3P M-A 3-11 1 0-2 1-1 2-3 1-3 2-2 0-1 0-0 0-0 9-23	FT M-A 0-0 0-0 1-2 0-0 0-2 1-2 1-2 1-2 8-15	Record 0 1 0 0 1 0 2 1 0 3 8	bound on 10 7 7 7 7 7 7 7 7 7 7 7 7 7 7 7 7 7 7	2 2 3 3 5 1 1 3 3 3 2 2 0 0 LSU	0 1 2 0 2 1 6 2 1 1 15	TP 9 0 6 10 11 8 13 5 3 0 65	AS 2 1 0 1 4 3 3 0 0 0 Te	TO 1 1 1 3 4 3 2 0 0 15 echn	ST 0 2 1 1 3 4 0 0 0 0 111 ical	Blc BS 0 0 3 0 0 1 1 0 5 Four icori	0 0 0 1 2 2 1 0 0 0 6 ls::N	+/- 1 -4 -5 8 1 14 7 3 0	1 ⁸¹ FG% 3PT% FT% 2 nd FG% 3PT% FT% GM FG% 3PT% FT%	12-29 5-10 6-10 12-28 4-13 2-5 24-57 9-23 8-15	41.4° 50.0° 60° 42.9° 30.8° 40° 42.1° 39.1° 53.3°
NO. 4 5 15 0 1 2 13 3 11 Tear	Name Darius Days Mwani Wikine Efton Reid Brandon Murr Xavier Pinson Alex Fudge Justice William n ales	son F C ay G ms UKY 9 (2 nd 13:06)	Min 29:06 27:05 17:13 30:41 27:57 21:58 29:30 10:52 05:38	3-12 0-3 2-5 4-7 5-11 3-6 4-9 2-2 1-2 24-57	1 (1-1) 3P M-A 3-11 0-2 1-1 2-3 1-3 2-2 0-1 0-0 0-0 9-23 Point Turne Paint Seco	FT M-A 0-0 0-0 1-2 0-0 0-2 1-2 1-2 1-2 8-15	Re on 0 1 0 0 1 0 2 1 0 3 8	bound on 10 7 7 7 7 7 7 7 7 7 7 7 7 7 7 7 7 7 7	2 2 3 3 5 1 1 3 2 2 0 0 15 15	0 1 2 0 2 1 6 2 1 1 15	TP 9 0 6 10 11 8 13 5 3 0 65	AS 2 1 0 1 4 3 3 0 0 0 14 Te	TO 1 1 1 1 3 4 3 2 0 0 15 echn Perit 2 1 3 3 4 3 2 0 0 0 1 5 echn TO	ST 0 2 1 1 3 4 0 0 0 0 11 ical	Bic Bic	8::N BA 0 0 0 1 2 2 1 0 0 6 Is::N	+/- 1 -4 -5 8 1 14 7 3 0	1 ⁸¹ FG% 3PT% FT% 2 nd FG% 3PT% FT% GM FG% 3PT% FT%	12-29 5-10 6-10 12-28 4-13 2-5 24-57 9-23 8-15	41.4° 50.0° 60° 42.9° 30.8° 40° 42.1° 39.1° 53.3°

GAME 15 #16/13 KENTUCKY 92, GEORGIA 77

			_	cord: 5-													Offici	ista: Ar	thony Jordan, R	ob Rorke,	Owen !
seory	gia - 77		He	FG -	3P	FT	IR	ebou	inds	For	le					Blo	icks		Shooti	na By P	erind
NO.	Name		Min	M-A	M-A	M-A	01	t DR	тот	PF	FD	TP	AS	то	ST	BS	BA	+/-	1 st FG%	13-25	52
23	Braelen Bridge	es F	33:40	4-8	0-0	2-2	2	- 4	6	1	3	10	1	1	0	0	1	-6	3PT%	4-9	44
10	Aaron Cook	G	35:40	6-14	1-3	4-4	0	- 1	1	1	4	17	5	4	1	0	2	-9	FT%	7-7	10
20	Noah Baumar	n G	31:34	4-6	3-5	3-4	1	2	3	2	2	14	1	1	1	0	0	-12	2nd FG%	12-26	46
3	Kario Oquend	0	34:11	7-14	1-5	7-7	0	7	7	2	4	22	0	2	0	1	0	-7	3PT%	4-8	50
11	Jaxon Etter		26:20	1-2	1-1	0-0	0		2	3	1	3	3	0	1	0	0	-14	FT%	12-14	85
1	Jabri Abdur-R		16:47	1-3	1-2	3-4	0		3		2	6	0	3	0	1	0	-8	GM FG%	25-51	49
4	Tyron McMilla		03:09	0-0	0-0	0-0	0		0		0	0	0	0	0	0	0	-5	3PT%	8-17	47
	Christian Wrig	iht	15:28	1-3	1-1	0-0	0		1		0	3	2	1	0	0	0	-10	FT%	19-21	90
12	Josh Taylor		03:11	1-1	0-0	0-0	0		0	0	0	2	0	0	0	0	0	-4	Dead	Ball Reb	ounds
Tear	m						0	2	2		Т	0		1							
Tota	nis			25-51	8-17	19-2	1 3	22	25	10	16	77	12	13	3	2	3	-15			
	ucky - 92			FG	3P	FT		boun		Foul		ъ	_		er	Blo	icks			ng By P	
	ucky - 92 . Name		Min	FG M-A	3P M-A	FT M-A	OR	DR '	гот	PF F	ם ז	•	AS	то	ST	Blo	cks	+/-	Shooti	ng By P	
NO.	. Name Jacob Toppin	F	Min 17:39	FG M-A 1-4	3P M-A 0-0	FT M-A 0-0	OR 0	on ·	2	0 I	ם ו	2	AS 0	TO	ST 0	Blo	cks BA	+/- 5	1 st FG% 3PT%	18-35 3-8	51 37
NO. 0 12	. Name Jacob Toppin Keion Brooks	Jr. F	Min 17:39 29:13	FG M-A 1-4 6-8	3P M-A 0-0 0-0	FT M-A 0-0 2-2	0 0	2 2	2 2	0 0	1 1	2	AS 0	TO 1 0	ST 0	Blo es 0	CKS BA 0 0	+/- 5 6	1 st FG% 3PT% FT%	18-35 3-8 1-1	51 37
0 12 34	Name Jacob Toppin Keion Brooks Oscar Tshieb	Jr. F	Min 17:39 29:13 38:44	FG M-A 1-4 6-8 13-20	3P M-A 0-0 0-0 0-0	FT M-A 0-0 2-2 3-4	0 0 5	2 2 12	2 2 17	0 1 2 4	b 1	2 14 29	0 1	TO 1 0 0	ST 0 0 1	Blo es 0 1	O 0	+/- 5 6 15	1 st FG% 3PT%	18-35 3-8	51 37
0 12 34 3	Jacob Toppin Keion Brooks Oscar Tshieb TyTy Washing	Jr. F we F gton Jr. G	Min 17:39 29:13 38:44 36:50	FG M-A 1-4 6-8 13-20 8-13	3P M-A 0-0 0-0 0-0 0-1	FT M-A 0-0 2-2 3-4 1-1	0 0 5 1	2 2 12 4	2 2 17 5	0 1 2 4 4 2 2 2	1 1 1 1 1 1 1 1 1 1 1 1 1 1 1 1 1 1 1	2 14 19	0 1 1 17	1 0 0 2	0 0 1 2	Blc 85 0 1 2 0	0 0 0 1	+/- 5 6 15 16	1 st FG% 3PT% FT% 2 nd FG% 3PT%	18-35 3-8 1-1 22-35 3-7	51 37 10 62 42
NO. 12 34 3	Jacob Toppin Keion Brooks Oscar Tshieb TyTy Washing Kellan Grady	Jr. F	Min 17:39 29:13 38:44 36:50 38:28	FG M-A 1-4 6-8 13-20 8-13 4-13	3P M-A 0-0 0-0 0-0 0-1 1-7	FT M-A 0-0 2-2 3-4 1-1 0-0	0 0 0 5 1	2 2 12 4 1	2 2 17 5	0 1 2 4 4 2 2 1	1 1 1 1 1 1 1 1 1 1 1 1 1 1 1 1 1 1 1	2 14 29 17	0 1 1 17	1 0 0 2 2	0 0 1 2	Blc es 0 1 2 0	0 0 1 0	+/- 5 6 15 16	1 ⁸⁴ FG% 3PT% FT% 2 nd FG% 3PT% FT%	18-35 3-8 1-1 22-35 3-7 5-6	51 37 10 62 42 83
0 12 34 3 31 10	Jacob Toppin Keion Brooks Oscar Tshieb TyTy Washing Kellan Grady Davion Mintz	Jr. F we F gton Jr. G	Min 17:39 29:13 38:44 36:50 38:28 30:18	FG M-A 1-4 6-8 13-20 8-13 4-13 7-10	3P M-A 0-0 0-0 0-0 0-1 1-7 5-7	FT M-A 0-0 2-2 3-4 1-1 0-0 0-0	0 0 0 5 1 1	2 2 12 4 1 0	2 2 17 5 2	0 1 2 4 4 2 2 1 3 1	1 1 1 1 1 1 1 1 1 1 1 1 1 1 1 1 1 1 1	2 14 29 17 9	0 1 1 17 1 2	1 0 0 2 2	0 0 1 2 2	Blc 88 0 1 2 0 0	0 0 0 1 0 0	+/- 5 6 15 16 16 20	1 ⁸⁴ FG% 3PT% FT% 2 nd FG% 3PT% FT% GM FG%	18-35 3-8 1-1 22-35 3-7 5-6 40-70	51. 37. 10. 62. 42. 83.
NO. 12 34 3 31 10 55	Jacob Toppin Keion Brooks Oscar Tshieb TyTy Washing Kellan Grady Davion Mintz Lance Ware	Jr. F we F gton Jr. G	Min 17:39 29:13 38:44 36:50 38:28 30:18 01:16	FG M-A 1-4 6-8 13-20 8-13 4-13 7-10 1-1	3P M-A 0-0 0-0 0-0 0-1 1-7 5-7 0-0	FT M-A 0-0 2-2 3-4 1-1 0-0 0-0	0 0 0 5 1 1 0	2 2 12 4 1 0	2 2 17 5 2 0	0 1 2 4 2 2 1 3 1 1 1	1 1 1 1 1 1 1 1 1 1 1 1 1 1 1 1 1 1 1	2 14 29 17 9 19	0 1 1 17 1 2 0	1 0 0 2 2 1	0 0 1 2 0 0	Blc es 0 1 2 0 0 0	0 0 0 1 0 0 0	+/- 5 6 15 16 16 20 0	1 st FG% 3PT% FT% 2 nd FG% 3PT% FT% GM FG% 3PT%	18-35 3-8 1-1 22-35 3-7 5-6 40-70 6-15	51. 37. 10. 62. 42. 83. 57.
0 12 34 3 31 10 55 23	Jacob Toppin Keion Brooks Oscar Tshieb TyTy Washing Kellan Grady Davion Mintz Lance Ware Bryce Hopkins	Jr. F we F gton Jr. G	Min 17:39 29:13 38:44 36:50 38:28 30:18 01:16 06:06	FG M-A 1-4 6-8 13-20 8-13 4-13 7-10 1-1 0-1	3P M-A 0-0 0-0 0-1 1-7 5-7 0-0 0-0	FT M-A 0-0 2-2 3-4 1-1 0-0 0-0 0-0	0 0 5 1 1 0 0	2 2 12 4 1 0 0	2 2 17 5 2 0 0	0 1 2 4 4 2 2 1 3 1 1 1	1 d d d d d d d d d d d d d d d d d d d	2 14 29 17 9 19 2	0 1 1 17 1 2 0 1	1 0 0 2 2 1 0	0 0 1 2 0 0	Blc 85 0 1 2 0 0 0 0	0 0 1 0 0 0 0	+/- 5 6 15 16 16 20 0 -4	1 st FG% 3PT% FT% 2 nd FG% 3PT% FT% GM FG% 3PT% FT%	18-35 3-8 1-1 22-35 3-7 5-6 40-70 6-15 6-7	51 37 10 62 42 83 57 40 85
NO. 12 34 3 31 10 55 23	Jacob Toppin Keion Brooks Oscar Tshieb TyTy Washing Davion Mintz Lance Ware Bryce Hopkin Dontaie Allen	Jr. F we F gton Jr. G	Min 17:39 29:13 38:44 36:50 38:28 30:18 01:16	FG M-A 1-4 6-8 13-20 8-13 4-13 7-10 1-1	3P M-A 0-0 0-0 0-0 0-1 1-7 5-7 0-0	FT M-A 0-0 2-2 3-4 1-1 0-0 0-0	0 0 0 5 1 1 0	2 2 12 4 1 0 0 0	2 2 17 5 2 0 0	0 1 2 4 2 2 1 3 1 1 1	1 d d d d d d d d d d d d d d d d d d d	2 14 29 17 9 9 9	0 1 1 17 1 2 0	1 0 0 2 2 1 0 1	0 0 1 2 0 0	Blc es 0 1 2 0 0 0	0 0 0 1 0 0 0	+/- 5 6 15 16 16 20 0	1 st FG% 3PT% FT% 2 nd FG% 3PT% FT% GM FG% 3PT% FT%	18-35 3-8 1-1 22-35 3-7 5-6 40-70 6-15	51 37 10 62 42 83 57 40 85
NO. 0 12 34 3 31 10 55 23 11 Tear	Name Jacob Toppin Keion Brooks Oscar Tshieb TyTy Washing Kellan Grady Davion Mintz Lance Ware Bryce Hopkins Dontaie Allen	Jr. F we F gton Jr. G	Min 17:39 29:13 38:44 36:50 38:28 30:18 01:16 06:06	FG M-A 1-4 6-8 13-20 8-13 4-13 7-10 1-1 0-1	3P M-A 0-0 0-0 0-1 1-7 5-7 0-0 0-0	FT M-A 0-0 2-2 3-4 1-1 0-0 0-0 0-0 0-0	OR 0 0 5 1 1 0 0 0 0 1	2 2 12 4 1 0 0 0 0	2 2 17 5 2 0 0 0	2 4 2 2 1 3 1 1 1 2 0 1	1 1 1 1 1 1 1 1 1 1 1 1 1 1 1 1 1 1 1	2 14 19 17 19 19 2 2 0 0	0 1 1 17 1 2 0 1 0	TO 1 0 0 2 2 1 0 1 0 0 0 0 0 0 0 0 0	0 0 1 2 2 0 0 1 0	Blc 88 0 1 2 0 0 0 0 0 0 0 0 0	0 0 0 1 0 0 0 0 0	+/- 5 6 15 16 16 20 0 -4 1	1 st FG% 3PT% FT% 2 nd FG% 3PT% FT% GM FG% 3PT% FT%	18-35 3-8 1-1 22-35 3-7 5-6 40-70 6-15 6-7	51 37 11 62 42 83 57 40 85
NO. 12 34 3 31 10 55 23	Name Jacob Toppin Keion Brooks Oscar Tshieb TyTy Washing Kellan Grady Davion Mintz Lance Ware Bryce Hopkins Dontaie Allen	Jr. F we F gton Jr. G	Min 17:39 29:13 38:44 36:50 38:28 30:18 01:16 06:06	FG M-A 1-4 6-8 13-20 8-13 4-13 7-10 1-1 0-1	3P M-A 0-0 0-0 0-1 1-7 5-7 0-0 0-0	FT M-A 0-0 2-2 3-4 1-1 0-0 0-0 0-0 0-0	OR 0 0 5 1 1 0 0 0 0 1	2 2 12 4 1 0 0 0 0	2 2 17 5 2 0 0 0	0 1 2 4 4 2 2 1 3 1 1 1	1 1 1 1 1 1 1 1 1 1 1 1 1 1 1 1 1 1 1	2 14 19 17 19 19 2 2 0 0	0 1 1 17 1 2 0 1 0 23	TO 1 0 0 2 2 1 0 1 0 7	ST 0 0 1 2 2 0 0 1 0	Bic 85 0 1 2 0 0 0 0 0 0 0 0 0 0 0 0 0 0 0 0 0	0 0 0 1 0 0 0 0 0 1 0 0	+/- 5 6 15 16 16 20 0 -4 1	1 st FG% 3PT% FT% 2 nd FG% 3PT% FT% GM FG% 3PT% FT%	18-35 3-8 1-1 22-35 3-7 5-6 40-70 6-15 6-7	51 37 10 62 42 83 57 40 85
NO. 0 12 34 3 31 10 55 23 11 Tear	Name Jacob Toppin Keion Brooks Oscar Tshieb TyTy Washing Kellan Grady Davion Mintz Lance Ware Bryce Hopkins Dontaie Allen	Jr. F we F gton Jr. G G	Min 17:39 29:13 38:44 36:50 38:28 30:18 01:16 06:06 01:26	FG M-A 1-4 6-8 13-20 8-13 4-13 7-10 1-1 0-1 0-0	3P M-A 0-0 0-0 0-1 1-7 5-7 0-0 0-0	FT M-A 0-0 2-2 3-4 1-1 0-0 0-0 0-0 0-0	OR 0 0 5 1 1 0 0 0 0 1	2 2 12 4 1 0 0 0 0	2 2 17 5 2 0 0 0	2 4 2 2 1 3 1 1 1 2 0 1	1 1 1 1 1 1 1 1 1 1 1 1 1 1 1 1 1 1 1	2 14 19 17 19 19 2 2 0 0	0 1 1 17 1 2 0 1 0 23	TO 1 0 0 2 2 1 0 1 0 7	ST 0 0 1 2 2 0 0 1 0	Bic 85 0 1 2 0 0 0 0 0 0 0 0 0 0 0 0 0 0 0 0 0	0 0 0 1 0 0 0 0 0 1 0 0	+/- 5 6 15 16 16 20 0 -4 1	1 st FG% 3PT% FT% 2 nd FG% 3PT% FT% GM FG% 3PT% FT%	18-35 3-8 1-1 22-35 3-7 5-6 40-70 6-15 6-7	51 37 11 62 42 83 57 40 85
NO. 0 12 34 3 31 10 55 23 11 Tean	Name Jacob Toppin Keion Brooks Oscar Tshieb TyTy Washing Kellan Grady Davion Mintz Lance Ware Bryce Hopkin Dontaie Allen m	Jr. F we F gton Jr. G G	Min 17:39 29:13 38:44 36:50 38:28 30:18 01:16 06:06 01:26	FG M-A 1-4 6-8 13-20 8-13 4-13 7-10 1-1 0-1 0-0	3P M-A 0-0 0-0 0-1 1-7 5-7 0-0 0-0	FT M-A 0-0 2-2 3-4 1-1 0-0 0-0 0-0 0-0	OR 0 0 0 5 1 1 0 0 0 0 1 8	2 2 2 12 4 1 0 0 0 0 2 23	2 2 17 5 2 0 0 0 0 3	0 1 2 4 3 1 1 1 2 1 0 1 1 1 1 1 1 1 1 1 1 1 1 1 1	D 1 1 1 1 1 1 1 1 1 1 1 1 1 1 1 1 1 1 1	2 14 29 17 9 9 19 2 2 0 0	0 1 1 17 1 2 0 1 0 23	TO 1 0 0 2 2 1 0 1 0 7	0 0 1 2 2 0 0 1 0	Bic es 0 1 2 0 0 0 0 0 0 0 0 0 0 0 0 0 0 0 0 0	0 0 0 0 0 0 0 0 0 0 0 2	+/- 5 6 15 16 16 20 0 -4 1	1 st FG% 3PT% FT% 2 nd FG% 3PT% FT% GM FG% 3PT% FT%	18-35 3-8 1-1 22-35 3-7 5-6 40-70 6-15 6-7	51 37 11 62 42 83 57 40 85
NO. 0 12 34 3 31 10 55 23 11 Tear Tota	Name Jacob Toppin Keion Brooks Oscar Tshieb TyTy Washing Kellan Grady Davion Mintz Lance Ware Bryce Hopkin Dontaie Allen m Jest lead	Jr. F we F gton Jr. G G	Min 17:39 29:13 38:44 36:50 38:28 30:18 01:16 06:06 01:26	FG M-A 1-4 6-8 13-20 8-13 4-13 7-10 1-1 0-1 0-0	3P M-A 0-0 0-0 0-0 1-7 5-7 0-0 0-0 0-0	FT M-A 0-0 2-2 3-4 1-1 0-0 0-0 0-0 0-0 0-0 0-0 0-0 0-0 0-0	OR 0 0 0 5 1 1 0 0 0 0 1 8	2 2 12 4 1 0 0 0 2 23	2 2 17 5 2 0 0 0 0 3	9 PF F 0 1 2 4 1 2 1 2 1 1 1 1 2 1 2 1 1 1 1 1 1	D 1 1 1 1 1 1 1 1 1 1 1 1 1 1 1 1 1 1 1	2 14 29 17 9 9 19 2 2 0 0	0 1 1 17 1 2 0 1 0 23	1 0 0 2 2 1 0 1 0 7 Perio	0 0 1 2 2 0 0 1 0	Bic 85 0 1 2 0 0 0 0 0 0 0 0 0 0 0 0 0 0 0 0 0	0 0 0 0 0 0 0 0 0 0 0 0 0 0 0 0 0 0 0	+/- 5 6 15 16 16 20 0 -4 1	1 st FG% 3PT% FT% 2 nd FG% 3PT% FT% GM FG% 3PT% FT%	18-35 3-8 1-1 22-35 3-7 5-6 40-70 6-15 6-7	51 37 11 62 42 83 57 40 85
NO. 0 12 34 3 31 10 55 23 11 Tear Tota	Name Jacob Toppin Keion Brooks Oscar Tshieb TyTy Washing Kellan Grady Davion Mintz Lance Ware Bryce Hopkin Dontaie Allen m Jest lead	Jr. F we F gton Jr. G G	Min 17:39 29:13 38:44 36:50 38:28 30:18 01:16 06:06 01:26	FG M-A 1-4 6-8 13-20 8-13 4-13 7-10 1-1 0-1 0-0	3P M-A 0-0 0-0 0-0 0-1 1-7 5-7 0-0 0-0 0-0	FT M-A 0-0 2-2 3-4 1-1 0-0 0-0 0-0 0-0 0-0 0-0 0-0 0-0 0-0	OR 0 0 0 5 1 1 0 0 0 0 1 8	2 2 2 12 4 1 0 0 0 0 2 23	2 2 17 5 2 0 0 0 0 3 31	0 1 2 4 2 2 2 3 1 1 1 2 0 1 1 1 1 1 1 1 1 1 1 1 1 1 1 1	p 1 1 1 1 1 1 1 1 1 1 1 1 1 1 1 1 1 1 1	2 14 19 17 19 19 2 2 0 0 0 0	0 1 1 17 1 2 0 1 0 23 To by F 1st	1 0 0 2 2 1 0 1 0 0 7 Perio	0 0 1 2 2 0 0 1 0 6 inical	81c 88 0 1 2 0 0 0 0 0 0 0 0 0 0 0 0 0 0 0 0 0	0 0 0 0 0 0 0 0 0 0 0 0 0 0 0 0 0 0 0	+/- 5 6 15 16 16 20 0 -4 1	1 st FG% 3PT% FT% 2 nd FG% 3PT% FT% GM FG% 3PT% FT%	18-35 3-8 1-1 22-35 3-7 5-6 40-70 6-15 6-7	51 37 11 62 42 83 57 40 85
NO. 0 12 34 3 10 55 23 11 Tear Tota	Name Jacob Toppin Keion Brooks Oscar Tshieb TyTy Washing Kellan Grady Davion Mintz Lance Ware Bryce Hopkin Dontaie Allen m Jest lead	Jr. F we F gton Jr. G G	Min 17:39 29:13 38:44 36:50 38:28 30:18 01:16 06:06 01:26	FG M-A 1-4 6-8 13-20 8-13 4-13 7-10 1-1 0-1 0-0 40-70	3P M-A 0-0 0-0 0-1 1-7 5-7 0-0 0-0 0-0 0-0	FT M-A 0-0 2-2 3-4 1-1 0-0 0-0 0-0 0-0 0-0	OR 0 0 0 5 1 1 0 0 0 0 1 8	2 2 2 12 4 1 0 0 0 0 2 23	2 2 17 5 2 0 0 0 0 3 31	0 1 2 4 2 2 2 1 3 1 1 1 2 0 1 1 1 1 1 1 1 1 1 1 1 1 1 1 1	D 1 1 1 1 1 1 1 1 1 1 1 1 1 1 1 1 1 1 1	2 14 19 17 19 19 2 2 0 0 0 0	0 1 1 17 1 2 0 1 0 1 0 by F	1 0 0 2 2 1 0 1 0 0 7 Perio	0 0 1 2 2 0 0 1 0	Bic 88 0 1 2 0 0 0 0 0 0 0 0 0 0 0 0 0 0 0 0 0	0 0 0 0 0 0 0 0 0 0 0 0 0 0 0 0 0 0 0	+/- 5 6 15 16 16 20 0 -4 1	1 st FG% 3PT% FT% 2 nd FG% 3PT% FT% GM FG% 3PT% FT%	18-35 3-8 1-1 22-35 3-7 5-6 40-70 6-15 6-7	51 37 11 62 42 83 57 40 85
NO. 0 12 34 3 31 10 55 23 11 Tear Tota	Name Jacob Toppin Keion Brooks Oscar Tshieb TyTy Washin Kellan Grady Davion Mintz Lance Ware Bryce Hopkin Dontaie Allen m als gest lead I Scoring Run	Jr. F we F gton Jr. G G	Min 17:39 29:13 38:44 36:50 38:28 30:18 01:16 06:06 01:26	FG M-A 1-4 6-8 13-20 8-13 4-13 7-10 1-1 0-1 0-0 40-70	3P M-A 0-0 0-0 0-0 0-1 1-7 5-7 0-0 0-0 0-0 0-0 0-0 1-7 5-7 0-0 0-0 0-0 0-0 0-0 0-0 0-0 0	FT M-A 0-0 2-2 3-4 1-1 0-0 0-0 0-0 0-0 0-0 0-0	OR 0 0 5 1 1 0 0 0 0 1 8	2 2 2 12 4 1 0 0 0 0 2 23	2 2 17 5 2 0 0 0 0 3 31	0 1 2 4 2 2 2 3 1 1 1 2 0 1 1 1 1 1 1 1 1 1 1 1 1 1 1 1	p 1 1 1 1 1 1 1 1 1 1 1 1 1 1 1 1 1 1 1	2 14 19 17 9 9 9 9 0 0 0 0 0	0 1 1 17 1 2 0 1 0 23 To by F 1st	1 0 0 2 2 1 0 0 7 echn	0 0 1 2 2 0 0 1 0 6 inical	81c 88 0 1 2 0 0 0 0 0 0 0 0 0 0 0 0 0 0 0 0 0	0 0 0 0 0 0 0 0 0 0 0 0 0 0 0 0 0 0 0	+/- 5 6 15 16 16 20 0 -4 1	1 st FG% 3PT% FT% 2 nd FG% 3PT% FT% GM FG% 3PT% FT%	18-35 3-8 1-1 22-35 3-7 5-6 40-70 6-15 6-7	51 37 11 62 42 83 57 40 85

GAME 16 #18/17 KENTUCKY 78, VANDERBILT 66



GAME 17 #18/17 KENTUCKY 107, #22/23 TENNESSEE 79

				FG	3P	FT	Re	bou	nds	Fo	uls	wo.		то	~~	Blo	cks		Shor	oting By P	eriod
NO.	Name		Min	M-A	M-A	M-A	OR	DR	тот	PF	FD	TP	AS	10	51	85	DA	+/-	1 ⁸¹ FG%	15-28	53.6%
10	John Fulkerson	F	20:11	0-2	0-0	0-0	0	0	0	0	3	0	2	3	0	0	0	-26	3PT9	6-13	46.2%
13	Olivier Nkamhoua	F	16:41	3-4	0.0	0-0	0	0	0	0	0	6	1	3	0	1	0	-18	FT%	2-2	100%
1	Kennedy Chandler	G	29:23	7-11	2-4	1-4	0	3	3	4	2	17	3	3	2	0	0	-20	ond FG%	16-30	53.3%
25	Santiago Vescovi	G	27:45	7-10	4-6	2.2	1	2	3	1	2	20	1	2	2	0	1	-20	3PT9	§ 5-10	50.0%
30	Josiah-Jordan James	s G	28:50	4-8	3-6	0-0	1	3	4	5	4	11	1	3	0	2	0	-18	FT%	4-9	44.4%
5	Zakai Zeigler		16:28	1-4	0.2	0-0	0	1	1	1	0	2	2	2	0	0	1	-11	GM FG%	31-58	53.4%
33	Uros Plavsic		12:22	2-4	0-0	0-1	2	1	3	2	1	4	1	2	0	0	0	-2	3PT9	6 11-23	47.8%
12	Victor Bailey Jr.		08:08	0-2	0-0	0-0	1	0	1	0	0	0	1	0	0	0	0	-6	FT%	6-11	54.5%
24	Justin Powell		16:11	2-5	2-4	0-0	0	1	1	1	0	6	2	0	0	0	0	-15	Des	ed Ball Reb	ounds: 2.
15	Jahmai Mashack		09:31	0-1	0.0	0-0	0	1	1	2	0	0	2	1	1	0	0	0			
2	Brandon Huntley-Hat	field	10:12	4-5	0-1	3-4	2	1	3	1	2	11	1	1	0	0	0	-2			
3	Quentin Diboundje		03:41	1-2	0.0	0-0	1	1	2	0	0	2	0	0	0	0	1	-2			
Tear	n		•	•	•	•	2	0	2	Г		0		0				•			
Tota	ls			31-58	11-23	6-11	10	14	24	17	14	79	17	20	5	3	3	-28			
													Te	echn	ical	Fou	ls::N	ONE			
Centu	icky - 107		Re	cord: 1	4.3 (4.1)																
	,			FG	3P	FT	D,	hou	nde	Fo	ade					DIA	ocks		Shor	otina By P	eriod
NO.	Name		Min	M-A	M-A	M-A	OR	DR	TOT	PF	FD	TP	AS	то	ST	85	DA	+/-	at FOS	22-28	78.6%
12	Keion Brooks Jr	F		3-6	1-1	2.2	0	2	2	0	1	9	2	1	1	0	- 1	23	3PT		66.7%
34	Oscar Tshiebwe	F		4-8	0-0	1.2	3	9	12	2	2	9	0	2	3	0	0	21	FT%	4-4	1009
2	Sahvir Wheeler	G	27:50	8-10	1-2	4-4	0	2	2	3	2	21	8	3	2	0	0	26	ond FG%		57.19
3	TvTv Washington Jr.	G	36:03	10-13	2-4	6-6	1	1	2	1	5	28	5	2	3	0	0	23	3PT4		58.3%
31	Kellan Grady	G	26:54	5-8	4-7	2.2	0	1	1	1	3	16	1	2	0	1	- 1	27	FT%	16-17	94.19
0	Jacob Toppin		14:29	2-3	0-0	3-3	1	0	1	1	2	7	1	0	0	1	1	4	GM FG%		67.99
10	Davion Mintz		20:48	4-5	2-3	0-0	0	1	1	1	1	10	2	0	0	0	0	11	3PT9	5 11.18	61.1%
55	Lance Ware		07:40	1-1	0-0	0-0	0	1	1	4	0	2	0	1	1	0	0	5	FT%	20-21	95.29
23	Bryce Hookins		04:14	1-1	1-1	0-0	0	0	0	1	0	3	0	0	0	0	0	1	Des	id Ball Reb	nunds: 0
4	Daimion Collins		03:25	0-1	0-0	0-0	0	1	1	0	0	0	0	0	0	0	0	3			
20	Zan Payne		01:27	0-0	0-0	2.2	0	0	0	0	1	2	0	0	0	0	0	-2			
25	Kareem Watkins		01:27	0-0	0-0	0-0	0	0	0	0	0	0	0	1	0	0	0	-2			
14	Brennan Canada		01:17	0.0	0-0	0-0	0	0	0	0	0	0	0	0	0	1	0	0			
11	Dontaie Allen		01:00	0.0	0-0	0-0	0	0	0	0	0	0	0	0	0	0	0	0			
Tear	n		•	•	•		0	2	2	Г		0	Т	0							
Tota	is			38-56	11-18	20-21	5	20	25	14	17	107	19	12	10	3	3	28			
													Te	echn	ical	Fou	ls::N	ONE			
	UT	M .	UK	~				_													
Diac			32 (2 nd		Points			UT		ΚY	Р	eriod	by	Peri	od S	cori	ng				
					Turno	vers		11		32	۱Г		15	t 2	nd	TO	Т				
	Scoring Run wood		noned .					20		~											

GAME 18

N	'AA					- 1	Ken	Bask tuck Reed A 2021-2	cy at	Tex	as A	A&M						la. Yee	v Greene. Miki	Game D Attend	ime: 7:30 uration: 2 ance: 14,6
Contr	ucky - 64		D.	cord: 1	E-2 /E-1														y Greene, next	a reason, in	D. DOISHI
	ucky - u-		- 100	FG	3P	FT	Re	bour	nds	Fou	le	_				Rio	cks		Shoot	ina By P	erind
NO.	. Name		Min	M-A	M-A	M-A	OR		тот		FD	IP A	AS T	О	ST	BS	BA	+/-	1 st FG%	12-36	33.3
12	Keion Brooks	Jr. F	16:46	2-8	0-1	3-5	1	1	2	0	3	7	1	1	1	1	0	3	3PT%	1-11	9.1
34	Oscar Tshieb	we F	32:06	2-5	0-0	4-4	6	8	14	3	3	8	1 :	2	3	3	1	3	FT%	5-10	50
2	Sahvir Wheels	er G	31:24	5-8	2-2	0-0	0	0	0	1	1 1	12		В	1	0	0	-1	2 nd FG%	9-22	40.9
3	TyTy Washing	gton Jr. G	22:43	3-10	0-1	2-4	0	4	4	3	3	8	1 :	2	1	0	1	6	3PT%	3-7	42.9
31	Kellan Grady	G	34:36	2-10	1-9	0-0	1	2	3	3	1		1	1	0	0	0	6	FT%	13-16	81.3
0	Jacob Toppin		23:14	3-6	0-0	3-4	3	3	6	2	2			0	1	1	0	3	GM FG%	21-58	36.2
10	Davion Mintz		29:52	2-7	1-5	5-7	1	7	8	1	4 1	0	3 :	2	0	0	0	6	3PT%	4-18	22.2
4	Daimion Collin	ns	03:22	1-2	0-0	0-0	0	0	0	2	0	2	0	0	1	0	1	-2	FT%	18-26	69.2
23	Bryce Hopkin	s	01:25	0-1	0-0	1-2	1	0	1	0	1			0	0	0	0	1	Dead	Ball Reb	ounds: 4
55	Lance Ware		04:32	1-1	0-0	0-0	0	0	0	0	0	2	0	0	0	1	0	5			
Tea	m						2	3	5		Т	0		1							
Tota			Re	21-58 cord: 1		18-26	15			15			13 1	7	8 cal	6 Foul	3 s::N	6 ONE			
Tota	als s A&M - 58			cord: 1	5-3 (4-1 3P	FT	15 Reb	28 sound	43 ds	Foul	18 E	34 1	Teci	7 hni		Foul	s::N			ing By P	
Total	als s A&M - 58 . Name		Min	FG M-A	5-3 (4-1 3P M-A	FT M-A	Reb on 1	28 sound	ds I	Foul	18 6 5 Ti	34 1	Teci	7 hni	cal ST	Foul Blos	s::N	one	1st FG%	16-32	50.0
Tota NO.	s A&M - 58 Name Ethan Hender		Min 10:18	FG M-A 0-0	5-3 (4-1 3P M-A 0-0	FT M-A 0-2	Reb on 1	28 count on T	ds I	Foul	18 6	P A	Tecl	7 hni	cal ST	Bloo BS	s::N	+/- -6	1st FG% 3PT%	16-32 1-8	50.0 12.5
NO.	s A&M - 58 Name Ethan Hender Henry Colema	an III F	Min 10:18 32:56	FG M-A 0-0 8-12	3P M-A 0-0 0-0	FT M-A 0-2 1-2	Reb on 1	28 pound on T	43 ds l	Foul	18 6 5 Ti 0 1 (0 2 1	P A	Tecl	7 hni	ST 1 2	Blooms Bs 1	s:N ks BA 0	+/- -6 -11	1st FG% 3PT% FT%	16-32 1-8 2-5	50.0 12.5 40
NO.	s A&M - 58 Name Ethan Hender Henry Colems Marcus Willia	an III F	Min 10:18 32:56 21:31	FG M-A 0-0 8-12 4-12	3P M-A 0-0 0-0 0-4	FT M-A 0-2 1-2 0-0	Reb on 1 0 4 0	28 Double DR T	43 ds I	Foul 2 1 3 2 4 (18 6 p Ti 1 (0 2 1	P A	Teci	7 hni	ST 1 2 0	Blor BS 1 1 0	s::N	+/- -6 -11 -6	1 st FG% 3PT% FT% 2 nd FG%	16-32 1-8 2-5 10-34	50.0 12.5 40 29.4
NO. 10 15 1 20	s A&M - 58 Name Ethan Hender Henry Colem: Marcus Willia Andre Gordor	an III F ms G	Min 10:18 32:56 21:31 13:17	FG M-A 0-0 8-12 4-12 0-3	5-3 (4-1 3P M-A 0-0 0-0 0-4 0-2	FT M-A 0-2 1-2 0-0 0-0	Reb on 1 0 4 0	28 count con T 0 4 2 2	43 ds l	Foul 2 1 3 2 4 (18 6 5 Ti 0 2 1 0 6	P A	S T0	7 hni	ST 1 2 0 0	Blooms 1 1 0 0	s::N ks BA 0 1 0	+/- -6 -11 -6 -12	1st FG% 3PT% FT% 2 nd FG% 3PT%	16-32 1-8 2-5 10-34 0-14	50.0 12.5 40 29.4 0.0
NO. 10 15 1 20 23	s A&M - 58 Name Ethan Hender Henry Colema Marcus Willia Andre Gordor Tyrece Radfo	an III F ms G n G rd G	Min 10:18 32:56 21:31 13:17 32:48	FG M-A 0-0 8-12 4-12 0-3 2-7	5-3 (4-1 3P M-A 0-0 0-0 0-4 0-2 0-2	FT M-A 0-2 1-2 0-0 0-0 2-4	Reb on 1 0 4 0 1 2	28 28 20 4 2 2 3	43 I or II o	Foul 2 1 3 2 4 (0 1 (0 4 (0 4 (0 4 (0 4 (0 4 (0 4 (0	18 6 5 Ti 0 2 1 0 8 0 0 4 6	P A 1 1 1 1 1 1 1 1 1 1 1 1 1 1 1 1 1 1	S TO 2 0 1 3 3 1 2 1 2 1 2 1 2	D S	ST 1 2 0 0 3	Blooms BS 1 1 0 0	s: N ks BA 0 1 0 0 2	-6 -11 -6 -12 -14	1st FG% 3PT% FT% 2 nd FG% 3PT% FT%	16-32 1-8 2-5 10-34 0-14 3-8	50.0 12.5 40 29.4 0.0 37.5
NO. 10 15 1 20 23	s A&M - 58 Name Ethan Hender Henry Colem: Marcus Willia Andre Gordon Tyrece Radfo Quenton Jack	an III F ms G n G rd G	Min 10:18 32:56 21:31 13:17 32:48 23:24	FG M-A 0-0 8-12 4-12 0-3 2-7 3-9	5-3 (4-1 3P M-A 0-0 0-0 0-4 0-2 0-2 0-5	FT M-A 0-2 1-2 0-0 0-0 2-4 0-0	Reb on 1 0 4 0 1 2	28 28 20 4 2 2 3 4	43 ds I	Foul 2 1 3 2 4 0 1 0 4 0	18 6 5 TI 1 C 2 1 6 0 C 4 6 3 6	P A: 7 1 8 1 9 6 1 1 1 4	S Tecl 2 0 1 3 1 3 2 1 2 1 2 1 2	7 hni	ST 1 2 0 0 3 0	Blooms 1 1 0 0 1	s: N BA 0 1 0 0 2	-6 -11 -6 -12 -14 3	1st FG% 3PT% FT% 2nd FG% 3PT% FT% GM FG%	16-32 1-8 2-5 10-34 0-14 3-8 26-66	50.0 12.5 40 29.4 0.0 37.5 39.4
NO. 10 15 1 20 23 3 0	s A&M - 58 Name Ethan Hender Henry Colem Marcus Willia Andre Gordor Tyrece Radfo Quenton Jack Aaron Cash	an III F ms G n G rd G cson	Min 10:18 32:56 21:31 13:17 32:48 23:24 26:27	FG M-A 0-0 8-12 4-12 0-3 2-7 3-9 4-5	5-3 (4-1 3P M-A 0-0 0-0 0-4 0-2 0-2 0-5 0-0	FT M-A 0-2 1-2 0-0 0-0 2-4 0-0 0-3	15 OR 1 0 4 0 1 2 1 5	28 00 00 10 0 4 2 2 2 3 4 1 6 1	ds 0 0 8 2 3 5 5 11	Foul 2 1 3 2 4 (0 1 0 4 1 3 3 3 3	18 6 0 0 1 0 2 1 0 8 0 0 4 6 8 8	P A 1 1 1 1 1 1 1 1 1 1 1 1 1 1 1 1 1 1	S Tecl 2 0 1 0 1 3 0 2 1 2 1 2 1 1	7 hni	ST 1 2 0 0 3 0 0 0	Blooms 1 1 0 0 1 0 1	s:N 8A 0 1 0 0 2 0	+/- -6 -11 -6 -12 -14 3 4	1st FG% 3PT% FT% 2nd FG% 3PT% FT% GM FG% 3PT%	16-32 1-8 2-5 10-34 0-14 3-8 26-66 1-22	50.0 12.5 40 29.4 0.0 37.5 39.4 4.5
NO. 10 15 1 20 23 3 0 4	s A&M - 58 Name Ethan Hender Henry Colems Marcus Willia Andre Gordor Tyrece Radio Quenton Jack Aaron Cash Wade Taylor I	an III F ms G n G rd G rson	Min 10:18 32:56 21:31 13:17 32:48 23:24 26:27 17:20	FG M-A 0-0 8-12 4-12 0-3 2-7 3-9 4-5 3-10	5-3 (4-1 3P M-A 0-0 0-0 0-4 0-2 0-2 0-5 0-0 0-4	FT M-A 0-2 1-2 0-0 0-0 2-4 0-0 0-3 0-0	15 Reb 0 4 0 1 2 1 5	28 DOUNT 0 4 2 3 4 6 1	43 or 10 0 8 2 3 5 5 5 11 3	Foul 2 1 3 2 4 (0 1 1 3 3 3 3 1 1 1	18 6 5 TI 1 (22 1) 1 (22 1) 1 (33 6) 1 (6)	P A 1 1 1 1 1 1 1 1 1 1 1 1 1 1 1 1 1 1	S Tecl 2 0 1 0 1 3 1 2 1 2 1 2 1 2 1 2 1 2	7 hhni O \$	ST 1 2 0 0 3 0 0 2	Blos BS 1 1 0 0 0 1 0 0	s::N BA 0 1 0 0 2 0 1 1	-6 -11 -6 -12 -14 3 4	1st FG% 3PT% FT% 2nd FG% 3PT% FT% GM FG% 3PT% FT%	16-32 1-8 2-5 10-34 0-14 3-8 26-66 1-22 5-13	50.0 12.5 40 29.4 0.0 37.5 39.4 4.5 38.5
NO. 10 15 1 20 23 3 0 4 5	a A&M - 58 Name Ethan Hender Henry Colem: Marcus Willia Andre Gordon Tyrece Radlo Quenton Jack Aaron Cash Wade Taylor I Hassan Diarri	an III F ms G n G rd G cson	Min 10:18 32:56 21:31 13:17 32:48 23:24 26:27 17:20 15:03	FG M-A 0-0 8-12 4-12 0-3 2-7 3-9 4-5 3-10 2-7	5-3 (4-1 3P M-A 0-0 0-4 0-2 0-2 0-5 0-0 0-4 1-5	FT M-A 0-2 1-2 0-0 0-0 2-4 0-0 0-3	15 OR 1 0 4 0 1 2 1 5 1 0	28 28 20 4 2 2 3 4 6 1 2	43 ds I	Foul 2 1 3 2 4 0 1 0 4 1 3 3 3 3 1 1 3 1 3 1	18 6 18 6 11 (C 22 11 6 4 6 4 6 4 6 1 7	34 11 1 1 1 1 1 1 1 1 1 1 1 1 1 1 1 1 1	S Tecl S Tecl S Tecl 13 1 1 0 0 0 0 0 0 0 0 0 0 0 0 0 0 0 0 0	7 hhni	ST 1 2 0 0 3 0 0 0	Blooms 1 1 0 0 1 0 1	s:N 8A 0 1 0 0 2 0	-6 -11 -6 -12 -14 3 4 0 5	1st FG% 3PT% FT% 2nd FG% 3PT% FT% GM FG% 3PT% FT%	16-32 1-8 2-5 10-34 0-14 3-8 26-66 1-22	50.0 12.5 40 29.4 0.0 37.5 39.4 4.5
NO. 10 15 1 20 23 3 0 4 5 35	s A&M - 58 Name Ethan Hender Henry Colem: Marcus Willia Andre Gordor Tyrece Radio Quenton Jack Aaron Cash Wade Taylor I Hassan Diam Manny Obase	an III F ms G n G rd G cson	Min 10:18 32:56 21:31 13:17 32:48 23:24 26:27 17:20	FG M-A 0-0 8-12 4-12 0-3 2-7 3-9 4-5 3-10	5-3 (4-1 3P M-A 0-0 0-0 0-4 0-2 0-2 0-5 0-0 0-4	FT M-A 0-2 1-2 0-0 0-0 2-4 0-0 0-3 0-0 2-2	15 OR 1 0 4 0 1 2 1 5 1 0 0	28 TO	43 ds I	Foul 2 1 3 2 4 (0 1 3 3 3 3 1 1 3 1 3 1 3	18 6 18 6 11 C 22 1 6 20 C 4 6 4 6 4 6 1 7	P A 1 1 1 1 1 1 1 1 1 1 1 1 1 1 1 1 1 1	Tecl S Tecl S Tecl 13 11 0 0 0 0 0 0 0 0 0 0 0 0 0 0 0 0 0	7 hni	ST 1 2 0 0 3 0 0 2 3	Blor 85 1 1 0 0 0 1 0 0 0	5:N bks BA 0 1 0 0 2 0 1 1 1	-6 -11 -6 -12 -14 3 4	1st FG% 3PT% FT% 2nd FG% 3PT% FT% GM FG% 3PT% FT%	16-32 1-8 2-5 10-34 0-14 3-8 26-66 1-22 5-13	50.0 12.5 40 29.4 0.0 37.5 39.4 4.5
NO. 10 15 1 20 23 3 0 4 5 35 Tesa	s A&M - 58 Name Ethan Hender Henry Colem: Marcus Willia Andre Gordor Tyrece Radio Quenton Jack Aaron Cash Wade Taylor I Hassan Diarra Manny Obase m	an III F ms G n G rd G cson	Min 10:18 32:56 21:31 13:17 32:48 23:24 26:27 17:20 15:03	ord: 19 FG M-A 0-0 8-12 4-12 0-3 2-7 3-9 4-5 3-10 2-7 0-1	5-3 (4-1 3P M-A 0-0 0-4 0-2 0-2 0-5 0-0 0-4 1-5 0-0	FT M-A 0-2 1-2 0-0 0-0 2-4 0-0 0-3 0-0 2-2 0-0	Reb on 1 0 4 0 1 2 1 5 1 0 0	28 28 28 20 28 28 28 28 28 28 28 28 28 28 28 28 28	43 ds I o o o o o o o o o o o o o o o o o o	Foul 2 1 3 2 4 (0 1 1 3 3 3 3 1 1 1 3 1 1 0 (0 1 1 1 1 1 1 1 1 1 1 1 1 1 1 1	18 6 5 TI 11 CC 11 CC 12 11 CC 12 11 CC 13 6 6 6 11 6 11 7 12 CC 11 11 7 12 CC 13 CC 14 CC 16 CC 17 CC	P A: P A: 1 1 1 1 1 1 1 1 1 1 1 1 1 1 1 1 1 1 1	13 1 Tecl S TC 2 0 0 2 1 1 2 1 1 1 1 1 1 1 1 1 1 1 1 1	7 hni	ST 1 2 0 0 3 0 0 2 3 0 0	Bloc BS 1 1 0 0 0 1 0 0 0 0 0 0 0 0 0 0 0 0 0	5:N bks BA 0 1 0 0 2 0 1 1 1 1	+/6 -11 -6 -12 -14 3 4 0 5	1st FG% 3PT% FT% 2nd FG% 3PT% FT% GM FG% 3PT% FT%	16-32 1-8 2-5 10-34 0-14 3-8 26-66 1-22 5-13	50.0 12.5 40 29.4 0.0 37.5 39.4 4.5 38.5
NO. 10 15 1 20 23 3 0 4 5 35	s A&M - 58 Name Ethan Hender Henry Colem: Marcus Willia Andre Gordor Tyrece Radio Quenton Jack Aaron Cash Wade Taylor I Hassan Diarra Manny Obase m	an III F ms G n G rd G cson	Min 10:18 32:56 21:31 13:17 32:48 23:24 26:27 17:20 15:03	FG M-A 0-0 8-12 4-12 0-3 2-7 3-9 4-5 3-10 2-7	5-3 (4-1 3P M-A 0-0 0-4 0-2 0-2 0-5 0-0 0-4 1-5 0-0	FT M-A 0-2 1-2 0-0 0-0 2-4 0-0 0-3 0-0 2-2 0-0	15 OR 1 0 4 0 1 2 1 5 1 0 0	28 28 28 20 28 28 28 28 28 28 28 28 28 28 28 28 28	43 ds I o o o o o o o o o o o o o o o o o o	Foul 2 1 3 2 4 0 1 0 4 1 3 3 3 3 1 1 3 1 3 1	18 6 5 TI 11 (C 22 11 6 33 6 33 8 11 6 7 C	P A: P A: 1 1 1 1 1 1 1 1 1 1 1 1 1 1 1 1 1 1 1	Tecl S Tecl S Tecl 2	7 hni	ST 1 2 0 0 3 0 0 2 3 0 0 11	Blor 85 1 1 0 0 0 1 0 0 0 0 0 0 0 0 0 0 0 0 0	5:N cks BA 0 1 0 0 2 0 1 1 1 1 0	+/6 -11 -6 -12 -14 3 4 0 5 7	1st FG% 3PT% FT% 2nd FG% 3PT% FT% GM FG% 3PT% FT%	16-32 1-8 2-5 10-34 0-14 3-8 26-66 1-22 5-13	50.0 12.5 40 29.4 0.0 37.5 39.4 4.5 38.5
NO. 10 15 1 20 23 3 0 4 5 35 Tesa	s A&M - 58 Name Ethan Hender Henry Colem: Marcus Willia Andre Gordor Tyrece Radio Quenton Jack Aaron Cash Wade Taylor I Hassan Diarra Manny Obase m	an III F ms G n G rd G cson	Min 10:18 32:56 21:31 13:17 32:48 23:24 26:27 17:20 15:03 06:56	ord: 1! FG M-A 0-0 8-12 4-12 0-3 2-7 3-9 4-5 3-10 2-7 0-1	5-3 (4-1 3P M-A 0-0 0-0 0-4 0-2 0-5 0-0 0-4 1-5 0-0	FT M-A 0-2 1-2 0-0 0-0 2-4 0-0 0-3 0-0 2-2 0-0	Reb 0 4 0 1 2 1 5 1 0 0 0 0 14 2	28 28 20 20 20 20 20 20 20 20 20 20 20 20 20	43 ds I 0 0 8 2 2 3 3 5 5 5 11 1 0 0 2 40 1	Foul 2 1 3 2 4 (0 1 1 3 3 3 1 1 1 3 3 1 1 1 3 3 1 1 1 1	18 6 11 (C) 2 11 (C) 2 12 (C) 2 13 (C) 2	P A 1 1 1 1 1 1 1 1 1 1 1 1 1 1 1 1 1 1	S Tecl S Tecl 2 0 0 1 0 0 0 0 0 0 0 0 0 0 0 0 0 0 0 0	7 hni	ST 1 2 0 0 3 0 0 2 3 0 0 cal	Bloc 85 1 1 0 0 0 1 0 0 0 0 0 3 Foul	s:N bks BA 0 1 0 0 2 0 1 1 1 1 0 6 s:N	+/6 -11 -6 -12 -14 3 4 0 5	1st FG% 3PT% FT% 2nd FG% 3PT% FT% GM FG% 3PT% FT%	16-32 1-8 2-5 10-34 0-14 3-8 26-66 1-22 5-13	50.0 12.5 40 29.4 0.0 37.5 39.4 4.5 38.5
NO. 10 15 1 20 23 3 0 4 5 35 Teau	s A&M - 58 Name Ethan Hender Henry Colem: Marcus Willia Andre Gordor Tyrece Radio Quenton Jack Aaron Cash Wade Taylor I Hassan Diarra Manny Obase m	an III F ms G n G rd G sson IV a abki	Min 10:18 32:56 21:31 13:17 32:48 23:24 26:27 17:20 15:03 06:56	ord: 19 FG M-A 0-0 8-12 4-12 0-3 2-7 3-9 4-5 3-10 2-7 0-1	5-3 (4-1 3P 8-A 0-0 0-0 0-4 0-2 0-5 0-0 0-4 1-5 0-0	FT M-A 0-2 1-2 0-0 0-0 2-4 0-0 0-3 0-0 2-2 0-0 5-13	Reb 0 4 0 1 2 1 5 1 0 0 0 0 14 2	28 28 28 20 20 20 20 20 44 11 00 12 20 44 11 00 12 20 44 11 00 12 20 44 11 00 12 20 44 11 00 12 11 00	43 ds I o o o o o o o o o o o o o o o o o o	Foul 2 1 3 2 4 (18 6 11 (C 11 (C 12 11 (C 13 6 14 6 16 7 17 (C)	P A 1 1 1 1 1 1 1 1 1 1 1 1 1 1 1 1 1 1	Tecl S Tecl	7 hni D \$	ST 1 2 0 0 3 0 0 2 3 0 0 111 cal	Blocorie	s::N bks BA 0 1 0 0 2 0 1 1 1 1 0 6 s::N	+/6 -11 -6 -12 -14 3 4 0 5 7	1st FG% 3PT% FT% 2nd FG% 3PT% FT% GM FG% 3PT% FT%	16-32 1-8 2-5 10-34 0-14 3-8 26-66 1-22 5-13	50.0 12.5 40 29.4 0.0 37.5 39.4 4.5 38.5
NO. 10 15 1 20 23 3 0 4 5 35 Tesa Tota	s ABM - 59 Name Ethan Hender Henry Colem Marcus Willia Andre Gordor Tyrece Radfo Quenton Jask Aaron Cash Wade Taylor Hassan Diarr Manny Obase als gest lead	an III F ms G n G rd G rson IV a abbi	Min 10:18 32:56 21:31 13:17 32:48 23:24 26:27 17:20 15:03 06:56 TAM	Cord: 1! FG M-A 0-0 8-12 4-12 0-3 2-7 3-9 4-5 3-10 2-7 0-1	5-3 (4-1 3P 8-A 0-0 0-0 0-4 0-2 0-2 0-5 0-0 0-4 1-5 0-0	FT M-A 0-2 1-2 0-0 0-0 2-4 0-0 0-3 0-0 2-2 0-0 5-13	Reb 0 4 0 1 2 1 5 1 0 0 0 0 14 2	28 28 20 20 20 20 20 20 4 4 1 2 2 1 1 0 0 1 2 2 1 1 1 0 1 2 2 1 1 1 2 2 6 4 4 1 1 2 1 2 1 1 2 1 2 1 1 2 1 1 2 1 1 2 1 1 2 1 1 1 2 1	43 ds I or I o	Foul PF R R 2 1 3 2 4 4 (0 1 1 3 3 3 3 1 1 1 3 3 1 1 1 3 1 1 1 1	18 6 11 (C 11 (C 12 11 (C 13 6 14 6 16 7 17 (C)	P A 1 1 1 1 1 1 1 1 1 1 1 1 1 1 1 1 1 1	S Tecl S Tecl 2 0 0 1 0 0 0 0 0 0 0 0 0 0 0 0 0 0 0 0	7 hni D \$	ST 1 2 0 0 3 0 0 2 3 0 0 cal	Bloc 85 1 1 0 0 0 1 0 0 0 0 0 3 Foul	s::N bks BA 0 1 0 0 2 0 1 1 1 1 0 6 s::N	+/6 -11 -6 -12 -14 3 4 0 5 7	1st FG% 3PT% FT% 2nd FG% 3PT% FT% GM FG% 3PT% FT%	16-32 1-8 2-5 10-34 0-14 3-8 26-66 1-22 5-13	50.0 12.5 40 29.4 0.0 37.5 39.4 4.5 38.5
NO. 10 15 1 20 23 3 0 4 5 35 Tesa Tota Bigg Bes	s ABM - 58 Name Ethan Hender Henry Colem Marcus Willia Andre Gordor Tyrece Radfo Quenton Jack Aaron Cash Wade Taylor I Hassan Diarr Manny Obase m gest lead 4 Scoring Run	an III F ms G n G rd G rson IV a abbi	Min 10:18 32:56 21:31 13:17 32:48 23:24 26:27 17:20 15:03 06:56	oord: 11 FG M-A 0-0 8-12 4-12 0-3 2-7 0-1 2-7 0-1 2-6-66	5-3 (4-1 3P MA 0-0 0-0 0-4 0-2 0-2 0-2 0-5 0-0 0-4 1-5 0-0	FT M-A 0-2 1-2 0-0 0-0 2-4 0-0 0-3 0-0 2-2 0-0 5-13	Reb on 1 0 4 0 1 2 1 5 1 0 0 0 1 1 2 1 1 5 1 1 1 1 1 1 1 1 1 1 1 1 1 1	28 28 28 20 20 20 20 20 44 11 00 12 20 44 11 00 12 20 44 11 00 12 20 44 11 00 12 20 44 11 00 12 11 00	43 ds I o o o o o o o o o o o o o o o o o o	Foul Pro	18 6 S TI 11 (C 12 11 (C 13 6 14 6 15 5 16 7 17 7 18 8 19 8 19 9 19 9 1	P A 1 1 1 1 1 1 1 1 1 1 1 1 1 1 1 1 1 1	Tecl S Tecl	7 hni	ST 1 2 0 0 3 0 0 2 3 0 0 111 cal	Blocorie	s:N bks sa 0 1 0 0 2 0 1 1 1 0 6 s:N	+/6 -11 -6 -12 -14 3 4 0 5 7	1st FG% 3PT% FT% 2nd FG% 3PT% FT% GM FG% 3PT% FT%	16-32 1-8 2-5 10-34 0-14 3-8 26-66 1-22 5-13	50.0 12.5 40 29.4 0.0 37.5 39.4 4.5
NO. 10 15 1 20 23 3 0 4 5 35 Tesa Tota Bigg	s ABM - 59 Name Ethan Hender Henry Colem Marcus Willia Andre Gordor Tyrece Radfo Quenton Jask Aaron Cash Wade Taylor Hassan Diarr Manny Obase als gest lead	ms G n G rd G rson IV a seki UK 6 (2 nd 0:02) 9(2 nd 18:34)	Min 10:18 32:56 21:31 13:17 32:48 23:24 26:27 17:20 15:03 06:56 TAM	oord: 11 FG M-A 0-0 8-12 4-12 0-3 2-7 0-1 2-7 0-1 2-6-66	5-3 (4-1 3P MA 0-0 0-0 0-4 0-2 0-2 0-2 0-5 0-0 0-4 1-5 0-0	FT MA 0-2 1-2 0-0 0-0 2-4 0-0 0-3 0-0 2-2 0-0 5-13	Reb on 1 0 4 0 1 2 1 5 1 0 0 0 1 1 2 1 1 5 1 1 1 1 1 1 1 1 1 1 1 1 1 1	28 DOUBLE TO 0 4 2 3 4 6 1 0 2 1 UK 12 26	ds 1 1 1 1 1 1 1 1 1	Foul PV F F F F F F F F F F F F F F F F F F	18 6 5 Ti 1 C 2 11 1 C	P A 1 1 1 1 1 1 1 1 1 1 1 1 1 1 1 1 1 1	Tecl S Tecl 2 0 0 0 0 0 0 0 0 0 0 0 0 0 0 0 0 0 0	7 hni	ST 1 2 0 0 3 0 0 2 3 0 cal 11 cal 1 cal 1	Blor 85 1 1 0 0 0 0 1 0 0 0 0 0 0 TO	s:N ks sa 0 1 0 0 2 0 1 1 1 0 6 s:N	+/6 -11 -6 -12 -14 3 4 0 5 7	1st FG% 3PT% FT% 2nd FG% 3PT% FT% GM FG% 3PT% FT%	16-32 1-8 2-5 10-34 0-14 3-8 26-66 1-22 5-13	50.0 12.5 40 29.4 0.0 37.5 39.4 4.5 38.5



NCAA



THE STAT CREW SYSTEM Kentucky Combined Team Statistics (as of Jan 19, 2022) All games



RECORD:	OVERALL	HOME	AWAY	NEUTRAL
ALL GAMES	15-3	12-0	2-2	1-1
CONFERENCE	5-1	3-0	2-1	0-0
NON-CONFERENCE	10-2	9-0	0-1	1-1

					Total		3-Poir	nt	F-Thro	W		Rebou	ınds									
##	Player	gp-gs	min	avg	fg-fga	fg%	3fg-fga	3fg%	ft-fta	ft%	off	def	tot	avg	pf	dq	а	to	blk	stl	pts	avg
34	Tshiebwe, Oscar	18-18	529	29.4	117-190	.616	0-0	.000	55-75	.733	94	173	267	14.8	45	0	16	29	26	27	289	16.1
03	TyTy Washington Jr.	18-18	562	31.2	104-206	.505	23-57	.404	24-31	.774	16	59	75	4.2	29	0	82	32	5	22	255	14.2
31	Grady, Kellan	18-18	546	30.3	72-155	.465	49-114	.430	13-19	.684	5	29	34	1.9	13	0	19	13	2	17	206	11.4
02	Sahvir Wheeler	16-16	469	29.3	69-145	.476	7-27	.259	22-25	.880	11	24	35	2.2	37	0	114	52	1	23	167	10.4
12	Brooks Jr., Keion	17-17	389	22.9	71-145	.490	5-19	.263	29-41	.707	22	51	73	4.3	20	0	13	19	13	8	176	10.4
10	Mintz, Davion	15-1	334	22.3	44-107	.411	24-65	.369	25-35	.714	12	28	40	2.7	18	0	24	18	2	5	137	9.1
00	Jacob Toppin	14-1	240	17.1	32-61	.525	0-1	.000	19-25	.760	16	34	50	3.6	16	0	21	8	9	7	83	5.9
04	Daimion Collins	17-1	168	9.9	27-45	.600	0-3	.000	7-9	.778	15	29	44	2.6	28	0	4	13	19	6	61	3.6
11	Allen, Dontaie	12-0	96	8.0	13-44	.295	6-32	.188	4-4	1.000	3	16	19	1.6	7	0	6	3	2	2	36	3.0
23	Hopkins, Bryce	18-0	146	8.1	18-44	.409	5-15	.333	4-7	.571	14	17	31	1.7	12	0	7	13	2	4	45	2.5
55	Ware, Lance	12-0	82	6.8	8-11	.727	0-0	.000	7-16	.438	4	16	20	1.7	17	0	1	9	6	2	23	1.9
20	Payne, Zan	9-0	13	1.4	2-6	.333	0-3	.000	4-4	1.000	0	2	2	0.2	1	0	0	1	0	1	8	0.9
14	Canada, Brennan	9-0	13	1.4	3-4	.750	0-1	.000	0-0	.000	1	0	1	0.1	0	0	1	0	1	0	6	0.7
25	Watkins, Kareem	9-0	13	1.4	0-1	.000	0-0	.000	0-0	.000	1	2	3	0.3	2	0	2	3	0	2	0	0.0
	Team										32	37	69					3				
	Total	18	3600		580-1164	.498	119-337	.353	213-291	.732	246	517	763	42.4	245	0	310	216	88	126	1492	82.9
	Opponents	18	3600		428-1073	.399	113-380	.297	162-235	.689	148	369	517	28.7	267	4	193	234	55	119	1131	62.8

TEAM STATISTICS	UK	OPP
SCORING	1492	1131
Points per game	82.9	62.8
Scoring margin	+20.1	-
FIELD ĞOALŠ-ATT	580-1164	428-1073
Field goal pct	.498	.399
3 POINT FG-ATT	119-337	113-380
3-point FG pct	.353	.297
3-pt FG made per game	6.6	6.3
FREE THROWS-ATT	213-291	162-235
Free throw pct	.732	.689
F-Throws made per game	11.8	9.0
REBOUNDS	763	517
Rebounds per game	42.4	28.7
Rebounding margin	+13.7	-
ASSISTS	310	193
Assists per game	17.2	10.7
TURNOVERS	216	234
Turnovers per game	12.0	13.0
Turnover margin	+1.0	-
Assist/turnover ratio	1.4	0.8
STEALS	126	119
Steals per game	7.0	6.6
BLOCKS	88	55
Blocks per game	4.9	3.1
ATTENDANČE	229242	72719
Home games-Avg/Game	12-19104	4-10618
Neutral site-Avg/Game	-	2-15124

Score by Periods	1st	2nd	Totals
Kentucky	709	783	1492
Opponents	554	577	1131

	Date	Opponent		Score	Att.
1	11/09/21	vs #9/9 Duke	L	71-79	18132
2	11/12/21	ROBERT MORRIS	W	100-60	18454
2	11/16/21	MOUNT ST. MARY'S	W	80-55	18227
2	11/19/21	OHIO	W	77-59	19045
2	11/22/21	ALBANY (NY)	W	86-61	18201
	11/26/21	NORTH FLORIDA	W	86-52	19350
	11/29/21	CENTRAL MICH.	W	85-57	18080
3	12/07/21	SOUTHERN U.	W	76-64	18947
	12/11/21	at Notre Dame	L	62-66	8283
4	12/18/21	vs RV/RV North Carolina	W	98-69	12117
	12/22/21	WESTERN KY.	W	95-60	20221
*	12/29/21	MISSOURI	W	83-56	19361
	12/31/21	HIGH POINT	W	92-48	19735
*	01/04/22	at #21/21 LSU	L	60-65	11808
*	01/08/22	GEORGIA	W	92-77	19343
*	01/11/22	at Vanderbilt	W	78-66	8343
*	01/15/22	#22/23 TENNESSEE	W	107-79	20278
*	01/19/22	at RV/RV TEXAS A&M	W	64-58	14036

- 1 = Champions Classic (Madison Square Garden | New York) 2 = The Kentucky Classic (Rupp Arena | Lexington, Ky.) 3 = Unity Series (Rupp Arena | Lexington, Ky.) 4 = CBS Sports Classic (T-Mobile Arena | Las Vegas) * = Conference game



THE STAT CREW SYSTEM Kentucky Combined Team Statistics (as of Jan 19, 2022) Conference games only



RECORD:	OVERALL	HOME	AWAY	NEUTRAL
ALL GAMES	5-1	3-0	2-1	0-0
CONFERENCE	5-1	3-0	2-1	0-0
NON-CONFERENCE	0-0	0-0	0-0	0-0

					Total		3-Poi	nt	F-Thro	w		Rebou	ınds									
##	Player	gp-gs	min	avg	fg-fga	fg%	3fg-fga	3fg%	ft-fta	ft%	off	def	tot	avg	pf	dq	а	to	blk	stl	pts	avg
34	Tshiebwe, Oscar	6-6	195	32.5	36-68	.529	0-0	.000	25-33	.758	27	62	89	14.8	17	0	3	10	8	11	97	16.2
03	TyTy Washington Jr.	6-6	196	32.7	35-69	.507	6-15	.400	11-15	.733	5	22	27	4.5	11	0	33	12	2	10	87	14.5
10	Mintz, Davion	6-1	156	26.0	23-50	.460	15-32	.469	10-14	.714	2	10	12	2.0	9	0	11	10	1	1	71	11.8
02	Sahvir Wheeler	4-4	100	25.0	18-31	.581	3-6	.500	5-6	.833	0	5	5	1.3	5	0	22	13	0	5	44	11.0
31	Grady, Kellan	6-6	206	34.3	21-58	.362	13-43	.302	5-6	.833	2	6	8	1.3	9	0	7	8	1	5	60	10.0
12	Brooks Jr., Keion	6-6	134	22.3	22-43	.512	2-6	.333	12-16	.750	7	16	23	3.8	7	0	7	3	5	3	58	9.7
00	Jacob Toppin	6-1	110	18.3	15-28	.536	0-0	.000	10-12	.833	7	16	23	3.8	8	0	8	3	3	4	40	6.7
55	Ware, Lance	5-0	34	6.8	4-4	1.000	0-0	.000	5-10	.500	0	7	7	1.4	8	0	0	3	1	2	13	2.6
20	Payne, Zan	1-0	1	1.0	0-0	.000	0-0	.000	2-2	1.000	0	0	0	0.0	0	0	0	0	0	0	2	2.0
23	Hopkins, Bryce	6-0	33	5.5	3-8	.375	1-1	1.000	1-2	.500	3	4	7	1.2	6	0	2	4	0	1	8	1.3
04	Daimion Collins	5-0	26	5.2	2-6	.333	0-0	.000	0-0	.000	1	6	7	1.4	4	0	0	2	2	1	4	0.8
25	Watkins, Kareem	1-0	1	1.0	0-0	.000	0-0	.000	0-0	.000	0	0	0	0.0	0	0	0	1	0	0	0	0.0
14	Canada, Brennan	1-0	1	1.0	0-0	.000	0-0	.000	0-0	.000	0	0	0	0.0	0	0	0	0	1	0	0	0.0
11	Allen, Dontaie	4-0	7	1.8	0-1	.000	0-1	.000	0-0	.000	0	0	0	0.0	3	0	0	0	0	0	0	0.0
	Team										10	11	21					2				
	Total	6	1200		179-366	.489	40-104	.385	86-116	.741	64	165	229	38.2	87	0	93	71	24	43	484	80.7
	Opponents	6	1200		152-355	.428	46-140	.329	51-80	.638	48	141	189	31.5	101	3	76	82	21	40	401	66.8

TEAM STATISTICS	UK	OPP
SCORING	484	401
Points per game	80.7	66.8
Scoring margin	+13.8	-
FIELD GOALS-ATT	179-366	152-355
Field goal pct	.489	.428
3 POINT FG-ATT	40-104	46-140
3-point FG pct	.385	.329
3-pt FG made per game	6.7	7.7
FREE THROWS-ATT	86-116	51-80
Free throw pct	.741	.638
F-Throws made per game	14.3	8.5
REBOUNDS	229	189
Rebounds per game	38.2	31.5
Rebounding margin	+6.7	-
ASSISTS	93	76
Assists per game	15.5	12.7
TURNOVERS	71	82
Turnovers per game	11.8	13.7
Turnover margin	+1.8	-
Assist/turnover ratio	1.3	0.9
STEALS	43	40
Steals per game	7.2	6.7
BLOCKS	24	21
Blocks per game	4.0	3.5
ATTENDANČE	58982	34187
Home games-Avg/Game	3-19661	3-11396
Neutral site-Avg/Game	-	0-0

Score by Periods	1st	2nd	Totals
Kentucky	237	247	484
Opponents	200	201	401

	Date	Opponent		Score	Att.
*	12/29/21	MISSOURI	W	83-56	19361
*	01/04/22	at #21/21 LSU	L	60-65	11808
*	01/08/22	GEORGIA	W	92-77	19343
*	01/11/22	at Vanderbilt	W	78-66	8343
*	01/15/22	#22/23 TENNESSEE	W	107-79	20278
*	01/19/22	at RV/RV TEXAS A&M	W	64-58	14036

- 1 = Champions Classic (Madison Square Garden | New York) 2 = The Kentucky Classic (Rupp Arena | Lexington, Ky.) 3 = Unity Series (Rupp Arena | Lexington, Ky.) 4 = CBS Sports Classic (T-Mobile Arena | Las Vegas) * = Conference game



THE STAT CREW SYSTEM Kentucky Combined Team Statistics (as of Jan 19, 2022) Non-conference games



RECORD:	OVERALL	HOME	AWAY	NEUTRAL
ALL GAMES	10-2	9-0	0-1	1-1
CONFERENCE	0-0	0-0	0-0	0-0
NON-CONFERENCE	10-2	9-0	0-1	1-1

					Total		3-Poir	nt	F-Thro	W		Rebou	ınds									
##	Player	gp-gs	min	avg	fg-fga	fg%	3fg-fga	3fg%	ft-fta	ft%	off	def	tot	avg	pf	dq	а	to	blk	stl	pts	avg
34	Tshiebwe, Oscar	12-12	334	27.8	81-122	.664	0-0	.000	30-42	.714	67	111	178	14.8	28	0	13	19	18	16	192	16.0
03	TyTy Washington Jr.	12-12	366	30.5	69-137	.504	17-42	.405	13-16	.813	11	37	48	4.0	18	0	49	20	3	12	168	14.0
31	Grady, Kellan	12-12	340	28.3	51-97	.526	36-71	.507	8-13	.615	3	23	26	2.2	4	0	12	5	1	12	146	12.2
12	Brooks Jr., Keion	11-11	255	23.2	49-102	.480	3-13	.231	17-25	.680	15	35	50	4.5	13	0	6	16	8	5	118	10.7
02	Sahvir Wheeler	12-12	369	30.8	51-114	.447	4-21	.190	17-19	.895	11	19	30	2.5	32	0	92	39	1	18	123	10.3
10	Mintz, Davion	9-0	178	19.8	21-57	.368	9-33	.273	15-21	.714	10	18	28	3.1	9	0	13	8	1	4	66	7.3
00	Jacob Toppin	8-0	130	16.3	17-33	.515	0-1	.000	9-13	.692	9	18	27	3.4	8	0	13	5	6	3	43	5.4
04	Daimion Collins	12-1	142	11.8	25-39	.641	0-3	.000	7-9	.778	14	23	37	3.1	24	0	4	11	17	5	57	4.8
11	Allen, Dontaie	8-0	89	11.1	13-43	.302	6-31	.194	4-4	1.000	3	16	19	2.4	4	0	6	3	2	2	36	4.5
23	Hopkins, Bryce	12-0	113	9.4	15-36	.417	4-14	.286	3-5	.600	11	13	24	2.0	6	0	5	9	2	3	37	3.1
55	Ware, Lance	7-0	48	6.9	4-7	.571	0-0	.000	2-6	.333	4	9	13	1.9	9	0	1	6	5	0	10	1.4
20	Payne, Zan	8-0	12	1.5	2-6	.333	0-3	.000	2-2	1.000	0	2	2	0.3	1	0	0	1	0	1	6	0.8
14	Canada, Brennan	8-0	12	1.5	3-4	.750	0-1	.000	0-0	.000	1	0	1	0.1	0	0	1	0	0	0	6	8.0
25	Watkins, Kareem	8-0	12	1.5	0-1	.000	0-0	.000	0-0	.000	1	2	3	0.4	2	0	2	2	0	2	0	0.0
	Team										22	26	48					1				
	Total	12	2400		401-798	.503	79-233	.339	127-175	.726	182	352	534	44.5	158	0	217	145	64	83	1008	84.0
	Opponents	12	2400		276-718	.384	67-240	.279	111-155	.716	100	228	328	27.3	166	1	117	152	34	79	730	60.8

TEAM STATISTICS	UK	OPP
SCORING	1008	730
Points per game	84.0	60.8
Scoring margin	+23.2	-
FIELD GOALS-ATT	401-798	276-718
Field goal pct	.503	.384
3 POINT FG-ATT	79-233	67-240
3-point FG pct	.339	.279
3-pt FG made per game	6.6	5.6
FREE THROWS-ATT	127-175	111-155
Free throw pct	.726	.716
F-Throws made per game	10.6	9.3
REBOUNDS	534	328
Rebounds per game	44.5	27.3
Rebounding margin	+17.2	-
ASSISTS	217	117
Assists per game	18.1	9.8
TURNOVERS	145	152
Turnovers per game	12.1	12.7
Turnover margin	+0.6	-
Assist/turnover ratio	1.5	8.0
STEALS	83	79
Steals per game	6.9	6.6
BLOCKS	64	34
Blocks per game	5.3	2.8
ATTENDANCE	170260	38532
Home games-Avg/Game	9-18918	1-8283
Neutral site-Avg/Game	-	2-15124

Score by Periods	1st	2nd	Totals
Kentucky	472	536	1008
Opponents	354	376	730

Date	Opponent		Score	Att.
11/09/21	vs #9/9 Duke	L	71-79	18132
11/12/21	ROBERT MORRIS	W	100-60	18454
11/16/21	MOUNT ST. MARY'S	W	80-55	18227
11/19/21	OHIO	W	77-59	19045
11/22/21	ALBANY (NY)	W	86-61	18201
11/26/21	NORTH FLORIDA	W	86-52	19350
11/29/21	CENTRAL MICH.	W	85-57	18080
12/07/21	SOUTHERN U.	W	76-64	18947
12/11/21	at Notre Dame	L	62-66	8283
12/18/21	vs RV/RV North Carolina	W	98-69	12117
12/22/21	WESTERN KY.	W	95-60	20221
12/31/21	HIGH POINT	W	92-48	19735
	11/09/21 11/12/21 11/16/21 11/19/21 11/22/21 11/26/21 11/29/21 12/07/21 12/11/21 12/18/21 12/22/21	11/09/21 vs #9/9 Duke 11/12/21 ROBERT MORRIS 11/16/21 MOUNT ST. MARY'S 11/19/21 OHIO 11/22/21 ALBANY (NY) 11/26/21 NORTH FLORIDA 11/29/21 CENTRAL MICH. 12/07/21 SOUTHERN U. 12/11/21 at Notre Dame 12/18/21 vs RV/RV North Carolina 12/22/21 WESTERN KY.	11/09/21 vs #9/9 Duke L 11/12/21 ROBERT MORRIS W 11/16/21 MOUNT ST. MARY'S W 11/19/21 OHIO W 11/22/21 ALBANY (NY) W 11/26/21 NORTH FLORIDA W 11/29/21 CENTRAL MICH. W 12/07/21 SOUTHERN U. W 12/11/21 at Notre Dame L 12/18/21 vs RV/RV North Carolina W 12/22/21 WESTERN KY. W	11/09/21 vs #9/9 Duke L 71-79 11/12/21 ROBERT MORRIS W 100-60 11/16/21 MOUNT ST. MARY'S W 80-55 11/19/21 OHIO W 77-59 11/22/21 ALBANY (NY) W 86-61 11/26/21 NORTH FLORIDA W 86-52 11/29/21 CENTRAL MICH. W 85-57 12/07/21 SOUTHERN U. W 76-64 12/11/21 at Notre Dame L 62-66 12/18/21 vs RV/RV North Carolina W 98-69 12/22/21 WESTERN KY. W 95-60

^{1 =} Champions Classic (Madison Square Garden | New York) 2 = The Kentucky Classic (Rupp Arena | Lexington, Ky.) 3 = Unity Series (Rupp Arena | Lexington, Ky.) 4 = CBS Sports Classic (T-Mobile Arena | Las Vegas) * = Conference game



THE STAT CREW SYSTEM Kentucky Combined Team Statistics (as of Jan 19, 2022) LAST FIVE



RECORD:	OVERALL	HOME	AWAY	NEUTRAL
ALL GAMES	4-1	2-0	2-1	0-0
CONFERENCE	4-1	2-0	2-1	0-0
NON-CONFERENCE	0-0	0-0	0-0	0-0

					Total		3-Poi	nt	F-Thr	OW		Rebou	ınds									
##	Player	gp-gs	min	avg	fg-fga	fg%	3fg-fga	3fg%	ft-fta	ft%	off	def	tot	avg	pf	dq	а	to	blk	stl	pts	avg
34	Tshiebwe, Oscar	5-5	165	33.0	34-58	.586	0-0	.000	16-23	.696	20	49	69	13.8	13	0	3	6	6	10	84	16.8
03	TyTy Washington Jr.	5-5	166	33.2	29-56	.518	4-11	.364	11-15	.733	4	17	21	4.2	9	0	31	11	2	8	73	14.6
10	Mintz, Davion	5-1	141	28.2	20-42	.476	14-28	.500	10-14	.714	2	9	11	2.2	9	0	11	9	1	0	64	12.8
02	Sahvir Wheeler	3-3	64	21.3	13-19	.684	3-4	.750	4-4	1.000	0	3	3	1.0	4	0	13	12	0	3	33	11.0
31	Grady, Kellan	5-5	174	34.8	19-53	.358	11-38	.289	3-4	.750	2	5	7	1.4	8	0	7	8	1	4	52	10.4
12	Brooks Jr., Keion	5-5	107	21.4	15-32	.469	2-5	.400	9-12	.750	5	9	14	2.8	6	0	6	2	3	3	41	8.2
00	Jacob Toppin	5-1	99	19.8	14-26	.538	0-0	.000	8-10	.800	7	15	22	4.4	6	0	8	1	3	3	36	7.2
55	Ware, Lance	4-0	27	6.8	4-4	1.000	0-0	.000	0-4	.000	0	4	4	1.0	7	0	0	3	1	2	8	2.0
20	Payne, Zan	1-0	1	1.0	0-0	.000	0-0	.000	2-2	1.000	0	0	0	0.0	0	0	0	0	0	0	2	2.0
23	Hopkins, Bryce	5-0	28	5.6	2-6	.333	1-1	1.000	1-2	.500	3	4	7	1.4	6	0	2	4	0	1	6	1.2
04	Daimion Collins	4-0	21	5.3	1-5	.200	0-0	.000	0-0	.000	0	3	3	8.0	4	0	0	1	2	1	2	0.5
25	Watkins, Kareem	1-0	1	1.0	0-0	.000	0-0	.000	0-0	.000	0	0	0	0.0	0	0	0	1	0	0	0	0.0
14	Canada, Brennan	1-0	1	1.0	0-0	.000	0-0	.000	0-0	.000	0	0	0	0.0	0	0	0	0	1	0	0	0.0
11	Allen, Dontaie	3-0	5	1.7	0-0	.000	0-0	.000	0-0	.000	0	0	0	0.0	2	0	0	0	0	0	0	0.0
	Team										8	11	19					2				
	Total	5	1000		151-301	.502	35-87	.402	64-90	.711	51	129	180	36.0	74	0	81	60	20	35	401	80.2
	Opponents	5	1000		130-288	.451	41-115	.357	44-70	.629	39	115	154	30.8	78	2	67	68	18	37	345	69.0

TEAM STATISTICS	UK	OPP
SCORING	401	345
Points per game	80.2	69.0
Scoring margin	+11.2	-
FIELD GOALS-ATT	151-301	130-288
Field goal pct	.502	.451
3 POINT FG-ATT	35-87	41-115
3-point FG pct	.402	.357
3-pt FG made per game	7.0	8.2
FREE THROWS-ATT	64-90	44-70
Free throw pct	.711	.629
F-Throws made per game	12.8	8.8
REBOUNDS	180	154
Rebounds per game	36.0	30.8
Rebounding margin	+5.2	-
ASSISTS	81	67
Assists per game	16.2	13.4
TURNOVERS	60	68
Turnovers per game	12.0	13.6
Turnover margin	+1.6	-
Assist/turnover ratio	1.4	1.0
STEALS	35	37
Steals per game	7.0	7.4
BLOCKS	20	18
Blocks per game	4.0	3.6
ATTENDANCE	39621	34187
Home games-Avg/Game	2-19810	3-11396
Neutral site-Avg/Game	-	0-0

Score by Periods	1st	2nd	Totals
Kentucky	193	208	401
Opponents	173	172	345

	Date	Opponent		Score	Att.
*	01/04/22	at #21/21 LSU	L	60-65	11808
*	01/08/22	GEORGIA	W	92-77	19343
*	01/11/22	at Vanderbilt	W	78-66	8343
*	01/15/22	#22/23 TENNESSEE	W	107-79	20278
*	01/19/22	at RV/RV TEXAS A&M	W	64-58	14036

- 1 = Champions Classic (Madison Square Garden | New York) 2 = The Kentucky Classic (Rupp Arena | Lexington, Ky.) 3 = Unity Series (Rupp Arena | Lexington, Ky.) 4 = CBS Sports Classic (T-Mobile Arena | Las Vegas) * = Conference game



THE STAT CREW SYSTEM Kentucky Team Game-by-Game Comparison (as of Jan 19, 2022) All games



Opponent	1st	2nd	Score	Mar	Total FG	FG Pct	3-Pointers	3FG Pct	Free Throws	FT Pct	Rebo	unds	Assist	T/Over	Block	Steal	Fouls
#9/9 Duke	35/39	36/40	71-79	(8)	29-77/31-60	.377/.517	7-18/1-12	.389/.083	6-7/16-23	.857/.696	44/35	+9	15/8	13/9	3/5	4/9	20/15
ROBERT MORRIS	46/30	54/30	100-60	+40	40-70/23-61	.571/.377	12-23/7-22	.522/.318	8-12/7-8	.667/.875	43/24	+19	24/11	10/14	10/3	8/7	8/12
MOUNT ST. MARY'S	38/27	42/28	80-55	+25	34-64/18-53	.531/.340	4-10/6-19	.400/.316	8-8/13-21	1000/.619	41/27	+14	15/8	12/16	6/6	9/7	17/7
OHIO	40/38	37/21	77-59	+18	29-60/22-60	.483/.367	3-16/8-24	.188/.333	16-17/7-10	.941/.700	53/17	+36	14/10	15/5	2/1	2/5	10/13
ALBANY (NY)	37/28	49/33	86-61	+25	32-59/24-70	.542/.343	5-15/7-25	.333/.280	17-22/6-13	.773/.462	48/24	+24	13/10	17/10	8/0	3/9	15/19
NORTH FLORIDA	37/23	49/29	86-52	+34	37-78/22-66	.474/.333	6-25/7-31	.240/.226	6-9/1-2	.667/.500	50/33	+17	23/12	15/21	4/2	13/7	7/9
CENTRAL MICH.	51/25	34/32	85-57	+28	31-72/23-56	.431/.411	7-26/7-16	.269/.438	16-24/4-7	.667/.571	47/30	+17	16/11	6/15	3/1	9/2	14/18
SOUTHERN U.	38/34	38/30	76-64	+12	28-57/24-58	.491/.414	6-20/5-13	.300/.385	14-23/11-12	.609/.917	41/25	+16	18/10	15/13	12/4	7/8	14/22
Notre Dame	30/28	32/38	62-66	(4)	25-55/26-56	.455/.464	2-19/7-22	.105/.318	10-15/7-8	.667/.875	28/33	(5)	9/15	5/9	4/0	5/3	10/14
RV/RV North Carolina	40/29	58/40	98-69	+29	39-72/23-53	.542/.434	8-15/1-13	.533/.077	12-17/22-28	.706/.786	44/26	+18	20/9	9/12	2/3	8/4	21/13
WESTERN KY.	37/28	58/32	95-60	+35	38-68/21-64	.559/.328	9-20/3-20	.450/.150	10-13/15-19	.769/.789	50/27	+23	27/5	16/12	4/7	5/12	17/15
MISSOURI	44/27	39/29	83-56	+27	28-65/22-67	.431/.328	5-17/5-25	.294/.200	22-26/7-10	.846/.700	49/35	+14	12/9	11/14	4/3	8/3	13/23
HIGH POINT	43/25	49/23	92-48	+44	39-66/19-61	.591/.311	10-26/8-23	.385/.348	4-8/2-4	.500/.500	45/27	+18	23/8	12/16	6/2	10/6	5/9
#21/21 LSU	30/35	30/30	60-65	(5)	21-58/24-57	.362/.421	8-24/9-23	.333/.391	10-20/8-15	.500/.533	39/39	-	11/14	15/15	6/5	8/11	15/20
GEORGIA	40/37	52/40	92-77	+15	40-70/25-51	.571/.490	6-15/8-17	.400/.471	6-7/19-21	.857/.905	31/25	+6	23/12	7/13	3/2	6/3	16/10
Vanderbilt	41/28	37/38	78-66	+12	31-59/24-56	.525/.429	6-12/12-30	.500/.400	10-16/6-10	.625/.600	42/26	+16	15/9	9/8	2/5	3/7	14/13
#22/23 TENNESSEE	52/38	55/41	107-79	+28	38-56/31-58	.679/.534	11-18/11-23	.611/.478	20-21/6-11	.952/.545	25/24	+1	19/17	12/20	3/3	10/5	14/17
RV/RV TEXAS A&M	30/35	34/23	64-58	+6	21-58/26-66	.362/.394	4-18/1-22	.222/.045	18-26/5-13	.692/.385	43/40	+3	13/15	17/12	6/3	8/11	15/18

Note: Game totals are displayed in the format TEAM/OPPONENT for each category