WOMEN'S BRSKETBALL KENTUCKY U S BRSKETBRLL KENTUCKY KENTI KENTUCKY

Kentucky Wildcats vs. Mississippi State Bulldogs Feb. 15 - 6 p.m. ET - SEC Network+ Memorial Coliseum (8,000) - Lexington, Ky.

UK Athletics Communication and Public Relations · (859) 257-3838 · www.UKathletics.com Evan Crane (wesley.crane@uky.edu) and Sommer Thomas (sommer.thomas@uky.edu)

TV - SEC Network+ **PBP: Jeff Piecoro** Analyst: Christi Thomas

November 2021

4 9

11

14

21

27

Radio - UK Sports Network PBP: Darren Headrick 630 AM (Lexington)

SEC Network+

SEC Network+

SEC Network+

SEC Network+

ESPN

Live Stats kentucky.statbroadcast.com Password: mediaaccess2021 (home games only)

W, 95-51

W, 81-53

Tickets (home games) UKathleticstix.com Reserved - \$10 General Admission - \$8 Kids/Seniors - \$5

Follow the Cats Twitter: @KentuckyWBB Instagram: @KentuckyWBB Facebook: /KentuckyWBB

Record: 10-11, 3-8 SEC Home: 8-5 | Away: 2-6 | Neutral: 0-0 Ranking: not ranked Last Game: W, 67-63 at Alabama (2/13) Head Coach: Kyra Elzy Alma Mater: Tennessee, 1999/2001 Overall: 28-20 (.700) (2nd season) (R) at UK: 28-20 (.700) (2nd season)

Record: 15-8, 6-5 SEC Home: 11-3 | Away: 3-4 | Neutral: 1-1 Ranking: not ranked Last Game: W, 70-59 vs. #25 Ole Miss (2/13) Interim Head Coach: Doug Novak Alma Mater: Tennessee, 1990 Overall: 15-8 (.652) (1st season) at MSU: 15-8 (.652) (1st season)

QUICK NOTES

- Kentucky is in its 48th season with a 873-568 (.606) all-time record.
- UK is coming off a win at Alabama, snapping a four-game losing streak. UK is looking for back-to-back SEC wins for the first time this season.
- The Wildcats are starting their second stretch this season of four games in eight days. UK was 1-3 in the last stretch that included Ole Miss, Auburn, Vanderbilt and LSU.
- Kentucky held South Carolina to its second-lowest point total of the season Thursday, falling to the top-ranked Gamecocks 59-50. In the game, it was the first time UK has had its full roster available for a game since Jan. 9 at South Carolina. Kentucky has had its nine scholarship players available in only three league games this season - vs. Georgia, at South Carolina and vs. South Carolina.
- Six of UK's 11 losses have come with UK not full strength, missing at least one starter in each of those games and multiple starters in 4 games. The other 5 games were against top-10 ranked teams.
- Rhyne Howard scored her 2,000th point at Vandy, becoming the third-fastest Wildcat - men or women - to reach that threshold. She joins elite company with Dan Issel and Valerie Still as the only UK players to score 2,000 career points in 100 games or less.
- Howard has 2,072 career points and ranks second all-time in UK WBB history. She needs 67 more points to pass Dan Issel and become the second leading scorer - men's or women's - in school history.
- Rhyne Howard entered the season as a preseason first-team All-American by the AP while league coaches and league media tabbed her the SEC Preseason Player of the Year. Howard is also on the Cheryl Miller Award, Wooden Award, Wade Trophy and Naismith Trophy Watch List. She has won back-to-back SEC Player of the Year honors.
- In 46 years of women's basketball, Kentucky has 100 wins over ranked opponents. UK is 1-6 vs. ranked teams this season.
- Kyra Elzy is the eighth head coach in program history and the first to lead the team to the NCAA Tournament in their first season. Elzy was named the WBCA Rookie Head Coach of the Year for her efforts. In her nine years with UK, the Wildcats have been to seven NCAA Tournament and had eight winning seasons. Elzy is the second coach in program history to win at least 20 of his/her first 30 games.

Decen	nber 2021		
1	RV/RV WEST VIRGINIA^	SEC Network+	W, 83-60
5	MERRIMACK COLLEGE	SEC Network+	W, 90-56
9	RV/NR DEPAUL%	SEC Network	L, 94-85
12	at #7/5 Louisville&	ESPN	L, 64-58
17	MORGAN STATE	SEC Network+	PPD
19	USC UPSTATE	SEC Network+	W, 67-44
lanua			
6	ry 2022 #15/14 GEORGIA*	SEC Network+	W, 84-76
9	at #1/1 South Carolina*	ESPN	L, 74-54
9 16	at #5/6 Tennessee*	ESPN	L, 74-54 L, 84-58
20	FLORIDA*	SEC Network	L, 84-58 L, 77-52
23	RV/RV OLE MISS*%	SEC Network	L, 63-54
25	at Auburn*	SEC Network+	W, 67-55
27	at Vanderbilt*	SEC Network+	L, 65-57
30	at LSU*	SEC Network	L, 78-69
00		0101101110111	2,7000
Februa	ary 2022		
6	TEXAS A&M*	ESPN2	L, 73-64ot
10	#1/1 SOUTH CAROLINA*	ESPN	L, 59-50
13	at Alabama*	SEC Network	W, 67-63
15	MISSISSIPPI STATE*	SEC Network+	6 p.m.
17	VANDERBILT*	SEC Network+	7 p.m.
20	at Arkansas*	SEC Network	2 p.m.
24	at Missouri*	SEC Network+	8 p.m.
27	AUBURN*	SEC Network	4 p.m.
March	April 2022		
2-6	SEC Tournament (N1)	SECN/ESPN	TBD
18-21	NCAA 1st & 2nd Rounds (N2)	ESPN	TBD
	NCAA Regionals (N3)	ESPN	TBD
1&3	NCAA Final Four (N4)	ESPN	TBD
	tes SEC game; ^ denotes SEC/Big 12		

V Classic; game times are EASTERN STANDARD TIME and subject to change due to TV selection; All home games are BOLD/ALL CAPS and will be played at Memorial Coliseum unless noted; % denotes game played at Rupp Arena; N1 -SEC Tournament - Nashville, Tennessee (Bridgestone Arena); N2 - NCAA First & Second Rounds - TBD; N3 - NCAA Regionals - Bridgeport, Connecticut (Webster Bank Arena), Greensboro, North Carolina (Greensboro Coliseum), Spokane, Washington (Spokane Veterans Memorial Arena), Wichita, Kansas (Intrust Bank Arena); N4 - NCAA Final Four - Minneapolis, Minnesota (Target Center)

2021-22 KENTUCKY WBB SCHEDULE

LEE UNIVERSITY [EXH]

PRESBYTERIAN

at #8/7 Indiana

WINTHROP

LA SALLE

NORTH ALABAMA

W, 98-56 L. 88-67 W, 92-47 W, 74-52 60 56









2021-22 KENTUCKY WBB ROSTER

NUMERICAL					
No.	Name	Pos.	CI.	Ht.	Hometown/High School/Previous College
00	Olivia Owens	С	R-Jr.	6-4	Albany, N.Y./Niskayuna HS/Maryland
1	Robyn Benton	G	Sr.	5-9	Conyers, Ga./Greater Atlanta Christian/Auburn
3	Jazmine Massengill	G	Sr.	6-0	Chattanooga, Tenn./Hamilton Heights/Tennessee
5	Blair Green	G	Sr.	6-0	Harlan, Ky/Harlan County HS
10	Rhyne Howard	G	Sr.	6-2	Cleveland, Tenn./Bradley Central HS
11	Jada Walker	G	Fr.	5-7	Richmond, Va./Henrico High School
12	Treasure Hunt	G	Soph.	6-2	Chattanooga, Tenn./Hamilton Heights
21	Nyah Leveretter	F	Soph.	6-3	Blythewood, S.C./Westwood HS
34	Emma King	G	Jr.	5-10	Stanford, Ky./Lincoln County HS
44	Dre'una Edwards	F	R-Jr.	6-2	Compton, Calif./Liberty HS/Utah

ALPHABETICAL						
No.	Name	Pos.	CI.	Ht.	Hometown/High School/Previous College	
1	Robyn Benton	G	Sr.	5-9	Conyers, Ga./Greater Atlanta Christian/Auburn	
44	Dre'una Edwards	F	R-Jr.	6-2	Compton, Calif./Liberty HS/Utah	
5	Blair Green	G	Sr.	6-0	Harlan, Ky/Harlan County HS	
10	Rhyne Howard	G	Sr.	6-2	Cleveland, Tenn./Bradley Central HS	
12	Treasure Hunt	G	Soph.	6-2	Chattanooga, Tenn./Hamilton Heights	
34	Emma King	G	Jr.	5-10	Stanford, Ky./Lincoln County HS	
21	Nyah Leveretter	F	Soph.	6-3	Blythewood, S.C./Westwood HS	
3	Jazmine Massengill	G	Sr.	6-0	Chattanooga, Tenn./Hamilton Heights/Tennessee	
00	Olivia Owens	С	R-Jr.	6-4	Albany, N.Y./Niskayuna HS/Maryland	
11	Jada Walker	G	Fr.	5-7	Richmond, Va./Henrico High School	

Coaching Staff

Head Coach: Kyra Elzy (Tennessee, 1999, 2001) – 2nd season, 10th at Kentucky Assoc. Head Coach: Niya Butts (Tennessee, 2000; Tennessee Tech, 2002) – 1st season, 11th at UK Assistant Coach: Amber Smith (Kentucky, 2011) – 4th season, 11th at UK (player/support staff) Assistant Coach: Gail Goestenkors (Saginaw Valley State, 1985) – 1st season

Support Staff

Assistant Athletics Director/Women's Basketball: Amy Tilley (Kentucky, 2007) Director of Player Development: Daniel Boice (Arizona, 2014, 2016) Assistant AD/Diversity, Equity and Inclusion/WBB Admin.: Tiffany Hayden (UK, 2001; UofL, 2009) Director of Recruiting: Aisha Foy (Radford, 2016; Southeast Missouri State, 2018) Recruiting Assistant: Kylie Thompson (Kentucky, 2017; Cincinnati, 2019) Coaching Video Coordinator: DeNesha Stallworth (Kentucky, 2013) Staff Support Associate: Carrie Marshall (Kentucky, 2003) Creative Director: Kim Troxall (SCAD, 1994) Academic Counselor: Passion Richardson (Kentucky, 1997; WKU, 2014) Senior Athletic Trainer: Courtney Jones (Purdue, 2001) Nutrition Coach: Monica Fowler (Kentucky, 2010) Team Physician: Dr. Robert Hosey (Virginia Tech, 1989) Strength & Conditioning Coach: Lee Taylor (Missouri Valley College, 2008) Sports Information Director: Evan Crane (Kentucky, 2010) Sports Information Director Assistant: Sommer Thomas (Penn State, 2021) Marketing Director: Kate Stoess (Louisville, 2006) Marketing Graduate Assistant: Tasa Leoso (Oregon, 2020) Equipment Manager: TBD Student Managers: JT Orem, Dashaun Williams, Ethan Howard, Justin Heusmann, Syd Thurman, Kalvin Betz, Carter Edwards, Kenny Belcher

BY CLASS

Seniors (4)

Robyn Benton Blair Green Rhyne Howard Jazmine Massengill

Juniors (3)

Dre'una Edwards Olivia Owens Emma King

Sophomores (2)

Treasure Hunt Nyah Leveretter

Freshmen (1)

Jada Walker

BY HEIGHT
5-7 Jada Walker
5-9Robyn Benton
5-10 Emma King
6-0Blair Green
Jazmine Massengill
6-2Rhyne Howard
Dre'una Edwards
Treasure Hunt
6-3Nyah Leveretter
6-4 Olivia Owens

PRONUNCIATION

DRE'UNA EDWARDS (dre-ON-a)

RHYNE HOWARD (like RYAN)

NYAH LEVERETTER

(nigh(like high)-uh) (lev-er-RETT(like wet)-tur)





2021-22 RADIO/TELEVISION CHART



6-4 – R-Jr. – C Albany, N.Y. (Niskayuna HS/Maryland)



5-9 – Sr. – G Conyers, Ga. (Greater Atlanta Christian/Auburn)



6-0 – Sr. – G Chattanooga, Tenn. (Hamilton Heights Christian/Tenn.)



6-0 – Sr. – G Harlan County, Ky. (Harlan County HS)



6-3 – So. – F Blythewood, S.C. (Westwood HS)



Associate Head Coach (11th overall season at Kentucky)



6-2 – Sr. – G Cleveland, Tenn. (Bradley Central HS)



5-10 – Jr. – G Stanford, Ky. (Lincoln County HS)



Assistant Coach (11th overall season at Kentucky)



5-7 – Fr. – G Richmond, Va. (Bradley Central HS)



6-2 – R-Jr. – F Compton, Calif. (Liberty HS/Utah)



Assistant Coach (1st season at Kentucky)



6-2 – So. – G Chattanooga, Tenn. (Hamilton Heights Christian)



Head Coach (2nd season/10th overall at Kentucky)



Asst. AD/Director of Ops. (12th overall at UK)

KENTUCKY. WOMEN'S BASKETBALL





OLIVIA OWENS · 6-4 · RS-JUNIOR · CENTER · ALBANY, N.Y.

- Had seven points and eight rebounds against USC Upstate in 20 minutes. Added a steal and a block against the Spartans.
- Strong 16 minutes against WVU with seven points and four rebounds, going 3-of-4 from the field.
- Played in 25 games with five starts, averaging 4.4 points and 2.8 rebounds per game last season.
- Scored 10 or more points twice during the 2020-21 season and led UK in rebounds three times and in blocks twice.
- Transfered to UK after two seasons at Maryland where she sat out her sophomore season due to medical issues. Played 16 games as a freshman.



ROBYN BENTON · 5-9 · SENIOR · GUARD · CONYERS, GA.

- Played 17 minutes at Alabama with five points, going 2-of-7 from the field and 1-of-4 from long range.
- Missed most of the Florida game and all of the Ole Miss, Auburn, Vandy, LSU and TAMU games due to an ankle injury. Returned vs. S. Carolina.
- Continued her strong play against South Carolina, scoring 11 points with four rebounds. Had five points with four assists against UGA.
- Has scored 10+ in nine games this season. Scored 22 points against DePaul on 11-of-15 shooting with seven rebounds and four steals.
- Strong 2020-21 season, playing in 26 games and averaging 18.0 minutes per game.



JAZMINE MASSENGILL · 6-0 · SENIOR · GUARD · CHATTANOOGA TENN.

- Missed the LSU game but returned vs. Texas A&M with 11 points, four rebounds and five assists. Had five assists and six points at Alabama.
- Has scored 10 or more points in seven games this season, including a season-high tying 13 points at Tennessee. Has had 5+ assists nine times.
- Had 11 points with four assists against Auburn. Went 1-of-2 from long range in the game with the 3 coming at a big time for UK in the fourth quarter.
- Scored 10 points and went 2-of-2 from 3 against South Carolina, adding two assists, two steals and seven rebounds. First in SEC in Ast-TO ratio.
- Played in 19 games with eight starts, averaging 5.1 points per game and 3.3 assists per game last season.



BLAIR GREEN · 6-0 · SENIOR · GUARD · HARLAN COUNTY, KY.

- Will miss the 2021-22 season after sustaining a ruptured Achilles in UK's closed scrimmage vs. EKU in late October.
- Played in 27 games with 18 starts last season for the Wildcats, averaging 6.0 points per game.
- Hit 33 percent from long range (21-of-63) and scored 10 or more points seven times, 15 or more points three times and had one 20-point game.



RHYNE HOWARD · 6-2 · SENIOR · GUARD · CLEVELAND, TENN.

- Scored 29 points against Auburn, including 17 in the fourth quarter to power UK to a win. Added nine rebounds and five 3s against the Tigers.
- Brilliant vs. UGA, scoring 30 points (17 in the 4Q). Scored UK's final 10 points, including 13 of UK's last 17 points. Was 5-of-5 from FT with 3 steals.
- With her 29 points scored vs. Auburn, Howard has now scored at least 24 points in a single game against all 13 SEC teams in her career.
- Third player in program history with a triple-double vs. Winthrop, scoring 22 points with 10 rebounds and 10 assists.
- Has scored 2,063 career points, which ranks second most all-time in WBB program history. To see her other career standings go to page 13.



JADA WALKER · 5-7 · FRESHMAN · GUARD · RICHMOND, VA.

- Was injured in the second half vs. TAMU but was brilliant in the first half with nine points, going 4-of-5 from field and 1-of-2 from 3.
- Scored 21 points and had a career day at LSU, going 4-of-5 from long range with seven made field goals in the game.
- Provided UK with quality on-ball defense against Auburn even though her shot wasn't falling, earning a career-best five steals.
- Scored 15 points against Georgia, hitting a then career-best three 3s in the game with two steals and an assist. Has scored 10+ in 12 games.
- Performed like a veteran at Indiana, coming off the bench to score 16 points on 7-of-13 shooting with two steals.



TREASURE HUNT · 6-1 · SOPHOMORE · GUARD · CHATTANOOGA TENN.

- Missed the Vanderbilt game due to injury but returned for Kentucky at LSU, playing 22 minutes.
- Being asked to play more inside this season and went 4-of-7 vs. UGA with three rebounds, three assists and a block. Had 10 points against SC.
- Great start to the season with a career-high 18 points, adding nine rebounds and career-high five assists. Had career-high 10 boards vs. UNA.
- Strong improvement as her rookie season went on and finished the year playing her best basketball, seeing time in 15 games with one start.



NYAH LEVERETTER · 6-3 · SOPHOMORE · FORWARD · BLYTHEWOOD, S.C.

- Career game against Vanderbilt with 7 points, five rebounds and career-high six blocks. Was 3-of-3 from the field with a steal.
- Played 27 minutes against Auburn with two points, three rebounds and two blocks. Her defense was huge for UK in the game.
- Played seven minutes against UGA with a steal and provided UK good post defense in her limited minutes.
- Missed the first five games of the season due to a non-COVID illness. Played eight minutes vs. WVU with four rebounds.
- Played 14 games, averaging 6.7 minutes per game last season.



- Career-high 34 minutes against LSU with seven points and a 3-pointer.
- Played 28 minutes against Auburn, setting career highs in field-goals made with five, points with 10 and assists with three.
- Played 17 minutes against Ole Miss, going 2-of-2 from the field with five points, one rebound, one assist and one steal.
- Scored 7 points with 2 assists, going 3-of-5 from the field. Three FGs made were career high. Had two blocks vs. UNA, which was a career-high.
- Made her first career start in 20-21 season opener against Murray State, playing for 16 minutes, with three assists, one rebound and one steal.



DRE'UNA EDWARDS · 6-2 · REDSHIRT-JUNIOR · FORWARD · COMPTON, CALIF.

- Missed the Florida, Ole Miss, Auburn and Vandy games due to a disciplinary matter but returned at LSU with 10 points and eight rebounds.
- Went 7-of-12 from the field against UGA with 17 points and a team-best six rebounds. Had season-best five assists and added four blocks.
- Had five straight double-doubles becoming first player since Evelyn Akhator in 2016 to accomplish the feat. Had 14pts, 14rebs at UofL.
- Continues to show she is a beast all over the floor with 27 points against UNA, adding five rebounds and two steals. Career-high 12 FGs vs. UNA.
- Scored 18 of her 20 points in the opener in the second half, adding six rebounds. Went 9-of-11 from the field in the game. Has 20+ in four games.



NATIONAL POLLS

	THE ASSOCIATED PRESS TOP 25			
1	South Carolina(30)	21-1		
2	Stanford	18-3		
3	Louisville	21-2		
4	Michigan	20-2		
5	NC State	20-3		
6	Arizona	17-3		
7	Indiana	16-3		
8	UConn	15-4		
9	Iowa State	20-3		
10	Baylor	17-5		
11	Georgia Tech	18-4		
12	Oklahoma	20-3		
13	Tennessee	19-4		
14	LSU	18-4		
15	Maryland	17-6		
16	Texas	15-6		
17	Georgia	17-5		
18	Notre Dame	18-5		
19	Florida	17-6		
20	BYU	19-2		
21	Ohio State	16-4		
22	Florida Gulf Coast	21-1		
23	North Carolina	18-4		
24	Oregon	14-7		
25	Iowa	15-6		
Other UK opps receiving votes: Ole Miss, DePaul				

USA TODAY/COACHES PRESEASON TOP 25

1	South Carolina(31)	21-1
2	Stanford(1)	18-3
3	Louisville	21-2
4	Michigan	20-2
5	NC State	21-3
6	Indiana	16-3
7	Arizona	17-3
8	UConn	15-4
9	Iowa State	20-3
10	Tennessee	19-4
11	Baylor	17-5
12	Maryland	17-6
13	LSU	19-4
14	Georgia	17-5
15	Oklahoma	20-3
16	Georgia Tech	18-5
17	Texas	15-6
18	BYU	19-2
19	Notre Dame	18-5
20	Florida Gulf Coast	21-1
21	Ohio State	17-4
22	North Carolina	18-4
23	Florida	17-6
24	Iowa	15-6
25	Oregon	15-7
	Ole Miss	18-5
Other	UK opps receiving votes: n/a	

	WEEK-BY-WEEK	
DATE	AP	COACHES
Preseason	13	13
Nov. 16	19	n/a
Nov. 23	20	17
Nov. 30	16	18
Dec. 7	14	14
Dec. 14	19	19
Dec. 21	22	21
Dec. 28	20	20
Jan. 4	21	20
Jan. 11	19	20
Jan. 18	23	22
Jan. 25	NR	RV
Feb. 1	NR	NR
Feb. 8	NR	NR
Feb. 15		
Feb. 22		
March 2		
March 9		

BY THE BIG BLUE NUMBERS

career points for Rhyne Howard, ranking 2nd all-time at UK

wins in Kentucky Women's Basketball history

number of wins for Kentucky inside Memorial Coliseum

3-pointers hit by the 2020-21 team, which ranked fifth most in program history in a season.

percent graduation rate for four-year players under Coach Elzy at Kentucky

years of collegiate coaching experience as a full-time assistant or head coach for Elzy, Butts, Goestenkors and Smith combined

wins by Kyra Elzy as head coach of the Kentucky Wildcats

straight semesters with a overall team GPA above a 3.0

turnovers per game in 2020-21 which was top-25 nationally in fewest turnovers

straight seasons ranking top 25 in national attendance

NCAA Tournament appearances since 2009-10 season

Kyra Elzy is the eighth head coach in Kentucky WBB history.

NTUCK EN'S BASKETBA

KENTUCKY'S RECORD V

RENTOCKT S RECORD	
	ALL
Leading or tied at halftime	10-3
Trailing at halftime	0-8
Shoot 50 percent or higher	5-1
Shoot 60 percent or higher	0-0
Shoot less than 50 percent	5-10
Shoot higher percentage than opp.	9-4
Shoot lower percentage than opp	1-7
Opp. shoot worse than 50 percent	10-8
Opp. shoot 50 percent or higher	0-3
Opp. shoot 60 percent or higher	0-0
Score less than 60 points	0-7
Score 60 or more points Score 70 or more points	10-4 7-1
Score 80 or more points	6-1
Score 90 or more points	3-0
	0-0
Score 100 or more points Opp. score 30 or less points	0-0
Opp. score 40 or less points	0-0
Opp. score 50 or less points	2-0
Opp. score 60 or less points	8-1
Opp. score 70 or less points	9-5
Opp. score 70 or less points Opp. score 80 or less points	10-9
Opp. score 60 or more points	3-11
Opp. score 70 or more points	1-7
Opp. score 80 or more points	0-3
Opp. score 90 or more points	0-1
Outrebound or same as opponent	7-5
Outrebound or same as opponent Outrebounded by opponent	2-7
Commit fewer turnovers than opp.	9-4
Commit same turnovers as opp.	0-0
Commit more turnovers than opp.	1-7
Commit single digit turnovers	1-0
Force 20 or more turnovers	5-2
Force 25 or more turnovers	0-0
Make 6 or more 3-pointers	6-2
Make 5 or fewer 3-pointers	4-7
Opp. make 6 or more 3-pointers	5-6
Opp. make 5 or fewer 3-pointers	5-5
Game decided by 10 pts or less:	1-7
Game decided by 1-5 pts:	1-0
Game decided by 6-10 pts:	1-5
Game decided by 11-15 pts: Game decided by 16+ pts:	1-0
Game decided by 16+ pts:	7-4
Overtime games:	0-0
Televised games:	9-11
SEC Network+ ESPNU	9-1 0-0
ESPN2	0-0
ESPN	0-1
SEC Network	1-4
Games vs. AP ranked opponents:	1-4
Games vs. AP Top 10	0-5
Games following a loss:	4-7
Games following a win:	5-4
More points in the paint than opp.:	9-1
Fewer points in the paint than opp.:	0-7
Same points in the paint than opp.:	1-1
More points off turnovers:	10-3
Fewer points off turnovers:	0-7
Same points off turnovers:	0-1
More bench points than opp.:	4-3
Fewer bench points than opp.:	6-6
Same bench points as opp.:	0-2
More 2nd-chance points than opp.:	8-2
Fewer 2nd-chance points than opp.:	2-8
Same 2nd-chance points as opp.:	0-0
One UK player scores 10+:	1-2
Two UK players score 10+:	0-2
Three UK players score 10+	3-5
Four UK players score 10+:	5-2
Five UK players score 10+:	1-0
Six UK players score 10+: Seven UK players score 10+:	0-0 0-0
Eight UK players score 10+:	0-0
On Monday:	0-0
On Tuesday:	2-0
On Wednesday:	1-0
On Thursday:	2-4
On Friday:	0-0
On Saturday:	1-0
On Sunday:	4-6
In November:	4-1
In December:	3-2
In January:	2-5
In February:	1-2
In March:	0-0
In April:	0-0



ky and Mississippi State in	wom-
ecord in the series.	
won the last meeting betw	een
overtime win in Starkville.	
oss coming in the SEC Tour	nament
0	
N	
mb she sustained against S	outh
_	outri
the win column Sunday at	
g 24 points - 16 in the seco	
with eight points, seven re	oounds,
and ninth in her career, w	hile it
r-high steal output.	
and nine rebounds, addin	g three
t two free throws to seal t	
as UK's highest bench poi	
since 41 vs. Ole Miss (2/20	
18 turnovers and scored 2	
and had 17 second-chance	points.
irst time this season.	
cats to score 2,000 career	oints
nior guard joined on Jan. 2	
rd her 2,000th point. She v	
ee-throw line. She added 2	.0
ored with the top spot - Va	
rd could become the secor	
omen's - if she scores 67 ı	
ne leading scorer at 2,138.	
ng 21st nationally in points	
anks first in the Southeast	ern
per game and fifth in field-	
	5
acciete 1 2DEC	
assists, 1 3PFG	
blocks, 2 3PFG	
. steal	
FG	
2 blocks, 4 3PFG	
6	
sts	
G, 4 assists, 4 steals	
,	
IIRN	
	00000
nks to a 26-15 fourth quar	
Rhyne Howard that turned	it up
d win. Howard scored 13 p	oints
Howard scored 17 points	
ith four rebounds. Howard	WdS
ith four rebounds. Howard	WdS
eal, 1 assist URN ally just six players in the chalf that limited her to ju mance on both sides of th nks to a 26-15 fourth qua Rhyne Howard that turned d win. Howard scored 13	ne ri d

• That scoring spurt in the fourth quarter powered UK to end the game on a 17-2 run. UK went 8-of-14 from the field in the fourth quarter, hitting five of its last six field goals.

KENTUCKY.

 Jazmine Massengill and Emma King scored in double figures. King had career-highs in minutes, field goals made and assists. Nyah Leveretter had two blocks, which was a career high. Jada Walker had a career-high five steals while Olivia Owens had seven rebounds and three blocks. UK won the paint points 24-22 and the rebounding margin 43-34.

HOT SHOOTING COOLS FOR CATS

- Kentucky entered its Jan. 9 game against South Carolina ranked 5th nationally and 1st in the SEC in field-goal percentage and 16th nationally and 1st in the league in scoring offense.
- Kentucky enters Tuesday's game ranked 74h in the nation and 6th in the SEC in field-goal percentage and 78th nationally and 9th in the SEC in scoring offense. UK's 3-point FG percentage is 183rd nationally after ending 2020-21 ranked 51st.
- The win vs. Auburn showed signs of UK's offense being back in a rhythm. The Wildcats scored 60+ for the first time since its win vs. No. 15 Georgia and scored more than 20 in a quarter for the first time since the Georgia game.

SHORTHANDED WILDCATS TRYING TO BE RESILIENT

- Kentucky played the last few weeks with just seven available players. Jan. 20 against Florida, Dre'una Edwards was unavailable due to a disciplinary matter, while Robyn Benton played just a few minutes before sustaining an ankle injury.
- Jan. 23 against Ole Miss and Jan. 25 vs. Auburn, UK also just had seven players as Edwards, and Benton were all out for the same reasons.
- Jan. 27 vs. Vanderbilt, all three were also out and Treasure Hunt didn't play due to injury leaving Kentucky with six available players for the game.
- Jan. 30 at LSU, UK had Edwards back available but Benton was still out and Massengill joined the injury list as she did not play and was in concussion protocol.
- Feb. 6 vs. TAMU, Benton was still unavailable.
- Feb. 10 vs. South Carolina, UK had all nine scholarship players available.
- In UK's 11 losses, six have come with UK shorthanded and missing at least one starter while four of the six losses UK was missing multiple starters.
- UK's other five losses have came against top-10 ranked teams in Indiana, Louisville, South Carolina and Tennessee.

COVID CAUSES HAVOC ON UK'S SCHEDULE

- UK has had several games PPD due to COVID. The Dec. 17 game vs. Morgan State was postponed due to COVID issues at Morgan State. That game is still up for a reschedule.
- UK's SEC opener vs. Auburn was postponed due to COVID issues with the Auburn program. UK made up that game on Jan. 25 and earned a win.
- UK's Jan. 3 game vs. Mississippi State was also postponed due to COVID issues within the UK program. That game had been rescheduled for Thursday, Jan. 13 at 7 p.m. in Lexington before COVID issues with Miss. State postponed it again. It is now scheduled for Feb. 15.
- UK is having to play four games in eight days twice to make up for all the postponements.
- Jan. 23-Jan. 30: vs. Ole Miss, at Auburn, at Vanderbilt at LSU
- Feb. 13-Feb. 20: at Alabama, vs. Mississippi State, vs. Vanderbilt, at Arkansas

WILDCATS SHOW RESILIENCE IN FIRST GAME BACK, WIN VS. GEORGIA

- Resilience is one of the pillars of the Kentucky women's basketball program and the Wildcats showed plenty of that playing for the first time in over two weeks Thursday. UK had a limited roster in practice leading up to the game due to injuries and COVID protocols, but a full roster available for the game and earned a key 84-76 win over No. 15 Georgia.
- The win was Kentucky's first over a ranked team this season and the 100th in program history. It was the fifth win for Elzy over a ranked team, including her third vs. a top-15 team.
- It was the UK offense that powered the Wildcats to the win. Kentucky shot 52.2 percent from the field, including 59 percent from the field in the fourth quarter. Kentucky outscored Georgia 26-19 in the fourth quarter to secure the win, including a 7-0 run to end the game. UK hit four of its last five field goals in the game, while Georgia missed its last four shots and did not score the final 2:06 of the game.
- Kentucky's 84 points scored in the game were the most UGA has allowed an opponent this season. The previous high was 80 by NC State in overtime.
- UK's 48 paint points was the most UGA has allowed an opponent this season.

"SNOW" STOPPING RHYNE HOWARD VS. GEORGIA

 In an empty Memorial Coliseum, Rhyne Howard put Kentucky on her back and powered the Wildcats to a much-needed win over No. 15 Georgia on Jan. 6. With the city of Lexington receiving nearly 10 inches of snow - its seventh-largest snow day ever - UK Athletics decided

KENTUCKY UNDER COACH ELZY

(2021-Present) Total	ı
Home Games 19-7	7
Memorial Coliseum 17-5	
Rupp Arena	
Road Games	
Neutral Sites	
Home	
Road	
Regular season, non-conference	
Home	
Road 1-3	3
Neutral 0-0	
vs. ranked teams in non-conference	
SEC Tournament	
NCAA Tournament1-1 Leading or tied at halftime25-7	,
Trailing at halftime	
Shoot 50 percent or higher 11-1	Ĺ
Shoot less than 50 percent 17-19)
Shoot higher percentage than opp 21-4	ł
Shoot lower percentage than opp 7-16	5
Shooting same percentage as opp0-0	
Opp. shoots worse than 50 percent 27-15 Opp. shoots 50 percent or higher 1-5)
Score fewer than 60 points	, ,
Score 60 or more points	
Score 70 or more points 23-3	3
Score 80 or more points 13-2	2
Score 90 or more points 5-0)
Score 100 or more points 0-0	
Opp. scores 30 or fewer points	
Opp. scores 40 or fewer points	
Opp. scores 60 or fewer points	
Opp. scores 70 or fewer points	
Opp. scores 80 or fewer points 28-14	ł
Opp. scores 60 or more points 13-19	
Opp. scores 70 or more points 6-16	
Opp. scores 80 or more points	
Opp. scores 90 or more points0-1 Outrebounds or same as opponent18-7	
Outrebounded by opponent 10-7	
Commits fewer turnovers than opp	
Commits same turnovers as opp 0-0	
Commits more turnovers than opp	
Force 30 or more turnovers)
Makes 6 or more 3-pointers 21-7 Makes 5 or fewer 3-pointers	, ,
Game decided by 10 pts or fewer:	,)
Game decided by 1-5 pts:	ŝ
Game decided by 6-10 pts: 5-7	7
Game decided by 11-15 pts: 5-3	3
Game decided by 16+ pts: 12-7	
Overtime games	
Televised games	,
Games vs. top 10 ranked opponents 1-8	
Games following a loss	
Games following a win	
More points in the paint than opp 17-1	
Fewer points in the paint than opp 9-18	3
Same points in the paint than opp 2-1	
More bench points than opp	
Fewer bench points than opp))
More 2nd-chance points than opp	3
Fewer 2nd-chance points than opp 11-12	2
Same 2nd-chance points as opp 2-0)
On Monday 2-0	
On Tuesday	
On Wednesday	
On Friday	
On Saturday	
On Sunday 11-11	L
In November 6-1	
In December	
In January	
In March	
In April	



KENTUCKY



Team	SEC	Pct.	All
South Carolina	11-1	.916	23-1
Tennessee	10-2	.833	21-4
LSU	9-3	.750	21-4
Florida	8-3	.727	18-6
Ole Miss	6-5	.545	18-6
Arkansas	6-5	.545	16-8
Mississippi State	6-5	.545	15-8
Georgia	6-6	.500	17-7
Missouri	5-7	.416	16-9
Texas A&M	4-8	.333	14-10
Kentucky	3-8	.272	10-11
Alabama	3-9	.250	12-11
Vanderbilt	3-9	.250	12-14
Auburn	1-10	.091	9-13

- Regular season champions; ^ - Tournament champions

CAREER DOUBLE-DOUBLES

RHYNE HOWARD: 24 CAREER (7 SEASON)

- 2021-22 (7)
- 20 points, 10 rebounds vs. N. Alabama, 11-11-21
- 22 pts, 10 rebs, 10 assists vs. Winthrop, 11-21-21***
- 17 points, 10 rebounds vs. Florida, 1-20-22
- 24 points, 10 rebounds vs. Ole Miss, 1-23-22
- 25 points, 10 rebounds at Vanderbilt, 1-27-22
- 23 points, 12 rebounds at LSU, 1-30-22 19 points, 10 rebounds vs. Texas A&M, 2-6-22 2020-21 (6)
- 18 points, 12 rebounds at DePaul, 12-16-20
- 24 points, 10 rebounds vs. Arkansas, 12-31-20
- 33 points, 10 rebounds at Miss. State, 1-3-21
- 22 points, 10 rebounds vs. Missouri, 1-31-21
- 26 points, 10 rebounds at Ole Miss, 2-4-21 21 points, 16 rebounds vs. Ole Miss, 2-28-21
- 2019-20 (6)
- 14 points, 11 rebounds vs. Mount St. Mary's, 11-5-19
- 13 points, 11 rebounds at Virginia, 11-16-19
- 22 points, 11 rebounds vs. Texas A&M, 1-17-20
- 26 points, 12 rebounds at LSU, 1-19-20
- 26 points, 10 rebounds vs. Miss. State, 2-16-20 24 points, 11 rebounds vs. South Carolina, 2-23-20
- 2018-19 (5)
- 25 points, 12 rebounds vs. North Carolina, 11-24-18
- 17 points, 10 rebounds vs. Morehead State, 11-28-18 25 points, 10 rebounds at Louisville, 12-09-18
- 20 points, 11 rebounds vs. Ole Miss, 1-13-19
- 18 points, 14 rebounds vs. Ore Wilss, 1-13-19
- DRE'UNA EDWARDS: 17 CAREER (6 SEASON)
- 2021-22 (6)
- 22 points, 11 rebounds vs. La Salle, 11-27-21
- 19 points, 10 rebounds vs. WVU, 12-1-21
- 17 points, 11 rebounds vs. Merrimack, 12-5-21 14 points, 14 rebounds vs. UofL, 12-12-21
- 11 points, 12 rebounds vs. USC Upstate, 12-19-21
- 10 points, 10 rebounds vs. Osc opstate, 12-15 10 points, 10 rebounds vs. Texas A&M, 2-6-22
- 2020-21 (4)
- 27 points, 15 rebounds vs. Belmont, 11-29-20 16 points, 12 rebounds at Kansas State, 12-3-20
- 14 points, 12 rebounds at Kansas State, 12-3-. 14 points, 10 rebounds vs. Indiana, 12-6-20
- 18 points, 11 rebounds at DePaul, 12-16-20
- 2018-19 (7) at Utah
- *** denotes triple-double

- to discourage fans to attending the game due to hazardous road conditions.
- Howard scored 30 points in the game, including 22 in the second half. She scored 17 points in the fourth quarter. On top of scoring UK's last 10 points in the game, she scored 13 of UK's last 17 points overall.
- With Kentucky up three points with just over a minute to go, Howard finished strongly at the rim and drew a foul, completing an and-one to all but clinch the UK win.

EDWARDS EARNS FIFTH STRAIGHT DOUBLE-DOUBLE

- With 11 points and 12 rebounds against USC Upstate, Dre'una Edwards recorded her fifth straight double-double to put her in exclusive company in program history.
- Edwards is the first UK player with five straight double-doubles since Evelyn Akhator had five straight across two seasons in 2016. Akhator did it with her last game in the 2015-16 and her first four games in 2016-17.
- Edwards is the first player to record five straight double-doubles in the same season since Eleia Roddy had seven straight in 2008-09.
- The double-double stretch stopped vs. UGA as Edwards recorded 17 points with six boards.
- The forward is having an incredible season for Kentucky, averaging 15.1 points and 7.4 rebounds per game. She is hitting 49.8 percent from the field with 18 blocks.

WILDCATS BACK IN WIN COLUMN VS. USC UPSTATE

- Playing without starting shooting guard Robyn Benton, who was sidelined with an ankle injury, it was another slow start for Kentucky against a non-conference opponent at home as the Wildcats found themselves down 11 early in the second quarter to USC Upstate.
- UK bounced back in the second quarter by outscoring the Spartans 21-9 to go up 26-23 at halftime. It was the third quarter that powered UK to the win, outscoring Upstate 28-7.
- UK ended the third quarter on a 23-2 run. In that was a 18-0 run thanks to the strong play of Rhyne Howard. Howard went on a 7-0 run by herself and scored 13 of 15 points at one point. UK was helped by the free-throw line in the third quarter going 11-of-14.
- Kentucky shot 50 percent from the field in the second half, going 14-of-28, including 2-of-3 from long range and 11-of-14 from the free-throw line.
- Kentucky had 19 assists on 25 made field goals in the game. All 19 of those assists came from the second quarter on as UK had no assists in the first quarter.

KEY STATS TELL THE TALE

- In Kyra Elzy's short tenure as Kentucky's head coach, a few key stats help tell the tale on when the Wildcats have success.
- Kentucky is 11-1 under Kyra Elzy when it shoots 50 percent or better from the field. The lone loss was Jan. 30 at LSU. Conversely, Kentucky is 17-19 when it shoots under 50 percent. UK is 1-5 under Elzy when its opponent shots 50 percent or higher.
- UK is 23-4 under Kyra Elzy when it scores 70 or more points and 13-2 when it scores 80+.
- When Kentucky holds its opponents to 60 or fewer points under Kyra Elzy, it is 18-1 and 23-5 when it holds opponents to 70 points or less.
- Under Elzy, UK is 17-1 when it has more points in the paint and 9-16 when it has fewer. The lone loss was against Texas A&M on Feb. 6.
- Three games recently have broken the trend of these key stats. The LSU loss was Kentucky's first under Elzy when it shot 50 percent or better. The TAMU loss was Kentucky's first under Elzy when it had more points in the paint. The South Carolina loss was Kentucky's first under Elzy when it holds an opponent to 60 or less points.

CATS DISH OUT 30 ASSISTS VS. MERRIMACK

- For the fourth time this season, UK recorded 20 or more assists in a game, posting 30 against Merrimack. It was the first time UK has recorded 30 or more assists in a game since having 32 vs. Morehead State in November of 2015. UK had four total games last season of 20 or more assists, already hitting that number early on this season.
- UK has dished out 25 or more assists in three games this season, which is the first time a UK team has accomplished that since the 1993-94 team had four games of 25 or more assists.

KENTUCKY DOMINATED WVU WITH TOTAL TEAM EFFORT

- Facing a much bigger WVU lineup, the Kentucky women's basketball team put together one of its better performances under Kyra Elzy with a 83-60 victory over WVU.
- Kentucky hit 11 3s in the game, which was a season high, and became the first non-conference team to score 83 or more points against WVU since Iowa in 2018. Rhyne Howard led all scorers with 27 points, hitting five 3s with seven rebounds, four assists and three steals. Dre'una Edwards scored 19 points with 10 rebounds, recording her second straight dou-



KENTUCKY. WOMEN'S BASKETBALL

ble-double. Freshman Jada Walker scored in double figures for the fifth straight game.

- Defensively, UK had its best performance, limiting WVU to 37.1 percent from the field and 4-of-11 from long range. Kentucky had 10 blocks in the game, which was a season high and the most for a UK team since December 2017.
- The Wildcats won the rebounding battle 43-28, including 13-9 in offensive rebounds. The Wildcats outscored WVU 21-5 in second-chance points and had a 32-30 edge in paint points.
- "They pounded us on the boards, and they were more physical. I'm very disappointed in our team, we just weren't physical with them. We didn't put a body on them, or keep them off the board. We gave them too many chances." - WVU Head Coach Mike Carey

EDWARDS' DOUBLE-DOUBLE POWERS CATS PAST LA SALLE

- Kentucky held an 18-point first half lead on La Salle, but could not put the Explorers away until the fourth quarter in a 74-52 win on Nov. 27. Dre'una Edwards was the star for the Wildcats, earning her first double-double of the season with 22 points and 11 rebounds. She added four assists and three blocks.
- Four Wildcats scored in double figures in the game with Rhyne Howard earning 18 points with six rebounds and three assists. Robyn Benton scored 17 points and went 3-of-3 from long range with seven rebounds. Jada Walker scored in double figures for the fourth straight game with 12 points and four assists. Jasmine Massengill had seven assists.

FOUR-QUARTER EFFORT VS. WINTHROP

- Kentucky put together a quality performance against Winthrop, earning a 92-47 victory over the Eagles. The Wildcats jumped on WU from the start, scoring 50 points in the first half and never looked back.
- Kentucky dominated every aspect of the game, outrebounding WU 43-32 with a 52-20 edge in paint points and 27-6 advantage in second-chance points. UK forced the Eagles into 28 turnovers and scored 36 points off those miscues. Meanwhile, UK turned the ball over just 11 times and allowed just four points off those errors.
- Five Wildcats were in double-figures in the game for the first time this season. Kentucky hit 10 3s in the game, which was a season high as well.

HOWARD ADDS TRIPLE-DOUBLE TO HER ILLUSTRIOUS CAREER HONORS

- Kentucky's Rhyne Howard has pretty much accomplished everything possible during her career and is on pace to have her name planted inside the top 10 of almost every career record at Kentucky. Against Winthrop on Nov. 21, she added her name to a very short list becoming the third player in program history to record a triple-double.
- Howard scored 22 points against the Eagles with 10 rebounds and 10 assists, adding five steals and four 3s. The guard became the first player since Makayla Epps on Nov. 18, 2015. Leslie Nichols recorded the first triple-double in school history in 1986.

HISTORIC REBOUNDING NIGHT FOR UK VS. NORTH ALABAMA

- Kentucky's second-half surge against North Alabama was large part due to UK's dominance inside. After just 18 paint points in the first half, UK recorded 40 in the second half. The 58 paint points were a season high for UK.
- Kentucky had 30 second-chance points in the game, which was the most for a UK team since also having 30 on Nov. 19, 2014 vs. Morehead State.
- UK's 24 offensive rebounds was its most since it had 24 vs. Alabama State on Nov. 7, 2018.

KENTUCKY RETURNED MAJORITY OF 2020-21 ROSTER

- Kentucky returned nine players from last year's roster, including three starters. Those numbers did take a hit when guard Blair Green sustained a torn Achilles in UK's closed scrimmage vs. EKU and will miss the entire 2021-22 season.
- The returners are headlined by 2020-21 consensus All-America First Team honoree Rhyne Howard. Howard averaged 20.7 points per game last season, adding 7.3 rebounds per game and a team-best 91 assists. Kentucky's third- and fourth-leading scorers also return in Dre'una Edwards and Robyn Benton. Point guard Jazmine Massengill, who missed the first half of the season due to NCAA transfer rules after finishing second on the team in assists per game. In all, UK returned 70% of its scoring, 3-pointers made and assists, while it brought back 63% of its rebounding and 58% of its steals.
- Also returning were Treasure Hunt, Nyah Leveretter, Olivia Owens and Emma King. Hunt really came into her own at the end of the 2020-21 season, while Leveretter has added strength and experience and should help in the post. Owens is the big UK has sought the past few years and appears poised for a good season. King should see expanded minutes, especially with the injury to Green as she is instant offense.

20-POINT SCORING GAMES

20-P	OINT SCORING	GAMES
RHYNE HOWA		57
	vs. Southern	11/11/18
	vs. UCLA	11/23/18
-	vs. North Carolina at Louisville	11/24/18 12/09/18
-	vs. Murray State	12/21/18
20	vs. Ole Miss	01/13/19
	at Texas A&M	01/27/19
	at Alabama	02/11/19
-	vs. Missouri at NC State	03/08/19 03/25/19
	vs. Stetson	11/13/19
	vs. Morehead State	11/21/19
	vs. Grambling State	11/26/19
	vs. Charlotte	12/04/19
	vs. Samford vs. Louisville	12/08/19 12/15/19
	at California	12/21/19
	at South Carolina	01/02/20
	vs. Tennessee	01/05/20
-	at Alabama	01/09/20
	at Florida vs. Texas A&M	01/12/20 01/16/20
	at LSU	01/19/20
20	at Arkansas	02/09/20
	vs. Mississippi State	02/16/20
	at Ole Miss	02/20/20
	vs. South Carolina vs. Georgia	02/23/20 02/27/20
	at Vanderbilt	03/01/20
-	vs. Tennessee	03/06/20
	vs. Mississippi State	03/07/20
	vs. Indiana	12/06/20
	vs. Arkansas at Mississippi State	12/31/20 01/03/21
	at Texas A&M	01/07/21
	vs. South Carolina	01/10/21
	vs. Missouri	01/31/21
	at Ole Miss at Florida	02/04/21
-	at Georgia	02/15/21 02/25/21
	vs. Ole Miss	02/28/21
	vs. Florida	03/04/21
	vs. Georgia	03/05/21
	vs. Iowa vs. North Alabama	03/23/21 11/11/21
	at Indiana	11/11/21
	vs. Winthrop	11/21/21
27	vs. West Virginia	12/01/21
	vs. Merrimack	12/05/21
	vs. USC Upstate vs. Georgia	12/19/21 01/06/22
	at Tennessee	01/06/22
24	vs. Ole Miss	01/23/22
	at Auburn	01/25/22
	at Vanderbilt at LSU	01/27/22 01/30/22
	vs. South Carolina	01/30/22 02/10/22
		02, 20, 22
DRE'UNA EDV		6
	vs. Belmont	11/29/20
	vs. Presbyterian vs. North Alabama	11/10/21 11/11/21
	vs. Winthrop	11/21/21
22	vs. La Salle	11/27/21
24	at Alabama	02/13/22
BLAIR GREEN		1
	vs. Vanderbilt	1/17/21
		-,, -=
ROBYN BENTO		1 12/0/21
22	vs. DePaul	12/9/21
JADA WALKER	R	1
	at LSU	01/30/22



KENTUCKY



STARTING LINEUP RECORDS						
Team	G	G	G	F	F/C	Result
Lee [EXH]	Massengill	King	Howard	Edwards	Owens	W, 95-51
Presbyterian	Massengill	King	Howard	Edwards	Owens	W, 81-53
N. Alabama	Massengill	Benton	Howard	Hunt	Edwards	W, 98-56
Indiana	Massengill	Benton	Howard	Hunt	Edwards	L, 88-67
Winthrop	Massengill	Benton	Howard	Hunt	Edwards	W, 92-47
La Salle	Massengill	Benton	Howard	Hunt	Edwards	W, 74-52
West Virginia	Massengill	Benton	Howard	Hunt	Edwards	W, 83-60
Merrimack	Massengill	Benton	Howard	Hunt	Edwards	W, 90-56
DePaul	Massengill	Walker	Benton	Howard	Hunt	L, 94-85
Louisville	Massengill	Benton	Howard	Hunt	Edwards	L, 64-58
USC Upstate	Massengill	Walker	Howard	Hunt	Edwards	W, 67-44
Georgia	Massengill	Walker	Howard	Hunt	Edwards	W, 84-76
S. Carolina	Massengill	Walker	Howard	Hunt	Edwards	L, 74-54
Tennessee	Massengill	Benton	Howard	Hunt	Edwards	L, 84-58
Florida	Massengill	Walker	Howard	Hunt	Owens	L, 77-52
Ole Miss	Massengill	Walker	Howard	Hunt	Owens	L, 63-54
Auburn	Massengill	Walker	Howard	Hunt	Owens	W, 67-55
Vandy	Massengill	Walker	Howard	Leveretter	Owens	L, 65-57
LSU	Walker	King	Howard	Hunt	Owens	L, 78-69
Texas A&M	Massengill	Walker	Howard	Hunt	Owens	L, 73-64ot
S. Carolina	Massengill	Walker	Howard	Hunt	Owens	L, 59-50
Alabama	Massengill	Walker	Howard	Hunt	Owens	W, 67-63
Vandy						
Arkansas						
Missouri						
Auburn						
Record by Line	ups:					
1.	Massengill	King	Howard	Edwards	Owens	1-0
2.	Massengill	Benton	Howard	Hunt	Edwards	5-3
3.	Massengill	Walker	Benton	Howard	Hunt	0-1
4.	Massengill	Walker	Howard	Hunt	Edwards	2-1
5.	Massengill	Walker	Howard	Hunt	Owens	2-4
6.	Massengill	Walker	Howard	Leveretter	Owens	0-1
7.	Walker	King	Howard	Hunt	Owens	0-1
bold indicates	last starting line	0				

COMEBACK CATS

Last season, UK used a come-from-behind effort to defeat Indiana. It tied the 12th-largest comeback in program history.

BIGGEST COMEBACKS

4.

7.

11.

- 1. -19 Miami (Ohio), 53-34, 16:27 in second half, (won, 77-71) 11/21/00
- 2. -18 Miami (Ohio), 14:35 in second half, (won, 108-102, OT) 12/21/02
- -18 Middle Tenn., 31-13, 3:54 in first half, (won, 68-66) 1/8/89
- -17 Oregon State, 38-21, 2:29 in first half (won 73-70) 11/25/04
 - -17 WKU, 30-47, 17:09 in second half, (won 76-63) 12/22/03
 - -17 Villanova, 19-2, 11:52 in first half (won 63-54) 12/29/96
- -16 Louisville, 32-16, 6:44 in first half (won 77-68) 12/7/14
- -16 South Carolina, 30-46 in second half, (won, 78-74) 2/14/13
 - -16 Vanderbilt, 53-37, 11:19 in second half (won, 74-68) 1/6/89
- -16 Ole Miss, 24-8, 6:51 in first half (won, 69-61) 2/8/07
- -15 Mississippi State, 54-39, 15:18 in second half (won, 76-67) 3/6/15
- 12. -14 Baylor, 40-26, 18:31 in the second half (won, 74-64) 11/17/14
 - -14 Louisville, 21-7, 11:16 in first half (won 69-64) 12/1/13
 - -14 Louisville, 35-21, 15:08 in second half (won, 48-47) 2/2/12
 - -14 Florida, 20-6, 12:46 in first half (won, 71-67) 3/2/12
 - -14 Mississippi St., 40-26, 18:52 in second half, (won, 76-65) 3/6/10
 - -14 Xavier, 40-26, 18:49 in second half (won, 67-62) 3/24/05
 - -14 Toledo, 32-18, 5:43 in second half (won, 85-76) 3/24/90
 - -14 Auburn, 22-8, 8:36 in first half (won 91-90 2OT) 2/2/86
 - -14 Indiana, 28-14, 6:44 in second quarter (won 72-68) 12/6/2020

2021-22 HONORS

- RHYNE HOWARD
- Cheryl Miller Award Preseason Watch List
- Wooden Award Preseason Watch List
 Wade Trophy Preseason Watch List
- Naismith Trophy Preseason Watch List
- SEC Preseason Player of the Year (coaches and media)

SEC Preseason All-SEC First Team (coaches and media)

- SEC Preseason All-SEC First Team (coaches and media
 AD First Team Dresseson All American (unanimous)
- AP First-Team Preseason All-American (unanimous)
 Wooden Award Top 25 Midseason Watch List
- Wooden Award Top 25 Midseason Watch List
- Naismith Women's Defensive POY Watch List
- Naismith Trophy POY Midseason Watch List
 Cheryl Miller Award Top 10 Finalist
- Senior CLASS Award Finalist
- Senior CLASS Award Finalis

JAZMINE MASSENGILL

Nancy Lieberman Award Preseason Watch List

KENTUCKY.

ELZY TAKES FULL ADVANTAGE OF 2021 OFFSEASON

- Nearly every coach in the country has talked about losing the summer of 2020 to help build their teams last season. Kyra Elzy has made sure to make the most of that this offseason as the Wildcats have been very intentional about developing on and off the court.
- The first part was on-court development. Elzy hired Kentucky's first-ever women's basketball only strength coach in Lee Taylor, who is a well-respected women's basketball strength coach in the nation. The hire has paid off as across the board the Wildcats are in the best shapes of their lives and the players have raved about the work they have put in with Coach Taylor. Coach Elzy has been pleased with what she has seen and excited about how it could translate onto the floor.
- The second part was team building, which the Wildcats felt they missed out on last offseason. That has been corrected and then some in 2021 as Elzy has taken the team to countless team building events. First, the team went to Red River Gorge to hike and enjoy a day together in one of Kentucky's most beautiful landscapes. The team also went on a surprise trip to Fort Campbell, where they gave up their cell phones for the weekend and came together in a unique way.

RHYNE HOWARD LEAVING HER LEGACY AT KENTUCKY

- Rhyne Howard is showing once again that she is the best player in college basketball.
- Her junior season was one for the record books at Kentucky, earning first-team All-America honors from the Associated Press, WBCA, USBWA and Wooden Award. She was one of four finalists for the WBCA Wade Trophy, one of five finalists for the John R. Wooden Award, one of four finalists for the 2021 Naismith Trophy and a finalist for the 2021 Cheryl Miller Award. For the second year in a row, SEC coaches named Howard the SEC Player of the Year, while she earned All-SEC First Team honors for the third straight season.
- Howard who was the only player in the nation in 2020-21 to average over 20 points per game with at least 7.3 rebounds per game, 90 assists and 60 steals – had a great junior season for the Wildcats, averaging 20.7 points per game with 7.3 rebounds per game. She hit a team-best 56 3-pointers and had 91 assists, 61 steals and 19 blocks. Although her scoring average was two points less than it was in 2019-20, Howard showed she is an all-around player and not just a scorer, upping her rebounds per game, assists per game and steals per game average from both her freshman and sophomore seasons.
- The native of Cleveland, Tennessee, played 24 games last season with nearly half of those coming against top-25 ranked opponents. In those games, Howard showed she is the best player in the country with impressive numbers. In 11 games against ranked opponents, Howard averaged 22.3 points per game, hitting 47.1 percent from the field and 39.7 percent from 3 with 6.7 rebounds per game and 3.0 assists per game. Howard had four 30+ scoring games during the season with three coming against top-25 ranked teams.
- For her career, Howard has scored 2,072 career points sitting second in UK history in points scored. Against Vanderbilt, Howard scored her 2,000 career points, becoming just the third Wildcat in school history both men's and women's to record 2,000 or more points in 100 games or less. She joined Hall of Famers Dan Issel and Valerie Still in that category. Howard ranks second in school history in career scoring average at 19.9, while she is third in field-goals made with 722, second in career 3s made with 253 and fourth in career 3-point field-goal percentage at 37.4. She is also fourth in UK history in steals per game at 2.385.
- In 104 career games, Howard has ...
 - Hit at least one 3 in 89 career games, including 16 times this season.
 - Made three or more 3s in 43 career games, including six this season.
 - Made five or more 3s in 14 career games, including twice this season.
 - Scored 10+ points in 92 career game, including 18 times this season.
 - Scored 15+ points in 76 career games, including 17 times this season.
 - Scored 20+ points in 57 career games, including 13 times this season.
 - Scored 25+ points in 30 career games, including four times this season.
 - Scored 30+ points in 8 career games, including one this season.
 - Led UK in scoring in 68 career games, including 14 times this season.
 - Led UK in rebounding in 57 career games, including 12 times this season.
 - Led UK in assists in 38 career games, including nine times this season.
 - Led UK in steals in 44 career games, including 13 times this season.
 - Led UK in blocks in 42 career games, including 11 times this season.
 - Has 24 career double-doubles, including seven this season.
 - Has 1 triple double.

UK IN NCAA/SEC STATS

TEAM (AS OF 2/14)							
Category	NCAA Ra	ank :	SEC Rank	Stat			
Ast/TO Ratio	95		6	0.96			
Assists	148		11	307			
Asts/game	79		4	14.6			
Blocks	18		5	117			
Blks/game	10		5	5.6			
Fewest Fouls	67		2				
				329			
Fewest TOs	72		3	320			
FG%	74		6	42.8			
FG% defense	240		13	41.1			
FT Attempts	223		14	342			
FT Made	247		14	228			
FT%	281		11	66.7			
Fouls/game	112		6	15.7			
Reb. margin	224		12	-1.3			
Rebounds	256		14	770			
Rebs/game	185		12	36.67			
Scoring Def.	231		13	65.8			
-	133		12	4.3			
Scoring Margin				-			
Scoring Off.	78		9	70			
Steals	161		10	180			
Steals/game	124		8	8.6			
3FG% Def.	312		13	34.1			
3FG made	251		10	107			
3FG/game	236		8	5.1			
3FG%	183		11	30.4			
TO margin	69		5	2.76			
TOs Forced	85		4	18			
TOs/game	127		9	15.2			
W-L%	210		12	47.6			
INDIVIDUAL		NCAA	SEC	STAT			
Ast/TO Ratio - Mas	ssengill	28	1	2.26			
Howard	:11	157	<u>11</u> 8	<u> 1.48 </u> 4.0			
Asts/gm- Masseng Blocks- Howard		129 126	13	28			
Blocks/gm- Howar	d	118	12	1.33			
Edwards		184	14	1.12			
FG Made - Howard	ł	61	5	147			
FG% - Edwards		66	4	49.8			
Howard		158	13	43.9			
FT Made - Howard		73	7	84			
FT% - Howard		178	6	77.1			
Points - Howard Points/gm - Howar	d	46 21	2	417 19.9			
Edwards	u	171	14	19.9 15.1			
Rebs/gm - Howard		140	9	7.7			
Edwards		172	11	7.4			
Steals - Howard		39	4	57			
Steals/gm - Howar		23	3	2.71			
3PFG/gm- Howard		192	8	1.86			
Triple-Doubles- Howard 6 2 1							



KENTUCKY.

STAT SUPERLATIVES

Here are some UK career statistical superlatives among current players:

Most Games Played for UK: 104 Rhyne Howard 90 Blair Green

Most Games Started: 104 Rhyne Howard

Consecutive Games Started: 34 Rhyne Howard

Games with Double-Figure Scoring:

2021-22	Career
18	92
11	11
13	44
0	17
9	16
5	7
0	2
7	8
1	1
	18 11 13 0 9 5 0

Current Streak of Consecutive Games Played with Double-Figure Scoring:

1 by Dre'una Edwards

Games with Double-Figure Rebounding:

	2021-22	Career
Rhyne Howard	7	25
Dre'una Edwards	6	11

Consecutive Games with Double-Figure Rebounding: n/a

Games with a Double-Double:

	2021-22	Career
Rhyne Howard	7	24
Dre'una Edwards	6	10

Consecutive Games with Double-Double: n/a

40-point games:	<u>2021-22</u>	<u>Career</u>
Rhyne Howard	0	1
30-point games:	<u>2021-22</u>	Career
Rhyne Howard	1	8
Chasity Patterson	0	2
20-point games:	2021-22	Career
Rhyne Howard	13	57
Dre'una Edwards	5	6
Blair Green	0	1
Robyn Benton	1	1
Jada Walker	1	1

Consecutive 20-point games:

1 by Dre'una Edwards

Consecutive Games with a 3-pointer:

1 by Robyn Benton

- 1 by Treasure Hunt
- 1 by Dre'una Edwards

Consecutive Games with at least one steal: 4 by Jada Walker

- 3 by Rhyne Howard
- 2 by Nyah Leveretter, Robyn Benton
- 2 by Emma King and Dre'una Edwards

RHYNE HOWARD VS. RANKED TEAMS

• Rhyne Howard is at her best against top teams. Below is a look all-time vs. ranked teams.										
	GP	Min	FG%	3PT%	FT%	R/G	AST	STL	BLK	PTS/G
2021-22	7	37.6	.450	.286	.656	7.9	21	17	9	19.7
2020-21	11	36.3	.471	.397	.772	6.7	33	28	9	22.3
2019-20	8	35.1	.395	.319	.762	7.6	28	12	8	26.4
2018-19	10	30.4	.422	.358	.607	5.6	17	21	4	15.0
TOTALS	36	34.6	.435	.345	.722	6.8	93	78	30	20.7

HOWARD NAMED PRESEASON ALL-SEC BY MEDIA, COACHES

- Senior guard Rhyne Howard has been tabbed the Preseason SEC Player of the Year and Preseason All-SEC First Team by league media and league coaches.
- This is the second straight season that Howard has been the preseason player of the year by league media and league coaches. She has also been first team All-SEC each of the last two seasons.

HOWARD EARNS PRESEASON ALL-AMERICA

• Rhyne Howard, who was a consensus first-team All-American last season, starts where she left off last season as she was named a first-team preseason All-America honoree by the Associated Press. She has also earned preseason All-America honors from Lindy's Sports and The Athletic. The preseason honors join a lengthy list of praise for Howard, who recently was tabbed the SEC Preseason Player of the Year by league coaches and league media.

HOWARD NAMED TO SEVERAL WATCH LISTS

- Rhyne Howard has been tabbed to the Cheryl Miller Award Preseson Watch List, Wooden Award Preseason Watch List, Wade Trophy Preseason Watch List and Naismith Trophy Preseason Watch List. Howard was a finalist for those awards last season.
- On Jan. 25, she was named to the Naismith Defensive Player of the Year Watch List.
- On Jan. 31, she was named to the Wooden Award Top 20 Late Season Watch List.
- On Feb. 8, she was named to the Naismith Trophy Midseason Team.
- On. Feb. 9, she was named to the Cheryl Miller Award Top 10.
- On Feb. 10, she was named a finalist for the Senior CLASS Award.

BLAIR GREEN TO MISS 2021-22 SEASON DUE TO TORN ACHILLES

- Blair Green sustained a ruptured Achilles during UK's closed scrimmage vs. EKU on Saturday (Oct. 30) and will miss the 2021-22 season.
- Coach Elzy released the news later that day and said in a statement at the time: "This has been an emotional day for our program. Blair, her teammates and everyone in this program are hurting as we wrap our minds around potentially losing her for the season before it begins. Blair Green exemplifies what being a Kentucky women's basketball player is all about. Although it appears we have lost her on the court, her leadership off the court will still have an impact on our team this season. We will be here to support her through this and make sure she comes out better on the other side. I ask that Big Blue Nation fills her and her family with love and support right now."

JADA WALKER IMPRESSES IN EARLY GOING

- Kentucky's lone scholarship true freshman Jada Walker has made a huge impact on the team already this season and is expected to see significant playing time as the season progresses. Walker is a talented and energetic point guard that plays the game hard and the right way as she is a coach's daughter.
- Walker was a four-star guard by ESPN.com and ranked as the 18th-best guard in the 2021 class. She had a breakout junior season at Henrico High School averaging 26.3 points with 5.9 steals per game, hitting 54 percent from the field. She led the Warriors to the Class 5 Region B championship and a berth in the state tournament in 2020.
- So far this season, Walker has been key for Kentucky averaging 10.1 points per game with 42 assists and 31 steals. She is 19-of-57 from 3 this season. Walker has scored 10 or more points in 11 games and 15 or more in four games.
- At LSU, she scored a career-best 21 points, going 4-of-5 from 3. She recorded a career-high five steals against Auburn.

#ELZYERA IS HERE TO STAY

• It was a successful first season for the Kentucky women's basketball program under head coach Kyra Elzy, who became the first UK women's basketball head coach to lead his or her team to the NCAA Tournament in their first season at the helm.



N 1 11 . F

 During the 2020-21 season, Kentucky defeated five ranked opponents, including back-to-back against top-15 teams for the first time since 2013. The two wins led Elzy to be named the espnW National Coach of the Week and the United States Basketball Writers Association tabbed UK its first-ever team of the week. UK was one of 10 teams in the nation to have four wins against top-25 NCAA NET teams entering the tournament.

THE MAGIC "80"

 UK holds a remarkable 370-26 (.934) record since 1974 when scoring 80 points or more. The last loss came vs. DePaul on Dec. 9, 2021 when the Cats fell 94-85. UK is 5-1 this year.

UK IN OVERTIME

• UK is 31-28 all-time in overtime games, including 1-1 under Elzy.

KENTUCKY ALL-TIME

• Kentucky is 872-569 (.605) in its 48th year of varsity competition.

KENTUCKY ALL-TIME AT HOME

- UK is 508-183 all-time at home (.735). Kentucky is 478-164 (.745) alltime in Memorial Coliseum and 30-21 (.588) all-time in Rupp Arena.
- If you do the math, you will notice UK's losses in Memorial Coliseum and Rupp Arena are 2 more than UK has home losses. That reason is UK's NCAA Tournament Sweet 16 game vs. Washington at Rupp Arena on March 25, 2016 and its NCAA Tournament game vs. Indiana on March 18, 1983 at Memorial Coliseum cannot count towards UK's home record.

CATS SHINE IN THE CLASSROOM

· Kyra Elzy has put an emphasis on academics since arriving on campus as an assistant coach several years ago. The Wildcats have had a 3.0 team GPA or better each of the last 17 semesters. In nine season with Coach Elzy on staff, UK has a 100% graduation rate among four-year players. UK had a 3.253 team GPA in the fall of 2020 and a 3.390 in the spring of 2021. UK had a 3.179 in the Fall of 2021.

EIGHT CATS PLAYING OVERSEAS

- Kentucky WBB currently has eight alumnae who signed professional contracts to play overseas for the 2020-21 season.
 - Chasity Patterson is playing in Greece.
 - Bria Goss, Taylor Murray and Sabrina Haines are playing in Sweden.
 - Evelyn Akhator and Janee Thompson are playing in France.
 - Jennifer O'Neill is playing in Russia.

11 STRAIGHT YEARS TOP 20 IN ATTENDANCE

 Kentucky has averaged 4,500 or more fans every year since 2009-10. The 2020-21 season not included due to COVID-19 attendance restrictions. The Wildcats have continuously pushed the school's attendance numbers to new altitudes in the last 12 seasons. Kentucky was involved in two of the top-25 most attended games in the nation during the 2019-20 season, including 11,256 fans vs. Louisville at Rupp Arena which ranked 23rd.

ELZY CONTINUES SEC WIN CHALLENGE FOR WE BACK PACK

• For the 10th season, UK interim head coach Kyra Elzy and her husband Dexter, are leading the SEC Win Challenge to help raise awareness and funds for Alzheimer's research through the Pat Summitt Foundation. The 2019-20 SEC Win Challenge raised over \$25,000 for the foundation.

BOOKS

CATS IN THE RECORD BOOKS				
	IND. CAREER RECOR	DS	1,000 POINT CLUB	
	SCORING AVERAGE		1. Valerie Still, 2,763	
	1. Valerie Still	23.2	2. RHYNE HOWARD, 2,072	
	2. RHYNE HOWARD	19.9	3. A'dia Mathies, 2,014	
	3. Leslie Nichols	18.2	4. Victoria Dunlap, 1,846	
	4. Pam Browning	14.9	5. Leslie Nichols, 1,797	
	5. A'dia Mathies	14.4	6. Makayla Epps, 1,790	
			7. Maci Morris, 1,692	
	FIELD GOALS MADE		8. Samantha Mahoney, 1,601	
	1. Valerie Still	1,118	9. Pam Browning, 1,598	
	2. Leslie Nichols	757	10. Sara Potts, 1,563	
	3. Rhyne Howard	722	11. Sarah Elliott, 1,502	
	4. A'dia Mathies	712	12. Elisabeth Lukschu, 1,488	
	5. Victoria Dunlap	696	13. Selia "SeSe" Helm, 1,487	
	6. Makayla Epps	668	14. Stacey Reed, 1,482	
	7. Sarah Elliott	657	15. Jennifer O'Neill, 1,449	
	8. Maci Morris	598	16. Tiffany Wait, 1,445	
	9. SeSe Helm	590	17. Jodie Whitaker, 1,433	
	10. Elisabeth Lukschu	586	18. Taylor Murray, 1,359	
			19. Kristi Cushenberry, 1,358	
	3-POINT FIELD GOALS M	ADE	20. Belitta Croley, 1,339	
	1. Sara Potts	271	21. Bria Goss, 1,318	
	2. RHYNE HOWARD	253	22. Stacy McIntyre, 1,215	
	3. Maci Morris	252	23. Maria Donhoff, 1,187	
	4. Jennifer O'Neill	197	24. LaTonya McDole, 1,180	
	5. A'dia Mathies	177	25. Lea Wise, 1,179	
			26. Patty Jo Hedges, 1,176	
	3-POINT FIELD GOALS A		27. Jocelyn Mills, 1,170	
	1. Sara Potts	719	28. Karen Mosley, 1,135	
	2. RHYNE HOWARD	676	29. Janet Timperman, 1,080	
	3. Maci Morris	613	30. Tedra Eberhart, 1,071	
	4. Jennifer O'Neill	564	31. Kim Denkins, 1,057	
	5. Stacey Reed	548	32. Debbie Miller, 1,031	
	2 DT FO 0/ (BAIN) 200	• •	33. Laura Meadows, 1,024	
	3-PT FG % (MIN. 200 ATT		Janee Thompson, 1,024	
	1. Maci Morris	41.1	35. Sandy Harding, 1,023	
	2. Kristi Cushenberry	39.7 37.7		
	3. Sara Potts 4. RHYNE HOWARD	37.7 37.4		
	-	37.4 36.9		
	5. Keyla Snowden	30.9		
	STEALS PER GAME (MIN. 3	75)		
	1. Stacey Reed	2.710		
	2. Leslie Nichols	2.504		
	3. Rita Adams	2.427		
	4. RHYNE HOWARD	2.384		
	5. Victoria Dunlap	2.310		
	6. A'dia Mathies	2.286		
		2.200		

7. Patty Jo Hedges

DOORLE-DOORLES	
1. Valerie Still	66
2. Leslie Nichols	33
 Evelyn Akhator 	31

2.266

- 3. Evelyn Akhator Victoria Dunlap
- 31 5. RHYNE HOWARD 24
- 6. Jocelyn Mills 22
- 7. Kim Denkins
- 20 Samarie Walker 20

3. A'dia Mathies, 2,014
4. Victoria Dunlap, 1,846
5. Leslie Nichols, 1,797
6. Makayla Epps, 1,790
7. Maci Morris, 1,692
8. Samantha Mahoney, 1,601
9. Pam Browning, 1,598
10. Sara Potts, 1,563
11. Sarah Elliott, 1,502
12. Elisabeth Lukschu, 1,488
13. Selia "SeSe" Helm, 1,487
14. Stacey Reed, 1,482
15. Jennifer O'Neill, 1,449
16. Tiffany Wait, 1,445
17. Jodie Whitaker, 1,433
18. Taylor Murray, 1,359
19. Kristi Cushenberry, 1,358
20. Belitta Croley, 1,339
21. Bria Goss, 1,318
22. Stacy McIntyre, 1,215
23. Maria Donhoff, 1,187
24. LaTonya McDole, 1,180
25. Lea Wise, 1,179
26. Patty Jo Hedges, 1,176
27. Jocelyn Mills, 1,170
28. Karen Mosley, 1,135
29. Janet Timperman, 1,080
30. Tedra Eberhart, 1,071
31. Kim Denkins, 1,057
32. Debbie Miller, 1,031
33. Laura Meadows, 1,024

- ura Meadows, 1,024 ee Thompson, 1,024
- ndy Harding, 1,023



KENTUCKY.



WHEN WAS THE LAST TIME ...

SCORING

- A player scored 40+ points: 43, Rhyne Howard, at Alabama, 1-9-20 A player scored 30+ points: 30, Rhyne Howard vs. Georgia, 1-6-22 A player scored 25+ points: 25, Rhyne Howard at Vanderbilt, 1-27-22
- A player scored 20+ points: 24, Dre'una Edwards at Alabama, 2-13-22 Player came off the bench to score 20 or more points: 24, Dre'una Edwards at Alabama, 2-13-22
- Two players score 20 or more points in a game: 23, Rhyne Howard; 21, Jada Walker at LSU, 1-30-22
- Three players had 20 or more points in a game: vs. Morehead St., 11-18-15 (28, Alexis Jennings; 22, Janee Thompson; 21 Makayla Epps) Two players score 30 points or more in a game: n/a
- A player record five or more consecutive 20-plus point games: 8 by Rhyne Howard (20 at Arkansas, 2-9-20; 26 vs. MSU, 2-16-20; 21 at Ole Miss, 2-20-20; 24 vs. SC, 2-23-20; 25 vs. UGA, 2-27-20; 26 at VU, 3-1-20; 24 vs. Tennessee, 3-6-20; 26 vs. Miss. St., 3-7-20)
- A player record four or more consecutive 20-plus point games: 4 by Rhyne Howard (24 vs. Ole Miss, 1-23-22; 29 at Auburn, 1-25-22; 25 at Vanderbilt, 1-27-22; 23 at LSU, 1-30-22)
- A player record three or more consecutive 20-plus point games: 4 by Rhyne Howard (24 vs. Ole Miss, 1-23-22; 29 at Auburn, 1-25-22; 25 at Vanderbilt, 1-27-22; 23 at LSU, 1-30-22)
- A player record back-to-back 20-plus point games: 4 by Rhyne Howard (24 vs. Ole Miss, 1-23-22; 29 at Auburn, 1-25-22; 25 at Vanderbilt, 1-27-22; 23 at LSU, 1-30-22)
- A player record four or more consecutive 25-plus point games: 5 by Rhyne Howard (26 vs. UofL, 12-15-19; 29 at Cal, 12-21-19; 28 at South Carolina, 1-2-20; 37 vs. Tennessee, 1-5-20; 43 at Alabama, 1-9-20)
- A player record back-to-back 30-plus point games: Rhyne Howard 37 vs. Tennessee, 1-5-20; 43 at Alabama, 1-9-20
- A player score 20+ points in the 1st half: 20, Dre'una Edwards vs. UNA, 11-11-21
- A player score 20+ points in the 2nd half and OT: 22, Rhyne Howard vs. Georgia, 1-6-22
- A player hit a last-second shot to win the game: Rhyne Howard at Cal, 12-21-19 (hit the game-winning basket with 3.2 remaining in the contest to put Kentucky up 63-61)
- A freshman score 25 points or more: 25, Rhyne Howard vs. Missouri, 3-8-19

All five starters in double figures: vs. Oklahoma, 3-21-16 No player scored in double figures: vs. LSU, 1-16-03

DOUBLE-DOUBLES

- A player record a double-double: Rhyne Howard (19pts/10rebs) and Dre'una Edwards (10pts/10rebs) vs. TAMU, 2-6-22
- 10-20 Game: Evelyn Akhator (14pts/23rebs), vs. Ohio State, 3-19-17
- **20-20 Game:** Valerie Still (42 pts/20 rbs) vs. Charleston, 12-19-82
- **20-10 Game:** Rhyne Howard (23pts/12rebs), at LSU, 1-30-22
- 30-10 Game: Rhyne Howard (33 pts/10 rbs) at Miss. St., 1-3-21
- More than one player with a double-double in the same game: Rhyne Howard (19pts/10rebs) and Dre'una Edwards (10pts/10rebs) vs. TAMU, 2-6-22
- Three players with a double-double in the same game: Alexis Jennings (28pts/13rebs), Evelyn Akhator (12pts, 16rebs), Makayla Epps (21pts, 11rebs,12asts) vs. Morehead State, 11-18-15
- A player record back-to-back double-doubles: Rhyne Howard (25pts/10rebs) at Vanderbilt, 1-27-22; (23pts/12rebs) at LSU, 1-30-22; (19pts/10rebs) vs. TAMU, 2-6-22
- More than one player record back-to-back double-doubles: Victoria Dunlap (11 pts/12 rbs) and Eleia Roddy (13 pts/10 rbs) vs. NCAT, 1-1-09; Victoria Dunlap (20 pts/15 rbs) and Eleia Roddy (11 pts/10 rbs) vs. Miami (Ohio), 1-3-09

- Double-Double in Points and Rebs: Rhyne Howard (19pts/10rebs) and Dre'una Edwards (10pts/10rebs) vs. TAMU, 2-6-22
- Double-Double in Points and Assists: Rhyne Howard (22pts/10rebs/10asts), vs. Winthrop, 11-21-21
- Double-Double in Points and Blocks: n/a
- Double-Double in Points and Steals: Chasity Patterson (17pts/10stls) vs. Wofford, 12-19-30
- A player record four or more consecutive double-doubles: 5 by Dre'una Edwards (11pts/12rebs) vs. SC Upstate, 12-19-21; (14pts/14rebs) vs. UofL, 12-12-21, (17pts/11rebs) vs. Merrimack, 12-5-21, (19pts/10rebs) vs. WVU, 12-1-21, (122pts/11rebs) vs. La Salle, 11-27-21
- A player record five or more consecutive double-doubles: 5 by Dre'una Edwards (11pts/12rebs) vs. SC Upstate, 12-19-21; (14pts/14rebs) vs. UofL, 12-12-21, (17pts/11rebs) vs. Merrimack, 12-5-21, (19pts/10rebs) vs. WVU, 12-1-21, (122pts/11rebs) vs. La Salle, 11-27-21
- A player record a triple-double in a game: (3rd in school history) Rhyne Howard, vs. Winthrop, (22pts, 10ast, 10 rebs) 11-21-21
- A player record a perfect game (at least five FGs made): Makayla Epps vs. Middle Tennessee, 12-12-14 (6-of-6 FGs)
- 5 or more players score in double figures: 5 at Ole Miss (2-20-20) -Howard (21), Green (10), Patterson (15), Haines (15), Roper (10)
- 6 or more players score in double figures: 6 vs. WCU (12-18-18) Wyatt (16), Morris (13), Howard (18), Murray (11), Paschal (11), Roper (12)
- 7 or more players score in double figures: 8 vs. Lipscomb (11-21-13) - Stallworth (14), Walker (10), Thompson (16), Goss (18), Evans (12), O'Neill (11), Pinkett (15), Harper (12)

FIELD GOALS

Made 12 FG in a game: 12, Rhyne Howard vs. Georgia, 1-6-22 Made 13 FG in a game: 13, Rhyne Howard vs. Georgia, 3-5-21 Made 14 FG in a game: 14, Rhyne Howard at Alabama, 1-9-20 Made 15 FG in a game: 18, Makayla Epps vs. Mississippi State, 1-12-15 Made 16 FG in a game: 18, Makayla Epps vs. Mississippi State, 1-12-15 Made 17 FG in a game: 18, Makayla Epps vs. Mississippi State, 1-12-15 Made 18 FG in a game: 18, Makayla Epps vs. Mississippi State, 1-12-15

FIELD GOALS ATTEMPTED

Attempted 29 FG in a game: 30, Makayla Epps vs. Miss. State, 1-12-15 Attempted 28 FG in a game: 30, Makayla Epps vs. Miss. State, 1-12-15 Attempted 27 FG in a game: 27, Rhyne Howard vs. Tennessee, 1-5-20 Attempted 26 FG in a game: 26, Rhyne Howard at Ole Miss, 2-4-21 Attempted 25 FG in a game: 25, Rhyne Howard vs. Ole Miss, 2-28-21 Attempted 24 FG in a game: 24, Rhyne Howard vs. Ole Miss, 2-28-21 Attempted 23 FG in a game: 23, Rhyne Howard vs. Ole Miss, 1-23-22 Attempted 22 FG in a game: 23, Rhyne Howard vs. Ole Miss, 1-23-22 Attempted 21 FG in a game: 21, Rhyne Howard at Auburn, 1-25-22 Attempted 20 FG in a game: 21, Rhyne Howard at Auburn, 1-25-22

THREE-POINTERS

A player with 5 in a game: 5, Rhyne Howard at Auburn, 1-25-22 A player with 6 in a game: *7, Rhyne Howard at Alabama, 1-9-20 A player with 7 in a game: *7, Rhyne Howard at Alabama, 1-9-20 Attempted 10 or more in a game: 12, Rhyne Howard at Auburn, 1-25-22 Made 7+ in back-to-back games: *7, Rhyne Howard at Alabama, 1-9-20

FREE THROWS

Made 10 FT in a game: 10, Rhyne Howard at Ole Miss, 2-4-21 Made 11 FT in a game: 12, Chasity Patterson vs. Murray St., 11-25-20 Made 12+ FT in a game: 12, Chasity Patterson vs. Murray St., 11-25-20 Attempted 10 FT in a game: 10, Treasure Hunt vs. DePaul, 12-9-21 Attempted 11 FT in a game: 11, Rhyne Howard vs. Ole Miss, 2-28-21





WHEN WAS THE LAST TIME ...

Attempted 12 FT in a game: 14, Rhyne Howard at Ole Miss, 2-4-21 Attempted 15+ FTs in a game: 15, Makayla Epps vs. Miami,11-11-16 Hit 100% (10+ attempts): Jaida Roper, 02-27-20 (11-11) vs. Georgia

REBOUNDS

A player with 10+ rebounds: 10, Rhyne Howard/Dre'una Edwards vs. TAMU, 1-30-22

- A player with 11+ rebounds: 12, Rhyne Howard at Vanderbilt 1-30-22
 A player with 12+ rebounds: 12, Rhyne Howard at Vanderbilt 1-30-22
 A player with 13+ rebounds: 16, Rhyne Howard vs. Ole Miss, 2-28-21
 A player with 15+ rebounds: 16, Rhyne Howard vs. Ole Miss, 2-28-21
 A player with 15+ rebounds: 16, Rhyne Howard vs. Ole Miss, 2-28-21
 A player with 16+ rebounds: 16, Rhyne Howard vs. Ole Miss, 2-28-21
 A player with 16+ rebounds: 16, Rhyne Howard vs. Ole Miss, 2-28-21
 A player with 16+ rebounds: 23, Evelyn Akhator vs. Ohio St., 3-19-17
 A player with 19+ rebounds: 23, Evelyn Akhator vs. Ohio St., 3-19-17
 A player with 20+ rebounds: 23, Evelyn Akhator vs. Ohio St., 3-19-17
 A player with 21+ rebounds: 23, Evelyn Akhator vs. Ohio St., 3-19-17
 A player with 25+ rebounds: 27, Valerie Still vs. National College, 2-9-82
 A player with back-to-back games with 15+ rebounds: Evelyn Akhator 15 rebs at Alabama (1-12-17); 16 rebs vs. Georgia (1-15-17)
- 10+ Rebs in 3 consecutive games: 3, Rhyne Howard (Jan. 27-Feb. 6)

10+ Rebs in four consecutive games: 5, Dre'una Edwards (11-27 - Present)

10+ Rebs in five consecutive games: 5, Dre'una Edwards (11-27 - Present)

10+ Rebs in six consecutive games: 7, Eleia Roddy (2008)

Two players grab 10+ rebounds in a game: 10, Rhyne Howard and 10, Dre'una Edwards vs. TAMU, 2-6-22

Three players grab 10+ rebounds in a game: 16, Akhator; 13, Jennings; 11, Epps vs. Morehead State, 11-18-15

ASSISTS

- A player with 8+ assists in a game: 8, Jazmine Massengill, vs. Merrimack, 12-5-21
- A player with 9+ assists in a game: 9, Jazmine Massengill, vs. WVU, 12-1-21
- A player with 10+ assists in a game: 10, Rhyne Howard, vs. Winthrop, 11-21-21

A player with 11+ assists in a game: 11, Taylor Murray vs. UF, 2-19-17

A player with 12+ assists in a game: 12, Makayla Epps vs. Morehead State, 11-18-15

BLOCKS

- A player with 5 or more blocks in a game: 6, Nyah Leveretter at Vanderbilt, 1-27-22
- A player with 6 or more blocks in a game: 6, Nyah Leveretter at Vanderbilt, 1-27-22
- A player with 7 or more blocks in a game: *7, DeNesha Stallworth vs. Texas A&M, 2-18-13

STEALS

A player with 5 steals in a game: 5, Dre'una Edwards vs. TAMU, 2-6-22
A player with 6 steals in a game: 6, Rhyne Howard vs. SC Upstate, 12-19-21
A player with 7 steals in a game: 7, Rhyne Howard vs. Tennessee, 2-11-21
A player with 8 steals in a game: 10, Chasity Patterson vs. Wofford, 12-19-20
A player with 9 steals in a game: 10, Chasity Patterson vs. Wofford, 12-19-20
A player with 10 steals in a game: 10, Chasity Patterson vs. Wofford, 12-19-20
A player with 10 steals in a game: 10, Chasity Patterson vs. Wofford, 12-19-20
A player with 11 or more steals in a game: *11, Leslie Nichols vs. Louisville, 2-14-86

MINUTES

Played every minute of a game: 40 Rhyne Howard at UofL, 12-12-21 Played over 40 minutes: 44, Rhyne Howard vs. TAMU, 2-6-22 Played over 45 minutes: 45, Makayla Epps & Makenzie Cann at Louisville, 12-4-16

Played over 50 minutes: 51, Kastine Evans vs. Baylor - 4OT, 12-6-13

FOULS

Four or more UK players foul out in a game: Jennifer Humphrey, Sarah Elliott, Chanté Bowman, Brittany Edelen vs. Louisville, 12-3-06

THE LAST TIME KENTUCKY...

Won a game by 20 or more pts: +23 (67-44) vs. SC Upstate, 12-19-21 Won an SEC game by 20 or more pts: +21 (86-65) vs. Tennessee, 3-6-20 Won a game by 30 or more pts: +34 (90-56) vs. Merrimack, 12-5-21 Won an SEC game by 30 or more pts: +42 (94-52) at Ole Miss, 2-20-20 Won a game by 40 or more pts: +45 (92-47) vs. Winthrop, 11-21-21 Won an SEC game by 40 or more points: +42 (94-52) at Ole Miss, 2-20-20 Won a game by 50 or more pts: +61 (98-37) vs. Wofford, 12/19/20 Won an SEC game by 50 or more pts: +61 (98-37) vs. Wofford, 12/19/20 Won an SEC game by 50 or more pts: +53 (100-47) vs. Miss. St., 1-17-13 Won a game by 60 or more pts: +61 (98-37) vs. Wofford, 12/19/20 Won a game by 60 or more pts: +75 (100-25) vs. Jacksonville St.,11-15-11 Scored 100 pts or more in a game: 100 vs. Evansville, 12-5-17 Scored 100 pts or more in an SEC game: 108 vs. Ole Miss, 2-13-14 Scored 90 points or more in a game: 90 vs. Merrimack, 12-5-21

Scored 90 points or more in three straight games: 96 vs. Wagner, 11-10-13; 103 vs. Georgia Southern, 11-13-13; 96 vs. Central Michigan, 11-17-13

Scored 90 points or more in four straight games: 4 - 96 vs. Wagner, 11-10-13; 103 vs. Georgia Southern, 11-13-13; 96 vs. Central Michigan, 11-17-13, 116 vs. Lipscomb 11-12-13

Scored 80 points or more in a game: 84 vs. Georgia, 1-6-22 Scored 50 points or more in the first half: 50 vs. Winthrop, 11-21-21 Scored 50 points or more in the second half: 63 vs. UNA, 11-11-21 Scored 60 points or more in first half: 60 vs. Grambling, 12-29-13 Scored 60 points or more in second half: 63 vs. UNA, 11-11-21 Lost a game by 20 or more points: -25 (77-52) vs. Florida, 1-20-22 Lost a game by 30 or more points: -30 (93-63) vs. South Carolina, 3-5-16 Lost a game by 40 or more points: -44 (39-83) vs. Tennessee, 1-27-2001 Lost an SEC game by 40 or more pts: -44 (39-83) vs. Tennessee, 1-27-01 Lost a game by 50 or more points: -72 (38-110) vs. Tennessee, 1-21-01 Lost a game by 60 or more points: -72 (38-110) vs. Tennessee, 1-21-01 Lost a game by 70 or more points: -72 (38-110) vs. Tennessee, 1-21-01 Allowed 100 points: 103 by Arkansas, 2-3-20 Allowed 90 or more points: 94 by DePaul, 12-9-21 Scored fewer than 50 points: 50 vs. S. Carolina, 2-10-22 Scored fewer than 40 points: 36 vs. LSU, 12-18-2005 Scored fewer than 25 points in a half: 17 (1st) vs. S. Carolina, 2-10-22 Scored fewer than 20 points in a half: 17 (1st) vs. S. Carolina, 2-10-22 Held opponent to 50 points or fewer: 44 vs. SC Upstate, 12-19-21 Held opponent to 40 points or fewer: 44 vs. SC Upstate, 12-19-21 Held opponent to 30 points or fewer: 24 by Jackson St., 11-29-15 Held opponent to 20 pts or fewer in the 1st half: 18 vs. Missouri, 1-31-21 Held opponent to 20 pts or fewer in the 2nd half: 16 vs. Presby., 11-9-21 Held SEC opp. to 20 pts or fewer in the 1st half: 18 vs. Missouri, 1-31-21 Held an opponent to 10 points or fewer in the first half: *9 by

Charleston Southern, 12-10-04

Held an opponent to 10 points or fewer in the second half: *7 by Jackson St., 11-29-15

Won a game after trailing at the half: Indiana, 12-6-20 (36-23) Won a game after trailing 10+ at the half: Indiana, 12-6-20 (36-23) Won an SEC game after trailing at the half: at Tenn., 1-5-20 (33-35) Won after trailing at the half at home: vs. Indiana, 12-6-20 (36-23) Won after trailing at the half on the road: at K-State, 12-3-20 (27-25) Scored 100 or more points and lost: n/a

Scored 80 points or more and lost: vs. DePaul, 12-9-21 (94-85) Scored 50 points or fewer and won: 50 at Virginia, 11-16-19

KENTUCKY. women's basketball



- Game decided by one point: vs. Louisville, 12-15-19 (L, 67-66) Game decided by two points: at Cal, 12-21-19 (63-61) Game decided by three points: at Virginia, 11-16-19 (50-47)
- Shot 50 percent or better vs. non-conference opponent: 53.7% (36of-64) vs. Merrimack, 12-5-21
- Shot 50% or better vs. SEC opponent: 50.0% (27-of-54) at LSU, 1-30-22 Shot 50 percent or better in consecutive games:
 - 50.9% (29-57), vs. WVU, 12-1-21; 53.7% (36-67), vs. Merrimack, 12-5-21
- Shot 55 percent or better: 56.7 vs. Austin Peay, 12-1-19
- Shot 60 percent or better: 64.7 vs. Alabama, 1-25-18
- Shot 70 percent or higher in a half: 71.4 (1st half) vs. Middle Tenn., 12-15-18
- **Shot 60 percent or higher from 3:** 60.0 vs. Middle Tenn., 12-15-18 **Shot 30 percent or lower:** 27.3 vs. Florida, (18-of-66), 1-20-22
- Shot 30 percent of lower: 27.5 v3. Honda, (18 of 00), 1.20.22 Shot 20 percent or lower: 20.0 vs. Georgia, (12-of-60), 3-02-07
- Shot 26 percent of lower 20.6 v3. Georgia, (12 of 66), 5 62 67 Shot 15% or lower in a half: 13.6 (1st half) vs. USC (3-of-22), 3-2-08 Held an opponent to lower than 30 percent: 29.2% (19-of-65) by
 - La Salle, 11-27-21
- Held an opponent to lower than 20 percent: 15.6% (7-of-45) by Jackson State, 11-29-15
- Held an opponent to lower than 15 percent in a half: 8.5% (1st half) vs. Wofford, 12-19-20
- Opponent shot 50 percent or better: 51.3% by DePaul (39-76), 12-9-21
- Opponent shot 60 percent or better: 61.0% by SC (36-of-59), 1-2-20
- Opponent shot 50 percent or better in consecutive games: Two straight - Florida, 58.0% (29-of-50), 1-31-16; South Carolina, 52.0% (26-of-50), 2-4-16
- Did not hit a 3-pointer: vs. DePaul, 12-9-21 (0-of-14)
- Held opponent without a **3-pointer**: South Carolina, 12-23-20 (0-of-5) Held consecutive opponents without a **3-pointer**: Delaware State,
 - 11-10-12 (0-of-0) and Baylor, 11-13-12 (0-3)
- **Opponent hit 10 or more 3-pointers:** 10 by Iowa, 3-23-20
- Hit 10 or more 3-pointers: 11 vs. WVU, 12-1-21
- Hit 11 or more 3-pointers: 11 vs. WVU, 12-1-21
- Hit 12 or more 3-pointers: 14 at Miss. State, 1-3-21
- Hit 13 or more 3-pointers: 14 at Miss. State, 1-3-21
- Hit 16 or more 3-pointers: *16 at Alabama, 1-9-20
- Hit 10+ 3s in three straight games: *Four straight Charlotte 10
- (12/04), Samford 11 (12/08), Winthrop 13 (12/11), UofL (12/15) Pulled down 60 or more rebounds: *67 vs. Morehead State, 11-18-15
- Pulled down 65 or more rebounds: 67 vs. Morehead State, 11-18-15
- Had 20 or more Reb. than Opp: 23 vs. UNA, 11-11-21 (50-27)
- Had 30 or more assists in a game: 30 vs. Merrimack, 12-5-21
- Had 20 or more assists in a game: 21 vs. WVU, 12-1-21
- Had 20 or more assists in three straight games: 4 32 vs. Morehead St.,11-18-15; 24 vs. Colorado 11-22-15; 26 vs. Eastern Michigan
 - 11-25-15; 22 vs. Jackson State 11-29-15
- Had 20 or more assists in four straight games: 32 vs. Morehead St., 11-18-15; 24 vs. Colorado 11-22-15; 26 vs. Eastern Michigan 11-25-15; 22 vs. Jackson State 11-29-15
- Had 20 or more assists in five straight games: 26 vs. Louisville (2/23/82); 25 vs. Alabama (2/26/82); 29 vs. LSU (2/27/82), 27 vs. Tennessee (2/28/82) and 24 vs. Illinois (3/14/82)
- Had 19 or more blocks in a game: *19 vs. North Carolina A&T, 12-6-05 Had 10 or more blocks in a game: 10 vs. WVU, 12-1-21 Opponent had 10 or more blocks in a game: 10 vs. S.Carolina, 1-10-21 Had 15 or more steals in a game: 16 vs. Winthrop, 11-21-21 Had 20 or more steals in a game: 23 vs. Alabama State, 11-7-18 Had 25 or more steals in a game: *28 vs. West Virginia, 12-12-93 Opponent had 15 or more steals in a game: 17 by LSU, 1-17-19 Forced 30 or more turnovers in a game: 33 vs. Wofford, 12-19-20 Forced 30 or more turnovers in an SEC game: 31 vs. Tennessee, 3-3-13

- Forced 40 or more turnovers in a game: 43 vs. Alabama State, 11-7-18 Committed 30 or more turnovers in a game: 30 at Florida, 1-31-16 Committed 30 or more turnovers and won: 34 vs. Green Bay, 3-19-12 Committed five turnovers or fewer: 5 vs. NC State, 3-25-19 Committed 10 turnovers or fewer in a non-con game: 10 vs. Wofford,
- 12-19-20 Committed 10 turnovers or fewer in an SEC game: 9 at Florida, 2-15-21
- Opponent committed fewer than 10 turnovers: 8 by LSU, 1-30-22 Attempted 40 FT: 42 vs. Tennessee St., 3-20-15
- Attempted fewer than five FT: 4 vs. South Carolina, 1-13-11
- Made 30 FT: 31 vs. Tennessee St., 3-20-15
- Made 40 FT: 49* vs. Baylor, 12-6-13
- Hit 100 percent from the free-throw line (min. 10 made): *12-of-12 vs. Missouri, 1-13-13
- Won an overtime game: at Miss. State, 1-3-21, (92-86) (A) 10T Lost an overtime game: vs. Missouri, 3-8-19 (70-68) (N) 10T Played a double-overtime game: vs. Miss. State, 2-12-15 (92-90) (H) Played a triple-overtime game: vs. Baylor, 12-6-13 (133-130) (N) 40T Played a quadruple-overtime game: vs. Baylor, 12-6-13 (133-130) (N) 40T Started three freshmen in a game: (Evans, Conwright, Drake) vs. UTC, 12-11-10
- Started four freshmen in a game: (Mendeng, Helm, Hawthorne, Stoglin) vs. Tennessee, 1-27-2001
- Defeated a Top-5 opponent: 2-23-17 #22/rv UK 78 #3/2 vs. Miss. State 75 (OT) (H)
- Defeated a Top-10 opponent: 12-31-20 #13/11 UK 75 vs. #10/10 Arkansas 64 (H)
- Defeated a Top-25 opponent: 1-6-22- #21/20 UK 84 vs. #15/14 Georgia 76 (H)
- Defeated a Top-25 non-conference opponent at home: 1-6-22 -#21/20 UK 84 - vs. #15/14 Georgia 76 (H)
- Defeated a Top-25 non-conference opponent on the road: 11-15-15 -#17/18 UK 68 - #15/15 Arizona State 64 (A)
- Defeated a Top-25 opponent at a neutral site: 11-22-18 #rv UK 85 -#17 vs. USF 63 (N) - 2018 Paradise Jam
- Defeated a Top-10 SEC opponent at home: 2-11-21 #20/18 UK 71 vs. #16/19 Tennessee 64 (H)
- Defeated a Top-25 SEC opponent at home: 1-6-22- #21/20 UK 84 vs. #15/14 Georgia 76 (H)
- Defeated a Top-25 opponent on the road: 2-25-21- #19/17 UK 62 vs. #17/18 Georgia 58 (A)
- Defeated a Top-25 SEC opponent on the road: 1-3-21- #13/11 UK 92 vs. #12/13 Mississippi State 86 (A)
- Defeated a Top-10 opponent on the road: 12-7-14 UK 77 #7/7 Louisville 68 (A)
- Defeated a Top-10 SEC opponent on the road: 2-16-14 UK 75 #8/8 Tennessee 71 (A)
- Was defeated by an unranked opp. (while ranked) at home: vs. Ole Miss (63-54), 1-23-22 (#23/22)
- Was defeated by an unranked opp. (while ranked) on the road: at Ole Miss (60-72), 2-4-21 (#15/14)
- Was defeated by an unranked opp. (while ranked) at a neutral site: vs. lowa (86-72), 3-23-21 (#18/19)

* Denotes a school record



TOP-10 HOME GAMES ATTENDANCES INCLUDES RUPP ARENA)

	1.	23,705	Duke !	12/22/13
	2.	22,075	Baylor !	11/17/14
	3.	18,488	DePaul !	12/07/12
	4.	17,150	Duke !	12/20/15
	5.	14,508	Duke !	12/08/11
	6.	14,425	Louisville !	12/10/15
	7.	13,689	Tennessee !	01/26/06
	8.	10,622	Old Dominion	02/05/83
	9.	10,390	Rutgers !	01/12/80
	10.	10,192	Louisville !	12/28/06

TOP-10 MEMORIAL

	LULI	SEUMAIIENDANL	ES
1.	10,622	Old Dominion	02/06/83
2.	8,429	Tennessee	01/29/04
3.	8,223	Auburn	02/18/83
4.	8,200	Tennessee	02/09/83
5.	8,130	Tennessee	01/23/00
6.	7,965	Tennessee	03/03/13
7.	7,963	Louisville	12/11/13
8.	7,961	Tennessee	01/12/12
9.	7,951	Louisville	12/04/11
10.	7,888	Florida	01/22/12
	2. 3. 4. 5. 6. 7. 8. 9.	1. 10,622 2. 8,429 3. 8,223 4. 8,200 5. 8,130 6. 7,965 7. 7,963 8. 7,961 9. 7,951	2. 8,429 Tennessee 3. 8,223 Auburn 4. 8,200 Tennessee 5. 8,130 Tennessee 6. 7,965 Tennessee 7. 7,963 Louisville 8. 7,961 Tennessee 9. 7,951 Louisville

HOME COURT WINNING STREAKS (INCLUDES RUPP ARENA)

Games	Began	Ended
34	Feb. 13, 2011	Feb. 3, 2013
30	Feb. 12, 1980	Jan. 31, 1982
25	March 19, 2009	Jan. 9, 2010
19	Feb. 23, 1982	Feb. 9, 1983
14	Jan. 31, 1990	Jan. 27, 1991
13	Jan. 30, 1984	Jan. 13, 1985
13	March 2, 2014	Jan. 29, 2015
11	Feb. 7, 1987	Jan. 7, 1988
11	Feb. 10, 1979	Feb. 2, 1980
). 10	Nov. 19, 2004	Jan. 27, 2005
	34 30 25 19 14 13 13 11 11	34 Feb. 13, 2011 30 Feb. 12, 1980 25 March 19, 2009 19 Feb. 23, 1982 14 Jan. 31, 1990 13 Jan. 30, 1984 13 March 2, 2014 11 Feb. 7, 1987 11 Feb. 10, 1979

KENTUCKY ATTENDANCE AVERAGES LAST 15 YEARS

		- LAJ 15 1	
Year	Total	(Games) Rank	Avg. PG
2003-04	72,533	(14 games) 16th	5,182
2004-05	90,663	(19 games) 20th	4,772
2005-06	77,411	(15 games) 20th	5,161
2006-07	87,943	(15 games) 13th	5,863
2007-08	85,769	(18 games) 23rd	4,756
2008-09	75,194	(17 games) 21st	4,423
2009-10	95,615	(17 games) 14th	5,624
2010-11	95,453	(15 games) 11th	6,364
2011-12	113,068	(18 games) 13th	6,282
2012-13	104,447	(17 games) 11th	6,144
2013-14	121,089*	(18 games) 9th	6,727*
2014-15	108,436	(17 games) 8th	6,379
2015-16	116,164	(18 games) 8th	6,454
2016-17	104,252	(20 games) 14th	5,213
2017-18	82,984	(16 games) 15th	5,187
2018-19	85,807	(18 games) 18th	4,767
2019-20	80,853	(17 games) 19th	4,756
* - SCHOOL	RECORD		



Memorial Coliseum (8,000)

- The Coliseum covers an entire city block and has as much space as a seven-story office building. It currently has a capacity of 8,000.
- The Coliseum was built in 1950 and serves as a memorial to every Kentuckian who lost their life serving their country.
- A massive new LED video board spanning approximately 1,800 square feet with dimensions of 30 feet by 60 feet was installed in Memorial Coliseum in 2018.
- Wildcat fans are passionate about their basketball, that's why UK has ranked in the nation's top 20 and in the SEC's top four in attendance 11 straight years.
- UK averaged 5,186 fans per game in 2017-18 which ranked 15th nationally.
- UK drew 116,164 fans for its home games in 2015-16 the second-highest total attendance in school history.



Rupp Arena (23,500)

- Rupp Arena is entering its 45th season.
- An awesome structure in sight and scope, the arena is divided into two seating areas. The lower level features 10,000 cushioned theater seats while the upper arena has new chairback seats on the sidelines. The latter can be visually isolated to provide more natural setting for small shows.
- The Wildcats command an exclusive and updated state-of-the-art locker room, while other amenities include six team-size dressing rooms and eight smaller units.
- In 2013-14, UK set the new single-game attendance record when 23,706 fans saw UK face No. 2 Duke in Rupp Arena on Dec. 22, 2013. The attendance marked the largest crowd ever to see a college women's hoops game in the Commonwealth the previous mark was 22,152 for the first Kentucky-Louisville game played in the KFC Yum! Center on Dec. 5, 2010.
- In 2015-16, Kentucky packed 17,150 fans in Rupp Arena on Dec. 20 against Duke, which was the fourth-largest home crowd in program history. On Dec. 10, the Wildcats had 14,425 fans at the historic arena, which was the sixth-largest home crowd in school history.



NTUĽ K WOMEN'S BASKETBALL



MISCELLANEOUS AND SPECIALTY STATS

LEADING SCORER	Olivia Ow
Rhyne Howard 14	1.
Dre'una Edwards 5 Robyn Benton 2	
Robyn Benton 2	Dre'una E
LEADING REBOUNDER	Die und E
Rhyne Howard 11	FIRST TO
Dre'una Edwards 7	
Treasure Hunt 4	
Robyn Benton 1 Olivia Owens 1	
	Dre'una E
LEADER IN ASSISTS	Olivia Ow
Jazmine Massengill 11	
Rhyne Howard	
Dre'una Edwards 3 Jada Walker 3	
Jaua Walkel	Olivia (
CHARGES DRAWN	Dre'un
Kentucky 19	
Rhyne Howard 6	
Emma King E Jada Walker 2	
Robyn Benton	1
Jazmine Massengill	
Olivia Owens 1	
Opponent 23	8 vs. Winth
10-SEC. BACKCOURT VIOLATION FORCE Kentucky	
Opponent 1	
	LARGEST
5-SEC. OUT-OF-BOUNDS CALLS FORCE	at South (
Kentucky 2	
Opponent 0) <u>LARGEST</u> vs. Florida
SHOT CLOCK VIOLATIONS FORCE	
Kentucky	
Opponent 9	vs. Winth
20-POINT SCORING GAMES	LARGEST
Rhyne Howard 13 Dre'una Edwards 5	
Robyn Benton	
Jada Walker 1	
30-POINT SCORING GAMES Rhvne Howard	LARGEST
Rhyne Howard 1	at Tennes
40-POINT SCORING GAMES	LARGEST
n/a	at Tennes
DOUBLE-FIGURE SCORING GAME	
Rhyne Howard 18 Dre'una Edwards 13	8 at Tennes
Jada Walker 11	3
Jada Walker 11 Robyn Benton 9	LARGEST
Robyn Benton 9 Jazmine Massengill 7	B LARGEST at Tennes
Robyn BentonSJazmine Massengill7Treasure Hunt5	B LARGEST at Tennes 5 MOST CC
Robyn Benton 9 Jazmine Massengill 7	B LARGEST at Tennes MOST CC
Robyn Benton 9 Jazmine Massengill 7 Treasure Hunt 9 Emma King 1	A LARGEST at Tennes MOST CC vs. Presby
Robyn BentonSJazmine Massengill7Treasure Hunt5	A LARGEST at Tennes MOST CC vs. Presby
Robyn Benton 9 Jazmine Massengill 7 Treasure Hunt 9 Emma King 1 DOUBLE-FIGURE REBOUND GAM 7 Dre'una Edwards 6 Rhyne Howard 7	LARGEST at Tennes MOST CC vs. Presby ES MOST CC vs. South
Robyn Benton S Jazmine Massengill T Treasure Hunt S Emma King S DOUBLE-FIGURE REBOUND GAM Dre'una Edwards G	LARGEST at Tennes most cc vs. Presby MOST cc vs. South Most cc
Robyn BentonSJazmine Massengill7Treasure Hunt5Emma King1DOUBLE-FIGURE REBOUND GAMDre'una Edwards6Rhyne Howard7Treasure Hunt1	LARGEST at Tennes most cc vs. Presby most cc vs. South Most cc ws. South Most cc vs. Indian
Robyn Benton 9 Jazmine Massengill 7 Treasure Hunt 9 Emma King 1 DOUBLE-FIGURE REBOUND GAM 7 Dre'una Edwards 6 Rhyne Howard 7 Treasure Hunt 1 20-PLUS REBOUNDING GAMES 1	LARGEST at Tennes most cc vs. Presby MOST cc vs. South Most cc
Robyn BentonSJazmine Massengill7Treasure Hunt5Emma King1DOUBLE-FIGURE REBOUND GAMDre'una Edwards6Rhyne Howard7Treasure Hunt1	LARGEST at Tennes most cc vs. Presby most cc vs. South Most cc ws. South Most cc vs. Indian
Robyn Benton 9 Jazmine Massengill 7 Treasure Hunt 9 Emma King 1 DOUBLE-FIGURE REBOUND GAM 7 Dre'una Edwards 6 Rhyne Howard 7 Treasure Hunt 1 20-PLUS REBOUNDING GAMES n/a SEASON DOUBLE-DOUBLES 1	 LARGEST at Tennes at Tennes WOST CC vs. Presby MOST CC vs. South MOST CC vs. Florida MOST CC vs. South
Robyn Benton 9 Jazmine Massengill 7 Treasure Hunt 9 Emma King 1 DOUBLE-FIGURE REBOUND GAM Dre' una Edwards 6 Rhyne Howard 7 Treasure Hunt 1 20-PLUS REBOUNDING GAMES 7 n/a 5 SEASON DOUBLE-DOUBLES Dre'una Edwards Dre'una Edwards 6	LARGEST at Tennes at Tennes MOST CC vs. Presby ES MOST CC vs. South MOST CC vs. Indian vs. Florida MOST CC vs. South vs. South
Robyn Benton 9 Jazmine Massengill 7 Treasure Hunt 9 Emma King 1 DOUBLE-FIGURE REBOUND GAM 7 Dre'una Edwards 6 Rhyne Howard 7 Treasure Hunt 1 20-PLUS REBOUNDING GAMES n/a SEASON DOUBLE-DOUBLES 1	LARGEST at Tennes at Tennes MOST CC vs. Presby ES MOST CC vs. South MOST CC vs. Indian vs. Florida MOST CC vs. South LARGEST
Robyn Benton G Jazmine Massengill 7 Treasure Hunt S Emma King 1 DOUBLE-FIGURE REBOUND GAM Dre'una Edwards G Rhyne Howard 7 Treasure Hunt 1 20-PLUS REBOUNDING GAMES n/a SEASON DOUBLE-DOUBLES Dre'una Edwards G Dre'una Edwards G G Rhyne Howard 7 G	LARGEST at Tennes at Tennes MOST CC vs. Presby ES MOST CC vs. South MOST CC vs. Indian vs. Florida MOST CC vs. South vs. South
Robyn Benton 9 Jazmine Massengill 7 Treasure Hunt 5 Emma King 1 DOUBLE-FIGURE REBOUND GAM Dre' una Edwards 6 Rhyne Howard 7 Treasure Hunt 1 20-PLUS REBOUNDING GAMES 7 n/a 5 SEASON DOUBLE-DOUBLES 0 Dre'una Edwards 6 Rhyne Howard 7 TECHNICAL FOULS 7	Amplify LARGEST at Tennes Tennes at Tennes WOST CC vs. Presby Wost CC vs. South MOST CC vs. Indian vs. Florida MOST CC vs. South Mathematical Control Vs. South Mathematical Control Mathematical Control Mathematical Control Vs. South Mathematical Control Mathematical Control Mathmatical Control
Robyn Benton 9 Jazmine Massengill 7 Treasure Hunt 5 Emma King 1 DOUBLE-FIGURE REBOUND GAM Dre' una Edwards 6 Rhyne Howard 7 Treasure Hunt 1 20-PLUS REBOUNDING GAMES 7 n/a 7 SEASON DOUBLE-DOUBLES 7 Dre'una Edwards 6 Rhyne Howard 7 TECHNICAL FOULS 7 Kentucky 1 Jazmine Massengill 1	LARGEST at Tennes at Tennes MOST CC vs. Presby ES MOST CC vs. South MOST CC vs. Indian vs. Florida MOST CC vs. South LARGEST vs. Winth LARGEST vs. Florida
Robyn Benton 9 Jazmine Massengill 7 Treasure Hunt 5 Emma King 1 DOUBLE-FIGURE REBOUND GAM Dre' una Edwards 6 Rhyne Howard 7 Treasure Hunt 1 20-PLUS REBOUNDING GAMES 7 n/a 5 SEASON DOUBLE-DOUBLES 0 Dre'una Edwards 6 Rhyne Howard 7 TECHNICAL FOULS 7	LARGEST at Tennes at Tennes MOST CC vs. Presby ES MOST CC vs. South MOST CC vs. Indian vs. Florida MOST CC vs. South LARGEST vs. South MOST CC vs. South LARGEST vs. Florida Vs. Florida
Robyn Benton G Jazmine Massengill 7 Treasure Hunt S Emma King 3 DOUBLE-FIGURE REBOUND GAM Dre'una Edwards G Rhyne Howard 7 Treasure Hunt 3 20-PLUS REBOUNDING GAMES n/a SEASON DOUBLE-DOUBLES Dre'una Edwards Dre' una Edwards G Rhyne Howard 7 TECHNICAL FOULS 1 Kentucky 1 Jazmine Massengill 3 Opponent 4	LARGEST at Tennes at Tennes at Tennes MOST CC vs. Presby ES MOST CC vs. South MOST CC vs. Indian vs. Florida MOST CC vs. South LARGEST vs. Vinth LARGEST Vs. Florida LARGEST
Robyn Benton G Jazmine Massengill 7 Treasure Hunt S Emma King 1 DOUBLE-FIGURE REBOUND GAM Dre'una Edwards G Rhyne Howard 7 Treasure Hunt 1 20-PLUS REBOUNDING GAMES n/a SEASON DOUBLE-DOUBLES Dre'una Edwards Dre'una Edwards G Rhyne Howard 7 TECHNICAL FOULS Kentucky Jazmine Massengill 1 Opponent 2 UK'S FIRST SUBSTITUTION 2	Amost CC Amost CC Vs. Presby Es MOST CC Vs. Presby Es MOST CC Vs. South Most CC vs. Indian vs. Florida MOST CC vs. South LARGEST vs. Florida LARGEST vs. UNA
Robyn Benton G Jazmine Massengill 7 Treasure Hunt S Emma King 3 DOUBLE-FIGURE REBOUND GAM Dre'una Edwards G Rhyne Howard 7 Treasure Hunt 3 20-PLUS REBOUNDING GAMES n/a SEASON DOUBLE-DOUBLES Dre'una Edwards Dre' una Edwards G Rhyne Howard 7 TECHNICAL FOULS 1 Kentucky 1 Jazmine Massengill 3 Opponent 4	LARGEST at Tennes at Tennes at Tennes ws. Presby ES MOST CC vs. Presby ES MOST CC vs. South MOST CC vs. Indian vs. Florida MOST CC vs. South LARGEST vs. Winth LARGEST vs. Florida LARGEST vs. UNA

PHISCELLANEOC	
Dlivia Owens Nyah Leveretter Treasure Hunt Emma King Dre'una Edwards	2 4 1 3
Ryne Howard ada Walker Treasure Hunt azmine Massengill Ore'una Edwards Dlivia Owens Vyah Leveretter	6 6 3 2 2 1 1
UMP BALLS CONTROLLED Kentucky Olivia Owens Dre'una Edwards Opponent	8 2 6 14
RUNS OF 10 OR BETTER Kentucky Opponent	9 8
ARGEST HALFTIME LEAD /s. Winthrop	28
ARGEST HALFTIME LEAD (SEC /s. Texas A&M	2) 12
ARGEST HALFTIME DEFICIT	14
ARGEST HALFTIME DEFICIT (S /s. Florida	5 EC) 18
ARGEST UK LEAD rs. Winthrop	53
ARGEST UK WIN /s. Winthrop	45
ARGEST UK WIN (SEC) at Auburn	12
ARGEST UK DEFICIT It Tennessee	31
ARGEST UK DEFICIT (SEC) at Tennessee	31
ARGEST UK LOSS at Tennessee	26
ARGEST UK LOSS (SEC) at Tennessee	26
MOST CONSECUTIVE POINTS rs. Presbyterian	22
MOST CONSECUTIVE POINTS (rs. South Carolina	<u>SEC)</u> 9
MOST CONSECUTIVE OPP. POI rs. Indiana rs. Florida	NTS 11 11
MOST CONSECUTIVE OPP. PTS (rs. South Carolina	(<u>SEC)</u> 10
ARGEST LEAD IN 1ST HALF	28
ARGEST DEFICIT IN 1ST HALF rs. Florida	18
ARGEST LEAD IN 2ND HALF	12

	SP	ECIALTY S	TATS		
PP - Points in the pain	t; POT - Poir	nts off turne	overs; 2nd -	Second-ch	ance points;
FB - Fast break points;	BP - Bench	points			
	KENT	UCKY/OPP	ONENT		
Opponent	PP	POT	2nd	FB	BP
Presbyterian	50/26	39/9	17/6	14/4	34/18
N. Alabama	58/22	27/10	30/4	14/4	28/8
Indiana	34/44	12/13	13/20	8/14	18/4
Winthrop	52/20	36/4	27/6	19/4	18/26
La Salle	28/18	14/8	4/13	9/0	13/21
West Virginia	32/30	17/8	21/5	7/6	20/14
Merrimack	52/20	38/6	12/9	23/9	21/24
DePaul	50/62	16/22	12/1	16/11	10/16
Louisville	28/32	9/21	6/8	6/8	8/18
USC Upstate	38/26	38/13	12/8	12/0	10/22
Georgia	48/44	20/14	4/8	13/10	7/16
S. Carolina	22/54	13/8	15/12	10/6	15/15
Tennessee	28/40	14/14	8/22	19/12	9/39
Florida	16/40	16/15	8/12	6/6	2/25
Ole Miss	24/34	11/20	12/9	3/7	6/15
Auburn	24/22	13/5	13/7	4/5	14/15
Vandy	26/26	9/23	13/16	10/10	9/9
LSU	26/34	8/22	16/22	7/16	14/2
Texas A&M	24/22	10/13	11/5	4/2	13/7
S. Carolina	26/46	17/13	4/21	11/8	12/19
Alabama	34/34	18/10	17/8	15/5	39/9
Miss. State	0.70.	10/10	2//0	10/0	
Vandy					
Arkansas					
Missouri					
Auburn					
Aubum					
Total	686/662	277/261	258/211	215/1/2	201/222
Total	686/662	377/261	258/214	215/142	281/333
		·			·
CLUTCH FR	REE THROW	/S - INDIVI	DUAL/SEA	SON TOTA	LS
CLUTCH FR (final three min	REE THROW	/S - INDIVI lation and	DUAL/SEA	SON TOTA a six-point	LS
CLUTCH FR (final three min Player	REE THROW	/S - INDIVI lation and FT-FTA	DUAL/SEA	SON TOTA a six-point Pct.	LS
CLUTCH FR (final three min Player Rhyne Howard	REE THROW	/S - INDIVI lation and FT-FTA 11-13	DUAL/SEA	SON TOTA a six-point Pct. .846	LS
CLUTCH FR (final three min Player Rhyne Howard Jazmine Massengill	REE THROW	/S - INDIVI lation and FT-FTA 11-13 1-5	DUAL/SEA	SON TOTA a six-point Pct. .846 .166	LS
CLUTCH FR (final three mini Player Rhyne Howard Jazmine Massengill Olivia Owens	REE THROW	/S - INDIVI Ilation and FT-FTA 11-13 1-5 1-2	DUAL/SEA	SON TOTA a six-point Pct. .846 .166 .500	LS
CLUTCH FR (final three mine Player Rhyne Howard Jazmine Massengill Olivia Owens Dre'una Edwards	REE THROW	/S - INDIVI lation and FT-FTA 11-13 1-5 1-2 2-2	DUAL/SEA	SON TOTA a six-point Pct. .846 .166 .500 1.000	LS
CLUTCH FR (final three mini Player Rhyne Howard Jazmine Massengill Olivia Owens Dre'una Edwards Nyah Leveretter	REE THROW	/S - INDIVI lation and FT-FTA <u>11-13</u> <u>1-5</u> <u>1-2</u> <u>2-2</u> <u>2-2</u> <u>2-2</u>	DUAL/SEA	SON TOTA a six-point Pct. .846 .166 .500 1.000 1.000	LS
CLUTCH FR (final three mine Player Rhyne Howard Jazmine Massengill Olivia Owens Dre'una Edwards	REE THROW	/S - INDIVI lation and FT-FTA 11-13 1-5 1-2 2-2	DUAL/SEA	SON TOTA a six-point Pct. .846 .166 .500 1.000	LS
CLUTCH FR (final three mini Player Rhyne Howard Jazmine Massengill Olivia Owens Dre'una Edwards Nyah Leveretter	REE THROW	/S - INDIVI lation and FT-FTA <u>11-13</u> <u>1-5</u> <u>1-2</u> <u>2-2</u> <u>2-2</u> <u>2-2</u>	DUAL/SEA	SON TOTA a six-point Pct. .846 .166 .500 1.000 1.000	LS
CLUTCH FR (final three mini Player Rhyne Howard Jazmine Massengill Olivia Owens Dre'una Edwards Nyah Leveretter TOTAL	REE THROW utes of regu	/S - INDIVI lation and FT-FTA 11-13 1-5 1-2 2-2 2-2 2-2 17-24	DUAL/SEA overtime in	SON TOTA a six-point Pct. .846 .166 .500 1.000 1.000 .708	LS game)
CLUTCH FR (final three mini Player Rhyne Howard Jazmine Massengill Olivia Owens Dre'una Edwards Nyah Leveretter	REE THROW utes of regu	/S - INDIVI lation and FT-FTA <u>11-13</u> <u>1-5</u> <u>1-2</u> <u>2-2</u> <u>2-2</u> <u>2-2</u> <u>17-24</u>	DUAL/SEA overtime in	SON TOTA a six-point Pct. .846 .166 .500 1.000 1.000 1.000 .708	LS game)
CLUTCH FR (final three minu Player Rhyne Howard Jazmine Massengill Olivia Owens Dre'una Edwards Nyah Leveretter TOTAL LARGEST DEFICIT IN 2	REE THROW utes of regu	/S - INDIVI lation and FT-FTA <u>11-13</u> <u>1-5</u> <u>1-2</u> <u>2-2</u> <u>2-2</u> <u>2-2</u> <u>17-24</u>	DUAL/SEA overtime in	SON TOTA a six-point Pct. .846 .166 .500 1.000 1.000 1.000 .708	LS game)
CLUTCH FR (final three minu Player Rhyne Howard Jazmine Massengill Olivia Owens Dre'una Edwards Nyah Leveretter TOTAL LARGEST DEFICIT IN 2	REE THROW utes of regu	/S - INDIVI lation and FT-FTA <u>11-13</u> <u>1-5</u> <u>1-2</u> <u>2-2</u> <u>2-2</u> <u>2-2</u> <u>17-24</u>	DUAL/SEA overtime in	SON TOTA a six-point Pct. .846 .166 .500 1.000 1.000 1.000 .708	LS game)
CLUTCH FR (final three mini Player Rhyne Howard Jazmine Massengill Olivia Owens Dre'una Edwards Nyah Leveretter TOTAL LARGEST DEFICIT IN 2 at Tennessee	REE THROW utes of regu 2ND HALF	/S - INDIVI lation and FT-FTA <u>11-13</u> <u>1-5</u> <u>1-2</u> <u>2-2</u> <u>2-2</u> <u>2-2</u> <u>17-24</u>	DUAL/SEA overtime in	SON TOTA a six-point Pct. .846 .166 .500 1.000 1.000 1.000 .708	LS game)
CLUTCH FR (final three minu Player Rhyne Howard Jazmine Massengill Olivia Owens Dre'una Edwards Nyah Leveretter TOTAL LARGEST DEFICIT IN 2 at Tennessee LARGEST LEAD IN LOS vs. Texas A&M	REE THROW utes of regu 2ND HALF	/S - INDIVI lation and FT-FTA 11-13 1-5 1-2 2-2 2-2 17-24 IT-24 IT-24 IT-24 IT-24	DUAL/SEA overtime in	SON TOTA a six-point Pct. .846 .166 .500 1.000 1.000 1.000 .708	LS game)
CLUTCH FR (final three mini Player Rhyne Howard Jazmine Massengill Olivia Owens Dre'una Edwards Nyah Leveretter TOTAL LARGEST DEFICIT IN 2 at Tennessee LARGEST LEAD IN LOO vs. Texas A&M LARGEST 1ST HALF D	EFICIT IN V	/S - INDIVI lation and FT-FTA 11-13 1-5 1-2 2-2 2-2 17-24 IT-24 IT-24 IT-24 IT-24 IT-24 IT-24 IT-24 IT-24 IT-24 IT-24 IT-24 IT-24 IT-24 IT-24 IT-24 IT-24 IT-24 IT-24 IT-24 IT-24 IT-24 IT-24 IT-24 IT-24 IT-24 IT-24 IT-24 IT-24 IT-24 IT-24 IT-24 IT-24 IT-24 IT-24 IT-24 IT-24 IT-24 IT-24 IT-24 IT-24 IT-24 IT-24 IT-24 IT-24 IT-24 IT-24 IT-24 IT-24 IT-24 IT-24 IT-24 IT-24 IT-24 IT-24 IT-24 IT-24 IT-24 IT-24 IT-24 IT-24 IT-24 IT-24 IT-24 IT-24 IT-24 IT-24 IT-24 IT-24 IT-24 IT-24 IT-24 IT-24 IT-24 IT-24 IT-24 IT-24 IT-24 IT-24 IT-24 IT-24 IT-24 IT-24 IT-24 IT-24 IT-24 IT-24 IT-24 IT-24 IT-24 IT-24 IT-24 IT-24 IT-24 IT-24 IT-24 IT-24 IT-24 IT-24 IT-24 IT-24 IT-24 IT-24 IT-24 IT-24 IT-24 IT-24 IT-24 IT-26 IT-26 IT-26 IT-26 IT-26 IT-26 IT-26 IT-26 IT-26 IT-26 IT-26 IT-26 IT-26 IT-26 IT-26 IT-26 IT-26 IT-26 IT-26 IT-26 IT-26 IT-26 IT-26 IT-26 IT-26 IT-26 IT-26 IT-26 IT-26 IT-26 IT-26 IT-26 IT-26 IT-26 IT-26 IT-26 IT-26 IT-26 IT-26 IT-26 IT-26 IT-26 IT-26 IT-26 IT-26 IT-26 IT-26 IT-26 IT-26 IT-26 IT-26 IT-26 IT-26 IT-26 IT-26 IT-26 IT-26 IT-26 IT-26 IT-26 IT-26 IT-26 IT-26 IT-26 IT-26 IT-26 IT-26 IT-26 IT-26 IT-26 IT-26 IT-26 IT-26 IT-26 IT-26 IT-26 IT-26IT-26 IT-26 IT-26 IT-26 IT-26 IT-26 IT-26 IT-26 IT-26 IT-26 IT-26 IT-26 IT-26 IT-26 IT-26 IT-26 IT-26 IT-26 IT-26 IT-26 IT-26 IT-26 IT-26 IT-26 IT-26 IT-26 IT-26 IT-26 IT-26 IT-26 IT-26 IT-26 IT-26 IT-26 IT-26 IT-26 IT-26 IT-26 IT-26 IT-26 IT-26 IT-26 IT-26 IT-26 IT-26 IT-26 IT-26 IT-26 IT-26 IT-26 IT-26 IT-26 IT-26 IT-26 IT-26 IT-26 IT-26 IT-26 IT-26 IT-26 IT-26 IT-26 IT-26 IT-26 	DUAL/SEA overtime in	SON TOTA a six-point Pct. .846 .166 .500 1.000 1.000 1.000 .708	LS game)
CLUTCH FR (final three minu Player Rhyne Howard Jazmine Massengill Olivia Owens Dre'una Edwards Nyah Leveretter TOTAL LARGEST DEFICIT IN 2 at Tennessee LARGEST LEAD IN LOS vs. Texas A&M	EFICIT IN V	/S - INDIVI lation and FT-FTA 11-13 1-5 1-2 2-2 2-2 17-24 IT-24 IT-24 IT-24 IT-24	DUAL/SEA overtime in	SON TOTA a six-point Pct. .846 .166 .500 1.000 1.000 1.000 .708	LS game)
CLUTCH FR (final three mini Player Rhyne Howard Jazmine Massengill Olivia Owens Dre'una Edwards Nyah Leveretter TOTAL LARGEST DEFICIT IN 2 at Tennessee LARGEST LEAD IN LOO vs. Texas A&M LARGEST 1ST HALF D vs. Presbyterian	EFICIT IN V	/S - INDIVI lation and FT-FTA 11-13 1-5 1-2 2-2 2-2 17-24 17-24 LA at S 12 12 VIN 12	DUAL/SEA overtime in	SON TOTA a six-point Pct. .846 .166 .500 1.000 1.000 1.000 .708	LS game)
CLUTCH FR (final three mini Player Rhyne Howard Jazmine Massengill Olivia Owens Dre'una Edwards Nyah Leveretter TOTAL LARGEST DEFICIT IN 2 at Tennessee LARGEST LEAD IN LOO vs. Texas A&M LARGEST 1ST HALF D	EFICIT IN V	/S - INDIVI lation and FT-FTA 11-13 1-5 1-2 2-2 2-2 17-24 17-24 LA at S 12 12 VIN 12	DUAL/SEA overtime in	SON TOTA a six-point Pct. .846 .166 .500 1.000 1.000 1.000 .708	LS game)
CLUTCH FR (final three mini Player Rhyne Howard Jazmine Massengill Olivia Owens Dre'una Edwards Nyah Leveretter TOTAL LARGEST DEFICIT IN 2 at Tennessee LARGEST LEAD IN LO vs. Texas A&M LARGEST 1ST HALF D vs. Presbyterian LARGEST 2ND HALF D	EFICIT IN V	/S - INDIVI lation and FT-FTA 11-13 1-5 1-2 2-2 2-2 17-24 17-24 LA at S 12 VIN 12	DUAL/SEA overtime in	SON TOTA a six-point Pct. .846 .166 .500 1.000 1.000 1.000 .708	LS game)
CLUTCH FR (final three mini Player Rhyne Howard Jazmine Massengill Olivia Owens Dre'una Edwards Nyah Leveretter TOTAL LARGEST DEFICIT IN 2 at Tennessee LARGEST LEAD IN LO vs. Texas A&M LARGEST 1ST HALF D vs. Presbyterian LARGEST 2ND HALF D	EFICIT IN W	/S - INDIVI lation and FT-FTA 11-13 1-5 1-2 2-2 2-2 17-24 I 12 I 12 VIN 12 VIN 4	DUAL/SEA overtime in	SON TOTA a six-point Pct. .846 .166 .500 1.000 1.000 1.000 .708	LS game)
CLUTCH FR (final three mini Player Rhyne Howard Jazmine Massengill Olivia Owens Dre'una Edwards Nyah Leveretter TOTAL LARGEST DEFICIT IN 2 at Tennessee LARGEST LEAD IN LOO vs. Texas A&M LARGEST 1ST HALF D vs. Presbyterian LARGEST 2ND HALF D at Auburn	EFICIT IN W	/S - INDIVI lation and FT-FTA 11-13 1-5 1-2 2-2 2-2 17-24 I 12 I 12 VIN 12 VIN 4	DUAL/SEA overtime in	SON TOTA a six-point Pct. .846 .166 .500 1.000 1.000 1.000 .708	LS game)
CLUTCH FR (final three mini Player Rhyne Howard Jazmine Massengill Olivia Owens Dre'una Edwards Nyah Leveretter TOTAL LARGEST DEFICIT IN 2 at Tennessee LARGEST LEAD IN LO vs. Texas A&M LARGEST 1ST HALF D vs. Presbyterian LARGEST 1ST HALF DEF at Auburn LARGEST 1ST HALF DEF at Alabama	EFICIT IN W	/S - INDIVI lation and FT-FTA 11-13 1-5 1-2 2-2 2-2 17-24 I 12 I 12 VIN 12 VIN 4 9	DUAL/SEA overtime in	SON TOTA a six-point Pct. .846 .166 .500 1.000 1.000 1.000 .708	LS game)
CLUTCH FR (final three minu Player Rhyne Howard Jazmine Massengill Olivia Owens Dre'una Edwards Nyah Leveretter TOTAL LARGEST DEFICIT IN 2 at Tennessee LARGEST LEAD IN LO vs. Texas A&M LARGEST 1ST HALF D vs. Presbyterian LARGEST 1ST HALF DEF at Alabama LARGEST 2ND HALF DEF	EFICIT IN W	/S - INDIVI lation and FT-FTA 11-13 1-5 1-2 2-2 2-2 17-24 12 12 VIN 4 VIN 4 MIN 9 MIN	DUAL/SEA overtime in	SON TOTA a six-point Pct. .846 .166 .500 1.000 1.000 1.000 .708	LS game)
CLUTCH FR (final three mini Player Rhyne Howard Jazmine Massengill Olivia Owens Dre'una Edwards Nyah Leveretter TOTAL LARGEST DEFICIT IN 2 at Tennessee LARGEST LEAD IN LO vs. Texas A&M LARGEST 1ST HALF D vs. Presbyterian LARGEST 1ST HALF DEF at Auburn LARGEST 1ST HALF DEF at Alabama	EFICIT IN W	/S - INDIVI lation and FT-FTA 11-13 1-5 1-2 2-2 2-2 17-24 I 12 I 12 VIN 12 VIN 4 9	DUAL/SEA overtime in	SON TOTA a six-point Pct. .846 .166 .500 1.000 1.000 1.000 .708	LS game)
CLUTCH FR (final three mini- Player Rhyne Howard Jazmine Massengill Olivia Owens Dre'una Edwards Nyah Leveretter TOTAL LARGEST DEFICIT IN 2 at Tennessee LARGEST LEAD IN LOO vs. Texas A&M LARGEST LST HALF D vs. Presbyterian LARGEST 1ST HALF DEF at Auburn LARGEST 1ST HALF DEF at Alabama LARGEST 2ND HALF DEF at Auburn	EFICIT IN V	/S - INDIVI lation and FT-FTA 11-13 1-5 1-2 2-2 2-2 17-24 12 12 VIN 4 VIN 4 MIN 9 MIN	DUAL/SEA overtime in	SON TOTA a six-point Pct. .846 .166 .500 1.000 1.000 1.000 .708	LS game)
CLUTCH FR (final three minu Player Rhyne Howard Jazmine Massengill Olivia Owens Dre'una Edwards Nyah Leveretter TOTAL LARGEST DEFICIT IN 2 at Tennessee LARGEST LEAD IN LO vs. Texas A&M LARGEST 1ST HALF D vs. Presbyterian LARGEST 1ST HALF DEF at Alabama LARGEST 2ND HALF DEF	EFICIT IN V	/S - INDIVI lation and FT-FTA 11-13 1-5 1-2 2-2 2-2 17-24 12 12 VIN 4 VIN 4 MIN 9 MIN	DUAL/SEA overtime in	SON TOTA a six-point Pct. .846 .166 .500 1.000 1.000 1.000 .708	LS game)
CLUTCH FR (final three mini Player Rhyne Howard Jazmine Massengill Olivia Owens Dre'una Edwards Nyah Leveretter TOTAL LARGEST DEFICIT IN 2 at Tennessee LARGEST LEAD IN LO vs. Texas A&M LARGEST 1ST HALF D vs. Presbyterian LARGEST 1ST HALF DEF at Auburn LARGEST 1ST HALF DEF at Alabama LARGEST 2ND HALF DEF at Auburn LONGEST WINNING S	EFICIT IN V	/S - INDIVI lation and FT-FTA 11-13 1-5 1-2 2-2 2-2 17-24 I 2 12 I 2 VIN 12 VIN 4 WIN 9 WIN 4	DUAL/SEA overtime in	SON TOTA a six-point Pct. .846 .166 .500 1.000 1.000 1.000 .708	LS game)
CLUTCH FR (final three mini- Player Rhyne Howard Jazmine Massengill Olivia Owens Dre'una Edwards Nyah Leveretter TOTAL LARGEST DEFICIT IN 2 at Tennessee LARGEST LEAD IN LOO vs. Texas A&M LARGEST 1ST HALF D vs. Presbyterian LARGEST 1ST HALF DEF at Auburn LARGEST 2ND HALF DEF at Alabama LARGEST 2ND HALF DEF at Auburn LONGEST WINNING S Nov. 9 - Nov. 11	EFICIT IN V ICIT IN SEC V	/S - INDIVI lation and FT-FTA 11-13 1-5 1-2 2-2 2-2 17-24	DUAL/SEA overtime in	SON TOTA a six-point Pct. .846 .166 .500 1.000 1.000 1.000 .708	LS game)

LONGEST SEC WINNING STREAK

LONGEST LOSING STREAK

42

Jan. 9-Jan. 23	4
Jan. 27-Feb. 10	4

Head Coach **KYRA ELZY**





- WBCA Rookie Coach of the Year in 2021 after becoming the first UK head coach to lead their team to the NCAA Tournament in their first season at the helm.
- Named espnW National Coach of the Week on January 4, 2021, after back-to-back top-12 wins to start conference action (then-No. 10 Arkansas and then-No. 12 Mississippi State). It marked the first time Kentucky has ever earned back-to-back wins against teams ranked in the top-12 of the AP poll.
- Became the eighth head coach in UK women's basketball history as UK AD Mitch Barnhart named her head coach on Dec. 14, 2020 following the retirement of Matthew Mitchell.
- Has been a huge key to the program's success the last 13 years as she has spent 10 seasons on the Kentucky staff. Started as assistant coach from 2008-2010 then associate head coach 2010-2012. Returned to UK in 2016 as the associate head coach.
- In her nine years at Kentucky, the Wildcats have been to the NCAA Tournament seven times, including two NCAA Elite Eights. UK won the SEC Regular Season Championship in 2012 only its second in program history. UK has had a winning season in eight of those nine season, including six 20-win seasons and six 10+ wins in league play.
- At Kentucky, Elzy has coached three SEC Players of the Year (Victoria Dunlap, A'dia Mathies, Rhyne Howard), three SEC Freshman of the Year (A'dia Mathies, Bria Goss, Rhyne Howard), one SEC Defensive Player of the Year (Victoria Dunlap), two SEC 6th Woman of the Year (Keyla Snowden, Chasity Patterson), two SEC Scholar-Athletes of the Year (Alyssa Rice, Maci Morris) and her players have earned 40 All-SEC honors overall.
- Elzy married Dexter Lander in August 2012 and the couple have one son Jackson, who was born in 2016.

DID YOU KNOW?

- Kyra Elzy is in the Kentucky High School Basketball Hall of Fame for her storied career at Oldham County High School. During her high school days, she was a two-time All-American selection by Parade Magazine and Street & Smith and considered by some to be the best high school basketball player in Kentucky history. She led her Oldham County team to two KHSAA regional titles and a semifinal appearance in the 1993 KHSAA Sweet 16. Overall, she scored 3,000 points with 1,700 rebounds, 449 assists and 516 steals over a stellar career.
- An all-around athlete, Kyra also saw success in cross country and track and field where she was a state champion in the 400-meter dash as a junior in high school.
- Elzy holds a bachelor's degree in psychology from Tennessee in 1999 and a master's degree in cultural studies and education with an emphasis in sports psychology from UT in 2001.
- As a student-athlete at UT from 1996-2001, Elzy's game excelled under Hall of Famer Pat Summitt. A four-year letterwinner, Elzy was a member of two national championship teams (1997, 1998), a national runner-up squad (2000), four SEC regular-season championships (1998, 1999, 2000, 2001) and three SEC Tournament titles (1998, 1999, 2000).
- During her time in Knoxville, she played in 126 games and earned the Holly Warlick Defensive Player of the Year award in 1997 and the Unsung Hero Award in 1998. Elzy became just the fifth freshman in Tennessee history to start her first game as a Lady Vol when she started at guard in the 1996-97 season opener against Austin Peay. She also earned another distinction during her playing career, becoming the first UT player to earn her master's degree while still playing.

KYRA ELZY YEAR-BY-YEAR AS HEAD COACH

Year	School	Position	Record	SEC	
2021-22	Kentucky	Head Coach	10-11	3-8	
2020-21	Kentucky	Head Coach	18-9	9-6	SEC Tourn
Total	at UK	Head Coach	28-20 (.574	l)	
	vs. SEC	Head Coach	12-14 (.440))	
	Overall	Head Coach	28-20 (.574	l)	

Postseason n/a nament QF/NCAA Second Round

KYRA ELZY YEAR-BY-YEAR AS ASSISTANT COACH

Year	School	Position	Record	SEC/	Conf. Postseason
2019-20	Kentucky	Associate Head Coach	22-8	10-6	SEC Tournament SF/NCAA canceled
2018-19	Kentucky	Associate Head Coach	25-8	11-5	SEC Tournament QF/NCAA 2nd Rd.
2017-18	Kentucky	Associate Head Coach	15-17	6-10	SEC Tournament QF
2016-17	Kentucky	Associate Head Coach	22-11	11-5	SEC Tournament SF/NCAA 2nd Rd.
2015-16	Tennessee	Associate Head Coach	22-14	8-8	NCAA Elite Eight
2014-15	Tennessee	Assistant Coach	30-6	15-1	SEC Reg. Season Champ./NCAA Elite Eight
2013-14	Tennessee	Assistant Coach	29-6	13-3	SEC Tournament Champ./NCAA Sweet 16
2012-13	Tennessee	Assistant Coach	27-8	14-3	SEC Reg. Season Champ./NCAA Elite Eight
2011-12	Kentucky	Associate Head Coach	28-7	13-3	SEC Reg. Season Champ./NCAA Elite Eight
2010-11	Kentucky	Associate Head Coach	25-9	11-5	SEC Tournament Finals/NCAA 2nd Rd.
2009-10	Kentucky	Assistant Coach	28-8	11-5	SEC Tournament Finals/NCAA Elite Eight
2008-09	Kentucky	Assistant Coach	16-16	5-9	WNIT Second Round
2007-08	Kansas	Assistant Coach	17-16	4-12	WNIT Third Round
2006-07	Kansas	Assistant Coach	11-20	4-12	Big 12 Tournament 2nd Rd.
2005-06	Kansas	Assistant Coach	17-13	5-11	WNIT First Round
2004-05	Kansas	Assistant Coach	12-16	5-11	Big 12 Tournament 1st Rd.
2003-04	WKU	Assistant Coach	20-14	12-2	Sun Belt Tourn. Runner-up/WNIT Third Rd.
2002-03	WKU	Assistant Coach	22-9	12-2	Sun Belt Tourn. Champ./NCAA 1st Rd.
Total	at UK	Assistant Coach	181-94 (.6	558)	
	Overall	Assistant Coach	388-206 (.653)	





ROBYN BENTON #1•GUARD•SR•5-9

CONYERS, GA./GREATER ATLANTA CHRISTIAN/AUBURN

2021-22 (SENIOR)

Tied for the most steals in game vs. Presbyterian with 4 ... Has scored 10 or more points in every game this season and hit a 3 in every game this season ... Tied for most steals in game vs. Winthrop and notched fourth straight game with over 10 points ... Scored second-highest point total in her career in game vs. DePaul with 22 points ... Led Kentucky in points with 11 at South Carolina ... Has not played since injuring her ankle against Tennessee ... Returned to the court vs. South Carolina on February 10.



IAmRobynnnn

EXTRA S	TAT	's
2	21-22	Career
10+ Points	9	36
15+ Points	2	8
20+ Points	1	2
25+ Points	0	0
30+ Points	0	0
35+ Points	0	0
40+ Points	0	0
Made 3+ 3FG	1	9
10+ Rebs	0	0
Double-dbls	0	0
3+ Assists	3	14
2+ Steals	6	36
Led UK in Pts	2	2
Led UK in Rebs	6 0	0
Led UK in Asts	0	2
Led UK in Stls	4	8

3

3

Led UK in Blks

	CAREER HIGHS
POINTS:	23 at Missouri, 02/27/20
FGM:	11 vs. DePaul, 12/09/21
FGA:	17 at South Carolina, 02/13/20
FTM:	8 at Alabama, 02/9/20
FTA:	8 vs. Tennessee, 03/1/20
3FGM:	5 at Elon, 12/22/18
3FGA:	8 (2x) last vs. Ole Miss, 01/23/20
O-REBOUNDS:	4 (5x) last vs. South Carolina, 02/13/20
D-REBOUNDS:	5 AT DEPAUL, 12/16/20
TOTAL REBOUNDS:	7 (2x) last vs. La Salle, 11/27/21
Assists:	4 (2x) last vs. Georgia, 1/6/22
BLOCKS:	2 (3x) last vs. DePaul, 12/09/21
STEALS:	6 (2x) last vs. Vanderbilt, 2/2/20
MINUTES:	38 vs. Mississippi State, 2/20/20

	SEASON HIGHS
POINTS:	22 VS. DEPAUL, 12/09/21
FGM:	11 vs. DePaul, 12/09/21
FGA:	15 (2x) last vs. DePaul, 12/09/21
FTM:	3 vs. North Alabama, 11/11/21
FTA:	4(2x) last vs. Indiana, 11/14/21
3FGM:	3 vs. La Salle, 11/27/21
3FGA:	5 vs. Winthrop, 11/21/21
O-REBOUNDS:	5 vs. DePaul, 12/09/21
D-REBOUNDS:	4 (2X) last vs. La Salle, 11/27/21
TOTAL REBOUNDS:	7 (2x) last vs. DePaul, 12/09/21
Assists:	4 vs. Georgia, 1/6/22
BLOCKS:	2 vs. DePaul, 12/09/21
STEALS:	5 vs. Winthrop, 11/21/21
MINUTES:	35 vs. North Alabama, 11/11/21

				Field G	oals	3-Poir	nt	F-Thro	ws	Rebounds						Scoring				
SEASON	TEAM	GP-GS	MIN/AVG	FG-FGA	FG%	3FG-3FGA	3FG%	FT-FTA	FT%	OFF	DEF	тот	AVG	PF-FO	Α	то	BLK	STL	PTS	AVG
2018-19	AUB	32-0	454/14.2	64-167	.383	35-94	.372	24-34	.706	16	26	42	1.3	41-0	18	15	3	34	187	5.8
2019-20	AUB	20-14	532/26.6	66-200	.330	27-85	.318	43-51	.843	35	22	57	2.9	44-0	28	34	10	56	202	10.1
2020-21	UK	26-0	468/18.0	60-158	.380	23-76	.303	29-37	.784	22	42	64	2.5	39-0	27	32	6	23	172	6.6
2021-22	UK	15-9	376/25.1	57-125	.456	12-36	.333	14-20	.700	15	26	41	2.7	21-1	21	22	7	24	140	9.3
TOTAL F	OR UK	41-9	844/20.6	117-283	.413	35-112	.313	43-57	.754	37	68	105	2.6	60-1	48	54	13	47	312	7.6
тот	AL	93-23	1829/19.7	247-650	.380	97-291	.333	110-142	.775	88	116	204	2.2	145-1	94	103	26	137	701	7.5



DRE'UNA EDWARDS #44 • FORWARD • RS-JR • 6-2

COMPTON, CALIF./LIBERTY HS/UTAH

2021-22 (REDSHIRT JUNIOR)

Led Kentucky in points with 20 in game vs. Presbyterian and in game vs. North Alabama with 27 ... Tied career high for points in a single game with 27 vs. North Alabama ... Scored 20+ points in four of five games this season with 19.2 point average per game ... Earned first double-double of the season in game against La Salle ... Earned second double-double in a row with 19 points and 10 rebounds in West Virginia game ... Earned third double-double in a row with 17 points and 11 rebounds in game against Merrimack ... Played for fourth double-double in a row in game against Louisville with 14 points and a season-high 14 rebounds ... Got fifth double-double in a row with 11 points and 12 rebounds in win over USC Upstate ... Served a suspension for displinary matters ... Returned to the court against LSU with 10 points and eight rebounds ... Earned double-double against Texas A&M with 10 points and 10 rebounds ... Led UK in points with 24 against Alabama.

EV	TD	Λ		3	
-7.1			- 11 1	- 1	

mullah2dree

IhoopDrea44

(O

21-22	Career
13	44
8	22
5	9
1	2
i 1	1
6	18
6	17
5	12
3	20
5	8
os 6	13
s 3	5
5 1	3
s 4	13
	13 8 5 1 6 6 5 3 5 5 5 5 5 5 5 5 5 1

	CAREER HIGHS
POINTS:	27(2x) last vs. North Alabama, 11/11/21
FGM:	12 vs. North Alabama, 11/11/21
FGA:	23 ат Аlabama, 2/13/22
FTM:	9 vs. UCLA, 02/10/19
FTA:	9 vs. UCLA, 02/10/19
3FGM:	3 vs. West Virginia, 12/01/21
3FGA:	5 ат Аlавама, 2/13/22
O-REBOUNDS:	8 vs. BYU, 12/08/18
D-REBOUNDS:	11 vs. Arizona, 01/06/19
TOTAL REBOUNDS:	15(2x) last vs. Belmont, 11/29/20
Assists:	5(3x) last vs. Georgia, 1/6/22
BLOCKS:	6 vs. West Virginia, 12/01/21
STEALS:	5 vs. Texas A&M, 2/6/22
MINUTES:	37 vs. Georgia, 1/6/22

	SEASON HIGHS
POINTS:	27 vs. North Alabama, 11/11/21
FGM:	12 vs. North Alabama, 11/11/21
FGA:	23 ат Аlabama, 2/13/22
FTM:	4 vs. La Salle, 11/27/21
FTA:	4 (3x) last vs. Merrimack, 12/5/21
3FGM:	3 vs. West Virginia, 12/01/21
3FGA:	5 ат Аlabama, 2/13/22
O-REBOUNDS:	6 vs. USC Upstate, 12/19/21
D-REBOUNDS:	9 (2x) last vs. Texas A&M, 2/6/22
TOTAL REBOUNDS:	14 vs. Louisville, 12/12/21
Assists:	5 vs. Georgia, 1/6/22
BLOCKS:	6 vs. West Virginia, 12/01/21
STEALS:	5 vs. Texas A&M, 2/6/22
MINUTES:	37 vs. Georgia, 1/6/22

	Field Goals					3-Poir	nt	F-Throws		Rebounds								Scoring		
SEASON	TEAM	GP-GS	MIN/AVG	FG-FGA	FG%	3FG-3FGA	3FG%	FT-FTA	FT%	OFF	DEF	тот	AVG	PF-FO	Α	то	BLK	STL	PTS	AVG
2018-19	Utah	26-26	595/22.9	128-237	.540	0-1	.000	45-59	.763	66	109	175	6.7	63-0	36	58	29	40	301	11.6
2020-21	UK	27-11	531/19.7	108-233	.464	12-29	.414	35-55	.636	52	112	164	6.1	69-1	32	45	21	24	263	9.7
2021-22	UK	16-12	477/29.8	102-205	.498	13-39	.333	24-34	.706	42	77	119	7.4	45-2	27	43	18	15	241	15.1
TOTAL F	OR UK	43-23	1008/23.5	210-438	.479	25-68	.368	59-89	.663	94	189	283	6.6	114-3	59	88	39	39	504	11.7
тот	AL	69-49	1604/23.2	338-675	.501	25-69	.362	104-148	.703	160	298	458	6.6	177-3	95	146	68	79	805	11.7



BLAIR GREEN #5 • GUARD • SR • 6-0

HARLAN COUNTY, KY./HARLAN COUNTY HS

2021-22 (SENIOR)

Sustained a ruptured Achilles in Kentucky's closed scrimmage vs. EKU this preseason and will miss the 2021-22 season.



O blair.green5



greenblair32

EXTRA S	ΤΑΤ	'S
21	L-22	Career
10+ Points	0	17
15+ Points	0	3
20+ Points	0	1
Made 3+ 3FG	0	4
10+ Rebs	0	-
Double-dbls	0	-
3+ Assists	0	7
2+ Steals	0	10
Led UK in Pts	0	3
Led UK in Rebs	0	1
Led UK in Asts	0	4
Led UK in Stls	0	4
Led UK in Blks	0	10

	CAREER HIGHS
POINTS:	22 vs. Vanderbilt, 01/17/21
FGM:	8 vs. Marshall, 12/09/20
FGA:	13(2x) last vs. Marshall, 12/09/20
FTM:	5 vs. Morehead, 11/21/19
FTA:	8 vs. Morehead, 11/21/19
3FGM:	4 vs. Vanderbilt, 01/17/21
3FGA:	5(6x) last vs. Vanderbilt, 01/17/21
O-REBOUNDS:	3(3x) last vs. Murray State, 11/25/20
D-REBOUNDS:	5 at Missouri, 01/30/20
TOTAL REBOUNDS:	7 at Missouri, 01/30/20
Assists:	5 ат Аlавама, 01/9/20
BLOCKS:	3 vs. Arkansas, 12/31/20
STEALS:	3 (2x) last at Missouri, 01/30/20
Minutes:	39 vs. Vanderbilt, 01/17/21

SEASON HIGHS	
POINTS:	N/A
FGM:	N/A
FGA:	N/A
FTM:	N/A
FTA:	N/A
3FGM:	N/A
3FGA:	N/A
O-REBOUNDS:	N/A
D-REBOUNDS:	N/A
TOTAL REBOUNDS:	N/A
Assists:	N/A
BLOCKS:	N/A
STEALS:	N/A
MINUTES:	N/A

				Field Goals		3-Point		F-Throws		Rebounds							Scoring			
SEASON	TEAM	GP-GS	MIN/AVG	FG-FGA	FG%	3FG-3FGA	3FG%	FT-FTA	FT%	OFF	DEF	тот	AVG	PF-FO	Α	то	BLK	STL	PTS	AVG
2018-19	UK	33-0	581/17.6	72-169	.426	16-44	.364	15-17	.882	14	52	66	2.0	48-1	13	41	8	20	175	5.3
2019-20	UK	30-7	577/19.2	66-176	.375	22-70	.314	19-29	.655	24	41	65	2.2	44-0	30	23	6	17	173	5.8
2020-21	UK	27-18	553/20.5	63-143	.441	21-63	.333	15-18	.833	9	34	43	1.6	23-0	27	24	7	9	162	6.0
тот/	۹L	90-25	1711/19.0	201-488	.412	59-177	.333	49-64	.766	47	127	174	1.9	115-1	70	88	21	46	510	5.7



rhyne.howard

howard_rhyne

EXTRA STATS ...

21-22 Career

91

75

56

30

8

2

1

42

25

24

45

63

67

56

37 43

42

18

17

13

4

1

0

0

6

7

7

9

13

14

10

7

12

9

 \mathbf{O}

10+ Points

15+ Points

20+ Points

25+ Points

30+ Points

35+ Points

40+ Points

10+ Rebs

3+ Assists 2+ Steals

Made 3+ 3FG

Double-dbls

Led UK in Pts

Led UK in Rebs

Led UK in Asts

Led UK in Stls

Led UK in Blks

RHYNE HOWARD #10 · GUARD · SR · 6-2

CLEVELAND, TENN./BRADLEY CENTRAL HS

- 2021-22 AP Preseason First-Team All-American
- 2021-22 SEC Preseason Player of the Year (league coaches and league media)
- 2021-22 All-SEC Preseason First Team (league coaches and league media)
- 2021-22 Preseason All-American (Lindy's, The Athletic)
- Cheryl Miller, Wooden Award, Wade Trophy, Naismith Trophy Preseason Watch Lists
- Naismith Women's Defensive Player of the Year Watch List

2021-22 (SENIOR)

Poised for a great final season for the Wildcats as coaches say she is in the best shape of her life and motivated more than previous seasons ... Tied for most assists and steals for Kentucky with seven assists and four steals in game vs. Presbyterian ... Earned 18th career double-double in game vs. North Alabama ... Surpassed Maci Morris for the 6th-most points scored all time for Kentucky women's basketball with 1,713 after game against Indiana ... Recorded first career triple-double in game against Winthrop with 20 points, 10 rebounds and 10 assists ... Surpassed Maci Morris, Makayla Epps and Leslie Nichols for the 4th-most points scored all time for Kentucky women's basketball with 1,799 after game against Merrimack ... Tied season-high single-game steals amount with six against USC Upstate ... Earned season-high in points with 30 in win over Georgia ... Surpassed Victoria Dunlap for the third-most points scored all time for Kentucky women's basketball with 1,872 after win against Georgia ... Led team in points and steals with 24 points and four steals in game against Tennessee ... Had her fourth double-double of the year vs. Ole Miss with 24 points and 10 rebounds ... After a 29-point, 9 rebound performance at Auburn, she has scored at least 24 points against every team in the SEC throughout her career ... Recorded a double-double with 25 points against Vanderbilt ... Against VU, she earned her 2,000th career point becoming the third player in program history with 2,000 points or more (A'dia Mathies, Valerie Still) ... Joins an exclusive club of Wildcats with Dan Issel and Valerie Still as the only players that have scored 2,000 career points in 100 games or less ... Passed A'dia Mathies in career points, making her the second-highest scorer all-time for Kentucky women's basketball with 2,023 points.

	CAREER HIGHS
POINTS:	43 at Alabama, 01/9/20
FGM:	14 ат Аlabama, 01/9/20
FGA:	27 vs. Tennessee, 01/5/20
FTM:	12 vs. South Carolina, 02/23/20
FTA:	14(2x) last at Ole Miss, 02/04/21
3FGM:	7(3x) last at Alabama, 01/9/20
3FGA:	14 AT LSU, 01/19/20
O-REBOUNDS:	8(2x) last vs. Ole Miss, 02/28/21
D-REBOUNDS:	10 vs. Ole Miss, 1/23/22
TOTAL REBOUNDS:	16 vs. Ole Miss, 02/28/21
Assists:	10 vs. Winthrop, 11/21/21
BLOCKS:	3 (8x) last at Alabama, 2/13/22
STEALS:	7(2x) last vs. Tennessee, 02/11/21
MINUTES:	43 vs. Texas A&M, 2/6/22

9	SEASON HIGHS
POINTS:	30 vs. Georgia, 1/6/22
FGM:	12 vs. Georgia, 1/6/22
FGA:	23 VS. OLE MISS, 1/23/22
FTM:	8 vs. West Virginia, 12/1/21
FTA:	10 vs. West Virginia, 12/1/21
3FGM:	5 (2x) last vs. Auburn, 1/25/22
3FGA:	12 vs. Auburn, 1/25/22
O-REBOUNDS:	4 vs. North Alabama, 11/11/21
D-REBOUNDS:	10 vs. Ole Miss, 1/23/22
Total Rebounds:	12 AT LSU, 1/30/22
Assists:	10 vs. Winthrop, 11/21/21
BLOCKS:	3 (4x) last at Alabama, 2/13/22
STEALS:	6 (2x) last vs. USC Upstate, 12/19/21
MINUTES:	43 vs. Texas A&M, 2/6/22

				Field Go	oals	3-Poir	nt	F-Thro	WS	Rebounds									Scoring		
SEASON	TEAM	GP-GS	MIN/AVG	FG-FGA	FG%	3FG-3FGA	3FG%	FT-FTA	FT%	OFF	DEF	тот	AVG	PF-FO	Α	то	BLK	STL	PTS	AVG	
2018-19	UK	32-32	990/30.9	190-426	.446	74-191	.387	71-105	.676	81	131	212	6.6	86-2	75	78	22	68	525	16.4	
2019-20	UK	27-27	844/31.2	212-490	.433	84-220	.382	125-158	.791	63	112	175	6.5	68-0	66	60	29	62	633	23.4	
2020-21	UK	24-24	835/34.8	173-390	.444	56-150	.373	95-122	.779	59	115	174	7.3	63-0	91	51	19	61	497	20.7	
2021-22	UK	21-21	746/35.5	147-335	.439	39-115	.339	84-109	.771	41	121	162	7.7	52-0	68	46	28	57	417	19.9	
TOTA	۱L	104-104	3415/32.8	722-1641	.440	253-676	.374	375-494	.759	244	479	723	7.0	269-2	300	235	98	248	2072	19.9	



TREASURE HUNT #12 • GUARD • SOPH. • 6-2

CHATTANOOGA, TENN./HAMILTON HEIGHTS CHRISTIAN ACADEMY

2021-22 (SOPHOMORE)

Has spent time this offseason working with the posts as she could play more of a stretch-4 and provide UK with matchup problems with her ability to play inside and out ... Scored a career-high 18 points in game vs. Presbyterian along with a career-high in rebounds with nine ... Tied highest single-game scoring total in career history and made most free throws in a single game in her career in game vs. DePaul ... Led UK in points in game against Louisville with 14 ... Did not play vs. Vanderbilt due to an injury ... Returned to court against LSU.



mixxedkidd.__



treasurehunt34

EXTRA SI	TATS	5
21	-22 C	areer
10+ Points	5	7
15+ Points	2	2
20+ Points	0	0
25+ Points	0	0
30+ Points	0	0
35+ Points	0	0
40+ Points	0	0
Made 3+ 3FG	0	0
10+ Rebs	0	0
Double-dbls	0	0
3+ Assists	3	4
2+ Steals	2	3
Led UK in Pts	1	1
Led UK in Rebs	2	2
Led UK in Asts	0	1
Led UK in Stls	3	4
Led UK in Blks	2	3

	CAREER HIGHS
POINTS:	18 (2x) LAST VS. DEPAUL, 12/09/21
FGM:	7 vs. Presbyterian, 11/09/21
FGA:	14 vs. DePaul, 12/09/21
FTM:	8 vs. DePaul, 12/09/21
FTA:	10 vs. DePaul, 12/09/21
3FGM:	2(4x) last at South carolina, 1/9/22
3FGA:	7 vs. Vanderbilt, 01/17/21
O-REBOUNDS:	7 vs. North Alabama, 11/11/21
D-REBOUNDS:	7 vs. Florida, 03/04/21
TOTAL REBOUNDS:	10 vs. North Alabama, 11/11/21
Assists:	5 vs. Presbyterian, 11/09/21
BLOCKS:	2 (3x) LAST VS. DEPAUL, 12/09/21
STEALS:	3 vs. Florida, 1/20/22
MINUTES:	35 vs. Vanderbilt, 01/17/21

	SEASON HIGHS
Points:	18 (2x) last vs. DePaul, 12/09/21
FGM:	7 vs. PC, 11/09/21
FGA:	14 vs. DePaul, 12/09/21
FTM:	8 vs. DePaul, 12/09/21
FTA:	10 vs. DePaul, 12/09/21
3FGM:	2 at South carolina, 1/9/22
3FGA:	5 at South carolina, 1/9/22
O-REBOUNDS:	7 vs. North Alabama, 11/11/21
D-REBOUNDS:	6 (2x) last vs. Winthrop, 11/21/21
TOTAL REBOUNDS:	10 vs. North Alabama, 11/11/21
Assists:	5 vs. PC, 11/09/21
BLOCKS:	2 (2x) last vs. DePaul, 12/09/21
STEALS:	3 vs. Florida, 1/20/22
MINUTES:	33 vs. DePaul, 12/09/21

				Field G	oals	3-Poir	nt	F-Thr	ows		Rebo	ounds	6						Sco	ring
SEASON	TEAM	GP-GS	MIN/AVG	FG-FGA	FG%	3FG-3FGA	3FG%	FT-FTA	FT%	OFF	DEF	тот	AVG	PF-FO	Α	то	BLK	STL	PTS	AVG
2020-21	UK	15-1	195/13.0	21-62	.339	10-32	.313	4-6	.667	10	22	32	2.1	16-0	10	13	5	4	56	3.7
2021-22	UK	20-19	492/24.6	54-147	.367	7-39	.179	32-58	.552	43	61	104	5.2	32-0	30	36	12	13	147	7.4
тот	AL	35-20	687/19.6	75-209	.359	17-71	.239	36-64	.563	53	83	136	3.9	48-0	40	49	17	17	203	5.8



EMMA KING #34 • GUARD • JR • 5-10 STANFORD, KY./LINCOLN COUNTY HS

2021-22 (JUNIOR)

Could be looked at more this year with the injury to Blair Green to provide instant offense from long range .. Earned her first two career blocks in game against North Alabama ... Led UK in blocks with two in game against USC Upstate ... Earned or tied career bests in free throws made and attempted, defensive rebounds, total rebounds, assists, blocks and minutes played in game against USC Upstate ... Earned career best in points (10), rebounds and minutes against Auburn ... Played 27 minutes against Vanderbilt with nine points and hit a 3 ... Played a career-high 33 minutes against LSU ... Earned career-high four assists against Alabama.



Emma_King34

Emma_King34

 $\left(O\right)$

		•
	21-22	Career
10+ Points	1	1
15+ Points	0	0
20+ Points	0	0
25+ Points	0	0
30+ Points	0	0
35+ Points	0	0
40+ Points	0	0
Made 3+ 3FG	i 0	0
10+ Rebs	0	0
Double-dbls	0	0
3+ Assists	2	3
2+ Steals	0	0
Led UK in Pts	0	0
Led UK in Rel	os O	0
Led UK in Ast	s 0	1
Led UK in Stle	5 1	1
Led UK in Blk	s 2	2

CAREE	HIGHS						5	EA	50	N H	IG	HS	;			
POINTS:	10 vs. A	<u>UBURN, 1/25</u>	/22	POIN	ITS:							10 vs	s. Aui	BURN	ı, 1/2	5/22
FGM:	5 vs. A	<u>UBURN, 1/25</u>	/22	<u>FGN</u>	1:							5 V	s. Aui	BURN	ı, 1/2	5/22
FGA:	13 vs. A	<u>UBURN, 1/25</u>	/22	<u>FGA</u>	:							13 v:	s. Aui	BURN	ı, 1/2	5/22
FTM:	2 vs. Idaho	<u>State, 03/21</u>	/21	<u>FTM</u>	:					1 (3x) LAS	T VS	. Ole	Miss	s, 1/2	3/22
FTA:	2 (5x) last at Al	авама, 2/13	/22	<u>FTA</u>						2 (3)	<) LAS	ST AT	ALAE	BAMA	<u>, 2/1</u>	3/22
<u>3FGM:</u> 2	vs. Mount St. M	ary's, 11/05	/19	<u>3FG</u>	M:					1 VS	. No	RTH	Alaba	AMA,	11/1	1/21
3FGA:	8 at Vane	DERBILT, 1/27	/22	<u>3FG</u>	A:						8	at V	ANDE	RBILT	r, 1/2	7/22
O-REBOUNDS:	2 at Vane	DERBILT, 1/27	/22	<u>O-R</u>	BOUND	S:					2	at V	ANDE	RBILT	r, 1/2	7/22
D-REBOUNDS:	3 (2x)last vs. Auburn, 1/25/22					s:						3 V.	s. Aui	BURN	ı, 1/2	5/22
Total Rebounds:	4 vs. A	<u>uburn, 1/25</u>	/22	<u>Тот</u> /	al Rebo	UNDS	:					4 v	s. Aui	BURN	ı, 1/2	5/22
Assists:	4 at Al	авама, 2/13	/22	<u>Assi</u>	STS:							4 A1	ALAE	BAMA	<u>, 2/1</u>	3/22
BLOCKS: 2 (2)	LAST VS. USC UP	<u>STATE, 12/19</u>	/21	BLO	CKS:				2 (2x) last	r vs.	USC	UPST	ΆΤΕ,	12/1	9/21
STEALS:	<u>1 (9x) last at Al</u>	авама, 2/13	/22	<u>Stea</u>	LS:					1 (5)	<) LAS	ST AT	ALAE	BAMA	<u>, 2/1</u>	3/22
MINUTES:	33	ат LSU, 1/30	/22	Min	UTES:								33 A1	r LSU	J, 1/3	0/22
	Field Goals	3-Poi	nt	F-Th	ows		Rebo								Sco	ring
SEASON TEAM GP-GS MIN/AV	G FG-FGA FG%	3FG-3FGA	3FG%	FT-FTA	FT%	OFF	DEF	тот	AVG	PF-FO	Α	то	BLK	STL	PTS	AVG
2019-20 UK 15-0 105/7	0 7-31 .226	4-19	.211	. 3-5 .600 0 3 3 0.2 11-0 6 4 0 2 21 1.						1.4						
2020-21 UK 5-2 44/8	3 0-12 .000	0-4	.000	2-2	1.000	0	5	5	1.0	5-0	5	4	0	2	2	0.4
2021-22 UK 18-2 304/16	9 24-72 .333	3-30	.100	3-5	.600	4	21	25	1.4	21-0	24	25	8	7	54	3.0
TOTAL 38-4 453/11	31-115 .270	7-53	.132	8-12	.667	4	29	33	0.9	37-0	35	33	8	11	77	2.0



NYAH LEVERETTER #21 • FORWARD • SOPH • 6-3

BLYTHEWOOD, S.C./WESTWOOD HS

2021-22 (SOPHOMORE)

Has added much-needed strength and should be a big factor for Kentucky off the bench in the post this season ... Was announced on Nov. 9 that she will miss an unspecified amount of time with a non-COVID related illness ... Returned for the Cats in game against West Virginia, notching 4 rebounds ... Played a 30 minutes against Florida ... Played a career-high 37 minutes against Vanderbilt and earned her first career start ... Scored a career-high tying seven points against VU, going 3-of-3 from the field and added five rebounds and a career-best six blocks ... Earned a career-high in points (eight), steals (three) and defensive rebounds (six) and a season high in total rebound (seven), free throws made (two) and field goals made (three).



nyahh.levv

nyahlev02

 $\left(O\right)$

EXTRA S	TAT	5
2:	1-22	Career
10+ Points	0	0
15+ Points	0	0
20+ Points	0	0
25+ Points	0	0
30+ Points	0	0
35+ Points	0	0
40+ Points	0	0
Made 3+ 3FG	0	0
10+ Rebs	0	0
Double-dbls	0	0
3+ Assists	1	1
2+ Steals	0	0
Led UK in Pts	0	0
Led UK in Rebs	0	2
Led UK in Asts	0	0
Led UK in Stls	0	0
Led UK in Blks	1	2

C	AREER HIGHS
POINTS:	8 AT ALABAMA, 2/13/22
FGM:	3 (2x) last at Alabama, 2/13/22
FGA:	8 vs. Wofford, 12/19/20
FTM:	3 vs. Wofford, 12/19/20
FTA:	5 vs. Wofford, 12/19/20
3FGM:	N/A
3FGA:	N/A
O-REBOUNDS:	7 vs. Wofford, 12/19/20
D-REBOUNDS:	6 ат Аlabama, 2/13/22
TOTAL REBOUNDS:	9 vs. Wofford, 12/19/20
Assists:	1 (7x) last vs. South Carolina, 2/10/22
BLOCKS:	6 at Vanderbilt, 1/27/22
STEALS:	3 ат Аlabama, 2/13/22
MINUTES:	37 at Vanderbilt, 1/27/22

	SEASON HIGHS
POINTS:	8 at Alabama, 2/13/22
FGM:	3 (2x) last at Alabama, 2/13/22
FGA:	5 ат Аlавама, 2/13/22
FTM:	2 (5x) last at Alabama, 2/13/22
FTA:	4 vs. USC Upstate, 12/19/21
3FGM:	N/A
3FGA:	N/A
O-REBOUNDS:	2 vs. USC Upstate, 12/19/21
D-REBOUNDS:	6 ат Аlавама, 2/13/22
TOTAL REBOUNDS:	7 ат Аlавама, 2/13/22
Assists:	1 (7x) last vs. South Carolina, 2/10/22
BLOCKS:	6 AT VANDERBILT, 1/27/22
STEALS:	3 ат Аlавама, 2/13/22
MINUTES:	37 at Vanderbilt, 1/27/22

				Field G	oals	3-Poir	nt	F-Thr	ows	Rebounds			5						Scoring		
SEASON	TEAM	GP-GS	MIN/AVG	FG-FGA	FG%	3FG-3FGA	3FG%	FT-FTA	FT%	OFF	DEF	тот	AVG	PF-FO	Α	то	BLK	STL	PTS	AVG	
2020-21	UK	14-0	94/6.7	5-14	.357	0-0	.000	4-9	.444	14	12	26	1.9	14-0	1	5	3	0	14	1.0	
2021-22	UK	15-1	267/17.8	12-20	.600	0-0	.000	13-18	.722	13	27	40	2.7	29-0	7	15	14	7	37	2.5	
тоти	AL	29-1	361/12.5	17-34	.500	0-0	.000	17-27	.630	27	39	66	2.3	43-0	8	20	17	7	51	1.8	



JAZMINE MASSENGILL #3 • GUARD • SR • 6-0

CHATTANOOGA, TENN./HAMILTON HEIGHTS/TENNESSEE

2021-22 (SENIOR)

Poised for a great season as the starting point guard and has taken the step she needed to take to be a team leader ... Tied for most assists (seven) and steals (four) in game vs. Presbyterian. Scored in the double digits for the first time of her senior season and fifth time in her career with 13 points against Merrimack ... Scored over 10 points in three of the last four games including 13 at Tennessee ... Continued her scoring streak with 10 points against Florida, add-ing three rebounds, two assists and a steal ... Had six assists and seven rebounds vs. Vanderbilt.



jazmine_mass

EXTRA	STAT	'S
	21-22	Career
10+ Points	7	12
15+ Points	0	0
20+ Points	0	0
25+ Points	0	0
30+ Points	0	0
35+ Points	0	0
40+ Points	0	0
Made 3+ 3FG	i 1	2
10+ Rebs	0	0
Double-dbls	0	0
3+ Assists	12	26
2+ Steals	8	21
Led UK in Pts	0	0
Led UK in Rel	os O	0
Led UK in Ast	s 10	16
Led UK in Stls	5 3	3
Led UK in Blk	s 0	3

		SEASON HIGHS																	
POINTS:		16 v	/s. Colora	do St/	ATE, 12/11/	19	POIN	POINTS: 13 (2x) LAST AT TENNESSEE, 1/											5/22
FGM:		19	<u>FGN</u>	FGM: 6 AT TENNESSEE, 1/2											5/22				
FGA:			13	VS. TEX	kas, 12/08/	19	FGA	:						1	1 at T	ENNE	SSEE	, 1/16	5/22
FTM:				6 vs. L	SU, 01/27/	19	<u>FTM</u>	:						3 (2x)	VS. T	EXAS	A&I	И, 2/6	5/22
FTA:			8 VS	STETS	on, 11/19/	19	<u>FTA:</u>							5	i vs. T	EXAS	A&I	И, 2/6	5/22
3FGM:		3 (2x) L	AST VS. M	ERRIMA	аск, 12/05/	21	<u>3FGI</u>	M:						3 VS	s. Mei	RRIMA	٩СΚ,	12/05	5/21
3FGA:			6 A	T UCO	NN, 01/23/	20	<u>3FG/</u>	4:						4 v:	s. Mei	RRIMA	ACK,	12/05	5/21
O-REBOUNDS:			4 vs. Pres	BYTER	ian, 11/11/	18	O-REBOUNDS: 4 vs. North Alabama, 11/11/2											1/21	
D-REBOUNDS:	12 AT NOTRE DAME, 11/11/19							D-REBOUNDS: 6 (2x) AT LSU, 1/30/22)/22
TOTAL REBOUNDS	S: 13 AT NOTRE DAME, 11/11/19							AL REBO	DUND	s:			7 (3x) LAST	AT VA	NDEF	BILT	, 1/2	7/22
Assists:		20	Assi	STS:					ç) vs. V	Vest V	VIRGI	NIA,	12/02	1/21				
BLOCKS:			5	VS. ET	SU, 12/21/	<u>'18</u>	BLOC	BLOCKS: 2 (2X) LAST VS. MERRIMACK, 12/05/2									5/21		
STEALS:		4 (3x) la	<u>ST VS. USC</u>	UPST/	ATE, 12/19/	21	<u>Stea</u>	STEALS: 4 (2x) LAST VS. USC UPSTATE, 12/19/									9/21		
MINUTES:			39 vs.	Texas	A&M, 2/6/	22	MINUTES: 39 VS. TEXAS A&M, 2/6/2									5/22			
			Field G	oals	3-Poi	nt	F-Thr	ows		Rebo	unds							Sco	ring
SEASON TEAM	GP-GS	MIN/AVG	FG-FGA	FG%	3FG-3FGA	3FG%	FT-FTA	FT%	OFF	DEF	тот	AVG	PF-FO	Α	то	BLK	STL	PTS	AVG
2018-19 UT	32-1	570/17.8	44-132	.333	4-26	.154	16-30	.533	44	65	109	3.4	26-0	42	30	14	27	108	3.4
2019-20 UT	31-30	877/28.3	77-193	.399	15-53	.283	34-45	.756	26	119	145	4.7	32-0	128	49	23	27	203	6.5
2020-21 UK	19-8	458/24.1	38-101	.376	13-35	.371	8-13	.615	12	38	50	2.6	29-0	62	27	10	17	97	5.1
2021-22 UK	20-20	665/33.3	57-132	.432	13-35	.371	14-27	.519	15	55	70	3.5	28-0	79	35	12	23	141	7.1
TOTAL FOR UK	39-28	1123/28.8	95-233	.408	26-70	.371	22-40	.550	27	93	120	3.1	57-0	141	62	22	40	238	6.1
TOTAL	102-59	2569/25.2	216-558	.387	45-149	.302	72-115	.626	97	277	374	3.7	115-0	311	141	59	94	549	5.4



OLIVIA OWENS #00 · CENTER · RS-JR · 6-4

ALBANY, N.Y./NISKAYUNA HS/MARYLAND

2021-22 (REDSHIRT JUNIOR)

Will be a big factor for Kentucky in the post this season and has taken big steps both offensively and defensively in the post ... Got single-game career high in assists with two in game against North Alabama ... Earned single-game season high defensive rebounds and total rebounds amount at five and eight in game against USC Upstate.



liv35_oo

EXTRA S	TAT	'S
2	1-22	Career
10+ Points	0	2
15+ Points	0	0
20+ Points	0	0
25+ Points	0	0
30+ Points	0	0
35+ Points	0	0
40+ Points	0	0
Made 3+ 3FG	0	0
10+ Rebs	0	0
Double-dbls	0	0
3+ Assists	0	0
2+ Steals	0	0
Led UK in Pts	0	0
Led UK in Rebs	1	4
Led UK in Asts	0	0
Led UK in Stls	0	0
Led UK in Blks	3	5

	CAREER HIGHS
POINTS:	10(2x) last vs. Wofford, 12/19/20
FGM:	4(3x) last vs. Arkansas, 12/31/20
FGA:	7(4x) last at South carolina, 1/9/22
FTM:	4 vs. Idaho State, 03/21/21
FTA:	5 vs. Idaho State, 03/21/21
<u>3FGM:</u>	N/A
<u>3FGA:</u>	1(2x) last vs. South Carolina, 01/10/21
O-REBOUNDS:	4 (2x) last vs. Winthrop, 11/21/21
D-REBOUNDS:	8 vs. Murray State, 11/25/20
TOTAL REBOUNDS:	9(2x) last vs. Wofford, 12/19/20
Assists:	2 (2x) LAST VS. TEXAS A&M, 2/6/22
BLOCKS:	3 vs. Auburn, 1/25/22
STEALS:	1(7x) last vs. USC Upstate, 12/19/21
MINUTES:	25 at Vanderbilt, 1/27/22

	SEASON HIGHS
POINTS:	7 (4x) last vs. South Carolina, 2/10/22
FGM:	3 (6x) last vs. USC Upstate, 12/19/21
FGA:	7 at South carolina, 1/9/22
FTM:	2 at Alabama, 2/13/22
FTA:	3 vs. USC Upstate, 12/19/21
3FGM:	N/A
3FGA:	N/A
O-REBOUNDS:	4 vs. Winthrop, 11/21/21
D-REBOUNDS:	6 AT TENNESSEE, 1/16/22
TOTAL REBOUNDS:	8 vs. USC Upstate, 12/19/21
ASSISTS:	2 (2x) last vs. Texas A&M, 2/6/22
BLOCKS:	3 vs. Auburn, 1/25/22
STEALS:	1 (3x) last at Tennessee, 1/16/22
Minutes:	25 at Vanderbilt, 1/27/22

					oals	3-Poir	F-Throws		Rebounds						Scoring					
SEASON	TEAM	GP-GS	MIN/AVG	FG-FGA	FG%	3FG-3FGA	3FG%	FT-FTA	FT%	OFF	DEF	тот	AVG	PF-FO	Α	то	BLK	STL	PTS	AVG
2018-19	MD	16-0	67/4.2	11-20	.550	0-0	.000	2-5	.400	8	12	20	1.3	24-1	1	8	2	2	24	1.5
2020-21	UK	25-5	307/12.3	45-94	.479	0-3	.000	19-31	.613	19	50	69	2.8	48-1	5	36	4	3	109	4.4
2021-22	UK	21-9	319/15.2	34-85	.400	0-0	.000	10-21	.476	25	49	74	3.5	50-0	8	29	15	3	78	3.7
TOTAL F	OR UK	46-14	626/13.6	79-179	.441	0-3	.000	29-52	.558	44	99	143	3.1	98-1	13	65	19	6	187	4.1
тоти	AL .	62-14	694/11.2	90-199	.452	0-3	.000	31-57	.544	52	111	163	2.6	122-2	14	73	21	8	211	3.4



jadawallker

jadawalkr11

JADA WALKER #11 • GUARD • FR • 5-7

RICHMOND, VA./HENRICO HIGH SCHOOL

2021-22 (FRESHMAN)

Has impressed since arriving on campus and should have a huge impact on the team this season ... Scored first ever 10+ point game in second career game vs. North Alabama ... Scored first 15+ point game in third career game against Indiana ... Scored a career-high 18 points in game vs. DePaul ... Earned three 3-pointers in win over Georgia, her most 3-pointers in a game in her Kentucky career ... Had 12 points with two 3s, four rebounds, two assists and three steals against Florida ... Got a career-best amount of steals vs. Auburn with 5 .. Scored a career-high 21 points and four 3s against LSU ... Earned a career-high seven rebounds against South Carolina at home.



 $\left(O\right)$


EXTRA	5TA1	'S
	21-22	Career
10+ Points	10	10
15+ Points	3	3
20+ Points	0	0
25+ Points	0	0
30+ Points	0	0
35+ Points	0	0
40+ Points	0	0
Made 3+ 3FG	1	1
10+ Rebs	0	0
Double-dbls	0	0
3+ Assists	6	5
2+ Steals	8	8
Led UK in Pts	0	0
Led UK in Reb	os O	0
Led UK in Ast	s 2	2
Led UK in Stls	4	4
Led UK in Blks	5 1	1

	CAREER HIGHS
POINTS:	21 AT LSU, 1/30/22
FGM:	7 (3x) last at LSU, 1/30/22
FGA:	18 vs. DePaul, 12/09/21
FTM:	5 vs. Ole Miss, 1/23/22
FTA:	6 (2x) LAST VS. OLE MISS, 1/23/22
3FGM:	4 at LSU, 1/30/22
3FGA:	5 at LSU, 1/30/22
O-REBOUNDS:	2(2x) last at South carolina, 1/9/22
D-REBOUNDS:	4 vs. West Virginia, 12/01/21
TOTAL REBOUNDS:	7 vs. South Carolina, 2/10/22
Assists:	5 vs. North Alabama, 11/11/21
BLOCKS:	1 (3x) last at Alabama, 2/13/22
STEALS:	5 vs. Auburn, 1/25/22
MINUTES:	36 AT LSU, 1/30/22

	SEASON HIGHS
POINTS:	21 at LSU, 1/30/22
FGM:	7 (3x) last at LSU, 1/30/22
FGA:	18 vs. DePaul, 12/09/21
FTM:	5 vs. Ole Miss, 1/23/22
FTA:	6 (2x) LAST VS. OLE MISS, 1/23/22
<u>3FGM:</u>	4 AT LSU, 1/30/22
<u>3FGA:</u>	5 AT LSU, 1/30/22
O-REBOUNDS:	2(2x) last at South carolina, 1/9/22
D-REBOUNDS:	4 vs. West Virginia, 12/01/21
TOTAL REBOUNDS:	7 vs. South Carolina, 2/10/22
Assists:	5 vs. North Alabama, 11/11/21
BLOCKS:	1 (3x) last at Alabama, 2/13/22
Steals:	5 vs. Auburn, 1/25/22
Minutes:	36 AT LSU, 1/30/22

				Field G	oals	3-Poi	nt	F-Thr	ows	F	Rebo	unds	5						Sco	ring
SEASON	TEAM	GP-GS	MIN/AVG	FG-FGA	FG%	3FG-3FGA	3FG%	FT-FTA	FT%	OFF	DEF	тот	AVG	PF-FO	Α	то	BLK	STL	PTS	AVG
2021-22	UK	21-12	561/26.7	80-202	.396	19-57	.333	33-48	.688	12	37	49	2.3	51-1	42	59	3	31	212	10.1
тот/	AL	21-12	561/26.7	80-202	.396	19-57	.333	33-48	.688	12	37	49	2.3	51-1	42	59	3	31	212	10.1


KENTUCKY.




07:28

KENTUCKY WOMEN'S BASKETBALL





KENTUCKY WOMEN'S BASKETBALL







2021-22 Kentucky Women's Basketball Combined Team Statistics All games

Game Records				Score by Periods										
Record	Overall	Home	Away	Neutral	Team	1st	2nd	3rd	4th	ОТ	тот			
ALL GAMES	10-11	8-5	2-6	0-0	Kentucky	369	326	387	380	0	1471			
CONFERENCE	3-8	1-4	2-4	0-0	Kentucky					9				
NON-CONFERENCE	7-3	7-1	0-2	0-0	Opponents	359	313	356	335	18	1381			

Теа	m Box Score																					
No	Player	Total			3-Poi	3-Point F-Throw																
NO.	Player	GP-GS	MIN	AVG	FG-FGA	FG%	3FG-3FGA	3FG%	FT-FTA	FT%	OFF	DEF	тот	AVG	PF	DQ	Α	то	BLK	STL	PTS	AVG
10	HOWARD, Rhyne	21-21	745:49	35.5	147-335	.439	39-115	.339	84-109	.771	41	121	162	7.7	52	0	68	46	28	57	417	19.9
44	EDWARDS, Dre'una	16-12	477:17	29.8	102-205	.498	13-39	.333	24-34	.706	42	77	119	7.4	45	2	27	43	18	15	241	15.1
11	WALKER, Jada	21-12	561:10	26.7	80-202	.396	19-57	.333	33-48	.688	12	37	49	2.3	51	1	42	59	3	31	212	10.1
1	BENTON, Robyn	15-9	375:54	25.1	57-125	.456	12-36	.333	14-20	.700	15	26	41	2.7	21	1	21	22	7	24	140	9.3
12	HUNT, Treasure	20-19	491:43	24.6	54-147	.367	7-39	.179	32-58	.552	43	61	104	5.2	32	0	30	36	12	13	147	7.4
3	MASSENGILL, Jazmine	20-20	665:12	33.3	57-132	.432	13-35	.371	14-27	.519	15	55	70	3.5	28	0	79	35	12	23	141	7.1
00	OWENS, Olivia	21-9	319:02	15.2	34-85	.400	0-0	.000	10-21	.476	25	49	74	3.5	50	0	8	29	15	3	78	3.7
34	KING, Emma	18-2	304:08	16.9	24-72	.333	3-30	.100	3-5	.600	4	21	25	1.4	21	0	24	25	8	7	54	3.0
21	LEVERETTER, Nyah	15-1	267:17	17.8	12-20	.600	0-0	.000	13-18	.722	13	27	40	2.7	29	0	7	15	14	7	37	2.5
4	CRENSHAW-GILL, Kristen	6-0	17:28	2.9	1-4	.250	1-1	1.000	1-2	.500	0	0	0	0.0	0	0	1	1	0	0	4	0.7
Tea	am										48	38	86					9				
Tot	tal	21	4225		568-1327	.428	107-352	.304	228-342	.667	258	512	770	36.7	329	4	307	320	117	180	1471	70.0
Op	ponents	21	4225		526-1280	.411	116-340	.341	213-292	.729	260	537	797	38.0	343	5	298	378	74	135	1381	65.8

Team	Statistics

	UK	OPP
Scoring	1471	1381
Points per game	70.0	65.8
Scoring margin	+4.3	-
Field goals-att	568-1327	526-1280
Field goal pct	.428	.411
3 point fg-att	107-352	116-340
3-point FG pct	.304	.341
3-pt FG made per game	5.1	5.5
Free throws-att	228-342	213-292
Free throw pct	.667	.729
F-Throws made per game	10.9	10.1
Rebounds	770	797
Rebounds per game	36.7	38.0
Rebounding margin	-1.3	-
Assists	307	298
Assists per game	14.6	14.2
Turnovers	320	378
Turnovers per game	15.2	18.0
Turnover margin	+2.8	-
Assist/turnover ratio	1.0	0.8
Steals	180	135
Steals per game	8.6	6.4
Blocks	117	74
Blocks per game	5.6	3.5
Winning streak	1	-
Home win streak	0	-
Attendance	49195	54182
Home games-Avg/Game	13-3784	8-6773
Neutral site-Avg/Game	-	0-0

Date	Opponent		Score	Att.
11/09/2021	Presbyterian	W	81-53	3321
11/11/2021	North Ala.	w	98-56	3444
11/14/2021	at Indiana	L	67-88	5394
11/21/2021	Winthrop	W	92-47	3587
11/27/2021	La Salle	w	74-52	3383
12/01/2021	West Virginia	w	83-60	3587
12/05/2021	Merrimack	w	90-56	3541
12/09/2021	DePaul	L	85-94	4906
12/12/2021	at Louisville	L	58-64	12167
12/19/2021	USC Upstate	w	67-44	3521
01/06/2022	Georgia	w	84-76	3013
01/09/2022	at South Carolina	L	54-74	12327
01/16/2022	at Tennessee	L	58-84	10012
01/20/2022	Florida	L	52-77	3372
01/23/2022	Ole Miss	L	54-63	5204
01/25/2022	at Auburn	w	67-55	1780
01/27/2022	at Vanderbilt	L	57-65	1719
01/30/2022	at LSU	L	69-78	8734
02/06/2022	Texas A&M	Lot	64-73	3999
02/10/2022	South Carolina	L	50-59	4317
02/13/2022	at Alabama	w	67-63	2049





2021-22 Kentucky Women's Basketball Combined Team Statistics In Conference games

Game Records					Score by Periods									
Record	Overall	Home	Away	Neutral	Team	1st	2nd	3rd	4th	ОТ	тот			
ALL GAMES	3-8	1-4	2-4	0-0		189	124	160	194	0	676			
CONFERENCE	3-8	1-4	2-4	0-0	Kentucky					9				
NON-CONFERENCE	0-0	0-0	0-0	0-0	Opponents	186	165	204	194	18	767			

Team Box Score

No	Player			Tota	al 👘	3-Poi	nt	F-Thr	ow	Rebounds												
110.	Flayer	GP-GS	MIN	AVG	FG-FGA	FG%	3FG-3FGA	3FG%	FT-FTA	FT%	OFF	DEF	тот	AVG	PF	DQ	Α	то	BLK	STL	PTS	AVG
10	HOWARD, Rhyne	11-11	410:12	37.3	83-195	.426	21-61	.344	43-56	.768	23	74	97	8.8	29	0	27	27	17	24	230	20.9
44	EDWARDS, Dre'una	7-3	212:18	30.3	35-85	.412	4-19	.211	10-13	.769	8	30	38	5.4	24	2	8	16	8	10	84	12.0
11	WALKER, Jada	11-10	306:33	27.9	35-103	.340	12-32	.375	15-22	.682	7	23	30	2.7	25	1	17	38	1	16	97	8.8
3	MASSENGILL, Jazmine	10-10	350:08	35.0	32-79	.405	5-18	.278	9-18	.500	6	32	38	3.8	17	0	30	22	6	10	78	7.8
12	HUNT, Treasure	10-10	245:08	24.5	24-68	.353	5-21	.238	10-12	.833	21	26	47	4.7	20	0	12	17	6	8	63	6.3
34	KING, Emma	9-1	183:54	20.4	17-46	.370	2-21	.095	1-1	1.000	3	12	15	1.7	10	0	11	15	3	4	37	4.1
1	BENTON, Robyn	6-1	106:60	17.8	9-33	.273	2-13	.154	1-3	.333	1	9	10	1.7	4	0	5	7	2	7	21	3.5
21	LEVERETTER, Nyah	11-1	227:12	20.7	12-19	.632	0-0	.000	9-10	.900	10	20	30	2.7	26	0	6	13	13	7	33	3.0
00	OWENS, Olivia	11-8	182:36	16.6	13-45	.289	0-0	.000	7-13	.538	10	29	39	3.5	22	0	4	18	7	1	33	3.0
Tea	am										33	17	50					9				
Tot	tal	11	2225		260-673	.386	51-185	.276	105-148	.709	122	272	394	35.8	177	3	120	182	63	87	676	61.5
Op	ponents	11	2225		288-694	.415	59-164	.360	132-181	.729	149	303	452	41.1	156	2	155	171	54	78	767	69.7

Team Statistics

	UK	OPP
Scoring	676	767
Points per game	61.5	69.7
Scoring margin	-8.3	-
Field goals-att	260-673	288-694
Field goal pct	.386	.415
3 point fg-att	51-185	59-164
3-point FG pct	.276	.360
3-pt FG made per game	4.6	5.4
Free throws-att	105-148	132-181
Free throw pct	.709	.729
F-Throws made per game	9.5	12.0
Rebounds	394	452
Rebounds per game	35.8	41.1
Rebounding margin	-5.3	-
Assists	120	155
Assists per game	10.9	14.1
Turnovers	182	171
Turnovers per game	16.5	15.5
Turnover margin	-1.0	-
Assist/turnover ratio	0.7	0.9
Steals	87	78
Steals per game	7.9	7.1
Blocks	63	54
Blocks per game	5.7	4.9
Winning streak	1	-
Home win streak	0	-
Attendance	19905	36621
Home games-Avg/Game	5-3981	6-6104
Neutral site-Avg/Game	-	0-0

Team Results				
Date	Opponent		Score	Att.
01/06/2022	Georgia	W	84-76	3013
01/09/2022	at South Carolina	L	54-74	12327
01/16/2022	at Tennessee	L	58-84	10012
01/20/2022	Florida	L	52-77	3372
01/23/2022	Ole Miss	L	54-63	5204
01/25/2022	at Auburn	W	67-55	1780
01/27/2022	at Vanderbilt	L	57-65	1719
01/30/2022	at LSU	L	69-78	8734
02/06/2022	Texas A&M	Lot	64-73	3999
02/10/2022	South Carolina	L	50-59	4317
02/13/2022	at Alabama	w	67-63	2049





2021-22 Kentucky Women's Basketball Team Game-by-Game All games

				Total		3-Pointe	ers	Free th	rows		Rebo	ounds	;							
Opponent	Date	Score		FG-FGA	РСТ	3FG-3FGA	РСТ	FT-FTA	РСТ	OFF	DEF	тот	AVG	PF	Α	то	BLK	STL	PTS	AVG
Presbyterian	11/09/2021	81-53	W	34-65	.523	5-20	.250	8-19	.421	13	19	32	32.0	15	26	14	2	13	81	81.0
North Ala.	11/11/2021	98-56	W	40-78	.513	6-17	.353	12-21	.571	24	26	50	41.0	13	18	9	8	8	98	89.5
at Indiana	11/14/2021	67-88	L	27-65	.415	4-13	.308	9-15	.600	12	18	30	37.3	24	7	12	4	7	67	82.0
Winthrop	11/21/2021	92-47	W	38-77	.494	10-23	.435	6-12	.500	18	25	43	38.8	14	25	11	2	16	92	84.5
La Salle	11/27/2021	74-52	W	26-59	.441	8-19	.421	14-21	.667	11	29	40	39.0	13	19	11	9	4	74	82.4
West Virginia	12/01/2021	83-60	W	29-57	.509	11-19	.579	14-24	.583	13	30	43	39.7	15	21	19	10	7	83	82.5
Merrimack	12/05/2021	90-56	W	36-67	.537	6-17	.353	12-16	.750	7	25	32	38.6	11	30	12	4	13	90	83.6
DePaul	12/09/2021	85-94	L	32-70	.457	0-14	.000	21-26	.808	10	20	30	37.5	19	11	14	6	11	85	83.8
at Louisville	12/12/2021	58-64	L	21-54	.389	3-13	.231	13-20	.650	11	26	37	37.4	17	11	21	3	0	58	80.9
USC Upstate	12/19/2021	67-44	W	25-62	.403	3-12	.250	14-20	.700	17	22	39	37.6	11	19	15	6	14	67	79.5
Georgia	01/06/2022	84-76	W	35-67	.522	5-16	.313	9-13	.692	5	19	24	36.4	17	15	11	7	11	84	79.9
at South Carolina	01/09/2022	54-74	L	21-71	.296	7-18	.389	5-11	.455	13	24	37	36.4	10	13	10	5	9	54	77.8
at Tennessee	01/16/2022	58-84	L	25-57	.439	4-18	.222	4-8	.500	6	23	29	35.8	17	9	19	2	10	58	76.2
Florida	01/20/2022	52-77	L	18-66	.273	4-18	.222	12-16	.750	14	17	31	35.5	11	8	14	6	7	52	74.5
Ole Miss	01/23/2022	54-63	L	19-53	.358	0-6	.000	16-22	.727	10	24	34	35.4	17	6	18	7	3	54	73.1
at Auburn	01/25/2022	67-55	W	25-66	.379	7-21	.333	10-12	.833	16	27	43	35.9	16	12	11	5	10	67	72.8
at Vanderbilt	01/27/2022	57-65	L	21-55	.382	5-23	.217	10-12	.833	15	27	42	36.2	17	10	25	11	9	57	71.8
at LSU	01/30/2022	69-78	L	27-54	.500	7-17	.412	8-11	.727	9	26	35	36.2	22	8	19	6	3	69	71.7
Texas A&M	02/06/2022	64-73	Lot	23-59	.390	5-17	.294	13-18	.722	8	35	43	36.5	19	11	24	2	7	64	71.3
South Carolina	02/10/2022	50-59	L	19-53	.358	4-14	.286	8-13	.615	10	25	35	36.5	18	13	18	5	7	50	70.2
at Alabama	02/13/2022	67-63	W	27-72	.375	3-17	.176	10-12	.833	16	25	41	36.7	13	15	13	7	11	67	70.0
Total		1471		568-1327	.428	107-352	.304	228-342	.667	258	512	770	36.7	329	307	320	117	180	1471	70.0
Opponents		1381		526-1280	.411	116-340	.341	213-292	.729	260	537	797	38.0	343	298	378	74	135	1381	65.8

Kentucky Averages

Games Played	Points/ game	FG Pct	3FG Pct	FT Pct	Rebounds/ game	Assists/ game	Turnovers/ game	Assist/Turnover ratio	Steals/ game	Blocks/ game
21	70.0	42.8	30.4	66.7	36.7	14.6	15.2	1.0	8.6	5.6





2021-22 Kentucky Women's Basketball Opponents Game-by-Game All games

				Total		3-Pointe	ers	Free th	rows		Rebo	ounds								
Opponent	Date	Score		FG-FGA	РСТ	3FG-3FGA	РСТ	FT-FTA	РСТ	OFF	DEF	тот	AVG	PF	Α	то	BLK	STL	PTS	AVG
Presbyterian	11/09/2021	81-53	W	19-46	.413	3-14	.214	12-16	.750	8	23	31	31.0	19	11	25	0	5	53	53.0
North Ala.	11/11/2021	98-56	W	21-55	.382	8-24	.333	6-7	.857	9	18	27	29.0	17	13	21	0	2	56	54.5
at Indiana	11/14/2021	67-88	L	32-59	.542	6-11	.545	18-21	.857	11	29	40	32.7	18	18	14	3	5	88	65.7
Winthrop	11/21/2021	92-47	W	18-53	.340	6-19	.316	5-9	.556	9	23	32	32.5	12	11	28	2	5	47	61.0
La Salle	11/27/2021	74-52	W	19-65	.292	6-22	.273	8-10	.800	16	24	40	34.0	19	13	17	1	5	52	59.2
West Virginia	12/01/2021	83-60	W	23-62	.371	4-11	.364	10-16	.625	9	19	28	33.0	22	15	15	0	7	60	59.3
Merrimack	12/05/2021	90-56	W	22-57	.386	8-25	.320	4-5	.800	9	25	34	33.1	20	18	27	2	5	56	58.9
DePaul	12/09/2021	85-94	L	39-76	.513	7-22	.318	9-12	.750	19	27	46	34.8	22	25	20	2	7	94	63.3
at Louisville	12/12/2021	58-64	L	26-65	.400	4-13	.308	8-12	.667	13	24	37	35.0	18	9	13	6	10	64	63.3
USC Upstate	12/19/2021	67-44	W	19-48	.396	5-15	.333	1-3	.333	8	22	30	34.5	20	10	27	4	6	44	61.4
Georgia	01/06/2022	84-76	W	28-60	.467	2-10	.200	18-20	.900	12	26	38	34.8	14	15	19	4	8	76	62.7
at South Carolina	01/09/2022	54-74	L	31-69	.449	3-17	.176	9-12	.750	15	40	55	36.5	10	11	12	9	5	74	63.7
at Tennessee	01/16/2022	58-84	L	32-74	.432	10-20	.500	10-12	.833	21	29	50	37.5	11	19	18	2	9	84	65.2
Florida	01/20/2022	52-77	L	30-58	.517	7-15	.467	10-11	.909	12	36	48	38.3	18	18	22	9	5	77	66.1
Ole Miss	01/23/2022	54-63	L	25-65	.385	4-9	.444	9-12	.750	12	22	34	38.0	21	15	13	2	7	63	65.9
at Auburn	01/25/2022	67-55	W	18-54	.333	7-18	.389	12-16	.750	10	24	34	37.8	15	13	15	3	6	55	65.2
at Vanderbilt	01/27/2022	57-65	L	25-66	.379	7-17	.412	8-15	.533	17	19	36	37.6	10	13	14	1	11	65	65.2
at LSU	01/30/2022	69-78	L	28-64	.438	5-8	.625	17-24	.708	14	20	34	37.4	12	13	8	3	6	78	65.9
Texas A&M	02/06/2022	64-73	Lot	24-63	.381	9-22	.409	16-20	.800	5	30	35	37.3	17	17	15	7	7	73	66.3
South Carolina	02/10/2022	50-59	L	24-62	.387	1-9	.111	10-25	.400	20	26	46	37.8	15	15	17	8	7	59	65.9
at Alabama	02/13/2022	67-63	W	23-59	.390	4-19	.211	13-14	.929	11	31	42	38.0	13	6	18	6	7	63	65.8
Total		1381		526-1280	.411	116-340	.341	213-292	.729	260	537	797	38.0	343	298	378	74	135	1381	65.8
Kentucky		1471		568-1327	.428	107-352	.304	228-342	.667	258	512	770	36.7	329	307	320	117	180	1471	70.0

Opponents Averages

Games Played	Points/ game	FG Pct	3FG Pct	FT Pct	Rebounds/ game	Assists/ game	Turnovers/ game	Assist/Turnover ratio	Steals/ game	Blocks/ game
21	65.8	41.1	34.1	72.9	38.0	14.2	18.0	0.8	6.4	3.5

