



Kentucky Wildcats vs. Auburn Tigers

Feb. 27 - 4 p.m. ET - SEC Network Memorial Coliseum (8,000) - Lexington, Ky.

UK Athletics Communication and Public Relations · (859) 257-3838 · www.UKathletics.com Evan Crane (wesley.crane@uky.edu) and Sommer Thomas (sommer.thomas@uky.edu)



TV - SEC Network PBP: Paul Sunderland Analyst: MIke Thibault Radio - UK Sports Network

PBP: Darren Headrick 630 AM (Lexington)

Live Stats

kentucky.statbroadcast.com Password: mediaaccess2021 (home games only)

Tickets (home games) UKathleticstix.com

Reserved - \$10 General Admission - \$8 Kids/Seniors - \$5

Follow the Cats

Twitter: @KentuckyWBB Instagram: @KentuckyWBB Facebook: /KentuckyWBB

2021-22 KENTUCKY WBB SCHEDULE

| V, 95-51 V, 81-53 |
|----------------------|
| • |
| V. 81-53 |
| -, |
| V, 98-56 |
| L, 88-67 |
| V, 92-47 |
| V, 74-52 |
| |
| |
| V, 83-60 |
| V, 90-56 |
| L, 94-85 |
| L, 64-58 |
| PPD |
| V, 67-44 |
| |
| V, 84-76 |
| L, 74-54 |
| L, 84-58 |
| L, 77-52 |
| L, 63-54 |
| N, 67-55 |
| L, 65-57 |
| L, 78-69 |
| |
| |
| 73-64ot |
| L, 59-50 |
| N, 67-63 |
| V, 81-74 |
| V, 69-65 |
| N, 78-55 |
| N, 78-63 |
| 4 p.m. |
| |
| TBD |
| TBD |
| TBD |
| TBD |
| |
| ۷ ۷ |

* denotes SEC game; ^ denotes SEC/Big 12 Challenge; & denotes ESPN Jimmy V Classic; game times are EASTERN STANDARD TIME and subject to change due to TV selection; All home games are BOLD/ALL CAPS and will be played at Memorial Coliseum unless noted; % denotes game played at Rupp Arena; N1 -SEC Tournament – Nashville, Tennessee (Bridgestone Arena); N2 – NCAA First & Second Rounds - TBD; N3 - NCAA Regionals - Bridgeport, Connecticut (Webster Bank Arena), Greensboro, North Carolina (Greensboro Coliseum), Spokane, Washington (Spokane Veterans Memorial Arena), Wichita, Kansas (Intrust Bank Arena); N4 - NCAA Final Four - Minneapolis, Minnesota (Target Center)



Record: 14-11, 7-8 SEC Home: 10-5 | Away: 4-6 | Neutral: 0-0

Ranking: not ranked

Last Game: W, 78-63 at Mizzou (2/24)

Head Coach: Kyra Elzy

Alma Mater: Tennessee, 1999/2001 Overall: 32-20 (.615) (2nd season) (R) at UK: 32-20 (.615) (2nd season)



Record: 10-16, 2-13 SEC

Home: 8-7 | Away: 2-9 | Neutral: 0-0

Ranking: not ranked

Last Game: L, 72-52 vs. Ole Miss (2/24)

Head Coach: Johnnie Harris Alma Mater: Arkansas Baptist, 1996 Overall: 10-16 (.384) (First season) at AU: 10-16 (.384) (First season)

QUICK NOTES

- Kentucky is in its 48th season with a 877-568 (.605) all-time record.
- UK has won five straight league games for the first time this season.
- The five-game winning streak has seen wins at Alabama, vs. Mississippi State, vs. Vanderbilt, at Arkansas and at Missouri. It's the first five-game league winning streak for Kentucky since 2019-20.
- UK has won consecutive SEC road games by 15+ points for the first time since Feb. 14/18, 2016 at Vanderbilt (16 points) and at Miss. State (23 points). UK's 23-point win at Arkansas was its largest SEC win since taking down Tennessee in the SEC Tournament in March 2020.
- Trends from the winning streak vs. the first 10 SEC games show UK stepping up its game on both ends. UK has a higher FG% and 3PFG%, are averaging 14 more points per game, limiting teams to six fewer points per game and averaging 7 more assists per game. UK turned a -5.7 rebounding margin into a +6.4 the last five games and a -1.6 turnover margin to a +3.4 mark.
- Six of UK's 11 losses have come with UK not full strength, missing at least one starter in each of those games and multiple starters in 4 games. The other 5 games were against top-10 ranked teams.
- Rhyne Howard has 2,153 career points and against Missouri she became the school's second all-time leading scorer - men's and women's - passing Dan Issel. She was the third player in school history - men's and women's - to score 2,000 career points in 100 games or less. Howard is leading UK with 19.9 ppg and 8.0 rpg this season with 50 3s.
- Dre'una Edwards has been on a tear during UK's winning streak, averaging 22.8 ppg with 9.4 rpg, hitting 54.5 percent from the field. She has scored 20+ in four of the last five games, including a career-best 30 at Missouri. UK is 8-0 this season when Dre'una scores 20+ points.
- Rhyne Howard is on the Cheryl Miller, Wooden Award, Wade Trophy and Naismith Watch List. She is a finalist for the Senior CLASS Award.
- Kyra Elzy is the eighth head coach in program history and the first to lead the team to the NCAA Tournament in their first season. Elzy was named the WBCA Rookie Head Coach of the Year for her efforts. In her nine years with UK, the Wildcats have been to seven NCAA Tournament and had eight winning seasons. Elzy is the second coach in program history to win at least 20 of his/her first 30 games.





2021-22 KENTUCKY WBB ROSTER

| | NUMERICAL | | | | | | |
|-----|--------------------|------|-------|------|---|--|--|
| No. | Name | Pos. | CI. | Ht. | Hometown/High School/Previous College | | |
| 00 | Olivia Owens | С | R-Jr. | 6-4 | Albany, N.Y./Niskayuna HS/Maryland | | |
| 1 | Robyn Benton | G | Sr. | 5-9 | Conyers, Ga./Greater Atlanta Christian/Auburn | | |
| 3 | Jazmine Massengill | G | Sr. | 6-0 | Chattanooga, Tenn./Hamilton Heights/Tennessee | | |
| 5 | Blair Green | G | Sr. | 6-0 | Harlan, Ky/Harlan County HS | | |
| 10 | Rhyne Howard | G | Sr. | 6-2 | Cleveland, Tenn./Bradley Central HS | | |
| 11 | Jada Walker | G | Fr. | 5-7 | Richmond, Va./Henrico High School | | |
| 12 | Treasure Hunt | G | Soph. | 6-2 | Chattanooga, Tenn./Hamilton Heights | | |
| 21 | Nyah Leveretter | F | Soph. | 6-3 | Blythewood, S.C./Westwood HS | | |
| 34 | Emma King | G | Jr. | 5-10 | Stanford, Ky./Lincoln County HS | | |
| 44 | Dre'una Edwards | F | R-Jr. | 6-2 | Compton, Calif./Liberty HS/Utah | | |

| | ALPHABETICAL | | | | | |
|----------|--------------------|---|-------|------|---|--|
| No. Name | | | . Cl. | Ht. | Hometown/High School/Previous College | |
| 1 | Robyn Benton | G | Sr. | 5-9 | Conyers, Ga./Greater Atlanta Christian/Auburn | |
| 44 | Dre'una Edwards | F | R-Jr. | 6-2 | Compton, Calif./Liberty HS/Utah | |
| 5 | Blair Green | G | Sr. | 6-0 | Harlan, Ky/Harlan County HS | |
| 10 | Rhyne Howard | G | Sr. | 6-2 | Cleveland, Tenn./Bradley Central HS | |
| 12 | Treasure Hunt | G | Soph. | 6-2 | Chattanooga, Tenn./Hamilton Heights | |
| 34 | Emma King | G | Jr. | 5-10 | Stanford, Ky./Lincoln County HS | |
| 21 | Nyah Leveretter | F | Soph. | 6-3 | Blythewood, S.C./Westwood HS | |
| 3 | Jazmine Massengill | G | Sr. | 6-0 | Chattanooga, Tenn./Hamilton Heights/Tennessee | |
| 00 | Olivia Owens | С | R-Jr. | 6-4 | Albany, N.Y./Niskayuna HS/Maryland | |
| 11 | Jada Walker | G | Fr. | 5-7 | Richmond, Va./Henrico High School | |

Coaching Staff

Head Coach: Kyra Elzy (Tennessee, 1999, 2001) – 2nd season, 10th at Kentucky

Assoc. Head Coach: Niya Butts (Tennessee, 2000; Tennessee Tech, 2002) – 1st season, 11th at UK **Assistant Coach:** Amber Smith (Kentucky, 2011) – 4th season, 11th at UK (player/support staff)

Assistant Coach: Gail Goestenkors (Saginaw Valley State, 1985) – 1st season

Support Staff

Assistant Athletics Director/Women's Basketball: Amy Tilley (Kentucky, 2007)

Director of Player Development: Daniel Boice (Arizona, 2014, 2016)

Assistant AD/Diversity, Equity and Inclusion/WBB Admin.: Tiffany Hayden (UK, 2001; UofL, 2009)

Director of Recruiting: Aisha Foy (Radford, 2016; Southeast Missouri State, 2018)

Recruiting Assistant: Kylie Thompson (Kentucky, 2017; Cincinnati, 2019)
Coaching Video Coordinator: DeNesha Stallworth (Kentucky, 2013)

Staff Support Associate: Carrie Marshall (Kentucky, 2003)

Creative Director: Kim Troxall (SCAD, 1994)

Academic Counselor: Passion Richardson (Kentucky, 1997; WKU, 2014)

Senior Athletic Trainer: Courtney Jones (Purdue, 2001) Nutrition Coach: Monica Fowler (Kentucky, 2010) Team Physician: Dr. Robert Hosey (Virginia Tech, 1989)

Strength & Conditioning Coach: Lee Taylor (Missouri Valley College, 2008)

Sports Information Director: Evan Crane (Kentucky, 2010)

Sports Information Director Assistant: Sommer Thomas (Penn State, 2021)

Marketing Director: Kate Stoess (Louisville, 2006)

Marketing Graduate Assistant: Tasa Leoso (Oregon, 2020)

Equipment Manager: TBD

Student Managers: JT Orem, Dashaun Williams, Ethan Howard, Justin Heusmann, Syd Thurman,

Kalvin Betz, Carter Edwards, Kenny Belcher

BY CLASS

Seniors (4)

Robyn Benton Blair Green Rhyne Howard Jazmine Massengill

Juniors (3)

Dre'una Edwards Olivia Owens Emma King

Sophomores (2)

Treasure Hunt Nyah Leveretter

Freshmen (1)

Jada Walker

BY HEIGHT

| 5-7 | Jada Walker |
|------|--------------------|
| 5-9 | Robyn Benton |
| 5-10 |)Emma King |
| 6-0 | Blair Green |
| | Jazmine Massengill |
| 6-2 | Rhyne Howard |
| | Dre'una Edwards |
| | Treasure Hunt |
| 6-3 | Nyah Leveretter |
| 6-4 | Olivia Owens |

PRONUNCIATION

DRE'UNA EDWARDS

(dre-ON-a)

RHYNE HOWARD

(like RYAN)

NYAH LEVERETTER

(nigh(like high)-uh) (lev-er-RETT(like wet)-tur)





2021-22 RADIO/TELEVISION CHART



6-4 — R-Jr. — C Albany, N.Y. (Niskayuna HS/Maryland)



5-9 — Sr. — G Conyers, Ga. (Greater Atlanta Christian/Auburn)



6-0 – Sr. – G Chattanooga, Tenn. (Hamilton Heights Christian/Tenn.)



6-0 – Sr. – G Harlan County, Ky. (Harlan County HS)




6-2 – Sr. – G Cleveland, Tenn. (Bradley Central HS)



5-7 – Fr. – G Richmond, Va. (Bradley Central HS)



6-2 – So. – G Chattanooga, Tenn. (Hamilton Heights Christian)



6-3 – So. – F Blythewood, S.C. (Westwood HS)



5-10 – Jr. – G Stanford, Ky. (Lincoln County HS)



6-2 – R-Jr. – F Compton, Calif. (Liberty HS/Utah)



Head Coach (2nd season/10th overall at Kentucky)



Associate Head Coach (11th overall season at Kentucky)



Assistant Coach (11th overall season at Kentucky)



Assistant Coach (1st season at Kentucky)



Asst. AD/Director of Ops. (12th overall at UK)







OLIVIA OWENS · 6-4 · RS-JUNIOR · CENTER · ALBANY, N.Y.

- Had seven points and eight rebounds against USC Upstate in 20 minutes. Added a steal and a block against the Spartans.
- Strong 16 minutes against WVU with seven points and four rebounds, going 3-of-4 from the field.
- Played in 25 games with five starts, averaging 4.4 points and 2.8 rebounds per game last season.
- Scored 10 or more points twice during the 2020-21 season and led UK in rebounds three times and in blocks twice.
- Transfered to UK after two seasons at Maryland where she sat out her sophomore season due to medical issues. Played 16 games as a freshman.



ROBYN BENTON · 5-9 · SENIOR · GUARD · CONYERS, GA.

- Came off the bench to play a huge role in UK's win at Arkansas, scoring 11 points and hitting two 3s. Defense was key as well with two steals.
- · Missed most of the Florida game and all of the Ole Miss, Auburn, Vandy, LSU and TAMU games due to an ankle injury. Returned vs. S. Carolina.
- . Continued her strong play against South Carolina, scoring 11 points with four rebounds. Had five points with four assists against UGA.
- Has scored 10+ in 10 games this season. Scored 22 points against DePaul on 11-of-15 shooting with seven rebounds and four steals.
- Strong 2020-21 season, playing in 26 games and averaging 18.0 minutes per game.



JAZMINE MASSENGILL · 6-0 · SENIOR · GUARD · CHATTANOOGA TENN.

- Scored nine points in UK's comeback win vs. Miss. State, including a strong 4Q performance with five points, four rebounds and two assists.
- Missed the LSU game but returned vs. Texas A&M with 11 points, four rebounds and five assists. Had nine assists and 10 points vs. Vandy.
- Has scored 10 or more points in seven games this season, including a season-high tying 13 points at Tennessee. Has had 5+ assists 11 times.
 Had 11 points with four assists against Auburn. Went 1-of-2 from long range in the game with the 3 coming at a big time for UK in the fourth quarter.
- Scored 10 points and went 2-of-2 from 3 against South Carolina, adding two assists, two steals and seven rebounds. First in SEC in Ast-TO ratio.



BLAIR GREEN · 6-0 · SENIOR · GUARD · HARLAN COUNTY. KY.

- Will miss the 2021-22 season after sustaining a ruptured Achilles in UK's closed scrimmage vs. EKU in late October.
- Played in 27 games with 18 starts last season for the Wildcats, averaging 6.0 points per game.
- Hit 33 percent from long range (21-of-63) and scored 10 or more points seven times, 15 or more points three times and had one 20-point game.



RHYNE HOWARD · 6-2 · SENIOR · GUARD · CLEVELAND, TENN.

- Scores 19 points with 12 rebounds at Mizzou, going 8-of-8 from the FT line with four assists and four steals. 3 double-doubles in last 4 games.
- Scored 29 points at Arkansas, going 5-of-10 from 3 with 10 rebounds, two assists and two blocks. Also had 29 at Auburn. Has 9 double-doubles.
- Brilliant vs. UGA, scoring 30 points (17 in the 4Q). Scored UK's final 10 points, including 13 of UK's last 17 points. Was 5-of-5 from FT with 3 steals.
- Third player in program history with a triple-double vs. Winthrop, scoring 22 points with 10 rebounds and 10 assists.
- Has scored 2,153 career points, which ranks second most all-time in school history MBB and WBB. To see her other career standings go to page 13.



JADA WALKER · 5-7 · FRESHMAN · GUARD · RICHMOND, VA.

- Had 17 points with five rebounds and went 3-of-3 from long range against MSU. Had 11 points and hit three 3s against Vandy. Named SEC FOW.
- Was injured in the second half vs. TAMU but was brilliant in the first half with nine points, going 4-of-5 from field and 1-of-2 from 3.
- Scored 21 points and had a career day at LSU, going 4-of-5 from long range with seven made field goals in the game.
- Scored 15 points against Georgia, hitting a then career-best three 3s in the game with two steals and an assist. Has scored 10+ in 13 games.
- Performed like a veteran at Indiana, coming off the bench to score 16 points on 7-of-13 shooting with two steals.



TREASURE HUNT · 6-1 · SOPHOMORE · GUARD · CHATTANOOGA TENN.

- Missed the Vanderbilt game due to injury but returned for Kentucky at LSU, playing 22 minutes. Has hit a 3 in each of her last five games.
- Being asked to play more inside this season and went 4-of-7 vs. UGA with three rebounds, three assists and a block. Had 10 points against SC.
- Great start to the season with a career-high 18 points, adding nine rebounds and career-high five assists. Had career-high 10 boards vs. UNA.
- Strong improvement as her rookie season went on and finished the year playing her best basketball, seeing time in 15 games with one start.



NYAH LEVERETTER · 6-3 · SOPHOMORE · FORWARD · BLYTHEWOOD, S.C.

- Had a career game at Alabama with eight points, seven rebounds, three steals and one block. Had three points and five rebounds at Arkansas.
- First career start at Vanderbilt with 7 points, five rebounds and career-high six blocks. Was 3-of-3 from the field with a steal.
- Played 27 minutes against Auburn with two points, three rebounds and two blocks. Her defense was huge for UK in the game.
- Played seven minutes against UGA with a steal and provided UK good post defense in her limited minutes.
- Missed the first five games of the season due to a non-COVID illness. Played eight minutes vs. WVU with four rebounds.



EMMA KING · 5-10 · JUNIOR · GUARD · STANFORD, KY.

- · Career-high 34 minutes against LSU with seven points and a 3-pointer. Hit a big basket as time expired in the third quarter vs. Arkansas.
- Played 28 minutes against Auburn, setting career highs in field-goals made with five, points with 10 and assists with three.
- Played 17 minutes against Ole Miss, going 2-of-2 from the field with five points, one rebound, one assist and one steal.
- Scored 7 points with 2 assists, going 3-of-5 from the field. Three FGs made were career high. Had two blocks vs. UNA, which was a career-high.
- Made her first career start in 20-21 season opener against Murray State, playing for 16 minutes, with three assists, one rebound and one steal.



DRE'UNA EDWARDS · 6-2 · REDSHIRT-JUNIOR · FORWARD · COMPTON, CALIF.

- 30 points with 10 rebounds against Missouri, going 14-of-19 from the field with two blocks. Has 20+ in 4 of last 5 games, including 3 dble-dbles.
- Scored 17 points with 13 rebounds and three assists at Arkansas. Has 20+ in seven games and UK is 7-0 in those games this season.
- Three straight 20+ point games with 24 at Alabama, 23 points and 10 rebounds vs. Miss. State and 20 points with 7 boards against Vanderbilt.
- · Missed the Florida, Ole Miss, Auburn and Vandy games due to a disciplinary matter but returned at LSU with 10 points and eight rebounds.
- Had five straight double-doubles becoming first player since Evelyn Akhator in 2016 to accomplish the feat. Had 14pts, 14rebs at UofL.





| | -1 | | • | 115 |
|--|----|--|---|-----|
| | | | | |
| | | | | |

| | THE ASSOCIATED PRESS TOP 25 | | | | |
|--------------------------------|-----------------------------|------|--|--|--|
| 1 | South Carolina(30) | 25-1 | | | |
| 2 | Stanford | 23-3 | | | |
| | NC State | 25-3 | | | |
| 4 | Louisville | 23-3 | | | |
| 5 6 7 | Baylor | 21-5 | | | |
| 6 | Michigan | 21-4 | | | |
| | UConn | 19-5 | | | |
| 8 | LSU | 23-4 | | | |
| 9 | Iowa State | 22-4 | | | |
| 10 | Indiana | 19-5 | | | |
| 11 | Texas | 19-6 | | | |
| 12 | Arizona | 19-5 | | | |
| 13 | Maryland | 20-7 | | | |
| 14 | Notre Dame | 20-6 | | | |
| 15 | Florida | 20-7 | | | |
| 16 | Tennessee | 21-6 | | | |
| 17 | Ohio State | 20-5 | | | |
| 18 | North Carolina | 21-5 | | | |
| 19 | BYU | 23-2 | | | |
| 20 | Oklahoma | 20-6 | | | |
| 21 | lowa | 17-7 | | | |
| 22 | Georgia Tech | 19-8 | | | |
| 23 | Virginia Tech | 20-7 | | | |
| 24 | Florida Gulf Coast | 24-2 | | | |
| 25 | Oregon | 18-9 | | | |
| | Georgia | 18-8 | | | |
| Other UK opps receiving votes: | | | | | |

USA TODAY/COACHES PRESEASON TOP 25

| | OJA TODAT/COACHES PRESEASON TOP | 23 |
|-------|--------------------------------------|------|
| 1 | South Carolina | 25-1 |
| 2 | Stanford | 23-3 |
| 3 | North Carolina State | 25-3 |
| 4 | Louisville | 24-3 |
| 5 | Michigan | 21-4 |
| 6 | Iowa State | 22-4 |
| 7 | Baylor | 21-5 |
| 8 | LSU | 23-4 |
| 8 | Connecticut | 19-5 |
| 10 | Indiana | 19-6 |
| 11 | Arizona | 19-5 |
| 12 | Texas | 19-6 |
| 13 | Maryland | 20-7 |
| 14 | Tennessee | 21-6 |
| 15 | Brigham Young | 23-2 |
| 16 | Notre Dame | 20-6 |
| 17 | Ohio State | 20-5 |
| 18 | North Carolina | 21-5 |
| 19 | Oklahoma | 20-6 |
| 20 | Georgia | 18-8 |
| 21 | Florida | 20-7 |
| 22 | lowa | 18-7 |
| 23 | Florida Gulf Coast | 24-2 |
| 24 | Georgia Tech | 19-8 |
| 25 | Central Florida | 20-3 |
| Other | UK opps receiving votes: Ole Miss 14 | |

| | WEEK-BY-WEEK | |
|-----------|--------------|---------|
| DATE | AP | COACHES |
| Preseason | 13 | 13 |
| Nov. 16 | 19 | n/a |
| Nov. 23 | 20 | 17 |
| Nov. 30 | 16 | 18 |
| Dec. 7 | 14 | 14 |
| Dec. 14 | 19 | 19 |
| Dec. 21 | 22 | 21 |
| Dec. 28 | 20 | 20 |
| Jan. 4 | 21 | 20 |
| Jan. 11 | 19 | 20 |
| Jan. 18 | 23 | 22 |
| Jan. 25 | NR | RV |
| Feb. 1 | NR | NR |
| Feb. 8 | NR | NR |
| Feb. 15 | NR | NR |
| Feb. 22 | NR | NR |
| March 2 | | |
| March 9 | | |

BY THE BIG BLUE NUMBERS

career points for Rhyne Howard, ranking 2nd all-time at UK

wins in Kentucky Women's Basketball history

number of wins for Kentucky inside Memorial Coliseum

3-pointers hit by the 2020-21 team, which ranked fifth most in program history in a season.

percent graduation rate for four-year players under Coach Elzy at Kentucky

years of collegiate coaching experience as a full-time assistant or head coach for Elzy, Butts, Goestenkors and Smith combined

wins by Kyra Elzy as head coach of the Kentucky Wildcats

straight semesters with a overall team GPA above a 3.0

turnovers per game in 2020-21 which was top-25 nationally in fewest turnovers

straight seasons ranking top 25 in national attendance

NCAA Tournament appearances since 2009-10 season

Kyra Elzy is the eighth head coach in Kentucky WBB history.





KENTUCKY'S RECORD WHEN...

| KENTUCKY S RECURD | WHEN | ••• |
|---|-------------|------------|
| | ALL | SEC |
| Leading or tied at halftime | 12-3 | 5-2 |
| Trailing at halftime Shoot 50 percent or higher | 2-8 5-1 | 2-6 1-1 |
| Shoot 60 percent or higher | 0-0 | 0-0 |
| Shoot less than 50 percent | 9-10 | 6-7 |
| Shoot higher percentage than opp. | 11-4 | 4-4 |
| Shoot lower percentage than opp | 3-7 | 3-4 |
| Opp. shoot worse than 50 percent | 14-8 | 7-7 |
| Opp. shoot 50 percent or higher Opp. shoot 60 percent or higher | 0-3 0-0 | 0-1 0-0 |
| Score less than 60 points | 0-0 | 0-6 |
| Score 60 or more points | 14-4 | 7-2 |
| Score 70 or more points | 10-1 | 4-0 |
| Score 80 or more points | 7-1 | 2-0 |
| Score 90 or more points | 3-0 | 0-0 |
| Score 100 or more points | 0-0 0-0 | 0-0 0-0 |
| Opp. score 30 or less points Opp. score 40 or less points | 0-0 | 0-0 |
| Opp. score 50 or less points | 2-0 | 0-0 |
| Opp. score 60 or less points | 8-1 | 1-1 |
| Opp. score 70 or less points | 12-5 | 5-3 |
| Opp. score 80 or less points | 14-8 | 7-7 |
| Opp. score 60 or more points | 6-11 | 5-7 |
| Opp. score 70 or more points Opp. score 80 or more points | 2-7 0-3 | 2-6 0-1 |
| Opp. score 90 or more points | 0-3 | 0-1 |
| Outrebound or same as opponent | 11-5 | 5-4 |
| Outrebounded by opponent | 2-7 | 2-4 |
| Commit fewer turnovers than opp. | 12-4 | 6-2 |
| Commit same turnovers as opp. | 1-0 | 1-0 |
| Commit more turnovers than opp. | 1-7 | 0-6 |
| Commit single digit turnovers | 3-0 | 2-0 0-1 |
| Force 20 or more turnovers Force 25 or more turnovers | 5-2 0-0 | 0-0 |
| Make 6 or more 3-pointers | 10-2 | 5-2 |
| Make 5 or fewer 3-pointers | 4-7 | 2-4 |
| Opp. make 6 or more 3-pointers | 7-6 | 3-4 |
| Opp. make 5 or fewer 3-pointers | 7-5 | 4-4 |
| Game decided by 10 pts or less: | 4-7 | 4-5 |
| Game decided by 1-5 pts: | 2-0 | 2-0 2-5 |
| Game decided by 6-10 pts: Game decided by 11-15 pts: | 2-7 2-0 | 2-5 |
| Game decided by 16+ pts: | 8-4 | 1-3 |
| Overtime games: | 0-0 | 0-0 |
| Televised games: | 14-11 | 7-8 |
| SEC Network+ | 12-1 | 5-1 |
| ESPNU | 0-0 | 0-0 |
| ESPN2 ESPN | 0-1 0-5 | 0-1 0-3 |
| SEC Network | 2-4 | 2-3 |
| Games vs. AP ranked opponents: | 1-6 | 1-4 |
| Games vs. AP Top 10 | 0-5 | 0-3 |
| Games following a loss: | 4-7 | 2-6 |
| Games following a win: | 9-4 | 5-2 |
| More points in the paint than opp.: | 10-1 2-7 | 3-1 2-6 |
| Fewer points in the paint than opp.: Same points in the paint than opp.: | 2-7 | 2-0 |
| More points off turnovers: | 13-3 | 6-3 |
| Fewer points off turnovers: | 0-7 | 0-4 |
| Same points off turnovers: | 1-1 | 1-1 |
| More bench points than opp.: | 8-3 | 5-2 |
| Fewer bench points than opp.: | 6-6 | 2-4 |
| Same bench points as opp.: | 0-2 12-2 | 0-2 6-2 |
| More 2nd-chance points than opp.: Fewer 2nd-chance points than opp.: | 2-8 | 1-5 |
| Same 2nd-chance points as opp.: | 0-0 | 0-0 |
| One UK player scores 10+: | 1-2 | 1-2 |
| Two UK players score 10+: | 1-2 | 1-2 |
| Three UK players score 10+ | 5-5 | 4-3 |
| Four UK players score 10+: | 6-2 | 1-1 |
| Five UK players score 10+: | 1-0 | 0-0 0-0 |
| Six UK players score 10+: Seven UK players score 10+: | 0-0 0-0 | 0-0 |
| Eight UK players score 10+: | 0-0 | 0-0 |
| On Monday: | 0-0 | 0-0 |
| On Tuesday: | 3-0 | 2-0 |
| On Wednesday: | 1-0 | 0-0 |
| On Thursday: | 4-4 | 3-3 |
| On Friday: | 0-0 | 0-0 |
| On Sunday: | 1-0 5-6 | 0-0 2-4 |
| On Sunday: In November: | 5-6 4-1 | 0-0 |
| In December: | 3-2 | 0-0 |
| In January: | 2-5 | 2-5 |
| In February: | 5-2 | 5-2 |
| In March: | 0-0 | 0-0 |
| In April: | 0-0 | 0-0 |
| | | |

GAME NOTES

SERIES HISTORY VS. AUBURN

- Sunday will be the 52nd all-time meeting between Kentucky and Auburn in women's basketball with the Tigers leading the all-time series in games played, 26-25. Kentucky leads the series in games played in Lexington, 11-10. The Wildcats have won 14 of the last 15 meetings, including the last eight in Lexington.
- UK's last loss to the Tigers came in Auburn when AU took down UK 66-61 on Jan. 3, 2016.
- Auburn's last win in Lexington against the Wildcats came Jan 19, 2006 at Rupp Arena, 71-51.
- UK's last loss to Auburn in Memorial Coliseum was Feb. 5, 2004, 71-54.

FIVE-GAME WINNING STREAK FOR KENTUCKY

- The streak lives on as the Wildcats are coming off a 78-63 win over Mizzou on Thursday thanks to impressive games from both Rhyne Howard and Dre'una Edwards. Kentucky led by 17 in the first half, before the second and third quarters were played in the single digits with Mizzou having multiple chances to take the lead. Edwards scored a career-high 30 points with 10 rebounds, while Howard scored 19 points with 12 rebounds, four assists and four steals. UK won the rebounding battle by 5 and had only eight turnovers. UK's 40 points in the paint was its most in league play since the SEC opener vs. UGA.
- It's the first time UK has won five straight league games this season. It is also the first fivegame winning streak in league play for Kentucky in the two-year tenure of Kyra Elzy.
- A few things stand out from the winning streak, including that Kentucky trailed in each of
 the first three wins. UK was down seven to Vanderbilt in the first half, including six in the
 second half before rallying for a win. Against Mississippi State, Kentucky trailed by 15 with
 just over 7 minutes to go before its win. Then at Alabama, Kentucky trailed by nine in the
 first quarter before rallying back to earn the win.
- Kentucky recorded 20 or more assists in back-to-back games (vs. MSU/vs. Vandy) for the
 first time in conference play, while it hit seven or more 3-pointers in back-to-back
 games (vs. MSU/vs. Vandy/at Arkansas) for the first time in league play.

FIRST 10 SEC GAMES VS. LAST FIVE SEC GAMES

| Stat | First 10 SEC Games | Last 5 SEC Games |
|-------------------|--------------------|------------------|
| FG% | 38.8% | 39.8% |
| 3PFG% | 28.6% | 35.0% |
| Total Offense | 60.9 | 74.6 |
| Total Defense | 70.4 | 64.0 |
| Assists/game | 10.5 | 17.4 |
| Rebounds/game | 35.3 | 40.2 |
| Rebounding Margin | -5.7 | +6.4 |
| Turnover Margin | -1.6 | +3.4 |

HISTORIC NIGHT IN COMO

- Winning its fifth straight game, Kentucky had a historic night in Columbia vs. Mizzou.
- On top of Rhyne Howard becoming the second all-time leading scorer in Kentucky Basketball history - men's or women's - the Wildcats had several other accomplishments.
- UK has won two straight SEC games by 15+ points for the first time since January 2020.
- Kentucky has won consecutive SEC road games by 15+ points for the first time since Feb. 14
 and 18, 2016 at Vanderbilt (16 points) and at Mississippi State (23 points).
- Howard and Edwards each had double-doubles, marking the first time UK players have recorded consecutive double-doubles since Victoria Dunlap and Eleia Roddy accomplished the feat in 2008-09.

CATS DOMINATE ARKANSAS, WIN FOURTH STRAIGHT

- In what was one of the best all-around games UK has played, the Wildcats went down to Fayetteville last Sunday in front of a record crowd and dominated for a 78-55 victory.
- Kentucky hit 10 3s in the game. It was Kentucky's largest rebounding margin in an SEC road game (+11) since Feb. 20, 2020 at Ole Miss (+14).
- UK had 24 second-chance points, which is its third most all year and most in a league game this season. Kentucky's 22 points off turnovers was its most in a league game this season. UK also had 22 points off turnovers at Mizzou.
- Kentucky has scored 25 or more bench points in each of the last five games and are 8-0 this season when they score 25 or more from the bench.





- It was the first time Kentucky has won a SEC game by 20+ points since defeating Tennessee 86-65 in the SEC Tournament on March 6, 2020.
- Kentucky had two players record a double-double in an SEC road game for the first time since Jan. 19, 2017 at LSU (Evelyn Akhator and Taylor Murray).

RHYNE HOWARD NAMED NAISMITH TROPHY NATIONAL PLAYER OF THE WEEK

- Howard was brilliant in all three Kentucky games last week, starting with 16 points, 11 rebounds, six assists, two steals and two 3s against Mississippi State. She helped Kentucky power back from down 15 points in the fourth quarter for the 11th-largest comeback in program history. Against Vanderbilt, Howard scored 17 points with four rebounds, three assists and three 3s. Her best outing came at Arkansas, scoring 29 points with five 3s, adding 10 rebounds, two assists and two blocks. She went 9-of-16 from the field and 5-of-10 from 3. Two of the three games were double-doubles for Howard.
- So far this season, Howard is leading Kentucky by averaging 20.0 points per game, earning
 7.8 rebounds per game with 9 assists, 61 steals, 32 blocks and a team best 49 3-pointers. Howard ranks high nationally in several categories, including 20th nationally in points
 per game and 34th nationally in steals per game. Howard ranks first in the Southeastern
 Conference in points per game, while she is third in steals per game and third in field-goals
 made and fifth in free-throw percentage.

JADA WALKER NAMED SEC FRESHMAN OF THE WEEK

- Walker becomes the first Kentucky player to win the weekly honor from the league office since Rhyne Howard won a league-high eight freshman of the week honors during the 2018-19 season. The native of Richmond, Virginia, becomes the 11th player in program history to win the honor, joining some of the best players in program history, including Carly Ormerod, Victoria Dunlap, Amber Smith, A'dia Mathies, Bernish Pinkett, Jennifer O'Neill and Bria Goss.
- Walker helped lead a historic Kentucky comeback against Mississippi State, scoring 17 points with five rebounds and one steal. The rookie was a perfect 3-for-3 from long range against the Bulldogs and was 6-of-11 from the field overall. She followed that with 11 points, three rebounds, three assists and two steals against Vanderbilt. Again she was on target from long range, hitting three 3-pointers. It marked the first time all season she has hit three 3s in consecutive games. In Kentucky's impressive win at Arkansas, Walker scored seven points with three rebounds, two steals and one assist. She hit a 3 against the Razorbacks and was 3-for-4 overall from the field. Her 3-point shooting on the week helped Kentucky hit seven or more 3s as a team in each of its last three games for the first time this season in league play.
- The guard has been a star this season, playing in all 25 games with 16 starts, averaging 27 minutes per game. She has impacted games on both ends of the floor, scoring 10 or more points in 13 games, while her on-ball defense has helped the Wildcats tremendously. Walker is averaging 10.2 points per game this season, hitting 41 percent from the field and 37 percent from long range. She has hit a 3 in 15 games, including three or more in four games. Walker ranks third on the team this season in assists with 51 and is second in steals with 37.
- Walker's best games have come against some of the best teams as she scored 16 points with
 two steals at top-10 ranked Indiana and followed that with 13 points, four rebounds and a
 steal against West Virginia. The guard was impressive against DePaul, scoring 19 points with
 two steals, while she had 15 points and hit three 3s against top-20 ranked Georgia. Her season-high performance came at top-15 ranked LSU, scoring 21 points, going 4-of-5 from 3 and
 3-of-3 from the free-throw line with three assists and two steals.

COMEBACK CATS STRIKE VS. MISSISSIPPI STATE

- Kentucky used the 11th-largest comeback in school history on Tuesday to earn a key victory over Mississippi State, 81-74. The Bulldogs were projected into the NCAA Tournament prior to Tuesday's game, giving UK a much-needed win against a quality NET opponent.
- The Wildcats trailed 72-57 with just over seven minutes to go before ending the game on a 24-2 run thanks in that to a 16-0 run to take the lead. UK went up one with just over two minutes to go before allowing a layup to briefly give the Bulldogs back the lead. UK then ended the game on a 8-0 run to seal the victory.
- The comeback was UK's largest comeback since trailing Indiana by 14 on Dec. 6, 2020. It was Kentucky's largest comeback in the final 10 minutes of a game since it trailed Louisville by 16 with 6:44 to go in December, 2014.
- It was the first time UK has scored 80+ points in a game since 84 vs. Georgia to start conference play on Jan. 6. UK scored 20+ points in multiple quarters in the game since its win at Auburn on Jan. 25. The Wildcats outrebounded Mississippi State by 15, which was UK's largest rebounding margin in league play and the most since it had a +15 margin vs. West Virginia. Kentucky's 23 assists were its most in league play this season and the most since it

KENTUCKY UNDER COACH ELZY

| (2021-Present) | Total |
|------------------------------------|--------|
| (2021-Present) Home Games | . 21-7 |
| Memorial Coliseum | . 19-5 |
| Rupp Arena | 2-2 |
| Road Games | . 9-11 |
| Neutral Sites | 2-2 |
| SEC Games: | |
| Home | 8-6 |
| Road | 8-8 |
| Regular season, non-conference | . 14-4 |
| Home | . 13-1 |
| Road | 1-3 |
| Neutral | 0-0 |
| vs. ranked teams in non-conference | 1-2 |
| SEC Tournament | |
| NCAA Tournament | 1-1 |
| Leading or tied at halftime | . 27-7 |
| Trailing at halftime | . 4-13 |
| Shoot 50 percent or higher | . 11-1 |
| Shoot less than 50 percent | 21-19 |
| Shoot higher percentage than opp | |
| Shoot lower percentage than opp | . 9-16 |
| Shooting same percentage as opp | 0-0 |
| Opp. shoots worse than 50 percent | 31-15 |
| Opp. shoots 50 percent or higher | 1-5 |
| Score fewer than 60 points | 0-9 |
| Score 60 or more points | 32-10 |
| Score 70 or more points | . 26-3 |
| Score 80 or more points | . 14-2 |
| Score 90 or more points | |
| Score 100 or more points | 0-0 |
| Opp. scores 30 or fewer points | 0-0 |
| Opp. scores 40 or fewer points | |
| Opp. scores 50 or fewer points | 6-0 |
| Opp. scores 60 or fewer points | . 18-1 |
| Opp. scores 70 or fewer points | |
| Opp. scores 80 or fewer points | 32-14 |
| Opp. scores 60 or more points | 16-19 |
| Opp. scores 70 or more points | |
| Opp. scores 80 or more points | |
| Opp. scores 90 or more points | |
| Outrebounds or same as opponent | |
| Outrebounded by opponent | 10-13 |
| Commits fewer turnovers than opp | . 22-9 |
| Commits same turnovers as opp | |
| Commits more turnovers than opp | . 9-11 |
| Force 30 or more turnovers | 2-0 |
| Makes 6 or more 3-pointers | |
| Makes 5 or fewer 3-pointers | . 7-13 |
| Game decided by 10 pts or fewer: | 12-10 |
| Game decided by 1-5 pts: | |
| Game decided by 6-10 pts: | 6-7 |
| Game decided by 11-15 pts: | 5-3 |
| Game decided by 16+ pts: | . 14-7 |
| Overtime games | 1-0 |
| Televised games | |
| Games vs. ranked opponents | . 6-12 |
| Games vs. top 10 ranked opponents | 1-8 |
| Games following a loss | |
| Games following a win | |
| More points in the paint than opp | . 18-1 |
| Fewer points in the paint than opp | 11-18 |
| Same points in the paint than opp | 3-1 |
| More bench points than opp | . 22-9 |
| Fewer bench points than opp | 8-8 |
| Same bench points as opp | 2-2 |
| More 2nd-chance points than opp | . 19-8 |
| Fewer 2nd-chance points than opp | 11-12 |
| Same 2nd-chance points as opp | |
| On Monday | 2-0 |
| On Tuesday | 2-1 |
| On Wednesday | 3-1 |
| On Thursday | |
| On Friday | 0-1 |
| On Saturday | 2-0 |
| On Sunday | |
| n November | |
| n December | |
| n January | |
| n February | 8-5 |
| n March | 2-2 |
| n April | |
| ···· | 5 5 |





| SEC S1 | ANDING | is (2/25 |) | |
|--|--------|----------|-------|--|
| <u>Team</u> | SEC | Pct. | All | |
| South Carolina | 14-1 | .933 | 26-1 | |
| LSU | 12-3 | .800 | 24-4 | |
| Tennessee | 11-4 | .733 | 22-6 | |
| Florida | 10-5 | .667 | 20-8 | |
| Ole Miss | 10-5 | .667 | 22-6 | |
| Georgia | 8-7 | .533 | 19-8 | |
| Kentucky | 7-8 | .467 | 14-11 | |
| Arkansas | 6-9 | .400 | 16-12 | |
| Missouri | 6-9 | .400 | 17-10 | |
| Mississippi State | 6-9 | .400 | 15-12 | |
| Alabama | 5-10 | .333 | 14-12 | |
| Texas A&M | 4-11 | .267 | 14-13 | |
| Vanderbilt | 4-11 | .267 | 13-16 | |
| Auburn | 2-13 | .133 | 10-16 | |
| # - Regular season champions: ^ - Tournament cham- | | | | |

CAREER DOUBLE-DOUBLES

RHYNE HOWARD: 27 CAREER (10 SEASON) 2021-22 (10)

pions

20 points, 10 rebounds vs. N. Alabama, 11-11-21

22 pts, 10 rebs, 10 assists vs. Winthrop, 11-21-21***

17 points, 10 rebounds vs. Florida, 1-20-22

24 points, 10 rebounds vs. Ole Miss, 1-23-22

25 points, 10 rebounds at Vanderbilt, 1-27-22

23 points, 12 rebounds at LSU, 1-30-22

19 points, 10 rebounds vs. Texas A&M, 2-6-22

16 points, 11 rebounds vs. Miss. State, 2-15-22

29 points, 10 rebounds at Arkansas, 2-20-22

19 points, 12 rebounds at Mizzou, 2-24-22 2020-21 (6)

18 points, 12 rebounds at DePaul, 12-16-20

24 points, 10 rebounds vs. Arkansas, 12-31-20

33 points, 10 rebounds at Miss. State, 1-3-21

22 points, 10 rebounds vs. Missouri, 1-31-21

26 points, 10 rebounds at Ole Miss, 2-4-21

21 points, 16 rebounds vs. Ole Miss, 2-28-21

14 points, 11 rebounds vs. Mount St. Mary's, 11-5-19

13 points, 11 rebounds at Virginia, 11-16-19

22 points, 11 rebounds vs. Texas A&M, 1-17-20

26 points, 12 rebounds at LSU, 1-19-20

26 points, 10 rebounds vs. Miss. State, 2-16-20

24 points, 11 rebounds vs. South Carolina, 2-23-20 2018-19 (5)

25 points, 12 rebounds vs. North Carolina, 11-24-18

17 points, 10 rebounds vs. Morehead State, 11-28-18

25 points, 10 rebounds at Louisville, 12-09-18

20 points, 11 rebounds vs. Ole Miss, 1-13-19

18 points, 14 rebounds vs. Arkansas, 2-17-19

DRE'UNA EDWARDS: 20 CAREER (9 SEASON) 2021-22 (9)

22 points, 11 rebounds vs. La Salle, 11-27-21

19 points, 10 rebounds vs. WVU, 12-1-21

17 points, 11 rebounds vs. Merrimack, 12-5-21

14 points, 14 rebounds vs. UofL, 12-12-21

11 points, 12 rebounds vs. USC Upstate, 12-19-21

10 points, 10 rebounds vs. Texas A&M, 2-6-22

23 points, 10 rebounds vs. Miss. State, 2-15-22

29 points, 10 rebounds at Arkansas, 2-20-22

30 points, 10 rebounds at Mizzou, 2-24-22 2020-21 (4)

27 points, 15 rebounds vs. Belmont, 11-29-20

16 points, 12 rebounds at Kansas State, 12-3-20

14 points, 10 rebounds vs. Indiana, 12-6-20

18 points, 11 rebounds at DePaul, 12-16-20

2018-19 (7) at Utah

had 30 against Merrimack on Dec. 5. UK's 24 free-throws attempted was its most in a league game this season and second most in a game overall this year. UK's percentage of 92 percent was its best in a game this season.

UK had 30 paint points to 32 by MSU, marking the first time this season UK has won a game
when its opponent outscored the Wildcats in the paint. Kentucky's 21 second-chance points
was its most in a SEC game this season and most since it had 21 against WVU in December.
Kentucky's seven 3s made tied its most in a league game this season. UK also had seven
against Auburn, South Carolina and LSU.

THE BIG DAWG AND CO. ARE BACK!

- Dre'una Edwards has put Kentucky on her back during the winning streak, powering
 Kentucky to its first five-game winning streak in league play since 2020. Edwards started
 with 24 points, seven rebounds and three steals against Alabama before 23 points with 10
 rebounds, three assists, three blocks and two steals against Mississippi State. She had 20
 points and seven rebounds against Vanderbilt, adding three assists, two steals and a block.
 She had 17 points and 13 rebounds at Arkansas, adding a team-high three assists. Her best
 game yet was vs. Mizzou with 30 points and 10 rebounds.
- Kentucky is 8-0 this season when Edwards scored 20 or more points.
- Edwards said after the Mississippi State game that Kentucky was not the same team today it was earlier in the season: "It's not about the team that we were in December or January. It's about the team we are in February and March. We're back at it and we're ready to work. I just feel like we got nothing to lose. So, we just go out there and we fight. We're dawgs now, it's way different. It's just a better mentality overall."

EDWARDS, BENCH POWERS CATS BACK TO WIN COLUMN

- With Rhyne Howard playing but still nursing a strained thumb she sustained against South Carolina, someone had to step up to get Kentucky back to the win column at Alabama.
 Dre'una Edwards did her best offensively, scoring 24 points - 16 in the second half - and sophomore Nyah Leveretter provided the spark with eight points, seven rebounds, three steals and a block. For Leveretter, it was a career-high point and steal output.
- Howard still made an impact on the game with nine points and nine rebounds, adding three blocks and a key steal with seconds remaining. She then hit two free throws to seal the win.
- The Kentucky bench scored 39 points in the game, which was UK's highest bench point total on the season. It was the biggest bench point total for UK since 41 vs. Ole Miss (2/20/20).
- Although UK shot worst from the field, the Wildcats forced 18 turnovers and scored 18 points off those miscues. UK also had 16 offensive boards and had 17 second-chance points. All nine Wildcats on the roster scored in the game for the first time this season.

MISS 2,000! RHYNE HOWARD JOINS ELITE COMPANY

- Dan Issel. Valerie Still. Rhyne Howard. The only three Wildcats to score 2,000 career points in 100 games or less. That is the elite company that the senior guard joined on Jan. 27.
- Howard scored 25 points against the Commodores to record her 2,000th point. She went 8-of-17 from the field, 4-of-8 from 3 and 5-of-5 from the free-throw line. She added 10 rebounds and five steals with one assist and two blocks.
- Howard ranks second in Kentucky WBB history in points scored (2,153) with the top spot Valerie Still, 2,763 more than likely out of reach. Against Missouri, Howard passed Dan Issel for second all-time in Kentucky history men's and women's.
- Howard ranks high nationally in several categories, including 19th nationally in points
 per game and 31st nationally in steals per game. Howard ranks first in the Southeastern
 Conference in points per game, while she is fourth in steals per game and third in field-goals
 made and fifth in free-throw percentage.
- Howard has been on a great run the last several games:
 - at Tennessee (1/16): 24 points, 5 rebounds, 4 steals, 3 assists, 1 3PFG
 - vs. Florida (1/20): 17 points, 10 rebounds, 3 assists, 3 blocks, 2 3PFG
 - vs. Ole Miss (1/23): 24 points, 10 rebounds, 3 blocks, 1 steal
 - at Auburn (1/25): 29 points, 9 rebounds, 3 steals, 5 3PFG
 - at Vanderbilt (1/27): 25 points, 10 rebounds, 5 steals, 2 blocks, 4 3PFG
 - at LSU (1/30): 23 points, 12 rebounds, 3 assists, 1 3PFG
 - vs. TAMU (2/6): 19 points, 10 rebounds, 3 3PFG, 2 assists
 - vs. South Carolina (2/10): 21 points, 9 rebounds, 4 3PFG, 4 assists, 4 steals
 - at Alabama (2/13): 9 points, 9 rebounds, 3 blocks, 1 steal, 1 assist
 - vs. Miss. State (2/15): 16 points, 11 rebounds, 2 3PFG, 6 assists, 2 steals, 2 blocks
 - vs. Vanderbilt (2/17): 17 points, 4 rebounds, 3 3PFG, 3 assists, 2 steals
 - at Arkansas (2/20): 29 points, 10 rebounds, 5 3PFG, 6-6 FT, 2 assists, 2 blocks
 - at Missouri (2/24): 19 points, 12 rebounds 1 3PFG, 4 assists, 4 steals



RHYNE HOWARD LEADS A TEAM EFFORT IN WIN AT AUBURN

- Still shorthanded with only seven available players and really just six players in the second
 half due to an injury sustained to Treasure Hunt in the first half that limited her to just five
 minutes in the second half UK put together a solid performance on both sides of the ball to
 get back in the win column. UK defeated Auburn 67-55 thanks to a 26-15 fourth quarter.
- Although UK got production from all seven players, it was Rhyne Howard that turned it up
 in the fourth quarter to help power UK to the much-needed win. Howard scored 13 points
 in the first half and was held scoreless in the third quarter. Howard scored 17 points in the
 fourth quarter, going 4-of-7 from the field, 3-of-4 from 3 with four rebounds. Howard was
 also 6-of-6 from the free-throw line in the fourth quarter.
- That scoring spurt in the fourth quarter powered UK to end the game on a 17-2 run. UK went 8-of-14 from the field in the fourth quarter, hitting five of its last six field goals.
- Jazmine Massengill and Emma King scored in double figures. King had career-highs in minutes, field goals made and assists. Nyah Leveretter had two blocks, which was a career high.
 Jada Walker had a career-high five steals while Olivia Owens had seven rebounds and three blocks. UK won the paint points 24-22 and the rebounding margin 43-34.

SHORTHANDED WILDCATS TRYING TO BE RESILIENT

- Kentucky played the last few weeks with just seven available players. Jan. 20 against Florida,
 Dre'una Edwards was unavailable due to a disciplinary matter, while Robyn Benton played
 just a few minutes before sustaining an ankle injury.
- Jan. 23 against Ole Miss and Jan. 25 vs. Auburn, UK also just had seven players as Edwards, and Benton were all out for the same reasons.
- Jan. 27 vs. Vanderbilt, all three were also out and Treasure Hunt didn't play due to injury leaving Kentucky with six available players for the game.
- Jan. 30 at LSU, UK had Edwards back available but Benton was still out and Massengill joined the injury list as she did not play and was in concussion protocol.
- Feb. 6 vs. TAMU, Benton was still unavailable.
- Feb. 10 vs. South Carolina, UK had all nine scholarship players available.
- In UK's 11 losses, six have come with UK shorthanded and missing at least one starter while four of the six losses UK was missing multiple starters.
- UK's other five losses have came against top-10 ranked teams in Indiana, Louisville, South Carolina and Tennessee.

COVID CAUSES HAVOC ON UK'S SCHEDULE

- UK has had several games PPD due to COVID. The Dec. 17 game vs. Morgan State was postponed due to COVID issues at Morgan State. That game is still up for a reschedule.
- UK's SEC opener vs. Auburn was postponed due to COVID issues with the Auburn program. UK made up that game on Jan. 25 and earned a win.
- UK's Jan. 3 game vs. Mississippi State was also postponed due to COVID issues within the UK program. That game had been rescheduled for Thursday, Jan. 13 at 7 p.m. in Lexington before COVID issues with Miss. State postponed it again. It is now scheduled for Feb. 15.
- UK is having to play four games in eight days twice to make up for all the postponements.
- Jan. 23-Jan. 30: vs. Ole Miss, at Auburn, at Vanderbilt at LSU UK went 1-3
- Feb. 13-Feb. 20: at Alabama, vs. Mississippi State, vs. Vanderbilt, at Arkansas UK went 4-0

WILDCATS SHOW RESILIENCE IN FIRST GAME BACK, WIN VS. GEORGIA

- Resilience is one of the pillars of the Kentucky women's basketball program and the Wildcats showed plenty of that playing for the first time in over two weeks Thursday. UK had a limited roster in practice leading up to the game due to injuries and COVID protocols, but a full roster available for the game and earned a key 84-76 win over No. 15 Georgia.
- The win was Kentucky's first over a ranked team this season and the 100th in program history. It was the fifth win for Elzy over a ranked team, including her third vs. a top-15 team.
- It was the UK offense that powered the Wildcats to the win. Kentucky shot 52.2 percent
 from the field, including 59 percent from the field in the fourth quarter. Kentucky outscored
 Georgia 26-19 in the fourth quarter to secure the win, including a 7-0 run to end the game.
 UK hit four of its last five field goals in the game, while Georgia missed its last four shots and
 did not score the final 2:06 of the game.
- Kentucky's 84 points scored in the game were the most UGA has allowed an opponent this season. The previous high was 80 by NC State in overtime.
- UK's 48 paint points was the most UGA has allowed an opponent this season.

"SNOW" STOPPING RHYNE HOWARD VS. GEORGIA

• In an empty Memorial Coliseum, Rhyne Howard put Kentucky on her back and powered the Wildcats to a much-needed win over No. 15 Georgia on Jan. 6. With the city of Lexington



| 20-POINT SCORING GAMES | | | | | |
|------------------------|--------------------------------------|----------------------|--|--|--|
| | | | | | |
| RHYNE HOWA 29 | vs. Southern | 58 11/11/18 | | | |
| 20 | vs. UCLA | 11/11/18 | | | |
| 25 | vs. North Carolina | 11/24/18 | | | |
| 25 | at Louisville | 12/09/18 | | | |
| 25 | vs. Murray State | 12/21/18 | | | |
| 20 21 | vs. Ole Miss at Texas A&M | 01/13/19 01/27/19 | | | |
| 23 | at Alabama | 02/11/19 | | | |
| 25 | vs. Missouri | 03/08/19 | | | |
| 21 | at NC State | 03/25/19 | | | |
| 24 | vs. Stetson | 11/13/19 | | | |
| 24 | vs. Morehead State | 11/21/19 | | | |
| 27 29 | vs. Grambling State vs. Charlotte | 11/26/19 12/04/19 | | | |
| 30 | vs. Samford | 12/04/19 | | | |
| 26 | vs. Louisville | 12/15/19 | | | |
| 29 | at California | 12/21/19 | | | |
| 28 | at South Carolina | 01/02/20 | | | |
| 37 43 | vs. Tennessee at Alabama | 01/05/20 01/09/20 | | | |
| 43 22 | at Florida | 01/03/20 | | | |
| 24 | vs. Texas A&M | 01/16/20 | | | |
| 26 | at LSU | 01/19/20 | | | |
| 20 | at Arkansas | 02/09/20 | | | |
| 26 | vs. Mississippi State | 02/16/20 | | | |
| 21 24 | at Ole Miss vs. South Carolina | 02/20/20 02/23/20 | | | |
| 25 | vs. Georgia | 02/23/20 | | | |
| 26 | at Vanderbilt | 03/01/20 | | | |
| 24 | vs. Tennessee | 03/06/20 | | | |
| 26 | vs. Mississippi State | 03/07/20 | | | |
| 22 24 | vs. Indiana vs. Arkansas | 12/06/20 12/31/20 | | | |
| 33 | at Mississippi State | 01/03/21 | | | |
| 22 | at Texas A&M | 01/07/21 | | | |
| 32 | vs. South Carolina | 01/10/21 | | | |
| 22 | vs. Missouri | 01/31/21 | | | |
| 26 31 | at Ole Miss at Florida | 02/04/21 | | | |
| 27 | at Georgia | 02/15/21 02/25/21 | | | |
| 21 | vs. Ole Miss | 02/28/21 | | | |
| 27 | vs. Florida | 03/04/21 | | | |
| 33 | vs. Georgia | 03/05/21 | | | |
| | vs. lowa | 03/23/21 11/11/21 | | | |
| 20 23 | vs. North Alabama at Indiana | 11/11/21 11/14/21 | | | |
| 22 | vs. Winthrop | 11/21/21 | | | |
| 27 | vs. West Virginia | 12/01/21 | | | |
| 21 | vs. Merrimack | 12/05/21 | | | |
| 22 | vs. USC Upstate | 12/19/21 | | | |
| 30 24 | vs. Georgia at Tennessee | 01/06/22 01/16/22 | | | |
| 24 | vs. Ole Miss | 01/10/22 | | | |
| 29 | at Auburn | 01/25/22 | | | |
| 25 | at Vanderbilt | 01/27/22 | | | |
| 23 | at LSU | 01/30/22 | | | |
| 21 | vs. South Carolina at Arkansas | 02/10/22 | | | |
| 29 | at Alkalisas | 02/20/22 | | | |
| DRE'UNA ED\ | WARDS | 9 | | | |
| 27 | vs. Belmont | 11/29/20 | | | |
| 20 | vs. Presbyterian | 11/10/21 | | | |
| 27 | vs. North Alabama vs. Winthrop | 11/11/21 | | | |
| 20 22 | vs. Winthrop vs. La Salle | 11/21/21 11/27/21 | | | |
| 24 | at Alabama | 02/13/22 | | | |
| 23 | vs. Miss. State | 02/15/22 | | | |
| 20 | vs. Vanderbilt | 02/17/22 | | | |
| 30 | at Mizzou | 02/24/22 | | | |
| BLAIR GREEN | | 1 | | | |
| 22 | vs. Vanderbilt | 1/17/21 | | | |
| | ••• | | | | |
| ROBYN BENT | ON vs. DePaul | 12/9/21 | | | |
| 44 | vs. Deraul | 14/3/41 | | | |
| JADA WALKE | | 1 | | | |
| 21 | at LSU | 01/30/22 | | | |
| | | | | | |





| | | STARTI | NG LINEUP | RECORDS | | |
|----------------|-------------------|--------|------------------|------------|------------|------------|
| Team | G | G | G | F | F/C | Result |
| Lee [EXH] | Massengill | King | Howard | Edwards | Owens | W, 95-51 |
| Presbyterian | Massengill | King | Howard | Edwards | Owens | W, 81-53 |
| N. Alabama | Massengill | Benton | Howard | Hunt | Edwards | W, 98-56 |
| Indiana | Massengill | Benton | Howard | Hunt | Edwards | L, 88-67 |
| Winthrop | Massengill | Benton | Howard | Hunt | Edwards | W, 92-47 |
| La Salle | Massengill | Benton | Howard | Hunt | Edwards | W, 74-52 |
| West Virginia | Massengill | Benton | Howard | Hunt | Edwards | W, 83-60 |
| Merrimack | Massengill | Benton | Howard | Hunt | Edwards | W, 90-56 |
| DePaul | Massengill | Walker | Benton | Howard | Hunt | L, 94-85 |
| Louisville | Massengill | Benton | Howard | Hunt | Edwards | L, 64-58 |
| USC Upstate | Massengill | Walker | Howard | Hunt | Edwards | W, 67-44 |
| Georgia | Massengill | Walker | Howard | Hunt | Edwards | W, 84-76 |
| S. Carolina | Massengill | Walker | Howard | Hunt | Edwards | L, 74-54 |
| Tennessee | Massengill | Benton | Howard | Hunt | Edwards | L, 84-58 |
| Florida | Massengill | Walker | Howard | Hunt | Owens | L, 77-52 |
| Ole Miss | Massengill | Walker | Howard | Hunt | Owens | Ĺ, 63-54 |
| Auburn | Massengill | Walker | Howard | Hunt | Owens | w, 67-55 |
| /andy | Massengill | Walker | Howard | Leveretter | Owens | Ĺ, 65-57 |
| LSU | Walker | King | Howard | Hunt | Owens | L, 78-69 |
| Texas A&M | Massengill | Walker | Howard | Hunt | Owens | L, 73-64ot |
| S. Carolina | Massengill | Walker | Howard | Hunt | Owens | L, 59-50 |
| Alabama | Massengill | Walker | Howard | Hunt | Owens | w, 67-63 |
| Miss. State | Massengill | Walker | Howard | Hunt | Leveretter | w, 81-74 |
| Vandy | Massengill | Walker | Howard | Hunt | Leveretter | w, 69-65 |
| Arkansas | Massengill | Walker | Howard | Hunt | Leveretter | w, 78-55 |
| Missouri | Massengill | Walker | Howard | Hunt | Leveretter | w, 78-63 |
| Auburn | | | | | | , |
| Record by Line | ups: | | | | | |
| 1. | Massengill | King | Howard | Edwards | Owens | 1-0 |
| 2. | Massengill | Benton | Howard | Hunt | Edwards | 5-3 |
| 3. | Massengill | Walker | Benton | Howard | Hunt | 0-1 |
| 4. | Massengill | Walker | Howard | Hunt | Edwards | 2-1 |
| 5. | Massengill | Walker | Howard | Hunt | Owens | 2-4 |
| 6. | Massengill | Walker | Howard | Leveretter | Owens | 0-1 |
| 7. | Walker | King | Howard | Hunt | Owens | 0-1 |
| 8. | Massengill | Walker | Howard | Hunt | Leveretter | 4-0 |
| | ast starting line | | | | | |

COMEBACK CATS

Last season, UK used a come-from-behind effort to defeat Indiana. It tied the 12th-largest comeback in program history.

BIGGEST COMEBACKS

- 1. -19 Miami (Ohio), 53-34, 16:27 in second half, (won, 77-71) 11/21/00
- 2. -18 Miami (Ohio), 14:35 in second half, (won, 108-102, OT) 12/21/02
 - -18 Middle Tenn., 31-13, 3:54 in first half, (won, 68-66) 1/8/89
- 4. -17 Oregon State, 38-21, 2:29 in first half (won 73-70) 11/25/04
 - -17 WKU, 30-47, 17:09 in second half, (won 76-63) 12/22/03
 - -17 Villanova, 19-2, 11:52 in first half (won 63-54) 12/29/96
- 7. -16 Louisville, 32-16, 6:44 in first half (won 77-68) 12/7/14
 - -16 South Carolina, 30-46 in second half, (won, 78-74) 2/14/13
 - -16 Vanderbilt, 53-37, 11:19 in second half (won, 74-68) 1/6/89
 - -16 Ole Miss, 24-8, 6:51 in first half (won, 69-61) 2/8/07
- 11. -15 Mississippi State, 72-57, 7:10 in fourth quarter (won, 81-74) 2/15/22
 - -15 Mississippi State, 54-39, 15:18 in second half (won, 76-67) 3/6/15
- 12. -14 Baylor, 40-26, 18:31 in the second half (won, 74-64) 11/17/14
 - -14 Louisville, 21-7, 11:16 in first half (won 69-64) 12/1/13
 - -14 Louisville, 35-21, 15:08 in second half (won, 48-47) 2/2/12
 - -14 Florida, 20-6, 12:46 in first half (won, 71-67) 3/2/12
 - -14 Mississippi St., 40-26, 18:52 in second half, (won, 76-65) 3/6/10
 - -14 Xavier, 40-26, 18:49 in second half (won, 67-62) 3/24/05
 - -14 Toledo, 32-18, 5:43 in second half (won, 85-76) 3/24/90
 - -14 Auburn, 22-8, 8:36 in first half (won 91-90 2OT) 2/2/86
 - -14 Indiana, 28-14, 6:44 in second quarter (won 72-68) 12/6/2020

2021-22 HONORS

RHYNE HOWARD

- Cheryl Miller Award Preseason Watch List
- Wooden Award Preseason Watch List
- Wade Trophy Preseason Watch List
- Naismith Trophy Preseason Watch List
- SEC Preseason Player of the Year (coaches and media)
- SEC Preseason All-SEC First Team (coaches and media)
- AP First-Team Preseason All-American (unanimous)
- Wooden Award Top 25 Midseason Watch List
- Naismith Women's Defensive POY Watch List
- Naismith Trophy POY Midseason Watch ListCheryl Miller Award Top 10 Finalist
- Senior CLASS Award Finalist

JAZMINE MASSENGILL

Nancy Lieberman Award Preseason Watch List





receiving nearly 10 inches of snow - its seventh-largest snow day ever - UK Athletics decided to discourage fans to attending the game due to hazardous road conditions.

- Howard scored 30 points in the game, including 22 in the second half. She scored 17 points in the fourth quarter. On top of scoring UK's last 10 points in the game, she scored 13 of UK's last 17 points overall.
- With Kentucky up three points with just over a minute to go, Howard finished strongly at the rim and drew a foul, completing an and-one to all but clinch the UK win.

EDWARDS EARNS FIFTH STRAIGHT DOUBLE-DOUBLE

- With 11 points and 12 rebounds against USC Upstate, Dre'una Edwards recorded her fifth straight double-double to put her in exclusive company in program history.
- Edwards is the first UK player with five straight double-doubles since Evelyn Akhator had five straight across two seasons in 2016.
- Edwards is the first player to record five straight double-doubles in the same season since Eleia Roddy had seven straight in 2008-09.
- The double-double stretch stopped vs. UGA as Edwards recorded 17 points with six boards.
- The forward is having an incredible season for Kentucky, averaging 16.6 points and 8.0 rebounds per game. She is hitting 50.0 percent from the field with 21 blocks.

RHYNE HOWARD LEAVING HER LEGACY AT KENTUCKY

- Rhyne Howard is showing once again that she is the best player in college basketball.
- Her junior season was one for the record books at Kentucky, earning first-team All-America
 honors from the Associated Press, WBCA, USBWA and Wooden Award. She was one of four
 finalists for the WBCA Wade Trophy, one of five finalists for the John R. Wooden Award, one
 of four finalists for the 2021 Naismith Trophy and a finalist for the 2021 Cheryl Miller Award.
 For the second year in a row, SEC coaches named Howard the SEC Player of the Year, while
 she earned All-SEC First Team honors for the third straight season.
- Howard who was the only player in the nation in 2020-21 to average over 20 points per game with at least 7.3 rebounds per game, 90 assists and 60 steals had a great junior season for the Wildcats, averaging 20.7 points per game with 7.3 rebounds per game. She hit a team-best 56 3-pointers and had 91 assists, 61 steals and 19 blocks. Although her scoring average was two points less than it was in 2019-20, Howard showed she is an all-around player and not just a scorer, upping her rebounds per game, assists per game and steals per game average from both her freshman and sophomore seasons.
- The native of Cleveland, Tennessee, played 24 games last season with nearly half of those coming against top-25 ranked opponents. In those games, Howard showed she is the best player in the country with impressive numbers. In 11 games against ranked opponents, Howard averaged 22.3 points per game, hitting 47.1 percent from the field and 39.7 percent from 3 with 6.7 rebounds per game and 3.0 assists per game. Howard had four 30+ scoring games during the season with three coming against top-25 ranked teams.
- For her career, Howard has scored 2,153 career points sitting second in UK history in points scored. Against Vanderbilt, Howard scored her 2,000 career points, becoming just the third Wildcat in school history both men's and women's to record 2,000 or more points in 100 games or less. She joined Hall of Famers Dan Issel and Valerie Still in that category. Howard ranks second in school history in career scoring average at 19.9, while she is third in field-goals made with 746, second in career 3s made with 264 and fourth in career 3-point field-goal percentage at 37.4. She is also fourth in UK history in steals per game at 2.370.
- In 108 career games, Howard has ...
 - Hit at least one 3 in 93 career games, including 20 times this season.
 - Made three or more 3s in 45 career games, including eight this season.
 - Made five or more 3s in 15 career games, including three this season.
 - Scored 10+ points in 96 career game, including 22 times this season.
 - Scored 15+ points in 80 career games, including 21 times this season.
 - Scored 20+ points in 58 career games, including 14 times this season.
 - Scored 25+ points in 31 career games, including five times this season.
 - Scored 30+ points in 8 career games, including one this season.
 - Led UK in scoring in 69 career games, including 15 times this season.
 - Led UK in rebounding in 59 career games, including 14 times this season.
 - Led UK in assists in 39 career games, including 10 times this season.
 - Led UK in steals in 47 career games, including 16 times this season.
 - Led UK in blocks in 43 career games, including 12 times this season.
 - Has 27 career double-doubles, including 10 this season.
 - Has 1 triple double.

| UK IN NCAA/SEC STATS | | | | | | |
|----------------------------|-----------|------------|----------|-------------|--|--|
| Т | EAM (AS (| OF 2/1 | 3) | | | |
| Category | NCAA Ra | nk S | EC Rank | Stat | | |
| Ast/TO Ratio | 66 | | 5 | 1.04 | | |
| Assists | 88 | | 6 | 379 | | |
| Asts/game | 52 | | 2 | 15.2 | | |
| Blocks | 13 | | 5 | 141 | | |
| Blks/game | 8 | | 4 | 5.6 | | |
| Fewest Fouls | 91 | | 3 | 392 | | |
| Fewest TOs | 83 | | 3 | 365 | | |
| FG% | 76 | | 6 | 42.7 | | |
| FG% defense | 252 | | 12 | 41.4 | | |
| FT Attempts | 187 | | 13 | 410 | | |
| FT Made | 193 | | 13 | 283 | | |
| FT% | 213 | | 6 | 69.0 | | |
| Fouls/game | 118 | | 7 | 15.7 | | |
| Reb. margin | 174 | | 10 | 0.2 | | |
| Rebounds | 210 | | 14 | 930 | | |
| Rebs/game | 149 | | 10 | 37.20 | | |
| Scoring Def. | 224 | | 11 | 65.5 | | |
| Scoring Margin | 105 | | 8 | 5.6 | | |
| Scoring Off. | 60 | | 4 | 71.1 | | |
| Steals | 126 | | 9 | 213 | | |
| Steals/game | 125 | | 9 | 8.5 | | |
| 3FG% Def. | 324 | | 13 | 34.4 | | |
| | | | | | | |
| 3FG made | 203 | | 8 | 138 | | |
| 3FG/game | 200 | | 6 | 5.5 | | |
| 3FG% | 133 | | 6 | 31.6 | | |
| TO margin | 65 | | 5 | 2.80 | | |
| TOs Forced | 104 | | 6 | 17.40 | | |
| TOs/game | 98 | | 6 | 14.6 | | |
| W-L% | 149 | | 9 | 56.0 | | |
| INDIVIDUAL | | NCAA | SEC | STAT | | |
| Ast/TO Ratio - Mas | ssengill | 19 | 1 | 2.43 | | |
| Howard | | 86 | 6 | 1.77 | | |
| Asts- Massengill | •11 | 110 | 8 | 102 | | |
| Asts/gm- Masseng | ill | 93 | 5 12 | 4.2 | | |
| Howard Blocks- Howard | | 232 112 | 13 | 3.3 | | |
| Blocks/gm- Howar | d | 109 | 12 | 1.36 | | |
| Edwards | | 146 | 13 | 1.20 | | |
| FG Made - Howard | ł | 50 | 3 | 171 | | |
| FG% - Edwards | | 46 | 2 | 51.9 | | |
| Howard FT Made - Howard | | 163 43 | 13 3 | 43.4 | | |
| FT% - Howard | l | 101 | <u>5</u> | 106 80.9 | | |
| Points - Howard | | 28 | 2 | 498 | | |
| Points/gm - Howar | rd | 19 | 1 | 19.9 | | |
| Edwards | | 93 | 7 | 16.6 | | |
| Rebs/gm - Howard | I | 129 | 7 | 8.0 | | |
| Edwards Steals - Howard | | 131 31 | 8 4 | 8.0 65 | | |
| Steals/gm - Howard | ·d | 31 | 3 | 2.60 | | |
| 3PFG/gm- Howard | | 145 | 8 | 2.0 | | |
| Triple-Doubles- Ho | | 6 | 2 | 1 | | |
| | | | | | | |





STAT SUPERLATIVES

Here are some UK career statistical superlatives among current players:

Most Games Played for UK:

108 Rhyne Howard 90 Blair Green

Most Games Started:

108 Rhyne Howard

Consecutive Games Started:

36 Rhyne Howard

Games with Double-Figure Scoring:

| | 2021-22 | Career |
|--------------------|---------|--------|
| Rhyne Howard | 22 | 96 |
| Jada Walker | 13 | 13 |
| Dre'una Edwards | 17 | 48 |
| Blair Green | 0 | 17 |
| Robyn Benton | 10 | 17 |
| Treasure Hunt | 5 | 7 |
| Olivia Owens | 0 | 2 |
| Jazmine Massengill | 8 | 9 |
| Emma King | 1 | 1 |
| | | |

Current Streak of Consecutive Games Played with Double-Figure Scoring:

5 by Dre'una Edwards

4 by Rhyne Howard

Games with Double-Figure Rebounding:

| | 2021-22 | Career |
|-----------------|---------|--------|
| Rhyne Howard | 10 | 27 |
| Dre'una Edwards | 9 | 13 |

Consecutive Games with Double-Figure Rebounding:

2 by Howard, Edwards

Games with a Double-Double:

| | <u> 2021-22</u> | <u>Career</u> |
|-----------------|-----------------|---------------|
| Rhyne Howard | 10 | 27 |
| Dre'una Edwards | 9 | 13 |

Consecutive Games with Double-Double:

2 by Rhyne Howard, Dre'una Edwards

| 40-point games: Rhyne Howard | <u>2021-22</u> 0 | Career 1 |
|---|---------------------|------------------|
| 30-point games: Rhyne Howard Dre'una Edwards | 2021-22 1 1 | Career 8 1 |
| 20-point games: | 2021-22 | Career |
| Rhyne Howard | 14 | 58 |
| Dre'una Edwards | 8 | 9 |
| Blair Green | 0 | 1 |
| Robyn Benton | 1 | 1 |
| Jada Walker | 1 | 1 |

Consecutive 20-point games:

1 by Dre'una Edwards

Consecutive Games with a 3-pointer:

5 by Robyn Benton

5 by Treasure Hunt

4 by Rhyne Howard, Jada Walker

2 by Dre'una Edwards

Consecutive Games with at least one steal:

8 by Jada Walker

4 by Jazmine Massengill

1 by Howard, Leveretter, Edwards

RHYNE HOWARD VS. RANKED TEAMS

• Rhyne Howard is at her best against top teams. Below is a look all-time vs. ranked teams.

| - | GP | Min | FG% | 3PT% | FT% | R/G | AST | STL | BLK | PTS/G |
|---------|----|------|------|-------------|------|-----|-----|-----|-----|-------|
| 2021-22 | 7 | 37.6 | .450 | .286 | .656 | 7.9 | 21 | 17 | 9 | 19.7 |
| 2020-21 | 11 | 36.3 | .471 | .397 | .772 | 6.7 | 33 | 28 | 9 | 22.3 |
| 2019-20 | 8 | 35.1 | .395 | .319 | .762 | 7.6 | 28 | 12 | 8 | 26.4 |
| 2018-19 | 10 | 30.4 | .422 | .358 | .607 | 5.6 | 17 | 21 | 4 | 15.0 |
| TOTALS | 36 | 34.6 | .435 | .345 | .722 | 6.8 | 93 | 78 | 30 | 20.7 |

HOWARD NAMED TO SEVERAL WATCH LISTS

- Rhyne Howard has been tabbed to the Cheryl Miller Award Preseson Watch List, Wooden Award Preseason Watch List, Wade Trophy Preseason Watch List and Naismith Trophy Preseason Watch List. Howard was a finalist for those awards last season.
- On Jan. 25, she was named to the Naismith Defensive Player of the Year Watch List.
- On Jan. 31, she was named to the Wooden Award Top 20 Late Season Watch List.
- On Feb. 8, she was named to the Naismith Trophy Midseason Team.
- On. Feb. 9, she was named to the Cheryl Miller Award Top 10.

• On Feb. 10, she was named a finalist for the Senior CLASS Award.

KEY STATS TELL THE TALE

- In Kyra Elzy's short tenure as Kentucky's head coach, a few key stats help tell the tale on when the Wildcats have success.
- Kentucky is 11-1 under Kyra Elzy when it shoots 50 percent or better from the field. The lone loss was Jan. 30 at LSU. Conversely, Kentucky is 20-19 when it shoots under 50 percent. UK is 1-5 under Elzy when its opponent shots 50 percent or higher.
- UK is 26-4 under Kyra Elzy when it scores 70 or more points and 14-2 when it scores 80+.
- When Kentucky holds its opponents to 60 or fewer points under Kyra Elzy, it is 19-1 and 26-5 when it holds opponents to 70 points or less.
- Under Elzy, UK is 18-1 when it has more points in the paint and 11-16 when it has fewer. The lone loss was against Texas A&M on Feb. 6. The wins vs. Miss. State and Vandy were the first time this season UK has won a game when it had fewer points in the paint.
- Three games recently have broken the trend of these key stats. The LSU loss was Kentucky's first under Elzy when it shot 50 percent or better. The TAMU loss was Kentucky's first under Elzy when it had more points in the paint. The South Carolina loss was Kentucky's first under Elzy when it holds an opponent to 60 or less points.

CATS DISH OUT 30 ASSISTS VS. MERRIMACK

- For the fourth time this season, UK recorded 20 or more assists in a game, posting 30 against Merrimack. It was the first time UK has recorded 30 or more assists in a game since having 32 vs. Morehead State in November of 2015. UK had four total games last season of 20 or more assists, already hitting that number early on this season.
- UK has dished out 25 or more assists in three games this season, which is the first time a UK team has accomplished that since the 1993-94 team had four games of 25 or more assists.

KENTUCKY DOMINATED WVU WITH TOTAL TEAM EFFORT

- Facing a much bigger WVU lineup, the Kentucky women's basketball team put together one of its better performances under Kyra Elzy with a 83-60 victory over WVU.
- · Kentucky hit 11 3s in the game, which was a season high, and became the first non-conference team to score 83 or more points against WVU since Iowa in 2018. Rhyne Howard led all scorers with 27 points, hitting five 3s with seven rebounds, four assists and three steals. Dre'una Edwards scored 19 points with 10 rebounds, recording her second straight double-double. Freshman Jada Walker scored in double figures for the fifth straight game.
- Defensively, UK had its best performance, limiting WVU to 37.1 percent from the field and 4-of-11 from long range. Kentucky had 10 blocks in the game, which was a season high and the most for a UK team since December 2017.
- The Wildcats won the rebounding battle 43-28, including 13-9 in offensive rebounds. The Wildcats outscored WVU 21-5 in second-chance points and had a 32-30 edge in paint points.
- "They pounded us on the boards, and they were more physical. I'm very disappointed in our team, we just weren't physical with them. We didn't put a body on them, or keep them off the board. We gave them too many chances." - WVU Head Coach Mike Carey

HOWARD ADDS TRIPLE-DOUBLE TO HER ILLUSTRIOUS CAREER HONORS

 Kentucky's Rhyne Howard has pretty much accomplished everything possible during her career and is on pace to have her name planted inside the top 10 of almost every career





| CATS IN THE RECORD BOOKS | | | | | |
|---------------------------|-------|--------------------|-----------|-------------------------------|--|
| IND. CAREER RECORDS | | DOUBLE-DOUBLES | | 1,000 POINT CLUB | |
| SCORING AVERAGE | | 1. Valerie Still | 66 | 1. Valerie Still, 2,763 | |
| 1. Valerie Still | 23.2 | 2. Leslie Nichols | 33 | 2. RHYNE HOWARD, 2,153 | |
| 2. RHYNE HOWARD | 19.9 | 3. Evelyn Akhator | 31 | 3. A'dia Mathies, 2,014 | |
| 3. Leslie Nichols | 18.2 | Victoria Dunlap | 31 | 4. Victoria Dunlap, 1,846 | |
| | | 5. RHYNE HOWARD | 27 | 5. Leslie Nichols, 1,797 | |
| FIELD GOALS MADE | | 6. Jocelyn Mills | 22 | 6. Makayla Epps, 1,790 | |
| 1. Valerie Still | 1,118 | 7. Kim Denkins | 20 | 7. Maci Morris, 1,692 | |
| 2. Leslie Nichols | 757 | Samarie Walker | 20 | 8. Samantha Mahoney, 1,601 | |
| 3. Rhyne Howard | 746 | | | 9. Pam Browning, 1,598 | |
| 4. A'dia Mathies | 712 | TEAM SINGLE SEASON | N RECORDS | 10. Sara Potts, 1,563 | |
| | | BLOCKS | | 11. Sarah Elliott, 1,502 | |
| 3-POINT FIELD GOALS MADE | | 1. 2012-13 | 181 | 12. Elisabeth Lukschu, 1,488 | |
| 1. Sara Potts | 271 | 2. 2006-07 | 152 | 13. Selia "SeSe" Helm, 1,487 | |
| 2. RHYNE HOWARD | 264 | 3. 2014-15 | 148 | 14. Stacey Reed, 1,482 | |
| 3. Maci Morris | 252 | 4. 2009-10 | 145 | 15. Jennifer O'Neill, 1,449 | |
| | | 5. 2021-22 | 141 | 16. Tiffany Wait, 1,445 | |
| 3-POINT FIELD GOALS ATT. | | 2007-08 | 141 | 17. Jodie Whitaker, 1,433 | |
| 1. Sara Potts | 719 | 2013-14 | 141 | 18. Taylor Murray, 1,359 | |
| 2. RHYNE HOWARD | 705 | 7. 2005-06 | 135 | 19. Kristi Cushenberry, 1,358 | |
| 3. Maci Morris | 613 | | | 20. Belitta Croley, 1,339 | |
| | | | | 21. Bria Goss, 1,318 | |
| 3-PT FG % (MIN. 200 ATT.) | | | | 22. Stacy McIntyre, 1,215 | |
| 1. Maci Morris | 41.1 | | | 23. Maria Donhoff, 1,187 | |
| 2. Kristi Cushenberry | 39.7 | | | 24. LaTonya McDole, 1,180 | |
| 3. Sara Potts | 37.7 | | | 25. Lea Wise, 1,179 | |
| 4. RHYNE HOWARD | 37.4 | | | 26. Patty Jo Hedges, 1,176 | |
| 5. Keyla Snowden | 36.9 | | | 27. Jocelyn Mills, 1,170 | |
| | | | | 28. Karen Mosley, 1,135 | |
| STEALS PER GAME (MIN. 75) | | | | 29. Janet Timperman, 1,080 | |
| 1. Stacey Reed | 2.710 | | | 30. Tedra Eberhart, 1,071 | |
| 2. Leslie Nichols | 2.504 | | | 31. Kim Denkins, 1,057 | |
| 3. Rita Adams | 2.427 | | | 32. Debbie Miller, 1,031 | |
| 4. RHYNE HOWARD | 2.370 | | | 33. Laura Meadows, 1,024 | |
| 5. Victoria Dunlap | 2.310 | | | Janee Thompson, 1,024 | |
| | | | | 35. Sandy Harding, 1,023 | |

record at Kentucky. Against Winthrop on Nov. 21, she added her name to a very short list becoming the third player in program history to record a triple-double.

 Howard scored 22 points against the Eagles with 10 rebounds and 10 assists, adding five steals and four 3s. The guard became the first player since Makayla Epps on Nov. 18, 2015. Leslie Nichols recorded the first triple-double in school history in 1986.

HISTORIC REBOUNDING NIGHT FOR UK VS. NORTH ALABAMA

- Kentucky's second-half surge against North Alabama was large part
 due to UK's dominance inside. After just 18 paint points in the first
 half, UK recorded 40 in the second half. The 58 paint points were a
 season high for UK.
- Kentucky had 30 second-chance points in the game, which was the most for a UK team since also having 30 on Nov. 19, 2014 vs. Morehead State.
- UK's 24 offensive rebounds was its most since it had 24 vs. Alabama State on Nov. 7, 2018.

KENTUCKY RETURNED MAJORITY OF 2020-21 ROSTER

- Kentucky returned nine players from last year's roster, including three starters. Those numbers did take a hit when guard Blair Green sustained a torn Achilles in UK's closed scrimmage vs. EKU and will miss the entire 2021-22 season.
- The returners are headlined by 2020-21 consensus All-America First Team honoree Rhyne Howard. Howard averaged 20.7 points per

game last season, adding 7.3 rebounds per game and a team-best 91 assists. Kentucky's third- and fourth-leading scorers also return in Dre'una Edwards and Robyn Benton. Point guard Jazmine Massengill, who missed the first half of the season due to NCAA transfer rules after finishing second on the team in assists per game. In all, UK returned 70% of its scoring, 3-pointers made and assists, while it brought back 63% of its rebounding and 58% of its steals.

 Also returning were Treasure Hunt, Nyah Leveretter, Olivia Owens and Emma King. Hunt really came into her own at the end of the 2020-21 season, while Leveretter has added strength and experience and should help in the post. Owens is the big UK has sought the past few years and appears poised for a good season. King should see expanded minutes, especially with the injury to Green as she is instant offense.

ELZY TAKES FULL ADVANTAGE OF 2021 OFFSEASON

- Nearly every coach in the country has talked about losing the summer of 2020 to help build their teams last season. Kyra Elzy has made sure to make the most of that this offseason as the Wildcats have been very intentional about developing on and off the court.
- The first part was on-court development. Elzy hired Kentucky's
 first-ever women's basketball only strength coach in Lee Taylor, who
 is a well-respected women's basketball strength coach in the nation.
 The hire has paid off as across the board the Wildcats are in the best
 shapes of their lives and the players have raved about the work they
 have put in.



• The second part was team building, which the Wildcats felt they missed out on last offseason. That has been corrected and then some in 2021 as Elzy has taken the team to countless team building events. First, the team went to Red River Gorge to hike and enjoy a day together in one of Kentucky's most beautiful landscapes. The team also went on a surprise trip to Fort Campbell, where they gave up their cell phones for the weekend and came together in a unique way.

BLAIR GREEN TO MISS 2021-22 SEASON DUE TO TORN ACHILLES

- Blair Green sustained a ruptured Achilles during UK's closed scrimmage vs. EKU on Oct. 30 and will miss the 2021-22 season.
- Coach Elzy released the news later that day and said in a statement at the time: "This has been an emotional day for our program. Blair, her teammates and everyone in this program are hurting as we wrap our minds around potentially losing her for the season before it begins. Blair Green exemplifies what being a Kentucky women's basketball player is all about. Although it appears we have lost her on the court, her leadership off the court will still have an impact on our team this season. We will be here to support her through this and make sure she comes out better on the other side. I ask that Big Blue Nation fills her and her family with love and support right now."

#ELZYERA IS HERE TO STAY

- It was a successful first season for the Kentucky women's basketball program under head coach Kyra Elzy, who became the first UK women's basketball head coach to lead his or her team to the NCAA Tournament in their first season at the helm.
- During the 2020-21 season, Kentucky defeated five ranked opponents, including back-to-back against top-15 teams for the first time since 2013. The two wins led Elzy to be named the espnW National Coach of the Week and the United States Basketball Writers Association tabbed UK its first-ever team of the week. UK was one of 10 teams in the nation to have four wins against top-25 NCAA NET teams entering the tournament.

THE MAGIC "80"

 UK holds a remarkable 371-26 (.934) record since 1974 when scoring 80 points or more. The last loss came vs. DePaul on Dec. 9, 2021 when the Cats fell 94-85. UK is 6-1 this year.

UK IN OVERTIME

• UK is 31-28 all-time in overtime games, including 1-1 under Elzy.

KENTUCKY ALL-TIME

• Kentucky is 877-568 (.605) in its 48th year of varsity competition.

KENTUCKY ALL-TIME AT HOME

- UK is 510-183 all-time at home (.735). Kentucky is 480-164 (.745) all-time in Memorial Coliseum and 30-21 (.588) all-time in Rupp Arena.
- If you do the math, you will notice UK's losses in Memorial Coliseum and Rupp Arena are 2 more than UK has home losses. That reason is UK's NCAA Tournament Sweet 16 game vs. Washington at Rupp Arena on March 25, 2016 and its NCAA Tournament game vs. Indiana on March 18, 1983 at Memorial Coliseum cannot count towards UK's home record.

CATS SHINE IN THE CLASSROOM

Kyra Elzy has put an emphasis on academics since arriving on campus as an assistant coach several years ago. The Wildcats have had a 3.0 team GPA or better each of the last 17 semesters. In nine season with Coach Elzy on staff, UK has a 100% graduation rate among four-year players. UK had a 3.253 team GPA in the fall of 2020 and a 3.390 in the spring of 2021. UK had a 3.179 in the Fall of 2021.



EIGHT CATS PLAYING OVERSEAS

- Kentucky WBB currently has eight alumnae who signed professional contracts to play overseas for the 2020-21 season.
 - Chasity Patterson is playing in Greece.
 - Bria Goss, Taylor Murray and Sabrina Haines are playing in Sweden.
 - Evelyn Akhator and Janee Thompson are playing in France.
 - Jennifer O'Neill is playing in Russia.

11 STRAIGHT YEARS TOP 20 IN ATTENDANCE

• Kentucky has averaged 4,500 or more fans every year since 2009-10. The 2020-21 season not included due to COVID-19 attendance restrictions. The Wildcats have continuously pushed the school's attendance numbers to new altitudes in the last 12 seasons. Kentucky was involved in two of the top-25 most attended games in the nation during the 2019-20 season, including 11,256 fans vs. Louisville at Rupp Arena which ranked 23rd.

ELZY CONTINUES SEC WIN CHALLENGE FOR WE BACK PACK

For the 10th season, UK interim head coach Kyra Elzy and her husband Dexter, are leading the SEC Win Challenge to help raise awareness and funds for Alzheimer's research through the Pat Summitt Foundation. The 2019-20 SEC Win Challenge raised over \$25,000 for the foundation.





WHEN WAS THE LAST TIME...

SCORING

A player scored 40+ points: 43, Rhyne Howard, at Alabama, 1-9-20 A player scored 30+ points: 30, Dre'una Edwards at Mizzou, 2-24-22 A player scored 25+ points: 30, Dre'una Edwards at Mizzou, 2-24-22 A player scored 20+ points: 30, Dre'una Edwards at Mizzou, 2-24-22 Player came off the bench to score 20 or more points: 30, Dre'una Edwards at Mizzou, 2-24-22

Two players score 20 or more points in a game: 23, Rhyne Howard; 21, Jada Walker at LSU, 1-30-22

Three players had 20 or more points in a game: vs. Morehead St., 11-18-15 (28, Alexis Jennings; 22, Janee Thompson; 21 Makayla Epps) Two players score 30 points or more in a game: n/a

A player record five or more consecutive 20-plus point games: 8 by Rhyne Howard (20 at Arkansas, 2-9-20; 26 vs. MSU, 2-16-20; 21 at Ole Miss, 2-20-20; 24 vs. SC, 2-23-20; 25 vs. UGA, 2-27-20; 26 at VU, 3-1-20; 24 vs. Tennessee, 3-6-20; 26 vs. Miss. St., 3-7-20)

A player record four or more consecutive 20-plus point games: 4 by Rhyne Howard (24 vs. Ole Miss, 1-23-22; 29 at Auburn, 1-25-22; 25 at Vanderbilt, 1-27-22; 23 at LSU, 1-30-22)

A player record three or more consecutive 20-plus point games: 3 by Dre'una Edwards (24 at Alabama, 2-13-22; 23 vs. Miss. State, 2-15-22; 20 vs. Vanderbilt, 2-17-22)

A player record back-to-back 20-plus point games: 3 by Dre'una Edwards (24 at Alabama, 2-13-22; 23 vs. Miss. State, 2-15-22; 20 vs. Vanderbilt, 2-17-22)

A player record four or more consecutive 25-plus point games: 5 by Rhyne Howard (26 vs. UofL, 12-15-19; 29 at Cal, 12-21-19; 28 at South Carolina, 1-2-20; 37 vs. Tennessee, 1-5-20; 43 at Alabama, 1-9-20)

A player record back-to-back 30-plus point games: Rhyne Howard 37 vs. Tennessee, 1-5-20; 43 at Alabama, 1-9-20

A player score 20+ points in the 1st half: 20, Dre'una Edwards vs. UNA, 11-11-21

A player score 20+ points in the 2nd half and OT: 20, Dre'una Edwards at Mizzou, 2-24-22

A player hit a last-second shot to win the game: Rhyne Howard at Cal, 12-21-19 (hit the game-winning basket with 3.2 remaining in the contest to put Kentucky up 63-61)

A freshman score 25 points or more: 25, Rhyne Howard vs. Missouri, 3-8-19

All five starters in double figures: vs. Oklahoma, 3-21-16 No player scored in double figures: vs. LSU, 1-16-03

(30pts/10rebs) at Mizzou, 2-24-22

DOUBLE-DOUBLES

A player record a double-double: Rhyne Howard (19pts/12rebs) and Dre'una Edwards (30pts/10rebs) at Mizzou, 2-24-22

10-20 Game: Evelyn Akhator (14pts/23rebs), vs. Ohio State, 3-19-17

20-20 Game: Valerie Still (42 pts/20 rbs) vs. Charleston, 12-19-82

20-10 Game: Dre'una Edwards (30pts/10rebs) at Mizzou, 2-24-22

30-10 Game: Dre'una Edwards (30pts/10rebs) at Mizzou, 2-24-22

More than one player with a double-double in the same game:
Rhyne Howard (19pts/12rebs) and Dre'una Edwards

Three players with a double-double in the same game: Alexis
Jennings (28pts/13rebs), Evelyn Akhator (12pts, 16rebs),
Makayla Epps (21pts, 11rebs,12asts) vs. Morehead State, 11-18-15

A player record back-to-back double-doubles: Rhyne Howard (29pts/10rebs) and Dre'una Edwards (17pts/13rebs) at Arkansas, 2-20-22; Rhyne Howard (19pts/12rebs) and Dre'una Edwards (30pts/10rebs) at Mizzou, 2-24-22

More than one player record back-to-back double-doubles:
Rhyne Howard (29pts/10rebs) and Dre'una Edwards
(17pts/13rebs)at Arkansas, 2-20-22; Rhyne Howard (19pts/12rebs)

and Dre'una Edwards (30pts/10rebs) at Mizzou, 2-24-22

Double-Double in Points and Rebs: Rhyne Howard (19pts/12rebs) and Dre'una Edwards (30pts/10rebs) at Mizzou, 2-24-22

Double-Double in Points and Assists: Rhyne Howard (22pts/10rebs/10asts), vs. Winthrop, 11-21-21

Double-Double in Points and Blocks: n/a

Double-Double in Points and Steals: Chasity Patterson (17pts/10stls) vs. Wofford, 12-19-30

A player record four or more consecutive double-doubles: 5 by Dre'una Edwards (11pts/12rebs) vs. SC Upstate, 12-19-21; (14pts/14rebs) vs. UofL, 12-12-21, (17pts/11rebs) vs. Merrimack, 12-5-21, (19pts/10rebs) vs. WVU, 12-1-21, (122pts/11rebs) vs. La Salle, 11-27-21

A player record five or more consecutive double-doubles: 5 by Dre'una Edwards (11pts/12rebs) vs. SC Upstate, 12-19-21; (14pts/14rebs) vs. UofL, 12-12-21, (17pts/11rebs) vs. Merrimack, 12-5-21, (19pts/10rebs) vs. WVU, 12-1-21, (122pts/11rebs) vs. La Salle, 11-27-21

A player record a triple-double in a game: (3rd in school history) Rhyne Howard, vs. Winthrop, (22pts, 10ast, 10 rebs) 11-21-21

A player record a perfect game (at least five FGs made): Makayla Epps vs. Middle Tennessee, 12-12-14 (6-of-6 FGs)

5 or more players score in double figures: 5 at Ole Miss (2-20-20) -Howard (21), Green (10), Patterson (15), Haines (15), Roper (10)

6 or more players score in double figures: 6 vs. WCU (12-18-18) - Wyatt (16), Morris (13), Howard (18), Murray (11), Paschal (11), Roper (12)

7 or more players score in double figures: 8 vs. Lipscomb (11-21-13) - Stallworth (14), Walker (10), Thompson (16), Goss (18), Evans (12), O'Neill (11), Pinkett (15), Harper (12)

FIELD GOALS

Made 12 FG in a game: 14, Dre'una Edwards at Mizzou, 2-24-22
Made 13 FG in a game: 14, Dre'una Edwards at Mizzou, 2-24-22
Made 14 FG in a game: 14, Dre'una Edwards at Mizzou, 2-24-22
Made 15 FG in a game: 18, Makayla Epps vs. Mississippi State, 1-12-15
Made 16 FG in a game: 18, Makayla Epps vs. Mississippi State, 1-12-15
Made 17 FG in a game: 18, Makayla Epps vs. Mississippi State, 1-12-15
Made 18 FG in a game: 18, Makayla Epps vs. Mississippi State, 1-12-15

FIELD GOALS ATTEMPTED

Attempted 29 FG in a game: 30, Makayla Epps vs. Miss. State, 1-12-15 Attempted 28 FG in a game: 30, Makayla Epps vs. Miss. State, 1-12-15 Attempted 27 FG in a game: 27, Rhyne Howard vs. Tennessee, 1-5-20 Attempted 26 FG in a game: 26, Rhyne Howard at Ole Miss, 2-4-21 Attempted 25 FG in a game: 25, Rhyne Howard vs. Ole Miss, 2-28-21 Attempted 24 FG in a game: 24, Rhyne Howard vs. Georgia, 3-5-21 Attempted 23 FG in a game: 23, Rhyne Howard vs. Ole Miss, 1-23-22 Attempted 22 FG in a game: 23, Rhyne Howard vs. Ole Miss, 1-23-22 Attempted 21 FG in a game: 21, Rhyne Howard at Auburn, 1-25-22 Attempted 20 FG in a game: 21, Rhyne Howard at Auburn, 1-25-22

THREE-POINTERS

A player with 5 in a game: 5, Rhyne Howard at Arkansas, 2-20-22 A player with 6 in a game: *7, Rhyne Howard at Alabama, 1-9-20 A player with 7 in a game: *7, Rhyne Howard at Alabama, 1-9-20 Attempted 10 or more in a game: 12, Rhyne Howard at Alabama, 1-25-22 Made 7+ in back-to-back games: *7, Rhyne Howard at Alabama, 1-9-20

FREE THROWS

Made 10 FT in a game: 10, Rhyne Howard at Ole Miss, 2-4-21 Made 11 FT in a game: 12, Chasity Patterson vs. Murray St., 11-25-20 Made 12+ FT in a game: 12, Chasity Patterson vs. Murray St., 11-25-20 Attempted 10 FT in a game: 10, Treasure Hunt vs. DePaul, 12-9-21





WHEN WAS THE LAST TIME ...

Attempted 11 FT in a game: 11, Rhyne Howard vs. Ole Miss, 2-28-21 Attempted 12 FT in a game: 14, Rhyne Howard at Ole Miss, 2-4-21 Attempted 15+ FTs in a game: 15, Makayla Epps vs. Miami,11-11-16 Hit 100% (10+ attempts): Jaida Roper, 02-27-20 (11-11) vs. Georgia

REBOUNDS

A player with 10+ rebounds: 12/10, Howard/Edwards at Mizzou, 2-24-22 A player with 11+ rebounds: 12, Rhyne Howard at Mizzou, 2-24-22 A player with 12+ rebounds: 12, Rhyne Howard at Mizzou, 2-24-22 A player with 13+ rebounds: 13, Dre'una Edwards at Arkansas, 2-20-22 A player with 14+ rebounds: 16, Rhyne Howard vs. Ole Miss, 2-28-21 A player with 15+ rebounds: 16, Rhyne Howard vs. Ole Miss, 2-28-21 A player with 16+ rebounds: 16, Rhyne Howard vs. Ole Miss, 2-28-21 A player with 17+ rebounds: 23, Evelyn Akhator vs. Ohio St., 3-19-17 A player with 18+ rebounds: 23, Evelyn Akhator vs. Ohio St., 3-19-17 A player with 19+ rebounds: 23, Evelyn Akhator vs. Ohio St., 3-19-17 A player with 20+ rebounds: 23, Evelyn Akhator vs. Ohio St., 3-19-17 A player with 21+ rebounds: 23, Evelyn Akhator vs. Ohio St., 3-19-17 A player with 25+ rebounds: *27, Valerie Still vs. National College, 2-9-82 A player with back-to-back games with 15+ rebounds: Evelyn Akhator 15 rebs at Alabama (1-12-17); 16 rebs vs. Georgia (1-15-17) 10+ Rebs in 3 consecutive games: 3, Rhyne Howard (Jan. 27-Feb. 6) 10+ Rebs in four consecutive games: 5, Dre'una Edwards (11-27 - Present) 10+ Rebs in five consecutive games: 5, Dre'una Edwards (11-27 - Present) 10+ Rebs in six consecutive games: 7, Eleia Roddy (2008) Two players grab 10+ rebounds in a game: 12, Rhyne Howard and 10, Dre'una Edwards at Mizzou, 2-24-22

ASSISTS

A player with 8+ assists in a game: 9, Jazmine Massengill, vs. Vanderbilt, 2-17-22

11, Epps vs. Morehead State, 11-18-15

A player with 9+ assists in a game: 9, Jazmine Massengill, vs. Vanderbilt, 2-17-22

A player with 10+ assists in a game: 10, Rhyne Howard, vs. Winthrop, 11-21-21

Three players grab 10+ rebounds in a game: 16, Akhator; 13, Jennings;

A player with 11+ assists in a game: 11, Taylor Murray vs. UF, 2-19-17
A player with 12+ assists in a game: 12, Makayla Epps vs. Morehead
State, 11-18-15

BLOCKS

A player with 5 or more blocks in a game: 6, Nyah Leveretter at Vanderbilt, 1-27-22

A player with 6 or more blocks in a game: 6, Nyah Leveretter at Vanderbilt, 1-27-22

A player with 7 or more blocks in a game: *7, DeNesha Stallworth vs. Texas A&M, 2-18-13

STEALS

A player with 5 steals in a game: 5, Dre'una Edwards vs. TAMU, 2-6-22
A player with 6 steals in a game: 6, Rhyne Howard vs. SC Upstate, 12-19-21
A player with 7 steals in a game: 7, Rhyne Howard vs. Tennessee, 2-11-21
A player with 8 steals in a game: 10, Chasity Patterson vs. Wofford, 12-19-20
A player with 9 steals in a game: 10, Chasity Patterson vs. Wofford, 12-19-20
A player with 10 steals in a game: 10, Chasity Patterson vs. Wofford, 12-19-20
A player with 11 or more steals in a game: *11, Leslie Nichols vs.
Louisville, 2-14-86

MINUTES

Played every minute of a game: 40 Rhyne Howard at UofL, 12-12-21 Played over 40 minutes: 44, Rhyne Howard vs. TAMU, 2-6-22 Played over 45 minutes: 45, Makayla Epps & Makenzie Cann at

Louisville, 12-4-16

Played over 50 minutes: 51, Kastine Evans vs. Baylor - 4OT, 12-6-13

FOULS

Four or more UK players foul out in a game: Jennifer Humphrey, Sarah Elliott, Chanté Bowman, Brittany Edelen vs. Louisville, 12-3-06

THE LAST TIME KENTUCKY...

Won a game by 20 or more pts: +23 (78-55) vs. Arkansas, 2-20-22 Won an SEC game by 20 or more pts: +23 (78-55) vs. Arkansas, 2-20-22 Won a game by 30 or more pts: +34 (90-56) vs. Merrimack, 12-5-21 Won an SEC game by 30 or more pts: +42 (94-52) at Ole Miss, 2-20-20 Won a game by 40 or more pts: +45 (92-47) vs. Winthrop, 11-21-21 Won an SEC game by 40 or more points: +42 (94-52) at Ole Miss, 2-20-20 Won a game by 50 or more pts: +61 (98-37) vs. Wofford, 12/19/20 Won an SEC game by 50 or more pts: *+53 (100-47) vs. Miss. St., 1-17-13 Won a game by 60 or more pts: +61 (98-37) vs. Wofford, 12/19/20 Won a game by 70 or more pts: +75 (100-25) vs. Jacksonville St.,11-15-11 Scored 100 pts or more in a game: 100 vs. Evansville, 12-5-17 Scored 100 pts or more in an SEC game: 108 vs. Ole Miss, 2-13-14 Scored 90 points or more in a game: 90 vs. Merrimack, 12-5-21 Scored 90 points or more in three straight games: 96 vs. Wagner, 11-10-13; 103 vs. Georgia Southern, 11-13-13; 96 vs. Central Michigan, 11-17-13

Scored 90 points or more in four straight games: 4 - 96 vs. Wagner, 11-10-13; 103 vs. Georgia Southern, 11-13-13; 96 vs. Central Michigan, 11-17-13, 116 vs. Lipscomb 11-12-13

Scored 80 points or more in a game: 81 vs. Miss. State, 2-15-22 Scored 50 points or more in the first half: 50 vs. Winthrop, 11-21-21 Scored 50 points or more in the second half: 63 vs. UNA, 11-11-21 Scored 60 points or more in first half: 60 vs. Grambling, 12-29-13 Scored 60 points or more in second half: 63 vs. UNA, 11-11-21 Lost a game by 20 or more points: -25 (77-52) vs. Florida, 1-20-22 Lost a game by 30 or more points: -30 (93-63) vs. South Carolina, 3-5-16 Lost a game by 40 or more points: -44 (39-83) vs. Tennessee, 1-27-2001 Lost an SEC game by 40 or more points: -72 (38-110) vs. Tennessee, 1-21-01 Lost a game by 60 or more points: -72 (38-110) vs. Tennessee, 1-21-01 Lost a game by 70 or more points: -72 (38-110) vs. Tennessee, 1-21-01 Allowed 100 points: 103 by Arkansas, 2-3-20

Allowed 100 points: 103 by Arkansas, 2-3-20
Allowed 90 or more points: 94 by DePaul, 12-9-21
Scored fewer than 50 points: 50 vs. S. Carolina, 2-10-22
Scored fewer than 40 points: 36 vs. LSU, 12-18-2005
Scored fewer than 25 points in a half: 17 (1st) vs. S. Carolina, 2-10-22
Scored fewer than 20 points in a half: 17 (1st) vs. S. Carolina, 2-10-22
Held opponent to 50 points or fewer: 44 vs. SC Upstate, 12-19-21
Held opponent to 40 points or fewer: 44 vs. SC Upstate, 12-19-21
Held opponent to 30 points or fewer: 24 by Jackson St., 11-29-15
Held opponent to 20 pts or fewer in the 1st half: 18 vs. Missouri, 1-31-21
Held SEC opp. to 20 pts or fewer in the 1st half: 18 vs. Missouri, 1-31-21
Held an opponent to 10 points or fewer in the first half: *9 by

Charleston Southern, 12-10-04 **Held an opponent to 10 points or fewer in the second half:** *7 by Jackson St., 11-29-15

Won a game after trailing at the half: Vanderbilt, 2-17-22 (36-34) Won a game after trailing 10+ at the half: Indiana, 12-6-20 (36-23) Won an SEC game after trailing at the half: Vanderbilt, 2-17-22 (36-34) Won after trailing at the half at home: Vanderbilt, 2-17-22 (36-34) Won after trailing at the half on the road: at K-State, 12-3-20 (27-25) Scored 100 or more points and lost: n/a

Scored 80 points or more and lost: vs. DePaul, 12-9-21 (94-85) Scored 50 points or fewer and won: 50 at Virginia, 11-16-19





WHEN WAS THE LAST TIME ...

Game decided by one point: vs. Louisville, 12-15-19 (L, 67-66)
Game decided by two points: at Cal, 12-21-19 (63-61)
Game decided by three points: at Virginia, 11-16-19 (50-47)

Shot 50 percent or better vs. non-conference opponent: 53.7% (36-of-64) vs. Merrimack, 12-5-21

Shot 50% or better vs. SEC opponent: 50.0% (27-of-54) at LSU, 1-30-22 Shot 50 percent or better in consecutive games:

50.9% (29-57), vs. WVU, 12-1-21; 53.7% (36-67), vs. Merrimack, 12-5-21

Shot 55 percent or better: 56.7 vs. Austin Peay, 12-1-19 Shot 60 percent or better: 64.7 vs. Alabama, 1-25-18

Shot 70 percent or higher in a half: 71.4 (1st half) vs. Middle Tenn., 12-15-18

Shot 60 percent or higher from 3: 60.0 vs. Middle Tenn., 12-15-18
Shot 30 percent or lower: 27.3 vs. Florida, (18-of-66), 1-20-22
Shot 20 percent or lower: 20.0 vs. Georgia, (12-of-60), 3-02-07
Shot 15% or lower in a half: 13.6 (1st half) vs. USC (3-of-22), 3-2-08
Held an opponent to lower than 30 percent: 29.2% (19-of-65) by
La Salle, 11-27-21

Held an opponent to lower than 20 percent: 15.6% (7-of-45) by Jackson State, 11-29-15

Held an opponent to lower than 15 percent in a half: 8.5% (1st half) vs. Wofford, 12-19-20

Opponent shot 50 percent or better: 51.3% by DePaul (39-76), 12-9-21 Opponent shot 60 percent or better: 61.0% by SC (36-of-59), 1-2-20

Opponent shot 50 percent or better in consecutive games: Two straight - Florida, 58.0% (29-of-50), 1-31-16; South Carolina, 52.0% (26-of-50), 2-4-16

Did not hit a 3-pointer: vs. DePaul, 12-9-21 (0-of-14)

Held opponent without a 3-pointer: South Carolina, 12-23-20 (0-of-5)
Held consecutive opponents without a 3-pointer: Delaware State,

11-10-12 (0-of-0) and Baylor, 11-13-12 (0-3)

Opponent hit 10 or more 3-pointers: 11 by Miss. State, 2-15-22

Hit 10 or more 3-pointers: 10 at Arkansas, 2-20-22 Hit 11 or more 3-pointers: 11 vs. WVU, 12-1-21 Hit 12 or more 3-pointers: 14 at Miss. State, 1-3-21 Hit 13 or more 3-pointers: 14 at Miss. State, 1-3-21 Hit 16 or more 3-pointers: *16 at Alabama, 1-9-20

Hit 10+ 3s in three straight games: *Four straight - Charlotte 10 (12/04), Samford 11 (12/08), Winthrop 13 (12/11), UofL (12/15)

Pulled down 60 or more rebounds: *67 vs. Morehead State, 11-18-15 Pulled down 65 or more rebounds: *67 vs. Morehead State, 11-18-15

Had 20 or more Reb. than Opp: 23 vs. UNA, 11-11-21 (50-27) Had 30 or more assists in a game: 30 vs. Merrimack, 12-5-21

Had 20 or more assists in a game: 21 vs. Vanderbilt, 2-17-22

Had 20 or more assists in three straight games: 4 - 32 vs. Morehead St.,11-18-15; 24 vs. Colorado 11-22-15; 26 vs. Eastern Michigan 11-25-15; 22 vs. Jackson State 11-29-15

Had 20 or more assists in four straight games: 32 vs. Morehead St., 11-18-15; 24 vs. Colorado 11-22-15; 26 vs. Eastern Michigan 11-25-15; 22 vs. Jackson State 11-29-15

Had 20 or more assists in five straight games: 26 vs. Louisville (2/23/82); 25 vs. Alabama (2/26/82); 29 vs. LSU (2/27/82), 27 vs. Tennessee (2/28/82) and 24 vs. Illinois (3/14/82)

Tennessee (2/28/82) and 24 vs. Illinois (3/14/82) Had 19 or more blocks in a game: *19 vs. North Carolina A&T, 12-6-05

Had 10 or more blocks in a game: 10 vs. WVU, 12-1-21 Opponent had 10 or more blocks in a game: 10 vs. S.Carolina, 1-10-21

Had 15 or more steals in a game: 16 vs. Winthrop, 11-21-21 Had 20 or more steals in a game: 23 vs. Alabama State, 11-7-18

Had 25 or more steals in a game: *28 vs. West Virginia, 12-12-93

Opponent had 15 or more steals in a game: 17 by LSU, 1-17-19 Forced 30 or more turnovers in a game: 33 vs. Wofford, 12-19-20

Forced 30 or more turnovers in an SEC game: 31 vs. Tennessee, 3-3-13

Forced 40 or more turnovers in a game: 43 vs. Alabama State, 11-7-18 Committed 30 or more turnovers in a game: 30 at Florida, 1-31-16 Committed 30 or more turnovers and won: 34 vs. Green Bay, 3-19-12 Committed five turnovers or fewer: 5 vs. NC State, 3-25-19 Committed 10 turnovers or fewer in a non-con game: 10 vs. Wofford,

Committed 10 turnovers or fewer in an SEC game: 8 at Mizzou, 2-24-21 Opponent committed fewer than 10 turnovers: 8 by LSU, 1-30-22

Attempted 40 FT: 42 vs. Tennessee St., 3-20-15

Attempted fewer than five FT: 4 vs. South Carolina, 1-13-11

Made 30 FT: 31 vs. Tennessee St., 3-20-15

Made 40 FT: 49* vs. Baylor, 12-6-13

12-19-20

Hit 100 percent from the free-throw line (min. 10 made): *12-of-12 vs. Missouri, 1-13-13

Won an overtime game: at Miss. State, 1-3-21, (92-86) (A) 1OT Lost an overtime game: vs. Missouri, 3-8-19 (70-68) (N) 1OT Played a double-overtime game: vs. Miss. State, 2-12-15 (92-90) (H) Played a triple-overtime game: vs. Baylor, 12-6-13 (133-130) (N) 4OT Played a quadruple-overtime game: vs. Baylor, 12-6-13 (133-130) (N) 4OT Started three freshmen in a game: (Evans, Conwright, Drake) vs. UTC, 12-11-10

Started four freshmen in a game: (Mendeng, Helm, Hawthorne, Stoglin) vs. Tennessee, 1-27-2001

Defeated a Top-5 opponent: 2-23-17 - #22/rv UK 78 - #3/2 vs. Miss. State 75 (OT) (H)

Defeated a Top-10 opponent: 12-31-20 - #13/11 UK 75 - vs. #10/10 Arkansas 64 (H)

Defeated a Top-25 opponent: 1-6-22- #21/20 UK 84 - vs. #15/14 Georgia 76 (H)

Defeated a Top-25 non-conference opponent at home: 1-6-22 - #21/20 UK 84 - vs. #15/14 Georgia 76 (H)

Defeated a Top-25 non-conference opponent on the road: 11-15-15 - #17/18 UK 68 - #15/15 Arizona State 64 (A)

Defeated a Top-25 opponent at a neutral site: 11-22-18 - #rv UK 85 - #17 vs. USF 63 (N) - 2018 Paradise Jam

Defeated a Top-10 SEC opponent at home: 2-11-21 - #20/18 UK 71 - vs. #16/19 Tennessee 64 (H)

Defeated a Top-25 SEC opponent at home: 1-6-22- #21/20 UK 84 - vs. #15/14 Georgia 76 (H)

Defeated a Top-25 opponent on the road: 2-25-21- #19/17 UK 62 - vs. #17/18 Georgia 58 (A)

Defeated a Top-25 SEC opponent on the road: 1-3-21- #13/11 UK 92 - vs. #12/13 Mississippi State 86 (A)

Defeated a Top-10 opponent on the road: 12-7-14 - UK 77 - #7/7 Louisville 68 (A)

Defeated a Top-10 SEC opponent on the road: 2-16-14 - UK 75 - #8/8 Tennessee 71 (A)

Was defeated by an unranked opp. (while ranked) at home: vs. Ole Miss (63-54), 1-23-22 (#23/22)

Was defeated by an unranked opp. (while ranked) on the road: at Ole Miss (60-72), 2-4-21 (#15/14)

Was defeated by an unranked opp. (while ranked) at a neutral site: vs. Iowa (86-72), 3-23-21 (#18/19)

* Denotes a school record





TOP-10 HOME GAMES ATTENDANCES (! INCLUDES RUPP ARENA)

| 1. | 23,705 | Duke! | 12/22/13 |
|-----|--------|--------------|----------|
| 2. | 22,075 | Baylor! | 11/17/14 |
| 3. | 18,488 | DePaul! | 12/07/12 |
| 4. | 17,150 | Duke! | 12/20/15 |
| 5. | 14,508 | Duke! | 12/08/11 |
| 6. | 14,425 | Louisville! | 12/10/15 |
| 7. | 13,689 | Tennessee! | 01/26/06 |
| 8. | 10,622 | Old Dominion | 02/05/83 |
| 9. | 10,390 | Rutgers! | 01/12/80 |
| 10. | 10,192 | Louisville! | 12/28/06 |
| | | | |

MEMORIAL COLISCUM TO A STATE OF THE STATE O

Memorial Coliseum (8,000)

- The Coliseum covers an entire city block and has as much space as a seven-story office building. It currently has a capacity of 8,000.
- The Coliseum was built in 1950 and serves as a memorial to every Kentuckian who lost their life serving their country.
- A massive new LED video board spanning approximately 1,800 square feet with dimensions of 30 feet by 60 feet was installed in Memorial Coliseum in 2018.
- Wildcat fans are passionate about their basketball, that's why UK has ranked in the nation's top 20 and in the SEC's top four in attendance 11 straight years.
- UK averaged 5,186 fans per game in 2017-18 which ranked 15th nationally.
- UK drew 116,164 fans for its home games in 2015-16 the second-highest total attendance in school history.

TOP-10 MEMORIAL COLISEUM ATTENDANCES

| 1. | 10,622 | Old Dominion | 02/06/83 |
|-----|--------|--------------|----------|
| 2. | 8,429 | Tennessee | 01/29/04 |
| 3. | 8,223 | Auburn | 02/18/83 |
| 4. | 8,200 | Tennessee | 02/09/83 |
| 5. | 8,130 | Tennessee | 01/23/00 |
| 6. | 7,965 | Tennessee | 03/03/13 |
| 7. | 7,963 | Louisville | 12/11/13 |
| 8. | 7,961 | Tennessee | 01/12/12 |
| 9. | 7,951 | Louisville | 12/04/11 |
| 10. | 7,888 | Florida | 01/22/12 |

HOME COURT WINNING STREAKS (INCLUDES RUPP ARENA)

| | Games | Began | Ended |
|-----|-------|----------------|---------------|
| 1. | 34 | Feb. 13, 2011 | Feb. 3, 2013 |
| 2 | 30 | Feb. 12, 1980 | Jan. 31, 1982 |
| 3. | 25 | March 19, 2009 | Jan. 9, 2010 |
| 4. | 19 | Feb. 23, 1982 | Feb. 9, 1983 |
| 5. | 14 | Jan. 31, 1990 | Jan. 27, 1991 |
| 6. | 13 | Jan. 30, 1984 | Jan. 13, 1985 |
| | 13 | March 2, 2014 | Jan. 29, 2015 |
| 8. | 11 | Feb. 7, 1987 | Jan. 7, 1988 |
| | 11 | Feb. 10, 1979 | Feb. 2, 1980 |
| 10. | . 10 | Nov. 19, 2004 | Jan. 27, 2005 |

KENTUCKY ATTENDANCE AVERAGES LAST 15 YEARS

| Year | Total | (Games) Rank | Avg. PG | | | |
|-------------------|----------|-----------------|---------|--|--|--|
| 2003-04 | 72,533 | (14 games) 16th | 5,182 | | | |
| 2004-05 | 90,663 | (19 games) 20th | 4,772 | | | |
| 2005-06 | 77,411 | (15 games) 20th | 5,161 | | | |
| 2006-07 | 87,943 | (15 games) 13th | 5,863 | | | |
| 2007-08 | 85,769 | (18 games) 23rd | 4,756 | | | |
| 2008-09 | 75,194 | (17 games) 21st | 4,423 | | | |
| 2009-10 | 95,615 | (17 games) 14th | 5,624 | | | |
| 2010-11 | 95,453 | (15 games) 11th | 6,364 | | | |
| 2011-12 | 113,068 | (18 games) 13th | 6,282 | | | |
| 2012-13 | 104,447 | (17 games) 11th | 6,144 | | | |
| 2013-14 | 121,089* | (18 games) 9th | 6,727* | | | |
| 2014-15 | 108,436 | (17 games) 8th | 6,379 | | | |
| 2015-16 | 116,164 | (18 games) 8th | 6,454 | | | |
| 2016-17 | 104,252 | (20 games) 14th | 5,213 | | | |
| 2017-18 | 82,984 | (16 games) 15th | 5,187 | | | |
| 2018-19 | 85,807 | (18 games) 18th | 4,767 | | | |
| 2019-20 | 80,853 | (17 games) 19th | 4,756 | | | |
| * - SCHOOL RECORD | | | | | | |
| | | | | | | |



Rupp Arena (23,500)

- Rupp Arena is entering its 45th season.
- An awesome structure in sight and scope, the arena is divided into two seating
 areas. The lower level features 10,000 cushioned theater seats while the upper
 arena has new chairback seats on the sidelines. The latter can be visually isolated
 to provide more natural setting for small shows.
- The Wildcats command an exclusive and updated state-of-the-art locker room, while other amenities include six team-size dressing rooms and eight smaller units.
- In 2013-14, UK set the new single-game attendance record when 23,706 fans saw UK face No. 2 Duke in Rupp Arena on Dec. 22, 2013. The attendance marked the largest crowd ever to see a college women's hoops game in the Commonwealth the previous mark was 22,152 for the first Kentucky-Louisville game played in the KFC Yum! Center on Dec. 5, 2010.
- In 2015-16, Kentucky packed 17,150 fans in Rupp Arena on Dec. 20 against Duke, which was the fourth-largest home crowd in program history. On Dec. 10, the Wildcats had 14,425 fans at the historic arena, which was the sixth-largest home crowd in school history.





| MISCELLANEOUS AND SPECIALTY STATS | | | | | | | |
|-----------------------------------|----|-------------------------|---|--|--|--|--|
| ADING SCORER | | UK'S FIRST SUBSTITUTION | | SPECIALTY STATS | | | |
| yne Howard | 15 | Jada Walker | 7 | PP - Points in the paint; POT - Points off turnovers; 2nd - Second-chance points; | | | |
| ./ | 0 | Dalaina Danatan | 2 | FF - Folitis in the paint, FOT - Folitis on turnovers, 2nd - Second-Chance points, | | | |

| | | MIJCELEANLOC | |
|---------------------------------------|-------------|---|-------|
| LEADING SCORER | | UK'S FIRST SUBSTITUTION | |
| Rhyne Howard | 15 | Jada Walker | 7 |
| Dre'una Edwards | 8 | Robyn Benton | 3 |
| Robyn Benton | 2 | Olivia Owens | 2 |
| ,, | | Nyah Leveretter | 4 |
| LEADING REBOUNDER | | Treasure Hunt | 1 |
| Rhyne Howard | 13 | Emma King | 1 |
| Dre'una Edwards | 9 | Dre'una Edwards | 7 |
| Treasure Hunt | 4 | Die dia Edwards | , |
| | 1 | EIRST TO SCORE | |
| Robyn Benton | | FIRST TO SCORE | |
| Olivia Owens | 1 | Rhyne Howard | 8 |
| LEADED IN ACCICTO | | Jada Walker | 7 |
| LEADER IN ASSISTS | | Treasure Hunt | 4 |
| Jazmine Massengill | 13 | Jazmine Massengill | 2 |
| Rhyne Howard | 10 | Dre'una Edwards | 2 |
| Dre'una Edwards | 4 | Olivia Owens | 1 |
| Jada Walker | 3 | Nyah Leveretter | 1 |
| | | | |
| CHARGES DRAWN | | JUMP BALLS CONTROLLED | |
| Kentucky | 21 | Kentucky | 10 |
| Rhyne Howard | 7 | Olivia Owens | 2 |
| Emma King | 8 | Dre'una Edwards | 6 |
| Jada Walker | 2 | Nyah Leveretter | 2 |
| Robyn Benton | 1 | Opponent | 16 |
| Jazmine Massengill | 1 | | |
| Olivia Owens | 1 | RUNS OF 10 OR BETTER | |
| Treasure Hunt | 1 | Kentucky | 14 |
| Opponent | 26 | Opponent | 12 |
| Орропен | 20 | Орронент | 12 |
| 10-SEC. BACKCOURT VIOLATION FO | DCED | LARGEST HALFTIME LEAD | |
| | | | 20 |
| Kentucky | 9 | vs. Winthrop | 28 |
| Opponent | 1 | 1 A D C C C T 11 A 1 E T 10 A 5 1 E A D / C C | -1 |
| | | LARGEST HALFTIME LEAD (SEC | |
| 5-SEC. OUT-OF-BOUNDS CALLS FO | | at Arkansas | 11 |
| Kentucky | 2 | | |
| Opponent | 0 | LARGEST HALFTIME DEFICIT | |
| | | at South Carolina | 14 |
| SHOT CLOCK VIOLATIONS FOR | RCED | | |
| Kentucky | 9 | LARGEST HALFTIME DEFICIT (S | SEC) |
| Opponent | 11 | vs. Florida | 18 |
| | | | |
| 20-POINT SCORING GAMES | | LARGEST UK LEAD | |
| Rhyne Howard | 14 | vs. Winthrop | 53 |
| Dre'una Edwards | 8 | | |
| Robyn Benton | 1 | LARGEST UK WIN | |
| Jada Walker | 1 | vs. Winthrop | 45 |
| | | | |
| 30-POINT SCORING GAMES | | LARGEST UK WIN (SEC) | |
| Rhyne Howard | 1 | at Arkansas | 23 |
| Dre'una Edwards | 1 | at Alkansas | 23 |
| Die una Lawaras | - | LARGEST UK DEFICIT | |
| 40-POINT SCORING GAMES | | at Tennessee | 31 |
| n/a | | at remiessee | 31 |
| II/a | | LARCEST LIK DEFICIT (SEC) | |
| DOUBLE FIGURE SCORING CA | NATC | LARGEST UK DEFICIT (SEC) | 21 |
| DOUBLE-FIGURE SCORING GA Rhyne Howard | | at Tennessee | 31 |
| | 22 | LARCEST LIK LOSS | |
| Dre'una Edwards | 17 | LARGEST UK LOSS | 26 |
| Jada Walker | 13 | at Tennessee | 26 |
| Robyn Benton | 10 | 1 A D C C C T L L L C C C (C T C) | |
| Jazmine Massengill | 8 | LARGEST UK LOSS (SEC) | |
| Treasure Hunt | 5 | at Tennessee | 26 |
| Emma King | 1 | | |
| | | MOST CONSECUTIVE POINTS | |
| DOUBLE-FIGURE REBOUND G | <u>AMES</u> | vs. Presbyterian | 22 |
| Dre'una Edwards | 9 | | |
| Rhyne Howard | 10 | MOST CONSECUTIVE POINTS (| SEC) |
| Treasure Hunt | 1 | vs. Mississippi State | 16 |
| | | | |
| 20-PLUS REBOUNDING GAME | S | MOST CONSECUTIVE OPP. POI | NTS |
| n/a | | Mississippi State | 16 |
| | | | |
| SEASON DOUBLE-DOUBLES | | MOST CONSECUTIVE OPP. PTS | (SEC) |
| Dre'una Edwards | 9 | Mississippi State | 16 |
| Rhyne Howard | 10 | | |
| , | - | LARGEST LEAD IN 1ST HALF | |
| TECHNICAL FOULS | | vs. Winthrop | 28 |
| Kentucky | 1 | ор | _5 |
| Jazmine Massengill | 1 | LARGEST DEFICIT IN 1ST HALF | |
| Opponent | 4 | vs. Florida | 18 |

vs. Florida

Opponent

| FB - Fast break poin | its; BP - Bench | points | , | | ponito) | | | | |
|----------------------|-----------------|---------|---------|---------|---------|--|--|--|--|
| KENTUCKY/OPPONENT | | | | | | | | | |
| Opponent | PP | POT | 2nd | FB | BP | | | | |
| Presbyterian | 50/26 | 39/9 | 17/6 | 14/4 | 34/18 | | | | |
| N. Alabama | 58/22 | 27/10 | 30/4 | 14/4 | 28/8 | | | | |
| Indiana | 34/44 | 12/13 | 13/20 | 8/14 | 18/4 | | | | |
| Winthrop | 52/20 | 36/4 | 27/6 | 19/4 | 18/26 | | | | |
| La Salle | 28/18 | 14/8 | 4/13 | 9/0 | 13/21 | | | | |
| West Virginia | 32/30 | 17/8 | 21/5 | 7/6 | 20/14 | | | | |
| Merrimack | 52/20 | 38/6 | 12/9 | 23/9 | 21/24 | | | | |
| DePaul | 50/62 | 16/22 | 12/1 | 16/11 | 10/16 | | | | |
| Louisville | 28/32 | 9/21 | 6/8 | 6/8 | 8/18 | | | | |
| USC Upstate | 38/26 | 38/13 | 12/8 | 12/0 | 10/22 | | | | |
| Georgia | 48/44 | 20/14 | 4/8 | 13/10 | 7/16 | | | | |
| S. Carolina | 22/54 | 13/8 | 15/12 | 10/6 | 15/15 | | | | |
| Tennessee | 28/40 | 14/14 | 8/22 | 19/12 | 9/39 | | | | |
| Florida | 16/40 | 16/15 | 8/12 | 6/6 | 2/25 | | | | |
| Ole Miss | 24/34 | 11/20 | 12/9 | 3/7 | 6/15 | | | | |
| Auburn | 24/22 | 13/5 | 13/7 | 4/5 | 14/15 | | | | |
| Vandy | 26/26 | 9/23 | 13/16 | 10/10 | 9/9 | | | | |
| LSU | 26/34 | 8/22 | 16/22 | 7/16 | 14/2 | | | | |
| Texas A&M | 24/22 | 10/13 | 11/5 | 4/2 | 13/7 | | | | |
| S. Carolina | 26/46 | 17/13 | 4/21 | 11/8 | 12/19 | | | | |
| Alabama | 34/34 | 18/10 | 17/8 | 15/5 | 39/9 | | | | |
| Miss. State | 30/32 | 16/14 | 21/7 | 9/4 | 30/11 | | | | |
| Vandy | 30/26 | 21/21 | 13/11 | 13/10 | 25/13 | | | | |
| Arkansas | 30/30 | 22/11 | 24/12 | 10/15 | 32/9 | | | | |
| Missouri | 40/28 | 22/12 | 14/9 | 8/0 | 36/11 | | | | |
| Auburn | | | | | | | | | |
| Total | 826/778 | 458/319 | 330/253 | 255/171 | 404/377 | | | | |

CLUTCH FREE THROWS - INDIVIDUAL/SEASON TOTALS (final three minutes of regulation and overtime in a six-point game) Player FT-FTA Pct. Rhyne Howard 15-17 .882 Jazmine Massengill 5-10 .500 Olivia Owens 1-2 .500 Dre'una Edwards 4-4 1.000 Nyah Leveretter 2-2 1.000 27-35 TOTAL .771

LONGEST LOSING STREAK

12,327

| vs. UNA | 42 | Jan. 9-Jan. 23 Jan. 27-Feb. 10 |
|--------------------------------|-------|-----------------------------------|
| LARGEST DEFICIT IN 2ND HA | LF | |
| at Tennessee | 31 | at South Carolina |
| LARGEST LEAD IN LOSS | | |
| vs. Texas A&M | 12 | |
| | | |
| LARGEST 1ST HALF DEFICIT II | | |
| vs. Presbyterian | 12 | |
| | | |
| LARGEST 2ND HALF DEFICIT IN | 1 WIN | |
| vs. Mississippi State | 15 | |
| LABORET ACT HAVE DEFICIT IN CI | | |
| LARGEST 1ST HALF DEFICIT IN SI | | |
| at Alabama | 9 | |
| vs. Mississippi State | 9 | |
| | | |

LARGEST LEAD IN 2ND HALF

LARGEST 2ND HALF DEFICIT IN SEC WIN

LONGEST SEC WINNING STREAK
Feb. 13-Present 5

LONGEST WINNING STREAK

at Auburn

Feb. 13-Present

Feb. 13-Present

18

Head Coach KYRA ELZY





@UKCoachLZ



- WBCA Rookie Coach of the Year in 2021 after becoming the first UK head coach to lead their team to the NCAA Tournament in their first season at the helm.
- Named espnW National Coach of the Week on January 4, 2021, after back-to-back top-12 wins to start conference action (then-No. 10 Arkansas and then-No. 12 Mississippi State). It marked the first time Kentucky has ever earned back-to-back wins against teams ranked in the top-12 of the AP poll.
- Became the eighth head coach in UK women's basketball history as UK AD Mitch Barnhart named her head coach on Dec. 14, 2020 following the retirement of Matthew Mitchell.
- Has been a huge key to the program's success the last 13 years as she has spent 10 seasons on the Kentucky staff. Started as assistant coach from 2008-2010 then associate head coach 2010-2012. Returned to UK in 2016 as the associate head coach.
- In her nine years at Kentucky, the Wildcats have been to the NCAA Tournament seven times, including two NCAA Elite Eights. UK won the SEC Regular Season Championship in 2012 only its second in program history. UK has had a winning season in eight of those nine season, including six 20-win seasons and six 10+ wins in league play.
- At Kentucky, Elzy has coached three SEC Players of the Year (Victoria Dunlap, A'dia Mathies, Rhyne Howard), three SEC Freshman of the Year (A'dia Mathies, Bria Goss, Rhyne Howard), one SEC Defensive Player of the Year (Victoria Dunlap), two SEC 6th Woman of the Year (Keyla Snowden, Chasity Patterson), two SEC Scholar-Athletes of the Year (Alyssa Rice, Maci Morris) and her players have earned 40 All-SEC honors overall.
- Elzy married Dexter Lander in August 2012 and the couple have one son Jackson, who was born in 2016.

DID YOU KNOW?

- Kyra Elzy is in the Kentucky High School Basketball Hall of Fame for her storied career at Oldham County High School. During her high school days, she was a two-time All-American selection by Parade Magazine and Street & Smith and considered by some to be the best high school basketball player in Kentucky history. She led her Oldham County team to two KHSAA regional titles and a semifinal appearance in the 1993 KHSAA Sweet 16. Overall, she scored 3,000 points with 1,700 rebounds, 449 assists and 516 steals over a stellar career.
- An all-around athlete, Kyra also saw success in cross country and track and field where she
 was a state champion in the 400-meter dash as a junior in high school.
- Elzy holds a bachelor's degree in psychology from Tennessee in 1999 and a master's degree in cultural studies and education with an emphasis in sports psychology from UT in 2001.
- As a student-athlete at UT from 1996-2001, Elzy's game excelled under Hall of Famer Pat Summitt. A four-year letterwinner, Elzy was a member of two national championship teams (1997, 1998), a national runner-up squad (2000), four SEC regular-season championships (1998, 1999, 2000, 2001) and three SEC Tournament titles (1998, 1999, 2000).
- During her time in Knoxville, she played in 126 games and earned the Holly Warlick
 Defensive Player of the Year award in 1997 and the Unsung Hero Award in 1998. Elzy
 became just the fifth freshman in Tennessee history to start her first game as a Lady Vol
 when she started at guard in the 1996-97 season opener against Austin Peay. She also
 earned another distinction during her playing career, becoming the first UT player to earn
 her master's degree while still playing.

KYRA ELZY YEAR-BY-YEAR AS HEAD COACH

| Year | School | Position | Record | SEC | Postseason |
|---------|----------|------------|-------------|-----|-------------------------------------|
| 2021-22 | Kentucky | Head Coach | 14-11 | 7-8 | n/a |
| 2020-21 | Kentucky | Head Coach | 18-9 | 9-6 | SEC Tournament QF/NCAA Second Round |
| Total | at UK | Head Coach | 32-20 (.615 | 5) | |

vs. SEC Head Coach 16-14 (.517)
Overall Head Coach 32-20 (.5015)

KYRA ELZY YEAR-BY-YEAR AS ASSISTANT COACH

| Year | School | Position | Record | SEC/C | Conf. Postseason |
|---------|-----------|----------------------|-----------|--------|--|
| 2019-20 | Kentucky | Associate Head Coach | 22-8 | 10-6 | SEC Tournament SF/NCAA canceled |
| 2018-19 | Kentucky | Associate Head Coach | 25-8 | 11-5 | SEC Tournament QF/NCAA 2nd Rd. |
| 2017-18 | Kentucky | Associate Head Coach | 15-17 | 6-10 | SEC Tournament QF |
| 2016-17 | Kentucky | Associate Head Coach | 22-11 | 11-5 | SEC Tournament SF/NCAA 2nd Rd. |
| 2015-16 | Tennessee | Associate Head Coach | 22-14 | 8-8 | NCAA Elite Eight |
| 2014-15 | Tennessee | Assistant Coach | 30-6 | 15-1 | SEC Reg. Season Champ./NCAA Elite Eight |
| 2013-14 | Tennessee | Assistant Coach | 29-6 | 13-3 | SEC Tournament Champ./NCAA Sweet 16 |
| 2012-13 | Tennessee | Assistant Coach | 27-8 | 14-3 | SEC Reg. Season Champ./NCAA Elite Eight |
| 2011-12 | Kentucky | Associate Head Coach | 28-7 | 13-3 | SEC Reg. Season Champ./NCAA Elite Eight |
| 2010-11 | Kentucky | Associate Head Coach | 25-9 | 11-5 | SEC Tournament Finals/NCAA 2nd Rd. |
| 2009-10 | Kentucky | Assistant Coach | 28-8 | 11-5 | SEC Tournament Finals/NCAA Elite Eight |
| 2008-09 | Kentucky | Assistant Coach | 16-16 | 5-9 | WNIT Second Round |
| 2007-08 | Kansas | Assistant Coach | 17-16 | 4-12 | WNIT Third Round |
| 2006-07 | Kansas | Assistant Coach | 11-20 | 4-12 | Big 12 Tournament 2nd Rd. |
| 2005-06 | Kansas | Assistant Coach | 17-13 | 5-11 | WNIT First Round |
| 2004-05 | Kansas | Assistant Coach | 12-16 | 5-11 | Big 12 Tournament 1st Rd. |
| 2003-04 | WKU | Assistant Coach | 20-14 | 12-2 | Sun Belt Tourn. Runner-up/WNIT Third Rd. |
| 2002-03 | WKU | Assistant Coach | 22-9 | 12-2 | Sun Belt Tourn. Champ./NCAA 1st Rd. |
| Total | at UK | Assistant Coach | 181-94 (. | 658) | |
| | Overall | Assistant Coach | 388-206 | (.653) | |





ROBYN BENTON

#1 • GUARD • SR • 5-9

CONYERS, GA./GREATER ATLANTA CHRISTIAN/AUBURN

2021-22 (SENIOR)

Tied for the most steals in game vs. Presbyterian with 4 ... Tied for most steals in game vs. Winthrop and notched fourth straight game with over 10 points ... Scored second-highest point total in her career in game vs. DePaul with 22 points ... Led Kentucky in points with 11 at South Carolina ... Missed several games during league play due to an ankle injury ... Returned to the court vs. South Carolina on February 10 ... Earned 10th double-digit scoring game this season against Arkansas with 11 points ... Also came off the bench to hit two 3s against Missouri.





| EXTRA | STAT | 'S |
|----------------|-------|--------|
| | 21-22 | Career |
| 10+ Points | 10 | 37 |
| 15+ Points | 2 | 8 |
| 20+ Points | 1 | 2 |
| 25+ Points | 0 | 0 |
| 30+ Points | 0 | 0 |
| 35+ Points | 0 | 0 |
| 40+ Points | 0 | 0 |
| Made 3+ 3FG | 1 | 9 |
| 10+ Rebs | 0 | 0 |
| Double-dbls | 0 | 0 |
| 3+ Assists | 4 | 15 |
| 2+ Steals | 7 | 37 |
| Led UK in Pts | 2 | 2 |
| Led UK in Rel | os O | 0 |
| Led UK in Ast | s 0 | 2 |
| Led UK in Stls | 4 | 8 |
| Led UK in Blk | s 3 | 3 |

| | CAREER HIGHS |
|-----------------|--|
| POINTS: | 23 AT MISSOURI, 02/27/20 |
| FGM: | 11 vs. DePaul, 12/09/21 |
| FGA: | 17 AT SOUTH CAROLINA, 02/13/20 |
| FTM: | 8 at Alabama, 02/9/20 |
| FTA: | 8 (2x) last at Alabama, 2/9/20 |
| 3FGM: | 5 AT ELON, 12/22/18 |
| 3FGA: | 8 (2x) LAST VS. OLE MISS, 01/23/20 |
| O-REBOUNDS: | 4 (5x) last vs. South Carolina, 02/13/20 |
| D-REBOUNDS: | 5 AT DEPAUL, 12/16/20 |
| TOTAL REBOUNDS: | 7 (3x) last vs. La Salle, 11/27/21 |
| ASSISTS: | 5 vs. Mississippi State, 2/15/22 |
| BLOCKS: | 2 (3x) LAST VS. DEPAUL, 12/09/21 |
| STEALS: | 6 (2x) last vs. Vanderbilt, 2/2/20 |
| MINUTES: | 38 vs. Mississippi State, 2/20/20 |

| | SEASON HIGHS |
|-----------------|------------------------------------|
| POINTS: | 22 vs. DePaul, 12/09/21 |
| FGM: | 11 vs. DePaul, 12/09/21 |
| FGA: | 15 (2x) LAST VS. DEPAUL, 12/09/21 |
| FTM: | 3 (2x) last at Arkansas, 2/20/22 |
| FTA: | 4 (3x) last at Arkansas, 2/20/22 |
| 3FGM: | 3 vs. La Salle, 11/27/21 |
| 3FGA: | 5 vs. Winthrop, 11/21/21 |
| O-REBOUNDS: | 5 vs. DePaul, 12/09/21 |
| D-REBOUNDS: | 4 (2X) last vs. La Salle, 11/27/21 |
| TOTAL REBOUNDS: | 7 (2x) last vs. La Salle, 11/27/21 |
| ASSISTS: | 5 vs. Mississippi State, 2/15/22 |
| BLOCKS: | 2 vs. DePaul, 12/09/21 |
| STEALS: | 5 vs. Winthrop, 11/21/21 |
| MINUTES: | 35 vs. North Alabama, 11/11/21 |

| | | | | | Field G | oals | 3-Poi | nt | F-Thro | F-Throws Rebounds | | | Rebounds | | | Scoring | | | | | |
|---|---------|-------|-------|-----------|---------|------|----------|------|---------|-------------------|-----|-----|----------|-----|-------|---------|-----|-----|-----|-----|------|
| 9 | SEASON | TEAM | GP-GS | MIN/AVG | FG-FGA | FG% | 3FG-3FGA | 3FG% | FT-FTA | FT% | OFF | DEF | TOT | AVG | PF-FO | Α | то | BLK | STL | PTS | AVG |
| | 2018-19 | AUB | 32-0 | 454/14.2 | 64-167 | .383 | 35-94 | .372 | 24-34 | .706 | 16 | 26 | 42 | 1.3 | 41-0 | 18 | 15 | 3 | 34 | 187 | 5.8 |
| | 2019-20 | AUB | 20-14 | 532/26.6 | 66-200 | .330 | 27-85 | .318 | 43-51 | .843 | 35 | 22 | 57 | 2.9 | 44-0 | 28 | 34 | 10 | 56 | 202 | 10.1 |
| | 2020-21 | UK | 26-0 | 468/18.0 | 60-158 | .380 | 23-76 | .303 | 29-37 | .784 | 22 | 42 | 64 | 2.5 | 39-0 | 27 | 32 | 6 | 23 | 172 | 6.6 |
| | 2021-22 | UK | 19-9 | 450/23.7 | 66-153 | .431 | 18-52 | .346 | 19-26 | .731 | 18 | 32 | 50 | 2.6 | 28-1 | 31 | 28 | 7 | 26 | 169 | 8.9 |
| • | TOTAL F | OR UK | 45-9 | 918/20.4 | 126-311 | .405 | 41-128 | .320 | 48-63 | .762 | 40 | 74 | 114 | 2.5 | 67-1 | 58 | 60 | 13 | 49 | 341 | 7.6 |
| | TOTA | AL | 97-23 | 1903/19.6 | 256-678 | .378 | 103-307 | .336 | 115-148 | .777 | 91 | 122 | 213 | 2.2 | 152-1 | 104 | 109 | 26 | 139 | 730 | 7.5 |







EXTRA STATS...

| | 21-22 | Career |
|----------------|-------|--------|
| 10+ Points | 17 | 48 |
| 15+ Points | 12 | 26 |
| 20+ Points | 8 | 12 |
| 25+ Points | 2 | 3 |
| 30+ Points | 1 | 1 |
| Made 3+ 3FG | 1 | 1 |
| 10+ Rebs | 9 | 21 |
| Double-dbls | 9 | 20 |
| 3+ Assists | 8 | 15 |
| 2+ Steals | 5 | 22 |
| Led UK in Pts | 8 | 11 |
| Led UK in Rel | os 8 | 15 |
| Led UK in Ast | s 4 | 6 |
| Led UK in Stls | 2 | 4 |
| Led UK in Blk | s 6 | 15 |

DRE'UNA EDWARDS

#44 • FORWARD • RS-JR • 6-2 COMPTON, CALIF./LIBERTY HS/UTAH

2021-22 (REDSHIRT JUNIOR)

Led Kentucky in points with 20 in game vs. Presbyterian and in game vs. North Alabama with 27 ... Tied a then-career high for points in a single game with 27 vs. North Alabama ... Earned first double-double of the season in game against La Salle ... Earned second double-double in a row with 19 points and 10 rebounds in West Virginia game ... Earned third double-double in a row with 17 points and 11 rebounds in game against Merrimack ... Played for fourth double-double in a row in game against Louisville with 14 points and a season-high 14 rebounds ... Got fifth double-double in a row with 11 points and 12 rebounds in win over USC Upstate ... Served a suspension for disciplinary matters twice, missing DePaul game and several league games ... Returned to the court against LSU with 10 points and eight rebounds ... Earned double-double against Texas A&M with 10 points and 10 rebounds ... Led UK in points against Alabama with 24 points and Mississippi State with 23 ... Earned seventh double-double of the year against Mississippi State ... Got double-double against Arkansas with 17 points and 13 rebounds ... Scored a career-high 30 points at Mizzou, including 20 in the second half ... Kentucky is 8-0 this season when she scores 20+ points.

| | CAREER HIGHS |
|-----------------|--|
| POINTS: | 30 AT MIZZOU, 2/24/22 |
| FGM: | 14 AT MIZZOU, 2/24/22 |
| FGA: | 23 AT ALABAMA, 2/13/22 |
| FTM: | 9 (2x) last vs. Mississippi State, 2/15/22 |
| FTA: | 9 (2x) last vs. Mississippi State, 2/15/22 |
| 3FGM: | 3 vs. West Virginia, 12/01/21 |
| 3FGA: | 5 at Alabama, 2/13/22 |
| O-REBOUNDS: | 8 vs. BYU, 12/08/18 |
| D-REBOUNDS: | 11 vs. Arizona, 01/06/19 |
| TOTAL REBOUNDS: | 15 (3x) last vs. Belmont, 11/29/20 |
| ASSISTS: | 5 (3x) last vs. Georgia, 1/6/22 |
| BLOCKS: | 6 vs. West Virginia, 12/01/21 |
| STEALS: | 5 vs. Texas A&M, 2/6/22 |
| MINUTES: | 37 vs. Georgia, 1/6/22 |

| SE | ASON HIGHS |
|-----------------|----------------------------------|
| POINTS: | 30 at Mizzou, 2/24/22 |
| FGM: | 14 AT MIZZOU, 2/24/22 |
| FGA: | 23 ат Аlabama, 2/13/22 |
| FTM: | 9 vs. Mississippi State, 2/15/22 |
| FTA: | 9 vs. Mississippi State, 2/15/22 |
| 3FGM: | 3 vs. West Virginia, 12/01/21 |
| 3FGA: | 5 AT ALABAMA, 2/13/22 |
| O-REBOUNDS: | 6 vs. USC Upstate, 12/19/21 |
| D-REBOUNDS: | 10 AT ARKANSAS, 2/20/22 |
| TOTAL REBOUNDS: | 14 vs. Louisville, 12/12/21 |
| ASSISTS: | 5 vs. Georgia, 1/6/22 |
| BLOCKS: | 6 vs. West Virginia, 12/01/21 |
| STEALS: | 5 vs. Texas A&M, 2/6/22 |
| MINUTES: | 37 vs. Georgia, 1/6/22 |

| | | | | Field G | oals | 3-Poir | nt | F-Thro | ws | Rebounds | | | nds | | | | | | Scoring | | |
|---------|-------|-------|-----------|---------|------|----------|------|---------|------|----------|-----|-----|-----|-------|-----|-----|-----|-----|---------|------|--|
| SEASON | TEAM | GP-GS | MIN/AVG | FG-FGA | FG% | 3FG-3FGA | 3FG% | FT-FTA | FT% | OFF | DEF | TOT | AVG | PF-FO | Α | то | BLK | STL | PTS | AVG | |
| 2018-19 | Utah | 26-26 | 595/22.9 | 128-237 | .540 | 0-1 | .000 | 45-59 | .763 | 66 | 109 | 175 | 6.7 | 63-0 | 36 | 58 | 29 | 40 | 301 | 11.6 | |
| 2020-21 | UK | 27-11 | 531/19.7 | 108-233 | .464 | 12-29 | .414 | 35-55 | .636 | 52 | 112 | 164 | 6.1 | 69-1 | 32 | 45 | 21 | 24 | 263 | 9.7 | |
| 2021-22 | UK | 20-12 | 596/29.8 | 140-270 | .519 | 15-45 | .333 | 36-47 | .766 | 54 | 105 | 159 | 8.0 | 53-2 | 36 | 52 | 24 | 20 | 331 | 16.6 | |
| TOTAL F | OR UK | 47-23 | 1127/24.0 | 248-503 | .493 | 27-74 | .365 | 71-102 | .696 | 106 | 217 | 323 | 6.9 | 122-3 | 68 | 97 | 45 | 44 | 594 | 12.6 | |
| ТОТ | ΔL | 73-49 | 1722/23.6 | 376-740 | .508 | 27-75 | .360 | 116-161 | .720 | 172 | 326 | 498 | 6.8 | 185-3 | 104 | 155 | 74 | 84 | 895 | 12.3 | |



BLAIR GREEN

#5 • GUARD • SR • 6-0

HARLAN COUNTY, KY./HARLAN COUNTY HS

2021-22 (SENIOR)

Sustained a ruptured Achilles in Kentucky's closed scrimmage vs. EKU this preseason and will miss the 2021-22 sea-



O blair.green5



greenblair32

| EXTRA | STAT | 'S |
|----------------|-------|--------|
| | 21-22 | Career |
| 10+ Points | 0 | 17 |
| 15+ Points | 0 | 3 |
| 20+ Points | 0 | 1 |
| Made 3+ 3FG | 0 | 4 |
| 10+ Rebs | 0 | - |
| Double-dbls | 0 | - |
| 3+ Assists | 0 | 7 |
| 2+ Steals | 0 | 10 |
| Led UK in Pts | 0 | 3 |
| Led UK in Reb | os O | 1 |
| Led UK in Ast | s 0 | 4 |
| Led UK in Stls | 0 | 4 |
| Led UK in Blk | s 0 | 10 |
| | | |

| | CAREER HIGHS |
|-----------------|---------------------------------------|
| POINTS: | 22 vs. Vanderbilt, 01/17/21 |
| FGM: | 8 vs. Marshall, 12/09/20 |
| FGA: | 13(2x) LAST VS. MARSHALL, 12/09/20 |
| FTM: | 5 vs. Morehead, 11/21/19 |
| FTA: | 8 vs. Morehead, 11/21/19 |
| 3FGM: | 4 vs. Vanderbilt, 01/17/21 |
| 3FGA: | 5(6x) LAST VS. VANDERBILT, 01/17/21 |
| O-REBOUNDS: | 3(3x) LAST VS. MURRAY STATE, 11/25/20 |
| D-REBOUNDS: | 5 AT MISSOURI, 01/30/20 |
| TOTAL REBOUNDS: | 7 AT MISSOURI, 01/30/20 |
| ASSISTS: | 5 AT ALABAMA, 01/9/20 |
| BLOCKS: | 3 vs. Arkansas, 12/31/20 |
| STEALS: | 3 (2x) last at Missouri, 01/30/20 |
| MINUTES: | 39 vs. Vanderbilt, 01/17/21 |

| SEASON H | IGHS |
|-----------------|------|
| POINTS: | N/A |
| FGM: | N/A_ |
| FGA: | N/A_ |
| FTM: | N/A_ |
| FTA: | N/A_ |
| 3FGM: | N/A_ |
| 3FGA: | N/A_ |
| O-REBOUNDS: | N/A_ |
| D-REBOUNDS: | N/A |
| TOTAL REBOUNDS: | N/A |
| Assists: | N/A_ |
| BLOCKS: | N/A_ |
| STEALS: | N/A_ |
| MINUTES: | N/A_ |

| | | | | Field G | oals | 3-Poi | nt | F-Thr | ows | Rebounds | | | | Scoring | | | | | | |
|---------|------|-------|-----------|---------|------|----------|------|--------|------|----------|-----|-----|-----|---------|----|----|-----|-----|-----|-----|
| SEASON | TEAM | GP-GS | MIN/AVG | FG-FGA | FG% | 3FG-3FGA | 3FG% | FT-FTA | FT% | OFF | DEF | TOT | AVG | PF-FO | Α | то | BLK | STL | PTS | AVG |
| 2018-19 | UK | 33-0 | 581/17.6 | 72-169 | .426 | 16-44 | .364 | 15-17 | .882 | 14 | 52 | 66 | 2.0 | 48-1 | 13 | 41 | 8 | 20 | 175 | 5.3 |
| 2019-20 | UK | 30-7 | 577/19.2 | 66-176 | .375 | 22-70 | .314 | 19-29 | .655 | 24 | 41 | 65 | 2.2 | 44-0 | 30 | 23 | 6 | 17 | 173 | 5.8 |
| 2020-21 | UK | 27-18 | 553/20.5 | 63-143 | .441 | 21-63 | .333 | 15-18 | .833 | 9 | 34 | 43 | 1.6 | 23-0 | 27 | 24 | 7 | 9 | 162 | 6.0 |
| TOT | AL | 90-25 | 1711/19.0 | 201-488 | .412 | 59-177 | .333 | 49-64 | .766 | 47 | 127 | 174 | 1.9 | 115-1 | 70 | 88 | 21 | 46 | 510 | 5.7 |



#10 • GUARD • SR • 6-2

CLEVELAND, TENN./BRADLEY CENTRAL HS

RHYNE HOWARD

- 2021-22 AP Preseason First-Team All-American
- 2021-22 SEC Preseason Player of the Year (league coaches and league media)
- 2021-22 All-SEC Preseason First Team (league coaches and league media)
- 2021-22 Preseason All-American (Lindy's, The Athletic)
- Cheryl Miller, Wooden Award, Wade Trophy, Naismith Trophy Preseason Watch Lists
- Naismith Women's Defensive Player of the Year Watch List
- Senior CLASS Award Finalist

orhyne.howard

howard_rhyne

EXTRA STATS ...

| | 21-22 | Career |
|----------------|-------|--------|
| 10+ Points | 22 | 95 |
| 15+ Points | 21 | 79 |
| 20+ Points | 14 | 57 |
| 25+ Points | 5 | 31 |
| 30+ Points | 1 | 8 |
| 35+ Points | 0 | 2 |
| 40+ Points | 0 | 1 |
| Made 3+ 3FG | 8 | 44 |
| 10+ Rebs | 10 | 28 |
| Double-dbls | 10 | 27 |
| 3+ Assists | 14 | 50 |
| 2+ Steals | 17 | 67 |
| Led UK in Pts | 15 | 68 |
| Led UK in Reb | os 12 | 58 |
| Led UK in Ast | s 8 | 38 |
| Led UK in Stls | 14 | 45 |
| Led UK in Blks | s 10 | 43 |

2021-22 (SENIOR)

Led for most assists and steals for Kentucky with seven assists and four steals in game vs. Presbyterian ... Earned 18th career double-double in game vs. North Alabama ... Recorded first career triple-double in game against Winthrop with 20 points, 10 rebounds and 10 assists ... Tied season-high single-game steals amount with six against USC Upstate ... Earned season-high in points with 30 in win over Georgia ... Led team in points and steals with 24 points and four steals in game against Tennessee ... Had her fourth double-double of the year vs. Ole Miss with 24 points and 10 rebounds ... After a 29-point, 9 rebound performance at Auburn, she has scored at least 24 points against every team in the SEC throughout her career ... Recorded a double-double with 25 points against Vanderbilt ... Against VU, she earned her 2,000th career point becoming the third player in program history with 2,000 points or more (A'dia Mathies, Valerie Still) ... Joins an exclusive club of Wildcats with Dan Issel and Valerie Still as the only players that have scored 2,000 career points in 100 games or less ... Hit five 3s with 29 total points and 10 rebounds for her ninth double-double of the season against Arkansas ... Scored 19 points with 12 rebounds at Mizzou ... Is second all-time in Kentucky history - men's and women's - in career scoring.

| | CAREER HIGHS |
|-----------------|------------------------------------|
| POINTS: | 43 AT ALABAMA, 01/9/20 |
| FGM: | 14 AT ALABAMA, 01/9/20 |
| FGA: | 27 vs. Tennessee, 01/5/20 |
| FTM: | 12 vs. South Carolina, 02/23/20 |
| FTA: | 14(2x) LAST AT OLE MISS, 02/04/21 |
| 3FGM: | 7(3x) last at Alabama, 01/9/20 |
| 3FGA: | 14 AT LSU, 01/19/20 |
| O-REBOUNDS: | 8(2x) LAST VS. OLE MISS, 02/28/21 |
| D-REBOUNDS: | 10 vs. Ole Miss, 1/23/22 |
| TOTAL REBOUNDS: | 16 vs. Ole Miss, 02/28/21 |
| ASSISTS: | 10 vs. Winthrop, 11/21/21 |
| BLOCKS: | 3 (8x) last at Alabama, 2/13/22 |
| STEALS: | 7(2x) last vs. Tennessee, 02/11/21 |
| MINUTES: | 43 vs. Texas A&M, 2/6/22 |

| SE | EASON HIGHS |
|-----------------|---------------------------------------|
| POINTS: | 30 vs. Georgia, 1/6/22 |
| FGM: | 12 vs. Georgia, 1/6/22 |
| FGA: | 23 vs. Ole Miss, 1/23/22 |
| FTM: | 8 vs. West Virginia, 12/1/21 |
| FTA: | 10 vs. West Virginia, 12/1/21 |
| 3FGM: | 5 (3x) last at Arkansas, 2/20/22 |
| 3FGA: | 12 vs. Auburn, 1/25/22 |
| O-REBOUNDS: | 4 (2x) last vs. at Arkansas, 2/20/22 |
| D-REBOUNDS: | 10 vs. Ole Miss, 1/23/22 |
| TOTAL REBOUNDS: | 12 (2x), LAST AT MIZZOU, 2/24/22 |
| ASSISTS: | 10 vs. Winthrop, 11/21/21 |
| Вьоскя: | 3 (4x) last at Alabama, 2/13/22 |
| STEALS: | 6 (2x) LAST VS. USC UPSTATE, 12/19/21 |
| MINUTES: | 43 vs. Texas A&M, 2/6/22 |

| | | | Field Go | als | 3-Poir | nt | F-Thro | ws | Rebounds | | | ounds | | | | | | | ring |
|--------------------|---------|-----------|----------|------|----------|------|---------|------|----------|-----|-----|-------|-------|-----|-----|-----|-----|------|------|
| SEASON TEAM | GP-GS | MIN/AVG | FG-FGA | FG% | 3FG-3FGA | 3FG% | FT-FTA | FT% | OFF | DEF | TOT | AVG | PF-FO | Α | то | BLK | STL | PTS | AVG |
| 2018-19 UK | 32-32 | 990/30.9 | 190-426 | .446 | 74-191 | .387 | 71-105 | .676 | 81 | 131 | 212 | 6.6 | 86-2 | 75 | 78 | 22 | 68 | 525 | 16.4 |
| 2019-20 UK | 27-27 | 844/31.2 | 212-490 | .433 | 84-220 | .382 | 125-158 | .791 | 63 | 112 | 175 | 6.5 | 68-0 | 66 | 60 | 29 | 62 | 633 | 23.4 |
| 2020-21 UK | 24-24 | 835/34.8 | 173-390 | .444 | 56-150 | .373 | 95-122 | .779 | 59 | 115 | 174 | 7.3 | 63-0 | 91 | 51 | 19 | 61 | 497 | 20.7 |
| 2021-22 UK | 25-25 | 885/35.4 | 171-394 | .434 | 50-144 | .347 | 106-131 | .809 | 56 | 143 | 199 | 8.0 | 59-0 | 83 | 47 | 34 | 65 | 498 | 19.9 |
| TOTAL | 108-108 | 3554/32.9 | 746-1700 | .439 | 264-705 | .374 | 397-516 | .769 | 259 | 501 | 760 | 7.0 | 276-2 | 315 | 236 | 104 | 256 | 2153 | 19.9 |



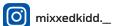
TREASURE HUNT

#12 • GUARD • SOPH. • 6-2

CHATTANOOGA, TENN./HAMILTON HEIGHTS CHRISTIAN ACADEMY

2021-22 (SOPHOMORE)

Scored a career-high 18 points in game vs. Presbyterian along with a career-high in rebounds with nine ... Tied highest single-game scoring total in career history and made most free throws in a single game in her career in game vs. DePaul ... Led UK in points in game against Louisville with 14 ... Did not play vs. Vanderbilt due to an injury ... Returned to court against LSU ... Has hit a 3-pointer in five straight games for the first time in her career ... Had six points and seven rebounds at Mizzou.





| EXTRA | STAT | 'S |
|---------------|-------|--------|
| | 21-22 | Career |
| 10+ Points | 5 | 7 |
| 15+ Points | 2 | 2 |
| 20+ Points | 0 | 0 |
| 25+ Points | 0 | 0 |
| 30+ Points | 0 | 0 |
| 35+ Points | 0 | 0 |
| 40+ Points | 0 | 0 |
| Made 3+ 3FG | i 0 | 0 |
| 10+ Rebs | 1 | 1 |
| Double-dbls | 0 | 0 |
| 3+ Assists | 3 | 4 |
| 2+ Steals | 2 | 3 |
| Led UK in Pts | 1 | 1 |
| Led UK in Rel | os 2 | 2 |
| Led UK in Ast | s 0 | 1 |
| Led UK in Stl | 3 | 4 |
| Led UK in Blk | s 2 | 3 |

| | CAREER HIGHS |
|-----------------|--------------------------------------|
| POINTS: | 18 (2x) LAST VS. DEPAUL, 12/09/21 |
| FGM: | 7 vs. Presbyterian, 11/09/21 |
| FGA: | 14 vs. DePaul, 12/09/21 |
| FTM: | 8 vs. DePaul, 12/09/21 |
| FTA: | 10 vs. DePaul, 12/09/21 |
| 3FGM: | 2(4x) last at South carolina, 1/9/22 |
| 3FGA: | 7 vs. Vanderbilt, 01/17/21 |
| O-REBOUNDS: | 7 vs. North Alabama, 11/11/21 |
| D-REBOUNDS: | 7 vs. Florida, 03/04/21 |
| TOTAL REBOUNDS: | 10 vs. North Alabama, 11/11/21 |
| ASSISTS: | 5 vs. Presbyterian, 11/09/21 |
| BLOCKS: | 2 (4x) last at Arkansas, 2/20/22 |
| STEALS: | 3 vs. Florida, 1/20/22 |
| MINUTES: | 35 vs. Vanderbilt, 01/17/21 |

| | SEASON HIGHS |
|-----------------|------------------------------------|
| POINTS: | 18 (2x) LAST VS. DEPAUL, 12/09/21 |
| FGM: | 7 vs. Presbyterian, 11/09/21 |
| FGA: | 14 vs. DePaul, 12/09/21 |
| FTM: | 8 vs. DePaul, 12/09/21_ |
| FTA: | 10 vs. DePaul, 12/09/21 |
| 3FGM: | 2 at South carolina, 1/9/22 |
| 3FGA: | 5 at South carolina, 1/9/22 |
| O-REBOUNDS: | 7 vs. North Alabama, 11/11/21 |
| D-REBOUNDS: | 6 (2x) last vs. Winthrop, 11/21/21 |
| TOTAL REBOUNDS: | 10 vs. North Alabama, 11/11/21 |
| ASSISTS: | 5 vs. Presbyterian, 11/09/21_ |
| BLOCKS: | 2 (3x) last at Arkansas, 2/20/22 |
| STEALS: | 3 vs. Florida, 1/20/22 |
| MINUTES: | 33 vs. DePaul, 12/09/21 |

| | | | | Field G | oals | 3-Poii | nt | F-Thr | ows | Rebounds | | | | Scoring | | | | | | |
|---------|------|-------|----------|---------|------|----------|------|--------|------|----------|-----|-----|-----|---------|----|----|-----|-----|-----|-----|
| SEASON | TEAM | GP-GS | MIN/AVG | FG-FGA | FG% | 3FG-3FGA | 3FG% | FT-FTA | FT% | OFF | DEF | TOT | AVG | PF-FO | Α | то | BLK | STL | PTS | AVG |
| 2020-21 | UK | 15-1 | 195/13.0 | 21-62 | .339 | 10-32 | .313 | 4-6 | .667 | 10 | 22 | 32 | 2.1 | 16-0 | 10 | 13 | 5 | 4 | 56 | 3.7 |
| 2021-22 | UK | 24-23 | 565/23.5 | 62-170 | .365 | 11-48 | .229 | 35-66 | .530 | 52 | 66 | 118 | 4.9 | 38-0 | 33 | 46 | 17 | 15 | 170 | 7.1 |
| тот | AL | 39-24 | 760/19.5 | 83-232 | .358 | 21-80 | .263 | 39-72 | .542 | 62 | 88 | 150 | 3.8 | 54-0 | 43 | 59 | 22 | 19 | 226 | 5.8 |

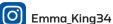


EMMA KING

#34 • GUARD • JR • 5-10 STANFORD, KY./LINCOLN COUNTY HS

2021-22 (JUNIOR)

Earned her first two career blocks in game against North Alabama ... Led UK in blocks with two in game against USC Upstate ... Earned or tied career bests in free throws made and attempted, defensive rebounds, total rebounds, assists, blocks and minutes played in game against USC Upstate ... Earned career best in points (10), rebounds and minutes against Auburn ... Played 27 minutes against Vanderbilt with nine points and hit a 3 ... Played a career-high 33 minutes against LSU ... Earned career-high four assists against Alabama.





| EXTRA | STAT | 'S |
|----------------|-------|--------|
| | 21-22 | Career |
| 10+ Points | 1 | 1 |
| 15+ Points | 0 | 0 |
| 20+ Points | 0 | 0 |
| 25+ Points | 0 | 0 |
| 30+ Points | 0 | 0 |
| 35+ Points | 0 | 0 |
| 40+ Points | 0 | 0 |
| Made 3+ 3FG | 0 | 0 |
| 10+ Rebs | 0 | 0 |
| Double-dbls | 0 | 0 |
| 3+ Assists | 4 | 5 |
| 2+ Steals | 1 | 1 |
| Led UK in Pts | 0 | 0 |
| Led UK in Rel | os O | 0 |
| Led UK in Ast | s 0 | 1 |
| Led UK in Stls | 1 | 1 |
| Led UK in Blk | s 2 | 2 |

| | CAREER HIGHS |
|-----------------|------------------------------------|
| POINTS: | 10 vs. Auburn, 1/25/22 |
| FGM: | 5 vs. Auburn, 1/25/22 |
| FGA: | 13 vs. Auburn, 1/25/22 |
| FTM: | 2 vs. Idaho State, 03/21/21 |
| FTA: | 2 (5x) last at Alabama, 2/13/22 |
| 3FGM: | 2 vs. Mount St. Mary's, 11/05/19 |
| 3FGA: | 8 AT VANDERBILT, 1/27/22 |
| O-REBOUNDS: | 2 AT VANDERBILT, 1/27/22 |
| D-REBOUNDS: | 3 (2x) last vs. Auburn, 1/25/22 |
| TOTAL REBOUNDS: | 4 vs. Auburn, 1/25/22 |
| ASSISTS: | 4 at Alabama, 2/13/22 |
| BLOCKS: | 2 (3x) last at Vanderbilt, 1/27/22 |
| STEALS: | 2 vs.Vanderbilt, 2/17/22 |
| MINUTES: | 33 AT LSU, 1/30/22 |

| | SEASON HIGHS |
|-----------------|------------------------------------|
| POINTS: | 10 vs. Auburn, 1/25/22 |
| FGM: | 5 vs. Auburn, 1/25/22 |
| FGA: | 13 vs. Auburn, 1/25/22 |
| FTM: | 1 (3x) last vs. Ole Miss, 1/23/22 |
| FTA: | 2 (3x) last at Alabama, 2/13/22 |
| 3FGM: | 1 vs. North Alabama, 11/11/21 |
| 3FGA: | 8 AT VANDERBILT, 1/27/22 |
| O-REBOUNDS: | 2 AT VANDERBILT, 1/27/22 |
| D-REBOUNDS: | 3 vs. Auburn, 1/25/22 |
| TOTAL REBOUNDS: | 4 vs. Auburn, 1/25/22 |
| Assists: | 4 AT ALABAMA, 2/13/22 |
| Вьоскя: | 2 (3x) last at Vanderbilt, 1/27/22 |
| STEALS: | 2 vs.Vanderbilt, 2/17/22 |
| MINUTES: | 33 AT LSU, 1/30/22 |

| | | | | Field G | ioals | 3-Poi | nt | F-Thr | ows | Rebounds | | | | | | | | | ring | |
|---------|------|-------|----------|---------|-------|----------|------|--------|-------|----------|-----|-----|-----|-------|----|----|-----|-----|------|-----|
| SEASON | TEAM | GP-GS | MIN/AVG | FG-FGA | FG% | 3FG-3FGA | 3FG% | FT-FTA | FT% | OFF | DEF | тот | AVG | PF-FO | Α | то | BLK | STL | PTS | AVG |
| 2019-20 | UK | 15-0 | 105/7.0 | 7-31 | .226 | 4-19 | .211 | 3-5 | .600 | 0 | 3 | 3 | 0.2 | 11-0 | 6 | 4 | 0 | 2 | 21 | 1.4 |
| 2020-21 | UK | 5-2 | 44/8.8 | 0-12 | .000 | 0-4 | .000 | 2-2 | 1.000 | 0 | 5 | 5 | 1.0 | 5-0 | 5 | 4 | 0 | 2 | 2 | 0.4 |
| 2021-22 | UK | 22-2 | 333/15.2 | 25-76 | .329 | 3-32 | .094 | 3-5 | .600 | 6 | 22 | 28 | 1.3 | 23-0 | 26 | 27 | 8 | 9 | 56 | 2.5 |
| TOTA | AL | 42-4 | 483/11.5 | 32-119 | .269 | 7-55 | .127 | 8-12 | .667 | 6 | 30 | 36 | 0.9 | 39-0 | 37 | 35 | 8 | 13 | 79 | 1.9 |



NYAH LEVERETTER #21 • FORWARD • SOPH • 6-3

BLYTHEWOOD, S.C./WESTWOOD HS

2021-22 (SOPHOMORE)

Was announced on Nov. 9 that she will miss an unspecified amount of time with a non-COVID related illness ... Returned for the Cats in game against West Virginia, notching 4 rebounds ... Played a 30 minutes against Florida ... Played a career-high 37 minutes against Vanderbilt and earned her first career start ... Scored a career-high tying seven points against VU, going 3-of-3 from the field and added five rebounds and a career-best six blocks ... Earned a career-high in points (eight), steals (three) and defensive rebounds (six) and a season high in total rebound (seven), free throws made (two) and field goals made (three).





| EXTRA | STAT | 'S |
|----------------|-------|--------|
| | 21-22 | Career |
| 10+ Points | 0 | 0 |
| 15+ Points | 0 | 0 |
| 20+ Points | 0 | 0 |
| 25+ Points | 0 | 0 |
| 30+ Points | 0 | 0 |
| 35+ Points | 0 | 0 |
| 40+ Points | 0 | 0 |
| Made 3+ 3FG | 0 | 0 |
| 10+ Rebs | 0 | 0 |
| Double-dbls | 0 | 0 |
| 3+ Assists | 0 | 0 |
| 2+ Steals | 1 | 1 |
| Led UK in Pts | 0 | 0 |
| Led UK in Rel | os O | 2 |
| Led UK in Ast | s 0 | 0 |
| Led UK in Stls | 0 | 0 |
| Led UK in Blk | s 1 | 2 |
| | | |

| C | AREER HIGHS |
|-----------------|---|
| POINTS: | 8 AT ALABAMA, 2/13/22 |
| FGM: | 3 (2x) last at Alabama, 2/13/22 |
| FGA: | 8 vs. Wofford, 12/19/20 |
| FTM: | 3 vs. Wofford, 12/19/20 |
| FTA: | 5 vs. Wofford, 12/19/20 |
| 3FGM: | N/A_ |
| 3FGA: | N/A_ |
| O-REBOUNDS: | 7 vs. Wofford, 12/19/20 |
| D-REBOUNDS: | 6 AT ALABAMA, 2/13/22 |
| TOTAL REBOUNDS: | 9 vs. Wofford, 12/19/20 |
| ASSISTS: | 1 (8x) last vs. South Carolina, 2/10/22 |
| Вьоскя: | 6 AT VANDERBILT, 1/27/22 |
| STEALS: | 3 ат Аlabama, 2/13/22 |
| MINUTES: | 37 AT VANDERBILT, 1/27/22 |

| 5 | EASON HIGHS |
|-----------------|---|
| POINTS: | 8 ат Аlabama, 2/13/22 |
| FGM: | 3 (2x) last at Alabama, 2/13/22 |
| FGA: | 5 AT ALABAMA, 2/13/22 |
| FTM: | 2 (5x) last at Alabama, 2/13/22 |
| FTA: | 4 vs. USC Upstate, 12/19/21 |
| 3FGM: | N/A_ |
| 3FGA: | N/A_ |
| O-REBOUNDS: | 5 vs.Vanderbilt, 2/17/22 |
| D-REBOUNDS: | 6 at Alabama, 2/13/22 |
| TOTAL REBOUNDS: | 7 at Alabama, 2/13/22 |
| ASSISTS: | 1 (8x) last vs. South Carolina, 2/10/22 |
| BLOCKS: | 6 AT VANDERBILT, 1/27/22 |
| Steals: | 3 AT ALABAMA, 2/13/22 |
| MINUTES: | 37 AT VANDERBILT, 1/27/22 |

| | | | | Field G | ioals | 3-Poir | nt | F-Thr | ows | Rebounds | | | | | | | | | ring | |
|---------|------|-------|----------|---------|-------|----------|------|--------|------|----------|-----|-----|-----|-------|---|----|-----|-----|------|-----|
| SEASON | TEAM | GP-GS | MIN/AVG | FG-FGA | FG% | 3FG-3FGA | 3FG% | FT-FTA | FT% | OFF | DEF | тот | AVG | PF-FO | Α | то | BLK | STL | PTS | AVG |
| 2020-21 | UK | 14-0 | 94/6.7 | 5-14 | .357 | 0-0 | .000 | 4-9 | .444 | 14 | 12 | 26 | 1.9 | 14-0 | 1 | 5 | 3 | 0 | 14 | 1.0 |
| 2021-22 | UK | 19-5 | 354/18.6 | 13-27 | .481 | 0-0 | .000 | 17-23 | .739 | 21 | 32 | 53 | 2.8 | 38-0 | 7 | 18 | 16 | 8 | 43 | 2.3 |
| ТОТ | AL | 33-5 | 448/13.6 | 18-41 | .439 | 0-0 | .000 | 21-32 | .656 | 35 | 44 | 79 | 2.4 | 52-0 | 8 | 23 | 19 | 8 | 57 | 1.7 |



JAZMINE MASSENGILL

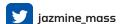
#3 • GUARD • SR • 6-0

CHATTANOOGA, TENN./HAMILTON HEIGHTS/TENNESSEE

2021-22 (SENIOR)

Tied for most assists (seven) and steals (four) in game vs. Presbyterian. Scored in the double digits for the first time of her senior season and fifth time in her career with 13 points against Merrimack ... Scored over 10 points in three of the last four games including 13 at Tennessee ... Continued her scoring streak with 10 points against Florida, adding three rebounds, two assists and a steal ... Had six assists and seven rebounds vs. Vanderbilt ... Earned season-high in blocks against Arkansas with three ... Had seven assists against Mizzou.





| EXTRA | STAT | 'S |
|----------------|-------|--------|
| | 21-22 | Career |
| 10+ Points | 8 | 13 |
| 15+ Points | 0 | 0 |
| 20+ Points | 0 | 0 |
| 25+ Points | 0 | 0 |
| 30+ Points | 0 | 0 |
| 35+ Points | 0 | 0 |
| 40+ Points | 0 | 0 |
| Made 3+ 3FG | 1 | 2 |
| 10+ Rebs | 0 | 0 |
| Double-dbls | 0 | 0 |
| 3+ Assists | 14 | 28 |
| 2+ Steals | 8 | 21 |
| Led UK in Pts | 0 | 0 |
| Led UK in Reb | os O | 0 |
| Led UK in Ast | s 12 | 18 |
| Led UK in Stls | 4 | 4 |
| Led UK in Blk | s 1 | 4 |

| | CAREER HIGHS |
|-----------------|-------------------------------------|
| POINTS: | 16 vs. Colorado State, 12/11/19 |
| FGM: | 7 vs. Colorado State, 12/11/19 |
| FGA: | 13 vs. Texas, 12/08/19 |
| FTM: | 6 vs. LSU, 01/27/19 |
| FTA: | 8 vs. Stetson, 11/19/19 |
| 3FGM: | 3 (2x) LAST VS. MERRIMACK, 12/05/21 |
| 3FGA: | 6 AT UCONN, 01/23/20 |
| O-REBOUNDS: | 4 vs. Presbyterian, 11/11/18 |
| D-REBOUNDS: | 12 AT NOTRE DAME, 11/11/19 |
| TOTAL REBOUNDS: | 13 AT NOTRE DAME, 11/11/19 |
| ASSISTS: | 12 vs. Missouri, 01/02/20 |
| BLOCKS: | 5 vs. ETSU, 12/21/18 |
| STEALS: | 4 (4x) last at Arkansas, 2/20/22 |
| MINUTES: | 39 vs. Texas A&M, 2/6/22_ |

| | SEASON HIGHS |
|-----------------|------------------------------------|
| POINTS: | 13 (2x) last at Tennessee, 1/16/22 |
| FGM: | 6 AT TENNESSEE, 1/16/22 |
| FGA: | 12 vs. Mississippi State, 2/15/22 |
| FTM: | 3 (2x) vs. Texas A&M, 2/6/22 |
| FTA: | 5 (2x) last vs.Vanderbilt, 2/17/22 |
| 3FGM: | 3 vs. Merrimack, 12/05/21 |
| 3FGA: | 4 vs. Merrimack, 12/05/21 |
| O-REBOUNDS: | 4 vs. North Alabama, 11/11/21 |
| D-REBOUNDS: | 6 (3x) AT ARKANSAS, 2/20/22 |
| TOTAL REBOUNDS: | 7 (3x) last at Vanderbilt, 1/27/22 |
| ASSISTS: | 9 (2x) last vs.Vanderbilt, 2/17/22 |
| Вьоскя: | 3 AT ARKANSAS, 2/20/22 |
| STEALS: | 4 (3x) last at Arkansas, 2/20/22 |
| MINUTES: | 39 vs. Texas A&M, 2/6/22 |

| | | | | Field G | oals | 3-Poi | nt | F-Thre | ows | | Rebo | unds | | | | | | | Sco | ring |
|---------|-------|--------|-----------|---------|------|----------|------|--------|------|-----|------|------|-----|-------|-----|-----|-----|-----|-----|------|
| SEASON | TEAM | GP-GS | MIN/AVG | FG-FGA | FG% | 3FG-3FGA | 3FG% | FT-FTA | FT% | OFF | DEF | TOT | AVG | PF-FO | Α | то | BLK | STL | PTS | AVG |
| 2018-19 | UT | 32-1 | 570/17.8 | 44-132 | .333 | 4-26 | .154 | 16-30 | .533 | 44 | 65 | 109 | 3.4 | 26-0 | 42 | 30 | 14 | 27 | 108 | 3.4 |
| 2019-20 | UT | 31-30 | 877/28.3 | 77-193 | .399 | 15-53 | .283 | 34-45 | .756 | 26 | 119 | 145 | 4.7 | 32-0 | 128 | 49 | 23 | 27 | 203 | 6.5 |
| 2020-21 | UK | 19-8 | 458/24.1 | 38-101 | .376 | 13-35 | .371 | 8-13 | .615 | 12 | 38 | 50 | 2.6 | 29-0 | 62 | 27 | 10 | 17 | 97 | 5.1 |
| 2021-22 | UK | 24-24 | 807/33.6 | 69-169 | .408 | 13-41 | .317 | 19-36 | .528 | 19 | 67 | 86 | 3.6 | 36-0 | 102 | 42 | 15 | 30 | 170 | 7.1 |
| TOTAL F | OR UK | 43-32 | 1265/29.4 | 107-270 | .396 | 26-76 | .342 | 27-49 | .551 | 31 | 105 | 136 | 3.2 | 65-0 | 164 | 69 | 25 | 47 | 267 | 6.2 |
| TOTA | \L | 106-63 | 2711/25.6 | 228-595 | .383 | 45-155 | .290 | 77-124 | .621 | 101 | 289 | 390 | 3.7 | 123-0 | 334 | 148 | 62 | 101 | 578 | 5.5 |



OLIVIA OWENS

#00 • CENTER • RS-JR • 6-4

ALBANY, N.Y./NISKAYUNA HS/MARYLAND

2021-22 (REDSHIRT JUNIOR)

Got single-game career high in assists with two in game against North Alabama ... Earned single-game season high defensive rebounds and total rebounds amount at five and eight in game against USC Upstate.





liv35_00

| EXTRA : | STAT | 'S |
|----------------|-------|--------|
| | 21-22 | Career |
| 10+ Points | 0 | 2 |
| 15+ Points | 0 | 0 |
| 20+ Points | 0 | 0 |
| 25+ Points | 0 | 0 |
| 30+ Points | 0 | 0 |
| 35+ Points | 0 | 0 |
| 40+ Points | 0 | 0 |
| Made 3+ 3FG | 0 | 0 |
| 10+ Rebs | 0 | 0 |
| Double-dbls | 0 | 0 |
| 3+ Assists | 0 | 0 |
| 2+ Steals | 0 | 0 |
| Led UK in Pts | 0 | 0 |
| Led UK in Reb | os 1 | 4 |
| Led UK in Ast | s 0 | 0 |
| Led UK in Stls | 0 | 0 |
| Led UK in Blks | s 4 | 6 |

| | CAREER HIGHS |
|-----------------|---|
| POINTS: | 10(2x) last vs. Wofford, 12/19/20 |
| FGM: | 4(3x) last vs. Arkansas, 12/31/20 |
| FGA: | 7(4x) last at South carolina, 1/9/22 |
| FTM: | 4 vs. Idaho State, 03/21/21 |
| FTA: | 5 vs. Idaho State, 03/21/21 |
| 3FGM: | N/A |
| 3FGA: | 1(3x) last vs. South Carolina, 01/10/21 |
| O-REBOUNDS: | 4 (2x) last vs. Winthrop, 11/21/21 |
| D-REBOUNDS: | 8 vs. Murray State, 11/25/20 |
| TOTAL REBOUNDS: | 9(2x) LAST VS. WOFFORD, 12/19/20 |
| ASSISTS: | 2 (2x) LAST VS. TEXAS A&M, 2/6/22 |
| BLOCKS: | 3 vs. Auburn, 1/25/22 |
| STEALS: | 1 (8x) last vs. USC Upstate, 12/19/21 |
| MINUTES: | 25 AT VANDERBILT, 1/27/22 |

| | SEASON HIGHS |
|-----------------|---|
| POINTS: | 7 (4x) last vs. South Carolina, 2/10/22 |
| FGM: | 3 (6x) last vs. USC Upstate, 12/19/21 |
| FGA: | 7 at South carolina, 1/9/22 |
| FTM: | 2 AT ALABAMA, 2/13/22 |
| FTA: | 3 vs. USC UPSTATE, 12/19/21 |
| 3FGM: | N/A |
| 3FGA: | N/A |
| O-REBOUNDS: | 4 vs. Winthrop, 11/21/21 |
| D-REBOUNDS: | 6 AT TENNESSEE, 1/16/22 |
| TOTAL REBOUNDS: | 8 vs. USC Upstate, 12/19/21 |
| ASSISTS: | 2 (2x) last vs. Texas A&M, 2/6/22 |
| Вьоскя: | 3 vs. Auburn, 1/25/22 |
| STEALS: | 1 (3x) last at Tennessee, 1/16/22 |
| MINUTES: | 25 AT VANDERBILT, 1/27/22 |

| | | | | Field G | oals | 3-Poir | nt | F-Thr | ows | | Rebo | unds | | | | | | | Sco | ring |
|---------|-------|-------|----------|---------|------|----------|------|--------|------|-----|------|------|-----|-------|----|----|-----|-----|-----|------|
| SEASON | TEAM | GP-GS | MIN/AVG | FG-FGA | FG% | 3FG-3FGA | 3FG% | FT-FTA | FT% | OFF | DEF | TOT | AVG | PF-FO | Α | то | BLK | STL | PTS | AVG |
| 2018-19 | MD | 16-0 | 67/4.2 | 11-20 | .550 | 0-0 | .000 | 2-5 | .400 | 8 | 12 | 20 | 1.3 | 24-1 | 1 | 8 | 2 | 2 | 24 | 1.5 |
| 2020-21 | UK | 25-5 | 307/12.3 | 45-94 | .479 | 0-3 | .000 | 19-31 | .613 | 19 | 50 | 69 | 2.8 | 48-1 | 5 | 36 | 4 | 3 | 109 | 4.4 |
| 2021-22 | UK | 24-9 | 337/14.1 | 35-89 | .393 | 0-0 | .000 | 10-21 | .476 | 26 | 53 | 79 | 3.3 | 55-0 | 9 | 33 | 17 | 3 | 80 | 3.3 |
| TOTAL F | OR UK | 49-14 | 645/13.2 | 80-183 | .437 | 0-3 | .000 | 29-52 | .558 | 45 | 103 | 148 | 3.0 | 103-1 | 14 | 69 | 21 | 6 | 189 | 3.9 |
| TOTA | AL | 65-14 | 712/11.0 | 91-203 | .448 | 0-3 | .000 | 31-57 | .544 | 53 | 115 | 168 | 2.6 | 127-2 | 15 | 77 | 23 | 8 | 213 | 3.3 |



JADA WALKER

#11 • GUARD • FR • 5-7

RICHMOND, VA./HENRICO HIGH SCHOOL

2021-22 (FRESHMAN)

Scored first ever 10+ point game in second career game vs. North Alabama ... Scored first 15+ point game in third career game against Indiana ... Scored a career-high 18 points in game vs. DePaul ... Earned three 3-pointers in win over Georgia, her most 3-pointers in a game in her Kentucky career ... Had 12 points with two 3s, four rebounds, two assists and three steals against Florida ... Got a career-best amount of steals vs. Auburn with 5 .. Scored a career-high 21 points and four 3s against LSU ... Earned a career-high seven rebounds against South Carolina at home ... Named SEC Freshman of the Week for performances at Miss. State, Vanderbilt and Arkansas, totaling 35 points, 11 rebounds, six assists and five steals ... Had nine points with three assists, hitting a 3 at Mizzou.





| EXTRA | STAT | 'S |
|----------------|-------|--------|
| | 21-22 | Career |
| 10+ Points | 13 | 13 |
| 15+ Points | 5 | 5 |
| 20+ Points | 0 | 0 |
| 25+ Points | 0 | 0 |
| 30+ Points | 0 | 0 |
| 35+ Points | 0 | 0 |
| 40+ Points | 0 | 0 |
| Made 3+ 3FG | 2 | 2 |
| 10+ Rebs | 0 | 0 |
| Double-dbls | 0 | 0 |
| 3+ Assists | 8 | 8 |
| 2+ Steals | 12 | 12 |
| Led UK in Pts | 0 | 0 |
| Led UK in Reb | os O | 0 |
| Led UK in Ast | s 2 | 2 |
| Led UK in Stls | 4 | 4 |
| Led UK in Blks | 5 1 | 1 |

| | CAREER HIGHS |
|-----------------|---|
| POINTS: | 21 AT LSU, 1/30/22 |
| FGM: | 7 (3x) last at LSU, 1/30/22 |
| FGA: | 18 vs. DePaul, 12/09/21 |
| FTM: | 5 vs. Ole Miss, 1/23/22 |
| FTA: | 6 (2x) LAST VS. OLE MISS, 1/23/22 |
| 3FGM: | 4 AT LSU, 1/30/22 |
| 3FGA: | 7 vs.Vanderbilt, 2/17/22 |
| O-REBOUNDS: | 2(3x) last vs. Mississippi State, 2/15/22 |
| D-REBOUNDS: | 4 vs. West Virginia, 12/01/21 |
| TOTAL REBOUNDS: | 7 vs. South Carolina, 2/10/22 |
| Assists: | 5 vs. North Alabama, 11/11/21 |
| BLOCKS: | 1 (3x) last at Alabama, 2/13/22 |
| STEALS: | 5 vs. Auburn, 1/25/22 |
| MINUTES: | 36 AT LSU, 1/30/22 |

| S | EASON HIGHS |
|-----------------|---|
| POINTS: | 21 AT LSU, 1/30/22 |
| FGM: | 7 (3x) last at LSU, 1/30/22 |
| FGA: | 18 vs. DePaul, 12/09/21 |
| FTM: | 5 vs. Ole Miss, 1/23/22 |
| FTA: | 6 (2x) LAST VS. OLE MISS, 1/23/22 |
| 3FGM: | 4 AT LSU, 1/30/22 |
| 3FGA: | 7 vs.Vanderbilt, 2/17/22 |
| O-REBOUNDS: | 2(3x) last vs. Mississippi State, 2/15/22 |
| D-REBOUNDS: | 4 vs. West Virginia, 12/01/21 |
| TOTAL REBOUNDS: | 7 vs. South Carolina, 2/10/22 |
| ASSISTS: | 5 vs. North Alabama, 11/11/21 |
| BLOCKS: | 1 (3x) last at Alabama, 2/13/22 |
| STEALS: | 5 vs. Auburn, 1/25/22 |
| MINUTES: | 36 AT LSU, 1/30/22 |

| | | | | Field G | oals | 3-Poi | F-Thr | Rebounds | | | | | | | | | Scoring | | | |
|---------|------|-------|----------|---------|------|----------|-------|----------|------|-----|-----|-----|-----|-------|----|----|---------|-----|-----|------|
| SEASON | TEAM | GP-GS | MIN/AVG | FG-FGA | FG% | 3FG-3FGA | 3FG% | FT-FTA | FT% | OFF | DEF | тот | AVG | PF-FO | Α | то | BLK | STL | PTS | AVG |
| 2021-22 | UK | 25-16 | 680/27.2 | 96-237 | .405 | 27-74 | .365 | 37-53 | .698 | 16 | 45 | 61 | 2.4 | 62-1 | 51 | 61 | 3 | 37 | 256 | 10.2 |
| TOTA | AL | 25-16 | 680/27.2 | 96-237 | .405 | 27-74 | .365 | 37-53 | .698 | 16 | 45 | 61 | 2.4 | 62-1 | 51 | 61 | 3 | 37 | 256 | 10.2 |



EXH

#13 KENTUCKY 95, LEE 51 - FINAL [EXH]

Nov. 4, 2021 • Lexington, Ky. (Memorial Coliseum)

| NC | 744 | | | | | | 11.0 | Le | e at femorie 22 Wo | Ker (Col | tuc | ky Lexir | | | | | | | | Game Do | ime: 7:00 f uration: 1: dance: 1,5 |
|-------|--------------------------|---|-------|-----------|------|-----|------|-----|--------------------------|-------------|-----|-------------|----|------|------|------|---------|----------|---------------------|------------|--|
| .00 - | 51 | | Be | cord: 0-0 | | | | | | | | | | | | Otti | cials: | Angelica | Suffren, Felicia | Grinter, N | Assy Broo |
| _ | • | | _ | FG | 3P | FT | Do | hou | nde | For | de | | | | | Rio | oke | | Shooti | na By P | eriod |
| NO. | Name | | Min | M-A | M-A | M-A | OR | DR | TOT | PF | FD | TP | AS | то | ST | BS | DA | +/- | 1 st FG% | 5-11 | 45.55 |
| 20 | Camryn Grant | F | 15:49 | 0-1 | 0-0 | 0-0 | 0 | 5 | 5 | 1 | 1 | 0 | 0 | 3 | 0 | 0 | 1 | -21 | 3PT% | 1-5 | 20.09 |
| 32 | Hannah Garrett | F | 16:04 | 1-3 | 0.2 | 0-0 | 0 | 1 | 1 | 2 | 0 | 2 | 1 | 1 | 2 | 1 | 0 | -23 | FT% | 1-1 | 1009 |
| 3 | Julia Duncan | G | 28:39 | 3-9 | 2-4 | 0-0 | 3 | 0 | 3 | 1 | 0 | 8 | 2 | 4 | 2 | 1 | 0 | -38 | 2 nd FG% | 6.15 | 40.09 |
| 12 | Halle Hughes | G | 33:40 | 2-5 | 1-2 | 0-0 | 0 | 1 | 1 | 1 | 1 | 5 | 3 | 1 | 0 | 0 | 2 | -35 | 3PT% | 3.4 | 75.09 |
| 33 | Haley Schubert | G | 31:30 | 12-15 | 3-3 | 1-1 | 0 | 6 | 6 | 3 | 5 | 28 | 3 | 11 | 0 | 0 | 0 | -22 | FT% | 0.0 | 01 |
| 00 | Anna Muhonen | | 19:55 | 3-8 | 0.0 | 0-0 | 0 | 0 | 0 | 3 | 1 | 6 | 0 | 1 | 0 | 0 | 1 | -19 | and EGG. | 9.14 | 64.39 |
| 25 | Addison Smith | | 17:09 | 0.2 | 0-1 | 0-0 | 0 | 6 | 6 | 0 | 0 | 0 | 1 | 1 | 0 | 0 | 0 | -19 | 39T% | 2.3 | 66.7 |
| 4 | Morgan Carbaugh | | 11:16 | 1-5 | 0-1 | 0-0 | 0 | 0 | 0 | 0 | 0 | 2 | 1 | 2 | 0 | 0 | 1 | -14 | FT% | 0.0 | 0 |
| 13 | Micah Black | | 08:32 | 0-2 | 0.2 | 0-0 | 0 | 0 | 0 | 2 | 0 | 0 | 0 | 2 | 0 | 0 | 0 | -11 | ath FRM | 2.10 | 20.0 |
| 23 | Kara Williams | | 02:49 | 0-0 | 0-0 | 0-0 | 0 | 1 | 1 | 0 | 1 | 0 | 0 | 0 | 0 | 0 | 0 | -6 | 3PT% | 0.3 | 0.0 |
| 11 | Ally Welfel | | 04:07 | 0-0 | 0-0 | 0-0 | 0 | 0 | 0 | 0 | 0 | 0 | 1 | 0 | 0 | 0 | 0 | -1 | SP1% | 0-3 | 0.0 |
| 24 | Macy Woodworth | | 05:24 | 0-0 | 0-0 | 0-0 | 0 | 0 | 0 | 1 | 0 | 0 | 0 | 0 | 0 | 1 | 0 | -4 | GM FG% | 22.50 | 44.05 |
| 2 | Haylee Johnson | | 04:04 | 0-0 | 0.0 | 0-0 | 0 | 0 | 0 | 2 | 0 | 0 | 0 | 0 | 0 | 0 | 0 | -7 | 39T% | 6.15 | 40.09 |
| 42 | Lynnsey Keener | | 01:02 | 0-0 | 0.0 | 0-0 | 0 | 0 | 0 | 0 | 0 | 0 | 0 | 0 | 0 | 0 | 0 | 0 | FT% | 1.1 | 100.0 |
| Tear | n . | | | | | | 3 | 2 | 6 | _ | | 0 | | 3 | | | | | | Ball Rebo | |
| Tota | | | | 22-50 | 6-15 | 1-1 | 6 | 22 | 28 | 16 | 9 | 51 | 12 | 29 | 4 | 3 | 6 | -44 | Dead | Dali Nebo | oungs: I |
| ent | ucky - 95 | | Res | ord: 0-0 | | | | | | | | | Т | echr | ical | Fou | ls::N | ONE | | | |
| | | | | FG | 3P | FT | | | ınds | | uls | TP | ΔS | TO | ST | | icks | +/- | | ng By P | |
| NO. | Name Dre'llna Edwards | | Min | M-A | M-A | M-A | | DR | | 2 | FD | | | | | 85 | DA O | | 1 st FG% | 13-25 | 52.09 |
| | | | 26:02 | 10-18 | 0-2 | 1-1 | 4 | | 8 | | 1 | 21 | 2 | 3 | 4 | 0 | | 29 | 3PT% | 2-6 | 33.39 |
| 00 | Olivia Owens | С | 17:18 | 8-11 | 0-0 | 0-3 | 4 | 3 | 7 | 0 | 2 | 16 | 1 | 1 | 0 | 1 | 1 | 29 | FT% | 1-1 | 100 |
| 3 | Jazmine Massengill | | 25:12 | 3-6 | 2-3 | 1-4 | 2 | 2 | 4 | 0 | 2 | 9 | 7 | 0 | 3 | 0 | 0 | 33 | 2 nd FG% | 11-17 | 64.7 |
| 10 | Rhyne Howard | | 30:24 | 7-17 | 3-6 | 0-1 | 3 | 4 | 7 | 1 | 1 | 17 | 4 | 1 | 4 | 1 | 0 | 31 | 3PT% | 2-5 | 40.0 |
| 34 | Emma King | G | 24:45 | 1-3 | 0-1 | 3-4 | 0 | 0 | 0 | 2 | 2 | 5 | 3 | 3 | 1 | 0 | 0 | 27 | FT% | 3-9 | 33.3 |
| 1 | Robyn Benton | | 24:47 | 2-9 | 0.2 | 2-5 | 0 | 2 | 2 | 2 | 2 | 6 | 0 | 2 | 1 | 1 | 1 | 23 | 3rd FG% | 9-20 | 45.0 |
| 12 | Treasure Hunt | | 18:30 | 2-4 | 0.2 | 0-0 | 0 | 2 | 2 | 0 | 2 | 4 | 0 | 0 | 0 | 1 | 0 | 14 | 3PT% | 1-3 | 33.3 |
| 11 | Jada Walker | | 19:04 | 3-4 | 1-1 | 2-2 | 0 | 1 | 1 | 2 | 3 | 9 | 2 | 0 | 2 | 0 | 1 | 19 | FT% | 1-4 | 25 |
| 21 | Nyah Leveretter | | 13:58 | 4-6 | 0-0 | 0.0 | 3 | 2 | 5 | 0 | 1 | 8 | 0 | 0 | 0 | 1 | 0 | 15 | 4th FG% | 7-16 | 43.8 |
| ear | n | | | 40-78 | | | 4 | - 1 | 5 | L | | 0 | | 0 | | | | | 3PT% | 1-3 | 33.3 |
| fota | | | | | | | 20 | 21 | 41 | 9 | 16 | 95 | 19 | 10 | 15 | 5 | 3 | 44 | | | |

| | LU | UK | Points from | LU | UK | | | by P | | | |
|------------------|-------------------------|---------------------------|---------------|----|----|------|----|------|----|------|-----|
| Biggest lead | 2 (1st 9:08) | 44 (4 th 1:26) | Turnovers | 6 | 32 | | | 2nd | | | |
| Best Scoring Run | 6(2 nd 2:41) | 17(1st 0:02) | Paint | 24 | 64 | | | | | 4011 | 10 |
| Lead Changes | | 3 | Second Chance | 7 | 22 | LU | 12 | 15 | 20 | 4 | 51 |
| Times Tied | | 3 | Fast Breaks | 3 | 22 | IIIV | 20 | 27 | 20 | 10 | OF. |
| Time with Lead | 00:37 | 37:11 | Bench | 8 | 27 | UK | 29 | 21 | 20 | 15 | 90 |

#13 KENTUCKY 67, #8 INDIANA 88 - FINAL

Nov. 14, 2021 • Bloomington, Ind. (Assembly Hall)

| 1 1 | Ov. 17, 2 | -0. | | - 1 | יוכ | ,, | • • | | שיי | ,,, | U | ٠,, | | 10 | ۸. | " | ٦, | 30 | · | yч | Iun |
|-------|--------------------|-----|-------|---------|------|------|------|-----|---------------------------|------|-----|-------|--------|------|-------|-----|-------|-----------|---------------------|------------------|--|
| | 244 15kv - 67 | | D. | oord: 2 | | | 21 5 | (en | tuck Skjed i 22 Wor | y at | Ind | liana | loomin | glon | | | | Officials | c Gins Cross, I | Game Di Atten | ime: 5:00 P uration: 1:5 dance: 5,35 ter, Brian H |
| ***** | icky - ur | | | FG | 3P | FT | Re | bou | inds | Fo | uls | - | | 70 | | Blo | cks | | Shoot | ing By P | eriod |
| NO. | Name | | Min | M-A | M-A | M-A | on | DR | тот | PF | FD | TP | AS | 10 | ST | BS | BA | +/- | 1 st FG% | 6-16 | 37.5% |
| 44 | Dre'una Edwards | F | 22:37 | 3-10 | 1-3 | 0-0 | 0 | 5 | 5 | 4 | 0 | 7 | 0 | 3 | 1 | 0 | 0 | -16 | 3PT% | 0-1 | 0.0% |
| 1 | Robyn Benton | G | 33:29 | 4-10 | 1-2 | 2-4 | 2 | 2 | 4 | 3 | 2 | 11 | 1 | 0 | 1 | 1 | 1 | -19 | FT% | 2-4 | 50% |
| 3 | Jazmine Massengill | G | 33:42 | 2-5 | 0-0 | 0-0 | 1 | 1 | 2 | 4 | 2 | 4 | 2 | 1 | 0 | 0 | 0 | -17 | 2 nd FG% | 7-15 | 46.7% |
| 10 | Rhyne Howard | G | 39:39 | 9-18 | 2-6 | 3-4 | 3 | 6 | 9 | 4 | 6 | 23 | 2 | 3 | 2 | 1 | 1 | -22 | 3PT% | 0.2 | 0.0% |
| 12 | Treasure Hunt | G | 27:10 | 1-6 | 0-2 | 2-4 | 3 | 2 | 5 | 2 | 2 | 4 | 1 | 2 | 1 | 0 | 0 | -7 | FT% | 4-5 | 80% |
| 00 | Olivia Owens | | 12:40 | 1-3 | 0-0 | 0-0 | 0 | 0 | 0 | 4 | 1 | 2 | 0 | 2 | 0 | 1 | 1 | -6 | and FG% | 9.19 | 47.4% |
| 11 | Jada Walker | | 26:49 | 7-13 | 0-0 | 2-3 | 1 | 0 | 1 | 2 | 5 | 16 | 1 | 1 | 2 | 1 | 0 | -18 | 3PT% | 2-3 | 66.7% |
| 34 | Emma King | | 03:54 | 0-0 | 0-0 | 0-0 | 0 | 0 | 0 | 1 | 0 | 0 | 0 | 0 | 0 | 0 | 0 | 0 | FT% | 1-2 | 50% |
| Tear | n | | | | | | 2 | 2 | 4 | | | 0 | | 0 | | | | | 4th FG% | 5-15 | 33.3% |
| Tota | is | | | 27-65 | 4-13 | 9-15 | 12 | 18 | 30 | 24 | 18 | 67 | 7 | 12 | 7 | 4 | 3 | -21 | 3PT% | 2.7 | 28.6% |
| | | | | • | | | | | | | | | Т | echi | nical | Fou | ls::N | ONE | FT% | 24 | 50% |
| | | | | | | | | | | | | | | | | | | | GM FG% | 27-65 | 41.5% |
| | | | | | | | | | | | | | | | | | | | 3PT% | 4-13 | 30.8% |
| | | | | | | | | | | | | | | | | | | | FT% | 9-15 | 60.0% |

| | | | | FG | 3P | FT | Re | bou | inds | Fo | uls | 3 | AS | | | Blo | cks | | Shoot | ing By P | eriod |
|------|------------------------|---|-------|-------|------|-------|----|-----|------|----|-----|----|----|-----|------|------|------|-----|---------------------|----------|-------|
| NO. | Name | | Min | M-A | M-A | M-A | on | DR | TOT | PF | FD | IP | AS | 10 | 51 | 85 | BA | +/- | 1 st FG% | 9-16 | 56.39 |
| 10 | Aleksa Gulbe | F | 36:10 | 4-7 | 0-0 | 0-0 | 2 | 7 | 9 | 3 | 0 | 8 | 1 | 2 | 1 | 2 | 0 | 12 | 3PT% | 2-3 | 66.79 |
| 54 | Mackenzie Holmes | F | 28:12 | | 1-1 | 6-6 | 3 | 4 | 7 | 2 | 3 | 29 | 1 | 2 | 2 | 1 | 1 | 22 | FT% | 0-0 | 09 |
| 4 | Nicole Cardano-Hillary | G | 34:10 | 4-6 | 3-5 | 1-2 | 0 | 6 | 6 | 1 | 5 | 12 | 7 | 4 | 2 | 0 | 0 | 19 | 2 nd FG% | 7-15 | 46.79 |
| 14 | Ali Patherg | G | 33:25 | 6-10 | 1-1 | 3-3 | 0 | 2 | 2 | 4 | 4 | 16 | 5 | 1 | 0 | 0 | 1 | 17 | 3PT% | 1-3 | 33.31 |
| 34 | Grace Berger | G | 36:38 | 6-16 | 1-2 | 6-8 | 3 | 6 | 9 | 4 | 9 | 19 | 4 | 3 | 0 | 0 | 1 | 22 | FT% | 3-3 | 1009 |
| 22 | Chloe Moore-McNeil | | 11:36 | 0-2 | 0-1 | 2-2 | 0 | 2 | 2 | 1 | 1 | 2 | 0 | 1 | 0 | 0 | 1 | 5 | and FG% | 8-15 | 53.39 |
| 23 | Kiandra Browne | | 11:48 | 1-2 | 0-1 | 0-0 | 1 | 1 | 2 | 2 | 2 | 2 | 0 | 0 | 0 | 0 | 0 | -1 | 3PT% | 2-3 | 66.79 |
| | Cattin Hose | | 03:09 | 0-0 | 0-0 | 0-0 | 0 | 0 | 0 | 0 | 0 | 0 | 0 | 0 | 0 | 0 | 0 | 1 | FT% | 9-12 | 759 |
| 3 | Grace Waggoner | | 03:50 | 0-0 | 0-0 | 0-0 | 0 | 1 | 1 | 1 | 0 | 0 | 0 | 0 | 0 | 0 | 0 | 9 | 4th FG% | 8-13 | 61.59 |
| 1 | Kaitlin Peterson | | 01:02 | 0-1 | 0-0 | 0-0 | 0 | 0 | 0 | 0 | 0 | 0 | 0 | 0 | 0 | 0 | 0 | -1 | 3PT% | 1.2 | 50.09 |
| Tear | n | | | | | | 2 | 0 | 2 | | | 0 | | 1 | | | | | FT% | 6-6 | 1009 |
| Tota | ls | | | 32-59 | 6-11 | 18-21 | 11 | 29 | 40 | 18 | 24 | 88 | 18 | 14 | 5 | 3 | 4 | 21 | GM FG% | 32-59 | 54.29 |
| | | | | | | | | | | | | | To | chn | ical | Foul | s::N | ONE | 3PT% | 6-11 | 54.59 |
| | | | | | | | | | | | | | | | | | | | FT% | 18-21 | 85.79 |

| | UKY | IND | | _ | _ | | | | | | |
|------------------|-------------------------|--------------------------|---------------|-----|-----|-------|------|------|------|-----|-------|
| Biggest lead | | | Points from | UKY | IND | Perio | od b | v Pe | riod | Sco | orina |
| | | 22 (4th 1:38) | Turnovers | 12 | 13 | | 1et | 2nd | 2rd | 4th | TOT |
| Best Scoring Run | 6(2 nd 5:51) | 11(1 st 3:00) | Paint | 34 | 44 | - | - | | | | |
| Lead Changes | | 1 | Second Chance | 13 | 20 | UKY | 14 | 18 | 21 | 14 | 67 |
| Times Tied | | 3 | Fast Breaks | 8 | 14 | IND | 00 | | 62 | | 88 |
| Time with Lead | 02:54 | 34:45 | Bench | 18 | 4 | IND | 20 | 18 | 2/ | 23 | 88 |
| | | | | | | | | | | | |

#16 KENTUCKY 83, RV WEST VIRGINIA 60 - FINAL

Dec. 1, 2021 • Lexington, Kv. (Memorial Coliseum)

| NC | ZAĄ | | | | | v | Ves | t Vit | ketbal rginis morial i 2 Wom | Cols | Ker num, I | tuc | ky | | | OI | Tictals | c Gina | Cross, Angelica | Game D Atten | ime: 7:00 l uration: 1: dance: 3,5 loy Gubey |
|------|--------------------|---|-------|---------|---------|-------|-----|-------|---------------------------------------|------|---------------|-----|----|-----|------|------|---------|--------|---------------------|-----------------|---|
| Vest | Virginia - 60 | | Re | cord: 4 | 2 3P | FT | | | inds | Fo | | | | | | Blo | -1 | | | na By P | |
| NO | Name | | Min | M.A | M-A | M-A | OR | | TOT | PF | | TP | AS | то | ST | BIO | RA | +/- | ant FG% | 7,16 | 43.89 |
| 12 | Esmery Martinez | F | 29:52 | 5-13 | 0-0 | 4-6 | 2 | 8 | 10 | 2 | 5 | 14 | 3 | 3 | 0 | 0 | 4 | -12 | 3PT% | 3.5 | 60.09 |
| 14 | Kari Nihlack | F | 23:48 | 1-5 | 0-0 | 0-0 | 3 | 2 | 5 | 2 | 1 | 2 | 1 | 1 | 1 | 0 | 1 | -8 | FT% | 0.2 | 00.0 |
| 00 | Jayla Hemingway | G | 25:17 | 2.7 | 1-3 | 3-6 | 0 | 1 | 1 | 4 | 4 | 8 | 2 | 0 | 1 | 0 | 0 | -12 | and FG% | 5.15 | 33.39 |
| 3 | Kirsten Deans | G | 25:39 | 8-13 | 2-3 | 2.2 | 0 | 1 | 1 | 5 | 2 | 20 | 2 | 3 | 2 | 0 | 1 | -10 | 3PT% | 0.1 | 0.09 |
| 30 | Madisen Smith | G | 27:31 | 1-4 | 0-0 | 0-0 | 0 | 0 | 0 | 3 | 0 | 2 | 3 | 4 | 1 | 0 | 1 | -13 | FT% | 4.4 | 100 |
| 22 | Blessing Eliofor | | 08:03 | 1-2 | 0-0 | 0-0 | 0 | 2 | 2 | 1 | 0 | 2 | 1 | 1 | 0 | 0 | 1 | -2 | and FG% | 6.14 | 42.9 |
| 21 | A'riana Gray | | 14:38 | 2-5 | 0-0 | 1-2 | 1 | 1 | 2 | 2 | 1 | 5 | 0 | 2 | 0 | 0 | 1 | -19 | 3PT% | 1.1 | 100.0 |
| 11 | Ja'Naiva Quinerly | | 12:29 | 1-4 | 0-0 | 0-0 | 0 | 1 | 1 | 1 | 1 | 2 | 1 | 0 | 1 | 0 | 0 | -10 | FT% | 1.3 | 33.39 |
| 5 | Jasmine Carson | | 17:46 | 2-6 | 1-5 | 0-0 | 1 | 1 | 2 | 2 | 1 | 5 | 1 | 0 | 0 | 0 | 0 | -13 | 4th FG% | 5.17 | 29.49 |
| 24 | Savannah Samuel | | 13:11 | 0.2 | 0-0 | 0-0 | 0 | 1 | 1 | 0 | 0 | 0 | 1 | 0 | 1 | 0 | 1 | -9 | 3PT% | 0.4 | 0.09 |
| 20 | Yemiyah Morris | | 01:46 | 0-1 | 0-0 | 0-0 | 0 | 0 | 0 | 0 | 0 | 0 | 0 | 0 | 0 | 0 | 0 | -7 | FT% | 5.7 | 71.4 |
| Tear | n | | | | | | 2 | 1 | 3 | | | 0 | | 1 | | | | | GM FG% | 23.62 | 37.1 |
| Tota | ıls | | | 23-62 | 4-11 | 10-16 | 9 | 19 | 28 | 22 | 15 | 60 | 15 | 15 | 7 | 0 | 10 | -23 | 3PT% | 4-11 | 36.4 |
| | | | | | | | | | | | | | Tr | chn | ical | Four | le:-N | ONE | FT% | 10-16 | 62.59 |
| | | | | | | | | | | | | | | | | | | | Dead | Ball Reb | ounds: 5 |
| ent | acky - 83 | | Re | cord: 5 | | | | | | | | | | | | | | | | | |
| | | | | FG | 3P | FT | | | unds | | ouls | TP | ΔS | то | ST | | ocks | 4/- | | ng By P | |
| NO. | Name | | Min | M-A | M-A | M-A | | | TOT 1 | | FD | | | | ٠. | 85 | BA | | 1 st FG% | 6-14 | 42.9 |
| 44 | Dre'una Edwards | F | 32:35 | 8-15 | 3-4 | 0-2 | 3 | | 10 | 3 | 3 | 19 | | 4 | 1 | 6 | 0 | 22 | 3PT% | 2-6 | 33.3 |
| 1 | Robyn Benton | G | 17:55 | 1-1 | 0-0 | 2-2 | 0 | | - 1 | 3 | -1 | 4 | 2 | 3 | 2 | 0 | 0 | 4 | FT% | 2-2 | 100 |
| 3 | Jazmine Massengill | G | 33:39 | 2-3 | 1-2 | 1-2 | 1 | 3 | 4 | 1 | 1 | 6 | 9 | 1 | 0 | 1 | 0 | 25 | 2nd FG% | 9-18 | 50.0 |
| 10 | Rhyne Howard | G | 34:07 | 7-14 | 5-7 | 8-10 | 1 2 | 5 | 7 | 11 | 7 | 27 | 4 | 3 | 3 | 0 | 0 | 18 | 3PT% | 5-7 | 71.4 |

| | WVII | UK | | _ | | | | | | | |
|------------------|-------------|---------------------------|---------------|-----|----|-------|-----|------|------|-----|-------|
| Biggest lead | | | | wvu | UK | Perio | d b | y Pe | riod | Scc | oring |
| 00 | | 26 (4 th 7:41) | | 8 | 17 | | 1st | 2nd | 3rd | 4th | TOT |
| Best Scoring Run | 5(1st 7:03) | 14(4 th 7:41) | Paint | 30 | 32 | wvII | | | | | |
| Lead Changes | | 6 | Second Chance | 5 | 21 | WVU | 17 | 14 | 14 | 15 | 60 |
| Times Tied | | 4 | Fast Breaks | 6 | 7 | UK | 10 | 24 | ~ | 21 | 83 |
| Time with Lead | 05:15 | 30:56 | Bench | 14 | 20 | OK | 10 | 24 | -22 | 21 | 63 |
| | | | | | | | | | | | |

2021-22 GAME REVIEWS

#13 KENTUCKY 81, PRESBYTERIAN 53 - FINAL

Nov. 9, 2021 • Lexington, Ky. (Memorial Coliseum)

| _ | | | | | | | | | | | | | | | | | | | | |
|--|--|--|--|--|--|---|---|--|--|--|---|---|-----------------------|--|--|--|--|---|---|--|
| | | | | | | | | | | | | | | | | | | | Game Du | ration: 1: |
| 78.8 | | | | | | | | | | | | | | | | | | | Attend | tance: 3,3 |
| | | | | | | | | | | | | | | | | | | | | |
| | | | | | | | | | | | | | | | Oms | tala: | Sever) | Roberts, Dem | oya William | , Eric Bak |
| oyterian - 53 | | Re | | | | | | | | | | | | | | | | | | |
| | | | | | | | | | | | TP | ΔS | то | ST | | | 46 | | | |
| | | | | | | | | | | | | | | ï | | | | | | 81.8% |
| | | | | | | | | | | | | | | | | | | | | 75.0% |
| | | | | | | | | | | | | | | | | | | | | 66.7% |
| | | | | | | | | | | | | | | | | | | | | 27.3% |
| | | | | | | | | | | | | | | | | 0 | | | | 0.0% |
| | G | | | | | | | | | | | | | 1 | | 1 | | | 6-8 | 75% |
| | | | | | | | | | | | | | | 1 | | | | 3rd FG% | 2-11 | 18.2% |
| | | | | | | | | | | | | | | | | | | 3PT% | 0.3 | 0.0% |
| | | | | | | 0 | | | | | | 1 | | | 0 | 0 | | FT% | 2-2 | 100% |
| Le'Mesha Madden | | | | | | 0 | 0 | 0 | 0 | | | 1 | | 0 | 0 | 0 | | 4th FG% | 5-13 | 38.5% |
| Paige Kindseth | | | | | | 0 | 1 | 1 | 1 | 0 | | | 1 | 1 | 0 | 0 | | 3PT% | 0.5 | 0.0% |
| Alessia Capley | | | | | 0-0 | 1 | 0 | 1 | 4 | 1 | | | 1 | 0 | 0 | 1 | | FT% | 0.0 | 0% |
| | | | | | 0-0 | 0 | 0 | 0 | 0 | 0 | | | | 0 | 0 | 0 | | GM FG% | 19.46 | 41.3% |
| | | | | | 0-0 | 0 | 1 | 1 | 0 | 0 | | | | 0 | 0 | 0 | | 3PT% | 3-14 | 21.4% |
| Jasmine Stevens | | 00:59 | 0-0 | 0-0 | 0-0 | 0 | 1 | 1 | 0 | 0 | 0 | 0 | 0 | 0 | 0 | 0 | -2 | FT% | 12-16 | 75.0% |
| m | | | | | | 3 | 1 | 4 | | | 0 | | 0 | | | | | Dear | Ball Bahy | unds:31 |
| als | | | 19-46 | 3-14 | 12-16 | 8 | 23 | 31 | 19 | 15 | 53 | 11 | 25 | 5 | 0 | 2 | -28 | | | |
| | | | | | | | | | | | | Te | echn | ical | Foul | s::N | ONE | | | |
| ucky - 81 | | Re | nord: 1 | 0 | | | | | | | | | | | | | | | | |
| | | | | | | | | | | | | | | | | | | | | |
| | | | FG | 3P | FT | Re | bout | nds | Foo | ıls | ** | | ** | | Blo | cks | | Shoot | ing By P | rriod |
| . Name | | Min | | 3P M-A | FT M-A | | bou | | | ıls ro | TP | AS | то | ST | Blo | cks BA | +/- | Shoot 1st FG% | 5-17 | 29.4% |
| Dre'una Edwards | F | 25:38 | FG M-A 9-11 | M-A 0-1 | M-A 2-2 | | | тот | pr 3 | 3 | 20 | 0 | 3 | ST 0 | | BA 0 | 17 | | | |
| Dre'una Edwards Olivia Owens | C | 25:38 11:57 | FG M-A 9-11 2-4 | M-A 0-1 0-0 | M-A | OR | DR | тот 6 2 | PF 3 | 3 0 | 20 | 0 0 | 3 2 | ï | BS | DA | 17 | 1st FG% | 5-17 | 29.4% |
| Dre'una Edwards Olivia Owens Jazmine Massengill | G | 25:38 11:57 32:04 | FG M-A 9-11 2-4 3-6 | 0-1 0-0 2-3 | M-A 2-2 | OR | 3 1 | тот | PF 3 3 2 | 3 0 0 | 20 4 8 | 0 0 7 | 3 | ï | 0 | 0 0 | 17 -4 30 | 1 st FG% 3PT% | 5-17 1-8 | 29.4% 12.5% |
| Dre'una Edwards Olivia Owens | C | 25:38 11:57 | FG M-A 9-11 2-4 | M-A 0-1 0-0 | M-A 2-2 0-0 | OR | 3 1 | тот 6 2 | PF 3 | 3 0 | 20 | 0 0 | 3 2 | 0 | 0 0 | 0 | 17 | 1 st FG% 3PT% FT% | 5-17 1-8 4-6 | 29.4% 12.5% 66.7% |
| Dre'una Edwards Olivia Owens Jazmine Massengill | G | 25:38 11:57 32:04 | FG M-A 9-11 2-4 3-6 | 0-1 0-0 2-3 | M-A 2-2 0-0 0-0 | OR | 3 1 | 6 2 2 | PF 3 3 2 | 3 0 0 | 20 4 8 | 0 0 7 7 | 3 2 0 | 0 1 4 | 0 0 | 0 0 | 17 -4 30 | 1 st FG% 3PT% FT% 2 nd FG% | 5-17 1-8 4-6 9-16 | 29.4% 12.5% 66.7% 56.3% 42.9% |
| Dre'una Edwards Olivia Owens Jazmine Massengill Rhyne Howard | G | 25:38 11:57 32:04 33:58 | FG M-A 9-11 2-4 3-6 6-12 | M-A 0-1 0-0 2-3 2-7 | M-A 2-2 0-0 0-0 1-4 | OR 3 1 1 | 3 1 1 3 | 6 2 2 4 | 3 3 2 | 3 0 0 3 | 20 4 8 15 | 0 0 7 7 | 3 2 0 1 | 0 1 4 4 | 0 0 0 1 | 0 0 0 0 | 17 -4 30 25 | 1 st FG% 3PT% FT% 2 nd FG% 3PT% FT% | 5-17 1-8 4-6 9-16 3-7 | 29.4% 12.5% 68.7% 58.3% |
| Dre'una Edwards Olivia Owens Jazmine Massengill Rhyne Howard Emma King | G | 25:38 11:57 32:04 33:58 16:06 | FG M-A 9-11 2-4 3-6 6-12 0-4 | M-A 0-1 0-0 2-3 2-7 0-2 | M-A 2-2 0-0 0-0 1-4 0-0 | 3 1 1 0 | 3 1 1 3 2 | 6 2 2 4 2 | 3 3 2 1 2 | 30030 | 20 4 8 15 0 | 0 0 7 7 | 3 2 0 1 2 | 0 1 4 4 0 | 0 0 0 0 1 | 0 0 0 0 0 | 17 -4 30 25 -1 | 1 st FG% 3PT% FT% 2 nd FG% 3PT% FT% | 5-17 1-8 4-6 9-16 3-7 2-6 | 29.4% 12.5% 66.7% 56.3% 42.9% 33.3% |
| | Alessia Capley Kelsey Brown Sabrina Belquist Jasmine Stevens m | Name Name Tionna Carter Floran Carter Floran Carter Jadé Compton Malos Bracone G Nyan Wills G Bryanne Macy Compton Co | Name | | Name | Name Name | Previous - S1 - S | Perceival primaria - 10 Perceival primaria | Presylvation Presyl | Preschyptrian 41 Preschiption Pr | Presylvation at No. Presylvation at No. | Prescription 1 Annual | Name March S1 | Prespiration at Kennucky Prespiration at Kennucky Representation R | Prespyterian 4 Kentuck's transfer of the first present of the first pres | Prespirate at Kentucky Prespirate at Kentu | Petalyserian at Kentucky Petalyserian at Ken | Petalyperinal Al Kentucky Petalyperinal Al Kentucky | Percepty Percepty | Peesbyserina at Kentucky Peesbyserina at Ken |

| | PC | UK | Points from | PC | UK | - | | | _ | _ | _ |
|------------------|-------------------------|--------------------------|---------------|----|----|-----|-----|-----|-----|-----|-------|
| Biggest lead | to total outer | on raffic on | Turnovers | | | Per | | | | | oring |
| | | | | 9 | 39 | | 1st | 2nd | 3rd | 4th | TOT |
| Best Scoring Run | 7(2 nd 9:46) | 22(3 rd 4:26) | | 26 | 50 | PC | oe. | 12 | 4 | | 53 |
| Lead Changes | *** | 3 | Second Chance | 6 | 17 | PC | 25 | 12 | ь | 10 | 53 |
| Times Tied | | | Fast Breaks | 4 | 14 | | | 23 | - 2 | | 81 |
| Times with I and | 10-47 | 20.00 | Danah | 10 | 24 | UK | 15 | 23 | 29 | 14 | 81 |

#19 KENTUCKY 92, WINTHROP 47 - FINAL

Nov. 21, 2021 • Lexington, Ky. (Memorial Coliseum)

| | AA, | | Dav. | ord: 0.4 | | | v | Vint | hrop demori | at I | Ken | tuck | y ngton | | | 0 | Ticials | c Bric B | wwton, Troy Wi | | iration: 1 lance: 3,5 |
|-------------|-----------------|---|-------|----------|------|-----|----|------|----------------|------|-----|------|------------|------|-------|-----|---------|----------|----------------|----------|--------------------------|
| ,,,,,,,, | 10p - 40 | | | FG | 3P | FT | Re | bou | nds | Fo | uls | | AS | ** | | Blo | cks | +/- | Shooti | ng By Pi | ariod |
| NO. | Name | | Min | M-A | M-A | M-A | on | DR | TOT | PF | FD | IP | AS | 10 | 51 | 85 | DA | +/- | 1st FG% | 5-12 | 41.79 |
| 33 | Jaelyn Royal | F | 31:12 | 3-12 | 2-4 | 3-4 | 2 | 3 | 5 | 3 | 5 | 11 | 0 | 2 | 1 | 0 | 0 | -37 | 3PT% | 3-6 | 50.09 |
| 2 | Antoaneta Alexe | G | 20:16 | 0-3 | 0-1 | 0-0 | 0 | 0 | 0 | 0 | 1 | 0 | 0 | 4 | 0 | 0 | 0 | -24 | FT% | 1-2 | 50 |
| 3 | Ally Ross | G | 28:53 | 3-6 | 2-4 | 0-1 | 2 | 2 | 4 | 1 | 4 | 8 | 2 | 4 | 1 | 0 | 1 | -50 | 2nd FG% | 4-11 | 38.4 |
| 12 | Leonor Paisana | G | 31:58 | 1-5 | | 0-0 | 0 | 4 | 4 | 3 | 1 | 2 | 2 | 5 | 1 | 0 | 0 | -30 | 3PT% | 0.4 | 0.0 |
| 44 | Tori Hall | G | 04:39 | 0-1 | 0-0 | 0-0 | 1 | 1 | 2 | 0 | 0 | 0 | 0 | 1 | 0 | 0 | 0 | -12 | FT% | 0-1 | 0 |
| 1 | Luka Malinka | | 09:07 | 1-2 | 0-1 | 0-0 | 0 | 1 | 1 | 0 | 0 | 2 | 1 | 3 | 0 | 0 | 0 | -7 | and FG% | 3-13 | 23.1 |
| | Noble Tsumas | | 21:05 | 2-6 | 1-4 | 0-0 | 1 | 1 | 2 | 2 | 0 | 5 | 1 | 2 | 1 | 0 | 0 | -21 | 3PT% | 1-2 | 50.0 |
| 23 | Sydney Hunter | | 28:32 | 3-5 | 0-0 | 1-2 | | 8 | 10 | 1 | 2 | 7 | 2 | 3 | 1 | 2 | 1 | -29 | FT% | 3-4 | 75 |
| | J'Mani Ingram | | 12:32 | 1-4 | | 0-0 | | 1 | 1 | 0 | 0 | 2 | 1 | 1 | 0 | 0 | 0 | -1 | 4th FG% | 6-17 | 35.3 |
| 4 | Myra Strickland | | 11:46 | 4-9 | 1-4 | 1-2 | 0 | 0 | 0 | 2 | 1 | 10 | 2 | 3 | 0 | 0 | 0 | -14 | 3PT% | 2.7 | 28.6 |
| Fean | 1 | | | | | | 1 | 2 | 3 | | | 0 | | 0 | | | | | FT% | 1-2 | 50 |
| Fota | ls | | | 18-53 | 6-19 | 5-9 | 9 | 23 | 32 | 12 | 14 | 47 | 11 | 28 | 5 | 2 | 2 | -45 | GM FG% | 18-53 | 34.0 |
| | | | | | | | | | | | | | 1 | echi | nical | Fou | ls::N | ONE | 3PT% | 6-19 | 31.6 |
| | | | | | | | | | | | | | | | | | | | FT% | 5.9 | 55.6 |

| | | | FG | 3P | FT | Re | bou | nds | Fo | uls | TD | AS | т0 | ет | Blo | icks | +/- | Г | Shooti | ng By Pi | ariod |
|------|-----------------------|-------|-------|-------|------|----|-----|-----|----|-----|----|----|-----|------|------|-------|-----|-----|--------|----------|----------|
| NO. | Name | Min | M-A | M-A | M-A | OR | DR | TOT | PF | FD | | AS | 100 | 31 | 85 | BA | +/* | 120 | FG% | 11-22 | 50.0% |
| 44 | | 26:09 | | 1-2 | 1-2 | 4 | 3 | 7 | 1 | 1 | 20 | 1 | 1 | 0 | 0 | 1 | 50 | | 3PT% | 2-6 | 33.3% |
| 1 | | 23:39 | 6-15 | 2-5 | 0-0 | 1 | 2 | 3 | 2 | 2 | 14 | 2 | 4 | 5 | 0 | 1 | 47 | | FT% | 1-1 | 100% |
| 3 | | 28:08 | 3-4 | 1-1 | 0-0 | 0 | 4 | 4 | 0 | 0 | 7 | 6 | 0 | 1 | 0 | 0 | 39 | 20 | FG% | 9-24 | 37.5% |
| 10 | Rhyne Howard G | 27:54 | 8-16 | 4-8 | 2-3 | 4 | 6 | 10 | 2 | 5 | 22 | 10 | 0 | 5 | 0 | 0 | 50 | | 3PT% | 3.9 | 33.3% |
| 12 | Treasure Hunt G | 29:04 | 5-12 | 0-2 | 1-5 | 2 | 6 | 8 | 2 | 3 | 11 | 2 | 1 | 1 | 0 | 0 | 23 | | FT% | 4-7 | 57.1% |
| 00 | Olivia Owens | 21:11 | 3-6 | 0-0 | 0-0 | 4 | 0 | 4 | 3 | 0 | 6 | 0 | 1 | 0 | 2 | 0 | 7 | 300 | FG% | 11-18 | 61.1% |
| 11 | Jada Walker | 23:45 | 3-7 | 2-4 | 2-2 | 2 | 1 | 3 | 2 | 1 | 10 | 3 | 2 | 3 | 0 | 0 | 22 | Г | 3PT% | 5-6 | 83.3% |
| 34 | Emma King | 14:20 | 1-3 | 0-1 | 0-0 | 0 | 2 | 2 | 2 | 0 | 2 | 1 | 1 | 1 | 0 | 0 | -5 | | FT% | 0.0 | 0% |
| 4 | Kristen Crenshaw-Gill | 05:50 | 0-0 | 0-0 | 0-0 | 0 | 0 | 0 | 0 | 0 | 0 | 0 | 1 | 0 | 0 | 0 | -8 | 412 | FG% | 7-13 | 53.8% |
| Tear | n | | | | | 1 | 1 | 2 | | | 0 | | 0 | | | | | ľ | 3PT% | 0-2 | 0.0% |
| Tota | ıls | | 38-77 | 10-23 | 6-12 | 18 | 25 | 43 | 14 | 12 | 92 | 25 | 11 | 16 | 2 | 2 | 45 | | FT% | 1-4 | 25% |
| | | | | | | | | | | | | Te | chn | ical | Foul | ls::N | ONE | GI | A FG% | 38-77 | 49.4% |
| | | | | | | | | | | | | | | | | | | | 3PT% | 10-23 | 43.5% |
| | | | | | | | | | | | | | | | | | | L | FT% | 6-12 | 50.0% |
| | | | | | | | | | | | | | | | | | | _ | Deart | Rell Reh | unde 3.0 |

| | WU | UK | | _ | | | | | | | |
|------------------|-------------------------|---------------------------|---------------|----|----|------|------|-------|-------|-------|-------|
| B11 | | | Points from | wu | UK | Peri | od b | by Po | erioc | i Sci | oring |
| | | 53 (4 th 5:53) | Turnovers | 4 | 36 | | 1st | 2nd | 3rd | 4th | TOT |
| Best Scoring Run | 8(1 st 0:00) | 16(2 nd 3:50) | Paint | 20 | 52 | wii | _ | 8 | | | 47 |
| Lead Changes | | | Second Chance | 6 | 27 | WU | 14 | 8 | 10 | 15 | 47 |
| Times Tied | |) | Fast Breaks | 4 | 19 | UK | or | or | 27 | | 92 |
| Time with Lead | 00:00 | 39:40 | Bench | 26 | 18 | UK | 25 | 25 | 2/ | 15 | 92 |

#16 KENTUCKY 90, MERRIMACK 56 - FINAL

| | AA | | _ | ond: 2.5 | | | N | lerri 15/21 I | maci Memori -22 Wo | k at | Ker | tuc Lexi | ky | | 0 | Miciali | s: Troy | r Winder | rs, Stephanie Ba | | uration: dance: |
|-------|-------------------|---|-------|----------|------|-----|----|------------------|--------------------------|------|-----|-------------|----|------|--------|---------|---------|---------------|---------------------|---------|--------------------|
| terni | macx - 56 | | Hec | FG. | 3P | FT | R | shou | nds | Fo | uls | | | | | Blo | reks | $\overline{}$ | Shooti | na By P | erind |
| NO. | Name | | Min | M-A | M-A | M-A | OR | DR | тот | | FD | TP | AS | то | ST | 85 | DA | +/- | 1st FG% | 5-15 | 33. |
| 20 | Teneisia Brown | F | 17:11 | 2-6 | 0.0 | 0-0 | 3 | 3 | 6 | 5 | 0 | 4 | 3 | 3 | 0 | 0 | 1 | -22 | 3PT% | 2-7 | 28. |
| 21 | Mayson Kimball | F | 28:31 | 7-20 | 3-8 | 0-1 | 0 | 4 | 4 | 4 | 2 | 17 | 1 | 8 | 1 | 0 | 2 | -23 | FT% | 0-0 | |
| 22 | Paige McCormick | F | 25:04 | 1-4 | 0-1 | 0-0 | 0 | 1 | 1 | 4 | 1 | 2 | 0 | 3 | 1 | 0 | 0 | -31 | 2 nd FG% | 8-18 | 44. |
| 1 | Jayme DeCesare | G | 26:00 | 0-0 | 0-0 | 0-0 | 1 | 3 | 4 | 1 | 2 | 0 | 7 | 1 | 0 | 0 | 0 | -34 | 3PT% | 3-7 | 42 |
| 10 | Kate Mager | G | 29:24 | 3-8 | | 0-0 | 1 | 1 | 2 | 2 | 0 | 9 | 1 | 0 | 0 | 0 | 0 | -43 | FT% | 0.0 | |
| 4 | Carla Balague | | 19:23 | 2-3 | | 0-0 | 0 | 5 | 5 | 0 | 1 | 5 | 2 | 2 | 0 | 1 | 1 | -6 | ord FG% | 4-12 | 33. |
| 14 | Amaya Staton | | 16:56 | 3-4 | 0-0 | 2-2 | 0 | 4 | 4 | 3 | 3 | 8 | 0 | 2 | 2 | 1 | 0 | -11 | 3PT% | 2.7 | 28. |
| 2 | Diamond Christian | | 14:47 | 2-5 | | 2-2 | 1 | 0 | 1 | 1 | 1 | 6 | 3 | 2 | 1 | 0 | 0 | 0 | FT% | 2-3 | 66. |
| 5 | Kaylee Thomas | | 19:52 | 2-6 | | 0-0 | 2 | 2 | 4 | 0 | 1 | 5 | 1 | 2 | 0 | 0 | 0 | -4 | ath FG% | 5-12 | 41. |
| 3 | Ava Owens | | 01:26 | 0-0 | | 0-0 | 0 | 0 | 0 | 0 | 0 | 0 | 0 | 0 | 0 | 0 | 0 | 2 | 3PT% | 1-4 | 25. |
| 11 | Jada Powell | | 01:26 | 0-1 | 0-0 | 0-0 | 0 | 0 | 0 | 0 | 0 | 0 | 0 | 0 | 0 | 0 | 0 | 2 | FT% | 2-2 | 10 |
| Tear | n | | | | | | 1 | 2 | 3 | | | 0 | | 4 | | | | | GM FG% | 22-57 | 38. |
| Tota | ls | | | 22-57 | 8-25 | 4-5 | 9 | 25 | 34 | 20 | 11 | 56 | 18 | 27 | 5 | 2 | 4 | -34 | 3PT% | 8-25 | 32 |
| | | | | | | | | | | | | | _ | achi | ale al | Eou | de-N | IONE | FT% | 4-5 | 80. |

| | | | | FG | 3P | FT | Re | bou | nds | Fo | uls | TD | AS | 70 | ет | Blo | ocks | 4/- | | Shooti | ng By Po | priod |
|------|-----------------------|---|-------|-------|------|-------|----|-----|-----|----|-----|----|----|-----|------|------|--------|-----|-------------------|--------|----------|-------|
| NO. | Name | | Min | M-A | M-A | M-A | OR | DR | TOT | PF | FD | IP | AS | 10 | 51 | BS | DA | +/- | 1st B | G% | 8-16 | 50.09 |
| 44 | Dre'una Edwards | F | 27:30 | 7-13 | 0-0 | 3-4 | 4 | 7 | 11 | 2 | 4 | 17 | 3 | 2 | 1 | 0 | 0 | 42 | | PT% | 2-4 | 50.09 |
| 1 | Robyn Benton | G | 29:41 | 5-8 | 1-2 | 1-1 | 0 | 0 | 0 | 0 | 2 | 12 | 3 | 1 | 0 | 0 | 0 | 23 | | T% | 3-6 | 509 |
| 3 | Jazmine Massengil | G | 27:15 | 5-8 | 3-4 | 0-0 | 0 | 3 | 3 | 0 | 0 | 13 | 8 | 2 | 3 | 2 | 0 | 26 | 2 nd l | FG% | 10-17 | 58.85 |
| 10 | Rhyne Howard | G | 31:30 | 7-13 | 0-4 | 7-7 | 1 | 5 | 6 | 1 | 7 | 21 | 7 | 1 | 6 | 1 | 0 | 36 | | BPT% | 1-5 | 20.09 |
| 12 | Treasure Hunt | G | 16:49 | 3-5 | 0-1 | 0-2 | 0 | 2 | 2 | 0 | 1 | 6 | 2 | 1 | 1 | 0 | 0 | 14 | | FT% | 4-5 | 809 |
| 11 | Jada Walker | | 24:03 | 3-9 | 2-4 | 0-0 | 0 | 0 | 0 | 4 | 1 | 8 | 3 | 4 | 2 | 0 | 1 | 13 | grd | FG% | 8-17 | 47.19 |
| 00 | Olivia Owens | | 15:37 | 3-6 | 0-0 | 0-0 | 1 | 3 | 4 | 3 | 2 | 6 | 1 | 1 | 0 | 1 | 1 | 11 | Γ, | BPT% | 0-2 | 0.09 |
| 21 | Nyah Leveretter | | 10:21 | 0-0 | 0-0 | 0-0 | 0 | 1 | 1 | 1 | 0 | 0 | 0 | 0 | 0 | 0 | 0 | -5 | | FT% | 3-3 | 1009 |
| 34 | Emma King | | 14:48 | 3-5 | 0-2 | 1-2 | 0 | 1 | 1 | 0 | 3 | 7 | 2 | 0 | 0 | 0 | 0 | 13 | ath I | FG%. | 10-17 | 58.89 |
| 4 | Kristen Crenshaw-Gill | | 02:26 | 0-0 | 0-0 | 0-0 | 0 | 0 | 0 | 0 | 0 | 0 | 1 | 0 | 0 | 0 | 0 | -3 | | PT% | 3.6 | 50.09 |
| Fea | n | | • | | • | • | 1 | 3 | 4 | Г | | 0 | | 0 | | • | | | | FT% | 2-2 | 1009 |
| Γot: | ls | | | 36-67 | 6-17 | 12-16 | 7 | 25 | 32 | 11 | 20 | 90 | 30 | 12 | 13 | 4 | 2 | 34 | GMI | | 36-67 | 53.79 |
| | | | | | | | | | | | | | Te | chn | ical | Foul | le::Ni | ONE | | BPT% | 6-17 | 35.39 |
| | | | | | | | | | | | | | | | | | | | | FT% | 12-16 | 75.09 |

| | MC | UK | | | | | | | | | |
|------------------|-------------------------|---------------------------|---------------|----|----|-----|-----|------|------|-----|------|
| | | | Points from | MC | UK | Dor | hoi | by P | ario | 150 | orin |
| | | 37 (4 th 3:33) | Turnovers | 6 | 38 | | | 2nd | | | |
| Best Scoring Run | 8(2 nd 7:15) | 14(1 st 4:17) | Paint | 20 | 52 | | | | | | - |
| Lead Changes | _ | 0 | Second Chance | 9 | 12 | MC | 12 | 19 | 12 | 13 | 56 |
| Times Tied | | 2 | Fast Breaks | 9 | 23 | UK | 21 | ne | 10 | 9 | 90 |
| Time with Lead | 00:00 | 38:13 | Bench | 24 | 21 | JUK | 21 | 20 | 19 | 25 | 90 |

#13 KENTUCKY 98, NORTH ALABAMA 56 - FINAL

Nov. 11, 2021 • Lexington, Ky. (Memorial Coliseum)

| w | 244 | | | | | | | | Ala Memori | | | | | | | | | | | Attent | dance: |
|-------|-------------------|---|-------|---------|------|-----|-----|------|---------------|------|--------|-------|-----|------|-------|---------|---------|----------|------------------|-------------|---------|
| | | | _ | nord: 1 | | | | 2021 | -22 W | omen | 's Bas | ketta | | | | Officia | ata: Ka | eren Pre | ato, Eric Brewto | n, Christop | pher Se |
| 4orth | Ala 56 | | Re | FG | 3P | FT | Re | bou | inds | Fo | uls | | | | | Blo | icks | | Shooti | ing By P | eriod |
| NO. | . Name | | Min | M-A | M-A | M-A | on | DR | тот | PF | FD | TP | AS | то | ST | BS | BA | +/- | 1st FG% | 6-15 | 40 |
| 1 | Claudia Bridges | G | 31:06 | 4-8 | 1-3 | 0-0 | 0 | 1 | 1 | 1 | 0 | 9 | 2 | 4 | 0 | 0 | 1 | -34 | 3PT% | 2.7 | 28 |
| 2 | Jade Moore | G | 24:30 | 2-8 | 1-4 | 0-0 | 2 | 2 | 4 | 2 | 0 | 5 | 2 | 3 | 1 | 0 | 2 | -25 | FT% | 0-0 | |
| 4 | Macey Lee | G | 38:06 | 7-14 | 3-7 | 4-5 | 2 | 9 | 11 | 1 | 6 | 21 | 1 | 4 | 0 | 0 | 1 | -39 | 2nd FG% | 5-13 | 38 |
| 15 | Alexis Callins | G | | 1-7 | 1-3 | 0-0 | 0 | 0 | 0 | 3 | 0 | 3 | 3 | 3 | 1 | 0 | 1 | -28 | 3PT% | 2.5 | 40 |
| 22 | Patrycia Jaworska | G | 24:41 | 4-6 | 2-3 | 0-0 | 2 | 3 | 5 | 1 | 3 | 10 | 5 | 2 | 0 | 0 | 0 | -11 | FT% | 5-6 | 83 |
| 13 | Julia Strachan | | 12:45 | 0-4 | 0.3 | 0-0 | 0 | 2 | 2 | 0 | 1 | 0 | 0 | 0 | 0 | 0 | 1 | -19 | and FG% | 8-18 | 44 |
| 24 | Hina Suzuki | | 18:56 | 2-3 | 0-0 | 0-0 | 1 | 0 | 1 | 4 | 1 | 4 | 0 | 2 | 0 | 0 | 1 | -11 | 3PT% | 4-7 | 57 |
| 20 | Olivia Jones | | 09:27 | 0-0 | | 0-0 | | 0 | 0 | 3 | 0 | 0 | 0 | 1 | 0 | 0 | 0 | -13 | FT% | 0-0 | |
| 23 | Reagan Hune | | 10:15 | 1-5 | 0-1 | 2-2 | | 1 | 1 | 2 | 1 | 4 | 0 | 0 | 0 | 0 | 1 | -17 | 4th FG% | 2.9 | 22 |
| 5 | Julia Sion | | 03:56 | 0-0 | 0-0 | 0-0 | 0 | 0 | 0 | 0 | 1 | 0 | 0 | 0 | 0 | 0 | 0 | -13 | 3PT% | 0-5 | 0 |
| Tear | n | | | | | | 2 | 0 | 2 | | | 0 | | 2 | | | | | FT% | 1-1 | 10 |
| Tota | ils | | | 21-55 | 8-24 | 6-7 | 9 | 18 | 27 | 17 | 13 | 56 | 13 | 21 | 2 | 0 | 8 | 42 | GM FG% | 21-55 | 38 |
| | | | | | | | | | | | | | - | [ech | nical | Fou | ils::/ | ONE | 3PT% | 8-24 | 33 |
| | | | | | | | | | | | | | | | | | | | FT% | 6-7 | 85 |
| | | | | | | | | | | | | | | | | | | | Dead | Ball Reb | ounds |
| Cent. | ucky - 98 | | Re | FG FG | 3P | ET | - 1 | Deb. | ound | - 10 | i and | -1 | | _ | | DI | ocks | | Shoot | ing By P | loring |
| NO | Name | | Min | M.A | MA. | H. | | | e to | | | | P A | STO | SI | B0 | | | at FG% | 8.17 | 47 |
| | | | | | | | | | | | | | | | | | | | | | |

| 00 Olivia Owen | s | 13:34 | 3-6 | 0-0 | 1-2 | 3 | 2 | 5 | 3 | 1 | 7 | 2 | 0 | 0 | 0 | 0 | 16 | 3rd FG% | 15-23 | 65.29 |
|----------------|----------------|-----------------------|-------|---------|-------|----|-----|----|-----|----|----|------|-----|------|------|------|-----|---------|-----------|----------|
| 11 Jada Walker | | 23:59 | 5-10 | 0-2 | 3-3 | 0 | 3 | 3 | 1 | 2 | 13 | 5 | 1 | 1 | 0 | 0 | 43 | 3PT% | 1-5 | 20.09 |
| 34 Emma King | | 17:53 | 2-5 | 1-3 | 0-0 | 0 | 0 | 0 | 1 | 0 | 5 | 3 | 1 | 1 | 2 | 0 | 27 | FT% | 5-6 | 83.3% |
| 4 Kristen Crer | shaw-Gill | 01:48 | 1-1 | 1-1 | 0-0 | 0 | 0 | 0 | 0 | 0 | 3 | 0 | 0 | 0 | 0 | 0 | 6 | 4th FG% | 11-18 | 61.1% |
| eam | | | | | | 1 | 4 | 5 | | | 0 | | 0 | | | | | 3PT% | 3-4 | 75.0% |
| Totals | | | 40-78 | 6-17 | 12-21 | 24 | 26 | 50 | 13 | 17 | 98 | 18 | 9 | 8 | 8 | 0 | 42 | FT% | 2.7 | 28.69 |
| | | | | | | | | | | | | Te | chn | ical | Foul | s::N | ONE | GM FG% | 40-78 | 51.39 |
| | | | | | | | | | | | | | | | | | | 3PT% | 6-17 | 35.3% |
| | | | | | | | | | | | | | | | | | | FT% | 12-21 | 57.1% |
| | | | | | | | | | | | | | | | | | | Dead | Ball Rebo | ounds:3, |
| | UNA | UK | In. | oints t | fr | To | N/A | UK | ٦. | _ | | v Pe | | _ | _ | | | | | |
| Biggest lead | | | | | | | | | | | | | | | | | | | | |
| | 1 (1st 8:02) 4 | 2 (4 th 0: | 36) | urnov | | - | 10 | 27 | 4 F | | | 2nd | | | | | | | | |

| | UNA | UK | Points from | UNA | 1007 | | | | | | |
|------------------|-------------|---------------------------|---------------|-----|----------|---------|-----|-----|-----|-----|-----|
| Biggest lead | 1 (1818-02) | 42 (4 th 0:36) | Turnovers | | 27 27 | Peri | | | | | |
| Best Scoring Run | | | Paint | 10 | | \perp | 1st | 2nd | 3rd | 4th | TOT |
| | 9(2" 1:41) | 24(4**0:36) | | 22 | 58 | UNA | 14 | 17 | 20 | 6 | 56 |
| Lead Changes | | 2 | Second Chance | 4 | 30 | | 1'' | ., | | - | 50 |
| Times Tied | | 1 | Fast Breaks | 4 | 14 | UK | 22 | 12 | 20 | 27 | 98 |
| Time with Lead | 00:18 | 39:01 | Bench | 8 | 28 | OK. | 22 | 13 | 30 | 21 | 30 |

#20 KENTUCKY 74, LA SALLE 52 - FINAL

Nov. 27, 2021 • Lexington, Ky. (Memorial Coliseum)

| | 744 | | Do. | nord: 3 | | | 11/22 | a S | alle : lemoris 22 Wo | at K | enti | Lesi | y | | | | Offic | iale: K | acen Preodo, Star | Game Di Atten | ime: 8:30 uration: 1 dance: 3,3 n, Greg Sr |
|------|--------------------|---|-------|---------|------|------|-------|-----|----------------------------|------|------|------|------|-------|------|------|-------|---------|-------------------|------------------|---|
| | Name | | Min | FG | 3P | FT | | | nds | | uls | ΤP | AS | то | ST | Blo | cks | +/- | Shooti | ng By P | eriod 33.35 |
| | Kayla Spruill | F | 22:53 | 2-10 | 1-4 | 2-2 | 4 | 5 | 9 | 4 | 1 | 7 | 1 | 0 | 0 | 0 | 3 | -20 | 3PT% | 2.6 | 33.3 |
| | Claire Jacobs | G | | 1-10 | 0.2 | 1-2 | 0 | 4 | 4 | 4 | 2 | 3 | 2 | 4 | 1 | 0 | 3 | -9 | FT% | 2-2 | 100 |
| 12 | Molly Masciantonio | G | 27:27 | 0-4 | 0-1 | 2-2 | 0 | 2 | 2 | 1 | 3 | 2 | 2 | 1 | 1 | 0 | 0 | -20 | and FG% | 6-12 | 50.0 |
| 21 | Jaye Haynes | G | 28:46 | 3-8 | 1-2 | 2-2 | 1 | 1 | 2 | 1 | 1 | 9 | 0 | 1 | 1 | 0 | 2 | -17 | 3PT% | 2-4 | 50.0 |
| 24 | Amy Jacobs | G | 27:02 | 4-13 | 2-7 | 0-0 | 2 | 1 | 3 | 4 | 0 | 10 | 0 | 3 | 2 | 1 | 0 | -11 | FT% | 0-0 | |
| 1 | Kenya Cote-Lysius | | 16:36 | 2-4 | 0-0 | 0-0 | 0 | 1 | 1 | 0 | 1 | 4 | 4 | 0 | 0 | 0 | 1 | 0 | 3rd FG% | 6-21 | 28.6 |
| | Christina Kline | | 13:22 | 1-3 | 0-1 | 0-0 | 1 | 3 | 4 | 0 | 0 | 2 | 1 | 2 | 0 | 0 | 0 | -8 | 3PT% | 2.7 | 28.6 |
| 20 | Michelle Kozicki | | 17:07 | 2-6 | 0-1 | 0-0 | 4 | 3 | 7 | 3 | 4 | 4 | 2 | 4 | 0 | 0 | 0 | -2 | FT% | 5-6 | 83.3 |
| 22 | Jordon Lewis | | 14:59 | 3-4 | 1-1 | 0-0 | 1 | 0 | 1 | 2 | 0 | 7 | 0 | 0 | 0 | 0 | 0 | -15 | 4th FG% | 2-17 | 11.8 |
| 25 | Julie Jekot | | 12:12 | 1-3 | 1-3 | 1-2 | 2 | 2 | 4 | 0 | 1 | 4 | 1 | 0 | 0 | 0 | 0 | -8 | 3PT% | 0.5 | 0.0 |
| Tear | | | | | | | 1 | 2 | 3 | | | 0 | | 2 | | | | | FT% | 1-2 | 50 |
| Tota | ls | | | 19-65 | 6-22 | 8-10 | 16 | 24 | 40 | 20 | 13 | 52 | 13 | 17 | 5 | - | 9 | -22 | GM FG% | 19-65 | 29.2 |
| | | | | | | | | | | | | Tec | hnic | al Fo | uder | Coar | h 2° | d9:44 | 3PT% | 6-22 | 27.3 |
| | | | | | | | | | | | | | | | | | | | FT% | 8-10 | 80.0 |

| | | | | FG | 3P | FT | Re | bot | ınds | Fo | uls | TO | 40 | то | ет | Blo | cks | +/- |
|------|-----------------------|---|-------|-------|------|-------|----|-----|------|----|-----|----|----|----|----|------|-----|------|
| NO. | Name | | Min | M-A | M-A | M-A | on | DR | TOT | PF | FD | | МЭ | 10 | 31 | BS | BA | *** |
| 44 | Dre'una Edwards | F | 35:59 | 8-11 | 2-3 | 4-4 | 5 | 6 | 11 | 3 | 7 | 22 | 4 | 1 | 0 | 3 | 0 | 18 |
| 1 | Robyn Benton | G | 30:45 | 6-12 | 3-3 | 2-2 | 3 | 4 | 7 | 0 | 1 | 17 | 0 | 2 | 1 | 1 | 0 | 14 |
| 3 | Jazmine Massengill | G | 31:17 | 1-3 | 0-1 | 0-2 | 0 | 5 | 5 | 0 | 1 | 2 | 7 | 2 | 1 | 1 | 0 | 26 |
| 10 | Rhyne Howard | G | 33:44 | 5-12 | 2-6 | 4-6 | 0 | 6 | 6 | 3 | 4 | 16 | 3 | 4 | 1 | 1 | 0 | 22 |
| 12 | Treasure Hunt | G | 11:30 | 1-6 | 0-2 | 2-3 | 0 | 1 | 1 | 0 | 2 | 4 | 0 | 1 | 0 | 0 | 0 | 7 |
| 00 | Olivia Owens | | 14:03 | 0.2 | 0-0 | 0-0 | 1 | 4 | 5 | 3 | 0 | 0 | 0 | 0 | 0 | 2 | 0 | 7 |
| 11 | Jada Walker | | 26:22 | 5-9 | 1-4 | 1-2 | 0 | 1 | 1 | 4 | 3 | 12 | 4 | 1 | 1 | 0 | 1 | 12 |
| 34 | Emma King | | 14:25 | 0-3 | 0-0 | 0-0 | 0 | 1 | 1 | 0 | 0 | 0 | 1 | 0 | 0 | 1 | 0 | 4 |
| 4 | Kristen Crenshaw-Gill | | 01:55 | 0-1 | 0-0 | 1-2 | 0 | 0 | 0 | 0 | 1 | 1 | 0 | 0 | 0 | 0 | 0 | 0 |
| Tear | n | | • | | | | 2 | 1 | 3 | | | 0 | | 0 | | | | |
| Tota | ls | | | 26-59 | 8-19 | 14-21 | 11 | 29 | 40 | 13 | 19 | 74 | 19 | 11 | 4 | 9 | 1 | 22 |
| | | | | | | | _ | | | _ | | | - | | | Foul | | ONIE |

| | LAU | UK |] | Points from | LAU | IIK | ı | Peri | | D- | -1 | 0 | |
|------------------|--------------------------|---------------------------|---|---------------|-----|-----|---|------|----|------|----|------|----|
| Biggest lead | 3 (1 st 9:45) | 23 (4 th 1:39) | | Turnovers | 8 | 14 | | | | 2nd | | | |
| Best Scoring Run | 10(2 nd 0:37) | 14(4th 1:39) | 1 | Paint | 18 | 28 | | | | LIIO | 5 | 4411 | |
| Lead Changes | | 1 | 1 | Second Chance | 13 | 4 | | LAU | 14 | 14 | 19 | 5 | 52 |
| Times Tied | - | 0 | 1 | Fast Breaks | 0 | 9 | | шк | 22 | 10 | 17 | 10 | 74 |
| | | | | | | | | | | | | | |

| 0 | #14 KENTLICKY 85 RV DEPAUL 94 - FINAL |
|---|---------------------------------------|

| NCAA | | | | | | 12 | DeP | aul a 1 Pupp 22 Wor | t Ke | ente | ıcky | , | | | | Micia | ls: Den | se Brooks, Tali | | ination: 2 dance: 4,9 |
|--------------------|---|-------|-----------|-----------|-----------|----|-----|---------------------------|------|------|------|----|------|-------|-----|-------|---------|---------------------|----------|--------------------------|
| NO. Name | | Min | FG M-A | 3P M-A | FT M-A | | | inds | Fo | | ΤP | AS | то | ST | Blo | cks | +/- | Shooti | ng By Po | eriod 68.89 |
| 24 Aneesah Morrow | F | 27:43 | 9-18 | 0-1 | 0-0 | 9 | 8 | 17 | 4 | 4 | 18 | 3 | 2 | 1 | 1 | 3 | 12 | 3PT% | 2-3 | 66.79 |
| 3 Deja Church | G | 36:25 | 9-15 | 1-4 | 1-2 | 0 | 3 | 3 | 4 | 1 | 20 | 1 | 2 | 0 | 0 | 0 | 15 | FT% | 0-0 | 0 |
| 10 Lexi Held | G | 37:04 | 4-8 | 1-4 | 1-2 | 2 | 1 | 3 | 4 | 6 | 10 | 11 | 4 | 3 | 1 | 1 | 10 | 2 nd FG% | 8-22 | 36.4 |
| 11 Sonya Morris | G | 26:10 | 6-11 | 1-2 | 0-0 | 0 | 2 | 2 | 4 | 2 | 13 | 4 | 4 | 3 | 0 | 0 | 1 | 3PT% | 1-6 | 16.7 |
| 21 Darrione Rogers | G | 36:25 | 6-12 | 3-8 | 2-2 | 3 | 6 | 9 | 2 | 2 | 17 | 5 | 4 | 0 | 0 | 0 | 15 | FT% | 7-8 | 87.5 |
| 25 Kaitlyn Ammons | | 04:25 | 0-1 | 0-0 | 0-0 | 0 | 0 | 0 | 0 | 0 | 0 | 0 | 0 | 0 | 0 | 0 | -9 | 3rd FG% | 10-20 | 50.0 |
| 4 Kierra Collier | | 16:46 | 2-3 | 1-2 | 3-4 | 2 | 1 | 3 | 3 | 3 | 8 | 1 | 2 | 0 | 0 | 0 | 11 | 3PT% | 4-10 | 40.0 |
| 23 Dee Bekelja | | 15:02 | 3-8 | 0-1 | 2-2 | 2 | 2 | 4 | 1 | 1 | 8 | 0 | 2 | 0 | 0 | 2 | -10 | FT% | 1-2 | 50 |
| Team | | | | | | 1 | 4 | 5 | | | 0 | | 0 | | | | | 4 th FG% | 10-18 | 55.6 |
| Totals | | | 39-76 | 7-22 | 9-12 | 19 | 27 | 46 | 22 | 19 | 94 | 25 | 20 | 7 | 2 | 6 | 9 | 3PT% | 0-3 | 0.0 |
| | | | | | | | | | | | | т | echr | nical | Fou | ls::N | ONE | FT% | 1-2 | 50 |
| | | | | | | | | | | | | | | | | | | GM FG% | 39-76 | 51.3 |
| | | | | | | | | | | | | | | | | | | 3PT% | 7.22 | 31.8 |

| | | | | FG | 3P | FT | Re | bot | ınds | Fo | uls | TO | AS | т0 | ет | Blo | cks | |
|------|-------------------|---|-------|-------|------|-------|----|-----|------|----|-----|----|----|----|----|-----|-----|-----|
| NO. | Name | | Min | M-A | M-A | M-A | on | DR | TOT | PF | FD | IP | AS | 10 | 51 | 85 | BA | +/- |
| 1 | Robyn Benton | G | 34:43 | 11-15 | 0-4 | 0-0 | 5 | 2 | 7 | 2 | 2 | 22 | 1 | 3 | 4 | 2 | 0 | 0 |
| 3 | Jazmine Massengil | G | 36:23 | 2-8 | 0.2 | 1-1 | 1 | 2 | 3 | 2 | 2 | 5 | 5 | 3 | 0 | 0 | 0 | -7 |
| 10 | Rhyne Howard | G | 29:58 | 3-9 | 0-2 | 6-6 | 0 | 3 | 3 | 4 | 4 | 12 | 1 | 3 | 3 | 2 | 1 | 1 |
| 11 | Jada Walker | G | 33:37 | 7-18 | 0-2 | 4-5 | 1 | 1 | 2 | 2 | 5 | 18 | 2 | 1 | 2 | 0 | 1 | -4 |
| 12 | Treasure Hunt | G | 33:16 | 5-14 | 0-3 | 8-10 | 2 | 5 | 7 | 3 | 6 | 18 | 1 | 1 | 1 | 2 | 0 | 4 |
| 00 | Olivia Owens | | 06:27 | 3-3 | 0-0 | 0.2 | 0 | 2 | 2 | 3 | 2 | 6 | 0 | 2 | 0 | 0 | 0 | -11 |
| 21 | Nyah Leveretter | | 13:20 | 0-0 | 0-0 | 2-2 | 0 | 2 | 2 | 0 | 1 | 2 | 1 | 0 | 0 | 0 | 0 | -24 |
| 34 | Emma King | | 12:16 | 1-3 | 0-1 | 0-0 | 1 | 1 | 2 | 3 | 0 | 2 | 0 | 1 | 1 | 0 | 0 | -4 |
| Tean | n | | | | | | 0 | 2 | 2 | | | 0 | | 0 | | | | |
| Tota | k | | | 32-70 | 0.14 | 21-26 | 10 | 20 | 30 | 19 | 22 | 85 | 11 | 14 | 11 | 6 | 2 | -9 |

| | DU | UK | Points from | DII | UK | - | | _ | _ | | _ |
|------------------|---------------|-------------------------|---------------|-----|----|-------|-----|------|-----|-----|-----|
| Biggest lead | 12 (4th 8:13) | e (18 e.En) | | | | | | by P | | | |
| | | | Turnovers | 22 | 16 | | 1st | 2nd | 3rd | 4th | TOT |
| Best Scoring Run | 10(3rd 8:02) | 9(3 rd 9:28) | Paint | 62 | 50 | - | | | | | |
| Lead Changes | 10 | 0 | Second Chance | 21 | 12 | DU | 24 | 24 | 25 | 21 | 94 |
| Times Tied | 7 | | Fast Breaks | 11 | 16 | UK | 8 | 21 | 22 | -00 | 85 |
| Time with Lead | 29:14 | 07:28 | Bench | 16 | 10 | I JOK | 22 | 21 | -22 | 20 | 65 |

9

2021-22 GAME REVIEWS

#14 KENTUCKY 58, #7 LOUISVILLE 64 - FINAL

Dec. 12, 2021 • Louisville, Ky. (KFC Yum! Center)

| 14 K | Sentucky - 58 | | Re | cord: 64 | 3 3P | FT | D. | har | inds | E | ule | | | | | | ottic | alac Er | ic Bre | | n Presto, E | |
|------|--------------------|---|-------|----------|---------|-------|----|-----|------|----|-----|------|------|-------|------|------|------------------|---------|----------------|------|-------------|-------|
| NO. | Name | | Min | M-A | M-A | M-A | | | TOT | | | | AS | то | ST | BS | BA | +/- | 110 | FG% | 6-14 | 42.99 |
| 44 | Dre'una Edwards | F | 36:19 | 6-14 | 0-2 | 2-3 | 5 | 9 | 14 | 2 | 2 | 14 | 4 | 7 | 0 | 1 | 3 | -8 | Г | 3PT% | 1-3 | 33.39 |
| 1 | Robyn Benton | G | 34:47 | 5-12 | 1-3 | 2-2 | 0 | 1 | 1 | 5 | 2 | 13 | 2 | 1 | 0 | 0 | 3 | -7 | | FT% | 0-2 | 09 |
| 3 | Jazmine Massengill | G | 35:23 | 0-4 | 0-0 | 0-0 | 0 | 1 | 1 | 0 | 1 | 0 | 1 | 2 | 0 | 0 | 0 | -7 | 2 ⁿ | FG% | 7-13 | 53.89 |
| 10 | Rhyne Howard | | 39:30 | 3-13 | 1-6 | 2-4 | 1 | 6 | 7 | 4 | 4 | 9 | 2 | 2 | 0 | 2 | 0 | -6 | | 3PT% | 2-3 | 66.79 |
| 12 | Treasure Hunt | G | 31:10 | 5-8 | 1-1 | 3-5 | 2 | 5 | 7 | 1 | 4 | 14 | 1 | 5 | 0 | 0 | 0 | -4 | | FT% | 4-8 | 50% |
| 11 | Jada Walker | | 18:23 | 2-3 | 0-1 | 4-6 | 0 | 0 | 0 | 2 | 3 | 8 | 1 | 2 | 0 | 0 | 0 | 2 | 310 | FG% | 1-13 | 7.79 |
| 00 | Olivia Owens | | 04:28 | 0-0 | 0-0 | 0-0 | 0 | 1 | 1 | 3 | 0 | 0 | 0 | 2 | 0 | 0 | 0 | 0 | Г | 3PT% | 0-4 | 0.09 |
| ear | n | | | | | | 3 | 3 | 6 | | | 0 | | 0 | | | | | | FT% | 4-4 | 1009 |
| ota | ils | | | 21-54 | 3-13 | 13-20 | 11 | 26 | 37 | 18 | 16 | 58 | 11 | 21 | 0 | 3 | 6 | -6 | 411 | FG% | 7-14 | 50.0% |
| | | | | | | | | | | | | Tecl | nnic | al Fo | nie: | Coar | h 4 ⁸ | 0:06 | | 3PT% | 0-3 | 0.09 |
| | | | | | | | | | | | | | | | | | | | | FT% | 5-6 | 83.39 |
| | | | | | | | | | | | | | | | | | | | GI | FG% | 21-54 | 38.99 |
| | | | | | | | | | | | | | | | | | | | 1 | 3PT% | 3-13 | 23.19 |
| | | | | | | | | | | | | | | | | | | | | FT% | 13-20 | 65.09 |

| | | | | FG | 3P | FT | Re | hou | inds | Fo | nle | | | | | Ric | cks | | Г | Shootii | ng By Po | eriod |
|------|-----------------|---|-------|-------|------|------|----|------|--------|-----|------|-------|------|-------------------|------|------|-------------------|-------|----------------|---------|----------|-------|
| NO. | Name | | Min | M-A | M-A | | | | | PF | | TΡ | AS | то | ST | BS | BA | +/- | 12 | | 7-19 | 36.89 |
| 44 | Olivia Cochran | F | 18:44 | 2-6 | 0-0 | 1-1 | 3 | 2 | 5 | 2 | 2 | 5 | 2 | 2 | 2 | 2 | 0 | 9 | П | 3PT% | 2-3 | 66.79 |
| 10 | Hailey Van Lith | G | 32:31 | 5-11 | 1-2 | 2-2 | 0 | 4 | 4 | 2 | 3 | 13 | 1 | 6 | 2 | 0 | 0 | 11 | П | FT% | 3-4 | 759 |
| 14 | Kianna Smith | G | 28:28 | 4-11 | 1-4 | 0-1 | 2 | 2 | 4 | 5 | 3 | 9 | 0 | 0 | 0 | 0 | 1 | 4 | 21 | nd FG% | 6-17 | 35.39 |
| 21 | Emily Engstler | G | 34:49 | 2-8 | 0-1 | 0-0 | 1 | 9 | 10 | 4 | 1 | 4 | 2 | 2 | 2 | 2 | 0 | 5 | | 3PT% | 1-5 | 20.09 |
| 23 | Chelsie Hall | G | 32:31 | 5-10 | 1-2 | 4-6 | 1 | 1 | 2 | 3 | 4 | 15 | 1 | 3 | 1 | 0 | 1 | 6 | | FT% | 0.0 | 09 |
| 22 | Liz Dixon | | 06:53 | 1-4 | 0-0 | 0-0 | 2 | 1 | 3 | 0 | 0 | 2 | 0 | 0 | 0 | 1 | 1 | -3 | 31 | d FG% | 5-16 | 31.39 |
| 2 | Ahlana Smith | | 22:24 | 6-11 | 1-3 | 0-0 | 1 | 1 | 2 | 0 | 0 | 13 | 0 | 0 | 2 | 1 | 0 | -2 | Г | 3PT% | 1-4 | 25.09 |
| 5 | Mykasa Robinson | | 19:34 | 1-2 | 0-0 | 1-2 | 2 | 3 | 5 | 2 | 3 | 3 | 3 | 0 | 1 | 0 | 0 | 1 | П | FT% | 1-2 | 509 |
| 11 | Norika Konno | | 04:06 | 0-2 | 0-1 | 0-0 | 0 | 0 | 0 | 0 | 1 | 0 | 0 | 0 | 0 | 0 | 0 | -1 | a ^s | h FG% | 8-13 | 61.59 |
| Tean | n | | | • | | | 1 | 1 | 2 | | | 0 | | 0 | | | | | Г | 3PT% | 0.1 | 0.09 |
| Tota | is | | | 26-65 | 4-13 | 8-12 | 13 | 24 | 37 | 18 | 17 | 64 | 9 | 13 | 10 | 6 | 3 | 6 | | FT% | 4-6 | 66.79 |
| | | | | | | | Te | chn | ical F | out | e:Ri | ohins | nn 2 | nd ₆₋₅ | 17Cc | chra | n 2 ^{nc} | ¹∩-27 | G | M FG% | 26-65 | 40.09 |
| | | | | | | | | •••• | | | | | | - | | | | | П | 3PT% | 4-13 | 30.89 |
| | | | | | | | | | | | | | | | | | | | П | FT% | 8-12 | 66.79 |

| | KEN | LOU | Points fr | | VEN | LOU | | | _ | | _ | _ |
|------------------|--------------|----------------------------|-----------|--------|-----|-----|-----|-----|-----|-----|-----|-----|
| Biggest lead | 2 (1st 9:05) | 10 (2 ^{rtd} 8:14) | Turnowa | re | Q. | 21 | | | | | | TOT |
| Best Scoring Run | | | Paint | ., | 28 | 32 | _ | 150 | 2na | 3FQ | 4tn | 101 |
| Lead Changes | U(E 1.00) | 5 | Second | Chance | | 8 | KEN | 13 | 20 | 6 | 19 | 58 |
| Times Tied | | 4 | Fast Bre | aks | 6 | 8 | | | | | | |
| Time with Lead | 02:39 | 34:14 | Bench | | 8 | 18 | LOU | 19 | 13 | 12 | 20 | 64 |

#21 KENTUCKY 54, #1 SOUTH CAROLINA 74 - FINAL

Jan. 9, 2022 • Columbia, S.C. (Colonial Life Arena)

| | AA, | | Re | cord: 8- | 4 (1-1) | | Cent 01/05 | uck | skerba y at : colonial 22 Wor | Sot Life / | rena. | Care Colu | olina | | | | omi | state: D | ee Kant | ner, Kevi | Game Ti Game Du Attenda in Pethtel, | ination: 1 ince: 12,3 |
|------|--------------------|---|-------|----------|---------|------|---------------|-----|--|---------------|-------|--------------|-------|------|------|-----|-------|----------|-----------------|-----------|--|--------------------------|
| | | | | FG | 3P | FT | | | ınds | Fo | uls | ΤP | AS | то | ST | | cks | +/- | | | ng By Po | |
| | Name | | Min | M-A | M-A | M-A | | DR | TOT | PF | FD | | | | ï | 85 | BA | | | FG% | 7-21 | 33.39 |
| | Dre'una Edwards | F | 29:03 | 4-13 | 2-4 | 0-0 | 0 | 1 | 1 | 1 | 1 | 10 | 0 | 0 | 1 | 1 | 1 | -7 | | 3PT% | 4-5 | 80.09 |
| | Jazmine Massengill | G | | 4-7 | 2-2 | 0-0 | 1 | 6 | 7 | 1 | 1 | 10 | 2 | 3 | 2 | 1 | 0 | -19 | | FT% | 0-0 | 09 |
| 10 | Rhyne Howard | G | 37:13 | 2-14 | 0-3 | 5-8 | 2 | 6 | 8 | 2 | 5 | 9 | 6 | 1 | 2 | 2 | 0 | -22 | 2 ^{md} | FG% | 4-14 | 28.6 |
| 11 | Jada Walker | G | 19:46 | | 0-1 | 0-0 | 2 | 2 | 4 | 1 | 1 | 0 | 2 | 1 | 0 | 0 | 2 | -14 | | 3PT% | 1-2 | 50.0 |
| 12 | Treasure Hunt | G | | | 2-5 | 0-0 | 0 | 4 | 4 | 2 | 0 | 10 | 1 | 1 | 2 | 0 | 2 | -18 | | FT% | 0.2 | 09 |
| 1 | Robyn Benton | | 27:50 | 5-13 | 1-3 | 0-1 | 1 | 3 | 4 | 1 | 1 | 11 | 0 | 2 | 2 | 1 | 2 | -5 | ged | FG% | 6-16 | 37.5 |
| 00 | Olivia Owens | | 20:16 | 2-7 | 0-0 | 0-2 | 1 | 0 | 1 | 2 | 1 | 4 | 1 | 2 | 0 | 0 | 2 | -10 | 11 | 3PT% | 1.4 | 25.0 |
| 21 | Nyah Leveretter | | 02:59 | 0.0 | 0-0 | 0-0 | 1 | 0 | 1 | 0 | 0 | 0 | 1 | 0 | 0 | 0 | 0 | -5 | Ш | FT% | 1.4 | 251 |
| Tean | 1 | | | | | _ | 5 | 2 | 7 | | | 0 | | 0 | | | | | ath | FG% | 4-20 | 20.09 |
| Tota | s | | | 21-71 | 7-18 | 5-11 | 13 | 24 | 37 | 10 | 10 | 54 | 13 | 10 | 9 | 5 | 9 | -20 | | 3PT% | 1-7 | 14.31 |
| | | | | • | | | | | | | | | Т | echr | ical | Fou | ls::N | ONE | | FT% | 4-5 | 809 |
| | | | | | | | | | | | | | | | | | | | GM | FG% | 21-71 | 29.65 |
| | | | | | | | | | | | | | | | | | | | П | 3PT% | 7-18 | 38.9 |
| | | | | | | | | | | | | | | | | | | | 1 | FT% | 5-11 | 45.5 |
| | | | | | | | | | | | | | | | | | | | _ | 04 | Rall Rah | |

| | | | | FG | 3P | FT | Re | bou | ınds | Fo | uls | TO | AS | 70 | ет | Blo | cks | 4 | SI | nooti | ng By Po | eriod |
|------|--------------------|---|-------|-------|------|------|----|-----|------|----|-----|----|----|------|------|------|--------|-----|--------------------|-------|-----------|-------|
| NO. | Name | | Min | M-A | M-A | M-A | OR | DR | тот | PF | FD | IP | AS | 10 | 51 | 85 | BA | +/- | 1 st FC | 3% | 7-18 | 38.9 |
| 4 | Aliyah Boston | F | 28:23 | 9-12 | 0-1 | 0-0 | 1 | 14 | 15 | 0 | 1 | 18 | 2 | 0 | 0 | 5 | 0 | 18 | 3F | T% | 1-6 | 16.7 |
| 5 | Victaria Saxton | F | 20:48 | 4-7 | 0-0 | 4-4 | 5 | 4 | 9 | 2 | 4 | 12 | 0 | 2 | 0 | 2 | 1 | 19 | FI | % | 3-4 | 75 |
| 1 | Zia Cooke | G | 29:10 | 8-15 | 1-3 | 2-2 | 1 | 0 | 1 | 0 | 1 | 19 | 3 | 2 | 1 | 0 | 1 | 13 | 2 nd F0 | 3% | 11-22 | 50.0 |
| 3 | Destanni Henderson | G | 26:01 | 4-13 | 1-6 | 1-2 | 1 | 3 | 4 | 0 | 1 | 10 | 4 | 1 | 2 | 0 | 0 | 14 | 3F | T% | 1-5 | 20.1 |
| 12 | Brea Beal | G | 17:07 | 0-3 | 0-2 | 0-0 | 1 | 3 | 4 | 2 | 0 | 0 | 1 | 0 | 0 | 0 | 0 | 12 | F | 7% | 0.0 | |
| 23 | Bree Hall | | 22:53 | 2-7 | 1-4 | 0-0 | 0 | 3 | 3 | 2 | 1 | 5 | 0 | 1 | 0 | 0 | 0 | 8 | 3rd FO | 3% | 9-17 | 52.5 |
| 24 | LeLe Grissett | | 10:49 | 0-1 | 0-0 | 2-4 | 1 | 0 | 1 | 1 | 2 | 2 | 0 | 1 | 1 | 0 | 1 | 0 | 3F | T% | 1-4 | 25. |
| 2 | Eniya Russell | | 06:52 | 1-2 | 0-0 | 0-0 | 0 | 3 | 3 | 0 | 0 | 2 | 0 | 0 | 0 | 0 | 0 | 10 | F | 196 | 4-6 | 66. |
| 10 | Kamilla Cardoso | | 11:46 | 2-5 | 0-0 | 0-0 | 2 | 3 | 5 | 1 | 0 | 4 | 1 | 0 | 1 | 1 | 0 | 7 | 4th FO | 3% | 4.12 | 33. |
| | Saniya Rivers | | 14:23 | 1-4 | 0-1 | 0-0 | 0 | 2 | 2 | 1 | 0 | 2 | 0 | 2 | 0 | 1 | 2 | 1 | | 27% | 0.2 | 0. |
| | Sania Feagin | | 06:11 | 0-0 | 0-0 | 0-0 | 0 | 4 | 4 | 1 | 0 | 0 | 0 | 2 | 0 | 0 | 0 | -4 | F | 7% | 2-2 | 10 |
| 11 | Destiny Littleton | | 03:34 | 0-0 | 0-0 | 0-0 | 0 | 0 | 0 | 0 | 0 | 0 | 0 | 1 | 0 | 0 | 0 | 2 | GM F | | 31.69 | 44.5 |
| 32 | Elysa Wesolek | | 02:03 | 0-0 | 0-0 | 0-0 | 0 | 0 | 0 | 0 | 0 | 0 | 0 | 0 | 0 | 0 | 0 | 0 | 3F | T% | 3-17 | 17. |
| Tean | 1 | | | | | | 3 | 1 | 4 | | | 0 | | 0 | | | | | FT | 196 | 9-12 | 75.1 |
| Tota | ls | | | 31-69 | 3-17 | 9-12 | 15 | 40 | 55 | 10 | 10 | 74 | 11 | 12 | 5 | 9 | 5 | 20 | _ | Dead | Ball Rebo | unds: |
| | | | | | | | | | | | | | Te | schn | ical | Foul | le::Ni | ONE | | | | |

| | KEN | USC | | | | | | | | | |
|------------------|--------------------------|---------------------------|---------------|-----|-----|------|------|------|------|-----|------|
| Biggest lead | | | Points from | KEN | USC | Peri | od b | v Pe | riod | Scc | rina |
| Biggest lead | 5 (1 st 5:46) | 25 (3 rd 2:18) | Turnovers | 13 | 8 | _ | 1et | 2nd | 2rd | 4th | TOT |
| Best Scoring Run | 9(4 th 5:59) | 10(2 nd 1:20) | Paint | 22 | 54 | - | | | | | |
| Lead Changes | | 7 | Second Chance | 15 | 12 | KEN | 18 | 9 | 14 | 13 | 54 |
| Times Tied | | 3 | Fast Breaks | 10 | 6 | usc | 10 | 23 | 23 | 10 | 74 |
| Time with Lead | 04:12 | 33:10 | Bench | 15 | 15 | USC | 10 | 23 | 23 | 10 | /4 |

#23 KENTUCKY 54, OLE MISS 63 - FINAL

| Control Standard Size Grown From Control Standa | | Jan. 2 | 3, | 20 | 22 | • | Le | ex | ir | ng | to | or | ١, | Κy | /. | (F | ≀u | pį | 0 / | ٩re | na |) | |
|--|-------|--------------------|----|-------|----------|--------|-------|----|------|---------------|------|-----|-----|----|------|------|-----|----------|------|---------------------------------|----------|---------|-------------------------------|
| New No. New | NC | ZAA, | | | | | | 0 | le I | Aiss 2 Aup | at K | ent | uck | у | | | | | _ | | Gar | me Du | aration: 2:04 dance: 5,204 |
| No. Name | Ole N | fiss - 63 | | Rec | ord: 17 | -2 (5- | 1) | | | | | | | | | | U | ticiatis | Deve | y riccens, i | ana Cro | III, NI | ESSITS COTTY |
| MO | | | | | | | | | | | | | TP | ΔS | TΩ | ST | | | 4/- | | | y Po | eriod |
| S Salvan Austra C 2 555 10 16 0 0 44 2 6 8 8 5 4 9 2 1 1 0 2 0 1 18 | | | | | | | | | | | | | | | | | | | | | | | |
| 1 Lashooks Morek | 24 | Madison Scott | | 30:13 | 5-8 | 0-0 | 0-0 | | | | | 1 | | | 4 | 0 | | | 14 | | | 4 | |
| 2 Min field G 2017 03 0 0 0 0 0 2 2 1 5 0 3 0 0 1 0 2 2 1 5 0 0 0 0 0 0 0 0 0 0 0 0 0 0 0 0 0 0 | 0 | | | | | | | | | | | | | | | | | | | | | -1 | 100% |
| 3 Dennets Johnson G 1517 23 00 00 0 0 1 1 4 0 1 0 0 0 2 2 7 75 00 00 05 5 Angel Baker 2827 18 00 12 2 3 5 2 3 5 2 3 1 1 2 0 1 1 2 5 Sudda Colles 355 64 11 60 00 0 2 2 2 1 1 0 0 0 2 2 1 1 1 1 5 Sudda Colles 355 64 11 60 00 00 00 00 00 0 0 | 1 | | | 21:23 | 3-11 | | | 1 | | | 4 | | | | | 2 | | | | 2 nd FG | 6 5 | 19 | 26.3% |
| 15 Angel Baser | 2 | | | 28:17 | | | | 0 | 2 | | 1 | 3 | 0 | | 0 | 1 | | | | 3P1 | % 0 | -2 | 0.0% |
| \$ Sexists Coller\$ 9.55 0.55 0.55 0.50 0.0 | 3 | | G | | | | | | | | | | | | | | | | | FT9 | . 0 | -0 | 0% |
| 10 Destrip Salary | 15 | | | | | | | | | | | | | | | 2 | | | | 3 rd FG ^c | 6 7- | 14 | 50.0% |
| 22 Catin McGree | 5 | | | | 4-11 | 4-9 | 0-0 | 0 | | | | | | | | 1 | | | 7 | 3P1 | % 1 | -1 | 100.0% |
| 11 | 10 | | | 01:53 | 0-0 | 0-0 | 0-0 | | 0 | | | 0 | 0 | 0 | | 1 | 0 | 0 | | FT9 | . 3 | 4 | 75% |
| Totale | 32 | Caitlin McGee | | 08:11 | 0-3 | 0-0 | 0-0 | 2 | 0 | 2 | 0 | 0 | 0 | 0 | 0 | 0 | 0 | 1 | -6 | ath FO | 6 6 | 13 | 48.2% |
| Totals 2565 60 91 12 23 61 91 72 91 91 92 93 91 91 91 91 91 91 91 | 11 | Iyanla Kitchens | | 07:28 | 0-0 | 0-0 | 0-0 | 2 | 0 | 2 | 2 | 0 | 0 | 0 | 1 | 0 | 0 | 0 | -8 | 207 | 94 0 | 2 | 0.0% |
| Technical Fourier Note Fig. 2 Fig. 3 Fig. 4 Fig | Tear | m | | | | | | 1 | 2 | 3 | | | 0 | | 2 | | | | | | | | |
| Technical Fouls: MONE Fig. 62 750 64 64 64 64 64 64 64 6 | Tota | nis | | | 25-65 | 4.9 | 9-12 | 12 | 22 | 34 | 21 | 17 | 63 | 15 | 13 | 7 | 2 | 7 | 9 | OM FO | . 20 | ec. | 20.5% |
| Consider Control Con | | | | | | | | | | | _ | | _ | Т | echr | ical | Fou | le: N | ONE | | | | |
| Secondary Seco | | | | | | | | | | | | | | | | | | | | FT9 | . 9 | 12 | 75.0% |
| No. Name | | | | | | | | | | | | | | | | | | | | De | ari Ball | Reh | nunde 4 0 |
| MO. Name | Kent. | ucky - 54 | | Rec | ord: 8-7 | (1-4) | | | | | | | | | | | | | | _ | | | |
| MO. Name | | | | | FG | 3P | FT | R | bou | ınds | Fo | uls | | | | _ | Blo | cks | | Sho | oting i | y Po | eriod |
| 3. Jasemin Massergil G 228 36 90 92 1 1 2 4 2 6 2 1 0 1 0 15 15 17 4 75 Filtra | NO. | . Name | | Min | M-A | M-A | M-A | on | DR | TOT | PF | FD | ΤP | AS | 10 | ST | BS | BA | +/- | 1 st FG ⁹ | 6 5 | 11 | 45.5% |
| 10 Phym Roward G 28.08 9.2 9.3 6.7 0 10 10 3 5 24 1 3 1 3 0 11 2475, 3 5205, 3 12 13 3 14 14 14 14 14 14 | 00 | Olivia Owens | С | 24:42 | 1-5 | 0-0 | 0-0 | 1 | - 5 | 6 | 3 | 2 | 2 | 1 | 4 | 0 | 0 | 1 | -7 | 3PT | % 0 | -0 | 0.0% |
| 11 Jash Waker G 3150 14 8 92 56 1 1 2 2 3 6 7 0 2 2 0 0 0 3 9 77% 0 2 0 0 1 2 1 7 1 7 1 1 1 1 1 1 1 1 1 1 1 1 1 1 | 3 | Jazmine Massengill | G | 32:58 | | 0-0 | 0.2 | 1 | 1 | 2 | 4 | 2 | 6 | 2 | 1 | 0 | 1 | 0 | -13 | FT9 | . 3 | 4 | 75% |
| 12 Treature Puter G 2244 59 51 54 4 2 6 1 2 9 1 5 1 1 1 1 1 1 1 1 | 10 | Rhyne Howard | G | 38:36 | 9-23 | 0-3 | 6-7 | 0 | 10 | 10 | 3 | 5 | 24 | 1 | 3 | 1 | 3 | 0 | -11 | 2 nd FG ^o | 6 3 | 15 | 20.0% |
| 22 Myah Lowester 2234 0.0 0.0 0.2 1 3 4 0.2 1 0.2 0.2 0.1 0.0 0. | 11 | Jada Walker | G | 31:50 | 1-8 | 0-2 | 5-6 | 1 | 1 | 2 | 3 | 6 | 7 | 0 | 2 | 0 | 0 | 0 | -3 | 391 | % n | 0 | 0.0% |
| 21 Nyah Leverder 2234 0.0 0.0 1.2 1 3 4 3 2 1 0 2 0 2 0 1.0 0 4 670, 7 71 63.81, 32 63.81, 63.81 1 0.0 0 1 0 0 1 0 0 1 0 0 | 12 | Treasure Hunt | G | 32:44 | 3-9 | 0-1 | 3-4 | 4 | 2 | 6 | 1 | 2 | 9 | 1 | 3 | 1 | 1 | 1 | -1 | FT9 | | 10 | 80% |
| 34 Emma Kirg 1638 22 00 11 0 1 1 0 2 5 1 1 1 1 0 0 0 0 Temm Kirg 1638 22 00 12 1 0 1 1 0 0 1 1 0 0 2 5 1 1 1 1 0 0 0 0 Temm Fig. 3 1 00 1 0 1 0 1 0 1 0 1 0 1 0 1 0 1 0 | 21 | Nyah Leveretter | | 22:34 | 0-0 | 0-0 | 1-2 | 1 | 3 | 4 | 3 | 2 | 1 | 0 | 2 | 0 | 2 | 0 | -10 | | | 11 | 63.6% |
| Team 2 1 3 0 2 2 Fig. 3 10%. Totals 19-53 0-6 16-22 10 24 34 17 27 54 6 18 3 7 2 9 Fig. 4-16 250%. Technical Fouls: NONE 9PTN: 0-3 0.0%. | 34 | Emma King | | 16:36 | 2-2 | 0-0 | 1-1 | 0 | 1 | 1 | 0 | 2 | 5 | 1 | 1 | 1 | 0 | 0 | 0 | | | | |
| Totals 19-53 0-6 16-22 10 24 34 17 21 54 6 18 3 7 2 9 4 FG% 4-16 25.0% Technical Fouls: NONE 3PT% 0-3 0.0% | Tear | m | | | | | | 2 | 1 | 3 | | | 0 | | 2 | | | | | | | | |
| Technical Fouls::NONE 3PT% 0-3 0.0% | | | | | 19-53 | 0-6 | 16-22 | 10 | 24 | 34 | 17 | 21 | 54 | 6 | 18 | 3 | 7 | 2 | -9 | | | - | |
| | | | | | | - | | | | | | - | • | | | inal | E | | | | | | |
| | | | | | | | | | | | | | | | eunr | ncai | rou | 15.34 | UNE | | | | 80% |

| | UM | UK | | | | | | | | | |
|------------------|--------------------------|---------------|---------------|----|----|-----|-----|------|-------|-----|-------|
| | | | Points from | UM | UK | Per | hoi | hy D | arior | 150 | orina |
| | | 0 (1st 10:00) | Turnovers | 20 | 11 | | | 2nd | | | |
| Best Scoring Run | 11(1 st 4:16) | 8(1st 2:05) | Paint | 34 | 24 | UM | | 10 | 18 | 47 | -00 |
| Lead Changes | - | 0 | Second Chance | 9 | 12 | UM | 18 | 10 | 18 | 17 | 63 |
| Times Tied | - | 0 | Fast Breaks | 7 | 3 | UK | | | 17 | 40 | ٠. |
| Time with Lead | 38:44 | 00:00 | Bench | 15 | 6 | UK | 13 | 12 | 17 | 12 | 54 |
| | | | | | | | | | | | |

10 #19 KENTUCKY 67, USC UPSTATE 44 - FINAL

Dec. 19, 2021 • Lexington, Ky. (Memorial Coliseum)

| JSCI | Upstate - 44 | | Re | ord: 8-3 | | _ | _ | | | _ | | _ | _ | _ | _ | _ | | | | | |
|-------|------------------|---|-----------------------|-----------|------|-----|---|-----|------------|----|-----|----|--------|--------|-------|-----|-------|-----------------|---------------------|-----------|-------------|
| | Name | | Min | FG MA | 3P | FT | | | nds TOT | Fo | uls | TP | AS | то | ST | Blo | CKS | +/- | Shoot 1st FG% | ing By P | eriod 40 |
| 34 | Molly Coleman | - | | 1-4 | 0-0 | 0-0 | 2 | 2 | 4 | 2 | 1 | 2 | 1 | 3 | 0 | 2 | 0 | -5 | 1# FG% | 2.3 | 4U 66 |
| 34 | Dakota McCaughan | | 35:40 | 1-9 | 1-4 | 0-0 | 1 | 5 | 6 | 3 | 0 | 3 | 4 | 9 | 2 | 0 | 3 | -25 | 3P1% | 0.0 | 66 |
| 12 | Jada Logan | G | 36:56 | 3-5 | 0-0 | 0-0 | 1 | 6 | 7 | 2 | 2 | 6 | 1 | 4 | 1 | 0 | 0 | -25 | 2 nd FG% | 4.8 | 50 |
| 21 | Terah Harness | G | | 4-10 | 3-8 | 0-0 | | 2 | 2 | 4 | 2 | 11 | 0 | 2 | 0 | 0 | 1 | -13 | 2PT% | 0.4 | 50 |
| 35 | Chellia Watson | G | | 0.3 | 0-1 | 0-0 | 1 | 1 | 2 | 1 | 1 | 0 | 2 | 0 | 1 | 0 | 0 | 2 | 5F1% | 1.3 | 33 |
| 1 | Deniisha Wilson | | 31:38 | 5-8 | 0-0 | 1-3 | 1 | 1 | 2 | 3 | 4 | 11 | 1 | 5 | 1 | 0 | 0 | -26 | and EG96 | 3.10 | 30 |
| 24 | Hannah Roberts | | 12:32 | 3-4 | 1.2 | 0-0 | 0 | 2 | 2 | 4 | 0 | 7 | 1 | 2 | 0 | 0 | 0 | -17 | 3PT% | 1.4 | 25 |
| 33 | AC Markham | | 04:39 | 0-1 | 0-0 | 0-0 | 0 | 0 | 0 | 0 | 0 | 0 | 0 | 0 | 0 | 0 | 1 | 2 | 5F1% | 0.0 | 20 |
| 3 | Takia Davis | | 12:29 | 2-4 | 0-0 | 0-0 | 1 | 2 | 3 | 1 | 1 | 4 | 0 | 0 | 1 | 2 | 1 | -6 | 4th FG% | 6.15 | 40 |
| Tear | n | | • | • | | | 1 | 1 | 2 | | | 0 | | 2 | | | | | 3PT% | 2.4 | 50 |
| Tota | ils | | | 19-48 | 5-15 | 1-3 | 8 | 22 | 30 | 20 | 11 | 44 | 10 | 27 | 6 | 4 | 6 | -23 | FT% | 0.0 | |
| | | | | | | | | | | | | | - 1 | echr | nical | Fou | ls::N | IONE | GM FG% | 19-48 | 39 |
| | | | | | | | | | | | | | | | | | | | 3PT% | 5-15 | 33 |
| | | | | | | | | | | | | | | | | | | | FT% | 1-3 | 33 |
| | | | | | | | | | | | | | | | | | | | Dead | Ball Rebo | ounds |
| | | | | cord: 7-3 | | | | | | _ | | | | | _ | 1 | | _ | | | |
| Centu | іску - 67 | | | 2 | | | | | | | | | | | | | | | | | |
| Centu | | | Min | FG | 3P | FT | | | ounds | | | | AS | то | ST | | ocks | +/- | | ing By P | |
| NO. | Name | _ | Min | M-A | M-A | M-A | 0 | R D | R TOT | P | FD | TF | | | | BS | BA | +/- | 1st FG% | 2-15 | 13 |
| | | F | Min 31:41 31:39 | | | | 0 | R D | R TOT | P | | | 4 3 | 4 1 | 0 4 | | | +/- 23 30 | | | 13 |

| | USC | UK | Points from | USC | IIK | Peri | | | | ٥ | of a c |
|------------------|---------------------------|--------------------------|---------------|-----|-----|------|----|-----|-----|-----|--------|
| Biggest lead | 11 (2 nd 9:52) | 30 (4th 4:11) | | 13 | 38 | Peni | | 2nd | | | |
| Best Scoring Run | 7(1 st 7:09) | 18(3 rd 2:02) | Paint | 26 | 38 | | | | 31U | 401 | |
| Lead Changes | | 1 | Second Chance | 8 | 12 | USC | 14 | 9 | 7 | 14 | 44 |
| Times Tied | | 1 | Fast Breaks | 0 | 12 | UK | c | 21 | 28 | 10 | 67 |
| Time with Lead | 15:27 | 22:58 | Bench | 22 | 10 | JA | ľ | 21 | 28 | 13 | 0/ |

13 #19 KENTUCKY 58, #5 TENNESSEE 84 - FINAL

Jan. 16, 2022 • Knoxville, Tenn. (Thompson-Boling Arena)

| NC | да | | | | | 01/1 | K | entu | cky son-8 -22 Wo | at T | enr | Knox | ee ville, T | enn. | | | omi | ciate: Fr | elicia | Grinter, Ma | | aration: ance: 10, |
|-------|--------------------|---|-------|-----------|----------|------|----|------|------------------------|------|------|------|----------------|------|-------|------|--------|-----------|--------|-------------|----------|-----------------------|
| Centu | icky - 58 | | Re | cord: 8-6 | (1-2) | | | | | | | | | | | | | | _ | | | |
| | | | | FG | 3P | FT | | | nds | | uls | ΤP | AS | TO | ет | | icks | 4/- | Г | | ng By P | eriod |
| | Name | | Min | M-A | | | OR | | TOT | PF | | : | ł | | 5 | BS | BA | | 12 | f FG% | 8-18 | 44.4 |
| 44 | Dre'una Edwards | F | 29:42 | 3-7 | 0-3 | 1-2 | 1 | 3 | 4 | 4 | 2 | 7 | 1 | 3 | 1 | 0 | 0 | -27 | ı | 3PT% | 1-4 | 25.0 |
| 1 | Robyn Benton | G | 17:57 | 0-5 | | 0-0 | 0 | 0 | 0 | 2 | 0 | 0 | 0 | 1 | 1 | 1 | 1 | -18 | ı | FT% | 0-2 | |
| 3 | Jazmine Massengill | G | 34:55 | 6-11 | 1-2 | 0-0 | 0 | 1 | 1 | 2 | 0 | 13 | 1 | 3 | 2 | 0 | 0 | -18 | 2" | nd FG% | 4-12 | 33.3 |
| 10 | Rhyne Howard | G | | 11-21 | | 1-2 | 2 | 3 | 5 | 4 | 3 | 24 | 3 | 6 | 4 | 1 | 0 | -29 | | 3PT% | 0-5 | 0.0 |
| 12 | Treasure Hunt | G | 24:53 | 2-7 | | 0-0 | 2 | 4 | 6 | 2 | 2 | 5 | 1 | 1 | 0 | 0 | 1 | -17 | | FT% | 2-4 | 50 |
| 00 | Olivia Owens | | 12:44 | 0-1 | | 0-0 | 0 | 6 | 6 | 2 | 0 | 0 | 0 | 2 | 1 | 0 | 0 | -3 | 30 | d FG% | 7-17 | 41.3 |
| 11 | Jada Walker | | 19:42 | 2-3 | | 2-4 | 0 | 1 | 1 | 0 | 2 | 7 | 2 | 3 | 0 | 0 | 0 | -18 | Г | 3PT% | 2-7 | 28.6 |
| 21 | Nyah Leveretter | | 12:41 | 0-0 | 0-0 | 0-0 | 1 | 0 | 1 | 1 | 1 | 0 | 0 | 0 | 1 | 0 | 0 | -5 | ı | FT% | 0-0 | - 0 |
| 34 | Emma King | | 12:10 | 1-2 | 0-0 | 0-0 | 0 | 2 | 2 | 0 | 1 | 2 | 1 | 0 | 0 | 0 | 0 | 5 | 41 | h FG% | 6-10 | 60.0 |
| Tear | n | | | | | | 0 | 3 | 3 | | | 0 | | 0 | | | | | Г | 3PT% | 1.2 | 50.0 |
| Tota | is | | | 25-57 | 4-18 | 4-8 | 6 | 23 | 29 | 17 | 11 | 58 | 9 | 19 | 10 | 2 | 2 | -26 | 1 | FT% | 2.2 | 100 |
| | | | | • | | | | | | | | | Т | echi | nical | Fou | ils::N | ONE | GI | M FG% | 25-57 | 43.9 |
| | | | | | | | | | | | | | | | | | | | П | 3PT% | 4-18 | 22.3 |
| | | | | | | | | | | | | | | | | | | | ı | FT% | 4-8 | 50. |
| Fenn | essee - 84 | | Re | cord: 17 | -1 (6-0) | | | | | | | | | | | | | | | Dead | Ball Reb | ounds |
| | | | | FG | 3P | F | Т | Reb | ounc | is I | Foul | s_ | | - | | . BI | ocks | | П | Shootii | ng By P | eriod |
| | | | | | | | | | | | | | | | | | | | | | | |

| Tenn | essee - 84 | | Re | cord: 1 | 7-1 (6-0) | | | | | | | | | | | | | | | | | |
|------|------------------|-----------------------------|----------------------|---------|-----------|--------|-----|-----|------|----|-----|-------|------|-------|--------|------|------|-----|----|--------|----------|-------------|
| | | | | FG | 3P | FT | Re | bou | ınds | Fo | uls | TD | AC | то | от | Blo | icks | +/- | ΙГ | Shooti | ng By P | eriod |
| NO. | Name | | Min | M-A | M-A | M-A | on | DR | TOT | PF | FD | 11- | АЗ | 10 | 31 | BS | BA | +/- | 12 | FG% | 5-21 | 23.8% |
| 2 | Alexus Dye | F | 22:46 | 4-10 | 0-1 | 1-1 | 3 | 4 | 7 | 1 | 1 | 9 | 2 | 2 | 2 | 1 | 0 | 11 | ш | 3PT% | 1-5 | 20.0% |
| 20 | Tamari Key | C | 13:45 | 3-4 | 0-0 | 0-0 | 3 | 3 | 6 | 1 | 0 | 6 | 2 | 0 | 1 | 1 | 0 | 9 | Ш | FT% | 0.0 | 0% |
| 4 | Jordan Walker | | | 3-8 | 1-3 | 3-3 | 0 | 6 | 6 | 0 | 7 | 10 | 2 | 3 | 0 | 0 | 1 | 21 | 2" | d FG% | 11-17 | 64.7% |
| 21 | Tess Darby | G | 18:32 | 3-8 | 3-6 | 0-0 | 0 | 1 | 1 | 0 | 0 | 9 | 2 | 0 | 1 | 0 | 0 | 16 | Ш | 3PT% | 4-4 | 100.0% |
| 25 | Jordan Horsto | | | 5-13 | 1-2 | 0-0 | 2 | 5 | 7 | 2 | 0 | 11 | 5 | 4 | 1 | 0 | 0 | 25 | Ш | FT% | 1-1 | 100% |
| 0 | Brooklynn Mile | s | 16:02 | 1-4 | 0-1 | 0-0 | 0 | 3 | 3 | 3 | 0 | 2 | 1 | 2 | 1 | 0 | 1 | 3 | 30 | FG% | 10-19 | 52.6% |
| 1 | Sara Puckett | | 16:19 | | 1-3 | 0-0 | 3 | 2 | 5 | 1 | 0 | 7 | 1 | 1 | 0 | 0 | 0 | 11 | Ш | 3PT% | 3-4 | 75.0% |
| 12 | Rae Burrell | | 23:14 | 5-8 | 4-4 | 0-0 | 0 | 3 | 3 | 0 | 2 | 14 | 1 | 1 | 1 | 0 | 0 | 19 | ш | FT% | 3-5 | 60% |
| 13 | Keyen Green | | 21:44 | 5-9 | 0-0 | 4-6 | 6 | 1 | 7 | 2 | 6 | 14 | 3 | 2 | 1 | 0 | 0 | 27 | 41 | FG% | 6-17 | 35.3% |
| 5 | Kaiya Wynn | | 04:21 | 0-1 | 0-0 | 2-2 | 0 | 0 | 0 | 1 | 1 | 2 | 0 | 1 | 1 | 0 | 0 | -3 | Ш | 3PT% | 2-7 | 28.6% |
| 10 | Jessie Rennie | | 03:17 | 0-0 | 0-0 | 0-0 | 0 | 1 | 1 | 0 | 0 | 0 | 0 | 0 | 0 | 0 | 0 | -3 | Ш | FT% | 6-6 | 100% |
| 11 | Karoline Stripli | | 03:17 | 0-2 | 0-0 | 0-0 | 0 | 0 | 0 | 0 | 0 | 0 | 0 | 0 | 0 | 0 | 0 | -3 | GI | M FG% | 32-74 | 43.2% |
| 31 | Emily Saunder | s | 03:17 | 0-0 | 0-0 | 0-0 | 0 | 0 | 0 | 0 | 0 | 0 | 0 | 0 | 0 | 0 | 0 | -3 | Ш | 3PT% | 10-20 | 50.0% |
| Tear | | | | | | | 4 | 0 | 4 | | | 0 | | 2 | | | | | Ш | FT% | 10-12 | 83.3% |
| Tota | als | | | 32-74 | 10-20 | 10-12 | 21 | 29 | 50 | 11 | 17 | 84 | 19 | 18 | 9 | 2 | 2 | 26 | _ | Dead | Ball Reb | ounds: 0, 0 |
| | | | | | | | | | | | | | Te | chn | ical I | Foul | s::N | ONE | | | | |
| | [| UKY | TENN | | | | _ | _ | | | | | | | | | | | | | | |
| Diag | gest lead | 6 (1 st 1:26) 31 | | - п | oints fr | | | | TENN | 41 | Per | iod | by P | erio | d Sc | orin | g | | | | | |
| | | | | | urnove | rs | 1 | | 14 | 1[| | 1: | t 2r | nd 3r | d 4t | h TO | TC | | | | | |
| Bes | t Scoring Run | 7(1st 1:26) 9 | (3 rd 5:1 | | aint | | 2 | | 40 | ١Ľ | UK | / 1 | 7 1 | | 6 15 | 5 5 | | | | | | |
| Lead | d Changes | 7 | | s | econd | Chance | . 8 | 3 | 22 | Ш | UK | r I i | / ' | UII | 6 13 | 0 | 8 | | | | | |

| Biggest lead | | | | | | | | | | | |
|------------------|-------------------------|-------------------------|---------------|----|----|------|-----|-----|-----|-----|-----|
| | | | Turnovers | 14 | 14 | | 1st | 2nd | 3rd | 4th | TOT |
| Best Scoring Run | 7(1 st 1:26) | 9(3 rd 5:17) | Paint | 28 | 40 | | | | | | |
| Lead Changes | | 7 | Second Chance | 8 | 22 | UKY | 17 | 10 | 16 | 15 | 58 |
| Times Tied | | 4 | Fast Breaks | 19 | 12 | TENN | | | | 00 | 0.4 |
| Time with I ead | 07:30 | 28-53 | Rench | q | 39 | IENN | ļ., | 27 | 20 | 20 | 84 |
| | | | | | | | | | | | |

16 KENTUCKY 67, AUBURN 55 - FINAL

| | Jan. 25 | , | 20 | | | | | | | • / | | | | ١. | | | | ٠. | | , | |
|-----------------------------|--|-----|---|--|--|--|---|---|---|----------------------|--------------------------------------|--|----------------------|--|------------------------|--|--|--|--|--|--|
| NC | 744 | | | | | | K1 | entu | kerbal JCKY ubum A 2 Wom | at A | Aub | urn um, A | | | | | | | | Game D Atten | ime: 7:001 uration: 1 dance: 1,3 |
| Centu | icky - 67 | | Re | cord: 9- | 7 (2.4) | | | | | | | | | c | Officia | da: Fe | dicta G | ninter, I | Alchael McCon | nell, Meado | w Overstr |
| | , | | - | FG | 3P | FT | Re | bot | inds | Fo | uls | TP | AS | то | ST | Blo | cks | +/- | Shoot | ing By P | eriod |
| NO. | Name | | Min | M-A | M-A | M-A | on | | TOT | PF | FD | | но | 10 | 01 | 85 | BA | | 1st FG% | 8-17 | 47.19 |
| | Olivia Owens | С | 22:08 | 2-6 | 0-0 | 1-2 | 2 | 5 | 7 | 3 | 1 | 5 | 0 | 2 | 0 | 3 | 2 | 5 | 3PT% | 1-4 | 25.09 |
| | Jazmine Massengill | | 35:03 | 5-9 | 1-2 | 0-0 | 0 | 4 | 4 | 1 | 1 | 11 | 4 | 3 | 1 | 0 | 0 | 13 | FT% | 3-4 | 75 |
| | Rhyne Howard | G | 39:00 | 9-21 | 5-12 | 6-6 | 3 | 6 | 9 | 3 | 9 | 29 | 2 | 2 | 3 | 0 | 0 | 10 | 2nd FG% | 3-18 | 16.7 |
| | Jada Walker | G | 28:38 | 2-10 | 1-3 | 1-2 | 1 | 2 | 3 | 3 | 3 | 6 | 2 | 2 | 5 | 0 | 0 | 17 | 3PT% | 2-8 | 25.0 |
| | Treasure Hunt | G | 19:24 | 1-6 | 0-0 | 0-0 | 4 | 3 | 7 | 1 | 0 | 2 | 0 | 0 | 0 | 0 | 0 | 5 | FT% | 1-2 | 50 |
| | Nyah Leveretter | | 27:30 | 1-1 | 0-0 | 2-2 | 1 | 2 | 3 | 3 | 1 | 4 | 1 | 0 | 0 | 2 | 0 | 7 | 3rd FG% | 6-17 | 35.3 |
| | Emma King | | 28:17 | 5-13 | 0-4 | 0-0 | 1 | 3 | 4 | 2 | 0 | 10 | 3 | 2 | 1 | 0 | 1 | 3 | 3PT% | 0-3 | 0.0 |
| Геап | n | | | | | | 4 | 2 | 6 | | | 0 | | 0 | | | | | FT% | 0-0 | 0 |
| | | | | | | | | | | | | | | | | | | | | | |
| | ls | | | 25-66 | 7-21 | 10-12 | 16 | 27 | 43 | 16 | 15 | 67 | 12 | 11 | 10 | 5 | 3 | 12 | 4th FG% | 8-14 | 57.19 |
| | ls | _ | | 25-66 | 7-21 | 10-12 | 16 | 27 | 43 | 16 | 15 | 67 | | | | - | | 12 ONE | 4th FG% 3PT% | 8-14 4-6 | |
| | is | | | 25-66 | 7-21 | 10-12 | 16 | 27 | 43 | 16 | 15 | 67 | | | | - | | | | | 66.7 |
| | is | | | 25-66 | 7-21 | 10-12 | 16 | 27 | 43 | 16 | 15 | 67 | | | | - | | | 3PT% | 4-6 | 66.7 ⁴ |
| | ls | | | 25-66 | 7-21 | 10-12 | 16 | 27 | 43 | 16 | 15 | 67 | | | | - | | | 3PT% FT% | 4-6 6-6 | 66.7 ⁴ 100 ⁴ 37.9 ⁴ |
| Total | ls | | | 25-66 | 7-21 | 10-12 | 16 | 27 | 43 | 16 | 15 | 67 | | | | - | | | 3PT% FT% GM FG% | 4-6 6-6 25-66 | 66.7 ⁴ 100 ⁴ 37.9 ⁴ 33.3 ⁴ |
| Total | | | | | | | 16 | 27 | 43 | 16 | 15 | 67 | | | | - | | | 3PT% FT% GM FG% 3PT% FT% | 4-6 6-6 25-66 7-21 | 66.7 ⁹ 100 ⁶ 37.9 ⁶ 33.3 ⁶ 83.3 ⁶ |
| Total | m - 55 | | Re | cord: 8- | 10 (0-7 | , | | | | | | | Te | chn | ical | Fou | ls::N | ONE | 3PT% FT% GM FG% 3PT% FT% | 4-6 6-6 25-66 7-21 10-12 Bell Reb | |
| Fotal | m - 55 | | | cord: 8- | 10 (0-7 3P | FT | Re | bou | nds | For | uls | TP | Te | chn | | Fou | ls::N | | 3PT% FT% GM FG% 3PT% FT% Desc | 4-6 6-6 25-66 7-21 10-12 I Ball Reb | 66.7 ⁴ 100 ⁴ 37.9 ⁴ 33.3 ⁴ 83.3 ⁴ ounds: 3 |
| ubur | m - 55 Name | | Min | FG M-A | 10 (0-7 3P M-A | FT M-A | Re | bou | nds TOT | For | uls FD | TP | AS | TO | ST | Four Blo | cks | one | 3PT% FT% GM FG% 3PT% FT% Dead | 4-6 6-6 25-66 7-21 10-12 Bell Reb ing By P 3-13 | 66.7 100 37.9 33.3 83.3 ounds: 3 eriod 23.1 |
| ubur | m - 55 Name Precious Johnson | C | Min 22:44 | FG M-A 3-5 | 10 (0-7 3P M-A |) FT M-A | Re on | bou on 3 | nds TOT | For pr | uls FD | TP 6 | AS 0 | TO 3 | ST 1 | Blo Bs | cks | +/- | 3PT% FT% GM FG% 3PT% FT% Dead Shoot 1 st FG% 3PT% | 4-6 6-6 25-66 7-21 10-12 Bell Reb ing By P 3-13 2-4 | 96.7 ¹ 100 ² 37.9 ² 33.3 ² 83.3 ² ounds: 3 eriod 23.1 ¹ 50.0 ² |
| ubur | m - 55 Name Precious Johnson Sania Wells | G | Min 22:44 18:03 | FG M-A 3-5 1-5 | 10 (0-7 3P M-A 0-0 1-2 | FT M-A 0-2 0-0 | Re on 0 | bou on 3 0 | nds TOT 3 | For pr 3 | uls FD 2 | TP 6 3 | AS 0 0 | TO 3 | ST 1 0 | Blo BS 2 | cks | +/- -17 -16 | 3PT% FT% GM FG% 3PT% FT% Dead Shoot 1st FG% 3PT% FT% | 4-6 6-6 25-66 7-21 10-12 Ball Reb ing By P 3-13 2-4 2-2 | 96.7 ¹ 100 ¹ 37.9 ¹ 33.3 ² 83.3 ² ounds: 3 eriod 23.1 ¹ 50.0 ¹ 100 ¹ |
| NO. | m - 55 Name Precious Johnson Sania Wells Annie Hughes | G | Min 22:44 18:03 35:11 | FG M-A 3-5 1-5 2-10 | 10 (0-7 3P M-A 0-0 1-2 2-6 | FT M-A 0-2 0-0 1-2 | Re on 0 | bou on 3 0 3 | nds Tot 3 1 4 | For 97 3 0 2 | uls FD 2 1 3 | TP 6 3 7 | AS 0 0 3 | TO 3 0 2 | ST 1 0 0 | Blo BS 2 0 | cks BA 1 2 | +/- -17 -16 -12 | 3PT% FT% GM FG% 3PT% FT% Desc Shoot 1st FG% 3PT% FT% 2nd FG% | 4-6 6-6 25-66 7-21 10-12 Ball Reb ing By P 3-13 2-4 2-2 4-13 | 66.7 ¹ 100 ² 37.9 ² 33.3 ² 83.3 ² ounds: 3 eriod 23.1 ⁴ 50.0 ² 100 ² 30.8 ² |
| NO. 51 2 3 5 | m - 85 Name Precious Johnson Sania Wells Annie Hughes Alcha Coulbaby | GGG | Min 22:44 18:03 35:11 36:05 | FG M-A 3-5 1-5 2-10 4-12 | 10 (0-7 3P M-A 0-0 1-2 2-6 1-3 | FT M-A 0-2 0-0 1-2 5-6 | Rec 00 1 1 3 | bou on 3 0 3 8 | nds TOT 3 1 4 | For 97 3 0 2 4 | uls FD 2 1 3 5 | TP 6 3 7 | AS 0 0 3 2 | TO 3 0 2 5 | ST 1 0 0 4 | Blo BS 2 0 0 1 | cks BA 1 2 0 | +/- -17 -16 -12 -12 | 3PT% FT% GM FG% 3PT% FT% Dead Shoot 1st FG% 3PT% FT% 2nd FG% 3PT% | 4-6 6-6 25-66 7-21 10-12 Bell Reb ing By P 3-13 2-4 2-2 4-13 2-7 | 96.7 ¹ 100 ¹ 37.9 ¹ 33.3 ³ 90unds: 3 eriod 23.1 ¹ 50.0 ¹ 100 ¹ 30.8 ¹ 28.6 ¹ |
| NO. 51 2 3 5 23 | m - 55 Name Precious Johnson Sania Wells Annie Hughes Alcha Coulbaly Honesty Scott-Grayson | G | Min 22:44 18:03 35:11 36:05 35:29 | FG M-A 3-5 1-5 2-10 4-12 2-9 | 10 (0-7 3P M-A 0-0 1-2 2-6 1-3 2-5 | FT M-A 0-2 0-0 1-2 5-6 4-4 | Re on 0 1 1 3 | 500 mm 3 0 3 8 1 | nds тот 3 1 4 11 2 | For pr 3 0 2 4 3 | uls ro 2 1 3 5 | TP 6 3 7 14 10 | AS 0 0 3 2 0 | TO 3 0 2 5 1 | ST 1 0 0 4 0 | Bloss 2 0 0 1 0 | cks BA 1 2 0 1 | +/- -17 -16 -12 -12 -15 | 3PT% FT% GM FG% 3PT% Dead Shoot 1 st FG% 3PT% FT% 2 nd FG% 3PT% FT% | 4-6 6-6 7-21 10-12 Bell Reb ing By P 3-13 2-4 2-2 4-13 2-7 3-4 | 66.7' 100' 37.9' 33.3' 83.3' ounds: 3 eriod 23.1' 50.0' 100' 30.8' 28.6' 75' |
| NO. 51 2 3 5 23 12 | m - 55 Name Precious Johnson Sania Welts Annie Hughes Aicha Coulbaly Honesty Scott Grayson Mar'shaun Bostic | GGG | Min 22:44 18:03 35:11 36:05 35:29 15:09 | FG M-A 3-5 1-5 2-10 4-12 2-9 2-4 | 10 (0-7 3P M-A 0-0 1-2 2-6 1-3 2-5 0-0 | FT M-A 0-2 0-0 1-2 5-6 4-4 0-0 | Re 07 1 1 3 1 0 | 3 0 3 8 1 | nds 101 3 1 4 11 2 | For 3 0 2 4 3 2 | uls 2 1 3 5 3 0 | TP 6 3 7 14 10 4 | AS 0 0 3 2 0 4 | TO 3 0 2 5 1 1 | ST 1 0 0 4 0 1 | Blo 85 2 0 0 1 0 0 0 | cks BA 1 2 0 1 0 0 | +/- -17 -16 -12 -15 -5 | 3PT% FT% GM FG% 3PT% Dead Shoot 1** FG% 3PT% 2** FG% 3PT% FT% 3** FF% | 4-6 6-6 25-66 7-21 10-12 Ball Reb ling By P 3-13 2-4 2-2 4-13 2-7 3-4 6-12 | 66.7' 100' 37.9' 33.3' 83.3' ounds: 3 eriod 23.1' 50.0' 100' 30.8' 28.6' 75' |
| NO. 51 2 3 5 23 12 14 | m - 55 Name Precious Johnson Sania Welts Annie Hughes Aicha Coulbaly Honesty Scott Grayson Mar'shaun Bostic Jala Jordan | GGG | Min 22:44 18:03 35:11 36:05 36:29 15:09 17:16 | 3-5 1-5 2-10 4-12 2-9 2-4 4-7 | 10 (0-7 3P M-A 0-0 1-2 2-6 1-3 2-5 0-0 1-1 | 0-2 0-0 1-2 5-6 4-4 0-0 0-0 | Rec 00 1 1 1 3 1 0 2 | 3 0 3 8 1 1 | nds 101 111 112 15 | For pr 3 0 2 4 3 2 0 | 2 1 3 5 3 0 | TP 6 3 7 14 10 4 9 | AS 0 0 3 2 0 4 2 | TO 3 0 2 5 1 1 1 1 | ST 1 0 0 4 0 1 0 | Blo 85 2 0 0 1 0 0 0 0 | cks BA 1 2 0 1 0 0 1 | +/17 -16 -12 -12 -15 -5 5 | 3PT% FT% One of the control of the c | 4-6 6-6 25-66 7-21 10-12 (Ball Reb ling By P 3-13 2-4 2-2 4-13 2-7 3-4 6-12 1-2 | 96.7' 100' 37.9' 33.3' 83.3' ounds: 3 eriod 23.1' 50.0' 100' 28.6' 75' 50.0' 50.0' |
| NO. 51 2 3 5 23 12 14 0 | m - 55 Name Precious Johnson Sania Wells Annie Hughes Alcha Coulbaly Honesty Scott Grayson Mar'shaun Bostic Jala Jordan Amoura Graves | GGG | Min 22:44 18:03 35:11 36:05 35:29 15:09 17:16 04:47 | 3-5 1-5 2-10 4-12 2-9 2-4 4-7 0-1 | 10 (0-7 3P M-A 0-0 1-2 2-6 1-3 2-5 0-0 1-1 0-1 | 0-2 0-0 1-2 5-6 4-4 0-0 0-0 | Re on 1 1 3 1 0 2 0 | 3 0 3 8 1 1 3 1 | nds тот 3 1 4 11 2 1 5 1 | For 3 0 2 4 3 2 0 0 | 2 1 3 5 3 0 0 | TP 6 3 7 14 10 4 9 0 | AS 0 0 3 2 0 4 2 0 | TO 3 0 2 5 1 1 1 0 | ST 1 0 0 4 0 1 0 0 0 | Blo 85 2 0 0 1 0 0 0 0 0 | cks BA 1 2 0 1 0 0 1 0 0 | +/17 -16 -12 -12 -15 -5 -5 -2 | 3PT% FT% GM FG% 3PT% FT% Deac Shoot 1 st FG% 3PT% FT% 2 st FG% 3 st FG% 3 st FG% 3 st FG% 3 st FG% 3 st FG% | 4-6 6-6 25-66 7-21 10-12 Ball Reb Ing By P 3-13 2-4 2-2 4-13 2-7 3-4 6-12 1-2 4-6 | 96.7' 100' 37.9' 33.3' 83.3' ounds: 3 eriod 23.1' 50.0' 100' 30.8' 75' 50.0' 50.0' 66.7' |
| NO. 51 2 3 5 23 12 14 0 1 | m - 55 Name Precious Johnson Sania Welts Annie Hughes Aicha Coulbaby Honesty Scott-Grayson Mar'shaun Bostic Jala Jordan Amoura Graves Xania Wiggins | GGG | Min 22:44 18:03 35:11 36:05 36:29 15:09 17:16 | 3-5 1-5 2-10 4-12 2-9 2-4 4-7 | 10 (0-7 3P M-A 0-0 1-2 2-6 1-3 2-5 0-0 1-1 | 0-2 0-0 1-2 5-6 4-4 0-0 0-0 | Re 0R 0 1 1 3 1 0 2 0 0 | 3 0 3 8 1 1 3 1 2 | nds 101 11 2 1 5 1 2 | For pr 3 0 2 4 3 2 0 | 2 1 3 5 3 0 | TP 6 3 7 14 10 4 9 0 2 | AS 0 0 3 2 0 4 2 | TO 3 0 2 5 1 1 1 0 1 | ST 1 0 0 4 0 1 0 | Blo 85 2 0 0 1 0 0 0 0 | cks BA 1 2 0 1 0 0 1 | +/17 -16 -12 -12 -15 -5 5 | 3PT% FT% GM FG% 3PT% FT% Dead Shoot 1 st FG% 3PT% FT% 3 st FG% 3PT% FT% 4 th FG% | 4-6 6-6 25-66 7-21 10-12 Ball Reb ing By P 3-13 2-4 2-2 4-13 2-7 3-4 6-12 1-2 4-6 5-16 | 66.7 100 37.9 33.3 83.3 ounds: 3 eriod 23.1 50.0 100 30.8 28.6 75 50.0 66.7 31.3 |
| NO. 51 2 3 5 23 14 0 1 Team | m - 55 Name Precious Johnson Sarial Wells Arnia Hughes Alcha Coultaby Honesty Scott Grayson Marisham Boaria Jala Jordan Amoura Graves Xaria Wiggins n | GGG | Min 22:44 18:03 35:11 36:05 35:29 15:09 17:16 04:47 | 3-5 1-5 2-10 4-12 2-9 2-4 4-7 0-1 | 10 (0-7 3P M-A 0-0 1-2 2-6 1-3 2-5 0-0 1-1 0-1 | FT M-A 0-2 0-0 1-2 5-6 4-4 0-0 0-0 0-0 2-2 | Re on 1 1 3 1 0 2 0 0 0 2 | 3 0 3 8 1 1 3 1 2 2 | nds тот 3 1 4 11 2 1 5 1 2 4 | 97 3 0 2 4 3 2 0 0 1 | 2 1 3 5 3 0 0 0 | TP 6 3 7 14 10 4 9 0 2 0 | AS 0 0 3 2 0 4 2 0 2 | TO 3 0 2 5 1 1 1 0 1 1 | ST 1 0 0 4 0 1 0 0 0 | Blo 85 2 0 0 1 0 0 0 0 0 0 | cks BA 1 2 0 1 0 0 1 0 0 | +/17 -16 -12 -12 -15 -5 5 2 | 3PT% FT% GM FG% 3PT% FT% Dear Shoot 1st FG% 3PT% FT% 3PT% FT% 3PT% FT% 3PT% FT% 3PT% FT% 3PT% SPT% Ath FG% 3PT% ATH FG% | 4-6 6-6 25-66 7-21 10-12 Bell Reb ing By P 3-13 2-4 2-2 4-13 2-7 3-4 6-12 4-6 5-16 2-5 | 96.7' 100' 37.9' 33.3' 83.3' ounds: 3 eriod 23.1' 50.0' 100' 30.8' 28.6' 75' 50.0' 66.7' 31.3' 40.0' |
| NO. 51 2 3 5 23 12 14 0 1 | m - 55 Name Precious Johnson Sarial Wells Arnia Hughes Alcha Coultaby Honesty Scott Grayson Marisham Boaria Jala Jordan Amoura Graves Xaria Wiggins n | GGG | Min 22:44 18:03 35:11 36:05 35:29 15:09 17:16 04:47 | 3-5 1-5 2-10 4-12 2-9 2-4 4-7 0-1 | 10 (0-7 3P M-A 0-0 1-2 2-6 1-3 2-5 0-0 1-1 0-1 | FT M-A 0-2 0-0 1-2 5-6 4-4 0-0 0-0 0-0 2-2 | Re OR 0 1 1 3 1 0 2 0 0 | 3 0 3 8 1 1 3 1 2 | nds 101 11 2 1 5 1 2 | For 3 0 2 4 3 2 0 0 | 2 1 3 5 3 0 0 0 | TP 6 3 7 14 10 4 9 0 2 | AS 0 0 3 2 0 4 2 0 | TO 3 0 2 5 1 1 1 0 1 | ST 1 0 0 4 0 1 0 0 0 | Blo 85 2 0 0 1 0 0 0 0 0 | cks BA 1 2 0 1 0 0 1 0 0 | +/17 -16 -12 -12 -15 -5 -5 -2 | 3PT% FT% GM FG% 3PT% FT% Dead Shoot 1 st FG% 3PT% FT% 2 nd FG% 3PT% FT% 4 th FG% 3PT% FT% | 4-6 6-6 25-66 7-21 10-12 Ball Reb ling By P 3-13 2-4 2-2 4-13 2-7 3-4 6-12 1-2 4-5 1-6 5-16 2-5 3-4 | 96.7' 100' 37.9' 33.3' 83.3' ounds: 3 eriod 23.1' 50.0' 100' 30.8' 75' 50.0' 50.0' 75' 40.0' 75' |
| NO. 51 2 3 5 23 14 0 1 Team | m - 55 Name Precious Johnson Sarial Wells Arnia Hughes Alcha Coultaby Honesty Scott Grayson Marisham Boaria Jala Jordan Amoura Graves Xaria Wiggins n | GGG | Min 22:44 18:03 35:11 36:05 35:29 15:09 17:16 04:47 | 3-5 1-5 2-10 4-12 2-9 2-4 4-7 0-1 | 10 (0-7 3P M-A 0-0 1-2 2-6 1-3 2-5 0-0 1-1 0-1 | FT M-A 0-2 0-0 1-2 5-6 4-4 0-0 0-0 0-0 2-2 | Re on 1 1 3 1 0 2 0 0 0 2 | 3 0 3 8 1 1 3 1 2 2 | nds тот 3 1 4 11 2 1 5 1 2 4 | 97 3 0 2 4 3 2 0 0 1 | 2 1 3 5 3 0 0 0 | TP 6 3 7 14 10 4 9 0 2 0 | AS 0 0 3 2 0 4 2 0 2 | TO 3 0 2 5 1 1 1 0 1 1 1 1 1 1 1 1 1 1 1 1 1 1 1 | ST 1 0 0 4 0 1 0 0 0 0 | Blo 85 2 0 0 0 0 0 0 0 0 0 0 0 0 0 0 0 0 0 0 | cks BA 1 2 0 1 0 0 1 0 0 | +/17 -16 -12 -12 -15 -5 5 2 | 3PT% FT% Deac Shoot 1st FG% 3PT% FG% 3PT% FT% 3st FG% 3PT% FT% 4st FG% 3PT% FT% 4st FG% 3PT% FT% 4st FG% 3PT% FG% APT% FG% APT% FG% APT% FG% APT% FG% APT% FG% APT% F | 4-6 6-6 25-66 7-21 10-12 Ball Reb ling By P 3-13 2-4 2-2 4-13 2-7 3-4 6-12 1-2 4-6 5-16 2-5 3-4 18-54 | 98.7' 100' 37.9' 33.3' 33.3' 33.3' 33.3' 35.0' 3 |
| NO. 51 2 3 5 23 14 0 1 Team | m - 55 Name Precious Johnson Sarial Wells Arnia Hughes Alcha Coultaby Honesty Scott Grayson Marisham Boaria Jala Jordan Amoura Graves Xaria Wiggins n | GGG | Min 22:44 18:03 35:11 36:05 35:29 15:09 17:16 04:47 | 3-5 1-5 2-10 4-12 2-9 2-4 4-7 0-1 | 10 (0-7 3P M-A 0-0 1-2 2-6 1-3 2-5 0-0 1-1 0-1 | FT M-A 0-2 0-0 1-2 5-6 4-4 0-0 0-0 0-0 2-2 | Re on 1 1 3 1 0 2 0 0 0 2 | 3 0 3 8 1 1 3 1 2 2 | nds тот 3 1 4 11 2 1 5 1 2 4 | 97 3 0 2 4 3 2 0 0 1 | 2 1 3 5 3 0 0 0 | TP 6 3 7 14 10 4 9 0 2 0 | AS 0 0 3 2 0 4 2 0 2 | TO 3 0 2 5 1 1 1 0 1 1 1 1 1 1 1 1 1 1 1 1 1 1 1 | ST 1 0 0 4 0 1 0 0 0 0 | Blo 85 2 0 0 0 0 0 0 0 0 0 0 0 0 0 0 0 0 0 0 | cks BA 1 2 0 1 0 0 1 0 0 | +/17 -16 -12 -15 -5 5 2 10 | 3PT% FT% GM FG% 3PT% FT% Dead Shoot 1 st FG% 3PT% FT% 2 nd FG% 3PT% FT% 4 th FG% 3PT% FT% | 4-6 6-6 25-66 7-21 10-12 Ball Reb ling By P 3-13 2-4 2-2 4-13 2-7 3-4 6-12 1-2 4-5 1-6 5-16 2-5 3-4 | 66.7 ⁴ 100 ⁴ 37.9 ⁴ 33.3 ³ 83.3 ³ ounds: 3 |

| Biggest lead | - 4 | | | UK | Auburn | Period | i by | Peri | od S | cor | ing |
|------------------|---------------------------|-------------------------|---------------|----|--------|---------|------|------|------|-----|-----|
| 00 | 13 (2 nd 8:19) | | | 13 | 5 | | 1st | 2nd | 3rd | 4th | TOT |
| Best Scoring Run | 11(4th 2:30) | 7(2 nd 4:24) | Paint | 24 | 22 | | | | | | |
| Lead Changes | 2 | | Second Chance | 13 | 7 | UK | 20 | 9 | 12 | 26 | 67 |
| Times Tied | 4 | | Fast Breaks | 4 | 5 | Auburn | 10 | 10 | 17 | 16 | ee |
| Time with Lead | 34:09 | 03:02 | Bench | 14 | 15 | Aubuiii | 10 | 13 | 17 | 10 | 55 |

11

#21 KENTUCKY 84, #15 GEORGIA 76 - FINAL

Jan. 6, 2022 • Lexington, Ky. (Memorial Coliseum)

| | 7 22 gia - 76 | | Re | cord: 12 | | 9 | 1/05 | 22 M 021-2 | gia a emorial 12 Worn | Cols sen's | Bask | Lexis | | | | | | de: Des | verly Roberts, Br | Attendarian Hall, Ka | |
|------|-------------------------|---|-------|-----------|-----------|-----------|------|---------------|-----------------------------|---------------|----------|-------|----|------|------|-----|-----------|---------|---------------------|----------------------|----------------|
| NO. | Name | | Min | FG M-A | 3P M-A | FT M-A | | | nds TOT | | ro FD | | AS | то | ST | Blo | cks BA | 4/- | Shoot 1st FG% | ing By P 8-19 | eriod 42.19 |
| 20 | Jordan Isaacs | F | 16:24 | 0-3 | 0-0 | 1-2 | 2 | 6 | 8 | 1 | 2 | 1 | 1 | 1 | 1 | 0 | 1 | -1 | 3PT% | 1-3 | 33.39 |
| 14 | Jenna Staiti | C | 35:29 | 9-17 | 0-2 | 8-8 | 1 | 7 | 8 | 2 | 7 | 26 | 1 | 0 | 0 | 2 | 2 | -6 | FT% | 1-1 | 1009 |
| 3 | Sarah Ashlee Barker | G | 28:04 | 3-8 | 2-5 | 0-0 | 1 | 6 | 7 | 3 | 1 | 8 | 4 | 2 | 0 | 0 | 1 | 2 | 2 nd FG% | 6-11 | 54.59 |
| 4 | Mikayla Coombs | | 36:09 | 4-7 | 0-0 | 3-4 | 2 | 1 | 3 | 3 | 2 | 11 | 1 | 0 | 4 | 2 | 0 | -12 | 3PT% | 1-2 | 50.09 |
| 23 | Que Morrison | G | 35:54 | 4-9 | 0-1 | 6-6 | 1 | 1 | 2 | 3 | 5 | 14 | 6 | 6 | 3 | 0 | 0 | -8 | FT% | 4-6 | 66.79 |
| 35 | Javyn Nicholson | | 18:49 | 4-7 | 0-0 | 0-0 | 2 | 1 | 3 | 0 | 0 | 8 | 0 | 2 | 0 | 0 | 1 | 0 | 3rd FG% | 7-15 | 46.79 |
| 1 | Chloe Chapman | | 09:29 | 0-1 | 0-0 | 0-0 | 0 | 1 | 1 | 0 | 0 | 0 | 1 | 3 | 0 | 0 | 0 | 0 | 3PT% | 0-3 | 0.09 |
| 53 | Jillian Hollingshead | | 08:45 | 1-2 | 0-0 | 0-0 | 0 | 0 | 0 | 1 | 0 | 2 | 1 | 2 | 0 | 0 | 1 | -7 | FT% | 8-8 | 1009 |
| 21 | Reigan Richardson | | 10:57 | 3-6 | 0-2 | 0-0 | 0 | 2 | 2 | 1 | 0 | 6 | 0 | 2 | 0 | 0 | 1 | -8 | 4th FG% | 7-15 | 46.79 |
| Tear | n | | | | | | 3 | 1 | 4 | | | 0 | | 1 | | | | | 3PT% | 0.2 | 0.09 |
| Tota | ls | | | 28-60 | 2-10 | 18-20 | 12 | 26 | 38 | 14 | 17 | 76 | 15 | 19 | 8 | 4 | 7 | -8 | FT% | 5-5 | 1009 |
| | | | | | | | | | | | | | T | echr | ical | Fou | is::N | ONE | GM FG% | 28-60 | 46.79 |
| | | | | | | | | | | | | | | | | | | | 3PT% | 2-10 | 20.09 |
| | | | | | | | | | | | | | | | | | | | FT% | 18-20 | 90.09 |
| | | | | | | | | | | | | | | | | | | | Dear | Rall Reh | ounds: 2 |

| Kenti | ıcky - 84 | | Res | cord: 8- | 3 (1-0) | | | | | | | | | | | | | | | |
|-------|-------------------|---|-------|-----------|-----------|-----------|---|----|------------|----|-----|----|----|-----|------|-----|-------|-----|------------------|-----|
| NO. | . Name | | Min | FG M-A | 3P M-A | FT M-A | | | nds тот | | uls | ΤP | AS | то | ST | | EA. | +/- | Shoot 1st FG% | ing |
| 44 | Dre'una Edwards | F | 37:25 | 7-12 | 0.2 | 3-4 | 0 | 6 | 6 | 4 | 2 | 17 | 5 | 1 | 0 | 4 | 0 | 13 | 3PT% | |
| 3 | Jazmine Massengil | G | 36:59 | 3-8 | 1-3 | 0.2 | 1 | 3 | 4 | 1 | 1 | 7 | 1 | 2 | 2 | 1 | 0 | 4 | FT% | |
| 10 | Rhyne Howard | G | 37:48 | 12-20 | 1-4 | 5-5 | 2 | 3 | 5 | 2 | 6 | 30 | 1 | 3 | 3 | 1 | 1 | 6 | 2nd FG% | 9 |
| 11 | Jada Walker | G | 27:26 | 6-11 | 3-4 | 0-0 | 0 | 1 | 1 | 4 | 1 | 15 | 1 | 1 | 2 | 0 | 2 | 14 | 3PT% | |
| 12 | Treasure Hunt | G | 31:06 | 4-7 | 0-1 | 0-0 | 1 | 2 | 3 | 2 | 2 | 8 | 3 | 1 | 1 | 1 | 0 | -4 | FT% | |
| 00 | Olivia Owens | | 03:55 | 1-4 | 0-0 | 0-0 | 0 | 1 | 1 | 2 | 0 | 2 | 0 | 1 | 0 | 0 | 1 | 0 | and FG% | |
| 1 | Robyn Benton | | 18:48 | 2-5 | 0-2 | 1-2 | 0 | 2 | 2 | 1 | 2 | 5 | 4 | 1 | 2 | 0 | 0 | 1 | 3PT% | |
| 21 | Nyah Leveretter | | 06:33 | 0-0 | 0-0 | 0-0 | 0 | 0 | 0 | 1 | 0 | 0 | 0 | 0 | 1 | 0 | 0 | 6 | FT% | |
| Tea | m | | | | | | 1 | 1 | 2 | П | | 0 | | 1 | | | | | 4th FG% | - 1 |
| Tota | nls | | | 35-67 | 5-16 | 9-13 | 5 | 19 | 24 | 17 | 14 | 84 | 15 | 11 | 11 | 7 | 4 | 8 | 3PT% | |
| | | | | | | | | | | | | | T | chr | ical | Fou | ls::N | ONE | FT% | |
| | | | | | | | | | | | | | | | | | | | GM FG% | 3 |
| | | | | | | | | | | | | | | | | | | | 3PT% | 5 |
| | | | | | | | | | | | | | | | | | | | FT% | 9 |

| | UG | UK | | *** | **** | _ | | | | | |
|------------------|-------------------------|--------------------------|---------------|-----|------|-----|-------|------|------|-------|-------|
| minoral to a d | | e condition of | Points from | UG | UK | Per | iod I | by P | erio | d Sci | oring |
| | | 8 (2 nd 2:44) | Turnovers | 14 | 20 | | 1st | 2nd | 3rd | 4th | TOT |
| Best Scoring Run | 6(2 nd 8:08) | 8(1 st 4:50) | Paint | 44 | 48 | ug | | | 22 | | |
| Lead Changes | | 9 | Second Chance | 8 | 4 | UG | 18 | 17 | 22 | 19 | 76 |
| Times Tied | _ | 12 | Fast Breaks | 10 | 13 | UK | 20 | 19 | 19 | 20 | 84 |
| Time with Lead | 07:22 | 26:24 | Bench | 16 | 7 | UK | 20 | 15 | 15 | 20 | 04 |

#23 KENTUCKY 52, FLORIDA 77 - FINAL

Jan. 20, 2022 • Lexington, Ky. (Memorial Coliseum)

| | 744 | | Re | cord: 14 | 1-5 (4-2 | | F | lorie | ketbal da at morial 2 Wom | Ke | ntu | cky | | | | | Offic | late: K | ievin Pethtel, Karl | Game Di Attent | dance: 3,3 |
|------|------------------------|---|--------------|-------------|------------|-----|---|-------|------------------------------------|----|-----|-----|----|----|----|-----|-----------|---------|---------------------|-------------------|------------|
| | | | Min | FG | 3P M-A | FT | | | inds | | uls | ΤP | AS | то | ST | Blo | cks RA | +/- | Shootii | ng By P | |
| | Name Jordyn Merritt | E | Min 24:38 | M-A 5-11 | M-A 0-0 | 0-0 | 2 | 3 | 5 | 2 | 1 | 10 | 0 | 4 | 1 | 1 | 3 | 27 | 1 ⁸⁶ FG% | 7-17 | 41.29 |
| 25 | Faith Dut | | 14:40 | 2-4 | 0-0 | 0-0 | 2 | 2 | 4 | 2 | 0 | 4 | 0 | 0 | 0 | 4 | 0 | 18 | FT% | 44 | 1009 |
| 1 | Kiara Smith | G | | 10-18 | 1-3 | 4-5 | 1 | 7 | 8 | 3 | 3 | 25 | 6 | 6 | 1 | 0 | 1 | 28 | 2 nd FG% | 9.15 | 60.09 |
| 4 | Zipporah Broughton | G | 28:49 | 5-11 | 1-4 | 2-2 | 1 | 6 | 7 | 3 | 2 | 13 | 5 | 4 | 3 | 2 | 0 | 18 | 3PT% | 2.3 | 66.79 |
| 15 | Nina Rickards | G | 23:00 | 0-2 | 0-0 | 0-0 | 2 | 6 | 8 | 2 | 0 | 0 | 1 | 2 | 0 | 1 | 1 | 12 | FT% | 4-4 | 1009 |
| 5 | Alberte Rimdal | | 24:54 | 5-6 | 5-6 | 0-0 | 0 | 1 | 1 | 3 | 0 | 15 | 1 | 2 | 0 | 0 | 0 | 10 | and EGS. | 6.14 | 42.99 |
| 13 | Floor Toonders | | 14:03 | 2-2 | 0-0 | 0-0 | 0 | 5 | 5 | 1 | 1 | 4 | 2 | 0 | 0 | 0 | 0 | 5 | 3PT% | 3.4 | 75.09 |
| 14 | Kristina Moore | | 11:51 | 0-1 | 0-1 | 0-0 | 1 | 2 | 3 | 1 | 1 | 0 | 0 | 1 | 0 | 0 | 0 | 6 | FT% | 0-0 | 09 |
| 00 | Taliyah Wyche | | 03:53 | 0-0 | 0-0 | 0-0 | 0 | 1 | 1 | 1 | 0 | 0 | 1 | 1 | 0 | 1 | 0 | 1 | 4th FG% | 8-12 | 66.79 |
| 11 | Emanuely de Oliveira | | 13:03 | 0-2 | 0-1 | 4-4 | 1 | 1 | 2 | 0 | 3 | 4 | 2 | 2 | 0 | 0 | 1 | -3 | 3PT% | 0-0 | 0.09 |
| 20 | Jeriah Warren | | 03:13 | 0-0 | 0-0 | 0-0 | 0 | 0 | 0 | 0 | 0 | 0 | 0 | 0 | 0 | 0 | 0 | 8 | FT% | 2-3 | 66.79 |
| 2 | Tatyana Wyche | | 03:06 | 1-1 | 0-0 | 0-0 | 0 | 0 | 0 | 0 | 0 | 2 | 0 | 0 | 0 | 0 | 0 | -5 | GM FG% | 30-58 | 51.79 |
| Tear | | | | | | | 2 | 2 | 4 | | | 0 | | 0 | | | | | 3PT% | 7-15 | 46.79 |
| Tota | le | | | 30-58 | | | | | 48 | | | | | | | 9 | | 25 | FT% | 10-11 | 90.99 |

| | | | | FG | 3P | FT | Re | bou | ınds | Fo | uls | ** | •• | то | | Blo | cks | 4/- |
|------|--------------------|---|-------|-------|------|-------|----|-----|------|----|-----|----|----|------|------|-----|-------|-----|
| NO. | Name | | Min | M-A | M-A | M-A | on | DR | TOT | PF | FD | IP | AS | 10 | 51 | 85 | BA | +/- |
| 00 | Olivia Owens | С | 14:18 | 1-4 | 0-0 | 0-0 | 0 | 0 | 0 | 1 | 3 | 2 | 0 | 0 | 0 | 1 | 1 | -15 |
| 3 | Jazmine Massengill | G | 36:06 | 3-10 | 0-1 | 4-4 | 0 | 3 | 3 | 2 | 2 | 10 | 2 | 3 | 1 | 0 | 0 | -18 |
| 10 | Rhyne Howard | G | 37:01 | 7-21 | 2-6 | 1-2 | 3 | 7 | 10 | 2 | 3 | 17 | 3 | 1 | 0 | 3 | 3 | -23 |
| 11 | Jada Walker | G | 33:04 | 4-13 | 2-4 | 2-4 | 1 | 3 | 4 | 1 | 5 | 12 | 2 | 3 | 3 | 0 | 3 | -24 |
| 12 | Treasure Hunt | G | 26:53 | 2-13 | 0-5 | 5-6 | 3 | 3 | 6 | 1 | 3 | 9 | 1 | 3 | 3 | 1 | 1 | -22 |
| 1 | Robyn Benton | | 07:58 | 0-0 | 0-0 | 0-0 | 0 | 0 | 0 | 0 | 0 | 0 | 0 | 0 | 0 | 0 | 0 | -1 |
| 21 | Nyah Leveretter | | 30:33 | 1-3 | 0-0 | 0-0 | 2 | 0 | 2 | 4 | 0 | 2 | 0 | 2 | 0 | 1 | 1 | -7 |
| 34 | Emma King | | 14:07 | 0-2 | 0-2 | 0-0 | 0 | 0 | 0 | 0 | 2 | 0 | 0 | 1 | 0 | 0 | 0 | -15 |
| Tear | n | | • | • | | | 5 | 1 | 6 | Г | | 0 | | 1 | | • | | |
| Tota | is | | | 18-66 | 4-18 | 12-16 | 14 | 17 | 31 | 11 | 18 | 52 | 8 | 14 | 7 | 6 | 9 | -25 |
| | | | | • | | | | | | | | | Т | schr | ical | Fou | le::N | ION |
| | | | | | | | | | | | | | | | | | | |

| | UF | UK | Points from | UF | UK | | | n | | | orina |
|------------------|---------------------------|---------------------------|---------------|----|----|------|----|----|----|----|-------|
| Biggest lead | 29 (3 rd 4:49) | 0 (1 st 10:00) | Turnovers | 15 | 16 | | | | | | TOT |
| Best Scoring Run | 11(3rd 8:34) | 9(4 th 9:01) | Paint | 40 | 16 | | - | | | | |
| Lead Changes | - | Ó | Second Chance | 12 | 8 | UF | 20 | 24 | 15 | 18 | 77 |
| Times Tied | | 1 | Fast Breaks | 6 | 6 | IIIV | 10 | 10 | 11 | 16 | 52 |
| Time with I and | 27:45 | 00-00 | Bench | 25 | 2 | UN | 10 | 10 | | 10 | O42 |

KENTUCKY 57, VANDERBILT 65 - FINAL

Jan. 27, 2022 • Nashville, Tenn. (Memorial Gymnasium)

| NCAA | | Re | cord: 9 | 8 (2-5) | | Ke | ntu 2 Mer | ketbal cky a norial C 2 Worr | t V | and | lerb | ilt | | | 0 | fficial | n: Brise | n Garland, Karer | Game I Game I Atte |
|----------------------|---|----------------|------------|------------|-------|----|--------------|---------------------------------------|-----|-----|------|-----|------|------|-----|---------|----------|---------------------|--------------------------|
| | | | FG | 3P | FT | | | nds | | | ΤP | AS | то | ST | | cks | +/- | | ng By I |
| NO. Name | _ | Min | M-A 3-3 | M-A 0-0 | M-A | OR | DR | тот | PF | FD | ι. | ÷ | ÷ | | 85 | BA O | - | 1 st FG% | 5-10 |
| 21 Nyah Leveretter | | 37:09 25:52 | 1-3 | 0-0 | 1-1 | 2 | 3 | 5 | 3 | 2 | 7 | 1 | 4 | 0 | 0 | | -7 | 3PT% | 0-4 |
| 00 Olivia Owens | С | | | | | 2 | | 0 | | | 4 | U | | U | U | 0 | -/ | FT% | 5-6 |
| 3 Jazmine Massengill | | 36:17 | 0-7 | 0-4 | 2-4 | 1 | 6 | 7 | 2 | 3 | 2 | 6 | 4 | 2 | 1 | 0 | -2 | 2nd FG% | 5-13 |
| 10 Rhyne Howard | | 39:09 | 8-17 | 4-8 | 5-5 | 2 | 8 | 10 | 4 | 4 | 25 | 1 | 2 | 5 | 2 | 0 | -9 | 3PT% | 3-6 |
| 11 Jada Walker | G | 34:36 | 5-13 | 0-3 | 0-0 | 1 | 3 | 4 | 5 | 0 | 10 | 0 | 7 | 0 | 0 | 1 | -15 | FT% | 0.0 |
| 34 Emma King | | 26:57 | 4-12 | 1-8 | 0-0 | 2 | 1 | 3 | 1 | 0 | 9 | 2 | 5 | 1 | 2 | 0 | 0 | and FG% | 6-17 |
| Team | | • | | | | 6 | 2 | 8 | | | 0 | | 2 | | | | | 3PT% | 1-5 |
| Totals | | | 21-55 | 5-23 | 10-12 | 15 | 27 | 42 | 17 | 10 | 57 | 10 | 25 | 9 | 11 | 1 | -8 | FT% | 5-6 |
| | | | | | | | | | | | | T | echr | ical | Fou | ls::N | ONE | 4th FG% | 5-15 |
| | | | | | | | | | | | | | | | | | | 3PT% | 1-8 |

| | | | | FG | 3P | FT | Re | bou | nds | Fo | uls | TD | AS | то. | ет | Blo | cks | 46 |
|------|-------------------|---|-------|-------|------|------|----|-----|-----|----|-----|----|----|-----|----|-----|-----|-----|
| NO. | Name | | Min | M-A | M-A | M-A | on | DR | TOT | PF | FD | | МО | 10 | 31 | 85 | BA | */* |
| 15 | Brinae Alexander | F | 37:56 | 9-19 | 6-11 | 2-3 | 3 | 2 | 5 | 2 | 4 | 26 | 3 | 2 | 0 | 0 | 3 | 13 |
| 50 | Kaylon Smith | F | 22:11 | 4-8 | 0-0 | 0-0 | 1 | 3 | 4 | 3 | 0 | 8 | 1 | 3 | 0 | 0 | 1 | 2 |
| 3 | Jordyn Cambridge | G | 39:09 | 4-9 | 0.2 | 1-2 | 0 | 3 | 3 | 3 | 3 | 9 | 6 | 6 | 8 | 1 | 0 | 10 |
| 12 | Demi Washington | G | 27:00 | 1-6 | 0-0 | 2-2 | 1 | 2 | 3 | 0 | 2 | 4 | 1 | 0 | 1 | 0 | 4 | 8 |
| 23 | Iyana Moore | G | 40:00 | 3-15 | 1-4 | 2-6 | 1 | 4 | 5 | 0 | 3 | 9 | 2 | 0 | 2 | 0 | 2 | 8 |
| 35 | Sacha Washington | | 26:42 | 4-9 | 0-0 | 1-2 | 8 | 4 | 12 | 2 | 5 | 9 | 0 | 3 | 0 | 0 | 1 | 8 |
| 5 | Yaubryon Chambers | | 04:07 | 0-0 | 0-0 | 0-0 | 0 | 0 | 0 | 0 | 0 | 0 | 0 | 0 | 0 | 0 | 0 | -2 |
| 13 | De'Mauri Flournoy | | 00:51 | 0-0 | 0-0 | 0-0 | 0 | 0 | 0 | 0 | 0 | 0 | 0 | 0 | 0 | 0 | 0 | -2 |
| 21 | Bella LaChance | | 02:04 | 0-0 | 0-0 | 0-0 | 0 | 0 | 0 | 0 | 0 | 0 | 0 | 0 | 0 | 0 | 0 | -8 |
| Tean | n | | | | • | | 3 | 1 | 4 | | | 0 | | 0 | | | | _ |
| Tota | İs | | | 25-66 | 7-17 | 8-15 | 17 | 19 | 36 | 10 | 17 | 65 | 13 | 14 | 11 | 1 | 11 | 8 |

| | KTY | VDY | Points from | LCTV | VDY | _ | | | | | |
|------------------|-------------|---------------------------|---------------|------|-----|------|------|-------|------|-----|-------|
| Biggest lead | | | Points from | KIT | | Peri | od b | ny Pe | riod | Sco | oring |
| | | 10 (3 rd 6:57) | Turnovers | 9 | 23 | | 1st | 2nd | 3rd | 4th | |
| Best Scoring Run | 7(1st 6:43) | 8(1 st 4:40) | Paint | 26 | 26 | | | | | | |
| Lead Changes | | 10 | Second Chance | 13 | 16 | KTY | 15 | 13 | 18 | 11 | 57 |
| Times Tied | | 2 | Fast Breaks | 10 | 10 | VDY | 17 | 18 | 17 | 10 | 65 |
| Time with Lead | 04:41 | 34:01 | Bench | 9 | 9 | VD1 | " | 10 | 17 | 13 | 65 |

18

2021-22 GAME REVIEWS

KENTUCKY 69, #12 LSU 78 - FINAL

Jan. 30, 2022 • Baton Rouge, La. (PMAC)

| | 244), sky - 69 | | Rei | cord: 9- | (2-6) | | 22 Ma | Ke | sketbs ntuc ch Asse 22 Wor | ky a | t L | SU ter, Ba | don Ro | uge | | от | cials: | Dee K | untner, | Frank Ste | Game D Atten | ime: 1:00 Pt. uration: 1:5 dance: 8,73 nothy Green |
|------|-------------------|---|-------|----------|-------|------|-------|-----|-------------------------------------|------|-----|---------------|--------|------|-------|-----|--------|-------|---------|-----------|-----------------|---|
| | | | | FG | 3P | FT | Re | bot | inds | Fo | uls | ΤP | AS | ** | ~~ | Blo | cks | 46 | П | Shooti | ng By P | eriod |
| NO. | Name | | Min | M-A | M-A | M-A | on | DR | TOT | PF | FD | IP | AS | 10 | 51 | BS | BA | +/- | 1* | FG% | 7-16 | 43.8% |
| 00 | Olivia Owens | С | 19:00 | 1-2 | 0-0 | 0-0 | 1 | 2 | 3 | 3 | 0 | 2 | 0 | 2 | 0 | 1 | 0 | 0 | Ш | 3PT% | 1-5 | 20.0% |
| 10 | Rhyne Howard | G | 37:49 | 9-19 | 1-7 | 4-6 | 3 | 9 | 12 | 2 | 4 | 23 | 3 | 3 | 0 | 1 | 1 | -9 | Ш | FT% | 2-2 | 100% |
| 11 | Jada Walker | G | 36:47 | 7-13 | 4-5 | 3-3 | 0 | 1 | 1 | 4 | 2 | 21 | 3 | 6 | 2 | 0 | 2 | -6 | 20 | FG% | 7-11 | 63.6% |
| 12 | Treasure Hunt | G | 22:35 | 1-2 | 0-0 | 0-0 | 2 | 3 | 5 | 2 | 0 | 2 | 2 | 0 | 1 | 1 | 0 | -18 | Ш | 3PT% | 2-4 | 50.0% |
| 34 | Emma King | G | 33:47 | 3-6 | 1-2 | 0-0 | 0 | 1 | 1 | 2 | 2 | 7 | 0 | 2 | 0 | 1 | 0 | -6 | Ш | FT% | 1-2 | 50% |
| | Nyah Leveretter | | 23:32 | 2-3 | 0-0 | 0-0 | 1 | 3 | 4 | 4 | 0 | 4 | 0 | 0 | 0 | 1 | 0 | 7 | 30 | FG% | 8-13 | 61.5% |
| 44 | Dre'una Edwards | | 26:30 | 4-9 | 1-3 | 1-2 | 1 | 7 | 8 | 5 | 4 | 10 | 0 | 5 | 0 | 1 | 0 | -13 | Ш | 3PT% | 1-3 | 33.3% |
| Tear | n | | | | | | 1 | 0 | 1 | Г | | 0 | | 1 | | | | | Ш | FT% | 2-3 | 66.7% |
| Tota | ls | | | 27-54 | 7-17 | 8-11 | 9 | 26 | 35 | 22 | 12 | 69 | 8 | 19 | 3 | 6 | 3 | -9 | 411 | FG% | 5-14 | 35.7% |
| | | | | | | | | | | | | | Т | echi | nical | Fou | is:/ | IONE | | 3PT% | 3-5 | 60.0% |
| | | | | | | | | | | | | | | | | | | | 1 | FT% | 3-4 | 75% |
| | | | | | | | | | | | | | | | | | | | GI | AFG% | 27-54 | 50.0% |
| | | | | | | | | | | | | | | | | | | | 1 | 3PT% | 7-17 | 41.2% |
| | | | | | | | | | | | | | | | | | | | | FT% | 8-11 | 72.7% |

| su. | 78 | | Res | ord: 18 | | | | | | | | | | | | | | | | | | |
|-------------|-----------------|---|-------|---------|-----|-------|----|-----|------|----|-----|----|----|------|-------|-----|------|-----|---------|----------|---------|--------|
| | | | | FG | 3P | FT | Re | bou | ınds | Fo | uls | TD | AS | TO | ет | Blo | cks | +/- | | | By Po | |
| NO. | Name | | Min | M-A | M-A | M-A | OR | DR | TOT | PF | FD | | ~~ | | ٠. | 85 | BA | 47- | 1st FG9 | 6 9 | 9-19 | 47.4 |
| 0 | Autumn Newby | F | 31:35 | 0-3 | 0.0 | 3-4 | 1 | 5 | 6 | 4 | 3 | 3 | 0 | 1 | 0 | 1 | 2 | 16 | 3PT | % : | 2-2 | 100.0 |
| 24 | Faustine Alfuwa | С | 38:58 | 5-12 | 0-0 | 4-6 | 4 | 4 | 8 | 2 | 4 | 14 | 1 | 0 | 1 | 2 | 2 | 9 | FT9 | . : | 3-7 | 42.5 |
| 1 | Jailin Cherry | | 38:02 | | 0-0 | 1-2 | 2 | 4 | 6 | 1 | 5 | 11 | 6 | 2 | 3 | 0 | 0 | 3 | 2nd FG9 | 6 3 | 3-14 | 21.4 |
| 3 | Khayla Pointer | G | 37:49 | 9-19 | 3-4 | 7-8 | 2 | 3 | 5 | 1 | 5 | 28 | 2 | 2 | 2 | 0 | 1 | 6 | 3PT | % . | 1-1 | 100.0 |
| 45 | Alexis Morris | G | 40:00 | 8-16 | 2-4 | 2-4 | 0 | 2 | 2 | 3 | 4 | 20 | 4 | 1 | 0 | 0 | 0 | 9 | FT9 | 6 : | 3-4 | 75 |
| | Ryann Payne | | 04:09 | 1-2 | 0-0 | 0-0 | 0 | 0 | 0 | 1 | 0 | 2 | 0 | 1 | 0 | 0 | 0 | 9 | 3rd FGS | 6 7 | 7-18 | 38.5 |
| 32 | Awa Trasi | | 09:27 | 0-1 | 0-0 | 0-0 | 4 | 0 | 4 | 0 | 1 | 0 | 0 | 1 | 0 | 0 | 1 | -7 | 3PT | % | 1-2 | 50.0 |
| Fean | 1 | | | | | | 1 | 2 | 3 | | | 0 | | 0 | | | | | FT9 | 6 1 | 0.0 | |
| Tota | ls | | | 28-64 | 5-8 | 17-24 | 14 | 20 | 34 | 12 | 22 | 78 | 13 | 8 | 6 | 3 | 6 | 9 | 4th FG9 | 6 9 | 9-13 | 69.2 |
| | | | | | | | | | | | | | T | echr | nical | Fou | s::N | ONE | 3PT | % | 1-3 | 33.3 |
| | | | | | | | | | | | | | | | | | | | FT9 | 6 1 | 1-13 | 84.6 |
| | | | | | | | | | | | | | | | | | | | GM FG9 | 6 2 | 8-64 | 43.8 |
| | | | | | | | | | | | | | | | | | | | 3PT | | 5-8 | 62.5 |
| | | | | | | | | | | | | | | | | | | | FT9 | 6 1 | 7-24 | 70.8 |
| | | | | | | | | | | | | | | | | | | | - 0 | and Date | II Daha | - made |

| | HKY | LSU | | | | | | | | | |
|------------------|-------------------------|-------------------------|---------------|-----|-----|------|------|------|------|----|-------|
| | | | Points from | UKY | LSU | Peri | od b | v Pe | riod | So | orina |
| | | | Turnovers | 8 | 22 | | | | | | TOT |
| Best Scoring Run | 8(3 rd 0:01) | 6(3 rd 7:53) | Paint | 26 | 34 | UKY | | | | | |
| Lead Changes | | 5 | Second Chance | 16 | 22 | UKY | 17 | 17 | 19 | 16 | 69 |
| Times Tied | | 7 | Fast Breaks | 7 | 16 | LSU | 00 | 40 | 40 | 00 | 78 |
| Time with I ead | 11-16 | 24-64 | Rench | 1// | 2 | LSU | 23 | 10 | 15 | 30 | 78 |

KENTUCKY 67, ALABAMA 63 - FINAL

Feb. 13, 2022 • Tuscaloosa, Ala, (Coleman Coliseum)

| | 244 cky - 67 | | Re | cord: 10 | -11 (3- | α | Ke | entu 2 Col | icky eman C 2 Worn | at A | Alab | am | 3 | | | or | ficials | : Mark | Zentz | . Angelica | Game Du Attend | mec 1:00 P1 pration: 1:4 dance: 2,04 aggie Tierra |
|------|-------------------|---|--------------|-----------|-----------|-----------|----|---------------|--------------------------|------|------|----|----|-----|------|-----|-----------|--------|-------|-------------|-------------------|--|
| | Name | | Min | FG M-A | 3P M-A | FT M-A | | | nds TOT | | | ΤP | AS | то | ST | Blo | cks BA | 4/- | Γ. | Shooti | ng By Pı | |
| | Olivia Owens | _ | MIN 11:38 | 0-3 | 0-0 | 2-2 | 2 | DIR | 3 | PT. | FU | 2 | 0 | - | 0 | 85 | DA | -12 | 1" | SPT% | 9-20 | 45.0% 25.0% |
| | Jazmine Massengil | G | 32:58 | 3-8 | 0-0 | 0-1 | 1 | 2 | 3 | 2 | 1 | 6 | 5 | 1 | 0 | 1 | 1 | 10 | | 3P1% FT% | 0.0 | 25.0% |
| | Rhyne Howard | | 29:19 | 3-10 | 0-2 | 3-4 | 2 | 7 | 9 | 3 | 3 | 9 | 1 | 2 | 1 | 3 | 0 | -5 | ١ | d FG% | 4-20 | 20.0% |
| | Jada Walker | | 23:37 | 2-8 | 0-1 | 0-0 | 0 | 1 | 1 | 0 | 0 | 4 | 1 | 4 | 2 | 1 | 0 | -13 | 2" | 3PT% | 0.7 | 0.0% |
| 12 | Treasure Hunt | G | | 3-4 | 1-1 | 0-0 | 0 | 1 | 1 | 2 | 1 | 7 | 1 | 1 | 0 | 0 | 0 | -7 | | FT% | 2-2 | 100% |
| 34 | Emma King | _ | 19:00 | 1-4 | 0-2 | 0-0 | 0 | 2 | 2 | 0 | 1 | 2 | 4 | 0 | 1 | 0 | 0 | 9 | -0.0 | FG% | 7,17 | 41.2% |
| | Dre'una Edwards | | 28:38 | 10-23 | 1-5 | 3-3 | 4 | 3 | 7 | 2 | 4 | 24 | 2 | 0 | 3 | 0 | 3 | 14 | 3 | 397% | 1.3 | 33.3% |
| 21 | Nyah Leveretter | | 19:44 | 3-5 | 0-0 | 2-2 | 1 | 6 | 7 | 3 | 2 | 8 | 1 | 3 | 3 | 1 | 0 | 13 | | FT% | 1.1 | 100% |
| 1 | Robyn Benton | | 16:47 | 2-7 | 1-4 | 0-0 | 0 | 1 | 1 | 0 | 0 | 5 | 0 | 1 | 1 | 0 | 1 | 11 | .11 | | 7,15 | 46.7% |
| Tean | n | | | | | | 6 | 1 | 7 | | | 0 | | 0 | | | | | - | 3PT% | 1.3 | 33.3% |
| Tota | ls | | | 27-72 | 3-17 | 10-12 | 16 | 25 | 41 | 13 | 13 | 67 | 15 | 13 | 11 | 7 | 6 | 4 | | FT% | 7-9 | 77.8% |
| | | | | • | | | | | | | | | Te | chn | ical | Fou | ls::N | ONE | GI | M FG% | 27-72 | 37.5% |
| | | | | | | | | | | | | | | | | | | | П | 3PT% | 3-17 | 17.6% |
| | | | | | | | | | | | | | | | | | | | | FT% | 10.12 | 83.3% |

| Maba | ma - 63 | | Re | cord: 12 | -11 (3 | 9) | | | | | | | | | | | | | _ | | | |
|------|-------------------|---|-------|----------|--------|-------|----|-----|------|----|-----|----|----|------|------|-----|-------|-----|-----|---------|-----------|---------|
| | | | | FG | 3P | FT | Re | bou | ınds | Fo | uls | TD | AS | TO | ет | Blo | icks | 4/- | Г | Shootii | ng By Po | riod |
| | Name | | Min | M-A | M-A | M-A | on | DR | TOT | PF | FD | " | МЗ | 10 | 31 | BS | BA | +1* | 18 | FG% | 9-14 | 64.3 |
| 33 | Khyla Wade-Warren | F | 12:27 | 0-2 | 0-0 | 0-0 | 2 | 2 | 4 | 0 | 1 | 0 | 0 | 0 | 0 | 0 | 1 | 5 | | 3PT% | 2-4 | 50.0 |
| | Megan Abrams | G | 36:13 | 7-17 | 1-4 | 6-6 | 0 | 4 | 4 | 2 | 4 | 21 | 0 | 4 | 1 | 0 | 3 | 4 | | FT% | 0.0 | 0 |
| 2 | JaMya Mingo-Young | G | 36:42 | 6-10 | 2-3 | 2-2 | 2 | 8 | 10 | 3 | 2 | 16 | 4 | 2 | 2 | 0 | 0 | -3 | 27 | FG% | 2-11 | 18.2 |
| 5 | Hannah Barber | G | 36:28 | 2-7 | 1-6 | 0-0 | 0 | 3 | 3 | 2 | 2 | 5 | 0 | 3 | 0 | 0 | 0 | -5 | | 3PT% | 0.4 | 0.0 |
| 23 | Brittany Davis | G | 37:19 | 4-16 | 0-6 | 4-4 | 1 | 5 | 6 | 3 | 3 | 12 | 1 | 3 | 2 | 0 | 3 | -2 | | FT% | 4-5 | 80 |
| 31 | Jada Rice | | 25:56 | 4-7 | 0-0 | 0-0 | 3 | 5 | 8 | 2 | 0 | 8 | 0 | 3 | 2 | 5 | 0 | -13 | 30 | FG% | 5-15 | 33.3 |
| 4 | Taylor Sutton | | 06:54 | 0-0 | 0-0 | 0-0 | 0 | 0 | 0 | 0 | 0 | 0 | 1 | 1 | 0 | 0 | 0 | -6 | П | 3PT% | 2-4 | 50.0 |
| 12 | Allie Craig Cruce | | 08:01 | 0-0 | 0-0 | 1-2 | 0 | 2 | 2 | 1 | 1 | 1 | 0 | 0 | 0 | 1 | 0 | 0 | | FT% | 4.4 | 100 |
| Tean | n | | | | | | 3 | 2 | 5 | | | 0 | | 2 | | | | | att | FG% | 7-19 | 36.8 |
| Tota | ls | | | 23-59 | 4-19 | 13-14 | 11 | 31 | 42 | 13 | 13 | 63 | 6 | 18 | 7 | 6 | 7 | -4 | ľ | 3PT% | 0-7 | 0.0 |
| | | | | | | | | | | | | | T | echr | ical | Fou | ls::N | ONE | | FT% | 5-5 | 100 |
| | | | | | | | | | | | | | | | | | | | GI | I FG% | 23-59 | 39.0 |
| | | | | | | | | | | | | | | | | | | | | 3PT% | 4-19 | 21.1 |
| | | | | | | | | | | | | | | | | | | | 1 | FT% | 13-14 | 92.9 |
| | | | | | | | | | | | | | | | | | | | _ | Dead | Ball Rebo | unds: 1 |

| | UK | UA | | | | | | | | | |
|------------------|-------------------------|-------------------------|---------------|----|----|------|------|------|-------|-----|-------|
| | | | Points from | UK | UA | Dax | ad I | av D | ani a | 104 | orina |
| Biggest lead | 4 (3rd 2:10) | 9 (14 6:03) | Turnovers | 40 | 10 | | | | | | |
| | | | | 18 | 10 | 11 | 1st | 2nd | 3rd | 4th | TOT |
| Best Scoring Run | 7(1 st 2:01) | 6(1 st 6:03) | Paint | 34 | 34 | шк | 19 | | 16 | 8 | 67 |
| Lead Changes | - 1 | 1 | Second Chance | 17 | 8 | UK | 19 | 10 | 16 | 22 | 6/ |
| Times Tied | | В | Fast Breaks | 15 | 5 | UA | 20 | ۰ | 16 | 40 | 63 |
| Time with Lead | 12:24 | 20:07 | Bench | 39 | 9 | I JA | 20 | a | 10 | 19 | 63 |

KENTUCKY 78, ARKANSAS 55 - FINAL

Feb. 20, 2022 • Fayetteville, Ark. (Bud Walton Arena)

| NC | AA, | | | | | - | Ker | ntuc Bud | ky a Water Wome | t A | kar n, Fa | 1S3S | | 011 | | - Donat | ni Pan | | Weish. Natashs | | aration: 1 dance: 8, |
|-------|--------------------|---|-------|---------|------------------|---------|-----|-------------|-----------------------|-----|--------------|------|----|-----|-----|---------|--------|-----|---------------------|----------|-------------------------|
| Centu | cky - 78 | | Re | cord: 1 | 3-11 (6-8 34P |) FT | D | shou | inds | Eo | ule | | | | | | cks | | | na By Pi | |
| NO. | Name | | Min | M-A | M-A | M-A | | | | PF | | TP | AS | то | ST | BS | BA | +/- | 1st FG% | 9-17 | 52.91 |
| 21 | Nyah Leveretter | F | 24:48 | 1-1 | 0-0 | 1-1 | 2 | 3 | 5 | 4 | 3 | 3 | 0 | 3 | 0 | 1 | 0 | 13 | 3PT% | 5-6 | 83.39 |
| 3 | Jazmine Massengill | G | 34:07 | 1-7 | 0-1 | 0-0 | 0 | 6 | 6 | 1 | 0 | 2 | 2 | 2 | 4 | 3 | 0 | 12 | FT% | 0.0 | 0 |
| 10 | Rhyne Howard | G | 33:51 | 9-16 | 5-10 | 6-6 | 4 | 6 | 10 | 2 | 4 | 29 | 2 | 0 | 0 | 2 | 0 | 25 | 2 nd FG% | 7-15 | 46.7 |
| 11 | Jada Walker | | 28:02 | 3-4 | 1-2 | 0-0 | 1 | 2 | 3 | 4 | 1 | 7 | 1 | 0 | 2 | 0 | 0 | 9 | 3PT% | 2-6 | 33.3 |
| 12 | Treasure Hunt | G | 20:08 | 2-6 | 1-2 | 0-2 | 2 | 0 | 2 | 3 | 1 | 5 | 2 | 3 | 1 | 2 | 0 | 5 | FT% | 1-3 | 33.3 |
| 44 | Dre'una Edwards | | 26:58 | 7-17 | 1-3 | 2-3 | 3 | 10 | 13 | 1 | 3 | 17 | 3 | 1 | 0 | 0 | 1 | 21 | and FG% | 10-19 | 52.6 |
| 00 | Olivia Owens | | 06:18 | 1-3 | 0-0 | 0-0 | 1 | 1 | 2 | 2 | 0 | 2 | 0 | 1 | 0 | 0 | 2 | 1 | 3PT% | 3-6 | 50.0 |
| 1 | Robyn Benton | | 16:22 | 3-7 | 2-3 | 3-4 | 0 | 1 | 1 | 3 | 2 | 11 | 1 | 1 | 2 | 0 | 0 | 18 | FT% | 3-4 | 75 |
| 34 | Emma King | | 09:26 | 1-3 | 0-1 | 0-0 | 1 | 0 | 1 | 1 | 1 | 2 | 1 | 0 | 0 | 0 | 1 | 11 | ath FG% | 2-13 | 15.4 |
| Tear | n | | | | | | 1 | 0 | 1 | | | 0 | | 0 | | | | | 3PT% | 0-4 | 0.0 |
| Tota | ls | | | 28-64 | 10-22 | 12-16 | 15 | 29 | 44 | 21 | 15 | 78 | 12 | 11 | 9 | 8 | 4 | 23 | FT% | 8-9 | 88.9 |
| | | | | | | | | | | | | | Te | chn | cal | Foul | s::N | ONE | GM FG% | 28-64 | 43.8 |
| | | | | | | | | | | | | | | | | | | | 3PT% | 10-22 | 45.5 |
| | | | | | | | | | | | | | | | | | | | FT% | 12-16 | 75.0 |

| | | | | FG | 3P | FT | Re | bou | ınds | Fo | uls | 70 | AS | | | Blo | cks | 4/- | Shooti | ng By Pi | eriod |
|------|---------------------|---|-------|-------|------|-------|----|-----|------|----|-----|----|----|----|----|-----|-----|-----|---------|----------|-------|
| NO. | Name | | Min | M-A | M-A | M-A | on | DR | TOT | PF | FD | IP | AS | 10 | 51 | BS | BA | +/- | 1st FG% | 6-14 | 42.99 |
| 2 | Samara Spencer | G | 30:07 | 3-9 | 0-3 | 2-4 | 0 | 3 | 3 | 1 | 7 | 8 | 5 | 4 | 1 | 0 | 2 | -23 | 3PT% | 2-5 | 40.09 |
| 13 | Sasha Goforth | G | 36:02 | 4-9 | 0-1 | 1-2 | 4 | 3 | 7 | 4 | 3 | 9 | 0 | 0 | 1 | 1 | 2 | -19 | FT% | 0-0 | 09 |
| 23 | Amber Ramirez | G | 34:28 | 6-16 | 4-9 | 2-4 | 0 | 3 | 3 | 1 | 2 | 18 | 0 | 2 | 2 | 0 | 0 | -21 | 2nd FG% | 6-14 | 42.99 |
| 24 | Jersey Wolfenbarger | G | 16:36 | 2-5 | 0-0 | 0-0 | 0 | 1 | 1 | 4 | 0 | 4 | 0 | 0 | 1 | 0 | 2 | -14 | 3PT% | 1-4 | 25.09 |
| 43 | Makayla Daniels | G | 24:46 | 2-6 | 0-2 | 3-3 | 0 | 2 | 2 | 2 | 4 | 7 | 2 | 1 | 1 | 0 | 1 | -10 | FT% | 2-6 | 33.39 |
| 11 | Rylee Langerman | | 13:15 | 0-0 | 0-0 | 0-0 | 0 | 0 | 0 | 1 | 0 | 0 | 0 | 2 | 0 | 0 | 0 | -12 | ard FG% | 5-18 | 27.89 |
| 55 | Emrie Ellis | | 09:32 | 0-3 | 0-0 | 0-0 | 0 | 2 | 2 | 1 | 0 | 0 | 0 | 1 | 0 | 0 | 1 | -3 | 3PT% | 0-6 | 0.09 |
| 4 | Erynn Bamum | | 13:52 | 3-5 | 0-1 | 2-4 | 0 | 3 | 3 | 0 | 3 | 8 | 0 | 1 | 0 | 2 | 0 | -6 | FT% | 5-5 | 1009 |
| 3 | Elauna Eaton | | 12:06 | 0-2 | 0-1 | 0-0 | 0 | 1 | 1 | 0 | 0 | 0 | 0 | 1 | 0 | 0 | 0 | -2 | 4th FG% | 3-11 | 27.39 |
| 15 | Ashlyn Sage | | 03:26 | 0-2 | 0-1 | 0-0 | 0 | 0 | 0 | 0 | 0 | 0 | 0 | 0 | 0 | 1 | 0 | -1 | 3PT% | 1-3 | 33.39 |
| 22 | Avery Hughes | | 02:55 | 0-0 | 0-0 | 1-2 | 0 | 1 | 1 | 1 | 1 | 1 | 0 | 0 | 0 | 0 | 0 | -2 | FT% | 4.10 | 409 |
| 25 | Destinee Oberg | | 02:55 | 0-0 | 0-0 | 0-2 | 1 | 1 | 2 | 0 | 1 | 0 | 0 | 0 | 0 | 0 | 0 | -2 | GM FG% | 20-57 | 35.19 |
| Tear | n | | | | | | 6 | 2 | 8 | | | 0 | | 0 | | | | | 3PT% | 4.18 | 22.29 |
| Tota | ls | | | 20-57 | 4-18 | 11-21 | 11 | 22 | 33 | 15 | 21 | 55 | 7 | 12 | 6 | 4 | 8 | -23 | FT% | 11-21 | 52.49 |

| | KEN | ARK | | | | | | | | | |
|------------------|---------------------------|-------------|---------------|-----|-----|------|------|------|------|-----|-------|
| | | | Points from | KEN | ARK | Peri | d bo | v Pe | riod | Sor | orina |
| | 24 (3 rd 1:22) | | Turnovers | 22 | 11 | | | | | | TOT |
| Best Scoring Run | 10(2 nd 4:22) | 5(1st 6:24) | Paint | 30 | 30 | | | | | | |
| Lead Changes | 3 | | Second Chance | 24 | 12 | KEN | 23 | 17 | 26 | 12 | 78 |
| Times Tied | 2 | | Fast Breaks | 10 | 15 | ARK | | 45 | 15 | | 55 |
| Time with Lead | 37:00 | 00:52 | Bench | 32 | 9 | AHK | 14 | 15 | 15 | ** | 55 |
| | | | | | | | | | | | |

19 KENTUCKY 64, TEXAS A&M 73 - FINAL/OT

| NCA | | | scord: 1 | | | Tex | 35 A | A&M moral 2 Wor | at I | Ken | tuci | ky | | | on | Scials: | Brian 0 | | Game Du Attend | ration: 2: lance: 3,9 |
|---------|-----------------|-------|----------|------|-------|-----|------|-----------------------|------|-----|------|----|-------|------|-----|---------|---------|--|-------------------|--------------------------|
| | | т" | FG | 3P | FT | Re | bou | ınds | Fo | uls | TP | AS | то | ST | Blo | cks | +/- | | ng By Pe | |
| NO. Nar | ne | Min | M-A | M-A | M-A | OR | DR | TOT | PΕ | FD | 115 | M3 | 10 | 01 | 85 | DA. | +/* | 1st FG% | 6-14 | 42.9% |
| 32 Aali | lyah Patty | 22:13 | 3-7 | 0-0 | 0-0 | 0 | 1 | 1 | 3 | 0 | 6 | 1 | 4 | 1 | 4 | 0 | -4 | 3PT% | 2-5 | 40.0% |
| | dashah Hoppie (| | 4-13 | 1-4 | 8-9 | 0 | 4 | 4 | 3 | 6 | 17 | 3 | 1 | 2 | 0 | 1 | 6 | FT% | 1-1 | 100% |
| | stiny Pitts (| | 6-14 | 5-11 | 3-4 | 1 | 9 | 10 | 2 | 5 | 20 | 6 | 2 | 1 | 1 | 1 | 18 | Attendard List Goraniez, N. Shooting By Pt. 14 FON: 6-14 3PTN: 2-5 FTN: 1-1 204 FON: 2-14 3PTN: 3-5 FTN: 1-2 3PTN: 3-6 FTN: 2-3 4h FON: 2-7 4h FON: 3-7 5TN: 3-8 FTN: 4-8 FT | 14.3% | |
| | dan Nixon (| | 5-10 | 2.4 | 4-4 | 0 | 2 | 2 | 2 | 5 | 16 | 5 | 0 | 2 | 0 | 0 | 19 | | | 0.0% |
| | ia Wells (| | | 1.2 | 0.0 | 0 | 1 | 1 | 5 | 0 | 7 | 1 | 4 | 1 | 0 | 0 | 6 | FT% | 1-2 | 50% |
| | Kinzie Green | 07:29 | 0-0 | 0.0 | 0.0 | 0 | 0 | 0 | 0 | 0 | 0 | 1 | 0 | 0 | 0 | 0 | -12 | 3rd FG% | 7-16 | 43.8% |
| | inee Roby | 21:14 | 3-5 | 0-0 | 1-3 | 1 | 5 | 6 | 1 | 2 | 7 | 0 | 3 | 0 | 2 | 0 | 13 | 3PT% | 3-6 | 50.0% |
| | lyah Johnson | 05:21 | 0-1 | 0.0 | 0.0 | 1 | 0 | 1 | 0 | 1 | 0 | 0 | 0 | 0 | 0 | 0 | -3 | FT% | 2.3 | 66.7% |
| | nara Jones | 12:38 | | 0-1 | 0-0 | 0 | 2 | 2 | 1 | 0 | 0 | 0 | 1 | 0 | 0 | 0 | 6 | 4th FG% | 5-13 | 38.5% |
| | la Malone | 01:41 | 0-0 | 0-0 | 0.0 | 0 | 0 | 0 | 0 | 0 | 0 | 0 | 0 | 0 | 0 | 0 | -4 | 3PT% | 3-5 | 60.0% |
| Team | | | | | | 2 | 6 | 8 | | | 0 | | 0 | | | | | FT% | 3-4 | 75% |
| Totals | | | 24-63 | 9-22 | 16-20 | 5 | 30 | 35 | 17 | 19 | 73 | 17 | 15 | 7 | 7 | 2 | 9 | :OTFG% | | 66.7% |
| | | | | | | | | | | | | T | echin | ical | Fou | ls::N | ONE | | | 33.3% |
| | | | | | | | | | | | | | | | | | | | 9-10 | 90% |
| | | | | | | | | | | | | | | | | | | | | 38.1% |
| | | | | | | | | | | | | | | | | | | | | 40.9% |
| | | | | | | | | | | | | | | | | | | FT% | 16-20 | 80.0% |

| entu | cky - 64 | | Re | cord: 9- | 10 (2-7 |) | | | | | | | | | | | | | | | |
|-------------|--------------------|---|-------|----------|---------|-------|----|-----|------|----|-----|-----|-----|------|------|-----|-------|-----|---------|----------|------|
| | | | | FG | 3P | FT | Re | por | inds | Fo | uls | TO | ** | т0 | CT | Blo | cks | +/+ | Shooti | ng By Pu | riod |
| NO. | Name | | Min | M-A | M-A | M-A | OR | DR | TOT | PF | FD | II- | no. | 10 | 01 | 86 | DA | +/* | pet FG% | 12-18 | 66.7 |
| 00 | Olivia Owers | С | 13:55 | 1.4 | 0.0 | 1.2 | 0 | 4 | 4 | 1 | 1 | 3 | 2 | 3 | 0 | 0 | 2 | -4 | 3PT% | 2-4 | 50.0 |
| | Jazmine Massengill | | 39:57 | 4-8 | 0-1 | 3-5 | 1 | 3 | 4 | 2 | 5 | 11 | 5 | 1 | 0 | 0 | 1 | -12 | FT% | 0-1 | - |
| 10 | Rhyne Howard | G | 43:41 | 5-14 | 3-8 | 6-8 | 1 | 9 | 10 | 2 | 7 | 19 | 2 | 2 | 1 | 0 | 0 | -11 | 2nd FG% | 2-11 | 18.3 |
| 11 | Jada Walker | | 19:39 | 4-5 | 1.2 | 0.0 | 0 | 2 | 2 | 1 | 0 | 9 | 0 | 4 | 1 | 0 | 0 | -5 | 3PT% | 0.2 | 0.1 |
| 12 | Treasure Hunt | G | 23:52 | 4-7 | 1.2 | 0.0 | 2 | 2 | 4 | 4 | 0 | 9 | 1 | 4 | 0 | 1 | 0 | -11 | FT% | 2-2 | 10 |
| | Dre'una Edwards | | 36:48 | 4-16 | 0-1 | 2.2 | 1 | 9 | 10 | 3 | 2 | 10 | 0 | 6 | 5 | 1 | 3 | -3 | 3rd FG% | 4-15 | 26. |
| | Nyah Leveretter | | 25:21 | 1-2 | 0-0 | 1-1 | 1 | 2 | 3 | 2 | 1 | 3 | 1 | 1 | 0 | 0 | 1 | -11 | 3PT% | 1-6 | 16. |
| | Emma King | | 21:47 | 0-3 | 0-3 | 0.0 | 0 | 2 | 2 | 4 | 1 | 0 | 0 | 1 | 0 | 0 | 0 | 12 | FT% | 0.0 | |
| ean | 1 | | | | | | 2 | 2 | 4 | | | 0 | | 2 | | | | | 4th FG% | 3-8 | 37. |
| Fota | s | | | 23-59 | 5-17 | 13-18 | 8 | 35 | 43 | 19 | 17 | 64 | 11 | 24 | 7 | 2 | 7 | -9 | 3PT% | 2-4 | 50. |
| | | | | | | | _ | | | _ | | | Te | echr | ical | Fou | ls::N | ONE | FT% | 6-8 | 7 |
| | | | | | | | | | | | | | | | | | | | :OTFG% | 2-7 | 28 |
| | | | | | | | | | | | | | | | | | | | 3PT% | 0-1 | 0. |
| | | | | | | | | | | | | | | | | | | | FT% | 5-7 | 71. |
| | | | | | | | | | | | | | | | | | | | GM FG% | 23-59 | 39. |
| | | | | | | | | | | | | | | | | | | | SPT% | 5-17 | 29. |
| | | | | | | | | | | | | | | | | | | | | | |

| Biopest lead | - 0.0 | | Points from | Asm | UK | Po | rico | i by i | Perk | od S | cori | 10 |
|------------------|------------------------------|---------------------------|---------------|-----|----|-----|------|--------|------|------|------|----|
| Biggest lead | 10 (1 ^{st OT} 0:57) | 12 (2 nd 1:23) | Turnovers | 13 | 10 | | 1st | 2nd | 3rd | 4th | OT1 | TO |
| Best Scoring Run | 9(3 rd 5:51) | 8(1 st 0:23) | Paint | 22 | 24 | | | | - | 16 | | |
| Lead Changes | 14 | | Second Chance | 5 | 11 | A&M | 15 | 5 | 19 | 16 | 18 | 73 |
| Times Tied | 5 | | Fast Breaks | 2 | 4 | UK | ~ | | ۰ | | ۰ | 64 |
| Time with Lead | 16:56 | 26:03 | Bench | 7 | 13 | OK. | 200 | 0 | 9 | 14 | 9 | 04 |

KENTUCKY 81, MISS. STATE 74 - FINAL

Feb 15 2022 • Levington Ky (Memorial Coliceum

| | 744 | | | | | 8 | Aiss | iss /22 h | isketba ippi S temoria 22 Won | St. a | t K | entu | icky | | | Officia | ala: Bri | an Gar | land, Karen Pre | Game Di Attent | ime: 6:00 i uration: 1 dance: 3,0 |
|-------|-------------------------|---|-------|-----------|----------------------|-----------|------|--------------|--|-------|------|------|------|------|------|---------|-----------|--------|---------------------|-------------------|---|
| | Name | | Re | FG M-A | 9 (6-6) 3P M-A | FT M-A | | | inds TOT | Fo | | ΤP | AS | то | ST | Blo | cks BA | 4/- | Shoo | ing By P | eriod 64.39 |
| 22 | Charlotte Kohl | С | 32:45 | 1-1 | 0-0 | 1-2 | 1 | 3 | 4 | 4 | 1 | 3 | 0 | 3 | 0 | 2 | 0 | -5 | 3PT% | 24 | 50.0% |
| 0 | Anastasia Hayes | G | 35:12 | 9-17 | 0-1 | 3-3 | 0 | 5 | 5 | 4 | 5 | 21 | 5 | 1 | 2 | 0 | 4 | -3 | FT% | 2-3 | 66.7% |
| 1 | Myah Taylor | G | 36:09 | 4-9 | 2-5 | 1-2 | 0 | 4 | 4 | 5 | 3 | 11 | 8 | 0 | 0 | 0 | 0 | -3 | 2 nd FG% | 9-14 | 64.3% |
| 2 | Jerkaila Jordan | G | | 8-15 | 4-9 | 0-0 | 2 | 3 | 5 | 3 | 2 | 20 | 1 | 4 | 1 | 0 | 0 | -10 | 3PT% | 5-8 | 62.5% |
| 23 | Caterrion Thompson | G | | 3-9 | 2-6 | 0-0 | 2 | 4 | 6 | 1 | 0 | 8 | 3 | 2 | 0 | 0 | 1 | -6 | FT% | 2-2 | 100% |
| 10 | Aislynn Hayes | | 20:49 | 3-6 | 3-5 | 2-2 | 0 | 3 | 3 | 2 | 2 | 11 | 2 | 2 | 1 | 1 | 0 | -4 | 3rd FG% | 6-14 | 42.9% |
| 24 | Ashley Jones | | 04:35 | 0-0 | 0-0 | 0-0 | 0 | 0 | 0 | 0 | 0 | 0 | 1 | 1 | 0 | 0 | 0 | -4 | 3PT% | 3-8 | 37.5% |
| Tear | n | | | | | | 2 | 2 | 4 | | | 0 | | Э | | | | | FT% | 2-2 | 100% |
| Tota | ls | | | 28-57 | 11-26 | 7-9 | 7 | 24 | 31 | 19 | 13 | 74 | 20 | 16 | 4 | 3 | 5 | -7 | 4 th FG% | 4-15 | 26.7% |
| | | | | | | | | | | | | | Т | echr | ical | Fot | ds::N | IONE | 3PT% | 1-6 | 16.7% |
| | | | | | | | | | | | | | | | | | | | FT% | 1-2 | 50% |
| | | | | | | | | | | | | | | | | | | | GM FG% | 28-57 | 49.1% |
| | | | | | | | | | | | | | | | | | | | 3PT% | 11-26 | 42.3% |
| | | | | | | | | | | | | | | | | | | | FT% | 7-9 | 77.8% |
| | icky - 81 | | | cord: 11 | | | | | | | | | | | | | | | Dea | d Ball Reb | aunds: 2, |
| CENTE | icky - 61 | | ne | FG. | 3P | FT | B | ebo | unds | Fc | ouls | П | | | | Rk | ocks | | Shoo | ina By P | eriod |
| | | | Min | M.A | M-A | M.A | Off | DE | TOT | PF | | | AS | то | ST | BS | BA | +/- | 1st FG% | 8-18 | 44.4% |
| NO. | | | | | | | | | | | | | | | | | | | | | |
| NO. | Name Nyah Leveretter | F | 26:44 | 0-2 | 0-0 | 2-2 | 1 | 1 | 2 | 2 | 1 | 2 | 0 | 0 | 0 | 0 | 0 | 4 | 3PT% | 4.9 | 44.4% |

| Totals | | 26- | 75 7-2 | 0 22-24 | 24 | 22 | 46 | 13 | 19 | 81 | 83 | 8 | 7 | 5 | 3 | 7 |
|------------------|---------------------------|---------------|--------|---------|----|----|----|----|-----|-----|------|------|------|------|-------|------|
| | | | | | | | | | | | Te | chn | ical | Fou | ls::N | IONE |
| | | | | | | | | | | | | | | | | |
| | | | | | | | | | | | | | | | | |
| | MS | UK | 1 | | | | | | | | | | | | | |
| | | | Poin | ts from | | MS | UH | < | Per | iod | bv P | erio | d Sc | orin | a | |
| Biggest lead | 15 (4 th 7:10) | 10 (1st 2:34) | Turn | overs | | 14 | 16 | 3 | | 1et | 2nd | 3rd | Ath | TO | Ħ | |
| Best Scoring Run | 16(2 nd 3:12) | 16(4th 2:06) | Pain | | | 32 | 30 |) | _ | | 05 | | | | - | |

| | ms | UK | Points from | MC | UK | | | n | | | orina |
|------------------|--------------------------|---------------|---------------|----|----|-----|-----|------|-------|-----|-------|
| Biggest lead | 45 (AB 7.40) | 10 (1st 2:34) | | | | Per | 100 | ру м | erioc | 350 | oring |
| | | | | 14 | 16 | | 1st | 2nd | 3rd | 4th | TOT |
| Best Scoring Run | 16(2 nd 3:12) | 16(4th 2:06) | Paint | 32 | 30 | MS | | | | | |
| Lead Changes | | 5 | Second Chance | 7 | 21 | MS | 22 | 25 | 17 | 10 | 74 |
| Times Tied | | 3 | Fast Breaks | 4 | 9 | шк | ne. | 16 | 16 | 24 | 81 |
| Time with Lead | 23:47 | 14:22 | Bench | 11 | 30 | UK | 20 | 10 | 10 | 24 | 01 |

25 KENTUCKY 78, MIZZOU 63 - FINAL

Feb. 24, 2022 • Columbia, Mo. (Mizzou Arena)

**Contract Misser Here | Misser | Miss

| | | | | | | | | | | | | | | | | | | | FT% | 12- | -13 | |
|-------|-------------------|---|-------|---------|---------|-----|----|-----|------|----|-----|----|----|------|-------|-----|-------|------|---------|-----------|-------|---|
| Misso | puri - 63 | | Re | ord: 17 | -11 (64 | 9) | | | | | | | | | | | | | De | ad Ball I | Rebou | 2 |
| | | | | FG | | FT | Re | bou | inds | Fo | uls | 70 | AS | ** | | Blo | cks | | Sho | oting B | y Per | i |
| NO. | Name | | Min | M-A | M-A | M-A | on | DR | TOT | PF | FD | IP | AS | 10 | 51 | 85 | BA | +/- | 1st FG9 | 8-1 | 15 | |
| 43 | Hayley Frank | F | 31:38 | 6-11 | 4-5 | 0-0 | 2 | 3 | 5 | 4 | 2 | 16 | 1 | 2 | 0 | 0 | 2 | -18 | 3PT | % 3- | 5 | |
| 32 | Jayla Kelly | C | 15:22 | 4-9 | 0-0 | 3-4 | 3 | 1 | 4 | 2 | 2 | 11 | 1 | 2 | 1 | 0 | 2 | -18 | FT% | 0- | 0 | |
| 1 | Lauren Hansen | G | 37:57 | 4-13 | 2-6 | 0-0 | 0 | 3 | 3 | 1 | 3 | 10 | 2 | 0 | 1 | 0 | 0 | -20 | 2nd FG9 | 6 9- | 14 | |
| 4 | Mama Dembele | G | 30:40 | 2-6 | 0-1 | 2-2 | 1 | 3 | 4 | 2 | 1 | 6 | 5 | 1 | 0 | 0 | 1 | -13 | 3PT | % 3- | 4 | |
| 13 | Haley Troup | G | 34:30 | 4-8 | 1-5 | 0-0 | 0 | 5 | 5 | 0 | 0 | 9 | 4 | 3 | 0 | 0 | 0 | -16 | FT9 | 2 | 2 | |
| 2 | Sara-Rose Smith | | 09:37 | 0-0 | 0-0 | 0-0 | 0 | 2 | 2 | 0 | 0 | 0 | 0 | 1 | 0 | 0 | 0 | 8 | 3rd FG9 | 6 5-1 | 16 | |
| 30 | Izzy Higginbottom | | 28:36 | 3-7 | 1-2 | 2-2 | 0 | 1 | 1 | 0 | 2 | 9 | 0 | 1 | 0 | 0 | 1 | -1 | 3РТ | | 5 | |
| 20 | Sarah Linthacum | | 11:40 | 1-2 | 0-0 | 0-0 | 0 | 2 | 2 | 1 | 0 | 2 | 0 | 1 | 0 | 0 | 0 | 3 | FT9 | | | |
| Tear | n | | | • | | | 2 | 4 | 6 | | | 0 | | 0 | | • | | | 4th FG9 | 6 2- | 11 | |
| Tota | is | | | 24-56 | 8-19 | 7-8 | 8 | 24 | 32 | 10 | 10 | 63 | 13 | 11 | 2 | 0 | 6 | -15 | 3РТ | % 0- | 5 | |
| | | | | | | | _ | | | _ | | _ | - | Tech | nical | For | de: A | IONE | | | | |
| | | | | | | | | | | | | | | | | | | | GM FG9 | 6 24 | -56 | |
| | | | | | | | | | | | | | | | | | | | 3PT | | 19 | |
| | | | | | | | | | | | | | | | | | | | FT9 | . 7. | .8 | |

| | KY | MIZ | | | | | | | | | |
|------------------|--------------------------|--------------------------|---------------|----|-----|------|-----|------|-------|------|-------|
| | | | Points from | KY | MIZ | Peri | od | by P | erioc | d So | orino |
| | 17 (1st 3:06) | | | 22 | 12 | | 1et | 2nd | 3rd | 4th | TOT |
| Best Scoring Run | 10(1 st 6:07) | 11(1 st 0:25) | Paint | 40 | 28 | KY | | | | | 78 |
| Lead Changes | | 0 | Second Chance | 14 | 9 | KT | 28 | 18 | 11 | 21 | /8 |
| Times Tied | | 0 | Fast Breaks | 8 | 0 | MIZ | 10 | 22 | 14 | 7 | 63 |
| Time with Lead | 39:54 | 00:00 | Bench | 36 | 11 | MIZ | 1.9 | 23 | 14 | 1 | 63 |

KENTUCKY 50, #1 SOUTH CAROLINA 59 - FINAL

Feb. 10, 2022 • Lexington, Ky. (Memorial Coliseum)

| | Carolina - 59 | | | FG | 3P | FT | Re | bou | inds | Fo | uls | TD | AS | TO | ет | Blo | ocks | 4/- | Shooti | ng By Po | eriod |
|------|--------------------|---|-------|-------|-----|-------|----|-----|------|----|-----|----|----|------|-------|-----|-------|-----|---------------------|----------|-------|
| NO. | Name | | Min | M-A | M-A | | on | DR | TOT | PF | FD | IP | 1 | 1 | 1 | 85 | BA | +/- | 1st FG% | 8-21 | 38.1 |
| 4 | Aliyah Boston | F | 29:59 | 6-13 | 0-0 | 2-4 | 6 | 9 | 15 | 0 | 4 | 14 | 2 | 2 | 2 | 2 | 1 | 14 | 3PT% | 0-0 | 0.0 |
| 5 | Victaria Saxton | | 26:21 | 3-6 | 0-0 | | 5 | 6 | 11 | 2 | 3 | 8 | 2 | 0 | 0 | 5 | 1 | 7 | FT% | 0-1 | 0 |
| 1 | Zia Cooke | G | 28:11 | 4-10 | 1-3 | 1-2 | 0 | 0 | 0 | 1 | 1 | 10 | 1 | 2 | 0 | 0 | 1 | -3 | 2 nd FG% | 5-15 | 33.39 |
| 3 | Destanni Henderson | | 30:04 | | 0-1 | 2-4 | 1 | 4 | 5 | 0 | 2 | 4 | 5 | 4 | 2 | 0 | 0 | 13 | 3PT% | 0.3 | 0.09 |
| 12 | Brea Beal | G | 22:17 | 2-6 | 0-1 | 0-1 | 1 | 2 | 3 | 0 | 1 | 4 | 2 | 2 | 2 | 0 | 1 | 15 | FT% | 0-1 | 09 |
| | Sania Feagin | | 06:06 | 1-1 | 0-0 | | 1 | 0 | 1 | 0 | 0 | 2 | 0 | 2 | 0 | 0 | 0 | -10 | 3rd FG% | 7-18 | 38.9 |
| | LeLe Grissett | | 15:37 | 3-6 | 0-0 | 1-2 | 2 | 1 | 3 | 3 | 1 | 7 | 0 | 0 | 0 | 0 | 0 | 16 | 3PT% | 1-5 | 20.09 |
| 23 | Bree Hall | | 15:08 | | 0-2 | | 0 | 1 | 1 | 3 | 0 | 6 | 0 | 0 | 0 | 0 | 1 | 3 | FT% | 1-1 | 100 |
| 44 | Saniya Rivers | | 14:37 | 0-4 | 0-1 | 1-6 | 0 | 2 | 2 | 4 | 4 | 1 | 3 | 1 | 1 | 1 | 0 | -3 | 4th FG% | 4-8 | 50.0 |
| 11 | Destiny Littleton | | 02:54 | | 0-0 | | 0 | 0 | 0 | 1 | 0 | 0 | 0 | 0 | 0 | 0 | 0 | -1 | 3PT% | 0-1 | 0.0 |
| 2 | Eniya Russell | | 08:46 | 1-3 | 0-1 | 1-2 | 0 | 0 | 0 | 1 | 2 | 3 | 0 | 1 | 0 | 0 | 0 | -6 | FT% | 9-22 | 40.9 |
| Tear | n | | | | | | 4 | 1 | 5 | | | 0 | | 3 | | | | | GM FG% | 24-62 | 38.7 |
| Tota | is | | | 24-62 | 1-9 | 10-25 | 20 | 26 | 46 | 15 | 18 | 59 | 15 | 17 | 7 | 8 | 5 | 6 | 3PT% | 1-9 | 11.19 |
| | | | | | | | | | | | | | Т | echi | nical | For | de::N | ONE | FT% | 10-25 | 40.09 |

| | | | FG | 3P | FT | Re | bou | ınds | Fo | uls | ** | AS | ** | | Blo | cks | +/- | Shoo | ing By P | eriod |
|-----|----------------------|-------|-------|------|------|----|-----|------|----|-----|----|----|------|-------|-----|-------|-----|---------|-------------|---------|
| Ю. | Name | Min | M-A | M-A | M-A | on | DR | TOT | PF | FD | IP | AS | 10 | 51 | 85 | BA | +/- | 1st FG% | 4-14 | 28.6% |
| 00 | Olivia Owens C | 14:08 | 3-6 | 0-0 | 1-3 | 1 | 2 | 3 | 1 | 2 | 7 | 0 | 0 | 0 | 1 | 2 | -11 | 3PT% | 0-3 | 0.0% |
| 3 | Jazmine Massengill G | 28:13 | 1-5 | 0-1 | 0-0 | 0 | 3 | 3 | 0 | 1 | 2 | 2 | 1 | 0 | 1 | 0 | -22 | FT% | 0-0 | 0% |
| 10 | Rhyne Howard G | 35:20 | 8-15 | 4-5 | 1-3 | 3 | 6 | 9 | 2 | 3 | 21 | 4 | 2 | 4 | 1 | 1 | -3 | 2nd FG% | 4-12 | 33.3% |
| 11 | Jada Walker G | 31:29 | 2-12 | 0-4 | 2-3 | 1 | 6 | 7 | 3 | 4 | 6 | 4 | 5 | 1 | 0 | 3 | -3 | 3PT% | 1-2 | 50.0% |
| 12 | Treasure Hunt G | 19:09 | 0-3 | 0-2 | 2-2 | 3 | 2 | 5 | 3 | 3 | 2 | 1 | 3 | 0 | 1 | 1 | -11 | FT% | 0.3 | 0% |
| 14 | Dre'una Edwards | 24:12 | 3-5 | 0-1 | 0-0 | 1 | 1 | 2 | 5 | 0 | 6 | 0 | 1 | 0 | 1 | 0 | -7 | 3rd FG% | 3-10 | 30.0% |
| 21 | Nyah Leveretter | 18:36 | 1-2 | 0-0 | 2-2 | 0 | 0 | 0 | 3 | 1 | 4 | 1 | 1 | 1 | 0 | 0 | 13 | 3PT% | 0-1 | 0.0% |
| 34 | Emma King | 11:13 | 1-2 | 0-0 | 0-0 | 0 | 0 | 0 | 1 | 0 | 2 | 0 | 3 | 0 | 0 | 0 | 2 | FT% | 3-5 | 60% |
| 1 | Robyn Benton | 17:40 | 0-3 | 0-1 | 0-0 | 0 | 3 | 3 | 0 | 1 | 0 | 1 | 2 | 1 | 0 | 1 | -3 | 4th FG% | 8-17 | 47, 1% |
| ear | n | | | | | - | 2 | 3 | | | 0 | | 0 | | | | | 3PT% | 3-8 | 37.5% |
| ota | is | | 19-53 | 4-14 | 8-13 | 10 | 25 | 35 | 18 | 15 | 50 | 13 | 18 | 7 | 5 | 8 | -9 | FT% | 5-5 | 100% |
| | | | | | | | | | | | | Т | echr | nical | Fou | ls::N | ONE | GM FG% | 19-53 | 35.8% |
| | | | | | | | | | | | | | | | | | | 3PT% | 4-14 | 28.6% |
| | | | | | | | | | | | | | | | | | | FT% | 8-13 | 61.5% |
| | | | | | | | | | | | | | | | | | | Dea | i Rall Rahv | nunda 2 |

| SC | | | | | | | | | | |
|-------------------|---------------------------|---|----------------------------------|--|---|--|--|---|---|---|
| | | Points from | SC | UK | Des | iad I | h. D. | | 104 | |
| 18 (4th 9:43) | 0 (1 st 10:00) | Turnovere | | 17 | | | | | | |
| 4 0 10 0 1 T 4 00 | acond a pass | | | 00 | _ | 151 | 2na | 310 | 4tn | 101 |
| 10(2** 7:12) | 9(2~0:30) | | | 26 | sc | 16 | 10 | 16 | 17 | 59 |
| (|) | | 21 | 4 | 30 | 10 | 10 | 10 | ., | 35 |
| | | Fast Breaks | 8 | 11 | IIIV | ۰ | ^ | ٥ | 24 | 50 |
| 39:44 | 00:00 | Bench | 19 | 12 | JUK | ٥ | 9 | 9 | 24 | 50 |
| | 10(2 nd 7:12) | 10(2 nd 7:12) 9(2 nd 0:30) 0 | 0 Second Chance 0 Fast Breaks | 18 (4 th 9:43) 0 (1 st 10:00) Turnovers 13 10(2 nd 7:12) 9(2 nd 0:30) Paint 46 Second Chance 21 0 Fast Breaks 8 | 18 (4 th 9-43) 0 (1 st 10-00) | 18 (4 th 9-43) 0 (1 st 10-00) Turnovers 13 17 10(2 ^{cd} 7-12) 9(2 ^{cd} 0-30) Paint 46 26 Scond Chance 21 4 0 Fast Breaks 8 11 | 18 (4 th 9-43) 0 (1 st 10-00) Turnovers 13 17 1st 10(2 ^{ch} 7-12) 9(2 ^{ch} 0-30) Paint 46 26 SC 16 10 Fast Breaks 8 11 1 1 1 1 1 1 1 1 | 18 (4 th 9-43) 0 (1 th 10.00) | 18 (4 th 9:43) 0 (1 th 10:00) | 18 (4 th 9-x3) 0 (1 th 10.00) |

KENTUCKY 69, VANDERBILT 65 - FINAL

Feb. 17, 2022 • Lexington, Ky. (Memorial Coliseum)

| | arbilt - 65 | | Re | cord: 12 | 2-15 (3- | | Va | nde | rbilt morisi 2 Wom | at I | (en | Lexin | y | | | c | Micia | la: Mici | nael McConnell, | Game Ti Game Du Attend Brian Hall, | aratio dance |
|------|----------------------------------|---|----------------|-------------|------------|-------|----|---------|--------------------------|------|------|-------|----|-----|------|------|-------|----------|-----------------|---|-----------------|
| | | | | FG | 3P | FT | | | ınds | | | ΤP | AS | то | ST | | cks | +/- | | ng By Pi | |
| NO. | Name | E | Min | M-A 4-10 | M-A 4-7 | M-A | OR | DR 3 | | 3 | FD 3 | 14 | 3 | _ | | 0 | BA | -4 | 1st FG% | 7-13 | 5 |
| 50 | Brinae Alexander Kaylon Smith | F | 36:01 25:37 | 2-4 | 0-0 | 0-0 | 0 | 3 | 4 | 3 | 3 | 14 | 3 | 3 | 0 | 2 | 0 | -4 | 3PT% FT% | 1-2 | 5 |
| 50 | Jordyn Cambridge | | 34:53 | | 0-0 | 5-7 | 4 | - ! | 5 | 2 | - 1 | 21 | 0 | 5 | 5 | 0 | 0 | -1 | and FG% | 7.10 | |
| 3 | Demi Washington | G | | | 0-0 | 0-0 | 0 | - | 0 | 2 | 0 | 6 | 0 | 0 | 0 | 0 | | 6 | | | |
| 12 | | G | 38:24 | | 0-5 | 3-4 | 2 | 3 | 5 | 3 | 2 | 7 | 8 | | 0 | 0 | 0 | 2 | 3PT% | 2-4 | |
| | Iyana Moore | G | | | | | | | | | 2 | | 8 | 4 | 4 | | U | | FT% | 2-4 | |
| | Sacha Washington | | 21:56 | | 0-0 | 1-2 | 3 | 5 | 8 | 2 | -1 | 7 | 0 | 2 | 1 | 0 | 1 | -12 | 3rd FG% | 3-15 | |
| 13 | De'Mauri Flournoy | | 06:16 | | 0-0 | 0-0 | 0 | 0 | 0 | 1 | 0 | 2 | 1 | 0 | 0 | 0 | 0 | -3 | 3PT% | 0.4 | |
| 5 | Yaubryon Chambers | | 18:10 | | 0-0 | 2-4 | 2 | 2 | 4 | 2 | 3 | 4 | 0 | 2 | 1 | 0 | 0 | -1 | FT% | 3-6 | |
| 21 | Bella LaChance | | 04:26 | 0-1 | 0-0 | 0-0 | 0 | 0 | 0 | 0 | 2 | 0 | 0 | 0 | 0 | 0 | 1 | -6 | 4th FG% | 7-15 | |
| 11 | Kendal Cheesman | | 00:44 | 0-0 | 0-0 | 0-0 | 0 | 0 | 0 | 0 | 0 | 0 | 0 | 0 | 0 | 0 | 0 | 0 | 3PT% | 1-3 | |
| Tear | n | | | . — | | | 2 | 1 | 3 | Г | | 0 | | 0 | Т | | | . 1 | FT% | 5-5 | |
| Tota | ls | | | 24-53 | 4-13 | 13-19 | 14 | 17 | 31 | 18 | 19 | 65 | 18 | 18 | 12 | 3 | 5 | -4 | GM FG% | 24-53 | |
| | | | | • | | | | | | _ | | | Tr | chn | ical | Four | e:N | ONE | 3PT% | 4-13 | |
| | | | | | | | | | | | | | | | | | | | FT% | 13-19 | |

| | | | | FG | 3P | FT | Re | bou | ınds | Fo | uls | TD | AS | TO | от | Blo | cks | 4/- | П |
|------|--------------------|---|-------|-------|------|------|----|-----|------|----|-----|----|----|----|----|-----|-----|-----|---|
| NO. | Name | | Min | M-A | M-A | M-A | on | DR | TOT | PF | FD | | МЗ | 10 | 31 | BS | BA | +/* | П |
| 21 | Nyah Leveretter | F | 22:58 | 0-4 | 0-0 | 1-2 | 5 | 0 | 5 | 2 | 1 | 1 | 0 | 0 | 0 | 1 | 2 | -6 | П |
| 3 | Jazmine Massengill | G | 34:20 | 4-10 | 0.2 | 2-5 | 1 | 4 | 5 | 1 | 5 | 10 | 9 | 1 | 1 | 0 | 1 | -2 | П |
| 10 | Rhyne Howard | G | 36:42 | 6-11 | 3-6 | 2-2 | 2 | 2 | 4 | 3 | 2 | 17 | 3 | 1 | 2 | 0 | 0 | 8 | П |
| 11 | Jada Walker | G | 29:42 | 3-9 | 3-7 | 2-2 | 1 | 2 | 3 | 4 | 5 | 11 | 3 | 2 | 2 | 0 | 0 | 3 | П |
| 12 | Treasure Hunt | G | 16:40 | 1-1 | 1-1 | 2-4 | 2 | 0 | 2 | 1 | 3 | 5 | 0 | 5 | 0 | 1 | 0 | -9 | П |
| 00 | Olivia Owens | | 09:49 | 0-1 | 0-0 | 0-0 | 0 | 3 | 3 | 3 | 0 | 0 | 0 | 2 | 0 | 2 | 0 | 6 | П |
| 44 | Dre'una Edwards | | 30:33 | 10-16 | 0-1 | 0-0 | 2 | 5 | 7 | 3 | 1 | 20 | 3 | 2 | 2 | 1 | 0 | 17 | П |
| 34 | Emma King | | 08:38 | 0-1 | 0-1 | 0-0 | 0 | 0 | 0 | 1 | 0 | 0 | 1 | 2 | 2 | 0 | 0 | 6 | П |
| 1 | Robyn Benton | | 10:38 | 2-5 | 1-3 | 0-0 | 0 | 1 | 1 | 1 | 1 | 5 | 2 | 3 | 0 | 0 | 0 | -3 | П |
| Tear | n | | • | | | • | 3 | 0 | 3 | | | 0 | | 0 | | | | | П |
| Tota | is | | | 26-58 | 8-21 | 9-15 | 16 | 17 | 33 | 19 | 18 | 69 | 21 | 18 | 9 | 5 | 3 | 4 | П |
| | | | | | | | _ | | | _ | | | - | | | F | | ONE | |

| | VU | UK | | | | | | | | | |
|------------------|--------------------------|---------------------------|---------------|----|----|-----|-----|------|------|------|-------|
| | | | Points from | VU | UK | Per | hoi | hv P | erio | 1 Sc | orina |
| Biggest lead | 7 (1 st 6:00) | 11 (4 th 5:05) | Turnovers | 21 | 21 | | | | | | TOT |
| Best Scoring Run | 10(1st 6:00) | 10(4th 5:05) | Paint | 36 | 30 | - | | | | - | |
| Lead Changes | | 8 | Second Chance | 11 | 13 | VU | 18 | 18 | 9 | 20 | 65 |
| Times Tied | | 8 | Fast Breaks | 10 | 13 | ш | 17 | 17 | 10 | 10 | 69 |
| Time with Lead | 19:51 | 14:19 | Bench | 13 | 25 | UK | 17 | 17 | 10 | 15 | 00 |

26



2021-22 Kentucky Women's Basketball Combined Team Statistics All games

Page 1/1 as of Feb 25, 2022

Game Records

| Record | Overall | Home | Away | Neutral |
|----------------|---------|------|------|---------|
| ALL GAMES | 14-11 | 10-5 | 4-6 | 0-0 |
| CONFERENCE | 7-8 | 3-4 | 4-4 | 0-0 |
| NON-CONFERENCE | 7-3 | 7-1 | 0-2 | 0-0 |

Score by Periods

| | Team | 1st | 2nd | 3rd | 4th | ОТ | тот |
|---|-----------|-----|-----|-----|-----|----|------|
| | Kentucky | 462 | 394 | 456 | 456 | 9 | 1777 |
| ١ | Opponents | 432 | 394 | 411 | 383 | 18 | 1638 |

Team Box Score

| N. | Diaman | | | | Total | | 3-Poi | nt | F-Thro | ow | | Rebo | unds | i | | | | | | | | |
|-----|------------------------|-------|--------|------|----------|------|----------|-------|---------|------|-----|------|------|------|-----|----|-----|-----|-----|-----|------|------|
| NO. | Player | GP-GS | MIN | AVG | FG-FGA | FG% | 3FG-3FGA | 3FG% | FT-FTA | FT% | OFF | DEF | TOT | AVG | PF | DQ | Α | то | BLK | STL | PTS | AVG |
| 10 | HOWARD, Rhyne | 25-25 | 885:16 | 35.4 | 171-394 | .434 | 50-144 | .347 | 106-131 | .809 | 56 | 143 | 199 | 8.0 | 59 | 0 | 83 | 47 | 34 | 65 | 498 | 19.9 |
| 44 | EDWARDS, Dre'una | 20-12 | 595:36 | 29.8 | 140-270 | .519 | 15-45 | .333 | 36-47 | .766 | 54 | 105 | 159 | 8.0 | 53 | 2 | 36 | 52 | 24 | 20 | 331 | 16.6 |
| 11 | WALKER, Jada | 25-16 | 680:01 | 27.2 | 96-237 | .405 | 27-74 | .365 | 37-53 | .698 | 16 | 45 | 61 | 2.4 | 62 | 1 | 51 | 61 | 3 | 37 | 256 | 10.2 |
| 1 | BENTON, Robyn | 19-9 | 450:04 | 23.7 | 66-153 | .431 | 18-52 | .346 | 19-26 | .731 | 18 | 32 | 50 | 2.6 | 28 | 1 | 31 | 28 | 7 | 26 | 169 | 8.9 |
| 12 | HUNT, Treasure | 24-23 | 564:56 | 23.5 | 62-170 | .365 | 11-48 | .229 | 35-66 | .530 | 52 | 66 | 118 | 4.9 | 38 | 0 | 33 | 46 | 17 | 15 | 170 | 7.1 |
| 3 | MASSENGILL, Jazmine | 24-24 | 807:15 | 33.6 | 69-169 | .408 | 13-41 | .317 | 19-36 | .528 | 19 | 67 | 86 | 3.6 | 36 | 0 | 102 | 42 | 15 | 30 | 170 | 7.1 |
| 00 | OWENS, Olivia | 24-9 | 337:23 | 14.1 | 35-89 | .393 | 0-0 | .000 | 10-21 | .476 | 26 | 53 | 79 | 3.3 | 55 | 0 | 9 | 33 | 17 | 3 | 80 | 3.3 |
| 34 | KING, Emma | 22-2 | 333:22 | 15.2 | 25-76 | .329 | 3-32 | .094 | 3-5 | .600 | 6 | 22 | 28 | 1.3 | 23 | 0 | 26 | 27 | 8 | 9 | 56 | 2.5 |
| 21 | LEVERETTER, Nyah | 19-5 | 353:39 | 18.6 | 13-27 | .481 | 0-0 | .000 | 17-23 | .739 | 21 | 32 | 53 | 2.8 | 38 | 0 | 7 | 18 | 16 | 8 | 43 | 2.3 |
| 4 | CRENSHAW-GILL, Kristen | 6-0 | 17:28 | 2.9 | 1-4 | .250 | 1-1 | 1.000 | 1-2 | .500 | 0 | 0 | 0 | 0.0 | 0 | 0 | 1 | 1 | 0 | 0 | 4 | 0.7 |
| Tea | am | | | | | | | | | | 57 | 40 | 97 | | | | | 10 | | | | |
| Tot | tal | 25 | 5025 | | 678-1589 | .427 | 138-437 | .316 | 283-410 | .690 | 325 | 605 | 930 | 37.2 | 392 | 4 | 379 | 365 | 141 | 213 | 1777 | 71.1 |
| Op | ponents | 25 | 5025 | | 622-1503 | .414 | 143-416 | .344 | 251-349 | .719 | 300 | 624 | 924 | 37.0 | 405 | 6 | 356 | 435 | 84 | 159 | 1638 | 65.5 |

Team Statistics

| | UK | OPP |
|------------------------|----------|----------|
| Scoring | 1777 | 1638 |
| Points per game | 71.1 | 65.5 |
| Scoring margin | +5.6 | - |
| Field goals-att | 678-1589 | 622-1503 |
| Field goal pct | .427 | .414 |
| 3 point fg-att | 138-437 | 143-416 |
| 3-point FG pct | .316 | .344 |
| 3-pt FG made per game | 5.5 | 5.7 |
| Free throws-att | 283-410 | 251-349 |
| Free throw pct | .690 | .719 |
| F-Throws made per game | 11.3 | 10.0 |
| Rebounds | 930 | 924 |
| Rebounds per game | 37.2 | 37.0 |
| Rebounding margin | +0.2 | - |
| Assists | 379 | 356 |
| Assists per game | 15.2 | 14.2 |
| Turnovers | 365 | 435 |
| Turnovers per game | 14.6 | 17.4 |
| Turnover margin | +2.8 | - |
| Assist/turnover ratio | 1.0 | 0.8 |
| Steals | 213 | 159 |
| Steals per game | 8.5 | 6.4 |
| Blocks | 141 | 84 |
| Blocks per game | 5.6 | 3.4 |
| Winning streak | 5 | - |
| Home win streak | 2 | - |
| Attendance | 56601 | 65182 |
| Home games-Avg/Game | 15-3773 | 10-6518 |
| Neutral site-Avg/Game | - | 0-0 |

Team Results

| Team Results | | | | |
|--------------|-------------------|-----|-------|-------|
| Date | Opponent | | Score | Att. |
| 11/09/2021 | Presbyterian | W | 81-53 | 3321 |
| 11/11/2021 | North Ala. | W | 98-56 | 3444 |
| 11/14/2021 | at Indiana | L | 67-88 | 5394 |
| 11/21/2021 | Winthrop | W | 92-47 | 3587 |
| 11/27/2021 | La Salle | w | 74-52 | 3383 |
| 12/01/2021 | West Virginia | W | 83-60 | 3587 |
| 12/05/2021 | Merrimack | w | 90-56 | 3541 |
| 12/09/2021 | DePaul | L | 85-94 | 4906 |
| 12/12/2021 | at Louisville | L | 58-64 | 12167 |
| 12/19/2021 | USC Upstate | W | 67-44 | 3521 |
| 01/06/2022 | Georgia | W | 84-76 | 3013 |
| 01/09/2022 | at South Carolina | L | 54-74 | 12327 |
| 01/16/2022 | at Tennessee | L | 58-84 | 10012 |
| 01/20/2022 | Florida | L | 52-77 | 3372 |
| 01/23/2022 | Ole Miss | L | 54-63 | 5204 |
| 01/25/2022 | at Auburn | W | 67-55 | 1780 |
| 01/27/2022 | at Vanderbilt | L | 57-65 | 1719 |
| 01/30/2022 | at LSU | L | 69-78 | 8734 |
| 02/06/2022 | Texas A&M | Lot | 64-73 | 3999 |
| 02/10/2022 | South Carolina | L | 50-59 | 4317 |
| 02/13/2022 | at Alabama | w | 67-63 | 2049 |
| 02/15/2022 | Mississippi St. | W | 81-74 | 3688 |
| 02/17/2022 | Vanderbilt | w | 69-65 | 3718 |
| 02/20/2022 | at Arkansas | W | 78-55 | 8292 |
| 02/24/2022 | at Missouri | W | 78-63 | 2708 |





2021-22 Kentucky Women's Basketball Combined Team Statistics In Conference games

Page 1/1 as of Feb 25, 2022

Game Records

| Record | Overall | Home | Away | Neutral |
|----------------|---------|------|------|---------|
| ALL GAMES | 7-8 | 3-4 | 4-4 | 0-0 |
| CONFERENCE | 7-8 | 3-4 | 4-4 | 0-0 |
| NON-CONFERENCE | 0-0 | 0-0 | 0-0 | 0-0 |

| Score by Periods | | | | | | |
|------------------|-----|-----|-----|-----|----|------|
| Team | 1st | 2nd | 3rd | 4th | ОТ | тот |
| Kentucky | 282 | 192 | 229 | 270 | 9 | 982 |
| Opponents | 259 | 246 | 259 | 242 | 18 | 1024 |

Team Box Score

| Na | Player | | | | Tota | I | 3-Poi | nt | F-Thr | ow | | Rebo | ounds | 3 | | | | | | | | |
|-----|---------------------|-------|--------|------|---------|------|----------|------|---------|-------|-----|------|-------|------|-----|----|-----|-----|-----|-----|------|------|
| NO. | Player | GP-GS | MIN | AVG | FG-FGA | FG% | 3FG-3FGA | 3FG% | FT-FTA | FT% | OFF | DEF | TOT | AVG | PF | DQ | Α | то | BLK | STL | PTS | AVG |
| 10 | HOWARD, Rhyne | 15-15 | 549:39 | 36.6 | 107-254 | .421 | 32-90 | .356 | 65-78 | .833 | 38 | 96 | 134 | 8.9 | 36 | 0 | 42 | 28 | 23 | 32 | 311 | 20.7 |
| 44 | EDWARDS, Dre'una | 11-3 | 330:37 | 30.1 | 73-150 | .487 | 6-25 | .240 | 22-26 | .846 | 20 | 58 | 78 | 7.1 | 32 | 2 | 17 | 25 | 14 | 15 | 174 | 15.8 |
| 11 | WALKER, Jada | 15-14 | 425:24 | 28.4 | 51-138 | .370 | 20-49 | .408 | 19-27 | .704 | 11 | 31 | 42 | 2.8 | 36 | 1 | 26 | 40 | 1 | 22 | 141 | 9.4 |
| 3 | MASSENGILL, Jazmine | 14-14 | 492:11 | 35.2 | 44-116 | .379 | 5-24 | .208 | 14-27 | .519 | 10 | 44 | 54 | 3.9 | 25 | 0 | 53 | 29 | 9 | 17 | 107 | 7.6 |
| 12 | HUNT, Treasure | 14-14 | 318:21 | 22.7 | 32-91 | .352 | 9-30 | .300 | 13-20 | .650 | 30 | 31 | 61 | 4.4 | 26 | 0 | 15 | 27 | 11 | 10 | 86 | 6.1 |
| 1 | BENTON, Robyn | 10-1 | 181:09 | 18.1 | 18-61 | .295 | 8-29 | .276 | 6-9 | .667 | 4 | 15 | 19 | 1.9 | 11 | 0 | 15 | 13 | 2 | 9 | 50 | 5.0 |
| 34 | KING, Emma | 13-1 | 213:08 | 16.4 | 18-50 | .360 | 2-23 | .087 | 1-1 | 1.000 | 5 | 13 | 18 | 1.4 | 12 | 0 | 13 | 17 | 3 | 6 | 39 | 3.0 |
| 21 | LEVERETTER, Nyah | 15-5 | 313:34 | 20.9 | 13-26 | .500 | 0-0 | .000 | 13-15 | .867 | 18 | 25 | 43 | 2.9 | 35 | 0 | 6 | 16 | 15 | 8 | 39 | 2.6 |
| 00 | OWENS, Olivia | 14-8 | 200:57 | 14.4 | 14-49 | .286 | 0-0 | .000 | 7-13 | .538 | 11 | 33 | 44 | 3.1 | 27 | 0 | 5 | 22 | 9 | 1 | 35 | 2.5 |
| Tea | ım | | | | | | | | | | 42 | 19 | 61 | | | | | 10 | | | | |
| To | :al | 15 | 3025 | | 370-935 | .396 | 82-270 | .304 | 160-216 | .741 | 189 | 365 | 554 | 36.9 | 240 | 3 | 192 | 227 | 87 | 120 | 982 | 65.5 |
| Ор | ponents | 15 | 3025 | | 384-917 | .419 | 86-240 | .358 | 170-238 | .714 | 189 | 390 | 579 | 38.6 | 218 | 3 | 213 | 228 | 64 | 102 | 1024 | 68.3 |

Team Statistics

| | UK | OPP |
|------------------------|---------|---------|
| Scoring | 982 | 1024 |
| Points per game | 65.5 | 68.3 |
| Scoring margin | -2.8 | - |
| Field goals-att | 370-935 | 384-917 |
| Field goal pct | .396 | .419 |
| 3 point fg-att | 82-270 | 86-240 |
| 3-point FG pct | .304 | .358 |
| 3-pt FG made per game | 5.5 | 5.7 |
| Free throws-att | 160-216 | 170-238 |
| Free throw pct | .741 | .714 |
| F-Throws made per game | 10.7 | 11.3 |
| Rebounds | 554 | 579 |
| Rebounds per game | 36.9 | 38.6 |
| Rebounding margin | -1.7 | - |
| Assists | 192 | 213 |
| Assists per game | 12.8 | 14.2 |
| Turnovers | 227 | 228 |
| Turnovers per game | 15.1 | 15.2 |
| Turnover margin | +0.1 | - |
| Assist/turnover ratio | 0.8 | 0.9 |
| Steals | 120 | 102 |
| Steals per game | 8.0 | 6.8 |
| Blocks | 87 | 64 |
| Blocks per game | 5.8 | 4.3 |
| Winning streak | 5 | - |
| Home win streak | 2 | - |
| Attendance | 27311 | 47621 |
| Home games-Avg/Game | 7-3902 | 8-5953 |
| Neutral site-Avg/Game | - | 0-0 |

Team Results

| i caiii itcsaits | | | | |
|------------------|-------------------|-----|-------|-------|
| Date | Opponent | | Score | Att. |
| 01/06/2022 | Georgia | W | 84-76 | 3013 |
| 01/09/2022 | at South Carolina | L | 54-74 | 12327 |
| 01/16/2022 | at Tennessee | L | 58-84 | 10012 |
| 01/20/2022 | Florida | L | 52-77 | 3372 |
| 01/23/2022 | Ole Miss | L | 54-63 | 5204 |
| 01/25/2022 | at Auburn | w | 67-55 | 1780 |
| 01/27/2022 | at Vanderbilt | L | 57-65 | 1719 |
| 01/30/2022 | at LSU | L | 69-78 | 8734 |
| 02/06/2022 | Texas A&M | Lot | 64-73 | 3999 |
| 02/10/2022 | South Carolina | L | 50-59 | 4317 |
| 02/13/2022 | at Alabama | w | 67-63 | 2049 |
| 02/15/2022 | Mississippi St. | w | 81-74 | 3688 |
| 02/17/2022 | Vanderbilt | w | 69-65 | 3718 |
| 02/20/2022 | at Arkansas | w | 78-55 | 8292 |
| 02/24/2022 | at Missouri | w | 78-63 | 2708 |
| | | | | |





2021-22 Kentucky Women's Basketball Team Game-by-Game All games

Page 1/1 **as of Feb 25, 2022**

| | | | | Total | | 3-Point | ers | Free thr | rows | | Rebo | ounds | 3 | | | | | | | |
|-------------------|------------|-------|-----|----------|------|----------|------|----------|------|-----|------|-------|------|-----|-----|-----|-----|-----|------|------|
| Opponent | Date | Score | | FG-FGA | PCT | 3FG-3FGA | PCT | FT-FTA | PCT | OFF | DEF | TOT | AVG | PF | Α | то | BLK | STL | PTS | AVG |
| Presbyterian | 11/09/2021 | 81-53 | W | 34-65 | .523 | 5-20 | .250 | 8-19 | .421 | 13 | 19 | 32 | 32.0 | 15 | 26 | 14 | 2 | 13 | 81 | 81.0 |
| North Ala. | 11/11/2021 | 98-56 | W | 40-78 | .513 | 6-17 | .353 | 12-21 | .571 | 24 | 26 | 50 | 41.0 | 13 | 18 | 9 | 8 | 8 | 98 | 89.5 |
| at Indiana | 11/14/2021 | 67-88 | L | 27-65 | .415 | 4-13 | .308 | 9-15 | .600 | 12 | 18 | 30 | 37.3 | 24 | 7 | 12 | 4 | 7 | 67 | 82.0 |
| Winthrop | 11/21/2021 | 92-47 | W | 38-77 | .494 | 10-23 | .435 | 6-12 | .500 | 18 | 25 | 43 | 38.8 | 14 | 25 | 11 | 2 | 16 | 92 | 84.5 |
| La Salle | 11/27/2021 | 74-52 | W | 26-59 | .441 | 8-19 | .421 | 14-21 | .667 | 11 | 29 | 40 | 39.0 | 13 | 19 | 11 | 9 | 4 | 74 | 82.4 |
| West Virginia | 12/01/2021 | 83-60 | W | 29-57 | .509 | 11-19 | .579 | 14-24 | .583 | 13 | 30 | 43 | 39.7 | 15 | 21 | 19 | 10 | 7 | 83 | 82.5 |
| Merrimack | 12/05/2021 | 90-56 | W | 36-67 | .537 | 6-17 | .353 | 12-16 | .750 | 7 | 25 | 32 | 38.6 | 11 | 30 | 12 | 4 | 13 | 90 | 83.6 |
| DePaul | 12/09/2021 | 85-94 | L | 32-70 | .457 | 0-14 | .000 | 21-26 | .808 | 10 | 20 | 30 | 37.5 | 19 | 11 | 14 | 6 | 11 | 85 | 83.8 |
| at Louisville | 12/12/2021 | 58-64 | L | 21-54 | .389 | 3-13 | .231 | 13-20 | .650 | 11 | 26 | 37 | 37.4 | 17 | 11 | 21 | 3 | 0 | 58 | 80.9 |
| USC Upstate | 12/19/2021 | 67-44 | W | 25-62 | .403 | 3-12 | .250 | 14-20 | .700 | 17 | 22 | 39 | 37.6 | 11 | 19 | 15 | 6 | 14 | 67 | 79.5 |
| Georgia | 01/06/2022 | 84-76 | W | 35-67 | .522 | 5-16 | .313 | 9-13 | .692 | 5 | 19 | 24 | 36.4 | 17 | 15 | 11 | 7 | 11 | 84 | 79.9 |
| at South Carolina | 01/09/2022 | 54-74 | L | 21-71 | .296 | 7-18 | .389 | 5-11 | .455 | 13 | 24 | 37 | 36.4 | 10 | 13 | 10 | 5 | 9 | 54 | 77.8 |
| at Tennessee | 01/16/2022 | 58-84 | L | 25-57 | .439 | 4-18 | .222 | 4-8 | .500 | 6 | 23 | 29 | 35.8 | 17 | 9 | 19 | 2 | 10 | 58 | 76.2 |
| Florida | 01/20/2022 | 52-77 | L | 18-66 | .273 | 4-18 | .222 | 12-16 | .750 | 14 | 17 | 31 | 35.5 | 11 | 8 | 14 | 6 | 7 | 52 | 74.5 |
| Ole Miss | 01/23/2022 | 54-63 | L | 19-53 | .358 | 0-6 | .000 | 16-22 | .727 | 10 | 24 | 34 | 35.4 | 17 | 6 | 18 | 7 | 3 | 54 | 73.1 |
| at Auburn | 01/25/2022 | 67-55 | W | 25-66 | .379 | 7-21 | .333 | 10-12 | .833 | 16 | 27 | 43 | 35.9 | 16 | 12 | 11 | 5 | 10 | 67 | 72.8 |
| at Vanderbilt | 01/27/2022 | 57-65 | L | 21-55 | .382 | 5-23 | .217 | 10-12 | .833 | 15 | 27 | 42 | 36.2 | 17 | 10 | 25 | 11 | 9 | 57 | 71.8 |
| at LSU | 01/30/2022 | 69-78 | L | 27-54 | .500 | 7-17 | .412 | 8-11 | .727 | 9 | 26 | 35 | 36.2 | 22 | 8 | 19 | 6 | 3 | 69 | 71.7 |
| Texas A&M | 02/06/2022 | 64-73 | Lot | 23-59 | .390 | 5-17 | .294 | 13-18 | .722 | 8 | 35 | 43 | 36.5 | 19 | 11 | 24 | 2 | 7 | 64 | 71.3 |
| South Carolina | 02/10/2022 | 50-59 | L | 19-53 | .358 | 4-14 | .286 | 8-13 | .615 | 10 | 25 | 35 | 36.5 | 18 | 13 | 18 | 5 | 7 | 50 | 70.2 |
| at Alabama | 02/13/2022 | 67-63 | W | 27-72 | .375 | 3-17 | .176 | 10-12 | .833 | 16 | 25 | 41 | 36.7 | 13 | 15 | 13 | 7 | 11 | 67 | 70.0 |
| Mississippi St. | 02/15/2022 | 81-74 | W | 26-75 | .347 | 7-20 | .350 | 22-24 | .917 | 24 | 22 | 46 | 37.1 | 13 | 23 | 8 | 5 | 7 | 81 | 70.5 |
| Vanderbilt | 02/17/2022 | 69-65 | W | 26-58 | .448 | 8-21 | .381 | 9-15 | .600 | 16 | 17 | 33 | 36.9 | 19 | 21 | 18 | 5 | 9 | 69 | 70.5 |
| at Arkansas | 02/20/2022 | 78-55 | W | 28-64 | .438 | 10-22 | .455 | 12-16 | .750 | 15 | 29 | 44 | 37.2 | 21 | 12 | 11 | 8 | 9 | 78 | 70.8 |
| at Missouri | 02/24/2022 | 78-63 | W | 30-65 | .462 | 6-22 | .273 | 12-13 | .923 | 12 | 25 | 37 | 37.2 | 10 | 16 | 8 | 6 | 8 | 78 | 71.1 |
| Total | | 1777 | | 678-1589 | .427 | 138-437 | .316 | 283-410 | .690 | 325 | 605 | 930 | 37.2 | 392 | 379 | 365 | 141 | 213 | 1777 | 71.1 |
| Opponents | | 1638 | | 622-1503 | .414 | 143-416 | .344 | 251-349 | .719 | 300 | 624 | 924 | 37.0 | 405 | 356 | 435 | 84 | 159 | 1638 | 65.5 |

Kentucky Averages

| Games Played | Points/ game | FG Pct | 3FG Pct | FT Pct | Rebounds/ game | Assists/ game | Turnovers/ game | Assist/Turnover ratio | Steals/ game | Blocks/ game |
|-----------------|-----------------|--------|------------|--------|-------------------|------------------|--------------------|-----------------------|-----------------|-----------------|
| 25 | 71.1 | 42.7 | 31.6 | 69.0 | 37.2 | 15.2 | 14.6 | 1.0 | 8.5 | 5.6 |





2021-22 Kentucky Women's Basketball Opponents Game-by-Game All games

Page 1/1 **as of Feb 25, 2022**

| | | | | Total | | 3-Point | ers | Free thr | rows | | Rebo | unds | | | | | | | | |
|-------------------|------------|-------|-----|----------|------|----------|------|----------|------|-----|------|------|------|-----|-----|-----|-----|-----|------|------|
| Opponent | Date | Score | | FG-FGA | PCT | 3FG-3FGA | PCT | FT-FTA | PCT | OFF | DEF | тот | AVG | PF | Α | то | BLK | STL | PTS | AVG |
| Presbyterian | 11/09/2021 | 81-53 | W | 19-46 | .413 | 3-14 | .214 | 12-16 | .750 | 8 | 23 | 31 | 31.0 | 19 | 11 | 25 | 0 | 5 | 53 | 53.0 |
| North Ala. | 11/11/2021 | 98-56 | W | 21-55 | .382 | 8-24 | .333 | 6-7 | .857 | 9 | 18 | 27 | 29.0 | 17 | 13 | 21 | 0 | 2 | 56 | 54.5 |
| at Indiana | 11/14/2021 | 67-88 | L | 32-59 | .542 | 6-11 | .545 | 18-21 | .857 | 11 | 29 | 40 | 32.7 | 18 | 18 | 14 | 3 | 5 | 88 | 65.7 |
| Winthrop | 11/21/2021 | 92-47 | W | 18-53 | .340 | 6-19 | .316 | 5-9 | .556 | 9 | 23 | 32 | 32.5 | 12 | 11 | 28 | 2 | 5 | 47 | 61.0 |
| La Salle | 11/27/2021 | 74-52 | W | 19-65 | .292 | 6-22 | .273 | 8-10 | .800 | 16 | 24 | 40 | 34.0 | 19 | 13 | 17 | 1 | 5 | 52 | 59.2 |
| West Virginia | 12/01/2021 | 83-60 | W | 23-62 | .371 | 4-11 | .364 | 10-16 | .625 | 9 | 19 | 28 | 33.0 | 22 | 15 | 15 | 0 | 7 | 60 | 59.3 |
| Merrimack | 12/05/2021 | 90-56 | W | 22-57 | .386 | 8-25 | .320 | 4-5 | .800 | 9 | 25 | 34 | 33.1 | 20 | 18 | 27 | 2 | 5 | 56 | 58.9 |
| DePaul | 12/09/2021 | 85-94 | L | 39-76 | .513 | 7-22 | .318 | 9-12 | .750 | 19 | 27 | 46 | 34.8 | 22 | 25 | 20 | 2 | 7 | 94 | 63.3 |
| at Louisville | 12/12/2021 | 58-64 | L | 26-65 | .400 | 4-13 | .308 | 8-12 | .667 | 13 | 24 | 37 | 35.0 | 18 | 9 | 13 | 6 | 10 | 64 | 63.3 |
| USC Upstate | 12/19/2021 | 67-44 | W | 19-48 | .396 | 5-15 | .333 | 1-3 | .333 | 8 | 22 | 30 | 34.5 | 20 | 10 | 27 | 4 | 6 | 44 | 61.4 |
| Georgia | 01/06/2022 | 84-76 | W | 28-60 | .467 | 2-10 | .200 | 18-20 | .900 | 12 | 26 | 38 | 34.8 | 14 | 15 | 19 | 4 | 8 | 76 | 62.7 |
| at South Carolina | 01/09/2022 | 54-74 | L | 31-69 | .449 | 3-17 | .176 | 9-12 | .750 | 15 | 40 | 55 | 36.5 | 10 | 11 | 12 | 9 | 5 | 74 | 63.7 |
| at Tennessee | 01/16/2022 | 58-84 | L | 32-74 | .432 | 10-20 | .500 | 10-12 | .833 | 21 | 29 | 50 | 37.5 | 11 | 19 | 18 | 2 | 9 | 84 | 65.2 |
| Florida | 01/20/2022 | 52-77 | L | 30-58 | .517 | 7-15 | .467 | 10-11 | .909 | 12 | 36 | 48 | 38.3 | 18 | 18 | 22 | 9 | 5 | 77 | 66.1 |
| Ole Miss | 01/23/2022 | 54-63 | L | 25-65 | .385 | 4-9 | .444 | 9-12 | .750 | 12 | 22 | 34 | 38.0 | 21 | 15 | 13 | 2 | 7 | 63 | 65.9 |
| at Auburn | 01/25/2022 | 67-55 | W | 18-54 | .333 | 7-18 | .389 | 12-16 | .750 | 10 | 24 | 34 | 37.8 | 15 | 13 | 15 | 3 | 6 | 55 | 65.2 |
| at Vanderbilt | 01/27/2022 | 57-65 | L | 25-66 | .379 | 7-17 | .412 | 8-15 | .533 | 17 | 19 | 36 | 37.6 | 10 | 13 | 14 | 1 | 11 | 65 | 65.2 |
| at LSU | 01/30/2022 | 69-78 | L | 28-64 | .438 | 5-8 | .625 | 17-24 | .708 | 14 | 20 | 34 | 37.4 | 12 | 13 | 8 | 3 | 6 | 78 | 65.9 |
| Texas A&M | 02/06/2022 | 64-73 | Lot | 24-63 | .381 | 9-22 | .409 | 16-20 | .800 | 5 | 30 | 35 | 37.3 | 17 | 17 | 15 | 7 | 7 | 73 | 66.3 |
| South Carolina | 02/10/2022 | 50-59 | L | 24-62 | .387 | 1-9 | .111 | 10-25 | .400 | 20 | 26 | 46 | 37.8 | 15 | 15 | 17 | 8 | 7 | 59 | 65.9 |
| at Alabama | 02/13/2022 | 67-63 | W | 23-59 | .390 | 4-19 | .211 | 13-14 | .929 | 11 | 31 | 42 | 38.0 | 13 | 6 | 18 | 6 | 7 | 63 | 65.8 |
| Mississippi St. | 02/15/2022 | 81-74 | W | 28-57 | .491 | 11-26 | .423 | 7-9 | .778 | 7 | 24 | 31 | 37.6 | 19 | 20 | 16 | 3 | 4 | 74 | 66.1 |
| Vanderbilt | 02/17/2022 | 69-65 | W | 24-53 | .453 | 4-13 | .308 | 13-19 | .684 | 14 | 17 | 31 | 37.3 | 18 | 18 | 18 | 3 | 12 | 65 | 66.1 |
| at Arkansas | 02/20/2022 | 78-55 | W | 20-57 | .351 | 4-18 | .222 | 11-21 | .524 | 11 | 22 | 33 | 37.2 | 15 | 7 | 12 | 4 | 6 | 55 | 65.6 |
| at Missouri | 02/24/2022 | 78-63 | W | 24-56 | .429 | 8-19 | .421 | 7-8 | .875 | 8 | 24 | 32 | 37.0 | 10 | 13 | 11 | 0 | 2 | 63 | 65.5 |
| Total | | 1638 | | 622-1503 | .414 | 143-416 | .344 | 251-349 | .719 | 300 | 624 | 924 | 37.0 | 405 | 356 | 435 | 84 | 159 | 1638 | 65.5 |
| Kentucky | | 1777 | | 678-1589 | .427 | 138-437 | .316 | 283-410 | .690 | 325 | 605 | 930 | 37.2 | 392 | 379 | 365 | 141 | 213 | 1777 | 71.1 |

Opponents Averages

| Games Played | Points/ game | FG Pct | 3FG Pct | FT Pct | Rebounds/ game | Assists/ game | Turnovers/ game | Assist/Turnover ratio | Steals/ game | Blocks/ game |
|-----------------|-----------------|--------|------------|--------|-------------------|------------------|--------------------|-----------------------|-----------------|-----------------|
| 25 | 65.5 | 41.4 | 34.4 | 71.9 | 37.0 | 14.2 | 17.4 | 0.8 | 6.4 | 3.4 |

