# << 2021-22 GAMECOCK BASKETBALL >>

#### 2021-22 SCHEDULE

**OVERALL**: 13-9 | **SEC**: 4-6

HOME: 9-3 | AWAY: 2-5 | NEUTRAL: 2-1 | NET: 105

#### NOVEMBER

4	-/-	Benedict +	W, 101-76
9	-/-	USC Upstate	W, 78-60
12	-/-	vs. Princeton ^	L, 66-62
14	-/-	vs. Western Kentucky ^	W, 75-64
18	-/-	UAB	W, 66-63
23	-/-	Wofford	W, 85-74
28	-/-	Rider	W, 65-58

#### DECEMBER

1	-/-	at Coastal Carolina	L, 80-56
5	-/-	Georgetown	W, 80-67
12	-/-	vs. Florida State %	W, 66-65
14	-/-	Allen	W, 110-55
18	-/-	at Clemson	L, 56-70
22	-/-	Army	W, 105-75
29	-/-	SC State	postponed

#### **JANUARY**

4	#9/9	Auburn*	L, 66-81
8	-/-	at Vanderbilt*	W, 72-20
11	#22/23	at Tennessee*	L, 44-64
15	-/-	Florida*	L, 63-71
18	-/-	at Arkansas*	L, 59-75
22	-/-	Georgia*	W, 83-66
26	-/-	Vanderbilt*	W, 70-61
29	-/-	at Texas A&M*	W, 74-63

#### **FEBRUARY**

-	,	at mississippi otate	2,01,0
5	#22/20	Tennessee*	L, 57-81
8	#5/7	Kentucky*	7 p.m./ESPN
12	-/-	at Georgia*	2 p.m./SECN
15	-/-	at Ole Miss*	7 p.m./ESPNU
19	#25/25	LSU*	3:30 p.m./SECN
23	-/-	Mississippi State*	6:30 p.m./SECN
26	-/-	at Alabama*	6 p.m./SECN

at Mississippi State\*


#### MARCH

1	-/-	Missouri* 7 p.n	n./ESPNU
5	#1/1	at Auburn* 1 p	.m./SECN
9-13	-/-	vs. SEC Tournament &	TBA
17-18	-/-	NCAA Tournament First Round =	TBA
19-20	-/-	NCAA Tournament Second Round =	TBA
24-25	-/-	Sweet 16 #	TBA
26-27	-/-	Elite 8 #	TBA

#### APRIL

2-4 -/-	Final Four /	TBA

All home games in **bold** | All times listed Eastern | **SECN+** - SEC Network + | **SECN+** - SEC Network | **ACCN** - ACC Network | \* indicates SEC contest | + exhibition | ^ - Asheville Championship (Asheville, N.C.) | % - No Room For Racism Classic (Rock Hill, S.C.) | & - SEC Tournament (Tampa, Fla.) | = - NCAA Tournament First and Second Rounds (various sites | # - NCAA Regionals (various sites) | / - Final Four (New Orleans, La.) | \*\* rank listed is at time of game



#### ASSOCIATE DIRECTOR

#### **COMMUNICATIONS & PUBLIC RELATIONS:**

 ${\tt MICHAEL\ DeBATES}\ /\!\!/\ {\tt MDEBATES}\ @{\tt MAILBOX.SC.EDU}$ 

**CELL**: 712-348-5863 // **TWITTER**: @MDEBATES

#### GAMECOCK MEN'S BASKETBALL SOCIAL MEDIA:

#GAMECOCKS // #FOREVERTOTHEE

TWITTER AND INSTAGRAM: @GAMECOCKMBB

FACEBOOK: /GAMECOCKMBB

ON THE WEB:

GAMECOCKSONLINE.COM /SPORTS/MENS-BASKETBALL



13-9, 4-6 SEC SOUTH CAROLINA

L. 64-78

HEAD COACH: Frank Martin (FIU, '93)

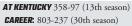
AT CAROLINA: 166-143 (10th season)

CAREER: 283-197 (15th season)

**VS. KENTUCKY:** 3-8

TOP SCORER: Stevenson (11.3 ppg)
TOP REBOUNDER: Leveque (5.2 rpg)
TOP ASSIST MAKER: Stevenson (2.5 apg)
TOP SHOT BLOCKER: Wilson (1.1 bpg)
TOP STEALS LEADER: Stevenson (1.1 spg)
COMMUNICATIONS/PR: Michael DeBates
TWITTER UPDATES: @GamecockMBB

**HEAD COACH:** John Calipari (Clarion State, '82)



**VS. CAROLINA:** 15-4

TOP SCORER: Tshiebwe (15.8 ppg)
TOP REBOUNDER: Tshiebwe (15.2 rpg)
TOP ASSIST MAKER: Wheeler (7.0)
TOP SHOT BLOCKER: Tshiebwe (1.4 bpg)
TOP STEALS LEADER: Tshiebwe (1.9 spg)

**TOP STEALS LEADER:** Tshiebwe (1.9 sp. COMMUNICATIONS/PR: Deb Moore TWITTER UPDATES: @KentuckyMBB

## TIPOFF NOTABLES

19-4. 8-2 SEC

#5/4 KENTUCKY

#### **BACK-2-BACK RANKED FOES**

> South Carolina is facing back-to-back top-25 opponents for the first time this season in No. 22/20 Tennessee and No. 5/4 Kentucky. Since 2012-13, the Gamecocks are 17-32 (9-13 at home) against ranked teams under head coach Frank Martin. A victory over the Wildcats would be the team's highest ranked win at home since a 68-62 vicotry vs. No. 1/1 Kentucky, Jan. 26, 2010, at CLA.

#### HOMECOURT ADVANTAGE

> The Gamecocks have posted back-to-back home wins over the Wildcats at Colonial Life Arena the past two matchups in Soda City. Carolina won 76-68 over No. 18/16 Kentucky in 2018. The Gamecocks rallied from 14 points down in the second half behind

## GAME 23

**VENUE:** Colonial Life Arena (18,000)

**BROADCAST:** ESPN

PLAY-BY-PLAY: Karl Ravech

**ANALYST:** Jimmy Dykes **SIDELINE:** Marty Smith

RADIO: Gamecock Radio Network IN COLUMBIA: 107.5 The Game PLAY-BY-PLAY: Derek Scott ANALYST: Casey Manning

SIRIUS: --- | XM: 381 | SXM APP: 971 WATCH: WatchESPN/ESPN App LIVE STATS: GamecocksOnline.com SERIES: UK leads, 53-13

IN COLUMBIA: UK leads, 20-9
NEUTRAL: UK leads, 4-2

**SERIES TREND:** Teams have split the last four meetings, winning on their home floors **LAST MEETING:** 92-64, Kentucky win on

March 6, 2021 at Rupp Arena

#### **NUMBERS OF NOTE**

11 - South Carolina has held 11 opponents below 40 percent shooting this season 40.3% - South Carolina has limited opponents to

just 40.3 percent shooting this season, the 44th best FG percentage defense in the country (3rd in SEC) **5.2** - The Gamecocks average 5.2 blocks per game,

good for 20th nationally and third in the SEC 1995-96 - South Carolina has scored 100 points multiple times this season, marking a first for the

program since 1995-96
34 - Erik Stevenson missed his first free throw of the season vs. Georgia (Jan. 22) with 3:22 to go in the game; it snapped a streak of 34-straight makes at the foul line dating back to last season when he

**13.2** - Carolina is averaging 13.2 offensive rebounds per game this season, which is second in the SEC and 14th nationally

**10-0** - The Gamecocks are undefeated when scoring 70 or more points this season

#### **COMING UP NEXT**

played at Washington

> South Carolina has back-to-back road games at Georgia (6-17, 1-9 SEC) and Ole Miss (12-11, 3-7 SEC). Tipoff in Athens is set for 2 p.m. (ET) on Saturday. Roy Philpott (pxp) and Mark Wise (analyst) will be on-site for the SEC Network broadcast at Stegeman Coliseum.

#### PROBABLE GAMECOCK STARTERS (BASED ON PREVIOUS GAME)

#	Name	Ht.	Wt.	Cl.	Hometown	PPG	RPG	Misc.
23	Devin Carter	6-3	188	Fr.	Miami, Fla.	8.5	3.3	Had 20 points at Arkansas (Jan. 18) in first start
0	James Reese V	6-4	170	Gr.	Columbia, S.C.	10.7	2.7	Leads team in minutes (31.4)/points (11.8) in SEC play
10	Erik Stevenson	6-4	209	Sr.	Lacey, Wash.	11.3*	4.3	Leads team in points, assists and steals per game
24	Keyshawn Bryant	6-6	187	Sr.	Winter Haven, Fla.	7.2	2.8	Season-high 19 points in win vs. Georgia (Jan. 22)
15	Wildens Leveque	6-10	255	Jr.	Brockton, Mass.	7.6	5.2*	Leads team with 60.8% FG percentage (59-of-97)
* in	dicates team leader							

#### 2021-22 SOUTH CAROLINA BASKETBALL BROADCAST SPOT CHART

#### JAMES REESE V - 170 - EASTOVER, S.C./NORTH TEXA

MIN **PTS REB AST** FG% 3FG% FT% 2.7 Career 24.3 81 28 11 419 344 846 Season Highs: 20 points 5 rebounds 4 assists 4 steals

Scored 19 in 70-61 comeback win vs. Vanderbilt (Jan. 26) ; went 3-for-6 from behind the arc

Had game-high 15 points at No. 22/23 Tennessee (Jan. 11); went 6-for-11 and 3-of-6 from deep Scored 13 points in win vs. Florida State (Dec. 12), all in the second half, including a 10-0 run all by himself, which included a pair of 3-pointers

Had season-high 20 points (3-for-6 3FGs) in road win at Texas A&M (Jan. 29); also went 7-of-8 at FT line

Spent time at Buffalo (2017-18), Odessa College (2018-19), and two seasons at North Texas (2019-21)

JACOBI WRIGHT **REB** FG% <u>3FG%</u> FT%

34.7

27.5

1.8 **Season Highs:** 11 points 6 rebounds 6 assists 2 steals Has 10 games with three or more assists and has lead the team in assists on eight occasions

In team's recent three-game SEC win streak, dished out 12 assists against just three turnovers Had seven points and team-high four assists in 70-61 win vs. Vanderbilt (Jan. 26)

Matched season high with 11 points in blowout win vs. Army (Dec. 22); also had four assists & two steals

Scored 8 points with 6 rebounds and 6 assists (both season highs) in win vs. Georgetown (Dec. 5)

Averaged 16.4 points, 3.7 assists and 1.2 steals per game at Legacy Early College High School



21-22

18.9

CHICO CARTER JR.

FG% FT% AST 21-22 0.6 39.3 47.5 8.2 42.2 83.7 Career 18.0 1.3 1.7 Season Highs: 21 points 2 rebounds 6 assists 3 steals

Led team with 12 points off the bench vs. Florida (Jan. 15)

Had 20 points (3-for-3 3FGs) and matched a career high with three steals in blowout win vs. Army (Dec. 22) Scored season high 21 points off the bench at Clemson (Dec. 18); was 9-for-10 at the free throw line, both single game career highs for makes and attempts at the charity stripe

Prior to time at Carolina, earned two letters at Murray State, averaging 9.7 points, 1.6 rebounds and 2.1 assists in 21.3 minutes per game (48 games played)



TRE-VAUGHN MINOTT

**PTS** REB **BLK** FG% 3FG% FT% 25.0 2.2 2.1 0.5 81.3 25 23 22 0.5 676 00 20.0 Career Season Highs: 8 points 5 rebounds 3 blocks 2 steals

Scored career-high eight points after starting in blowout win vs. Army (Dec. 22)

Had career-high three blocks in start at Clemson (Dec. 18)

Matched his career high with six points in blowout win vs. Allen (Dec. 14); also had five rebounds

2-of-3 from the field, 4 points, 3 rebounds in win vs. Georgetown (Dec. 5)

Saw action in eight games as a freshman in 2020-21, with three starts after joining the team in January Averaged 2.5 points and 2.4 rebounds in 9.1 minutes per game during rookie season

5



JERMAINE COUISNARD

MY (FLA.) 21-22 21.8 96 2.6 2.8 24 392 347 561 3.0 36.5 30.4 10.9 Career Season Highs: 17 points 7 rebounds 7 assists 3 steals

Career highs so far this season in FG percentage (39.2%) and 3FG percentage (34.7%)

Has missed four games due to injury; had 13 points and team high six assists in win at Texas A&M (Jan. 29) Scored 12 of his 14 points in second half of 70-61 win vs. Vanderbilt (Jan. 26); also had five rebounds, four assists and a team-high two steals

Had 15 points (10 in second half) and three steals (team high) in 83-66 win vs. Georgia (Jan. 22)

16 points behind a trio of 3s, along with a career high seven rebounds vs. WKU (Nov. 14)

10



ERIK STEVENSON SR. - G - 6-4 - 209 - LACEY, WASH./WASHINGTON

**REB** AST FG% 3FG% FT% Career 244 93 41 22 35.6 298 823 Season Highs: 25 points 8 rebounds 6 assists 6 steals 3 blocks Scored 20 points (15 in second half) and had four assists in 83-66 win vs. Georgia (Jan. 22)

Had 10 points vs. Florida (Jan. 15), entering the 1,000-point club with his second bucket of the game Matched season high with 25 points vs. No. 9/9 Auburn (Jan. 4); was 5-for-8 from deep and also had five rebounds and a team-high four assists

25 points, 6 rebounds, 3 asissts, 2 steals; five 3-pointers, in win vs. Wofford (Nov. 23)

As a junior at Washington, saw action in all 26 games with 23 starts on the year, averaging 9.3 points

AJ WILSON MD /GEORGE MASON

**PTS RBS BLK** FG% 3FG% FT% 21-22 16.2 4.1 3.6 1.1 47.9 14.3 64.7 4.4 45.2 27.6 Season Highs: 9 points 8 rebounds 3 assists 3 blocks 2 steals

Had four points, five rebounds and a pair of blocks in 70-61 win vs. Vanderbilt (Jan. 26) Led team with eight rebounds vs. No. 9/9 Auburn (Jan. 4); also had four points and three assists

Scored a season high 9 points, with 2 blocks in win vs. Georgetown (Dec. 5)

Made Gamecock debut in win vs. Wofford (Nov. 23), scoring four points with three rebounds As a senior, became George Mason's all-time leader in blocked shots (212), and ranked No. 23 nation-

ally with 2.29 blocks per game



BRANDON MARTIN

FT% 21-22 2.5 4.5 2.6 2.5 41.4 48.5 12.5 17.6 55.6 60.2 13.1 0.5 Career Season Highs: 10 points 11 rebounds 5 assists 2 steals

Scored seven points and pulled down four rebounds at Arkansas (Jan. 18)

Had first career double-double with 10 points and 11 rebounds vs. Allen (Dec. 14); also had career high five assists First start as a Gamecock vs. UAB (Nov. 18), scoring three points, with a team high eight rebounds

Scored first points as a Gamecock in win vs. WKU (Nov. 14), scoring 7, along with 3 rebounds, 2 assists, 2 steals Played three seasons at USC Upstate, averaging 5.3 points and 2.4 rebounds in 56 career games

Oldest son of Gamecock head coach Frank Martin

**WILDENS LEVEQUE PTS REB BLK** FG% <u>3FG%</u> FT% 1.0 60.0 21.8 7.6 60.8 0.0

15.7 5.0 40 0.7 599 0.0 Career Season Highs: 14 points 11 rebounds 3 blocks 3 steals Double figures in five of last seven games; seven games this season with six or more rebounds Had 11 points, seven rebounds and two blocks vs. No. 9/9 Auburn (Jan. 4)

6-of-8 from the field en route to 14 points, and two steals in win vs. Georgetown (Dec. 5) 13 points, 7 rebounds, one steal and one block in win vs. UAB (Nov. 18); 7-8 at the free throw line

Scored eight, and pulled down a career best 11 rebounds in win vs. WKU (Nov. 14)

First career double-double with 12 points, game high 10 rebounds vs. Princeton (Nov. 12); 6-6 FG

Scored 20 points in first career start at Arkansas (Jan. 18); also had six rebounds and a pair of steals

Went 8-for-13 and scored a career-high 22 points with three steals in blowout victory vs. Army (Dec. 22) Had team-high 16 points, team high 7 rebounds and a steal in win vs. Florida State (Dec. 12); was

DEVIN CARTER

FG% 3FG% 21-22 179 8.5 3.3 399 Season Highs: 22 points 8 rebounds 4 assists 3 steals 2 blocks

12 points, 3 assists, 4 rebounds; clinched game at free throw line in win vs. UAB (Nov. 18) going 4-of-4 at the line in final five seconds

24



KEYSHAWN BRYANT SR. - F - 6-6 - 187 - WINTER HAVEN, FLA/WINTER HAVEN

MIN **REB** BLK FG% 3FG% **PTS** FT% 0.9 39.2 Career 22.5 9.8 4.1 0.8 45.4 18.8 62.3 Season Highs: 19 points 5 rebounds 2 assists 2 steals 3 blocks Scored 12 points with seven rebounds (team high) and two blocks in 74-63 win at Texas A&M (Jan. 29)

Had season-high 19 points (14 in second half) in 83-66 win vs. Georgia (Jan. 22)

Scored the game-winning basket in the win over Florida State (Dec. 12)

Matched season high with five rebounds vs. Florida (Jan. 15)

8 points, 5 rebounds in college debut vs. USC Upstate (Nov. 9)

named SEC Freshman of the Week for performance in the victory

 $11\ points,$  team high  $8\ rebounds$  and two blocks in win vs. Georgetown (Dec. 5) 17 points, 5 rebounds, 2 assists, 2 steals, 3 blocks in season debut vs. Rider (Nov. 28)

Top returning scorer (14.4 ppg) and rebounder (5.4 rpg); Second Team Coaches Preseason All-SEC

JOSH GRAY BROOKLYN, N.Y./LSU

MIN **REB BLK** FG% 3FG% FT% 21-22 12.6 3.2 4.0 0.7 51.0 0.0 38.7 Career 24 3.0 0.5 50.9 0.0 Season Highs: 9 points 11 rebounds 2 assists 2 steals 3 blocks Had four points, six rebounds and matched season high with three blocks in win vs. Vanderbilt (Jan. 26) Scored eight points and pulled down career-high 11 rebounds at Arkansas (Jan. 18)

Played freshman season at LSU where he averaged 0.8 points and 1.2 rebounds in 10 games played Pulled down five rebounds and led team with career-high three blocks in 83-66 win vs. Georgia (Jan. 22)

Had seven points and five rebounds in just nine minutes of action in victory vs. Army (Dec. 22) 3-of-3 from the field, and scored 9 points with 4 rebounds in win vs. Georgetown (Dec. 5) 8 points, 8 rebounds, two assists and a steal in 25 minutes of action vs. USC Upstate (Nov. 9)

55

13

TA'QUAN WOODLEY

FG% 0.8 60.0

Season Highs: 8 points 5 rebounds 3 blocks 2 steals 2 assists

MIKE GREEN MYRTLE BEACH, S.C. - Had career-high 11 points in blowout win vs. Allen (Dec. 15)



JA'VON BENSON LUMBIA, S.C. - Had career-high 8 points in blow out win vs. Allen (Dec. 15)

JR. - G - 6-3 - 202 CHARLOTTE, N.C. - Scored first career points at Carolina in blowout win vs. Allen (Dec. 14)

Scored six points, and pulled in three rebounds in win vs. Wofford (Nov. 23)

- projected starters shaded in gray - projected starters based on previous game

573

Played freshman season of high school basketball at Neumann-Goretti in Philadelphia, before finishing prep career at Camden (N.J.) High School

#### STAT COMPARISON NCAA Rank Record 19-4 133/17 Conference Record Current Streak Scoring Avg. 70.8 81.2 185/11 Opponent Scoring Avg. 68.4 64.0 162/48 Scoring Margin +2.4 +17.2 187/5 Field Goal % 42.5 48.9 262/9 Opponent Field Goal % 40.3 40.3 44/47 3-Point Field Goal % 32.1 35.3 264/102 Opponent 3-Point Field Goal % 32.3 29.4 128/23 3-Point Field Goals Made PG 6.9 227/272 6.4 3-Point Field Goal Attempts PG 21.4 26.6 % Free Throw % 65.1 333/115 73.1 Opponent Free Throw % 68.5 68.0 Rebounding Avg. 38.6 41.2 Opponent Rebounding Avg. 35.8 33.5 Rebounding Margin +2.7 +11.2 120/2 Turnovers Avg. 15.0 12.0 324/93 16.0 Opponent Turnover Avg. 13.1 39/177 13.4 16.8 Assists Avg. 158/17 Blocks Avg. 5.2 4.6 20/52 8.0 7.2 Steals Avg. 64/117 % indicates total attempts NCAA stats games through Feb. 6

#### INTERVIEW POLICIES

All interview requests must be made in advance to Associate Director. Michael DeBates in the South Carolina Athletics Communications and Public Relations Office.

Post-Game Interview Policy: After each home game, the South Carolina student-athletes will address the media first, then head coach Frank Martin. Visiting team press conferences will be conducted via Zoom, as a general rule. Each team will provide a link to its own press conference. There may be exceptions in which the visiting head coach will come to the media room for an in-person press conference. (Depending on deadline, this may be altered on a game-by-game basis).

Road Interview Policy: Interviews with Coach Martin and Gamecock student-athletes while on the road will be scheduled according to the home/ event post-game media procedure (non-conference play). During SEC play, postgame will be via Zoom.

All interviews are to be coordinated through the Communications and Public Relations Office. This allows the staff to arrange the interview when it best suits the student-athlete's and the reporter's schedules. Please contact the Communications and Public Relations Office in advance to make your interview requests. Media are not permitted to contact student-athletes on their own at any time.

All interviews will take place at the designated media interview site for that day as listed in the weekly availability schedule.

Dormitory, apartment and cell phone numbers for student-athletes will not be provided to the media. Should you need to conduct a telephone interview with a student-athlete, a call will be placed to you from the student-athlete at a mutually agreeable time.

#### SOUTH CAROLINA MEDIA RELATIONS

Michael DeBates, primary contact

Associate Director cell: 712-348-5863

e-mail: mdebates@mailbox.sc.edu

Twitter: @mdebates

#### SOUTH CAROLINA MEN'S BASKETBALL ONLINE

Website: www.GamecocksOnline.com/sports/mens-basketball Facebook: www.Facebook.com/GamecockMBB Twitter: @GamecockMBB

Instagram: @GamecockMBB

#### **NOTABLE NUMBERS**

State (1,068 career points).

Stevenson entered the

> Senior guard Erik

1,000 career point club in the team's home game vs. Florida (Jan. 15). He has a team-high 248 so far in 2021-22, he had 241 last season at Washington and he had 585 combined in his two seasons at Wichita 9

> Graduate transfer Iames Reese V has nine games this season where he's made three or more 3-point field goals. He leads the team with 40 makes from deep and is shooting 37.4 percent (40-of-107) from long

11-0

> South Carolina is 11-0 this season when out-shooting its opponent from the field. The team is 4-0 when shooting greater than 50 percent from the floor.

> The Gamecocks have six players who have double-digit blocks during the 2021-22 season: Wildens Leveque (19), Keyshawn Bryant (16), AJ Wilson (15), Josh Gray (13), Ta'Quan Woodley (13) and Erik Stevenson (10).

#### A SOUTH CAROLINA WIN WOULD ...

- Be the third-straight at home over UK and the highest ranked win since defeating No. 7/7 Duke in the second round of the 2017 NCAA Tournament
- Be the sixth victory over the Wildcats since 2009, all coming at Colonial Life Arena
- Be the first ranked win at home since Jermaine Cousinard's buzzer beater 3 vs. No. 10/12 Kentucky on Jan. 15, 2020

27 points and eight rebounds from Chris Silva. Carolina outscored the Wildcats 36-14 the final 12:28 of the game. In 2020, Carolina again rallied from 14 down in the second half and won 81-78 over No. 10/12 Kentucky. Jermaine Couisnard made a buzzer beater 3 as the horn sounded. He finished with 26 points (then a career high) behind nine made field goals and four 3s. The Gamecocks outscored the Wildcats 40-26 the final 11:39 of that game.

#### **KEYS TO SUCCESS**

> When Keyshawn Bryant (5-0) and Jermaine Couisnard (7-1) score 10 or more points this season the Gamecocks are a combined 11-1. The duo has scored in double figures in the same game three times (vs. Rider, vs. Georgia and at Texas A&M).

#### **SCOUTING KENTUCKY**

- > The Wildcats are one of the top offensive teams in the nation. They average 81.2 points per game, which leads the SEC and is 11th nationally. They also lead the SEC in field goal percentage at 48.9 percent, which is ninth in the country. Kentucky is +17.2 in scoring margin which leads the SEC and ranks fifth nationally.
- > UK is stout defensively as well and they are also one of the top rebounding teams in the country. So far this season, they've allowed 64.0 points per game (fourth SEC, 48th nationally) and have limited teams to 40.3 percent shooting (fourth SEC, 47th nationally). They average 41.2 rebounds per game (leads SEC, eighth nationally) and are +11.2 in rebounding margin (leads SEC, second nationally).
- > The Wildcats are led inside by double-double machine Oscar Tshiebwe. He is second in the country this season with 17 double doubles (leads the SEC). > Tshiebwe leads the nation in total rebounds (349), rebounds per game (15.2) and offensive rebounds per game (5.1). He also averages a team-best 15.8 points per game (sixth in the SEC).
- > UK is balanced offensively as five total players average double figures.
- > Georgia transfer Sahvir Wheeler leads the SEC and ranks third nationally in assists per game (7.0). TyTy Washington also ranks in the top-10 of the SEC in assists per game (sixth at 4.1). The backcourt duo is 1-2 in the league in assist to turnover ratio.

#### RARE TOUGH FINAL 20 AT HOME VS. THE VOLS

> The Gamecocks were outscored 48-28 in the second half in a 81-57 loss to No. 22/20 Tennessee on Saturday. Carolina led 28-26 with 4:48 to go in the first half, which was a back-and-forth, physical affair. The Volunteers made 14 3s and shot 51.9 percent from behind the 3-point line. Carolina was just 17of-54 in the game, shooting a season-low 31.5 percent. Tough shooting has been a consistent theme in the team's six league losses. The Gamecocks are a combined 128-for-353 (36.3 percent) in those

#### THERE'S NO WRONG WAY TO PLAY A REESE

> In a recent three-game stretch from Jan. 26 to Feb. 1, James Reese averaged 18.0 points and 2.3 assists per game. He was 20-for-30 (64.5 percent) from the field and 7-for-14 from behind the arc. He averaged 33.7 minutes per contest and had just one turnover. Reese leads the team in points (11.8) and minutes (31.4) in nine SEC games.

#### **FAMILY ROAD TRIP**

> The Gamecocks traveled 1,845 air miles over the course of a five-day road trip (Jan. 28-Feb. 1) through College Station and Starkville.

#### TOO LITTLE TOO LATE

> South Carolina used a late 16-1 run to pull within 12 with 38 seconds remaining but it was too little too late as Mississippi State snapped the Gamecocks' three-game win streak with a 78-64 win at Humphrey Coliseum on Feb. 1; the Bulldogs led 45-23 at the break on the heels of 60 percent shooting (18-30) the opening 20 minutes of the game.

#### CAROLINA BENCH PRODUCTION

			SC HIGH
GAME	SC-OPP	DIFF.	BENCH SCORER
USC Upstate	24-24	-	Woodley, 8
vs. Princeton	12-19	-7	D. Carter, 6
vs. WKU	26-5	+21	D. Carter, 16
UAB	14-22	-8	D. Carter, 12
Wofford	21-15	+6	D. Carter, 7
Rider	29-11	+18	Bryant, 17
at Coastal Carolin	a 19-11	+8	C. Carter, 7
Georgetown	32-13	+19	Bryant, 11
vs. Florida State	36-16	+20	D. Carter, 16
Allen	77-11	+66	D. Carter, 12
at Clemson	31-14	+17	C. Carter, 21
Army	45-26	+19	D. Carter, 22
SC State	-	-	-
Auburn	11-40	-29	Couisnard, 9
at Vandy	30-11	+19	Couisnard, 9
at Tennessee	25-17	+8	Wright, 7
Florida	29-27	+2	C. Carter, 12
at Arkansas	20-9	+11	Gray, 8
Georgia	29-28	+1	Couisnard, 15
Vandy	31-10	+21	Couisnard, 14
at TAMU	20-19	+1	Couisnard, 13
at Miss. State	27-24	+3	Couisnard/Wilson, 7
Tennessee	22-28	-6	Wilson, 8
Kentucky			
at Georgia			
at Ole Miss			
LSU			
Miss. State			
at Alabama			
Missouri			
at Auburn			

#### **CAROLINA SPECIALTY STATS**

(PP) points in paint; (OT) points off turnovers; (2nd) second chance points; (FB) fast break points

(South Carolina-Opponent)

GAME	PP	OT	2ND	FB
USC Upstate	42-20	20-15	16-5	13-9
vs. Princeton	28-14	22-15	15-8	4-0
vs. WKU	34-28	23-23	11-5	20-20
UAB	24-26	13-21	10-10	8-4
Wofford	20-18	22-16	11-11	10-7
Rider	20-20	12-9	11-10	9-15
at Coastal Carolina	18-32	11-12	19-16	0-25
Georgetown	42-30	14-12	21-11	10-6
vs. Florida State	38-20	19-23	16-15	2-6
Allen	60-14	23-5	23-4	24-9
at Clemson	20-32	16-21	6-16	4-7
Army	56-35	29-9	23-4	24-19
SC State	-	-	-	-
Auburn	24-36	19-26	19-7	10-11
at Vandy	34-20	24-18	10-7	16-9
at Tennessee	16-28	13-21	6-9	10-9
Florida	20-34	19-10	13-16	13-10
at Arkansas	22-42	10-19	12-18	10-7
Georgia	30-26	16-8	6-0	29-10
Vandy	30-26	23-12	14-5	13-11
at TAMU	30-30	21-15	20-12	11-5
at Miss. State	24-30	15-10	8-8	13-6
Tennessee	22-14	6-17	2-18	12-11
Kentucky				
at Georgia				
at Ole Miss				
LSU				
Miss. State				
at Alabama				
Missouri				
at Auburn				
SC Total	638	390	270	265
SC Average	29.0	17.7	12.3	12.0
Opp Total	575	329	183	210
- FF				



## SOUTHEASTERN **CONFERENCE STANDINGS**

As of Feb. 7, 2022

Conforme	Overall
10-0	22-1
8-2	19-4
7-3	18-5
7-3	16-6
5-4	14-8
5-5	15-8
4-6	16-7
4-6	15-8
4-6	14-9
4-6	13-9
4-6	12-10
3-6	9-13
3-7	12-11
1-9	6-17
	7-3 7-3 5-4 5-5 4-6 4-6 4-6 4-6 3-6 3-7

#### SCORES AND SCHEDULE IN THE SEC

#### Tuesday, February 1

\*at Mississippi State 78, South Carolina 64

\*at #22 Tennessee 90, Texas A&M 80

\*at #1 Auburn 100, Alabama 81

\*Ole Miss 76, at #25 LSU 72

#### Wednesday, February 2

\*Florida 66, at Missouri 65

\*Arkansas 99, at Georgia 73

\*at #5 Kentucky 77, Vanderbilt 70

#### Saturday, February 5

\*#1 Auburn 74, at Georgia 72

\*#22 Tennessee 81, at South Carolina 57

\*at Florida 62, Ole Miss 57 ot

\*Missouri 70, at Texas A&M 66

\*at Vanderbilt 75, #25 LSU 66 \*#5 Kentucky 66, at Alabama 55

\*at Arkansas 63, Mississippi State 55

#### Tuesday, February 8

\*#1 Auburn at Arkansas ESPN2 7:00 pm

\*#5 Kentucky at South Carolina ESPN 7:00 pm

\*LSU at Texas A&M SEC Network 7:00 pm \*Missouri at Vanderbilt SEC Network 9:00 p

Wednesday, February 9 \*Georgia at Florida SEC Network 6:30 pm

\*Alabama at Ole Miss SEC Network 8:30 pm \*#19 Tennessee at Mississippi State ESPN2/U 9:00 pm

Saturday, February 12
\*Texas A&M at #1 Auburn ESPN 12:00 pm

\*Arkansas at Alabama SEC Network 12:00 pm

\*South Carolina at Georgia SEC Network 2:00 pm

\*Florida at #5 Kentucky ESPN 4:00 pm

\*Vanderbilt at #19 Tennessee SEC Network 6:00 pm

\*Mississippi State at LSU ESPN2 8:00 pm

\*Ole Miss at Missouri SEC Network 8:30 pm

#### Tuesday, February 15

\*Florida at Texas A&M SEC Network 7:00 pm

\*South Carolina at Ole Miss ESPNU 7:00 pm

\*Arkansas at Missouri SEC Network 9:00 pm

\*Kentucky at Tennessee ESPN 9:00 pm

#### **ASSOCIATED PRESS TOP 25**

Feb. 7, 2022

RK TEA		TEAM		PTS	TREND
1	*	Auburn (48)	22-1	1506	12
2	(%	Gonzaga (13)	19-2	1477	
3	P	Purdue	20-3	1329	11
4	A	Arizona	19-2	1300	1 ↑3
5	*	Kentucky	19-4	1288	
6	₩.	Houston	20-2	1205	-
7	II	Duke	19-3	1179	1 ↑2
8	8	Kansas	19-3	1173	<b>1</b> 2
9	T	Texas Tech	18-5	947	<b>↑</b> 5
10	₽,	Baylor	19-4	921	<b>√</b> 2
11	4	Providence	20-2	899	+4
12	Media	UCLA	16-4	881	√9
13	I	Illinois	17-5	818	1 1 1 1 1 1 1
14	QI.	Wisconsin	18-4	706	<b>√3</b>
15	V	Villanova	17-6	634	√3
16	0	Ohio State	14-5	628	_
17	6	Michigan State	17-5	536	₩4
18	1	Marquette	16-7	522	^6
19	T	Tennessee	16-6	377	- ↑3
20	4	Texas	17-6	294	1 ↑3
21		USC	19-4	278	√2
22	4	Saint Mary's	19-4	185	↑4
23		Murray State	22-2	178	13
24	8	UConn	15-6	118	<b>√</b> 7
25	x	Xavier	16-6	91	

Others receiving votes: Wyoming 82, Arkansas 74, Iowa State 48, Davidson 35, Boise State 22, Wake Forest 21, Alabama 18, Loyola Chicago 13, LSU 11, Indiana 11, Iowa 7, Oregon 5, San Francisco 3, Notre Dame 3, Ohio 2

Dropped from rankings: Iowa State 20, LSU 25

#### **COACHES POLL TOP 25**

Feb. 7, 2022

RK	TEA	M	REC	PTS	TREND
1	(%)	Gonzaga (18)	19-2	786	- 0
2	-	Auburn (14)	22-1	782	<b>↓1</b>
3	20	Purdue	20-3	698	-
4	*	Kentucky	19-4	682	13
5	B.	Arizona	19-2	666	-
6	D	Duke	19-3	649	-
7.	₩.	Houston	20-2	605	<b>1</b> 2
8	8	Kansas	19-3	602	^2
9	Ŧ	Texas Tech	18-5	481	<b>↑</b> 5
10	퇀	Baylor	19-4	478	<b>√</b> 2
11	4	Providence	20-2	477	14
12	Media	UCLA	16-4	424	<b>√</b> 8
13	I	Illinois	17-5	411	<b>↑</b> 5
14	W	Wisconsin	18-4	389	<b>√</b> 3
15	V	Villanova	17-6	368	<b>↓</b> 3
16	0	Ohio State	14-5	308	-
17	1	Michigan State	17-5	280	<b>4</b> 4
18	T	Tennessee	16-6	231	^2
19	1	Marquette	16-7	193	<b>↑</b> 5
20	~	Texas	17-6	157	11
21	8	USC	19-4	148	<b>↓</b> 2
22	e#:	Saint Mary's	19-4	89	14
23	0	UConn	15-6	85	<b>√</b> 6
24	-	Murray State	22-2	68	↑2
25	We	Wake Forest	19-5	51	11

Others receiving votes: Wyoming 44, Xavier 35, Iowa State 34, Alabama 28, Arkansas 27, Davidson 24, Boise State 21, Loyola Chicago 15, Colorado State 15, Notre Dame 10, Miami 9, Oregon 7, New Mexico State 5, TCU 4, LSU 4, San Francisco 3, Indiana 3, SMU 2. Seton Hall 2

Dropped from rankings: Iowa State 22, Xavier 23, LSU 25

#### SERIES BREAKDOWN

Kentucky leads the all-time series 53-13 over South Carolina, inlcuding a 29-2 advantage at Rupp Arena
 The Gameoccks have won the last two meetings at Colonial Life Arena, including an 81-78 victory over the No. 10/12 Wildcats two seasons ago thanks to a Jermaine Couisnard buzzer beater 3-pointer

#### VS. KENTUCKY (53-13, WILDCATS LEAD)

#### SOUTH CAROLINA ALL-TIME RECORDS VS. UK H: 9-20 ; A: 2-29 ; N: 2-4

Last 10 games in the series...

F. 5, 2013	A	55-77		L
M. 1, 2014	Н	72-67	W	
J. 24, 2015	Н	43-58		L
F. 14, 2015	Α	43-77		L
F. 13, 2016	Н	62-89		L
J. 21, 2017	A	69-85		L
J. 16, 2018	Н	76-68	W	
F. 5, 2019	Α	48-76		L
J. 15, 2020	Н	81-78	W	
M. 6, 2021	A	64-92		L

#### **HONORS COURT**

#### > KEYSHAWN BRYANT

• Preseason All-SEC Second Team (coaches)

#### > JERMAINE COUISNARD

• Asheville Championship All-Tournament Team

#### > DEVIN CARTER

• SEC Freshman of the Week - Dec. 13

#### FRANK MARTIN HONORS

2016-17, Recipient

Jim Phelan National Coach of the Year CollegeInsider.com

2015-16, Recipient

Jim Phelan Award Mid-Season Honors CollegeInsider.com

2009-10, Finalist

National Coach of the Year

Associated Press

Naismith Trophy Coach of the Year Atlanta Tipoff Club

2009-10, Finalist

Jim Phelan National Coach of the Year CollegeInsider.com

2009-10 District Coach of the Year

National Association of Basketball Coaches
U.S. Basketball Writers Association

2009-10 Big 12 Coach of the Year

League Coaches, Associated Press, The Sporting News, Kansas City Star

2007-08 Big 12 Coach the Year CollegeInsider.com

#### **NOTABLE NUMBERS**

16.0

> South Carolina ranks 39th nationally, forcing 16.0 opponent turnovers per contest. That mark is fourth in the SEC. Arkansas (Jan. 18), Texas A&M (Jan. 29) and Tennessee (Feb. 5) are the only Carolina opponents this season that did not commit at least 14 turnovers in a game.

106 3s

> Erik Stevenson (41), James Reese V (40) and Jermaine Couisnard (25) have combined to knock down 106 3s so far during the 2021-22 season, accounting for 70.2 percent of the team's makes (151-for-470) from behind the arc.

#10

> Erik Stevenson leads the Gamecocks in points (11.3), assists (2.5) and steals (1.1) per game this season. He has three 20-point games and has 11 games with three or more assists. Stevenson has had at least one steal in 16 of the team's 22 games played.

## BOUNCE BACK TO GET .500 IN THE LEAGUE

> The Gamecocks won three-straight in league play from Jan. 22-29 vs. Georgia, vs. Vanderbilt and at Texas A&M to bounce back from a 1-4 start; it marked the first three-game win streak in SEC action since 2019-20 wehn the team did it twice that year winning six-of-seven games from Jan. 25-Feb. 15

#### RUNNING, RUNNING, RUNNING

> South Carolina used three big second half runs in the team's recent three-game win streak (Jan. 22-Jan. 29) to take control in winning efforts; after trailing by as many as 11 with 14:04 remaining vs. Georgia (Jan. 22), the Gamecocks went on a 24-0 run, outscoring the Bulldogs 30-6 the final 10:23; Carolina used a 15-1 run from the 13:28 to 8:35 in the second half vs. Vanderbilt (Jan. 26); after trailing by double digits the first half at Texas A&M (Jan. 29), the Gamecocks used a 17-1 run over a 4:21 stretch to build an 11-point lead, 54-43, with 9:27 to go at Reed Arena.

#### FINISHING STRONG

> In the team's recent three-game win streak (Jan. 22-29), Carolina outscored its opponents by an average of 17.0 points in the final 20 minutes of the game; the Gamecocks are 46-of-93 (49.5 percent) from the field and 16-for-34 (47.0 percent) from 3 in the stretch.

> In home wins against Georgia (Jan. 22) and Vanderbilt (Jan. 26), South Carolina outscored its foes 59-20 in the final 10 minutes of the second half; the team shot 64.5 percent (20-of-31) in the stretch while limiting the Commodores and Bulldogs to just 38.9 percent (7-of-18) and forcing 11 turnovers.

#### TEXAS TRIFECTA

> South Carolina grabbed its first lead of the game at Texas A&M, 46-43, on a made 3 by Jermaine Couisnard with 11:34 remaining and did not look back, winning the team's third-straight (sixth overall over the Aggies) at Reed Arena, 74-63 on Jan. 29; James Reese scored a season high 20 points; Couisnard (13), Erik Stevenson (13) and Keyshawn Bryant (12) finished in double figures as well as the Gamecocks shot 53.8 percent (14-of-26) from the field and 63.6 percent (7-of-11) from downtown the final 20 minutes; after going 3-of-8 at the FT-line the first half, Carolina was 12-of-14 (85.7 percent) in half two

#### FIVE-STRAIGHT OVER VANDY AT COLO-NIAL LIFE

> The Gamecocks notched the team's fifth-straight win at Colonial Life Arena (dating back to 2014) over Vanderbilt, 70-61, on Jan. 26), James Reese V led the team with 19 points after going 3-of-6 from long range, his eighth game of the season with three or more makes from downtown; Jermaine Couisnard (14) and Erik Stevenson (13) joined Reese in double figures; Couisnard scored 12 of his 14 points in the second half off the bench; as a team, the Gamecocks had just two turnovers and pulled down 14 offensive rebounds in the second half

#### SECOND HALF TRIO

> South Carolina was dominant in the second half en route to a 83-66 comeback victory over Georgia (Jan. 22); Erik Stevenson (20), Keyshawn Bryant (19) and Jermaine Couisnard (15) scored in double figures and combined for 39 of the team's 47 second half points; the trio scored all the points during the team's 24-0 run as well; it was the team's 11th-straight victory over Georgia dating back to 2017, the longest win streak in the series all-time

#### **SEC GAUNTLET**

> The Gamecocks lost their third-straight in league play at Bud Walton Arena, falling 75-59 to Arkansas on Jan. 18; Carolina led 40-33 at the half but was outscored 42-19 the final 20 minutes; the team shot 33.9 percent marking the third-straight contest shooting below 35 percent; true freshman Devin Carter was a bright spot with 20 points in his first career start

> Carolina fell at home in the team's last game at CLA, 71-63, to Florida (Jan. 15); the Gamecocks had another tough day shooting the ball, finishing the game 26-of-75 (34.7 percent); Carolina had just nine turnovers (season low against NCAA D1 competition) and pulled down 21 offensive rebounds in the game (season high against NCAA D1 competition)

> The Gamecocks had a tough second half on the road at No. 22/23 Tennessee on Tuesday (Jan. 11), falling 66-46 after trailing by only six at halftime; outside of James

#### **KEY STAT**

The Gamecocks are 67-7 (.905) when scoring 80 or more points under the direction of head coach Frank Martin since 2012-13.

# GAMECOCKS INK TWO ON SIGNING DAY

> South Carolina head coach Frank Martin and his staff signed two future Gamecocks to National Letters of Intent on signing day, Nov. 10.



#### Martin on Davis:

"Zach is an unbelievable young man, who loves South Carolina, loves the University and he is so excited to be a part of our program. He's a 6'8 combo guard who plays pass first, and who can impact the game in so many different ways. Zach has been taught the game and how to play it the right way, by his father, who is also his high school coach. We're extremely excited about adding the size and length at the guard spot that he will bring to our team, for both offensive and defensive purposes. Zach has the ability to become a great, great player."



#### Martin on Hankins-Sanford:

"Daniel is our first recruit from the Charlotte area since I've been at South Carolina. He is the kind of player, that, when I watch guys play, attracts my eyes right away because of his competitiveness, his aggression and the passion that he plays with. He is a multi-talented 6'6 physical guard, who has grown tremendously over the last three years in his understanding of how to play basketball. Daniel was his conference's player of the year last year as a junior, and he is beloved by his teammates and classmates at Chambers. He will add that Gamecock toughness that we have built our program on, and he is excited to be a part of our program here at South Carolina."

Reese V (15 points, 6-of-11 FG), Carolina struggled shooting the ball (17-for-49, 34.7 percent); the team also was plagued by 23 turnovers

#### **GRITTY IN THE MUSIC CITY**

> South Carolina bounced back with a big road win, 72-70 at Vanderbilt (Jan. 8); it was a balanced effort for the Gamecocks as all 11 players who saw action in the game scored and had a rebound; the team shot 54.9 percent (28-for-51), the highest percentage under head coach Frank Martin on the road in league play (second highest in SEC play under Martin only trailing 57.7% vs. Arkansas on 1/26/13); Carolina improved to 4-0 when shooting 50 percent or higher this season with the win; James Reese V limited the SEC's leading scorer, Scotty Pippen Jr., to just 4-of-11 shooting while forcing seven turnovers

#### LEAGUE PLAY BEGINS

> The Gamecocks fell at home, 81-66, to No. 9 Auburn in the team's first league game earlier this week (Jan. 4); Carolina trailed by as many as 21 and rallied late to pull within eight but fell short; Erik Stevenson matched his season high with 25 points; he was 5-for-8 from downtown while also pulling down five rebounds and leading the team with four assists

#### CASH MONEY CARTERS

> South Carolina bounced back with a 105-75 win over Army on Dec. 22; the team eclipsed the century mark for the second time this season (first time to score 100+ on multiple occasions since 1995-96); the Carters (Devin and Chico) combined for 42 points as the team shot 58.6 percent from the floor (41-of-70); the team's 61 points in the first half marked the team's first time scoring 60+ in a half since tallying 65 in the Second Round of the 2017 NCAA Tournament vs. Duke in Greenville, S.C.

#### SHORTHANDED IN THE UPSTATE

> The Gamecocks fell on the road at in-state rival Clemson, 70-56, on Dec. 18; Carolina limited the Tigers to just 33.3 percent shooting, but also struggled offensively with a 32.7 percent shooting clip (second lowest of season) and a season-low four assists; Chico Carter Jr. led the team with a season-high 21 points (2-for-4 3FGs, 9-for-10 FTs); the Gamecocks were shorthanded missing several key players in COVID protocols

#### YOU GET A BUCKET, YOU GET A BUCKET AND YOU GET A BUCKET...

> South Carolina scored the most points in the Frank Martin era and its most points in a game since 1995 (won 112-61 vs. The Citadel on 12/21/95) in a 110-51 victory vs. Allen (Dec. 14); the 15 players suited up for Carolina each scored in the game; Brandon Martin had his first career double-double with 10 points and 11 rebounds - he also had a career-high five assists; the Gamecocks dished out 31 assists total, the second best mark in program history (school record is 33 in win over Georgia Southern in 1976)

#### **40-MINUTE FIGHT**

> Rookie guard Devin Carter had 16 points and he pulled down a team-best seven rebounds, while James Reese V scored 13 - all in the second half - as South Carolina overcame a 16-point first-half deficit to post a 66-65 win over Florida State on Dec. 12 at the No Room For Racism Classic in Rock Hill; Reese turned the tides in the game with a 10-0 run all by himself; following his standout performance in the win over the Seminoles, Devin Carter earned his first-career SEC Freshman of the Week award on Monday, Dec. 13

#### WIRE-2-WIRE

> Carolina posted a convincing 80-67 win over Georgetown at Colonial Life Arena Dec. 5 in non-conference action; the Hoyas never led in the contest, and the Gamecock defense held Georgetown to just 32.9 percent (23-70) from the floor

#### AN OFF NIGHT IN CONWAY

> The Gamecocks fell 80-56 in their first true road contest of the season at Coastal Carolina on Dec. 1; CCU led for the majority of the first half, before the Gamecocks pulled to within one at halftime, however, the Chanticleers out-scored Carolina 44-21 in the second half to capture the non-conference win

#### FOUR-STRAIGHT IN NON-CON

- > The Gamecocks trailed for the majority of their contest with Rider at Colonial Life Arena on Nov. 28, but a 3-pointer from senior forward Keyshawn Bryant tied the contest at 36-all with 12:30 to go, and Carolina was able to maintain its lead the remainder of the game to close the 65-58 non-conference win for it's fourth-straight
- > Erik Stevenson hit five 3s to lead Carolina to an 85-74 victory at home over Wofford (Nov. 23)
- > Rookie guard Devin Carter was clutch at the free throw line, hitting all four of his attempts in the final five seconds of play to clinch a 66-63 Gamecock win over UAB Nov. 18 at CLA; the Blazers, who are the preseason pick to win C-USA this season, battled back from a 16-point deficit to make it a one-point game with a minute remaining in the matchup
- > Following its first loss of the season, Carolina rebounded with a 75-64 victory over Western Kentucky on Nov. 14 in its final contest at the inaugural Asheville Championship; Jermaine Couisnard and Devin Carter led Carolina with 16 points each, and James Reese V tallied a season high 14 points behind four 3s

#### THEY WERE HOT ... WE WERE NOT ...

> The Gamecocks suffered their first loss of the season on Nov. 12, falling 66-62 to Princeton in a neutral site matchup at the Asheville Championship; Carolina struggled from the field, hitting just 36.2 percent overall, and just 15.4 percent (4-26) from 3-point range; Princeton made 11 3-pointers in the win; Wildens Leveque posted his first career double-double in the game with 12 points and 10 rebounds on 6-of-6 shooting

#### THAT WINNING FEELING

> The Gamecocks improved to 84-30 all-time in season openers with a 78-60 victory over USC Upstate on Nov. 9 at Colonial Life Arena; Jermaine Couisnard and Wildens Leveque led the Gamecocks with 14 points each, while Couisnard dished out a game high seven assists in the win

#### PRESEASON QUICK HITTERS

> Head coach Frank Martin is in his 10th season leading the Gamecocks; he's is assisted by associate head coach Chuck Martin (fifth season), assistant coaches Will Bailey (second season) and Brian Steele (first season), and the director of operations is Andy Assaley (10th season)

- > The 2021-22 campaign is the 20th season of South Carolina basketball at Colonial Life Arena; the facility opened just prior to the 2002-03 campaign
- > South Carolina returns three of its top five scorers from a season ago in senior forward Keyshawn Bryant (14.4 ppg), junior guard Jermaine Couisnard (10.1 ppg) and junior forward Wildens Leveque (6.1 ppg)
- > The Gamecocks welcome nine newcomers to the team this season, including a trio of freshmen in Devin Carter, Ta'Quan Woodley and Jacobi Wright; six transfers are also in their first season at Carolina in Chico Carter Jr. (Murray State), Josh Gray (LSU), Brandon Martin (USC Upstate), James Reese V (North Texas), Erik Stevenson (Washington) and AJ Wilson (George Mason)

#### DID YOU KNOW?

> First-year assistant coach Brian Steele is one of 28 assistants nationally who are 30 or younger. Steele just turned 28 on Nov. 10. A three-year letterwinner for the Gamecocks on the hardwood (2012-15), Steele saw action in 50 career games in the Garnet and Black, with four starts. After knee injuries dotted his first three seasons on the court, Steele opted to serve as a student assistant coach during the 2015-16 campaign. He did the same during the historic 2016-17 season that saw Carolina reach the Final Four, and then was a graduate assistant manager the following year.

#### **BY THE NUMBERS**

- **3,018** South Carolina's six incoming transfer student-athletes combined to score 3,018 points during their college careers prior to joining the Gamecocks, led by Erik Stevenson's 826 career points.
- **212** AJ Wilson saw action in 114 games during his career at George Mason. As a junior, Wilson set GMU's all-time record for blocks in a single season with 92, and he concluded his career as the school's all-time record holder in the category with 212 blocks.
- **87.3%** James Reese V entered action this season having hit 62 of his 71 career attempts at the foul line, 87.3 percent. Reese was 15-of-16 (93.8%) at the line as a freshman at Buffalo, 23-of-24 (95.8%) as a junior at North Texas, and he was 24-of-31 (77.4%) at the free throw line for the Mean Green last season.
- **60.8%** Wildens Leveque is 59-for-97 from the field so far during the 2021-22 season, good for nearly 61 percent. He leads the team with 17 dunks.
- **97.6%** Erik Stevenson is 41-for-42 at the FT-line so far this season. He had a streak of 34-straight makes at the foul line dating back to last season that was recently snapped in the team's win vs. Georgia (Jan. 22).
- **8-for-8** Rookie guard Devin Carter was a perfect 8-of-8 from the free throw line in the win vs. WKU (Nov. 14). He had 16 points, dished out a team high four assists and also had eight rebounds.
- **32 & 45 & 41** Carolina made 32 field goals against Georgetown (Dec. 5), then a season high, and followed that up with 45 made shots vs. Allen (Dec. 14), the most ever in the Frank Martin era. The team then made 41 shots vs. Army (Dec. 22), the second most in the Martin era.
- **20** The Gamecocks dished out 20 assists in the win over the Hoyas, the most since posting 20 in a road win at Georgia last season (Feb. 27, 2021).
- **31 & 59** Carolina had 31 assists in the win over the Yellow Jackets on Dec. 14, the most in the Frank Martin era and second most in program history. The team also had 59 rebounds, which was the most in the Martin era by six.
- 110 Carolina's 110 points vs. Allen were its most since
- 15 15 different Gamecocks scored in the Allen win, including five players in double figures: D. Carter (12), Leveque (12), Green (11), Bryant (10) and Martin (10). 105 Carolina scored 105 points in a 30-point rout vs. Army (Dec. 22), marking the first time since 1995-96 the team has scored 100 or more on multiple occasions. 22 Devin Carter scored a career-high 22 points on 8-of-13 shooting vs. the Black Knights.

- 11 South Carolina has held 11 opponents below 40 percent shooting this season.
- **54.9%** South Carolina shot 54.9 percent (28-for-51) from the floor in its win at Vanderbilt (Jan. 8). That marks the highest FG percentage in league play on the road under head coach Frank Martin. It's the second highest FG percentage under Martin in SEC play behind only 57.7 percent in a 75-54 win over Arkansas on Jan. 26, 2013 his first season in Columbia.
- 11 All 11 players scored and had a rebound for South Carolina in the team's win against the Commordoes. Six different players recorded an assist, eight different players tallied a steal and five different players recorded a block in the team victory.
- **24-0** The Gamecocks used a 24-0 second half run in the team's comeback victory over Georgia (Jan, 22). The team ended the game on a 30-6 run the final 10 minutes after trailing by double-digits with just over 14 minutes to play.
- **39 of 47** Erik Stevenson (15), Keyshawn Bryant (14) and Jermaine Couisnard (10) scored 39 of the team's 47 points in the second half of the 83-66 victory over the Bulldogs (Jan. 22).
- **59-20** In back-to-back league wins over Georgia (Jan. 22) and Vanderbilt (Jan. 26), the Gamecocks outscored their opponents 59-20 the final 10 minutes of the game. **14** After pulling down just one offensive rebound the first 20 minutes, Carolina had 14 offensive rebounds in the second half of its win over the Commodores (Jan. 26). **40.3%** South Carolina has limited opponents to just 40.3 percent shooting this season, the 44th best FG percentage defense in the country (3rd in SEC).
- 13.2 Carolina is averaging 13.2 offensive rebounds per game this season, which is second in the SEC and is 14th nationally. The team had a season high (against NCAA D1 competition) 21 offensive boards vs. Florida (Jan. 15)
- ${\bf 10}\text{-}{\bf 0}$  The Gamecocks are undefeated when scoring 70 or more points this season.
- 11-0-South Carolina is 10-0 this season when out-shooting its opponent from the field. The team is 4-0 when shooting greater than 50 percent from the floor.

#### FATHER AND SON DUOS

> South Carolina head coach Frank Martin, and his son, senior forward Brandon Martin, are one of 23 father-son coach-player duos in Division I this season. See below for the full list (school: head coach, son):

Boise State: Leon Rice, Max Rice UConn: Dan Hurley, Andrew Hurley Detroit Mercy: Mike Davis, Antoine Davis Illinois-Chicago: Luke Yaklich, Griffin Yaklich Iowa: Fran McCaffery, Connor/Patrick McCaffery Liberty: Ritchie McKay, Gabriel McKay Memphis: Penny Hardaway, Jayden Hardaway Michigan: Juwan Howard, Jace Howard Michigan State: Tom Izzo, Steven Izzo Milwaukee: Pat Baldwin, Patrick Baldwin Jr. Miss. Valley State: Lindsey Hunter, Caleb Hunter Nebraska: Fred Hoiberg, Sam Hoiberg Oklahoma: Porter Moser, Jacob Moser South Carolina: Frank Martin, Brandon Martin South Carolina State: Antonio Madlock, Antonio Mad-USC Upstate: Dave Dickerson, Dave Dickerson III

USC Upstate: Dave Dickerson, Dave Dickerson III
Southern: Sean Woods, DeSean Woods
Syracuse: Jim Boeheim, Buddy/Jimmy Boeheim
Texas Southern: Johnny Jones, John Jones
Utah State: Ryan Odom, Connor Odom
Western Illinois: Rob Jeter, III Rob Jeter IV
WKU: Rick Stansbury, Noah Stansbury
Wright State: Scott Nagy, TJ Nagy

## ROSTER BREAKDOWN

#### **Returning Letterwinners (7)**

Ja'Von Benson

Keyshawn Bryant

Ford Cooper Jr.

Jermaine Couisnard

Mike Green

Wildens Leveque

Tre-Vaughn Minott

#### Guards (8)

Chico Carter Jr.

Devin Carter

Ford Cooper Jr.

Jermaine Couisnard

Mike Green

James Reese V

Erik Stevenson

Jacobi Wright

#### Forwards/Centers (8)

Ja'Von Benson

Keyshawn Bryant

Josh Gray

Wildens Leveque

Brandon Martin

Tre-Vaughn Minott

AJ Wilson

Ta'Quan Woodley

#### By Height

Mike Green (6-2)

Jacobi Wright (6-2)

Chico Carter Jr. (6-3)

Devin Carter (6-3)

Ford Cooper Jr. (6-3)

Jermaine Couisnard (6-4)

James Reese V (6-4)

Erik Stevenson (6-4)

Brandon Martin (6-5)

Keyshawn Bryant (6-6)

Ja'Von Benson (6-7)

AJ Wilson (6-7)

Ta'Quan Woodley (6-8)

Tre-Vaughn Minott (6-9)

Wildens Leveque (6-10)

Josh Gray (7-0)

### 2021-22 SOUTH CAROLINA MEN'S BASKETBALL ROSTER

#### **Alphabetical Roster**

No.	Name	Pos.	Ht.	Wt.	Cl.	Exp.	Hometown/Last School
21	Ja'Von Benson	F	6-7	250	SO	1VL	Columbia, S.C./Ridge View
24	Keyshawn Bryant	F	6-6	187	SR	3VL	Winter Haven, Fla./Winter Haven
2	Chico Carter Jr.	G	6-3	189	JR	2VL	Columbia, S.C./Murray State
23	Devin Carter	G	6-3	188	FR	HS	Miami, Fla./Brewster Academy
44	Ford Cooper Jr.	G	6-3	202	JR	2VL	Charlotte, N.C./Missouri State
5	Jermaine Couisnard	G	6-4	211	JR	2VL	East Chicago, Ind./Montverde Academy
33	Josh Gray	F	7-0	255	SO	1VL	Brooklyn, N.Y./LSU
13	Mike Green	G	6-2	190	JR	2VL	Myrtle Beach, S.C./Christian Academy of Myrtle Beach
15	Wildens Leveque	F	6-10	255	JR	2VL	Brockton, Mass./Gould Academy
14	Brandon Martin	F	6-5	232	SR	3VL	Miami, Fla./USC Upstate
4	Tre-Vaughn Minott	C	6-9	270	SO	1VL	Montreal, Quebec/NBA Academy Latin America (Mexico City)
0	James Reese V	G	6-4	170	GR	4VL	Eastover, S.C./North Texas
10	Erik Stevenson	G	6-4	209	SR	3VL	Lacey, Wash./Washington
12	AJ Wilson	F	6-7	234	GR	4VL	Laurel, Md./George Mason
55	Ta'Quan Woodley	F	6-8	280	FR	HS	Camden, N.J./Camden
1	Jacobi Wright	G	6-2	180	FR	HS	Fort Mill, S.C./Legacy Early College

#### Numerical Roster

No.	Name	Pos.	Ht.	Wt.	Cl.	Exp.	Hometown/Last School
0	James Reese V	G	6-4	170	GR	4VL	Eastover, S.C./North Texas
1	Jacobi Wright	G	6-2	180	FR	HS	Fort Mill, S.C./Legacy Early College
2	Chico Carter Jr.	G	6-3	189	JR	2VL	Columbia, S.C./Murray State
4	Tre-Vaughn Minott	C	6-9	270	SO	1VL	Montreal, Quebec/NBA Academy Latin America (Mexico City)
5	Jermaine Couisnard	G	6-4	211	JR	2VL	East Chicago, Ind./Montverde Academy
10	Erik Stevenson	G	6-4	209	SR	3VL	Lacey, Wash./Washington
12	AJ Wilson	F	6-7	234	GR	4VL	Laurel, Md./George Mason
13	Mike Green	G	6-2	190	JR	2VL	Myrtle Beach, S.C./Christian Academy of Myrtle Beach
14	Brandon Martin	F	6-5	232	SR	3VL	Miami, Fla./USC Upstate
15	Wildens Leveque	F	6-10	255	JR	2VL	Brockton, Mass./Gould Academy
21	Ja'Von Benson	F	6-7	250	SO	1VL	Columbia, S.C./Ridge View
23	Devin Carter	G	6-3	188	FR	HS	Miami, Fla./Brewster Academy
24	Keyshawn Bryant	F	6-6	187	SR	3VL	Winter Haven, Fla./Winter Haven
33	Josh Gray	F	7-0	255	SO	1VL	Brooklyn, N.Y./LSU
44	Ford Cooper Jr.	G	6-3	202	JR	2VL	Charlotte, N.C./Missouri State
55	Ta'Quan Woodley	F	6-8	280	FR	HS	Camden, N.J./Camden

Head Coach: Frank Martin (Florida International, '93)

Associate Head Coach: Chuck Martin (Monmouth, '93)

Assistant Coach: Will Bailey (UAB, '97)

Assistant Coach: Brian Steele (South Carolina, '17)

Strength & Conditioning Coach: Scott Greenawalt (Muskingum College, '98)

Director of Basketball Operations: Andy Assaley (Cincinnati, '96)

Athletic Trainer: Mark Rodger (Buffalo, '01)

Video Coordinator: John Ragin (South Carolina '19)

Student-Athlete Development: Doug Edwards (Florida State, '07)

Special Assistant to the Head Coach/Dir. of On Campus Recruiting, Social Media: John Reynolds (Citadel, '11)

Associate Director/Athletics Communications and Public Relations: Michael DeBates (Iowa State, '14)

## TOP RETURNING ...

Scorer	Bryant, 14.4 ppg
Rebounder	
Assist Maker	Couisnard, 3.2 apg
FG Shooter *	Leveque, 58.4%
3-Point FG Shooter \$	Couisnard, 28.9%
FT Shooter \$	Leveque, 64.1%
Shot Blocker	Bryant, 0.9 bpg
Steal Maker	Bryant, 1.3 spg

<sup>\*</sup> at least 75 attempts \$ at least 30 attempts

## **PRONUNCIATION GUIDE**

Juh-VON Benson Jermaine COOS-nard WILL-dins La-VECK Trevaughn MY-not TAY-quan Woodley



## **HEAD COACH FRANK MARTIN**

HEAD COACH | 15TH SEASON OVERALL | 283-197 (.590) | 10TH SEASON AT SOUTH CAROLINA | 166-143 (.537)

#### THE MARTIN FILE

#### **COACHING**

Experience 37th year

College Experience 22nd season

College Head Coach Experience 15th season

Hire Date At Carolina March 27, 2012

#### **PERSONAL**

Hometown

Miami, Fla.

Alma Mater

Florida International, 1993 (B.A. Physical Ed.)

Family

Wife, Anya

Children, Brandon, Amalia and Christian

#### **COACHING RESUME**

High School
Miami Senior High, 1985-93
Varsity Boys' Assistant Coach
Junior Varsity Boys' Head Coach
North Miami High, Head Coach, 1993-95
Miami Senior High, Head Coach, 1995-98
B.T. Washington High, Head Coach, 1999-2000

College Assistant Coach Northeastern, 2000-04 Cincinnati, 2004-06 Kansas State, 2006-07

College Head Coach Kansas State, 2007-12 South Carolina, 2012-present Frank Martin was named the head men's basketball coach at the University of South Carolina on March 27, 2012, becoming the 32nd head coach in the history of the South Carolina program, which enters its 113th season as a varsity sport in 2021-22. Martin owns a 270-188 (.589) overall record as a head coach, entering his 15th season overall, and a 153-134 (.533) record entering his 10th season at South Carolina. Martin was named the 2017 Jim Phelan National Coach of the Year after leading the Gamecocks to the best season in school history during the 2016-17 campaign, as the squad advanced to the program's first Final Four and recorded a school record 26 wins.

Prior to his appointment in Columbia, Martin spent the previous five seasons as the head coach at Kansas State University, leading the Wildcats to the NCAA Tournament four times, including a trip to the Elite Eight, during the 2009-10 campaign when the squad won a school record 29 contests.

Prior to his time on the sidelines in the college ranks, Martin spent 15 years in high school coaching in Miami, Fla., including the last seven as a head coach.

A native of Miami, Fla., Martin earned his bachelor's degree in physical education from Florida International in 1993. He and his wife, Anya, have three children, Brandon, a senior on the men's basketball team at Carolina, Amalia and Christian.

#### FRANK MARTIN HONORS

2016-17, Recipient

Jim Phelan National Coach of the Year CollegeInsider.com

2015-16, Recipient

Jim Phelan Award Mid-Season Honors CollegeInsider.com

#### 2009-10, Finalist

National Coach of the Year Associated Press Naismith Trophy Coach of the Year Atlanta Tipoff Club

## 2009-10, Finalist

Jim Phelan National Coach of the Year CollegeInsider.com

#### 2009-10 District Coach of the Year

National Association of Basketball Coaches U.S. Basketball Writers Association

#### 2009-10 Big 12 Coach of the Year

League Coaches, Associated Press, The Sporting News, Kansas City Star

#### 2007-08 Big 12 Coach the Year

College Insider.com

MARTIN'S	CAREER R	ECORD, YEAR-BY-YEAR	
YEAR	RECORD	CONFERENCE (FINISH)	POSTSEASON
2007-08 // KSU	21-12	10-6 (3rd)	1-1; NCAA Tournament 2nd Round
2008-09 // KSU	22-12	9-7 (t4th)	1-1; NIT
2009-10 // KSU	29-8	11-5 (t2nd)	3-1; NCAA Tournament Elite Eight
2010-11 // KSU	23-11	10-6 (t3rd)	1-1; NCAA Tournament Third Round
2011-12 // KSU	22-11	10-8 (5th)	1-1; NCAA Tournament Third Round
2012-13 // SC	14-18	4-14 (t12th)	-
2013-14 // SC	14-20	5-13 (13th)	-
2014-15 // SC	17-16	6-12 (t11th)	-
2015-16 // SC	25-9	11-7 (t3rd)	1-1; NIT
2016-17 // SC	26-11	12-6 (t3rd)	4-1; NCAA Final Four
2017-18 // SC	17-16	7-11 (t11th)	-
2018-19 // SC	16-16	11-7 (t4th)	-
2019-20 // SC	18-13	10-8 (t6th)	-
2020-21 // SC	6-15	4-12 (12th)	-
2021-22 // SC	13-9	4-6	
Totals	283-197 (.590)	124-128 (.492)	12-7 (.631)/5 NCAA/2 NIT

#### GAMECOCK SUPERLATIVES UNDER MARTIN

#### Most Field Goals Made

- 1. 45, vs. Allen (Dec. 14, 2021)
- 2. 41, vs. Army (Dec. 22, 2021)
- 3. 39, vs. High Point (March 15, 2016)
- 4. 37, at Georgia (Feb. 27, 2021) 37, vs. Hofstra (Nov. 22, 2015)

#### Most Field Goals Attempted

- 1. 88, vs. Alabama (Feb. 7, 2017)
- 2. 43, vs. Allen (Dec. 14, 2021)
- 3. 82, vs. Cleveland State (Nov. 15, 2019)
- 4. 81, vs. Miss. State (Jan. 8, 2019)
- 5. 76, vs. USC Upstate (Nov. 9, 2021)

#### **Highest Field Goal Percent**

- 1. 60.0 (39-65) vs. High Point (March 15, 2016)
- 2. 59.6 (31-52) vs. Wofford (Nov. 23, 2021)
- 3. 58.7 (27-46) vs. Holy Cross (Nov. 13, 2016)
- 4. 58.6 (41-70) vs. Army (Dec. 22, 2021)
- 5. 58.3 (28-48) vs. Saint Mary's (Dec. 22, 2013)

#### Most 3-Point Field Goals Made

- 1. 16, at Texas A&M (Jan. 18, 2020) 16, vs. Texas A&M (Feb. 16, 2019)
- 3. 15, vs. Auburn (Jan. 24, 2017)
- 4. 14, at Tennessee (Feb. 13, 2019)
- 5. 13, at Texas A&M (March 5, 2019)
- 13, vs. George Washington (Nov. 18, 2018)
  - 13, vs. Georgia (Feb. 21, 2018)
- 13, vs. Rider (Nov. 19, 2012)

#### Most 3-Point Field Goals Attempted

- 1. 32, vs. Allen (Dec. 14, 2021)
  - 32, vs. Illinois State (Nov. 16, 2017)
- 3. 31, vs. Texas A&M (Feb. 16, 2019)
  - 31, vs. Georgia (Feb. 21, 2018)
  - 31, vs. Alabama (Feb. 7, 2017)
  - 31, vs. Mississippi State (March 13, 2013)

#### Highest 3-Point Field Goal Percentage (min. 10 attempts)

- 1. 73.3 (11-15) vs. Auburn (March 12, 2014)
- 2. 68.8 (11-16) at Georgia (Feb. 2, 2019)
- 3. 66.7 (10-15) vs. Arkansas (Feb. 9, 2019)
- 4. 60.9 (14-23) at Tennessee (Feb. 13, 2019)
- 5. 58.3 (7-12) vs. Arkansas (Jan. 26, 2013)

#### Most Free Throws Made

- 1. 46, vs. Memphis (Jan. 2, 2016)
- 2. 35, vs. Alabama (Feb. 7, 2017)
- 3. 30, vs. Arkansas (March 13, 2014)
- 4. 29, vs. Missouri (Jan. 13, 2019)
  - 29, vs. Norfolk State (Nov. 14, 2015)

#### Most Free Throws Attempted

- 1. 63, vs. Memphis (Jan. 2, 2016)
- 2. 50, vs. Alabama (Feb. 7, 2017) 46, vs. Alabama (Jan. 30, 2016)
- 4. 42, vs. Norfolk State (Nov. 14, 2015)
- 5. 41, vs. Mississippi State (Jan. 26, 2016)
- 41, vs. Arkansas (March 13, 2014)

#### Highest Free Throw Percentage (min. 10 attempts)

- 1. 93.8 (15-16) vs. Holy Cross (Nov. 13, 2016)
- 2. 93.3 (14-15) vs. Tennessee (Jan. 20, 2015)
- 3. 92.9 (13-14) at Georgia (Feb. 17, 2015)
- 4. 92.3 (12-13) at Tennessee (March 7, 2015)
- 5. 91.7 (11-12) at Tennessee (Feb. 17, 2021)

#### Most Offensive Rebounds

- 1. 26, vs. Cleveland State (Nov. 15, 2019) 26, vs. Vanderbilt (Feb. 13, 2014)
- 3. 24, at St. John's (Nov. 29, 2012)
- 4. 23, vs. Allen (Dec. 14, 2021)
  - 23, vs. Georgia (Jan. 27, 2021)
  - 23, vs. Alabama (Feb. 7, 2017)

#### Most Defensive Rebounds

- 1. 38, vs. Oklahoma State (Dec. 6, 2014) 38, vs. Longwood (Nov. 9, 2013)
- 3. 37, vs. Limestone (Dec. 27, 2017)
- 4. 36, vs. Allen (Dec. 14, 2021)
- 5. 35, vs. USC Upstate (Nov. 9, 2021)
  - 35, vs. George Washington (Dec. 1, 2019) 35, vs. Memphis (Jan. 2, 2016)

#### **Most Total Rebounds**

- 1. 59, vs. Allen (Dec. 14, 2021)
- 2. 53, vs. Memphis (Jan. 2, 2016)
- 3. 52, vs. USC Upstate (Nov. 9, 2021)
  - 52, vs. Limestone (Dec. 27, 2017)
  - 52, vs. Alabama (Feb. 7, 2017)

#### **Most Personal Fouls**

- 1. 33, at Arkansas (Jan. 29, 2020) 33, at Georgia (Feb. 22, 2014)
- 32, vs. Illinois State (Nov. 16, 2017)
- 32, vs. Marshall (Dec. 30, 2013)
- 5. 31, at Texas A&M (Jan. 15, 2014)

#### **Most Points**

- 1. 110, vs. Allen (Dec. 14, 2021)
- 2. 105, vs. Army (Dec. 22, 2021)
- 3. 98, vs. Auburn (Jan. 24, 2017)
- 4. 97, vs. North Greenville (Dec. 31, 2018)
- 5. 94, vs. Georgia (Feb. 26, 2020)
- 94, vs. LSU (Feb. 10, 2016)
- 94, vs. Hofstra (Nov. 22, 2015)

#### Fewest Points

- 1. 36, at Florida (Jan. 30, 2012)
- 2. 41, vs. Florida (Feb. 10, 2018)
- 43, at Kentucky (Feb. 14, 2015)
- 43, vs. Kentucky (Jan. 24, 2015) 4. 44, at Tennessee (Jan. 11, 2022)
- 44, vs. Tennessee (March 14, 2014)

#### Most Assists

- 1. 31, vs. Allen (Dec. 14, 2021)
- 2. 25, vs. High Point (March 15, 2016)
- 3. 24, vs. Lipscomb (Nov. 27, 2015)
- 4. 23, vs. Auburn (Jan. 24, 2017)
- 5. 22, vs. Georgia (Feb. 26, 2020) 22 at Texas A&M (Jan. 18, 2020)
  - 22 at UMass (Dec. 4, 2019)
  - 22, at FIU (Nov. 27, 2017)
  - 22, at Texas A&M (Feb. 6, 2015)
  - 22, vs. Rider (Nov. 19, 2012)

#### Fewest Turnovers

- 1. 5, vs. Georgia (Feb. 21, 2018)
  - 5, vs. Gonzaga (April 1, 2017)
- 3. 6, vs. Texas A&M (Jan. 7, 2017)
- 6, vs. Kentucky (March 1, 2014)
- 5. 7, vs. Mississippi State (March 3, 2020)
- 7, vs. Gardner-Webb (Nov. 22, 2019)
- 7, at Georgia (Jan. 13, 2018)
- 7, at USF (Dec. 17, 2016)
- 7, vs. Mississippi State (Feb. 28, 2015)
- 7, at Georgia (Feb. 17, 2015)
- 7, vs. Georgia (Feb. 22, 2014)
- 7, vs. Akron (Dec. 28, 2013)
- 7, at Kentucky (Feb. 5, 2013) 7, vs. Vanderbilt (Jan. 19, 2013)

#### Most Blocks

- 1. 12, vs. Coastal Carolina (Nov. 30, 2018)
- 2. 11, vs. North Greenville (Dec. 31, 2018)
- 11, at Texas A&M (Feb. 3, 2018)
- 4. 10, vs. Lander (Dec. 27, 2016)
  - 10, vs. High Point (March 15, 2016) 10 vs. UNC Asheville (Nov. 26, 2014)

#### **Most Steals**

- 1. 15, at Georgia (Feb. 27, 2021)
- 2. 14, vs. Ole Miss (Feb. 13, 2021)
  - 14, at Virginia (Dec. 22, 2019)

  - 14, vs. Cleveland State (Nov. 15, 2019)
- 5. 13, vs. Tulsa (Nov. 29, 2020)
  - 13, vs. FIU (Dec. 4, 2016)
  - 13, vs. Francis Marion (Dec. 30, 2015)
  - 13, at Marshall (Dec. 1, 2014)

#### **Most Points By Opponent**

- 1. 109, Auburn (Jan. 23, 2021)
- 2. 101, Arkansas (March 2, 2021)
- 3. 97, at Georgia (Jan. 22, 2014)
- 4. 93, vs. Missouri (Feb. 20, 2021) 93, at Tennessee (Feb. 17, 2021)
  - 93, at Vanderbilt (Jan. 30, 2021)

#### Fewest Points By Opponent

- 1. 32, vs. Wyoming (Nov. 10, 2019)
- 2. 44, vs. Longwood (Nov. 9, 2013)
- 3. 45, vs. Limestone (Dec. 27, 2017)
  - 45, vs. Akron (Dec. 28, 2013)
  - 45, vs. Cornell (Nov. 20, 2014)

#### 45, vs. Clemson (Dec. 19, 2014)

- Most Field Goals Made By Opponent
- 1. 40, Auburn (Jan. 23, 2021)
- 2. 37, vs. Arkansas (March 2, 2021)
- 3. 36, vs. Tennessee (Jan. 29, 2019) 4. 34, vs. Missouri (Feb. 20, 2021)
- 34, at Tennessee (Feb. 13, 2019

## Fewest Field Goals Made By Opponent

- 1. 9, vs. Wyoming (Nov. 19, 2019)
- 2. 10, vs. Michigan (Nov. 23, 2016)
- 3. 11, vs. Georgia (March 9, 2019) 11, vs. Georgia (Jan. 31, 2015)
- 5. 13, vs. Limestone (Dec. 27, 2017)
  - 13, vs. Akron (Dec. 28, 2013) 13, vs. Longwood (Nov. 9, 2013)

- **Highest Opponent Field Goal Percent** 1. 69.6 (32-46) vs. Missouri (Feb. 28, 2013)
- 2. 61.4 (27-44) at Kentucky (Feb. 5, 2013)
- 3. 58.8 (30-51) at Alabama (Jan. 9, 2018)
- 4. 58.5 (24-41) vs. Auburn (Jan. 12, 2013) 5. 58.3 (28-48) at Missouri (Jan. 19, 2021) 58.3 (28-48) at Kentucky (Jan. 21, 2017)

- **Most Rebounds By Opponent** 1. 62, vs. Alabama (Feb. 7, 2017)
- 2. 51, at Clemson (Dec. 18, 2021)
- 3. 49, at Coastal Carolina (Dec. 1, 2021)
  - 49, at Mississippi State (Feb. 24, 2021)
  - 49, vs. LSU (Jan. 19, 2019) 49, vs. Stony Brook (Nov. 9, 2018)

  - 49, vs. Seton Hall (Dec. 12, 2016) 49, vs. LSU (Feb. 14, 2013)

#### Fewest Rebounds By Opponent

- 1. 16, vs. Holy Cross (Nov. 13, 2016) 2. 20, vs. Allen (Dec. 14, 2021)
- 20, vs. NC A&T (Dec. 30, 2014) 4. 21, vs. Wyoming (Nov. 10, 2019)
- 5. 22, vs. Drexel (Dec. 15, 2015) 22, vs. Morgan State (Nov. 16, 2012)

#### GAMECOCK BASKETBALL STAFF



#### > CHUCK MARTIN, ASSOCIATE HEAD COACH

- > Is in his fifth season on staff at Carolina
- > Has over 20 years of coaching experience at the Division I level
- > Was the head coach at Marist for five years (2008-13)
- > Played collegiately at Champlain Junior College, before finishing his career at Monmouth



#### > WILL BAILEY, ASSISTANT COACH

- > Is in his second season on staff with the Gamecocks
- > Prior to time at Carolina, was an assistant for four seasons at St. Louis
- ${\sf >}$  Played collegiately at Parkland College and UAB
- > Has over 15 years experience at the Division I level



#### > BRIAN STEELE, ASSISTANT COACH

- > Second year on staff, and first as an assistant, after serving as video coordinator last season
- > Prior to his time at Carolina, was an assistant coach at Queens University
- > Three-year letterwinner for the Gamecocks, and was a graduate student manager during historic 2017 Final Four run



#### > ANDY ASSALEY, DIRECTOR OF OPERATIONS

- > In his 10th season at Carolina, and his 15th season with Martin
- > Has over 20 years of experience working in college basketball
- > A graduate of Cincinnati
- > Named one of college basketball's top 50 support staff by Silver Waves media in late October



#### > SCOTT GREENAWALT, STRENGTH AND CONDITIONING COACH

- > 10th season with the Gamecocks and his 15th with Martin
- > Has coached over 10 all-conference players, including Michael Beasley (Kansas State), Sindarius Thornwell (Carolina) and Chris Silva (Carolina)
- > Has helped train numerous professional athletes, such as Kevin Youkilis, former MLB player
- > Played football at Muskingum College in Ohio



#### > MARK RODGER, ATHLETIC TRAINER

- > In his 16th season with the Gamecocks
- > Native of Berlin, Germany, and a graduate of the University of Buffalo



#### > DOUG EDWARDS, DIRECTOR OF PLAYER DEVELOPMENT

- > Is in his 10th season on staff at Carolina
- > Former standout at Florida State, and was the 15th overall pick in the 1993 NBA Draft by the Atlanta Hawks



#### > JOHN RAGIN, VIDEO COORDINATOR

- > First season on staff with the Gamecocks
- > Former player under Martin at Carolina



JOHN REYNOLDS Director of On-Campus Recruiting/Social Media



**LUKE COLWELL**Graduate
Student
Manager



MICHAEL DeBATES Associate Director Communications & Public Relations



JOE O'CLAIR Assistant AD Marketing & Fan Experience



**DANIEL CARTER** Video Producer Men's Basketball



CHRIS
LEEVY JOHNSON
Life Coach/
Director of Team
Development

JEREMY FORD Sports Dietician (not pictured)



## COLONIAL LIFE ARENA

HOME OF GAMECOCK BASKETBALL [COLONIAL LIFE ARENA RECORD: 221-105 (.678)]

#### FUN FACTS ABOUT COLONIAL LIFE ARENA

- > 16,880 cubic yards of earth moved, which is enough to fill 222 swimming pools
- > **3,848** tons of steel, which would weigh equal to 96,200 quarters, which would equal \$24,050
- > 125 miles of cable, which would stretch between Columbia and Folly Beach
- > 1,872 tons of cooling, which would cool an average of 12 grocery
- > 205,384 bricks and 60,137 concrete blocks, which would stretch the entire length of Lake Murray (41 miles)
- > **8,750** gallons of paint, which would paint approximately 115 average Columbia 2-story houses
- > 4,781 square yards of carpet, which would carpet approximately the field at Williams-Brice Stadium
- > 443 people working on building the arena at a given time, which would staff 44 fast food restaurants
- > 1,158,000 man-hours to complete Colonial Life Arena, which would equal two working hours from each person living in the Columbia Metro area



SOUTH CAROLINA VS. KENTUCKY, JAN. 16, 2018

#### KEY ARENA DATES/ MEMORABLE MOMENTS

- > April 2001 Construction begins
- > **Nov. 24, 2002 -** Carolina defeates ETSU, 71-66, in its first contest in the building
- > **Jan. 8, 2003** The Gamecocks post a 55-49 win in the first SEC contest at the building over Ole Miss.
- > March 15, 2006 Carolina defeats Western Kentucky, 74-55, in the first round of the Postseason NIT. The Gamecocks would go on to win their second straight NIT Championship later that month.
- > **Jan. 21, 2009 -** Zam Fredrick scores on a last second lay-in to propel the Gamecocks past Florida, 70-69, at the buzzer. Carolina would go on to capture the 2009 SEC Eastern Division Co-Championship.
- > **Jan. 26, 2010** Led by heralded senior Devan Downey, Carolina posted its first win over a No. 1 ranked opponent (AP poll) in school history when it defeated top-ranked Kentucky, 68-62.
- > Feb. 7, 2017 The Gamecocks would battle Alabama into a four-overtime contest, with the Crimson Tide eventually closing the 90-86 win. Senior guard Sindarius Thornwell scored 44 points and pulled down 21 rebounds in the game. Carolina would go on to its first Final Four in program history later that season.
- > Nov. 15, 2019 Carolina captures its 200th victory at Colonial Life Arena with a 90-63 win over Cleveland State.



CHRIS SILVA, 2018 AND 2019 FIRST TEAM ALL-SEC (COACHES)



DEVAN DOWNEY VS. KENTUCKY, JAN. 26, 2010



SINDARIUS THORNWELL, 2017 EAST REGIONAL ALL-TOURNAMENT MOST OUTSTANDING PLAYER

## 2021-22 GAMECOCK SUPERLATIVES

# GAMECOCKS' RECORD WHEN ...

At home	9-3
On the road	2-5
At neutral sites	2-1
In overtime	0-0
vs. Top 25 team	0-3
vs. Top 10 team vs. Top 3 team	0-1
Vs. 10p 3 team Leading at half	8-1
Trailing at half	5-8
Tied at half	0-0
Shooting 50% or better	4-0
Shooting between 39-49.9%	9-2
Shooting less than 39%	0-7
Opp. shooting 50% or better	0-3
Opp. shooting between 39-49.9%	5-5
Opp. shooting less than 39%	8-1
Shooting better than opp.	11-0
Shooting worse then/equal to opp.	2-9
Starters out-score opp. starter	6-3
Opp. starters score/equal more	7-6
Bench out-scores opp. bench	11-6
Opp. bench scores/equals more	2-3
Having more FTs than opp.	3-1
Having equal/less FTs than opp.	10-8
Have more TOs than opp.	5-5
Having equal/less TOs than opp.	8-4
Having more rebounds than opp.	11-2
Having equal/less rebounds than opp.	2-7
Making 6 or more 3FGs	9-5
Having 15 or more assists	8-1
Score more points in paint than opp.	10-2
Scoring equal/less points in paint than opp.	3-7
Scoring more points off TOs than opp.	10-3
Scoring equal/less points off TOs than opp.	3-6
Scoring more 2nd-chance points than opp.	11-3
Scoring equal/less 2nd-chance points than opp.	2-6
Scoring more fast break points than opp.	10-6
Scoring equal/less fast break points than opp.	3-3
Wearing White uniforms	1-1
Wearing Garnet uniforms Wearing Black uniforms	1-1
Wearing Throwback White uniforms	7-3
Wearing Throwback Garnet uniforms	3-4
Playing on live TV/live broadcast	13-9
Playing in November	5-1
Playing in December	4-2
Playing in January	4-4
Playing in February	0-2
Playing in March	0-0
Playing a day-game	6-2
Playing a night-game	7-7
Playing on Sunday	4-0
Playing on a Monday	0-0
Playing on a Tuesday	3-4
Playing on a Wednesday	2-1
Playing on a Thursday	1-0
Playing on a Friday	0-1
Playing on a Saturday	3-3
Scoring margin is 5 points or less	3-1
Margin is between 6-10	2-1
Margin is between 11-20	6-5
Margin is more than 20	2-2
	0-5
	- 0 /
Scoring 59 points or less	3-4
Scoring 59 points or less Scoring 60-69 points	
Scoring 59 points or less Scoring 60-69 points Scoring 70-79 points Scoring 80-89 points	3-4
Scoring 59 points or less Scoring 60-69 points Scoring 70-79 points	3-4 5-0

#### MISCELLANEOUS

Current streak	L1
Home court streak	W1
Away streak	L1
Neutral court streak	W2

Scoring Leaders	'21-22	Career
Keyshawn Bryant	1	13
Jermaine Couisnard	3	12
Chico Carter	2	12
Devin Carter	6	6
Erik Stevenson	6	6*
James Reese V	5	5*
Wildens Leveque	3	3
Rebounding Leaders	'21-22	Career
Keyshawn Bryant	3	16
Wildens Leveque	6	11
Erik Stevenson	5	5*
Brandon Martin	3	3*
Josh Gray	3	3*
AJ Wilson	3	3*
Devin Carter	2	2
Ja'Von Benson	1	1
Jermaine Couisnard		1

Assists Leaders	'21-22	Career
Jermaine Couisnard	7	31
Erik Stevenson	9	9*
Jacobi Wright	8	8
Keyshawn Bryant		5
James Reese V	5	5*
Devin Carter	3	3
Chico Carter	2	2*
Brandon Martin	2	2*
AJ Wilson	1	1*
Ja'Von Benson	1	1

Blocks Leaders	'21-22	Career
Keyshawn Bryant	6	28
Wildens Leveque	6	15
Ta'Quan Woodley	6	6
AJ Wilson	5	5*
Tre-Vaughn Minott	1	4
Josh Gray	4	4*
Devin Carter	4	4
Erik Stevenson	3	3*
James Reese V	2	2
Jermaine Couisnard	1	2
Ja'Von Benson	1	1
Jacobi Wright	1	1

Steals Leaders	'21-22	Career
Keyshawn Bryant	4	19
Jermaine Couisnard	4	12
Devin Carter	6	6
Erik Stevenson	5	5*
Chico Carter	5	5*
Wildens Leveque	3	5
James Reese V	4	4*
AJ Wilson	2	2*
Josh Gray	2	2*
Tre-Vaughn Minott	1	1
Ja'Von Benson	1	1
Ta'Quan Woodley	1	1
Jacobi Wright	1	1

Double-Figure Scoring	'21-22	Career
Erik Stevenson	14	49
James Reese V	12	47
Keyshawn Bryant	4	43
Jermaine Couisnard	8	34
Chico Carter	3	28
Wildens Leveque	8	13
Brandon Martin	1	12
Devin Carter	8	8
Jacobi Wright	2	2
Mike Green	1	1
20 .	101.00	

20+ points	'21-22	Career
Keyshawn Bryant		4
Jermaine Couisnard		4
Erik Stevenson	3	9
Chico Carter	2	2*
Devin Carter	2	2
James Reese V	1	2
30+ points	'21-22	Career

Miscellaneo	ous
Largest Half	ftime Lead
SČ	29, vs. Allen (Dec. 14, 2021)
Орр	15, vs. Auburn (Jan. 4, 2022)
Smallest Ha	lftime Lead
SC	2, at Vanderbilt (Jan. 8, 2022)
Орр	1, Coastal Carolina (Dec. 1, 2021)
Fewest Poin	ts In First Half
SC	24, at Clemson (Dec. 18, 2021)
	24, at Tennessee (Jan .11, 2022)
Opp	22, Allen (Dec. 14, 2021)
Most Points	In First Half
SC	61, vs. Army (Dec. 22, 2021)
Орр	44, Auburn (Jan. 4, 2022)
Fewest Poin	ts In Second Half
SC	19, at Arkansas (Jan. 18, 2022)
Орр	24, Georgia (Jan. 22, 2022)
Most Points	In Second Half
SC	59, vs. Allen (Dec. 14, 2021)
Орр	48, Tennessee (Feb. 5, 2022)
	in Overtime
SC	-
Орр	-
	gin of Victory
SC	59, vs. Allen (Dec. 14, 2021)
Орр	24, Tennessee (Feb. 5, 2022)
	rgin of Victory
SC	1, vs. Florida State (Dec. 12, 2021)
Орр	4, Princeton (Nov. 12, 2021)

Double-Figure Rebounding	'21-22	Career
Keyshawn Bryant		4
Wildens Leveque	2	4
Josh Gray	1	1
Brandon Martin	1	1
5+ assists	'21-22	Career
Jermaine Couisnard	2	12
Erik Stevenson	3	11
Chico Carter Jr.	1	4
Jacobi Wright	1	1
2 . 1	201.00	
3+ steals	'21-22	Career
Erik Stevenson	2	14
Jermaine Couisnard	3	8
Keyshawn Bryant		5
Wildens Leveque	1	2
Devin Carter	1	1
Chico Carer	1	1*
2+ blocks	'21-22	Career
AJ Wilson	4	55
	7	18
Keyshawn Bryant Wildens Leveque	3	9
Erik Stevenson	2	6
Ta'Quan Woodley	3	3
	3	3*
Josh Gray	3 1	1
Devin Carter	-	-
Tre-Vaughn Minott	1	1
Ja'Von Benson	1	1
Double-Doubles	'21-22	Career
Keyshawn Bryant		4
Wildens Leveque	1	1
•		
Dunks	'21-22	Career
Keyshawn Bryant	11	88
Wildens Leveque	17	45
Devin Carter	11	11
Tre-Vaughn Minott	6	11
JaVon Benson	2	2
Josh Gray	4	4*
AJ Wilson	4	4*
James Reese	2	2*
Jermaine Couisnard		1
Ta'Quan Woodley	1	1
Erik Stevenson	1	1*

tied for team lead also included \* indicates at Carolina

					20	21-22	GAME	-BY-	GAME								
	Date	Result	FG-A	Pct	3FG-A	Pct	FT-A	Pct	O-D-Total	PF	Pts	A	то	Blk	Stl	Min	Half
USC Upstate			21-52	.404	7-18	.389	11-22	.500	3-31-34	21	60	11	20	5	8	200	34
South Carolina	Nov. 9, 2021	W, 78-60	30-76	.395	4-19	.211	14-21	.667	17-35-52	17	78	10	14	6	10	200	43
vs. Princeton &			20-47	.426	11-31	.355	15-24	.625	9-27-36	19	66	15	18	0	2	200	31
South Carolina	Nov. 12, 2021	L, 66-62	25-69	.362	4-26	.154	8-14	.571	19-26-45	25	62	12	11	3	12	200	25
vs. Western Kent	tucky &		23-60	.383	6-24	.250	12-19	.632	10-18-28	15	64	12	18	3	17	200	24
South Carolina	Nov. 14, 2021	W, 75-64	26-57	.456	9-27	.333	14-18	.778	13-33-46	16	75	15	24	5	12	200	31
UAB			21-61	.344	6-22	.273	15-24	.625	14-22-36	19	63	9	15	1	14	200	25
South Carolina	Nov. 18, 2021	W, 66-63	22-52	.423	8-17	.471	14-20	.700	10-27-37	19	66	12	22	5	9	200	35
Wofford			22-57	.386	12-35	.343	18-23	.783	9-15-24	19	74	14	14	0	10	200	38
South Carolina	Nov. 23, 2021	W, 85-74	31-52	.596	12-22	.545	11-15	.733	5-25-30	22	85	18	17	4	5	200	42
Rider			21-57	.368	5-13	.385	11-18	.611	13-24-37	24	58	11	14	3	7	200	28
South Carolina	Nov. 28, 2021	W, 65-58	22-55	.400	6-20	.300	15-26	.577	14-24-38	18	65	9	12	9	6	200	25
at Coastal Caroli	ina		24-57	.421	5-18	.278	27-38	.711	16-33-49	13	80	12	14	4	11	200	36
South Carolina	Dec. 1, 2021	L, 80-56	20-70	.286	7-30	.233	9-11	.818	17-21-38	22	56	8	14	4	7	200	35
Georgetown			23-70	.329	5-24	.208	16-22	.727	21-26-47	17	67	10	17	4	8	200	27
South Carolina	Dec. 5, 2021	W, 80-67	32-70	.457	4-16	.250	12-20	.600	16-27-43	19	80	20	10	6	6	200	36
vs. Florida State	٨		19-51	.373	6-21	.286	21-28	.750	10-23-33	21	65	8	17	3	9	200	36
South Carolina	Dec. 12, 2021	W, 66-65	26-59	.441	4-14	.286	10-20	.500	14-27-41	22	66	7	17	2	7	200	30
vs. Allen			20-62	.323	8-24	.333	3-4	.750	5-15-20	10	51	11	14	5	4	200	22
South Carolina	Dec. 14, 2021	W, 110-51	45-83	.542	12-32	.375	8-12	.667	23-36-59	9	110	31	8	9	9	200	51
at Clemson			21-63	.333	5-22	.227	23-31	.742	19-32-51	18	70	10	14	5	5	200	30
South Carolina	Dec. 18, 2021	L, 70-56	18-55	.327	5-20	.250	15-20	.750	8-27-35	29	56	4	15	7	2	200	24
vs. Army			29-72	.403	9-18	.500	8-16	.500	21-16-37	20	75	15	18	1	8	200	43
South Carolina	Dec. 22, 2021	W, 105-75	41-70	.586	8-15	.533	15-21	.714	15-24-39	18	105	16	15	8	10	200	61
vs. #9/9 Auburn			29-56	.518	6-14	.429	17-23	.739	9-25-34	15	81	14	16	7	9	200	44
South Carolina	Jan. 4, 2022	L, 66-81	24-58	.414	10-24	.417	8-13	.615	11-21-32	20	66	16	20	3	6	200	29
at Vanderbilt			18-46	.391	8-22	.364	26-36	.722	9-17-26	20	70	13	19	4	13	200	32
South Carolina	Jan. 8, 2022	W, 72-70	28-51	.549	3-17	.176	13-18	.722	7-23-30	28	72	15	22	5	11	200	34
at #22/23 Tenne	essee		24-55	.436	7-21	.333	11-25	.440	12-28-40	18	64	15	15	4	11	200	30
South Carolina	Jan. 11, 2022	L, 46-66	17-49	.347	6-19	.316	6-17	.353	10-28-38	20	46	10	23	3	7	200	24
vs. Florida			27-49	.551	7-22	.318	10-15	.667	8-27-35	10	71	17	15	11	8	200	36
South Carolina	Jan. 15, 2022	L, 63-71	26-75	.347	8-22	.364	3-5	.600	21-17-38	15	63	10	9	3	10	200	28
at Arkansas			24-59	.407	0-11	.000	27-33	.818	14-29-43	19	75	8	11	5	7	200	33
South Carolina	Jan. 18, 2022	L, 59-75	20-59	.339	7-23	.304	12-24	.500	15-21-36	22	59	11	18	3	7	200	40
vs. Georgia			18-46	.391	5-20	.250	25-30	.833	5-26-31	24	66	11	18	1	3	200	42
South Carolina	Jan. 22, 2022	W, 83-66	27-60	.450	8-29	.276	21-26	.808	9-28-37	24	83	17	11	7	9	200	36
vs. Vanderbilt			21-47	.447	7-17	.412	12-19	.632	4-25-29	19	61	12	16	3	7	200	30
South Carolina	Jan. 26, 2022	W, 70-61	27-61	.443	7-23	.304	9-21	.429	15-26-41	19	70	15	12	6	8	200	26
at Texas A&M			22-64	.344	5-25	.200	14-23	.609	20-21-41	23	63	10	13	3	8	200	31
South Carolina	Jan. 29, 2022	W, 74-63	25-56	.446	9-19	.474	15-22	.682	13-24-37	19	74	17	14	7	6	200	27
at Miss. State			27-50	.540	4-9	.444	20-26	.769	12-29-41	18	78	15	19	4	7	200	45
South Carolina	Feb. 1, 2022	L, 64-78	24-58	.414	5-18	.278	11-16	.688	9-15-24	18	64	10	10	4	10	200	23
vs. No. 22/20 Te	ennessee		27-63	.429	14-27	.519	13-14	.929	11-27-38	20	81	18	8	6	10	200	33
South Carolina	Feb. 5, 2022	L, 57-81	17-54	.315	5-19	.263	18-21	.857	10-24-34	14	57	11	13	6	6	200	29



## 2021-22 SOUTH CAROLINA BASKETBALL

OVERALL: 13-9 // SEC: 4-6 // HOME: 9-3 // AWAY: 2-5 // NEUTRAL: 2-1

DATE	OPP.	W/L	SCORE	RECORD (SEC)	POINTS	REBOUNDS	ASSISTS	BLOCKS	STEALS	ATTENDANCE
Nov. 9	USC Upstate	W	78-60	1-0 (0-0)	Couisnard/Leveque (14.0)	3 with 8	Couisnard (7)	Stevenson (3)	Stevenson (3)	10,092 (paid)
Nov. 12	vs. Princeton &	L	66-62	1-1 (0-0)	Couisnard (17)	Leveque (10)	Stevenson (5)	Three tied (1)	Steventon (6)	2,296
Nov. 14	vs. WKU &	W	75-64	2-1 (0-0)	Couisnard/D.Carter (16)	Leveque (11)	D. Carter (4)	Stevenson/Woodley (2)	Reese (4)	2,362
Nov. 18	UAB	W	66-63	3-1 (0-0)	Stevenson (15)	Martin (8)	Three tied (3)	Woodley (2)	Couisnard (3)	8,856 (paid)
Nov. 23	Wofford	W	85-74	4-1 (0-0)	Stevenson (25)	Stevenson (6)	Reese (4)	Four tied (1)	Wilson/Stevenson (2)	8,411 (paid)
Nov. 28	Rider	W	65-58	5-1 (0-0)	Bryant (17)	Leveque (6)	Wright (4)	Bryant/Gray (3)	Reese/Bryant (2)	8,027 (paid)
Dec. 1	at Coastal Carolina	L	80-56	5-2 (0-0)	Stevenson (12)	Wilson (8)	Three tied (2)	Bryant (2)	Wilson/Gray (2)	2,924
Dec. 5	Georgetown	W	80-67	6-2 (0-0)	Leveque (14)	Bryant (8)	Wright (6)	Wilson/Bryant (2)	Leveque (2)	9,207 (paid)
Dec. 12	vs. Florida State	W	66-65	7-2 (0-0)	D. Carter (16)	D. Carter (7)	Stevenson (4)	Bryant (2)	Bryant (2)	1,523
Dec. 14	vs. Allen	W	110-51	8-2 (0-0)	D. Carter/Leveque (12)	Martin (11)	Stevenson/C. Carter (	6) D. Carter (2)	Bryant/D. Carter (2)	7,872 (paid)
Dec. 18	at Clemson	L	70-56	8-3 (0-0)	C. Carter (21)	Stevenson (7)	Four tied (1)	Bryant/Minott (3)	Benson/Woodley (1)	6,677
Dec. 22	vs. Army	W	105-75	9-3 (0-0)	D. Carter (22) Ste	venson/Martin	(6) Stevenson (5)	Bryant/Benson (2)	C. Carter/D.Carter (3)	9,181 (paid)
Jan. 4	vs. #9/9 Auburn	L	66-81	9-4 (0-1)	Stevenson (25)	Wilson (8)	Stevenson (4)	Leveque (2)	Reese (2)	8,529 (paid)
Jan. 8	at Vanderbilt	W	72-70	10-4 (1-1)	Reese (13)	Stevenson (6)	Couisnard/Wright (4	Five tied (1)	Three tied (2)	5,581
Jan. 11	at #22/23 Tenness	ee L	46-66	10-5 (1-2)	Reese (15)	Stevenson (6)	Couisnard/Wright (3	) Leveque (3)	D. Carter (2)	15,262
Jan. 15	vs. Florida	L	63-71	10-6 (1-3)	C. Carter (12)	Bryant (8)	Three tied (2)	Three tied (1)	Three tied (2)	10,813 (paid)
Jan. 18	at Arkansas	L	59-75	10-7 (1-4)	D. Carter (20)	Gray (11)	Reese/Wright (3)	Three tied (1)	C. Carter/D. Carter (2)	19,200
Jan. 22	vs. Georgia	W	83-66	11-7 (2-4)	Stevenson (20)	Leveque (7)	Stevenson/Wright (4	) Woodley (3)	Couisnard (3)	10,478 (paid)
Jan. 26	vs. Vanderbilt	W	70-61	12-7 (3-4)	Reese (19)	Gray (6)	Three tied (4)	Gray (3)	Couisnard (2)	8,768 (paid)
Jan. 29	at Texas A&M	W	74-63	13-7 (4-4)	Reese (20)	Bryant (7)	Couisnard (6)	Leveque (3)	Six tied (1)	9,079
Feb. 1	at Miss. State	L	64-78	13-8 (4-5)	Reese (15)	Wilson (4)	Reese (3)	Wilson (3)	Leveque/Minott (2)	6,678
Feb. 5	vs. #22/20 Tennes	see L	57-81	13-9 (4-6)	D. Carter/Stevenson (13)D	. Carter/Leveque	e (5) Stevenson (4)	Wilson (2)	D. Carter (2)	12,391 (paid)
				l						

 $\dot{\mathscr{C}} - \textit{Asheville Championship (Asheville, N.C.)} \mid \land - \textit{No Room for Racism Classic (Rock Hill, S.C.)} \mid \ ^* - \textit{indicates SEC conteset} \mid \ \textit{home games in bold}$ 



## 60

#### GAME 1 (1-0)

Columbia, S.C. Colonial Life Arena Nov. 9, 2021

Gamecocks win opener at home



62



## GAME 2 (1-1)

Asheville, N.C. Harrah's Cherokee Center Nov. 12, 2021 Carolina suffers first loss of the season



**75** 

## 5

Asheville, N.C.
Harrah's Cherokee Center
Nov. 14, 2021
3 in double figures for Carolina

**GAME 3 (2-1)** 

**COLUMBIA** (AP) - Jermaine Couisnard scored 14 points and made seven assists, Wildens Leveque also scored 14 points with eight rebounds and South Carolina defeated USC-Upstate 78-60 Tuesday night.

Bryson Mozone scored 20 points and Jalen Brazeale added 17 to lead USC-Upstate, which was outrebounded 52-34.

The Spartans made a run early. Mozone hit a 3-pointer, lifting USC-Upstate into a 6-4 lead, and added two more from distance as he and Jordan Gainey scored 16 points to fashion a 17-8 lead by 12:59 of the first half.

The lead lasted for less than two minutes as South Carolina reeled off the next 10 points, controlling the offensive glass to keep possession.

The larger, stronger Gamecocks were never in jeopardy the rest of the way. They scored 20 points off 20 Upstate turnovers and dominated the offensive glass, 17-3.

The Gamecocks are 84-30 in season openers, rebounding from last season's season-opening loss to Liberty.

**ASHEVILLE** - South Carolina (1-1) suffered a 66-62 loss to Princeton (2-0) in its opening contest at the Asheville Championship on Friday night. The Gamecocks will face Western Kentucky (1-1) on Sunday at 5 PM in their final matchup at the Harrah's Cherokee Center.

Junior forward Wildens Leveque was a perfect 6-of-6 from the field, en route to 12 points, and he matched his career high with 10 rebounds for the first double-double of his career. Junior guard Jermaine Couisnard led all scorers with 17 points, and senior guard Erik Stevenson added 14 for Carolina

Princeton would use strong shooting from 3-point range in the win, hitting 11-of-31 attempts from beyond the arc, compared to just four makes from 3 from the Gamecocks.

Carolina held a 19-9 upperhand with 11:38 to go in the first half before Princeton would close the opening 20 minutes of play on a 22-6 run to hold a 31-25 upperhand at the half. Couisnard would tie the contest at 33-33 early in the second half, and a pair of free throws from Stevenson with 9:46 to play would give the Gamecocks a slight 44-43 advantage.

Strong outside shooting, and makes at the foul line had the Princeton lead at 56-50 with 3:58 to play. Princeton held a 61-53 advantage with under a minute to play before Couisnard would hit his first of three 3s in the final 52 seconds of play to bring the Gamecocks within five at 61-56. The Tigers would make one free throw at the opposite end on the next play, but Couisnard would answer, hitting another 3 to bring Carolina within three at 62-59 with 36 seconds to play.

After more Tiger free throws, Couisnard would sink another 3 to bring the score to 65-62 with 8.4 seconds to play, but Princeton's Drew Friberg would collect the inbounds pass and be fouled, and he would seal the 66-62 Tiger win at the free throw line.

**ASHEVILLE (AP)** - Jermaine Couisnard hit a clutch 3-pointer to blunt a Western Kentucky rally, finishing with 16 points, and South Carolina held off the Hilltoppers 75-64 in the consolation game of the inaugural Asheville Championship on Sunday.

Devin Carter also scored 16 for the Gamecocks (2-1) and James Reese scored 14 points, draining four 3-pointers.

Carter, who finished 8-of-8 at the line, made six-straight free throws and Erik Stevenson added a drive off a steal and a 3-pointer as South Carolina broke open a three-point game with an 11-1 run at the midpoint of the second half.

Western Kentucky (1-2) never led after halftime but kept whittling South Carolina's leads down to one possession. After the surge by Carter and Stevenson eventually led to a 15-point Gamecocks advantage, the Hilltoppers scored eight in a row to trail 68-61 with 3:28 to go.

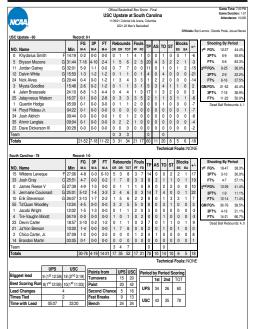
That's when Couisnard rattled home a corner 3, sparking a 9-4 breakaway to get the lead back to 15.

South Carolina had its best showing of the young season from beyond the arc, making 9-of-27. The Gamecocks are 16-for-69 from deep in three games.

Josh Anderson scored 16 points to lead four Hilltoppers into double-figure scoring. Jairus Hamilton added 13 with three steals, Dayvion McKnight 11 with four steals and Jaylen Butz scored 10 with three steals.

#### GAME 1

<u>e Livestats</u>





<u>a Livestats</u>

								ketbal													ne: 9:30 P nation: 2:0
NCAA					11/1	12/21	Harra	h's Chi	nake	e Cen	ter, As	hevile									
							2021	22 Me	n's B	sket	all.										
															Offic	ials:	erry	Ogk	esby, Byron J	arrett, Eva	n Burrough
Princeton - 66		Re	cord: 2		_	_							_	_	_		_				
			FG	3P	FT			unds		ouls	TP	AS	то	ST		cks	+/-	Ш		ng By P	
NO. Name		Min	M-A	M-A	M-A			T01		FD		1		-	BS	BA		H	1 <sup>st</sup> FG%	12-28	42.9%
5 Drew Friberg	F	32:21	2-7	1-4	3-4	0		1	3		8	1	0	0	0	0	4	Ш	3PT%	5-17	29.4%
20 Tosan Evbuomwan	F	29:30	3-8	0-2	6-11			9	4		12	4	4	0	0	0	6	Ш	FT%	2-4	50%
54 Zach Martini	F	20:58	2-5	1-4	1-2			- 1	4		6	0	1	0	0	0	8	H	2 <sup>nd</sup> FG%	8-19	42.1%
13 Jaelin Llewellyn	G	35:32	5-9	4-8	2-3			9	2		16	3	6	0	0	1	3	Ш	3PT%	6-14	42.9%
14 Ethan Wright	G	16:16	1-3	1-3	2-2			4	0	- 1	5	2	4	0	0	0	7	Ш	FT%	13-20	68%
3 Ryan Langborg		32:04	4-11	4-10	1-2			4	1	2	13	3	1	1	0	1	2	Н	GM FG%	20-47	42.6%
4 Matt Allocco		16:28	1-1	0-0	0-0			- 1	4		2	2	0	0	0	0	0	Ш	3PT%	11-31	35.5%
44 Mason Hooks		02:20	0-0	0-0	0-0			0	0		0	0	0	0	0	0	-6	Ш	FT%	15-24	62.5%
32 Keeshawn Kellman		11:06	2-3	0-0	0-0			2	1	1	4	0	2	0	0	1	-1	ľ	Dead	Ball Reb	unds: 1, 0
31 Elijah Barnes		03:21	0-0	0-0	0-0			0	0		0	0	0	1	0	0	-3				
40 Max Johns		00:04	0-0	0-0	0-0	0	0	0	0	0	0	0	0	0	0	0	0				
Team						12	2 3	5	Т		0		0								
Totals			20-47	11-31	15-2	4 9	27	36	19	25	66	15	18	2	0	3	4				
									_			Te	chni	ical	Foul	o-M	ONE				
South Carolina - 62			cord: 1-											···		J					
South Carolina - 62		HB	FG.	3P	FT	n.	hou		Fo	de.			_		Blo	ala.			01	na By P	of cal
NO. Name		Min	M.A	M-A	M-A		DR			FD	TP	AS	TO	ST	RS.	BA	+/-	Ш	1st FG%	12-31	38.7%
15 Wildens Levegue	F		6-6	0-0	0-3	4	6	101	3	6	12	1	2	0	n n	0	0	П	3PT%	1-10	10.0%
33 Josh Gray	C		1-2	0-0	0-3	3	4	7	4	1	2	1	1	1	1	0	-2	Ш	SP1%	0-0	0%
Josti Gray     James Reese V	G		2-12	1-5	0-0	1	2	3	2	0	5	3	2	1	0	0	4	Ш			
5 Jermaine Couisnard	G		7-18	3-8	0-0	1	1	2	1	5	17	1	2	3	0	0	3	lŀ	2 <sup>nd</sup> FG%	13-38	34.2%
	-		4-18	0-10				8	3			5	1			-	2	Ш	3PT%	3-16	18.8%
10 Erik Stevenson	G	35:30	2-4	0-10	6-6 0-1	2	6	4	4	3	14	0	1	6	0	0		Ш	FT%	8-14	57.1%
55 Ta'Quan Woodley			1-3		0-0	3		0	3	0	2	0	0	1	0	0	-1 -5	H	GM FG%	25-69	36.2%
1 Jacobi Wright		11:01		0-2		0	0		2									Ш	3PT%	4-26	15.4%
23 Devin Carter		12:52	2-5	0-1	2-4	2	1	3		2	6	1	1	0	1	0	-8	Į	FT%	8-14	57.1%
21 Ja'Von Benson		02:11	0-1	0-0	0-0	0	1	1	1	0	0	0	1	0	0	0	-5		Dead	Ball Reb	unds: 4, 0
2 Chico Carter, Jr.		02:40	0-0	0-0	0-0	0	1	1	1	0	0	0	0	0	0	0	-6				
14 Brandon Martin		01:58	0-0	0-0	0-0	0	0	0	1	0	0	0	0	0	0	0	-2				
Team						3	3	6			0		0								
Totals			25-69	4-26	8-14	19	26	45	25	19	62	12	11	12	3	0	-4				
												Te	chni	ical	Foul	s::N	ONE				
Prin	т	USC					_		_												
	+		_	Points	from		Pri	n US	SC	Pe	riod	bv F	erio	d S	corin	а					
Biggest lead 9 (2 <sup>nd</sup> 2:4)	-			Turno	vers		15	2	2	Г		1st	2n	d	TOT	7					
Best Scoring Run 9(2 <sup>nd</sup> 6:2)	7) 1	0(2 <sup>nd</sup> 13	3:39)	Paint			14	1 2	8	г			١	.		1					
Lead Changes	7			Secon	d Cha	ince	8	1	5	l P	rin	31	35	5	66	1					
Times Tied	6			Fast B	reaks		0		1	Ι			١	. 1		1					
Time with Lead 22:06	Ť	14-22	,	Bench	1	_	15	1	2	U	SC	25	37	7	62	1					
																_					

#### GAME 3

							ketba				inal rolin	a								me: 5:00 F aration: 1:
VCAA					421	Harral	rs Ch	aroke	Cen	tor, A	shevil									
						2021-	22 Ma	n's Ba	sket	ball						atas Ta		glesby, Am		D In
Vestern Kv 64	Bi	cord: 1-	2												Utilica	ats: 14	ny U	geocy, Att	y borner,	byton Jan
		FG	3P	FT	Re	ebou	nds	Fo	uls	TP	AS	то	ST	Blo	cks	+/-	Г	Shooti	ng By P	eriod
NO. Name	Min	M-A	M-A	M-A		DR			FD		AS	1		BS	ВА		15	FG%	9-29	31.0%
	F 22:39	4-9	0-1	2-5	2	4	6	3	ε	10	1	2	3	1	0	9	Ш	3PT%	3-12	25.09
	F 33:01	5-11	2-6	1-3	2	4	6	1	2	13	0	4	3	0	1	-9	Ш	FT%	3-9	33.3%
	G 37:17	5-7	2-3	4-4	1	3	4	3	3	16	2	0	2	1	0	-6	2	d FG%	14-31	45.29
	G 31:43		1-7	2-2	1		1	4	1	9	3	1	3	0	1	-12	Ш	3PT%	3-12	25.0%
	G 35:32	4-13	0-1	3-3 0-1	2	4	6	2	4	11	5	7	4	0	0	-5 -20	Ш	FT%	9-10	90%
33 Jamarion Sharp 25 Camron Justice	17:21	1-2	1-5	0-1	0	0	0	0	1	3	0	2	1	1	0	-20	G	M FG%	23-60	38.3%
25 Camron Justice 13 Sherman Brashear	05:25	0-2	0-1	0-1	1	0	1	1	1	0	1	0	0	0	1	-6	Ш	3PT% FT%	6-24	25.0%
Team	05.25	0-2	0-1	0-0	0	2	2		-	0	-	1	٥	U	-	-0	L			63.2% nunds: 1
Totals		23-60	6-24	12-19	10		28	15	16	64	12	18	17	3	5	-11		Dead	Ball Heb	ounas: 1,
Iotals		23-00	0-24	12-19	IU	10	20	15	10	69					-					
South Carolina - 75		cord: 2-									Te	echn	ical	Fou	ls::N	ONE				
outh Carolina - /5	н	FG.	3P	FT	D	ebou	ında	Fo	ula					DI	cks		Т	Chasti	na By P	and and
NO. Name	Min	N-A	M-A	M-A					FD	TP	AS	TO	ST	BS	BA	+/-	15		12-28	42.9%
15. Wildons Lavanua	F 26:16									8	1	1	3			2	1			22.29
	F 26:16	4-4	0-0	0-2	4	7	11	4	3	8	1	1	3	0	0	2	1*	3PT% FT%	5-15	
33 Josh Gray		4-4	0-0	0-2	4	7	11	4	3		1 1 3			0	0		ľ	3PT%	5-15	40%
33 Josh Gray 0 James Reese V	C 14:22	4-4 1-4	0-0 0-1	0-2 2-2	4	7	11	4	3	4	1	1	0	0	0	-3	ľ	3PT% FT%	5-15 2-5	40%
33 Josh Gray 0 James Reese V 5 Jermaine Coulsnard	C 14:22 G 35:41	4-4 1-4 5-11	0-0 0-1 4-9	0-2 2-2 0-0	4 3 1	7 1 2 7 2	11 4 3 7 3	1 1 1 3	3 1 1 4 0	4 14 16 7	1 3 1 1	1 0 9	0 4 0 1	0 1 0	1 0	-3 0 13 16	ľ	3PT% FT%	5-15 2-5 14-29	48.3% 48.3% 33.3%
33 Josh Gray 0 James Reese V 5 Jermaine Coulsnard	G 14:22 G 35:41 G 23:52	4-4 1-4 5-11 5-9 3-12	0-0 0-1 4-9 3-6	0-2 2-2 0-0 3-4	4 3 1	7 1 2 7	11 4 3 7	1 1 1	3 1 1 4	4 14 16	1 3 1	1 0 9 2	0 4 0	0 1 0	0 1 0	-3 0 13 16 -1	2	3PT% FT% d FG% 3PT%	5-15 2-5 14-29 4-12	40% 48.3% 33.3% 92.3%
33 Josh Gray 0 James Reese V 5 Jermaine Coulsnard 10 Erik Stevenson	G 14:22 G 35:41 G 23:52 G 21:38	4-4 1-4 5-11 5-9 3-12	0-0 0-1 4-9 3-6 1-8	0-2 2-2 0-0 3-4 0-0	4 3 1 0	7 1 2 7 2	11 4 3 7 3 3 2	1 1 1 3	3 1 1 4 0 0	4 14 16 7	1 3 1 1	1 0 9 2 2 2	0 4 0 1 0	0 1 0 0 2	0 1 0 0	-3 0 13 16 -1 2	2	3PT% FT% d FG% 3PT% FT%	5-15 2-5 14-29 4-12 12-13	40% 48.3% 33.3% 92.3% 45.6%
33 Josh Gray 0 James Reese V 5 Jermaine Couisnard 10 Erik Stevenson 1 Jacobi Wright 55 Ta'Quan Woodley 23 Devin Carter	G 14:22 G 35:41 G 23:52 G 21:38 14:22 09:02 26:09	4-4 1-4 5-11 5-9 3-12 0-2 0-1 4-10	0-0 0-1 4-9 3-6 1-8 0-0 0-0 0-2	0-2 2-2 0-0 3-4 0-0 0-0 1-2 8-8	4 3 1 0 1 0 1 2	7 1 2 7 2 3 1 6	11 4 3 7 3 3 2 8	4 1 1 1 3 2	3 1 1 4 0 0 1 5	4 14 16 7 0 1	1 3 1 1 2 0 4	1 0 9 2 2 2 3	0 4 0 1 0 1	0 1 0 0 2	0 1 0 0 1 0 0	-3 0 13 16 -1 2	2	3PT% FT% d FG% 3PT% FT%	5-15 2-5 14-29 4-12 12-13 26-57	40% 48.3% 33.3% 92.3% 45.6% 33.3%
33 Josh Gray 0 James Reese V 5 Jermaine Couisnard 10 Erik Stevenson 1 Jacobi Wright 55 Ta Chuan Woodley 23 Devin Carter 14 Brandon Martin	G 14:22 G 35:41 G 23:52 G 21:38 14:22 09:02 26:09 17:42	4-4 1-4 5-11 5-9 3-12 0-2 0-1 4-10 3-3	0-0 0-1 4-9 3-6 1-8 0-0 0-0 0-2 1-1	0-2 2-2 0-0 3-4 0-0 1-2 8-8 0-0	4 3 1 0 1 0 1 2	7 1 2 7 2 3 1 6 3	11 4 3 7 3 3 2 8 3	4 1 1 3 2 1 1	3 1 1 4 0 0 1 5	4 14 16 7 0 1 16 7	1 3 1 1 2 0 4 2	1 0 9 2 2 2 3 1	0 4 0 1 0 1 1 2	0 1 0 0 2 0 2 0	0 1 0 0 1 0 0 1	-3 0 13 16 -1 2 10 5	2	3PT% FT% 3PT% FT% M FG% 3PT% FT%	5-15 2-5 14-29 4-12 12-13 26-57 9-27 14-18	40% 48.3% 33.3% 92.3% 45.6% 33.3% 77.8%
33 Josh Gray 0 James Reese V 5 Jermaine Couisnard 10 Erk Stevenson 1 Jacobi Wright 55 Ta'Quan Woodley 23 Devin Carter 14 Brandon Martin 2 Chico Carter, Jr.	G 14:22 G 35:41 G 23:52 G 21:38 14:22 09:02 26:09 17:42 01:46	4-4 1-4 5-11 5-9 3-12 0-2 0-1 4-10 3-3 0-0	0-0 0-1 4-9 3-6 1-8 0-0 0-0 0-2 1-1 0-0	0-2 2-2 0-0 3-4 0-0 1-2 8-8 0-0 0-0	4 3 1 0 1 0 1 2 0 0	7 1 2 7 2 3 1 6 3	11 4 3 7 3 3 2 8 3 0	4 1 1 1 3 2 1 1 1 0	3 1 1 4 0 0 1 5 0	4 14 16 7 0 1 16 7	1 3 1 1 2 0 4 2	1 0 9 2 2 2 3 1	0 4 0 1 0 1 1 2	0 1 0 2 0 2 0 0 0	0 1 0 0 1 0 0 1 0	-3 0 13 16 -1 2 10 5	2	3PT% FT% 3PT% FT% M FG% 3PT% FT%	5-15 2-5 14-29 4-12 12-13 26-57 9-27 14-18	40% 48.3% 33.3% 92.3% 45.6% 33.3% 77.8%
33 Josh Gray 0 James Reese V 5 Jermaine Couisnard 10 Erk Stevenson 1 Jacobi Wright 55 Ta'Cuan Woodey 23 Devin Carter 14 Brandon Martin 2 Chico Carter, Jr. 4 Tre-Vaughn Minott	G 14:22 G 35:41 G 23:52 G 21:38 14:22 09:02 26:09 17:42	4-4 1-4 5-11 5-9 3-12 0-2 0-1 4-10 3-3	0-0 0-1 4-9 3-6 1-8 0-0 0-0 0-2 1-1	0-2 2-2 0-0 3-4 0-0 1-2 8-8 0-0	4 3 1 0 1 0 1 2 0 0 1	7 1 2 7 2 3 1 6 3 0	11 4 3 7 3 3 2 8 3 0	4 1 1 3 2 1 1	3 1 1 4 0 0 1 5	4 14 16 7 0 1 16 7 0 2	1 3 1 1 2 0 4 2	1 0 9 2 2 2 3 1 1	0 4 0 1 0 1 1 2	0 1 0 0 2 0 2 0	0 1 0 0 1 0 0 1	-3 0 13 16 -1 2 10 5	2	3PT% FT% 3PT% FT% M FG% 3PT% FT%	5-15 2-5 14-29 4-12 12-13 26-57 9-27 14-18	40% 48.3% 33.3% 92.3% 45.6% 33.3% 77.8%
33 Josh Gray 0 James Reese V 5 Jermaine Couisnard 10 Erk Stevenson 1 Jacobi Wright 55 Ta'Cuan Woodley 23 Devin Carter 14 Brandon Martin 2 Chion Carter, Jr. 4 Tre-Vaughn Minott	G 14:22 G 35:41 G 23:52 G 21:38 14:22 09:02 26:09 17:42 01:46	4-4 1-4 5-11 5-9 3-12 0-2 0-1 4-10 3-3 0-0 1-1	0-0 0-1 4-9 3-6 1-8 0-0 0-0 0-2 1-1 0-0 0-0	0-2 2-2 0-0 3-4 0-0 1-2 8-8 0-0 0-0	4 3 1 0 1 0 1 2 0 0 1	7 1 2 7 2 3 1 6 3 0 0	11 4 3 7 3 3 2 8 3 0 1	4 1 1 1 3 2 1 1 1 1 0	3 1 1 4 0 0 1 5 0 0	4 14 16 7 0 1 16 7 0 2	1 3 1 1 2 0 4 2 0	1 0 9 2 2 2 3 1 1 0	0 4 0 1 0 1 1 2 0 0	0 1 0 0 2 0 2 0 0 0	0 1 0 0 1 0 0 1 0 0	-3 0 13 16 -1 2 10 5 -1 12	2	3PT% FT% 3PT% FT% M FG% 3PT% FT%	5-15 2-5 14-29 4-12 12-13 26-57 9-27 14-18	33.3% 40% 48.3% 33.3% 92.3% 45.6% 33.3% 77.8% punds: 3,
33 Josh Gray 0 James Reese V 5 Jermaine Couisnard 10 Erk Stevenson 1 Jacobi Wright 55 Ta'Cuan Woodley 23 Devin Carter 14 Brandon Martin 2 Chion Carter, Jr. 4 Tre-Vaughn Minott	G 14:22 G 35:41 G 23:52 G 21:38 14:22 09:02 26:09 17:42 01:46	4-4 1-4 5-11 5-9 3-12 0-2 0-1 4-10 3-3 0-0 1-1	0-0 0-1 4-9 3-6 1-8 0-0 0-0 0-2 1-1 0-0 0-0	0-2 2-2 0-0 3-4 0-0 1-2 8-8 0-0 0-0	4 3 1 0 1 0 1 2 0 0 1	7 1 2 7 2 3 1 6 3 0	11 4 3 7 3 3 2 8 3 0	4 1 1 1 3 2 1 1 1 0	3 1 1 4 0 0 1 5 0	4 14 16 7 0 1 16 7 0 2	1 3 1 1 2 0 4 2 0 0	1 0 9 2 2 2 3 1 1 0 2	0 4 0 1 0 1 1 2 0 0	0 1 0 0 2 0 2 0 0 0 0	0 1 0 0 1 0 0 1 0 0 0 0	-3 0 13 16 -1 2 10 5 -1 12	2	3PT% FT% 3PT% FT% M FG% 3PT% FT%	5-15 2-5 14-29 4-12 12-13 26-57 9-27 14-18	40% 48.3% 33.3% 92.3% 45.6% 33.3% 77.8%
33 Josh Gray 0 James Reese V 5 Jermaine Couisnard 10 Erk Stevenson 1 Jacobi Wright 55 Ta'Cuan Woodley 23 Devin Carter 14 Brandon Martin 2 Chion Carter, Jr. 4 Tre-Vaughn Minott	G 14:22 G 35:41 G 23:52 G 21:38 14:22 09:02 26:09 17:42 01:46	4-4 1-4 5-11 5-9 3-12 0-2 0-1 4-10 3-3 0-0 1-1	0-0 0-1 4-9 3-6 1-8 0-0 0-0 0-2 1-1 0-0 0-0	0-2 2-2 0-0 3-4 0-0 1-2 8-8 0-0 0-0	4 3 1 0 1 0 1 2 0 0 1	7 1 2 7 2 3 1 6 3 0 0	11 4 3 7 3 3 2 8 3 0 1	4 1 1 1 3 2 1 1 1 1 0	3 1 1 4 0 0 1 5 0 0	4 14 16 7 0 1 16 7 0 2	1 3 1 1 2 0 4 2 0 0	1 0 9 2 2 2 3 1 1 0 2	0 4 0 1 0 1 1 2 0 0	0 1 0 0 2 0 2 0 0 0 0	0 1 0 0 1 0 0 1 0 0 0 0	-3 0 13 16 -1 2 10 5 -1 12	2	3PT% FT% 3PT% FT% M FG% 3PT% FT%	5-15 2-5 14-29 4-12 12-13 26-57 9-27 14-18	40% 48.3% 33.3% 92.3% 45.6% 33.3% 77.8%
33 Josh Gray 0 James Reese V 5 Jermaine Couisnard 10 Erk Stevenson 1 Jacobi Wright 55 Ta'Cuan Woodley 23 Devin Carter 14 Brandon Martin 2 Chion Carter, Jr. 4 Tre-Vaughn Minott	G 14:22 G 35:41 G 23:52 G 21:38 14:22 09:02 26:09 17:42 01:46	4-4 1-4 5-11 5-9 3-12 0-2 0-1 4-10 3-3 0-0 1-1	0-0 0-1 4-9 3-6 1-8 0-0 0-0 0-2 1-1 0-0 0-0	0-2 2-2 0-0 3-4 0-0 1-2 8-8 0-0 0-0 0-0	4 3 1 0 1 0 1 2 0 0 1	7 1 2 7 2 3 1 6 3 0 0 0	11 4 3 7 3 3 2 8 3 0 1 1	4 1 1 1 3 2 1 1 1 0 1 1 1	3 1 1 4 0 0 1 5 0 0 0 0	4 14 16 7 0 1 16 7 0 2 0 75	1 3 1 1 2 0 4 2 0 0 Te	1 0 9 2 2 2 3 1 1 0 2 24	0 4 0 1 0 1 1 2 0 0	0 1 0 2 0 2 0 0 0 0 5	0 1 0 0 1 0 0 1 0 0 0 3	-3 0 13 16 -1 2 10 5 -1 12	2	3PT% FT% 3PT% FT% M FG% 3PT% FT%	5-15 2-5 14-29 4-12 12-13 26-57 9-27 14-18	40% 48.3% 33.3% 92.3% 45.6% 33.3% 77.8%
33 Josh Gray  James Reses V  5. Jermaine Coulsnard  Der K. Stevenson  1. Jacobi Wright  55 Tar Chasn Woodley  23 Devin Clarer  14 Brandon Marin  14 Brandon Marin  14 Brandon Marin  Telan  Te-Vaughn Minott  Team  WKU	C 14:22 G 35:41 G 23:52 G 21:38 14:22 09:02 26:09 17:42 01:46 09:10	4-4 1-4 5-11 5-9 3-12 0-2 0-1 4-10 3-3 0-0 1-1	0-0 0-1 4-9 3-6 1-8 0-0 0-0 0-2 1-1 0-0 0-0	0-2 2-2 0-0 3-4 0-0 1-2 8-8 0-0 0-0 0-0	4 3 1 0 1 0 1 2 0 0 1	7 1 2 7 2 3 1 6 3 0 0 1 1 33	11 4 3 7 3 3 2 8 3 0 1 1 46	4 1 1 1 3 2 1 1 1 0 1 16	3 1 1 4 0 0 1 5 0 0 0 0	4 14 16 7 0 1 16 7 0 2 0 75	1 3 1 1 2 0 4 2 0 0 Te	1 0 9 2 2 2 2 3 1 1 0 2 2 4 echn	0 4 0 1 0 1 1 2 0 0 1 12	0 1 0 0 2 0 2 0 0 0 0 5 Foul	0 1 0 0 1 0 0 1 0 0 0 3	-3 0 13 16 -1 2 10 5 -1 12	2	3PT% FT% 3PT% FT% M FG% 3PT% FT%	5-15 2-5 14-29 4-12 12-13 26-57 9-27 14-18	40% 48.3% 33.3% 92.3% 45.6% 33.3% 77.8%
33 Josh Gray  James Reses V  5 Jermaine Coulsnard  10 Erk Sisvenson  1 Jacob Wingh  55 Tar Chasn Woodley  25 Devin Carner  14 Brandon Martin  2 Chicko Carter, Jr.  4 Tre-Vaughn Minott  Team  Totals  WKU  Biggest lead  3 (1 <sup>rd</sup> 18.28)	C 14:22 G 35:41 G 23:52 G 21:38 14:22 09:02 26:09 17:42 01:46 09:10	4-4 1-4 5-11 5-9 3-12 0-2 0-1 4-10 3-3 0-0 1-1	0-0 0-1 4-9 3-6 1-8 0-0 0-0 0-2 1-1 0-0 0-0	0-2 2-2 0-0 3-4 0-0 1-2 8-8 0-0 0-0 0-0	4 3 1 0 1 0 1 2 0 0 1	7 1 2 7 2 3 1 6 3 0 0 0	111 4 3 7 7 3 3 3 2 2 8 3 0 1 1 1 46 UUU:	4 1 1 1 3 2 1 1 1 0 1 1 1	3 1 1 4 0 0 1 5 0 0 0 1 5	4 14 16 7 0 1 16 7 0 2 0 75	1 3 1 1 2 0 4 2 0 0 0 15 Te	1 0 9 2 2 2 3 1 1 0 2 24 echnology	0 4 0 1 0 1 1 2 0 0 0	0 1 0 0 2 0 2 0 0 0 0 0 0	0 1 0 0 1 0 0 1 0 0 0 3	-3 0 13 16 -1 2 10 5 -1 12	2	3PT% FT% 3PT% FT% M FG% 3PT% FT%	5-15 2-5 14-29 4-12 12-13 26-57 9-27 14-18	40% 48.3% 33.3% 92.3% 45.6% 33.3% 77.8%
33 Josh Gray  0 James Reses V  5 Jemmine Coulsmard  1 Erik Stevenson  1 Jacobi Wright  25 Tar Cusan Woodley  25 Devin Carter  14 Brandon Martin  2 Chico Carter, Jr.  4 Tre-Vaughtn Minott  Cesan    WKU    Biggest lead   3 (2**8 28)    Beet Scoring Run   8(2**3*28)    Beet Scoring Run   8(2**3*28)	C 14:22 G 35:41 G 23:52 G 21:38 14:22 09:02 26:09 17:42 01:46 09:10	4-4 1-4 5-11 5-9 3-12 0-2 0-1 4-10 3-3 0-0 1-1 26-57	0-0 0-1 4-9 3-6 1-8 0-0 0-0 0-2 1-1 0-0 0-0 9-27	0-2 2-2 0-0 3-4 0-0 1-2 8-8 0-0 0-0 0-0	4 3 1 0 1 0 1 2 0 0 1 1 0 1 1 0 1 1 0 1 1 1 1	7 1 2 7 2 3 1 6 3 0 0 1 1 33	111 4 3 7 3 3 2 8 3 0 1 1 1 46	4 1 1 1 3 2 1 1 1 1 0 1 1 1 1 1 1 1 1 1 1 1 1 1 1	3 1 1 4 0 0 1 5 0 0 0 1 5	4 14 16 7 0 1 16 7 0 2 0 75	1 3 1 1 2 0 4 2 0 0 Te	1 0 9 2 2 2 3 1 1 0 2 24 echnology	0 4 0 1 0 1 1 2 0 0 1 12	0 1 0 0 2 0 2 0 0 0 0 5 Foul	0 1 0 0 1 0 0 1 0 0 0 3	-3 0 13 16 -1 2 10 5 -1 12	2	3PT% FT% 3PT% FT% M FG% 3PT% FT%	5-15 2-5 14-29 4-12 12-13 26-57 9-27 14-18	40% 48.3% 33.3% 92.3% 45.6% 33.3% 77.8%
33 Josh Gray  0 James Reses V  5 Jemmaine Coulismand  1 Fix Steverson  1 Jacob Winglat  23 Devin Carter  14 Brandon Martin  2 Chloo Carter, Jr.  4 Tre-Vaughn Minott Team  WKU  Biggest lead  3 (1 <sup>rt</sup> 1828)  88est Scoring Run   8(2 <sup>rd</sup> 328)	C 14:22 G 35:41 G 23:52 G 21:38 14:22 09:02 26:09 17:42 01:46 09:10 USI 15 (2 <sup>nd</sup> 8(1 <sup>st</sup> 5)	4-4 1-4 5-11 5-9 3-12 0-2 0-1 4-10 3-3 0-0 1-1 26-57	0-0 0-1 4-9 3-6 1-8 0-0 0-0 0-2 1-1 0-0 0-0 9-27 Points Turno Paint Secon	0-2 2-2 0-0 3-4 0-0 0-0 1-2 8-8 0-0 0-0 0-0 14-18	4 3 1 0 1 0 1 2 0 0 1 1 0 1 1 0 1 1 0 1 1 1 1	7 1 2 7 2 3 1 6 3 0 0 1 1 33	11 4 3 7 3 3 2 8 3 0 1 1 46	4 1 1 1 3 2 1 1 1 1 0 1 1 1 1 1 1 1 1 1 1 1 1 1 1	3 1 1 4 0 0 1 5 0 0 0 1 5	4 14 16 7 0 1 16 7 0 2 0 75	1 3 1 1 2 0 4 2 0 0 0 15 Te	1 0 9 2 2 2 3 1 1 0 2 24 echnology	0 4 0 1 0 1 1 2 0 0 0 1 12 ical id Sind	0 1 0 0 2 0 2 0 0 0 0 0 0 0 0	0 1 0 0 1 0 0 1 0 0 0 3	-3 0 13 16 -1 2 10 5 -1 12	2	3PT% FT% 3PT% FT% M FG% 3PT% FT%	5-15 2-5 14-29 4-12 12-13 26-57 9-27 14-18	40% 48.3% 33.3% 92.3% 45.6% 33.3% 77.8%
33 Josh Gray  0 James Reses V  5 Jemmaine Coulismand  1 Fix Steverson  1 Jacob Winglat  23 Devin Carter  14 Brandon Martin  2 Chloo Carter, Jr.  4 Tre-Vaughn Minott Team  WKU  Biggest lead  3 (1 <sup>rt</sup> 1828)  88est Scoring Run   8(2 <sup>rd</sup> 328)	C 14:22 G 35:41 G 23:52 G 21:38 14:22 09:02 26:09 17:42 01:46 09:10 USI 8(1 <sup>st</sup> 5)	4-4 1-4 5-11 5-9 3-12 0-2 0-1 4-10 3-3 0-0 1-1 26-57	0-0 0-1 4-9 3-6 1-8 0-0 0-0 0-2 1-1 0-0 0-0 9-27 Points Turno Paint Secon	0-2 2-2 0-0 3-4 0-0 0-0 1-2 8-8 0-0 0-0 0-0 14-18	4 3 1 0 1 0 1 2 0 0 1 1 0 1 1 0 1 1 0 1 1 1 1	7 1 2 7 2 3 1 6 3 0 0 1 1 33 3 1 2 8 8 8 8 8 8 8 8 8 8 8 8 8 8 8 8 8 8	11 4 3 7 3 3 2 8 3 0 1 1 46	4 1 1 1 3 2 1 1 1 0 1 1 16	3 1 1 4 0 0 1 5 0 0 0 1 5	4 14 16 7 0 1 16 7 0 2 0 75	1 3 1 1 2 0 4 2 0 0 0 15 Te	1 0 9 2 2 2 3 1 1 0 2 24 echnology	0 4 0 1 0 1 1 2 0 0 0	0 1 0 0 2 0 2 0 0 0 0 0 0	0 1 0 0 1 0 0 1 0 0 0 3	-3 0 13 16 -1 2 10 5 -1 12	2	3PT% FT% 3PT% FT% M FG% 3PT% FT%	5-15 2-5 14-29 4-12 12-13 26-57 9-27 14-18	40% 48.3% 33.3% 92.3% 45.6% 33.3%

<u> LIVESTATS</u>





#### **GAME 4 (3-1)**

Columbia, S.C. Colonial Life Arena Nov. 18, 2021

Carter seals win at free throw line

COLUMBIA (AP) - Devin Carter hit two free throws with two seconds left and South Carolina held off UAB to earn a 66-63 win Thursday night, handing the Blazers their first loss in four games.

James Reese V hit a 3-pointer with just under three minutes left to put the Gamecocks in front by five, 62-57, but UAB battled back behind two free throws from Michael Ertel and two more from Jordan Walker with 1:02 left. Walker missed a layup with :06 left and Carter drew the foul and made both free throws to make it 64-61. Walker hit two free throws to make it a one-point game, 64-63, and Carter drew the foul on the inbounds pass and closed the game out at the line.

Erik Stevenson finished with 15 points to lead South Carolina (3-1) but fouled out with 1:44 left. Reese added 14 points, Wildens Leveque 13 and Carter contributed 12 points off the bench, hitting 6 of 10 from the free-throw line.

Walker paced UAB with 15 points, dished three assists and collected four steals. Quan Jackson and Ertel each added 12 points.







#### GAME 5 (4-1)

Columbia, S.C. Colonial Life Arena Nov. 23, 2021 Stevenson scores 25 in win



Columbia, S.C. Colonial Life Arena Nov. 28, 2021 Bryant scores 17 in debut

**GAME 6 (5-1)** 

COLUMBIA (AP) - Erik Stevenson finished with 25 points, six rebounds and three assists to spark South Carolina to an 85-74 victory over Wofford on Tuesday night.

Stevenson made 9 of 14 shots from the floor, including 5 of 7 from 3-point range, for the Gamecocks (4-1). James Reese V pitched in with 15 points and four assists, while Jermaine Couisnard hit three 3s and scored

South Carolina trailed by as many as eight points in the first half, but Reese and Stevenson both hit from distance in the final 70 seconds to give the Gamecocks a 42-38 lead at intermission

Couisnard hit a 3 to open the second half, Stevenson followed with a bucket and Reese hit from distance to cap an 8-0 run that put South Carolina on top 50-38. The Terriers battled back to knot the score at 50 on a 3-pointer by Morgan Safford, but Reese hit a jumper, Couisnard and Stevenson followed with 3s and Jacobi Wright sank a jumper in a 10-0 run that gave the Gamecocks a 60-50 lead with 12:12 remaining. They stayed comfortably in front from there.

Sophomore Max Klesmit scored a career-high 27 for Wofford (4-2), hitting 8 of 10 shots with five 3-pointers. Isaiah Bigelow scored 13 with seven rebounds, but he made just 3 of 12 shots - 2 of 10 from distance. Safford had 11 points off the bench, while Ryan Larson scored 10.

COLUMBIA - South Carolina (5-1) earned a hardfought victory on Saturday vs. Rider (3-5) at Colonial Life Arena, 65-58. Keyshawn Bryant had a big day in his first action of the season, with a game-high 17 points off the bench. He added five rebounds, three blocks and a pair of steals.

The Gamecocks trailed for much of the first half as the Broncs led by as many as nine points. Carolina clawed back late to make it a three-point game at the break, 28-25.

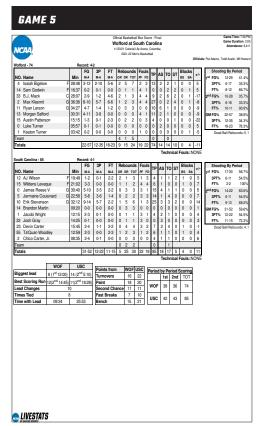
Rider remained in front until a banked in three from Bryant in the second half tied the game, 36-36.

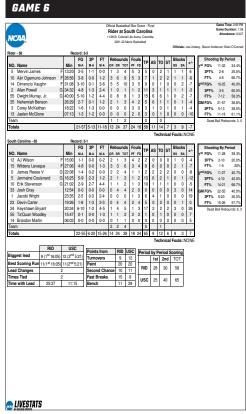
Bryant knocked down a pair of free throws at the 10:47 mark, giving the Gamecocks their first lead since the 18:07 mark of the first half, 38-36.

South Carolina ramped up the defensive pressure and did not trail for the remainder of the contest, seeing its lead grow to as many as 12 with just over five minutes to play.

# GAME 4

<u> LIVESTATS</u>









#### **GAME 7 (5-2)**

Conway, S.C. HTC Center Dec. 1, 2021 Gamecocks fall on the road



Columbia, S.C. Colonial Life Arena Dec. 5, 2021 Gamecocks hold Hoyas to 32.9% FG

**GAME 8 (6-2)** 



Rock Hill, S.C. Rock Hill Sports & Event Center Dec. 12, 2021 Gamecocks rally from down 16

**GAME 9 (7-2)** 

CONWAY (AP) - Essam Mostafa had 23 points and 13 rebounds and Coastal Carolina pulled away in the second half to upset South Carolina 80-56 on Wednesday night.

It was Coastal Carolina's first win against a Power Five opponent since beating Utah early in the 2019-20 season.

The Chanticleers had a one-point halftime lead and opened the second on a 24-4 run and cruised from there. Mostafa scored 12 points during the stretch.

Mostafa, a sophomore center from Cairo, Egypt, was 6 of 13 from the field and 11-of-16 shooting at the freethrow line. He entered averaging 18.5 points and 10.5 rebounds while shooting 50% from the field. It was his third double-double of the season.

South Carolina pulled to 64-52 with 8:21 remaining. Mustafa's layup and consecutive dunks from Vince Cole and Wilfried Likayi pushed the Chanticleer's lead to 18 with 4:42 to play.

Rudi Williams added 19 points and six assists for the Chanticleers (3-2). Cole finished with 16 points.

Erik Stevenson scored 12 points and Jacobi Wright had 11 for the Gamecocks (5-2), which ended a four-game win streak while playing in Conway for the first time. The Gamecocks shot 19% (6 of 32) from the floor and had nine turnovers in the second half.

South Carolina forward Josh Gray was ejected with 1.6 seconds remaining in the game for shoving a CCU player.

Coast Carolina beat the Gamecocks for the second time - an 88-74 victory in Columbia in 1993.

COLUMBIA (AP) -Wildens Leveque scored 14 points, 10 South Carolina players scored and the balanced Gamecocks defeated Georgetown 80-67 on Sun-

Leveque made 6 of 8 shots for the Gamecocks (6-2), who improved to 5-0 at home. Keyshawn Bryant and James Reese V each added 11 points with Bryant also having a team-leading eight rebounds.

Reese scored all five of his second-half points in the last 5:14. He hit a 3-pointer then stole the ball from Georgetown's Donald Carey and fed to Jacobi Wright for a fastbreak layup that pushed South Carolina's lead to 15, 70-55, with 4:48 to play.

Carey led the Hoyas (3-4) with 20 points, including four 3-pointers, and seven rebounds. Aminu Mohammed added 17 points and eight rebounds. Dante Harris scored 13 with six assists.

Georgetown shot 22% in the first half as South Carolina led 36-27 at the break. The Hoyas were able to get as close as six points several times in the second half until Leveque made three straight baskets, including a one-handed dunk at the 7:56 mark.

Georgetown entertains UMBC on Wednesday. South Carolina breaks for a week for finals, resuming basketball Sunday, Dec. 12 at the No Room for Racism Classic, an eight-team event at Rock Hill, S.C.

ROCK HILL (AP) - James Reese V and Devin Carter combined for 23 second-half points and South Carolina overcame a 16-point deficit to edge Florida State 66-65 on Sunday.

Carter's bucket with three minutes left gave the Gamecocks (7-2) the lead for good and they held on when Malik Osborne missed a wide-open 3-pointer at the buzzer.

Carter finished with 16 points and a team-high seven rebounds. Reese added 13 points with three 3-pointers and Wildens Leveque had 10 points. The Gamecocks were without second-leading scorer Jermaine Cousinard (12.1), who was dealing with an ankle injury. He has missed two of the Gamecocks' last three games with injuries.

Osborne led the Seminoles (5-4), who lost their third straight, with 15 points with three 3-pointers plus nine rebounds. Caleb Mills added 13 points.

Carter and Reese put together scoring streaks in the second half to get the Gamecocks their first lead since the opening minutes. Carter scored seven unanswered points and a few minutes later Reese followed with a 10-0 run including a pair of 3-pointers and a steal and layup to put the Gamecocks up 54-50. The Seminoles tied it with 3:25 remaining before Carter's go-ahead

Florida State outscored the Gamecocks 23-5 over seven minutes to take a 27-11 lead and stayed ahead by double figures until South Carolina got a 12-3 run with seven points from Carter to cut the Seminoles' lead to 36-30 by halftime.

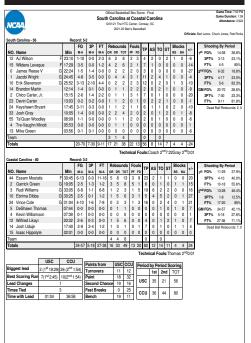
Each team committed 17 turnovers. The Gamecocks outscored Florida State 38-20 in the paint, making up for a 10-of-20 freethrow showing compared to the Seminoles' 21-of-28.

The neutral site game was part of the No Room for Racism Classic.

South Carolina is next host to Allen on Tuesday while Florida State is home against Lipscomb on Wednesday.

#### GAME 7

<u>e Livestats</u>



#### GAME 8

<u>a Livestats</u>

	-				(	Micia	l Bas	ketball	Вах	Sco	re - F	inal									me: 2:00 P
					Ge	ora	etov	n at	So	uth	Car	olina	а								ration: 15
MCDD.								ionial L					-							Attend	lance: 9,2
1000							2021	22 Mer	r's Ba	sket	lad										
															0	Micia	ls: Dou	ig St	hows, Joe Lin	dsey, Mich	hael Robe
Georgetown - 67		Re	cord: 3-			_				_	_	_	_	_	_		_				
			FG	3P	FT		bou		Fo		ΤP	AS	то	ST	Blo		+/-	Ш		g By Pe	
NO. Name	_	Min	M-A	M-A	M-A	•	DR	TOT		FD			Ė		BS	BA		1	st FG%	9-41	22.0%
32 Malcolm Wilson	С	18:07	2-4	0-0	0-1	3	2	5	3	1	4	0	0	0	0	1	-5	Ш	3PT%	3-15	20.0%
Aminu Mohammed	G	32:00	6-11	1-3	4-7	3	5	8	4	6	17	1	2	2	0	2	-5	Ш	FT%	6-7	85.79
2 Dante Harris	G	34:52	4-13	0-2	5-5	2	4	6	2	5	13	6	3	2	0	0	-8	2	nd FG%	14-29	48.31
11 Kaiden Rice	G	21:02	0-10	0-8	0-0	2	1	3	0	1	0	0	4	2	0	1	-19	Ш	3PT%	2-9	22.29
13 Donald Carey	G	31:51	6-12	4-8	4-5	1	6	7	2	3	20	2	4	1	2	0	-4	Ш	FT%	10-15	66.79
21 Ryan Mutombo		16:23	4-9	0-0	0-0	5	1	6	2	0	8	0	0	0	2	1	-6	c	SM FG%	23-70	32.9%
23 Collin Holloway		20:37	1-5	0-2	1-2	3	2	5	1	2	3	0	2	0	0	0	-5	Ш	3PT%	5-24	20.8%
12 Jordan Riley		11:21	0-3	0-0	2-2	0	2	2	2	1	2	0	1	0	0	1	-6	L	FT%	16-22	72.79
3 Tyler Beard		02:37	0-0	0-0	0-0	0	0	0	0	0	0	0	0	0	0	0	-4	ľ	Dead I	Ball Rebo	unds: 5,
4 Jalin Billingsley		11:10	0-3	0-1	0-0	1	1	2	1	0	0	1	0	1	0	0	-3				
Team						1	2	ω			0		1								
Totals			23-70	5-24	16-22	21	26	47	17	19	67	10	17	8	4	6	-13				
			•									Te	echn	ical	Fou	ls::N	ONE				
South Carolina - 80		Re	cord: 6-	,																	
		-	FG	3P	FT	R	ebou	ınds	Fo	uls					Blo	ocks		Г	Shootin	a By Pe	eriod
NO. Name		Min	M-A	M-A	M-A	OR	DR	TOT	PF	FD	TP	AS	то	ST	BS	BA	+/-	Ц,	st FG%	16-41	39.0%
12 Al Wison	F	26:51	4-7	1-2	0-0	1	2	3	4	2	9	0	0	1	2	0	13	Ш	3PT%	1-9	11.1%
15 Wildens Leveque	-																				
		21:17	6-8	0-0	2.2	2	2	4	3	3	14	0	1	2	0	0	11	ш	FT%	3.5	60%
Iames Reese V	G	21:17	6-8 5-13	0-0	0-0	2	2	4	3	3	14	0	1	2	0	0	11	ı,		3-5	
0 James Reese V	G		5-13				1			0	11		1	1	0	0	17	2	and FG%	16-29	55.29
James Reese V     Jacobi Wright	G	31:37 26:52		1-5	0-0	1		2	0		11	3			0		17 17	2	and FG% 3PT%	16-29 3-7	55.29 42.99
James Reese V     Jacobi Wright     Erik Stevenson	G	31:37 26:52 13:48	5-13 3-7 2-4	1-5 0-2 2-3	0-0 2-5 0-0	1 0 0	1 6 1	6	0 1 3	0 3 0	11 8 6	3 6 4	1 2 0	1 0 0	0 0	0	17 17 17	ľ	ord FG% 3PT% FT%	16-29 3-7 9-15	55.29 42.99 609
James Reese V     Jacobi Wright     Erik Stevenson     Jermaine Couisnard	G	31:37 26:52 13:48 12:28	5-13 3-7 2-4 2-7	1-5 0-2 2-3 0-3	0-0 2-5 0-0 0-1	1 0 0	1 6 1	2 6 1	0 1 3 0	0 3 0 1	11 8 6 4	3 6 4 2	1 2 0	1 0 0	0 0 0	0 0 0	17 17 17 -3	ľ	ord FG% 3PT% FT% GM FG%	3-7 9-15 32-70	60% 55.2% 42.9% 60% 45.7%
James Reese V     Jacobi Wright     Erik Stevenson     Jermaine Couisnard     Keyshawn Bryant	G	31:37 26:52 13:48 12:28 18:51	5-13 3-7 2-4 2-7 4-10	1-5 0-2 2-3 0-3 0-0	0-0 2-5 0-0 0-1 3-4	1 0 0 0 3	1 6 1 1 5	2 6 1 1 8	0 1 3 0 2	0 3 0 1 2	11 8 6 4 11	3 6 4 2 0	1 2 0 0 3	1 0 0 1	0 0 0 0 2	0 0 0 0 2	17 17 17 -3 -5	ľ	PM FG% 3PT% FT% GM FG% 3PT%	3-7 9-15 32-70 4-16	55.2% 42.9% 60% 45.7% 25.0%
0 James Reese V 1 Jacobi Wright 10 Erik Stevenson 5 Jermaine Couisnard 24 Keyshawn Bryant 4 Tre-Vaughn Minott	G	31:37 26:52 13:48 12:28 18:51 05:27	5-13 3-7 2-4 2-7 4-10 2-3	1-5 0-2 2-3 0-3 0-0 0-0	0-0 2-5 0-0 0-1 3-4 0-0	0 0 3 3	1 6 1 1 5 0	2 6 1 1 8 3	0 1 3 0 2 2	0 3 0 1 2	11 8 6 4 11 4	3 6 4 2 0	1 2 0 0 3 1	1 0 0 1 1 0	0 0 0 0 2 0	0 0 0 0 2 1	17 17 17 -3 -5 -6	ľ	20d FG% 3PT% FT% GM FG% 3PT% FT%	3-7 9-15 32-70 4-16 12-20	55.29 42.99 609 45.79 25.09 60.09
0 James Reese V 1 Jacobi Wright 10 Erk Stevenson 5 Jermaine Couisnard 24 Keyshawn Bryant 4 Tre-Vaughn Minott 23 Devin Carter	G	31:37 26:52 13:48 12:28 18:51 05:27 19:32	5-13 3-7 2-4 2-7 4-10 2-3 1-5	1-5 0-2 2-3 0-3 0-0 0-0 0-1	0-0 2-5 0-0 0-1 3-4 0-0 2-2	1 0 0 3 3 2	1 6 1 1 5 0 2	2 6 1 1 8 3 4	0 1 3 0 2 2 3	0 3 0 1 2 0 3	11 8 6 4 11 4	3 6 4 2 0 4	1 2 0 0 3 1	1 0 0 1 1 0 0	0 0 0 2 0	0 0 0 0 2 1	17 17 17 -3 -5 -6 1	ľ	20d FG% 3PT% FT% GM FG% 3PT% FT%	3-7 9-15 32-70 4-16 12-20	55.2% 42.9% 60% 45.7% 25.0% 60.0%
0 James Reese V 1 Jacobi Wright 10 Erik Stevenson 5 Jermaine Coulsnard 24 Keyshawn Bryant 4 Tre-Vaughn Minott 23 Devin Carter 14 Brandon Martin	G	31:37 26:52 13:48 12:28 18:51 05:27 19:32 05:46	5-13 3-7 2-4 2-7 4-10 2-3 1-5 0-3	1-5 0-2 2-3 0-3 0-0 0-0 0-1 0-0	0-0 2-5 0-0 0-1 3-4 0-0 2-2 0-0	1 0 0 3 3 2	1 6 1 1 5 0 2	2 6 1 1 8 3 4 3	0 1 3 0 2 2 3 1	0 3 0 1 2 0 3 0	11 8 6 4 11 4 4 0	3 6 4 2 0 4 1	1 2 0 0 3 1 1	1 0 1 1 0 0	0 0 0 2 0 1	0 0 0 2 1 0	17 17 17 -3 -5 -6 1	ľ	20d FG% 3PT% FT% GM FG% 3PT% FT%	3-7 9-15 32-70 4-16 12-20	55.2% 42.9% 60% 45.7% 25.0% 60.0%
0 James Reese V 1 Jacobi Wright 10 Erik Stevenson 5 Jermaine Coulsnard 24 Keyshawn Bryant 4 Tre-Vaughn Minott 23 Devin Carter 14 Brandon Martin 33 Josh Gray	G	31:37 26:52 13:48 12:28 18:51 05:27 19:32 05:46 12:43	5-13 3-7 2-4 2-7 4-10 2-3 1-5 0-3 3-3	1-5 0-2 2-3 0-3 0-0 0-0 0-1 0-0 0-0	0-0 2-5 0-0 0-1 3-4 0-0 2-2 0-0 3-6	1 0 0 3 3 2 1 2	1 6 1 1 5 0 2 2	2 6 1 1 8 3 4 3 4	0 1 3 0 2 2 3 1	0 3 0 1 2 0 3 0 3	11 8 6 4 11 4 4 0 9	3 6 4 2 0 4 1	1 2 0 0 3 1 1 0	1 0 1 1 0 0 0	0 0 0 0 2 0 1	0 0 0 0 2 1 0	17 17 17 -3 -5 -6 1 -2 5	ľ	20d FG% 3PT% FT% GM FG% 3PT% FT%	3-7 9-15 32-70 4-16 12-20	55.2% 42.9% 60% 45.7% 25.0% 60.0%
0 James Reese V 1 Jacobi Wright 10 Erik Stevenson 5 Jermaine Coulsnard 24 Keyshawn Bryant 4 Tre-Vaughn Minott 23 Devin Carter 14 Brandon Martin 33 Josh Gray 55 TarQuan Woodley	G	31:37 26:52 13:48 12:28 18:51 05:27 19:32 05:46 12:43 03:28	5-13 3-7 2-4 2-7 4-10 2-3 1-5 0-3 3-3 0-0	1-5 0-2 2-3 0-3 0-0 0-0 0-1 0-0 0-0	0-0 2-5 0-0 0-1 3-4 0-0 2-2 0-0 3-6 0-0	1 0 0 3 3 2 1 2	1 6 1 1 5 0 2 2 2 2	2 6 1 1 8 3 4 3 4 2	0 1 3 0 2 2 3 1 0	0 3 0 1 2 0 3 0 3	11 8 6 4 11 4 4 0 9	3 6 4 2 0 4 1 0	1 2 0 0 3 1 1 0 1	1 0 0 1 1 0 0 0 0	0 0 0 2 0 1 0	0 0 0 0 2 1 0 1 0	17 17 17 -3 -5 -6 1 -2 5	ľ	20d FG% 3PT% FT% GM FG% 3PT% FT%	3-7 9-15 32-70 4-16 12-20	55.2% 42.9% 60% 45.7% 25.0% 60.0%
0 James Reese V 1 Jacobi Wright 10 Erik Stevenson 5 Jermaine Coulsnard 24 Keyshawn Bryant 4 Tre-Vaughn Minott 23 Devin Carter 14 Brandon Martin 33 Josh Gray 57 Cuan Woodley 2 Chico Carter, Jr.	G	31:37 26:52 13:48 12:28 18:51 05:27 19:32 05:46 12:43 03:28 00:40	5-13 3-7 2-4 2-7 4-10 2-3 1-5 0-3 3-3 0-0 0-0	1-5 0-2 2-3 0-3 0-0 0-0 0-1 0-0 0-0 0-0	0-0 2-5 0-0 0-1 3-4 0-0 2-2 0-0 3-6 0-0 0-0	1 0 0 3 3 2 1 2 0 0	1 6 1 1 5 0 2 2 2 2 2	2 6 1 1 8 3 4 3 4 2 0	0 1 3 0 2 2 3 1 0 0	0 3 0 1 2 0 3 0 3 0 0	11 8 6 4 11 4 4 0 9 0	3 6 4 2 0 4 1 0 0	1 2 0 0 3 1 1 0 1 0	1 0 0 1 1 0 0 0 0 0	0 0 0 0 2 0 1 0 1	0 0 0 0 2 1 0 1 0 0	17 17 17 -3 -5 -6 1 -2 5 2	ľ	20d FG% 3PT% FT% GM FG% 3PT% FT%	3-7 9-15 32-70 4-16 12-20	55.2% 42.9% 60% 45.7% 25.0%
0 James Reese V 1 Jacobi Wright 1 Jacobi Wright 10 Erik Stevenson 5 Jermaine Coulsnard 24 Keyshawn Bryant 4 Tre-Vaughn Minott 23 Devin Carter 14 Brandon Martin 33 Josh Gray 55 Ta'Coun Woodley 5 Ta'Coun Woodley 13 Mike Green	G	31:37 26:52 13:48 12:28 18:51 05:27 19:32 05:46 12:43 03:28	5-13 3-7 2-4 2-7 4-10 2-3 1-5 0-3 3-3 0-0	1-5 0-2 2-3 0-3 0-0 0-0 0-1 0-0 0-0	0-0 2-5 0-0 0-1 3-4 0-0 2-2 0-0 3-6 0-0	1 0 0 3 3 2 1 2 0 0	1 6 1 1 5 0 2 2 2 2	2 6 1 1 8 3 4 3 4 2 0	0 1 3 0 2 2 3 1 0	0 3 0 1 2 0 3 0 3 0	11 8 6 4 11 4 4 0 9 0 0	3 6 4 2 0 4 1 0	1 2 0 0 3 1 1 1 0 0 0 0	1 0 0 1 1 0 0 0 0	0 0 0 2 0 1 0	0 0 0 0 2 1 0 1 0	17 17 17 -3 -5 -6 1 -2 5	ľ	20d FG% 3PT% FT% GM FG% 3PT% FT%	3-7 9-15 32-70 4-16 12-20	55.2% 42.9% 60% 45.7% 25.0% 60.0%
O James Reese V 1 Jacob Wright 1 Derk Stevenson 5 Jermaine Coulsnand 2 Keyshawn Bryant 4 Tre-Yaughn Minott 2 Derin Caster 14 Brandon Martin 33 Josh Gray 5 Ta*Ouan Woodley 2 Chico Carter, Jr. 13 Mike Green Team	G	31:37 26:52 13:48 12:28 18:51 05:27 19:32 05:46 12:43 03:28 00:40	5-13 3-7 2-4 2-7 4-10 2-3 1-5 0-3 3-3 0-0 0-0	1-5 0-2 2-3 0-3 0-0 0-0 0-1 0-0 0-0 0-0 0-0	0-0 2-5 0-0 0-1 3-4 0-0 2-2 0-0 3-6 0-0 0-0	1 0 0 0 3 3 2 1 2 0 0 0	1 6 1 1 5 0 2 2 2 2 2 2 0 0	2 6 1 1 8 3 4 3 4 2 0 0	0 1 3 0 2 2 3 1 0 0 0	0 3 0 1 2 0 3 0 3 0 0 0	11 8 6 4 11 4 0 9 0 0 0	3 6 4 2 0 0 4 1 0 0 0	1 2 0 0 3 1 1 0 0 0 0 0	1 0 0 1 1 0 0 0 0 0	0 0 0 0 2 0 1 0 1 0 0	0 0 0 0 2 1 0 1 0 0 0	17 17 17 -3 -5 -6 1 -2 5 2 -1 -1	ľ	20d FG% 3PT% FT% GM FG% 3PT% FT%	3-7 9-15 32-70 4-16 12-20	55.2% 42.9% 60% 45.7% 25.0% 60.0%
0 James Reese V 1 Jacobi Wright 1 Jacobi Wright 10 Erik Stevenson 5 Jermaine Coulsnard 24 Keyshawn Bryant 4 Tre-Vaughn Minott 23 Devin Carter 14 Brandon Martin 33 Josh Gray 55 Ta'Coun Woodley 5 Ta'Coun Woodley 13 Mike Green	G	31:37 26:52 13:48 12:28 18:51 05:27 19:32 05:46 12:43 03:28 00:40	5-13 3-7 2-4 2-7 4-10 2-3 1-5 0-3 3-3 0-0 0-0	1-5 0-2 2-3 0-3 0-0 0-0 0-1 0-0 0-0 0-0 0-0	0-0 2-5 0-0 0-1 3-4 0-0 2-2 0-0 3-6 0-0 0-0	1 0 0 3 3 2 1 2 0 0	1 6 1 1 5 0 2 2 2 2 2 2 0 0	2 6 1 1 8 3 4 3 4 2 0	0 1 3 0 2 2 3 1 0 0	0 3 0 1 2 0 3 0 3 0 0 0	11 8 6 4 11 4 4 0 9 0 0	3 6 4 2 0 0 4 1 0 0 0	1 2 0 0 3 1 1 0 1 0 0 0 0	1 0 0 1 1 0 0 0 0 0 0	0 0 0 2 0 1 0 1 0 0	0 0 0 0 2 1 0 1 0 0 0	17 17 17 17 -3 -5 -6 1 -2 5 2 -1 -1	ľ	20d FG% 3PT% FT% GM FG% 3PT% FT%	3-7 9-15 32-70 4-16 12-20	55.2% 42.9% 60% 45.7% 25.0% 60.0%
Jacobi Wright Jacobi Wright Derk Stevenson Jermaine Coulsnard Keyshaw Bryant Te-Vaughn Minott John Martin John Martin John Mortin Tempor Mordey Ta More Green Team Totals	G	31:37 26:52 13:48 12:28 18:51 05:27 19:32 05:46 12:43 03:28 00:40 00:40	5-13 3-7 2-4 2-7 4-10 2-3 1-5 0-3 3-3 0-0 0-0 0-0	1-5 0-2 2-3 0-3 0-0 0-0 0-1 0-0 0-0 0-0 0-0	0-0 2-5 0-0 0-1 3-4 0-0 2-2 0-0 3-6 0-0 0-0	1 0 0 0 3 3 2 1 2 0 0 0	1 6 1 1 5 0 2 2 2 2 2 2 0 0	2 6 1 1 8 3 4 3 4 2 0 0	0 1 3 0 2 2 3 1 0 0 0	0 3 0 1 2 0 3 0 3 0 0 0	11 8 6 4 11 4 0 9 0 0 0	3 6 4 2 0 0 4 1 0 0 0	1 2 0 0 3 1 1 0 1 0 0 0 0	1 0 0 1 1 0 0 0 0 0 0	0 0 0 2 0 1 0 1 0 0	0 0 0 0 2 1 0 1 0 0 0	17 17 17 -3 -5 -6 1 -2 5 2 -1 -1	ľ	20d FG% 3PT% FT% GM FG% 3PT% FT%	3-7 9-15 32-70 4-16 12-20	55.2% 42.9% 60% 45.7% 25.0% 60.0%
O James Reese V 1 Jacob Wright 1 Derk Stevenson 5 Jermaine Coulsnand 2 Keyshawn Bryant 4 Tre-Yaughn Minott 2 Derin Caster 14 Brandon Martin 33 Josh Gray 5 Ta*Ouan Woodley 2 Chico Carter, Jr. 13 Mike Green Team	G	31:37 26:52 13:48 12:28 18:51 05:27 19:32 05:46 12:43 03:28 00:40	5-13 3-7 2-4 2-7 4-10 2-3 1-5 0-3 3-3 0-0 0-0 0-0	1-5 0-2 2-3 0-3 0-0 0-0 0-1 0-0 0-0 0-0 0-0 0-0	0-0 2-5 0-0 0-1 3-4 0-0 2-2 0-0 3-6 0-0 0-0	1 0 0 0 3 3 2 1 2 0 0 0	1 6 1 1 5 0 2 2 2 2 2 0 0	2 6 1 1 8 3 4 3 4 2 0 0 2 43	0 1 3 0 2 2 3 1 0 0 0 0	0 3 0 1 2 0 3 0 3 0 0 0 0	11 8 6 4 11 4 4 0 9 0 0 0 0	3 6 4 2 0 0 4 1 0 0 0 0	1 2 0 0 3 1 1 0 0 0 0 0 10 echn	1 0 0 1 1 0 0 0 0 0 0 0	0 0 0 2 0 1 0 1 0 0 0	0 0 0 0 2 1 0 0 0 0 0 4	17 17 17 17 -3 -5 -6 1 -2 5 2 -1 -1	ľ	20d FG% 3PT% FT% GM FG% 3PT% FT%	3-7 9-15 32-70 4-16 12-20	55.2% 42.9% 60% 45.7% 25.0% 60.0%
0 James Reese V 1 Jacobi Wright 10 Erik Stevenson 5 Jermaine Coulsnard 24 Keyshawn Bryant 4 Tre-Vaughn Mirott 25 Devin Carter 14 Brandon Martin 35 Jash Cray 55 Tar Quan Woodley 2 Chico Carter, Jr. 13 Mike Green Totals	G	31:37 26:52 13:48 12:28 18:51 05:27 19:32 05:46 12:43 03:28 00:40 00:40	5-13 3-7 2-4 2-7 4-10 2-3 1-5 0-3 3-3 0-0 0-0 0-0	1-5 0-2 2-3 0-3 0-0 0-0 0-1 0-0 0-0 0-0 0-0 0-0	0-0 2-5 0-0 0-1 3-4 0-0 2-2 0-0 3-6 0-0 0-0 0-0	1 0 0 0 3 3 2 1 2 0 0 0	1 6 1 1 5 0 2 2 2 2 0 0 1 27	2 6 1 1 8 3 4 3 4 2 0 0 2 43	0 1 3 0 2 2 3 1 0 0 0 0	0 3 0 1 2 0 3 0 3 0 0 0 0	11 8 6 4 11 4 4 0 9 0 0 0 0	3 6 4 2 0 0 4 1 0 0 0 0 Te	1 2 0 0 3 1 1 0 0 0 0 0 10 echn	1 0 0 1 1 1 0 0 0 0 0 0 0 0 0 0 0 0 0 0	0 0 0 2 0 1 0 1 0 0 0 0 0 0 0 0 0 0 0 0	0 0 0 0 2 1 0 0 0 0 4	17 17 17 17 -3 -5 -6 1 -2 5 2 -1 -1	ľ	20d FG% 3PT% FT% GM FG% 3PT% FT%	3-7 9-15 32-70 4-16 12-20	55.2% 42.9% 60% 45.7% 25.0% 60.0%
0 James Reese V 1 Jacobi Wright 10 Erk Stevenson 5 Jermaine Coulsand 24 Keyshawn Bryant 24 Keyshawn Bryant 24 Keyshawn Bryant 24 Tre-Vaughn Minot 23 Devin Carter 33 Josh Gray 55 TarQuan Woodley 2 Chico Carter, Jr. 13 Mike Green Team Totals  GEO 0 (14 20:00	G G G	31:37 26:52 13:48 12:28 18:51 05:27 19:32 05:46 12:43 03:28 00:40 00:40	5-13 3-7 2-4 2-7 4-10 2-3 1-5 0-3 3-3 0-0 0-0 0-0 32-70	1-5 0-2 2-3 0-3 0-0 0-0 0-1 0-0 0-0 0-0 0-0 0-0	0-0 2-5 0-0 0-1 3-4 0-0 2-2 0-0 3-6 0-0 0-0 0-0	1 0 0 0 3 3 2 1 2 0 0 0	1 6 1 1 5 0 2 2 2 2 2 0 0	2 6 1 1 8 8 3 4 3 4 2 0 0 0 2 43	0 1 3 0 2 2 3 1 0 0 0 0	0 3 0 1 2 0 3 0 3 0 0 0	111 8 6 4 111 4 4 0 0 0 0 0 0 0	3 6 4 2 0 0 4 1 0 0 0 0 Te	1 2 0 0 3 1 1 0 0 0 0 10 echn	1 0 0 1 1 1 0 0 0 0 0 0 0 0 0 0 0 0 0 0	0 0 0 0 2 0 1 0 0 0 0 0 0 0 0 0 0 0 0 0	0 0 0 0 2 1 0 0 0 0 4	17 17 17 17 -3 -5 -6 1 -2 5 2 -1 -1	ľ	20d FG% 3PT% FT% GM FG% 3PT% FT%	3-7 9-15 32-70 4-16 12-20	55.29 42.99 609 45.79 25.09 60.09
0. James Reese V  Jacob Wight  10 Erk Stwenson  5. Jermaine Costnerd  24 Keystham Bryant  25 Devic Carter  48 Bandon Medrit  30 Josh Gray  55 T40Can Woodley  2 Ohto Carter  15 Mike Green  Totals  GEO  Biggest lead  014 2000  GEO  GEO  GEO  GEO  GEO  GEO  GEO	G G G	31:37 26:52 13:48 12:28 18:51 05:27 19:32 05:46 12:43 03:28 00:40 00:40	5-13 3-7 2-4 2-7 4-10 2-3 1-5 0-3 3-3 0-0 0-0 0-0 32-70	1-5 0-2 2-3 0-3 0-0 0-0 0-1 0-0 0-0 0-0 0-0 0-0 0-0 0-0	0-0 2-5 0-0 0-1 3-4 0-0 2-2 0-0 3-6 0-0 0-0 0-0 12-20	1 0 0 0 3 3 2 1 2 0 0 0 1 1 1 16	1 6 1 1 5 0 2 2 2 2 2 0 0 1 27	2 6 1 1 8 8 3 4 3 4 2 0 0 0 2 43	0 1 3 0 2 2 3 1 0 0 0 0	0 3 0 1 2 0 3 0 3 0 0 0	11 8 6 4 11 4 4 0 9 0 0 0 0	3 6 4 2 0 0 4 1 0 0 0 0 Te	1 2 0 0 3 1 1 0 0 0 0 0 10 echn	1 0 0 1 1 1 0 0 0 0 0 0 0 0 0 0 0 0 0 0	0 0 0 2 0 1 0 1 0 0 0 0 0 0 0 0 0 0 0 0	0 0 0 0 2 1 0 0 0 0 4	17 17 17 17 -3 -5 -6 1 -2 5 2 -1 -1	ľ	20d FG% 3PT% FT% GM FG% 3PT% FT%	3-7 9-15 32-70 4-16 12-20	55.29 42.99 609 45.79 25.09 60.09
0. James Reese V 1 Jacob Wight 1 Jacob Wight 10 Erk Severenon 5 Jemaine Costnard 24 Keystham Bryant 22 Devin Carter La Branch Mortin 33 Josh Gray 55 Ta'Ouan Woodley 2 Chico Carter, Jr. 13 Mike Green Totals GEO Beat Scoring Run 7(1°3-25) East Ohanges 10 11°2 2000 Beat Scoring Run 7(1°3-25)	G G G	31:37 26:52 13:48 12:28 18:51 05:27 19:32 05:46 12:43 03:28 00:40 00:40	5-13 3-7 2-4 2-7 4-10 2-3 1-5 0-3 3-3 0-0 0-0 0-0 32-70	1-5 0-2 2-3 0-3 0-0 0-0 0-0 0-0 0-0 0-0 0-0 0-0 0	0-0 2-5 0-0 0-1 3-4 0-0 2-2 0-0 3-6 0-0 0-0 0-0	1 0 0 0 3 3 2 1 2 0 0 0 1 1 1 16	1 6 1 1 5 0 2 2 2 2 0 0 1 27 GEU 30	2 6 1 1 8 3 4 4 2 0 0 0 2 43	0 1 3 0 2 2 3 1 0 0 0 0 0	0 3 0 1 2 0 3 0 3 0 0 0 1 7	111 8 6 4 111 4 4 0 9 0 0 0 0 0 80	3 6 4 2 0 0 4 1 0 0 0 0 Te	1 2 0 0 3 1 1 0 0 0 0 10 echn	1 0 0 0 1 1 1 0 0 0 0 0 0 0 0 0 0 0 0 0	0 0 0 2 0 1 0 1 0 0 0 0 Fou	0 0 0 0 2 1 0 0 0 0 4	17 17 17 17 -3 -5 -6 1 -2 5 2 -1 -1	ľ	20d FG% 3PT% FT% GM FG% 3PT% FT%	3-7 9-15 32-70 4-16 12-20	55.29 42.99 609 45.79 25.09 60.09
0 James Reese V 1 Jacobi Wright 10 Erk Stevenson 5 Jermaine Coulsnard 24 Keyshawn Bryant 4 Tre-Vaughn Minott 23 Devin Carter 14 Brandon Martin 33 Josh Gray 55 TarQuan Woodley 2 Chico Carter, Jr. 13 Mike Green Team Totals  GEO Biggest lead 0 (1*2000)	G G G	31:37 26:52 13:48 12:28 18:51 05:27 19:32 05:46 12:43 03:28 00:40 00:40	5-13 3-7 2-4 2-7 4-10 2-3 1-5 0-3 3-3 0-0 0-0 0-0 32-70 32-34) \$\frac{1}{2}\$	1-5 0-2 2-3 0-3 0-0 0-0 0-0 0-0 0-0 0-0 0-0 0-0 0	0-0 2-5 0-0 0-1 3-4 0-0 2-2 0-0 3-6 0-0 0-0 12-20 s from evers	1 0 0 0 3 3 2 1 2 0 0 0 1 1 1 16	1 6 1 1 5 0 2 2 2 2 0 0 1 1 27 GEE 12 30 11	2 6 1 1 8 3 4 3 4 2 0 0 0 2 43	0 1 3 0 2 2 3 1 0 0 0 0 0	0 3 0 1 2 0 3 0 3 0 0 0 1 7	111 8 6 4 111 4 4 0 0 0 0 0 0 0	3 6 4 2 0 0 4 1 0 0 0 0 Te	1 2 0 0 3 1 1 0 0 0 0 10 echn	1 0 0 0 1 1 1 0 0 0 0 0 0 0 0 0 0 0 0 0	0 0 0 0 2 0 1 0 0 0 0 0 0 0 0 0 0 0 0 0	0 0 0 0 2 1 0 0 0 0 4	17 17 17 17 -3 -5 -6 1 -2 5 2 -1 -1	ľ	20d FG% 3PT% FT% GM FG% 3PT% FT%	3-7 9-15 32-70 4-16 12-20	55.2% 42.9% 60% 45.7% 25.0% 60.0%

#### GAME 9

NC						12/12/2	H Ra	ris Hil	Soorts	& Fw	nt C	peter	Book	Hill							Attend	mr. 1,.4
	44					12/12/2			22 Me				. 1100.0									
																						Official
lorida	St 65		Re	cord: 5	4 3P	FT	Do	hou	ınds	For	do					Dia	icks		Г	Shootis	ng By Po	rind
NO I	Name		Min	M.A	M.A	M-4			TOT	PF		TP	AS	то	ST	RS.	RA	+/-	45	f FG%	12-29	41,4%
	Malik Osborne	. F		4-8	3-6	4-6	3	6	9	2	4	15	0	1	2	1	0	-9	II.	3PT%	3-10	30.0%
	John Butler	F		3-5	1-3	1-2	1	4	5		1	8	0	3	1	0	0	-14	Ш	FT%	9-12	75%
0 1	RavQuan Eva			1-6	0-1	2-2	1	1	2		3	4	1	2	2	0	0	-9	25	d FG%	7-22	31.8%
	Anthony Polite			1-4	1-3	6-6	1	3	4		4	9	4	0	1	0	0	16	r	3PT%	3-11	27.3%
4 (	Caleb Mills	G	31:38	4-13	0-3	5-5	0	3	3	3	5	13	2	4	2	1	2	3		FT%	12-16	75%
1 .	Jalen Warley		19:37	3-5	1-1	1-2	0	0	0	2	2	8	1	3	1	0	0	-3	G	M EG%	19-51	37.3%
35 1	Matthew Cleve	eland	17:01	2-7	0-2	1-2	2	1	3	3	1	5	0	2	0	0	0	-7	Ш	3PT%	6-21	28.6%
24 1	Naheem McLe	eod	09:03	1-1	0-0	1-3	2	2	4	2	2	3	0	0	0	1	0	10	Ш	FT%	21-28	75.0%
21 (	Cam'Ron Fleto	cher	04:15	0-1	0-1	0-0	0	0	0	1	0	0	0	1	0	0	0	5	-	Dead	Ball Rebo	unds: 1.
31 1	Wyatt Wilkes		13:40	0-1	0-1	0-0	0	1	1	1	0	0	0	1	0	0	0	3				
Team				•	•		0	2	2			0		0								
Totals	s			19-51	6-21	21-28	10	23	33	21	22	65	8	17	9	3	2	-1				
				•									Te	chn	ical	Fou	ls::N	ONE				
South	Carolina - 66		Re	cord: 7-																		
				FG	3P	FT			ınds	Fou		ΤP	AS	то	ST	Blo	cks	4			ng By Po	
	Name		Min	M-A	M-A	M-A			TOT		FD					BS	BA		15	FG%	12-31	38.7%
	AJ Wilson	F		1-2	0-0	0-0	2	4	6		2	2	0	0	0	0	0	-13	Ш	3PT%	1-6	16.7%
	Wildens Levec			3-3	0-0	4-6	3	2	5			10	1	1	0	0	0	5	Ш	FT%	5-10	50%
	James Reese			5-9	3-4	0-0	0	1	1			13	0	1	1	0	0	4	2"	d FG%	14-28	50.0%
	Jacobi Wright	G		0-6	0-2	0-0	0	0	0		0	0	1	3	1	0	0	-4		3PT%	3-8	37.5%
	Erik Stevenso Kevshawn Bry			2-9	1-4	0-0	3	2	5	1	2	5	4	4	0	0	0	11	Ш	FT%	5-10	50%
												-	_									
			18:45	3-7	0-1	1-3	0	2	2		2	7	1	3	2	2	1	-7	GI	M FG%	26-59	44.1%
2 (	Chico Carter,		13:20	4-7	0-1	0-0	0	0	0	0	1	8	0	0	1	0	2	5	GI	3PT%	4-14	28.6%
2 0 23 E	Chico Carter, Devin Carter	Jr.	13:20 24:13	4-7 6-12	0-1	0-0 4-7	0	0	7	0	1	8	0	0	1	0	0	5 -6	G	3PT% FT%	4-14 10-20	28.6% 50.0%
23 [	Chico Carter, Devin Carter Tre-Vaughn M	Jr. linott	13:20 24:13 10:16	4-7 6-12 0-1	0-1 0-2 0-0	0-0 4-7 0-2	0 3 0	0 4 2	7 2	0 3 2	1 6 2	8 16 0	0 0 0	0 2 2	1 1 1	0 0 0	0	5 6 5	G	3PT% FT%	4-14 10-20	28.6% 50.0%
2 0 23 0 4 1	Chico Carter, Devin Carter Tre-Vaughn M Brandon Marti	Jr. linott	13:20 24:13 10:16 02:50	4-7 6-12 0-1 0-1	0-1 0-2 0-0 0-0	0-0 4-7 0-2 0-0	0 3 0	0 4 2 1	0 7 2 1	0 3 2 0	1 6 2 0	8 16 0	0 0 0	0 2 2 0	1 1 1 0	0000	0 0	5999	G	3PT% FT%	4-14 10-20	28.6% 50.0%
2 0 23 0 4 14 1 33 4	Chico Carter, Devin Carter Tre-Vaughn M Brandon Marti Josh Gray	Jr. linott in	13:20 24:13 10:16 02:50 09:50	4-7 6-12 0-1 0-1 1-1	0-1 0-2 0-0 0-0 0-0	0-0 4-7 0-2 0-0 1-2	0 3 0 0 0	0 4 2 1 0	0 7 2 1	0 3 2 0 2	1 6 2 0 1	8 16 0 3	0 0 0 0	0 2 2 0 1	1 1 1 0 0	0 0 0 0	0 0 0	5 6 5 4	G	3PT% FT%	4-14 10-20	28.6% 50.0%
2 0 23 1 4 1 14 1 33 3	Chico Carter, Devin Carter Tre-Vaughn M Brandon Marti Josh Gray Ta'Quan Woos	Jr. linott in	13:20 24:13 10:16 02:50	4-7 6-12 0-1 0-1	0-1 0-2 0-0 0-0	0-0 4-7 0-2 0-0	0 3 0 0 0	0 4 2 1 0 3	0 7 2 1 0 4	0 3 2 0 2	1 6 2 0	8 16 0 3 2	0 0 0	0 2 2 0 1 0	1 1 1 0	0000	0 0	5999	G	3PT% FT%	4-14 10-20	28.6% 50.0%
2 0 23 0 4 14 8 33 4 55 1	Chico Carter, Devin Carter Tre-Vaughn M Brandon Marti Josh Gray Ta'Quan Wood	Jr. linott in	13:20 24:13 10:16 02:50 09:50	4-7 6-12 0-1 0-1 1-1	0-1 0-2 0-0 0-0 0-0 0-0	0-0 4-7 0-2 0-0 1-2 0-0	0 3 0 0 1 2	0 4 2 1 0 3	0 7 2 1	0 3 2 0 2	1 6 2 0 1	8 16 0 0 3 2	0 0 0 0	0 2 2 0 1	1 1 1 0 0	0 0 0 0	0 0 0 0	5 -6 -5 -4 1	Gi	3PT% FT%	4-14 10-20	28.6%
2 0 23 1 4 1 14 1 33 3	Chico Carter, Devin Carter Tre-Vaughn M Brandon Marti Josh Gray Ta'Quan Wood	Jr. linott in	13:20 24:13 10:16 02:50 09:50	4-7 6-12 0-1 0-1 1-1	0-1 0-2 0-0 0-0 0-0	0-0 4-7 0-2 0-0 1-2	0 3 0 0 1 2	0 4 2 1 0 3	0 7 2 1 0 4	0 3 2 0 2 1	1 6 2 0 1	8 16 0 3 2	0 0 0 0 0 0 7	0 2 2 0 1 0	1 1 1 0 0 0	0 0 0 0 0	2 0 0 0 0	5 6 5 4	G	3PT% FT%	4-14 10-20	28.6% 50.0%
2 0 23 0 4 14 8 33 4 55 1	Chico Carter, Devin Carter Tre-Vaughn M Brandon Marti Josh Gray Ta'Quan Wood	Jr. linott in	13:20 24:13 10:16 02:50 09:50	4-7 6-12 0-1 0-1 1-1 1-1	0-1 0-2 0-0 0-0 0-0 0-0 4-14	0-0 4-7 0-2 0-0 1-2 0-0	0 3 0 0 0 1 2	0 4 2 1 0 3 6	0 7 2 1 0 4 8	0 3 2 0 2 1	1 6 2 0 1 1 1	8 16 0 0 3 2 0 66	0 0 0 0 0 0	0 2 2 0 1 0 0	1 1 1 0 0 0	0 0 0 0 0	2 0 0 0 0 0	5 -6 -5 -4 1 18	G	3PT% FT%	4-14 10-20	28.6% 50.0%
2 ( 23 I 4 14 I 33 3 55 Team Totals	Chico Carter, Devin Carter Tre-Vaughn M Brandon Marti Josh Gray Ta'Quan Wood	Jr. linott in dley FSU	13:20 24:13 10:16 02:50 09:50 10:55	4-7 6-12 0-1 0-1 1-1 1-1 26-59	0-1 0-2 0-0 0-0 0-0 0-0 4-14	0-0 4-7 0-2 0-0 1-2 0-0	0 3 0 0 0 1 2	0 4 2 1 0 3 6 27	0 7 2 1 0 4 8	0 3 2 0 2 1	1 6 2 0 1 1 1	8 16 0 0 3 2 0 66	0 0 0 0 0 0	0 2 2 0 1 0 0 17	1 1 1 0 0 0 7	0 0 0 0 0 0	2 0 0 0 0 0 3 (s::N	5 -6 -5 -4 1 18	G	3PT% FT%	4-14 10-20	28.6% 50.0%
2 ( 23 I 4 1 14 I 33 ( 55 1 Team Totals	Chico Carter, Devin Carter Tre-Vaughn M Brandon Marti Josh Gray Ta'Quan Wood	Jr. linott in dley FSU 16 (1 <sup>st</sup> 10:57)	13:20 24:13 10:16 02:50 09:50 10:55	4-7 6-12 0-1 0-1 1-1 1-1 26-59	0-1 0-2 0-0 0-0 0-0 0-0 4-14 Point	0-0 4-7 0-2 0-0 1-2 0-0 10-20	0 3 0 0 0 1 2	0 4 2 1 0 3 6 27	0 7 2 1 0 4 8 41	0 3 2 0 2 1	1 6 2 0 1 1 1	8 16 0 0 3 2 0 66	0 0 0 0 0 0	0 2 2 0 1 0 0 17	1 1 1 0 0 0	0 0 0 0 0	2 0 0 0 0 0 3 (s::N	5 -6 -5 -4 1 18	G	3PT% FT%	4-14 10-20	28.6% 50.0%
2 (23 I 4 14 I 33 55 T Team Totals	Chico Carter, Devin Carter Tre-Vaughn M Brandon Marti Josh Gray Ta'Quan Wood s est lead Scoring Run	Jr. Inott n dley FSU 16 (1 <sup>st</sup> 10:57) 8(1 <sup>st</sup> 15:26)	13:20 24:13 10:16 02:50 09:50 10:55 US 7 (2 <sup>nd</sup>	4-7 6-12 0-1 0-1 1-1 1-1 26-59	0-1 0-2 0-0 0-0 0-0 0-0 4-14 Point Turn Paint	0-0 4-7 0-2 0-0 1-2 0-0 10-20	0 3 0 0 1 2 14	0 4 2 1 0 3 6 27	0 7 2 1 0 4 8 41	0 3 2 0 2 1	1 6 2 0 1 1	8 16 0 0 3 2 0 66	0 0 0 0 0 0	0 2 2 0 1 0 0 17 echn	1 1 1 0 0 0 7	0 0 0 0 0 0	2 0 0 0 0 0 3 (s::N	5 -6 -5 -4 1 18	G	3PT% FT%	4-14 10-20	28.6% 50.0%
2 (23 I 4 14 I 33 55 T Team Totals Bigge Best S	Chico Carter, Devin Carter Tre-Vaughn M Brandon Marti Josh Gray Ta'Quan Wood  s est lead Scoring Run Changes	Jr. linott in dley  FSU 16 (1 <sup>st</sup> 10:57) 8 (1 <sup>st</sup> 15:26)	13:20 24:13 10:16 02:50 09:50 10:55 US) 7 (2 <sup>nd</sup> 12(2 <sup>nd</sup>	4-7 6-12 0-1 0-1 1-1 1-1 26-59	0-1 0-2 0-0 0-0 0-0 0-0 4-14 Point Turn Paint Seco	0-0 4-7 0-2 0-0 1-2 0-0 10-20 is from overs	0 3 0 0 0 1 2 14	0 4 2 1 0 3 6 27	0 7 2 1 0 4 8 41 UU	0 3 2 0 2 1	1 6 2 0 1 1	8 16 0 0 3 2 0 66	0 0 0 0 0 0 7	0 2 2 0 1 0 0 17 echn	1 1 1 0 0 0 7	0 0 0 0 0 0 0	2 0 0 0 0 0 3 (s::N	5 -6 -5 -4 1 18	G	3PT% FT%	4-14 10-20	28.6% 50.0%
2 (23 I 4 14 I 33 . 55 Team Totals	Chico Carter, Devin Carter Tre-Vaughn M Brandon Marti Josh Gray Ta'Quan Wood s est lead Scoring Run	Jr. Inott n dley FSU 16 (1 <sup>st</sup> 10:57) 8(1 <sup>st</sup> 15:26)	13:20 24:13 10:16 02:50 09:50 10:55 US) 7 (2 <sup>nd</sup> 12(2 <sup>nd</sup>	4-7 6-12 0-1 0-1 1-1 1-1 26-59 C 4:48) 8:33)	0-1 0-2 0-0 0-0 0-0 0-0 4-14 Point Turn Paint Seco	0-0 4-7 0-2 0-0 1-2 0-0 10-20 is from overs	0 3 0 0 0 1 2 14	0 4 2 1 0 3 6 27	0 7 2 1 0 4 8 41 UU	0 3 2 0 2 1	1 6 2 0 1 1	8 16 0 0 3 2 0 66	0 0 0 0 0 0 7	0 2 2 0 1 0 0 17 Periot 1 2	1 1 1 0 0 0 7	0 0 0 0 0 0 0	2 0 0 0 0 0 0 sis::N	5 -6 -5 -4 1 18	G	3PT% FT%	4-14 10-20	28.6% 50.0%



#### GAME 10 (8-2)

Columbia, S.C. Colonial Life Arena Dec. 14, 2021 All 15 Gamecocks score in win





Clemson, S.C. Littlejohn Coliseum Dec. 18, 2021 Carter scores season-high 21 points

GAME 11 (8-3)



105

75

GAME 12 (9-3)

Columbia, S.C. Colonial Life Arena Dec. 22, 2021 Carters combine for 42 points in win

COLUMBIA (AP) -- Wildens Leveque scored 12 points in 11 minutes of play and South Carolina overwhelmed NAIA-member Allen University 110-51 on Tuesday night.

It was the largest margin of victory for South Carolina since a 53-point (108-55) win over Furman during the 1967-68 season. The Gamecocks, who had not scored 100 points in a game since the 2007-08 season, have done it twice this season. They improved to 48-1 alltime when topping the century mark.

Leveque sank 5 of 6 shots from the floor for the Gamecocks (8-2), who shot 54% overall. Devin Carter came off the bench to contribute 12 points, seven rebounds and four assists. Reserve Brandon Martin finished with 10 points, 11 rebounds and five assists, while Mike Green hit three 3-pointers and scored 11. Keyshawn Bryant had 10 points.

Carter scored nine points in the first half as the Gamecocks took a 51-22 lead into intermission. South Carolina topped 100 on Green's 3-pointer with 3:31 remaining in the game. The Gamecocks finished with 31 assists - the second best in school history. South Carolina had 33 assists in a win over Georgia Southern in 1976.

Jaylen Green led the Yellow Jackets with 12 points, while Andre Baker scored 11.

South Carolina dominated the boards 59-20 and outscored Allen 60-14 in the paint. The Yellow Jackets made just 20 of 62 shots (32.3%).

CLEMSON, S.C. (AP) -- Hunter Tyson scored 18 points and grabbed 13 rebounds to lead Clemson to a 70-56 win over South Carolina Saturday, the Tigers' third straight and sixth consecutive victory on their home court to start the season.

Clemson took control of the game with a 9-0 run at the end of the first half that was stemmed only by a 3-pointer by the Gamecocks' Chico Carter Jr., and a 22-3 run to open the second half.

South Carolina responded with a 12-0 run of its own in the second half, but never got within single digits.

The Gamecocks (8-3) are 0-2 on the road to start the season, losing twice to in-state rivals.

Tyson was 6 of 12 from the floor and 6 of 9 from the line. PJ Hall added 16 points, grabbed eight rebounds and blocked three shots for Clemson (8-4), and David Collins added 12 points and eight rebounds.

Carter converted 9 of 10 from the free throw line and led South Carolina with 21 points. Erik Stevenson added 10 points and seven boards.

Clemson faces Virginia in an ACC battle Wednesday. South Carolina hosts Army Wednesday.

COLUMBIA (AP) -- Devin Carter and Chico Carter Jr. combined for 42 points and South Carolina scored a season high in defeating Army 105-75 on Wednesday.

Devin Carter was 8-of-13 shooting in scoring a career-high 22 points. Chico Carter Jr., unrelated to Devin, shot 7 of 13 and made his three 3-point attempts for 20 points. Erik Stevenson added 13 points and Jacobi Wright 11 for the Gamecocks (9-3), who shot 59%, making 8 of 15 3-point tries.

Josh Caldwell scored 18 points on 8-of-15 shooting and Jalen Rucker and Chris Mann added 12 each for the Black Knights (6-6). Army shot 40% and made 9 of 18 from the arc but gave up 29 points off turnovers and was outscored by 20 in the paint. They had eight shots blocked.

South Carolina took control late in the first half, leading by 18 at the break. The lead never dipped below 16 in the second half with the Gamecocks going up by as many as 32. It was the second time in three games the Gamecocks scored over 100 points, the other coming against NCAA Division II-member Allen.

Army held an early lead for seven minutes of the first half before matters unraveled for the Black Knights with the Gamecocks shooting 67% and scoring 23 points off 12 Army turnovers to lead 61-43.

This was only the second meeting between the programs. Army defeated South Carolina 59-45 in the quarterfinals of the 1969 NIT at Madison Square Garden.

# GAME 10

llen	- 51		Rec	ord: 0-9														retory 3	ordan, Randy H		
	Name		Min	FG MA	3P	FT			nds			TP	AS	то	ST	Blo	cks BA	+/-	Shootii	ng By Po	eriod 34.
	Reginald Reynolds	F	21:16	2-5	0.2	0-0	4	2	3	2	1				0	3	0	-35	3PT%	1.7	14
	Javlen Green	F	31:55			2-2	0	3	3	2	2	12	0	1	0	2	3	-52	3P1%	1-2	14
4	Andre Raker	G	22:28	4-12	3-6	0-0	0	1	1	0	1	11	1		0	0	1	-32	and FG%	10:33	30
5	Anthony Baker		31:50	2-7		1-2	0	2	2	0	3	6	4	4	4	0	0	-51	3PT%	7-17	41
11	Darius Williams	G		3-6		0-0		2	2	1	0	7	2	6	2	0	1	-24	3P1%	2-2	1
3	Shawn Jones Jr		14:30	0-8		0-0		1	3	1	1	'n	2	2	1	0	2	-16	GM FG%	20.62	32
22	Michael Ferguson		08:43	2-2	0-0	0-0	0	0	0	1	0	4	0	0	0	0	0	-6	3PT%	8-24	33
23	Nicholas Cook		14:44	2-5		0-0	0	2	2	1	0	4	0	1	0	0	0	-24	FT%	3-4	75
13	Eliah Fabyan		11:42	0-3		0-0	0	0	0	0	1	0	0	0	0	0	1	-14		Ball Rebo	_
10	D'Andre James		11:57	0-1	0-0	0-0	0	1	1	1	0	0	1	0	0	0	1	-18	Deag	Dan Franci	10110
14	Jake Mullen		07:24	1-3	1-3	0-0	0	0	0	0	0	3	0	1	0	0	0	-17			
24	Khairig Grogins		04:37	0-1	0-0	0-0	0	0	0	1	0	0	0	0	0	0	0	-6			
Tear	n					_	2	1	3			0		0							
Tota	İs			20-62	8-24	3-4	5	15	20	10	9	51	11	14	4	5	9	-59			

			FG	3P	FI	HE	DOL	inas	FC	IUIS	TP	40	TO	CT	BIC	ICKS	+/-	51
NO.	Name	Min	M-A	M-A	M-A	OR	DR	TOT	PF	FD	IP	AS	10	31	BS	ВА	+1-	1 <sup>st</sup> FC
12	AJ Wilson	F 03:16	1-2	0-0	0-0	2	0	2	0	0	2	0	0	0	1	0	2	3F
15	Wildens Leveque	F 10:50	5-6	0-0	2-3	2	1	3	1	2	12	0	0	1	1	0	14	FI
0	James Reese V	G 16:16	3-8	3-8	0-0	0	4	4	1	0	9	2	1	0	0	0	26	2 <sup>nd</sup> FC
1	Jacobi Wright	G 17:18	2-5	1-3	0-0	0	0	0	1	0	5	2	0	1	0	1	21	3F
10	Erik Stevenson	G 14:18	2-9	0-5	1-1	2	3	5	1	1	5	6	0	1	0	1	13	FI
14	Brandon Martin	20:48	5-8	0-0	0-0	5	6	11	0	0	10	5	0	0	1	2	35	GM FC
2	Chico Carter, Jr.	22:04	3-5	3-4	0-0	0	2	2	0	0	9	6	0	0	1	0	33	3P
23	Devin Carter	16:09	6-9	0-3	0-0	1	6	7	0	2	12	4	4	2	2	0	23	FI
24	Keyshawn Bryant	16:20	4-9	1-3	1-2	1	0	1	1	1	10	1	0	2	0	1	16	
4	Tre-Vaughn Minott	10:47	2-3	0-0	2-2	2	3	5	2	1	6	0	0	0	0	0	22	
55	Ta'Quan Woodley	11:19	2-2	0-0	0-0	1	1	2	0	0	4	2	0	1	1	0	16	
33	Josh Gray	13:02	2-4	0-0	0-0	3	4	7	0	0	4	1	0	0	1	0	16	
21	Ja'Von Benson	12:45	3-6	0-0	2-4	2	4	6	1	3	8	0	2	0	1	0	24	
13	Mike Green	07:24	4-6	3-5	0-0	0	1	1	1	0	11	0	0	1	0	0	17	
44	Ford Cooper Jr.	07:24	1-1	1-1	0-0	0	0	0	0	0	3	2	1	0	0	0	17	
Tear	n		•	•	•	2	1	3			0		0					
Tota	ls		45-83	12-32	8-12	23	36	59	9	10	110	31	8	9	9	5	59	
					_	_					•	Te	chn	ical	Foul	s::N	ONE	
	ALLEN	US																
	ALLEN	1 05	L I		-				110		_							

	ALLEN	USC							
			Points from	ALLEN	USC	Period by	/ Per	ind St	corina
Biggest lead	2 (1 <sup>st</sup> 18:18)	59 (2 <sup>nd</sup> 0:37)	Turnovers	5	23				TOT
Best Scoring Run	3(1st 2:31)	14(2 <sup>nd</sup> 13:10)	Paint	14	60				1
ead Changes		1	Second Chance	4	23	ALLEN	22	29	51
Times Tied		3	Fast Breaks	9	24	USC	51	59	110
ime with Lead	00:08	37:05	Bench	11	77	USC	31	59	110

LIVESTATS

#### GAME 11

**LIVESTATS** 

Sout	h Carolina - 56		Rec	cord: 8-																	
	Name			FG	3P	FT			Inds		uls	TP	AS	то	ST	Blo	cks BA	+/-		ng By Po	
		F	Min	M-A 2-12	M-A 0-2	1-2	1	1					_					-22	1 <sup>st</sup> FG%	8-25	32.0%
24		C		0-0	0-2			5	6	4	1	5	0	3	0	3	0	-12	3PT%	4-13	30.8%
4	Tre-Vaughn Minott			2-6	1-2	0-1	1	3	3	4	3	0	0	2	0	3	0	-12			
1	Jacobi Wright Jermaine Couisnard	G		1-3	1-3	2-2	0			2	2	5		2	0		0	-18	2 <sup>nd</sup> FG%	10-30	33.3%
5	Frik Stevenson	G	30:08	3-12	1-6	3-3	0	5	7	3	2	5	0	0	0	0	0	-18	3PT%	1-7	14.3%
10	Chico Carter, Jr.	G	29:40	5-13	2-4	9-10	0	2	2	2	8	21	1	2	0	0	3	-5	FT%	11-16	68.8%
2	Cnico Carter, Jr. Brandon Martin		20:13	2-3	0-1	0-0	0	2	2	2	0	4	1	2	0	0	0	-10	GM FG%	18-55	32.7%
14	Ta'Quan Woodley		10:26	0-0	0-0	0-0	1	4	5	5	1	0	0	2	1	0	0	-10	3PT% FT%	5-20 15-20	25.0% 75.0%
21	Ja'Von Benson		16:13	3-6	0-0	0-0	2	3	5	4	1	6		1	1	1	0	1			
			10.13	3-0	0-2	0-2	1	3	2	4	_	0	_	0	-	_	U	-	Dead	Ball Rebo	unds: 2,
Tea								27					_		_	_	_	_			
Tota	HS			18-55	5-20	15-20	8	2/	35	29	18	56	4	15	2	/	5	-14			
Clem	son - 70		Rec	cord: 8-								Tecl	nnic	al Fo	uls:			0:53			
				FG	3P	FT			ınds		uls	Tec	AS	TO	_	Blo	ocks	±/-		ng By Pe	
NO.	. Name		Min	FG M-A	3P M-A	M-A	OR	DR	тот	PF	ouls FD	ΤP	AS	то	ST	Blo		+/-	1st FG%	10-34	29.4%
NO. 5	. Name Hunter Tyson	F	Min 31:52	FG M-A 6-12	3P M-A 0-3	M-A 6-9	OR 6	DR 7	TOT 13	PF 2	FD 6	<b>TP</b>	AS 1	TO 2	ST 1	Blc BS	BA 1	+/-	1 <sup>st</sup> FG% 3PT%	10-34 2-11	29.4% 18.2%
NO. 5 24	. Name Hunter Tyson PJ Hall	F	Min 31:52 29:12	FG M-A 6-12 5-14	3P M-A 0-3 0-1	M-A 6-9 6-8	0R 6 3	7 5	101 13 8	PF 2 4	FD 6	TP 18 16	<b>AS</b> 1 2	TO 2 0	ST 1	BIC BS 0 3	BA 1 2	+/- 17 22	1 <sup>st</sup> FG% 3PT% FT%	10-34 2-11 8-13	29.4% 18.2% 61.5%
NO. 5 24 2	. Name Hunter Tyson PJ Hall Al-Amir Dawes	F G	Min 31:52 29:12 23:11	FG M-A 6-12 5-14 2-12	3P M-A 0-3 0-1 1-9	M-A 6-9 6-8 3-4	OR 6 3 0	7 5 3	13 8 3	PF 2 4 2	FD 6 7 3	TP 18 16 8	1 2 3	TO 2 0 1	ST 1 1	Blc BS 0 3	BA 1 2	+/- 17 22 16	1st FG% 3PT% FT% 2 <sup>nd</sup> FG%	10-34 2-11 8-13 11-29	29.4% 18.2% 61.5% 37.9%
NO. 5 24 2 4	Name Hunter Tyson PJ Hall Al-Amir Dawes Nick Honor	F G	Min 31:52 29:12 23:11 34:47	FG M-A 6-12 5-14 2-12 0-7	3P M-A 0-3 0-1 1-9 0-3	M-A 6-9 6-8 3-4 2-2	OR 6 3 0	7 5 3	13 8 3 2	PF 2 4 2 2	FD 6 7 3 1	TP 18 16 8 2	1 2 3 2	TO 2 0 1	ST 1 1 1	Blc BS 0 3 0	BA 1 2 1 0	+/- 17 22 16 0	1st FG% 3PT% FT% 2 <sup>nd</sup> FG% 3PT%	10-34 2-11 8-13 11-29 3-11	29.4% 18.2% 61.5% 37.9% 27.3%
NO. 5 24 2 4 13	Name Hunter Tyson PJ Hall Al-Amir Dawes Nick Honor David Collins	F G	Min 31:52 29:12 23:11 34:47 33:44	FG M-A 6-12 5-14 2-12 0-7 4-11	3P M-A 0-3 0-1 1-9 0-3 1-2	M-A 6-9 6-8 3-4 2-2 3-4	OR 6 3 0 1	7 5 3 1 5	13 8 3 2 8	PF 2 4 2 2 2	6 7 3 1	18 16 8 2 12	1 2 3 2 0	2 0 1 1 3	1 1 1 0	Blc BS 0 3 0 0	1 2 1 0 2	+/- 17 22 16 0	1st FG% 3PT% FT% 2 <sup>nd</sup> FG% 3PT% FT%	10:34 2:11 8:13 11:29 3:11 15:18	29.4% 18.2% 61.5% 37.9% 27.3% 83.3%
NO. 5 24 2 4 13	Name Hunter Tyson PJ Hall Al-Amir Dawes Nick Honor David Collins Alex Hemenway	F G	Min 31:52 29:12 23:11 34:47 33:44 14:59	FG M-A 6-12 5-14 2-12 0-7 4-11 3-5	3P M-A 0-3 0-1 1-9 0-3 1-2 3-4	M-A 6-9 6-8 3-4 2-2 3-4 0-0	OR 6 3 0 1 3	7 5 3 1 5 3	13 8 3 2 8 3	PF 2 4 2 2 3	6 7 3 1 5	18 16 8 2 12 9	1 2 3 2	TO 2 0 1 1 3 1	1 1 1 0 1 0	Blc 88 0 3 0 0 1	1 2 1 0 2 0	+/- 17 22 16 0 12 13	1st FG% 3PT% FT% 2nd FG% 3PT% FT% GM FG%	10-34 2-11 8-13 11-29 3-11 15-18 21-63	29.4% 18.2% 61.5% 37.9% 27.3% 83.3% 33.3%
NO. 5 24 2 4 13 12 1	Name Hunter Tyson PJ Hal Al-Amir Dawes Nick Honor David Collins Alex Hemenway Ian Schieffelin	F G	Min 31:52 29:12 23:11 34:47 33:44 14:59 06:08	FG M-A 6-12 5-14 2-12 0-7 4-11 3-5 0-0	3P M-A 0-3 0-1 1-9 0-3 1-2 3-4 0-0	M-A 6-9 6-8 3-4 2-2 3-4 0-0 2-2	OR 6 3 0 1 3 0	7 5 3 1 5 3 0	TOT 13 8 3 2 8 3 0	PF 2 4 2 2 3 1	6 7 3 1 5	18 16 8 2 12 9 2	1 2 3 2 0	TO 2 0 1 1 3 1	ST 1 1 1 0 1 0 0 0	Blc BS 0 3 0 0 1 0	1 2 1 0 2 0 0	+/- 17 22 16 0 12 13 -8	1st FG% 3PT% FT% 2nd FG% 3PT% FT% GM FG% 3PT%	10-34 2-11 8-13 11-29 3-11 15-18 21-63 5-22	29.4% 18.2% 61.5% 37.9% 27.3% 83.3% 33.3% 22.7%
NO. 5 24 2 4 13 12 1 33	Name Hunter Tyson PJ Hall AJ-Amir Dawes Nick Honor David Collins Alex Hemenway Ian Schieffelin Naz Bohannon	F G	Min 31:52 29:12 23:11 34:47 33:44 14:59 06:08 11:42	FG M-A 6-12 5-14 2-12 0-7 4-11 3-5 0-0 0-0	3P M-A 0-3 0-1 1-9 0-3 1-2 3-4 0-0 0-0	MA 6-9 6-8 3-4 2-2 3-4 0-0 2-2 0-0	OR 6 3 0 1 3 0 0	7 5 3 1 5 3 0 3	TOT 13 8 3 2 8 3 0 3	PF 2 4 2 2 2 3 1 1	6 7 3 1 5 1 1 2	18 16 8 2 12 9 2	1 2 3 2 0 0 1 1	TO 2 0 1 1 3 1 0 3 3	ST 1 1 1 0 1 0 0 1 1	Blc 88 0 3 0 0 1	1 2 1 0 2 0	+/- 17 22 16 0 12 13 -8 -2	1st FG% 3PT% FT% 2nd FG% 3PT% FT% GM FG% 3PT% FT%	10:34 2:11 8:13 11:29 3:11 15:18 21:63 5:22 23:31	29.4% 18.2% 61.5% 37.9% 27.3% 83.3% 33.3% 22.7% 74.2%
NO. 5 24 2 4 13 12 1 33 3	Name Hunter Tyson PJ Hall Al-Amir Dawes Nick Honor David Collins Alex Hemenway Ian Schiefelin Naz Bohannon Chase Hunter	F G	Min 31:52 29:12 23:11 34:47 33:44 14:59 06:08 11:42 13:19	FG M-A 6-12 5-14 2-12 0-7 4-11 3-5 0-0 0-0 1-2	3P M-A 0-3 0-1 1-9 0-3 1-2 3-4 0-0 0-0 0-0	M-A 6-9 6-8 3-4 2-2 3-4 0-0 2-2 0-0 1-2	OR 6 3 0 1 3 0 0 0 2	7 5 3 1 5 3 0 3 3	13 8 3 2 8 3 0 3 5	PF 2 4 2 2 2 3 1 1 0	FD 6 7 3 1 5 1 1 2 2	18 16 8 2 12 9 2 0 3	AS 1 2 3 2 0 0 1 1 0	TO 2 0 1 1 3 1	ST 1 1 1 0 1 0 0 1 0 0 1 0	Bic 88 0 3 0 0 1 0 0 0	1 2 1 0 2 0 0 0 1	+/- 17 22 16 0 12 13 -8	1st FG% 3PT% FT% 2nd FG% 3PT% FT% GM FG% 3PT% FT%	10:34 2:11 8:13 11:29 3:11 15:18 21:63 5:22 23:31	29.4% 18.2% 61.5% 37.9% 27.3% 83.3% 33.3% 22.7% 74.2%
NO. 5 24 2 4 13 12 1 33 3 10	Name Hunter Tyson PJ Hall Al-Amir Dawes Nick Honor Dawid Collins Alex Hemenway Ian Schieffelin Naz Bohannon Chase Hunter Ben Middlebrooks	F G	Min 31:52 29:12 23:11 34:47 33:44 14:59 06:08 11:42	FG M-A 6-12 5-14 2-12 0-7 4-11 3-5 0-0 0-0	3P M-A 0-3 0-1 1-9 0-3 1-2 3-4 0-0 0-0	MA 6-9 6-8 3-4 2-2 3-4 0-0 2-2 0-0	OR 6 3 0 1 3 0 0 0 2 0	7 5 3 1 5 3 0 3 3 0	13 8 3 2 8 3 0 3 5	PF 2 4 2 2 2 3 1 1	6 7 3 1 5 1 1 2	TP 18 16 8 2 12 9 2 0 3 0	1 2 3 2 0 0 1 1	TO 2 0 1 1 3 1 0 3 3	ST 1 1 1 0 1 0 0 1 1	Blc BS 0 3 0 0 1 0	1 2 1 0 2 0 0	+/- 17 22 16 0 12 13 -8 -2	1st FG% 3PT% FT% 2nd FG% 3PT% FT% GM FG% 3PT% FT%	10:34 2:11 8:13 11:29 3:11 15:18 21:63 5:22 23:31	29.4% 18.2% 61.5% 37.9% 27.3% 83.3% 33.3% 22.7% 74.2%
NO. 5 24 2 4 13 12 1 33 3 10 Tea	Name Hunter Tyson PJ Hall Al-Amir Dawes Nick Honor David Collins Alex Hemenway Ian Schiefelin Naz Bohannon Chase Hunter Ben Middlebrooks m	F G	Min 31:52 29:12 23:11 34:47 33:44 14:59 06:08 11:42 13:19 01:06	FG M-A 6-12 5-14 2-12 0-7 4-11 3-5 0-0 0-0 1-2 0-0	3P M-A 0-3 0-1 1-9 0-3 1-2 3-4 0-0 0-0 0-0	M-A 6-9 6-8 3-4 2-2 3-4 0-0 2-2 0-0 1-2 0-0	OR 6 3 0 1 3 0 0 0 2 0 4	7 5 3 1 5 3 0 3 0 2	13 8 3 2 8 3 0 3 5 0	PF 2 4 2 2 2 3 1 1 0 1	6 7 3 1 5 1 1 2 2	18 16 8 2 12 9 2 0 3 0	1 2 3 2 0 0 1 1 0 0	TO 2 0 1 1 3 1 0 3 1 1 1 1	ST 1 1 1 0 0 1 0 0 0 0	Blc 88 0 3 0 0 1 0 0 0 1 0 0 0 1 0 0	1 2 1 0 2 0 0 0 1	+/- 17 22 16 0 12 13 -8 -2 1	1st FG% 3PT% FT% 2nd FG% 3PT% FT% GM FG% 3PT% FT%	10:34 2:11 8:13 11:29 3:11 15:18 21:63 5:22 23:31	29.4% 18.2% 61.5% 37.9% 27.3% 83.3% 33.3% 22.7%
NO. 5 24 2 4 13 12 1 33 3 10	Name Hunter Tyson PJ Hall Al-Amir Dawes Nick Honor David Collins Alex Hemenway Ian Schiefelin Naz Bohannon Chase Hunter Ben Middlebrooks m	F G	Min 31:52 29:12 23:11 34:47 33:44 14:59 06:08 11:42 13:19 01:06	FG M-A 6-12 5-14 2-12 0-7 4-11 3-5 0-0 0-0 1-2 0-0	3P M-A 0-3 0-1 1-9 0-3 1-2 3-4 0-0 0-0 0-0	M-A 6-9 6-8 3-4 2-2 3-4 0-0 2-2 0-0 1-2	OR 6 3 0 1 3 0 0 0 2 0 4	7 5 3 1 5 3 0 3 0 2	13 8 3 2 8 3 0 3 5 0	PF 2 4 2 2 2 3 1 1 0 1	6 7 3 1 5 1 1 2 2	TP 18 16 8 2 12 9 2 0 3 0	1 2 3 2 0 0 1 1 0 0	TO 2 0 1 1 3 1 0 3 1 1 1 1 1 1 1 1 4	ST 1 1 1 0 1 0 0 0 0 5	Bic BS 0 3 0 0 1 0 0 1 0 0 5	0 0 0 0 1 0 7	+/- 17 22 16 0 12 13 -8 -2 1 -1	1st FG% 3PT% FT% 2nd FG% 3PT% FT% GM FG% 3PT% FT%	10:34 2:11 8:13 11:29 3:11 15:18 21:63 5:22 23:31	29.4% 18.2% 61.5% 37.9% 27.3% 83.3% 33.3% 22.7% 74.2%
NO. 5 24 2 4 13 12 1 33 3 10 Tea	Name Hunter Tyson PJ Hall Al-Amir Dawes Nick Honor David Collins Alex Hemenawy Ian Schieftelin Naz Bohannon Chase Hunter Ben Middlebrooks m	F G G	Min 31:52 29:12 23:11 34:47 33:44 14:59 06:08 11:42 13:19 01:06	FG M-A 6-12 5-14 2-12 0-7 4-11 3-5 0-0 0-0 1-2 0-0	3P M-A 0-3 0-1 1-9 0-3 1-2 3-4 0-0 0-0 0-0	M-A 6-9 6-8 3-4 2-2 3-4 0-0 2-2 0-0 1-2 0-0	OR 6 3 0 1 3 0 0 0 2 0 4	7 5 3 1 5 3 0 3 0 2	13 8 3 2 8 3 0 3 5 0	PF 2 4 2 2 2 3 1 1 0 1	6 7 3 1 5 1 1 2 2	18 16 8 2 12 9 2 0 3 0	1 2 3 2 0 0 1 1 0 0	TO 2 0 1 1 3 1 0 3 1 1 1 1 1 1 1 1 4	ST 1 1 1 0 1 0 0 0 0 5	Bic BS 0 3 0 0 1 0 0 1 0 0 5	1 2 1 0 2 0 0 0 1	+/- 17 22 16 0 12 13 -8 -2 1 -1	1st FG% 3PT% FT% 2nd FG% 3PT% FT% GM FG% 3PT% FT%	10:34 2:11 8:13 11:29 3:11 15:18 21:63 5:22 23:31	29.4% 18.2% 61.5% 37.9% 27.3% 83.3% 33.3% 22.7% 74.2%
NO. 5 24 2 4 13 12 1 33 3 10 Teal	Name Hunter Tyson PJ Hall Al-Amir Dawes Nick Honor David Collins Alex Hemenway Ian Schiefelin Naz Bohannon Chase Hunter Ben Middlebrooks m	F G G	Min 31:52 29:12 23:11 34:47 33:44 14:59 06:08 11:42 13:19 01:06	FG M-A 6-12 5-14 2-12 0-7 4-11 3-5 0-0 0-0 1-2 0-0	3P M-A 0-3 0-1 1-9 0-3 1-2 3-4 0-0 0-0 0-0 0-0 5-22	M-A 6-9 6-8 3-4 2-2 3-4 0-0 2-2 0-0 1-2 0-0	0R 6 3 0 1 3 0 0 0 2 0 4	7 5 3 1 5 3 0 3 3 0 2 32	13 8 3 2 8 3 0 3 5 0	2 4 2 2 2 3 1 1 0 1	FD 6 7 3 1 5 1 1 2 2 0	TP 18 16 8 2 12 9 2 0 3 0 0 70	AS 1 2 3 2 0 0 1 1 0 0 Te	TO 2 0 1 1 3 1 0 3 1 1 1 1 1 1 1 1 4	ST 1 1 1 0 0 1 0 0 0 5 ical	Blc BS 0 3 0 0 1 0 0 0 1 0 0 5 Foul	0 0 0 0 1 0 7 Is::N	+/- 17 22 16 0 12 13 -8 -2 1 -1	1st FG% 3PT% FT% 2nd FG% 3PT% FT% GM FG% 3PT% FT%	10:34 2:11 8:13 11:29 3:11 15:18 21:63 5:22 23:31	29.4% 18.2% 61.5% 37.9% 27.3% 83.3% 33.3% 22.7% 74.2%

Official Basketball Box Score - F South Carolina at Clemi

## GAME 12

<u>LIVEST</u>ATS

Armer We	est Point - 75		n.	cord: 6-																		
Army we	est Point - 75		l He	FG.	3P	FT	Re	bour	vio	For	ıle					Blo	cke		ır	Shootin	ng By P	eriod
NO. Na	ame		Min	M-A	M-A	M-A		DR		PF		TP	AS	TO	ST		BA	+/-	Ш	1 <sup>st</sup> FG%	16-36	44
4 Ch	hris Mann		21:19	4-10	2-3	2-3	1	1	2	0	2	12	1	0	1	0	3	-8	Ш	3PT%	6-11	54
34 CI	harlie Peters	on	11:32	1-6	0-0	0-0	5	1	6	3	0	2	0	1	1	0	1	-21	Ш	FT%	5-7	71
0 Jo	sh Caldwell		27:30	8-15	1-2	1-2	0	3	3	3	2	18	2	4	3	0	1	-21	Ш	2 <sup>nd</sup> FG%	13-36	36
	alen Rucker	(		5-15	2-7	0-0	2	1	3	4		12	4	4	0	0	0	-23	Ш	3PT%	3-7	42
	aron Duhart	(		2-4	1-1	0-1	0	0	0	2	4	5	3	2	1	0	0	-17	Ш	FT%	3-9	33
	att Dove		22:20	2-4	0-0	1-2		2	4	1		5	4	1	2	1	1	-7	Ш	GM FG%	29-72	40
	J Small		07:20	2-3	0-1	1-1	0	0	0	2	1	5	0	0	0	0	0	-7	Ш	3PT%	9-18	50
	J Allenspach		10:54	0-4	0-0	0-0		3	6	1	1	0	0	0	0	0	1	-21	Ш	FT%	8-16	50
	ared Cross		12:35	1-1	1-1	0-0	0	0	0	0	1	3	0	2	0	0	0	-19		Dead I	Ball Reb	cunds
	wabena Dav	is	08:02		1-2	2-2		1	1	1		7	0	1	0	0	0	-1				
	be Johnson		06:08	0-0	0-0	0-3		1	1	2	2	0	0	0	0	0	0	-2				
	rendan Thiele		04:24	1-1	1-1	0-0	0	1	1	0	0	3	0	1	0	0	0	0	ı			
	aiah Caldwe ordan Colem		07:59	0-1	0-0	0-0		1	4	1	0	1	1	1	0	0	0	-2				
	ordan Colem Iane St. Clair		05:37	1-2	0-0	0-0	0	1	0	1	0	2	0	0	0	0	1	-1	ı			
12 Bi Team	ane St. Clair		0323	1-2	0-0	0-0		0	4	٥	U	0	U	1	U	U	1	-1				
Totals				29-72		8-16	21			20		75	15	18		1	8					
				29-72	9-18	8-16	21	16														
									_	2	18	73			8			-30	ı			
										2.0	18	73				Fou						
South Ca	arolina - 105		Ro	cord: 9-								73				Fou	ls::N					
				FG	3P	FT		bou		Fo	uls	TP			ical	Fou	ls::N		! ! [	Shootin		
NO. Na	ame		Min	FG M-A	3P M-A	M-A		DR	TOT	Fo	uls FD	TP	AS	TO	st	Blo BS	ls::N	one +/-		1 <sup>st</sup> FG%	24-36	66
NO. Na 24 Ke	ame eyshawn Bry		Min 13:29	FG M-A 3-6	3P M-A 1-1	M-A 1-3	OR 1	DR 1	TOT 2	Fo PF	uls FD	TP 8	AS 0	TO 3	ST 0	Blo BS 2	ls::N	#/- 1		1 <sup>st</sup> FG% 3PT%	24-36 6-9	66 66
NO. Na 24 Ke 4 Tr	ame eyshawn Bry re-Vaughn M	linott (	Min 13:29 14:19	FG M-A 3-6 4-4	3P M-A 1-1 0-0	M-A 1-3 0-1	0R 1 0	DR 1 2	TOT 2 2	Fo PF 5	uls FD 2	TP 8 8	AS 0 0	TO 3 2	ST 0	Blo BS 2	ocks BA 0	*/- 1 6		1 <sup>st</sup> FG% 3PT% FT%	24-36 6-9 7-8	66 66 87
NO. Na 24 Ke 4 Tr 1 Ja	ame eyshawn Bry re-Vaughn M acobi Wright	linott (	Min 13:29 14:19 28:13	FG MA 3-6 4-4 4-8	3P M-A 1-1 0-0 2-4	M-A 1-3 0-1 1-2	0R 1 0	DR 1 2 2	2 2 2	Fo PF 5 2	uls FD 2 1	TP 8 8 11	AS 0 0 4	TO 3 2	ST 0 0 2	Bio BS 2 1	ls::N ecks BA 0 0	+/- 1 6 24		1 <sup>st</sup> FG% 3PT% FT% 2 <sup>nd</sup> FG%	24-36 6-9 7-8 17-34	66 66 87 50
NO. Na 24 Ke 4 Tr 1 Ja 2 Ch	ame eyshawn Bry re-Vaughn M acobi Wright hico Carter,	linott ( Jr. (	Min 13:29 14:19 28:13 27:47	FG M-A 3-6 4-4	3P M-A 1-1 0-0 2-4 3-3	M-A 1-3 0-1	0R 1 0	DR 1 2 2 1	2 2 2 2	Fo PF 5 2 0	uls FD 2	TP 8 8 11 20	AS 0 0 4 1	TO 3 2 1 4	ST 0 0 2 3	Blo BS 2	ocks BA 0	+/- 1 6 24 19		1 <sup>st</sup> FG% 3PT% FT% 2 <sup>nd</sup> FG% 3PT%	24-36 6-9 7-8 17-34 2-6	66 66 87 50 33
NO. Na 24 Ke 4 Tr 1 Ja 2 Ch 10 Er	ame eyshawn Bry re-Vaughn M acobi Wright hico Carter, rik Stevenso	linott ( Jr. (	Min 13:29 14:19 28:13 27:47 26:39	FG M-A 3-6 4-4 4-8 7-13 4-6	3P M-A 1-1 0-0 2-4 3-3 1-2	N-A 1-3 0-1 1-2 3-3 4-4	0R 1 0 0 0	DR 1 2 2 1 5	2 2 2 1 6	Fo PF 5 2 0 1	uls FD 2 1 1 2 4	8 8 11 20 13	AS 0 0 4 1 5	TO 3 2 1 4 2	ST 0 0 2 3	Bio BS 2 1 0 0	ocks BA 0 0 0 1	+/- 1 6 24 19		1 <sup>st</sup> FG% 3PT% FT% 2 <sup>nd</sup> FG% 3PT% FT%	24-36 6-9 7-8 17-34 2-6 8-13	66 66 87 50 33 61
NO. Na 24 Ke 4 Tr 1 Ja 2 Ch 10 Er 23 De	ame eyshawn Bry re-Vaughn M acobi Wright hico Carter,	linott ( Ur. ( n (	Min 13:29 14:19 28:13 27:47	FG M-A 3-6 4-4 4-8 7-13	3P M-A 1-1 0-0 2-4 3-3	N-A 1-3 0-1 1-2 3-3	0R 1 0 0	DR 1 2 2 1 5 2	2 2 2 2	Fo PF 5 2 0	uls FD 2 1 1	TP 8 8 11 20	0 0 4 1 5	TO 3 2 1 4	ST 0 0 2 3	Blo BS 2 1 0	Is: Nocks BA 0 0 1	+/- 1 6 24 19		1 <sup>st</sup> FG% 3PT% FT% 2 <sup>nd</sup> FG% 3PT%	24-36 6-9 7-8 17-34 2-6	66 87 50 33 61 58
NO. Na 24 Ke 4 Tr 1 Ja 2 Ch 10 Er 23 De 14 Br	eyshawn Bry re-Vaughn M acobi Wright hico Carter, rik Stevenso evin Carter	linott ( Ur. ( n (	Min 13:29 14:19 28:13 27:47 26:39 25:02	FG M-A 3-6 4-4 4-8 7-13 4-6 8-13	3P M-A 1-1 0-0 2-4 3-3 1-2 1-3	N-A 1-3 0-1 1-2 3-3 4-4 5-6	0R 1 0 0 0 1 1	DR 1 2 2 1 5 2	2 2 2 1 6 3	Fo PF 5 2 0 1 2 0	uls FD 2 1 1 2 4 5	8 8 11 20 13 22	AS 0 0 4 1 5	TO 3 2 1 4 2	ST 0 0 2 3 1 3	Blc BS 2 1 0 0 1 0 0	0 0 0 1 0	+/- 1 6 24 19 17 22		1 <sup>81</sup> FG% 3PT% FT% 2 <sup>nd</sup> FG% 3PT% FT% GM FG%	24-36 6-9 7-8 17-34 2-6 8-13 41-70	66 87 50 33 61 58
NO. Na 24 Ke 4 Tn 1 Ja 2 Ch 10 Er 23 De 14 Br 55 Ta	ame eyshawn Bry re-Vaughn M acobi Wright hico Carter, rik Stevenso evin Carter randon Marti	linott ( Ur. ( n ( in	Min 13:29 21:19 28:13 27:47 3 26:39 25:02 23:58	FG MA 3-6 4-4 4-8 7-13 4-6 8-13 4-5	3P M-A 1-1 0-0 2-4 3-3 1-2 1-3 0-0	1-3 0-1 1-2 3-3 4-4 5-6 0-1	0R 1 0 0 0 1 1	DR 1 2 2 1 5 2 4 2	TOT 2 2 2 1 6 3 6	F0 PF 5 2 0 1 2 0 1	uls FD 2 1 1 2 4 5	TP 8 8 11 20 13 22 8	0 0 4 1 5 2 2	TO 3 2 1 4 2 0	ST 0 0 2 3 1 3 1	Blc BS 2 1 0 0 1 0	0 0 0 0 0 0 0 0 0 0 0 0 0 0 0 0 0 0 0	+/- 1 6 24 19 17 22 22		1 <sup>81</sup> FG% 3PT% FT% 2 <sup>nd</sup> FG% 3PT% FT% GM FG% 3PT% FT%	24-36 6-9 7-8 17-34 2-6 8-13 41-70 8-15	66 87 50 33 61 58 53 71
NO. Na 24 Ke 4 Tr 1 Ja 2 Ch 10 Er 23 De 14 Br 55 Ta 21 Ja	ame eyshawn Bry re-Vaughn M acobi Wright hico Carter, rik Stevenso evin Carter randon Marti a'Quan Woos	linott ( Ur. ( n ( in	Min 13:29 14:19 28:13 27:47 3 26:39 25:02 23:58 15:42	FG M-A 3-6 4-4 4-8 7-13 4-6 8-13 4-5 2-3	3P M-A 1-1 0-0 2-4 3-3 1-2 1-3 0-0 0-0	1-3 0-1 1-2 3-3 4-4 5-6 0-1 0-0	0R 1 0 0 1 1 1 2	DR 1 2 2 1 5 2 4 2	TOT 2 2 2 1 6 3 6 4	Fo pr 5 2 0 1 2 0 1 2	uls FD 2 1 1 2 4 5 2	TP 8 8 11 20 13 22 8 4	AS 0 0 4 1 5 2 2 1	TO 3 2 1 4 2 0 0	ST 0 0 2 3 1 3 1 0	Blc 88 2 1 0 0 1 0 0 1 1	0 0 0 0 0 0 0 0 0 0 0 0 0 0 0 0 0 0 0	#/- 1 6 24 19 17 22 22 21		1 <sup>81</sup> FG% 3PT% FT% 2 <sup>nd</sup> FG% 3PT% FT% GM FG% 3PT% FT%	24-36 6-9 7-8 17-34 2-6 8-13 41-70 8-15 15-21	66. 66. 87. 50. 33. 61. 58. 53. 71.
NO. Na 24 Ke 4 Tn 1 Ja 2 Ch 10 Er 23 De 14 Br 55 Ta 21 Ja 33 Jo	ame eyshawn Bry re-Vaughn M acobi Wright hico Carter, rik Stevenso evin Carter randon Marti a'Quan Wood a'Von Benso	linott ( Ur. ( n ( in	Min 13:29 14:19 28:13 27:47 3 26:39 25:02 23:58 15:42 11:44	FG MA 3-6 4-4 4-8 7-13 4-6 8-13 4-5 2-3 2-4	3P M-A 1-1 0-0 2-4 3-3 1-2 1-3 0-0 0-0 0-2	M-A 1-3 0-1 1-2 3-3 4-4 5-6 0-1 0-0 0-0	0R 1 0 0 1 1 2 2	DR 1 2 2 1 5 2 4 2 3	TOT 2 2 2 1 6 3 6 4 5	Fo pr 5 2 0 1 2 0 1 2 3	2 1 1 2 4 5 2 0	TP 8 8 11 20 13 22 8 4 4	AS 0 0 4 1 5 2 2 1 1 1	TO 3 2 1 4 2 0 0 1 2	ST 0 0 2 3 1 3 1 0 0	Bic BS 2 1 0 0 1 0 0 1 2	0 0 0 0 0 0 0 0 0 0 0 0 0 0 0 0 0 0 0	+/- 1 6 24 19 17 22 22 21 8		1 <sup>81</sup> FG% 3PT% FT% 2 <sup>nd</sup> FG% 3PT% FT% GM FG% 3PT% FT%	24-36 6-9 7-8 17-34 2-6 8-13 41-70 8-15 15-21	66. 66. 87. 50. 33. 61. 58. 53. 71.
NO. Na 24 Ke 4 Tn 1 Ja 2 Ch 10 Er 23 De 14 Br 55 Ta 21 Ja 33 Jo	ame eyshawn Bry re-Vaughn M scobi Wright hico Carter, rik Stevenso evin Carter randon Marti a'Quan Wood a'Von Benso osh Gray	linott ( Ur. ( n ( in	Min 13:29 14:19 28:13 27:47 3 26:39 25:02 23:58 15:42 11:44 08:15	FG MA 3-6 4-4 4-8 7-13 4-6 8-13 4-5 2-3 2-4 3-7	3P M-A 1-1 0-0 2-4 3-3 1-2 1-3 0-0 0-0 0-2 0-0	1-3 0-1 1-2 3-3 4-4 5-6 0-1 0-0 0-0 1-1	0R 1 0 0 0 1 1 2 2 2	DR 1 2 2 1 5 2 4 2 3 1	TOT 2 2 2 1 6 3 6 4 5 5	Fo pr 5 2 0 1 2 0 1 2 3 2	uls FD 2 1 1 2 4 5 2 0 0 3	TP 8 8 11 20 13 22 8 4 4 7	AS 0 0 4 1 5 2 2 1 1	TO 3 2 1 4 2 0 0 1 2 0	ST 0 0 2 3 1 3 1 0 0 0	Bid BS 2 1 0 0 1 0 0 1 2 0	0 0 0 0 0 0 0 0 0 0 0 0 0 0 0 0 0 0 0	+/- 1 6 24 19 17 22 21 8 9		1 <sup>81</sup> FG% 3PT% FT% 2 <sup>nd</sup> FG% 3PT% FT% GM FG% 3PT% FT%	24-36 6-9 7-8 17-34 2-6 8-13 41-70 8-15 15-21	66. 66. 87. 50. 33. 61. 58. 53. 71.
NO. Na 24 Ke 4 Tn 1 Ja 2 Ch 10 Er 23 De 14 Br 55 Ta 21 Ja 33 Jo 13 Mi	ame eyshawn Bry re-Vaughn M scobi Wright hico Carter, rik Stevenso evin Carter randon Marti a'Quan Wood a'Von Benso osh Gray	linott ( Ur. ( n ( in	Min 13:29 14:19 28:13 27:47 3:26:39 25:02 23:58 15:42 11:44 08:15	FG MA 3-6 4-4 4-8 7-13 4-6 8-13 4-5 2-3 2-4 3-7	3P M-A 1-1 0-0 2-4 3-3 1-2 1-3 0-0 0-0 0-2 0-0	M-A 1-3 0-1 1-2 3-3 4-4 5-6 0-1 0-0 1-1 0-0	0R 1 0 0 0 1 1 2 2 2 4 0	DR 1 2 2 1 5 2 4 2 3 1 0	TOT 2 2 2 1 6 3 6 4 5 5 0	Fo pr 5 2 0 1 2 0 1 2 3 2	uls FD 2 1 1 2 4 5 2 0 0 3 0	TP 8 8 11 20 13 22 8 4 4 7 0	AS 0 0 4 1 5 2 2 1 1 0 0	TO 3 2 1 4 2 0 0 1 2 0 0	ST 0 0 2 3 1 3 1 0 0 0	Bld BS 2 1 0 0 1 1 2 0 1 1	0 0 0 0 0 0 0 0 0 0 0 0 0 0 0 0 0 0 0	+/- 1 6 24 19 17 22 21 8 9		1 <sup>81</sup> FG% 3PT% FT% 2 <sup>nd</sup> FG% 3PT% FT% GM FG% 3PT% FT%	24-36 6-9 7-8 17-34 2-6 8-13 41-70 8-15 15-21	66 87 50 33 61 58 53 71
NO. Na 24 Ke 4 Tr 1 Ja 2 Cr 10 Er 23 De 14 Br 55 Ta 21 Ja 33 Jo 13 Mi Team	ame eyshawn Bry re-Vaughn M scobi Wright hico Carter, rik Stevenso evin Carter randon Marti a'Quan Wood a'Von Benso osh Gray	linott ( Ur. ( n ( in	Min 13:29 14:19 28:13 27:47 3:26:39 25:02 23:58 15:42 11:44 08:15	FG MA 3-6 4-4 4-8 7-13 4-6 8-13 4-5 2-3 2-4 3-7 0-1	3P M-A 1-1 0-0 2-4 3-3 1-2 1-3 0-0 0-0 0-2 0-0	M-A 1-3 0-1 1-2 3-3 4-4 5-6 0-1 0-0 1-1 0-0	0R 1 0 0 0 1 1 2 2 2 4 0	DR 1 2 2 1 5 2 4 2 3 1 0	TOT 2 2 2 1 6 3 6 4 5 5 0 3	Fo pr 5 2 0 1 2 0 1 2 3 2 0	uls FD 2 1 1 2 4 5 2 0 0 3	TP  8  8  11  20  13  22  8  4  7  0  0	AS 0 0 4 1 5 2 2 1 1 0 0 0	TO 3 2 1 4 2 0 0 1 2 0 0 0 1 1 2	ST 0 0 2 3 1 3 1 0 0 0 0 10	Bld BS 2 1 0 0 1 1 2 0 1 1	0 0 0 0 0 0 0 0 0 0 0 0 0 0 0 0 0 0 0	+/- 1 6 24 19 17 22 22 21 8 9 1		1 <sup>81</sup> FG% 3PT% FT% 2 <sup>nd</sup> FG% 3PT% FT% GM FG% 3PT% FT%	24-36 6-9 7-8 17-34 2-6 8-13 41-70 8-15 15-21	66 87 50 33 61 58 53 71
NO. Na 24 Ke 4 Tr 1 Ja 2 Cr 10 Er 23 De 14 Br 55 Ta 21 Ja 33 Jo 13 Mi Team	ame eyshawn Bry re-Vaughn M scobi Wright hico Carter, rik Stevenso evin Carter randon Marti a'Quan Wood a'Von Benso osh Gray	linott ( Ur. ( n ( in	Min 13:29 14:19 28:13 27:47 3:26:39 25:02 23:58 15:42 11:44 08:15	FG MA 3-6 4-4 4-8 7-13 4-6 8-13 4-5 2-3 2-4 3-7 0-1	3P M-A 1-1 0-0 2-4 3-3 1-2 1-3 0-0 0-0 0-2 0-0 0-0 8-15	1-3 0-1 1-2 3-3 4-4 5-6 0-1 0-0 0-0 1-1 0-0	0R 1 0 0 0 1 1 2 2 4 0 2	DR 1 2 2 1 5 2 4 2 3 1 0 1	TOT 2 2 2 1 6 3 6 4 5 5 0 3 39	Fo pr 5 2 0 1 2 0 1 2 3 2 0	uls FD 2 1 1 2 4 5 2 0 0 3 0	TP 8 8 11 20 13 22 8 4 7 0 0 105	AS 0 0 4 1 5 2 2 1 1 0 0 0 Te	TO 3 2 1 4 2 0 0 1 1 2 0 0 0 15	ST 0 0 2 3 1 3 1 0 0 0 0 0 10 ical	Bic BS 2 1 0 0 1 1 2 0 1 1 8 Foul	0 0 0 0 0 0 0 0 0 0 0 0 0 0 0 0 0 0 0	+/- 1 6 24 19 17 22 22 21 8 9 1		1 <sup>81</sup> FG% 3PT% FT% 2 <sup>nd</sup> FG% 3PT% FT% GM FG% 3PT% FT%	24-36 6-9 7-8 17-34 2-6 8-13 41-70 8-15 15-21	66. 66. 87. 50. 33. 61. 58. 53. 71.
NO. Na 24 Ke 4 Tr 1 Ja 2 Ch 10 Er 23 De 14 Br 55 Ta 21 Ja 33 Jo 13 Mi Team Totals	ame  evyshawn Bry ev-Vaughn M acobi Wright hico Carter, rik Stevenso evin Carter randon Marit a'Quan Woos a'Von Benso sish Gray ike Green	inott ()  Jr. ()  n ()  n ()  n ()  ARM	Min 13:29 14:19 3 28:13 3 27:47 3 26:39 25:02 23:58 15:42 11:44 08:15 04:52	FG MA 3-6 4-4 4-8 7-13 4-6 8-13 4-5 2-3 2-4 3-7 0-1	3P M-A 1-1 0-0 2-4 3-3 1-2 1-3 0-0 0-0 0-2 0-0 0-0 0-0	1-3 0-1 1-2 3-3 4-4 5-6 0-1 0-0 0-0 1-1 0-0	0R 1 0 0 0 1 1 2 2 4 0 2	DR 1 2 2 1 5 2 4 2 3 1 0 1 24	TOT 2 2 2 1 6 3 6 4 5 5 0 3 39	Fo pr 5 2 0 1 2 0 1 2 3 2 0 18	uls FD 2 1 1 2 4 5 2 0 0 3 0	TP 8 8 11 20 13 22 8 4 7 0 0 105	ASS 0 0 0 4 1 1 5 2 2 1 1 1 0 0 0 1 16 To	TO 3 2 1 4 2 0 0 1 1 2 0 0 0 15 echn	ST 0 0 2 3 1 3 1 0 0 0 0 10 ical	Blc 88 2 1 0 0 0 1 2 0 1 1 8 Four corist	0 0 0 0 0 0 0 0 0 0 0 0 0 0 0 0 0 0 0	+/- 1 6 24 19 17 22 22 21 8 9 1		1 <sup>81</sup> FG% 3PT% FT% 2 <sup>nd</sup> FG% 3PT% FT% GM FG% 3PT% FT%	24-36 6-9 7-8 17-34 2-6 8-13 41-70 8-15 15-21	66. 66. 87. 50. 33. 61. 58. 53. 71.
NO. Na 24 Ke 4 Tr 1 Ja 2 Cr 10 Er 23 De 14 Br 55 Ta 21 Ja 33 Jo 13 Mi Team Totals	ame  e-Vaughn M acobi Wright hico Carter, rik Stevenso evin Carter randon Marit a'Quan Woos a'Von Benso sish Gray like Green	Inott ()  Ir. ()  In ()  In ()  ARM 8 (1 <sup>st</sup> 14:39)	Min 13:29 13:29 25:13:39 25:02 23:58 15:42 11:44 08:15 04:52 USI	FG MA 3-6 4-4 4-8 7-13 4-6 8-13 4-5 2-3 2-4 3-7 0-1 41-70	3P M-A 1-1 0-0 2-4 3-3 1-2 1-3 0-0 0-0 0-2 0-0 0-0 0-0 0-0	1-3 0-1 1-2 3-3 4-4 5-6 0-1 0-0 0-0 1-1 0-0	0R 1 0 0 0 1 1 2 2 4 0 2	DR 1 2 2 1 5 2 4 2 3 1 0 1 24	2 2 2 1 6 3 6 4 5 5 0 3 39	Fo pr 5 2 0 1 2 0 1 2 3 2 0 18 SC 29	uls FD 2 1 1 2 4 5 2 0 0 3 0	TP 8 8 11 20 13 22 8 4 7 0 0 105	AS 0 0 4 1 5 2 2 1 1 0 0 0 Te	TO 3 2 1 4 2 0 0 1 1 2 0 0 0 15 echn	ST 0 0 2 3 1 3 1 0 0 0 0 0 10 ical	Bic BS 2 1 0 0 1 1 2 0 1 1 8 Foul	0 0 0 0 0 0 0 0 0 0 0 0 0 0 0 0 0 0 0	+/- 1 6 24 19 17 22 22 21 8 9 1		1 <sup>81</sup> FG% 3PT% FT% 2 <sup>nd</sup> FG% 3PT% FT% GM FG% 3PT% FT%	24-36 6-9 7-8 17-34 2-6 8-13 41-70 8-15 15-21	66. 66. 87. 50. 33. 61. 58. 53. 71.
NO. Na 24 Ke 4 Tn 1 Ja 2 Ch 10 Er 23 De 14 Br 55 Ta 21 Ja 33 Jo 13 Mi Team Totals  Biggess Best Sc	ame eyshawn Bry re-Vaughn M acobi Wright hico Carter, rik Stevenso evin Carter randon Marti a'Quan Woor a'Yon Benso sikh Gray like Green	ARM 8 (1 <sup>st</sup> 14:39)	Min 13:29 2 14:19 3 2 26:39 25:02 23:58 15:42 11:44 08:15 04:52 USi	FG MA 3-6 4-4 4-8 7-13 4-6 8-13 4-5 2-3 2-4 3-7 0-1 41-70	3P M-A 1-1 0-0 2-4 3-3 1-2 1-3 0-0 0-0 0-2 0-0 0-0 0-0 Points	M-A 1-3 0-1 1-2 3-3 4-4 5-6 0-1 0-0 0-0 1-1 0-0 15-21	0R 1 0 0 0 1 1 2 2 4 0 2	DR 1 2 2 1 5 2 4 2 3 1 0 1 24	2 2 2 1 6 3 6 4 5 5 0 3 3 3 9 5 5	Fo PF 5 2 0 1 2 0 1 2 3 2 0 18	uls FD 2 1 1 2 4 5 2 0 0 3 0	TP 8 8 11 20 13 22 8 4 7 0 0 105	ASS 0 0 0 4 1 1 5 2 2 1 1 1 0 0 0 1 16 To	TO 3 2 1 4 2 0 0 1 2 0 0 1 5 echn	ST 0 0 2 3 1 3 1 0 0 0 0 10 ical	Blc 88 2 1 0 0 0 1 2 0 1 1 8 Four corist	0 0 0 0 0 0 0 0 0 0 0 0 0 0 0 0 0 0 0	+/- 1 6 24 19 17 22 22 21 8 9 1		1 <sup>81</sup> FG% 3PT% FT% 2 <sup>nd</sup> FG% 3PT% FT% GM FG% 3PT% FT%	24-36 6-9 7-8 17-34 2-6 8-13 41-70 8-15 15-21	66. 66. 87. 50. 33. 61. 58. 53. 71.
NO. Na 24 Ke 4 Tn 1 Ja 2 Ct 10 Er 23 De 14 Br 55 Ta 21 Ja 33 Jo 13 Mi Team Totals  Bigges  Best Sc Lead Ci	ame eyshawn Bry re-Vaughn M acobi Wright hico Carter, ri kik Stevenso evin Carter randon Marti 'Quan Woo si Yon Benso sish Gray like Green  at lead coring Run hanges	ARM 8 (1 <sup>st</sup> 14:39)	Min 13:29 2 14:19 3 28:13 3 27:47 4 15:42 2 15:42 11:44 19:45 2 12:45 12:45 12:45 12:45 12:45 12:45 12:45 12:45 12:45 12:45 13:45 12	FG MA 3-6 4-4 4-8 7-13 4-6 8-13 4-5 2-3 2-4 41-70 411-70	3P M-A 1-1 0-0 2-4 3-3 1-2 1-3 0-0 0-0 0-0 0-0 0-0 0-0 Points Turno Paint Secor	M-A 1-3 0-1 1-2 3-3 4-4 5-6 0-1 0-0 0-0 1-1 0-0 15-21	0R 1 0 0 0 1 1 2 2 2 4 0 2 15	DR 1 2 2 1 5 2 4 2 3 1 0 1 24 ARI 9 36	2 2 2 1 6 3 6 4 5 5 0 3 39 39 5 5 2	Fo PF 5 2 0 1 2 0 1 2 3 2 0 18 8 5 C 18 18	uls FD 2 1 1 2 4 5 2 0 0 3 0	TP  8 8 11 20 13 22 8 4 4 7 0 105	AS 0 0 0 4 1 1 5 2 2 1 1 1 0 0 0 1 16 Te by F 1s	TO 3 2 1 4 2 0 0 1 2 0 0 1 5 echn	ST 0 0 2 3 1 3 1 0 0 0 0 0 ical d S 1d	Bic   8   8   Four   TO	0 0 0 0 0 0 0 0 0 0 0 0 0 0 0 0 0 0 0	+/- 1 6 24 19 17 22 22 21 8 9 1		1 <sup>81</sup> FG% 3PT% FT% 2 <sup>nd</sup> FG% 3PT% FT% GM FG% 3PT% FT%	24-36 6-9 7-8 17-34 2-6 8-13 41-70 8-15 15-21	66 87 50 33 61 58 53 71
NO. Na 24 Ke 4 Tr 1 Ja 2 Cl 10 Er 23 De 14 Br 55 Ta 21 Ja 31 3 Mr Team Totals  Biggest Sc Lead Cl Times 1	ame eyshawn Bry re-Vaughn M acobi Wright hico Carter, ri kik Stevenso evin Carter randon Marti 'Quan Woo si Yon Benso sish Gray like Green  at lead coring Run hanges	ARM 8 (1 <sup>st</sup> 14:39)	Min 13:29 2 14:19 3 28:13 3 27:47 4 15:42 2 15:42 11:44 19:45 2 12:45 12:45 12:45 12:45 12:45 12:45 12:45 12:45 12:45 12:45 13:45 12	FG MA 3-6 4-4 4-8 7-13 4-6 8-13 4-5 2-3 3-7 0-1 41-70 11:46)	3P M-A 1-1 0-0 2-4 3-3 1-2 1-3 0-0 0-0 0-0 0-0 0-0 0-0 Points Turno Paint Secor	M-A 1-3 0-1 1-2 3-3 4-4 5-6 0-1 0-0 0-0 1-1 0-0 15-21	0R 1 0 0 0 1 1 2 2 2 4 0 2 15	DR 1 2 2 1 5 2 4 2 3 1 0 1 24	101 2 2 2 2 1 6 3 6 4 5 5 0 3 3 3 9 2 2 2 2 2 2 2 2 2 2 2 2 2 2 2 2	Fo PF 5 2 0 1 2 0 1 2 3 2 0 18	uls FD 2 1 1 2 4 5 2 0 0 3 0 Pe	TP  8 8 11 20 13 22 8 4 4 7 0 105	AS 0 0 0 4 1 1 5 2 2 1 1 1 0 0 0 1 16 Te by F 1s	TO 3 2 1 4 2 0 0 1 1 2 0 0 0 1 15 echn  Period 1 2 1 3	ST 0 0 2 3 1 3 1 0 0 0 0 0 ical d S 1d	Bic   8   8   Four   TO	0 0 0 0 0 0 0 0 0 0 0 0 0 0 0 0 0 0 0	+/- 1 6 24 19 17 22 22 21 8 9 1		1 <sup>81</sup> FG% 3PT% FT% 2 <sup>nd</sup> FG% 3PT% FT% GM FG% 3PT% FT%	24-36 6-9 7-8 17-34 2-6 8-13 41-70 8-15 15-21	66 87 50 33 61 58 53 71



#### GAME 13 (9-4, 0-1 SEC)

Columbia, S.C. Colonial Life Arena Jan. 4, 2022



#### GAME 14 (10-4, 1-1 SEC)

Nashville, Tenn. Memorial Gym Jan. 8, 2022 Balanced effort leads Gamecocks in Music City

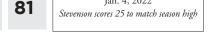


46

## 46

Knoxville, Tenn.
Thompson–Boling Arena
Jan. 11, 2022
Reese leads all scorers with 15 points

GAME 15 (10-5, 1-2 SEC)



COLUMBIA (AP) -- Wendell Green Jr. scored a season-high 22 points and No. 9 Auburn beat South Carolina 81-66 for its 10th straight win Tuesday night.

The Tigers (13-1, 2-0 Southeastern Conference) were up by 21 points in the second half before the Gamecocks cut it to 63-55 with about seven minutes left. But Green stepped forward again with two foul shots and 7-foot-1 Walker Kessler jammed home a basket as Auburn opened 2-0 in the league for the first time in four years.

Auburn made the Top 10 for the first time this season - and fourth time in the past five seasons - and had little trouble justifying their lofty spot most of the way against the Gamecocks. Green was practically unstoppable in the first 20 minutes, the 5-foot-11 sophomore going for 14 points as he made six of 10 shots and grabbed five rebounds. Green has six points in a 17-5 run by the Tigers to take control. Green had a three-point play to increase the margin to 12 points. When he blew by the defense for an uncontested layup two minutes later, a frustrated South Carolina coach Frank Martin called time out.

Nothing the Gamecocks did stopped Green, who moments later connected on a long, floating 3-pointer several feet behind the line to go up 44-27.

Kessler, the North Carolina transfer, was coming off a triple-double (16 points, 10 rebounds, 11 blocks) in Auburn's win over LSU last time out.

And Kessler was a presence in this one, his length keeping South Carolina from getting close the basket as Auburn outscored the Gamecocks 24-8 on points in the paint.

Kessler wasn't too far off a second straight triple double, finishing with 12 points, 10 boards and four of Auburn's six blocked shots.

The Tigers hadn't won this many in a row since notching 12 straight victories late in the 2018-2019 season. That streak came to an end in the Final Four, a 63-62 semifinal loss to Virginia.

Erik Stevenson tied his season high with 25 points for South Carolina.

NASHVILLE (AP) -- James Reese V scored 13 points and Vanderbilt failed to get up a shot in the final 6.3 seconds as South Carolina pulled out a 72-70 win on Saturday.

Myles Stute, who led the Commodores with 19 points, made 1 of 2 free throws with 12 seconds left. Reese responded with 1 of 2 from the line with 6.3 seconds to go.

Following a timeout, Scotty Pippen Jr. took the ball the length of the court but as he drove to the basket tried to kick out out as time expired.

Wildens Leveque added 10 for the Gamecocks (10-4, 1-1 Southeastern Conference).

Pippen scored 15 of his 17 in the second half and Jordan Wright had 15 for the Commodores (9-5, 1-1), who had their four-game winning streak snapped.

South Carolina led 34-32 at the half. Four free throws by Pippen had Vanderbilt within 49-48 but Jermaine Couisnard hit a 3 and scored the last seven points in an 8-0 run to make it 57-48 just past the midpoint. A three-point play by Reese produced the big lead at 64-53 with 6:08 to go.

Pippen's jumper pulled Vanderbilt within 69-67 with 1:34 remaining. Devin Carter made a dunk for South Carolina with just under a minute to play but Pippen made two more free throws and it was 71-69 at 40 seconds.

The Gamecocks ran the clock down but missed a 3-pointer and Stute was fouled on the rebound.

South Carolina was only 3 of 17 from 3-point range but shot 55% (28 of 51) overall. The Gamecocks went 13 of 18 from the foul line but Vanderbilt, which shot just 39% despite going 8 of 22 behind the arc, made 26 of 36 free throws.

South Carolina plays at No. 18 Tennessee on Tuesday while Vanderbilt is home against Kentucky.

**KNOXVILLE, Tenn. (AP)** -- Santiago Vescovi scored 14 points to help No. 22 Tennessee overcome a sluggish start and beat South Carolina, 66-46 on Tuesday night.

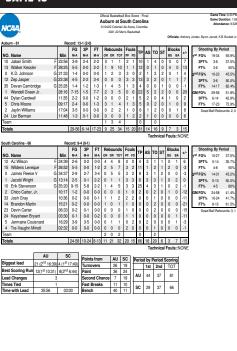
The Volunteers (11-4, 2-2 Southeastern Conference), who live by the 3-point shot, missed their first five attempts and didn't hit their first 3-pointer until 2 minutes were left in the first half. The score was tied at 22 when Tennessee went on a 12-2 run that spilled over into the second half.

Josiah-Jordan James had 11 points and 12 rebounds to aid the Tennessee effort. James hit a 3-pointer at the buzzer to end the first half that gave the Vols a spark. Zakai Zeigler had 11 points and John Fulkerson added 10.

James Reese led the Gamecocks (10-5, 1-2) with 15 points.

#### GAME 13

<u>a Livestats</u>



#### GAME 14

LIVESTATS

NCAA				S	outh	Ca 2 Men	rolin rolin roral 0 22 Me	a a	t Va	nde , Nasi	rbilt								Game Du Attend	e: 11:00 Ali nation: 2:21 ance: 5,581
															Off	icials: 0	Don I	Daily, Oland	is Poole, P	atrick Evans
South Carolina - 72	Re	FG	0-4 (1-1 3P	) FT		hou							_	D.			÷	01		2.4
NO. Name	Min	FG M-A	3P M-A	FT M-A			nds	Fo	uls	TP	AS	то	ST	Blo	CKS	+/-	Ι.	Shootii st FG%	16-25	
										н	_	_		ì		_	13			64.0%
12 AJ Wilson		2-2	0-0	2-2	1	2	3	4	1	6	1	0	1	1	0	0	П	3PT% FT%	1-7	14.3%
15 Wildens Leveque		4-6	0-0	2-2	1		3	5	3	10	1	0	0	1	0	4	н			100%
0 James Reese V (		5-11	1-6	2-3	0	2	2	1	4	13	0	1	0	1	0	5	2	nd FG%	12-26	46.2%
1 Jacobi Wright (		2-4	0-1	0-0	1	2	3	2	0	4	4	3	2	0	1	2		3PT%	2-10	20.0%
10 Erik Stevenson (		4-7	1-4	0-0	0	6	6	3	2	9	3	2	1	0	0	5	П	FT%	12-17	70.6%
5 Jermaine Couisnard	25:17	3-8	1-4	2-4	1	3	4	2	3	9	4	3	2	1	1	0	G	M FG%	28-51	54.9%
14 Brandon Martin	17:31	0-0	0-0	3-4	0	1	1	1	2	3	0	2	1	0	0	1	П	3PT%	3-17	17.6%
23 Devin Carter	14:34	2-4	0-1	1-2	1	2	3	2	1	5	0	4	0	0	1	-10	П	FT%	13-18	72.2%
33 Josh Gray	10:48	2-2	0-0	1-1	0	1	1	2	2	5	0	2	1	1	0	0		Dead	Ball Rebo	unds: 4. 0
24 Keyshawn Bryant	11:43	3-5	0-0	0-0	1	0	1	5	2	6	0	2	1	0	1	-5				
2 Chico Carter, Jr.	09:56	1-2	0-1	0-0	0	1	1	1	0	2	2	1	2	0	0	8				
Team					1	1	2			C		2								
Totals		20 E1	2 17	13-18	7	23	30	28	20	72	15	22	11	5	4	2				
Vanderbilt - 70	Re	cord: 9										_								
	l	FG	3P	FT		bou	nds	Fo	uls	ΤP	AS	то	ST	Blo	CKS	+/-	Н		ng By Po	
NO. Name	Min			M-A	OR						ľ		ĺ.	ì			13	st FG%	10-26	38.5%
	25:52	4-8 2-4	4-7 0-0	7-8	1	3	4	3	5	19	0	1	2	0	1	2	П	3PT%	6-16	37.5%
	P 21:51				2		4		4	7	2	0	1	3	0	4	Н	FT%	6-7	85.7%
2 Scotty Pippen Jr. (		4-11	0-3	9-10	1	2	3	2	7	17	6	7	0	0	2	1	2	nd FG%	8-20	40.0%
3 Rodney Chatman (		0-1	0-0	1-2	0	2	2	2	3	1	1	1	2	0	1	-16		3PT%	2-6	33.3%
4 Jordan Wright (		5-11	4-7	1-2	0	1	1	4	1	15	0	4	3	0	0	8		FT%	20-29	68%
23 Jamaine Mann	17:19	2-5	0-0	5-9	4	2	6	2	7	9	0	2	2	1	0	-3	G	M FG%	18-46	39.1%
5 Shane Dezonie	13:24	0-0	0-0	0-0	1	0	1	0	0	0	2	0	2	0	0	1	П	3PT%	8-22	36.4%
12 Trey Thomas	17:52	0-4	0-4	0-0	0	2	2	0	1	0	1	2	0	0	0	4	П	FT%	26-36	72.2%
0 Tyrin Lawrence	12:13	1-2	0-1	0-0	0	0	0	1	0	2	1	0	1	0	1	-5		Dead	Ball Rebo	unds: 6, 0
15 Terren Frank	02:49	0-0	0-0	0-0	0	0	0	1	0	0	0	0	0	0	0	-6				
Team					0	3	3			0		2								
Totals		18-46	8-22	26-36	9	17	26	20	28	70	13	19	13	4	5	-2				
,											Te	chr	ical	Foul	ls::N	ONE				
USC	Vano	h. 1																		
			oints	from		USC	Van	dy	Pρ	rind	hv F	Perio	d S	corin	ıa					
Biggest lead 11 (2 <sup>nd</sup> 7:18)			urnov	ers	T	24	18	3	Ë		1:		nd	TO						
Best Scoring Run 9(1st 1:16)	6(1 <sup>st</sup> 8:	42) F	Paint			34	20	)	H.		+	_			+					
Lead Changes 1	)	- 5	Secon	d Chan	ce	10	7		ľ	JSC	3	4	38	72						
Times Tied 5		F	ast B	reaks		16	9		t.	-	1.			70	1					
Time with Lead 23:52	12:3	7 E	Bench			30	1		ľ	andy	3	2	38	70						

#### GAME 15

<u> LIVESTATS</u>

NC44 South Carolina - 46					S	outh	al Basi n Car nompso	olin		Tenr	nes	see								Game D Attend	uration: 2 ance: 15,2
South Carolina - 46					01/11		2021-					e, Ter	n.								
		Re	cord: 1	0-5 (1-2	,										On	licials	Chuc	k Jone	s, Steve A	Anderson,	Fed Valen
NO. Name		Min	FG M-A	3P M-A	FT M-A	Re	boun	ds	Fou		P A	AS :	го	ST	Blo	cks BA	<b>*/-</b>	15	Shoot FG%	ing By P	eriod 37.5
12 AJ Wilson	F		0-0	0-0	0-0	0	2	2		1 (	+	0	0	0	0	0	2	П.	3PT%	4-12	33.3
15 Wildens Leve			0-3	0-0	0-0	2	3	5		0 0			3	1	3	1	-12	Ш	FT%	2-6	33.3
0 James Rees			6-11	3-6	0-0	0	5	5		2 1			3	1	0	0	-20	200	FG%	8-25	32.0
5 Jermaine Cor			0-2	0-1	1-2	0	0	0		1 1			4	1	0	1	-11	1	3PT%	2-7	28.6
10 Erik Stevenso	on G		2-10	1-6	0-0	1	5	6	2	0 5	П	2	3	1	0	0	-16		FT%	4-11	36.4
33 Josh Gray		09:53	0-0	0-0	0-1	1	1	2	2	1 0		0	0	0	0	0	-1	GI	AFG%	17-49	34.7
14 Brandon Mari	in	13:50	2-4	0-0	0-0	1	0	1	0	0 4		0	1	0	0	1	-9	Ш	3PT%	6-19	31.6
24 Keyshawn Br	yant	15:21	2-6	0-2	1-1	1	0	1	4	1 5	,	0	4	0	0	0	-11	Ш	FT%	6-17	35.3
1 Jacobi Wright		21:39	2-6	1-3	2-2	0	3	3	0	2 7			2	0	0	0	-9	_	Dead	Ball Reb	ounds: 5
23 Devin Carter		14:10	1-2	1-1	1-5	1	3	4	1	5 4	ı	2	2	2	0	0	2				
55 Ta'Quan Woo	dley	12:38	0-1	0-0	1-2	1	3	4	1	3 1	П	0	0	0	0	0	-14				
4 Tre-Vaughn N	Ainott	01:41	0-0	0-0	0-2	0	0	0	1	1 0	1	0	0	1	0	0	-2				
2 Chico Carter,	Jr.	09:34	2-4	0-0	0-2	0	0	0	1	1 4		0	0	0	0	1	1				
Team			•		•	2	3	5		0		T	1								
Totals			17-49	6-19	6-17	10	28	38	20	8 4	ŝ.	10	23	7	3	4	-20				
			•		•							Te	chn	ical	Fou	ls::N	ONE				
Tennessee - 66		Re	cord: 1	1-4 (2-2 3P	) FT	В	ehou	ndo	Fo	de	_	_			DI	icks			Chant	ina By P	ariod
NO. Name		Min	M-A	M-A	M-A		R DR		PF		P	AS	TO	ST	BS	BA	+/-	15	FG%	9-22	40.9
10 John Fulkers	on F	28:08	5-8	0-0	0-0	1	6	7	3	2 '	10	0	0	0	2	0	22	Ш	3PT%	3-8	37.5
																					-
13 Olivier Nkam	houa F	10:14	2-5	0-0	2-4	1	3	4	4	2	6	1	3	0	0	0	-2	Ш	FT%	9-18	50
<ol> <li>Olivier Nkam</li> <li>Kennedy Cha</li> </ol>			2-5	1-2	2-4 3-8	1		5	0		8	3	3	0	0	0	-2 7	20	FT% FG%	9-18	
	ndler G	25:12					4			7	8							2 <sup>m</sup>			45.5
1 Kennedy Cha 25 Santiago Ves 30 Josiah-Jorda	ndler G covi G	25:12 33:46	2-7 5-12 3-6	1-2 2-9 2-4	3-8 2-5 3-4	1	2 8	5 3 12	0 1 3	7 3 1 2 1	8 14 11	3 5 2	1	2 2 1	0 0 1	2	7 26 19	2 <sup>n</sup>	FG%	15-33	45.5 30.8
1 Kennedy Cha 25 Santiago Ves	ndler G covi G	25:12 33:46	2-7 5-12	1-2	3-8 2-5	1	4 2 8	5	0	7 3 1 2 1	8 14	3	1 4	2	0	2	7 26	ľ	FG% 3PT%	15-33 4-13	45.5 30.8 28.6
1 Kennedy Cha 25 Santiago Ves 30 Josiah-Jorda 33 Uros Plavsic 5 Zakai Zeigler	ndler G covi G	25:12 33:46 32:34 14:47 22:40	2-7 5-12 3-6 0-3 5-8	1-2 2-9 2-4 0-0 1-3	3-8 2-5 3-4 0-2 0-0	1 1 4 1 0	4 2 8 2	5 3 12 3 1	0 1 3 1 2	7 3 1 2 1 1 2 1	8 14 11 0	3 5 2 0 4	1 1 1 2	2 1 1 4	0 0 1 0 0	0 0 1 0	7 26 19 0 23	ľ	FG% 3PT% FT%	15-33 4-13 2-7	45.5° 30.8° 28.6° 43.6° 33.3°
1 Kennedy Cha 25 Santiago Ves 30 Josiah-Jorda 33 Uros Plavsic 5 Zakai Zeigler 24 Justin Powell	indler G covi G n James G	25:12 33:46 32:34 14:47 22:40 19:16	2-7 5-12 3-6 0-3	1-2 2-9 2-4 0-0	3-8 2-5 3-4 0-2	1 4 1	4 2 8 2 1	5 3 12 3	0 1 3 1 2 1	7 3 1 2 1 1 2 1 0	8 14 11 0 11	3 5 2 0 4	1 1 1 2 1	2 1 1	0 0 1 0 0	0 0 1	7 26 19 0	ľ	FG% 3PT% FT% AFG%	15-33 4-13 2-7 24-55	45.5° 30.8° 28.6° 43.6° 33.3°
1 Kennedy Cha 25 Santiago Ves 30 Josiah-Jorda 33 Uros Plavsic 5 Zakai Zeigler 24 Justin Powell 2 Brandon Hun	indler G covi G n James G	25:12 33:46 32:34 14:47 22:40 19:16 02:26	2-7 5-12 3-6 0-3 5-8 0-0 0-1	1-2 2-9 2-4 0-0 1-3 0-0 0-0	3-8 2-5 3-4 0-2 0-0 0-0	1 1 4 1 0 1 0	4 2 8 2 1 1 0	5 3 12 3 1 2 0	0 1 3 1 2 1 0	7 3 1 2 1 1 2 1 0 0	8 14 11 0 11 0	3 5 2 0 4 0	1 4 1 1 2 1 0	2 1 1 4 0	0 0 1 0 0 1	2 0 0 1 0 0	7 26 19 0 23 5 -1	ľ	FG% 3PT% FT% 4 FG% 3PT% FT%	15-33 4-13 2-7 24-55 7-21	45.5 30.8 28.6 43.6 33.3 44.0
1 Kennedy Cha 25 Santiago Ves 30 Josiah-Jorda 33 Uros Plavsic 5 Zakai Zeigler 24 Justin Powell 2 Brandon Hun 12 Victor Balley	indler G covi G n James G tley-Hatfield Jr.	25:12 33:46 32:34 14:47 22:40 19:16 02:26 08:45	2-7 5-12 3-6 0-3 5-8 0-0 0-1 2-5	1-2 2-9 2-4 0-0 1-3 0-0 0-0 1-3	3-8 2-5 3-4 0-2 0-0 0-0	1 1 4 1 0 1 0 0	4 2 8 2 1 1 0 0	5 3 12 3 1 2 0	0 1 3 1 2 1 0	7 3 1 2 1 1 2 1 0 0	8 14 11 0 0 0 6	3 5 2 0 4 0 0	1 4 1 1 2 1 0	2 1 1 4 0	0 0 1 0 0 1 0	2 0 0 1 0 0 0	7 26 19 0 23 5 -1	ľ	FG% 3PT% FT% 4 FG% 3PT% FT%	15-33 4-13 2-7 24-55 7-21 11-25	45.5° 30.8° 28.6° 43.6° 33.3° 44.0°
1 Kennedy Cha 25 Santiago Ves 30 Josiah-Jorda 33 Uros Plavsic 5 Zakai Zeigler 24 Justin Powell 2 Brandon Hun 12 Victor Balley 15 Jahmai Mash	indler G covi G n James G tley-Hatfield Jr.	25:12 33:46 32:34 14:47 22:40 19:16 02:26	2-7 5-12 3-6 0-3 5-8 0-0 0-1	1-2 2-9 2-4 0-0 1-3 0-0 0-0	3-8 2-5 3-4 0-2 0-0 0-0	1 1 4 1 0 1 0 0	4 2 8 2 1 1 0 0	5 3 12 3 1 2 0 0	0 1 3 1 2 1 0	7 3 1 2 1 1 2 1 0 0 1 0	88 84 14 11 11 10 00 00 00	3 5 2 0 4 0	1 4 1 1 2 1 0 0	2 1 1 4 0	0 0 1 0 0 1	2 0 0 1 0 0 0	7 26 19 0 23 5 -1	ľ	FG% 3PT% FT% 4 FG% 3PT% FT%	15-33 4-13 2-7 24-55 7-21 11-25	45.5° 30.8° 28.6° 43.6° 33.3° 44.0°
Kennedy Chs     Santiago Ves     Santiago Ves     Josiah-Jorda     Uros Plavsic     Zakai Zeigler     Justin Powell     Brandon Hun     Victor Bailey     Jahmai Mash Team	indler G covi G n James G tley-Hatfield Jr.	25:12 33:46 32:34 14:47 22:40 19:16 02:26 08:45	2-7 5-12 3-6 0-3 5-8 0-0 0-1 2-5 0-0	1-2 2-9 2-4 0-0 1-3 0-0 0-0 1-3 0-0	3-8 2-5 3-4 0-2 0-0 0-0 1-2 0-0	1 1 4 1 0 1 0 0 0	4 2 8 2 1 1 0 0	5 3 12 3 1 2 0 0 0	0 1 3 1 2 1 0 1 2	7 3 1 2 1 1 2 1 0 0 1 0	8 8 14 14 11 11 11 11 11 11 11 11 11 11 11	3 5 2 0 4 0 0 0	1 4 1 1 2 1 0 0	2 1 1 4 0 0 1	0 0 1 0 0 1 0 0	2 0 0 1 0 0 0 0	7 26 19 0 23 5 -1 -1 2	ľ	FG% 3PT% FT% 4 FG% 3PT% FT%	15-33 4-13 2-7 24-55 7-21 11-25	50° 45.5° 30.8° 28.6° 43.6° 33.3° 44.0° ounds: 5
1 Kennedy Cha 25 Santiago Ves 30 Josiah-Jorda 33 Uros Plavsic 5 Zakai Zeigler 24 Justin Powell 2 Brandon Hun 12 Victor Balley 15 Jahmai Mash	indler G covi G n James G tley-Hatfield Jr.	25:12 33:46 32:34 14:47 22:40 19:16 02:26 08:45	2-7 5-12 3-6 0-3 5-8 0-0 0-1 2-5 0-0	1-2 2-9 2-4 0-0 1-3 0-0 0-0 1-3	3-8 2-5 3-4 0-2 0-0 0-0 1-2 0-0	1 1 4 1 0 1 0 0 0	4 2 8 2 1 1 0 0	5 3 12 3 1 2 0 0	0 1 3 1 2 1 0	7 3 1 2 1 1 2 1 0 0 1 0	8 8 14 14 11 11 11 11 11 11 11 11 11 11 11	3 5 2 0 4 0 0 0	1 4 1 1 2 1 0 0 0 2	2 1 1 4 0 0 1	0 0 1 0 0 0 0	2 0 0 1 0 0 0 0 0 0 3	7 26 19 0 23 5 -1 -1 2	ľ	FG% 3PT% FT% 4 FG% 3PT% FT%	15-33 4-13 2-7 24-55 7-21 11-25	45.5° 30.8° 28.6° 43.6° 33.3° 44.0°
Kennedy Chs     Santiago Ves     Santiago Ves     Josiah-Jorda     Uros Plavsic     Zakai Zeigler     Justin Powell     Brandon Hun     Victor Baley     Jahmai Mash Team	ndler G covi G n James G tiley-Hatfield Jr. sack	25:12 33:46 32:34 14:47 22:40 19:16 02:26 08:45 02:12	2-7 5-12 3-6 0-3 5-8 0-0 0-1 2-5 0-0	1-2 2-9 2-4 0-0 1-3 0-0 0-0 1-3 0-0	3-8 2-5 3-4 0-2 0-0 0-0 1-2 0-0	1 1 4 1 0 1 0 0 0 0 0 2	4 2 8 2 1 1 0 0 0 1 ! 28	5 3 12 3 1 2 0 0 0 3 40	0 1 3 1 2 1 0 1 2	7 3 1 2 1 1 2 1 0 0 1 0	8 8 14 14 11 11 11 11 11 11 11 11 11 11 11	3 5 2 0 4 0 0 0	1 4 1 1 2 1 0 0 0 2	2 1 1 4 0 0 1	0 0 1 0 0 0 0	2 0 0 1 0 0 0 0 0 0 3	7 26 19 0 23 5 -1 -1 2	ľ	FG% 3PT% FT% 4 FG% 3PT% FT%	15-33 4-13 2-7 24-55 7-21 11-25	45.5° 30.8° 28.6° 43.6° 33.3° 44.0°
Kennedy Chs     Santiago Ves     Santiago Ves     Josiah-Jorda     Uros Plavsic     Zakai Zeigler     Zustin Powell     Brandon Hun     Victor Bailey     Jahmai Mash Team  Totals	ndler G covi G n James G ttley-Hatfield Jr. ack	25:12 33:46 32:34 14:47 22:40 19:16 02:26 08:45 02:12	2-7 5-12 3-6 0-3 5-8 0-0 0-1 2-5 0-0	1-2 2-9 2-4 0-0 1-3 0-0 1-3 0-0 1-3 0-0	3-8 2-5 3-4 0-2 0-0 0-0 1-2 0-0	1 1 4 1 0 1 0 0 0 0 0 2	4 2 8 2 1 1 0 0 0 1 2 2 2 1 2 2 2 2 2 3 2 3 2 3 3 4 3 4 3 3 3 3 3 3	5 3 12 3 1 2 0 0 0 3 40	0 1 3 1 2 1 0 1 2	7 3 1 2 1 1 2 1 0 0 1 0 0 1	8 14 11 00 01 00 06 00 00	3 5 2 0 4 0 0 0	1 4 1 1 2 1 0 0 0 2 15	2 1 1 4 0 0 1 1 11 ical	0 0 1 0 0 1 0 0 0	2 0 0 1 0 0 0 0 0	7 26 19 0 23 5 -1 -1 2	ľ	FG% 3PT% FT% 4 FG% 3PT% FT%	15-33 4-13 2-7 24-55 7-21 11-25	45.5° 30.8° 28.6° 43.6° 33.3° 44.0°
Kennedy Chs     Samlago Ves     Samlago Ves     Josiah-Jorda     Uros Plavsic     Zakai Zeigler     Justin Powell     Brandon Hun     Victor Bailey     Team     Totals  Biggest lead	ndler G cowi G n James G titley-Hatfield Jr. aack USC 6 (1st 15:35)	25:12 33:46 32:34 14:47 22:40 19:16 02:26 08:45 02:12 TENI	2-7 5-12 3-6 0-3 5-8 0-0 0-1 2-5 0-0 24-55	1-2 2-9 2-4 0-0 1-3 0-0 1-3 0-0 7-21	3-8 2-5 3-4 0-2 0-0 0-0 1-2 0-0	1 1 4 1 0 1 0 0 0 0 0 2	4 2 8 2 1 1 0 0 0 1 1 2 2 1 1 1 0 0 1 1 1 1 1	5 3 12 3 1 2 0 0 0 3 40	0 1 3 1 2 1 0 1 2 18	7 3 1 2 1 1 2 1 0 0 1 0 0 1	8 14 11 00 01 00 06 00 00	3 5 2 0 4 0 0 0 0	1 4 1 1 2 1 0 0 0 2 15	2 1 1 4 0 0 1 1 11 ical	0 0 1 0 0 1 0 0 0	2 0 0 1 0 0 0 0 0 3	7 26 19 0 23 5 -1 -1 2	ľ	FG% 3PT% FT% 4 FG% 3PT% FT%	15-33 4-13 2-7 24-55 7-21 11-25	45.5° 30.8° 28.6° 43.6° 33.3° 44.0°
Kennedy Chs     Santiago Ves     Santiago Ves     Josak-Jorda     Uros Plavsic     Zakai Zeigler     Justin Powel     Brandon Hun     Victor Bailey     Totals  Biggest lead  Best Scoring Run	ndler G covi G h James G ttey-Hatfield Jr. aack  USC 6 (1st 15:35) 8 (1st 15:35)	25:12 33:46 32:34 14:47 22:40 19:16 02:26 08:45 02:12 TENI	2-7 5-12 3-6 0-3 5-8 0-0 0-1 2-5 0-0 24-55	1-2 2-9 2-4 0-0 1-3 0-0 0-0 1-3 0-0 7-21 Points	3-8 2-5 3-4 0-2 0-0 0-0 1-2 0-0 11-25 3 from	1 1 4 1 0 1 0 0 0 0 2 5 12	4 2 8 2 1 1 0 0 0 1 1 28	5 3 12 3 1 2 0 0 0 0 3 40	0 1 3 1 2 1 0 1 2 1 8	7 3 1 2 1 1 1 0 0 0 1 0	8 14 11 00 01 00 06 00 00	3 5 2 0 4 0 0 0 0 0	1 4 1 1 2 1 0 0 0 2 15 chn	2 1 1 4 0 0 1 1 11 ical	0 0 1 0 0 1 0 0 0 4	2 0 0 1 0 0 0 0 0 0	7 26 19 0 23 5 -1 -1 2	ľ	FG% 3PT% FT% 4 FG% 3PT% FT%	15-33 4-13 2-7 24-55 7-21 11-25	45.5° 30.8° 28.6° 43.6° 33.3° 44.0°
Kennedy Chs     Samlago Ves     Samlago Ves     Josiah-Jorda     Uros Plavsic     Zakai Zeigler     Justin Powell     Brandon Hun     Victor Bailey     Team     Totals  Biggest lead	ndler G cowi G n James G titley-Hatfield Jr. aack USC 6 (1st 15:35)	25:12 33:46 32:34 14:47 22:40 19:16 02:26 08:45 02:12 TENI 22 (2 <sup>rd</sup> (7) 7(2 <sup>rd</sup> 18	2-7 5-12 3-6 0-3 5-8 0-0 0-1 2-5 0-0 24-55	1-2 2-9 2-4 0-0 1-3 0-0 1-3 0-0 7-21	3-8 2-5 3-4 0-2 0-0 0-0 1-2 0-0 11-25 3 from	1 1 4 1 0 0 1 1 0 0 0 0 2 2 5 12	4 2 8 2 1 1 0 0 0 1 1 2 2 1 1 1 0 0 1 1 1 1 1	5 3 12 3 1 2 0 0 0 0 3 40	0 1 3 1 2 1 0 1 2 18	7 3 1 2 1 1 2 1 0 0 0 1 0 Per	8 14 11 00 11 00 00 66 00 00	3 5 2 0 4 0 0 0 0 15 Te	1 4 1 1 2 1 0 0 0 2 15 chn	2 2 1 1 4 0 0 0 1 1 11 ical	0 0 1 0 0 1 0 0 0 0 0	2 0 0 1 0 0 0 0 0 0 0 T	7 26 19 0 23 5 -1 -1 2	ľ	FG% 3PT% FT% 4 FG% 3PT% FT%	15-33 4-13 2-7 24-55 7-21 11-25	45.5 30.8 28.6 43.6 33.3 44.0





#### GAME 16 (10-6, 1-3 SEC)

Columbia, S.C. Colonial Life Arena Jan. 15, 2022

Chico Carter scores 12 off bench to lead team

COLUMBIA (AP) -- Phlandrous Fleming Jr. and Kowacie Reeves scored 14 points each and Florida beat South Carolina 71-63 on Saturday for its first Southeastern Conference win of the season.

Colin Castleton added 10 points, 10 points fewer than his average in conference play, but had a career-tying eight blocks plus seven rebounds. Florida (10-6, 1-3) avoided its its first 0-4 SEC start since 1950.

Chico Carter Jr. scored 12 points and Erik Stevenson added 10 for the Gamecocks (10-6, 1-3).

In its three SEC losses - all against teams ranked in the top 15 - Florida shot 40%. Against the Gamecocks, the Gators shot 55% to 35% for South Carolina.

South Carolina, which trailed by 13 after CJ Felder sparked an 8-0 Gators run with a pair of dunks, got within six after a Carter 3-pointer with 1:14 remaining. Florida ran the shot clock down then Reeves saved a rebound as he flew out of bounds. South Carolina was forced to foul and Tyree Appleby made two free throws before a final Castleton block - Florida's 11th of the

The Gamecocks only lead was 2-0. Two turnovers and three missed shots by the Gamecocks helped Florida go on a 9-0 run and take the game's first double-digit lead at 21-10 with Elijah Kennedy capping the spurt with five points, including a 3-pointer. The lead reached 14 before South Carolina scored the final five points, including a Jacobi Wright 3-pointer to close within 36-28.







Bud Walton Arena Jan. 18, 2022 Devin Carter scores 20 in first career start





66

#### GAME 18 (11-7, 2-4 SEC)

Columbia, S.C. Colonial Life Arena Jan. 22, 2022 Gamecocks use 24-0 run in second half to spark victory

FAYETTEVILLE, Ark. (AP) -- Jaylin Williams scored a career-high 19 points, JD Notae added 17 and Arkansas cruised to a 75-59 victory over South Carolina on Tuesday night.

It was the third consecutive win for Arkansas (13-5, 3-3 Southeastern Conference), yet it ended a string of 1,092 games with at least one made 3-pointer. The last time the Razorbacks didn't hit a 3 was when they went 0 of 2 at Texas on Jan. 7, 1989.

Arkansas was 0 of 11 from distance but shot 24 of 59 (41%) overall from the field against the Gamecocks.

The Razorbacks trailed by seven points at halftime but opened the second on an 18-3 run, shooting 8 of 16 from the floor for a 51-41 lead. Au'Diese Toney scored six points and Williams added four during the stretch.

South Carolina missed its first 11 field goals after the break before Devin Carter's jumper and later a free throw made it 51-46 with 10:25 left, but the Gamecocks didn't get closer.

Toney finished with 13 points and Stanley Umude added 12 for the Razorbacks, who shot 15 of 30 from the floor in the second half and 27 of 33 (82%) overall from the free-throw line.

Carter scored 20 points to lead South Carolina (10-7, 1-4), which has lost three straight. The Gamecocks shot 44% (14 of 32) in the first half but just 22% (6 of 27) in the second. James Reese V scored 10

Arkansas coach Eric Musselman sat out a second game recovering from last Thursday's left shoulder surgery.

South Carolina hosts Georgia (5-12, 0-4) on Saturday. Arkansas is at home against Mississippi (9-8, 1-4) on Saturday.

COLUMBIA (AP) -- Keyshawn Bryant keyed a 24-0 run by scoring 12 of his 19 points as South Carolina rallied past Georgia 83-66 on Saturday.

On a three-game losing streak coming into the contest, the senior forward promised that the team was "gonna figure this out." The solution came together midway through the

Christian Wright hit two free throws with 10:39 left to put Georgia up, 60-53, but Bryant answered with a free throw and a three-point play to kickstart a 24-0 run. He added a second three-point play, a 3-pointer and a jumper to score half the run himself, putting the Gamecocks well in front, 77-60.

Jermaine Couisnard, who has missed time with an ankle injury and ineffective at times since his return, found his rhythm, scoring 10 of his 15 points in the second half and giving the Gamecocks their first lead since early in the first half with back-to-back transition layups to go up 61-60. He added a 3-pointer off a feed from Bryant for a 67-60 advantage.

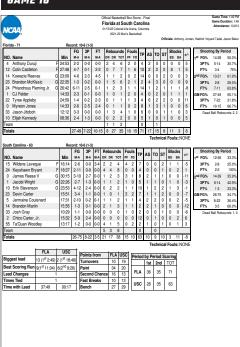
Erik Stevenson led South Carolina (11-7, 2-4) with 20 points, hitting 3 of 7 from beyond the arc and 5 of 6 from the line.

Georgia (5-14, 0-6) built a six-point lead in the first half, 42-36, but managed just 24 points after intermission and suffered its eighth straight loss and 11th straight loss in its series with the Gamecocks.

Braelen Bridges paced Georgia with 20 points, hitting 8 of 11 from the floor. Noah Baumann hit 3 of 12 shots from behind the arc and finished with 14 points and Christian Wright hit 10 of 12 from the free throw line off the Bulldogs' bench to add 10 points.

#### **GAME 16**

**LIVESTATS** 



#### GAME 17

<u>LIVESTATS</u>

					_				kethall													me: 6:00 Pf
									rolin													ination: 210 ince: 19.20
NC	221					01/1			lation A 22 Mor				a, Ark.									
							•	1021-2	22 Mgr	rs Ba	SAGE	es.					official	s: Doc	Daily F	tatink Fi	rons Joth	ev Anderso
outh	Carolina - 59		Re	cord: 10	l-7 (1-4	0													y			,,
			П	FG	3P	FT	Rel	bour	nds	For	uls					Blo	cks		- :	Shootii	ng By Po	eriod
NO.	Name		Min	M-A	M-A	M-A	OR	DR	TOT	PF	FD	TP	AS	TO	ST	BS	ВА	+/-	150	FG%	14-32	43.8%
15	Wildens Levec	oue f	10:08	0-2	0-0	1-2	2	1	3	3	1	1	0	1	0	0	0	-13		3PT%	6-13	46.2%
24	Keyshawn Bry	ant B	20:58	2-5	0-1	1-1	1	1	2	2	1	5	1	1	1	0	0	-21		FT%	6-10	60%
0	James Reese	٧ (	32:40	3-9	3-7	1-2	0	3	3	3	3	10	3	0	1	1	2	-13	ond	FG%	6-27	22.2%
10	Erik Stevensor	n (	26:09	1-12	1-7	0-0	0	0	0	3	0	3	1	3	1	0	2	-27	Γ.	3PT%	1-10	10.0%
23	Devin Carter		30:59	6-14	3-5	5-10	3	3	6	1		20	1	6	2	1	1	-23		FT%	6-14	42.9%
55	Ta'Quan Wood	dey	12:32	1-2	0-0	0-0	1	0	1	3	1	2	0	2	0	1	0	-4	GM	FG%	20-59	33.9%
1	Jacobi Wright		21:07	0-1	0-1	0-0	0	3	3	1	1	0	3	2	0	0	0	18		3PT%	7-23	30.4%
14	Brandon Marti	n	12:51	3-5	0-1	1-1	1	3	4	3	1	7	0	0	0	0	0	-7		FT%	12-24	50.0%
33	Josh Gray		19:10	4-6	0-0	0-4	5	6	11	2	3	8	1	0	0	0	0	7		Dead	Ball Rebo	ounds: 6, 2
2	Chico Carter, .	Jr.	13:26	0-3	0-1	3-4	0	1	1	1	2	3	1	2	2	0	0	3				
Tean	n		•				2	0	2			0		1								
	lo.			20-59	7,23	12-24	15	21	36	22	10	59	11	18	7	3	5					
rota																		-16				
ıota	19			_0 03	1 20	12.24	10		30	ш	19	33	_	-	_	_	-					
	sas - 75		Re				10		30	22	19	33	_	-	_	_	s::N					
			Re	cord: 13				hou			19		Te	chni	ical	Foul	-	ONE		Shootii	na By Pe	eriod
lrkan			Re	cord: 13	1-5 (3-3	0	Re		nds	Fo		TP	_	chni	_	Foul	ls::N			Shootii	ng By Po	eriod 31.0%
urkan	sas - 75			cord: 13	-5 (3-3 3P	FT	Re	bou	nds	Fo	uls		Te	chni	ical	Foul	ls::N	ONE	1 <sup>st</sup>			
lrikan NO.	sas - 75 Name		Min 31:01	FG M-A	-5 (3-3 3P M-A	FT M-A	Re	bou or	nds TOT	Fo	uls FD	TP	AS	TO	ical ST	Foul Blc BS	is::Ni	one +/-	158	FG%	9-29	31.0%
NO.	sas - 75 Name Trey Wade	s 6	Min 31:01	FG M-A 2-4	3P M-A 0-1	FT M-A 1-1	Re or	bou DR	nds TOT 4	Fo PF	uls FD	TP 5	AS 0	TO 2	ST 0	Blc BS 0	ls::Nicks BA	+/- 17	1 <sup>58</sup>	FG% 3PT%	9-29 0-7	31.0%
NO.	sas - 75 Name Trey Wade Jaylin Williams	s 6	Min 31:01 26:20 30:45	FG M-A 2-4 5-11	3P M-A 0-1 0-1	FT M-A 1-1 9-10	Re or 3	bou or 1 6	nds TOT 4	Fo PF 1	uls FD 2	<b>TP</b> 5 19	AS 0 2	TO 2	ST 0	Blc BS 0	ls::Nicks BA 0	+/- 17 24	1 <sup>st</sup>	FG% 3PT% FT%	9-29 0-7 15-17	31.0% 0.0% 88.2%
NO. 3 10 0	sas - 75 Name Trey Wade Jaylin Williams Stanley Umud	s I le C	Min 31:01 26:20 30:45	FG M-A 2-4 5-11 4-8	3P M-A 0-1 0-1 0-2	FT M-A 1-1 9-10 4-6	Re or 3 3	bou DR 1 6	nds 101 4 9 6	Fo PF 1 4 3	uls FD 2 6	TP 5 19	AS 0 2 0	TO 2 0 1	ST 0 1 2	Blc BS 0 0 2	ls::Ni lcks BA 0 0	+/- 17 24 17	1 <sup>st</sup>	FG% 3PT% FT% FG%	9-29 0-7 15-17 15-30	31.0% 0.0% 88.2% 50.0%
NO. 3 10 0 1 5	Name Trey Wade Jaylin Williams Stanley Umud JD Notae	s fi le C ey C	Min 31:01 26:20 30:45 29:34	FG M-A 2-4 5-11 4-8 5-12	3P M-A 0-1 0-1 0-2 0-3	FT M-A 1-1 9-10 4-6 7-8	Re or 3 3 1	bou pr 1 6 5	nds TOT 4 9 6 7	Fo PF 1 4 3	uls FD 2 6 3	TP 5 19 12 17	AS 0 2 0 5	TO 2 0 1	ST 0 1 2	Blc BS 0 0 2 3	ls::Ni lcks BA 0 0 0	+/- 17 24 17 31	1 <sup>st</sup>	FG% 3PT% FT% FG% 3PT%	9-29 0-7 15-17 15-30 0-4	31.0% 0.0% 88.2% 50.0% 0.0%
NO. 3 10 0 1 5	Name Trey Wade Jaylin Williams Stanley Umud JD Notae Au'Diese Tone	s fi le C ey C	Min 31:01 26:20 30:45 29:34 33:26	FG M-A 2-4 5-11 4-8 5-12 5-12	3P M-A 0-1 0-1 0-2 0-3 0-1	FT M-A 1-1 9-10 4-6 7-8 3-4	Re or 3 3 1 1 5	bou DR 1 6 5 6 3	nds TOT 4 9 6 7	F0 PF 1 4 3 4 2	uls FD 2 6 3 5	TP 5 19 12 17	AS 0 2 0 5	TO 2 0 1 4 1	ST 0 1 2 1 3	Blc BS 0 0 2 3 0	cks BA 0 0 0 1	+/- 17 24 17 31 7	1 <sup>st</sup> 2 <sup>nd</sup>	FG% 3PT% FT% FG% 3PT% FT%	9-29 0-7 15-17 15-30 0-4 12-16	31.0% 0.0% 88.2% 50.0% 0.0% 75%
NO. 3 10 0 1 5 4	Name Trey Wade Jaylin Williams Stanley Umud JD Notae Au'Diese Tone Davonte Davis	s fi le C cay C	Min 31:01 26:20 30:45 329:34 33:26 31:36	FG M-A 2-4 5-11 4-8 5-12 5-12 3-8	3P MA 0-1 0-1 0-2 0-3 0-1 0-2	FT M-A 1-1 9-10 4-6 7-8 3-4 1-2	Re or 3 3 1 1 5	DR 1 6 5 6 3 4	nds TOT 4 9 6 7 8 5	F0 PF 1 4 3 4 2 4	2 6 3 5 1	TP 5 19 12 17 13 7	AS 0 2 0 5 1 0	TO 2 0 1 4 1 1 1	ST 0 1 2 1 3 0	Blc BS 0 0 2 3 0	0 0 0 1 1	+/- 17 24 17 31 7	1 <sup>st</sup>   2 <sup>nd</sup>	FG% 3PT% FT% FG% 3PT% FT%	9-29 0-7 15-17 15-30 0-4 12-16 24-59	31.0% 0.0% 88.2% 50.0% 0.0% 75% 40.7%
NO. 3 10 0 1 5 4 11 23	Name Trey Wade Jaylin Williams Stanley Umud JD Notae Au'Diese Tone Davonte Davis Chris Lykes	s file Constant Const	Min 26:20 30:45 329:34 33:26 31:36 11:35	FG M-A 2-4 5-11 4-8 5-12 5-12 3-8 0-2	0-1 0-1 0-2 0-3 0-1 0-2 0-3	FT M-A 1-1 9-10 4-6 7-8 3-4 1-2 2-2	Re or 3 3 1 1 5 1 0	DR 1 6 5 6 3 4 1	nds TOT 4 9 6 7 8 5	F0 PF 1 4 3 4 2 4	uls FD 2 6 3 5 3	5 19 12 17 13 7	AS 0 2 0 5 1 0 0	TO 2 0 1 4 1 1 1 1	ST 0 1 2 1 3 0 0	Blc 88 0 0 2 3 0 0 0 0	0 0 0 0 1 1	+/- 17 24 17 31 7 -2	1 <sup>st</sup>   2 <sup>nd</sup>	FG% 3PT% FT% FG% 3PT% FG% 3PT%	9-29 0-7 15-17 15-30 0-4 12-16 24-59 0-11 27-33	31.0% 0.0% 88.2% 50.0% 0.0% 75% 40.7% 0.0% 81.8%
NO. 3 10 0 1 5 4 11 23	Name Trey Wade Jaylin Williams Stanley Umud JD Notae Au'Diese Tone Davonte Davis Chris Lykes Connor Vanov Jaxson Robins	s file Constant Const	Min 26:20 30:45 329:34 33:26 31:36 11:35 02:03	FG M-A 2-4 5-11 4-8 5-12 5-12 3-8 0-2 0-2	0-1 0-1 0-2 0-3 0-1 0-2 0-1 0-0	FT M-A 1-1 9-10 4-6 7-8 3-4 1-2 2-2 0-0	Re 08 3 1 1 5 1 0 0	bou DR 1 6 5 6 3 4 1	nds TOT 4 9 6 7 8 5 1 0	Fo pr 1 4 3 4 2 4 1 0	uls FD 2 6 3 5 3 1 2 0	TP 5 19 12 17 13 7 2 0	AS 0 2 0 5 1 0 0 0	TO 2 0 1 4 1 1 1 0 0	ST 0 1 2 1 3 0 0 0	Blc BS 0 0 2 3 0 0 0 0 0 0	0 0 0 1 1 0 0 0 0 0 0 0 0 0 0 0 0 0 0 0	+/- 17 24 17 31 7 -2 -4	1 <sup>st</sup>   2 <sup>nd</sup>	FG% 3PT% FT% FG% 3PT% FG% 3PT%	9-29 0-7 15-17 15-30 0-4 12-16 24-59 0-11 27-33	31.0% 0.0% 88.2% 50.0% 0.0% 75% 40.7% 0.0% 81.8%
NO. 3 10 0 1 5 4 11 23 14	Name Trey Wade Jaylin Williams Stanley Umud JD Notae Au'Diese Tone Davonte Davis Chris Lykes Connor Vanov Javason Robins	s file Constant Const	Min 26:20 30:45 329:34 33:26 31:36 11:35 02:03	FG M-A 2-4 5-11 4-8 5-12 5-12 3-8 0-2 0-2 0-0	M-A 0-1 0-2 0-3 0-1 0-2 0-3 0-1 0-2 0-1 0-0	FT M-A 1-1 9-10 4-6 7-8 3-4 1-2 2-2 0-0	Re OR 3 3 1 1 5 1 0 0 0 0 0	DR 1 6 5 6 3 4 1 0 1	nds TOT 4 9 6 7 8 5 1 0 1	F0 PF 1 4 3 4 2 4 1 0 0	uls FD 2 6 3 5 3 1 2 0	5 19 12 17 13 7 2 0	AS 0 2 0 5 1 0 0 0	TO 2 0 1 4 1 1 1 0 0	ST 0 1 2 1 3 0 0 0	Blc BS 0 0 2 3 0 0 0 0 0 0	0 0 0 1 1 0 0 0 0 0 0 0 0 0 0 0 0 0 0 0	+/- 17 24 17 31 7 -2 -4 -5	1 <sup>st</sup>   2 <sup>nd</sup>	FG% 3PT% FT% FG% 3PT% FG% 3PT%	9-29 0-7 15-17 15-30 0-4 12-16 24-59 0-11 27-33	31.0% 0.0% 88.2% 50.0% 75% 40.7% 0.0%
NO. 3 10 0 1 5 4 11 23 14	Name Trey Wade Jaylin Williams Stanley Umud JD Notae Au'Diese Tone Davonte Davis Chris Lykes Connor Vanov Javason Robins	s file Constant Const	Min 26:20 30:45 329:34 33:26 31:36 11:35 02:03	FG M-A 2-4 5-11 4-8 5-12 5-12 3-8 0-2 0-2 0-0	M-A 0-1 0-2 0-3 0-1 0-2 0-3 0-1 0-2 0-1 0-0	FT M-A 1-1 9-10 4-6 7-8 3-4 1-2 2-2 0-0 0-0	Re OR 3 3 1 1 5 1 0 0 0 0 0	DR 1 6 5 6 3 4 1 0 1 2	nds TOT 4 9 6 7 8 5 1 0 1 2	F0 PF 1 4 3 4 2 4 1 0 0	ED 2 6 3 5 3 1 2 0 0	TP 5 19 12 17 13 7 2 0 0	AS 0 2 0 5 1 0 0 0 0 0 8	TO 2 0 1 1 1 1 0 0 1 1 1 1 1 1	ST 0 1 2 1 3 0 0 0 0 7	Blc 88 0 0 0 2 3 0 0 0 0 0 0 0	0 0 0 1 1 1 0	+/- 17 24 17 31 7 -2 -4 -5 -5	1 <sup>st</sup>   2 <sup>nd</sup>	FG% 3PT% FT% FG% 3PT% FG% 3PT%	9-29 0-7 15-17 15-30 0-4 12-16 24-59 0-11 27-33	31.0% 0.0% 88.2% 50.0% 0.0% 75% 40.7% 0.0% 81.8%
NO. 3 10 0 1 5 4 11 23 14	Name Trey Wade Jaylin Williams Stanley Umud JD Notae Au'Diese Tone Davonte Davis Chris Lykes Connor Vanov Javason Robins	s fi le C c cy C s	Min 31:01 26:20 30:45 32:34 33:26 31:36 11:35 02:03 03:40	FG M-A 2-4 5-11 4-8 5-12 5-12 3-8 0-2 0-2 0-0	3P M-A 0-1 0-2 0-3 0-1 0-2 0-1 0-0 0-0	FT MA 1-1 9-10 4-6 7-8 3-4 1-2 2-2 0-0 0-0	Re on 3 3 1 1 5 1 0 0 0 0 14	bou 08 1 6 5 6 3 4 1 0 1 2	nds TOT 4 9 6 7 8 5 1 0 1 2 43	Fo pr 1 4 3 4 2 4 1 0 0	ED 2 6 3 5 3 1 2 0 0	TP 5 19 12 17 13 7 2 0 0	AS 0 2 0 5 1 0 0 0 0 0 8	TO 2 0 1 1 1 1 0 0 1 1 1 1 1 1	ST 0 1 2 1 3 0 0 0 0 7	Blc 88 0 0 0 2 3 0 0 0 0 0 0 0	0 0 0 1 1 1 0 0 0 3	+/- 17 24 17 31 7 -2 -4 -5 -5	1 <sup>st</sup>   2 <sup>nd</sup>	FG% 3PT% FT% FG% 3PT% FG% 3PT%	9-29 0-7 15-17 15-30 0-4 12-16 24-59 0-11 27-33	31.0% 0.0% 88.2% 50.0% 0.0% 75% 40.7% 0.0% 81.8%
NO. 3 10 0 1 5 4 11 23 14 Tean	Name Trey Wade Jaylin Williams Stanley Umud Jo Notae Au/Diese Tone Davonte Davice Connor Vanov Jaxson Robins In	s file Co	Min 26:20 30:45 32:26 31:36 31:36 11:35 02:03 03:40	FG M-A 2-4 5-11 4-8 5-12 5-12 3-8 0-2 0-2 0-0	M-A 0-1 0-2 0-3 0-1 0-2 0-3 0-1 0-2 0-1 0-0	FT MA 1-1 9-10 4-6 7-8 3-4 1-2 2-2 0-0 0-0	Re on 3 3 1 1 5 1 0 0 0 0 14	DR 1 6 5 6 3 4 1 0 1 2	nds TOT 4 9 6 7 8 5 1 0 1 2 43	Fo pr 1 4 3 4 2 4 1 0 0	2 6 3 5 3 1 2 0 0	5 19 12 17 13 7 2 0 0 0 75	AS 0 2 0 5 1 0 0 0 0 0 8	TO 2 0 1 1 1 1 0 0 1 1 1 1 1 cchni	ST 0 1 2 1 3 0 0 0 0 7 ical	Blc 88 0 0 2 3 0 0 0 0 0 0 5 Foul	0 0 0 0 1 1 0 0 0 0 0 0 0 0 0 0 0 0 0 0	+/- 17 24 17 31 7 -2 -4 -5 -5	1 <sup>st</sup>   2 <sup>nd</sup>	FG% 3PT% FT% FG% 3PT% FG% 3PT%	9-29 0-7 15-17 15-30 0-4 12-16 24-59 0-11 27-33	31.0% 0.0% 88.2% 50.0% 0.0% 75% 40.7% 0.0% 81.8%
NO. 3 10 0 1 5 4 11 23 14 Tean Tota	Name Trey Wade Jaylin Williams Stanley Umud Jo Notae Au/Diese Tone Davonte Davior Chris Lykes Connor Vanov Jaxson Robini n Is	s file Co	Min 26:20 30:45 32:36 31:36 11:35 02:03 03:40	FG M-A 2-4 5-11 4-8 5-12 5-12 3-8 0-2 0-2 0-0	3P M-A 0-1 0-2 0-3 0-1 0-2 0-1 0-0 0-0	FT M-A 1-1 9-10 4-6 7-8 3-4 1-2 2-2 0-0 0-0	Re on 3 3 1 1 5 1 0 0 0 0 14	bou 08 1 6 5 6 3 4 1 0 1 2	nds TOT 4 9 6 7 8 5 1 0 1 2 43	F0 PF 1 4 3 4 2 4 1 0 0	2 6 3 5 3 1 2 0 0	5 19 12 17 13 7 2 0 0 0 75	AS 0 2 0 5 1 0 0 0 0 0 8 Te	TO 2 0 1 1 1 1 0 0 1 1 1 1 1 cchni	ST 0 1 2 1 3 0 0 0 0 0 1 I Sc	Blc 88 0 0 2 3 0 0 0 0 0 0 5 Foul	0 0 0 0 1 1 0 0 0 3 ls::N	+/- 17 24 17 31 7 -2 -4 -5 -5	1 <sup>st</sup>   2 <sup>nd</sup>	FG% 3PT% FT% FG% 3PT% FG% 3PT%	9-29 0-7 15-17 15-30 0-4 12-16 24-59 0-11 27-33	31.0% 0.0% 88.2% 50.0% 0.0% 75% 40.7% 0.0% 81.8%
NO. 3 10 0 1 5 4 11 23 14 Tean Tota	Name Trey Wade Jaylin Williams Stanley Umud Jo Notae Au/Diese Tone Davonte Davice Connor Vanov Jaxson Robins Is	S 6 6 C C C C C C C C C C C C C C C C C	Min 26:20 30:45 32:26 31:36 31:36 11:35 02:03 03:40	FG M-A 2-4 5-11 4-8 5-12 5-12 3-8 0-2 0-2 0-0 24-59	0-1 0-1 0-2 0-3 0-1 0-2 0-1 0-0 0-0	FT M-A 1-1 9-10 4-6 7-8 3-4 1-2 2-2 0-0 0-0	Re on 3 3 1 1 5 1 0 0 0 0 14	bou DR 1 6 5 6 3 4 1 0 1 2 29	nds TOT 4 9 6 7 8 5 1 0 1 2 43	FO PF 1 4 3 4 2 4 1 0 0 19	puls 2 6 3 5 3 1 2 0 0 Peri	TP 5 19 12 17 13 7 2 0 0 75	AS 0 2 0 5 1 0 0 0 0 0 8 Te	TO 2 0 1 4 1 1 1 0 0 1 1 1 1 1 1 1 1 1 1 1 1	ST 0 1 2 1 3 0 0 0 0 7 ical	Blc   BS   0   0   2   3   0   0   0   0     5     Foul   TOT	0 0 0 0 1 1 0 0 0 3 ls::N	+/- 17 24 17 31 7 -2 -4 -5 -5	1 <sup>st</sup>   2 <sup>nd</sup>	FG% 3PT% FT% FG% 3PT% FG% 3PT%	9-29 0-7 15-17 15-30 0-4 12-16 24-59 0-11 27-33	31.0% 0.0% 88.2% 50.0% 0.0% 75% 40.7% 0.0% 81.8%
NO. 3 10 0 1 5 4 11 23 14 Team Tota	Name Trey Wade Jaylin Williams Stanley Umud Jo Notae Au/Diese Tone Davonte Davice Connor Vanov Jaxson Robins Is	S 6 6 C C C C C C C C C C C C C C C C C	Min 26:20 30:45 32:34 33:26 31:36 11:35 02:03 03:40 ARK 7 (2 <sup>nd</sup> 1:	FG M-A 2-4 5-11 4-8 5-12 3-8 0-2 0-2 0-0 24-59	0-5 (3-3 3P M-A 0-1 0-2 0-3 0-1 0-2 0-1 0-0 0-0 0-0	FT M-A 1-1 9-10 4-6 7-8 3-4 1-2 2-2 0-0 0-0	Re OR 3 3 1 1 5 1 0 0 0 14	DR 1 6 5 6 3 4 1 0 1 2 29 JSC 10	nds TOT 4 9 6 7 8 5 1 0 1 2 43	FO PF 1 4 3 4 2 4 1 0 0 19	2 6 3 5 3 1 2 0 0	TP 5 19 12 17 13 7 2 0 0 75	AS 0 2 0 5 1 0 0 0 0 0 8 Te	TO 2 0 1 4 1 1 0 0 1 1 1 1 echni	ST 0 1 2 1 3 0 0 0 0 7 ical	Blc 88 0 0 0 2 3 0 0 0 0 0 0 Foul	0 0 0 0 1 1 0 0 0 3 ls::N	+/- 17 24 17 31 7 -2 -4 -5 -5	1 <sup>st</sup>   2 <sup>nd</sup>	FG% 3PT% FT% FG% 3PT% FG% 3PT%	9-29 0-7 15-17 15-30 0-4 12-16 24-59 0-11 27-33	31.0% 0.0% 88.2% 50.0% 0.0% 75% 40.7% 0.0% 81.8%
NO. 3 10 0 1 5 4 11 23 14 Team Tota Bigg	Name Trey Wade Jayin Williams Strafey Umud JD Notae AurDiese Tone Davonte Davis Chris Lykes Connor Vanov Jaxson Robins Is est lead Scoring Run	USC   151   152   153   154   155	Min 26:20 30:45 32:26 31:36 11:35 02:03 03:40 ARK 7 (2 <sup>nd</sup> 1:3)(2 <sup>nd</sup> 14	FG M-A 2-4 5-11 4-8 5-12 3-8 0-2 0-2 0-0 FG M-A 14-59 FG	0-5 (3-3 3P M-A 0-1 0-2 0-3 0-1 0-2 0-1 0-0 0-0 0-0	0 FT MA 1-1 9-10 4-6 3-4 1-2 2-2 0-0 0-0 27-33	Re OR 3 3 1 1 5 1 0 0 0 14	5 6 3 4 1 0 1 2 29 JSC 10 22	nds TOT 4 9 6 7 8 5 1 0 1 2 43	FO PF 1 4 3 4 2 4 1 0 0 19	puls 2 6 3 5 3 1 2 0 0 Peri	TP 5 19 12 17 13 7 2 0 0 75 lod lod	AS 0 2 0 5 1 0 0 0 0 0 8 Te	TO 2 0 1 4 1 1 1 0 0 1 1 1 1 1 1 1 1 1 1 1 1	ST 0 1 2 1 3 0 0 0 0 7 ical	Blc   BS   0   0   2   3   0   0   0   0     5     Foul   TOT	0 0 0 0 1 1 0 0 0 3 ls::N	+/- 17 24 17 31 7 -2 -4 -5 -5	1 <sup>st</sup>   2 <sup>nd</sup>	FG% 3PT% FT% FG% 3PT% FG% 3PT%	9-29 0-7 15-17 15-30 0-4 12-16 24-59 0-11 27-33	31.0% 0.0% 88.2% 50.0% 0.0% 75% 40.7% 0.0% 81.8%

#### **GAME 18**

NO. Name  23 Braelen B 10 Aaron Co 20 Noah Ba						G	1/22	rgia 22 Co	ketbal at Si lonial L 22 Me	out Ze A	h Ca	arol Colum	ina								Game Tir Game Du Attenda	ration: i noa: 10,
23 Braelen E 10 Aaron Co 20 Noah Ba			Re	cord: 5-														s: Terr	y Oglesby,			
23 Braelen E 10 Aaron Co 20 Noah Ba			Min	FG MA	3P	FT M-A		bou DR		Fo	uls FD	TP	AS	то	ST		cks BA	+/-	Sh 1st FC		ng By Po 9-22	riod 40.9
10 Aaron Co 20 Noah Ba	Bridnes	F		8-11	0-0	4-6	1	4	5	3	7	20	0	4	0	0	1	-14		no T%	3-9	33.3
		G		1-6	0-2	0-0	0	2	2	4	1	2	7	5	1	1	1	-19	FT	%	21-22	95.5
		G		3-12	3-12	5-5	0	3	3	4	2	14	1	1	0	0	0	-20	2 <sup>nd</sup> FC	%	9-24	37.5
3 Kario Oq			15:08	0-5	0-1	0-0	0	2	2	3	0	0	0	4	0	0	2	-5		T%	2-11	18.2
11 Jaxon Et 1 Jabri Abo			29:01 18:37	1-1	0-0	0-0 5-5	0	5	5	2	2	9	0	1	1	0	0	-13 3	FT		4-8	50
5 Christian		1	30:18	0-2	0-1	10-12	0	1	1	3	8	10	2	2	1	0	1	-19	GM FG	1% T%	18-46 5-20	39.1
12 Josh Tay			05:19	1-1	0-0	0-0	0	2	2	0	0	2	0	1	0	0	0	1	SFT FT		25-30	83.3
15 Dalen Ris			12:35	2-4	2-3	1-2	1	3	4	3	1	7	1	0	0	0	1	1	_		Ball Rebo	
Team					_		3	2	5			0		0					-			
Totals				18-46	5-20	25-30	5	26	31	24	24	66	11	18	3	1	7	-17				
													Te	chn	ical	Fou	ls::N	ONE				
South Carolina	- 83		Re	cord: 11		)																
				FG	3P	FT		ebou			uls	TP	AS	то	ST		ocks	46			ng By Po	riod
NO. Name			Min	M-A	M-A	M-A		DR			FD	:			-	BS	BA	**	1 <sup>st</sup> FC		12-31	38.7
15 Wildens I		F		2-4	0-0	0-0	3	4	7	4	2	4	1 2	2	0	1	0	1		T%	3-17	17.6
24 Keyshaw 0 James R		G		6-10 2-10	2-4 0-7	5-6 0-0	1	3	3	0	2	19	3	0	1	0	0	23 13	ond po		9-10	51.7
10 Erik Stev		G		6-11	3-7	5-6	1	3	4	2	3	20	4	2	1	0	0	24		7%.	5-12	41 7
23 Devin Ca		G		3-6	1-3	0-0	0	0	0	2	2	7	0	0	1	1	0	1	FT FT		12-16	75
12 AJ Wilso			10:01	1-2	0-0	1-2	1	1	2	3	1	3	0	0	1	0	0	1	GM FG		27-60	45.0
33 Josh Gra			11:23	0-0	0-0	2-2	2	3	5	3	1	2	0	0	0	2	0	-3		T%	8-29	27.6
14 Brandon			02:19	0-0	0-0	0-0	0	0	0	0	0	0	1	1	0	0	0	0	FT		21-26	80.8
1 Jacobi W			19:21	1-3 5-10	0-1 2-5	3-4	0	2	2	2	4	6	4	1	0	0	0	-1 14		lead	Ball Rebo	unds:
5 Jermaine 55 Ta'Quan		ra	20:58	1-1	0-0	1-2	1	4	5	3	2	3	0	0	2	3	0	14				
2 Chico Ca			07:53	0-3	0-0	0-0	0	0	0	0	0	0	0	1	0	0	1	.2				
4 Tre-Vaug	hn Minot	ı	00:43	0-0	0-0	0-0	0	1	1	0	0	0	0	0	0	0	0	0				
Team					_		0	1	-1			0		1		_						
Totals				27-60	8-29	21-26	9	28	37	24	24	83	17	11	9	7	1	17				
													Te	chn	ical	Fou	ls::N	ONE				
		UGA	US	0	_				-1	_	_						_					
Biggest lead	12 (	1st 7:02)	19 (2 <sup>nd</sup>	1:12)	Point	s from		UG 8		9	Pe	rioc	l by l									
Best Scoring			24(2 <sup>nd</sup>		Paint			26		0	H		1s	1 2	nd	TO	T					
Lead Change		4		3.30)		nd Cha	nno			6	U	IGA	42	: :	24	66						
Times Tied	_	0		$\dashv$		Breaks		10		9	Н		+	+	=		-					
Time with Lea	d :	27:29	12:1	0	Benc	h		28	1 2	9	ľ	ISC	36	1	47	83	1					



## 61

#### GAME 19 (12-7, 3-4 SEC)

Columbia, S.C.
Colonial Life Arena
Jan. 26, 2022
Reese scores 19 in another second half,
comeback win

**COLUMBA (AP)** -- James Reese V scored 19 points on 8-for-12 shooting and Jermaine Couisnard scored 14 and South Carolina took control in the second half to beat Vanderbilt 70-61 on Wednesday night.

The Gamecocks (12-7, 3-4 SEC) grabbed 13 of their 15 offensive rebounds after halftime which led to 14 second-chance points. South Carolina had a 41-29 rebounding advantage overall.

Quentin Millora-Brown made 1 of 2 foul shots to give the Commodores a 47-39 lead with 11:22 remaining. But a near two-and-a-half minute Vandy scoring drought and an 11-0 South Carolina run gave the Gamecocks a 50-47 lead.

Jordan Wright's 3-pointer tied it, but Reese followed with a basket and that prompted a 10-3 South Carolina spurt and it led for the remainder.

Erik Stevenson scored 13 points for South Carolina which despite 7-for-23 shooting from beyond the arc shot - and missing 12 of 21 foul shots - finished 20 of 38 from inside the arc.

Scotty Pippen Jr. scored 24 points for Vanderbilt and Wright 10 for the Commodores, who led 30-26 at the break. Vanderbilt leads the overall series between two, 32-31.

The Commodores (10-9, 2-5) host Georgia on Saturday and South Carolina travels to Texas A&M also on Saturday.



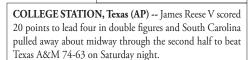




#### GAME 20 (13-7, 4-4 SEC)

College Station, Texas Reed Arena Jan. 29, 2022 te scores season-high 20 as C

Reese scores season-high 20 as Gamecocks win sixth-straight over Aggies



South Carolina (13-7, 4-4 Southeastern Conference) has won three straight while Texas A&M (15-6, 4-4) has lost four consecutive games since ending an eight-game win streak

Jermaine Couisnard and Erik Stevenson added 13 points apiece for the Gamecocks. Keyshawn Bryant had 12 points.

The Gamecocks used a 19-2 run for a 59-47 lead with 6:12 remaining. Couisnard made consecutive 3s and Stevenson scored five points during the stretch. The Aggies then pulled within six points three times but didn't get closer.

Andre Gordon scored 14 points to lead the Aggies, which shot 34% (22 of 64) and missed 20 of their 25 3-point attempts. Henry Coleman III had 15 rebounds to go with 10 points. Quenton Jackson added 12 points.

Texas A&M had a Reed Arena-record 14,036 fans during its last home game, a 64-58 loss against 12th-ranked Kentucky, and had nearly 13,000 in attendance against the Gamecocks.

South Carolina plays at Mississippi State on Tuesday. Texas A&M is on the road against No. 18 Tennessee on Tuesday.







#### GAME 21 (13-8, 4-5 SEC)

Starkville, Miss.
Humphrey Coliseum
Feb. 1, 2022
Reese scores 15 to lead Gamecocks
third-straight game

STARKVILLE, Miss. (AP) -- Iverson Molinar scored 20 points and Garrison Brooks scored a season-high 18 points and Mississippi State beat South Carolina 78-64 on Tuesday night to end a two-game losing streak.

South Carolina saw its three-game winning streak come to an end. During the streak the Gamecocks used second half runs of 24-0, 22-4, 22-5 to complete victories.

Mississippi State made sure that wasn't going to happen. The Bulldogs held South Carolina to 3-for-11 shooting from beyond 3-point range after halftime and 5 for 18 overall.

James Reese V's basket with 15:42 brought the Gamecocks within 10-9 and from there Mississippi State (14-7, 5-3 Southeastern Conference) took control.

Brooks followed with a layup, D.J. Jeffries made a pair of foul shots, Molinar followed with a layup and the Bulldogs were on their way to a 13-0 run in a four-and-a-half minute span.

Brooks' 3-pointer with 42 seconds before halftime gave Mississippi State its largest lead of the first half at 43-20 and it went to the break up 45-23.

Brooks finished with 17 points before intermission on 8-for-11 shooting and Mississippi State as a unit shot 60% (18 for 30) with all their points coming from inside the arc.

Mississippi State extended its lead to 75-48 with 5:25 remaining before South Carolina went on a 13-0 run to reduce its deficit.

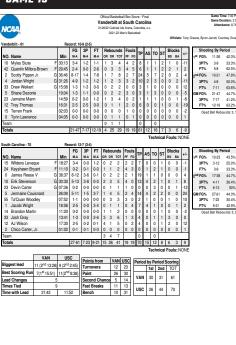
Reese V scored 15 on 7-for-9 shooting and Devin Carter 10 for South Carolina.

Mississippi State, which never trailed, has won seven of the last nine against the Gamecocks including four-straight at home.

The Gamecocks (13-8, 4-5) host No. 22-ranked Tennessee on Saturday while Mississippi State heads to Fayetteville, Arkansas to face the Razorbacks on Saturday.

#### GAME 19

<u>a Livestats</u>



#### GAME 20

**LIVESTATS** 

						So	uth	Can	olina	a at	Te	xas /	4&N							Game Di	ime: 7:30 Pf uration: 2:1 dance: 9:07
NC	242					01/0			Arena, 22 Mei			ollege S	tation								
							-	2021-2	22 Mei	ns se	SIE	1041			0	fficia	ls: Chi	ick Jon	es. Todd Austin	. Vadinir 1	Vovard-Tad
South	Carolina - 74		Re	oord: 13	-7 (4-4	0															
				FG	3P	FT	Re	bou	nds	Fo	uls					Blo	ocks		Shooti	ng By P	eriod
NO.	Name		Min	M-A	M-A	M-A	OR	DR	TOT	PF	FD	TP	AS	то	ST	BS	BA	4/-	1st FG%	11-30	36.7%
15	Wildens Leved	que F	27:04	2-4	0-0	0-1	2	3	5	2	2	4	1	1	0	3	0	-5	3PT%	2-8	25.0%
24	Keyshawn Bry	yant F	24:27	6-11	0-1	0-1	4	3	7	4	2	12	0	1	1	2	-1	-9	FT%	3-8	37.5%
0	James Reese	V G	33:16	5-10	3-6	7-8	0	2	2	3	6	20	3	0	1	0	0	11	2 <sup>nd</sup> FG%	14-26	53.8%
10	Erik Stevenso	n G	29:06	4-7	3-5	2-2	0	6	6	4	1	13	1	3	1	1	0	-1	3PT%	7-11	63.6%
23	Devin Carter	G	13:22	1-6	1-2	2-2	0	1	1	2	3	5	0	3	0	0	1	3	FT%	12-14	85.7%
5	Jermaine Cou	isnard	29:28	4-11	2-5	3-5	0	2	2	1	6	13	6	4	0	0	1	13	GM FG%	25-56	44.6%
	Jacobi Wright		13:48	0-1	0-0	0-0	1	1	2	2	0	0	4	1	1	0	0	15	3PT%	9-19	47.4%
	Brandon Marti	n	13:27	2-3	0-0	0-1	3	0	3	0	1	4	1	0	0	0	0	17	FT%	15-22	68.2%
	Josh Gray		04:12	0-0	0-0	0-1	0	2	2	0	1	0	0	0	1	0	0	6	Dead	Ball Reb	ounds: 2,
	Chico Carter,	Jr.	02:40	0-1	0-0	0-0	0	0	0	0	0	0	0	0	1	0	0	-3			
12	AJ Wilson		09:10	1-2	0-0	1-1	1	0	1	1	1	3	1	0	0	1	0	8			
	n						2	4	6			0		1							
Tean												74	17	14	6	7	3	11			
Tean Tota	ıls			25-56	9-19	15-22	13	24	37	19	23	14									
	ils			25-56	9-19	15-22	13	24	37	19	23	/4					ls::N				
Tota	ils s A&M - 63		Re	25-56 cord: 15			13	24	37	19	23	/4									
Tota			Re					24 bour		For			Te	chn	ical	Fou		ONE	Shooti	ng By P	eriod
Tota			Re Min	oord: 15	i-6 (4-4	0		boui		-	uls	TP.	Te		ical	Fou	ls::N		Shooti 1st FG%	ng By P 11-34	
Tota Texas NO.	Name Ethan Henden		Min 26:28	FG M-A 4-5	-6 (4-4 3P M-A 0-0	FT M-A 1-2	Rel or 5	bour or 3	nds TOT 8	For pr	uls FD	TP 9	AS 1	TO 1	ST 0	Blo BS	cks BA	+/- 2			32.4% 9.1%
Tota Texas NO. 10	Name Ethan Henden Henry Colema	an III F	Min 26:28 35:15	FG M-A 4-5 4-7	3P M-A 0-0 0-0	FT M-A 1-2 2-6	Rel or 5	bour or 3	nds TOT 8 15	For pr	uls FD 2 4	<b>TP</b> 9 10	AS 1 0	TO 1 3	ST 0	Blo BS 1	cks BA 1	+/- 2 -9	1 <sup>st</sup> FG% 3PT% FT%	11-34	32.4%
Tota Texas NO. 10 15	Name Ethan Henden Henry Colema Marcus William	an III F	Min 26:28 35:15 23:08	FG M-A 4-5 4-7 2-8	3P M-A 0-0 0-0 1-3	FT M-A 1-2 2-6 0-0	Rel or 5 7	bour or 3 8	nds TOT 8 15	For pr 3 4 2	uls FD 2 4	<b>TP</b> 9 10 5	AS 1 0 2	TO 1 3 3	ST 0 1 0	Blo BS 1 0	cks BA 1 0	+/- 2 -9	1 <sup>st</sup> FG% 3PT%	11-34 1-11	32.4% 9.1% 61.5%
Tota Texas NO. 10 15 1 20	Name Ethan Henders Henry Colema Marcus William Andre Gordon	an III F	Min 26:28 35:15 23:08 26:13	FG MA 4-5 4-7 2-8 5-10	3P M-A 0-0 0-0 1-3 3-7	FT M-A 1-2 2-6 0-0 1-2	Rel or 5 7 0	bour or 3 8 1	nds TOT 8 15 1	For 3 4 2 3	uls FD 2 4 0	TP 9 10 5	AS 1 0 2 1	TO 1 3 3 1	ST 0 1 0	Blo BS 1 0 0	cks BA 1 0 1	+/- 2 -9 -9	1 <sup>st</sup> FG% 3PT% FT%	11-34 1-11 8-13	32.4% 9.1% 61.5% 36.7%
Tota NO. 10 15 1 20 23	Name Ethan Henden Henry Colema Marcus Williar Andre Gordon Tyrece Radfor	ms G rd G	Min 26:28 35:15 23:08 26:13 26:23	FG M-A 4-5 4-7 2-8 5-10 3-7	3P M-A 0-0 0-0 1-3 3-7 0-1	FT M-A 1-2 2-6 0-0 1-2 0-0	Rel or 5 7 0 0 5	0 1	nds TOT 8 15 1 0 6	For pr 3 4 2 3 3	uls 2 4 0 1 0	TP 9 10 5 14 6	AS 1 0 2 1 1 1	TO 1 3 3 1 0	ST 0 1 0 1 1	Blo BS 1 0 0 0	cks BA 1 0 1 1	+/- 2 -9 -9 1	1 <sup>st</sup> FG% 3PT% FT% 2 <sup>nd</sup> FG%	11-34 1-11 8-13 11-30	32.4% 9.1% 61.5% 36.7% 28.6%
Tota NO. 10 15 1 20 23 3	s A&M - 63  Name Ethan Henden Henry Colems Marcus Williar Andre Gordon Tyrece Radfor Quenton Jack	ms G rd G son	Min 26:28 35:15 23:08 26:13 26:23 27:35	FG M-A 4-5 4-7 2-8 5-10 3-7 2-10	3P M-A 0-0 0-0 1-3 3-7 0-1 0-5	FT M-A 1-2 2-6 0-0 1-2 0-0 8-11	Rel 0R 5 7 0 0 5	5 bour 5 1 5 5	101 8 15 1 0 6 5	For pr 3 4 2 3 3 4 4	uls FD 2 4 0 1 0 9	TP 9 10 5 14 6 12	AS 1 0 2 1 1 2	TO 1 3 3 1 0 2	0 1 0 1 1 2	Blo BS 1 0 0 0 2 0	cks BA 1 0 1 1 1	+/- 2 -9 -9 1 -10	1st FG% 3PT% FT% 2nd FG% 3PT% FT% GM FG%	11-34 1-11 8-13 11-30 4-14 6-10 22-64	32.4% 9.1% 61.5% 36.7% 28.6% 60% 34.4%
NO. 10 15 1 20 23 3 4	s A&M - 63  Name Ethan Henden Henry Colems Marcus Williar Andre Gordon Tyrece Radfor Quenton Jack Wade Taylor I	an III F ms G rd G son V	Min 26:28 35:15 23:08 26:13 26:23 27:35 19:53	FG M-A 4-5 4-7 2-8 5-10 3-7 2-10 2-12	3P M-A 0-0 0-0 1-3 3-7 0-1 0-5 1-7	FT M-A 1-2 2-6 0-0 1-2 0-0 8-11 2-2	Rel 0R 5 7 0 0 5 0 0	DR 3 8 1 0 1 5 1	nds TOT 8 15 1 0 6 5	For pre 3 4 2 3 3 4 2	uls FD 2 4 0 1 0 9 3	TP 9 10 5 14 6 12 7	AS 1 0 2 1 1 2 3	TO 1 3 3 1 0 2 1	0 1 0 1 1 2 3	Blo BS 1 0 0 0 2 0 0 0	cks BA 1 0 1 1 0 1 3	+/- 2 -9 -9 1 -10 -16	1 <sup>st</sup> FG% 3PT% FT% 2 <sup>nd</sup> FG% 3PT% FT%	11-34 1-11 8-13 11-30 4-14 6-10 22-64 5-25	32.4% 9.1% 61.5% 36.7% 28.6% 60% 34.4% 20.0%
NO. 10 15 1 20 23 3 4 5	Name Ethan Henders Henry Colema Marcus Williar Andre Gordon Tyrece Radfor Quenton Jack Wade Taylor I Hassan Diarra	an III F ms G rd G son V	Min 26:28 35:15 23:08 26:13 26:23 27:35 19:53 08:12	FG MA 4-5 4-7 2-8 5-10 3-7 2-10 2-12 0-5	6 (4-4 3P M-A 0-0 0-0 1-3 3-7 0-1 0-5 1-7 0-2	1-2 2-6 0-0 1-2 0-0 8-11 2-2 0-0	Rel or 5 7 0 0 5 0 0 0 0	3 8 1 0 1 5 1 1	nds TOT 8 15 1 0 6 5 1	For pr 3 4 2 3 3 4 2 0	uls FD 2 4 0 1 0 9 3 0	TP 9 10 5 14 6 12 7 0	AS 1 0 2 1 1 2 3 0	TO 1 3 3 1 0 2 1 1	ST 0 1 0 1 1 2 3 0	Blo BS 1 0 0 0 2 0 0 0 0	cks BA 1 0 1 1 0 1 3 0	-/- 2 -9 -9 1 -10 -16 -3 2	1st FG% 3PT% FT% 2nd FG% 3PT% FT% GM FG%	11-34 1-11 8-13 11-30 4-14 6-10 22-64	32.4% 9.1% 61.5% 36.7% 28.6% 60% 34.4%
NO. 10 15 1 20 23 3 4 5 0	Name Ethan Henders Henry Colema Marcus Williar Andre Gordon Tyrece Radfor Quenton Jack Wade Taylor I Hassan Diarre Aaron Cash	an III F ms G rd G son V	Min 26:28 35:15 23:08 26:13 26:23 27:35 19:53	FG M-A 4-5 4-7 2-8 5-10 3-7 2-10 2-12	3P M-A 0-0 0-0 1-3 3-7 0-1 0-5 1-7	FT M-A 1-2 2-6 0-0 1-2 0-0 8-11 2-2	Rel 0R 5 7 0 0 5 0 0	3 8 1 0 1 5 1 1 1	nds TOT 8 15 1 0 6 5 1 1	For pre 3 4 2 3 3 4 2	uls FD 2 4 0 1 0 9 3	TP 9 10 5 14 6 12 7 0 0	AS 1 0 2 1 1 2 3	TO 1 3 3 1 0 2 1 1 1 1	0 1 0 1 1 2 3	Blo BS 1 0 0 0 2 0 0 0	cks BA 1 0 1 1 0 1 3	+/- 2 -9 -9 1 -10 -16	1st FG% 3PT% FT% 2nd FG% 3PT% FT% GM FG% 3PT% FT%	11-34 1-11 8-13 11-30 4-14 6-10 22-64 5-25 14-23	32.4% 9.1% 61.5% 36.7% 28.6% 60% 34.4% 20.0% 60.9%
NO. 10 15 1 20 23 3 4 5 0 Tean	Name Ethan Henden Henry Colema Marcus William Andre Gordon Tyrece Radfor Quenton Jack Wade Taylor I Hassan Diarra Asran Cash	an III F ms G rd G son V	Min 26:28 35:15 23:08 26:13 26:23 27:35 19:53 08:12	FG MA 4-5 4-7 2-8 5-10 3-7 2-12 0-5 0-0	3P M-A 0-0 0-0 1-3 3-7 0-1 0-5 1-7 0-2 0-0	FT M-A 1-2 2-6 0-0 1-2 0-0 8-11 2-2 0-0 0-0	Rel 0R 5 7 0 0 5 0 0 0 0 0 0	DR 3 8 1 0 1 5 1 1 1 0	nds TOT 8 15 1 0 6 5 1 1 1	For pr 3 4 2 3 3 4 4 2 0 2	uls FD 2 4 0 1 0 9 3 0	TP 9 10 5 14 6 12 7 0 0 0	AS 1 0 2 1 1 2 3 0 0	TO 1 3 3 1 0 2 1 1 1 0 0	ST 0 1 0 1 1 2 3 0 0 0	Blo BS 1 0 0 0 0 0 0 0 0 0 0 0 0 0 0 0 0 0 0	cks BA 1 0 1 1 0 1 3 0 0	*/- 2 -9 1 -10 -16 -3 2 -13	1st FG% 3PT% FT% 2nd FG% 3PT% FT% GM FG% 3PT% FT%	11-34 1-11 8-13 11-30 4-14 6-10 22-64 5-25 14-23	32.4% 9.1% 61.5% 36.7% 28.6% 60% 34.4% 20.0% 60.9%
NO. 10 15 1 20 23 3 4 5 0	Name Ethan Henden Henry Colema Marcus William Andre Gordon Tyrece Radfor Quenton Jack Wade Taylor I Hassan Diarra Asran Cash	an III F ms G rd G son V	Min 26:28 35:15 23:08 26:13 26:23 27:35 19:53 08:12	FG MA 4-5 4-7 2-8 5-10 3-7 2-12 0-5 0-0	3P M-A 0-0 0-0 1-3 3-7 0-1 0-5 1-7 0-2 0-0	1-2 2-6 0-0 1-2 0-0 8-11 2-2 0-0	Rel 0R 5 7 0 0 5 0 0	DR 3 8 1 0 1 5 1 1 1 0	nds TOT 8 15 1 0 6 5 1 1	For pr 3 4 2 3 3 4 2 0	uls FD 2 4 0 1 0 9 3 0	TP 9 10 5 14 6 12 7 0 0	AS 1 0 2 1 1 2 3 0	TO 1 3 3 1 0 2 1 1 1 1	ST 0 1 0 1 1 2 3 0	Blo BS 1 0 0 0 2 0 0 0 0	cks BA 1 0 1 1 0 1 3 0	-/- 2 -9 -9 1 -10 -16 -3 2	1st FG% 3PT% FT% 2nd FG% 3PT% FT% GM FG% 3PT% FT%	11-34 1-11 8-13 11-30 4-14 6-10 22-64 5-25 14-23	32.4% 9.1% 61.5% 36.7% 28.6% 60% 34.4% 20.0% 60.9%
NO. 10 15 1 20 23 3 4 5 0 Tean	Name Ethan Henden Henry Colema Marcus William Andre Gordon Tyrece Radfor Quenton Jack Wade Taylor I Hassan Diarra Asran Cash	an III F ms G rd G son V	Min 26:28 35:15 23:08 26:13 26:23 27:35 19:53 08:12	FG MA 4-5 4-7 2-8 5-10 3-7 2-12 0-5 0-0	3P M-A 0-0 0-0 1-3 3-7 0-1 0-5 1-7 0-2 0-0	FT M-A 1-2 2-6 0-0 1-2 0-0 8-11 2-2 0-0 0-0	Rel 0R 5 7 0 0 5 0 0 0 0 0 0	DR 3 8 1 0 1 5 1 1 1 0	nds TOT 8 15 1 0 6 5 1 1 1	For pr 3 4 2 3 3 4 4 2 0 2	uls FD 2 4 0 1 0 9 3 0	TP 9 10 5 14 6 12 7 0 0 0	1 0 2 1 1 2 3 0 0 0	TO 1 3 3 1 0 2 1 1 1 0 13	ST 0 1 0 1 1 2 3 0 0	Blo BS 1 0 0 0 0 0 0 0 0 0 0 0 0 0 0 0 0 0 0	cks BA 1 0 1 1 0 1 3 0 0	*/- 2 -9 -9 1 -10 -16 -3 2 -13	1st FG% 3PT% FT% 2nd FG% 3PT% FT% GM FG% 3PT% FT%	11-34 1-11 8-13 11-30 4-14 6-10 22-64 5-25 14-23	32.4% 9.1% 61.5% 36.7% 28.6% 60% 34.4% 20.0% 60.9%
NO. 10 15 1 20 23 3 4 5 0 Tean	Name Ethan Henden Henry Colema Marcus William Andre Gordon Tyrece Radfor Quenton Jack Wade Taylor I Hassan Diarra Asran Cash	an III F ms G rd G son V	Min 26:28 35:15 23:08 26:13 26:23 27:35 19:53 08:12	FG MA 4-5 4-7 2-8 5-10 3-7 2-12 0-5 0-0	3P MA 0-0 0-0 1-3 3-7 0-1 0-5 1-7 0-2 0-0	FT M-A 1-2 2-6 0-0 1-2 0-0 8-11 2-2 0-0 0-0	Rei 0R 5 7 0 0 5 0 0 0 0 0 3 20	DR 3 8 1 0 1 5 1 1 1 1 0 21	nds TOT 8 15 1 0 6 5 1 1 1 1 1 3	For pre 3 4 2 3 3 4 2 0 2 2 23	uls FD 2 4 0 1 0 9 3 0 0	TP 9 10 5 14 6 12 7 0 0 0 63	AS 1 0 2 1 1 2 3 0 0 0 Te	TO  1 3 3 1 0 2 1 1 1 0 13 echn	ST 0 1 0 1 1 2 3 0 0 0 8 ical	Blo BS 1 0 0 0 0 0 0 0 0 0 0 0 0 0 0 0 0 0 0	cks BA 1 0 1 1 0 1 3 0 0 7	*/- 2 -9 -9 1 -10 -16 -3 2 -13	1st FG% 3PT% FT% 2nd FG% 3PT% FT% GM FG% 3PT% FT%	11-34 1-11 8-13 11-30 4-14 6-10 22-64 5-25 14-23	32.4% 9.1% 61.5% 36.7% 28.6% 60% 34.4% 20.0% 60.9%
Tota  Texas  NO.  10  15  1  20  23  3  4  5  0  Tean  Tota	Name Ethan Henden Ethan Henden Henry Colema Marcus Williar Andre Gordon Tyrece Radfor Quenton Jack Wade Taylor I Hassan Diarra Aaron Cash In	an III Fms G	Min 26:28 35:15 23:08 26:13 26:23 27:35 19:53 08:12 06:53	FG MA 4-5 4-7 2-8 5-10 3-7 2-12 0-5 0-0 22-64	3P M-A 0-0 0-0 1-3 3-7 0-1 0-5 1-7 0-2 0-0	1-2 2-6 0-0 1-2 0-0 8-11 2-2 0-0 0-0	Rei 0R 5 7 0 0 5 0 0 0 0 0 3 20	3 8 1 0 1 5 1 1 1 0 21	nds TOT 8 15 1 0 6 5 1 1 1 3 41	For pr 3 4 2 3 3 4 2 0 2 23	uls FD 2 4 0 1 0 9 3 0 0	TP 9 10 5 14 6 12 7 0 0 0	AS 1 0 2 1 1 2 3 0 0 0 Te	TO  1 3 3 1 0 2 1 1 1 0 13 echn	ST 0 1 0 1 1 2 3 0 0 0 8 ical	Blo BS 1 0 0 0 0 0 0 0 0 0 0 0 0 0 0 0 0 0 0	cks BA 1 0 1 1 0 1 3 0 0 7	*/- 2 -9 -9 1 -10 -16 -3 2 -13	1st FG% 3PT% FT% 2nd FG% 3PT% FT% GM FG% 3PT% FT%	11-34 1-11 8-13 11-30 4-14 6-10 22-64 5-25 14-23	32.4% 9.1% 61.5% 36.7% 28.6% 60% 34.4% 20.0% 60.9%
NO. 10 15 1 20 23 3 4 5 0 Team	Name Ethan Henden Ethan Henden Henry Colema Marcus Williar Andre Gordon Tyrece Radlon Quenton Jack Wade Taylor I Hassan Diarra Aaron Cash m Ils	an III F ms G i G rd G soon V a 3 SC 12 (2 <sup>nd</sup> 8:37)	Min 26:28 35:15 23:08 26:13 26:23 27:35 19:53 06:12 06:53	FG MA 4-5 4-7 2-8 5-10 3-7 2-10 0-5 0-0 22-64	0-0 0-0 1-3 3-7 0-1 0-5 1-7 0-2 0-0 5-25	1-2 2-6 0-0 1-2 0-0 8-11 2-2 0-0 0-0	Rei 0R 5 7 0 0 5 0 0 0 0 0 3 20	3 8 1 0 1 5 1 1 1 0 21 S6	nds TOT 8 15 1 0 6 5 1 1 1 3 41	For pre 3 4 2 3 3 4 2 0 2 23	uls FD 2 4 0 1 0 9 3 0 0	TP 9 10 5 14 6 12 7 0 0 0 63	AS 1 0 2 1 1 2 3 0 0 0 Te	TO  1 3 3 1 0 2 1 1 1 0 13 echn	ST 0 1 0 1 1 2 3 0 0 0 8 ical	Blo BS 1 0 0 0 0 0 0 0 0 0 0 0 0 0 0 0 0 0 0	cks BA 1 0 1 1 0 1 3 0 0 7	*/- 2 -9 -9 1 -10 -16 -3 2 -13	1st FG% 3PT% FT% 2nd FG% 3PT% FT% GM FG% 3PT% FT%	11-34 1-11 8-13 11-30 4-14 6-10 22-64 5-25 14-23	32.4% 9.1% 61.5% 36.7% 28.6% 60% 34.4% 20.0% 60.9%
Tota  NO. 10 15 1 20 23 3 4 5 0 Team Tota  Bigg	Name Ethan Henden Henry Coleme Marcus Wilsia Andre Gordon Tyrece Radford Queenton Jack Wade Taylor I Hassan Diarre Hassan Diarre Baron Cash m	an III Fms G	Min 26:28 35:15 23:08 26:13 26:23 27:35 19:53 08:12 06:53	FG MA 4-5 4-7 2-8 5-10 3-7 2-10 0-5 0-0 22-64	0-0 0-0 1-3 3-7 0-1 0-5 1-7 0-2 0-0 Foin Turn Paint	0 FT MA 1-2 2-6 0-0 1-2 0-0 8-11 2-2 0-0 0-0 14-23 ts from	Rel 0R 5 7 0 0 5 0 0 0 0 3 20	50 21 S0 21 30	nds TOT 8 15 1 0 6 5 1 1 1 1 1 2 TOT 1 1 1 1 1 1 1 1 1 1 1 1 1	For pr 3 4 2 3 3 4 2 0 2 2 23 AMII 15 30	uls FD 2 4 0 1 0 9 3 0 0	TP 9 10 5 14 6 12 7 0 0 63	AS 1 0 2 1 1 2 3 0 0 0 Te	TO 1 3 3 1 0 2 1 1 1 0 13 echn 13 echn 15t	ST 0 1 0 1 1 2 3 0 0 0 8 ical 2ni	Blo BS 1 0 0 0 0 0 0 0 0 0 0 0 0 0 0 0 0 0 0	cks BA 1 0 1 1 1 0 1 3 0 0 7 7 ring	*/- 2 -9 -9 1 -10 -16 -3 2 -13	1st FG% 3PT% FT% 2nd FG% 3PT% FT% GM FG% 3PT% FT%	11-34 1-11 8-13 11-30 4-14 6-10 22-64 5-25 14-23	32.4% 9.1% 61.5% 36.7% 28.6% 60% 34.4% 20.0% 60.9%
Tota  NO. 10 15 1 20 23 3 4 5 0 Team Tota  Bigg	Name Ethan Henden Ethan Henden Henry Colema Marcus Wifter Marcus Wifter Marcus Wifter Marcus Water Tyrece Radiou Quenton Jack Water Taylor I Hassan Diarra Aaron Cash To Is Secring Run I Changes	Fan III	Min 26:28 35:15 23:08 26:13 26:23 27:35 19:53 06:12 06:53 TAM	FG MA 4-5 4-7 2-8 5-10 3-7 2-10 0-5 0-0 22-64	1-6 (4-4 3P M-A 0-0 0-0 1-3 3-7 0-1 0-5 1-7 0-2 0-0 5-25 Poin Turn Pain Seco	0 FT MA 1-2 2-6 0-0 1-2 0-0 8-11 2-2 0-0 0-0 14-23 ts from rovers t	Rel or 5 7 0 0 5 0 0 0 0 3 20	DR 3 8 1 0 1 5 1 1 1 0 21 30 21 30 21	nds TOT 8 15 1 0 6 5 1 1 1 1 3 41	For pr 3 4 2 3 3 4 2 0 2 2 3 3 3 4 1 2 1 5 3 0 1 2	uls FD 2 4 0 1 0 9 3 0 0	TP 9 10 5 14 6 12 7 0 0 0 63	AS 1 0 2 1 1 2 3 0 0 0 Te	TO  1 3 3 1 0 2 1 1 1 0 13 echn	ST 0 1 0 1 1 2 3 0 0 0 8 ical	Blo BS 1 0 0 0 0 0 0 0 0 0 0 0 0 0 0 0 0 0 0	cks BA 1 0 1 1 1 0 1 3 0 0 7	*/- 2 -9 -9 1 -10 -16 -3 2 -13	1st FG% 3PT% FT% 2nd FG% 3PT% FT% GM FG% 3PT% FT%	11-34 1-11 8-13 11-30 4-14 6-10 22-64 5-25 14-23	32.4% 9.1% 61.5% 36.7% 28.6% 60% 34.4% 20.0% 60.9%
Tota  Texas  NO. 10 15 1 20 23 3 4 5 0 Tean  Tota  Bigg Best Lead Time	Name Ethan Henden Henry Coleme Marcus Wilsia Andre Gordon Tyrece Radford Queenton Jack Wade Taylor I Hassan Diarre Hassan Diarre Baron Cash m	Family   F	Min 26:28 35:15 23:08 26:13 26:23 27:35 19:53 06:12 06:53 TAM	FG MA 4-5 4-7 2-8 5-10 3-7 2-10 2-12 0-5 0-0 22-64	1-6 (4-4 3P M-A 0-0 0-0 1-3 3-7 0-1 0-5 1-7 0-2 0-0 5-25 Poin Turn Pain Seco	0 FT MA 1-2 2-6 0-0 1-2 0-0 8-11 2-2 0-0 0-0 14-23 ts from rovers t	Rel or 5 7 0 0 5 0 0 0 0 3 20	50 21 S0 21 30	nds TOT 8 15 1 0 6 5 1 1 1 1 3 41	For pr 3 4 2 3 3 4 2 0 2 2 23 AMII 15 30	uls FD 2 4 0 1 0 9 3 0 0	TP 9 10 5 14 6 12 7 0 0 63	AS 1 0 2 1 1 2 3 0 0 0 Te	TO 1 3 3 1 0 2 1 1 1 0 13 echn 13 echn 15t	ST 0 1 0 1 1 2 3 0 0 0 8 ical 2ni	Blo BS 1 0 0 0 0 0 0 0 0 0 0 0 0 0 0 0 0 0 0	cks BA 1 0 1 1 1 0 1 3 0 0 7 7 ring	*/- 2 -9 -9 1 -10 -16 -3 2 -13	1st FG% 3PT% FT% 2nd FG% 3PT% FT% GM FG% 3PT% FT%	11-34 1-11 8-13 11-30 4-14 6-10 22-64 5-25 14-23	32.4% 9.1% 61.5% 36.7% 28.6% 60% 34.4% 20.0%

#### GAME 21

NC	ZAA					Sou	th C	i Basket Carolin 22 Humph 2021-22	a at I	Miss	ı, Stari	ppi S	St.								uration: 2 dance: 6,
								2021-22		29,510	L. ISS					Offic	ials: P	lat Ad	ans, Terry	Wymer,	Olandis P
South	Carolina - 64		Re	cord: 13					_	_		_	_	_	_		_	_			
	Name			FG MA	3P M-A	FT M-A		bound ne to		ouls	TP	AS	то	ST	Blo	cks RA	+/-	١.		ng By P	
		nie F	Min 18:25	N-A 0-2	0-0	2-2		1 1		3					28	U.	-12	13	FG%	10-28	35.7°
	Wildens Leved			2-5	0-0	0-0	0	0 0		0	2	1	0	1	0	1		ı	3PT%	2-7	28.6
	Keyshawn Bry James Reese			7-9	1-2	0-0	0	1 1		0	15	3	0	1	0	0	-9 -23	Н		14-30	46.7
	Frik Stevenso			2-9	0-3	2-2	1	2 3		3	15	1	3	0	0	0	-23	21	d FG%		
	Devin Carter	11 (		2-9	1-4	5-6	0	2 2		4	10	1	1	1	0	0	-15		3PT%	3-11	27.3
	Josh Grav		06:19	1-2	0-0	0-2	0	1 1		3	2	0	0	0	0	1	-15		FT% M FG%	24-58	83.3
	Jermaine Cou	ionard	21:09	2-8	2-5	1-2	0	1 1		3	7	1	2	1	0	0	-4	G	3PT%	5-18	27.8
	Brandon Marti		13:04	0-3	0-1	0-0	1	1 2		0	0	1	0	1	0	1	-11	П	FT%	11-16	68.8
	Jacobi Wright		11:28	2-3	1-1	0-0	1	1 2		0	5	1	1	1	0	1	3	_		Rall Reb	
	A.I Wilson		18:56	3-3	0-0	1-2	2	2 4		1	7	0	2	0	3	0	1		nesd	Dan Hee	ounds: 1
	Chico Carter	lr.	05:25	1-3	0-0	0-0	0	1 1		1	2	0	0	0	0	0	-1				
	Tre-Vaughn M		12:04	2-2	0-0	0-0	1	1 2		0	4	1	0	2	1	0	5				
Tear		III NOIL	12.04		00	00	3	1 4		_	0	Ė	0	-	-	_	-				
				24-58	E 10			-		18	64	10	10	10	4	-	_				
Tota	ssippi St 78		Re	cord: 14		1		15 2		18		Te	echn	ical	Fou	4 ls::N			Shooti	na By P	eriod
Missi			Re	cord: 14	4-7 (5-)	3)		bound	s Fo		TP			ical	Fou	ls::N		15		ng By P	
Missi	ssippi St 78		Min 25:18	cord: 14	4-7 (5: 3P	3) FT	Re	bound on to	s Fo	uls		Te	echn	ical	Fou	ls::N	ONE	15			60.0
NO.	Name Cameron Mat Garrison Broo	iks f	Min 25:18 30:14	FG M-A 1-3 8-14	4-7 (5: 3P M-A 0-0 0-0	3) FT M-A 0-1 2-4	Re or 2	bound DR TO 5 7 5 9	s Fo	FD 1	<b>TP</b> 2 18	AS 0 1	TO 0 3	ST 1	Blc BS 3	ls::Ni icks	+/- 8 19	15	FG%	18-30	60.0
NO. 4 10	Name Cameron Mat Garrison Broo D.J. Jeffries	iks I	Min 25:18 30:14 28:20	FG MA 1-3 8-14 2-4	4-7 (5: 3P M-A 0-0 0-0 1-1	3) FT M-A 0-1 2-4 5-6	Re or 2 4 2	5 7 5 9 5 7	s Fo	FD 1 3 4	TP 2 18 10	AS 0 1 5	TO 0 3 3	ST 1 1 0	Blc BS 3 1	ls::N lcks BA 1 1	+/- 8 19 8	ľ	FG% 3PT%	18-30 0-3	60.0 0.0 90 45.0
NO. 4 10 13	Name Cameron Mat Garrison Broo D.J. Jeffries Iverson Molina	iks B ar G	Min 25:18 30:14 28:20 33:18	FG MA 1-3 8-14 2-4 5-10	3P M-A 0-0 0-0 1-1 0-2	3) FT M-A 0-1 2-4 5-6 10-10	Re or 2 4 2 0	bound: 5 7 5 9 5 7 3 3	S FC T PF 4 2 3 1	1 3 4 7	TP 2 18 10 20	AS 0 1 5 3	TO 0 3 3	ST 1 1 0 0	Blc BS 3 1 0	ls::N BA 1 1 0	*/- 8 19 8	ľ	FG% 3PT% FT% d FG% 3PT%	18-30 0-3 9-10 9-20 4-6	60.0 0.0 90 45.0 66.7
NO. 4 10 13 1	Name Cameron Mat Garrison Broo D.J. Jeffries Iverson Molina Shakeel Moor	iks B ar G	Min 25:18 30:14 28:20 33:18 23:50	FG MA 1-3 8-14 2-4 5-10 2-4	3P M-A 0-0 0-0 1-1 0-2 0-0	3) FT M-A 0-1 2-4 5-6 10-10 0-0	Re 08 2 4 2 0	bound DR TO 5 7 5 9 5 7 3 3 1 2	8 Fc T PF 4 2 3 1	1 3 4 7	TP 2 18 10 20 4	AS 0 1 5 3	TO 0 3 3 1 4	ST 1 1 0 0 0	Blc BS 3 1 0 0	ls: N ecks BA 1 1 0 0	+/- 8 19 8 10 4	2"	FG% 3PT% FT% d FG% 3PT% FT%	18-30 0-3 9-10 9-20 4-6 11-16	60.0 0.0 90 45.0 66.7 68.8
NO. 4 10 13 1 3 0	Name Cameron Mat Garrison Broo D.J. Jeffries Iverson Molins Shakeel Moor Rocket Watts	iks B ar G	Min 25:18 30:14 28:20 33:18 23:50 19:11	FG MA 1-3 8-14 2-4 5-10 2-4 4-8	3P M-A 0-0 0-0 1-1 0-2 0-0 3-6	3) FT M-A 0-1 2-4 5-6 10-10 0-0	Re 08 2 4 2 0 1	bound DR TO 5 7 5 9 5 7 3 3 1 2 2 3	S FC T PF 4 2 3 1 3 1	1 3 4 7 0 0	TP 2 18 10 20 4 11	0 1 5 3 1	TO 0 3 3 1 4 2	ST 1 1 0 0 1 1	Blc BS 3 1 0 0 0	Is: N BA 1 1 1 0 0	*/- 8 19 8 10 4 8	2"	FG% 3PT% FT% d FG% 3PT% FT%	18-30 0-3 9-10 9-20 4-6 11-16 27-50	60.0 0.0 90 45.0 66.7 68.8 54.0
NO. 4 10 13 1 3 0 2	Name Cameron Mat Garrison Broo D.J. Jeffries Iverson Molins Shakeel Moor Rocket Watts Javian Davis	iks f ar G e G	Min 25:18 30:14 28:20 33:18 23:50 19:11 12:35	FG MA 1-3 8-14 2-4 5-10 2-4 4-8 0-1	4-7 (5- 3P M-A 0-0 1-1 0-2 0-0 3-6 0-0	3) FT M-A 0-1 2-4 5-6 10-10 0-0 0-0	Re or 2 4 2 0 1 1 0	bound 5 7 5 9 5 7 3 3 1 2 2 3 1 1	S FC T PF 4 2 3 1 1 3 1 2	1 3 4 7 0 0 0	TP 2 18 10 20 4 11	AS 0 1 5 3 1 1	TO 0 3 3 1 4 2 3	ST 1 1 0 0 1 1 1	Blc 88 3 1 0 0 0 0 0 0	1 1 0 0 1 1	+/- 8 19 8 10 4 8 -1	2"	FG% 3PT% FT% 4 FG% 3PT% FT% M FG% 3PT%	18-30 0-3 9-10 9-20 4-6 11-16 27-50 4-9	60.0 0.0 90 45.0 66.7 68.8 54.0
NO. 4 10 13 1 3 0 2	Name Cameron Mat Garrison Broo D.J. Jeffries Iverson Molno Shakeel Moor Rocket Watts Javian Davis Andersson Ga	iks f ar G e G	Min 25:18 30:14 28:20 33:18 23:50 19:11 12:35 12:22	FG MA 1-3 8-14 2-4 5-10 2-4 4-8 0-1 2-2	4-7 (5-3 3P M-A 0-0 1-1 0-2 0-0 3-6 0-0 0-0	3) FT M-A 0-1 2-4 5-6 10-10 0-0 0-0 0-0	Re on 2 4 2 0 1 1 0 1	bound 5 7 5 9 5 7 3 3 1 2 2 3 1 1 2 3	S FC T PF 4 2 3 1 3 1 2 2	1 3 4 7 0 0 0 1 1	TP 2 18 10 20 4 11 0 4	AS 0 1 5 3 3 1 1 0	TO 0 3 3 1 4 2 3 2	ST 1 1 0 0 0 1 1 3	Blc 88 3 1 0 0 0 0 0 0 0 0	Is::N BA 1 1 1 0 0 0	*/- 8 19 8 10 4 8 -1 7	2"	FG% 3PT% FT% d FG% 3PT% FT% M FG% 3PT% FT%	18-30 0-3 9-10 9-20 4-6 11-16 27-50 4-9 20-26	60.0 0.0 90 45.0 68.7 68.8 54.0 44.4 76.9
NO. 4 10 13 1 3 0 2 11 20	Name Cameron Mat Garrison Broo D.J. Jeffries Iverson Molins Shakeel Moor Rocket Watts Javian Davis Andersson Ge Derek Fountal	iks f ar G e G	Min 25:18 30:14 28:20 33:18 23:50 19:11 12:35 12:22 11:53	FG M-A 1-3 8-14 2-4 5-10 2-4 4-8 0-1 2-2 2-3	4-7 (5: 3P M-A 0-0 0-0 1-1 0-2 0-0 3-6 0-0 0-0 0-0	3) FT M-A 0-1 2-4 5-6 10-10 0-0 0-0 0-0 0-0 3-5	Re or 2 4 2 0 1 1 0 1 0	5 7 5 9 5 7 3 3 1 2 2 3 1 1 2 3 2 2 2	8 Fc T PF 4 2 3 1 1 3 1 2 2 0	1 3 4 7 0 0 0 1 2	TP 2 18 10 20 4 11 0 4 7	AS 0 1 5 3 3 1 1 0 1	TO 0 3 3 1 4 2 3 2 0	ST 1 1 0 0 0 1 1 3 0	Blc BS 3 1 0 0 0 0 0 0 0 0 0 0	Is::N BA 1 1 1 0 0 0 1 0	*/- 8 19 8 10 4 8 -1 7	2"	FG% 3PT% FT% d FG% 3PT% FT% M FG% 3PT% FT%	18-30 0-3 9-10 9-20 4-6 11-16 27-50 4-9 20-26	60.0° 0.0° 90° 45.0° 66.7° 68.8° 54.0° 44.4° 76.9°
NO. 4 10 13 1 3 0 2	Name Cameron Mat Garrison Broo D.J. Jeffries Iverson Molins Shakeel Moor Rocket Watts Javian Davis Andersson Ga Derek Fountal Cam Carter	iks f ar G e G	Min 25:18 30:14 28:20 33:18 23:50 19:11 12:35 12:22	FG MA 1-3 8-14 2-4 5-10 2-4 4-8 0-1 2-2	4-7 (5-3 3P M-A 0-0 1-1 0-2 0-0 3-6 0-0 0-0	3) FT M-A 0-1 2-4 5-6 10-10 0-0 0-0 0-0	Re on 2 4 2 0 1 1 0 1	bound 5 7 5 9 5 7 3 3 1 2 2 3 1 1 2 3	8 Fc T PF 4 2 3 1 3 1 2 2 0 0	1 3 4 7 0 0 0 1 1	TP 2 18 10 20 4 11 0 4	AS 0 1 5 3 3 1 1 0	TO 0 3 3 1 4 2 3 2	ST 1 1 0 0 0 1 1 3	Blc 88 3 1 0 0 0 0 0 0 0 0	Is::N BA 1 1 1 0 0 0	*/- 8 19 8 10 4 8 -1 7	2"	FG% 3PT% FT% d FG% 3PT% FT% M FG% 3PT% FT%	18-30 0-3 9-10 9-20 4-6 11-16 27-50 4-9 20-26	60.0 0.0 90 45.0 68.7 68.8 54.0 44.4 76.9
NO. 4 10 13 1 3 0 2 11 20 5	Name Cameron Mat Garrison Broo D.J. Jeffries Iverson Molina Shakeel Moor Rockeel Moor Rockeel Moor Rockee Watts Javian Davis Andersson Ge Derek Fountai Cam Carter	iks f ar G e G	Min 25:18 30:14 28:20 33:18 23:50 19:11 12:35 12:22 11:53	FG M-A 1-3 8-14 2-4 5-10 2-4 4-8 0-1 2-2 2-3	4-7 (5- 3P M-A 0-0 0-0 1-1 0-2 0-0 3-6 0-0 0-0 0-0	3) FT M-A 0-1 2-4 5-6 10-10 0-0 0-0 0-0 0-0 3-5	Re or 2 4 2 0 1 1 0 0 1 0 0 1	5 7 5 9 5 7 3 3 1 2 2 3 1 1 2 3 2 2 0 0 0	8 Fc T PF 4 2 3 3 1 1 2 2 0 0	1 3 4 7 0 0 0 1 2	TP 2 18 10 20 4 11 0 4 7 2	AS 0 1 5 3 3 1 1 0 1	TO 0 3 3 1 4 2 3 2 0 0	ST 1 1 0 0 0 1 1 3 0	Blc BS 3 1 0 0 0 0 0 0 0 0 0 0	Is::N BA 1 1 1 0 0 0 1 0	*/- 8 19 8 10 4 8 -1 7	2"	FG% 3PT% FT% d FG% 3PT% FT% M FG% 3PT% FT%	18-30 0-3 9-10 9-20 4-6 11-16 27-50 4-9 20-26	60.0° 0.0° 90° 45.0° 66.7° 68.8° 54.0° 44.4° 76.9°
NO. 4 10 13 1 3 0 2 11 20 5	Name Cameron Mat Garrison Broo D.J. Jeffries Iverson Molina Shakeel Moor Rockeel Moor Rockeel Moor Rockee Watts Javian Davis Andersson Ge Derek Fountai Cam Carter	iks f ar G e G	Min 25:18 30:14 28:20 33:18 23:50 19:11 12:35 12:22 11:53	oord: 14 FG MA 1-3 8-14 2-4 5-10 2-4 4-8 0-1 2-2 2-3 1-1	4-7 (5- 3P M-A 0-0 0-0 1-1 0-2 0-0 3-6 0-0 0-0 0-0	3) FT M-A 0-1 2-4 5-6 10-10 0-0 0-0 0-0 0-0 3-5 0-0	Re or 2 4 2 0 1 1 0 0 1 0 0 1	5 7 5 9 5 7 3 3 1 2 2 3 1 1 1 2 3 2 2 2 0 0 3 4	8 Fc T PF 4 2 3 3 1 1 2 2 0 0	1 3 4 7 0 0 0 1 2 0	TP 2 18 10 20 4 11 0 4 7 2 0	AS 0 1 5 3 3 1 1 0 1 0 1 5 1 5	TO 0 3 3 1 4 2 3 2 0 0 1 1 19	ST 1 1 0 0 0 1 1 3 0 0 0	Blc BS 3 1 0 0 0 0 0 0 0 0 0 0 0 0 0 0 0 0 0 0	Is::N Icks BA 1 1 1 0 0 0 1 0 0	*/- 8 19 8 10 4 8 -1 7 2 5	2"	FG% 3PT% FT% d FG% 3PT% FT% M FG% 3PT% FT%	18-30 0-3 9-10 9-20 4-6 11-16 27-50 4-9 20-26	60.0° 0.0° 90° 45.0° 66.7° 68.8° 54.0° 44.4° 76.9°
NO. 4 10 13 1 3 0 2 11 20 5	Name Cameron Mat Garrison Broo D.J. Jeffries Iverson Molina Shakeel Moor Rockeel Moor Rockeel Moor Rockee Watts Javian Davis Andersson Ge Derek Fountai Cam Carter	iks fi ear G e G arcia	Min 25:18 30:14 28:20 33:18 23:50 19:11 12:35 12:22 11:53	FG MA 1-3 8-14 2-4 5-10 2-4 4-8 0-1 2-2 2-3 1-1 27-50	4-7 (5-3 3P M-A 0-0 0-0 1-1 0-2 0-0 3-6 0-0 0-0 0-0 0-0	FT M-A 0-1 2-4 5-6 10-10 0-0 0-0 0-0 3-5 0-0	Re 08 2 4 2 0 1 1 0 0 1 1 12	bound on TO 5 7 5 9 5 7 3 3 3 1 2 2 3 1 1 1 2 3 2 2 2 0 0 0 3 3 4 29 4	S FC T PF 4 2 3 1 1 3 1 2 2 0 0 0	1 3 4 7 0 0 0 1 2 0	TP 2 18 10 20 4 11 0 4 7 2 0 78	AS 0 1 5 3 3 1 1 0 1 0 To	TO 0 3 3 1 4 2 3 2 0 0 1 1 19 echn	ST 1 1 0 0 0 1 1 3 0 0 0 7 ical	Blc BS 3 1 0 0 0 0 0 0 0 0 0 0 0 0 0 0 0 0 0 0	1 1 1 0 0 0 0 1 1 0 0 0 0 0 0 0 0 0 0 0	*/- 8 19 8 10 4 8 -1 7 2 5	2"	FG% 3PT% FT% d FG% 3PT% FT% M FG% 3PT% FT%	18-30 0-3 9-10 9-20 4-6 11-16 27-50 4-9 20-26	60.0° 0.0° 90° 45.0° 66.7° 68.8° 54.0° 44.4° 76.9°
NO. 4 10 13 1 3 0 2 11 20 5 Tear	Name Cameron Mat Garrison Broo D.J. Jeffries Iverson Moline Shakeel Moo Rocket Watts Javian Davis Andersson Gr Derek Fountal Cam Carter In Is	iks financia in USC	Min 25:18 30:14 28:20 33:18 23:50 19:11 12:35 12:22 11:53 02:59	FG MA 1-3 8-14 2-4 5-10 2-4 4-8 0-1 2-2 2-3 1-1	4-7 (5-3 3P M-A 0-0 0-0 1-1 0-2 0-0 3-6 0-0 0-0 0-0 0-0	FT M-A 0-1 2-4 5-6 10-10 0-0 0-0 0-0 0-0 3-5 0-0	Re 08 2 4 2 0 1 1 0 0 1 1 12	bound on TO 5 7 5 9 5 7 3 3 3 3 1 2 2 3 3 1 1 2 2 3 2 2 0 0 0 3 3 4 29 4	S FC T PF F 4 2 2 3 3 1 1 2 2 2 1 0 0 0 1 1 18	1 3 4 7 0 0 0 1 2 0	TP 2 18 10 20 4 11 0 4 7 2 0	AS 0 1 5 3 3 1 1 0 1 0 1 5 Te	TO 0 3 3 1 4 2 3 2 0 0 1 1 19 echn	ST 1 1 0 0 0 1 1 3 0 0 0 7 iical	Blc BS 3 1 0 0 0 0 0 0 0 0 0 0 0 0 0 0 0 0 0 0	ls::N lcks BA 1 1 1 0 0 0 1 0 0 4 ls::N	*/- 8 19 8 10 4 8 -1 7 2 5	2"	FG% 3PT% FT% d FG% 3PT% FT% M FG% 3PT% FT%	18-30 0-3 9-10 9-20 4-6 11-16 27-50 4-9 20-26	60.0° 0.0° 90° 45.0° 66.7° 68.8° 54.0° 44.4° 76.9°
NO. 4 10 13 1 3 0 2 11 20 5 Tear	Name Cameron Mat Garrison Broo D.J. Jeffries Iverson Moline Shakeel Moor Rocket Watts Javian Davis Andersson G: Cam Carter In Isla	iks if	Min 25:18 30:14 28:20 33:18 23:50 19:11 12:35 12:22 11:53 02:59 MS	FG MA 1-3 8-14 2-4 5-10 2-4 4-8 0-1 2-2 2-3 1-1 27-50	4-7 (5: 3P M-A 0-0 0-0 1-1 0-2 0-0 3-6 0-0 0-0 0-0 0-0 0-0	33) FT M-A 0-1 2-4 5-6 10-10 0-0 0-0 0-0 3-5 0-0 20-26	Re 08 2 4 2 0 1 1 0 0 1 1 12	bound DR TO 5 7 5 9 5 9 7 3 3 1 2 2 3 1 1 1 2 3 2 2 2 0 0 3 4 29 4	S FC T PF 4 2 2 3 3 1 1 2 2 2 0 0 0 1 1 18	1 3 4 7 0 0 0 1 2 0	TP 2 18 10 20 4 11 0 4 7 2 0 78	AS 0 1 5 3 3 1 1 0 1 0 1 5 Te	TO 0 3 3 1 4 2 3 2 0 0 1 1 19 echn	ST 1 1 0 0 0 1 1 3 0 0 0 7 ical	Blc BS 3 1 0 0 0 0 0 0 0 0 0 0 0 0 0 0 0 0 0 0	ls::N lcks BA 1 1 1 0 0 0 1 0 0 4 ls::N	*/- 8 19 8 10 4 8 -1 7 2 5	2"	FG% 3PT% FT% d FG% 3PT% FT% M FG% 3PT% FT%	18-30 0-3 9-10 9-20 4-6 11-16 27-50 4-9 20-26	60.0° 0.0° 90° 45.0° 66.7° 68.8° 54.0° 44.4° 76.9°
NO. 4 10 13 1 3 0 2 11 20 5 Tear Tota	Name Cameron Mat Garrison Broot D.J. Jeffries Iverson Moline Rocket Watts Javian Davis Andersson Ga Derek Fountai Cam Carter This Is	usc 0 (1st 2000) 13(2st 205)	Min 25:18 30:14 28:20 33:18 23:50 19:11 12:35 12:22 11:53 02:59 MS 27 (2nd - 11) 11:151 11:15	FG MA 1-3 8-14 2-4 5-10 2-4 4-8 0-1 2-2 2-3 1-1 27-50	4-7 (5: 3P M-A 0-0 0-0 1-1 0-2 0-0 3-6 0-0 0-0 0-0 0-0 0-0 0-0 0-0 0	33) FT M-A 0-1 2-4 5-6 10-10 0-0 0-0 0-0 3-5 0-0 20-26  nnts from novers	Re 08 2 4 2 0 1 1 0 0 1 12 m	bound DR TO 5 7 5 7 5 7 7 3 3 1 2 2 3 1 1 1 2 3 2 2 2 0 0 3 4 29 4	S FC T PF F F F F F F F F F F F F F F F F F	1 3 4 7 0 0 0 1 1 2 0	TP 2 18 10 20 4 11 0 4 7 2 0 78	AS 0 1 5 3 3 1 1 0 1 0 1 5 To d by	TO 0 3 3 1 4 2 3 2 0 0 1 1 19 Peri	ST 1 1 0 0 0 1 1 3 0 0 0 7 iical	Blc BS 3 1 0 0 0 0 0 0 0 0 0 0 0 0 0 0 0 0 0 0	ls::N lcks BA 1 1 1 0 0 0 0 0 0 0 0 0 0	*/- 8 19 8 10 4 8 -1 7 2 5	2"	FG% 3PT% FT% d FG% 3PT% FT% M FG% 3PT% FT%	18-30 0-3 9-10 9-20 4-6 11-16 27-50 4-9 20-26	60.0° 0.0° 90° 45.0° 66.7° 68.8° 54.0° 44.4° 76.9°
NO. 4 10 13 1 3 0 2 11 20 5 Tear Tota	Name Cameron Mat Garrison Broo DJ. Jeffries Iverson Molina Shakeel Moor Rocket Watts Javian Davis Andersson Ga Derek Fourtai Cam Carter n Is Scoring Run I Changes	usc 0 (1st 2000) 13(2nd 2:05)	Min 25:18 2 30:14 28:20 33:18 23:50 19:11 12:35 12:22 11:53 02:59 MS 27 (2nd - 11(1st 1))	FG MA 1-3 8-14 2-4 5-10 2-4 4-8 0-1 2-2 2-3 1-1 27-50	4-7 (5-3 3P M-A 0-0 0-0 0-0 1-1 0-2 0-0 0-0 0-0 0-0 0-0 0-0 0-0 0-0 0-0	3) FT M-A 0-1 2-4 5-6 10-10 0-0 0-0 0-0 3-5 0-0 20-26 mts from novers at	Re oR 2 4 2 0 1 1 0 0 1 1 12 mm	bound  be to  5 7  5 9  5 7  3 3  1 2  2 3  1 1 1  2 3  2 2  0 0 0  3 4  29 4  USC  15  24  e 8	S FC T PF 4 2 3 3 1 3 1 2 2 2 0 0 0 1 18 MSL 10 30 8	1 3 4 7 0 0 0 1 1 2 0	TP 2 18 10 20 4 11 0 4 7 2 0 78	AS 0 1 5 3 3 1 1 0 1 0 1 5 To d by	TO 0 3 3 1 4 2 3 2 0 0 1 1 19 Peri	ST 1 1 0 0 0 1 1 3 0 0 0 0 0 0 0 0 0 0 0 0	Blc BS 3 1 0 0 0 0 0 0 0 0 0 0 0 0 0 0 0 0 0 0	ls::N lcks BA 1 1 1 1 0 0 0 0 0 0 0	*/- 8 19 8 10 4 8 -1 7 2 5	2"	FG% 3PT% FT% d FG% 3PT% FT% M FG% 3PT% FT%	18-30 0-3 9-10 9-20 4-6 11-16 27-50 4-9 20-26	60.0° 0.0° 90° 45.0° 66.7° 68.8° 54.0° 44.4° 76.9°
NO. 4 10 13 1 3 0 2 11 20 5 Tear Tota	Name Cameron Mat Garrison Broot D.J. Jeffries Iverson Moline Rocket Watts Javian Davis Andersson Ga Derek Fountai Cam Carter This Is	usc 0 (1st 2000) 13(2st 205)	Min 25:18 2 30:14 28:20 33:18 23:50 19:11 12:35 12:22 11:53 02:59 MS 27 (2nd - 11(1st 1))	oord: 14 FG MA 1-3 8-14 2-4 4-8 0-1 2-2 2-3 1-1 27-50 U	4-7 (5-3 3P M-A 0-0 0-0 0-0 1-1 0-2 0-0 0-0 0-0 0-0 0-0 0-0 0-0 0-0 0-0	3) FT M-A 0-1 2-4 5-6 10-10 0-0 0-0 0-0 3-5 0-0 20-26 tt Break from novers ht	Re oR 2 4 2 0 1 1 0 0 1 1 12 mm	bound DR TO 5 7 5 7 5 7 7 3 3 1 2 2 3 1 1 1 2 3 2 2 2 0 0 3 4 29 4	S FC T PF F F F F F F F F F F F F F F F F F	1 3 4 7 0 0 0 1 1 2 0	TP 2 18 10 20 4 11 0 4 7 2 0 78	AS 0 1 5 3 3 1 1 0 1 0 1 5 Te d by 1 1 2 2	TO 0 3 3 1 4 2 3 2 0 0 1 1 19 Perist 1 3	ST 1 1 0 0 0 1 1 3 0 0 0 0 0 0 0 0 0 0 0 0	Blc BS 3 1 0 0 0 0 0 0 0 0 0 0 0 0 0 0 0 0 0 0	Is::N BA 1 1 1 1 0 0 0 0 1 0 0 0 0 1 1 0 0 0 0	*/- 8 19 8 10 4 8 -1 7 2 5	2"	FG% 3PT% FT% d FG% 3PT% FT% M FG% 3PT% FT%	18-30 0-3 9-10 9-20 4-6 11-16 27-50 4-9 20-26	60.0' 0.0' 90' 45.0' 66.7' 68.8' 54.0' 76.9' 20unds: 2

<u>LIVESTATS</u>



#### GAME 22 (13-9, 4-6 SEC)

Columbia, S.C. Colonial Life Arena Feb. 5, 2022

Gamecocks outscored 48-28 in second half by No. 22/20 Vols

COLUMBIA (AP) -- Zakai Zeigler tied his career high with 18 points - all coming in the second half - including back-to-back 3-pointers to break open a tight game as No. 22 Tennessee pulled away from South Carolina for its fifth straight Southeastern Conference victory, 81-57, on

Josiah-Jordan James finished with a career-high 20 points for the Vols (16-6, 7-3 SEC), who were up just 40-37 early in the second half when Zeigler got things going.

The freshman from Long Island, New York, connected on two 3-pointers 11 seconds apart to extend the lead. When Zeigler made a pair of foul shots two minutes later, the Vols were up 50-39 and would not be caught by South Carolina (13-9, 4-6).

Zeigler matched his best showing set against North Carolina earlier this season. James surpassed his previous best of 18 set against Georgia last season.

Vols starting forward Olivier Nkamhoua, tied with James coming in as the team's top rebounder, left with an injury in the second half after getting seven points and five boards. He went to the locker room before returning with his left ankle taped.

Tennessee had won seven of the past eight over South Carolina, the last two including earlier this season, by 20 points. And the Vols certainly looked ready to pile up the points as they made four 3-pointers, two by James, in the first four minutes to go up 12-7.

But South Carolina, third in field goal percentage defense in the SEC, turned up the pressure to keep things tight the rest of the half.

Chico Carter's inside basket gave the Gamecocks a 28-26 lead with less than five minutes left in the half. But the Vols went on a 7-2 run to close the half, a surge started by Kennedy Chandler's uncontested dunk and closed with his foul shot for a 33-29 lead at the break.

Tennessee, third in the SEC in three-point shooting percent, made four of its first five shots from behind the arc before cooling off and going two of its last seven the final 15 minutes. The Vols ended with 14 3-pointers, the fifth time in the past seven games they've hit double-digit threes.

Devin Carter and Erik Stevenson had 13 points each to lead South Carolina.

GAME 22

**LIVESTATS** 

## GAME 23

Columbia, S.C. Colonial Life Arena Feb. 8, 2022 7 p.m. (ET) - ESPN



#### GAME 24

Athens, Ga. Stegeman Coliseum Feb. 12, 2022 2 p.m. (ET) - SEC Network

GAME 23

# NC44

GAME 24

## THE LAST TIME IN SOUTH CAROLINA BASKETBALL

#### AN INDIVIDUAL ...

Scored 20 or more points:	South Carolina: James Reese (20), at Texas A&M (Jan. 29, 2022), in College Station, Texas
•	Opponent: Josiah-Jordan James (20), No. 22/20 Tennessee, (Feb. 5, 2022), in Columbia, S.C.
Scored 30 or more points:	South Carolina: AJ Lawson (30) vs. Texas A&M (Jan. 6, 2021) in Columbia, S.C.
	Opponent: Devontae Shuler (31), vs. Ole Miss (Feb. 13, 2021), in Columbia, S.C.
Scored 35 or more points:	South Carolina: Sindarius Thornwell (44) vs. Alabama, Feb. 7, 2017, in Columbia, S.C.
	Opponent: Anthony Edwards (36), Georgia, Feb. 26, 2020, in Columbia, S.C.
Scored 40 or more points:	South Carolina: Sindarius Thornwell (44), vs. Alabama, Feb. 7, 2017, in Columbia, S.C.
C. II . 120	Opponent: Austin Carr (43), Notre Dame, Dec. 30, 1969, in New Orleans, La.
Collected 20 or more rebounds:	South Carolina: Sindarius Thornwell (21), vs. Alabama, Feb. 7, 2017, in Columbia, S.C.
Collected 15 or more rebounds:	Opponent: Ekpe Udoh (20), Baylor , Jan. 2, 2010, in Columbia, S.C. South Carolina: Chris Silva (17), vs. Texas A&M, March 5, 2019, in College Station, Texas
Concetted 1) of more repounds.	Opponent: Henry Coleman III (15), Texas A&M, Jan. 29, 2022, in College Station, Texas
Made 12 or more field goals:	South Carolina: Laimonas Chatkevicius (15), vs. High Point, March 15, 2016, in Columbia, S.C.
8	Opponent: Breein Tyree (12), Ole Miss, Feb. 5, 2020, in Oxford, Miss.
Made 10 or more field goals:	Keyshawn Bryant (10), at LSU, Jan. 16, 2021, in Baton Rouge, La.
	Opponent: Moses Moody (10), Arkansas, March 2, 2021, in Columbia, S.C.
Attempted 20 or more field goals:	South Carolina: AJ Lawson (20), at Tennessee (Feb. 17, 2021), in Knoxville, Tenn.
	Opponent: Anthony Edwards (22), Georgia, Feb. 26, 2020, in Columbia, S.C.
Attempted 25 or more field goals:	South Carolina: Sindarius Thornwell (25), vs. Alabama, Feb. 7, 2017, in Columbia, S.C.
	Opponent: Kemmy Burgess (26), Alaska-Anchorage, Nov. 24, 2005, in Anchorage, Alaska
Dished 10 or more assists:	South Carolina: Jermaine Couisnard (10), vs. Miss. State, March 3, 2020, in Columbia, S.C.
	Opponent: Kennedy Chandler (10), No. 22/20 Tennessee, (Feb. 5, 2022), in Columbia, S.C.
Swiped 5 or more steals:	South Carolina: Erik Stevenson (6), vs. Princeton, Nov. 12, 2021, in Asheville, N.C.
71 1 12	Opponent: J.D. Notae (5), Arkansas, March 2, 2021, in Columbia, S.C.
Blocked 5 or more shots:	South Carolina: Maik Kotsar (6), vs. North Greenville, Dec. 31, 2018, in Columbia, S.C.
W-1-522	Opponent: Colin Castleton (8), Florida, Jan. 15, 2022, in Columbia, S.C.
Made 5 or more 3-point field goals:	South Carolina: Erik Stevenson (5), vs. Auburn (Jan. 4, 2022), in Columbia, S.C. Opponent: Max Klesmit (5), Wofford, Nov. 23, 2021, in Columbia, S.C.
Attempted 8 or more 3-point field goals:	South Carolina: Erik Stevenson (8), vs. Vanderbilt, Jan. 26, 2022, in Columbia, S.C.
	siah-Jordan James (9) & Santiago Vescovi (8), No. 22/20 Tennessee, (Feb. 5, 2022), in Columbia, S.C.
Made 10 or more free throws:	South Carolina: AJ Lawson (12), vs. Cleveland State, Nov. 15, 2019, in Columbia, S.C.
Made 10 of more free throws.	Opponent: Iverson Molinar (10), Mississippi State, (Feb. 1, 2022), in Starkville, Miss.
Attempted 15 or more free throws:	South Carolina: Chris Silva (16), vs. Georgia, March 9, 2019, in Columbia, S.C.
<b>1</b>	Opponent: Essam Mostafa (16), Coastal Carolina, Dec. 1, 2021, in Conway, S.C.
Played all 40 minutes of regulation:	South Carolina: AJ Lawson, at LSU, Jan. 16, 2021, in Baton Rouge, La.
·	Opponent: Dwight Murray, Jr., Rider, Nov. 28, 2021, in Columbia, S.C.
A player hit a last-second shot (within 3 seconds) to win a game:	South Carolina: Jermaine Couisnard (3-pointer), vs. Kentucky, Jan. 15, 2020, in Columbia, S.C.
	Opponent: JJ Frazier (Free Throws), Georgia, March 11, 2016, in Nashville, Tenn.
A player had a double-double:	South Carolina: Brandon Martin (10 points, 11 rebounds), vs. Allen Dec. 14, 2021, in Columbia, S.C.
Oppone	nt: Kennedy Chandler (11 points, 10 assists), No. 22/20 Tennessee, (Feb. 5, 2022), in Columbia, S.C.
* *	points, 10 rebounds) & Keyshawn Bryant (16 points, 10 rebounds), vs. Georgia, Feb. 26, 2020, in Columbia, S.C.
**	0 rebounds) & Derek Ogbeide (11 points, 10 rebounds), Georgia, March 9, 2019, in Columbia, S.C
	na: Sam Muldrow (16 points, 14 rebounds, 10 blocks) vs. Vanderbilt, Jan. 8, 2011, in Columbia, S.C.
* *	Hackett (Southern California - 22 points, 10 rebounds, 10 assists), Nov. 17, 2007, in Columbia, S.C.
* *	history (Chuck Eidson (25 points, 10 rebounds, 10 assists) vs. SC State, Nov. 29, 2002, in Columbia, S.C
Scored 30 or more points in back-to-back games:	South Carolina: Devan Downey, 30 vs. Kentucky, Jan. 26, 2010, in Columbia, S.C.
S125	33 vs. Georgia, Jan. 30, 2010, in Columbia, S.C.
Scored 25 or more points in back-to-back games:	South Carolina: AJ Lawson, 25 vs. Florida A&M, Jan. 2, 2021
	30 vs. Texas A&M , Jan. 6, 2021

#### A TEAM ...

Scored 100 or more points:	South Carolina: 105 vs. Army, Dec. 22, 2021, in Columbia, S.C.
	Opponent: 101, Arkansas, March 2, 2021, in Columbia, S.C.
Scored 50 points or less:	South Carolina: 46, at Tennessee, Jan. 11, 2022, in Knoxville, Tenn.
	Opponent: 32, Wyoming, Nov. 10, 2019, in Columbia, S.C.
Scored 50 points in a half:	South Carolina: 61 (1st half), vs. Army, Dec. 22, 2021, in Columbia, S.C.
	Opponent: 56 (2nd half), Kentucky, March 6, 2021, in Lexington, Ky.
Failed to score 25 points in a half:	South Carolina: 23 (1st half), at Mississippi State, Feb. 1, 2022, in Starkville, Miss.
	Opponent: 24 (2nd half), Georgia, Jan. 22, 2022, in Columbia, S.C.

Collected 50 or more rebounds:	South Carolina: 59, vs. Allen, Dec. 14, 2021 in Columbia, S.C.
Shot 60% or better from the field:	Opponent: 51, Clemson, Dec. 18, 2021, in Clemson, S.C. South Carolina: 60.0% (39-65), vs. High Point, March 15, 2016, in Columbia, S.C.
Shot 50% or better from the field:	Opponent: 69.6% (32-46) Missouri, Feb. 28, 2013, in Columbia, S.C. South Carolina: 54.9% (28-51), at Vanderbilt, Jan. 8, 2022, in Nashville, Tenn.
	Opponent: 54.0% (27-50), Mississippi State, Feb. 1, 2022, in Starkville, Miss.
Shot less than 30% from the field:	South Carolina: 28.6% (20-70), at Coastal Carolina, Dec. 1, 2022, in Conway, S.C Opponent: 27.3% (15-55), Texas A&M, Feb. 8, 2020, in Columbia, S.C.
Shot 50% or better from 3-point range (at least 10 attempts):	South Carolina: 53.3% (8-15), vs. Army, Dec. 22, 2021, in Columbia, S.C. Opponent: 51.9% (14-27), No. 22/20 Tennessee, (Feb. 5, 2022), in Columbia, S.C.
Shot 20% or less from 3-point range (at least 10 attempts):	South Carolina: 17.6% (3-17), at Vanderbilt, Jan. 8, 2022, in Nashville, Tenn.
Dished 20 or more assists:	Opponent: 20.0% (5-25), Texas A&M, Jan. 29, 2022, in College Station, Texas South Carolina: 31, vs. Allen, Dec. 14, 2021, in Columbia, S.C.
Made 35 or more shots:	Opponent: 26, Tennessee (Feb. 17, 2021), in Knoxville, Tenn. South Carolina: 45, vs. Allen, Dec. 14, 2021, in Columbia, S.C.
	Opponent: 37, Arkansas, March 2, 2021, in Columbia, S.C.
Attempted 80 or more shots:	South Carolina: 83, vs. Allen, Dec. 14, 2021, in Columbia, S.C. Opponent: 83, LSU, Feb. 10, 1996, in Columbia, S.C.
Attempted 70 or more shots:	South Carolina: 75, vs. Florida, Jan. 15, 2022, in Columbia, S.C.
Made 10 or more 3-pointers:	Opponent: 72, Army, Dec. 22, 2021, in Columbia, S.C. South Carolina: 10, vs. Auburn, Jan. 4, 2022, in Columbia, S.C.
Did not make a 3-pointer:	Opponent: 14, No. 22/20 Tennessee, (Feb. 5, 2022), in Columbia, S.C. South Carolina: vs. USC Upstate, Nov. 6, 2018, in Columbia
·	Opponent: Arkansas, Jan. 18,2022, in Fayetteville, Ark.
Attempted 30 or more 3-pointers:	South Carolina: 30, at Coastal Carolina, Dec. 1, 2021, in Conway, S.C. Opponent: 35, Wofford, Nov. 23, 2021, in Columbia, S.C.
Attempted 25 or more 3-pointers:	South Carolina: 29, vs. Georgia, Jan. 22, 2022, in Columbia, S.C. Opponent: 27, No. 22/20 Tennessee, (Feb. 5, 2022), in Columbia, S.C.
Made 30 or more free throws:	South Carolina: 35, vs. Alabama, Feb. 7, 2017, in Columbia, S.C.
Attempted 40 or more free throws:	Opponent: 34, Ole Miss (Feb. 13, 2021), in Columbia, S.C. South Carolina: 50, vs. Alabama, Feb. 7, 2017, in Columbia, S.C.
•	Opponent: 44, Ole Miss (Feb. 13, 2021), in Columbia, S.C.
Swiped 15 or more steals:	South Carolina: 15, at Georgia (Feb. 27, 2021), in Athens, Ga. Opponent: 17, Western Kentucky, Nov. 14, 2021, in Asheville, N.C.
Blocked 12 or more shots:	South Carolina: 12, vs. Coastal Carolina, Nov. 30, 2018, in Coulmbia, S.C.  Opponent: 12, Florida (Feb. 3, 2021), in Gainesvlle, Fla.
Blocked 8 or more shots:	South Carolina: 8, vs. Army, Dec. 22, 2021, in Columbia, S.C.
Won by 30 or more points:	Opponent: 11, Florida, Jan. 15, 2022, in Columbia, S.C. South Carolina: 30, vs. Army, Dec. 22, 2021, in Columbia, S.C.
Wen by 20 on more mainter	Opponent: 34, Kentucky, Feb. 14, 2015, in Lexington, Ky.
Won by 20 or more points:	South Carolina: 30, vs. Army, Dec. 22, 2021, in Columbia, S.C. Opponent: 24, No. 22/20 Tennessee, (Feb. 5, 2022), in Columbia, S.C.
Played a single overtime game:	Win: 90-94 vs. Georgia, Feb. 26, 2020, in Columbia, S.C. Loss: 72-68 at Mississippi State, Feb. 24, 2018, in Starkville, Miss.
Played a double overtime game:	Win: 87-85 vs. WKU, Nov. 27, 2010, in Bowling Green, Ky.
South Carolina played a No. 1 Team in the country:	Loss: 98-88 vs. Louisville, Feb. 20, 1988, in Columbia, S.C. Win: 68-62 vs. No. 1/1 Kentucky, Jan. 26, 2010, in Columbia, S.C.
South Carolina played a top-5 opponent:	Loss: 85-73 loss to No. 1/1 Tennessee, Feb. 13, 2019, in Knoxville, Tenn. Win: 68-62 vs. No. 1/1 Kentucky, Jan. 26, 2010, in Columbia, S.C.
	Loss: 85-73 loss to No. 1/1 Tennessee, Feb. 13, 2019, in Knoxville, Tenn.
South Carolina played a top-10 opponent:	Win: 81-78 win vs. No. 10/12 Kentucky, Jan. 15, 2020, in Columbia, S.C. Loss: 81-66 loss vs. No. 9/9 Auburn, Jan. 4, 2022, in Columbia, S.C.
South Carolina played a top-25 opponent:	Win: 77-62 win at No. 22/23 Florida, Feb. 3, 2021, in Gainesvlle, Fla.
South Carolina defeated a ranked opponent:	Loss: 81-57 loss vs. No. 22/20 Tennessee, (Feb. 5, 2022), in Columbia, S.C Home: 81-78 win vs. No. 10/12 Kentucky, Jan. 15, 2020, in Columbia, S.C.
	Away: 77-62 win at Florida, Feb. 3, 2021, in Gainesvlle, Fla. Neutral: 77-70 vs. No. 20/17 Florida, March 26, 2017, in New York City
	SEC Home: 81-78 win vs. No. 10/12 Kentucky, Jan. 15, 2020, in Columbia, S.C.
	SEC Away: 77-72 win at No. 20/22 Florida, Jan. 24, 2018, in Gainesville, Fla. Non-conference away: 70-59 win at No. 9/7 Virginia, Dec. 22, 2019, in Charlottesville, Va.
South Carolina defeated a top-10 opponent:	Home: 81-78 win vs. No. 10/12 Kentucky, Jan. 15, 2020, in Columbia, S.C.
	Away: 70-59 win at No. 9/7 Virginia, Dec. 22, 2019, in Charlottesville, Va. Neutral: 88-81 win vs. No. 7/7 Duke, March 19, 2017, in Greenville, S.C.
A South Carolina win opened the season:	Home: 78-60 win vs. USC Upstate on Nov. 9, 2021, in Columbia, S.C.
	Away: 73-52 win at Wofford on Nov. 10, 2017, in Spartanburg, S.C. Neutral: 74-61 win vs. Chaminade, Nov. 19, 2001, in Maui, Hawaii (Maui Invite)
South Carolina opened SEC play:	Home: 81-66 loss vs. Auburn, Jan. 4, 2022, in Columbia, S.C. Away: 85-80 loss at LSU, Jan. 16, 2021, in Baton Rouge, La.
	1111ay. 07-00 1033 at 1500, jan. 10, 2021, in Daton Rouge, La.

# JA'VON BENSON

#### So. - Forward - 6-7 - 250 - Columbia, S.C./Ridge View

CAREER HIGHS		
Statistic	Value	
Points		vs Allen 12/14/21
Rebounds	8	vs USC Upstate 11/09/21
Assists	2	vs Florida A&M 01/02/21
Steals	1	at Clemson 12/18/21, vs Tennessee 02/05/22
Blocks	2	vs Army West Point 12/22/21
FG Made	3	vs Allen 12/14/21, at Clemson 12/18/21
FG Attempts	6	vs Allen 12/14/21, at Clemson 12/18/21
3FG Made	1	vs Florida A&M 01/02/21
3FG Attempts	2	at Clemson 12/18/21, vs Army West Point 12/22/21
FT Made	2	vs Allen 12/14/21
FT Attempts	4	vs Florida A&M 01/02/21, vs Allen 12/14/21

SUPERLATIVES		
	'21-22	Career
Double-figure scoring	-	_
Double-figure rebounding	-	-
Double-double	-	-
2+ blocks	1	1
Team high scoring	-	-
Team high rebounding	1	1
Team high blocks	1	1
Team high assists	1	1
Team high steals	1	1



includes led, or shared team high

#### 2020-21 GAME-BY-GAME

				Tota	al	3-Point	ers	Free th	rows		Rebo	und	5							
Opponent	Date	GS	MIN	FG-FGA	PCT	3FG-3FGA	PCT	FT-FTA	PCT	OFF	DEF	TOT	AVG	PF	Α	то	BLK	STL	PTS	AVG
USC Upstate	11/09/2021		10:20	1-4	.250	0-0	.000	0-0	.000	1	7	8	8.0	0	0	1	1	0	2	2.0
vs Princeton	11/12/2021		02:11	0-1	.000	0-0	.000	0-0	.000	0	1	1	4.5	1	0	1	0	0	0	1.0
Allen	12/14/2021		12:45	3-6	.500	0-0	.000	2-4	.500	2	4	6	5.0	1	0	2	1	0	8	3.3
at Clemson	12/18/2021		16:13	3-6	.500	0-2	.000	0-2	.000	2	3	5	5.0	4	1	1	1	1	6	4.0
Army West Point	12/22/2021		11:44	2-4	.500	0-2	.000	0-0	.000	2	3	5	5.0	3	1	2	2	0	4	4.0
Tennessee	02/05/2022		04:08	0-1	.000	0-0	.000	0-0	.000	0	0	0	4.2	1	0	1	0	1	0	3.3
Totals		0	57:21	9-22	.409	0-4	.000	2-6	.333	7	18	25	4.2	10	2	8	5	2	20	3.3

#### **Player Averages**

Games Played	Minutes/ game	Points/ game	FG Pct	3FG Pct	FT Pct	Rebounds/ game	Assists/ game	Turnovers/ game	Assist/Turnover ratio	Steals/ game	Blocks/ game
6	9.6	3 3	40.9	0.0	33.3	4.2	0.3	13	0.3	0.3	0.8

#### **PLAYER BIO**

#### 2021-22

- > Scored four points, had five rebounds and a career high two blocks in rout of Army (Dec. 22)
- > Had six points, five rebounds, a block and a steal at Clemson (Dec. 18)
- > Scored career high eight points in 110-51 win vs. Allen (Dec. 14)
- > Played 10 minutes in season opener vs. USC Upstate (Nov. 9),

## collecting a career best eight rebounds, with two points and a

#### Career Highlights

- > Saw action in three games during rookie season (2020-21)
- > Helped high school team post back-to-back state championships during junior and senior seasons
- > Averaged 17.5 points and 11.2 rebounds per game as a senior en route to Class 4A Player of the Year honors

#### Personal

- > Son of James Benson and Rennè Outen-Pinckney
- > Has four brothers, Kwali, Michael, Miles and Mali, and a sister,
- > Credits Lebron James as his inspiration in his basketball career > His advice to young people is to "be yourself and be you!"
- > After basketball, would like to be a coach
- > Began playing basketball at the age of five
- > Chose South Carolina because "they believed in my academic and athletic abilities"
- > Major is undecided

				Field G	ioals	3-Poir	nt	F-Thr	ows	F	Rebo	unds	5						Sco	ring
SEASON	TEAM	GP-GS	MIN/AVG	FG-FGA	FG%	3FG-3FGA	3FG%	FT-FTA	FT%	OFF	DEF	тот	AVG	PF-FO	Α.	ΤО	BLK	STL	PTS	AVG
2020-21	USC	3-0	23/7.7	2-7	.286	1-3	.333	1-4	.250	3	3	6	2.0	1-0	2	0	1	0	6	2.0
2021-22	USC	6-0	57/9.6	9-22	.409	0-4	.000	2-6	.333	7	18	25	4.2	10-0	2	8	5	2	20	3.3
TOT	<b>AL</b>	9-0	81/8.9	11-29	.379	1-7	.143	3-10	.300	10	21	31	3.4	11-0	4	8	6	2	26	2.9

#### KEYSHAWN BRYANT 24

#### Sr. - Forward - 6-6 - 187 - Winter Haven, Fla./Winter Haven

#### **CAREER HIGHS**

Statistic	Value	
Points	26	at LSU 01/16/21
Rebounds	13	at Alabama 02/29/20
Assists	5	at Oklahoma St. 01/26/19, vs Auburn 01/22/19
Steals	3	7 times
Blocks	4	at LSU 01/16/21
FG Made	10	at LSU 01/16/21
FG Attempts	18	at LSU 01/16/21
3FG Made	2	vs Georgia 01/22/22
3FG Attempts	4	vs Georgia 01/22/22
FT Made	6	at Tennessee 02/17/21
FT Attempts	9	vs LSU 02/22/20, vs Arkansas 03/02/21

	'21-22	Career
Double-figure scoring	5	44
Double-figure rebounding	-	3
Double-double	-	3
2+ blocks	7	14
Team high scoring	1	12
Team high rebounding	3	15
Team high blocks	6	23
Team high steals	4	17

includes led, or shared team high



INSTAGRAM: \_kbryant23 TWITTER: @kiddbryant25

#### 2020-21 GAME-BY-GAME

				Tota	al	3-Point	ers	Free t	hrows		Rebo	unds	5							
Opponent	Date	GS	MIN	FG-FGA	PCT	3FG-3FGA	PCT	FT-FTA	PCT	OFF	DEF	тот	AVG	PF	Α	то	BLK	STL	PTS	AVG
Rider	11/28/2021		20:34	6-10	.600	1-2	.500	4-5	.800	1	4	5	5.0	1	2	2	3	2	17	17.0
at Coastal Carolina	12/01/2021		17:45	3-11	.273	0-3	.000	0-0	.000	1	1	2	3.5	1	1	1	2	0	6	11.5
Georgetown	12/05/2021		18:51	4-10	.400	0-0	.000	3-4	.750	3	5	8	5.0	2	0	3	2	1	11	11.3
vs Florida St.	12/12/2021		18:45	3-7	.429	0-1	.000	1-3	.333	0	2	2	4.3	3	1	3	2	2	7	10.3
Allen	12/14/2021		16:20	4-9	.444	1-3	.333	1-2	.500	1	0	1	3.6	1	1	0	0	2	10	10.2
at Clemson	12/18/2021	*	29:39	2-12	.167	0-2	.000	1-2	.500	1	1	2	3.3	4	0	3	3	0	5	9.3
Army West Point	12/22/2021	*	13:29	3-6	.500	1-1	1.000	1-3	.333	1	1	2	3.1	5	0	3	2	0	8	9.1
Auburn	01/04/2022		03:30	0-1	.000	0-0	.000	0-2	.000	0	0	0	2.8	1	0	0	0	0	0	8.0
at Vanderbilt	01/08/2022		11:43	3-5	.600	0-0	.000	0-0	.000	1	0	1	2.6	5	0	2	0	1	6	7.8
at Tennessee	01/11/2022		15:21	2-6	.333	0-2	.000	1-1	1.000	1	0	1	2.4	4	0	4	0	0	5	7.5
Florida	01/15/2022	*	18:37	2-11	.182	0-0	.000	0-0	.000	4	4	8	2.9	0	0	0	0	1	4	7.2
at Arkansas	01/18/2022	*	20:58	2-5	.400	0-1	.000	1-1	1.000	1	1	2	2.8	2	1	1	0	1	5	7.0
Georgia	01/22/2022	*	20:14	6-10	.600	2-4	.500	5-6	.833	0	3	3	2.8	3	2	2	0	1	19	7.9
Vanderbilt	01/26/2022	*	11:10	0-2	.000	0-1	.000	0-0	.000	1	1	2	2.8	4	1	2	0	1	0	7.4
at Texas A&M	01/29/2022	*	24:27	6-11	.545	0-1	.000	0-1	.000	4	3	7	3.1	4	0	1	2	1	12	7.7
at Mississippi St.	02/01/2022	*	11:12	2-5	.400	0-2	.000	0-0	.000	0	0	0	2.9	0	0	1	0	1	4	7.4
Tennessee	02/05/2022	*	12:34	1-4	.250	0-0	.000	2-2	1.000	1	0	1	2.8	3	0	2	0	0	4	7.2
Totals		9	285:09	49-125	.392	5-23	.217	20-32	.625	21	26	47	2.8	43	9	30	16	14	123	7.2

**Player Averages** 

Games Played	Minutes/ game	Points/ game	FG Pct	3FG Pct	FT Pct	Rebounds/ game	Assists/ game	Turnovers/ game	Assist/Turnover ratio	Steals/ game	Blocks/ game
17	16.8	7.2	39.2	21.7	62.5	2.8	0.5	1.8	0.3	0.8	0.9

#### PLAYER BIO

#### 2021-22

- > Had 12 points, a team-high seven rebounds and a pair of blocks in 74-63 win at Texas A&M (Jan. 29)
- > Had season-high 19 points (scored 15 in second half) in 83-66 win vs. Georgia (Jan. 22)
- > Led the team with eight rebounds vs. Florida (Jan. 15)
- > Injured left shoulder vs. No. 9/9 Auburn (Jan. 4) and did not return to the game
- > Had eight points and a pair of blocks in rout of Army (Dec. 22)
- > Matched season high with three blocks at Clemson (Dec. 18)
- > Had 10 points and a pair of steals in blowout win vs. Allen (Dec. 14) > Scored 11 points with a team high eight rebounds and two blocks
- in win vs. Georgetown (Dec. 5) > Scored 17 points, along with five rebounds, two assists, two steals
- and three blocks in home win over Rider (Nov. 28) > Named to the SEC Coaches Preseason All-SEC Second Team
- > Suspended for the first five games of the season due to violation of athletic department policy

#### Career Highlights

- > As a junior, averaged 14.4 points, 5.4 rebounds and 0.9 blocks in 26.9 minutes per game; posted 15 double-figure scoring games and led or shared the team lead in scoring seven times, and in blocks nine times
- > Hit a career high 10 field goals, en route to a career best 26 points at LSU (Jan. 16, 2021); also had seven rebounds, two assists and four blocks vs. the Tigers
- > Saw action in 22 games during sophomore campaign, with 20 starts on the year, averaging 9.1 points, 4.4 rebounds, 1.3 assists, 0.8 blocks and 0.8 steals in 21.5 minutes per game
- > Saw action in all 32 contests during rookie season, averaging 9.0 points, 3.8 rebounds and 1.4 assists in 23.8 minutes per game

#### Personal

- > An interdisciplinary studies major
- > Son of Adrian Bryant II and Shana Edwards
- > Has three brothers, Adrian Bryant III, Adrian Bryant and Daquawn Henry, and four sisters, Dashanqiue and Deondria Henry, and Adrien and Kalahari Bryant
- > Lists his favorite NBA team as the Minnesota Timberwolves
- > Wears jersey number 24 because Kobe Bryant is his father's fa-
- > Credits his family as his inspiration in his basketball career

		_		Field G	oals	3-Poi	nt	F-Thro	ws		Rebo	unds							Sco	ring
SEASON	TEAM	GP-GS	MIN/AVG	FG-FGA	FG%	3FG-3FGA	3FG%	FT-FTA	FT%	OFF	DEF	TOT	AVG	PF-FO	Α	то	BLK	STL	PTS	AVG
2018-19	USC	32-26	762/23.8	119-262	.454	6-29	.207	43-75	.573	36	86	122	3.8	75-1	46	64	17	22	287	9.0
2019-20	USC	22-20	475/21.6	77-166	.464	1-15	.067	45-66	.682	28	68	96	4.4	65-1	28	42	18	18	200	9.1
2020-21	USC	18-8	485/26.9	102-211	.483	6-29	.207	49-79	.620	27	71	98	5.4	46-1	23	48	17	24	259	14.4
2021-22	USC	17-9	285/16.8	49-125	.392	5-23	.217	20-32	.625	21	26	47	2.8	43-2	9	30	16	14	123	7.2
TOT	AL	89-63	2006/22.5	347-764	.454	18-96	.188	157-252	.623	112	251	363	4.1	229-5	106	184	68	78	869	9.8

# 2 CHICO CARTER JR.

#### Jr. - Guard - 6-3 - 189 - Columbia, S.C./Cardinal Newman School/Murray State

#### **CAREER HIGHS**

Statistic	Value	
Statistic	value	
Points	27	at Tennessee Tech 02/27/21
Rebounds	5	vs Brescia 11/16/19, at Tennessee Tech 02/27/21, vs Greenville 11/29/20
Assists	9	vs Brescia 11/16/19
Steals	3	4 times
Blocks	1	8 times
FG Made	9	at Eastern Ky. 02/06/21, vs Southeast Mo. St. 02/12/21, at Tennessee Tech 02/27/21
FG Attempts	18	at Tennessee Tech 02/27/21
3FG Made	4	vs Jacksonville St. 01/21/21, vs Southeast Mo. St. 02/12/21, vs Transylvania 12/15/20
3FG Attempts	7	vs Jacksonville St. 01/21/21, vs UT Martin 02/13/21
FT Made	9	at Clemson 12/18/21
FT Attempts	10	at Clemson 12/18/21

	'21-22	Career
Double-figure scoring	3	28
Double-figure rebounding	-	-
Double-double	-	-
3+ assists	1	19
2+ steals	2	18
Team high scoring	2	12
Team high rebounding*	-	-
Team high blocks*	-	-
Team high steals*	3	3*

includes led, or shared team high \* indicates at South Carolina



INSTAGRAM: chicocarterjr
TWITTER: @ccarterjr3

#### 2020-21 GAME-BY-GAME

				Tota	al	3-Point	ers	Free tl	hrows		Rebo	und	5							
Opponent	Date	GS	MIN	FG-FGA	PCT	3FG-3FGA	PCT	FT-FTA	PCT	OFF	DEF	тот	AVG	PF	Α	то	BLK	STL	PTS	AVC
USC Upstate	11/09/2021		07:09	1-2	.500	0-0	.000	2-2	1.000	0	0	0	0.0	1	1	0	0	0	4	4.0
vs Princeton	11/12/2021		02:40	0-0	.000	0-0	.000	0-0	.000	0	1	1	0.5	1	0	0	0	0	0	2.0
vs Western Ky.	11/14/2021		01:46	0-0	.000	0-0	.000	0-0	.000	0	0	0	0.3	0	0	1	0	0	0	1.3
UAB	11/18/2021		01:30	0-0	.000	0-0	.000	0-0	.000	0	0	0	0.3	0	0	1	0	0	0	1.0
Wofford	11/23/2021		08:35	2-4	.500	0-1	.000	0-0	.000	0	0	0	0.2	0	1	1	0	0	4	1.6
at Coastal Carolina	12/01/2021		15:15	2-6	.333	1-4	.250	2-2	1.000	0	1	1	0.3	3	0	1	0	0	7	2.5
Georgetown	12/05/2021		00:40	0-0	.000	0-0	.000	0-0	.000	0	0	0	0.3	0	0	0	0	0	0	2.1
vs Florida St.	12/12/2021		13:20	4-7	.571	0-1	.000	0-0	.000	0	0	0	0.3	0	0	0	0	1	8	2.9
Allen	12/14/2021		22:04	3-5	.600	3-4	.750	0-0	.000	0	2	2	0.4	0	6	0	1	0	9	3.6
at Clemson	12/18/2021		29:40	5-13	.385	2-4	.500	9-10	.900	0	2	2	0.6	2	1	2	0	0	21	5.3
Army West Point	12/22/2021	*	27:47	7-13	.538	3-3	1.000	3-3	1.000	0	1	1	0.6	1	1	4	0	3	20	6.6
Auburn	01/04/2022		10:17	1-2	.500	0-0	.000	0-0	.000	0	0	0	0.6	1	0	2	1	0	2	6.3
at Vanderbilt	01/08/2022		09:56	1-2	.500	0-1	.000	0-0	.000	0	1	1	0.6	1	2	1	0	2	2	5.9
at Tennessee	01/11/2022		09:34	2-4	.500	0-0	.000	0-2	.000	0	0	0	0.6	1	0	0	0	0	4	5.8
Florida	01/15/2022		15:32	5-9	.556	2-4	.500	0-0	.000	0	0	0	0.5	0	0	1	0	0	12	6.2
at Arkansas	01/18/2022		13:26	0-3	.000	0-1	.000	3-4	.750	0	1	1	0.6	1	1	2	0	2	3	6.0
Georgia	01/22/2022		07:53	0-3	.000	0-2	.000	0-0	.000	0	0	0	0.5	0	0	1	0	0	0	5.6
Vanderbilt	01/26/2022		01:02	0-1	.000	0-1	.000	0-0	.000	0	0	0	0.5	0	0	0	0	0	0	5.3
at Texas A&M	01/29/2022		02:40	0-1	.000	0-0	.000	0-0	.000	0	0	0	0.5	0	0	0	0	1	0	5.1
at Mississippi St.	02/01/2022		05:25	1-3	.333	0-0	.000	0-0	.000	0	1	1	0.5	0	0	0	0	0	2	4.9
Tennessee	02/05/2022		12:47	1-6	.167	0-2	.000	0-0	.000	1	1	2	0.6	0	0	1	0	1	2	4.8
Totals		1	218:58	35-84	.417	11-28	.393	19-23	.826	1	11	12	0.6	12	13	18	2	10	100	4.8

#### **Player Averages**

Games Played	Minutes/ game	Points/ game	FG Pct	3FG Pct	FT Pct	Rebounds/ game	Assists/ game	Turnovers/ game	Assist/Turnover ratio	Steals/ game	Blocks/ game
21	10.4	4.8	41.7	39.3	82.6	0.6	0.6	0.9	0.7	0.5	0.1

#### PLAYER BIO

#### 2021-22

- > Led team with 12 points off the bench vs. Florida (Jan. 15)
- > Had 20 points and was a perfect 3-for-3 from downtown in rout of Army (Dec. 22); also matched career high with three steals
- > Led the team with 21 points off the bench at Clemson (Dec. 18)
- ; logged career highs for made FTs (9) and FT attempts (10)
- > Had nine points and team-high six assists in blowout win vs.
- Allen (Dec. 14); was 3-for-4 from downtown
- ${\sf >}$  Scored season high seven points at Coastal Carolina (Dec. 1)
- > Dished out an assist and scored four points in season opener vs. USC Upstate (Nov. 9)

#### Career Highlights

- > Prior to time at Carolina, earned two letters at Murray State, averaging 9.7 points, 1.6 rebounds and 2.1 assists in 21.3 minutes per game (48 games played)
- > As a sophomore for the Racers, started the final nine games of the season, averaging 16.9 points during the stretch, hitting 51.8 percent (57-110) of his attempts from the field
- > As a freshman, saw action in 22 games, averaging 6.3 points per game with 51 assists on the year
- > Played high school basketball at Cardinal Newman School in Columbia
- > Averaged 24.5 points, 5.6 rebounds and 4.0 assists per game as a senior when he helped Cardinal Newman to the state title
- > Was Cardinal Newman School's all-time leading scorer at the conclusion of his prep career with 1,868 points

#### Personal

- > Son of Chico Sr. and Kitty Carter
- > Has a sister, Cierra
- > Both parents played basketball at Morris College, and his sister played basketball at Furman University
- > Cierra had a standout career on the court for Furman (2015-18), earning several postseason accolades
- > After basketball, he would like to coach, or own his own business
- > Chose South Carolina because "I'm from Columbia, so when I got the opportunity to come back I couldn't pass it up. Coach Martin and I had a relationship coming out of high school, so that played a part in my coming to South Carolina as well."
- > A sociology major

				Field G	oals	3-Poi	nt	F-Thre	ows	I	Rebo	unds	9						Sco	ring
SEASON	TEAM	GP-GS	MIN/AVG	FG-FGA	FG%	3FG-3FGA	3FG%	FT-FTA	FT%	OFF	DEF	тот	AVG	PF-FO	Α	TO	BLK	STL	PTS	AVG
2019-20	MSU	22-2	396/18.0	48-108	.444	13-34	.382	29-33	.879	3	31	34	1.5	39-0	51	34	3	13	138	6.3
2020-21	MSU	26-9	626/24.1	122-240	.508	46-104	.442	39-48	.813	3	41	44	1.7	36-0	50	52	3	29	329	12.7
2021-22	USC	21-1	219/10.4	35-84	.417	11-28	.393	19-23	.826	1	11	12	0.6	12-0	13	18	2	10	100	4.8
TOTAL FO	R USC	21-1	219/10.4	35-84	.417	11-28	.393	19-23	.826	1	11	12	0.6	12-0	13	18	2	10	100	4.8
TOTA	<b>AL</b>	69-12	1241/18.0	205-432	.475	70-166	.422	87-104	.837	7	83	90	1.3	87-0	114	104	8	52	567	8.2

#### DEVIN CARTER 23

#### Fr. - Guard - 6-3 - 188 - Miami, Fla./Doral Academy/Brewster Academy

#### **CAREER HIGHS**

Statistic	Value	
Points	22	vs Army West Point 12/22/21
Rebounds	8	vs Western Ky. 11/14/21
Assists	4	vs Georgetown 12/05/21, vs Allen 12/14/21, vs Western Ky. 11/14/21
Steals	3	vs Army West Point 12/22/21
Blocks	2	vs Allen 12/14/21
FG Made	8	vs Army West Point 12/22/21
FG Attempts	14	at Arkansas 01/18/22
3FG Made	3	at Arkansas 01/18/22
3FG Attempts	5	at Arkansas 01/18/22
FT Made	8	vs Western Ky. 11/14/21
FT Attempts	10	vs UAB 11/18/21, at Arkansas 01/18/22

#### **SUPERLATIVES**

	'21-22
Double-figure scoring	8
Double-figure rebounding	-
Double-double	-
2+ assists	9
2+ blocks	1
Team high scoring	6
Team high rebounding	2
Team high assists	2

includes led, or shared team high



INSTAGRAM: devincart3r TWITTER: @kingcarter2225

#### 2020-21 GAME-BY-GAME

				Tota	ıl	3-Point	ers	Free ti	hrows		Rebo	unds	5							
Opponent	Date	GS	MIN	FG-FGA	PCT	3FG-3FGA	PCT	FT-FTA	PCT	OFF	DEF	тот	AVG	PF	Α	то	BLK	STL	PTS	AVG
USC Upstate	11/09/2021		18:57	3-10	.300	0-2	.000	1-2	.500	0	1	1	1.0	0	0	1	0	1	7	7.0
vs Princeton	11/12/2021		12:52	2-5	.400	0-1	.000	2-4	.500	2	1	3	2.0	2	1	1	1	0	6	6.5
vs Western Ky.	11/14/2021		26:09	4-10	.400	0-2	.000	8-8	1.000	2	6	8	4.0	1	4	3	0	1	16	9.7
UAB	11/18/2021		20:22	3-6	.500	0-1	.000	6-10	.600	0	4	4	4.0	3	3	4	0	0	12	10.3
Wofford	11/23/2021		15:45	2-4	.500	1-1	1.000	2-2	1.000	0	4	4	4.0	3	2	4	1	0	7	9.6
Rider	11/28/2021		19:26	1-8	.125	1-3	.333	2-3	.667	0	4	4	4.0	2	0	2	0	0	5	8.8
at Coastal Carolina	12/01/2021		13:03	0-2	.000	0-2	.000	0-0	.000	1	1	2	3.7	0	2	2	0	1	0	7.6
Georgetown	12/05/2021		19:32	1-5	.200	0-1	.000	2-2	1.000	2	2	4	3.8	3	4	1	1	0	4	7.1
vs Florida St.	12/12/2021		24:13	6-12	.500	0-2	.000	4-7	.571	3	4	7	4.1	3	0	2	0	1	16	8.1
Allen	12/14/2021		16:09	6-9	.667	0-3	.000	0-0	.000	1	6	7	4.4	0	4	4	2	2	12	8.5
Army West Point	12/22/2021		25:02	8-13	.615	1-3	.333	5-6	.833	1	2	3	4.3	0	2	0	0	3	22	9.7
Auburn	01/04/2022		06:33	0-2	.000	0-1	.000	0-0	.000	0	0	0	3.9	1	0	2	0	0	0	8.9
at Vanderbilt	01/08/2022		14:34	2-4	.500	0-1	.000	1-2	.500	1	2	3	3.8	2	0	4	0	0	5	8.6
at Tennessee	01/11/2022		14:10	1-2	.500	1-1	1.000	1-5	.200	1	3	4	3.9	1	2	2	0	2	4	8.3
Florida	01/15/2022		15:51	3-4	.750	1-1	1.000	0-0	.000	1	0	1	3.7	3	1	1	0	2	7	8.2
at Arkansas	01/18/2022	*	30:59	6-14	.429	3-5	.600	5-10	.500	3	3	6	3.8	1	1	6	1	2	20	8.9
Georgia	01/22/2022	*	09:33	3-6	.500	1-3	.333	0-0	.000	0	0	0	3.6	2	0	0	1	1	7	8.8
Vanderbilt	01/26/2022	*	07:36	0-2	.000	0-0	.000	0-0	.000	0	1	1	3.4	1	0	3	0	0	0	8.3
at Texas A&M	01/29/2022	*	13:22	1-6	.167	1-2	.500	2-2	1.000	0	1	1	3.3	2	0	3	0	0	5	8.2
at Mississippi St.	02/01/2022	*	25:53	2-9	.222	1-4	.250	5-6	.833	0	2	2	3.3	0	1	1	0	1	10	8.3
Tennessee	02/05/2022	*	25:56	3-10	.300	1-4	.250	6-8	.750	2	3	5	3.3	0	2	2	0	2	13	8.5
Totals		6	375:57	57-143	.399	12-43	.279	52-77	.675	20	50	70	3.3	30	29	48	7	19	178	8.5

**Player Averages** 

Games Played	Minutes/ game	Points/ game	FG Pct	3FG Pct	FT Pct	Rebounds/ game	Assists/ game	Turnovers/ game	Assist/Turnover ratio	Steals/ game	Blocks/ game
21	17.9	8.5	39.9	27.9	67.5	3.3	1.4	2.3	0.6	0.9	0.3

#### PLAYER BIO

#### 2021-22

- > Had 13 points vs. No. 22/20 Tennessee (Feb. 5) and went 6-of-8 at the FT line; also had five rebounds and two steals (both team
- > Started for the first time in Garnet and Black at Arkansas (Jan. 18) and led all scorers with 20 points; also had six rebounds and a pair of steals, his fifth game game with two or more
- > Scored career high 22 points (8-of-13 FGs) to lead team in rout of Army (Dec. 22); also had a career high with three steals
- > Led team with 12 points, two blocks and two steals in blowout win vs. Allen (Dec. 14); also had seven rebounds and four assists
- > Led the Gamecocks with 16 points and seven rebounds in comefrom-behind win over Florida State (Dec. 12); scored 11 points in the second half; earned SEC Freshman of the Week honors for the performance on Dec. 13
- > Scored 12 points, and sealed win at the free throw line, hitting all four of his attempts in the final five seconds of action vs. UAB (Nov. 18)
- > Had 16 points in win vs. WKU (Nov. 14), also a team high four assists and eight rebounds
- > Tallied six points and three rebounds vs. Princeton (Nov. 12)
- > Scored seven points and collected a steal in college debut vs. USC Upstate (Nov. 9)

- > Son of Cassie and Anthony Carter
- > Has a brother, Josh
- > Father, Anthony, spent 13 seasons in the NBA, playing with the Miami Heat, San Antonio Spurs, Minnesota Timberwolves, Denver Nuggets, New York Knicks and Toronto Raptors. He is currently the Player Development Coach for the Miami Heat.
- > His advice to young people is "always work hard, everything is possible!"
- > Lists James Harden as his favorite professional basketball player
- > Chose South Carolina because "of the connection I had with Coach Frank Martin and Coach Chuck Martin was a big part of it. Also, the culture of South Carolina meant a lot."
- > Began playing basketball at age three
- > A public health major

				Field G	oals	3-Poir	nt	F-Thr	ows	R	lebo	unds	5						Sco	ring
SEASON	TEAM	GP-GS	MIN/AVG	FG-FGA	FG%	3FG-3FGA	3FG%	FT-FTA	FT%	OFF I	DEF	тот	AVG	PF-FO	Α	то	BLK	STL	PTS	AVG
2021-22	USC	21-6	376/17.9	57-143	.399	12-43	.279	52-77	.675	20	50	70	3.3	30-0	29	48	7	19	178	8.5
TOT	AL	21-6	376/17.9	57-143	.399	12-43	.279	52-77	.675	20	50	70	3.3	30-0	29	48	7	19	178	8.5

# 44 FORD COOPER JR.

#### Jr. - Guard - 6-3 - 202 - Charlotte, N.C./United Faith Christian Academy/Missouri State

#### **CAREER HIGHS**

Statistic	Value	
Points	7	at Evansville 01/18/20
Rebounds	7	vs Valparaiso 01/23/20
Assists	5	at Drake 01/26/20
Steals	3	vs Bradley 01/15/20
Blocks	1	vs Murray St. 12/03/19
FG Made	2	vs Bradley 01/15/20, vs Saint Joseph's 11/22/19
FG Attempts	5	at UNI 01/29/20, vs Bradley 01/15/20, at Evansville 01/18/20
3FG Made	2	vs Bradley 01/15/20, vs Saint Joseph's 11/22/19
3FG Attempts	4	at UNI 01/29/20, vs Bradley 01/15/20
FT Made	5	at Evansville 01/18/20
FT Attempts	5	at Evansville 01/18/20

SUPERLATIVES		
	'21-22	Career
Double-figure scoring	-	-
Double-figure rebounding	-	-
Double-double	-	-
2+ assists	1	11
Team high scoring*	-	-
Team high rebounding*	-	-
Team high assists*	-	-

includes led, or shared team high \* at South Carolina



INSTAGRAM: fordcooper1\_

TWITTER: -

#### 2020-21 GAME-BY-GAME

				Tot	al	3-Point	ers	Free th	rows	Re	bound	s							
Opponent	Date	GS	MIN	FG-FGA	PCT	3FG-3FGA	PCT	FT-FTA	PCT	OFF D	EF TOT	AVG	PF	Α	то	BLK	STL	PTS	AVG
Allen	12/14/2021		07:24	1-1	1.000	1-1	1.000	0-0	.000	0	0 0	0.0	0	2	1	0	0	3	3.0
Totals		0	07:24	1-1	1.000	1-1	1.000	0-0	.000	0	0 0	0.0	0	2	1	0	0	3	3.0

#### **Player Averages**

		game FG Pct									
Games Played		Points/ game	FG Pct	3FG Pct	FT Pct	Rebounds/ game	Assists/ game	Turnovers/ game	Assist/Turnover ratio	Steals/ game	Blocks/ game
1	7.4	3.0	100.0	100.0	0.0	0.0	2.0	1.0	2.0	0.0	0.0

#### PLAYER BIO

#### 2021-22

> Made season debut in blowout win vs. Allen (Dec. 14); scored first career points as a Gamecock knocking down a corner three; also had two assists in seven minutes of action

#### Career Highlights

- > Spent freshman season at Missouri State where he played in 27 games with five starts
- > His 2.9 assist-to-turnover ratio in MVC games ranked third in the league (20 assists, 7 turnovers) in 2019-20

- > Son of Ruby and Ford Cooper Sr.
- > Has two sisters, Riley and Elle
- > His advice to young people is "never stop imagining" > Credits Mexico as his favorite vacation destination, and his favorite dessert is cake
- > An African American Studies major

				Field	Goals	3-Poi	nt	F-Thr	ows		Rebo	und	s						Sco	ring
SEASON	TEAM	GP-GS	MIN/AVG	FG-FGA	FG%	3FG-3FGA	3FG%	FT-FTA	FT%	OFF	DEF	TOT	AVG	PF-FO	Α	то	BLK	STL	PTS	AVG
2019-20	MSU	27-5	323/12.0	14-48	.292	13-35	.371	9-11	.818	2	24	26	1.0	38-1	31	21	1	14	50	1.9
2020-21	USC	1-0	2/1.6	0-0	.000	0-0	.000	0-0	.000	0	0	0	0.0	0-0	0	0	0	0	0	0.0
2021-22	USC	1-0	7/7.4	1-1	1.000	1-1	1.000	0-0	.000	0	0	0	0.0	0-0	2	1	0	0	3	3.0
TOTAL FO	R USC	2-0	9/4.5	1-1	1.000	1-1	1.000	0-0	.000	0	0	0	0.0	0-0	2	1	0	0	3	1.5
TOTA	AL.	29-5	332/11.5	15-49	.306	14-36	.389	9-11	.818	2	24	26	0.9	38-1	33	22	1	14	53	1.8

## JERMAINE COUISNARD

#### R-Jr. - Guard - 6-4 - 211 - East Chicago, Ind./East Chicago Central/Montverde Academy (Fla.)

#### **CAREER HIGHS**

Statistic	Value	
Points	28	at Ole Miss 02/05/20
Rebounds	7	vs Western Ky. 11/14/21
Assists	10	vs Mississippi St. 03/03/20
Steals	4	vs Florida A&M 01/02/21
Blocks	1	7 times
FG Made	9	vs Kentucky 01/15/20
FG Attempts	22	vs Kentucky 01/15/20
3FG Made	5	vs Texas A&M 01/06/21
3FG Attempts	11	vs Texas A&M 01/06/21
FT Made	9	at Mississippi St. 02/19/20, at Ole Miss 02/05/20
FT Attempts	13	at Ole Miss 02/05/20

SUPERLATIVES		
	'21-22	Career
Double-figure scoring	8	34
Double-figure rebounding	-	-
Double-double	-	-
3+ assists	6	34
Team high scoring	3	12
Team high rebounding	-	1
Team high assists	7	30

includes led, or shared team high



INSTAGRAM: thegreayjay5
TWITTER: @The\_\_Future11

#### 2020-21 GAME-BY-GAME

				Tota	al	3-Pointe	ers	Free ti	nrows	- 1	Rebounds									
Opponent	Date	GS	MIN	FG-FGA	PCT	3FG-3FGA	PCT	FT-FTA	PCT	OFF	DEF	тот	AVG	PF	Α	то	BLK	STL	PTS	AVG
USC Upstate	11/09/2021	*	25:01	5-12	.417	1-4	.250	3-3	1.000	2	4	6	6.0	0	7	4	0	0	14	14.0
vs Princeton	11/12/2021	*	29:49	7-18	.389	3-8	.375	0-0	.000	1	1	2	4.0	1	1	2	0	3	17	15.5
vs Western Ky.	11/14/2021	*	23:52	5-9	.556	3-6	.500	3-4	.750	0	7	7	5.0	1	1	9	0	0	16	15.7
UAB	11/18/2021	*	27:11	3-9	.333	1-5	.200	0-0	.000	0	2	2	4.3	2	3	6	0	3	7	13.5
Wofford	11/23/2021	*	22:58	5-8	.625	3-6	.500	1-4	.250	0	2	2	3.8	3	1	4	0	0	14	13.6
Rider	11/28/2021	*	16:25	5-9	.556	2-3	.667	1-2	.500	2	1	3	3.7	1	0	2	0	1	13	13.5
Georgetown	12/05/2021		12:28	2-7	.286	0-3	.000	0-1	.000	0	1	1	3.3	0	2	0	0	1	4	12.1
at Clemson	12/18/2021	*	24:05	1-3	.333	1-3	.333	2-2	1.000	0	1	1	3.0	2	0	2	0	0	5	11.3
Auburn	01/04/2022		16:29	3-9	.333	3-5	.600	0-0	.000	0	1	1	2.8	0	2	0	0	0	9	11.0
at Vanderbilt	01/08/2022		25:17	3-8	.375	1-4	.250	2-4	.500	1	3	4	2.9	2	4	3	1	2	9	10.8
at Tennessee	01/11/2022	*	16:29	0-2	.000	0-1	.000	1-2	.500	0	0	0	2.6	1	3	4	0	1	1	9.9
Florida	01/15/2022		17:31	2-10	.200	0-2	.000	0-1	.000	1	1	2	2.6	1	2	2	0	0	4	9.4
Georgia	01/22/2022		23:03	5-10	.500	2-5	.400	3-4	.750	0	3	3	2.6	2	2	1	0	3	15	9.8
Vanderbilt	01/26/2022		26:09	5-11	.455	1-5	.200	3-7	.429	1	4	5	2.8	2	4	2	0	2	14	10.1
at Texas A&M	01/29/2022		29:28	4-11	.364	2-5	.400	3-5	.600	0	2	2	2.7	1	6	4	0	0	13	10.3
at Mississippi St.	02/01/2022		21:09	2-8	.250	2-5	.400	1-2	.500	0	1	1	2.6	1	1	2	0	1	7	10.1
Tennessee	02/05/2022		12:43	1-4	.250	0-2	.000	0-0	.000	1	2	3	2.6	2	2	1	0	0	2	9.6
Totals		8	370:07	58-148	.392	25-72	.347	23-41	.561	9	36	45	2.6	22	41	48	1	17	164	9.6

#### Player Averages

Games Played	Minutes/ game	Points/ game	FG Pct	3FG Pct	FT Pct	Rebounds/ game	Assists/ game	Turnovers/ game	Assist/Turnover ratio	Steals/ game	Blocks/ game
17	21.8	9.6	39.2	34.7	56.1	2.6	2.4	2.8	0.9	1.0	0.1

#### PLAYER BIO

#### 2021-22

- > Had 13 points and led team with six assists in 74-63 win at Texas A&M (Jan. 29)
- > Scored 14 points (12 in second half) in 71-60 win vs. Vanderbilt (1/26) ; also had five rebounds, four assists and pair of steals
- > Had 15 points (10 in second half) in 83-66 win vs. Georgia (Jan. 22); led the team with three steals
- > Scored nine points (all in the second half) to help lead team to 72-70 win at Vanderbilt (Jan. 8); tied for the team lead with four assists and a pair of steals
- > Named to the Asheville Championship All-Tournament Team > Matched for team high with 16 points in win vs. WKU (Nov.
- > Game high 17 points and three steals vs. Princeton (Nov. 12)
   > Scored 14 points, and dished out a game high seven assists, while also collecting six rebounds in season opener vs. USC Upstate (Nov. 9)

#### Career Highlights

- > As a sophomore, averaged 10.1 points, 3.0 rebounds, a team high 3.2 assists and 1.3 steals in 27.0 minutes per game
- > Saw action in 30 games with 16 starts during rookie season, averaging 12.1 points, 2.8 rebounds, a team high 3.2 assists and 0.8 steals in 26.0 minutes per game
- > Hit the buzzer beater game winner in breakout performance in home upset win over No. 10/12 Kentucky (Jan. 15, 2020), also the first start of his career
- > Tallied a career high 28 points, hitting 8-of-18 from the floor with three 3-pointers and nine makes at the foul line at Ole Miss (Feb. 5, 2020)
- > Dished out a career high 10 assists, with no turnovers, in home win over Mississippi State (March 3, 2020), becoming the first Gamecock since March 2008 to hit the double-figure assist mark > SEC All-Freshman Team (coaches)

#### Personal

- > An interdisciplinary studies major
- > Son of Jermaine Couisnard and Raven Merkerson
- > Has two sisters, Maya and Kalani
- > Lists LeBron James as his favorite athlete
- > His advice to young people is to "keep working! Always have confidence and listen to your parents."
- > Began playing basketball at age six
- > Chose South Carolina because "of the great coaching staff, that could help me on the court and also off the court."

				Field G	oals	3-Poi	nt	F-Thro	ws		Rebo	unds						Scoring		
SEASON	TEAM	GP-GS	MIN/AVG	FG-FGA	FG%	3FG-3FGA	3FG%	FT-FTA	FT%	OFF	DEF	TOT	AVG	PF-FO	Α	то	BLK	STL	PTS	AVG
2019-20	USC	30-16	781/26.0	123-314	.392	36-124	.290	81-121	.669	22	63	85	2.8	84-3	95	66	4	23	363	12.1
2020-21	USC	17-14	460/27.0	58-192	.302	26-90	.289	29-50	.580	13	38	51	3.0	33-0	54	44	2	22	171	10.1
2021-22	USC	17-8	370/21.8	58-148	.392	25-72	.347	23-41	.561	9	36	45	2.6	22-0	41	48	1	17	164	9.6
TOT	AL	64-38	1611/25.2	239-654	.365	87-286	.304	133-212	.627	44	137	181	2.8	139-3	190	158	7	62	698	10.9

# 33 JOSH GRAY

#### So. - Forward - 7-0 - 255 - Brooklyn, N.Y./Putnam Science Academy/LSU

CAREER HIGHS		
Statistic	Value	
Points	9	vs Georgetown 12/05/21
Rebounds	11	at Arkansas 01/18/22
Assists	2	vs USC Upstate 11/09/21, vs Wofford 11/23/21
Steals	2	at Coastal Carolina 12/01/21
Blocks	3	vs Rider 11/28/21, vs Vanderbilt 01/26/22
FG Made	4	vs USC Upstate 11/09/21, at Arkansas 01/18/22
FG Attempts	7	vs USC Upstate 11/09/21, vs Army West Point 12/22/21
3FG Attempts	1	vs Western Ky. 11/14/21
FT Made	3	vs Georgetown 12/05/21
FT Attempts	6	vs Georgetown 12/05/21, vs Vanderbilt 01/26/22

SUPERLATIVES		
	'21-22	Career
Double-figure scoring	-	_
Double-figure rebounding	1	1
Double-double	-	-
2+ blocks	3	3
Team high scoring*	-	-
Team high rebounding*	3	3
Team high blocks*	4	4

includes led, or shared team high \* at South Carolina



INSTAGRAM: joshgrayofficial
TWITTER: @NWNBJosh

#### 2020-21 GAME-BY-GAME

				Tot	al	3-Pointe	ers	Free t	Free throws Rebounds			6								
Opponent	Date	GS	MIN	FG-FGA	PCT	3FG-3FGA	PCT	FT-FTA	PCT	OFF	DEF	тот	AVG	PF	Α	то	BLK	STL	PTS	AVC
USC Upstate	11/09/2021	*	25:51	4-7	.571	0-0	.000	0-2	.000	1	7	8	8.0	3	2	1	0	1	8	8.0
vs Princeton	11/12/2021	*	21:45	1-2	.500	0-0	.000	0-0	.000	3	4	7	7.5	4	1	1	1	1	2	5.0
vs Western Ky.	11/14/2021	*	14:22	1-4	.250	0-1	.000	2-2	1.000	3	1	4	6.3	1	1	1	1	0	4	4.7
UAB	11/18/2021		12:14	1-2	.500	0-0	.000	0-0	.000	1	4	5	6.0	1	0	0	0	1	2	4.0
Wofford	11/23/2021		14:25	0-1	.000	0-0	.000	0-0	.000	0	1	1	5.0	3	2	0	0	0	0	3.2
Rider	11/28/2021		12:54	0-0	.000	0-0	.000	0-0	.000	0	4	4	4.8	2	0	0	3	0	0	2.7
at Coastal Carolina	12/01/2021		10:05	1-4	.250	0-0	.000	0-0	.000	2	2	4	4.7	2	0	1	0	2	2	2.6
Georgetown	12/05/2021		12:43	3-3	1.000	0-0	.000	3-6	.500	2	2	4	4.6	0	0	1	1	0	9	3.4
vs Florida St.	12/12/2021		09:50	1-1	1.000	0-0	.000	1-2	.500	0	0	0	4.1	2	0	1	0	0	3	3.3
Allen	12/14/2021		13:02	2-4	.500	0-0	.000	0-0	.000	3	4	7	4.4	0	1	0	1	0	4	3.4
Army West Point	12/22/2021		08:15	3-7	.429	0-0	.000	1-1	1.000	4	1	5	4.5	2	0	0	0	0	7	3.7
Auburn	01/04/2022		10:36	0-2	.000	0-0	.000	0-1	.000	1	1	2	4.3	2	0	1	0	0	0	3.4
at Vanderbilt	01/08/2022		10:48	2-2	1.000	0-0	.000	1-1	1.000	0	1	1	4.0	2	0	2	1	1	5	3.5
at Tennessee	01/11/2022		09:53	0-0	.000	0-0	.000	0-1	.000	1	1	2	3.9	2	0	0	0	0	0	3.3
Florida	01/15/2022		10:29	1-1	1.000	0-0	.000	0-0	.000	0	0	0	3.6	1	0	0	0	1	2	3.2
at Arkansas	01/18/2022		19:10	4-6	.667	0-0	.000	0-4	.000	5	6	11	4.1	2	1	0	0	0	8	3.5
Georgia	01/22/2022		11:23	0-0	.000	0-0	.000	2-2	1.000	2	3	5	4.1	3	0	0	2	0	2	3.4
Vanderbilt	01/26/2022		13:41	1-3	.333	0-0	.000	2-6	.333	3	3	6	4.2	1	0	1	3	1	4	3.4
at Texas A&M	01/29/2022		04:12	0-0	.000	0-0	.000	0-1	.000	0	2	2	4.1	0	0	0	0	1	0	3.3
at Mississippi St.	02/01/2022		06:19	1-2	.500	0-0	.000	0-2	.000	0	1	1	4.0	0	0	0	0	0	2	3.2
Totals		3	251:58	26-51	.510	0-1	.000	12-31	.387	31	48	79	4.0	33	8	10	13	9	64	3.2

Player Averages

Games Played	Minutes/ game	Points/ game	FG Pct	3FG Pct	FT Pct	Rebounds/ game	Assists/ game	Turnovers/ game	Assist/Turnover ratio	Steals/ game	Blocks/ game
20	12.6	3.2	51.0	0.0	38.7	4.0	0.4	0.5	0.8	0.5	0.7

#### PLAYER BIO

#### 2021-22

- > Led the team with six rebounds and three blocks in 71-60 win vs. Vanderbilt (Jan. 26)
- > Had five rebounds and a pair of blocks in 83-66 win vs. Georgia (Jan. 22)
- > Pulled down a career-high 11 rebounds and added eight points at Arkansas (Jan. 18)
- > Had seven points and five rebounds in just eight minutes of action in rout of Army (Dec. 22)
- > Perfect 3-of-3 from the floor in win vs. Georgetown (Dec. 5), finishing with a career high nine points
- > Dished out two assists in win vs. Wofford (Nov. 23)
- > Scored eight points and was one of three to collect a team high eight rebounds in season opener vs. USC Upstate (Nov. 9)

#### Career Highlights

- > Played freshman season at LSU where he averaged 0.8 points and 1.2 rebounds in 10 games played
- > Prior to college career, spent a season at Putnam Science Academy (Connecticut) helping his team capture the co-National Prep Championship and a 36-4 overall record

#### Personal

- > Son of Mr. and Mrs. Gray
- > Is the youngest of three siblings
- > Lists Giannis Antetokounmpo as his favorite professional basketball player
- > His favorite dessert is cheesecake, and his favorite vacation spot is France
- > A mass communications major

				Field G	ioals	3-Poi	nt	F-Thr	ows		Rebo	und	s						Scoring	
SEASON	TEAM	GP-GS	MIN/AVG	FG-FGA	FG%	3FG-3FGA	3FG%	FT-FTA	FT%	OFF	DEF	тот	AVG	PF-FO	Α	то	BLK	STL	PTS	AVG
2020-21	LSU	10-0	33/3.3	3-6	.500	0-0	.000	2-7	.286	5	7	12	1.2	7-0	0	2	1	0	8	0.8
2021-22	USC	20-3	252/12.6	26-51	.510	0-1	.000	12-31	.387	31	48	79	4.0	33-0	8	10	13	9	64	3.2
TOTAL FO	R USC	20-3	252/12.6	26-51	.510	0-1	.000	12-31	.387	31	48	79	4.0	33-0	8	10	13	9	64	3.2
TOTA	<b>AL</b>	30-3	285/9.5	29-57	.509	0-1	.000	14-38	.368	36	55	91	3.0	40-0	8	12	14	9	72	2.4

# 13 MIKE GREEN

#### Jr. - Guard - 6-2 - 190 - Myrtle Beach, S.C./Christian Academy of Myrtle Beach

#### **CAREER HIGHS**

Statistic	Value	
Points	11	vs Allen 12/14/21
Rebounds	2	vs Texas A&M 02/08/20
Assists	1	vs Vanderbilt 01/25/20
Steals	2	vs Cleveland St. 11/15/19, vs Georgia 01/27/21
Blocks	1	vs Army West Point 12/22/21
FG Made	4	vs Allen 12/14/21
FG Attempts	6	vs Allen 12/14/21
3FG Made	3	vs Allen 12/14/21
3FG Attempts	5	vs Allen 12/14/21
FT Made	1	vs Cleveland St. 11/15/19
FT Attempts	1	vs Cleveland St. 11/15/19

'21-22	Career
1	1
-	-
-	-
-	-
-	-
-	-
-	-
	'21-22 1 - - - -

includes led, or shared team high



**INSTAGRAM:** themikegreen **TWITTER:** @TheMikeGreen\_

#### 2020-21 GAME-BY-GAME

				Tota	al	3-Pointe	ers	Free th	rows	I	Rebo	unds	5							
Opponent	Date	GS	MIN	FG-FGA	PCT	3FG-3FGA	PCT	FT-FTA	PCT	OFF	DEF	тот	AVG	PF	Α	то	BLK	STL	PTS	AVG
at Coastal Carolina	12/01/2021		03:56	0-1	.000	0-1	.000	0-0	.000	0	0	0	0.0	0	0	0	0	0	0	0.0
Georgetown	12/05/2021		00:40	0-0	.000	0-0	.000	0-0	.000	0	0	0	0.0	0	0	0	0	0	0	0.0
Allen	12/14/2021		07:24	4-6	.667	3-5	.600	0-0	.000	0	1	1	0.3	1	0	0	0	1	11	3.7
Army West Point	12/22/2021		04:52	0-1	.000	0-0	.000	0-0	.000	0	0	0	0.3	0	0	0	1	0	0	2.8
Totals		0	16:52	4-8	.500	3-6	.500	0-0	.000	0	1	1	0.3	1	0	0	1	1	11	2.8

Player Averages

Player I	Averages										
Games Played	Minutes/	Points/ game	FG Pct	3FG Pct	FT Pct	Rebounds/ game	Assists/ game	Turnovers/ game	Assist/Turnover ratio	Steals/ game	Blocks/ game
Flayeu	yanne	yanne		PCL	PCL	yanne	yanne	gaine	Tatio	yanne	gaine
4	4.2	2.8	50.0	50.0	0.0	0.3	0.0	0.0	0.0	0.3	0.3

#### PLAYER BIO

#### 2021-22

- > Scored career-high 11 points in blowout win vs. Allen (Dec. 14)
- ; went 4-for-6 from the field and 3-for-5 from behind the arc
- > Saw first action of the season at Coastal Carolina (Dec. 1)

#### Career Highlights

- > Saw action in five games as a sophomore, collecting two steals vs. Georgia (Jan. 27)
- > Hit a stepback 3 late in a win vs. Vanderbilt (Jan. 25, 2020) for his first career points in an SEC game
- > Scored first college points on a lay-up and free throw in home win over Cleveland State (Nov. 15, 2019)

#### Personal

- > Scored over 2,000 points during prep career, while also pulling down over 600 rebounds and dishing out over 500 assists
- > Named South Carolina Independent Schools Association 2018-
- 19 AA All-State by the High School Sports Report
- > Played varsity as an eighth grader, averaging 15 points per game
- > A finance major
- > Son of Mike and Emily Green
- > Has a brother, Jack, and a sister, Anna-Kate
- > Also played soccer and tennis growing up

				Field G	ioals	3-Poir	nt	F-Thr	ows	l	Rebo	und	S						Sco	ring
<b>SEASON</b>	TEAM	GP-GS	MIN/AVG	FG-FGA	FG%	3FG-3FGA	3FG%	FT-FTA	FT%	OFF	DEF	TOT	AVG	PF-FO	Α	то	BLK	STL	PTS	AVG
2019-20	USC	8-0	15/1.8	3-6	.500	2-4	.500	1-1	1.000	1	2	3	0.4	1-0	1	1	0	2	9	1.1
2020-21	USC	5-0	16/3.1	0-6	.000	0-3	.000	0-0	.000	0	0	0	0.0	0-0	0	3	0	2	0	0.0
2021-22	USC	4-0	17/4.2	4-8	.500	3-6	.500	0-0	.000	0	1	1	0.3	1-0	0	0	1	1	11	2.8
TOT	TOTAL 17-0 47/		47/2.8	7-20	.350	5-13	.385	1-1	1.000	1	3	4	0.2	2-0	1	4	1	5	20	1.2


# 15 WILDENS LEVEQUE

#### Jr. - Forward - 6-10 - 255 - Brockton, Mass./Gould Academy

CAREER HIGH	HS	
Statistic	Value	
Points	14	vs Ole Miss 03/11/21, vs USC Upstate 11/09/21, vs Georgetown 12/05/21
Rebounds	11	vs Western Ky. 11/14/21
Assists	3	vs Georgia 01/27/21
Steals	3	at Auburn 01/22/20, vs Western Ky. 11/14/21
Blocks	3	4 times
FG Made	7	vs Ole Miss 03/11/21
FG Attempts	10	vs Ole Miss 03/11/21
FT Made	7	vs UAB 11/18/21
FT Attempts	10	vs USC Upstate 11/09/21

SUPERLATIVES		
	'21-22	Career
Double-figure scoring	8	23
Double-figure rebounding	2	4
Double-double	1	1
2+ blocks	5	11
Team high scoring	3	3
Team high rebounding	6	9
Team high blocks	5	13

includes led, or shared team high



**INSTAGRAM:** w15dens **TWITTER:** @WildensLeveque

#### 2020-21 GAME-BY-GAME

				Tot	al	3-Point	ers	Free ti	nrows		Rebo	ounds	;							
Opponent	Date	GS	MIN	FG-FGA	PCT	3FG-3FGA	PCT	FT-FTA	PCT	OFF	DEF	TOT	AVG	PF	Α	то	BLK	STL	PTS	AVG
USC Upstate	11/09/2021	*	27:06	4-8	.500	0-0	.000	6-10	.600	5	3	8	8.0	3	0	0	2	2	14	14.0
vs Princeton	11/12/2021	*	32:09	6-6	1.000	0-0	.000	0-3	.000	4	6	10	9.0	3	1	2	0	0	12	13.0
vs Western Ky.	11/14/2021	*	26:16	4-4	1.000	0-0	.000	0-2	.000	4	7	11	9.7	4	1	1	0	3	8	11.3
UAB	11/18/2021	*	26:24	3-8	.375	0-0	.000	7-8	.875	2	5	7	9.0	1	0	1	1	1	13	11.8
Wofford	11/23/2021	*	21:02	3-3	1.000	0-0	.000	0-0	.000	1	1	2	7.6	4	1	0	1	0	6	10.6
Rider	11/28/2021	*	27:06	4-8	.500	0-0	.000	1-3	.333	3	3	6	7.3	3	0	0	2	0	9	10.3
at Coastal Carolina	12/01/2021	*	17:29	3-5	.600	0-0	.000	1-2	.500	4	2	6	7.1	2	1	0	0	0	7	9.9
Georgetown	12/05/2021	*	21:18	6-8	.750	0-0	.000	2-2	1.000	2	2	4	6.8	3	0	1	0	2	14	10.4
vs Florida St.	12/12/2021	*	19:46	3-3	1.000	0-0	.000	4-6	.667	3	2	5	6.6	4	1	1	0	0	10	10.3
Allen	12/14/2021	*	10:50	5-6	.833	0-0	.000	2-3	.667	2	1	3	6.2	1	0	0	1	1	12	10.5
Auburn	01/04/2022	*	26:52	5-5	1.000	0-0	.000	1-2	.500	2	5	7	6.3	3	1	2	2	1	11	10.5
at Vanderbilt	01/08/2022	*	28:32	4-6	.667	0-0	.000	2-2	1.000	1	2	3	6.0	5	1	0	1	0	10	10.5
at Tennessee	01/11/2022	*	23:51	0-3	.000	0-0	.000	0-0	.000	2	3	5	5.9	2	0	3	3	1	0	9.7
Florida	01/15/2022	*	16:14	2-6	.333	0-0	.000	3-4	.750	2	2	4	5.8	4	0	0	1	2	7	9.5
at Arkansas	01/18/2022	*	10:08	0-2	.000	0-0	.000	1-2	.500	2	1	3	5.6	3	0	1	0	0	1	8.9
Georgia	01/22/2022	*	15:26	2-4	.500	0-0	.000	0-0	.000	3	4	7	5.7	4	1	2	1	0	4	8.6
Vanderbilt	01/26/2022	*	18:27	3-4	.750	0-0	.000	1-2	.500	0	2	2	5.5	2	0	0	0	1	7	8.5
at Texas A&M	01/29/2022	*	27:04	2-4	.500	0-0	.000	0-1	.000	2	3	5	5.4	2	1	1	3	0	4	8.3
at Mississippi St.	02/01/2022	*	18:25	0-2	.000	0-0	.000	2-2	1.000	0	1	1	5.2	5	1	0	0	2	2	7.9
Tennessee	02/05/2022	*	21:12	0-2	.000	0-0	.000	0-1	.000	2	3	5	5.2	1	1	1	1	1	0	7.6
Totals		20	435:36	59-97	.608	0-0	.000	33-55	.600	46	58	104	5.2	59	11	16	19	17	151	7.6

**Player Averages** 

Games Played	Minutes/ game	Points/ game	FG Pct	3FG Pct	FT Pct	Rebounds/ game	Assists/ game	Turnovers/ game	Assist/Turnover ratio	Steals/ game	Blocks/ game
20	21.8	7.6	60.8	0.0	60.0	5.2	0.6	0.8	0.7	0.9	1.0

#### PLAYER BIO

#### 2021-22

- > Matched career high with three blocks in 74-63 win at Texas A&M (Jan. 29)
- > Led team with seven rebounds in 83-66 win vs. Georiga (Jan. 22)
- > Had 10 points, his fifth straight game in double figures, in 72-70 win at Vanderbilt (Jan. 8)
- > Was 5-for-5 from the field and scored 11 points with seven rebounds vs. No. 9/9 Auburn (Jan. 4)
- > Led team with 12 points in just 11 minutes of action in blowout win vs. Allen (Dec. 14)
- > Scored a team high 14 points, and colleted two steals in win vs. Georgetown (Dec. 5)
- > Went 10-of-10 from the field in two games at Asheville Championship; scored eight points with a career high 11 rebounds in win vs. WKU (Nov. 14)
- > First career double-double with 12 points and 10 rebounds vs. Princeton (Nov. 12); was 6-of-6 from the field vs. the Tigers
- > Matched career high with 14 points, along with eight rebounds, two steals and two blocks in season opener vs. USC Upstate (Nov. 9)

#### Career Highlights

- > As a sophomore, saw action in all 21 games with 15 starts on the year; hit 58.4 percent (52-89) of his attempts from the field
- > Scored a career high 14 points vs. Ole Miss (March 11) in SEC Tournament play
- > Saw action in 30 games, averaging 2.4 points, 2.6 rebounds and 0.5 blocks in 9.8 minutes per contest as a freshman

#### Personal

- > A psychology major
- > Son of Wildens and Carline Leveque
- > Has two sisters, Wildnese and Karyna
- > Cousin of Nerlens Noel, who played college basketball at Kentucky, and is currently a member of the New York Knicks
- > Lists LeBron James as his favorite NBA player, and the Miami Heat as his favorite NBA team
- > His advice to young people is "stay humble, have faith in your journey and obey."
- > Chose South Carolina because "of the culture and passion, and Frank."
- > Averaged 14 points, 13 rebounds and two blocks per game as a junior at Gould Academy, earning NEPSAC AA Honorable Mention accolades

				Field G	oals	3-Poir	nt	F-Thro	ows		Rebo	unds							Sco	ring
SEASO	I TEAM	GP-GS	MIN/AVG	FG-FGA	FG%	3FG-3FGA	3FG%	FT-FTA	FT%	OFF	DEF	TOT	AVG	PF-FO	Α	то	BLK	STL	PTS	AVG
2019-20	USC	30-8	292/9.7	28-46	.609	0-0	.000	17-37	.459	36	41	77	2.6	62-0	6	16	15	10	73	2.4
2020-21	USC	21-15	388/18.5	52-89	.584	0-0	.000	25-39	.641	45	56	101	4.8	60-0	11	24	13	9	129	6.1
2021-22	USC	20-20	436/21.8	59-97	.608	0-0	.000	33-55	.600	46	58	104	5.2	59-2	11	16	19	17	151	7.6
TOT	AL	71-43	1115/15.7	139-232	.599	0-0	.000	75-131	.573	127	155	282	4.0	181-2	28	56	47	36	353	5.0

# BRANDON MARTIN

#### Sr. - Forward - 6-5 - 232 - Miami, Fla./Cardinal Newman School/USC Upstate

1 at South Carolina 11/06/18, at Radford 02/22/20, vs Western Ky. 11/14/21 at NC State 12/22/18

CAREER HIGH	H5	
Statistic	Value	
Points	23	vs VMI 12/29/19
Rebounds	11	vs Allen 12/14/21
Assists	5	vs Allen 12/14/21
Steals	4	at NC State 12/22/18
Blocks	1	18 times
FG Made	9	vs VMI 12/29/19

6 at Col. of Charleston 11/05/19, vs VMI 12/29/19

12 at Radford 02/22/20

vs VMI 12/29/19

SUPERLATIVES		
	'21-22	Career
Double-figure scoring	1	12
Double-figure rebounding	1	1
Double-double	-	-
2+ blocks	-	-
Team high scoring*	-	-
Team high rebounding*	3	3*
Team high blocks*	-	-

includes led, or shared team high \* at South Carolina



INSTAGRAM: bmarttinn TWITTER: @Kvng\_0

#### 2020-21 GAME-BY-GAME

FG Attempts

3FG Made 3FG Attempts FT Made

FT Attempts

				Tot	al	3-Point	ers	Free tl	hrows		Rebo	unds	5							
Opponent	Date	GS	MIN	FG-FGA	PCT	3FG-3FGA	PCT	FT-FTA	PCT	OFF	DEF	тот	AVG	PF	Α	то	BLK	STL	PTS	AVG
USC Upstate	11/09/2021		03:05	0-1	.000	0-0	.000	0-0	.000	0	0	0	0.0	0	0	0	0	0	0	0.0
vs Princeton	11/12/2021		01:58	0-0	.000	0-0	.000	0-0	.000	0	0	0	0.0	1	0	0	0	0	0	0.0
vs Western Ky.	11/14/2021		17:42	3-3	1.000	1-1	1.000	0-0	.000	0	3	3	1.0	1	2	1	0	2	7	2.3
UAB	11/18/2021	*	23:48	1-4	.250	0-1	.000	1-2	.500	3	5	8	2.8	0	1	1	1	0	3	2.5
Wofford	11/23/2021		09:20	0-0	.000	0-0	.000	0-0	.000	0	3	3	2.8	0	0	0	0	0	0	2.0
Rider	11/28/2021		06:03	0-0	.000	0-0	.000	0-0	.000	0	1	1	2.5	0	0	0	0	0	0	1.7
at Coastal Carolina	12/01/2021		12:14	1-4	.250	0-1	.000	0-0	.000	0	1	1	2.3	2	0	2	0	1	2	1.7
Georgetown	12/05/2021		05:46	0-3	.000	0-0	.000	0-0	.000	1	2	3	2.4	1	1	0	0	0	0	1.5
vs Florida St.	12/12/2021		02:50	0-1	.000	0-0	.000	0-0	.000	0	1	1	2.2	0	0	0	0	0	0	1.3
Allen	12/14/2021		20:48	5-8	.625	0-0	.000	0-0	.000	5	6	11	3.1	0	5	0	1	0	10	2.2
at Clemson	12/18/2021		20:13	2-3	.667	0-1	.000	0-0	.000	0	2	2	3.0	2	1	2	0	0	4	2.4
Army West Point	12/22/2021		23:58	4-5	.800	0-0	.000	0-1	.000	2	4	6	3.3	1	2	0	0	1	8	2.8
Auburn	01/04/2022		15:21	0-2	.000	0-0	.000	0-0	.000	1	0	1	3.1	1	0	2	0	0	0	2.6
at Vanderbilt	01/08/2022		17:31	0-0	.000	0-0	.000	3-4	.750	0	1	1	2.9	1	0	2	0	1	3	2.6
at Tennessee	01/11/2022		13:50	2-4	.500	0-0	.000	0-0	.000	1	0	1	2.8	0	0	1	0	0	4	2.7
Florida	01/15/2022		15:55	1-3	.333	0-1	.000	0-0	.000	2	1	3	2.8	1	2	1	0	0	2	2.7
at Arkansas	01/18/2022		12:51	3-5	.600	0-1	.000	1-1	1.000	1	3	4	2.9	3	0	0	0	0	7	2.9
Georgia	01/22/2022		02:19	0-0	.000	0-0	.000	0-0	.000	0	0	0	2.7	0	1	1	0	0	0	2.8
Vanderbilt	01/26/2022		11:20	0-2	.000	0-0	.000	0-0	.000	1	1	2	2.7	0	0	0	0	1	0	2.6
at Texas A&M	01/29/2022		13:27	2-3	.667	0-0	.000	0-1	.000	3	0	3	2.7	0	1	0	0	0	4	2.7
at Mississippi St.	02/01/2022		13:04	0-3	.000	0-1	.000	0-0	.000	1	1	2	2.7	0	1	0	0	1	0	2.6
Tennessee	02/05/2022		07:53	0-4	.000	0-1	.000	0-0	.000	0	1	1	2.6	0	0	2	1	1	0	2.5
Totals		1	271:16	24-58	.414	1-8	.125	5-9	.556	21	36	57	2.6	14	17	15	3	8	54	2.5

#### Player Averages

- 3	i idy Ci Z	tre. ages										
	Games Played	Minutes/ game	Points/ game	FG Pct	3FG Pct	FT Pct	Rebounds/ game	Assists/ game	Turnovers/ game	Assist/Turnover ratio	Steals/ game	Blocks/ game
ı.	,	9	9				9	9	9		9	9
	22	12.3	2.5	41.4	12.5	55.6	2.6	0.8	0.7	1.1	0.4	0.1

#### PLAYER BIO

#### 2021-22

- > Scored seven points and had four rebounds at Arkansas (Jan. 18)
- > Had eight points and six rebounds in rout of Army (Dec. 22)
- > Recorded first career double-double with 10 points and career-high 11 rebounds in blowout win vs. Allen (Dec. 14); also had career-high five assists in the game
- > First start as a Gamecock in win vs. UAB (Nov. 18); pulled down a team high eight rebounds
- > Played key role in Gamecock win over WKU (Nov. 14), playing solid defense, and also scoring seven points, including a 3-points; also three rebounds, 2 assists and two steals in 18 minutes of
- > Saw action in season opener vs. USC Upstate (Nov. 9)

#### Career Highlights

- > Prior to joining the Gamecocks, played three seasons at USC Upstate, averaging 5.3 points and 2.4 rebounds in 56 career games for the Spartans
- > Junior season with the Spartans was cut short due to injuries
- > Scored a career best 23 points behind nine made field goals vs. VMI (Dec. 29, 2019) during sophomore campaign
- > Began college career with a six-point performance vs. South Carolina (Nov. 6, 2018) at Colonial Life Arena, while also blocking one shot and collecting a steal in the matchup
- > Played high school basketball at Cardinal Newman School in Columbia, earning all-state and all-region honors during prep
- > A member of the 500-rebound club at Cardinal Newman
- > Averaged 14 points and 10 rebounds per game during senior
- > Spent a post-grad year at St. Thomas More School (Connecticut)

#### Personal

- > Son of Frank, and stepmother, Anya, Martin and mother, Kimberly Hicks
- > Has three brothers, Kameron, Justin and Christian, and two sisters, Amalia and Ariel
- > Father, Frank, is the head men's basketball coach for the Game-
- > Mother, Kimberly, played college basketball at FAU, and then played professionally in Venezuela, Israel and Germany
- > His advice to young people is "keep working hard and don't let anyone tell you that you can't do things!"
- > Lists Kevin Durant, Steph Curry and Lebron James as his favorite professional basketball players
- > His favorite vacation destination is Dubai
- > An interdisciplinary studies major

				Field G	oals	3-Point F-Throws				Rebo	unds	3						Scoring		
SEASON	TEAM	GP-GS	MIN/AVG	FG-FGA	FG%	3FG-3FGA	3FG%	FT-FTA	FT%	OFF	DEF	TOT	AVG	PF-FO	Α	то	BLK	STL	PTS	AVG
2018-19	USCU	30-0	422/14.1	68-132	.515	1-8	.125	30-44	.682	36	40	76	2.5	31-0	12	26	10	17	167	5.6
2019-20	USCU	24-2	322/13.4	55-114	.482	1-1	1.000	21-39	.538	25	31	56	2.3	31-1	8	30	5	4	132	5.5
2020-21	USCU	3-0	21/7.1	2-3	.667	0-0	.000	0-1	.000	2	4	6	2.0	1-0	1	1	0	2	4	1.3
2021-22	USC	22-1	271/12.3	24-58	.414	1-8	.125	5-9	.556	21	36	57	2.6	14-0	17	15	3	8	54	2.5
TOTAL FO	R USC	22-1	271/12.3	24-58	.414	1-8	.125	5-9	.556	21	36	57	2.6	14-0	17	15	3	8	54	2.5
TOTA	AL.	79-3	1038/13.1	149-307	.485	3-17	.176	56-93	.602	84	111	195	2.5	77-1	38	72	18	31	357	4.5

## TRE-VAUGHN MINOTT

#### So. - Forward - 6-9 - 270 - Montreal, Quebec, Canada/NBA Academy Latin America

#### **CAREER HIGHS**

Statistic	Value	
Points	8	vs Army West Point 12/22/21
Rebounds	6	vs Arkansas 03/02/21, at Clemson 12/18/21
Assists	1	at Mississippi St. 02/01/22, vs Tennessee 02/05/22
Steals	2	at Mississippi St. 02/01/22
Blocks	3	at Clemson 12/18/21
FG Made	4	vs Army West Point 12/22/21
FG Attempts	4	4 times
FT Made	2	vs Allen 12/14/21
FT Attempts	2	4 times

SUPERLATIVES		
	'21-22	Career
Double-figure scoring	-	_
Double-figure rebounding	-	-
Double-double	-	-
2+ blocks	1	1
Team high scoring	-	-
Team high rebounding	-	-
Team high blocks	1	2

includes led, or shared team high



INSTAGRAM: 4\_realtv
TWITTER: @4\_realtv

#### 2020-21 GAME-BY-GAME

	Total		3-Pointers		Free tl	Rebounds														
Opponent	Date	GS	MIN	FG-FGA	PCT	3FG-3FGA	PCT	FT-FTA	PCT	OFF	DEF	тот	AVG	PF	Α	то	BLK	STL	PTS	AVG
USC Upstate	11/09/2021		04:19	0-0	.000	0-0	.000	0-0	.000	1	0	1	1.0	0	0	1	0	0	0	0.0
vs Western Ky.	11/14/2021		09:10	1-1	1.000	0-0	.000	0-0	.000	1	0	1	1.0	1	0	0	0	0	2	1.0
at Coastal Carolina	12/01/2021		05:53	0-0	.000	0-0	.000	0-0	.000	0	1	1	1.0	0	0	0	0	0	0	0.7
Georgetown	12/05/2021		05:27	2-3	.667	0-0	.000	0-0	.000	3	0	3	1.5	2	0	1	0	0	4	1.5
vs Florida St.	12/12/2021		10:16	0-1	.000	0-0	.000	0-2	.000	0	2	2	1.6	2	0	2	0	1	0	1.2
Allen	12/14/2021		10:47	2-3	.667	0-0	.000	2-2	1.000	2	3	5	2.2	2	0	0	0	0	6	2.0
at Clemson	12/18/2021	*	13:21	0-0	.000	0-0	.000	0-1	.000	1	5	6	2.7	4	0	2	3	0	0	1.7
Army West Point	12/22/2021	*	14:19	4-4	1.000	0-0	.000	0-1	.000	0	2	2	2.6	2	0	2	1	0	8	2.5
Auburn	01/04/2022		02:32	0-0	.000	0-0	.000	0-0	.000	0	0	0	2.3	2	0	1	0	0	0	2.2
at Tennessee	01/11/2022		01:41	0-0	.000	0-0	.000	0-2	.000	0	0	0	2.1	1	0	0	0	1	0	2.0
Georgia	01/22/2022		00:43	0-0	.000	0-0	.000	0-0	.000	0	1	1	2.0	0	0	0	0	0	0	1.8
at Mississippi St.	02/01/2022		12:04	2-2	1.000	0-0	.000	0-0	.000	1	1	2	2.0	2	1	0	1	2	4	2.0
Tennessee	02/05/2022		14:35	2-2	1.000	0-0	.000	0-0	.000	1	2	3	2.1	3	1	0	1	0	4	2.2
Totals		2	105:07	13-16	813	0-0	000	2-8	250	10	17	27	2 1	21	2	9	6	4	28	22

#### **Player Averages**

. inje. /italinges														
Games Played	Minutes/ game	Points/ game	FG Pct	3FG Pct	FT Pct	Rebounds/ game	Assists/ game	Turnovers/ game	Assist/Turnover ratio	Steals/ game	Blocks/ game			
13	8.1	2.2	81.3	0.0	25.0	2.1	0.2	0.7	0.2	0.3	0.5			

#### PLAYER BIO

#### 2021-22

- > Had career high eight points in rout of Army (Dec. 22)
- > Tied for the team lead with three blocks at Clemson (Dec. 18)
- > Matched career high with six points in blowout win vs. Allen (Dec. 14); also had five rebounds
- > Posted a season high four points in win vs. Georgetown (Dec. 5)
- > Posted two points with one rebound in win vs. WKU (Nov. 14)
- > Saw action vs. USC Upstate (Nov. 9) in season opener, collecting one rebound

#### Career Highlights

- > Saw action in eight games, with three starts on the year after joining the Gamecocks in January
- > Averaged 2.5 points and 2.4 rebounds in 9.1 minutes per game during rookie season
- > Prior to joining the Gamecocks, was at the NBA Academy Latin America in Mexico City since Sept. 2019

#### Personal

- > Son of Michelle Minott
- > Has one sister, Ann-Marie Wright
- > His advice to young people is: "Keep working. Your time will come and neveral feel discouraged. Someone is out there watching you and they'll find you in time, just keep working and keep a positive spirit."
- > Can play seven instruments: piano, drums, bass guitar, acoustic guitar, trumpet, tenor saxophone and the flute
- > Wears jersey number four because it is the number of his birth month of April
- > His favorite professional basketball player is LeBron James
- > Began playing basketball at age seven
- > Chose South Carolina because "I felt it was the perfect fit for the way I play."
- > A sport and entertainment management major

				Field G	ioals	3-Point		F-Throws		Rebounds									Scoring		
SEASON	TEAM	GP-GS	MIN/AVG	FG-FGA	FG%	3FG-3FGA	3FG%	FT-FTA	FT%	OFF	DEF	тот	AVG	PF-FO	Α	то	BLK	STL	PTS	AVG	
2020-21	USC	8-3	73/9.1	10-18	.556	0-0	.000	0-2	.000	8	11	19	2.4	9-0	0	3	4	0	20	2.5	
2021-22	USC	13-2	105/8.1	13-16	.813	0-0	.000	2-8	.250	10	17	27	2.1	21-0	2	9	6	4	28	2.2	
TOT	AL	21-5	178/8.5	23-34	.676	0-0	.000	2-10	.200	18	28	46	2.2	30-0	2	12	10	4	48	2.3	

# O JAMES REESE V

### Gr. - Guard - 6-4 - 170 - Eastover, S.C./AC Flora/Buffalo/Odessa/North Texas

#### **CAREER HIGHS**

Statistic	Value	
Points	21	at Marshall 02/26/21, vs Mississippi Val. 11/26/20
Rebounds	9	vs Western Ky. 03/13/21
Assists	6	vs Central Penn 12/09/17
Steals	4	at UTSA 01/09/21, vs Western Ky. 11/14/21
Blocks	2	vs St. Bonaventure 12/02/17, at VCU 11/08/19
FG Made	8	at Marshall 02/26/21, vs Mississippi Val. 11/26/20, vs Vanderbilt 01/26/22
FG Attempts	15	vs Villanova 03/21/21
3FG Made	5	vs Mississippi Val. 11/26/20
3FG Attempts	10	vs Villanova 03/21/21
FT Made	7	at Texas A&M 01/29/22
FT Attemnts	8	at Texas A&M 01/29/22

SUPERLATIVES		
	'21-22	Career
Double-figure scoring	11	47
Double-figure rebounding	-	-
Double-double	-	-
2+ assists	12	30
2 + steals	4	26
Team high scoring*	5	5
Team high rebounding*	-	-
Team high steals*	3	3

includes led, or shared team high \* at South Carolina



INSTAGRAM: jamesreese\_
TWITTER: @2kreesee

#### 2020-21 GAME-BY-GAME

				Tota	ıl	3-Point	ers	Free th	irows		Rebo	und	5							
Opponent	Date	GS	MIN	FG-FGA	PCT	3FG-3FGA	PCT	FT-FTA	PCT	OFF	DEF	тот	AVG	PF	Α	то	BLK	STL	PTS	AVG
USC Upstate	11/09/2021	*	27:39	4-9	.444	1-3	.333	0-0	.000	0	1	1	1.0	1	0	2	0	2	9	9.0
vs Princeton	11/12/2021	*	31:48	2-12	.167	1-5	.200	0-0	.000	1	2	3	2.0	2	3	2	0	1	5	7.0
vs Western Ky.	11/14/2021	*	35:41	5-11	.455	4-9	.444	0-0	.000	1	2	3	2.3	1	3	0	0	4	14	9.3
UAB	11/18/2021	*	30:18	5-8	.625	4-5	.800	0-0	.000	0	2	2	2.3	4	3	3	0	1	14	10.5
Wofford	11/23/2021	*	30:40	5-10	.500	3-5	.600	2-2	1.000	0	3	3	2.4	3	4	1	0	1	15	11.4
Rider	11/28/2021	*	22:08	1-4	.250	0-2	.000	0-0	.000	2	2	4	2.7	1	2	2	0	2	2	9.8
at Coastal Carolina	12/01/2021	*	22:24	1-5	.200	1-4	.250	0-0	.000	0	2	2	2.6	2	0	0	0	0	3	8.9
Georgetown	12/05/2021	*	31:37	5-13	.385	1-5	.200	0-0	.000	1	1	2	2.5	0	3	1	0	1	11	9.1
vs Florida St.	12/12/2021	*	18:08	5-9	.556	3-4	.750	0-0	.000	0	1	1	2.3	3	0	1	0	1	13	9.6
Allen	12/14/2021	*	16:16	3-8	.375	3-8	.375	0-0	.000	0	4	4	2.5	1	2	1	0	0	9	9.5
Auburn	01/04/2022	*	34:37	2-9	.222	2-7	.286	3-4	.750	0	5	5	2.7	3	3	1	0	2	9	9.5
at Vanderbilt	01/08/2022	*	30:42	5-11	.455	1-6	.167	2-3	.667	0	2	2	2.7	1	0	1	1	0	13	9.8
at Tennessee	01/11/2022	*	27:26	6-11	.545	3-6	.500	0-0	.000	0	5	5	2.8	2	0	3	0	1	15	10.2
Florida	01/15/2022	*	30:15	3-10	.300	2-7	.286	0-0	.000	1	2	3	2.9	3	2	1	0	1	8	10.0
at Arkansas	01/18/2022	*	32:40	3-9	.333	3-7	.429	1-2	.500	0	3	3	2.9	3	3	0	1	1	10	10.0
Georgia	01/22/2022	*	30:23	2-10	.200	0-7	.000	0-0	.000	1	3	4	2.9	0	3	0	0	0	4	9.6
Vanderbilt	01/26/2022	*	36:37	8-12	.667	3-6	.500	0-1	.000	0	2	2	2.9	2	1	1	0	0	19	10.2
at Texas A&M	01/29/2022	*	33:16	5-10	.500	3-6	.500	7-8	.875	0	2	2	2.8	3	3	0	0	1	20	10.7
at Mississippi St.	02/01/2022	*	31:29	7-9	.778	1-2	.500	0-0	.000	0	1	1	2.7	3	3	0	0	1	15	10.9
Tennessee	02/05/2022	*	26:51	2-6	.333	1-3	.333	0-0	.000	0	2	2	2.7	1	0	1	1	0	5	10.7
Totals		20	580:55	79-186	.425	40-107	.374	15-20	.750	7	47	54	2.7	39	38	21	3	20	213	10.7

Player Averages

Games Played	Minutes/ game	Points/ game	FG Pct	3FG Pct	FT Pct	Rebounds/ game	Assists/ game	Turnovers/ game	Assist/Turnover ratio	Steals/ game	Blocks/ game
20	29.0	10.7	42.5	37.4	75.0	2.7	1.9	1.1	1.8	1.0	0.2

#### PLAYER BIO

#### 2021-22

- > Scored season high 20 points in 74-63 win at Texas A&M (Jan. 29); hit a trio of 3s again, his ninth game of season with 3+3s
- > Had 19 points in 71-60 win vs. Vanderbilt (Jan. 26); went 3-of-6 from deep, his eighth game of the season with 3+ 3s
- > Led the team with 13 points in 72-70 road win at Vanderbilt (Jan. 8)
- > Crucial in come-back win over Florida State (Dec. 12); scored 13 points - all in the second half - and hit a trio of 3s in the win
- > Scored 15, and dished out a team high four assists in win vs. Wofford (Nov. 23)
- > Season high 14 points, behind four makes from 3-point range, in win vs. WKU (Nov. 14); also matched career high with four steals
- > Scored nine points with two steals in season opener vs. USC Upstate (Nov. 9)

#### Career Highlights

- > Prior to time at South Carolina, spent freshman season at Buffalo (2017-18), before playing the 2018-19 season at Odessa College, and the 2019-20 and 2020-21 campaigns at North Texas > At Buffalo, saw action in 24 contests, averaging 2.5 points per game; the Bulls advanced to the second round of the NCAA Tour-
- nament and upset Arizona in the first round that season
  > At Odessa, averaged 16 points per game en route to NJCAA
  All-American Third-Team honors
- > Led Odessa to the national tournament, where it earned the No. 6 overall seed; made 80 3-pointers at a 42 percent average
- > At North Texas, started all 59 games he played in, averaging 9.7 points per game
- > Helped the Mean Green claim the C-USA Championship and reach the second round of the 2021 NCAA Tournament, scoring 13 points, with two assists and three steals in the NCAA first-round overtime win over Purdue
- > Also helped North Texas earn the 2020 C-USA Regular Season championship

#### Personal

- > Son of James Reese and Shavonda Patterson
- > Has two sisters, LaRhonda and JaMia
- > Lists his favorite professional basketball player is Lebron James
- > His advice to young people is "keep working for what you want, it'll come in due time."
- > Lists his favorite vacation destination as Dubai, and his favorite dessert is banana pudding
- > Chose South Carolina because "it's home for me!"
- > An African American studies major

				Field G	oals	3-Poi	nt	F-Thr	ows	vs Rebounds						Scoring				
SEASON	TEAM	GP-GS	MIN/AVG	FG-FGA	FG%	3FG-3FGA	3FG%	FT-FTA	FT%	OFF	DEF	TOT	AVG	PF-FO	Α	то	BLK	STL	PTS	AVG
2017-18	UB	25-3	196/7.8	19-60	.317	8-41	.195	15-16	.938	6	16	22	0.9	33-0	17	11	4	8	61	2.4
2019-20	UNT	31-31	858/27.7	96-216	.444	53-145	.366	23-24	.958	13	81	94	3.0	62-0	21	32	5	30	268	8.6
2020-21	UNT	28-28	890/31.8	112-268	.418	57-166	.343	24-31	.774	13	106	119	4.3	59-0	39	34	5	42	305	10.9
2021-22	USC	20-20	581/29.0	79-186	.425	40-107	.374	15-20	.750	7	47	54	2.7	39-0	38	21	3	20	213	10.7
TOTAL FO	OR USC	20-20	581/29.0	79-186	.425	40-107	.374	15-20	.750	7	47	54	2.7	39-0	38	21	3	20	213	10.7
TOT	<b>AL</b>	104-82	2524/24.3	306-730	.419	158-459	.344	77-91	.846	39	250	289	2.8	193-0	115	98	17	100	847	8.1

# 10 ERIK STEVENSON


#### Sr. - G - 6-4 - 209 - Lacey, Wash./Timberline/Wichita State/Washington

#### **CAREER HIGHS**

Statistic	Value	
Points	29	vs Ole Miss 01/04/20
Rebounds	9	vs Appalachian St. 11/16/18, vs Tulsa 03/08/20, vs East Carolina 01/01/20
Assists	9	vs Oral Roberts 11/23/19
Steals	6	vs Princeton 11/12/21
Blocks	3	vs USC Upstate 11/09/21
FG Made	11	at UCF 02/13/20
FG Attempts	21	at UCF 02/13/20
3FG Made	6	at California 01/09/21
3FG Attempts	12	at UCF 02/13/20
FT Made	9	vs Texas Southern 11/09/19
FT Attempts	9	vs Rice 11/25/18, vs Texas Southern 11/09/19, at California 01/09/21

SUPERLATIVES		
	'21-22	Career
Double-figure scoring	13	49
Double-figure rebounding	-	-
Double-double	-	-
2+ assists	14	71
2 + steals	3	35
Team high scoring*	4	4
Team high rebounding*	4	4
Team high steals*	4	4

includes led, or shared team high \* at South Carolina



INSTAGRAM: erikstevenson10
TWITTER: @ej\_stevenson5

#### 2020-21 GAME-BY-GAME

				Tota	ıl	3-Point	ers	Free th	irows	ı	Rebo	unds	5							
Opponent	Date	GS	MIN	FG-FGA	PCT	3FG-3FGA	PCT	FT-FTA	PCT	OFF	DEF	тот	AVG	PF	Α	то	BLK	STL	PTS	AVG
USC Upstate	11/09/2021	*	26:07	3-13	.231	1-7	.143	2-2	1.000	1	5	6	6.0	2	0	1	3	3	9	9.0
vs Princeton	11/12/2021	*	35:30	4-18	.222	0-10	.000	6-6	1.000	2	6	8	7.0	3	5	1	0	6	14	11.5
vs Western Ky.	11/14/2021	*	21:38	3-12	.250	1-8	.125	0-0	.000	1	2	3	5.7	3	1	2	2	1	7	10.0
UAB	11/18/2021	*	23:43	6-9	.667	3-5	.600	0-0	.000	1	2	3	5.0	5	0	1	1	1	15	11.3
Wofford	11/23/2021	*	32:12	9-14	.643	5-7	.714	2-2	1.000	1	5	6	5.2	1	3	3	0	2	25	14.0
Rider	11/28/2021	*	21:02	2-9	.222	2-6	.333	4-4	1.000	1	1	2	4.7	1	2	1	0	1	10	13.3
at Coastal Carolina	12/01/2021	*	25:52	3-13	.231	2-10	.200	4-4	1.000	0	2	2	4.3	2	0	2	1	0	12	13.
Georgetown	12/05/2021	*	13:48	2-4	.500	2-3	.667	0-0	.000	0	1	1	3.9	3	4	0	0	0	6	12.
vs Florida St.	12/12/2021	*	22:27	2-9	.222	1-4	.250	0-0	.000	3	2	5	4.0	1	4	4	0	0	5	11.4
Allen	12/14/2021	*	14:18	2-9	.222	0-5	.000	1-1	1.000	2	3	5	4.1	1	6	0	0	1	5	10.8
at Clemson	12/18/2021	*	30:08	3-12	.250	1-6	.167	3-3	1.000	2	5	7	4.4	3	1	0	0	0	10	10.
Army West Point	12/22/2021	*	26:39	4-6	.667	1-2	.500	4-4	1.000	1	5	6	4.5	2	5	2	1	1	13	10.9
Auburn	01/04/2022	*	35:20	9-15	.600	5-8	.625	2-2	1.000	1	4	5	4.5	3	4	3	0	1	25	12.0
at Vanderbilt	01/08/2022	*	27:22	4-7	.571	1-4	.250	0-0	.000	0	6	6	4.6	3	3	2	0	1	9	11.8
at Tennessee	01/11/2022	*	26:39	2-10	.200	1-6	.167	0-0	.000	1	5	6	4.7	2	2	3	0	1	5	11.3
Florida	01/15/2022	*	23:53	4-12	.333	2-4	.500	0-0	.000	0	2	2	4.6	1	1	2	1	2	10	11.3
at Arkansas	01/18/2022	*	26:09	1-12	.083	1-7	.143	0-0	.000	0	0	0	4.3	3	1	3	0	1	3	10.8
Georgia	01/22/2022	*	28:25	6-11	.545	3-7	.429	5-6	.833	1	3	4	4.3	2	4	2	0	1	20	11.3
Vanderbilt	01/26/2022	*	30:30	5-13	.385	3-8	.375	0-0	.000	2	3	5	4.3	4	4	2	0	1	13	11.4
at Texas A&M	01/29/2022	*	29:06	4-7	.571	3-5	.600	2-2	1.000	0	6	6	4.4	4	1	3	1	1	13	11.5
at Mississippi St.	02/01/2022	*	24:36	2-9	.222	0-3	.000	2-2	1.000	1	2	3	4.3	2	1	3	0	0	6	11.3
Tennessee	02/05/2022	*	24:59	3-7	.429	3-5	.600	4-4	1.000	0	4	4	4.3	1	4	0	0	0	13	11.3
Totals		22	570:22	83-231	.359	41-130	.315	41-42	.976	21	74	95	4.3	52	56	40	10	25	248	11.3

**Player Averages** 

Games Played	Minutes/ game	Points/ game	FG Pct	3FG Pct	FT Pct	Rebounds/ game	Assists/ game	Turnovers/ game	Assist/Turnover ratio	Steals/ game	Blocks/ game
22	25.9	11.3	35.9	31.5	97.6	4.3	2.5	1.8	1.4	1.1	0.5

#### PLAYER BIO

#### 2021-22

- > Had 13 points and was an efficient 3-of-5 from deep in 74-63 win at Texas A&M (Jan. 29) ; also had four assists
- > Led team with 20 points (15 in second half) in 83-66 win vs. Georgia (Jan. 22); had four assists and made trio of 3s
- > Had 10 points vs. Florida (Jan. 15) and joined 1,000-point club
- > Matched season high with 25 points vs. No. 9/9 Auburn ; went
- 5-for-8 from 3; also had five rebounds and led team with four assists
- > Breakout performance with 9 makes from the field, including 5 from 3-point range, en route to team high 25 points in win vs.
- 5 from 3-point range, en route to team high 25 points in win vs Wofford (Nov. 23); also collected a team high six rebounds
- > Team high 15 points, behind three makes from 3-point range, in win vs. UAB (Nov. 18)

#### Career Highlights

- > Prior to time at Carolina, spent freshman and sophomore campaigns at Wichita State, and junior season at Washington
- > Åveraged 6.5 points, 3.7 rebounds and 2.1 assists per game during freshman season at Wichita State in 2018-19, helping his team to the semifinals of the NIT
- > As a sophomore at WSU, was the team's second-leading scorer at 11.1 points per game, while he also averaged 4.7 rebounds in 24.7 minutes per game; also collected a team high 47 steals in 2019-20 > Scored in double-figures 16 times as a sophomore, with four 20-point performances
- > Tallied a career high 29 points vs. Ole Miss (Jan. 4, 2020), hitting nine field goals, including five 3-pointers in the Wichita State win
- > As a junior at Washington, saw action in all 26 games with 23 starts on the year, averaging 9.3 points and 3.6 rebounds in 26.4 minutes per game
- > Had 12 double-figure scoring games for the Huskies, and was second on the team with 37 makes from 3-point range

#### Personal

- > Son of Craig and Debbie Stevenson
- > Has a sister, Rebecca, who played college basketball at Chadron State and Black Hills State
- > Father, Craig, played college basketball at the University of Puget Sound, before playing professionally overseas, and his mother, Debbie, played college basketball at Saint Martin's University
- > His advice to young people is "work ethic and mental strength will get you anywhere you want to go."
- > Chose South Carolina because "of the culture and style of play."
- > His favorite ice cream is mint chocolate chip, and his favorite vacation destinations are the beach, Hawaii or Cancun
- > An interdisciplinary studies major

					Field Go	als	3-Poi	nt	F-Thro	ws		Rebo	unds							Scoring	
SE	ASON	TEAM	GP-GS	MIN/AVG	FG-FGA	FG%	3FG-3FGA	3FG%	FT-FTA	FT%	OFF	DEF	TOT	AVG	PF-FO	Α	то	BLK	STL	PTS	AVG
20	)18-19	WSU	37-11	812/21.9	78-240	.325	44-158	.278	41-52	.788	20	116	136	3.7	102-1	78	58	7	31	241	6.5
20	)19-20	WSU	31-21	766/24.7	114-302	.377	51-168	.304	65-83	.783	14	133	147	4.7	77-1	70	54	9	47	344	11.1
20	020-21	UW	26-23	688/26.4	87-244	.357	37-124	.298	30-38	.789	14	80	94	3.6	67-2	55	47	7	29	241	9.3
20	)21-22	USC	22-22	570/25.9	83-231	.359	41-130	.315	41-42	.976	21	74	95	4.3	52-1	56	40	10	25	248	11.3
то	TAL FO	R USC	22-22	570/25.9	83-231	.359	41-130	.315	41-42	.976	21	74	95	4.3	52-1	56	40	10	25	248	11.3
	TOT	<b>AL</b>	116-77	2836/24.4	362-1017	.356	173-580	.298	177-215	.823	69	403	472	4.1	298-5	259	199	33	132	1074	9.3

# 12 AJ WILSON

### Gr. - Forward - 6-7 - 234 - Laurel, Md./Elev8 Prep Academy/George Mason

#### **CAREER HIGHS**

_	_	
Statistic	Value	
Points	24	vs Saint Joseph's 03/11/20
Rebounds	14	vs UMBC 12/21/19, vs New Mexico St. 11/27/19, vs Nebraska 11/26/19
Assists	4	vs James Madison 11/16/19, vs Howard 11/28/20
Steals	3	vs Massachusetts 01/22/20, vs Queens (NC) 11/26/20
Blocks	8	vs CSUN 11/18/17
FG Made	10	vs Rhode Island 01/28/20, vs Saint Joseph's 03/11/20
FG Attempts	17	vs VMI 12/21/20
3FG Made	3	vs VMI 12/21/20
3FG Attempts	5	at Davidson 01/25/20, vs VMI 12/21/20
FT Made	8	vs Loyola Maryland 11/19/19, vs Old Dominion 11/25/19
FT Attempts	12	vs Loyola Maryland 11/19/19, vs Old Dominion 11/25/19, vs Saint Joseph's 01/20/21

SUPERLATIVES		
	'21-22	Career
Double-figure scoring	-	35
Double-figure rebounding	-	14
Double-double	-	8
2+ blocks	4	55
3+ blocks	1	35
Team high scoring*	-	-
Team high rebounding*	1	1
Team high blocks*	6	6

includes led, or shared team high \* at South Carolina



INSTAGRAM: aj12wilson
TWITTER: @Aj12Wilson

#### 2020-21 GAME-BY-GAME

				Tot	al	3-Point	ers	Free t	hrows	1	Rebo	unds	5							
Opponent	Date	GS	MIN	FG-FGA	PCT	3FG-3FGA	PCT	FT-FTA	PCT	OFF	DEF	тот	AVG	PF	Α	то	BLK	STL	PTS	AVG
Wofford	11/23/2021	*	19:49	1-2	.500	0-1	.000	2-2	1.000	2	1	3	3.0	1	1	1	1	2	4	4.0
Rider	11/28/2021	*	15:00	1-1	1.000	0-0	.000	0-2	.000	2	1	3	3.0	4	0	0	1	0	2	3.0
at Coastal Carolina	12/01/2021	*	23:10	1-10	.100	0-0	.000	2-3	.667	6	2	8	4.7	2	2	0	1	2	4	3.3
Georgetown	12/05/2021	*	26:51	4-7	.571	1-2	.500	0-0	.000	1	2	3	4.3	4	0	0	2	1	9	4.8
vs Florida St.	12/12/2021	*	22:50	1-2	.500	0-0	.000	0-0	.000	2	4	6	4.6	2	0	0	0	0	2	4.2
Allen	12/14/2021	*	03:16	1-2	.500	0-0	.000	0-0	.000	2	0	2	4.2	0	0	0	1	0	2	3.8
Auburn	01/04/2022	*	24:39	2-6	.333	0-2	.000	0-0	.000	4	4	8	4.7	0	3	1	0	1	4	3.9
at Vanderbilt	01/08/2022	*	08:52	2-2	1.000	0-0	.000	2-2	1.000	1	2	3	4.5	4	1	0	1	1	6	4.1
at Tennessee	01/11/2022	*	06:49	0-0	.000	0-0	.000	0-0	.000	0	2	2	4.2	3	0	0	0	0	0	3.7
Georgia	01/22/2022		10:19	1-2	.500	0-0	.000	1-2	.500	1	1	2	4.0	3	0	0	0	1	3	3.6
Vanderbilt	01/26/2022		17:30	2-5	.400	0-2	.000	0-1	.000	4	1	5	4.1	0	0	0	2	1	4	3.6
at Texas A&M	01/29/2022		09:10	1-2	.500	0-0	.000	1-1	1.000	1	0	1	3.8	1	1	0	1	0	3	3.6
at Mississippi St.	02/01/2022		18:56	3-3	1.000	0-0	.000	1-2	.500	2	2	4	3.8	4	0	2	3	0	7	3.8
Tennessee	02/05/2022		19:38	3-4	.750	0-0	.000	2-2	1.000	0	1	1	3.6	1	0	0	2	0	8	4.1
Totals		9	226:48	23-48	.479	1-7	.143	11-17	.647	28	23	51	3.6	29	8	4	15	9	58	4.1

### Player Averages

	iuyci r	verages										
	Games Played	Minutes/ game	Points/ game	FG Pct	3FG Pct	FT Pct	Rebounds/ game	Assists/ game	Turnovers/ game	Assist/Turnover ratio	Steals/ game	Blocks/ game
ľ	14	16.2	4.1	47.9	14.3	64.7	3.6	0.6	0.3	2.0	0.6	1.1

#### PLAYER BIO

#### 2021-22

- > Had eight points and pair of blocks vs. No. 20/22 Tennessee (Feb. 5)
- > Tallied season-high three blocks at Miss. State (Feb. 1)
- > Had four points, five rebounds and pair of blocks in 71-60 win vs. Vanderbilt (Jan. 26)
- > Pulled down a team-best eight rebounds vs. No. 9/9 Auburn (Jan. 4)
- > Made Gamecock debut in win vs. Wofford (Nov. 23), scoring four points, with three rebounds and a block
- > Missed season opener vs. USC Upstate (Nov. 9) due to a lower back injury
- > Scored nine points with six rebounds, two blocks and two steals in exhibition win vs. Benedict (Nov. 4)

#### Career Highlights

- > Prior to time at Carolina, earned four letters at George Mason Averaged 6.8 points and 4.5 rebounds in 114 games for the Patriots
- > As a senior, became George Mason's all-time leader in blocked shots (212), and ranked No. 23 nationally with 2.29 blocks per game as a senior
- > Named to the 2021 A-10 All-Defensive Team, and was named the A-10's Most Improved Player in 2020
- > As a junior, set GMU's all-time record for blocks in a single season with  $92\,$
- > Career high of 24 points vs. Saint Joseph's (March 11, 2020), and he hit his career high of 14 rebounds three times, most recently vs. UMBC (Dec. 21, 2019)
- . Had a career high of eight blocks vs. Cal State Northridge (Nov. 18, 2017)

#### Personal

- > Son of Tony and Gina Wilson
- > Has three sisters, Autumn, Tatyana and Taylore
- > Began playing basketball at the age of five
- > Following his basketball career, would like to go into coaching
- > His advice to young people is "do the right thing even when no one is watching."
- > Chose South Carolina because "the coaching staff and I had a mutual and genuine interest in each other and we had a mutual understanding that we want to win. They were up front, straight forward and honest, and that's what stuck with me the most. It was a no brainer after that."
- > Earned his bachelor of science degree in health, fitness and recreational resources with a focus of sports management from George Mason

				Field G	oals	3-Poir	nt	F-Thro	ws		Rebo	unds							Sco	ring
SEASON	TEAM	GP-GS	MIN/AVG	FG-FGA	FG%	3FG-3FGA	3FG%	FT-FTA	FT%	OFF	DEF	TOT	AVG	PF-FO	Α	TO	BLK	STL	PTS	AVG
2017-18	GMU	31-0	359/11.6	42-88	.477	4-13	.308	28-50	.560	37	53	90	2.9	58-1	3	19	34	9	116	3.7
2018-19	GMU	30-0	327/10.9	42-82	.512	0-3	.000	28-49	.571	36	42	78	2.6	48-0	3	18	38	15	112	3.7
2019-20	GMU	32-30	887/27.7	148-325	.455	14-43	.326	79-131	.603	92	145	237	7.4	77-2	33	60	92	18	389	12.2
2020-21	GMU	21-20	481/22.9	69-174	.397	5-21	.238	20-40	.500	34	70	104	5.0	44-1	17	28	48	7	163	7.8
2021-22	USC	14-9	227/16.2	23-48	.479	1-7	.143	11-17	.647	28	23	51	3.6	29-0	8	4	15	9	58	4.1
TOTAL FO	R USC	14-9	227/16.2	23-48	.479	1-7	.143	11-17	.647	28	23	51	3.6	29-0	8	4	15	9	58	4.1
TOTA	\L	128-59	2280/17.8	324-717	.452	24-87	.276	166-287	.578	227	333	560	4.4	256-4	64	129	227	58	838	6.5

# 55 TA'QUAN WOODLEY

## Fr. - Forward - 6-8 - 280 - Camden, N.J./Camden


#### **CAREER HIGHS**

Statistic	Value	
Points	8	vs USC Upstate 11/09/21
Rebounds	5	4 times
Assists	2	vs Allen 12/14/21
Steals	2	vs Georgia 01/22/22
Blocks	3	vs Georgia 01/22/22
FG Made	4	vs USC Upstate 11/09/21
FG Attempts	5	vs USC Upstate 11/09/21
FT Made	2	vs Wofford 11/23/21
FT Attempts	3	vs Wofford 11/23/21, vs Rider 11/28/21

#### **SUPERLATIVES**

	'21-22
Double-figure scoring	-
Double-figure rebounding	-
Double-double	-
2+ blocks	3
Team high scoring	-
Team high rebounding	-
Team high blocks	5
-	

includes led, or shared team high



INSTAGRAM: t\_boogi
TWITTER: @T\_boogi5

#### 2020-21 GAME-BY-GAME

				Tot	al	3-Point	ers	Free th	rows	1	Rebo	unds	6							
Opponent	Date	GS	MIN	FG-FGA	PCT	3FG-3FGA	PCT	FT-FTA	PCT	OFF	DEF	тот	AVG	PF	Α	то	BLK	STL	PTS	AVG
USC Upstate	11/09/2021		12:24	4-5	.800	0-0	.000	0-0	.000	3	2	5	5.0	5	0	3	0	1	8	8.0
vs Princeton	11/12/2021		18:17	2-4	.500	0-0	.000	0-1	.000	3	1	4	4.5	4	0	1	1	0	4	6.0
vs Western Ky.	11/14/2021		09:02	0-1	.000	0-0	.000	1-2	.500	1	1	2	3.7	1	0	2	2	1	1	4.3
UAB	11/18/2021		14:29	0-2	.000	0-0	.000	0-0	.000	2	0	2	3.3	2	1	4	2	1	0	3.3
Wofford	11/23/2021		12:59	2-3	.667	0-0	.000	2-3	.667	1	2	3	3.2	1	1	1	1	0	6	3.8
Rider	11/28/2021		15:47	0-1	.000	0-0	.000	1-3	.333	1	1	2	3.0	2	0	1	0	0	1	3.3
at Coastal Carolina	12/01/2021		08:09	1-1	1.000	0-0	.000	0-0	.000	0	1	1	2.7	2	0	1	0	0	2	3.1
Georgetown	12/05/2021		03:28	0-0	.000	0-0	.000	0-0	.000	0	2	2	2.6	0	0	0	0	0	0	2.8
vs Florida St.	12/12/2021		10:55	1-1	1.000	0-0	.000	0-0	.000	1	3	4	2.8	1	0	0	0	0	2	2.7
Allen	12/14/2021		11:19	2-2	1.000	0-0	.000	0-0	.000	1	1	2	2.7	0	2	0	1	1	4	2.8
at Clemson	12/18/2021		10:26	0-0	.000	0-0	.000	0-0	.000	1	4	5	2.9	5	0	1	0	1	0	2.5
Army West Point	12/22/2021		15:42	2-3	.667	0-0	.000	0-0	.000	2	2	4	3.0	2	1	1	1	0	4	2.7
at Tennessee	01/11/2022		12:38	0-1	.000	0-0	.000	1-2	.500	1	3	4	3.1	1	0	0	0	0	1	2.5
Florida	01/15/2022		13:17	1-2	.500	0-0	.000	0-0	.000	4	1	5	3.2	0	1	0	0	1	2	2.5
at Arkansas	01/18/2022		12:32	1-2	.500	0-0	.000	0-0	.000	1	0	1	3.1	3	0	2	1	0	2	2.5
Georgia	01/22/2022		20:58	1-1	1.000	0-0	.000	1-2	.500	1	4	5	3.2	3	0	0	3	2	3	2.5
Vanderbilt	01/26/2022		07:52	1-1	1.000	0-0	.000	0-0	.000	0	3	3	3.2	3	1	0	1	0	2	2.5
Totals		0	210:14	18-30	.600	0-0	.000	6-13	.462	23	31	54	3.2	35	7	17	13	8	42	2.5

**Player Averages** 

Games Played	Minutes/ game	Points/ game	FG Pct	3FG Pct	FT Pct	Rebounds/ game	Assists/ game	Turnovers/ game	Assist/Turnover ratio	Steals/ game	Blocks/ game
17	12.4	2.5	60.0	0.0	46.2	3.2	0.4	1.0	0.4	0.5	0.8

#### PLAYER BIO

#### 2021-22

- > Had five rebounds and career-high three blocks in 83-66 win vs. Georgia (Jan. 22)
- > Matched season high with five rebounds vs. Florida (Jan. 15)
- > Had four points and four rebounds in rout of Army (Dec. 22)
- > Blocked a team high two shots in win vs. UAB (Nov. 18)
- > Hit 4-of-5 attempts from the field, scoring eight points, along with five rebounds and a steal in season opener win vs. USC Upstate (Nov. 9)

#### Personal

- > A three-star prospect and the number four prospect in the state of New Jersey according to ESPN.com
- > Played freshman season of high school basketball at Neumann-Goretti in Philadelphia, before finishing prep career at Camden (N.J.) High School
- > As a junior, helped Camden High team to 29-1 record, including a season-ending 25-game win streak
- > Averaged 10 rebounds per game and led his team with 71 blocks during junior campaign
- > As a freshman, helped Neumann-Goretti squad capture the 2018 PIAA Class 3A state title
- > Son of Lionel and Mae Woodley
- > Has three brothers, Zomire, Stephine and Rashon
- > His advice to young people is to "stay focused, stay out of trouble and chase your dream."
- > Lists his favorite professional athlete as Serena Williams
- > Chose South Carolina because he "felt the love from the coaches, felt like I was going to be taken care of and it felt like family."
- > Major is undecided

				Field G	oals	3-Poir	nt	F-Thr	ows	ı	Rebo	unds	;						Sco	ring
<b>SEASON</b>	TEAM	GP-GS	MIN/AVG	FG-FGA	FG%	3FG-3FGA	3FG%	FT-FTA	FT%	OFF	DEF	тот	AVG	PF-FO	Α	то	BLK	STL	PTS	AVG
2021-22	USC	17-0	210/12.4	18-30	.600	0-0	.000	6-13	.462	23	31	54	3.2	35-2	7	17	13	8	42	2.5
TOT	AL	17-0	210/12.4	18-30	.600	0-0	.000	6-13	.462	23	31	54	3.2	35-2	7	17	13	8	42	2.5

# 1 JACOBI WRIGHT

#### Fr. - Guard - 6-2 - 180 - Fort Mill, S.C./Legacy Early College

#### **CAREER HIGHS**

Statistic	Value	
Points	11	at Coastal Carolina 12/01/21, vs Army West Point 12/22/21
Rebounds	6	vs Georgetown 12/05/21
Assists	6	vs Georgetown 12/05/21
Steals	2	vs Army West Point 12/22/21, at Vanderbilt 01/08/22
Blocks	1	vs Florida 01/15/22
FG Made	4	at Coastal Carolina 12/01/21, vs Army West Point 12/22/21
FG Attempts	8	at Coastal Carolina 12/01/21, vs Army West Point 12/22/21
3FG Made	3	at Coastal Carolina 12/01/21
3FG Attempts	5	at Coastal Carolina 12/01/21
FT Made	4	vs Georgia 01/22/22, vs Tennessee 02/05/22
FT Attempts	5	vs Georgetown 12/05/21

#### SUPERLATIVES

	21-22
Double-figure scoring	2
Double-figure rebounding	-
Double-double	-
2+ assists	12
Team high scoring	-
Team high rebounding	-
Team high assists	8

includes led, or shared team high



INSTAGRAM: \_jacobi
TWITTER: @JacobiWright

#### 2020-21 GAME-BY-GAME

				Tota	al	3-Point	ers	Free t	hrows		Rebo	unds	5							
Opponent	Date	GS	MIN	FG-FGA	PCT	3FG-3FGA	PCT	FT-FTA	PCT	OFF	DEF	тот	AVG	PF	Α	то	BLK :	STL	PTS	AVG
USC Upstate	11/09/2021		12:02	1-5	.200	1-3	.333	0-0	.000	0	1	1	1.0	2	0	0	0	0	3	3.0
vs Princeton	11/12/2021		11:01	1-3	.333	0-2	.000	0-0	.000	0	0	0	0.5	3	0	0	0	1	2	2.5
vs Western Ky.	11/14/2021		14:22	0-2	.000	0-0	.000	0-0	.000	0	3	3	1.3	2	2	2	0	0	0	1.7
UAB	11/18/2021		20:01	0-4	.000	0-0	.000	0-0	.000	0	0	0	1.0	1	1	1	0	1	0	1.3
Wofford	11/23/2021		12:15	2-3	.667	0-1	.000	0-0	.000	0	1	1	1.0	3	2	1	0	0	4	1.8
Rider	11/28/2021		23:35	2-5	.400	0-3	.000	2-4	.500	0	0	0	0.8	1	4	1	0	0	6	2.5
at Coastal Carolina	12/01/2021	*	24:45	4-8	.500	3-5	.600	0-0	.000	0	4	4	1.3	3	2	4	0	1	11	3.7
Georgetown	12/05/2021	*	26:52	3-7	.429	0-2	.000	2-5	.400	0	6	6	1.9	1	6	2	0	0	8	4.3
vs Florida St.	12/12/2021	*	26:40	0-6	.000	0-2	.000	0-0	.000	0	0	0	1.7	1	1	3	0	1	0	3.8
Allen	12/14/2021	*	17:18	2-5	.400	1-3	.333	0-0	.000	0	0	0	1.5	1	2	0	0	1	5	3.9
at Clemson	12/18/2021	*	26:15	2-6	.333	1-2	.500	0-0	.000	0	3	3	1.6	2	0	2	0	0	5	4.0
Army West Point	12/22/2021	*	28:13	4-8	.500	2-4	.500	1-2	.500	0	2	2	1.7	0	4	1	0	2	11	4.6
Auburn	01/04/2022	*	13:14	2-5	.400	0-1	.000	2-2	1.000	0	1	1	1.6	3	3	3	0	1	6	4.7
at Vanderbilt	01/08/2022	*	14:43	2-4	.500	0-1	.000	0-0	.000	1	2	3	1.7	2	4	3	0	2	4	4.6
at Tennessee	01/11/2022		21:39	2-6	.333	1-3	.333	2-2	1.000	0	3	3	1.8	0	3	2	0	0	7	4.8
Florida	01/15/2022	*	22:27	2-7	.286	1-3	.333	0-0	.000	1	1	2	1.8	1	1	1	1	0	5	4.8
at Arkansas	01/18/2022		21:07	0-1	.000	0-1	.000	0-0	.000	0	3	3	1.9	1	3	2	0	0	0	4.5
Georgia	01/22/2022		19:21	1-3	.333	0-1	.000	4-4	1.000	0	2	2	1.9	2	4	1	0	0	6	4.6
Vanderbilt	01/26/2022		18:06	2-5	.400	0-0	.000	3-4	.750	0	1	1	1.8	0	4	1	0	0	7	4.7
at Texas A&M	01/29/2022		13:48	0-1	.000	0-0	.000	0-0	.000	1	1	2	1.9	2	4	1	0	1	0	4.5
at Mississippi St.	02/01/2022		11:28	2-3	.667	1-1	1.000	0-0	.000	1	1	2	1.9	1	1	1	0	1	5	4.5
Tennessee	02/05/2022		16:44	1-4	.250	0-2	.000	4-4	1.000	0	1	1	1.8	1	1	2	0	0	6	4.6
Totals		9	415:56	35-101	.347	11-40	.275	20-27	.741	4	36	40	1.8	33	52	34	1	12	101	4.6

#### **Player Averages**

Games Played	Minutes/ game	Points/ game	FG Pct	3FG Pct	FT Pct	Rebounds/ game	Assists/ game	Turnovers/ game	Assist/Turnover ratio	Steals/ game	Blocks/ game
22	18.9	4.6	34.7	27.5	74.1	1.8	2.4	1.5	1.5	0.5	0.0

#### PLAYER BIO

#### 2021-22

- > For the third-straight game, recorded four assists and just one turnover in 74-63 win at Texas A&M (Jan. 29)
- > Had seven points off the bench and tied for the team lead with four assists in 71-60 win vs. Vanderbilt (Jan. 26)
- > Led team with four assists in 83-66 win vs. Georgia (Jan. 22)
- > Had 11 points (tied season high) and dished out four assists in rout of Army (Dec. 22); was 2-for-4 from deep in the game
- > Dished out a season best and team high six assists in win vs. Georgetown (Dec. 5)
- > Scored a season high 11 points in first-career start at Coastal Carolina (Dec. 1)
- > Scored a season high six points, and dished out a team and season high four assists in win over Rider (Nov. 28)
- > Scored four points in home win vs. Wofford (Nov. 23)
- > Hit a first-half 3, and collected a rebound in season opener win vs. USC Upstate (Nov. 9)

#### Personal

- > A four star prospect according to ESPN.com and the No. 4 prospect in the state
- > Spent junior and senior seasons at Legacy Early College High School
- Averaged 16.4 points, 3.6 rebounds, 3.7 assists and 1.2 steals per game as a senior; team captain as a senior
   Top scoring output during senior campaign came in 32-point
- performance vs. Sunrise Christian Academy > As a junior, averaged 17.4 points, 3.7 rebounds, 5.3 assists and
- 1.7 steals per game > Spent sophomore season at Fort Mill High School, averaging 25.3
- points per game
- > Son of Chris and Mikisha Wright
- > Has a sister, Kiana
- > His advice to young people is "believe in yourself, or nobody else will, everyone's journey is different."
- > Chose South Carolina because "it feels like home, the family environment. I felt like I fit the system, and I felt like the coaching staff and style fit me. I wanted to play at the highest level in the SEC."
- > Began playing basketball at the age of five
- > Lists Devin Booker as his favorite professional basketball player
- > A sport and entertainment management major

			Field G	oals	3-Poir	nt	F-Thr	ows	I	Rebo	unds							Sco	ring
<b>SEASON TEAM</b>	GP-GS	MIN/AVG	FG-FGA	FG%	3FG-3FGA	3FG%	FT-FTA	FT%	OFF	DEF	TOT A	AVG	PF-FO	Α	то	BLK	STL	PTS	AVG
2021-22 USC	22-9	416/18.9	35-101	.347	11-40	.275	20-27	.741	4	36	40	1.8	33-0	52	34	1	12	101	4.6
TOTAL	22-9	416/18.9	35-101	.347	11-40	.275	20-27	.741	4	36	40	1.8	33-0	52	34	1	12	101	4.6



# 2021-22 South Carolina Men's Basketball Combined Team Statistics All games

Page 1/1 as of Feb 05, 2022

Game Records

Record	Overall	Home	Away	Neutral
ALL GAMES	13-9	9-3	2-5	2-1
CONFERENCE	4-6	2-3	2-3	0-0
NON-CONFERENCE	9-3	7-0	0-2	2-1

Score by Periods

1	Team	1st	2nd	ОТ	тот
l	South Carolina	734	824	0	1558
l	Opponents	730	775	0	1505

**Team Box Score** 

NI.	Diamen				Tota	I	3-Poi	nt	F-Thro	ow		Rebo	unds									
NO.	Player	GP-GS	MIN	AVG	FG-FGA	FG%	3FG-3FGA	3FG%	FT-FTA	FT%	OFF	DEF	TOT	AVG	PF	DQ	Α	то	BLK	STL	PTS	AVG
10	STEVENSON, Erik	22-22	570:22	25.9	83-231	.359	41-130	.315	41-42	.976	21	74	95	4.3	52	1	56	40	10	25	248	11.3
0	REESE V, James	20-20	580:55	29.0	79-186	.425	40-107	.374	15-20	.750	7	47	54	2.7	39	0	38	21	3	20	213	10.7
5	COUISNARD, Jermaine	17-8	370:07	21.8	58-148	.392	25-72	.347	23-41	.561	9	36	45	2.6	22	0	41	48	1	17	164	9.6
23	CARTER, Devin	21-6	375:57	17.9	57-143	.399	12-43	.279	52-77	.675	20	50	70	3.3	30	0	29	48	7	19	178	8.5
15	LEVEQUE, Wildens	20-20	435:36	21.8	59-97	.608	0-0	.000	33-55	.600	46	58	104	5.2	59	2	11	16	19	17	151	7.6
24	BRYANT, Keyshawn	17-9	285:09	16.8	49-125	.392	5-23	.217	20-32	.625	21	26	47	2.8	43	2	9	30	16	14	123	7.2
2	CARTER, JR., Chico	21-1	218:58	10.4	35-84	.417	11-28	.393	19-23	.826	1	11	12	0.6	12	0	13	18	2	10	100	4.8
1	WRIGHT, Jacobi	22-9	415:56	18.9	35-101	.347	11-40	.275	20-27	.741	4	36	40	1.8	33	0	52	34	1	12	101	4.6
12	WILSON, AJ	14-9	226:48	16.2	23-48	.479	1-7	.143	11-17	.647	28	23	51	3.6	29	0	8	4	15	9	58	4.1
21	BENSON, Ja'Von	6-0	57:21	9.6	9-22	.409	0-4	.000	2-6	.333	7	18	25	4.2	10	0	2	8	5	2	20	3.3
33	GRAY, Josh	20-3	251:58	12.6	26-51	.510	0-1	.000	12-31	.387	31	48	79	4.0	33	0	8	10	13	9	64	3.2
44	COOPER JR., Ford	1-0	07:24	7.4	1-1	1.000	1-1	1.000	0-0	.000	0	0	0	0.0	0	0	2	1	0	0	3	3.0
13	GREEN, Mike	4-0	16:52	4.2	4-8	.500	3-6	.500	0-0	.000	0	1	1	0.3	1	0	0	0	1	1	11	2.8
55	WOODLEY, Ta'Quan	17-0	210:14	12.4	18-30	.600	0-0	.000	6-13	.462	23	31	54	3.2	35	2	7	17	13	8	42	2.5
14	MARTIN, Brandon	22-1	271:16	12.3	24-58	.414	1-8	.125	5-9	.556	21	36	57	2.6	14	0	17	15	3	8	54	2.5
4	MINOTT, Tre-Vaughn	13-2	105:07	8.1	13-16	.813	0-0	.000	2-8	.250	10	17	27	2.1	21	0	2	9	6	4	28	2.2
Tea	m										42	47	89					12				
Tot	al	22	4400		573-1349	.425	151-470	.321	261-401	.651	291	559	850	38.6	433	7	295	331	115	175	1558	70.8
Op	ponents	22	4400		501-1244	.403	148-458	.323	355-513	.692	254	536	790	35.9	402	4	271	343	82	186	1505	68.4

**Team Statistics** 

	USC	OPF
Scoring	1558	1505
Points per game	70.8	68.4
Scoring margin	+2.4	-
Field goals-att	573-1349	501-1244
Field goal pct	.425	.403
3 point fg-att	151-470	148-458
3-point FG pct	.321	.323
3-pt FG made per game	6.9	6.7
Free throws-att	261-401	355-513
Free throw pct	.651	.692
F-Throws made per game	11.9	16.1
Rebounds	850	790
Rebounds per game	38.6	35.9
Rebounding margin	+2.7	-
Assists	295	271
Assists per game	13.4	12.3
Turnovers	331	343
Turnovers per game	15.0	15.6
Turnover margin	+0.5	-
Assist/turnover ratio	0.9	0.8
Steals	175	186
Steals per game	8.0	8.5
Blocks	115	82
Blocks per game	5.2	3.7
Winning streak	0	-
Home win streak	0	-
Attendance	112624	65401
Home games-Avg/Game	12-9385	7-9343
Neutral site-Avg/Game	-	3-2060

**Team Results** 

Date	Opponent	Opponent			
11/09/2021	USC Upstate	W	78-60	10092	
11/12/2021	vs Princeton	L	62-66	2296	
11/14/2021	vs Western Ky.	w	75-64	2362	
11/18/2021	UAB	W	66-63	8856	
11/23/2021	Wofford	w	85-74	8411	
11/28/2021	Rider	W	65-58	8027	
12/01/2021	at Coastal Carolina	L	56-80	2924	
12/05/2021	Georgetown	W	80-67	9207	
12/12/2021	vs Florida St.	w	66-65	1523	
12/14/2021	Allen	W	110-51	7872	
12/18/2021	at Clemson	L	56-70	6677	
12/22/2021	Army West Point	W	105-75	9181	
01/04/2022	Auburn	L	66-81	8528	
01/08/2022	at Vanderbilt	W	72-70	5581	
01/11/2022	at Tennessee	L	46-66	15262	
01/15/2022	Florida	L	63-71	10813	
01/18/2022	at Arkansas	L	59-75	19200	
01/22/2022	Georgia	W	83-66	10478	
01/26/2022	Vanderbilt	w	70-61	8768	
01/29/2022	at Texas A&M	W	74-63	9079	
02/01/2022	at Mississippi St.	L	64-78	6678	
02/05/2022	Tennessee	L	57-81	12391	





# 2021-22 South Carolina Men's Basketball Combined Team Statistics In Conference games

Page 1/1 as of Feb 05, 2022

**Game Records** 

Record	Overall	Home	Away	Neutral
ALL GAMES	4-6	2-3	2-3	0-0
CONFERENCE	4-6	2-3	2-3	0-0
NON-CONFERENCE	0-0	0-0	0-0	0-0

,	Score by Periods				
ļ	Team	1st	2nd	ОТ	тот
l	South Carolina	296	358	0	654
	Opponents	356	356	0	712

**Team Box Score** 

	ni.				Tota	ıl	3-Poir	nt	F-Thre	ow		Rebo	unds	,								
NO.	Player	GP-GS	MIN	AVG	FG-FGA	FG%	3FG-3FGA	3FG%	FT-FTA	FT%	OFF	DEF	тот	AVG	PF	DQ	Α	то	BLK	STL	PTS	AVG
0	REESE V, James	10-10	314:16	31.4	43-97	.443	19-57	.333	13-18	.722	2	27	29	2.9	21	0	18	8	3	7	118	11.8
10	STEVENSON, Erik	10-10	276:59	27.7	40-103	.388	22-57	.386	15-16	.938	6	35	41	4.1	25	0	25	23	2	9	117	11.7
5	COUISNARD, Jermaine	9-1	188:18	20.9	25-73	.342	11-34	.324	13-25	.520	4	17	21	2.3	12	0	26	19	1	9	74	8.2
23	CARTER, Devin	10-6	164:27	16.4	21-59	.356	9-22	.409	20-33	.606	8	15	23	2.3	13	0	7	24	2	10	71	7.1
24	BRYANT, Keyshawn	10-7	149:46	15.0	24-60	.400	2-11	.182	9-13	.692	13	12	25	2.5	26	1	4	15	2	7	59	5.9
15	LEVEQUE, Wildens	10-10	206:11	20.6	18-38	.474	0-0	.000	10-16	.625	16	26	42	4.2	31	2	6	10	12	8	46	4.6
1	WRIGHT, Jacobi	10-3	172:37	17.3	14-39	.359	3-13	.231	15-16	.938	4	16	20	2.0	13	0	28	17	1	5	46	4.6
12	WILSON, AJ	8-3	115:53	14.5	14-24	.583	0-4	.000	7-10	.700	13	13	26	3.3	16	0	5	3	9	4	35	4.4
2	CARTER, JR., Chico	10-0	88:32	8.9	11-34	.324	2-11	.182	3-6	.500	1	4	5	0.5	4	0	3	8	1	6	27	2.7
33	GRAY, Josh	9-0	96:31	10.7	9-16	.563	0-0	.000	5-18	.278	12	18	30	3.3	13	0	1	4	6	4	23	2.6
55	WOODLEY, Ta'Quan	5-0	67:17	13.5	4-7	.571	0-0	.000	2-4	.500	7	11	18	3.6	10	0	2	2	5	3	10	2.0
14	MARTIN, Brandon	10-0	123:31	12.4	8-26	.308	0-4	.000	4-6	.667	10	8	18	1.8	6	0	5	9	1	4	20	2.0
4	MINOTT, Tre-Vaughn	5-0	31:35	6.3	4-4	1.000	0-0	.000	0-2	.000	2	4	6	1.2	8	0	2	1	2	3	8	1.6
21	BENSON, Ja'Von	1-0	04:08	4.1	0-1	.000	0-0	.000	0-0	.000	0	0	0	0.0	1	0	0	1	0	1	0	0.0
Tea	ım										22	21	43					8				
Tot	al	10	2000		235-581	.404	68-213	.319	116-183	.634	120	227	347	34.7	199	3	132	152	47	80	654	65.4
Op	ponents	10	2000		237-535	.443	63-188	.335	175-244	.717	104	254	358	35.8	186	1	133	150	48	83	712	71.2

## **Team Statistics**

	USC	OPF
Scoring	654	712
Points per game	65.4	71.2
Scoring margin	-5.8	-
Field goals-att	235-581	237-535
Field goal pct	.404	.443
3 point fg-att	68-213	63-188
3-point FG pct	.319	.335
3-pt FG made per game	6.8	6.3
Free throws-att	116-183	175-244
Free throw pct	.634	.717
F-Throws made per game	11.6	17.5
Rebounds	347	358
Rebounds per game	34.7	35.8
Rebounding margin	-1.1	-
Assists	132	133
Assists per game	13.2	13.3
Turnovers	152	150
Turnovers per game	15.2	15.0
Turnover margin	-0.2	-
Assist/turnover ratio	0.9	0.9
Steals	80	83
Steals per game	8.0	8.3
Blocks	47	48
Blocks per game	4.7	4.8
Winning streak	0	-
Home win streak	0	-
Attendance	50978	55800
Home games-Avg/Game	5-10196	5-11160
Neutral site-Avg/Game	-	0-0

### Team Results

realli nesults				
Date	Opponent	Score	Att.	
01/04/2022	Auburn	L	66-81	8528
01/08/2022	at Vanderbilt	W	72-70	5581
01/11/2022	at Tennessee	L	46-66	15262
01/15/2022	Florida	L	63-71	10813
01/18/2022	at Arkansas	L	59-75	19200
01/22/2022	Georgia	W	83-66	10478
01/26/2022	Vanderbilt	W	70-61	8768
01/29/2022	at Texas A&M	W	74-63	9079
02/01/2022	at Mississippi St.	L	64-78	6678
02/05/2022	Tennessee	L	57-81	12391





# 2021-22 South Carolina Men's Basketball Category Leaders All games

**Points** 

##	Player	G	Pts	Pts/G
10	Stevenson, Erik	22	248	11.3
0	Reese V, James	20	213	10.7
23	Carter, Devin	21	178	8.5
5	Couisnard, Jermaine	17	164	9.6
15	Leveque, Wildens	20	151	7.6
24	Bryant, Keyshawn	17	123	7.2
1	Wright, Jacobi	22	101	4.6
2	Carter, Jr., Chico	21	100	4.8
33	Gray, Josh	20	64	3.2
12	Wilson, AJ	14	58	4.1
14	Martin, Brandon	22	54	2.5
55	Woodley, Ta'Quan	17	42	2.5
4	Minott, Tre-Vaughn	13	28	2.2
21	Benson, Ja'Von	6	20	3.3
13	Green, Mike	4	11	2.8
44	Cooper Jr., Ford	1	3	3.0

**Field Goal Percentage** 

##	Player	FG	Att	Pct
44	Cooper Jr., Ford	1	1	1.000
4	Minott, Tre-Vaughn	13	16	.813
15	Leveque, Wildens	59	97	.608
55	Woodley, Ta'Quan	18	30	.600
33	Gray, Josh	26	51	.510
13	Green, Mike	4	8	.500
12	Wilson, AJ	23	48	.479
0	Reese V, James	79	186	.425
2	Carter, Jr., Chico	35	84	.417
14	Martin, Brandon	24	58	.414
21	Benson, Ja'Von	9	22	.409
23	Carter, Devin	57	143	.399
24	Bryant, Keyshawn	49	125	.392
5	Couisnard, Jermaine	58	148	.392
10	Stevenson, Erik	83	231	.359
1	Wright, Jacobi	35	101	.347

**Scoring Average** 

##	Player	G	Pts	Pts/G
10	Stevenson, Erik	22	248	11.3
0	Reese V, James	20	213	10.7
5	Couisnard, Jermaine	17	164	9.6
23	Carter, Devin	21	178	8.5
15	Leveque, Wildens	20	151	7.6
24	Bryant, Keyshawn	17	123	7.2
2	Carter, Jr., Chico	21	100	4.8
1	Wright, Jacobi	22	101	4.6
12	Wilson, AJ	14	58	4.1
21	Benson, Ja'Von	6	20	3.3
33	Gray, Josh	20	64	3.2
44	Cooper Jr., Ford	1	3	3.0
13	Green, Mike	4	11	2.8
55	Woodley, Ta'Quan	17	42	2.5
14	Martin, Brandon	22	54	2.5
4	Minott, Tre-Vaughn	13	28	2.2

**Field Goal Attempts** 

##	Player	G	Att	Att/G
10	Stevenson, Erik	22	231	10.5
0	Reese V, James	20	186	9.3
5	Couisnard, Jermaine	17	148	8.7
23	Carter, Devin	21	143	6.8
24	Bryant, Keyshawn	17	125	7.4

## **Field Goals Made**

##	Player	G	Made	Made/G
10	Stevenson, Erik	22	83	3.8
0	Reese V, James	20	79	4.0
15	Leveque, Wildens	20	59	3.0
5	Couisnard, Jermaine	17	58	3.4
23	Carter, Devin	21	57	2.7





# 2021-22 South Carolina Men's Basketball Category Leaders All games

**3-Point FG Percentage** 

##	Player	3FG	Att	Pct
44	Cooper Jr., Ford	1	1	1.000
13	Green, Mike	3	6	.500
2	Carter, Jr., Chico	11	28	.393
0	Reese V, James	40	107	.374
5	Couisnard, Jermaine	25	72	.347
10	Stevenson, Erik	41	130	.315
23	Carter, Devin	12	43	.279
1	Wright, Jacobi	11	40	.275
24	Bryant, Keyshawn	5	23	.217
12	Wilson, AJ	1	7	.143
14	Martin, Brandon	1	8	.125

**Free Throw Percentage** 

Free	ree Inrow Percentage						
##	Player	Made	Att	Pct			
10	Stevenson, Erik	41	42	.976			
2	Carter, Jr., Chico	19	23	.826			
0	Reese V, James	15	20	.750			
1	Wright, Jacobi	20	27	.741			
23	Carter, Devin	52	77	.675			
12	Wilson, AJ	11	17	.647			
24	Bryant, Keyshawn	20	32	.625			
15	Leveque, Wildens	33	55	.600			
5	Couisnard, Jermaine	23	41	.561			
14	Martin, Brandon	5	9	.556			
55	Woodley, Ta'Quan	6	13	.462			
33	Gray, Josh	12	31	.387			
21	Benson, Ja'Von	2	6	.333			
4	Minott, Tre-Vaughn	2	8	.250			

## **Rebounds**

##	Player	G	Reb	Reb/G
15	Leveque, Wildens	20	104	5.2
10	Stevenson, Erik	22	95	4.3
33	Gray, Josh	20	79	4.0
23	Carter, Devin	21	70	3.3
14	Martin, Brandon	22	57	2.6

**3-Point FG Attempts** 

##	Player	G	Att	Att/G
10	Stevenson, Erik	22	130	5.9
0	Reese V, James	20	107	5.4
5	Couisnard, Jermaine	17	72	4.2
23	Carter, Devin	21	43	2.0
1	Wright, Jacobi	22	40	1.8

## **3-Point FG Made**

##	Player	G	Made	Made/G
10	Stevenson, Erik	22	41	1.9
0	Reese V, James	20	40	2.0
5	Couisnard, Jermaine	17	25	1.5
23	Carter, Devin	21	12	0.6
2	Carter, Jr., Chico	21	11	0.5

**Free Throw Attempts** 

##	Player	G	Att	Att/G
23	Carter, Devin	21	77	3.7
15	Leveque, Wildens	20	55	2.8
10	Stevenson, Erik	22	42	1.9
5	Couisnard, Jermaine	17	41	2.4
24	Bryant, Keyshawn	17	32	1.9

# **Free Throws Made**

##	Player	G	Made	Made/G
23	Carter, Devin	21	52	2.5
10	Stevenson, Erik	22	41	1.9
15	Leveque, Wildens	20	33	1.7
5	Couisnard, Jermaine	17	23	1.4
24	Bryant, Keyshawn	17	20	1.2

## **Assists**

##	Player	G	Ast	Ast/G
10	Stevenson, Erik	22	56	2.5
1	Wright, Jacobi	22	52	2.4
5	Couisnard, Jermaine	17	41	2.4
0	Reese V, James	20	38	1.9
23	Carter, Devin	21	29	1.4





# 2021-22 South Carolina Men's Basketball Category Leaders All games

Page 3/3 as of Feb 05, 2022

**Rebounds Average** 

##	Player	G	Reb	Reb/G
15	Leveque, Wildens	20	104	5.2
10	Stevenson, Erik	22	95	4.3
21	Benson, Ja'Von	6	25	4.2
33	Gray, Josh	20	79	4.0
12	Wilson, AJ	14	51	3.6

# Steals

##	Player	G	Stl	StI/G
10	Stevenson, Erik	22	25	1.1
0	Reese V, James	20	20	1.0
23	Carter, Devin	21	19	0.9
5	Couisnard, Jermaine	17	17	1.0
15	Leveque, Wildens	20	17	0.9

## **Offensive Rebounds**

##	Player	G	OReb	OReb/G
15	Leveque, Wildens	20	46	2.3
33	Gray, Josh	20	31	1.6
12	Wilson, AJ	14	28	2.0
55	Woodley, Ta'Quan	17	23	1.4
10	Stevenson, Erik	22	21	1.0

## **Blocked Shots**

D100	ikea Silots			
##	Player	G	Blk	Blk/G
15	Leveque, Wildens	20	19	1.0
24	Bryant, Keyshawn	17	16	0.9
12	Wilson, AJ	14	15	1.1
33	Gray, Josh	20	13	0.7
55	Woodley, Ta'Quan	17	13	0.8

## **Defensive Rebounds**

##	Player	G	DReb	DReb/G
10	Stevenson, Erik	22	74	3.4
15	Leveque, Wildens	20	58	2.9
23	Carter, Devin	21	50	2.4
33	Gray, Josh	20	48	2.4
0	Reese V, James	20	47	2.4

## **Minutes**

##	Player	G	Min	Min/G
0	Reese V, James	20	581	29:03
10	Stevenson, Erik	22	570	25:56
15	Leveque, Wildens	20	436	21:47
1	Wright, Jacobi	22	416	18:54
23	Carter, Devin	21	376	17:54

## **Fouls**

##	Player	G	PF	PF/G
15	Leveque, Wildens	20	59	3.0
10	Stevenson, Erik	22	52	2.4
24	Bryant, Keyshawn	17	43	2.5
0	Reese V, James	20	39	2.0
55	Woodley, Ta'Quan	17	35	2.1

## **Turnovers**

##	Player	G	то	TO/G
5	Couisnard, Jermaine	17	48	2.8
23	Carter, Devin	21	48	2.3
10	Stevenson, Erik	22	40	1.8
1	Wright, Jacobi	22	34	1.5
24	Bryant, Keyshawn	17	30	1.8

# **Foul Outs**

##	Player	G	FO
24	Bryant, Keyshawn	17	2
15	Leveque, Wildens	20	2
55	Woodley, Ta'Quan	17	2
10	Stevenson, Erik	22	1





Page 1/4 as of Feb 05, 2022

**South Carolina - Individual Game Highs** 

25
Devin Carter vs Army West Point (12/22/2021)   Chico Carter, Jr. at Clemson (12/18/2021)   James Reese V at Texas A&M (01/29/2022)   Erik Stevenson vs Georgia (01/22/2022)   Devin Carter at Arkansas (01/18/2022)   Devin Carter at Arkansas (01/18/2022)   Chico Carter, Jr. vs Army West Point (12/22/2021)   Devin Carter at Arkansas (01/18/2022)   Chico Carter, Jr. vs Army West Point (12/22/2021)   Devin Carter at Arkansas (01/18/2022)   Erik Stevenson vs Auburn (01/04/2022)   Erik Stevenson vs Auburn (01/04/2021)   Devin Carter at Arkansas (01/18/2022)   Erik Stevenson vs Auburn (01/04/2021)   Devin Carter at Arkansas (01/18/2022)   Erik Stevenson vs Auburn (01/04/2022)   Devin Carter at Arkansas (01/18/2021)   Erik Stevenson vs Auburn (01/04/2022)   Devin Carter at Arkansas (01/18/2021)   Devin Carter at Arkansas (01/18/2021)   Erik Stevenson vs Auburn (01/04/2022)   Devin Carter at Arkansas (01/18/2021)   Devin Carter at Arkansas (01/18/2021)   Erik Stevenson vs Wofford (11/23/2021)   Devin Carter at Arkansas (01/18/2021)   Erik Stevenson at Coastal Carolina (12/01/2021)
21
James Reese V at Texas A&M (01/29/2022)   Erik Stevenson vs Georgia (01/22/2022)   Devin Carter at Arkansas (01/18/2022)   Devin Carter at Arkansas (01/18/2022)   Chico Carter, Jr. vs Army West Point (12/22/2021)   Devin Carter at Arkansas (01/18/2022)   Chico Carter, Jr. vs Army West Point (12/22/2021)   Erik Stevenson vs Auburn (01/04/2022)   Erik Stevenson vs Wofford (11/23/2021)   Erik Stevenson vs Princeton (N) (11/12/2021)   Dermaine Couisnard vs Prince
Erik Stevenson vs Georgia (01/22/2022)   Devin Carter at Arkansas (01/18/2022)   Chico Carter, Jr. vs Army West Point (12/22/2021)   Devin Carter at Arkansas (01/18/2022)   Chico Carter, Jr. vs Army West Point (12/22/2021)   Erik Stevenson vs Auburn (01/04/2022)   Erik Stevenson vs Wofford (11/23/2021)   Erik Stevenson vs Princeton (N) (11/12/2021)   Dermaine Couisnard vs Princeton (N) (11/12/2021)   Dermaine
Devin Carter at Arkansas (01/18/2022)   20
20   Chico Carter, Jr. vs Army West Point (12/22/2021)   IELD GOALS MADE
Frik Stevenson vs Auburn (01/04/2022)   Frik Stevenson vs Wofford (11/23/2021)   Frik Stevenson vs Wofford (11/23/2021)   Frik Stevenson vs Princeton (N) (11/12/2021)
PT FG ATTEMPTS   9   Erik Stevenson vs Wofford (11/23/2021)
18
18   Jermaine Couisnard vs Princeton (N) (11/12/2021)   1.000   (6-6)   Wildens Leveque vs Princeton (N) (11/12/2021)   1.000   (5-5)   Wildens Leveque vs Auburn (01/04/2022)   PT FG MADE   5   Erik Stevenson vs Auburn (01/04/2022)   PT FG ATTEMPTS   10   Erik Stevenson at Coastal Carolina (12/01/2021)
1.000   1.00
1.000   (5-5)   Wildens Leveque vs Auburn (01/04/2022)   PT FG MADE
1.000   (5-5)   Wildens Leveque vs Auburn (01/04/2022)   PT FG MADE
PT FG ATTEMPTS5Erik Stevenson vs Wofford (11/23/2021)PT FG ATTEMPTS10Erik Stevenson at Coastal Carolina (12/01/2021)
PT FG ATTEMPTS5Erik Stevenson vs Wofford (11/23/2021)PT FG ATTEMPTS10Erik Stevenson at Coastal Carolina (12/01/2021)
PT FG ATTEMPTS 10 Erik Stevenson at Coastal Carolina (12/01/2021)
PT FG PERCENTAGE (min 2 made) 1.000 (3-3) Chico Carter, Jr. vs Army West Point (12/22/2021)
.800 (4-5) James Reese V vs UAB (11/18/2021)
REE THROWS MADE 9 Chico Carter, Jr. at Clemson (12/18/2021)
8 Devin Carter vs Western Ky. (N) (11/14/2021)
REE THROW ATTEMPTS 10 Devin Carter at Arkansas (01/18/2022)
10 Chico Carter, Jr. at Clemson (12/18/2021)
10 Devin Carter vs UAB (11/18/2021)
10 Wildens Leveque vs USC Upstate (11/09/2021)
REE THROW PERCENTAGE (min 3 made) 1.000 (8-8) Devin Carter vs Western Ky. (N) (11/14/2021)
1.000 (6-6) Erik Stevenson vs Princeton (N) (11/12/2021)
1.000 (4-4) Jacobi Wright vs Tennessee (02/05/2022)
1.000 (4-4) Erik Stevenson vs Tennessee (02/05/2022)
1.000 (4-4) Jacobi Wright vs Georgia (01/22/2022)
1.000 (4-4) Erik Stevenson vs Army West Point (12/22/2021)
1.000 (4-4) Erik Stevenson at Coastal Carolina (12/01/2021)
1.000 (4-4) Erik Stevenson vs Rider (11/28/2021)
1.000 (3-3) Chico Carter, Jr. vs Army West Point (12/22/2021)
1.000 (3-3) Erik Stevenson at Clemson (12/18/2021)
1.000 (3-3) Jermaine Couisnard vs USC Upstate (11/09/2021)
EBOUNDS 11 Josh Gray at Arkansas (01/18/2022)
11 Brandon Martin vs Allen (12/14/2021)
11 Wildens Leveque vs Western Ky. (N) (11/14/2021)
SSISTS 7 Jermaine Couisnard vs USC Upstate (11/09/2021)
6 Jermaine Couisnard at Texas A&M (01/29/2022)
6 Chico Carter, Jr. vs Allen (12/14/2021)
6 Erik Stevenson vs Allen (12/14/2021)
6 Jacobi Wright vs Georgetown (12/05/2021)
TEALS 6 Erik Stevenson vs Princeton (N) (11/12/2021)
4 James Reese V vs Western Ky. (N) (11/14/2021)





Page 2/4 as of Feb 05, 2022

**South Carolina - Individual Game Highs** 

South Carolina - marvidual Game riigiis		
BLOCKED SHOTS	3	AJ Wilson at Mississippi St. (02/01/2022)
	3	Wildens Leveque at Texas A&M (01/29/2022)
	3	Josh Gray vs Vanderbilt (01/26/2022)
	3	Ta'Quan Woodley vs Georgia (01/22/2022)
	3	Wildens Leveque at Tennessee (01/11/2022)
	3	Keyshawn Bryant at Clemson (12/18/2021)
	3	Tre-Vaughn Minott at Clemson (12/18/2021)
	3	Keyshawn Bryant vs Rider (11/28/2021)
	3	Josh Gray vs Rider (11/28/2021)
	3	Erik Stevenson vs USC Upstate (11/09/2021)
TURNOVERS	9	Jermaine Couisnard vs Western Ky. (N) (11/14/2021)
	6	Devin Carter at Arkansas (01/18/2022)
	6	Jermaine Couisnard vs UAB (11/18/2021)
FOULS	5	Wildens Leveque at Mississippi St. (02/01/2022)
	5	Keyshawn Bryant at Vanderbilt (01/08/2022)
	5	Wildens Leveque at Vanderbilt (01/08/2022)
	5	Keyshawn Bryant vs Army West Point (12/22/2021)
	5	Ta'Quan Woodley at Clemson (12/18/2021)
	5	Erik Stevenson vs UAB (11/18/2021)
	5	Ta'Quan Woodley vs USC Upstate (11/09/2021)





Page 3/4 as of Feb 05, 2022

**Opponent - Individual Game Highs** 

Opponent - Individual Game Highs			
POINTS	27		Max Klesmit vs Wofford (11/23/2021)
	24		Scotty Pippen Jr. vs Vanderbilt (01/26/2022)
	23		Essam Mostafa at Coastal Carolina (12/01/2021)
	22		Wendell Green Jr. vs Auburn (01/04/2022)
	20		Josiah-Jordan James vs Tennessee (02/05/2022)
	20		Iverson Molinar at Mississippi St. (02/01/2022)
	20		Braelen Bridges vs Georgia (01/22/2022)
	20		Donald Carey vs Georgetown (12/05/2021)
	20		Bryson Mozone vs USC Upstate (11/09/2021)
FIELD GOALS MADE	8		Garrison Brooks at Mississippi St. (02/01/2022)
11110 00/110 11/21	8		Scotty Pippen Jr. vs Vanderbilt (01/26/2022)
	8		Braelen Bridges vs Georgia (01/22/2022)
	8		Josh Caldwell vs Army West Point (12/22/2021)
	8		Max Klesmit vs Wofford (11/23/2021)
FIELD GOAL ATTEMPTS	17		Scotty Pippen Jr. vs Vanderbilt (01/26/2022)
TIELD GOAL ATTEMPTS	16		Jordan Walker vs UAB (11/18/2021)
	16		Bryson Mozone vs USC Upstate (11/09/2021)
FIELD GOAL PERCENTAGE (min 5 made)	1.000	(5-5)	Walker Kessler vs Auburn (01/04/2022)
FIELD GOAL PERCENTAGE (MIN 5 Made)			±
3 PT FC MADE	.800	(8-10)	Max Klesmit vs Wofford (11/23/2021)
3 PT FG MADE	5		Max Klesmit vs Wofford (11/23/2021)
	4		Zakai Zeigler vs Tennessee (02/05/2022)
	4		Josiah-Jordan James vs Tennessee (02/05/2022)
	4		Myles Stute at Vanderbilt (01/08/2022)
	4		Jordan Wright at Vanderbilt (01/08/2022)
	4		Donald Carey vs Georgetown (12/05/2021)
	4		Jaelin Llewellyn vs Princeton (N) (11/12/2021)
	4		Ryan Langborg vs Princeton (N) (11/12/2021)
	4		Bryson Mozone vs USC Upstate (11/09/2021)
3 PT FG ATTEMPTS	12		Noah Baumann vs Georgia (01/22/2022)
	10		Isaiah Bigelow vs Wofford (11/23/2021)
	10		Ryan Langborg vs Princeton (N) (11/12/2021)
	10		Bryson Mozone vs USC Upstate (11/09/2021)
3 PT FG PERCENTAGE (min 2 made)	1.000	(2-2)	Zep Jasper vs Auburn (01/04/2022)
	.800	(4-5)	Zakai Zeigler vs Tennessee (02/05/2022)
FREE THROWS MADE	11		Essam Mostafa at Coastal Carolina (12/01/2021)
	10		Iverson Molinar at Mississippi St. (02/01/2022)
	10		Christian Wright vs Georgia (01/22/2022)
FREE THROW ATTEMPTS	16		Essam Mostafa at Coastal Carolina (12/01/2021)
	12		Christian Wright vs Georgia (01/22/2022)
FREE THROW PERCENTAGE (min 3 made)	1.000	(10-10)	Iverson Molinar at Mississippi St. (02/01/2022)
	1.000	(7-7)	Wendell Green Jr. vs Auburn (01/04/2022)
	1.000	(6-6)	Anthony Polite vs Florida St. (N) (12/12/2021)
		16 61	
	1.000	(6-6)	Max Klesmit vs Wofford (11/23/2021)
	1.000	(5-5)	Noah Baumann vs Georgia (01/22/2022)
	1.000 1.000	(5-5) (5-5)	Noah Baumann vs Georgia (01/22/2022) Jabri Abdur-Rahim vs Georgia (01/22/2022)
	1.000 1.000 1.000	(5-5) (5-5) (5-5)	Noah Baumann vs Georgia (01/22/2022) Jabri Abdur-Rahim vs Georgia (01/22/2022) Caleb Mills vs Florida St. (N) (12/12/2021)
	1.000 1.000 1.000 1.000	(5-5) (5-5) (5-5) (5-5)	Noah Baumann vs Georgia (01/22/2022) Jabri Abdur-Rahim vs Georgia (01/22/2022) Caleb Mills vs Florida St. (N) (12/12/2021) Dante Harris vs Georgetown (12/05/2021)
	1.000 1.000 1.000	(5-5) (5-5) (5-5) (5-5) (4-4)	Noah Baumann vs Georgia (01/22/2022) Jabri Abdur-Rahim vs Georgia (01/22/2022) Caleb Mills vs Florida St. (N) (12/12/2021)
	1.000 1.000 1.000 1.000	(5-5) (5-5) (5-5) (5-5)	Noah Baumann vs Georgia (01/22/2022) Jabri Abdur-Rahim vs Georgia (01/22/2022) Caleb Mills vs Florida St. (N) (12/12/2021) Dante Harris vs Georgetown (12/05/2021)
	1.000 1.000 1.000 1.000 1.000	(5-5) (5-5) (5-5) (5-5) (4-4)	Noah Baumann vs Georgia (01/22/2022) Jabri Abdur-Rahim vs Georgia (01/22/2022) Caleb Mills vs Florida St. (N) (12/12/2021) Dante Harris vs Georgetown (12/05/2021) Dwight Murray, Jr. vs Rider (11/28/2021)
	1.000 1.000 1.000 1.000 1.000 1.000	(5-5) (5-5) (5-5) (5-5) (4-4) (4-4)	Noah Baumann vs Georgia (01/22/2022) Jabri Abdur-Rahim vs Georgia (01/22/2022) Caleb Mills vs Florida St. (N) (12/12/2021) Dante Harris vs Georgetown (12/05/2021) Dwight Murray, Jr. vs Rider (11/28/2021) Michael Ertel vs UAB (11/18/2021)
	1.000 1.000 1.000 1.000 1.000 1.000 1.000	(5-5) (5-5) (5-5) (5-5) (4-4) (4-4)	Noah Baumann vs Georgia (01/22/2022) Jabri Abdur-Rahim vs Georgia (01/22/2022) Caleb Mills vs Florida St. (N) (12/12/2021) Dante Harris vs Georgetown (12/05/2021) Dwight Murray, Jr. vs Rider (11/28/2021) Michael Ertel vs UAB (11/18/2021) Jordan Walker vs UAB (11/18/2021)





Page 4/4 as of Feb 05, 2022

**Opponent - Individual Game Highs** 

opponent - marvidual dame mgns		
REBOUNDS	15	Henry Coleman III at Texas A&M (01/29/2022)
	13	Hunter Tyson at Clemson (12/18/2021)
	13	Essam Mostafa at Coastal Carolina (12/01/2021)
ASSISTS	10	Kennedy Chandler vs Tennessee (02/05/2022)
	7	Aaron Cook vs Georgia (01/22/2022)
STEALS	4	Zakai Zeigler at Tennessee (01/11/2022)
	4	Dylan Cardwell vs Auburn (01/04/2022)
	4	Vince Cole at Coastal Carolina (12/01/2021)
	4	Max Klesmit vs Wofford (11/23/2021)
	4	Jordan Walker vs UAB (11/18/2021)
	4	Dayvion McKnight vs Western Ky. (N) (11/14/2021)
BLOCKED SHOTS	8	Colin Castleton vs Florida (01/15/2022)
	4	Walker Kessler vs Auburn (01/04/2022)
TURNOVERS	7	Scotty Pippen Jr. vs Vanderbilt (01/26/2022)
	7	Scotty Pippen Jr. at Vanderbilt (01/08/2022)
	7	Dayvion McKnight vs Western Ky. (N) (11/14/2021)
FOULS	5	Quentin Millora-Brown at Vanderbilt (01/08/2022)
	5	Garrick Green at Coastal Carolina (12/01/2021)
	5	Ajiri Ogemuno-Johnson vs Rider (11/28/2021)
	5	Mervin James vs Rider (11/28/2021)





Page 1/4 as of Feb 05, 2022

**South Carolina - Game Highs** 

POINTS	South Carolina - Game Highs			
85	POINTS	110		Allen (12/14/2021)
B3   Georgia (01/22/2022)   Georgetown (12/05/2021)		105		Army West Point (12/22/2021)
Bo   Georgetown (12/05/2021)		85		Wofford (11/23/2021)
FIELD GOALS MADE		83		Georgia (01/22/2022)
Army West Point (12/22/2021)   FIELD GOAL ATTEMPTS		80		Georgetown (12/05/2021)
Allen (12/14/2021)   USC Upstate (11/09/2021)   Army West Point (12/22/2021)   USC Upstate (11/09/2021)   USC Upstate (11/09/20	FIELD GOALS MADE	45		Allen (12/14/2021)
Tell Goal Percentage		41		Army West Point (12/22/2021)
Section   Sect	FIELD GOAL ATTEMPTS	83		Allen (12/14/2021)
Second		76		USC Upstate (11/09/2021)
3 PT FG MADE  12	FIELD GOAL PERCENTAGE	.596	(31-52)	Wofford (11/23/2021)
12   Wofford (11/23/2021)		.586	(41-70)	Army West Point (12/22/2021)
Allen (12/14/2021)   at Coastal Carolina (12/01/2021)   Army West Point (12/22/2021)   Army West Point (12/22/2021)   Army West Point (12/22/2021)   Army West Point (12/22/2021)   Army West Point (12/22/2022)   Army West Point (12/22/2021)   Army West P	3 PT FG MADE	12		Allen (12/14/2021)
30		12		Wofford (11/23/2021)
3 PT FG PERCENTAGE	3 PT FG ATTEMPTS	32		Allen (12/14/2021)
Signature   Sign		30		at Coastal Carolina (12/01/2021)
FREE THROWS MADE	3 PT FG PERCENTAGE	.545	(12-22)	Wofford (11/23/2021)
Tennessee (02/05/2022)   FREE THROW ATTEMPTS		.533	(8-15)	Army West Point (12/22/2021)
FREE THROW ATTEMPTS   26   Georgia (01/22/2022)   Rider (11/28/2021)	FREE THROWS MADE	21		Georgia (01/22/2022)
Rider (11/28/2021)   FREE THROW PERCENTAGE		18		Tennessee (02/05/2022)
REBOUNDS   Section   Sec	FREE THROW ATTEMPTS	26		Georgia (01/22/2022)
Section   Sect		26		Rider (11/28/2021)
REBOUNDS       59       Allen (12/14/2021)         52       USC Upstate (11/09/2021)         ASSISTS       31       Allen (12/14/2021)         Georgetown (12/05/2021)       Georgetown (12/05/2021)         STEALS       12       vs Western Ky. (N) (11/14/2021)         vs Princeton (N) (11/12/2021)       vs Princeton (N) (11/12/2021)         BLOCKED SHOTS       9       Allen (12/14/2021)         9       Rider (11/28/2021)         10       Vs Western Ky. (N) (11/14/2021)         10       TURNOVERS       24         10       Vs Western Ky. (N) (11/14/2021)         11       Allen (12/14/2021)         12       vs Western Ky. (N) (11/14/2021)         13       Allen (12/18/2021)         14       vs Western Ky. (N) (11/14/2021)         15       at Tennessee (01/11/2022)         16       at Clemson (12/18/2021)	FREE THROW PERCENTAGE	.857	(18-21)	Tennessee (02/05/2022)
Description		.818	(9-11)	at Coastal Carolina (12/01/2021)
ASSISTS  31	REBOUNDS	59		Allen (12/14/2021)
20   Georgetown (12/05/2021)   STEALS		52		USC Upstate (11/09/2021)
STEALS         12         vs Western Ky. (N) (11/14/2021)           BLOCKED SHOTS         9         Allen (12/14/2021)           Rider (11/28/2021)         Rider (11/28/2021)           TURNOVERS         24         vs Western Ky. (N) (11/14/2021)           23         at Tennessee (01/11/2022)           FOULS         29         at Clemson (12/18/2021)	ASSISTS	31		Allen (12/14/2021)
12   vs Princeton (N) (11/12/2021)   BLOCKED SHOTS		20		Georgetown (12/05/2021)
BLOCKED SHOTS         9         Allen (12/14/2021)           9         Rider (11/28/2021)           TURNOVERS         24         vs Western Ky. (N) (11/14/2021)           23         at Tennessee (01/11/2022)           FOULS         29         at Clemson (12/18/2021)	STEALS	12		vs Western Ky. (N) (11/14/2021)
9         Rider (11/28/2021)           TURNOVERS         24         vs Western Ky. (N) (11/14/2021)           23         at Tennessee (01/11/2022)           FOULS         29         at Clemson (12/18/2021)		12		vs Princeton (N) (11/12/2021)
TURNOVERS         24         vs Western Ky. (N) (11/14/2021)           23         at Tennessee (01/11/2022)           FOULS         29         at Clemson (12/18/2021)	BLOCKED SHOTS	9		Allen (12/14/2021)
23     at Tennessee (01/11/2022)       FOULS     29     at Clemson (12/18/2021)		9		Rider (11/28/2021)
<b>FOULS</b> 29 at Clemson (12/18/2021)	TURNOVERS	24		vs Western Ky. (N) (11/14/2021)
		23		at Tennessee (01/11/2022)
28 at Vanderbilt (01/08/2022)	FOULS	29		at Clemson (12/18/2021)
		28		at Vanderbilt (01/08/2022)





Page 2/4 as of Feb 05, 2022

**Opponent - Game Highs** 

POINTS	81		Tennessee (02/05/2022)
	81		Auburn (01/04/2022)
	80		at Coastal Carolina (12/01/2021)
	78		at Mississippi St. (02/01/2022)
	75		at Arkansas (01/18/2022)
	75		Army West Point (12/22/2021)
FIELD GOALS MADE	29		Auburn (01/04/2022)
	29		Army West Point (12/22/2021)
FIELD GOAL ATTEMPTS	72		Army West Point (12/22/2021)
	70		Georgetown (12/05/2021)
FIELD GOAL PERCENTAGE	.551	(27-49)	Florida (01/15/2022)
	.540	(27-50)	at Mississippi St. (02/01/2022)
3 PT FG MADE	14		Tennessee (02/05/2022)
	12		Wofford (11/23/2021)
3 PT FG ATTEMPTS	35		Wofford (11/23/2021)
	31		vs Princeton (N) (11/12/2021)
3 PT FG PERCENTAGE	.519	(14-27)	Tennessee (02/05/2022)
	.500	(9-18)	Army West Point (12/22/2021)
FREE THROWS MADE	27		at Arkansas (01/18/2022)
	27		at Coastal Carolina (12/01/2021)
FREE THROW ATTEMPTS	38		at Coastal Carolina (12/01/2021)
	36		at Vanderbilt (01/08/2022)
FREE THROW PERCENTAGE	.929	(13-14)	Tennessee (02/05/2022)
	.833	(25-30)	Georgia (01/22/2022)
REBOUNDS	51		at Clemson (12/18/2021)
	49		at Coastal Carolina (12/01/2021)
ASSISTS	18		Tennessee (02/05/2022)
	17		Florida (01/15/2022)
STEALS	17		vs Western Ky. (N) (11/14/2021)
	14		UAB (11/18/2021)
BLOCKED SHOTS	11		Florida (01/15/2022)
	7		Auburn (01/04/2022)
TURNOVERS	20		USC Upstate (11/09/2021)
	19		at Mississippi St. (02/01/2022)
	19		at Vanderbilt (01/08/2022)
FOULS	24		Georgia (01/22/2022)
	24		Rider (11/28/2021)





Page 3/4 as of Feb 05, 2022

## South Carolina - Game Lows

South Carolina - Game Lows			
POINTS	46		at Tennessee (01/11/2022)
	56		at Clemson (12/18/2021)
	56		at Coastal Carolina (12/01/2021)
	57		Tennessee (02/05/2022)
	59		at Arkansas (01/18/2022)
FIELD GOALS MADE	17		Tennessee (02/05/2022)
	17		at Tennessee (01/11/2022)
FIELD GOAL ATTEMPTS	49		at Tennessee (01/11/2022)
	51		at Vanderbilt (01/08/2022)
FIELD GOAL PERCENTAGE	.286	(20-70)	at Coastal Carolina (12/01/2021)
	.315	(17-54)	Tennessee (02/05/2022)
3 PT FG MADE	3		at Vanderbilt (01/08/2022)
	4		vs Florida St. (N) (12/12/2021)
	4		Georgetown (12/05/2021)
	4		vs Princeton (N) (11/12/2021)
	4		USC Upstate (11/09/2021)
3 PT FG ATTEMPTS	14		vs Florida St. (N) (12/12/2021)
	15		Army West Point (12/22/2021)
3 PT FG PERCENTAGE	.154	(4-26)	vs Princeton (N) (11/12/2021)
	.176	(3-17)	at Vanderbilt (01/08/2022)
FREE THROWS MADE	3		Florida (01/15/2022)
	6		at Tennessee (01/11/2022)
FREE THROW ATTEMPTS	5		Florida (01/15/2022)
	11		at Coastal Carolina (12/01/2021)
FREE THROW PERCENTAGE	.353	(6-17)	at Tennessee (01/11/2022)
	.429	(9-21)	Vanderbilt (01/26/2022)
REBOUNDS	24		at Mississippi St. (02/01/2022)
	30		at Vanderbilt (01/08/2022)
	30		Wofford (11/23/2021)
ASSISTS	4		at Clemson (12/18/2021)
	7		vs Florida St. (N) (12/12/2021)
STEALS	2		at Clemson (12/18/2021)
	5		Wofford (11/23/2021)
BLOCKED SHOTS	2		vs Florida St. (N) (12/12/2021)
	3		at Arkansas (01/18/2022)
	3		Florida (01/15/2022)
	3		at Tennessee (01/11/2022)
	3		Auburn (01/04/2022)
	3		vs Princeton (N) (11/12/2021)
TURNOVERS	8		Allen (12/14/2021)
	9		Florida (01/15/2022)
FOULS	9		Allen (12/14/2021)
	14		Tennessee (02/05/2022)





Page 4/4 as of Feb 05, 2022

**Opponent - Game Lows** 

Opponent - Game Lows			
POINTS	51		Allen (12/14/2021)
	58		Rider (11/28/2021)
	60		USC Upstate (11/09/2021)
	61		Vanderbilt (01/26/2022)
	63		at Texas A&M (01/29/2022)
	63		UAB (11/18/2021)
FIELD GOALS MADE	18		Georgia (01/22/2022)
	18		at Vanderbilt (01/08/2022)
FIELD GOAL ATTEMPTS	46		Georgia (01/22/2022)
	46		at Vanderbilt (01/08/2022)
FIELD GOAL PERCENTAGE	.323	(20-62)	Allen (12/14/2021)
	.329	(23-70)	Georgetown (12/05/2021)
3 PT FG MADE	0		at Arkansas (01/18/2022)
	4		at Mississippi St. (02/01/2022)
3 PT FG ATTEMPTS	9		at Mississippi St. (02/01/2022)
	11		at Arkansas (01/18/2022)
3 PT FG PERCENTAGE	.000	(0-11)	at Arkansas (01/18/2022)
	.200	(5-25)	at Texas A&M (01/29/2022)
FREE THROWS MADE	3		Allen (12/14/2021)
	8		Army West Point (12/22/2021)
FREE THROW ATTEMPTS	4		Allen (12/14/2021)
	14		Tennessee (02/05/2022)
FREE THROW PERCENTAGE	.440	(11-25)	at Tennessee (01/11/2022)
	.500	(11-22)	USC Upstate (11/09/2021)
	.500	(8-16)	Army West Point (12/22/2021)
REBOUNDS	20		Allen (12/14/2021)
	24		Wofford (11/23/2021)
ASSISTS	8		at Arkansas (01/18/2022)
	8		vs Florida St. (N) (12/12/2021)
STEALS	2		vs Princeton (N) (11/12/2021)
	3		Georgia (01/22/2022)
BLOCKED SHOTS	0		Wofford (11/23/2021)
	0		vs Princeton (N) (11/12/2021)
TURNOVERS	8		Tennessee (02/05/2022)
	11		at Arkansas (01/18/2022)
FOULS	10		Florida (01/15/2022)
	10		Allen (12/14/2021)

