WOMEN'S BRSKETBALL KENTUCKY H S BRSKETBRI KENTHEKY KENTIICKY Kentucky Wildcats vs. Vanderbilt Commodores Feb. 17 - 7 p.m. ET - SEC Network+ Memorial Coliseum (8,000) - Lexington, Ky. WOMEN'S BASKETBALL®

UK Athletics Communication and Public Relations · (859) 257-3838 · www.UKathletics.com Evan Crane (wesley.crane@uky.edu) and Sommer Thomas (sommer.thomas@uky.edu)

TV - SEC Network+ **PBP: Jeff Piecoro** Analyst: Christi Thomas

LEE UNIVERSITY [EXH]

PRESBYTERIAN

1 & 3 NCAA Final Four (N4)

November 2021

4 9

KENTI

Radio - UK Sports Network PBP: Darren Headrick 630 AM (Lexington)

SEC Network+

2021-22 KENTUCKY WBB SCHEDULE

Live Stats kentucky.statbroadcast.com Password: mediaaccess2021 (home games only)

W, 95-51

W, 81-53

TBD

Tickets (home games) UKathleticstix.com Reserved - \$10 General Admission - \$8 Kids/Seniors - \$5

Follow the Cats Twitter: @KentuckyWBB Instagram: @KentuckyWBB Facebook: /KentuckyWBB

Record: 11-11, 4-8 SEC Home: 9-5 | Away: 2-6 | Neutral: 0-0 Ranking: not ranked Last Game: W, 81-74 vs. Miss. State (2/15) Head Coach: Kyra Elzy Alma Mater: Tennessee, 1999/2001 Overall: 29-20 (.591) (2nd season) (R) at UK: 29-20 (.591) (2nd season)

Record: 12-14, 3-9 SEC Home: 10-4 | Away: 1-8 | Neutral: 1-2 Ranking: not ranked Last Game: L, 66-52 at Tennessee (2/13) Interim Head Coach: Shea Ralph Alma Mater: UCONN, 2001 Overall: 12-14 (.461) (1st season) at VU: 12-14 (.461) (1st season)

QUICK NOTES

Kentucky is in its 48th season with a 873-569 (.605) all-time record.

- UK has won back-to-back league games for the first time this season.
- Kentucky is coming off an impressive come-from-behind victory vs. Mississippi State on Tuesday. UK trailed by 15 in the fourth guarter before finishing the game on a 24-2 run to earn the 81-74 victory. It was the largest comeback for UK in the final 10 minutes of a game since 2014 when UK erased a 16-point Louisville lead.
- The win against Mississippi State was hopefully a breakout offensive game for Kentucky. The Wildcats scored over 80 points for just the second time in league play while its 23 assists were the most in a SEC game this season. UK had a +15 rebounding margin vs. MSU.
- Six of UK's 11 losses have come with UK not full strength, missing at least one starter in each of those games and multiple starters in 4 games. The other 5 games were against top-10 ranked teams.
- Rhyne Howard scored her 2,000th point at Vandy, becoming the third-fastest Wildcat - men or women - to reach that threshold. She joins elite company with Dan Issel and Valerie Still as the only UK players to score 2,000 career points in 100 games or less.
- Howard has 2,088 career points and ranks second all-time in UK WBB history. She needs 51 more points to pass Dan Issel and become the second leading scorer - men's or women's - in school history.
- Rhyne Howard entered the season as a preseason first-team All-American by the AP while league coaches and league media tabbed her the SEC Preseason Player of the Year. Howard is also on the Cheryl Miller Award, Wooden Award, Wade Trophy and Naismith Trophy Watch List. She has won back-to-back SEC Player of the Year honors.
- In 46 years of women's basketball, Kentucky has 100 wins over ranked opponents. UK is 1-6 vs. ranked teams this season.
- Kyra Elzy is the eighth head coach in program history and the first to lead the team to the NCAA Tournament in their first season. Elzy was named the WBCA Rookie Head Coach of the Year for her efforts. In her nine years with UK, the Wildcats have been to seven NCAA Tournament and had eight winning seasons. Elzy is the second coach in program history to win at least 20 of his/her first 30 games.

| 2 | | SEC NCCWORK! | VV, 01 33 |
|-----------------|-------------------------------------|------------------------------|-------------------------|
| 11 | NORTH ALABAMA | SEC Network+ | W, 98-56 |
| 14 | at #8/7 Indiana | ESPN | L, 88-67 |
| 21 | WINTHROP | SEC Network+ | W, 92-47 |
| 27 | LA SALLE | SEC Network+ | W, 74-52 |
| | | | |
| Decem | iber 2021 | | |
| 1 | RV/RV WEST VIRGINIA^ | SEC Network+ | W, 83-60 |
| 5 | MERRIMACK COLLEGE | SEC Network+ | W, 90-56 |
| 9 | RV/NR DEPAUL% | SEC Network | L, 94-85 |
| 12 | at #7/5 Louisville& | ESPN | L, 64-58 |
| 17 | MORGAN STATE | SEC Network+ | PPD |
| 19 | USC UPSTATE | SEC Network+ | W, 67-44 |
| | | | |
| | y 2022 | | |
| 6 | #15/14 GEORGIA* | SEC Network+ | W, 84-76 |
| 9 | at #1/1 South Carolina* | ESPN | L, 74-54 |
| 16 | at #5/6 Tennessee* | ESPN | L, 84-58 |
| 20 | FLORIDA* | SEC Network | L, 77-52 |
| 23 | RV/RV OLE MISS*% | SEC Network | L, 63-54 |
| 25 | at Auburn* | SEC Network+ | W, 67-55 |
| 27 | at Vanderbilt* | SEC Network+ | L, 65-57 |
| 30 | at LSU* | SEC Network | L, 78-69 |
| Falser | | | |
| | nry 2022 TEXAS A&M* | ESPN2 | 1 72 64 -+ |
| 6 | | ESPNZ | L, 73-64ot |
| 10 13 | #1/1 SOUTH CAROLINA* at Alabama* | | L, 59-50 |
| 13 15 | MISSISSIPPI STATE* | SEC Network | W, 67-63 |
| 15 | VANDERBILT* | SEC Network+ SEC Network+ | W, 81-74 |
| 20 | at Arkansas* | SEC Network | 7 p.m. 2 p.m. |
| 20 | at Missouri* | SEC Network+ | |
| 24 27 | AUBURN* | | 8 p.m. |
| 27 | AUDUKIN | SEC Network | 4 p.m. |
| March | /April 2022 | | |
| | SEC Tournament (N1) | SECN/ESPN | TBD |
| | NCAA 1st & 2nd Rounds (N2) | ESPN | TBD |
| 25-28 | | ESPN | TBD |
| 10 20 | | | |

* denotes SEC game; ^ denotes SEC/Big 12 Challenge; & denotes ESPN Jimmy V Classic; game times are EASTERN STANDARD TIME and subject to change due to TV selection; All home games are BOLD/ALL CAPS and will be played at Memorial Coliseum unless noted; % denotes game played at Rupp Arena; N1 -SEC Tournament - Nashville, Tennessee (Bridgestone Arena); N2 - NCAA First & Second Rounds - TBD; N3 - NCAA Regionals - Bridgeport, Connecticut (Webster Bank Arena), Greensboro, North Carolina (Greensboro Coliseum), Spokane, Washington (Spokane Veterans Memorial Arena), Wichita, Kansas (Intrust Bank Arena); N4 - NCAA Final Four - Minneapolis, Minnesota (Target Center)

ESPN





2021-22 KENTUCKY WBB ROSTER

| NUMERICAL | | | | ERICAL | |
|-----------|--------------------|------|-------|--------|---|
| No. | Name | Pos. | CI. | Ht. | Hometown/High School/Previous College |
| 00 | Olivia Owens | С | R-Jr. | 6-4 | Albany, N.Y./Niskayuna HS/Maryland |
| 1 | Robyn Benton | G | Sr. | 5-9 | Conyers, Ga./Greater Atlanta Christian/Auburn |
| 3 | Jazmine Massengill | G | Sr. | 6-0 | Chattanooga, Tenn./Hamilton Heights/Tennessee |
| 5 | Blair Green | G | Sr. | 6-0 | Harlan, Ky/Harlan County HS |
| 10 | Rhyne Howard | G | Sr. | 6-2 | Cleveland, Tenn./Bradley Central HS |
| 11 | Jada Walker | G | Fr. | 5-7 | Richmond, Va./Henrico High School |
| 12 | Treasure Hunt | G | Soph. | 6-2 | Chattanooga, Tenn./Hamilton Heights |
| 21 | Nyah Leveretter | F | Soph. | 6-3 | Blythewood, S.C./Westwood HS |
| 34 | Emma King | G | Jr. | 5-10 | Stanford, Ky./Lincoln County HS |
| 44 | Dre'una Edwards | F | R-Jr. | 6-2 | Compton, Calif./Liberty HS/Utah |
| | | | | | |

| | ALPHABETICAL | | | | | |
|-----|--|---|-------|------|---|--|
| No. | No. Name Pos. Cl. Ht. Hometown/High School/Previous Colleg | | | | | |
| 1 | Robyn Benton | G | Sr. | 5-9 | Conyers, Ga./Greater Atlanta Christian/Auburn | |
| 44 | Dre'una Edwards | F | R-Jr. | 6-2 | Compton, Calif./Liberty HS/Utah | |
| 5 | Blair Green | G | Sr. | 6-0 | Harlan, Ky/Harlan County HS | |
| 10 | Rhyne Howard | G | Sr. | 6-2 | Cleveland, Tenn./Bradley Central HS | |
| 12 | Treasure Hunt | G | Soph. | 6-2 | Chattanooga, Tenn./Hamilton Heights | |
| 34 | Emma King | G | Jr. | 5-10 | Stanford, Ky./Lincoln County HS | |
| 21 | Nyah Leveretter | F | Soph. | 6-3 | Blythewood, S.C./Westwood HS | |
| 3 | Jazmine Massengill | G | Sr. | 6-0 | Chattanooga, Tenn./Hamilton Heights/Tennessee | |
| 00 | Olivia Owens | С | R-Jr. | 6-4 | Albany, N.Y./Niskayuna HS/Maryland | |
| 11 | Jada Walker | G | Fr. | 5-7 | Richmond, Va./Henrico High School | |

Coaching Staff

Head Coach: Kyra Elzy (Tennessee, 1999, 2001) – 2nd season, 10th at Kentucky Assoc. Head Coach: Niya Butts (Tennessee, 2000; Tennessee Tech, 2002) – 1st season, 11th at UK Assistant Coach: Amber Smith (Kentucky, 2011) – 4th season, 11th at UK (player/support staff) Assistant Coach: Gail Goestenkors (Saginaw Valley State, 1985) – 1st season

Support Staff

Assistant Athletics Director/Women's Basketball: Amy Tilley (Kentucky, 2007) Director of Player Development: Daniel Boice (Arizona, 2014, 2016) Assistant AD/Diversity, Equity and Inclusion/WBB Admin.: Tiffany Hayden (UK, 2001; UofL, 2009) Director of Recruiting: Aisha Foy (Radford, 2016; Southeast Missouri State, 2018) Recruiting Assistant: Kylie Thompson (Kentucky, 2017; Cincinnati, 2019) Coaching Video Coordinator: DeNesha Stallworth (Kentucky, 2013) Staff Support Associate: Carrie Marshall (Kentucky, 2003) Creative Director: Kim Troxall (SCAD, 1994) Academic Counselor: Passion Richardson (Kentucky, 1997; WKU, 2014) Senior Athletic Trainer: Courtney Jones (Purdue, 2001) Nutrition Coach: Monica Fowler (Kentucky, 2010) Team Physician: Dr. Robert Hosey (Virginia Tech, 1989) Strength & Conditioning Coach: Lee Taylor (Missouri Valley College, 2008) Sports Information Director: Evan Crane (Kentucky, 2010) Sports Information Director Assistant: Sommer Thomas (Penn State, 2021) Marketing Director: Kate Stoess (Louisville, 2006) Marketing Graduate Assistant: Tasa Leoso (Oregon, 2020) Equipment Manager: TBD Student Managers: JT Orem, Dashaun Williams, Ethan Howard, Justin Heusmann, Syd Thurman, Kalvin Betz, Carter Edwards, Kenny Belcher

BY CLASS

Seniors (4)

Robyn Benton Blair Green Rhyne Howard Jazmine Massengill

Juniors (3)

Dre'una Edwards Olivia Owens Emma King

Sophomores (2)

Treasure Hunt Nyah Leveretter

Freshmen (1)

Jada Walker

| BY HEIGHT |
|--------------------|
| 5-7 Jada Walker |
| 5-9Robyn Benton |
| 5-10 Emma King |
| 6-0Blair Green |
| Jazmine Massengill |
| 6-2Rhyne Howard |
| Dre'una Edwards |
| Treasure Hunt |
| 6-3Nyah Leveretter |
| 6-4 Olivia Owens |

PRONUNCIATION

DRE'UNA EDWARDS (dre-ON-a)

RHYNE HOWARD (like RYAN)

NYAH LEVERETTER

(nigh(like high)-uh) (lev-er-RETT(like wet)-tur)





2021-22 RADIO/TELEVISION CHART



6-4 – R-Jr. – C Albany, N.Y. (Niskayuna HS/Maryland)



5-9 – Sr. – G Conyers, Ga. (Greater Atlanta Christian/Auburn)



6-0 – Sr. – G Chattanooga, Tenn. (Hamilton Heights Christian/Tenn.)



6-0 – Sr. – G Harlan County, Ky. (Harlan County HS)



6-3 – So. – F Blythewood, S.C. (Westwood HS)



Associate Head Coach (11th overall season at Kentucky)



6-2 – Sr. – G Cleveland, Tenn. (Bradley Central HS)



5-10 – Jr. – G Stanford, Ky. (Lincoln County HS)



Assistant Coach (11th overall season at Kentucky)



5-7 – Fr. – G Richmond, Va. (Bradley Central HS)



6-2 – R-Jr. – F Compton, Calif. (Liberty HS/Utah)



Assistant Coach (1st season at Kentucky)



6-2 – So. – G Chattanooga, Tenn. (Hamilton Heights Christian)



Head Coach (2nd season/10th overall at Kentucky)



Asst. AD/Director of Ops. (12th overall at UK)

KENTUCKY. WOMEN'S BASKETBALL





OLIVIA OWENS · 6-4 · RS-JUNIOR · CENTER · ALBANY, N.Y.

- Had seven points and eight rebounds against USC Upstate in 20 minutes. Added a steal and a block against the Spartans.
- Strong 16 minutes against WVU with seven points and four rebounds, going 3-of-4 from the field.
- Played in 25 games with five starts, averaging 4.4 points and 2.8 rebounds per game last season.
- Scored 10 or more points twice during the 2020-21 season and led UK in rebounds three times and in blocks twice.
- Transfered to UK after two seasons at Maryland where she sat out her sophomore season due to medical issues. Played 16 games as a freshman.



ROBYN BENTON · 5-9 · SENIOR · GUARD · CONYERS, GA.

- Played 17 minutes at Alabama with five points, going 2-of-7 from the field and 1-of-4 from long range. Had seven points and five assists vs. MSU.
- Missed most of the Florida game and all of the Ole Miss, Auburn, Vandy, LSU and TAMU games due to an ankle injury. Returned vs. S. Carolina.
- Continued her strong play against South Carolina, scoring 11 points with four rebounds. Had five points with four assists against UGA.
 Has scored 10+ in nine games this season. Scored 22 points against DePaul on 11-of-15 shooting with seven rebounds and four steals.
- Strong 2020-21 season, playing in 26 games and averaging 18.0 minutes per game.



JAZMINE MASSENGILL · 6-0 · SENIOR · GUARD · CHATTANOOGA TENN.

- Scored nine points in UK's comeback win vs. Miss. State, including a strong 4Q performance with five points, four rebounds and two assists.
- Missed the LSU game but returned vs. Texas A&M with 11 points, four rebounds and five assists. Had five assists and six points at Alabama.
- Has scored 10 or more points in seven games this season, including a season-high tying 13 points at Tennessee. Has had 5+ assists nine times.
- Had 11 points with four assists against Auburn. Went 1-of-2 from long range in the game with the 3 coming at a big time for UK in the fourth quarter.
- Scored 10 points and went 2-of-2 from 3 against South Carolina, adding two assists, two steals and seven rebounds. First in SEC in Ast-TO ratio.



BLAIR GREEN · 6-0 · SENIOR · GUARD · HARLAN COUNTY, KY.

- Will miss the 2021-22 season after sustaining a ruptured Achilles in UK's closed scrimmage vs. EKU in late October.
- Played in 27 games with 18 starts last season for the Wildcats, averaging 6.0 points per game.
- Hit 33 percent from long range (21-of-63) and scored 10 or more points seven times, 15 or more points three times and had one 20-point game.



RHYNE HOWARD · 6-2 · SENIOR · GUARD · CLEVELAND, TENN.

- Scored 29 points against Auburn, including 17 in the fourth quarter to power UK to a win. Added nine rebounds and five 3s against the Tigers.
- Brilliant vs. UGA, scoring 30 points (17 in the 4Q). Scored UK's final 10 points, including 13 of UK's last 17 points. Was 5-of-5 from FT with 3 steals.
- With her 29 points scored vs. Auburn, Howard has now scored at least 24 points in a single game against all 13 SEC teams in her career.
- Third player in program history with a triple-double vs. Winthrop, scoring 22 points with 10 rebounds and 10 assists.
- Has scored 2,088 career points, which ranks second most all-time in WBB program history. To see her other career standings go to page 13.



JADA WALKER · 5-7 · FRESHMAN · GUARD · RICHMOND, VA.

- Had 17 points with five rebounds and went 3-of-3 from long range against MSU. Her defense helped keep Kentucky in the game.
- Was injured in the second half vs. TAMU but was brilliant in the first half with nine points, going 4-of-5 from field and 1-of-2 from 3.
- Scored 21 points and had a career day at LSU, going 4-of-5 from long range with seven made field goals in the game.
- Scored 15 points against Georgia, hitting a then career-best three 3s in the game with two steals and an assist. Has scored 10+ in 12 games.
- Performed like a veteran at Indiana, coming off the bench to score 16 points on 7-of-13 shooting with two steals.



TREASURE HUNT · 6-1 · SOPHOMORE · GUARD · CHATTANOOGA TENN.

- Missed the Vanderbilt game due to injury but returned for Kentucky at LSU, playing 22 minutes.
- Being asked to play more inside this season and went 4-of-7 vs. UGA with three rebounds, three assists and a block. Had 10 points against SC.
- Great start to the season with a career-high 18 points, adding nine rebounds and career-high five assists. Had career-high 10 boards vs. UNA.
- Strong improvement as her rookie season went on and finished the year playing her best basketball, seeing time in 15 games with one start.



NYAH LEVERETTER · 6-3 · SOPHOMORE · FORWARD · BLYTHEWOOD, S.C.

- Had a career game at Alabama with eight points, seven rebounds, three steals and one block. Started vs. Miss. State with 2 rebounds and 2 points.
- First career start at Vanderbilt with 7 points, five rebounds and career-high six blocks. Was 3-of-3 from the field with a steal.
- Played 27 minutes against Auburn with two points, three rebounds and two blocks. Her defense was huge for UK in the game.
- Played seven minutes against UGA with a steal and provided UK good post defense in her limited minutes.
- Missed the first five games of the season due to a non-COVID illness. Played eight minutes vs. WVU with four rebounds.



- Played 28 minutes against Auburn, setting career highs in field-goals made with five, points with 10 and assists with three.
- Played 17 minutes against Ole Miss, going 2-of-2 from the field with five points, one rebound, one assist and one steal.
- Scored 7 points with 2 assists, going 3-of-5 from the field. Three FGs made were career high. Had two blocks vs. UNA, which was a career-high.
- Made her first career start in 20-21 season opener against Murray State, playing for 16 minutes, with three assists, one rebound and one steal.



DRE'UNA EDWARDS · 6-2 · REDSHIRT-JUNIOR · FORWARD · COMPTON, CALIF.

- Back-to-back 20+ point games with 24 at Alabama and 23 points and 10 rebounds vs. Miss. State. Was 9-9 FT vs. MSU.
- Missed the Florida, Ole Miss, Auburn and Vandy games due to a disciplinary matter but returned at LSU with 10 points and eight rebounds.
- Went 7-of-12 from the field against UGA with 17 points and a team-best six rebounds. Had season-best five assists and added four blocks.
- Had five straight double-doubles becoming first player since Evelyn Akhator in 2016 to accomplish the feat. Had 14pts, 14rebs at UofL.
- Scored 18 of her 20 points in the opener in the second half, adding six rebounds. Went 9-of-11 from the field in the game. Has 20+ in six games.



NATIONAL POLLS

| | THE ASSOCIATED PRESS TOP 25 | | | | |
|---------------------------------------|-----------------------------|------|--|--|--|
| 1 | South Carolina(30) | 23-1 | | | |
| 2 | Stanford | 21-3 | | | |
| 3 | Louisville | 22-2 | | | |
| 4 | NC State | 23-3 | | | |
| 5 | Indiana | 18-3 | | | |
| 6 | Iowa State | 21-3 | | | |
| 7 | Baylor | 19-5 | | | |
| 8 | Arizona | 18-4 | | | |
| 9 | Michigan | 20-4 | | | |
| 10 | UConn | 17-5 | | | |
| 11 | LSU | 21-4 | | | |
| 12 | Tennessee | 21-4 | | | |
| 13 | Maryland | 18-6 | | | |
| 14 | Texas | 17-6 | | | |
| 15 | Oklahoma | 20-4 | | | |
| 16 | Georgia Tech | 19-6 | | | |
| 17 | Florida | 18-6 | | | |
| 18 | Ohio State | 18-4 | | | |
| 19 | Notre Dame | 19-6 | | | |
| 20 | BYU | 21-2 | | | |
| 21 | Georgia | 17-7 | | | |
| 22 | Iowa | 16-6 | | | |
| 23 | Virginia Tech | 19-6 | | | |
| 24 | North Carolina | 19-5 | | | |
| 25 | Florida Gulf Coast | 22-2 | | | |
| Other UK opps receiving votes: DePaul | | | | | |

USA TODAY/COACHES PRESEASON TOP 25

| 1 | South Carolina(31) | 23-1 |
|-------|-----------------------------------|------|
| 2 | Stanford(1) | 21-3 |
| 3 | Louisville | 23-2 |
| 4 | NC State | 23-3 |
| 5 | Iowa State | 21-3 |
| 6 | Indiana | 18-4 |
| 7 | Arizona | 18-4 |
| 8 | Tennessee | 21-4 |
| 9 | Michigan | 20-4 |
| 10 | Baylor | 19-5 |
| 11 | UConn | 17-5 |
| 12 | LSU | 21-4 |
| 13 | Maryland | 19-6 |
| 14 | Texas | 17-6 |
| 15 | Oklahoma | 20-4 |
| 16 | BYU | 21-2 |
| 17 | Georgia | 17-7 |
| 18 | Georgia Tech | 19-6 |
| 19 | Ohio State | 19-4 |
| 20 | Notre Dame | 19-6 |
| 21 | Florida | 19-6 |
| 22 | Florida Gulf Coast | 22-2 |
| 23 | North Carolina | 19-5 |
| 24 | Virginia Tech | 19-6 |
| 25 | Iowa | 16-7 |
| Other | UK opps receiving votes: Ole Miss | |
| | | |

| | WEEK-BY-WEEK | |
|-----------|--------------|---------|
| DATE | AP | COACHES |
| Preseason | 13 | 13 |
| Nov. 16 | 19 | n/a |
| Nov. 23 | 20 | 17 |
| Nov. 30 | 16 | 18 |
| Dec. 7 | 14 | 14 |
| Dec. 14 | 19 | 19 |
| Dec. 21 | 22 | 21 |
| Dec. 28 | 20 | 20 |
| Jan. 4 | 21 | 20 |
| Jan. 11 | 19 | 20 |
| Jan. 18 | 23 | 22 |
| Jan. 25 | NR | RV |
| Feb. 1 | NR | NR |
| Feb. 8 | NR | NR |
| Feb. 15 | NR | NR |
| Feb. 22 | | |
| March 2 | | |
| March 9 | | |

BY THE BIG BLUE NUMBERS

career points for Rhyne Howard, ranking 2nd all-time at UK

wins in Kentucky Women's Basketball history

number of wins for Kentucky inside Memorial Coliseum

3-pointers hit by the 2020-21 team, which ranked fifth most in program history in a season.

percent graduation rate for four-year players under Coach Elzy at Kentucky

years of collegiate coaching experience as a full-time assistant or head coach for Elzy, Butts, Goestenkors and Smith combined

wins by Kyra Elzy as head coach of the Kentucky Wildcats

straight semesters with a overall team GPA above a 3.0

turnovers per game in 2020-21 which was top-25 nationally in fewest turnovers

straight seasons ranking top 25 in national attendance

NCAA Tournament appearances since 2009-10 season

Kyra Elzy is the eighth head coach in Kentucky WBB history.

EN'S BASK

KENTUCKY'S RECORD WHEN.

| | ALL |
|--|-------------|
| Leading or tied at halftime | 10-3 |
| Trailing at halftime | 1-8 |
| Shoot 50 percent or higher | 5-1 |
| Shoot 60 percent or higher | 0-0 |
| Shoot less than 50 percent | 6-10 9-4 |
| Shoot higher percentage than opp. | 2-7 |
| Shoot lower percentage than opp Opp. shoot worse than 50 percent | 11-8 |
| Opp. shoot 50 percent or higher | 0-3 |
| Opp. shoot 60 percent or higher | 0-0 |
| Score less than 60 points | 0-7 |
| Score 60 or more points | 11-4 |
| Score 70 or more points | 8-1 |
| Score 80 or more points | 7-1 |
| Score 90 or more points | 3-0 |
| Score 100 or more points | 0-0 |
| Opp. score 30 or less points | 0-0 |
| Opp. score 40 or less points | 0-0 |
| Opp. score 50 or less points | 2-0 |
| Opp. score 60 or less points | 8-1 |
| Opp. score 70 or less points | 9-5 |
| Opp. score 80 or less points | 11-9 |
| Opp. score 60 or more points | 4-11 |
| Opp. score 70 or more points | 2-7 |
| Opp. score 80 or more points Opp. score 90 or more points | 0-3 0-1 |
| Outrebound or same as opponent | 8-5 |
| Outrebound or same as opponent Outrebounded by opponent | 2-7 |
| Commit fewer turnovers than opp. | 10-4 |
| Commit same turnovers as opp. | 0-0 |
| Commit more turnovers than opp. | 1-7 |
| Commit single digit turnovers | 2-0 |
| Force 20 or more turnovers | 5-2 |
| Force 25 or more turnovers | 0-0 |
| Make 6 or more 3-pointers | 7-2 |
| Make 5 or fewer 3-pointers | 4-7 |
| Opp. make 6 or more 3-pointers | 6-6 |
| Opp. make 5 or fewer 3-pointers | 5-5 |
| Game decided by 10 pts or less: | 3-7 |
| Game decided by 10 pts or less: Game decided by 1-5 pts: Game decided by 6-10 pts: | 1-0 |
| Game decided by 6-10 pts: | 2-7 |
| Game decided by 11-15 pts: Game decided by 16+ pts: | 1-0 |
| Overtime games: | 7-4 0-0 |
| Televised games: | 11-11 |
| SEC Network+ | 10-1 |
| ESPNU | 0-0 |
| ESPN2 | 0-1 |
| ESPN | 0-5 |
| SEC Network | 1-4 |
| Games vs. AP ranked opponents: | 1-6 |
| Games vs. AP Top 10 | 0-5 |
| Games following a loss: | 4-7 |
| Games following a win: | 6-4 |
| More points in the paint than opp.: | 9-1 1-7 |
| Fewer points in the paint than opp.: Same points in the paint than opp.: | 1-7 |
| More points off turnovers: | 11-3 |
| Fewer points off turnovers: | 0-7 |
| Same points off turnovers: | 0-1 |
| More bench points than opp.: | 5-3 |
| Fewer bench points than opp.: | 6-6 |
| Same bench points as opp.: | 0-2 |
| More 2nd-chance points than opp.: | 9-2 |
| Fewer 2nd-chance points than opp.: | 2-8 |
| Same 2nd-chance points as opp.: | 0-0 |
| One UK player scores 10+: | 1-2 |
| Two UK players score 10+: | 0-2 4-5 |
| Three UK players score 10+ Four UK players score 10+: | 4-5 5-2 |
| Five UK players score 10+: | 1-0 |
| Six UK players score 10+: | 0-0 |
| Seven UK players score 10+: | 0-0 |
| Eight UK players score 10+: | 0-0 |
| On Monday: | 0-0 |
| On Tuesday: | 3-0 |
| On Wednesday: | 1-0 |
| On Thursday: | 2-4 |
| On Friday: | 0-0 |
| On Saturday: On Sunday: | 1-0 4-6 |
| In November: | 4-0 4-1 |
| In December: | 3-2 |
| In January: | 2-5 |
| In February: | 2-2 |
| In March: | 0-0 |
| In April: | 0-0 |
| | |
| | |

0-0 0-0 1-4 0-0 0-0

2-5 2-2 0-0 0-0

| | GAME NOTES |
|------------|---|
| | |
| SEC | SERIES HISTORY VS. VANDERBILT |
| 3-2 1-6 | Thursday will be the 58th all-time meeting between Vanderbilt and Kentucky in women's |
| 1-1 | basketball with the Commodores holding a 31-26 lead in the all-time series. |
| 0-0 | • Vandy has won three of the last five meetings, including one earlier this season in Nashville, |
| 3-7 2-4 | 65-57. UK played with just six players in that game - Rhyne Howard, Jada Walker, Nyah |
| 2-4 | Leveretter, Emma King, Jazmine Massengill and Olivia Owens. Treasure Hunt and Robyn |
| 4-7 | Benton were out due to injury and Dre'una Edwards was not available due to disciplinary |
| 0-1 0-0 | action. UK had a season-high 25 turnovers in the game, allowing 23 VU points off turnovers. |
| 0-6 | • Kentucky leads the series played in Lexington, 14-11 having won three straight. The last loss |
| 4-2 | for UK vs. Vanderbilt in Lexington was a71-69 decision on Jan. 28, 2016. |
| 2-0 2-0 | for ok vs. valuerbit in texnigton was a 1-09 decision on Jan. 26, 2010. |
| 0-0 | |
| 0-0 | COMEBACK CATS STRIKE VS. MISSISSIPPI STATE |
| 0-0 0-0 | Kentucky used the 11th-largest comeback in school history on Tuesday to earn a key victory |
| 0-0 | over Mississippi State, 81-74. The Bulldogs were projected into the NCAA Tournament prior |
| 1-1 | to Tuesday's game, giving UK a much-needed win against a quality NET opponent. |
| 2-3 4-7 | • The Wildcats trailed 72-57 with just over seven minutes to go before ending the game on |
| 4-7 3-7 | a 24-2 run thanks in that to a 16-0 run to take the lead. UK went up one with just over two |
| 2-6 | minutes to go before allowing a layup to briefly give the Bulldogs back the league. UK then |
| 0-1 | ended the game on a 8-0 run to seal the victory. |
| 0-0 2-4 | • The comeback was UK's largest comeback since trailing Indiana by 14 on Dec. 6, 2020. It was |
| 2-4 | Kentucky's largest comeback in the final 10 minutes of a game since it trailed Louisville by 16 |
| 4-2 | with 6:44 to go in December, 2014. |
| 0-0 0-6 | It was the first time UK has scored 80+ points in a game since 84 vs. Georgia to start con- |
| 1-0 | ference play on Jan. 6. UK scored 20+ points in multiple quarters in the game since its win |
| 0-1 | |
| 0-0 2-2 | at Auburn on Jan. 25. The Wildcats outrebounded Mississippi State by 15, which was UK's |
| 2-4 | largest rebounding margin in league play and the most since it had a +15 margin vs. West |
| 2-4 | Virginia. Kentucky's 23 assists were its most in league play this season and the most since it |
| 2-4 3-5 | had 30 against Merrimack on Dec. 5. UK's 24 free-throws attempted was its most in a league |
| 1-0 | game this season and second most in a game overall this year. UK's percentage of 92 per- |
| 2-5 | cent was its best in a game this season. |
| 1-0 0-3 | • UK had 30 paint points to 32 by MSU, marking the first time this season UK has won a game |
| 0-0 | when its opponent outscored the Wildcats in the paint. Kentucky's 21 second-chance points |
| 4-8 | was its most in a SEC game this season and most since it had 21 against WVU in December. |
| 3-1 0-0 | Kentucky's seven 3s made tied its most in a league game this season. UK also had seven |
| 0-1 | against Auburn, South Carolina and LSU. |
| 0-3 | |
| 1-3 1-4 | THE BIG DAWG AND CO. ARE BACK! |
| 0-3 | Dre'una Edwards has put Kentucky on her back the last two games, powering Kentucky to |
| 2-6 | its first two-game winning streak in league play this season. Edwards started with 24 points, |
| 2-2 2-1 | seven rebounds and three steals against Alabama before 23 points with 10 rebounds, three |
| 1-6 | |
| 1-1 4-3 | assists, three blocks and two steals against Mississippi State. |
| 4-3 0-4 | • Edwards was 9-of-9 from the free-throw line against MSU and has hit 15 consecutive FTs. |
| 0-1 | • Kentucky is 6-0 this season when Edwards scored 20 or more points. |
| 2-2 2-4 | • Edwards said after the Mississippi State game that Kentucky was not the same team today |
| 0-2 | it was earlier in the season: "It's not about the team that we were in December or January. |
| 3-2 | It's about the team we are in February and March. We're back at it and we're ready to work. |
| 1-5 0-0 | I just feel like we got nothing to lose. So, we just go out there and we fight. We're dawgs |
| 1-2 | now, it's way different. It's just a better mentality overall." |
| 0-2 | |
| 3-3 0-1 | EDWARDS, BENCH POWERS CATS BACK TO WIN COLUMN |
| 0-0 | • With Rhyne Howard playing but still nursing a strained thumb she sustained against South |
| 0-0 | Carolina, someone had to step up to get Kentucky back to the win column Sunday at |
| 0-0 0-0 | Alabama. Dre'una Edwards did her best offensively, scoring 24 points - 16 in the second |
| 0-0 | half - and sophomore Nyah Leveretter provided the spark with eight points, seven rebounds, |
| 2-0 | three steals and a block. |
| 0-0 1-3 | The 20-point game for Edwards was her fifth of the season and ninth in her career, while it |

- With Rhyne Howard playing but still nursing a strained thumb she sustained against South Carolina, someone had to step up to get Kentucky back to the win column Sunday at Alabama. Dre'una Edwards did her best offensively, scoring 24 points - 16 in the second half - and sophomore Nyah Leveretter provided the spark with eight points, seven rebounds, three steals and a block.
- The 20-point game for Edwards was her fifth of the season and ninth in her career, while it was the fifth time this season she has led UK in scoring.
- For Leveretter, it was a career-high point total and a career-high steal output.
- Howard still made an impact on the game with nine points and nine rebounds, adding three blocks and a key steal with seconds remaining. She then hit two free throws to seal the win.
- The Kentucky bench scored 39 points in the game, which was UK's highest bench point total on the season. It was the biggest bench point total for UK since 41 vs. Ole Miss (2/20/20).
- Although UK shot worst from the field, the Wildcats forced 18 turnovers and scored 18 points off those miscues. UK also had 16 offensive boards and had 17 second-chance points.



All nine Wildcats on the roster scored in the game for the first time this season.

MISS 2,000! RHYNE HOWARD JOINS ELITE COMPANY

- Dan Issel. Valerie Still. Rhyne Howard. The only three Wildcats to score 2,000 career points in 100 games or less. That is the elite company that the senior guard joined on Jan. 27.
- Howard scored 25 points against the Commodores to record her 2,000th point. She went 8-of-17 from the field, 4-of-8 from 3 and 5-of-5 from the free-throw line. She added 10 rebounds and five steals with one assist and two blocks.
- Howard ranks second in Kentucky WBB history in points scored with the top spot Valerie Still, 2,763 more than likely out of reach. However, Howard could become the second all-time leading scorer in school history both men's and women's if she scores 51 more points, which would pass Dan Issel, who is the men's all-time leading scorer at 2,138.
- Howard ranks high nationally in several categories, including 21st nationally in points per game and 23rd nationally in steals per game. Howard ranks first in the Southeastern Conference in points per game, while she is third in steals per game and fifth in field-goals made and sixth in free-throw percentage.
- Howard has been on a great run the last several games:
 - at Tennessee (1/16): 24 points, 5 rebounds, 4 steals, 3 assists, 1 3PFG
 - vs. Florida (1/20): 17 points, 10 rebounds, 3 assists, 3 blocks, 2 3PFG
 - vs. Ole Miss (1/23): 24 points, 10 rebounds, 3 blocks, 1 steal
 - at Auburn (1/25): 29 points, 9 rebounds, 3 steals, 5 3PFG
 - at Vanderbilt (1/27): 25 points, 10 rebounds, 5 steals, 2 blocks, 4 3PFG
 - at LSU (1/30): 23 points, 12 rebounds, 3 assists, 1 3PFG
 - vs. TAMU (2/6): 19 points, 10 rebounds, 3 3PFG, 2 assists
 - vs. South Carolina (2/10): 21 points, 9 rebounds, 4 3PFG, 4 assists, 4 steals
 - at Alabama (2/13): 9 points, 9 rebounds, 3 blocks, 1 steal, 1 assist
 - vs. Miss. State (2/15): 16 points, 11 rebounds, 2 3PFG, 6 assists, 2 steals, 2 blocks

RHYNE HOWARD LEADS A TEAM EFFORT IN WIN AT AUBURN

- Still shorthanded with only seven available players and really just six players in the second half due to an injury sustained to Treasure Hunt in the first half that limited her to just five minutes in the second half UK put together a solid performance on both sides of the ball to get back in the win column. UK defeated Auburn 67-55 thanks to a 26-15 fourth quarter.
- Although UK got production from all seven players, it was Rhyne Howard that turned it up in the fourth quarter to help power UK to the much-needed win. Howard scored 13 points in the first half and was held scoreless in the third quarter. Howard scored 17 points in the fourth quarter, going 4-of-7 from the field, 3-of-4 from 3 with four rebounds. Howard was also 6-of-6 from the free-throw line in the fourth quarter.
- That scoring spurt in the fourth quarter powered UK to end the game on a 17-2 run. UK went 8-of-14 from the field in the fourth quarter, hitting five of its last six field goals.
- Jazmine Massengill and Emma King scored in double figures. King had career-highs in minutes, field goals made and assists. Nyah Leveretter had two blocks, which was a career high. Jada Walker had a career-high five steals while Olivia Owens had seven rebounds and three blocks. UK won the paint points 24-22 and the rebounding margin 43-34.

SHORTHANDED WILDCATS TRYING TO BE RESILIENT

- Kentucky played the last few weeks with just seven available players. Jan. 20 against Florida, Dre'una Edwards was unavailable due to a disciplinary matter, while Robyn Benton played just a few minutes before sustaining an ankle injury.
- Jan. 23 against Ole Miss and Jan. 25 vs. Auburn, UK also just had seven players as Edwards, and Benton were all out for the same reasons.
- Jan. 27 vs. Vanderbilt, all three were also out and Treasure Hunt didn't play due to injury leaving Kentucky with six available players for the game.
- Jan. 30 at LSU, UK had Edwards back available but Benton was still out and Massengill joined the injury list as she did not play and was in concussion protocol.
- Feb. 6 vs. TAMU, Benton was still unavailable.
- Feb. 10 vs. South Carolina, UK had all nine scholarship players available.
- In UK's 11 losses, six have come with UK shorthanded and missing at least one starter while four of the six losses UK was missing multiple starters.
- UK's other five losses have came against top-10 ranked teams in Indiana, Louisville, South Carolina and Tennessee.

COVID CAUSES HAVOC ON UK'S SCHEDULE

- UK has had several games PPD due to COVID. The Dec. 17 game vs. Morgan State was postponed due to COVID issues at Morgan State. That game is still up for a reschedule.
- UK's SEC opener vs. Auburn was postponed due to COVID issues with the Auburn program.



KENTUCKY UNDER COACH ELZY

| | KENTUCKY UNDER COACH ELZY | |
|---|---|---|
| | (2021-Present) Tota | I |
| | (2021-Present) Tota Home Games | |
| | Memorial Coliseum 18-5 | , |
| | Rupp Arena2-2 | |
| | Road Games | |
| | Neutral Sites | |
| | SEC Games: | |
| | Road | |
| | Regular season, non-conference | Ĺ |
| | Home | |
| | Road 1-3 | |
| | Neutral 0-0 |) |
| | vs. ranked teams in non-conference 1-2 | |
| | SEC Tournament 1-1 | |
| | NCAA Tournament 1-1 | |
| | Leading or tied at halftime 25-7 | |
| | Trailing at halftime 3-13 | |
| | Shoot 50 percent or higher | |
| | Shoot less than 50 percent | |
| | Shoot higher percentage than opp | |
| | Shooting same percentage as opp0-0 | |
| | Opp. shoots worse than 50 percent | |
| | Opp. shoots 50 percent or higher | |
| | Score fewer than 60 points | 1 |
| | Score 60 or more points 29-10 |) |
| | Score 70 or more points 24-3 | |
| | Score 80 or more points 14-2 | |
| | Score 90 or more points 5-0 |) |
| | Score 100 or more points 0-0 |) |
| | Opp. scores 30 or fewer points 0-0 |) |
| | Opp. scores 40 or fewer points 1-0 | ! |
| | Opp. scores 50 or fewer points | |
| | Opp. scores 60 or fewer points | |
| - | Opp. scores 80 or fewer points | 1 |
| | Opp. scores 60 or more points | |
| | Opp. scores 70 or more points | |
| | Opp. scores 80 or more points 2-5 | |
| | Opp. scores 90 or more points 0-1 | |
| | Outrebounds or same as opponent 19-7 | |
| | Outrebounded by opponent 10-13 | |
| | Commits fewer turnovers than opp 20-9 | |
| | Commits same turnovers as opp0-0 Commits more turnovers than opp | |
| | Force 30 or more turnovers | |
| | Makes 6 or more 3-pointers 22-7 | , |
| | Makes 5 or fewer 3-pointers | ; |
| | Game decided by 10 pts or fewer: 11-10 | |
| | Game decided by 1-5 pts: 5-3 | 6 |
| | Game decided by 6-10 pts: 6-7 | ' |
| | Game decided by 11-15 pts: | |
| | Game decided by 16+ pts: 12-7 Overtime games | |
| | Televised games | |
| | Games vs. ranked opponents | |
| | Games vs. top 10 ranked opponents 1-8 | ; |
| | Games following a loss 11-8 | ; |
| | Games following a win 16-12 | |
| | More points in the paint than opp 17-1 | |
| | Fewer points in the paint than opp 10-18 | 5 |
| | Same points in the paint than opp 2-1 | |
| | More bench points than opp | |
| | Fewer bench points than opp | |
| | More 2nd-chance points than opp | |
| | Fewer 2nd-chance points than opp 11-12 | |
| | Same 2nd-chance points as opp 2-0 |) |
| | On Monday 2-0 |) |
| | On Tuesday 2-1 | |
| | On Wednesday 3-1 | |
| | On Thursday | |
| | On Friday | |
| | On Saturday2-0 | |
| | On Sunday | |
| | In December 8-3 | |
| | In January | |
| | In February | |
| - | In March 2-2 | |
| | In April 0-0 |) |
| | | |

KENTUCKY

SEC STANDINGS (2/16)

| Team | SEC | Pct. | All |
|-------------------|------|------|-------|
| South Carolina | 11-1 | .916 | 23-1 |
| Tennessee | 10-2 | .833 | 21-4 |
| LSU | 9-3 | .750 | 21-4 |
| Florida | 8-3 | .727 | 18-6 |
| Ole Miss | 6-5 | .545 | 18-6 |
| Arkansas | 6-5 | .545 | 16-8 |
| Mississippi State | 6-6 | .500 | 15-9 |
| Georgia | 6-6 | .500 | 17-7 |
| Missouri | 5-7 | .416 | 16-9 |
| Texas A&M | 4-8 | .333 | 14-10 |
| Kentucky | 4-8 | .333 | 11-11 |
| Alabama | 3-9 | .250 | 12-11 |
| Vanderbilt | 3-9 | .250 | 12-14 |
| Auburn | 1-10 | .091 | 9-13 |
| | | | |

- Regular season champions; ^ - Tournament champions

CAREER DOUBLE-DOUBLES

RHYNE HOWARD: 25 CAREER (8 SEASON)

2021-22 (8)

- 20 points, 10 rebounds vs. N. Alabama, 11-11-21
- 22 pts, 10 rebs, 10 assists vs. Winthrop, 11-21-21***
- 17 points, 10 rebounds vs. Florida, 1-20-22
- 24 points, 10 rebounds vs. Ole Miss, 1-23-22
- 25 points, 10 rebounds at Vanderbilt, 1-27-22
- 23 points, 12 rebounds at LSU, 1-30-22 19 points, 10 rebounds vs. Texas A&M, 2-6-22
- 16 points, 11 rebounds vs. Miss. State, 2-15-22 2020-21 (6)
- 18 points, 12 rebounds at DePaul, 12-16-20
- 24 points, 10 rebounds vs. Arkansas, 12-31-20
- 33 points, 10 rebounds at Miss. State, 1-3-21
- 22 points, 10 rebounds vs. Missouri, 1-31-21
- 26 points, 10 rebounds at Ole Miss, 2-4-21
- 21 points, 16 rebounds vs. Ole Miss, 2-28-21
- 2019-20 (6)
- 14 points, 11 rebounds vs. Mount St. Mary's, 11-5-19
- 13 points, 11 rebounds at Virginia, 11-16-19
- 22 points, 11 rebounds vs. Texas A&M, 1-17-20
- 26 points, 12 rebounds at LSU, 1-19-20
- 26 points, 10 rebounds vs. Miss. State, 2-16-20 24 points, 11 rebounds vs. South Carolina, 2-23-20
- 2018-19 (5)
- 25 points, 12 rebounds vs. North Carolina, 11-24-18
- 17 points, 10 rebounds vs. Morehead State, 11-28-18 25 points, 10 rebounds at Louisville, 12-09-18
- 25 points, 10 rebounds at Louisville, 12-09-18
- 20 points, 11 rebounds vs. Ole Miss, 1-13-19 18 points, 14 rebounds vs. Arkapson, 2, 17, 10
- 18 points, 14 rebounds vs. Arkansas, 2-17-19

DRE'UNA EDWARDS: 18 CAREER (7 SEASON) 2021-22 (7)

- 22 points, 11 rebounds vs. La Salle, 11-27-21
- 19 points, 10 rebounds vs. WVU, 12-1-21
- 17 points, 11 rebounds vs. Merrimack, 12-5-21
- 14 points, 14 rebounds vs. UofL, 12-12-21
- 11 points, 12 rebounds vs. USC Upstate, 12-19-21 10 points, 10 rebounds vs. Texas A&M, 2-6-22
- 23 points, 10 rebounds vs. Niss. State, 2-15-22
- 2020-21 (4)
- 27 points, 15 rebounds vs. Belmont, 11-29-20
- 16 points, 12 rebounds at Kansas State, 12-3-20
- 14 points, 10 rebounds vs. Indiana, 12-6-20 18 points, 11 rebounds at DePaul, 12-16-20
- 16 points, 11 rebounds at DePaul, 12-16-2 2018-19 (7) at Utah

*** denotes triple-double

- UK made up that game on Jan. 25 and earned a win.
- UK's Jan. 3 game vs. Mississippi State was also postponed due to COVID issues within the UK program. That game had been rescheduled for Thursday, Jan. 13 at 7 p.m. in Lexington before COVID issues with Miss. State postponed it again. It is now scheduled for Feb. 15.
- UK is having to play four games in eight days twice to make up for all the postponements.
- Jan. 23-Jan. 30: vs. Ole Miss, at Auburn, at Vanderbilt at LSU
- Feb. 13-Feb. 20: at Alabama, vs. Mississippi State, vs. Vanderbilt, at Arkansas

WILDCATS SHOW RESILIENCE IN FIRST GAME BACK, WIN VS. GEORGIA

- Resilience is one of the pillars of the Kentucky women's basketball program and the Wildcats showed plenty of that playing for the first time in over two weeks Thursday. UK had a limited roster in practice leading up to the game due to injuries and COVID protocols, but a full roster available for the game and earned a key 84-76 win over No. 15 Georgia.
- The win was Kentucky's first over a ranked team this season and the 100th in program history. It was the fifth win for Elzy over a ranked team, including her third vs. a top-15 team.
- It was the UK offense that powered the Wildcats to the win. Kentucky shot 52.2 percent from the field, including 59 percent from the field in the fourth quarter. Kentucky outscored Georgia 26-19 in the fourth quarter to secure the win, including a 7-0 run to end the game. UK hit four of its last five field goals in the game, while Georgia missed its last four shots and did not score the final 2:06 of the game.
- Kentucky's 84 points scored in the game were the most UGA has allowed an opponent this season. The previous high was 80 by NC State in overtime.
- UK's 48 paint points was the most UGA has allowed an opponent this season.

<u>"SNOW" STOPPING RHYNE HOW</u>ARD VS. GEORGIA

- In an empty Memorial Coliseum, Rhyne Howard put Kentucky on her back and powered the Wildcats to a much-needed win over No. 15 Georgia on Jan. 6. With the city of Lexington receiving nearly 10 inches of snow its seventh-largest snow day ever UK Athletics decided to discourage fans to attending the game due to hazardous road conditions.
- Howard scored 30 points in the game, including 22 in the second half. She scored 17 points in the fourth quarter. On top of scoring UK's last 10 points in the game, she scored 13 of UK's last 17 points overall.
- With Kentucky up three points with just over a minute to go, Howard finished strongly at the rim and drew a foul, completing an and-one to all but clinch the UK win.

EDWARDS EARNS FIFTH STRAIGHT DOUBLE-DOUBLE

- With 11 points and 12 rebounds against USC Upstate, Dre'una Edwards recorded her fifth straight double-double to put her in exclusive company in program history.
- Edwards is the first UK player with five straight double-doubles since Evelyn Akhator had five straight across two seasons in 2016. Akhator did it with her last game in the 2015-16 and her first four games in 2016-17.
- Edwards is the first player to record five straight double-doubles in the same season since Eleia Roddy had seven straight in 2008-09.
- The double-double stretch stopped vs. UGA as Edwards recorded 17 points with six boards.
- The forward is having an incredible season for Kentucky, averaging 15.5 points and 7.6 rebounds per game. She is hitting 50.0 percent from the field with 21 blocks.

WILDCATS BACK IN WIN COLUMN VS. USC UPSTATE

- Playing without starting shooting guard Robyn Benton, who was sidelined with an ankle injury, it was another slow start for Kentucky against a non-conference opponent at home as the Wildcats found themselves down 11 early in the second quarter to USC Upstate.
- UK bounced back in the second quarter by outscoring the Spartans 21-9 to go up 26-23 at halftime. It was the third quarter that powered UK to the win, outscoring Upstate 28-7.
- UK ended the third quarter on a 23-2 run. In that was a 18-0 run thanks to the strong play of Rhyne Howard. Howard went on a 7-0 run by herself and scored 13 of 15 points at one point. UK was helped by the free-throw line in the third quarter going 11-of-14.
- Kentucky shot 50 percent from the field in the second half, going 14-of-28, including 2-of-3 from long range and 11-of-14 from the free-throw line.
- Kentucky had 19 assists on 25 made field goals in the game. All 19 of those assists came from the second quarter on as UK had no assists in the first quarter.

KEY STATS TELL THE TALE

- In Kyra Elzy's short tenure as Kentucky's head coach, a few key stats help tell the tale on when the Wildcats have success.
- Kentucky is 11-1 under Kyra Elzy when it shoots 50 percent or better from the field. The lone loss was Jan. 30 at LSU. Conversely, Kentucky is 18-19 when it shoots under 50 percent. UK is





1-5 under Elzy when its opponent shots 50 percent or higher.

- UK is 24-4 under Kyra Elzy when it scores 70 or more points and 14-2 when it scores 80+.
- When Kentucky holds its opponents to 60 or fewer points under Kyra Elzy, it is 18-1 and 23-5 when it holds opponents to 70 points or less.
- Under Elzy, UK is 17-1 when it has more points in the paint and 10-16 when it has fewer. The lone loss was against Texas A&M on Feb. 6. The win vs. Miss. State was the first time this season UK has won a game when it had fewer points in the paint.
- Three games recently have broken the trend of these key stats. The LSU loss was Kentucky's first under Elzy when it shot 50 percent or better. The TAMU loss was Kentucky's first under Elzy when it had more points in the paint. The South Carolina loss was Kentucky's first under Elzy when it holds an opponent to 60 or less points.

CATS DISH OUT 30 ASSISTS VS. MERRIMACK

- For the fourth time this season, UK recorded 20 or more assists in a game, posting 30 against Merrimack. It was the first time UK has recorded 30 or more assists in a game since having 32 vs. Morehead State in November of 2015. UK had four total games last season of 20 or more assists, already hitting that number early on this season.
- UK has dished out 25 or more assists in three games this season, which is the first time a UK team has accomplished that since the 1993-94 team had four games of 25 or more assists.

KENTUCKY DOMINATED WVU WITH TOTAL TEAM EFFORT

- Facing a much bigger WVU lineup, the Kentucky women's basketball team put together one of its better performances under Kyra Elzy with a 83-60 victory over WVU.
- Kentucky hit 11 3s in the game, which was a season high, and became the first non-conference team to score 83 or more points against WVU since Iowa in 2018. Rhyne Howard led all scorers with 27 points, hitting five 3s with seven rebounds, four assists and three steals. Dre'una Edwards scored 19 points with 10 rebounds, recording her second straight double-double. Freshman Jada Walker scored in double figures for the fifth straight game.
- Defensively, UK had its best performance, limiting WVU to 37.1 percent from the field and 4-of-11 from long range. Kentucky had 10 blocks in the game, which was a season high and the most for a UK team since December 2017.
- The Wildcats won the rebounding battle 43-28, including 13-9 in offensive rebounds. The Wildcats outscored WVU 21-5 in second-chance points and had a 32-30 edge in paint points.
- "They pounded us on the boards, and they were more physical. I'm very disappointed in our team, we just weren't physical with them. We didn't put a body on them, or keep them off the board. We gave them too many chances." WVU Head Coach Mike Carey

HOWARD ADDS TRIPLE-DOUBLE TO HER ILLUSTRIOUS CAREER HONORS

- Kentucky's Rhyne Howard has pretty much accomplished everything possible during her career and is on pace to have her name planted inside the top 10 of almost every career record at Kentucky. Against Winthrop on Nov. 21, she added her name to a very short list becoming the third player in program history to record a triple-double.
- Howard scored 22 points against the Eagles with 10 rebounds and 10 assists, adding five steals and four 3s. The guard became the first player since Makayla Epps on Nov. 18, 2015. Leslie Nichols recorded the first triple-double in school history in 1986.

HISTORIC REBOUNDING NIGHT FOR UK VS. NORTH ALABAMA

- Kentucky's second-half surge against North Alabama was large part due to UK's dominance inside. After just 18 paint points in the first half, UK recorded 40 in the second half. The 58 paint points were a season high for UK.
- Kentucky had 30 second-chance points in the game, which was the most for a UK team since also having 30 on Nov. 19, 2014 vs. Morehead State.
- UK's 24 offensive rebounds was its most since it had 24 vs. Alabama State on Nov. 7, 2018.

KENTUCKY RETURNED MAJORITY OF 2020-21 ROSTER

- Kentucky returned nine players from last year's roster, including three starters. Those numbers did take a hit when guard Blair Green sustained a torn Achilles in UK's closed scrimmage vs. EKU and will miss the entire 2021-22 season.
- The returners are headlined by 2020-21 consensus All-America First Team honoree Rhyne Howard. Howard averaged 20.7 points per game last season, adding 7.3 rebounds per game and a team-best 91 assists. Kentucky's third- and fourth-leading scorers also return in Dre'una Edwards and Robyn Benton. Point guard Jazmine Massengill, who missed the first half of the season due to NCAA transfer rules after finishing second on the team in assists per game. In all, UK returned 70% of its scoring, 3-pointers made and assists, while it brought back 63% of its rebounding and 58% of its steals.
- Also returning were Treasure Hunt, Nyah Leveretter, Olivia Owens and Emma King. Hunt

20-POINT SCORING GAMES

| 20-1 | POINT SCORING G | |
|------------|-------------------------------|----------------------|
| RHYNE HOW | | 57 |
| 29 | vs. Southern | 11/11/18 |
| 20 | vs. UCLA | 11/23/18 |
| 25 | vs. North Carolina | 11/24/18 |
| 25 | at Louisville | 12/09/18 |
| 25 | vs. Murray State | 12/21/18 |
| 20 | vs. Ole Miss | 01/13/19 |
| 21 | at Texas A&M | 01/27/19 |
| 23 | at Alabama | 02/11/19 |
| 25 | vs. Missouri | 03/08/19 |
| 21 | at NC State | 03/25/19 |
| 24 | vs. Stetson | 11/13/19 |
| 24 | vs. Morehead State | 11/21/19 |
| 27 | vs. Grambling State | 11/26/19 |
| 29 | vs. Charlotte | 12/04/19 |
| 30 26 | vs. Samford vs. Louisville | 12/08/19 12/15/19 |
| 20 | at California | 12/13/19 |
| 28 | at South Carolina | 01/02/20 |
| 37 | vs. Tennessee | 01/05/20 |
| 43 | at Alabama | 01/09/20 |
| 22 | at Florida | 01/12/20 |
| 24 | vs. Texas A&M | 01/16/20 |
| 26 | at LSU | 01/19/20 |
| 20 | at Arkansas | 02/09/20 |
| 26 | vs. Mississippi State | 02/16/20 |
| 21 | at Ole Miss | 02/20/20 |
| 24 | vs. South Carolina | 02/23/20 |
| 25 | vs. Georgia | 02/27/20 |
| 26 | at Vanderbilt | 03/01/20 |
| 24 | vs. Tennessee | 03/06/20 |
| 26 | vs. Mississippi State | 03/07/20 |
| 22 | vs. Indiana | 12/06/20 |
| 24 | vs. Arkansas | 12/31/20 |
| 33 | at Mississippi State | 01/03/21 |
| 22 | at Texas A&M | 01/07/21 |
| 32 | vs. South Carolina | 01/10/21 |
| 22 | vs. Missouri | 01/31/21 |
| 26 | at Ole Miss | 02/04/21 |
| 31 | at Florida | 02/15/21 |
| 27 | at Georgia | 02/25/21 |
| 21 | vs. Ole Miss | 02/28/21 |
| 27 | vs. Florida | 03/04/21 |
| 33 | vs. Georgia | 03/05/21 |
| 28 | vs. Iowa | 03/23/21 |
| 20 | vs. North Alabama | 11/11/21 |
| 23 | at Indiana | 11/14/21 |
| 22 | vs. Winthrop | 11/21/21 |
| 27 | vs. West Virginia | 12/01/21 |
| 21 | vs. Merrimack | 12/05/21 |
| 22 | vs. USC Upstate | 12/19/21 |
| 30 | vs. Georgia | 01/06/22 |
| 24 | at Tennessee | 01/16/22 |
| 24 | vs. Ole Miss | 01/23/22 |
| 29 25 | at Auburn at Vanderbilt | 01/25/22 |
| 25 | at LSU | 01/27/22 01/30/22 |
| 23 | vs. South Carolina | 01/30/22 02/10/22 |
| <u>۲</u> ۲ | vs. South Carolina | 02/10/22 |
| DRE'UNA ED | WARDS | 7 |
| 27 | vs. Belmont | 11/29/20 |
| 20 | vs. Presbyterian | 11/10/21 |
| 27 | vs. North Alabama | 11/11/21 |
| 20 | vs. Winthrop | 11/21/21 |
| 22 | vs. La Salle | 11/27/21 |
| 24 | at Alabama | 02/13/22 |
| 23 | vs. Miss. State | 02/15/22 |
| - | | . ,, |
| BLAIR GREE | N | 1 |
| 22 | vs. Vanderbilt | 1/17/21 |
| | | |
| ROBYN BEN | TON | 1 |
| 22 | vs. DePaul | 12/9/21 |
| | | |
| JADA WALK | | 1 |
| 21 | at LSU | 01/30/22 |
| | | |
| | | |
| | | |

KENTUCKY



| | | STARTI | NG LINEUP | RECORDS | | |
|--|------------|--------|------------------|------------|------------|------------|
| Team | G | G | G | F | F/C | Result |
| Lee [EXH] | Massengill | King | Howard | Edwards | Owens | W, 95-51 |
| Presbyterian | Massengill | King | Howard | Edwards | Owens | W, 81-53 |
| N. Alabama | Massengill | Benton | Howard | Hunt | Edwards | W, 98-56 |
| Indiana | Massengill | Benton | Howard | Hunt | Edwards | L, 88-67 |
| Winthrop | Massengill | Benton | Howard | Hunt | Edwards | W, 92-47 |
| La Salle | Massengill | Benton | Howard | Hunt | Edwards | W, 74-52 |
| West Virginia | Massengill | Benton | Howard | Hunt | Edwards | W, 83-60 |
| Merrimack | Massengill | Benton | Howard | Hunt | Edwards | W, 90-56 |
| DePaul | Massengill | Walker | Benton | Howard | Hunt | L, 94-85 |
| Louisville | Massengill | Benton | Howard | Hunt | Edwards | L, 64-58 |
| USC Upstate | Massengill | Walker | Howard | Hunt | Edwards | W, 67-44 |
| Georgia | Massengill | Walker | Howard | Hunt | Edwards | W, 84-76 |
| S. Carolina | Massengill | Walker | Howard | Hunt | Edwards | L, 74-54 |
| Tennessee | Massengill | Benton | Howard | Hunt | Edwards | L, 84-58 |
| Florida | Massengill | Walker | Howard | Hunt | Owens | L, 77-52 |
| Ole Miss | Massengill | Walker | Howard | Hunt | Owens | L, 63-54 |
| Auburn | Massengill | Walker | Howard | Hunt | Owens | W, 67-55 |
| Vandy | Massengill | Walker | Howard | Leveretter | Owens | L, 65-57 |
| LSU | Walker | King | Howard | Hunt | Owens | L, 78-69 |
| Texas A&M | Massengill | Walker | Howard | Hunt | Owens | L, 73-64ot |
| S. Carolina | Massengill | Walker | Howard | Hunt | Owens | L, 59-50 |
| Alabama | Massengill | Walker | Howard | Hunt | Owens | W, 67-63 |
| Miss. State | Massengill | Walker | Howard | Hunt | Leveretter | W, 81-74 |
| Vandy | 0 | | | | | , |
| Arkansas | | | | | | |
| Missouri | | | | | | |
| Auburn | | | | | | |
| Record by Line | ups: | | | | | |
| 1. | Massengill | King | Howard | Edwards | Owens | 1-0 |
| 2. | Massengill | Benton | Howard | Hunt | Edwards | 5-3 |
| 3. | Massengill | Walker | Benton | Howard | Hunt | 0-1 |
| 4. | Massengill | Walker | Howard | Hunt | Edwards | 2-1 |
| 5. | Massengill | Walker | Howard | Hunt | Owens | 2-4 |
| 6. | Massengill | Walker | Howard | Leveretter | Owens | 0-1 |
| 7. | Walker | King | Howard | Hunt | Owens | 0-1 |
| 8. | Massengill | Walker | Howard | Hunt | Leveretter | 1-0 |
| | 0 | | noward | mane | Leverence | 1-0 |
| bold indicates last starting lineup used | | | | | | |

COMEBACK CATS

Last season, UK used a come-from-behind effort to defeat Indiana. It tied the 12th-largest comeback in program history.

BIGGEST COMEBACKS

4.

7.

11.

12.

- 1. -19 Miami (Ohio), 53-34, 16:27 in second half, (won, 77-71) 11/21/00
- 2. -18 Miami (Ohio), 14:35 in second half, (won, 108-102, OT) 12/21/02
- -18 Middle Tenn., 31-13, 3:54 in first half, (won, 68-66) 1/8/89
- -17 Oregon State, 38-21, 2:29 in first half (won 73-70) 11/25/04
 - -17 WKU, 30-47, 17:09 in second half, (won 76-63) 12/22/03
 - -17 Villanova, 19-2, 11:52 in first half (won 63-54) 12/29/96
- -16 Louisville, 32-16, 6:44 in first half (won 77-68) 12/7/14
- -16 South Carolina, 30-46 in second half, (won, 78-74) 2/14/13
 - -16 Vanderbilt, 53-37, 11:19 in second half (won, 74-68) 1/6/89
- -16 Ole Miss, 24-8, 6:51 in first half (won, 69-61) 2/8/07
- -15 Mississippi State, 72-57, 7:10 in fourth quarter (won, 81-74) 2/15/22
- -15 Mississippi State, 54-39, 15:18 in second half (won, 76-67) 3/6/15
- -14 Baylor, 40-26, 18:31 in the second half (won, 74-64) 11/17/14
- -14 Louisville, 21-7, 11:16 in first half (won 69-64) 12/1/13
 - -14 Louisville, 35-21, 15:08 in second half (won, 48-47) 2/2/12
 - -14 Florida, 20-6, 12:46 in first half (won, 71-67) 3/2/12
 - -14 Mississippi St., 40-26, 18:52 in second half, (won, 76-65) 3/6/10
 - -14 Xavier, 40-26, 18:49 in second half (won, 67-62) 3/24/05
 - -14 Toledo, 32-18, 5:43 in second half (won, 85-76) 3/24/90
 - -14 Auburn, 22-8, 8:36 in first half (won 91-90 2OT) 2/2/86
 - -14 Indiana, 28-14, 6:44 in second quarter (won 72-68) 12/6/2020

2021-22 HONORS

- RHYNE HOWARD
- Cheryl Miller Award Preseason Watch List
- Wooden Award Preseason Watch List
- Wade Trophy Preseason Watch List
- Naismith Trophy Preseason Watch List
- SEC Preseason Player of the Year (coaches and media)
- SEC Preseason All-SEC First Team (coaches and media)
- AP First-Team Preseason All-American (unanimous)
- Wooden Award Top 25 Midseason Watch List
- Naismith Women's Defensive POY Watch List
- Naismith Trophy POY Midseason Watch List
- Cheryl Miller Award Top 10 Finalist
- Senior CLASS Award Finalist

JAZMINE MASSENGILL

Nancy Lieberman Award Preseason Watch List

KENTUCKY women's basketball

really came into her own at the end of the 2020-21 season, while Leveretter has added strength and experience and should help in the post. Owens is the big UK has sought the past few years and appears poised for a good season. King should see expanded minutes, especially with the injury to Green as she is instant offense.

ELZY TAKES FULL ADVANTAGE OF 2021 OFFSEASON

- Nearly every coach in the country has talked about losing the summer of 2020 to help build their teams last season. Kyra Elzy has made sure to make the most of that this offseason as the Wildcats have been very intentional about developing on and off the court.
- The first part was on-court development. Elzy hired Kentucky's first-ever women's basketball only strength coach in Lee Taylor, who is a well-respected women's basketball strength coach in the nation. The hire has paid off as across the board the Wildcats are in the best shapes of their lives and the players have raved about the work they have put in with Coach Taylor. Coach Elzy has been pleased with what she has seen and excited about how it could translate onto the floor.
- The second part was team building, which the Wildcats felt they missed out on last offseason. That has been corrected and then some in 2021 as Elzy has taken the team to countless team building events. First, the team went to Red River Gorge to hike and enjoy a day together in one of Kentucky's most beautiful landscapes. The team also went on a surprise trip to Fort Campbell, where they gave up their cell phones for the weekend and came together in a unique way.

RHYNE HOWARD LEAVING HER LEGACY AT KENTUCKY

- Rhyne Howard is showing once again that she is the best player in college basketball.
- Her junior season was one for the record books at Kentucky, earning first-team All-America honors from the Associated Press, WBCA, USBWA and Wooden Award. She was one of four finalists for the WBCA Wade Trophy, one of five finalists for the John R. Wooden Award, one of four finalists for the 2021 Naismith Trophy and a finalist for the 2021 Cheryl Miller Award. For the second year in a row, SEC coaches named Howard the SEC Player of the Year, while she earned All-SEC First Team honors for the third straight season.
- Howard who was the only player in the nation in 2020-21 to average over 20 points per game with at least 7.3 rebounds per game, 90 assists and 60 steals – had a great junior season for the Wildcats, averaging 20.7 points per game with 7.3 rebounds per game. She hit a team-best 56 3-pointers and had 91 assists, 61 steals and 19 blocks. Although her scoring average was two points less than it was in 2019-20, Howard showed she is an all-around player and not just a scorer, upping her rebounds per game, assists per game and steals per game average from both her freshman and sophomore seasons.
- The native of Cleveland, Tennessee, played 24 games last season with nearly half of those coming against top-25 ranked opponents. In those games, Howard showed she is the best player in the country with impressive numbers. In 11 games against ranked opponents, Howard averaged 22.3 points per game, hitting 47.1 percent from the field and 39.7 percent from 3 with 6.7 rebounds per game and 3.0 assists per game. Howard had four 30+ scoring games during the season with three coming against top-25 ranked teams.
- For her career, Howard has scored 2,088 career points sitting second in UK history in points scored. Against Vanderbilt, Howard scored her 2,000 career points, becoming just the third Wildcat in school history both men's and women's to record 2,000 or more points in 100 games or less. She joined Hall of Famers Dan Issel and Valerie Still in that category. Howard ranks second in school history in career scoring average at 19.9, while she is third in field-goals made with 726, second in career 3s made with 255 and fourth in career 3-point field-goal percentage at 37.2. She is also fourth in UK history in steals per game at 2.380.
- In 105 career games, Howard has ...
 - Hit at least one 3 in 90 career games, including 17 times this season.
 - Made three or more 3s in 43 career games, including six this season.
 - Made five or more 3s in 14 career games, including twice this season.
 - Scored 10+ points in 93 career game, including 19 times this season.
 - Scored 15+ points in 77 career games, including 18 times this season.
 - Scored 20+ points in 57 career games, including 13 times this season.
 - Scored 25+ points in 30 career games, including four times this season.
 - Scored 30+ points in 8 career games, including one this season.
 - Led UK in scoring in 68 career games, including 14 times this season.
 - Led UK in rebounding in 58 career games, including 13 times this season.
 - Led UK in assists in 39 career games, including 10 times this season.
 - Led UK in steals in 45 career games, including 14 times this season.
 - Led UK in blocks in 42 career games, including 11 times this season.
 - Has 25 career double-doubles, including eight this season.
 - Has 1 triple double.

UK IN NCAA/SEC STATS

| TEAM (AS OF 2/14) | | | | | | | |
|-------------------------------------|---------|------------|---------|--------------|--|--|--|
| Category | NCAA Ra | nk S | EC Rank | Stat | | | |
| Ast/TO Ratio | 95 | | 6 | 0.96 | | | |
| Assists | 148 | | 11 | 307 | | | |
| Asts/game | 79 | | 4 | 14.6 | | | |
| Blocks | 18 | | 5 | 117 | | | |
| Blks/game | 10 | | 5 | 5.6 | | | |
| | | | | | | | |
| Fewest Fouls | 67 | | 2 | 329 | | | |
| Fewest TOs | 72 | | 3 | 320 | | | |
| FG% | 74 | | 6 | 42.8 | | | |
| FG% defense | 240 | | 13 | 41.1 | | | |
| FT Attempts | 223 | | 14 | 342 | | | |
| FT Made | 247 | | 14 | 228 | | | |
| FT% | 281 | | 11 | 66.7 | | | |
| Fouls/game | 112 | | 6 | 15.7 | | | |
| Reb. margin | 224 | | 12 | -1.3 | | | |
| Rebounds | 256 | | 14 | 770 | | | |
| Rebs/game | 185 | | 12 | 36.67 | | | |
| | | | 12 | | | | |
| Scoring Def. | 231 | | | 65.8 | | | |
| Scoring Margin | 133 | | 12 | 4.3 | | | |
| Scoring Off. | 78 | | 9 | 70 | | | |
| Steals | 161 | | 10 | 180 | | | |
| Steals/game | 124 | | 8 | 8.6 | | | |
| 3FG% Def. | 312 | | 13 | 34.1 | | | |
| 3FG made | 251 | | 10 | 107 | | | |
| 3FG/game | 236 | | 8 | 5.1 | | | |
| 3FG% | 183 | | 11 | 30.4 | | | |
| TO margin | 69 | | 5 | 2.76 | | | |
| TOs Forced | 85 | | 4 | 18 | | | |
| TOs/game | 127 | | 9 | 15.2 | | | |
| W-L% | 210 | | 47.6 | | | | |
| | | | | | | | |
| INDIVIDUAL | | NCAA | SEC | STAT | | | |
| Ast/TO Ratio - Mas | sengill | 28 | 1 | 2.26 | | | |
| Howard | | 157 | | 1.48 | | | |
| Asts/gm- Massengi Blocks- Howard | 11 | 129 126 | 8 | 4.0 28 | | | |
| Blocks/gm- Howard | 4 | 120 | 13 | 1.33 | | | |
| Edwards | | 184 | 14 | 1.12 | | | |
| FG Made - Howard | | 61 | 5 | 147 | | | |
| FG% - Edwards | | 66 | 4 | 49.8 | | | |
| Howard | | 158 | 13 | 43.9 | | | |
| FT Made - Howard | | 73 | 7 | 84 | | | |
| FT% - Howard | | 178 | 6 | 77.1 | | | |
| Points - Howard | d | 46 | 2 | 417 | | | |
| Points/gm - Howard Edwards | u | 21 171 | 1 14 | 19.9 15.1 | | | |
| Rebs/gm - Howard | | 140 | 9 | 7.7 | | | |
| Edwards | | 172 | 11 | 7.4 | | | |
| Steals - Howard | | 39 | 4 | 57 | | | |
| Steals/gm - Howard | d l | 23 | 3 | 2.71 | | | |
| 3PFG/gm- Howard | | 192 | 8 | 1.86 | | | |
| Triple-Doubles- Hov | ward | 6 | 2 | 1 | | | |
| | | | | | | | |



KENTUCKY.

STAT SUPERLATIVES

Here are some UK career statistical superlatives among current players:

Most Games Played for UK: 105 Rhyne Howard 90 Blair Green

Most Games Started: 105 Rhyne Howard

Consecutive Games Started: 35 Rhyne Howard

Games with Double-Figure Scoring:

| | <u>2021-22</u> | Career |
|--------------------|----------------|--------|
| Rhyne Howard | 19 | 93 |
| Jada Walker | 12 | 12 |
| Dre'una Edwards | 14 | 45 |
| Blair Green | 0 | 17 |
| Robyn Benton | 9 | 16 |
| Treasure Hunt | 5 | 7 |
| Olivia Owens | 0 | 2 |
| Jazmine Massengill | 7 | 8 |
| Emma King | 1 | 1 |

Current Streak of Consecutive Games Played with Double-Figure Scoring:

2 by Dre'una Edwards

1 by Rhyne Howard, Jada Walker

Games with Double-Figure Rebounding:

| | <u>2021-22</u> | Career |
|-----------------|----------------|--------|
| Rhyne Howard | 8 | 26 |
| Dre'una Edwards | 7 | 12 |

Consecutive Games with Double-Figure Rebounding:

1 by Rhyne Howard, Dre'una Edwards

Games with a Double-Double:

| | 2021-22 | Career |
|-----------------|---------|--------|
| Rhyne Howard | 8 | 25 |
| Dre'una Edwards | 7 | 11 |

Consecutive Games with Double-Double: 1 by Rhyne Howard, Dre'una Edwards

| 40-point games: | <u>2021-22</u> | <u>Career</u> |
|------------------------|----------------|---------------|
| Rhyne Howard | 0 | 1 |
| 30-point games: | <u>2021-22</u> | Career |
| Rhyne Howard | 1 | 8 |
| Chasity Patterson | 0 | 2 |
| 20-point games: | 2021-22 | <u>Career</u> |
| Rhyne Howard | 13 | 57 |
| Dre'una Edwards | 6 | 7 |
| Blair Green | 0 | 1 |
| Robyn Benton | 1 | 1 |
| Jada Walker | 1 | 1 |

Consecutive 20-point games: 2 by Dre'una Edwards

Consecutive Games with a 3-pointer:

2 by Robyn Benton

- 2 by Treasure Hunt
- 1 by Rhyne Howard, Jada Walker

Consecutive Games with at least one steal:

- 5 by Jada Walker
- 4 by Rhyne Howard
- 3 by Dre'una Edwards
- 1 by Jazmine Massengill 1 by Treasure Hunt

RHYNE HOWARD VS. RANKED TEAMS

| Rhyne H | loward | d is at h | er best | against to | op team | s. Below | is a loo | k all-tim | ne vs. ra | nked teams. |
|-----------------------------|--------|-----------|---------|------------|---------|----------|----------|-----------|-----------|-------------|
| | GP | Min | FG% | 3PT% | FT% | R/G | AST | STL | BLK | PTS/G |
| 2021-22 | 7 | 37.6 | .450 | .286 | .656 | 7.9 | 21 | 17 | 9 | 19.7 |
| 2020-21 | 11 | 36.3 | .471 | .397 | .772 | 6.7 | 33 | 28 | 9 | 22.3 |
| 2019-20 | 8 | 35.1 | .395 | .319 | .762 | 7.6 | 28 | 12 | 8 | 26.4 |
| 2018-19 | 10 | 30.4 | .422 | .358 | .607 | 5.6 | 17 | 21 | 4 | 15.0 |
| TOTALS | 36 | 34.6 | .435 | .345 | .722 | 6.8 | 93 | 78 | 30 | 20.7 |

HOWARD NAMED PRESEASON ALL-SEC BY MEDIA, COACHES

- Senior guard Rhyne Howard has been tabbed the Preseason SEC Player of the Year and Preseason All-SEC First Team by league media and league coaches.
- This is the second straight season that Howard has been the preseason player of the year by league media and league coaches. She has also been first team All-SEC each of the last two seasons.

HOWARD EARNS PRESEASON ALL-AMERICA

 Rhyne Howard, who was a consensus first-team All-American last season, starts where she left off last season as she was named a first-team preseason All-America honoree by the Associated Press. She has also earned preseason All-America honors from Lindy's Sports and The Athletic. The preseason honors join a lengthy list of praise for Howard, who recently was tabbed the SEC Preseason Player of the Year by league coaches and league media.

HOWARD NAMED TO SEVERAL WATCH LISTS

- Rhyne Howard has been tabbed to the Cheryl Miller Award Preseson Watch List, Wooden Award Preseason Watch List, Wade Trophy Preseason Watch List and Naismith Trophy Preseason Watch List. Howard was a finalist for those awards last season.
- On Jan. 25, she was named to the Naismith Defensive Player of the Year Watch List.
- On Jan. 31, she was named to the Wooden Award Top 20 Late Season Watch List.
- On Feb. 8, she was named to the Naismith Trophy Midseason Team.
- On. Feb. 9, she was named to the Cheryl Miller Award Top 10.
- On Feb. 10, she was named a finalist for the Senior CLASS Award.

BLAIR GREEN TO MISS 2021-22 SEASON DUE TO TORN ACHILLES

- Blair Green sustained a ruptured Achilles during UK's closed scrimmage vs. EKU on Saturday (Oct. 30) and will miss the 2021-22 season.
- Coach Elzy released the news later that day and said in a statement at the time: "This has been an emotional day for our program. Blair, her teammates and everyone in this program are hurting as we wrap our minds around potentially losing her for the season before it begins. Blair Green exemplifies what being a Kentucky women's basketball player is all about. Although it appears we have lost her on the court, her leadership off the court will still have an impact on our team this season. We will be here to support her through this and make sure she comes out better on the other side. I ask that Big Blue Nation fills her and her family with love and support right now."

JADA WALKER IMPRESSES IN EARLY GOING

- Kentucky's lone scholarship true freshman Jada Walker has made a huge impact on the team already this season and is expected to see significant playing time as the season progresses. Walker is a talented and energetic point guard that plays the game hard and the right way as she is a coach's daughter.
- Walker was a four-star guard by ESPN.com and ranked as the 18th-best guard in the 2021 class. She had a breakout junior season at Henrico High School averaging 26.3 points with 5.9 steals per game, hitting 54 percent from the field. She led the Warriors to the Class 5 Region B championship and a berth in the state tournament in 2020.
- So far this season, Walker has been key for Kentucky averaging 10.4 points per game with 44 assists and 32 steals. She is 22-of-60 from 3 this season. Walker has scored 10 or more points in 12 games and 15 or more in five games.
- At LSU, she scored a career-best 21 points, going 4-of-5 from 3. She recorded a career-high five steals against Auburn.
- She was brilliant for UK against Mississippi State, scoring 17 points with five rebounds, two

#ELZYERA IS HERE TO STAY

- It was a successful first season for the Kentucky women's basketball program under head coach Kyra Elzy, who became the first UK women's basketball head coach to lead his or her team to the NCAA Tournament in their first season at the helm.
- During the 2020-21 season, Kentucky defeated five ranked opponents, including back-to-back



against top-15 teams for the first time since 2013. The two wins led Elzy to be named the espnW National Coach of the Week and the United States Basketball Writers Association tabbed UK its first-ever team of the week. UK was one of 10 teams in the nation to have four wins against top-25 NCAA NET teams entering the tournament.

THE MAGIC "80"

 UK holds a remarkable 371-26 (.934) record since 1974 when scoring 80 points or more. The last loss came vs. DePaul on Dec. 9, 2021 when the Cats fell 94-85. UK is 6-1 this year.

UK IN OVERTIME

• UK is 31-28 all-time in overtime games, including 1-1 under Elzy.

KENTUCKY ALL-TIME

• Kentucky is 873-569 (.605) in its 48th year of varsity competition.

KENTUCKY ALL-TIME AT HOME

- UK is 509-183 all-time at home (.735). Kentucky is 479-164 (.745) alltime in Memorial Coliseum and 30-21 (.588) all-time in Rupp Arena.
- If you do the math, you will notice UK's losses in Memorial Coliseum and Rupp Arena are 2 more than UK has home losses. That reason is UK's NCAA Tournament Sweet 16 game vs. Washington at Rupp Arena on March 25, 2016 and its NCAA Tournament game vs. Indiana on March 18, 1983 at Memorial Coliseum cannot count towards UK's home record.

CATS SHINE IN THE CLASSROOM

Kyra Elzy has put an emphasis on academics since arriving on campus as an assistant coach several years ago. The Wildcats have had a 3.0 team GPA or better each of the last 17 semesters. In nine season with Coach Elzy on staff, UK has a 100% graduation rate among four-year players. UK had a 3.253 team GPA in the fall of 2020 and a 3.390 in the spring of 2021. UK had a 3.179 in the Fall of 2021.

EIGHT CATS PLAYING OVERSEAS

- Kentucky WBB currently has eight alumnae who signed professional contracts to play overseas for the 2020-21 season.
 - Chasity Patterson is playing in Greece.
 - Bria Goss, Taylor Murray and Sabrina Haines are playing in Sweden.
 - Evelyn Akhator and Janee Thompson are playing in France.
 - Jennifer O'Neill is playing in Russia.

11 STRAIGHT YEARS TOP 20 IN ATTENDANCE

Kentucky has averaged 4,500 or more fans every year since 2009-10. The 2020-21 season not included due to COVID-19 attendance restrictions. The Wildcats have continuously pushed the school's attendance numbers to new altitudes in the last 12 seasons. Kentucky was involved in two of the top-25 most attended games in the nation during the 2019-20 season, including 11,256 fans vs. Louisville at Rupp Arena which ranked 23rd.

ELZY CONTINUES SEC WIN CHALLENGE FOR WE BACK PACK

For the 10th season, UK interim head coach Kyra Elzy and her husband Dexter, are leading the SEC Win Challenge to help raise awareness and funds for Alzheimer's research through the Pat Summitt Foundation. The 2019-20 SEC Win Challenge raised over \$25,000 for the foundation.

BOOKS

| CATS IN | THE RI | ECORDI |
|---|--------|------------------------|
| IND. CAREER RECOR | DS | 1,000 PC |
| SCORING AVERAGE | | 1. Valeri |
| 1. Valerie Still | 23.2 | 2. RHYN |
| 2. RHYNE HOWARD | 19.9 | 3. A'dia |
| 3. Leslie Nichols | 18.2 | 4. Victor |
| 4. Pam Browning | 14.9 | 5. Leslie |
| 5. A'dia Mathies | 14.4 | 6. Maka |
| | | 7. Maci I |
| FIELD GOALS MADE | | 8. Samar |
| 1. Valerie Still | 1,118 | 9. Pam E |
| 2. Leslie Nichols | 757 | 10. Sara |
| 3. Rhyne Howard | 726 | 11. Sara |
| 4. A'dia Mathies | 712 | 12. Elisa |
| 5. Victoria Dunlap | 696 | 13. Selia |
| 6. Makayla Epps | 668 | 14. Stace |
| 7. Sarah Elliott | 657 | 15. Jenn |
| 8. Maci Morris | 598 | 16. Tiffa |
| 9. SeSe Helm | 590 | 17. Jodie |
| 10. Elisabeth Lukschu | 586 | 18. Taylo |
| | | 19. Krist |
| 3-POINT FIELD GOALS N | | 20. Belit |
| 1. Sara Potts | 271 | 21. Bria |
| 2. RHYNE HOWARD | 255 | 22. Stacy |
| 3. Maci Morris | 252 | 23. Mari |
| 4. Jennifer O'Neill 5. A'dia Mathies | 197 | 24. LaTo |
| 5. A dia Mathies | 177 | 25. Lea V 26. Patty |
| 3-POINT FIELD GOALS A | TT | 20. Patty 27. Joce |
| 1. Sara Potts | 719 | 27. Joce 28. Kare |
| 2. RHYNE HOWARD | 685 | 20. Kare 29. Jane |
| 3. Maci Morris | 613 | 30. Tedr |
| 4. Jennifer O'Neill | 564 | 30. Teur 31. Kim |
| 5. Stacey Reed | 548 | 32. Debt |
| 5. Stacey Reed | 540 | 33. Laura |
| 3-PT FG % (MIN. 200 AT | т) | Janee |
| | 41.1 | 35. Sand |
| 2. Kristi Cushenberry | 39.7 | 55. 50110 |
| 3. Sara Potts | 37.7 | |
| 4. RHYNE HOWARD | 37.2 | |
| 5. Keyla Snowden | 36.9 | |
| | | |
| STEALS PER GAME (MIN. | 75) | |
| 1. Stacey Reed | 2.710 | |
| 2. Leslie Nichols | 2.504 | |
| 3. Rita Adams | 2.427 | |
| 4. RHYNE HOWARD | 2.381 | |
| 5. Victoria Dunlap | 2.310 | |
| 6. A'dia Mathies | 2.286 | |
| 7. Patty Jo Hedges | 2.266 | |
| - | | |

DOUBLE-DOUBLES

| 1. Valerie Still | 66 |
|------------------------------------|----|
| 2. Leslie Nichols | 33 |
| Evelyn Akhator | 31 |
| Victoria Dunlap | 31 |

- 5. RHYNE HOWARD 25
- 6. Jocelyn Mills
- 7. Kim Denkins 20 Samarie Walker 20

22

| 1,000 POINT CLUB |
|-------------------------------|
| 1. Valerie Still, 2,763 |
| 2. RHYNE HOWARD, 2,088 |
| 3. A'dia Mathies, 2,014 |
| 4. Victoria Dunlap, 1,846 |
| 5. Leslie Nichols, 1,797 |
| 6. Makayla Epps, 1,790 |
| 7. Maci Morris, 1,692 |
| 8. Samantha Mahoney, 1,601 |
| 9. Pam Browning, 1,598 |
| 10. Sara Potts, 1,563 |
| 11. Sarah Elliott, 1,502 |
| 12. Elisabeth Lukschu, 1,488 |
| 13. Selia "SeSe" Helm, 1,487 |
| 14. Stacey Reed, 1,482 |
| 15. Jennifer O'Neill, 1,449 |
| 16. Tiffany Wait, 1,445 |
| 17. Jodie Whitaker, 1,433 |
| 18. Taylor Murray, 1,359 |
| 19. Kristi Cushenberry, 1,358 |
| 20. Belitta Croley, 1,339 |
| 21. Bria Goss, 1,318 |
| 22. Stacy McIntyre, 1,215 |
| 23. Maria Donhoff, 1,187 |
| 24. LaTonya McDole, 1,180 |
| 25. Lea Wise, 1,179 |
| 26. Patty Jo Hedges, 1,176 |
| 27. Jocelyn Mills, 1,170 |
| 28. Karen Mosley, 1,135 |
| 29. Janet Timperman, 1,080 |
| 30. Tedra Eberhart, 1,071 |
| 31. Kim Denkins, 1,057 |
| 32. Debbie Miller, 1,031 |
| 33. Laura Meadows, 1,024 |
| Janee Thompson, 1,024 |

dy Harding, 1,023



KENTUCKY.



WHEN WAS THE LAST TIME ...

SCORING

- A player scored 40+ points: 43, Rhyne Howard, at Alabama, 1-9-20 A player scored 30+ points: 30, Rhyne Howard vs. Georgia, 1-6-22
- A player scored 25+ points: 25, Rhyne Howard at Vanderbilt, 1-27-22
- A player scored 20+ points: 23, Dre'una Edwards vs. Miss. State, 2-15-22
- Player came off the bench to score 20 or more points: 23, Dre'una Edwards vs. Miss. State, 2-15-22
- Two players score 20 or more points in a game: 23, Rhyne Howard; 21, Jada Walker at LSU, 1-30-22
- Three players had 20 or more points in a game: vs. Morehead St., 11-18-15 (28, Alexis Jennings; 22, Janee Thompson; 21 Makayla Epps) Two players score 30 points or more in a game: n/a
- A player record five or more consecutive 20-plus point games: 8 by Rhyne Howard (20 at Arkansas, 2-9-20; 26 vs. MSU, 2-16-20; 21 at Ole Miss, 2-20-20; 24 vs. SC, 2-23-20; 25 vs. UGA, 2-27-20; 26 at VU, 3-1-20; 24 vs. Tennessee, 3-6-20; 26 vs. Miss. St., 3-7-20)
- A player record four or more consecutive 20-plus point games: 4 by Rhyne Howard (24 vs. Ole Miss, 1-23-22; 29 at Auburn, 1-25-22; 25 at Vanderbilt, 1-27-22; 23 at LSU, 1-30-22)
- A player record three or more consecutive 20-plus point games: 4 by Rhyne Howard (24 vs. Ole Miss, 1-23-22; 29 at Auburn, 1-25-22; 25 at Vanderbilt, 1-27-22; 23 at LSU, 1-30-22)
- A player record back-to-back 20-plus point games: 4 by Rhyne Howard (24 vs. Ole Miss, 1-23-22; 29 at Auburn, 1-25-22; 25 at Vanderbilt, 1-27-22; 23 at LSU, 1-30-22)
- A player record four or more consecutive 25-plus point games: 5 by Rhyne Howard (26 vs. UofL, 12-15-19; 29 at Cal, 12-21-19; 28 at South Carolina, 1-2-20; 37 vs. Tennessee, 1-5-20; 43 at Alabama, 1-9-20)
- A player record back-to-back 30-plus point games: Rhyne Howard 37 vs. Tennessee, 1-5-20; 43 at Alabama, 1-9-20
- A player score 20+ points in the 1st half: 20, Dre'una Edwards vs. UNA, 11-11-21
- A player score 20+ points in the 2nd half and OT: 22, Rhyne Howard vs. Georgia, 1-6-22
- A player hit a last-second shot to win the game: Rhyne Howard at Cal, 12-21-19 (hit the game-winning basket with 3.2 remaining in the contest to put Kentucky up 63-61)
- A freshman score 25 points or more: 25, Rhyne Howard vs. Missouri, 3-8-19

All five starters in double figures: vs. Oklahoma, 3-21-16 No player scored in double figures: vs. LSU, 1-16-03

DOUBLE-DOUBLES

- A player record a double-double: Rhyne Howard (16pts/11rebs) and Dre'una Edwards (23pts/10rebs) vs. Miss. State, 2-15-22
- 10-20 Game: Evelyn Akhator (14pts/23rebs), vs. Ohio State, 3-19-17
- 20-20 Game: Valerie Still (42 pts/20 rbs) vs. Charleston, 12-19-82
- 20-10 Game: Dre'una Edwards (23pts/10rebs) vs. Miss. State, 2-15-22
- **30-10 Game:** Rhyne Howard (33 pts/10 rbs) at Miss. St., 1-3-21

More than one player with a double-double in the same game: Rhyne Howard (16pts/11rebs) and Dre'una Edwards

- (23pts/10rebs) vs. Miss. State, 2-15-22 Three players with a double-double in the same game: Alexis
- Jennings (28pts/13rebs), Evelyn Akhator (12pts, 16rebs), Makayla Epps (21pts, 11rebs,12asts) vs. Morehead State, 11-18-15
- A player record back-to-back double-doubles: Rhyne Howard (25pts/10rebs) at Vanderbilt, 1-27-22; (23pts/12rebs) at LSU, 1-30-22; (19pts/10rebs) vs. TAMU, 2-6-22
- More than one player record back-to-back double-doubles: Victoria Dunlap (11 pts/12 rbs) and Eleia Roddy (13 pts/10 rbs) vs. NCAT, 1-1-09; Victoria Dunlap (20 pts/15 rbs) and Eleia Roddy (11 pts/10 rbs) vs. Miami (Ohio), 1-3-09

- Double-Double in Points and Rebs: Rhyne Howard (16pts/11rebs) and Dre'una Edwards (23pts/10rebs) vs. Miss. State, 2-15-22
- Double-Double in Points and Assists: Rhyne Howard (22pts/10rebs/10asts), vs. Winthrop, 11-21-21
- Double-Double in Points and Blocks: n/a
- Double-Double in Points and Steals: Chasity Patterson (17pts/10stls) vs. Wofford, 12-19-30
- A player record four or more consecutive double-doubles: 5 by Dre'una Edwards (11pts/12rebs) vs. SC Upstate, 12-19-21; (14pts/14rebs) vs. UofL, 12-12-21, (17pts/11rebs) vs. Merrimack, 12-5-21, (19pts/10rebs) vs. WVU, 12-1-21, (122pts/11rebs) vs. La Salle, 11-27-21
- A player record five or more consecutive double-doubles: 5 by Dre'una Edwards (11pts/12rebs) vs. SC Upstate, 12-19-21; (14pts/14rebs) vs. UofL, 12-12-21, (17pts/11rebs) vs. Merrimack, 12-5-21, (19pts/10rebs) vs. WVU, 12-1-21, (122pts/11rebs) vs. La Salle, 11-27-21
- A player record a triple-double in a game: (3rd in school history) Rhyne Howard, vs. Winthrop, (22pts, 10ast, 10 rebs) 11-21-21
- A player record a perfect game (at least five FGs made): Makayla Epps vs. Middle Tennessee, 12-12-14 (6-of-6 FGs)
- **5 or more players score in double figures:** 5 at Ole Miss (2-20-20) -Howard (21), Green (10), Patterson (15), Haines (15), Roper (10)
- 6 or more players score in double figures: 6 vs. WCU (12-18-18) Wyatt (16), Morris (13), Howard (18), Murray (11), Paschal (11), Roper (12)
- 7 or more players score in double figures: 8 vs. Lipscomb (11-21-13) - Stallworth (14), Walker (10), Thompson (16), Goss (18), Evans (12), O'Neill (11), Pinkett (15), Harper (12)

FIELD GOALS

Made 12 FG in a game: 12, Rhyne Howard vs. Georgia, 1-6-22 Made 13 FG in a game: 13, Rhyne Howard vs. Georgia, 3-5-21 Made 14 FG in a game: 14, Rhyne Howard at Alabama, 1-9-20 Made 15 FG in a game: 18, Makayla Epps vs. Mississippi State, 1-12-15 Made 16 FG in a game: 18, Makayla Epps vs. Mississippi State, 1-12-15 Made 17 FG in a game: 18, Makayla Epps vs. Mississippi State, 1-12-15 Made 18 FG in a game: 18, Makayla Epps vs. Mississippi State, 1-12-15

FIELD GOALS ATTEMPTED

Attempted 29 FG in a game: 30, Makayla Epps vs. Miss. State, 1-12-15 Attempted 28 FG in a game: 30, Makayla Epps vs. Miss. State, 1-12-15 Attempted 27 FG in a game: 27, Rhyne Howard vs. Tennessee, 1-5-20 Attempted 26 FG in a game: 26, Rhyne Howard at Ole Miss, 2-4-21 Attempted 25 FG in a game: 25, Rhyne Howard vs. Ole Miss, 2-28-21 Attempted 24 FG in a game: 24, Rhyne Howard vs. Ole Miss, 2-28-21 Attempted 23 FG in a game: 23, Rhyne Howard vs. Ole Miss, 1-23-22 Attempted 22 FG in a game: 23, Rhyne Howard vs. Ole Miss, 1-23-22 Attempted 21 FG in a game: 21, Rhyne Howard at Auburn, 1-25-22 Attempted 20 FG in a game: 21, Rhyne Howard at Auburn, 1-25-22

THREE-POINTERS

A player with 5 in a game: 5, Rhyne Howard at Auburn, 1-25-22 A player with 6 in a game: *7, Rhyne Howard at Alabama, 1-9-20 A player with 7 in a game: *7, Rhyne Howard at Alabama, 1-9-20 Attempted 10 or more in a game: 12, Rhyne Howard at Auburn, 1-25-22 Made 7+ in back-to-back games: *7, Rhyne Howard at Alabama, 1-9-20

FREE THROWS

Made 10 FT in a game: 10, Rhyne Howard at Ole Miss, 2-4-21 Made 11 FT in a game: 12, Chasity Patterson vs. Murray St., 11-25-20 Made 12+ FT in a game: 12, Chasity Patterson vs. Murray St., 11-25-20 Attempted 10 FT in a game: 10, Treasure Hunt vs. DePaul, 12-9-21 Attempted 11 FT in a game: 11, Rhyne Howard vs. Ole Miss, 2-28-21

KENTUCKY



WHEN WAS THE LAST TIME ...

Attempted 12 FT in a game: 14, Rhyne Howard at Ole Miss, 2-4-21 Attempted 15+ FTs in a game: 15, Makayla Epps vs. Miami,11-11-16 Hit 100% (10+ attempts): Jaida Roper, 02-27-20 (11-11) vs. Georgia

REBOUNDS

A player with 10+ rebounds: 11, Rhyne Howard vs. Miss. State, 2-15-22 A player with 11+ rebounds: 11, Rhyne Howard vs. Miss. State, 2-15-22 A player with 12+ rebounds: 12, Rhyne Howard at Vanderbilt 1-30-22 A player with 13+ rebounds: 16, Rhyne Howard vs. Ole Miss, 2-28-21 A player with 15+ rebounds: 16, Rhyne Howard vs. Ole Miss, 2-28-21 A player with 15+ rebounds: 16, Rhyne Howard vs. Ole Miss, 2-28-21 A player with 15+ rebounds: 16, Rhyne Howard vs. Ole Miss, 2-28-21 A player with 16+ rebounds: 16, Rhyne Howard vs. Ole Miss, 2-28-21 A player with 16+ rebounds: 23, Evelyn Akhator vs. Ohio St., 3-19-17 A player with 18+ rebounds: 23, Evelyn Akhator vs. Ohio St., 3-19-17 A player with 19+ rebounds: 23, Evelyn Akhator vs. Ohio St., 3-19-17 A player with 20+ rebounds: 23, Evelyn Akhator vs. Ohio St., 3-19-17 A player with 21+ rebounds: 23, Evelyn Akhator vs. Ohio St., 3-19-17 A player with 25+ rebounds: 23, Evelyn Akhator vs. Ohio St., 3-19-17 A player with back-to-back games with 15+ rebounds: Evelyn Akhator 15 reba th (145 47) (145 47) (145 47)

15 rebs at Alabama (1-12-17); 16 rebs vs. Georgia (1-15-17) **10+ Rebs in 3 consecutive games:** 3, Rhyne Howard (Jan. 27-Feb. 6)

10+ Rebs in four consecutive games: 5, Dre'una Edwards (11-27 - Present)
10+ Rebs in five consecutive games: 5, Dre'una Edwards (11-27 - Present)
10+ Rebs in six consecutive games: 7, Eleia Roddy (2008)

Two players grab 10+ rebounds in a game: 11, Rhyne Howard and 10, Dre'una Edwards vs. Miss. State, 2-15-22

Three players grab 10+ rebounds in a game: 16, Akhator; 13, Jennings; 11, Epps vs. Morehead State, 11-18-15

ASSISTS

- A player with 8+ assists in a game: 8, Jazmine Massengill, vs. Merrimack, 12-5-21
- A player with 9+ assists in a game: 9, Jazmine Massengill, vs. WVU, 12-1-21
- A player with 10+ assists in a game: 10, Rhyne Howard, vs. Winthrop, 11-21-21
- A player with 11+ assists in a game: 11, Taylor Murray vs. UF, 2-19-17
- A player with 12+ assists in a game: 12, Makayla Epps vs. Morehead State, 11-18-15

BLOCKS

A player with 5 or more blocks in a game: 6, Nyah Leveretter at Vanderbilt, 1-27-22

A player with 6 or more blocks in a game: 6, Nyah Leveretter at Vanderbilt, 1-27-22

A player with 7 or more blocks in a game: *7, DeNesha Stallworth vs. Texas A&M, 2-18-13

STEALS

A player with 5 steals in a game: 5, Dre'una Edwards vs. TAMU, 2-6-22 A player with 6 steals in a game: 6, Rhyne Howard vs. SC Upstate, 12-19-21 A player with 7 steals in a game: 7, Rhyne Howard vs. Tennessee, 2-11-21 A player with 8 steals in a game: 10, Chasity Patterson vs. Wofford, 12-19-20 A player with 9 steals in a game: 10, Chasity Patterson vs. Wofford, 12-19-20 A player with 10 steals in a game: 10, Chasity Patterson vs. Wofford, 12-19-20 A player with 10 steals in a game: 10, Chasity Patterson vs. Wofford, 12-19-20 A player with 11 or more steals in a game: *11, Leslie Nichols vs. Louisville, 2-14-86

MINUTES

Played every minute of a game: 40 Rhyne Howard at UofL, 12-12-21
Played over 40 minutes: 44, Rhyne Howard vs. TAMU, 2-6-22
Played over 45 minutes: 45, Makayla Epps & Makenzie Cann at Louisville, 12-4-16 Played over 50 minutes: 51, Kastine Evans vs. Baylor - 40T, 12-6-13

FOULS

Four or more UK players foul out in a game: Jennifer Humphrey, Sarah Elliott, Chanté Bowman, Brittany Edelen vs. Louisville, 12-3-06

THE LAST TIME KENTUCKY...

Won a game by 20 or more pts: +23 (67-44) vs. SC Upstate, 12-19-21 Won an SEC game by 20 or more pts: +21 (86-65) vs. Tennessee, 3-6-20 Won a game by 30 or more pts: +34 (90-56) vs. Merrimack, 12-5-21 Won an SEC game by 30 or more pts: +42 (94-52) at Ole Miss, 2-20-20 Won a game by 40 or more pts: +45 (92-47) vs. Winthrop, 11-21-21 Won an SEC game by 40 or more points: +42 (94-52) at Ole Miss, 2-20-20 Won a game by 50 or more pts: +61 (98-37) vs. Wofford, 12/19/20 Won an SEC game by 50 or more pts: +53 (100-47) vs. Miss. St., 1-17-13 Won a game by 60 or more pts: +61 (98-37) vs. Wofford, 12/19/20 Won a game by 60 or more pts: +61 (98-37) vs. Wofford, 12/19/20 Won a game by 70 or more pts: +75 (100-25) vs. Jacksonville St.,11-15-11 Scored 100 pts or more in a game: 100 vs. Evansville, 12-5-17 Scored 100 pts or more in an SEC game: 108 vs. Ole Miss, 2-13-14 Scored 90 points or more in a game: 90 vs. Merrimack, 12-5-21

11-10-13; 103 vs. Georgia Southern, 11-13-13; 96 vs. Central Michigan, 11-17-13

Scored 90 points or more in four straight games: 4 - 96 vs. Wagner, 11-10-13; 103 vs. Georgia Southern, 11-13-13; 96 vs. Central Michigan, 11-17-13, 116 vs. Lipscomb 11-12-13

Scored 80 points or more in a game: 81 vs. Miss. State, 2-15-22 Scored 50 points or more in the first half: 50 vs. Winthrop, 11-21-21 Scored 50 points or more in the second half: 63 vs. UNA, 11-11-21 Scored 60 points or more in first half: 60 vs. Grambling, 12-29-13 Scored 60 points or more in second half: 63 vs. UNA, 11-11-21 Lost a game by 20 or more points: -25 (77-52) vs. Florida, 1-20-22 Lost a game by 30 or more points: -30 (93-63) vs. South Carolina, 3-5-16 Lost a game by 40 or more points: -44 (39-83) vs. Tennessee, 1-27-2001 Lost an SEC game by 40 or more pts: -44 (39-83) vs. Tennessee, 1-27-01 Lost a game by 50 or more points: -72 (38-110) vs. Tennessee, 1-21-01 Lost a game by 60 or more points: -72 (38-110) vs. Tennessee, 1-21-01 Lost a game by 70 or more points: -72 (38-110) vs. Tennessee, 1-21-01 Allowed 100 points: 103 by Arkansas, 2-3-20 Allowed 90 or more points: 94 by DePaul, 12-9-21 Scored fewer than 50 points: 50 vs. S. Carolina, 2-10-22 Scored fewer than 40 points: 36 vs. LSU, 12-18-2005 Scored fewer than 25 points in a half: 17 (1st) vs. S. Carolina, 2-10-22 Scored fewer than 20 points in a half: 17 (1st) vs. S. Carolina, 2-10-22 Held opponent to 50 points or fewer: 44 vs. SC Upstate, 12-19-21 Held opponent to 40 points or fewer: 44 vs. SC Upstate, 12-19-21 Held opponent to 30 points or fewer: 24 by Jackson St., 11-29-15 Held opponent to 20 pts or fewer in the 1st half: 18 vs. Missouri, 1-31-21 Held opponent to 20 pts or fewer in the 2nd half: 16 vs. Presby., 11-9-21 Held SEC opp. to 20 pts or fewer in the 1st half: 18 vs. Missouri, 1-31-21 Held an opponent to 10 points or fewer in the first half: *9 by

Charleston Southern, 12-10-04

Held an opponent to 10 points or fewer in the second half: *7 by Jackson St., 11-29-15

Won a game after trailing at the half: Miss. State, 2-15-22 (47-41) Won a game after trailing 10+ at the half: Indiana, 12-6-20 (36-23) Won an SEC game after trailing at the half: Miss. State, 2-15-22 (47-41) Won after trailing at the half at home: Miss. State, 2-15-22 (47-41) Won after trailing at the half on the road: at K-State, 12-3-20 (27-25) Scored 100 or more points and lost: n/a

Scored 80 points or more and lost: vs. DePaul, 12-9-21 (94-85) Scored 50 points or fewer and won: 50 at Virginia, 11-16-19 Game decided by one point: vs. Louisville, 12-15-19 (L, 67-66)

KENTUCKY. women's basketball



WHEN WAS THE LAST TIME ...

Game decided by two points: at Cal, 12-21-19 (63-61) Game decided by three points: at Virginia, 11-16-19 (50-47) Shot 50 percent or better vs. non-conference opponent: 53.7% (36of-64) vs. Merrimack, 12-5-21 Shot 50% or better vs. SEC opponent: 50.0% (27-of-54) at LSU, 1-30-22 Shot 50 percent or better in consecutive games: 50.9% (29-57), vs. WVU, 12-1-21; 53.7% (36-67), vs. Merrimack, 12-5-21 Shot 55 percent or better: 56.7 vs. Austin Peay, 12-1-19 Shot 60 percent or better: 64.7 vs. Alabama, 1-25-18 Shot 70 percent or higher in a half: 71.4 (1st half) vs. Middle Tenn., 12-15-18 Shot 60 percent or higher from 3: 60.0 vs. Middle Tenn., 12-15-18 Shot 30 percent or lower: 27.3 vs. Florida, (18-of-66), 1-20-22 Shot 20 percent or lower: 20.0 vs. Georgia, (12-of-60), 3-02-07 Shot 15% or lower in a half: 13.6 (1st half) vs. USC (3-of-22), 3-2-08 Held an opponent to lower than 30 percent: 29.2% (19-of-65) by La Salle, 11-27-21 Held an opponent to lower than 20 percent: 15.6% (7-of-45) by Jackson State, 11-29-15 Held an opponent to lower than 15 percent in a half: 8.5% (1st half) vs. Wofford, 12-19-20 Opponent shot 50 percent or better: 51.3% by DePaul (39-76), 12-9-21 Opponent shot 60 percent or better: 61.0% by SC (36-of-59), 1-2-20 Opponent shot 50 percent or better in consecutive games: Two straight - Florida, 58.0% (29-of-50), 1-31-16; South Carolina, 52.0% (26-of-50), 2-4-16 Did not hit a 3-pointer: vs. DePaul, 12-9-21 (0-of-14) Held opponent without a 3-pointer: South Carolina, 12-23-20 (0-of-5) Held consecutive opponents without a 3-pointer: Delaware State, 11-10-12 (0-of-0) and Baylor, 11-13-12 (0-3) Opponent hit 10 or more 3-pointers: 11 by Miss. State, 2-15-22 Hit 10 or more 3-pointers: 11 vs. WVU, 12-1-21 Hit 11 or more 3-pointers: 11 vs. WVU, 12-1-21 Hit 12 or more 3-pointers: 14 at Miss. State, 1-3-21 Hit 13 or more 3-pointers: 14 at Miss. State, 1-3-21 Hit 16 or more 3-pointers: *16 at Alabama, 1-9-20 Hit 10+ 3s in three straight games: *Four straight - Charlotte 10 (12/04), Samford 11 (12/08), Winthrop 13 (12/11), UofL (12/15) Pulled down 60 or more rebounds: *67 vs. Morehead State, 11-18-15 Pulled down 65 or more rebounds: *67 vs. Morehead State, 11-18-15 Had 20 or more Reb. than Opp: 23 vs. UNA, 11-11-21 (50-27) Had 30 or more assists in a game: 30 vs. Merrimack, 12-5-21 Had 20 or more assists in a game: 23 vs. Miss. State, 2-15-22 Had 20 or more assists in three straight games: 4 - 32 vs. Morehead St.,11-18-15; 24 vs. Colorado 11-22-15; 26 vs. Eastern Michigan 11-25-15; 22 vs. Jackson State 11-29-15 Had 20 or more assists in four straight games: 32 vs. Morehead St., 11-18-15; 24 vs. Colorado 11-22-15; 26 vs. Eastern Michigan 11-25-15; 22 vs. Jackson State 11-29-15 Had 20 or more assists in five straight games: 26 vs. Louisville (2/23/82); 25 vs. Alabama (2/26/82); 29 vs. LSU (2/27/82), 27 vs. Tennessee (2/28/82) and 24 vs. Illinois (3/14/82) Had 19 or more blocks in a game: *19 vs. North Carolina A&T, 12-6-05 Had 10 or more blocks in a game: 10 vs. WVU, 12-1-21 Opponent had 10 or more blocks in a game: 10 vs. S.Carolina, 1-10-21 Had 15 or more steals in a game: 16 vs. Winthrop, 11-21-21 Had 20 or more steals in a game: 23 vs. Alabama State, 11-7-18 Had 25 or more steals in a game: *28 vs. West Virginia, 12-12-93 Opponent had 15 or more steals in a game: 17 by LSU, 1-17-19 Forced 30 or more turnovers in a game: 33 vs. Wofford, 12-19-20 Forced 30 or more turnovers in an SEC game: 31 vs. Tennessee, 3-3-13 Forced 40 or more turnovers in a game: 43 vs. Alabama State, 11-7-18

Committed 30 or more turnovers in a game: 30 at Florida, 1-31-16 Committed 30 or more turnovers and won: 34 vs. Green Bay, 3-19-12 Committed five turnovers or fewer: 5 vs. NC State, 3-25-19 Committed 10 turnovers or fewer in a non-con game: 10 vs. Wofford,

12-19-20 Committed 10 turnovers or fewer in an SEC game: 9 at Florida, 2-15-21

Opponent committed fewer than 10 turnovers: 8 by LSU, 1-30-22 Attempted 40 FT: 42 vs. Tennessee St., 3-20-15

Attempted fewer than five FT: 4 vs. South Carolina, 1-13-11

Made 30 FT: 31 vs. Tennessee St., 3-20-15

Made 40 FT: 49* vs. Baylor, 12-6-13

- Hit 100 percent from the free-throw line (min. 10 made): *12-of-12 vs. Missouri, 1-13-13
- Won an overtime game: at Miss. State, 1-3-21, (92-86) (A) 1OT Lost an overtime game: vs. Missouri, 3-8-19 (70-68) (N) 1OT Played a double-overtime game: vs. Miss. State, 2-12-15 (92-90) (H)

Played a triple-overtime game: vs. Baylor, 12-6-13 (133-130) (N) 40T

Played a quadruple-overtime game: vs. Baylor, 12-6-13 (133-130) (N) 4OT

- Started three freshmen in a game: (Evans, Conwright, Drake) vs. UTC, 12-11-10
- Started four freshmen in a game: (Mendeng, Helm, Hawthorne, Stoglin) vs. Tennessee, 1-27-2001
- Defeated a Top-5 opponent: 2-23-17 #22/rv UK 78 #3/2 vs. Miss. State 75 (OT) (H)
- Defeated a Top-10 opponent: 12-31-20 #13/11 UK 75 vs. #10/10 Arkansas 64 (H)
- Defeated a Top-25 opponent: 1-6-22- #21/20 UK 84 vs. #15/14 Georgia 76 (H)
- Defeated a Top-25 non-conference opponent at home: 1-6-22 -#21/20 UK 84 - vs. #15/14 Georgia 76 (H)

Defeated a Top-25 non-conference opponent on the road: 11-15-15 -#17/18 UK 68 - #15/15 Arizona State 64 (A)

- Defeated a Top-25 opponent at a neutral site: 11-22-18 #rv UK 85 -#17 vs. USF 63 (N) - 2018 Paradise Jam
- Defeated a Top-10 SEC opponent at home: 2-11-21 #20/18 UK 71 vs. #16/19 Tennessee 64 (H)
- **Defeated a Top-25 SEC opponent at home:** 1-6-22- #21/20 UK 84 vs. #15/14 Georgia 76 (H)
- Defeated a Top-25 opponent on the road: 2-25-21- #19/17 UK 62 vs. #17/18 Georgia 58 (A)
- Defeated a Top-25 SEC opponent on the road: 1-3-21- #13/11 UK 92 vs. #12/13 Mississippi State 86 (A)
- Defeated a Top-10 opponent on the road: 12-7-14 UK 77 #7/7 Louisville 68 (A)
- Defeated a Top-10 SEC opponent on the road: 2-16-14 UK 75 #8/8 Tennessee 71 (A)
- Was defeated by an unranked opp. (while ranked) at home: vs. Ole Miss (63-54), 1-23-22 (#23/22)
- Was defeated by an unranked opp. (while ranked) on the road: at Ole Miss (60-72), 2-4-21 (#15/14)
- Was defeated by an unranked opp. (while ranked) at a neutral site: vs. lowa (86-72), 3-23-21 (#18/19)

* Denotes a school record



TOP-10 HOME GAMES ATTENDANCES INCLUDES RUPP ARENA)

| | | LUDES KUPP AKEI | |
|-----|--------|-----------------|----------|
| 1. | 23,705 | Duke ! | 12/22/13 |
| 2. | 22,075 | Baylor ! | 11/17/14 |
| 3. | 18,488 | DePaul ! | 12/07/12 |
| 4. | 17,150 | Duke ! | 12/20/15 |
| 5. | 14,508 | Duke ! | 12/08/11 |
| 6. | 14,425 | Louisville ! | 12/10/15 |
| 7. | 13,689 | Tennessee ! | 01/26/06 |
| 8. | 10,622 | Old Dominion | 02/05/83 |
| 9. | 10,390 | Rutgers ! | 01/12/80 |
| 10. | 10,192 | Louisville ! | 12/28/06 |

TOP-10 MEMORIAL

| | LULI | ES | |
|-----|--|---|--|
| 1. | 10,622 | Old Dominion | 02/06/83 |
| 2. | 8,429 | Tennessee | 01/29/04 |
| 3. | 8,223 | Auburn | 02/18/83 |
| 4. | 8,200 | Tennessee | 02/09/83 |
| 5. | 8,130 | Tennessee | 01/23/00 |
| 6. | 7,965 | Tennessee | 03/03/13 |
| 7. | 7,963 | Louisville | 12/11/13 |
| 8. | 7,961 | Tennessee | 01/12/12 |
| 9. | 7,951 | Louisville | 12/04/11 |
| 10. | 7,888 | Florida | 01/22/12 |
| | 2. 3. 4. 5. 6. 7. 8. 9. | 1. 10,622 2. 8,429 3. 8,223 4. 8,200 5. 8,130 6. 7,965 7. 7,963 8. 7,961 9. 7,951 | 2. 8,429 Tennessee 3. 8,223 Auburn 4. 8,200 Tennessee 5. 8,130 Tennessee 6. 7,965 Tennessee 7. 7,963 Louisville 8. 7,961 Tennessee 9. 7,951 Louisville |

HOME COURT WINNING STREAKS (INCLUDES RUPP ARENA)

| Games | Began | Ended |
|-------|--|--|
| 34 | Feb. 13, 2011 | Feb. 3, 2013 |
| 30 | Feb. 12, 1980 | Jan. 31, 1982 |
| 25 | March 19, 2009 | Jan. 9, 2010 |
| 19 | Feb. 23, 1982 | Feb. 9, 1983 |
| 14 | Jan. 31, 1990 | Jan. 27, 1991 |
| 13 | Jan. 30, 1984 | Jan. 13, 1985 |
| 13 | March 2, 2014 | Jan. 29, 2015 |
| 11 | Feb. 7, 1987 | Jan. 7, 1988 |
| 11 | Feb. 10, 1979 | Feb. 2, 1980 |
|). 10 | Nov. 19, 2004 | Jan. 27, 2005 |
| | 34 30 25 19 14 13 13 11 11 | 34 Feb. 13, 2011 30 Feb. 12, 1980 25 March 19, 2009 19 Feb. 23, 1982 14 Jan. 31, 1990 13 Jan. 30, 1984 13 March 2, 2014 11 Feb. 7, 1987 11 Feb. 10, 1979 |

KENTUCKY ATTENDANCE AVERAGES LAST 15 YEARS

| | | - LAJ 15 1 | |
|------------|----------|-----------------|---------|
| Year | Total | (Games) Rank | Avg. PG |
| 2003-04 | 72,533 | (14 games) 16th | 5,182 |
| 2004-05 | 90,663 | (19 games) 20th | 4,772 |
| 2005-06 | 77,411 | (15 games) 20th | 5,161 |
| 2006-07 | 87,943 | (15 games) 13th | 5,863 |
| 2007-08 | 85,769 | (18 games) 23rd | 4,756 |
| 2008-09 | 75,194 | (17 games) 21st | 4,423 |
| 2009-10 | 95,615 | (17 games) 14th | 5,624 |
| 2010-11 | 95,453 | (15 games) 11th | 6,364 |
| 2011-12 | 113,068 | (18 games) 13th | 6,282 |
| 2012-13 | 104,447 | (17 games) 11th | 6,144 |
| 2013-14 | 121,089* | (18 games) 9th | 6,727* |
| 2014-15 | 108,436 | (17 games) 8th | 6,379 |
| 2015-16 | 116,164 | (18 games) 8th | 6,454 |
| 2016-17 | 104,252 | (20 games) 14th | 5,213 |
| 2017-18 | 82,984 | (16 games) 15th | 5,187 |
| 2018-19 | 85,807 | (18 games) 18th | 4,767 |
| 2019-20 | 80,853 | (17 games) 19th | 4,756 |
| * - SCHOOL | RECORD | | |
| | | | |



Memorial Coliseum (8,000)

- The Coliseum covers an entire city block and has as much space as a seven-story office building. It currently has a capacity of 8,000.
- The Coliseum was built in 1950 and serves as a memorial to every Kentuckian who lost their life serving their country.
- A massive new LED video board spanning approximately 1,800 square feet with dimensions of 30 feet by 60 feet was installed in Memorial Coliseum in 2018.
- Wildcat fans are passionate about their basketball, that's why UK has ranked in the nation's top 20 and in the SEC's top four in attendance 11 straight years.
- UK averaged 5,186 fans per game in 2017-18 which ranked 15th nationally.
- UK drew 116,164 fans for its home games in 2015-16 the second-highest total attendance in school history.



Rupp Arena (23,500)

- Rupp Arena is entering its 45th season.
- An awesome structure in sight and scope, the arena is divided into two seating areas. The lower level features 10,000 cushioned theater seats while the upper arena has new chairback seats on the sidelines. The latter can be visually isolated to provide more natural setting for small shows.
- The Wildcats command an exclusive and updated state-of-the-art locker room, while other amenities include six team-size dressing rooms and eight smaller units.
- In 2013-14, UK set the new single-game attendance record when 23,706 fans saw UK face No. 2 Duke in Rupp Arena on Dec. 22, 2013. The attendance marked the largest crowd ever to see a college women's hoops game in the Commonwealth the previous mark was 22,152 for the first Kentucky-Louisville game played in the KFC Yum! Center on Dec. 5, 2010.
- In 2015-16, Kentucky packed 17,150 fans in Rupp Arena on Dec. 20 against Duke, which was the fourth-largest home crowd in program history. On Dec. 10, the Wildcats had 14,425 fans at the historic arena, which was the sixth-largest home crowd in school history.



т Ш. WOMEN'S BASKETBALL



MISCELLANEOUS AND SPECIALTY STATS

2 4

| | | MISC |
|--------------------------------------|----------|---------------------------------------|
| LEADING SCORER | | Olivia Owens |
| Rhyne Howard | 14 | Nyah Leveretter |
| Dre'una Edwards | 6 | Treasure Hunt |
| Robyn Benton | 2 | Emma King Dre'una Edwards |
| LEADING REBOUNDER | | Die una Luwarus |
| Rhyne Howard | 12 | FIRST TO SCORE |
| Dre'una Edwards | 7 | Rhyne Howard |
| Treasure Hunt | 4 | Jada Walker |
| Robyn Benton | 1 | Treasure Hunt |
| Olivia Owens | 1 | Jazmine Masseng Dre'una Edwards |
| LEADER IN ASSISTS | | Olivia Owens |
| Jazmine Massengill | 11 | Nyah Leveretter |
| Rhyne Howard | 10 | |
| Dre'una Edwards | 3 | JUMP BALLS CO |
| Jada Walker | 3 | Kentucky Olivia Owens |
| CHARGES DRAWN | | Dre'una Edwai |
| Kentucky | 19 | Opponent |
| Rhyne Howard | 6 | |
| Emma King | 8 | RUNS OF 10 OR |
| Jada Walker | 2 | Kentucky |
| Robyn Benton Jazmine Massengill | 1 1 | Opponent |
| Olivia Owens | 1 | LARGEST HALFT |
| Opponent | 25 | vs. Winthrop |
| | | |
| 10-SEC. BACKCOURT VIOLATION | | LARGEST HALFT |
| Kentucky | 9 1 | vs. Texas A&M |
| Opponent | 1 | LARGEST HALFT |
| 5-SEC. OUT-OF-BOUNDS CALLS F | ORCED | at South Carolina |
| Kentucky | 2 | |
| Opponent | 0 | LARGEST HALFT |
| | | vs. Florida |
| SHOT CLOCK VIOLATIONS FO Kentucky | <u>9</u> | LARGEST UK LE |
| Opponent | 9 | vs. Winthrop |
| | | |
| 20-POINT SCORING GAMES | | LARGEST UK WI |
| Rhyne Howard | 13 | vs. Winthrop |
| Dre'una Edwards Robyn Benton | 6 1 | LARGEST UK WI |
| Jada Walker | 1 | at Auburn |
| | | |
| 30-POINT SCORING GAMES | | LARGEST UK DE |
| Rhyne Howard | 1 | at Tennessee |
| 40-POINT SCORING GAMES | | LARGEST UK DE |
| n/a | | at Tennessee |
| | | |
| DOUBLE-FIGURE SCORING G | | LARGEST UK LO |
| Rhyne Howard | 19 | at Tennessee |
| Dre'una Edwards Jada Walker | 14 12 | LARGEST UK LO |
| Robyn Benton | 9 | at Tennessee |
| Jazmine Massengill | 7 | |
| Treasure Hunt | 5 | MOST CONSECU |
| Emma King | 1 | vs. Presbyterian |
| DOUBLE-FIGURE REBOUND | CAMES | MOST CONSECU |
| Dre'una Edwards | 7 | vs. Mississippi Sta |
| Rhyne Howard | 8 | · · · · · · · · · · · · · · · · · · · |
| Treasure Hunt | 1 | MOST CONSECU |
| | | Mississippi State |
| 20-PLUS REBOUNDING GAM n/a | ES | MOST CONSECU |
| iiya | | Mississippi State |
| SEASON DOUBLE-DOUBLES | | |
| Dre'una Edwards | 7 | LARGEST LEAD |
| Rhyne Howard | 8 | vs. Winthrop |
| | | |
| TECHNICAL FOULS Kentucky | 1 | LARGEST DEFICI vs. Florida |
| Jazmine Massengill | 1 | v3. 1 01 00 |
| Opponent | 4 | LARGEST LEAD |
| | | vs. UNA |
| UK'S FIRST SUBSTITUTION | 7 | |
| Jada Walker Robyn Benton | / | |

3

Robyn Benton

| Nyah Leveretter | 4 |
|--|--------|
| Freasure Hunt | 1 |
| Emma King Dre'una Edwards | 1 4 |
| | 4 |
| IRST TO SCORE | |
| Rhyne Howard | 6 |
| ada Walker | 7 |
| Freasure Hunt | 3 |
| azmine Massengill | 2 |
| Dre'una Edwards Dlivia Owens | 2 1 |
| Nyah Leveretter | 1 |
| ., | |
| UMP BALLS CONTROLLED | |
| Kentucky | 8 |
| Olivia Owens Dre'una Edwards | 2 6 |
| De una Edwards Deponent | 15 |
| | |
| RUNS OF 10 OR BETTER | |
| Kentucky | 10 |
| Dpponent | 9 |
| ARGEST HALFTIME LEAD | |
| vs. Winthrop | 28 |
| | |
| ARGEST HALFTIME LEAD (SEC | |
| vs. Texas A&M | 12 |
| | |
| ARGEST HALFTIME DEFICIT at South Carolina | 14 |
| | 1. |
| ARGEST HALFTIME DEFICIT (S | EC) |
| /s. Florida | 18 |
| | |
| ARGEST UK LEAD | 53 |
| s. wiitinop | 55 |
| ARGEST UK WIN | |
| vs. Winthrop | 45 |
| | |
| . ARGEST UK WIN (SEC) at Auburn | 12 |
| Auburn | 12 |
| ARGEST UK DEFICIT | |
| at Tennessee | 31 |
| | |
| ARGEST UK DEFICIT (SEC) | 21 |
| at Tennessee | 31 |
| ARGEST UK LOSS | |
| at Tennessee | 26 |
| | |
| ARGEST UK LOSS (SEC) | 26 |
| at Tennessee | 26 |
| MOST CONSECUTIVE POINTS | |
| vs. Presbyterian | 22 |
| | |
| MOST CONSECUTIVE POINTS (| |
| vs. Mississippi State | 16 |
| MOST CONSECUTIVE OPP. POI | NTS |
| Vississippi State | 16 |
| | |
| MOST CONSECUTIVE OPP. PTS | SEC) |
| Vississippi State | 16 |
| ADGEST LEAD IN 1ST HALE | |
| ARGEST LEAD IN 1ST HALF /s. Winthrop | 28 |
| | 20 |
| ARGEST DEFICIT IN 1ST HALF | |
| vs. Florida | 18 |
| | |
| .ARGEST LEAD IN 2ND HALF /s. UNA | 42 |
| | |
| | |

| | VENT | UCKY/OPP | ONENT | | |
|--|---|---|-------------------------------------|--|-----------------------|
| Opponent | PP | POT | 2nd | FB | BP |
| Presbyterian | 50/26 | 39/9 | 17/6 | 14/4 | 34/18 |
| N. Alabama | 58/22 | 27/10 | 30/4 | 14/4 | 28/8 |
| ndiana | 34/44 | 12/13 | 13/20 | 8/14 | 18/4 |
| Ninthrop | 52/20 | 36/4 | 27/6 | 19/4 | 18/26 |
| a Salle | 28/18 | 14/8 | 4/13 | 9/0 | 13/21 |
| Nest Virginia | 32/30 | 17/8 | 21/5 | 7/6 | 20/14 |
| <u>Merrimack</u> DePaul | <u>52/20</u> 50/62 | <u>38/6</u> 16/22 | <u> 12/9 </u> 12/1 | <u>23/9</u> 16/11 | <u>21/24</u> 10/16 |
| | 28/32 | 9/21 | 6/8 | 6/8 | 8/18 |
| JSC Upstate | 38/26 | 38/13 | 12/8 | 12/0 | 10/22 |
| Georgia | 48/44 | 20/14 | 4/8 | 13/10 | 7/16 |
| 5. Carolina | 22/54 | 13/8 | 15/12 | 10/6 | 15/15 |
| lennessee | 28/40 | 14/14 | 8/22 | 19/12 | 9/39 |
| lorida | 16/40 | 16/15 | 8/12 | 6/6 | 2/25 |
| Dle Miss | 24/34 | 11/20 | 12/9 | 3/7 | 6/15 |
| Auburn | 24/22 | 13/5 | 13/7 | 4/5 | 14/15 |
| /andy | 26/26 | 9/23 | 13/16 | 10/10 | 9/9 |
| <u>.SU</u> Fexas A&M | <u>26/34</u> 24/22 | <u>8/22</u> 10/13 | <u>16/22</u> 11/5 | <u>7/16</u> 4/2 | <u>14/2</u> 13/7 |
| S. Carolina | 26/46 | 17/13 | 4/21 | 4/2 11/8 | 12/19 |
| Alabama | 34/34 | 18/10 | 17/8 | 15/5 | 39/9 |
| Miss. State | 30/32 | 16/14 | 21/7 | 9/4 | 30/11 |
| /andy | | | | | |
| Arkansas | | | | | |
| Missouri | | | | | |
| Auburn | | | | | |
| CLUTCH FI (final three min Player | | ulation and FT-FTA | 279/221 DUAL/SEA: overtime in | SON TOTA a six-point Pct. | |
| CLUTCH FI (final three min Player Rhyne Howard | REE THROW | VS - INDIVI ulation and FT-FTA 15-17 | DUAL/SEA | SON TOTA a six-point Pct. .882 | LS |
| CLUTCH FI (final three min Player Rhyne Howard Iazmine Massengill | REE THROW | VS - INDIV Jation and FT-FTA 15-17 3-7 | DUAL/SEA | SON TOTA a six-point Pct. .882 .428 | LS |
| CLUTCH FI (final three min Player Rhyne Howard Iazmine Massengill Olivia Owens | REE THROW | VS - INDIV Jation and FT-FTA 15-17 3-7 1-2 | DUAL/SEA | SON TOTA a six-point Pct. .882 .428 .500 | LS |
| CLUTCH FI (final three min Player Rhyne Howard Iazmine Massengill Olivia Owens Dre'una Edwards | REE THROW | VS - INDIVI ulation and FT-FTA 15-17 3-7 1-2 4-4 | DUAL/SEA | SON TOTA a six-point Pct. .882 .428 .500 1.000 | LS |
| CLUTCH FI (final three min Player Rhyne Howard lazmine Massengill Dlivia Owens Dre'una Edwards Nyah Leveretter | REE THROW | VS - INDIV Jation and FT-FTA 15-17 3-7 1-2 | DUAL/SEA | SON TOTA a six-point Pct. .882 .428 .500 | LS |
| CLUTCH FI (final three min Player Rhyne Howard azmine Massengill Dlivia Owens Dre'una Edwards Nyah Leveretter | REE THROW | VS - INDIVI ulation and FT-FTA 15-17 3-7 1-2 4-4 2-2 | DUAL/SEA | SON TOTA a six-point Pct. .882 .428 .500 1.000 1.000 | LS |
| CLUTCH FI (final three min Player Rhyne Howard azmine Massengill Dlivia Owens Dre'una Edwards Nyah Leveretter TOTAL | REE THROV uutes of regu | VS - INDIVI ulation and FT-FTA 15-17 3-7 1-2 4-4 2-2 25-32 | DUAL/SEA: overtime in | SON TOTA a six-point Pct. .882 .428 .500 1.000 1.000 .781 | LS game) |
| CLUTCH FI (final three min Player Rhyne Howard lazmine Massengill Dlivia Owens Dre'una Edwards Nyah Leveretter TOTAL ARGEST DEFICIT IN | REE THROV nutes of regu | VS - INDIV alation and FT-FTA 15-17 3-7 1-2 4-4 2-2 25-32 LA | DUAL/SEA | SON TOTA a six-point Pct. .882 .428 .500 1.000 1.000 1.000 .781 | LS game) |
| CLUTCH FI (final three min Player Rhyne Howard azmine Massengill Divia Owens Dre'una Edwards Nyah Leveretter TOTAL ARGEST DEFICIT IN t Tennessee | REE THROV nutes of regu | VS - INDIV alation and FT-FTA 15-17 3-7 1-2 4-4 2-2 25-32 LA | DUAL/SEA overtime in | SON TOTA a six-point Pct. .882 .428 .500 1.000 1.000 1.000 .781 | LS game) |
| CLUTCH FI (final three min Player Rhyne Howard lazmine Massengill Dlivia Owens Dre'una Edwards Nyah Leveretter TOTAL ARGEST DEFICIT IN t Tennessee ARGEST LEAD IN LO | REE THROV uutes of regu 2ND HALF | VS - INDIV alation and FT-FTA 15-17 3-7 1-2 4-4 2-2 25-32 LA | DUAL/SEA overtime in | SON TOTA a six-point Pct. .882 .428 .500 1.000 1.000 1.000 .781 | LS game) |
| CLUTCH FI (final three min Player Rhyne Howard lazmine Massengill Dlivia Owens Dre'una Edwards Vyah Leveretter TOTAL ARGEST DEFICIT IN t Tennessee ARGEST LEAD IN LO s. Texas A&M | REE THROV nutes of regu 2ND HALF | VS - INDIVI Jation and FT-FTA 15-17 3-7 1-2 4-4 2-2 25-32 31 LA at 1 12 | DUAL/SEA overtime in | SON TOTA a six-point Pct. .882 .428 .500 1.000 1.000 1.000 .781 | LS game) |
| CLUTCH FI (final three min Player Rhyne Howard lazmine Massengill Dlivia Owens Dre'una Edwards Vyah Leveretter TOTAL ARGEST DEFICIT IN t Tennessee ARGEST LEAD IN LO s. Texas A&M ARGEST 1ST HALF D | REE THROV nutes of regu 2ND HALF SS PEFICIT IN V | VS - INDIVI Jation and FT-FTA 15-17 3-7 1-2 4-4 2-2 25-32 31 LA at 1 12 | DUAL/SEA overtime in | SON TOTA a six-point Pct. .882 .428 .500 1.000 1.000 1.000 .781 | LS game) |
| | 2ND HALF | VS - INDIV ulation and FT-FTA 15-17 3-7 1-2 4-4 2-2 25-32 <u>LA</u> at 1 12 <u>NIN</u> 12 | DUAL/SEA overtime in | SON TOTA a six-point Pct. .882 .428 .500 1.000 1.000 1.000 .781 | LS game) |
| CLUTCH FI (final three min Player Rhyne Howard lazmine Massengill Dlivia Owens Dre'una Edwards Nyah Leveretter TOTAL ARGEST DEFICIT IN t Tennessee ARGEST LEAD IN LO s. Texas A&M ARGEST 1ST HALF D s. Presbyterian ARGEST 2ND HALF D S. Mississippi State ARGEST 1ST HALF DEF | 2ND HALF | VS - INDIV alation and FT-FTA 15-17 3-7 1-2 4-4 2-2 25-32 A 31 LA at 1 12 VIN 15 WIN | DUAL/SEA overtime in | SON TOTA a six-point Pct. .882 .428 .500 1.000 1.000 1.000 .781 | LS game) |
| CLUTCH FI (final three min Player Rhyne Howard lazmine Massengill Dlivia Owens Dre'una Edwards Nyah Leveretter TOTAL ARGEST DEFICIT IN t Tennessee ARGEST LEAD IN LO s. Texas A&M ARGEST 1ST HALF D s. Presbyterian ARGEST 2ND HALF D s. Mississippi State ARGEST 1ST HALF DEF t Alabama | 2ND HALF | VS - INDIV alation and FT-FTA 15-17 3-7 1-2 4-4 2-2 25-32 12 NIN 12 VIN 15 | DUAL/SEA overtime in | SON TOTA a six-point Pct. .882 .428 .500 1.000 1.000 1.000 .781 | LS game) |
| CLUTCH FI (final three min Player Rhyne Howard lazmine Massengill Dlivia Owens Dre'una Edwards Nyah Leveretter TOTAL ARGEST DEFICIT IN t Tennessee ARGEST LEAD IN LO s. Texas A&M ARGEST 1ST HALF D s. Presbyterian ARGEST 2ND HALF D | REE THROV nutes of regu 2ND HALF SS PEFICIT IN V FICIT IN SEC | VS - INDIV alation and FT-FTA 15-17 3-7 1-2 4-4 2-2 25-32 | DUAL/SEA overtime in | SON TOTA a six-point Pct. .882 .428 .500 1.000 1.000 1.000 .781 | LS game) |
| CLUTCH FI (final three min Player Rhyne Howard lazmine Massengill Dlivia Owens Dre'una Edwards Nyah Leveretter TOTAL ARGEST DEFICIT IN t Tennessee ARGEST LEAD IN LO s. Texas A&M ARGEST 1ST HALF D s. Presbyterian ARGEST 1ST HALF DEF t Alabama s. Mississippi State ARGEST 1ST HALF DEF t Alabama s. Mississippi State ARGEST 2ND HALF DEF t Alabama s. Mississippi State ARGEST 2ND HALF DEF | 2ND HALF | VS - INDIV alation and FT-FTA 15-17 3-7 1-2 4-4 2-2 25-32 <u>A</u> 12 <u>A</u> 12 <u>VIN</u> 15 <u>VIN</u> 9 9 <u>WIN</u> | DUAL/SEA overtime in | SON TOTA a six-point Pct. .882 .428 .500 1.000 1.000 1.000 .781 | LS game) |
| CLUTCH FI (final three min Player Rhyne Howard lazmine Massengill Dlivia Owens Dre'una Edwards Nyah Leveretter TOTAL ARGEST DEFICIT IN t Tennessee ARGEST LEAD IN LO s. Texas A&M ARGEST 1ST HALF DE s. Mississippi State ARGEST 1ST HALF DEFI t Alabama s. Mississippi State ARGEST 2ND HALF DEFI | REE THROV nutes of regu- 2ND HALF SS PEFICIT IN V FICIT IN SEC FICIT IN SEC STREAK | VS - INDIV alation and FT-FTA 15-17 3-7 1-2 4-4 2-2 25-32 | DUAL/SEA overtime in | SON TOTA a six-point Pct. .882 .428 .500 1.000 1.000 1.000 .781 | LS game) |

SPECIALTY STATS

Head Coach **KYRA ELZY**





- WBCA Rookie Coach of the Year in 2021 after becoming the first UK head coach to lead their team to the NCAA Tournament in their first season at the helm.
- Named espnW National Coach of the Week on January 4, 2021, after back-to-back top-12 wins to start conference action (then-No. 10 Arkansas and then-No. 12 Mississippi State). It marked the first time Kentucky has ever earned back-to-back wins against teams ranked in the top-12 of the AP poll.
- Became the eighth head coach in UK women's basketball history as UK AD Mitch Barnhart named her head coach on Dec. 14, 2020 following the retirement of Matthew Mitchell.
- Has been a huge key to the program's success the last 13 years as she has spent 10 seasons on the Kentucky staff. Started as assistant coach from 2008-2010 then associate head coach 2010-2012. Returned to UK in 2016 as the associate head coach.
- In her nine years at Kentucky, the Wildcats have been to the NCAA Tournament seven times, including two NCAA Elite Eights. UK won the SEC Regular Season Championship in 2012 only its second in program history. UK has had a winning season in eight of those nine season, including six 20-win seasons and six 10+ wins in league play.
- At Kentucky, Elzy has coached three SEC Players of the Year (Victoria Dunlap, A'dia Mathies, Rhyne Howard), three SEC Freshman of the Year (A'dia Mathies, Bria Goss, Rhyne Howard), one SEC Defensive Player of the Year (Victoria Dunlap), two SEC 6th Woman of the Year (Keyla Snowden, Chasity Patterson), two SEC Scholar-Athletes of the Year (Alyssa Rice, Maci Morris) and her players have earned 40 All-SEC honors overall.
- Elzy married Dexter Lander in August 2012 and the couple have one son Jackson, who was born in 2016.

DID YOU KNOW?

- Kyra Elzy is in the Kentucky High School Basketball Hall of Fame for her storied career at Oldham County High School. During her high school days, she was a two-time All-American selection by Parade Magazine and Street & Smith and considered by some to be the best high school basketball player in Kentucky history. She led her Oldham County team to two KHSAA regional titles and a semifinal appearance in the 1993 KHSAA Sweet 16. Overall, she scored 3,000 points with 1,700 rebounds, 449 assists and 516 steals over a stellar career.
- An all-around athlete, Kyra also saw success in cross country and track and field where she was a state champion in the 400-meter dash as a junior in high school.
- Elzy holds a bachelor's degree in psychology from Tennessee in 1999 and a master's degree in cultural studies and education with an emphasis in sports psychology from UT in 2001.
- As a student-athlete at UT from 1996-2001, Elzy's game excelled under Hall of Famer Pat Summitt. A four-year letterwinner, Elzy was a member of two national championship teams (1997, 1998), a national runner-up squad (2000), four SEC regular-season championships (1998, 1999, 2000, 2001) and three SEC Tournament titles (1998, 1999, 2000).
- During her time in Knoxville, she played in 126 games and earned the Holly Warlick Defensive Player of the Year award in 1997 and the Unsung Hero Award in 1998. Elzy became just the fifth freshman in Tennessee history to start her first game as a Lady Vol when she started at guard in the 1996-97 season opener against Austin Peay. She also earned another distinction during her playing career, becoming the first UT player to earn her master's degree while still playing.

KYRA ELZY YEAR-BY-YEAR AS HEAD COACH

| Year | School | Position | Record | SEC | |
|---------|----------|------------|-------------|-----|------------|
| 2021-22 | Kentucky | Head Coach | 11-11 | 4-8 | |
| 2020-21 | Kentucky | Head Coach | 18-9 | 9-6 | SEC Tourna |
| Total | at UK | Head Coach | 29-20 (.591 | .) | |
| | vs. SEC | Head Coach | 13-14 (.481 |) | |
| | Overall | Head Coach | 29-20 (.591 | .) | |
| | | | | | |

Postseason n/a ament QF/NCAA Second Round

KYRA ELZY YEAR-BY-YEAR AS ASSISTANT COACH

| Year | School | Position | Record | • | Conf. Postseason |
|---------|-----------|----------------------|------------|-------|--|
| 2019-20 | Kentucky | Associate Head Coach | 22-8 | 10-6 | SEC Tournament SF/NCAA canceled |
| 2018-19 | Kentucky | Associate Head Coach | 25-8 | 11-5 | SEC Tournament QF/NCAA 2nd Rd. |
| 2017-18 | Kentucky | Associate Head Coach | 15-17 | 6-10 | SEC Tournament QF |
| 2016-17 | Kentucky | Associate Head Coach | 22-11 | 11-5 | SEC Tournament SF/NCAA 2nd Rd. |
| 2015-16 | Tennessee | Associate Head Coach | 22-14 | 8-8 | NCAA Elite Eight |
| 2014-15 | Tennessee | Assistant Coach | 30-6 | 15-1 | SEC Reg. Season Champ./NCAA Elite Eight |
| 2013-14 | Tennessee | Assistant Coach | 29-6 | 13-3 | SEC Tournament Champ./NCAA Sweet 16 |
| 2012-13 | Tennessee | Assistant Coach | 27-8 | 14-3 | SEC Reg. Season Champ./NCAA Elite Eight |
| 2011-12 | Kentucky | Associate Head Coach | 28-7 | 13-3 | SEC Reg. Season Champ./NCAA Elite Eight |
| 2010-11 | Kentucky | Associate Head Coach | 25-9 | 11-5 | SEC Tournament Finals/NCAA 2nd Rd. |
| 2009-10 | Kentucky | Assistant Coach | 28-8 | 11-5 | SEC Tournament Finals/NCAA Elite Eight |
| 2008-09 | Kentucky | Assistant Coach | 16-16 | 5-9 | WNIT Second Round |
| 2007-08 | Kansas | Assistant Coach | 17-16 | 4-12 | WNIT Third Round |
| 2006-07 | Kansas | Assistant Coach | 11-20 | 4-12 | Big 12 Tournament 2nd Rd. |
| 2005-06 | Kansas | Assistant Coach | 17-13 | 5-11 | WNIT First Round |
| 2004-05 | Kansas | Assistant Coach | 12-16 | 5-11 | Big 12 Tournament 1st Rd. |
| 2003-04 | WKU | Assistant Coach | 20-14 | 12-2 | Sun Belt Tourn. Runner-up/WNIT Third Rd. |
| 2002-03 | WKU | Assistant Coach | 22-9 | 12-2 | Sun Belt Tourn. Champ./NCAA 1st Rd. |
| Total | at UK | Assistant Coach | 181-94 (.6 | 558) | |
| | Overall | Assistant Coach | 388-206 (| .653) | |





ROBYN BENTON #1 • GUARD • SR • 5-9

CONYERS, GA./GREATER ATLANTA CHRISTIAN/AUBURN

2021-22 (SENIOR)

Tied for the most steals in game vs. Presbyterian with 4 ... Has scored 10 or more points in every game this season and hit a 3 in every game this season ... Tied for most steals in game vs. Winthrop and notched fourth straight game with over 10 points ... Scored second-highest point total in her career in game vs. DePaul with 22 points ... Led Kentucky in points with 11 at South Carolina ... Has not played since injuring her ankle against Tennessee ... Returned to the court vs. South Carolina on February 10.



IAmRobynnnn

| EXTRA | 5TAT | 'S |
|----------------|-------|--------|
| | 21-22 | Career |
| 10+ Points | 9 | 36 |
| 15+ Points | 2 | 8 |
| 20+ Points | 1 | 2 |
| 25+ Points | 0 | 0 |
| 30+ Points | 0 | 0 |
| 35+ Points | 0 | 0 |
| 40+ Points | 0 | 0 |
| Made 3+ 3FG | 1 | 9 |
| 10+ Rebs | 0 | 0 |
| Double-dbls | 0 | 0 |
| 3+ Assists | 4 | 15 |
| 2+ Steals | 6 | 36 |
| Led UK in Pts | 2 | 2 |
| Led UK in Reb | os O | 0 |
| Led UK in Ast | s 0 | 2 |
| Led UK in Stls | 4 | 8 |
| Led UK in Blks | 5 3 | 3 |

| | CAREER HIGHS |
|-----------------|--|
| POINTS: | 23 at Missouri, 02/27/20 |
| FGM: | 11 vs. DePaul, 12/09/21 |
| FGA: | 17 AT SOUTH CAROLINA, 02/13/20 |
| FTM: | 8 ат Аlabama, 02/9/20 |
| FTA: | 8 (2x) last at Alabama, 2/9/20 |
| 3FGM: | 5 AT ELON, 12/22/18 |
| 3FGA: | 8 (2x) last vs. Ole Miss, 01/23/20 |
| O-REBOUNDS: | 4 (5x) last vs. South Carolina, 02/13/20 |
| D-REBOUNDS: | 5 AT DEPAUL, 12/16/20 |
| TOTAL REBOUNDS: | 7 (3x) last vs. La Salle, 11/27/21 |
| Assists: | 5 vs. Mississippi State, 2/15/22 |
| BLOCKS: | 2 (3x) last vs. DePaul, 12/09/21 |
| STEALS: | 6 (2x) last vs. Vanderbilt, 2/2/20 |
| MINUTES: | 38 vs. Mississippi State, 2/20/20 |

| | SEASON HIGHS |
|-----------------|------------------------------------|
| POINTS: | 22 VS. DEPAUL, 12/09/21 |
| FGM: | 11 vs. DePaul, 12/09/21 |
| FGA: | 15 (2x) last vs. DePaul, 12/09/21 |
| FTM: | 3 vs. North Alabama, 11/11/21 |
| FTA: | 4(2x) last vs. Indiana, 11/14/21 |
| 3FGM: | 3 vs. La Salle, 11/27/21 |
| 3FGA: | 5 vs. Winthrop, 11/21/21 |
| O-REBOUNDS: | 5 vs. DePaul, 12/09/21 |
| D-REBOUNDS: | 4 (2X) last vs. La Salle, 11/27/21 |
| TOTAL REBOUNDS: | 7 (2x) last vs. La Salle, 11/27/21 |
| Assists: | 5 vs. Mississippi State, 2/15/22 |
| BLOCKS: | 2 vs. DePaul, 12/09/21 |
| STEALS: | 5 vs. Winthrop, 11/21/21 |
| MINUTES: | 35 vs. North Alabama, 11/11/21 |

| | | | | Field G | oals | 3-Poir | nt | F-Thro | ws | | Rebo | unds | ; | | | | | | Sco | ring |
|---------|-------|-------|-----------|---------|------|----------|------|---------|------|-----|------|------|-----|-------|----|-----|-----|-----|-----|------|
| SEASON | TEAM | GP-GS | MIN/AVG | FG-FGA | FG% | 3FG-3FGA | 3FG% | FT-FTA | FT% | OFF | DEF | тот | AVG | PF-FO | Α | то | BLK | STL | PTS | AVG |
| 2018-19 | AUB | 32-0 | 454/14.2 | 64-167 | .383 | 35-94 | .372 | 24-34 | .706 | 16 | 26 | 42 | 1.3 | 41-0 | 18 | 15 | 3 | 34 | 187 | 5.8 |
| 2019-20 | AUB | 20-14 | 532/26.6 | 66-200 | .330 | 27-85 | .318 | 43-51 | .843 | 35 | 22 | 57 | 2.9 | 44-0 | 28 | 34 | 10 | 56 | 202 | 10.1 |
| 2020-21 | UK | 26-0 | 468/18.0 | 60-158 | .380 | 23-76 | .303 | 29-37 | .784 | 22 | 42 | 64 | 2.5 | 39-0 | 27 | 32 | 6 | 23 | 172 | 6.6 |
| 2021-22 | UK | 16-9 | 396/24.7 | 59-132 | .447 | 13-39 | .333 | 16-22 | .727 | 18 | 27 | 45 | 2.8 | 23-1 | 26 | 24 | 7 | 24 | 147 | 9.2 |
| TOTAL F | OR UK | 42-9 | 863/20.6 | 119-290 | .410 | 36-115 | .313 | 45-59 | .763 | 40 | 69 | 109 | 2.6 | 62-1 | 53 | 56 | 13 | 47 | 319 | 7.6 |
| тот | AL | 94-23 | 1849/19.7 | 249-657 | .379 | 98-294 | .333 | 112-144 | .778 | 91 | 117 | 208 | 2.2 | 147-1 | 99 | 105 | 26 | 137 | 708 | 7.5 |



BRE'UNA EDWARDS #44 • FORWARD • RS-JR • 6-2

COMPTON, CALIF./LIBERTY HS/UTAH

2021-22 (REDSHIRT JUNIOR)

Led Kentucky in points with 20 in game vs. Presbyterian and in game vs. North Alabama with 27 ... Tied career high for points in a single game with 27 vs. North Alabama ... Scored 20+ points in four of five games this season with 19.2 point average per game ... Earned first double-double of the season in game against La Salle ... Earned second double-double in a row with 19 points and 10 rebounds in West Virginia game ... Earned third double-double in a row with 17 points and 11 rebounds in game against Merrimack ... Played for fourth double-double in a row in game against Louisville with 14 points and a season-high 14 rebounds ... Got fifth double-double in a row with 11 points and 12 rebounds in win over USC Upstate ... Served a suspension for displinary matters ... Returned to the court against LSU with 10 points and eight rebounds ... Earned double-double against Texas A&M with 10 points and 10 rebounds ... Led UK in points against Alabama with 24 points and Mississippi State with 23 ... Earned seventh double-double of the year against Mississippi State.

| EXT | DA | GTA | | |
|-----|------------|-----|-----|--|
| | K A | | 112 | |

mullah2dree

IhoopDrea44

0

| 5 |
|---|
| 3 |
| 0 |
| 2 |
| 1 |
| 9 |
| 8 |
| 3 |
| 1 |
| 9 |
| 3 |
| 5 |
| 4 |
| 4 |
| |
| |

| | CAREER HIGHS |
|-----------------|--|
| POINTS: | 27 (2x) last vs. North Alabama, 11/11/21 |
| FGM: | 12 vs. North Alabama, 11/11/21 |
| FGA: | 23 ат Аlabama, 2/13/22 |
| FTM: | 9 (2x) last vs. Mississippi State, 2/15/22 |
| FTA: | 9 (2x) last vs. Mississippi State, 2/15/22 |
| 3FGM: | 3 vs. West Virginia, 12/01/21 |
| 3FGA: | 5 ат Аlabama, 2/13/22 |
| O-REBOUNDS: | 8 vs. BYU, 12/08/18 |
| D-REBOUNDS: | 11 vs. Arizona, 01/06/19 |
| TOTAL REBOUNDS: | 15 (3x) last vs. Belmont, 11/29/20 |
| Assists: | 5 (3x) last vs. Georgia, 1/6/22 |
| BLOCKS: | 6 vs. West Virginia, 12/01/21 |
| STEALS: | 5 vs. Texas A&M, 2/6/22 |
| Minutes: | 37 vs. Georgia, 1/6/22 |

| | SEASON HIGHS |
|-----------------|-----------------------------------|
| POINTS: | 27 vs. North Alabama, 11/11/21 |
| FGM: | 12 vs. North Alabama, 11/11/21 |
| FGA: | 23 ат Аlabama, 2/13/22 |
| FTM: | 9 vs. Mississippi State, 2/15/22 |
| FTA: | 9 vs. Mississippi State, 2/15/22 |
| 3FGM: | 3 vs. West Virginia, 12/01/21 |
| 3FGA: | 5 ат Аlabama, 2/13/22 |
| O-REBOUNDS: | 6 vs. USC Upstate, 12/19/21 |
| D-REBOUNDS: | 9 (2x) last vs. Texas A&M, 2/6/22 |
| TOTAL REBOUNDS: | 14 vs. Louisville, 12/12/21 |
| Assists: | 5 vs. Georgia, 1/6/22 |
| BLOCKS: | 6 vs. West Virginia, 12/01/21 |
| STEALS: | 5 vs. Texas A&M, 2/6/22 |
| Minutes: | 37 vs. Georgia, 1/6/22 |

| | | | | Field G | oals | 3-Point F-Throws Rebounds | | | | | | | F-Throws Rebounds | | | | Sco | ring | | |
|---------|-------|-------|-----------|---------|------|---------------------------|------|---------|------|-----|-----|-----|-------------------|-------|----|-----|-----|------|-----|------|
| SEASON | TEAM | GP-GS | MIN/AVG | FG-FGA | FG% | 3FG-3FGA | 3FG% | FT-FTA | FT% | OFF | DEF | тот | AVG | PF-FO | Α | то | BLK | STL | PTS | AVG |
| 2018-19 | Utah | 26-26 | 595/22.9 | 128-237 | .540 | 0-1 | .000 | 45-59 | .763 | 66 | 109 | 175 | 6.7 | 63-0 | 36 | 58 | 29 | 40 | 301 | 11.6 |
| 2020-21 | UK | 27-11 | 531/19.7 | 108-233 | .464 | 12-29 | .414 | 35-55 | .636 | 52 | 112 | 164 | 6.1 | 69-1 | 32 | 45 | 21 | 24 | 263 | 9.7 |
| 2021-22 | UK | 17-12 | 507/29.8 | 109-218 | .500 | 13-39 | .333 | 33-43 | .767 | 45 | 84 | 129 | 7.6 | 46-2 | 30 | 45 | 21 | 17 | 264 | 15.5 |
| TOTAL F | OR UK | 44-23 | 1038/23.6 | 217-451 | .481 | 25-68 | .368 | 68-98 | .694 | 97 | 196 | 293 | 6.7 | 115-3 | 62 | 90 | 42 | 41 | 527 | 12.0 |
| тот | 4L | 70-49 | 1633/23.3 | 345-688 | .501 | 25-69 | .362 | 113-157 | .720 | 163 | 305 | 468 | 6.7 | 178-3 | 98 | 148 | 71 | 81 | 828 | 11.8 |



BLAIR GREEN #5 • GUARD • SR • 6-0

HARLAN COUNTY, KY./HARLAN COUNTY HS

2021-22 (SENIOR)

Sustained a ruptured Achilles in Kentucky's closed scrimmage vs. EKU this preseason and will miss the 2021-22 season.



O blair.green5



greenblair32

| EXTRA S | ΤΑΤ | 'S |
|----------------|------|--------|
| 21 | L-22 | Career |
| 10+ Points | 0 | 17 |
| 15+ Points | 0 | 3 |
| 20+ Points | 0 | 1 |
| Made 3+ 3FG | 0 | 4 |
| 10+ Rebs | 0 | - |
| Double-dbls | 0 | - |
| 3+ Assists | 0 | 7 |
| 2+ Steals | 0 | 10 |
| Led UK in Pts | 0 | 3 |
| Led UK in Rebs | 0 | 1 |
| Led UK in Asts | 0 | 4 |
| Led UK in Stls | 0 | 4 |
| Led UK in Blks | 0 | 10 |
| | | |

| | CAREER HIGHS |
|-----------------|---------------------------------------|
| POINTS: | 22 vs. Vanderbilt, 01/17/21 |
| FGM: | 8 vs. Marshall, 12/09/20 |
| FGA: | 13(2x) last vs. Marshall, 12/09/20 |
| FTM: | 5 vs. Morehead, 11/21/19 |
| FTA: | 8 vs. Morehead, 11/21/19 |
| 3FGM: | 4 vs. Vanderbilt, 01/17/21 |
| 3FGA: | 5(6x) last vs. Vanderbilt, 01/17/21 |
| O-REBOUNDS: | 3(3x) last vs. Murray State, 11/25/20 |
| D-REBOUNDS: | 5 at Missouri, 01/30/20 |
| TOTAL REBOUNDS: | 7 at Missouri, 01/30/20 |
| Assists: | 5 ат Аlавама, 01/9/20 |
| BLOCKS: | 3 vs. Arkansas, 12/31/20 |
| STEALS: | 3 (2x) last at Missouri, 01/30/20 |
| Minutes: | 39 vs. Vanderbilt, 01/17/21 |

| SEASON HIGHS | |
|-----------------|-----|
| POINTS: | N/A |
| FGM: | N/A |
| FGA: | N/A |
| FTM: | N/A |
| FTA: | N/A |
| 3FGM: | N/A |
| 3FGA: | N/A |
| O-REBOUNDS: | N/A |
| D-REBOUNDS: | N/A |
| TOTAL REBOUNDS: | N/A |
| Assists: | N/A |
| BLOCKS: | N/A |
| STEALS: | N/A |
| MINUTES: | N/A |

| | Field Goa | | | | | 3-Point F-Throws | | | | Rebo | unds | | | | | | | Sco | ring | |
|---------|-----------|-------|-----------|---------|------|------------------|------|--------|------|------|------|-----|-----|-------|----|----|-----|-----|------|-----|
| SEASON | TEAM | GP-GS | MIN/AVG | FG-FGA | FG% | 3FG-3FGA | 3FG% | FT-FTA | FT% | OFF | DEF | тот | AVG | PF-FO | Α | то | BLK | STL | PTS | AVG |
| 2018-19 | UK | 33-0 | 581/17.6 | 72-169 | .426 | 16-44 | .364 | 15-17 | .882 | 14 | 52 | 66 | 2.0 | 48-1 | 13 | 41 | 8 | 20 | 175 | 5.3 |
| 2019-20 | UK | 30-7 | 577/19.2 | 66-176 | .375 | 22-70 | .314 | 19-29 | .655 | 24 | 41 | 65 | 2.2 | 44-0 | 30 | 23 | 6 | 17 | 173 | 5.8 |
| 2020-21 | UK | 27-18 | 553/20.5 | 63-143 | .441 | 21-63 | .333 | 15-18 | .833 | 9 | 34 | 43 | 1.6 | 23-0 | 27 | 24 | 7 | 9 | 162 | 6.0 |
| тот/ | ۹L | 90-25 | 1711/19.0 | 201-488 | .412 | 59-177 | .333 | 49-64 | .766 | 47 | 127 | 174 | 1.9 | 115-1 | 70 | 88 | 21 | 46 | 510 | 5.7 |



rhyne.howard

howard_rhyne

EXTRA STATS ...

21-22 Career

92

19

 \mathbf{O}

10+ Points

RHYNE HOWARD #10 • GUARD • SR • 6-2

CLEVELAND, TENN./BRADLEY CENTRAL HS

- 2021-22 AP Preseason First-Team All-American
- 2021-22 SEC Preseason Player of the Year (league coaches and league media)
- 2021-22 All-SEC Preseason First Team (league coaches and league media)
- 2021-22 Preseason All-American (Lindy's, The Athletic)
- Cheryl Miller, Wooden Award, Wade Trophy, Naismith Trophy Preseason Watch Lists
- Naismith Women's Defensive Player of the Year Watch List

2021-22 (SENIOR)

Poised for a great final season for the Wildcats as coaches say she is in the best shape of her life and motivated more than previous seasons ... Tied for most assists and steals for Kentucky with seven assists and four steals in game vs. Presbyterian ... Earned 18th career double-double in game vs. North Alabama ... Surpassed Maci Morris for the 6th-most points scored all time for Kentucky women's basketball with 1,713 after game against Indiana ... Recorded first career triple-double in game against Winthrop with 20 points, 10 rebounds and 10 assists ... Surpassed Maci Morris, Makayla Epps and Leslie Nichols for the 4th-most points scored all time for Kentucky women's basketball with 1,799 after game against Merrimack ... Tied season-high single-game steals amount with six against USC Upstate ... Earned season-high in points with 30 in win over Georgia ... Surpassed Victoria Dunlap for the third-most points scored all time for Kentucky women's basketball with 1,872 after win against Georgia ... Led team in points and steals with 24 points and four steals in game against Tennessee ... Had her fourth double-double of the year vs. Ole Miss with 24 points and 10 rebounds ... After a 29-point, 9 rebound performance at Auburn, she has scored at least 24 points against every team in the SEC throughout her career ... Recorded a double-double with 25 points against Vanderbilt ... Against VU, she earned her 2,000th career point becoming the third player in program history with 2,000 points or more (A'dia Mathies, Valerie Still) ... Joins an exclusive club of Wildcats with Dan Issel and Valerie Still as the only players that have scored 2,000 career points in 100 games or less ... Passed A'dia Mathies in career points, making her the second-highest scorer all-time for Kentucky women's basketball with 2,023 points.

| | | | <u>۱</u> |
|----------------|----|----|----------|
| 15+ Points | 18 | 76 | |
| 20+ Points | 13 | 56 | • 5 |
| 25+ Points | 4 | 30 | 1 |
| 30+ Points | 1 | 8 | ١ |
| 35+ Points | 0 | 2 | F |
| 40+ Points | 0 | 1 | (|
| Made 3+ 3FG | 6 | 42 | ŀ |
| 10+ Rebs | 8 | 26 | |
| Double-dbls | 8 | 25 | i |
| 3+ Assists | 12 | 48 | |
| 2+ Steals | 15 | 65 | |
| Led UK in Pts | 14 | 67 | |
| Led UK in Rebs | 11 | 57 | |
| Led UK in Asts | 8 | 38 | |
| Led UK in Stls | 13 | 44 | |
| Led UK in Blks | 9 | 42 | |
| | | | |

| | CAREER HIGHS |
|-----------------|------------------------------------|
| POINTS: | 43 at Alabama, 01/9/20 |
| FGM: | 14 ат Аlавама, 01/9/20 |
| FGA: | 27 vs. Tennessee, 01/5/20 |
| FTM: | 12 vs. South Carolina, 02/23/20 |
| FTA: | 14(2x) LAST AT OLE MISS, 02/04/21 |
| <u>3FGM:</u> | 7(3x) last at Alabama, 01/9/20 |
| 3FGA: | 14 at LSU, 01/19/20 |
| O-REBOUNDS: | 8(2x) last vs. Ole Miss, 02/28/21 |
| D-REBOUNDS: | 10 vs. Ole Miss, 1/23/22 |
| TOTAL REBOUNDS: | 16 vs. Ole Miss, 02/28/21 |
| Assists: | 10 vs. Winthrop, 11/21/21 |
| BLOCKS: | 3 (8x) last at Alabama, 2/13/22 |
| STEALS: | 7(2x) last vs. Tennessee, 02/11/21 |
| Minutes: | 43 vs. Texas A&M, 2/6/22 |

| | SEASON HIGHS |
|-----------------|---------------------------------------|
| POINTS: | 30 vs. Georgia, 1/6/22 |
| FGM: | 12 vs. Georgia, 1/6/22 |
| FGA: | 23 VS. OLE MISS, 1/23/22 |
| FTM: | 8 vs. West Virginia, 12/1/21 |
| FTA: | 10 vs. West Virginia, 12/1/21 |
| 3FGM: | 5 (2x) last vs. Auburn, 1/25/22 |
| <u>3FGA:</u> | 12 vs. Auburn, 1/25/22 |
| O-REBOUNDS: | 4 vs. North Alabama, 11/11/21 |
| D-REBOUNDS: | 10 vs. Ole Miss, 1/23/22 |
| TOTAL REBOUNDS: | 12 AT LSU, 1/30/22 |
| Assists: | 10 vs. Winthrop, 11/21/21 |
| BLOCKS: | 3 (4x) last at Alabama, 2/13/22 |
| STEALS: | 6 (2x) last vs. USC Upstate, 12/19/21 |
| MINUTES: | 43 vs. Texas A&M, 2/6/22 |

| | | | | Field Go | bals | 3-Poi | nt | F-Throws Rebounds | | | | | Scoring | | | | | | | |
|---------|------|---------|-----------|----------|------|----------|------|-------------------|------|-----|-----|-----|---------|-------|-----|-----|-----|-----|------|------|
| SEASON | TEAM | GP-GS | MIN/AVG | FG-FGA | FG% | 3FG-3FGA | 3FG% | FT-FTA | FT% | OFF | DEF | тот | AVG | PF-FO | Α | то | BLK | STL | PTS | AVG |
| 2018-19 | UK | 32-32 | 990/30.9 | 190-426 | .446 | 74-191 | .387 | 71-105 | .676 | 81 | 131 | 212 | 6.6 | 86-2 | 75 | 78 | 22 | 68 | 525 | 16.4 |
| 2019-20 | UK | 27-27 | 844/31.2 | 212-490 | .433 | 84-220 | .382 | 125-158 | .791 | 63 | 112 | 175 | 6.5 | 68-0 | 66 | 60 | 29 | 62 | 633 | 23.4 |
| 2020-21 | UK | 24-24 | 835/34.8 | 173-390 | .444 | 56-150 | .373 | 95-122 | .779 | 59 | 115 | 174 | 7.3 | 63-0 | 91 | 51 | 19 | 61 | 497 | 20.7 |
| 2021-22 | UK | 22-22 | 779/35.4 | 151-354 | .427 | 41-124 | .331 | 90-115 | .783 | 46 | 127 | 173 | 7.9 | 54-0 | 74 | 46 | 30 | 59 | 433 | 19.7 |
| тоти | AL | 105-105 | 3448/32.8 | 726-1660 | .437 | 255-685 | .372 | 381-500 | .762 | 249 | 485 | 734 | 7.0 | 271-2 | 306 | 235 | 100 | 250 | 2088 | 19.9 |



TREASURE HUNT #12 • GUARD • SOPH. • 6-2

CHATTANOOGA, TENN./HAMILTON HEIGHTS CHRISTIAN ACADEMY

2021-22 (SOPHOMORE)

Has spent time this offseason working with the posts as she could play more of a stretch-4 and provide UK with matchup problems with her ability to play inside and out ... Scored a career-high 18 points in game vs. Presbyterian along with a career-high in rebounds with nine ... Tied highest single-game scoring total in career history and made most free throws in a single game in her career in game vs. DePaul ... Led UK in points in game against Louisville with 14 ... Did not play vs. Vanderbilt due to an injury ... Returned to court against LSU.



mixxedkidd.__



treasurehunt34

| EXTRA STATS | | | | | | | | | |
|----------------|-------|--------|--|--|--|--|--|--|--|
| | 21-22 | Career | | | | | | | |
| 10+ Points | 5 | 7 | | | | | | | |
| 15+ Points | 2 | 2 | | | | | | | |
| 20+ Points | 0 | 0 | | | | | | | |
| 25+ Points | 0 | 0 | | | | | | | |
| 30+ Points | 0 | 0 | | | | | | | |
| 35+ Points | 0 | 0 | | | | | | | |
| 40+ Points | 0 | 0 | | | | | | | |
| Made 3+ 3FG | 0 | 0 | | | | | | | |
| 10+ Rebs | 1 | 1 | | | | | | | |
| Double-dbls | 0 | 0 | | | | | | | |
| 3+ Assists | 3 | 4 | | | | | | | |
| 2+ Steals | 2 | 3 | | | | | | | |
| Led UK in Pts | 1 | 1 | | | | | | | |
| Led UK in Reb | os 2 | 2 | | | | | | | |
| Led UK in Ast | s 0 | 1 | | | | | | | |
| Led UK in Stls | 3 | 4 | | | | | | | |
| Led UK in Blks | 5 2 | 3 | | | | | | | |

| | CAREER HIGHS |
|-----------------|--------------------------------------|
| POINTS: | 18 (2x) last vs. DePaul, 12/09/21 |
| FGM: | 7 vs. Presbyterian, 11/09/21 |
| FGA: | 14 vs. DePaul, 12/09/21 |
| FTM: | 8 vs. DePaul, 12/09/21 |
| FTA: | 10 vs. DePaul, 12/09/21 |
| 3FGM: | 2(4x) last at South carolina, 1/9/22 |
| 3FGA: | 7 vs. Vanderbilt, 01/17/21 |
| O-REBOUNDS: | 7 vs. North Alabama, 11/11/21 |
| D-REBOUNDS: | 7 vs. Florida, 03/04/21 |
| TOTAL REBOUNDS: | 10 vs. North Alabama, 11/11/21 |
| Assists: | 5 vs. Presbyterian, 11/09/21 |
| BLOCKS: | 2 (3x) last vs. DePaul, 12/9/21 |
| STEALS: | 3 vs. Florida, 1/20/22 |
| MINUTES: | 35 vs. Vanderbilt, 01/17/21 |

| | SEASON HIGHS |
|-----------------|------------------------------------|
| POINTS: | 18 (2x) last vs. DePaul, 12/09/21 |
| FGM: | 7 vs. Presbyterian, 11/09/21 |
| FGA: | 14 vs. DePaul, 12/09/21 |
| FTM: | 8 vs. DePaul, 12/09/21 |
| FTA: | 10 vs. DePaul, 12/09/21 |
| 3FGM: | 2 at South carolina, 1/9/22 |
| 3FGA: | 5 at South carolina, 1/9/22 |
| O-REBOUNDS: | 7 vs. North Alabama, 11/11/21 |
| D-REBOUNDS: | 6 (2x) last vs. Winthrop, 11/21/21 |
| TOTAL REBOUNDS: | 10 vs. North Alabama, 11/11/21 |
| Assists: | 5 vs. Presbyterian, 11/09/21 |
| BLOCKS: | 2 (2x) last vs. DePaul, 12/9/21 |
| STEALS: | 3 vs. Florida, 1/20/22 |
| MINUTES: | 33 vs. DePaul, 12/09/21 |

| | | | | Field Goals 3-Point | | | F-Thr | F-Throws Rebounds | | | | | | | | Scoring | | | | |
|---------|------|-------|----------|---------------------|------|----------|-------|-------------------|------|-----|-----|-----|-----|-------|----|---------|-----|-----|-----|-----|
| SEASON | TEAM | GP-GS | MIN/AVG | FG-FGA | FG% | 3FG-3FGA | 3FG% | FT-FTA | FT% | OFF | DEF | тот | AVG | PF-FO | Α | то | BLK | STL | PTS | AVG |
| 2020-21 | UK | 15-1 | 195/13.0 | 21-62 | .339 | 10-32 | .313 | 4-6 | .667 | 10 | 22 | 32 | 2.1 | 16-0 | 10 | 13 | 5 | 4 | 56 | 3.7 |
| 2021-22 | UK | 21-20 | 505/24.1 | 57-158 | .361 | 8-42 | .190 | 32-58 | .552 | 46 | 61 | 107 | 5.1 | 32-0 | 31 | 36 | 12 | 14 | 154 | 7.3 |
| тот | AL | 36-21 | 701/19.5 | 78-220 | .355 | 18-74 | .243 | 36-64 | .563 | 56 | 83 | 139 | 3.9 | 48-0 | 41 | 49 | 17 | 18 | 210 | 5.8 |



EMMA KING #34 • GUARD • JR • 5-10 STANFORD, KY,/LINCOLN COUNTY HS

2021-22 (JUNIOR)

Could be looked at more this year with the injury to Blair Green to provide instant offense from long range .. Earned her first two career blocks in game against North Alabama ... Led UK in blocks with two in game against USC Upstate ... Earned or tied career bests in free throws made and attempted, defensive rebounds, total rebounds, assists, blocks and minutes played in game against USC Upstate ... Earned career best in points (10), rebounds and minutes against Auburn ... Played 27 minutes against Vanderbilt with nine points and hit a 3 ... Played a career-high 33 minutes against LSU ... Earned career-high four assists against Alabama.

EXTRA STATS ...

Emma_King34

Emma_King34

 $\left(O\right)$

| | 21-22 | Career |
|----------------|-------|--------|
| 10+ Points | 1 | 1 |
| 15+ Points | 0 | 0 |
| 20+ Points | 0 | 0 |
| 25+ Points | 0 | 0 |
| 30+ Points | 0 | 0 |
| 35+ Points | 0 | 0 |
| 40+ Points | 0 | 0 |
| Made 3+ 3FG | i 0 | 0 |
| 10+ Rebs | 0 | 0 |
| Double-dbls | 0 | 0 |
| 3+ Assists | 4 | 5 |
| 2+ Steals | 0 | 0 |
| Led UK in Pts | 0 | 0 |
| Led UK in Reb | os O | 0 |
| Led UK in Ast | s 0 | 1 |
| Led UK in Stls | : 1 | 1 |
| Led UK in Blk | s 2 | 2 |
| | | |

2020-21

2021-22

TOTAL

UK

UK

5-2

19-2

44/8.8

39-4 461/11.8 31-115 .270

312/16.4

0-12

24-72

.000

.333

0-4

3-30

7-53

.000

.100

.132

2-2

3-5

8-12

1.000

.600

.667

5

4 30 34 0.9

22

0

4

5 1.0

26 1.4

5-0

5

21-0 24 25

37-0 35 33

4

2 2 0.4

7

8 11

54 2.8

77 2.0

0

8

| | CAREER HIGHS | | | | | | | | | SEASON HIGHS | | | | | | | | | | | |
|--------------------------------|--------------|---------|------------|--------|--------------|------|----------------------------|---|-------|--------------|----|------|-------|---------|--------|-------|------|-------|-------|------|------|
| POINTS: | | | 10 | vs. Au | JBURN, 1/25 | /22 | | POINTS: 10 VS. AUBURN, 1 | | | | | | | | 1/25 | /22 | | | | |
| FGM: | | | 5 | vs. Au | JBURN, 1/25 | /22 | | FGM | : | | | | | | | 5 v | s. A | UBU | RN, | 1/25 | 5/22 |
| FGA: | | | 13 | vs. Au | JBURN, 1/25 | /22 | | FGA: | | | | | | | | 13 v | s. A | UBUR | RN, | 1/25 | /22 |
| FTM: | | | 2 vs. li | оано S | TATE, 03/21 | /21 | | FTM: | | | | | | 1 (3 | X) LA | st vs | . Ol | e Mi | ss, | 1/23 | /22 |
| FTA: | | 2 | (5x) LAST | AT ALA | вама, 2/13 | /22 | | FTA: | | | | | | 2 (3 | 3x) la | ST A | Γ Al | ABAN | ΛA, Ξ | 2/13 | /22 |
| 3FGM: | | 2 V | S. MOUNT | ST. MA | ARY'S, 11/05 | /19 | | 3FGM: 1 vs. North Alabama, 11/11/21 | | | | | | | | | | | | | |
| 3FGA: 8 AT VANDERBILT, 1/27/22 | | | | | | | | 3FGA: 8 AT VANDERBILT, 1/27/2 | | | | | | | /22 | | | | | | |
| O-REBOUNDS: | | | 2 AT | VAND | erbilt, 1/27 | /22 | | <u>O-Re</u> | BOUND | s: | | | | | 2 | AT V | AND | ERBI | LT, | 1/27 | /22 |
| D-REBOUNDS: | | 3 | (2x) last | vs. Au | JBURN, 1/25 | /22 | | D-REBOUNDS: 3 vs. AUBURN, 1/25/ | | | | | | | /22 | | | | | | |
| TOTAL REBOUNDS: | | | 4 | vs. Au | JBURN, 1/25 | /22 | | TOTAL REBOUNDS: 4 VS. AUBURN, 1/25 | | | | | | 1/25 | /22 | | | | | | |
| Assists: | | | 4 | AT ALA | вама, 2/13 | /22 | Assists: 4 at Alabama, 2/1 | | | | | | | 2/13 | /22 | | | | | | |
| BLOCKS: | | 2 (3 | x) last at | VAND | erbilt, 1/27 | /22 | | BLOC | KS: | | | | | 2 (3x) | LAST | AT V | AND | ERBI | LT, | 1/27 | /22 |
| STEALS: | | 1 (| 11x) last | AT ALA | вама, 2/13 | /22 | | STEALS: 1 (5x) LAST AT ALABAMA, 2/13/22 | | | | | | | | | | | | | |
| MINUTES: | | | | 33 A | т LSU, 1/30 | /22 | | <u>Mini</u> | JTES: | | | | | | | | 33 | AT LS | SU, 1 | 1/30 |)/22 |
| | | | Field G | oals | 3-Poir | nt | F-Throws Rebounds | | | | | | 5 | Scor | ing | | | | | | |
| SEASON TEAM G | P-GS | MIN/AVG | FG-FGA | FG% | 3FG-3FGA | 3FG% | FT- | -FTA | FT% | OFF | DE | F TO | T AVC | i PF-F(| Α | то | BL | K ST | 'L P | TS | 4VG |
| 2019-20 UK 1 | 15-0 | 105/7.0 | 7-31 | .226 | 4-19 | .211 | 3 | 3-5 | .600 | 0 | | 3 | 3 0.2 | 11-0 |) 6 | 4 | (|) | 2 | 21 | 1.4 |



NYAH LEVERETTER #21 • FORWARD • SOPH • 6-3

BLYTHEWOOD, S.C./WESTWOOD HS

2021-22 (SOPHOMORE)

Has added much-needed strength and should be a big factor for Kentucky off the bench in the post this season ... Was announced on Nov. 9 that she will miss an unspecified amount of time with a non-COVID related illness ... Returned for the Cats in game against West Virginia, notching 4 rebounds ... Played a 30 minutes against Florida ... Played a career-high 37 minutes against Vanderbilt and earned her first career start ... Scored a career-high tying seven points against VU, going 3-of-3 from the field and added five rebounds and a career-best six blocks ... Earned a career-high in points (eight), steals (three) and defensive rebounds (six) and a season high in total rebound (seven), free throws made (two) and field goals made (three).



nyahh.levv

nyahlev02

(O)

| EXTRA | 51AI | 5 |
|----------------|-------|--------|
| | 21-22 | Career |
| 10+ Points | 0 | 0 |
| 15+ Points | 0 | 0 |
| 20+ Points | 0 | 0 |
| 25+ Points | 0 | 0 |
| 30+ Points | 0 | 0 |
| 35+ Points | 0 | 0 |
| 40+ Points | 0 | 0 |
| Made 3+ 3FG | 0 | 0 |
| 10+ Rebs | 0 | 0 |
| Double-dbls | 0 | 0 |
| 3+ Assists | 0 | 0 |
| 2+ Steals | 1 | 1 |
| Led UK in Pts | 0 | 0 |
| Led UK in Reb | os O | 2 |
| Led UK in Ast | s 0 | 0 |
| Led UK in Stls | 0 | 0 |
| Led UK in Blks | 5 1 | 2 |

| C | AREER HIGHS |
|-----------------|---|
| POINTS: | 8 at Alabama, 2/13/22 |
| FGM: | 3 (2x) last at Alabama, 2/13/22 |
| FGA: | 8 vs. Wofford, 12/19/20 |
| FTM: | 3 vs. Wofford, 12/19/20 |
| FTA: | 5 vs. Wofford, 12/19/20 |
| 3FGM: | N/A |
| 3FGA: | N/A |
| O-REBOUNDS: | 7 vs. Wofford, 12/19/20 |
| D-REBOUNDS: | 6 ат Аlabama, 2/13/22 |
| TOTAL REBOUNDS: | 9 vs. Wofford, 12/19/20 |
| Assists: | 1 (8x) last vs. South Carolina, 2/10/22 |
| BLOCKS: | 6 at Vanderbilt, 1/27/22 |
| STEALS: | 3 at Alabama, 2/13/22 |
| MINUTES: | 37 at Vanderbilt, 1/27/22 |

| | SEASON HIGHS |
|-----------------|---|
| POINTS: | 8 at Alabama, 2/13/22 |
| FGM: | 3 (2x) last at Alabama, 2/13/22 |
| FGA: | 5 ат Аlавама, 2/13/22 |
| FTM: | 2 (5x) last at Alabama, 2/13/22 |
| FTA: | 4 vs. USC Upstate, 12/19/21 |
| 3FGM: | N/A |
| 3FGA: | N/A |
| O-REBOUNDS: | 2 vs. USC Upstate, 12/19/21 |
| D-REBOUNDS: | 6 ат Аlавама, 2/13/22 |
| TOTAL REBOUNDS: | 7 ат Аlавама, 2/13/22 |
| Assists: | 1 (8x) last vs. South Carolina, 2/10/22 |
| BLOCKS: | 6 at Vanderbilt, 1/27/22 |
| STEALS: | 3 ат Аlавама, 2/13/22 |
| MINUTES: | 37 at Vanderbilt, 1/27/22 |

| | | | Field Goals | | 3-Point | | F-Throws | | Rebounds | | | | | | | Scoring | | | | |
|---------|------|-------|-------------|--------|---------|----------|----------|--------|----------|-----|-----|-----|-----|-------|---|---------|-----|-----|-----|-----|
| SEASON | TEAM | GP-GS | MIN/AVG | FG-FGA | FG% | 3FG-3FGA | 3FG% | FT-FTA | FT% | OFF | DEF | тот | AVG | PF-FO | A | то | BLK | STL | PTS | AVG |
| 2020-21 | UK | 14-0 | 94/6.7 | 5-14 | .357 | 0-0 | .000 | 4-9 | .444 | 14 | 12 | 26 | 1.9 | 14-0 | 1 | 5 | 3 | 0 | 14 | 1.0 |
| 2021-22 | UK | 16-2 | 294/18.4 | 12-22 | .545 | 0-0 | .000 | 15-20 | .750 | 14 | 28 | 42 | 2.6 | 31-0 | 7 | 15 | 14 | 7 | 39 | 2.4 |
| тот/ | AL | 30-2 | 388/12.9 | 17-36 | .472 | 0-0 | .000 | 19-29 | .655 | 28 | 40 | 68 | 2.3 | 45-0 | 8 | 20 | 17 | 7 | 53 | 1.8 |



JAZMINE MASSENGILL #3 • GUARD • SR • 6-0

CHATTANOOGA, TENN./HAMILTON HEIGHTS/TENNESSEE

2021-22 (SENIOR)

Poised for a great season as the starting point guard and has taken the step she needed to take to be a team leader ... Tied for most assists (seven) and steals (four) in game vs. Presbyterian. Scored in the double digits for the first time of her senior season and fifth time in her career with 13 points against Merrimack ... Scored over 10 points in three of the last four games including 13 at Tennessee ... Continued her scoring streak with 10 points against Florida, add-ing three rebounds, two assists and a steal ... Had six assists and seven rebounds vs. Vanderbilt.



jazmine_mass

| EX1 | 'RA | ST | ATS | •••• |
|-----|-----|----|-----|------|
| | | | | |

| | 21-22 | Career | |
|--------------|-------|--------|--|
| 10+ Points | 7 | 12 | |
| 15+ Points | 0 | 0 | |
| 20+ Points | 0 | 0 | |
| 25+ Points | 0 | 0 | |
| 30+ Points | 0 | 0 | |
| 35+ Points | 0 | 0 | |
| 40+ Points | 0 | 0 | |
| Made 3+ 3F | G 1 | 2 | |
| 10+ Rebs | 0 | 0 | |
| Double-dbls | 0 | 0 | |
| 3+ Assists | 12 | 26 | |
| 2+ Steals | 7 | 20 | |
| Led UK in Pt | s 0 | 0 | |
| Led UK in Re | ebs 0 | 0 | |
| Led UK in As | ts 10 | 16 | |
| Led UK in St | ls 3 | 3 | |
| Led UK in Bl | ks 0 | 3 | |

| | CAREER HIGHS | | | | | | | | | | SEASON HIGHS | | | | | | | | |
|-----------------|--|-----------|------------|---------|-------------|------|-------------|--|--|------|--------------|-----|-----------|---------|--------|-------|--------|---------------|------|
| POINTS: | | 16 \ | /s. Colora | do St | ATE, 12/11/ | /19 | POIN | ITS: | | | | | 13 (2> | () LAST | г ат Т | ENNE | SSEE | , 1/16 | 5/22 |
| FGM: | | 7 ۱ | /s. Colora | DO ST | ATE, 12/11/ | /19 | <u>FGN</u> | FGM: 6 AT TENNESSEE, 1 | | | | | | | | | , 1/16 | 5/22 | |
| FGA: | | | 13 | VS. TEX | xas, 12/08/ | /19 | <u>FGA</u> | : | | | | | 12 \ | /s. Mi | ssissi | ppi S | TATE | , 2/15 | /22 |
| FTM: | | | | 6 vs. L | SU, 01/27/ | /19 | FTM | : | | | | | | 3 (2x) | vs. T | EXAS | A&N | <u>И, 2/е</u> | 5/22 |
| FTA: | | | 8 vs. | STETS | ON, 11/19/ | /19 | <u>FTA</u> | | | | | | | 5 | vs. T | EXAS | A&N | <u>И, 2/е</u> | 5/22 |
| 3FGM: | GM: 3 (2x) LAST VS. MERRIMACK, 12/05/21 | | | | | | | | | | | | | 3 vs | . Mef | RRIMA | АСК, | 12/05 | /21 |
| <u>3FGA:</u> | 6 AT UCONN, 01/23/20 | | | | | | | | | | | | | 4 vs | . Mef | RRIMA | АСК, | 12/05 | /21 |
| O-REBOUNDS: | DUNDS: 4 VS. PRESBYTERIAN, 11/11/18 | | | | | | | | DS: | | | | 4 v | s. No | rth A | LABA | MA, | 11/11 | ./21 |
| D-REBOUNDS: | REBOUNDS: 12 AT NOTRE DAME, 11/11/19 | | | | | | | | D-REBOUNDS: 6 (2x) AT LSU, 1/30/2 | | | | | | | | | |)/22 |
| TOTAL REBOUNDS: | OTAL REBOUNDS: 13 AT NOTRE DAME, 11/11/19 | | | | | | | | TOTAL REBOUNDS: 7 (3X) LAST AT VANDERBILT, 1/27/22 | | | | | | | | | | /22 |
| Assists: | | | 12 vs. | Misso | uri, 01/02/ | 20 | <u>Assi</u> | STS: | | | | | 9 | vs. V | VEST \ | VIRGI | NIA, | 12/01 | ./21 |
| BLOCKS: | | | 5 | vs. et | SU, 12/21/ | '18 | BLO | CKS: | | | | | 2 (2x) L/ | AST VS | . Mef | RIM | ACK, | 12/05 | /21 |
| STEALS: | | 4 (3x) la | ST VS. USC | UPST | ATE, 12/19/ | /21 | <u>Stea</u> | STEALS: 4 (2x) LAST VS. USC UPSTATE, 12/19 | | | | | | | | /21 | | | |
| MINUTES: | | | 39 vs. | Texas | A&M, 2/6/ | 22 | MIN | UTES: | | | | | | 39 | vs. T | EXAS | A&N | vi, 2/6 | 5/22 |
| | | | Field Go | bals | 3-Poir | nt | F-Thr | ows | | Rebo | unds | | | | | | | Sco | ing |
| SEASON TEAM | GP-GS | MIN/AVG | FG-FGA | FG% | 3FG-3FGA | 3FG% | FT-FTA | FT% | OFF | DEF | тот | AVG | PF-FO | Α | то | BLK | STL | PTS | AVG |
| 2018-19 UT | 32-1 | 570/17.8 | 44-132 | .333 | 4-26 | .154 | 16-30 | .533 | 44 | 65 | 109 | 3.4 | 26-0 | 42 | 30 | 14 | 27 | 108 | 3.4 |
| 2019-20 UT | 31-30 | 877/28.3 | 77-193 | .399 | 15-53 | .283 | 34-45 | .756 | 26 | 119 | 145 | 4.7 | 32-0 | 128 | 49 | 23 | 27 | 203 | 6.5 |
| 2020-21 UK | 19-8 | 458/24.1 | 38-101 | .371 | 8-13 | .615 | 12 | 38 | 50 | 2.6 | 29-0 | 62 | 27 | 10 | 17 | 97 | 5.1 | | |
| 2021-22 UK | UK 21-21 703/33.5 61-144 .424 13-37 . | | | | | .351 | 15-29 | .517 | 18 | 57 | 75 | 3.6 | 32-0 | 84 | 38 | 12 | 24 | 150 | 7.1 |
| TOTAL FOR UK | 40-29 | 1160/29.0 | 99-245 | .404 | 26-72 | .361 | 23-42 | .548 | 30 | 95 | 125 | 3.1 | 61-0 | 146 | 65 | 22 | 41 | 247 | 6.2 |
| TOTAL | TOTAL 103-60 2607/25.3 220-570 .386 45-151 . | | | | | | | | 100 | 279 | 379 | 3.7 | 119-0 | 316 | 144 | 59 | 95 | 558 | 5.4 |



OLIVIA OWENS #00 • CENTER • R5-JR • 6-4

ALBANY, N.Y./NISKAYUNA HS/MARYLAND

2021-22 (REDSHIRT JUNIOR)

Will be a big factor for Kentucky in the post this season and has taken big steps both offensively and defensively in the post ... Got single-game career high in assists with two in game against North Alabama ... Earned single-game season high defensive rebounds and total rebounds amount at five and eight in game against USC Upstate.



🔰 liv35_oo

| EXTRA S | TAT | 'S |
|----------------|------|--------|
| 2 | 1-22 | Career |
| 10+ Points | 0 | 2 |
| 15+ Points | 0 | 0 |
| 20+ Points | 0 | 0 |
| 25+ Points | 0 | 0 |
| 30+ Points | 0 | 0 |
| 35+ Points | 0 | 0 |
| 40+ Points | 0 | 0 |
| Made 3+ 3FG | 0 | 0 |
| 10+ Rebs | 0 | 0 |
| Double-dbls | 0 | 0 |
| 3+ Assists | 0 | 0 |
| 2+ Steals | 0 | 0 |
| Led UK in Pts | 0 | 0 |
| Led UK in Rebs | 5 1 | 4 |
| Led UK in Asts | 0 | 0 |
| Led UK in Stls | 0 | 0 |
| Led UK in Blks | 3 | 5 |

| | CAREER HIGHS |
|-----------------|---|
| POINTS: | 10(2x) last vs. Wofford, 12/19/20 |
| FGM: | 4(3x) last vs. Arkansas, 12/31/20 |
| FGA: | 7(4x) last at South carolina, 1/9/22 |
| FTM: | 4 vs. Idaho State, 03/21/21 |
| FTA: | 5 vs. Idaho State, 03/21/21 |
| <u>3FGM:</u> | N/A |
| <u>3FGA:</u> | 1(3x) last vs. South Carolina, 01/10/21 |
| O-REBOUNDS: | 4 (2x) last vs. Winthrop, 11/21/21 |
| D-REBOUNDS: | 8 vs. Murray State, 11/25/20 |
| TOTAL REBOUNDS: | 9(2x) last vs. Wofford, 12/19/20 |
| ASSISTS: | 2 (2x) LAST VS. TEXAS A&M, 2/6/22 |
| BLOCKS: | 3 vs. Auburn, 1/25/22 |
| STEALS: | 1 (8x) last vs. USC Upstate, 12/19/21 |
| MINUTES: | 25 at Vanderbilt, 1/27/22 |

| | SEASON HIGHS |
|-----------------|---|
| POINTS: | 7 (4x) last vs. South Carolina, 2/10/22 |
| FGM: | 3 (6x) last vs. USC Upstate, 12/19/21 |
| FGA: | 7 at South carolina, 1/9/22 |
| FTM: | 2 at Alabama, 2/13/22 |
| FTA: | 3 vs. USC Upstate, 12/19/21 |
| <u>3FGM:</u> | N/A |
| <u>3FGA:</u> | N/A |
| O-REBOUNDS: | 4 vs. Winthrop, 11/21/21 |
| D-REBOUNDS: | 6 AT TENNESSEE, 1/16/22 |
| TOTAL REBOUNDS: | 8 vs. USC Upstate, 12/19/21 |
| Assists: | 2 (2x) LAST VS. TEXAS A&M, 2/6/22 |
| BLOCKS: | 3 vs. Auburn, 1/25/22 |
| STEALS: | 1 (3x) last at Tennessee, 1/16/22 |
| Minutes: | 25 at Vanderbilt, 1/27/22 |

| | | | | Field G | ioals | 3-Poir | nt | F-Thr | ows | | Rebo | unds | | | | | | | Sco | ring |
|---------|-------|-------|----------|---------|-------|----------|------|--------|------|-----|------|------|-----|-------|----|----|-----|-----|-----|------|
| SEASON | TEAM | GP-GS | MIN/AVG | FG-FGA | FG% | 3FG-3FGA | 3FG% | FT-FTA | FT% | OFF | DEF | тот | AVG | PF-FO | Α | то | BLK | STL | PTS | AVG |
| 2018-19 | MD | 16-0 | 67/4.2 | 11-20 | .550 | 0-0 | .000 | 2-5 | .400 | 8 | 12 | 20 | 1.3 | 24-1 | 1 | 8 | 2 | 2 | 24 | 1.5 |
| 2020-21 | UK | 25-5 | 307/12.3 | 45-94 | .479 | 0-3 | .000 | 19-31 | .613 | 19 | 50 | 69 | 2.8 | 48-1 | 5 | 36 | 4 | 3 | 109 | 4.4 |
| 2021-22 | UK | 22-9 | 321/14.6 | 34-85 | .400 | 0-0 | .000 | 10-21 | .476 | 25 | 49 | 74 | 3.4 | 50-0 | 9 | 30 | 15 | 3 | 78 | 3.5 |
| TOTAL F | OR UK | 47-14 | 629/13.4 | 79-179 | .441 | 0-3 | .000 | 29-52 | .558 | 44 | 99 | 143 | 3.0 | 98-1 | 14 | 66 | 19 | 6 | 187 | 4.0 |
| тот | AL | 63-14 | 696/11.0 | 90-199 | .452 | 0-3 | .000 | 31-57 | .544 | 52 | 111 | 163 | 2.6 | 122-2 | 15 | 74 | 21 | 8 | 211 | 3.3 |



jadawallker

jadawalkr11

JADA WALKER #11 • GUARD • FR • 5-7

RICHMOND, VA./HENRICO HIGH SCHOOL

2021-22 (FRESHMAN)

Has impressed since arriving on campus and should have a huge impact on the team this season ... Scored first ever 10+ point game in second career game vs. North Alabama ... Scored first 15+ point game in third career game against Indiana ... Scored a career-high 18 points in game vs. DePaul ... Earned three 3-pointers in win over Georgia, her most 3-pointers in a game in her Kentucky career ... Had 12 points with two 3s, four rebounds, two assists and three steals against Florida ... Got a career-best amount of steals vs. Auburn with 5 ... Scored a career-high 21 points and four 3s against LSU ... Earned a career-high seven rebounds against South Carolina at home.



 $\left(O\right)$


| EXTRA S | TAT | 'S |
|----------------|-------|--------|
| 2 | 21-22 | Career |
| 10+ Points | 12 | 12 |
| 15+ Points | 5 | 5 |
| 20+ Points | 0 | 0 |
| 25+ Points | 0 | 0 |
| 30+ Points | 0 | 0 |
| 35+ Points | 0 | 0 |
| 40+ Points | 0 | 0 |
| Made 3+ 3FG | 2 | 2 |
| 10+ Rebs | 0 | 0 |
| Double-dbls | 0 | 0 |
| 3+ Assists | 7 | 7 |
| 2+ Steals | 10 | 10 |
| Led UK in Pts | 0 | 0 |
| Led UK in Reb | 5 0 | 0 |
| Led UK in Asts | 2 | 2 |
| Led UK in Stls | 4 | 4 |
| Led UK in Blks | 1 | 1 |

| C | AREER HIGHS |
|-----------------|---|
| POINTS: | 21 at LSU, 1/30/22 |
| FGM: | 7 (3x) last at LSU, 1/30/22 |
| FGA: | 18 vs. DePaul, 12/09/21 |
| FTM: | 5 vs. Ole Miss, 1/23/22 |
| FTA: | 6 (2x) last vs. Ole Miss, 1/23/22 |
| <u>3FGM:</u> | 4 at LSU, 1/30/22 |
| <u>3FGA:</u> | 5 at LSU, 1/30/22 |
| O-REBOUNDS: | 2(3x) last vs. Mississippi State, 2/15/22 |
| D-REBOUNDS: | 4 vs. West Virginia, 12/01/21 |
| TOTAL REBOUNDS: | 7 vs. South Carolina, 2/10/22 |
| Assists: | 5 vs. North Alabama, 11/11/21 |
| BLOCKS: | 1 (3x) last at Alabama, 2/13/22 |
| STEALS: | 5 vs. Auburn, 1/25/22 |
| MINUTES: | 36 AT LSU, 1/30/22 |

| | SEASON HIGHS |
|-----------------|---|
| POINTS: | 21 AT LSU, 1/30/22 |
| FGM: | 7 (3x) last at LSU, 1/30/22 |
| FGA: | 18 vs. DePaul, 12/09/21 |
| FTM: | 5 vs. Ole Miss, 1/23/22 |
| FTA: | 6 (2x) LAST VS. OLE MISS, 1/23/22 |
| 3FGM: | 4 at LSU, 1/30/22 |
| <u>3FGA:</u> | 5 AT LSU, 1/30/22 |
| O-REBOUNDS: | 2(3x) last vs. Mississippi State, 2/15/22 |
| D-REBOUNDS: | 4 vs. West Virginia, 12/01/21 |
| TOTAL REBOUNDS: | 7 vs. South Carolina, 2/10/22 |
| Assists: | 5 vs. North Alabama, 11/11/21 |
| BLOCKS: | 1 (3x) last at Alabama, 2/13/22 |
| STEALS: | 5 vs. Auburn, 1/25/22 |
| MINUTES: | 36 AT LSU, 1/30/22 |

| | | | Field G | oals | 3-Po | int | F-Thr | ows | F | Rebo | unds | 5 | | | | | | Sco | ring | |
|---------|------|-------|----------|--------|------|---------|--------|--------|------|------|------|-----|-----|-------|----|----|-----|-----|------|------|
| SEASON | TEAM | GP-GS | MIN/AVG | FG-FGA | FG% | 3FG-3FG | A 3FG% | FT-FTA | FT% | OFF | DEF | тот | AVG | PF-FO | Α | то | BLK | STL | PTS | AVG |
| 2021-22 | UK | 22-13 | 591/26.9 | 86-213 | .404 | 22-60 | .367 | 35-51 | .686 | 14 | 40 | 54 | 2.5 | 53-1 | 44 | 59 | 3 | 32 | 229 | 10.4 |
| тот | AL | 22-13 | 591/26.9 | 86-213 | .404 | 22-60 | .367 | 35-51 | .686 | 14 | 40 | 54 | 2.5 | 53-1 | 44 | 59 | 3 | 32 | 229 | 10.4 |


KENTUCKY.



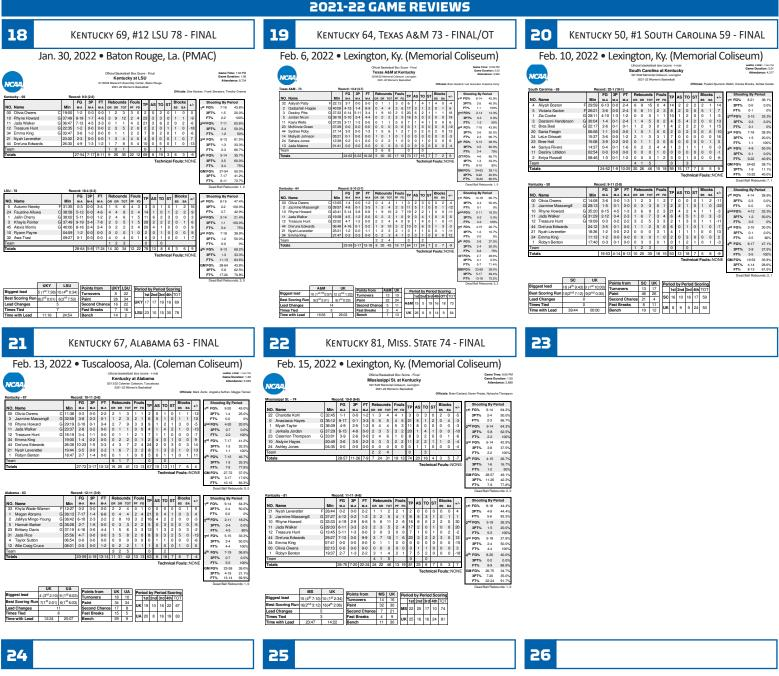
07:28

KENTUCKY WOMEN'S BASKETBALL





ENTUCK WOMEN'S BASKETBALL



2021-22 GAME REVIEWS



2021-22 Kentucky Women's Basketball Combined Team Statistics All games

Score

Att.

| Game Records | | | | Score by Periods | | | | | | | | | |
|----------------|---------|------|------|------------------|-----------|-----|-----|-----|-----|----|------|--|--|
| Record | Overall | Home | Away | Neutral | Team | 1st | 2nd | 3rd | 4th | ОТ | тот | | |
| ALL GAMES | 11-11 | 9-5 | 2-6 | 0-0 | | 394 | 342 | 403 | 404 | 0 | 1552 | | |
| CONFERENCE | 4-8 | 2-4 | 2-4 | 0-0 | Kentucky | | - | | | 9 | | | |
| NON-CONFERENCE | 7-3 | 7-1 | 0-2 | 0-0 | Opponents | 381 | 338 | 373 | 345 | 18 | 1455 | | |

| Теа | m Box Score | | | | | | | | | | | | | | | | | | | | | |
|-----|------------------------|-------|--------|------|----------|------|----------|-------|---------|------|-----|------|-------|------|-----|----|-----|-----|-----|-----|------|------|
| No | Player | | | | Tota | | 3-Poi | nt | F-Thre | ow | | Rebo | ounds | ; | | | | | | | | |
| NO. | Player | GP-GS | MIN | AVG | FG-FGA | FG% | 3FG-3FGA | 3FG% | FT-FTA | FT% | OFF | DEF | тот | AVG | PF | DQ | Α | то | BLK | STL | PTS | AVG |
| 10 | HOWARD, Rhyne | 22-22 | 779:22 | 35.4 | 151-354 | .427 | 41-124 | .331 | 90-115 | .783 | 46 | 127 | 173 | 7.9 | 54 | 0 | 74 | 46 | 30 | 59 | 433 | 19.7 |
| 44 | EDWARDS, Dre'una | 17-12 | 506:44 | 29.8 | 109-218 | .500 | 13-39 | .333 | 33-43 | .767 | 45 | 84 | 129 | 7.6 | 46 | 2 | 30 | 45 | 21 | 17 | 264 | 15.5 |
| 11 | WALKER, Jada | 22-13 | 590:43 | 26.9 | 86-213 | .404 | 22-60 | .367 | 35-51 | .686 | 14 | 40 | 54 | 2.5 | 53 | 1 | 44 | 59 | 3 | 32 | 229 | 10.4 |
| 1 | BENTON, Robyn | 16-9 | 395:31 | 24.7 | 59-132 | .447 | 13-39 | .333 | 16-22 | .727 | 18 | 27 | 45 | 2.8 | 23 | 1 | 26 | 24 | 7 | 24 | 147 | 9.2 |
| 12 | HUNT, Treasure | 21-20 | 505:28 | 24.1 | 57-158 | .361 | 8-42 | .190 | 32-58 | .552 | 46 | 61 | 107 | 5.1 | 32 | 0 | 31 | 36 | 12 | 14 | 154 | 7.3 |
| 3 | MASSENGILL, Jazmine | 21-21 | 702:39 | 33.5 | 61-144 | .424 | 13-37 | .351 | 15-29 | .517 | 18 | 57 | 75 | 3.6 | 32 | 0 | 84 | 38 | 12 | 24 | 150 | 7.1 |
| 00 | OWENS, Olivia | 22-9 | 321:15 | 14.6 | 34-85 | .400 | 0-0 | .000 | 10-21 | .476 | 25 | 49 | 74 | 3.4 | 50 | 0 | 9 | 30 | 15 | 3 | 78 | 3.5 |
| 34 | KING, Emma | 19-2 | 311:49 | 16.4 | 24-72 | .333 | 3-30 | .100 | 3-5 | .600 | 4 | 22 | 26 | 1.4 | 21 | 0 | 24 | 25 | 8 | 7 | 54 | 2.8 |
| 21 | LEVERETTER, Nyah | 16-2 | 294:01 | 18.4 | 12-22 | .545 | 0-0 | .000 | 15-20 | .750 | 14 | 28 | 42 | 2.6 | 31 | 0 | 7 | 15 | 14 | 7 | 39 | 2.4 |
| 4 | CRENSHAW-GILL, Kristen | 6-0 | 17:28 | 2.9 | 1-4 | .250 | 1-1 | 1.000 | 1-2 | .500 | 0 | 0 | 0 | 0.0 | 0 | 0 | 1 | 1 | 0 | 0 | 4 | 0.7 |
| Tea | im | | | | | | | | | | 52 | 39 | 91 | | | | | 9 | | | | |
| To | tal | 22 | 4425 | | 594-1402 | .424 | 114-372 | .306 | 250-366 | .683 | 282 | 534 | 816 | 37.1 | 342 | 4 | 330 | 328 | 122 | 187 | 1552 | 70.5 |
| Op | ponents | 22 | 4425 | | 554-1337 | .414 | 127-366 | .347 | 220-301 | .731 | 267 | 561 | 828 | 37.6 | 362 | 6 | 318 | 394 | 77 | 139 | 1455 | 66.1 |

| Team Statistics | | | Team Results | | | |
|------------------------|----------|----------|---------------------|-------------------|-----|-------|
| | UK | OPP | Date | Opponent | | S |
| Scoring | 1552 | 1455 | 11/09/2021 | Presbyterian | W | 81-53 |
| Points per game | 70.5 | 66.1 | 11/11/2021 | North Ala. | w | 98-56 |
| Scoring margin | +4.4 | - | 11/14/2021 | at Indiana | L | 67-88 |
| Field goals-att | 594-1402 | 554-1337 | 11/21/2021 | Winthrop | W | 92-47 |
| Field goal pct | .424 | .414 | 11/27/2021 | La Salle | w | 74-52 |
| 3 point fg-att | 114-372 | 127-366 | 12/01/2021 | West Virginia | w | 83-60 |
| 3-point FG pct | .306 | .347 | 12/05/2021 | Merrimack | W | 90-56 |
| 3-pt FG made per game | 5.2 | 5.8 | 12/09/2021 | DePaul | L | 85-94 |
| Free throws-att | 250-366 | 220-301 | 12/12/2021 | at Louisville | L | 58-64 |
| Free throw pct | .683 | .731 | 12/19/2021 | USC Upstate | W | 67-44 |
| F-Throws made per game | 11.4 | 10.0 | 01/06/2022 | Georgia | W | 84-76 |
| Rebounds | 816 | 828 | 01/09/2022 | at South Carolina | L | 54-74 |
| Rebounds per game | 37.1 | 37.6 | 01/16/2022 | at Tennessee | L | 58-84 |
| Rebounding margin | -0.5 | - | 01/20/2022 | Florida | L | 52-77 |
| Assists | 330 | 318 | 01/23/2022 | Ole Miss | L | 54-63 |
| Assists per game | 15.0 | 14.5 | 01/25/2022 | at Auburn | W | 67-55 |
| Turnovers | 328 | 394 | 01/27/2022 | at Vanderbilt | L | 57-65 |
| Turnovers per game | 14.9 | 17.9 | 01/30/2022 | at LSU | L | 69-78 |
| Turnover margin | +3.0 | - | 02/06/2022 | Texas A&M | Lot | 64-73 |
| Assist/turnover ratio | 1.0 | 0.8 | 02/10/2022 | South Carolina | L | 50-59 |
| Steals | 187 | 139 | 02/13/2022 | at Alabama | W | 67-63 |
| Steals per game | 8.5 | 6.3 | 02/15/2022 | Mississippi St. | W | 81-74 |
| Blocks | 122 | 77 | | | | |
| Blocks per game | 5.5 | 3.5 | | | | |
| Winning streak | 2 | - | | | | |
| Home win streak | 1 | - | | | | |
| Attendance | 52883 | 54182 | | | | |
| Home games-Avg/Game | 14-3777 | 8-6773 | | | | |
| Neutral site-Avg/Game | - | 0-0 | | | | |





2021-22 Kentucky Women's Basketball Combined Team Statistics In Conference games

| Game Records | | | | | Score by Periods | | | | | | |
|----------------|---------|------|------|---------|------------------|-----|-----|-----|-----|----|-----|
| Record | Overall | Home | Away | Neutral | Team | 1st | 2nd | 3rd | 4th | ОТ | тот |
| ALL GAMES | 4-8 | 2-4 | 2-4 | 0-0 | Kentucky | 214 | 140 | 176 | 218 | 0 | 757 |
| CONFERENCE | 4-8 | 2-4 | 2-4 | 0-0 | кепциску | | - | - | - | 9 | /5/ |
| NON-CONFERENCE | 0-0 | 0-0 | 0-0 | 0-0 | Opponents | 208 | 190 | 221 | 204 | 18 | 841 |

Team Box Score

| No | Player | | | | Tota | h | 3-Poi | nt | F-Thr | ow | | Rebo | ounds | | | | | | | | | |
|------|---------------------|-------|--------|------|---------|------|----------|------|---------|-------|-----|------|-------|------|-----|----|-----|-----|-----|-----|-----|------|
| 110. | Flayer | GP-GS | MIN | AVG | FG-FGA | FG% | 3FG-3FGA | 3FG% | FT-FTA | FT% | OFF | DEF | тот | AVG | PF | DQ | Α | то | BLK | STL | PTS | AVG |
| 10 | HOWARD, Rhyne | 12-12 | 443:45 | 37.0 | 87-214 | .407 | 23-70 | .329 | 49-62 | .790 | 28 | 80 | 108 | 9.0 | 31 | 0 | 33 | 27 | 19 | 26 | 246 | 20.5 |
| 44 | EDWARDS, Dre'una | 8-3 | 241:45 | 30.2 | 42-98 | .429 | 4-19 | .211 | 19-22 | .864 | 11 | 37 | 48 | 6.0 | 25 | 2 | 11 | 18 | 11 | 12 | 107 | 13.4 |
| 11 | WALKER, Jada | 12-11 | 336:06 | 28.0 | 41-114 | .360 | 15-35 | .429 | 17-25 | .680 | 9 | 26 | 35 | 2.9 | 27 | 1 | 19 | 38 | 1 | 17 | 114 | 9.5 |
| 3 | MASSENGILL, Jazmine | 11-11 | 387:34 | 35.2 | 36-91 | .396 | 5-20 | .250 | 10-20 | .500 | 9 | 34 | 43 | 3.9 | 21 | 0 | 35 | 25 | 6 | 11 | 87 | 7.9 |
| 12 | HUNT, Treasure | 11-11 | 258:53 | 23.5 | 27-79 | .342 | 6-24 | .250 | 10-12 | .833 | 24 | 26 | 50 | 4.5 | 20 | 0 | 13 | 17 | 6 | 9 | 70 | 6.4 |
| 1 | BENTON, Robyn | 7-1 | 126:37 | 18.1 | 11-40 | .275 | 3-16 | .188 | 3-5 | .600 | 4 | 10 | 14 | 2.0 | 6 | 0 | 10 | 9 | 2 | 7 | 28 | 4.0 |
| 34 | KING, Emma | 10-1 | 191:35 | 19.2 | 17-46 | .370 | 2-21 | .095 | 1-1 | 1.000 | 3 | 13 | 16 | 1.6 | 10 | 0 | 11 | 15 | 3 | 4 | 37 | 3.7 |
| 21 | LEVERETTER, Nyah | 12-2 | 253:56 | 21.2 | 12-21 | .571 | 0-0 | .000 | 11-12 | .917 | 11 | 21 | 32 | 2.7 | 28 | 0 | 6 | 13 | 13 | 7 | 35 | 2.9 |
| 00 | OWENS, Olivia | 12-8 | 184:49 | 15.4 | 13-45 | .289 | 0-0 | .000 | 7-13 | .538 | 10 | 29 | 39 | 3.3 | 22 | 0 | 5 | 19 | 7 | 1 | 33 | 2.8 |
| Tea | im | | | | | | | | | | 37 | 18 | 55 | | | | | 9 | | | | |
| Tot | tal | 12 | 2425 | | 286-748 | .382 | 58-205 | .283 | 127-172 | .738 | 146 | 294 | 440 | 36.7 | 190 | 3 | 143 | 190 | 68 | 94 | 757 | 63.1 |
| Op | ponents | 12 | 2425 | | 316-751 | .421 | 70-190 | .368 | 139-190 | .732 | 156 | 327 | 483 | 40.3 | 175 | 3 | 175 | 187 | 57 | 82 | 841 | 70.1 |

Team Statistics

| | UK | OPP |
|------------------------|---------|---------|
| Scoring | 757 | 841 |
| Points per game | 63.1 | 70.1 |
| Scoring margin | -7.0 | - |
| Field goals-att | 286-748 | 316-751 |
| Field goal pct | .382 | .421 |
| 3 point fg-att | 58-205 | 70-190 |
| 3-point FG pct | .283 | .368 |
| 3-pt FG made per game | 4.8 | 5.8 |
| Free throws-att | 127-172 | 139-190 |
| Free throw pct | .738 | .732 |
| F-Throws made per game | 10.6 | 11.6 |
| Rebounds | 440 | 483 |
| Rebounds per game | 36.7 | 40.3 |
| Rebounding margin | -3.6 | - |
| Assists | 143 | 175 |
| Assists per game | 11.9 | 14.6 |
| Turnovers | 190 | 187 |
| Turnovers per game | 15.8 | 15.6 |
| Turnover margin | -0.3 | - |
| Assist/turnover ratio | 0.8 | 0.9 |
| Steals | 94 | 82 |
| Steals per game | 7.8 | 6.8 |
| Blocks | 68 | 57 |
| Blocks per game | 5.7 | 4.8 |
| Winning streak | 2 | - |
| Home win streak | 1 | - |
| Attendance | 23593 | 36621 |
| Home games-Avg/Game | 6-3932 | 6-6104 |
| Neutral site-Avg/Game | - | 0-0 |

| Team Results | | | | |
|--------------|-------------------|-----|-------|-------|
| Date | Opponent | | Score | Att. |
| 01/06/2022 | Georgia | W | 84-76 | 3013 |
| 01/09/2022 | at South Carolina | L | 54-74 | 12327 |
| 01/16/2022 | at Tennessee | L | 58-84 | 10012 |
| 01/20/2022 | Florida | L | 52-77 | 3372 |
| 01/23/2022 | Ole Miss | L | 54-63 | 5204 |
| 01/25/2022 | at Auburn | w | 67-55 | 1780 |
| 01/27/2022 | at Vanderbilt | L | 57-65 | 1719 |
| 01/30/2022 | at LSU | L | 69-78 | 8734 |
| 02/06/2022 | Texas A&M | Lot | 64-73 | 3999 |
| 02/10/2022 | South Carolina | L | 50-59 | 4317 |
| 02/13/2022 | at Alabama | W | 67-63 | 2049 |
| 02/15/2022 | Mississippi St. | W | 81-74 | 3688 |





2021-22 Kentucky Women's Basketball Team Overall Conference All games

Summary

| | | | | Over | all Sta | atistic | s | | | | | | | Confer | ence S | tatisti | cs | | | |
|------------------------|-------|-------|------|-------|---------|---------|------|-----|-----|-------|-------|-------|------|--------|--------|---------|------|-----|-----|-------|
| Player | GP-GS | MIN/G | FG% | 3FG% | FT% | R/G | A/G | STL | BLK | PTS/G | GP-GS | MIN/G | FG% | 3FG% | FT% | R/G | A/G | STL | BLK | PTS/G |
| HOWARD, Rhyne | 22-22 | 35.4 | .427 | .331 | .783 | 7.9 | 3.4 | 59 | 30 | 19.7 | 12-12 | 37.0 | .407 | .329 | .790 | 9.0 | 2.8 | 26 | 19 | 20.5 |
| EDWARDS, Dre'una | 17-12 | 29.8 | .500 | .333 | .767 | 7.6 | 1.8 | 17 | 21 | 15.5 | 8-3 | 30.2 | .429 | .211 | .864 | 6.0 | 1.4 | 12 | 11 | 13.4 |
| WALKER, Jada | 22-13 | 26.9 | .404 | .367 | .686 | 2.5 | 2.0 | 32 | 3 | 10.4 | 12-11 | 28.0 | .360 | .429 | .680 | 2.9 | 1.6 | 17 | 1 | 9.5 |
| BENTON, Robyn | 16-9 | 24.7 | .447 | .333 | .727 | 2.8 | 1.6 | 24 | 7 | 9.2 | 7-1 | 18.1 | .275 | .188 | .600 | 2.0 | 1.4 | 7 | 2 | 4.0 |
| HUNT, Treasure | 21-20 | 24.1 | .361 | .190 | .552 | 5.1 | 1.5 | 14 | 12 | 7.3 | 11-11 | 23.5 | .342 | .250 | .833 | 4.5 | 1.2 | 9 | 6 | 6.4 |
| MASSENGILL, Jazmine | 21-21 | 33.5 | .424 | .351 | .517 | 3.6 | 4.0 | 24 | 12 | 7.1 | 11-11 | 35.2 | .396 | .250 | .500 | 3.9 | 3.2 | 11 | 6 | 7.9 |
| OWENS, Olivia | 22-9 | 14.6 | .400 | .000 | .476 | 3.4 | 0.4 | 3 | 15 | 3.5 | 12-8 | 15.4 | .289 | .000 | .538 | 3.3 | 0.4 | 1 | 7 | 2.8 |
| KING, Emma | 19-2 | 16.4 | .333 | .100 | .600 | 1.4 | 1.3 | 7 | 8 | 2.8 | 10-1 | 19.2 | .370 | .095 | 1.000 | 1.6 | 1.1 | 4 | 3 | 3.7 |
| LEVERETTER, Nyah | 16-2 | 18.4 | .545 | .000 | .750 | 2.6 | 0.4 | 7 | 14 | 2.4 | 12-2 | 21.2 | .571 | .000 | .917 | 2.7 | 0.5 | 7 | 13 | 2.9 |
| CRENSHAW-GILL, Kristen | 6-0 | 2.9 | .250 | 1.000 | .500 | 0.0 | 0.2 | 0 | 0 | 0.7 | 0-0 | 0.0 | .000 | .000 | .000 | 0.0 | 0.0 | 0 | 0 | 0.0 |
| Totals | 22 | | .424 | .306 | .683 | 37.1 | 15.0 | 187 | 122 | 70.5 | 12 | | .382 | .283 | .738 | 36.7 | 11.9 | 94 | 68 | 63.1 |
| Opponent | 22 | | .414 | .347 | .731 | 37.6 | 14.5 | 139 | 77 | 66.1 | 12 | | .421 | .368 | .732 | 40.3 | 14.6 | 82 | 57 | 70.1 |

| Scoring | | | | | | | | | | | | | | | | |
|------------------------|----------|------|----------|---------|---------|------|------|-------|---------|------|----------|--------|-----------|-------|-----|-------|
| | | | Over | all Sta | tistics | | | | | | Confer | ence S | tatistics | | | |
| Player | FG-FGA | FG% | 3FG-3FGA | 3FG% | FT-FTA | FT% | PTS | PTS/G | FG-FGA | FG% | 3FG-3FGA | 3FG% | FT-FTA | FT% | PTS | PTS/G |
| HOWARD, Rhyne | 151-354 | .427 | 41-124 | .331 | 90-115 | .783 | 433 | 19.7 | 87-214 | .407 | 23-70 | .329 | 49-62 | .790 | 246 | 20.5 |
| EDWARDS, Dre'una | 109-218 | .500 | 13-39 | .333 | 33-43 | .767 | 264 | 15.5 | 42-98 | .429 | 4-19 | .211 | 19-22 | .864 | 107 | 13.4 |
| WALKER, Jada | 86-213 | .404 | 22-60 | .367 | 35-51 | .686 | 229 | 10.4 | 41-114 | .360 | 15-35 | .429 | 17-25 | .680 | 114 | 9.5 |
| BENTON, Robyn | 59-132 | .447 | 13-39 | .333 | 16-22 | .727 | 147 | 9.2 | 11-40 | .275 | 3-16 | .188 | 3-5 | .600 | 28 | 4.0 |
| HUNT, Treasure | 57-158 | .361 | 8-42 | .190 | 32-58 | .552 | 154 | 7.3 | 27-79 | .342 | 6-24 | .250 | 10-12 | .833 | 70 | 6.4 |
| MASSENGILL, Jazmine | 61-144 | .424 | 13-37 | .351 | 15-29 | .517 | 150 | 7.1 | 36-91 | .396 | 5-20 | .250 | 10-20 | .500 | 87 | 7.9 |
| OWENS, Olivia | 34-85 | .400 | 0-0 | .000 | 10-21 | .476 | 78 | 3.5 | 13-45 | .289 | 0-0 | .000 | 7-13 | .538 | 33 | 2.8 |
| KING, Emma | 24-72 | .333 | 3-30 | .100 | 3-5 | .600 | 54 | 2.8 | 17-46 | .370 | 2-21 | .095 | 1-1 | 1.000 | 37 | 3.7 |
| LEVERETTER, Nyah | 12-22 | .545 | 0-0 | .000 | 15-20 | .750 | 39 | 2.4 | 12-21 | .571 | 0-0 | .000 | 11-12 | .917 | 35 | 2.9 |
| CRENSHAW-GILL, Kristen | 1-4 | .250 | 1-1 | 1.000 | 1-2 | .500 | 4 | 0.7 | 0-0 | .000 | 0-0 | .000 | 0-0 | .000 | 0 | 0.0 |
| Totals | 594-1402 | .424 | 114-372 | .306 | 250-366 | .683 | 1552 | 70.5 | 286-748 | .382 | 58-205 | .283 | 127-172 | .738 | 757 | 63.1 |
| Opponent | 554-1337 | .414 | 127-366 | .347 | 220-301 | .731 | 1455 | 66.1 | 316-751 | .421 | 70-190 | .368 | 139-190 | .732 | 841 | 70.1 |

| | | | 0 | /erall : | Stati | stics | | | | | | Conf | ferenc | e Sta | atistics | 5 | | |
|------------------------|-------|-------|-------|----------|-------|-------|-----|------|--------|-------|-------|-------|--------|-------|----------|-----|------|--------|
| Player | O-REB | D-REB | TOTAL | PF | FO | Α | то | A/TO | HI PTS | O-REB | D-REB | TOTAL | PF | FO | Α | то | A/TO | HI PTS |
| HOWARD, Rhyne | 46 | 127 | 173 | 54 | 0 | 74 | 46 | 1.6 | 30 | 28 | 80 | 108 | 31 | 0 | 33 | 27 | 1.2 | 30 |
| EDWARDS, Dre'una | 45 | 84 | 129 | 46 | 2 | 30 | 45 | 0.7 | 27 | 11 | 37 | 48 | 25 | 2 | 11 | 18 | 0.6 | 24 |
| WALKER, Jada | 14 | 40 | 54 | 53 | 1 | 44 | 59 | 0.7 | 21 | 9 | 26 | 35 | 27 | 1 | 19 | 38 | 0.5 | 21 |
| BENTON, Robyn | 18 | 27 | 45 | 23 | 1 | 26 | 24 | 1.1 | 22 | 4 | 10 | 14 | 6 | 0 | 10 | 9 | 1.1 | 11 |
| HUNT, Treasure | 46 | 61 | 107 | 32 | 0 | 31 | 36 | 0.9 | 18 | 24 | 26 | 50 | 20 | 0 | 13 | 17 | 0.8 | 10 |
| MASSENGILL, Jazmine | 18 | 57 | 75 | 32 | 0 | 84 | 38 | 2.2 | 13 | 9 | 34 | 43 | 21 | 0 | 35 | 25 | 1.4 | 13 |
| OWENS, Olivia | 25 | 49 | 74 | 50 | 0 | 9 | 30 | 0.3 | 7 | 10 | 29 | 39 | 22 | 0 | 5 | 19 | 0.3 | 7 |
| KING, Emma | 4 | 22 | 26 | 21 | 0 | 24 | 25 | 1.0 | 10 | 3 | 13 | 16 | 10 | 0 | 11 | 15 | 0.7 | 10 |
| LEVERETTER, Nyah | 14 | 28 | 42 | 31 | 0 | 7 | 15 | 0.5 | 8 | 11 | 21 | 32 | 28 | 0 | 6 | 13 | 0.5 | 8 |
| CRENSHAW-GILL, Kristen | 0 | 0 | 0 | 0 | 0 | 1 | 1 | 1.0 | 3 | 0 | 0 | 0 | 0 | 0 | 0 | 0 | 0.0 | 0 |
| Totals | 282 | 534 | 816 | 342 | 4 | 330 | 328 | 1.0 | 98 | 146 | 294 | 440 | 190 | 3 | 143 | 190 | 0.8 | 84 |
| Opponent | 267 | 561 | 828 | 362 | 6 | 318 | 394 | 0.8 | 94 | 156 | 327 | 483 | 175 | 3 | 175 | 187 | 0.9 | 84 |





2021-22 Kentucky Women's Basketball Team Game-by-Game All games

| | | | | Total | | 3-Point | ers | Free the | ows | | Rebo | ounds | ; | | | | | | | |
|-------------------|------------|-------|-----|----------|------|----------|------|----------|------|-----|------|-------|------|-----|-----|-----|-----|-----|------|------|
| Opponent | Date | Score | | FG-FGA | РСТ | 3FG-3FGA | РСТ | FT-FTA | РСТ | OFF | DEF | тот | AVG | PF | Α | то | BLK | STL | PTS | AVG |
| Presbyterian | 11/09/2021 | 81-53 | W | 34-65 | .523 | 5-20 | .250 | 8-19 | .421 | 13 | 19 | 32 | 32.0 | 15 | 26 | 14 | 2 | 13 | 81 | 81.0 |
| North Ala. | 11/11/2021 | 98-56 | W | 40-78 | .513 | 6-17 | .353 | 12-21 | .571 | 24 | 26 | 50 | 41.0 | 13 | 18 | 9 | 8 | 8 | 98 | 89.5 |
| at Indiana | 11/14/2021 | 67-88 | L | 27-65 | .415 | 4-13 | .308 | 9-15 | .600 | 12 | 18 | 30 | 37.3 | 24 | 7 | 12 | 4 | 7 | 67 | 82.0 |
| Winthrop | 11/21/2021 | 92-47 | W | 38-77 | .494 | 10-23 | .435 | 6-12 | .500 | 18 | 25 | 43 | 38.8 | 14 | 25 | 11 | 2 | 16 | 92 | 84.5 |
| La Salle | 11/27/2021 | 74-52 | W | 26-59 | .441 | 8-19 | .421 | 14-21 | .667 | 11 | 29 | 40 | 39.0 | 13 | 19 | 11 | 9 | 4 | 74 | 82.4 |
| West Virginia | 12/01/2021 | 83-60 | W | 29-57 | .509 | 11-19 | .579 | 14-24 | .583 | 13 | 30 | 43 | 39.7 | 15 | 21 | 19 | 10 | 7 | 83 | 82.5 |
| Merrimack | 12/05/2021 | 90-56 | W | 36-67 | .537 | 6-17 | .353 | 12-16 | .750 | 7 | 25 | 32 | 38.6 | 11 | 30 | 12 | 4 | 13 | 90 | 83.6 |
| DePaul | 12/09/2021 | 85-94 | L | 32-70 | .457 | 0-14 | .000 | 21-26 | .808 | 10 | 20 | 30 | 37.5 | 19 | 11 | 14 | 6 | 11 | 85 | 83.8 |
| at Louisville | 12/12/2021 | 58-64 | L | 21-54 | .389 | 3-13 | .231 | 13-20 | .650 | 11 | 26 | 37 | 37.4 | 17 | 11 | 21 | 3 | 0 | 58 | 80.9 |
| USC Upstate | 12/19/2021 | 67-44 | W | 25-62 | .403 | 3-12 | .250 | 14-20 | .700 | 17 | 22 | 39 | 37.6 | 11 | 19 | 15 | 6 | 14 | 67 | 79.5 |
| Georgia | 01/06/2022 | 84-76 | W | 35-67 | .522 | 5-16 | .313 | 9-13 | .692 | 5 | 19 | 24 | 36.4 | 17 | 15 | 11 | 7 | 11 | 84 | 79.9 |
| at South Carolina | 01/09/2022 | 54-74 | L | 21-71 | .296 | 7-18 | .389 | 5-11 | .455 | 13 | 24 | 37 | 36.4 | 10 | 13 | 10 | 5 | 9 | 54 | 77.8 |
| at Tennessee | 01/16/2022 | 58-84 | L | 25-57 | .439 | 4-18 | .222 | 4-8 | .500 | 6 | 23 | 29 | 35.8 | 17 | 9 | 19 | 2 | 10 | 58 | 76.2 |
| Florida | 01/20/2022 | 52-77 | L | 18-66 | .273 | 4-18 | .222 | 12-16 | .750 | 14 | 17 | 31 | 35.5 | 11 | 8 | 14 | 6 | 7 | 52 | 74.5 |
| Ole Miss | 01/23/2022 | 54-63 | L | 19-53 | .358 | 0-6 | .000 | 16-22 | .727 | 10 | 24 | 34 | 35.4 | 17 | 6 | 18 | 7 | 3 | 54 | 73.1 |
| at Auburn | 01/25/2022 | 67-55 | W | 25-66 | .379 | 7-21 | .333 | 10-12 | .833 | 16 | 27 | 43 | 35.9 | 16 | 12 | 11 | 5 | 10 | 67 | 72.8 |
| at Vanderbilt | 01/27/2022 | 57-65 | L | 21-55 | .382 | 5-23 | .217 | 10-12 | .833 | 15 | 27 | 42 | 36.2 | 17 | 10 | 25 | 11 | 9 | 57 | 71.8 |
| at LSU | 01/30/2022 | 69-78 | L | 27-54 | .500 | 7-17 | .412 | 8-11 | .727 | 9 | 26 | 35 | 36.2 | 22 | 8 | 19 | 6 | 3 | 69 | 71.7 |
| Texas A&M | 02/06/2022 | 64-73 | Lot | 23-59 | .390 | 5-17 | .294 | 13-18 | .722 | 8 | 35 | 43 | 36.5 | 19 | 11 | 24 | 2 | 7 | 64 | 71.3 |
| South Carolina | 02/10/2022 | 50-59 | L | 19-53 | .358 | 4-14 | .286 | 8-13 | .615 | 10 | 25 | 35 | 36.5 | 18 | 13 | 18 | 5 | 7 | 50 | 70.2 |
| at Alabama | 02/13/2022 | 67-63 | W | 27-72 | .375 | 3-17 | .176 | 10-12 | .833 | 16 | 25 | 41 | 36.7 | 13 | 15 | 13 | 7 | 11 | 67 | 70.0 |
| Mississippi St. | 02/15/2022 | 81-74 | W | 26-75 | .347 | 7-20 | .350 | 22-24 | .917 | 24 | 22 | 46 | 37.1 | 13 | 23 | 8 | 5 | 7 | 81 | 70.5 |
| Total | | 1552 | | 594-1402 | .424 | 114-372 | .306 | 250-366 | .683 | 282 | 534 | 816 | 37.1 | 342 | 330 | 328 | 122 | 187 | 1552 | 70.5 |
| Opponents | | 1455 | | 554-1337 | .414 | 127-366 | .347 | 220-301 | .731 | 267 | 561 | 828 | 37.6 | 362 | 318 | 394 | 77 | 139 | 1455 | 66.1 |

Kentucky Averages

| Games Played | Points/ game | FG Pct | 3FG Pct | FT Pct | Rebounds/ game | Assists/ game | Turnovers/ game | Assist/Turnover ratio | Steals/ game | Blocks/ game |
|-----------------|-----------------|--------|------------|--------|-------------------|------------------|--------------------|--------------------------|-----------------|-----------------|
| 22 | 70.5 | 42.4 | 30.6 | 68.3 | 37.1 | 15.0 | 14.9 | 1.0 | 8.5 | 5.5 |





2021-22 Kentucky Women's Basketball Opponents Game-by-Game All games

| | | | | Total | | 3-Point | ers | Free th | rows | | Rebo | ounds | | | | | | | | |
|-------------------|------------|-------|-----|----------|------|----------|------|---------|------|-----|------|-------|------|-----|-----|-----|-----|-----|------|------|
| Opponent | Date | Score | | FG-FGA | РСТ | 3FG-3FGA | РСТ | FT-FTA | РСТ | OFF | DEF | тот | AVG | PF | Α | то | BLK | STL | PTS | AVG |
| Presbyterian | 11/09/2021 | 81-53 | W | 19-46 | .413 | 3-14 | .214 | 12-16 | .750 | 8 | 23 | 31 | 31.0 | 19 | 11 | 25 | 0 | 5 | 53 | 53.0 |
| North Ala. | 11/11/2021 | 98-56 | W | 21-55 | .382 | 8-24 | .333 | 6-7 | .857 | 9 | 18 | 27 | 29.0 | 17 | 13 | 21 | 0 | 2 | 56 | 54.5 |
| at Indiana | 11/14/2021 | 67-88 | L | 32-59 | .542 | 6-11 | .545 | 18-21 | .857 | 11 | 29 | 40 | 32.7 | 18 | 18 | 14 | 3 | 5 | 88 | 65.7 |
| Winthrop | 11/21/2021 | 92-47 | W | 18-53 | .340 | 6-19 | .316 | 5-9 | .556 | 9 | 23 | 32 | 32.5 | 12 | 11 | 28 | 2 | 5 | 47 | 61.0 |
| La Salle | 11/27/2021 | 74-52 | W | 19-65 | .292 | 6-22 | .273 | 8-10 | .800 | 16 | 24 | 40 | 34.0 | 19 | 13 | 17 | 1 | 5 | 52 | 59.2 |
| West Virginia | 12/01/2021 | 83-60 | W | 23-62 | .371 | 4-11 | .364 | 10-16 | .625 | 9 | 19 | 28 | 33.0 | 22 | 15 | 15 | 0 | 7 | 60 | 59.3 |
| Merrimack | 12/05/2021 | 90-56 | W | 22-57 | .386 | 8-25 | .320 | 4-5 | .800 | 9 | 25 | 34 | 33.1 | 20 | 18 | 27 | 2 | 5 | 56 | 58.9 |
| DePaul | 12/09/2021 | 85-94 | L | 39-76 | .513 | 7-22 | .318 | 9-12 | .750 | 19 | 27 | 46 | 34.8 | 22 | 25 | 20 | 2 | 7 | 94 | 63.3 |
| at Louisville | 12/12/2021 | 58-64 | L | 26-65 | .400 | 4-13 | .308 | 8-12 | .667 | 13 | 24 | 37 | 35.0 | 18 | 9 | 13 | 6 | 10 | 64 | 63.3 |
| USC Upstate | 12/19/2021 | 67-44 | W | 19-48 | .396 | 5-15 | .333 | 1-3 | .333 | 8 | 22 | 30 | 34.5 | 20 | 10 | 27 | 4 | 6 | 44 | 61.4 |
| Georgia | 01/06/2022 | 84-76 | W | 28-60 | .467 | 2-10 | .200 | 18-20 | .900 | 12 | 26 | 38 | 34.8 | 14 | 15 | 19 | 4 | 8 | 76 | 62.7 |
| at South Carolina | 01/09/2022 | 54-74 | L | 31-69 | .449 | 3-17 | .176 | 9-12 | .750 | 15 | 40 | 55 | 36.5 | 10 | 11 | 12 | 9 | 5 | 74 | 63.7 |
| at Tennessee | 01/16/2022 | 58-84 | L | 32-74 | .432 | 10-20 | .500 | 10-12 | .833 | 21 | 29 | 50 | 37.5 | 11 | 19 | 18 | 2 | 9 | 84 | 65.2 |
| Florida | 01/20/2022 | 52-77 | L | 30-58 | .517 | 7-15 | .467 | 10-11 | .909 | 12 | 36 | 48 | 38.3 | 18 | 18 | 22 | 9 | 5 | 77 | 66.1 |
| Ole Miss | 01/23/2022 | 54-63 | L | 25-65 | .385 | 4-9 | .444 | 9-12 | .750 | 12 | 22 | 34 | 38.0 | 21 | 15 | 13 | 2 | 7 | 63 | 65.9 |
| at Auburn | 01/25/2022 | 67-55 | W | 18-54 | .333 | 7-18 | .389 | 12-16 | .750 | 10 | 24 | 34 | 37.8 | 15 | 13 | 15 | 3 | 6 | 55 | 65.2 |
| at Vanderbilt | 01/27/2022 | 57-65 | L | 25-66 | .379 | 7-17 | .412 | 8-15 | .533 | 17 | 19 | 36 | 37.6 | 10 | 13 | 14 | 1 | 11 | 65 | 65.2 |
| at LSU | 01/30/2022 | 69-78 | L | 28-64 | .438 | 5-8 | .625 | 17-24 | .708 | 14 | 20 | 34 | 37.4 | 12 | 13 | 8 | 3 | 6 | 78 | 65.9 |
| Texas A&M | 02/06/2022 | 64-73 | Lot | 24-63 | .381 | 9-22 | .409 | 16-20 | .800 | 5 | 30 | 35 | 37.3 | 17 | 17 | 15 | 7 | 7 | 73 | 66.3 |
| South Carolina | 02/10/2022 | 50-59 | L | 24-62 | .387 | 1-9 | .111 | 10-25 | .400 | 20 | 26 | 46 | 37.8 | 15 | 15 | 17 | 8 | 7 | 59 | 65.9 |
| at Alabama | 02/13/2022 | 67-63 | W | 23-59 | .390 | 4-19 | .211 | 13-14 | .929 | 11 | 31 | 42 | 38.0 | 13 | 6 | 18 | 6 | 7 | 63 | 65.8 |
| Mississippi St. | 02/15/2022 | 81-74 | W | 28-57 | .491 | 11-26 | .423 | 7-9 | .778 | 7 | 24 | 31 | 37.6 | 19 | 20 | 16 | 3 | 4 | 74 | 66.1 |
| Total | | 1455 | | 554-1337 | .414 | 127-366 | .347 | 220-301 | .731 | 267 | 561 | 828 | 37.6 | 362 | 318 | 394 | 77 | 139 | 1455 | 66.1 |
| Kentucky | | 1552 | | 594-1402 | .424 | 114-372 | .306 | 250-366 | .683 | 282 | 534 | 816 | 37.1 | 342 | 330 | 328 | 122 | 187 | 1552 | 70.5 |

Opponents Averages

| Games Played | Points/ game | FG Pct | 3FG Pct | FT Pct | Rebounds/ game | Assists/ game | Turnovers/ game | Assist/Turnover ratio | Steals/ game | Blocks/ game |
|-----------------|-----------------|--------|------------|--------|-------------------|------------------|--------------------|--------------------------|-----------------|-----------------|
| 22 | 66.1 | 41.4 | 34.7 | 73.1 | 37.6 | 14.5 | 17.9 | 0.8 | 6.3 | 3.5 |

