IGMEN'S BRSKETBRLL KENTUCKY H S BRSKETBRL KENTUCKY KENTUCKY SEC QF: Kentucky Wildcats vs. Tennessee Lady Vols March 5 - approx. 7:30 p.m. ET - FSPNIJ Bridgestone Arena (20,000) - Nashville, Tenn. WOMEN'S BASKETBALL®

UK Athletics Communication and Public Relations · (859) 257-3838 · www.UKathletics.com Evan Crane (wesley.crane@uky.edu) and Sommer Thomas (sommer.thomas@uky.edu)

TV - ESPNU PBP: Courtney Lyle Analyst: Carolyn Peck Reporter: Steffi Sorensen

Ν

4

9

1

14 **2**3

2

D

1

Radio - UK Sports Network PBP: Darren Headrick 630 AM (Lexington)

Live Stats kentucky.statbroadcast.com Password: mediaaccess2021 (home games only)

W, 95-51

W, 81-53

W, 98-56

L. 88-67

W, 92-47

W, 74-52

W, 83-60

W. 90-56

L, 94-85

L, 64-58

W, 67-44

L, 73-64ot

PPD

Tickets (home games) UKathleticstix.com Reserved - \$10 General Admission - \$8 Kids/Seniors - \$5

Follow the Cats Twitter: @KentuckyWBB Instagram: @KentuckyWBB Facebook: /KentuckyWBB

Record: 17-11, 8-8 SEC Home: 11-5 | Away: 4-6 | Neutral: 2-0 Ranking: not ranked Last Game: W, 78-63 vs. LSU (3/4) Head Coach: Kyra Elzy Alma Mater: Tennessee, 1999/2001 Overall: 35-20 (.636) (2nd season) at UK: 35-20 (.636) (2nd season)

Record: 23-7, 11-5 SEC Home: 14-2 | Away: 6-5 | Neutral: 3-0 Ranking: No. 18 (AP)/No. 15 (Coaches) Last Game: W, 74-59 vs. Alabama (2/27) Head Coach: Kellie Harper Alma Mater: Tennessee 1999 Overall: 346-233 (.597) (18th season) at UT: 61-25 (.709) (Third season)

QUICK NOTES

- Kentucky is in its 48th season with a 880-568 (.607) all-time record. Tennessee leads the all-time series in games played vs. UK, 57-15. UT has won two of the last three. UK is 2-7 vs. UT in the SEC Tournament.
- Kentucky holds a 39-42 (.481) all-time record in the SEC Tournament.
- The Wildcats are 5-11 all-time in SEC Tournament semifinals. UK is looking for its first championship appearance in the event since 2014 when it fell to Tennessee. This is UK's first game vs. UT in the event since earning a guarterfinal win in 2020. UK is 0-2 vs. UT in the SF.
- UK has won eight straight games against league competition for the first time since 2015-16. UK went to the NCAA Sweet 16 that year.
- The eight-game winning streak has seen wins at Bama, vs. MSU (2x), vs. VU, at Arkansas, at MIzzou, vs. AU and vs. LSU. UK won six straight games to end the regular season since 2016. UK went to the SEC Tournament semifinals and NCAA Sweet 16 that season. UK has won each of their last five games by 15 or more points. It is the first time UK has beat five straight SEC teams by 15 or more points in program history.
- Trends from the winning streak vs. the first 10 SEC games show UK stepping up its game on both ends. UK has a higher FG% and 3PFG%, are averaging 18 more points per game, hitting two more 3s per game, limiting teams to six fewer points per game and averaging 8 more assists per game. UK turned a -5.7 rebounding margin into a +5.5 the last seven games and a -1.6 turnover margin to a +2.8 mark.
- Six of UK's 11 losses have come with UK not full strength, missing at least one starter in each of those games and multiple starters in 4 games. The other 5 games were against top-10 ranked teams.
- Rhyne Howard has 2,231 career points and against Missouri she became the school's second all-time leading scorer - men's and women's - passing Dan Issel. She cracked into the Top 25 career scoring list in SEC history, currently in 20th place. She became the 21st player in SEC history to reach 2,200 career points scored against LSU.
- Dre'una Edwards has been on a tear during UK's winning streak, averaging 21.3 ppg with 9.8 rpg, hitting 55.5 percent from the field. She has scored 20+ in five of the last eight games, including a career-best 30 at Missouri. UK is 9-0 this season when Dre'una scores 20+ points.

	2021-22 KENTUCK	Y WBB SCHEDULE						
love	lovember 2021							
Ļ	LEE UNIVERSITY [EXH]							
)	PRESBYTERIAN	SEC Network+						
1	NORTH ALABAMA	SEC Network+						
.4	at #8/7 Indiana	ESPN						
1	WINTHROP	SEC Network+						
7	LA SALLE	SEC Network+						
ece	mber 2021							
	RV/RV WEST VIRGINIA^	SEC Network+						

5	MERRIMACK COLLEGE	SEC Network+
9	RV/NR DEPAUL%	SEC Network
12	at #7/5 Louisville&	ESPN
17	MORGAN STATE	SEC Network+
19	USC UPSTATE	SEC Network+

Januar	y 2022

6	#15/14 GEORGIA*	SEC Network+	W, 84-76
9	at #1/1 South Carolina*	ESPN	L, 74-54
16	at #5/6 Tennessee*	ESPN	L, 84-58
20	FLORIDA*	SEC Network	L, 77-52
23	RV/RV OLE MISS*%	SEC Network	L, 63-54
25	at Auburn*	SEC Network+	W, 67-55
27	at Vanderbilt*	SEC Network+	L, 65-57
30	at LSU*	SEC Network	L, 78-69

ESPN2

Febru	uary 2022
6	TEXAS A&M
10	#4 /4 COUTU

-			_,
10	#1/1 SOUTH CAROLINA*	ESPN	L, 59-50
13	at Alabama*	SEC Network	W, 67-63
15	MISSISSIPPI STATE*	SEC Network+	W, 81-74
17	VANDERBILT*	SEC Network+	W, 69-65
20	at Arkansas*	SEC Network	W, 78-55
24	at Missouri*	SEC Network+	W, 78-63
27	AUBURN*	SEC Network	W, 90-62
March	/April 2022		
3	Mississippi State (N1)	SECN	W, 83-67
4	#6/6 LSU (N1)	SECN	W, 78-63
5	#18/15 Tennessee (N1)	ESPNU	7:30 p.m. ET
18-21	NCAA 1st & 2nd Rounds (N2)	ESPN	TBD
25-28	NCAA Regionals (N3)	ESPN	TBD
1&3	NCAA Final Four (N4)	ESPN	TBD

* denotes SEC game; ^ denotes SEC/Big 12 Challenge; & denotes ESPN Jimmy V Classic; game times are EASTERN STANDARD TIME and subject to change due to TV selection; All home games are BOLD/ALL CAPS and will be played at Memorial Coliseum unless noted; % denotes game played at Rupp Arena; N1 -SEC Tournament - Nashville, Tennessee (Bridgestone Arena); N2 - NCAA First & Second Rounds - TBD; N3 - NCAA Regionals - Bridgeport, Connecticut (Webster Bank Arena), Greensboro, North Carolina (Greensboro Coliseum), Spokane, Washington (Spokane Veterans Memorial Arena), Wichita, Kansas (Intrust Bank Arena); N4 – NCAA Final Four – Minneapolis, Minnesota (Target Center)





2021-22 KENTUCKY WBB ROSTER

NUMERICAL						
No.	Name	Pos.	CI.	Ht.	Hometown/High School/Previous College	
00	Olivia Owens	С	R-Jr.	6-4	Albany, N.Y./Niskayuna HS/Maryland	
1	Robyn Benton	G	Sr.	5-9	Conyers, Ga./Greater Atlanta Christian/Auburn	
3	Jazmine Massengill	G	Sr.	6-0	Chattanooga, Tenn./Hamilton Heights/Tennessee	
5	Blair Green	G	Sr.	6-0	Harlan, Ky/Harlan County HS	
10	Rhyne Howard	G	Sr.	6-2	Cleveland, Tenn./Bradley Central HS	
11	Jada Walker	G	Fr.	5-7	Richmond, Va./Henrico High School	
12	Treasure Hunt	G	Soph.	6-2	Chattanooga, Tenn./Hamilton Heights	
21	Nyah Leveretter	F	Soph.	6-3	Blythewood, S.C./Westwood HS	
34	Emma King	G	Jr.	5-10	Stanford, Ky./Lincoln County HS	
44	Dre'una Edwards	F	R-Jr.	6-2	Compton, Calif./Liberty HS/Utah	

	ALPHABETICAL						
No.	Name	Pos.	CI.	Ht.	Hometown/High School/Previous College		
1	Robyn Benton	G	Sr.	5-9	Conyers, Ga./Greater Atlanta Christian/Auburn		
44	Dre'una Edwards	F	R-Jr.	6-2	Compton, Calif./Liberty HS/Utah		
5	Blair Green	G	Sr.	6-0	Harlan, Ky/Harlan County HS		
10	Rhyne Howard	G	Sr.	6-2	Cleveland, Tenn./Bradley Central HS		
12	Treasure Hunt	G	Soph.	6-2	Chattanooga, Tenn./Hamilton Heights		
34	Emma King	G	Jr.	5-10	Stanford, Ky./Lincoln County HS		
21	Nyah Leveretter	F	Soph.	6-3	Blythewood, S.C./Westwood HS		
3	Jazmine Massengill	G	Sr.	6-0	Chattanooga, Tenn./Hamilton Heights/Tennessee		
00	Olivia Owens	С	R-Jr.	6-4	Albany, N.Y./Niskayuna HS/Maryland		
11	Jada Walker	G	Fr.	5-7	Richmond, Va./Henrico High School		

Coaching Staff

Head Coach: Kyra Elzy (Tennessee, 1999, 2001) – 2nd season, 10th at Kentucky Assoc. Head Coach: Niya Butts (Tennessee, 2000; Tennessee Tech, 2002) – 1st season, 11th at UK Assistant Coach: Amber Smith (Kentucky, 2011) – 4th season, 11th at UK (player/support staff) Assistant Coach: Gail Goestenkors (Saginaw Valley State, 1985) – 1st season

Support Staff

Assistant Athletics Director/Women's Basketball: Amy Tilley (Kentucky, 2007) Director of Player Development: Daniel Boice (Arizona, 2014, 2016) Assistant AD/Diversity, Equity and Inclusion/WBB Admin.: Tiffany Hayden (UK, 2001; UofL, 2009) Director of Recruiting: Aisha Foy (Radford, 2016; Southeast Missouri State, 2018) Recruiting Assistant: Kylie Thompson (Kentucky, 2017; Cincinnati, 2019) Coaching Video Coordinator: DeNesha Stallworth (Kentucky, 2013) Staff Support Associate: Carrie Marshall (Kentucky, 2003) Creative Director: Kim Troxall (SCAD, 1994) Academic Counselor: Passion Richardson (Kentucky, 1997; WKU, 2014) Senior Athletic Trainer: Courtney Jones (Purdue, 2001) Nutrition Coach: Monica Fowler (Kentucky, 2010) Team Physician: Dr. Robert Hosey (Virginia Tech, 1989) Strength & Conditioning Coach: Lee Taylor (Missouri Valley College, 2008) Sports Information Director: Evan Crane (Kentucky, 2010) Sports Information Director Assistant: Sommer Thomas (Penn State, 2021) Marketing Director: Kate Stoess (Louisville, 2006) Marketing Graduate Assistant: Tasa Leoso (Oregon, 2020) Equipment Manager: TBD Student Managers: JT Orem, Dashaun Williams, Ethan Howard, Justin Heusmann, Syd Thurman, Kalvin Betz, Carter Edwards, Kenny Belcher

BY CLASS

Seniors (4)

Robyn Benton Blair Green Rhyne Howard Jazmine Massengill

Juniors (3)

Dre'una Edwards Olivia Owens Emma King

Sophomores (2)

Treasure Hunt Nyah Leveretter

Freshmen (1)

Jada Walker

BY HEIGHT
5-7 Jada Walker
5-9Robyn Benton
5-10 Emma King
6-0Blair Green
Jazmine Massengill
6-2Rhyne Howard
Dre'una Edwards
Treasure Hunt
6-3Nyah Leveretter
6-4 Olivia Owens

PRONUNCIATION

DRE'UNA EDWARDS (dre-ON-a)

RHYNE HOWARD (like RYAN)

NYAH LEVERETTER

(nigh(like high)-uh) (lev-er-RETT(like wet)-tur)





2021-22 RADIO/TELEVISION CHART



6-4 – R-Jr. – C Albany, N.Y. (Niskayuna HS/Maryland)



5-9 – Sr. – G Conyers, Ga. (Greater Atlanta Christian/Auburn)



6-0 – Sr. – G Chattanooga, Tenn. (Hamilton Heights Christian/Tenn.)



6-0 – Sr. – G Harlan County, Ky. (Harlan County HS)



6-3 – So. – F Blythewood, S.C. (Westwood HS)



Associate Head Coach (11th overall season at Kentucky)



6-2 – Sr. – G Cleveland, Tenn. (Bradley Central HS)



5-10 – Jr. – G Stanford, Ky. (Lincoln County HS)



Assistant Coach (11th overall season at Kentucky)



5-7 – Fr. – G Richmond, Va. (Bradley Central HS)



6-2 – R-Jr. – F Compton, Calif. (Liberty HS/Utah)



Assistant Coach (1st season at Kentucky)



6-2 – So. – G Chattanooga, Tenn. (Hamilton Heights Christian)



Head Coach (2nd season/10th overall at Kentucky)



Asst. AD/Director of Ops. (12th overall at UK)

ENTUCKY





OLIVIA OWENS · 6-4 · RS-JUNIOR · CENTER · ALBANY. N.Y.

- Had seven points and eight rebounds against USC Upstate in 20 minutes. Added a steal and a block against the Spartans. Played 8 mins. vs. LSU.
- Strong 16 minutes against WVU with seven points and four rebounds, going 3-of-4 from the field.
- Played in 25 games with five starts, averaging 4.4 points and 2.8 rebounds per game last season.
- Scored 10 or more points twice during the 2020-21 season and led UK in rebounds three times and in blocks twice.
- Transfered to UK after two seasons at Maryland where she sat out her sophomore season due to medical issues. Played 16 games as a freshman.



ROBYN BENTON · 5-9 · SENIOR · GUARD · CONYERS. GA.

- Played a huge 27 minutes against LSU with 11 points, going 4-of-8 from the field and 1-of-2 from 3. Added two blocks and two steals vs. LSU.
- Came off the bench to play a huge role in UK's win at Arkansas, scoring 11 points and hitting two 3s. Had 12 points vs. MSU in SEC Tournament.
- Missed most of the Florida game and all of the Ole Miss, Auburn, Vandy, LSU and TAMU games due to an ankle injury. Returned vs. S. Carolina.
- Continued her strong play against South Carolina, scoring 11 points with four rebounds. Had five points with four assists against UGA. Has scored 10+ in 12 games this season. Scored 22 points against DePaul on 11-of-15 shooting with seven rebounds and four steals.



JAZMINE MASSENGILL · 6-0 · SENIOR · GUARD · CHATTANOOGA TENN.

- Played great against MSU in the SEC Tournament with 12 points, seven assists and six rebounds. Had 10 assists vs. Auburn. Had 8 asts. vs. LSU.
- Missed the LSU game but returned vs. Texas A&M with 11 points, four rebounds and five assists. Had nine assists and 10 points vs. Vandy.
- Has scored 10 or more points in eight games this season, including a season-high tying 13 points at Tennessee. Has had 5+ assists 14 times.
- Had 11 points with four assists against Auburn. Went 1-of-2 from long range in the game with the 3 coming at a big time for UK in the fourth quarter.
- Scored 10 points and went 2-of-2 from 3 against South Carolina, adding two assists, two steals and seven rebounds. First in SEC in Ast-TO ratio.



BLAIR GREEN · 6-0 · SENIOR · GUARD · HARLAN COUNTY. KY.

- Will miss the 2021-22 season after sustaining a ruptured Achilles in UK's closed scrimmage vs. EKU in late October.
- Played in 27 games with 18 starts last season for the Wildcats, averaging 6.0 points per game.
- Hit 33 percent from long range (21-of-63) and scored 10 or more points seven times, 15 or more points three times and had one 20-point game.

RHYNE HOWARD · 6-2 · SENIOR · GUARD · CLEVELAND, TENN.

- Brilliant in the quarterfinals vs. LSU with 32 points, adding three rebounds, three assists and two blocks. Went 6-of-8 from 3 in the game.
- Amazing performance on Rhyne Howard Day, scoring 32 points, which was most every by a senior on Senior Day. School-record 8 3s in the game.
- Scores 19 points with 12 rebounds at Mizzou, going 8-of-8 from the FT line with four assists and four steals. 3 double-doubles in last 5 games.
- Scored 29 points at Arkansas, going 5-of-10 from 3 with 10 rebounds, two assists and two blocks. Also had 29 at Auburn. Has 10 double-doubles.
- Brilliant vs. UGA, scoring 30 points (17 in the 4Q). Scored UK's final 10 points, including 13 of UK's last 17 points. Was 5-of-5 from FT with 3 steals.
- Has scored 2,231 career points, which ranks second most all-time in school history MBB and WBB. To see her other career standings go to page 13.



10

JADA WALKER · 5-7 · FRESHMAN · GUARD · RICHMOND. VA.

- Brilliant in the SEC Tournament vs. Miss. State, scoring a game-high 21 points with eight rebounds, two assists. Went 7-12 FG, 6-6 FT line.
- Had 17 points with five rebounds and went 3-of-3 from long range against MSU. Had 11 points and hit three 3s against Vandy. Named SEC FOW.
- Was injured in the second half vs. TAMU but was brilliant in the first half with nine points, going 4-of-5 from field and 1-of-2 from 3.
- Scored 21 points and had a career day at LSU, going 4-of-5 from long range with seven made field goals in the game.
- Scored 15 points against Georgia, hitting a then career-best three 3s in the game with two steals and an assist. Has scored 10+ in 14 games.



TREASURE HUNT · 6-1 · SOPHOMORE · GUARD · CHATTANOOGA TENN.

- Had a great game against LSU in the quarterfinals scoring 13 points with seven rebounds and three assists. Went 2-of-6 from 3 with a block.
- Missed the Vanderbilt game due to injury but returned for Kentucky at LSU, playing 22 minutes. Has hit a 3 in each of her last five games.
- Being asked to play more inside this season and went 4-of-7 vs. UGA with three rebounds, three assists and a block. Had 10 points against SC.
- Great start to the season with a career-high 18 points, adding nine rebounds and career-high five assists. Had career-high 10 boards vs. UNA.
- Strong improvement as her rookie season went on and finished the year playing her best basketball, seeing time in 15 games with one start.



NYAH LEVERETTER · 6-3 · SOPHOMORE · FORWARD · BLYTHEWOOD, S.C.

- Had a career game at Alabama with eight points, seven rebounds, three steals and one block. Had three points and five rebounds at Arkansas.
- First career start at Vanderbilt with 7 points, five rebounds and career-high six blocks. Was 3-of-3 from the field with a steal.
- Played 27 minutes against Auburn with two points, three rebounds and two blocks. Her defense was huge for UK in the game.
- Played seven minutes against UGA with a steal and provided UK good post defense in her limited minutes. •
- Missed the first five games of the season due to a non-COVID illness. Played eight minutes vs. WVU with four rebounds.



EMMA KING · 5-10 · JUNIOR · GUARD · STANFORD, KY.

- Career-high 34 minutes against LSU with seven points and a 3-pointer. Hit a big basket as time expired in the third quarter vs. Arkansas.
- Played 28 minutes against Auburn, setting career highs in field-goals made with five, points with 10 and assists with three.
- Played 17 minutes against Ole Miss, going 2-of-2 from the field with five points, one rebound, one assist and one steal.
- Scored 7 points with 2 assists, going 3-of-5 from the field. Three FGs made were career high. Had two blocks vs. UNA, which was a career-high.
- Made her first career start in 20-21 season opener against Murray State, playing for 16 minutes, with three assists, one rebound and one steal.



DRE'UNA EDWARDS · 6-2 · REDSHIRT-JUNIOR · FORWARD · COMPTON, CALIF.

- Through four trouble, she scored 18 points with 14 rebounds against MSU in the SEC Tournament, going 8-13 from the field. Had 13 & 10 vs. LSU.
- 30 points with 10 rebounds against Missouri, going 14-of-19 from the field with two blocks. Has 20+ in 5 of last 7 games, including 3 dble-dbles.
- Scored 25 points vs. Auburn with seven rebounds, three assists and two steals vs. AU. Has 20+ in 9 games and UK is 9-0 in those games this season.
- Three straight 20+ point games with 24 at Alabama, 23 points and 10 rebounds vs. Miss. State and 20 points with 7 boards against Vanderbilt.
- Missed the Florida, Ole Miss, Auburn and Vandy games due to a disciplinary matter but returned at LSU with 10 points and eight rebounds.



ENTUCK WOMEN'S BASKE

KENTUCKY'S RECORD WHE

KENTUCKY'S RECORD	WHEN		20-POINT SCORING GAMES			KEN
	ALL	SEC	RHYNE HOV		60	(2021-Prese
Leading or tied at halftime	15-3 2-8	6-2 2-6	29	vs. Southern	11/11/18	Home Gam
Trailing at halftime Shoot 50 percent or higher	2-8 7-1	2-6 2-1	20 25	vs. UCLA	11/23/18	Memorial
Shoot 60 percent or higher	0-0	0-0	25	vs. North Carolina at Louisville	11/24/18 12/09/18	Rupp Arer Road Game
Shoot less than 50 percent	10-10	6-7	25	vs. Murray State	12/21/18	Neutral Site
Shoot higher percentage than opp. Shoot lower percentage than opp	14-4 3-7	5-4 3-4	20	vs. Ole Miss	01/13/19	SEC Games
Opp. shoot worse than 50 percent	17-8	8-7	21	at Texas A&M	01/27/19	Home
Opp. shoot 50 percent or higher	0-3	0-1	23 25	at Alabama vs. Missouri	02/11/19	Road Regular sea
Opp. shoot 60 percent or higher Score less than 60 points	0-0 0-7	0-0 0-6	25	at NC State	03/08/19 03/25/19	Home
Score 60 or more points	17-4	8-2	24	vs. Stetson	11/13/19	Road
Score 70 or more points	13-1	5-0	24	vs. Morehead State	11/21/19	Neutral
Score 80 or more points Score 90 or more points	9-1 4-0	3-0 1-0	27	vs. Grambling State	11/26/19	vs. ranked
Score 100 or more points	4-0 0-0	0-0	29 30	vs. Charlotte vs. Samford	12/04/19 12/08/19	SEC Tourna NCAA Tour
Opp. score 30 or less points	0-0	0-0	26	vs. Louisville	12/08/19	Leading or
Opp. score 40 or less points	0-0	0-0	29	at California	12/21/19	Trailing at h
Opp. score 50 or less points Opp. score 60 or less points	2-0 8-1	0-0 1-1	28	at South Carolina	01/02/20	Shoot 50 pe
Opp. score 70 or less points	15-5	6-3	37	vs. Tennessee	01/05/20	Shoot less t
Opp. score 80 or less points	17-8	8-7	43 22	at Alabama at Florida	01/09/20 01/12/20	Shoot highe Shoot lowe
Opp. score 60 or more points Opp. score 70 or more points	9-11 2-7	6-7 2-6	24	vs. Texas A&M	01/16/20	Shooting sa
Opp. score 80 or more points	0-3	0-1	26	at LSU	01/19/20	Opp. shoot
Opp. score 90 or more points	0-1	0-0	20	at Arkansas	02/09/20	Opp. shoot
Outrebound or same as opponent	13-5 3-7	5-4 3-4	26	vs. Mississippi State	02/16/20	Score fewe
Outrebounded by opponent Commit fewer turnovers than opp.	14-4	7-2	21 24	at Ole Miss vs. South Carolina	02/20/20 02/23/20	Score 60 or Score 70 or
Commit same turnovers as opp.	1-0	1-0	25	vs. Georgia	02/27/20	Score 80 or
Commit more turnovers than opp.	2-7	0-6	26	at Vanderbilt	03/01/20	Score 90 or
Commit single digit turnovers Force 20 or more turnovers	4-0 5-2	3-0 0-1	24	vs. Tennessee	03/06/20	Score 100 c
Force 25 or more turnovers	0-0	0-0	26	vs. Mississippi State	03/07/20	Opp. scores
Make 6 or more 3-pointers	12-2	6-2	22 24	vs. Indiana vs. Arkansas	12/06/20 12/31/20	Opp. scores Opp. scores
Make 5 or fewer 3-pointers Opp. make 6 or more 3-pointers	5-7 7-6	2-4 3-4	33	at Mississippi State	01/03/21	Opp. scores
Opp. make 5 or fewer 3-pointers	10-5	5-4	22	at Texas A&M	01/07/21	Opp. scores
Game decided by 10 pts or less:	4-7	4-5	32	vs. South Carolina	01/10/21	Opp. scores
Game decided by 1-5 pts: Game decided by 6-10 pts:	2-0 2-7	2-0 2-5	22 26	vs. Missouri at Ole Miss	01/31/21 02/04/21	Opp. scores
Game decided by 11-15 pts:	3-0	2-0	31	at Florida	02/15/21	Opp. scores
Game decided by 16+ pts:	10-4	2-3	27	at Georgia	02/25/21	Opp. scores
Overtime games: Televised games:	0-0 17-11	0-0 8-8	21	vs. Ole Miss	02/28/21	Outreboun
SEC Network+	12-1	5-1	27	vs. Florida	03/04/21	Outreboun
ESPNU	0-0	0-0	33 28	vs. Georgia vs. Iowa	03/05/21 03/23/21	Commits fe Commits sa
ESPN2 ESPN	0-1 0-5	0-1 0-3	20	vs. North Alabama	11/11/21	Commits m
SEC Network	5-4	3-3	23	at Indiana	11/14/21	Force 30 or
Games vs. AP ranked opponents:	1-6	1-4	22	vs. Winthrop	11/21/21	Makes 6 or
Games vs. AP Top 10 Games following a loss:	0-5 4-7	0-3 2-6	27 21	vs. West Virginia vs. Merrimack	12/01/21 12/05/21	Makes 5 or Game decid
Games following a win:	12-4	6-2	22	vs. USC Upstate	12/19/21	Game decid
More points in the paint than opp.:	11-1	3-1	30	vs. Georgia	01/06/22	Game decid
Fewer points in the paint than opp.: Same points in the paint than opp.:	4-7 2-1	3-6 2-1	24	at Tennessee	01/16/22	Game decid
More points off turnovers:	15-3	7-3	24	vs. Ole Miss	01/23/22	Game decid
Fewer points off turnovers:	1-7	0-4	29 25	at Auburn at Vanderbilt	01/25/22 01/27/22	Overtime g Televised g
Same points off turnovers: More bench points than opp.:	1-1 11-3	1-1 6-2	23	at LSU	01/30/22	Games vs. i
Fewer bench points than opp.:	6-6	2-4	21	vs. South Carolina	02/10/22	Games vs. t
Same bench points as opp.:	0-2	0-2	29	at Arkansas	02/20/22	Games follo
More 2nd-chance points than opp.: Fewer 2nd-chance points than opp.:	14-2	6-2	32 32	vs. Auburn vs. LSU	02/27/22 03/04/22	Games follo More point
Same 2nd-chance points as opp.:	3-8 0-0	2-5 0-0	52	V3. L30	03/04/22	Fewer poin
One UK player scores 10+:	1-2	1-2	DRE'UNA EI	OWARDS	10	Same point
Two UK players score 10+:	1-2	1-2	27	vs. Belmont	11/29/20	More benc
Three UK players score 10+ Four UK players score 10+:	6-5 7-2	5-3 1-1	20	vs. Presbyterian	11/10/21	Fewer bend Same bend
Five UK players score 10+:	2-0	0-0	27 20	vs. North Alabama vs. Winthrop	11/11/21 11/21/21	More 2nd-
Six UK players score 10+:	0-0	0-0	22	vs. La Salle	11/27/21	Fewer 2nd-
Seven UK players score 10+: Eight UK players score 10+:	0-0 0-0	0-0 0-0	24	at Alabama	02/13/22	Same 2nd-o
On Monday:	0-0	0-0	23	vs. Miss. State	02/15/22	On Monday
On Tuesday:	3-0	2-0	20 30	vs. Vanderbilt at Mizzou	02/17/22 02/24/22	On Tuesday On Wednes
On Wednesday: On Thursday:	1-0 5-4	0-0 3-3	25	vs. Auburn	02/24/22	On Thursda
On Friday:	1-0	0-0				On Friday
On Saturday:	1-0	0-0	BLAIR GREE		1	On Saturda
On Sunday: In November:	6-6 4-1	3-4 0-0	22	vs. Vanderbilt	1/17/21	On Sunday
In December:	3-2	0-0	ROBYN BEN	TON	1	In November
In January:	2-5	2-5	22	vs. DePaul	12/9/21	In January.
In February: In March:	6-2 2-0	6-2 0-0				In February
In April:	2-0 0-0	0-0	JADA WALKER 2		In March	
			21 21	at LSU vs. Mississippi State	01/30/22 03/03/22	In April
			~ 1	va. iviisaisaippi atate	03/03/22	
<u>L</u>			1			L

KENTUCKY UNDER COACH ELZY
(2021-Present) Total
Home Games 22-7
Memorial Coliseum 20-5
Rupp Arena
Road Games
Neutral Sites
Home
Road
Regular season, non-conference
Home
Road 1-3
Neutral 0-0
vs. ranked teams in non-conference
SEC Tournament
Leading or tied at halftime
Trailing at halftime 4-13
Shoot 50 percent or higher 13-1
Shoot less than 50 percent 22-19
Shoot higher percentage than opp 26-4
Shoot lower percentage than opp
Shooting same percentage as opp0-0 Opp. shoots worse than 50 percent
Opp. shoots 50 percent or higher
Score fewer than 60 points 0-9
Score 60 or more points
Score 70 or more points 29-3
Score 80 or more points 16-2
Score 90 or more points
Opp. scores 30 or fewer points
Opp. scores 40 or fewer points
Opp. scores 50 or fewer points
Opp. scores 60 or fewer points 18-1
Opp. scores 70 or fewer points 28-5
Opp. scores 80 or fewer points
Opp. scores 60 or more points 19-19
Opp. scores 70 or more points
Opp. scores 90 or more points
Outrebounds or same as opponent
Outrebounded by opponent 11-13
Commits fewer turnovers than opp 24-9
Commits same turnovers as opp 1-0
Commits more turnovers than opp
Force 30 or more turnovers
Makes 5 or fewer 3-pointers
Game decided by 10 pts or fewer: 12-10
Game decided by 1-5 pts: 6-3
Game decided by 6-10 pts: 6-7
Game decided by 11-15 pts:
Game decided by 16+ pts: 16-7 Overtime games 1-0
Televised games
Games vs. ranked opponents
Games vs. top 10 ranked opponents 1-8
Games following a loss 11-8
Games following a win
More points in the paint than opp
Fewer points in the paint than opp 13-18 Same points in the paint than opp
More bench points than opp
Fewer bench points than opp
Same bench points as opp
More 2nd-chance points than opp 21-8
Fewer 2nd-chance points than opp 12-12
Same 2nd-chance points as opp
On Tuesday
On Wednesday
On Thursday 12-6
On Friday
On Saturday
On Sunday
In November
In December
In February
In March
In April 0-0
1

KENTUCKY.

CAREER DOUBLE-DOUBLES

HOWARD: 27 CAREER (10 SEASON)

RHYNE HOWARD: 27 CAREER (10 SEASON)
2021-22 (10)
20 points, 10 rebounds vs. N. Alabama, 11-11-21
22 pts, 10 rebs, 10 assists vs. Winthrop, 11-21-21***
17 points, 10 rebounds vs. Florida, 1-20-22
24 points, 10 rebounds vs. Ole Miss, 1-23-22
25 points, 10 rebounds at Vanderbilt, 1-27-22
23 points, 12 rebounds at LSU, 1-30-22
19 points, 10 rebounds vs. Texas A&M, 2-6-22
16 points, 11 rebounds vs. Miss. State, 2-15-22
29 points, 10 rebounds at Arkansas, 2-20-22
19 points, 12 rebounds at Mizzou, 2-24-22
2020-21 (6)
18 points, 12 rebounds at DePaul, 12-16-20
24 points, 10 rebounds vs. Arkansas, 12-31-20
33 points, 10 rebounds at Miss. State, 1-3-21
22 points, 10 rebounds vs. Missouri, 1-31-21
26 points, 10 rebounds at Ole Miss, 2-4-21
21 points, 16 rebounds vs. Ole Miss, 2-28-21
2019-20 (6)
14 points, 11 rebounds vs. Mount St. Mary's, 11-5-19
13 points, 11 rebounds at Virginia, 11-16-19
22 points, 11 rebounds vs. Texas A&M, 1-17-20
26 points, 12 rebounds at LSU, 1-19-20
26 points, 10 rebounds vs. Miss. State, 2-16-20
24 points, 11 rebounds vs. South Carolina, 2-23-20
2018-19 (5)
25 points, 12 rebounds vs. North Carolina, 11-24-18
17 points, 10 rebounds vs. Morehead State, 11-28-18
25 points, 10 rebounds at Louisville, 12-09-18
20 points, 11 rebounds vs. Ole Miss, 1-13-19
18 points, 14 rebounds vs. Arkansas, 2-17-19
DRE'UNA EDWARDS: 22 CAREER (11 SEASON)
2021-22 (11)
22 points, 11 rebounds vs. La Salle, 11-27-21
19 points, 10 rebounds vs. WVU, 12-1-21
17 points, 11 rebounds vs. Merrimack, 12-5-21
14 points, 14 rebounds vs. UofL, 12-12-21
11 points, 12 rebounds vs. USC Upstate, 12-19-21
10 points, 10 rebounds vs. Texas A&M, 2-6-22
23 points, 10 rebounds vs. Miss. State, 2-15-22
29 points, 10 rebounds at Arkansas, 2-20-22
30 points, 10 rebounds at Mizzou, 2-24-22
18 points, 14 rebounds vs. Miss. State, 3-3-2022
13 points, 10 rebounds vs. LSU< 3-4-2022
2020-21 (4)
27 points, 15 rebounds vs. Belmont, 11-29-20
16 points, 12 rebounds at Kansas State, 12-3-20
14 points, 10 rebounds vs. Indiana, 12-6-20
18 points, 11 rebounds at DePaul, 12-16-20
2018-19 (7) at Utah
*** denotes triple-double
P

	STARTING LINEUP RECORDS							
Team	G		G	G	F		F/C	Result
Lee [EXH]	Mas	ssengill	King	Howard	Ed	wards	Owens	W, 95-51
Presbyterian	Mas	ssengill	King	Howard	Ed	wards	Owens	W, 81-53
N. Alabama	Mas	ssengill	Benton	Howard	Ηι	unt	Edward	s W, 98-56
Indiana	Mas	ssengill	Benton	Howard	Ηι	unt	Edward	s L, 88-67
Winthrop	Mas	ssengill	Benton	Howard	Ηι	int	Edward	s W, 92-47
La Salle	Mas	ssengill	Benton	Howard	Ηι	unt	Edward	s W, 74-52
West Virginia	Mas	ssengill	Benton	Howard	Ηι	unt	Edward	s W, 83-60
Merrimack	Mas	ssengill	Benton	Howard	Ηι	unt	Edward	s W, 90-56
DePaul	Mas	ssengill	Walker	Benton	Ho	oward	Hunt	L, 94-85
Louisville	Mas	ssengill	Benton	Howard	Ηι	unt	Edward	s L, 64-58
USC Upstate	Mas	ssengill	Walker	Howard	Ηι	int	Edward	s W, 67-44
Georgia	Mas	ssengill	Walker	Howard	Ηι	int	Edward	s W, 84-76
S. Carolina	Mas	ssengill	Walker	Howard	Ηι	unt	Edward	s L, 74-54
Tennessee	Mas	ssengill	Benton	Howard	Ηι	int	Edward	s L, 84-58
Florida	Mas	ssengill	Walker	Howard	Ηι	int	Owens	L, 77-52
Ole Miss	Mas	ssengill	Walker	Howard	Ηι	unt	Owens	L, 63-54
Auburn	Mas	ssengill	Walker	Howard	Ηι	int	Owens	W, 67-55
Vandy	Mas	ssengill	Walker	Howard	Le	veretter	Owens	L, 65-57
LSU	Wal	ker	King	Howard	Ηι	int	Owens	L, 78-69
Texas A&M	Mas	ssengill	Walker	Howard	Ηι	int	Owens	L, 73-64ot
S. Carolina	Mas	ssengill	Walker	Howard	Ηι	int	Owens	L, 59-50
Alabama	Mas	ssengill	Walker	Howard	Ηι	int	Owens	W, 67-63
Miss. State	Mas	ssengill	Walker	Howard	Ηι	unt	Leveret	ter W, 81-74
Vandy	Mas	ssengill	Walker	Howard	Ηι	int	Leveret	ter W, 69-65
Arkansas	Mas	ssengill	Walker	Howard	Ηι	int	Leveret	ter W, 78-55
Missouri	Mas	ssengill	Walker	Howard	Ηι	unt	Leveret	ter W, 78-63
Auburn	Mas	ssengill	Walker	Howard	Ηι	unt	Leveret	ter W, 90-62
Miss. State	Mas	ssengill	Walker	Howard	Ηι	unt	Leveret	ter W, 83-67
LSU	Mas	ssengill	Walker	Howard	Ηι	unt	Leveret	ter W, 78-63
Tennessee								
Record by Line								
1.		ssengill	King	Howard		wards	Owens	1-0
2.		ssengill	Benton	Howard		int .	Edward	
3.		ssengill	Walker	Benton		oward	Hunt	0-1
4.		ssengill	Walker	Howard		unt	Edward	
5.		ssengill	Walker	Howard		int	Owens	2-4
6.		ssengill	Walker	Howard		veretter	Owens	0-1
7.	Wal		King	Howard		unt	Owens	0-1
8.		ssengill	Walker	Howard	Hu	unt	Leveret	ter 6-0
bold indicates last starting lineup used								
GAME NOTES								
		FIR	ST 10 SEC (GAMES VS. L	AST E	GHT GAI	MES	1
			Stat	First 10 SEC G	iames	Last 8 0	Games	

Stat	First 10 SEC Games	Last 8 Games	
FG%	38.8%	44.2%	
3PFG%	28.6%	35.9%	
FT%	69.9%	80.2%	
3PFG/game	3PFG/game 4.8		
Total Offense	60.9	78.0	
Total Defense	70.4	64.0	
Assists/game	10.5	18.8	
Rebounds/game	35.3	40.3	
Rebounding Margin	-5.7	+5.5	
Turnover Margin	-1.6	+2.8	

RHYNE HOWARD VS. RANKED TEAMS

		-		-						
Rhyne H	oward	l is at h	er best a	against to	op teams	s. Below	is a lool	all-tim	e vs. ra	nked teams.
	GP	Min	FG%	3PT%	FT%	R/G	AST	STL	BLK	PTS/G
2021-22	8	37.3	.471	.372	.694	7.3	24	17	11	21.3
2020-21	11	36.3	.471	.397	.772	6.7	33	28	9	22.3
2019-20	8	35.1	.395	.319	.762	7.6	28	12	8	26.4
2018-19	10	30.4	.422	.358	.607	5.6	17	21	4	15.0
TOTALS	37	34.6	.440	.359	.728	6.7	96	78	32	21.0

KENTUCKY women's basketball



STAT SUPE	RLATIVES	CATS IN THE RECORD BOOKS						
Here are some UK caree		IND. CAREER RECORD		SEC ALL-TIME SCORING LEADERS				
among current players:	i statistical superiatives	SCORING AVERAGE		1. Chamigue Holdsclaw, UT 1996-99	3,025			
0 1 7		1. Valerie Still	23.2	2. LaToya Thomas, MS 1999-03	2,981			
Most Games Played for	UK:	2. RHYNE HOWARD	20.1	3. Joyce Walker, LS 1980-84	2,906			
111 Rhyne Howard 90 Blair Green		3. Leslie Nichols	18.2	4. Valerie Still, UK 1980-83	2,763			
SO BIAIT Green		5. Leslie Michols	10.2					
Most Games Started:				5. Seimone Augustus, LS 2002-06	2,702			
L11 Rhyne Howard		FIELD GOALS MADE		6. Janet Harris, UG 1982-85	2,641			
,		1. Valerie Still	1,118	7. Chantelle Anderson, VU 2000-03	2,604			
Consecutive Games Star	ted:	2. RHYNE HOWARD	774	8. Wendy Scholtens, VU 1988-91	2,602			
39 Rhyne Howard		3. Leslie Nichols	757	9. Victoria Vivians; MS 2014-18	2,527			
Games with Double-Figu	uro Scoring:			10. Julie Gross, LS 1976-80	2,488			
	<u>2021-22 Career</u>	3-POINT FIELD GOALS MADE		11. Peggie Gillom, OM 1977-80	2,486			
	25 99	1. RHYNE HOWARD	279	12. Bridgette Gordon, UT 1986-89	2,464			
ada Walker	15 15	2. Sara Potts	271	13. Cornelia Gayden, LSU 1992-95	2,451			
	20 51			14. Tan White, MS 2002-05	2,421			
	0 17	3-PT FG % (MIN. 200 ATT.)		15. A'ja Wilson, SC 2015-18	2,389			
	12 19 6 8	1. Maci Morris	41.1	16. Dominique Canty, UA 1996-99	2,294			
	0 2	2. Kristi Cushenberry	39.7	17. Tasha Humphrey, UGA 2005-08	2,272			
	9 10	3. RHYNE HOWARD	38.2	18. Sheila Foster, SC 1979-82	2,266			
	1 1	4. Sara Potts	37.7	19. Sylvia Fowles, LSU 2005-08	2,234			
_		5. Keyla Snowden	36.9		2,232 2,231			
Current Streak of Conse		J. Keyla Showdell	50.9	20. Rhyne Howard, UK 2019-22 21. Shannon Johnson, SC 1993-96				
vith Double-Figure Scor	ing:	CTEALC DED CANAE (MAINE ZE)		21. Shannon Johnson, SC 1993-96	2,230			
3 by Dre'una Edwards 7 by Rhyne Howard		STEALS PER GAME (MIN. 75)	2 74 0					
2 by Robyn Benton		1. Stacey Reed	2.710	1,000 POINT CLUB				
by Treasure Hunt		2. Leslie Nichols	2.504	1. Valerie Still, 2,763				
		3. Rita Adams	2.427	2. RHYNE HOWARD, 2,231				
ames with Double-Figu	5	4. RHYNE HOWARD	2.342	3. A'dia Mathies, 2,014				
	2021-22 Career	5. Victoria Dunlap	2.310	4. Victoria Dunlap, 1,846				
,	10 27 11 15			5. Leslie Nichols, 1,797				
	11 15	DOUBLE-DOUBLES		 Makayla Epps, 1,790 Maci Morris, 1,692 				
Consecutive Games with	n Double-Figure	1. Valerie Still	66	8. Samantha Mahoney, 1,601				
Rebounding:	Ū.	2. Leslie Nichols	33	9. Pam Browning, 1,598				
by Dre'una Edwards		3. Evelyn Akhator	31	10. Sara Potts, 1,563				
Games with a Double-D	auhlai	Victoria Dunlap	31	11. Sarah Elliott, 1,502				
	2021-22 Career	5. RHYNE HOWARD	27	12. Elisabeth Lukschu, 1,488				
	10 27			13. Selia "SeSe" Helm, 1,487				
	11 15	TEAM SINGLE SEASON RE	CORDS	14. Stacey Reed, 1,482				
		BLOCKS	conbo	15. Jennifer O'Neill, 1,449				
Consecutive Games with	n Double-Double:	1. 2012-13	181					
2 by Dre'una Edwards		2. 2021-22		16. Tiffany Wait, 1,445 17. Jodie Whitaker, 1,433				
0 point games:	2021 22 Caroor		158	17. Jodie Willaker, 1,433 18. Taylor Murray, 1,359				
	2021-22 Career 0 1	3. 2006-07	152					
inglic noward	~ <u>1</u>	4. 2014-15	148	19. Kristi Cushenberry, 1,358				
0-point games:	2021-22 Career			20. Belitta Croley, 1,339				
hyne Howard	3 10			21. Bria Goss, 1,318				
Dre'una Edwards	1 1			22. Stacy McIntyre, 1,215				
0 maint some so				23. Maria Donhoff, 1,187				
	<u>2021-22 Career</u> 16 60			24. LaTonya McDole, 1,180				
	9 10			25. Lea Wise, 1,179				
	0 1			26. Patty Jo Hedges, 1,176				
	1 1			27. Jocelyn Mills, 1,170				
	2 2			28. Karen Mosley, 1,135				
				29. Janet Timperman, 1,080				
Consecutive 20-point ga	mes:			30. Tedra Eberhart, 1,071				
by Rhyne Howard				31. Kim Denkins, 1,057				
Consecutive Games with	a 3-pointer:			32. Debbie Miller, 1,031				
by Rhyne Howard	a o pointer.			33. Laura Meadows, 1,024				
L by Treasure Hunt and I	Robyn Benton			Janee Thompson, 1,024				
				35. Sandy Harding, 1,023				
Consecutive Games with	n at least one steal:			Dre'una Edwards, 920				
4 by Dre'una Edwards								
3 by Robyn Benton 1 by Treasure Hunt								

KENTUCKY.



WHEN WAS THE LAST TIME ...

SCORING

- A player scored 40+ points: 43, Rhyne Howard, at Alabama, 1-9-20 A player scored 30+ points: 32, Rhyne Howard vs. LSU, 3-4-22
- A player scored 25+ points: 32, Rhyne Howard vs. LSO, 3 4 22 A player scored 25+ points: 32, Rhyne Howard vs. LSU, 3-4-22
- A player scored 20+ points: 32, Rhyne Howard vs. LSU, 3-4-22
- Player came off the bench to score 20 or more points: 30, Dre'una Edwards at Mizzou, 2-24-22
- Two players score 20 or more points in a game: 32, Rhyne Howard; 25, Dre'una Edwards vs. Auburn, 2-30-22
- Three players had 20 or more points in a game: vs. Morehead St., 11-18-15 (28, Alexis Jennings; 22, Janee Thompson; 21 Makayla Epps) Two players score 30 points or more in a game: n/a
- A player record five or more consecutive 20-plus point games: 8 by Rhyne Howard (20 at Arkansas, 2-9-20; 26 vs. MSU, 2-16-20; 21 at Ole Miss, 2-20-20; 24 vs. SC, 2-23-20; 25 vs. UGA, 2-27-20; 26 at VU, 3-1-20; 24 vs. Tennessee, 3-6-20; 26 vs. Miss. St., 3-7-20)
- A player record four or more consecutive 20-plus point games: 4 by Rhyne Howard (24 vs. Ole Miss, 1-23-22; 29 at Auburn, 1-25-22; 25 at Vanderbilt, 1-27-22; 23 at LSU, 1-30-22)
- A player record three or more consecutive 20-plus point games: 3 by Dre'una Edwards (24 at Alabama, 2-13-22; 23 vs. Miss. State, 2-15-22; 20 vs. Vanderbilt, 2-17-22)
- A player record back-to-back 20-plus point games: 2 by Dre'una Edwards (30 at Mizzou, 2-24-22; 25 vs. Auburn, 2-27-22)
- A player record four or more consecutive 25-plus point games: 5 by Rhyne Howard (26 vs. UofL, 12-15-19; 29 at Cal, 12-21-19; 28 at South Carolina, 1-2-20; 37 vs. Tennessee, 1-5-20; 43 at Alabama, 1-9-20)
- A player record back-to-back 30-plus point games: Rhyne Howard 37 vs. Tennessee, 1-5-20; 43 at Alabama, 1-9-20
- A player score 20+ points in the 1st half: 24, Rhyne Howard vs. Auburn, 2-27-22
- A player score 20+ points in the 2nd half and OT: 20, Dre'una Edwards at Mizzou, 2-24-22
- A player hit a last-second shot to win the game: Rhyne Howard at Cal, 12-21-19 (hit the game-winning basket with 3.2 remaining in the contest to put Kentucky up 63-61)
- A freshman score 25 points or more: 25, Rhyne Howard vs. Missouri, 3-8-19

All five starters in double figures: vs. Oklahoma, 3-21-16 No player scored in double figures: vs. LSU, 1-16-03

DOUBLE-DOUBLES

- A player record a double-double: Dre'una Edwards (13pts/10rebs) vs. LSU, 3-4-22
- 10-20 Game: Evelyn Akhator (14pts/23rebs), vs. Ohio State, 3-19-17
- 20-20 Game: Valerie Still (42 pts/20 rbs) vs. Charleston, 12-19-82
- 20-10 Game: Dre'una Edwards (30pts/10rebs) at Mizzou, 2-24-22
- 30-10 Game: Dre'una Edwards (30pts/10rebs) at Mizzou, 2-24-22
- More than one player with a double-double in the same game: Rhyne Howard (19pts/12rebs) and Dre'una Edwards
- (30pts/10rebs) at Mizzou, 2-24-22 Three players with a double-double in the same game: Alexis
- Jennings (28pts/13rebs), Evelyn Akhator (12pts, 16rebs), Makayla Epps (21pts, 11rebs,12asts) vs. Morehead State, 11-18-15
- A player record back-to-back double-doubles: Dre'una Edwards (18pts/14rebs) vs. MSU, 3-3-22; (13pts/10rebs) vs. LSU, 3-4-22
- More than one player record back-to-back double-doubles: Rhyne Howard (29pts/10rebs) and Dre'una Edwards (17pts/13rebs)at Arkansas, 2-20-22; Rhyne Howard (19pts/12rebs)
 - and Dre'una Edwards (30pts/10rebs) at Mizzou, 2-24-22
- Double-Double in Points and Rebs: Dre'una Edwards (13pts/10rebs) vs LSU, 3-4-22

Double-Double in Points and Assists: Rhyne Howard (22pts/10rebs/10asts), vs. Winthrop, 11-21-21

Double-Double in Points and Blocks: n/a

- **Double-Double in Points and Steals:** Chasity Patterson (17pts/10stls) vs. Wofford, 12-19-30
- A player record four or more consecutive double-doubles: 5 by Dre'una Edwards (11pts/12rebs) vs. SC Upstate, 12-19-21; (14pts/14rebs) vs. UofL, 12-12-21, (17pts/11rebs) vs. Merrimack, 12-5-21, (19pts/10rebs) vs. WVU, 12-1-21, (122pts/11rebs) vs. La Salle, 11-27-21
- A player record five or more consecutive double-doubles: 5 by Dre'una Edwards (11pts/12rebs) vs. SC Upstate, 12-19-21; (14pts/14rebs) vs. UofL, 12-12-21, (17pts/11rebs) vs. Merrimack, 12-5-21, (19pts/10rebs) vs. WVU, 12-1-21, (122pts/11rebs) vs. La Salle, 11-27-21
- A player record a triple-double in a game: (3rd in school history) Rhyne Howard, vs. Winthrop, (22pts, 10ast, 10 rebs) 11-21-21
- A player record a perfect game (at least five FGs made): Makayla Epps vs. Middle Tennessee, 12-12-14 (6-of-6 FGs)
- 5 or more players score in double figures: 5 at Ole Miss (2-20-20) -Howard (21), Green (10), Patterson (15), Haines (15), Roper (10)
- 6 or more players score in double figures: 6 vs. WCU (12-18-18) Wyatt (16), Morris (13), Howard (18), Murray (11), Paschal (11), Roper (12)
- 7 or more players score in double figures: 8 vs. Lipscomb (11-21-13) - Stallworth (14), Walker (10), Thompson (16), Goss (18), Evans (12), O'Neill (11), Pinkett (15), Harper (12)

FIELD GOALS

Made 12 FG in a game: 14, Dre'una Edwards at Mizzou, 2-24-22 Made 13 FG in a game: 14, Dre'una Edwards at Mizzou, 2-24-22 Made 14 FG in a game: 14, Dre'una Edwards at Mizzou, 2-24-22 Made 15 FG in a game: 18, Makayla Epps vs. Mississippi State, 1-12-15 Made 16 FG in a game: 18, Makayla Epps vs. Mississippi State, 1-12-15 Made 17 FG in a game: 18, Makayla Epps vs. Mississippi State, 1-12-15 Made 18 FG in a game: 18, Makayla Epps vs. Mississippi State, 1-12-15

FIELD GOALS ATTEMPTED

Attempted 29 FG in a game: 30, Makayla Epps vs. Miss. State, 1-12-15 Attempted 28 FG in a game: 30, Makayla Epps vs. Miss. State, 1-12-15 Attempted 27 FG in a game: 27, Rhyne Howard vs. Tennessee, 1-5-20 Attempted 26 FG in a game: 26, Rhyne Howard at Ole Miss, 2-4-21 Attempted 25 FG in a game: 25, Rhyne Howard vs. Ole Miss, 2-28-21 Attempted 24 FG in a game: 24, Rhyne Howard vs. Ole Miss, 2-28-21 Attempted 23 FG in a game: 23, Rhyne Howard vs. Ole Miss, 1-23-22 Attempted 22 FG in a game: 23, Rhyne Howard vs. Ole Miss, 1-23-22 Attempted 21 FG in a game: 21, Rhyne Howard at Auburn, 1-25-22 Attempted 20 FG in a game: 20, Rhyne Howard vs. Auburn, 2-27-22

THREE-POINTERS

A player with 5 in a game: 6, Rhyne Howard vs. LSU, 3-4-22
A player with 6 in a game: 6, Rhyne Howard vs. LSU, 3-4-22
A player with 7 in a game: *8, Rhyne Howard vs. Auburn, 2-27-22
A player with 8 in a game: *8, Rhyne Howard vs. Auburn, 2-27-22
A ttempted 10 or more in a game: 13, Rhyne Howard vs. Auburn, 2-27-22
Made 7+ in back-to-back games: * 7, Rhyne Howard vs. Tennessee, 1-5-20; 7, Rhyne Howard at Alabama, 1-9-20

FREE THROWS

Made 10 FT in a game: 10, Rhyne Howard at Ole Miss, 2-4-21 Made 11 FT in a game: 12, Chasity Patterson vs. Murray St., 11-25-20 Made 12+ FT in a game: 12, Chasity Patterson vs. Murray St., 11-25-20 Attempted 10 FT in a game: 10, Treasure Hunt vs. DePaul, 12-9-21 Attempted 11 FT in a game: 11, Rhyne Howard vs. Ole Miss, 2-28-21





WHEN WAS THE LAST TIME ...

FOULS

Attempted 12 FT in a game: 14, Rhyne Howard at Ole Miss, 2-4-21 Attempted 15+ FTs in a game: 15, Makayla Epps vs. Miami,11-11-16 Hit 100% (10+ attempts): Jaida Roper, 02-27-20 (11-11) vs. Georgia

REBOUNDS

A player with 10+ rebounds: 10, Dre'una Edwards vs. LSU, 3-4-22 A player with 11+ rebounds: 14, Edwards vs. Miss. State, 3-3-22 A player with 12+ rebounds: 14, Edwards vs. Miss. State, 3-3-22 A player with 13+ rebounds: 14, Edwards vs. Miss. State, 3-3-22 A player with 13+ rebounds: 14, Edwards vs. Miss. State, 3-3-22 A player with 15+ rebounds: 16, Rhyne Howard vs. Ole Miss, 2-28-21 A player with 16+ rebounds: 16, Rhyne Howard vs. Ole Miss, 2-28-21 A player with 16+ rebounds: 16, Rhyne Howard vs. Ole Miss, 2-28-21 A player with 17+ rebounds: 23, Evelyn Akhator vs. Ohio St., 3-19-17 A player with 18+ rebounds: 23, Evelyn Akhator vs. Ohio St., 3-19-17 A player with 19+ rebounds: 23, Evelyn Akhator vs. Ohio St., 3-19-17 A player with 20+ rebounds: 23, Evelyn Akhator vs. Ohio St., 3-19-17 A player with 21+ rebounds: 23, Evelyn Akhator vs. Ohio St., 3-19-17 A player with 25+ rebounds: 23, Evelyn Akhator vs. Ohio St., 3-19-17 A player with 25+ rebounds: 27, Valerie Still vs. National College, 2-9-82 A player with back-to-back games with 15+ rebounds: Evelyn Akhator

15 rebs at Alabama (1-12-17); 16 rebs vs. Georgia (1-15-17)

10+ Rebs in 3 consecutive games: 3, Rhyne Howard (Jan. 27-Feb. 6)

10+ Rebs in four consecutive games: 5, Dre'una Edwards (11-27 - Present)
10+ Rebs in five consecutive games: 5, Dre'una Edwards (11-27 - Present)
10+ Rebs in six consecutive games: 7, Eleia Roddy (2008)

Two players grab 10+ rebounds in a game: 12, Rhyne Howard and 10, Dre'una Edwards at Mizzou, 2-24-22

Three players grab 10+ rebounds in a game: 16, Akhator; 13, Jennings; 11, Epps vs. Morehead State, 11-18-15

ASSISTS

- A player with 8+ assists in a game: 8, Jazmine Massengill, vs. LSU, 3-4-22
- A player with 9+ assists in a game: 10, Jazmine Massengill, vs. Auburn, 2-27-22
- A player with 10+ assists in a game: 10, Jazmine Massengill, vs. Auburn, 2-27-22
- A player with 11+ assists in a game: 11, Taylor Murray vs. UF, 2-19-17
- A player with 12+ assists in a game: 12, Makayla Epps vs. Morehead State, 11-18-15

BLOCKS

A player with 5 or more blocks in a game: 6, Nyah Leveretter at Vanderbilt, 1-27-22

A player with 6 or more blocks in a game: 6, Nyah Leveretter at Vanderbilt, 1-27-22

A player with 7 or more blocks in a game: *7, DeNesha Stallworth vs. Texas A&M, 2-18-13

STEALS

A player with 5 steals in a game: 5, Dre'una Edwards vs. TAMU, 2-6-22 A player with 6 steals in a game: 6, Rhyne Howard vs. SC Upstate, 12-19-21 A player with 7 steals in a game: 7, Rhyne Howard vs. Tennessee, 2-11-21 A player with 8 steals in a game: 10, Chasity Patterson vs. Wofford, 12-19-20 A player with 9 steals in a game: 10, Chasity Patterson vs. Wofford, 12-19-20 A player with 10 steals in a game: 10, Chasity Patterson vs. Wofford, 12-19-20 A player with 10 steals in a game: 10, Chasity Patterson vs. Wofford, 12-19-20 A player with 11 or more steals in a game: *11, Leslie Nichols vs. Louisville, 2-14-86

MINUTES

Played every minute of a game: 40 Rhyne Howard at UofL, 12-12-21
Played over 40 minutes: 44, Rhyne Howard vs. TAMU, 2-6-22
Played over 45 minutes: 45, Makayla Epps & Makenzie Cann at Louisville, 12-4-16

Played over 50 minutes: 51, Kastine Evans vs. Baylor - 4OT, 12-6-13

Four or more UK players foul out in a game: Jennifer Humphrey, Sarah Elliott, Chanté Bowman, Brittany Edelen vs. Louisville, 12-3-06

THE LAST TIME KENTUCKY...

Won a game by 20 or more pts: +28 (90-62) vs. Auburn, 2-27-22 Won an SEC game by 20 or more pts: +28 (90-62) vs. Auburn, 2-27-22 Won a game by 30 or more pts: +34 (90-56) vs. Merrimack, 12-5-21 Won an SEC game by 30 or more pts: +42 (94-52) at Ole Miss, 2-20-20 Won a game by 40 or more pts: +45 (92-47) vs. Winthrop, 11-21-21 Won an SEC game by 40 or more points: +42 (94-52) at Ole Miss, 2-20-20 Won a game by 50 or more pts: +61 (98-37) vs. Wofford, 12/19/20 Won an SEC game by 50 or more pts: +61 (98-37) vs. Wofford, 12/19/20 Won an SEC game by 50 or more pts: +61 (98-37) vs. Wofford, 12/19/20 Won a game by 60 or more pts: +61 (98-37) vs. Wofford, 12/19/20 Won a game by 60 or more pts: +75 (100-25) vs. Jacksonville St.,11-15-11 Scored 100 pts or more in a game: 100 vs. Evansville, 12-5-17 Scored 100 pts or more in a game: 90 vs. Auburn, 2-27-22

Scored 90 points or more in three straight games: 96 vs. Wagner, 11-10-13; 103 vs. Georgia Southern, 11-13-13; 96 vs. Central Michigan, 11-17-13

Scored 90 points or more in four straight games: 4 - 96 vs. Wagner, 11-10-13; 103 vs. Georgia Southern, 11-13-13; 96 vs. Central Michigan, 11-17-13, 116 vs. Lipscomb 11-12-13
Scored 80 points or more in a game: 83 vs. Miss. State, 3-3-22

Scored 50 points or more in the first half: 50 vs. Winthrop, 11-21-21 Scored 50 points or more in the second half: 63 vs. UNA, 11-11-21 Scored 60 points or more in first half: 60 vs. Grambling, 12-29-13 Scored 60 points or more in second half: 63 vs. UNA, 11-11-21 Lost a game by 20 or more points: -25 (77-52) vs. Florida, 1-20-22 Lost a game by 30 or more points: -30 (93-63) vs. South Carolina, 3-5-16 Lost a game by 40 or more points: -44 (39-83) vs. Tennessee, 1-27-2001 Lost a game by 50 or more points: -72 (38-110) vs. Tennessee, 1-21-01 Lost a game by 60 or more points: -72 (38-110) vs. Tennessee, 1-21-01 Lost a game by 70 or more points: -72 (38-110) vs. Tennessee, 1-21-01 Lost a game by 70 or more points: -72 (38-110) vs. Tennessee, 1-21-01 Allowed 100 points: 103 by Arkansas, 2-3-20

Allowed 90 or more points: 94 by DePaul, 12-9-21

Scored fewer than 50 points: 50 vs. S. Carolina, 2-10-22

Scored fewer than 40 points: 36 vs. LSU, 12-18-2005

Scored fewer than 25 points in a half: 17 (1st) vs. S. Carolina, 2-10-22 Scored fewer than 20 points in a half: 17 (1st) vs. S. Carolina, 2-10-22 Held opponent to 50 points or fewer: 44 vs. SC Upstate, 12-19-21 Held opponent to 30 points or fewer: 24 by Jackson St., 11-29-15 Held opponent to 20 pts or fewer in the 1st half: 18 vs. Missouri, 1-31-21 Held opponent to 20 pts or fewer in the 2nd half: 16 vs. Presby., 11-9-21 Held SEC opp. to 20 pts or fewer in the 1st half: 18 vs. Missouri, 1-31-21 Held an opponent to 10 points or fewer in the first half: *9 by Charleston Southern, 12-10-04

Held an opponent to 10 points or fewer in the second half: *7 by Jackson St., 11-29-15

Won a game after trailing at the half: Vanderbilt, 2-17-22 (36-34) Won a game after trailing 10+ at the half: Indiana, 12-6-20 (36-23) Won an SEC game after trailing at the half: Vanderbilt, 2-17-22 (36-34) Won after trailing at the half at home: Vanderbilt, 2-17-22 (36-34) Won after trailing at the half on the road: at K-State, 12-3-20 (27-25) Scored 100 or more points and lost: n/a

Scored 80 points or more and lost: vs. DePaul, 12-9-21 (94-85) Scored 50 points or fewer and won: 50 at Virginia, 11-16-19 Game decided by one point: vs. Louisville, 12-15-19 (L, 67-66) Game decided by two points: at Cal, 12-21-19 (63-61) Game decided by three points: at Virginia, 11-16-19 (50-47)



WHEN WAS THE LAST TIME ... Shot 50 percent or better vs. non-conference opponent: 53.7% (36-12-19-20 of-64) vs. Merrimack, 12-5-21 Committed 10 turnovers or fewer in an SEC game: 8 vs. Auburn, 2-27-21 Shot 50% or better vs. SEC opponent: 52.9% (36-of-68) vs. Miss. St, 3-3-22 Opponent committed fewer than 10 turnovers: 8 by LSU, 1-30-22 Shot 50 percent or better in consecutive games: 50.9% (29-57), vs. Attempted 40 FT: 42 vs. Tennessee St., 3-20-15 WVU, 12-1-21; 53.7% (36-67), vs. Merrimack, 12-5-21 Attempted fewer than five FT: 4 vs. South Carolina, 1-13-11 Shot 55 percent or better: 56.7 vs. Austin Peav, 12-1-19 Made 30 FT: 31 vs. Tennessee St., 3-20-15 Shot 60 percent or better: 64.7 vs. Alabama. 1-25-18 Made 40 FT: 49* vs. Baylor. 12-6-13 Shot 70 percent or higher in a half: 71.4 (1st half) vs. Middle Tenn., Hit 100 percent from the free-throw line (min. 10 made): *12-of-12 12-15-18 vs. Missouri, 1-13-13 Shot 60 percent or higher from 3: 60.0 vs. Middle Tenn., 12-15-18 Won an overtime game: at Miss. State, 1-3-21, (92-86) (A) 10T Shot 30 percent or lower: 27.3 vs. Florida, (18-of-66), 1-20-22 Lost an overtime game: vs. Missouri, 3-8-19 (70-68) (N) 10T Shot 20 percent or lower: 20.0 vs. Georgia, (12-of-60), 3-02-07 Played a double-overtime game: vs. Miss. State, 2-12-15 (92-90) (H) Shot 15% or lower in a half: 13.6 (1st half) vs. USC (3-of-22), 3-2-08 Played a triple-overtime game: vs. Baylor, 12-6-13 (133-130) (N) 40T Held an opponent to lower than 30 percent: 29.2% (21-of-72) by Played a quadruple-overtime game: vs. Baylor, 12-6-13 (133-130) (N) 4OT Auburn, 2-27-22 Started three freshmen in a game: (Evans, Conwright, Drake) vs. UTC, Held an opponent to lower than 20 percent: 15.6% (7-of-45) 12-11-10 by Jackson State, 11-29-15 Started four freshmen in a game: (Mendeng, Helm, Hawthorne, Held an opponent to lower than 15 percent in a half: 8.5% (1st half) Stoglin) vs. Tennessee, 1-27-2001 Defeated a Top-5 opponent: 2-23-17 - #22/rv UK 78 - #3/2 vs. Miss. vs. Wofford, 12-19-20 **Opponent shot 50 percent or better:** 51.3% by DePaul (39-76), 12-9-21 State 75 (OT) (H) Opponent shot 60 percent or better: 61.0% by SC (36-of-59), 1-2-20 Defeated a Top-10 opponent: 12-31-20 - #13/11 UK 75 - vs. #10/10 Opponent shot 50 percent or better in consecutive games: Two Arkansas 64 (H) straight - Florida, 58.0% (29-of-50), 1-31-16; South Carolina, 52.0% Defeated a Top-25 opponent: 1-6-22- #21/20 UK 84 - vs. #15/14 (26-of-50), 2-4-16 Georgia 76 (H) Did not hit a 3-pointer: vs. DePaul, 12-9-21 (0-of-14) Defeated a Top-25 non-conference opponent at home: 1-6-22 -Held opponent without a 3-pointer: South Carolina, 12-23-20 (0-of-5) #21/20 UK 84 - vs. #15/14 Georgia 76 (H) Held consecutive opponents without a 3-pointer: Delaware State, Defeated a Top-25 non-conference opponent on the road: 11-15-15 -11-10-12 (0-of-0) and Baylor, 11-13-12 (0-3) #17/18 UK 68 - #15/15 Arizona State 64 (A) Opponent hit 10 or more 3-pointers: 11 by Miss. State, 2-15-22 Defeated a Top-25 opponent at a neutral site: 3-4-22 - UK 78 -Hit 10 or more 3-pointers: 10 vs. Auburn, 2-27-22 #6 vs. LSU 63 (N) - 2022 SEC Tournament Hit 11 or more 3-pointers: 11 vs. WVU, 12-1-21 Defeated a Top-10 SEC opponent at home: 2-11-21 - #20/18 UK 71 -Hit 12 or more 3-pointers: 14 at Miss. State, 1-3-21 vs. #16/19 Tennessee 64 (H) Hit 13 or more 3-pointers: 14 at Miss. State, 1-3-21 Defeated a Top-25 SEC opponent at home: 1-6-22- #21/20 UK 84 - vs. Hit 16 or more 3-pointers: *16 at Alabama, 1-9-20 #15/14 Georgia 76 (H) Hit 10+ 3s in three straight games: *Four straight - Charlotte 10 Defeated a Top-25 opponent on the road: 2-25-21- #19/17 UK 62 - vs. (12/04), Samford 11 (12/08), Winthrop 13 (12/11), UofL (12/15) #17/18 Georgia 58 (A) Pulled down 60 or more rebounds: *67 vs. Morehead State, 11-18-15 Defeated a Top-25 SEC opponent on the road: 1-3-21- #13/11 UK 92 -Pulled down 65 or more rebounds: *67 vs. Morehead State, 11-18-15 vs. #12/13 Mississippi State 86 (A) Had 20 or more Reb. than Opp: 23 vs. UNA, 11-11-21 (50-27) Defeated a Top-10 opponent on the road: 12-7-14 - UK 77 - #7/7 Had 30 or more assists in a game: 30 vs. Merrimack, 12-5-21 Louisville 68 (A) Had 20 or more assists in a game: 21 vs. Vanderbilt, 2-17-22 Defeated a Top-10 SEC opponent on the road: 2-16-14 - UK 75 - #8/8 Tennessee 71 (A) Had 20 or more assists in three straight games: 3 - 23 vs. Auburn, 2-27-2022; 20 vs. Miss. State, 3-3-22; 20 vs. LSU, 3-4-22 Was defeated by an unranked opp. (while ranked) at home: vs. Had 20 or more assists in four straight games: 32 vs. Morehead St., Ole Miss (63-54), 1-23-22 (#23/22) Was defeated by an unranked opp. (while ranked) on the road: 11-18-15; 24 vs. Colorado 11-22-15; 26 vs. Eastern Michigan 11-25-15; 22 vs. Jackson State 11-29-15 at Ole Miss (60-72), 2-4-21 (#15/14) Had 20 or more assists in five straight games: 26 vs. Louisville Was defeated by an unranked opp. (while ranked) at a neutral site: (2/23/82); 25 vs. Alabama (2/26/82); 29 vs. LSU (2/27/82), 27 vs. vs. Iowa (86-72), 3-23-21 (#18/19) Tennessee (2/28/82) and 24 vs. Illinois (3/14/82) Had 19 or more blocks in a game: *19 vs. North Carolina A&T, 12-6-05 * Denotes a school record Had 10 or more blocks in a game: 10 vs. WVU, 12-1-21 Opponent had 10 or more blocks in a game: 10 vs. S.Carolina, 1-10-21 Had 15 or more steals in a game: 16 vs. Winthrop, 11-21-21 Had 20 or more steals in a game: 23 vs. Alabama State, 11-7-18 Had 25 or more steals in a game: *28 vs. West Virginia, 12-12-93 Opponent had 15 or more steals in a game: 17 by LSU, 1-17-19 Forced 30 or more turnovers in a game: 33 vs. Wofford, 12-19-20 Forced 30 or more turnovers in an SEC game: 31 vs. Tennessee, 3-3-13 Forced 40 or more turnovers in a game: 43 vs. Alabama State, 11-7-18 Committed 30 or more turnovers in a game: 30 at Florida, 1-31-16 Committed 30 or more turnovers and won: 34 vs. Green Bay, 3-19-12 Committed five turnovers or fewer: 5 vs. NC State. 3-25-19

Committed 10 turnovers or fewer in a non-con game: 10 vs. Wofford,

KENTUCKY

SEC TOURNAMENT RECORDS TEAM RECORDS

Most Points In a Game UK: 106 vs. Mississippi State 1/30/1981 Opp: 100 (Tennessee) 3/5/1988

Fewest Points In a Game UK: 40 vs. Georgia 3/2/2007 Opp: 38 (Georgia) 3/9/2013

Most Rebounds UK: 57 vs. Arkansas 3/6/1992 Opp: 61 (Florida) 3/2/1990

Fewest Rebounds UK: 25 vs. LSU 3/4/2006 and 25 vs. Alabama 2/26/1982 Opp: 26 (Mississippi State) 2/28/2002

Highest Field Goal Percentage UK: 66.7% vs. Mississippi State 1/30/1981 Opp: 58.0% (LSU) 3/1/2001

Lowest Field Goal Percentage UK: 20.0% vs. Georgia 3/2/2007 Opp: 22.2% (Georgia) 3/9/2013

Highest Free Throw Percentage UK: 94.7% vs. Missouri 3/8/19 Opp: 93.3% (Auburn) 3/3/2005

Lowest Free Throw Percentage UK: 30.4% (7-of-23) vs. Florida 3/2/1990 Opp: 40.0% (Mississippi St.) 2/23/1985, (LSU) 3/4/11

Highest 3-Point Field Goal Percentage UK: 62.5% vs. Vanderbilt 3/4/1988 Opp: 77.8% (UGA) 3/5/2009

Lowest 3-Point Field Goal Percentage UK: 0.0% vs. LSU 3/1/2001 0.0% vs. Missouri 3/8/19 Opp: 0.0% (Tennessee) 3/4/1995

Field Goals Made UK: 37 vs. Alabama 2/26/1982 Opp: 37 (Tennessee) 3/5/1988 37 (South Carolina) 3/5/2016 Field Goals Attempted

UK: 85 vs. Alabama 3/7/1992 Opp: 82 (Tennessee) 3/5/1988

3-Point Field Goals Made UK: 11 vs. Tennessee 3/6/2020 Opp: 16 (Tennessee) 3/6/11

3-Point Field Goals Attempted UK: 24. 2x. last vs. Tennessee 3/6/2020 Opp: 33 (South Carolina) 3/4/1994

Free Throws Made UK: 30 vs. LSU 2/26/1999 Opp: 34 (LSU) 3/3/2012

Free Throws Attempted UK: 40 vs. LSU 2/26/1999 40 vs. LSU 3/3/2016 Opp: 43 (LSU) 3/3/2012

Assists UK: 29 vs. LSU 2/27/1982 Opp: 29 (Tennessee) 3/28/1982

Steals UK: 14 vs. Vanderbilt 3/8/2013; LSU 2/26/1999; Auburn 1/31/1981 Opp: 13 (Alabama) 3/7/1992

Blocked Shots UK: 8 vs. Texas A&M 3/10/13; LSU 2/26/1999 LSU 3/4/2022 Opp: 10 (Tennessee) 2x 3/6/11 and 3/6/2020

Turnovers- High UK: 25 vs. Mississippi State 2/23/1985 Opp: 28 (Mississippi State) 3/6/2010

Turnovers- Low UK: 5 vs. South Carolina 3/8/2014 Opp: 6 (South Carolina) 3/4/17

Margin of Victory 24 vs. Auburn 3/4/1995 and MSU 1/30/1981

Margin of Defeat 34 (Tennessee) 3/5/1988

KENTUCKY'S SEC TOURNAMENT HISTORY

10 Tea	m Format UK	Seed			
1980	Knoxville		Alabama (QF)	77-69	W
			Ole Miss (SF)	62-79	L
1981	Baton Rouge		Miss. State (QF)	106-82	W
			Auburn (SF)	66-70	L
			Georgia (Con.)	62-72	L
1982	Lexington		Florida (1st)	89-87	W
			Alabama (QF)	82-76	W
			LSU (SF)	85-71	W
			Tennessee (F)	80-74	W
1983	Knoxville	E2	Auburn (QF)	70-85	L
1984	Athens	E3	LSU (QF)	81-91	L
1985	Lexington	E4	Miss. State (1st)	55-58	L
1986	Athens	6	LSU (QF)	66-67	L
1987	Albany	7	Florida (1st)	75-53	W
			Georgia (QF)	64-67	L
1988	Albany	10	Vanderbilt (1st)	75-67	W
			Tennessee (QF)	66-100	L
1989	Albany	8	Florida (1st)	64-67	L
1990	Albany	8	Florida (1st)	54-70	L
1991	Albany	5	LSU (QF)	79-96	L
12 Tea	m Format	UK Se	eed		
1992	Albany	6	Arkansas (1st)	79-63	W
			Alabama (QF)	95-87	W
			Tennessee (SF)	84-90	L
1993	Chattanooga	6	Miss. State (1st)	84-73	W
			Vanderbilt (QF)	61-68	L
1994	Chattanooga	7	South Carolina (1st)	83-80	W
			Vanderbilt (QF)	67-72	L
1995	Chattanooga	9	Auburn (1st)	75-51	W
			Tennessee (QF)	62-74	L
1996	Chattanooga	12	Auburn (1st)	43-58	L
1997	Chattanooga	10	Arkansas (1st)	60-71	L
1998	Columbus	8	Miss. State (1st)	48-67	L
1999	Chattanooga	7	Ole Miss (1st)	75-59	W
			LSU (QF)	81-71	W
			Georgia (SF)	62-68	L
2000	Chattanooga	9	Alabama (1st)	67-63	W
			Georgia (QF)	45-63	L
2001	Memphis	12	LSU (1st)	57-72	L
2002	Nashville	12	Miss. State (1st)	75-72	W
			LSU (QF)	62-74	L
2003	N. Little Rock	9	Auburn (1st)	62-68	L
2004	Nashville	11	Vanderbilt (1st)	41-60	L
2005	Greenville	10	Auburn (1st)	57-62	L

2006	N. Little Rock	4	Florida (QF)	88-70	w
			LSU(SF)	52-79	L
2007	Duluth, Ga.	7	Arkansas (1st)	72-57	W
			Georgia (QF)	40-72	L
2008	Nashville	4	Georgia (QF)	57-50	W
			LSU (SF)	49-66	L
2009	N. Little Rock	10	Georgia (1st)	64-82	L
2010	Duluth, Ga.	2	Auburn (QF)	65-54	W
			Miss.State (SF)	76-65	W
			Tennessee (F)	62-70	L
2011	Nashville	2	LSU (QF)	60-58	W
			Vanderbilt (SF)	69-56	W
			Tennessee (F)	65-90	L
2012	Nashville	1	Florida (QF)	71-67	W
			LSU (SF)	61-72	L
14 Tea	m Format	UK Se	eed		
2013	Duluth, Ga.	2	Vanderbilt (QF)	76-65	W
			Georgia (SF)	60-38	W
			Texas A&M (F)	67-75	L
2014	Duluth, Ga.	4	Florida (QF)	75-70	W
			South Carolina (SF)	68-58	W
			Tennessee (F)	70-71	L
2015	Little Rock, Ark	. 6	Vanderbilt (2nd)	67-61	W
			Miss. State (QF)	76-67	W
			Tennessee (SF)	75-64	L
2016	Jacksonville, Fla.	.4	LSU (2nd)	79-71	W
			Florida (QF)	92-69	W
			South Carolina (SF)	93-63	L
2017	Greenville, S.C.	4	Alabama (QF)	65-55	W
			South Carolina (SF)	89-77	L
2018	Nashville	9	Alabama (2nd)	71-64	W
			Miss. State (QF)	81-54	L
2019	Greenville, S.C.		Missouri (QF)	70-68ot	L
2020	Greenville, S.C.	3	Tennessee (QF)	86-65	W
			Miss. State (SF)	77-59	L
2021	Greenville, S.C.	5	Florida (2nd)	72-64	W
			Georgia (QF)	66-78	L
2022	Nashville	7	Miss. State (2nd)	83-67	W
			LSU (QF) Tennessee (SF)	78-63	W

INDIVIDUAL RECORDS BY KENTUCKY

Points Valerie Still vs. LSU 2/27/1982 34

Rebounds 19 Jennifer Humphrey vs. Arkansas 3/1/2007

Field Goals Made

Valerie Still vs. Tennessee 2/28/1982 13 Valerie Still vs. Mississippi State 1/30/1981 13

Field Goals Attempted

26

Jodie Whitaker vs. Tennessee 3/5/1988 26 Makayla Epps vs. So. Carolina 3/4/17 26 Rhyne Howard vs Miss, State 3/7/2020

Free Throws Made Stacey Reed vs. South Carolina 3/4/1994 11

11 A'dia Mathies vs. Mississippi St. 3/6/2010

Free Throws Attempted Stacey Reed vs. South Carolina 3/4/1994

3-Point Goals Made Rhyne Howard vs. LSU 3/4/2022

3-Point Goals Attempted

13 Shaunda Roberts vs. Auburn 3/1/1996 13 Keyla Snowden vs. ISU 3/3/2012

13 Jennifer O'Neill vs. Texas A&M 3/10/2013

Assists

15 Patty Jo Hedges vs. LSU 2/27/1982

Steals

- Leslie Nichols vs. LSU 3/1/1986 6 6 Valerie Still vs. Auburn 1/31/1981
- 6 Taylor Murray vs. Missouri 3/8/19

Blocked Shots

Victoria Dunlap vs. Mississippi St. 3/6/2010 5

Turnovers

Sandy Harding vs. Georgia 3/8/1987 8 8 Laurie Hudgens vs. Miss. State 2/23/85

KENTUCKY IN THE

SEC TOURNAMENT (1980-2022)

SEC TOURNAMENT RECORD: 39-42 (.481) First Round Games: 11-11 (.500) Second Round Games: 5-0 (1.000) Quarterfinal Games: 17-15 (.516) Semifinal Games: 5-11 (.313) Consolation Game: 0-1 (.000) Championship Games: 1-4 (.200) 1982 - W, Tennessee, 80-74 (H) 2010 - L, Tennessee, 70-62 (N) 2011 - L, Tennessee, 90-65 (N) 2013 - L, Texas A&M, 75-67 (N) 2014 - L, Tennessee, 71-70 (N) SEC Championship Titles: 1 - 1982 (UK 80, UT 74)

	<u>UK VS. SEC</u>	Elzy Era				
vs. Alabama:	6-0	0-0				
vs. Arkansas:	2-1	0-0				
vs. Auburn:	2-5	0-0				
vs. Florida:	7-2	1-0				
vs. Georgia:	2-7*	0-1				
vs. LSU:	5-8	1-0				
vs. Ole Miss:	1-1	0-0				
vs. Missouri	0-1	0-0				
vs. Mississippi St.:	6-4	1-0				
vs. South Carolina:	2-2	0-0				
vs. Tennessee:	2-7	0-0				
vs. Texas A&M:	0-1	0-0				
vs. Vanderbilt:	4-3	0-0				
*Includes 1981 consolation game vs. Georgia						

INDIVIDUAL RECORDS BY OPPONENTS

- Points 29 Seimone Augustus (LSU) 3/4/2006
- 29 Sophie Cunningham (Missouri) 3/8/19
- 29 Rickea Jackson (Miss. State) 3/7/20

Rebounds

- Lori Monroe (Auburn) 3/3/1983
- Tiffany Clarke (Vanderbilt) 3/5/2011 17

Field Goals Made 13

Sonva Meadows (Mississippi State) 1/30/1981 Seimone Augustus (LSU) 3/4/2006 13

Field Goals Attempted Daisy Casher (MSU) 2/23/1985 Kayla Pointer (LSU) 3/4/2022 26

Free Throws Made Shannon Johnson (South Carolina) 3/4/1994 13

Free Throws Attempted Shannon Johnson (South Carolina) 3/4/1994

3-Point Goals Made

Angie Bjorklund (Tennessee) 3/6/2011 7 Jasmine Lister (Vanderbilt) 3/8/2013 3-Point Goals Attempted

Christi Timmons (USC) 3/4/1994 12

12 Hannah Cook (Alabama) 3/3/17

Assists 12 Lea Henry (UT) 2/28/1982

Steals Armelie Lumanu (MSU) 3/6/2010 6

Blocked Shots Tamari Key (Tennessee) 3/6/2020 7

Turnovers

10 Bonita Branch (LSU) 3/1/1986 Armelie Lumanu (MSU) 3/6/2010 10

. WOMEN'S BASKETBA



MISCELLANEOUS AND SPECIALTY STATS

LEADING SCORER	
Rhyne Howard	17
Dre'una Edwards	8
Robyn Benton Jada Walker	2 1
	-
LEADING REBOUNDER	
Rhyne Howard Dre'una Edwards	13 11
Treasure Hunt	4
Robyn Benton	1
Olivia Owens	1
Jada Walker	1
LEADER IN ASSISTS	
Jazmine Massengill	16
Rhyne Howard Dre'una Edwards	10 4
Jada Walker	4 3
	5
CHARGES DRAWN	
Kentucky Rhyne Howard	22 7
Emma King	8
Jada Walker	2
Robyn Benton	1
Jazmine Massengill Olivia Owens	1 1
Treasure Hunt	2
Opponent	29
10-SEC. BACKCOURT VIOLATION FC Kentucky	9
Opponent	1
5-SEC. OUT-OF-BOUNDS CALLS FC	
Kentucky Opponent	2 0
opponent	0
SHOT CLOCK VIOLATIONS FOR	
Kentucky	10
Opponent	12
20-POINT SCORING GAMES	
Rhyne Howard	16
Dre'una Edwards Robyn Benton	9 1
Jada Walker	2
30-POINT SCORING GAMES	3
Rhyne Howard Dre'una Edwards	3 1
	-
40-POINT SCORING GAMES	
n/a	
DOUBLE-FIGURE SCORING GA	MES
Rhyne Howard	25
Dre'una Edwards	20
Jada Walker Robyn Benton	15 12
Jazmine Massengill	9
Treasure Hunt	6
Emma King	1
DOUBLE-FIGURE REBOUND G	AMES
Dre'una Edwards	11
Rhyne Howard	10
Treasure Hunt	1
20-PLUS REBOUNDING GAME	<u>s</u>
SEASON DOUBLE-DOUBLES	11
Dre'una Edwards Rhyne Howard	11 10
intylic floward	10
TECHNICAL FOULS	
Kentucky	1
Jazmine Massengill	1

Opponent

UK'S FIRST SUBSTITUTION	
Jada Walker Robyn Benton	7 4
Olivia Owens	2
Nyah Leveretter	4
Treasure Hunt Emma King	1 1
Dre'una Edwards	9
FIRST TO SCORE Rhyne Howard	9
Jada Walker	8
Treasure Hunt	4
Jazmine Massengill Dre'una Edwards	3 2
Olivia Owens	1
Nyah Leveretter	1
JUMP BALLS CONTROLLED	
Kentucky	11
Olivia Owens	2
Dre'una Edwards Nyah Leveretter	6 2
Opponent	18
RUNS OF 10 OR BETTER Kentucky	16
Opponent	12
LARGEST HALFTIME LEAD vs. Winthrop	28
LARGEST HALFTIME LEAD (SEC vs. Auburn	21
LARGEST HALFTIME DEFICIT at South Carolina	14
LARGEST HALFTIME DEFICIT (S	
vs. Florida	18
LARGEST UK LEAD	
- 14C - 11	
vs. Winthrop	53
vs. winthrop	53
·	53 45
LARGEST UK WIN vs. Winthrop	
LARGEST UK WIN	
LARGEST UK WIN vs. Winthrop LARGEST UK WIN (SEC) vs. Auburn	45
LARGEST UK WIN vs. Winthrop LARGEST UK WIN (SEC) vs. Auburn LARGEST UK DEFICIT	45
LARGEST UK WIN vs. Winthrop LARGEST UK WIN (SEC) vs. Auburn LARGEST UK DEFICIT at Tennessee	45
LARGEST UK WIN vs. Winthrop LARGEST UK WIN (SEC) vs. Auburn LARGEST UK DEFICIT at Tennessee LARGEST UK DEFICIT (SEC)	45 28 31
LARGEST UK WIN vs. Winthrop LARGEST UK WIN (SEC) vs. Auburn LARGEST UK DEFICIT at Tennessee	45
LARGEST UK WIN vs. Winthrop LARGEST UK WIN (SEC) vs. Auburn LARGEST UK DEFICIT at Tennessee LARGEST UK DEFICIT (SEC) at Tennessee LARGEST UK LOSS	45 28 31 31
LARGEST UK WIN vs. Winthrop LARGEST UK WIN (SEC) vs. Auburn LARGEST UK DEFICIT at Tennessee LARGEST UK DEFICIT (SEC) at Tennessee	45 28 31
LARGEST UK WIN vs. Winthrop LARGEST UK WIN (SEC) vs. Auburn LARGEST UK DEFICIT at Tennessee LARGEST UK DEFICIT (SEC) at Tennessee LARGEST UK LOSS	45 28 31 31
LARGEST UK WIN vs. Winthrop LARGEST UK WIN (SEC) vs. Auburn LARGEST UK DEFICIT at Tennessee LARGEST UK DEFICIT (SEC) at Tennessee LARGEST UK LOSS at Tennessee	45 28 31 31
LARGEST UK WIN vs. Winthrop LARGEST UK WIN (SEC) vs. Auburn LARGEST UK DEFICIT at Tennessee LARGEST UK DEFICIT (SEC) at Tennessee LARGEST UK LOSS at Tennessee LARGEST UK LOSS (SEC) at Tennessee	45 28 31 31 26
LARGEST UK WIN vs. Winthrop LARGEST UK WIN (SEC) vs. Auburn LARGEST UK DEFICIT at Tennessee LARGEST UK DEFICIT (SEC) at Tennessee LARGEST UK LOSS at Tennessee LARGEST UK LOSS (SEC)	45 28 31 31 26
LARGEST UK WIN vs. Winthrop LARGEST UK WIN (SEC) vs. Auburn LARGEST UK DEFICIT at Tennessee LARGEST UK DEFICIT (SEC) at Tennessee LARGEST UK LOSS at Tennessee LARGEST UK LOSS (SEC) at Tennessee MOST CONSECUTIVE POINTS vs. Presbyterian	45 28 31 31 26 26 22
LARGEST UK WIN vs. Winthrop LARGEST UK WIN (SEC) vs. Auburn LARGEST UK DEFICIT at Tennessee LARGEST UK DEFICIT (SEC) at Tennessee LARGEST UK LOSS at Tennessee LARGEST UK LOSS (SEC) at Tennessee MOST CONSECUTIVE POINTS	45 28 31 31 26 26 22
LARGEST UK WIN vs. Winthrop LARGEST UK WIN (SEC) vs. Auburn LARGEST UK DEFICIT at Tennessee LARGEST UK DEFICIT (SEC) at Tennessee LARGEST UK LOSS at Tennessee LARGEST UK LOSS (SEC) at Tennessee MOST CONSECUTIVE POINTS vs. Presbyterian MOST CONSECUTIVE POINTS (vs. Mississippi State	45 28 31 31 26 26 26 22 22 5EC) 16
LARGEST UK WIN vs. Winthrop LARGEST UK WIN (SEC) vs. Auburn LARGEST UK DEFICIT at Tennessee LARGEST UK DEFICIT (SEC) at Tennessee LARGEST UK LOSS at Tennessee LARGEST UK LOSS (SEC) at Tennessee MOST CONSECUTIVE POINTS vs. Presbyterian	45 28 31 31 26 26 26 22 22 5EC) 16
LARGEST UK WIN vs. Winthrop LARGEST UK WIN (SEC) vs. Auburn LARGEST UK DEFICIT at Tennessee LARGEST UK DEFICIT (SEC) at Tennessee LARGEST UK LOSS at Tennessee LARGEST UK LOSS (SEC) at Tennessee MOST CONSECUTIVE POINTS vs. Presbyterian MOST CONSECUTIVE POINTS (vs. Mississippi State	45 28 31 31 26 26 26 22 (SEC) 16 INTS 16
LARGEST UK WIN vs. Winthrop LARGEST UK WIN (SEC) vs. Auburn LARGEST UK DEFICIT at Tennessee LARGEST UK DEFICIT (SEC) at Tennessee LARGEST UK LOSS at Tennessee LARGEST UK LOSS (SEC) at Tennessee MOST CONSECUTIVE POINTS vs. Presbyterian MOST CONSECUTIVE POINTS (vs. Mississippi State MOST CONSECUTIVE OPP. PO	45 28 31 31 26 26 26 22 (SEC) 16 INTS 16
LARGEST UK WIN vs. Winthrop LARGEST UK WIN (SEC) vs. Auburn LARGEST UK DEFICIT at Tennessee LARGEST UK DEFICIT (SEC) at Tennessee LARGEST UK LOSS at Tennessee LARGEST UK LOSS (SEC) at Tennessee MOST CONSECUTIVE POINTS vs. Presbyterian MOST CONSECUTIVE POINTS (vs. Mississippi State MOST CONSECUTIVE OPP. PTS Mississippi State	45 28 31 31 26 26 22 26 22 3EC) 16 16 16 (SEC)
LARGEST UK WIN vs. Winthrop LARGEST UK WIN (SEC) vs. Auburn LARGEST UK DEFICIT at Tennessee LARGEST UK DEFICIT (SEC) at Tennessee LARGEST UK LOSS at Tennessee LARGEST UK LOSS (SEC) at Tennessee MOST CONSECUTIVE POINTS vs. Presbyterian MOST CONSECUTIVE POINTS (vs. Mississippi State MOST CONSECUTIVE OPP. PTS Mississippi State LARGEST LEAD IN 1ST HALF	45 28 31 31 26 26 26 26 22 22 35EC) 16 NNTS 16 (SEC) 16
LARGEST UK WIN vs. Winthrop LARGEST UK WIN (SEC) vs. Auburn LARGEST UK DEFICIT at Tennessee LARGEST UK DEFICIT (SEC) at Tennessee LARGEST UK LOSS at Tennessee LARGEST UK LOSS (SEC) at Tennessee MOST CONSECUTIVE POINTS vs. Presbyterian MOST CONSECUTIVE POINTS (vs. Mississippi State MOST CONSECUTIVE OPP. PTS Mississippi State	45 28 31 31 26 26 22 26 22 3EC) 16 16 16 (SEC)
LARGEST UK WIN vs. Winthrop LARGEST UK WIN (SEC) vs. Auburn LARGEST UK DEFICIT at Tennessee LARGEST UK DEFICIT (SEC) at Tennessee LARGEST UK LOSS at Tennessee LARGEST UK LOSS (SEC) at Tennessee MOST CONSECUTIVE POINTS vs. Presbyterian MOST CONSECUTIVE POINTS (vs. Mississippi State MOST CONSECUTIVE OPP. PTS Mississippi State LARGEST LEAD IN 1ST HALF	45 28 31 31 26 26 26 26 22 22 35EC) 16 NNTS 16 (SEC) 16

5

	KENT	UCKY/O PP	ONENT		
Opponent	PP	POT	2nd	FB	BP
Presbyterian	50/26	39/9	17/6	14/4	34/18
N. Alabama	58/22	27/10	30/4	14/4	28/8
Indiana	34/44	12/13	13/20	8/14	18/4
Winthrop	52/20	36/4	27/6	19/4	18/26
La Salle	28/18	14/8	4/13	9/0	13/21
West Virginia	32/30	17/8	21/5	7/6	20/14
Merrimack	52/20	38/6	12/9	23/9	21/24
DePaul	50/62	16/22	12/1	16/11	10/16
Louisville	28/32	9/21	6/8	6/8	8/18
USC Upstate	38/26	38/13	12/8	12/0	10/22
Georgia	48/44	20/14	4/8	13/10	7/16
S. Carolina	22/54	13/8	15/12	10/6	15/15
Tennessee	28/40	14/14	8/22	19/12	9/39
Florida	16/40	16/15	8/12	6/6	2/25
Ole Miss	24/34	11/20	12/9	3/7	6/15
Auburn	24/22	13/5	13/7	4/5	14/15
Vandy	26/26	9/23	13/16	10/10	9/9
LSU	26/34	8/22	16/22	7/16	14/2
Texas A&M	24/22	10/13	11/5	4/2	13/7
S. Carolina	26/46	17/13	4/21	11/8	12/19
Alabama	34/34	18/10	17/8	15/5	39/9
Miss. State	30/32	16/14	21/7	9/4	30/11
Vandy	30/26	21/21	13/11	13/10	25/13
Arkansas	30/30	22/11	24/12	10/15	32/9
Missouri	40/28	22/12	14/9	8/0	36/11
Auburn	36/38	17/9	12/20	15/11	34/10
Miss. State	52/44	21/14	10/2	12/10	30/2
LSU	28/36	12/6	9/2	7/10	25/7
Total	936/935	526/358	378/285	305/207	532/405

SPECIALTY STATS PP - Points in the paint; POT - Points off turnovers; 2nd - Second-chance points;

FB - Fast break points; BP - Bench points

CLUTCH FREE THROWS - INDIVIDUAL/SEASON TOTALS

(final three minutes	of regulation and overti	me in a six-point game)
Player	FT-FTA	Pct.
Rhyne Howard	15-17	.882
Jazmine Massengill	5-10	.500
Olivia Owens	1-2	.500
Dre'una Edwards	4-4	1.000
Nyah Leveretter	2-2	1.000
TOTAL	27-35	.771

LARGEST LEAD IN 2ND HALF		LONGEST LOSING STREAK
vs. UNA	42	Jan. 9-Jan. 23
		Jan. 27-Feb. 10
LARGEST DEFICIT IN 2ND HA	LF	
at Tennessee	31	LARGEST ROAD CROWD
		at South Carolina
LARGEST LEAD IN LOSS		
vs. Texas A&M	12	
LARGEST 1ST HALF DEFICIT I	N WIN	
vs. Presbyterian	12	
LARGEST 2ND HALF DEFICIT II	N WIN	
vs. Mississippi State	15	
LARGEST 1ST HALF DEFICIT IN S	EC WIN	
at Alabama	9	
vs. Mississippi State	9	
••		
LARGEST 2ND HALF DEFICIT IN S	EC WIN	
at A. Januar	4	

at Auburn 4 LONGEST WINNING STREAK Feb. 13-Present 8

LONGEST SEC WINNING STREAK Feb. 13-Present 8

LARGEST ROAD CROWD	
lan. 27-Feb. 10	4
ian. 9-jan. 23	4

12,327

Head Coach **KYRA ELZY**





WBCA Rookie Coach of the Year in 2021 after becoming the first UK head coach to lead their team to the NCAA Tournament in their first season at the helm.

- Named espnW National Coach of the Week on January 4, 2021, after back-to-back top-12 wins to start conference action (then-No. 10 Arkansas and then-No. 12 Mississippi State). It marked the first time Kentucky has ever earned back-to-back wins against teams ranked in the top-12 of the AP poll.
- Became the eighth head coach in UK women's basketball history as UK AD Mitch Barnhart named her head coach on Dec. 14, 2020 following the retirement of Matthew Mitchell.
- Has been a huge key to the program's success the last 13 years as she has spent 10 seasons on the Kentucky staff. Started as assistant coach from 2008-2010 then associate head coach 2010-2012. Returned to UK in 2016 as the associate head coach.
- In her nine years at Kentucky, the Wildcats have been to the NCAA Tournament seven times, including two NCAA Elite Eights. UK won the SEC Regular Season Championship in 2012 only its second in program history. UK has had a winning season in eight of those nine season, including six 20-win seasons and six 10+ wins in league play.
- At Kentucky, Elzy has coached three SEC Players of the Year (Victoria Dunlap, A'dia Mathies, Rhyne Howard), three SEC Freshman of the Year (A'dia Mathies, Bria Goss, Rhyne Howard), one SEC Defensive Player of the Year (Victoria Dunlap), two SEC 6th Woman of the Year (Keyla Snowden, Chasity Patterson), two SEC Scholar-Athletes of the Year (Alyssa Rice, Maci Morris) and her players have earned 40 All-SEC honors overall.
- Elzy married Dexter Lander in August 2012 and the couple have one son Jackson, who was born in 2016.

DID YOU KNOW?

- Kyra Elzy is in the Kentucky High School Basketball Hall of Fame for her storied career at Oldham County High School. During her high school days, she was a two-time All-American selection by Parade Magazine and Street & Smith and considered by some to be the best high school basketball player in Kentucky history. She led her Oldham County team to two KHSAA regional titles and a semifinal appearance in the 1993 KHSAA Sweet 16. Overall, she scored 3,000 points with 1,700 rebounds, 449 assists and 516 steals over a stellar career.
- An all-around athlete, Kyra also saw success in cross country and track and field where she was a state champion in the 400-meter dash as a junior in high school.
- Elzy holds a bachelor's degree in psychology from Tennessee in 1999 and a master's degree in cultural studies and education with an emphasis in sports psychology from UT in 2001.
- As a student-athlete at UT from 1996-2001, Elzy's game excelled under Hall of Famer Pat Summitt. A four-year letterwinner, Elzy was a member of two national championship teams (1997, 1998), a national runner-up squad (2000), four SEC regular-season championships (1998, 1999, 2000, 2001) and three SEC Tournament titles (1998, 1999, 2000).
- During her time in Knoxville, she played in 126 games and earned the Holly Warlick Defensive Player of the Year award in 1997 and the Unsung Hero Award in 1998. Elzy became just the fifth freshman in Tennessee history to start her first game as a Lady Vol when she started at guard in the 1996-97 season opener against Austin Peay. She also earned another distinction during her playing career, becoming the first UT player to earn her master's degree while still playing.

Postseason

KYRA ELZY YEAR-BY-YEAR AS HEAD COACH

Year	School	Position	Record	SEC	
2021-22	Kentucky	Head Coach	16-11	9-8	
2020-21	Kentucky	Head Coach	18-9	9-6	SEC Tournam
Total	at UK	Head Coach	34-20 (.62	9)	
	vs. SEC	Head Coach	18-14 (.56	3)	
	Overall	Head Coach	34-20 (.62	9)	

SEC Tournament QF nent QF/NCAA Second Round

KYRA ELZY YEAR-BY-YEAR AS ASSISTANT COACH

Year	School	Position	Record	SEC/	Conf. Postseason
2019-20	Kentucky	Associate Head Coach	22-8	10-6	SEC Tournament SF/NCAA canceled
2018-19	Kentucky	Associate Head Coach	25-8	11-5	SEC Tournament QF/NCAA 2nd Rd.
2017-18	Kentucky	Associate Head Coach	15-17	6-10	SEC Tournament QF
2016-17	Kentucky	Associate Head Coach	22-11	11-5	SEC Tournament SF/NCAA 2nd Rd.
2015-16	Tennessee	Associate Head Coach	22-14	8-8	NCAA Elite Eight
2014-15	Tennessee	Assistant Coach	30-6	15-1	SEC Reg. Season Champ./NCAA Elite Eight
2013-14	Tennessee	Assistant Coach	29-6	13-3	SEC Tournament Champ./NCAA Sweet 16
2012-13	Tennessee	Assistant Coach	27-8	14-3	SEC Reg. Season Champ./NCAA Elite Eight
2011-12	Kentucky	Associate Head Coach	28-7	13-3	SEC Reg. Season Champ./NCAA Elite Eight
2010-11	Kentucky	Associate Head Coach	25-9	11-5	SEC Tournament Finals/NCAA 2nd Rd.
2009-10	Kentucky	Assistant Coach	28-8	11-5	SEC Tournament Finals/NCAA Elite Eight
2008-09	Kentucky	Assistant Coach	16-16	5-9	WNIT Second Round
2007-08	Kansas	Assistant Coach	17-16	4-12	WNIT Third Round
2006-07	Kansas	Assistant Coach	11-20	4-12	Big 12 Tournament 2nd Rd.
2005-06	Kansas	Assistant Coach	17-13	5-11	WNIT First Round
2004-05	Kansas	Assistant Coach	12-16	5-11	Big 12 Tournament 1st Rd.
2003-04	WKU	Assistant Coach	20-14	12-2	Sun Belt Tourn. Runner-up/WNIT Third Rd.
2002-03	WKU	Assistant Coach	22-9	12-2	Sun Belt Tourn. Champ./NCAA 1st Rd.
Total	at UK	Assistant Coach	181-94 (.6	558)	
	Overall	Assistant Coach	388-206 (.653)	





ROBYN BENTON #1 • GUARD • SR • 5-9

CONYERS, GA./GREATER ATLANTA CHRISTIAN/AUBURN

2021-22 (SENIOR)

Tied for the most steals in game vs. Presbyterian with 4 ... Tied for most steals in game vs. Winthrop and notched fourth straight game with over 10 points ... Scored second-highest point total in her career in game vs. DePaul with 22 points ... Led Kentucky in points with 11 at South Carolina ... Missed several games during league play due to an ankle injury ... Returned to the court vs. South Carolina on February 10 ... Earned 10th double-digit scoring game this season against Arkansas with 11 points ... Also came off the bench to hit two 3s against Missouri ... Scored 12 points with two blocks and two assists in first game of the SEC Tournament against Mississippi State.



IAmRobynnnn

EXTRA S	TAT	's
2	21-22	Career
10+ Points	12	38
15+ Points	2	8
20+ Points	1	2
25+ Points	0	0
30+ Points	0	0
35+ Points	0	0
40+ Points	0	0
Made 3+ 3FG	1	9
10+ Rebs	0	0
Double-dbls	0	0
3+ Assists	4	15
2+ Steals	7	37
Led UK in Pts	2	2
Led UK in Reb	s 0	0
Led UK in Asts	0	2
Led UK in Stls	4	8
Led UK in Blks	4	4

	CA	REER	HIGH	5								SE	AS	ON	HIG	H	5			
POINTS:	POINTS: 23 AT MISSOURI, 02/27/20							POINTS: 22 VS. DEPAUL, 12/09/22								9/21				
FGM:			11 v	/s. Def	PAUL, 12/09	/21		<u>FGN</u>	1:							11 V	s. De	Paul,	12/0	9/21
FGA:		17	AT SOUTH	Caro	lina, 02/13	/20		<u>FGA</u>	:					15 (2	2x) la	ST VS	s. De	Paul,	12/0	9/21
FTM:			8 A	AT ALA	вама, 02/9	/20		<u>FTM</u>	:					3 (2x) la	ST AT	ARK	ANSAS	5, 2/2	0/22
FTA:		8	3 (2x) last	AT AL	авама, 2/9	/20		FTA:						4 (3x) la	ST AT	ARK	ANSAS	5, 2/2	0/22
3FGM:				5 at E	LON, 12/22	/18		<u>3FG</u>	M:							3 vs	. LA S	SALLE,	11/2	7/21
3FGA:		8 (2	x) last vs	. Ole I	VIISS, 01/23	/20		<u>3FG</u>	A:						5	vs. V	VINTH	HROP,	11/2	1/21
O-REBOUNDS:		4 (5x) last	vs. South	Caro	lina, 02/13	/20		<u>O-R</u>	BOUN	DS:						5 V	s. De	Paul,	12/0	9/21
D-REBOUNDS:			5.	at Def	PAUL, 12/16	/20		D-REBOUNDS: 4 (2X) LAST VS. LA SALLE, 11/27/21								7/21				
TOTAL REBOUNDS:	:	7 (3x) last v	s. La S	ALLE, 11/27	/21		TOTAL REBOUNDS: 7 (2x) LAST VS. LA SALLE, 11/27/21												
Assists:		5	vs. Missi	SSIPPI	State, 2/15	/22		ASSISTS: 5 VS. MISSISSIPPI STATE, 2/15/22												
BLOCKS:		2 (4x) las	T VS. MISS	ISSIPP	i State, 3/3	/22		BLOCKS: 2 (2X) LAST VS. MISSISSIPPI STATE, 3/3/22												
STEALS:		6 (2	x) last vs	. VAND	DERBILT, 2/2	/20		Steals: 5 vs. Winthrop, 11/21/21												
MINUTES:		38	vs. Missi	SSIPPI	State, 2/20	/20		MINUTES: 35 VS. NORTH ALABAMA, 11/11/21						1/21						
	-		Field G	oals	3-Poir	nt	F	F-Throws Rebounds Sco						ring						
SEASON TEAM	GP-GS	MIN/AVG	FG-FGA	FG%	3FG-3FGA	3FG%	FT·	-FTA	FT%	OFF	DEF	тот	AVG	PF-FO	Α	то	BLK	STL	PTS	
2018-19 AUB	32-0	454/14.2	64-167	.383	35-94	.372	24	1-34	.706	16	26	42	1.3	41-0	18	15	3	34	187	5.8
2019-20 AUB	20-14	532/26.6	66-200	.330	27-85	.318	43	3-51	.843	35	22	57	2.9	44-0	28	34	10	56	202	10.1
2020-21 UK	26-0	468/18.0	60-158	.380	23-76	.303	29	9-37	.784	22	42	64	2.5	39-0	27	32	6	23	172	6.6
2021-22 UK	22-9	532/24.2	77-176	.438	19-55	.345	22	2-30	.733	22	36	58	2.6	32-1	33	32	12	30	195	8.9
TOTAL FOR UK	48-9	1000/20.8	.000/20.8 137-334 .410 42-131 .3					L-67	.761	44	78	122	2.5	71-1	60	64	18	53	367	7.6
TOTAL	100-23	1986/19.9	267-701	.381	104-310	.335	118	8-152	.776	95	126	221	2.2	156-1	106	113	31	143	756	7.6



mullah2dree

IhoopDrea44

EXTRA STATS ...

0

DRE'UNA EDWARDS #44 • FORWARD • RS-JR • 6-2 **COMPTON, CALIF./LIBERTY HS/UTAH**

2021-22 (REDSHIRT JUNIOR)

Led Kentucky in points with 20 in game vs. Presbyterian and in game vs. North Alabama with 27 ... Tied a then-career high for points in a single game with 27 vs. North Alabama ... Earned first double-double of the season in game against La Salle ... Earned second double-double in a row with 19 points and 10 rebounds in West Virginia game ... Earned third double-double in a row with 17 points and 11 rebounds in game against Merrimack ... Played for fourth double-double in a row in game against Louisville with 14 points and a season-high 14 rebounds ... Got fifth double-double in a row with 11 points and 12 rebounds in win over USC Upstate ... Served a suspension for disciplinary matters twice, missing DePaul game and several league games ... Returned to the court against LSU with 10 points and eight rebounds ... Earned double-double against Texas A&M with 10 points and 10 rebounds ... Led UK in points against Alabama with 24 points and Mississippi State with 23 ... Earned seventh double-double of the year against Mississippi State ... Got double-double against Arkansas with 17 points and 13 rebounds ... Scored a career-high 30 points at Mizzou, including 20 in the second half ... Kentucky is 9-0 this season when she scores 20+ points ... Scored second highest point total of the season with 25 points against Auburn ... Earned her 10th double-double of the season against Mississippi State in the SEC Tournament, tying her season high in rebounds in a game with 14.

	21-22	Career	1
10+ Points	19	50	-
15+ Points	14	28	
20+ Points	9	13	
25+ Points	3	4	
30+ Points	1	1	
Made 3+ 3FG	i 1	1	
10+ Rebs	10	22	
Double-dbls	10	21	
3+ Assists	9	16	
2+ Steals	6	23	
Led UK in Pts	8	11	
Led UK in Rel	os 9	16	
Led UK in Ast	s 4	6	
Led UK in Stls	5 3	5	
Led UK in Blk	s 6	15	

	CAREER HIGHS
POINTS:	30 AT MIZZOU, 2/24/22
FGM:	14 AT MIZZOU, 2/24/22
FGA:	23 ат Аlавама, 2/13/22
FTM:	9 (2x) last vs. Mississippi State, 2/15/22
FTA:	9 (2x) last vs. Mississippi State, 2/15/22
3FGM:	3 vs. West Virginia, 12/01/21
3FGA:	5 ат Аlавама, 2/13/22
O-REBOUNDS:	8 vs. BYU, 12/08/18
D-REBOUNDS:	11 vs. Arizona, 01/06/19
TOTAL REBOUNDS:	15 (3x) last vs. Belmont, 11/29/20
ASSISTS:	5 (3x) last vs. Georgia, 1/6/22
BLOCKS:	6 vs. West Virginia, 12/01/21
STEALS:	5 vs. Texas A&M, 2/6/22
MINUTES:	37 vs. Georgia, 1/6/22

	SEASON HIGHS
POINTS:	30 AT MIZZOU, 2/24/22
FGM:	14 AT MIZZOU, 2/24/22
FGA:	23 ат Аlabama, 2/13/22
FTM:	9 vs. Mississippi State, 2/15/22
FTA:	9 vs. Mississippi State, 2/15/22
<u>3FGM:</u>	3 vs. West Virginia, 12/01/21
<u>3FGA:</u>	5 ат Аlabama, 2/13/22
O-REBOUNDS:	6 (2x) last vs. Mississippi State, 3/3/22
D-REBOUNDS:	10 AT ARKANSAS, 2/20/22
TOTAL REBOUNDS:	14 (2x) last vs. Mississippi State, 3/3/22
ASSISTS:	5 vs. Georgia, 1/6/22
BLOCKS:	6 vs. West Virginia, 12/01/21
STEALS:	5 vs. Texas A&M, 2/6/22
MINUTES:	37 vs. Georgia, 1/6/22

			Field G	oals 3-Point		F-Throws		Rebounds								Scoring				
SEASON	TEAM	GP-GS	MIN/AVG	FG-FGA	FG%	3FG-3FGA	3FG%	FT-FTA	FT%	OFF	DEF	тот	AVG	PF-FO	Α	то	BLK	STL	PTS	AVG
2018-19	Utah	26-26	595/22.9	128-237	.540	0-1	.000	45-59	.763	66	109	175	6.7	63-0	36	58	29	40	301	11.6
2020-21	UK	27-11	531/19.7	108-233	.464	12-29	.414	35-55	.636	52	112	164	6.1	69-1	32	45	21	24	263	9.7
2021-22	UK	23-12	672/29.2	163-310	.526	15-48	.313	46-59	.780	67	123	190	8.3	64-2	42	57	24	25	387	16.8
TOTAL F	OR UK	50-23	1203/24.1	271-543	.499	27-77	.351	81-114	.711	119	235	354	7.1	133-3	74	102	45	49	650	13.0
тоти	4L	76-49	1799/23.7	399-780	.512	27-78	.346	126-173	.728	185	344	529	7.0	196-3	110	160	74	89	951	12.5



BLAIR GREEN #5 • GUARD • SR • 6-0

HARLAN COUNTY, KY./HARLAN COUNTY HS

2021-22 (SENIOR)

Sustained a ruptured Achilles in Kentucky's closed scrimmage vs. EKU this preseason and will miss the 2021-22 season.



O blair.green5



greenblair32

EXTRA S	TAT	'S
2	1-22	Career
10+ Points	0	17
15+ Points	0	3
20+ Points	0	1
Made 3+ 3FG	0	4
10+ Rebs	0	-
Double-dbls	0	-
3+ Assists	0	7
2+ Steals	0	10
Led UK in Pts	0	3
Led UK in Rebs	0	1
Led UK in Asts	0	4
Led UK in Stls	0	4
Led UK in Blks	0	10

	CAREER HIGHS
POINTS:	22 vs. Vanderbilt, 01/17/21
FGM:	8 vs. Marshall, 12/09/20
FGA:	13(2x) last vs. Marshall, 12/09/20
FTM:	5 vs. Morehead, 11/21/19
FTA:	8 vs. Morehead, 11/21/19
3FGM:	4 vs. Vanderbilt, 01/17/21
3FGA:	5(6x) last vs. Vanderbilt, 01/17/21
O-REBOUNDS:	3(3x) last vs. Murray State, 11/25/20
D-REBOUNDS:	5 at Missouri, 01/30/20
TOTAL REBOUNDS:	7 at Missouri, 01/30/20
Assists:	5 ат Аlabama, 01/9/20
BLOCKS:	3 vs. Arkansas, 12/31/20
STEALS:	3 (2x) last at Missouri, 01/30/20
MINUTES:	39 vs. Vanderbilt, 01/17/21

SEASON HIGHS	
POINTS:	N/A
FGM:	N/A
FGA:	N/A
FTM:	N/A
FTA:	N/A
3FGM:	N/A
3FGA:	N/A
O-REBOUNDS:	N/A
D-REBOUNDS:	N/A
TOTAL REBOUNDS:	N/A
Assists:	N/A
BLOCKS:	N/A
STEALS:	N/A
MINUTES:	N/A

			Field G	oals	3-Poir	nt	F-Thr	ows		Rebo	unds							Scoring		
SEASON	TEAM	GP-GS	MIN/AVG	FG-FGA	FG%	3FG-3FGA	3FG%	FT-FTA	FT%	OFF	DEF	тот	AVG	PF-FO	Α	то	BLK	STL	PTS	AVG
2018-19	UK	33-0	581/17.6	72-169	.426	16-44	.364	15-17	.882	14	52	66	2.0	48-1	13	41	8	20	175	5.3
2019-20	UK	30-7	577/19.2	66-176	.375	22-70	.314	19-29	.655	24	41	65	2.2	44-0	30	23	6	17	173	5.8
2020-21	UK	27-18	553/20.5	63-143	.441	21-63	.333	15-18	.833	9	34	43	1.6	23-0	27	24	7	9	162	6.0
тот	AL	90-25	1711/19.0	201-488	.412	59-177	.333	49-64	.766	47	127	174	1.9	115-1	70	88	21	46	510	5.7



RHYNE HOWARD #10 · GUARD · SR · 6-2

CLEVELAND, TENN./BRADLEY CENTRAL HS

- 2021-22 AP Preseason First-Team All-American
- 2021-22 SEC Preseason Player of the Year (league coaches and league media)
- 2021-22 All-SEC Preseason First Team (league coaches and league media)
- 2021-22 Preseason All-American (Lindy's, The Athletic)
- Cheryl Miller, Wooden Award, Wade Trophy, Naismith Trophy Preseason Watch Lists
- Naismith Women's Defensive Player of the Year Watch List
- Senior CLASS Award Finalist
- All-SEC First Team (league coaches)

2021-22 (SENIOR)

.

EXTRA STATS ...

rhyne.howard

howard_rhyne

 $\left[O \right]$

	21-22	Career	
10+ Points	24	97	
15+ Points	22	80	
20+ Points	15	58	
25+ Points	6	32	
30+ Points	2	9	,
35+ Points	0	2	
40+ Points	0	1	1
Made 3+ 3FG	9	45	:
10+ Rebs	10	28	
Double-dbls	10	27	
3+ Assists	15	51	
2+ Steals	19	69	
Led UK in Pts	16	69	
Led UK in Re	bs 12	58	
Led UK in Ast	s 8	38	
Led UK in Stl	s 16	47	
Led UK in Blk	s 10	43	

Led for most assists and steals for Kentucky with seven assists and four steals in game vs. Presbyterian ... Earned 18th career double-double in game vs. North Alabama ... Recorded first career triple-double in game against Winthrop with 20 points, 10 rebounds and 10 assists ... Tied season-high single-game steals amount with six against USC Upstate ... Earned season-high in points with 30 in win over Georgia ... Led team in points and steals with 24 points and four steals in game against Tennessee ... Had her fourth double-double of the year vs. Ole Miss with 24 points and 10 rebounds ... After a 29-point, 9 rebound performance at Auburn, she has scored at least 24 points against every team in the SEC throughout her career ... Recorded a double-double with 25 points against Vanderbilt ... Against VU, she earned her 2,000th career point becoming the third player in program history with 2,000 points or more (A'dia Mathies, Valerie Still) ... Joins an exclusive club of Wildcats with Dan Issel and Valerie Still as the only players that have scored 2,000 career points in 100 games or less ... Hit five 3s with 29 total points and 10 rebounds for her ninth double-double of the season against Arkansas ... Scored 19 points with 12 rebounds at Mizzou ... Is second all-time in Kentucky history - men's and women's - in career scoring ... Broke school record for 3-pointers in a game (eight), career 3-pointers scored (272), and points for a senior of senior day (32) against Auburn.

	CAREER HIGHS
POINTS:	43 ат Агавама, 01/9/20
FGM:	14 ат Аlabama, 01/9/20
FGA:	27 vs. Tennessee, 01/5/20
FTM:	12 vs. South Carolina, 02/23/20
FTA:	14(2x) LAST AT OLE MISS, 02/04/21
3FGM:	8 vs. Auburn, 2/27/22
3FGA:	14 AT LSU, 01/19/20
O-REBOUNDS:	8(2x) last vs. Ole Miss, 02/28/21
D-REBOUNDS:	10 vs. Ole Miss, 1/23/22
TOTAL REBOUNDS:	16 vs. Ole Miss, 02/28/21
Assists:	10 vs. Winthrop, 11/21/21
BLOCKS:	3 (8x) last at Alabama, 2/13/22
STEALS:	7(2x) last vs. Tennessee, 02/11/21
MINUTES:	43 vs. Texas A&M, 2/6/22

SI	ASON HIGHS
POINTS:	30 vs. Georgia, 1/6/22
FGM:	12 vs. Georgia, 1/6/22
FGA:	23 vs. Ole Miss, 1/23/22
FTM:	8 vs. West Virginia, 12/1/21
FTA:	10 vs. West Virginia, 12/1/21
3FGM:	8 vs. Auburn, 2/27/22
3FGA:	13 vs. Auburn, 2/27/22
O-REBOUNDS:	4 (2x) last vs. at Arkansas, 2/20/22
D-REBOUNDS:	10 vs. Ole Miss, 1/23/22
Total Rebounds:	12 (2x), LAST AT MIZZOU, 2/24/22
Assists:	10 vs. Winthrop, 11/21/21
BLOCKS:	3 (4x) last at Alabama, 2/13/22
STEALS:	6 (2x) last vs. USC Upstate, 12/19/21
MINUTES:	43 vs. Texas A&M, 2/6/22

Fi					als	3-Poir	nt	F-Thro	ws		Rebo	unds					Scoring			
SEASON	TEAM	GP-GS	MIN/AVG	FG-FGA	FG%	3FG-3FGA	3FG%	FT-FTA	FT%	OFF	DEF	тот	AVG	PF-FO	Α	то	BLK	STL	PTS	AVG
2018-19	UK	32-32	990/30.9	190-426	.446	74-191	.387	71-105	.676	81	131	212	6.6	86-2	75	78	22	68	525	16.4
2019-20	UK	27-27	844/31.2	212-490	.433	84-220	.382	125-158	.791	63	112	175	6.5	68-0	66	60	29	62	633	23.4
2020-21	UK	24-24	835/34.8	173-390	.444	56-150	.373	95-122	.779	59	115	174	7.3	63-0	91	51	19	61	497	20.7
2021-22	UK	28-28	981/35.0	199-448	.444	65-170	.382	113-139	.813	56	151	207	7.4	67-0	92	53	36	69	576	20.6
TOTA	۱L	111-111	3650/32.9	774-1754	.441	279-731	.382	404-524	.771	259	509	768	6.9	284-2	324	242	106	260	2231	20.1



TREASURE HUNT #12 • GUARD • SOPH. • 6-2

CHATTANOOGA, TENN./HAMILTON HEIGHTS CHRISTIAN ACADEMY

2021-22 (SOPHOMORE)

Scored a career-high 18 points in game vs. Presbyterian along with a career-high in rebounds with nine ... Tied highest single-game scoring total in career history and made most free throws in a single game in her career in game vs. DePaul ... Led UK in points in game against Louisville with 14 ... Did not play vs. Vanderbilt due to an injury ... Returned to court against LSU ... Has hit a 3-pointer in five straight games for the first time in her career ... Had six points and seven rebounds at Mizzou.



mixxedkidd.__



treasurehunt34

EXTRA SI	TATS	
21	-22 C	areer
10+ Points	5	7
15+ Points	2	2
20+ Points	0	0
25+ Points	0	0
30+ Points	0	0
35+ Points	0	0
40+ Points	0	0
Made 3+ 3FG	0	0
10+ Rebs	1	1
Double-dbls	0	0
3+ Assists	3	4
2+ Steals	2	3
Led UK in Pts	1	1
Led UK in Rebs	2	2
Led UK in Asts	0	1
Led UK in Stls	3	4
Led UK in Blks	3	4

	CAREER HIGHS
POINTS:	18 (2x) LAST VS. DEPAUL, 12/09/21
FGM:	7 vs. Presbyterian, 11/09/21
FGA:	14 vs. DePaul, 12/09/21
FTM:	8 vs. DePaul, 12/09/21
FTA:	10 vs. DePaul, 12/09/21
3FGM:	2(4x) last at South carolina, 1/9/22
3FGA:	7 vs. Vanderbilt, 01/17/21
O-REBOUNDS:	7 vs. North Alabama, 11/11/21
D-REBOUNDS:	7 vs. Florida, 03/04/21
TOTAL REBOUNDS:	10 vs. North Alabama, 11/11/21
Assists:	5 vs. Presbyterian, 11/09/21
BLOCKS:	2 (5x) last vs. Auburn, 2/27/22
STEALS:	3 vs. Florida, 1/20/22
MINUTES:	35 vs. Vanderbilt, 01/17/21

	SEASON HIGHS
POINTS:	18 (2x) last vs. DePaul, 12/09/21
FGM:	7 vs. Presbyterian, 11/09/21
FGA:	14 vs. DePaul, 12/09/21
FTM:	8 vs. DePaul, 12/09/21
FTA:	10 vs. DePaul, 12/09/21
3FGM:	2 at South carolina, 1/9/22
3FGA:	5 at South carolina, 1/9/22
O-REBOUNDS:	7 vs. North Alabama, 11/11/21
D-REBOUNDS:	6 (2x) last vs. Winthrop, 11/21/21
TOTAL REBOUNDS:	10 vs. North Alabama, 11/11/21
Assists:	5 vs. Presbyterian, 11/09/21
BLOCKS:	2 (4x) last vs. Auburn, 2/27/22
STEALS:	3 vs. Florida, 1/20/22
MINUTES:	33 vs. DePaul, 12/09/21

				Field G	ioals	3-Poi	nt	F-Thr	ows		Rebo	ounds	5						Sco	ring
SEASON	TEAM	GP-GS	MIN/AVG	FG-FGA	FG%	3FG-3FGA	3FG%	FT-FTA	FT%	OFF	DEF	тот	AVG	PF-FO	Α	то	BLK	STL	PTS	AVG
2020-21	UK	15-1	195/13.0	21-62	.339	10-32	.313	4-6	.667	10	22	32	2.1	16-0	10	13	5	4	56	3.7
2021-22	UK	27-26	636/23.6	68-191	.356	13-55	.236	37-70	.529	55	77	132	4.9	41-0	38	49	20	16	186	6.9
тот	AL	42-27	831/19.8	89-253	.352	23-87	.264	41-76	.539	65	99	164	3.9	57-0	48	62	25	20	242	5.8



EMMA KING #34 • GUARD • JR • 5-10 STANFORD, KY./LINCOLN COUNTY HS

2021-22 (JUNIOR)

Earned her first two career blocks in game against North Alabama ... Led UK in blocks with two in game against USC Upstate ... Earned or tied career bests in free throws made and attempted, defensive rebounds, total rebounds, assists, blocks and minutes played in game against USC Upstate ... Earned career best in points (10), rebounds and minutes against Auburn ... Played 27 minutes against Vanderbilt with nine points and hit a 3 ... Played a career-high 33 minutes against LSU ... Earned career-high four assists against Alabama.

			51	J .L	
	 	/ ^ N		V ^ 1	
_					

Emma_King34

Emma_King34

O)

21	-22 (Career
10+ Points	1	1
15+ Points	0	0
20+ Points	0	0
25+ Points	0	0
30+ Points	0	0
35+ Points	0	0
40+ Points	0	0
Made 3+ 3FG	0	0
10+ Rebs	0	0
Double-dbls	0	0
3+ Assists	4	5
2+ Steals	1	1
Led UK in Pts	0	0
Led UK in Rebs	0	0
Led UK in Asts	0	1
Led UK in Stls	1	1
Led UK in Blks	2	2

C	AREER HIGHS		
POINTS:	10 vs. Auburn, 1/25/22]	POINTS:
FGM:	5 vs. Auburn, 1/25/22		FGM:
FGA:	13 vs. Auburn, 1/25/22		FGA:
FTM:	2 vs. Idaho State, 03/21/21		FTM:
FTA:	2 (5x) last at Alabama, 2/13/22		FTA:
3FGM:	2 vs. Mount St. Mary's, 11/05/19		<u>3FGM:</u>
3FGA:	8 AT VANDERBILT, 1/27/22		<u>3FGA:</u>
O-REBOUNDS:	2 AT VANDERBILT, 1/27/22		O-REBOUNDS:
D-REBOUNDS:	3 (2x) last vs. Auburn, 1/25/22		D-REBOUNDS:
TOTAL REBOUNDS:	4 vs. Auburn, 1/25/22		TOTAL REBOUNDS:
Assists:	4 at Alabama, 2/13/22		ASSISTS:
BLOCKS:	2 (3x) last at Vanderbilt, 1/27/22		BLOCKS:
STEALS:	2 vs.Vanderbilt, 2/17/22		STEALS:
MINUTES:	33 AT LSU, 1/30/22		MINUTES:

	SEASON HIGHS
POINTS:	10 vs. Auburn, 1/25/22
FGM:	5 vs. Auburn, 1/25/22
FGA:	13 vs. Auburn, 1/25/22
FTM:	1 (3x) last vs. Ole Miss, 1/23/22
FTA:	2 (3x) last at Alabama, 2/13/22
3FGM:	1 vs. North Alabama, 11/11/21
3FGA:	8 at Vanderbilt, 1/27/22
O-REBOUNDS:	2 at Vanderbilt, 1/27/22
D-REBOUNDS:	3 vs. Auburn, 1/25/22
TOTAL REBOUNDS:	4 vs. Auburn, 1/25/22
ASSISTS:	4 at Alabama, 2/13/22
BLOCKS:	2 (3x) last at Vanderbilt, 1/27/22
STEALS:	2 vs.Vanderbilt, 2/17/22
MINUTES:	33 AT LSU, 1/30/22

				Field G	ioals	3-Poir	nt	F-Throws Rebounds								Scoring				
SEASON	TEAM	GP-GS	MIN/AVG	FG-FGA	FG%	3FG-3FGA	3FG%	FT-FTA	FT%	OFF	DEF	тот	AVG	PF-FO	Α	то	BLK	STL	PTS	AVG
2019-20	UK	15-0	105/7.0	7-31	.226	4-19	.211	3-5	.600	0	3	3	0.2	11-0	6	4	0	2	21	1.4
2020-21	UK	5-2	44/8.8	0-12	.000	0-4	.000	2-2	1.000	0	5	5	1.0	5-0	5	4	0	2	2	0.4
2021-22	UK	25-2	354/14.2	26-77	.338	3-32	.094	3-5	.600	6	26	32	1.3	23-0	31	29	8	9	58	2.3
тот/	4L	45-4	503/11.2	33-120	.275	7-55	.127	8-12	.667	6	34	40	0.9	39-0	42	37	8	13	81	1.8



NYAH LEVERETTER #21 • FORWARD • SOPH • 6-3

BLYTHEWOOD, S.C./WESTWOOD HS

2021-22 (SOPHOMORE)

Was announced on Nov. 9 that she will miss an unspecified amount of time with a non-COVID related illness ... Returned for the Cats in game against West Virginia, notching 4 rebounds ... Played a 30 minutes against Florida ... Played a career-high 37 minutes against Vanderbilt and earned her first career start ... Scored a career-high tying seven points against VU, going 3-of-3 from the field and added five rebounds and a career-best six blocks ... Earned a career-high in points (eight), steals (three) and defensive rebounds (six) and a season high in total rebound (seven), free throws made (two) and field goals made (three) ... Made a career high four free throws and two assists against Auburn.



nyahh.levv

(O

EXTRA STATS							
2	1-22 Ca	areer					
10+ Points	0	0					
15+ Points	0	0					
20+ Points	0	0					
25+ Points	0	0					
30+ Points	0	0					
35+ Points	0	0					
40+ Points	0	0					
Made 3+ 3FG	0	0					
10+ Rebs	0	0					
Double-dbls	0	0					
3+ Assists	0	0					
2+ Steals	1	1					
Led UK in Pts	0	0					
Led UK in Rebs	0	2					
Led UK in Asts	0	0					
Led UK in Stls	0	0					
Led UK in Blks	1	2					

	CAREER HIGHS	SEASON HIGHS	
POINTS:	8 at Alabama, 2/13/22	POINTS: 8 AT A	Alabama, 2/1
FGM:	3 (2x) last at Alabama, 2/13/22	FGM: 3 (2x) LAST AT A	Alabama, 2/1
FGA:	8 vs. Wofford, 12/19/20	FGA: 5 AT A	ALABAMA, 2/1
FTM:	4 vs. Auburn, 2/27/22	FTM: 4 vs.	AUBURN, 2/2
FTA:	5 vs. Wofford, 12/19/20	FTA: 4 (2x) last vs.	AUBURN, 2/2
3FGM:	N/A	3FGM:	
3FGA:	N/A	3FGA:	
O-REBOUNDS:	7 vs. Wofford, 12/19/20	O-REBOUNDS: 5 VS.VAI	NDERBILT, 2/1
D-REBOUNDS:	6 ат Аlabama, 2/13/22	D-REBOUNDS: 6 AT A	ALABAMA, 2/13
TOTAL REBOUNDS:	9 vs. Wofford, 12/19/20	TOTAL REBOUNDS: 7 AT A	ALABAMA, 2/13
Assists:	2 vs. Auburn, 2/27/22	Assists: 2 vs.	AUBURN, 2/2
BLOCKS:	6 AT VANDERBILT, 1/27/22	BLOCKS: 6 AT VAN	NDERBILT, 1/2
STEALS:	3 ат Аlавама, 2/13/22	STEALS: 3 AT A	LABAMA, 2/13
MINUTES:	37 at Vanderbilt, 1/27/22	MINUTES: 37 AT VAR	NDERBILT, 1/2

			Field Goals			3-Point F-Thro			ows	Rebounds									Scoring		
SEASON	TEAM	GP-GS	MIN/AVG	FG-FGA	FG%	3FG-3FGA	3FG%	FT-FTA	FT%	OFF	DEF	тот	AVG	PF-FO	Α	то	BLK	STL	PTS	AVG	
2020-21	UK	14-0	94/6.7	5-14	.357	0-0	.000	4-9	.444	14	12	26	1.9	14-0	1	5	3	0	14	1.0	
2021-22	UK	22-8	404/18.4	15-30	.500	0-0	.000	23-31	.742	22	40	62	2.8	47-0	10	21	16	8	53	2.4	
TOT	۹L	36-8	498/13.8	20-44	.455	0-0	.000	27-40	.675	36	52	88	2.4	61-0	11	26	19	8	67	1.9	



JAZMINE MASSENGILL #3 • GUARD • 5R • 6-0

CHATTANOOGA, TENN./HAMILTON HEIGHTS/TENNESSEE

2021-22 (SENIOR)

Tied for most assists (seven) and steals (four) in game vs. Presbyterian. Scored in the double digits for the first time of her senior season and fifth time in her career with 13 points against Merrimack ... Scored over 10 points in three of the last four games including 13 at Tennessee ... Continued her scoring streak with 10 points against Florida, add-ing three rebounds, two assists and a steal ... Had six assists and seven rebounds vs. Vanderbilt ... Earned season-high in blocks against Arkansas with three ... Had seven assists against Mizzou ... Earned season-high 10 assists again Auburn ... Scored 12 points with seven rebounds and two blocks against Mississippi State in the SEC Tournament.



jazmine_mass

EXTRA 9	5TAT	'S
	21-22	Career
10+ Points	9	14
15+ Points	0	0
20+ Points	0	0
25+ Points	0	0
30+ Points	0	0
35+ Points	0	0
40+ Points	0	0
Made 3+ 3FG	1	2
10+ Rebs	0	0
Double-dbls	0	0
3+ Assists	16	29
2+ Steals	8	21
Led UK in Pts	0	0
Led UK in Reb	os O	0
Led UK in Ast	s 14	20
Led UK in Stls	4	4
Led UK in Blks	5 3	6

	CAREER HIGHS
POINTS:	16 vs. Colorado State, 12/11/19
FGM:	7 vs. Colorado State, 12/11/19
FGA:	13 vs. Texas, 12/08/19
FTM:	6 vs. LSU, 01/27/19
FTA:	8 vs. Stetson, 11/19/19
<u>3FGM:</u>	3 (2x) last vs. Merrimack, 12/05/21
<u>3FGA:</u>	6 AT UCONN, 01/23/20
O-REBOUNDS:	4 vs. Presbyterian, 11/11/18
D-REBOUNDS:	12 AT NOTRE DAME, 11/11/19
TOTAL REBOUNDS:	13 AT NOTRE DAME, 11/11/19
Assists:	12 vs. Missouri, 01/02/20
BLOCKS:	5 vs. ETSU, 12/21/18
STEALS:	4 (4x) last at Arkansas, 2/20/22
MINUTES:	39 vs. Texas A&M, 2/6/22

	SEASON HIGHS
POINTS:	13 (2x) last at Tennessee, 1/16/22
FGM:	6 AT TENNESSEE, 1/16/22
FGA:	12 vs. Mississippi State, 2/15/22
FTM:	3 (2x) vs. Texas A&M, 2/6/22
FTA:	5 (2x) last vs.Vanderbilt, 2/17/22
3FGM:	3 vs. Merrimack, 12/05/21
3FGA:	4 vs. Merrimack, 12/05/21
O-REBOUNDS:	4 vs. North Alabama, 11/11/21
D-REBOUNDS:	6 (3x) at Arkansas, 2/20/22
TOTAL REBOUNDS:	7 (3x) last at Vanderbilt, 1/27/22
Assists:	10 vs. Auburn, 2/27/22
BLOCKS:	3 at Arkansas, 2/20/22
STEALS:	4 (3x) last at Arkansas, 2/20/22
MINUTES:	39 vs. Texas A&M, 2/6/22

				Field G	bals	als 3-Point F-Throws Rebounds					Scoring									
SEASON	TEAM	GP-GS	MIN/AVG	FG-FGA	FG%	3FG-3FGA	3FG%	FT-FTA	FT%	OFF	DEF	тот	AVG	PF-FO	Α	то	BLK	STL	PTS	AVG
2018-19	UT	32-1	570/17.8	44-132	.333	4-26	.154	16-30	.533	44	65	109	3.4	26-0	42	30	14	27	108	3.4
2019-20	UT	31-30	877/28.3	77-193	.399	15-53	.283	34-45	.756	26	119	145	4.7	32-0	128	49	23	27	203	6.5
2020-21	UK	19-8	458/24.1	38-101	.376	13-35	.371	8-13	.615	12	38	50	2.6	29-0	62	27	10	17	97	5.1
2021-22	UK	27-27	907/33.6	78-192	.406	13-43	.302	19-36	.528	22	75	97	3.6	41-0	127	47	22	31	188	7.0
TOTAL F	OR UK	46-35	1365/29.7	116-293	.396	26-78	.333	27-49	.551	34	113	147	3.2	70-0	189	74	32	48	285	6.2
тот	AL	109-66	2811/25.8	237-618	.383	45-157	.287	77-124	.621	104	297	401	3.7	128-0	359	153	69	102	596	5.5



OLIVIA OWENS #00 • CENTER • RS-JR • 6-4

ALBANY, N.Y./NISKAYUNA HS/MARYLAND

2021-22 (REDSHIRT JUNIOR)

Got single-game career high in assists with two in game against North Alabama ... Earned single-game season high defensive rebounds and total rebounds amount at five and eight in game against USC Upstate.



liv35_oo

EXTRA S	TAT	'S
2	1-22	Career
10+ Points	0	2
15+ Points	0	0
20+ Points	0	0
25+ Points	0	0
30+ Points	0	0
35+ Points	0	0
40+ Points	0	0
Made 3+ 3FG	0	0
10+ Rebs	0	0
Double-dbls	0	0
3+ Assists	0	0
2+ Steals	0	0
Led UK in Pts	0	0
Led UK in Rebs	1	4
Led UK in Asts	0	0
Led UK in Stls	0	0
Led UK in Blks	4	6

	CAREER HIGHS
POINTS:	10(2x) last vs. Wofford, 12/19/20
FGM:	4(3x) last vs. Arkansas, 12/31/20
FGA:	7(4x) last at South carolina, 1/9/22
FTM:	4 vs. Idaho State, 03/21/21
FTA:	5 vs. Idaho State, 03/21/21
3FGM:	N/A
<u>3FGA:</u>	1(3x) last vs. South Carolina, 01/10/21
O-REBOUNDS:	4 (2x) last vs. Winthrop, 11/21/21
D-REBOUNDS:	8 vs. Murray State, 11/25/20
TOTAL REBOUNDS:	9(2x) last vs. Wofford, 12/19/20
Assists:	2 (2x) LAST VS. TEXAS A&M, 2/6/22
BLOCKS:	3 vs. Auburn, 1/25/22
STEALS:	1 (8x) last vs. USC Upstate, 12/19/21
MINUTES:	25 at Vanderbilt, 1/27/22

	SEASON HIGHS
POINTS:	7 (4x) last vs. South Carolina, 2/10/22
FGM:	3 (6x) last vs. USC Upstate, 12/19/21
FGA:	7 at South carolina, 1/9/22
FTM:	2 at Alabama, 2/13/22
FTA:	3 vs. USC Upstate, 12/19/21
<u>3FGM:</u>	N/A
<u>3FGA:</u>	N/A
O-REBOUNDS:	4 vs. Winthrop, 11/21/21
D-REBOUNDS:	6 AT TENNESSEE, 1/16/22
TOTAL REBOUNDS:	8 vs. USC Upstate, 12/19/21
ASSISTS:	2 (2x) LAST VS. TEXAS A&M, 2/6/22
BLOCKS:	3 vs. Auburn, 1/25/22
STEALS:	1 (3x) last at Tennessee, 1/16/22
Minutes:	25 at Vanderbilt, 1/27/22

				Field G	oals	3-Poir	F-Thr	ows		Rebo	unds				Scoring					
SEASON	TEAM	GP-GS	MIN/AVG	FG-FGA	FG%	3FG-3FGA	3FG%	FT-FTA	FT%	OFF	DEF	тот	AVG	PF-FO	Α	то	BLK	STL	PTS	AVG
2018-19	MD	16-0	67/4.2	11-20	.550	0-0	.000	2-5	.400	8	12	20	1.3	24-1	1	8	2	2	24	1.5
2020-21	UK	25-5	307/12.3	45-94	.479	0-3	.000	19-31	.613	19	50	69	2.8	48-1	5	36	4	3	109	4.4
2021-22	UK	26-9	354/13.6	37-93	.398	0-0	.000	11-23	.478	26	55	81	3.1	62-1	11	36	17	3	85	3.3
TOTAL FO	OR UK	51-14	661/13.0	82-187	.439	0-3	.000	30-54	.556	45	105	150	2.9	110-2	16	72	21	6	194	3.8
ΤΟΤΑ	4L	67-14	728/10.9	93-207	.449	0-3	.000	32-59	.542	53	117	170	2.5	134-3	17	80	23	8	218	3.3



JADA WALKER #11 • GUARD • FR • 5-7 Richmond, VA./HENRICO HIGH SCHOOL

All-SEC First Team (league coaches)

2021-22 (FRESHMAN)

Scored first ever 10+ point game in second career game vs. North Alabama ... Scored first 15+ point game in third career game against Indiana ... Scored a career-high 18 points in game vs. DePaul ... Earned three 3-pointers in win over Georgia, her most 3-pointers in a game in her Kentucky career ... Had 12 points with two 3s, four rebounds, two assists and three steals against Florida ... Got a career-best amount of steals vs. Auburn with 5 ... Scored a career-high 21 points and four 3s against LSU ... Earned a career-high seven rebounds against South Carolina at home ... Named SEC Freshman of the Week for performances at Miss. State, Vanderbilt and Arkansas, totaling 35 points, 11 rebounds, six assists and five steals ... Had nine points with three assists, hitting a 3 at Mizzou ... Scored 15 points and got a career high nine rebounds against Auburn. Her nine rebounds against Auburn led the team ... Tied career high single-game points with 21 and earned eight rebounds against Mississippi State in her first SEC Tournament game.

EXT			
-7.5			
	_		

jadawallker

jadawalkr11

 $\left[O \right]$

	21-22	Career
10+ Points	15	15
15+ Points	7	7
20+ Points	2	2
25+ Points	0	0
30+ Points	0	0
35+ Points	0	0
40+ Points	0	0
Made 3+ 3FG	i 2	2
10+ Rebs	0	0
Double-dbls	0	0
3+ Assists	8	8
2+ Steals	13	13
Led UK in Pts	1	1
Led UK in Rel	os 1	1
Led UK in Ast	s 2	2
Led UK in Stls	5 5	5
Led UK in Blk	s 1	1

	CAREER HIGHS
POINTS:	21 (2x) last vs. Mississippi State, 3/3/22
FGM:	7 (4x) last vs. Mississippi State, 3/3/22
FGA:	18 vs. DePaul, 12/09/21
FTM:	6 vs. Mississippi State, 3/3/22
FTA:	6 (3x) last vs. Mississippi State, 3/3/22
<u>3FGM:</u>	4 at LSU, 1/30/22
<u>3FGA:</u>	7 vs.Vanderbilt, 2/17/22
O-REBOUNDS:	2(4x) last vs. Mississippi State, 3/3/22
D-REBOUNDS:	8 vs. Auburn, 2/27/22
TOTAL REBOUNDS:	9 vs. Auburn, 2/27/22
Assists:	5 vs. North Alabama, 11/11/21
BLOCKS:	1 (3x) last at Alabama, 2/13/22
STEALS:	5 vs. Auburn, 1/25/22
Minutes:	36 at LSU, 1/30/22


	SEASON HIGHS
POINTS:	21 (2x) last vs. Mississippi State, 3/3/22
FGM:	7 (4x) last vs. Mississippi State, 3/3/22
FGA:	18 vs. DePaul, 12/09/21
FTM:	6 vs. Mississippi State, 3/3/22
FTA:	6 (3x) last vs. Mississippi State, 3/3/22
3FGM:	4 AT LSU, 1/30/22
3FGA:	7 vs.Vanderbilt, 2/17/22
O-REBOUNDS:	2(4x) last vs. Mississippi State, 3/3/22
D-Rebounds:	8 vs. Auburn, 2/27/22
TOTAL REBOUNDS:	9 vs. Auburn, 2/27/22
Assists:	5 vs. North Alabama, 11/11/21
BLOCKS:	1 (3x) last at Alabama, 2/13/22
STEALS:	5 vs. Auburn, 1/25/22
Minutes:	36 AT LSU, 1/30/22

					Field G	oals	3-Poir	nt	F-Thr	ows		Rebo	unds	5						Sco	ring
SEA	SON	TEAM	GP-GS	MIN/AVG	FG-FGA	FG%	3FG-3FGA	3FG%	FT-FTA	FT%	OFF	DEF	тот	AVG	PF-FO	Α	то	BLK	STL	PTS	AVG
202	1-22	UK	28-19	767/27.4	111-264	.420	30-84	.357	44-61	.721	19	63	82	2.9	67-1	57	64	3	39	296	10.6
	τοτμ	AL	28-19	767/27.4	111-264	.420	30-84	.357	44-61	.721	19	63	82	2.9	67-1	57	64	3	39	296	10.6

					CAR	EER	IN TH	<u>E SEC</u>	TOUR	NAMEN'						
ROBYN I	BENTO	N													×	* at Aubur
/ear	GP-GS	MIN	FG-FGA	РСТ	3FG-FGA	РСТ	FT-FTA	РСТ	OFF-DEF	TOT-AVG	PF-FO	Α	то	BLK	ST	PTS-AV
018-19*	° 2-0	29-14.5	4-9	.444	2-7	.285	0-1	.000	1-2	3-1.5	3-0	0	1	0	4	10-5.
019-20*	° 2-2	57-28.5	3-16	.187	3-10	.300	4-4	1.000	2-4	6-3.0	2-0	4	4	1	4	13-6.
2020-21*	° 2-0	16-8.0	0-5	.000	0-2	.000	2-2	1.000	1-0	1-0.5	3-0	1	1	0	1	2-1.
2021-22	2-0	58-29.0	10-18	.556	1-3	.333	2-2	1.000	4-3	7-3.5	3-0	2	4	4	3	23-11.
otal	7-2	160-22.8	17-48	.354	6-22	.272	8-9	.889	8-9	17-2.4	11-0	7	10	5	12	48-6.
DRE'UN	A EDW	ARDS														
'ear	GP-GS	MIN	FG-FGA	РСТ	3FG-FGA	РСТ	FT-FTA	РСТ	OFF-DEF	TOT-AVG	PF-FO	Α	то	BLK	ST	PTS-AV
2020-21	2-0	26-13.0	4-16	.250	0-1	.000	0-0	.000	2-5	7-3.5	3-0	0	0	0	1	8-4.
2021-22	2-0	51-25.5	14-25	.560	0-1	.000	3-5	.600	10-14	24-12.0	8-0	3	4	0	3	31-15.
Fotal	4-0	77-19.2	18-41	.430	0-2	.000	3-5	.600	12-19	.31-7.7	11-0	3	4	0	4	39-9.
RHYNE				0.07	250 504	DOT		0.07	055 055	707 01/0	DE 50					DTC 414
'ear	GP-GS	MIN	FG-FGA	PCT	3FG-FGA	PCT	FT-FTA	PCT	OFF-DEF	TOT-AVG	PF-FO	A	TO	BLK	ST	PTS-AV
2018-19	1-1	38-38.0	11-19	.579	0-6	.000	3-4	.750	4-2	6-6.0	4-0 5-0	0	1	0	0	25-25
2019-20	2-2	70-35.0	18-41	.439	7-20 5-10	.350	7-10	.700	3-12	15-7.5	5-0	6	4	2	4	50-25
2020-21	2-2	74-37.0	23-39	.590	5-10	.500	9-11	.818	4-7	11-5.5	5-0	5	5	2	7	60-30
2021-22	2-2	68-34.0	17-34	.500	7-13	.538	5-5	1.000	0-6	6-3.0	6-0	7	15	2	2	46-23
Career	7-7	250-35.7	69-133	.518	19-43	.442	24-30	.800	11-27	38-5.4	20-0	18	15	6	13	181-25
TREASU		NT														
l REASU (ear	GP-GS	MIN	FG-FGA	РСТ	3FG-FGA	РСТ	FT-FTA	РСТ	OFF-DEF	TOT-AVG	PF-FO	А	то	BLK	ST	PTS-AV
2020-21	2-0	36-18.0	6-12	.500	3-6	.500	0-0	.000	0-7	7-3.5	5-0	4	3	2	2	15-7
2020-21	2-0		6-12	.353	2-6	.333	0-0 1-2	.500	2-9		2-0	4	5 1	1	2	
Career	4-2	46-23.0 82-20.5	12-29	.413	5-12	.335	1-2	.500	2-9	<u>11-5.5</u> 18-4.5	7-9	7	4	3	3	<u>15-7</u> . 30-7.
ЕММА К																
fear	GP-GS	MIN	FG-FGA	РСТ	3FG-FGA	PCT	FT-FTA	PCT	OFF-DEF	TOT-AVG	PF-FO	Α	то	BLK	ST	PTS-AV
2019-20	1-0	2-2.0	0-2	.000	0-2	.000	0-0	.000	0-0	0-0.0	0-0	0	0	0	0	0-0.
2020-21	0-0	0-0	0-0	.000	0-0	.000	0-0	.000	0-0	0-0.0	0-0	0	0	0	0	0-0.
2021-22	2-0	11-5.5	0-0	.000	0-0	.000	0-0	.000	0-1	1-0.5	0-0	3	2	0	0	0-0.
Career	3-0	13-4.3	0-2	.000	0-2	.000	0-0	.000	0-1	1-0.3	0-0	3	2	0	0	0-0.
NYAH LE				DCT	256 564	DCT	ET FTA	DCT			DE 50	•	то	DI W	67	
Year	GP-GS	MIN	FG-FGA		3FG-FGA	PCT	FT-FTA	PCT	OFF-DEF	TOT-AVG	PF-FO	A	то	BLK	ST	
′ear 2020-21	GP-GS 0-0	MIN 0-0	0-0	.000	0-0	.000	0-0	.000	0-0	0-0.0	0-0	0	0	0	0	0-0.
/ear 2020-21 2021-22	GP-GS 0-0 2-2	MIN 0-0 32-16.0	0-0 2-3	.000 .667	0-0 0-0	.000 .000	0-0 2-4	.000 .500	0-0 1-7	0-0.0 8-4.0	0-0 6-0	0 1	0 1	0 0	0 0	0-0 6-3
	GP-GS 0-0	MIN 0-0	0-0	.000	0-0	.000	0-0	.000	0-0	0-0.0	0-0	0	0	0	0	PTS-AV 0-0. 6-3. 6-3.
Year 2020-21 2021-22 Career	GP-GS 0-0 2-2 2-2	MIN 0-0 32-16.0	0-0 2-3	.000 .667	0-0 0-0	.000 .000	0-0 2-4	.000 .500	0-0 1-7	0-0.0 8-4.0	0-0 6-0	0 1	0 1	0 0	0 0 0	0-0 <u>6-3</u> 6-3
2020-21 2020-21 2021-22 Career	GP-GS 0-0 2-2 2-2	MIN 0-0 32-16.0 32-16.0	0-0 2-3	.000 .667	0-0 0-0 0-0	.000 .000	0-0 2-4	.000 .500	0-0 1-7	0-0.0 8-4.0	0-0 6-0	0 1	0 1	0 0	0 0 0	0-0. 6-3. 6-3. t Tenness
/ear 2020-21 2021-22 Career IAZMINI /ear	GP-GS 0-0 2-2 2-2 E MASS GP-GS	MIN 0-0 32-16.0 32-16.0 5ENGILL MIN	0-0 2-3 2-3 FG-FGA	.000 .667 .667 PCT	0-0 0-0 3FG-FGA	.000 .000 .000	0-0 2-4 2-4	.000 .500 .500	0-0 <u>1-7</u> <u>1-7</u> OFF-DEF	0-0.0 8-4.0 8-4.0 TOT-AVG	0-0 6-0 6-0	0 1 1 A	0 1 1 TO	0 0 0 BLK	0 0 0 ^ a	0-0. 6-3. 6-3. t Tenness PTS-AV
Year 2020-21 2021-22 Career HAZMINI Year 2018-19^	GP-GS 0-0 2-2 2-2 E MASS GP-GS 2-0	MIN 0-0 32-16.0 32-16.0 5ENGILL MIN 18-9.0	0-0 2-3 2-3 FG-FGA 1-4	.000 .667 .667 PCT .250	0-0 0-0 0-0 3FG-FGA 0-0	.000 .000 .000 PCT .000	0-0 2-4 2-4 FT-FTA 0-0	.000 .500 .500 PCT .000	0-0 1-7 1-7 OFF-DEF 1-1	0-0.0 8-4.0 8-4.0 TOT-AVG 2-1.0	0-0 6-0 6-0 PF-FO 0-0	0 1 1 A 1	0 1 1 TO 1	0 0 0 BLK 1	0 0 0 ^ a ST 0	0-0. 6-3. 6-3. t Tenness. PTS-AV 2-1.
/ear 2020-21 2021-22 Career JAZMINI /ear 2018-19^ 2019-20^	GP-GS 0-0 2-2 2-2 E MASS GP-GS 2-0 2-2	MIN 0-0 32-16.0 32-16.0 5ENGILL MIN 18-9.0 47-23.5	0-0 2-3 2-3 FG-FGA 1-4 4-9	.000 .667 .667 PCT .250 .444	0-0 0-0 3FG-FGA 0-0 0-3	.000 .000 .000 .000	0-0 2-4 2-4 FT-FTA 0-0 2-2	.000 .500 .500 PCT .000 1.000	0-0 1-7 1-7 OFF-DEF 1-1 0-4	0-0.0 8-4.0 8-4.0 TOT-AVG 2-1.0 4-2.0	0-0 6-0 6-0 PF-FO 0-0 3-0	0 1 1 A 1 7	0 1 1 TO 1 3	0 0 BLK 1 2	0 0 0 ^ a ST 0 1	0-0. 6-3. 6-3. t Tenness PTS-AV 2-1. 10-5.
AZMINI 2020-21 2021-22 2areer AZMINI 2018-19^ 2019-20^ 2020-21	GP-GS 0-0 2-2 2-2 E MASS GP-GS 2-0 2-2 2-2 2-2	MIN 0-0 32-16.0 32-16.0 5ENGILL MIN 18-9.0 47-23.5 60-30.0	0-0 2-3 2-3 FG-FGA 1-4 4-9 6-13	.000 .667 .667 .250 .444 .462	0-0 0-0 3FG-FGA 0-0 0-3 2-5	.000 .000 .000 PCT .000 .000 .400	0-0 2-4 2-4 FT-FTA 0-0 2-2 1-2	.000 .500 .500 PCT .000 1.000 .500	0-0 1-7 1-7 OFF-DEF 1-1 0-4 4-3	0-0.0 8-4.0 8-4.0 TOT-AVG 2-1.0 4-2.0 7-3.5	0-0 6-0 6-0 PF-FO 0-0 3-0 3-0 3-0	0 1 1 A 1 7 6	0 1 1 TO 1 3 5	0 0 BLK 1 2 0	0 0 0 ^ a ST 0 1 0	0-0. 6-3. 6-3. t Tenness PTS-AV 2-1. 10-5. 15-7.
/ear 2020-21 2 <u>021-22</u> Career	GP-GS 0-0 2-2 2-2 E MASS GP-GS 2-0 2-2 2-2 2-2	MIN 0-0 32-16.0 32-16.0 5ENGILL MIN 18-9.0 47-23.5	0-0 2-3 2-3 FG-FGA 1-4 4-9	.000 .667 .667 PCT .250 .444	0-0 0-0 3FG-FGA 0-0 0-3	.000 .000 .000 .000	0-0 2-4 2-4 FT-FTA 0-0 2-2	.000 .500 .500 PCT .000 1.000	0-0 1-7 1-7 OFF-DEF 1-1 0-4	0-0.0 8-4.0 8-4.0 TOT-AVG 2-1.0 4-2.0	0-0 6-0 6-0 PF-FO 0-0 3-0	0 1 1 A 1 7	0 1 1 TO 1 3	0 0 BLK 1 2	0 0 0 ^ a ST 0 1	0-0. 6-3.
rear 2020-21 2021-22 Career AZMINI rear 2018-19^ 2019-20^ 2020-21 2020-21 2021-22	GP-GS 0-0 2-2 2-2 E MASS GP-GS 2-0 2-2 2-2 2-2 2-2	MIN 0-0 32-16.0 32-16.0 5ENGILL MIN 18-9.0 47-23.5 60-30.0 68-34.0	0-0 2-3 2-3 FG-FGA 1-4 4-9 6-13 7-17	.000 .667 .667 .250 .444 .462 .412	0-0 0-0 3FG-FGA 0-0 0-3 2-5 0-1	.000 .000 .000 PCT .000 .000 .400 .000	0-0 2-4 2-4 FT-FTA 0-0 2-2 1-2 0-0	.000 .500 .500 PCT .000 1.000 .500 .000	0-0 1-7 1-7 OFF-DEF 1-1 0-4 4-3 1-7	0-0.0 8-4.0 8-4.0 TOT-AVG 2-1.0 4-2.0 7-3.5 8-4.0	0-0 6-0 6-0 PF-FO 0-0 3-0 3-0 3-0 2-0	0 1 1 A 1 7 6 15	0 1 1 TO 1 3 5 4	0 0 BLK 1 2 0 5	0 0 ^^a ST 0 1 0 0	0-0 6-3 6-3 t Tenness PTS-AV 2-1 10-5 15-7 14-7
Year 2020-21 2021-22 Career VAZMINI Year 2018-19^ 2019-20^ 2020-21 2021-22 Career	GP-GS 0-0 2-2 2-2 E MASS GP-GS 2-0 2-2 2-2 2-2 2-2 8-6	MIN 0-0 32-16.0 32-16.0 5ENGILL MIN 18-9.0 47-23.5 60-30.0 68-34.0 193-24.1	0-0 2-3 2-3 FG-FGA 1-4 4-9 6-13 7-17	.000 .667 .667 .250 .444 .462 .412	0-0 0-0 3FG-FGA 0-0 0-3 2-5 0-1	.000 .000 .000 PCT .000 .000 .400 .000	0-0 2-4 2-4 FT-FTA 0-0 2-2 1-2 0-0	.000 .500 .500 PCT .000 1.000 .500 .000	0-0 1-7 1-7 OFF-DEF 1-1 0-4 4-3 1-7	0-0.0 8-4.0 8-4.0 TOT-AVG 2-1.0 4-2.0 7-3.5 8-4.0	0-0 6-0 6-0 PF-FO 0-0 3-0 3-0 3-0 2-0	0 1 1 A 1 7 6 15	0 1 1 TO 1 3 5 4	0 0 BLK 1 2 0 5	0 0 ^^a ST 0 1 0 0	0-0 6-3 6-3 t Tenness PTS-AV 2-1 10-5 15-7 14-7
Year 2020-21 2021-22 Career VAZMINI Year 2018-19^ 2019-20^ 2020-21 2020-21	GP-GS 0-0 2-2 2-2 E MASS GP-GS 2-0 2-2 2-2 2-2 2-2 8-6	MIN 0-0 32-16.0 32-16.0 5ENGILL MIN 18-9.0 47-23.5 60-30.0 68-34.0 193-24.1	0-0 2-3 2-3 FG-FGA 1-4 4-9 6-13 7-17	.000 .667 .667 .250 .444 .462 .412	0-0 0-0 3FG-FGA 0-0 0-3 2-5 0-1 2-9	.000 .000 .000 PCT .000 .000 .400 .000	0-0 2-4 2-4 FT-FTA 0-0 2-2 1-2 0-0	.000 .500 .500 PCT .000 1.000 .500 .000	0-0 1-7 1-7 OFF-DEF 1-1 0-4 4-3 1-7	0-0.0 8-4.0 8-4.0 TOT-AVG 2-1.0 4-2.0 7-3.5 8-4.0	0-0 6-0 6-0 PF-FO 0-0 3-0 3-0 3-0 2-0	0 1 1 A 1 7 6 15	0 1 1 TO 1 3 5 4	0 0 BLK 1 2 0 5	0 0 ^^a ST 0 1 0 0	0-0 6-3 6-3 t Tenness PTS-AV 2-1 10-5 15-7 14-7 41-5
Year 2020-21 2021-22 Career VAZMINI Year 2018-19^ 2019-20^ 2020-21 2021-22 Career DLIVIA (GP-GS 0-0 2-2 2-2 E MASS GP-GS 2-0 2-2 2-2 2-2 8-6 OWENS GP-GS	MIN 0-0 32-16.0 32-16.0 5ENGILL MIN 18-9.0 47-23.5 60-30.0 68-34.0 193-24.1	0-0 2-3 2-3 FG-FGA 1-4 4-9 6-13 7-17 18-43	.000 .667 .667 .250 .444 .462 .412 .418	0-0 0-0 3FG-FGA 0-0 0-3 2-5 0-1 2-9	.000 .000 .000 .000 .000 .000 .400 .000 .222	0-0 2-4 2-4 FT-FTA 0-0 2-2 1-2 0-0 3-4	.000 .500 .500 PCT .000 1.000 .500 .000 .750	0-0 1-7 1-7 OFF-DEF 1-1 0-4 4-3 1-7 6-15	0-0.0 8-4.0 8-4.0 TOT-AVG 2-1.0 4-2.0 7-3.5 8-4.0 21-2.6	0-0 6-0 6-0 0-0 3-0 3-0 2-0 8-9	0 1 1 7 6 15 29	0 1 1 1 3 5 4 13	0 0 8 8 8 8	0 0 0 ST 0 1 0 0 1	0-0 6-3 6-3 t Tenness PTS-AV 2-1 10-5 15-7 14-7 41-5 PTS-AV
Year 2020-21 2021-22 Career 2018-19^ 2018-19^ 2019-20^ 2020-21 2020-21 2020-22 Career DLIVIA (Year	GP-GS 0-0 2-2 2-2 E MASS GP-GS 2-0 2-2 2-2 2-2 8-6 OWENS GP-GS	MIN 0-0 32-16.0 32-16.0 5ENGILL MIN 18-9.0 47-23.5 60-30.0 68-34.0 193-24.1	0-0 2-3 2-3 FG-FGA 1-4 4-9 6-13 7-17 18-43	.000 .667 .667 .250 .444 .462 .412 .418	0-0 0-0 3FG-FGA 0-0 0-3 2-5 0-1 2-9 3FG-FGA	.000 .000 .000 .000 .000 .000 .400 .000 .222 PCT	0-0 2-4 2-4 FT-FTA 0-0 2-2 1-2 0-0 3-4 FT-FTA	.000 .500 .500 .500 PCT .000 1.000 .500 .000 .750	0-0 1-7 1-7 OFF-DEF 1-1 0-4 4-3 1-7 6-15 OFF-DEF	0-0.0 8-4.0 8-4.0 TOT-AVG 2-1.0 4-2.0 7-3.5 8-4.0 21-2.6 TOT-AVG	0-0 6-0 6-0 0-0 3-0 3-0 2-0 8-9 PF-FO	0 1 1 7 6 15 29 A	0 1 1 3 5 4 13 TO	0 0 8 8 8 8 8 8	0 0 0 5 5 0 1 0 0 1 0 0 5 5 5	0-0 6-3 6-3 t Tenness PTS-AV 2-1 10-5 15-7 14-7

JADA W	ALKER															
Year	GP-GS	MIN	FG-FGA	PCT	3FG-FGA	PCT	FT-FTA	PCT	OFF-DEF	TOT-AVG	PF-FO	Α	то	BLK	ST	PTS-AVG
2021-22	2-2	56-28.0	9-18	.500	1-7	.143	6-6	1.000	2-10	12-6.0	2-0	4	3	0	0	25-12.5
Career	2-2	56-28.0	9-18	.500	1-7	.143	6-6	1.000	2-10	12-6.0	2-0	4	3	0	0	25-12.5


KENTUCKY.



07:28


KENTUCKY WOMEN'S BASKETBALL





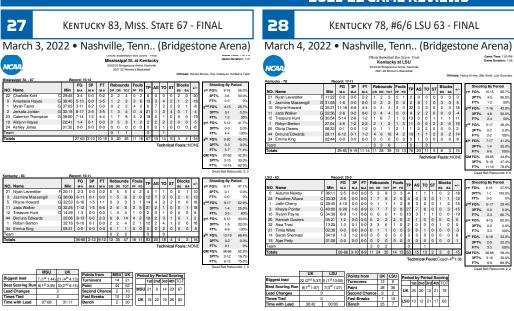
KENTUCKY. WOMEN'S BASKETBALL





ENTUCK WOMEN'S BASKETBALL





2021-22 GAME REVIEWS

Game Time: 7:00 PM Game Duration: 1:58

ng By Pi 10-15 4-5 1-2 7-16 4-8 2-4 5-17 0-2 2-2 7-17 1-4 6-6 29-65 9-19 riod 66.7% 80.0% 50% 43.8% 50.% 29.4% 0.0% 100% 41.2% 25.0% 100% 44.6% 47.4% 78.6%

ing By P 6-16 1-1 0-0 5-17 -00 2-3 9-15 -00 3-3 6-18 2-9 3-3 26-66 -3-10 8-9

riod 37.5% 100.0% 0% 29.4% 0.0% 66.7% 60.0% 100% 33.3% 22.2% 100% 39.4% 39.4%



2021-22 Kentucky Women's Basketball Combined Team Statistics All games

Game Records					Score by Periods						
Record	Overall	Home	Away	Neutral	Team	1st	2nd	3rd	4th	ОТ	тот
ALL GAMES	17-11	11-5	4-6	2-0	Kentucky	533	453	515	518	0	2028
CONFERENCE	8-8	4-4	4-4	0-0	Kentucky					3	
NON-CONFERENCE	9-3	7-1	0-2	2-0	Opponents	481	426	460	445	18	1830

Теа	m Box Score																					
No	Diavar				Tota		3-Poi	nt	F-Thre	ow		Reb	ounds									
NO.	Player	GP-GS	MIN	AVG	FG-FGA	FG%	3FG-3FGA	3FG%	FT-FTA	FT%	OFF	DEF	тот	AVG	PF	DQ	Α	то	BLK	STL	PTS	AVG
10	HOWARD, Rhyne	28-28	981:09	35.0	199-448	.444	65-170	.382	113-139	.813	56	151	207	7.4	67	0	92	53	36	69	576	20.6
44	EDWARDS, Dre'una	23-12	672:08	29.2	163-310	.526	15-48	.313	46-59	.780	67	123	190	8.3	64	2	42	57	24	25	387	16.8
11	WALKER, Jada	28-19	766:48	27.4	111-264	.420	30-84	.357	44-61	.721	19	63	82	2.9	67	1	57	64	3	39	296	10.6
1	BENTON, Robyn	22-9	532:17	24.2	77-176	.438	19-55	.345	22-30	.733	22	36	58	2.6	32	1	33	32	12	30	195	8.9
3	MASSENGILL, Jazmine	27-27	907:29	33.6	78-192	.406	13-43	.302	19-36	.528	22	75	97	3.6	41	0	127	47	22	31	188	7.0
12	HUNT, Treasure	27-26	635:51	23.6	68-191	.356	13-55	.236	37-70	.529	55	77	132	4.9	41	0	38	49	20	16	186	6.9
00	OWENS, Olivia	26-9	353:44	13.6	37-93	.398	0-0	.000	11-23	.478	26	55	81	3.1	62	1	11	36	17	3	85	3.3
21	LEVERETTER, Nyah	22-8	404:07	18.4	15-30	.500	0-0	.000	23-31	.742	22	40	62	2.8	47	0	10	21	16	8	53	2.4
34	KING, Emma	25-2	354:00	14.2	26-77	.338	3-32	.094	3-5	.600	6	26	32	1.3	23	0	31	29	8	9	58	2.3
4	CRENSHAW-GILL, Kristen	6-0	17:28	2.9	1-4	.250	1-1	1.000	1-2	.500	0	0	0	0.0	0	0	1	1	0	0	4	0.7
Теа	im										63	47	110					13				
Tot	tal	28	5625		775-1785	.434	159-488	.326	319-456	.700	358	693	1051	37.5	444	5	442	402	158	230	2028	72.4
Op	ponents	28	5625		696-1704	.408	151-445	.339	287-400	.718	343	690	1033	36.9	444	6	395	477	92	175	1830	65.4

Team	Statistics

	UK	OPP	Date	Opponent		Score	Att
Scoring	2028	1830	11/09/2021	Presbyterian	W	81-53	3321
Points per game	72.4	65.4	11/11/2021	North Ala.	W	98-56	3444
Scoring margin	+7.1	-	11/14/2021	at Indiana	L	67-88	5394
Field goals-att	775-1785	696-1704	11/21/2021	Winthrop	W	92-47	3587
Field goal pct	.434	.408	11/27/2021	La Salle	W	74-52	3383
3 point fg-att	159-488	151-445	12/01/2021	West Virginia	w	83-60	3587
3-point FG pct	.326	.339	12/05/2021	Merrimack	W	90-56	3541
3-pt FG made per game	5.7	5.4	12/09/2021	DePaul	L	85-94	4906
Free throws-att	319-456	287-400	12/12/2021	at Louisville	L	58-64	12167
Free throw pct	.700	.718	12/19/2021	USC Upstate	w	67-44	3521
F-Throws made per game	11.4	10.3	01/06/2022	Georgia	w	84-76	3013
Rebounds	1051	1033	01/09/2022	at South Carolina	L	54-74	12327
Rebounds per game	37.5	36.9	01/16/2022	at Tennessee	L	58-84	10012
Rebounding margin	+0.6	-	01/20/2022	Florida	L	52-77	3372
Assists	442	395	01/23/2022	Ole Miss	L	54-63	5204
Assists per game	15.8	14.1	01/25/2022	at Auburn	W	67-55	1780
Turnovers	402	477	01/27/2022	at Vanderbilt	L	57-65	1719
Turnovers per game	14.4	17.0	01/30/2022	at LSU	L	69-78	8734
Turnover margin	+2.7	17.0	02/06/2022	Texas A&M	Lot	64-73	3999
Assist/turnover ratio	1.1	0.8	02/10/2022	South Carolina	L	50-59	4317
Steals	230	175	02/13/2022	at Alabama	W	67-63	2049
Steals per game	8.2	6.3	02/15/2022	Mississippi St.	w	81-74	3688
Blocks	158	92	02/17/2022	Vanderbilt	W	69-65	3718
	5.6	3.3	02/20/2022	at Arkansas	W	78-55	8292
Blocks per game		5.5	02/24/2022	at Missouri	W	78-63	2708
Winning streak	8	-	02/27/2022	Auburn	W	90-62	5268
Home win streak	3	-	03/03/2022	vs Mississippi St.	w	83-67	0
Attendance	61869	65182	03/04/2022	vs LSU	W	78-63	0
Home games-Avg/Game	16-3867	10-6518					
Neutral site-Avg/Game	-	2-0					





2021-22 Kentucky Women's Basketball Combined Team Statistics In Conference games

Game Records					Score by Periods						
Record	Overall	Home	Away	Neutral	Team	1st	2nd	3rd	4th	ОТ	тот
ALL GAMES	8-8	4-4	4-4	0-0	Kentucky	212	209	257	285	0	1072
CONFERENCE	8-8	4-4	4-4	0-0	,	512		-		9	
NON-CONFERENCE	0-0	0-0	0-0	0-0	Opponents	274	257	273	264	18	1086

Team Box Score

Na	Diawan				Tota	ıl 👘	3-Poi	nt	F-Thr	ow		Rebo	ounds	;								
NO.	Player	GP-GS	MIN	AVG	FG-FGA	FG%	3FG-3FGA	3FG%	FT-FTA	FT%	OFF	DEF	тот	AVG	PF	DQ	Α	то	BLK	STL	PTS	AVG
10	HOWARD, Rhyne	16-16	577:17	36.1	118-274	.431	40-103	.388	67-81	.827	38	98	136	8.5	38	0	44	29	23	34	343	21.4
44	EDWARDS, Dre'una	12-3	354:52	29.6	82-165	.497	6-27	.222	29-33	.879	23	62	85	7.1	35	2	20	26	14	17	199	16.6
11	WALKER, Jada	16-15	456:50	28.6	57-147	.388	22-52	.423	20-29	.690	12	39	51	3.2	39	1	28	40	1	24	156	9.8
3	MASSENGILL, Jazmine	15-15	524:20	35.0	46-122	.377	5-25	.200	14-27	.519	12	45	57	3.8	28	0	63	30	11	18	111	7.4
12	HUNT, Treasure	15-15	343:53	22.9	32-95	.337	9-31	.290	14-22	.636	31	33	64	4.3	27	0	17	29	13	10	87	5.8
1	BENTON, Robyn	11-1	204:02	18.5	19-66	.288	8-29	.276	7-11	.636	4	16	20	1.8	12	0	15	13	3	10	53	4.8
34	KING, Emma	14-1	222:31	15.9	19-51	.373	2-23	.087	1-1	1.000	5	16	21	1.5	12	0	15	17	3	6	41	2.9
21	LEVERETTER, Nyah	16-6	332:30	20.8	13-26	.500	0-0	.000	17-19	.895	18	26	44	2.8	38	0	8	18	15	8	43	2.7
00	OWENS, Olivia	15-8	208:45	13.9	16-52	.308	0-0	.000	7-13	.538	11	34	45	3.0	32	1	5	23	9	1	39	2.6
Tea	am		-								45	21	66					10				
To	tal	16	3225		402-998	.403	92-290	.317	176-236	.746	199	390	589	36.8	261	4	215	235	92	128	1072	67.0
Op	ponents	16	3225		405-989	.410	88-249	.353	188-264	.712	216	412	628	39.3	233	3	222	243	66	106	1086	67.9

Team Statistics

	UK	OP
Scoring	1072	1086
Points per game	67.0	67.9
Scoring margin	-0.9	-
Field goals-att	402-998	405-989
Field goal pct	.403	.410
3 point fg-att	92-290	88-249
3-point FG pct	.317	.353
3-pt FG made per game	5.8	5.5
Free throws-att	176-236	188-264
Free throw pct	.746	.712
F-Throws made per game	11.0	11.8
Rebounds	589	628
Rebounds per game	36.8	39.3
Rebounding margin	-2.4	-
Assists	215	222
Assists per game	13.4	13.9
Turnovers	235	243
Turnovers per game	14.7	15.2
Turnover margin	+0.5	-
Assist/turnover ratio	0.9	0.9
Steals	128	106
Steals per game	8.0	6.6
Blocks	92	66
Blocks per game	5.8	4.1
Winning streak	6	-
Home win streak	3	-
Attendance	32579	47621
Home games-Avg/Game	8-4072	8-5953
Neutral site-Avg/Game	-	0-0

Team Results Score Date Opponent Att. 01/06/2022 Georgia W 84-76 3013 01/09/2022 at South Carolina 54-74 12327 L 01/16/2022 at Tennessee 58-84 10012 L 01/20/2022 Florida L 52-77 3372 01/23/2022 Ole Miss L 54-63 5204 01/25/2022 at Auburn W 67-55 1780 01/27/2022 at Vanderbilt 57-65 1719 L 01/30/2022 at LSU L 69-78 8734 3999 02/06/2022 Texas A&M Lot 64-73 02/10/2022 South Carolina 50-59 4317 L 02/13/2022 at Alabama W 67-63 2049 W 81-74 02/15/2022 Mississippi St. 3688 02/17/2022 Vanderbilt W 69-65 3718 02/20/2022 at Arkansas W 78-55 8292 02/24/2022 at Missouri W 78-63 2708 02/27/2022 Auburn W 90-62 5268





2021-22 Kentucky Women's Basketball Combined Team Statistics Specific games

Game Records					Score by Periods						
Record	Overall	Home	Away	Neutral	Team	1st	2nd	3rd	4th	ОТ	тот
ALL GAMES	2-0	0-0	0-0	2-0	Kentucky	41	42	21	47	0	161
CONFERENCE	0-0	0-0	0-0	0-0		41		21		0	
NON-CONFERENCE	2-0	0-0	0-0	2-0	Opponents	34	21	35	40	0	130

Team Box Score

No	Player				Tota	al	3-Poir	nt	F-Th	row		Rebo	ound	s								
140.	Flayer	GP-GS	MIN	AVG	FG-FGA	FG%	3FG-3FGA	3FG%	FT-FTA	FT%	OFF	DEF	тот	AVG	PF	DQ	Α	то	BLK	STL	PTS	AVG
10	HOWARD, Rhyne	2-2	68:14	34.1	17-34	.500	7-13	.538	5-5	1.000	0	6	6	3.0	6	0	7	5	2	2	46	23.0
44	EDWARDS, Dre'una	2-0	52:17	26.1	14-25	.560	0-1	.000	3-5	.600	10	14	24	12.0	8	0	3	4	0	3	31	15.5
11	WALKER, Jada	2-2	55:21	27.7	9-18	.500	1-7	.143	6-6	1.000	2	10	12	6.0	2	0	4	3	0	0	25	12.5
1	BENTON, Robyn	2-0	59:20	29.7	10-18	.556	1-3	.333	2-2	1.000	4	3	7	3.5	3	0	2	4	4	3	23	11.5
12	HUNT, Treasure	2-2	45:23	22.7	6-17	.353	2-6	.333	1-2	.500	2	9	11	5.5	2	0	3	1	1	1	15	7.5
3	MASSENGILL, Jazmine	2-2	68:04	34.0	7-17	.412	0-1	.000	0-0	.000	1	7	8	4.0	2	0	15	4	5	0	14	7.0
21	LEVERETTER, Nyah	2-2	31:33	15.8	2-3	.667	0-0	.000	2-4	.500	1	7	8	4.0	6	0	1	1	0	0	6	3.0
00	OWENS, Olivia	1-0	08:33	8.6	0-1	.000	0-0	.000	1-2	.500	0	1	1	1.0	2	0	2	2	0	0	1	1.0
34	KING, Emma	2-0	11:15	5.6	0-0	.000	0-0	.000	0-0	.000	0	1	1	0.5	0	0	3	2	0	0	0	0.0
Tea	im										3	5	8					3				
Tot	al	2	400		65-133	.489	11-31	.355	20-26	.769	23	63	86	43.0	31	0	40	29	12	9	161	80.5
Op	ponents	2	400		53-129	.411	6-20	.300	18-25	.720	16	44	60	30.0	24	0	30	27	6	12	130	65.0

Team Statistics

	UK	OPP
Scoring	161	130
Points per game	80.5	65.0
Scoring margin	+15.5	-
Field goals-att	65-133	53-129
Field goal pct	.489	.411
3 point fg-att	11-31	6-20
3-point FG pct	.355	.300
3-pt FG made per game	5.5	3.0
Free throws-att	20-26	18-25
Free throw pct	.769	.720
F-Throws made per game	10.0	9.0
Rebounds	86	60
Rebounds per game	43.0	30.0
Rebounding margin	+13.0	-
Assists	40	30
Assists per game	20.0	15.0
Turnovers	29	27
Turnovers per game	14.5	13.5
Turnover margin	-1.0	-
Assist/turnover ratio	1.4	1.1
Steals	9	12
Steals per game	4.5	6.0
Blocks	12	6
Blocks per game	6.0	3.0
Winning streak	2	-
Home win streak	0	-
Attendance	0	0
Home games-Avg/Game	0-0	0-0
Neutral site-Avg/Game	-	2-0

Team Results

Date	Opponent		Score	Att.
03/03/2022	vs Mississippi St.	W	83-67	0
03/04/2022	vs LSU	W	78-63	0





2021-22 Kentucky Women's Basketball Team Overall Conference All games

Summary

				Over	all Sta	atistic	s							Confer	ence S	tatist	ics			
Player	GP-GS	MIN/G	FG%	3FG%	FT%	R/G	A/G	STL	BLK	PTS/G	GP-GS	MIN/G	FG%	3FG%	FT%	R/G	A/G	STL	BLK	PTS/G
HOWARD, Rhyne	28-28	35.0	.444	.382	.813	7.4	3.3	69	36	20.6	16-16	36.1	.431	.388	.827	8.5	2.8	34	23	21.4
EDWARDS, Dre'una	23-12	29.2	.526	.313	.780	8.3	1.8	25	24	16.8	12-3	29.6	.497	.222	.879	7.1	1.7	17	14	16.6
WALKER, Jada	28-19	27.4	.420	.357	.721	2.9	2.0	39	3	10.6	16-15	28.6	.388	.423	.690	3.2	1.8	24	1	9.8
BENTON, Robyn	22-9	24.2	.438	.345	.733	2.6	1.5	30	12	8.9	11-1	18.5	.288	.276	.636	1.8	1.4	10	3	4.8
MASSENGILL, Jazmine	27-27	33.6	.406	.302	.528	3.6	4.7	31	22	7.0	15-15	35.0	.377	.200	.519	3.8	4.2	18	11	7.4
HUNT, Treasure	27-26	23.6	.356	.236	.529	4.9	1.4	16	20	6.9	15-15	22.9	.337	.290	.636	4.3	1.1	10	13	5.8
OWENS, Olivia	26-9	13.6	.398	.000	.478	3.1	0.4	3	17	3.3	15-8	13.9	.308	.000	.538	3.0	0.3	1	9	2.6
LEVERETTER, Nyah	22-8	18.4	.500	.000	.742	2.8	0.5	8	16	2.4	16-6	20.8	.500	.000	.895	2.8	0.5	8	15	2.7
KING, Emma	25-2	14.2	.338	.094	.600	1.3	1.2	9	8	2.3	14-1	15.9	.373	.087	1.000	1.5	1.1	6	3	2.9
CRENSHAW-GILL, Kristen	6-0	2.9	.250	1.000	.500	0.0	0.2	0	0	0.7	0-0	0.0	.000	.000	.000	0.0	0.0	0	0	0.0
Totals	28		.434	.326	.700	37.5	15.8	230	158	72.4	16		.403	.317	.746	36.8	13.4	128	92	67.0
Opponent	28		.408	.339	.718	36.9	14.1	175	92	65.4	16		.410	.353	.712	39.3	13.9	106	66	67.9

Scoring

			Over	all Sta	tistics						Confe	rence	Statistics			
Player	FG-FGA	FG%	3FG-3FGA	3FG%	FT-FTA	FT%	PTS	PTS/G	FG-FGA	FG%	3FG-3FGA	3FG%	FT-FTA	FT%	PTS	PTS/G
HOWARD, Rhyne	199-448	.444	65-170	.382	113-139	.813	576	20.6	118-274	.431	40-103	.388	67-81	.827	343	21.4
EDWARDS, Dre'una	163-310	.526	15-48	.313	46-59	.780	387	16.8	82-165	.497	6-27	.222	29-33	.879	199	16.6
WALKER, Jada	111-264	.420	30-84	.357	44-61	.721	296	10.6	57-147	.388	22-52	.423	20-29	.690	156	9.8
BENTON, Robyn	77-176	.438	19-55	.345	22-30	.733	195	8.9	19-66	.288	8-29	.276	7-11	.636	53	4.8
MASSENGILL, Jazmine	78-192	.406	13-43	.302	19-36	.528	188	7.0	46-122	.377	5-25	.200	14-27	.519	111	7.4
HUNT, Treasure	68-191	.356	13-55	.236	37-70	.529	186	6.9	32-95	.337	9-31	.290	14-22	.636	87	5.8
OWENS, Olivia	37-93	.398	0-0	.000	11-23	.478	85	3.3	16-52	.308	0-0	.000	7-13	.538	39	2.6
LEVERETTER, Nyah	15-30	.500	0-0	.000	23-31	.742	53	2.4	13-26	.500	0-0	.000	17-19	.895	43	2.7
KING, Emma	26-77	.338	3-32	.094	3-5	.600	58	2.3	19-51	.373	2-23	.087	1-1	1.000	41	2.9
CRENSHAW-GILL, Kristen	1-4	.250	1-1	1.000	1-2	.500	4	0.7	0-0	.000	0-0	.000	0-0	.000	0	0.0
Totals	775-1785	.434	159-488	.326	319-456	.700	2028	72.4	402-998	.403	92-290	.317	176-236	.746	1072	67.0
Opponent	696-1704	.408	151-445	.339	287-400	.718	1830	65.4	405-989	.410	88-249	.353	188-264	.712	1086	67.9

Totals

			0\	erall s	Stati	stics						Con	ferenc	e Sta	atistic	s		
Player	O-REB	A/TO	HI PTS	O-REB	D-REB	TOTAL	PF	FO	Α	то	A/TO	HI PTS						
HOWARD, Rhyne	56	151	207	67	0	92	53	1.7	32	38	98	136	38	0	44	29	1.5	32
EDWARDS, Dre'una	67	123	190	64	2	42	57	0.7	30	23	62	85	35	2	20	26	0.8	30
WALKER, Jada	19	63	82	67	1	57	64	0.9	21	12	39	51	39	1	28	40	0.7	21
BENTON, Robyn	22	36	58	32	1	33	32	1.0	22	4	16	20	12	0	15	13	1.2	11
MASSENGILL, Jazmine	22	75	97	41	0	127	47	2.7	13	12	45	57	28	0	63	30	2.1	13
HUNT, Treasure	55	77	132	41	0	38	49	0.8	18	31	33	64	27	0	17	29	0.6	10
OWENS, Olivia	26	55	81	62	1	11	36	0.3	7	11	34	45	32	1	5	23	0.2	7
LEVERETTER, Nyah	22	40	62	47	0	10	21	0.5	8	18	26	44	38	0	8	18	0.4	8
KING, Emma	6	26	32	23	0	31	29	1.1	10	5	16	21	12	0	15	17	0.9	10
CRENSHAW-GILL, Kristen	0	0	0	0	0	1	1	1.0	3	0	0	0	0	0	0	0	0.0	0
Totals	358	693	1051	444	5	442	402	1.1	98	199	390	589	261	4	215	235	0.9	90
Opponent	343	690	1033	444	6	395	477	0.8	94	216	412	628	233	3	222	243	0.9	84





2021-22 Kentucky Women's Basketball Team Game-by-Game All games

				Total		3-Pointe	ers	Free the	ows		Reb	ounds								
Opponent	Date	Score		FG-FGA	РСТ	3FG-3FGA	РСТ	FT-FTA	РСТ	OFF	DEF	тот	AVG	PF	Α	то	BLK	STL	PTS	AVG
Presbyterian	11/09/2021	81-53	W	34-65	.523	5-20	.250	8-19	.421	13	19	32	32.0	15	26	14	2	13	81	81.0
North Ala.	11/11/2021	98-56	W	40-78	.513	6-17	.353	12-21	.571	24	26	50	41.0	13	18	9	8	8	98	89.5
at Indiana	11/14/2021	67-88	L	27-65	.415	4-13	.308	9-15	.600	12	18	30	37.3	24	7	12	4	7	67	82.0
Winthrop	11/21/2021	92-47	W	38-77	.494	10-23	.435	6-12	.500	18	25	43	38.8	14	25	11	2	16	92	84.5
La Salle	11/27/2021	74-52	W	26-59	.441	8-19	.421	14-21	.667	11	29	40	39.0	13	19	11	9	4	74	82.4
West Virginia	12/01/2021	83-60	W	29-57	.509	11-19	.579	14-24	.583	13	30	43	39.7	15	21	19	10	7	83	82.5
Merrimack	12/05/2021	90-56	W	36-67	.537	6-17	.353	12-16	.750	7	25	32	38.6	11	30	12	4	13	90	83.6
DePaul	12/09/2021	85-94	L	32-70	.457	0-14	.000	21-26	.808	10	20	30	37.5	19	11	14	6	11	85	83.8
at Louisville	12/12/2021	58-64	L	21-54	.389	3-13	.231	13-20	.650	11	26	37	37.4	17	11	21	3	0	58	80.9
USC Upstate	12/19/2021	67-44	W	25-62	.403	3-12	.250	14-20	.700	17	22	39	37.6	11	19	15	6	14	67	79.5
Georgia	01/06/2022	84-76	W	35-67	.522	5-16	.313	9-13	.692	5	19	24	36.4	17	15	11	7	11	84	79.9
at South Carolina	01/09/2022	54-74	L	21-71	.296	7-18	.389	5-11	.455	13	24	37	36.4	10	13	10	5	9	54	77.8
at Tennessee	01/16/2022	58-84	L	25-57	.439	4-18	.222	4-8	.500	6	23	29	35.8	17	9	19	2	10	58	76.2
Florida	01/20/2022	52-77	L	18-66	.273	4-18	.222	12-16	.750	14	17	31	35.5	11	8	14	6	7	52	74.5
Ole Miss	01/23/2022	54-63	L	19-53	.358	0-6	.000	16-22	.727	10	24	34	35.4	17	6	18	7	3	54	73.1
at Auburn	01/25/2022	67-55	W	25-66	.379	7-21	.333	10-12	.833	16	27	43	35.9	16	12	11	5	10	67	72.8
at Vanderbilt	01/27/2022	57-65	L	21-55	.382	5-23	.217	10-12	.833	15	27	42	36.2	17	10	25	11	9	57	71.8
at LSU	01/30/2022	69-78	L	27-54	.500	7-17	.412	8-11	.727	9	26	35	36.2	22	8	19	6	3	69	71.7
Texas A&M	02/06/2022	64-73	Lot	23-59	.390	5-17	.294	13-18	.722	8	35	43	36.5	19	11	24	2	7	64	71.3
South Carolina	02/10/2022	50-59	L	19-53	.358	4-14	.286	8-13	.615	10	25	35	36.5	18	13	18	5	7	50	70.2
at Alabama	02/13/2022	67-63	W	27-72	.375	3-17	.176	10-12	.833	16	25	41	36.7	13	15	13	7	11	67	70.0
Mississippi St.	02/15/2022	81-74	W	26-75	.347	7-20	.350	22-24	.917	24	22	46	37.1	13	23	8	5	7	81	70.5
Vanderbilt	02/17/2022	69-65	W	26-58	.448	8-21	.381	9-15	.600	16	17	33	36.9	19	21	18	5	9	69	70.5
at Arkansas	02/20/2022	78-55	W	28-64	.438	10-22	.455	12-16	.750	15	29	44	37.2	21	12	11	8	9	78	70.8
at Missouri	02/24/2022	78-63	W	30-65	.462	6-22	.273	12-13	.923	12	25	37	37.2	10	16	8	6	8	78	71.1
Auburn	02/27/2022	90-62	W	32-63	.508	10-20	.500	16-20	.800	10	25	35	37.1	21	23	8	5	8	90	71.8
vs Mississippi St.	03/03/2022	83-67	W	36-68	.529	2-12	.167	9-12	.750	12	35	47	37.5	18	20	18	4	4	83	72.2
vs LSU	03/04/2022	78-63	W	29-65	.446	9-19	.474	11-14	.786	11	28	39	37.5	13	20	11	8	5	78	72.4
Total		2028		775-1785	.434	159-488	.326	319-456	.700	358	693	1051	37.5	444	442	402	158	230	2028	72.4
Opponents		1830		696-1704	.408	151-445	.339	287-400	.718	343	690	1033	36.9	444	395	477	92	175	1830	65.4

Kentucky Averages

Games Played	Points/ game	FG Pct	3FG Pct	FT Pct	Rebounds/ game	Assists/ game	Turnovers/ game	Assist/Turnover ratio	Steals/ game	Blocks/ game
28	72.4	43.4	32.6	70.0	37.5	15.8	14.4	1.1	8.2	5.6





2021-22 Kentucky Women's Basketball Opponents Game-by-Game All games

Opponent				Total		3-Pointers		Free throws		Rebounds										
	Date	Score		FG-FGA	РСТ	3FG-3FGA	РСТ	FT-FTA	РСТ	OFF	DEF	тот	AVG	PF	Α	то	BLK	STL	PTS	AVG
Presbyterian	11/09/2021	81-53	W	19-46	.413	3-14	.214	12-16	.750	8	23	31	31.0	19	11	25	0	5	53	53.0
North Ala.	11/11/2021	98-56	W	21-55	.382	8-24	.333	6-7	.857	9	18	27	29.0	17	13	21	0	2	56	54.5
at Indiana	11/14/2021	67-88	L	32-59	.542	6-11	.545	18-21	.857	11	29	40	32.7	18	18	14	3	5	88	65.7
Winthrop	11/21/2021	92-47	W	18-53	.340	6-19	.316	5-9	.556	9	23	32	32.5	12	11	28	2	5	47	61.0
La Salle	11/27/2021	74-52	W	19-65	.292	6-22	.273	8-10	.800	16	24	40	34.0	19	13	17	1	5	52	59.2
West Virginia	12/01/2021	83-60	W	23-62	.371	4-11	.364	10-16	.625	9	19	28	33.0	22	15	15	0	7	60	59.3
Merrimack	12/05/2021	90-56	W	22-57	.386	8-25	.320	4-5	.800	9	25	34	33.1	20	18	27	2	5	56	58.9
DePaul	12/09/2021	85-94	L	39-76	.513	7-22	.318	9-12	.750	19	27	46	34.8	22	25	20	2	7	94	63.3
at Louisville	12/12/2021	58-64	L	26-65	.400	4-13	.308	8-12	.667	13	24	37	35.0	18	9	13	6	10	64	63.3
USC Upstate	12/19/2021	67-44	W	19-48	.396	5-15	.333	1-3	.333	8	22	30	34.5	20	10	27	4	6	44	61.4
Georgia	01/06/2022	84-76	W	28-60	.467	2-10	.200	18-20	.900	12	26	38	34.8	14	15	19	4	8	76	62.7
at South Carolina	01/09/2022	54-74	L	31-69	.449	3-17	.176	9-12	.750	15	40	55	36.5	10	11	12	9	5	74	63.7
at Tennessee	01/16/2022	58-84	L	32-74	.432	10-20	.500	10-12	.833	21	29	50	37.5	11	19	18	2	9	84	65.2
Florida	01/20/2022	52-77	L	30-58	.517	7-15	.467	10-11	.909	12	36	48	38.3	18	18	22	9	5	77	66.1
Ole Miss	01/23/2022	54-63	L	25-65	.385	4-9	.444	9-12	.750	12	22	34	38.0	21	15	13	2	7	63	65.9
at Auburn	01/25/2022	67-55	W	18-54	.333	7-18	.389	12-16	.750	10	24	34	37.8	15	13	15	3	6	55	65.2
at Vanderbilt	01/27/2022	57-65	L	25-66	.379	7-17	.412	8-15	.533	17	19	36	37.6	10	13	14	1	11	65	65.2
at LSU	01/30/2022	69-78	L	28-64	.438	5-8	.625	17-24	.708	14	20	34	37.4	12	13	8	3	6	78	65.9
Texas A&M	02/06/2022	64-73	Lot	24-63	.381	9-22	.409	16-20	.800	5	30	35	37.3	17	17	15	7	7	73	66.3
South Carolina	02/10/2022	50-59	L	24-62	.387	1-9	.111	10-25	.400	20	26	46	37.8	15	15	17	8	7	59	65.9
at Alabama	02/13/2022	67-63	W	23-59	.390	4-19	.211	13-14	.929	11	31	42	38.0	13	6	18	6	7	63	65.8
Mississippi St.	02/15/2022	81-74	W	28-57	.491	11-26	.423	7-9	.778	7	24	31	37.6	19	20	16	3	4	74	66.1
Vanderbilt	02/17/2022	69-65	W	24-53	.453	4-13	.308	13-19	.684	14	17	31	37.3	18	18	18	3	12	65	66.1
at Arkansas	02/20/2022	78-55	W	20-57	.351	4-18	.222	11-21	.524	11	22	33	37.2	15	7	12	4	6	55	65.6
at Missouri	02/24/2022	78-63	W	24-56	.429	8-19	.421	7-8	.875	8	24	32	37.0	10	13	11	0	2	63	65.5
Auburn	02/27/2022	90-62	W	21-72	.292	2-9	.222	18-26	.692	27	22	49	37.4	15	9	15	2	4	62	65.4
vs Mississippi St.	03/03/2022	83-67	W	27-63	.429	3-10	.300	10-16	.625	5	20	25	37.0	11	15	14	3	10	67	65.4
vs LSU	03/04/2022	78-63	W	26-66	.394	3-10	.300	8-9	.889	11	24	35	36.9	13	15	13	3	2	63	65.4
Total		1830		696-1704	.408	151-445	.339	287-400	.718	343	690	1033	36.9	444	395	477	92	175	1830	65.4
Kentucky		2028		775-1785	.434	159-488	.326	319-456	.700	358	693	1051	37.5	444	442	402	158	230	2028	72.4

Opponents Averages

Games Played	Points/ game	FG Pct	3FG Pct	FT Pct	Rebounds/ game	Assists/ game	Turnovers/ game	Assist/Turnover ratio	Steals/ game	Blocks/ game
28	65.4	40.8	33.9	71.8	36.9	14.1	17.0	0.8	6.3	3.3

