

# KENTUCKY



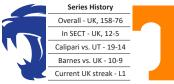


## #5/5 KENTUCKY (26-6, 14-4) vs. #9/11 TENNESSEE (24-7, 14-4)

Saturday, March 12 • 3 p.m. ET • Amalie Arena (21,500) • Tampa, Fla.

#TGT #BuiltDifferent #LaFamilia • @KentuckyMBB 🕥 🚹 🎯

## THE MATCHUP



John Calipari	Rick Barnes
Overall Record: 810-239*	Overall Record: 751-394
Record at UK: 365-99	Record at UT: 147-80
Overall Seasons: 30th	Overall Seasons: 35th
at Kentucky: 13th	at Tennessee: 7th

\*on-court record

#### BY THE NUMBERS

2 252	All-tir
E,333	most

me victories, the in the NCAA

49

SEC regular-season titles in program history

21

SEC Tournament titles in program history

6

**SEC Tournament titles** under John Calipari

#### TALE OF THE TAPE

UK	STAT	UT
80.0	Points Per Game	73.6
65.9	Opp. Pts. Per Game	63.2
40.2	Rebounds PG	37.0
+10.1	Rebound Margin	+3.4
16.4	Assists PG	16.2
4.2	Blocks PG	4.5
6.9	Steals PG	9.5
.489	FG Pct.	.431
.410	Opp. FG Pct.	.405
.358	3-Pt. FG Pct.	.355
.301	Opp. 3-Pt. FG Pct.	.321
.730	FT Pct.	.715

#### A UK WIN WOULD ...

- Improve John Calipari's career record to 168-53 in games played in March or April
- Move the Wildcats to 25-5 under Calipari in SEC Tournament games
- Advance the Wildcats to the SEC Tournament Finals for the ninth time in 12 of the possible tournaments under Calipari
- Improve UK's all-time record in SEC Tournament semifinals games to 43-3
- Move Calipari (25) into a tie with Wimp Anderson for the second-most SEC Tournament victories in league history

#### **LAST GAME'S STARTERS**



## SAHVIR WHEELER

5-9 • 180 • GUARD • JUNIOR HOUSTON | UNIVERSITY OF GEORGIA

Third in the country with 7.1 assists per game | Recorded 26 points, eight assists, four steals vs. UNC | Has 16 games with seven or more assists | All-SEC Second Team | Named to the Bob Cousy Final Five



## TYTY WASHINGTON JR.

6-3 • 197 • GUARD • FRESHMAN PHOENIX | AZ COMPASS PREP

All-SEC Second Team | All-SEC Freshman Team | Set the school record with 17 assists vs. Georgia | Averaging 12.6 points and 4.0 assists per game | Leads the SEC in assist-to-turnover ratio at 2.45 | 19 double-figure scoring games



## **KELLAN GRADY**

6-5 • 205 • GUARD • GRADUATE BOSTON | DAVIDSON COLLEGE

Team-best 87 3s on SEC-best 47.4% 3-point shooting | Averaging 11.8 points per game | 15 games with three or more 3's | Ranks No. 115 on all-time collegiate scorers' list with 2,379 points | Started all 32 games this season



#### KEION BROOKS JR.

6-7 • 210 • FORWARD • JUNIOR FORT WAYNE, IND. | LA LUMIERE SCHOOL

Averaging 10.6 points and 4.4 rebounds per game | Career-high 27 points and added eight rebounds at No. 5 Kansas | Scored in double figures in 16 games | SEC Player of the Week on Jan. 31 | Shooting 49.1% for the season



#### **OSCAR TSHIEBWE** 6-9 • 255 • FORWARD • JUNIOR

LUBUMBASHI, D.R. OF THE CONGO | WEST VIRGINIA UNIV.

Leads nation in rebounds per game (15.3) | Team-best 17.1 scoring average | 26 double-doubles, second-most in school history | Sporting News' National Player of the Year | SEC Player of the Year | All-SEC First Team selection

#### STATISTICAL LEADERS

	POINTS PER GAME	
UK	Oscar Tshiebwe	17.1
UT	Kennedy Chandler	13.6
	REBOUNDS PER GAM	E
UK	Oscar Tshiebwe	15.3
UT	Josiah-James Jordan	5.8
	ASSISTS PER GAME	
UK	Sahvir Wheeler	7.1
UT	Kennedy Chandler	4.6
	STEALS PER GAME	
UK	Oscar Tshiebwe	1.8
UT	Kennedy Chandler	2.2
	BLOCKS PER GAME	
UK	Oscar Tshiebwe	1.6
UT	Two tied	1.0
	3-POINTERS	
UK	Kellan Grady	87
UT	Santiago Vescovi	89
FI	ELD-GOAL PERCENTAGE	min. 100 att.)
UK	Oscar Tshiebwe	.605
UT	Uros Plavsic	.568
FR	EE-THROW PERCENTAGE	(min 50 att )

#### NEED TO KNOW

Through games on March 11, Oscar Tshiebwe leads the country in rebounding (15.3), offensive rebounds per game (5.3), offensive rebounding percentage (.198) and defensive rebound percentage (.347). He tied Dan Issel for the single-season UK record for double-doubles (26)

With 488 boards this year, Tshiebwe ranks third in UK single-season history. It's the best single-season rebounding

Tshiebwe was named the SEC Player of the Year and earned All-SEC and All-Defensive Team honors. Sahvir Wheeler and TyTy Washington Jr. were on the All-SEC Second Team. Washington was also an All-Freshman Team selection

Tshiebwe was named the Sporting

season since 1951-52

News' National Player of the Year

John Calipari is 24-5 in the SEC Tournament and has won six league titles. Only Alabama (7) has more in program history than Calipari has won in total

#### 12 ROBERT MORRIS<sup>2</sup> SECN W. 100-60 MOUNT ST. MARY'S2 W. 80-55 SECN 19 13/11 RV/NR OHIO2 SECN W, 77-59 10/13 -/-UALBANY SECN+ W, 88-61 10/13 -/-NORTH FLORIDA 26 SECN W. 86-52 9/10 -/- CENTRAL MICHIGAN 29 SFCN+ W 85-57 DECEMBER 10/12 -/- SOUTHERN3 SECN W, 76-64 10/12 -/-FSPN L, 66-62 11 at Notre Dame 18 21/21 RV/RV vs. North Carolina CBS W 98-69 20/18 -/-WESTERN KENTUCKY 22 **ESPN** W. 95-60 18/17 -/-MISSOURI\* 29 SECN W. 83-56 18/17 -/-HIGH POINT SECN W, 92-48 JANUARY 16/13 21/21 at LSU\* **ESPN** L, 65-60 16/13 -/- GEORGIA\* SECN W, 92-77 11 at Vanderbilt\* **ESPN** W, 78-66 18/17 22/23 TENNESSEE\* W. 107-79 12/12 RV/RV at Texas A&M\* SECN W, 64-58 19 22 12/12 2/2 at Auburn\* CBS L, 80-71 25 12/13 -/-MISSISSIPPI STATE ESPN W, 82-74<sup>OT</sup> 29 12/13 5/5 at Kansas ESPN W, 80-62 FFBRUARY 5/7 -/- VANDERBILT\* SECN W, 77-70 RV/RV at Alabama\* FSPN W, 66-55 8 at South Carolina\* W. 82-72 12 FLORIDA\* **ESPN** W. 78-57 4/3 16/13 at Tennessee\* 15 **ESPN** L, 76-63 4/3 25/RV ALABAMA\* CBS W, 90-81 19 23 6/3 RV/NR ISLI<sup>3</sup> **ESPN** W, 71-66 6/3 18/18 at Arkansas\* CBS L, 75-73 -/- OLE MISS\* **ESPN** W, 83-72 CBS W, 71-63 at Florida\* Vanderbilt<sup>6</sup> SEC W. 77-71

**ESPN** 

L. 79-71

SCHEDULE

**NOVEMBER** 

10/11 9/9 vs. Duke<sup>1</sup>

All times Eastern | \*SEC conference game | HOME GAMES IN CAPS

- <sup>1</sup> Champions Classic (New York | Madison Square Garden) <sup>2</sup> The Kentucky Classic (Rupp Arena | Lexington, Ky.)
- 3 Unity Series (Rupp Arena | Lexington, Ky.)

9/11 Tennessee<sup>6</sup>

- GBS Sports Classic (T-Mobile Arena | Las Vegas)
- <sup>5</sup> Big 12/SEC Challenge (Allen Fieldhouse | Lawrence, Kan.)
- <sup>6</sup> SEC Tournament (Amalie Arena | Tampa, Fla.)

#### **BROADCAST INFO**

#### **TELEVISION**

Play-by play: Karl Ravech Analyst: Jimmy Dykes Sideline: Marty Smith

#### **HOME RADIO**

Play-by play: Tom Leach Analyst: Mike Pratt

#### SATELLITE RADIO

Sirus: 134 XM: 190 SXM App: 961



3:30 p.m



.800

UK Sahvir Wheeler

Zakai Zeigler

## TV CHAR1



JACOB TOPPIN

Junior **Forward** 6-9 | 200 Brooklyn, N.Y. Univ. of Rhode Island 🏏 @Jtoppin0 @jtoppin\_0



FREDRICK

**RS Junior** Guard 6-3 | 190 Cincinnati University of Iowa @cj\_fredrick @cj\_fredrick5



SAHVIR WHEELER

Junior Guard 5-9 | 180 Houston University of Georgia y @sahvir\_ @sahvir (sah-VEER)



ΤΥΤΥ **N**ASHINGTON JR

Freshman Guard 6-3 | 197 Phoenix AZ Compass Prep @tytywashington3 @tytywashington3



DAIMION COLLINS

Freshman **Forward** 6-9 | 202 Atlanta, Texas Atlanta High School @CollinsDaimion @daimionfrmetx



DAVION MINTZ

Graduate Guard 6-3 | 195 Charlotte, N.C. Creighton University gdeemintz1 @ @davion (mints)



DONTALE ALLEN

**RS Sophomore** Guard 6-6 | 205 Falmouth, Ky. Pendleton County HS @DontaieAllen11 @dontaieallen11 @dontaieallen1



KEION BROOKS JR.

Junior **Forward** 6-7 | 210 Fort Wayne, Ind. La Lumiere School @ @keionb



**BRENNAN** CANADA

Junior **Forward** 6-6 | 198 Mount Sterling, Ky. eorge Rogers Clark HS

@brennanc14 @ @brennanc14 🚹 @brennanc14



ZAN PAYNE

**RS** Junior Guard/Forward 6-4 | 215 Lexington, Ky. Lexington Catholic HS @young\_payne2321 @alexander.payne23



SHAEDON SHARPE

Freshman Guard 6-6 | 200 London, Ontario eam City Christian Acad @ShaedonSharpe @ShaedonSharpe



BRYCE HOPKINS

Freshman **Forward** 6-6 | 220 Oak Park, III. Fenwick High School @BryceHopkins

@brycehopkins



KAREEM WATKINS

Sophomore Guard 5-8 | 170 Camden, N.J. Kingsway Regional HS @reemwat



KELLAN GRADY

Graduate Guard 6-5 | 205 Boston **Davidson University** @KellanGrady31 @kellangrady31



Oscar **TSHIEBWE** 

Junior **Forward** 6-9 | 255 ubumbashi, D.R. of the Cons West Virginia Univ. @Oscartshiebwe34 @ @oscar tshiebwe (SHEE-bway)



LANCE WARE

Sophomore **Forward** 6-9 | 225 Camden, N.J. Camden High School ✓ @lanceware12 @lance.ware



**JOHN CALIPARI** 

Head Coach 13th Season @UKCoachCalipari

@ukcoachcalipari @UKCoachCalipari (cal-uh-PEAR-ee)



**BRUISER FLINT** 

Assoc. to the HC Second season at UK First season as associate to the head coach 0 @bruflint14



**ORLANDO ANTIGUA** 

**Associate Coach** Sixth season at UK First season as associate @CoachAntigua @coachantigua



**CHIN COLEMAN** 

Assistant Coach First season at UK First season as assistant



**JAI LUCAS** 

Assistant Coach/ Recruiting Coord. Second season at UK econd season as assistant @CoachJLuc @jai.luc (jay)

## **Alphabetical Roster**

No.	NAME	Pos.	Нт.	WT.	CL.	HOMETOWN (PREVIOUS SCHOOL)
11	Dontaie Allen	G	6-6	205	RS-So.	Falmouth, Ky. (Pendleton County HS)
12	Keion Brooks Jr.	F	6-7	210	Jr.	Fort Wayne, Ind. (La Lumiere HS)
14	Brennan Canada	F	6-6	198	Jr.	Mount Sterling, Ky. (George Rogers Clark HS)
4	Daimion Collins	F	6-9	202	Fr.	Atlanta, Texas (Atlanta HS)
1	CJ Fredrick	G	6-3	190	RS-Jr.	Cincinnati (University of Iowa)
31	Kellan Grady	G	6-5	205	Gr.	Boston (Davidson University)
23	Bryce Hopkins	F	6-6	220	Fr.	Oak Park, III. (Fenwick HS)
10	Davion Mintz	G	6-3	195	Gr.	Charlotte, N.C. (Creighton University)
20	Zan Payne	G/F	6-4	215	RS-Jr.	Lexington, Ky. (Lexington Catholic HS)
21	Shaedon Sharpe	G	6-6	200	Fr	London, Ontario (Dream City Christian Academy)
0	Jacob Toppin	F	6-9	200	Jr.	Brooklyn, N.Y. (University of Rhode Island)
34	Oscar Tshiebwe	F	6-9	255	Jr.	Lubumbashi, Democratic Republic of the Congo
						(West Virginia University)
55	Lance Ware	F	6-9	225	So.	Camden, N.J. (Camden HS)
3	TyTy Washington Jr.	G	6-3	197	Fr.	Phoenix (AZ Compass Prep)
25	Kareem Watkins	G	5-8	170	So.	Camden, N.J. (Kingsway Regional HS)
2	Sahvir Wheeler	G	5-9	180	Jr.	Houston (University of Georgia)

#### On the Bench

Head Coach: John Calipari (Clarion, 1982)

Associate to the Head Coach: James "Bruiser" Flint (St. Joseph's, 1987)

Associate Coach: Orlando Antigua (Pittsburgh, 1995)

Assistant Coaches: Ronald "Chin" Coleman (Lamar, 1997), Jai Lucas

(Texas, 2011) Assoc. AD/Basketball Operations: Chris Woolard (UCLA, 1997)

Director of Player Development: TJ Beisner (Kentucky, 2008) Director of Basketball Admin.: Will Barton (Kentucky, 2013) Strength and Conditioning Coach: Robert Harris (Kentucky State,

Head Athletic Trainer: Geoffrey Staton (North Carolina, 2007)

Equipment Manager: Mark Evans (Kentucky, 2013)

Graduate Assistant Coaches: Brad Calipari (Kentucky, 2019), Riley Welch (Kentucky, 2021)

# **POLLS, STATS, MEDIA INFO**

## **Weekly Media Schedule**

all times ET unless indicated otherwise

9<sub>Wed</sub>

Practice: 2:30 p.m.

No media availability

Depart for Tampa

10 Thu.

Practice: TBD

Media opportunity: TBD Calipari | Zoom  $f 11_{
m Fri.}$ 

SEC Tournament Quarterfinals 8 p.m. | SEC Network **12**<sub>Sat.</sub>

SEC Tournament Semifinals 3 p.m. | ESPN

**13**<sub>Sun.</sub>

SEC Tournament Final 1 p.m. | ESPN

NCAA Selection Show 6 p.m. | CBS

14<sub>Mon</sub>

Practice: TBD

John Calipari Show UK Sports Network | 6 p.m. **15** Tue.

Practice: TBD

No media availability

## Communications & PR Staff



#### **Deb Moore**

Associate Director Cell - 859.559.5781

Email - deb.moore@uky.edu

## **Media Information**

#### CREDENTIAL REQUESTS

Requests for single-game credentials will open **14** days prior to the deadline date and close **five** days prior to game day online at sportssystems.com/Kentucky.

#### CREDENTIAL CRITERIA

The University of Kentucky's decision to issue credentials to a media outlet for the purposes of covering a UK basketball home or away event is determined by a variety of factors. They include the following:

- Priority is given to outlets based on circulation size/
- household reach/unique site visitors

  Additional consideration is based on amount of original content generated, number of full-time employees of the outlet, length of existence of the outlet and the journalist experience of the reporter(s)
- Attendance at Kentucky media sessions, including Olympic sport opportunities and the intention/ability to cover all 22 sports at Kentucky both at home and on the road, also is considered
- on the road, also is considered
   Professionalism, which includes is not limited to conduct at games, press conferences, practices, on social media, etc.

Being granted credentials at another institution/event does not equate to meeting the criteria for the University of Kentucky. Being granted credentials for one UK event does not guarantee approval for other UK events. The University of Kentucky has the right to deny or revoke credentials under its own discretion. Credentialing also is dependent on space availability.

#### INTERVIEW POLICIES-GENERAL

All interviews with University of Kentucky basketball players or staff members must be arranged through the Communications and Public Relations office. Media should never contact a player or coach directly.

The Wildcat Coal Lodge, dormitories, team locker rooms and other team quarters are private team areas. Media members are not permitted in these areas unless accompanied by appropriate university personnel.

#### PRACTICE/PRESS CONFERENCES

Other than announced exceptions, UK basketball practices are closed to the media.

Player interviews are conducted pregame weekly and will be available to all UK media. UK will accept requests for player interviews, but they must be submitted 24 hours prior to the scheduled availability.

Coach John Calipari will meet with members of the media at least once a week in the Memorial Coliseum Media Room.

Game-day shoot-arounds are closed to the media.

#### TELEPHONE PLAYER INTERVIEWS

Telephone interviews are available to the media on a call-back basis. Individual player and coach telephone numbers will not be given to members of the media.

Players are instructed not to conduct interviews when contacted directly by telephone. The Communications and Public Relations office will arrange for telephone interviews at a time most convenient for the student-athlete.

Other special requests are handled on a case-by-case basis.

#### POSTGAME INTERVIEWS

Following each game, there is a cooling-off period, during which time the players shower and dress. Approximately 10 minutes after the game ends, Coach Calipari conducts his postgame press conference while a player speaks to the UK Sports Network.

Following Coach Calipari's press conference in the Rupp Arena interview room and the cooling-off period, selected UK players are available in the interview room

#### The Polls

#### Associated Press Top 25 Week of March 7

- 1. Gonzaga (52)
- 2. Arizona (6)
- 3. Baylor (3)
- 4. Auburn
- 5. Kentucky6. Kansas
- 7. Duke
- 8. Villanova
- T9. Purdue
- T9. Tennessee
- 11. Providence
- 12. Wisconsin
- 13. UCLA
- 14. Texas Tech
- 15. Arkansas
- 16. Illinois
- 17. Saint Mary's
- 18. Houston
- 19. Murray State
- 20. UConn
- 21. Southern Cal
- 22. Texas
- 23. Colorado State
- 24. Iowa
- 25. North Carolina

Receiving Votes: Boise State, South Dakota State, Memphis, San Diego State, LSU, Loyola Chicago, Ohio State, Seton Hall, San Francisco, Rutgers, Alabama, Notre Dame, Vermont, Davidson, Longwood

#### USA Today Coaches Poll Week of Feb. 28

- 1. Gonzaga (27)
- 2. Arizona (2)
- 3. Baylor (2)
- 4. Auburn (1)
- 5. Kentucky
- 6. Kansas7. Duke
- 8. Villanova
- 9. Purdue
- 10. Providence
- 11. Tennessee
- 12. Wisconsin
- 13. UCLA
- 14. Texas Tech
- 15. Illinois
- 16. Arkansas
- 17. Saint Mary's
- 18. Houston
- 19. Murray State
- 20. UConn 21. Southern Cal
- 22. Texas
- 23. Iowa 24. Colorado State
- 25. Ohio State

Receiving Votes: Boise State, North Carolina, Notre Dame, Seton Hall, Michigan State, Alabama, Wake Forest, South Dakota State, San Francisco, Loyola Chicago, Marquette, San Diego State, Memphis, LSU, Creighton, Ruteers: Iowa State

## **UK in the Rankings**

#### **Team Rankings**

Category	Stat	SEC [NCAA]
Scoring	80.0	1st [12th]
Scoring Defense	65.9	4th [76th]
Scoring Margin	+14.1	1st [6th]
Free-Throw %	.730	7th [126th]
Field-Goal %	.489	1st [11th]
Field-Goal % Def.	.410	5th [51st]
3-Point FG %	.358	1st [79th]
3-Point FG % Def.	.301	2nd [22nd]
Rebounds Per Game	40.2	1st [14th]
Opponent Rebs. Per Game	30.0	1st
Rebounding Margin	+10.1	1st [1st]
Blocks Per Game	4.2	9th [81st]
Assists Per Game	16.4	1st [15th]
Steals Per Game	6.9	12th [129th]
Turnover Margin	+0.5	9th [148th]
Assist-to-TO Ratio	+1.4	1st [25th]
Off. Rebs. Per Game	12.81	3rd [12th]
Def. Rebs. Per Game	27.34	2nd [42nd]
Def. Rebound %	.752	1st
Off. Rebound %	.380	1st
3-Point FG Per Game	6.3	12th [283rd]

#### **Individual Rankings**

# Category/Player Assist-to-TO Ratio/Washington Assist-to-TO Ratio/Wheeler Assists Per Game/Wheeler Assists Per Game/Washington Blocks Per Game/Tshiebwe Def. Rebs. Per Game/Tshiebwe Double-Doubles/Tshiebwe Field-Goal Pct./Tshiebwe Minutes Per Game/Tshiebwe Off. Rebs. Per Game/Tshiebwe Points Per Game/Tshiebwe Points Per Game/Tshiebwe Points Per Game/Tshiebwe Steals Per Game/Washington 3-Point FGs Per Game/Grady

3-Point FG Pct./Grady

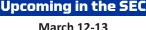
n	<b>Stat</b> 2.45	SEC [NCAA] 1st [26th]
,,,	2.36	2nd [37th]
	7.1	1st [3rd]
n	4.0	8th [120th]
	1.59	4th [81st]
/e	9.97	1st [2nd]
	26	1st [2nd]
	.605	1st [10th]
	32.9	4th [215th]
	31.9	8th
е	5.28	1st [1st]
	17.1	4th [93rd]
1	12.6	18th
/e	15.3	1st [1st]
	1.81	9th [59th]
1	1.28	27th [341st]
	2.72	3rd [49th]
	.437	1st [9th]

through games on March 11

## **SEC Standings**

Team	SEC Record	Overall Record	Games Back
Auburn	15-3 (.833)	27-5 (.844)	-
Tennessee	14-4 (.778)	24-7 (.774)	1.0
Kentucky	14-4 (.778)	26-6 (.813)	1.0
Arkansas	13-5 (.722)	25-7 (.781)	2.0
LSU	9-9 (.500)	22-11 (.667)	6.0
Alabama	9-9 (.500)	19-13 (.594)	6.0
South Carolina	9-9 (.500)	18-13 (.581)	6.0
Texas A&M	9-9 (.500)	22-11 (.667)	6.0
Florida	9-9 (.500)	19-13 (.594)	6.0
Mississippi State	8-10 (.444)	18-15 (.545)	7.0
Vanderbilt	7-11 (.389)	17-16 (.515)	8.0
Missouri	5-13 (.278)	12-21 (.364)	10.0
Ole Miss	4-14 (.222)	13-19 (.406)	11.0
Georgia	1-17 (.056)	6-26 (.188)	14.0

through games on March 11



iviaici	1 17-12	
Contest	Time	TV Network
Saturday, March 12		
Texas A&M vs. Arkansas <sup>11</sup>	1 p.m.	ESPN
Tennessee vs. Kentucky <sup>12</sup>	3 p.m.	ESPN
Sunday, March 13		

Winner Game 11 vs. Winner Game 12.1 n.m.

All times Eastern

**FSPN** 



#### **Honoring the Cats**

#### Keion Brooks Jr.

- SEC Player of the Week (Jan. 31)
- Kentucky Classic All-Tournament Team

#### **Davion Mintz**

CoSIDA Academic All-District Team

#### Oscar Tshiebwe

- Sporting News National Player of the Year
- Sporting News First-Team All-America
- Sports Illustrated First-Team All-America
- The Field of 68 National Player of the Year
- SEC Player of the Year (coaches)
- All-SEC First Team (coaches)
- All-SEC Defensive Team (coaches)
- College Hoops Today National Player of the Year
- Naismith Trophy Player of the Year Semifinalist
- John R. Wooden Award Finalist
- · Kareem Abdul-Jabbar Award Final Five
- Naismith Defensive Player of the Year Semifinalist
- SEC Co-Player of the Week (Feb. 14)
- Naismith Trophy Player of the Week (Jan. 31)
- USBWA Oscar Robertson National Player of the Week (Dec. 28)
- SEC Co-Player of the Week (Dec. 27)
- Kentucky Classic MVP

#### **Lance Ware**

• SEC Community Service Team

#### TyTy Washington Jr.

- All-SEC Second Team (coaches)
- All-SEC Freshman Team (coaches)
- Jerry West Award Top 10
- CBS/USBWA National Freshman of the Week (Jan. 18)
- SEC Co-Freshman of the Week (Jan. 17)
- SEC Freshman of the Week (Jan. 10)
- SEC Co-Freshman of the Week (Jan. 3)
- SEC Freshman of the Week (Dec. 27)
- SEC Freshman of the Week (Nov. 22)
- Kentucky Classic All-Tournament Team

#### Sahvir Wheeler

- All-SEC Second Team (coaches)
- Bob Cousy Award Final Five
- SEC Player of the Week (Dec. 20)
- NCAA March Madness National Player of the Week (Dec. 20)

#### Kentucky Takes on Border Rival in SEC Tournament Semifinals

Kentucky (26-6), the No. 3 seed of the Southeastern Conference Tournament, will take on No. 2 seed and border rival Tennessee (24-7) on Saturday in the semifinals of the SEC Tournament. UK's game will begin 25 minutes after the conclusion of the 1 p.m. semifinal between Texas A&M and Arkansas.

It is an intriguing matchup between teams ranked No. 5 (Kentucky) and No. 9 (Tennessee) in this week's Associated Press poll. The teams split their two meeting this season. On Jan. 15 in Lexington, Kentucky had a record-setting offensive performance en route to a 107-79 win. TyTy Washington Jr. led UK with 28 points and Sahvir Wheeler had 21 while Santiago Vescovi paced Tennessee with 20.

Exactly one month later in Knoxville, Tennessee turned the tables with a 76-63 triumph. Vescovi led all scorers with 18 points while Oscar Tshiebwe's 13 led UK.

Kentucky leads the all-time series with the Volunteers, 158-76, including 8-4 at neutral sites. In the SEC Tournament, UK leads 12-5, including 5-2 in semifinal games.

The Wildcats are seeking their seventh SEC Tournament championship under John Calipari and 32nd overall. UK will need to win Saturday to advance to its ninth SEC Tournament title game in 12 tourneys under Calipari (tournament canceled in 2020).

Kentucky leads the league with 31 SEC Tournament titles, more than the rest of the league combined (29). Counting Friday's win, the Wildcats are 135-27 all-time in the SEC Tournament.

Calipari's teams at UMass, Memphis and Kentucky have been to 19 conference championship games in his 28-year career, winning a remarkable 15 of them. Calipari is 58-13 (.817) all-time in conference tournaments, including 24-5 (.828) at UK. Calipari is tied for third in SEC Tournament wins since the event was renewed in 1979.

#### **Calipari Chasing Another Milestone**

With a win over Vanderbilt in the quarterfinals on Friday, UK head coach John Calipari has amassed a 24-5 all-time record as coach of the Wildcats in the league's tournament. The 24 wins currently rank tied for the third-most by any head coach since the event was renewed in 1979. Billy Donovan is first with 27 wins, Wimp Anderson amassed 25. Former Wildcat (and Georgia) head coach Tubby Smith also had 24 victories.

Calipari has led the Wildcats to the championship game in eight of the possible 11 tournaments his team has appeared thus far and has captured the crown on six occasions (2010, 2011, 2015, 2016, 2017, 2018).

#### **SEC Quarterfinals: Kentucky Outlasts Vanderbilt**

TyTy Washington Jr. scored 25 points, Oscar Tshiebwe tied a half-century-old school record and No. 5-ranked Kentucky beat Vander-bilt 77-71 in the quarterfinals of the Southeastern Conference Tournament on Friday night.

Washington was at his best during a second-half spurt, scoring eight straight points that helped the third-seeded Wildcats (26-6) create a little breathing room in a back-and-forth game. The freshman hit consecutive 3-pointers from the corner, just a few steps from Kentucky's bench, and then sank a floater in the lane that barely tickled the net and made it 69-60.

He added four free throws in the final 19 seconds to seal the victory inside a packed, pro-Kentucky crowd at Amalie Arena. Washington made 8 of 17 shots, including 4 of 5 from behind the arc.

Tshiebwe, the National Player of the Year, notched his 14th consecutive double-double and 26th of the season with 12 points and 14 rebounds. That matches the single-season mark set by Kentucky great Dan Issel in 1969-70.

Kentucky won for the 15th time in its last 18 games and moved a step closer to securing a No. 1 seed in the upcoming NCAA Tournament. A win Saturday should do it: The Cats advanced to play No. 2 seed Tennessee in the second of two semifinals. Texas A&M and Arkansas will meet in the other.

Tshiebwe also had a career-high five blocks, and the Wildcats needed every one of them and then some to hold off the pesky Commodores (17-16) for the third time in two months.

Kentucky looked like it was going to pull away in the second half when it used a 15-1 run to turn a seven-point deficit into a seven-point lead. But Vandy coach Jerry Stackhouse called timeout to regroup, and the Commodores clawed their way back.

Scotty Pippen Jr., with his famous NBA father cheering behind the Vandy bench, wasn't nearly as effective as he's been all season or in either of his first two games against Kentucky (32 and 33 points, respectively).

Pippen ended up with 10 points and seven assists in the quarterfinal matchup, missing 15 of 17 shots from the field and 6 of 7 from 3-point range. He only got to the free-throw line five times, an off night for a guy who essentially lives at the charity stripe.

Jordan Wright picked up the slack, scoring 27 points on 10-of-12 shooting. It wasn't enough against a Kentucky team with so many options and answers.

Jacob Toppin, who played the second half with a plastic face shield after sustaining a bloody nose, added 10 points. Davion Mintz also added 10.

#### MORE GAME NOTES

- It was a tightly contested game with four ties and 10 lead changes, with neither team leading by more than nine points.
- Kentucky won the rebounding 37-27, leading to an 11-4 advantage in second-chance points and a 20-9 edge in fastbreak points. UK has a 23-3 record this season when leading the rebounding.

#### #OscarWorthy: National Player of the Year, All-America, SEC Honors Have Begun

The honors began rolling in this week for Oscar Tshiebwe.

The burly Kentucky junior, who has 26 double-doubles this season -- including the last 14 games in a row -- this week was named National Player of the Year and first-team All-America by Sporting News, National Player of the Year by College Hoops Today and The Field of 68, along with Southeastern Conference Player of the Year and first-team All-SEC by both the league's coaches and the media. The coaches selected him to the SEC All-Defensive Team as well.

These honors are likely the tip of the iceberg for Tshiebwe, who is on the radar for at least three more National Player of the Year awards -- Naismith Trophy Midseason Watch List, Wooden Award Late Season Top 20 and Lute Olson Midseason Watch List -- plus the Kareem Abdul-Jabbar Top 5 list for the best center in the country. He's also been named among the 15 players on the Naismith Men's Defensive Player of the Year Watch List.

It's easy to see why he's getting all the attention. Tshiebwe is not only averaging a double-double but doing so with a considerable margin -- averaging a team-best 17.1 points and a nation-leading 15.3 rebounds per game. He is looking to become the first Division I player to average at least 15.0 points and at least 15.0 rebounds per game since Drake's Lewis Lloyd and Alcorn State's Larry Smith each did during the 1979-80 season, and the first major-conference player to average at least 16.0 points and at least 15.0 rebounds for a season since Bill Walton at UCLA in 1972-73. He would be the first Wildcat to do it since Bob Burrow tallied 19.1 points and 17.7 rebounds per game in 1954-55.

In addition to his offensive and rebounding prowess, on the defensive end Tshiebwe is the only major conference player averaging



2021-22 Lead-Deficit Comparison
---------------------------------

Opponent B	iggest Lead	Biggest Deficit	Biggest Run	Changes	Ties	Led	Trailed	Result
vs. Duke	1 (2nd)	15 (2nd)	11-0	8	2	2:07	35:46	L, 79-71
ROBERT MORRIS	44 (2nd)	-	11-0	0	0	39:43	0:00	W, 100-60
MOUNT ST. MARY'S	31 (2nd)	3 (1st)	18-0	7	2	34:55	4:06	W, 80-55
OHIO	20 (2nd)	8 (1st)	9-0	6	8	17:09	17:05	W, 77-59
ALBANY	26 (2nd)	1 (1st)	10-0	2	0	38:46	0:12	W, 86-61
NORTH FLORIDA	37 (2nd)	5 (1st)	10-0	2	3	28:44	8:24	W, 86-52
CENTRAL MICHIGAN	34 (2nd)	1 (1st)	16-0	2	0	38:50	0:18	W, 85-57
SOUTHERN	14 (2nd)	7 (1st)	9-0	6	5	27:01	10:04	W, 76-64
at Notre Dame	5 (2nd)	5 (2nd)	6-0	15	7	26:10	7:59	L, 66-62
vs. North Carolina	35 (2nd)	2 (1st)	10-0	1	1	38:10	0:14	W, 98-69
WESTERN KY.	35 (2nd)	1 (1st)	15-0	4	1	38:25	0:25	W, 95-60
MISSOURI*	27 (2nd)	1 (1st)	14-0	2	0	37:18	2:04	W, 83-56
HIGH POINT	45 (2nd)	-	17-0	0	2	38:41	0:00	W, 92-48
at LSU*	9 (2nd)	9 (2nd)	11-0	9	3	14:02	24:01	L, 65-60
GEORGIA*	22 (2nd)	6 (1st)	8-0	10	5	27:41	8:28	W, 92-77
at Vanderbilt*	28 (2nd)	-	14-0	0	1	39:11	0:00	W, 78-66
TENNESSEE*	32 (2nd)	2 (1st)	12-0	3	1	38:07	0:41	W, 107-79
at Texas A&M*	6 (2nd)	13 (1st)	9-0	5	5	8:09	26:22	W, 64-58
at Auburn*	10 (1st)	12 (2nd)	13-0	3	5	21:32	15:17	L, 80-71
MISSISSIPPI STATE*	16 (2nd)	2 (1st)	8-0	2	6	40:08	0:08	W, 82-74 <sup>OT</sup>
at Kansas	24 (2nd)	3 (1st)	8-0	1	0	37:56	1:13	W, 80-62
VANDERBILT*	16 (1st)	3 (1st)	10-0	7	2	32:55	4:23	W, 77-70
at Alabama*	17 (2nd)	8 (1st)	9-0	7	1	27:18	12:00	W, 66-55
at South Carolina*	14 (2nd)	1 (1st)	8-0	2	1	37:41	0:32	W, 82-72
FLORIDA*	21 (2nd)	2 (1st)	12-0	1	0	38:48	0:47	W, 78-57
at Tennessee*	6 (1st)	20 (2nd)	9-0	3	4	4:22	33:02	L, 76-63
ALABAMA*	16 (2nd)	13 (1st)	15-0	3	0	20:26	18:59	W, 90-81
LSU*	15 (2nd)	11 (1st)	11-0	2	2	17:50	20:54	W, 71-66
at Arkansas*	4 (2nd)	13 (1st)	9-0	17	5	7:20	29:56	L, 75-73
OLE MISS*	14 (2nd)	2 (1st)	10-0	3	1	38:43	0:37	W, 83-72
at Florida*	16 (1st)	-	9-0	0	0	39:30	0:00	W, 71-63
vs. Vanderbilt	9 (2nd)	7 (2nd)	12-0	10	4	31:05	7:28	W, 77-71
vs. Tennessee								
BIGGEST/MOST	45	15	18-0	17	8	40:08	35:46	
TOTALS						927:43	290:25	

at least 1.5 blocked shots and 1.5 steals per game. He has also snared 39 more rebounds than the next closest player this season, through games on March 10.

Setting records what seems like every other night, Tshiebwe has captivated the country with his relentless work ethic and never-ending fight to grab every rebound and loose ball.

But has the fact he continually produces a double-double every night and has snared double-figure rebounds in all but two games begun to be overlooked by some?

"I would say there may be a couple players that are having more of an impact on games than him, but I'd have to see them, and I'd have to say over the long haul, he's doing things that haven't been done for 45 years," UK head coach John Calipari said recently.

What Tshiebwe has done for the entirety of the season is not only historic, but it has impacted the Wildcats and turned them into a top-five team in the eyes of the voters and in terms of efficiency per KenPom.com.

"There was actually a moment on the bench ... I was like, 'Yo, Oscar is really good.' It wasn't the fact we were surprised, but sometimes you've got to take the time to appreciate what somebody does," teammate Keion Brooks Jr. said after his eye-popping performance Jan. 11 at Vanderbilt. "Oscar has been tremendous for us all year. He's playing exceptionally well."

When Tshiebwe told everyone before the season that his goal was to average 20 rebounds per game, it was understandable for everyone to chuckle and chalk it up to a little hyperbole.

"We all laughed," teammate Davion Mintz said. "Like, c'mon man. Twenty rebounds?"

Nobody -- most notably opponents -- is laughing now.

"Big O," as his teammates call him, now has five performances of 20 or more rebounds this season, including back-to-back outings to open the season and two straight vs. Western Kentucky and Missouri.

"Now, it's normal," Mintz said. "We're expecting him to get 20."

It seems unreasonable to expect it on a night-in and night-out basis considering the attention the opposition is paying him, but Tshiebwe continues to raise the bar -- and it's not just rebounding now.

On Jan. 25, Tshiebwe had a 21-point, 22-rebound showing in the overtime win vs. Mississippi State, the first 20-20 game for a Wildcat in 46 years, when Mike Phillips produced two such outings in 1976.

Another eye-popping stretch was a combined 59 points and 30 rebounds in wins vs. Georgia and at Vanderbilt on Jan. 8 and 11. A game after posting 29 points and 17 rebounds vs. Georgia -- the first UK player with at least 29 points and at least 17 rebounds in a game since Jamal Mashburn totaled 38 points and 19 boards vs. Eastern Kentucky on Dec. 8, 1992 -- he went for 30 points and 13 rebounds at Vanderbilt. That marked the first 30-point, 10 rebound-game for a Wildcat since Patrick Patterson did it vs. Tennessee State on Dec. 22, 2008. The back-to-back performances also marked the first time a Kentucky player has scored at least 29 points in consecutive SEC games since Kenny Walker in February 1985.

Tshiebwe has corralled at least 10 boards in all but two games this season, and is in the midst of a stretch of 19 straight games with double-digit rebounds. That's a record for the Wildcats dating back to the 1967-68 season with complete game-by-game rebounding records. It's the longest streak by any collegiate player since Kevin Marfo of Quinnipiac had a 20-game stretch in 2019-20.

In addition to the season-long honors, Tshiebwe has earned national player of the week distinction from four outlets, the Naismith Trophy (Jan. 31), ESPN's Dick Vitale (Jan. 31), U.S. Basketball Writers Association (Dec. 28), NCAA March Madness (Dec. 28 and Feb. 14) and ESPN's Jay Bilas (Dec. 28).

Tshiebwe has been elite on the glass from the very beginning of the season. He set new records for the Champions Classic and UK debut with 20 boards vs. Duke in the season opener, nearly tied the Rupp Arena record with 20 rebounds in his first home game, and then shattered that Rupp record with 28 boards vs. Western Kentucky. That easily surpassed Shaquille O'Neal's previous mark of 21. It's worth noting Tshiebwe did that primarily against the tallest player in college basketball, Jamarion Sharp, who stands at 7-foot-5.

With 20 boards the following game against Missouri, his 48 boards tied for the most over a two-game span by any Division I player over the last 25 seasons (according to ESPN Stats & Info).

His 19 rebounds against Florida on Feb. 8 were the most yielded by the Gators since O'Neal had 19 on Feb. 5, 1992.

"He was unbelievable," said Florida head coach Mike White.

With 488 rebounds on the season, Tshiebwe has the third-most in one season in UK history. Two players have corralled more than 500 in a season (Bill Spivey -- 567 in 1951 and Cliff Hagan -- 528 in 1952). If Tshiebwe continues to average 15 rebounds per game, he should become the third player to reach the 500-rebound plateau on Saturday vs. Tennessee.

Only two players under John Calipari have averaged double-figure rebounds for a season: Anthony Davis (2012) and Randle (2014) who both hauled in 10.4



per game. Tshiebwe has already surpassed both Davis and Randle in total rebounds for a season. Both Randle and Davis played in 40 games in their respective seasons, Tshiebwe needed just 28 games to pass them.

"Everybody wants to do fancy, different things, but for me, rebounding means a lot," Tshiebwe said. "Rebounding can help your team to win the game. You give one more chance to your team. Since I figured it out, if I have to fight, I have to work for the rebound, I'm going to fight for that rebound like no one believes."

Tshiebwe's focus on rebounding has paid dividends with second-chance scoring opportunities. He has scored at least 20 points in a team-high 11 games. He is the first UK player to register three straight games of 20 or more points since Immanuel Quickley in February of 2020 and is also the first Wildcat to score at least 30 points in a game since Quickley had 30 at Texas A&M on Feb. 25, 2020. He's also the first player since Quickley to have a stretch of at least 14 straight games scoring in double-figures.

Tshiebwe is in the midst of notching 14 straight double-doubles, the longest streak for a UK player since at least 1968, which is the date that complete game-by-game rebounding records are available. Tshiebwe has 26 double-doubles for the season, tying Dan Issel (1969-70) for the single-season school record. Through games on March 10, Tshiebwe was second in the country in double-doubles.

Some more of Tshiebwe's absurd numbers that haven't already been mentioned:

- · He is currently leading the Wildcats in points per game (17.1), rebounds per game (15.3), steals per game (1.81), blocks per game (1.59) and field-goal percentage with a minimum of 100 attempts (60.5%). Since the 1978-79 season, only one Wildcat has led the team in those five categories (minimum 130 field-goal attempts) in a single season -- Anthony Davis in 2011-12
- He is responsible for 38.0% of all of UK's rebounds thus far. Taking away team rebounds, that number jumps to 41.4%
- Tshiebwe's 28 rebounds vs. WKU tied for the sixth-most rebounds in UK history and the most in more than 45 years, when Mike Phillips corralled 28 caroms in an overtime game vs. Tennessee on Jan. 10, 1976
- The 28 rebounds marked the most for a Wildcat in a regulation-length game in more than 52 years, when Dan Issel grabbed 29 rebounds vs. LSU on Feb. 22, 1969
- According to STATS, his 28 rebounds vs. WKU are the most in Division I college basketball since Kendall Gray from Delaware State recorded 30 at Coppin State on March 5, 2015 and tied for the fourth-most rebounds in Division I college basketball dating back to the 1996-97 season
- Tshiebwe had more rebounds than Western Kentucky's entire team (27)
- His 80 rebounds through the first five games were the most by an SEC player in any five-game span since Ben Simmons during the 2015-16 season
- His 56 rebounds in his first three games were the most by a Wildcat to start a career since at least 1956-57 (as far back as comprehensive box scores go)
- His 56 boards through the first three games were the third-most through three games over the past 25 seasons in all of college basketball, behind only Kansas State's Michael Beasley (60, 2007) and Oklahoma's Blake Griffin (58, 2008)
- His 22 offensive rebounds in the first two games tied Louisiana Tech's Paul Millsap for the most by an NCAA Division I player in any two-game span over the last 25 seasons
- Through games on March 11, he leads the nation in offensive rebounding percentage at a 19.8% clip. As a freshman in 2019-20 at West Virginia, Tshiebwe led the nation at

19.0%. The best offensive rebounding percentage dating back to the 2003-04 season is 23.6% by DeJuan Blair from Pitt in 2008-09

- He also leads the nation in defensive rebound percentage at 34.7%
- Tshiebwe surpassed last season's rebounding leader, Isaiah Jackson, in total rebounds through 11 games with 170. It took Jackson 25 games to grab 165
- He is the first UK player with six games of at least 20 points and at least 15 rebounds since Jim Andrews did it six times during the 1972-73 season
- . First UK player to have at least 30 points and at least 18 rebounds in an SEC road game since Issel at Ole Miss on Feb. 7, 1970 (53 points, 19 rebounds)

#### Calipari a Semifinalist for Naismith Coach of the Year

With his team firmly in the discussion as one of the nation's best, Kentucky coach John Calipari was recognized for another stellar coaching job is a semifinalist for the Werner Ladder Naismith Men's College Coach of the Year.

Calipari finds himself leading a 26-6 Kentucky squad that is ranked No. 2 in the country overall (KenPom.com) and is one of only nine teams in the nation to rank among the nation's top 30 in both offensive and defensive efficiency (through games of March 11) and is in the mix for one of the top seeds in the NCAA Tournament.

Calipari is already one of just two coaches to win the Naismith Men's Coach of the Year three times, tied with Duke's Mike Krzyzewski (1989, 1992, 1999) for the most Naismith honors. Calipari is looking to become the first four-time winner of the award. He last won it in

This season has featured a few milestones for Calipari.

Calipari earned his 800th career win in 2021-22. At the time he was on of just 22 coaches, regardless of NCAA level of classification, to reach that barrier. Only 14 coaches have done it with at least 10 seasons at the Division I Level.

In reaching the 800-win plateau, Calipari became the fourth-fastest coach to the milestone. He achieved the feat in 1,037 games. Only Adolph Rupp (972), Roy Williams (1,012) and Dean Smith (1.029) did it faster.

Now with 810 on-court victories, Calipari is 12th for the most victories in Division I history. He also surpassed 200 wins inside of Rupp Arena which is the most of any Kentucky coach in the venue. The Wildcats have won 19 straight inside the building dating back to last season and are 18-0 on the year.

#### Wheeler One of Five Finalists for Bob Cousy Award

As UK's primary floor general, Sahvir Wheeler has shown the ability to lead an offense in a variety of ways. He's risen to the occasion, and his ability to both distribute and score has led to him being named one of five finalists for the Bob Cousy Award and an All-Southeastern Conference Second Team selection.

Through games on March 11, the Georgia transfer leads the SEC and ranks third in the country with 7.1 assists per game. He has dished out double-digit assists five times this season -- including a career-high 14 in the win vs. North Florida -- at least eight assists 12 times, and at least six assists in 20 games. He dished out 11 in the SEC Tournament quarterfinals vs. Vanderbilt on Friday.

Wheeler's ability to get the entire team involved is shown by the fact that UK has five players averaging double-figure scoring. The only team in the Calipari era to finish the season with five players averaging double figures was the 2012 national champion team.

> Location: Lexington, Ky. Enrollment: 31,800 Founded: 1865

Colors: Blue and White Nickname: Wildcats

Arena: Rupp Arena (20,500)

'98, 2012)

**GENERAL INFORMATION** 

#### Measurables



Wing Span

**Max Vertical** 

**Hand Width** 

3/4-Court Sprint 185-Pound Bench

1. Daimion Collins - 7'5" 1. Jacob Toppin - 42.5" 1. Dontaie Allen - 11.5"

1 Davion Mintz - 2 81 1. Oscar Tshiebwe - 16 reps

3. Dontaie Allen - 7'2.50" 3. Davion Mintz - 39.0" 3. Keion Brooks Jr. - 10.5" 3. Sahvir Wheeler - 3.22 3. Kellan Grady - 13 reps

T4. Lance Ware - 7'1" 5. Sahvir Wheeler - 38.0" T5. Daimion Collins - 9.75" T4. Kareem Watkins - 3.29 T5. Lance Ware - 8 reps

T5. Kellan Grady - 9.75" T5. Jacob Toppin - 9.75"

T5. Lance Ware - 9.75"

2. Oscar Tshiebwe - 7'4" 2. Daimion Collins - 42.0" 2. Oscar Tshiebwe - 10.75" 2. Oscar Tshiebwe - 3.20 2. Davion Mintz - 15 reps

T4. Keion Brooks Jr. - 7'1" 4. Kareem Watkins - 38.5" 4. Bryce Hopkins - 10.25" T4. Daimion Collins - 3.29 4. Sahvir Wheeler - 11 reps

T5. Kareem Watkins - 8 reps

#### NCAA Runners-Up: 4 (1966, '75, '97, 2014) NCAA Tournament Record: 129-52 (71.3%) Last NCAAT Appearance: 2019, Elite Eight

Conference: Southeastern Conference

All-Time Record: 2,353-734-1 (76.2%)

President: Dr. Eli Capilouto (Alabama, 1971)

Athletics Director: Mitch Barnhart (Ottawa, 1981) MBB Administrator: Kevin Sergent (UNC, 2004)

Rupp Arena Record: 633-77 (89.2%) - 46th season NCAA Championships: 8 (1948, '49, '51, '58, '78, '96,

Quick Facts

Head Coach: John Calipari (Clarion, 1982) Calipari On-Court Record: 810-239 (77.2%)

Calipari UK Record: 365-99 (78.7%) Athletics Phone Number: 859.257.8000

Starters Returning/Lost: 1/4 Players Returning/Lost: 8/7



"He's running it down your throat," Robert Morris head coach Andrew Toole said of the pressure Wheeler puts on defenses. "The way that he pushes the ball down the floor just encourages all those other guys to run so hard because he's so unselfish and he's able to get them shots early in the offense. ... He has such a good understanding of the pace, so as soon as there isn't anything there, he's able to organize and get into whatever action they're trying to execute. There were times in the game that even after a made basket where our guys were sprinting back as fast as they can just trying to keep up. It just adds an incredible amount of pressure to your transition defense. There's not many guys that can do what he does."

Wheeler led the SEC in assists per game and assist-to-turnover ratio last season at Georgia. His 193 assists in 2020-21 broke Georgia's previous single-season assists record by 24 dimes despite a shortened season. In the Feb. 15 game at Tennessee, he reached both the 500 mark in career assists and 100 mark in career steals.

Wheeler's current rate of 7.07 assists per game is a shade ahead of Tyler Ulis' 7.03 average when he set the UK single-season assists record in 2015-16 with 246 dimes. He entered the season ranked sixth among all returners nationally in career assists per game.

With 198 assists in 2021-22, Wheeler ranks fourth in UK single-season history, despite missing four games this season with injuries.

It might surprise some to learn that the guy most responsible for setting up his teammates to score also is one of five Wildcats who have scored at least 25 points in a game this season. That would be a sensational 26-point performance vs. North Carolina in the CBS Sports Classic.

Just a week removed from going 0 for 5 at Notre Dame, a game in which the Fighting Irish backed off Wheeler and dared him to shoot, Wheeler bounced back with a 12-for-15 shooting night vs. the Tar Heels. Even when UNC tried to back off, Wheeler continued to drive the ball, probe the defense and eventually get to the rim. His 26 points were one off a career high.

Adding eight assists and a season-high four steals, Wheeler -- according to BigBlueHistory. net -- became the first player in school history post at least 26 points, at least eight assists and at least four steals in the same game.

#### **Ware Earns SEC Community Service Team Honors**

Sophomore Lance Ware was named to the Southeastern Conference's Men's Basketball Community Service Team. Ware is UK's representative on the 14-man team that honors players' exemplary service to their communities.

Known for his tenacity on the court, Ware's passion has been equally as evident away from basketball as he's emerged as one of the most engaging and compassionate student-athletes on campus. During his two years at UK, Ware has spent more than 100 hours working with children at basketball camps or volunteering for community engagement projects across the state of Kentucky.

This past summer, Ware visited with hospital staff in Covington, Kentucky, which served as the region's primary COVID-19 hospital, to thank the staff for its work during the pandemic and also visited Pillar in Crestwood, Kentucky, to share in a field day with adults living with

developmental disabilities.

Throughout this season, Ware has also participated in food packaging and delivery for God's Pantry and multiple holiday outreach projects through the Salvation Army, as well as helping with UK Athletics' tornado relief telethon with the Red Cross that raised more than \$5 million for those in need in the western part of Kentucky.

Ware's popularity as the emcee of summer basketball camps has also carried over into his work during the season as he's visited with military families at Fort Knox and visited with elementary students in Fayette County Schools.

Last season, with more strict health and safety protocols in place, Ware participated in multiple Zoom sessions to inspire local elementary students and holiday outreach projects through the Salvation Army. He and his teammates also participated in a virtual "Read Across America Day" session.

#### **Mintz Tabbed Academic All-District**

Graduate student guard Davion Mintz was named to the College Sports Information Directors of America Academic All-District Team and is eligible to earn Academic All-America honors.

Mintz's honor is the first of his career and the first for a UK player since Alex Poythress was tabbed a Second-Team Academic All-American in 2016.

Prior to enrolling at Kentucky as a graduate student, Mintz earned a degree from Creighton University in marketing. He is now pursuing a master's degree in kinesiology and health promotion with an emphasis in sport leadership and will graduate in May. Mintz owns a 3.50 grade-point average as a graduate student.

He was named to the first-year Southeastern Conference Academic Honor Roll a season ago and has also earned Big East Academic honors during his collegiate career.

#### The Cats are Winning Any Way They Can

Through games on March 11, there were only seven teams in the country that ranked in the top 30 in efficiency in both offensive and defensive rating per KenPom.com. The Wildcats, with the second-ranked offense and 27th-best defense, join Gonzaga, Arizona, Baylor, Auburn, Houston, Kansas, Illinois and UCLA with that distinction.

UK has won in a variety of ways this season: double-digit wins, an overtime win, wins dominated by offensive brilliance, and ones in which defense has made the most impact.

This season the Wildcats have set a number of records both offensive and defensively:

- The Wildcats defeated LSU at home despite only dishing out three assists. It was the fewest assists in a game in the Calipari era and the fewest for any UK team since 1976
- Kentucky came from double-digit points down for wins at Texas A&M (-13), at home vs. Alabama (-13) and at home vs. LSU (-11)
- The Wildcats won at home over Alabama despite the Crimson Tide making 14 3-point shots. The Tide attempted 40 3-point shots, a Rupp Arena-record

	Т													Op	pone	nt Ra	nk											
(entucky (RK)	1	2	3	4	5	6	7	8	9	10	11	12	13	14	15	16	17	18	19	20	21	22	23	24	25	RV	NR	TOTA
	-	0-1	0-1	1-0	2-0	2-0	-	2-0	1-0	-	0-1	-	-	-	-	2-0	1-0	1-0	-	1-0	3-0	1-0	-	-	-	6-2	46-3	69-8
	1-0	-	-	0-1	1-0	0-1	-	-	-	-	-	1-0	1-0	-	1-0	-	1-0	-	0-1	-	-	-	-	-	-	4-0	24-0	34-3
	-	-	-	1-0	-	-	-	-	0-1	-	-	1-0	-	-	-	-	-	-	-	0-1	-	-	-	-	-	1-0	17-0	20-2
	-	0-1	-	-	-	-	0-1	0-1	-	-	-	-	-	1-0	-	0-1	-	-	-	-	-	-	-	-	2-0	2-0	9-2	14-6
	1-0	-	-	-	-	0-1	-	-	-	1-0	-	-	-	-	-	-	-	-	0-1	-	-	-	-	1-0	-	2-0	13-0	18-2
	-	-	-	-	0-1	-	1-0	1-0	-	0-1	-	-	-	-	-	-	-	0-1	1-0	-	-	-	-	-	-	2-0	9-2	14-5
	-	-	-	0-1	-	-	-	-	-	-	1-0	-	-	0-1	-	-	-	-	1-0	-	-	-	-	-	-	-	7-1	9-3
	-	-	-	-	-	-	-	-	1-0	-	-	-	1-0	-	1-0	-	-	-	-	-	-	1-0	-	0-1	-	2-3	13-0	19-4
	-	-	-	-	-	-	-	-	-	-	-	-	-	-	-	-	-	-	-	-	-	-	-	-	-	-	9-2	9-2
)	-	-	-	-	-	-	-	-	0-1	-	-	-	-	0-1	-	-	-	-	-	-	-	-	-	-	-	3-4	15-3	18-9
L	1-0	-	-	-	-	-	1-0	-	0-1	-	-	-	1-0	-	-	-	-	0-1	-	-	-	2-0	-	-	-	-	6-1	11-3
!	-	0-1	-	-	1-0	-	-	-	-	-	-	-	-	1-0	-	1-0	-	-	-	-	-	-	-	-	-	2-0	5-1	10-2
3	-	-	-	-	-	-	-	-	-	-	-	-	-	-	-	-	0-1	-	-	-	-	-	-	-	-	1-0	8-2	9-3
1	-	-	0-1	-	-	-	-	-	-	-	-	-	-	-	-	-	-	-	-	-	-	-	-	-	-	1-1	9-1	10-3
5	-	-	-	-	-	-	-	-	-	-	-	1-0	-	-	-	-	-	1-0	-	-	-	-	-	-	-	1-0	6-0	9-0
5	-	-	-	-	-	-	-	-	-	-	-	-	-	-	-	-	1-0	-	-	-	0-1	-	-	-	-	2-0	5-1	8-2
7	-	-	-	-	-	-	-	-	-	-	-	-	-	-	-	-	-	-	-	-	-	-	1-1	-	-	-	4-2	5-3
3	-	-	-	-	-	-	-	-	-	-	-	-	-	-	-	-	-	-	-	-	-	1-0	0-1	-	-	3-2	9-1	13-4
9	-	-	1-0	1-0	-	-	-	-	1-0	-	-	-	-	-	-	-	-	-	-	-	-	-	-	-	-	-	2-0	5-0
ס	-	-	-	0-1	-	-	0-1	-	-	-	-	-	-	-	-	-	-	-	-	-	1-0	-	-	-	-	-	4-2	5-4
1	-	-	-	-	-	-	-	-	-	-	-	-	-	-	-	-	-	-	-	-	-	-	-	-	-	2-0	2-1	4-1
2	-	-	-	-	-	-	-	-	-	-	-	-	1-0	-	-	-	-	-	-	-	-	-	-	-	-	1-0	5-1	7-1
3	-	-	-	-	-	-	-	-	-	-	-	-	-	-	-	-	-	-	-	-	-	-	-	-	-	0-1	3-0	3-1
ļ	-	-	-	-	-	-	-	-	-	-	-	-	-	-	0-1	-	-	-	-	-	-	-	-	-	-	-	0-1	0-2
;	0-1	-	-	-	-	-	0-1	-	-	-	-	-	-	-	-	-	-	-	-	-	-	-	-	-	-	-	1-1	1-3
/	0-1	1-0	-	-	1-0	-	2-0	-	-	0-1	-	1-0	1-0	-	-	-	-	0-1	-	-	-	-	-	-	-			
R	-	-	-	0-1	-	-	-	-	0-1	-	1-1	-	-	-	-	1-0	-	0-1	1-0	-	-	0-1	-	-	-			
																											Total	324-7
OTAL	3-2	1-3	1-2	3-4	5-1	2-2	4-3	3-1	3-4	1-2	2-2	4-0	5-0	2-2	2-1	4-1	3-1	2-4	3-2	1-1	4-1	5-1	1-2	1-1	1-0		Total	67-43



#### Points Per Possession

I OIIICS I CI	. 0336.	21011
Game	Off. PPP	Def. PPP
vs. Duke	0.97	1.08
ROBERT MORRIS	1.39	0.83
MOUNT ST. MARY'S	1.21	0.83
OHIO	1.20	0.92
ALBANY	1.18	0.84
NORTH FLORIDA	1.09	0.66
CENTRAL MICHIGAN	1.25	0.84
SOUTHERN	1.13	0.96
at Notre Dame	1.00	1.06
vs. North Carolina	1.36	0.96
WESTERN KENTUCKY	1.27	0.80
MISSOURI*	1.09	0.74
HIGH POINT	1.28	0.67
at LSU*	0.85	0.92
GEORGIA*	1.28	1.07
at Vanderbilt*	1.22	1.03
TENNESSEE*	1.47	1.08
at Texas A&M*	0.90	0.82
at Auburn*	1.13	1.27
MISSISSIPPI STATE*	1.04	0.94
at Kansas	1.19	0.93
VANDERBILT*	1.03	0.93
at Alabama*	0.89	0.74
at South Carolina*	1.12	0.99
FLORIDA*	1.32	0.97
at Tennessee*	0.93	1.12
ALABAMA*	1.41	1.27
LSU*	1.11	1.03
at Arkansas*	1.06	1.09
OLE MISS*	1.32	1.14
at Florida*	1.11	0.98
vs. Vanderbilt	1.13	1.04
vs. Tennessee		

#### **Overall**

UK offensive high - 1.47 vs. TENNESSEE
UK offensive low - 0.85 at LSU
Kentucky SEC offensive high - 1.47 vs. TENNESSEE
Kentucky SEC offensive low - 0.85 at LSU
UK nonconference offensive high - 1.39 vs. RMU
UK nonconference offensive low - 0.85 at LSU
UK postseason offensive high - 1.13 vs. Vanderbilt
UK postseason offensive low - 1.13 vs. Vanderbilt

Opponent offensive high - 1.27, 2x, last Alabama
Opponent offensive low - 0.66, NORTH FLORIDA
Opponent SEC offensive high - 1.27, 2x, last Alabama
Opponent SEC offensive low - 0.74, 2x, last at Bama
Opponent nonconference off. high - 1.08, Duke
Opponent nonconference off. low - 0.66, NORTH

Opponent postseason high - 1.04, vs. Vanderbilt Opponent postseason low - 1.04, vs. Vanderbilt

- The nation's leader in rebound margin, UK won three straight games (Vanderbilt, at Alabama, at South Carolina) despite being outrebounded in each contest
- UK has limited four teams this season to 10% or lower from 3-point range (at Alabama, at Texas A&M, North Carolina, Duke)
- Alabama's 10% shooting percentage from 3-point range was the lowest by a Power 5 team since at least 2010-11 with at least 30 attempts
- Kentucky limited Alabama on Feb. 5 to the Crimson Tide's season lows with 55 points, 28.1 percent field-goal percentage and 10 percent on 3-point percentage.
- Kentucky is the first team ever to defeat both North Carolina and Kansas by at least 18 points in the same season, with both wins being away from Rupp Arena
- UK's 18-point margin of victory at Kansas on Jan. 29 was the largest in school history against a top-five opponent in a true road game
- UK earned an overtime win over Mississippi State on Jan. 25.
   It marked the fourth straight win in an overtime game for the Wildcats. UK improved to 63-49 in such games
- On Jan. 19, Texas A&M shot 4.5% from 3-point range (1 of 22) which marked UK's best 3-point field-goal percentage defense ever in a game in which the opponent attempted at least 20 3-pointers
- Kentucky's 107 points against Tennessee on Jan. 15 were the most for UK against an AP Top 25 ranked team since scoring 107 against Vanderbilt on Jan. 4, 1994
- It was the most points Tennessee had yielded in 15 years
- Kentucky made 38 of 56 from the floor, 67.9% against the Volunteers. That marked the highest field-goal percentage in any game at UK under John Calipari
- UK became the first team to post a 60-60-90 shooting line in an SEC conference game over the last 25 seasons against Tennessee
- The Wildcats became only the second team in the nation this season to shoot at least 65% and 60% from 3 vs. a Division I opponent when it turned the trick vs. Tennessee. It had only happened six times in SEC play since 1996-97 and only five times vs. a ranked foe since 1996-97
- The Wildcats have scored 90 or more in seven games this season, the most since having 14 such games in 2017-18
- Kentucky held High Point to just 48 points on Dec. 31. It was the fewest points UK has allowed since holding Morehead State to 45 points on Nov. 25, 2020
- With 95 points against Western Kentucky and 98 against North Carolina, Kentucky scored 95 points in consecutive games for the first time since Dec. 29, 2016, and Jan. 3 and 7, 2017, when the Wildcats scored at least 95 against Ole Miss, Texas A&M and Arkansas, respectively
- Kentucky dominated the boards 53-17 for a plus-36 margin against Ohio on Nov. 19. It marked the largest rebounding margin of the Calipari era, surpassing a plus-31 margin vs. NJIT on Nov. 14. 2015
- It marked the largest rebounding margin since the Wildcats outrebounded Vanderbilt by 39 (57-18) on Jan. 3, 1998
- Kentucky reached the 100-point mark with 100 points in a win over Robert Morris on Nov. 12. It was the first time UK had hit the century mark since scoring 107 vs. UIC on Nov. 26. 2017

#### Injury Bug a Story with the Cats

The Wildcats have battled injuries and illnesses all season. This does not include CJ Fredrick who is expected to miss the entire season with a hamstring injury.

Kentucky has played 15 games at full strength this season.

Keion Brooks Jr.: Missed the North Florida game with an illness Davion Mintz: Missed the Albany, North Florida and Central Michigan games with an illness

**Jacob Toppin**: Missed the Robert Morris, Mount St. Mary's, Ohio and Albany games with a shoulder injury; played six minutes at South Carolina, left game because of sprained ankle, then missed the Florida game

**TyTy Washington Jr.**: Played nine minutes at Auburn, missed the Mississippi State game with an ankle injury; played 26 minutes

vs. Florida before leaving with a lower-leg injury; played 12 minutes at Tennessee before leaving with an injury and missed the Alabama and LSU home games

Lance Ware: Missed the Mount St. Mary's, Ohio and Albany games with an ankle injury

Sahvir Wheeler: Played four minutes at LSU, missed the Georgia and at Vanderbilt games with a neck injury; was injured late in the game at Tennessee with an upper extremity injury and missed the Alabama and LSU home games

#### **Next Man Up**

Kentucky coach John Calipari has always insisted on the "next man up" attitude for his teams. The depth of his rosters has enabled him to go to the hot hand, or exploit matchups with specific advantages a certain player may have.

That has been a key to success for the 2021-22 edition of the Kentucky Wildcats this season. The normal starting five of Sahvir Wheeler, TyTy Washington Jr., Kellan Grady, Keion Brooks Jr. and Oscar Tshiebwe are all averaging at least 10 points per game and playing at least 24 minutes per game. They've been on the floor together for 244 minutes.

That core group is one of the best starting fives in the country. But what makes Kentucky a top-five team in the eyes of the poll voters and a top-five team in terms of overall efficiency (KenPom. com) is the impact its bench can have on a game.

Here are some key performances that led to victories from the following players:

**Dontaie Allen:** With Washington injured and Wheeler in foul trouble early in the game, he scored five points, three rebounds and a block in the win over Mississippi State

**Daimion Collins:** Utilized to take advantage of a collapsing defense, he recorded 10 points and six rebounds in nine minutes at Alabama

**Bryce Hopkins:** With Kentucky playing short-handed in the home game vs. LSU, he scored nine points in an 11-0 spurt in the second half that overtook the Tigers for good; finished the game with a season-high 13 points

Lance Ware: Had four points and four rebounds in 10 effective minutes at Kansas and the UK offense is able to run more dribble-drive motion with him away from the basket; four points and season-high seven rebounds in 14 minutes vs. Florida (home)

#### The Winner is ... Kentucky!

Kentucky has earned nine Southeastern Conference weekly awards this season. Oscar Tshiebwe has captured SEC Player of the Week twice, while Sahvir Wheeler and Keion Brooks Jr. have each won SEC Player of the Week once and TyTy Washington Jr. has claimed five SEC Freshman of the Week honors.

Kentucky has dominated the weekly SEC awards with John Calipari at the helm. UK has won more weekly SEC honors (119) than any other school during the Calipari era, including 90 SEC Freshman of the Week awards and 29 SEC Player of the Week honors.

#### Big-Game Cal, Cats

John Calipari's teams aren't just good against the best teams in the country, they're great. Not only does Kentucky own a 67-43 record (60.9%) vs. Associated Press Top 25 teams under John Calipari, UK is 7-4 when both teams are ranked in the AP top five.

All-time, Calipari is 13-8 when both teams are ranked in the AP top five. When both teams are ranked in the AP Top 25, Calipari's all-time record is 89-63, including a 58-35 mark at Kentucky. When both are ranked in the top 10 he has a 27-20 record, including 16-13 at UK.

By defeating top-ranked Michigan State to start the 2019-20 season, UK knocked off the No. 1 team in consecutive seasons for the first time in school history. Kentucky downed Tennessee on Feb. 19, 2019. With the win over MSU to begin 2019-20, the Wildcats have nine victories over the No. 1 team in 25 tries in program history.

Calipari improved to 6-4 vs. the No. 1 team in his career with the win vs. Michigan State, including 3-2 at Kentucky. According to ESPN, Calipari is the only coach with a winning (.600) percentage against No. 1 ranked teams with a minimum of 10 games faced against the No. 1.



#### **Jacob Toppin Emerging in Year Three**

Watch Jacob Toppin in warmups and one is blown away by the sheer athletic ability the 6-foot-9 forward possesses. A late-bloomer to the game, he was not recruited heavily out of high school and signed with Rhode Island before transferring to UK following one season with the Rams.

Toppin averaged 5.2 points and 3.5 rebounds in 24 games a season ago in his first year with the Wildcats. He showed flashes of the player he can become -- including a 16-point performance at Vanderbilt.

As a junior, Toppin has been plagued by a few nagging injuries that have prevented a "breakthrough" season -- but over the last month, Toppin has never played better.

He had three consecutive double-figure scoring games, at South Carolina and Tennessee plus the home game vs. Alabama, the first time in his career he had consecutive double-figure games. He nabbed at least six rebounds four times in a six-game stretch. On Friday in the SEC Tournament quarterfinals, Toppin scored 10 points, had two rebounds and added a trio of blocks -- including a leaping swat off the backboard in the first half that changed the momentum in Kentucky's favor.

Toppin's versatility makes him dangerous. He has the ability to guard all five positions and can play inside or on the perimeter.

#### **Brooks Enjoying Best Stretch of Career**

Entering the season, Keion Brooks Jr. was looked to as the leader of the team. He was the only player within the program who had suited up for key minutes in each of the last two seasons.

However, Brooks had yet to have a traditional season in a Kentucky uniform. Following a breakthrough performance his freshman season as the Wildcats overcame an 18-point second-half deficit on the road at Florida with Brooks scoring 10 points, the team never took the floor again as the entire postseason was canceled by the COVID-19 pandemic. Last season, the team played in empty arenas and Brooks missed the first half of the season as he overcame an injury to his leg.

As a junior, Brooks has started all 30 games in which he has played and produced the best statistical numbers of his career. He's averaging 10.6 points per game, 4.4 rebounds and shooting at a 49.1% rate.

He was tabbed the Southeastern Conference's Player of the Week after leading the Wildcats in scoring at 19.5 points per game in a pair of victories on Jan. 25 and 29.

Brooks was sensational for Kentucky in a career performance on the road at No. 5 Kansas. The Fort Wayne, Indiana, native scored a career-high 27 points and added eight rebounds as UK won 80-62 over the Jayhawks to help the SEC secure a 6-4 win in the Big 12/SEC Challenge.

Brooks scored 15 straight points for UK at one point in the second half as the Wildcats staved off a Kansas rally that got within 14 points, but no closer, in the second half. He made 9 of 10 at the free-throw line, both career highs.

He scored the most points for UK against a top-five Associated Press opponent since Tyrese Maxey had 27 points against No. 3 Louisville on Dec. 28, 2019, in a 78-70 home victory. It was also the most points on the road for a Wildcat against a top-five team since Derrick Miller had 32 on Dec. 9, 1989, at No. 2 Kansas in a 150-95 loss. Finally, the 27 points were the most on the road in a UK victory against a top-five team since Fred Cowan had 27 on Feb. 14, 1980, at No. 5 LSU. Kentucky won 76-74 in overtime.

Brooks and the Wildcats put together one of the most impressive performances of the season in their victory over Kansas. It marked UK's first win over a top-five AP ranked squad since defeating No. 1 Michigan State, 69-62, on Nov. 5, 2019. The last win over a top-five team in a true road game came on Dec. 27, 2014, when the Wildcats won at No. 4 Louisville, 58-50.

Kentucky's 18-point victory marked the largest margin of victory in program history on the road against a top-five team and it was just the 16th loss in Allen Fieldhouse for the Jayhawks in 302 games under Bill Self.

#### Grady is Mr. 2,000; Has Become UK's "Steady Eddie"

Kellan Grady entered his final season of college basketball having already achieved a lot. He was a 2,000-point scorer and a four-time All-Atlantic 10 recipient and averaged at least 17.0 points per game in every season while at Davidson.

He elected to use his final season of eligibility to challenge himself against the best of the best every day in practice at Kentucky. That challenge was evident early in preseason when

Grady was missing open shots and attributed it to the new speed and pace at which his new team was asking him to play.

"It took a couple of weeks to just settle in and be more efficient as a shot maker and as a decision maker," Grady said in the preseason. "In hindsight, I'm glad I went through two or three weeks of growing pains and having to overcome some adversity and just settling and trusting the process."

Throughout the opening month of the season, Grady was still finding his way. He had just two double-figure scoring efforts in the team's first nine games, including going scoreless against Ohio.

But, after the team's 2-for-19 outing from 3-point range in a loss at Notre Dame, Grady and John Calipari spent a little time together with the head coach demanding more from his most seasoned veteran.

"He and I went to the gym and I worked with him. I took him out at North Carolina," Calipari said. "He passed up on two shots, you're out."

Grady received the message loud and clear.

Calipari has begun calling Grady "Steady Eddie" and the reliability of performance on both ends of the court has him leading the team in minutes per game (32.9).

"I realized quickly in the first half against (North) Carolina that if I'm open, regardless of whether it's 26 on the shot clock or six on the shot clock, I'm supposed to shoot it," Grady said following UK's win over Western Kentucky. "So that was really all I needed to hear. I guess I kind of should have known that already, but it's great to have a coach that believes in you and wants you to shoot."

The coach's confidence was reinforced in Kentucky's overtime win vs. Mississippi State. Despite a difficult shooting night in regulation, Grady scored UK's first eight points of OT, highlighted by a pair of 3-pointers that broke open the game.

"I told him after he missed four wide-open shots, 'You'd better keep shooting it,' because he passed one up," Calipari said. "I've got a lot of confidence in him. He has shown that he can miss some shots and come back and make shots."

For the season, Grady leads the Southeastern Conference and ranks seventh nationally with a 43.7% 3-point clip.

With a season-high-tying 23 points against Western Kentucky, Grady reached 100 career games scoring in double figures. Grady now ranks No. 115 among collegiate scorers of all-time with 2,379 career points.

Grady's current rate of 43.7% from long range would rank eighth in UK single-season history. Travis Ford has the record with 52.9% (101 of 191) in 1992-93. His 87 made 3-pointers on the season ranks eighth in single-season history at UK.

#### "Super Sixth Man" Mintz

Kentucky's wins last season often featured late-game heroics from Davion Mintz and the clutch gene has been on display this season in wins at Texas A&M and at home vs. Vanderbilt.

On Feb. 2, Mintz tied his career high with 21 points against Vanderbilt, including five of the most important of the game.

After a 16-point first-half lead had melted to a precarious 44-43 advantage in the second half, Mintz stepped up with a crucial 3-pointer, beginning an 8-0 run that blunted the visitors' momentum. Mintz bookended the run with two free throws to make the count 52-43 and the Wildcats went on to victory.

Going into the Vanderbilt contest on Feb. 2, Mintz had been in a slump that saw him total just nine points over three games, making only 4 of 19 shots. Following the VU game, he said his 21-point night was fueled by an encounter with a young fan.

"It was right after the Kansas game," Mintz explained. "I was walking out of the locker room and there was this little girl, she was probably a young teenager and she's crying her eyes out as she's walking up to me. She was like, 'I'm so excited to meet you. This is my first time and you're my favorite player. I've been waiting a year.' And I had zero points.

Mintz also helped shepherd Kentucky to a key road win in a hostile environment at Texas

A&M on January 19

Playing before the largest crowd in Reed Arena history, despite a season-high 17 turnovers and season-low 36.2 shooting percentage, the Wildcats gutted out a 64-58 win with Mintz leading the way down the stretch.

With UK trailing 48-45 and less than 10 minutes to go, the fifth-year senior warmed to the task. Mintz made two free throws to bring UK closer, and a couple of minutes later, swished a

Lineup Comparison												
Most Frequent Lineups	Total Minutes	Points For	Points Against	+/-	+/- Per 40 Min.							
Wheeler, Washington, Brooks, Grady, Tshiebwe	258:26	571	425	+146	+22.60							
Wheeler, Brooks, Grady, Tshiebwe, Mintz	99:34	193	153	+40	+16.07							
Washington, Brooks, Grady, Tshiebwe, Mintz	91:39	194	162	+32	+13.97							
Wheeler, Washington, Grady, Tshiebwe, Toppin	82:04	174	142	+32	+15.60							
Wheeler, Grady, Tshiebwe, Toppin, Mintz	59:04	103	90	+13	+8.80							
Washington, Grady, Tshiebwe, Toppin, Mintz	58:32	136	90	+46	+31.44							
Brooks, Grady, Tshiebwe, Toppin, Mintz	57:47	115	115	+0	+0.00							
Wheeler, Washington, Brooks, Tshiebwe, Mintz	37:33	77	52	+25	+26.63							
Wheeler, Washington, Tshibwe, Toppin, Mintz	25:01	57	36	+21	+33.58							
Wheeler, Washington, Grady, Tshiebwe, Collins	23:38	55	37	+18	+30.47							



3-pointer to shove the Wildcats ahead 54-52. After A&M knotted the count, Mintz drove the lane and made a nifty feed for a Jacob Toppin dunk, giving the Wildcats a lead they would not relinquish.

Mintz kept the home team at bay with three defensive rebounds in the waning minutes. With 10 seconds remaining, and UK clinging to a three-point lead, he went to the free throw line. Facing an ocean of white-shirt-clad fans and immersed in a sea of sound, he calmly rattled in the front end of a 1-and-1 to seal the verdict.

"Big rebounds, big rebounds, and that's why I put him back in the game," Coach John Calipari said of Mintz after the game. "I put him back in because I knew he'd do that. But that 3 in the corner out of the timeout, that was big. That kinda put everything on their heels. And I think it had our guys convinced 'oh we can win this.' I'm proud of him and how he's playing, he's doing all the little things."

A year ago in his first season at UK, Mintz made multiple clutch 3s late in games, including a go-ahead 3 with 34 seconds left in a win vs. Auburn and the game-winning 3 with 47 seconds left in a home win vs. Vanderbilt.

As the first player in the John Calipari era at Kentucky to return to school after leading the team in scoring the year before, it was natural for some to heap big expectations on the back of Davion Mintz this season.

With an influx of talent and depth, Mintz was faced with a new role in 2021-22 off the bench. When he missed three games at the end of November with an illness and then struggled to make shots after, it would have been easy for Mintz to lose his confidence.

But not this five-year veteran.

Mintz remained steady in his approach, and it has really paid off during a hot stretch in January. Mintz averaged 12.3 during a six-game stretch from December 31 to January 19.

"It had to pay off," Mintz said recently of coming out of an early season funk. "I have been working my tail off every day, every night, getting extra shots. Just working tirelessly. It can't rain forever. The sun has to come out eventually."

Mintz's January spurt was highlighted by a then-season-high 19 points vs. Georgia, thanks to a season-best five 3-pointers. The game before, at LSU, Mintz scored 16 points to reach the 1,000-point barrier for his career.

Now up to 8.8 points per game with 43 3-pointers this season, the veteran's consistent approach clearly paid dividends.

#### **Washington Among All-Time Great UK Freshmen**

With all the star-studded freshmen who have walked through the doors at Kentucky under John Calipari's direction, TyTy Washington Jr. is having one of the best seasons of all of them.

Washington is averaging 12.6 points, 4.0 assists and 3.4 rebounds per game, while shooting 46.3% from the field and 36.2% from 3-point range. The number of freshmen in the country averaging at least 12.0 points, at least 4.0 assists and at least 3.0 rebounds while shooting at 46% or better and 36% or better from the 3: just one, Washington. The total nationally regardless of class: nine.

Even in that rare company and even after entering college as a consensus five-star prospect, Washington had slipped under the radar nationally for much of the season until recently. His quiet efficiency has earned a nickname with his head coach.

"He's like the silent assassin," John Calipari said. "Quietly, he tiptoes in and gets 15 points and nine assists."

Playing for a nationally ranked team, one can go unnoticed for only so long. The national attention is beginning to occur as Washington was named a finalist for the Jerry West Award that goes to the nation's best shooting guard. Washington was one of 10 finalists for the honor, the only SEC player and the only first-year player among the finalists.

Coaches around the league certainly appreciate his value, voting Washington second-team All-SEC and also to the SEC All-Freshman Team.

Washington has a savviness to his game that is veteran-like. He can score with the best of them and has five 20-point games. He has posted double-doubles this season in both points and rebounds and points and assists, first Wildcat to do so since Ashton Hagans in the 2019-20 season.

When called upon to take the lead role as point guard, he goes and breaks a school record held by UK's first-ever No. 1 overall pick in the NBA Draft.

With starting point guard Sahvir Wheeler out vs. Georgia with a neck injury, Washington made his first start at point guard and put on a show. He scored 17 points and broke John Wall's single-game school record with 17 assists. Wall had 16 against Hartford on Dec. 29, 2009.

"I mean, John Wall, I watched him play, I watched a bunch of his highlights at Kentucky, I watched him in the NBA a lot," Washington said. "For me to go out there and break the record is exciting because a lot of other great point guards came here as well. I could be the one who said, 'You know, I went to Kentucky, I set the record.'

The next game, again without Wheeler, Washington posted 15 points and four assists in a dominating win at Vanderbilt.

Washington ranks first in the Southeastern Conference and 26th nationally with a 2.53

assist-to-turnover ratio, through games on March 6. He also is eighth in the league and 120th overall with 4.1 assists per game.

Washington has been able to provide a little bit of everything to the Wildcats this season. He has hit multiple 3-pointers in nine games and dished out at least three assists in 20 games.

"He is a play-making guard," Calipari said after the Georgia game. "Whether he is bringing it up or whether he is away from the ball, he is still a play-making guard who can shoot."

Washington's game has been recognized inside the league as he has reeled in five SEC Freshman of the Week honors. He is the first player in the SEC to win or share the honor in four straight weeks since former UK player Devin Booker won the freshman weekly award four straight times in the 2014-15 season. Coincidentally, that is also the last time a player in the league won SEC Freshman of the Week five times in one season, which Washington has now tied.

The Wildcats have been at their best when Washington is playing well. In the 23 wins in which he has played, he is averaging 14.3 points, 3.9 rebounds and 4.2 assists per game. Washington is shooting 49.4% from the field and 38.3% from behind the arc in victories. He has scored in double figures in 18 of those games.

In the six losses, Washington's averages dip down to 6.3 points and 1.5 rebounds per game, giving credence to the notion that as Washington goes, so does Kentucky.

The loss at Auburn proved the most significant for the Wildcats when they are without Washington. UK's dynamic freshman left the game having only played nine minutes with a left ankle injury. Kentucky was leading the game 25-16 and had led by as many as 10 in the opening half before Washington's departure. Auburn rallied to win, 80-71.

"TyTy is a playmaker for us, another scorer. He's our second-leading scorer. So in a big game like this, you take away 14 points per game, it's as simple as that," Fifth-year guard Kellan Grady said. "We've got other guys who are able to step up, but he made some nice plays in just those nine minutes that he was in there, and I think that could've helped us. But even with he mentioning that, that's not an excuse."

#### **Always Efficient**

According to Ken Pomeroy's calculations on kenpom.com, Kentucky teams under John Calipari have consistently ranked among the most efficient teams in the country per possession.

Season	Offense (Rank)	Defense (Rank)	Overall
2021-22	120.8 (4)	93.7 (27)	2nd
2020-21	108.0 (84)	93.1 (35)	49th
2019-20	112.7 (24)	95.1 (52)	29th
2018-19	117.6 (14)	90.1 (8)	8th
2017-18	115.8 (24)	95.4 (22)	17th
2016-17	119.1 (12)	91.4 (7)	4th
2015-16	120.4 (5)	98.0 (53)	6th
2014-15	119.3 (5)	86.5 (2)	1st
2013-14	117.6 (10)	96.9 (41)	11th
2012-13	108.8 (42)	99.1 (129)	42nd
2011-12	122.9 (2)	88.2 (9)	1st
2010-11	118.1 (7)	90.4 (15)	6th
2009-10	116.1 (15)	86.2 (6)	3rd

through games on March 11

#### S-E-C! S-E-C! S-E-C!

Kentucky is the Southeastern Conference's gold standard. Since the SEC's inception in 1932-33, the Wildcats are the most dominant team in the league, recording a 1,034-297 mark (77.7%) in regular-season conference play. Only Alabama has won more than 800 regular-season SEC games and no other team owns a better winning percentage.

- UK has averaged 11.6 wins and only 3.3 losses per season in 89 seasons in the SEC (including the current season)
- Kentucky has won 49 SEC regular-season titles and 31 SEC Tournament championships
- The Wildcats have won 16 of the last 29 SEC Tournaments (the 2020 one was not played because of the COVID-19 pandemic)
- UK has captured at least a share of six of the last 13 SEC regular-season championships under John Calinari
- Kentucky has played in the championship game of the SEC Tournament in eight of Calipari's 11 tourneys, winning six times (2020 tournament not played because of Covid)
- UK won its 1,000th game in SEC regular-season action vs. Alabama on Jan. 11, 2020.
   Kansas has won 1,000 conference games when combining its records in the Big 6, Big 7,
   Big 8 and Big 12, but no other team in the country had won 1,000 or more regular-season league games in one conference alone
- Six teams made the 2021 NCAA Tournament field with Arkansas reaching the Elite Eight and Alabama making the Sweet Sixteen

	Wins vs. Losses in 2021-22												
Result	FG%	Opp. FG%	3-Pt. FG%	Opp 3-Pt. FG%	FT%	RPG	APG	TOPG	BPG	SPG	PPG	Opp PPG	
Wins	.507	.396	.371	.295	.736	41.1	17.3	11.7	4.2	7.0	83.1	64.2	
Losses	.412	.480	.298	.333	.696	36.0	12.3	11.3	3.8	6.3	66.7	73.5	



- The SEC has had 21 NCAA Tournament selections over the last three tournaments, tied for the second most. Only the Atlantic Coast Conference (23) has had more
- The SEC went 7-6 in NCAA Tournament games in 2021. SEC teams are 73-43 (62.9%) in the NCAA tourney since 2012
- The league has advanced at least one team to the Elite Eight in nine of the last 11 tournaments and nine different SEC teams have advanced to the Sweet Sixteen in the last four NCAA Tournaments
- The SEC has held its own in the annual Big 12/SEC Challenge. The SEC leads 31-28 over the last six seasons in the yearly January showdown and won outright in 2021 and '22
- Four SEC teams are in the March 7 Associated Press Top 25, with LSU and Alabama receiving votes.
- Six SEC teams are in the top 30 of the NCAA Net Evaluation Tool and four are in the top 16, in games played through March 10

#### **Milestones Approaching Worth Watching**

Several Wildcats are approaching career milestones:

- Kellan Grady needs 31 more 3-pointers to become UK's single-season leader. Jodie Meeks (117) in 2008-09 holds the record
- Sahvir Wheeler needs 49 assists to become the UK single-season leader. Tyler Ulis (246) in 2015-16 is in first place in the record books
- Wheeler needs to score 75 more points to achieve 1,000 in a career
- Oscar Tshiebwe needs 80 rebounds to become the UK single-season leader. Bill Spivey (567) holds the record
- Tshiebwe needs to score 20 points to reach 1,000 for a career

#### Cleaning the Glass

With the aforementioned Oscar Tshiebwe leading the nation in rebounding, Kentucky is one of the top teams in the country on the boards.

Through games on March 10, Kentucky leads the country in rebounding margin (plus-10.1 per game), 14th in total rebounds per game (40.3) and 12th in offensive boards per game (12.9). For comparison, the best rebounding margin of the John Calipari era was plus-9.4 in 2013-14 and again in 2018-19.

The Wildcats are 23-3 this season when winning the rebounding. UK has been at least plus-10 in 17 of the 26 victories

Against Ohio, Kentucky outrebounded the Bobcats by 36, the top rebounding margin of the Calipari era and the school's best since the Wildcats outrebounded Vanderbilt by 39 (57-18) on Jan. 3, 1998, in a 71-62 win. Perhaps more impressive was the plus-18 advantage vs. a bigger, taller North Carolina team that entered its matchup with Kentucky on Dec. 18 ranked 13th in the country in rebounding margin.

With Tshiebwe's 19.8% offensive rebounding percentage, UK is first in the country in offensive rebounding percentage (37.9%) through games on March 11, according to KenPom. The Wildcats have capitalized with the additional opportunities with 14.0 second-chance points per game.

#### Cats Don't Count on the 3

Kentucky has never been reliant on the 3 under John Calipari. Even with more shooters at their disposal, this season is not an exception.

So far UK is generating 23.6% of its points from beyond the arc, which is ranked 342nd in the country (through games on March 11), and 27.9% of its attempts are from long range.

Kentucky's perimeter shooting is led by Kellan Grady, who has sunk 87 of 199 for a 43.7% clip thus far, the best mark in the Southeastern Conference and seventh nationally through

games on March 10. Davion Mintz and TyTy Washington Jr. have 43 and 34, respectively. As a team, the Wildcats are connecting at a 35.8% rate, tops in the SEC.

UK was expecting to add the nation's top 3-point shooter over the last two seasons (percentage with a minimum of 150 attempts) in lowa transfer CJ Fredrick, but he is likely to miss the 2021-22 season after undergoing surgery to repair a left hamstring injury.

Even without Fredrick, this team has been capable of sinking the 3-point shot and shown signs of being able to make them in a flurry. The Wildcats made 52.2% against Robert Morris with 12 makes; canned 11 of 18, 61.1 percent, in the home game vs. Tennessee; and 64.3 percent -- fifth-highest of the Calipari era -- in the home win vs. Alabama (9 of 14).

If you have followed Calipari's teams over the years, Kentucky has never relied on the 3-point shot. While teams nationally are taking more 3-point shots than ever before, UK has generally bucked the trend and played to the style that's best suited for that particular group.

The highest percentage of 3-point shots taken under Calipari was the 2010-11 Final Four team that lofted 32.4% of its shots from beyond the arc. No surprise, that team consisted of Brandon Knight and Doron Lamb on the perimeter. That team is also Calipari's top 3-point shooting team at Kentucky. The most attempts per game in the Calipari era was the 2016-17 squad that took 19.89 3-point shots per game.

Not relying on the 3 certainly hasn't hurt the Wildcats. UK is 10-3 all-time under Calipari when making one or fewer from long range.

Year	% of Attempts from 3	3-Point FG%
2009-10:	.313	.331 (lowest)
2010-11:	.324 (highest)	.397 (highest)
2011-12:	.265	.378
2012-13:	.293	.346
2013-14:	.276	.332
2014-15:	.271 (lowest)	.349
2015-16:	.310	.366
2016-17:	.316	.353
2017-18:	.258	.357
2018-19:	.296	.354
2019-20	.266	.343
2020-21	.322	.336
2021-22	.280	.358 (highest in six years)

#### Wildcats Achieve Perfect Home Slate

With a victory over Ole Miss in the home finale, Kentucky notched a perfect 18-0 record in Rupp Arena for 2021-22.

It was the 14th perfect home season in the 46-year history of Rupp Arena and the sixth under Coach John Calipari. Calipari's teams were spotless at home in their first three seasons, 2009-10, 2010-11 and 2011-12, plus the 2014-15 and 2015-16 campaigns.

UK now has an all-time Rupp Arena record of 633-77, a winning rate of 89.2%. Under Calipari, the Wildcats are 206-17 (92.4%) in their home lair.

Dating back to last season, UK has won 19 in a row. It's the longest current home winning streak in the Southeastern Conference

	Efficiency Stats											
##	Player	Min	AST%	EFG%	TS%	Usg%	DRB%	ORB%	TRB%			
03	TyTy Washington Jr.	837	23.2	.518	.543	22.5	10.5	2.7	6.8			
11	Allen, Dontaie	120	7.8	.363	.389	23.2	15.6	5.0	10.5			
12	Brooks Jr., Keion	749	7.0	.502	.547	22.4	13.4	7.3	10.5			
14	Canada, Brennan	13	14.4	.750	.750	15.1	0.0	9.1	4.4			
04	Daimion Collins	201	3.2	.577	.637	18.9	20.3	10.6	15.7			
31	Grady, Kellan	1053	6.0	.617	.627	15.3	5.9	1.0	3.5			
23	Hopkins, Bryce	181	6.1	.473	.486	20.8	12.8	11.8	12.3			
10	Mintz, Davion	723	11.1	.491	.529	18.4	6.9	3.0	5.0			
20	Payne, Zan	13	0.0	.333	.515	33.1	17.0	0.0	8.8			
00	Jacob Toppin	485	10.2	.570	.607	15.7	14.1	6.9	10.6			
34	Tshiebwe, Oscar	1015	6.1	.605	.634	23.8	34.7	19.8	27.5			
55	Ware, Lance	159	2.8	.696	.634	14.5	23.6	9.7	16.9			
25	Watkins, Kareem	13	20.1	.000	.000	15.1	17.0	9.1	13.2			
02	Sahvir Wheeler	863	36.2	.476	.511	20.4	6.4	2.3	4.4			

#### Cats Deliver the Knockout Punch

Kentucky is 310-13 (96.0%) in the John Calipari era when leading by at least 10 points at any time in the contest.

Ten of the 13 losses in the Calipari era are to conference opponents.

Perhaps most impressive of all is that 69.6% of games Calipari has coached in at Kentucky have produced 10-point leads at some point during the game for UK. The Wildcats have led by 10 points or more in a whopping 84.9% of Calipari's 365 career wins at Kentucky.

#### Hold Them to 55 Points, 40%

Defense has always been a recipe for success for the Wildcats under John Calipari. The special ingredient: 55 points. Kentucky is a perfect 83-0 under Calipari when holding the opponent to 55 points or fewer, including 4-0 this season.

The Wildcats are 202-9 (95.7%) under Calipari when limiting the opponent to 63 points or less, including 14-0 this season.

Kentucky also fares well when it keeps the competition to 40% or less from the floor. UK is 222-24 (90.2%) vs. opponents under Calipari when its field-goal percentage is 40% or less. Kentucky is 13-0 this season when limiting an opponent to 40% or less.

#### Sharpe Joins the Team; Will Not Play This Season

Shaedon Sharpe, originally a part of the 2022 signing class and the consensus No. 1 player in the 2022 class, has enrolled early at the University of Kentucky and is on campus.

Sharpe arrived the first week of January and is practicing with the team. John Calipari announced on Feb. 7 that Sharpe would not play for the Wildcats this season.

"After talking with Shaedon and his parents, we want to end all of the speculation by again saying that he will not play for us this season," Calipari said. "He is committed to bettering himself and our team in practice this year and being better prepared to lead us next season.

The London, Ontario, native measured in at 6-foot-6, 200 pounds upon arrival on campus. Sharpe averaged 22.6 points, 5.8 rebounds, and 2.7 assists in the 2021 Nike Elite Youth Basketball League this past summer. If the rankings hold and Sharpe remains in the 2022 class, he would be the first consensus No. 1 prospect to sign with Kentucky since Nerlens Noel in 2012.

#### Taking Care of Business

Kentucky's 67-43 record vs. opponents ranked in the Associated Press Top 25 in John Calipari's tenure is impressive, but the Wildcats' ability to beat all-comers can't be overlooked. Under Calipari, UK is 298-56 vs. unranked competition, 84.2%.

#### Kentucky's Schedule Packs a Punch

Kentucky's schedule is always among the toughest in the country and this season has been no different

During the nonconference schedule, UK played the likes of Duke in New York in the Champions Classic, at Notre Dame, a matchup vs. North Carolina in Las Vegas in the CBS Sports Classic and at Kansas in the Big 12/SEC Challenge.

Regular-season league play made the schedule even tougher. UK played its permanent home-and-away opponents of Florida, Tennessee and Vanderbilt twice, plus hosted and visited Alabama and LSU. The Wildcats faced the remaining eight SEC opponents once. The league has earned 21 berths in the last three NCAA Tournaments, tied for the second most in college basketball in that time period.

Seven Kentucky opponents are ranked in the March 7 Associated Press Top 25. Nonconference opponents Kansas (6th), Duke (7th) and North Carolina (25th) are among the ranked teams.

In addition to the Wildcats, the other SEC programs ranking among the top 25 include Auburn (4), Tennessee (9) and Arkansas (15). LSU and Alabama are receiving votes.

Kentucky already has played eight foes who were ranked at the time of the game -- Duke, LSU (away), Tennessee (twice), Auburn, Kansas, Alabama (home) and Arkansas.

#### Best in the Bluegrass

Kentucky is 21-3 against in-state foes with John Calipari at the helm, including an 11-3 mark vs. Louisville.

Two of the victories over the Cardinals were during postseason play. The Wildcats have won all six meetings played inside Rupp Arena, including a 29-point win in 2017-18, the third-largest margin of victory in the history of the series. UofL's three wins are by a combined nine points.

Here is a list of the meetings between the state's two premier programs in the Calipari era:

- Jan. 2, 2010 UK won 71-62 at Rupp Arena
- Dec. 31, 2010 UK won 78-63 at the KFC Yum! Center
- Dec. 31, 2011 UK won 69-62 at Rupp Arena
- March 31, 2012 UK won 69-61 at the Superdome (NCAA Final Four in New Orleans)
- Dec. 29, 2012 Louisville won 80-77 at the KFC Yum! Center
- Dec. 28, 2013 UK won 73-66 at Rupp Arena
- March 28, 2014 UK won 74-69 at Lucas Oil Stadium (NCAA Sweet Sixteen in Indianapolis)
- Dec. 27, 2014 UK won 58-50 at the KFC Yum! Center
- Dec. 26, 2015 UK won 75-73 at Rupp Arena
- Dec. 21, 2016 Louisville won 73-70 at the KFC Yum! Center
- Dec. 29, 2017 UK won 90-61 at Rupp Arena
- Dec. 29, 2018 UK won 71-58 at the KFC Yum! Center
- Dec. 28, 2019 UK won 78-70 (OT) at Rupp Arena
- Dec. 26, 2020 Louisville won 62-59 at KFC Yum! Center

#### One of the Most Experienced Squads in School History

This Kentucky team isn't just experienced by the standards of the usually green John Calipari era, it's historically experienced.

This group, stocked with transfers who played major minutes at other schools, key returners and only three freshmen, started the season with 13,385 total minutes at the NCAA Division I level. That is more than any team in the history of Kentucky basketball entering a season (minutes statistics available through the 1964-65 season).

Other metrics back up the experience. This team also returned 5,203 career points at the NCAA Division I level, the second most in school history. Only the 1995-96 national title team -- hailed as one of the greatest college basketball teams of all-time -- returned more with 5,232 points (that team, like 2021-22, was aided by transfers with Derek Anderson and Mark Pope).

The 2021-22 squad had played in 541 Division I games entering the season, the most by a Kentucky team since the 2002-03 group returned 559 games to its roster.

This team is also rather long in the tooth. Using strictly years, the 2021-22 team averaged 20.7 years in age as of Nov. 1, 2021. The 2019-20 group had an average age of 19.5 years old. The 2021-22 mark is among the top 25 oldest teams in the country. If one factors in a player's down-to-the-day age (in other words, their age number plus days), this team's average age is actually 21.2 years old, as of Nov. 1, 2021.

It should be noted with all the experience boosts that college basketball is collectively older with the NCAA's COVID-19 additional season of eligibility. Davion Mintz and Kellan Grady are using an extra season for Kentucky. And Kentucky's experience does take a hit with the likely season-ending loss of redshirt junior CJ Fredrick (hamstring).

Factoring in the midseason addition of Shaedon Sharpe, UK's roster features a sixth-year graduate, a fifth-year graduate, two redshirt juniors, five juniors, a redshirt sophomore, two sophomores, and four highly touted four- and five-star freshmen. Nine of the 16 players are juniors or above.

#### Clutch Free Throws

Free throws during a two-possession game (six points or less) at any point with 3:00 or less to play or overtime:

Player	FTs	Pct.
Keion Brooks Jr.	4-4	1.000
TyTy Washington	11-12	.917
Oscar Tshiebwe	6-8	.750
Davion Mintz	6-9	.667
Sahvir Wheeler	4-6	.667
Jacob Toppin	5-9	.556
Kentucky	36-48	.750

## UK NBA Honors in 2021-22

**Devin Booker** NBA All-Star

WC Player of the Week (1/17/22) WC Player of the Week (11/29/21)

**Shai Gilgeous-Alexander** 

WC Player of the Week (12/27/21)

Tyrese Maxey

NBA All-Star Weekend Rising Stars Participant

**Karl-Anthony Towns** 

All-Star Weekend 3-Point Champion NBA All-Star WC Player of the Week (3/7/22)

WC Player of the Week (12/20/21)

## All-Time Winningest Schools

_											
SCHOOL	WINS										
1. Kentucky	2,353										
2. Kansas	2,350										
3. North Carolina	2,318										
4. Duke	2,242										
5. Temple	1,962										
6. Syracuse	1,956										
7. UCLA	1,953										
8. Notre Dame	1,937										
9. St. John's	1,904										
10. Indiana	1,889										
		*as of March 11									



It is true that not all experience is equal. Experience in college basketball is not the same as experience at Kentucky.

But even by those standards, this is one of Calipari's most veteran groups. From just a UK returners standpoint, Calipari's squad returned 42.1% of its minutes, 41.9% of its scoring, 39.0% of the rebounds, 42.4% of the assists and 60.6% of the 3-pointers from a season ago. For comparison, the only two Calipari-coached Kentucky teams that returned more UK minutes and more points (in terms of percentages) than the 2021-22 team returns were the 2011-12 national championship squad and the 2014-15 Final Four team that started the season 38-0.

Mintz is the first Wildcat to return to school after leading the team in scoring average the previous season since Randolph Morris led the 2005-06 squad and came back to Kentucky for the 2006-07 season.

How big of a change is the returning experience for Calipari? All but one of his previous 12 teams at UK ranked in the bottom 20 nationally in Ken Pomeroy's experience rankings, including two teams that were dead last.

Despite that experience, the Wildcats only rank 187th in the country, according to KenPom. com, in terms of experience this season, through games March 11.

"When you have veterans, they're on time," Calipari said. "Without even saying anything, they lead. That's been fun. I haven't had many teams with veteran kind of players on it, so I kind of forget that it takes one thing off your plate."

#### **Booker and Towns Headline All-Star Weekend**

Karl-Anthony Towns' record-setting performance in the 3-Point Shooting Contest high-lighted another successful NBA All-Star Weekend for Kentucky.

Towns took home the hardware behind a 29-point performance in the finals, besting Luke Kennard and Trae Young. He made 18 of his first 22 shots in the final round and became the first non-guard to win the competition since Kevin Love in 2012. Towns broke the finals record of former UK teammate Devin Booker, who tallied 28 points to win in 2018.

"I didn't come here to participate. I came here to compete. I came here to win," Towns said in his post-victory press conference. "On the other hand, too, it's just I feel for me in my life, my motto has always been if I can't do something at 110% and give all of me, I don't want to do it, and I knew when I got the call, and I had been begging the NBA for years to let me do this contest, and I finally got that call this year to do it, so just wanted make the most of it. If I'm going show up, I'm going to try to show out as well."

This marks the second skills event Towns has won. He also captured the Skills Challenge in 2016

Kentucky made its presence felt in all phases of All-Star Weekend. Tyrese Maxey got things started for the Wildcats with an appearance in the Rising Stars Game. He also partnered with Scottie Barnes in the Clutch Challenge shooting competition. The Rising Stars Game took on a new tournament format this season with games being played to a target score of 50. Maxey's team coached by James Worthy lost in the opening round.

For the All-Star game on Sunday, Booker and Towns teamed up with Team Durant and lost on a game-winning shot by LeBron James, 163-160. UK's tandem was all over the stats sheet, however. Booker poured in 20 points and added five rebounds and four steals. Towns scored nine points and had six rebounds and three assists.

Booker was making his third consecutive appearance in the All-Star Game, while Towns' selection is the third of his career and first since 2019.

Kentucky and Kansas were the only two programs to have multiple selections to the 2022 game.

In addition to UK's two All-Star selections, Tyrese Maxey played in the 2022 Rising Stars Game. Maxey is the 25th former UK player to make an appearance in the game as a part of All-Star Weekend festivities and he's the 18th member of the Philadelphia 76ers organization to appear in the game.

#### UK Leads With 27 on NBA Opening-Day Rosters

The tipoff to the 2021-22 NBA season featured 27 players on NBA opening-day rosters (including two-way and inactive players) who played and finished their college basketball careers at Kentucky, more than any other college program in the country. Duke, with 21, was the only other school with more than 20 players in the NBA.

With call-ups throughout the season, the number has ballooned to 32 players who have appeared on an NBA roster in 2021-22.

Of the 30 NBA franchises featuring a Wildcat to start the season, 17 had multiple UK players to open the season.

Arguably the two most visible and storied NBA franchises, the New York Knicks and the Los Angeles Lakers, started the season with the most.

The Knicks – nicknamed the Kentucky Knicks by much of Big Blue Nation for UK's significant roster presence – began the season as the leader in NBA Wildcats with four. Former Kentucky stars Kevin Knox II (2018), Nerlens Noel (2013), Immanuel Quickley (2019-20) and Julius Randle (2014) called New York their professional home at the start of the season. A fifth player, Derrick Rose, also played for John Calipari but at Memphis (2008), and assistant coach Kenny Payne was a longtime UK assistant. All played prominent roles in the Knicks' run to the NBA Playoffs last season.

The Lakers were just behind the Knicks with three former Kentucky players in Anthony Davis (2012), Malik Monk (2017) and Rajon Rondo (2005-06) to start the season. Davis and Rondo won NBA titles with the Lakers in 2020. Adding to the UK ties, is head coach Frank Vogel who is a Kentucky graduate and former Wildcat student manager and video coordinator.

Five other franchises – the Charlotte Hornets (Nick Richards [2018-20], PJ Washington [2018-19]), the Detroit Pistons (Hamidou Diallo [2017-18], Trey Lyles [2015]), the Los Angeles Clippers (Eric Bledsoe [2010], Brandon Boston Jr. [2021], the Miami Heat (Bam Adebayo [2017], Tyler Herro [2019]) and the Minnesota Timberwolves (Karl-Anthony Towns [2015], Jarred Vanderbilt [2018]) – opened the season with at least two Wildcats apiece.

Rondo, now in his 16th season, remains the most experienced Kentucky player in the league. Boston Jr. and Isaiah Jackson (2021) are the youngest-tenured NBA Wildcats as rookies

Of the 27 Wildcats on opening-day NBA rosters, John Calipari coached 26 of them. With Rose, a former Calipari player at Memphis, Calipari also coached 27 players on 2021-22 opening-day rosters.

More than 20 other Wildcats are slated to play in the NBA G League or play professionally overseas. Other notable alumni include, 1978 national champion Dwane Casey, who returns as head coach of the Detroit Pistons, and Pat Riley continues to serve as president of the Heat.

Kentucky has enjoyed unprecedented success at putting players in the NBA under Calipari. In the 12 previous seasons of the Calipari era, 43 players have been selected in the NBA Draft, more than any other school. Included in the recent run are 32 first-round picks, three No. 1 overall selections (Davis, Towns and John Wall [2010]) and 21 lottery selections.

Calipari's players have entered the league NBA-ready. His players have garnered 28 All-Star selections — all since 2010 — with Davis winning the game's MVP honor in 2017. Rose was named NBA MVP in 2011. Six of his players have been tabbed All-NBA (Rose, Wall, Davis, Towns, Randle and DeMarcus Cousins), three have been named NBA Rookie of the Year (Rose, Towns and Tyreke Evans), and 15 players from Calipari's first 11 teams at Kentucky have made the NBA All-Rookie teams. UK has produced more All-NBA players, more NBA All-Rookie and more NBA All-Defensive players than any other school in the Calipari era.

The 2020-21 season was another successful one for the former Kentucky stars. Randle was named the 2021 NBA Most Improved Player while Devin Booker (2015) achieved superstar status with a sensational run to the NBA Finals. Following the season, Adebayo, Booker and Keldon Johnson (2019) won gold medals with the U.S. Olympic Team at the Summer Games.

Using figures compiled by basketball-reference.com and spotrac.com, Calipari-coached players only (which includes Rose but not Rondo) have amassed nearly \$3.4 billion in career NBA contracts. In the 12 seasons Calipari has been the head coach at Kentucky, his players have totaled nearly \$3 billion in NBA contracts.

In the 2021-22 season alone, former UK players are slated to make nearly \$340 million. Calipari-coached players only (which includes Rose but not Rondo) will make about the same.

Calipari produced a top-10 pick in 11 straight drafts prior to 2020, a feat no other coach has ever accomplished. He has a streak of 14 consecutive drafts with a first-round pick. Calipari is the only coach in the history of the sport to have four players drafted No. 1 overall (Rose - 2008, Wall - 2010, Davis - 2012, Towns - 2015).

A breakdown of the Wildcats in the NBA can be found later in the notes.

#### "Kentucky United" Relief Efforts Raise Millions

In immediate response to the devastating tornadoes that tore through Western Kentucky on Dec. 10 and 11, the University of Kentucky athletic department, along with JMI Sports and WLEX-TV, produced a "Kentucky United for Tornado Relief" telethon that helped generate more than \$3 million (with matching funds) to assist victims of the storms.

With an online portal that remained open through the rest of December and with a \$100,000 donation from proceeds, the tabulation reached more than \$5 million.

One hundred percent of the proceeds will go to the American Red Cross to aid in the relief efforts in Kentucky and to benefit the victims of the catastrophic event.

Every head coach who was in Lexington during the broadcast of the telethon volunteered his or her time. The coaches teamed with UK student-athletes, who took time off during exam week to handle the multitude of telephone calls.

In addition to Calipari and his wife, Ellen, contributing to the cause, several former players also provided support, including Bam Adebayo (2017), Eric Bledsoe (2010), Devin Booker (2015), Willie Cauley-Stein (2013-15), DeMarcus Cousins (2010), Enes Freedom (2011), Tyrese Maxey (2020), Malik Monk (2017), Jamal Murray (2016), Julius Randle (2014), Karl-Anthony Towns (2015) and John Wall (2010).

Spearheaded by Calipari, UK has held three previous telethons to assist with natural disasters. In 2010, Kentucky and Calipari used a telethon to raise more than \$1 million for victims of the devastating earthquake in Haiti. UK followed that up with another telethon in 2012 that generated \$1 million for victims of Superstorm Sandy, and again in 2017 following Hurricane Harvey that devastated the city of Houston. Calipari also helped raise funds for West Liberty, Kentucky, after tornadoes ravaged the town in 2012.

In addition to the telethon, Calipari, UK Athletics Director Mitch Barnhart, and former players Jack "Goose" Givens and Darius Miller joined Kentucky Gov. Andy Beshear and Lt. Gov. Jacqueline Coleman in Western Kentucky on Dec. 19 to hand out shoes to Kentucky residents displaced by the devastating tornadoes. The shoes were provided by Samaritan's Feet, an organization that provides shoes in need. Samaritan's Feet CEO Manny Ohonme also made the trip to deliver the shoes.

Approximately 5,000 pairs of shoes were on site for the two stops at Lake Barkley and Pennyrile state parks with another 5,000 expected to arrive soon after.

Beshear said on Dec. 19 that 944 people were being house by the state after their homes were affected by the tornadoes. Nearly all seven state parks were at capacity as of that Friday.

"The damage in the area is obvious and devastating, but buildings can be rebuilt," Calipari said of the visit. "Our focus right now is on the people in that area and the enormous toll this



has take on them. How can we lift spirits and let people know we care for them and are there for them."

#### Wildcats Sign Three During Fall Signing Period

Even by John Calipari era standards, Kentucky 2022 signing class is shaping up to be one of the best in school history.

Chris Livingston, Shaedon Sharpe and Cason Wallace – all consensus five-star prospects in the class of 2022 – signed national letters of intent with UK.

Sharpe enrolled at Kentucky for the 2022 spring semester and is now a part of the 2021-22 roster. Livingston and Wallace will join the program for the 2022-23 season.

"I am really excited about this group," John Calipari said. "When you watch these guys play, the talent and upside is obvious, but what stands out to me about all four of them is how much they want this and want to be here. Their mentality and their drive separate them from their peers. They all wanted to play with one another and wanted the challenge of competing against the best every day. Big Blue Nation, I can't wait for you to meet this group and watch them play."

With the spring signing period still to go, UK is going to be in the mix for one of the top classes in the nation yet again.

In every season but one of the Calipari era, the Wildcats have signed a top-three recruiting class according to the Recruiting Services Consensus Index, which tallies major recruiting rankings and plugs them into a formula to calculate a consensus ranking. With the fall additions, Kentucky has signed 65 top-50 recruits, 51 top-25 players and 28 top-10 players (according to Rivals) in what will now be Calipari's 14 recruiting classes at Kentucky.

The spring signing period begins April 13. UK can only comment on prospects who have signed official paperwork with the university.

- Chris Livingston (Akron, Ohio): Small forward | 6-7, 210 pounds | No. 5 overall by 247Sports, No. 8 by Rivals, No. 12 by ESPN | McDonald's All-American | Iverson Classic selection | Second-Team All-America by Naismith | Naismith High School Boys Midseason Team | Averaged 31.1 points, 15.8 rebounds, 6.1 assists, 4.7 steals and 4.0 blocks for Buchtel High School in Akron, Ohio, in 2020-21 as a junior | 2021 Gatorade Ohio Player of the Year and MaxPreps Junior All-America First Team | Named MVP of the 2019 FIBA Americans U16 Championship after leading Team USA to a gold medal while averaging 14.8 points and 8.0 rebounds
- Shaedon Sharpe (London, Ontario): Shooting guard | 6-5, 195 pounds | No. 1 overall
  by Rivals, 247Sports and ESPN | Averaged 22.6 points, 5.8 rebounds, and 2.7 assists in
  the 2021 Nike Elite Youth Basketball League | If the rankings hold, would be the first
  consensus No. 1 prospect to sign with Kentucky since Nerlens Noel in 2012 | Enrolled
  at UK for the 2022 spring semester
- Cason Wallace (Dallas): Combo guard | 6-4, 180 pounds | No. 7 overall by 247Sports, No. 9 by ESPN and No. 10 by Rivals | Second-Team All-America by Naismith | Semifinalist for Naismith High School Boys Player of the Year | McDonald's All-American | Iverson Classic selection | Naismith High School Boys Midseason Team | Averaged 15.2 points, 6.9 rebounds, 4.8 assists, 1.4 blocks and 1.2 steals in the 2021 Nike EYBL | Led the NBPA Top 100 Camp in assists (5.0) and steals (3.0) per game while posting 10.3 points and 4.3 rebounds

#### Antiqua, Coleman Highlight New-Look Bench

The Kentucky coaching staff underwent an offseason transformation with a familiar face in Orlando Antigua returning to the UK bench and another top assistant from Illinois in Chin Coleman coming on board. Calipari also created a new position, hiring TJ Beisner as director of player development.

Antigua, a key assistant in the first five seasons of the Calipari era at Kentucky, rejoined the program as associate coach. Coleman joined the staff after four seasons with Illinois.

Antigua and Coleman occupy two of the three on-court assistant coaching positions on the 2021-22 staff. Jai Lucas remains in the other assistant coaching position and Bruiser Flint was elevated to associate to the head coach. Both Lucas and Flint are in their second seasons at Kentucky.

During Antigua's first stint at Kentucky, featuring the 2009-10 season through the 2013-14 national runner-up run, UK compiled a 152-37 record (80.4%) with a national championship, three Final Four appearances, and two Southeastern Conference regular-season titles and two SEC Tournament crowns.

Known for his eye on the recruiting trail, Antigua helped UK pull in five straight top-ranked recruiting classes (Recruiting Services Consensus Index). In his initial season with the Wildcats, Antigua saw three of his signees drafted in the first round of the 2010 NBA Draft. He was a central figure in the 2010 and 2011 No. 1 classes, which led UK to its eighth national title in 2012 and its first since 1998.

Coleman spent the previous four seasons with Illinois. He was instrumental in the development of Ayo Dosunmu, one of the country's best point guards over the last three seasons. Under Coleman's guidance, Dosunmu raked in dozens of national and conference honors, including USA Today National Player of the Year, Bob Cousy Point Guard of the Year and NCAA Consensus All-America First Team honors. He averaged 20.1 points and 5.3 assists to lead Illinois to a No. 1 seed in the NCAA Tournament.

With Coleman on the bench, Illinois posted back-to-back 20-win seasons the last two years for the first time since the 2012-13 and 2013-14 seasons and finished second in the Big Ten in 2021. With Coleman serving as a defensive coordinator in 2020-21, the Illini finished seventh

in the country in the Ken Pomeroy's adjusted defensive rankings and hovered around the top spot for much of the season.

Beisner, who has more than 15 years of experience in media, communications and digital marketing, oversees the execution of all elements of the student-athlete's off-court experience, including primary areas of player welfare and branding.

In concert with Kentucky's brand and content team and the Kentucky Road initiative — Beisner leads and supports the Wildcats' brand-building strategy in the new Name, Image and Likeness era, monitors all changes in NCAA legislation and trends across college athletics to develop strategies and solutions to keep Kentucky at the forefront of college basketball, organizes and manages the program's community service involvement, provides support to players on non-basketball issues, and develops team-wide events focused on educating student-athletes on personal and career development.

Brad Calipari and Riley Welch also joined the staff as graduate assistants. They are involved in on-court activities with the Wildcats, including practices, individual workouts and film sessions.

Calipari played for the Wildcats from 2017-19 and was a part of a program that won 88 games, advanced to the Elite Eight twice, won an SEC regular-season championship and two SEC Tournament titles. He finished his collegiate career at Detroit Mercy where he saw action in 33 games over two seasons for the Titans. During the 2019-20 season, Calipari averaged 6.1 points per game and connected on 51 3-pointers.

A 2019 graduate of Kentucky with a degree in communication, Calipari earned his undergraduate degree in three years. He was a two-time SEC Academic Honor Roll member. At Detroit Mercy he completed a master's degree in liberal studies in May of 2021.

Welch just concluded a two-year career with the Wildcats and graduated in May with an undergraduate degree in liberal studies. He appeared in 34 career games as a Division I player split between two years at Kentucky and one at UC Irvine. Welch also played one season at the College of the Desert where he averaged 8.2 points and 5.0 assists per game.

#### Lucas Tabbed 'Rising Star' in The Athletics's '40 Under 40' List

Jai Lucas was ranked by the Athletic as one of the most influential people in college basketball younger than 40 years old.

The "40 Under 40" list is comprised of figures of all ranks, head coaches, assistants included and contributors to the game. The list is intended to "spotlight not only the most visible candidates (head coaches, broadcasters, players), but also a wide array of assistant coaches, writers, executives, administrators, bloggers, numbers crunchers and power brokers who give the sport its texture and flavor — and who themselves have a bright future."

Lucas, 32 years old, is in his second season as an assistant coach and the recruiting coordinator for UK.

Seth Davis, managing editor of the Athletic, headed up the list wrote that Lucas "brings an invaluable pedigree to the job. ... Lucas brings youthful energy to the gym and the recruiting trail, and his value to the program will only increase as he acquires more experience."

A former McDonald's High School All American and now a highly respected coach, Lucas joined the staff as a recruiting coordinator in August of 2020 and was quickly transitioned into a full-time assistant coaching role for the 2020-21 season.

As an assistant, Lucas has been tasked with taking a lead role in Kentucky's recruiting efforts while filling the traditional on-court roles of an assistant, including helping with game and practice preparation and playing a key role in player development through practice and individual workouts. Additionally, as recruiting coordinator, he manages official and unofficial visits and is responsible for the recruiting strategy for the program.

#### Fredrick Likely to Miss 2021-22 Season

Redshirt junior guard CJ Fredrick underwent surgery on Nov. 16 to repair a left hamstring injury and is likely to miss the remainder of the 2021-22 season.

"This news hurts so much because I love this team and we have a great group of guys," Fredrick said. "I have the best teammates, coaches, medical staff, friends and family that will get me back where I need to be. We have a very special team this season and I will do whatever I can to support the team. I am looking forward to working hard and being the player I want to be for next season. I appreciate all the support of Big Blue Nation during this difficult time. My journey looks a little different, but I will be back."

Fredrick, who transferred from lowa following the 2020-21 year, entered this season as the nation's leading returner in career 3-point field-goal percentage (46.6%) with a minimum of 150 attempts

"I really hate this for CJ," John Calipari said. "He worked so hard for us this summer and made such a positive impact on our team and our culture. He has been an unbelievable teammate. CJ has a bright future ahead of him, and after being evaluated by our medial staff and specialists, it was clear the best thing for CJ was to get this surgery done now and get him back on a path to getting back on the court at 100%. He's been great throughout this whole thing and is already itching to get this process going so he can get back to doing what he loves to

The Cincinnati native made 83 3-pointers in two seasons at lowa. Fredrick started all 27 games he appeared in as a redshirt sophomore in 2020-21 and averaged 7.5 points and 1.9 assists per game. He made three or more treys in six games, shot 47.4% from 3- the second-best mark by a sophomore in program history – and posted a 5.2 assist-to-turnover ratio.

Fredrick made the All-Big Ten Freshman Team as a redshirt freshman in 2019-20 after averaging 10.2 points and 2.8 assists per game. He made 47 of 102 from long range and was one of three players nationally and the only player from a major conference dating back to 1993



with 65 or more assists, 32 or fewer turnovers, and 46% shooting or better from 3.

#### Wildcats Scoring Well in NCAA Academic Progress Rate

The Wildcats received an NCAA award in the spring of 2020 for placing in the top 10% of all men's basketball teams in the country in the NCAA's annual Academic Progress Rate. UK scored a 994 out of a possible 1,000.

It marked the sixth straight year the men's basketball team has received the award and the seventh time since 2009.

The APR provides a real-time look at a team's academic success by the progress of each student-athlete on scholarship. The APR measures academic eligibility, retention and graduation. The scores are a four-year composite, covering the 2015-16 through 2018-19 school years.

Every Division I sports team across the nation calculates its APR each academic year, similar to a report card. Scholarship student-athletes each semester earn one point for remaining eligible and one point for staying in school or graduating.

UK has received a perfect 1,000 mark in six of the last seven single-year APR rates that have been released (numbers were not released in 2021 due to the COVID-19 pandemic). Teams scoring below 930 can face consequences intended to direct additional focus on academics. Those penalties can include practice restrictions and playing-season reductions.

The Wildcats routinely perform well in the classroom, including posting a  $3.122\,\mathrm{grade}$ -point average in the 2020 fall semester.



# **KENTUCKY BY THE NUMBERS**

Date	Opponent	Result	Points	Rebounds	Assists	Steals	Blocks
N. 9	vs. Duke¹	L, 79-1	Tshiebwe - 17	Tshiebwe - 20 <sup>^</sup>	Wheeler - 10 <sup>^</sup>	Four tied - 1	Tshiebwe - 2
N. 12	ROBERT MORRIS <sup>2</sup>	W, 100-60	Grady - 19 <sup>^</sup>	Tshiebwe - 20 <sup>^</sup>	Wheeler - 12 <sup>^</sup>	Two tied - 3 <sup>^</sup>	Collins - 4 <sup>^</sup>
N. 16	MOUNT ST. MARY'S <sup>2</sup>	W, 80-55	Tshiebwe - 24 <sup>^</sup>	Tshiebwe - 16 <sup>^</sup>	Wheeler - 8 <sup>^</sup>	Two tied - 2 <sup>^</sup>	Tshiebwe - 3 <sup>^</sup>
N. 19	OHIO <sup>2</sup>	W, 77-59	Brooks - 22 <sup>^</sup>	Washington - 12 <sup>^</sup>	Washington - 5 <sup>^</sup>	Two tied - 1 <sup>^</sup>	Two tied - 1 <sup>^</sup>
N. 22	ALBANY	W, 86-61	Washington - 20 <sup>^</sup>	Tshiebwe - 14 <sup>^</sup>	Wheeler - 7	Three tied - 1 <sup>^</sup>	Collins - 3 <sup>^</sup>
N. 26	NORTH FLORIDA	W, 86-52	Two tied - 14 <sup>^</sup>	Tshiebwe - 16 <sup>^</sup>	Wheeler - 14 <sup>^</sup>	Washington - 4 <sup>^</sup>	Tshiebwe -2 <sup>^</sup>
N. 29	<b>CENTRAL MICHIGAN</b>	W, 85-57	Tshiebwe - 20 <sup>^</sup>	Tshiebwe - 16 <sup>^</sup>	Wheeler - 6 <sup>^</sup>	Tshiebwe - 3 <sup>^</sup>	Three tied - 1 <sup>^</sup>
D. 7	SOUTHERN <sup>3</sup>	W, 76-64	Tshiebwe - 23 <sup>^</sup>	Tshiebwe - 11 <sup>^</sup>	Wheeler - 6 <sup>^</sup>	Two tied - 2	Two tied - 4 <sup>^</sup>
D. 11	at Notre Dame	L, 66-62	Tshiebwe - 25 <sup>^</sup>	Two tied - 7 <sup>^</sup>	Washington - 5 <sup>^</sup>	Tshiebwe - 3 <sup>^</sup>	Tshiebwe - 2 <sup>^</sup>
D. 18	vs. North Carolina⁴	W, 98-69	Wheeler - 26 <sup>^</sup>	Tshiebwe - 12 <sup>^</sup>	Wheeler - 8 <sup>^</sup>	Wheeler - 4 <sup>^</sup>	Two tied - 1 <sup>^</sup>
D. 22	WESTERN KENTUCKY	W, 95-60	Grady - 23 <sup>^</sup>	Tshiebwe - 28 <sup>^</sup>	Wheeler - 8 <sup>^</sup>	Tshiebwe - 3 <sup>^</sup>	Collins - 2
D. 29	MISSOURI*	W, 83-56	Brooks - 17 <sup>^</sup>	Tshiebwe- 20 <sup>^</sup>	Wheeler - 9 <sup>^</sup>	Two tied - 2 <sup>^</sup>	Two tied - 2 <sup>^</sup>
D. 31	HIGH POINT	W, 92-48	Grady - 23 <sup>^</sup>	Two tied - 8 <sup>^</sup>	Washington - 9 <sup>^</sup>	Three tied - 2	Ware - 2 <sup>^</sup>
J. 4	at LSU*	L, 65-60	Mintz - 16 <sup>^</sup>	Tshiebwe - 13 <sup>^</sup>	Washington - 4 <sup>^</sup>	Three tied - 2	Six tied - 1
J. 8	GEORGIA*	W, 92-77	Tshiebwe - 29 <sup>^</sup>	Tshiebwe - 17 <sup>^</sup>	Washington - 17 <sup>^</sup>	Two tied - 2 <sup>^</sup>	Tshiebwe - 2 <sup>^</sup>
J. 11	at Vanderbilt*	W, 78-68	Tshiebwe - 30 <sup>^</sup>	Tshiebwe - 13 <sup>^</sup>	Washington - 4 <sup>^</sup>	Three tied - 1	Two tied - 1
J. 15	TENNESSEE*	W, 107-79	Washington - 28 <sup>^</sup>	Tshiebwe - 12 <sup>^</sup>	Wheeler - 8 <sup>^</sup>	Two tied - 3 <sup>^</sup>	Three tied - 1
J. 19	at Texas A&M*	W, 64-58	Wheeler - 12	Tshiebwe - 14 <sup>^</sup>	Wheeler - 4 <sup>^</sup>	Tshiebwe - 3 <sup>^</sup>	Tshiebwe - 3 <sup>^</sup>
J. 22	at Auburn*	L, 80-71	Two tied - 17	Tshiebwe - 14 <sup>^</sup>	Two tied - 4	Three tied - 2 <sup>^</sup>	Tshiebwe - 4 <sup>^</sup>
J. 25	MISSISSIPPI STATE*	W, 82-74 <sup>OT</sup>	Tshiebwe - 21	Tshiebwe - 22 <sup>^</sup>	Wheeler - 6 <sup>^</sup>	Tshiebwe - 3	Four tied - 1
J. 29	at Kansas⁵	W, 80-62	Brooks - 27 <sup>^</sup>	Tshiebwe - 14 <sup>^</sup>	Wheeler - 8 <sup>^</sup>	Tshiebwe - 4 <sup>^</sup>	
F. 2	VANDERBILT*	W, 77-70	Mintz - 21	Tshiebwe - 17 <sup>^</sup>	Wheeler - 9 <sup>^</sup>	Tshiebwe - 4 <sup>^</sup>	Ware - 2 <sup>^</sup>
F. 5	at Alabama*	W, 66-55	Washington - 15 <sup>^</sup>	Tshiebwe - 15 <sup>^</sup>	Wheeler - 7°	Tshiebwe - 4 <sup>^</sup>	Two tied - 1 <sup>^</sup>
F. 8	at South Carolina*	W, 86-76	Tshiebwe - 18 <sup>^</sup>	Tshiebwe - 14 <sup>^</sup>	Wheeler - 11 <sup>^</sup>	Tshiebwe - 2 <sup>^</sup>	Tshiebwe - 3 <sup>^</sup>
F. 12	FLORIDA*	W, 78-57	Tshiebwe - 27 <sup>^</sup>	Tshiebwe - 19 <sup>^</sup>	Two with - 6 <sup>^</sup>	Two with - 3 <sup>^</sup>	
F. 15	at Tennessee*	L, 76-63	Tshiebwe - 13	Tshiebwe - 15 <sup>^</sup>	Wheeler - 5	Brooks - 3	Tshiebwe - 1
F. 19	ALABAMA*	W, 90-81	Grady - 25	Tshiebwe - 14 <sup>^</sup>	Three tied - 3	Mintz - 3	Brooks - 2 <sup>^</sup>
F. 23	LSU*	W, 71-66	Tshiebwe - 17	Tshiebwe - 16 <sup>^</sup>	Grady - 3	Mintz - 2 <sup>^</sup>	Tshiebwe -3 <sup>^</sup>
F. 26	at Arkansas*	L, 75-73	Tshiebwe - 30 <sup>^</sup>	Tshiebwe - 18 <sup>^</sup>	Wheeler - 5	Two tied - 2 <sup>^</sup>	Tshiebwe - 3 <sup>^</sup>
M. 1	OLE MISS*	W, 83-72	Tshiebwe - 18	Tshiebwe - 15 <sup>^</sup>	Wheeler - 7°	Washington - 3 <sup>^</sup>	Collins - 1 <sup>^</sup>
M. 5	at Florida*	W, 71-63	Tshiebwe - 27 <sup>^</sup>	Tshiebwe - 14 <sup>^</sup>	Two tied - 5 <sup>^</sup>	Tshiebwe - 3 <sup>^</sup>	Tshiebwe - 2 <sup>^</sup>
M. 11	vs. Vanderbilt <sup>6</sup>	W, 77-71	Washington - 25	Tshiebwe - 14 <sup>^</sup>	Wheeler - 11 <sup>^</sup>	Ware - 2 <sup>^</sup>	Tshiebwe - 5 <sup>^</sup>

All home games in <b>BOLD CAPS</b> *SEC game, ^game high	Times Led	Times Led	Times Led	Times Led	Times Led
Champions Classic (Madison Square Garden   New York)     The Kentucky Classic (Rupp Arena   Lexington, Ky.)     Unity Series (Rupp Arena   Lexington, Ky.)     CBS Sports Classic (T-Mobile Arena   Las Vegas)     Big 12/SEC Challenge (Allen Fieldhouse   Lawrence, Kan.)     SEC Tournament (Amalie Arena   Tampa, Fla.)	Tshiebwe - 15 Grady - 5 Washington - 5 Brooks - 3 Wheeler - 3 Mintz - 2 Allen - 1	Tshiebwe - 31 Brooks - 1 Collins - 1 Washington - 1	Wheeler - 24 Washington - 8 Mintz - 4 Grady - 2 Toppin - 1 Tshiebwe - 1	Tshiebwe - 18 Washington - 9 Grady - 7 Wheeler - 7 Brooks - 5 Mintz - 4 Toppin - 2 Allen - 1 Ware - 1	Tshiebwe - 19 Collins - 7 Brooks - 5 Toppin - 4 Ware - 4 Washington - 3 Allen - 1 Canada - 1 Grady - 1 Hopkins - 1 Mintz - 1 Wheeler - 1
Com	paring the Ca	lipari Era			

A look at th	A look at the statistics throughout the John Calipari era through 32 games of the season													
Year	FG%	Opp. FG%	3-Pt. FG%	FT%	RPG	Assists	TOs.	Blocks	Steals	Points	PPG	Record		
2021-22	.489	.410	.358	.730	40.2	524	372	133	220	2,560	80.0	26-6		
2020-21	.417	.413	.335	.729	38.0	314	349	148	157	1,761	70.4	9-16^		
2019-20	.461	.394	.343	.797	36.6	415	387	153	162	2,307	74.4	25-6~		
2018-19	.477	.401	.362	.741	38.6	440	406	165	194	2454	76.7	27-5		
2017-18	.465	.408	.347	.692	39.2	427	423	155	181	2446	76.4	22-10		
2016-17	.476	.423	.351	.696	40.6	508	381	174	193	2761	86.3	27-5		
2015-16	.478	.397	.367	.676	39.1	467	358	181	176	2534	79.2	24-8		
2014-15	.465	.352	.340	.714	38.3	467	338	221	215	2378	74.3	32-0		
2013-14	.452	.402	.319	.682	41.5	370	393	202	156	2451	76.6	23-9		
2012-13	.474	.391	.349	.640	38.2	434	416	214	184	2339	73.1	21-11		
2011-12	.488	.362	.383	.722	39.2	424	372	287	204	2469	77.2	31-1		
2010-11	.462	.391	.396	.713	38.3	408	346	201	175	2452	76.6	24-8		
2009-10	.478	.382	.343	.686	41.4	470	467	235	228	2545	79.5	30-2		
^season conclud	led at 25 games	; ~ season concluded	at 31 games											



# **MISCELLANEOUS STATS**

		Game L	.eaders				Games With							
No.	Name	Points	Rebounds	Blocks	Assists	Steals	10+ Pts	20+ Pts	10+ Rebs	3+ Assts	3+ Blks	3+ Stls	3+ 3s	Double-Double
0	Jacob Toppin*	0 (0)	0 (2)	4 (9)	1 (3)	2 (3)	7 (16)	0 (0)	0 (0)	4 (5)	2 (2)	0 (1)	0 (1)	0 (0)
1	CJ Fredrick*	0 (4)	0 (0)	0 (3)	0 (5)	0 (7)	0 (19)	0 (5)	0 (0)	0 (21)	0 (0)	0 (0)	0 (12)	0 (0)
2	Sahvir Wheeler	3 (10)	0 (2)	1(2)	24 (72)	7 (22)	14 (47)	2 (6)	0 (1)	26 (75)	0 (0)	3 (12)	0 (2)	2 (10)
3	TyTy Washington Jr.	5 (5)	1 (1)	3 (3)	8 (8)	9 (9)	19 (19)	5 (5)	1 (1)	20 (20)	0 (0)	4 (4)	3 (3)	2 (2)
4	Daimion Collins	0 (0)	1 (1)	7 (7)	0 (0)	0 (0)	3 (3)	0 (0)	0 (0)	1(1)	3 (3)	0 (0)	0 (0)	0 (0)
10	Davion Mintz*	2 (12)	0 (4)	1 (8)	1 (30)	4 (28)	14 (55)	1 (4)	0 (0)	7 (59)	0 (0)	1 (5)	7 (21)	0 (0)
11	Dontaie Allen	1 (4)	0 (1)	1 (2)	0 (0)	1 (5)	1 (5)	0 (2)	0 (0)	0 (0)	0 (0)	0 (0)	0 (3)	0 (0)
12	Keion Brooks Jr.	3 (5)	1 (10)	5 (11)	0 (3)	5 (7)	16 (32)	3 (4)	0 (2)	2 (6)	0 (1)	2 (2)	0 (0)	0 (2)
14	Brennan Canada	0 (0)	0 (0)	1 (1)	0 (0)	0 (0)	0 (0)	0 (0)	0 (0)	0 (0)	0 (0)	0 (0)	0 (0)	0 (0)
20	Zan Payne	0 (0)	0 (0)	0 (0)	0 (0)	0 (0)	0 (0)	0 (0)	0 (0)	0 (0)	0 (0)	0 (0)	0 (0)	0 (0)
23	Bryce Hopkins	0 (0)	0 (0)	1 (1)	0 (0)	0 (0)	1 (1)	0 (0)	0 (0)	1 (1)	0 (0)	0 (0)	0 (0)	0 (0)
25	Kareem Watkins	0 (0)	0 (0)	0 (0)	0 (0)	0 (0)	0 (0)	0 (0)	0 (0)	0 (0)	0 (0)	0 (0)	0 (0)	0 (0)
31	Kellan Grady*	5 (56)	0 (15)	1 (12)	2 (20)	7 (48)	17 (113)	3 (47)	0 (1)	5 (49)	0 (0)	1 (12)	15 (58)	0 (1)
34	Oscar Tschiebwe*	15 (25)	31 (51)	19 (30)	1 (1)	18 (36)	28 (52)	11 (13)	30 (45)	3 (4)	9 (12)	11 (13)	0 (0)	26 (38)
55	Lance Ware	0 (0)	0 (2)	4 (6)	0 (0)	1 (2)	0 (0)	0 (0)	0 (2)	0 (1)	0 (1)	0 (0)	0 (0)	0 (0)

Career total in (parentheses); \*includes pre-UK career

	Starting Lineups					
Guard	Guard	G/F	Forward	Forward	Games	W-L
Wheeler	Washington	Grady	Brooks	Tshiebwe	24	19-5
Grady	Mintz	Toppin	Brooks	Tshiebwe	3	2-1
Wheeler	Mintz	Grady	Brooks	Tshiebwe	2	2-0
Washington	Mintz	Grady	Brooks	Tshiebwe	1	1-0
Washington	Grady	Toppin	Brooks	Tshiebwe	1	1-0
Wheeler	Washington	Grady	Collins	Tshiehwe	1	1-0

Starter	Games Started	Wins	Losses
Grady	32	26	6
Tshiebwe	32	26	6
Brooks	31	25	6
Washington	27	22	5
Wheeler	27	22	5
Mintz	6	5	1
Toppin	4	3	1
Collins	1	1	0

### Miscellaneous

oci cano	
Overall	Won 3
Unranked AP teams anywhere	Won 16
Ranked AP teams anywhere	Lost 1
Home	Won 19
Home AP ranked teams	Won 2
Home AP unranked teams	Won 17
Home SEC	Won 10
Home nonconference	Won 9
Home AP ranked SEC	Won 2
Home AP unranked SEC	Won 8
Home AP ranked nonconference	Won 2
Home AP unranked nonconference	Won 9
Road	Won 1
Road AP ranked teams	Lost 2
Road AP unranked teams	Won 5
Road SEC	Won 1
Road nonconference	Won 1
Road AP ranked SEC	Lost 4
Road AP unranked SEC	Won 5
Road AP ranked nonconference	Won 3
Road AP unranked nonconference	Lost 2
Neutral	Won 2
Neutral AP ranked teams	Lost 4
Neutral AP unranked teams	Won 2
Neutral SEC	Won 1
Neutral nonconference	Won 1
Neutral AP ranked SEC	Lost 2
Neutral AP unranked SEC	Won 1
Neutral AP ranked nonconference	Lost 4
Neutral AP unranked nonconference	Won 1
·	
Active Consecutive Made Starts	22

Active Consecutive Made Starts	
Kellan Grady	32
Oscar Tshiebwe	32
Keion Brooks Jr.	31
Sahvir Wheeler	3
TyTy Washington Jr.	2
Active Consecutive Made Free Throws	

Active Consecutive Made Free Throws	
Keion Brooks Jr.	7
Kellan Grady	7
Oscar Tshiebwe	7
Dontaie Allen	4
Zan Payne	4
TyTy Washington Jr.	4
Bryce Hopkins	3
Daimion Collins	1
Davion Mintz	1
Active Consecutive Games with a 3-Pointer	

Active Consecutive Games with a 3-Pointer	
Kellan Grady	
Davion Mintz	
TyTy Washington Jr.	Ī

Charges Drawn
TyTy Washington Jr 6
Davion Mintz - 3
Sahvir Wheeler - 3
Kellan Grady - 2
Jacob Toppin - 2
Oscar Tshiebwe - 1
First Sub

Jacob Toppin - 15 Davion Mintz - 7 Daimion Collins - 6 Lance Ware - 3 Bryce Hopkins - 2 TyTy Washington Jr. - 2 Sahvir Wheeler - 1

5-Second Violations Forced by Kentucky - 0 Forced by Opponent - 2

10-Second Violations Forced by Kentucky - 2

Forced by Opponent - 1
Shot-Clock Violtions Forced by Kentucky - 18 Forced by Opponent - 14

Tipoffs (including OT)

Won by Kentucky - 17

Won by Opponent - 14
3-Point Plays Oscar Tshiebwe - 15

Kellan Grady - 5 Davion Mintz - 4 Keion Brooks Jr. - 3 TyTy Washington Jr. - 3 Jacob Toppin - 2 Sahvir Wheeler - 2 Bryce Hopkins - 1

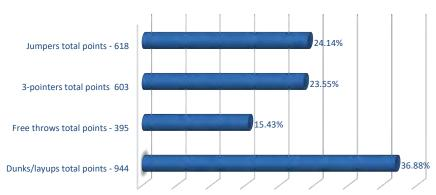
4-Point Plays Kellan Grady - 1

	Dunk Tracker	
Player	Dunks in 2021-22	Dunks in Career
Oscar Tschiebwe	49	80
Jacob Toppin	28	51
Keion Brooks Jr.	30	50
Kellan Grady	7	43
Daimion Collins	22	22
Davion Mintz	3	15
Lance Ware	10	13
Dontaie Allen	3	4
Bryce Hopkins	2	2
TyTy Washington Jr.	2	2

	Kentu	cky's R	ec
KENTUCKY RECORD	ALL	SEC	П
Leading at halftime:	24-2	12-1	
Tied at the half:	0-0	0-0	7
Trailing at halftime:	2-4	2-3	
Shoot 50% or better:	14-1	7-1	
Shoot less than 50%:	12-5	7-3	
Shoot higher % than opp.:	24-0	12-0	
Shoot lower % than opp.:	2-6	2-4	1 2
Opp. shoot worse than 50%:	23-4	11-3	_
Opp. shoot 50% or higher:	3-2	3-1	_
Score less than 60 points:	0-0	0-0	_
Score 60-69 points:	2-3	2-2	L
Score 70-79 points:	8-3	5-2	L
Score 80-89 points:	9-0	4-0	L
Score 90-99 points:	5-0	2-0	L
Score 100+ points:	2-0	1-0	
Opp. score less than 60 pts.:	9-0	4-0	
Opp. score 60-69 pts.:	9-2	3-1	
Opp. score 70-79 pts.:	7-3	6-2	
Opp. score 80-89 points:	1-1	1-1	_
Opp. score 90-99 points:	0-0	0-0	_
Opp. score 100+ points:	0-0	0-0	_
Outrebounded opponent:	23-3	11-2	_
Outrebounded by opponent:	3-2	3-1	_
Equal number of rebounds:	0-1	0-1	_
Fewer turnovers than opp.:	14-2	7-1	_
Same turnovers as opp.:	1-2	1-2	
More turnovers than opp.:	11-2	6-1	
Make 8 or more 3-pointers:	8-1	4-1	L
Make 7 or fewer 3-pointers:	18-5	10-3	L
Games decided by 5 or fewer:	1-3	1-2	
Overtime games:	1-0	1-0	_

cord When		
KENTUCKY RECORD	ALL	SEC
On CBS:	3-2	2-2
On TBS:	0-0	0-0
On ESPN/ESPN2/ESPNU:	10-4	8-2
On SEC Network:	11-0	4-0
On ESPN+/SEC Network+:	2-0	0-0
vs. SEC at home:	9-0	9-0
vs. SEC on road:	5-4	5-4
Games vs. AP ranked opp.:	3-5	2-4
Games following a loss:	6-0	4-0
Games following a win:	20-5	10-4
More points in the paint:	22-2	11-2
Fewer or same points in the paint:	4-4	3-2
More bench points than opp.:	12-3	5-2
Fewer or same bench pts.:	14-3	9-2
More second-chance points:	21-4	9-3
Fewer or same second-chance pts.:	5-2	5-1
More points off TOs:	17-3	10-2
Fewer or same points off TOs:	9-3	4-2
On Monday:	2-0	0-0
On Tuesday:	6-3	4-2
On Wednesday	5-0	4-0
On Thursday:	0-0	0-0
On Friday:	5-0	0-0
On Saturday:	8-3	6-2
On Sunday:	0-0	0-0
In November	6-1	0-0
In December	5-1	1-0
In January	6-2	5-2
In February	6-2	6-2
In March	3-0	2-0
In April	0-0	0-0

## How the Cats are Scoring **Percentage of Point Distribution**



 $0.00\% \quad 5.00\% \quad 10.00\% \quad 15.00\% \quad 20.00\% \quad 25.00\% \quad 30.00\% \quad 35.00\% \quad 40.00\%$ 

.489
16.4
15.5
14.0
36.7
14.2
19.3
1.152
17.0

First Points of the Game						
Player	Dunk/Layup	Jumper	3PT	FT		
Brooks	2	5				
Collins	1					
Grady	1		4	1		
Tshiebwe	4	3				
Washington	2	4	2	1		
Wheeler	2					



# THE LAST TIME UK ...

#### **INDIVIDUALS**

#### **SCORING**

Scored 25 points: TyTy Washington Jr. (25) vs. Vanderbilt,

Scored 30 points: Oscar Tshiebwe (30) at Arkansas, 2/26/22 Scored 35 Points: De'Aaron Fox (39) vs. UCLA, 3/24/17 Scored 40 points: Malik Monk (47) vs. North Carolina,

Scored 45 points: Malik Monk (47) vs. North Carolina, 12/17/16

Scored 50 points: Jodie Meeks (54) at Tennessee, 1/13/09 Scored 55 points: Never

Two players had 20 points: Kellan Grady (25) and Oscar Tshiebwe (21) vs. ALABAMA, 2/19/22

Three players had 20 points: DeMarcus Cousins (27), John Wall (21), Patrick Patterson (20) vs. SAM HOUSTON STATE, 11/19/09

Two players had 30 points: Patrick Patterson (33) and Jodie Meeks (32) vs. TENNESSEE STATE, 12/22/08

Scored 20 points in two straight games: Keion Brooks Jr. (2), 1/29/22 - 2/2/22

Scored 20 points in three straight games: Oscar Tshiebwe (3), 11/29/21 - 12/11/21

Scored 20 points in four straight games: PJ Washington (4), 2/5/19 - 2/16/19

Scored 20 points in five straight games: Jamal Murray (12), 2/2/16 - 3/12/16

Scored 20 points in six straight games: Jamal Murray (12), 2/2/16 - 3/12/16

Scored 20 points in seven straight games: Jamal Murray (12), 2/2/16 - 3/12/16

Scored 20 points in eight straight games: Jamal Murray (12), 2/2/16 - 3/12/16

Scored 20 points in nine straight games: Jamal Murray (12), 2/2/16 - 3/12/16

Scored 20 points in 10 straight games: Jamal Murray (12), 2/2/16 - 3/12/16

Scored 20 points in 11 straight games: Jamal Murray (12), 2/2/16 - 3/12/16

Scored 20 points in 12 straight games: Jamal Murray (12), 2/2/16 - 3/12/16

Scored 20 points in 15 straight games: Dan Issel (18), 12/1/69 - 2/7/70

Scored 25 points in two straight games: Oscar Tshiebwe (2),

1/8/22 - 1/11/22 Scored 25 points in three straight games: Tayshaun Prince (3), 3/11/01-3/17/01

Scored 30 points in two straight games: Jodie Meeks vs Appalachian State (46), 12/20/08; vs. TENNESSEE STATE (32), 12/22/08

Scored 30 points in three straight games: Dan Issel (6) 2/14/70 - 3/2/70

Scored in double figures in 10 straight games: Oscar Tshiebwe (14), 1/19/22-3/11/22

Scored in double figures in 15 straight games: Immanuel Quickley (20), 12/28/19-3/7/20

Scored in double figures in 20 straight games: Immanuel Quickley (20), 12/28/19-3/7/20 Scored in double figures in 25 straight games: Malik Monk

(30), 11/11/16-2/28/17

Scored in double figures in 30 straight games: Malik Monk (30), 11/11/16-2/28/17

Scored in double figures in 33 straight games: Jamal Murray (34), 11/17/15 - 3/19/16

Scored in double figures in 34 straight games: Jamal Murray (34), 11/17/15 - 3/19/16
Scored in double figures in 35 straight games: Kenny Walker

(36), 11/14/85 - 3/22/86

Five players scored in double figures: TyTy Washington Jr. (15), Keion Brooks Jr. (10), Oscar Tshiebwe (10), Kellan Grady (10), Daimion Collins (10) at Alabama, 2/5/22

Six players scored in double figures: Kellan Grady (19), Daimion Collins (14), Oscar Tshiebwe (14), Keion Brooks Jr. (13), Davion Mintz (13), TyTy Washington Jr. (10) vs. ROBERT MORRIS, 11/12/21

Seven players scored in double figures: Randolph Morris (17), Kelenna Azubuike (15), Patrick Sparks (14), Chuck Hayes (12), Rajon Rondo (11), Ravi Moss (10) and Ramel Bradley (10) vs. MISSISSIPPI STATE 2/19/05

Four players with 15 or more points: Kevin Knox (22), Quade Green (18), Shai Gilgeous-Alexander (17), Wenyen Gabriel (15) vs. OLE MISS, 2/28/18

#### **DOUBLE-DOUBLES**

Double-double: Oscar Tshiebwe (12 points, 14 rebounds) vs. Vanderbilt, 3/11/22

Triple-double: Isaiah Briscoe (19 points, 11 rebounds, 10 assists) at Ole Miss, 12/29/16

20-10 (rebs) game: Oscar Tshiebwe (27 points, 14 rebounds) at Florida, 3/5/22

20-10 (assts) game: De'Aaron Fox (24 points, 10 assists) vs.

20-15 game: Oscar Tshiebwe (30 points, 18 rebounds) at Arkansas, 2/26/22

20-20 game: Oscar Tshiebwe (21 points, 22 rebounds) vs. MIS-SISSIPPI STATE, 1/25/22

30-10 game: Oscar Tshiebwe (30 points, 18 rebounds) at Arkansas, 2/26/22

30-15 game: Oscar Tshiebwe (30 points, 18 rebounds) at Arkansas, 2/26/22

Back-to-back 20-10 games: Oscar Tshiebwe (29 p, 17 r) vs. GEORGIA, 1/8/22; (30 p, 13 r) at Vanderbilt, 1/11/22 Three straight 20-10 games: Julius Randle (23 p, 16 r) vs. UNC

ASHEVILLE, 11/8/13; (22 p, 14 r) vs. NORTERN KENTUCKY, 11/10/13; (27 p, 13 r) vs. Michigan State, 11/12/13

Double-double in points and rebs.: Oscar Tshiebwe (12

points, 14 rebounds) vs. Vanderbilt, 3/11/22

Double-double in points and assists: TyTy Washington Jr. (17 points, 17 assists) vs. GEORGIA, 1/8/22

Double-double in points and blocks: Never

Double-double in points and steals: Never Double-double in two consecutive games: Oscar Tshiebwe (14) 1/19/22-3/11/22

Double-double in three consecutive games: Oscar Tshiebwe (14) 1/19/22-3/11/22

Double-double in four consecutive games: Oscar Tshiebwe (14) 1/19/22-3/11/22

Double-double in five consecutive games: Oscar Tshiebwe (14) 1/19/22-3/11/22

Double-double in 10 consecutive games: Oscar Tshiebwe (14) 1/19/22-3/11/22

Double-double in 14 consecutive games: Oscar Tshiebwe (14) 1/19/22-3/11/22

Two players record double-doubles: Oscar Tshiebwe (12 points, 16 rebounds), Sahvir Wheeler (12 points, 14 assists) vs. NORTH FLORIDA, 11/26/21

Three players record double-doubles: PJ Washington (20) points, 13 rebounds), Reid Travis (18 points, 12 rebounds), Keldon Johnson (15 points, 10 rebounds) vs. KANSAS,

Four players record double-doubles: Jack Givens (30 pts, 13 rebs), Kyle Macy (16 pts, 10 assts), Mike Phillips (22 pts, 18 rebs), Rick Robey (23 pts, 13 rebs) vs. SMU 11/26/77

Five players record double-doubles: Never

#### FIELD GOALS

Made 12 FG in a game: Oscar Tshiebwe (13) at Arkansas, 2/26/22

Made 15 FG in a game: Malik Monk (18) vs. North Carolina, 12/17/16

Made 16 FG in a game: Malik Monk (18) vs. North Carolina, 12/17/16

Made 17 FG in a game: Malik Monk (18) vs. North Carolina, 12/17/16 Made 18 FG in a game: Malik Monk (18) vs. North Carolina,

12/17/16 Made 19 FG in a game: Dan Issel (19) at Alabama, 2/23/70

Made 20 FG in a game: Dan Issel (23) at Ole Miss, 2/7/70 Made 21 FG in a game: Dan Issel (23) at Ole Miss, 2/7/70 Made 22 FG in a game: Dan Issel (23) at Ole Miss, 2/7/70 Made 23 FG in a game: Dan Issel (23) at Ole Miss, 2/7/70 Made 24 FG in a game: Never

Attempted 17 FG in a game: TyTy Washington Jr. (17) vs. Vanderbilt, 3/11/22

Attempted 18 FG in a game: Oscar Tshiebwe (21) at Arkansas, 2/26//22

Attempted 19 FG in a game: Oscar Tshiebwe (21) at Arkansas, 2/26//22

Attempted 20 FG in a game: Oscar Tshiebwe (21) at Arkansas, 2/26//22

Attempted 25 FG in a game: Malik Monk (28) vs. North Carolina, 12/17/16

#### **3-POINTERS**

Made 5 3-pointers in a game: Kellan Grady (7) vs. ALABAMA, 2/19/22

Made 6 3-pointers in a game: Kellan Grady (7) vs. ALABAMA, 2/19/22

Made 7 3-pointers in a game: Kellan Grady (7) vs. ALABAMA, 2/19/22

Made 8 3-pointers in a game: Immanuel Quickley (8) at Texas A&M 2/25/20

Made 9 3-pointers in a game: Jodie Meeks (10) at Tennessee, 1/13/09

Made 10 3-pointers in a game: Jodie Meeks (10) at Tennessee, 1/13/09

Made 11 3-pointers in a game: Never

Two players made at least 5 3-pointers in a game: Davion Mintz (6), Brandon Boston Jr. (6) vs. SOUTH CAROLINA,

Two players made at least 6 3-pointers in a game: Davion Mintz (6), Brandon Boston Jr. (6) vs. SOUTH CAROLINA, 3/6/21

Two players made at least 7 3-pointers in a game: Never

Attempted 10 3-pointers in a game: Kellan Grady (11) vs. MIS-SISSIPPI STATE, 1/25/22

Attempted 15 3-pointers in a game: Jodie Meeks (15) at Tennessee. 1/13/09

Attempted 16 3-pointers in a game: Derrick Miller (16) vs. LSU 2/15/90

Attempted 17 3-pointers in a game: Derrick Miller (19) at Kansas 12/9/89

Attempted 18 3-pointers in a game: Derrick Miller (19) at Kansas 12/9/89

Attempted 19 3-pointers in a game: Derrick Miller (19) at

Attempted 20 3-pointers in a game: Never

Made a 3-pointer in 10 straight games: Kellan Grady (21), 11/29/21 - 2/19/22 Made a 3-pointer in 15 straight games: Kellan Grady (21),

11/29/21 - 2/19/22 Made a 3-pointer in 20 straight games: Kellan Grady (21),

11/29/21 - 2/19/22

Made a 3-pointer in 30 straight games: Jamal Murray (36), 11/13/15 - 3/19/16

Made two 3-pointers in 10 straight games: Kevin Knox (11), 2/10/16 - 3/11/18

Made three 3-pointers in 10 straight games: Gerald Fitch (20). 1/14/03 - 3/23/03

Made three 3-pointers in 15 straight games: Gerald Fitch (20), 1/14/03 - 3/23/03

Made three 3-pointers in 20 straight games: Gerald Fitch (20), 1/14/03 - 3/23/03

Made three 3-pointers in 25 straight games: Keith Bogans (29), 3/14/02 - 2/26/03

#### **FREE THROWS**

Made 8 FT in a game: Keion Brooks Jr. (9) at Kansas, 1/29/22 Made 9 FT in a game: Keion Brooks Jr. (9) at Kansas, 1/29/22 Made 10 FT in a game: Olivier Sarr (14) vs. VANDERBILT,

Made 11 FT in a game: Olivier Sarr (14) vs. VANDERBILT,

Made 12 FT in a game: Olivier Sarr (14) vs. VANDERBILT, 1/5/21

Made 13 FT in a game: Olivier Sarr (14) vs. VANDERBILT, 1/5/21

Made 14 FT in a game: Olivier Sarr (14) vs. VANDERBILT, 1/5/21

Made 15 FT in a game: Rodrick Rhodes (16) vs. Ole Miss, 1/18/95

Made 16 FT in a game: Rodrick Rhodes (16) vs. Ole Miss,

Made 17 FT in a game: Dwight Anderson (18) vs. MISSISSIPPI STATE, 2/12/79 Made 18 FT in a game: Dwight Anderson (18) vs. MISSISSIPPI

STATE, 2/12/79

Made 18 FT in a game: Never

Attempted 10 FT in a game: Oscar Tshiebwe (11) vs. LSU, 2/23/22

Attempted 15 FT in a game: Olivier Sarr (17) vs. VANDERBILT,

Attempted 20 FT in a game: PJ Washington (20) vs. Kansas State, 3/22/18

Attempted 25 FT in a game: Never

Made 20 Straight FT: Immanuel Quickley (20), 2/22/20 -

Made 30 Straight FT: Tyler Herro (38), 2/16/19 - 3/29/19

#### REBOUNDS

15 Rebs: Oscar Tshiebwe (15) OLE MISS, 3/1/22

20 Rebs: Oscar Tshiebwe (22) vs. MISSISSIPPI STATE, 1/25/22 25 Rebs: Oscar Tshiebwe (28) vs. WESTERN KENTUCKY,

12/22/21 26 Rebs: Oscar Tshiebwe (28) vs. WESTERN KENTUCKY. 12/22/21

27 Rebs: Oscar Tshiebwe (28) vs. WESTERN KENTUCKY, 12/22/21

28 Rebs: Oscar Tshiebwe (28) vs. WESTERN KENTUCKY, 12/22/21

30 Rebs: Cotton Nash (30) vs. OLE MISS, 2/8/64 34 Rebs: Bob Burrow (34) vs. TEMPLE, 12/10/55

35 Rebs: Never 20+ Rebs in two consecutive games: Oscar Tshiebwe (2), 12/22/21 -12/29/22

10+ Rebs in three consecutive games: Oscar Tshiebwe (19),

1/4/22 - 3/11/22 10+ Rebs in four consecutive games: Oscar Tshiebwe (19),

1/4/22 - 3/11/22 10+ Rebs in five consecutive games: Oscar Tshiebwe (19), 1/4/22 - 3/11/22

10+ rebs in 10 consecutive games: Oscar Tshiebwe (19), 1/4/22 - 3/11/22

10+ rebs in 15 consecutive games: Oscar Tshiebwe (19), 1/4/22 - 3/11/22

10+ rebs in 19 consecutive games: Oscar Tshiebwe (19), 1/4/22 - 3/11/22



# THE LAST TIME UK ...

Two players had 10 rebounds: Isaiah Jackson (10) Lance Ware (10) at Missouri, 2/3/21

Three players had 10 rebounds: Isaiah Jackson (14), Olivier Sarr (11), Brandon Boston Jr. (10) vs. RICHMOND, 11/29/20

#### **ASSISTS**

6 assists: Sahvir Wheeler (11) vs. Vanderbilt, 3/11/22 7 assists: Sahvir Wheeler (11) vs. Vanderbilt, 3/11/22 8 assists: Sahvir Wheeler (11) vs. Vanderbilt, 3/11/22 9 assists: Sahvir Wheeler (11) vs. Vanderbilt, 3/11/22 10 assists: Sahvir Wheeler (11) vs. Vanderbilt, 3/11/22 11 assists: Sahvir Wheeler (11) vs. Vanderbilt, 3/11/22 12 assists: TyTy Washington Jr. (17) vs. GEORGIA, 1/8/22 13 assists: TyTy Washington Jr. (17) vs. GEORGIA, 1/8/22 14 assists: TyTy Washington Jr. (17) vs. GEORGIA, 1/8/22 15 assists: TyTy Washington Jr. (17) vs. GEORGIA, 1/8/22 16 assists: TyTy Washington Jr. (17) vs. GEORGIA, 1/8/22 17 assists: TyTy Washington Jr. (17) vs. GEORGIA, 1/8/22 18 assists: Never

5+ assists in four consecutive games: Sahvir Wheeler (11), 1/25/22 - 3/11/22

8+ assists in two consecutive games: Sahvir Wheeler (2), 1/29/22 - 2/2/22

#### **BLOCKS**

4 blocks: Oscar Tshiebwe (5) vs. Vanderbilt, 3/11/22 **5 blocks:** Oscar Tshiebwe (5) vs. Vanderbilt, 3/11/22 6 blocks: Isaiah Jackson (7) vs. ALABAMA, 1/12/21 7 blocks: Isaiah Jackson (7) vs. ALABAMA, 1/12/21 8 blocks: Isaiah Jackson (8) vs. Kansas, 12/1/20 9 blocks: Willie Cauley-Stein (9) vs. BOISE STATE, 12/10/13 10 blocks: Nerlens Noel (12) at Ole Miss, 1/29/13 11 blocks: Nerlens Noel (12) at Ole Miss, 1/29/13 12 blocks: Nerlens Noel (12) at Ole Miss, 1/29/13 13 blocks: Never

#### **STEALS**

4 steals: Sahvir Wheeler (4) vs. Vanderbilt, 3/11/22 5 steals: Ashton Hagans (5) vs. TEXAS A&M, 1/8/19 6 steals: Ashton Hagans (8) vs. North Carolina, 12/22/18 7 steals: Ashton Hagans (8) vs. North Carolina, 12/22/18 8 steals: Ashton Hagans (8) vs. North Carolina, 12/22/18 9 steals: Never 3+ steals in five consecutive games: Ashton Hagans (7),

12/22/18 - 1/19/19

3+ steals in 10 consecutive games: Never

## **MINUTES**

Played every minute: Kellan Grady (40) vs. LSU, 2/23/22 Played 40+ minutes: Kellan Grady (43) vs. MISSISSIPPI STATE,

Played more than 50 minutes: Patrick Patterson (50) vs. VAN-DERBILT, 1/12/08

#### **FOULS**

Fouled out: Jacob Toppin at Auburn, 1/22/22 Two players fouled out: Isaiah Jackson and Davion Mintz at Vanderbilt, 2/17/21

Three players fouled out: Terrence Clarke, Isaiah Jackson, Olivier Sarr, Lance Ware vs. North Carolina, 12/19/20
Four players fouled out: Terrence Clarke, Isaiah Jackson, Oliv-

ier Sarr, Lance Ware vs. North Carolina, 12/19/20 Technical foul: Lance Ware vs. LSU, 2/23/22

#### **TEAM**

## **WINS/LOSSES**

Won 10 straight games: 10, 1/8/19 - 2/9/19 Won 20 straight games: 38, 11/14/14 - 3/28/15 Won 30 straight games: 38, 11/14/14 - 3/28/15 Won 40 straight games: Never Lost consecutive games: 2, 3/11/21 - 11/9/21

Lost three straight games: 4, 1/26/21 - 2/9/21 Lost four straight games: 4, 1/26/21 - 2/9/21 Lost five straight games: 6, 11/29/20 - 12/26/20 Lost six straight games: 6, 11/29/20 - 12/26/20 Lost 10 straight games: Never

**STARTS** 

State, 3/22/18

Started four freshmen: Devin Askew, Brandon Boston Jr., Terrence Clarke, Isaiah Jackson vs. Georgia Tech, 12/6/20 Started five freshmen: Hamidou Diallo, Shai Gilgeous-Alexander, Kevin Knox, Nick Richards, PJ Washington vs. Kansas

#### **SCORING**

Scored 90 or more points: 90 vs. ALABAMA, 2/19/22 (W. 90-81)

Scored 90 or more points (SEC game): 90 vs. ALABAMA, 2/19/22 (W, 90-81)

Scored 100 or more points: 107 vs. TENNESSEE, 1/15/22 (W, 107-79)

Scored 100 or more points (SEC game): 107 vs. TENNESSEE, 1/15/22 (W, 107-79)

Scored 110 or more points: 115 vs. Arizona State, 11/28/16 (W. 115-69) Scored 110 or more points (SEC game): 110 vs. AUBURN,

2/21/15 (W, 110-75) Scored 120 or more points: 120 at Vanderbilt, 2/7/96 (W,

120-81) Scored 120 or more points (SEC game): 120 at Vanderbilt, 2/7/96 (W. 120-81)

Scored 130 or more points: 143 vs. Georgia, 2/27/56 (W, 143-66)

Scored 140 or more points: 143 vs. Georgia, 2/27/56 (W, 143-66)

Scored 150 or more points: Never

Scored less than 50 points: 48 vs. Vanderbilt, 3/15/13 (L,

Scored 100 points in two consecutive games: vs. CLEVELAND STATE (11/23/16), vs. UT MARTIN (11/25/16), vs. Arizona State (11/28/16)

Scored 100 Points in three consecutive games: vs. CLEVE-LAND STATE (11/23/16), vs. UT MARTIN (11/25/16), vs. Arizona State (11/28/16)

Scored 100 points in consecutive SEC games: 2/27/56 -

#### SHOOTING PERCENTAGES

Shot 70% from the field: .722 (39-54) vs. MISSISSIPPI STATE, 2/15/86 Shot 65% from the field: .679 (38-56) vs. TENNESSEE. 1/15/22

Shot 30% or less from the field: .281 (18-64) at Texas A&M (1/10/15)

Allowed 50% shooting: .500 (29-58) OLE MISS, 3/1/22 **Allowed 60% shooting:** .640 (32-50) at Florida, 3/4/07 **Allowed 30% or less shooting:** .281 (18-64) at Alabama, 2/5/22

Allowed 20% or less shooting: .197 (12-61) vs. MONTANA STATE, 11/23/14

#### **FREE THROWS**

Shot 90% or better from FT line: .952 (20-21) vs. TENNESSEE, 1/15/22

Shot 100% from FT Line: 10-10 vs. FLORIDA, 2/22/20 Shot 50% or less from FT line: .500 (10-20) at Georgia, 1/7/20 Attempted 40 FT: 41 (27-41) vs. TENNESSEE STATE, 11/23/18 Attempted five or less FT: 4 (2-4) vs. SOUTH CAROLINA, 1/21/06

Made 30 FT: 31 (31-36) vs. MISSISSIPPI STATE, 2/4/20

#### **3-POINTERS**

Hit 0 3-pointers: 0 (0-10) vs. RICHMOND, 11/29/20 Hit 10 3-pointers: 10 (10-27) vs. FLORIDA, 2/12/22 Hit 11 3-pointers: 11 (11-18) vs. TENNESSEE, 1/15/22 Hit 12 3-pointers: 12 (12-23) vs. ROBERT MORRIS, 11/12/21 Hit 13 3-pointers: 13 (13-27) vs. SOUTH CAROLINA, 3/6/21 Hit 14 3-pointers: 14 (14-26) vs. ARKANSAS, 2/9/21 Hit 15 3-pointers: 15 (15-27) vs. GEORGIA, 3/1/12 Hit 16 3-pointers: 16 (16-33) vs. UNC ASHEVILLE, 12/23/96 Hit 17 3-pointers: 20 (20-35) vs. LSU, 3/4/95 Hit 18 3-pointers: 20 (20-35) vs. LSU, 3/4/95 Hit 19 3-pointers: 20 (20-35) vs. LSU, 3/4/95 Hit 20 3-pointers: 20 (20-35) vs. LSU, 3/4/95 Hit 21 3-pointers: 21 (21-48) vs. North Carolina, 12/27/89 Hit 22 3-pointers: Never **SCORING MARGINS** 

Won game by 50 points or more: 58 vs. MONTANA STATE (W, 86-28), 11/23/14

Won game by 60 points or more: 62 vs. VANDERBILT (W, 106-44), 3/5/03 Won game by 70 points or more: 74 vs. UT MARTIN (W, 124-

50), 11/26/94 Lost game by 20 points or more: 20 vs. ALABAMA (L, 85-65),

1/12/21 Lost game by 30 points or more: 34 vs. Duke (L, 118-84),

11/6/18 Lost game by 40 points or more: 41 at Vanderbilt (L. 93-52). 2/12/08

Lost game by 50 points or more: 55 at Kansas (L, 150-95), 12/9/89

Lost game by 60 points or more: 70 at Central (L, 87-17), 1/28/1910

Lost game by 70 points or more: 70 at Central (L, 87-17), 1/28/1910

Game decided by one point: vs. Mississippi State, 3/11/21

(1 74-73)

Game decided by two or fewer points: at Arkansas, 2/26/22

Game decided by three or fewer points: vs. Mississippi State, 3/11/21 (L, 74-73)

Two consecutive games decided by one point: vs. NORTH CAROLINA (W, 73-72), 12/3/11; at Indiana (L, 73-72),

Three consecutive games decided by one point: Never Two consecutive games decided by two or fewer points: Arkansas (L, 81-80), 2/9/21; Auburn (W, 82-80), 2/13/21
Three consecutive games decided by three or fewer points:

at Auburn (L, 99-97 OT), 2/11/74, vs. TENNESSEE (W, 61-58), 2/16/74 and at Ole Miss (L, 61-60), 2/18/74

#### **COMEBACKS**

Came back from 10-point deficit for win: 71-66 vs. LSU (2/23/22); Trailed by 11 at 27-16 (7:17 in 1st)

Came back from 11-point deficit for win: 71-66 vs. LSU

(2/23/22); Trailed by 11 at 27-16 (7:17 in 1st)

Came back from 12-point deficit for win: 90-81 vs. ALABAMA (2/19/22); Trailed by 13 at 41-28 (5:35 in 1st)

Came back from 13-point deficit for win: 90-81 vs. ALABAMA (2/19/22); Trailed by 13 at 41-28 (5:35 in 1st)

Came back from 14-point deficit for win: 71-70 at Florida (3/7/20); Trailed by 18 at 59-41 (11:48 in 2nd)

Came back from 15-point deficit for win: 71-70 at Florida

(3/7/20); Trailed by 18 at 59-41 (11:48 in 2nd) Came back from 16-point deficit for win: 71-70 at Florida

(3/7/20); Trailed by 18 at 59-41 (11:48 in 2nd)

Came back from 17-point deficit for win: 71-70 at Florida (3/7/20); Trailed by 18 at 59-41 (11:48 in 2nd)

Came back from 18-point deficit for win: 71-70 at Florida

(3/7/20); Trailed by 18 at 59-41 (11:48 in 2nd) Came back from 19-point deficit for win: 73-67 vs. Vanderbilt

(2/28/17); Trailed by 19 at 25-6 (8:03 in 1st)

Came back from 20-point deficit for win: 82-79 at Vanderbilt

(2/22/97); Trailed by 22 at 40-18 (3:51 in 1st) Came back from 30-point deficit for win: 99-95 at LSU (2/15/94); Trailed by 31 at 68-37 (15:34 in 2nd)

Came back from 31-point deficit for win: 99-95 at LSU (2/15/94); Trailed by 31 at 68-37 (15:34 in 2nd)

#### **REBOUNDS**

Pulled down 50 rebounds: 50 (16-34) vs. WESTERN KEN-TUCKY, 12/22/21

Pulled down 55 rebounds: 59 (20-39) vs. Arizona State, 11/28/16

Pulled down 60 rebounds: 62 (19-43) vs. Morehead State, 12/16/95

#### **OVERTIME GAMES**

Played an overtime game: MISSISSIPPI STATE, 1/25/22 (W, 82-74 OT)

Won an overtime game: MISSISSIPPI STATE, 1/25/22 (W, 82-74 OT)

Lost an overtime game: vs. Auburn, 3/31/19 (L, 77-71 OT) Played an SEC overtime game: MISSISSIPPI STATE, 1/25/22 (W, 82-74 OT)

Won an SEC overtime game: MISSISSIPPI STATE, 1/25/22 (W, 82-74 OT) Lost an SEC overtime game: at Texas A&M, 2/20/16 (L. 79-77

Played an overtime game in SEC Tournament: vs. Texas A&M,

3/13/16 (W, 82-77 OT) Won an overtime game in SEC Tournament: vs. Texas A&M, 3/13/16 (W, 82-77 OT)

Played an overtime game in NCAA Tournament: vs. Auburn,

3/31/19 (L, 77-71 OT) Won an overtime game in NCAA Tournament: vs. St.

Bonaventure, 3/16/00 (W, 85-80 2OT) Lost an overtime game in NCAA Tournament: vs. Auburn, 3/31/19 (L, 77-71 OT)

Played two overtimes: at Mississippi State, 1/2/21 (W, 78-73

Played three overtimes: vs. TEMPLE 12/7/57 (W, 85-83)

Plaved four or moreovertimes: Never Played two consecutive overtime games: 1/6/15 vs. OLE

MISS (W, 89-86) and 1/10/15 at Texas A&M (70-64) Played three consecutive overtime games: Never



# THE LAST TIME A UK OPPONENT ...

### **INDIVIDUALS**

#### **SCORING**

Scored 25 points: Jordan Wright (27), vs. Vanderbilt, 3/11/22 Scored 30 points: JD Notae (30), Arkansas, 2/26/22 Scored 35 Points: Bubba Parham (35), VMI, 11/21/18 Scored 40 points: Elston Turner (40), TEXAS A&M, 1/12/13 Scored 45 points: David Robinson (45), Navy, 1/25/87 Scored 50 points: Austin Carr (50), Notre Dame, 12/29/79

Scored 60 points: Pete Maravich (64), LSU, 2/21/70 Scored 65 points: Never

Two players had 20 points: Trevor Keels (25), Paolo Banchero (22), Duke, 11/9/21 Three players had 20 points: R.J. Barrett, Zion Williamson,

Cam Reddish, Duke, 11/6/18 Two players had 30 points: Ronnie Henderson (36) and Claren Ceasar (32), LSU, 2/15/94

Five players scored in double figures: LSU, 2/18/20

FIELD GOALS

Made 15 FG in a game: David Robinson (17), NAVY, 1/25/87 Made 16 FG in a game: David Robinson (17), NAVY, 1/25/87 Made 17 FG in a game: David Robinson (17), NAVY, 1/25/87 Made 18 FG in a game: Steve Downing (19), Indiana, 12/11/71 Made 19 FG in a game: Steve Downing (19), Indiana, 12/11/71 Made 20 FG in a game: Johnny Neumann (20), Ole Miss,

Made 21 FG in a game: Austin Carr (21), Notre Dame, 12/29/70

Made 22 FG in a game: Austin Carr (22), Notre Dame, 3/12/70 Made 23 FG in a game: Pete Maravich (23), LSU, 2/21/70 Made 24 FG in a game: Never

Attempted 17 FG in a game: Scotty Pippen Jr. (17), vs. Vanderbilt, 3/11/22

Attempted 18 FG in a game: Colin Castleton (19), Florida, 3/5/22

Attempted 19 FG in a game: Colin Castleton (19), Florida, 3/5/22

Attempted 20 FG in a game: JD Notae (26), Arkansas, 2/26/22 Attempted 25 FG in a game: JD Notae (26), Arkansas, 2/26/22 Attempted 30 FG in a game: Freeman Williams (40), Portland State. 12/16/17

Attempted 35 FG in a game: Freeman Williams (40), PORT-LAND STATE, 12/16/77

Attempted 40 FG in a game: Freeman Williams (40), PORT-LAND STATE, 12/16/77

Attempted 45 FG in a game: Johnny Neumann (50), Ole Miss,

Attempted 50 FG in a game: Johnny Neumann (50), Ole Miss,

Attempted 53 FG in a game: Pete Maravich (53), LSU, 2/22/69 Attempted 54 FG in a game: Never

#### **3-POINTERS**

Made 5 3-pointers in a game: Jordan Wright (5), vs. Vanderbilt, 3/11/22

Made 6 3-pointers in a game: Keon Ellis (7), ALABAMA,

Made 7 3-pointers in a game: Keon Ellis (7), ALABAMA, 2/19/22

Made 8 3-pointers in a game: Bubba Parham (10), VMI, 11/18/18

Made 9 3-pointers in a game: Bubba Parham (10), VMI, 11/18/18

Made 10 3-pointers in a game: Bubba Parham (10), VMI, 11/18/18

Made 11 3-pointers in a game: Corey Allmond (11), Sam Houston State, 11/19/2009

Made 12 3-pointers in a game: Never

Attempted 10 3-pointers in a game: Darius Days (10), LSU, 2/23/22

Attempted 15 3-pointers in a game: Bubba Parham (16), VMI, 11/18/18

Attempted 16 3-pointers in a game: Bubba Parham (16), VMI, 11/18/18

Attempted 17 3-pointers in a game: Chris Jackson (17), LSU,

Attempted 18 3-pointers in a game: Jeff Boschee (18), Kansas, 3/14/99

Attempted 19 3-pointers in a game: Never

#### **FREE THROWS**

Made 10 FT in a game: Xavier Pinson (12), LSU, 2/23/22 Made 11 FT in a game: Xavier Pinson (12), LSU, 2/23/22 Made 12 FT in a game: Xavier Pinson (12), LSU, 2/23/22 Made 13 FT in a game: Samir Doughty (14), Auburn, 2/1/20 Made 14 FT in a game: Samir Doughty (14), Auburn, 2/1/20 Made 15 FT in a game: Brenton Williams (15), South Carolina,

Made 16 FT in a game: Dan Cross (16), FLORIDA, 2/18/95 Made 17 FT in a game: John Mengelt (17), AUBURN, 3/2/70 Made 18 FT in a game: Pete Maravich (18), LSU, 2/21/70 Made 19 FT in a game: Never

Attempted 15 FT in a game: Samir Doughty (15), Auburn, 2/1/20

Attempted 20 FT in a game: Harding McCaleb (25), Louisville, 2/22/1916

Attempted 25 FT in a game: Harding McCaleb (25), Louisville, 2/22/1916

Attempted 26 FT in a game: Never

#### REBOUNDS

15 Rebs: Dedric Lawson (15), KANSAS, 1/26/19 16 Rebs: Kennedy Meeks (17), North Carolina, 3/26/17 17 Rebs: Kennedy Meeks (17), North Carolina, 3/26/17 18 Rebs: Sean May (19), North Carolina, 12/4/04 19 Rebs: Sean May (19), North Carolina, 12/4/04 20 Rebs: Andrew DeClercq (20), Florida, 1/18/94 25 Rebs: Leon Douglas (25), ALABAMA, 1/20/75

30 Rebs: Kenneth Stanley (30), SOUTHERN CAL, 12/4/61 31 Rebs: Never Two players had 10 rebounds: Desean Murray (11) and An-

fernee McLemore (11), Auburn, 2/14/18

Three players had 10 rebounds: Craig Victor II (12), Tim Quarterman (10), Ben Simmons (10), LSU, 1/5/16

10 assists: Tonny Trocha-Morelos (10), Texas A&M, 3/4/2017 11 assists: Dwyane Wade (11), Marquette, 3/29/03 12 assists: Edgar Padilla (12), UMass, 3/30/96 13 assists: Billy McCaffrey (14), Vanderbilt, 1/13/93 14 assists: Billy McCaffrey (14), Vanderbilt, 1/13/93 15 assists: Eric Richardson (15), Alabama, 2/4/84 16 assists: Never

**BLOCKS** 5 blocks: Jamarion Sharp (7), WESTERN KENTUCKY, 12/22/21 7 blocks: Jamarion Sharp (7), WESTERN KENTUCKY, 12/22/21
7 blocks: Jamarion Sharp (7), WESTERN KENTUCKY, 12/22/21 8 blocks: Jarvis Varnado (10), Mississippi State, 1/15/08 9 blocks: Jarvis Varnado (10), Mississippi State, 1/15/08 **10 blocks:** Jarvis Varnado (10), Mississippi State, 1/15/08 11 blocks: Samaki Walker (11), Louisville, 1/1/95 12 blocks: Never

#### **STEALS**

**5 steals:** Ben Simmons (7), LSU, 3/5/16 6 steals: Ben Simmons (7), LSU, 3/5/16 7 steals: Ben Simmons (7), LSU, 3/5/16 8 steals: Never

#### **TEAM**

#### **SCORING**

Scored 90 or more points: 118, Duke, 11/6/18 (L, 118-84) Scored 90 or more points (SEC game): 90, Georgia, 3/4/09 (L, 90-85)

Scored 100 or more points: 118, Duke, 11/6/18 (L, 118-84) Scored 100 or more points (SEC game): 101, Arakansas, 2/10/93 (L, 101-94)

Scored 110 or more points: 118, Duke, 11/6/18 (L, 118-84) Scored 110 or more points (SEC game): 110, Vanderbilt, 3/4/67 (L, 110-94)

Scored 120 or more points: 121, North Carolina, 12/27/89 (L, 121-110)

Scored 120 or more points (SEC game): Never

Scored 130 or more points: 150, Kansas, 12/9/89 (L, 150-95) Scored 140 or more points: 150, Kansas, 12/9/89 (L, 150-95) Scored 150 or more points: 150, Kansas, 12/9/89 (L, 150-95)

Scored 160 or more points: Never

Scored less than 50 points: 48, HIGH POINT, 12/31/21 (W,

Scored less than 50 points (SEC game): 48, SOUTH CARO-LINA, 2/5/19 (W, 76-48)

Scored less than 40 points: 39, West Virginia, 3/26/15 (W, 78-39)

Scored less than 40 points (SEC game): 37, MISSOURI, 1/13/15 (W, 86-37)

Scored less than 30 points: 28, MONTANA STATE, 11/23/14 (W, 86-28)

Scored less than 30 points (SEC game): 26, GEORGIA TECH, 1/28/46 (W, 86-37)

Scored less than 20 points: 18, WESTERN ONTARIO, 12/10/49 (W. 90-21)

Scored less than 20 points (SEC game): 18, ALABAMA,

Scored less than 10 points: 9, Tulane, 12/21/34 (W, 39-9) Scored less than 10 points (SEC game): Never

#### **SHOOTING PERCENTAGES**

Shot 70% from the field: Never Shot 60% from the field: .640 (32-50), Florida, 3/4/07 Shot 50% from the field: .500 (29-58), OLE MISS, 3/1/22 Shot 30% or less from the field: .281 (18-64) at Alabama,

Shot 20% or less from the field: .197 (12-61), MONTANA STATE, 11/23/14

Shot 10% or less from the field: Never (shooting percentages not recorded prior to 1947)

#### 3-Pointers

Made 10 or more 3-pointers: 11 (11-28), vs. Vanderbilt, 3/11/22

Made 15 or more 3-pointers: 19 (19-38), VMI, 11/18/18

Made 20 or more 3-pointers: Never

Made zero 3-pointers: 0 (0-15), Auburn, 1/19/13

Attempted 30 or more 3-pointers: 40 (14-40), ALABAMA, 2/19/22

#### **FREE THROWS**

Shot 90% or better from FT line: 90.5 (19-21), GEORGIA, 1/8/22 Shot 100% from FT Line: 6-6, FLORIDA, 2/12/22 Shot 50% or less from FT line: .385 (5-13), at Texas A&M,

1/19/22 Attempted 40 FT: 44 (33-44), Auburn, 2/1/20 Attempted five or less FT: 4 (2-4), HIGH POINT, 12/31/21

Made 30 FT: 33 (33-44), Auburn, 2/1/20

#### **REBOUNDS**

Pulled down 50 rebounds: 54 (17-37), Florida, 2/4/17 Pulled down 20 offensive rebounds: 23, LSU, 2/18/20



# RUPP ARENA AT CENTRAL BANK CENTER

#### Year-by-Year Records Percetange 2021-22 18-0 1.000 2020-21 5-6 .455 2019-20 16-2 .889 2018-19 17-1 944 2017-18 16-2 889 2016-17 15-2 .882 2015-16 17-0 1.000 2014-15 19-0 1 000 2013-14 16-2 .889 2012-13 16-2 .889 2011-12 18-0 1 000 15-0 2010-11 1.000 2009-10 18-0 1.000 2008-09 12-6 .667 14-4 2007-08 778 2006-07 14-2 .875 2005-06 10-5 .667 2004-05 14-1 .933 2003-04 11-2 846 2002-03 12-1 .923 2001-02 12-3 .800 2000-01 11-1 .917 1999-2000 14-0 1 000 1998-99 12-1 .923 1997-98 9-3 .750 1996-97 12-1 .923 1995-96 13-0 1.000 12-1 1994-95 .923 1993-94 13-1 .929 1992-93 16-0 1.000 1991-92 15-2 .882 1990-91 13-0 1.000 1989-90 13-2 .867 1988-89 8-6 571 1987-88 14-2 .875 13-2 1986-87 .867 1985-86 18-0 1 000 1984-85 11-3 786 16-0 1983-84 1.000 1982-83 14-1 .933 1981-82 15-1 .938 15-0 1980-81 1.000 1979-80 12-3 .800 1978-79 11-4 .733 1977-78 16-0 1.000 1976-77 12-2 .857 Total 633-77 .892

 Year Opened:
 1976

 First Game:
 Nov. 27, 1976

 All-Time Record:
 633-77 (89.2%)

 Record Under Calipari:
 206-17 (92.4%)

 Capacity:
 20,500

 Record Crowd:
 24,479 (1/20/10)

 Longest Win Streak:
 54 (11/9/10-12/1/12)

 Current Win Streak:
 19

#### Cats Rock at Rupp

The Wildcats are 633-77 (89.2%) in Rupp Arena. Among the most notable marks of dominance as the nation's toughest venue to play include:

- School record 54-game winning streak to begin the John Calipari era
- Kentucky is 345-46 (88.2%) in regular-season SEC games in Rupp
- The Wildcats set a program home record of 19 wins in 2014-15
- UK has gone undefeated at home in six of Calipari's 13 seasons
- Kentucky has a perfect mark in 14 of Rupp Arena's 46 seasons

#### 600 Wins at Rupp in Record Time

With a victory over Fairleigh Dickinson on Dec. 7, 2019, Kentucky reached the 600-win mark at Rupp Arena faster than any other program in NCAA Division I level history. UK needed just 670 games to reach win No. 600 in Rupp Arena.

It took UCLA, which previously owned the fastest pace to 600 wins, 689 games in Pauley Pavilion. Only one other team, Kansas, achieved win No. 600 in fewer than 700 games at its home venue. The Jayhawks reached the significant win in their 699th game.

#### Cal Owns Longest Win Streaks in Rupp

With UK's 2011-12 season-opening victory over Marist, UK head coach John Calipari recorded his 34th consecutive win in Rupp Arena as UK's head coach. It broke former UK head coach Rick Pitino's longest streak of 33 games in the venue.

The winning streak reached as long as 54 games. Calipari didn't suffer his first loss in Rupp Arena until losing to Baylor in his fourth season, in 2012-13. The 54-game run, however, was his longest career home winning streak. He also had the second-longest streak in the arena as the Cats won 42 straight from March 4, 2014 to Nov. 25, 2016.

#### New Chairbacks, Fewer Seats

After receiving a \$16 million upgrade over the 2014-15 and 2015-16 seasons that enhanced the fan experience with the likes of a new Daktronics center-hung scoreboard, ribbons boards, new corner video boards and a new audio system, Rupp Arena is undergoing an additional transformation as a part of UK's new leasing agreement with the Lexington Center.

Chair-back seating in the upper-level sideline was installed in sections 211-217 and 228-234 for the 2019-20 season. Club areas are available to season ticket holders.

The new seating reduced Rupp Arena's capacity to 20,500.

#### **Pack the House**

Until reducing capacity for the 2019-20 season, Kentucky had led the nation in average home attendance in 20 of 24 seasons. That number included a Rupp Arena record of 24,110 in John Calipari's first season (2009-10) as head coach and averaging more than 23,000 in seven of Calipari's first 10 seasons.

Kentucky averaged 19,338 in 18 home games in 2021-22.

#### The Top-Ranked Team at Home

Kentucky has lost just four times at home as the Associated Press topranked team in the history of the program and just three times in Rupp Arena. Prior to the losses to Evansville (Nov. 12) and UCLA (Dec. 3, 2016), the other two losses came by just one point.

The Wildcats are 54-3 all-time as the AP No. 1 team in Rupp Arena since its opening in 1976. The first loss was to Auburn, 53-52, on Jan. 9, 1988.

#### Coach Cal in Rupp Arena

It's been downright difficult to beat Kentucky in Rupp Arena during the John Calipari era. UK is 206-17 (92.4%) in Rupp Arena under Calipari.

- Kentucky is 24-6 (80.0%) vs. Associated Press Top 25 opponents in Rupp in the Calipari era
- UK is 182-11 (94.3%) vs. AP unranked teams in Rupp under Calipari
- The Wildcats are 104-6 (94.5%) at home vs. nonconference foes under Calipari
- Calipari notched his 100th career win in Rupp Arena as Kentucky's coach with the Wildcats' 110-75 rout of Auburn on Feb. 21, 2014.
   It took Calipari 104 games to reach the century mark, the fastest of any UK coach

#### Cal Passes Hall for Rupp Record

With a 101-70 victory over Cleveland State on Nov. 23, 2016, John Calipari passed former UK head coach Joe B. Hall for most wins in Rupp Arena. Calipari currently has 206 wins inside the historic venue. Hall won 122.

#### 2021-22 Opponent Breakdown

#### Robert Morris (Nov. 12)

All-time games in Rupp Arena: 3 UK record in Rupp vs. RMU: 3-0 Last time in Rupp Arena: UK, 100-60 (11/12/21)

#### Mount St. Mary's (Nov. 16)

All-time games in Rupp Arena: 2 UK record in Rupp vs. MSM: 2-0 Last time in Rupp Arena: UK, 80-55 (11/16/21)

#### Ohio (Nov. 19)

All-time games in Rupp Arena: 3 UK record in Rupp vs. OU: 3-0 Last time in Rupp Arena: UK, 77-59 (11/19/21)

#### Albany (Nov. 22)

All-time games in Rupp Arena: 2 UK record in Rupp vs. UA: 2-0 Last time in Rupp Arena: UK, 86-61 (11/22/21)

#### North Florida (Nov. 26)

All-time games in Rupp Arena: 1 UK record in Rupp vs. UNF: 1-0 Last time in Rupp Arena: UK, 86-52 (11/26/21)

#### Central Michigan (Nov. 29)

All-time games in Rupp Arena: 2 UK record in Rupp vs. CMU: 2-0 Last time in Rupp Arena: UK, 85-57 (11/29/21)

#### Southern (Dec. 7)

All-time games in Rupp Arena: 1 UK record in Rupp vs. SU: 1-0 Last time in Rupp Arena: UK, 76-64 (12/7/21)

#### Western Kentucky (Dec. 22)

All-time games in Rupp Arena: 3 UK record in Rupp vs. WKU: 2-1 Last time in Rupp Arena: UK, 95-60 (12/22/21)

#### Missouri (Dec. 29)

All-time games in Rupp Arena: 6 UK record in Rupp vs. UM: 6-0 Last time in Rupp Arena: UK, 83-56 (12/29/21)

#### High Point (Dec. 31)

All-time games in Rupp Arena: 4 UK record in Rupp vs. HPU: 4-0 Last time in Rupp Arena: UK, 92-48 (12/31/21)

#### Georgia (Jan. 8)

All-time games in Rupp Arena: 42 UK record in Rupp vs. UGA: 38-4 Last time in Rupp Arena: UK, 92-77 (1/8/22)

#### Tennessee (Jan. 15)

All-time games in Rupp Arena: 46 UK record in Rupp vs. UT: 39-7 Last time in Rupp Arena: UK, 107-79 (1/15/22)

#### Mississippi State (Jan. 25)

All-time games in Rupp Arena: 32 UK record in Rupp vs. MSU: 30-2 Last time in Rupp Arena: UK, 82-74<sup>0T</sup> (1/25/22)

#### Vanderbilt (Feb. 2)

All-time games in Rupp Arena: 44 UK record in Rupp vs. VU: 42-2 Last time in Rupp Arena: UK, 77-70 (2/2/22)

#### Florida (Feb. 12)

All-time games in Rupp Arena: 46 UK record in Rupp vs. UF: 37-9 Last time in Rupp Arena: UK, 78-57 (2/12/22)

#### Alabama (Feb. 19)

All-time games in Rupp Arena: 34 UK record in Rupp vs. UA: 28-6 Last time in Rupp Arena: UK, 90-81 (2/19/22)

#### LSU (Feb. 23)

All-time games in Rupp Arena: 34 UK record in Rupp vs. LSU: 28-6 Last time in Rupp Arena: UK, 71-66 (2/23/22)

#### Ole Miss (March 1)

All-time games in Rupp Arena: 33 UK record in Rupp vs. OM: 32-1 Last time in Rupp Arena: UK, 83-72 (3/1/22)



Record: 67-43 (.609)					
at No. 18 Arkansas	Feb. 26, 2022	L, 75-73			
vs. No. 25 Alabama	Feb. 19, 2022	W, 90-81			
at No. 16 Tennessee	Feb. 15, 2022	L, 76-63			
at No. 5 Kansas	Jan. 29, 2022	W, 80-62			
at No. 2 Auburn	Jan. 22, 2022	L, 80-71			
vs. No. 22 TENNESSEE at No. 21 LSU	Jan. 15, 2022 Jan. 4, 2022	W, 107-79 L, 65-60 L, 79-71			
vs. No. 9 Duke at No. 19 Tennessee	Nov. 9, 2021 Feb. 20, 2021	W, 70-55			
vs. No. 11 TENNESSEE	Feb. 6, 2021	L, 82-71			
at No. 18 Missouri	Feb. 3, 2021	L, 75-70			
at No. 9 Alabama vs. No. 22 North Carolina (Cleveland)	Jan. 26, 2021 Dec. 19, 2020	L, 70-59 L, 75-63 L, 65-62			
vs. No. 22 North Carolina (Cleveland) vs. No. 7 Kansas (Indianapolis) vs. No. 15 AUBURN	Dec. 19, 2020 Dec. 1, 2020 Feb. 29, 2020	L, 65-62 W, 73-66			
at No. 17 Auburn	Feb. 1, 2020	L, 75-66			
at No. 18 Texas Tech	Jan. 25, 2020	W, 78-76 <sup>0</sup>			
vs. No. 3 LOUISVILLE vs. No. 5 Ohio State (Las Vegas)	Dec. 28, 2019	W, 78-70 <sup>0T</sup> L, 71-65			
vs. No. 5 Ohio State (Las Vegas) vs. No. 1 Michigan State (New York) vs. No. 14 Auburn (NCAAT)	Dec. 21, 2019 Nov. 5, 2019 March 31, 2019	W, 69-62 L,77-71 <sup>0†</sup>			
vs. No. 11 Houston (NCAAT)	March 29, 2019	W, 62-58			
vs. No. 19 Wofford (NCAAT)	March 23, 2019	W, 62-56			
vs. No. 8 Tennessee (SECT)	March 16, 2019	L, 82-78			
at No. 7 Tennessee	March 2, 2019	L, 71-52			
vs. No. 1 TENNESSEE	Feb. 16, 2019	W, 86-69			
vs. No. 19 LSU	Feb. 13, 2019	L, 73-71			
vs. No. 9 KANSAS vs. No. 22 MISSISSIPPI STATE	Jan. 26, 2019 Jan. 22, 2019	W, 71-63			
at No. 14 Auburn vs. No. 9 North Carolina (Chicago)	Jan. 19, 2019	W, 76-55 W, 82-80			
vs. No. 4 Duke (Indianapolis)	Dec. 22, 2018 Nov. 6, 2018	W, 80-72 L, 118-84			
vs. No. 13 Tennessee (SECT)	March 11, 2018	W, 77-72			
at No. 10 Auburn	Feb. 14, 2018	L, 76-66			
vs. No. 15 TENNESSEE	Feb. 6, 2018	L, 61-59			
at No. 7 West Virginia	Jan. 27, 2018	W, 83-76			
at No. 23 Tennessee	Jan. 6, 2018	L, 76-65			
vs. No. 4 Kansas (Chicago)	Nov. 14, 2017	L, 65-61			
vs. No. 6 North Carolina (NCAAT)	March 26, 2017	L, 75-73			
vs. No. 8 UCLA (NCAAT)	March 24, 2017	W, 86-75			
vs. No. 19 Wichita State (NCAAT)	March 19, 2017	W, 65-62			
vs. No. 13 FLORIDA	Feb. 25, 2017	W, 76-66			
at No. 24 Florida	Feb. 4, 2017	L, 88-66			
vs. No. 2 KANSAS	Jan. 28, 2017	L, 79-73			
vs. No. 24 SOUTH CAROLINA	Jan. 21, 2017	W, 85-69			
at No. 10 Louisville	Dec. 21, 2016	L, 73-70			
vs. No. 7 North Carolina (Las Vegas)	Dec. 17, 2016	W, 103-100			
vs. No. 11 UCLA	Dec. 3, 2016	L, 97-92			
vs. No. 13 Michigan State (New York) vs. No. 14 Indiana (NCAAT)	Nov. 15, 2016	W, 69-48 L, 73-67			
vs. No. 17 Texas A&M (SECT) at No. 4 Kansas	March 19, 2016 March 13, 2016 Jan. 30, 2016	W, 82-77 L, 90-84			
vs. No. 16 LOUISVILLE	Dec. 27, 2015	W, 75-73			
vs. No. 5 Duke (Chicago)	Nov. 17, 2015	W 74-63			
vs. No. 3 Wisconsin (NCAAT)	April 4, 2015	L, 71-64			
vs. No. 8 Notre Dame (NCAAT)	March 28, 2015	W, 68-66			
vs. No. 20 West Virginia (NCAAT)	March 26, 2015	W, 78-39			
vs. No. 21 Arkansas (SECT)	March 15, 2015	W, 78-63			
vs. No. 18 ARKANSAS at No. 4 Louisville	Feb. 28, 2015	W, 84-67 W, 58-50			
vs. No. 21 NORTH CAROLINA vs. No. 6 TEXAS	Dec. 27, 2014 Dec. 13, 2014 Dec. 5, 2014	W, 84-70 W, 63-51			
vs. No. 5 Kansas (Indianapolis)	Nov. 18, 2014	W, 72-40 L, 60-54			
vs. No. 18 UConn (NCAAT) vs. No. 12 Wisconsin (NCAAT)	April 7, 2014 April 5, 2014	W, 74-73			
vs. No. 7 Michigan (NCAAT)	March 30, 3014	W, 75-72			
vs. No. 5 Louisville (NCAAT)	March 28, 2014	W, 74-69			
vs. No. 2 Wichita State (NCAAT)	March 23, 2014	W, 78-76			
vs. No. 1 Florida (SECT)	March 16, 2014	L. 61-60			
at No. 1 Florida	March 8, 2014	L, 84-65			
vs. No. 3 FLORIDA	Feb. 15, 2014	L, 69-59			
vs. No. 4 LOUISVILLE	Dec. 28, 2013	W, 73-66			
at No. 18 North Carolina	Dec. 14, 2013	L, 82-77			
vs. No. 20 Baylor (Dallas)	Dec. 6, 2013	L, 67-62			
vs. No. 2 Michigan State (Chicago)	Nov. 12, 2013	L, 78-74			
vs. No. 11 FLORIDA	March 9, 2013	W, 61-57			
at No. 7 Florida	Feb. 12, 2013	L, 69-52			
at No. 16 Ole Miss at No. 4 Louisville	Jan. 29, 2013 Dec. 29, 2012	W, 87-74 L, 80-77 L, 75-68			
vs. No. 9 Duke (Atlanta)	Nov. 13, 2012	L, 75-68			
vs. No. 6 Kansas (NCAAT)	April 2, 2012	W, 67-59			
vs. No. 17 Louisville (NCAAT)	March 31, 2012	W, 69-61			
vs. No. 9 Baylor (NCAAT)	March 25, 2012	W, 82-70			
vs. No. 16 Indiana (NCAAT)	March 23, 2012 March 10, 2012	W, 87-71			
vs. No. 22 Florida (SECT) at No. 16 Florida vs. No. 8 FLORIDA	March 4, 2012 Feb. 7, 2012	W, 74-71 W, 74-59 W, 78-58			
vs. No. 4 LOUISVILLE	Dec. 31, 2011	W, 69-62			
vs. No. 5 NORTH CAROLINA	Dec. 3, 2011	W, 73-72			
vs. No. 12 Kansas (New York)	Nov. 15, 2011	W, 75-65 L, 56-55			
vs. No. 9 UConn (NCAAT) vs. No. 7 North Carolina (NCAAT) vs. No. 1 Ohio State (NCAAT)	April 2, 2011 March 27, 2011 March 25, 2011	W, 76-69 W, 62-60			
vs. No. 22 West Virginia (NCAAT)	March 19, 2011	W, 71-63			
vs. No. 12 Florida (SECT)	March 13, 2011	W, 70-54			
vs. No. 21 VANDERBILT	March 1, 2011	W, 68-66			
vs. No. 13 FLORIDA	Feb. 26, 2011	W, 76-68			
at No. 21 Vanderbilt	Feb. 12, 2011	L, 81-77			
at No. 22 Louisville	Dec. 31, 2010	W, 78-63			
vs. No. 23 Notre Dame (Louisville)	Dec. 8, 2010	W, 72-58 W, 74-67			
vs. No. 13 Washington (Maui) vs. No. 6 West Virginia (NCAAT)	Nov. 23, 2010 March 27, 2010 March 12, 2010	L, 73-66			
vs. No. 15 Tennessee (SECT) at No. 19 Tennessee	March 13, 2010 Feb. 27, 2010 Feb. 20, 2010	W, 74-45 L, 74-65 W 58-56			
at No. 17 Vanderbilt vs. No. 12 TENNESSEE	Feb. 13, 2010	W, 58-56 W, 73-62			
vs. No. 25 OLE MISS	Feb. 2, 2010	W, 85-75			
vs. No. 21 VANDERBILT	Jan. 30, 2010	W, 85-72			
vs. No. 14 UConn (New York)	Dec. 9, 2009	W, 64-61			
vs. No. 10 NORTH CAROLINA	Dec. 5, 2009	W, 68-66			

#### Calipari's Record at Kentucky ...

vs. No. 1	3-2	vs. Top 25	67-43
vs. Top 3	5-7	Home	24-6
vs. Top 5	13-12	Away	10-19
vs. Top 10	26-24	Neutral	33-18
vs. Top 15	41-29	SEC Tourney	6-2
vs. Top 20	54-38	NCAA Tourney	17-7

### K vs. AP Ranked Foes Under Cal Calipari Reaches 800 Career Victories in OT Win Over Mississippi State

With Kentucky's overtime win over Mississippi State on Jan. 25, 2022, John Calipari reached 800 on-court wins. At the time he was one of just 22 coaches, regardless of NCAA level of classification, to reach that barrier. Only 14 coaches have done it with at least 10 seasons at the Division Llevel.

Calipari became the fourth-fastest coach to 800 on-court wins ever at 1,037 games. Only Adolph Rupp (972 games), Roy Williams (1,012 games) and Dean Smith (1,029 games) did it faster.

At Kentucky, Calipari owns the second-most wins in program history, trailing only the legendary Adolph Rupp, who led the Wildcats for 41 seasons and spanned 1,066 games.

Although Calipari is still climbing the charts, he is doing it nearly as fast as anyone else in NCAA history. When he and Kentucky defeated Ole Miss on March 5, 2019, Calipari became the fourth-fastest coach to 300 wins (369 games) at one program in NCAA history. Only Bill Self (358 games at Kansas), Claire Bee (359 games at Long Island) and Rupp (366 at UK) got there faster.

#### Coaching On-Court Win Totals at the Division I Level as of March 11:

1. Mike Krzyzewski - 1,198 (active)

2. Jim Boeheim - 1,099 (active)

8. Bob Huggins - 845 (active) 9. Cliff Ellis - 816 (active)

10. John Calipari - 810 (active)

#### Calipari Ahead of the Pack at Kentucky

Through 12 seasons at Kentucky, John Calipari's time in Lexington has been every bit as successful -- and more -- as fans hoped it would when he agreed to become the head coach at Kentucky in the spring of 2009.

By just about every measure, he is the most successful coach in college basketball during the last decade-plus. Among schools who have been to at least two Elite Eights and a Final Four since 2009-10, Calipari ranks:

- First in NCAA Tournament wins (31)
- First in Final Four appearances (four)
- First in Elite Eight appearances (seven)
- First in Sweet Sixteen appearances (eight)
- Second in league tournament titles (six)
- Third in wins (339)
- · Third in regular-season conference titles (six)
- Third in NCAA titles (one)

#### First-Ballot Hall of Famer

Kentucky men's basketball coach John Calipari joined basketball's fraternity of legends in September 2015 after being elected to the Naismith Memorial Basketball Hall of Fame on the first ballot.

Calipari joined an elite group of basketball players and coaches in the Naismith Hall of Fame, considered to be one of the ultimate honors in the sport. The Class of 2015 included Calipari, Dick Bevetta, Wildcat Louie Dampier, Lindsay Gaze, Tom Heinsohn, John Isaacs, Spencer Haywood, Lisa Leslie, Dikembe Mutombo, George Raveling and JoJo White.

Calipari was inducted in Springfield, Massachusetts. Nearly 70 former players joined him on stage during his acceptance speech.

#### Coach Cal Immortalized at UMass with Statue Unveiling

John Calipari's Hall of Fame rise began at UMass, and the school honored his program's breakthrough in the 1990s by unveiling a statue of Calipari on the Amherst campus in September of 2021.

Calipari was one of four icons synonymous with UMass basketball to earn the honor. Calipari's statue was unveiled next to Marcus Camby, Julius Erving and the late Jack Leaman outside the Mullins Center.

At UMass, Calipari led the Minutemen to a 193-71 on-court record in his eight seasons as head coach from 1989-96. His .731 career winning percentage remains the best in school history, and he ranks second all-time at UMass in victories with 193.

Calipari led UMass to five straight NCAA Tournament appearances from 1992 to 1996 after UMass had gone to the NCAAs only once in the first 81 years of the program. His Minutemen made the Atlantic 10's first and only Final Four appearance during the 1996 season, during which they went 35-2 overall and spent 10 weeks ranked No. 1 in the nation, Following the 1996 season. Calipari was named National Coach of the Year by the National Association of Basketball Coaches, The Sporting News and Naismith.

UMass won five straight Atlantic 10 Conference regular-season and tournament titles under Calipari from 1992 to 1996, becoming only the second team in NCAA history to win its conference championships in the regular season and postseason for five consecutive years.

A three-time Atlantic 10 Coach of the Year selection in 1992, 1993 and 1996, Calipari coached a National Player of the Year (Marcus Camby, 1996), two First Team All-Americans (Lou Roe, 1995; Camby, 1996), three Atlantic 10 Players of the Year (Harper Williams, 1992; Roe, 1995; Camby, 1996) and a total of 24 All-Atlantic 10 selections during his eight seasons at UMass.

Calipari's 1996 Final Four Team was also inducted into the UMass Athletics Hall of Fame.

#### Coach Cal Court

Not only did John Calipari have a statue erected in his honor this past offseason, the court at Clarion -- Calipari's alma mater -- is now named after the Hall of Famer. The court in Tippin Gymnasium was officially renamed the John V. Calipari Court in September of 2021 and will be known as Coach Cal Court.

Like many coaches, Calipari began his career in basketball on the court as a player. He he was a star high school basketball player at Moon High School in Western Pennsylvania under another Clarion graduate Joe Sacco. Calipari started his college playing career at UNC Wilmington before transferring to Clarion in 1981, helping the Golden Eagles reach their first NCAA Division II Tournament in program history that year.

Under legendary head coach Joe DeGregorio, Clarion went 23-6 and reached the East Region championship game. Calipari was a key member of Clarion's 1981-82 team that started the season 7-0 and ranked third in Division II at one point.

Calipari has remained close with the program throughout his career.



#### Record as AP Top-Ranked Coach Since 2009-10

Coach	Schools	Records
1. John Calipari	Kentucky	69-8
2. Mark Few	Gonzaga	66-7
3. Mike Krzyzewski	Duke	53-12
4. Bill Self	Kansas	46-9
5. Jay Wright	Villanova	28-6
6. Scott Drew	Baylor	16-4
7. Jim Boeheim	Syracuse	15-4
8. Tom Crean	Indiana	14-3
9. Thad Matta	Ohio State	13-2
10. Sean Miller	Arizona	12-1

#### Record as AP Top-Ranked Coach Active

Coach	Schools	Records
1. Mike Krzyzewski	Duke	219-36
2. John Calipari	UK, Memphis, UMass	110-13
3. Mark Few	Gonzaga	66-7
4. Bill Self	Kansas	48-10
5. Bruce Weber	Illinois	30-2
6. Jay Wright	Villanova	28-6
7. Jim Boeheim	Syracuse	24-5
8. Bob Huggins	Cincinnati	20-4
9. Scott Drew	Baylor	16-4
10. Tom Izzo	Michigan State	15-5

All-I ime	Campa	וט וזו	ruru	PIC	K5
Player (School)		Round		Year (	Overall)
Bam Adebayo (UK)		First		2017	
Eric Bledsoe (UK)		First		2010	
Devin Booker (UK)		First		2015	
Brandon Boston Jr.	(UK)	Second		2021	
Antonio Burks (ME		Second		2004	
Marcus Camby (UN		First		1996	
Rodney Carney (MI		First		2006	
DeMarcus Cousins		First		2010	
Willie Cauley-Stein		First		2015	
Anthony Davis (UK)		First		2012	
Hamidou Diallo (Ul		Second		2018	
Joey Dorsey (MEM)		Second		2008	
C. Douglas-Roberts		Second		2008	
Robert Dozier (MEI		Second		2009	
Tyreke Evans (MEN		First		2009	
De'Aaron Fox (UK)	-,	First		2017	
S. Gilgeous-Alexand	der (UK)	First		2018	
Archie Goodwin (U		First		2013	
Josh Harrellson (Uk		Second		2011	
Andrew Harrison (L		Second		2015 (	
Tyler Herro (UK)		First		2019	
Isaiah Jackson (UK)		First		2021	
Dakari Johnson (UK		Second		2015	
Keldon Johnson (Ul		First		2019	
Terrence Jones (UK		First		2012	
Enes Kanter (UK)		First		2011	
Michael Kidd-Gilch	rist (UK)	First		2012	
Brandon Knight (UI		First		2011	
Kevin Knox (UK)	,	First		2018	
Skal Labissière (UK)	)	First		2016	
Doron Lamb (UK)		Second		2012	
DeAndre Liggins (U		Second		2011	
Trey Lyles (UK)		First		2015	
Tyrese Maxey (UK)		First		2020	
Darius Miller (UK)		Second		2012	
Malik Monk (UK)		First		2017 (	
Jamal Murray (UK)		First		2016	
Nerlens Noel (UK)		First		2013	
Daniel Orton (UK)		First		2010	
Patrick Patterson (I		First		2010	
Immanuel Quickley		First		2020	
Julius Randle (UK)	· · · ·	First		2014	
Nick Richards (UK)		Second		2020	
Lou Roe (UMass)		Second		1995	
Derrick Rose (MEM	1)	First		2008	1)
Marguis Teague (U		First		2012	29)
Karl-Anthony Town		First		2015	
Tyler Ulis (UK)		Second		2016	
Jarred Vanderbilt (		Second		2018	
Dajuan Wagner (M		First		2002	
John Wall (UK)	•	First		2010	
PJ Washington (UK	)	First		2019	
Shawne Williams (		First		2006	
James Young (UK)		First		2014	

#### UK vs. AP Ranked Foes Under Cal Calipari Named Coach of the Decade

Underscored by more victories than any other coach or program in his first 10 seasons at the helm at Kentucky, more Final Four appearances, a record number of NBA Draft picks, and the 2012 national championship, John Calipari was named the College Basketball Coach of the Decade by Sporting News in January 2020.

In a piece penned by national writer Mike DeCourcy, Sporting News credited Calipari for changing the college basketball landscape. Detailing Calipari's success – what DeCourcy described as a "college basketball revolution" – DeCourcy wrote that "no one defined the 2010s in the same way as Calipari ... nor achieved the same degree of consistent success."

In an era where kids can enter the NBA Draft at 19 years old, Calipari masterfully balances the priority of players' long-term professional dreams with individual and team development, leading to on-court success that no other team has matched.

"I knew we were going to make the program — and I said it at the press conference — it was going to be a players-first program," Calipari told Sporting News. "We were going to make decisions based on them and their needs. And it's not just about the name on the front. It'll be about the name on the back. That's how we're going to do this."

#### Calipari Receives Guardians of the Game Award

John Calipari was one of eight coaches to receive the National Association of Basketball Coaches' Guardians of the Game Pillar Awards in 2021 for his work with the John McLendon Minority Leadership Initiative.

The Guardians of the Game Pillar Awards represent the NABC's core values of advocacy, education, inclusion and leadership. Calipari was one of three coaches, alongside Harvard head coach Tommy Amaker and South Carolina head coach Frank Martin, who received the award for inclusion.

Calipari, Amaker and Martin were honored for leading and launching the McLendon Minority Leadership Initiative, a coachdriven initiative to provide minorities a jump-start to their careers through practical experiences, opportunities to build their

#### **UK Collegiate Awards Under Calipari**

Tyler Herro Keldon Joh

SEC Sixth

0. Tom Izzo	Michigan State	15-5	Adolph Rupp, AP, CBS, Naismith, Sporting Nev			2013 (Coaches) 2015 (Coaches)
	through	games on March 11	ivaisinitii, sporting ivev	vs, osbva, vvoducii	Deviii bookei	2015 (Coaches)
All The C			Oscar Tshiebwe (2022)		CoSIDA Academic All-An	
All-Time Co	ılıparı Drat	t Picks	College Hoops Today, S Field of 68	Sporting News, The	Alex Poythress (2nd)	2016
layer (School)	Round	Year (Overall)			All-SEC	
am Adebayo (UK)	First	2017 (14)	All-America Honors (N		DeMarcus Cousins (2010	
ric Bledsoe (UK)	First	2010 (18)	DeMarcus Cousins (20:		Patrick Patterson (2010)	
evin Booker (UK)	First	2015 (13)	AP (1), NABC (2), USBW	4 (2), SN (2)	John Wall (2010)	1st (Coaches/AP) 1st (Coaches/AP)
randon Boston Jr. (UK)		2021 (51)	John Wall (2010)		Terrence Jones (2011) Brandon Knight (2011)	1st (Coaches)/2nd (AP)
ntonio Burks (MEM)	Second	2004 (36)	AP (1), NABC (1), USBW	4 (1) SN (1)	Anthony Davis (2012)	1st (Coaches/AP)
larcus Camby (UMASS)		1996 (2)	7.11 (1), 7.17 (20 (1), 000 (1)	. (1), 5 (1)	Mike Kidd-Gilchrist (2012)	
odney Carney (MEM)	First	2006 (16)	Anthony Davis (2012)		Terrence Jones (2012)	2nd (Coaches/AP)
eMarcus Cousins (UK)	First	2010 (5)	AP (1), NABC (1), USBW	4 (1), SN (1)	Doron Lamb (2012)	2nd (Coaches)
/illie Cauley-Stein (UK)	First	2015 (6)			Nerlens Noel (2013)	1st (Coaches/AP)
nthony Davis (UK)	First	2012 (1)	Michael Kidd-Gilchrist (2		Julius Randle (2014)	1st (Coaches/AP)
amidou Diallo (UK)	Second	2012 (1)	USBWA (2), SN (2), AP (3	5), NABC (3)	James Young (2014) Devin Booker (2015)	2nd (Coaches) 2nd (Coaches)
pey Dorsey (MEM)	Second	2008 (33)	Julius Randle (2014)		Willie Cauley-Stein (2015)	
			AP (3), NABC (3)		Aaron Harrison (2015)	2nd (Coaches/AP)
Douglas-Roberts (ME)		2008 (40)	(-//		Karl-Anthony Towns (201	
obert Dozier (MEM)	Second	2009 (60)	Willie Cauley-Stein (201)		Jamal Murray (2016)	1st (Coaches/AP)
yreke Evans (MEM)	First	2009 (4)	AP (1), NABC (1), USBW	4 (1), SN (1)	Tyler Ulis (2016)	1st (Coaches/AP)
e'Aaron Fox (UK)	First	2017 (5)	, I & JI = 100	45)	Bam Adebayo (2017)	2nd (Coaches/AP
Gilgeous-Alexander (L		2018 (11)	Karl-Anthony Towns (20	15)	De'Aaron Fox (2017)	1st (Coaches/AP) 1st (Coaches/AP)
rchie Goodwin (UK)	First	2013 (29)	AP (2), NABC (2), SN (3)		Malik Monk (2017) Shai GAlexander (2018)	2nd (Coaches)
osh Harrellson (UK)	Second	2011 (45)	Jamal Murray (2016)		Kevin Knox (2018)	1st (Coaches)
ndrew Harrison (UK)	Second	2015 (44)	AP (3)		Tyler Herro (2019)	2nd (Coaches)
yler Herro (UK)	First	2019 (13)	1-7		Keldon Johnson (2019)	2nd (Coaches
aiah Jackson (UK)	First	2021 (22)	Tyler Ulis (2016)		PJ Washington (2019)	1st (Coaches/AP)
akari Johnson (UK)	Second	2015 (48)	AP (1), SN (1), USBWA (2	?), NABC (2)	Tyrese Maxey (2020)	2nd (Coaches)
eldon Johnson (UK)	First	2019 (29)	NA-11-NA1- (2047)		Nick Richards (2020)	1st (Coaches/AP)
errence Jones (UK)	First	2012 (18)	Malik Monk (2017) SN (2), USBWA (2), NAB	C (2) AD (2)	Immanuel Quickley (202) Oscar Tshiebwe (2022)	1st (Coaches/AP)
nes Kanter (UK)	First	2011 (3)	3N (2), USBVVA (2), NABI	L (2), AP (2)	TyTy Washington Jr. (202	
lichael Kidd-Gilchrist (L	JK) First	2012 (2)	PJ Washington (2019)		Sahvir Wheeler (2022)	2nd (Coaches)
randon Knight (UK)	First	2011 (8)	SN (3), USBWA (3), NAB	C (3), AP (3)	, , , , , , , , , , , , , , , , , , , ,	(,
evin Knox (UK)	First	2018 (9)			Coaches' SEC All-Defensi	ive Team
kal Labissière (UK)	First	2016 (28)	Oscar Tshiebwe (2022)		Patrick Patterson	2010
oron Lamb (UK)	Second	2012 (42)	SN (1)		DeAndre Liggins	2011
eAndre Liggins (UK)	Second	2011 (53)	CEC Discourse of the Street		Anthony Davis	2012
rey Lyles (UK)	First	2015 (12)	SEC Player of the Year John Wall	2010 (Coaches/AP)	Michael Kidd-Gilchrist Nerlens Noel	2012 2013
vrese Maxey (UK)	First	2020 (21)	Anthony Davis	2012 (Coaches/AP)	Willie Cauley-Stein	2013
arius Miller (UK)	Second	2012 (46)	Tyler Ulis	2016 (Coaches/AP)	Willie Cauley-Stein	2015
lalik Monk (UK)	First	2017 (11)	Malik Monk	2017 (AP)	Tyler Ulis	2016
imal Murray (UK)	First	2016 (7)	Immanuel Quickley	2020 (Coaches)	Ashton Hagans	2019
erlens Noel (UK)	First	2013 (6)	Oscar Tshiebwe	2022 (Coaches)	Ashton Hagans	2020
aniel Orton (UK)	First	2010 (29)	050 D ( ) DI	6.1. 14	Nick Richards	2020
			SEC Defensive Player of		Isaiah Jackson	2021
atrick Patterson (UK) nmanuel Quickley (UK)	First First	2010 (14) 2020 (25)	Anthony Davis Nerlens Noel	2012 (Coaches) 2013 (Coaches)	Oscar Tshiebwe	2022
			Willie Cauley-Stein	2015 (Coaches)	Coaches' SEC All-Freshm	an Team
ilius Randle (UK)	First	2014 (7)	Tyler Ulis	2016 (Coaches)	Eric Bledsoe	2010
ick Richards (UK)	Second	2020 (42)	Ashton Hagans (shared	l) 2019 (Coaches)	DeMarcus Cousins	2010
ou Roe (UMass)	Second	1995 (30)			John Wall	2010
errick Rose (MEM)	First	2008 (1)	SEC Freshman(Coache	s)/Newcomer (AP) of	Brandon Knight	2011
larquis Teague (UK)	First	2012 (29)	the Year	2010 (0	Terrence Jones	2011
arl-Anthony Towns (Uk		2015 (1)	DeMarcus Cousins	2010 (Coaches)	Doron Lamb	2011 2012
yler Ulis (UK)	Second	2016 (34)	John Wall Terrence Jones	2010 (AP) 2011 (Coaches/AP)	Anthony Davis Michael Kidd-Gilchrist	2012
rred Vanderbilt (UK)	Second	2018 (41)	Anthony Davis	2012 (Coaches/AP)	Willie Cauley-Stein	2013
ajuan Wagner (MEM)	First	2002 (6)	Nerlens Noel	2013 (Coaches/AP)	Archie Goodwin	2013
hn Wall (UK)	First	2010 (1)	Julius Randle	2014 (Coaches/AP)	Nerlens Noel	2013
I Washington (UK)	First	2019 (12)	Karl-Anthony Towns	2015 (Coaches/AP)	Alex Povthress	2013

National Player of the Year Adolph Rupp, Yahoo!, Rivals

Anthony Davis (2012)

0	2019 (AP)	Devin Booker
nnson	2019 (Coaches)	Trey Lyles
		Karl-Anthony Towns
Man of the Yea		Tyler Ulis
ler	2012 (Coaches)	Jamal Murray
er	2013 (Coaches)	Bam Adebayo
ker	2015 (Coaches)	De'Aaron Fox
		Malik Monk
cademic All-An		Shai Gilgeous-Alexander
rress (2nd)	2016	Kevin Knox
		Tyler Herro
		Keldon Johnson
Cousins (2010		Tyrese Maxey
tterson (2010)	1st (Coaches)/2nd (AP)	Isaiah Jackson
(2010)	1st (Coaches/AP)	TyTy Washington Jr.
ones (2011)	1st (Coaches/AP)	
(night (2011)	1st (Coaches)/2nd (AP)	NCAA Final Four Team
Davis (2012)	1st (Coaches/AP)	Anthony Davis (MVP)
Gilchrist (2012)	1st (Coaches/AP)	Michael Kidd-Gilchrist
ones (2012)	2nd (Coaches/AP)	Doron Lamb
nb (2012)	2nd (Coaches)	Julius Randle
oel (2013)	1st (Coaches/AP)	James Young
dle (2014)	1st (Coaches/AP)	
ıng (2014)	2nd (Coaches)	NCAA All-Regional
ker (2015)	2nd (Coaches)	DeMarcus Cousins
ey-Stein (2015)	1st (Coaches/AP)	John Wall
rison (2015)	2nd (Coaches/AP)	Josh Harrellson
	5) 1st (Coaches/AP)	Brandon Knight (MVP)
rray (2016)	1st (Coaches/AP)	DeAndre Liggins
(2016)	1st (Coaches/AP)	M. Kidd-Gilchrist (MVP)
ayo (2017)	2nd (Coaches/AP	Anthony Davis
Fox (2017)	1st (Coaches/AP)	Doron Lamb
nk (2017)	1st (Coaches/AP)	Aaron Harrison
xander (2018)	2nd (Coaches)	Marcus Lee
x (2018)	1st (Coaches)	Julius Randle (MVP)
o (2019)	2nd (Coaches)	Willie Cauley-Stein
nnson (2019)	2nd (Coaches	Andrew Harrison

SEC All-Tournament Team	
John Wall (MVP)	2010
Eric Bledsoe	2010
DeMarcus Cousins	2010
Darius Miller (MVP)	2011
Brandon Knight	2011
Josh Harrellson	2011
Anthony Davis	2012
Terrence Jones	2012
Aaron Harrison	2014
Julius Randle	2014
Willie Cauley-Stein (MVP)	2015
Aaron Harrison	2015
Andrew Harrison	2015
Jamal Murray	2016
Tyler Ulis (MVP)	2016
Bam Adebayo	2017
De'Aaron Fox (MVP)	2017
Dominique Hawkins	2017
Wenyen Gabriel	2018
Shai GAlexander (MVP)	2018
Kevin Knox	2018

Karl-Anthony Towns (MVP) De'Aaron Fox

Isaac Humphries

PJ Washington

Tvler Herro

2015

2015 2016

2015

2015

2017

2019



2015 (Coaches/AP) 2017 (Coaches/AP)

Julius Randle James Young

Alex Poythress

Malik Monk

Karl-Anthony Towns

network, and instilling the values of John McLendon: integrity, education, leadership and mentorship.

Calipari spearheaded the MLI after watching the nation confront issues of social injustice and racial inequality. He recruited Amaker and Martin, both members of the NABC Committee on Racial Reconciliation, to join him to make change on college campuses and present opportunities for minorities. His idea was to recruit minority candidates, known as MLI Future Leaders, and provide access and opportunity with real-world experience and networking platforms designed to elevate talented young women and men of color.

The initiative has drawn more than 80 coaches nationally from basketball, football and baseball across the country to serve as both MLI Ambassadors and be the primary source of funding.

In the first year of the initiative, more than 30 Future Leaders were hired at institutions and organizations and more than 20 landed full-time positions after a year in the program. In the early stages of year two, more than 40 Future Leaders are working at universities and college-driven sports organizations across the country. Nearly \$4 million has been raised in funding for the initiative.

#### **Calipari Unrivaled in Conference**

John Calipari has won 16 league regular-season championships (including six Southeastern Conference titles) seven more than the next-closest coach in the SEC (Bruce Pearl has nine). Calipari has won six SEC Tournament championships at Kentucky and owns 15 conference tournament titles in his career, 11 more than his closest competitors (Ben Howland, Kermit Davis and Nate Oats)

Calipari has tallied a 381-120 (76.0%) all-time record within conference play as a head coach and owns a 173-54 (76.2%) record since joining the SEC.

Although he's been publicly outspoken against conference tournaments -- only because he doesn't favor playing three or more games on consecutive days to win the tournament -- his teams have gotten up for them. Calipari's teams at UMass, Memphis and Kentucky have been to 19 conference championship games in his career, winning a remarkable 15 of them. Calipari is 58-13 (81.7%) all-time in conference tournaments, including 24-5 (82.8%) at UK. Calipari ranks third in SEC Tournament wins.

#### Calipari in Elite Company with Conference Championships

When Kentucky clinched a share of the 2017 Southeastern Conference championship, John Calipari became the first NCAA Division I coach to lead three different programs (UMass, Memphis, Kentucky) to five on-court regular-season league titles five different times. He won the Atlantic 10 at the helm of UMass in 1992, '93, '94, '95 and '96, Memphis claimed the Conference USA crown in 2004, '06, '07, '08 and '09, and Kentucky has captured the SEC six times in 2010, '12, '15, '16, '17 and '20.

Perhaps more impressive is that Calipari has 31 combined regular-season and tournament championships after clinching the SEC regular-season crown in 2020. That trails only Mark Few of Gonzaga (39 titles), who earned a West Coast Conference regular-season title in 2022, among all active coaches. All-time, Calipari trails only the great Adolph Rupp (41) and Few.

#### There's No Place Like Home

John Calipari-coached teams have posted an all-time record of 445-49 (90.1%) record at home in his stops at UMass, Memphis and Kentucky. At UK, Coach Cal is 206-17 (92.4%) in Rupp Arena.

In five of Calipari's 12 complete seasons at Kentucky, the Wildcats have posted an undefeated record at home, including a school-record 19-0 mark during the 2014-15 season.

Calipari owns both of UK's longest winning streaks in the arena. He began his career at UK with a 54-game winning streak at Rupp Arena. It was the longest winning streak since the arena opened in 1976. With a win over Georgia on Feb. 9, 2016, he secured the second-longest streak in the storied building at 34 games (which ended at 42).

	Coach	Streak (Yrs)
1.	John Calipari	54 (2010-13)
2.	John Calipari	42 (2014-17)
3.	Rick Pitino	33 (1992-94)
4.	Joe B. Hall	30 (1981-82)
5.	Rick Pitino	27 (1995-97)

#### Life Away From Home Isn't So Bad Either

As good as John Calipari's team's have been at home, they're pretty good in hostile environments on the road. Dating back to the 2005-06 season, Calipari has recorded a 118-58 (67.0%) record on the road. At neutral-site venues, Kentucky is 81-28 (74.3%) under Calipari.

#### Calipari at No. 1

John Calipari is one of just two coaches (Frank McGuire) to lead three programs to a No. 1 ranking in the Associated Press Top 25.

Calipari has led seven of his 13 UK teams to the No. 1 ranking and eight of his last 15 teams to the top (he's done it 10 times overall). When Coach Cal's teams are at the top, they're difficult to knock off:

- Calipari is 110-13 (89.4%) as the top-ranked Associated Press Top 25 coach in the country
- He's 69-8 (89.6%) when his team is atop the AP Top 25 as UK's head coach
- Calipari tallied a 32-4 mark at UMass at No. 1 and he was 9-1 at Memphis
- He (110) trails only Duke's Mike Krzyzewski (219) in active coaches with victories at No. 1
- Calipari has coached 123 career games as a No. 1 team, fourth most in NCAA history, trailing Krzyzewski (255), John Wooden (228) and Adolph Rupp (127)
- Among coaches who have owned a No. 1 ranking in at least 119 games, Calipari's winning percentage of 89.4% trails only Wooden (95.2%) and is ahead of active coach Krzyzewski (85.8%)
- Calipari is 6-4 vs. the AP top-ranked team in the land, including 3-2 at UK after defeating Michigan State in 2019-20
- According to ESPN, his 60.0% winning percentage against AP top-ranked teams is the best for any head coach

#### **Recruiting Trail**

The Wildcats have signed more top-25 players under John Calipari's than any other school. Nearly a quarter of all Rivals' top-10 prospects over the past 13 classes have signed with Coach Cal and the Cats. The following list is freshman signees only.

PLAYER (YEAR) Chris Livingston ('22)	ESPN 12	RIVALS	<b>247</b> 5	MCD Y	JB
Shaedon Sharpe ('22)	1	1	1	'	
Cason Wallace ('22)	9	10	7	Υ	
Daimion Collins ('21)	19	18	13	Υ	Υ
Bryce Hopkins ('21)	33	38	43		Υ
TyTy Washington Jr. ('21)	14	14	19		Υ
Devin Askew ('20) Brandon Boston Jr. ('20)	26 7	33 5	37	Υ	Y Y
Terrence Clarke ('20)	10	8	6 10	Ϋ́	Y
Cam'Ron Fletcher ('20)	61	49	80		•
Isaiah Jackson ('20)	34	28	34		Υ
Lance Ware ('20)	46	36	43		
Kareem Watkins ('20)	NR@	NR@	NR@		
Dontaie Allen ('19)	NR	68	98		.,
Keion Brooks Jr. ('19) Brennan Canada ('19)	36 NR@	29 NP@	14 NR@		Υ
Johnny Juzang ('19)	30	NR@ 34	31		
Tyrese Maxey ('19)	13	10	10	Υ	Υ
Kahlil Whitney ('19)	12	14	11	Υ	Υ
Ashton Hagans ('18)	20	13	12		
Tyler Herro ('18)	30	36	38		Υ
Keldon Johnson ('18)	7	15	18	Υ	Υ
EJ Montgomery ('18)	14 NR	11 NR	6 NR	Υ	
Zan Payne ('18) Immanuel Quickley ('18)	25	22	19	Υ	
Jemarl Baker Jr. ('17)	66	82	90		
Hamidou Diallo ('17)	11~	10~	11		
Shai Gilgeous-Alexander ('17)	35	34	20		
Quade Green ('17)	24	22	33	Υ	Υ
Kevin Knox (17)	10	10	18	Υ	Υ
Nick Richards ('17)	17	17	15	Y	Υ
Jarred Vanderbilt ('17) PJ Washington ('17)	19 12	14 15	12 9	Y	Y
Bam Adebayo ('16)	5	7	12	Ý	Ý
Brad Calipari ('16)	NR	NR	NR	·	
De'Aaron Fox ('16)	6	6	6	Υ	Υ
Wenyen Gabriel ('16)	14	13	14		Υ
Sacha Killeya-Jones ('16)	24	24	25	Υ	
Malik Monk ('16)	9	9	10	Υ	Υ
Tai Wynyard ('16) Isaiah Briscoe ('15)	NR 13	NR 10	NR 16	Υ	Υ
Jonny David ('15)	NR@	NR@	NR@	'	
Isaac Humphries ('15)	49	NR^	62		
Skal Labissière ('15)	2	1	2		Υ
Charles Matthews ('15)	42	48	74		Υ
Jamal Murray ('15)	NA^	9	10		
Devin Booker ('14)	18	29	22	Y	Y
Trey Lyles ('14) Karl-Anthony Towns ('14)	6 9	13 5	17 2	Y Y	Y Y
Tyler Ulis ('14)	25	21	20	Ý	Ϋ́
EJ Floreal ('13)	NR@	NR@	NR@	-	-
Aaron Harrison ('13)	9	7	5	Υ	Υ
Andrew Harrison ('13)	5	5	3	Υ	Υ
Dominique Hawkins ('13)	NR	NR	151	.,	
Dakari Johnson (*13)	7	9	8	Y	Y
Marcus Lee ('13) Julius Randle ('13)	25 3	19 2	14 2	Y	Y Y
Derek Willis ('13)	NR	115	58	'	'
James Young ('13)	8	11	10	Υ	Υ
Archie Goodwin ('12)	15	14	18	Υ	Υ
Willie Cauley-Stein ('12)	40	40	47		
Nerlens Noel ('12)	1	2	1		Υ
Alex Poythress ('12)	13 1	8	7 1	Y	Y
Anthony Davis ('11) Michael Kidd-Gilchrist ('11)	4	3	2	Υ Υ	Y
Sam Malone ('11)	NR@	NR@	NR@	'	,
Brian Long ('11)	NR@	NR@	NR@		
Marquis Teague ('11)	8	5	6	Υ	Υ
Kyle Wiltjer ('11)	19	22	21	Υ	Υ
Terrence Jones ('10)	9	13	8*	Υ	Υ
Enes Kanter (*10)	25	3	3* c*	v	.,
Brandon Knight ('10)	4 29	6 21	6* 28*	Y Y	Y Y
Doron Lamb ('10) Jarrod Polson ('10)	NR@	NR@	28" NR*@	ľ	ľ
	51	33	67*		
Stacey Poole, Jr. ('10)	NR	23	37*		
Stacey Poole, Jr. ('10) Eric Bledsoe ('09)		2	3*	Υ	Υ
Stacey Poole, Jr. ('10) Eric Bledsoe ('09) DeMarcus Cousins ('09)	4				
Eric Bledsoe ('09) DeMarcus Cousins ('09) Jon Hood ('09)	92	40	46*		
Eric Bledsoe ('09) DeMarcus Cousins ('09) Jon Hood ('09) Daniel Orton ('09)	92 13	22	17*		Υ
Eric Bledsoe ('09) DeMarcus Cousins ('09) Jon Hood ('09)	92				Y Y
Eric Bledsoe ('09) DeMarcus Cousins ('09) Jon Hood ('09) Daniel Orton ('09) John Wall ('09)	92 13 5	22 1	17* 2*		
Eric Bledsoe ('09) DeMarcus Cousins ('09) Jon Hood ('09) Daniel Orton ('09) John Wall ('09)  Top-10 Players	92 13 5	22 1 28	17* 2*		
Eric Bledsoe ('09) DeMarcus Cousins ('09) Jon Hood ('09) Daniel Orton ('09) John Wall ('09)	92 13 5	22 1	17* 2*		
Eric Bledsoe ('09) DeMarcus Cousins ('09) Jon Hood ('09) Daniel Orton ('09) John Wall ('09)  Top-10 Players Top-25 Players Top-50 Players McDonald's All-Americans	92 13 5 <b>25</b> <b>49</b>	22 1 28 51	17* 2* <b>28</b> <b>51</b>	40	
Eric Bledsoe ('09) DeMarcus Cousins ('09) Jon Hood ('09) Daniel Orton ('09) John Wall ('09)  Top-10 Players Top-25 Players Top-50 Players	92 13 5 <b>25</b> <b>49</b>	22 1 28 51	17* 2* <b>28</b> <b>51</b>	40	

<sup>\*</sup> Scout.com ranking |  $^{\sim}$  final ranking in the 2017 class before early enrollment |  $^{\sim}$  reclassified after final rankings were released @ originally joined team as walk-on



#### The Success Rate

John Calipari has graduated 100% of the players (23 of 23) who have been eligible to receive their diploma by the end of their senior years and exhausted their athletic eligibility. Of that group, Brad Calipari, current Wildcat Zan Payne, Patrick Patterson, Jarrod Polson and Alex Poythress completed their degrees in three years.

In the NCAA's Academic Progress Rate, which measures eligibility, retention and graduation, Kentucky has posted a single-year Academic Progress Rate of 977 or higher in every season under Calipari, including a perfect 1,000 in six of the last seven single-year reports (numbers were not released last year due to the COVID-19 pandemic).

UK's four-year composite score in the most recent report, which was released in May 2020, was a 994 out of 1,000, earning the team an NCAA academic award for the sixth year in a row for finishing in the top 10% of Division I men's basketball programs.

#### **Dream Maker**

As someone who prides himself on helping young men reach their dreams, John Calipari has helped 54 players earn selection in the NBA Draft during his college coaching career, including 43 in his first 12 seasons at UK, more than any other coach.

- Four No. 1 overall selections (Derrick Rose, John Wall, Anthony Davis and Karl-Anthony Towns) during the nine drafts from 2008 to 2016. No other coach has more than three No. 1 picks
- In 2010, five of his UK players were selected in the first round for the first time in NBA history
- His six players in the 2012 and 2015 NBA drafts are the most in the two-round era
- Churned out 43 NBA Draft picks, 32 first-rounders (more than the entire Big Ten during the same time span), three No. 1 selections, seven top-five picks and 21 lottery picks at Kentucky
- Of the 61 full-time scholarship players who have finished their college careers at Kentucky under Calipari (did not transfer or leave the program early), 43 have been selected in the NBA Draft, a 70.5% success rate. Another seven of those made the NBA. This does not include the late Terrence Clarke
- Of the 30 players at UK who have declared for the NBA Draft at the conclusion of their freshman seasons, 27 have been first-round picks. All previous players have played game in the NBA. He is 31 for 34 when including his players from Memphis. This does not include the late Terrence Clarke
- Only coach to produce the top two picks in the same draft (2012, Davis and Michael Kidd-Gilchrist)
- Produced a top-10 pick in 12 straight drafts from 2008-19, the only school to do so during that time period
- Eight of his former players have been named NBA All-Stars (28 total and all since 2010), six have been tabbed All-NBA (11 times), three were named NBA Rookie of the Year, and 15 players from Calipari's first 11 teams at UK have made the NBA All-Rookie teams. Rose was named NBA MVP in 2011 and Davis won NBA All-Star MVP honors in 2017

#### Developing Talent

John Calipari hasn't just signed the best talent in the country while he's been at Kentucky; he's been the best at developing that talent and getting it ready for the next level.

Of the 40 top-25 Rivals.com players Kentucky has signed who did not transfer or leave the program early (and aren't still actively playing at UK), 34 were drafted and 26 were selected in the first round. But that's only half the story. Calipari's players don't just make it to the pros, they're better prepared than anyone else. The proof is in the numbers.

Entering the 2021-22 NBA season, Calipari's NBA pros had amassed nearly \$3.5 billion in career NBA contracts, which doesn't include endorsement deals and overseas contracts. Of his UK players in the NBA, they have nearly \$3 billion in career contracts.

There's more: Of UK's 21 lottery picks in the Calipari era, 18 have earned second contracts in the NBA with 11 of them cashing in on max contracts. Of the four who haven't earned second contracts, all have been drafted in the last four years and are still on their rookie deal. Since Calipari's first draft class, 33 lottery selections have earned max contracts in the NBA. Eleven of those players are Kentucky alums. Duke (three), Georgetown (two) and Kansas (two) are the only other programs to have multiple lottery selections earn a max contract.

#### **Double-Digit Win Streaks**

John Calipari's teams have posted 19 streaks of 10 or more wins at Kentucky, Memphis and UMass, including six at UK. They have won 15 or more straight games nine times, 20 or more six times, 25 or more five times, and 30 or more once. Of course, the most famous streak was the 38-0 start during the 2014-15 season.

1. 38 Kentucky, 2014-15	6. 24 Kentucky, 2011-12	T10. 14 UMass, 1991-92	T16. 10 Kentucky, 2018-19
2. 27 Memphis, 2008-09	7. 19 Kentucky, 2009-10	T12. 12 Memphis, 2007-08	T16. 10 Kentucky, 2010-11
T3. 26 Memphis, 2007-08	8. 16 UMass, 1994-95	T12. 12 Memphis, 2002-03	T16. 10 Memphis, 2001-02
T3. 26 UMass, 1995-96	9. 15 Memphis, 2005-06	T12. 12 UMass, 1992-93	T16. 10 UMass, 1993-94
5. 25 Memphis, 2006-07	T10. 14 Kentucky, 2016-17	15. 11 Memphis, 2003-04	

#### Calipari Nearly Perfect vs. Former Assistants

John Calipari has made it known that he doesn't enjoy coaching against friends. That hasn't stopped him from winning anyway. Calipari is 18-1 all-time when coaching against former assistants with a win over Tony Barbee and Central Michigan on Nov. 26, 2021. He suffered his first and only loss to a former assistant against former Memphis assistant Josh Pastner, now the head coach of Georgia Tech, on Dec. 6, 2020.

Orlando Antigua - 1-0	Tony Barbee - 9-0
Bruiser Flint - 2-0	Derek Kellogg - 1-0
Chuck Martin - 2-0	Josh Pastner - 1-1
Steve Roccaforte - 2-0	

				#LaFamilia NBA	Awar	ds			
NBA Player of the Year	2011	Karl-Anthony Towns (3rd)	2018 2017	Eric Bledsoe (2nd)	2011 2010	Anthony Davis	2021	Derrick Rose	2010
Derrick Rose	2011	Anthony Davis (1st) John Wall (3rd)	2017	Tyreke Evans (1st) Derrick Rose (1st)	2010	Julius Randle Bam Adebayo	2021 2020	All-Star Game MVP	
NBA Rookie of the Year		DeMarcus Cousins (2nd)	2017	Marcus Camby (1st)	1997	Devin Booker	2020	Anthony Davis	2017
Karl-Anthony Towns	2016	Anthony Davis (1st)	2015	iviaicus Carriby (15t)	1557	Anthony Davis	2020	Anthony Davis	2017
Tyreke Evans	2010	DeMarcus Cousins (2nd)	2015	All-NBA Defensive Team		Anthony Davis	2019	Rising Stars Challenge MVP	
Derrick Rose	2010	Derrick Rose (1st)	2013	Bam Adebayo (2nd)	2021	Karl-Anthony Towns	2019	Jamal Murray	2017
Dellick Rose	2009	Derrick Rose (1st)	2012	Bam Adebayo (2nd)	2021	DeMarcus Cousins	2019	John Wall	2017
NBA Defensive Player of the	ho Voor	Derrick Rose (13t)	2011	Anthony Davis (1st)	2020	Anthony Davis	2018	Tyreke Evans	2011
Marcus Camby	2007	All-NBA Rookie Team		Eric Bledsoe (2nd)	2020	Karl-Anthony Towns	2018	Tyreke Lvalis	2010
Warcus Carriby	2007	Immanuel Quickley (2nd)	2021	Eric Bledsoe (21d)	2019	John Wall	2018	Slam Dunk Contest Winner	
NBA Most Improved Playe	r of the Vear	Tyler Herro (2nd)	2021	Anthony Davis (1st)	2013	DeMarcus Cousins	2017	Hamidou Diallo	2019
Julius Randle	2021	PJ Washington (2nd)	2020	Anthony Davis (2nd)	2017	Anthony Davis	2017	John Wall	2013
Julius Natiule	2021	Shai Gilgeous-Alexander (2nd)	2019	Anthony Davis (2nd)	2017	John Wall	2017	JOHN WAII	2014
NBA Cares Community Ass	sist Award	Jamal Murray (2nd)	2017	John Wall (2nd)	2015	DeMarcus Cousins	2016	3-Point Contest Winner	
Devin Booker	2021	Karl-Anthony Towns (1st)	2016	Marcus Camby (1st)	2008	Anthony Davis	2016	Karl-Anthony Towns	2022
DeMarcus Cousins	2017	Devin Booker (1st)	2016	Marcus Camby (1st)	2007	John Wall	2016	Devin Booker	2018
Offseason	2017	Willie Cauley-Stein (2nd)	2016	Marcus Camby (2nd)	2006	DeMarcus Cousins	2015	Deviii bookei	2010
John Wall	2016	Nerlens Noel (1st)	2015	Marcus Camby (2nd)	2005	Anthony Davis	2015	Skills Challenge Winner	
301111 114111	2010	Anthony Davis (1st)	2013	marcus camby (zma)	2005	John Wall	2015	Bam Adebayo	2020
All-NBA Team		Michael Kidd-Gilchrist (2nd)	2013	NBA All-Star Team		Anthony Davis	2014	Karl-Antony Towns	2016
Julius Randle (2nd)	2021	Brandon Knight (1st)	2012	Devin Booker	2022	John Wall	2014	Derrick Rose	2009
Anthony Davis (1st)	2020	DeMarcus Cousins (1st)	2011	Karl-Anthony Towns	2022	Derrick Rose	2012		_303
Anthony Davis (1st)	2018	John Wall (1st)	2011	Devin Booker	2021	Derrick Rose	2011		



A "players-first" coach with a penchant for helping people reach their dreams, John Calipari, a Naismith Memorial Basketball Hall of Famer, has guided six teams to the Final Four, led one to a national championship and helped 54 players earn selection in the NBA Draft during his 30-year college coaching career.

Calipari guided Kentucky to its eighth national championship and his first national title in 2012. In becoming only the second coach in NCAA history to lead three different schools to the Final Four, he has racked more than 800 on-court victories, 20 NCAA Tournament on-court appearances, six Final Fours and numerous national coach of the year honors.

From UMass to Memphis and now Kentucky, Calipari's career has been successful throughout, but his most recent run in Lexington has been the best stretch of his career. During Calipari's first 12 seasons at UK, he has led all coaches in NCAA Tournament wins (31), Final Fours (four), Elite Eights (seven) and Sweet 16s (eight). He is in the top three in total wins (339) in that time span.

In 2015, Coach Called college basketball's first ever 38-0 team, and became one of just three coaches to make four Final Fours in a five-year span. At the end of the season, Calipari became the 96th coach to join the Naismith Memorial Basketball Hall of Fame.

While building a program out of obscurity at UMass, laying the foundation at Memphis and restoring luster at the sport's greatest program at Kentucky, he totaled the second-most wins in NCAA history in the first 20 years of a college coaching career.

Quite honestly, though, Calipari's on-court success overshadows a much more significant picture.

In his goal to lead a players-first program, he has helped more than 50 young men realize their dreams and reach the NBA level with 54 players earning NBA Draft selections, including a record five first-round draft picks in 2010. Two years later, six Wildcats heard their names called at the 2012 draft, the most in the two-round draft era. UK, with Calipari's help, would tie those six picks again in 2015, including a record-tying four lottery selections. His four No. 1 overall picks are more than any other coach, and he has had 43 players drafted during his first 12 years at Kentucky, including 32 first-round picks, more than the entire Big Ten combined in that time span.

Calipari's players have entered the league NBA-ready. His players have garnered 28 All-Star selections -- all since 2010 -- with Anthony Davis winning the game's MVP honor in 2017. Derrick Rose was named NBA MVP in 2011. Six of his players have been tabbed All-NBA (11 times), three have been named NBA Rookie of the Year and 15 players from Calipari's first 11 teams at Kentucky have made the NBA All-Rookie teams.

Much like he did at UMass, where his players graduated at nearly 80%, Calipari has stressed academics. Seventeen of his last 20 seniors at Memphis earned their bachelor's degrees, and all 23 players at UK who were eligible to graduate by the end of their senior years walked away with a diploma in hand, including five players who earned their degree in just three years, including redshirt junior Zan Payne who completed his degree in August. Calipari's teams routinely have posted a combined team grade-point average of 3.0 or better.

Calipari has raised millions of dollars to help the lives of those in need in the Commonwealth and beyond. He has had a particular passion to assist those impacted by natural disasters. For instance, in 2010, he used a telethon to raise more than \$1 million for victims of the devastating earthquake in Haiti. He followed that up with telethons in 2012, raising \$1 million for victims of Superstorm Sandy, in 2017 for victims of Hurricane Harvey, and played a leading role in the "Kentucky United" efforts that generated more than \$5 million for victims of devastating tornadoes in Western Kentucky

Calipari launched his foundation in 2012, and since then the foundation has worked with several key partners and donated more than \$1.5 million, a figure that does not include matching funds that have been contributed from individuals and corporations. In 2013, Calipari initiated hosting an annual alumni weekend around his basketball fantasy experience with the intent to raise money for charity. After generating \$350,000 for selected organizations and charities during the inaugural game, the weekend has generated millions of dollars for charity since its inception.

In 2019, when federal workers were without pay due to a government shutdown, he, his wife and his foundation assisted workers with financial help and grocery gift cards. He and his wife, Ellen, teamed up with Fayette County Public Schools to help families in need during the COVID-19 pandemic.

His latest efforts include spearheading the creation of the John McLendon Minority Leadership Initiative, a nationwide coach-driven initiative to provide minorities a jump-start to their careers through practical experiences, opportunities to build their network and instilling the values of John McLendon: integrity, education, leadership and mentorship. Participants in the initiative will be known as MLI Future Leaders.

in 2017, Coach Cal was named the head coach of the 2017 USA Basketball Men's U19 World Cup Team, which finished third at the 2017 FIBA U19 World Cup in Cairo.

Author of five books, including the New York Times Best Seller "Players First: Coaching from the Inside Out," Calipari is a master of communication and maximizing talent. He lives by the motto that "it's never a matter of how far you have fallen, but instead it's about how high you bounce back."



### **BIOGRAPHICAL INFORMATION**

Date of Birth: Feb. 10, 1959 | Wife: Ellen

Children: Erin, Megan, Brad

Education

Clarion State (1982)

#### **Head Coaching Experience**

University of Massachusetts (1989-96) New Jersey Nets (NBA) (1997-99) University of Memphis (2001-09) University of Kentucky (2010-present)

#### COACHING AWARDS

- 2021 NABC Guardians of the Game Pillar Award Inclusion
- NABC District 20 Coach of the Year
- USBWA District IV Coach of the Year
- 2020 SEC Coach of the Year (Coaches)
- 2019 The Sporting News Coach of the Decade
- 2018 Naismith Hall of Fame 'Service Above Self' Honoree
- 2018 NABC Metropolitan Award
- 2015 Naismith Memorial Basketball Hall of Fame Inductee
- 2015 AP National Coach of the Year
- 2015 Naismith National Coach of the Year
- 2015 NABC National Coach of the Year
- 2015 The Sporting News National Coach of the Year
- 2015 Adolph Rupp National Coach of the Year
- 2015 SEC Coach of the Year (AP/Coaches)
- 2015 USBWA District IV Coach of the Year
- 2012 Nell & John Wooden Coach of the Year Leadership Award
- 2012 Naismith National Coach of the Year Finalist
- 2012 SEC Coach of the Year (AP/Coaches)
- 2010 Adolph Rupp National Coach of the Year
- 2010 Naismith National Coach of the Year Finalist
- 2010 SEC Coach of the Year (AP)
- 2010 Sporting News SEC Coach of the Year
- 2010 Yahoo! Sports SEC Coach of the Year
- 2010 USBWA District IV Coach of the Year
- 2009 NABC National Co-Coach of the Year
- 2009 Sports Illustrated National Coach of the Year
- 2009 Phelan National Coach of the Year
- 2009 Iba National Coach of the Year Finalist
- 2009 C-USA Coach of the Year
- 2008 Naismith National Coach of the Year
- 2008 C-USA Coach of the Year
- 2008 Iba National Coach of the Year Finalist
- 2008 Phelan National Coach of the Year Finalist
- 2007 Phelan National Coach of the Year Finalist
- 2007 USBWA District IV Coach of the Year
- 2007 Basketball Times South Region Coach of the Year
- 2006 C-USA Coach of the Year
- 2004 NABC District 7 Coach of the Year
- 1996 Naismith National Coach of the Year
- 1996 NABC National Coach of the Year
- 1996 The Sporting News National Coach of the Year
- 1996 Atlantic 10 Coach of the Year
- 1995 Naismith National Coach of the Year Finalist
- 1994 Naismith National Coach of the Year Finalist
- 1994 Atlantic 10 Coach of the Year
- 1993 USBWA District I Coach of the Year • 1993 Atlantic 10 Coach of the Year
- 1992 Eastern Basketball Coach of the Year



## NCAA DIVISION I ACTIVE WINNINGEST COACHES

(On-court by percentage - min. 10 yrs. at Division I level through the end of the 2020-21 season)

NO.	COACH/TEAM	YRS.	PCT.
1.	Mark Few	22	.836
2.	John Calipari	29	.771
3.	Bill Self	28	.766
4.	Mike Krzyzewski	46	.764
5.	Rick Pitino	33	.738

## **SINCE 2005-06...**

Since the 2005-06 season, John Calipari's on-court record ranks him as the winningest coach. Totals through games on March 11.

	СОАСН	RECORD
1.	John Calipari	502-113
	Bill Self	502-108
3.	Mark Few	497-91
4.	Mike Krzyzewski	478-120
5.	Jay Wright	438-141

# MISCELLANEOUS ON-COURT RECORDS

Overall On-Court Record:	810-239 (.772)
March/April Record:	167-53 (.759)
NCAAT Record:	56-19 (.747)
Record in Conference Games:	381-120 (.760)
<b>Record in Conference Tournament:</b>	58-13 (.817)

- Calipari owns the NCAA's most single-season wins with 38, tying his own record (Memphis in '08 and UK in '12) in 2015 with 38 wins. He owns the most single-season wins at UMass. Memphis and UK
- Calipari is the winningest coach in NCAA Division I history for a five-year span with 173 victories (2008-12)
- Calipari is the first coach in NCAA Division I history to record five straight on-court 30-win seasons. Memphis hit the 30-win plateau from 2006-09
- Calipari is one of only two coaches (Rick Pitino) to lead three different schools to a Final Four
- Calipari is one of only three coaches (John Wooden, Mike Kzryzewski) to go to four Final Fours in five seasons
- Calipari has advanced to the Sweet Sixteen in 12 of the last 15 NCAA Tournaments and the Elite Eight in 10 of the last 15
- Calipari started with a 54-0 record in Rupp Arena as head coach of the Wildcats
- Calipari has helped 43 players earn selection in the NBA Draft (32 first-round picks) over the last 12 seasons
- Calipari has more wins (327) in a 10-year period (2006-15) than any other coach in college basketball history
- Calipari is the fourth-fastest NCAA Division I men's basketball coach to reach 300 victories at a single school
- Calipari's 31 combined regular season and tournament league titles trail only Mark Few (39) of Gonzaga for the
- most among active coaches

  Calipari is the fourth-fastest coach to 800 on-court wins, behind Adolph Rupp, Roy Williams and Dean Smith
- Calipari has the second-most wins in school history, behind only Adolph Rupp
- Calipari's 31 NCAA Tournament wins are the most in school history. Rupp had 30

## **CAL IN CONFERENCE**

	CONFERENCE	Tournament	Conference
SEC COACHES	CHAMPIONSHIPS	Championships	Coach of the Year
Nate Oats, Alabama	3	4	4
Eric Musselman, Arkansas	3	1	1
Bruce Pearl, Auburn	9	3	9
Michael White, Florida	3	0	3
Tom Crean, Georgia	3	0	3
John Calipari, Kentucky	16	15	10
Will Wade, LSU	2	0	1
Cuonzo Martin, Missouri	1	0	1
Kermit Davis, Ole Miss	8	4	7
Ben Howland, Mississippi State	8	4	3
Frank Martin, South Carolina	0	0	1
Rick Barnes, Tennessee	4	1	6
Buzz Williams, Texas A&M	1	0	2
Jerry Stackhouse, Vanderbilt	0	0	0
TOTALS	61	32	51

## **CALIPARI VS. ALL OPPONENTS**

Abilene Christian1-0
Alabama19-6
Albany2-0
Arizona1-1
Arizona State2-1
Arkansas
Arkansas-Little Rock3-0
Arkansas-Pine Bluff1-0
Arkansas State4-0
Auburn13-6
Austin Peay6-1
Baylor 1-2
Belmont2-0
Boise State1-0
Boston 7-1
Boston College2-0
Bradley 1-0
Bucknell1-0
Buffalo3-0
BYU1-0
Cal State Northridge 1-0
Canisius1-0
Central Conn. St2-0
Central Michigan1-0
Charlotte2-3
Chattanooga2-0
Christian Brothers2-0
Cincinnati6-7
Cleveland State4-0
Coastal Carolina1-0
Colorado1-1
Colorado State0-1
Columbia1-0
Connecticut2-5
Coppin State1-0
Cornell1-0
Dartmouth1-0
Davidson1-0
Dayton 1-0
DePaul4-2
Detroit1-0
Drexel2-0
Duke1-4
Duquesne
East Carolina7-0
East Tennessee State4-0
Eastern Kentucky4-0
Eastern Michigan2-0
Evansville0-1
Fairfield1-0
Fairleigh Dickinson1-0
Florida22-9
Florida State1-1
Florida Tech0-1
Fordham5-0
Fort Wayne 1-0

urman1-0
George Mason1-0
George Washington8-9
Georgetown2-1
Georgia20-3
Georgia Tech2-2
Gonzaga4-0
Grand Canyon1-0
Hampton1-0
Hartford2-0
Harvard2-0
High Point1-0
Hofstra1-0
Holy Cross4-1
Houston17-3
Howard1-0
llinois1-1
llinois State1-0
ndiana3-2
owa0-1
owa State2-0
ackson State2-0
(ansas5-7
(ansas State2-1
Keene State1-0
(entucky2-4
.a Salle3-0
afayette (Pa.)1-0
.amar5-0
IU-Brooklyn1-0
ipscomb1-0
ong Beach State1-0
ouisiana Tech1-1
ouisville17-8
.oyola1-0
.owell2-1
.SU14-4
Manhattan2-0
Marist2-0
Marquette3-1
Marshall6-0
Maryland5-3
Massachusetts1-0
Memphis1-0
Miami (Fla.)0-1
Miami (Ohio)2-0
Michigan1-0
Michigan State3-1
Middle Tennessee3-0
Milwaukee 1-0
Mississippi State17-1
Mississippi Valley St1-0
Viissouri11-4
Vionmouth2-0
Montana State1-0
Morehead State3-0

<u> </u>	
Mount St. Mary's	2-0
Murray State	1-0
Nevada	1-0
New Hampshire	5-0
New Mexico	
New Orleans	
NJIT	1-0
North Carolina	
North Carolina State	1-0
North Dakota	
North Florida	
North Texas	
Northeastern	
Northern Kentucky	2-0
Northwestern State	1-0
Notre Dame	
Oakland	
Ohio	
Ohio State	
Oklahoma	
Oklahoma State	0-2
Old Dominion	
Ole Miss	.17-5
Oral Roberts	
Oregon State	
Pennsylvania	
Penn State	
Pepperdine	
Pittsburgh	2-1
Portland	3-0
Princeton	
Providence	
Purdue	
Radford	
Rhode Island	
Rice	
Richmond	
Rider	1-0
Robert Morris	2-1
Rutgers	
Saint Louis	4-3
Sam Houston State	
Samford	3-0
Santa Clara	1-0
Savannah State	
Seton Hall	
Siena	
SMU	
South Carolina	. 16-4
Southern Southern Cal	
Southern Cal South Connecticut	
South Connecticut Southeastern Louisiana .	I-U
Southeastern Louisiana . Southern Illinois	
Southern Illinois Southern Miss	
JUULIIEI II IVIISS	. 15-4

Ct. D	47 -
St. Bonaventure	17-1
St. John's	1-0
St. Joseph's	
St. Mary's	1-0
St. Peter's	
Stanford	
Stephen F. Austin	
Stony Brook	
Syracuse	3-2
TCU	7-1
Temple1	
Tennessee1	
Tennessee State	
Tennessee Tech	1-0
Texas	2-2
Texas A&M	
Texas Tech	
Towson State	
Troy	
Tulane	
Tulsa	11-1
UAB	
UCF	5-0
UCLA	
UIC	
UNC Asheville	2-0
UNC Greensboro	2-0
UNC Wilmington	
USF	
Utah	
Utah Valley	
UTEP	5-0
UT Arlington	3-0
UT Martin	5-0
Valparaiso	1-0
Vanderbilt	24-4
Vermont	3-0
Villanova	2-0
Virginia	0-1
Virginia Tech	3-0
VMI	1-0
Wake Forest	2-1
Washington	1-0
West Virginia	13-7
Western Kentucky	
Wichita State	2-0
Winthrop	3-0
Wisconsin	
Wofford	2-0
Wright State	
Xavier	2-2
Yale	1-0



Southwest Texas St. .....1-0

# DIVIDUAL GAME RECORDS CAL ERA

MOS	MOST POINTS				
Pts.	Player vs. Opponent	Date			
47	Malik Monk vs. North Carolina	12/17/16			
39	De'Aaron Fox vs. UCLA	3/24/17			
37	Malik Monk vs. GEORGIA	1/31/17			
35	Jamal Murray vs. FLORIDA	2/6/16			
35	Terrence Jones vs. AUBURN	1/11/11			
34	Kevin Knox at West Virginia	1/27/17			
34	Malik Monk at Ole Miss	12/29/16			
33	Malik Monk vs. FLORIDA	2/25/17			
33	Jamal Murray at Vanderbilt	2/27/16			
33	Jamal Murray vs. Ohio State	12/19/15			
32	Doron Lamb vs. WINTHROP	12/22/10			
30	Oscar Tshiebwe at Arkansas	2/26/22			
30	Oscar Tshiebwe at Vanderbilt	1/11/22			
30	Immanuel Quickley at Texas A&M	2/25/20			
30	Shai Gilgeous-Alexander vs. VANDERBILT	1/30/18			
30	Tyler Ulis vs. Texas A&M	3/13/16			
30	Brandon Knight vs. West Virginia	3/19/11			

SEC: 37, Malik Monk vs. GEORGIA, 1/31/17 Postseason: 39, De'Aaron Fox vs. UCLA, 3/24/17 SEC Tourney: 30, Tyler Ulis vs. Texas A&M, 3/13/16 NCAA Tourney: 39, De'Aaron Fox vs. UCLA, 3/24/17 Rupp Arena: 37, Malik Monk vs. GEORGIA, 1/31/17 Road: 34, Kevin Knox at West Virginia, 1/27/18 Neutral: 47, Malik Monk vs. North Carolina, 12/17/16 Ranked Opp.: 47, Malik Monk vs. North Carolina, 12/17/16 Freshman: 47, Malik Monk vs. North Carolina, 12/17/16 Sophomore: 30, Immanuel Quickley at Texas A&M, 2/25/20 Junior: 30, Oscar Tshiebwe at Arkansas, 2/26/22 Senior: 25, Alex Poythress at Alabama, 1/19/16 **Graduate:** 25, Kellan Grady vs. ALABAMA, 2/19/22 **Opener:** 26, Tyrese Maxey vs. Michigan State, 11/5/19 SEC Opener: 34, Malik Monk at Ole Mis, 12/29/16 \*\*In some cases, the most recent occurrence is listed

#### MOST POINTS IN AN SEC GAME

Pts.	Player vs. Opponent	Date
37	Malik Monk vs. GEORGIA	1/31/17
35	Jamal Murray vs. FLORIDA	2/6/16
35	Terrence Jones vs. AUBURN	1/11/11
34	Malik Monk at Ole Miss	12/29/16
33	Malik Monk vs. FLORIDA	2/25/17
33	Jamal Murray at Vanderbilt	2/27/16
30	Oscar Tshiebwe at Arkansas	2/26/22
30	Oscar Tshiebwe at Vanderbilt	1/11/22
30	Immanuel Quickley at Texas A&M	2/25/20
30	Shai Gilgeous-Alexander vs. VANDERBILT	1/30/18
29	Oscar Tshiebwe vs. GEORGIA	1/8/22
29	Tyler Herro vs. ARKANSAS	2/26/19

#### MOST POINTS IN A HALF

Pts.	Player vs. Opponent	Date
30	Malik Monk <sup>2</sup> vs. FLORIDA	2/25/17
27	Malik Monk <sup>1</sup> vs. North Carolina	12/17/16
27	Jamal Murray <sup>2</sup> vs. Ohio State	12/19/15
25	Nick Richards <sup>2</sup> vs. MISSISSIPPI STATE	2/4/20
24	De'Aaron Fox <sup>2</sup> vs. UCLA	3/24/17
24	Malik Monk <sup>1</sup> at Ole Miss	12/29/16
23	Malik Monk <sup>2</sup> vs. GEORGIA	1/31/17
23	Julius Randle <sup>2</sup> vs. Michigan State	11/12/13
22	Immanuel Quickley <sup>2</sup> vs. FLORIDA	2/22/20
22	Terrence Jones <sup>2</sup> vs. AUBURN	1/11/11
22	Eric Bledsoe <sup>2</sup> vs. MOREHEAD STATE	11/13/09
	1 - First Half; 2 - Second Half	

#### MOST POINTS OFF THE BENCH

Pts.	Player vs. Opponent	Date
35	Terrence Jones vs. AUBURN	1/11/11
32	Doron Lamb vs. WINTHROP	12/22/10
28	PJ Washington vs. Auburn	3/31/19
27	Malik Monk vs. VANDERBILT	2/28/17
26	Tyrese Maxey vs. Michigan State	11/5/19
26	Kyle Wiltjer at Ole Miss	1/29/13
24	Shai Gilgeous-Alexander vs. LOUISVILLE	12/29/17
24	Kyle Wiltjer vs. LOYOLA	12/22/11
24	Doron Lamb at North Carolina	12/4/10

#### MOST 2-DOINTERS MADE

MUST 3-POINTERS MADE			
Player vs. Opponent	Date		
Immanuel Quickley at Texas A&M	2/25/20		
Malik Monk vs. North Carolina	12/17/16		
Jamal Murray vs. FLORIDA	2/6/16		
Eric Bledsoe vs. ETSU	3/18/10		
Kellan Grady vs. ALABAMA	2/19/22		
Kellan Grady vs. HIGH POINT	12/31/21		
Dontaie Allen at Mississippi State	1/2/21		
Wenyen Gabriel vs. Alabama	3/10/18		
Malik Monk vs. GEORGIA	1/31/17		
Malik Monk vs. Michigan State	11/15/16		
Derek Willis vs. TENNESSEE	2/18/16		
Jamal Murray vs. Ohio State	12/19/15		
Kyle Wiltjer vs. LIPSCOMB	12/15/12		
Kyle Wiltjer vs. LAFAYETTE	11/16/12		
Doron Lamb vs. WINTHROP	12/22/10		
	Player vs. Opponent Immanuel Quickley at Texas A&M Malik Monk vs. North Carolina Jamal Murray vs. FLORIDA Eric Bledsoe vs. ETSU Kellan Grady vs. ALABAMA Kellan Grady vs. HIGH POINT Dontaie Allen at Mississippi State Wenyen Gabriel vs. Alabama Malik Monk vs. GEORGIA Malik Monk vs. Michigan State Derek Willis vs. TENNESSEE Jamal Murray vs. Ohio State Kyle Wiltjer vs. LIPSCOMB Kyle Wiltjer vs. LAFAYETTE		

MOST	EDEE	THE	)\\/C

FIS	Player vs. Opponent	Date
14	Olivier Sarr vs. VANDERBILT	1/5/21
14	Immanuel Quickley vs. MISSISSIPPI STATE	
14	Tyler Ulis at Arkansas	1/21/16
13	Nick Richards vs. MISSISSIPPI STATE	2/4/20
13	Keldon Johnson vs. TENNESSEE STATE	11/23/18
13	De'Aaron Fox vs. UCLA	3/24/17
13	Julius Randle at Ole Miss	2/18/14
13	Julius Randle vs. BELMONT	12/21/13

MOST REBOUNDS		
Rebs	Player vs. Opponent	Date
28	Oscar Tshiebwe vs. WESTERN KENTUCKY	12/22/21
22	Oscar Tshiebwe vs. MISSISSIPPI STATE	1/25/22
20	Oscar Tshiebwe vs. MISSOURI	12/29/21
20	Oscar Tshiebwe vs. ROBERT MORRIS	11/12/21
20	Oscar Tshiebwe vs. Duke	11/9/21
19	Oscar Tshiebwe vs. FLORIDA	2/12/22
19	Nick Richards vs. SOUTHERN ILLINOIS	11/9/18
19	Michael Kidd-Gilchrist vs. LOUISVILLE	12/31/11
18	Oscar Tshiebwe at Arkansas	2/26/22
18	PJ Washington vs. VMI	11/18/18
18	Bam Adebayo vs. Northern Kentucky	3/17/17
18	Anthony Davis vs. CHATTANOOGA	12/17/11
18	DeMarcus Cousins vs. LOUISVILLE	1/2/10
18	Patrick Patterson vs. RIDER	11/21/09
18	DeMarcus Cousins vs. SAM HOUSTON ST.	11/19/09

SEC: 20, Oscar Tshiebwe, vs. MISSOURI, 12/29/21
Postseason: 18, Bam Adebayo, vs. Northern Kentucky, 3/17/17
SEC Tourney: 16, Julius Randle vs. LSU, 3/14/14
NCAA Tourney: 18, Bam Adebayo, vs. Northern Kentucky, 3/17/17
Rupp Arena: 28, Oscar Tshiebwe, vs. WESTERN KENTUCKY, 12/22/21 Road: 18, Oscar Tshiebwe at Arkansas, 2/26/22 Neutral: 20, Oscar Tshiebwe vs. Duke, 11/9/21 Neutral: 20, Oscar Tshiebwe vs. Duke, 11/9/21
Rranked Opp.: 20, Oscar Tshiebwe vs. Duke, 11/9/21
Freshman: 19, M. Kidd-Gilchrist vs. LOUISVILLE, 12/31/11
Sophomore: 19, Nick Richards vs. SOUTHERN ILLINOIS, 11/9/18
Junior: 28, Oscar Tshiebwe, vs. WESTERN KENTUCKY, 12/22/21
Senior: 14, Josh Harrellson at Arkansas, 2/23/11
Graduate: 12, Nate Sestina vs. UTAH VALLEY, 11/18/19
Opener: 20, Oscar Tshiebwe vs. Duke, 11/9/21
SEC Opener: 20, Oscar Tshiebwe, vs. MISSOURL 12/29/21 SEC Opener: 20, Oscar Tshiebwe, vs. MISSOURI, 12/29/21
\*\*In some cases, the most recent occurrence is listed

#### MOST OFFENSIVE REBOUNDS

Rebs		Date
12	Oscar Tshiebwe vs. Duke	11/9/21
10	Oscar Tshiebwe vs. FLORIDA	2/12/22
10	Oscar Tshiebwe vs. ROBERT MORRIS	11/12/21
9	Nick Richards vs. SOUTHERN ILLINOIS	11/9/18
9	Willie Cauley-Stein vs. ARKANSAS	2/27/14
9	DeMarcus Cousins vs. OLE MISS	2/2/10
9	Patrick Patterson vs. RIDER	11/21/09

#### MOST DEFENSIVE REBOUNDS

Rebs	Player vs. Opponent	Date	
23	Oscar Tshiebwe vs. WESTERN KENTUCKY		
15	Oscar Tshiebwe vs. MISSISSIPPI STATE	1/25/22	
15	Terrence Jones vs. Notre Dame	12/8/10	
14	Keldon Johnson vs. AUBURN	2/23/19	
14	DeMarcus Cousins vs. LOUISVILLE	1/2/10	
13	Oscar Tshiebwe vs. VANDERBILT	2/2/22	
13	Oscar Tshiebwe vs. MISSOURI	12/29/21	
13	Anthony Davis vs. LSU	3/9/12	
13	Michael Kidd-Gilchrist vs. LOUISVILLE	12/31/11	
13	Anthony Davis vs. CHATTANOOGA	12/17/11	
13	Terrence Jones vs. Washington	11/23/10	
	*		

#### MOST ASSISTS

14103	1 4331313	
	Player vs. Opponent	Date
17	TyTy Washington Jr. vs. GEORGIA	1/8/22
16	John Wall vs. HARTFORD	12/29/09
14	Sahvir Wheeler vs. NORTH FLORIDA	11/26/21
14	Tyler Ulis vs. LSU	3/5/16
14	John Wall vs. UNC Asheville	11/30/09
12	Sahvir Wheeler vs. ROBERT MORRIS	11/21/21
12	Ashton Hagans vs. UAB	11/29/19
12	Ashton Hagans vs. Tennessee	3/16/19
12	De'Aaron Fox vs. STEPHEN F. AUSTIN	11/11/16
12	Tyler Ulis at South Carolina	2/13/16

SEC: 17, TyTy Washington Jr. vs. GEORGIA, 1/8/22
Postseason: 12, Ashton Hagans vs. Tennessee, 3/16/19
SEC Tourney: 12, Ashton Hagans vs. Tennessee, 3/16/19
NCAA Tourney: 11, John Wall vs. ETSU, 3/18/10
Rupp Arena: 17, TyTy Washington Jr. vs. GEORGIA, 1/8/22
Road: 12, Tyler Ulis, at South Carolina, 2/13/16
Neutral: 12, Ashton Hagans vs. Tennessee, 3/16/19
Ranked Oper 12, Ashton Hagans vs. Tennessee, 3/16/19 Ranked Opp.: 12, Ashton Hagans vs. Tennessee, 3/16/19 Freshman: 17, TyTy Washington Jr. vs. GEORGIA, 1/8/22 Sophomore: 14, Tyler Ulis vs. LSU, 3/5/16 Junior: 14, Sahvir Wheeler vs. NORTH FLORIDA, 11/26/21 Senior: 9, Dominique Hawkins vs. UT MARTIN, 11/25/16 Graduate: 10, Julius Mays vs. LAFAYETTE, 11/16/12 Opener: 12, De'Aaron Fox vs. STEPHEN F. AUSTIN, 11/11/16

SEC Opener: 11, Isaiah Briscoe at Ole Miss, 12/29/16 \*\*In some cases, the most recent occurrence is listed

NOST	POINTS-REE	BOUNDS-A	SSISTS

P-R-A	Player vs. Opponent	Date	
50 (30-18-2)	Oscar Tshiebwe at Arkansas	2/26/22	
49 (47-0-2)	Malik Monk vs. North Carolina	12/17/16	
48 (27-19-2)	Oscar Tshiebwe vs. FLORIDA	2/12/22	
47 (29-17-1)	Oscar Tshiebwe vs. GEORGIA	1/8/22	
47 (27-17-3)	Terrence Jones vs. Notre Dame	12/8/10	
46 (29-13-4)	PJ Washington vs. Seton Hall	12/8/18	
46 (39-3-4)	De'Aaron Fox vs. UCLA	3/24/17	
45 (29-13-3)	Terrence Jones vs. Oklahoma	11/22/10	
44 (30-13-1)	Oscar Tshiebwe at Vanderbilt	1/11/22	
45 (27-18-0)	DeMarcus Cousins vs. S. HOUSTON	11/19/09	
44 (21-22-1)	Oscar Tshiebwe vs. MISS. STATE	1/25/22	
44 (24-19-1)	M. Kidd-Gilchrist vs. LOUISVILLE	12/31/11	

#### MOST MINUTES WITHOUT A TURNOVER

	Mins.	Player vs. Opponent	Date
	44	Reid Travis vs. Auburn	3/31/19
	44	Darius Miller at Arkansas	2/23/11
	41	Aaron Harrison vs. LSU	2/22/14
	40	Jacob Toppin vs. ALABAMA	2/19/22
	40	Tyler Ulis vs. Duke	11/17/15
	40	Aaron Harrison vs. OLE MISS	1/6/15
	40	Alex Poythress vs. MISSOURI	2/23/13

#### MOST BLOCKED SHOTS

Blks.	Player vs. Opponent	Date
12	Nerlens Noel at Ole Miss	1/29/13
9	Willie Cauley-Stein vs. BOISE STATE	12/10/13
9	Willie Cauley-Stein vs. Providence	12/1/13
8	Isaiah Jackson vs. Kansas	12/1/20
8	Nerlens Noel at Alabama	1/22/13
8	Anthony Davis at South Carolina	2/4/12
8	Anthony Davis vs. ST. JOHN'S	12/1/11

SEC: 12, Nerlens Noel at Ole Miss, 1/29/13

Postseason: 7, Anthony Davis vs. Western Kentucky, 3/15/12

SEC Tourney: 6, Anthony Davis vs. LSU, 3/11/12
NCAA Tourney: 7, Anthony Davis vs. Usu, 3/11/12
Rupp Arena: 9, Willie Cauley-Stein vs. BOISE STATE, 12/10/13
Road: 12, Nerlens Noel at Ole Miss, 1/29/13

Neutral: 8, Isaiah Jackson vs. Kansas, 12/1/20 Ranked Opp.: 12, Nerlens Noel at Ole Miss, 1/29/13

Freshman: 12, Nerlens Noel at Ole Miss, 1/29/13 Sophomore: 9, Willie Cauley-Stein vs. BOISE STATE, 12/10/13 Junior: 7, Nick Richards vs. LAMAR, 11/24/19

Senior: 6, Josh Harrellson vs. PENN, 1/3/11

Graduate: 3, Nate Sestina at Vanderbilt, 2/11/20

Opener: 5, Anthony Davis vs. MARIST, 11/11/11 SEC Opener: 7, Anthony Davis vs. SOUTH CAROLINA, 1/7/12 \*\*In some cases, the most recent occurrence is listed

#### MOST STEALS

Stls.	Player vs. Opponent	Date
8	Ashton Hagans vs. North Carolina	12/22/18
6	Tyler Ulis vs. OLE MISS	1/2/16
6	Willie Cauley-Stein vs. GEORGIA	1/25/14
6	Nerlens Noel vs. BAYLOR	12/1/12
6	John Wall vs. UConn	12/9/09
6	John Wall vs. UNC Asheville	11/30/09
5	Ashton Hagans vs. TEXAS A&M	1/8/19
5	Tyler Herro vs. MONMOUTH	11/28/18
5	Tyler Herro vs. NORTH DAKOTA	11/14/18
5	Shai Gilgeous-Alexander vs. Davidson	3/15/18
5	Malik Monk vs. UCLA	12/3/16
5	Aaron Harrison vs. ARKANSAS	2/28/15
5	Willie Cauley-Stein vs. Texas	12/5/14
5	DeAndre Liggins vs. TENNESSEE	2/8/11
5	Darius Miller at Portland	11/19/10

SEC: 6, Tyler Ulis vs. OLE MISS, 1/2/16

**Postseason:** 5, Shai Gilgeous-Alexander vs. Davidson, 3/14/10 SEC Tourney: 5, John Wall vs. Mississippi State, 3/14/10

NCAA Tourney: 5, Shai Gilgeous-Alexander vs. Davidson, 3/14/10 Rupp Arena: 6, Tyler Ulis vs. OLE MISS, 1/2/16 Road: 5, Darius Miller at Portland, 11/19/10

Neutral: 8, Ashton Hagans vs. North Carolina, 12/22/18

Ranked Opp.: 8, Ashton Hagans vs. North Carolina, 12/22/18 Freshman: 8, Ashton Hagans vs. North Carolina, 12/22/18 Sophomore: 6, Tyler Ulis vs. OLE MISS, 1/2/16

Junior: 5, Willie Cauley-Stein vs. TEXAS, 12/5/14 Senior: 4, Dominique Hawkins vs. Arkansas, 3/12/17 Graduate: 3, Davion Mintz vs. ALABAMA, 2/19/22

Opener: 4, Knox/Gilgeous-Alexander vs. UTAH VALLEY, 11/10/17 SEC Opener: 6, Tyler Ulis vs. OLE MISS, 1/2/16

\*In some cases, the most recent occurrence is listed



# **TEAM GAME RECORDS CAL ERA**

MOST FIELD GOALS		
FGs.	Орр.	Date
46	MARIST	11/11/11
44	vs. Arizona State	11/28/16
44	AUBURN	2/21/15
42	UIC	11/26/17
42	LIU BROOKLYN	11/23/12
41	UT MARTIN	11/25/16
41	HARTFORD	12/29/09
40	GEORGIA	1/8/22
40	ROBERT MORRIS	11/12/21
40	vs. North Carolina	12/17/16
40	LAFAYETTE	11/16/12

#### FEWEST FIELD GOALS

FGs.	Орр.	Date	
14	at Tennessee	3/2/19	
14	at South Carolina	3/1/14	
16	vs. Kansas State	3/22/18	
16	ALABAMA	3/4/14	
17	GEORGIA	12/31/17	
17	LOUISVILLE	12/31/11	
17	at Auburn	2/12/14	
18	vs. LSU	3/9/12	
18	vs. Vanderbilt	3/15/13	
18	vs. Florida	3/16/14	
18	vs. UConn	4/7/14	
18	at Texas A&M	1/10/15	
18	at South Carolina	1/24/15	

#### MOST FIELD-GOAL ATTEMPTS

FGs.	Орр.	Date
84	vs. Arizona State	11/28/16
80	UCLA	12/3/16
78	NORTH FLORIDA	11/26/21
77	vs. Duke	11/9/21
77	at Mississippi State	1/2/21
77	ARKANSAS	1/23/10
76	ARKANSAS	2/27/14
75	MARIST	11/11/11
74	at Ole Miss	12/29/16
74	vs. North Carolina	12/17/16
74	UT MARTIN	11/25/16

#### FEWEST FIELD-GOAL ATTEMPTS

FGs.	Орр.	Date
39	at South Carolina	1/24/15
40	at Robert Morris	3/19/13
41	ALABAMA	1/31/15
41	TENNESSEE	1/31/12
42	ARKANSAS	2/26/19
42	at Missouri	2/19/19
42	vs. Kansas State	3/22/18
42	vs. Alabama	3/10/18
42	FLORIDA	2/15/14
42	vs. Providence	12/1/13
42	vs. LSU	3/9/12
42	vs. Cleveland State	11/24/09

#### HIGHEST FIELD-GOAL PCT

INGILEST FIELD GOALT CI.			
Pct.	Орр.	Date	
.679	TENNESSEE	1/15/22	
.677	LIU BROOKLYN	11/23/12	
.667	UIC	11/26/17	
.647	AUBURN	2/21/15	
.645	LAFAYETTE	11/16/12	
.643	vs. Alabama	3/10/18	
.643	vs. Providence	12/1/13	
.614	SOUTH CAROLINA	2/5/13	
.613	MARIST	11/11/11	

#### LOWEST FIELD-GOAL PCT.

Pct.	Орр.	Date
.269	at South Carolina	3/1/14
.281	at Texas A&M	1/10/15
.296	BAYLOR	12/1/12

.298	LOUISVILLE	12/31/11
.309	at Auburn	2/12/14
.313	at Missouri	2/3/18
.315	GEORGIA	12/31/17
.318	at Tennessee	3/2/19
.327	ALABAMA	3/4/14
339	vs UConn	4/2/11

#### MOST FREE THROWS

FTs.	Орр.	Date
35	vs. Indiana	3/23/12
33	at South Carolina	3/1/14
32	LOUISVILLE	12/31/11
31	MISSISSIPPI STATE	2/4/20
31	UTAH VALLEY	11/18/19
31	MOREHEAD STATE	11/21/12
31	INDIANA	12/11/10

#### **FEWEST FREE THROWS**

FTs.	Opp.	Date
3	at Mississippi State	1/2/21
3	ETSU	11/17/17
4	HIGH POINT	12/31/21
4	NOTRE DAME	12/12/20
4	vs. UConn	4/2/11
4	VANDERBILT	1/23/16
5	vs. Georgia	3/9/18
6	FLORIDA	2/12/22
6	GEORGIA	1/8/22
6	NORTH FLORIDA	11/26/21
6	vs. Duke	11/9/21
6	vs. Michigan	3/30/14
6	at Florida	2/12/13
6	at Alabama	1/22/13
6	vs. Princeton	3/17/11

#### MOST FREE-THROW ATTEMPT

MOST TREE TIMOW ATTEMIT 15			
FTs.	Орр.	Date	
48	UNC ASHEVILLE	11/8/13	
46	ILLINOIS STATE	11/30/15	
44	vs. Baylor	3/25/12	
44	INDIANA	12/11/10	
43	at North Carolina	12/14/13	
43	LOUISVILLE	12/31/11	
42	at South Carolina	3/1/14	

#### FEWEST FREE-THROW ATTEMPTS

FTs.	Орр.	Date
6	NOTRE DAME	12/12/20
6	VANDERBILT	1/23/16
7	GEORGIA	1/8/22
7	vs. Duke	11/9/21
8	HIGH POINT	12/31/21
8	vs. MT. ST. MARY'S	11/16/21
8	at Mississippi State	1/2/21
9	FLORIDA	2/12/22
9	NORTH FLORIDA	11/26/21

#### HIGHEST FREE-THROW PCT.

Pct.	Орр.	Date
1.000	FLORIDA	2/22/20
1.000	FLORIDA	2/7/12
1.000	AUSTIN PEAY	12/19/09
.960	at Vanderbilt	2/17/20
.958	TENNESSEE	1/18/14
.955	at Florida	2/7/15
.952	TENNESSEE	1/15/22
.946	vs. Indiana	3/23/12
.941	OHIO	11/19/21
.923	at Florida	1/9/21
.923	at Mississippi State	2/25/15
min. 1	0 attempts	

#### LOWEST FREE-THROW PCT.

Pct.	Орр.	Date
.200	ETSU	11/17/17

.333	vs. UConn	4/2/11
.391	ETSU	11/12/10
.412	vs. Wake Forest	3/20/10
.435	at Vanderbilt	2/27/16
.471	at Texas A&M	2/10/18
.471	PROVIDENCE	11/30/14
.478	at Louisville	12/29/12
min	10 attemnts	

#### MOST 3-POINTERS

3s.	Орр.	Date
15	GEORGIA	3/1/12
15	vs. ETSU	3/18/10
14	ARKANSAS	2/9/21
14	HARTFORD	12/29/09
13	SOUTH CAROLINA	3/6/21
13	TEXAS A&M	1/3/17
13	vs. Alabama	3/11/16
13	FTSU	11/12/10

#### **FEWEST 3-POINTERS**

3s.	Орр.	Date
0	RICHMOND	11/29/20
0	vs. Davidson	3/15/18
1	at Georgia	1/20/21
1	MISSISSIPPI STATE	2/4/20
1	GEORGIA	1/21/20
1	UTAH VALLEY	11/18/19
1	at South Carolina	1/16/18
1	at Vanderbilt	1/10/17
1	TEXAS	12/5/14
1	LSU	2/22/14
1	vs. LSU	3/9/12
1	TENNESSEE	1/31/12
1	vs. Alabama	3/12/10

#### MOST 3-POINT ATTEMPTS

	5 I OIII AI I EIIII I	•
3s.	Орр.	Date
33	CHATTANOOGA	12/17/11
33	vs. ETSU	3/18/10
33	ARKANSAS	1/23/10
32	vs. West Virginia	3/27/10
28	vs. Mississippi State	3/11/21
28	vs. Arizona State	11/28/16
28	at Texas A&M	1/10/15
28	ALABAMA	3/4/14
28	vs. Vanderbilt	3/11/12
28	HARTFORD	12/29/09

#### FEWEST 3-POINT ATTEMPTS

3s.	Орр.	Date
5	vs. Wisconsin	4/4/15
5	vs. Wisconsin	4/5/14
5	at Tennessee	1/14/12
6	vs. Davidson	3/15/18
6	FLORIDA	3/7/15
6	VANDERBILT	1/20/15
7	FLORIDA	3/10/19
7	at Missouri	1/29/15
7	PROVIDENCE	11/30/14
7	vs. Louisville	3/31/12
7	at Indiana	12/10/11

#### **HIGHEST 3-POINT PERCENTAGE**

Pct.	Орр.	Date
.700	at Florida	3/1/16
.692	DREXEL	12/21/09
.667	vs. Alabama	3/10/18
.667	AUSTIN PEAY	12/19/09
.643	ALABAMA	2/19/22
.636	vs. Michigan	3/30/14
.625	MISSOURI	2/24/18
.625	BOSTON	11/30/10
.615	at Florida	3/7/20
.611	TENNESSEE	1/15/22
min. 1	10 attempts	

#### LOWEST 3-POINT PERCENTAGE

Pct.	Орр.	Date
.000	RICHMOND	11/29/20
.000	vs. Davidson	3/15/18
.077	at Georgia	1/20/21
.077	vs. Alabama	3/12/10
.083	UTAH VALLEY	11/18/19
.083	TEXAS	12/5/14
.091	OLE MISS	2/15/20
.091	at South Carolina	1/16/18
.091	at Tennessee	2/27/10
.100	MISSISSIPPI STATE	2/4/20
.100	at Missouri	2/3/18
.100	TENNESSEE	1/31/12
min. 1	0 attempts	

#### MOST REBOUNDS

Rebs.	Орр.	Date
59	vs. Arizona State	11/28/16
59	ARKANSAS	1/23/10
57	LOUISVILLE	12/31/11
56	ROBERT MORRIS	11/17/13
54	RICHMOND	11/29/20
54	EASTERN KENTUCKY	11/8/19
54	NJIT	11/14/15

#### FEWEST REBOUNDS

Rebs.	Орр.	Date
21	ALABAMA	1/31/15
21	at Tennessee	2/16/13
22	vs. Wisconsin	4/4/15
23	UTAH	12/15/18
24	GEORGIA	2/3/15
24	NORTH CAROLINA	12/13/14
24	TENNESSEE	1/18/14
25	TENNESSEE	1/15/22
25	FLORIDA	2/27/21
25	vs. Ohio State	12/21/19
25	vs. Baylor	12/6/13
25	at Robert Morris	3/19/13

#### MOST OFFENSIVE REBOUNDS

Rebs.	Орр.	Date
26	ARKANSAS	2/27/14
24	GRAND CANYON	11/14/14
24	vs. West Virginia	3/27/10
22	NJIT	11/14/15
22	at Auburn	2/2/14
22	ARKANSAS	1/23/10
21	RICHMOND	11/29/20
21	SOUTH CAROLINA	2/5/19
21	at West Virginia	1/27/18
21	VALPARAISO	12/7/16
21	COLUMBIA	12/10/14
21	at South Carolina	3/1/14
21	BAYLOR	12/1/12
21	at Indiana	12/12/09

#### FEWEST OFFENSIVE REBOUNDS

Rebs.	Орр.	Date
1	vs. Alabama	3/10/18
3	at South Carolina	1/24/14
4	at Ole Miss	3/5/19
5	TENNESSEE	1/15/22
5	at Notre Dame	12/11/21
5	VANDERBILT	1/5/21
5	vs. Michigan State	11/5/19
5	GEORGIA	2/3/15
5	ALABAMA	1/31/15
5	MISSISSIPPI STATE	2/15/11
5	GEORGIA	1/29/11



# **TEAM GAME RECORDS CAL ERA**

MOST DEFENSIVE REBOUNDS		
Rebs.	Орр.	Date
42	EASTERN KENTUCKY	11/8/19
20		44 120 140

	E/101 E/111 11 C/111	, 0, -0
39	vs. Arizona State	11/28/16
39	ROBERT MORRIS	11/17/13
39	EASTERN MICHIGAI	N 1/2/13
38	TROY	11/20/17
38	vs. Hampton	3/19/15
38	EASTERN KENTUCKY	12/7/14
38	vs. Cleveland State	11/24/09

#### **FEWEST DEFENSIVE REBOUNDS**

Rebs.	Орр.	Date
9	at Tennessee	2/16/13
13	NORTH CAROLINA	12/13/14
15	vs. Baylor	12/6/13
15	at Alabama	1/18/11
16	at Auburn	1/22/22
16	FLORIDA	2/27/21
16	at Florida	3/7/20
16	TENNESSEE	3/3/20
16	vs. Ohio State	12/21/19
16	UTAH	12/15/18
16	vs. Wisconsin	4/4/15
16	ALABAMA	1/31/15
16	TEXAS A&M	1/12/13
16	at Auburn	1/11/12
16	vs. UConn	11/24/10

#### HIGHEST REBOUND MARGIN

Opp.	Date
OHIO	11/19/21
NJIT	11/14/15
NORTH DAKOTA	11/14/18
GRAND CANYON	11/14/14
EASTERN KENTUCKY	11/8/19
SOUTHERN ILLINOIS	11/9/18
NKU	11/10/13
vs. Abilene Christian	3/21/19
vs. Little Rock	1/3/12
vs. Arizona State	11/28/16
LOUISVILLE	12/31/11
	OHIO NJIT NORTH DAKOTA GRAND CANYON EASTERN KENTUCKY SOUTHERN ILLINOIS NKU vs. Abilene Christian vs. Little Rock vs. Arizona State

#### LOWEST REBOUND MARGIN

Mg.	Opp.	Date
-25	at Florida	2/4/1 7
-18	at Tennessee	2/16/13
-16	vs. Mississippi State	3/11/21
-16	vs. Baylor	12/6/13
-16	vs. Maryland	11/9/12
-15	TENNESSEE	1/18/14
-14	at Ole Miss	3/2/21
-14	at Auburn	2/1/20
-14	at LSU	1/5/16
-13	VANDERBILT	1/5/21

#### MOST ASSISTS

Assts.	Opp.	Date
33	vs. Arizona State	11/28/16
30	HARTFORD	12/29/09
28	LIU BROOKLYN	11/23/12
28	vs. UNC Asheville	11/30/09
27	WESTERN KENTUCKY	12/22/21
25	at South Carolina	2/8/22
25	CLEVELAND STATE	11/23/16
25	AUBURN	2/21/15
25	vs. UCLA	12/20/14

#### FEWEST ASSISTS

Assts.	Орр.	Date
3	LSU	2/23/22
5	RICHMOND	11/29/20
5	LSU	2/22/14
5	at Arkansas	3/2/13
6	at Louisville	12/26/20
6	EVANSVILLE	11/12/19

6	vs. Kansas State	3/22/18
6	at Florida	3/3/18
6	vs. Vanderbilt	3/15/13
6	VANDERBILT	3/1/11

#### MOST TURNOVERS

TOs.	Opp.	Date	
24	MOREHEAD STATE	11/13/09	
23	SAM HOUSTON ST.	11/19/09	
22	ETSU	11/17/17	
21	vs. Georgia Tech	12/6/20	
21	RICHMOND	11/29/20	
21	LOUISVILLE	12/31/11	
21	vs. Old Dominion	11/20/11	
21	NORTH CAROLINA	12/5/09	

#### **FEWEST TURNOVERS**

TOs.	Орр.	Date
2	VANDERBILT	1/5/21
3	at Georgia	3/3/15
3	at South Carolina	2/4/12
4	ALABAMA	2/23/16
4	COLUMBIA	12/10/14
4	vs. Wisconsin	4/5/14
4	PORTLAND	11/26/11
5	FLORIDA	2/12/22
5	at Notre Dame	12/11/21
5	vs. Mississippi State	3/11/21
5	vs. Georgia	3/9/18
5	vs. Georgia	3/12/16
5	at Vanderbilt	2/27/16
5	ALABAMA	1/31/15

#### MOST BLOCKS

Blks.	Орр.	Date
18	ST. JOHN'S	12/1/11
15	vs. Stony Brook	3/17/16
14	at Georgia	3/3/10
13	LAMAR	11/24/19
13	vs. UCLA	12/20/14
13	at Ole Miss	1/29/13
13	ARKANSAS	1/17/12
13	vs. Kansas	11/15/11
13	MARIST	11/11/11

#### FEWEST BLOCKS

Blks.	Орр.	Date
0	FLORIDA	2/12/22
0	at Kansas	1/29/22
0	at Florida	3/7/20
1	OLE MISS	3/1/22
1	at Tennessee	2/15/22
1	vs. Georgia Tech	12/6/20
1	vs. Wofford	3/23/19
1	vs. Abilene Christian	3/21/19
1	LSU	2/12/19
1	SOUTH CAROLINA	2/5/19
1	at Alabama	1/5/19
1	vs. Georgia	3/9/18
1	at Vanderbilt	1/10/17
1	vs. Alabama	3/11/16
1	at LSU	1/5/16
1	WRIGHT STATE	11/20/15
1	ALABAMA	1/31/15
1	at Missouri	1/29/15
1	vs. Wisconsin	4/5/14
1	at Florida	3/8/14

#### OST STEALS

tls.	Opp.	Date
.5	LAFAYETTE	11/16/12
.3	NORTH FLORIDA	11/26/21
.3	OLE MISS	1/2/16
.3	vs. UConn	12/9/09
.2	at Alabama	2/5/22
.2	vs. North Carolina	12/22/18
.2	NORTH DAKOTA	11/14/18
.2	STEPHEN F. AUSTIN	11/11/16
.2	BOSTON	11/24/15
.2	NORTH CAROLINA	12/13/14
.2	PROVIDENCE	11/30/14
.2	LIPSCOMB	12/15/12
.2	PORTLAND	11/26/11
.2	vs. Cornell	3/25/10
.2	GEORGIA	1/9/10
.2	vs. UNC Asheville	11/30/09

#### **FEWEST STEALS**

Stls.	Орр.	Date
0	at Auburn	2/1/20
0	vs. Baylor	12/6/13
1	ARKANSAS	2/9/21
1	vs. Duke	11/6/18
1	at West Virginia	1/27/18
1	vs. Michigan State	11/12/13
1	at Robert Morris	3/19/13
1	vs. West Virginia	3/19/11
1	FLORIDA	2/26/11

#### MOST PERSONAL FOULS

Fls.	Орр.	Date
33	at Kansas	1/30/16
32	at South Carolina	1/16/18
31	at Arkansas	1/14/14
31	at North Carolina	12/14/13
30	vs. North Carolina	12/19/20
29	at Auburn	2/1/20
29	at Missouri	2/3/18
29	at South Carolina	3/1/14

#### FEWEST PERSONAL FOULS

Fls.	Орр.	Date
5	HIGH POINT	12/31/21
7	ALABAMA	2/19/22
7	NORTH FLORIDA	11/22/21
7	HARTFORD	12/29/09
8	ROBERT MORRIS	11/12/21
8	MONTANA STATE	11/23/14
8	LAFAYETTE	11/16/12
8	vs. Florida	3/10/12
8	vs. Princeton	3/17/11
8	WINTHROP	12/22/10
8	DREXEL	12/21/09
8	vs. UNC Asheville	11/30/09

#### **KENTUCKY'S 100-POINT GAMES**

KENTUCKY'S	100-POINT GAME	.5
Points (Score)	Opponent	Date
115 (115-69)	Arizona State	11/28/16
111 (111-76)	UT MARTIN	11/25/16
110 (110-75)	AUBURN	2/21/15
108 (108-58)	MARIST	11/11/11
107 (107-79)	TENNESSEE	1/15/22
107 (107-73)	UIC	11/26/17
105 (105-76)	UT ARLINGTON	11/19/13
104 (104-75)	LIU BROOKLYN	11/23/12
104 (104-61)	HARTFORD	12/29/09
103 (103-100)	vs. North Carolina	12/17/16
102 (102-90)	vs. Indiana	3/23/12
102 (102-92)	RIDER	11/21/09
101 (101-70)	CLEVELAND STATE	11/23/16
101 (101-49)	LAFAYETTE	11/16/12
101 (101-70)	ARKANSAS	1/23/10
100 (100-60)	ROBERT MORRIS	11/12/21
100 (100-58)	TEXAS A&M	1/3/17
100 (100-71)	ETSU	3/18/10



# **GAME MARGINS IN CAL ERA**

VICTORY MARO Margin (Score)	GINS Opponent	Date	VICTORY MARG Margin (Score)	IN ON THE ROAD IN THE Opponent	SEC Date	LOSS MARGINS Margin (Score)	ON THE ROAD Opponent	Date
+58 (86-28)	MONTANA STATE	11/13/14	+35 (87-52)	at Vanderbilt	1/29/19	-30 (85-55)	at Tennessee	2/16/13
+52 (101-49)	LAFAYETTE	11/16/12	+34 (86-52)	at South Carolina	2/4/12	-22 (88-66)	at Florida	2/4/17
+50 (108-58)	MARIST	11/11/11	+27 (89-62)	at South Carolina	2/13/16	-19 (71-52)	at Tennessee	3/2/19
	MISSOUI	1/11/11	+26 (81-55)	at LSU	2/6/10		at Florida	3/18/14
49 (86-37)						-19 (84-65)		
+48 (92-44)	UT ARLINGTON	11/25/14	+24 (74-50)	at LSU	1/28/12	-18 (85-67)	at LSU	1/5/16
-48 (88-40)	RADFORD	11/23/11	+23 )99-76)	at Ole Miss	12/29/16	-17 (69-52)	at Florida	2/12/13
+46 (90-44)	MONMOUTH	11/28/18	+22 (70-48)	at Alabama	1/17/15	-14 (64-50)	at Notre Dame	11/29/12
+46 (115-69)	vs. Arizona State	11/28/16	+22 (75-53)	at Auburn	1/19/13	-13 (76-63)	at Tennessee	2/15/22
+44 (92-48)	HIGH POINT	12/31/21	+20 (69-49)	at Georgia	1/15/19	-13 (80-67)	at Florida	3/3/18
+44 (88-44)	DREXEL	12/21/09	+18 (76-58)	at Florida	1/9/21	-13 (73-60)	at Arkansas	3/2/13
( /		, ,	+18 (74-56)	at Mississippi State	2/25/15	- ( /		-, , -
VICTORY MARC	GIN IN RUPP ARENA		+18 (66-48)	at Tennessee	2/17/15	LOSS MARGINS	AT NEUTRAL SITES	
Margin (Score)	Opponent	Date	10 (00 40)	de lennessee	2/1//13	Margin (Score)	Opponent	Date
	MONTANA STATE			IN IN THE SEC TOURNAN	AFAIT			
+58 (86-28)		11/13/14				-34 (118-84)	vs. Duke	11/6/18
+52 (101-49)	LAFAYETTE	1=1/16/12	Margin (Score)	Opponent	Date	17 (79-62)	vs. Georgia Tech	12/6/20
+50 (108-58)	MARIST	11/11/11	+29 (74-45)	vs. Tennessee	3/13/10	-17 (84-67)	vs. UConn	11/24/17
+49 (86-37)	MISSOURI	1/13/15	+26 (85-59)	vs. Alabama	3/11/16	-16 (64-48)	vs. Vanderbilt	3/15/13
·48 (92-44)	UT ARLINGTON	11/25/14	+24 (91-67)	vs. Auburn	3/14/15	-12 (75-63)	vs. North Carolina	12/19/20
-48 (88-40)	RADFORD	11/23/11	+23 (86-63)	vs. Alabama	3/10/18	-8 (79-71)	vs. Duke	11/9/21
+46 (90-44)	MONMOUTH	11/28/18	+18 (73-55)	vs. Alabama	3/15/19	-8 (83-75)	vs. UCLA	12/23/17
	HIGH POINT			vs. LSU		, ,	vs. Ohio State	
+44 (92-48)		12/31/21	+18 (85-67)		3/14/14	-7 (74-67) -7 (71-64)		12/19/15
+44 (88-44)	DREXEL	12/21/09	+17 (82-65)	vs. Arkansas	3/12/17	-7 (71-64)	vs. Wisconsin	4/4/15
+43 (104-61)	HARTFORD	12/29/09	+16 (70-54)	vs. Florida	3/13/11	-7 (75-68)	vs. Duke	11/13/12
			+15 (78-63)	vs. Arkansas	3/15/15	-7 (71-64)	vs. Vanderbilt	3/11/12
VICTORY MARC	GIN IN SEC PLAY		+15 (64-49)	vs. Florida	3/13/15	-7 (73-66)	vs. West Virginia	3/27/10
Margin (Score)	Opponent	Date				, ,	-	
+49 (86-37)	MISSOURI	1/13/15	VICTORY MARG	IN IN THE NCAA TOURN	AMENT	LOSS MARGINS	ON THE ROAD IN THE SE	C
+42 (100-58)	TEXAS A&M	1/3/17	Margin (Score)	Opponent	Date	Margin (Score)	Opponent	Date
+38 (82-44)	LSU	1/15/11	+39 (78-39)	vs. West Virginia	3/26/15	-22 (88-66)	at Florida	2/4/17
				· ·				
+35 (87-52)	at Vanderbilt	1/29/19	+35 (79-44)	vs. Abilene Christian	3/21/19	-19 (71-52)	at Tennessee	3/2/19
+35 (110-75)	AUBURN	2/21/15	+30 (90-60)	vs. Wake Forest	3/20/10	-19 (84-65)	at Florida	3/18/14
+34 (82-48)	GEORGIA	2/9/16	+29 (100-71)	vs. ETSU	3/18/10	-18 (85-67)	at LSU	1/5/16
+34 (88-54)	MISSOURI	1/27/16	+28 (85-57)	vs. Stony Brook	3/17/16	-17 (69-52)	at Florida	2/12/13
+34 (77-43)	SOUTH CAROLINA	2/14/15	+23 (79-56)	vs. Hampton	3/19/15	-13 (76-63)	at Tennessee	2/15/22
+34 (86-52)	at South Carolina	2/4/12	+20 (95-75)	vs. Buffalo	3/17/18	-13 (80-67)	at Florida	3/3/18
+31 (90-59)	SOUTH CAROLINA	2/19/11	+17 (62-45)	vs. Cornell	3/25/10	-13 (73-60)	at Arkansas	3/2/13
+31 (101-70)	ARKANSAS	1/23/10	+16 (87-71)	vs. Iowa State	3/17/12	-12 (74-62)	at Vanderbilt	2/27/16
			+15 (81-66)	vs. Western Kentucky	3/15/12	-11 (70-59)	at Alabama	1/26/21
VICTORY MARC	GIN ON THE ROAD		+13 (64-51)	vs. Cincinnati	3/21/15	-11 (76-65)	at Tennessee	1/6/18
Margin (Score)	Opponent	Date	_			-11 (85-74)	at Texas A&M	2/10/18
+35 (87-52)	at Vanderbilt	1/29/19	LOSS MARGINS					
+34 (86-52)	at South Carolina	2/4/12	Margin (Score)	Opponent	Date	LOSS MARGINS	IN RUPP ARENA IN THE	SEC
+31 (79-48)	at Portland	11/19/10	-34 (118-84)	vs. Duke	11/6/18	Margin (Score)	Opponent	Date
+27 (89-62)	at South Carolina	2/13/16	-30 (85-55)	at Tennessee	2/16/13	-20 (85-65)	ALABAMA	1/26/21
+26 (81-55)	at LSU	2/6/10	-22 (88-66)	at Florida	2/4/17	-12 (83-71)	TEXAS A&M	1/12/13
+24 (74-50)	at LSU	1/28/12	-20 (85-65)	ALABAMA	1/26/21	-11 (82-71)	TENNESSEE	2/6/21
+23 (99-76)	at Ole Miss	12/29/16	-19 (71-52)	at Tennessee	3/2/19	-10 (69-59)	FLORIDA	2/15/14
+22 (70-48)	at Alabama	1/17/15	-19 (84-65)	at Florida	3/18/14	-8 (81-73)	TENNESSEE	3/7/20
+22 (75-53)	at Auburn	1/19/13	-18 (85-67)	at LSU	1/5/16	-4 (71-67)	FLORIDA	2/27/21
+20 (69-49)	at Georgia	1/15/19	-17 (79-62)	vs. Georgia Tech	12/6/20	-4 (71-67)	ARKANSAS	2/27/14
- ( /		, -, -	-17 (84-67)	vs. UConn	11/24/17	-2 (73-71)	LSU	2/12/19
VICTORY MARC	GIN AT A NEUTRAL SITE		-17 (69-52)	at Florida	2/12/13	-2 (61-59)	TENNESSEE	2/6/18
Margin (Score)	Opponent	Date	17 (03 32)	attionad	2/12/13		FLORIDA	1/20/18
				IN DUIDD A DENIA		-2 (66-64)	FLORIDA	1/20/10
+46 (115-69)	vs. Arizona State	11/28/16		IN RUPP ARENA	D-4	1000 14 1000	IN THE CECTOMEST	NIT
+39 (78-39)	vs. West Virginia	3/26/15	Margin (Score)	Opponent	Date	_	IN THE SEC TOURNAME	
+39 (83-44)	vs. UCLA	12/20/14	-20 (85-65)	ALABAMA	1/26/21	Margin (Score)	Opponent	Date
+38 (85-47)	vs. Penn State	11/19/11	-12 (76-64)	RICHMOND	11/29/20	-16 (64-48)	vs. Vanderbilt	3/15/13
+35 (79-44)	vs. Abilene Christian	3/21/19	-12 (83-71)	TEXAS A&M	1/12/13	-7 (71-64)	vs. Vanderbilt	3/11/12
+32 (72-40)	vs. Kansas	11/18/14	-11 (82-71)	TENNESSEE	2/6/21	-4 (82-78)	vs. Tennessee	3/16/19
+30 (90-60)	vs. Wake Forest	3/20/10	-10 (69-59)	FLORIDA	2/15/14	-1 (74-73)	vs. Mississippi State	3/11/21
+29 (98-69)	vs. North Carolina	12/18/21	-9 (64-55)	BAYLOR	12/1/13	-1 (61-60)	vs. Florida	3/16/14
+29 (100-71)	vs. ETSU				3/7/20	I (01-00)	v3. 1 1011ud	3/10/14
,		3/18/10	-8 (81-73)	TENNESSEE		1000 14 1000	INITHE NOA A TOURS	4ENT
+29 (74-45)	vs. Tennessee	3/13/10	-6 (79-73)	KANSAS	1/28/17		IN THE NCAA TOURNAN	
+28 (85-57)	vs. Stony Brook	3/17/16	-5 (97-92)	UCLA	12/3/16	Margin (Score)	Opponent	Date
			-4 (71-67)	FLORIDA	2/27/21	-7 (71-64)	vs. Wisconsin	4/4/15
VICTORY MARC	GIN IN RUPP ARENA IN T	HE SEC				-7 (73-66)	vs. West Virginia	3/27/10
Margin (Score)	Opponent	Date	LOSS MARGINS	IN SEC PLAY		-6 (77-71)	vs. Auburn	3/31/19
+49 (86-37)	MISSOURI	1/13/15	Margin (Score)	Opponent	Date	-6 (73-67)	vs. Indiana	3/19/16
+42 (100-58)	TEXAS A&M	1/3/17	-30 (85-55)	at Tennessee	2/16/13	-6 (60-54)	vs. UConn	3/7/2014
+38 (82-44)	LSU	1/15/11	-22 (88-66)	at Florida	2/4/17	-3 (61-58)	vs. Kansas State	3/22/18
-35 (110-75)	AUBURN	2/21/15	-20 (85-65)	ALABAMA	1/26/21	-3 (65-62)	vs. North Carolina	3/26/17
	GEORGIA	2/9/16	-19 (71-52)	at Tennessee	3/2/19	-1 (56-55)	vs. UConn	4/2/11
		1/27/16	-19 (84-65)	at Florida	3/18/14			
-34 (82-48)	MISSOURI	1/2//10	13 (04 03)					
+34 (82-48) +34 (88-54)				at LSU	1/5/16			
-34 (82-48) -34 (88-54) -34 (77-43)	SOUTH CAROLINA	2/14/15	-18 (85-67)	at LSU at Florida	1/5/16 2/12/13			
-34 (82-48) -34 (88-54) -34 (77-43) -31 (90-59)	SOUTH CAROLINA SOUTH CAROLINA	2/14/15 2/19/11	-18 (85-67) -17 (69-52)	at Florida	2/12/13			
+34 (82-48) +34 (88-54) +34 (77-43) +31 (90-59) +31 (101-70)	SOUTH CAROLINA SOUTH CAROLINA ARKANSAS	2/14/15 2/19/11 1/23/10	-18 (85-67) -17 (69-52) -13 (76-63)	at Florida at Tennessee	2/12/13 2/15/22			
+34 (82-48) +34 (88-54) +34 (77-43) +31 (90-59) +31 (101-70) +30 (85-55) +30 (79-49)	SOUTH CAROLINA SOUTH CAROLINA	2/14/15 2/19/11	-18 (85-67) -17 (69-52)	at Florida	2/12/13			



# KENTUCKY X CINBA

















Total players have earned selection in the
NBA Draft during John Calipari's career at
Kentucky, Memphis and UMass

Players during Calipari's 12 seasons at UK have been selected in the NBA Draft, the most of any coach in that time period

First-round selections during Calipari's tenure at Kentucky, including 21 lottery selections

have earned in the NBA

(Duke)


Players on a 2021-22 NBA opening-day roster, six more than the next-closest school

All-Star selections former Calipari players

Billion dollars Calipari's all-time players have earned in NBA contracts alone, including nearly \$3 billion at Kentucky

Wildcats have been selected No. 1 overall in the Calipari era at UK (John Wall, Anthony Davis and Karl-Anthony Towns)

Percentage of the 70 players who finished their college careers at Kentucky under Calipari who were selected in the NBA Draft







Had 21 points and six boards in 21 minutes



against Cleveland on Feb. 24











the remainder of the season

# KENTUCKY X SINBA







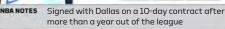








**BRANDON KNIGHT** 















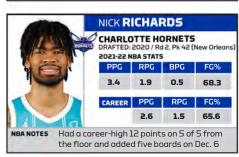


twice in March; 2022 NBA Rising Star

























## JACOB **TOPPIN**

## Junior | Forward | 6-9 | 200 lbs | Brooklyn, N.Y. | University of Rhode Island



## 2021-22 SEASON/CAREER HIGHS\*

Points

Season 14, at LSU (1/4/22)

16, at Vanderbilt (2/17/21) Career

Rebounds

Season 8, at LSU (1/4/22) Career 8, 2x, last at LSU (1/4/22)

**Field Goals** 

6. at LSU (1/4/22) Season Career 6, at LSU (1/4/22)

Field Goals Attempted

Season 9. 4x. last ALABAMA (2/19/22) Career 11, vs. LSU (11/24/19)

3-Point Field Goals

1, 4x, last LSU (2/23/22) Season 3, ALABAMA (11/15/19) Career

3-Point Field Goals Attempted

Season 2, 2x, last LSU (2/23/22) 4, 3x, last at Fordham (2/26/20) Career

Free Throws

3, 4x, last vs. LSU (2/23/22) Season 6, FLORIDA (2/27/21) Career

Free Throws Attempted

4. 3x. last vs. LSU (2/23/22) Season 8, FLORIDA (2/27/21) Career

Assists

Season 6, WESTERN KENTUCKY (12/22/21) Career 6, WESTERN KENTUCKY (12/22/21)

Steals

2, 2x, last at Auburn (1/22/22) Season

3, at Ole Miss (3/2/21) Career

**Blocked Shots** 

4, SOUTHERN (12/7/21) Season Career 4, SOUTHERN (12/7/21)

Minutes Played

40. ALABAMA (2/19/22) Season Career 40, ALABAMA (2/19/22)

MISCELLANEOUS	2021-22	CAREER*
Dunks	28	51
Double-Figure		
Scoring Games	7	16
Double-Figure		
Rebounding Games	0	0
Games With		
Double-Double	0	0
Games Led UK		
in Scoring	0	0
Games Led UK		
in Rebounding	0	2
Games Led UK		
in Assists	1	3
Games Led UK		
in Steals	2	3
Games Led UK		
in Blocks	4	9
Games With		
3+ Assists	4	5
Games With		
3+ Blocks	2	2
Games With		
3+ Steals	0	1
Games With		
3+ Three-Pointers	0	1
*includes Rhode Island	statistics	

- ♂ @jtoppin @JtoppinO © @jtoppin O 👃 🚨 @jtoppin 21 Averaging 7.8 points and 4.0 rebounds per game over his last seven games played
  - Shot 5-6 from the field for 10 points in the SEC Tournament guarterfinals vs. Vanderbilt, his seventh double-figure scoring effort of the season
  - Recorded seven rebounds in 26 minutes at Florida
  - Scored 13 points and had six boards in a career-high 40 minutes vs. Alabama at home
  - Poured in 11 points and added six boards at No. 16 Tennessee
  - Scored 10 points in six minutes before leaving the game with an ankle injury at South Carolina
  - Had 11 points in just 11 minutes at No. 5 Kansas
  - Provided a spark in the comeback win at Texas A&M with nine points, six rebounds, two assists, a block and a steal
  - Best game as a Wildcat with 14 points and a career-high-tying eight rebounds at LSU
  - Scored 12 points with a career-high six assists in win vs. Western Kentucky
  - Had seven points and three assists in 20 minutes in the win vs. North Carolina
  - Missed four games in November with a right shoulder injury
  - Played 23 minutes vs. No. 9/9 Duke and contributed four points and six rebounds
  - Originally planned to redshirt for the 2020-21 season but was granted immediate eligibility and became a key contributor off the bench
    - Made a greater impact as the 2020-21 season progressed and averaged 7.7 points and 4.4 rebounds in 23.0 minutes over the final seven regular-season games
    - Recorded a career-high 16 points at Vanderbilt
    - Solid three-game stretch (Dec. 26 Jan. 5) vs. Louisville, Mississippi State and Vanderbilt, where he averaged 7.3 points and 5.3 rebounds over those three games
    - Three of his four double-figure scoring games were on the road, at Louisville, Auburn and Vanderbilt
    - Transferred from Rhode Island following the 2019-20 season
  - Top maximum vertical on the team with at 42.5 inches
  - Immediate contributor as a freshman with Rhode Island, helping the team to a 21-9 record and 13-5 mark in the Atlantic 10
    - · Appeared in all 30 games as a freshman
    - Averaged 5.1 points and 3.9 rebounds per game
    - Started and scored nine points, grabbed six rebounds, had three assists and hit the game-winning free throws with 6.6 seconds left in a 76-75 win at Fordham
    - Scored 12 points with eight rebounds against Richmond
  - Averaged 15.6 points and 8.8 rebounds for Woodstock Academy his senior season



#### **BIO BLAST**

Birthday: May 8

Parents: Roni and Obadiah Toppin

Major: Communication

Secret talent ... Can play the piano

Did you know ... His favorite food is Italian

Need to know ...

Off-Def-Tot DE

Younger brother of 2020 National Player of the Year, Obi Toppin

BIL

#### **Game-By-Game Statistics**

3EG-A Pct

Opponent	Date	GS	Min	FG-A	Pct.	3FG-A	Pct.	FT-A	Pct.	Off-Def-Tot	PF	Ast	то	Blk	Stl	Pts
vs. #9/9 Duke	11/9/21		23	2-6	.333	0-0	.000	0-0	.000	2-4-6	4	1	0	0	0	4
ROBERT MORRIS	11/12/21			DNP -	Injury											
MOUNT ST. MARY'S	11/16/21			DNP -	Injury											
RV/- OHIO	11/19/21			DNP -	Injury											
UALBANY	11/22/21			DNP -	Injury											
NORTH FLORIDA	11/26/21		10	1-3	.333	0-0	.000	1-2	.500	0-2-2	0	1	3	1	1	3
CENTRAL MICHIGAN	11/29/21		14	3-3	1.000	0-0	.000	1-2	.500	0-1-1	1	1	0	0	0	7
SOUTHERN	12/7/21		21	1-4	.250	0-0	.000	0-0	.000	2-4-6	0	1	2	4	0	2
at Notre Dame	12/11/21		8	1-2	.500	0-1	.000	0-0	.000	1-0-1	0	0	0	0	1	2
vs. RV/RV UNC	12/18/21		20	2-4	.500	0-0	.000	3-4	.750	2-3-5	0	3	0	0	0	7
WESTERN KENTUCKY	12/22/21		24	5-9	.556	0-0	.000	2-3	.667	2-1-3	2	6	0	0	1	12
MISSOURI	12/29/21		11	1-2	.500	0-0	.000	2-2	1.000	0-1-1	2	0	2	0	1	4
HIGH POINT	12/31/21		10	2-2	1.000	0-0	.000	2-2	1.000	0-3-3	1	0	0	1	0	6
at #21/21 LSU	1/4/22		27	6-9	.667	0-0	.000	2-3	.667	2-6-8	2	2	0	1	2	14
GEORGIA	1/8/22	*	17	1-4	.250	0-0	.000	0-0	.000	0-2-2	0	0	1	0	0	2
at Vanderbilt	1/11/22		17	2-4	.500	0-0	.000	0-0	.000	1-4-5	1	3	0	0	0	4
#22/23 TENNESSEE	1/15/22		15	2-3	.667	0-0	.000	3-3	1.000	1-0-1	1	1	0	1	0	7
at RV/RV Texas A&N	11/19/22		23	3-6	.525	0-0	.000	3-4	.750	3-3-6	2	2	0	1	1	9
at #2/2 Auburn	1/22/22		18	3-5	.600	0-0	.000	0-1	.000	1-0-1	5	1	0	0	2	6
MISSISSIPPI STATE	1/25/22		15	1-2	.500	1-1	1.000	0-0	.000	0-2-2	2	0	1	0	0	3
at #5/5 Kansas	1/29/22		11	4-4	1.000	1-1	1.000	2-2	1.000	1-2-3	0	0	1	0	0	11
VANDERBILT	2/2/22		6	0-1	.000	0-0	.000	2-2	1.000	1-0-1	0	0	1	1	0	2
at RV/RV Alabama	2/5/22		11	1-1	1.000	0-0	.000	0-0	.000	0-2-2	2	1	0	1	0	2
at South Carolina	2/8/22		6	4-5	.800	0-0	.000	2-2	1.000	2-1-3	0	0	0	0	0	10
FLORIDA	2/12/22			DNP -	Injury											
at #16/13 Tennesse	e 2/15/22		20	5-9	.556	0-1	.000	1-2	.500	3-3-6	2	0	1	0	0	11
#25/RV ALABAMA	2/19/22	*	40	5-9	.556	1-2	.500	2-2	1.000	2-4-6	2	3	0	0	0	13
RV/NR LSU	2/23/22	*	39	2-7	.286	1-2	.500	3-4	.750	1-5-6	1	0	0	1	1	8
at #18/18 Arkansas	2/26/22	*	12	1-2	.500	0-1	.000	0-0	.000	0-0-0	2	2	1	0	0	2
OLE MISS	3/1/22		21	3-5	.600	0-0	.000	1-2	.500	0-1-1	1	1	0	0	0	7
at Florida	3/5/22		26	1-4	.250	0-0	.000	0-1	.000	1-6-7	0	1	1	0	0	2
vs Vanderbilt	3/11/22		20	5-6	.833	0-1	.000	0-0	.000	0-2-2	1	1	1	3	0	10

	Career Statistics															
Year	GP-GS	Min-Avg	FG-FGA	Pct	3FG-FGA	Pct	FT-FTA	Pct	Off-Def-Tot-Avg	PF-FO	Ast	то	Blk	Stl	Pts	Avg
2019-20	30-3	556-18.5	55-129	.426	13-53	.245	29-45	.644	42-75-117-3.9	63-0	15	17	12	11	152	5.1
2020-21	24-2	412-17.2	44-99	.444	4-13	.308	32-41	.780	22-63-8-5-3.5	26-0	16	20	6	11	124	5.2
2021-22	27-4	485-18.0	67-121	.554	4-10	.400	32-43	.744	28-62-90-3.3	34-1	31	15	15	10	170	6.3
TOTAL	81-9	1453-17.9	166-349	.476	21-76	.276	93-129	.721	92-200-292-3.6	123-1	62	52	33	32	446	5.5

## CJ **FREDRICK**

## RS Junior | Guard | 6-3 | 190 lbs | Cincinnati | University of Iowa

## @cj fredrick | @ @cj fredrick5

#### 2021-22 Season/Career Highs Points Season Career 23, at Minnesota (12/25/20) Rebounds Career 5, ORAL ROBERTS (11/15/19) Field Goals Season 8, NORTH CAROLINA (12/8/20) Career Field Goals Attempted Season Career 12, 2x, last at Minnesota (12/25/20) 3-Point Field Goals Season Career 5, 3x, last at Minnesota (12/25/20) 3-Point Field Goals Attempted Season

Career 5. 5x. last at Vanderbilt (2/17/21)

Free Throws

Season

6, 2x, last MICHIGAN (1/17/20) Career

Free Throws Attempted Season

8, vs. Cincinnati (12/21/19)

Career

Assists

Season

Career 6, SOUTHERN (11/27/20)

Steals Season

2, 5x, last NORTH CAROLINA (12/8/20) Career

Blocked Shots

Season

1, 9x, last vs. Grand Canyon (3/20/21) Career

Minutes Played

Season Career

39, at Minnesota (12/25/20)

MISCELLANEOUS	2021-22	CAREER*	
Dunks	0	0	
Double-Figure			
Scoring Games	0	19	
Double-Figure			
Rebounding Games	0	0	
Games With			
Double-Double	0	0	
Games Led UK			
in Scoring	0	4	
Games Led UK			
in Rebounding	0	0	
Games Led UK			
in Assists	0	5	
Games Led UK			
in Steals	0	7	
Games Led UK			
in Blocks	0	3	
Games With			
3+ Assists	0	21	
Games With			
3+ Blocks	0	0	
Games With			
3+ Steals	0	0	
Games With			Ī
3+ Three-Pointers	0	12	
*includes Iowa statistic	s		Ī

- Transferred from Iowa following the 2020-21 season
- Likely to miss the 2021-22 season after undergoing surgery in mid-November to repair a left hamstring injury
- Before the injury, was entering the season as the nation's leading returner in career 3-point field-goal percentage (46.6%) with a minimum of 150 attempts
- Won the 2021 Big Blue Madness 3-point contest
- Started all 27 games he appeared in for Iowa in 2020-21 and averaged 7.5 points and 1.9 assists per game
  - Made three or 3-pointers in six games
  - Shot 47.4% from 3, the second-best clip by a sophomore in program history
  - Posted a 5.2 assist-to-turnover ratio
  - Won the Iowa Men's Basketball Big Ten Sportsmanship Award
  - Scored a career-high 23 points with a career-high five 3-pointers at Minnesota
  - Recorded 21 points and a career-high five treys in a win vs. North Carolina
- · Made the All-Big Ten Freshman Team as a redshirt freshman in 2019-20
  - One of only three players nationally and the only player from a major conference dating back to 1993 with 65 or more assists, 32 or fewer turnovers and 46% shooting clip or better from 3-point range
  - Averaged 10.2 points and 2.8 assists per game
- Scored in double figures in 13 games with three games of 21 points
- 2018 Kentucky Gatorade Player of the Year out of Covington Catholic High School in Northern Kentucky
  - Set Covington Catholic's single-season records for points, field goals, 3-pointers
- Led Covington Catholic to the 2018 Kentucky High School Athletic Association state
  - Earned KHSAA Sweet Sixteen MVP honors after averaging 27.8 points during the state title run



#### **BIO BLAST**

Birthday: July 10

Parents: Chuck and Laura Fredrick

Major: Community and leadership development

#### La Familia ...

Has six first- or second-degree family members who played NCAA Division I or Division II sports (basketball, football or baseball)

#### Homecoming...

Won the 2018 Kentucky High School Athletic Association state title in Rupp Arena

#### **Game-By-Game Statistics**

Opponent	Date	GS	Min	FG-A	Pct.	3FG-A	Pct.	FT-A	Pct.	Off-D	ef-Tot	PF	Ast	TO	Blk	Stl	Pts
vs. Duke	11/9/21			DNP -	Injury												
ROBERT MORRIS	11/12/21			DNP - Injury													
MOUNT ST. MARY'S	11/16/21			DNP -	Injury												
RV/- OHIO	11/19/21			DNP -	Injury												
UALBANY	11/22/21			DNP -	Injury												
NORTH FLORIDA	11/26/21			DNP -	Injury												
CENTRAL MICHIGAN	11/29/21			DNP -	Injury												
SOUTHERN	12/7/21			DNP -	Injury												
at Notre Dame	12/11/21			DNP -	Injury												
vs. RV/RV UNC	12/18/21			DNP -	Injury												
WESTERN KENTUCKY	12/22/21			DNP -	Injury												
MISSOURI	12/29/21			DNP -	Injury												
HIGH POINT	12/31/21			DNP -	Injury												
at #21/21 LSU	12/31/21			DNP -	Injury												
GEORGIA	1/8/22			DNP -	Injury												
at Vanderbilt	1/11/22			DNP -	Injury												
#22/23 TENNESSEE	1/15/22			DNP -	Injury												
at RV/RV Texas A&N	11/19/22			DNP -	Injury												
at #2/2 Auburn	1/22/22			DNP -	Injury												
MISSISSIPPI STATE	1/25/22			DNP -	Injury												
at #5/5 Kansas	1/29/22			DNP -	Injury												
VANDERBILT	2/2/22			DNP -	Injury												
at RV/RV Alabama	2/5/22			DNP -	Injury												
at South Carolina	2/8/22			DNP -													
FLORIDA	2/12/22			DNP -	Injury												
at #16/13 Tennesse	e2/15/22			DNP -	Injury												
#25/RV ALABAMA	2/19/22			DNP -	Injury												
RV/NR LSU	2/23/22			DNP -	Injury												
at #18/18 Arkansas	2/26/22			DNP -	Injury												
OLE MISS	3/1/22			DNP -	Injury												
at Florida	3/5/22			DNP -	Injury												
vs. Vanderbilt	3/11/22			DNP -	Injury												

Career Statistics																
Year	GP-GS	Min-Avg	FG-FGA	Pct	3FG-FGA	Pct	FT-FTA	Pct	Off-Def-Tot-Avg	PF-FO	Ast	то	Blk	Stl	Pts	Avg
2019-20	25-25	715-29.8	87-180	.483	47-102	.461	35-44	.795	16-32-48-1.9	43-0	69	32	5	17	256	10.2
2020-21	27-27	666-24.7	72-152	.474	36-76	.474	23-34	.676	5-24-29-1.1	25-0	52	10	4	10	203	7.5
TOTAL	53-53	1,381-26.1	159-332	.479	83-178	.466	58-78	.744	21-56-77-1.5	68-0	121	42	9	27	459	8.8

## SAHVIR WHEELER

## Junior | Guard | 5-9 | 180 lbs | Houston | University of Georgia





## @sahvir © @sahvir

### 2021-22 SEASON/CAREER HIGHS

**Points** 

Season 26, vs. North Carolina (12/18/21)

27, at Florida (2/20/21) Career

Rebounds

6, 2x, last vs. Vanderbilt (3/11/22) Season Career

11, LSU (2/23/21)

**Field Goals** 

12, vs. North Carolina (12/18/21) Season

Career 12, vs. North Carolina (12/18/21) Field Goals Attempted

Season 15. 2x. last vs. North Carolina (12/18/21) 18, 2x, last AUBURN (1/13/21) Career

3-Point Field Goals

2, 4x, last vs. OLE MISS (3/1/22) Season

3, 2x, last at LSU (1/6/21) Career 3-Point Field Goals Attempted

Season 4, at Arkansas (2/26/22) 8, at LSU (1/6/21) Career

Free Throws

5, 2x, last MISSISSIPPI STATE (1/25/22) Season

Career 8, at Florida (2/20/21)

Free Throws Attempted

7. MISSISSIPPI STATE (1/25/22) Season

11, OLE MISS (1/30/21) Career

Assists

Season 14, NORTH FLORIDA (11/26/21)

Career 14, NORTH FLORIDA (11/26/21)

Steals Season

4, vs. North Carolina (12/18/21)

5, at Florida (2/20/21) Career

**Blocked Shots** 

1, CENTRAL MICHIGAN (11/29/21) Season Career 1, 2x, last CENTRAL MICH. (11/29/21)

Minutes Played

39. UALBANY (11/22/21) Season Career 42, ALABAMA (2/8/20)

MISCELLANEOUS	2021-22	CAREER*	
Dunks	0	0	
Double-Figure			
Scoring Games	14	47	
Double-Figure			
Rebounding Games	0	1	
Games With			
Double-Double	2	10	
Games Led UK			
in Scoring	3	10	
Games Led UK			
in Rebounding	0	2	
Games Led UK			
in Assists	24	72	
Games Led UK			
in Steals	7	22	
Games Led UK			
in Blocks	1	2	
Games With			
3+ Assists	26	75	
Games With			
3+ Blocks	0	0	
Games With			
3+ Steals	3	12	
Games With			
3+ Three-Pointers	0	2	
*includes Georgia sto	atistics		

- Named All-SEC Second Team by the league's coaches

- Scored in double-figures in 14 outings
- Had 11 assists in SEC Tournament quarterfinals vs. Vanderbilt, also adding eight points and a sea-
- Returned from a two-game absense (neck injury suffered vs. LSU) to record 21 points and eight assists in the win vs. Tennessee
- Named SEC Player of the Week and NCAA March Madness Nation! Player of the Week on Dec. 20 with a 26-point (season high), eight-assist, four-steal (season high) performance in the win vs. North Carolina
- Dished out a career-high 14 assists to go along with 12 points in the win vs. North Florida
- Posted 12 assists with no turnovers vs. Robert Morris
- Double-double against No. 9/9 Duke with 16 points and 10 assists, the second-most dimes in a UK
- Transferred from Georgia following the 2020-21 season
- Sensational sophomore season at Georgia, where he started all 26 games and averaged 14.0 points,
  - assists despite a shortened season
  - Led the Southeastern Conference in assists per game and assist-to-turnover ratio
  - Ranked fifth nationally in assists per game
  - 22 double-figure scoring games and eight double-doubles
  - Posted the program's first-ever triple-double with 14 points, 13 assists and 11 rebounds vs. LSU
  - Dished out an SEC Tournament record 13 assists against Missouri
  - Scored a career-high 27 points with a career-best five steals at Florida
- Appeared in all 31 games as a freshman at Georgia with 17 starts
  - Averaged 9.0 points, 4.5 assists and 2.5 rebounds per game
  - 11 double-figure scoring games

Opponent

- Two-time high school state champion out of Houston Christian High School in Houston
  - School's all-time leader in assists and steals

#### Bob Cousy Award Top Five finalist for the nation's best point guard

- Third in the nation and first in the SEC with 7.1 assists per game through games on March 11
- Totaled 12 games with at least eight assists, has 11 straight with at least five
- son-high-tying six rebounds

- debut, trailing only De'Aaron Fox, who opened with 12
  - 7.4 assists and 3.8 rebounds per game
  - Set Georgia's single-season assists record with 193 dimes, breaking the previous mark by 24

  - late in the season
- Set the program's freshman assists record with 139 dimes

- School record holder for points in a game, assists and 3-pointers

#### **BIO BLAST**

Birthday: Jan. 17

Parents: Teddy and Jacqueline Wheeler

Major: Communication

Why No. 2 ...

It was the first number he received in any sport

#### Pregame routine ...

Taking a shower before leaving for the arena and listening to music

dallie	:-Бу-ч	iuiiie :	3 LULIS	LILS

vs. #9/9 Duke	11/9/21	*	38	6-15	.400	2-3	.667	2-2	1.000	0-3-3	3	10	7	0	1	16
ROBERT MORRIS	11/12/21	*	23	2-7	.286	1-2	.500	0-0	.000	1-0-1	2	12	0	0	3	5
MOUNT ST. MARY'S	11/16/21	*	29	6-11	.545	0-1	.000	0-0	.000	1-0-1	4	8	1	0	2	12
RV/- OHIO	11/19/21	*	30	4-9	.444	0-1	.000	3-3	1.000	2-4-6	3	4	3	0	0	11
UALBANY	11/22/21	*	39	5-12	.417	0-2	.000	5-6	.833	1-3-4	2	7	5	0	1	15
NORTH FLORIDA	11/26/21	*	36	6-12	.500	0-2	.000	0-0	.000	2-2-4	2	14	3	0	2	12
CENTRAL MICHIGAN	11/29/21	*	29	3-8	.375	1-3	.333	0-0	.000	0-0-0	2	6	3	1	2	7
SOUTHERN	12/7/21	*	33	3-7	.429	0-2	.000	2-2	1.000	1-3-4	3	6	5	0	1	8
at Notre Dame	12/11/21	*	29	0-5	.000	0-2	.000	3-4	.750	0-2-2	3	2	2	0	0	3
vs. RV/RV UNC	12/18/21	*	32	12-15	.800	0-0	.000	2-2	1.000	2-1-3	3	8	2	0	4	26
WESTERN KENTUCKY	12/22/21	*	24	3-6	.500	0-1	.000	0-0	.000	0-0-0	4	8	4	0	0	6
MISSOURI	12/29/21	*	36	5-12	.417	0-2	.000	1-2	.500	0-2-2	1	9	1	0	2	11
HIGH POINT	12/31/21	*	27	1-7	.143	0-2	.000	0-0	.000	1-1-2	1	7	4	0	2	2
at #21/21 LSU	1/4/22	*	4	0-1	.000	0-0	.000	0-0	.000	0-1-1	0	1	1	0	0	0
GEORGIA	1/8/22			DNP - I	njury											
at Vanderbilt	1/11/22			DNP - I	njury											
#22/23 TENNESSEE	1/15/22	*	28	8-10	.800	1-2	.500	4-4	1.000	0-2-2	3	8	3	0	2	21
at RV/RV Texas A&N	11/19/22	*	32	5-8	.625	2-2	1.000	0-0	.000	0-0-0	1	4	8	0	1	12
at #2/2 Auburn	1/22/22	*	36	7-12	.583	1-1	1.000	2-2	1.000	0-0-0	3	4	1	0	0	17
MISSISSIPPI STATE	1/25/22	*	32	5-10	.500	0-2	.000	5-7	.714	0-0-0	3	6	2	0	1	15
at #5/5 Kansas	1/29/22	*	34	3-7	.429	1-2	.500	0-0	.000	1-2-3	2	8	3	0	0	7
VANDERBILT	2/2/22	*	28	0-8	.000	0-1	.000	3-4	.750	0-1-1	2	9	2	0	1	3
at RV/RV Alabama	2/5/22	*	33	0-4	.000	0-0	.000	0-0	.000	0-3-3	1	7	4	0	3	0
at South Carolina	2/8/22	*	37	0-5	.000	0-1	.000	4-6	.667	0-4-4	3	11	5	0	1	4
FLORIDA	2/12/22	*	27	4-7	.571	1-2	.500	0-0	.000	1-2-3	3	6	0	0	0	9
at #16/13 Tennesse	e 2/15/22	*	36	4-10	.400	0-0	.000	0-0	.000	1-3-4	4	5	3	0	1	8
#25/RV ALABAMA	2/19/22			DNP - I	njury											
RV/NR LSU	2/23/22			DNP - I	njury											
at #18/18 Arkansas	2/26/22		29	5-13	.385	2-4	.500	2-2	1.000	2-1-3	2	5	3	0	0	14
OLE MISS	3/1/22	*	35	6-9	.667	2-3	.667	2-2	1.000	0-3-3	1	7	2	0	0	16
at Florida	3/5/22	*	30	6-10	.600	1-3	.333	0-2	.000	0-2-2	3	5	3	0	2	13
vs Vanderbilt	3/11/22	*	37	4-13	.308	0-2	.000	0-0	.000	1-5-6	2	11	4	0	0	8

	Career Statistics															
Year	GP-GS	Min-Avg	FG-FGA	Pct	3FG-FGA	Pct	FT-FTA	Pct	Off-Def-Tot-Avg	PF-FO	Ast	то	Blk	Stl	Pts	Avg
2019-20	31-17	846-27.3	103-218	.472	16-50	.320	58-83	.699	17-59-76-2.5	85-1	139	91	0	26	280	9.0
2020-21	26-26	906-34.8	135-338	.399	18-80	.225	76-103	.738	18-82-100-3.8	70-3	193	115	1	44	364	14.0
2021-22	28-27	863-30.8	113-253	.447	15-48	.313	40-50	.800	17-50-67-2.4	66-0	198	84	1	32	281	10.0
TOTAL	85-70	2,615-30.8	351-809	.434	49-178	.275	174-236	.737	52-191-243-2.9	221-4	530	290	2	102	925	10.9

## TYTY **WASHINGTON JR.**

Freshman | Guard | 6-3 | 197 lbs | Phoenix | AZ Compass Prep



### @tytywashington3

### 2021-22 SEASON/CAREER HIGHS

**Points** 

Season 28, TENNESSEE (1/15/22) 28, TENNESSEE (1/15/22) Career

Rebounds

12, OHIO (11/19/21) Season Career 12, OHIO (11/19/21)

**Field Goals** 

10, TENNESSEE (1/15/22) Season Career 10, TENNESSEE (1/15/22)

**Field Goals Attempted** 

17. vs. Vanderbilt (3/11/22) Season 17, vs. Vanderbilt (3/11/22) Career

3-Point Field Goals

Season 4, vs. Vanderbilt (3/11/22) 4, vs. Vanderbilt (3/11/22) Career

3-Point Field Goals Attempted

Season 7, FLORIDA (2/12/22) 7, FLORIDA (2/12/22) Career

Free Throws

6, TENNESSEE (1/15/22) Season 6, TENNESSEE (1/15/22) Career

Free Throws Attempted

6, 2x, last vs. Vanderbilt (3/11/22) Season Career 6, 2x, last vs. Vanderbilt (3/11/22)

Assists

Season 17, GEORGIA (1/8/22) 17, GEORGIA (1/8/22) Career

Steals

4, NORTH FLORIDA (11/26/21) Season

4, NORTH FLORIDA (11/26/21) Career

**Blocked Shots** 

Season 2, UALBANY (11/22/21) 2, UALBANY (11/22/21) Career

Minutes Played

38, UALBANY (11/22/21) Season Career 38, UALBANY (11/22/21)

MISCELLANEOUS	2021-22	CAREER	
Dunks	2	2	
Double-Figure			
Scoring Games	19	19	
Double-Figure			
Rebounding Games	1	1	
Games With			
Double-Double	2	2	
Games Led UK			
in Scoring	5	5	
Games Led UK			
in Rebounding	1	1	
Games Led UK			
in Assists	8	8	
Games Led UK			
in Steals	9	9	
Games Led UK			
in Blocks	3	3	
Games With			
3+ Assists	20	20	
Games With			
3+ Blocks	0	0	
Games With			
3+ Steals	4	4	
Games With			
3+ Three-Pointers	3	3	

#### 0 @tytywashington3 J @tytywashington3

- Named All-SEC Second Team and to the SEC All-Freshman Team by the league's coaches Second on the team at 12.6 points per game with 19 double-figure scoring performances
- Only freshman in the country averaging at least 12.5 points, at least 3.0 rebounds and at least 3.9
- assists per game while shooting at least 46.0% from the floor and at least 35% from 3-point range Ranks first in the SEC with a 2.5 assist-to-turnover ratio
- Recorded a career-high four 3s in SEC Tournament quarterfinals vs. Vanderbilt shooting 4-5 from
- behind the arc, also adding a team-high 25 points Had a game-high 15 points in the win at Alabama
- Scored a career-high 28 points on 10-of-13 shooting with five assists, two rebounds and three steals in the rout of No. 22/23 Tennessee
- Five-time SEC Freshman of the Week and first to win the award four straight times since Devin Booker in 2014-15
- Set a UK single-game record with 17 assists in primary point guard duties vs. Georgia and added 17 points
  - John Wall had the previous record with 16 vs. Hartford on Dec. 29, 2009
- Tied for the seventh-most assists in SEC history Had 20 points with six assists in win vs. Western Kentucky
- Had 15 points, nine assists and a career-high-tying three 3-pointers vs. High Point
- Shooting 46.3% on the season
- Hit at least one 3-pointer in 19 games
- Named to the All-Kentucky Classic Team after averaging 15.3 points and 6.0 rebounds in games vs.
- Ohio, Mount St. Mary's and Robert Morris

  Sensational vs. Ohio with 20 points, a game-high 12 rebounds and a game-high five assists, becoming the third Wildcat under John Calipari with 20 points, 10 rebounds and five assists in a game (Isaiah Briscoe and James Young)
- Posted 16 points on 7-of-12 shooting and a pair of 3s in the win over Mount St. Mary's
- Calipari on Washington: "TyTy, he's like the silent assassin. Quietly, he tiptoes in and gets 15 points and nine assists"
- Consensus five-star prospect

Opponent

Ranked as high as the No. 14 overall player by Rivals and ESPN and second at his position by ESPN in the final 2021 high school rankings

FG-A Pct.

- MaxPreps Arizona Player of the Year
- Averaged 24.0 points, 7.0 assists and 6.0 rebounds per game for AZ Compass Prep, which finished 30-2 during his senior season
  - Connected on 48% of his shots, including 41% from 3-point range
- Selected for the 2021 Iverson Roundhall Classic

Date

Scored a game-high 22 points and won the 3-point contest

GS

Min

#### **BIO BLAST**

Birthday: Nov. 15

Parents: Felicia Caldwell and Tyrone Washington Sr.

Major: Community and leadership development

Favorite former UK player ...

Devin Booker, who plays for Washington's hometown Phoenix Suns

Arizona first ...

Off-Def-Tot PF

First Arizona native to play for UK

Ast TO Blk Stl Pts

### Game-By-Game Statistics

FT-A

Pct.

3FG-A Pct.

• •																
vs. #9/9 Duke	11/9/21	*	28	3-14	.214	0-2	.000	3-4	.750	0-1-1	2	3	0	0	1	9
ROBERT MORRIS	11/12/21	*	33	5-10	.500	0-1	.000	0-0	.000	0-3-3	2	2	2	0	1	10
MOUNT ST. MARY'S	11/16/21	*	29	7-12	.583	2-3	.667	0-0	.000	0-3-3	2	3	4	0	1	16
RV/- OHIO	11/19/21	*	37	8-15	.533	1-6	.167	3-3	1.000	2-10-12	0	5	4	1	1	20
UALBANY	11/22/21	*	38	7-14	.500	2-3	.667	4-5	.800	2-4-6	2	3	2	2	0	20
NORTH FLORIDA	11/26/21	*	35	6-13	.462	2-5	.400	0-0	.000	0-5-5	0	2	0	0	4	14
CENTRAL MICHIGAN	l 11/29/21	*	27	6-11	.545	3-5	.600	0-0	.000	2-4-6	1	2	0	0	0	15
SOUTHERN	12/7/21	*	26	5-10	.500	1-3	.333	3-4	.750	2-1-3	2	5	2	0	1	14
at Notre Dame	12/11/21	*	33	3-7	.429	0-1	.000	0-0	.000	0-1-1	2	5	2	0	0	6
vs. RV/RV UNC	12/18/21	*	20	4-9	.444	1-3	.333	0-0	.000	2-2-4	1	4	1	0	2	9
WESTERN KENTUCKY	/ 12/22/21	*	35	9-13	.692	2-5	.400	0-0	.000	1-1-2	3	6	2	0	0	20
MISSOURI	12/29/21	*	30	6-13	.462	2-4	.500	0-0	.000	1-5-6	2	2	1	0	2	14
HIGH POINT	12/31/21	*	25	6-9	.667	3-5	.600	0-0	.000	0-2-2	1	9	1	0	1	15
at #21/21 LSU	1/4/22	*	33	2-9	.222	1-3	.333	0-0	.000	2-4-6	2	4	2	1	1	5
GEORGIA	1/8/22	*	37	8-13	.615	0-1	.000	1-1	1.000	1-4-5	2	17	2	0	2	17
at Vanderbilt	1/11/22	*	37	6-11	.545	1-2	.500	2-4	.500	0-4-4	1	4	3	1	1	15
#22/23 TENNESSEE	1/15/22	*	36	10-13	.769	2-4	.500	6-6	1.000	1-1-2	1	5	2	0	3	28
at RV/RV Texas A&N	1/19/22	*	23	3-10	.300	0-1	.000	2-4	.500	0-4-4	3	1	2	0	1	8
at #2/2 Auburn	1/22/22	*	9	2-4	.500	0-1	.000	0-0	.000	0-0-0	0	1	0	0	1	4
MISSISSIPPI STATE	1/25/22			DNP -	Injury											
at #5/5 Kansas	1/29/22	*	33	1-9	.111	0-4	.000	0-1	.000	0-3-3	0	5	1	0	3	2
VANDERBILT	2/2/22	*	19	3-7	.429	0-2	.000	1-1	1.000	0-1-1	4	0	1	0	1	7
at RV/RV Alabama	2/5/22	*	32	6-15	.400	1-5	.200	2-2	1.000	0-3-3	2	2	3	0	1	15
at South Carolina	2/8/22	*	26	6-10	.600	1-2	.500	1-2	.500	0-3-3	2	3	3	0	1	14
FLORIDA	2/12/22	*	26	4-13	.308	2-7	.286	0-1	.000	0-5-5	0	6	0	0	1	10
at #16/13 Tennesse	e2/15/22	*	13	1-2	.500	1-2	.500	1-2	.500	0-0-0	0	3	3	0	0	4
#25/RV ALABAMA	2/19/22			DNP -	Injury											
RV/NR LSU	2/23/22			DNP -	Injury											
at #18/18 Arkansas	2/26/22		35	3-12	.250	1-4	.250	3-4	.750	1-0-1	2	3	0	0	2	10
OLE MISS	3/1/22		24	5-10	.500	1-3	.333	3-5	.600	1-0-1	1	4	1	0	3	14
at Florida	3/5/22	*	26	1-6	.167	0-2	.000	4-4	1.000	1-3-4	0	5	1	0	1	6
vs Vanderbilt	3/11/22	*	32	8-17	.471	4-5	.800	5-6	.833	0-3-3	2	1	2	0	1	25

	Career Statistics															
Year	GP-GS	Min-Avg	FG-FGA	Pct	3FG-FGA	Pct	FT-FTA	Pct	Off-Def-Tot-Avg	PF-FO	Ast	то	Blk	Stl	Pts	Avg
2021-22	29-27	837-28.0	144-311	.463	34-94	.362	44-59	.746	19-80-99-3.4	42-0	115	47	5	37	366	12.6
TOTAL	29-27	837-28.0	144-311	.463	34-94	.362	44-59	.746	19-80-99-3.4	42-0	115	47	5	37	366	12.6

## DAIMION COLLINS

## Freshman | Forward | 6-9 | 202 lbs | Atlanta, Texas | Atlanta High School



@ adaimionfrmetx

### 2021-22 SEASON/CAREER HIGHS Points

Season 14, ROBERT MORRIS (11/12/21) 14, ROBERT MORRIS (11/12/21) Career

@CollinsDaimion

Rebounds

8, HIGH POINT (12/31/21) Season Career 8, HIGH POINT (12/31/21)

Field Goals

7, ROBERT MORRIS (11/12/21) Season 7, ROBERT MORRIS (11/12/21) Career

Field Goals Attempted

10, NORTH FLORIDA (11/26/21) Season 10, NORTH FLORIDA (11/26/21)

3-Point Field Goals

Season Career

3-Point Field Goals Attempted

2, NORTH FLORIDA (11/26/21) 2, NORTH FLORIDA (11/26/21)) Career

Free Throws

Season 6, at Alabama (2/5/22) 6, at Alabama (2/5/22) Career

Free Throws Attempted

6, at Alabama (2/5/22) Season Career 6, at Alabama (2/5/22)

Assists

Season 3, ROBERT MORRIS (11/12/21) 3, ROBERT MORRIS (11/12/21) Career

Steals

1, 6x, last at Texas A&M (1/19/22) Seasor 1, 6x, last at Texas A&M (1/19/22) Career

**Blocked Shots** 

4, ROBERT MORRIS (11/12/21) Season 4, ROBERT MORRIS (11/12/21) Career

Minutes Played

25, NORTH FLORIDA (11/26/21) Season Career 25, NORTH FLORIDA (11/26/21)

MISCELLANEOUS	2021-22	CAREER
Dunks	22	22
Double-Figure		
Scoring Games	3	3
Double-Figure		
Rebounding Games	0	0
Games With		
Double-Double	0	0
Games Led UK		
in Scoring	0	0
Games Led UK		
in Rebounding	1	1
Games Led UK		
in Assists	0	0
Games Led UK		
in Steals	0	0
Games Led UK		
in Blocks	7	7
Games With		
3+ Assists	1	1
Games With		
3+ Blocks	3	3
Games With		
3+ Steals	0	0
Games With		
3+ Three-Pointers	0	0

- Had his best game in league play with 10 points and six rebounds in nine minutes to provide a spark off the bench in a win at Alabama
- Recorded six points, a career-high eight rebounds and a block in 12 minutes of the win over High Point

👉 @daimionfrmetx 🛮 🔼 @daimionc3

- Solid game vs. Southern with eight points, six rebounds and three blocks in 17 minutes
- Scored 12 points on 6-of-10 shooting to go along with a career-high-tying six rebounds in his first career start vs. North Florida
- Posted six points, three rebounds and a game-high three blocks in the win vs. UAlbany
- Breakthrough game with 14 points on 7-of-8 shooting in 21 minutes vs. Robert Morris
  - Scored 10 points in the final seven minutes, including four of his game-high five
  - Also blocked four shots and dished out three assists
- Consensus five-star prospect
- Ranked the No. 13 overall player in the 2021 signing class by 247Sports

Min

- Averaged 35.2 points, 14.4 rebounds, 7.0 assists and 6.2 blocks per game for Atlanta High School his senior season
- Texas Gatorade Player of the Year
- MaxPreps Texas Player of the Year
- MaxPreps All-America First Team, Naismith All-America Third Team and Sports Illustrated All-America Third Team honors
- Named to the McDonald's All America Game, the Jordan Brand Classic roster and the Allen Iverson Roundball Classic
- Won the AAU Peach Jam title

Onnonent

• Top wingspan on the team at 7-foot-5 and second-best maximum vertical at 42 inches



#### **BIO BLAST**

Birthday: Oct. 28

Parents: Benjamin Jr. and Kimberly Collins

Major: Agricultural economics

Right at home in Kentucky ... Enjoys riding horses

Ast TO Blk Stl Pts

Favorite food ... Soul food

Off-Def-Tot PF

Ga	me-t	sy-Gai	me 5	tatis	TICS
G-A	Pct.	3FG-A	Pct.	FT-A	Pct.

Opponent	Date	GS	IVIIN	FG-A	PCT.	3FG-A	PCt.	FI-A	PCt.	Off-Def-Tot	PF	Ast	10	BIK	Sti	Pts
vs. #9/9 Duke	11/9/21		1	0-0	.000	0-0	.000	0-0	.000	0-0-0	1	0	1	0	0	0
ROBERT MORRIS	11/12/21		21	7-8	.875	0-1	.000	0-0	.000	2-4-6	1	3	3	4	1	14
MOUNT ST. MARY'S	11/16/21		15	0-2	.000	0-0	.000	2-2	1.000	0-2-2	2	0	0	1	1	2
RV/- OHIO	11/19/21		7	1-1	1.000	0-0	.000	0-0	.000	0-0-0	3	0	0	0	0	2
UALBANY	11/22/21		17	2-3	.667	0-0	.000	2-2	1.000	1-2-3	4	0	1	3	0	6
NORTH FLORIDA	11/26/21	*	25	6-10	.600	0-2	.000	0-0	.000	4-2-6	2	0	3	1	0	12
CENTRAL MICHIGAN	11/29/21		13	0-1	.000	0-0	.000	3-4	.750	2-1-3	4	0	0	0	1	3
SOUTHERN	12/7/21		17	4-5	.800	0-0	.000	0-1	.000	3-3-6	2	0	0	3	1	8
at Notre Dame	12/11/21		3	0-0	.000	0-0	.000	0-0	.000	0-0-0	1	0	0	1	0	0
vs. RV/RV UNC	12/18/21		5	0-3	.000	0-0	.000	0-0	.000	1-0-1	1	0	2	1	1	0
WESTERN KENTUCKY	12/22/21		6	2-2	1.000	0-0	.000	0-0	.000	0-2-2	2	0	1	2	0	4
MISSOURI	12/29/21		5	1-1	1.000	0-0	.000	0-0	.000	1-3-4	0	0	1	0	0	2
HIGH POINT	12/31/21		12	3-4	.750	0-0	.000	0-0	.000	1-7-8	1	1	0	1	0	6
at #21/21 LSU	1/4/22		9	0-0	.000	0-0	.000	0-0	.000	0-0-0	1	0	0	1	0	0
GEORGIA	1/8/22			DNP - 0	Coach's [	Decision										
at Vanderbilt	1/11/22		6	0-2	.000	0-0	.000	0-0	.000	0-2-2	1	0	1	1	0	0
#22/23 TENNESSEE	1/15/22		3	0-1	.000	0-0	.000	0-0	.000	0-1-1	0	0	0	0	0	0
at RV/RV Texas A&N	11/19/22		3	1-2	.500	0-0	.000	0-0	.000	0-0-0	2	0	0	0	1	2
at #2/2 Auburn	1/22/22			DNP - 0	Coach's [	Decision										
MISSISSIPPI STATE	1/25/22		1	0-0	.000	0-0	.000	0-0	.000	0-0-0	0	0	0	0	0	0
at #5/5 Kansas	1/29/22			DNP - 0	Coach's [	Decision										
VANDERBILT	2/2/22			DNP - 0	Coach's [	Decision										
at RV/RV Alabama	2/5/22		9	2-3	.667	0-0	.000	6-6	1.000	1-5-6	2	0	1	0	0	10
at South Carolina	2/8/22		4	0-1	.000	0-0	.000	0-0	.000	0-0-0	1	0	0	0	0	0
FLORIDA	2/12/22		1	0-0	.000	0-0	.000	0-0	.000	0-0-0	1	0	0	0	0	0
at #16/13 Tennessee	e 2/15/22		4	0-1	.000	0-0	.000	0-0	.000	0-0-0	0	0	0	0	0	0
#25/RV ALABAMA	2/19/22		4	1-2	.500	0-0	.000	4-4	1.000	2-0-2	0	0	0	0	0	6
RV/NR LSU	2/23/22		2	0-0	.000	0-0	.000	0-0	.000	0-0-0	1	0	1	0	0	0
at #18/18 Arkansas	2/26/22		0+	0-0	.000	0-0	.000	0-0	.000	0-0-0	0	0	0	0	0	0
OLE MISS	3/1/22		5	0-0	.000	0-0	.000	1-2	.500	0-1-1	0	0	1	1	0	1
at Florida	3/5/22			DNP - I	njury											
vs Vanderbilt	3/11/22		3	0-0	.000	0-0	.000	0-0	.000	0-2-2	0	0	0	0	0	0

	Career Statistics															
Year	GP-GS	Min-Avg	FG-FGA	Pct	3FG-FGA	Pct	FT-FTA	Pct	Off-Def-Tot-Avg	PF-FO	Ast	то	Blk	Stl	Pts	Avg
2021-22	27-1	201-7.4	30-52	.577	0-3	.000	18-21	.857	18-37-55-2.0	33-0	4	16	20	6	78	2.9
TOTAL	27-1	201-7.4	30-52	.577	0-3	.000	18-21	.857	18-37-55-2.0	33-0	4	16	20	6	78	2.9

## DAVION MINTZ

## Graduate | Guard | 6-3 | 195 lbs | Charlotte, N.C. | Creighton University

Opponent

vs. #9/9 Duke

at 5/5 Kansas

VANDERBILT

FLORIDA

**RV/NR LSU** 

OLE MISS

at Florida

vs Vanderbilt

at RV/RV Alahama

at South Carolina

#25/RV ALABAMA

at #18/18 Arkansas

at #16/13 Tennessee 2/15/22

ROBERT MORRIS



### @deemintz1 0 @davion

### 2021-22 Season/Career Highs\*

Points

21, VANDERBILT (2/2/22) Season

Career 21, 3x, last VANDERBILT (2/2/22)

Rebounds

8. 2x. last at Texas A&M (1/19/22) Season

Career 9, VILLANOVA (2/24/18)

**Field Goals** 

7, GEORGIA (1/8/22) Season Career 8, MARQUETTE (1/9/19)

Field Goals Attempted

12. 2x. last at Tennessee (2/15/22) Season 14, 3x, last FLORIDA (2/27/21) Career

3-Point Field Goals

5, GEORGIA (1/8/22) Season Career 6, SOUTH CAROLINA (3/6/21)

3-Point Field Goals Attempted 8. at LSU (1/4/22) Season

11, SOUTH CAROLINA (3/6/21) Career

Free Throws

Season 5, 3x, last VANDERBILT (2/2/22) 7, MARQUETTE (1/21/17) Career

Free Throws Attempted

7, at Texas A&M (1/19/22) Season 10, vs. UCLA (11/20/17) Career

Assists Season

5, vs. Vanderbilt (3/11/22) Career 8, 3x, last vs. Mississippi St. (3/11/21)

Steals

3, ALABAMA (2/19/22) Season

Career 6, at Marquette (3/3/19)

**Blocked Shots** 

Season 1. 3x. last vs. Vanderbilt (3/11/22) 2, vs. Loyola Chicago (3/19/19) Career

Minutes Played

39, ALABAMA (2/19/22) Season 45, at Villanova (2/6/19) Career

MISCELLANEOUS	2021-22	CAREER*
Dunks	3	15
Double-Figure		
Scoring Games	14	55
Double-Figure		
Rebounding Games	0	0
Games With		
Double-Double	0	0
Games Led UK		
in Scoring	2	12
Games Led UK		
in Rebounding	0	4
Games Led UK		
in Assists	1	30
Games Led UK		
in Steals	4	28
Games Led UK		
in Blocks	1	8
Games With		
3+ Assists	7	59
Games With		
3+ Blocks	0	0
Games With		
3+ Steals	1	5
Games With		
3+ Three-Pointers	7	21
*includes Creighton st	atistics	

CoSIDA Academic All-District Team honoree; First UK player to earn honor since 2016

- Scored in double figures in five of seven games from Feb. 2-Feb. 23
- Second on the team with 43 3-pointers
- Averaged 9.9 points per game during SEC regular-season action
- Dished out a season-high five assists in SEC Tournament quarterfinals vs. Vanderbilt
- Scored a career-high-tying 21 points with four 3s in the win over Vanderbilt at home
- Clutch against Texas A&M with 10 points, a season-high-tying eight rebounds and a go-ahead 3-pointer late in the second half to help the Wildcats pull off the comeback
- Had 19 points and a season-best five 3s in the win over Georgia
- Scored 16 points, including UK's final five points, in a close loss at LSU
- Logged 12 points, eight rebounds and three assists in 27 minutes in the win vs. Ohio
- Caught fire in the second half vs. Robert Morris with four 3s to finish with 13 points
- Wildcats' leading scorer, most consistent player during the 2020-21 season, his first at UK
  - First player to return to UK after leading the team in scoring average the previous season since Randolph Morris led the 2005-06 squad and came back for the 2006-07 year
  - Was one of three of three team captains
  - Team's leading scorer -- by a point -- with 288 points and an 11.5 average
  - Led UK in assists with 77 dimes and a 3.1 average
  - Also led Kentucky with 56 3-pointers, including 29 of 64 over the last eight games
  - Scored in double figures in six straight games to close the season, averaging 16.7 points per game during the stretch with a combined 24 3-pointers
  - Dished out 23 assists over the final three games in a more prominent role at point guard, including a career-high-tying eight at Ole Miss and vs. Mississippi State in the SEC Tournament
- Graduate transfer who redshirted for Creighton's 2019-20 Big East championship team that finished 24-7 after battling ankle injuries throughout the season
- Appeared in 97 career games with 79 starts at Creighton

GS

Date

11/9/21

11/12/21

1/29/22

2/2/22

2/5/22

2/8/22

2/12/22

2/19/22

2/23/22

2/26/22

3/1/22

3/5/22

3/11/22

Min

21

20

17

16

35

19

19

28

31

39

38

20

24

25

28

0 - 3

6-11

3-9

3-6

4-9

4-12

4-10

0-2

3-5

3-9

3-5

2-9

.000

.545

333

.500

.444

.333

.222

.400

.000

.600

.333

0-3

4-7

1-3

3-5

3-7

2-6

0-2

1-4

0-2

2-4

2-7

1-3

- In 2018-19, started all 35 games in the backcourt, averaging 9.7 points, 3.0 assists and 3.0 rebounds in 28.8 minutes per game
- Ranked second on the team with 40 steals, third with 60 free throws and fourth with 43 3s
- $\bullet$  As a sophomore, started all but one game at point guard and averaged 6.1 points, 3.2 rebounds and a team-high 3.1 assists per game
- Led the Big East and ranked 15th nationally in assist-to-turnover ratio and also led the Big East in assist-to-turnover ratio in league play only

FG-A

2-7

4-5

0-3

Pct.

.286

.800

.000



#### **BIO BLAST**

Birthday: June 30

Parents: Sean and Sandy Mintz

Maior: Graduate degree in kinesiology and health promotion

Why No. 10 ...

Because it means complete and is one of his favorite numbers

Sweet tooth ...

Off-Def-Tot PF

0-1-1

0-4-4

1-1-2

Has to have dessert every day

What's playing pregame ...

Listens to Eric Thomas, a hip-hop motivational preacher, R&B, gospel

> TO Blk Stl Pts

0 0 0

> 0 0 13

0

0

0 0 10

0 0 11

0

0 1

1

1 0 21

13

0

10

10

0

0

Ast

0

0

#### MOUNT ST. MARY'S 11/16/21 0 0 0 27 0-2 3-5-8 3 12 RV/- OHIO 11/19/21 4-7 .000 4-5 .800 0 1 .571 UALBANY 11/22/21 DNP Illness NORTH FLORIDA 11/26/21 DNP - Illness CENTRAL MICHIGAN 11/29/21 DNP - Illness SOUTHERN 12/7/21 16 2-9 .222 2-7 .286 3-5 .600 3-2-5 0 n 0 9 at Notre Dame 12/11/21 18 2-7 .286 0-5 .000 2-3 1-3-4 0 0 0 0 6 .667 vs. RV/RV UNC 12/18/21 27 1-7 .143 1-4 .250 3-4 .750 1-0-1 2 0 0 6 WESTERN KENTUCKY 12/22/21 18 1-4 250 1-3 333 2-2 1 000 1-1-2 1 3 2 1 1 5 MISSOURI 12/29/21 15 3-8 .375 1-4 .250 0-0 .000 0-1-1 0 1 0 1 HIGH POINT 12/31/21 14 5-8 .625 0-3 .000 0-0 .000 0-1-1 0 2 10 at #21/21 LSU 1/4/22 27 4-12 .333 3-8 .375 5-6 .833 0 16 1 1 **GEORGIA** 1/8/22 30 7-10 700 5-7 714 0-0 000 0-0-0 3 2 1 0 0 19 33 at Vanderbilt 1/11/22 3-8 .375 3-5 .600 0-1 .000 1-1-2 3 0 0 9 #22/23 TENNESSEE 1/15/22 21 4-5 200 2-3 .667 0-0 .000 0-1-1 n n 0 10 at RV/RV Texas A&M 1/19/22 30 2-7 .286 1-5 .200 5-7 .714 1-7-8 0 0 10 1 5 at #2/2 Auburn 1/22/22 31 2-7 286 0-2 000 1-1 1 000 0-1-1 2 4 1 0 0 MISSISSIPPI STATE 1/25/22 36 2-9 .222 0-3 .000 0-0 .000 0-2-2 4 4 2 0 4 1

.000

.571

333

.600

.429

.333

.000

.250

.000

.500

.286

.333

0 - 1

5-5

0-0

1-2

0-0

1-1

3-4

4-4

0-0

0-0

2-4

3-5

.000

1.000

000

.500

.000

1.000

.750

1.000

.000

.000

.500

.600

0-1-1

1-2-3

0-2-2

0-2-2

0 - 2 - 2

2-1-3

0-1-1

2-0-2

0-1-1

0-0-0

1-2-3

0-0-0

1 3 0 0 0 0

n 1 2 0 2

0 1 0 0 0 11

4 0

0 2 0 0 3

2

1 2 0 0 1 8

2

0

0

Game-By-Game Statistics

Pct.

.333

.800

.000

FT-A

0-0

1-2

0-0

Pct.

.000

.500

.000

3FG-A

1-3

4-5

0-1

	Career Statistics															
Year	GP-GS	Min-Avg	FG-FGA	Pct	3FG-FGA	Pct	FT-FTA	Pct	Off-Def-Tot-Avg	PF-FO	Ast	то	Blk	Stl	Pts	Avg
2016-17	29-12	354-12.2	30-78	.385	9-25	.360	26-33	.788	1-31-32-1.1	35-0	52	34	4	15	95	3.3
2017-18	33-32	696-21.1	61-151	.404	19-54	.352	60-82	.732	8-96-104.32	44-1	102	36	3	14	201	6.1
2018-19	35-35	1009-28.8	119-286	.416	43-124	.347	60-83	.723	18-87-105-3.0	70-0	105	76	4	40	341	9.7
2020-21	25-21	769-30.8	96-242	.397	56-148	.378	40-61	.656	19-60-79-3.2	49-1	77	47	5	25	288	11.5
2021-22	29-6	723-24.9	83-213	.390	43-123	.350	45-62	.726	18-45-63-2.2	46-0	52	31	3	18	254	8.8
TOTAL	151-106	3551-23.5	389-970	.401	170-474	.359	231-321	.720	64-319-383-2.5	244-2	388	224	19	112	1179	7.8

## DONTAIE ALLEN

RS-Sophomore | Guard | 6-6 | 205 lbs | Falmouth, Ky. | Pendleton County High School



### @DontaieAllen11 ♂ @dontaieallen11

#### £ adontaie allen11

### 2021-22 Season/Career Highs

Points	
Season	14, NORTH FLORIDA (11/26/21)
Career	23, 2x, last vs. Mississippi St. (3/11/21)

#### Rebounds

Season 7, NORTH FLORIDA (11/26/21) 7, NORTH FLORIDA (11/26/21) Career

#### Field Goals

5, NORTH FLORIDA (11/26/21) Season 8, 2x, last vs. Mississippi St. (3/11/21) Career

#### Field Goals Attempted

12, NORTH FLORIDA (11/26/21) Season 15, vs. Mississippi State (3/11/21) Career

### 3-Point Field Goals

2. 2x. last NORTH FLORIDA (11/26/21) Season Career 7, at Mississippi State (1/2/21)

### 3-Point Field Goals Attempted

8, NORTH FLORIDA (11/26/21) Season Career 13, vs. Mississippi State (3/11/21)

#### Free Throws

2, 2x, last CENTRAL MICH. (11/29/21) Season 4, VANDERBILT (1/5/21) Career

#### Free Throws Attempted

2, 2x, last CENTRAL MICH. (11/29/21) Season Career 4, VANDERBILT (1/5/21)

#### Assists

2. NORTH FLORIDA (11/26/21) Season

#### 2, 3x, last NORTH FLORIDA (11/26/21) Career Steals

Season 1. 2x. last NORTH FLORIDA (11/26/21) Career 2, 3x, last vs. Mississippi St. (3/11/21)

#### Blocked Shots

2, ROBERT MORRIS (11/12/21) Season 2, ROBERT MORRIS (11/12/21) Career

### Minutes Played

Season 19, 2x, last CENTRAL MICH. (11/29/21) 32, 2x, last VANDERBILT (1/5/21) Career

MISCELLANEOUS	2021-22	CAREER
Dunks	3	4
Double-Figure		
Scoring Games	1	5
Double-Figure		
Rebounding Games	0	0
Games With		
Double-Double	0	0
Games Led UK		
in Scoring	1	4
Games Led UK		
in Rebounding	0	1
Games Led UK		
in Assists	0	0
Games Led UK		
in Steals	1	5
Games Led UK		
in Blocks	1	2
Games With		
3+ Assists	0	0
Games With		
3+ Blocks	0	0
Games With		
3+ Steals	0	0
Games With		
3+ Three-Pointers	0	3

- Had five points, three rebounds and a block in the win over Mississippi State
- Scored a season-high 14 points and grabbed a career-high seven boards vs. North Florida
- Made his 2021-22 regular-season debut with two 3-pointers and eight points in the win vs.
- In his first season on the floor in a Kentucky uniform in 2020-21, became a spark off the bench for the Wildcats in key moments, especially in SEC play
  - Two most memorable performances came vs. Mississippi State, combining to score 46 points on 16-of-28 shooting with 13 3-pointers, leading UK to a double-overtime victory in the first game and nearly guiding the Wildcats to a double-digit come-from-behind win in the SEC Tournament
    - After scoring a combined eight points in his previous nine appearances, recorded a career-high-tying 23 points on 8-of-15 shooting with six 3-pointers in the SEC Tournament loss to MSU
  - · Named SEC Freshman of the Week on Jan. 4 after he enjoyed one of the all-time breakthrough performances with 23 points on 8-of-13 shooting, including 7 of 11 from 3, to fuel a nine-point comeback at Mississippi State, all career highs
    - Played just one minute over the previous three games and 20 career minutes
- · Just the sixth freshman in school history to make seven or more treys in a game Redshirted his freshman year after suffering a torn ACL in his left knee during his senior high school season, limiting his final year to just 13 games
- Became the first in-state signee for Kentucky since 2013
- 18th player in program history to earn Kentucky Mr. Basketball honors
- Concluded high school career with 3,255 points, 11th all-time in state history
- Averaged 42.9 points and 14.2 boards per game during his senior season
- Dropped 50 or more points in six of his first 12 games
- Averaged 31.8 points and 11.4 rebounds per game during his junior season
- Shot 59.1% from the floor and 39.6% from 3-point range
- Great size and frame, including an 86.5-inch wingspan and a team-high hand width of 11.5

#### **BIO BLAST**

Birthday: Nov. 5

Parents: April and Tony Thomas

Major: Communication

Most prized possession ...

His shoe collection

Why No. 11 ...

Because it's his favorite number, No. 1, twice

Favorite tattoo ...

The one of him on his left shoulder sitting on a basketball

Opponent	Date	GS	Min	FG-A	Pct.	3FG-A	Pct.	FT-A	Pct.	Off-Def-Tot	PF	Ast	то	Blk	Stl	Pts
vs. #9/9 Duke	11/9/21			DNP -	Coach's [	Decision										
ROBERT MORRIS	11/12/21		10	3-5	.600	2-4	.500	0-0	.000	0-1-1	0	1	0	2	0	8
MOUNT ST. MARY'S	11/16/21		9	1-3	.333	0-1	.000	0-0	.000	0-0-0	1	1	0	0	0	2
RV/- OHIO	11/19/21		6	1-1	1.000	1-1	1.000	0-0	.000	0-1-1	0	0	0	0	0	3
UALBANY	11/22/21		13	0-5	.000	0-5	.000	0-0	.000	0-2-2	0	1	1	0	1	0
NORTH FLORIDA	11/26/21		19	5-12	.417	2-8	.250	2-2	1.000	1-6-7	1	2	0	0	1	14
CENTRAL MICHIGAN	N 11/29/21		19	3-11	.273	1-7	.143	2-2	1.000	2-4-6	1	1	1	0	0	9
SOUTHERN	12/7/21		3	0-1	.000	0-1	.000	0-0	.000	0-0-0	1	0	1	0	0	0
at Notre Dame	12/11/21			DNP -	Coach's I	Decision										
vs. RV/RV UNC	12/18/21			DNP -	Coach's [	Decision										
WESTERN KENTUCKY	12/22/21			DNP -	Injury											
MISSOURI	12/29/21		2	0-1	.000	0-1	.000	0-0	.000	0-0-0	1	0	0	0	0	0
HIGH POINT	12/31/21		10	0-5	.000	0-4	.000	0-0	.000	0-2-2	0	0	0	0	0	0
at #21/21 LSU	1/4/22		3	0-0	.000	0-0	.000	0-0	.000	0-0-0	2	0	0	0	0	0
GEORGIA	1/8/22		1	0-0	.000	0-0	.000	0-0	.000	0-0-0	0	0	0	0	0	0
at Vanderbilt	1/11/22			DNP -	Coach's [	Decision										
#22/23 TENNESSEE	1/15/22		1	0-0	.000	0-0	.000	0-0	.000	0-0-0	0	0	0	0	0	0
at RV/RV Texas A&N	Л 1/19/22			DNP -	Coach's [	Decision										
at #2/2 Auburn	1/22/22		2	0-0	.000	0-0	.000	0-0	.000	0-0-0	2	0	0	0	0	0
MISSISSIPPI STATE	1/25/22		18	2-6	.333	1-5	.200	0-0	.000	2-1-3	1	0	1	1	0	5
at #5/5 Kansas	1/29/22			DNP -	Coach's [	Decision										
VANDERBILT	2/2/22		0+	0-0	.000	0-0	.000	0-0	.000	0-0-0	0	0	0	0	0	0
at RV/RV Alabama	2/5/22			DNP -	Coach's I	Decision										
at South Carolina	2/8/22			DNP -	Coach's [	Decision										
FLORIDA	2/12/22			DNP -	Coach's [	Decision										
at #16/13 Tennesse	e2/15/22		0+	0-0	.000	0-0	.000	0-0	.000	0-0-0	1	0	0	0	0	0
#25/RV ALABAMA	2/19/22		2	0-0	.000	0-0	.000	0-0	.000	0-0-0	0	0	0	0	0	0
RV/NR LSU	2/23/22		2	0-1	.000	0-0	.000	0-0	.000	0-0-0	0	0	0	0	0	0
at #18/18 Arkansas	2/26/22			DNP -	Coach's I	Decision										
OLE MISS	3/1/22			DNP -	Coach's [	Decision										
at Florida	3/5/22			DNP -	Coach's [	Decision										
vs. Vanderbilt	3/11/22			DNP -	Coach's I	Decision										

	Career Statistics															
Year	GP-GS	Min-Avg	FG-FGA	Pct	3FG-FGA	Pct	FT-FTA	Pct	Off-Def-Tot-Avg	PF-FO	Ast	то	Blk	Stl	Pts	Avg
2020-21	22-1	309-14.0	39-100	.390	31-78	.397	9-14	.643	5-29-34-1.5	16-0	6	17	6	8	118	5.4
2021-22	18-0	120-6.7	15-51	.294	7-37	.189	4-4	1.000	5-17-22-1.2	11-0	6	4	3	2	41	2.3
TOTAL	40-1	429-10.7	54-151	.358	38-115	.330	13-18	.722	10-46-56-1.4	27-0	12	21	9	10	159	4.0

## KEION BROOKS JR.

Junior | Forward | 6-7 | 210 lbs | Fort Wayne, Ind. | La Lumiere School



### @KeionB 12 | @ @keionb

## 🛚 🔼 @swvggy\_key

### 2021-22 Season/Career Highs

#### Points

27, at Kansas (1/29/22) Season Career 27, at Kansas (1/29/22)

#### Rebounds

9. 2x. last at South Carolina (2/8/22) Season Career 14, at Tennessee (2/20/21)

#### Field Goals

Season 9, 2x, last at Kansas (1/29/22) 9, 2x, last at Kansas (1/29/22) Career

#### Field Goals Attempted

18, OHIO (11/19/21) 18, OHIO (11/19/21) Career

#### 3-Point Field Goals

Season 1, 6x, last ALABAMA (2/19/22) Career 2, 2x, last at Missouri (2/3/21)

#### 3-Point Field Goals Attempted

4. ROBERT MORRIS (11/12/21) Season

4, 3x, last ROBERT MORRIS (11/12/21) Career

#### Free Throws

Season 9, at Kansas (1/29/22) Career 9, at Kansas (1/29/22)

#### Free Throws Attempted

10, at Kansas (1/29/22) 10. at Kansas (1/29/22) Career

#### Assists

Season 5, at South Carolina (2/8/22)

5, 2x, last at South Carolina (2/8/22) Career

#### Steals

3. 2x. last at Tennessee (2/15/22) Season Career 3, 2x, last at Tennessee (2/15/22)

#### **Blocked Shots**

2. 3x. last ALABAMA (2/19/22) Season Career 4, at Vanderbilt (2/17/21)

#### Minutes Played

37, 2x, last ALABAMA (2/19/22) Season 37, 2x, last ALABAMA (2/19/22) Career

2021-22 Can

MISCELLANEOUS	5051-55	CAREER	
Dunks	30	50	
Double-Figure			
Scoring Games	16	32	
Double-Figure			
Rebounding Games	0	2	
Games With			
Double-Double	0	2	
Games Led UK			
in Scoring	3	5	
Games Led UK			
in Rebounding	1	10	
Games Led UK			
in Assists	0	3	
Games Led UK			
in Steals	5	7	
Games Led UK			
in Blocks	5	11	
Games With			
3+ Assists	2	6	
Games With			
3+ Blocks	0	1	
Games With			
3+ Steals	2	2	
Games With			
3+ Three-Pointers	0	0	

- Averaging a career-high 10.6 points per game and shooting 49.1% from the field
- Has 16 double-figure scoring efforts
- Tallied 14 points and added five boards at Arkansas
- Scored 18 points and hauled in eight rebounds in a career-high-tying 37 minutes vs. Alabama
- Had 15 points and a season-high-tying nine rebounds in the win at South Carolina
- SEC Player of the Week on Jan. 31 after averaging 19.5 points per game in two wins
- Had a career-high 27 points and added eight rebounds in the win at No. 5 Kansas
- Were the most points scored by a UK player in a road win over a top-five AP team since Fred Cowan had 27 at No. 5 LSU on Feb. 14, 1980
- Scored 20 points in the win over Vanderbilt marking his first back-to-back 20-point scoring efforts
- Recorded 17 points and nine rebounds in the win vs. Missouri
- Posted nine points, seven boards and three assists in the win over High Point
- Made a career-high nine shots en route to 22 points, plus eight boards, in the win vs. Ohio
- "Way better, way more skilled," John Calipari said of the junior's start to the season
- Key leader on the team and one of three captains during the 2021-22 season
- Despite missing the first nine games in 2020-21 with a left leg injury, was a major contributor as a sopho-
  - Totaled career highs in virtually every major statistical category, including points (10.3) and rebounds (6.8) per game, the latter of which led the team
  - Scored in double figures in 11 of 16 games played
  - Career day in the home game vs. No. 11/10 Tennessee with 23 points and 11 rebounds for his first career double-double
  - Became the third player in the John Calipari era with at least 23 points and at least 10 rebounds off the
  - Major impact with 12 points, team-high-tying six boards, and team- and career-high four assists at Florida on just two days of practice after being medically cleared
- Played in all 31 games with six starts and five double-figure scoring games as a freshman

- Played a then-career-high 27 minutes in the 18-point comeback at Florida, posting his fifth double-figure scoring game of the season with 10 points, and two 3-pointers
- Emerged as a spark in the games at Arkansas and vs. Georgia, posting 10 points and seven rebounds vs. the Razorbacks and eight points and five rebounds vs. the Bulldogs
- Underrated athlete with a 37-inch maximum vertical and a 7-foot-1 wingspan



#### **BIO BLAST**

Birthday: Aug. 7

Parents: Sarita and Keion Brooks Sr.

Major: Communication

#### Did you know ...

He tested at a 12th-grade reading level when he was in the fourth

#### Make a difference ...

Member of the NABC Player Development Coalition and the SEC Council on Racial Equality and Social Justice

Opponent	Date	GS	Min	FG-A	Pct.	3FG-A	Pct.	FT-A	Pct.	Off-Def-Tot	PF	Ast	то	Blk	Stl	Pts
vs. #9/9 Duke	11/9/21	*	17	4-10	.400	1-3	.333	0-0	.000	1-2-3	2	0	2	0	0	9
ROBERT MORRIS	11/12/21	*	24	5-10	.500	1-4	.250	2-3	.667	0-1-1	0	0	2	1	0	13
MOUNT ST. MARY'S	11/16/21	*	25	4-9	.444	0-0	.000	2-2	1.000	2-5-7	1	1	1	1	0	10
RV/- OHIO	11/19/21	*	37	9-18	.500	0-3	.000	4-4	1.000	3-5-8	1	0	5	1	0	22
UALBANY	11/22/21	*	29	7-11	.636	0-0	.000	3-4	.750	2-6-8	0	0	2	2	0	17
NORTH FLORIDA	11/26/21			DNP - I	llness											
CENTRAL MICHIGAN	11/29/21	*	17	3-10	.300	1-2	.500	2-3	.667	2-2-4	1	0	0	0	1	9
SOUTHERN	12/7/21	*	20	1-3	.333	0-0	.000	0-2	.000	0-1-1	1	0	1	1	2	2
at Notre Dame	12/11/21	*	32	5-10	.500	0-1	.000	2-4	.500	0-7-7	1	0	0	1	1	12
vs. RV/RV UNC	12/18/21	*	18	5-10	.500	0-0	.000	0-0	.000	2-1-3	2	0	0	0	0	10
WESTERN KENTUCKY	12/22/21	*	13	2-5	.400	0-0	.000	1-1	1.000	1-0-1	4	2	3	0	0	5
MISSOURI	12/29/21	*	27	7-11	.636	0-1	.000	3-4	.750	2-7-9	1	1	1	2	0	17
HIGH POINT	12/31/21	*	23	4-6	.667	0-0	.000	1-2	.500	2-5-7	0	3	0	1	1	9
at #21/21 LSU	1/4/22	*	14	0-3	.000	0-1	.000	2-2	1.000	1-2-3	1	0	0	1	0	2
GEORGIA	1/8/22	*	30	6-8	.750	0-0	.000	2-2	1.000	0-2-2	2	1	0	1	0	14
at Vanderbilt	1/11/22	*	23	4-7	.571	1-2	.500	0-1	.000	3-2-5	3	2	0	0	1	9
#22/23 TENNESSEE	1/15/22	*	23	3-6	.500	1-1	1.000	2-2	1.000	0-2-2	0	2	1	0	1	9
at RV/RV Texas A&M	1/19/22	*	17	2-8	.250	0-1	.000	3-5	.600	1-1-2	0	1	1	1	1	7
at #2/2 Auburn	1/22/22	*	23	3-8	.375	0-1	.000	0-0	.000	3-1-4	4	0	2	1	1	6
MISSISSIPPI STATE	1/25/22	*	30	5-10	.500	0-1	.000	2-2	1.000	2-4-6	4	2	3	1	0	12
at #5/5 Kansas	1/29/22	*	29	9-16	.563	0-1	.000	9-10	.900	5-3-8	3	1	0	0	0	27
VANDERBILT	2/2/22	*	33	7-15	.467	0-0	.000	6-8	.750	1-3-4	2	2	0	1	0	20
at RV/RV Alabama	2/5/22	*	27	4-9	.444	0-0	.000	2-4	.500	2-3-5	4	0	2	0	0	10
at South Carolina	2/8/22	*	32	6-9	.667	0-0	.000	3-4	.750	2-7-9	2	5	2	0	0	15
FLORIDA	2/12/22	*	25	1-4	.250	0-0	.000	0-0	.000	1-0-1	2	2	3	0	3	2
at #16/13 Tennessee	2/15/22	*	22	1-6	.167	0-1	.000	6-6	1.000	0-3-3	0	1	0	0	3	8
#25/RV ALABAMA	2/19/22	*	37	7-12	.583	1-1	1.000	3-4	.750	4-4-8	2	2	2	2	2	18
RV/NR LSU	2/23/22	*	21	2-5	.400	0-0	.000	2-2	.100	0-1-1	3	0	3	1	0	6
at #18/18 Arkansas	2/26/22	*	31	7-13	.538	0-1	.000	0-0	.000	1-4-5	2	1	3	0	2	14
OLE MISS	3/1/22	*	22	4-5	.800	0-0	.000	2-2	1.000	1-4-5	3	2	1	0	1	10
at Florida	-, ,															
	3/5/22	*	14	1-2	.5000	0-0	.000	0-0	.000	0-2-2	1	0	1	0	0	2

	Career Statistics															
Year	GP-GS	Min-Avg	FG-FGA	Pct	3FG-FGA	Pct	FT-FTA	Pct	Off-Def-Tot-Avg	PF-FO	Ast	то	Blk	Stl	Pts	Avg
2019-20	31-6	470-15.2	58-123	.472	5-19	.263	17-27	.630	31-68-99-3.2	46-0	6	25	13	11	138	4.5
2020-21	16-3	375-23.4	64-145	.441	6-28	.214	31-39	.795	40-68-108-6.8	44-2	26	30	13	10	165	10.3
2021-22	31-31	749-24.1	130-265	.491	6-26	.231	64-83	.771	46-91-137-4.4	55-0	31	41	19	20	330	10.6
TOTAL	78-40	1594-20.4	252-533	.473	17-73	.233	112-149	.752	117-227-344-4.4	145-2	63	96	45	41	633	8.1

## BRENNAN CANADA

Junior | Forward | 6-6 | 198 lbs | Mount Sterling, Ky. | George Rogers Clark High School





### @brennanc14 | 🕝 @brennanc14 | 🚹 @brennanc14 | 👌 @brennancanada

## @brennanc14

### 2021-22 Season/Career Highs

Points Season

2. 3x. last HIGH POINT (12/31/21)

2, 3x, last HIGH POINT (12/31/21) Career

Rebounds

Season 1, CENTRAL MICHIGAN (11/29/21) 1, CENTRAL MICHIGAN (11/29/21) Career

Field Goals

1, 3x, last HIGH POINT (12/31/21) Season 1, 3x, last HIGH POINT (12/31/21) Career

Field Goals Attempted

2, WESTERN KENTUCKY (12/22/21) Season 2, WESTERN KENTUCKY (12/22/21) Career

3-Point Field Goals

Season Career

3-Point Field Goals Attempted

1, WESTERN KENTUCKY (12/22/21) Season 1, WESTERN KENTUCKY (12/22/21) Career

Free Throws

Season Career

Free Throws Attempted

Season Career

Assists

1 LIAI BANY (11/22/21) Season 1, UALBANY (11/22/21) Career

Steals Season

Career 1, SOUTH CAROLINA (3/6/21)

Blocked Shots

1, TENNESSEE (1/15/22) Season 1, TENNESSEE (1/15/22) Career

Minutes Played

Season 3, HIGH POINT (12/31/21) 3, HIGH POINT (12/31/21) Career

MISCELLANEOUS	2021-22	CAREER
Dunks	0	0
Double-Figure		
Scoring Games	0	0
Double-Figure		
Rebounding Games	0	0
Games With		
Double-Double	0	0
Games Led UK		
in Scoring	0	0
Games Led UK		
in Rebounding	0	0
Games Led UK		
in Assists	0	0
Games Led UK		
in Steals	0	0
Games Led UK		
in Blocks	1	1
Games With		
3+ Assists	0	0
Games With		
3+ Blocks	0	0
Games With		
3+ Steals	0	0
Games With		
3+ Three-Pointers	0	0

- Recorded his first career block in the win vs. No. 22/23 Tennessee
- Saw action in a career-high three minutes and scored on a layup in the win over High
- Had a bucket in the win over Western Kentucky in two minutes of action
- Scored his first career points off an offensive rebound and put back in the win over Central Michigan
- Registered his first career assist in a minute of the win over UAlbany
- Appeared in two games in 2020-21
  - Logged two minutes vs. South Carolina and recorded his first career steal
- Played in four games in his first season
  - Made first appearance as a Wildcat in regular-season action vs. Eastern Kentucky
- Capped his high school career with 1,371 career points and 776 rebounds
  - Two-year captain
  - Named an All-10th Region First Team selection
  - Averaged 15.0 points and 9.5 rebounds per game as a senior
  - 13 double-doubles
  - Double-digit scorer over his final three seasons
  - Three-time All-District Team selection and a three-time All-District Tournament Team pick
  - Team claimed two District 40 titles
  - 10th Region runners-up in 2019



#### **BIO BLAST**

Birthday: July 15

Parents: Melissa and Lynn Canada

Major: Communication

#### I'll be your hero ...

His definition of a hero is someone who you can rely on and follow

#### Fan of the Wildcats ...

Born in Lexington, Ky., and cheered for the Wildcats growing up. De'Aaron Fox is his favorite former Wildcat

#### Giving back ...

Participated in Big Brothers, Big

#### **Game-By-Game Statistics** Ast TO Opponent Date GS Min FG-A Pct. 3FG-A Pct. FT-A Pct. Off-Def-Tot PF Blk Stl Pts vs. #9/9 Duke 11/9/21 DNP - Coach's Decision ROBERT MORRIS 11/12/21 0-0 .000 0 0 1 .000 0-0 .000 0-0 0-0-0 0 0 0 0 MOUNT ST. MARY'S 11/16/21 2 0-0 .000 0-0 .000 0-0 .000 0-0-0 0 0 0 0 0 0 RV/- OHIO DNP - Coach's Decision 11/19/21 UALBANY 11/22/21 .000 0-0-0 0 0-0 .000 0-0 .000 0-0 0 0 0 O NORTH FLORIDA 11/26/21 0-0 .000 0-0 .000 0-0 .000 0-0-0 0 0 0 0 0 CENTRAL MICHIGAN 11/29/21 0-0 0-0 1-0-1 0 0 0 1-1 1.000 .000 .000 1 SOUTHERN 12/7/21 DNP - Coach's Decision at Notre Dame 12/11/21 DNP - Coach's Decision 000 vs. RV/RV UNC 12/18/21 000 000 0-0 0 0 0-0 WESTERN KENTUCKY 12/22/21 2 1-2 .500 0-1 .000 0-0 .000 0 0 0 0 MISSOURI 12/29/21 DNP - Coach's Decision HIGH POINT 12/31/21 1.000 0-0 .000 0-0 .000 0-0-0 0 0 0 0 0 3 1-1 at #21/21 LSU 1/4/22 DNP - Coach's Decision DNP - Coach's Decision GEORGIA 1/8/22 1/11/22 at Vanderbilt DNP - Coach's Decision #22/23 TENNESSEE 1/15/22 000 000 0-0 000 0-0-0 0 0-0 at RV/RV Texas A&M 1/19/22 DNP - Coach's Decision at #2/2 Auburn 1/22/22 DNP - Coach's Decision MISSISSIPPI STATE 1/25/22 DNP - Coach's Decision at #5/5 Kansas 1/29/22 DNP - Coach's Decision VANDERBILT 2/2/22 DNP - Coach's Decision at RV/RV Alahama 2/5/22 DNP - Coach's Decision at South Carolina 2/8/22 DNP - Coach's Decision FLORIDA 2/12/22 DNP - Coach's Decision at #16/13 Tennessee 2/15/22 DNP - Coach's Decision #25/RV ALABAMA 2/19/22 DNP - Coach's Decision RV/NR LSU 2/23/22 DNP - Coach's Decision at #18/18 Arkansas 2/26/22 DNP - Coach's Decision OLF MISS 3/1/22 DNP - Coach's Decision at Florida 3/5/22 DNP - Coach's Decision vs. Vanderbilt 3/11/22 DNP - Coach's Decision

	Career Statistics															
Year	GP-GS	Min-Avg	FG-FGA	Pct	3FG-FGA	Pct	FT-FTA	Pct	Off-Def-Tot-Avg	PF-FO	Ast	то	Blk	Stl	Pts	Avg
2019-20	4-0	3-0.8	0-0	.000	0-0	.000	0-0	.000	0-0-0-0.0	0-0	0	1	0	0	0	0.0
2020-21	2-0	3-1.5	0-0	.000	0-0	.000	0-0	.000	0-0-0-0.0	0-0	0	2	0	1	0	0.0
2021-22	9-0	13-1.4	3-4	.750	0-1	.000	0-0	.000	1-0-1-0.1	0-0	1	0	1	0	6	0.7
TOTAL	15-0	19-1.3	3-4	.750	0-1	.000	0-0	.000	1-0-1-0.1	0-0	1	3	1	1	6	0.4

## ZAN **PAYNE**

RS-Junior G/F 6-4 215 lbs Lexington, Ky. Lexington Catholic High School



### @young\_payne2321

## 2021-22 Season/Career Highs

Points

4, MOUNT ST. MARY'S (11/16/21) Season Career 4, MOUNT ST. MARY'S (11/16/21)

Rebounds

2, WESTERN KENTUCKY (12/22/21) Season

Career 2, 2x, last WKU (12/22/21)

Field Goals

1, 2x, last WKU (12/22/21) Season 1, 3x, last WKU (12/22/21) Career

Field Goals Attempted

Season 2, 2x, last WKU (12/22/21) Career 2, 3x, last WKU (12/22/21)

3-Point Field Goals

Season Career

3-Point Field Goals Attempted

1, 3x, last WKU (12/22/21) Season 1, 3x, last WKU (12/22/21)

Career

Free Throws

2, 2x, last TENNESSEE (1/15/22) Season 2, 2x, last TENNESSEE (1/15/22) Career

Free Throws Attempted

2, 2x, last TENNESSEE (1/15/22) Season

2, 2x, last TENNESSEE (1/15/22) Career

Assists

Season

Career Steals

1. MOUNT ST. MARY'S (11/16/21) Season

1, MOUNT ST. MARY'S (11/16/21) Career

**Blocked Shots** 

Season Career

Minutes Played

3, HIGH POINT (12/31/21) Season 3, 2x, last HIGH POINT (12/31/21) Career

MISCELLANEOUS 2021-22 CAREER Dunks Double-Figure Scoring Games 0 Double-Figure Rebounding Games 0 0 Games With Double-Double Games Led UK 0 0 in Scoring Games Led UK in Rebounding Λ 0 Games Led UK 0 in Assists 0 Games Led UK in Steals 0 0 Games Led UK in Blocks Games With 3+ Assists Games With 3+ Blocks Games With 3+ Steals 0 Games With 0 0 3+ Three-Pointers

### 🔟 @alexander.payne23 🗸 @ZanPaynepapi

- Scored two points in the win over No. 22/23 Tennessee
- Appeared in a career-high-tying three minutes of the win over High Point
- · Scored two points and hauled in a pair of rebounds in two minutes of the win over Western Kentucky
- Recorded a career-high four points and a steal in the win over Mount St. Mary's
- · Graduated in August with a degree in communication
- Appeared in two games in 2020-21 after missing the first two seasons from a knee injury suffered in high school
  - Played three minutes vs. South Carolina in the regular-season finale and scored his first points and grabbed his first two rebounds
  - Made his collegiate debut with a minute of action against Morehead Stat, his first action in any official game -- high school or college -- since February 2018
- Spent his first two seasons as Wildcat rehabbing his knee after suffering an injury during his senior season in high school. Took a medical redshirt in his first season
- A highly-productive player out of Lexington Catholic. Scored 1,282 career points, which ranks 14th all-time in program history
  - · Also collected 934 career rebounds, which ranks fourth all-time in school history
  - · Three-year starter in high school
  - Averaged 19.3 points and 8.7 rebounds a game as a senior at Lexington Catholic



Birthday: March 23

Parents: Michelle and Kenny Payne

Degree: With a degree already in hand, he is now pursuing an undergraduate certificate in business and economics

#### Hitting the books ...

Three-time selection to the All-SEC Academic Team and a three-time Dean's List member

#### Gamer ...

A video game player, his favorites are NBA2K and Fortnite

Opponent	Date	GS	Min	FG-A	Pct.	3FG-A	Pct.	FT-A	Pct.	Off-Def-Tot	PF	Ast	то	Blk	Stl	Pts
vs. #9/9 Duke	11/9/21			DNP -	Coach's	Decision									-	
ROBERT MORRIS	11/12/21		1	0-0	.000	0-0	.000	0-0	.000	0-0-0	0	0	0	0	0	0
MOUNT ST. MARY'S	11/16/21		2	1-1	1.000	0-0	.000	2-2	1.000	0-0-0	0	0	0	0	1	4
RV/- OHIO	11/19/21			DNP -	Coach's	Decision										
UALBANY	11/22/21		1	0-0	.000	0-0	.000	0-0	.000	0-0-0	0	0	0	0	0	0
NORTH FLORIDA	11/26/21		1	0-2	.000	0-1	.000	0-0	.000	0-0-0	0	0	0	0	0	0
CENTRAL MICHIGAN	11/29/21		1	0-1	.000	0-1	.000	0-0	.000	0-0-0	0	0	0	0	0	0
SOUTHERN	12/7/21			DNP -	Coach's	Decision										
at Notre Dame	12/11/21			DNP -	Coach's	Decision										
vs. RV/RV UNC	12/18/21		1	0-0	.000	0-0	.000	0-0	.000	0-0-0	1	0	0	0	0	0
WESTERN KENTUCKY	12/22/21		2	1-2	.500	0-1	.000	0-0	.000	0-2-2	0	0	0	0	0	2
MISSOURI	12/29/21			DNP -	Coach's	Decision										
HIGH POINT	12/31/21		3	0-0	.000	0-0	.000	0-0	.000	0-0-0	0	0	1	0	0	0
at #21/21 LSU	1/4/22			DNP -	Coach's	Decision										
GEORGIA	1/8/22			DNP -	Coach's	Decision										
at Vanderbilt	1/11/22			DNP -	Coach's	Decision										
#22/23 TENNESSEE	1/15/22		1	0-0	.000	0-0	.000	2-2	1.000	0-0-0	0	0	0	0	0	2
at RV/RV Texas A&N	11/19/22			DNP -	Coach's	Decision										
at #2/2 Auburn	1/22/22			DNP -	Coach's	Decision										
MISSISSIPPI STATE	1/25/22			DNP -	Coach's	Decision										
at #5/5 Kansas	1/29/22			DNP -	Coach's	Decision										
VANDERBILT	2/2/22			DNP -	Coach's	Decision										
at RV/RV Alabama	2/5/22			DNP -	Coach's	Decision										
at South Carolina	2/8/22			DNP -	Coach's	Decision										
FLORIDA	2/12/22			DNP -	Coach's	Decision										
at #16/13 Tennessee	e 2/15/22			DNP -	Coach's	Decision										
#25/RV ALABAMA	2/19/22			DNP -	Coach's	Decision										
RV/NR LSU	2/23/22			DNP -	Coach's	Decision										
at #18/18 Arkansas	2/26/22			DNP -	Coach's	Decision										
OLE MISS	3/1/22			DNP -	Coach's	Decision										
at Florida	3/5/22			DNP -	Coach's	Decision										
vs. Vanderbilt	3/11/22			DNP -	Coach's	Decision										

	Career Statistics															
Year	GP-GS	Min-Avg	FG-FGA	Pct	3FG-FGA	Pct	FT-FTA	Pct	Off-Def-Tot-Avg	PF-FO	Ast	то	Blk	Stl	Pts	Avg
2020-21	2-0	4-2.0	1-2	.500	0-0	.000	0-0	.000	1-1-2-1.0	0-0	0	0	0	0	2	1.0
2021-22	9-0	13-1.4	2-6	.333	0-3	.000	4-4	1.000	0-2-2-0.2	1-0	0	1	0	1	8	0.9
TOTAL	11-0	17-1.5	3-8	.375	0-3	.000	4-4	1.000	1-3-4-0.4	1-0	0	1	0	1	10	0.9

## SHAEDON **SHARPE**

Freshman | Guard | 6-6 | 200 lbs | London, Ontario | Dream City Christian Academy



# @Shaedon.Sharpe

#### 2021-22 Season/Career Highs Points Season Career Rebounds Season Career Field Goals Season

- Career Field Goals Attempted
- Season Career 3-Point Field Goals Season
- 3-Point Field Goals Attempted

Season Career Free Throws

Career

Season Career

Free Throws Attempted Season

Career Assists Season Career

Steals Season Career **Blocked Shots** 

Season

Career Minutes Played Season Career

MISCELLANEOUS	2021-22	CAREER
Dunks	0	0
Double-Figure		
Scoring Games	0	0
Double-Figure		
Rebounding Games	0	0
Games With		
Double-Double	0	0
Games Led UK		
in Scoring	0	0
Games Led UK		
in Rebounding	0	0
Games Led UK		
in Assists	0	0
Games Led UK		
in Steals	0	0
Games Led UK		
in Blocks	0	0
Games With		
3+ Assists	0	0
Games With		
3+ Blocks	0	0
Games With		
3+ Steals	0	0
Games With		
3+ Three-Pointers	0	0

## @ShaedonSharpe | @ @shaedonsharpe | & @Shaedon.Sharpe

- Midseason enrollee who joined the team in January
- Ranked the No. 1 overall prospect in the 2022 class by ESPN, Rivals and 247Sports prior to enrolling at Kentucky a semester early
  - He is the first No. 1 overall prospect to sign with the Wildcats since Nerlens Noel in
- Listed as the No. 1 shooting guard in the class by all three major recruiting services
- Averaged 22.6 points, 5.8 rebounds and 2.7 assists in the 2021 Nike Elite Youth Basketball League
  - Led the event in points scored and finished in the top five in 3-pointers made
- Calipari on Sharpe's playing status in early January: "We will bring him along slow. I want him in practice. I want to see him fly up and down the courty and play that way and have that mentality. It takes time to teach it. I want to see if he can make shots when he's playing that fast and all that stuff. But he's not ready to be playing in games yet."
- Attended the NBPA Top 100 camp and the Pangos All-American Camp
- Began his high school career at H.B. Beal Secondary School in his hometown and led his team to the Ontario Federation of School Athletic Associations Championship
- Finished his high school career at Dream City Christian Academic in Glendale, Arizona
- Averaged 21.4 points and six rebounds per game as a junior Represented Canada at the 2019 FIBA Under-16 Americas Championship in Brazil
  - Averaged 13 points, 3.7 boards and 2.3 assists as the team won a silver medal



#### **BIO BLAST**

Birthday: May 30

Parents: Julia Bell and Robert Sharpe

#### Oh, Canada!

Is the fourth Wildcat to hail from Canada during the Calipari era joining Shai Gilgeous-Alexander (2018), Mychal Mulder (2016-17) and Jamal Murray (2016)

#### In the family ...

Cousin, Dasan Brown, plays for the Toronto Blue Jays

#### Worldy connoisseur ...

Likes jerk chicken and reggae music

Opponent	Date	GS	Min	FG-A	Pct.	3FG-A	Pct.	FT-A	Pct.	Off-Def-To	t PF	Ast	то	Blk	Stl	Pts
GEORGIA	1/8/22			DNP -		Decision				0200	•	7.00				
at Vanderbilt	1/11/22															
	· ·					Decision										
#22/23 TENNESSEE	1/15/22			DNP -	Coach's	Decision										
at RV/RV Texas A&N	11/19/22			DNP -	Coach's	Decision										
at #2/2 Auburn	1/22/22			DNP -	Coach's	Decision										
MISSISSIPPI STATE	1/25/22			DNP -	Coach's	Decision										
at #5/5 Kansas	1/29/22			DNP -	Coach's	Decision										
VANDERBILT	2/2/22			DNP -	Coach's	Decision										
at RV/RV Alabama	2/5/22			DNP -	Coach's	Decision										
at South Carolina	2/8/22			DNP -	Coach's	Decision										
FLORIDA	2/12/22			DNP -	Coach's	Decision										
at #16/13 Tennessee	2/15/22			DNP -	Coach's	Decision										
#25/RV ALABAMA	2/19/22			DNP -	Coach's	Decision										
RV/NR LSU	2/23/22			DNP -	Coach's	Decision										
at #18/18 Arkansas	2/26/22			DNP -	Coach's	Decision										
OLE MISS	3/1/22			DNP -	Coach's	Decision										
at Florida	3/5/22			DNP -	Coach's	Decision										
vs. Vanderbilt	3/11/22			DNP -	Coach's	Decision										

	Career Statistics															
Year	GP-GS	Min-Avg	FG-FGA	Pct	3FG-FGA	Pct	FT-FTA	Pct	Off-Def-Tot-Avg	PF-FO	Ast	то	Blk	Stl	Pts	Avg
2021-22																
TOTAL																

## BRYCE **HOPKINS**

## Freshman | Forward | 6-6 | 220 lbs | Oak Park, III. | Fenwick High School



#### @BryceHopkins @ brycehopkins

2021	-22 Season/Career Highs
Points	
Season	13, LSU (2/23/22)
Career	13, LSU (2/23/22)
Rebounds	
Season	7 OHIO (11/19/21)

Career 7, OHIO (11/19/21) **Field Goals** 

5, LSU (2/23/22) Season Career 5, LSU (2/23/22)

**Field Goals Attempted** 

9, CENTRAL MICHIGAN (11/29/21) Season Career 9, CENTRAL MICHIGAN (11/29/21) 3-Point Field Goals

2, NORTH FLORIDA (11/26/21) Season

2, NORTH FLORIDA (11/26/21) Career 3-Point Field Goals Attempted

3, 2x, last CENTRAL MICH. (11/29/21) Season Career 3, 2x, last CENTRAL MICH. (11/29/21)

Free Throws

3. LSU (2/23/22) Season 3, LSU (2/23/22) Career Free Throws Attempted

Season 6, LSU (2/23/22) Career 6, LSU (2/23/22)

Assists Seasor

3, CENTRAL MICHIGAN (11/29/21) 3, CENTRAL MICHIGAN (11/29/21) Career Steals

Season

1, 4x, last GEORGIA (1/8/22) 1, 4x, last GEORGIA (1/8/22) Career

**Blocked Shots** 

1, 3x, last MISSISSIPPI STATE (1/25/22) Season 1, 3x, last MISSISSIPPI STATE (1/25/22) Career

Minutes Played

17. CENTRAL MICHIGAN (11/29/21) Season 17, CENTRAL MICHIGAN (11/29/21) Career

MISCELLANEOUS	2021-22	CAREER	
Dunks	2	2	
Double-Figure			
Scoring Games	1	1	
Double-Figure			
Rebounding Games	0	0	
Games With			
Double-Double	0	0	
Games Led UK			
in Scoring	0	0	
Games Led UK			
in Rebounding	0	0	
Games Led UK			
in Assists	0	0	
Games Led UK			
in Steals	0	0	
Games Led UK			
in Blocks	1	1	
Games With			
3+ Assists	1	1	
Games With			
3+ Blocks	0	0	
Games With			
3+ Steals	0	0	
Games With			
3+ Three-Pointers	0	0	

- Had a career-high 13 points against LSU, making 5 of 6 from the field in 16 minutes of
- Played 15 minutes in the win at Vanderbilt, his most action since Nov. 29
- Scored five points, including his first career dunk, in nine minutes against North Caro-
- Contributed six points, four rebounds and three assists against Central Michigan
- Tied his career high with seven points, including two 3-pointers, in eight minutes vs. North Florida
- With his front-court teammates in foul trouble, made the most of his opportunity in the win vs. Ohio with seven points and seven rebounds with most of his production coming in the critical first half when Oscar Tshiebwe was forced to the bench
- Scored his first career points (four) in 12 minutes in the win vs. Robert Morris
- Recorded 18 points and nine rebounds in the Blue-White Game
- Considered a four-star prospect
- Consensus top-50 recruit in the class of 2021 and ranked as high as No. 33 overall by
- Drawn rave reviews in the preseason from coaches and teammates for his skills and physicality
- Averaged 24.4 points, 12.5 rebounds, 3.0 assists, 1.8 steals and 1.5 blocks per game as for Fenwick High School in his senior season
- MaxPreps Illinois Player of the Year
- Tabbed to the Chicago Land Prep Hoops All-State First Team
- Two-time Chicago League Player of the Year
- Named to the Jordan Brand Classic and the Allen Iverson Roundball Classic



#### **BIO BLAST**

Birthday: Sept. 7

Parents: Karen and Clyde Hopkins

Major: Communication

In the genes ...

Father played basketball at Tennessee Tech

Why No. 23 ...

Because of Michael Jordan and LeBron James

Best basketball memory ... Committing to Kentucky

#### Game-By-Game Statistics Opponent Date GS Min FG-A Pct. 3FG-A Pct. FT-A Pct. Off-Def-Tot PF Ast то Blk Stl vs. #9/9 Duke 11/9/21 0-1 .000 0-0 .000 0-0 .000 0-0-0 0 0 0 0 ROBERT MORRIS 0 11/12/21 12 2-3 .667 0-0 .000 0-0 .000 0-2-2 0 0 MOUNT ST. MARY'S 11/16/21 14 1-4 250 0-1 .000 0-0 .000 0-1-1 0 0 RV/- OHIO 11/19/21 16 2-2 3-4-7 0 UALBANY 11/22/21 10 1-1 1.000 0 - 0.0000-0 .0001-2-3 0 0 1 1 0 NORTH FLORIDA 11/26/21 2-3 .667 2-3 .667 1-2 .500 1-1-2 CENTRAL MICHIGAN 11/29/21 17 3-9 .333 0-3 .000 0-0 .000 3-1-4 n 3 n n SOUTHERN 12/7/21 2 0-0 .000 0-0 .000 0-0 .000 0-0-0 0 0 0 0 0 0 at Notre Dame 12/11/21 5 0-2 .000 0-2 .000 0-0 .000 0-0-0 0 0 0 0 vs. RV/RV UNC 9 2-3 0-0 0 0 12/18/21 .667 1-1 1.000 .0000 - 2 - 20 1 WESTERN KENTUCKY 12/22/21 5 1-3 333 0-0 0-0 3-0-3 0 0 2 0 0 MISSOURI 12/29/21 5 1-2 .500 0 - 0.0000-0 .0000-0-0 0 0 0 0 0 HIGH POINT 12/31/21 12 1-3 .333 0-2 .000 0-1 .000 0-0-0 0 at #21/21 LSU 1/4/22 0-1 .000 0-0 .000 0-0 .000 1-0-1 0 0 0 GEORGIA 1/8/22 6 0-1 .000 0-0 .000 0-0 .000 0-0-0 2 1 1 0 1 at Vanderbilt 1/11/22 15 1-2 .500 0-0 .000 0-0 .000 1-4-5 0 Λ #22/23 TENNESSEE 1/15/22 1-1 0-0 0-0-0 0 0 4 1-1 1.000 1.000 .000 0 0 1 at RV/RV Texas A&M 1/19/22 0-1 .000 0-0 .000 1-2 .500 1-0-1 0 0 0 0 0 at #2/2 Auburn 1/22/22 0-1 0-0 0-0 .000 0-0-0 0 0 0 1 .000 .000 1 0 0 MISSISSIPPI STATE 1/25/22 5 1.000 0-0 .000 0-0 .000 0-1-1 0 0 0 at #5/5 Kansas 1/29/22 DNP - Coach's Decision VANDERBILT 2/2/22 1 0-1 .000 0-0 0-0 .000 at RV/RV Alabama 2/5/22 DNP Coach's Decision at South Carolina 2/8/22 DNP - Coach's Decision 0-0 .000 0-0-0 0 0 FLORIDA 2/12/22 2 0-0 .000 0-0 .000 0 at #16/13 Tennessee 2/15/22 0-0 0-1 .000 0-0 .000 .000 1-0-1 0 0 0 0 0 1 1 25/RV ALABAMA 2/19/22 0-1 .000 0-0 .000 0-0 .000 1-1-2 0 0 0 0 0 0 RV/NR I SU 0 2/23/22 16 5-6 833 0-1000 3-6 500 2-2-4 O O 1 0 at #18/18 Arkansas 2/26/22 3 0-0 .000 0-0 .000 0-0 .000 0-0-0 0 0 0 0 0 OLE MISS 3/1/22 DNP - Coach's Decision at Florida 3/5/22 3 0-0 0-0 .000 0-0-0 0 0 0 0 0 0 0-1 .000 .000 vs Vanderbilt 3/11/22 1 0-0 000 0-0 000 0-0 000 0-0-0 0 0 0 0 0 0

	Career Statistics															
Year	GP-GS	Min-Avg	FG-FGA	Pct	3FG-FGA	Pct	FT-FTA	Pct	Off-Def-Tot-Avg	PF-FO	Ast	то	Blk	Stl	Pts	Avg
2021-22	28-0	181-6.5	24-56	.429	5-16	.313	7-13	.538	18-21-39-1.4	14-0	7	15	3	4	60	2.1
TOTAL	28-0	181-6.5	24-56	.429	5-16	.313	7-13	.538	18-21-39-1.4	14-0	7	15	3	4	60	2.1

## KAREEM WATKINS

Sophomore | Guard | 5-8 | 170 lbs | Camden, N.J. | Kingsway Regional High School



### @ areemwat

#### 2021-22 Season/Career Highs Points

Season Career

Rebounds

1 3x last CENTRAL MICH (11/29/21) Season Career 1, 3x, last CENTRAL MICH. (11/29/21)

Field Goals Season Career

Field Goals Attempted

Season 1, CENTRAL MICHIGAN (11/29/21) 1, CENTRAL MICHIGAN (11/29/21) Career

3-Point Field Goals Season Career

3-Point Field Goals Attempted

Career Free Throws Season

Season

Career Free Throws Attempted

Season Career Assists

1, 2x, last WKU (12/22/21) Season 1, 2x, last WKU (12/22/21) Career

Steals

1, 2x, last HIGH POINT (12/31/21) Season Career 1, 2x, last HIGH POINT (12/31/21)

**Blocked Shots** Season Career **Minutes Played** 

Season 3, HIGH POINT (12/31/21) Career 3, HIGH POINT (12/31/21)

MISCELLANEOUS	2021-22	CAREER
Dunks	0	0
Double-Figure		
Scoring Games	0	0
Double-Figure		
Rebounding Games	0	0
Games With		
Double-Double	0	0
Games Led UK		
in Scoring	0	0
Games Led UK		
in Rebounding	0	0
Games Led UK		
in Assists	0	0
Games Led UK		
in Steals	0	0
Games Led UK		
in Blocks	0	0
Games With		
3+ Assists	0	0
Games With		
3+ Blocks	0	0
Games With		
3+ Steals	0	0
Games With		
3+ Three-Pointers	0	0

- Had a steal in a career-high three minutes of the win over High Point
- Dished out an assist in two minutes of the win over Western Kentucky
- Recorded his first career assist and first career steal in a minute vs. North Florida
- Hauled in his first career rebound in two minutes of the win vs. Mount St. Mary's. Also had a rebound in a minute of action against Central Michigan
- Saw his first career action with two minutes vs. South Carolina in 2020-21
- Appeared in all 26 games for Kingsway Regional High School during his senior season
  - Averaged 8.7 points per game and notched 11 double-figure scoring efforts
  - Knocked down multiple 3-pointers in 12 games
  - Scored a season-high 19 points on six made 3s with four assists against Woodstown
  - Also posted 16 points, five rebounds and four assists at Clearview and recorded 15 points, six boards and five dimes vs. Cumberland
  - Dished out four or more assists in 14 games
  - Produced three or more steals in 10 games
  - Helped advance Kingsway to the 2020 NJSIAA Group 4 Championship field of 64
- With a 38.5-inch vertical, can dunk despite his size



#### **BIO BLAST**

Birthday: Feb. 3

Parents: Syreeta Brittingham and Dajuan Wagner

Major: Finance

Hidden talent ... Can juggle

Pregame playlist ...

Listens to NBA YoungBoy, Polo G

and Lil Durk

at Memphis

La Familia ... Stepson of Dajuan Wagner, John Calipari's first one-and-done player

Opponent	Date	GS	Min	FG-A	Pct.	3FG-A	Pct.	FT-A	Pct.	Off-Def-Tot	PF	Ast	TO	Blk	Stl	Pts
vs. #9/9 Duke	11/9/21			DNP -	Coach's	Decision										
ROBERT MORRIS	11/12/21		1	0-0	.000	0-0	.000	0-0	.000	0-0-0	0	0	0	0	0	0
MOUNT ST. MARY'S	11/16/21		2	0-0	.000	0-0	.000	0-0	.000	0-1-1	1	0	2	0	0	0
RV/- OHIO	11/19/21			DNP -	Coach's	Decision										
UALBANY	11/22/21		1	0-0	.000	0-0	.000	0-0	.000	0-0-0	1	0	0	0	0	0
NORTH FLORIDA	11/26/21		1	0-0	.000	0-0	.000	0-0	.000	1-0-1	0	1	0	0	1	0
CENTRAL MICHIGAN	11/29/21		1	0-1	.000	0-0	.000	0-0	.000	0-1-1	0	0	0	0	0	0
SOUTHERN	12/7/21			DNP -	Coach's	Decision										
at Notre Dame	12/11/21			DNP -	Coach's	Decision										
vs. RV/RV UNC	12/18/21		1	0-0	.000	0-0	.000	0-0	.000	0-0-0	0	0	0	0	0	0
WESTERN KENTUCKY	12/22/21		2	0-0	.000	0-0	.000	0-0	.000	0-0-0	0	1	0	0	0	0
MISSOURI	12/29/21			DNP -	Coach's	Decision										
HIGH POINT	12/31/21		3	0-0	.000	0-0	.000	0-0	.000	0-0-0	0	0	0	0	1	0
at #21/21 LSU	1/4/22			DNP -	Coach's	Decision										
GEORGIA	1/8/22			DNP -	Coach's	Decision										
at Vanderbilt	1/11/22			DNP -	Coach's	Decision										
#22/23 TENNESSEE	1/15/22		1	0-0	.000	0-0	.000	0-0	.000	0-0-0	0	0	1	0	0	0
at RV/RV Texas A&N	11/19/22			DNP -	Coach's	Decision										
at #2/2 Auburn	1/22/22			DNP -	Coach's	Decision										
MISSISSIPPI STATE	1/25/22			DNP -	Coach's	Decision										
at #5/5 Kansas	1/29/22			DNP -	Coach's	Decision										
VANDERBILT	2/2/22			DNP -	Coach's	Decision										
at RV/RV Alabama	2/5/22			DNP -	Coach's	Decision										
at South Carolina	2/8/22			DNP -	Coach's	Decision										
FLORIDA	2/12/22			DNP -	Coach's	Decision										
at #16/13 Tennessee	2/15/22			DNP -	Coach's	Decision										
#25/RV ALABAMA	2/19/22			DNP -	Coach's	Decision										
RV/NR LSU	2/23/22			DNP -	Coach's	Decision										
at #18/18 Arkansas	2/26/22			DNP -	Coach's	Decision										
OLE MISS	3/1/22			DNP -	Coach's	Decision										
at Florida	3/5/22			DNP -	Coach's	Decision										
vs. Vanderbilt	3/11/22			DNP -	Coach's	Decision										

	Career Statistics															
Year	GP-GS	Min-Avg	FG-FGA	Pct	3FG-FGA	Pct	FT-FTA	Pct	Off-Def-Tot-Avg	PF-FO	Ast	то	Blk	Stl	Pts	Avg
2020-21	1-0	2-2.0	0-0	.000	0-0	.000	0-0	.000	0-0-0-0.0	0-0	0	0	0	0	0	0.0
2021-22	9-0	13-1.4	0-1	.000	0-0	.000	0-0	.000	1-2-3-0.3	2-0	2	3	0	2	0	0.0
TOTAL	10-0	15-1.5	0-1	.000	0-0	.000	0-0	.000	1-2-3-0.3	2-0	2	3	0	2	0	0.0

## **KELLAN GRADY**

## Graduate | Guard | 6-5 | 205 lbs | Boston | Davidson College



## @KellanGrady31 | @ @kellangrady31

### 2021-22 Season/Career Highs\*

Points

25, ALABAMA (2/19/22) Season Career 39, at St. Bonaventure (2/27/18)

Rebounds

6. vs. North Carolina (12/18/21) Season Career 10, VS. Marquette (11/28/19)

Field Goals

Season 9, ALABAMA (2/19/22) Career 12, 2x, last LIPSCOMB (3/9/19)

Field Goals Attempted

Season 16, 2x, last ALABAMA (2/19/22) 26, at St. Bonaventure (2/27/18) Career

3-Point Field Goals

7, 2x, last ALABAMA (2/19/22) Season Career 7, 5x, last ALABAMA (2/19/22)

3-Point Field Goals Attempted 12. at LSU (1/4/22) Season

Career 14, at St. Boneventure (2/27/18)

Free Throws

Season 3, 4x, last vs. LSU (2/23/22) Career 16, at St. Bonaventure (2/27/18)

Free Throws Attempted

5, WESTERN KENTUCKY (12/22/21) Season 16, at St. Bonaventure (2/27/18) Career

Assists

Season 3, 5x, last at Florida (3/5/22) 6, NEVADA (11/19/19) Career

Steals

3, ROBERT MORRIS (11/12/21) Season Career 4, 2x, last vs. NEVADA (11/19/19)

**Blocked Shots** 

1. 2x. last TENNESSEE (1/15/22) Season Career 2, vs. Northeastern (11/24/18)

Minutes Played

Season 43, MISSISSIPPI STATE (1/25/22) 57, at George Washington (1/29/20) Career

MISCELLANEOUS	2021-22	CAREER*
Dunks	7	43
Double-Figure		
Scoring Games	17	113
Double-Figure		
Rebounding Games	0	1
Games With		
Double-Double	0	1
Games Led UK		
in Scoring	5	56
Games Led UK		
in Rebounding	0	15
Games Led UK		
in Assists	2	20
Games Led UK		
in Steals	7	48
Games Led UK		
in Blocks	1	12
Games With		
3+ Assists	5	49
Games With		
3+ Blocks	0	0
Games With		
3+ Steals	1	12
Games With		
3+ Three-Pointers	15	58
*includes Davidson sto	atistics	

Ranks among the top 120 collegeiate scorers of all-time

- Had a season-high 25 points with a career-high-tying seven 3's vs. Alabama
- Has a team-high 87 3-pointers
- . Shooting 43.7% from 3, ranked first in the SEC and ninth nationally through games on March 11
- Averaged 13.7 points and made 24 3s from Jan. 22-Feb. 15
- Matched his season high with 23 points on a career-high-tying seven 3s in the win over High Point
- Scored a season-high 23 points with six 3-pointers in the win over Western Kentucky
- 18 points with five 3-pointers to go along with a season-high six rebounds in the North Carolina win
- Scored a game-high 19 points with four 3-pointers in the win vs. Robert Morris
- 15 games with at least three 3-pointers this season
- Totaled 17 games with double-figure scoring this season and 113 for his career
- Graduate transfer from Davidson
- Sixth player in Davidson history with 2,000 career points
- Entered the 2021-22 season with the second-most points in the nation
- Averaged more than 17 points per game in all four seasons at Davidson
- All-Atlantic 10 Team all four seasons, including first-team honors his senior, sophomore years
- Averaged 17.1 points, 4.6 rebounds and 2.4 assists per game in his senior season
  - Made three or more 3s in 11 outings
  - Recorded 32 points and six boards against George Mason
- Averaged 17.2 points per game, which ranked fifth in the league, in 2019-20
  - Averaged 18.0 points per game against league foes
  - Recorded his first-career double-double with 28 points and 10 rebounds against Marquette
- Ranked third in the league with 17.3 points per game
- Named the Atlantic 10 Rookie of the Year in his freshman season after averaging 18.0 points per game on 50.1%
- shooting Five-time Atlantic 10 Rookie of the Week Second freshman in school history to begin his career with consecutive 20-point outings
- Made 73 3-pointers, including at least four treys in eight games

· Topped double digits in 22 games, including 13 20-point efforts

Led Northfield Mount Hermon to the 2015 Massachusetts Division I state title and the 2016 New England Championship



Birthday: Sept. 11

Parents: Danielle and Rob Grady

Major: Undergraduate certificate in business and economics

Social justice leader ...

Launched CARE, a social justice initiative aimed at raising awareness about racial injustice and to promote and create change in equality

Leadership runs in the family ...

Grandmother is Sophia Theresa Williams-de Bruyn, a former South African anti-apartheid activist

Opponent	Date	GS	Min	FG-A	Pct.	3FG-A	Pct.	FT-A	Pct.	Off-Def-Tot	PF	Ast	TO	Blk	Stl	Pts
vs. #9/9 Duke	11/9/21	*	31	3-8	.375	3-7	.429	0-0	.000	0-2-2	0	0	0	0	1	9
ROBERT MORRIS	11/12/21	*	24	7-11	.636	4-6	.667	1-1	1.000	0-0-0	0	1	0	0	3	19
MOUNT ST. MARY'S	11/16/21	*	23	3-5	.600	2-3	.667	0-0	.000	1-1-2	0	0	0	0	2	8
RV/- OHIO	11/19/21	*	20	0-2	.000	0-1	.000	0-0	.000	0-1-1	0	0	0	0	0	0
UALBANY	11/22/21	*	29	4-7	.571	3-5	.600	3-4	.750	0-2-2	2	1	1	0	0	14
NORTH FLORIDA	11/26/21	*	25	4-11	.364	0-4	.000	0-0	.000	0-1-1	0	1	0	0	2	8
CENTRAL MICHIGAN	11/29/21	*	28	3-8	.375	1-5	.200	0-0	.000	0-1-1	0	3	1	0	2	7
SOUTHERN	12/7/21	*	35	3-7	.429	3-7	.429	0-0	.000	0-0-0	0	3	1	0	0	9
at Notre Dame	12/11/21	*	35	3-8	.375	2-7	.286	0-0	.000	0-4-4	1	1	0	0	0	8
vs. RV/RV UNC	12/18/21	*	31	6-8	.750	5-7	.714	1-2	.500	0-6-6	1	1	1	0	0	18
WESTERN KENTUCKY	12/22/21	*	34	7-10	.700	6-9	.667	3-5	.600	1-2-3	0	1	0	0	0	23
MISSOURI	12/29/21	*	32	2-5	.400	2-5	.400	2-2	1.000	0-1-1	1	0	0	0	1	8
HIGH POINT	12/31/21	*	25	8-12	.667	7-10	.700	0-1	.000	1-3-4	0	0	1	1	2	23
at #21/21 LSU	1/4/22	*	39	4-13	.308	4-12	.333	1-2	.500	0-1-1	1	2	2	0	2	13
GEORGIA	1/8/22	*	39	4-13	.308	1-7	.143	0-0	.000	1-1-2	2	1	2	0	2	9
at Vanderbilt	1/11/22	*	35	4-9	.444	1-3	.333	0-0	.000	0-0-0	1	2	1	0	0	9
#22/23 TENNESSEE	1/15/22	*	27	5-8	.625	4-7	.571	2-2	1.000	0-1-1	1	1	2	1	0	16
at RV/RV Texas A&N	11/19/22	*	34	2-10	.200	1-9	.111	0-0	.000	1-2-3	3	1	1	0	0	5
at #2/2 Auburn	1/22/22	*	40	5-9	.556	4-7	.571	3-4	.750	0-2-2	2	1	0	0	2	17
MISSISSIPPI STATE	1/25/22	*	43	7-16	.438	4-11	.364	0-0	.000	0-2-2	2	2	2	0	0	18
at #5/5 Kansas	1/29/22	*	37	4-7	.571	4-7	.571	0-1	.000	0-3-3	1	1	0	0	0	12
VANDERBILT	2/2/22	*	38	4-9	.444	4-8	.500	0-0	.000	0-1-1	2	0	0	0	0	12
at RV/RV Alabama	2/5/22	*	36	3-5	.600	2-3	.667	2-3	.667	1-3-4	1	1	0	0	1	10
at South Carolina	2/8/22	*	38	5-10	.500	2-6	.333	0-0	.000	0-3-3	1	2	1	0	1	12
FLORIDA	2/12/22	*	39	5-13	.385	4-11	.364	1-1	1.000	1-1-2	0	0	0	0	0	15
at #16/13 Tennessee	2/15/22	*	37	2-9	.222	2-6	.333	0-0	.000	1-2-3	3	2	2	0	0	6
#25/RV ALABAMA	2/19/22	*	39	9-16	.563	7-9	.778	0-0	.000	0-3-3	2	3	2	0	1	25
RV/NR LSU	2/23/22	*	40	5-13	.385	0-5	.000	3-3	1.000	0-3-3	1	3	3	0	1	13
at #18/18 Arkansas	2/26/22	*	30	1-3	.333	1-2	.500	0-0	.000	1-2-3	4	1	2	0	1	3
OLE MISS	3/1/22	*	30	3-8	.375	1-4	.250	2-2	1.000	0-0-0	0	1	0	0	0	9
at Florida	3/5/22	*	37	5-8	.625	1-3	.333	0-0	.000	0-2-2	2	3	0	0	1	11
vs Vanderbilt	3/11/22	*	23	3-5	.600	2-3	.667	0-0	.000	0-0-0	3	1	2	0	0	8

	Career Statistics															
Year	GP-GS	Min-Avg	FG-FGA	Pct	3FG-FGA	Pct	FT-FTA	Pct	Off-Def-Tot-Avg	PF-FO	Ast	то	Blk	Stl	Pts	Avg
2017-18	33-32	1163-35.2	219-437	.501	73-196	.372	82-102	.804	23-85-108-3.3	68-0	64	32	3	27	593	18.0
2018-19	30-30	1127-37.6	194-430	.451	58-170	.341	72-98	.735	12-122-134-4.5	46-0	57	50	5	31	518	17.3
2019-20	30-29	1074-35.8	185-400	.463	51-138	.370	94-118	.797	16-110-126-4.2	55-0	75	62	5	35	515	17.2
2020-21	22-22	756-34.4	136-289	.471	58-152	.382	46-68	.676	9-93-102-4.6	26-0	52	35	5	17	376	17.1
2021-22	32-32	1053-32.9	133-286	.465	87-199	.437	24-33	.727	9-56-65-2.0	37-0	40	27	2	25	377	11.8
TOTAL	147-145	5173-35.2	867-1842	.471	327-855	.382	318-419	.759	69-465-534-3.6	232-0	288	206	20	135	2379	16.2

## OSCAR **TSHIEBWE**

Junior Forward 6-9 255 lbs Lubumbashi, Democratic Republic of the Congo West Virginia University



## @Oscartshiebwe34 @Oscartshiebwe4

### 2021-22 Season/Career Highs\*

**Points** 

Season 30, 2x, last at Arkansas (2/26/22)

Career 30, 2x, last at Arkansas (2/26/22)

Rebounds

28. WESTERN KENTUCKY (12/22/21) Season 28, WESTERN KENTUCKY (12/22/21) Career

Field Goals

Season 13, 2x, last at Arkansas (2/26/22) 13, 2x, last at Arkansas (2/26/22) Career

Field Goals Attempted

21, at Arkansas (2/26/22) Season 21, at Arkansas (2/26/22) Career

3-Point Field Goals

Season Career

3-Point Field Goals Attempted

Season Career

Free Throws

9. MISSOURI (12/29/21) Season Career 9, 2x, last MISSOURI (12/29/21)

Free Throws Attempted

Season 13, VANDERBILT (2/2/22)

13, 2x, last VANDERBILT (2/2/22) Career

Assists

Season 3, 3x, last ALABAMA (2/19/22) Career 3, 4x, last ALABAMA (2/19/22)

Steals

4. 3x. last at Alabama (2/5/22) Season Career 4, 3x, last at Alabama (2/5/22)

**Blocked Shots** 

5. vs. Vanderbilt (3/11/22) Season Career 5, vs. Vanderbilt (3/11/22)

Minutes Played

39, 2x, last at Arkansas (2/26/22) Season 39, 2x, last at Arkansas (2/26/22) Career

MISCELLANEOUS	2021-22	CAREER	
Dunks	49	80	
Double-Figure			
Scoring Games	28	52	
Double-Figure			
Rebounding Games	30	45	
Games With			
Double-Double	26	38	
Games Led UK			
in Scoring	15	25	
Games Led UK			
in Rebounding	31	51	
Games Led UK			
in Assists	1	1	
Games Led UK			
in Steals	18	36	
Games Led UK			
in Blocks	19	30	
Games With			
3+ Assists	3	4	
Games With			
3+ Blocks	9	12	
Games With			
3+ Steals	11	13	
Games With			
3+ Three-Pointers	0	0	
*includes West Virgini	a statistics		

#### **♂** @Oscartshiebwe34

Named First-Team All-America by Sporting News and the publication's National Player of the Year

SEC Player of the Year and a first-team All-SEC pick by the league's coaches and media

Also named to the All-SEC Defensive Team

Kareem Abdul-Jabbar final five for the nation's best center

Leads the country in rebounding (15.3), offensive rebounds per game (5.3), offensive rebounding percentage (19.9%) and defensive rebounding percentage (35.0%) through games on March 5
Leads UK with 17.1 points per game and 11 games of 20 or more scoring efforts

Had 12 points and 14 rebounds against Vanderbilt in the SEC Tournament quarterfinals for his 26th double-double of the season, now tied for first on UK's single-season double-double list

Ranks third in UK single-season history with 488 rebounds

Scored a career-high-tying 30 points at No. 18 Arkansas, marking his second game of the season with at least 30 points and at least 10 rebounds

Named Naismith Trophy Player of the Week after averaging 19.0 points and 18.0 rebounds per game in wins over

Mississippi State and at No. 5 Kansas

Five 20-rebound performances this season

Has 19 straight double-figure rebounding efforts, the most for UK since Dan Issel had 12 in 1969-70
 Had 21 points and 22 rebounds vs. Mississippi State, the first 20-20 game for UK since 1976

Looking to become the first player to average at least 15 points and at least 15 rebounds per game since Drake's Lewis Lloyd (30.2 ppg, 15.0 rpg) and Alcorn State's Larry Smith (20.1 ppg, 15.1 rpg) did id in 1979-80 Recorded a career-high 30 points and 13 rebounds at Vanderbilt, the first Wildcat with at least 30 points and at

least 10 rebounds since Patrick Patterson had 33 points and 11 boards vs. Tennessee State on Dec. 22, 2008
Posted 29 points and 17 rebounds vs. Georgia, the first UK player with at least 29 points and at least 17 rebounds in a game since Jamal Mashburn totaled 38 points and 19 boards vs. Eastern Kentucky on Dec. 8, 1992

• It tied for the sixth-most rebounds in the win over Western Kentucky, more than WKU's entire team (27)
• It tied for the sixth-most rebounds in UK history and the most for a Wildcat in a regulation-length game in more than 52 years, when Dan Issel grabbed 29 rebounds vs. LSU on February 22, 1969

According to STATS, his 28 rebounds are the most in Division I college basketball since Kendall Gray from Delaware State recorded 30 at Coppin State on March 5, 2015

Named USBWA National Player of the Week, NCAA March Madness National Player of the Week and SEC

Co-Player of the Week on Dec. 27 after the performance Dominant in his UK debut with 17 points and a career-high 20 rebounds vs. No. 9/9 Duke

In addition to setting the Champions Classic record for rebounds, he also set the UK record for most boards in a Wildcat debut and set a Calipari era record high
First UK player with six games of at least 20 points and at least 15 rebounds since Jim Andrews did it six times in the

1972-73 season

Appeared in 10 games his sophomore season and averaged 8.5 points and 7.8 rebounds

Named to the 2019-20 All-Big 12 Conference Second Team and Big 12 All-Freshman Team in his first season

Led the team in scoring (11.2 points per game) and rebounding (9.3 boards per game)
Led WVU as a freshman with 19 games in double figures and 10 double-doubles
Led the country in offensive rebounding percentage (19.0%) in 2019-20

Two-time Pennsylvania state champion with 1,480 career points at Kennedy Catholic High School





#### **BIO BLAST**

Birthday: Nov. 27

Parents: Kaya Rosalie and the late Mbuvi Tshiebwe

Major: Communication

#### Did vou know ...

He moved to the U.S. at 16 and had not seen his family in person since then until this past summer

#### He chose 34 because ...

His favorite big man of all-time is Hakeem Olajuwon

#### Multilingual ...

He can speak six different languages

Opponent	Date	GS	Min	FG-A	Pct.	3FG-A	Pct.	FT-A	Pct.	Off-Def-Tot	PF	Ast	TO	Blk	Stl	Pts
vs. #9/9 Duke	11/9/21	*	29	8-14	.571	0-0	.000	1-1	1.000	12-8-20	3	1	2	2	1	17
ROBERT MORRIS	11/12/21	*	29	5-11	.455	0-0	.000	4-6	.667	10-10-20	2	3	1	3	0	14
MOUNT ST. MARY'S	11/16/21	*	33	11-14	.786	0-0	.000	2-2	1.000	5-11-16	2	1	2	3	1	24
RV/- OHIO	11/19/21	*	20	0-3	.000	0-0	.000	0-0	.000	6-4-10	2	1	1	0	0	0
UALBANY	11/22/21	*	22	6-6	1.000	0-0	.000	0-1	.000	3-11-14	4	0	4	0	1	12
NORTH FLORIDA	11/26/21	*	32	5-9	.556	0-0	.000	2-3	.667	5-11-16	1	2	3	2	2	12
CENTRAL MICHIGAN	11/29/21	*	26	6-8	.750	0-0	.000	8-11	.727	7-9-16	3	0	0	1	3	20
SOUTHERN	12/7/21	*	24	9-11	.818	0-0	.000	5-7	.714	4-7-11	4	2	0	4	2	23
at Notre Dame	12/11/21	*	37	11-14	.786	0-0	.000	3-4	.750	3-4-7	1	1	1	2	3	25
vs. RV/RV UNC	12/18/21	*	22	7-12	.583	0-0	.000	2-3	.667	4-8-12	4	1	2	0	0	16
WESTERN KENTUCKY	12/22/21	*	35	6-12	.500	0-0	.000	2-2	1.000	5-23-28	1	0	2	1	3	14
MISSOURI	12/29/21	*	30	2-10	.200	0-0	.000	9-10	.900	7-13-20	4	0	4	2	1	13
HIGH POINT	12/31/21	*	25	7-8	.875	0-0	.000	1-2	.500	3-5-8	1	1	1	0	0	15
at #21/21 LSU	1/4/22	*	29	4-9	.444	0-0	.000	0-3	.000	4-9-13	2	0	2	1	2	8
GEORGIA	1/8/22	*	39	13-20	.650	0-0	.000	3-4	.750	5-12-17	4	1	0	2	1	29
at Vanderbilt	1/11/22	*	34	11-16	.688	0-0	.000	8-10	.800	2-11-13	2	1	0	0	1	30
#22/23 TENNESSEE	1/15/22	*	31	4-8	.500	0-0	.000	1-2	.500	3-9-12	2	0	2	0	3	9
at RV/RV Texas A&N	11/19/22	*	32	2-5	.400	0-0	.000	4-4	1.000	6-8-14	3	1	2	3	3	8
at #2/2 Auburn	1/22/22	*	38	7-12	.583	0-0	.000	2-2	1.000	4-10-14	1	1	1	4	2	16
MISSISSIPPI STATE	1/25/22	*	37	7-11	.636	0-0	.000	7-11	.636	7-15-22	3	1	4	1	3	21
at #5/5 Kansas	1/29/22	*	30	8-13	.615	0-0	.000	1-1	1.000	3-11-14	3	1	3	0	4	17
VANDERBILT	2/2/22	*	34	2-5	.400	0-0	.000	7-13	.538	4-13-17	4	3	4	1	4	11
at RV/RV Alabama	2/5/22	*	28	4-13	.308	0-0	.000	2-4	.500	5-10-15	4	1	3	1	4	10
at South Carolina	2/8/22	*	30	9-12	.750	0-0	.000	0-1	.000	3-11-14	3	2	4	3	2	18
FLORIDA	2/12/22	*	38	11-18	.611	0-0	.000	5-6	.833	10-9-19	1	2	2	0	3	27
at #16/13 Tennessee	e 2/15/22	*	30	5-15	.333	0-0	.000	3-3	1.000	7-8-15	3	0	2	1	2	13
#25/RV ALABAMA	2/19/22	*	36	9-13	.692	0-0	.000	3-5	.600	6-8-14	1	3	2	1	1	21
RV/NR LSU	2/23/22	*	38	5-7	.714	0-0	.000	7-11	.636	6-10-16	3	0	0	3	0	17
at #18/18 Arkansas	2/26/22	*	39	13-21	.619	0-0	.000	4-7	.571	8-10-18	3	2	0	3	1	30
OLE MISS	3/1/22	*	34	9-12	.750	0-0	.000	0-0	.000	4-11-15	3	1	3	0	2	18
at Florida	3/5/22	*	36	11-16	.688	0-0	.000	5-5	1.000	3-11-14	3	0	2	2	3	27
vs Vanderbilt	3/11/22	*	38	5-9	.556	0-0	.000	2-2	1.000	5-9-14	0	1	2	5	0	12

							Career S	5tatis	stics							
Year	GP-GS	Min-Avg	FG-FGA	Pct	3FG-FGA	Pct	FT-FTA	Pct	Off-Def-Tot-Avg	PF-FO	Ast	то	Blk	Stl	Pts	Avg
2019-20	31-31	717-23.1	123-223	.552	0-0	.000	102-144	.708	128-159-287-9.3	85-1	11	53	32	23	348	11.2
2020-21	10-10	200-20.0	34-65	.523	0-0	.000	17-28	.607	38-40-78-7.8	25-1	7	12	4	4	85	8.5
2021-22	32-32	1015-31.7	222-367	.605	0-0	.000	103-146	.705	169-319-488-15.3	80-0	34	61	51	58	547	17.1
TOTAL	73-73	1932-26.5	379-655	.579	0-0	.000	222-318	.698	335-518-853-11.7	190-2	52	126	87	85	980	13.4

## LANCE WARE

## Sophomore | Forward | 6-9 | 225 lbs | Camden, N.J. | Camden High School



### @lanceware55 @lance.ware

# 2021-22 SEASON/CAREER HIGHS Points

Season 5, MISSOURI (12/29/21) Career 8, at Missouri (2/3/21)

Rebounds

Season 7, FLORIDA (2/12/22) Career 13, at Mississippi State (1/2/21)

**Field Goals** 

Season 2, 3x, FLORIDA (2/12/22) Career 3, 2x, last at Missouri (2/3/21)

**Field Goals Attempted** 

Season 3, 2x, FLORIDA (2/12/22) Career 5, at Louisville (12/26/20)

**3-Point Field Goals**Season Career -

3-Point Field Goals Attempted

Season -Career -Free Throws

Season 5, MISSOURI (12/29/21) Career 5, MISSOURI (12/29/21)

Free Throws Attempted

Season 6, MISSOURI (12/29/21) Career 6, MISSOURI (12/29/21)

Assists

Season 1, 3x, vs. Vanderbilt (3/11/22) Career 4, at Mississippi State (1/2/21)

Steals

Season 2, vs. Vanderbilt (3/11/22) Career 2, 2x, last vs. Vanderbilt (3/11/22)

**Blocked Shots** 

Season 2, 2x, last VANDERBILT (2/2/22) Career 3, at Missouri (2/3/21)

Minutes Played

Season 14, FLORIDA (2/12/22) Career 35, at Mississippi State (1/2/21)

MISCELLANEOUS	2021-22	CAREER	
Dunks	10	13	
Double-Figure			
Scoring Games	0	0	
Double-Figure			
Rebounding Games	0	2	
Games With			
Double-Double	0	0	
Games Led UK			
in Scoring	0	0	
Games Led UK			
in Rebounding	0	2	
Games Led UK			
in Assists	0	0	
Games Led UK			
in Steals	1	2	
Games Led UK			
in Blocks	4	6	
Games With			
3+ Assists	0	1	
Games With			
3+ Blocks	0	1	
Games With			
3+ Steals	0	0	
Games With			
3+ Three-Pointers	0	0	

- Named to the 2021-22 SEC Community Service Team
- Tied his career-high with two steals in SEC Tournament quarterfinals vs. Vanderbilt
- Scored four points and had a season-high seven rebounds against Florida
- Had four points and four rebounds in 10 effective minutes at No. 5 Kansas
- Scored a season-high five points all at the free-throw line in the victory over Missouri
- Grabbed four rebounds in a season-high 13 minutes in the victory vs. North Carolina
- Returned vs. North Florida after missing the preivous three games with an ankle injury
- Played nine tough minutes for the Wildcats against No. 9/9 Duke. He contributed two
  points, two rebounds and a blocked shot
- Key reserve for the Wildcats who added physicality and quality rebounding in his freshman season
  - Appeared in 21 games with three starts
  - Enjoyed a season-best performance at Missouri with eight points, 10 rebounds and a career-high three blocks in 29 minutes
  - Seven points in the win vs. LSU
  - Instrumental in the nine-point comeback at Mississippi State with a career-high 13 rebounds, a career-high four assists and four points in a career-high 35 minutes
  - Solid breakthrough performance vs. North Carolina, scoring his first field goals in addition to seven rebounds in 21 minutes

Pct.

- Averaged 11.8 points, 7.9 rebounds, 1.3 assists, 1.4 steals and 1.3 blocks at Camden High School, which won its final 25 games
  - Named the NJ.com Player of the Year and was a NJ.com All-State First Team
    colorion
  - Averaged 14.4 points, 6.4 rebounds and 2.4 blocks per game
  - Four-star prospect ranked as high as No. 36 in the 2020 class by Rivals
  - Selected to the Allen Iverson Roundball Classic
- 7-foot-1 wingspan and 6.7% body fat

Date

Opponent



#### **BIO BLAST**

Birthday: Feb. 8

**Parents:** Monique Ripka and Stephen Ware

Major: Undeclared/exploratory studies in agriculture

#### Rival motivation ...

Off-Def-Tot PF

Began pursuing basketball as a future career after meeting and training with Louisville great Pervis Ellison in middle school

Ast TO

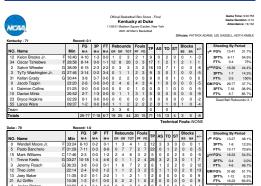
### **Game-By-Game Statistics**

3FG-A Pct.

Opponent	Date	G3	IVIIII	ru-A	PCL.	Sru-A	PCL.	FI-A	PCL.	OII-Del-Tot	PF	ASL	10	DIK	Ju	PLS
vs. #9/9 Duke	11/9/21		9	1-2	.500	0-0	.000	0-0	.000	1-1-2	2	0	1	1	0	2
ROBERT MORRIS	11/12/21		1	0-0	.000	0-0	.000	0-0	.000	0-0-0	0	0	0	0	0	0
MOUNT ST. MARY'S	11/16/21			DNP -	Injury											
RV/- OHIO	11/19/21			DNP -	Injury											
UALBANY	11/22/21			DNP -	Injury											
NORTH FLORIDA	11/26/21		7	2-3	.667	0-0	.000	0-0	.000	0-1-1	1	0	1	0	0	4
CENTRAL MICHIGAN	11/29/21		7	0-0	.000	0-0	.000	0-2	.000	0-1-1	1	0	0	1	0	0
SOUTHERN	12/7/21		3	0-0	.000	0-0	.000	1-2	.500	0-0-0	1	0	1	0	0	1
at Notre Dame	12/11/21			DNP -	Coach's I	Decision										
vs. RV/RV UNC	12/18/21		13	0-1	.000	0-0	.000	1-2	.500	2-2-4	4	1	1	1	0	1
WESTERN KENTUCKY	12/22/21			DNP -	Coach's I	Decision										
MISSOURI	12/29/21		7	0-0	.000	0-0	.000	5-6	.833	0-3-3	1	0	0	0	0	5
HIGH POINT	12/31/21		8	1-1	1.000	0-0	.000	0-0	.000	1-4-5	0	0	2	2	0	2
at #21/21 LSU	1/4/22		13	1-1	1.000	0-0	.000	0-4	.000	0-3-3	2	0	2	0	1	2
GEORGIA	1/8/22		1	1-1	1.000	0-0	.000	0-0	.000	0-0-0	1	0	0	0	0	2
at Vanderbilt	1/11/22			DNP -	Coach's I	Decision										
#22/23 TENNESSEE	1/15/22		8	1-1	1.000	0-0	.000	0-0	.000	0-1-1	4	0	1	0	1	2
at RV/RV Texas A&N	11/19/22		5	1-1	1.000	0-0	.000	0-0	.000	0-0-0	0	0	0	1	0	2
at #2/2 Auburn	1/22/22		2	0-0	.000	0-0	.000	0-0	.000	0-0-0	0	0	1	1	0	0
MISSISSIPPI STATE	1/25/22		8	1-1	1.000	0-0	.000	0-0	.000	1-3-4	1	1	0	0	0	2
at #5/5 Kansas	1/29/22		10	2-2	1.000	0-0	.000	0-0	.000	1-3-4	1	0	1	0	0	4
VANDERBILT	2/2/22		6	0-0	.000	0-0	.000	1-2	.500	1-0-1	2	0	1	2	0	1
at RV/RV Alabama	2/5/22		5	1-1	1.000	0-0	.000	0-0	.000	0-1-1	0	0	0	0	1	2
at South Carolina	2/8/22		8	1-2	.500	0-1	.000	1-2	.500	1-1-2	2	0	0	1	0	3
FLORIDA	2/12/22		14	2-3	.667	0-0	.000	0-1	.000	4-3-7	2	0	0	0	0	4
at #16/13 Tennessee	e 2/15/22		6	1-2	.500	0-0	.000	0-0	.000	1-2-3	0	0	0	0	0	2
25/RV ALABAMA	2/19/22		1	0-0	.000	0-0	.000	0-0	.000	0-0-0	0	0	1	0	0	0
RV/NR LSU	2/23/22		4	0-0	.000	0-0	.000	1-2	.500	0-0-0	1	0	1	0	0	1
at #18/18 Arkansas	2/26/22		1	0-0	.000	0-0	.000	0-0	.000	0-1-1	0	0	0	0	0	0
OLE MISS	3/1/22		5	0-1	.000	0-0	.000	0-0	.000	0-1-1	1	0	0	0	0	0
at Florida	3/5/22		3	0-0	.000	0-0	.000	0-0	.000	0-0-0	3	0	0	0	0	0
vs Vanderbilt	3/11/22		4	0-0	.000	0-0	.000	0-0	.000	0-3-3	1	1	0	0	2	0

							Career	Statis	itics							
Year	GP-GS	Min-Avg	FG-FGA	Pct	3FG-FGA	Pct	FT-FTA	Pct	Off-Def-Tot-Avg	PF-FO	Ast	то	Blk	Stl	Pts	Avg
2020-21	21-3	253-12.0	13-32	.406	0-0	.000	15-27	.556	24-39-63-3.0	41-1	8	19	11	6	41	2.0
2021-22	26-0	159-6.1	16-23	.696	0-1	.000	10-23	.435	13-34-47-1.8	31-0	3	14	10	5	42	1.6
TOTAL	47-3	412-8.8	29-55	.527	0-1	.000	25-50	.500	37-73-110-2.3	72-1	11	33	21	11	83	1.8

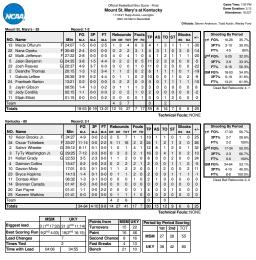
## **GAME ONE**#9/9 DUKE 79, #10/11 KENTUCKY 71



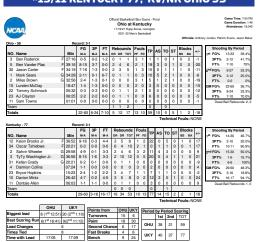
# GAME TWO #10/11 KENTUCKY 100, ROBERT MORRIS 60

ve	CALO						Rob	al Bask ert M /12/21 I 2021-2	Orris	at K	entuc	ky							Game Da	me: 7:00 P9 ination: 3:0 ince: 18,45
															Of	ticials	: Terry	Wymer, Owen 5	Short, Keit	h Patterson
obe	rt Morris - 60		Re	cord: 0-	2 3P	FT	Dak	nound	le I E	ouls		_	_	_	Blo	cke		Shooti	na By P	prind
NO.	Name		Min	MA	M.A	M. A	OB				TP	AS	то	ST		RA	+/-	est FG%	12,30	40.0%
2	Kahliel Spear		30:07	5-14	0.2	0-0	2	6 1	3 3	1	10	0	0	0	2	3	-28	3PT%	4.12	33 3%
35	Justin Winsto		13:53	3-6	3-6	0-0	1	0			9	0	1	0	0	1	-17	ET%	2.2	100%
1	Michael Green	n III (	31:26	5-11	2-5	0-0	0	1 1			12	4	3	3	0	1	-30	2 <sup>nd</sup> FG%	11,31	35.5%
3	Rasheem Dur	nn (	23:52	1-5	0-0	5-6	0	0 0	) (	3	7	2	3	0	0	0	-30	3PT%	3.10	30.0%
5	Enoch Cheek		20:18	1-4	0-1	0-0	0	2 :	2 0	1	2	2	2	2	0	2	-25	FT%	5.6	83 3%
21	Matt Mayers		24:13	3-5	0-0	0-0	3	3 6	: :	0	6	0	0	0	1	1	-20	GM FG%	23.61	37.7%
11	Jaron William:	s	22:41	1-5	0-3	2-2		1 1	1		4	2	4	0	0	0	-24	3PT%	7.22	31.8%
31	Ferron Flavor	s.lr	21:36	2-7	1-3	0-0	0	1 :	1 3	3 0	5	1	1	2	0	1	-15	FT%	7-8	87.5%
4	Mattia Acunzo	0	11:14	2-4	1-2	0-0	0	1 '			5	0	0	0	0	1	-15			ounds: 1.0
12	Chase Cook		00:40	0-0	0-0	0-0	0	0 0	) (	0 0	0	0	0	0	0	0	4			
Tear			1.00				1	2 :	3	_	0	-	0	-,	_		ì			
Tota				23-61	7-22	7.9	7	17 2	4 1	2 8	60	11	14	7	3	10	-40			
						-	_							•						
			_									Te	chn	ical	Foul	ls::N	ONE			
ent	ucky - 100		Re	cord: 1-		l ex	l n		are I	Foods		Te	chn	ical			ONE	Chart	D- D	-ded
				FG	3P	FT		bour		Fouls	TP	AS	_	ST	Blo	ocks	one		ng By Pr	
NO.	. Name	l.	Min	FG M-A	3P M-A	M-A	on	DR 1	гот	PF FD		AS	то	ST	Blo	ocks BA	4/-	1st FG%	19-34	55.9%
NO.	Name Keion Brooks		Min 23:28	FG M-A 5-10	3P M-A 1-4	M-A	OR O	DR 1	1	0 3	13	AS 0	<b>TO</b>	ST 0	Blo BS	BA 0	+/-	1st FG% 3PT%	19-34 4-12	55.9% 33.3%
NO. 12 34	Name Keion Brooks Oscar Tshieb	we I	Min 23:28 29:04	FG M-A 5-10 5-11	3P M-A 1-4 0-0	M-A 2-3 4-6	0 10	1 10	1 20	0 3 2 3	13	<b>AS</b> 0 3	<b>TO</b> 2 1	ST 0	Blo BS 1	BA 0	+/- 19 30	1# FG% 3PT% FT%	19-34 4-12 4-7	55.9% 33.3% 57.1%
NO. 12 34 2	Name Keion Brooks Oscar Tshieb Sahvir Wheek	we i	Min 23:28 29:04 23:23	FG M-A 5-10 5-11 2-7	3P M-A 1-4 0-0 1-2	M-A 2-3 4-6 0-0	0 10 10	1 10 0	1 20 1	0 3 2 3 2 2	13 14 5	0 3 12	TO 2 1 0	ST 0 0 3	Blo BS 1 3 0	DCKS BA 0 1	+/- 19 30 27	1st FG% 3PT% FT% 2 <sup>nd</sup> FG%	19-34 4-12 4-7 21-36	55.9% 33.3% 57.1% 58.3%
NO. 12 34 2 3	Name Keion Brooks Oscar Tshieb Sahvir Wheek TyTy Washing	we I er ( gton Jr. (	Min 23:28 29:04 23:23 32:37	FG M-A 5-10 5-11 2-7 5-10	3P M-A 1-4 0-0 1-2 0-1	M-A 2-3 4-6 0-0 0-0	0 10 10 1	1 10 0 3	1 20 1 3	0 3 2 3 2 2 2 0	13 14 5	0 3 12 2	TO 2 1 0 2	ST 0 0 3	Blc 85 1 3 0	0 1 0 2	+/- 19 30 27 41	1 <sup>st</sup> FG% 3PT% FT% 2 <sup>nd</sup> FG% 3PT%	19-34 4-12 4-7 21-36 8-11	55.9% 33.3% 57.1% 58.3% 72.7%
NO. 12 34 2 3 31	Name Keion Brocks Oscar Tshiebr Sahvir Wheele TyTy Washing Kellan Grady	we I er ( gton Jr. (	Min 23:28 29:04 23:23 32:37 32:40	FG M-A 5-10 5-11 2-7 5-10 7-11	3P M-A 1-4 0-0 1-2 0-1 4-6	8-A 2-3 4-6 0-0 1-1	0 10 10 1 0 0	1 10 0 3 0	1 20 1 3 0	0 3 2 3 2 2 2 0 0 1	13 14 5 10 19	0 3 12 2	TO 2 1 0 2	0 0 3 1 3	Blc 85 1 3 0 0	0 1 0 2 0	+/- 19 30 27 41 30	1st FG% 3PT% FT% 2 <sup>nd</sup> FG% 3PT% FT%	19-34 4-12 4-7 21-36 8-11 4-5	55.9% 33.3% 57.1% 58.3% 72.7% 80%
NO. 12 34 2 3 31 4	Name Keion Brooks Oscar Tshiebr Sahvir Wheele TyTy Washing Kellan Grady Daimion Collin	we I er ( gton Jr. (	Min 23.28 29.04 23.23 32.37 24:40 20.57	FG M-A 5-10 5-11 2-7 5-10 7-11 7-8	3P M-A 1-4 0-0 1-2 0-1 4-6 0-1	M-A 2-3 4-6 0-0 0-0 1-1	0 10 1 0 0 0 2	1 10 0 3 0 4	1 20 1 3 0 6	0 3 2 3 2 2 2 0 0 1 1 0	13 14 5 10 19	AS 0 3 12 2 1	TO 2 1 0 2 0 3	0 0 3 1 3	Blc 85 1 3 0 0 0	0 1 0 2 0	+/- 19 30 27 41 30 33	1st FG% 3PT% FT% 2nd FG% 3PT% FT% GM FG%	19-34 4-12 4-7 21-36 8-11 4-5 40-70	55.9% 33.3% 57.1% 58.3% 72.7% 80% 57.1%
NO. 12 34 2 3 31 4 10	Name Keion Brooks Oscar Tshieb Sahvir Wheele TyTy Washing Kellan Grady Daimion Collin Davion Mintz	we I er ( gton Jr. (	Min 23:28 29:04 23:23 32:37 24:40 20:57 20:15	FG M-A 5-10 5-11 2-7 5-10 7-11 7-8 4-5	3P M-A 1-4 0-0 1-2 0-1 4-6 0-1 4-5	M-A 2-3 4-6 0-0 0-0 1-1 0-0 1-2	0 10 1 0 0 0 2 0 0	1 10 0 3 0 4 4	1 20 1 3 0 6 4	0 3 2 3 2 2 2 2 2 0 0 1 1 0 0 2	13 14 5 10 19 14 13	0 3 12 2 1 3	TO 2 1 0 2 0 3 1	ST 0 0 3 1 3 1 0	Blc 85 1 3 0 0 0 4 0	0 1 0 2 0 0	+/- 19 30 27 41 30 33 21	1st FG% 3PT% FT% 2nd FG% 3PT% FT% GM FG% 3PT%	19-34 4-12 4-7 21-36 8-11 4-5 40-70 12-23	55.9% 33.3% 57.1% 58.3% 72.7% 80% 57.1% 52.2%
12 34 2 3 31 4 10 23	Name Keion Brooks Oscar Tshieb Sahvir Wheele TyTy Washing Kellan Grady Damion Collir Davion Mintz Bryce Hopkin	we I er ( gton Jr. (	Min 23:28 29:04 23:23 32:37 24:40 20:57 20:15 12:29	FG M-A 5-10 5-11 2-7 5-10 7-11 7-8 4-5 2-3	3P M-A 1-4 0-0 1-2 0-1 4-6 0-1 4-5 0-0	8-A 2-3 4-6 0-0 1-1 0-0 1-2 0-0	0 10 1 0 0 0 2 0 0 0 0 0 0 0 0 0 0 0 0 0	1 10 0 3 0 4 4 2	1 20 1 3 0 6 4 2	0 3 2 3 2 2 2 0 0 1 1 0 0 2	13 14 5 10 19 14 13 4	0 3 12 2 1 3 2 0	TO 2 1 0 2 0 3 1	ST 0 0 3 1 3 1 0	Bic 85 1 3 0 0 0 4 0	0 1 0 2 0 0 0	+/- 19 30 27 41 30 33 21 4	1st FG% 3PT% FT% 2nd FG% 3PT% FT% GM FG% 3PT% FT%	19-34 4-12 4-7 21-36 8-11 4-5 40-70 12-23 8-12	55.9% 33.3% 57.1% 58.3% 72.7% 80% 57.1% 52.2% 66.7%
NO. 12 34 2 3 31 4 10 23 55	Name Keion Brooks Oscar Tshiebr Sahvir Wheele TyTy Washing Kellan Grady Daimion Collir Davion Mintz Bryce Hopkins Lance Ware	we I er ( gton Jr. (	Min 23:28 29:04 23:23 32:37 24:40 20:57 20:15 12:29 01:24	FG M-A 5-10 5-11 2-7 5-10 7-11 7-8 4-5 2-3 0-0	3P M-A 1-4 0-0 1-2 0-1 4-6 0-1 4-5 0-0 0-0	95-A 2-3 4-6 0-0 0-0 1-1 0-0 1-2 0-0 0-0	0 10 1 1 0 0 0 1 2 0 0 0 0 0 0 0 0 0 0 0	1 10 0 3 0 4 4 4 2 0	1 20 1 3 0 6 4 2	0 3 2 3 2 2 2 0 0 1 1 0 0 2 1 1	13 14 5 10 19 14 13 4 0	AS 0 3 12 2 1 3 2 0 0	TO 2 1 0 2 0 3 1 1	ST 0 0 3 1 3 1 0 0 0 0	Bic 85 1 3 0 0 0 4 0 0	0 1 0 2 0 0 0 0	+/- 19 30 27 41 30 33 21 4	1st FG% 3PT% FT% 2nd FG% 3PT% FT% GM FG% 3PT% FT%	19-34 4-12 4-7 21-36 8-11 4-5 40-70 12-23 8-12	55.9% 33.3% 57.1% 58.3% 72.7% 80% 57.1% 52.2%
NO. 12 34 2 3 31 4 10 23 55	Name Keion Brooks Oscar Tshiebr Sahvir Wheele TyTy Washing Kellan Grady Daimion Colir Davion Mintz Bryce Hopkint Lance Ware Dontaie Allen	we I gron Jr. (	Min 23:28 29:04 23:23 32:37 24:40 20:57 20:15 12:29 01:24 09:43	FG M-A 5-10 5-11 2-7 5-10 7-11 7-8 4-5 2-3 0-0 3-5	3P M-A 1-4 0-0 1-2 0-1 4-6 0-1 4-5 0-0 0-0 2-4	86-A 2-3 4-6 0-0 0-0 1-1 0-0 1-2 0-0 0-0	0 10 1 0 0 0 0 0 0 0 0 0 0 0 0 0 0 0 0	1 10 0 3 0 4 4 4 2 0 1	1 20 1 3 0 6 4 2 0 1	0 3 2 3 2 2 2 0 0 1 1 0 0 2 1 1 0 0	13 14 5 10 19 14 13 4 0 8	AS 0 3 12 2 1 3 2 0 0	TO 2 1 0 2 0 3 1 1 0 0 0	ST 0 0 3 1 3 1 0 0 0 0 0	Blc 85 1 3 0 0 0 4 0 0 0 2	0 1 0 2 0 0 0 0 0 0 0 0	+/- 19 30 27 41 30 33 21 4 0 7	1st FG% 3PT% FT% 2nd FG% 3PT% FT% GM FG% 3PT% FT%	19-34 4-12 4-7 21-36 8-11 4-5 40-70 12-23 8-12	55.9% 33.3% 57.1% 58.3% 72.7% 80% 57.1% 52.2% 66.7%
NO. 12 34 2 3 31 4 10 23 55 11 14	Name Keion Brooks Oscar Tshieby Sahvir Wheele TyTy Washing Kellan Grady Daimion Collir Davion Mintz Bryce Hopkins Lance Ware Dontale Allen Brennan Cana	we I gron Jr. (	Min 23:28 29:04 23:23 32:37 24:40 20:57 20:15 12:29 01:24	FG M-A 5-10 5-11 2-7 5-10 7-11 7-8 4-5 2-3 0-0	3P M-A 1-4 0-0 1-2 0-1 4-6 0-1 4-5 0-0 0-0	95-A 2-3 4-6 0-0 0-0 1-1 0-0 1-2 0-0 0-0	0 10 1 0 0 0 0 0 0 0 0 0 0 0 0 0 0 0 0	1 10 0 3 0 4 4 4 2 0	1 20 1 3 0 6 4 2 0 1 0 0	0 3 2 3 2 2 2 0 0 1 1 0 0 2 1 1	13 14 5 10 19 14 13 4 0	AS 0 3 12 2 1 3 2 0 0	TO 2 1 0 2 0 3 1 1	ST 0 0 3 1 3 1 0 0 0 0 0 0	Bic 85 1 3 0 0 0 0 4 0 0 0 2 0	0 1 0 2 0 0 0 0	+/- 19 30 27 41 30 33 21 4	1st FG% 3PT% FT% 2nd FG% 3PT% FT% GM FG% 3PT% FT%	19-34 4-12 4-7 21-36 8-11 4-5 40-70 12-23 8-12	55.9% 33.3% 57.1% 58.3% 72.7% 80% 57.1% 52.2% 66.7%
NO. 12 34 2 3 31 4 10 23 55	Name Keion Brooks Oscar Tshiebr Sahvir Wheele TyTy Washing Kellan Grady Daimion Colir Davion Mintz Bryce Hopkint Lance Ware Dontaie Allen	we in the second	Min 23.28 29:04 6 23.23 6 32:37 6 24:40 20:57 20:15 12:29 01:24 09:43 00:40	FG M-A 5-10 5-11 2-7 5-10 7-11 7-8 4-5 2-3 0-0 3-5 0-0	3P M-A 1-4 0-0 1-2 0-1 4-6 0-1 4-5 0-0 0-0 2-4 0-0	86-A 2-3 4-6 0-0 0-0 1-1 0-0 0-0 0-0 0-0	0 10 1 0 0 0 0 0 0 0 0 0 0 0 0 0 0 0 0	1 10 0 3 0 4 4 4 2 0 1 1 0 0 0	1 20 1 3 0 6 4 2 0 1 0 0 0	0 3 2 3 2 2 2 0 0 1 1 0 0 2 1 1 0 0 0 0	13 14 5 10 19 14 13 4 0 8	AS 0 3 12 2 1 3 2 0 0	TO 2 1 0 2 0 3 1 1 0 0 0 0	ST 0 0 3 1 3 1 0 0 0 0 0	Blc 85 1 3 0 0 0 4 0 0 0 2	0 1 0 2 0 0 0 0 0 0 0 0 0 0 0 0 0 0 0 0	+/- 19 30 27 41 30 33 21 4 0 7	1st FG% 3PT% FT% 2nd FG% 3PT% FT% GM FG% 3PT% FT%	19-34 4-12 4-7 21-36 8-11 4-5 40-70 12-23 8-12	55.9% 33.3% 57.1% 58.3% 72.7% 80% 57.1% 52.2% 66.7%
NO. 12 34 2 3 31 4 10 23 55 11 14 20 25	Name Keion Brooks Oscar Tshieb Satwir Wheele TyTy Washing Relian Grainy Daimion Colir Davion Mintz Bryce Hopkins Lance Ware Dontaie Allen Brennan Cana Zan Payne Kareem Watk	we in the second	Min 23.28 29:04 23:23 32:37 24:40 20:57 20:15 12:29 01:24 09:43 00:40 00:40	FG M-A 5-10 5-11 2-7 5-10 7-11 7-8 4-5 2-3 0-0 3-5 0-0 0-0	3P M-A 1-4 0-0 1-2 0-1 4-6 0-1 4-5 0-0 0-0 2-4 0-0 0-0	M-A 2-3 4-6 0-0 0-0 1-1 0-0 1-2 0-0 0-0 0-0	0 10 1 0 0 0 0 0 0 0 0 0 0 0 0 0 0 0 0	1 10 0 3 0 4 4 4 2 0 1 0 0	1 20 1 3 0 6 4 2 0 1 0 0 0	0 3 2 3 2 2 2 2 0 0 1 1 0 0 0 0 0 0 0 0 0 0	13 14 5 10 19 14 13 4 0 8 0	AS 0 3 12 2 1 3 2 0 0 0 1 0 0	TO 2 1 0 2 0 3 1 1 0 0 0 0 0	ST 0 0 3 1 3 1 0 0 0 0 0 0 0 0	Bic 85 1 3 0 0 0 4 0 0 0 0 2 0 0 0	0 1 0 0 0 0 0 0 0 0 0 0 0 0 0 0 0 0 0 0	+/- 19 30 27 41 30 33 21 4 0 7 -4 -4	1st FG% 3PT% FT% 2nd FG% 3PT% FT% GM FG% 3PT% FT%	19-34 4-12 4-7 21-36 8-11 4-5 40-70 12-23 8-12	55.9% 33.3% 57.1% 58.3% 72.7% 80% 57.1% 52.2% 66.7%
NO. 12 34 2 3 31 4 10 23 55 11 14 20	Name Keion Brooks Oscar Tshiebr Sahvir Wheele Ty Ty Washing Kellan Grady Daimion Colifi Davion Mintz Bryce Hopkin Lance Ware Dontale Allen Brennan Canz Zan Payne Kareem Watk	we in the second	Min 23.28 29:04 23:23 32:37 24:40 20:57 20:15 12:29 01:24 09:43 00:40 00:40	FG M-A 5-10 5-11 2-7 5-10 7-11 7-8 4-5 2-3 0-0 3-5 0-0 0-0	3P M-A 1-4 0-0 1-2 0-1 4-6 0-1 4-5 0-0 0-0 2-4 0-0 0-0 0-0	M-A 2-3 4-6 0-0 0-0 1-1 0-0 1-2 0-0 0-0 0-0 0-0 0-0	OR 0 10 10 10 0 0 10 0 0 0 0 10 10 10 10 1	1 10 0 3 0 4 4 4 2 0 1 0 0 0 0 4	1 20 1 3 0 6 4 2 0 1 0 0 0 5	PF FD 0 3 2 3 2 2 2 0 0 1 1 0 0 2 1 1 0 0 0 0 0 0 0 0	13 14 5 10 19 14 13 4 0 8 0 0	AS 0 3 12 2 1 3 2 0 0 0 1 0 0	TO 2 1 0 2 0 3 1 1 0 0 0 0 0 0 0	ST 0 0 3 1 3 1 0 0 0 0 0 0 0 0 0	Blc 85 1 3 0 0 0 0 4 0 0 0 0 2 0 0 0 0	0 1 0 0 0 0 0 0 0 0 0 0 0 0 0 0 0 0 0 0	+/- 19 30 27 41 30 33 21 4 0 7 -4 -4 -4	1st FG% 3PT% FT% 2nd FG% 3PT% FT% GM FG% 3PT% FT%	19-34 4-12 4-7 21-36 8-11 4-5 40-70 12-23 8-12	55.9% 33.3% 57.1% 58.3% 72.7% 80% 57.1% 52.2% 66.7%
NO. 12 34 2 3 31 4 10 23 55 11 14 20 25 Tear	Name Keion Brooks Oscar Tshiebr Sahvir Wheele Ty Ty Washing Kellan Grady Daimion Colifi Davion Mintz Bryce Hopkin Lance Ware Dontale Allen Brennan Canz Zan Payne Kareem Watk	we in the second	Min 23.28 29:04 23:23 32:37 24:40 20:57 20:15 12:29 01:24 09:43 00:40 00:40	FG M-A 5-10 5-11 2-7 5-10 7-11 7-8 4-5 2-3 0-0 3-5 0-0 0-0	3P M-A 1-4 0-0 1-2 0-1 4-6 0-1 4-5 0-0 0-0 2-4 0-0 0-0 0-0	M-A 2-3 4-6 0-0 0-0 1-1 0-0 1-2 0-0 0-0 0-0 0-0 0-0	OR 0 10 10 10 0 0 10 0 0 0 0 10 10 10 10 1	1 10 0 3 0 4 4 4 2 0 1 0 0 0 0 4	1 20 1 3 0 6 4 2 0 1 0 0 0 5	0 3 2 3 2 2 2 2 0 0 1 1 0 0 0 0 0 0 0 0 0 0	13 14 5 10 19 14 13 4 0 8 0 0	AS 0 3 12 2 1 3 2 0 0 1 0 0 24	2 1 0 2 0 3 1 1 0 0 0 0 0 0 0 0 0	ST 0 0 3 1 3 1 0 0 0 0 0 0 0 0 0 0 0 0 0 0	Blc 85 1 3 0 0 0 0 4 0 0 0 0 0 0 0 0 0 0 0 0 0 0	0 1 0 0 0 0 0 0 0 0 0 0 0 0 0 0 0 0 0 0	+/- 19 30 27 41 30 33 21 4 0 7 -4 -4 -4	1st FG% 3PT% FT% 2nd FG% 3PT% FT% GM FG% 3PT% FT%	19-34 4-12 4-7 21-36 8-11 4-5 40-70 12-23 8-12	55.9% 33.3% 57.1% 58.3% 72.7% 80% 57.1% 52.2% 66.7%
NO. 12 34 2 3 31 4 10 23 55 11 14 20 25 Tear	Name Keion Brooks Oscar Tshiebr Sahvir Wheele Ty Ty Washing Kellan Grady Daimion Colifi Davion Mintz Bryce Hopkin Lance Ware Dontale Allen Brennan Canz Zan Payne Kareem Watk	we I glon Jr. () stanta () stanta () stanta ()	Min 23:28 29:04 6:23:23 6:32:37 6:24:40 20:57 20:15 12:29 01:24 09:43 00:40 00:40	FG M-A 5-10 5-11 2-7 5-10 7-11 7-8 4-5 2-3 0-0 3-5 0-0 0-0 40-70	3P M-A 1-4 0-0 1-2 0-1 4-6 0-1 4-5 0-0 0-0 2-4 0-0 0-0 12-23	M-A 2-3 4-6 0-0 0-0 1-1 0-0 1-2 0-0 0-0 0-0 0-0 0-0 0-0	OR 0 1 0 1 1 0 0 0 0 1 0 0 0 1 0 0 1	1 10 0 0 3 0 4 4 4 2 0 0 1 1 0 0 0 0 4 4 2 2 9	1 20 1 3 0 6 4 4 2 0 1 0 0 0 5 5 43	PF FD 30 3 3 2 2 3 3 2 2 2 2 0 0 1 1 0 0 0 2 1 1 1 0 0 0 0 0	13 14 5 10 19 14 13 4 0 8 0 0	AS 0 3 12 2 1 3 2 0 0 1 0 0 24	2 1 0 2 0 3 1 1 0 0 0 0 0 0 0 0 0	ST 0 0 3 1 3 1 0 0 0 0 0 0 0 0 0 0 0 0 0 0	Blc 85 1 3 0 0 0 0 4 0 0 0 0 0 0 0 0 0 0 0 0 0 0	0 1 0 0 0 0 0 0 0 0 0 0 0 0 0 0 0 0 0 0	+/- 19 30 27 41 30 33 21 4 0 7 -4 -4 -4	1st FG% 3PT% FT% 2nd FG% 3PT% FT% GM FG% 3PT% FT%	19-34 4-12 4-7 21-36 8-11 4-5 40-70 12-23 8-12	55.9% 33.3% 57.1% 58.3% 72.7% 80% 57.1% 52.2% 66.7%
NO. 12 34 2 3 31 4 10 23 55 11 14 20 25 Tear	Name Keion Brooks Oscar Tshieb Sahvir Wheele Sahvir Wheele TyTy Washing Kellan Grady Daimion Colir Davion Minits Bryce Hopkins Lance Ware Brennan Cana Zan Payne Kareem Watk	we	Min 23:28 29:04 6:23:23 6:32:37 6:24:40 20:57 20:15 12:29 01:24 09:43 00:40 00:40	FG M-A 5-10 5-11 2-7 5-10 7-11 7-8 4-5 2-3 0-0 3-5 0-0 0-0 40-70	3P M-A 1-4 0-0 1-2 0-1 4-6 0-1 4-5 0-0 0-0 2-4 0-0 0-0 0-0	M-A 2-3 4-6 0-0 0-0 1-1 0-0 1-2 0-0 0-0 0-0 0-0 0-0 0-0	OR 0 1 0 1 1 0 0 0 0 1 0 0 0 1 0 0 1	1 10 0 0 3 0 0 4 4 4 2 0 0 1 0 0 0 0 4 4 29 RML	1 20 1 3 0 6 4 2 0 1 0 0 0 5 43	PF FC	13 14 5 10 19 14 13 4 0 8 0 0	AS 0 3 12 2 1 3 2 0 0 1 0 0 0 24 Te	TO 2 1 0 2 0 3 1 1 0 0 0 0 0 0 0 10 chm	ST 0 0 0 3 1 3 1 0 0 0 0 0 0 0 0 0 8 ical	Bic 85 1 3 0 0 0 4 0 0 0 2 0 0 0 1 1 1 1 1 1 1 1 1 1 1 1 1	0 1 0 2 0 0 0 0 0 0 0 0 0 0 0 0 0 0 0 0	+/- 19 30 27 41 30 33 21 4 0 7 -4 -4 -4	1st FG% 3PT% FT% 2nd FG% 3PT% FT% GM FG% 3PT% FT%	19-34 4-12 4-7 21-36 8-11 4-5 40-70 12-23 8-12	55.9% 33.3% 57.1% 58.3% 72.7% 80% 57.1% 52.2% 66.7%
NO. 12 34 2 3 31 4 10 23 55 11 14 20 25 Tear	Name Kelon Brooks Coscar Tahieb Sahvi Wheels TyTy Washing Kellan Grady Damino Aolin Dawion Mintz Bryce Hopkin Lance Ware Dontaic Allen Brennan Can Zan Payne Kareem Watk mals	we	Min 23:28 29:04 29:04 20:57 20:15 12:29 01:24 09:43 00:40 00:40 UK'	FG M-A 5-10 5-11 2-7 5-10 7-11 7-8 4-5 2-3 0-0 0-0 0-0 0-0 0-0 0-0 0-0 0-0 0-0 0	3P M-A 1-4 0-0 1-2 0-1 4-6 0-1 4-5 0-0 0-0 2-4 0-0 0-0 12-23	M-A 2-3 4-6 0-0 0-0 1-1 0-0 1-2 0-0 0-0 0-0 0-0 0-0 0-0 0-0 0-0 0-0 0	OR 0 1 0 1 1 0 0 0 0 1 0 0 0 1 0 0 1	1 10 0 0 3 0 4 4 4 2 0 0 1 0 0 0 4 4 2 2 9 RML 9	1 20 1 3 0 6 4 2 0 1 0 0 0 5 43	PF FC 0 3 3 2 3 2 2 2 2 2 2 2 0 0 1 1 0 0 0 0 0 0 0 0 0	13 14 5 10 19 14 13 4 0 8 0 0 0 0	AS 0 3 12 2 1 3 2 0 0 1 0 0 0 24 Te	TO 2 1 0 2 0 3 1 1 0 0 0 0 0 0 0 10 chn	ST 0 0 3 1 3 1 0 0 0 0 0 0 0 0 0 0 0 0 0 0	Bic 85 1 3 0 0 0 4 0 0 0 2 0 0 0 1 1 1 1 1 1 1 1 1 1 1 1 1	0 1 0 2 0 0 0 0 0 0 0 0 0 0 0 0 0 0 0 0	+/- 19 30 27 41 30 33 21 4 0 7 -4 -4 -4	1st FG% 3PT% FT% 2nd FG% 3PT% FT% GM FG% 3PT% FT%	19-34 4-12 4-7 21-36 8-11 4-5 40-70 12-23 8-12	55.9% 33.3% 57.1% 58.3% 72.7% 80% 57.1% 52.2% 66.7%
NO. 12 34 2 3 31 4 10 23 55 11 14 20 25 Tear	Name Keion Brooks Oscar Tshieb Sahvir Wheele Sahvir Wheele TyTy Washing Kellan Grady Daimion Colir Davion Minits Bryce Hopkins Lance Ware Brennan Cana Zan Payne Kareem Watk	we	Min 23:28 29:04 6:23:23 6:32:37 6:24:40 20:57 20:15 12:29 01:24 09:43 00:40 00:40	FG M-A 5-10 5-11 2-7 5-10 7-11 7-8 4-5 2-3 0-0 0-0 0-0 0-0 0-0 0-0 0-0 0-0 0-0 0	3P 8-A 1-4 0-0 1-2 0-1 4-6 0-1 4-5 0-0 0-0 2-4 0-0 0-0 12-23 Points Turnov	8-12 8-12 8-12 8-12 8-12	0 0 1 1 0 0 0 1 0 0 0 1 0 0 0 1 1 0 0 0 1 1 0 0 0 1	1 10 0 0 3 0 4 4 4 2 0 0 1 0 0 0 4 4 29 RMIL 9 24	1 20 1 3 0 6 4 2 0 1 1 0 0 0 5 5 43	PF FC 0 3 3 2 2 3 2 2 2 2 2 0 0 1 1 1 0 0 0 0 0 0 0 0 0 0	13 14 5 10 19 14 13 4 0 0 0 0 0	AS 0 3 12 2 1 3 2 0 0 0 1 0 0 0 24 Te	TO 2 1 0 2 0 3 1 1 0 0 0 0 0 10 chn erio 2r	ST 0 0 0 3 1 3 1 0 0 0 0 0 0 0 0 0 0 0 0 0	Bic 85 1 3 0 0 0 0 4 0 0 0 0 0 0 0 0 0 0 0 0 0 0	0 1 0 2 0 0 0 0 0 0 0 0 0 0 0 0 0 0 0 0	+/- 19 30 27 41 30 33 21 4 0 7 -4 -4 -4	1st FG% 3PT% FT% 2nd FG% 3PT% FT% GM FG% 3PT% FT%	19-34 4-12 4-7 21-36 8-11 4-5 40-70 12-23 8-12	55.9% 33.3% 57.1% 58.3% 72.7% 80% 57.1% 52.2% 66.7%
NO. 12 34 2 3 31 4 10 23 55 11 14 20 25 Team	Name Kelon Brooks Coscar Tahieb Sahvi Wheels TyTy Washing Kellan Grady Damino Aolin Dawion Mintz Bryce Hopkin Lance Ware Dontaic Allen Brennan Can Zan Payne Kareem Watk mals	we	Min 2328 2829 2430 2057 20:15 1229 01:24 00:40 00:40 UK'	FG M-A 5-10 5-11 2-7 5-10 7-11 7-8 4-5 2-3 0-0 0-0 0-0 0-0 0-0 0-0 0-0 0-0 0-0 0	3P M-A 1-4 0-0 1-2 0-1 4-6 0-1 4-5 0-0 0-0 2-4 0-0 0-0 12-23	8-12 8-12 8-12 8-12 8-12	0 0 1 1 0 0 0 1 0 0 0 1 0 0 0 1 1 0 0 0 1 1 0 0 0 1	1 10 0 0 3 0 4 4 4 2 0 0 1 0 0 0 4 4 2 2 9 RML 9	1 20 1 3 0 6 4 2 0 1 0 0 0 5 43	PF FC 0 3 3 2 2 3 2 2 2 2 2 0 0 1 1 1 0 0 0 0 0 0 0 0 0 0	13 14 5 10 19 14 13 4 0 8 0 0 0 0	AS 0 3 12 2 1 3 2 0 0 1 0 0 0 0 24 Te	TO 2 1 0 2 0 3 1 1 0 0 0 0 0 0 0 10 chn	ST 0 0 0 3 1 3 1 0 0 0 0 0 0 0 0 0 0 0 0 0	Bic 85 1 3 0 0 0 4 0 0 0 0 0 0 0 0 0 0 0 0 0 0 0	0 1 0 2 0 0 0 0 0 0 0 0 0 0 0 0 0 0 0 0	+/- 19 30 27 41 30 33 21 4 0 7 -4 -4 -4	1st FG% 3PT% FT% 2nd FG% 3PT% FT% GM FG% 3PT% FT%	19-34 4-12 4-7 21-36 8-11 4-5 40-70 12-23 8-12	55.9% 33.3% 57.1% 58.3% 72.7% 80% 57.1% 52.2% 66.7%
NO. 12 34 2 3 31 4 10 23 55 11 14 20 25 Tear Tota	Name Keion Brooks Oscar Tahieb Sahvir Wheelin TyTy Washin, Kellan Grady Daimion Colir Davion Mintz Bryce Hopkin Lance Ware Dontaie Allen Brennan Can Zan Payne Kareem Watk m Isla	we or (ground). (c) (ground). (c)	Min 2328 2328 2329 2329 2057 2015 229 2059 2024 2054 2054 2054 2054 2054 2054 2054	FG M-A 5-10 5-11 2-7 5-10 7-11 7-8 4-5 2-3 0-0 0-0 0-0 0-0 0-0 0-0 0-0 0-0 0-0 0	3P 8-A 1-4 0-0 1-2 0-1 4-6 0-1 4-5 0-0 0-0 2-4 0-0 0-0 12-23 Points Turnov	8-1: 8-1: 8-1: 8-1:	one 1 0 0 1 1 0 0 0 1 1 0 0 0 1 1 0 0 0 1 1 0 0 0 1 1 0 0 0 1 1 0 0 0 1 1 0 0 0 1 1 0 0 0 0 1 1 0	1 10 0 0 3 0 4 4 4 2 0 0 1 0 0 0 4 4 29 RMIL 9 24	1 20 1 3 0 6 4 2 0 1 1 0 0 0 5 5 43	0 3 3 2 3 2 2 2 2 2 0 0 1 1 1 0 0 0 0 0 0 0 0 0 0	13 14 5 10 19 14 13 4 0 0 0 0 0	AS 0 3 12 2 1 3 2 0 0 0 1 0 0 0 24 Te	TO 2 1 0 2 0 3 1 1 0 0 0 0 0 10 chn erio 2r	ST 0 0 3 1 3 1 0 0 0 0 0 0 0 0 0 0 0 0 0 0	Bic 85 1 3 0 0 0 0 4 0 0 0 0 0 0 0 0 0 0 0 0 0 0	0 0 0 0 0 0 0 0 0 0 0 0 0 0 0 0 0 0 0	+/- 19 30 27 41 30 33 21 4 0 7 -4 -4 -4	1st FG% 3PT% FT% 2nd FG% 3PT% FT% GM FG% 3PT% FT%	19-34 4-12 4-7 21-36 8-11 4-5 40-70 12-23 8-12	55.9% 33.3% 57.1% 58.3% 72.7% 80% 57.1% 52.2% 66.7%

#### GAME THREE #13/11 KENTUCKY 80, MOUNT ST. MARY'S 55



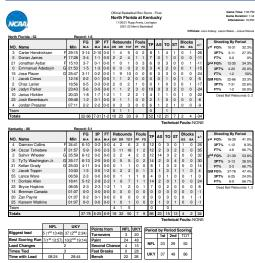
## GAME FOUR #13/11 KENTUCKY 77, RV/NR OHIO 59



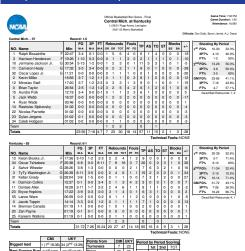
# GAME FIVE #10/13 KENTUCKY 86, UALBANY 61

vc	200						Alba	ny (l	NY)	Box Sc at Ke rena, Le 's Baske	ntuc	ky			Officia	alac Mi	ke Nan	ce, Vladimir Voy	Attendo	ination: 2:0 ince: 18,20
lban	ıy (NY) - 61		Re	cord: 0-		-	_					_	_	_			_			
				FG	3P	FT		ounc		Fouls	TP	AS	то	ST	Blo		+/-		ng By P	
	Name		Min	M-A	M-A	M-A		DR T		of FD				-	88	BA		1st FG%	12-34	35.3%
2	De'Vondre Pen			7-16	3-6	1-2				1 4	18	1	1	3	0	1	-15	3PT%	4-13	30.8%
24	Paul Newman	C	18:28	1-2	0-0	0-1				2 2	2	0	1	2	0	1	-6	FT%	0-0	0%
3	Trey Hutcheso		26:11	4-8	2-5	2-2				1 2	12	0	1	1	0	0	-16	2nd FG%	12-36	33.3%
5	Jamel Horton	G	33:14	3-11	1-3	0-2				4 1	7	8	3	3	0	3	-10	3PT%	3-12	25.0%
20	Matt Cerruti	G	25:14	2-8	1-4	0-0				5 0	5	0	1	0	0	1	-8	FT%	6-13	46.2%
4	Jarvis Doles		14:52	2-8	0.2	1-2	1	1 :	2	0 2	5	0	0	0	0	1	-15	GM FG%	24-70	34.3%
12	Justin Neely		13:53	2-6	0.2	0-0				2 1	4	1	2	0	0	0	-15	3PT%	7-25	28.0%
25	Luke Fizulich		04:40	0-1	0-1	1-2	0	0 1	0	1 1	1	0	0	0	0	0	-5	FT%	6-13	46.2%
10	Aaron Reddish		11:09	0-5	0.2	1-2	2	2 .	4	1 1	1	0	0	0	0	1	-20	Dead	Ball Reb	ounds: 4. S
0	Ny'Mire Little		14:21	2-4	0-0	0-0	0	0 1	0	1 1	4	0	1	0	0	0	-10			
11	Tairi Ketner		03:35	1-1	0-0	0-0	0	0 1	0	0 0	2	0	0	0	0	0	-2			
30	Chuck Champi	ion	02:27	0-0	0-0	0-0	0	0 1	0	1 0	0	0	0	0	0	0	-3			
ear	n						3	0 :	3		0		0		_	_				
ota				24-70	7-25	6-13				19 15	61	10	10	9	n	8	-25			
	icky - 86		Re	cord: 4-		ET	l ne	harre	ala:	Earth					Foul		ONE	Chart	D. D	
entu	icky - 86 Name		Re	FG M-A	3P M-A	FT M-A		bour	ids rot	Foul:		AS				is::N	e/-	Shooti	ng By P	eriod 59.3%
entu		Jr. F	Min	FG	3P						, IP				Blo	ocks	+/- 30			
entu NO. 12	Name		Min	FG M-A	3P M-A	M-A	on	DR 1	гот	0 2 4 3	17 12	AS	то	ST	Blo	ocks BA	+/-	1st FG%	16-27	59.3%
entu NO. 12	Name Keion Brooks J	re F	Min 29:06	FG M-A 7-11	3P M-A 0-0	M-A 3-4	on 2	DR 1	тот 8	0 2	17 12	AS 0	TO 2	ST	Blo BS	BA 0	+/-	1 <sup>st</sup> FG% 3PT%	16-27 2-6	59.3% 33.3%
NO. 12 34	Name Keion Brooks J Oscar Tshiebw	re F	Min 29:06 22:55	FG M-A 7-11 6-6	3P M-A 0-0 0-0	M-A 3-4 0-1	on 2 3	6 11	8 14	0 2 4 3	17 12 15	0 0	TO 2 4	ST 0 1	Blo BS 2 0	BA 0 0	+/- 30 19	1 <sup>st</sup> FG% 3PT% FT%	16-27 2-6 3-6	59.3% 33.3% 50%
NO. 12 34 2 3	Name Keion Brooks J Oscar Tshiebw Sahvir Wheeler	re F	Min 29:06 22:55 38:34	FG M-A 7-11 6-6 5-12	3P M-A 0-0 0-0 0-2	M-A 3-4 0-1 5-6	on 2 3	6 11 3	8 14 4	0 2 4 3 2 7	17 12 15	0 0 7	TO 2 4 5	0 1	Blc 85 2 0	BA 0 0	4/- 30 19 28	1 <sup>st</sup> FG% 3PT% FT% 2 <sup>nd</sup> FG%	16-27 2-6 3-6 16-32	59.3% 33.3% 50% 50.0%
NO. 12 34 2 3	Name Keion Brooks J Oscar Tshiebw Sahvir Wheeler TyTy Washingt	re F r G ton Jr. G	Min 29:06 22:55 38:34 38:10	FG M-A 7-11 6-6 5-12 7-14	3P M-A 0-0 0-0 0-2 2-3	M-A 3-4 0-1 5-6 4-5	2 3 1 2	6 11 3 4	8 14 4 6	0 2 4 3 2 7 2 4	17 12 15 20 14	0 0 7 3	TO 2 4 5	0 1 1 0	Blc 85 2 0 0 2	0 0 0 0	+/- 30 19 28 18	1 <sup>st</sup> FG% 3PT% FT% 2 <sup>nd</sup> FG% 3PT%	16-27 2-6 3-6 16-32 3-9	59.3% 33.3% 50% 50.0% 33.3%
NO. 12 34 2 3 31 4	Name Keion Brooks J Oscar Tshiebw Sahvir Wheeler TyTy Washingt Kellan Grady	re F r G ton Jr. G G	Min 29:06 22:55 38:34 38:10 28:46	FG M-A 7-11 6-6 5-12 7-14 4-7	3P M-A 0-0 0-0 0-2 2-3 3-5	M-A 3-4 0-1 5-6 4-5 3-4	OR 2 3 1 2 0	6 11 3 4 2	8 14 4 6 2	0 2 4 3 2 7 2 4 2 1	17 12 15 20 14 6	0 0 7 3	2 4 5 2	0 1 1 0 0	Blc 85 2 0 0 2	0 0 0 0 0	4/- 30 19 28 18	1 <sup>st</sup> FG% 3PT% FT% 2 <sup>nd</sup> FG% 3PT% FT%	16-27 2-6 3-6 16-32 3-9 14-16	59.3% 33.3% 50% 50.0% 33.3% 87.5%
NO. 12 34 2 3 31 4 23	Name Keion Brooks J Oscar Tshiebw Sahvir Wheeler TyTy Washingt Kellan Grady Daimion Collins	re F r G ton Jr. G G	Min 29:06 22:55 38:34 38:10 28:46 17:38	FG M-A 7-11 6-6 5-12 7-14 4-7 2-3	3P M-A 0-0 0-0 0-2 2-3 3-5 0-0	M-A 3-4 0-1 5-6 4-5 3-4 2-2	OR 2 3 1 2 0 1	6 11 3 4 2 2	8 14 4 6 2 3	0 2 4 3 2 7 2 4 2 1 4 2	17 12 15 20 14 6 2	0 0 7 3 1	TO 2 4 5 2 1	0 1 1 0 0	Blc 85 2 0 0 2 0 2	0 0 0 0 0 0	+/- 30 19 28 18 16 2	1 <sup>at</sup> FG% 3PT% FT% 2 <sup>nd</sup> FG% 3PT% FT% GM FG%	16-27 2-6 3-6 16-32 3-9 14-16 32-59	59.3% 33.3% 50% 50.0% 33.3% 87.5% 54.2%
NO. 12 34 2 3 31 4 23	Name Keion Brooks J Oscar Tshiebw Sahvir Wheeler TyTy Washingt Kellan Grady Daimion Collins Bryce Hopkins	re F r G ton Jr. G S	Min 29:06 22:55 38:34 38:10 28:46 17:38 09:41	FG M-A 7-11 6-6 5-12 7-14 4-7 2-3 1-1	3P M-A 0-0 0-0 0-2 2-3 3-5 0-0 0-0	3-4 0-1 5-6 4-5 3-4 2-2 0-0	OR 2 3 1 2 0 1 1 1	DR 1 6 11 3 4 2 2 2	8 14 4 6 2 3	0 2 4 3 2 7 2 4 2 1 4 2 0 0 0	17 12 15 20 14 6 2	0 0 7 3 1 0	2 4 5 2 1 1	ST 0 1 1 0 0 0 0 0	Blc 88 0 0 2 0 2 0 3	0 0 0 0 0 0	4/- 30 19 28 18 16 2 -3	1 <sup>st</sup> FG% 3PT% FT% 2 <sup>nd</sup> FG% 3PT% FT% GM FG% 3PT% FT%	16-27 2-6 3-6 16-32 3-9 14-16 32-59 5-15 17-22	59.3% 33.3% 50% 50.0% 33.3% 87.5% 54.2% 33.3% 77.3%
NO. 12 34 2 3 31 4 23 11	Name Keion Brooks J Oscar Tshiebw Sahvir Wheeles TyTy Washingt Kellan Grady Daimion Collins Bryce Hopkins Dontaie Allen Brennan Canac	re F r G ton Jr. G S	Min 29:06 22:55 38:34 38:10 28:46 17:38 09:41 13:10	FG M-A 7-11 6-6 5-12 7-14 4-7 2-3 1-1 0-5	3P M-A 0-0 0-0 0-2 2-3 3-5 0-0 0-0 0-5	M-A 3-4 0-1 5-6 4-5 3-4 2-2 0-0 0-0	2 3 1 2 0 1 1 0	6 11 3 4 2 2 2 2 2	8 14 4 6 2 3	0 2 4 3 2 7 2 4 2 1 4 2 0 0 0 0	17 12 15 20 14 6 2 0	0 0 7 3 1 0 0	TO 2 4 5 2 1 1 1	ST 0 1 1 0 0 0 0 1	Blc 88 2 0 0 2 0 3 1	0 0 0 0 0 0 0	+/- 30 19 28 18 16 2 -3 9	1 <sup>st</sup> FG% 3PT% FT% 2 <sup>nd</sup> FG% 3PT% FT% GM FG% 3PT% FT%	16-27 2-6 3-6 16-32 3-9 14-16 32-59 5-15 17-22	59.3% 33.3% 50% 50.0% 33.3% 87.5% 54.2% 33.3%
NO. 12 34 2 3 31 4 23 11 14 20	Name Keion Brooks J Oscar Tshiebw Sahvir Wheeler TyTy Washingt Kellan Grady Daimion Collins Bryce Hopkins Dontaie Allen	re F r G ton Jr. G S s	Min 29:06 22:55 38:34 38:10 28:46 17:38 09:41 13:10 00:40	FG M-A 7-11 6-6 5-12 7-14 4-7 2-3 1-1 0-5 0-0	3P M-A 0-0 0-0 0-2 2-3 3-5 0-0 0-0 0-5 0-0	M-A 3-4 0-1 5-6 4-5 3-4 2-2 0-0 0-0	0R 2 3 1 2 0 1 1 1 0 0	6 11 3 4 2 2 2 2 0	8 14 4 6 2 3 3	0 2 4 3 2 7 2 4 2 1 4 2 0 0 0 0 0 0 0	17 12 15 20 14 6 2 0 0	0 0 7 3 1 0 0 1	TO 2 4 5 2 1 1 1 1	0 1 1 0 0 0 0	Blc 85 0 0 2 0 2 0 3 1	0 0 0 0 0 0 0 0	+/- 30 19 28 18 16 2 -3 9	1 <sup>st</sup> FG% 3PT% FT% 2 <sup>nd</sup> FG% 3PT% FT% GM FG% 3PT% FT%	16-27 2-6 3-6 16-32 3-9 14-16 32-59 5-15 17-22	59.3% 33.3% 50% 50.0% 33.3% 87.5% 54.2% 33.3% 77.3%
NO. 12 34 2 3 31 4 23 11 14 20 25	Name Keion Brooks J Oscar Tshiebw Sahvir Wheeler Ty Ty Washingt Kellan Grady Daimion Collins Bryce Hopkins Dontale Allen Brennan Canac Zan Payne Kareem Watkir	re F r G ton Jr. G S s	Min 29:06 22:55 38:34 38:10 28:46 17:38 09:41 13:10 00:40 00:40	FG M-A 7-11 6-6 5-12 7-14 4-7 2-3 1-1 0-5 0-0	3P M-A 0-0 0-2 2-3 3-5 0-0 0-5 0-0 0-0	M-A 3-4 0-1 5-6 4-5 3-4 2-2 0-0 0-0 0-0	2 3 1 2 0 1 1 1 0 0	6 11 3 4 2 2 2 2 0 0	8 14 4 6 2 3 3 2 0	0 2 4 3 2 7 2 4 2 1 4 2 0 0 0 0 0 0 0 0 0 0	17 12 15 20 14 6 2 0 0	0 0 7 3 1 0 0 1 1	TO 2 4 5 2 1 1 1 1 0	ST 0 1 1 0 0 0 0 1 0 0 0 0	Blc 85 2 0 0 2 0 3 1 0 0	0 0 0 0 0 0 0 0 0	+/- 30 19 28 18 16 2 -3 9 2	1 <sup>st</sup> FG% 3PT% FT% 2 <sup>nd</sup> FG% 3PT% FT% GM FG% 3PT% FT%	16-27 2-6 3-6 16-32 3-9 14-16 32-59 5-15 17-22	59.3% 33.3% 50% 50.0% 33.3% 87.5% 54.2% 33.3% 77.3%
NO. 12 34 2 3 31 4 23 11 14 20 25	Name Keion Brooks J Oscar Tshiebw Sahvir Wheeler TyTy Washingt Kellan Grady Daimion Collins Bryce Hopkins Dontaie Allen Brennan Canac Zan Payne Kareem Watkir	re F r G ton Jr. G S s	Min 29:06 22:55 38:34 38:10 28:46 17:38 09:41 13:10 00:40 00:40	FG M-A 7-11 6-6 5-12 7-14 4-7 2-3 1-1 0-5 0-0 0-0	3P M-A 0-0 0-2 2-3 3-5 0-0 0-5 0-0 0-0 0-0	M-A 3-4 0-1 5-6 4-5 3-4 2-2 0-0 0-0 0-0 0-0	OR 2 3 1 2 0 1 1 1 0 0 0 0 3	6 11 3 4 2 2 2 2 0 0 0 0 3	8 114 4 6 2 3 3 2 0 0 0	0 2 4 3 2 7 2 4 2 1 4 2 0 0 0 0 0 0 0 0 1 0 0	17 12 15 20 14 6 2 0 0 0	AS 0 0 7 3 1 0 0 1 1 0 0 0	TO 2 4 5 2 1 1 1 1 0 0	ST 0 1 1 0 0 0 0 1 0 0 0 0 0 0 0 0 0 0 0	Blc es 2 0 0 2 0 3 1 0 0 0 0 0	0 0 0 0 0 0 0 0 0 0	+/- 30 19 28 18 16 2 -3 9 2 2 2	1 <sup>st</sup> FG% 3PT% FT% 2 <sup>nd</sup> FG% 3PT% FT% GM FG% 3PT% FT%	16-27 2-6 3-6 16-32 3-9 14-16 32-59 5-15 17-22	59.3% 33.3% 50% 50.0% 33.3% 87.5% 54.2% 33.3% 77.3%
NO. 12 34 2 3 31 4 23 11 14 20 25	Name Keion Brooks J Oscar Tshiebw Sahvir Wheeler TyTy Washingt Kellan Grady Daimion Collins Bryce Hopkins Dontaie Allen Brennan Canac Zan Payne Kareem Watkir	re F r G ton Jr. G S s	Min 29:06 22:55 38:34 38:10 28:46 17:38 09:41 13:10 00:40 00:40	FG M-A 7-11 6-6 5-12 7-14 4-7 2-3 1-1 0-5 0-0	3P M-A 0-0 0-2 2-3 3-5 0-0 0-5 0-0 0-0	M-A 3-4 0-1 5-6 4-5 3-4 2-2 0-0 0-0 0-0	0R 2 3 1 2 0 1 1 0 0 0 0 0 0	6 11 3 4 2 2 2 2 0 0 0 0 3	8 14 4 6 2 3 3 2 0 0	0 2 4 3 2 7 2 4 2 1 4 2 0 0 0 0 0 0 0 0 0 0	17 12 15 20 14 6 2 0 0 0	AS 0 0 7 3 1 0 0 1 1 0 0	TO 2 4 5 2 1 1 1 1 0 0 0 0 17	ST 0 1 1 0 0 0 0 1 0 0 0 0 0 0 0 0 0 0 0	Blc 85 2 0 0 2 0 3 1 0 0	0 0 0 0 0 0 0 0 0 0	4/- 30 19 28 18 16 2 -3 9 2 2 2 2	1 <sup>st</sup> FG% 3PT% FT% 2 <sup>nd</sup> FG% 3PT% FT% GM FG% 3PT% FT%	16-27 2-6 3-6 16-32 3-9 14-16 32-59 5-15 17-22	59.3% 33.3% 50% 50.0% 33.3% 87.5% 54.2% 33.3% 77.3%
NO. 12 34 2 3 31 4 23 11 14 20 25	Name Keion Brooks J Oscar Tshiebw Sahvir Wheeler TyTy Washingt Kellan Grady Daimion Collins Bryce Hopkins Dontaie Allen Brennan Canac Zan Payne Kareem Watkir	re F r G ton Jr. G S s	Min 29:06 22:55 38:34 38:10 28:46 17:38 09:41 13:10 00:40 00:40	FG M-A 7-11 6-6 5-12 7-14 4-7 2-3 1-1 0-5 0-0 0-0 0-0	3P M-A 0-0 0-0 0-2 2-3 3-5 0-0 0-5 0-0 0-0 0-0 5-15	M-A 3-4 0-1 5-6 4-5 3-4 2-2 0-0 0-0 0-0 0-0	0R 2 3 1 2 0 0 1 1 1 0 0 0 0 3 3 13	08 1 6 11 3 4 2 2 2 2 2 0 0 0 3 36	8 14 4 6 2 3 3 2 0 0 6 48	PF FE 0 2 4 3 2 7 2 4 2 1 4 2 0 0 0 0 0 0 0 1 0 15 15	17 17 12 15 15 20 14 6 2 0 0 0 0 0 0 0 0 0 0 0 0 0 0 0 0 0 0	AS 0 0 7 3 1 0 0 1 1 0 0	TO 2 4 5 2 1 1 1 1 0 0 0 0 0 17 echn	ST 0 1 1 0 0 0 0 0 0 0 0 0 0 0 0 0 0 0 0	8 Foul	0 0 0 0 0 0 0 0 0 0 0 0 0 0 0 0 0 0 0	4/- 30 19 28 18 16 2 -3 9 2 2 2 2	1 <sup>st</sup> FG% 3PT% FT% 2 <sup>nd</sup> FG% 3PT% FT% GM FG% 3PT% FT%	16-27 2-6 3-6 16-32 3-9 14-16 32-59 5-15 17-22	59.3% 33.3% 50% 50.0% 33.3% 87.5% 54.2% 33.3% 77.3%
NO. 12 34 2 3 31 4 23 11 14 20 25 ear	Name Keion Brooks J Oscar Tshiebw Sahruir Wheeles TyTy Washingt Kellan Grady Daimion Collins Bryce Hopkins Dontaie Allen Brennan Canac Zan Payne Kareem Watkin	re F r G ton Jr. G s s da	Min 29:06 22:55 38:34 38:10 28:46 17:38 09:41 13:10 00:40 00:40	FG M-A 7-11 6-6 5-12 7-14 4-7 2-3 1-1 0-5 0-0 0-0 0-0	3P M-A 0-0 0-0 0-2 2-3 3-5 0-0 0-5 0-0 0-0 0-0 5-15	M-A 3-4 0-1 5-6 4-5 3-4 2-2 0-0 0-0 0-0 0-0 17-22	0R 2 3 1 2 0 0 1 1 1 0 0 0 0 3 3 13	6 11 3 4 2 2 2 2 0 0 0 0 3	8 114 4 6 2 3 3 2 0 0 0	0 2 4 3 2 7 2 4 2 1 4 2 0 0 0 0 0 0 1 1 0 15 19	17 12 15 20 14 6 2 0 0 0	AS 0 0 7 3 1 0 0 1 1 0 0 To	10 2 4 5 2 1 1 1 1 0 0 0 0 0	ST 0 1 1 1 0 0 0 0 0 0 0 0 0 0 0 0 0 0 0	8 Foul	0 0 0 0 0 0 0 0 0 0 0 0 0 0 0 0 0 0 0	4/- 30 19 28 18 16 2 -3 9 2 2 2 2	1 <sup>st</sup> FG% 3PT% FT% 2 <sup>nd</sup> FG% 3PT% FT% GM FG% 3PT% FT%	16-27 2-6 3-6 16-32 3-9 14-16 32-59 5-15 17-22	59.3% 33.3% 50% 50.0% 33.3% 87.5% 54.2% 33.3% 77.3%
2 3 31 4 23 11 14 20 car ota	Name Keion Brooks J Oscar Tshiebw Sahvir Wheeler TyTy Washingt Kellan Grady Daimino Collins Bryce Hopkins Dontaie Allen Brennan Canac Zan Payne Kareem Watkin	re F G ton Jr. G G S G S G S G S G S G S G S G S G S	Min 29:06 22:55 38:34 38:10 28:46 17:38 09:41 13:10 00:40 00:40	FG M-A 7-11 6-6 5-12 7-14 4-7 2-3 1-1 0-5 0-0 0-0 0-0 0-0	3P MA 0-0 0-0 0-2 2-3 3-5 0-0 0-5 0-0 0-0 0-5 0-0 0-0	M-A 3-4 0-1 5-6 4-5 3-4 2-2 0-0 0-0 0-0 0-0 17-22	0R 2 3 1 2 0 0 1 1 1 0 0 0 0 3 3 13	DR 1 6 11 3 4 2 2 2 2 0 0 0 0 3 3 3 5 ALB	8 14 4 6 2 3 3 2 0 0 6 48 UK	PF FE	17 12 15 20 14 6 2 0 0 0 0 0 0 0 0 0 0 0 0 0 0 0 0 0 0	AS 0 0 7 3 1 0 0 1 1 1 To	TO 2 4 5 2 1 1 1 1 0 0 0 0 17 echn	ST 0 1 1 0 0 0 0 1 0 0 0 0 0 0 0 0 0 0 0	Bic 85 2 0 0 2 2 0 3 1 0 0 0 0 0 Foul 8 Foul	0 0 0 0 0 0 0 0 0 0 0 0 0 0 0 0 0 0 0	4/- 30 19 28 18 16 2 -3 9 2 2 2 2	1 <sup>st</sup> FG% 3PT% FT% 2 <sup>nd</sup> FG% 3PT% FT% GM FG% 3PT% FT%	16-27 2-6 3-6 16-32 3-9 14-16 32-59 5-15 17-22	59.3% 33.3% 50% 50.0% 33.3% 87.5% 54.2% 33.3% 77.3%
NO. 12 34 2 3 11 4 23 11 14 20 25 Fear Fota	Name Keion Brooks J Oscar Tshiebw Sahvir Wheeler Ty Ty Washingt Kellan Grady Daimion Collis Bryce Hopkins Dontale Allen Brennan Canac Zan Payne Karem Watkin	ree Fr G G G G G G G G G G G G G G G G G G	Min 29:06 22:55 38:34 38:10 28:46 17:38 09:41 13:10 00:40 00:40 00:40	FG M-A 7-11 6-6 5-12 7-14 4-7 2-3 1-1 0-5 0-0 0-0 0-0 0-0	3P MA 0-0 0-0 0-2 2-3 3-5 0-0 0-0 0-5 0-0 0-0 0-0 0-0 0-0 0-0 0	M-A 3-4 0-1 5-6 4-5 3-4 2-2 0-0 0-0 0-0 0-0 17-22	0R 2 3 1 2 0 1 1 1 0 0 0 0 0 0 0 0 0 1 3 1 1 3 1 1 1 1	DR 1 6 11 3 4 2 2 2 2 2 2 0 0 0 3 3 35 ALB 14 28 9	8 14 4 6 2 3 3 2 0 0 0 6 48	0 2 4 3 2 7 2 4 4 2 1 4 2 2 1 4 2 2 1 1 5 19	17 17 12 15 15 20 14 6 2 0 0 0 0 0 0 0 0 0 0 0 0 0 0 0 0 0 0	AS 0 0 7 3 1 0 0 1 1 0 0 To	10 2 4 5 2 1 1 1 1 0 0 0 0 0	ST 0 1 1 0 0 0 0 1 0 0 0 0 0 0 0 0 0 0 0	8 Foul	0 0 0 0 0 0 0 0 0 0 0 0 0 0 0 0 0 0 0	4/- 30 19 28 18 16 2 -3 9 2 2 2 2	1 <sup>st</sup> FG% 3PT% FT% 2 <sup>nd</sup> FG% 3PT% FT% GM FG% 3PT% FT%	16-27 2-6 3-6 16-32 3-9 14-16 32-59 5-15 17-22	59.3% 33.3% 50% 50.0% 33.3% 87.5% 54.2% 33.3% 77.3%
NO. 12 34 2 3 11 4 20 25 Fear Fota	Name Keion Brooks J Oscar Tshiebw Sahvir Wheeler TyTy Washingt Kellan Grady Daimino Collins Bryce Hopkins Dontaie Allen Brennan Canac Zan Payne Kareem Watkin	re Fr G G G G G G G G G G G G G G G G G G	Min 29:06 22:55 38:34 38:10 28:46 17:38 09:41 13:10 00:40 00:40 00:40	FG M-A 7-11 6-6 5-12 7-14 4-7 2-3 1-1 0-5 0-0 0-0 0-0 32-59	3P MA 0-0 0-0 0-2 2-3 3-5 0-0 0-5 0-0 0-0 0-0 0-0 0-0 0	M-A 3-4 0-1 5-6 4-5 3-4 2-2 0-0 0-0 0-0 0-0 17-22 17-22 Ireaks	0R 2 3 1 2 0 1 1 1 0 0 0 0 0 0 0 0 0 1 3 1 1 3 1 1 1 1	DR 1 6 11 3 4 2 2 2 2 0 0 0 0 3 3 3 5 ALB	8 14 4 6 2 3 3 2 0 0 6 48 UK	0 2 4 3 2 7 2 4 2 1 4 2 2 1 4 2 0 0 0 0 0 0 1 1 0 15 19 1 1 1 1 1 1 1 1 1 1 1 1 1 1 1 1 1	17 12 15 20 14 6 2 0 0 0 0 0 0 0 0 0 0 0 0 0 0 0 0 0 0	AS 0 0 7 3 1 0 0 1 1 1 To	TO 2 4 5 2 1 1 1 1 0 0 0 0 17 echn	ST 0 1 1 0 0 0 0 0 1 0 0 0 0 0 0 0 0 0 0	Bic 85 2 0 0 2 2 0 3 1 0 0 0 0 0 Foul 8 Foul	0 0 0 0 0 0 0 0 0 0 0 0 0 0 0 0 0 0 0	4/- 30 19 28 18 16 2 -3 9 2 2 2 2	1 <sup>st</sup> FG% 3PT% FT% 2 <sup>nd</sup> FG% 3PT% FT% GM FG% 3PT% FT%	16-27 2-6 3-6 16-32 3-9 14-16 32-59 5-15 17-22	59.3% 33.3% 50% 50.0% 33.3% 87.5% 54.2% 33.3% 77.3%

#### GAME SIX #10/13 KENTUCKY 86, NORTH FLORIDA 52



## GAME SEVEN #9/10 KENTUCKY 85, CENTRAL MICHIGAN 57



#### GAME EIGHT #10/12 KENTUCKY 76, SOUTHERN 64

						C	fficia	Basi	etball	Box	Scor	e - Fi	inal								Game Ti	
							Sou	ther	n U.	at k	Cent	tuci	ky								Game Du	inition: 2 ince: 18.
M	20.0								Rupp A												Allenda	mor. III
	•							2021-	22 Men	's Ba	sketb	al.										
Court	ern U 64		D.	cord: 3-												Ottic	ours:	any G	reens	, Steven Ar	noerson, P	asnox D
~~	um 0 04			FG	3P	FT	Re	hou	sde	For	ıle					Blo	nks		П	Shooti	na By Pe	eriod
NO.	Name		Min	M-A	M-A	M-A	OR	DR	тот	PF	FD	TP	AS	то	ST		BA	+/-	195	FG%	12-31	38.7
0	Terrell William	sJr. F	29:07	3-5	1-2	0-0	1	1	2	3	0	7	1	2	0	0	1	-4	Ш	3PT%	3-5	60.0
12	Damien Sears	. F	17:25	1-4	0-0	4-4	0	3	3	4	2	6	0	1	3	1	1	-8	Ш	FT%	7-7	100
3	P.J. Byrd	G	28:14	2-6	0-2	1-1	0	2	2	3	3	5	1	2	1	0	0	-8	2 <sup>D</sup>	d FG%	12-27	44.4
5	Jayden Saddle	er G	35:41	9-17	0-0	0-0	1	3	4	3	0	18	6	3	1	0	2	-10	ш	3PT%	2.8	25.0
35	Tyrone Lyons	G	25:08	4-12	1-2	3-4	1	1	2	3	5	12	0	3	0	2	5	-20		FT%	4-5	80
2	J'Quan Ewing		21:53	1-3	0-0	0-0	3	3	6	3	2	2	0	0	2	1	1	-2	GI	M FG%	24.58	41.4
22	Brion Whitley		27:49	4-9	3-6	3-3	0	2	2	1	2	14	0	0	1	0	2	-4		3PT%	5-13	38.5
4	Isaiah Rollins		10:01	0-2	0-1	0-0	0	1	1	2	0	0	2	0	0	0	0	7	Ш	FT%	11-12	91.7
30	Brendon Brook	ks	04:42	0-0	0-0	0-0	0	0	0	0	0	0	0	1	0	0	0	-11	_	Dead	Ball Rebo	unds:
	n		1.				3	0	3	_		0		1	-							
Tear				24.58	5-13	11-12	9	16	25	22	14	64	10	13	8	4	12	-12				
	le																					
	is			L+ 50			-				14	64			leai	Eoul	e-61	ONE				
Tota			n-								14	54		chn	ical	Foul	ls::N	ONE				
Fota	is ocky - 76		Re	cord: 7-	4	ET			ndo.				Te	chn	_	_	_	ONE		Shooti	no Dv D	wied
Tota			Re			FT M-A	Re	bou		For	uls	TP			ST	Blo Bs	_	one			ng By Pi	
Tota Centu	icky - 76	Jr. F	Min	cord: 7-	-1 3P		Re			For	uls		Te	chn	_	Blo	icks		125			48.4
Tota Kentu NO.	ncky - 76 Name		Min 19:49	FG M-A	3P M-A	M-A	Re	DR	тот	For	uls ro	ΤP	AS	TO	ST	Blo	icks BA	+/-	120	FG%	15-31	48.4 35.7
Tota Kentu NO.	Name Keion Brooks	we F	Min 19:49 24:37	FG M-A	3P M-A	M-A 0-2	Re on	DR 1	тот	For	uls ro	TP 2	AS 0	TO 1	ST 2	Blo es	cks BA	+/-	ľ	FG% 3PT%	15-31 5-14	48.4 35.7 42.9
NO.	Name Keion Brooks Oscar Tshieb	we F	Min 19:49 24:37 32:52	FG M-A 1-3 9-11	3P M-A 0-0 0-0	M-A 0-2 5-7	Re on 0	DR 1 7	1 1	For	uls FD 1	TP 2 23	AS 0 2	TO 1 0	<b>ST</b> 2 2	Blo BS 1	CKS BA 0	+/- 0 10	ľ	FG% 3PT% FT%	15-31 5-14 3-7	48.4 35.7 42.9 50.0
NO.	Name Keion Brooks Oscar Tshiebs Sahvir Wheele	we F	Min 19:49 24:37 32:52 26:27	FG M-A 1-3 9-11 3-7	3P M-A 0-0 0-0 0-2	M-A 0-2 5-7 2-2	Re on 0 4	1 7 3	1 1 11 4	For pr 1 4 3	uls FD 1 6 2	TP 2 23 8	AS 0 2 6	TO 1 0 5	ST 2 2 1	Blo BS 1 4 0	0 1 2	+/- 0 10 14	ľ	FG% 3PT% FT% d FG%	15-31 5-14 3-7 13-26	48.4 35.7 42.9 50.0 16.7
NO. 12 34 2 3	Name Keion Brooks Oscar Tshieb Sahvir Wheele TyTy Washing	we F er G gton Jr. G	Min 19:49 24:37 32:52 26:27	FG M-A 1-3 9-11 3-7 5-10	3P M-A 0-0 0-0 0-2 1-3	M-A 0-2 5-7 2-2 3-4	Re on 0 4 1	1 7 3	1 11 4 3	For pr 1 4 3 2	uls 10 6 2	TP 2 23 8 14	AS 0 2 6 5	TO 1 0 5 2	2 2 1	Blo 85 1 4 0	0 1 2	+/- 0 10 14 5	2 <sup>n</sup>	FG% 3PT% FT% d FG% 3PT%	15-31 5-14 3-7 13-26 1-6	48.4 35.7 42.9 50.0 16.7 68.8
NO. 12 34 2 3 31	Name Keion Brooks Oscar Tshiebs Sahvir Wheele TyTy Washing Kellan Grady	we F er G gton Jr. G	Min 19:49 24:37 32:52 26:27 34:43	FG MA 1-3 9-11 3-7 5-10 3-7	3P M-A 0-0 0-0 0-2 1-3 3-7	M-A 0-2 5-7 2-2 3-4 0-0	Re on 0 4 1 2 0	1 7 3 1 0	1 11 4 3 0	Foi p# 1 4 3 2	uls FD 1 6 2 3	TP 2 23 8 14 9	AS 0 2 6 5 3	TO 1 0 5 2 1	2 2 1 1	Blo 85 1 4 0 0	0 1 2 0 0	+/- 0 10 14 5	2 <sup>n</sup>	FG% 3PT% FT% d FG% 3PT% FT%	15-31 5-14 3-7 13-26 1-6 11-16 28-57	48.4 35.7 42.9 50.0 16.7 68.8 49.1
NO. 12 34 2 3 31 4 0	Name Keion Brooks Oscar Tshiebs Sahvir Wheels TyTy Washing Kellan Grady Daimion Collin	we F er G gton Jr. G	Min 19:49 24:37 32:52 26:27 34:43 16:31	FG M-A 1-3 9-11 3-7 5-10 3-7 4-5	3P M-A 0-0 0-0 0-2 1-3 3-7 0-0	M-A 0-2 5-7 2-2 3-4 0-0 0-1	Re on 0 4 1 2 0 3	1 7 3 1 0 3	1 11 4 3 0 6	For 1 4 3 2 0 2	uls FD 1 6 2 3 2 3	2 23 8 14 9 8	0 2 6 5 3 0	TO 1 0 5 2 1	2 2 1 1 0	Blo 85 1 4 0 0 0 3	0 1 2 0 0	+/- 0 10 14 5 5	2 <sup>n</sup>	FG% 3PT% FT% d FG% 3PT% FT% M FG%	15-31 5-14 3-7 13-26 1-6 11-16	48.4 35.7 42.9 50.0 16.7 68.8 49.1
NO. 12 34 2 3 31 4 0 10	Name Keion Brooks Oscar Tshiebs Sahvir Wheels TyTy Washing Kellan Grady Daimion Collin Jacob Toppin	we F er G gton Jr. G	Min 19:49 24:37 32:52 26:27 34:43 16:31 21:16	FG M-A 1-3 9-11 3-7 5-10 3-7 4-5 1-4	3P M-A 0-0 0-0 0-2 1-3 3-7 0-0 0-0	M-A 0-2 5-7 2-2 3-4 0-0 0-1 0-0	0 4 1 2 0 3	1 7 3 1 0 3 4	1 11 4 3 0 6 6	For pr 1 4 3 2 0 2 0	uls 10 6 2 3 2 3	TP 2 23 8 14 9 8	AS 0 2 6 5 3 0	TO 1 0 5 2 1 0 2	ST 2 2 1 1 0 1 0 1 0	Blo BS 1 4 0 0 0 3 4	0 1 2 0 0 1 0	+/- 0 10 14 5 6 13	2 <sup>n</sup>	FG% 3PT% FT% FG% 3PT% FT% MFG% 3PT% FT%	15-31 5-14 3-7 13-26 1-6 11-16 28-57 6-20	48.4 35.7 42.9 50.0 16.7 68.8 49.1 30.0 60.9
NO. 12 34 2 3 31 4 0 10	Name  Keion Brooks Oscar Tshiebs Sahvir Wheele TyTy Washing Kellan Grady Daimion Collin Jacob Toppin Davion Mintz	we F er G gton Jr. G	Min 19:49 24:37 32:52 26:27 34:43 16:31 21:16 16:05	FG MA 1-3 9-11 3-7 5-10 3-7 4-5 1-4 2-9	3P M-A 0-0 0-0 0-2 1-3 3-7 0-0 0-0 2-7	M-A 0-2 5-7 2-2 3-4 0-0 0-1 0-0 3-5	Re on 0 4 1 2 0 3 2 3	1 7 3 1 0 3 4 2	1 11 4 3 0 6 6 5	For pr 1 4 3 2 0 0 2 0 0	uls FD 1 6 2 3 2 3 1 3	TP 2 23 8 14 9 8 2 9	AS 0 2 6 5 3 0 1 1	TO 1 0 5 2 1 0 2 2	2 2 1 1 0 1 0	1 4 0 0 0 3 4 0	0 1 2 0 0 1 0 0	+/- 0 10 14 5 6 13 8	2 <sup>n</sup>	FG% 3PT% FT% FG% 3PT% FT% MFG% 3PT% FT%	15-31 5-14 3-7 13-26 1-6 11-16 28-57 6-20 14-23	48.4 35.7 42.9 50.0 16.7 68.8 49.1 30.0 60.9
NO. 12 34 2 3 31 4 0 10 55 11	Name Keion Brooks Oscar Tshiebs Sahvir Wheele TyTy Washing Kellan Grady Daimion Collin Jacob Toppin Davion Mintz Lance Ware	we F er G gton Jr. G G	Min 19:49 24:37 32:52 26:27 34:43 16:31 21:16 16:05 02:31	FG MA 1-3 9-11 3-7 5-10 3-7 4-5 1-4 2-9 0-0	3P M-A 0-0 0-0 0-2 1-3 3-7 0-0 0-0 2-7 0-0	M-A 0-2 5-7 2-2 3-4 0-0 0-1 0-0 3-5 1-2	Re on 0 4 1 2 0 3 2 3 0	1 7 3 1 0 3 4 2	1 11 4 3 0 6 6 5	For pr 1 4 3 2 0 0 2 0 0	uls ro 1 6 2 3 2 3 1 3	TP 2 23 8 14 9 8 2 9 1	AS 0 2 6 5 3 0 1 1 0	TO 1 0 5 2 1 0 2 2 1	2 2 1 1 0 1 0 0	1 4 0 0 3 4 0	0 1 2 0 0 1 0 0	+/- 0 10 14 5 6 13 8 -1	2 <sup>n</sup>	FG% 3PT% FT% FG% 3PT% FT% MFG% 3PT% FT%	15-31 5-14 3-7 13-26 1-6 11-16 28-57 6-20 14-23	48.4 35.7 42.9 50.0 16.7 68.8 49.1 30.0 60.9
NO. 12 34 2 3 31 4 0 10 55 11	Name Keion Brooks Oscar Tshiebs Sahvir Wheele TyTy Washing Kellan Grady Daimion Collin Jacob Toppin Davion Mintz Lance Ware Dontaie Allen Bryce Hopkins	we F er G gton Jr. G G	Min 19:49 24:37 32:52 26:27 34:43 16:31 21:16 16:05 02:31 02:43	FG M-A 1-3 9-11 3-7 5-10 3-7 4-5 1-4 2-9 0-0 0-1	3P M-A 0-0 0-0 0-2 1-3 3-7 0-0 0-0 2-7 0-0 0-1	M-A 0-2 5-7 2-2 3-4 0-0 0-1 0-0 3-5 1-2 0-0	Re on 0 4 1 2 0 3 2 3 0 0	1 7 3 1 0 3 4 2 0	1 11 4 3 0 6 6 5 0	For pr 1 4 3 2 0 2 0 0 1 1 1	uls ro 1 6 2 3 2 3 1 3 1 0	TP 2 23 8 14 9 8 2 9 1 0	AS 0 2 6 5 3 0 1 1 0 0 0	TO 1 0 5 2 1 0 2 2 1 1 1	ST 2 2 1 1 0 0 0 0 0 0 0	Blo BS 1 4 0 0 0 3 4 0 0	0 1 2 0 0 1 0 0 0 0	+/- 0 10 14 5 6 13 8 -1 3	2 <sup>n</sup>	FG% 3PT% FT% FG% 3PT% FT% MFG% 3PT% FT%	15-31 5-14 3-7 13-26 1-6 11-16 28-57 6-20 14-23	48.4 35.7 42.9 50.0 16.7 68.8 49.1 30.0 60.9
NO. 12 34 2 3 31 4 0 10 55 11 23	Name Keion Brooks Oscar Tshiebs Sahvir Wheels FyTy Washing Kellan Grady Daimion Collin Jacob Toppin Davion Mintz Lance Ware Dontaie Allen Bryce Hopkins	we F er G gton Jr. G G	Min 19:49 24:37 32:52 26:27 34:43 16:31 21:16 16:05 02:31 02:43	FG M-A 1-3 9-11 3-7 5-10 3-7 4-5 1-4 2-9 0-0 0-1	3P M-A 0-0 0-0 0-2 1-3 3-7 0-0 0-0 2-7 0-0 0-1 0-0	M-A 0-2 5-7 2-2 3-4 0-0 0-1 0-0 3-5 1-2 0-0	Re on 0 4 1 2 0 3 2 3 0 0 0	1 7 3 1 0 3 4 2 0 0	1 11 4 3 0 6 6 5 0 0	For pr 1 4 3 2 0 0 0 1 1 1 0 0	uls FD 1 6 2 3 2 3 1 3 1 0 0	223 8 14 9 8 2 9 1 0 0	AS 0 2 6 5 3 0 1 1 0 0 0	TO 1 0 5 2 1 0 2 2 1 1 0 0	ST 2 2 1 1 0 0 0 0 0 0 0	Blo BS 1 4 0 0 0 3 4 0 0	0 1 2 0 0 1 0 0 0 0	+/- 0 10 14 5 6 13 8 -1 3 -3	2 <sup>n</sup>	FG% 3PT% FT% FG% 3PT% FT% MFG% 3PT% FT%	15-31 5-14 3-7 13-26 1-6 11-16 28-57 6-20 14-23	48.4 35.7 42.9 50.0 16.7 68.8 49.1 30.0 60.9
NO. 12 34 2 3 31 4 0 10 55 11 23 Tear	Name Keion Brooks Oscar Tshiebs Sahvir Wheels FyTy Washing Kellan Grady Daimion Collin Jacob Toppin Davion Mintz Lance Ware Dontaie Allen Bryce Hopkins	we F er G gton Jr. G G	Min 19:49 24:37 32:52 26:27 34:43 16:31 21:16 16:05 02:31 02:43	FG MA 1-3 9-11 3-7 5-10 3-7 4-5 1-4 2-9 0-0 0-1 0-0	3P M-A 0-0 0-0 0-2 1-3 3-7 0-0 0-0 2-7 0-0 0-1 0-0	M-A 0-2 5-7 2-2 3-4 0-0 0-1 0-0 3-5 1-2 0-0 0-0	Re on 0 4 1 2 0 3 2 3 0 0 0 2	1 7 3 1 0 3 4 2 0 0 0 3 3	1 11 4 3 0 6 6 6 5 0 0	For pr 1 4 3 2 0 2 0 0 1 1 1	uls FD 1 6 2 3 2 3 1 3 1 0 0	223 8 14 9 8 2 9 1 0 0	AS 0 2 6 5 3 0 1 1 0 0 0	TO 1 0 5 2 1 0 2 2 1 1 0 0 0	ST 2 2 1 1 0 0 0 0 0 0 0 7	Blo 85 1 4 0 0 0 0 3 4 0 0 0 0 0 0 0	0 1 2 0 0 0 1 0 0 0 0 0 0	+/- 0 10 14 5 5 6 13 8 -1 3 -3	2 <sup>n</sup>	FG% 3PT% FT% FG% 3PT% FT% MFG% 3PT% FT%	15-31 5-14 3-7 13-26 1-6 11-16 28-57 6-20 14-23	48.4 35.7 42.9 50.0 16.7 68.8 49.1 30.0 60.9
NO. 12 34 2 3 31 4 0 10 55 11 23 Tear	Name Keion Brooks Oscar Tshiebs Sahvir Wheels FyTy Washing Kellan Grady Daimion Collin Jacob Toppin Davion Mintz Lance Ware Dontaie Allen Bryce Hopkins	we Fer G gton Jr. G G	Min 19:49 24:37 32:52 26:27 34:43 16:31 21:16 16:05 02:31 02:43 02:26	9-11 3-7 5-10 3-7 4-5 1-4 2-9 0-0 0-1 0-0	3P M-A 0-0 0-0 0-2 1-3 3-7 0-0 0-0 2-7 0-0 0-1 0-0	M-A 0-2 5-7 2-2 3-4 0-0 0-1 0-0 3-5 1-2 0-0 0-0	Record 0 4 1 2 0 3 2 3 0 0 0 2 17	1 7 3 1 0 3 4 2 0 0 0 3 24	1 11 4 3 0 6 6 6 5 0 0 0 5	For pr 1 4 3 2 0 0 0 1 1 0 0 14	uls FD 1 6 2 3 2 3 1 3 1 0 0	223 8 14 9 8 2 9 1 0 0	AS 0 2 6 5 3 0 1 1 0 0 0	TO 1 0 5 2 1 0 2 2 1 1 0 0 0 15	ST 2 2 1 1 0 0 0 0 0 0 0 7	Blo 85 1 4 0 0 0 0 3 4 0 0 0 0 0 0 0	0 1 2 0 0 0 1 0 0 0 0 0 0	+/- 0 10 14 5 5 6 13 8 -1 3 -3	2 <sup>n</sup>	FG% 3PT% FT% FG% 3PT% FT% MFG% 3PT% FT%	15-31 5-14 3-7 13-26 1-6 11-16 28-57 6-20 14-23	48.4 35.7 42.9 50.0 16.7 68.8 49.1 30.0 60.9
Tota  Kentu  NO. 12 34 2 3 31 4 0 10 55 11 23 Tesar  Tota	Name Keion Brooks Oscar Tshiebs Sahvir Wheels TyTy Washing Davin Minus Jacob Toppin Davion Minus Lance Ware Dortais Alen Bryce Hopkins In	we Fer Grand	Min 19:49 24:37 32:52 26:27 34:43 16:31 21:16 16:05 02:31 02:43 02:26	FG MA 1-3 9-11 3-7 5-10 3-7 4-5 1-4 2-9 0-0 0-1 0-0	3P M-A 0-0 0-0 0-2 1-3 3-7 0-0 0-0 2-7 0-0 0-1 0-0	M-A 0-2 5-7 2-2 3-4 0-0 0-1 0-0 3-5 1-2 0-0 0-0	Record 0 4 1 2 0 3 2 3 0 0 0 2 17	1 7 3 1 0 3 4 2 0 0 0 3 24 SOI	1 11 4 3 0 6 6 5 0 0 0 5 41	For pr 1 4 3 2 0 0 2 0 0 1 1 1 0 0 14	uls #0 1 6 2 3 2 3 1 3 1 0 0 0	TP 2 23 8 14 9 8 2 9 1 0 0 76	AS 0 2 6 5 3 0 1 1 0 0 0 0 18 Te	TO 1 0 5 2 1 0 2 2 1 1 0 0 0 15	ST 2 2 1 1 0 0 0 0 0 0 0 0 0 0 0 0 0 0 0 0	Blo 88 1 4 0 0 0 3 4 0 0 0 0 0 0 0 0 0 0 0 0 0 0	0 1 2 0 0 0 1 0 0 0 0 0 4 4	+/- 0 10 14 5 5 6 13 8 -1 3 -3	2 <sup>n</sup>	FG% 3PT% FT% FG% 3PT% FT% MFG% 3PT% FT%	15-31 5-14 3-7 13-26 1-6 11-16 28-57 6-20 14-23	48.4 35.7 42.9 50.0 16.7 68.8 49.1 30.0 60.9
NO. 12 34 2 3 31 4 0 10 55 11 23 Tear Tota	Name Keion Brooks Oscar Tshiebs Sahvir Wheele TyTy Washing Kellan Grady Daimino Collin Davion Mintz Lance Ware Dontaie Alen Bryce Hopkins Is	we Fer Grand	Min 19:49 24:37 32:52 26:27 34:43 16:31 21:16 16:05 02:31 02:43 02:26	FG MA 1:3 9:11 3:7 5:10 3:7 4:5 1:4 2:9 0:0 0:1 0:0 28:57	1 3P M-A 0-0 0-0 0-2 1-3 3-7 0-0 0-0 0-1 0-0 0-0	M-A 0-2 5-7 2-2 3-4 0-0 0-1 0-0 3-5 1-2 0-0 0-0	Record 0 4 1 2 0 3 2 3 0 0 0 2 17	1 7 3 1 0 3 4 2 0 0 0 3 24 SOIL	101 11 4 3 0 6 6 5 0 0 0 0 5 41	For pr 1 4 3 2 0 0 2 0 0 1 1 1 0 0 14	uls #0 1 6 2 3 2 3 1 3 1 0 0 0	TP 2 23 8 14 9 8 2 9 1 0 0 76	AS 0 2 6 5 3 0 1 1 0 0 0 0 18 Te	TO 1 0 5 2 1 0 0 2 2 1 1 0 0 0 15 echn	ST 2 2 1 1 0 0 0 0 0 0 7 ical	Blo 88 1 4 0 0 0 3 4 0 0 0 0 0 0 0 0 0 0 0 0 0 0	0 1 2 0 0 0 1 0 0 0 0 0 0 0 0 0 0 0 0 0	+/- 0 10 14 5 5 6 13 8 -1 3 -3	2 <sup>n</sup>	FG% 3PT% FT% FG% 3PT% FT% MFG% 3PT% FT%	15-31 5-14 3-7 13-26 1-6 11-16 28-57 6-20 14-23	48.4 35.7 42.9 50.0 16.7 68.8 49.1 30.0 60.9
NO. 12 34 2 3 31 4 0 10 55 11 23 Tear Total	Name Keion Brooks Keion Brooks Coscar Tshiebs Sahvir Wheele TyTy Washing Kelan Grady Daimion Collin Davion Mintz Lance Ware Bortstie Allen Bryce Hopkins Is est lead Scoring Run	we F G gton Jr. G G S S S S S S S S S S S S S S S S S	Min 19:49 24:37 32:52 26:27 34:43 16:31 21:16 16:05 02:31 02:43 02:26	FG MAA 1-3 9-11 3-7 5-10 3-7 4-5 1-4 2-9 0-0 0-1 0-0 28-57	1 3P M-A 0-0 0-0 0-2 1-3 3-7 0-0 0-0 0-1 0-0 0-0	M-A 0-2 5-7 2-2 3-4 0-0 0-1 0-0 3-5 1-2 0-0 0-0	Re on 0 4 1 2 0 3 2 2 3 0 0 0 2 17	1 7 3 1 0 3 4 2 0 0 0 3 24 SOIL 21 28	1 11 4 3 0 6 6 5 0 0 0 5 41 15 34	For pr 1 4 3 2 0 0 0 1 1 1 0 0 14	uls #0 1 6 2 3 2 3 1 3 1 0 0 0	TP 2 23 8 14 9 8 2 9 1 0 0 76 iod	AS 0 2 6 5 3 0 1 1 0 0 0 18 Te	TO 1 0 5 2 1 0 0 2 2 1 1 0 0 0 15 echn	ST 2 2 1 1 0 0 0 0 0 0 0 0 0 0 0 0 0 0 0 0	Blo 85 1 4 0 0 0 3 4 0 0 0 0 0 0 0 0 0 0 0 0 0 0	0 1 2 0 0 0 1 0 0 0 0 0 0 0 0 0 0 0 0 0	+/- 0 10 14 5 5 6 13 8 -1 3 -3	2 <sup>n</sup>	FG% 3PT% FT% FG% 3PT% FT% MFG% 3PT% FT%	15-31 5-14 3-7 13-26 1-6 11-16 28-57 6-20 14-23	48.4 35.7 42.9 50.0 16.7 68.8 49.1 30.0 60.9
NO. 12 34 2 3 31 4 0 10 55 11 23 Tear Total	Name  Name  Keion Brooks Oscar Tshieb Sahvir Wheel TyTy Washing Kellan Grady Dawion Mintz Lance Ware Bryce Hopkin  Is  Scoring Run Changes  Scoring Run Changes	SOU 7 (1 <sup>st</sup> 16:37) 9(1 <sup>st</sup> 16:37)	Min 19:49 24:37 32:52 26:27 34:43 16:31 21:16 16:05 02:31 02:43 02:26	FG MA 1-3 9-11 1 3-7 4-5 1-4 2-9 0-0 0-1 0-0 28-57	1 3P M-A 0-0 0-0 0-2 1-3 3-7 0-0 0-1 0	M-A 0-2 5-7 2-2 3-4 0-0 0-1 0-0 3-5 1-2 0-0 0-0 14-23	Re on 0 4 1 2 0 3 2 2 3 0 0 0 2 17	DR 1 7 3 1 0 3 4 2 0 0 0 0 3 24 SOI 21 28	1 11 4 3 0 6 6 5 0 0 0 5 41 1 UK	For pr 1 4 3 2 0 0 0 1 1 1 0 0 1 1 4 3 3 3 3 3 3 3 3 3 3 3 3 3 3 3 3 3	1 6 2 3 2 3 1 3 1 0 0 0 22	TP 2 23 8 14 9 8 2 9 1 0 0 76 iod	AS 0 2 6 5 3 0 1 1 0 0 0 0 18 Te	TO 1 0 5 2 1 0 2 2 1 1 0 0 15 echn Perio	ST 2 2 1 1 0 0 0 0 0 0 0 0 0 0 0 0 0 0 0 0	Blo 85 1 4 0 0 0 3 4 0 0 0 0 0 0 0 0 0 0 0 0 0 0	0 1 2 0 0 0 1 0 0 0 0 0 0 0 0 0 0 0 0 0	+/- 0 10 14 5 5 6 13 8 -1 3 -3	2 <sup>n</sup>	FG% 3PT% FT% FG% 3PT% FT% MFG% 3PT% FT%	15-31 5-14 3-7 13-26 1-6 11-16 28-57 6-20 14-23	48.4 35.7 42.9 50.0 16.7 68.8 49.1 30.0 60.9
NO. 12 34 2 3 31 4 0 10 55 11 23 Tear Tota	Name Keion Brooks Keion Brooks Coscar Tshiebs Sahvir Wheele TyTy Washing Kelan Grady Daimion Collin Davion Mintz Lance Ware Bortstie Allen Bryce Hopkins Is est lead Scoring Run	we F G gton Jr. G G S S S S S S S S S S S S S S S S S	Min 19:49 24:37 32:52 26:27 34:43 16:31 21:16 16:05 02:31 02:43 02:26	FG MA 1-3 3-7 5-10 3-7 4-5 1-4 2-9 0-0 0-1 0-0 28-57	1 3P M-A 0-0 0-0 0-2 1-3 3-7 0-0 0-0 0-1 0-0 0-0	MA 0-2 5-7 2-2 3-4 0-0 0-1 10-0 0-0 3-5 1-2 0-0 0-0 14-23 s from 14-23 Breaks	Re on 0 4 1 2 0 3 2 2 3 0 0 0 2 17	1 7 3 1 0 3 4 2 0 0 0 3 24 SOIL 21 28	1 11 4 3 0 6 6 5 0 0 0 5 41 15 34	For pr 1 4 3 2 0 0 0 1 1 1 0 0 1 1 4 3 3 3 3 3 3 3 3 3 3 3 3 3 3 3 3 3	1 6 2 3 2 3 1 3 1 0 0 0 22	TP 2 23 8 14 9 8 2 9 1 0 0 0 76 iod	AS 0 2 6 5 3 0 1 1 0 0 0 0 18 Te	TO 1 0 5 2 1 0 2 2 1 1 0 0 15 echn Perio	ST 2 2 1 1 0 0 0 0 0 0 0 0 0 0 0 0 0 0 0 0	Blo 85 1 4 0 0 0 3 4 0 0 0 0 0 0 0 0 0 0 0 0 0 0	0 1 2 0 0 0 1 0 0 0 0 0 0 0 0 0 0 0 0 0	+/- 0 10 14 5 5 6 13 8 -1 3 -3	2 <sup>n</sup>	FG% 3PT% FT% FG% 3PT% FT% MFG% 3PT% FT%	15-31 5-14 3-7 13-26 1-6 11-16 28-57 6-20 14-23	48.4 35.7 42.9 50.0 16.7 68.8 49.1 30.0 60.9

## GAME NINE NOTRE DAME 66, #10/12 KENTUCKY 62

4	مم															offic	cues: P	ion Gr	iroover, A.J.	. Desaid,	CUIT
Vont	icky - 62		D <sub>0</sub>	cord: 7																	
rogine,	ANY - UL		1	FG	3P	FT	B	boun	ds	Fouls	1				Blo	ocks			Shootin	na By P	eric
NO	Name		Min	M-A	M-A	M-A		DR T		PF FC		AS	то	ST	BS	BA	<b>4</b> /-	481		15.31	-
12	Keinn Brooks	.lr	31:48	5-10	0-1	2-4	0	7	7	1 5	12	0	0	1	1	0	-5	I.	3PT%	0.10	
34	Oscar Tshieb	we	37:25	11-14	0-0	3-4	3			1 3	25	1	1	3	2	0	-1		FT%	0.0	
2	Sahvir Wheels	er (	28:38	0-5	0-2	3-4	0	2	2	3 3	3	2	2	0	0	0	-2	200	nd FG%	10-24	
3	TvTv Washing	aton Jr. (	3326	3-7	0-1	0-0	0	1	1	2 1	6	5	2	0	0	0	-1	-	3PT%	2.9	
31	Kellan Grady		34:48	3-8	2-7	0-0	0	4	4	1 0	8	1	0	0	0	0	-3		FT%	10-15	
10	Davion Mintz		17:56	2-7	0-5	2-3	1	3	4	1 2	6	0	0	0	0	0	-5	GN	M FG%	25-55	
4	Daimion Collin	15	02:35	0-0	0-0	0-0	0	0	0	1 0	0	0	0	0	1	0	-3	П	3PT%	2-19	
0	Jacob Toppin		08:12	1-2	0-1	0-0	1	0	1	0 0	2	0	0	1	0	0	1		FT%	10-15	
23	Bryce Hopkin	s	05:12	0-2	0-2	0-0	0	0	0	0 0	0	0	0	0	0	0	-1	_	Dearl	Ball Reb	Name of
Tear	n						0	2	2		0		0			_					
Tota	ıls			25-55	2-19	10-1	5 5	23	28	10 14	62	9	5	5	4	0					
																	-4				
Notre	Dame - 66		Re	cord: 4		er	Dat			aula		Te	chn	ical	Fou	ls::Ni		_	Shootis	an Du D	orle
				FG	3P	FT		ound	s F	ouls	TP	Te		ical		ls::Ni		. 21	Shootii		
NO.	Name	ebi	Min	FG M-A	3P M-A	M-A	OR	DR TO	s F	F FD	ΤP	AS	TO	ST	Blo BS	cks	e/e	1**	rt FG%	12-28	-
NO.	Name Nate Laszews		Min 29:22	FG M-A 3-8	3P M-A 1-5	M-A 0-0	on 1	2 3	s F	F FD	<b>TP</b>	AS 0	chn	ST 0	Blo BS 0	cks BA	#/- -4	1 <sup>at</sup>	1 FG% 3PT%	12-28 4-13	-
NO.	Name Nate Laszews Paul Atkinson	Jr.	Min 29:22 27:34	FG M-A	3P M-A 1-5 0-0	M-A 0-0 0-0	on 1 3	DR TO	s F	f FD	ΤP	AS 0 3	TO 1	ST	Blo BS	cks	+/- -4 3	ľ	9 FG% 3PT% FT%	12-28	
NO. 14 20	Name Nate Laszews Paul Atkinson Blake Wesley	Jr.	Min 29:22 27:34	FG M-A 3-8 5-8	3P M-A 1-5 0-0	M-A 0-0	on 1	2 3 3 6	S F	1 1 1 2	<b>TP</b> 7 10	AS 0	TO 1	ST 0 0	Blo BS 0	cks BA 0	#/- -4	ľ	1 FG% 3PT%	12-28 4-13 0-0 14-28	
NO. 14 20 0	Name Nate Laszews Paul Atkinson	Jr.	Min 29:22 27:34 29:47	FG M-A 3-8 5-8 6-12	3P M-A 1-5 0-0 2-5	M-A 0-0 0-0 0-0	1 3 0	2 3 3 6 4 4	S F P 2	1 1 1 2 2 2	TP 7 10 14	AS 0 3 3	TO 1 1	ST 0 0	Blo BS 0 0	cks BA 0 1	+/- -4 3 5	ľ	3PT% FT% 1d FG%	12-28 4-13 0-0	
NO. 14 20 0 5 23	Name Nate Laszews Paul Atkinson Blake Wesley Cormac Ryan	Jr.	Min 29:22 27:34 29:47 3 30:58	FG M-A 3-8 5-8 6-12 3-4	3P M-A 1-5 0-0 2-5 1-2	M-A 0-0 0-0 0-0 0-0	1 3 0	2 3 3 6 4 4 5 5	S F P 2 3 3 3 3 2 3 3 3 3 3 3 3 3 3 3 3 3 3	1 1 2 2 2 2	7 10 14 7	AS 0 3 3 4	TO 1 1 1 2	ST 0 0 1	Blo BS 0 0 0	cks BA 0 1 1	4/- -4 3 5	201	3PT% FT% sd FG% 3PT%	12-28 4-13 0-0 14-28 3-9	
NO. 14 20 0 5 23	Name Nate Laszews Paul Atkinson Blake Wesley Cormac Ryar Dane Goodwi	ı Jr. ı	Min F 29:22 F 27:34 G 29:47 G 30:58 G 32:57	FG M-A 3-8 5-8 6-12 3-4 5-9	3P M-A 1-5 0-0 2-5 1-2 1-2	0-0 0-0 0-0 0-0 3-4	1 3 0 0	2 3 3 6 4 4 5 5	S F P 2 3 3 3 3 3 3 3 3 3 3 3 3 3 3 3 3 3 3	1 1 1 2 2 2 2 2 2 2	TP 7 10 14 7	AS 0 3 3 4 1	TO 1 1 1 2 1	ST 0 0 1 1 1 0	Blo BS 0 0 0 0	0 1 1 0 1	+/- -4 3 5 1	201	9 FG% 3PT% FT% 1d FG% 3PT% FT%	12-28 4-13 0-0 14-28 3-9 7-8	0 0 0
NO. 14 20 0 5 23 2	Name Nate Laszews Paul Atkinson Blake Wesley Cormac Ryar Dane Goodwi Trey Wertz Prentiss Hubb	ı Jr. ı	Min F 29:22 F 27:34 G 29:47 G 30:58 G 32:57 29:04	FG M-A 3-8 5-8 6-12 3-4 5-9 3-9	3P M-A 1-5 0-0 2-5 1-2 1-2 2-4	0-0 0-0 0-0 0-0 0-0 3-4 4-4	1 3 0 0 0 0	2 3 3 6 4 4 5 5 6 6 2 2	S F P 2 3 3 3 2 3 3 2 1 1 1 1 1 1 1 1 1 1 1 1	1 1 1 2 2 2 2 2 2 2	TP 7 10 14 7 14 12	AS 0 3 3 4 1 2	TO 1 1 2 1 1 1 1 1 1 1 1 1 1 1 1 1 1 1 1	ST 0 0 1 1 0 0 0	Blo BS 0 0 0 0 0	0 1 1 0 1 1	-4 -4 3 5 1 1	201	3PT% FT% nd FG% 3PT% FT% M FG%	12-28 4-13 0-0 14-28 3-9 7-8 26-56	Period 4
NO. 14 20 0 5 23 2	Name Nate Laszews Paul Atkinson Blake Wesley Cormac Ryar Dane Goodwi Trey Wertz Prentiss Hubb	ı Jr. ı	Min F 29:22 F 27:34 G 29:47 G 30:58 G 32:57 29:04	FG M-A 3-8 5-8 6-12 3-4 5-9 3-9 1-6	3P M-A 1-5 0-0 2-5 1-2 1-2 2-4	M-A 0-0 0-0 0-0 0-0 3-4 4-4 0-0	0 0 0 0 0 0 3	2 3 3 6 4 4 5 5 6 6 2 2 3 3	S F P 2 3 3 3 2 3 3 1 1 1 1 1 1 1 1 1 1 1 1 1	1 1 1 2 2 2 2 2 2 2	7 10 14 7 14 12 2	AS 0 3 3 4 1 2	TO 1 1 1 2 1 1 1 1 1	ST 0 0 1 1 0 0 0	Blo BS 0 0 0 0 0	0 1 1 0 1 1	-4 -4 3 5 1 1	201	3PT% FT% ad FG% 3PT% FT% M FG% 3PT% FT%	12-28 4-13 0-0 14-28 3-9 7-8 26-56 7-22	0 0 0
NO. 14 20 0 5 23 2 3 Tean	Name Nate Laszews Paul Atkinson Blake Wesley Cormac Ryar Dane Goodwi Trey Wertz Prentiss Hubb	ı Jr. ı	Min F 29:22 F 27:34 G 29:47 G 30:58 G 32:57 29:04	FG M-A 3-8 5-8 6-12 3-4 5-9 3-9 1-6	3P M-A 1-5 0-0 2-5 1-2 1-2 2-4 0-4	M-A 0-0 0-0 0-0 0-0 3-4 4-4 0-0	0 0 0 0 0 0 3	2 3 3 6 4 4 5 5 6 6 2 2 3 3	S F P 2 3 3 3 2 3 3 1 1 1 1 1 1 1 1 1 1 1 1 1	1 1 1 2 2 2 2 2 0	7 10 14 7 14 12 2	AS 0 3 3 4 1 2 2 2	TO 1 1 1 2 1 1 1 1 1 9	ST 0 0 1 1 0 0 1 1 3	Bio 85 0 0 0 0 0 0 0 0 0 0 0 0 0 0 0 0 0 0	0 1 1 0 1 1 0 0	*/4 3 5 1 11 3	201	3PT% FT% ad FG% 3PT% FT% M FG% 3PT% FT%	12-28 4-13 0-0 14-28 3-9 7-8 26-56 7-22 7-8	0 0 0
NO. 14 20 0 5 23 2 3 Tean	Name Nate Laszews Paul Atkinson Blake Wesley Cormac Ryar Dane Goodwi Trey Wertz Prentiss Hubb	ı Jr. ı	Min F 29:22 F 27:34 G 29:47 G 30:58 G 32:57 29:04	FG M-A 3-8 5-8 6-12 3-4 5-9 3-9 1-6	3P M-A 1-5 0-0 2-5 1-2 1-2 2-4 0-4	M-A 0-0 0-0 0-0 0-0 3-4 4-4 0-0	0 0 0 0 0 3 7	2 3 3 6 4 4 5 5 6 6 2 2 3 3 1 4 26 3	3 3 3 3 3 3 3 3 3 3 3 3 3 3 3 3 3 3 3	1 1 1 2 2 1 2 0 0	7 10 14 7 14 12 2 0 66	AS 0 3 3 4 1 2 2 15 Te	TO 1 1 1 2 1 1 1 1 9 echn	ST 0 0 1 1 0 0 1 1 3 ical	Blo BS 0 0 0 0 0 0 0 0 0 0 0 0 0 0 0 0 0 0	0 1 1 0 1 1 0 0 4 4 1 1 1 0 0 1 1 1 0 0 1 1 1 0 0 1 1 1 0 0 1 1 1 0 0 1 1 1 1 0 0 1 1 1 1 0 1 1 1 1 1 0 1	*/4 3 5 1 11 3	201	3PT% FT% ad FG% 3PT% FT% M FG% 3PT% FT%	12-28 4-13 0-0 14-28 3-9 7-8 26-56 7-22 7-8	0 0 0
NO. 14 20 0 5 23 2 3 Team	Name Nate Laszew Nate Laszew Paul Atkinson Blake Wesley Cormac Ryar Dane Goodwi Trey Wertz Prentiss Hubb n	Jr.	Min 29:22 27:34 3 29:47 3 30:58 3 32:57 29:04 20:18	FG M-A 3-8 5-8 6-12 3-4 5-9 3-9 1-6	3P M-A 1-5 0-0 2-5 1-2 1-2 2-4 0-4	M-A 0-0 0-0 0-0 0-0 3-4 4-4 0-0	0 0 0 0 0 3 7	2 3 3 6 4 4 4 5 5 6 6 6 6 2 2 3 3 3 1 4 26 3	S F P P 2 2 3 3 3 3 3 1 4 3 3 1 4	1 1 1 2 2 1 2 0 0	7 10 14 7 14 12 2 0 66	AS 0 3 3 4 1 2 2 15 Te	TO 1 1 1 2 1 1 1 1 9 echn	ST 0 0 1 1 1 0 0 1 1 3 ical	Blo BS 0 0 0 0 0 0 0 0 0 0	0 1 1 0 1 1 0 0 4 4 1 1 1 0 0 1 1 1 0 0 1 1 1 0 0 1 1 1 0 0 1 1 1 0 0 1 1 1 1 0 0 1 1 1 1 0 1 1 1 1 1 0 1	*/4 3 5 1 11 3	201	3PT% FT% ad FG% 3PT% FT% M FG% 3PT% FT%	12-28 4-13 0-0 14-28 3-9 7-8 26-56 7-22 7-8	0 0 0
NO. 14 20 0 5 23 2 3 Team Tota	Name Nate Laszews Paul Atkinson Blake Wesley Cormac Ryar Dane Goodwi Trey Wertz Prentiss Hubb n Ils	KEN 5 (2 <sup>nd</sup> 8:07)	Min 29:22 7 27:34 3 29:47 3 30:58 3 32:57 29:04 20:18 UND 5 (2 <sup>nd</sup> 3:	FG M-A 3-8 5-8 6-12 3-4 5-9 3-9 1-6 26-56	3P M-A 1-5 0-0 2-5 1-2 1-2 2-4 0-4 7-22	M-A 0-0 0-0 0-0 0-0 3-4 4-4 0-0	0 0 0 0 0 3 7	2 3 3 6 4 4 4 5 5 6 6 6 2 2 3 3 1 4 26 3	S F P P 2 3 3 3 3 3 3 1 4 3 3 1 4 3 1 4 8	1 1 1 2 2 1 2 0 0	7 10 14 7 14 12 2 0 66	AS 0 3 3 4 1 2 2 15 Te	TO 1 1 1 2 1 1 1 1 9 echn	ST 0 0 1 1 1 0 0 1 1 3 ical	Blo BS 0 0 0 0 0 0 0 0 0 0 0 0 0 0 0 0 0 0	0 1 1 0 1 1 0 0 4 4 1 1 1 0 0 1 1 1 0 0 1 1 1 0 0 1 1 1 0 0 1 1 1 0 0 1 1 1 1 0 0 1 1 1 1 0 1 1 1 1 1 0 1	*/4 3 5 1 11 3	201	3PT% FT% ad FG% 3PT% FT% M FG% 3PT% FT%	12-28 4-13 0-0 14-28 3-9 7-8 26-56 7-22 7-8	0 0 0
NO. 14 20 0 5 23 2 3 Tean Tota	Name Nate Laszew: Paul Atkinson Blake Wesley Cormac Rya Dane Goodwi Trey Wertz Prentiss Hubb n ils gest lead	KEN 5 (2 <sup>nd</sup> 8:07) 6(1 <sup>st</sup> 15:07)	Min F 29:22 F 27:34 G 29:47 G 30:58 G 32:57 29:04 20:18 UND 5 (2 <sup>nd</sup> 3:8)	FG M-A 3-8 5-8 6-12 3-4 5-9 3-9 1-6 26-56 P 51)	3P M-A 1-5 0-0 2-5 1-2 1-2 2-4 0-4 0-4 0-ints: urnov	M-A 0-0 0-0 0-0 0-0 3-4 4-4 0-0 7-8	0R 1 3 0 0 0 0 0 0 0 7	2 3 3 6 4 4 4 5 5 6 6 6 2 2 3 3 3 1 4 26 3 3	S F F P P S S S S S S S S S S S S S S S	1 1 1 2 2 1 2 0 0	7 10 14 7 14 12 2 0 66	AS 0 3 3 4 1 2 2 15 Te	TO  1 1 1 2 1 1 1 9 echn	ST 0 0 0 1 1 0 0 1 1 Scool	Blo BS 0 0 0 0 0 0 0 0 0 0	0 1 1 0 1 1 0 0 4 4 1 1 1 0 0 1 1 1 0 0 1 1 1 0 0 1 1 1 0 0 1 1 1 0 0 1 1 1 1 0 0 1 1 1 1 0 1 1 1 1 1 0 1	*/4 3 5 1 11 3	201	3PT% FT% ad FG% 3PT% FT% M FG% 3PT% FT%	12-28 4-13 0-0 14-28 3-9 7-8 26-56 7-22 7-8	0 0 0
NO. 14 20 0 5 23 2 3 Tean Tota	Name Nate Laszew: Paul Alkinson Blake Wesley Cormac Ryar Dane Goodwi Trey Wertz Prentiss Hubb natis Jest lead Sooring Run I Changes	KEN 5 (2 <sup>nd</sup> 8:07) 6(1 <sup>st</sup> 15:07)	Min F 29:22 F 27:34 G 29:47 G 30:58 G 32:57 29:04 20:18 UND 5 (2 <sup>nd</sup> 3:8)	FG M-A 3-8 5-8 6-12 3-4 5-9 3-9 1-6 26-56 26-56	3P M-A 1-5 0-0 2-5 1-2 1-2 2-4 0-4 3 7-22 coints curnov	M-A 0-0 0-0 0-0 0-0 3-4 4-4 0-0 7-8	0R 1 3 0 0 0 0 0 0 0 7	2 3 3 6 4 4 4 5 5 6 6 6 2 2 3 3 1 4 26 3 3	S F P P P P P P P P P P P P P P P P P P	! 1 1 1 1 2 1 2 1 2 0 Per	7 10 14 7 14 12 2 0 66	AS 0 3 3 4 1 2 2 15 Te py Pe 1st 30	TO 1 1 1 2 1 1 1 1 1 9 echn riod 2nd 32	ST 0 0 0 1 1 0 0 1 1 3 ical	Blo BS O O O O O O O O Ting	0 1 1 0 1 1 0 0 4 4 1 1 1 0 0 1 1 1 0 0 1 1 1 0 0 1 1 1 0 0 1 1 1 0 0 1 1 1 1 0 0 1 1 1 1 0 1 1 1 1 1 0 1	*/4 3 5 1 11 3	201	3PT% FT% ad FG% 3PT% FT% M FG% 3PT% FT%	12-28 4-13 0-0 14-28 3-9 7-8 26-56 7-22 7-8	0 0 0
NO. 14 20 0 5 23 2 3 Team Tota Bigg Besi	Name Nate Laszew: Paul Atkinson Blake Wesley Cormac Rya Dane Goodwi Trey Wertz Prentiss Hubb n ils gest lead	KEN 5 (2 <sup>nd</sup> 8:07) 6(1 <sup>st</sup> 15:07)	Min F 29:22 F 27:34 G 29:47 G 30:58 G 32:57 29:04 20:18 UND 5 (2 <sup>nd</sup> 3:8)	FG M-A 3-8 5-8 6-12 3-4 5-9 3-9 1-6 26-56 26-56	3P M-A 1-5 0-0 2-5 1-2 1-2 2-4 0-4 0-4 0-ints: urnov	M-A 0-0 0-0 0-0 0-0 3-4 4-4 0-0 7-8	0R 1 3 0 0 0 0 0 0 0 7	2 3 3 6 4 4 4 5 5 5 6 6 6 2 2 3 3 3 1 4 26 3 3 3 4 5 6 6 6 6 6 6 6 6 6 6 6 6 6 6 6 6 6 6	S F F P P S S S S S S S S S S S S S S S	Per	7 10 14 7 14 12 2 0 66	AS 0 3 3 4 1 2 2 15 To py Pe	TO  1 1 2 1 1 1 1 9 echn	ST 0 0 0 1 1 0 0 1 1 3 ical	Blo BS 0 0 0 0 0 0 0 0 0 0 0 0 0 0	0 1 1 0 1 1 0 0 4 4 1 1 1 0 0 1 1 1 0 0 1 1 1 0 0 1 1 1 0 0 1 1 1 0 0 1 1 1 1 0 0 1 1 1 1 0 1 1 1 1 1 0 1	*/4 3 5 1 11 3	201	3PT% FT% ad FG% 3PT% FT% M FG% 3PT% FT%	12-28 4-13 0-0 14-28 3-9 7-8 26-56 7-22 7-8	0 0 0



#### **GAME 10** #21/21 KENTUCKY 98, RV/RV NORTH CAROLINA 69

### **GAME 11** #20/18 KENTUCKY 95, WESTERN KENTUCKY 60

### **GAME 12** #18/17 KENTUCKY 83, MISSOURI 56

Missouri at Kentucky



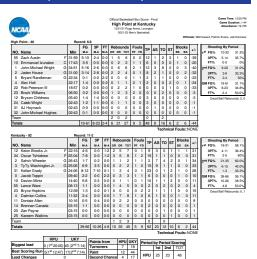
leam						2	0	2			0		0							
Totals			23-53	1-13	22-28	6	20	26	13	21	69	9	12	4	3	2	-29			
												Te	chn	ical	Fou	ls::N	ONE			
Kentucky - 98		Re	cord: 8-																	
			FG	3P	FT			ınds	Fo	uls	то	۸s	то	ет	Blo	ocks	+/-		ng By Po	
NO. Name		Min	M-A	M-A	M-A	on	DR	TOT	PF	FD		но	10	31	85	BA	*/*	1st FG%	15-36	41.7%
12 Keion Brooks Jr.		17:59		0-0	0-0	2	1	3	2	0	10	0	0	0	0	0	17	3PT%	3-7	42.9%
34 Oscar Tshiebwe		22:17	7-12	0-0	2-3	4	8	12	4	3	16	1	2	0	0	0	33	FT%	7-9	77.8%
2 Sahvir Wheeler		31:43			2-2	2	1	3	3	2	26	8	2	4	0	0	26	2 <sup>nd</sup> FG%	24-36	66.7%
3 TyTy Washington		19:51	4-9	1-3	0-0	2	2	4	1	1	9	4	1	2	0	0	19	3PT%	5-8	62.5%
31 Kellan Grady	0	30:52	6-8	5-7	1-2	0	6	6	1	1	18	1	1	0	0	0	25	FT%	5-8	62.5%
Jacob Toppin		20:20	2-4	0-0	3-4	2	3	5	0	2	7	3	0	0	0	0	17	GM FG%	39-72	54.2%
10 Davion Mintz		26:22	1-7	1-4	3-4	1	0	1	2	3	6	2	0	0	0	1	23	3PT%	8-15	53.3%
4 Daimion Collins		05:00		0-0	0-0	1	0	1	1	0	0	0	2	1	1	1	-2	FT%	12-17	70.6%
23 Bryce Hopkins		09:46		1-1	0-0	0	2	2	2	0	5	0	0	1	0	1	2	Dead	Ball Rebo	ounds: 1, 0
55 Lance Ware		13:41	0-1	0-0	1-2	2	2	4	4	1	1	1	1	0	1	0	-3			
14 Brennan Canada		00:43	0-0	0-0	0-0	0	0	0	0	0	0	0	0	0	0	0	-4			
20 Zan Payne		00:43		0-0	0-0	0	0	0	1	0	0	0	0	0	0	0	-4			
25 Kareem Watkins		00:43	0-0	0-0	0-0	0	0	0	0	0	0	0	0	0	0	0	-4			
Team						1	2	3			0		0							
Totale			20.72	8.15	12-17	17	27	AA	21	12	oe:	20	a	Ω	2	2	20	l		

	O																						
igg	est lead	2 (1 <sup>st</sup> 18:24)	35 (2 <sup>nd</sup> 1		Turno			14	2		20	IUG	1st			TOT							
		UNC	KEN		Points	s from		UNC	IKE	N	D.	ind	by P		40.		-						
													Te	chni	ical	Foul	s::N	ONE					
otal	5			39-72	8-15	12-17	17	27	44	21	13	98	20	9	8	2	3	29					
ean							-	2	3			0		0									
25	Kareem Watk	ins	00:43	0-0	0-0	0-0	0	0	0	0	0	0	0	0	0	0	0	-4					
20	Zan Payne		00:43	0-0	0-0	0-0	0	0	0	1	0	0	0	0	0	0	0	-4					
14	Brennan Can	ada	00:43	0-0	0-0	0-0	0	0	0	0	0	0	0	0	0	0	0	-4					
55	Lance Ware		13:41	0-1	0-0	1-2	2	2	4	4	1	1	1	1	0	1	0	-3					
23	Bryce Hopkin	s	09:46	2-3	1-1	0-0	0	2	2	2	0	5	0	0	1	0	1	2	D	ead	Ball Ret	bour	
4	Daimion Colli	ns	05:00	0-3	0-0	0-0	1	0	1	1	0	0	0	2	1	1	1	-2	FT	%	12-17		

	rn Kv 60		ъ.	cord: 8-	-																	
resto	rn Ky 60		He	FG FG	3P	FT	D.	h a	nds	Fo	-la					Die	cks		Ch.	ooti	na By Pe	riod
NO.	Name		Min	M-A	M-A	M-A			TOT		FD	TP	AS	то	ST	BS	BA	+/-	1st FC		11-32	34.4
3	Jairus Hamilton	F	19:12	2-6	0-2	3-6	0	0	0	3	3	7	0	5	2	0	0	-11	3P	T%	1-9	11.1
33	Jamarion Sharp	C	24:28	3-4	0-0	2-3	3	3	6	2	4	8	0	0	0	7	0	-20	FT	%	5-6	83.39
14	Luke Frampton	G	34:20	1-6	0-5	2-2	0	4	4	2	1	4	0	1	1	0	0	-29	2nd FC	%	10-32	31.39
20	Dayyion McKnight	G	37:55	2-14	0-0	2-2	4	4	8	1	1	6	4	5	3	0	2	-33	39	T%.	2.11	18.29
55	Camron Justice	G	32:47	5-17	1-7	2-2	0	3	3	2	5	13	0	0	2	0	1	-24	FT	%	10-13	76.99
4	Josh Anderson		31:06	6-11	2-4	4-4	0	1	1	3	3	18	1	1	4	0	0	-23	GM FC	25	21-64	32.89
0	Darrius Miles		09:58	2-5	0-1	0-0	2	0	2	2	0	4	0	0	0	0	1	-16	3P	T%	3-20	15.0
13	Sherman Brashear		06:30	0-1	0-1	0-0	0	1	1	0	0	0	0	0	0	0	0	-13	FT	%	15-19	78.9
5	Noah Stansbury		02:05	0-0	0-0	0-0	0	0	0	0	0	0	0	0	0	0	0	-2		base	Ball Rebo	unds: 2
32	Bailey Conrad		01:39	0-0	0-0	0-0	0	0	0	0	0	0	0	0	0	0	0	-4				
Tean	n				•		1	1	2			0		0								
				21-64	3-20	15-19	10	17	27	15	17	60	5 Te	12	12 ical	7 Fou	4 ls::N	-35 ONE				
Fota			Re	cord: 9-	2				27			60	Te	12 echn	ical		ls::N	ONE	C to	ooti	sa Bu Ba	hola
Fota	is		Re			15-19 FT M-A	Re	bou		Fo			Te	12	ical		_		Sh 1st FC		ng By Pe	riod 48.45
Tota Centu	ls acky - 95	F		cord: 9-	2 3P	FT	Re	bou	27 nds	Fo	ıls	60	Te	12 echn	ical	Blo	ls::N	ONE	1st FC			48.49
Fota entu	is licky - 95 Name	F	Min	FG M-A	2 3P M-A	FT M-A	Re	bou	27 nds	Fo	uls FD	60 TP	AS	12 echn	ical	Blo	ls::N	e/-	1st FC	% T%	15-31	
Fota entu	ls  cky - 95  Name  Keion Brooks Jr.		Min 13:28	FG M-A 2-5	3P M-A	FT M-A 1-1	Re on	bou on 0	27 nds tot	Fo pr	als FD	60 TP	AS 2	12 echn TO	ST 0	Blo	cks BA	#/- 0	1st FC	% T% %	15-31 4-7	48.49 57.19
NO.	ls  Name  Keion Brooks Jr. Oscar Tshiebwe	F	Min 13:28 34:05 24:06	FG M-A 2-5 6-12	3P M-A 0-0 0-0	FT M-A 1-1 2-2	Re on 1	bou pa 0 23	27 nds 101 28	Fo pr 4	uls FD 1	60 TP 5	AS 2 0	TO 3 2	ST 0 3	Blo BS 0	cks BA 2 3	4/- 0 35	1 <sup>st</sup> FC 3P FT 2 <sup>nd</sup> FC	% T% %	15-31 4-7 3-5 23-37	48.4 57.1 60 62.2
NO. 12 34 2 3	Is  Name  Keion Brooks Jr.  Oscar Tshiebwe Sahvir Wheeler	F G	Min 13:28 34:05 24:06	FG M-A 2-5 6-12 3-6	3P M-A 0-0 0-0 0-1	FT M-A 1-1 2-2 0-0	Re on 1 5	0 23 0	27 nds 101 28 0	Fo pr 4 1	Ils FD 1 3	TP 5 14 6 20 23	AS 2 0 8	TO 3 2 4	ST 0 3 0	Blo BS 0 1	ls::N cks BA 2 3	+/- 0 35 24	1 <sup>st</sup> FC 3P FT 2 <sup>nd</sup> FC	% T% % %	15-31 4-7 3-5	48.4 57.1 60
NO. 12 34 2 3 3	Is  Name  Keion Brooks Jr. Oscar Tshiebwe Sahvir Wheeler Ty Ty Washington Jr.	F G	Min 13:28 34:05 24:06 34:59	FG M-A 2-5 6-12 3-6 9-13	3P M-A 0-0 0-0 0-1 2-5	FT M-A 1-1 2-2 0-0 0-0	Re on 1 5 0	0 23 0	27 nds TOT 1 28 0 2	Fo pr 4 1 4 3	1 3 1 2	TP 5 14 6 20	AS 2 0 8 6	12 echn 3 2 4 2	ST 0 3 0	Blo 85 0 1 0	cks BA 2 3 1	+/- 0 35 24 29	1 <sup>st</sup> FC 3P FT 2 <sup>nd</sup> FC 3P	% T% % % T%	15-31 4-7 3-5 23-37 5-13	48.4° 57.1° 60° 62.2° 38.5° 87.5°
NO. 12 34 2 3 31 0 4	ks Name  Keion Brooks Jr. Oscar Tshiebwe Sahvir Wheeler TyTy Washington Jr. Kelan Grady Jacob Toppin Daimion Collins	F G	Min 13:28 34:05 24:06 34:59 34:04 24:22 05:55	FG M-A 2-5 6-12 3-6 9-13 7-10 5-9 2-2	3P M-A 0-0 0-0 0-1 2-5 6-9 0-0 0-0	FT M-A 1-1 2-2 0-0 0-0 3-5 2-3 0-0	Re on 1 5 0 1	0 23 0 1 2	27 nds TOT 1 28 0 2 3 3 2	Fo PF 4 1 4 3 0 2	1 3 1 2 3 3 0	5 14 6 20 23 12 4	AS 2 0 8 6 1 6 0	TO 3 2 4 2 0 0 1	ST 0 3 0 0 1 0	Blo 85 0 1 0 0 0 0	0 0 0 0 0	+/- 0 35 24 29 30 33 0	1st FC 3P FT 2 <sup>nd</sup> FC 3P FT GM FC	% T% % % T%	15-31 4-7 3-5 23-37 5-13 7-8	48.4° 57.1° 60° 62.2° 38.5°
NO. 12 34 2 3 31 0 4	Name Keion Brooks Jr. Oscar Tshiebwe Sahvir Wheeler TyTy Washington Jr. Kellan Grady Jacob Toppin	F G	Min 13:28 34:05 24:06 34:59 34:04 24:22	FG M-A 2-5 6-12 3-6 9-13 7-10 5-9	2 3P M-A 0-0 0-0 0-1 2-5 6-9 0-0	FT N-A 1-1 2-2 0-0 0-0 3-5 2-3	Re on 1 5 0 1 1 2	0 23 0 1 2	27 nds TOT 1 28 0 2 3 3	Fo pr 4 1 4 3 0 2	1 3 1 2 3 3	TP 5 14 6 20 23 12	AS 2 0 8 6 1 6	TO 3 2 4 2 0	ST 0 3 0 0 1	Blo 85 0 1 0 0 0	cks BA 2 3 1 0 0	+/- 0 35 24 29 30 33	1st FC 3P FT 2 <sup>nd</sup> FC 3P FT GM FC	% T% % T% T% %	15-31 4-7 3-5 23-37 5-13 7-8 38-68	48.4° 57.1° 60° 62.2° 38.5° 87.5° 55.9°
NO. 12 34 2 3 31 0 4 10 23	ks Vame Keion Brooks Jr. Oscar Tshiebwe Sahvir Wheeler TyTy Washington Jr. Kellan Grady Jacob Toppin Daimion Collins Davion Mintz Bryce Hopkins	F G	Min 13:28 34:05 24:06 34:59 34:04 24:22 05:55 18:33 05:31	FG M-A 2-5 6-12 3-6 9-13 7-10 5-9 2-2 1-4 1-3	2 3P M-A 0-0 0-0 0-1 2-5 6-9 0-0 0-0 1-3 0-0	FT M-A 1-1 2-2 0-0 0-0 3-5 2-3 0-0 2-2 0-0	Re on 1 5 0 1 1 2	0 23 0 1 2 1 2 1 0	27 nds 101 28 0 2 3 3 2 2 2 3	Fo pr 4 1 4 3 0 2 2 1 0	1 3 1 2 3 3 0 2 0	TP 5 14 6 20 23 12 4 5 2	AS 2 0 8 6 1 6 0 3 0	TO 3 2 4 2 0 0 1 2 2	ST 0 3 0 0 0 1 0 1 0 0	Blo 85 0 1 0 0 0 0	bs::N BA 2 3 1 0 0 1 0 0 0	+/- 0 35 24 29 30 33 0 22 -10	1st FC 3P FT 2 <sup>nd</sup> FC 3P FT GM FC 3P	% 7% % 7% 7% %	15-31 4-7 3-5 23-37 5-13 7-8 38-68 9-20	48.4° 57.1° 60° 62.2° 38.5° 87.5° 55.9° 45.0° 76.9°
NO. 12 34 2 3 31 0 4 10 23	ks  Name  Keion Brooks Jr. Oscar Tshiebwe Sahvir Wheeler TyTy Washington Jr. Kellan Grady Jacob Toppin Daimion Collins Davion Mintz	F G	Min 13:28 34:05 24:06 34:59 34:04 24:22 05:55 18:33	FG M-A 2-5 6-12 3-6 9-13 7-10 5-9 2-2 1-4	3P M-A 0-0 0-0 0-1 2-5 6-9 0-0 0-0 1-3	FT M-A 1-1 2-2 0-0 0-0 3-5 2-3 0-0 2-2	Re on 1 5 0 1 1 2 0	0 23 0 1 2 1 2	27 nds 101 28 0 2 3 3 2 2	Fo PF 4 1 4 3 0 2 2 1	1 3 1 2 3 3 0 2	5 14 6 20 23 12 4 5	2 0 8 6 1 6 0 3	TO 3 2 4 2 0 0 1 2	ST 0 3 0 0 0 1 0 1	Blo 85 0 1 0 0 0 0 2	2 3 1 0 0 1 0	+/- 0 35 24 29 30 33 0 22	1st FC 3P FT 2 <sup>nd</sup> FC 3P FT GM FC 3P	% 7% % 7% 7% %	15-31 4-7 3-5 23-37 5-13 7-8 38-68 9-20 10-13	48.4° 57.1° 60° 62.2° 38.5° 87.5° 55.9° 45.0° 76.9°
NO. 12 34 2 3 31 0 4 10 23 14 20	ks Vame Keion Brooks Jr. Oscar Tshiebwe Sahvir Wheeler TyTy Washington Jr. Kellan Grady Jacob Toppin Daimion Collins Davion Mintz Bryce Hopkins	F G	Min 13:28 34:05 24:06 34:59 34:04 24:22 05:55 18:33 05:31	FG M-A 2-5 6-12 3-6 9-13 7-10 5-9 2-2 1-4 1-3	2 3P M-A 0-0 0-0 0-1 2-5 6-9 0-0 0-0 1-3 0-0	FT M-A 1-1 2-2 0-0 0-0 3-5 2-3 0-0 2-2 0-0	Re on 1 5 0 1 1 2 0 1 3	0 23 0 1 2 1 2 1 0	27 nds 101 28 0 2 3 3 2 2 2 3	Fo pr 4 1 4 3 0 2 2 1 0	1 3 1 2 3 3 0 2 0	TP 5 14 6 20 23 12 4 5 2	AS 2 0 8 6 1 6 0 3 0	TO 3 2 4 2 0 0 1 2 2	ST 0 3 0 0 0 1 0 1 0 0	Bio 85 0 1 0 0 0 2 1	bs::N BA 2 3 1 0 0 1 0 0 0	+/- 0 35 24 29 30 33 0 22 -10	1st FC 3P FT 2 <sup>nd</sup> FC 3P FT GM FC 3P	% 7% % 7% 7% %	15-31 4-7 3-5 23-37 5-13 7-8 38-68 9-20 10-13	48.4° 57.1° 60° 62.2° 38.5° 87.5° 55.9° 45.0° 76.9°

M	'AA						12					xington									
	•							2021	22 Me	n's B	aake	tball									
Misso	ouri - 56		Res	ord: 6-	7 (0-1)												Of	ficials	c Don Daily, Terry	Wymer, I	lyron Jarrett
		Т		FG	3P	FT	Re	bou	nds	For	uls	TP	AS	TΩ	ST	Blo	cks	+/-	Shooti	ng By Pi	riod
NO.	Name	П	Min	M-A	M-A	M-A	on	DR	тот	PF	FD	IP	AS	10	51	85	BA	+/-	1 <sup>st</sup> FG%	12-35	34.3%
23	Trevon Brazile	F :	26:04	2-4	0-2	0-1	0	5	5	2	1	4	0	2	0	2	0	-15	3PT%	3-11	27.3%
24	Kobe Brown	F:	23:44	2-9	0-3	2-2	0	3	3	4	1	6	1	1	1	1	0	-15	FT%	0-1	0%
0	Anton Brookshire	G	11:33	1-3	0-2	0-0	0	3	3	0	1	2	1	1	0	0	0	-23	2 <sup>nd</sup> FG%	10-32	31.3%
4	Javon Pickett	G :	24:26	1-7	0-1	0.0	0	6	6	3	1	2	2	2	1	0	2	-27	3PT%	2-14	14.3%
12	DaJuan Gordon	G:	21:58	4-10	0-1	0-0	1	3	4	5	2	8	0	2	0	0	1	-9	FT%	7-9	77.8%
1	Amari Davis		23:59	3-10	1-2	3-4	1	1	2	3	4	10	1	0	1	0	0	-5	GM FG%	22-67	32.8%
5	Jarron Coleman	- 1:	24:55	4-9	2-6	0-0	1	4	5	1	1	10	3	5	0	0	0	0	3PT%	5-25	20.0%
21	Ronnie DeGray III		25:09	3-6	1-4	1-1	3	1	4	2	1	8	1	1	0	0	0	-13	FT%	7-10	70.0%
11	Yaya Keita		04:33	0-2	0-1	0-0	1	0	1	1	0	0	0	0	0	0	0	-9	Dead	Ball Rebo	unds: 2, 1
2	Sean Durugordon		11:19	2-6	1-2	1-2	0	0	0	0	1	6	0	0	0	0	1	-13			
32	Jordan Wilmore		00:30	0-0	0-0	0-0	0	0	0	2	0	0	0	0	0	0	0	-2			
13	Kaleb Brown	- 1	01:50	0-1	0-1	0-0	0	0	0	0	0	0	0	0	0	0	0	-4			
Tear	n						2	0	2			0		0							
Tota	is			22-67	5-25	7-10	9	26	35	23	13	56	9	14	3	3	4	-27			
													T	echr	nical	Fou	ls::N	ONE			
Kenti	icky - 83		Res	ord: 10	-2 (1.0																
	.,	П		FG	3P	FT	В	ebou	ınds	Fc	uls	l				Blo	ocks		Shooti	na By Pe	riod
NO.	Name	П	Min	M-A	M-A	M-A	OI	t DR	TOT	PF	FD	TP	AS	то	ST	BS	BA	+/-	1 <sup>st</sup> FG%	15-31	48.4%
12	Keinn Brooks Jr	F:	27:03	7-11	0-1	3-4	2	- 7	9	1	3	17	1	1	0	2	0	31	3PT%	4.10	40.0%
34	Oscar Tshiebwe	FI:	30:01	2-10	0-0	9-10	7	13	20	4	6	13	0	4	1	2	1	11	FT%	10-12	83.3%
2	Sahvir Wheeler	G:	35:12	5-12	0-2	1-2	0	2	2	1	3	11	9	1	2	0	1	28	2 <sup>nd</sup> FG%	13-34	38.2%
3	TyTy Washington Jr.	G:	30:05	6-13	2-4	0-0	1	5	6	2	2	14	2	1	2	0	0	15	3PT%	1-7	14.3%
31	Kellan Grady	G:	32:54	2-5	2-5	2-2	0	- 1	1	1	1	8	0	0	1	0	0	22	FT%	12-14	85.7%
0	Jacob Toppin		10:34	1-2	0-0	2-2	0	- 1	1	2	3	4	0	2	1	0	0	-6	GM FG%	28-65	43.1%
10	Davion Mintz	ŀ	14:59	3-8	1-4	0-0	0	- 1	1	0	2	7	0	1	1	0	1	6	3PT%	5-17	29.4%
4	Daimion Collins	d	05:00	1-1	0-0	0-0	1	3	4	0	0	2	0	1	0	0	0	6	FT%	22-26	84.6%
23	Bryce Hopkins		05:00	1-2	0-0	0-0	0		0	0	0	2	0	0	0	0	0	6	Dead	Ball Rebo	unds: 1, 1
55	Lance Ware	- 1	07:22	0-0	0-0	5-6	0	3	3	1	3	5	0	0	0	0	0	12			
11	Dontaie Allen	- 1	01:50	0-1	0-1	0-0	0	0	0	1	0	0	0	0	0	0	0	4			
Tear							2	0	2			0		0							
Tota	is			28-65	5-17	22-26	13	36	49	13	23	83	12	11	8	4	3	27			
													T	echr	nical	Fou	ls::N	ONE			
	MOU	т	HKY	/																	
Rigo	est lead 1 (1st 12:15		7 (2 <sup>nd</sup>	0.101		s from		MC		ΚY	P	eriod	by								
	Scoring Run 12/1st 12:15		4(2 <sup>nd</sup> 3		Turno Paint	vers		2		21 36	ΙL		1:	st 2	2nd	TO	T				
	Changes	2	4(2"	3.00)		nd Cha	nci			96 16	П	MOU	2	7	29	56	5				
	es Tied	0		-		Breaks		11		25	ŀ		+	+		Н	-				
Time	with Lead 02:04	Ť	37:1	8	Benc			3	1 :	20		UKY	4	4	39	83	В				

# **GAME 13** #20/18 KENTUCKY 92, HIGH POINT 48



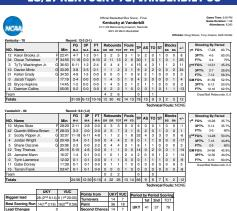
#### **GAME 14** #21/21 LSU 65, #16/13 KENTUCKY 60

											core - F	inal							Game Tir Game Du	
								Kent											Attenda	
M	20.0					01/04/		2021-2			reter, Ba	ton No	-Qe							
																om	ciata: .	loe Lindsay, Mik	e Nance, C	thuck Jo
Centu	ucky - 60		Re	cord: 11		)														
				FG	3P	FT		bour		oul		ΔS	то	ST		cks	+/-		ng By Po	
	Name		Min	M-A	M-A	M-A		DR 1		F F				Τ.	BS	BA		1st FG%	12-36	33.3
12	Keion Brooks		14:16	0-3	0-1	2-2	1	2			3 2	0	0	0	1	1	-12	3PT%	1-11	9.1
34	Oscar Tshieb		28:37	4-9	0-0	0-3	4			2 4		0	2	2	1	1	-4	FT%	5-11	45.5
2	Sahvir Wheeli		03:53	0-1	0-0	0-0	0	1		0 0		1	1	0	0	0	-5	2 <sup>nd</sup> FG%	9-22	40.9
3	TyTy Washing		32:48	2-9	1-3	0-0	2	4		2 2		4	2	1	1	1	1	3PT%	7-13	53.8
31	Kellan Grady	G		4-13	4-12	1-2	0	1		1 3		2	2	2	0	1	-4	FT%	5-9	55.6
0	Jacob Toppin		27:16	6-9	0-0	2-3	2	6		2 :		2	0	2	1	0	5	GM FG%	21-58	36.2
10	Davion Mintz		28:06	4-12	3-8	5-6	0	0	0	1 3	16	2	4	0	1	0	6	3PT%	8-24	33.3
23	Bryce Hopkin	s	02:11	0-1	0-0	0-0	1	0		1 (		0	2	0	0	1	-2	FT%	10-20	50.0
55	Lance Ware		12:19	1-1	0-0	0-4	0	3	3	2 :	2 2	0	2	1	0	0	4	Dead	Ball Rebo	runds: 4
4	Daimion Collin	ns	08:13	0-0	0.0	0-0	0	0	0	1 (	0 0	0	0	0	1	0	-10			
11	Dontaie Allen		03:08	0-0	0-0	0-0	0	0	0	2 (	0 0	0	0	0	0	0	-4			
Tear	n						1	2	3		0		0							
Tota	ds			21-58	8-24	10-20	11	28	39 1			-		_		5	-5			
							100	28	39   1	5 2	0 60	11 Te	15 echr	8 ical	6 Fou	s::N				
SU -	- 65		Re	cord: 13	3-1 (1-1	)						Te	echr	ical	Fou	ls::N		Shooti	na Bu Ba	wlod
	65 . Name		Re					boun	is F	Foul	\$ <sub>TP</sub>			ical	Fou			Shooti	ng By Po	
		F		cord: 13	3-1 (1-1 3P	FT	Rei	boun on 1	is F	oul	S TP	Te	echr	ical	Fou	ls::N	ONE			41.4
NO.	Name		Min	FG M-A	3-1 (1-1 3P M-A	FT M-A	Rel	boun on 1	is F	Foul	<b>5</b> TP	AS 2	TO 1	ST 0	Blo BS 0	cks BA	e/-	1 <sup>st</sup> FG%	12-29	41.4 50.0
NO.	Name Darius Days		Min 29:06	FG M-A 3-12	3-1 (1-1 3P M-A 3-11	FT M-A	Rel on	boun 7 5	is F	Foul	5 TP	AS 2	TO	ST	Blo	ls::N	4/- 1 -4	1 <sup>st</sup> FG% 3PT% FT%	12-29 5-10 6-10	41.4 50.0 60
NO. 4 5	Name Darius Days Mwani Wikins Efton Reid	son F	Min 29:06 27:05 17:13	FG M-A 3-12 0-3	3P M-A 3-11 0-2 1-1	FT M-A 0-0 0-0 1-2	Rel on 0 1	boun 7 5	7 : 6 :	Foul 2 (2 12 13 2	5 TP 0 9 1 0 2 6	AS 2 1 0	TO 1 1 1	ST 0 2	Blc BS 0 0 3	ocks BA 0 0	#/- 1 -4 -5	1 <sup>81</sup> FG% 3PT% FT% 2 <sup>nd</sup> FG%	12-29 5-10 6-10 12-28	41.4 50.0 60 42.9
NO. 4 5 15	Name Darius Days Mwani Wilkins	son F C ray G	Min 29:06 27:05 17:13 30:41	FG M-A 3-12 0-3 2-5	3P M-A 3-11 0-2	FT M-A 0-0 1-2 0-0	Rel on 0	5 4 3	is F 7 : 6 : 4 :	F F F 2 (2 12 12 12 12 12 12 12 12 12 12 12 12 12	TP 0 9 1 0 2 6 0 10	AS 2	TO 1	ST 0 2 1	Blc BS 0	ocks BA 0 0 1	4/- 1 -4	1 <sup>st</sup> FG% 3PT% FT% 2 <sup>nd</sup> FG% 3PT%	12-29 5-10 6-10 12-28 4-13	41.4 50.0 60 42.9 30.8
NO. 4 5 15 0	Name Darius Days Mwani Wikine Efton Reid Brandon Murr Xavier Pinsor	son F C ray G	Min 29:06 27:05 17:13 30:41 27:57	FG M-A 3-12 0-3 2-5 4-7 5-11	3-1 (1-1 3P M-A 3-11 0-2 1-1 2-3 1-3	FT M-A 0-0 0-0 1-2 0-0 0-2	Rel 0 1 0 0 1	5 4 3	ds F 7 : 6 : 4 : 3 !	Foul 2 (2 13 2 15 (6 1 2 1	TP 0 9 1 0 2 6 0 10 2 11	2 1 0 1 4	TO 1 1 1 3 4	ST 0 2 1 1 3	Blc 85 0 0 3 0	0 0 0 1 2	4/- 1 -4 -5 8 1	1 <sup>at</sup> FG% 3PT% FT% 2 <sup>nd</sup> FG% 3PT% FT%	12-29 5-10 6-10 12-28 4-13 2-5	41.4 50.0 60 42.9 30.8 40
NO. 4 5 15 0 1	Name Darius Days Mwani Wilkins Efton Reid Brandon Murr Xavier Pinsor Eric Gaines	son F C ray G	Min 29:06 27:05 17:13 30:41 27:57 21:58	FG M-A 3-12 0-3 2-5 4-7 5-11 3-6	3-1 (1-1 3P M-A 3-11 0-2 1-1 2-3 1-3 2-2	FT M-A 0-0 0-0 1-2 0-0 0-2 0-0	Rei 0 1 0 0 1 0	5 4 3 3	7 : 6 : 4 : 3 ! 4 : 2 : 1	Foul 2 (2 13 2 2 1 2 3 1 2 3 1 2 3 1	5 TP 0 9 1 0 2 6 0 10 2 11 1 8	AS 2 1 0 1 4 3	TO 1 1 1 3 4 3	ST 0 2 1 1 3 4	Blc 85 0 0 3 0 0	0 0 0 1 2	+/- 1 -4 -5 8 1	1 <sup>at</sup> FG% 3PT% FT% 2 <sup>nd</sup> FG% 3PT% FT% GM FG%	12-29 5-10 6-10 12-28 4-13 2-5 24-57	41.4° 50.0° 60° 42.9° 30.8° 40° 42.1°
NO. 4 5 15 0 1 2	Name Darius Days Mwani Wikins Efton Reid Brandon Murr Xavier Pinsor Eric Gaines Tari Eason	son F C ray G	Min 29:06 27:05 17:13 30:41 27:57 21:58 29:30	FG M-A 3-12 0-3 2-5 4-7 5-11 3-6 4-9	3-1 (1-1 3P M-A 3-11 0-2 1-1 2-3 1-3 2-2 0-1	FT M-A 0-0 0-0 1-2 0-0 0-2 0-0 5-7	Rel 0 1 0 0 1 0 2	5 4 3 3 2 4	7 : 6 : 4 : 2 : 6 :	Foul 2 0 1 2 1 2 1 2 1 2 1 2 1 2 1 2 1 2 1 2	TP 0 9 1 0 2 6 0 10 2 11 8 3 13	AS 2 1 0 1 4 3 3 3	TO 1 1 1 3 4 3 2	ST 0 2 1 1 3 4 0	Blc BS 0 0 3 0 0 0 1	0 0 0 1 2 2	+/- 1 -4 -5 8 1 14 7	1 <sup>at</sup> FG% 3PT% FT% 2 <sup>nd</sup> FG% 3PT% FT% GM FG% 3PT%	12-29 5-10 6-10 12-28 4-13 2-5 24-57 9-23	41.4 50.0 60 42.9 30.8 40 42.1 39.1
NO. 4 5 15 0 1 2 13 3	Name Darius Days Mwani Wikine Efton Reid Brandon Murr Xavier Pinsor Eric Gaines Tari Eason Alex Fudge	son F C cray G	Min 29:06 27:05 17:13 30:41 27:57 21:58 29:30 10:52	9-10 per cond: 13	3-1 (1-1 3P M-A 3-11 0-2 1-1 2-3 1-3 2-2 0-1 0-0	FT M-A 0-0 0-0 1-2 0-0 0-2 0-0 5-7 1-2	Rel 0 1 0 0 1 0 2	5 4 3 3 2 4 1	is F 7 : 6 : 4 : 3 : 4 : 2 : 6 : 2 :	Foul 2 (2 1 1 2 1 1 1 2 1 1 1 1 1 1 1 1 1 1	TP 0 9 1 0 2 6 0 10 2 11 1 8 3 13 2 5	2 1 0 1 4 3 3	TO 1 1 1 3 4 3 2 0	ST 0 2 1 1 3 4 0 0	Blc BS 0 0 3 0 0 1 1	0 0 0 1 2 2 1	+/- 1 -4 -5 8 1 14 7	1 <sup>81</sup> FG% 3PT% FT% 2 <sup>nd</sup> FG% 3PT% FT% GM FG% 3PT% FT%	12-29 5-10 6-10 12-28 4-13 2-5 24-57 9-23 8-15	41.4 50.0 60 42.9 30.8 40 42.1 39.1 53.3
NO. 4 5 15 0 1 2 13 3	Name Darius Days Mwani Wikine Efton Reid Brandon Murn Xavier Pinsor Eric Gaines Tari Eason Alex Fudge Justice William	son F C cray G	Min 29:06 27:05 17:13 30:41 27:57 21:58 29:30	FG M-A 3-12 0-3 2-5 4-7 5-11 3-6 4-9	3-1 (1-1 3P M-A 3-11 0-2 1-1 2-3 1-3 2-2 0-1	FT M-A 0-0 0-0 1-2 0-0 0-2 0-0 5-7	Rei 00 1 0 0 1 0 1 0 2 1 0	5 4 3 3 2 4 1 1	15 F 7 : 6 : 4 : 3 ! 4 : 2 : 6 : 1 !	Foul 2 0 1 2 1 2 1 2 1 2 1 2 1 2 1 2 1 2 1 2	TP 0 9 1 0 6 0 10 2 11 8 8 13 2 5 1 3	AS 2 1 0 1 4 3 3 3	TO 1 1 1 3 4 3 2 0 0 0	ST 0 2 1 1 3 4 0	Blc BS 0 0 3 0 0 0 1	0 0 0 1 2 2	+/- 1 -4 -5 8 1 14 7	1 <sup>81</sup> FG% 3PT% FT% 2 <sup>nd</sup> FG% 3PT% FT% GM FG% 3PT% FT%	12-29 5-10 6-10 12-28 4-13 2-5 24-57 9-23	41.4 50.0 60 42.9 30.8 40 42.1 39.1 53.3
NO. 4 5 15 0 1 2 13 3 11 Tear	Name Darius Days Mwani Wikine Efton Reid Brandon Muri Xavier Pinsor Eric Gaines Tari Eason Alex Fudge Justice William	son F C cray G	Min 29:06 27:05 17:13 30:41 27:57 21:58 29:30 10:52	3-12 0-3 2-5 4-7 5-11 3-6 4-9 2-2 1-2	3-1 (1-1 3P M-A 3-11 0-2 1-1 2-3 1-3 2-2 0-1 0-0	FT M-A 0-0 0-0 1-2 0-0 0-2 0-0 5-7 1-2 1-2	Rei 0 1 0 0 1 0 2 1 0 3	5 4 3 3 2 4 1 1 1	ds F F F F F F F F F F F F F F F F F F F	Foul 2 (2 1 3 2 2 1 3 3 1 2 2 (2 2 2 2 2 2 2 2 2 2 2 2 2 2 2 2	TP 0 9 1 0 2 6 0 10 2 11 1 8 3 13 2 5 1 3	AS 2 1 0 1 4 3 3 0 0 0	TO 1 1 1 3 4 3 2 0 0 0	ST 0 2 1 1 3 4 0 0 0 0	Bic 85 0 0 0 0 0 1 1 1 0	0 0 0 1 2 2 1 0 0	+/- 1 -4 -5 8 1 14 7 3 0	1 <sup>81</sup> FG% 3PT% FT% 2 <sup>nd</sup> FG% 3PT% FT% GM FG% 3PT% FT%	12-29 5-10 6-10 12-28 4-13 2-5 24-57 9-23 8-15	41.4 50.0 60 42.9 30.8 40 42.1 39.1 53.3
NO. 4 5 15 0 1 2 13 3 11 Tear	Name Darius Days Mwani Wikine Efton Reid Brandon Muri Xavier Pinsor Eric Gaines Tari Eason Alex Fudge Justice William	son F C cray G	Min 29:06 27:05 17:13 30:41 27:57 21:58 29:30 10:52	9-10 per cond: 13	3-1 (1-1 3P M-A 3-11 0-2 1-1 2-3 1-3 2-2 0-1 0-0	FT M-A 0-0 0-0 1-2 0-0 0-2 0-0 5-7 1-2	Rei 0 1 0 0 1 0 2 1 0 3	boun 7 5 4 3 3 2 4 1 1	ds F F F F F F F F F F F F F F F F F F F	Foul 2 (2 1 1 2 1 1 1 2 1 1 1 1 1 1 1 1 1 1	TP 0 9 1 0 2 6 0 10 2 11 1 8 3 13 2 5 1 3	AS 2 1 0 1 4 3 3 0 0 0 1 1 4	TO 1 1 1 3 4 3 2 0 0 15	ST 0 2 1 1 3 4 0 0 0 0 11	Blc 85 0 0 0 0 1 1 0 0 5	0 0 0 1 2 2 1 0 0 0	+/- 1 -4 -5 8 1 14 7 3 0	1 <sup>81</sup> FG% 3PT% FT% 2 <sup>nd</sup> FG% 3PT% FT% GM FG% 3PT% FT%	12-29 5-10 6-10 12-28 4-13 2-5 24-57 9-23 8-15	41.4 50.0 60 42.9 30.8 40 42.1 39.1 53.3
NO. 4 5 15 0 1 2 13 3 11 Tear	Name Darius Days Mwani Wikine Efton Reid Brandon Muri Xavier Pinsor Eric Gaines Tari Eason Alex Fudge Justice William	son F C Craty G n G	Min 29:06 27:05 17:13 30:41 27:57 21:58 29:30 10:52 05:38	ord: 13 FG M-A 3-12 0-3 2-5 4-7 5-11 3-6 4-9 2-2 1-2	3-1 (1-1 3P M-A 3-11 0-2 1-1 2-3 1-3 2-2 0-1 0-0 0-0	FT M-A 0-0 0-0 1-2 0-0 0-2 0-0 5-7 1-2 1-2 1-2 8-15	Rei 0 1 0 0 1 0 2 1 0 3 8	7 5 4 3 3 2 4 1 1 1 31 :	ds F F F F F F F F F F F F F F F F F F F	Foul F F F F F F F F F F F F F F F F F F F	TP 0 9 1 0 2 6 0 10 2 11 1 8 3 13 2 5 1 3	AS 2 1 0 1 4 3 3 0 0 0 1 1 4	TO 1 1 1 3 4 3 2 0 0 15	ST 0 2 1 1 3 4 0 0 0 0 11	Blc 85 0 0 0 0 1 1 0 0 5	0 0 0 1 2 2 1 0 0	+/- 1 -4 -5 8 1 14 7 3 0	1 <sup>81</sup> FG% 3PT% FT% 2 <sup>nd</sup> FG% 3PT% FT% GM FG% 3PT% FT%	12-29 5-10 6-10 12-28 4-13 2-5 24-57 9-23 8-15	41.4 50.0 60 42.9 30.8 40 42.1 39.1 53.3
NO. 4 5 15 0 1 2 13 3 11 Tear	Name Darius Days Mwani Wikine Efton Reid Brandon Muri Xavier Pinsor Eric Gaines Tari Eason Alex Fudge Justice William	son F C ray G n G	Min 29:06 27:05 17:13 30:41 27:57 21:58 29:30 10:52 05:38	Cord: 13 FG M-A 3-12 0-3 2-5 4-7 5-11 3-6 4-9 2-2 1-2	3-1 (1-1 3P M-A 3-11 0-2 1-1 2-3 1-3 2-2 0-1 0-0 0-0	FT M-A 0-0 0-0 1-2 0-0 0-2 0-0 5-7 1-2 1-2 8-15	Rei 0 1 0 0 1 0 2 1 0 3 8	5 4 3 3 2 4 1 1 1 31 :	ds F F F F F F F F F F F F F F F F F F F	Foul F F F F F F F F F F F F F F F F F F F	TP 0 9 1 0 2 6 0 10 2 11 1 8 3 13 2 5 1 3	AS 2 1 0 1 4 3 3 0 0 0 1 14 To	TO 1 1 1 3 4 3 2 0 0 15 Peri	ST 0 2 1 1 3 4 0 0 0 0 11 11 iical	Bic BS 0 0 0 0 1 1 1 0 Four Scori	0 0 0 1 2 2 1 0 0 0 6 is::N	+/- 1 -4 -5 8 1 14 7 3 0	1 <sup>81</sup> FG% 3PT% FT% 2 <sup>nd</sup> FG% 3PT% FT% GM FG% 3PT% FT%	12-29 5-10 6-10 12-28 4-13 2-5 24-57 9-23 8-15	41.4 50.0 60 42.9 30.8 40 42.1 39.1 53.3
NO. 4 5 15 0 1 2 13 3 11 Tear	Darius Days Mwani Wikine Efton Reid Brandon Mun Brandon Mun Brandon Mun Brandon Mun Brandon Mun Anie Finsor Eric Gaines Tari Eason Alex Fudge Justice William Ills	son F C ray G n G  MMS  MMS  UKY 9 (2 <sup>nd</sup> 13:06)	Min 29:06 27:05 17:13 30:41 27:57 21:58 29:30 10:52 05:38	3-12 0-3 2-5 4-7 5-11 3-6 4-9 2-2 1-2 24-57	3-1 (1-1 3P M-A 3-11 0-2 1-1 2-3 1-3 2-2 0-1 0-0 0-0	FT M-A 0-0 0-0 1-2 0-0 0-2 1-2 1-2 1-2 1-2 8-15	Rei 0 1 0 0 1 0 2 1 0 3 8	7 5 4 3 3 2 4 1 1 1 31 :	ds F F F F F F F F F F F F F F F F F F F	Foul # F F F F F F F F F F F F F F F F F F	TPP 0 9 0 9 0 10 0 10 10 10 10 10 10 10 10 10 10 10	AS 2 1 0 1 4 3 3 0 0 0 To	TO 1 1 1 3 4 3 2 0 0 15 Peri	ST 0 2 1 1 3 4 0 0 0 0 111 iical	Bic BS 0 0 0 3 0 0 0 1 1 0 0 Four	0 0 0 1 2 2 1 0 0 0 6 is::N	+/- 1 -4 -5 8 1 14 7 3 0	1 <sup>81</sup> FG% 3PT% FT% 2 <sup>nd</sup> FG% 3PT% FT% GM FG% 3PT% FT%	12-29 5-10 6-10 12-28 4-13 2-5 24-57 9-23 8-15	41.4 50.0 60 42.9 30.8 40 42.1 39.1 53.3
NO. 4 5 15 0 1 2 13 3 11 Tear Tota	Name Darius Days Mwani Wikine Efton Reid Brandon Murr Xavier Pinsor Eric Gaines Tari Eason Alex Fudge Justice William Island Sest lead	UKY 9 (2 <sup>nd</sup> 13:06) 11(2 <sup>nd</sup> 17:11)	Min 29:06 27:05 17:13 30:41 27:57 21:58 29:30 10:52 05:38	3-12 0-3 2-5 4-7 5-11 3-6 4-9 2-2 1-2 24-57	3-1 (1-1 3P M-A 3-11 0-2 1-1 2-3 1-3 2-2 0-1 0-0 0-0 9-23	FT MA 0-0 0-0 1-2 0-0 0-2 0-0 5-7 1-2 1-2 8-15	Rei 08 0 1 0 0 1 0 2 1 0 3 8	7 5 4 3 3 2 4 1 1 1 31 1 1 1 1 1 24	## LSi	Foul # F F F F F F F F F F F F F F F F F F	TPP 0 9 0 9 0 10 0 10 10 10 10 10 10 10 10 10 10 10	AS 2 1 0 1 4 3 3 0 0 0 1 14 To	TO 1 1 1 3 4 3 2 0 0 15 echr	ST 0 2 1 1 3 4 0 0 0 0 11 11 iical	Bic BS 0 0 0 0 1 1 1 0 Four Scori	0 0 0 1 2 2 1 0 0 0 6 Is::N	+/- 1 -4 -5 8 1 14 7 3 0	1 <sup>81</sup> FG% 3PT% FT% 2 <sup>nd</sup> FG% 3PT% FT% GM FG% 3PT% FT%	12-29 5-10 6-10 12-28 4-13 2-5 24-57 9-23 8-15	41.4 50.0 60 42.9 30.8 40 42.1 39.1 53.3
4 5 15 0 1 2 13 3 11 Tear Tota	Name Darius Days Mwani Wikine Efton Reid Brandon Muru Xavier Pinsor Eric Gaines Tari Eason Alex Fudge Justice William est lead s Scoring Run I Changes	Fray G  Tray G  Tray G  Tray G  Tray G  Tray G  Tray 1 G	Min 29:06 27:05 17:13 30:41 27:57 21:58 29:30 10:52 05:38	3-12 0-3 2-5 4-7 5-11 3-6 4-9 2-2 1-2 24-57	3-1 (1-1 3P M-A 3-11 0-2 1-1 2-3 1-3 2-2 0-1 0-0 0-0 9-23 Point Turne Paint Seco	PT MA 0-0 0-0 1-2 0-0 0-2 0-0 5-7 1-2 1-2 8-15 s from overs	Rel 08 0 1 0 0 1 0 2 1 0 3 8	5 4 3 3 2 4 1 1 1 31 1 1 1 1 1 1 1 1 1 1 1 1 1 1	### HESI    LSi	Foul # F F F F F F F F F F F F F F F F F F	TP 0 9 1 0 2 6 1 13 3 13 5 13 6 15 6 15 6 15	AS 2 1 0 1 4 3 3 0 0 0 1 14 To	TO 1 1 1 3 4 3 2 0 0 15 echr	ST 0 2 1 1 3 4 0 0 0 0 111 iical	Bic   Bic	0 0 0 1 2 2 1 0 0 0 6 Is::N	+/- 1 -4 -5 8 1 14 7 3 0	1 <sup>81</sup> FG% 3PT% FT% 2 <sup>nd</sup> FG% 3PT% FT% GM FG% 3PT% FT%	12-29 5-10 6-10 12-28 4-13 2-5 24-57 9-23 8-15	41.4 50.0 60 42.9 30.8 40 42.1 39.1 53.3
NO. 4 5 15 0 1 2 13 3 11 Tear Tota	Name Darius Days Mwani Wikine Efton Reid Brandon Murr Xavier Pinsor Eric Gaines Tari Eason Alex Fudge Justice William Island Sest lead	UKY 9 (2 <sup>nd</sup> 13:06) 11(2 <sup>nd</sup> 17:11)	Min 29:06 27:05 17:13 30:41 27:57 21:58 29:30 10:52 05:38	oord: 18 FG 8-A 3-12 0-3 2-5 4-7 5-11 3-6 4-9 2-2 1-2 24-57 U 2-2-5 7-706)	3-1 (1-1 3P M-A 3-11 0-2 1-1 2-3 1-3 2-2 0-1 0-0 0-0 9-23 Point Turne Paint Seco	PT M-A 0-0 0-0 1-2 0-0 0-2 1-2 1-2 1-2 8-15 s from sovers	Rel 08 0 1 0 0 1 0 2 1 0 3 8	7 5 4 3 3 2 4 1 1 1 1 31 :	## LSi	Foul 22 (22 1 1 2 2 2 2 2 2 2 2 2 2 2 2 2 2	TP 0 9 1 0 2 6 1 13 3 13 5 13 6 15 6 15 6 15	AS 2 1 0 1 4 3 3 0 0 0 1 14 To	TO 1 1 1 3 4 3 2 0 0 0 15 eachr	ST 0 2 1 1 3 4 0 0 0 0 111 iical	Bic   Bic	8::N BA 0 0 0 1 2 2 1 0 0 0 6 Is::N	+/- 1 -4 -5 8 1 14 7 3 0	1 <sup>81</sup> FG% 3PT% FT% 2 <sup>nd</sup> FG% 3PT% FT% GM FG% 3PT% FT%	12-29 5-10 6-10 12-28 4-13 2-5 24-57 9-23 8-15	41.4 50.0 60 42.9 30.8 40 42.1 39.1 53.3

### **GAME 15** #16/13 KENTUCKY 92, GEORGIA 77

NC	CAA,						c	al Bas Seorg 1/08/22 2021-	jia a Rupp	t Ke	ntu Lexi	cky					Offic	late: Ar	nthony Jordan, I		aration: 1 ance: 19,
3eor	gia - 77		Re	cord: 5-	10 (0-2)	FT	B	ebou	nds	For	ıle					Blo	icks		Shoot	ing By P	erind
NO.	Name		Min	M-A	M-A	M-A	OF	DR	тот	PF	FD	TP	AS	то	ST	BS	BA	+/-	1 <sup>st</sup> FG%	13-25	52.0
23	Braelen Bridge		33:40	4-8	0-0	2-2	2	4	6	1	3	10	1	1	0	0	1	-6	3PT%	4-9	44.4
	Aaron Cook	G	35:40	6-14	1-3	4-4	0	1	1	1	4	17	5	4	1	0	2	-9	FT%	7-7	100
	Noah Baumar		31:34	4-6	3-5	3-4	1	2	3	2	2	14	1	1	1	0	0	-12	2nd FG%	12-26	46.3
3	Kario Oquend	0	34:11	7-14	1-5	7-7	0	7	7	2	4	22	0	2	0	1	0	-7	3PT%	4-8	50.0
11	Jaxon Etter		26:20	1-2	1-1	0-0	0	2	2	3	1	3	3	0	1	0	0	-14	FT%	12-14	85.7
1	Jabri Abdur-R		16:47	1-3	1-2	3-4	0	3	3	1	2	6	0	3	0	1	0	-8	GM FG%	25-51	49.0
4	Tyron McMilla		03:09	0-0	0-0	0-0	0	0	0	0	0	0	0	0	0	0	0	-5	3PT%	8-17	47.
5	Christian Wrig Josh Taylor	int	15:28	1-3	1-1	0-0	0	1	1	0	0	3	2	1	0	0	0	-10	FT%	19-21	90.5
Tear			03:11	1-1	0-0	0-0	0	2	2	U	U	0	٥	٥,	U	U	U	4	Dead	Ball Reb	ounds:
									_	_		,		-							
	ucky - 92		Re	cord: 12	3 (2-1)	19-21		22 bourn	25 de	10	ia I	77			_		3 ls::N	-15 ONE	Shoot	ina By P.	eriod
NO.	ucky - 92 . Name		Min	FG M-A	3P M-A	FT M-A	Re	boun on 1	ds or	Four	ls .	TP	AS	TO	ST	Blo BS	ls::N	one	1 <sup>st</sup> FG%	ing By P	51.4
NO.	ucky - 92 Name Jacob Toppin	F	Min 17:39	FG M-A	3P M-A	FT M-A 0-0	Re on	boun on 1	ds or	Four	ls .	TP 2	AS 0	TO 1	ST 0	Blo BS	cks BA	+/- 5	1 <sup>st</sup> FG% 3PT%	18-35 3-8	51. 37.
NO. 0 12	. Name Jacob Toppin Keion Brooks	Jr. F	Min 17:39 29:13	FG M-A 1-4 6-8	3P M-A 0-0 0-0	FT M-A 0-0 2-2	Re on 0	boun on 1 2 2	ds for 2	Four	ls . 7D 0 4	TP 2 14	AS 0 1	TO 1 0	ST 0 0	Blo es 0	ls::N	4/- 5 6	1 <sup>st</sup> FG% 3PT% FT%	18-35 3-8 1-1	51. 37. 10
NO. 0 12 34	Jacob Toppin Keion Brooks Oscar Tshieb	Jr. F	Min 17:39 29:13 38:44	FG M-A 1-4 6-8 13-20	3P M-A 0-0 0-0 0-0	FT M-A 0-0 2-2 3-4	Rei on 0 0	boun pn 1 2 2	ds rot 2 2 17	Four pr r	0 4 3	TP 2 14 29	AS 0 1 1	TO 1 0 0	ST 0 0	Blo BS 0 1 2	ls::N BA 0 0	+/- 5 6 15	1 <sup>st</sup> FG% 3PT% FT% 2 <sup>nd</sup> FG%	18-35 3-8 1-1 22-35	51.4 37.1 100 62.1
NO. 0 12 34 3	Jacky - 92  Name Jacob Toppin Keion Brooks Oscar Tshieb TyTy Washing	Jr. F we F gton Jr. G	Min 17:39 29:13 38:44 36:50	FG M-A 1-4 6-8 13-20 8-13	3P M-A 0-0 0-0 0-0 0-1	FT M-A 0-0 2-2 3-4 1-1	Rei 00 0 0 5	boun 2 2 12 4	2 2 17 5	Fou pr 1 0 2 4 2	0 4 3	TP 2 14 29 17	0 1 1 17	TO 1 0 0 2	ST 0 0 1 2	Blo BS 0 1 2 0	Is: N BA 0 0 1	+/- 5 6 15	1 <sup>st</sup> FG% 3PT% FT% 2 <sup>nd</sup> FG% 3PT%	18-35 3-8 1-1 22-35 3-7	51.4 37.5 100 62.5 42.5
NO. 0 12 34 3 31	Jacky - 92  Name Jacob Toppin Keion Brooks Oscar Tshieb Ty Ty Washing Kellan Grady	Jr. F	Min 17:39 29:13 38:44 36:50 38:28	FG M-A 1-4 6-8 13-20 8-13 4-13	3P M-A 0-0 0-0 0-0 0-1 1-7	FT M-A 0-0 2-2 3-4 1-1 0-0	0 0 0 5 1	boun 2 2 12 4	ds 101 2 2 17 5	Fou pr 1	0 4 3 2	TP 2 14 29 17 9	AS 0 1 1 17 17 1	TO 1 0 0 2 2 2	ST 0 0 1 2 2	Blo es 0 1 2 0 0	0 0 1 0 0	+/- 5 6 15 16	1 <sup>st</sup> FG% 3PT% FT% 2 <sup>nd</sup> FG% 3PT% FT%	18-35 3-8 1-1 22-35 3-7 5-6	51.4 37.5 100 62.5 42.5 83.5
NO. 0 12 34 3 31 10	Jacob Toppin Keion Brooks Oscar Tshien TyTy Washin Kellan Grady Davion Mintz	Jr. F we F gton Jr. G	Min 17:39 29:13 38:44 36:50 38:28 30:18	FG M-A 1-4 6-8 13-20 8-13 4-13 7-10	3P M-A 0-0 0-0 0-0 0-1 1-7 5-7	FT M-A 0-0 2-2 3-4 1-1 0-0 0-0	Rei 0 0 5 1	2 2 12 4 1	2 2 17 5 2	Fou pr 1	0 4 3 2 0	TP 2 14 29 17 9	0 1 1 17 1 2	TO 1 0 0 2 2 1	ST 0 0 1 2 2 0	Blc 85 0 1 2 0 0 0 0	0 0 0 0 0 0	+/- 5 6 15 16 16 20	1 <sup>st</sup> FG% 3PT% FT% 2 <sup>nd</sup> FG% 3PT% FT% GM FG%	18-35 3-8 1-1 22-35 3-7 5-6 40-70	51.4 37.1 100 62.1 42.1 83.1
NO. 0 12 34 3 31	Jacky - 92  Name Jacob Toppin Keion Brooks Oscar Tshieb Ty Ty Washing Kellan Grady	Jr. F we F gton Jr. G	Min 17:39 29:13 38:44 36:50 38:28	FG M-A 1-4 6-8 13-20 8-13 4-13	3P M-A 0-0 0-0 0-0 0-1 1-7	FT M-A 0-0 2-2 3-4 1-1 0-0	Re on 0 0 5 1 1	2 2 12 4 1	ds 101 2 2 17 5	Four PF F F C C C C C C C C C C C C C C C C	0 4 3 2 0 0 0 0	TP 2 14 29 17 9	AS 0 1 1 17 17 1	TO 1 0 0 2 2 2	ST 0 0 1 2 2	Blo es 0 1 2 0 0	0 0 1 0 0	+/- 5 6 15 16	1 <sup>st</sup> FG% 3PT% FT% 2 <sup>nd</sup> FG% 3PT% FT%	18-35 3-8 1-1 22-35 3-7 5-6	51.4 37.5 100 62.5 42.5 83.5
NO. 0 12 34 3 31 10 55 23	Jacob Toppin Keion Brooks Oscar Tshieb TyTy Washing Kellan Grady Davion Mintz Lance Ware	Jr. F we F gton Jr. G	Min 17:39 29:13 38:44 36:50 38:28 30:18 01:16	FG M-A 1-4 6-8 13-20 8-13 4-13 7-10	3P M-A 0-0 0-0 0-0 1-7 5-7 0-0	FT M-A 0-0 2-2 3-4 1-1 0-0 0-0	Re 0 0 5 1 1 0 0	boun 2 2 12 4 1 0	2 2 17 5 2 0	Four pr 1 0 2 4 2 2 3 1 2	0 4 3 2 0 0 1	TP 2 14 29 17 9 19	AS 0 1 1 17 1 2 0	TO 1 0 0 2 2 1 0	ST 0 0 1 2 2 0 0	Blc 88 0 1 2 0 0 0 0 0	0 0 1 0 0 0	+/- 5 6 15 16 20 0	1 <sup>st</sup> FG% 3PT% FT% 2 <sup>nd</sup> FG% 3PT% FT% GM FG% 3PT% FT%	18-35 3-8 1-1 22-35 3-7 5-6 40-70 6-15	51.4 37.1 100 62.1 42.1 83.4 57.1 40.0 85.7
NO. 0 12 34 3 31 10 55 23	Jacob Toppin Keion Brooks Oscar Tshieb TyTy Washing Kellan Grady Davion Mintz Lance Ware Bryce Hopkins Dontaie Allen	Jr. F we F gton Jr. G	Min 17:39 29:13 38:44 36:50 38:28 30:18 01:16 06:06	FG M-A 1-4 6-8 13-20 8-13 4-13 7-10 1-1 0-1	3P M-A 0-0 0-0 0-1 1-7 5-7 0-0 0-0	FT M-A 0-0 2-2 3-4 1-1 0-0 0-0 0-0	Re on 0 0 5 1 1 0 0 0 0	boun pm 1 2 2 12 4 1 0 0	ds for 2 2 17 5 2 0 0	Four pr 1 0 2 4 2 2 3 1 2	0 4 3 2 0 0 0 1 0 0	TP 2 14 29 17 9 19 2 0	AS 0 1 1 17 1 2 0 1	TO 1 0 0 2 2 1 0 1	ST 0 0 1 2 2 0 0 1 1	Blc 85 0 1 2 0 0 0 0 0 0	0 0 0 1 0 0 0	+/- 5 6 15 16 16 20 0 -4	1 <sup>st</sup> FG% 3PT% FT% 2 <sup>nd</sup> FG% 3PT% FT% GM FG% 3PT% FT%	18-35 3-8 1-1 22-35 3-7 5-6 40-70 6-15 6-7	51.4 37.1 100 62.1 42.1 83.4 57.1 40.0 85.7
NO. 0 12 34 3 31 10 55 23 11	Jacob Toppin Keion Brooks Oscar Tshieb TyTy Washing Davion Mintz Lance Ware Bryce Hopkin Dontaie Allen	Jr. F we F gton Jr. G	Min 17:39 29:13 38:44 36:50 38:28 30:18 01:16 06:06	FG M-A 1-4 6-8 13-20 8-13 4-13 7-10 1-1 0-1	3P M-A 0-0 0-0 0-1 1-7 5-7 0-0 0-0	FT M-A 0-0 2-2 3-4 1-1 0-0 0-0 0-0 0-0	Re on 0 0 5 1 1 0 0 0 0	boun 2 2 12 4 1 0 0 0 0	ds rot 2 2 17 5 2 0 0 0 0 0 3	Fou pr 1 0 2 4 2 2 3 1 2 0	0 4 3 2 0 0 0 1 0 0	TP 2 14 29 17 9 19 2 0 0	AS 0 1 1 17 1 2 0 1	TO 1 0 0 2 2 1 0 1 0 0	ST 0 0 1 2 2 0 0 1 1	Blc 85 0 1 2 0 0 0 0 0 0	0 0 0 1 0 0 0	+/- 5 6 15 16 16 20 0 -4	1 <sup>st</sup> FG% 3PT% FT% 2 <sup>nd</sup> FG% 3PT% FT% GM FG% 3PT% FT%	18-35 3-8 1-1 22-35 3-7 5-6 40-70 6-15 6-7	51.4 37.1 100 62.1 42.1 83.4 57.1 40.0 85.7
NO. 0 12 34 3 10 55 23 11 Tear	Jacob Toppin Keion Brooks Oscar Tshieb TyTy Washing Davion Mintz Lance Ware Bryce Hopkin Dontaie Allen	Jr. F we F gton Jr. G	Min 17:39 29:13 38:44 36:50 38:28 30:18 01:16 06:06	FG M-A 1-4 6-8 13-20 8-13 4-13 7-10 1-1 0-1	3P M-A 0-0 0-0 0-1 1-7 5-7 0-0 0-0	FT M-A 0-0 2-2 3-4 1-1 0-0 0-0 0-0 0-0	Re on 0 0 5 1 1 0 0 0 0 1	boun 2 2 12 4 1 0 0 0 0	ds rot 2 2 17 5 2 0 0 0 0 0 3	Fou pr 1 0 2 4 2 2 3 1 2 0	0 4 3 2 0 0 0 1 0 0	TP 2 14 29 17 9 19 2 0 0 0	AS 0 1 1 17 1 2 0 1 0 0 23	TO 1 0 0 2 2 1 0 1 0 7	ST 0 0 1 2 2 0 0 1 0	Blc 85 0 1 2 0 0 0 0 0 0 0 0 0 0 0 0 0 0 0 0 0	0 0 0 0 0 1 0 0 0 0 0 0 0 0 0 0 0 0 0 0	+/- 5 6 15 16 16 20 0 -4 1	1 <sup>st</sup> FG% 3PT% FT% 2 <sup>nd</sup> FG% 3PT% FT% GM FG% 3PT% FT%	18-35 3-8 1-1 22-35 3-7 5-6 40-70 6-15 6-7	51.4 37.1 100 62.1 42.1 83.4 57.1 40.0 85.7
NO. 0 12 34 3 10 55 23 11 Tear	Jacky - 92  Name Jacob Toppin Keion Brooks Oscar Tshieb TyTy Washin Kellan Grady Davion Mintz Lance Ware Bryce Hopkin Dontaie Allen m	Jr. F we F gton Jr. G G	Min 17:39 29:13 38:44 36:50 38:28 30:18 01:16 06:06 01:26	FG M-A 1-4 6-8 13-20 8-13 4-13 7-10 1-1 0-1 0-0	3P M-A 0-0 0-0 0-1 1-7 5-7 0-0 0-0	FT M-A 0-0 2-2 3-4 1-1 0-0 0-0 0-0 0-0 0-0	Re OR 0 0 5 1 1 0 0 0 0 1 8	boun 2 2 12 4 1 0 0 0 0	ds for 2 2 17 5 2 0 0 0 0 0 3 31	Fou pr 1 0 2 4 2 2 3 1 2 0	0 4 3 2 0 0 1 1 0 0	TP 2 14 29 17 9 19 2 0 0 0	AS 0 1 1 17 17 2 0 1 0 23 To	TO 1 0 0 2 2 1 0 0 7 echr	ST 0 0 1 2 2 0 0 1 0 6 iical	Bic 85 0 1 2 0 0 0 0 0 0 0 0 0 Four	0 0 0 0 0 1 0 0 0 0 1 0 0 0 0 0 0 0 0 0	+/- 5 6 15 16 16 20 0 -4 1	1 <sup>st</sup> FG% 3PT% FT% 2 <sup>nd</sup> FG% 3PT% FT% GM FG% 3PT% FT%	18-35 3-8 1-1 22-35 3-7 5-6 40-70 6-15 6-7	51. 37. 10 62. 42. 83. 57. 40. 85.
NO. 0 12 34 3 10 55 23 11 Tear	Name Jacob Toppin Keion Brooks Oscar Tshieb TyTy Washin Kellan Grady Davion Mintz Lance Ware Bryce Hopkin Dontaie Allen mils	Jr. F we F gton Jr. G G	Min 17:39 29:13 38:44 36:50 38:28 30:18 01:16 06:06 01:26	FG M-A 1-4 6-8 13-20 8-13 4-13 7-10 1-1 0-1 0-0	3P M-A 0-0 0-0 0-1 1-7 5-7 0-0 0-0 0-0	FT M-A 0-0 2-2 3-4 1-1 0-0 0-0 0-0 0-0 6-7	Re OR 0 0 5 1 1 0 0 0 0 1 8	boun 2 2 12 4 1 0 0 0 0 2 23	ds for 2 2 17 5 2 0 0 0 0 3 31	Four PF II 0 2 4 2 2 3 1 2 0 0	0 4 3 2 0 0 1 1 0 0	TP 2 14 29 17 9 19 2 0 0 0	AS 0 1 1 17 1 2 0 1 0 23 Te	TO 1 0 0 2 2 1 0 0 7 echr	ST 0 0 1 2 2 0 0 1 0 6 iical	Bic 85 0 1 2 0 0 0 0 0 0 0 0 0 Four	0 0 0 0 0 1 0 0 0 0 0 0 0 0 0 0 0 0 0 0	+/- 5 6 15 16 16 20 0 -4 1	1 <sup>st</sup> FG% 3PT% FT% 2 <sup>nd</sup> FG% 3PT% FT% GM FG% 3PT% FT%	18-35 3-8 1-1 22-35 3-7 5-6 40-70 6-15 6-7	51. 37. 10 62. 42. 83. 57. 40. 85.
NO. 0 12 34 3 31 10 55 23 11 Tear Tota	Jacky - 92  Name  Jacob Toppin  Keion Brooks  Oscar Tshieb  TyTy Washing Kelan Grady  Davion Mintz  Lance Ware  Byce Hopkin  Jocatale Allen  Justin State  Byce Hopkin  Justin State  Byce Hopkin  Justin State  Byce Hopkin  Justin State  Just	Jr. F we F gton Jr. G G    UGA 6 (1 <sup>st</sup> 14:05) 2 7(1 <sup>st</sup> 16:43) 1	Min 17:39 29:13 38:44 36:50 38:28 30:18 01:16 06:06 01:26	FG M-A 1-4 6-8 13-20 8-13 4-13 7-10 1-1 0-0 40-70 (5:01)	8-3 (2-1) 3P 8-A 0-0 0-0 0-1 1-7 5-7 0-0 0-0 0-0 0-0 0-0 0-0 0-0 0	FT M-A 0-0 2-2 3-4 1-1 0-0 0-0 0-0 0-0 0-0 6-7	Re on 0 0 5 1 1 0 0 0 0 1 8	bount 2 2 2 12 4 1 0 0 0 0 2 23 VGG	2 2 17 5 2 0 0 0 0 3 31 1 4	Four PP P P 0 2 4 2 2 3 1 2 0 16 17 16 17 16 17	0 4 3 2 0 0 0 1 1 0 Per	TP 2 14 29 17 9 19 2 0 0 0	AS 0 1 1 17 17 2 0 1 0 23 To	TO 1 0 0 2 2 1 0 0 7 echr	ST 0 0 1 2 2 0 0 1 0 6 iical	Bic ss 0 1 2 0 0 0 0 0 0 0 Four corist	0 0 0 0 0 1 0 0 0 0 0 0 0 0 0 0 0 0 0 0	+/- 5 6 15 16 16 20 0 -4 1	1 <sup>st</sup> FG% 3PT% FT% 2 <sup>nd</sup> FG% 3PT% FT% GM FG% 3PT% FT%	18-35 3-8 1-1 22-35 3-7 5-6 40-70 6-15 6-7	51. 37. 10 62. 42. 83. 57. 40. 85.
NO. 0 12 34 3 31 10 55 23 11 Team Tota	ucky - 92  Name  Jacob Toppin  Keion Brooks Oscar Tshieb Tyfy Washing Kellan Grady Davion Mintz Lance Ware Bryce Hopkin  Dontale Allen  m  gest Iead t Scoring Run d Changes	Jr. F we F gton Jr. G G S  UGA 6 (1 <sup>st</sup> 14:05) 5 7(1 <sup>st</sup> 16:43) 1	Min 17:39 29:13 38:44 36:50 38:28 30:18 01:16 06:06 01:26	FG MA 1-4 6-8 8-13-20 8-13 4-13 4-13 1-1 0-1 0-0 40-70 [5:01]	8-3 (2-1) 3P 8-A 0-0 0-0 0-1 1-7 5-7 0-0 0-0 0-0 0-0 0-0 0-0 0-0 0	FT M-A 0-0 2-2 3-4 1-1 0-0 0-0 0-0 0-0 0-0 6-7	Re on 0 0 5 1 1 0 0 0 0 1 8 8	boun 2 2 2 12 4 1 0 0 0 0 2 23 UG:	ds   100   2   2   17   5   2   0   0   0   3   31   1   4   4   1   1   1   1   1   1	Four PP 1 0 2 4 2 2 3 1 2 0 16 15 KY	0 4 3 2 0 0 0 1 1 0 Per	TP 2 14 29 17 9 19 2 0 0 0 92	AS 0 1 1 1 7 1 2 0 1 0 0 23 To by F	TO 1 0 0 2 2 1 0 0 7 echr	ST 0 0 1 2 2 0 0 1 0 6 ical	Blo   Blo	0 0 0 0 0 1 0 0 0 0 0 0 0 0 0 0 0 0 0 0	+/- 5 6 15 16 16 20 0 -4 1	1 <sup>st</sup> FG% 3PT% FT% 2 <sup>nd</sup> FG% 3PT% FT% GM FG% 3PT% FT%	18-35 3-8 1-1 22-35 3-7 5-6 40-70 6-15 6-7	51. 37. 10 62. 42. 83. 57. 40. 85.
NO. 0 12 34 3 31 10 55 23 11 Tear Tota	Jacky - 92  Name  Jacob Toppin  Keion Brooks  Oscar Tshieb  TyTy Washing Kelan Grady  Davion Mintz  Lance Ware  Byce Hopkin  Jocatale Allen  Justin State  Byce Hopkin  Justin State  Byce Hopkin  Justin State  Byce Hopkin  Justin State  Just	Jr. F we F gton Jr. G G    UGA 6 (1 <sup>st</sup> 14:05) 2 7(1 <sup>st</sup> 16:43) 1	Min 17:39 29:13 38:44 36:50 38:28 30:18 01:16 06:06 01:26	FG M-A 1-4 6-8 13-20 8-13 4-13 7-10 0-1 0-0 40-70 7-5:01)	8-3 (2-1) 3P 8-A 0-0 0-0 0-1 1-7 5-7 0-0 0-0 0-0 0-0 0-0 0-0 0-0 0	FT M-A 0-0 2-2 3-4 1-1 0-0 0-0 0-0 0-0 0-0 6-7 ifrom	Re on 0 0 5 1 1 0 0 0 0 1 8 8	bount 2 2 2 12 4 1 0 0 0 0 2 23 VGG	ds   100   2   2   17   5   2   0   0   0   3   31   1   4   4   1   1   1   1   1   1	Four pr 1 0 2 4 2 2 3 1 2 0 16 15 15 12	0 4 3 2 0 0 0 1 1 0 Per	TP 2 14 29 17 9 19 2 0 0 0 92	AS 0 1 1 1 7 1 2 0 1 0 0 23 To by F	TO 1 0 0 2 2 1 0 0 7 eschri	ST 0 0 1 2 2 0 0 1 0 6 ical	Blo   Blo	0 0 0 0 0 0 0 0 0 0 0 0 0 0 0 0 0 0 0	+/- 5 6 15 16 16 20 0 -4 1	1 <sup>st</sup> FG% 3PT% FT% 2 <sup>nd</sup> FG% 3PT% FT% GM FG% 3PT% FT%	18-35 3-8 1-1 22-35 3-7 5-6 40-70 6-15 6-7	51. 37. 10 62. 42. 83. 57. 40. 85.

#### **GAME 16 #18/17 KENTUCKY 78, VANDERBILT 66**



#### **GAME 17** #18/17 KENTUCKY 107, #22/23 TENNESSEE 79

enne	essee - 79		Re	cord: 1	1-5 (2-3)																	
				FG	3P	FT			inds	Fo	uls	TP	AS	то	ет	Blo		+/-	Г	Shooti	ng By P	eriod
	Name		Min	M-A	M-A	M-A			TOT		FD	**		-		S	DA		1*		15-28	53.69
10	John Fulkerson	т	20:11	0-2	0-0	0-0	0	0	0	0	3	0	2	3	0	0	0	-26	П	3PT%	6-13	46.29
13	Olivier Nkamhoua	F	16:41	3-4	0.0	0-0	0	0	0	0	0	6	1	3	0	1	0	-18	П	FT%	2-2	1009
1	Kennedy Chandler		29:23	7-11	2-4	1-4	0	3	3	4	2	17	3	3	2	0	0	-20	20	d FG%	16-30	53.39
	Santiago Vescovi		27:45	7-10	4-6	2-2	1	2	3	1	2	20	1	2	2	0	1	-20	П	3PT%	5-10	50.09
30	Josiah-Jordan James	G	28:50	4-8	3-6	0-0	1	3	4	5	4	11	1	3	0	2	0	-18	П	FT%	4-9	44.49
5	Zakai Zeigler		16:28	1-4	0.2	0-0	0	1	1	1	0	2	2	2	0	0	1	-11	GI	M FG%	31-58	53.49
	Uros Plavsic		12:22	2-4	0-0	0-1	2	1	3	2	1	4	1	2	0	0	0	-2	П	3PT%	11-23	47.89
12	Victor Bailey Jr.		08:08	0-2	0-0	0-0	1	0	1	0	0	0	1	0	0	0	0	-6	L	FT%	6-11	54.59
24	Justin Powell		16:11	2-5	2-4	0-0	0	1	1	1	0	6	2	0	0	0	0	-15		Dead	Ball Reb	ounds: 2,
15	Jahmai Mashack		09:31	0-1	0-0	0-0	0	1	1	2	0	0	2	1	1	0	0	0				
2	Brandon Huntley-Hatfield	1	10:12	4-5	0-1	3-4	2	1	3	1	2	11	1	1	0	0	0	-2				
3	Quentin Diboundje		03:41	1-2	0.0	0-0	1	1	2	0	0	2	0	0	0	0	1	-2				
Tean						_	2	0	2	_		0		0		_		_				
Tota	is			31-58	11-23	6-11	10	14	24	17	14	79	17	20	5	3	3	-28				
													Te	chn	ical	Fou	5::N	ONE				
Centu	icky - 107		Re	cord: 1															_			
				FG	3P	FT			ınds		uls	TP	ΔS	то	ev	Blo	icks	+/-		Shooti	ng By P	ariod
NO.	Name		Min	M-A	M-A	M-A	OR	DR	TOT	PF	FD			1.0	01	85	DA		18	FG%	22-28	78.69
12	Keion Brooks Jr.		23:00	3-6	1-1	2-2	0	2	2	0	1	9	2	1	1	0	1	23	П	3PT%	4-6	66.79
	Oscar Tshiebwe	F	30:26	4-8	0-0	1-2	3	9	12	2	2	9	0	2	3	0	0	21	L	FT%	4-4	1009
	Sahvir Wheeler		27:50	8-10	1-2	4-4	0	2	2	3	2	21	8	3	2	0	0	26	20	d FG%	16-28	57.19
3	TyTy Washington Jr.		36:03	10-13	2-4	6-6	1	-1	2	1	5	28	5	2	3	0	0	23	П	3PT%	7-12	58.39
	Kellan Grady	G	26:54	5-8	4-7	2-2	0	1	1	1	3	16	1	2	0	1	1	27		FT%	16-17	94.19
	Jacob Toppin		14:29	2-3	0-0	3-3	1	0	-1	1	2	7	1	0	0	1	1	4	GI	M FG%	38-56	67.99
	Davion Mintz		20:48	4-5	2-3	0-0	0	1	1	1	1	10	2	0	0	0	0	11	П	3PT%	11-18	61.19
	Lance Ware		07:40	1-1	0-0	0-0	0	-1	1	4	0	2	0	1	1	0	0	5	L	FT%	20-21	95.29
	Bryce Hopkins		04:14	1-1	1-1	0-0	0	0	0	1	0	3	0	0	0	0	0	1		Dead	Ball Reb	ounds: 0,
	Daimion Collins		03:25	0-1	0-0	0-0	0	-1	1	0	0	0	0	0	0	0	0	3				
	Zan Payne		01:27	0-0	0-0	2-2	0	0	0	0	1	2	0	0	0	0	0	-2				
	Kareem Watkins Brennan Canada		01:27	0-0	0-0	0-0	0	0	0	0	0	0	0	1	0	0	0	-2				
	Dontaie Allen		01:17	0-0	0-0	0-0	0	0	0	0	0	0	0	0	0	1	0	0				
Tean			01:00	0-0	0-0	0-0	0	2	0	U	0	0	υ	0	U	U	U	U				
Tota				38-56	11-18	00.01	5	20	25		17	107	19	12	10	3	3	28				
iota	15			30.00	11118	20:21	5	20	40	14	17	107						ONE				
													Te	cnn	ical	rou	5::N	UNE				
																	_					
	UTN	_	UK'		Points	from		117	N II													
Bigg	UTN pest lead 2 (1st 19:34	4) 3	UK' 12 (2 <sup>nd</sup>		Points			UT		KY 2	Pi	eriod										
				8:18)					1 3		E		1st	21	nd	TO	T					
Best	est lead 2 (1 <sup>st</sup> 19:34		12 (2 <sup>nd</sup>	8:18)	Turno Paint		ince	33	1 3	32	E	UTN		21			T					
Best Lead	est lead 2 (1 <sup>st</sup> 19:34 Scoring Run 7(2 <sup>nd</sup> 7:05	5) 1:	12 (2 <sup>nd</sup>	8:18)	Turno Paint Secon	vers	ince	33	1 3	32 36	-		1st	4	nd	TO	ř					

## **GAME 18**

AK	CAA					- 1	Ken	tuck	cy at	Te:	cas	ore - F S A& olege ! bal	М				anti-		ny Greene. Mike	Game Di Attend	me: 7:30 l aration: 2 ance: 14,0
Centi	ucky - 64		Re	cord: 1	53 (5.1												JC.		y Green, man	reside, in	D. DOISHI
	,			FG	3P	FT	Re	bou	nds	For	uls	ΤP	AS	TΩ	ST	Blo	icks	+/-	Shooti	ng By P	eriod
	. Name		Min	M-A	M-A	M-A			TOT		FD		2	2	31	88	BA		1 <sup>st</sup> FG%	12-36	33.3
	Keion Brooks			2-8	0-1	3-5	1	1	2	0	3	7	1	1	1	1	0	3	3PT%	1-11	9.1
	Oscar Tshieb		32:06	2-5	0-0	4-4	6	8	14	3	3	8	1	2	3	3	- 1	3	FT%	5-10	50
2	Sahvir Wheel			5-8	2-2	0-0	0	0	0	1	1	12	4	8	1	0	0	-1	2 <sup>nd</sup> FG%	9-22	40.9
3	TyTy Washin			3-10	0-1	2-4	0	4	4	3	3	8	1	2	1	0	1	6	3PT%	3-7	42.9
	Kellan Grady	(		2-10	1-9	0-0	1	2	3	3	1	5	1	1	0	0	0	6	FT%	13-16	81.39
0	Jacob Toppin		23:14	3-6	0-0	3-4	3	3	6	2	2	9	2	0	1	1	0	3	GM FG%	21-58	36.2
	Davion Mintz		29:52	2-7	1-5	5-7	1	7	8	1	4	10	3	2	0	0	0	6	3PT%	4-18	22.29
4	Daimion Colli		03:22	1-2	0-0	0-0	0	0	0	2	0	2	0	0	1	0	1	-2	FT%	18-26	69.2
	Bryce Hopkir	8	01:25	0-1	0-0	1-2	1	0	1	0	1	1	0	0	0	0	0	1	Dead	Ball Reb	ounds: 4
	Lance Ware		04:32	1-1	0-0	0-0	0	0	0	0	0	2	0	0	0	1	0	5			
Tear	m						2	3	5			0		1							
Tota	als s A&M - 58		Re	21-58 cord: 1	1	18-26 FT		28 Doun		15 Fou		64				Foul Blo			Shooti	ing By P	eriod
Texa:			Min	cord: 1	5-3 (4-1	FT		ooun	ds	Fou			Te	chn		Foul	ls::N		Shooti	ng By P	
Texa:	s A&M - 58	rson	Min	cord: 1	5-3 (4-1 3P	FT	Ret	ooun	ds or 0	Four	ls		Te	TO 0	ST 1	Foul	ls::N	ONE			50.0
NO.	s A&M - 58  Name Ethan Hende Henry Colem	an III I	Min 10:18 32:56	FG M-A 0-0 8-12	5-3 (4-1 3P M-A 0-0 0-0	FT M-A 0-2 1-2	Ret on 0	ooun on 1	ds or 0	Four PF 1 2 3	ls D	<b>TP</b> 0 17	AS	TO 0 0	ST 1 2	Blooms 1	cks BA 0	+/- -6 -11	1st FG%	16-32	50.0 12.5
NO. 10 15	s A&M - 58  Name Ethan Hende Henry Colem Marcus Willia	an III I	Min 10:18 32:56 21:31	FG M-A 0-0 8-12 4-12	5-3 (4-1 3P M-A 0-0 0-0 0-4	FT M-A 0-2 1-2 0-0	Ret on	0 4 2	ds or 0 8 2	Four PF I 2 3 4	ls 10 2	TP 0 17 8	AS 2 1 1	TO 0 0 3	ST 1 2 0	Bloc BS 1 1 0	cks BA 0 1	+/- -6 -11 -6	1 <sup>st</sup> FG% 3PT%	16-32 1-8	50.0 12.5 40
NO. 10 15 1 20	s A&M - 58  Name Ethan Hende Henry Colem Marcus Willia Andre Gordo	an III I ims (	Min 10:18 32:56 21:31 3:17	FG M-A 0-0 8-12 4-12 0-3	5-3 (4-1 3P M-A 0-0 0-0 0-4 0-2	FT M-A 0-2 1-2 0-0 0-0	0 4 0	0 4 2 2	ds 0 8 2	Four 2 3 4 1	1 2 0	TP 0 17 8 0	AS 2 1 1 0	TO 0 0 3 2	ST 1 2 0	Bloc BS 1 1 0 0	cks BA 0 1 0	+/- -6 -11 -6 -12	1st FG% 3PT% FT%	16-32 1-8 2-5	50.0 12.5 40 29.4
NO. 10 15 1 20 23	s A&M - 58  Name Ethan Hende Henry Colem Marcus Willia Andre Gordo Tyrece Radfo	an III I ims C n C ord C	Min 10:18 32:56 21:31 31:17 32:48	ord: 1 FG M-A 0-0 8-12 4-12 0-3 2-7	5-3 (4-1 3P M-A 0-0 0-0 0-4 0-2 0-2	FT M-A 0-2 1-2 0-0 0-0 2-4	0 4 0 1 2	0 4 2 2 3	ds 0 8 2 3 5	Four 2 3 4 1 0	1 2 0 4	TP 0 17 8 0 6	AS 2 1 1	TO 0 0 3 2 2 2	ST 1 2 0 0 3	Blor BS 1 1 0 0	0 1 0 0 2	-6 -11 -6 -12 -14	1 <sup>st</sup> FG% 3PT% FT% 2 <sup>nd</sup> FG%	16-32 1-8 2-5 10-34	50.0 12.5 40 29.4 0.0
NO. 10 15 1 20 23	. Name Ethan Hende Henry Colem Marcus Willia Andre Gordo Tyrece Radfr Quenton Jaci	an III I ims C n C ord C	Min 10:18 32:56 21:31 31:17 32:48 23:24	0-0 8-12 4-12 0-3 2-7 3-9	5-3 (4-1 3P M-A 0-0 0-0 0-4 0-2 0-2 0-5	FT M-A 0-2 1-2 0-0 0-0 2-4 0-0	Ret 0 4 0 1 2	0 4 2 2 3 4	ds 0 8 2 3 5	Four 2 3 4 1 0 1	1 2 0 4 3	TP 0 17 8 0 6	AS 2 1 1 0 1 4	TO 0 0 3 2 2 2 2 2	ST 1 2 0 0 3 0	Bloc BS 1 1 0 0 0	0 1 0 0 2 0	+/- -6 -11 -6 -12 -14 3	1 <sup>st</sup> FG% 3PT% FT% 2 <sup>nd</sup> FG% 3PT%	16-32 1-8 2-5 10-34 0-14 3-8 26-66	50.0 12.5 40 29.4 0.0 37.5
NO. 10 15 1 20 23 3 0	s A&M - 58  Name  Ethan Hende Henry Colem Marcus Wilis Andre Gordon Tyrece Radfe Quenton Jaci Aaron Cash	an III I ims (in n (in ord (in kson	Min 10:18 32:56 21:31 13:17 32:48 23:24 26:27	FG M-A 0-0 8-12 4-12 0-3 2-7 3-9 4-5	5-3 (4-1 3P M-A 0-0 0-0 0-4 0-2 0-2 0-5 0-0	FT M-A 0-2 1-2 0-0 0-0 2-4 0-0 0-3	0 4 0 1 2 1 5	0 4 2 2 3 4 6	ds 0 8 2 3 5 5	Four 2 3 4 1 0 1 3	1 2 0 4 3 3	TP 0 17 8 0 6 6	AS 2 1 1 0 1 4 1	TO 0 0 3 2 2 2 1	ST 1 2 0 0 3 0 0	Blos 85 1 1 0 0 0 1 0	0 1 0 0 2 0 1	+/- -6 -11 -6 -12 -14 3 4	1 <sup>81</sup> FG% 3PT% FT% 2 <sup>nd</sup> FG% 3PT% FT% GM FG% 3PT%	16-32 1-8 2-5 10-34 0-14 3-8 26-66 1-22	50.0 12.5 40 29.4 0.0 37.5 39.4 4.5
NO. 10 15 1 20 23 3 0 4	s A&M - 58  Name  Ethan Hende Henry Colem Marcus Wilis Andre Gordo Tyrece Radir Quenton Jaci Aaron Cash Wade Taylor	an III I I I I I I I I I I I I I I I I I	Min 10:18 32:56 21:31 6 13:17 32:48 23:24 26:27 17:20	FG M-A 0-0 8-12 4-12 0-3 2-7 3-9 4-5 3-10	5-3 (4-1 3P M-A 0-0 0-0 0-4 0-2 0-2 0-5 0-0 0-4	FT M-A 0-2 1-2 0-0 0-0 2-4 0-0 0-3 0-0	0 4 0 1 2 1 5	0 4 2 2 3 4 6 2	ds 0 8 2 3 5 5 5	Fou 2 3 4 1 0 1 3 1	1 2 0 4 3 3 1	TP 0 17 8 0 6 8 6	AS 2 1 1 0 1 4 1 4 1 4	TO 0 0 3 2 2 2 1 2	ST 1 2 0 0 3 0 0 2	Bloc BS 1 1 0 0 0 1 0 0 0 0	0 1 0 0 2 0 1 1 1	-6 -11 -6 -12 -14 3 4	1st FG% 3PT% FT% 2nd FG% 3PT% FT% GM FG% 3PT% FT%	16-32 1-8 2-5 10-34 0-14 3-8 26-66 1-22 5-13	50.0 12.9 40 29.4 0.0 37.5 39.4 4.5 38.5
NO. 10 15 1 20 23 3 0 4 5	s A&M - 58  Name Ethan Hende Henry Colem Marcus Wilis Andre Gordo Tyrece Radfo Quenton Jaci Aaron Cash Wade Taylor Hassan Dian	an III I I I I I I I I I I I I I I I I I	Min 10:18 32:56 21:31 13:17 32:48 23:24 26:27 17:20 15:03	eord: 1 FG M-A 0-0 8-12 4-12 0-3 2-7 3-9 4-5 3-10 2-7	5-3 (4-1 3P M-A 0-0 0-4 0-2 0-2 0-5 0-0 0-4 1-5	FT M-A 0-2 1-2 0-0 0-0 2-4 0-0 0-3 0-0 2-2	Ret 0 4 0 1 2 1 5	0 4 2 2 3 4 6 2 1	ds 0 8 2 3 5 5 11 3	Fou 2 3 4 1 0 1 3 1 3 1 3	1 2 0 4 3 3 1 1	TP 0 17 8 0 6 6 8 6 7	AS 2 1 1 0 1 4 1 4 1 1	TO 0 0 3 2 2 2 1 1 2 0	ST 1 2 0 0 3 0 0 2 3	Bloc 85 1 1 0 0 0 1 0 0 0 0 0 0 0 0 0 0 0 0 0	0 1 0 0 2 0 1 1 1 1	-6 -11 -6 -12 -14 3 4 0 5	1st FG% 3PT% FT% 2nd FG% 3PT% FT% GM FG% 3PT% FT%	16-32 1-8 2-5 10-34 0-14 3-8 26-66 1-22	50.0 12.9 40 29.4 0.0 37.5 39.4 4.5 38.5
NO. 10 15 1 20 23 3 0 4 5 35	A&M - 58  Name Ethan Hende Henry Colem Marcus Willia Andre Gordo Tyrece Radfo Quenton Jaci Aaron Cash Wade Taylor Hassan Diam Manny Obas	an III I I I I I I I I I I I I I I I I I	Min 10:18 32:56 21:31 6 13:17 32:48 23:24 26:27 17:20	FG M-A 0-0 8-12 4-12 0-3 2-7 3-9 4-5 3-10	5-3 (4-1 3P M-A 0-0 0-0 0-4 0-2 0-2 0-5 0-0 0-4	FT M-A 0-2 1-2 0-0 0-0 2-4 0-0 0-3 0-0	Ret 0 4 0 1 2 1 5 1 0 0	0 0 0 0 0 0 0 0 0 0 0 0 0 0 0 0 0 0 0	0 8 2 3 5 5 11 3 1 0	Fou 2 3 4 1 0 1 3 1 3 1 3	1 2 0 4 3 3 1	TP 0 17 8 0 6 6 8 6 7 0	AS 2 1 1 0 1 4 1 4 1 4	TO 0 0 3 2 2 2 1 2 0 0 0	ST 1 2 0 0 3 0 0 2	Bloc BS 1 1 0 0 0 1 0 0 0 0	0 1 0 0 2 0 1 1 1	-6 -11 -6 -12 -14 3 4	1st FG% 3PT% FT% 2nd FG% 3PT% FT% GM FG% 3PT% FT%	16-32 1-8 2-5 10-34 0-14 3-8 26-66 1-22 5-13	50.0 12.9 40 29.4 0.0 37.5 39.4 4.5 38.5
NO. 10 15 1 20 23 3 0 4 5 35 Tea	s A&M - 58  Name Ethan Hende Henry Colem Marcus Willia Andre Gordo Tyrece Radit Quenton Jaci Aaron Cash Wade Taylor Hassan Diarr Manny Obas m	an III I I I I I I I I I I I I I I I I I	Min 10:18 32:56 21:31 13:17 32:48 23:24 26:27 17:20 15:03	0-0 8-12 4-12 0-3 2-7 3-9 4-5 3-10 2-7 0-1	5-3 (4-1 3P M-A 0-0 0-4 0-2 0-2 0-5 0-0 0-4 1-5 0-0	FT M-A 0-2 1-2 0-0 0-0 2-4 0-0 0-3 0-0 2-2 0-0	Ret 0 4 0 1 2 1 5 1 0 0	0 4 2 2 3 4 6 6 2 1 0 2	0 8 2 3 5 5 5 111 3 1 0 2	Fou 2 3 4 1 0 1 3 1 3 0 0	1 2 0 4 3 3 1 1 0	TP 0 17 8 0 6 6 8 6 7 0 0	AS 2 1 1 0 1 4 1 4 1 0 0	TO 0 0 3 2 2 2 1 1 2 0 0 0 0	ST 1 2 0 0 3 0 0 2 3 0 0	Blos 85 1 1 0 0 0 1 0 0 0 0 0 0 0	0 1 0 0 1 1 1 0 0 0 0 0 0 0 0 0 0 0 0 0	+/6 -11 -6 -12 -14 3 4 0 5	1st FG% 3PT% FT% 2nd FG% 3PT% FT% GM FG% 3PT% FT%	16-32 1-8 2-5 10-34 0-14 3-8 26-66 1-22 5-13	50.0 12.9 40 29.4 0.0 37.5 39.4 4.5 38.5
NO. 10 15 1 20 23 3 0 4 5 35	s A&M - 58  Name Ethan Hende Henry Colem Marcus Willia Andre Gordo Tyrece Radit Quenton Jaci Aaron Cash Wade Taylor Hassan Diarr Manny Obas m	an III I I I I I I I I I I I I I I I I I	Min 10:18 32:56 21:31 13:17 32:48 23:24 26:27 17:20 15:03	0-0 8-12 4-12 0-3 2-7 3-9 4-5 3-10 2-7 0-1	5-3 (4-1 3P M-A 0-0 0-4 0-2 0-2 0-5 0-0 0-4 1-5	FT M-A 0-2 1-2 0-0 0-0 2-4 0-0 0-3 0-0 2-2 0-0	Ret 0 4 0 1 2 1 5 1 0 0	0 4 2 2 3 4 6 6 2 1 0 2	0 8 2 3 5 5 5 111 3 1 0 2	Fou 2 3 4 1 0 1 3 1 3 1 3	1 2 0 4 3 3 1 1 0	TP 0 17 8 0 6 6 8 6 7 0 0	AS 2 1 1 0 1 4 1 0 0 15	TO 0 0 3 2 2 2 1 1 2 0 0 0 12	ST 1 2 0 0 3 0 0 2 3 0 0	Blos 85 1 1 0 0 0 1 0 0 0 0 0 0 3	0 1 0 0 2 0 1 1 1 0 0 6	+/6 -11 -6 -12 -14 3 4 0 5 7	1st FG% 3PT% FT% 2nd FG% 3PT% FT% GM FG% 3PT% FT%	16-32 1-8 2-5 10-34 0-14 3-8 26-66 1-22 5-13	50.0 12.5 40 29.4 0.0 37.5 39.4 4.5 38.5
NO. 10 15 1 20 23 3 0 4 5 35 Tea	s A&M - 58  Name Ethan Hende Henry Colem Marcus Willia Andre Gordo Tyrece Radit Quenton Jack Aaron Cash Wade Taylor Hassan Diarr Manny Obas m	an III I I I I I I I I I I I I I I I I I	Min 10:18 32:56 621:31 31:17 32:48 23:24 26:27 17:20 15:03 06:56	0-0 8-12 4-12 0-3 2-7 3-9 4-5 3-10 2-7 0-1	5-3 (4-1 3P M-A 0-0 0-4 0-2 0-2 0-5 0-0 0-4 1-5 0-0	FT M-A 0-2 1-2 0-0 0-0 2-4 0-0 0-3 0-0 2-2 0-0	Ret 0 4 0 1 2 1 5 1 0 0	0 4 2 2 3 4 6 6 2 1 0 2	0 8 2 3 5 5 5 111 3 1 0 2	Fou 2 3 4 1 0 1 3 1 3 0 0	1 2 0 4 3 3 1 1 0	TP 0 17 8 0 6 6 8 6 7 0 0	AS 2 1 1 0 1 4 1 0 0 15	TO 0 0 3 2 2 2 1 1 2 0 0 0 12	ST 1 2 0 0 3 0 0 2 3 0 0	Blos 85 1 1 0 0 0 1 0 0 0 0 0 0 0	0 1 0 0 2 0 1 1 1 0 0 6	+/6 -11 -6 -12 -14 3 4 0 5 7	1st FG% 3PT% FT% 2nd FG% 3PT% FT% GM FG% 3PT% FT%	16-32 1-8 2-5 10-34 0-14 3-8 26-66 1-22 5-13	50.0 12.9 40 29.4 0.0 37.5 39.4 4.5 38.5
NO. 10 15 1 20 23 3 0 4 5 35 Tear	s A&M - S8  Name  Ethan Hende  Henry Colem  Marcus Willis  Andre Gordo  Tyrece Padft  Quenton Jade  Aaron Cash  Wade Taylor  Hassan Diam  Manny Obas  m	an III II II III III III III III III III	Min 10:18 32:56 21:31 13:17 32:48 23:24 26:27 17:20 15:03 06:56	cord: 1 FG M-A 0-0 8-12 4-12 0-3 2-7 3-9 4-5 3-10 2-7 0-1	5-3 (4-1 3P M-A 0-0 0-4 0-2 0-2 0-5 0-0 0-4 1-5 0-0	FT M-A 0-2 1-2 0-0 0-0 2-4 0-0 0-3 0-0 2-2 0-0	Ret 0 4 0 1 2 1 5 1 0 0	0 4 2 2 3 4 6 6 2 1 0 2	0 8 2 3 5 5 5 111 3 1 0 2	Four 2 3 4 1 1 0 1 3 1 3 0 0	1 2 0 0 4 3 3 1 1 0	TP 0 17 8 0 6 6 8 6 7 0 0 58	AS 2 1 1 0 1 4 1 1 0 1 15 Te	TO 0 0 3 2 2 2 1 1 2 0 0 0 12 schn	ST 1 2 0 0 3 0 0 2 3 0 0 11 ical	Blor es 1 1 0 0 0 0 1 0 0 0 0 0 Foul	0 1 0 0 2 0 1 1 1 0 0 15::N	+/6 -11 -6 -12 -14 3 4 0 5 7	1st FG% 3PT% FT% 2nd FG% 3PT% FT% GM FG% 3PT% FT%	16-32 1-8 2-5 10-34 0-14 3-8 26-66 1-22 5-13	50.0 12.9 40 29.4 0.0 37.5 39.4 4.5 38.5
NO. 10 15 1 20 23 3 0 4 5 35 Tesa	s A&M - 58  Name Ethan Hende Ethan Hende Marcus Willia Andre Gordo Marcus Willia Andre Gordo Tyroce Radic Quenton Jack Aaron Cash Wade Taylor Hassan Diam Manny Obas m als	an III I I I I I I I I I I I I I I I I I	Min 10:18 32:56 21:31 31:17 32:48 23:24 26:27 17:20 15:03 06:56 TAM	oord: 1 FG M-A 0-0 8-12 4-12 0-3 2-7 3-9 4-5 3-10 2-7 0-1	5-3 (4-1 3P M-A 0-0 0-0 0-4 0-2 0-2 0-5 0-0 0-4 1-5 0-0	FT M-A 0-2 1-2 0-0 0-0 2-4 0-0 0-3 0-0 2-2 0-0 5-13	Ret 0 4 0 1 2 1 5 1 0 0	000un 0 4 2 2 3 4 6 6 2 1 0 0 2	ds 0 0 0 8 2 3 3 5 5 5 111 3 1 0 0 2 2	Four PPF 1 2 3 4 1 1 3 1 3 0 0 18 1	1 2 0 0 4 3 3 1 1 0	TP 0 17 8 0 6 6 8 6 7 0 0	AS 2 1 1 0 1 4 1 1 4 1 1 0 To	TO 0 0 3 2 2 2 1 1 2 0 0 0 12 echn	ST 1 2 0 0 3 0 0 2 3 0 0 11 ical	Blor es 1 1 0 0 0 0 1 0 0 0 0 0 Foul	0 1 0 0 2 0 1 1 1 0 0 1 1 1 0 0 1 1 1 0 0 1 1 1 0 0 1 1 1 0 0 1 1 1 1 0 0 1 1 1 1 0 1 1 1 1 0 1 1 1 1 1 0 1	+/6 -11 -6 -12 -14 3 4 0 5 7	1st FG% 3PT% FT% 2nd FG% 3PT% FT% GM FG% 3PT% FT%	16-32 1-8 2-5 10-34 0-14 3-8 26-66 1-22 5-13	50.0 12.9 40 29.4 0.0 37.5 39.4 4.5 38.5
NO. 10 15 1 20 23 3 0 4 5 35 Tear Tota	s A&M - 58  Name Ethan Hende Ethan Hende Henry Colem Marcus Willia Andre Gordo Tyrece Radfe Quertion Jaci Aaron Cash Wade Taylor Hassan Diam Manny Obas m als gest lead t Scoring Run	an III I I I I I I I I I I I I I I I I I	Min 10:18 32:56 21:31 13:17 32:48 23:24 26:27 17:20 15:03 06:56	Coord: 1 FG M-A 0-0 8-12 4-12 0-3 2-7 3-9 4-5 3-10 2-7 0-1 26-66	5-3 (4-1 3P 8-A 0-0 0-4 0-2 0-2 0-5 0-0 0-4 1-5 0-0	FT MA 0-2 1-2 0-0 0-0 2-4 0-0 0-3 0-0 2-2 0-0 5-13	Ret 00 4 0 1 2 1 5 1 0 0 0 1 1 1 1 1 1 1 1 1 1 1 1 1	0 4 2 2 3 4 6 2 1 0 2 2 6	0 8 2 3 5 5 111 3 1 0 2 2 40 TAM	Four PP 1 2 3 4 1 1 0 1 3 3 0 1 18 3 2	1 2 0 0 4 3 3 1 1 0	TP 0 17 8 0 6 6 8 6 7 0 0 58	AS 2 1 1 0 1 4 1 1 0 1 15 To	TO 0 0 3 2 2 2 1 2 0 0 0 12 echn	ST 1 2 0 0 3 0 0 2 3 0 0 ical School School	Bloc   BS   1	0 1 0 0 2 0 1 1 1 0 0 6 Is::N	+/6 -11 -6 -12 -14 3 4 0 5 7	1st FG% 3PT% FT% 2nd FG% 3PT% FT% GM FG% 3PT% FT%	16-32 1-8 2-5 10-34 0-14 3-8 26-66 1-22 5-13	50.0 12.9 40 29.4 0.0 37.5 39.4 4.5 38.5
NO. 10 15 1 20 23 3 0 4 5 35 Teau Tota	s A&M - S8  Name Ethan Hende Ethan Hende Ethan Hende Gordo Tyrece Padic Quention Jaci Aaron Cash Wade Taylor Hassan Dian Manny Obas m gest lead t Scoring Rur d Changes	an III III III III III III III III III I	Min 10:18 32:56 521:31 513:17 32:48 23:24 26:27 17:20 15:03 06:56 TAM 13 (187 9(187)	GOOD: 1 TO STATE OF THE STATE O	5-3 (4-1) 3P 3P 0-0 0-0 0-4 0-2 0-2 0-5 0-0 0-4 1-5 0-0 1-22 Points Turnon Paint Secon	FT MA 0-2 1-2 0-0 0-0 2-4 0-0 0-3 0-0 2-2 0-0 5-13 from	Ret 00 4 0 1 2 1 5 1 0 0 0 1 1 1 1 1 1 1 1 1 1 1 1 1	0 4 2 2 3 4 6 6 2 1 0 0 2 26 1 1 0 1 2 1 2 1 1 1 2 1 1 1 1 1 1 1 1 1	ds 0 0 8 2 3 5 5 5 11 3 1 0 2 40 11 18 42 11	Four PF 1 2 3 4 4 1 1 3 1 3 0 1 1 8 3 2 1	1 2 0 0 4 3 3 1 1 0	TP 0 17 8 0 6 6 8 6 7 0 0 58	AS 2 1 1 0 1 4 1 1 0 1 15 To	TO 0 0 3 2 2 2 1 1 2 0 0 0 12 echn	ST 1 2 0 0 3 0 0 2 3 0 0 11 ical	Blores 1 1 0 0 1 0 0 1 0 0 Foul	0 1 0 0 2 0 1 1 1 0 0 6 Is::N	+/6 -11 -6 -12 -14 3 4 0 5 7	1st FG% 3PT% FT% 2nd FG% 3PT% FT% GM FG% 3PT% FT%	16-32 1-8 2-5 10-34 0-14 3-8 26-66 1-22 5-13	50.0 12.5 40 29.4 0.0 37.5 39.4 4.5 38.5
NO. 10 15 1 20 23 3 0 4 5 35 Tear Tota	s A&M - 58  Name Ethan Hende Ethan Hende Henry Colem Marcus Willia Andre Gordo Tyrece Radfe Quertion Jaci Aaron Cash Wade Taylor Hassan Diam Manny Obas m als gest lead t Scoring Run	ums () n () crd () ckson  IV a eeki  UK 6 (2 <sup>nd</sup> 0:02) 9 (2 <sup>nd</sup> 18:34)	Min 10:18 32:56 521:31 513:17 32:48 23:24 26:27 17:20 15:03 06:56 TAM 13 (187 9(187)	eord: 1 FG M-A 0-0 8-12 4-12 2-7 3-9 4-5 3-10 2-7 0-1 26-66	5-3 (4-1 3P 8-A 0-0 0-4 0-2 0-2 0-5 0-0 0-4 1-5 0-0	FT MA 0-2 1-2 0-0 0-0 2-4 0-0 0-3 0-0 2-2 0-0 5-13 from	Ret 00 4 0 1 2 1 5 1 0 0 0 1 1 1 1 1 1 1 1 1 1 1 1 1	0 4 2 2 3 4 6 2 1 0 2 2 6	0 8 2 3 5 5 111 3 1 0 2 2 40 TAM	Four PPF 1 2 3 4 4 1 0 1 3 3 1 3 0 0 18 3 2 1 5 5	1 2 0 0 4 3 3 1 1 0 Pr	TP 0 17 8 0 6 6 8 6 7 0 0 58	AS 2 1 1 0 1 4 1 1 0 1 1 5 Te	TO 0 0 3 2 2 2 1 2 0 0 0 12 echn	ST 1 2 0 0 3 0 0 2 3 0 0 ical School School	Bloc   BS   1	0 0 0 1 1 0 0 0 1 1 1 0 0 0 0 0 0 0 0 0	+/6 -11 -6 -12 -14 3 4 0 5 7	1st FG% 3PT% FT% 2nd FG% 3PT% FT% GM FG% 3PT% FT%	16-32 1-8 2-5 10-34 0-14 3-8 26-66 1-22 5-13	50.0 12.5 40 29.4 0.0 37.5 39.4 4.5 38.5



NCAA

#### GAME 19 #2/2 AUBURN 80, #12/12 KENTUCKY 71



	rn - 80			cord: 18			-		-	-		_				-					na By Po	
				FG	3P	FT	He	bou	ınds	Fo	uls	TD	AS	то	ет	Bic	icks	+/-			ng By Pc	
NO.	Name		Min	M-A	M-A	M-A	OR	DR	TOT	PF	FD	г.	~	١.٠	٠.	85	BA	***	1 at	FG%	12-22	54.5%
10	Jabari Smith	F	29:33	5-10	1-4	3-3	0	7	7	2	2	14	2	2	1	2	2	4		3PT%	2-6	33.3%
13	Walker Kessler	F	30:59	8-10	0-0	3-4	2	5	7	3	2	19	2	1	0	2	0	15		FT%	3-6	50%
0	K.D. Johnson	G	33:05	4-6	3-5	6-7	2	2	4	0	5	17	0	1	0	0	1	2	2 <sup>nd</sup>	FG%	13-22	59.1%
12	Zep Jasper	G		1-1	0-0	0-0	1	0	1	1	1	2	3	0	0	0	0	17		3PT%	4-10	40.0%
22	Allen Flanigan	G	29:16	2-5	0-2	4-6	0	4	4	1	4	8	2	2	0	0	1	-1		FT%	21-23	91.3%
1	Wendell Green Jr.		28:39	2-8	2-5	5-6	0	0	0	4	4	11	5	3	1	0	2	0	GM	FG%	25-44	56.8%
44	Dylan Cardwell		09:01	0-1	0-0	0-0	1	0	1	0	0	0	0	1	0	1	0	-6		3PT%	6-16	37.5%
2	Jaylin Williams		10:27	2-2	0-0	3-3	0	1	1	1	2	7	0	0	0	0	0	5		FT%	24-29	82.8%
35	Devan Cambridge		12:27	1-1	0-0	0-0	0	1	1	0	0	2	1	0	0	0	0	9	_	Dead	Ball Rebo	runds: 2.
Fear	n				•		0	1	-1			0		2								
Tota	ls			25-44	6-16	24-29	6	21	27	12	20	80	15	12	2	5	6	9				
					•								Te	chni	ical	Foul	s::N	ONE				

1st 2nd TOT UKY 33 38 71

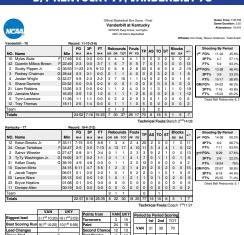
#### GAME 20 #12/13 KENTUCKY 82, MISSISSIPPI STATE 74°

NC	CAA						issi	188ip	pi S Rupp 22 Me	t. at	Ke	ntu	cky			Ot	ficials	: Dour	Shows		Game Di Attendo	me: 9:00 f ination: 2: ance: 18,1 htrick five
Missi	issippi St 74		Re	cord: 13		9										-				,,,,,		
				FG	3P	FT		bou		For		TP	ΔS	TO	ST	Blo		+/-			ng By P	
	. Name		Min	M-A	M-A	M-A			TOT		FD					85	BA			FG%	8-27	29.6%
4	Cameron Matthews	F	32:33	1-6	0-1	2-4	2	6	8	5	3	4	1	0	4	0	0	4		3PT%	1-6	16.7%
10		F	30:04	4-10	1-3	2-8	3	2	5	3	5	11	1	3	0	0	0	-7		FT%	7-12	58.39
13	D.J. Jeffries Iverson Molinar	F G	33:02	1-6	0-3	2-2	0	4	4	3	5	5	1	2	0	2	0	-11 -8		FG%	18-29	62.19
3	Shakeel Moore	G	36:13	3-8		0-0		3	3	2	0	9	4			1	1			3PT%	5-10	50.09
3	Shakeel Moore Rocket Watts	G	37:39	3-8	3-4	2-2	0	2	3	0	2	9	1	1	0	0	0	-6		FT%	7-11	63.69
2	Javian Davis		27:53	2-4	0-0	2-2	2	1	3	2	3	6	1	2	0	0	0	-7		FG%	1.7	14.39
11	Anderson Garcia		09:00	0-2	0-0	0-0	0	2	2	2	1	0	0	0	0	0	0	2		3P1%	0.0	0.09
20	Derek Fountain		01:16	0-0	0-0	0-0	0	0	0	0	0	0	0	0	0	0	0	-3		FR%	27.63	42 99
Tear			01:16	0-0	0-0	0-0	0	2	3	U	U	0	٥	0	U	U	U	-3		SPT%	6-19	31.6%
Tota				27-63			8	25	33	19		74	12	11	7	3	4	-8		FT%	14-23	60.9%
100	115			27'03	0.19	14.50	٥	20	JJ	19	20	74			•	-	-	ONE	_			ounds: 5.
Cents.	ucky - 82		Re	cord: 16							od e	_			_	DI.	. I.e.			Chart	D- D	
NO.	. Name		Min	FG M-A	3P M-A	FT M-A	on	bou	тот		FD	TP	AS	то	ST	Blo	cks BA	+/-	1 <sup>88</sup>	FG%	ng By P	53.69
NO.	. Name Keion Brooks Jr.	F	Min 30:00	FG M-A 5-10	3P M-A 0-1	FT M-A 2-2	on 2	DR 4	тот	PF 4	FD 1	12	AS 2	3	0	85	BA 0	12	1st	FG% 3PT%	15-28 3-10	53.6% 30.0%
NO. 12 34	Name Keion Brooks Jr. Oscar Tshiebwe	F	Min 30:00 37:31	FG M-A 5-10 7-11	3P M-A 0-1 0-0	FT M-A 2-2 7-11	on 2 7	DR 4 15	тот 6 22	P# 4 3	FD 1 8	12	2	3	0	85 1 1	BA 0 0	12	1st	FG% 3PT% FT%	15-28 3-10 4-5	53.69 30.09 809
NO. 12 34 2	Name Keion Brooks Jr. Oscar Tshiebwe Sahvir Wheeler	F	Min 30:00 37:31 32:23	FG M-A 5-10 7-11 5-10	3P M-A 0-1 0-0 0-2	FT M-A 2-2 7-11 5-7	2 7 0	4 15 0	6 22 0	# 4 3 3	1 8 8	12 21 15	2 1 6	3 4 2	0 3	1 1 0	0 0 1	12 8 1	1 <sup>st</sup> 2 <sup>nd</sup>	FG% 3PT% FT% FG%	15-28 3-10	53.6% 30.0% 80% 39.4%
NO. 12 34 2 10	Name Keion Brooks Jr. Oscar Tshiebwe Sahvir Wheeler Davion Mintz	F G	Min 30:00 37:31 32:23 35:21	FG M-A 5-10 7-11 5-10 2-9	3P M-A 0-1 0-0 0-2 0-3	FT M-A 2-2 7-11 5-7 0-0	7 0 0	9 4 15 0 2	6 22 0 2	4 3 3 4	1 8 8 0	12 21 15 4	2 1 6 4	3 4 2 2	0 3 1 1	1 1 0 0	0 0 1 1	12 8 1 13	1 <sup>st</sup> 2 <sup>nd</sup>	FG% 3PT% FT% FG% 3PT%	15-28 3-10 4-5 13-33 1-10	53.6% 30.0% 80% 39.4% 10.0%
NO. 12 34 2 10 31	Name Keion Brooks Jr. Oscar Tshiebwe Sahvir Wheeler Davion Mintz Kellan Grady	F	Min 30:00 37:31 32:23 35:21 43:05	FG M-A 5-10 7-11 5-10 2-9 7-16	3P M-A 0-1 0-0 0-2 0-3 4-11	FT M-A 2-2 7-11 5-7 0-0 0-0	2 7 0 0	4 15 0 2 2	6 22 0 2 2	4 3 3 4 2	1 8 8 0 1	12 21 15 4 18	2 1 6 4 2	3 4 2 2	0 3 1 1 0	1 1 0 0 0	0 0 1 1 0	12 8 1 13 4	1 <sup>nt</sup>	FG% 3PT% FT% FG% 3PT% FT%	15-28 3-10 4-5 13-33 1-10 8-11	53.6% 30.0% 80% 39.4% 10.0% 72.7%
NO. 12 34 2 10 31 23	Name Keion Brooks Jr. Oscar Tshiebwe Sahvir Wheeler Davion Mintz Kellan Grady Bryce Hopkins	F G	Min 30:00 37:31 32:23 35:21 43:05 06:28	FG M-A 5-10 7-11 5-10 2-9 7-16 1-1	3P M-A 0-1 0-0 0-2 0-3 4-11 0-0	FT M-A 2-2 7-11 5-7 0-0 0-0 0-0	7 0 0 0 0	98 4 15 0 2 2 1	0 2 2 2 1	4 3 3 4 2	1 8 8 0 1 0	12 21 15 4 18 2	2 1 6 4 2	3 4 2 2 2 1	0 3 1 1 0	1 1 0 0 0	0 0 1 1 0 0	12 8 1 13 4 2	2 <sup>nd</sup>	FG% 3PT% FT% FG% 3PT% FT%	15-28 3-10 4-5 13-33 1-10 8-11 3-5	53.6% 30.0% 80% 39.4% 10.0% 72.7% 60.0%
NO. 12 34 2 10 31 23 0	Name Keion Brooks Jr. Oscar Tshiebwe Sahvir Wheeler Davion Mintz Kellan Grady Bryce Hopkins Jacob Toppin	F G	Min 30:00 37:31 32:23 35:21 43:05 05:28 15:33	FG M-A 5-10 7-11 5-10 2-9 7-16 1-1 1-2	3P M-A 0-1 0-0 0-2 0-3 4-11 0-0 1-1	FT M-A 2-2 7-11 5-7 0-0 0-0 0-0	0R 2 7 0 0 0 0	pm 4 15 0 2 2 1 2	TOT 6 22 0 2 2 2 1 2	4 3 4 2 0 2	8 8 0 1 0 0	12 21 15 4 18 2 3	2 1 6 4 2 0	3 4 2 2 2 1	0 3 1 1 0 0	1 1 0 0 0 1 0 0	8A 0 0 1 1 0 0	12 8 1 13 4 2 -2	2 <sup>nd</sup>	FG% 3PT% FT% FG% 3PT% FG% 3PT%	15-28 3-10 4-5 13-33 1-10 8-11 3-5 2-3	53.69 30.09 809 39.49 10.09 72.79 60.09 66.79
NO. 12 34 2 10 31 23 0 4	Name Keion Brooks Jr. Oscar Tshiebwe Sahvir Wheeler Davion Mintz Kellan Grady Bryce Hopkins Jacob Toppin Damino Collins	F G	Min 30:00 37:31 32:23 35:21 43:05 06:28 15:33 00:39	FG M-A 5-10 7-11 5-10 2-9 7-16 1-1 1-2 0-0	3P M-A 0-1 0-0 0-2 0-3 4-11 0-0 1-1	FT M-A 2-2 7-11 5-7 0-0 0-0 0-0 0-0	7 0 0 0 0 0	98 4 15 0 2 2 1 2	6 22 0 2 2 1 2 0 0	4 3 3 4 2 0 2	8 8 0 1 0 0 0	12 21 15 4 18 2 3 0	2 1 6 4 2	3 4 2 2 2 1 1	0 3 1 1 0 0 0	85 1 1 0 0 0 1 0	0 0 1 1 0 0 0 0	12 8 1 13 4 2 -2	2 <sup>nd</sup>	FG% 3PT% FT% FG% 3PT% FG% 3PT% FG%	15-28 3-10 4-5 13-33 1-10 8-11 3-5 2-3 2-4	53.6% 30.0% 80% 39.4% 10.0% 72.7% 60.0% 50%
NO. 12 34 2 10 31 23 0 4 55	Name Keion Brooks Jr. Oscar Tshiebwe Sahvir Wheeler Davion Mintz Kellan Grady Bryce Hopkins Jacob Toppin Daimion Collins Lance Ware	F G	Min 30:00 37:31 32:23 35:21 43:05 06:28 15:33 00:39 07:29	FG M-A 5-10 7-11 5-10 2-9 7-16 1-1 1-2 0-0 1-1	3P MA 0-1 0-0 0-2 0-3 4-11 0-0 1-1 0-0	FT M-A 2-2 7-11 5-7 0-0 0-0 0-0 0-0 0-0	7 0 0 0 0 0 1	98 4 15 0 2 2 1 2 0 3	0 2 2 2 1 2 0 4	4 3 3 4 2 0 2 0	8 8 0 1 0 0 0	12 21 15 4 18 2 3 0 2	2 1 6 4 2 0 0 1	3 4 2 2 2 1 1 0 0	0 3 1 1 0 0 0	1 1 0 0 0 1 0 0 0 0 0	BA 0 0 1 1 1 0 0 0 0 0 0 0	12 8 1 13 4 2 -2 0	2 <sup>nd</sup>	FG% 3PT% FG% 3PT% FG% 3PT% FG% 3PT% FT% FG%	15-28 3-10 4-5 13-33 1-10 8-11 3-5 2-3 2-4 31-66	53.6% 30.0% 80% 39.4% 10.0% 72.7% 60.0% 50% 47.0%
NO. 12 34 2 10 31 23 0 4 55	Name Keion Brooks Jr. Oscar Tshiebwe Sahvir Wheeler Davion Mintz Kellan Grady Bryce Hopkins Jacob Toppin Daimion Collins Lance Ware Dontaie Allen	F G	Min 30:00 37:31 32:23 35:21 43:05 06:28 15:33 00:39	FG M-A 5-10 7-11 5-10 2-9 7-16 1-1 1-2 0-0	3P M-A 0-1 0-0 0-2 0-3 4-11 0-0 1-1	FT M-A 2-2 7-11 5-7 0-0 0-0 0-0 0-0	OR 2 7 0 0 0 0 0 1 2	15 0 2 2 1 2 0 3	6 22 0 2 2 1 2 0 4 3	4 3 3 4 2 0 2	8 8 0 1 0 0 0	12 21 15 4 18 2 3 0 2 5	2 1 6 4 2 0	3 4 2 2 2 1 1	0 3 1 1 0 0 0	1 1 0 0 0 1 0 0 0 0	0 0 1 1 0 0 0 0	12 8 1 13 4 2 -2	2 <sup>nd</sup>	FG% 3PT% FT% FG% 3PT% FG% 3PT% FG%	15-28 3-10 4-5 13-33 1-10 8-11 3-5 2-3 2-4	53.6% 30.0% 80% 39.4% 10.0% 72.7% 60.0% 50%
NO. 12 34 2 10 31 23 0 4 55 11 Tear	Name Keion Brooks Jr. Oscar Tshiebwe Sahvir Wheeler Davion Mintz Kellan Grady Bryce Hopkins Jacob Toppin Daimion Collins Lance Ware Dontaie Allen	F G	Min 30:00 37:31 32:23 35:21 43:05 06:28 15:33 00:39 07:29	FG M-A 5-10 7-11 5-10 2-9 7-16 1-1 1-2 0-0 1-1	3P M-A 0-1 0-0 0-2 0-3 4-11 0-0 1-1 0-0 1-5	FT M-A 2-2 7-11 5-7 0-0 0-0 0-0 0-0 0-0	0R 2 7 0 0 0 0 0 0 1 2 0	15 0 2 2 1 2 0 3 1	0 2 2 2 1 2 0 4	4 3 3 4 2 0 2 0 1	8 8 0 1 0 0 0 1 1	12 21 15 4 18 2 3 0 2 5	2 1 6 4 2 0 0 0 1	3 4 2 2 2 1 1 0 0	0 3 1 1 0 0 0 0	1 1 0 0 0 1 0 0 0 0 0	0 0 1 1 0 0 0 0 1	12 8 1 13 4 2 -2 0 0	2 <sup>nd</sup>	FG% 3PT% FG% 3PT% FG% 3PT% FG% 3PT% FG% 3PT% FG%	15-28 3-10 4-5 13-33 1-10 8-11 3-5 2-3 2-4 31-66 6-23 14-20	53.6% 30.0% 80% 39.4% 10.0% 72.7% 60.0% 66.7% 50% 47.0% 26.1% 70.0%
NO. 12 34 2 10 31 23 0 4 55	Name Keion Brooks Jr. Oscar Tshiebwe Sahvir Wheeler Davion Mintz Kellan Grady Bryce Hopkins Jacob Toppin Daimion Collins Lance Ware Dontaie Allen	F G	Min 30:00 37:31 32:23 35:21 43:05 06:28 15:33 00:39 07:29	FG M-A 5-10 7-11 5-10 2-9 7-16 1-1 1-2 0-0 1-1 2-6	3P MA 0-1 0-0 0-2 0-3 4-11 0-0 1-1 0-0	FT M-A 2-2 7-11 5-7 0-0 0-0 0-0 0-0 0-0 0-0 0-0 0-0 0-0 0	0R 2 7 0 0 0 0 0 0 1 2 0	15 0 2 2 1 2 0 3	6 22 0 2 2 1 2 0 4 3 2	4 3 3 4 2 0 2 0	8 8 0 1 0 0 0 1 1	12 21 15 4 18 2 3 0 2 5	2 1 6 4 2 0 0 1 0	3 4 2 2 2 1 1 0 0 1 1	0 3 1 1 0 0 0 0	85 1 1 0 0 0 1 0 0 1 0 0	BA 0 0 0 1 1 0 0 0 0 0 1 1 3	12 8 1 13 4 2 -2 0 0 2	2 <sup>nd</sup> :OT	FG% 3PT% FG% 3PT% FG% 3PT% FG% 3PT% FG% 3PT% FG%	15-28 3-10 4-5 13-33 1-10 8-11 3-5 2-3 2-4 31-66 6-23 14-20	53.6% 30.0% 80% 39.4% 10.0% 72.7% 60.0% 66.7% 50% 47.0% 28.1%
NO. 12 34 2 10 31 23 0 4 55 11 Tear	Name Keien Brooks Jr. Oscar Tshiebwe Sahvir Wheeler Davion Mintz Kellan Grady Bryce Hopkins Jacob Toppin Daminon Collins Lance Ware Dontaie Allen m	F G	Min 30:00 37:31 32:23 35:21 43:05 06:28 15:33 00:39 07:29 17:31	FG M-A 5-10 7-11 5-10 2-9 7-16 1-1 1-2 0-0 1-1 2-6	3P MA 0-1 0-0 0-2 0-3 4-11 0-0 1-1 0-0 1-5	FT M-A 2-2 7-11 5-7 0-0 0-0 0-0 0-0 0-0 0-0	0 0 0 0 0 1 2 0 12	08 4 15 0 2 2 1 2 0 3 1 2 32	TOT 6 22 0 2 2 1 2 0 4 3 2 44	98° 4 3 3 4 2 0 2 0 1 1	8 8 0 1 0 0 0 1 1	12 21 15 4 18 2 3 0 2 5	2 1 6 4 2 0 0 1 0	3 4 2 2 2 1 1 0 0 1 1	0 3 1 1 0 0 0 0	85 1 1 0 0 0 1 0 0 1 0 0	BA 0 0 0 1 1 0 0 0 0 0 1 1 3	12 8 1 13 4 2 -2 0 0	2 <sup>nd</sup> :OT	FG% 3PT% FG% 3PT% FG% 3PT% FG% 3PT% FG% 3PT% FG%	15-28 3-10 4-5 13-33 1-10 8-11 3-5 2-3 2-4 31-66 6-23 14-20	53.6% 30.0% 80% 39.4% 10.0% 72.7% 60.0% 66.7% 50% 47.0% 26.1% 70.0%
NO. 12 34 2 10 31 23 0 4 55 11 Team	Name Keion Brooks Jr. Oscar Tshiebwe Sahvir Wheeler Davion Mintz Kellan Grady Bryce Hopkins Jacob Toppin Darmin Collins Lance Ware Dontaie Allen m MSU	F G G G	Min 30:00 37:31 32:23 35:21 43:05 06:28 15:33 00:39 07:29 17:31	FG M-A 5-10 7-11 5-10 2-9 7-16 1-1 1-2 0-0 1-1 2-6 31-66	3P M-A 0-1 0-0 0-2 0-3 4-11 0-0 1-1 0-0 1-5 6-23	FT M-A 2-2 7-11 5-7 0-0 0-0 0-0 0-0 0-0 14-20 ts from	0 0 0 0 0 1 2 0 12	DR 4 15 0 2 2 1 2 0 3 1 1 2 32	101 6 22 0 2 2 1 2 0 4 3 2 44	98 4 3 3 4 2 0 2 0 1 1 1	1 8 8 0 1 0 0 0 0 1 1 19	12 21 15 4 18 2 3 0 2 5	2 1 6 4 2 0 0 1 0	3 4 2 2 2 2 1 1 0 0 1 17 Peri	0 3 1 1 0 0 0 0 0 0 0 5 ical	85 1 1 0 0 0 1 0 0 0 1 0 0 1 4	8A 0 0 1 1 1 0 0 0 0 0 1 3 s::N	12 8 1 13 4 2 -2 0 0 2	2 <sup>nd</sup> :OT	FG% 3PT% FG% 3PT% FG% 3PT% FG% 3PT% FG% 3PT% FG%	15-28 3-10 4-5 13-33 1-10 8-11 3-5 2-3 2-4 31-66 6-23 14-20	53.69 30.09 809 39.49 10.09 72.79 60.09 66.79 509 47.09 26.19 70.09
NO. 12 34 2 10 31 23 0 4 55 11 Tean Tota	Name Name Name Name Name State State Name State	F G G G G	Min 30:00 37:31 32:23 35:21 43:05 06:28 15:33 00:39 07:29 17:31	FG M-A 5-10 7-11 5-10 2-9 7-16 1-1 1-2 0-0 1-1 2-6 31-66 Y 16:50)	3P M-A 0-1 0-0 0-2 0-3 4-11 0-0 1-1 0-0 1-5 6-23	FT M-A 2-2 7-11 5-7 0-0 0-0 0-0 0-0 0-0 0-0 14-20 ts from overs	0 0 0 0 0 1 2 0 12	DR 4 15 0 2 2 1 2 0 3 1 1 2 32 MS	101 6 22 0 2 2 2 1 2 0 4 3 2 44	98 4 3 3 4 2 0 2 0 1 1 1 20	1 8 8 0 1 0 0 0 0 1 1 19	12 21 15 4 18 2 3 0 2 5	2 1 6 4 2 0 0 1 0	3 4 2 2 2 1 1 0 0 1 1 1 1 7	0 3 1 1 0 0 0 0 0 0 0 5 ical	85 1 1 0 0 0 1 0 0 0 1 4	8A 0 0 1 1 1 0 0 0 0 0 1 3 s::N	12 8 1 13 4 2 -2 0 0 2	2 <sup>nd</sup> :OT	FG% 3PT% FG% 3PT% FG% 3PT% FG% 3PT% FG% 3PT% FG%	15-28 3-10 4-5 13-33 1-10 8-11 3-5 2-3 2-4 31-66 6-23 14-20	53.69 30.09 809 39.49 10.09 72.79 60.09 66.79 509 47.09 26.19 70.09
NO. 12 34 2 10 31 23 0 4 55 11 Team Tota	Name Keine Brooks Jr. Clean Tshiebwe Sahve Wheeler Davion Mintz Kelan Grady Bryce Hopkins Jacob Toppin Damino Collins Lance Ware Dontale Allen m MSU gest lead 2 (1 <sup>41</sup> 17/2 \$1.500 ring Run   9/2 <sup>47</sup> 9/2 \$1.500 ring Run	F G G G G G 55) 1155)	Min 30:00 37:31 32:23 35:21 43:05 06:28 15:33 00:39 07:29 17:31 UK 6 (2 <sup>nd</sup> :	FG M-A 5-10 7-11 5-10 2-9 7-16 1-1 1-2 0-0 1-1 2-6 31-66 Y 16:50)	3P M-A 0-1 0-0 0-2 0-3 4-11 0-0 1-1 0-0 1-5 6-23	FT M-A 2-2 7-11 5-7 0-0 0-0 0-0 0-0 0-0 0-0 14-20 ts from overs	0R 2 7 0 0 0 0 0 0 1 2 0	DM 4 15 0 2 2 1 2 0 3 1 2 32 MS	101 6 22 0 2 2 2 1 2 0 4 3 2 44	98 4 3 3 4 2 0 2 0 1 1 1 20 10 36	1 8 8 0 1 0 0 0 1 1 19	12 21 15 4 18 2 3 0 2 5	2 1 6 4 2 0 0 1 0	3 4 2 2 2 2 1 1 0 0 1 17 Peri	0 3 1 1 0 0 0 0 0 0 0 5 ical	85 1 1 0 0 0 1 0 0 0 1 0 0 1 4	8A 0 0 1 1 1 0 0 0 0 0 1 3 s::N	12 8 1 13 4 2 -2 0 0 2	2 <sup>nd</sup> :OT	FG% 3PT% FG% 3PT% FG% 3PT% FG% 3PT% FG% 3PT% FG%	15-28 3-10 4-5 13-33 1-10 8-11 3-5 2-3 2-4 31-66 6-23 14-20	53.6% 30.0% 80% 39.4% 10.0% 72.7% 60.0% 66.7% 50% 47.0% 26.1% 70.0%
NO. 12 34 2 10 31 23 0 4 55 11 Team Tota Bigg Bess	Name Name Name Name Name State State Name State	F G G G G	Min 30:00 37:31 32:23 35:21 43:05 06:28 15:33 00:39 07:29 17:31 UK 6 (2 <sup>nd</sup> :	FG M-A 5-10 7-11 5-10 2-9 7-16 1-1 1-2 0-0 1-1 2-6 31-66 Y 16:50)	3P M-A 0-1 0-0 0-2 0-3 4-11 0-0 1-1 0-0 1-5 6-23 Point Turn Pain Seco	FT M-A 2-2 7-11 5-7 0-0 0-0 0-0 0-0 0-0 0-0 14-20 ts from overs	00 0 0 0 0 0 1 2 0 12	DM 4 15 0 2 2 1 2 0 3 1 2 32 MS	101 6 22 0 2 2 2 1 2 0 4 3 2 44 3 2 44	98 4 3 3 4 2 0 2 0 1 1 1 20	1 8 8 0 1 0 0 0 0 1 1 19	12 21 15 4 18 2 3 0 2 5 0 82	2 1 6 4 2 0 0 0 1 0 1 0	3 4 2 2 2 2 1 1 0 0 1 1 17 echn	0 3 1 1 0 0 0 0 0 0 0 0 0 0 0 0 0 0 0 0	85 1 1 0 0 0 1 0 0 1 0 0 1 1 4	8A 0 0 1 1 0 0 0 0 0 1 1 3 ss::N	12 8 1 13 4 2 -2 0 0 2	2 <sup>nd</sup> :OT	FG% 3PT% FG% 3PT% FG% 3PT% FG% 3PT% FG% 3PT% FG%	15-28 3-10 4-5 13-33 1-10 8-11 3-5 2-3 2-4 31-66 6-23 14-20	53.6% 30.0% 80% 39.4% 10.0% 72.7% 60.0% 66.7% 50% 47.0% 26.1% 70.0%

### **GAME 21** #12/13 KENTUCKY 80, #5/5 KANSAS 62

								ucky												ration: 1:50 ince: 16,300
NCAA						01/2		den Fie -22 Me				ce								
							200	-22 1000			Loss					Offici	ats: Do	ug Sirmons, Kei	th Kimble, I	Non Groove
Centucky - 80		Re	cord: 1	-4																
			FG	3P	FT	R	ebo	unds	Fo	uls	TP	AS	то	ST	Blo	icks	+/-	Shooti	ng By Pi	eriod
NO. Name		Min	M-A	M-A	M-A			TOT	PF		11-	но	10	31	BS	BA	+/*	1st FG%	21-34	61.8%
12 Keion Brooks Jr.	F	29:28	9-16	0-1	9-10	5	- 3	8	3	5	27	1	0	0	0	1	12	3PT%	4-8	50.0%
34 Oscar Tshiebwe	F	30:04	8-13	0-0	1-1	3		14	3	1	17	1	3	4	0	0	17	FT%	5-6	83.3%
2 Sahvir Wheeler	G	33:53	3-7	1-2	0-0	1		3	2	1	7	8	3	0	0	0	6	2 <sup>nd</sup> FG%	10-27	37.0%
3 TyTy Washington Jr.		32:09	1-9	0-4	0-1	0		3	0	2	2	5	1	3	0	0	20	3PT%	2-10	20.0%
31 Kellan Grady	G	37:02	4-7	4-7	0-1	0		3	1	2	12	1	0	0	0	0	22	FT%	7-10	70%
0 Jacob Toppin		10:32	4-4	1-1	2-2	1	2	3	0	1	11	0	1	0	0	0	6	GM FG%	31-61	50.8%
55 Lance Ware		09:56	2-2	0-0	0-0	1	3	4	1	0	4	0	1	0	0	0	1	3PT%	6-18	33.3%
10 Davion Mintz		16:56	0-3	0-3	0-1	0	- 1	- 1	1	1	0	3	0	0	0	0	6	FT%	12-16	75.0%
Team		•		•		1	- 1	2	Г		0		0		•			Dead	Ball Rebo	ounds: 0, 0
Totals			31-61	6-18	12-16	12	2 29	41	11	13	80	19	9	7	0	1	18			
						_						Te	echn	ical	Foul	s::N	ONE			
Kansas - 62		Re	cord: 1	1-3																
			FG	3P	FT	Re	bou	nds	For	uls					Blo	cks		Shooti	na By Pe	eriod
NO. Name		Min	M-A	M-A	M-A	on	DR	TOT	PF	FD	TP	AS	10	ST	BS	BA	+/-	1 <sup>st</sup> FG%	13-33	39.4%
10 Jalen Wilson	F	31:24	3-10	2-5	0-0	0	8	8	2	2	8	1	2	0	0	0	-15	3PT%	4.9	44,4%
33 David McCormack	F	15:33	1-2	0-0	1-2	0	1	1	1	1	3	0	2	0	0	0	-14	FT%	1-2	50%
2 Christian Braun	G	32:16	5-11	1-3	2-2	2	3	5	1	2	13	3	2	1	0	0	-18	and FRM	11,26	42.3%
3 Daiuan Harris	G	27:46	3-6	0-1	0-0	0	1	1	2	1	6	4	2	1	0	0	-17	3PT%	2.9	22 2%
30 Ochai Aobaii	G	35:35	4-14	2-6	3-4	0	2	2	2	3	13	3	2	1	0	0	-18	FT%	7.8	87.5%
11 Remy Martin		13:51	2-4	1-2	0-0	0	1	1	0	1	5	1	0	0	0	0	-16	GM EG%	24.59	40.7%
44 Mitch Lightfoot		13:25	2-5	0-0	2-2	4	3	7	1	1	6	0	0	0	0	0	-2	3PT%	6.18	33.3%
55 Jalen Coleman-Lands		05:22	1-2	0-0	0-0	0	0	0	1	0	2	0	0	0	0	0	5	FT%	8-10	80.0%
24 KJ Adams, Jr.		11:02	2-2	0-0	0-0	0	0	0	2	0	4	0	0	1	1	0	-2	Dead	Rall Rahy	nunde: 1 0
0 Bobby Pettiford		10:16	1-1	0-0	0-0	0	0	0	0	0	2	0	0	0	0	0	1			
1 Joseph Yesufu		03:30	0-2	0-1	0-0	0	1	1	1	0	0	0	0	0	0	0	6			
Team		•		•	•	1	2	3			0		1							
Totals			01.50	0.40	8-10	7	22	29	13	11	62	12	11	4	1	0	-18			
			24-09	5-18	8-10	_	22					Te	echn	ical	Foul	e:N	ONE			
VEN	_	VII				_						Te	echn	ical	Foul	s::N	ONE			
KEN		KU		Points	s from		KE		U	Pe	riod				Foul		ONE			
Biggest lead 24 (2 <sup>nd</sup> 4:		3 (1 <sup>st</sup> 19	9:09)	Point: Turno	s from		KE	1	0	Pe	riod		Perio	id Si		g	ONE			
Biggest lead 24 (2 <sup>nd</sup> 4: Best Scoring Run 8(1 <sup>st</sup> 16:4			9:09)	Point: Turno Paint	s from wers		11 38	1 1	0	E		by F	Perio	nd Si	TO	g	ONE			
Biggest lead 24 (2 <sup>nd</sup> 4: Best Scoring Run 8(1 <sup>st</sup> 16:4 Lead Changes		3 (1 <sup>st</sup> 19	9:09)	Points Turno Paint Secor	s from wers		11 38	1 1	0	E	eriod	by F	Perio	id Si	orir	g	ONE			
Biggest lead 24 (2 <sup>nd</sup> 4: Best Scoring Run 8(1 <sup>st</sup> 16:4	0)	3 (1 <sup>st</sup> 19	9:09)	Points Turno Paint Secor	s from wers		11 38	1 1 3 3 7 (	0	K		by F	Perio	nd Si	TO	g	ONE			

### GAME 22 #5/7 KENTUCKY 77, VANDERBILT 70



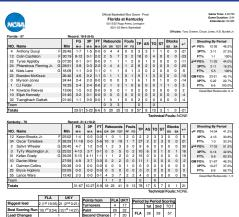
### GAME 23 #5/7 KENTUCKY 66, RV/RV ALABAMA 55

									ckv :											Game Du	
A P	20.0					00			man C											Attenda	ance: 1
	-							2021-	22 Mer	n's Ba	sket	Red									
Conti	icky - 66		Re	cord: 19	3.4 (R.2	1											Ott	iclafs:	Joe Lindsay, By	on Jarrett,	Mike N
Option	CRY - 00			FG	3P	FT	Re	bou	nds	Fo	uls					Bk	cks		Shooti	na By Pi	eriod
NO.	Name		Min	M-A	M-A	M-A	on	DR	тот	PF	FD	TP	AS	то	ST	85	BA	+/-	1 <sup>st</sup> FG%	12-29	41.
12	Keion Brooks	Jr. F	27:15	4-9	0-0	2-4	2	3	5	4	3	10	0	2	0	0	0	1	3PT%	2-6	33.
34	Oscar Tshiebi	we F	28:19	4-13	0-0	2-4	5	10	15	4	3	10	1	3	4	1	1	-1	FT%	7-8	87.
2	Sahvir Wheele	er G	33:30	0-4	0-0	0-0	0	3	3	1	1	0	7	4	3	0	1	-1	2nd FG%	12-31	38.
3	TyTy Washing	gton Jr. G	31:43	6-15	1-5	2-2	0	3	3	2	2	15	2	3	1	0	0	9	3PT%	2.5	40.
31	Kellan Grady	G	35:27	3-5	2-3	2-3	1	3	4	1	3	10	1	0	1	0	0	8	FT%	7-11	63.
55	Lance Ware		04:36	1-1	0-0	0-0	0	1	1	0	0	2	0	0	1	0	0	0	GM FG%	24-60	40.
0	Jacob Toppin		11:16	1-1	0-0	0-0	0	2	2	2	0	2	1	0	0	1	0	9	3PT%	4-11	36.
10	Davion Mintz		19:20	3-9	1-3	0-0	0	2	2	0	2	7	1	2	2	0	1	17	FT%	14-19	73.
4	Daimion Collin	ns	08:34	2-3	0-0	6-6	1	5	6	2	3	10	0	1	0	0	1	13	Dead	Ball Reb	ounds:
Tean	n		•	•		•	1	2	3			0		0				į			
Tota	is			24-60	4-11	14-19	10	34	44	16	17	66	13	15	12	2	4	11			
Naba	ma - 55		Re	cord: 14							ote		Te	chn	ical		ls::N				
				FG	3P	FT		bour		Fo		TP	AS		ical	Blo	cks	ONE		ng By Pe	
NO.	Name		Min	FG M-A	3P M-A	FT M-A	on	DR	тот	Fo	FD		AS	то	ST	Blo	cks BA	e/•	1 <sup>st</sup> FG%	10-30	33.
NO.	Name Juwan Gary	F	Min 21:13	FG M-A 2-6	3P M-A 0-2	FT M-A 2-6	OR O	DR 4	тот	Fo pr	FD 3	6	AS 2	<b>TO</b>	ST 0	Blo es	cks BA	*/*	1 <sup>st</sup> FG% 3PT%	10-30 2-14	33. 14.
NO. 4 10	Name Juwan Gary Charles Bedia	ko C	Min 21:13 20:25	FG M-A 2-6 4-4	3P M-A 0-2 0-0	FT M-A 2-6 4-4	0 4	DR 4 4	тот 4 8	Fo pr	3	6	<b>AS</b> 2 1	TO 1 1	ST 0 1	Blo BS 1	cks BA 1 0	+/- -7 -8	1 <sup>st</sup> FG% 3PT% FT%	10-30 2-14 5-10	33. 14. 5
NO. 4 10 5	Name Juwan Gary Charles Bedia Jaden Shacke	ko C sford G	Min 21:13 20:25 34:21	FG M-A 2-6 4-4 2-11	3P M-A 0-2 0-0 0-7	FT M-A 2-6 4-4 2-2	0 4 0	DR 4 4 4 4	4 8 4	Fo pr 1 3	3 3	6 12 6	AS 2 1 1	TO 1 1 3	ST 0 1	Blo BS 1 1 0	cks BA 1 0	+/- -7 -8	1 <sup>st</sup> FG% 3PT% FT% 2 <sup>nd</sup> FG%	10-30 2-14 5-10 8-34	33. 14. 5
NO. 4 10 5 13	Name Juwan Gary Charles Bedia Jaden Shacke Jahvon Quine	ko C stord G rly G	Min 21:13 20:25 34:21 30:17	FG M-A 2-6 4-4 2-11 2-11	3P M-A 0-2 0-0 0-7 0-3	FT M-A 2-6 4-4 2-2 3-4	0 4 0 1	DR 4 4 4 4 4	4 8 4 5	Fo pr 1 3 2	3 3 1 3	6 12 6 7	2 1 1 4	TO 1 1 3 2	ST 0 1 1 0	Blo BS 1 1 0 0	cks BA 1 0 0	+/- -7 -8 -8	1 <sup>st</sup> FG% 3PT% FT% 2 <sup>nd</sup> FG% 3PT%	10-30 2-14 5-10 8-34 1-16	33. 14. 5 23. 6.
NO. 4 10 5 13 14	Name Juwan Gary Charles Bedia Jaden Shacke Jahvon Quine Keon Ellis	ko C sford G	Min 21:13 20:25 34:21 30:17 28:56	FG M-A 2-6 4-4 2-11 2-11 2-8	3P M-A 0-2 0-0 0-7 0-3 2-7	FT M-A 2-6 4-4 2-2 3-4 0-0	0 4 0 1	DR 4 4 4 4 4 4	4 8 4 5	Fo pr 1 3 2 1 3	3 3 1 3	6 12 6 7 6	2 1 1 4 2	TO 1 1 3 2 2	0 1 1 0	Blo 85 1 1 0 0	0 0 1 0	+/- -7 -8 -8 -5	1 <sup>st</sup> FG% 3PT% FT% 2 <sup>nd</sup> FG% 3PT% FT%	10-30 2-14 5-10 8-34 1-16 11-14	33. 14. 5 23. 6. 78.
NO. 4 10 5 13 14 0	Name Juwan Gary Charles Bedia Jaden Shacke Jahvon Quine Keon Ellis Noah Gurley	ko C stord G rly G	Min 21:13 20:25 34:21 30:17 28:56 16:48	FG M-A 2-6 4-4 2-11 2-11 2-8 1-6	3P M-A 0-2 0-0 0-7 0-3 2-7 0-3	FT M-A 2-6 4-4 2-2 3-4 0-0 1-2	0 4 0 1 0	DR 4 4 4 4 4 4 4	TOT 4 8 4 5 4 4 4	Fo pr 1 3 2 1 3 3	3 3 1 3 1	6 12 6 7 6 3	2 1 1 4 2 0	1 1 3 2 2	0 1 1 0 1 2	Blo 85 1 1 0 0 1 0	0 0 1 0 0 0	+/- -7 -8 -8 -5 -11	1 <sup>st</sup> FG% 3PT% FT% 2 <sup>nd</sup> FG% 3PT% FT% GM FG%	10:30 2:14 5:10 8:34 1:16 11:14 18:64	33. 14. 5 23. 6. 78. 28.
NO. 4 10 5 13 14 0	Name Juwan Gary Charles Bedia Jaden Shacke Jahvon Quine Keon Ellis Noah Gurley Jusaun Holt	ko C stord G rly G	Min 21:13 20:25 34:21 30:17 28:56 16:48 08:08	FG M-A 2-6 4-4 2-11 2-11 2-8 1-6 0-1	3P M-A 0-2 0-0 0-7 0-3 2-7 0-3 0-1	FT M-A 2-6 4-4 2-2 3-4 0-0 1-2 0-0	0 4 0 1 0 0	DR 4 4 4 4 4 4 1	TOT 4 8 4 5 4 4 4 2	Fo pr 1 3 2 1 3 3 1	3 3 1 3 1 1 0	6 12 6 7 6 3	2 1 1 4 2 0	TO 1 1 3 2 2 2	0 1 1 0 1 2	Blo 85 1 1 0 0 1 0 0	cks BA 1 0 0 1 0 0	+/- -7 -8 -8 -5 -11 -7	1 <sup>88</sup> FG% 3PT% FT% 2 <sup>nd</sup> FG% 3PT% FT% GM FG% 3PT%	10:30 2:14 5:10 8:34 1:16 11:14 18:64 3:30	33. 14. 5 23. 6. 78. 28. 10.
NO. 4 10 5 13 14 0 1 3	Name Juwan Gary Charles Bedia Jaden Shacke Jahvon Quine Keon Ellis Noah Gurley Jusaun Holt JD Davison	ko C stord G rly G	Min 21:13 20:25 34:21 30:17 28:56 16:48 08:08 25:47	FG M-A 2-6 4-4 2-11 2-11 2-8 1-6 0-1 3-10	3P M-A 0-2 0-0 0-7 0-3 2-7 0-3 0-1 1-3	FT M-A 2-6 4-4 2-2 3-4 0-0 1-2 0-0 0-0	0 4 0 1 0 1 3	DR 4 4 4 4 4 1 3	TOT 4 8 4 5 4 4 4 2 6	Fo pr 1 3 2 1 3 3 1 1 1	3 3 1 3 1 1 0 0	6 12 6 7 6 3 0 7	2 1 1 4 2 0 0	1 1 3 2 2 2 0 3	ST 0 1 1 0 1 2 0 0	Blo 85 1 1 0 0 1 0 0	0 0 0 0 0 0 0 0 0 0 0 0 0 0 0 0 0 0 0	-7 -8 -8 -5 -11 -7 4 -13	1 <sup>st</sup> FG% 3PT% FT% 2 <sup>nd</sup> FG% 3PT% FT% GM FG% 3PT% FT%	10-30 2-14 5-10 8-34 1-16 11-14 18-64 3-30 16-24	33. 14. 5 23. 6. 78. 28. 10. 66.
NO. 4 10 5 13 14 0 1 3 33	Name Juwan Gary Charles Bedia Jaden Shacke Jahvon Quine Keon Ellis Noah Gurley Jusaum Holt JD Davison James Rojas	ko C stord G rly G	Min 21:13 20:25 34:21 30:17 28:56 16:48 08:08	FG M-A 2-6 4-4 2-11 2-11 2-8 1-6 0-1	3P M-A 0-2 0-0 0-7 0-3 2-7 0-3 0-1	FT M-A 2-6 4-4 2-2 3-4 0-0 1-2 0-0	0 4 0 1 0 0 1 3 3	DR 4 4 4 4 4 4 1	TOT 4 8 4 5 4 4 4 2 6	Fo pr 1 3 2 1 3 3 1	3 3 1 3 1 1 0	6 12 6 7 6 3 0 7 8	2 1 1 4 2 0	1 1 3 2 2 2 0 3 1	0 1 1 0 1 2	Blo 85 1 1 0 0 1 0 0	cks BA 1 0 0 1 0 0	+/- -7 -8 -8 -5 -11 -7	1 <sup>st</sup> FG% 3PT% FT% 2 <sup>nd</sup> FG% 3PT% FT% GM FG% 3PT% FT%	10:30 2:14 5:10 8:34 1:16 11:14 18:64 3:30	33. 14. 5 23. 6. 78. 28. 10. 66.
NO. 4 10 5 13 14 0 1 3 33 Tean	Name Juwan Gary Charles Bedia Jaden Shacke Jahrvon Quine Keon Ellis Noah Gurley Jusaun Holt JD Davison James Rojas	ko C stord G rly G	Min 21:13 20:25 34:21 30:17 28:56 16:48 08:08 25:47	FG M-A 2-6 4-4 2-11 2-11 2-8 1-6 0-1 3-10 2-7	3P M-A 0-2 0-0 0-7 0-3 2-7 0-3 0-1 1-3 0-4	FT M-A 2-6 4-4 2-2 3-4 0-0 1-2 0-0 0-0 4-6	0 4 0 1 0 0 1 3 3 4	DR 4 4 4 4 4 1 3 2 1	TOT 4 8 4 5 4 4 2 6 5	Fo pr 1 3 2 1 3 3 1 1 2	3 3 1 3 1 1 0 4	6 12 6 7 6 3 0 7 8	2 1 1 4 2 0 0 0	TO 1 1 3 2 2 2 0 3 1 0	0 1 1 0 1 2 0 0	Blo es 1 1 0 0 0 1 0 0 0 1	0 0 0 0 0 0 0 0 0 0 0 0 0 0 0 0 0 0 0	+/- -7 -8 -8 -5 -11 -7 4 -13 0	1 <sup>st</sup> FG% 3PT% FT% 2 <sup>nd</sup> FG% 3PT% FT% GM FG% 3PT% FT%	10-30 2-14 5-10 8-34 1-16 11-14 18-64 3-30 16-24	33. 14. 5 23. 6. 78. 28. 10. 66.
NO. 4 10 5 13 14 0 1 3 33	Name Juwan Gary Charles Bedia Jaden Shacke Jahrvon Quine Keon Ellis Noah Gurley Jusaun Holt JUD Davison James Rojas	ko C stord G rly G	Min 21:13 20:25 34:21 30:17 28:56 16:48 08:08 25:47	FG M-A 2-6 4-4 2-11 2-11 2-8 1-6 0-1 3-10	3P M-A 0-2 0-0 0-7 0-3 2-7 0-3 0-1 1-3 0-4	FT M-A 2-6 4-4 2-2 3-4 0-0 1-2 0-0 0-0	0 4 0 1 0 0 1 3 3	DR 4 4 4 4 4 1 3 2 1	TOT 4 8 4 5 4 4 4 2 6	Fo pr 1 3 2 1 3 3 1 1 1	3 3 1 3 1 1 0 4	6 12 6 7 6 3 0 7 8	2 1 1 4 2 0 0 0 0	TO  1 1 3 2 2 2 2 0 3 1 0 15	ST 0 1 1 0 0 0 0 0	Blo 85 1 1 0 0 1 0 0 0 1 4	0 0 0 0 0 0 0 0 0 0 0 0 0 0 0 0 0 0 0	+/7 -8 -8 -5 -11 -7 4 -13 0	1 <sup>st</sup> FG% 3PT% FT% 2 <sup>nd</sup> FG% 3PT% FT% GM FG% 3PT% FT%	10-30 2-14 5-10 8-34 1-16 11-14 18-64 3-30 16-24	33. 14. 5 23. 6. 78. 28. 10. 66.
NO. 4 10 5 13 14 0 1 3 33 Tean	Name Juwan Gary Charles Bedia Jaden Shacke Jahrvon Quine Keon Ellis Noah Gurley Jusaun Holt JUD Davison James Rojas	ko C elford G rly G	Min 21:13 20:25 34:21 30:17 28:56 16:48 08:08 25:47 14:05	FG M-A 2-6 4-4 2-11 2-11 2-8 1-6 0-1 3-10 2-7	3P M-A 0-2 0-0 0-7 0-3 2-7 0-3 0-1 1-3 0-4	FT M-A 2-6 4-4 2-2 3-4 0-0 1-2 0-0 0-0 4-6	0 4 0 1 0 0 1 3 3 4	DR 4 4 4 4 4 1 3 2 1	TOT 4 8 4 5 4 4 2 6 5	Fo pr 1 3 2 1 3 3 1 1 2	3 3 1 3 1 1 0 4	6 12 6 7 6 3 0 7 8	2 1 1 4 2 0 0 0 0	TO  1 1 3 2 2 2 2 0 3 1 0 15	ST 0 1 1 0 0 0 0 0	Blo 85 1 1 0 0 1 0 0 0 1 4	0 0 0 0 0 0 0 0 0 0 0 0 0 0 0 0 0 0 0	+/- -7 -8 -8 -5 -11 -7 4 -13 0	1 <sup>st</sup> FG% 3PT% FT% 2 <sup>nd</sup> FG% 3PT% FT% GM FG% 3PT% FT%	10-30 2-14 5-10 8-34 1-16 11-14 18-64 3-30 16-24	33. 14. 5 23. 6. 78. 28. 10. 66.
NO. 4 10 5 13 14 0 1 3 33 Team	Name Juwan Gary Charles Bedia Jaden Shacke Jahvon Quine Keon Ellis Noah Gurley Jusaun Holt JID Davison James Rojas n Is	ko C elford G rly G	Min 21:13 20:25 34:21 30:17 28:56 16:48 08:08 25:47 14:05	FG MA 2-6 4-4 2-11 2-11 2-8 1-6 0-1 3-10 2-7	3P M-A 0-2 0-0 0-7 0-3 2-7 0-3 0-1 1-3 0-4 3-30	FT M-A 2-6 4-4 2-2 3-4 0-0 1-2 0-0 4-6 16-24	0 4 0 1 0 0 1 3 3 4	DR 4 4 4 4 4 4 1 3 2 1 31	TOT 4 8 4 5 4 4 2 6 5 5 47	Fo pr 1 3 2 1 3 3 1 1 2 17	3 3 1 3 1 1 0 0 4	6 12 6 7 6 3 0 7 8 0 55	2 1 1 4 2 0 0 0 0 Te	TO  1 1 3 2 2 2 2 0 3 1 0 15	0 1 1 0 1 2 0 0 0 0 ical	Bio 85 1 1 0 0 1 0 0 0 1 1	0 0 0 0 0 0 0 0 0 0 0 0 0 0 0 0 0 0 0	+/7 -8 -8 -5 -11 -7 4 -13 0	1 <sup>st</sup> FG% 3PT% FT% 2 <sup>nd</sup> FG% 3PT% FT% GM FG% 3PT% FT%	10-30 2-14 5-10 8-34 1-16 11-14 18-64 3-30 16-24	33. 14. 5 23. 6. 78. 28. 10. 66.
NO. 4 10 5 13 14 0 1 3 33 Team	Name Juwan Gary Charles Bedia Jaden Shacke Jahron Quine Keon Ellis Noah Gurley Jusaun Holt JD Bavison James Rojas n Is	ko C alford G rly G G	Min 21:13 20:25 34:21 30:17 28:56 16:48 08:08 25:47 14:05 Barr 8 (1 <sup>81</sup> 1:	FG M-A 2-6 4-4 2-11 2-11 2-8 1-6 0-1 3-10 2-7 18-64	3P M-A 0-2 0-0 0-7 0-3 2-7 0-3 0-1 1-3 0-4 3-30	FT M-A 2-6 4-4 2-2 3-4 0-0 1-2 0-0 4-6 16-24	0 4 0 1 0 0 1 3 3 4	### DR ### 4 ## 4 ## 4 ## 1 ## 3 ## 2 ## 1 ## 31 ## UK ### 17	TOT 4 8 4 5 4 4 2 6 5 5 47	Fo pr 1 3 2 1 3 3 1 1 1 2 17	3 3 1 3 1 1 0 0 4	6 12 6 7 6 3 0 7 8 0 55	2 1 1 4 2 0 0 0 0 Te	1 1 3 2 2 2 2 0 3 1 1 0 15 Perio	0 1 1 0 1 2 0 0 0 0 ical	Bio 85 1 1 0 0 1 0 0 0 1 1	0 0 0 0 0 0 0 0 0 0 0 0 0 0 0 0 0 0 0	+/7 -8 -8 -5 -11 -7 4 -13 0	1 <sup>st</sup> FG% 3PT% FT% 2 <sup>nd</sup> FG% 3PT% FT% GM FG% 3PT% FT%	10-30 2-14 5-10 8-34 1-16 11-14 18-64 3-30 16-24	33. 14. 5 23. 6. 78. 28. 10. 66.
NO. 4 10 5 13 14 0 1 3 33 Team	Name Juwan Gary Charles Bedia Jaden Shacke Jahvon Quine Keon Ellis Noah Gurley Jusaum Holt JD Davison James Rojas n Is Jest lead Scoring Run	ko C elford G rly G	Min 21:13 20:25 34:21 30:17 28:56 16:48 08:08 25:47 14:05 Barr 8 (1 <sup>81</sup> 1:	FG M-A 2-6 4-4 2-11 2-8 1-6 0-1 3-10 2-7 18-64	3P M-A 0-2 0-0 0-7 0-3 2-7 0-3 0-1 1-3 0-4 3-30 Points	FT M-A 2-6 4-4 2-2 3-4 0-0 1-2 0-0 0-0 4-6 16-24	0 4 0 1 0 0 1 3 3 4 16	DR 4 4 4 4 4 4 4 1 3 2 1 31 UK 17 34	TOT 4 8 4 5 4 4 2 6 5 5 47 BBa 1 1 3	Fo pr 1 3 2 1 3 3 1 1 2 17 ma 4	3 3 1 3 1 1 0 0 4 16	6 12 6 7 6 3 0 7 8 0 55	2 1 1 4 2 0 0 0 0 Te	1 1 3 2 2 2 0 3 1 0 15 eechn	0 1 1 0 0 0 0 5 ical	Blo 85 1 1 0 0 0 1 0 0 1 1 4 Foul	0 0 0 0 0 0 0 0 0 T T	+/7 -8 -8 -5 -11 -7 4 -13 0	1 <sup>st</sup> FG% 3PT% FT% 2 <sup>nd</sup> FG% 3PT% FT% GM FG% 3PT% FT%	10-30 2-14 5-10 8-34 1-16 11-14 18-64 3-30 16-24	33. 14. 5 23. 6. 78. 28. 10. 66.
NO. 4 10 5 13 14 0 1 3 33 Tean Tota	Name Juwan Gary Charles Bedia Jaden Shacke Jahren Quine Keon Ellis Noah Gurley Jussum Holt JD Davison James Rojas n is sest lead Scoring Run I Changes	UK 17 (2 <sup>nd</sup> 2:53) 9(2 <sup>nd</sup> 10:22) 7	Min 21:13 20:25 34:21 30:17 28:56 16:48 08:08 25:47 14:05 Barr 8 (1 <sup>81</sup> 1:	FG M-A 2-6 4-4 2-11 2-8 1-6 0-1 3-10 2-7 18-64	3P M-A 0-2 0-0 0-7 0-3 2-7 0-3 0-1 1-3 0-4 3-30 Points Turno Paint Secon	FT M-A 2-6 4-4 2-2 3-4 0-0 1-2 0-0 0-0 4-6 16-24 s from evers	0 4 0 1 0 0 1 3 3 4 16	DR 4 4 4 4 4 4 4 1 3 2 1 31 UK 17 34 13	TOT 4 8 4 5 4 4 5 5 5 5 5 47 Ba 1 3 1	Fo pr 1 3 2 1 3 3 1 1 2 1 2 1 2 1 2 1 2 1 2 1	3 3 1 3 1 1 0 0 4 16	6 12 6 7 6 3 0 7 8 0 55	2 1 1 4 2 0 0 0 0 To	1 1 3 2 2 2 0 3 1 0 15 eechn	ST 0 1 1 0 1 2 0 0 0 0 5 ical	Blo 85 1 1 0 0 0 1 0 0 0 1 1 4 Foul	0 0 0 0 0 0 0 0 0 T T	+/7 -8 -8 -5 -11 -7 4 -13 0	1 <sup>st</sup> FG% 3PT% FT% 2 <sup>nd</sup> FG% 3PT% FT% GM FG% 3PT% FT%	10-30 2-14 5-10 8-34 1-16 11-14 18-64 3-30 16-24	33. 14. 5 23. 6. 78. 28. 10. 66.
NO. 4 10 5 13 14 0 1 3 33 Team Tota	Name Juwan Gary Charles Bedia Jaden Shacke Jahvon Quine Keon Ellis Noah Gurley Jusaum Holt JD Davison James Rojas n Is Jest lead Scoring Run	ko C alford G rly G G	Min 21:13 20:25 34:21 30:17 28:56 16:48 08:08 25:47 14:05 Barr 8 (1 <sup>81</sup> 1:	FG M-A 2-6 4-4 2-11 2-11 2-8 1-6 0-1 3-10 2-7 18-64	3P M-A 0-2 0-0 0-7 0-3 2-7 0-3 0-1 1-3 0-4 3-30 Points Turno Paint Secon	FT M-A 2-6 4-4 2-2 3-4 0-0 1-2 0-0 4-6 16-24 16-24 s from od Chai Breaks	0 4 0 1 0 0 1 3 3 4 16	DR 4 4 4 4 4 4 4 1 3 2 1 31 UK 17 34	TOT 4 8 4 5 4 4 2 6 5 5 47 BBa 1 1 3	Fo pr 1 3 2 1 3 3 1 1 2 17 ma 4 10 6	3 3 1 3 1 1 0 0 4 16	6 12 6 7 6 3 0 7 8 0 55	2 1 1 4 2 0 0 0 0 Te	TO  1 1 3 2 2 2 0 3 1 0 15 echn  Periost 2 3	ST 0 1 1 0 1 2 0 0 0 0 5 ical	Blo 85 1 1 0 0 0 1 0 0 0 1 1 4 Foul	cks BA 1 0 0 1 0 0 0 0 0 0 0 0 0 0 0 0 T	+/7 -8 -8 -5 -11 -7 4 -13 0	1 <sup>st</sup> FG% 3PT% FT% 2 <sup>nd</sup> FG% 3PT% FT% GM FG% 3PT% FT%	10-30 2-14 5-10 8-34 1-16 11-14 18-64 3-30 16-24	33. 14. 5 23. 6. 78. 28. 10. 66.

# GAME 24 #5/4 KENTUCKY 86, SOUTH CAROLINA 76

NC	ZAA,					к	enti	ucky 22 Ca	ketbal / at S ilonial II 22 Me	Sout do Ar	th C	Colum	lina			0111		· ^		v. Anthony		ance: 12,
Centu	ucky - 86		Re	cord: 20	14 (9.2	,										Oiii		u., c	,,,,,,,	y . A-110-1	JUNEAU L	and the
	,			FG	3P	FT	Re	bou	ınds	Fo	uls	_				Blo	ocks			Shooti	ng By P	eriod
NO.	Name		Min	M-A	M-A	M-A	on	DR	TOT	PF	FD	TP	AS	то	ST	BS	BA	+/-	120	FG%	16-31	51.6
12	Keion Brooks	Jr. F	32:14	6-9	0-0	3-4	2	7	9	2	3	15	5	2	0	0	0	2	Г	3PT%	4.9	44.4
34	Oscar Tshiebi	we F	30:02	9-12	0-0	0-1	3	11	14	3	3	18	2	4	2	3	0	13		FT%	3-4	75
2	Sahvir Wheele	er G	36:47	0-5	0-1	4-6	0	4	4	3	6	4	11	5	1	0	0	5	200	d FG%	18-29	62.1
3	TyTy Washing	gton Jr. G	25:26	6-10	1-2	1-2	0	3	3	2	2	14	3	3	1	0	0	11	Ī	3PT%	2-6	33.3
31	Kellan Grady	G	38:14	5-10	2-6	0-0	0	3	3	1	0	12	2	1	1	0	0	9		FT%	9-15	60
0	Jacob Toppin		06:16	4-5	0-0	2-2	2	1	3	0	1	10	0	0	0	0	0	6	GA	IFG%	34-60	56.7
55	Lance Ware		08:06	1-2	0-1	1-2	1	1	2	2	2	3	0	0	0	1	0	-3	Г	3PT%	6-15	40.0
10	Davion Mintz		19:33	3-6	3-5	1-2	0	2	2	4	2	10	2	1	0	0	0	5	ı	FT%	12-19	63.2
4	Daimion Collin	ns	03:22	0-1	0-0	0-0	0	0	0	1	0	0	0	0	0	0	0	2	_	Dead	Ball Rebo	ounds:
Tear	n						0	0	0			0		0		_						
Tota	de			34-60	6-15	12-19	8	32	40	18	19	86	25	16	5	4	0	10				
							1 -	-				-	7.									
																	k::N	ONE				
out	Carolina - 76		Do.	oord: 12	2.10 (4.	71									licai	Fou	ls::N	ONE				
outh	n Carolina - 76		Re	cord: 13	3-10 (4-		Rel	hour	nds	Fou	de l									Shooti	na Rv Pi	erind
	n Carolina - 76		Re			FT M-A	Rel		nds тот	Fou	ıls ro	TP			ST	Fou Blo Bs		e/•	122		ng By P	
	Name	que F	Min	FG	3P	FT				PF I	FD					Blo	cks	+/-	1121			35.1
<b>NO</b> .			Min	FG M-A	3P M-A	FT M-A	OR	DR	тот	2	FD 6	TP 16 18	AS	то	ST	Blo	cks BA		1111	FG%	13-37	35.1
<b>NO</b> .	Name Wildens Leves	yant F	Min 29:18 35:09	FG M-A 8-9	3P M-A 0-0	FT M-A 0-2 1-2	on 3	DR 4	тот 7	2 4	FD 6	16 18	AS 0	<b>TO</b>	ST 1	Blo BS	cks BA	+/-	ľ	FG% 3PT% FT%	13-37 1-9	35.1 11.1 63.6
NO. 15 24	Name Wildens Leves Keyshawn Bry	yant F	Min 29:18 35:09 35:03	FG M-A 8-9 8-18 3-10	3P M-A 0-0 1-1	FT M-A 0-2 1-2 2-2	0R 3 7 0	4 7 0	7 14	2 4 3	6 1 1	16 18 8	0 0 1	1 1 1 0	ST 1 2 0	Blo BS 0 0	cks BA 0 0	+/- 3 -7	ľ	FG% 3PT% FT% d FG%	13-37 1-9 7-11 18-45	35.1 11.1 63.6 40.0
NO. 15 24 0	Name Wildens Leves Keyshawn Bry James Reese	yant F	Min 29:18 35:09 35:03 21:50	FG M-A 8-9 8-18	3P M-A 0-0 1-1 0-5	FT M-A 0-2 1-2	on 3 7	DR 4 7	7 14 0	2 4 3 3	6 1	16 18	<b>AS</b> 0 0	TO 1 1	ST 1 2 0 0	Blo BS 0	cks BA 0 0	+/- 3 -7 -11	ľ	FG% 3PT% FT%	13-37 1-9 7-11	35.1 11.1 63.6 40.0 36.4
NO. 15 24 0 10 23	Name Wildens Leves Keyshawn Bry James Reese Erik Stevenso Devin Carter	yant F V G on G	Min 29:18 35:09 35:03 21:50	FG M-A 8-9 8-18 3-10 3-14	3P M-A 0-0 1-1 0-5 1-5 0-1	FT M-A 0-2 1-2 2-2 2-2	3 7 0 2	9 4 7 0 3	7 14 0 5	2 4 3 3	6 1 1 2 2	16 18 8 9 7	0 0 1 2	1 1 0 2 3	ST 1 2 0 0 2	0 0 0 0	0 0 0 1 2	4/- 3 -7 -11 -14 -6	2 <sup>n</sup>	FG% 3PT% FT% FG% 3PT% FT%	13:37 1:9 7:11 18:45 4:11 2:3	35.1 11.1 63.6 40.0 36.4 66.7
NO. 15 24 0 10 23	Name Widens Leve Keyshawn Bry James Reese Erik Stevenso	yant F V G on G uisnard	Min 29:18 35:09 35:03 21:50 20:40	FG M-A 8-9 8-18 3-10 3-14 3-10	3P M-A 0-0 1-1 0-5 1-5	FT M-A 0-2 1-2 2-2 2-2 1-2	0R 3 7 0 2	0 3 2	7 14 0 5	2 4 3 3 1	6 1 1 2 2	16 18 8 9	0 0 1 2	TO 1 1 0 2	ST 1 2 0 0	Blo 88 0 0 0	0 0 0 1	*/* 3 -7 -11	2 <sup>n</sup>	FG% 3PT% FT% 4 FG% 3PT% FT%	13-37 1-9 7-11 18-45 4-11	35.1 11.1 63.6 40.0 36.4 66.7 37.8
NO. 15 24 0 10 23 5	Name Wildens Leves Keyshawn Bry James Reese Erik Stevenso Devin Carter Jermaine Cou Ta'Quan Wood	yant F V G on G uisnard	Min 29:18 35:09 35:03 21:50 20:40 27:57	FG M-A 8-9 8-18 3-10 3-14 3-10 6-17	3P M-A 0-0 1-1 0-5 1-5 0-1 3-7	FT M-A 0-2 1-2 2-2 2-2 1-2 2-2 0-0	OR 3 7 0 2 2 2 0	4 7 0 3 2	7 14 0 5 4 2	2 4 3 3 1 1	6 1 1 2 2 3 0	16 18 8 9 7 17	0 0 1 2 6 5 1	1 1 0 2 3 3	ST 1 2 0 0 2 1 0	0 0 0 0 0	0 0 0 1 2 0 0	*/* 3 -7 -11 -14 -6 1 -10	2 <sup>n</sup>	FG% 3PT% FT% 4 FG% 3PT% FT% 4 FG% 3PT%	13-37 1-9 7-11 18-45 4-11 2-3 31-82	35.1 11.1 63.6 40.0 36.4 66.7 37.8
NO. 15 24 0 10 23 5 55 33	Name Wildens Leves Keyshawn Bry James Reese Erik Stevenso Devin Carter Jermaine Cou	yant F V G on G uisnard	Min 29:18 35:09 35:03 21:50 20:40 27:57 05:27	FG M-A 8-9 8-18 3-10 3-14 3-10 6-17 0-0	3P M-A 0-0 1-1 0-5 1-5 0-1 3-7 0-0	FT M-A 0-2 1-2 2-2 2-2 1-2 2-2	OR 3 7 0 2 2 2	9 4 7 0 3 2 0 1	7 14 0 5 4 2	2 4 3 3 1 1 1 0	6 1 1 2 2 3	16 18 8 9 7	0 0 1 2 6	1 1 0 2 3	1 2 0 0 2 1	Blo 85 0 0 0 0	0 0 0 1 2 0	+/- 3 -7 -11 -14 -6 1	2 <sup>n</sup>	FG% 3PT% FT% 4 FG% 3PT% FT% 4 FG% 3PT% FT%	13-37 1-9 7-11 18-45 4-11 2-3 31-82 5-20 9-14	35.1 11.1 63.6 40.0 36.4 66.7 37.8 25.0 64.3
NO. 15 24 0 10 23 5 55 33	Name Wildens Lever Keyshawn Bry James Reese Erik Stevenso Devin Carter Jermaine Cou Ta'Quan Woot Josh Gray AJ Wilson	yant F V G on G uisnard	Min 29:18 35:09 35:03 21:50 20:40 27:57 05:27 02:51	FG M-A 8-9 8-18 3-10 3-14 3-10 6-17 0-0 0-0	3P M-A 0-0 1-1 0-5 1-5 0-1 3-7 0-0 0-0	FT M-A 0-2 1-2 2-2 2-2 1-2 2-2 0-0 0-0 1-2	OR 3 7 0 2 2 2 0 0 2	9 4 7 0 3 2 0 1 0 0 0	7 14 0 5 4 2 1	2 4 3 3 1 1 1 0 0	6 1 1 2 2 3 0 0 2	16 18 8 9 7 17 0	0 0 1 2 6 5 1 0 0	1 1 0 2 3 3 1 0	1 2 0 0 2 1 0 0 0	0 0 0 0 0 0 0	0 0 0 1 2 0 0 0 0 0 0 0 0 0 0 0 0 0 0 0	+/- 3 -7 -11 -14 -6 1 -10 -3 2	2 <sup>n</sup>	FG% 3PT% FT% 4 FG% 3PT% FT% 4 FG% 3PT% FT%	13-37 1-9 7-11 18-45 4-11 2-3 31-82 5-20	35.1 11.1 63.6 40.0 36.4 66.7 37.8 25.0 64.3
NO. 15 24 0 10 23 5 55 33 12 1	Name Wildens Lever Keyshawn Bry James Reese Erik Stevenso Devin Carter Jermaine Cou Ta'Quan Wood Josh Gray	yant F V G on G disnard dley	Min 29:18 35:09 35:03 21:50 20:40 27:57 05:27 02:51 05:54	FG M-A 8-9 8-18 3-10 3-14 3-10 6-17 0-0 0-0 0-1	3P M-A 0-0 1-1 0-5 1-5 0-1 3-7 0-0 0-0	FT M-A 0-2 1-2 2-2 2-2 1-2 2-2 0-0 0-0	OR 3 7 0 2 2 2 0 0	0 3 2 0 1	7 14 0 5 4 2 1 0	2 4 3 3 1 1 1 0 0	6 1 1 2 2 3 0 0	16 18 8 9 7 17 0	0 0 1 2 6 5 1	TO 1 1 0 2 3 3 1	ST 1 2 0 0 2 1 0 0 0	0 0 0 0 0 0	0 0 0 1 2 0 0 0 0 0	4/- 3 -7 -11 -14 -6 1 -10 -3 2	2 <sup>n</sup>	FG% 3PT% FT% 4 FG% 3PT% FT% 4 FG% 3PT% FT%	13-37 1-9 7-11 18-45 4-11 2-3 31-82 5-20 9-14	35.1 11.1 63.6 40.0 36.4 66.7 37.8 25.0 64.3
NO. 15 24 0 10 23 5 55 33 12 1	Name Widens Levec Keyshawn Bry James Reese Erik Stevenso Devin Carter Jermaine Cou Ta'Quan Woo Josh Gray AJ Wilson Jacobi Wright Brandon Marti	yant F b V G on G uisnard dley	Min 29:18 35:09 35:03 21:50 20:40 27:57 05:27 02:51 05:54 01:54 09:39	FG M-A 8-9 8-18 3-10 3-14 3-10 6-17 0-0 0-0 0-1 0-1	3P M-A 0-0 1-1 0-5 1-5 0-1 3-7 0-0 0-0 0-0 0-1 0-0	FT M-A 0-2 1-2 2-2 1-2 2-2 0-0 0-0 1-2 0-0 0-0	0R 3 7 0 2 2 2 0 0 2	4 7 0 3 2 0 1 0 0 1	7 14 0 5 4 2 1 0 2 0	2 4 3 3 1 1 1 0 0 4	6 1 1 2 2 3 0 0 2 0	16 18 8 9 7 17 0 0 1	0 0 1 2 6 5 1 0 0 0 0 0 0	TO 1 1 0 2 3 3 1 0 0 0	ST 1 2 0 0 2 1 0 0 0 0 0 0	Bio 0 0 0 0 0 0 0 0 0	0 0 0 1 2 0 0 0 0 0 1 1	4/- 3 -7 -11 -14 -6 1 -10 -3 2 -1 -5	2 <sup>n</sup>	FG% 3PT% FT% 4 FG% 3PT% FT% 4 FG% 3PT% FT%	13-37 1-9 7-11 18-45 4-11 2-3 31-82 5-20 9-14	35.1 11.1 63.6 40.0 36.4 66.7 37.8 25.0 64.3
NO. 15 24 0 10 23 5 55 33 12 1	Name Widens Levee Keyshawn Bry James Reese Erik Stevenso Devin Carter Jermaine Cou Ta'Quan Woo Josh Gray AJ Witson Josh Wright Brandon Marti Chico Carter,	yant F b V G on G uisnard dley	Min 29:18 35:09 35:03 21:50 20:40 27:57 05:27 02:51 05:54 01:54	FG M-A 8-9 8-18 3-10 3-14 3-10 6-17 0-0 0-0 0-1 0-1	3P M-A 0-0 1-1 0-5 1-5 0-1 3-7 0-0 0-0 0-0 0-1	FT M-A 0-2 1-2 2-2 2-2 1-2 2-2 0-0 0-0 1-2 0-0	3 7 0 2 2 2 0 0 2	4 7 0 3 2 0 1 0 0	7 14 0 5 4 2 1 0 2 0 3	2 4 3 3 1 1 1 0 0 4	6 1 1 2 2 3 0 0 2 0 1	16 18 8 9 7 17 0 0	0 0 1 2 6 5 1 0 0 0	TO 1 1 0 2 3 3 1 0 0 0 0	ST 1 2 0 0 2 1 0 0 0 0 1	0 0 0 0 0 0 0	0 0 0 1 2 0 0 0 0 0 0 0 0 0 0 0	4/- 3 -7 -11 -14 -6 1 -10 -3 2	2 <sup>n</sup>	FG% 3PT% FT% 4 FG% 3PT% FT% 4 FG% 3PT% FT%	13-37 1-9 7-11 18-45 4-11 2-3 31-82 5-20 9-14	35.1 11.1 63.6 40.0 36.4 66.7 37.8 25.0 64.3
NO. 15 24 0 10 23 5 55 33 12 1 14 2	Name Wildens Levec Keyshawn Bry James Reese Erik Stevenso Devin Carter Jermaine Cou Ta'Quan Woos Josh Gray AJ Wilson Jacobi Wright Brandon Marti Chico Carter,	yant F b V G on G uisnard dley	Min 29:18 35:09 35:03 21:50 20:40 27:57 05:27 02:51 05:54 01:54 09:39	FG M-A 8-9 8-18 3-10 3-14 3-10 6-17 0-0 0-0 0-1 0-1	3P M-A 0-0 1-1 0-5 1-5 0-1 3-7 0-0 0-0 0-0 0-1 0-0	FT M-A 0-2 1-2 2-2 1-2 2-2 0-0 0-0 1-2 0-0 0-0	OR 3 7 0 2 2 2 0 0 2 0 2 0 2	7 0 3 2 0 1 0 0 0 1 0 0 0 1 0	7 14 0 5 4 2 1 0 2 0 3	2 4 3 3 1 1 1 0 0 0 4 0	6 1 1 2 2 3 0 0 2 0 1 0	16 18 8 9 7 17 0 0 1 0 0	0 0 1 2 6 5 1 0 0 0	TO 1 1 0 2 3 3 1 0 0 0 0 0	ST 1 2 0 0 2 1 0 0 0 0 1	Bio 0 0 0 0 0 0 0 0 0 0 0 0	0 0 0 1 2 0 0 0 0 0 1 1	4/- 3 -7 -11 -14 -6 1 -10 -3 2 -1 -5	2 <sup>n</sup>	FG% 3PT% FT% 4 FG% 3PT% FT% 4 FG% 3PT% FT%	13-37 1-9 7-11 18-45 4-11 2-3 31-82 5-20 9-14	35.1 11.1 63.6 40.0 36.4 66.7 37.8 25.0 64.3
NO. 15 24 0 10 23 5 55 33 12 1 14 2	Name Wildens Levec Keyshawn Bry James Reese Erik Stevenso Devin Carter Jermaine Cou Ta'Quan Woos Josh Gray AJ Wilson Jacobi Wright Brandon Marti Chico Carter,	yant F b V G on G uisnard dley	Min 29:18 35:09 35:03 21:50 20:40 27:57 05:27 02:51 05:54 01:54 09:39	FG 8-9 8-18 3-10 3-14 3-10 6-17 0-0 0-1 0-1 0-1 0-1	3P M-A 0-0 1-1 0-5 1-5 0-1 3-7 0-0 0-0 0-0 0-1 0-0	FT M-A 0-2 1-2 2-2 2-2 1-2 2-2 0-0 0-0 1-2 0-0 0-0	OR 3 7 0 2 2 2 0 0 2 0 2 0 2	0 3 2 0 1 0 0 0 1 0 1	7 14 0 5 4 2 1 0 2 0 3 0 3	2 4 3 3 1 1 1 0 0 0 4 0	6 1 1 2 2 3 0 0 2 0 1 0	16 18 8 9 7 17 0 0 1 0 0	0 0 1 2 6 5 1 0 0 0 0 0	TO  1 1 0 2 3 3 1 0 0 0 0 0 11	1 2 0 0 2 1 0 0 0 1 0 7	Bio 85 0 0 0 0 0 0 0 0 0 0 0 0 0	0 0 0 1 2 0 0 0 0 0 0 1 0 0 0 1 0	+/- 3 -7 -11 -14 -6 1 -10 -3 2 -1 -5 1	2 <sup>n</sup>	FG% 3PT% FT% 4 FG% 3PT% FT% 4 FG% 3PT% FT%	13-37 1-9 7-11 18-45 4-11 2-3 31-82 5-20 9-14	35.1 11.1 63.6 40.0 36.4 66.7 37.8 25.0 64.3
NO. 15 24 0 10 23 5 55 33 12 1 14 2	Name Wildens Levec Keyshawn Bry James Reese Erik Stevenso Devin Carter Jermaine Cou Ta'Quan Woos Josh Gray AJ Wilson Jacobi Wright Brandon Marti Chico Carter,	yant F b V G on G on G disnard dley	Min 29:18 35:09 35:03 21:50 20:40 27:57 05:27 02:51 05:54 01:54 09:39 04:18	FG M-A 8-9 8-18 3-10 3-14 3-10 6-17 0-0 0-1 0-1 0-1 0-1 0-1	3P M-A 0-0 1-1 0-5 1-5 0-1 3-7 0-0 0-0 0-0 0-1 0-0	FT M-A 0-2 1-2 2-2 2-2 1-2 2-2 0-0 0-0 1-2 0-0 0-0	OR 3 7 0 2 2 2 0 0 2 0 2 0 2	0 3 2 0 1 0 0 0 1 0 1	7 14 0 5 4 2 1 0 2 0 3 0 3	2 4 3 3 1 1 1 0 0 0 4 0	6 1 1 2 2 3 0 0 2 0 1 0	16 18 8 9 7 17 0 0 1 0 0	0 0 1 2 6 5 1 0 0 0 0 0	TO  1 1 0 2 3 3 1 0 0 0 0 0 11	1 2 0 0 2 1 0 0 0 1 0 7	Bio 85 0 0 0 0 0 0 0 0 0 0 0 0 0	0 0 0 0 1 2 0 0 0 0 0 0 1 0 0 0 0 0 0 0	+/- 3 -7 -11 -14 -6 1 -10 -3 2 -1 -5 1	2 <sup>n</sup>	FG% 3PT% FT% 4 FG% 3PT% FT% 4 FG% 3PT% FT%	13-37 1-9 7-11 18-45 4-11 2-3 31-82 5-20 9-14	35.1 11.1 63.6 40.0 36.4 66.7 37.8 25.0 64.3
NO. 15 24 0 10 23 5 55 33 12 1 14 2 Tear	Name Widens Levec Keyshawn Bry James Reese Erik Stevenso Devin Carter Jermaine Cou Ta'Quan Woot Josh Gray AJ Wilson Jacobi Wright Brandon Marti Chico Carter The	yant F b V G on G on G sisnard dley	Min 29:18 35:09 35:03 21:50 20:40 27:57 05:27 05:27 05:54 01:54 09:39 04:18	FG M-A 8-9 8-18 3-10 3-14 3-10 6-17 0-0 0-1 0-1 0-1 0-1 0-1	3P M-A 0-0 1-1 0-5 1-5 0-1 3-7 0-0 0-0 0-0 0-1 0-0	FT M-A 0-2 1-2 2-2 2-2 1-2 2-2 0-0 0-0 1-2 0-0 0-0 0-0 9-14	OR 3 7 0 2 2 2 0 0 2 0 2 0 2	0 3 2 0 1 0 0 0 1 0 1	7 14 0 5 4 2 1 0 2 0 3 0 3 41	2 4 3 3 1 1 1 0 0 0 4 0	6 1 1 2 2 3 0 0 2 0 1 0 18	16 18 8 9 7 17 0 0 1 0 0 0 0 7	0 0 1 2 6 5 1 0 0 0 0 0 0 0 15 Te	1 1 0 2 3 3 1 0 0 0 0 0 0 0 11 schn	ST 1 2 0 0 0 2 1 0 0 0 1 0 7 ical	Blo 85 0 0 0 0 0 0 0 0 0 0 0 0 0 0 0 0 0 0	0 0 0 0 1 2 0 0 0 0 0 0 0 0 0 0 0 0 0 0	+/- 3 -7 -11 -14 -6 1 -10 -3 2 -1 -5 1	2 <sup>n</sup>	FG% 3PT% FT% 4 FG% 3PT% FT% 4 FG% 3PT% FT%	13-37 1-9 7-11 18-45 4-11 2-3 31-82 5-20 9-14	35.1 11.1 63.6 40.0 36.4 66.7 37.8 25.0 64.3
NO. 15 24 0 10 23 5 55 33 12 1 14 2 Tear	Name Wildens Levec Keyshawn Bry James Reese Erik Stevenso Devin Carter Jermaine Cou Ta'Quan Woos Josh Gray AJ Wilson Jacobi Wright Brandon Marti Chico Carter,	yant F b V G on G on G sisnard dley	Min 29:18 35:09 35:03 21:50 20:40 27:57 05:27 02:51 05:54 01:54 09:39 04:18	FG M-A 8-9 8-18 3-10 3-14 3-10 6-17 0-0 0-1 0-1 0-1 0-1 0-1	3P M-A 0-0 1-1 0-5 1-5 0-1 3-7 0-0 0-0 0-0 0-1 0-0 0-0 5-20	FT M-A 0-2 1-2 2-2 2-2 1-2 2-2 2-2 1-2 2-2 0-0 0-0 1-2 0-0 0-0 0-0 0-0	OR 3 7 0 2 2 2 0 0 2 0 2 0 2	0 3 2 0 1 0 0 0 1 1 19	7 14 0 5 4 2 1 0 2 0 3 0 3 41	2 4 3 3 1 1 1 0 0 0 4 0 0 19	6 1 1 2 2 3 0 0 2 0 1 0 18	16 18 8 9 7 17 0 0 1 0 0 0 0 7	AS 0 0 0 1 2 6 5 1 0 0 0 0 0 0 15 Te	1 1 0 2 3 3 1 0 0 0 0 0 0 0 11 schn	ST 1 2 0 0 0 2 1 0 0 0 1 0 0 7 ical	Blo BS 0 0 0 0 0 0 0 0 0 0 0 0 0 0 0 0 0 0	0 0 0 1 2 0 0 0 0 0 1 0 0 1 1 0 0 1 1 0 0 1 1 0 1	+/- 3 -7 -11 -14 -6 1 -10 -3 2 -1 -5 1	2 <sup>n</sup>	FG% 3PT% FT% 4 FG% 3PT% FT% 4 FG% 3PT% FT%	13-37 1-9 7-11 18-45 4-11 2-3 31-82 5-20 9-14	35.1 11.1 63.6 40.0 36.4 66.7 37.8 25.0 64.3
NO. 15 24 0 10 23 5 55 33 12 1 14 2 Tear	Name Wildens Levee Weldens Levee Keyshawn Br) James Reese Erik Stevenso Devin Carter Jernaine Cou Ta'Quan Woo Josh Gray A J Wilson Jacobi Wright Brandon Marti Chico Carter In Its	yant F b V G on G on G sisnard dley	Min 29:18 35:09 35:03 21:50 20:40 27:57 05:27 05:27 05:54 01:54 09:39 04:18	FG M-A 8-9 8-18 3-10 3-14 3-10 6-17 0-0 0-1 0-1 0-1 0-1 0-1	3P M-A 0-0 1-1 0-5 1-5 0-1 3-7 0-0 0-0 0-0 0-0 0-0 0-0 0-0	FT M-A 0-2 1-2 2-2 2-2 1-2 2-2 2-2 1-2 2-2 0-0 0-0 1-2 0-0 0-0 0-0 0-0	OR 3 7 0 2 2 2 0 0 2 0 2 0 2	DR 4 7 0 3 2 0 1 0 0 0 1 1 19 KE	7 14 0 5 4 2 1 0 2 0 3 41 N US	2 4 3 3 1 1 1 0 0 0 4 0 0 19 SC 3	Per	16 18 8 9 7 17 0 0 1 0 0 0 76	AS 0 0 0 1 2 6 5 1 0 0 0 0 0 0 15 Te	1 1 0 2 3 3 1 0 0 0 0 0 11 schn	ST 1 2 0 0 0 2 1 0 0 0 1 0 7 iical d Schol	Blo 85 0 0 0 0 0 0 0 0 0 0 0 0 0 0 0 0 0 0	0 0 0 1 2 0 0 0 0 0 1 0 0 1 1 0 0 1 1 0 0 1 1 0 1	+/- 3 -7 -11 -14 -6 1 -10 -3 2 -1 -5 1	2 <sup>n</sup>	FG% 3PT% FT% 4 FG% 3PT% FT% 4 FG% 3PT% FT%	13-37 1-9 7-11 18-45 4-11 2-3 31-82 5-20 9-14	35.1 11.1 63.6 40.0 36.4 66.7 37.8 25.0 64.3
NO. 15 24 0 10 23 5 55 33 12 1 14 2 Tear Tota	Name Wildens Levee Weldens Levee Keyshawn Br) James Reese Erik Stevenso Devin Carter Jernaine Cou Ta'Quan Woo Josh Gray A J Wilson Jacobi Wright Brandon Marti Chico Carter In Its	yant F V G on G isnard diey  KEN 14 (2 <sup>nd</sup> 7:52)	Min 29:18 35:09 35:03 21:50 20:40 27:57 05:27 05:54 01:54 09:39 04:18	FG M-A 8-9 8-18 3-10 3-14 3-10 0-0 0-1 0-1 0-1 0-1 31-82	3P M-A 0-0 1-1 0-5 1-5 0-1 3-7 0-0 0-0 0-0 0-0 0-0 1-1 0-0 0-0	FT M-A 0-2 1-2 2-2 2-2 1-2 2-2 2-2 1-2 2-2 0-0 0-0 1-2 0-0 0-0 0-0 0-0	OR 3 7 0 2 2 2 0 0 2 0 2 2 2 2 2 2 2 2 2 2 2	DR 4 7 0 3 2 0 1 0 0 0 1 1 19 KEI 13	7 14 0 5 4 2 1 0 2 0 3 41 N US	2 4 3 3 1 1 1 0 0 0 4 0 0 19 SC 3 6	Per	16 18 8 9 7 17 0 0 1 0 0 0 0 7	AS 0 0 0 1 2 6 5 1 0 0 0 0 0 0 15 Te	1 1 0 2 3 3 1 0 0 0 0 0 0 0 11 schn	ST 1 2 0 0 0 2 1 0 0 0 1 0 7 iical d Schol	Blo BS 0 0 0 0 0 0 0 0 0 0 0 0 0 0 0 0 0 0	0 0 0 1 2 0 0 0 0 0 1 0 0 1 1 0 0 1 1 0 0 1 1 0 1	+/- 3 -7 -11 -14 -6 1 -10 -3 2 -1 -5 1	2 <sup>n</sup>	FG% 3PT% FT% 4 FG% 3PT% FT% 4 FG% 3PT% FT%	13-37 1-9 7-11 18-45 4-11 2-3 31-82 5-20 9-14	35.1 11.1 63.6 40.0 36.4 66.7 37.8 25.0 64.3
NO. 15 24 0 10 23 5 55 33 12 1 14 2 Tear Tota	Name Widens Levec Keyshawn Br James Reese Erik Stevenso Devin Carter Josh Garter Josh Gray AJ Witson Jacobi Wright Brandon Marit Chico Carter.  Is  Is  Is  Is  Is  Is  Is  Is  Is  I	yant F V G V G G on G G G isnard diley  KEN 14 (2 <sup>nd</sup> 7-52) 8(2 <sup>nd</sup> 11-36)	Min 29:18 35:09 35:03 21:50 20:40 27:57 05:27 05:54 01:54 09:39 04:18	FG M-A 8-9 8-18 3-10 6-17 0-0 0-1 0-1 0-1 31-82 2 8-03)	3P M-A 0-0 1-1 0-5 1-5 0-1 3-7 0-0 0-0 0-0 0-1 0-0 0-0 0-0 0-0	FT M-A 0-2 1-2 2-2 2-2 1-2 2-2 0-0 0-0 1-2 0-0 0-0 9-14 s from vers	OR 3 7 0 2 2 2 0 0 2 0 2 22 22	08 4 7 0 3 2 0 1 0 0 0 1 0 1 1 1 1 1 1 1 1 1 1 1 1	7 7 14 0 5 4 2 1 0 0 3 3 0 3 41 1 1 1 1 1 1 1 1 1 1 1 1 1 1 1 1 1	2 4 3 3 1 1 1 0 0 0 4 0 0 19 SC 3 6 7	Per K	16 18 8 9 7 17 0 0 1 0 0 0 76	AS 0 0 0 1 2 6 5 1 0 0 0 0 0 0 15 Te	1 1 0 2 3 3 1 0 0 0 0 0 11 schn	ST 1 2 0 0 0 2 1 0 0 0 1 0 7 ical sd Sc ad Sc ad 7	Blo 85 0 0 0 0 0 0 0 0 0 0 0 0 0 0 0 0 0 0	0 0 0 1 2 0 0 0 0 0 1 0 0 1 1 0 0 1 1 0 0 1 1 0 1	+/- 3 -7 -11 -14 -6 1 -10 -3 2 -1 -5 1	2 <sup>n</sup>	FG% 3PT% FT% 4 FG% 3PT% FT% 4 FG% 3PT% FT%	13-37 1-9 7-11 18-45 4-11 2-3 31-82 5-20 9-14	35.1 11.1 63.6 40.0 36.4 66.7 37.8 25.0 64.3

#### GAME 25 #5/4 KENTUCKY 78, FLORIDA 57



## **GAME 26**#16/13 TENNESSEE 76, #4/3 KENTUCKY 63

NC	'AA						Ker 2 Th	ntuc	ky a n-Boli 22 Me	t Te	nne	esse Groxy	e	mn.						Attends	aration: 2: ance: 21,6
Centu	icky - 63		Be	cord: 2	1-5 (10-	30										Off	lictals:	Doug	Shows, Patrick	Evans, Mic	hael Rober
				FG	3P	FT	Re	bou	nds	For	ıls	TP	AS	то	ST	Blo	cks	+/-	Shoot	ing By P	eriod
NO.	Name		Min	M-A	M-A	M-A	on	DR	TOT	PF	го		ж	10	31	85	DA.	+/*	1st FG%	11-30	36.7%
12	Keion Brooks			1-6	0-1	6-6	0	3	3	0	3	8	1	0	3	0	0	-7	3PT%	3-9	33.3%
34	Oscar Tshiebi	we I	29:16	5-15	0.0	3-3	7	8	15	3	3	13	0	2	2	1	4	-1	FT%	7-9	77.8%
2	Sahvir Wheele			4-10	0-0	0-0	1	3	4	4	3	8	5	3	1	0	2	-10	2nd FG%	12-37	32.4%
3	TyTy Washing	gton Jr. (	12:26	1-2	1-2	1-2	0	0	0	0	1	4	3	3	0	0	0	-4	3PT%	2-7	28.6%
31	Kellan Grady		37:16	2-9	2-6	0-0	1	2	3	3	1	6	2	2	0	0	1	-14	FT%	5-5	100%
0	Jacob Toppin		20:08	5-9	0-1	1-2	3	3	6	2	2	11	0	1	0	0	1	-3	GM FG%	23-67	34.3%
10	Davion Mintz		31:04	4-12	2-6	1-1	2	1	3	4	1	11	0	1	0	0	0	-9	3PT%	5-16	31.3%
55	Lance Ware		06:48	1-2	0.0	0-0	1	2	3	0	0	2	0	0	0	0	0	-11	FT%	12-14	85.7%
4	Daimion Collin	15	03:56	0-1	0.0	0-0	0	0	0	0	0	0	0	0	0	0	0	-1	Dear	1 Ball Bahy	number 1
11	Dontaie Allen		00:12	0-0	0-0	0-0	0	0	0	1	0	0	0	0	0	0	0	-1			
23	Bryce Hookins	s	01:10	0-1	0-0	0-0	1	0	1	1	0	0	0	0	0	0	0	-4			
Tear	n						2	0	2			0		2							
Tota	ls			23-67	5-16	12-14	18	22	40	20	14	63	11	14	6	1	8	-13			
enne	essee - 76		Re		9-6 (10-											-			Ohres	C D- D	
	Name		Min	FG M-A	3P M-A	FT M-A	Re	bou	nds TOT	Fo	uls ro	TP	AS	то	ST	Blo	cks	+/-	Shoot	ing By P	eriod 54.8%
		lev-Hatfield	Min	FG	3P	FT						TP 0	AS 1	то	ST 1			+/-			54.8%
NO.	Name	ley-Hatfield I	Min 09:09	FG M-A	3P M-A	FT M-A	on	DR	тот	PF	го		_		-	85	BA		1 <sup>st</sup> FG%	17-31	54.8% 54.5%
NO.	Name Brandon Hunti	,	Min 09:09	FG M-A 0-3	3P M-A 0-1	FT M-A 0-0	on 2	DR 1	тот	PF 0	FD -	0	1	0	1	0	DA 0	-3	1 <sup>81</sup> FG% 3PT% FT%	17-31 6-11	54.8% 54.5%
NO. 2 33	Name Brandon Hunt Uros Plavsic	ndler (	Min 09:09 12:23 35:47	FG M-A 0-3 0-3	3P M-A 0-1 0-0	FT M-A 0-0 0-0	on 2 0	DR 1 2	тот 3 2	0 2	1 0	0 0	1	0	1 0	0	0	-3	1 <sup>st</sup> FG% 3PT%	17-31 6-11 6-6	54.8% 54.5% 100% 30.4%
NO. 2 33 1	Name Brandon Hunti Uros Plavsic Kennedy Char	ndler C	Min 09:09 12:23 35:47 35:21	FG M-A 0-3 0-3 5-9	3P M-A 0-1 0-0 3-5	FT M-A 0-0 0-0 4-4	0 0 0	1 2 5	3 2 5	0 2 0	1 0 2	0 0 17	1 1 6	0 0	1 0 2	0 0 0	0 0 0	-3 -2 18	1 <sup>st</sup> FG% 3PT% FT% 2 <sup>nd</sup> FG%	17-31 6-11 6-6 7-23	54.8% 54.5% 100% 30.4% 33.3%
NO. 2 33 1 25	Name Brandon Hunti Uros Plavsic Kennedy Char Santiago Vesc	ndler C	Min 09:09 12:23 35:47 35:21	FG M-A 0-3 0-3 5-9 6-12	3P M-A 0-1 0-0 3-5 2-4	FT M-A 0-0 0-0 4-4 4-6	0 0 0 0	1 2 5 4	3 2 5 4	0 2 0 2	1 0 2 4	0 0 17 18	1 1 6 2	0 0 0	1 0 2 1	0 0 0 1	0 0 0 0	-3 -2 18 7	1 <sup>st</sup> FG% 3PT% FT% 2 <sup>nd</sup> FG% 3PT%	17-31 6-11 6-6 7-23 2-6	54.8% 54.5% 100% 30.4% 33.3% 82.4%
NO. 2 33 1 25 30	Name Brandon Hunt Uros Plavsio Kennedy Char Santiago Veso Josiah-Jordan	ndler C	Min 09:09 12:23 35:47 35:21 3 19:38	FG M-A 0-3 0-3 5-9 6-12 3-9	3P M-A 0-1 0-0 3-5 2-4 1-3	FT M-A 0-0 0-0 4-4 4-6 1-2	0 0 0 0 0	1 2 5 4 2	3 2 5 4 2	0 2 0 2 5	1 0 2 4	0 0 17 18 8	1 6 2 1	0 0 0	1 0 2 1	0 0 0 1 1	0 0 0 0	-3 -2 18 7	1 <sup>st</sup> FG% 3PT% FT% 2 <sup>nd</sup> FG% 3PT% FT%	17-31 6-11 6-6 7-23 2-6 14-17	54.8% 54.5% 100% 30.4% 33.3%
NO. 2 33 1 25 30 0 5	Name Brandon Huntl Uros Plavsic Kennedy Char Santiago Vesc Josiah-Jordan Jonas Aidoo	ndler ( covi ( i James (	Min F 09:09 F 12:23 G 35:47 G 35:21 G 19:38 17:56	FG M-A 0-3 0-3 5-9 6-12 3-9 2-3	3P M-A 0-1 0-0 3-5 2-4 1-3 0-0	FT M-A 0-0 0-0 4-4 4-6 1-2 1-1	0 0 0 0 3	DR 1 2 5 4 2 4	3 2 5 4 2 7	0 2 0 2 5 1	1 0 2 4 1	0 0 17 18 8 5	1 1 6 2 1 1	0 0 0 0 0 1	1 0 2 1 0 0	0 0 0 1 1 3	0 0 0 0 0	-3 -2 18 7 1	1 <sup>st</sup> FG% 3PT% FT% 2 <sup>nd</sup> FG% 3PT% FT% GM FG%	17-31 6-11 6-6 7-23 2-6 14-17 24-54	54.8% 54.5% 100% 30.4% 33.3% 82.4% 44.4%
NO. 2 33 1 25 30 0 5	Name Brandon Hunt Uros Plavsic Kennedy Char Santiago Vesc Josiah-Jordan Jonas Aidoo Zakai Zeigler	ndler ( covi ( i James (	Min F 09:09 F 12:23 G 35:47 G 35:21 G 19:38 17:56 28:45	FG M-A 0-3 0-3 5-9 6-12 3-9 2-3 4-8	3P M-A 0-1 0-0 3-5 2-4 1-3 0-0 2-4	FT M-A 0-0 0-0 4-4 4-6 1-2 1-1 4-4	0R 2 0 0 0 0 3	DR 1 2 5 4 2 4 1	3 2 5 4 2 7	0 2 0 2 5 1 2	1 0 2 4 1 1 3	0 17 18 8 5	1 1 6 2 1 1	0 0 0 0 0 1	1 0 2 1 0 0	0 0 0 1 1 3	0 0 0 0 0 0	-3 -2 18 7 1 18	1 <sup>st</sup> FG% 3PT% FT% 2 <sup>sd</sup> FG% 3PT% FT% GM FG% 3PT% FT%	17-31 6-11 6-6 7-23 2-6 14-17 24-54 8-17	54.8% 54.5% 100% 30.4% 33.3% 82.4% 44.4% 47.1% 87.0%
NO. 2 33 1 25 30 0 5 10	Name Brandon Hunti Uros Plavsic Kennedy Char Santiago Ves Josiah-Jordan Jonas Aidoo Zakai Zeigler John Fulkerso	ndler ( covi ( i James (	Min F 09:09 F 12:23 3 35:47 3 35:21 19:38 17:56 28:45 26:32	FG M-A 0-3 0-3 5-9 6-12 3-9 2-3 4-8 4-6	3P M-A 0-1 0-0 3-5 2-4 1-3 0-0 2-4 0-0	FT M-A 0-0 0-0 4-4 4-6 1-2 1-1 4-4 6-6	0 0 0 0 3 0 1	DR 1 2 5 4 2 4 1 7	3 2 5 4 2 7 1 8	0 2 0 2 5 1 2 3	1 0 2 4 1 1 3 6	0 0 17 18 8 5 14 14	1 1 6 2 1 1 4 0	0 0 0 0 0 1 3 2	1 0 2 1 0 0 4 1	0 0 0 1 1 3 1	0 0 0 0 0 0 0	-3 -2 18 7 1 18 8	1 <sup>st</sup> FG% 3PT% FT% 2 <sup>sd</sup> FG% 3PT% FT% GM FG% 3PT% FT%	17-31 6-11 6-6 7-23 2-6 14-17 24-54 8-17 20-23	54.8% 54.5% 100% 30.4% 33.3% 82.4% 44.4% 47.1% 87.0%
NO. 2 33 1 25 30 0 5 10	Name Brandon Hunt Uros Plavsic Kennedy Char Santiago Vesc Josiah-Jordan Jonas Aidoo Zakai Zeigler John Fulkerso Victor Bailey J	ndler C covi C I James C	Min F 09:09 F 12:23 3 35:47 3 35:21 19:38 17:56 28:45 26:32 03:39	FG M-A 0-3 0-3 5-9 6-12 3-9 2-3 4-8 4-6 0-0	3P M-A 0-1 0-0 3-5 2-4 1-3 0-0 2-4 0-0 0-0	FT M-A 0-0 0-0 4-4 4-6 1-2 1-1 4-4 6-6 0-0	0 0 0 0 0 0 1 0 0 0 0 0 0 0 0 0 0 0 0 0	1 2 5 4 2 4 1 7	3 2 5 4 2 7 1 8 0	0 2 0 2 5 1 2 3	1 0 2 4 1 1 3 6 0	0 0 17 18 8 5 14 14 0	1 1 6 2 1 1 4 0	0 0 0 0 0 1 3 2	1 0 2 1 0 0 4 1	0 0 0 1 1 3 1 1	0 0 0 0 0 0 0 1	-3 -2 18 7 1 18 8 12 5	1 <sup>st</sup> FG% 3PT% FT% 2 <sup>sd</sup> FG% 3PT% FT% GM FG% 3PT% FT%	17-31 6-11 6-6 7-23 2-6 14-17 24-54 8-17 20-23	54.8% 54.5% 100% 30.4% 33.3% 82.4% 44.4% 47.1% 87.0%
NO. 2 33 1 25 30 0 5 10 12 24	Name Brandon Hunti Uros Plavsic Kennedy Chai Santiago Vesc Josiah-Jordan Jonas Aldoo Zakai Zeigler John Fulkerso Victor Balley J Justin Powell Jahmai Masha	ndler C covi C I James C	Min 09:09 12:23 35:47 35:21 19:38 17:56 28:45 26:32 03:39 10:44	FG M-A 0-3 0-3 5-9 6-12 3-9 2-3 4-8 4-6 0-0 0-1	3P M-A 0-1 0-0 3-5 2-4 1-3 0-0 2-4 0-0 0-0	FT M-A 0-0 0-0 4-4 4-6 1-2 1-1 4-4 6-6 0-0 0-0	0 0 0 0 3 0 1 0 0	1 2 5 4 2 4 1 7 0	3 2 5 4 2 7 1 8 0	0 2 0 2 5 1 2 3 0 0	1 0 2 4 1 1 3 6 0 0	0 0 17 18 8 5 14 14 0	1 1 6 2 1 1 4 0 0	0 0 0 0 0 1 3 2 0	1 0 2 1 0 0 4 1 0	0 0 0 1 1 3 1 1 0	0 0 0 0 0 0 0 0 0	-3 -2 18 7 1 18 8 12 5	1 <sup>st</sup> FG% 3PT% FT% 2 <sup>sd</sup> FG% 3PT% FT% GM FG% 3PT% FT%	17-31 6-11 6-6 7-23 2-6 14-17 24-54 8-17 20-23	54.8% 54.5% 100% 30.4% 33.3% 82.4% 44.4% 47.1% 87.0%
NO. 2 33 1 25 30 0 5 10 12 24 15	Name Brandon Hunt Uros Plavsic Kennedy Char Santiago Vesc Josiah-Jordan Jonas Aidoo Zakai Zeigler John Fulkerso Victor Bailey J Justin Powell Jahmai Mashi	ndler C covi C I James C	Min 09:09 12:23 35:47 35:21 19:38 17:56 28:45 26:32 03:39 10:44	FG M-A 0-3 0-3 5-9 6-12 3-9 2-3 4-8 4-6 0-0 0-1	3P M-A 0-1 0-0 3-5 2-4 1-3 0-0 2-4 0-0 0-0 0-0	FT M-A 0-0 0-0 4-4 4-6 1-2 1-1 4-4 6-6 0-0 0-0	0R 2 0 0 0 0 3 0 1 0 0 0 0	DR 1 2 5 4 2 4 1 7 0 0 0	3 2 5 4 2 7 1 8 0 0	0 2 0 2 5 1 2 3 0 0 0	1 0 2 4 1 1 3 6 0 0	0 0 17 18 8 5 14 14 0 0	1 1 6 2 1 1 4 0 0	0 0 0 0 1 3 2 0 1	1 0 2 1 0 0 4 1 0	0 0 0 1 1 3 1 1 0	0 0 0 0 0 0 0 0 0	-3 -2 18 7 1 18 8 12 5	1 <sup>st</sup> FG% 3PT% FT% 2 <sup>sd</sup> FG% 3PT% FT% GM FG% 3PT% FT%	17-31 6-11 6-6 7-23 2-6 14-17 24-54 8-17 20-23	54.8% 54.5% 100% 30.4% 33.3% 82.4% 44.4% 47.1% 87.0%
NO. 2 33 1 25 30 0 5 10 12 24 15 Tear	Name Brandon Hunt Uros Plavsic Kennedy Char Santiago Vesc Josiah-Jordan Jonas Aidoo Zakai Zeigler John Fulkerso Victor Bailey J Justin Powell Jahmai Mashi	ndler C covi C I James C	Min 09:09 12:23 35:47 35:21 19:38 17:56 28:45 26:32 03:39 10:44	FG M-A 0-3 5-9 6-12 3-9 2-3 4-8 4-6 0-0 0-1 0-0	3P M-A 0-1 0-0 3-5 2-4 1-3 0-0 2-4 0-0 0-0 0-0	FT M-A 0-0 0-0 4-4 4-6 1-2 1-1 4-4 6-6 0-0 0-0	0R 2 0 0 0 0 3 0 1 0 0 0	1 2 5 4 2 4 1 7 0 0 0 0 0	3 2 5 4 2 7 1 8 0 0 0	0 2 0 2 5 1 2 3 0 0 0	1 0 2 4 1 1 3 6 0 0 0 0 18	0 0 17 18 8 5 14 14 0 0 0 76	1 1 6 2 1 1 4 0 0 1 0	0 0 0 0 0 1 3 2 0 1 0	1 0 2 1 0 0 4 1 0 0	0 0 0 1 1 3 1 1 0 1 0	BA 0 0 0 0 0 0 0 0 1 0 0 0 0 0 0 0 0 0 0	-3 -2 18 7 1 18 8 12 5 0	1 <sup>st</sup> FG% 3PT% FT% 2 <sup>sd</sup> FG% 3PT% FT% GM FG% 3PT% FT%	17-31 6-11 6-6 7-23 2-6 14-17 24-54 8-17 20-23	54.8% 54.5% 100% 30.4% 33.3% 82.4% 44.4% 47.1% 87.0%
NO. 2 33 1 25 30 0 5 10 12 24 15 Tear	Name Brandon Hunt Uros Plavsic Kennedy Char Santiago Vesc Josiah-Jordan Jonas Aidoo Zakai Zeigler John Fulkerso Victor Bailey J Justin Powell Jahmai Mashi	ndler C covi C I James C	Min 09:09 12:23 35:47 35:21 19:38 17:56 28:45 26:32 03:39 10:44	FG M-A 0-3 0-3 0-3 5-9 6-12 3-9 2-3 4-8 4-6 0-0 0-1 0-0 24-54	3P M-A 0-1 0-0 3-5 2-4 1-3 0-0 2-4 0-0 0-0 0-0	FT M-A 0-0 0-0 4-4 4-6 1-2 1-1 4-4 6-6 0-0 0-0 0-0 20-23	0R 2 0 0 0 0 3 0 1 0 0 0	DR 1 2 5 4 2 4 1 7 0 0 0 0 0	3 2 5 4 2 7 1 8 0 0 0 0	0 2 0 2 5 1 2 3 0 0 0	1 0 2 4 1 1 3 6 0 0 0 18	0 0 17 18 8 5 14 14 0 0 0 76	1 1 6 2 1 1 4 0 0 1 0	0 0 0 0 0 1 3 2 0 1 0 1 8	1 0 2 1 0 0 4 1 0 0 0 0 9	0 0 0 1 1 3 1 1 0 1 0 8	0 0 0 0 0 0 0 0 0 0 0 0 0 0 0 0 0 0 0	-3 -2 18 7 1 18 8 12 5 0 1	1 <sup>st</sup> FG% 3PT% FT% 2 <sup>sd</sup> FG% 3PT% FT% GM FG% 3PT% FT%	17-31 6-11 6-6 7-23 2-6 14-17 24-54 8-17 20-23	54.8% 54.5% 100% 30.4% 33.3% 82.4% 44.4% 47.1% 87.0%
NO. 2 33 1 25 30 0 5 10 12 24 15 Tear	Name Brandon Hunti Uros Plavsic Kennedy Chai Santiago Vesc Josiah-Jordan Jonas Aidoo Zakai Zeigler John Fulkerso Victor Balley J Justin Powell Jahmai Mashi Is	ndler (covi (c) James (c)	Min F 09:09 F 12:23 3 35:47 3 35:21 3 19:38 17:56 28:45 26:32 03:39 10:44 00:06	FG M-A 0-3 0-3 5-9 6-12 3-9 2-3 4-8 4-6 0-0 0-1 0-0	3P M-A 0-1 0-0 3-5 2-4 1-3 0-0 2-4 0-0 0-0 0-0 0-0	FT M-A 0-0 0-0 4-4 4-6 1-2 1-1 4-4 6-6 0-0 0-0 0-0	0R 2 0 0 0 0 3 0 1 0 0 0	1 2 5 4 2 4 1 7 0 0 0 0 0	3 2 5 4 2 7 1 8 0 0 0 0	97 0 2 0 2 5 1 2 3 0 0 0 0 15	1 0 2 4 1 1 3 6 0 0 0 18	0 0 17 18 8 5 14 14 0 0 0 76	1 1 6 2 1 1 4 0 0 1 0	0 0 0 0 0 1 3 2 0 1 0 1 8 For	1 0 2 1 0 0 4 1 0 0 0 9 9 sls:2	8 eigle	0 0 0 0 0 0 0 0 0 0 0 0 0 0 0 0 0 0 0	-3 -2 18 7 1 18 8 12 5 0 1	1 <sup>st</sup> FG% 3PT% FT% 2 <sup>sd</sup> FG% 3PT% FT% GM FG% 3PT% FT%	17-31 6-11 6-6 7-23 2-6 14-17 24-54 8-17 20-23	54.8% 54.5% 100% 30.4% 33.3% 82.4% 44.4% 47.1% 87.0%
NO. 2 33 1 25 30 0 5 10 12 24 15 Tear Tota	Name Brandon Huntl Uros Plavisio Kennedy Chat Santiago Vesa Josiah-Jordan Jonas Aldoo Zakai Zeigler John Fülkers Victor Balley Justin Powell Jahmai Mashi n Iss	ndler (covi	Min F 09:09 12:23 35:47 3 35:21 3 19:38 17:56 28:45 26:32 03:39 10:44 00:06	FG M-A 0-3 0-3 5-9 6-12 3-9 2-3 4-8 4-6 0-0 0-1 0-0 24-54	3P M-A 0-1 0-0 3-5 2-4 1-3 0-0 2-4 0-0 0-0 0-0	FT M-A 0-0 0-0 4-4 4-6 1-2 1-1 4-4 6-6 0-0 0-0 0-0	0R 2 0 0 0 0 3 0 1 0 0 0	DR 1 2 5 4 2 4 1 7 0 0 0 0 26	3 2 5 4 2 7 1 8 0 0 0 0 32	0 2 0 2 5 1 2 3 0 0 0	1 0 2 4 1 1 3 6 0 0 0 T	0 0 17 18 8 5 14 14 0 0 0 76	1 1 6 2 1 1 4 0 0 1 0 1 7	0 0 0 0 0 1 3 2 0 1 0 1 8 For	1 0 2 1 0 0 4 1 0 0 0 0 9 sls:2 od \$2 2 2 2 2 2 2 2 2 2 2 2 2 2 2 2 2 2 2	8 eigle	0 0 0 0 0 0 0 0 0 0 0 0 0 0 0 0 0 0 0	-3 -2 18 7 1 18 8 12 5 0 1	1 <sup>st</sup> FG% 3PT% FT% 2 <sup>sd</sup> FG% 3PT% FT% GM FG% 3PT% FT%	17-31 6-11 6-6 7-23 2-6 14-17 24-54 8-17 20-23	54.8% 54.5% 100% 30.4% 33.3% 82.4% 44.4% 47.1% 87.0%
NO. 2 33 1 25 30 0 5 10 12 24 15 Tear Tota	Name Brandon Huntl Uros Plavisio Kennedy Chat Santiago Vesa Josiah-Jordan Jonas Aldoo Zakai Zeigler John Fülkers Victor Balley Justin Powell Jahmai Mashi n Iss	ndler (covi	Min 6 09:09 12:23 3 35:47 3 35:21 3 19:38 17:56 28:45 26:32 03:39 10:44 00:06 TEN 20 (2 <sup>nd</sup> 12(2 <sup>nd</sup>	FG M-A 0-3 0-3 5-9 6-12 3-9 2-3 4-8 4-6 0-0 0-1 0-0 24-54	3P M-A 0-1 0-0 3-5 2-4 1-3 0-0 0-0 0-0 0-0 0-0 1-1 8-17	FT M-A 0-0 0-0 4-4 4-6 1-2 1-1 4-4 6-6 0-0 0-0 0-0	0m 2 0 0 0 0 3 0 1 0 0 0 0 0 0 6	DR 1 2 5 4 2 4 1 7 0 0 0 0 0 0	101 3 2 5 4 2 7 1 8 0 0 0 0 0 32	97 0 2 0 2 5 1 2 3 0 0 0 0 15 NN	1 0 2 4 1 1 3 6 0 0 0 T	0 0 17 18 8 5 14 14 0 0 0 76	1 1 6 2 1 1 4 0 0 1 0 1 7	0 0 0 0 0 1 3 2 0 1 0 1 8 For	1 0 2 1 0 0 4 1 0 0 0 9 9 sls:2	8 eigle	0 0 0 0 0 0 0 0 0 0 0 0 0 0 0 0 0 0 0	-3 -2 18 7 1 18 8 12 5 0 1	1 <sup>st</sup> FG% 3PT% FT% 2 <sup>sd</sup> FG% 3PT% FT% GM FG% 3PT% FT%	17-31 6-11 6-6 7-23 2-6 14-17 24-54 8-17 20-23	54.8% 54.5% 100% 30.4% 33.3% 82.4% 44.4% 47.1% 87.0%
NO. 2 33 1 25 30 0 5 10 12 24 15 Tear Tota Bigg	Name Brandon Huntl Uros Plevsic Kennedy Chan Santiago Vesc Josiah-Jordan Jonas Aldoo Zakai Zeigler John Fülkers Victor Balley Justin Powell Jahmai Mashe Is	UKY 6 (1 <sup>st</sup> 17:41) 9(2 <sup>sd</sup> 13:41)	Min 09:09 12:23 35:47 335:47 335:47 335:47 319:38 17:56 28:45 26:32 03:39 10:44 00:06 TEN 20 (2 <sup>nd</sup> )	FG M-A 0-3 0-3 5-9 6-12 3-9 2-3 4-8 4-6 0-0 0-1 0-0 24-54	3P M-A 0-1 0-0 3-5 2-4 1-3 0-0 0-0 0-0 0-0 0-0 1 8-17 Point Turnc Paint Secon	FT M-A 0-0 0-0 4-4 4-6 1-2 1-1 4-4 6-6 0-0 0-0 0-0 20-23	0m 2 0 0 0 0 3 0 1 0 0 0 0 0 0 6	DR 1 2 5 4 2 4 1 7 7 0 0 0 0 26 UK? 7 26	101 3 2 5 4 2 7 1 8 0 0 0 0 0 32	0 2 0 2 5 1 2 3 0 0 0 0 15 MN 20 26 6	1 0 2 4 1 1 3 6 0 0 0 18 T	0 0 17 18 8 5 14 14 0 0 0 76	1 1 6 2 1 1 4 0 0 1 0 1 7	0 0 0 0 0 1 3 2 0 1 0 1 8 For	1 0 2 1 0 0 4 1 0 0 0 0 9 sls:2 od \$2 2 2 2 2 2 2 2 2 2 2 2 2 2 2 2 2 2 2	8 eigle	0 0 0 0 0 0 0 0 0 0 0 0 0 0 0 0 0 0 0	-3 -2 18 7 1 18 8 12 5 0 1	1 <sup>st</sup> FG% 3PT% FT% 2 <sup>sd</sup> FG% 3PT% FT% GM FG% 3PT% FT%	17-31 6-11 6-6 7-23 2-6 14-17 24-54 8-17 20-23	54.8% 54.5% 100% 30.4% 33.3% 82.4% 44.4% 47.1% 87.0%

## **GAME 27**#4/3.KENTUCKY 90. #25/RV ALABAMA 81

NC	on,						Α	al Basi labar 119/22 2021-	na al	t Ke	ntue Lexin	cky	al				Off	licials:	Pat Ad	tams, Keiti	Game Tis Game Do Attenda	ination: ince: 21
Alaba	ıma - 81		Re	cord: 17		)													_			
NO.	Name		Min	FG MA	3P M-A	FT		boun		Foul		PA	s	то	ST	Blo	cks BA	+/-	eat		ng By Po	eriod 45.9
4	Juwan Gary		11:20	1-3	1-2	0.2	2	0	2	1		3	0	1	0	1	1	-2	ľ	3PT%	9-22	40.5
10	Charles Bedia	iko (	14:59	3-3	0-0	0-0	4	1	5	2 (	) (	6	1	1	0	2	0	8	Ш	FT%	3-5	6
5	Jaden Shacke	elford C	36:07	5-15	5-12	3-3	1	4	5	1 :	1	8	3	0	0	0	2	0	200	FG%	13,32	40.6
13	Jahvon Quine	rly C	20:41	3-10	0-4	0-0	0	1	1	2 (	) (	6 :	3	1	0	0	0	-11	1	3PT%	5-18	27.8
		.,		10-16	7-11	1-1	3	2		1 3				2	4	0	0	-12		FT%	4-4	100
0	Noah Gurley		18:27	5-8	1-4	1-1	0	1	1	4	1 1	2	0	0	0	1	0	-5	GM	LEG%	30.69	43.5
	Darius Miles		26:19	1-5	0-3	0-0	1	1		2 (	) :	2 :		2	1	0	0	-2	I I	3PT%	14-40	35.0
3	JD Davison		23:10	2-7	0-2	2-2	3	4	7	1 :	1	6	5	2	0	0	0	-7	П	FT%	7-9	77.8
33	James Rojas		05:51	0-2	0-2	0-0	0	0	0	2 (	) (	0	0	0	1	0	0	-12	-	Dead	Ball Rebo	ounds:
1	Jusaun Holt		06:04	0-0	0-0	0-0	2	0	2	0 0	) (	0	0	0	0	1	0	-2				
Tean	n						1	1	2		-	0	+	0								
Tota	ils			30-69	14-40	7-9	17	15	32				6	9	6		3	•				
	ucky - 90		Re	cord: 22	5 (11-3	)				16							les 1 <sup>s</sup>	-9 14:45	_			
Centu			Re					ebou		Fou	la l	Tecl	hnic			s:Mi	-				ng By Po	
Kentu NO.	Name		Min	FG	5 (11-3 3P	FT	R	ebou	nds	Fou	ils .	Teci	AS	al F	ST	Ble Bs	es 1 <sup>s</sup> ocks	*/-			16-32	50.0
NO.			Min 39:24	FG M-A	-5 (11-3 3P M-A	FT M-A	R	ebou	nds тот	Four	ils FD	Tecl	hnic	al F	ouls	:Mi	ies 1 <sup>s</sup>	4:45		FG%		50.0 60.0
NO.	Name Jacob Toppin	Jr. I	Min 39:24 37:13	FG M-A 5-9	5 (11-3 3P M-A	FT M-A 2-2	R or	ebou t pn 4	nds TOT	Four	ils .	TP 1	AS 3	TO 0	ST	Ble BS	es 1 <sup>s</sup> ocks BA	+/- 9	1 <sup>st</sup>	FG% 3PT%	16-32 3-5	50.0 60.0 80
NO. 0 12 34	Name Jacob Toppin Keion Brooks Oscar Tshieb	Jr. I	Min 39:24 37:13 35:40	FG M-A 5-9 7-12	3P M-A 1-2 1-1	FT M-A 2-2 3-4	R or 2	ebou t pr 4 4	nds TOT 6 8	Four PF 1 2 2 1	1 2 5	TP 13	AS 3 2	TO 0 2	ST 0 2	Bli BS 0 2	es 1 <sup>s</sup> ocks BA 0	+/- 9 9	1 <sup>st</sup>	FG% 3PT% FT%	16-32 3-5 12-15	50.0 60.0 80 56.7
NO. 0 12 34 10	Name Jacob Toppin Keion Brooks Oscar Tshieb Davion Mintz	Jr. I we I	Min 39:24 37:13 35:40 38:37	FG M-A 5-9 7-12 9-13	5 (11-3 3P M-A 1-2 1-1 0-0	FT M-A 2-2 3-4 3-5	R 01 2 4 6	ebou t on 4 4 8	nds TOT 6 8	2 2 1	1 2 5 3	TP 13 18 21	AS 3 2 3	TO 0 2 2 2	ST 0 2	Bli BS 0 2	ocks BA 0 0 2	+/- 9 9	1 <sup>st</sup>	FG% 3PT% FT% FG%	16-32 3-5 12-15 17-30	50.0 60.0 80 56.7 66.7
NO. 0 12 34 10 31	Jacob Toppin Keion Brooks Oscar Tshieb Davion Mintz Kellan Grady	Jr. I we I	Min 39:24 37:13 35:40 38:37	FG M-A 5-9 7-12 9-13 2-9	3P M-A 1-2 1-1 0-0 0-2	FT M-A 2-2 3-4 3-5 3-4	R or 2 4 6 0	ebou 1 pm 4 4 8	nds тот 6 8 14	2 2 1 0 2	1 2 5 3 2	TP 13 18 21 7	AS 3 2 3 2	TO 0 2 2 0	ST 0 2 1	Ble BS 0 2 1	ocks BA 0 0 2	+/- 9 9 9	1 <sup>st</sup>	FG% SPT% FT% FG% SPT%	16-32 3-5 12-15 17-30 6-9	50.0 60.0 80 56.7 66.7
NO. 0 12 34 10 31 23	Jacob Toppin Keion Brooks Oscar Tshieb Davion Mintz Kellan Grady	Jr. I we I C	Min 39:24 37:13 35:40 3 38:37 3 39:07	FG M-A 5-9 7-12 9-13 2-9 9-16	5 (11-3 3P M-A 1-2 1-1 0-0 0-2 7-9	FT M-A 2-2 3-4 3-5 3-4 0-0	R 01 2 4 6 0 0	ebou 1 pr 4 4 8 1 3	nds TOT 6 8 14 1	2 2 1 0 2	1 2 5 3 2 0	TP 13 18 21 7 25	AS 3 2 3 2 3	TO 0 2 2 0 2	0 2 1 3 1	Ble 85 0 2 1 0 0	0 0 2 1 1	+/- 9 9 9 9	1 <sup>st</sup>	FG% 3PT% FT% FG% 3PT% FT%	16-32 3-5 12-15 17-30 6-9 3-4	50.0 60.0 80 56.7 66.7 75
NO. 0 12 34 10 31 23 4 11	Name Jacob Toppin Keion Brooks Oscar Tshieb Davion Mintz Kellan Grady Bryce Hopkin Daimion Collir Dontaie Allen	Jr. I we I C	Min 39:24 37:13 35:40 38:37 39:07 02:17 04:20 02:16	FG M-A 5-9 7-12 9-13 2-9 9-16 0-1 1-2 0-0	3P M-A 1-2 1-1 0-0 0-2 7-9 0-0 0-0 0-0	FT M-A 2-2 3-4 3-5 3-4 0-0 0-0	R or 2 4 6 0 0 1 1 2 0 0	4 4 8 1 3 1 0	nds TOT 6 8 14 1 3 2 2	2 2 1 0 2 0 0	1 2 5 3 2 0 2 0 0	TP 13 18 21 7 25 0 6	AS 3 2 3 2 3 0 0 0 0	TO 0 2 2 0 2 0	ST 0 2 1 3 1 0 0 0	Ble 88 0 2 1 0 0 0 0 0 0 0	0 0 2 1 1 1 0 0 0	4/- 9 9 9 9 8 -1	1 <sup>st</sup>	FG% 3PT% FT% FG% 3PT% FT%	16-32 3-5 12-15 17-30 6-9 3-4 33-62	50.0 60.0 80 56.7 66.7 53.4 64.3
NO. 0 12 34 10 31 23 4 11	Name Jacob Toppin Keion Brooks Oscar Tshieb Davion Mintz Kellan Grady Bryce Hopkin Daimion Collir	Jr. I we I C	Min 39:24 37:13 35:40 38:37 39:07 02:17 04:20	FG M-A 5-9 7-12 9-13 2-9 9-16 0-1 1-2	3P M-A 1-2 1-1 0-0 0-2 7-9 0-0 0-0	FT M-A 2-2 3-4 3-5 3-4 0-0 0-0 4-4	R 04 6 0 0 1 2	4 4 8 1 3 1 0	nds TOT 6 8 14 1 3 2 2	2 2 1 0 2 0 0	1 2 5 3 2 0 2	TP 13 18 21 7 25 0 6	AS 3 2 3 2 3 0	TO 0 2 2 0 2 0 0	ST 0 2 1 3 1 0 0	Bli 85 0 2 1 0 0 0	0 0 2 1 1 1 0	+/- 9 9 9 9 8 -1	1 <sup>st</sup>	FG% 3PT% FT% FG% 3PT% FG% 3PT% FF%	16-32 3-5 12-15 17-30 6-9 3-4 33-62 9-14	50.0 60.0 80 56.7 75 53.2 64.3 78.5
NO. 0 12 34 10 31 23 4 11	Name Jacob Toppin Keion Brooks Oscar Tshieb Davion Mintz Kellan Grady Bryce Hopkin Daimion Collir Dontaie Allen Lance Ware	Jr. I we I C	Min 39:24 37:13 35:40 38:37 39:07 02:17 04:20 02:16	FG M-A 5-9 7-12 9-13 2-9 9-16 0-1 1-2 0-0	3P M-A 1-2 1-1 0-0 0-2 7-9 0-0 0-0 0-0	FT M-A 2-2 3-4 3-5 3-4 0-0 0-0 4-4 0-0	R or 2 4 6 0 0 1 1 2 0 0	4 4 8 1 3 1 0	nds TOT 6 8 14 1 3 2 2	2 2 1 0 2 0 0	1 2 5 3 2 0 0 0 0	TP 13 18 21 7 25 0 6	AS 3 2 3 2 3 0 0 0 0	0 2 2 0 2 0 0 0 0	ST 0 2 1 3 1 0 0 0	Ble 88 0 2 1 0 0 0 0 0 0 0	0 0 2 1 1 1 0 0 0	+/- 9 9 9 9 9 8 -1 0	1 <sup>st</sup>	FG% 3PT% FT% FG% 3PT% FG% 3PT% FF%	16-32 3-5 12-15 17-30 6-9 3-4 33-62 9-14 15-19	50.0 60.0 80 56.7 75 53.2 64.3 78.5
NO. 0 12 34 10 31 23 4 11 55	Name Jacob Toppin Keion Brocks Oscar Tshieb Davior Mintz Kellan Grady Bryce Hopkin Daimion Collir Dontaie Allen Lance Ware	Jr. I we I C	Min 39:24 37:13 35:40 38:37 39:07 02:17 04:20 02:16	FG M-A 5-9 7-12 9-13 2-9 9-16 0-1 1-2 0-0	3P M-A 1-2 1-1 0-0 0-2 7-9 0-0 0-0 0-0 0-0	FT M-A 2-2 3-4 3-5 3-4 0-0 0-0 4-4 0-0	R of 2 4 6 0 0 0 1 1 2 0 0 0 1 1	4 4 4 8 1 3 1 0 0	nds TOT 6 8 14 1 3 2 2 0 0	2 2 1 0 2 0 0	1 2 5 3 2 0 0 0 0	TP	AS 3 2 3 2 3 0 0 0 0	TO 0 2 2 0 0 0 0 1	ST 0 2 1 3 1 0 0 0	Ble 88 0 2 1 0 0 0 0 0 0 0	0 0 2 1 1 1 0 0 0	+/- 9 9 9 9 9 8 -1 0	1 <sup>st</sup>	FG% 3PT% FT% FG% 3PT% FG% 3PT% FF%	16-32 3-5 12-15 17-30 6-9 3-4 33-62 9-14 15-19	50.0 60.0 80 56.7 75 53.2 64.3 78.9
NO. 0 12 34 10 31 23 4 11 55	Name Jacob Toppin Keion Brocks Oscar Tshieb Davior Mintz Kellan Grady Bryce Hopkin Daimion Collir Dontaie Allen Lance Ware	Jr. I we I C	Min 39:24 37:13 35:40 38:37 39:07 02:17 04:20 02:16	FG M-A 5-9 7-12 9-13 2-9 9-16 0-1 1-2 0-0 0-0	3P M-A 1-2 1-1 0-0 0-2 7-9 0-0 0-0 0-0 0-0	FT M-A 2-2 3-4 3-5 3-4 0-0 0-0 4-4 0-0	R of 2 4 6 0 0 0 1 1 2 0 0 0 1 1	4 4 4 8 1 3 1 0 0	nds TOT 6 8 14 1 3 2 2 0 0 3	2 2 1 0 2 0 0	1 2 5 3 2 0 0 0 0	TP	AS 3 2 3 2 3 0 0 0 0 0 13	0 2 2 0 0 0 1 0 7	ST 0 2 1 3 1 0 0 0 0 7	Bli 85 0 2 1 0 0 0 0 0 0 0	0 0 2 1 1 1 0 0 0 0	+/- 9 9 9 9 9 9 1 1 1	1 <sup>st</sup>	FG% 3PT% FT% FG% 3PT% FG% 3PT% FF%	16-32 3-5 12-15 17-30 6-9 3-4 33-62 9-14 15-19	50.0 60.0 80 56.7 75 53.2 64.3 78.5
NO. 0 12 34 10 31 23 4 11 55 Team	Name Jacob Toppin Keion Brooks Oscar Tshieb Davion Mintz Kellan Grady Bryce Hopkin Daimion Collin Dontaie Allen Lance Ware m	Jr. I we I C C C C C C C C C C C C C C C C C C	Min 39:24 37:13 35:40 38:37 02:17 04:20 02:16 01:06	FG M-A 5-9 7-12 9-13 2-9 9-16 0-1 1-2 0-0 0-0	3P M-A 1-2 1-1 0-0 0-2 7-9 0-0 0-0 0-0 0-0 9-14	FT M-A 2-2 3-4 3-5 3-4 0-0 0-0 4-4 0-0 0-0	R of 2 4 6 0 0 0 1 2 0 0 0 1 1 1 1 1 1 1 1 1 1 1 1	ebou 1 pn 4 4 8 1 3 1 0 0 0 2 3 23	nds TOT 6 8 14 1 3 2 2 0 0 3 3 39	PF 1 2 2 1 0 2 0 0 0 0 7	1 2 5 3 2 0 0 0 15	TP 13 18 21 7 25 0 6 0 0 0 0 90	AS 3 2 3 0 0 0 0 Te	0 2 2 0 0 0 1 0 7 chn	ST 0 2 1 3 1 0 0 0 0 7	Bli 85 0 2 1 0 0 0 0 0 0 0 Four	0 0 2 1 1 1 0 0 0 0 5 5 is: N	+/- 9 9 9 9 9 9 1 1 1	1 <sup>st</sup>	FG% 3PT% FT% FG% 3PT% FG% 3PT% FF%	16-32 3-5 12-15 17-30 6-9 3-4 33-62 9-14 15-19	50.0 60.0 80 56.7 75 53.2 64.3 78.5
NO. 0 12 34 10 31 23 4 11 55 Team	Name Jacob Toppin Keion Brocks Oscar Tshieb Davior Mintz Kellan Grady Bryce Hopkin Daimion Collir Dontaie Allen Lance Ware	Jr. I we I C C C C C C C C C C C C C C C C C C	Min 39:24 37:13 35:40 3 38:37 6 39:07 02:17 04:20 02:16 01:06	FG M-A 5-9 7-12 9-13 2-9 9-16 0-1 1-2 0-0 0-0	3P M-A 1-2 1-1 0-0 0-2 7-9 0-0 0-0 0-0 0-0	FT M-A 2-2 3-4 3-5 3-4 0-0 0-0 4-4 0-0 0-0 15-19	R on 2 4 6 0 0 0 0 0 0 1 1 1 1 1 1 1 1 1 1 1 1 1	4 4 4 8 1 3 1 0 0	nds 101 6 8 14 1 3 2 2 0 0 3 3 39	2 2 1 0 2 0 0	1 2 5 3 2 0 0 0 15	TP	AS 3 2 3 2 3 0 0 0 0 Te	0 2 2 0 0 0 1 0 7 chn	ST 0 2 1 3 1 0 0 0 0 0 ical	Blick	0 0 2 1 1 1 0 0 0 0 1 1 1 1 0 0 0 0 1 1 1 1	+/- 9 9 9 9 9 9 1 1 1	1 <sup>st</sup>	FG% 3PT% FT% FG% 3PT% FG% 3PT% FF%	16-32 3-5 12-15 17-30 6-9 3-4 33-62 9-14 15-19	50.0 60.0 80 56.7 75 53.2 64.3 78.9
NO. 0 12 34 10 31 23 4 11 55 Team	Name Jacob Toppin Keion Brooks Oscar Tshieb Davion Mintz Kellan Grady Bryce Hopkin Daimion Collin Dontaie Allen Lance Ware m	Jr. I we I G G G G G G G G G G G G G G G G G G	Min 39:24 37:13 35:40 3 38:37 6 39:07 02:17 04:20 02:16 01:06 UK	FG 88-A 5-9 7-12 9-13 2-9 9-16 0-1 1-2 0-0 0-0 33-62	5 (11-3 3P M-A 1-2 1-1 0-0 0-2 7-9 0-0 0-0 0-0 0-0 0-0 0-0 0-0	FT M-A 2-2 3-4 3-5 3-4 0-0 0-0 4-4 0-0 0-0 15-19	R on 2 4 6 0 0 0 0 0 0 1 1 1 1 1 1 1 1 1 1 1 1 1	ebou 1 pn 4 4 8 1 3 1 0 0 0 2 2 3 AL	nds 101 6 8 14 1 3 2 2 0 0 3 39	Four pr   2   2   1   0   2   0   0   0   0   7	1 2 5 3 2 0 0 0 Pe	TP 13 18 21 7 25 0 6 0 0 0 0 90 90	AS 3 2 3 2 3 0 0 0 0 13 Te	0 2 2 0 0 0 1 0 7 chn	ST 0 2 1 3 1 0 0 0 0 0 0 0 0 0 0 0 0 0 0 0 0 0	Bli 85 0 2 1 0 0 0 0 0 0 0 Four	0 0 2 1 1 1 0 0 0 0 1 1 1 1 0 0 0 0 1 1 1 1	+/- 9 9 9 9 9 9 1 1 1	1 <sup>st</sup>	FG% 3PT% FT% FG% 3PT% FG% 3PT% FF%	16-32 3-5 12-15 17-30 6-9 3-4 33-62 9-14 15-19	50.0 60.0 80 56.7 75 53.2 64.3 78.5
NO. 0 12 34 10 31 23 4 11 55 Team Tota Bigg	Jacob Toppin Keion Brooks Oscar Tshieb Davion Mintz Kellan Grady Bryce Hopkin Daminon Collin Dontaire Allen Lance Ware m sis	Jr.	Min 39:24 37:13 35:40 38:37 02:17 04:20 02:16 01:06	FG 88-A 5-9 7-12 9-13 2-9 9-16 0-1 1-2 0-0 0-0 33-62	55 (11-3 3P MA 1-2 1-1 0-0 0-2 7-9 0-0 0-0 0-0 9-14	PT M-A 2-2 3-4 3-5 3-4 0-0 0-0 15-19 s from the street str	R or 2 4 6 0 0 0 1 1 2 0 0 0 1 1 1 1 1 1 1 1 1 1 1	4 4 8 1 3 1 0 0 0 2 2 3 23	nds 101 6 8 14 1 3 2 2 0 0 3 39	2 2 1 0 2 0 0 0	1 2 5 3 2 0 0 0 Pe	TP 13 18 21 7 25 0 6 0 0 0 0 90	AS 3 2 3 2 3 0 0 0 0 Te	0 2 2 0 0 0 1 0 7 chn	ST 0 2 1 3 1 0 0 0 0 0 ical	Bli 85 0 2 1 0 0 0 0 0 0 0 0 0 0 0 0 0	0 0 0 0 0 0 0 0 0 0 0 0 0 0 0 0 0 0 0	+/- 9 9 9 9 9 9 1 1 1	1 <sup>st</sup>	FG% 3PT% FT% FG% 3PT% FG% 3PT% FF%	16-32 3-5 12-15 17-30 6-9 3-4 33-62 9-14 15-19	50.0 60.0 80 56.7 75 53.2 64.3 78.5
NO. 0 12 34 10 31 23 4 11 55 Team Tota Bigg	Name Jacob Toppin Keion Brooks Oscar Tshiebz Davion Mintz Kellan Grady Bryce Hopkin Daminon Colir Dontaie Allen Lance Ware Talles Jest lead Scoring Run	Jr.	Min 39:24 37:13 35:40 38:37 39:07 02:17 04:20 02:16 01:06 UK 16 (2 <sup>nd</sup>	FG 88-A 5-9 7-12 9-13 2-9 9-16 0-1 1-2 0-0 0-0 33-62	55 (11-3 3P M-A 1-2 1-1 0-0 0-2 7-9 0-0 0-0 0-0 0-0 0-0 9-14	FT M-A 2-2 3-4 3-5 3-4 0-0 0-0 4-4 0-0 0-0 15-19 s from the contract of the co	R or 2 4 6 0 0 0 1 1 2 0 0 0 0 1 1 1 0 1 1	4 4 8 1 3 1 0 0 0 2 2 3 23	nds tot 6 8 14 1 3 2 2 0 0 0 3 39 1 1 1 1 4 3 5 5 2	Four pr   2   2   2   1   0   2   0   0   0   0   7   14   36	1 2 5 3 2 0 0 2 0 0 Pe	TP 13 18 21 7 25 0 6 0 0 0 0 90 90	AS 3 2 3 2 3 0 0 0 0 13 Te	0 0 2 2 0 0 0 0 1 0 7 chn	ST 0 2 1 3 1 0 0 0 0 0 0 0 0 0 0 0 0 0 0 0 0 0	Bli	0 0 0 2 1 1 1 0 0 0 0 1 1 1 1 1 1 1 1 1	+/- 9 9 9 9 9 9 1 1 1	1 <sup>st</sup>	FG% 3PT% FT% FG% 3PT% FG% 3PT% FF%	16-32 3-5 12-15 17-30 6-9 3-4 33-62 9-14 15-19	50.0 60.0 80 56.7 75 53.2 64.3 78.9



#### GAME 28 #6/3 KENTUCKY 71, RV/NR LSU 66

## **GAME 29**#18/18 ARKANSAS 75, #6/3 KENTUCKY 73

### GAME 30 #7/6 KENTUCKY 83, OLE MISS 72



g By Period
8-24 33.3%
0.5 0.0%
7-11 63.6%
15-25 60.0%
2-7 28.6%
16-21 76.2%
23-49 46.9%
2-12 16.7%
23-32 71.9%
all Rebounds: 7,

4 Daimion Collin	ns	01:22	0-0	0-0	0-0	0	0	0	1	0	0	0	1	0	0	0 1
Team			•	•	•	0	4	4			0		1		•	
Totals			23-49	2-12	23-32	11	25	36	14	25	71	3	12	4	5	0 5
											Tec	hnic	al Fo	ouls	Ware	1 <sup>st</sup> 12:
	LSU	UK	Υ	Poin	ts from		LSI	rlo	ΚV			Observe to	n		coring	-
Biggest lead	11 (1 <sup>st</sup> 7:17)	3:17)		overs		23		5	Pe	erioc	1s		nd a	TOT	1	
Best Scoring Run	8(1 <sup>st</sup> 15:49)	11(2 <sup>nd</sup> 1	5:33)	Paint			22		34	H		_	_	_		+
Lead Changes		2		Seco	nd Cha	ince	10		17	L	SU	31	3	35	66	
Times Tied		2		Fast	Breaks	_	8	Т	5	١.	IKY	23		18	71	1
Time with Lead	20:54	17:5	in .	Benc	:h		16		14	110	IK.T	23	1 4	18	71	

entu	ALD, cky - 73		Res	cord: 23	-6 (12-	02/	K	Bud	oketsa oky : Nation -22 Me	at A	rka , Fay	nsa	s				он	lcisfe:	Doug	Shows, Cr	Game Tir Game Du Attenda ruck Jones	ration: 2.0 nce: 19,20
				FG	3P	FT					uls	TP	AS	TΩ	ST		cks	4/-	Г		ng By Pe	
	Name		Min	M-A	M-A	M-A				PF	FD			!		BS	BA		1*	FG%	11-33	33.3%
	Jacob Toppin	F	11:33	1-2	0-1	0-0	0	0	0	2	1	2	2	1	0	0	0	-7	П	3PT%	0-8	0.0%
	Keion Brooks Jr.	F	31:42	7-13	0-1	0-0	1	4	5	2	1	14	1	3	2	0	1	1	Ш	FT%	6-9	66.7%
34	Oscar Tshiebwe	F	39:25	13-21	0-0	4-7	8	10	18	3	6	30	2	0	1	3	0	-3	2 <sup>m</sup>	d FG%	19-33	57.6%
10	Davion Mintz	G	19:21	0-2	0-2	0-0	0	1	1	2	2	0	2	2	1	0	0	-2	Ш	3PT%	4-6	66.7%
31	Kellan Grady	G	29:31	1-3	1-2	0-0	1	2	3	4	0	3	1	2	1	0	1	-3	Ш	FT%	3-4	75%
2	Sahvir Wheeler		29:27	5-13	2-4	2-2	2	1	3	2	1	14	5	3	0	0	1	3	GI	#FG%	30-66	45.5%
3	TyTy Washington Jr.		34:57	3-12	1-4	3-4	1	0	1	2	2	10	3	0	2	0	2	4	Ш	3PT%	4-14	28.6%
23	Bryce Hopkins		03:09	0-0	0-0	0-0	0	0	0	0	0	0	0	0	0	0	0	-5	Ш	FT%	9-13	69.2%
4	Daimion Collins		00:20	0-0	0-0	0-0	0	0	0	0	0	0	0	0	0	0	0	1	_	Dead	Ball Rebo	unds: 0, t
55	Lance Ware		00:35	0-0	0-0	0-0	0	1	1	0	0	0	0	0	0	0	0	1				
ean	1			•		•	3	4	7			0		1				•				
ota	ls			30-66	4-14	9-13	16	23	39	17	13	73	16	12	7	3	5	-2				
				•		•							Te	chn	ical	Foul	s::N	ONE				
rkan	sas - 75		Do.	cord: 23	6/12	•																


				FG	3P	FT	Re	bou	ınds	Fo	uls				_	Blo	cks		Sho	oting By P	eriod
NO.	Name		Min	M-A	M-A	M-A	on	DR	TOT	PF	FD	ΤP	AS	10	ST	BS	BA	+/-	1st FG%	14-30	46.7%
3	Trey Wade	F	13:48	2-2	0-0	1-1	1	2	3	1	1	5	0	2	0	1	0	2	3PT	% 3-10	30.0%
10	Jaylin Williams	F	31:54	5-13	0-4	6-7	2	10	12	3	5	16	2	2	2	1	0	0	FT%	3-3	100%
0	Stanley Umude	G	34:49	5-10	3-5	0-0	1	5	6	0	2	13	0	1	1	0	0	-2	2 <sup>nd</sup> FG%	14-28	50.0%
1	JD Notae	G	37:35	13-26	2-8	2-2	0	1	1	2	4	30	8	5	1	1	2	1	3PT	% 2-8	25.0%
5	Au'Diese Toney	G	36:44	2-5	0-1	0-0	0	2	2	2	0	4	0	1	0	2	1	1	FT%	11-14	78.6%
4	Davonte Davis		31:23	0-1	0-0	5-7	0	2	2	1	3	5	2	0	0	0	0	4	GM FG%	28-58	48.3%
11	Chris Lykes		05:56	0-0	0-0	0-0	0	0	0	2	0	0	1	0	0	0	0	2	3PT	% 5-18	27.8%
20	Kamani Johnson		07:51	1-1	0-0	0-0	2	1	3	2	2	2	1	1	1	0	0	2	FT%	14-17	82.4%
ear	n						2	1	3			0		0					De	ad Ball Reb	ounds: 2,
Tota	is			28-58	5-18	14-17	8	24	32	13	17	75	14	12	5	5	3	2			
													Te	chn	ical	Foul	s::N	ONE			

	KEN	ARK	1						
			Points from	KEN	ARK	Period	hu D	oried C	· acrima
Biggest lead	4 (2 <sup>nd</sup> 9:35)	13 (1st 13:10)	Turnovers	15	20	Period		2nd	TOT
Best Scoring Run	9(2 <sup>nd</sup> 19:16)	15(1st 13:10)	Paint	42	36	$\vdash$	-		
Lead Changes		17	Second Chance	13	7	KEN	28	45	73
Times Tied		5	Fast Breaks	16	9	ARK	34		75
Time with Lead	07:20	29:56	Bench	24	7	AHK	34	41	/5

										ill Box												
							0	le M	liss s	at K	entu	icky	,								Game Du	ration: 1
	70.0						03	01/22	2 Rupp	Aren	Les	inglo									Attenda	ince: 20,
-	<b>***</b>							2021	-22 Me	m's B	sket	lad										
																	Ott	icials:	Don Dai	ly, K.B. E	lundett Jr.,	Owen Sh
He M	liss - 72		Re	cord: 13			_	_		_		_	_	_				_	. —			
	Name		Min	FG M-A	3P M-A	FT M-A			nds	For	IIS FD	TP	AS	то	ST	Blo	CKS	+/-		Shooti FG%	ng By Pi 15-30	50.01
	Jaemyn Brakefield	F	35:10	3-7	0-0	1-3	UR	7	8	1	3	7		0		0	1	-6		SPT%	3.9	33.39
3	Nysier Brooks	C	35:10	6-10	0-0	2-2	5	0	5	4	3	14	2	2	2	0	0	-6		3P1%	2-4	501
11	Matthew Murrell	G	35:46	9-16	5-8	2-3	0	2	2	3	3	25	4	1	0	0	0	-1		FG%	14.28	50.09
15	Luis Rodriquez	G	13:53	0-3	0-2	0-0	1	2	3	2	0	0	0	0	1	0	0	-8		SPT%	4.9	44.49
	Jarkel Joiner	G	25:42	3-5	0-0	2-2	0	1	1	2	2	8	1	3		0	0	-16		3P1%	5.6	83.3
	Tye Fagan	G	19:29	1-6	0-2	0-0	0	1	1	0	0	2	1	0	0	0	0	-13		FG%	29.58	50.09
1	Austin Crowley		17:35	2-4	1-3	0-0	0	0	0	0	0	5	3	0	0	0	0	-13		FG% 3PT%	29-58 7-18	38.9
	Sammy Hunter		07:00	1-3	1-3	0-0	1	0	1	1	0	3	0	0	0	0	0	-5		3P1%	7-18	70.0
							0	3	3	1	0	8	0	2	0	0	0	-0	┖		7-10 Ball Rebi	
	Laurence Martine																					
5	James White		10:17	4-4	0-0	0-0					v		-	-		_	_	-		Dead	Dali Nebi	AUTHOR: 1
5 Tean	n		10:17				0	0	0	Ė		0	Ĺ	1		Ţ	Ť			Dead	Dali Nebi	ourse. I
5 Tean	n		10:17	29-58			0		0	14			12	9	5	0	1	-11		Dead	Dall NaDi	
5 Tean Tota	n is			29-58	7-18	7-10	0	0	0	Ė		0					1 ls::N			Dead	Dall Neb:	AUTOR 1
5 Tean Tota	n			29-58 cord: 24	7-18	7-10 4)	8	16	0 24	14	11	0				Fou		-11				
5 Team Tota	n ds acky - 83		Re	29-58 cord: 24	7-18 -6 (13-	7-10 4) FT	0 8	0 16	0 24 unds	14 Fc	11 uls	0	Т	echn	nical	Fou	ocks	-11 ONE		Shooti	ng By Pe	eriod
Team Tota Centu	n ds cky - 83 Name		Re	29-58 cord: 24 FG M-A	7-18 -6 (13- 3P M-A	7-10 4) FT M-A	0 8 Re	0 16 sbou	0 24 unds	14 Fo	11 uls	0 72 TP	AS	TO	ST	Blo BS	ocks BA	-11 ONE	1×t	Shooti FG%	ng By Pe 17-29	ariod 58.6°
Fota Fota entu	n is sicky - 83 Name Keion Brooks Jr.		Re Min 22:12	29-58 cord: 24 FG M-A 4-5	7-18 46 (13- 3P M-A 0-0	7-10 4) FT M-A 2-2	0 8 Re on	0 16 bou	0 24 unds tot	14 Fc pr 3	11 uls	0 72 <b>TP</b>	Te	TO 1	ST 1	Blo BS 0	BA 0	-11 ONE +/-	1 <sup>st</sup>	Shooti FG% 3PT%	ng By Pi 17-29 6-11	58.6° 54.5°
Fear Tota Centu NO. 12 34	n ds  seky - 83  Name  Keion Brooks Jr. Oscar Tshiebwe	F	Re Min 22:12 33:42	29-58 cord: 24 FG M-A 4-5 9-12	7-18 4-6 (13- 3P M-A 0-0 0-0	7-10 4) FT M-A 2-2 0-0	0 8 8 0 1 4	0 16 box 0 4 11	0 24 unds Tot 5	14 Fc pp 3	uls FD 1	0 72 <b>TP</b> 10 18	AS 2 1	TO 1 3	ST 1 2	Bio BS 0	BA 0 0	-11 ONE +/- 12	int	Shooti FG% 3PT% FT%	ng By Pi 17-29 6-11 4-7	58.6° 54.5° 57.1°
Fean Tota entu	n lis seky - 83  Name Keion Brooks Jr. Oscar Tshiebwe Sahvir Wheeler	F G	Min 22:12 33:42 35:30	29-58 cord: 24 FG M-A 4-5 9-12 6-9	7-18 46 (13- 3P M-A 0-0 0-0 2-3	7-10 4) FT M-A 2-2 0-0 2-2	0 8 0 0 1 4 0	0 16 bn 4 11 3	0 24 unds tot 5 15 3	14 Fc pr 3	uls FD 1 2	0 72 <b>TP</b> 10 18 16	AS 2 1 7	TO 1 3 2	ST 1 2 0	Blo BS 0 0	BA 0 0	+/- 12 11 10	int	Shooti FG% 3PT%	ng By Pi 17-29 6-11	58.6 54.5 57.1
Tota Tota NO. 12 34 2 10	n Is stoky - 83  Name Keion Brooks Jr. Oscar Tshiebwe Sahvir Wheeler Davion Mintz	F G	Min 22:12 33:42 35:30 24:36	29-58 FG M-A 4-5 9-12 6-9 3-5	7-18 46 (13- 3P M-A 0-0 0-0 2-3 2-4	7-10 4) FT M-A 2-2 0-0 2-2 0-0	0 8 0 1 4 0 0	0 16 box 4 11 3 0	0 24 unds TOT 5 15 3	14 Fc pp 3 3 1	11 uls FD 1 2 1 0	0 72 10 18 16 8	AS 2 1 7 2	TO 1 3 2 0	ST 1 2 0 1	Bio BS 0 0 0	0 0 0 0	+/* 12 11 10	1 <sup>st</sup>	Shooti FG% 3PT% FT%	ng By Pi 17-29 6-11 4-7	58.6° 54.5° 57.1° 61.5°
5 Team Fota NO. 12 34 2 10 31	n ks  ks  Name  Name  Name  Sahvir Wheeler  David Mintz  Kellan Grady	F G	Min 22:12 33:42 35:30 24:36 29:47	29-58 FG M-A 4-5 9-12 6-9 3-5 3-8	7-18 3P M-A 0-0 0-0 2-3 2-4 1-4	7-10 FT M-A 2-2 0-0 2-2 0-0 2-2	0 8 8 0 1 4 0 0	0 16 box 4 11 3 0	0 24 unds TOT 5 15 3 0	14 Fc PF 3 3 1 1	11 uls FD 1 2 1 0 3	0 72 10 18 16 8 9	AS 2 1 7	TO 1 3 2 0 0	ST 1 2 0 1 0	Blo BS 0 0 0 0	0 0 0 0 0	+/• 12 11 10 10 14	1 <sup>st</sup> 2 <sup>nd</sup>	Shooti FG% 3PT% FT% FG% 3PT% FT%	ng By Pi 17-29 6-11 4-7 16-26 0-3 7-8	58.6° 54.5° 57.1° 61.5° 0.0°
5 Team Tota 12 34 2 10 31 0	n list  Name  Keion Brooks Jr. Oscar Tshiebwe Sahvir Wheeler Davion Mintz Kellan Grady Jacob Toppin	F G	Min 22:12 33:42 35:30 24:36 29:47 20:55	29-58 FG M-A 4-5 9-12 6-9 3-5 3-8 3-5	7-18 3P M-A 0-0 0-0 2-3 2-4 1-4 0-0	7-10 FT M-A 2-2 0-0 2-2 0-0 2-2 1-2	0 8 8 1 4 0 0 0 0	0 16 box 4 11 3 0 0	0 24 unds tot 5 15 3 0 0	14 Fc pp 3 3 1	11 uls rp 1 2 1 0 3 1	0 72 10 18 16 8 9 7	AS 2 1 7 2	TO 1 3 2 0 0	ST 1 2 0 1 0 0	Bic ss 0 0 0 0	0 0 0 0 0 0	+/- 12 11 10 10 14 -4	1 <sup>st</sup> 2 <sup>nd</sup> GM	Shooti FG% 3PT% FT% FG% 3PT% FT% FG%	ng By Pi 17-29 6-11 4-7 16-26 0-3 7-8 33-55	58.6 54.5 57.1 61.5 0.0 87.5 60.0
5 Team Tota NO. 12 34 2 10 31 0 3	Name Keion Brooks Jr. Oscar Tshiebwe Sahvir Wheeler Davion Mintz Kellan Grady Jacob Toppin TyTy Washington Jr.	F G	Min 22:12 33:42 35:30 24:36 29:47 20:55 23:15	29-58 FG M-A 4-5 9-12 6-9 3-5 3-8 3-5 5-10	7-18 46 (13- 3P M-A 0-0 0-0 2-3 2-4 1-4 0-0 1-3	7-10 FT M-A 2-2 0-0 2-2 0-0 2-2 1-2 3-5	0 8 8 1 4 0 0 0 0 1	0 16 16 11 3 0 0 1 0	0 24 15 15 3 0 0 1	14 Fc PF 3 3 1 1	11 2 1 0 3 1 5	0 72 10 18 16 8 9 7	AS 2 1 7 2 1 1 4	TO 1 3 2 0 0 0	ST 1 2 0 1 0 0 3	Bid BS 0 0 0 0 0 0	0 0 0 0 0 0	-11 ONE 12 11 10 10 14 -4 2	1 <sup>st</sup> 2 <sup>nd</sup> GM	Shooti FG% 3PT% FT% PG% 3PT% FT% FG% 3PT%	ng By Pi 17-29 6-11 4-7 16-26 0-3 7-8 33-55 6-14	58.6° 54.5° 57.1° 61.5° 0.0° 87.5° 60.0°
5 Team Tota NO. 12 34 2 10 31 0 3	n Iss  Name Keion Brooks Jr. Oscar Tshiebwe Sahvir Wheeler Davion Mintz Kellan Grady Jacob Toppin TyTy Washington Jr. Lance Ware	F G	Min 22:12 33:42 35:30 24:36 29:47 20:55 23:15 05:06	29-58 FG M-A 4-5 9-12 6-9 3-5 3-8 3-5 5-10 0-1	7-18 46 (13- 3P M-A 0-0 0-0 2-3 2-4 1-4 0-0 1-3 0-0	7-10 FT M-A 2-2 0-0 2-2 0-0 2-2 1-2 3-5 0-0	0 8 8 1 4 0 0 0 0 1 0	0 16 bn 4 11 3 0 0 1 0	0 24 101 5 15 3 0 0 1 1	14 Fc pr 3 3 1 1 0 1 1 1 1 1	11 11 2 1 0 3 1 5 0	0 72 10 18 16 8 9 7 14 0	2 1 7 2 1 1 4 0	TO 1 3 2 0 0 0 1	ST 1 2 0 1 0 0 3 0	Bic ss 0 0 0 0	0 0 0 0 0 0 0	-11 ONE 12 11 10 10 14 -4 2 0	1 <sup>st</sup> 2 <sup>nd</sup> GM	Shooti FG% 3PT% FT% FG% 3PT% FT% FG%	ng By Pi 17-29 6-11 4-7 16-26 0-3 7-8 33-55	58.6° 54.5° 57.1° 61.5° 0.0° 87.5° 60.0°
5 Team Tota NO. 12 34 2 10 31 0 3 55 4	n list  Name Keion Brooks Jr. Oscar Tshiebwe Sahvir Wheeler Davion Mintz Kellan Grady Jacob Toppin TyTy Washington Jr. Lance Ware Daimion Collins	F G	Min 22:12 33:42 35:30 24:36 29:47 20:55 23:15	29-58 FG M-A 4-5 9-12 6-9 3-5 3-8 3-5 5-10	7-18 46 (13- 3P M-A 0-0 0-0 2-3 2-4 1-4 0-0 1-3	7-10 FT M-A 2-2 0-0 2-2 0-0 2-2 1-2 3-5	0 8 8 1 4 0 0 0 0 1 0 0	0 16 16 11 3 0 0 1 0	0 24 10 15 3 0 0 1 1 1 1	14 Fc PF 3 3 1 1	11 2 1 0 3 1 5	72 TP 10 18 16 8 9 7 14 0 1	AS 2 1 7 2 1 1 4	TO 1 3 2 0 0 0 1 1 0 1	ST 1 2 0 1 0 0 3	Bid BS 0 0 0 0 0 0	0 0 0 0 0 0	-11 ONE 12 11 10 10 14 -4 2	1 <sup>st</sup> 2 <sup>nd</sup> GM	Shooti FG% 3PT% FT% 3PT% FT% FG% 3PT% FF%	ng By Pi 17-29 6-11 4-7 16-26 0-3 7-8 33-55 6-14	58.6° 54.5° 57.1° 61.5° 0.0° 87.5° 60.0° 42.9° 73.3°
5 Team Tota NO. 12 34 2 10 31 0 3 55	n list  Name Keion Brooks Jr. Oscar Tshiebwe Sahvir Wheeler Davion Mintz Kellan Grady Jacob Toppin TyTy Washington Jr. Lance Ware Daimion Collins	F G	Min 22:12 33:42 35:30 24:36 29:47 20:55 23:15 05:06	29-58 FG M-A 4-5 9-12 6-9 3-5 3-8 3-5 5-10 0-1	7-18 46 (13- 3P M-A 0-0 0-0 2-3 2-4 1-4 0-0 1-3 0-0	7-10 FT M-A 2-2 0-0 2-2 0-0 2-2 1-2 3-5 0-0	0 8 8 1 4 0 0 0 0 1 0	0 16 bn 4 11 3 0 0 1 0	0 24 101 5 15 3 0 0 1 1	14 Fc pr 3 3 1 1 0 1 1 1 1 1	11 11 2 1 0 3 1 5 0	0 72 10 18 16 8 9 7 14 0	2 1 7 2 1 1 4 0	TO 1 3 2 0 0 0 1	ST 1 2 0 1 0 0 3 0	Bid BS 0 0 0 0 0 0	0 0 0 0 0 0 0	-11 ONE 12 11 10 10 14 -4 2 0	1 <sup>st</sup> 2 <sup>nd</sup> GM	Shooti FG% 3PT% FT% 3PT% FT% FG% 3PT% FF%	ng By Pi 17-29 6-11 4-7 16-26 0-3 7-8 33-55 6-14 11-15	58.69 54.59 57.19 61.59 0.09 87.59 60.09 42.99 73.39

	OMS	UKY							
Biggest lead			Points from	OMS	UKY	Period	by Pe	eriod S	corina
55		14 (2 <sup>nd</sup> 11:00)	Turnovers	10	15		1et	2nd	TOT
Best Scoring Run	6(1 <sup>st</sup> 5:48)	10(1st 14:20)	Paint	34	40			37	
Lead Changes		3	Second Chance	16	9	OMS	35	37	72
Times Tied		1	Fast Breaks	8	11	UKY		39	83
Time with Lead	00:37	38:43	Bench	18	22	UKY	44	39	83

### GAME 31 #7/6 KENTUCKY 71, FLORIDA 63



								al Fouls
KEN	FLA	Points from	KEN	FΙΔ	Design	h D		
	0 (1 <sup>st</sup> 20:00)		11	7	Period			TOT
9(1 <sup>st</sup> 9:10)	10(1 <sup>st</sup> 2:29)	Paint	36	36				71
	)	Second Chance	6	14	KEN	38	33	71
	)	Fast Breaks	13	12	ELA	ne	97	63
39:30	00:00	Bench	12	22	FLA	20	31	63
	16 (1 <sup>st</sup> 7:07) 9(1 <sup>st</sup> 9:10)	16 (1 <sup>st</sup> 7:07) 0 (1 <sup>st</sup> 20:00) 9(1 <sup>st</sup> 9:10) 10(1 <sup>st</sup> 2:29) 0	6 (1 <sup>st</sup> 7:07) 0 (1 <sup>st</sup> 20:00)   Turnovers     9(1 <sup>st</sup> 9:10)   10(1 <sup>st</sup> 2:29)   Paint     0   Second Chance     0   Fast Breaks	6 (1 <sup>st</sup> 7:07)   0 (1 <sup>st</sup> 20:00)	6 (1st 7:07) 0 (1st 20:00)   Turnovers   11   7   9 (1st 9:10)   10 (1st 20:29)   Paint   36   36   36   36   36   36   36   3	Points from   KEN   FLA     Period     Points   Fla   Period     Points   Fla   Period     Points   Fla   Period     Points   P	Points from   KEN   FLA   Period by P	

### GAME 32 #5/5 KENTUCKY 77, VANDERBILT 71

NC	An,						Var	dei 22 Art	kerbal rbilt : sale Ar 22 Mer	at P	Cent	uck a, Flo	y				01	ficials:	Doug Shows, P		instion: 2 ince: 17,
	Name		Re	FG MA	3P	FT	Re		nds TOT	Fo		TP	AS	то	ST	Blo	cks BA	4/-	Shooti	1g By Po	ariod 37.59
	Myles Stute	-	32:00	4-7	3-6	0.0	1	5	6	1	1	11	0	0	2	0	0	-9	3PT%	4.14	28.69
	Liam Robbins	C	23:06	4-8	1-4	0-0	2	2	4	1	0	9	1	1	1	4	0	0	FT%	5-6	83.3
2	Scotty Pippen Jr.	G	36:24	2-17	1-7	5-5	0	1	1	2	7	10	7	3	0	0	2	-2	2nd FG%	14-30	46.7
	Rodney Chatman	G	31:43	3-9	1-5	0-0	0	3	3	3	3	7	2	3	2	0	2	-3	3PT%	7-14	50.0
	Jordan Wright	G	31:26		5-6	2-2	1	5	6	3	1	27	0	1	0	0	0	3	FT%	3-4	759
42	Quentin Millora-Brown		18:41	1-2	0-0	1-2	1	0	1	3	2	3	0	2	0	1	1	-6	GM FG%	26-62	41.99
0	Tyrin Lawrence		12:10	2-6	0-0	0-1	2	0	2	0	1	4	0	1	2	0	3	-9	3PT%	11-28	39.3
	Shane Dezonie		09:34	0-1	0-0	0-0	0	0	0	1	0	0	0	0	0	0	1	-7	FT%	8-10	80.09
23	Jamaine Mann		04:56	0-0	0-0	0-0	1	0	1	1	0	0	1	0	0	0	0	3	Dead	Ball Rebo	unds: 1
Tean	n						2	1	3			0		0							
	s			26-62					27	15	15		11			5	9	-6			

	acky - 77		- 100	cord: 26	3P	FT	De	harr	nds	E.	la					Blo	alia		Chart	na By Pe	ala d
NO.	Name		Min	M-A	M-A	M-A				PF		TP	AS	то	ST		BA	+/-	1 <sup>st</sup> FG%	16-32	50.0
12	Keion Brooks Jr.	F	14:00	2-6	0-1	0-0	2	1	3	3	0	4	0	0	0	0	1	-6	3PT%	3-7	42.9
34	Oscar Tshiebwe	F	38:15	5-9	0-0	2-2	5	9	14	0	4	12	1	2	0	5	1	8	FT%	2-3	66.
2	Sahvir Wheeler	G	36:49	4-13	0-2	0-0	1	5	6	2	1	8	11	4	0	0	2	7	2nd FG%	14-29	48.3
3	TyTy Washington Jr.	G	31:04	8-17	4-5	5-6	0	3	3	2	5	25	1	2	1	0	1	-5	3PT%	4-8	50.
31	Kellan Grady	G	23:26	3-5	2-3	0-0	0	0	0	3	0	8	1	2	0	0	0	-3	FT%	8-10	8
10	Davion Mintz		28:41	3-5	1-3	3-5	0	0	0	3	3	10	5	1	1	1	0	19	GM FG%	30-61	49.
0	Jacob Toppin		19:59	5-6	0-1	0-0	0	2	2	1	0	10	1	1	0	3	0	10	3PT%	7-15	46.
55	Lance Ware		03:43	0-0	0-0	0-0	0	3	3	1	0	0	1	0	2	0	0	4	FT%	10-13	76.
4	Daimion Collins		02:50	0-0	0-0	0-0	0	2	2	0	1	0	0	0	0	0	0	-2	Dead	Ball Rebo	unds
23	Bryce Hopkins		01:13	0-0	0-0	0-0	0	0	0	0	0	0	0	0	0	0	0	-2			
Tear	n						2	2	4			0		0							
Tota	ıls			30-61	7-15	10-13	10	27	37	15	14	77	21	12	4	9	5	6			

	VANDY	UKY							
			Points from	VANDY	UKY	Period by	Peri	iod S	corina
			Turnovers	21	13		1st	2nd	TOT
Best Scoring Run	13(2 <sup>nd</sup> 16:36)	12(1 <sup>st</sup> 11:30)	Paint	28	26				
Lead Changes	10	0	Second Chance	4	11	VANDY	33	38	71
Times Tied	4		Fast Breaks	9	20	UKY	37	40	77
Time with Lead	07:28	31:05	Bench	7	20	UKT	3/	40	//

# GAME 33 #5/5 KENTUCKY VS. #9/11 TENNESSEE



# THE STAT CREW SYSTEM Kentucky Combined Team Statistics (as of Mar 11, 2022) All games



		AMES ERENC			0\	<b>/ERAI</b> 26-6 14-4	<u>L</u>		18-0 9-0			<b>WAY</b> 6-5 5-4			0	:-1 :-0	<u>L</u>	_				
	NON-C	CONFE	RENC	E		12-2			9-0			1-1			2	!-1						
					Tota	l	3-Poi	nt	F-Thro	w		Rebou	ınds									
##	Player	gp-gs	min	avg	fg-fga	fg%	3fg-fga	3fg%	ft-fta	ft%	off	def	tot	avg	pf	dq	a	to	blk	stl	pts	avg
34	Tshiebwe, Oscar	32-32	1015	31.7	222-367	.605	0-0	.000	103-146	.705	169	319	488	15.3	80	0	34	61	51	58	547	17.1
03	TyTy Washington Jr.	29-27	837	28.9	144-311	.463	34-94	.362	44-59	.746	19	80	99	3.4	42	0	115	47	5	37	366	12.6
31	Grady, Kellan	32-32	1053	32.9	133-286	.465	87-199	.437	24-33	.727	9	56	65	2.0	37	0	40	27	2	25	377	11.8
12	Brooks Jr., Keion	31-31	749	24.2	130-265	.491	6-26	.231	64-83	.771	46	91	137	4.4	55	0	31	41	19	20	330	10.6
02	Sahvir Wheeler	28-27	863	30.8	113-253	.447	15-48	.313	40-50	.800	17	50	67	2.4	66	0	198	84	1	32	281	10.0
10	Mintz, Davion	29-6	723	24.9	83-213	.390	43-123	.350	45-62	.726	18	45	63	2.2	46	0	52	31	3	18	254	8.8
00	Jacob Toppin	27-4	485	18.0	67-121	.554	4-10	.400	32-43	.744	28	62	90	3.3	34	1	31	15	15	10	170	6.3
04	Daimion Collins	27-1	201	7.4	30-52	.577	0-3	.000	18-21	.857	18	37	55	2.0	33	0	4	16	20	6	78	2.9
11	Allen, Dontaie	18-0	120	6.7	15-51	.294	7-37	.189	4-4	1.000	5	17	22	1.2	11	0	6	4	3	2	41	2.3
23	Hopkins, Bryce	28-0	181	6.5	24-56	.429	5-16	.313	7-13	.538	18	21	39	1.4	14	0	7	15	3	4	60	2.1
55	Ware, Lance	26-0	159	6.1	16-23	.696	0-1	.000	10-23	.435	13	34	47	1.8	31	0	3	14	10	5	42	1.6
20	Payne, Zan	9-0	13	1.4	2-6	.333	0-3	.000	4-4	1.000	0	2	2	0.2	1	0	0	1	0	1	8	0.9
14	Canada, Brennan	9-0	13	1.4	3-4	.750	0-1	.000	0-0	.000	1	0	1	0.1	0	0	1	0	1	0	6	0.7
25	Watkins, Kareem	9-0	13	1.4	0-1	.000	0-0	.000	0-0	.000	1	2	3	0.3	2	0	2	3	0	2	0	0.0
_	Team										48	59	107					13				
	Total	32	6425		982-2009		201-561		395-541	.730	410			40.2		1	524	372				80.0
	Opponents	32	6425		783-1909	.410	208-691	.301	335-467	.717	290	671	961	30.0	501	10	362	387	94	195	2109	65.9
	AM STATISTICS			UK	OF			_	Date		ppone								Scor			Att.
	ORING oints per game			560 30.0	21 65				11/09/21		\$ #9/9		DDIC				L		71-7			132
	coring margin			14.1	00	-			11/12/21 11/16/21		ober Ount			"C			W		100-6 80-5			454 227
	ELD GOALS-ATT		982-2		783-19	09			11/10/21		HIO	31.1	VIAK I	3			W		77-5			045
F	ield goal pct			489	.4	10			11/22/21		LBAN'	Y (NY)	)				W		86-6			201
	POINT FG-ATT		201-		208-6				11/26/21		ORTH						W		86-5	2	19	350
	-point FG pct			358		01			11/29/21		ENTR						W		85-5			080
	-pt FG made per game LEE THROWS-ATT		395-	6.3 541	335-4	5.5 67		3	12/07/21		OUTH						W		76-6			947
	ree throw pct			730		17		4	12/11/21 12/18/21		: Notre : RV/R			rolina			L W		62-6 98-6			283 117
	-Throws made per game	9		12.3	10			4	12/10/21		ESTE			TOIITIA			W		95-6			221
	BOUNDS			285		61		*	12/29/21		ISSO						W		83-5			361
	ebounds per game			10.2	30	0.0			12/31/21	Н	IGH P	OINT					W		92-4	8		735
	ebounding margin SISTS			10.1 524	2	- 62			01/04/22		#21/2		J				L		60-6			808
	ssists per game			524 16.4	ە 11				01/08/22 01/11/22		EORG Vand						W		92-7 78-6			343 343
	IRNOVERS			372		.0 87		*	01/11/22		22/23		FSSF	F			W		76-0 107-7			343 278
T	urnovers per game		1	11.6	12			*	01/19/22		RV/R						W		64-5			036
	urnover margin			-0.5	_	-			01/22/22		#2/2						L		71-8			121
	ssist/turnover ratio			1.4		).9			01/25/22		ISSIS						Wo		82-7			144
	EALS teals per game			220 6.9		95 5.1			01/29/22		#5/5 I						W		80-6			300
	OCKS			133		94			02/02/22 02/05/22		ande RV/R						W		77-7 66-5			418 477
	locks per game			4.2		2.9		*	02/03/22		South						W		86-7			009
ΑT	TENDANČE		348		1904			*	02/12/22		LORID						W		78-5			383
	ome games-Avg/Game		18-19	338	11-130			*	02/15/22		#16/1			ee			L		63-7	6	21	678
N	eutral site-Avg/Game			-	3-157	94		*	02/19/22		25/RV		AMA				W		90-8			374
Sri	ore by Periods	1st 2n	d O	т т	otals			*	02/23/22		V/NR     #10/1		nnooo				W		71-6			199 200
		225 132			2560				02/26/22 03/01/22		#18/1 LE MI		ansas				L W		73-7 83-7			200 322
		009 109			2109			*	03/05/22		Florid						W		71-6			788
								6	03/11/22		Vand						W		77-7	1	17	132

<sup>1 =</sup> Champions Classic (Madison Square Garden | New York); 2 = The Kentucky Classic (Rupp Arena | Lexington, Ky.); 3 = Unity Series (Rupp Arena | Lexington, Ky.); 4 = CBS Sports Classic (T-Mobile Arena | Las Vegas); 5 = Big 12/SEC Challenge (Allen Fieldhouse | Lawrence, Kan.); 6 = SEC Tournament (Amalie Arena | Tampa, Fla.)

<sup>\* =</sup> Conference game



## THE STAT CREW SYSTEM Kentucky Combined Team Statistics (as of Mar 06, 2022) Conference games only



RECORD:	OVERALL	HOME	AWAY	NEUTRAL
ALL GAMES	14-4	9-0	5-4	0-0
CONFERENCE	14-4	9-0	5-4	0-0
NON-CONFERENCE	0-0	0-0	0-0	0-0

					Total		3-Poir	nt	F-Thro	W		Rebou	ınds									
##	Player	gp-gs	min	avg	fg-fga	fg%	3fg-fga	3fg%	ft-fta	ft%	off	def	tot	avg	pf	dq	а	to	blk	stl	pts	avg
34	Tshiebwe, Oscar	18-18	613	34.1	128-223	.574	0-0	.000	70-101	.693	94	188	282	15.7	49	0	19	37	28	38	326	18.1
31	Grady, Kellan	18-18	653	36.3	75-177	.424	45-118	.381	16-19	.842	6	30	36	2.0	29	0	26	20	1	13	211	11.7
03	TyTy Washington Jr.	15-13	406	27.1	66-148	.446	13-43	.302	26-36	.722	8	37	45	3.0	22	0	60	24	2	21	171	11.4
02	Sahvir Wheeler	14-13	423	30.2	55-119	.462	10-23	.435	23-31	.742	4	24	28	2.0	30	0	87	38	0	14	143	10.2
12	Brooks Jr., Keion	18-18	451	25.1	70-141	.496	3-11	.273	38-48	.792	24	52	76	4.2	36	0	24	25	11	15	181	10.1
10	Mintz, Davion	18-6	501	27.8	59-148	.399	33-84	.393	27-35	.771	8	26	34	1.9	33	0	31	22	1	13	178	9.9
00	Jacob Toppin	17-4	324	19.1	41-78	.526	3-7	.429	21-28	.750	18	40	58	3.4	25	1	17	8	6	7	106	6.2
20	Payne, Zan	1-0	1	1.0	0-0	.000	0-0	.000	2-2	1.000	0	0	0	0.0	0	0	0	0	0	0	2	2.0
55	Ware, Lance	17-0	97	5.7	10-14	.714	0-1	.000	8-17	.471	8	19	27	1.6	20	0	1	7	5	3	28	1.6
23	Hopkins, Bryce	15-0	67	4.5	9-20	.450	1-2	.500	4-8	.500	7	8	15	1.0	8	0	2	6	1	1	23	1.5
04	Daimion Collins	14-0	56	4.0	5-13	.385	0-0	.000	11-12	.917	4	12	16	1.1	9	0	0	5	3	1	21	1.5
11	Allen, Dontaie	10-0	31	3.1	2-8	.250	1-6	.167	0-0	.000	2	1	3	0.3	7	0	0	1	1	0	5	0.5
25	Watkins, Kareem	1-0	1	1.0	0-0	.000	0-0	.000	0-0	.000	0	0	0	0.0	0	0	0	1	0	0	0	0.0
14	Canada, Brennan	1-0	1	1.0	0-0	.000	0-0	.000	0-0	.000	0	0	0	0.0	0	0	0	0	1	0	0	0.0
	Team										23	30	53					12				
	Total	18	3625		520-1089	.478	109-295	.369	246-337	.730	206	467	673	37.4	268	1	267	206	60	126	1395	77.5
	Opponents	18	3625		457-1070	.427	124-405	.306	208-292	.712	173	404	577	32.1	307	9	222	213	54	105	1246	69.2

TEAM STATISTICS	UK	OPP
SCORING	1395	1246
Points per game	77.5	69.2
Scoring margin	+8.3	-
FIELD GOALS-ATT	520-1089	457-1070
Field goal pct	.478	.427
3 POINT FG-ATT	109-295	124-405
3-point FG pct	.369	.306
3-pt FG made per game	6.1	6.9
FREE THROWS-ATT	246-337	208-292
Free throw pct	.730	.712
F-Throws made per game	13.7	11.6
REBOUNDS	673	577
Rebounds per game	37.4	32.1
Rebounding margin	+5.3	-
ASSISTS	267	222
Assists per game	14.8	12.3
TURNOVERS	206	213
Turnovers per game	11.4	11.8
Turnover margin	+0.4	-
Assist/turnover ratio	1.3	1.0
STEALS	126	105
Steals per game	7.0	5.8
BLOCKS	60	54
Blocks per game	3.3	3.0
ATTENDANČE	177822	118460
Home games-Avg/Game	9-19758	9-13162
Neutral site-Avg/Game	-	0-0

Score by Periods	1st	2nd	OT	Totals
Kentucky	665	720	10	1395
Opponents	591	653	2	1246

	Date	Opponent		Score	Att.
*	12/29/21	MISSOURI	W	83-56	19361
*	01/04/22	at #21/21 LSU	L	60-65	11808
*	01/08/22	GEORGIA	W	92-77	19343
*	01/11/22	at Vanderbilt	W	78-66	8343
*	01/15/22	#22/23 TENNESSEE	W	107-79	20278
*	01/19/22	at RV/RV TEXAS A&M	W	64-58	14036
*	01/22/22	at #2/2 Auburn	L	71-80	9121
*	01/25/22	MISSISSIPPI ST.	Wot	82-74	18144
*	02/02/22	VANDERBILT	W	77-70	19418
*	02/05/22	at RV/RV Alabama	W	66-55	12477
*	02/08/22	at South Carolina	W	86-76	12009
*	02/12/22	FLORIDA	W	78-57	20383
*	02/15/22	at #16/13 Tennessee	L	63-76	21678
*	02/19/22	#25/RV ALABAMA	W	90-81	20374
*	02/23/22	RV/NR LSU	W	71-66	20199
*	02/26/22	at #18/18 Arkansas	L	73-75	19200
*	03/01/22	OLE MISS	W	83-72	20322
*	03/05/22	at Florida	W	71-63	9788

<sup>1 =</sup> Champions Classic (Madison Square Garden | New York)
2 = The Kentucky Classic (Rupp Arena | Lexington, Ky.)
3 = Unity Series (Rupp Arena | Lexington, Ky.)
4 = CBS Sports Classic (T-Mobile Arena | Las Vegas)
5 = Big 12/SEC Challenge (Allen Fieldhouse | Lawrence, Kan.)

<sup>\* =</sup> Conference game



### THE STAT CREW SYSTEM Kentucky Combined Team Statistics (as of Feb 02, 2022) Non-conference games



RECORD:	OVERALL	HOME	AWAY	NEUTRAL
ALL GAMES	11-2	9-0	1-1	1-1
CONFERENCE	0-0	0-0	0-0	0-0
NON-CONFERENCE	11-2	9-0	1-1	1-1

					Total		3-Poi	nt	F-Thro	W		Rebou	ınds									
##	Player	gp-gs	min	avg	fg-fga	fg%	3fg-fga	3fg%	ft-fta	ft%	off	def	tot	avg	pf	dq	а	to	blk	stl	pts	avg
34	Tshiebwe, Oscar	13-13	364	28.0	89-135	.659	0-0	.000	31-43	.721	70	122	192	14.8	31	0	14	22	18	20	209	16.1
03	TyTy Washington Jr.	13-13	399	30.7	70-146	.479	17-46	.370	13-17	.765	11	40	51	3.9	18	0	54	21	3	15	170	13.1
31	Grady, Kellan	13-13	377	29.0	55-104	.529	40-78	.513	8-14	.571	3	26	29	2.2	5	0	13	5	1	12	158	12.2
12	Brooks Jr., Keion	12-12	284	23.7	58-118	.492	3-14	.214	26-35	.743	20	38	58	4.8	16	0	7	16	8	5	145	12.1
02	Sahvir Wheeler	13-13	403	31.0	54-121	.446	5-23	.217	17-19	.895	12	21	33	2.5	34	0	100	42	1	18	130	10.0
10	Mintz, Davion	10-0	194	19.4	21-60	.350	9-36	.250	15-22	.682	10	19	29	2.9	10	0	16	8	1	4	66	6.6
00	Jacob Toppin	9-0	141	15.7	21-37	.568	1-2	.500	11-15	.733	10	20	30	3.3	8	0	13	6	6	3	54	6.0
04	Daimion Collins	12-1	142	11.8	25-39	.641	0-3	.000	7-9	.778	14	23	37	3.1	24	0	4	11	17	5	57	4.8
11	Allen, Dontaie	8-0	89	11.1	13-43	.302	6-31	.194	4-4	1.000	3	16	19	2.4	4	0	6	3	2	2	36	4.5
23	Hopkins, Bryce	12-0	113	9.4	15-36	.417	4-14	.286	3-5	.600	11	13	24	2.0	6	0	5	9	2	3	37	3.1
55	Ware, Lance	8-0	58	7.3	6-9	.667	0-0	.000	2-6	.333	5	12	17	2.1	10	0	1	7	5	0	14	1.8
20	Payne, Zan	8-0	12	1.5	2-6	.333	0-3	.000	2-2	1.000	0	2	2	0.3	1	0	0	1	0	1	6	0.8
14	Canada, Brennan	8-0	12	1.5	3-4	.750	0-1	.000	0-0	.000	1	0	1	0.1	0	0	1	0	0	0	6	8.0
25	Watkins, Kareem	8-0	12	1.5	0-1	.000	0-0	.000	0-0	.000	1	2	3	0.4	2	0	2	2	0	2	0	0.0
_	Team										23	27	50					1				
	Total	13	2600		432-859	.503	85-251	.339	139-191	.728	194	381	575	44.2	169	0	236	154	64	90	1088	83.7
	Opponents	13	2600		300-777	.386	73-258	.283	119-165	.721	107	250	357	27.5	179	1	129	163	35	83	792	60.9

TEAM STATISTICS	UK	OPP
SCORING	1088	792
Points per game	83.7	60.9
Scoring margin	+22.8	-
FIELD GOALS-ATT	432-859	300-777
Field goal pct	.503	.386
3 POINT FĠ-ATT	85-251	73-258
3-point FG pct	.339	.283
3-pt FG made per game	6.5	5.6
FREE THROWS-ATT	139-191	119-165
Free throw pct	.728	.721
F-Throws made per game	10.7	9.2
REBOUNDS	575	357
Rebounds per game	44.2	27.5
Rebounding margin	+16.8	-
ASSISTS	236	129
Assists per game	18.2	9.9
TURNOVERS	154	163
Turnovers per game	11.8	12.5
Turnover margin	+0.7	-
Assist/turnover ratio	1.5	8.0
STEALS	90	83
Steals per game	6.9	6.4
BLOCKS	64	35
Blocks per game	4.9	2.7
ATTENDANČE	170260	54832
Home games-Avg/Game	9-18918	2-12292
Neutral site-Avg/Game	-	2-15124

Score by Periods	1st	2nd	Totals
Kentucky	523	565	1088
Opponents	385	407	792

	Date	Opponent		Score	Att.
1	11/09/21	vs #9/9 Duke	L	71-79	18132
2	11/12/21	ROBERT MORRIS	W	100-60	18454
2	11/16/21	MOUNT ST. MARY'S	W	80-55	18227
2	11/19/21	OHIO	W	77-59	19045
2	11/22/21	ALBANY (NY)	W	86-61	18201
	11/26/21	NORTH FLORIDA	W	86-52	19350
	11/29/21	CENTRAL MICH.	W	85-57	18080
3	12/07/21	SOUTHERN U.	W	76-64	18947
	12/11/21	at Notre Dame	L	62-66	8283
4	12/18/21	vs RV/RV North Carolina	W	98-69	12117
	12/22/21	WESTERN KY.	W	95-60	20221
	12/31/21	HIGH POINT	W	92-48	19735
5	01/29/22	at #5/5 Kansas	W	80-62	16300

- 1 = Champions Classic (Madison Square Garden | New York)
  2 = The Kentucky Classic (Rupp Arena | Lexington, Ky.)
  3 = Unity Series (Rupp Arena | Lexington, Ky.)
  4 = CBS Sports Classic (T-Mobile Arena | Las Vegas)
  5 = Big 12/SEC Challenge (Allen Fieldhouse | Lawrence, Kan.)
  \* = Conference game



# THE STAT CREW SYSTEM Kentucky Combined Team Statistics (as of Mar 11, 2022) Last Five



RECORD:	OVERALL	HOME	AWAY	NEUTRAL
ALL GAMES	4-1	2-0	1-1	1-0
CONFERENCE	3-1	2-0	1-1	0-0
NON-CONFERENCE	1-0	0-0	0-0	1-0

					Total		3-Point F-Throw		Rebounds													
##	Player	gp-gs	min	avg	fg-fga	fg%	3fg-fga	3fg%	ft-fta	ft%	off	def	tot	avg	pf	dq	a	to	blk	stl	pts	avg
34	Tshiebwe, Oscar	5-5	185	37.0	43-65	.662	0-0	.000	18-25	.720	26	51	77	15.4	12	0	4	7	13	6	104	20.8
03	TyTy Washington Jr.	4-2	117	29.3	17-45	.378	6-14	.429	15-19	.789	3	6	9	2.3	5	0	13	4	0	7	55	13.8
02	Sahvir Wheeler	4-3	131	32.8	21-45	.467	5-12	.417	4-6	.667	3	11	14	3.5	8	0	28	12	0	2	51	12.8
31	Grady, Kellan	5-5	160	32.0	17-37	.459	5-17	.294	5-5	1.000	1	7	8	1.6	10	0	9	7	0	3	44	8.8
10	Mintz, Davion	5-3	135	27.0	13-31	.419	6-20	.300	9-13	.692	3	3	6	1.2	12	0	9	6	1	5	41	8.2
12	Brooks Jr., Keion	5-5	102	20.4	16-31	.516	0-2	.000	4-4	1.000	4	12	16	3.2	12	0	3	8	1	3	36	7.2
00	Jacob Toppin	5-2	118	23.6	12-24	.500	1-4	.250	4-7	.571	2	14	16	3.2	5	0	5	3	4	1	29	5.8
23	Hopkins, Bryce	4-0	23	5.8	5-7	.714	0-1	.000	3-6	.500	2	2	4	1.0	0	0	0	1	0	0	13	3.3
04	Daimion Collins	4-0	10	2.5	0-0	.000	0-0	.000	1-2	.500	0	3	3	8.0	1	0	0	2	1	0	1	0.3
55	Ware, Lance	5-0	17	3.4	0-1	.000	0-0	.000	1-2	.500	0	5	5	1.0	6	0	1	1	0	2	1	0.2
11	Allen, Dontaie	1-0	2	2.0	0-1	.000	0-0	.000	0-0	.000	0	0	0	0.0	0	0	0	0	0	0	0	0.0
	Team										8	11	19					3				
	Total	5	1000		144-287	.502	23-70	.329	64-89	.719	52	125	177	35.4	71	0	72	54	20	29	375	75.0
	Opponents	5	1000		129-298	.433	35-113	.310	54-71	.761	48	93	141	28.2	85	3	57	48	11	28	347	69.4

TEAM STATISTICS	UK	OPP
SCORING	375	347
Points per game	75.0	69.4
Scoring margin	+5.6	-
FIELD GOALS-ATT	144-287	129-298
Field goal pct	.502	.433
3 POINT FG-ATT	23-70	35-113
3-point FG pct	.329	.310
3-pt FG made per game	4.6	7.0
FREE THROWS-ATT	64-89	54-71
Free throw pct	.719	.761
F-Throws made per game	12.8	10.8
REBOUNDS	177	141
Rebounds per game	35.4	28.2
Rebounding margin	+7.2	-
ASSISTS	72	57
Assists per game	14.4	11.4
TURNOVERS	54	48
Turnovers per game	10.8	9.6
Turnover margin	-1.2	-
Assist/turnover ratio	1.3	1.2
STEALS	29	28
Steals per game	5.8	5.6
BLOCKS	20	11
Blocks per game	4.0	2.2
ATTENDANCE	40521	46120
Home games-Avg/Game	2-20260	2-14494
Neutral site-Avg/Game	-	1-17132

Score by Periods	1st	2nd	Totals
Kentucky	170	205	375
Opponents	159	188	347

	Date	Opponent		Score	Att.
*	02/23/22	RV/NR LSU	W	71-66	20199
*	02/26/22	at #18/18 Arkansas	L	73-75	19200
*	03/01/22	OLE MISS	W	83-72	20322
*	03/05/22	at Florida	W	71-63	9788
6	03/11/22	vs Vanderhilt	W	77-71	17132

<sup>1 =</sup> Champions Classic (Madison Square Garden | New York); 2 = The Kentucky Classic (Rupp Arena | Lexington, Ky.); 3 = Unity Series (Rupp Arena | Lexington, Ky.); 4 = CBS Sports Classic (T-Mobile Arena | Las Vegas); 5 = Big 12/SEC Challenge (Allen Fieldhouse | Lawrence, Kan.); 6 = SEC Tournament (Amalie Arena | Tampa, Fla.) \* = Conference game



# THE STAT CREW SYSTEM Kentucky Team Game-by-Game Comparison (as of Mar 11, 2022) All games



Opponent	1st	2nd	Score	Mar	Total FG	FG Pct	3-Pointers	3FG Pct	Free Throws	FT Pct	Rebo	unds	Assist	T/Over	Block	Steal	Fouls
#9/9 Duke	35/39	36/40	71-79	(8)	29-77/31-60	.377/.517	7-18/1-12	.389/.083	6-7/16-23	.857/.696	44/35	+9	15/8	13/9	3/5	4/9	20/15
ROBERT MORRIS	46/30	54/30	100-60	+40	40-70/23-61	.571/.377	12-23/7-22	.522/.318	8-12/7-8	.667/.875	43/24	+19	24/11	10/14	10/3	8/7	8/12
MOUNT ST. MARY'S	38/27	42/28	80-55	+25	34-64/18-53	.531/.340	4-10/6-19	.400/.316	8-8/13-21	1000/.619	41/27	+14	15/8	12/16	6/6	9/7	17/7
OHIO	40/38	37/21	77-59	+18	29-60/22-60	.483/.367	3-16/8-24	.188/.333	16-17/7-10	.941/.700	53/17	+36	14/10	15/5	2/1	2/5	10/13
ALBANY (NY)	37/28	49/33	86-61	+25	32-59/24-70	.542/.343	5-15/7-25	.333/.280	17-22/6-13	.773/.462	48/24	+24	13/10	17/10	8/0	3/9	15/19
NORTH FLORIDA	37/23	49/29	86-52	+34	37-78/22-66	.474/.333	6-25/7-31	.240/.226	6-9/1-2	.667/.500	50/33	+17	23/12	15/21	4/2	13/7	7/9
CENTRAL MICH.	51/25	34/32	85-57	+28	31-72/23-56	.431/.411	7-26/7-16	.269/.438	16-24/4-7	.667/.571	47/30	+17	16/11	6/15	3/1	9/2	14/18
SOUTHERN U.	38/34	38/30	76-64	+12	28-57/24-58	.491/.414	6-20/5-13	.300/.385	14-23/11-12	.609/.917	41/25	+16	18/10	15/13	12/4	7/8	14/22
Notre Dame	30/28	32/38	62-66	(4)	25-55/26-56	.455/.464	2-19/7-22	.105/.318	10-15/7-8	.667/.875	28/33	(5)	9/15	5/9	4/0	5/3	10/14
RV/RV North Carolina	40/29	58/40	98-69	+29	39-72/23-53	.542/.434	8-15/1-13	.533/.077	12-17/22-28	.706/.786	44/26	+18	20/9	9/12	2/3	8/4	21/13
WESTERN KY.	37/28	58/32	95-60	+35	38-68/21-64	.559/.328	9-20/3-20	.450/.150	10-13/15-19	.769/.789	50/27	+23	27/5	16/12	4/7	5/12	17/15
MISSOURI	44/27	39/29	83-56	+27	28-65/22-67	.431/.328	5-17/5-25	.294/.200	22-26/7-10	.846/.700	49/35	+14	12/9	11/14	4/3	8/3	13/23
HIGH POINT	43/25	49/23	92-48	+44	39-66/19-61	.591/.311	10-26/8-23	.385/.348	4-8/2-4	.500/.500	45/27	+18	23/8	12/16	6/2	10/6	5/9
#21/21 LSU	30/35	30/30	60-65	(5)	21-58/24-57	.362/.421	8-24/9-23	.333/.391	10-20/8-15	.500/.533	39/39	-	11/14	15/15	6/5	8/11	15/20
GEORGIA	40/37	52/40	92-77	+15	40-70/25-51	.571/.490	6-15/8-17	.400/.471	6-7/19-21	.857/.905	31/25	+6	23/12	7/13	3/2	6/3	16/10
Vanderbilt	41/28	37/38	78-66	+12	31-59/24-56	.525/.429	6-12/12-30	.500/.400	10-16/6-10	.625/.600	42/26	+16	15/9	9/8	2/5	3/7	14/13
#22/23 TENNESSEE	52/38	55/41	107-79	+28	38-56/31-58	.679/.534	11-18/11-23	.611/.478	20-21/6-11	.952/.545	25/24	+1	19/17	12/20	3/3	10/5	14/17
RV/RV TEXAS A&M	30/35	34/23	64-58	+6	21-58/26-66	.362/.394	4-18/1-22	.222/.045	18-26/5-13	.692/.385	43/40	+3	13/15	17/12	6/3	8/11	15/18
#2/2 Auburn	33/29	38/51	71-80	(9)	29-58/25-44	.500/.568	5-12/6-16	.417/.375	8-10/24-29	.800/.828	26/27	(1)	12/15	9/12	6/5	8/2	20/12
MISSISSIPPI ST.	37/24	35/48	82-74	+8	31-66/27-63	.470/.429	6-23/6-19	.261/.316	14-20/14-23	.700/.609	44/33	+11	16/12	17/11	4/3	5/7	20/19
#5/5 Kansas	51/31	29/31	80-62	+18	31-61/24-59	.508/.407	6-18/6-18	.333/.333	12-16/8-10	.750/.800	41/29	+12	19/12	9/11	0/1	7/4	11/13
VANDERBILT	41/31	36/39	77-70	+7	22-57/24-52	.386/.462	8-18/7-16	.444/.438	25-35/15-23	.714/.652	30/37	(7)	16/8	10/18	5/1	8/5	17/25
RV/RV Alabama	33/27	33/28	66-55	+11	24-60/18-64	.400/.281	4-11/3-30	.364/.100	14-19/16-24	.737/.667	44/47	(3)	13/10	15/15	2/4	12/5	16/17
South Carolina	39/34	47/42	86-76	+10	34-60/31-82	.567/.378	6-15/5-20	.400/.250	12-19/9-14	.632/.643	40/41	(1)	25/15	16/11	4/0	5/7	18/19
FLORIDA	33/28	45/29	78-57	+21	31-67/23-51	.463/.451	10-27/5-22	.370/.227	6-9/6-6	.667/1000	41/25	+16	17/8	5/10	0/1	7/3	9/13
#16/13 Tennessee	32/46	31/30	63-76	(13)	23-67/24-54	.343/.444	5-16/8-17	.313/.471	12-14/20-23	.857/.870	40/32	+8	11/17	14/8	1/8	6/9	18/15
#25/RV ALABAMA	47/46	43/35	90-81	+9	33-62/30-69	.532/.435	9-14/14-40	.643/.350	15-19/7-9	.789/.778	39/32	+7	13/15	7/9	3/5	7/6	7/16
RV/NR LSU	23/31	48/35	71-66	+5	23-49/21-57	.469/.368	2-12/9-26	.167/.346	23-32/15-18	.719/.833	36/24	+12	3/12	12/8	5/0	4/6	14/25
#18/18 Arkansas	28/34	45/41	73-75	(2)	30-66/28-58	.455/.483	4-14/5-18	.286/.278	9-13/14-17	.692/.824	39/32	+7	16/14	12/12	3/5	7/5	17/13
OLE MISS	44/35	39/37	83-72	+11	33-55/29-58	.600/.500	6-14/7-18	.429/.389	11-15/7-10	.733/.700	30/24	+6	18/12	8/9	1/0	7/5	11/14
Florida	38/26	33/37	71-63	+8	28-56/25-63	.500/.397	4-15/3-23	.267/.130	11-16/10-16	.688/.625	35/34	+1	14/8	10/8	2/1	7/5	14/18
Vanderbilt	37/33	40/38	77-71	+6	30-61/26-62	.492/.419	7-15/11-28	.467/.393	10-13/8-10	.769/.800	37/27	+10	21/11	12/11	9/5	4/7	15/15

Note: Game totals are displayed in the format TEAM/OPPONENT for each category