






4-0. 0-0 SEC

### **NO. 14 VIRGINIA TECH KENTUCKY WILDCATS** VS. 3-0. 0-0 ACC

Head Coach: Kenny Brooks (James Madison, 1992) Record at VT: 127-69 (7th season) Career Record: 464-191 (21st season) Record vs. opponent at VT: 0-0

Head Coach: Kyra Elzy Record at Kentucky: 41-21 (Third season) Career Record: same Record vs. VT: 0-0

### GAME FOUR • NO. 14 VIRGINIA TECH vs. KENTUCKY • NOV. 21, 2022 • NOON • BAHA MAR





**MISSOURI TIGERS** 

5-0. 0-0 SEC

### **NO. 14 VIRGINIA TECH** VS. 3-0. 0-0 ACC

Head Coach: Kenny Brooks (James Madison, 1992) Record at VT: 127-69 (7th season) Career Record: 464-191 (21st season) Record vs. opponent at VT: 0-0

Head Coach: Robin Pingeton Record at Missouri: 212-167 (13th season) Career Record: 547-324 Record vs. VT: 0-0

### GAME FIVE • NO. 14 VIRGINIA TECH vs. MISSOURI • NOV. 23, 2022 • 1:30 PM • BAHA MAR

### **VIRGINIA TECH'S PROJECTED STARTERS**

Virginia Tech Hokies		Ht.	Yr.	Hometown	PPG	RPG	Other	
G	5	Georgia Amoore	5-6	Jr.	Victoria, Australia	11.0	3.3	Scored 11 in each game this season
G	15	Ashley Owusu	6-0	Sr.	Woodbridge, Va.	9.3	2.3	2021 Ann Meyers Drysale Award winner
G	22	Cayla King	6-0	Sr.	Greensboro, N.C.	16.7	3.7	Lead NCAA in 3FG through Nov. 14
F	13	Taylor Soule	5-11	Gr.	West Lebanon, N.H.	10.0	5.0	Three-time All-ACC athlete
С	33	Elizabeth Kitley	6-6	Sr.	Summerfield, N.C.	17.7	10.7	2022 ACC POY, 3rd Team All-America

### THE SERIES

- VT is 1-1 all-time against Kentucky with the last meeting coming in February of 1989, a 75-66 VT win.
- VT is 1-0 all-time against Missouri. The lone meeting came in the NCAA Tournament in 2006, in University Park, Pennsylvania.

### A WIN WOULD ....

- Move the Hokies' record to 4-0 for the seventh straight season.
- Be the program's first over an SEC opponent since defeating Alabama in the WNIT on March 25, 2018.
- Move Coach Brooks' record to 4-1 vs. SEC competition at VT.



# **GAMES 485**

TELEVISION FloHoops (Sam Hyman and Ashlee Jones) RADIO VT Sports Network & 100.7 (Evan Hughes) LIVE STATS stats.hokiesports.com

# 2022-23 SCHEDULE

RECORD	3-0
ACC	0-0
NON-CONFERENCE	3-0
HOME	2-0
AWAY	0-0
NEUTRAL	0-0

Date	Opponent	τν	TIME
N7	Mount St. Mary's	ACCNX	W, 101-45
N11	Bucknell	ACCNX	W, 67-41
N14	USC Upstate	ACCNX	W, 79-24
N21	Kentucky^	FloHoops	Noon
N23	Missouri <sup>^</sup>	FloHoops	1:30 PM
N27	Longwood	ACCNX	2 PM
D1	Nebraska	ACCN	7 PM
D4	at Tennessee	ESPN2	1 PM
D7	at Boston College*	ACCN	6 PM
D11	UNC Asheville	ACCNX	1 PM
D18	Notre Dame*	ACCN	4 PM
D21	at High Point	TBD	7 PM
D29	at Clemson*	RSN	6 PM
J1	North Carolina*	ACCN	4 PM
J5	Virginia*	RSN	7 PM
J8	at Miami*	RSN	1 PM
J12	Louisville*	ACCNX	7 PM
J19	at Pitt*	ACCNX	6 PM
J22	Wake Forest*	RSN	1 PM
J26	at Duke*	ACCN	8 PM
J29	at Virginia*	ACCN	6 PM
F2	Syracuse*	ACCNX	7 PM
F6	at NC State*	ESPN2	6 PM
F12	Florida State*	ACCN	2 PM
F16	Duke*	ACCNX	7 PM
F19	NC State*	ESPN2	4 PM
F23	at North Carolina*	RSN	8 PM
F26	at Georgia Tech*	ACCN	4 PM
M1-5	ACC Tournament#	TBD	TBD

All times Eastern Denotes ACC contests (\*) Denotes Pink Flamingo Championship (^) Denotes ACC Tourney in Greensboro, NC (#)



# **OUICK FACTS**

### THE BASICS

INE BASICS University Name: Virginia Tech Location: Blacksburg, Va. Founded : 1872 Enrollment: 36,000+ President: Dr. Timothy Sands Director of Athletics: Whit Babcock Nickname: Hokies Mascot: Hokie Bird Colors: Chicago Maroon and Burnt Orange Affiliation: NCAA Division I Conference: Atlantic Coast

### **FACILITY FACTS**

CASSELL COLISEUM Capacity: 8,925 Record in Arena: 447-209 (.681)

### **TEAM INFORMATION**

2021-22 Record: 23-10 Home/Away/Neutral: 12-2/8-5/3-3 Conference Record: 13-5 Home/Away: 8-1/5-4 Conference Finish: T-3 Conference Tournament: Lost in semifinals Starters Returning/Lost: 3/2 Letterwinners Returning/Lost: 5/5 Newcomers: 6

Total seasons: 46 First season: 1976/77 All-Time Record: 748-615 All-Time ACC Record: 92-188 All-Time ACC Tournament Record: 9-18 ACC Championship Game Appearances: 0 NCAA Tournament Appearances (Last): 10 (2022) All-Time NCAA Record: 9-11



## **MEDIA INFORMATION**

### CREDENTIALS

Outlets interested in obtaining credentials to cover Virginia Tech women's basketball home games must apply for credentials via email to the program's SID Carter Brown at cart315@vt.edu

### **INTERVIEW POLICY**

**Gamedays:** Head Coach Kenny Brooks and selected student-athletes will be available to the media after the game and following a 10-minute cooling off period. For home games, interviews with Coach Brooks and student-athletes will be conducted inperson in the Cassell Coliseum Media Center.

**Non-Gamedays:** All interview requests for members of the program need to be arranged through the Virginia Tech Creative Communications Office - contact Carter W. Brown (c: 804-551-0457; e: cart315@vt.edu). Coaches should not be contacted directly under any circumstances. Student-athletes may be solicited for NIL opportunities only.



## 2022-23 VIRGINIA TECH NUMERICAL ROSTER

No.	Name	CI.	Pos.	Ht.	Hometown	High School/Previous School
1	Carleigh Wenzel	Fr.	G	6-0	San Antonio, Texas	Antonian College Prep
3	Chloe Brooks	r-Sr.	G	5-10	Harrisonburg,Va.	Spotswood
5	Georgia Amoore	Jr.	G	5-6	Ballarat, Victoria, Australia	Loretto College Ballarat (Ballarat Rush)
10	Charlise Dunn	Fr.	G	6-2	Victoria, Australia	Lake Ginninderra
11	D'asia Gregg	Sr.	F	6-2	Florence, S.C.	Wilson (Georgia Tech/Gulf Coast State)
13	Taylor Soule	Gr.	F	5-11	W. Lebanon, N.H.	Kimball Union Academy/Boston College
14	Maddie Vejsicky	Fr.	G	6-0	New Concord, Ohio	Newark
15	Ashley Owusu	Sr.	G	6-0	Woodbridge, Va.	Paul VI/Maryland
22	Cayla King	Sr.	G	6-0	Greensboro, N.C.	Northwest Guilford
23	Kayana Traylor	Sr.	G	5-9	Martinsville, Ind.	Martinsville/Purdue
32	Clara Ford	Gr.	С	6-3	Vienna, Va.	George C. Marshall/Boston College
33	Elizabeth Kitley	Sr.	С	6-6	Summerfield, N.C.	Northwest Guilford
35	Taylor Geiman	Sr.	G/F	6-0	Hanover, Pa.	South Western

## COACHING & SUPPORT STAFF

Head Coach: Kenny Brooks (James Madison, 1992) Record at VT: 127-69 (7th Year) Overall Record: 464-191 (21st Year) Assistant Coach: Lindsey Hicks (3rd Year) Assistant Coach: Radvile Autukaite (1st Year) Strength & Conditioning: Greg Werner (7th Year) Athletic Trainer: Erin Cash (7th Year) Chief of Staff: Tim Clark (7th Year) Video Coordinator: Chase Sanchez (2nd Year) Director of Player Personnel: Will Sims (1st Year) Coordinator of S-A Engagement: Maddie Bailey (1st Year) Operations Assistant: Kendall Dillard (1st Year)

### **PRONUNCIATION GUIDE**

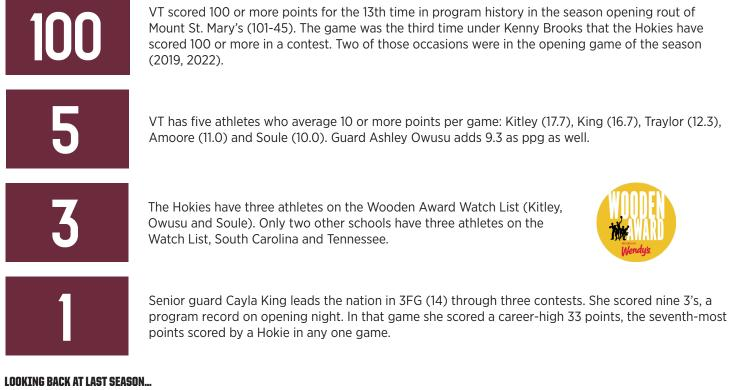
Georgia AMOORE	Aye-more
D'ASIA Gregg	Dee-asia
KAYANA Traylor	Kay-on-nuh Tray-lor
Taylor GEIMAN	Guy-man
Ashley OWUSU	Oh-woo-sue
Taylor SOULE	Soul
Carleigh WENZEL	When-zill
Maddie VEJSICKY	Veh-sick-y
CHARLISE Dunn	Shar-lease

ROSTER BY CLASS				
Freshmen (3)	Sophomores (0)	Juniors (1)	Seniors (8)	
Charlise Dunn		Georgia Amoore	Chloe Brooks*^	
Maddie Vejsicky			Clara Ford <sup>^</sup>	
Carleigh Wenzel			Taylor Geiman	
			D'asia Gregg	
			Cayla King	
			Elizabeth Kitley	
			Ashley Owusu	
			Taylor Soule <sup>^</sup>	
			Kayana Traylor	
* denotes a redshirt				

OTED DV OLAG

^ denotes a graduate student

### **VT BY THE NUMBERS**



- The Hokies set numerous program records this season including: most ACC wins in a single season, most wins by 10+ in ACC play, most wins by 20+ in ACC play, most road wins in ACC play and most victories over ranked opponents in a single season with four. The 102 points scored at Syracuse was the most in program history in an ACC contest, as was the 49-point margin in the game.
- Eleven of the Hokies' 13 ACC victories were by double digits. The lone exceptions were a five-point victory over No. 23 UNC and a seven-point win over Miami.

### WHEN THE HOKIES HIT THE CENTURY MARK

- VT scored 101 points to open the season, the 13th game in program history that the team scored 100 or more.
- Six of those occcasions came in the team's first game of the season.
- Tech has topped 100 points in the following seasons: 1980, 1982, 1983 (twice), 1984, 1986, 1993, 1996, 2004, 2007, 2019, 2021, 2022.
- Tech has now scored 100+ three times in the Kenny Brooks era, including on two opening nights: 2019 and 2022.

### THREE GAMES, THREE DIFFERENT TOP SCORERS

• VT was led in scoring on opening night by Cayla King's 33 points, then saw Elizabeth Kitley score 22 to lead all scorers in the Bucknell game, and in their third contest against USC Upstate, Kayana Traylor scored 17 points.

### **STINGY ON DEFENSE**

- So far, the most points that VT has surrendered in a game has been 46. Through three contests, Tech's opponents are averaging 36.7 points.
- Opponents are shooting 29.6% from the field and just 20% from beyond the arc against the Hokies.
- VT's foes have turned the ball over a combined 70 times, twice as much as the Hokies.
- USC Upstate was held to 24 points, the fewest for any opponent in program history.

### TRANSFERS CRASHING THE OFFENSIVE GLASS

- Center Clara Ford recorded her 100th career offensive rebound against USC Upstate.
- Twelve of Taylor Soule's 15 rebounds this season are on the offensive side of the court. For her career 48.2% of her 686 rebounds have come on the offensive side.
- Ashley Owusu has seven boards so far this season with four of those coming on the offensive end.

### KING HOSTING A MINI BLOCK PARTY

• Cayla King owns a block in each contest this season. It is the second time in her career that she has recorded a block in three consecutive contests. She has never accomplished the feat in four straight.

### MORE ON TECH IN THE NON-CONFERENCE

- Since his arrival in 2016, Coach Brooks has owned the non-conference portion of the schedule, accumulating a 77-15 record.
- He has reached the ACC season unbeaten in the non-conference four times at VT.
- VT is 12-6 against schools from the other Power Five conferences during his tenure, including an impressive 7-2 mark vs. the Big Ten, 4-2 vs. the SEC and a 1-2 record vs. the Big 12. He is yet to face a squad from the Pac 12. This season the Hokies will face three SEC squads: Kentucky and Missouri in the Bahamas and Tennessee in the Jimmy V Women's Classic in Knoxville. Tech will also compete in the ACC/Big Ten Challenge playing host too Nebraska.

### ACC/BIG TEN CHALLENGE RETURNS TO CASSELL IN DECEMBER

- Tech defeated Wisconsin 70-60 in 2021 for their sixth consecutive victory in the competition helping the ACC secure another win in The Challenge last season.
- The Hokies are one of two programs across the league to boast a six-game streak in The Challenge (Florida State).
- Coach Brooks is 5-0 in the competition, owning wins over Nebraska, Illinois, Rutgers, Purdue and Wisconsin by an average margin of 19.0 points.
- December 1 VT plays host to Nebraska at 7 p.m. on ACC Network.

### **BROOKS CEMENTS HIS PLACE IN HISTORY**

- There have been five ACC WBB head coaches to win each of their first five ACC/ B1G Challenge games: Kenny Brooks, MaChelle Joseph (2007-11 at GT), Jeff Walz (2014-18 at Louisville), Muffet McGraw (2013-18 at Notre Dame) and Brenda Frese (2007-13 at Maryland). Frese won her first seven games in the competition and since 2013 when UMD moved to the Big Ten, she and the Terps are 5-2 in The Challenge.
- Brooks' 5-0 mark is tied for the third-longest streak to begin a tenure. McGraw (6) and Frese (7) are the only coaches with a longer streak.
- VT is on a six-game streak overall in the competition, which is the second-longest of any ACC squad. FSU is on a nine-game streak.

### **BROOKS LEADS A VETERAN GROUP**

- The Hokies' roster features nine athletes who have played collegiate basketball for four or more seasons. That is the most in the ACC. Duke ranks second with eight while Miami has seven.
- Tech's roster boasted 757 games played (465 starts), 17,667 minutes played and 6,993 points scored heading into opening tip on November 7.

### SCHEDULE NOTE

- Tech plays four of its next five games against Power Five competition.
- The last time that VT did that in the non-conference portion of the season was 2003-04 when they played five of six: Virginia, Iowa State, Mississippi State, at Alabama and Maryland.





	TEAM	ACC	PCT	OVERALL
1.	Virginia	1-0	1.000	4-0
2.	Florida State	0-0	.000	4-0
3.	Miami	0-0	.000	4-0
4.	NC State	0-0	.000	4-0
5.	Clemson	0-0	.000	3-0
6.	Duke	0-0	.000	3-0
7.	Georgia Tech	0-0	.000	3-0
8.	Louisville	0-0	.000	3-0
9.	North Carolina	0-0	.000	3-0
10.	Pitt	0-0	.000	3-0
11.	Syracuse	0-0	.000	3-0
12.	Virginia Tech	0-0	.000	3-0
13.	Boston College	0-0	.000	2-2
14.	Notre Dame	0-0	.000	2-0
15.	Wake Forest	0-1	.000	2-1

### PREDICTED ORDER OF FINISH

	TEAM (FIRST-PLACE VOTES)	POINTS
1.	Louisville (31)	1068
2.	Virginia Tech (17)	984
3.	NC State (8)	963
3.	Notre Dame (4)	942
5.	North Carolina	895
6.	Miami	674
7.	Duke	627
8.	Georgia Tech	623
9.	Florida State	553
10.	Syracuse	379
11.	Virginia	303
12.	Clemson	275
13.	Boston College	271
14.	Wake Forest	256
15.	Pitt	187

### PRESEASON ALL-ACC TEAM

Ten-member Team Elizabeth Kitley (49), Virginia Tech Hailey Van Lith (7), Louisville Olivia Miles (3), Notre Dame Deja Kelly, North Carolina Diamond Johnson, NC State Jakia Brown-Turner, NC State Jewel Spear, Wake Forest Ashley Owusu, Virginia Tech Morgan Jones (1), Louisville Taylor Soule, Virginia Tech

### PRESEASON ACC PLAYER OF THE YEAR

Elizabeth Kitley, Virginia Tech

### **NEWCOMER WATCH LIST**

Ashley Owusu, Virginia Tech Saniya Rivers, NC State Dyaisha Fair, Syracuse Ta'Niya Latson, Florida State (tie) Haley Cavinder, Miami (tie) Ruby Whitehorn, Clemson



### **VIRGINIA TECH PROGRAM NOTES**

• Elizabeth Kitley's 36 total double-doubles (89 GP) rank second in school history behind only Regan Magarity who tallied 55 in 132 games.

### TRENDS FOR THE HOKIES

- VT is 3-0 with one or more student-athletes scoring in double figures.
- VT is 3-0 with two or more student-athletes scoring in double figures.
- VT is 2-0 with three or more student-athletes scoring in double figures.
- VT is 2-0 with four or more student-athletes scoring in double figures.
- VT is 2-0 with five or more student-athletes scoring in double figures.

### HOKIES BOAST FOUR 1,000-POINT SCORERS

• The Hokies have four athletes that have already scored 1,000 or more collegiate points prior to the start of the 2022-23 season, one of just a few teams in the nation that can assert that. In order those athletes are: Taylor Soule (1,536), Elizabeth Kitley (1,428), Ashley Owusu (1,295) and Kayana Traylor (1,126).

### KITLEY A DOUBLE-DOUBLE MACHINE

- Kitley led the ACC with 15 double-doubles last season.
- Her 36 career double-doubles are second most all-time at VT.
- She tallied 13 her sophomore year and had six as a freshman during a season that she won ACC Freshman of the Year.

### SPECIALTY STATS ON CENTER ELIZABETH KITLEY

- Tech is 18-7 when Kitley scores 20+
- Tech is 3-2 when Kitley scores 30+
- Tech is 33-7 when Kitley records 10+ rebounds
- Tech is 30-6 when Kitley records a double-double
- Tech is 37-21 when Kitley shoots 10+ FGs
- Tech is 21-14 when Kitey shoots 5+ FTs
- Kitley was also honored with the Kay Yow Scholar Athlete of the Year Award in 2022 recognizing the top upperclassman student-athlete.

### NUMEROUS ATHLETES EARN PRESEASON ACCOLADES

- Elizabeth Kitley ACC Preseason Player of the Year, Preseason All-ACC Team, Lisa Leslie Award Watch List, Preseason All-American, Naismith Trophy Women's Watch List
- Ashley Owusu Preseason All-ACC Team, ACC Newcomer Watch List, Ann Meyers Drysale Award Watch List, Naismith Trophy Women's Watch List
- Taylor Soule Preseason All-ACC Team, Cheryl Miller Award Watch List

VT is one of nine schools that has an athlete at three or more positions on the Watch List for that spot on the floor. Duke, Indiana and Stanford are also on three, South Carolina and UConn each covered four positions and Louisville, Tennessee and Texas had an athlete featured at each position.

### **PROFICIENT AT THE LONG BALL**

- VT owns a 215-game streak making a 3-point FG. The streak began on December 30, 2015 vs. Furman.
- The 213-game streak is the longest in program histroy since 3FG began in 1987.
- Tech's second-best streak was 87 straight contests (January 14, 1989 January 25, 1992).

### TRAYLOR APPROACHING 100 CAREER 3FGs

- Kayana Traylor owns 96 3's in her career following a 2-of-4 performance agaisnt USC Upstate.
- She will join Cayla King and Georgia Amoore who have each eclipsed that mark and are among the leaders in that category in program history.

<b>VT ALL-TIME SCORING LEADERS</b>	POINTS	YEARS
Aisha Sheppard	1,883	17-22
Renee Dennis	1,791	83-87
Tere Williams	1,750	97-01
Regan Magarity	1,651	14-19
leva Kublina	1,647	00-04
Jenny Root	1,582	91-95
Christi Osborne	1,500	91-95
Elizabeth Kitley	1,463	2019-
Amy Wetzel	1,444	96-01
Vanessa Panousis	1,379	13-17
VT ALL-TIME REBOUND LEADERS	REB	YEARS
Regan Magarity	1,290	14-19
Tere Williams	855	97-01
leva Kublina	845	00-04
Elizabeth Kitley	832	2019-
Jenny Root	815	91-95
VT ALL-TIME BLOCK LEADERS	BLOCKS	YEARS
leva Kublina	256	00-04
Susan Walvius	204	82-86
Elizabeth Kitley	196	2019-
VT COACHES MOST WINS	WINS	LOSSES
Carol Alfano	278	262
Bonnie Hendrickson	158	62
Kenny Brooks	127	69
Beth Dunkenberger	110	104
Dennis Wolff	61	93
Carolyn Owen	8	16
John Wetzel	7	9
BROOKS' HOKIES	2022-23	AT VT
When scoring 49 or less	0-0	0-6
When scoring 50-59	0-0	5-22
When scoring 60-69	1-0	27-25
When scoring 70-79	1-0	47-13
When scoring 80-89	0-0	33-3
When scoring 90-99	0-0	12-0
When scoring 100+	1-0	3-0

BROOKS BY SITUATION	2022-23	AT VT
vs. ranked opp	0-0	8-31
Day games	0-0	58-39
Night games (tip 5 p.m.)	3-0	68-29
In November	3-0	37-4
In December	0-0	30-6
In January	0-0	19-26
In February	0-0	25-19
In March	0-0	17-12
On Monday	2-0	7-0
On Tuesday	0-0	11-2
On Wednesday	0-0	11-3
On Thursday	0-0	37-24
On Friday	1-0	14-5
On Saturday	0-0	9-5
On Sunday	0-0	38-28
White uniforms	0-0	63-18
White script uniforms	2-0	2-0
Maroon script uniforms	1-0	1-0
Maroon uniforms	0-0	23-23
Orange uniforms	0-0	16-6
Black uniforms	0-0	13-17
Retro White uniforms	0-0	3-3
Gray uniforms	0-0	5-0

### SCORING NOTES ON THE HOKIES' PROGRAM

- In the ACC era, VT WBB has scored 90 or more points on 23 occasions, winning each time. Kenny Brooks has been the head coach for 16 of those games.
- Brooks has had at least one such game in each of his seven seasons in Blacksburg, including four each during the 2017-18 and 2018-19 seasons.

### **TECH ENTERS 22-23 WITH EXPECTATIONS**

- Tech is ranked 13th in the preseason AP Poll, the highest preseason position in program history. The 13 mark is the highest that the program has achieved since the 1999 season. That season, Tech achieved its highest ever ranking in the AP Poll, ninth.
- The Hokies placed three athlete's on the ACC's preseason All-Conference Team: Elizabeth Kitley, Ashley Owusu and Taylor Soule. They became the first program since Notre Dame in 2018 to place three or more on the preseason team.
- VT was selected to finish second in the conference, the program's highest predicted finish since joining the ACC in 2004. Last season VT was picked fourth and finished tied for third.
- Kitley was chosen as the preseason Player of the Year after winning the award last season. Nine women have women the award twice and on each occasion they did so in consecutive seasons.

### CHASING HISTORY IN THE BIG DANCE

• After making the program's first appearance in the NCAA Tournament since 2006 in 2021, the Hokies also made last year's field. A third consecutive trip would be just the second time in VT history that the program has gone three seasons in a row following a four-year stretch from 2003-06.

### CAYLA THE KING OF THE LONG BALL

- Senior G Cayla King scored 60 3-pointers last season and upped her scoring average to 8.7 points per game.
- For her career, 159 of her 177 made field goals have come from beyond the arc (89.8%) where she shoots better than 38%.
- In 2021-22 she scored in double figures in five games, all Hokie wins. Three of the five games came in conference play and in each of those contests the Hokies were wearing their gray uniforms.
- VT is 14-1 when King scores 10+ points. The lone loss came by two points to No. 2 NC State (Jan. 24, 2021).

### GREGG'S IMPACT OFF THE BENCH

- VT is 10-3 when Gregg plays 20+ minutes.
- VT is 11-4 when Gregg grabs 5+ rebounds.
- VT is 6-3 when Gregg scores 6+ points.

### JUNIOR TAYLOR GEIMAN BACK ON THE FLOOR FOR BROOKS AND CO.

- Hanover, Pennsylvania native Taylor Geiman has played in just 32 career games in three seasons, suffering seasonending knee injuries in both of her first two seasons in Blacksburg.
- Back healthy, the G/F is poised to make an impact once

again on the court for the Hokies.

- Praised as a 'Swiss Army' knife by Coach Brooks, Geiman can play nearly any poistion on the floor.
- She played in 13 contests averaging 7.9 minutes. in 2021-22. Geiman connected on a 3-point FG in the win over No. 15 Duke and came off the bench to make a 3FG against NC State in the ACC Tournament.

### KITLEY'S STAT LINE IN 2021-22 IMPRESSIVE

- Only four WBB athletes registered a stat line of 18.1 ppg., 9.8 rebounds, .551 FG% while registering 77 or more blocks last season. VT center Elizbeth Kitley was one of them.
- The other three were Yale's Camila Emsbo, South Carolina's Aliyah Boston and Jackson State's Amesha Williams-Holiday.
- Kitley recorded 237 FGs last season, a program record. That figure ranks 10th amongst athletes returning for the 2022-23 season.

### VT LOOKING TO CAPITALIZE FROM THE CHARITY STRIPE

- Tech's roster features three of the top seven athletes in terms of FT attempts in the ACC last season.
- Taylor Soule led the conference with 180 attempts (.683), Elizabeth Kitley was third with 145 (.724) and Kayana Traylor was seventh (.816).

### THE GREENSBORO GIRLS

- Cayla King and Elizabeth Kitley are great friends, growing up in the Greensboro, North Carolina area and competing together in high school winning two state titles with Northwest Guildford.
- At VT, the duo has competed in 88 games together, with the Hokies going 60-28 in those contests.
- King has scored more than Kitley six times with the Hokies going 5-1 in those contests. The lone loss came vs. No. 11 Tennessee 64-58 on Dec. 5, 2021.
- In the three games in which the two have scored the same amount, VT is 1-2.
- In the 79 games that Kitley has outscored King VT is 54-25.
- The most points that the duo has scored is 51 (Nov. 7, 2022 101-45 win over Mount St. Mary's)
- The fewest points that the duo has scored is 2 (Feb. 6, 2020 71-59 loss to No. 7 NC State)
- When they combine to score 0-9 VT is 4-5
- When they combine to score 10-19 VT is 15-10
- When they combine to score 20-29 VT is 21-11
- When they combine to score 30-39 VT is 16-0
- When they combine to score 40-49 VT is 3-2
- When they combine to score 50+ VT is 1-0

### AMOORE'S SCORIG ODDITY

- PG Georgia Amoore has scored 11 points in each of the Hokies' first three contests.
- She ended last season with consecutive games of 12 points.
- Dating back to last season she has scored in double figures seven straight times, the longest stretch of her career.



# **CAREER RECORDS**

Overall Record	464-191
Conference Games	241-109
Non-Conference Games	223-82
Conference Tournament	31-15
ACC Tournament	5-6
NCAA Tournament	2-8
WNIT	20-7
Overtime Games	19-12

## **KENNY vs. THE ACC SCHOOLS**

School	Record	Streak
Boston College	5-0	W5
Clemson	6-3	W4
Duke	4-3	W3
Florida State	1-5	W1
Georgia Tech	3-3	W1
Louisville	0-7	L7
Miami	5-5	W5
NC State	1-10	L4
North Carolina	8-3	W2
Notre Dame	1-6	L3
Pitt	6-1	W6
Syracuse	4-3	W2
Virginia	4-6	W2
Wake Forest	5-3	W1
Total	53-58	L1

## **KENNY AT CASSELL**

Year	Record	ACC		
2016-17	14-6	2-6		
2017-18	15-9	4-4		
<u>2018-19</u>	13-5	3-5		
2019-20	13-2	7-2		
2020-21	9-5	4-5		
2021-22	12-2	8-2		
2022-23	3-0	0-0		
Total	79-24	28-23		
Overall Record		79-24 (.764)		
Conference Gar	28-23 (.549)			
Non-Conference	<u>51-1 (.980)</u>			

# COACH BROOKS' CAREER BREAKDOWN

Season	School	Ove	erall	Confe	erence	Finish	Postseason	Final AP	<b>RPI/NET</b>
2002-03	JMU	16-10	.615	11-7	.611	4th	-	-	134
<u>2003-04</u>	JMU	13-18	.419	7-11	.389	7th	-	-	170
<u>2004-05</u>	JMU	18-11	.620	10-8	.556	4th	-	-	105
2005-06	JMU	24-7	.774	14-4	.778	2nd	WNIT First Round	-	55
<u>2006-07</u>	JMU	27-6	.818	16-2	.889	2nd	NCAA First Round	-	26
<u>2007-08</u>	JMU	24-10	.705	14-4	.778	2nd	WNIT Round of 16	-	45
<u>2008-09</u>	JMU	24-10	.705	14-4	.778	3rd	WNIT Second Round	-	57
<u>2009-10</u>	JMU	26-7	.787	13-5	.722	2nd	NCAA First Round	-	44
<u>2010-11</u>	JMU	26-8	.764	16-2	.889	1st	NCAA First Round	-	37
<u>2011-12</u>	JMU	29-8	.783	14-4	.778	2nd	WNIT Finals	-	29
<u>2012-13</u>	JMU	25-11	.694	15-3	.824	2nd	WNIT Quarterfinals	-	63
<u>2013-14</u>	JMU	29-6	.828	15-1	.938	1st	NCAA Second Round	-	38
<u>2014-15</u>	JMU	29-4	.878	17-1	.944	1st	NCAA First Round	-	31
<u>2015-16</u>	JMU	27-6	.818	17-1	.944	1st	NCAA First Round	-	34
Totals	14 Seasons	337-122	.734	193-57	.772				
2016-17	Virginia Tech	20-14	.588	4-12	.250	T11th	WNIT Round of 16	-	77
2017-18	Virginia Tech	23-14	.621	6-10	.375	T9th	WNIT Finals	-	47
2018-19	Virginia Tech	22-12	.647	6-10	.375	T10th	WNIT Round of 16	-	66
2019-20	Virginia Tech	21-9	.700	11-7	.611	T4th	*No postseason played	-	38
2020-21	Virginia Tech	15-10	.600	8-8	.500	7th	NCAA Second Round	-	33
2021-22	Virginia Tech	23-10	.696	13-5	.722	T3rd	NCAA First Round	16	9
2022-23	Virginia Tech	3-0	1.000	0-0	.000	-	-	-	-
<b>Totals</b>	7 Seasons	127-69	.644	48-52	.480				

Overall 21 Seasons 464-191 .708 241-109 .688

# ► THE BROOKS FILE

Born	12/20/1	<u>968</u>
<u>Hometown</u>	Waynesboro, Virg	<u>iinia</u>
Wife	Chr	issy
Children	Kendyl, Chloe, Gabby, Nich	olas
Education	JMU, 1	<u>992</u>
Joined Tech St	aff 3/28/2	2016
Years as Colleg	ge Head Coach	25
Years as Colleg	ge Coach	20

### **Coaching Career**

<u>1994-98</u>	Assistant Coach, VMI (men's)
1998-02	Assistant Coach, JMU
2002-03	Interim Head Coach, JMU
2003-16	Head Coach, JMU
2016-pr.	Head Coach, Virginia Tech

# ► ACCOMPLISHMENTS

### Eight NCAA Tournaments

2007, 2010, 2011, 2014, 2015, 2016, 2021, 2022

# Five CAA Tournament Championships 2010, 2011, 2014, 2015, 2016

Four CAA Regular Season Titles 2011, 2014, 2015, 2016

Four-time CAA Coach of the Year 2007, 2014, 2015, 2016

### Seven Conference Players of the Year

CAA: Meredith Alexis (07), Tamera Young (08), Dawn Evans (11), Kirby Burkholder (14), Precious Hall (15), Jazmon Gwathmey (16) ACC: Elizabeth Kitley (22) Broks notched his 150th win at Virginia Tech on January, 2002 with a 65-54 victory at No. 16 Duke. The win somethed the season sweep over the Blue Devils, the first ine in program history that the Hokies had accomplishe the tech.

### **BIOGRAPHY IN BULLETS**

- Kenny Brooks was named the seventh head women's basketball coach in Virginia Tech women's basketball history on March 28, 2016 and concluded his sixth season at the helm of the Hokies' program in 2022.
- Since Brooks' arrival in Blacksburg, the Hokies have enjoyed six consecutive winning seasons, and made a return to the NCAA Tournament in 2021 after a 15-year absence.
- In 2021-22 Tech set several program records including placing an athlete on an AP All-American Team for the first time ever (Elizabeth Kitley), having the ACC's Player of the Year (Kitley), going 13-5 in conference and defeating five different ranked teams.
- Tech's 2020-21 season was a special one in several regards, with the Hokies winning their First Round NCAA Tournament game against Marquette, the team securing the program's first win over an AP top four team, a program record six-game winning streak in ACC play, and for the first time, two student-athletes were honored as First Team All-ACC performers.
- The Hokies set numerous program records in 2019-20, most notably winning 11 ACC games for the first time and earning the five seed at the conference's tournament. Center Elizabeth Kitley became the first Hokie to win ACC Freshman of the Year.
- To begin his tenure, Brooks and the Hokies reeled off 15 straight wins to open the 2016-17 season, Tech's strongest start to a season in 18 years. Behind that strong start, Tech climbed to as high as No. 15 in the AP Poll.
- Brooks has ushered in a new era of uptempo basketball at Virginia Tech, as his Hokies have reset the program scoring record twice and surpassed the mark for 3-pointers made.
- During his time in Blacksburg, Brooks has recruited and developed All-ACC performer Taylor Emery, who set the single season scoring record in 2017-18 at 667 points. She also scored the most field goals in a single campaign with 236. She became the fastest player to 1,000 points (55 games) and was the first Hokie to earn first team All-ACC honors when she did so in 2019.
- Five Hokies have reached 1,000 points since Brooks joined Tech including All-ACC performers Emery, Regan Magarity, Aisha Sheppard and Elizabeth Kitley. Magarity graduated in 2019 with her name imprinted all throughout the record book, with over 1,600 points and an ACC record 1,299 rebounds. Sheppard is VT's all-time leading scorer, owns the ACC WBB record for 3FG and was the highest WNBA Draft selection from VT in 2022.
- Brooks joined the Hokies after an impressive 14-seasons at his alma mater, James Madison. He compiled a record of 337-122 (.756) making him the winningest coach in JMU program history. He guided the Dukes to 11 consecutive postseason appearances that included six NCAA bids and five trips to the WNIT.
- Over an 11-year stretch (2005-16), Brooks' squads never won fewer than 24 games, averaging 26.3 wins per year. The Dukes won three consecutive CAA championships under Brooks' tutelage (2014-16) and captured a total of five conference titles.
- During those final three seasons in Harrisonburg, Brooks and the Dukes compiled an impressive 60-3 record in conference play.
- He was named CAA Coach of the Year for a fourth time in 2015-16, while his student-athletes also garnered CAA Player and Rookie of the Year honors.

- Under Brooks, JMU tallied six CAA Players of the Year, three Rookies of the Year and two Defensive Players of the Year. The Dukes also recorded 31 All-CAA selection, 11 Defensive Team and 10 All-Rookie Team selections during his tenure.
- The Waynesboro, Virginia native has coached five WNBA Draft picks; Tamera Young, Lauren Okafor anf Jazmon Gwathmey from JMU and Regan Magarity and Aisha Sheppard from Virginia Tech.
- BA 1992 graduate of JMU, Brooks played for three seasons under legendary coach Lefty Driessel and made two NIT appearances while earning a degree in business management. He began his coaching career as a part-time assistant for the 1993-94 JMU men's squad that won the CAA Tournament and advanced to the NCAA Tournament.
- After four seasons as an assistant for the men's program at VMI (1994-98), he moved back to his alma mater as a men's assistant from 1998-2002. He was named interim women's head coach on Dec. 6, 2002 before taking over those duties on a full-time basis on March 21, 2003.

### STATISTICALLY THE BEST

 Brooks has coached his team to leading the nation in a statistical category at both schools: JMU led D1 in rebound margin (+12.9) in 2008 and VT led D1 in free throw percentage in 2019 at 80%.

### **KENNY'S FORTRESS IS CASSELL COLISEUM**

- In his seven seasons in Blacksburg, Coach Brooks has enjoyed a 79-24 (.762) record in home games played on Carilion Clinic Court at Cassell Coliseum.
- He owns 23 victories by 30+ points against non-conference foes at home and is 51-1 against them in all competitions.

### COMMONWEALTH COMPETITION

- Brooks is 15-8 against the eight in-state foes that he has faced while at VT.
- This season the Hokies will face Longwood and Virginia.
- He is 4-0 vs. Radford, 3-0 vs. George Mason, 3-1 vs. Liberty, 2-0 vs. Richmond, 1-0 vs. Longwood, 1-0 vs. VCU, 4-6 vs. Virginia and 0-1 against JMU.
- Including games played at Cassell, Brooks is 81-29 (.736) in the state of Virginia as the head coach of the Hokies.

### **MR. NOVEMBER**

- Brooks' career record in the month of November is 83-23 (.778).
- In his 20 completed seasons of being a head coach he has finished the opening month of the season unblemished six times including three times with the Hokies; 2016, 2018 and 2020.

### IF AN EXTRA PERIOD IS NEEDED

• Brooks' career record after regulation is 20-12. He has posted a 4-3 record at VT in overtime.

## 2022-23 SINGLE GAME HIGHS & LOWS

### **VIRGINIA TECH TEAM HIGHS**

Points	101	vs. Mount St. Mary's (11/7/22)
FG made	32	vs. Mount St. Mary's (11/7/22)
FG attempted	67	vs. USC Upstate (11/14/22)
FG%	.561	vs. Mount St. Mary's (11/7/22)
3FG made	14	vs. Mount St. Mary's (11/7/22)
3FG attempted	29	vs. USC Upstate (11/14/22)
3FG%	.500	vs. Mount St. Mary's (11/7/22)
Free Throws made	23	vs. Mount St. Mary's (11/7/22)
Free Throws attempted	27	vs. Mount St. Mary's (11/7/22)
Free Throw%	.852	vs. Mount St. Mary's (11/7/22)
Rebounds	45	2x last vs. USC Upstate (11/14/
Offensive Rebounds	16	vs. Bucknell (11/11/22)
Defensive Rebounds	32	vs. Mount St. Mary's (11/7/22)
Assists	21	vs. Mount St. Mary's (11/7/22)
Steals	8	vs. Mount St. Mary's (11/7/22)
Blocks	7	vs. Mount St. Mary's (11/7/22)
Turnovers	19	vs. Mount St. Mary's (11/7/22)
Fouls	16	vs. Bucknell (11/11/22)

### **VIRGINIA TECH TEAM LOWS**

#### Points 67 vs. Bucknell (11/11/22) FG made 24 vs. Bucknell (11/11/22) FG attempted 57 vs. Mount St. Mary's (11/7/22) FG% .381 vs. Bucknell (11/11/22) 3FG made 5 vs. Bucknell (11/11/22) 3FG attempted 19 vs. Bucknell (11/11/22) 3FG% .241 vs. USC Upstate (11/14/22) Free Throws made 10 vs. USC Upstate (11/14/22) 2x last vs. USC Upstate (11/14/22) Free Throws attempted 18 Free Throw% .556 vs. USC Upstate (11/14/22) vs. Bucknell (11/11/22) Rebounds 37 Offensive Rebounds 13 vs. Mount St. Mary's (11/7/22) Defensive Rebounds vs. Bucknell (11/14/22) 21 Assists 12 vs. Bucknell (11/11/22) Steals 5 vs. USC Upstate (11/14/22) Blocks vs. Bucknell (11/11/22) 2 vs. Bucknell (11/11/22) Turnovers 7 Fouls 14 vs. USC Upstate (11/14/22)

### **VIRGINIA TECH INDIVIDUAL HIGHS**

Points	33	Cayla King vs. Mount St. Mary's (11/7/22)
FG made	10	2x last by Elizabeth Kitley vs. Bucknell (11/11/22)
FG attempted	19	Elizabeth Kitley vs. Bucknell (11/11/22)
FG% (min. 5 made)	.750	Elizabeth Kitley (6-8) vs. USC Upstate (11/14/22)
3FG made	9	Cayla King vs. Mount St. Mary's (11/7/22)
3FG attempted	16	Cayla King vs. Mount St. Mary's (11/7/22)
3FG% (min. 3 made)	.562	Cayla King (9-16) vs. Mount St. Mary's (11/7/22)
Free Throws made	7	Elizabeth Kitley vs. Mount St. Mary's (11/7/22)
Free Throws attempted	8	Kayana Traylor vs. USC Upstate (11/14/22)
Rebounds	13	Elizabeth Kitley vs. Bucknell (11/11/22)
Offensive Rebounds	6	Elizabeth Kitley vs. Bucknell (11/11/22)
Defensive Rebounds	10	Elizabeth Kitley vs. USC Upstate (11/14/22)
Assists	9	Georgia Amoore vs. Mount St. Mary's (11/7/22)
Steals	4	Taylor Soule vs. Mount St. Mary's (11/7/22)
Blocks	6	Elizabeth Kitley vs. Mount St. Mary's (11/7/22)
Turnovers	5	Georgia Amoore vs. Mount St. Mary's (11/7/22)

(last vs. USC Upstate (11/14/22)

### **OPPONENT TEAM HIGHS**

Points
FG made
FG attempted
FG%
3FG made
3FG attempted
3FG%
Free Throws made
Free Throws attempted
Free Throw%
Rebounds
Offensive Rebounds
Defensive Rebounds
Assists
Steals
Blocks
Turnovers

**45** vs. Mount St. Mary's (11/7/22) 18 vs Bucknell (11/11/22) 67 vs. USC Upstate (11/14/22) .419 vs. Bucknell (11/11/22) 8 vs. Mount St. Mary's (11/7/22) 33 vs. Mount St. Mary's (11/7/22) .242 vs. Mount St. Mary's (11/7/22) vs. Mount St. Mary's (11/7/22) 7 12 vs. USC Upstate (11/14/22) .875 vs. Mount St. Mary's (11/7/22) **31** vs. USC Upstate (11/14/22) 10 vs. Mount St. Mary's (11/7/22) 24 2x last vs. USC Upstate (11/14/22) ٩ vs. Mount St. Mary's (11/7/22) 2x last vs. USC Upstate (11/14/22) 5 3 2x last vs. USC Upstate (11/14/22) **26** vs. USC Upstate (11/14/22) 29 vs. Mount St. Mary's (11/7/22)

### **OPPONENT TEAM LOWS**

Fouls

F

Points	24	vs. USC Upstate (11/7/22)
FG made	9	vs. USC Upstate (11/7/22)
FG attempted	43	2x last vs. USC Upstate (11/7/22)
FG%	.209	vs. USC Upstate (11/7/22)
3FG made	1	vs. USC Upstate (11/7/22)
3FG attempted	9	vs. Bucknell (11/11/22)
3FG%	.077	vs. USC Upstate (11/7/22)
Free Throws made	3	vs. Bucknell (11/11/22)
Free Throws attempted	6	vs. Bucknell (11/11/22)
Free Throw%	.500	vs. Bucknell (11/11/22)
Rebounds	23	vs. Mount St. Mary's (11/7/22)
Offensive Rebounds	4	vs. Bucknell (11/11/22)
Defensive Rebounds	13	vs. Mount St. Mary's (11/7/22)
Assists	3	2x last vs. USC Upstate (11/7/22)
Steals	0	vs. Bucknell (11/11/22)
Blocks	1	vs. Bucknell (11/11/22)
Turnovers	20	vs. Bucknell (11/11/22)
Fouls	19	vs. Bucknell (11/11/22)

### **OPPONENT INDIVIDUAL HIGHS**

Points	15	Michaela Harrison vs. Mount St. Mary's (11/7/22)
FG made	6	Cecilia Collins vs. Bucknell (11/11/22)
FG attempted	14	Michaela Harrison vs. Mount St. Mary's (11/7/22)
FG% (min. 5 made)	.461	Cecilia Collins (6-13) vs. vs. Bucknell (11/11/22)
3FG made	4	Michaela Harrison vs. Mount St. Mary's (11/7/22)
3FG attempted	11	Michaela Harrison vs. Mount St. Mary's (11/7/22)
3FG% (min. 3 made)	.363	Michaela Harrison vs. Mount St. Mary's (11/7/22)
Free Throws made	4	Isabella Geraci vs. USC Upstate (11/14/22)
Free Throws attempted	8	Isabella Geraci vs. USC Upstate (11/14/22)
Rebounds	10	Isabella Geraci vs. USC Upstate (11/14/22)
Offensive Rebounds	5	Isabella Geraci vs. USC Upstate (11/14/22)
Defensive Rebounds	6	Caroline Dingler vs. Bucknell (11/11/22)
Assists	3	Isabella Hunt vs. Mount St. Mary's (11/7/22)
Steals	3	2x last Isabella Geraci vs. USC Upstate (11/14/22)
Blocks	2	Jada Clowers vs. USC Upstate (11/14/22)
Turnovers	6	2x last Nyla Walker vs. USC Upstate (11/14/22)

# VIRGINIA TECH GAME BY GAME STAT LEADERS

OPPONENT	RESULT	POINTS	REBOUNDS	ASSISTS	STEALS	BLOCKS	MINUTES	+/-
Mount St. Mary's (11/7)	W, 101-45	King - 33	Kitley - 9	Kitley - 9 Amoore - 9		Kitley - 6	Amoore - 33	Amoore - 44
Bucknell (11/11)	W, 67-41	Kitley - 22	Kitley - 13	Amoore - 4	King - 2	Kitley/King - 1	Kitley - 36	Owusu - 28
USC Upstate (11/14)	W, 79-24	Traylor - 17	Kitley - 10	Amoore/Soule - 4	Traylor/Amoore - 3	Kitley - 2	Traylor/Amoore - 26	Kitley - 44
vs. Kentucky	Nov. 21							
vs. Missouri	Nov. 23							
Longwood	Nov. 27							
Nebraska	Dec. 1							
at Tennessee	Dec. 4							
at Boston College*	Dec. 7							
UNC Asheville	Dec. 11							
Notre Dame*	Dec. 18							
at High Point	Dec. 21							
at Clemson*	Dec. 29							
North Carolina*	Jan. 1							
Virginia*	Jan. 5							
at Miami*	Jan. 8							
Louisville*	Jan. 12							
at Pitt*	Jan. 19							
Wake Forest*	Jan. 22							
at Duke*	Jan. 26							
at Virginia*	Jan. 29							
Syracuse*	Feb. 2							
at NC State*	Feb. 6							
Florida State*	Feb. 12							
Duke*	Feb. 16							
NC State*	Feb. 19							
at North Carolina*	Feb. 23							
at Georgia Tech*	Feb. 26							

VIRGINIA TECH GAME BY GAME BREAKDOWN															
OPPONENT	DATE	RESULT	FG-A	PCT	3FG-A	PCT	FT-A	PCT	OFF-DEF-TOTAL	PF	AST	то	STL	BLK	HALFTIME POINTS
Mount St. Mary's			15-56	.268	8-33	.242	7-8	.875	10-13-23	29	9	24	5	1	19
Virginia Tech	Nov. 7	W, 101-45	32-57	.561	14-28	.500	23-27	.852	13-32-45	15	21	19	8	7	43
Bucknell			18-43	.419	2-9	.222	3-6	.500	4-24-28	19	3	20	0	3	23
Virginia Tech	Nov. 11	W, 67-41	24-63	.381	5-19	.263	14-18	.778	16-21-37	16	12	7	7	2	31
USC Upstate			9-43	.209	1-13	.077	5-12	.417	7-24-31	20	3	26	5	3	9
Virginia Tech	Nov. 14	W, 101-45	31-67	.463	7-29	.241	10-18	.556	15-30-45	14	13	9	5	5	36

## THE LAST TIME IN VIRGINIA TECH WOMEN'S BASKETBALL HISTORY

VIRGINIA TECH PLAYERS	
Scored 20 points	22 , Elizabeth Kitley vs. Bucknell (11/11/22)
Scored 25 points	27, Elizabeth Kitley vs. Boston College (2/6/22)
Scored 30 points	33, Cayla King vs. Mount St. Mary's (11/7/22)
Scored 35 points	35, Taylor Emery vs. Clemson (3/7/19)
Scored 40 points	42, Elizabeth Kitley vs. FGCU (3/18/22)
Two players scored 20 points	Aisha Sheppard (22) & Georgia Amoore (22) vs. UNC (3/4/22)
Three players scored 20 points	Erin Gibson (20), leva Kublina (21), Dawn Chirss (21) vs. ODU (12/3/03)
Two players scored 25 points	Dara Mabrey (26) & Regan Magarity (30) at Boston College (2/3/19)
Five in double figures	vs. USC Upstate (11/14/22), Kayana Traylor (17), Elizabeth Kitley (13), Georgia Amoore (11) Taylor Soule (10), Ashley Owusu (10)
Six in double figures	vs. Delaware State (12/30/16), Sidney Cook (10), Vanessa Panousis (12), Regan Magarity (10), Chanette Hicks (14), Kaela Kinder (10), Samantha Hill (14)
Seven or more in double figures	vs. Wagner (11/10/17), Taylor Emery (20), Aisha Sheppard (10), Kendyl Brooks (12), Regan Magarity 912), Michelle Berry (11), Rachel Camp (10), Alexis Jean (16)
100% on FG (min. of 7 attempts)	(7-for-7) Elizabeth Kitley vs. George Washington (12/1/20)
100% on 3FG (min. of 4 attempts)	vs. Furman (12/30/15), 4-4 Hannah Young
Made 5 3FG in a game	vs. North Carolina (2/13/22), Georgia Amoore
Made 6 3FG in a game	at Syracuse (2/17/22), Aisha Sheppard
Made 7 3FG in a game	vs. Tennessee (12/5/21), Aisha Sheppard
Made 8 or more 3FG in a game	vs. Mount St. Mary's (11/7/22), Cayla King (9)
Attempted 10 or more 3FG in a game	vs. Mount St. Mary's (11/7/22), Cayla King (16)
100% on FT (min. 10 attempts)	at North Carolina (2/9/20), Dara Mabrey (12-12)
Player had 15 rebounds	vs. Boston College (2/6/22), Elizabeth Kitley (15)
Player had 20 rebounds	vs. Wake Forest (1/17/21), Elizabeth Kitley (21)
Two players with 10+ rebounds	at Syracuse (2/17/22), D'Asia Gregg (12) & Elizabeth Kitley (11)
Three players with 10+ rebounds	vs. Georgia Southern (11/10/18), Trinity Baptiste (12), Regan Magarity (11), Taylor Emery (10)
Four players with 10+ rebounds	vs. Mercer (2/22/86), Stephanie Green (10), Joyce Waddy (11), Michelle Bain (10), Susan Walvius (10)
Player had 10 assists	vs. Duke (2/27/20), Taja Cole (10)
Player had 15 assists	NEVER
Player blocked 5 shots	vs. North Carolina (2/13/22), Elizabeth Kitley
Player blocked 6 or more shots	vs. Mount St. Mary's (11/7/22), Elizabeth Kitley (6)
Player had 5 steals	at Notre Dame (2/20/20), Taja Cole
Player had 6 steals	vs. High Point (12/16/17), Chanette Hicks
Player had 7 steals	vs. Louisville (2/9/17), Chanette Hicks
Player had 8 or more steals	vs. Radford (1221/16), Chanette Hicks (8)
Double-double with points & rebounds	vs. USC Upstate (11/14/22), Elizabeth Kitley 13-10
Double-double with points & assists	vs. Duke (2/27/20), Taja Cole 10-10
Two players had double-doubles	vs. Radford (12/12/21), Azana Baines 14-12 & Elizabeth Kitley 22-10
Three players had double-doubles	vs. Wichita State (12/21/19), Trinity Baptiste 14-10, Taja Cole 15-10 assists, Lydia Rivers 11-12
Recorded a triple-double	NEVER

### **VIRGINIA TECH TEAM**

	07 71 (OT) N. ONC CHAR (1/00/01)
Defeated an AP Top 5 team	83-71 (OT) vs. No. 2 NC State (1/28/21)
Defeated an AP Top 10 team	83-71 (OT) vs. No. 2 NC State (1/28/21)
Defeated an AP Top 25 team	87-80 (OT) vs. No. 16 North Carolina (3/4/22)
Defeated a ranked team at home	66-61 vs. No. 23 North Carolina (2/13/22)
Defeated a ranked team on road	65-54 at No. 16 Duke (1/13/22)
Defeated a ranked team at neutral site	87-80 (OT) vs. No. 16 North Carolina (3/4/22)
Unranked Hokies beat ranked opp	66-61 vs. No. 23 North Carolina (2/13/22)
Scored 100 or more points	101-45 vs. Mount St. Mary's (11/7/22)
Scored fewer than 50 points	46-71 at No. 19 North Carolina (1/9/22)
Won an overtime game	87-80 (OT) vs. No. 16 North Carolina (3/4/22)
Lost an overtime game	67-72 (OT) at Duke (1/12/20)

### **OPPOSING TEAM**

Scored 100 or more points	62-107 at No. 13 Florida State (1/14/18)
Scored 49 points or fewer	79-24 vs. USC Upstate (11/14/22)
Unranked opp beat ranked Hokies	68-76 vs. Missouri State (11/26/22)
Unranked Hokies beat ranked opp	66-61 vs. No. 23 North Carolina (2/13/22)

## VIRGINIA TECH WOMEN'S BASKETBALL INDIVIDUAL RECORDS FOR A SINGLE GAME

Most points scored	42, Elizabeth Kitley vs. FGCU (3/18/22)
Most points scored at home	34, Renee Dennis vs. Memphis (2/787)
Most points scored on the road	36, Brittany Cook at Miami (2/11/08)
Field goals made	17, Elizabeth Kitley at George Washington (11/11/21)
Field goals attempted	30, Renee Dennis vs. Memphis (2/7/87)
Most FG made without a miss	9 (2x), last by Nicole Jones vs. Fordham (1/2/1999)
3FG made	9, Cayla King vs. Mount St. Mary's (11/7/22)
3FG attempts	20, Aisha Sheppard vs. Notre Dame (1/21/21)
Free throws made	16, Amy Wetzel vs. Wisconsin (3/14/1998)
Free throws attempted	18, Nikki Davis at Miami (1/24/10)
Free throws made without a miss	13, Sue Logsdon vs. William & Mary (1/2/91)
Offensive rebounds (since 1987-88)	11, Utaha Drye vs. USC Upstate (2/2/09)
Defensive rebounds (since 1987-88)	17, Elizabeth Kitley vs. Gardner-Webb (12/6/20)
Total rebounds	21 (4x), last by Elizabeth Kitley vs. Wake Forest (1/17/21)
Assists	13 (5x), last by Chanette Hicks at Illinois (11/30/17)
Turnovers	13, Sherry Banks vs. George Washington (1/21/97)
Steals	9, Taiqua Brittingham vs. Northwestern (12/22/83)
Blocks	9 (3x), last by Susan Walvius (1/4/86)
Minutes Played	54 (2x), last by Katie O'Connor vs. Dayton (2/27/1999)

### **VIRGINIA TECH TEAM**

**GAME HIGHS** 

Most points scored	117 at Mercer (2/16/87)
Most points combined	201 (2x), last at Dayton (1/18/97)
Most points scored at home	105 (3x), last vs. Saint Francis (11/5/19)
Most points scored on the road	117 at Mercer (2/16/87)
Most points scored in a quarter	39 vs. Maryland Eastern Shore (12/6/17) in 3Q
Most points scored in a half	67 at Charleston (12/14/84) in 2H
Fewest points scored in a quarter	2 at Virginia (1/26/17)
Fewest points scored in a half	8 (2x), last at Miami (2/5/15) in 1H
Fewest points combined	73 at Boston College (1/5/12)
Largest margin of victory	67 vs. Wagner (11/10/17)
Worst defeat	60, vs. Old Dominion (1/27/78)
Most points in a loss	90, at Clemson (12/29/84)
Fewest points scored	26, at Duke (1/16/03)
Fewest points allowed	24, vs. USC Upstate (11/14/22)
Most points allowed	108, vs. Old Dominion (1/27/78)
FG made	51, at Mercer (2/16/87)
FG attempted	94, vs. Appalachian State (11/17/79)
FG percentage	66.1 ,vs. Appalachian State (11/17/79)
3FG made	18, vs. Wichita State (12/21/19)
3FG attempted	39, vs. Notre Dame (1/21/21)
3FG made (both teams)	26, at NC State (1/24/21)
3FG attempted (both teams)	70, vs. USC Upstate (11/6/18)
Free throws made	43, vs. Yale (1/9/82)
Free throws attempted	58, vs. Yale (1/9/82)
Most FT made without a miss	20, vs. Duke (12/30/21)
Offensive rebounds (since 1987-88)	43, vs. Liberty (1/8/90)
Defensive rebounds (since 1987-88)	49, vs. Gardner-Webb (12/6/20)
Total rebounds	75, vs. Liberty (1/8/90)
Assists	38, at Mercer (2/16/87)
Fewest turnovers	6 (5x), last vs. Radford (12/12/21)
Most turnovers	46, at James Madison (2/16/78)
Steals	23, at Florida State (12/17/79)
Blocks	14, vs. East Tennessee State (12/21/92)

## **CAREER GAMES STARTED**

	Streak	22-23	Career	ACC
Georgia Amoore	51	3	59	33
Chloe Brooks	0	0	0	0
Charlise Dunn	0	0	0	0
Clara Ford <sup>2</sup>	0	0	18	12
Taylor Geiman	0	0	0	0
D'Asia Gregg	0	0	0	0
Cayla King	3	3	55	32
Elizabeth Kitley	4	3	90	52
Ashley Owusu <sup>3</sup>	6	3	78	0
Taylor Soule <sup>2</sup>	60	3	105	55
Kayana Traylor <sup>1</sup>	0	0	80	6
Maddie Vesjicky	0	0	0	0
Carleigh Wenzel	0	0	0	0

<sup>1</sup> includes games played for Purdue <sup>2</sup> includes games played for Boston College

<sup>3</sup> includes games played for Maryland



## **NON-CONFERENCE BREAKDOWN**

Team	NET	Result
Mount St. Mary's	N/A	W, 101-45
Bucknell	N/A	W, 67-41
USC Upstate	N/A	W, 79-24
Kentucky*	N/A	TBD
Missouri*	N/A	TBD
Longwood	N/A	TBD
Nebraska	N/A	TBD
at Tennessee	N/A	TBD
UNC Asheville	N/A	TBD
at High Point	N/A	TBD

Tech will travel to Nassau in The Bahamas to compete in the Baha Mar Pink Flamingo Championship.





### **MISCELLANEOUS STATS**

STARTING LINEUP Amoore, Owusu, King, Soule, Kitley

3-0

33, 4Q vs. Mount St. Mary's (11/7/22) 4, 2Q vs. USC Upstate (11/14/22) 11 (2x), last 3Q vs. USC Upstate (11/14/22) 64.7 (2x), last 3Q vs. USC Upstate (11/14/22) 6, 3Q vs. Mount St. Mary's (11/7/22) 60%, 3Q vs. Mount St. Mary's (11/7/22) 8, 2Q vs. Mount St. Mary's (11/7/22)

13, 1Q vs. Bucknell (11/11/22) 18, 3Q vs. Mount St. Mary's (11/7/22) 4, 3Q vs. Bucknell (11/11/22) 28.6%, 3Q vs. Bucknell (11/11/22) 0, 2Q vs. USC Upstate (11/14/22) 0%, 2Q vs. USC Upstate (11/14/22) 1 (2x), last 2Q vs. Bucknell (11/11/22)

MOST FIRST HALF PO	INTS	
Virginia Tech	43	vs. Mount St. Mary's (11/7/22)
Opponents	19	vs. Mount St. Mary's (11/7/22)
FEWEST FIRST HALF		
Virginia Tech	31 9	vs. Bucknell (11/11/22)
Opponents	9	vs. USC Upstate (11/14/22)
LARGEST HALFTIME L	EAD	
Virginia Tech	27	vs. Mount St. Mary's (11/7/22)
Opponents	none	
LARGEST HALFTIME L		N
Virginia Tech	none	
Opponents	none	
opponente		
LARGEST HALFTIME D	DEFICIT	
Virginia Tech	none	
Opponents	27	vs. USC Upstate (11/14/22)
LARGEST HALFTIME D	EFICIT OVE	RCOME
Virginia Tech	none	
Opponents	none	
MOST SECOND HALF		
Virginia Tech	58	vs. Mount St. Marv's (11/7/22)
Opponents	26	vs. Mount St. Mary's (11/7/22)
opponents	20	vs. Flourit St. Flory 5 (1/ //22)
FEWEST SECOND HAL	F POINTS	
Virginia Tech	36	vs. Bucknell (11/11/22)
Opponents	15	vs. USC Upstate (11/14/22)
BIGGEST DEFICIT OVE	RCOME	
Virginia Tech	none	
Opponents	none	
LARGEST MARGIN OF Virginia Tech	VICTORY 56	vs. Mount St. Mary's (11/7/22)

### /11/22) (11/14/22)

### LARG Virgir

### MOST Virgir

### FEW Virgir

### BIGG Virgir

Opponents

### LARG Virgir

none

# **BEST QUARTERS**

Points scored Points allowed FG made

FG% 3FG made 3FG% (min 5 attempts) FT made

### WORST QUARTERS Points scored

Points allowed FG made FG% 3FG made 3FG% (min 5 attempts) FT made

### A Look At Virginia Tech's Record This Season ...

Quick Overview	Record
Overall Record	3-0
Home	3-0
Away	0-0
Neutral	0-0
Conference	0-0

By Month	Record	Home	Road
November	3-0	3-0	0-0
December	0-0	0-0	0-0
January	0-0	0-0	0-0
February	0-0	0-0	0-0
March	0-0	0-0	0-0
April	0-0	0-0	0-0

By Weekday	Record	Home	Road
Sunday	0-0	0-0	0-0
Monday	2-0	2-0	0-0
Tuesday	0-0	0-0	0-0
Wednesday	0-0	0-0	0-0
Thursday	0-0	0-0	0-0
Friday	1-0	1-0	0-0
Saturday	0-0	0-0	0-0
Hokies Record Whe	n		Record
They shoot .500 +			1-0
They shoot .4504	99		1-0
They shoot .449 or le	ess		1-0
They score 70+			2-0
They score 60-69			1-0
They score 59 or less	6		0-0
They have = or more	rebounds		3-0
They have = or more	assists		3-0
They have = or more steals			3-0
They have = or more	turnovers		0-0
They have = or higher FG%		2-0	
Ahead or tied at end of 1st Qtr			3-0
Ahead or tied at halftime		3-0	
Ahead or tied at end of 3rd Qtr		3-0	
They have 4+ Players	s in Double Figures		2-0

In Games	Record
vs. teams .500+ (on day of game)	1-0
vs. sub500 teams (on day of game)	2-0
In overtime	3-0
Decided by 3 or less	0-0
Decided by 10 or more	3-0

Hokies Record When	Record
Opp. shoot .500 +	0-0
Opp. shoot .450499	0-0
Opp. shoot .449 or less	3-0
Opp. score 70+	0-0
Opp. score 60-69	0-0
Opp. score 59 or less	3-0
Opp. has more rebounds	0-0
Opp. has more assists	0-0
Opp. has more steals	0-0
Opp. has more turnovers	3-0
Opp. has a higher FG%	1-0
Behind at end of 1st Qtr	0-0
Behind at halftime	0-0
Behind at end of 3rd Qtr	0-0
Opp has 4+ Players in Double Figures	0-0

## Virginia Tech Women's Basketball Records

## A Look At Virginia Tech's Record Under Kenny Brooks ...

Quick Overview	Record	By Weekday	Record	Home	Road
Overall Record	126-69	Sunday	36-27	24-13	12-14
Home	78-24	Monday	9-1	7-0	2-1
Away	33-33	Tuesday	11-4	8-0	3-4
Neutral	15-12	Wednesday	8-3	6-1	2-2
Conference	48-52	Thursday	38-22	19-10	19-12

By Month	Record	Home	Road
November	37-4	25-0	12-4
December	30-6	21-3	9-3
January	19-27	12-11	7-16
February	24-20	12-10	12-10
March	16-12	8-0	8-12
April	0-0	0-0	0-0

Sunday	12-14					
Monday	9-1	7-0	2-1			
Tuesday	3-4					
Wednesday	8-3	6-1	2-2			
Thursday	38-22	19-10	19-12			
Friday	14-7	9-0	5-7			
Saturday	10-5 5-0					
Hokies Record When	Record					
They shoot .500 +			31-3			
They shoot .450499			32-8			
They shoot .449 or less	63-58					
They score 70+	94-16					
They score 60-69	27-25					
They score 59 or less			5-28			
They have = or more rebo	ounds		93-23			
They have = or more assis	sts		104-24			
They have = or more stea	ls		75-20			
They have = or more turn	overs		52-49			
They have = or higher FG	%		108-14			
Ahead or tied at end of 1s	t Qtr		100-30			
Ahead or tied at halftime			102-30			
Ahead or tied at end of 3	114-13					
They have 4+ Players in D	71-8					

In Games	Record
vs. teams .500+ (on day of game)	93-65
vs. sub500 teams (on day of game)	33-4
In overtime	126-69
Decided by 3 or less	8-14
Decided by 10 or more	87-31

Hokies Record When	Record
Opp. shoot .500 +	5-17
Opp. shoot .450499	5-11
Opp. shoot .449 or less	116-41
Opp. score 70+	13-47
Opp. score 60-69	45-17
Opp. score 59 or less	68-5
Opp. has more rebounds	33-46
Opp. has more assists	22-45
Opp. has more steals	51-49
Opp. has more turnovers	74-20
Opp. has a higher FG%	18-55
Behind at end of 1st Qtr	26-39
Behind at halftime	24-39
Behind at end of 3rd Qtr	12-56
Opp has 4+ Players in Double Figures	16-32

### **GAME THREE BOX SCORE**



### Official Basketball Box Score - Final **USC Upstate at Virginia Tech**

11/14/22 Cassell Coliseum, Blacksburg, Va.

2022-23 Women's Basketball

Game Time: 7:00 PM Game Duration: 1:41 Attendance: 1,486

Officials: Bryan Brunette, Whitney Armstrong, Josh Howell

USC	Upstate - 24	Ree	cord: 1	-2														
			FG	3P	FT	Re	bou	nds	Fo	uls	ТР	AS	то	ст	Blo	cks	. /	Shooti
NO.	Name	Min	M-A	M-A	M-A	OR	DR	тот	PF	FD	IP	AS	10	51	BS	ва	+/-	1 <sup>st</sup> FG%
11	Talia Roldan F	19:55	0-5	0-4	0-0	0	1	1	3	2	0	0	0	0	0	1	-31	3PT%
33	AC Markham F	24:44	2-4	1-1	0-0	0	4	4	3	0	5	0	3	0	0	0	-27	FT%
3	Nyla Walker G	28:24	2-4	0-1	0-2	0	3	3	2	2	4	1	6	2	0	1	-46	2 <sup>nd</sup> FG%
12	Cali Levine G	30:25	0-6	0-2	1-2	0	3	3	4	3	1	0	2	0	0	1	-33	3PT%
23	Isabella Geraci G	34:41	1-6	0-2	4-8	5	5	10	0	5	6	1	3	3	0	0	-46	FT%
1	Jeni Levine	19:43	1-6	0-2	0-0	0	1	1	1	0	2	0	5	0	1	1	-27	3 <sup>rd</sup> FG%
21	Rebekah Gordon	16:47	2-8	0-1	0-0	1	3	4	2	1	4	0	1	0	0	0	-27	3PT%
2	Jada Clowers	09:10	0-3	0-0	0-0	0	1	1	4	0	0	0	0	0	2	1	-23	FT%
25	Sofia Allen	06:47	0-0	0-0	0-0	0	0	0	0	0	0	0	1	0	0	0	-13	4 <sup>th</sup> FG%
34	Vera Soderblom	09:24	1-1	0-0	0-0	0	0	0	1	1	2	1	2	0	0	0	-2	3PT%
Tear	n					1	3	4			0		3					FT%
Tota	ls		9-43	1-13	5-12	7	24	31	20	14	24	3	26	5	3	5	-55	GM FG%
Technical Fouls::NONE							3PT%											

	Shooti	ng By P	eriod
1 <sup>st</sup>	FG%	2-13	15.4%
	3PT%	0-7	0.0%
	FT%	1-4	25%
2 <sup>nd</sup>	FG%	1-6	16.7%
	3PT%	1-2	50.0%
	FT%	1-4	25%
3 <sup>rd</sup>	FG%	3-13	23.1%
	3PT%	0-1	0.0%
	FT%	0-0	0%
4 <sup>th</sup>	FG%	3-11	27.3%
	3PT%	0-3	0.0%
	FT%	3-4	75%
GM	FG%	9-43	20.9%
	3PT%	1-13	7.7%
	FT%	5-12	41.7%

Dead	Ball	Rebounds: 4,	1
------	------	--------------	---

40.0% 25.0% 50% 42.9% 0.0% 50% 64.7% 50.0% 66.7% 37.5% 12.5% 66.7% 46.3% 24.1%

ngn	nia Tech - 79			cord: 3-			_	-		-		-			1			-				
				FG	3P	FT	Re	bou	nds	Fo	uls	ΤР	AS	т∩	ст	Blo	cks	+/-		Shootir	ng By Pe	eriod
NO.	Name		Min	M-A	M-A	M-A	OR	DR	тот	PF	FD	11	73	10	51	BS	BA	<b>T</b> /-	1 <sup>st</sup> I	FG%	8-20	40.0
13	Taylor Soule	F	19:41	4-6	0-1	2-3	4	2	6	1	5	10	4	1	2	0	0	35		BPT%	2-8	25.0
33	Elizabeth Kitley	С	21:06	6-8	0-0	1-5	0	10	10	0	5	13	0	0	2	2	0	44	1	<b>-T%</b>	2-4	50
5	Georgia Amoore	G	25:01	5-14	1-8	0-0	1	1	2	1	0	11	4	0	3	0	1	49	2nd	FG%	6-14	42.9
15	Ashley Owusu	G	19:01	5-11	0-2	0-0	0	2	2	1	1	10	1	1	0	0	0	29	:	3PT%	0-5	0.0
22	Cayla King	G	23:14	3-8	3-7	0-0	1	1	2	1	0	9	0	1	0	1	0	28	1	FT%	4-8	50
23	Kayana Traylor		25:46	5-9	2-4	5-8	0	2	2	1	6	17	3	1	3	1	0	34	3rd	FG%	11-17	64.7
11	D'asia Gregg		19:16	0-3	0-2	2-2	2	2	4	3	3	2	0	1	1	0	1	21		3PT%	4-8	50.0
35	Taylor Geiman		17:24	0-2	0-2	0-0	2	3	5	2	0	0	1	0	1	1	0	19	1	FT%	2-3	66.7
32	Clara Ford		11:35	2-3	0-0	0-0	3	3	6	0	0	4	0	0	0	0	0	8	4th	FG%	6-16	37.5
10	Charlise Dunn		14:19	1-2	1-2	0-0	0	0	0	2	0	3	0	2	1	0	1	9		3PT%	1-8	12.5
14	Maddie Vejsicky		03:37	0-1	0-1	0-0	1	1	2	2	0	0	0	2	1	0	0	-1		FT%	2-3	66.7
Tear	n						1	3	4			0		0					GM	FG%	31-67	46.3
Tota	ls			31-67	7-29	10-18	15	30	45	14	20	79	13	9	14	5	3	55	:	3PT%	7-29	24.1
							•			•			То	chn	ical	Foul	e••NI	ONE	1	FT%	10-18	55.6

Dead Ball Rebounds: 4, 0

55.6%

	SCU	Hokies			
			Points from	SCU	Hokies
Biggest lead	0 (1 <sup>st</sup> 10:00)	58 (4 <sup>th</sup> 6:48)	Turnovers	3	25
Best Scoring Run	4(3 <sup>rd</sup> 0:02)	23(3 <sup>rd</sup> 1:44)	Paint	12	34
Lead Changes	(	0	Second Chance	7	19
Times Tied	(	0	Fast Breaks	2	8
Time with Lead	00:00	37:19	Bench	8	26

es Period by Period Scoring 1st 2nd 3rd 4th TOT SCU 5 4 6 9 24 Hokies 20 16 28 15 79



### **GAME THREE POSTGAME NOTES**

# WOMEN'S BASKETBALL 2022-23 POSTGAME NOTES • GAME 3

SPARTANS (1-2, 0-0 BIG SOUTH)

# 24 🛛 79

CASSELL COLISEUM (1,486) • BLACKSBURG, VA • NOV. 14, 2022

### **GAME NOTES**

- The Hokies won the opening tipoff of the game.
- VT scored the game's first points on a pair of free throws from Kayana Traylor.
- Kayana Traylor was the first player off the VT bench in the game.
- VT wore white uniforms for the second time this season and are 2-0 in them.
- Virginia Tech is now 5-0 all-time against the Spartans and 5-0 at home.

### **HEAD COACH KENNY BROOKS**

- Record moves to 127-69 at VT and 464-191 in his career.
- Brooks is 79-24 at Cassell Coliseum and 51-1 against non-conference opposition at home at VT.
- Career record in November moves to 83-23.
- Registered his 22nd victory by 30+ in home non-conference games at VT.

### VIRGINIA TECH TEAM NOTES

- Tech had five players score in double figures against the Spartans: Kayana Traylor (17), Elizabeth Kitley (13), Georgia Amoore (11), Taylor Soule (10) and Ashley Owusu (10).
- Set a program record for the fewest points allowed in program history.

### **THE HOKIES' STARTING FIVE**

- G Georgia Amoore
- G Ashley Owusu
- G Cayla King
- F Taylor Soule
- C Elizabeth Kitley

## **CAREER GAMES STARTED**

### Streak 22-23 Career ACC

Georgia Amoore	51	3	59	33
Chloe Brooks	0	0	0	0
Charlise Dunn	0	0	0	0
Clara Ford <sup>2</sup>	0	0	18	12
Taylor Geiman	0	0	0	0
D'Asia Gregg	0	0	0	0
Cayla King	3	3	55	32
Elizabeth Kitley	4	3	90	52
Ashley Owusu <sup>3</sup>	6	3	78	0
Taylor Soule <sup>2</sup>	60	3	105	55
Kayana Traylor <sup>1</sup>	0	0	80	6
Maddie Vesjicky	0	0	0	0
Carleigh Wenzel	0	0	0	0

### <sup>1</sup> includes games played for Purdue

<sup>2</sup> includes games played for Boston College <sup>3</sup> includes games played for Maryland

### PLAYER NOTES G GEORGIA AMOORE

- Finished with 11 points, four assists and three steals.
- Snagged multiple steals for the first time this season and 14th time in her career.

### **G CHARLISE DUNN**

• Picked up three points and one steal in 14 minutes of action.

### F D'ASIA GREGG

• Collected four rebounds to go along with two points and one steal.

### **F TAYLOR SOULE**

• Scored 10 points and also recorded six rebounds and four assists.

### **G MADDIE VEJSICKY**

• Grabbed two reboudns and also had one steal in four minutes of play.

### **G ASHLEY OWUSU**

• Produced 10 points to go along with two rebounds and one assist.

### G CAYLA KING

- Had nine points, two rebounds and one block.
- Is now tied for fifth in career 3PT FGM in program history with 159.

### **G KAYANA TRAYLOR**

- Scored a team-high 17 points and also notched three steals and three assists.
- Had multiple steals for the second time this season and 5th time in her career.

### **C CLARA FORD**

• Finished with four points and a season-high six rebounds.

### **C ELIZABETH KITLEY**

- Tallied 13 points to go along with 10 rebounds and two blocks.
- Recorded her second-straight doubledouble of the season.

### **G/F TAYLOR GEIMAN**

 Recorded five rebounds, one assist and one block.

### HOKIE STATISTICAL LEADERS (SINGLE GAME) POINTS

NO. 14 VIRGINIA TECH (3-0, 0-0 ACC) HOKIES

Tonight	17, Kayana Traylor
Season	33, Cayla King vs. The Mount
	(11/7/22)

### REBOUNDS

Tonight 10, Elizabeth Kitley Season 13, Elizabeth Kitley v. Bucknell (11/11/22)

### ASSISTS

- Tonight 4, Georgia Amoore & Taylor Soule Season 9, Georgia Amoore vs. The
  - son 9, Georgia Amoore vs. The Mount (11/7/22)

### BLOCKS Tonight

Tonight 2, Elizabeth Kitley Season 6, Elizabeth Kitley vs. The Mount (11/7/22)

### STEALS

 
 Tonight
 3, Kayana Traylor & Georgia Amoore

 Season
 4, Taylor Soule vs. The Mount (11/7/22)

### MINUTES

### Season 36, Elizabeth Kitley v. Bucknell (11/11/22)

### FIELD GOALS MADE

Tonight 6, Elizabeth Kitley Season 10 (2x), last by Kitley

### FIELD GOALS ATTEMPTED

Tonight 14, Georgia Amoore Season 19, Elizabeth Kitley v. Bucknell (11/11/22)

### **3-PT. FIELD GOALS MADE**

Tonight 3, Cayla King Season 9, Cayla King vs. The Mount (11/7/22)

### **3-PT. FIELD GOALS ATTEMPTED**

Tonight	8, Georgia Amoore
Season	16, Cayla King vs. The Mount
	(11/7/22)

### FREE THROWS MADE

Tonight 5, Kayana Traylor Season 7, Elizabeth Kitley vs. The Mount (11/7/22)





### Virginia Tech Women's Basketball Virginia Tech Combined Team Statistics (as of Nov 15, 2022) All Games



	RE	ECORD:			0\	/ERAL	.L		HOME			AWA	7	1	IUI	RAL						
		L GAMES				3-0			3-0			0-0			0-	0						
		ONFERENC				0-0			0-0			0-0			0-	0						
	NO	ON-CONFE	REN	CE		3-0			3-0			0-0			0-	0						
					Tota	al	3-Po	int	F-Thr	ow		Rebo	unds									
##	Player	gp-gs	min	avg	fg-fga	fg%	3fg-fga		ft-fta	ft%	off	def	tot	avg	pf	dq	а	to	blk	stl	pts	avg
33	Elizabeth Kitley	3-3	84	28.0	21-34	.618	1-1	1.000	10-14	.714	7	25	32	10.7	4	0	3	4	9	3	53	17.7
22	Cayla King	3-3	78	26.0	16-31	.516	14-28	.500	4-5	.800	4	7	11	3.7	2	0	3	1	3	2	50	16.7
23	Kayana Traylor	3-0	73	24.3	12-24	.500	3-8	.375	10-14	.714	2	8	10	3.3	6	0	8	5	1	6	37	12.3
5	Georgia Amoore	3-3	84	28.0	12-31	.387	5-18	.278	4-6	.667	2	8	10	3.3	3	0	17	7	0	4	33	11.0
13	Taylor Soule	3-3	72	24.0	10-20	.500	0-4	.000	10-13	.769	12	3	15	5.0	6	0	7	4	0	7	30	10.0
15	Ashley Owusu	3-3	75	25.0	11-28	.393	1-3	.333	5-7	.714	4	3	7	2.3	8	0	7	7	0	2	28	9.3
10	Charlise Dunn	3-0	27	9.0	3-7	.429	2-6	.333	2-2	1.000	0	1	1	0.3	3	0	0	2	0	1	10	3.3
32	Clara Ford	3-0	23	7.7	2-3	.667	0-0	.000	0-0	.000	3	5	8	2.7	1	0	0	1	0	0	4	1.3
11	D'asia Gregg	3-0	51	17.0	0-3	.000	0-2	.000	2-2	1.000	3	9	12	4.0	7	0	0	2	0	2	2	0.7
35	Taylor Geiman	3-0	27	9.0	0-4	.000	0-4	.000	0-0	.000	3	4	7	2.3	3	0	1	0	1	1	0	0.0
14	Maddie Vejsicky	2-0	6	3.0	0-2	.000	0-2	.000	0-0	.000	1	1	2	1.0	2	0	0	2	0	1	0	0.0
	Total	3	600		87-187	.465	26-76	.342	47-63	.746	44	83	127	42.3	45	0	46	35	14	29	247	82.3
	Opponent	3	600		42-142	.296	11-55	.200	15-26	.577	21	61	82	27.3	68	4	15	70	7	10	110	36.7
те	AM STATISTICS			VТ	O	DD			Date	0	ppone	ant							core	•	,	Att.
	ORING			247		10			11/07/22			ST. N		9			W		01-4			04
	starters			194		79			11/11/22		UCKN			0			Ŵ		7-41			268
	lench			53		31			11/14/22			PSTAT	F				Ŵ		9-24			186
	oints per game			82.3		6.7			11/14/22	0	00 01	UIAI	-					'	0 24		17	
	coring margin			+45.7	00	-		*.	- Conferer	nce dam	۵											
	LD GOALS-ATT			7-187	42-1	42			00110101	ioo gam	0											
	ield goal pct		0	.465		96																

			07	107	12 112
Field goal pct			.4	165	.296
3 POINT FG-ATT			26	-76	11-55
3-point FG pct			.3	342	.200
3-point FG made per g	ame			8.7	3.7
FREE THROWS-ATT			47	-63	15-26
Free throw pct			.7	746	.577
F-Throws made per ga	me		1	5.7	5.0
REBOUNDS			1	127	82
Rebounds per game			4	2.3	27.3
Rebounding margin			+1	5.0	-
ASSISTS				46	15
Assists per game			1	5.3	5.0
TURNOVERS				35	70
Turnovers per game			1	1.7	23.3
Turnover margin			+1	1.7	-
Assist/turnover ratio				1.3	0.2
STEALS				29	10
Steals per game				9.7	3.3
BLOCKS				14	7
Blocks per game				4.7	2.3
WINNING STREAK				3	-
Home win streak				3	-
ATTENDANCE			5,8	358	0
Home games-Avg/Gam	ne		3-1,9	953	0-0
Neutral site-Avg/Game				-	0-0
-					
Score by Periods	1st	2nd	3rd	4th	Totals
Virginia Tech	56	54	68	69	247
Opponents	21	30	34	25	110

# **CARLEIGH WENZEL**



### SEASON/CAREER BESTS

POINTS	
Season Career	1
REBOUNDS	
Season Career	-
ASSISTS	
Season Career	-
BLOCKS Season	_
Career	1
<b>STEALS</b> Season	-
Career	-
MINUTES	
Season	-
Career	-
FIELD GOA	IS MARE
Season	-
Career	-
FIELD GOA	LS ATTEMPTED
Season	-
Career	-
3-PT. FIELI	) GOALS MADE
Season	-
Career	-
	) GOALS ATTEMPTED
Season Career	-
FREE THRO	WS MADE
Season Career	-
FREE THRO	WS ATTEMPTED

### Season -Career -

Career

### **FRESHMAN 6-FOOT-0 GUARD**

San Antonio, Texas (Antonian College Prep) • Major is sports media and analytics

**QUOTING COACH BROOKS** 

makes on our program.

WENZEL TO EARN REDSHIRT

• Carleigh is an elite shooter that plays with a

confident flair. She can shoot the ball in a variety

of ways and has outstanding range. She played

a significant role on one of the best AAU teams I

• Kenny Brooks announced on Nov. 7, 2022 that

saw this summer. I can't wait to see the impact she

Wenzel would redshirt during her freshman season.

### **PRIOR TO TECH**

- In her prep career at O'Connor High School she played for two seasons scoring over 1,000 points with a career-high 37 in the first round of the playoff her sophomore season. Wenzel was named the Express News Newcomer of the Year her freshman season and the team's Offensive MVP the following season. With Antonian, Wenzel reached the 1,500-point plateau and earned a plethora of accolades
- She is a four star, 94-rated talent according to ESPN HoopGurlz. The 44th-highest rated player in the class of 2022, Wenzel is the tenth-highest rated guard.

### 2022-23 GAME-BY-GAME STATS

#### DATE GP GS MIN FG-FGA PCT 3FG-FGA PCT FT-FTA PCT OFF DEF TOT A T/O BLK STL PTS OPPONENT DNP Mount St. Mary's Nov. 7 Bucknell Nov. 11 DNP USC Upstate Nov. 14 DNP vs. Kentucky Nov. 21 vs. Missouri Nov. 23 Longwood Nov. 27 Nebraska Dec. 1 Dec. 4 at Tennessee at Boston College\* Dec. 7 UNC Asheville Dec. 11 Notre Dame\* Dec. 18 at High Point Dec. 21 at Clemson\* Dec. 29 North Carolina\* Jan. 1 Virginia\* Jan. 5 at Miami' Jan. 8 Louisville\* Jan 12 at Pitt\* Jan. 19 Wake Forest\* Jan. 22 at Duke\* Jan. 26 at Virginia\* Jan. 29 Syracuse\* Feb. 2 at NC State Feb. 6 Florida State\* Feb. 12 Duke\* Feb. 16 NC State\* Feb. 19 at North Carolina\* Feb. 23 at Georgia Tech\* Feb. 26

### **PRODUCTION TRACKER**

	This Season	Career
Scored 10+ Points	0	0
Scored 20+ Points	0	0
Scored 30+ Points	0	0
Led Tech in Scoring	0	0
Made 5+ 3FGs	0	0
Led Tech in 3FGM	0	0
Shot over 40% on 3FG	0	0
Had a Double-Double	0	0
Had 5+ Assists	0	0
Had Multiple Steals	0	0



### **CAREER STATS**

	GP-GS	MIN	AVG	FG-FGA	FG%	3FG-FGA	3FG%	FT-FTA	FT%	OFF-DEF-TOT	AVG	AST	AVG	то	BLK	STL	PTS	AVG
2022-23	0-0	0	0.0	0-0	.000	0-0	.000	0-0	.000	0-0-0	0.0	0	0.0	0	0	0	0	0.0
TOTAL	0-0	0	0.0	0-0	.000	0-0	.000	0-0	.000	0-0-0	0.0	0	0.0	0	0	0	0	0.0

# **CHLOE BROOKS**



### **SEASON/CAREER BESTS**

### POINTS

Season 3, vs. Miami (2/2/20) Career

### REBOUNDS

Season	-
Career	3, vs. Gardner-Webb (12/6/20)

### ASSISTS

Season	-
Career	3, vs. Richmond (11/25/20)

### 

### STEALS Season

Career Never

### MINUTES

```
Season
         10, vs. Gardner-Webb (12/6/20)
Career
```

### **FIELD GOALS MADE**

```
Season
Career
          1, vs. Miami (2/2/20)
```

### **FIELD GOALS ATTEMPTED**

Season	-
Career	2, vs. Richmond (11/25/20)

### **3-PT. FIELD GOALS MADE**

Season	-
Career	1, vs. Miami (2/2/20)

### **3-PT. FIELD GOALS ATTEMPTED**

```
Season
Career
          2, vs. Richmond (11/25/20)
```

### **FREE THROWS MADE** Season

Career Never

### **FREE THROWS ATTEMPTED**

Season Career Never

### **CAREER STATS**

### **R-SENIOR 5-FOOT-10 GUARD**

Harrisonburg, VA (Spotswood) • Program of study is a Master's of public health

2020-21 (FRESHMAN)

PERSONAL

Madison.

in December of 2021.

• Sat out due to injury and earned a medical redshirt.

Kenny and Chrissy Brooks. She has three siblings,

including Kendyl, a former guard on the Virginia

• Born on April 15, she is the second daughter of

• Her uncle Cory Alexander played basketball at

the University of Virginia before playing in the

NBA and her father Kenny played hoops at James

Brooks earned her degree in human development

Tech women's basketball team.

### 2021-22 (R-JUNIOR)

• Did not feature on the court for the Hokies.

### 2020-21 (R-SOPHOMORE)

- Appeared in seven games, playing a career-high 10 minutes in the Hokies' victory over Gardner-Webb where she pulled down three rebounds.
- Brooks had three assists in Tech's win over Richmond.

### 2020-21 (R-FRESHMAN)

- Made her first career appearance in a contest vs. Wichita State at the Cogui Classic in Puerto Rico.
- Knocked down her only shot attempt, a 3-pointer in transition in the win over Miami.

### 2022-23 GAME-BY-GAME STATS

#### OPPONENT DATE GP GS MIN FG-FGA PCT 3FG-FGA PCT FT-FTA PCT OFF DEF TOT A T/O BLK STL PTS

#### Mount St. Mary's Nov. 7 DNP Bucknell Nov. 11 DNP USC Upstate Nov. 14 DNP vs. Kentucky Nov. 21 vs. Missouri Nov. 23 Nov. 27 Longwood Nebraska Dec. 1 at Tennessee Dec. 4 at Boston College\* Dec. 7 UNC Asheville Dec. 11 Notre Dame\* Dec. 18 at High Point Dec. 21 at Clemson\* Dec 29 North Carolina\* Jan. 1 Virginia\* Jan. 5 at Miami\* Jan. 8 Louisville\* Jan. 12 at Pitt\* Jan. 19 Wake Forest\* Jan. 22 at Duke\* Jan. 26 at Virginia\* Jan. 29 Svracuse\* Feb 2 at NC State Feb. 6 Florida State Feb. 12 Feb. 16 Duke\* NC State<sup>\*</sup> Feb. 19 at North Carolina\* Feb. 23 at Georgia Tech\* Feb. 26

### PRODUCTION TRACKER

	This Season	Career
Scored 10+ Points	-	0
Scored 20+ Points	-	0
Scored 30+ Points	-	0
Led Tech in Scoring	-	0
Made 5+ 3FGs	-	0
Led Tech in 3FGM	-	0
Shot over 40% on 3FG	-	1
Had a Double-Double	-	0
Had 5+ Assists	-	0
Had Multiple Steals	-	0



	GP-GS	MIN	AVG	FG-FGA	FG%	3FG-FGA	3FG%	FT-FTA	FT%	OFF-DEF-TOT	AVG	AST	AVG	то	BLK	STL	PTS	AVG
2018-19	0-0	0.0	0.0	0-0	.000	0-0	.000	0-0	.000	0-0-0	0.0	0	0.0	0	0	0	0	0.0
2019-20	4-0	12	3.0	1-1	1.000	1-1	1.000	0-0	.000	0-1-1	0.3	1	0.3	1	0	0	3	0.8
2020-21	7-0	35	5.0	0-5	.000	0-5	.000	0-0	.000	1-3-4	0.6	4	0.6	3	2	0	0	0.0
2021-22	0-0	0	0.0	0-0	.000	0-0	.000	0-0	.000	0-0-0	0.0	0	0.0	0	0	0	0	0.0
TOTAL	11-0	47	4.3	1-6	.167	1-6	.167	0-0	.000	1-4-5	0.5	5	0.5	4	2	0	3	0.3



# **GEORGIA AMOORE**



### **SEASON/CAREER BESTS**

<b>POINTS</b> Season Career	11 (3x), last vs. USC Upstate (11/14/22) 23, at Notre Dame (12/17/20)
<b>REBOUNDS</b> Season Career	6, vs. Mount St. Mary's (11/7/22) 6 (3x), last vs. The Mount (11/7/22)
<b>Assists</b> Season Career	9, vs. Mount St. Mary's (11/7/22) 9 (2x), last vs. Mount St. Mary's (11/7/22)
<b>BLOCKS</b> Season Career	- 2, vs. North Carolina (1/31/21)
<b>STEALS</b> Season Career	3, vs. USC Upstate (11/14/22) 4, at Miami (2/11/21)
<b>MINUTES</b> Season Career	33, vs. Mount St. Mary's (11/7/22) 45, vs. UNC (3/4/22)
<b>FIELD GOA</b> Season Career	L <b>S MADE</b> 4, vs. Mount St. Mary's (11/7/22) 9, at Notre Dame (12/17/20)
<b>FIELD GOA</b> Season Career	L <b>S ATTEMPTED</b> 14, vs. USC Upstate (11/14/22) 19, at Notre Dame (12/17/20)
<b>3-PT. FIELI</b> Season Career	<b>) GOALS MADE</b> 2 (2x), last vs. Bucknell (11/11/22) 5 (5x), last vs. UNC (2/13/22)
<b>3-PT. FIELI</b> Season Career	<b>) GOALS ATTEMPTED</b> 8, vs. USC Upstate (11/14/22) 12, at Notre Dame (12/17/20)
<b>FREE THRO</b> Season Career	<b>WS MADE</b> 3, vs. Bucknell (11/11/22) 6, vs. UNC (3/4/22)
<b>FREE THRO</b> Season Career	<b>WS Attempted</b> 4, vs. Bucknell (11/11/22) 6 (2x), last vs. UNC (4/2022)
CARFER S	TATS

### JUNIOR 5-FOOT-6 GUARD

Ballarat, Victoria, Australia (Ballarat Rush) · Majoring in sociology

Needs three 3FG to crack the Top 10 at VT

### **CAREER HONORS**

- First Team ACC All-Tournament Team (the program's first ever First Teamer at the competition)
- 2022 Honorable Mention All-ACC
- ACC Co-Player of the Week Feb. 14, 2022
- 2021 ACC All-Freshman Team
- Two-time ACC All-Academic Team

### 2021-22 (SOPHOMORE)

- Ranked second in the ACC in assists at 4.4 assists per game.
- Scored in double figures 19 times and recorded 20+ five times.

### 2022-23 GAME-BY-GAME STATS

#### OPPONENT DATE GP GS MIN FG-FGA PCT 3FG-FGA PCT FT-FTA PCT OFF DEF TOT A T/O BLK STL PTS Mount St. Mary's Y Y 32:03 4-7 2-3 .666 .500 Nov. 7 .571 1-2 1 56 9 5 0 0 11 Y Bucknell Nov. 11 Υ 26:43 3-10 .300 2-7 286 3-4 .750 0 2 2 4 2 0 1 11 .125 4 USC Upstate Nov. 14 Υ Y 25:01 5-14 .357 1-8 0-0 .000 1 1 2 0 0 3 11 vs. Kentucky Nov. 21 vs. Missouri Nov. 23 Longwood Nov. 27 Nebraska Dec. 1 at Tennessee Dec. 4 at Boston College\* Dec. 7 UNC Asheville Dec. 11 Notre Dame\* Dec. 18 Dec. 21 at High Point at Clemson\* Dec. 29 North Carolina' Jan. 1 Virginia\* Jan 5 at Miami\* Jan. 8 Louisville\* Jan. 12 Jan. 19 Wake Forest\* Jan. 22 at Duke\* Jan. 26 Jan. 29 at Virginia' Syracuse\* Feb. 2 at NC State\* Feb. 6 Florida State\* Feb. 12 Feb. 16 NC State\* Feb 19

2020-21 (FRESHMAN)

assists.

15, 2021.

**PRIOR TO TECH** 

Award in 2019.

• Started in 23 of 25 games, averaging 11.8 points, 4.6 assists and 2.4 rebounds.

• Named ACC Freshman of the Week on Feb.

• Competed for the Australian National Team at different youth levels winning a gold

medal at the U-16 Asian Cup and a bronze

medal at the U-18 World Cup. She played

for Ballarat Rush and earned the Rising Star

• Was fourth amoungst ACC athletes in

### **PRODUCTION TRACKER**

Feb. 23

Feb. 26

at Pitt\*

Duke\*

at North Carolina\* at Georgia Tech\*


	This Season	Career
Scored 10+ Points	3	33
Scored 20+ Points	0	7
Scored 30+ Points	0	0
Led Tech in Scoring	0	9
Made 5+ 3FGs	0	4
Led Tech in 3FGM	1	18
Shot over 40% on 3FG	1	33
Had a Double-Double	0	0
Had 5+ Assists	1	31
Had Multiple Steals	1	14



### CAREER STATS

	GP-GS	MIN	AVG	FG-FGA	FG%	3FG-FGA	3FG%	FT-FTA	FT%	OFF-DEF-TOT	AVG	AST	AVG	то	BLK	STL	PTS	AVG
2020-21	25-23	788	31.5	102-262	.389	57-144	.396	34-41	.829	8-52-60	2.4	115	4.6	75	4	20	295	11.8
2021-22	33-33	1095	33.2	129-320	.403	70-175	.400	40-50	.800	4-75-79	2.3	145	4.4	76	1	32	368	11.1
2022-23	3-3	84	28.0	12-31	.387	5-18	.2778	4-6	.667	2-8-10	3.3	17	5.6	7	0	4	33	11.0
TOTAL	61-59	1967	32.3	243-613	.396	132-337	.392	78-97	.804	14-135-149	2.4	277	4.5	158	5	56	696	11.4

# **CHARLISE DUNN**



SEASON/CI	AREER BESTS
<b>POINTS</b> Season Career	5, vs. Mount St. Mary's (11/7/22) same
<b>REBOUNDS</b> Season Career	1, vs. Mount St. Mary's (11/7/22) same
<b>Assists</b> Season Career	- same
<b>BLOCKS</b> Season Career	- same
<b>STEALS</b> Season Career	1, vs. USC Upstate (11/14/22) same
<b>MINUTES</b> Season Career	15, vs. USC Upstate (11/14/22) same
FTELD GOAL Season Career	<b>S MADE</b> 1 (3x), last vs. USC Upstate (11/14/22) same
<b>FIELD GOAL</b> Season Career	<b>S ATTEMPTED</b> 3, vs. Bucknell (11/11/22) same
<b>3-PT. FIELD</b> Season Career	<b>GOALS MADE</b> 1 (2x), last vs. USC Upstate (11/14/22) same
<b>3-PT. FIELD</b> Season Career	<b>GOALS ATTEMPTED</b> 2 (3x), last vs. USC Upstate (11/14/22) same
FREE THRON Season Career	<b>NS MADE</b> 2, vs. Mount St. Mary's (11/7/22) same
<b>FREE THRON</b> Season Career	<b>NS ATTEMPTED</b> 2, vs. Mount St. Mary's (11/7/22) same
CAREER S	TATS

### **FRESHMAN 6-FOOT-2 GUARD**

Victoria, Australia (Lake Ginninderra) • Major is human nutrition, foods and exercise

### NICKNAME

• Known around the program as "Charlie"

### 2021-22 (GRAYSHIRT)

• Enrolled at VT in January of 2022 and practiced with the team.

### PRIOR TO TECH

• Dunn helped the U-15 Australian Sapphires in the Oceania qualifiers win gold as she was named tournament MVP. In 2019 Dunn suited up for the U-17 Australian Gems in Oceania qualifiers as the team took home the gold. She also earned calls up to the U-16 and U-17 teams in 2020 for both the Asia qualifiers and World Cup that were

### 2022-23 GAME-BY-GAME STATS

not contested due to COVID-19. Most recently Dunn and the U-19 Australia Gems won silver at the World Cup in 2021. She is the ninth-ranked international player in the class according to World Wide Hoops.

### **QUOTING COACH BROOKS**

• Charlise is a special player because of her ability to play multiple positions. At her size, her ability to pass the ball and score in a variety of ways will cause many mismatches. Charlise is a very experienced player and has competed at the highest level as a member of several Australian national teams. I am excited to add another Aussie to the group!

OPPONENT	DATE	GP	GS	MIN	FG-FGA	РСТ	3FG-FGA	PCT	FT-FTA	PCT	OFF	DEF	тот	A	T/0	BLK	STL	PTS
Mount St. Mary's	Nov. 7	Y	Ν	8:27	1-2	.500	1-2	.500	2-2	1.000	0	1	1	0	0	0	0	5
Bucknell	Nov. 11	Y	Ν	4:33	1-3	.333	0-2	.000	0-0	.000	0	0	0	0	0	0	0	2
USC Upstate	Nov. 14	Y	Ν	14:19	1-2	.500	1-2	.500	0-0	.000	0	0	0	0	2	0	1	3
vs. Kentucky	Nov. 21																	
vs. Missouri	Nov. 23																	
Longwood	Nov. 27																	
Nebraska	Dec. 1																	
at Tennessee	Dec. 4																	
at Boston College*	Dec. 7																	
UNC Asheville	Dec. 11																	
Notre Dame*	Dec. 18																	
at High Point	Dec. 21																	
at Clemson*	Dec. 29																	
North Carolina*	Jan. 1																	
Virginia*	Jan. 5																	
at Miami*	Jan. 8																	
Louisville*	Jan. 12																	
at Pitt*	Jan. 19																	
Wake Forest*	Jan. 22																	
at Duke*	Jan. 26																	
at Virginia*	Jan. 29																	
Syracuse*	Feb. 2																	
at NC State*	Feb. 6																	
Florida State*	Feb. 12																	
Duke*	Feb. 16																	
NC State*	Feb. 19																	
at North Carolina*	Feb. 23																	
at Georgia Tech*	Feb. 26																	

### **PRODUCTION TRACKER**

	This Season	Career
Scored 10+ Points	0	0
Scored 20+ Points	0	0
Scored 30+ Points	0	0
Led Tech in Scoring	0	0
Made 5+ 3FGs	0	0
Led Tech in 3FGM	0	0
Shot over 40% on 3FG	2	2
Had a Double-Double	0	0
Had 5+ Assists	0	0
Had Multiple Steals	0	0



	GP-GS	MIN	AVG	FG-FGA	FG%	3FG-FGA	3FG%	FT-FTA	FT%	OFF-DEF-TOT	AVG	AST	AVG	TO	BLK	STL	PTS	AVG
2022-23	3-0	27	9.0	3-7	.429	2-6	.333	2-2	1.000	0-1-1	0.3	0	0.0	2	0	1	10	3.3
TOTAL	3-0	27	9.0	3-7	.429	2-6	.333	2-2	1.000	0-1-1	0.3	0	0.0	2	0	1	10	3.3

# **D'ASIA GREGG**



### **SEASON/VT CAREER BESTS**

<b>POINTS</b> Season Career	2, vs. USC Upstate (11/14/22) 13, vs. Miami (3/4/21)
<b>REBOUNDS</b> Season Career	5, vs. Bucknell (11/11/22) 12, at Syracuse (2/17/22)
<b>ASSISTS</b> Season Career	- 4, vs. Syracuse (2/21/21)
<b>BLOCKS</b> Season Career	- 1, vs. Miami (3/4/21)
<b>STEALS</b> Season Career	1 (2x), last vs. USC Upstate (11/14/22) 1 (3x), last at George Wash. (11/11/21)
<b>MINUTES</b> Season	20, vs. USC Upstate (11/14/22)

32, vs. UNC (3/4/22) Career

### **FIELD GOALS MADE**

Season 3 (4x), last vs. FGCU (3/18/22) Career

### FIELD GOALS ATTEMPTED

Season	3, vs. USC Upstate (11/14/22)							
Career	6 (3x), last vs. UNC (3/4/22)							

### **3-PT. FIELD GOALS MADE**

### **3-PT. FIELD GOALS ATTEMPTED**

Season	2, vs. USC Upstate (11/14/22)
Career	3 (3x), last vs. Baylor (3/23/21)

### **FREE THROWS MADE**

Season	2, vs. USC Upstate (11/14/22)
Career	6, vs. Miami (3/4/21)

### **FREE THROWS ATTEMPTED**

Season 2, vs. USC Upstate (11/14/22) Career 7, vs. Miami (3/4/21)

### **CAREER STATS**

### **R-SENIOR 6-FOOT-2 FORWARD**

Florence, SC (Wilson High/Georgia Tech/Gulf Coast State) • Majoring in public health

### NICKNAME

• Known around the program as "D Mo"

### 2021-22 (SENIOR)

- Played in 32 contests, coming off the bench in each game.
- Scored a season-high 10 points n OT win vs. UNC at the ACC Tournament.
- Led VT in rebounds four times, including each of last three games of the season.

### 2020-21 (JUNIOR)

• Gregg played in 17 contests, contributing 3.4 points and 3.6 rebounds.

### 2022-23 GAME-BY-GAME STATS

• Recorded a double-double with season-high totals in points (13) and rebounds (10) in the Hokies' win at Miami.

### **PRIOR TO TECH**

- Gregg spent a season at Georgia Tech averaging 2.5 points and 1.2 rebounds before transferring to Gulf Coast State where she helped the Commodores to a top 10 ranking and a bye in the NJCAA Division I Women's National Championship.
- In 2019-20 she averaged 15.3 points per game while shooting 47% from the field and 6.1 rebounds per contest.

OPPONENT	DATE	GP	GS	MIN	FG-FGA	PCT	3FG-FGA	PCT	FT-FTA	PCT	OFF	DEF	тот	Α	T/0	BLK	STL	PTS
Mount St. Mary's	Nov. 7	Y	Ν	17:37	0-0	.000	0-0	.000	0-0	.000	0	3	3	0	1	0	0	0
Bucknell	Nov. 11	Υ	Ν	14:37	0-0	.000	0-0	.000	0-0	.000	1	4	5	0	0	0	1	0
USC Upstate	Nov. 14	Υ	Ν	19:16	0-3	.000	0-2	.000	2-2	1.000	2	2	4	0	1	0	1	2
vs. Kentucky	Nov. 21																	
vs. Missouri	Nov. 23																	
Longwood	Nov. 27																	
Nebraska	Dec. 1																	
at Tennessee	Dec. 4																	
at Boston College*	Dec. 7																	
UNC Asheville	Dec. 11																	
Notre Dame*	Dec. 18																	
at High Point	Dec. 21																	
at Clemson*	Dec. 29																	
North Carolina*	Jan. 1																	
Virginia*	Jan. 5																	
at Miami*	Jan. 8																	
Louisville*	Jan. 12																	
at Pitt*	Jan. 19																	
Wake Forest*	Jan. 22																	
at Duke*	Jan. 26																	
at Virginia*	Jan. 29																	
Syracuse*	Feb. 2																	
at NC State*	Feb. 6																	
Florida State*	Feb. 12									_								
Duke*	Feb. 16																	
NC State*	Feb. 19																	
at North Carolina*	Feb. 23																	
at Georgia Tech*	Feb. 26																	

### **PRODUCTION TRACKER**

	This Season	VT Career
Scored 10+ Points	0	2
Scored 20+ Points	0	0
Scored 30+ Points	0	0
Led Tech in Scoring	0	0
Had 10+ Rebounds	0	3
Led Tech in Rebounds	0	5
Had a Double-Double	0	1
Had 5+ Assists	0	0
Had Multiple Steals	0	0
Had Multiple Blocks	0	1



	GP-GS	MIN	AVG	FG-FGA	FG%	3FG-FGA	3FG%	FT-FTA	FT%	OFF-DEF-TOT	AVG	AST	AVG	то	BLK	STL	PTS	AVG
2018-19	22-0	151	6.8	18-56	.321	7-24	.291	11-16	.687	14-13-27	1.2	7	0.3	16	0	5	54	2.4
2020-21	17-0	274	16.1	16-49	.327	7-27	.259	18-22	.818	14-47-61	3.6	15	0.8	13	1	1	57	3.4
2021-22	32-0	467	14.5	31-75	.413	5-23	.217	27-34	.794	23-101-124	3.8	24	0.7	32	5	5	94	2.9
2022-23	3-0	52	17.3	0-3	.000	0-2	.000	2-2	1.000	3-9-12	4.0	0	0.0	2	0	2	2	0.7
TOTAL	74-0	942	12.7	65-183	.355	19-76	.250	58-74	.783	54-170-224	3.0	46	0.6	63	6	13	207	2.8

# **TAYLOR SOULE**



14, vs. Mount St. Mary's (11/7/22)

33, Quinnipiac (3/21/22)

SEASON/CAREER BESTS

### Points Season Career

<b>REBOUNDS</b> Season Career	6, vs. USC Upstate (11/14/22) 16 (2x), last vs. Quin (3/21/22)
<b>Assists</b> Season Career	4, vs. USC Upstate (11/14/22) 6, at Syracuse (2/27/22)
<b>BLOCKS</b> Season Career	- 4, vs. Delaware St. (12/20/19)
<b>STEALS</b> Season Career	4, vs. Mount St. Mary's (11/7/22) 5 (2x), last vs. Pitt (2/15/22)
<b>MINUTES</b> Season	27. vs. Mount St. Marv's (11/7/22)

Season         27, vs. Mount St. Mary's (11/7/2           Career         43, vs. NC State (2/10/22)
---

### FIELD GOALS MADE

Season	4 (2x), last vs. USC Upstate (11/14/22)
Career	14, vs. Quinnipiac (3/21/22)

### FIELD GOALS ATTEMPTED

```
        Season
        8, vs. Bucknell (11/11/22)

        Career
        21, vs. Pitt (2/25/21)
```

### **3-PT. FIELD GOALS MADE**

Season	-
Career	1 (3x), last vs. Miami (1/23/22)

### **3-PT. FIELD GOALS ATTEMPTED**

Season	2, vs. Mount St. Mary's (11/7/22)
Career	2 (2x), last vs. Mount St. Mary's (11/7/22)

### FREE THROWS MADE

Season	6, vs. Mount St. Mary's (11/7/22)
Career	13, vs. UMass (11/29/20)

### FREE THROWS ATTEMPTED

Season	6, vs. Mount St. Mary's (11/7/22)
Career	16 (2x), last vs. UMass (11/29/20)

### **GRADUATE 5-FOOT-11 FORWARD**

West Lebanon, New Hampshire (Kimball Union Academy/Boston College)

### **PRIOR TO TECH**

- Soule competed for the past four seasons at Boston College where she recorded 1,500 points and earned All-ACC honors in each of the past three years, including a Second Team nod in 2021-22 after averaging 16 points and 5.5 rebounds in 32 minutes of action per contest for the Eagles.
- In 2021-22, Soule led BC to a 21-12 record (10-8 in ACC) as they reached the Round of 16 in the WNIT. She scored in double figures in 30 games, posted 20 points or more nine times and dropped a career-high 33 in the penultimate game of the season vs Quinnipiac.

### 2022-23 GAME-BY-GAME STATS

OPPONENT	DATE	GP	GS	MIN	FG-FGA	PCT	3FG-FGA	PCT	FT-FTA	PCT	OFF	DEF	тот	Α	T/0	BLK	STL	PTS
Mount St. Mary's	Nov. 7	Y	Υ	27:23	4-6	.666	0-2	.000	6-6	1.000	4	1	5	2	3	0	4	14
Bucknell	Nov. 11	Υ	Υ	25:47	2-8	.250	0-1	.000	2-4	.500	4	0	4	1	0	0	1	6
USC Upstate	Nov. 14	Y	Υ	19:41	4-6	.666	0-2	.000	2-3	.666	4	2	6	4	1	0	2	10
vs. Kentucky	Nov. 21																	
vs. Missouri	Nov. 23																	
Longwood	Nov. 27																	
Nebraska	Dec. 1																	
at Tennessee	Dec. 4																	
at Boston College*	Dec. 7																	
UNC Asheville	Dec. 11																	
Notre Dame*	Dec. 18																	
at High Point	Dec. 21																	
at Clemson*	Dec. 29																	
North Carolina*	Jan. 1																	
Virginia*	Jan. 5																	
at Miami*	Jan. 8																	
Louisville*	Jan. 12																	
at Pitt*	Jan. 19																	
Wake Forest*	Jan. 22																	
at Duke*	Jan. 26																	
at Virginia*	Jan. 29																	
Syracuse*	Feb. 2																	
at NC State*	Feb. 6																	
Florida State*	Feb. 12																	
Duke*	Feb. 16																	
NC State*	Feb. 19																	
at North Carolina*	Feb. 23																	
at North Carolina																		

### **PRODUCTION TRACKER**

	This Season	Career
Scored 10+ Points	2	77
Scored 20+ Points	-	25
Scored 30+ Points	-	1
Led Tech in Scoring	-	same
Had 10+ Rebounds	-	20
Led Tech in Rebounds	-	same
Shot over 50% on FG	2	67
Had a Double-Double	-	17
Had 5+ Assists	-	5
Had Multiple Blocks	-	7



### **CAREER STATS**

																		1
	GP-GS	MIN	AVG	FG-FGA	FG%	3FG-FGA	3FG%	FT-FTA	FT%	OFF-DEF-TOT	AVG	AST	AVG	то	BLK	STL	PTS	AVG
2018-19	29-20	633	21.8	84-156	.538	0-1	.000	61-99	.500	60-53-113	3.9	39	1.3	56	11	24	229	7.9
2019-20	32-30	879	27.5	163-302	.540	0-5	.000	139-193	.611	97-148-245	7.7	42	1.3	66	14	38	465	14.5
2020-21	19-19	559	31.5	111-258	.430	1-7	.143	76-101	.781	68-65-133	7.0	32	1.7	36	5	24	299	15.7
2021-22	33-33	1064	32.2	202-394	.513	2-11	.182	123-180	.619	94-86-180	5.5	81	2.5	83	7	48	529	16.0
2022-23	3-3	73	24.3	10-20	.500	0-4	.000	10-13	.769	12-3-15	5.0	7	2.3	4	0	7	30	10.0
TOTAL	116-104	3248	28.0	570-1130	.504	3-28	.107	409-586	.698	331-355-686	5.9	201	1.7	245	37	141	1552	13.4

• For her 123-game career, Soule averages 13.4

**CAREER HONORS (BOSTON COLLEGE)** 

• Three-time All-ACC Third Team.

• 2020 ACC Most Improved Player.

and John McDermott.

102 games.

PERSONAL

points, 5.9 rebounds and shoots .504 from the

field. The West Lebanon, New Hampshire native

• Born on Jan. 5, she is the daughter of Kate Soule

• Earned a degree in communications from BC.

owns 17 career double-doubles and has started in

# **MADDIE VEJSICKY**



### SEASON/CAREER BESTS

<b>POINTS</b> Season Career	- same	M B U
<b>REBOUNDS</b> Season Career	2, vs. USC Upstate (11/14/22)	
<b>Assists</b> Season Career	- same	a a U N
<b>BLOCKS</b> Season Career	- same	a a N V
<b>STEALS</b> Season Career	1, vs. USC Upstate (11/14/22) same	a L a V
<b>MINUTES</b> Season Career	4, vs. USC Upstate (11/14/22) same	a a S a
<b>FIELD GOAL</b> Season Career	same	
<b>FIELD GOAL</b> Season Career	· · · · · · · · · · · · · · · · · · ·	a
<b>3-PT. FIELD</b> Season Career	GOALS MADE - same	
<b>3-PT. FIELD</b> Season Career	<b>GOALS ATTEMPTED</b> 1 (2x), last USC Upstate (11/14/22) same	<b>P</b> <u>s</u>
<b>FREE THRO</b> Season Career	-	S L
FREE THRO Season Career	<b>NS ATTEMPTED</b> - same	L  S  エ  エ

### FRESHMAN 6-FOOT-0 GUARD

• A three-year letter winner at Newark High

School, she has been named to the conference's

First Team, earned MVP honors at the Title Nine

Four and Championship game appearance. She

owns a personal best 10 3-pointers in a single

game and has the program record for 3's in a

• Dan Olson from Collegiate Basketball Report ranks her 106 nationally and 20th at her position.

Tournament and has led her squad to a State Final

**PRIOR TO TECH** 

single season.

2022-23 GAME-BY-GAME STATS

New Concord, Ohio (Newark) • Majoring in fashion merchandising

### QUOTING COACH BROOKS

 "Maddie is a very talented combo guard that will add depth to our guard group. Maddie is a knockdown shooter with crafty ball handling skills. Her work ethic and winning mentality stood out to me immediately during the recruiting process. Maddie will be a great addition to our backcourt."

OPPONENT	DATE	GP	GS	MIN	FG-FGA	РСТ	3FG-FGA	РСТ	FT-FTA	РСТ	OFF	DEF	тот	A	T/0	BLK	STL	PTS
Mount St. Mary's	Nov. 7	Ν	Ν	0	0-0	.000	0-0	.000	0-0	.000	0	0	0	0	0	0	0	0
Bucknell	Nov. 11	Y	Ν	1:45	0-1	.000	0-1	.000	0-0	.000	0	0	0	0	0	0	0	0
USC Upstate	Nov. 14	Y	Ν	3:37	0-1	.000	0-1	.000	0-0	.000	1	1	2	0	2	0	1	0
vs. Kentucky	Nov. 21																	
vs. Missouri	Nov. 23																	
Longwood	Nov. 27																	
Nebraska	Dec. 1																	
at Tennessee	Dec. 4																	
at Boston College*	Dec. 7																	
UNC Asheville	Dec. 11																	
Notre Dame*	Dec. 18																	
at High Point	Dec. 21																	
at Clemson*	Dec. 29																	
North Carolina*	Jan. 1																	
Virginia*	Jan. 5																	
at Miami*	Jan. 8																	
Louisville*	Jan. 12																	
at Pitt*	Jan. 19																	
Wake Forest*	Jan. 22																	
at Duke*	Jan. 26																	
at Virginia*	Jan. 29																	
Syracuse*	Feb. 2																	
at NC State*	Feb. 6																	
Florida State*	Feb. 12																	
Duke*	Feb. 16																	
NC State*	Feb. 19																	
at North Carolina*	Feb. 23																	

### **PRODUCTION TRACKER**

	This Season	Career
Scored 10+ Points	0	0
Scored 20+ Points	0	0
Scored 30+ Points	0	0
Led Tech in Scoring	0	0
Made 5+ 3FGs	0	0
Led Tech in 3FGM	0	0
Shot over 40% on 3FG	0	0
Had a Double-Double	0	0
Had 5+ Assists	0	0
Had Multiple Steals	0	0



### **CAREER STATS**

	GP-GS	MIN	AVG	FG-FGA	FG%	3FG-FGA	3FG%	FT-FTA	FT%	OFF-DEF-TOT	AVG	AST	AVG	то	BLK	STL	PTS	AVG
2022-23	2-0	6	3.0	0-2	.000	0-2	.000	0-0	.000	1-1-2	1.0	0	0.0	2	0	1	0	0.0
TOTAL	2-0	6	3.0	0-2	.000	0-2	.000	0-0	.000	1-1-2	1.0	0	0.0	2	0	1	0	0.0

# **ASHLEY OWUSU**



### **SEASON/CAREER BESTS**

<b>POINTS</b> Season Career	10, vs. USC Upstate (11/14/22) 34, at Penn State (12/31/20)
<b>REBOUNDS</b> Season Career	3, vs. Bucknell (11/11/22) 10 (2x), last at Mich. St. (1/7/21)
<b>Assists</b> Season Career	4, vs. Mount St. Mary's (11/7/22) 12, vs. Iowa (2/23/21)
<b>BLOCKS</b> Season Career	- 2, at Minnesota (1/14/21)
<b>STEALS</b> Season Career	1 (2x), last vs. vs. USC Upstate (11/14/22) 4, at Minnesota (3/1/21)
<b>MINUTES</b> Season Career	28 (2x), last vs. Bucknell (11/11/22) 40, at Ohio St. (1/25/21)
<b>FIELD GOAI</b> Season Career	<b>.s MADE</b> 5, vs. USC Upstate (11/14/22) 15, at Penn St. (12/31/20)
FIELD GOAI Season Career	<b>S ATTEMPTED</b> 11, vs. USC Upstate (11/14/22) 24, at Ohio St. (1/25/21)
<b>3-PT. FIELD</b> Season Career	<b>COALS MADE</b> 1, vs. Bucknell (11/11/22) 3 (2x), last at NW (1/23/22)
<b>3-PT. FIELD</b> Season Career	<b>COALS ATTEMPTED</b> 2, vs. USC Upstate (11/14/22) 6, vs. Wagner (11/5/19)
<b>FREE THRO</b> Season Career	<b>WS MADE</b> 4, vs. Bucknell (11/11/22) 12, vs. Miami (12/2/21)
<b>FREE THRO</b> Season Career	<b>WS ATTEMPTED</b> 4, vs. Bucknell (11/11/22) 14, vs. Miami (12/2/21)
CAREER S	TATS

## SENIOR 6-FOOT-0 GUARD

Woodbridge, VA (Paul VI/Maryland)

### **PRIOR TO TECH**

- Owusu starred at Maryland for three years where she was a 1,200-point scorer, Ann Meyers Drysdale Award winner and two-time AP All-American.
- In 2021-22 she averaged 14.3 points, 3.1 rebounds and 3.6 assists while shooting 42% from the field. She scored in double figures in 20 of 27 games played and registered eight 20-point games, scoring a season-high 30 points vs. Stanford in November. She was named to the Big Ten's Second Team.
- For her UMD career: 14.6 ppg, 4.2 rebounds, 5.0 assists and shoots 76% from the free throw line.

### 2022-23 GAME-BY-GAME STATS

# t 20-point games, oints vs. Stanford in t to the Big Ten's Second bg, 4.2 rebounds, 5.0 Wade Watch List 2020 and 2021. Wooden Award Watch List 2021. PERSONAL She is the daughter of Betty McCurdy and Emmanuel Owusu.

2022).

**CAREER HONORS (MARYLAND)** 

Mention 2022).

• Ann Meyers Drysdale Award Winner 2021.

• Big Ten Freshman of the Year 2020.

• Big Ten Tournament MVP (2020 and 2021).

• AP All-American (3rd Team 2021 and Honorable

• Three-time All-Big Ten (1st 2021 and 2nd 2020 and

OPPONENT	DATE	GP	GS	MIN	FG-FGA	PCT	3FG-FGA	PCT	FT-FTA	PCT	OFF	DEF	TOT	Α	T/0	BLK	STL	PTS
Mount St. Mary's	Nov. 7	Y	Υ	27:40	4-8	.500	0-0	.000	1-3	.333	1	1	2	4	4	0	1	9
Bucknell	Nov. 11	Y	Y	27:21	2-9	.222	1-1	1.000	4-4	1.000	3	0	3	2	2	0	1	9
USC Upstate	Nov. 14	Y	Y	19:01	5-11	.454	0-2	.000	0-0	.000	0	2	2	2	1	0	0	10
vs. Kentucky	Nov. 21																	
vs. Missouri	Nov. 23																	
Longwood	Nov. 27																	
Nebraska	Dec. 1																	
at Tennessee	Dec. 4																	
at Boston College*	Dec. 7																	
UNC Asheville	Dec. 11																	
Notre Dame*	Dec. 18																	
at High Point	Dec. 21																	
at Clemson*	Dec. 29																	
North Carolina*	Jan. 1																	
Virginia*	Jan. 5																	
at Miami*	Jan. 8																	
Louisville*	Jan. 12																	
at Pitt*	Jan. 19																	
Wake Forest*	Jan. 22																	
at Duke*	Jan. 26																	
at Virginia*	Jan. 29																	
Syracuse*	Feb. 2																	
at NC State*	Feb. 6																	
Florida State*	Feb. 12																	
Duke*	Feb. 16																	
NC State*	Feb. 19																	
at North Carolina*	Feb. 23																	
at Georgia Tech*	Feb. 26																	

### **PRODUCTION TRACKER**

This Season	Career
1	71
0	21
0	3
0	same
0	0
0	same
1	20
0	6
0	53
0	32
	This Season           1           0



	~ ~				500/	350 501	75.00/			AFE NEE 101					<b>D</b> 1 1/			
	GP-GS	MIN	AVG	FG-FGA	FG%	3FG-FGA	3FG%	FT-FTA	FT%	OFF-DEF-TOT	AVG	AST	AVG	TO	BLK	STL	PTS	AVG
2019-20	32-16	860	26.8	144-323	.445	13-42	.309	82-112	.732	32-91-123	3.8	174	5.4	78	5	47	383	11.9
2020-21	29-29	901	31.0	199-404	.492	11-38	.289	109-143	.762	42-121-163	5.6	171	5.8	76	6	37	518	17.8
2021-22	27-25	782	28.9	139-328	.423	13-32	.406	94-118	.796	33-51-84	3.1	99	3.6	60	2	25	385	14.2
2022-23	3-3	75	25.0	11-28	.392	1-3	.333	5-7	.714	4-3-7	2.3	7	2.3	7	0	2	28	9.3
TOTAL	91-73	2620	28.8	493-1083	.455	38-115	.330	290-380	.763	111-266-377	4.1	451	4.9	221	13	111	1314	14.4

# CAYLA KING



### SEASON/CAREER BESTS

POINTS Season Career	33, vs. Mount St. Mary's (11/7/22) 33, vs. Mount St. Mary's (11/7/22)
<b>REBOUNDS</b> Season Career	5, vs. Bucknell (11/11/22) 8, at George Wash. (11/11/21)
<b>Assists</b> Season Career	2, vs. Mount St. Mary's (11/7/22) 4 (4x), last vs. UNC (2/13/22)
<b>BLOCKS</b> Season Career	1 (3x), last vs. USC Upstate (11/14/22) 1 (15x), last vs. Bucknell (11/11/22)
<b>STEALS</b> Season Career	2, vs. Bucknell (11/11/22) 4, vs. Boston College (2/6/22)
MINUTES Season Career	31, vs. Bucknell (11/11/22) 40, vs. NC State (3/5/21)
FIELD GOA	LS MADE
Season	10, vs. Mount St. Mary's (11/7/22)
Career	10, vs. Mount St. Mary's (11/7/22)
FIELD GOA	<b>LS ATTEMPTED</b>
Season	17, vs. Mount St. Mary's (11/7/22)
Career	17, vs. Mount St. Mary's (11/7/22)
<b>3-PT. FIELI</b>	<b>) GOALS MADE</b>
Season	9, vs. Mount St. Mary's (11/7/22)
Career	9, vs. Mount St. Mary's (11/7/22)
<b>3-PT. FIELI</b>	<b>) GOALS ATTEMPTED</b>
Season	16, vs. Mount St. Mary's (11/7/22)
Career	16, vs. Mount St. Mary's (11/7/22)
<b>FREE THRO</b>	<b>WS MADE</b>
Season	4, vs. Mount St. Mary's (11/7/22)
Career	8, vs. Pitt (12/10/20)
<b>FREE THRO</b>	<b>WS ATTEMPTED</b>
Season	5, vs. Mount St. Mary's (11/7/22)
Career	10, vs. Pitt (12/10/20)

### **CAREER STATS**

### JUNIOR 6-FOOT-0 GUARD

Greensboro, NC (Northwest Guilford) • Majoring in human nutrition, foods and exercise

### **CAREER HONORS**

- Ranks T-5 all-time at VT in 3's with 159 3FGM.
- Two-time ACC All-Academic Team
- Ranks in the top five in program history with a 1.2 assist to turnover ratio.

### 2021-22 (JUNIOR)

- Scored 10+ five times (VT was 5-0 in those games).
- Made 59 3's, seventh-most in the ACC.

### 2020-21 (SOPHOMORE)

- Started 23 of 25 contests and averaged 8.7 points and 3.0 rebounds.
- One of the best shooters in the league, she made 60 3-pointers while shooting 38.5% from beyond the arc.

### 2022-23 GAME-BY-GAME STATS

 Dropped 29 points and hit seven 3's in Tech's home win over Pitt on December 10, 2020. That game was her first career ACC start.

### 2019-20 (FRESHMAN)

- Played in all 30 games averaging 2.9 points and 1.3 rebounds.
- Scored a career-best nine points on 3-4 shooting beyond the arc in the win against Rice at the Coqui Classic in Puerto Rico.

### PERSONAL

- Born on Jan. 9, King is the daughter of Tom and Elda King. She has one brother, Ryan King.
- King is enrolled in human nutrition, foods and exercise.

OPPONENT	DATE	GP	GS	MIN	FG-FGA	РСТ	3FG-FGA	РСТ	FT-FTA	РСТ	OFF	DEF	тот	A	T/0	BLK	STL	PTS
Mount St. Mary's	Nov. 7	Υ	Y	23:29	10-17	.588	9-16	.562	4-5	.800	2	2	4	2	0	1	0	33
Bucknell	Nov. 11	Y	Υ	30:52	3-6	.500	2-5	.400	0-0	.000	1	4	5	1	0	1	2	8
USC Upstate	Nov. 14	Y	Y	23:14	3-8	.375	3-7	.428	0-0	.000	1	1	2	0	1	1	0	9
vs. Kentucky	Nov. 21																	
vs. Missouri	Nov. 23																	
Longwood	Nov. 27																	
Nebraska	Dec. 1																	
at Tennessee	Dec. 4																	
at Boston College*	Dec. 7																	
UNC Asheville	Dec. 11																	
Notre Dame*	Dec. 18																	
at High Point	Dec. 21																	
at Clemson*	Dec. 29																	
North Carolina*	Jan. 1																	
Virginia*	Jan. 5																	
at Miami*	Jan. 8																	
Louisville*	Jan. 12																	
at Pitt*	Jan. 19																	
Wake Forest*	Jan. 22																	
at Duke*	Jan. 26																	
at Virginia*	Jan. 29																	
Syracuse*	Feb. 2																	
at NC State*	Feb. 6																	
Florida State*	Feb. 12																	
Duke*	Feb. 16																	
NC State*	Feb. 19																	
at North Carolina*	Feb. 23																	
at Georgia Tech*	Feb. 26																	

### **PRODUCTION TRACKER**

	This Season	Career
Scored 10+ Points	1	15
Scored 20+ Points	1	2
Scored 30+ Points	1	1
Led Tech in Scoring	1	2
Made 5+ 3FGs	1	5
Led Tech in 3FGM	2	15
Shot over 40% on 3FG	3	11
Had a Double-Double	0	0
Had 5+ Assists	0	0
Had Multiple Steals	0	9



	GP-GS	MIN	AVG	FG-FGA	FG%	3FG-FGA	3FG%	FT-FTA	FT%	OFF-DEF-TOT	AVG	AST	AVG	то	BLK	STL	PTS	AVG
2019-20	30-0	413	13.7	28-90	.311	26-80	.325	5-7	.714	21-19-40	1.3	13	0.4	17	3	9	87	2.9
2020-21	25-23	773	30.9	66-171	.386	60-156	.385	25-32	.781	20-55-75	3.0	29	1.2	19	6	18	217	8.7
2021-22	30-29	830	27.6	67-171	.391	59-148	.398	17-20	.850	20-68-88	2.9	47	1.5	25	5	21	210	7.0
2022-23	3-3	78	26.0	16-31	.516	14-28	.500	4-5	.800	4-7-11	3.7	3	1.0	1	3	2	50	16.7
TOTAL	88-55	2092	23.7	177-463	.382	159-412	.386	51-64	.797	65-149-214	2.4	92	1.0	62	17	50	564	6.4

# **KAYANA TRAYLOR**



### SEASON/CAREER BESTS

POINTS Season Career	17, vs. USC Upstate (11/14/22) 31, at Michigan State (2/21/21)
<b>REBOUNDS</b> Season Career	4 (2x), last vs. Bucknell (11/11/22) 8, vs. Valparaiso (12/6/20)
<b>Assists</b> Season Career	3 (2x), last vs. USC Upstate (11/14/22) 9, vs. Northern Illinois (11/24/19)
<b>BLOCKS</b> Season Career	1, vs. USC Upstate (11/14/22) 2 (3x), last vs. Wisco (1/21/21)
<b>STEALS</b> Season Career	3 (2x), last vs. vs. USC Upstate (11/14/22) 4, at Indiana (3/3/19)
<b>MINUTES</b> Season Career	29, vs. Bucknell (11/11/22) 40, vs. Iowa (3/10/21)
FIELD GOA Season Career	L <b>S MADE</b> 5, vs. USC Upstate (11/14/22) 10, at Michigan State (2/21/21)
<b>FIELD GOA</b> Season Career	L <b>S ATTEMPTED</b> 9, vs. USC Upstate (11/14/22) 20, at Michigan State (2/21/21)
<b>3-PT. FIELI</b> Season Career	<b>COALS MADE</b> 2, vs. USC Upstate (11/14/22) 4 (2x), last at Mich. St. (2/21/21)
<b>3-PT. FIELI</b> Season Career	<b>GOALS ATTEMPTED</b> 4, vs. USC Upstate (11/14/22) 7 (4x)
<b>FREE THRO</b> Season Career	<b>WS MADE</b> 5, vs. USC Upstate (11/14/22) 10, at Michigan State (2/21/21)
FREE THRO Season Career	<b>WS ATTEMPTED</b> 8, vs. USC Upstate (11/14/22) 13, at Michigan State (2/21/21)
_	

### **CAREER STATS**

-SENIOR	5-FOOT-9	GUARD

Martinsville, IND (Martinsville/Purdue) • Majoring in criminology

### NICKNAME

• Known around the program as "KT"

### **CAREER HONORS (VIRGINIA TECH)**

- Second Team ACC All-Tournament TeamScored the 1,000th point of her career Feb. 8, 2022
- vs. Clemson.

### **CAREER HONORS (PURDUE)**

- Appeared in 88 games with 70 starts. Averaged 8.8 points, 3.5 assists and 2.2 rebounds over 27.6 minutes per game
- Ranks 17th in program history with 311 assists.
- Second Team All-Big Ten by the coaches and Honorable Mention All-Big Ten by the media.

### 2022-23 GAME-BY-GAME STATS

OPPONENT DATE GP GS MIN FG-FGA PCT 3FG-FGA PCT FT-FTA PCT OFF DEF TOT A T/O BLK STL PTS Mount St. Mary's Y N 18:34 .500 2-2 1.000 2 Nov. 7 4-8 .500 1-2 0 11 2 4 3 2 3 Bucknell Nov. 11 Y Ν 28:50 3-7 .428 0-2 .000 3-4 .750 0 4 4 2 2 0 0 9 USC Upstate Nov. 14 Y N 25:46 5-9 .550 .500 5-8 .625 0 2 2 3 1 3 17 2-4 1 vs. Kentucky Nov. 21 Nov. 23 vs. Missouri Longwood Nov. 27 Dec. 1 Nebraska at Tennessee Dec 4 at Boston College\* Dec. 7 UNC Asheville Dec. 11 Notre Dame\* Dec. 18 at High Point Dec. 21 at Clemson\* Dec. 29 North Carolina\* Jan. 1 Virginia\* Jan. 5 at Miami\* Jan. 8 Louisville\* Jan. 12 at Pitt\* Jan. 19 Wake Forest\* Jan. 22 at Duke\* Jan. 26 at Virginia' Jan. 29 Syracuse\* Feb. 2 at NC State\* Feb. 6 Florida State\* Feb. 12 Duke\* Feb. 16 NC State\* Feb. 19 at North Carolina\* Feb. 23 at Georgia Tech\* Feb. 26

### **PRODUCTION TRACKER**

	This Season	VT Career
Scored 10+ Points	2	21
Scored 20+ Points	0	0
Scored 30+ Points	0	0
Led Tech in Scoring	1	4
Made 5+ 3FGs	0	0
Led Tech in 3FGM	0	4
Shot over 40% on 3FG	2	15
Had a Double-Double	0	0
Had 5+ Assists	0	0
Had Multiple Steals	2	5



	GP-GS	MIN	AVG	FG-FGA	FG%	3FG-FGA	3FG%	FT-FTA	FT%	OFF-DEF-TOT	AVG	AST	AVG	то	BLK	STL	PTS	AVG
2018-19	33-22	846	25.6	68-178	.382	17-60	.283	64-90	.711	15-49-64	1.9	119	3.7	88	7	32	217	6.6
2019-20	32-25	783	24.5	67-169	.396	18-54	.333	58-79	.734	10-58-68	2.1	109	3.2	91	2	19	210	6.6
2020-21	23-23	802	34.9	111-287	.387	26-91	.286	96-120	.800	12-52-64	2.8	90	3.9	69	5	27	344	15.0
2021-22	33-11	886	26.8	105-240	.437	32-97	.329	102-125	.816	13-65-78	2.3	58	1.7	43	0	20	344	10.4
2022-23	3-0	74	24.6	12-24	.500	3-8	.375	10-14	.714	2-8-10	3.3	8	2.6	5	1	6	37	12.3
TOTAL	124-81	3390	27.3	363-898	.404	96-310	.309	330-428	.771	52-232-284	2.3	377	3.0	296	15	104	1152	9.2

### • Two-time Academic All-Big Ten honoree.

### 2021-22 (SENIOR)

- Made 11 starts, scoring 10.4 points and shooting better than 43% from the field.
- Scored in double figures 19 times, leading Tech in scoring three times.

### PERSONAL

- Birthday is September 27.
- Sister Ashlyn is a freshman guard at nearby Radford University.

# **CLARA FORD**



### SEASON/CAREER BESTS

<b>POINTS</b> Season Career	4, vs. USC Upstate (11/14/22) 19, vs. Syracuse (12/20/20)
<b>REBOUNDS</b> Season Career	6, vs. USC Upstate (11/14/22) 16, vs. UMass (11/29/20)
<b>Assists</b> Season Career	- 3, vs. Louisville (2/4/21)
<b>BLOCKS</b> Season Career	- 2, vs. UMass Lowell (11/5/19)
<b>STEALS</b> Season Career	- 3, vs. Bryant (12/6/18)
<b>MINUTES</b> Season Career	12, vs. USC Upstate (11/14/22) 34, vs. UMass (11/29/20)
<b>FIELD GOA</b>	L <b>S MADE</b>
Season	2, vs. USC Upstate (11/14/22)
Career	7, vs. UMass (11/29/20)
<b>FIELD GOA</b>	L <b>S ATTEMPTED</b>
Season	3, vs. USC Upstate (11/14/22)
Career	9 (3x), last vs. Syr. (12/20/20)
<b>3-PT. FIELI</b>	<b>) GOALS MADE</b>
Season	-
Career	Never
<b>3-PT. FIELI</b>	<b>) Goals attempted</b>
Season	-
Career	1, vs. UMass (11/29/20)
<b>FREE THRO</b>	<b>WS MADE</b>
Season	-
Career	9, vs. Syracuse (12/20/20)
FREE THRO	<b>WS ATTEMPTED</b>
Season	-
Career	9, vs. Syracuse (12/20/20)

### **GRADUATE 6-FOOT-3 CENTER**

Vienna, VA (George C. Marshall/Boston College)

### **PRIOR TO TECH**

- Played for four years at Boston College where she played iin 91 career games, tallying a careerhigh 19 points in 2020 against Syracuse and she secured 16 rebounds vs. UMass that same season.
- In 2021-22, Ford played in 30 games, starting once. She averaged 2.2 points, 1.3 rebounds and shot 59% from the field.
- Earned a degree in international studies with a concentration in global cultures at BC. She has been inspired by her father who works for the State Department and she lived abroad for 12 years.

### 2022-23 GAME-BY-GAME STATS

OPPONENT	DATE	GP	GS	MIN	FG-FGA	РСТ	3FG-FGA	РСТ	FT-FTA	РСТ	OFF	DEF	тот	A	T/0	BLK	STL	PTS
Mount St. Mary's	Nov. 7	Y	Ν	8:48	0-0	.000	0-0	.000	0-0	.000	0	2	2	0	1	0	0	0
Bucknell	Nov. 11	Y	Ν	1:45	0-0	.000	0-0	.000	0-0	.000	0	0	0	0	0	0	0	0
USC Upstate	Nov. 14	Y	Ν	11:35	2-3	.666	0-0	.000	0-0	.000	3	3	6	0	0	0	0	4
vs. Kentucky	Nov. 21																	
vs. Missouri	Nov. 23																	
Longwood	Nov. 27																	
Nebraska	Dec. 1																	
at Tennessee	Dec. 4																	
at Boston College*	Dec. 7																	
UNC Asheville	Dec. 11																	
Notre Dame*	Dec. 18																	
at High Point	Dec. 21																	
at Clemson*	Dec. 29																	
North Carolina*	Jan. 1																	
Virginia*	Jan. 5																	
at Miami*	Jan. 8																	
Louisville*	Jan. 12																	
at Pitt*	Jan. 19																	
Wake Forest*	Jan. 22																	
at Duke*	Jan. 26																	
at Virginia*	Jan. 29																	
Syracuse*	Feb. 2																	
at NC State*	Feb. 6																	
Florida State*	Feb. 12																	
Duke*	Feb. 16								-									
NC State*	Feb. 19																	
at North Carolina*	Feb. 23																	
at Georgia Tech*	Feb. 26																	

PERSONAL

Ford.

group.

**OUOTING COACH BROOKS** 

• She is the daughter of Anne-Marie and Rodney

• We are extremely excited to add Clara and her

family to our team. She will add much needed

depth to our front court and her maturity and

leadership qualitites will be an asset for our

### **PRODUCTION TRACKER**

	This Season	Career
Scored 10+ Points	-	6
Scored 20+ Points	-	0
Scored 30+ Points	-	0
Led Tech in Scoring	-	same
Had 10+ Rebounds	-	4
Led Tech in Rebounds	-	same
Shot over 50% on FG	1	35
Had a Double-Double	-	2
Had 5+ Assists	-	0
Had Multiple Blocks	-	1



### **CAREER STATS**

	GP-GS	MIN	AVG	FG-FGA	FG%	3FG-FGA	3FG%	FT-FTA	FT%	OFF-DEF-TOT	AVG	AST	AVG	то	BLK	STL	PTS	AVG
2018-19	22-0	135	6.1	22-48	.458	0-0	.000	7-14	.500	22-22-44	2.0	1	0.04	13	1	6	51	2.3
2019-20	20-0	68	3.4	5-17	.294	0-0	.000	11-18	.611	10-17-27	1.3	1	0.05	6	3	2	21	1.0
2020-21	19-17	334	17.5	35-79	.443	0-1	.000	25-32	.781	50-56-106	5.5	10	0.52	24	4	6	95	5.0
2021-22	30-1	182	6.0	26-44	.590	0-0	.000	13-21	.619	15-24-39	1.3	6	0.20	13	2	1	65	2.2
2022-23	3-0	23	7.7	2-3	.666	0-0	.000	0-0	.000	3-5-8	2.6	0	0.0	1	0	0	4	1.3
TOTAL	94-19	744	7.9	90-191	.471	0-1	.000	56-85	.658	100-124-224	2.3	18	0.19	57	10	15	236	2.5

# **ELIZABETH KITLEY**



### SEASON/CAREER BESTS

<b>POINTS</b> Season Career	22, vs. Bucknell (11/11/22) 42, vs. FGCU (3/18/22)
<b>REBOUNDS</b> Season Career	13, vs. Bucknell (11/11/22) 21, vs. Wake Forest (1/17/21)
<b>Assists</b> Season Career	2, vs. Bucknell (11/11/22) 6, vs. Pitt (12/10/21)
<b>BLOCKS</b> Season Career	6, vs. Mount St. Mary's (11/7/22) 8, at Notre Dame (2/20/20)
<b>STEALS</b> Season Career	2, vs. USC Upstate (11/14/22) 3 (10x), last vs. Louisville (1/7/20)
<b>MINUTES</b> Season Career	36, vs. Bucknell (11/11/22) 43, vs. NC State (1/28/21)
<b>FIELD GOA</b> Season Career	L <b>s made</b> 10, vs. Bucknell (11/11/22) 17, at George Wash. (11/11/21)
<b>FIELD GOA</b> Season Career	L <b>S ATTEMPTED</b> 19, vs. Bucknell (11/11/22) 27, vs. FGCU (3/18/22)
<b>3-PT. FIELI</b> Season Career	<b>GOALS MADE</b> 1, vs. Mount St. Mary's (11/7/22) 1 (6x), last vs. Mount St. Mary's (11/7/22)
<b>3-PT. FIELI</b> Season Career	<b>GOALS ATTEMPTED</b> 1, vs. Mount St. Mary's (11/7/22) 2 (2x), last at ND Irish (2/3/22)
<b>FREE THRO</b> Season Career	<b>WS MADE</b> 7, vs. Mount St. Mary's (11/7/22) 11, vs. Boston College (2/6/22)
	<b>WS ATTEMPTED</b> 7 vs. Mount St. Marv's (11/7/22)

Season 7, vs. Mount St. Mary's (11/7/22) Career 14, vs. FGCU (3/18/22)

### **CAREER STATS**

### **SENIOR 6-FOOT-6 CENTER**

Summerfield, NC (Northwest Guilford) • Majoring in human nutrition, foods and exercise

### NICKNAME

• Known around the program as "Liz"

### **CAREER HONORS**

- Second in VT history in double-doubles (35)
- AP Third Team All-American
- 2022 ACC Player of the Year, First Team All-ACC and All-Defensive Team member
- Kay Yow Scholar Athlete of the Year Award recipient.
- Two-time Lisa Leslie Award Finalist
- Naismith Women's College Player of the Year Semifinalist 2022
- Wooden Award Late Season Top 20 Watch List

### 2022-23 GAME-BY-GAME STATS

- Naismith Defensive Player of the Year Watch List
- 2021 First Team All-ACC
- 2021 VaSID Player of the Year
- 2021 ACC All-Tournament Team Second Team
- 2020 ACC Freshman of the Year
- Three-time ACC All-Academic Team

### 2021-22 (JUNIOR)

- Averaged 18.1 points and 9.8 rebounds winning ACC Player of the Year. Shot 55% with 77 blocks.
- Tallied 16 double-doubles.
- Set a program record with 17 FGs at GWashington.
- Set a program record with 42 points vs. FGCU in the NCAA Tournament.

OPPONENT	DATE	GP	GS	MIN	FG-FGA	PCT	3FG-FGA	PCT	FT-FTA	PCT	OFF	DEF	TOT	Α	T/0	BLK	STL	PTS
Mount St. Mary's	Nov. 7	Y	Y	27:23	5-7	.714	1-1	1.000	7-7	1.000	1	8	9	1	3	6	0	18
Bucknell	Nov. 11	Y	Y	35:22	10-19	.526	0-0	.000	2-2	1.000	6	7	13	2	1	1	1	22
USC Upstate	Nov. 14	Y	Y	21:06	6-8	.750	0-0	.000	1-5	.200	0	10	10	0	0	2	2	13
vs. Kentucky	Nov. 21																	
vs. Missouri	Nov. 23																	
Longwood	Nov. 27																	
Nebraska	Dec. 1																	
at Tennessee	Dec. 4																	
at Boston College*	Dec. 7																	
UNC Asheville	Dec. 11																	
Notre Dame*	Dec. 18																	
at High Point	Dec. 21																	
at Clemson*	Dec. 29																	
North Carolina*	Jan. 1																	
Virginia*	Jan. 5																	
at Miami*	Jan. 8																	
Louisville*	Jan. 12																	
at Pitt*	Jan. 19																	
Wake Forest*	Jan. 22																	
at Duke*	Jan. 26																	
at Virginia*	Jan. 29																	
Syracuse*	Feb. 2																	
at NC State*	Feb. 6																	
Florida State*	Feb. 12																	
Duke*	Feb. 16																	
NC State*	Feb. 19																	
at North Carolina*	Feb. 23																	
at Georgia Tech*	Feb. 26																	

### **PRODUCTION TRACKER**

This Season	Career
3	68
1	25
0	5
1	40
2	39
3	53
3	58
2	36
0	1
2	41
	3 1 0 1 2 3 3



	GP-GS	MIN	AVG	FG-FGA	FG%	3FG-FGA	3FG%	FT-FTA	FT%	OFF-DEF-TOT	AVG	AST	AVG	то	BLK	STL	PTS	AVG
2019-20	30-30	802	26.7	154-274	.562	1-5	.200	66-99	.667	64-162-226	7.5	22	0.7	65	63	6	375	12.5
2020-21	25-25	892	35.7	180-339	.531	3-7	.429	92-118	.780	61-198-259	10.4	49	2.0	69	47	13	455	18.2
2021-22	32-32	1024	32.0	237-430	.551	1-6	.167	105-145	.724	84-231-315	9.8	48	1.6	64	77	17	580	18.1
2022-23	3-3	84	28.0	21-34	.618	1-1	1.000	10-14	.714	7-25-32	10.7	3	1.0	4	9	3	53	17.7
TOTAL	90-90	2804	31.2	592-1077	.550	6-19	.316	273-376	.726	216-616-832	9.2	122	1.4	202	196	39	1463	16.3

# **TAYLOR GEIMAN**



### SEASON/CAREER BESTS

<b>POINTS</b> Season Career	- 11, vs. Wichita State (12/21/19)
<b>REBOUNDS</b> Season Career	5, vs. USC Upstate (11/14/22) 7 (3x), last at Clemson (2/25/21)
<b>Assists</b> Season Career	1, vs. USC Upstate (11/14/22) 3 (2x), last vs. Radford (12/12/21)
<b>BLOCKS</b> Season Career	1, vs. USC Upstate (11/14/22) 3, at Monmouth (12/12/17)
<b>STEALS</b> Season Career	1, vs. USC Upstate (11/14/22) 3 (10x), last vs. Louisville (1/7/20)
<b>MINUTES</b> Season Career	18, vs. USC Upstate (11/14/22) 22, vs. App State (12/4/21)
<b>FIELD GOAI</b> Season Career	L <b>S MADE</b> - 4, vs. Wichita State (12/21/19)
<b>FIELD GOAI</b> Season Career	<b>S ATTEMPTED</b> 2 (2x), last vs. USC Upstate (11/14/22) 6, vs. Wichita State (12/21/19)
<b>3-PT. FIELI</b> Season Career	<b>COALS MADE</b> - 3, vs. Wichita State (12/21/19)
<b>3-PT. FIELD</b> Season Career	<b>COALS ATTEMPTED</b> 2 (2x), last vs. USC Upstate (11/14/22) 5, vs. Wichita State (12/21/19)
<b>FREE THRO</b> Season Career	<b>WS MADE</b> - 3, vs. Belmont (11/30/19)
<b>FREE THRO</b> Season Career	<b>WS ATTEMPTED</b> - 4, vs. Belmont (11/30/19)
CARFER S	ТАТС

### **CAREER STATS**

### SENIOR 6-FOOT-0 GUARD/FORWARD

Hanover, PA (South Western) • Majoring in biomedical engineering

### 2021-22 (JUNIOR)

- Returned to the court after missing much of her sophomore season with an injury.
- Played in 13 contests averaging 7.9 minutes.
- Connected on a 3-point FG in the win over No. 15 Duke.

### 2020-21 (SOPHOMORE)

- Played in the first eight games of the season before an injury sidelined her.
- Averaged 0.9 points, 1.8 rebounds and 1.3 assists.

### 2019-20 (FRESHMAN)

• Played in 11 games before her season was cut short due to injury.

### • Averaged 2.1 points and 1.5 rebounds.

 Scored 11 points on 3-5 shooting beyond the arc in 20 minutes (all season highs) in the win over Wichita State at the Coqui Classic in Puerto Rico. VT set a program record with 18 made 3FG in that contest.

### PERSONAL

- Born on Aug. 22, she is the daughter of Jeff and Shannon Geiman.
- Brother Brock Geiman played basketball at Christopher Newport (2017-20).
- Her mother, Shannon, played basketball for West Virginia University.
- Geiman is majoring in biomedical engineering.

OPPONENT	DATE	GP	GS	MIN	FG-FGA	PCT	3FG-FGA	PCT	FT-FTA	PCT	OFF	DEF	TOT	Α	т/о	BLK	STL	PTS
Mount St. Mary's	Nov. 7	Y	Ν	8:36	0-2	.000	0-2	.000	0-0	.000	1	1	2	0	0	0	0	0
Bucknell	Nov. 11	Y	N	2:25	0-0	.000	0-0	.000	0-0	.000	0	0	0	0	0	0	0	0
USC Upstate	Nov. 14	Y	Ν	17:24	0-2	.000	0-2	.000	0-0	.000	2	3	5	1	0	1	1	0
vs. Kentucky	Nov. 21																	
vs. Missouri	Nov. 23																	
Longwood	Nov. 27																	
Nebraska	Dec. 1																	
at Tennessee	Dec. 4																	
at Boston College*	Dec. 7																	
UNC Asheville	Dec. 11																	
Notre Dame*	Dec. 18																	
at High Point	Dec. 21																	
at Clemson*	Dec. 29																	
North Carolina*	Jan. 1																	
Virginia*	Jan. 5																	
at Miami*	Jan. 8																	
Louisville*	Jan. 12																	
at Pitt*	Jan. 19																	
Wake Forest*	Jan. 22																	
at Duke*	Jan. 26																	
at Virginia*	Jan. 29																	
Syracuse*	Feb. 2																	
at NC State*	Feb. 6																	
Florida State*	Feb. 12																	
Duke*	Feb. 16																	
NC State*	Feb. 19																	
at North Carolina*	Feb. 23																	
at Georgia Tech*	Feb. 26																	

### **PRODUCTION TRACKER**

	This Season	Career
Scored 10+ Points	0	1
Scored 20+ Points	0	0
Scored 30+ Points	0	0
Led Tech in Scoring	0	0
Made 5+ 3FGs	0	0
Led Tech in 3FGM	0	0
Shot over 40% on 3FG	0	5
Had a Double-Double	0	0
Had 5+ Assists	0	0
Had Multiple Steals	0	1



	GP-GS	MIN	AVG	FG-FGA	FG%	3FG-FGA	3FG%	FT-FTA	FT%	OFF-DEF-TOT	AVG	AST	AVG	то	BLK	STL	PTS	AVG
2019-20	11-0	131	11.9	7-29	.241	6-23	.261	3-4	.750	5-12-17	1.5	6	0.5	10	2	6	23	2.1
2020-21	8-0	115	14.4	3-20	.150	1-17	.059	0-2	.000	5-9-14	1.8	10	1.3	8	1	1	7	0.9
2021-22	13-0	103	7.9	4-11	.363	2-8	.250	3-6	.500	3-9-12	0.9	5	0.2	2	3	5	13	1.0
2022-23	3-0	27	9.0	0-4	.000	0-4	.000	0-0	.000	3-4-7	2.3	1	0.3	0	1	1	0	0.0
TOTAL	35-0	375	10.0	14-64	.219	9-52	.173	6-12	.500	16-34-50	1.4	22	0.6	20	7	12	43	1.2

THE HOKIES UNDER BROOKS	2022-23	VT CAREER
Home	3-0	79-24
Road	0-0	33-33
Neutral	0-0	14-12
In non-conference games	3-0	78-16
In ACC games	0-0	48-52
Won opening tip	3-0	70-25
Lost opening tip	0-0	57-44
After a win	2-0	87-38
After a loss	0-0	33-30
Longest win streak	2	15
Longest losing streak	0	11
When scoring first	3-0	82-35
Opponent scores first	0-0	4-33
Leading after 1st quarter	3-0	93-27
Trailing after 1st quarter	0-0	25-38
Tied after first quarter	0-0	9-3
Leading at halftime	3-0	101-17
Trailing at halftime	0-0	24-47
Tied at halftime	0-0	24-47
Leading after 3rd quarter	3-0	
	0-0	113-11 12-51
Trailing after 3rd quarter		
Tied after 3rd quarter	0-0	3-2
When margin is <5	0-0	14-21
When margin is 6-10	0-0	31-21
When margin is 11-15	0-0	18-8
When margin is 16-20	0-0	16-8
When margin is 21+	3-0	48-10
In OT games	0-0	4-3
	2022-23	VT CAREER
HIGHS AND LOWS		
FG made	32	44
FG made FG attempts	67	76
FG made FG attempts 3FG made	67 14	76 18
FG made FG attempts 3FG made 3FG attempts	67 14 29	76 18 39
FG made FG attempts 3FG made	67 14	76 18
FG made FG attempts 3FG made 3FG attempts	67 14 29	76 18 39
FG made FG attempts 3FG made 3FG attempts FT made	67 14 29 23	76 18 39 31
FG made FG attempts 3FG made 3FG attempts FT made FT attempts	67 14 29 23 27	76 18 39 31 40
FG made FG attempts 3FG made 3FG attempts FT made FT attempts Rebounds	67 14 29 23 27 45	76 18 39 31 40 56
FG made FG attempts 3FG made 3FG attempts FT made FT attempts Rebounds Assists	67 14 29 23 27 45 21	76 18 39 31 40 56 28
FG made FG attempts 3FG made 3FG attempts FT made FT attempts Rebounds Assists Steals	67 14 29 23 27 45 21 14	76 18 39 31 40 56 28 14
FG made FG attempts 3FG made 3FG attempts FT made FT attempts Rebounds Assists Steals Blocks Turnovers (High)	67 14 29 23 27 45 21 14 7	76 18 39 31 40 56 28 14 10
FG made FG attempts 3FG made 3FG attempts FT made FT attempts Rebounds Assists Steals Blocks Turnovers (High) Turnovers (Low)	67 14 29 23 27 45 21 14 7 19	76 18 39 31 40 56 28 14 10
FG made FG attempts 3FG made 3FG attempts FT made FT attempts Rebounds Assists Steals Blocks Turnovers (High) Turnovers (Low) Largest halftime lead	67 14 29 23 27 45 21 14 7 19 7	76 18 39 31 40 56 28 14 10 28
FG made FG attempts 3FG made 3FG attempts FT made FT attempts Rebounds Assists Steals Blocks Turnovers (High) Turnovers (Low) Largest halftime lead Largest halftime deficit	67 14 29 23 27 45 21 14 7 19 7 27 -	76 18 39 31 40 56 28 14 10 28 37 27
FG made FG attempts 3FG made 3FG attempts FT made FT attempts Rebounds Assists Steals Blocks Turnovers (High) Turnovers (Low) Largest halftime lead Largest halftime deficit Most pointst scored in a half	67 14 29 23 27 45 21 14 7 19 7 27	76 18 39 31 40 56 28 14 10 28 37
FG made FG attempts 3FG made 3FG attempts FT made FT attempts Rebounds Assists Steals Blocks Turnovers (High) Turnovers (Low) Largest halftime lead Largest halftime deficit	67 14 29 23 27 45 21 14 7 19 7 27 - 58	76 18 39 31 40 56 28 14 10 28 37 27 60 9
FG made FG attempts 3FG attempts 3FG attempts FT made FT attempts Rebounds Assists Steals Blocks Turnovers (High) Turnovers (Low) Largest halftime lead Largest halftime deficit Most pointst scored in a half Fewest points scored	67         14         29         23         27         45         21         14         7         19         7         27         -         58         31         101	76 18 39 31 40 56 28 14 10 28 37 27 60 9 105
FG made FG attempts 3FG attempts 3FG attempts FT made FT attempts Rebounds Assists Steals Blocks Turnovers (High) Turnovers (Low) Largest halftime lead Largest halftime deficit Most points scored in a half Fewest points scored Fewest points scored Fewest points scored	67         14         29         23         27         45         21         14         7         19         7         27         -         58         31         101         67	76 18 39 31 40 56 28 14 10 28 37 27 60 9 105 27
FG made FG attempts 3FG attempts 3FG attempts FT made FT attempts Rebounds Assists Steals Blocks Turnovers (High) Turnovers (Low) Largest halftime lead Largest halftime deficit Most pointst scored in a half Fewest points scored Fewest points scored Fewest points scored Stored	67         14         29         23         27         45         21         14         7         19         7         58         31         101         67         45	76 18 39 31 40 56 28 14 10 28 37 27 60 9 105 27 107
FG made FG attempts 3FG attempts 3FG attempts FT made FT attempts Rebounds Assists Steals Blocks Turnovers (High) Turnovers (Low) Largest halftime lead Largest halftime deficit Most points scored in a half Fewest points scored Fewest points scored Opp most points scored Opp fewest points scored	67         14         29         23         27         45         21         14         7         19         7         58         31         101         67         45         24	76 18 39 31 40 56 28 14 10 28 37 27 60 9 105 27 107 24
FG made FG attempts 3FG attempts 3FG attempts FT made FT attempts Rebounds Assists Steals Blocks Turnovers (High) Turnovers (Low) Largest halftime lead Largest halftime deficit Most points scored in a half Fewest points scored Fewest points scored Pewest points scored Opp most points scored Highest scoring quarter	67         14         29         23         27         45         21         14         7         19         7         27         -         58         31         101         67         45         24         33	76 18 39 31 40 56 28 14 10 28 37 27 60 9 105 27 107 24 39
FG made FG made FG attempts 3FG attempts FT made FT attempts Rebounds Assists Steals Blocks Turnovers (High) Turnovers (Low) Largest halftime lead Largest halftime deficit Most points scored in a half Fewest points scored in a half Most points scored Fewest points scored Pewest points scored Opp most points scored Highest scoring quarter Lowest scoring quarter	67         14         29         23         27         45         21         14         7         19         7         58         31         101         67         45         24         33         13	76 18 39 31 40 56 28 14 10 28 37 27 60 9 105 27 107 24 39 2
FG made FG attempts 3FG made 3FG attempts FT made FT attempts Rebounds Assists Steals Blocks Turnovers (High) Turnovers (Low) Largest halftime lead Largest halftime deficit Most points scored in a half Fewest points scored Fewest points scored Pewest points scored Opp most points scored Highest scoring quarter	67         14         29         23         27         45         21         14         7         19         7         58         31         101         67         45         24         33	76 18 39 31 40 56 28 14 10 28 37 27 60 9 105 27 107 24 39



### **STARTING LINEUPS**

W/L

3-0

Amoore, Owusu, King, Soule, Kitley

### Margin of Victory/Defeat

	1-5	6-10	11-15	16-20	20+	30+
Wins					1	2
Losses						

### **Most First Half Points**

43 (vs. Mount St. Mary's 11/7/22) Virginia Tech 19 (vs. Mount St. Mary's 11/7/22) Opponents

### **Fewest First Half Points**

Virginia Tech 31 (vs. Bucknell 11/11/22) 9 (vs. USC Upstate 11/14/22) Opponents

### Largest Halftime Lead Virginia Tech

27 (vs. USC Upstate 11/14/22) Opponents

### Largest Scoring Run of the Season

Virginia Tech 23 (vs. USC Upstate 11/14/22) Opponents 7, (vs. Bucknell 11/11/22)

### **Most Second Half Points**

Virginia Tech 58 (vs. Mount St. Mary's 11/7/22) Opponents 26 (vs. Mount St. Mary's 11/7/22)

### **Fewest Second Half Points**

Virginia Tech 36 (vs. Bucknell 11/11/22) 15 (vs. USC Upstate 11/14/22) Opponents

### Largest Margin of Victory

Virginia Tech 56 (vs. Mount St. Mary's 11/7/22) Opponents

### MISCELLANEOUS STAT LEADERS: \*WHEN TWO OR MORE ATHLETES TIE FOR THE LEAD, BOTH RECEIVE A TALLY

**Scored VT's 1st Points** Amoore (1x) King (1x) Traylor (1x)

**First Off VT Bench** Traylor (3x)

**Double-Doubles** 

Kitley (2x)

### Lead VT in scoring King (1x) Kitley (1x) Traylor (1x)

### 10+ Points

Amoore (3x) King (1x) Kitley (3x) Owusu (1x) Soule (2x) Traylor (2x)

20+ Points King (1x) Kitley (1x)

30+ Points King (1x)

Lead VT in rebounds Kitley (3x)

10+ Rebounds Kitley (2x)

15+ Rebounds none

### Lead VT in blocks King (1x) Kitley (3x)

5+ Blocks Kitley (1x)

### Lead VT in assists

Amoore (3x) Soule (1x)

### 2022-23 VIRGINIA TECH SINGLE GAME SUPERLATIVES BY CATEGORY

	TOTAL	PLAYER	GAME
POINTS	33	Cayla King	vs. Mount St. Mary's (11/7/22)
REBOUNDS	13	Elizabeth Kitley	vs. Bucknell (11/11/22)
ASSISTS	9	Georgia Amoore	vs. Mount St. Mary's (11/7/22)
BLOCKS	6	Elizabeth Kitley	vs. Mount St. Mary's (11/7/22)
STEALS	4	Taylor Soule	vs. Mount St. Mary's (11/7/22)
FG MADE	10	Cayla King/Liz Kitley	vs. Mount St. Mary's (11/7/22)/ vs. Bucknell (11/11/22)
FG ATTEMPTS	19	Elizabeth Kitley	vs. Bucknell (11/11/22)
3FG MADE	9	Cayla King	vs. Mount St. Mary's (11/7/22)
<b>3FG ATTEMPTS</b>	16	Cayla King	vs. Mount St. Mary's (11/7/22)
FT MADE	7	Elizabeth Kitley	vs. Mount St. Mary's (11/7/22)
FT ATTEMPTS	8	Kayana Traylor	vs. USC Upstate (11/14/22)
MINUTES	35:22	Elizabeth Kitley	vs. Bucknell (11/11/22)

5+ Assists Amoore (1x)

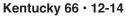
> 10+ Assists none

### Lead VT in steals Amoore (1x)

Soule (1x) Traylor (1x)



Official Basketball Box Score -- Game Totals -- Final Statistics Kentucky vs Virginia Tech February 19, 1989 3:00 PM Cassell Coliseum, Blacksburg, Va.



- nei	11UCKY 66 • 12-14														
	-		Total	3-Ptr		Rel	bound	ds ,							
##	Player		FG-FGA	FG-FGA	FT-FTA	Off	Def	Tot	PF	TP	Α	ТО	Blk	Stl	Min
15	Jodie Whitaker	g	5-12	2-4	1-3	3	3	6	2	13	2	3	0	1	23
34	Pam Shrum	f	1-2	0-0	0-0	0	3	3	3	2	1	2	0	0	19
12	Kristi Cushenberry	g	4-9	0-2	7-8	0	2	2	2	15	1	0	1	1	33
11	Malinka Salhi	f	2-6	0-0	1-2	0	2	2	1	5	7	5	0	3	33
24	Vanessa Fostersutton	С	6-8	0-0	4-5	5	3	8	4	16	1	3	0	1	30
04	Ruth Ann Mountain		4-14	1-6	0-1	0	1	1	2	9	1	1	0	0	16
05	Theresa Stewart		0-1	0-0	0-0	0	1	1	2	0	2	0	0	0	10
10	Stacy McIntyre		0-1	0-0	0-0	0	1	1	1	0	0	0	0	0	8
13	Lisa Ellis		1-4	0-0	0-0	3	2	5	4	2	0	2	1	0	22
21	Tracye Davis		2-3	0-0	0-0	0	0	0	1	4	1	1	0	0	6
	Team					1	1	2							
	Totals		25-60	3-12	13-19	12	19	31	22	66	16	17	2	6	200
F	G % 1st Half: - 00.09	% 2nd	Half: -	00.0%	Game:	25-6	0 41	.7%						D	eadball
ЗF	G % 1st Half: - 00.09	% 2nd	Half: -	00.0%	Game:	3-12	2 25	5.0%						Re	ebounds
F	T % 1st Half: - 00.09	% 2nd	Half: -	00.0%	Game:	13-1	9 68	8.4%							1

### Virginia Tech 75 · 11-12

				Total	3-Ptr		Re	bound	ds ,							
## Play	/er			FG-FGA	FG-FGA	FT-FTA	Off	Def	Tot	PF	ΤP	Α	ТО	Blk	Stl	Min
24 Jen	i Garber		g	4-15	2-9	7-8	1	1	2	3	17	4	5	0	1	40
35 Mis	sy Sallade		f	3-6	0-0	4-6	5	9	14	3	10	3	4	2	2	32
12 San	di Michel		g	2-5	0-1	0-0	3	4	7	1	4	1	2	0	0	23
14 Step	ohanie Green		f	7-19	0-0	0-2	4	5	9	4	14	4	4	0	1	35
45 Am	/ Byrne		С	9-9	0-0	6-7	4	4	8	5	24	1	2	0	0	28
22 Phy	llis Tonkin			1-1	0-0	2-3	0	0	0	2	4	2	5	0	0	18
42 Day	na Sonovick			1-4	0-0	0-0	0	0	0	0	2	0	0	0	0	10
55 Dar	a Walvius			0-1	0-0	0-0	2	0	2	0	0	0	0	0	0	13
Tea	m						3	3	6							
Tot	als			27-60	2-10	19-26	22	26	48	18	75	15	22	2	4	199
					1	_	I		'						1	
FG %	1st Half: -	00.0%	2nd I	Half: -	00.0%	Game:	27-6	0 45	5.0%							eadball
3FG %	1st Half: -	00.0%	2nd I	Half: -	00.0%	Game:	2-10	) 20	).0%						Re	ebounds
FT %	1st Half: -	00.0%	2nd I	Half: -	00.0%	Game:	19-2	6 73	8.1%							1

Officials: Jack Overacre, Ken Chepy

Technical fouls: Kentucky-None. Virginia Tech-None. Attendance: 150

ore by periods	1st	2nd	Total
Kentucky	29	37	66
Virginia Tech	31	44	75

Last FG - UK , VT Largest lead - UK None, VT None

Score tied - 0 times. Lead changed - 0 times.



### Official Basketball Box Score -- Game Totals -- Final Statistics Missouri vs Virginia Tech March 19, 2006 7:17 PM University Park, Pa.



### Missouri 51 • 21-10

50un 51 ° 2	1-10															
				Total	3-Ptr		Re	bound	ds ,							
Player				FG-FGA	FG-FGA	FT-FTA	Off	Def	Tot	PF	TP	Α	ТО	Blk	Stl	Min
Brooks, Tiffa	ny		g	1-8	0-0	1-2	1	0	1	4	3	1	3	0	2	33
Riddle, EeTis	sha		f	3-10	0-1	0-0	4	4	8	1	6	0	3	1	0	34
Savant, Carly	ynn		f	3-6	3-6	0-0	1	7	8	2	9	1	2	1	2	29
N'Garsanet,	C.		С	3-9	0-0	0-2	3	4	7	5	6	1	5	0	0	24
Bond, LaToy	а		g	3-14	1-4	6-6	3	2	5	1	13	5	5	1	1	38
Hollins, Alyss	sa		-	3-5	2-3	0-0	0	0	0	1	8	2	1	0	0	22
Drew, Kassie	)			1-3	1-2	0-0	0	1	1	0	3	0	1	0	0	8
Hardiek, Blai	r			0-0	0-0	1-2	0	0	0	0	1	0	0	0	0	5
Mack, Cheric	e			1-3	0-0	0-0	1	0	1	1	2	0	0	0	0	7
Team							3	1	4				1			
Totals				18-58	7-16	8-12	16	19	35	15	51	10	21	3	5	200
G % 1st Half:	1st Half: 10-34 29.4% 2nd Half: 8-24		33.3%	Game:	18-5	8 31	.0%						D	eadball		
G % 1st Half:	2-6	33.3%	2nd I	Half: 5-10	50.0%	Game:	Game: 7-16 43.8%								Re	bounds
T % 1st Half:	3-4	75.0%	2nd I	Half: 5-8	62.5%	Game:	8-12	2 66	6.7%							2
	Player Brooks, Tiffa Riddle, EeTis Savant, Carly N'Garsanet, ' Bond, LaToy Hollins, Alyss Drew, Kassie Hardiek, Blai Mack, Cheric Team Totals A % 1st Half: A % 1st Half:	Brooks, Tiffany Riddle, EeTisha Savant, Carlynn N'Garsanet, C. Bond, LaToya Hollins, Alyssa Drew, Kassie Hardiek, Blair Mack, Cherice Team Totals & % 1st Half: 10-34 & % 1st Half: 2-6	Player Brooks, Tiffany Riddle, EeTisha Savant, Carlynn N'Garsanet, C. Bond, LaToya Hollins, Alyssa Drew, Kassie Hardiek, Blair Mack, Cherice Team Totals & % 1st Half: 10-34 29.4% & % 1st Half: 2-6 33.3%	Player Brooks, Tiffany g Riddle, EeTisha f Savant, Carlynn f N'Garsanet, C. c Bond, LaToya g Hollins, Alyssa Drew, Kassie Hardiek, Blair Mack, Cherice Team Totals â % 1st Half: 10-34 29.4% 2nd l à % 1st Half: 2-6 33.3% 2nd l	Total           Player         FG-FGA           Brooks, Tiffany         g         1-8           Riddle, EeTisha         f         3-10           Savant, Carlynn         f         3-6           N'Garsanet, C.         c         3-9           Bond, LaToya         g         3-14           Hollins, Alyssa         3-5         3-5           Drew, Kassie         1-3         1-3           Hardiek, Blair         0-0         0           Mack, Cherice         1-3         1-3           Team         1         1-3           Totals         18-58         3% 1st Half: 10-34         29.4%         2nd Half: 8-24           G % 1st Half: 2-6         33.3%         2nd Half: 5-10         50	Total         3-Ptr           Player         FG-FGA         FG-FGA           Brooks, Tiffany         g         1-8         0-0           Riddle, EeTisha         f         3-10         0-1           Savant, Carlynn         f         3-6         3-6           N'Garsanet, C.         c         3-9         0-0           Bond, LaToya         g         3-14         1-4           Hollins, Alyssa         3-5         2-3           Drew, Kassie         1-3         1-2           Hardiek, Blair         0-0         0-0           Mack, Cherice         1-3         0-0           Totals         18-58         7-16           G % 1st Half:         10-34         29.4%         2nd Half:         8-24         33.3%           G % 1st Half:         2-6         33.3%         2nd Half:         5-10         50.0%	Total         3-Ptr           Player         FG-FGA         FG-FGA         FT-FTA           Brooks, Tiffany         g         1-8         0-0         1-2           Riddle, EeTisha         f         3-10         0-1         0-0           Savant, Carlynn         f         3-6         3-6         0-0           N'Garsanet, C.         c         3-9         0-0         0-2           Bond, LaToya         g         3-14         1-4         6-6           Hollins, Alyssa         3-5         2-3         0-0           Drew, Kassie         1-3         1-2         0-0           Hardiek, Blair         0-0         0-0         1-2           Mack, Cherice         1-3         0-0         0-0           Totals         18-58         7-16         8-12           A % 1st Half:         10-34         29.4%         2nd Half:         8-24         33.3%         Game:           A % 1st Half:         2-6         33.3%         2nd Half:         5-10         50.0%         Game:	Total         3-Ptr         Rei           Player         FG-FGA         FG-FGA         FT-FTA         Off           Brooks, Tiffany         g         1-8         0-0         1-2         1           Riddle, EeTisha         f         3-10         0-1         0-0         4           Savant, Carlynn         f         3-6         3-6         0-0         1           N'Garsanet, C.         c         3-9         0-0         0-2         3           Bond, LaToya         g         3-14         1-4         6-6         3           Hollins, Alyssa         3-5         2-3         0-0         0           Drew, Kassie         1-3         1-2         0-0         0           Mack, Cherice         1-3         0-0         0-0         1           Team          3         3         3         3           Totals         18-58         7-16         8-12         16           Ga % 1st Half:         10-34         29.4%         2nd Half:         8-24         33.3%         Game:         18-56           Game:         7-16         8-12         16         50.0%         Game:         7-16	Total         3-Ptr         Rebound           Player         FG-FGA         FG-FGA         FT-FTA         Off         Def           Brooks, Tiffany         g         1-8         0-0         1-2         1         0           Riddle, EeTisha         f         3-10         0-1         0-0         4         4           Savant, Carlynn         f         3-6         3-6         0-0         1         7           N'Garsanet, C.         c         3-9         0-0         0-2         3         4           Bond, LaToya         g         3-14         1-4         6-6         3         2           Hollins, Alyssa         3-5         2-3         0-0         0         0           Drew, Kassie         1-3         1-2         0-0         0         1           Hardiek, Blair         0-0         0-0         1-2         0         0           Mack, Cherice         1-3         0-0         0-0         1         0           Totals         18-58         7-16         8-12         16         19           A % 1st Half:         10-34         29.4%         2nd Half:         8-24         33.3%         Game:	Total         3-Ptr         Rebounds           Player         FG-FGA         FG-FGA         FT-FTA         Off         Def         Tot           Brooks, Tiffany         g         1-8         0-0         1-2         1         0         1           Riddle, EeTisha         f         3-10         0-1         0-0         4         4         8           Savant, Carlynn         f         3-6         3-6         0-0         1         7         8           N'Garsanet, C.         c         3-9         0-0         0-2         3         4         7           Bond, La Toya         g         3-14         1-4         6-6         3         2         5           Hollins, Alyssa         3-5         2-3         0-0         0         0         0           Drew, Kassie         1-3         1-2         0-0         0         1         1           Hardiek, Blair         0-0         0-0         1-2         0         0         0           Mack, Cherice         1-3         0-0         0-0         1         0         1           Team         18-58         7-16         8-12         16         19	Total         3-Ptr         Rebounds           Player         FG-FGA         FG-FGA         FT-FTA         Off         Def         Tot         PF           Brooks, Tiffany         g         1-8         0-0         1-2         1         0         1         4           Riddle, EeTisha         f         3-10         0-1         0-0         4         4         8         1           Savant, Carlynn         f         3-6         3-6         0-0         1         7         8         2           N'Garsanet, C.         c         3-9         0-0         0-2         3         4         7         5           Bond, La Toya         g         3-14         1-4         6-6         3         2         5         1           Hollins, Alyssa         3-5         2-3         0-0         0         0         1         1         0           Drew, Kassie         1-3         1-2         0-0         0         0         1         1         0           Marck, Cherice         1-3         0-0         0-0         1         0         1         1           Totals         18-58         7-16         8-12	Total         3-Ptr         Rebounds           Player         FG-FGA         FG-FGA         FT-FTA         Off         Def         Tot         PF         TP           Brooks, Tiffany         g         1-8         0-0         1-2         1         0         1         4         3           Riddle, EeTisha         f         3-10         0-1         0-0         4         4         8         1         6           Savant, Carlynn         f         3-6         3-6         0-0         1         7         8         2         9           N'Garsanet, C.         c         3-9         0-0         0-2         3         4         7         5         6           Bond, La Toya         g         3-14         1-4         6-6         3         2         5         1         13           Hollins, Alyssa         3-5         2-3         0-0         0         0         1         8           Drew, Kassie         1-3         1-2         0-0         0         0         1         8           Marck, Cherice         1-3         0-0         0-0         1         0         1         2	Total3-PtrReboundsPlayerFG-FGAFG-FGAFT-FTAOffDefTotPFTPABrooks, Tiffanyg1-80-01-2101431Riddle, EeTishaf3-100-10-0448160Savant, Carlynnf3-63-60-0178291N'Garsanet, C.c3-90-00-2347561Bond, La Toyag3-141-46-63251135Hollins, Alyssa3-52-30-0000182Drew, Kassie1-31-20-0011030Hardiek, Blair0-00-01-20001103Mack, Cherice1-30-00-0101120Totals18-587-168-12161935155110 $a^{\circ}$ 1st Half:10-3429.4%2nd Half:8-2433.3%Game:18-5831.0% $a^{\circ}$ 1st Half:2-633.3%2nd Half:5-1050.0%Game:7-1643.8%	Total         3-Ptr         Rebounds           Player         FG-FGA         FG-FGA         FT-FTA         Off         Def         Tot         PF         TP         A         TO           Brooks, Tiffany         g         1-8         0-0         1-2         1         0         1         4         3         1         3           Riddle, EeTisha         f         3-10         0-1         0-0         4         4         8         1         6         0         3           Savant, Carlynn         f         3-6         3-6         0-0         1         7         8         2         9         1         2           N'Garsanet, C.         c         3-9         0-0         0-2         3         4         7         5         6         1         5           Bond, LaToya         g         3-14         1-4         6-6         3         2         5         1         13         5         5           Hollins, Alyssa         3-5         2-3         0-0         0         0         1         1         0         3         0         1           Drew, Kassie         1-3         1-2         0-	Total         3-Ptr         Rebounds           Player         FG-FGA         FG-FGA         FT-FTA         Off         Def         Tot         PF         TP         A         TO         Blk           Brooks, Tiffany         g         1-8         0-0         1-2         1         0         1         4         3         1         3         0           Riddle, EeTisha         f         3-10         0-1         0-0         4         4         8         1         6         0         3         1           Savant, Carlynn         f         3-6         3-6         0-0         1         7         8         2         9         1         2         1           N'Garsanet, C.         c         3-9         0-0         0-2         3         4         7         5         6         1         5         0           Bond, La Toya         g         3-14         1-4         6-6         3         2         5         1         13         5         5         1           Hollins, Alyssa         3-5         2-3         0-0         0         0         1         1         0         3         0	Total         3-Ptr         Rebounds           Player         FG-FGA         FG-FGA         FT-FTA         Off         Def         Tot         PF         TP         A         TO         Blk         Stl           Brooks, Tiffany         g         1-8         0-0         1-2         1         0         1         4         3         1         3         0         2           Riddle, EeTisha         f         3-10         0-1         0-0         4         4         8         1         6         0         3         1         0         2           N'Garsanet, C.         c         3-9         0-0         0-2         3         4         7         5         6         1         5         0         0           Bond, La Toya         g         3-14         1-4         6-6         3         2         5         1         1         3         5         5         1         1         1         0

### Virginia Tech 82 · 21-9

							ds	boun	Reb		3-Ptr	Total					
Min	Stl	Blk	ТО	Α	ΤP	PF	Tot	Def	Off	FT-FTA	FG-FGA	G-FGA	F			Player	##
21	2	0	1	1	10	2	0	0	0	2-2	0-0	4-11	g		and	Kirby Copela	05
34	2	1	3	6	17	0	13	7	6	1-2	0-0	8-15				Kerri Gardin	32
16	0	0	0	3	3	2	4	3	1	1-2	0-0	1-4	С		erty	legan Finn	45
30	1	0	1	2	21	2	7	3	4	1-1	0-0	0-13	g 1		S	Dawn Chrise	23
34	1	0	2	3	10	0	3	3	0	0-0	2-4	4-9	g		n	Carrie Maso	24
17	0	1	1	2	12	4	6	2	4	4-4	0-0	4-8			ra	Vare Diawai	11
2	0	0	0	0	1	1	1	0	1	1-2	0-0	0-0			е	A.J. Lemaitr	14
7	0	0	0	2	2	1	1	1	0	0-0	0-0	1-2			k	Brittany Coo	21
18	3	0	1	2	0	0	0	0	0	0-0	0-0	0-1			ns	aura Haski	22
7	0	0	0	1	2	0	2	2	0	0-0	0-0	1-1			erson	Britney Ande	25
6	0	0	1	0	2	0	0	0	0	0-1	0-0	1-1				Amber Hall	31
8	0	0	0	0	2	0	2	2	0	0-0	0-0	1-3			ckson	Roshana Ja	50
							2	2	0							eam	
200	9	2	10	22	82	12	41	25	16	10-14	2-4	5-68	3			<b>Fotals</b>	
Deadball	D						1.5%	8 51	35-68	Game:	2 62.5%	: 20-3	2nd Hal	41.7%	15-36	i % 1st Half:	F
ebounds	R						0.0%	50	2-4	Game:	100.0%	: 1-1	2nd Hal	33.3%	1-3	i % 1st Half:	3F
2,1							1.4%	4 71	10-14	Game:	75.0%	: 9-12	2nd Hal	50.0%	1-2	% 1st Half:	F
	0 0 3 0 0 0 9	0 0 1 0 0 0 0 0 0 0	1 0 1 0 1 0 1 0	3 2 0 2 2 1 0 0	21 10 12 1 2 0 2 2 2 2	2 0 4 1 1 0 0 0 0	7 3 6 1 1 0 2 0 2 2 41 1.5%	3 3 2 0 1 0 2 0 2 2 25 8 51 50	0 4 1 0 0 0 0 0 0 0 16 35-68 2-4	1-1 0-0 4-4 1-2 0-0 0-0 0-0 0-1 0-0 0-1 0-0 10-14 Game: Game:	0-0 2-4 0-0 0-0 0-0 0-0 0-0 0-0 0-0 0-0 2-4 2 62.5% 100.0%	4-9 4-8 0-0 1-2 0-1 1-1 1-1 1-3 5-68 : 20-3: : 1-1	g 1 g 3 2nd Halt 2nd Halt	33.3%	s n ra e kk ns erson ckson 15-36 1-3	Dawn Chriss Carrie Maso Nare Diawai A.J. Lemaitr Brittany Coo Laura Haski Britney Ande Amber Hall Roshana Ja Team Totals 6 % 1st Half: 6 % 1st Half:	24 11 14 21 25 31 50

Officials: Tina Napier, Arthur Bomengen, Peter Contreras Technical fouls: Missouri-None. Virginia Tech-None. Attendance: 0 Notes: NCAA Bridgeport Region - First Round

Score by periods	1st	2nd	Total
Missouri	25	26	51
Virginia Tech	32	50	82

Last FG - MISSOURI 2nd-00:39, VT 2nd-00:16 Largest lead - MISSOURI None, VT by 32 2nd-00:50

	In	Off	2nd	Fast	
Points	Paint	T/O	Chance	Break	Bench
MISSOU	RI	10	10		14
VT		32	19		21

Score tied - 0 times. Lead changed - 0 times.

## **SEASON GAME-BY-GAME BOX SCORES**

### GAME ONE: VIRGINIA TECH 101, MOUNT ST. MARY'S 45

No. Name         Fo. 3         Fo. 4         Fo. 4         Fo. 4         Fo. 5         Bio Cold         Bio Cold         Fo. 5         Bio Cold	1 <sup>st</sup> FG%         2-14         14.3'           3PT%         1-9         11.1'           FT%         0-0         0'           7         2 <sup>nd</sup> FG%         5-15         33.3'           4         3PT%         3-8         37.5'           2         FT%         1-2         50'           2         3 <sup>rd</sup> FG%         6-14         42.9'
Dote tabella Hund         F         2106         3-12         0         0-1         2         3         5         2         6         3         5         3         0         5         2         6         3         5         3         0         5         2         6         3         5         3         0         5         3         0         5         3         0         5         3         0         5         3         0         5         3         0         5         3         0         5         3         0         1         2         1         3         2         1         3         2         1         3         2         1         3         2         1         3         1         1         1         1         1         1         1         1         0         0         0         1         0         0         1         2         1 <th>4         3PT%         1-9         11.1'           2         FT%         0-0         0'           7         2nd FG%         5-15         33.3'           4         3PT%         3-8         37.5'           2         FT%         1-2         50'           2         3rd FG%         6-14         42.9'</th>	4         3PT%         1-9         11.1'           2         FT%         0-0         0'           7         2nd FG%         5-15         33.3'           4         3PT%         3-8         37.5'           2         FT%         1-2         50'           2         3rd FG%         6-14         42.9'
43         Natise Vielider         F         28:46         34         24         24         2         1         2         4         11         0 <th>FT%         0-0         0'           2nd FG%         5-15         33.3'           4         3PT%         3-8         37.5'           2         FT%         1-2         50'           2         3rd FG%         6-14         42.9'</th>	FT%         0-0         0'           2nd FG%         5-15         33.3'           4         3PT%         3-8         37.5'           2         FT%         1-2         50'           2         3rd FG%         6-14         42.9'
4         Jo Rafto         C         2/2         8         0         0         2         3         0         5         2         4         0         0         1         2           Ub Michaele Harmson         C         283         5         1         4         1         0         0         0         1         0         0         0         1         2         2         1         5         1         0         1         0 <td< td=""><td>7 2<sup>nd</sup> FG% 5-15 33.3' 4 3PT% 3-8 37.5' 2 FT% 1-2 50' 2 3<sup>rd</sup> FG% 6-14 42.9'</td></td<>	7 2 <sup>nd</sup> FG% 5-15 33.3' 4 3PT% 3-8 37.5' 2 FT% 1-2 50' 2 3 <sup>rd</sup> FG% 6-14 42.9'
10         Michaek Harrison         62         83.4         41.1         1.4         0         0         0         2         15         1         0         0         0         2         2         15         1         0         0         0         2         2         1         3         2         2         1         3         2         2         1         3         0         0         0         0         2         2         1         3         0 <th0<< td=""><td>2         100         510         500           4         3PT%         3-8         37.5'           2         FT%         1-2         50'           3rd         FG%         6-14         42.9'</td></th0<<>	2         100         510         500           4         3PT%         3-8         37.5'           2         FT%         1-2         50'           3rd         FG%         6-14         42.9'
22         Jessica Tormasetti         G         24.04         1.2         0.0         0.0         2         1         3         2         2         1         1         3         0         0         0         0         2           11         Jada Lee         0046         0-0         0-0         0         0         0         1         0 <td>2 FT% 1-2 50<sup>o</sup> 2 3<sup>rd</sup> FG% 6-14 42.9<sup>o</sup></td>	2 FT% 1-2 50 <sup>o</sup> 2 3 <sup>rd</sup> FG% 6-14 42.9 <sup>o</sup>
11         Jada Lee         00:46         0-0         6-0         0-0         0         0         1         0	3rd FG% 6-14 42.9
15         Jasmine Lindsay-Huskey         16:35         0-1         0-1         0-0         0         1         1         2         2         0         1         0         0         0         0         0         0         3         3           25         Carissa Dunham         15:38         0-3         0-2         0-0         1         0         1         3         1         0         0         -4	3 10/0 014 42.0
25 Carissa Dunham 15:38 0-3 0-2 0-0 1 0 1 2 1 0 1 3 1 0 0 -4	
3 McKenzie Matheny 09:43 1-3 1-2 0-0 0 0 0 5 0 3 0 0 0 0 1 -1	4 PG / 2-13 13.4
12 Giana Hoddinott 10:53 0-1 0-0 0-0 1 0 1 1 0 0 0 1 0 0 0 -1	3P1% 1-8 12.0
33 Isabella Pelaia 05:47 0-2 0-1 3-3 0 1 1 1 1 1 3 0 1 0 0 0 -1	F1% 3-3 100
20 Jaedyn Jamison 05:03 0-2 0-2 0-0 0 1 1 0 0 0 0 1 0 1 0 1 0 -1	GM FG% 15-56 26.8
Team 3 3 6 0 3	3PT% 8-33 24.2 FT% 7-8 87.5
Totals 15-56 8-33 7-8 10 13 23 29 15 45 9 24 5 1 7 -5	
NO. Name Min M-A M-A M-A OB DB TOT PF FD TP AS TO ST BS BA	1 <sup>st</sup> FG% 7-14 50.0 <sup>4</sup>
13 Taylor Soule F 27:23 4-6 0-2 6-6 4 1 5 1 8 14 2 3 4 0 0 3	
33 Elizabeth Kitley C 27:23 5-7 1-1 7-7 1 8 9 3 8 18 1 3 0 6 0 4	
5 Georgia Amoore G 32:03 4-7 2-3 1-2 1 5 6 0 2 11 9 5 0 0 0 4	
15 Ashlev Owusu G 27:40 4-8 0-0 1-3 1 1 2 4 4 9 4 4 1 0 1 3	
22 Cayla King G 23:29 10-17 9-16 4-5 2 2 4 1 3 33 2 0 0 1 0 3	
23 Kayana Traylor 18:34 4-8 1-2 2-2 2 2 4 1 1 11 3 2 3 0 0 3	
	ET% 5.5 100
11 D'asia Gregg 17:37 0-0 0-0 0-0 0 3 3 2 1 0 0 1 0 0 0 2	11/0 0 0 100
11         D'asia Gregg         17:37         0-0         0-0         0         3         3         2         1         0         0         1         0         0         2           10         Charlise Dunn         08:27         1-2         1-2         2-2         0         1         1         2         5         0         0         0         0         1	4th FG% 11-17 64.7
11         D'asia Grogg         17.37         0.0         0.0         0.0         0.3         3         2         1         0 <td>1 4th FG% 11-17 64.7 3PT% 6-10 60.0</td>	1 4th FG% 11-17 64.7 3PT% 6-10 60.0
11         Disalito Gregging         17.37         0.0         0.0         0.0         0.1         3         2         1         0         0         0.0         0.0         0.3         2         1         0	1 4th FG% 11-17 64.7* 3PT% 6-10 60.0* FT% 5-7 71.4*
111 D'asia Gregg     1737     00     00     00     0     3     2     1     0     1     0     0     0     0       10 Charlise Dumn     0827     1.2     1.2     2.2     0     1     1     2     5     0 <td>1         4<sup>th</sup> FG%         11-17         64.7'           3PT%         6-10         60.0'           FT%         5-7         71.4'           6         GM FG%         32-57         56.1'</td>	1         4 <sup>th</sup> FG%         11-17         64.7'           3PT%         6-10         60.0'           FT%         5-7         71.4'           6         GM FG%         32-57         56.1'
11         Disalito Gregging         17.37         0.0         0.0         0.0         0.1         3         2         1         0         0         0.0         0.0         0.3         2         1         0	1         4th FG%         10.0         64.7'           3PT%         6-10         60.0'         FT%         5.7         71.4'           6         GM FG%         32-57         56.1'         14-28         50.0'
11         Disaid Gregg         17.37         00         0.0         0.0         0.3         2         1         0         1         0 <td>4th FG%         11-17         64.7'           3PT%         6-10         60.0'           FT%         5-7         71.4'           6         GM FG%         32-57         56.1'           IE         3PT%         14-28         50.0'           FT%         23-27         85.2'</td>	4th FG%         11-17         64.7'           3PT%         6-10         60.0'           FT%         5-7         71.4'           6         GM FG%         32-57         56.1'           IE         3PT%         14-28         50.0'           FT%         23-27         85.2'
11 Draise Gregg     1737     00     00     0     03     2     1     0     1     0     0     0       10 Charlise During     0627     12     12     2     0     1     1     5     0     0     0     0       20 Clara Ford     0648     0     0     0     0     1     1     2     1     1     0     0     0     0     0       35 Taylor Geman     0636     0     2     0     0     1     1     1     0 <td>1         4th FG%         10.0         64.7'           3PT%         6-10         60.0'         FT%         5.7         71.4'           6         GM FG%         32-57         56.1'         14-28         50.0'</td>	1         4th FG%         10.0         64.7'           3PT%         6-10         60.0'         FT%         5.7         71.4'           6         GM FG%         32-57         56.1'         14-28         50.0'
11 Disais Gregg     1733     00     00     0     0     3     2     1     0     1     0     0     0       10 Charliss Dumin     06221     1     1     2     1     1     5     0     0     0     0       32 Clara Ford     0648     0     0     0     0     1     1     2     1     1     0     0     0     0       35 Taylor Geiman     0636     0.2     0.2     0     1     1     2     1     0 </td <td>4th FG%         11-17         64.7'           3PT%         6-10         60.0'           FT%         5-7         71.4'           6         GM FG%         32-57         56.1'           IE         3PT%         14-28         50.0'           FT%         23-27         85.2'</td>	4th FG%         11-17         64.7'           3PT%         6-10         60.0'           FT%         5-7         71.4'           6         GM FG%         32-57         56.1'           IE         3PT%         14-28         50.0'           FT%         23-27         85.2'
MID         Model         Point         or         O <tho< th="">         O         O         <th< td=""><td>4th FG%         11-17         64.7'           3PT%         6-10         60.0'           FT%         5-7         71.4'           6         GM FG%         32-57         56.1'           IE         3PT%         14-28         50.0'           FT%         23-27         85.2'</td></th<></tho<>	4th FG%         11-17         64.7'           3PT%         6-10         60.0'           FT%         5-7         71.4'           6         GM FG%         32-57         56.1'           IE         3PT%         14-28         50.0'           FT%         23-27         85.2'
I1 Dissi Gregg         1737         0-0         0-0         0-0         0.3         2         1         0         1         0 <td>4th FG%         11-17         64.7'           3PT%         6-10         60.0'           FT%         5-7         71.4'           6         GM FG%         32-57         56.1'           IE         3PT%         14-28         50.0'           FT%         23-27         85.2'</td>	4th FG%         11-17         64.7'           3PT%         6-10         60.0'           FT%         5-7         71.4'           6         GM FG%         32-57         56.1'           IE         3PT%         14-28         50.0'           FT%         23-27         85.2'
I11 Draise Grego         1737         0-0         0-0         0-0         0-3         2         1         0         1         0	4th FG%         11-17         64.7'           3PT%         6-10         60.0'           FT%         5-7         71.4'           6         GM FG%         32-57         56.1'           IE         3PT%         14-28         50.0'           FT%         23-27         85.2'

### GAME TWO: VIRGINIA TECH 67, BUCKNELL 41

vc							в	UCKN /22 Ca	asketba ell at ssel Co 23 Wor	Virg	jini Bla	a Te	ch		Offic	ials: I	Fatou 0	lissok	o-Stepi	hens, Erik	Game Du Attend	me: 7:00 F uration: 1: fance: 2,2
uckr	nell - 41		Re	ord: 0-2															_			
				FG	3P	FT		ebou		Fou		ΤР	AS	то	sт	Blo		+/-			ng By P	
	Name		Min	M-A	M-A	M-A	OR				D	_	-	-	-	BS	BA		150	FG%	5-12	41.7%
20	Kaylee Reinbeau	F	12:22	0-0	0-0	0-0	0	2	2		0	0	0	0	0	0	0	-11		3PT%	1-3	33.3%
52	Emma Shaffer	F	21:13	2-6	0-0	0-0	2	3	5		0	4	0	6	0	1	0	-6		FT%	0-0	0%
3	Cecelia Collins	G	34:14	6-13	0-1	1-2	0	3	3			13	1	1	0	0	1	-19	2 <sup>n0</sup>	FG%	6-11	54.5%
14	Tai Johnson	G	13:43	1-4	0-0	0-0	0	1	1		1	2	0	1	0	0	1	-19		3PT%	0-1	0.0%
33	Julie Kulesza	G	14:03	2-3	0-0	1-2	0	0	0		2	5	0	0	0	0	0	-9		FT%	0-0	0%
0	Emma Theodorsson		27:38	4-9	2-5	0-0	0	2	2			10	0	4	0	0	0	-15	3rd	FG%	4-13	30.8%
10	Isabella King		15:57	1-3	0-2	0-0	0	2	2		0	2	0	1	0	1	0	-4		3PT%	0-3	0.0%
13	Grace Sullivan		18:17	1-3	0-0	0-0	0	4	4		1	2	1	1	0	1	0	-21		FT%	2-4	50%
4	Caroline Dingler		27:05	1-1	0-0	0-0	1	6	7		3	2	1	2	0	0	0	-7	4 <sup>th</sup>	FG%	3-7	42.9%
11	Blake Matthews		04:58	0-0	0-0	1-2	0	0	0		1	1	0	1	0	0	0	-7		3PT%	1-2	50.0%
1	Remi Sisselman		10:00	0-1	0-1	0-0	0	0	0		0	0	0	2	0	0	0	-13		FT%	1-2	50%
31	Nicole Davis		00:30	0-0	0-0	0-0	0	0	0	0	0	0	0	0	0	0	0	1	GN	IFG%	18-43	41.99
еал							1	1	2			0		1						3PT%	2-9	22.29
	ls nia Tech - 67		Re	18-43	1	3-6	4	24	28	19 1	16	41	3 T	20 echr	0 lical	3 Fou	2 Is::N	-26 ONE	L	FT% Dead	3-6 Ball Reb	
rgir	nia Tech - 67			FG	3P	FI		Rebo	ounds	Fc	ouls	1	т	echr	ical	Fou	ls::N			Dead Shooti	Ball Reb	ounds:3, eriod
rgir IO.	nia Tech - 67 Name		Min	FG M-A	3P M-A	FT M-7		Rebo	Dunds	FC	ouls	тр	AS	TO	st	Fou Blo BS	IS::N DCKS BA	ONE +/-	154	Dead Shooti FG%	Ball Reb ng By P 5-16	eriod 31.3%
rgir 10.	hia Tech - 67 Name Taylor Soule	F	Min 25:47	cord: 2-0 FG M-A 2-8	3P M-A 0-1	FT M-4		Rebo or D	Dunds R TOT	Fc PF	FD 5	<b>ТР</b> 6	AS 1	TO 0	st 1	Fou Blo BS 0	IS::N DCKS BA 0	•/- 25	158	Dead Shooti FG% 3PT%	Ball Reb ng By P 5-16 2-5	eriod 31.3% 40.0%
rgir 10.	nia Tech - 67 Name Taylor Soule Elizabeth Kitley	С	Min 25:47 35:22	FG M-A 2-8 10-19	3P M-A 0-1 0-0	FT M-4 2-4 2-4	1	Rebo or D 4 ( 6 7	Dunds R TOT ) 4 7 13	Fc PF 4	FD 5 6	TP 6 22	AS	TO 1	st 1	Fou Blo BS 0 1	IS::N BA 0 1	+/- 25 23		Dead Shooti FG% 3PT% FT%	Ball Reb ng By P 5-16	eriod 31.3% 40.0%
rgir 10. 13 33 5	nia Tech - 67 Name Taylor Soule Elizabeth Kitley Georgia Amoore	C	Min 25:47 35:22 26:43	Ecord: 2-0 FG M-A 2-8 10-19 3-10	3P M-A 0-1 0-0 2-7	FT M-4 2-4 3-4		Rebo or D 4 ( 6 7 0 2	Dunds R TO1 ) 4 7 13 2 2	FC PF 4 1 2	5 6 4	TP 6 22 11	T AS 1 2 4	echr 0 1 2	IICAL	Fou Blo BS 0 1 0	Is::N DCks BA 0 1 0	+/- 25 23 21		Dead Shooti FG% 3PT%	Ball Reb ng By P 5-16 2-5	eriod 31.39 40.09 509
rgir 10. 13 33 5 15	hia Tech - 67 Name Taylor Soule Elizabeth Kitley Georgia Amoore Ashley Owusu	G	Min 25:47 35:22 26:43 27:21	FG M-A 2-8 10-19 3-10 2-9	3P M-A 0-1 0-0 2-7 1-1	FT M-4 2-4 3-4 4-4		Rebo OR D 4 ( 6 7 0 2 3 (	Dunds R TOT ) 4 7 13 2 2 ) 3	Fc PF 4 1 2 3	5 6 4 2	<b>TP</b> 6 22 11 9	T AS 1 2 4 2	echr 0 1 2 2	1 1 1 1	Fou Blo BS 0 1 0 0	DCks BA 0 1 0 1	+/- 25 23 21 28		Dead Shooti FG% 3PT% FT%	Ball Reb ng By P 5-16 2-5 1-2	eriod 31.3% 40.0% 40.0%
rgir 10. 13 33 5 15 22	hia Tech - 67 Name Taylor Soule Elizabeth Kitley Georgia Amoore Ashley Owusu Cayla King	C	Min 25:47 35:22 26:43 27:21 30:52	Cord: 2-0 FG M-A 2-8 10-19 3-10 2-9 3-6	3P M-A 0-1 0-0 2-7 1-1 2-5	FT M-J 2-4 2-2 3-4 4-4 0-0		Rebo or D 4 ( 6 7 0 2 3 ( 1 4	Dunds R Ton ) 4 7 13 2 2 ) 3 1 5	FC PF 4 1 2 3 0	5 6 4 0	TP 6 22 11 9 8	T AS 1 2 4 2 1	echr 0 1 2 0	ical ST 1 1 1 1 2	Fou Blo BS 0 1 0 0 1		+/- 25 23 21 28 23		Dead Shooti FG% 3PT% FT% FT%	Ball Reb ng By P 5-16 2-5 1-2 8-20	eriod 31.39 40.09 509 40.09 16.79
rgir 10. 13 33 5 15 22 23	hia Tech - 67 Name Taylor Soule Elizabeth Kitley Georgia Amoore Ashley Owusu Cayla King Kayana Traylor	G	Min 25:47 35:22 26:43 27:21 30:52 28:50	2-8 10-19 3-10 2-9 3-6 3-7	3P M-A 0-1 0-0 2-7 1-1 2-5 0-2	FT M-4 2-4 3-4 4-4 0-0 3-4		Rebo OR D 4 0 6 7 0 2 3 0 1 4 0 4	Dunds R TOT ) 4 7 13 2 2 ) 3 1 5 1 4	Fc PF 4 1 2 3 0 4	FD 5 6 4 2 0 2	TP 6 22 11 9 8 9	T AS 1 2 4 2 1 2	echr 0 1 2 2 0 2	1 1 1 1 2 0	Fou Bla BS 0 1 0 0 1 0 1 0	DCks BA 0 1 0 1 1 0	+/- 25 23 21 28 23 13	2 <sup>ni</sup>	Dead Shooti FG% 3PT% FT% <sup>1</sup> FG% 3PT%	Ball Reb ng By Pr 5-16 2-5 1-2 8-20 1-6	eriod 31.3% 40.0% 50% 40.0% 16.7% 50%
rgir 10. 13 33 5 15 22 23 11	Name Taylor Soule Eizabeth Kitley Georgia Amoore Ashley Owusu Cayla King Kayana Traylor Dasia Gregg	G	Min 25:47 35:22 26:43 27:21 30:52 28:50 14:37	<b>FG</b> M-A 2-8 10-19 3-10 2-9 3-6 3-7 0-0	3P M-A 0-1 0-0 2-7 1-1 2-5 0-2 0-0	FT M-4 2-4 3-4 4-4 0-0 3-4 0-0		Rebo 0R D 4 0 6 7 0 2 3 0 1 4 0 4 1 4	Dunds R TOT ) 4 7 13 2 2 ) 3 1 5 1 4 1 5	Fc PF 4 1 2 3 0 4 2	FD 5 6 4 2 0 2 0	TP 6 22 11 9 8 9 0	T AS 1 2 4 2 1 2 0	echr 0 1 2 0 2 0	ical 5 1 1 1 1 2 0 1	Fou BIG BS 0 1 0 1 0 1 0 0 0	DCks BA 0 1 0 1 1 0 0 0	+/- 25 23 21 28 23 13 1	2 <sup>ni</sup>	Dead Shooti FG% 3PT% FT% <sup>1</sup> FG% 3PT% FT%	Ball Reb ng By P 5-16 2-5 1-2 8-20 1-6 1-2	eriod 31.3% 40.0% 50% 40.0% 16.7% 50% 28.6%
rgir 10. 13 33 5 15 22 23 11 10	Name Taylor Soule Elizabeth Kiley Georgia Amoore Ashley Owusu Cayla King Kayana Traylor D'asia Gregg Charlise Dunn	G	Min 25:47 35:22 26:43 27:21 30:52 28:50 14:37 04:33	Cord: 2-6 FG M-A 2-8 10-19 3-10 2-9 3-6 3-7 0-0 1-3	3P M-A 0-1 0-0 2-7 1-1 2-5 0-2 0-0 0-2	FT M-4 2-4 3-4 4-4 0-0 3-4 0-0 0-0		Rebo 0 R D 4 C 6 7 0 2 3 C 1 4 0 4 1 4 0 0	Dunds R TOT ) 4 7 13 2 2 ) 3 4 5 4 4 5 ) 0	Fc PF 4 1 2 3 0 4 2 0 4 2 0	FD 5 6 4 2 0 2 0 0	TP 6 22 11 9 8 9 0 2	T AS 1 2 4 2 1 2 0 0 0	echr 0 1 2 2 0 2 0 0	iical 5T 1 1 1 1 2 0 1 0	Fou Bla Bs 0 1 0 0 1 0 0 1 0 0 0 0 0	BA 0 1 0 1 1 0 0 0 0 0 0 0	+/- 25 23 21 28 23 13 1 3 1 -3	2 <sup>ni</sup>	Dead FG% 3PT% FT% <sup>1</sup> FG% 3PT% FT% FT%	Ball Reb 5-16 2-5 1-2 8-20 1-6 1-2 4-14	eriod 31.3% 40.0% 50% 40.0% 16.7% 50% 28.6% 25.0%
rgir 10. 13 33 5 15 22 23 11 10 35	Name Taylor Soule Eizabeth Kitley Georgia Amoore Ashley Owusu Cayla King Kayana Traylor D'asia Gregg Chartise Dunn Taylor Geiman	G	Min 25:47 35:22 26:43 27:21 30:52 28:50 14:37 04:33 02:25	Cord: 2-0 FG M-A 2-8 10-19 3-10 2-9 3-6 3-7 0-0 1-3 0-0	3P M-A 0-1 0-0 2-7 1-1 2-5 0-2 0-0 0-2 0-0 0-2 0-0	FT M-4 2-4 3-4 4-4 0-0 3-4 0-0 0-0 0-0		Rebo 0 R D 4 C 6 7 0 2 3 C 1 4 0 4 1 4 0 0 0 0	Dunds R Tor ) 4 7 13 2 2 ) 3 4 5 4 4 5 5 ) 0 ) 0	Fc PF 4 1 2 3 0 4 2 0 4 2 0 0	<b>FD</b> 5 6 4 2 0 2 0 0 0	TP 6 22 11 9 8 9 0 2 0	T AS 1 2 4 2 1 2 0 0 0 0	echr 0 1 2 0 2 0 0 0 0 0	iical 5T 1 1 1 1 1 2 0 1 0 0 0	Fou Bld BS 0 1 0 0 1 0 0 0 0 0 0 0 0 0	DCks BA 0 1 0 1 1 0 1 0 0 0 0 0 0	+/- 25 23 21 28 23 13 1 -3 1	2 <sup>ni</sup> 3 <sup>rd</sup>	Dead FG% 3PT% FT% 4FG% 3PT% FT% FG% 3PT%	Ball Reb 5-16 2-5 1-2 8-20 1-6 1-2 4-14 1-4	eriod 31.3% 40.0% 50% 40.0% 16.7% 50% 28.6% 25.0% 75%
rgir 10. 13 33 5 15 22 23 11 10 35 14	Name Taylor Soule Elizabeth Kitley Georgia Amoore Ashley Owusu Cayla King Kayana Traylor Drasia Gregg Charlise Dunn Taylor Geiman Maddie Vejsicky	G	Min 25:47 35:22 26:43 27:21 30:52 28:50 14:37 04:33 02:25 01:45	Cord: 2-0 FG M-A 2-8 10-19 3-10 2-9 3-6 3-7 0-0 1-3 0-0 0-1	3P M-A 0-1 0-0 2-7 1-1 2-5 0-2 0-0 0-2 0-0 0-2 0-0 0-1	FT M-4 2-4 2-4 3-4 4-4 0-0 0-0 0-0 0-0 0-0 0-0		Rebo 0 R D 4 0 6 7 0 2 3 0 1 4 0 4 1 4 0 0 0 0 0 0 0 0	Dunds R Tot ) 4 7 13 2 2 ) 3 4 5 1 4 5 1 4 5 0 0 ) 0 ) 0	Fc PF 4 1 2 3 0 4 2 0 0 0 0 0	FD 5 6 4 2 0 2 0 0 0 0 0 0	TP 6 22 11 9 8 9 0 2 0 0	T AS 1 2 4 2 1 2 0 0 0 0 0 0	<b>TO</b> 0 1 2 0 2 0 0 0 0 0 0	iical 5T 1 1 1 1 1 2 0 1 0 0 0 0	Fou Bld BS 0 1 0 0 1 0 0 0 0 0 0 0 0	BA 0 1 0 1 1 0 1 1 0 0 0 0 0 0 0 0	+/- 25 23 21 28 23 13 1 -3 1 -1	2 <sup>ni</sup> 3 <sup>rd</sup>	Dead FG% 3PT% FT% FG% 3PT% FG% 3PT% FT%	ng By P 5-16 2-5 1-2 8-20 1-6 1-2 4-14 1-4 6-8	eriod 31.3% 40.0% 50% 40.0% 16.7% 50% 28.6% 25.0% 75% 53.8%
rgir 10. 13 33 5 15 22 23 11 10 35 14 32	ia Tech - 67 Name Taylor Soule Elizabeth Killey Georgia Amoore Ashley Owusu Cayla King Kayana Traylor D'asia Gregg Charlise Dunn Taylor Geiman Maddle Vejsicky Clara Ford	G	Min 25:47 35:22 26:43 27:21 30:52 28:50 14:37 04:33 02:25	Cord: 2-0 FG M-A 2-8 10-19 3-10 2-9 3-6 3-7 0-0 1-3 0-0	3P M-A 0-1 0-0 2-7 1-1 2-5 0-2 0-0 0-2 0-0 0-2 0-0	FT M-4 2-4 3-4 4-4 0-0 3-4 0-0 0-0 0-0		Rebo on D 4 C 6 7 0 2 3 C 1 4 0 4 1 4 0 4 1 4 0 0 0 0 0 0 0 0 0 0	Dunds R T01 ) 4 7 13 2 2 ) 3 4 5 4 5 1 5 4 5 0 0 0 0 0 0 0 0 0 0	Fc PF 4 1 2 3 0 4 2 0 4 2 0 0	<b>FD</b> 5 6 4 2 0 2 0 0 0	TP 6 222 11 9 8 9 0 2 0 0 0 0 0	T AS 1 2 4 2 1 2 0 0 0 0	<b>TO</b> 0 1 2 0 2 0 0 0 0 0 0 0 0	iical 5T 1 1 1 1 1 2 0 1 0 0 0	Fou Bld BS 0 1 0 0 1 0 0 0 0 0 0 0 0 0	DCks BA 0 1 0 1 1 0 1 0 0 0 0 0 0	+/- 25 23 21 28 23 13 1 -3 1	2 <sup>ni</sup> 3 <sup>rd</sup>	Dead FG% 3PT% FT% FG% 3PT% FG% 3PT% FT% FG%	Ball Reb 5-16 2-5 1-2 8-20 1-6 1-2 4-14 1-4 6-8 7-13	eriod 31.3% 40.0% 50% 40.0% 16.7% 50% 28.6% 25.0% 75% 53.8% 25.0%
rgir 10. 13 33 5 15 22 23 11 10 35 14 32	ia Tech - 67 Name Taylor Soule Elizabeth Killey Georgia Amoore Ashley Owusu Cayla King Kayana Traylor D'asia Gregg Charlise Dunn Taylor Geiman Maddle Vejsicky Clara Ford	G	Min 25:47 35:22 26:43 27:21 30:52 28:50 14:37 04:33 02:25 01:45	<b>FG</b> M-A 2-8 10-19 3-10 2-9 3-6 3-7 0-0 1-3 0-0 0-1 0-0	3P MA 0-1 0-0 2-7 1-1 2-5 0-2 0-0 0-2 0-0 0-2 0-0 0-1 0-0	FT M-4 2-4 2-2 3-4 4-4 0-0 0-0 0-0 0-0 0-0 0-0 0		Rebo or D 4 C 6 7 0 2 3 C 1 4 0 4 1 4 0 4 1 4 0 0 0 C 0 C 1 C	Dunds R Ton ) 4 7 13 2 2 ) 3 1 5 1 4 5 ) 0 ) 0 ) 0 ) 0 ) 1	Fc PF 4 1 2 3 0 4 2 0 0 0 0 0 0 0	FD 5 6 4 2 0 2 0 0 0 0 0 0 0 0 0 0	TP 6 22 111 9 8 9 0 2 0 0 0 0 0 0 0	AS 1 2 4 2 1 2 0 0 0 0 0 0	<b>TO</b> 0 1 2 0 2 0 0 0 0 0 0	iical 5T 1 1 1 1 1 2 0 1 0 0 0 0	Fou Bld BS 0 1 0 0 1 0 0 0 0 0 0 0 0 0 0 0 0 0	Is::N BA 0 1 0 1 0 1 1 0 0 0 0 0 0 0 0 0 0 0 0 0	+/- 25 23 21 28 23 13 1 -3 1 -1 -1	2 <sup>nd</sup> 3 <sup>rd</sup> 4 <sup>th</sup>	Dead FG% 3PT% FT% FG% 3PT% FG% 3PT% FG% 3PT%	Ball Reb 5-16 2-5 1-2 8-20 1-6 1-2 4-14 1-4 6-8 7-13 1-4	eriod 31.3% 40.0% 50% 40.0% 16.7% 50% 28.6% 25.0% 75% 53.8% 25.0% 100%
rgir 10. 13 33 5 15 22 23 11 10 35 14 32 ear	ia Tech - 67 Name Taylor Soule Etzabeth Kitley Georgia Amoore Anhley Owusu Cayla King Kayana Traylor Draisia Gregg Charlise Dunn Taylor Geiman Maddie Vejsicky Clara Ford 1	G	Min 25:47 35:22 26:43 27:21 30:52 28:50 14:37 04:33 02:25 01:45	<b>FG</b> M-A 2-8 10-19 3-10 2-9 3-6 3-7 0-0 1-3 0-0 0-1 0-0	3P M-A 0-1 0-0 2-7 1-1 2-5 0-2 0-0 0-2 0-0 0-2 0-0 0-1	FT M-4 2-4 2-4 3-4 4-4 0-0 0-0 0-0 0-0 0-0 0-0		Rebo on D 4 C 6 7 0 2 3 C 1 4 0 4 1 4 0 4 1 4 0 0 0 0 0 0 0 0 0 0	Dunds R Ton ) 4 7 13 2 2 ) 3 1 5 1 4 5 ) 0 ) 0 ) 0 ) 0 ) 1	Fc PF 4 1 2 3 0 4 2 0 0 0 0 0	FD 5 6 4 2 0 2 0 0 0 0 0 0 0 0 0 0	TP 6 22 111 9 8 9 0 2 0 0 0 0 0 0 0	T AS 1 2 4 2 1 2 0 0 0 0 0 0	<b>TO</b> 0 1 2 0 2 0 0 0 0 0 0 0 0	iical 5T 1 1 1 1 1 2 0 1 0 0 0 0	Fou Bld BS 0 1 0 0 1 0 0 0 0 0 0 0 0	BA 0 1 0 1 1 0 1 1 0 0 0 0 0 0 0 0	+/- 25 23 21 28 23 13 1 -3 1 -1	2 <sup>nd</sup> 3 <sup>rd</sup> 4 <sup>th</sup>	Dead FG% 3PT% FG% 3PT% FG% 3PT% FG% 3PT% FG% 3PT% FG% 3PT% FT%	Ball Reb 5-16 2-5 1-2 8-20 1-6 1-2 4-14 1-4 6-8 7-13 1-4 6-6	eriod 31.3% 40.0% 50% 40.0% 50% 28.6% 25.0% 75% 53.8% 25.0% 100% 38.1%
rgir 10. 13 33 5 15 22 23 11 10 35 14 32 ear	ia Tech - 67 Name Taylor Soule Etzabeth Kitley Georgia Amoore Anhley Owusu Cayla King Kayana Traylor Draisia Gregg Charlise Dunn Taylor Geiman Maddie Vejsicky Clara Ford 1	G	Min 25:47 35:22 26:43 27:21 30:52 28:50 14:37 04:33 02:25 01:45	<b>FG</b> M-A 2-8 10-19 3-10 2-9 3-6 3-7 0-0 1-3 0-0 0-1 0-0	3P MA 0-1 0-0 2-7 1-1 2-5 0-2 0-0 0-2 0-0 0-2 0-0 0-1 0-0	FT M-4 2-4 2-2 3-4 4-4 0-0 0-0 0-0 0-0 0-0 0-0 0		Rebo or D 4 C 6 7 0 2 3 C 1 4 0 4 1 4 0 4 1 4 0 0 0 C 0 C 1 C	Dunds R Ton ) 4 7 13 2 2 ) 3 1 5 1 4 5 ) 0 ) 0 ) 0 ) 0 ) 1	Fc PF 4 1 2 3 0 4 2 0 0 0 0 0 0	FD 5 6 4 2 0 2 0 0 0 0 0 0 0 0 0 0	TP 6 22 111 9 8 9 0 2 0 0 0 0 0 0 0	T AS 1 2 4 2 1 2 0 0 0 0 0 0 0 12	TO 0 1 2 2 0 2 0 0 0 0 0 0 0 0 0 0 0 0 0 0	iical ST 1 1 1 1 1 2 0 1 0 0 0 0 7	Fou Bld BS 0 1 0 0 1 0 0 0 0 0 0 0 0 0 2	Is::N BA 0 1 0 1 1 0 1 1 0 0 0 0 0 0 0 0 0	+/- 25 23 21 28 23 13 1 -3 1 -1 -1 -1 26	2 <sup>nd</sup> 3 <sup>rd</sup> 4 <sup>th</sup>	Dead FG% 3PT% FT% FT% FG% 3PT% FG% 3PT% FT% FG% 3PT% FT%	Ball Robe ng By P 5-16 2-5 1-2 8-20 1-6 1-2 4-14 1-4 6-8 7-13 1-4 6-6 24-63	eriod 31.3% 40.0% 50% 40.0% 50% 28.6% 25.0% 75% 53.8% 25.0% 100% 38.1% 26.3%
rgir 10. 13 33 5 15 22 23 11 10 35 14 32 ear	lia Tech - 67 Name Taylor Soule Eizabeth Kiley Georgia Amoore Ashieg Owusu Cayla King Nasia Grogg Charlise Dunn Taylor Geiman Maddie Vejsicky Clara Ford Is	GG	Min 25:47 35:22 26:43 27:21 30:52 28:50 14:37 04:33 02:25 01:45 01:45	<b>FG</b> M-A 2-8 10-19 3-10 2-9 3-6 3-7 0-0 1-3 0-0 0-1 0-0	3P MA 0-1 0-0 2-7 1-1 2-5 0-2 0-0 0-2 0-0 0-2 0-0 0-1 0-0	FT M-4 2-4 2-2 3-4 4-4 0-0 0-0 0-0 0-0 0-0 0-0 0		Rebo or D 4 C 6 7 0 2 3 C 1 4 0 4 1 4 0 4 1 4 0 0 0 C 0 C 1 C	Dunds R Ton ) 4 7 13 2 2 ) 3 1 5 1 4 5 ) 0 ) 0 ) 0 ) 0 ) 1	Fc PF 4 1 2 3 0 4 2 0 0 0 0 0 0	FD 5 6 4 2 0 2 0 0 0 0 0 0 0 0 0 0	TP 6 22 111 9 8 9 0 2 0 0 0 0 0 0 0	T AS 1 2 4 2 1 2 0 0 0 0 0 0 0 12	TO 0 1 2 2 0 2 0 0 0 0 0 0 0 0 0 0 0 0 0 0	iical ST 1 1 1 1 1 2 0 1 0 0 0 0 7	Fou Bld BS 0 1 0 0 1 0 0 0 0 0 0 0 0 0 2	BA 0 1 0 1 0 1 1 0 0 0 0 0 0 0 0 0 0 0 0	+/- 25 23 21 28 23 13 1 -3 1 -1 -1 -1 26	2 <sup>nd</sup> 3 <sup>rd</sup> 4 <sup>th</sup>	Dead FG% 3PT% FT% FG% 3PT% FG% 3PT% FT% FG% 3PT% FG% 3PT% FT% FG% 3PT% FT%	Ball Reb 5-16 2-5 1-2 8-20 1-6 1-2 4-14 1-4 6-8 7-13 1-4 6-6 24-63 5-19 14-18	eriod 31.3% 40.0% 50% 40.0% 16.7% 50% 28.6% 25.0% 75% 53.8% 25.0% 100% 38.1% 26.3% 77.8%
rgir 10. 13 33 5 15 22 23 11 10 35 14 32 ear	ia Tech - 67 Name Taylor Soule Etzabeth Kitley Georgia Amoore Anhley Owusu Cayla King Kayana Traylor Draisia Gregg Charlise Dunn Taylor Geiman Maddie Vejsicky Clara Ford 1	GG	Min 25:47 35:22 26:43 27:21 30:52 28:50 14:37 04:33 02:25 01:45	2-8 10-19 3-10 2-9 3-6 3-7 0-0 1-3 0-0 0-1 0-0 0-1 0-0 24-63	3P MA 0-1 0-0 2-7 1-1 2-5 0-2 0-0 0-2 0-0 0-2 0-0 0-1 0-0	FT M-4 2-4 2-4 2-4 -4-4 0-0 0-0 0-0 0-0 0-0 0-0		Rebo DR D 4 C 6 7 0 2 3 C 1 4 0 4 1 4 0 0 0 C 0 C 0 C 1 C 1 C 1 C 1 C 1 C 1 C 1 C 1	Dunds R Ton ) 4 7 13 2 2 ) 3 1 5 1 4 5 ) 0 ) 0 ) 0 ) 0 ) 1	Free PFF 4 1 1 2 3 0 4 2 0 0 0 0 0 0 0 0 0 0 0 0 0 0 0 0 0	00015 FD 5 6 4 2 0 2 0 0 0 0 0 0 0 0 0 19	TP 6 22 11 9 8 9 0 2 0 0 0 0 0 0 0 67	AS 1 2 4 2 1 2 0 0 0 0 0 12 T	echr 70 1 2 0 2 0 0 0 0 0 0 0 0 0 0 0 0 0	iical ST 1 1 1 1 1 1 1 0 0 0 0 0 7 iical	Fou Bld BS 0 1 0 0 1 0 0 0 0 0 0 0 0 0 0 0 0 0	Is::N	+/- 25 23 21 28 23 13 1 -3 1 -1 -1 -1 26	2 <sup>nd</sup> 3 <sup>rd</sup> 4 <sup>th</sup>	Dead FG% 3PT% FT% FG% 3PT% FG% 3PT% FT% FG% 3PT% FG% 3PT% FT% FG% 3PT% FT%	Ball Reb 5-16 2-5 1-2 8-20 1-6 1-2 4-14 1-4 6-8 7-13 1-4 6-6 24-63 5-19 14-18	50.0% ounds: 3, 31.3% 40.0% 50% 40.0% 16.7% 28.6% 25.0% 75% 53.8% 25.0% 100% 38.1% 26.3% 77.8% sounds: 2,
40. 13 33 5 15 22 23 11 10 35 14 32 ear ota	lia Tech - 67 Name Taylor Soule Eizabeth Kiley Georgia Amoore Ashieg Owusu Cayla King Nasia Grogg Charlise Dunn Taylor Geiman Maddie Vejsicky Clara Ford Is	G G G	Min 25:47 35:22 26:43 27:21 30:52 28:50 14:37 04:33 02:25 01:45 01:45	2-8 10-19 3-10 2-9 3-6 3-7 0-0 1-3 0-0 1-3 0-0 0-1 0-0 24-63 Pc	3P MA 0-1 0-0 2-7 1-1 2-5 0-2 0-0 0-2 0-0 0-2 0-0 0-1 0-0 5-19	FT M-4 2-4 2-4 2-4 2-4 2-4 2-4 2-4 0-0 0-0 0-0 0-0 0-0 0-0 0-0 0		Rebo DR D 4 C 6 7 0 2 3 C 1 4 0 4 1 4 0 0 0 C 0 C 0 C 1 C 1 C 1 C 1 C 1 C 1 C 1 C 1	Dunds R TOT 0 4 7 132 2 2 0 3 4 5 6 5 6 4 5 0 0 0 0 0 0 0 0 0 0 0 0 0	Free PFF 4 1 1 2 3 0 4 2 0 0 0 0 0 0 0 0 0 0 0 0 0 0 0 0 0	00015 FD 5 6 4 2 0 2 0 0 0 0 0 0 0 0 0 19	TP 6 22 11 9 8 9 0 2 0 0 0 0 0 0 0 67	AS 1 2 4 2 0 0 0 0 0 0 12 T od b	echr 0 1 2 0 0 0 0 0 0 0 0 0 0 0 0 0	iical ST 1 1 1 1 1 1 1 1 1 1 1 1 1	Fou Bld BS 0 1 0 0 1 0 0 0 0 0 0 0 0 0 0 0 0 0	Is::N	+/- 25 23 21 28 23 13 1 -1 -1 -1 26 ONE	2 <sup>nd</sup> 3 <sup>rd</sup> 4 <sup>th</sup>	Dead FG% 3PT% FT% FG% 3PT% FG% 3PT% FT% FG% 3PT% FG% 3PT% FT% FG% 3PT% FT%	Ball Reb 5-16 2-5 1-2 8-20 1-6 1-2 4-14 1-4 6-8 7-13 1-4 6-6 24-63 5-19 14-18	eriod 31.39 40.09 509 40.09 16.79 509 28.69 25.09 759 53.89 25.09 759 53.89 25.09 759 53.89 26.09 1009 38.19 26.39 77.89

			Turnovers	5	23		1st	2nd	3rd	4th	TOT
Best Scoring Run	7(1st 2:11)	11(4 <sup>th</sup> 5:09)	Paint	32	20					-	
Lead Changes	2		Second Chance	2	17	Bison	11	12	10	8	41
Times Tied	imes Tied 0		Fast Breaks	2	6	Hokies	10	10	15	01	67
Time with Lead	02:11	37:37	Bench	17	11	nokies	13	10	15	21	67

### SY CENTRY SPONTS

#### **GAME THREE: VIRGINIA TECH 79, USC UPSTATE 24** Game Time: 7:00 PM Game Duration: 1:41 Attendance: 1,486 USC Upstate at Virginia Tech 11/14/22 Cassel Colseum, Blacksburg, Va. NC44 Record: 1-2 Constrained Reburds Form Top AS To STO USC Upstate - 24 NO. Name 11 Talia Roldan 33 AC Markham 3 Nyla Waker 12 Cali Levine 23 Isabelia Geraci 1 Jeni Levine 21 Rebekah Gordon 2 Jada Clowers 25 Sofia Allen 34 Vera Soderblom Team +/-FG% 3PT% FT% FT% FT% FG% 3PT% FT% FG% 3PT% FT% BS BA \*\*\* 0 0 1 -31 0 0 0 -27 2 0 1 -33 3 0 0 -46 0 1 1 -33 3 0 0 -46 0 1 -127 -27 0 2 1 -27 0 2 1 -23 0 0 0 -13 0 0 0 -27 To 9-43 1-13 5-12 7 3 26 5 3 5 -55 FG 3P #A #A 4-6 0-1 6-8 0-0 5-14 1-8 5-11 0-2 3-8 3-7 5-9 2-4 0-3 0-2 0-2 0-2 2-3 0-0 1-2 1-2 0-1 0-1 Virginia Tech - 79 Shooting By Period FT Blocks +/ BS BA 0 0 2 0 44 0 0 0 1 49 0 28 1 0 1 0 1 0 0 1 1 0 0 0 0 0 0 1 1 0 0 0 0 1 9 0 0 0 NO. Name 13 Taylor Soule 33 Elizabeth Kitley 5 Georgia Amoore 15 Ashley Owusu 22 Cayla King 23 Kayana Traylor 11 Dinic Groop TP AS TO ST Min F 19:41 C 21:06 G 25:01 G 23:14 Z 25:46 19:21 11:35 14:19 03:37 FG% 3PT% FT% FG% 3PT% FG% 3PT% FT% MFG% 3PT% FT% 8-20 2-8 2-4 6-14 0-5 4-8 11-17 4-8 2-3 6-16 1-8 2-3 31-67 7-29 10-18 40.0% 50% 50% 42.9% 0.0% 50% 64.7% 50.0% 66.7% 46.3% 24.1% 55.6% 4 2 4 1 0 3 0 1 0 0 0 0 0 1 1 0 2 2 23 Kayana Traylor 11 D'asia Gregg 35 Taylor Geiman 32 Clara Ford 10 Charlise Dunn 14 Maddie Vejsicky Team 1 0 1 1 1 0 0 0 0 1 0 1 31-67 7-29 10-18 15 30 45 14 20 79 13 9 14 5 3 55 SCU Hokies 3 25 12 34 e 7 19 2 8 8 26 SCU Hokies oints fron Period by Period Scoring Biggest lead 0 (1<sup>41</sup> (1.00) 8 (4<sup>th</sup> 6.84) Points from Best Scoring Run 4(3<sup>rd</sup> 0.02) 23(3<sup>rd</sup> 1.44) Paint Lead Changes 0 Factor 1.45 Paint Times Tied 0 Fast Breaks Times Best Breaks Time with Lead 00:00 37:19 Bench SCU 5 4 6 9 24 Hokies 20 16 28 15 79

C LIVESTATS

SV DERTUS SPORTS

## **GAME RECAPS**

GAME ONE



### CASSELL COLISEUM • BLACKSBURG, VA • NOV. 7, 2022 • ATTENDANCE: 2,104

**BLACKSBURG** - Cayla King sets a program record with nine made three's on the way to a 101-45 win against the Mount St. Mary's Mountaineers at home Monday.

The Hokies (1-0) had five players score in double figures, led by King, who had 33 points. Elizabeth Kitley tacked on 18 points, nine rebounds and six blocks and Taylor Soule chipped in as well with 14 points and four steals. Soule pulled down four offensive rebounds to lead an offense that racked up second chance opportunities for Virginia Tech, grabbing 13 boards and turning them into 19 second chance points.

Virginia Tech's defense held Mount St. Mary's to only 26.8 percent shooting from the field, including 24.2 percent from beyond the arc. The Hokies also limited Isabella Hunt to 3-of-12 shooting and six points in the game.

### How It Happened

After jumping out to a 3-2 advantage, Virginia Tech went on a 20-0 run with 6:51 left in the first quarter, culminating in a three from King, to increase its lead to 23-2. The Hokies then lost some of that lead, but still entered the quarter break with a 23-5 advantage. Virginia Tech relied on its three-point shooting in the period, knocking down four shots to account for 12 of its 23 points. Virginia Tech kept its first quarter lead intact before going on a 12-0 run starting at the 8:12 mark in the second period, highlighted by a three from Georgia Amoore, to increase its lead to 37-10. The Mountaineers cut into that lead, but the Hokies still enjoyed a 43-19 advantage heading into halftime. Virginia Tech forced six Mount St. Mary's turnovers in the period and turned them into eight points.

Following intermission, Virginia Tech continued to expand its advantage, pushing it to 54-29 before going on a 12-0 run, punctuated by a basket from Kayana Traylor, to expand its lead further to 66-29 with 2:01 to go in the third. Before the conclusion of the third period, the Mountaineers had cut into that lead somewhat, but the Hokies still entered the fourth quarter with a 68-37 edge. Virginia Tech took advantage of six Mount St. Mary's turnovers in the quarter, scoring eight points off of takeaways.

Virginia Tech kept widening that lead, expanding it to 84-42 before going on a 17-0 run, finished off by Charlise Dunn's three, to grow the lead to 101-42 with 1:20 to go in the contest. The Mountaineers narrowed the margin somewhat before the game was over, but the Hokies still cruised the rest of the way for the 101-45 win. Virginia Tech fired away from deep in the quarter, knocking down six shots to account for 18 of its 33 points.

### **Game Notes**

» The Hokies made half of their attempts from three point range, knocking down 14 of 28 shots.

- » The Hokies never trailed after taking a 23-5 first quarter lead.
- » Virginia Tech tallied 21 total assists in the game.

- » Five Virginia Tech players scored 10 or more points.
- » The Hokies turned 24 turnovers into 34 points on the offensive end.
- » Virginia Tech had a 45-23 edge on the boards in the win.
- » The Virginia Tech defense forced 24 turnovers.

» The Hokies were active in affecting shots on the defensive end, tallying seven blocks as a team.

» Virginia Tech cleaned up on the offensive glass, collecting 13 offensive boards in the game.

- » Cayla King led the Hokies with a game-high 33 points.
- » Virginia Tech got a game-high nine rebounds from Elizabeth Kitley.



# BUCKNELL41NO. 13 VIRGINIA TECH67

**GAME TWO** 

### CASSELL COLISEUM • BLACKSBURG, VA • NOV. 11, 2022 • ATTENDANCE: 2,268

**BLACKSBURG** - Elizabeth Kitley notched a double-double with 22 points and 13 rebounds to help the Virginia Tech women's basketball team defeat the Bucknell Bison 67-41 at home Friday.

In addition to Kitley's strong showing, the Hokies (2-0) were led by Cayla King, who had eight points and two steals, and by Georgia Amoore, who added 11 points and four assists.

Virginia Tech collected 37 rebounds in Friday's game compared to Bucknell's 28, led by Kitley's 13 boards. The Hokies also put in work on the offensive glass, turning 16 rebounds into 17 second chance points.

Virginia Tech forced 20 Bucknell turnovers while committing just seven themselves in Friday's game. The Hokies turned those takeaways into 23 points on the offensive end of the floor. King's two steals led the way for Virginia Tech.

### How It Happened

Virginia Tech started out the scoring by going on a 6-0 run, culminating in a bucket from Kitley, to take an early lead with 8:21 left in the first quarter. The Hokies then lost some of that lead, but still entered the quarter break with a 13-11 advantage. Virginia Tech relied on its three-point shooting in the period, knocking down two shots to account for six of its 13 points.

Virginia Tech kept its first quarter lead intact before going on a 6-0 run starting at the 3:11 mark in the second period, highlighted by a bucket from Kayana Traylor, to increase its lead to 28-21. The Hokies proceeded to tack on one point to that lead and enjoyed a 31-23 advantage heading into halftime. Virginia Tech saw non-starters score five of its 18 total points off the bench in the quarter.

Virginia Tech continued to preserve its halftime lead before going on a 9-0 run, punctuated by a basket from Kitley, to expand its lead further to 40-26 with 4:51 to go in the third. Before the conclusion of the third period, the Bison had cut into that lead somewhat, but the Hokies still entered the fourth quarter with a 46-33 edge. Virginia Tech turned five offensive rebounds into six second chance points on the way to scoring 15 total points in the quarter.

Virginia Tech kept its lead intact before going on an 11-0 run to grow the lead to 57-35 with 5:09 to go in the contest. The Hokies kept expanding the margin and coasted the rest of the way for the 67-41 win. Virginia Tech took advantage of seven Bucknell turnovers in the quarter, scoring 10 points off of those takeaways.

### **Game Notes**

» Elizabeth Kitley notched an impressive double-double for the Hokies with 22 points and 13 rebounds.

- » The Hokies never trailed after taking a 13-11 first quarter lead.
- » The Hokies forced 20 Bucknell turnovers while committing only seven on the other end.
- » Virginia Tech had a 37-28 edge on the boards in the win.
- » The Virginia Tech defense forced 20 turnovers.
- » Virginia Tech cleaned up on the offensive glass, collecting 16 offensive boards in the game.
- » Elizabeth Kitley led the Hokies with a game-high 22 points.
- » Virginia Tech got a game-high 13 rebounds from Elizabeth Kitley.

## **GAME RECAPS**

GAME ONE



### CASSELL COLISEUM • BLACKSBURG, VA • NOV. 14, 2022 • ATTENDANCE: 1,486

**BLACKSBURG** - The Virginia Tech women's basketball team held South Carolina Upstate to just 7.7 percent from 3-point range in a 1-for-13 shooting performance on the way to a 79-24 victory against the Spartans at home Monday.

The Hokies (3-0) had five players score in double figures, led by Kayana Traylor, who had 17 points and three steals. Elizabeth Kitley tacked on a double-double with 13 points and 10 rebounds and Georgia Amoore helped out with 11 points, four assists and three steals.

Taylor Soule pulled down four offensive rebounds to pace an offense that racked up second chance opportunities for Virginia Tech, grabbing 15 boards and turning them into 19 second chance points.

Virginia Tech did a great job disrupting South Carolina Upstate shots in the contest, coming away with five blocks. Kitley's two rejections led the way individually for the Hokies.

### How It Happened

After jumping out to a 6-2 advantage, Virginia Tech went on a 10-0 run with 5:55 left in the first quarter, culminating in a bucket from Kitley, to increase its lead to 16-2. The Hokies then added one point to that lead by the end of the period and entered the quarter break with a 20-5 advantage. Virginia Tech got a great contribution from its bench in the period, as non-starters accounted for seven of its 20 total points. Virginia Tech kept its first quarter lead intact before going on an 11-0 run starting at the 7:35 mark in the second period to increase its lead to 31-5. The Hokies proceeded to tack on one point to that lead and enjoyed a 36-9 advantage heading into halftime. Virginia Tech dominated in the paint, scoring eight of its 16 points close to the basket.

Following intermission, Virginia Tech continued to expand its advantage, pushing it to 41-11 before going on a 23-0 run, punctuated by a basket from Traylor, to expand its lead further to 64-11 with 1:44 to go in the third. Before the conclusion of the third period, the Spartans had cut into that lead somewhat, but the Hokies still entered the fourth quarter with a 64-15 edge. Virginia Tech knocked down four three-pointers in the quarter to score 12 of its 28 total points.

Virginia Tech kept widening that lead, expanding it to 69-17 before going on a 6-0 run, finished off by Soule's jumper, to grow the lead to 75-17 with 6:48 to go in the contest. The Spartans narrowed the margin somewhat before the game was over, but the Hokies still cruised the rest of the way for the 79-24 win. Virginia Tech took advantage of six South Carolina Upstate turnovers in the quarter, scoring four points off of those takeaways.

### **Game Notes**

» Elizabeth Kitley notched a double-double for the Hokies with 13 points and 10 rebounds.

» The Hokies held the Spartans to only 20.9 percent shooting from the field.

» The Hokies never trailed after taking a 20-5 first quarter lead.

» Virginia Tech had a stellar day defensively, holding South Carolina Upstate to 8 percent from beyond the arc on 13 attempts.

» The Virginia Tech bench came alive by adding 26 points to its scoring output.

» Five Virginia Tech players scored 10 or more points.

» The Hokies forced 26 South Carolina Upstate turnovers while committing only nine on the other end.

» Virginia Tech had a 45-31 edge on the boards in the win.

» The Virginia Tech defense forced 26 turnovers.

» The Hokies were active in affecting shots on the defensive end, tallying five blocks as a team.

» Virginia Tech cleaned up on the offensive glass, collecting 15 offensive boards in the game.

<sup>»</sup> Kayana Traylor led the Hokies with a game-high 17 points.

## **ON VIRGINIA TECH'S BENCH**



KENNY BROOKS HEAD COACH 7th SEASON



**GREG WERNER** STRENGTH COACH 7th SEASON



LINDSEY HICKS Assistant coach 3rd season



**ERIN CASH** ATHLETIC TRAINER 7th SEASON



RADVILE AUTUKAITE ASSISTANT COACH 1st SEASON



**TIM CLARK** CHIEF OF STAFF 7th SEASON



WILL SIMS DIRECTOR OF PLAYER PERSONNEL - 1st SEASON



COORDINATOR OF STUDENT-ATHLETE ENGAGEMENT 1st SEASON



KENDALL DILLARD OPERATIONS ASSISTANT 1st SEASON