

KENTUCKY WOMEN'S BASKETBALL®

Kentucky Wildcats vs. RV/#24 Louisville Cardinals December 11 at 1 p.m. ET

Rupp Arena at Central Bank Center (20,500) in Lexington, Ky.



UK Athletics Communication and Public Relations · (859) 396-0368 · UKathletics.com Cami Moore · (859) 396-0368 · camiranmoore@uky.edu

TV - ESPN
PBP: Dave O'Brien
Analyst: Carolyn Peck

Radio - UK Sports Network PBP: Darren Headrick 630AM WLAP (Lexington) **Live Stats** kentuckystats.com Tickets (home games) UKathletics.com/tickets Reserved - \$10 General Admission - \$8 Kids/Seniors - \$5

Follow the Cats
Twitter: @KentuckyWBB
Instagram: @KentuckyWBB
Facebook: /KentuckyWBB

2022-23 KENTUCKY SCHEDULE

	2022-23 KENTU	CKYSCHEDULE	
Novembe	er		
2	PIKEVILLE (EXH)		W, 93-45
7	RADFORD	SEC NETWORK+	W, 82-78
11	MOREHEAD STATE	SEC NETWORK+	w, 73-48
13	COASTAL CAROLINA	SEC NETWORK+	W, 79-53
17	BELLARMINE	SEC NETWORK+	W, 63-45
21	vs. #14/14 Virginia Tech^	FloHoops	L, 82-74
23	vs. Dayton^	FloHoops	W, 70-44
Decembe	er		
4	UNC-GREENSBORO	SEC NETWORK+	W, 82-56
7	at Minnesota	Big Ten Network+	w, 80-74
11	RV/#24 LOUISVILLE	ESPN	1 P.M.
16	MURRAY STATE	SEC NETWORK	7 P.M.
18	FLORIDA GULF COAST	SEC NETWORK+	1 P.M.
21	OHIO UNIVERSITY	SEC NETWORK+	11 A.M.
29	at Missouri*	SEC Network	9 p.m.
January			
1	ARKANSAS*	SEC NETWORK+	2 P.M.
5	at Georgia*	SEC Network	7 p.m.
8	LSU*	SEC NETWORK+	2 P.M.
12	SOUTH CAROLINA*	SEC NETWORK+	7 P.M.
15	at Florida*	SEC Network	3 p.m.
22	at Mississippi State*	SEC Network	1 p.m.
26	AUBURN*	SEC NETWORK+	7 P.M.
29	MISSOURI*	SEC NETWORK	3 P.M.
February			
2	at South Carolina*	SEC Netowork	7 p.m.
9	ALABAMA*	SEC NETWORK+	7 P.M.
13	at Ole Miss*	SEC Network	7 p.m.
16	GEORGIA*	SEC NETWORK+	7 P.M.
19	at Vanderbilt*	SEC Network+	3 p.m.
23	at Texas A&M*	SEC Network	7 p.m.
26	TENNESSEE*	SEC NETWORK	2 P.M.
March			
1-5	SEC Tournament	SEC Network	
15-16	NCAA First Four		
17-20	NCAA First, Second Rounds		
24-27	NCAA Regionals		
31	NCAA Final Four	 	
31			
April			
2	NCAA Championship		

All time in ET

BOLD / ALL CAPS – Home game

^ – Baha Mar Hoops Pink Flamingo Championship

* - SEC game



Record: 7-1, 0-0 SEC

Home: 5-0 | Away: 1-0 | Neutral: 1-1 Ranking: NR (AP) / NR (Coaches) Last Game: def. Minnesota (A), 80-74 Head Coach: Kyra Elzy (Tennessee, '99/'01) Overall: 44-22 (.667) (Third Season) at UK: 44-22 (.667) (Third Season)



Record: 6-4, 0-0 ACC

Home: 4-1 | Away: 1-1 | Neutral: 1-2 Ranking: RV (AP) / No. 24 (Coaches) Last Game: def. SIUE (H), 105-32

Head Coach: Jeff Walz (NKU, '95/WKU '97) Overall: 420-117 (.782) (16th Season) at UofL.: 420-117 (.782) (16th Season)

QUICK FACTS

- The University of Kentucky women's basketball team is in its 49th season in 2022-23, holding a 889-570 (.609) overall record.
- Kentucky is coming off its first true road game of the season, defeating Minnesota, 80-74, last Wednesday at Williams Arena in Minneapolis, Minn.
- Four Wildcats recorded double-digit scoring at The Barn, including Jada Walker's team-leading 19 points. Moreover, Ajae Petty recorded her second straight double-double on a career-high 16 points and a career-high tying 12 rebounds.
- Kentucky will now look to rival Louisville on Sunday, Dec. 11 at 1 p.m. ET on ESPN, its fourth in-state foe of the season.
- Kentucky leads the all-time series against Louisville, 34-23. The
 two teams are split even in the last 10 games, with UK winning five
 straight from 2011-15 and UofL winning five straight from 2016-21
 (there was no meeting in 2020). Overall, the Wildcats lead the
 Cardinals in games played in Lexington, 22-6.
- The Wildcats are off to a 7-1 start on the season, with Jada Walker leading the team in scoring with 15.4 points per game. Robyn Benton (14.8) and Blair Green (10.4) are also averaging double-digit scoring, while Benton has scored at least 10 points in every game this season. Ajae Petty (6.3) is leading the team in rebounding.
- The Wildcats are ranked first in the Southeastern Conference and 10th nationally in turnovers forced per game (25.0), while their first in the league and 21st nationally in turnover margin (7.88). The Cats have outscored their opponents, 219-96, off turnovers. Walker is wreaking havoc on that side of the ball, leading the SEC in steals (27) and steals per game (3.38).
- Of Kentucky's 235 field goals this season, 144 have been complemented with an assist, as UK is second in the SEC and 21st nationally in assists per game (18.0). Scherr has done a bulk of the work, ranking first in the SEC in assists (50) and first in the SEC and 16th nationally in assists per game (6.2).
- The Wildcats are coming off a historical run last season, claiming the 2022 SEC Women's Basketball Tournament title when, defeating No. 1 South Carolina, 64-62, at Bridgestone Arena in Nashville, Tennessee, last March.





2022-23 KENTUCKY ROSTER

NUMERICAL							
No.	Name	Pos.	CI.	Ht.	Hometown / High School / Previous College		
0	Tionna Herron	С	6-4	Fr.	Desoto, Texas / Desoto High School		
1	Robyn Benton	G	5-9	Gr.	Conyers, Ga. / Greater Atl. Christian Aca. / Auburn		
2	Saniah Tyler	G	5-6	Fr.	Florissant, Mo. / Incarnate Word Academy		
3	Kennedy Cambridge	G	5-8	Fr.	Nashville, Tenn. / Ensworth HS		
4	Eniya Russell	G	6-1	Jr.	Baltimore, Md. / Saint Vincent Pallotti HS / S. Carolina		
5	Blair Green	G	6-2	Gr.	Harlan County, Ky. / Harlan County HS		
11	Jada Walker	G	5-7	So.	Richmond, Va. / Henrico HS		
13	Ajae Petty	F	6-3	Jr.	Baltimore, Md. / Baltimore Polytechnic Inst. / LSU		
20	Amiya Jenkins	G	5-10	Fr.	Lawrenceburg, Ky. / Anderson County HS		
21	Nyah Leveretter	F	6-3	Jr.	Blythewood, S.C. / Westwood HS		
22	Maddie Scherr	G	5-11	Jr.	Florence, Ky. / Ryle HS / Oregon		
23	Cassidy Rowe	G	5-6	Fr.	Virgie, Ky. / Shelby Valley HS		
24	Zennia Thomas	F	6-2	Fr.	Lyndhurst, Ohio / Warrensville Heights HS		
25	Adebola Adeyeye	F	6-2	Gr.	Brampton, Ontario / The Rock School / Buffalo		
34	Emma King	G	5-10	Sr.	Stanford, Ky. / Lincoln County HS		

ALPHABETICAL							
No.	Name	Pos.	CI.	Ht.	Hometown / High School / Previous College		
25	Adebola Adeyeye	F	6-2	Gr.	Brampton, Ontario / The Rock School / Buffalo		
1	Robyn Benton	G	5-9	Gr.	Conyers, Ga. / Greater Atl. Christian Aca. / Auburn		
3	Kennedy Cambridge	G	5-8	Fr.	Nashville, Tenn. / Ensworth HS		
5	Blair Green	G	6-2	Gr.	Harlan County, Ky. / Harlan County HS		
0	Tionna Herron	С	6-4	Fr.	Desoto, Texas / Desoto High School		
20	Amiya Jenkins	G	5-10	Fr.	Lawrenceburg, Ky. / Anderson County HS		
34	Emma King	G	5-10	Sr.	Stanford, Ky. / Lincoln County HS		
21	Nyah Leveretter	F	6-3	Jr.	Blythewood, S.C. / Westwood HS		
13	Ajae Petty	F	6-3	Jr.	Baltimore, Md. / Baltimore Polytechnic Inst. / LSU		
23	Cassidy Rowe	G	5-6	Fr.	Virgie, Ky. / Shelby Valley HS		
4	Eniya Russell	G	6-1	Jr.	Baltimore, Md. / Saint Vincent Pallotti HS / S. Carolina		
22	Maddie Scherr	G	5-11	Jr.	Florence, Ky. / Ryle HS / Oregon		
24	Zennia Thomas	F	6-2	Fr.	Lyndhurst, Ohio / Warrensville Heights HS		
2	Saniah Tyler	G	5-6	Fr.	Florissant, Mo. / Incarnate Word Academy		
11	Jada Walker	G	5-7	So.	Richmond, Va. / Henrico HS		

Coaching Staff

Head Coach: Kyra Elzy (Tennessee, 1999, 2001) – 3rd season, 11th at Kentucky **Assoc. Head Coach:** Niya Butts (Tennessee, 2000; Tennessee Tech, 2002) – 2nd season, 12th at UK **Assistant Coach:** Amber Smith (Kentucky, 2011) – 5th season, 12th at UK (*player/support staff*) **Assistant Coach:** Jen Hoover (Wake Forest, 1991) – 1st season

PRONUNCIATION

ADEBOLA ADEYEYE ADD-IE-BOLA ADD-IE-YAY-YAY TIONNA HERRON TEA-ON-UH HAIR-IN AMIYA JENKINS UH-ME-UH NYAH LEVERETTER NIGH-UH LEV-ER-ETT-ER ENIYA RUSSELL EH-NIGH-UH MADDIE SCHERR SHEER ZENNIA THOMAS ZE-NIGH-UH **SANIAH TYLER** SUH-NIGH-UH

BY CLASS

Graduate Students (3)

Adebola Adeyeye Robyn Benton Blair Green

Seniors (1)

Emma King

Juniors (4)

Nyah Leveretter Ajae Petty Eniya Russell Maddie Scherr

Sophomores (1)

Jada Walker

Freshmen (6)

Kennedy Cambridge
Tionna Herron
Amiya Jenkins
Cassidy Rowe
Zennia Thomas
Saniah Tyler

BY HEIGHT

5-6	Cassidy Rowe
	Saniah Tyler
5-7	Jada Walker
5-8	Kennedy Cambridge
5-9	Robyn Benton
5-10	Amiya Jenkins
	Emma King
5-11	Maddie Scherr
6-1	Eniya Russell
	Adebola Adeyeye
	Blair Green
	Zennia Thomas
6-3	Nyah Leveretter
	Ajae Petty
	Tionna Herron





2022-23 KENTUCKY TV / RADIO CHART



C - 6-4 - Fr.

Desoto, Texas



G - 5-9 - Gr. Conyers, Ga. (Greater Atlanta Christian/Auburn)



G - 5-6 - Fr. Florissant, Mo. (Incarnate Word Academy)



G - 5-8 - Fr. Nashville, Tenn. (Ensworth HS)

CAMBRIDGE



G - 6-1 - Jr. Baltimore, Md. (Saint Vincent Pallotti HS/ South Carolina)



G - 6-2 - Gr. Harlan County, Ky. (Harlan County HS)



Richmond, Va.



F - 6-3 - Jr. Baltimore, Md. (Baltimore Polytechnic Inst./LSU)



G - 5-10 - Fr. Lawrenceburg, Ky. (Anderson County HS)



F - 6-3 - Jr. Blythewood, S.C. (Westwood HS)



G - 5-11 - Jr. Florence, Ky. (Ryle HS/Oregon)



G - 5-6 - Fr. Virgie, Ky. (Shelby Valley HS)



F - 6-2 - Fr. Lyndhurst, Ohio (Warrensville Heights HS)



F - 6-2 - Gr. Brampton, Ontario (The Rock School/Buffalo)



G - 5-10 - Sr. Stanford, Ky. (Lincoln County HS)



Head Coach Third Season (11th Overall at Kentucky)



Associate Head Coach Seventh Season (12th Overall at Kentucky)



Assistant Coach Fifth Season (12th Overall at Kentucky)



Assistant Coach First Season (First Overall at Kentucky)



Assistant Athletics Director Director of Operations Ninth Season (14th Overall at Kentucky)





NATIONAL POLLS (WEEK FIVE)

	THE ASSOCIATED PRESS TOP 25	
1	South Carolina	8-0
2	Stanford	10-1
3	Ohio State	8-0
4	Indiana	9-0
5	Notre Dame	7-1
6	UConn	6-1
7	Virginia Tech	8-0
8	North Carolina	6-1
9	NC State	7-1
10	Iowa State	6-1
11	LSU	9-0
12	Arizona	7-0
13	UCLA	8-1
14	Michigan	9-0
15	Utah	7-0
16	lowa	6-3
17	Oregon	6-1
18	Creighton	7-1
19	Baylor	6-2
20	Maryland	7-3
21	Arkansas	10-0
22	Gonzaga	7-2
23	Oklahoma	7-1
24	Kansas State	8-1
25	Villanova	7-2

Other UK opps receiving votes: Louisville 28, Missouri 2

	USA TODAY/COACHES PRESEASON TOP 25	
1	South Carolina	8-0
2	Stanford	10-1
3	Indiana	9-0
4	Ohio State	8-0
5	Notre Dame	7-1
6	UConn	6-1
7	Virginia Tech	8-0
8	Iowa State	6-1
9	North Carolina	6-1
10	NC State	8-1
11	LSU	9-0
12	Arizona	7-0
13	Iowa	6-3
14	Utah	7-0
15	UCLA	8-1
16	Michigan	9-0
17	Oregon	6-1
18	Creighton	7-1
19	Baylor	6-2
20	Oklahoma	7-1
21	Maryland	7-3
22	Arkansas	10-0
23	Gonzaga	7-2
24	Louisville	5-4
25	Kansas State	8-1

Other UK opps receiving votes: Florida Gulf Coast 55, Tennessee 1

	WEEK-BY-WEEK	
DATE	AP	COACHES
Preseason		RV
Week 2		
Week 3		
Week 4		
Week 5		

BY THE BIG BLUE NUMBERS

Kentucky natives on the team

wins in Kentucky Women's Basketball history

number of wins for Kentucky inside Memorial Coliseum

former Miss Kentucky Basketballs on the team

percent graduation rate for four-year players under Coach Elzy at Kentucky

years of collegiate coaching experience as a full-time assistant or head coach for Elzy, Butts, Smith and Hoover combined

wins by Kyra Elzy as head coach of the Kentucky Wildcats

straight semesters with a overall team GPA above a 3.0

number of newcomers on the team

straight seasons ranking top 25 in national attendance

NCAA Tournament appearances since 2009-10 season

Kyra Elzy is the eighth head coach in program history





GAME NOTES

THE KENTUCKY-LOUISVILLE SERIES

INSIDE THE SERIES

- Kentucky leads the all-time series with Louisville, 34-23.
 - UofL has won the last five straight meetings (2016-21).
 - UK won five straight meetings before that (2011-15).
- The Wildcats lead the Cardinals in games played in Lexington, 22-6.
 - The Cats last defeated the Cards at home on Dec. 10, 2015, in a 72-54 triumph in
- Kyra Elzy is 0-1 against Louisville, with her first meeting against the Cardinals coming last season on the road.

LAST TIME AGAINST LOUISVILLE

- Former Wildcats Dre'una Edwards and Treasure Hunt each scored 14 points but No. 14 Kentucky came up just short at No. 7 Louisville, 64-58, inside the YUM! Center in Louisville on Dec. 12, 2021.
- The Cats hit 21-of-54 (38.9 percent) from the floor, including 3-of-13 (23.1 percent) from behind the arc. Louisville made 26 of its 65 shots (40 percent), including 4-of-13 (30.8 percent) from the three-point land.
- Kentucky turned the ball over 21 times, compared to Louisville's 13. UofL had 21 points off UK's miscues, while the Cats turned the Cards' mistakes into just nine points.
- UofL had advantages in bench points (18-8) and points in the paint (32-28).
- Both teams had 37 rebounds in the game.

KENTUCKY VS. CURRENT ALIGNMENT OF THE ACC

- Kentucky is 55-45 all-time against teams in the current alignment of the Atlantic Coast Conference.
 - UK has faced UofL more times than any other ACC opponent by a large margin.
 - UK hasn't faced any other ACC opponent more than eight times, while it has faced UofL on 57 occasions.
- Kentucky's last meeting with an ACC opponent was its 82-74 loss to then-No. 14/14 Virginia Tech on Nov. 21 in The Bahamas.

KENTUCKY VS. RANKED OPPONENTS

- The Wildcats are 81-231 all-time against ranked opponents.
 - UK is 0-1 against ranked opponents this season.
 - Kentucky fell to then-No. 14/14 Virginia Tech, 82-74, Nov. 21 in The Bahamas.
- Kentucky went 4-7 against ranked teams in 2021-22, including defeating three of its last four ranked opponents of the season.
 - The Wildcats' latest ranked win was against then-No. 1 South Carolina, 64-62, to win the 2022 Southeastern Conference Tournament in Nashville, Tennessee, on March 6, 2022.
 - That is also Kentucky's last ranked win when UK was unranked.
- Kentucky is 4-5 against a ranked-Louisville team.

TWEETABLES

Copy the note, paste it in your tweet and add your own emoji(s).

- After scoring 18 points against Minnesota at The Barn last Wednesday, including 12 points in the third quarter, @IAmRobynnnn is just 100 points away from 1,000 career points.
- .@Madd1eScherr is averaging 7.0 assists over her last three games, going 11-5-5 during that stretch.
- Newcomer and Florence, Kentucky, native @Madd1eScherr will play in Rupp Arena for the first time since since March 11, 2020, when Ryle High School defeated Letcher County Central in the KHSAA Sweet 16. The rest of the tournament was canceled because of the COVID-19 outbreak.
- .@Madd1eScherr was named the 2019 KHSAA Tournament MVP after she recorded nine points, 13 rebounds, four assists, four steals and two blocks in the championship game at Rupp Arena. It marked Ryle's first state title.
- Freshman and Lexington, Kentucky, native @Amiy aaa will play in Rupp Arena for the time since March 10, 2022, when Anderson County High School reached the KHSAA Sweet 16. She had 12 points in the loss against eventual-champions Sacred Heart.
- Freshman and Virgie, Kentucky, native @Crowe_523 has never played a game in Rupp Arena. The @KentuckyWBB-@ LouisvilleWBB matchup Sunday will mark
- The meeting between @KentuckyWBB and @LouisvilleWBB will mark the sixth time the two teams have played in Rupp Arena. Their first matchup there was when UK defeated UofL, 84-80, in OT on Dec. 3, 2003.
- New Kentucky women's basketball assistant coach Jen Hoover is no stranger to Louisville, having faced the Cardinals every year since 2015 during her time as a head coach at Wake Forest.





KENTUCKY'S RECORD WHEN... ALL SEC Leading or tied at halftime 0-0 7-0 Trailing at halftime Shoot 50 percent or higher 0-1 0-0 2-0 0-0 Shoot 60 percent or higher 0-0 0-0 5-1 4-0 0-0 0-0 Shoot less than 50 percent Shoot higher percentage than opp. Shoot lower percentage than opp 3-1 0-0 Opp. shoot worse than 50 percent 6-1 0-0 Opp. shoot 50 percent or higher 1-0 0-0 Opp. shoot 60 percent or higher 0 - 00-0 0-0 0-0 Score less than 60 points 7-1 6-1 0-0 Score 60 or more points Score 70 or more points Score 80 or more points 3-0 0-0 Score 90 or more points 0-0 0-0 Score 100 or more points 0-0 0-0 Opp. score less than 50 points 3-0 0-0 4-1 0-0 Opp. score 50 or more points 0-0 Opp. score 60 or more points 2-1 0-1 0-0 0-0 Opp. score 70 or more points Opp. score 80 or more points 0-0 0-0 Opp. score 90 or more points Opp. score 100 or more points 0-0 0-0 Outrebound or same as opponent 0-0 Outrebounded by opponent 2-1 0-0 Commit fewer turnovers than opp 6-1 0-0 0-0 Commit same turnovers as opp. Commit more turnovers than opp Commit single digit turnovers 0-0 0-0 Force 20 or more turnovers 6-1 0-0 Force 25 or more turnovers 4-0 0-0 2-0 Force 30 or more turnovers 0-0 2-0 0-0 Make 6 or more 3-pointers Make 5 or fewer 3-pointers Opp. make 6 or more 3-pointers Opp. make 5 or fewer 3-pointers 2-0 5-1 0-0 0-0 2-1 0-0 Game decided by 10 pts or less: Game decided by 1-5 pts: 1-0 0-0 Game decided by 6-10 pts: Game decided by 11-15 pts: 0-0 0-0 0-0 Game decided by 16+ pts: 5-0 0-0 0-0 Overtime games: Televised games: SEC Network+ 0-0 **ESPNU** 0-0 0-0 ESPN2 0-0 0-0 ESPN 0-0 0-0 SEC Network 0-0 0-0 Games vs. AP ranked opponents: 0-0 0-0 Games vs. AP Top 10 0-0 Games following a loss: 1-0 0-0 Games following a win: More points in the paint than opp.: 5-1 6-1 0-0 Fewer points in the paint than opp.: 0-0 Same points in the paint than opp.: 0-0 0-0 0-0 More points off turnovers: 7-1 0-0 0-0 Fewer points off turnovers 0-0 0-0 Same points off turnovers: 0-0 More bench points than opp.: Fewer bench points than opp.: 1-0 0-0 Same bench points as opp 0-0 0-0 0-0 More 2nd-chance points than opp.: 5-0 2-1 0-0 Fewer 2nd-chance points than opp.: Same 2nd-chance points as opp. 0-0 0-0 0-0 0-0 At least one UK player scores 10+: 7-1 At least two UK players score 10+: 0-0 At least three UK players score 10+ 6-1 0-0 At least four UK players score 10+: 1-0 At least five UK players score 10+: 0-0 At least six UK players score 10+: 0-0 0-0 At least seven UK players score 10+: 0-0 0-0 At least eight UK players score 10+: 0 - 00-0 On Monday: 0-0 On Tuesday: On Wednesday: 2-0 0-0 On Thursday: 1-0 0-0 On Friday: 1-0 0 - 0

0-0

2-0

2-0

0-0

0-0

0-0

0-0

0-0

0-0 0-0

On Saturday:

In November: In December:

On Sunday:

In January:

In February: In March: In April:

SKKRRRTT SKKRRRTT, ROAD WIN

- Kentucky defeated Minnesota, 80-74, on Dec. 7 at Williams Arena in Minneapolis, Minn.
 - The Wildcats defeated their first Big Ten Conference opponent in a true road game since Dec. 1, 2004, when Kentucky won at Northwestern, 70-63.
 - The Wildcats scored their most points in a true road game against a Power Five nonconference opponent (80) since Nov. 19, 1998 at Ohio State (92).
- Four Wildcats scored in double digits for the first time this season, as the Cats scored at least 80 points for the third time this season (their 3-0 this season when scoring at least 80 points).
 - Jada Walker led with 19 points, while Robyn Benton scored 18 points, including 12 points in the third quarter. Ajae Petty had a career-high 16 points (and 12 rebounds for her second straight double-double), as Blair Green added 11 points.

BIG BLUE BAHAMAS (NOV. 19-25)

KENTUCKY GOES 1-1

- Kentucky rallied in the final three quarters against No. 14/14 Virginia Tech, but came up short, falling, 82-74, in the first game of the Baha Mar Hoops Pink Flamingo Championship.
 - The Wildcats trailed by 18 points entering the final period but outscored the Hokies, 25-15, in the stanza.
 - The Cats got 17 points from Jada Walker and 13 points from Robyn Benton. Ajae
 Petty had 12 points, while Maddie Scherr had six points, seven rebounds and four assists before fouling out.
- Kentucky earned a win over Dayton, 70-44, in its final game of the championship, as the Wildcats held the Flyers to the fewest amount of points they have held a team to all season.
 - Maddie Scherr had an outstanding all-around game for the Cats. She scored just five points but dished out 11 assists, grabbed eight rebounds and had four steals.
 Jada Walker had 11 points and three steals in the game.

FUN IN THE SUN

- The Wildcats enjoyed seven days and six nights at the luxurious Baha Mar Resort in Nassau, The Bahamas, during the Thanksgiving week.
- While basketball was at the forefront of the "business trip," there was no shortage of free time to explore all that the resort had to offer - and there was plenty to explore!
 - With just a short walk from their rooms, the team and staff enjoyed half a dozen
 pools, the stunning shorelines, a beachfront waterpark, water activities, more
 restaurants than you can count on two hands and so much more.
- The team also enjoyed one dinner off the resort at "Twisted Lime," while they also recovered from all of their fun in the sun with a yoga session in the middle of their stay.
- The tropical triumph against Dayton made their Thanksgiving Day celebrations, the next
 day, all the more merrier, as the team and staff (and all the families that traveled, too,
 there was so many!) gathered for their last meal together on the island before departing Friday.





AJAE PETTY STEPPIN' UP

PETTY IN PARADISE

- Ajae Petty had a career outing in The Bahamas (Nov. 19-25).
- The junior transfer from LSU put together back-to-back, 12-point scoring games to tie her career high in scoring against both then-No. 14 Virginia Tech and Dayton.
 - It marked the first instance this season she had scored in double figures, doing it not once, but twice.
- During the championship, she also set career highs in field-goals made (6 vs. Tech), field-goal attempts (9 vs. Dayton), offensive rebounds (5 vs. Dayton) and minutes played (20 vs. Dayton).
 - She also tied her career high in assists (1 vs. Dayton) and steals (2 vs. Dayton).

DOUBLE-DOUBLE STREAK

- Petty came off the bench to record her first career double-double on 10 points and a career-high 12 points in just 16 minutes against UNC-Greensboro on Dec. 4.
 - It marked the third straight game she scored in double digits.
 - It marked the third game this season she has led the team in rebounds.
 - She has made at least two steals the last three straight games.
 - She added two blocks and two steals.
- Petty had her second straight double-double on a career-high 16 points and a careerhigh tying 12 rebounds on a career-high 30 minutes at Minnesota on Dec. 7.
 - The last time a player had back-to-back doubles doubles was Dre'una Edwards (18 points, 14 rebounds) against Mississippi State on March 3, 2022 and (13 points, 10 rebounds) against LSU on March 4, 2022.
 - It marked the fourth straight game she scored in double digits.
 - It marked the fourth game this season she has led the team in rebounds.
 - She added one assist and one steal.

I'LL HAVE THE COMBO

- Returning sophomore guard Jada Walker and junior transfer guard Maddie Scherr have taken on familiar, yet new, roles this season, playing as combo guards.
- The two are tit-for-tat through Week 4.
 - Scherr leads the Southeastern Conference game highs in three-point field goal percentage, while Walker is second behind her. Similarly, Scherr leads the conference game highs in assists, while Walker is second behind her.
- Those game highs have added up, as the combo guards are also leading the conference in several categories on the season.
 - Scherr is first in the SEC and 18th nationally in assist/turnover ratio (2.94).
 - Scherr is first in the SEC and 16th nationally in assists per game (6.2).
 - Scherr is first in the SEC and 23rd nationally in assists (50).
 - Walker is first in the SEC and 17th nationally in steals (27).
 - Walker is first in the SEC and 15th nationally in steals per game (3.38).
 - Walker is first in the SEC in free-throw percentage (82.4).
- Fun Fact: Only two players in the conference have logged a game with at least 10 steals this season - Scherr and Walker.

SEC Individual Game Highs (as of Dec. 9)

3FG Percentage	Value	Opponent	
1. Maddie Scherr	1.000 (4-4)	Morehead State	
2. Jada Walker	1.000 (3-3)	Coastal Carolina	
Assists	Value	Opponent	

1. Maddie Scherr	11	Dayton
2. Jada Walker	10	Coastal Carolina
3. Maddie Scherr	9	Morehead State

KENTUCKY UNDER COACH ELZY

(2021-Present) Total
Home Games
Memorial Coliseum25-5
Rupp Arena2-2
Road Games10-11
Neutral Sites5-4
SEC Games
Home9-6
Road8-8
Regular season, nonconference20-5
Home18-1
Road2-3
Neutral1-1
vs. ranked teams in nonconference2-3
SEC Tournament5-1
NCAA Tournament
Leading or tied at halftime38-7
Trailing at halftime5-15
Shoot 50 percent or higher15-1
Shoot less than 50 percent
Shoot higher percentage than opp30-4
Shoot lower percentage than opp14-18
Shooting same percentage as opp0-0
Opp. shoots worse than 50 percent41-17
Opp. shoots 50 percent or higher2-5
Score fewer than 60 points
Score 60 or more points
Score 70 or more points
Score 80 or more points
Score 90 or more points6-0
Score 100 or more points0-0
Opp. scores 30 or fewer points0-0
Opp. scores 40 or fewer points
Opp. scores 60 or fewer points21-1
Opp. scores 70 or fewer points30-6
Opp. scores 80 or fewer points
Opp. scores 60 or more points
Opp. scores 70 or more points9-17
Opp. scores 80 or more points
Opp. scores 90 or more points0-1 Outrebounds or same as opponent29-7
Outrebounds or same as opponent29-7
Outrebounded by opponent
Commits fewer turnovers than opp32-11
Commits fewer turnovers than opp32-11 Commits same turnovers as opp1-0
Commits fewer turnovers than opp
Commits fewer turnovers than opp. 32-11 Commits same turnovers as opp. 1-0 Commits more turnovers than opp 11-11 Force 30 or more turnovers. 4-0 Makes 6 or more 3-pointers. 31-7 Makes 5 or fewer 3-pointers. 14-15 Game decided by 10 pts or fewer 16-12 Game decided by 1-5 pts 8-3 Game decided by 6-10 pts 8-9 Game decided by 11-15 pts 6-3
Commits fewer turnovers than opp
Commits fewer turnovers than opp
Commits fewer turnovers than opp. 32-11 Commits same turnovers as opp. 1-0 Commits more turnovers than opp. 11-11 Force 30 or more turnovers. 4-0 Makes 6 or more 3-pointers. 31-7 Makes 5 or fewer 3-pointers. 14-15 Game decided by 10 pts or fewer. 16-12 Game decided by 1-5 pts. 8-3 Game decided by 6-10 pts. 8-9 Game decided by 11-15 pts. 6-3 Game decided by 16+ pts. 21-7 Overtime games. 1-0 Televised games (including SECN+). 43-20
Commits fewer turnovers than opp. 32-11 Commits same turnovers as opp. 1-0 Commits more turnovers than opp. 11-11 Force 30 or more turnovers. 4-0 Makes 6 or more 3-pointers. 31-7 Makes 5 or fewer 3-pointers. 14-15 Game decided by 10 pts or fewer 16-12 Game decided by 1-5 pts. 8-3 Game decided by 6-10 pts. 8-9 Game decided by 11-15 pts. 6-3 Game decided by 16+ pts 21-7 Overtime games. 1-0 Televised games (including SECN+). 43-20 Games vs. ranked opponents. 9-14
Commits fewer turnovers than opp
Commits fewer turnovers than opp. 32-11 Commits same turnovers as opp. 1-0 Commits more turnovers than opp. 11-11 Force 30 or more turnovers. 4-0 Makes 6 or more 3-pointers. 31-7 Makes 5 or fewer 3-pointers. 14-15 Game decided by 10 pts or fewer. 16-12 Game decided by 1-5 pts. 8-3 Game decided by 6-10 pts. 8-9 Game decided by 11-15 pts. 6-3 Game decided by 16+ pts 21-7 Overtime games. 1-0 Televised games (including SECN+). 43-20 Games vs. ranked opponents. 9-14 Games vs. top 10 ranked opponents 2-8 Games following a loss. 12-8 Games following a win. 29-14 More points in the paint than opp 24-2 Fewer points in the paint than opp 3-2 More bench points than opp 3-2 More bench points than opp 9-8 Same bench points as opp 2-2-0 More 2nd-chance points than opp 16-13 Same 2nd-chance points as opp 2-0 On Monday. 3-1 On Tuesday. 2-1
Commits fewer turnovers than opp
Commits fewer turnovers than opp. 32-11 Commits same turnovers as opp. 1-0 Commits more turnovers than opp. 11-11 Force 30 or more turnovers. 4-0 Makes 6 or more 3-pointers. 31-7 Makes 5 or fewer 3-pointers. 14-15 Game decided by 10 pts or fewer. 16-12 Game decided by 1-5 pts. 8-3 Game decided by 1-15 pts. 6-3 Game decided by 11-15 pts. 6-3 Game decided by 11-15 pts. 6-3 Game decided by 16+ pts. 21-7 Overtime games. 1-0 Televised games (including SECN+). 43-20 Games vs. ranked opponents. 9-14 Games vs. top 10 ranked opponents. 2-8 Games following a loss. 12-8 Games following a win. 29-14 More points in the paint than opp. 24-2 Fewer points in the paint than opp. 17-18 Same points in the paint than opp. 33-11 Fewer bench points than opp. 33-11 Fewer bench points than opp. 9-8 Same bench points than opp. 26-9 Fewer 2nd-chance points than opp. 16-13 Same 2nd-chance points than opp. 16-13 Same 2nd-chance points than opp. 2-0 On Monday. 3-1 On Tuesday. 5-1 On Thursday. 5-1 On Thursday. 13-6
Commits fewer turnovers than opp. 32-11 Commits same turnovers as opp. 1-0 Commits more turnovers than opp. 11-11 Force 30 or more turnovers. 4-0 Makes 6 or more 3-pointers. 31-7 Makes 5 or fewer 3-pointers. 14-15 Game decided by 10 pts or fewer. 16-12 Game decided by 1-5 pts. 8-9 Game decided by 1-15 pts. 6-3 Game decided by 11-15 pts. 6-3 Game decided by 11-15 pts. 10-10 Covertime games. 1-0 Televised games (including SECN+) 43-20 Games vs. ranked opponents. 9-14 Games vs. top 10 ranked opponents 2-8 Games following a loss. 12-8 Games following a win 29-14 More points in the paint than opp 17-18 Same points in the paint than opp 33-12 Fewer bench points than opp 33-12 Fewer bench points than opp 9-8 Same bench points than opp 9-9 Same 2nd-chance points than opp 16-13 Same 2nd-chance points than opp 2-0 On Monday 3-1 On Tuesday 9-1 On Thursday 13-6 On Friday 2-1
Commits fewer turnovers than opp. 32-11 Commits same turnovers as opp. 1-0 Commits more turnovers than opp. 11-11 Force 30 or more turnovers. 4-0 Makes 6 or more 3-pointers. 31-7 Makes 5 or fewer 3-pointers. 14-15 Game decided by 10 pts or fewer 16-12 Game decided by 1-5 pts. 8-3 Game decided by 6-10 pts. 8-9 Game decided by 11-15 pts. 6-3 Game decided by 11-15 pts. 10-2 Game decided by 16+ pts. 10-2 Covertime games. 1-0 Televised games (including SECN+) 43-20 Games vs. ranked opponents. 9-14 Games vs. top 10 ranked opponents 2-8 Games following a loss. 12-8 Games following a win 29-14 More points in the paint than opp. 24-2 Fewer points in the paint than opp. 3-2 More bench points than opp. 3-2 More bench points than opp. 3-2 More 2nd-chance points than opp. 26-9 Fewer 2nd-chance points than opp. 16-13 Same 2nd-chance points as opp. 2-0 On Monday. 3-1 On Tuesday. 2-1 On Thursday. 13-6 On Friday. 2-1 On Saturday. 3-1
Commits fewer turnovers than opp. 32-11 Commits same turnovers as opp. 1-0 Commits more turnovers than opp. 11-11 Force 30 or more turnovers. 4-0 Makes 6 or more 3-pointers. 31-7 Makes 5 or fewer 3-pointers. 14-15 Game decided by 10 pts or fewer 16-12 Game decided by 1-5 pts. 8-3 Game decided by 6-10 pts. 8-9 Game decided by 11-15 pts. 6-3 Game decided by 11-15 pts. 6-3 Game decided by 16+ pts 21-7 Overtime games 1-0 Televised games (including SECN+) 43-20 Games vs. ranked opponents 9-14 Games vs. top 10 ranked opponents 2-8 Games following a loss 12-8 Games following a win 29-14 More points in the paint than opp 17-18 Same points in the paint than opp 3-2 Fewer points in the paint than opp 3-2 More bench points than opp 9-8 Same bench points than opp 9-8 Same bench points than opp 9-8 Same bench points as opp 2-2 More 2nd-chance points than opp 16-13 Same 2nd-chance points than opp 16-13 Same 2nd-chance points than opp 2-0 On Monday 3-1 On Tuesday 2-1 On Wednesday 5-1 On Thursday 3-1 On Sunday 3-1 On Sunday 3-1
Commits fewer turnovers than opp
Commits fewer turnovers than opp. 32-11 Commits same turnovers as opp. 1-0 Commits more turnovers than opp. 11-11 Force 30 or more turnovers. 4-0 Makes 6 or more 3-pointers. 31-7 Makes 5 or fewer 3-pointers. 14-15 Game decided by 10 pts or fewer. 16-12 Game decided by 1-5 pts. 8-3 Game decided by 1-15 pts. 6-3 Game decided by 11-15 pts. 6-3 Game decided by 11-15 pts. 6-3 Game decided by 16- pts. 21-7 Overtime games. 1-0 Televised games (including SECN+) 43-20 Games vs. ranked opponents. 9-14 Games vs. top 10 ranked opponents 2-8 Games following a loss. 12-8 Games following a win 29-14 More points in the paint than opp 24-2 Fewer points in the paint than opp 17-18 Same points in the paint than opp 33-11 Fewer bench points than opp 33-11 Fewer bench points than opp 9-8 Same bench points than opp 9-8 Same bench points than opp 16-13 Same 2nd-chance points than opp 16-13 Same 2nd-chance points than opp 16-13 Same 2nd-chance points than opp 2-0 On Monday 3-1 On Tuesday 2-1 On Sturday 3-1 On Sturday 13-6 On Friday 2-1 On Sturday 15-11 In November 12-2 In December 10-3
Commits fewer turnovers than opp. 32-11 Commits same turnovers as opp. 1-0 Commits more turnovers than opp. 11-11 Force 30 or more turnovers. 4-0 Makes 6 or more 3-pointers. 31-7 Makes 5 or fewer 3-pointers. 14-15 Game decided by 10 pts or fewer 16-12 Game decided by 1-5 pts. 8-3 Game decided by 6-10 pts. 8-9 Game decided by 11-15 pts. 6-3 Game decided by 11-15 pts. 10-10 Covertime games. 1-0 Televised games (including SECN+) 43-20 Games vs. ranked opponents. 9-14 Games vs. top 10 ranked opponents 2-8 Games following a loss. 12-8 Games following a win 29-14 More points in the paint than opp 24-2 Fewer points in the paint than opp 3-2 More bench points than opp 3-1 Fewer 2nd-chance points than opp 2-0 On Monday. 3-1 On Tuesday. 2-1 On Wednesday. 5-1 On Thursday. 13-6 On Friday. 2-1 On Saturday. 3-1 In November 12-2 In December 10-3 In January. 8-9
Commits fewer turnovers than opp. 32-11 Commits same turnovers as opp. 1-0 Commits more turnovers than opp. 11-11 Force 30 or more turnovers. 4-0 Makes 6 or more 3-pointers. 31-7 Makes 5 or fewer 3-pointers. 14-15 Game decided by 10 pts or fewer. 16-12 Game decided by 1-5 pts. 8-3 Game decided by 6-10 pts. 8-9 Game decided by 11-15 pts. 6-3 Game decided by 16+ pts. 21-7 Overtime games. 1-0 Televised games (including SECN+). 43-20 Games vs. ranked opponents. 9-14 Games vs. top 10 ranked opponents. 2-8 Games following a loss. 12-8 Games following a loss. 12-8 Games following a win. 29-14 More points in the paint than opp. 3-2 Fewer points in the paint than opp. 3-2 More bench points than opp. 3-2 More bench points than opp. 3-2 More bench points than opp. 9-8 Same bench points than opp. 2-2 More 2nd-chance points than opp. 2-2 More 2nd-chance points than opp. 2-2 Tewer 2nd-chance 2nd-chan
Commits fewer turnovers than opp. 32-11 Commits same turnovers as opp. 1-0 Commits more turnovers than opp. 11-11 Force 30 or more turnovers. 4-0 Makes 6 or more 3-pointers. 31-7 Makes 5 or fewer 3-pointers. 14-15 Game decided by 10 pts or fewer 16-12 Game decided by 1-5 pts. 8-3 Game decided by 6-10 pts. 8-9 Game decided by 11-15 pts. 6-3 Game decided by 11-15 pts. 6-3 Game decided by 16+ pts 21-7 Overtime games (including SECN+) 43-20 Games vs. ranked opponents 9-14 Games vs. top 10 ranked opponents 2-8 Games following a loss. 12-8 Games following a loss. 12-8 Games following a win 29-14 More points in the paint than opp 3-2 Fewer points in the paint than opp 33-11 Fewer bench points than opp 9-8 Same bench points than opp 9-8 Same bench points than opp 9-8 Same bench points than opp 16-13 Same 2nd-chance points than opp 2-0 On Monday. 3-1 On Thursday 13-6 On Friday 2-1 On Saturday 3-1 On Sunday 15-11 In November 12-2 In December 10-3 In January 8-9 In March 6-3
Commits fewer turnovers than opp. 32-11 Commits same turnovers as opp. 1-0 Commits more turnovers than opp. 11-11 Force 30 or more turnovers. 4-0 Makes 6 or more 3-pointers. 31-7 Makes 5 or fewer 3-pointers. 14-15 Game decided by 10 pts or fewer. 16-12 Game decided by 1-5 pts. 8-3 Game decided by 6-10 pts. 8-9 Game decided by 11-15 pts. 6-3 Game decided by 16+ pts. 21-7 Overtime games. 1-0 Televised games (including SECN+). 43-20 Games vs. ranked opponents. 9-14 Games vs. top 10 ranked opponents. 2-8 Games following a loss. 12-8 Games following a loss. 12-8 Games following a win. 29-14 More points in the paint than opp. 3-2 Fewer points in the paint than opp. 3-2 More bench points than opp. 3-2 More bench points than opp. 3-2 More bench points than opp. 9-8 Same bench points than opp. 2-2 More 2nd-chance points than opp. 2-2 More 2nd-chance points than opp. 2-2 Tewer 2nd-chance 2nd-chan





SEC 51	ANDING	5 (DEC. 9	9)
Team	SEC	Pct.	All
Arkansas			11-0
LSU			9-0
South Carolina			8-0
Florida			9-1
Missouri			9-1
KENTUCKY			7-1
Georgia			9-2
Mississippi State			7-2
Ole Miss			7-2
Alabama			6-2
Auburn			6-2
Vanderbilt			7-5
Tennessee			5-5
Texas A&M			4-4

CAREER	DOUBLE-D	OUBLES
ADEBOLA ADEYEYE 2019-20 (2)	(6 CAREER)	
at Miami (OH)	01/04/20	16 pts, 14 rbs
Eastern Michigan	01/18/20	14 pts, 14 rbs
2020-21 (1)		
Akron	12/13/20	14 pts, 10 rbs
2021-22 (3)		
Oklahoma	11/21/21	12 pts, 13 rbs
Akron	01/19/22	16 pts, 10 rbs
at Ohio	01/24/22	12 pts, 10 rbs
JADA WALKER (1 C	AREER)	
2022-23 (1)	11/12/22	21 10
Coastal Carolina	11/13/22	21 pts, 10 asts
AJAE PETTY (2 CAR 2022-23 (2)	EER)	
UNC-Greensboro	12/04/22	10 pts, 12 rbs
at Minnesota	12/07/22	16 pts, 12 rbs

JADA WALKER'S DOUBLE-DOUBLE

- In her third game of the season against Coastal Carolina on Nov. 13, Jada Walker recorded the first double-double of her career, leading Kentucky with a career-high tying 21 points and a career-high 10 assists. She also added a season-high five steals, three rebounds and a block.
 - Her career-high 10 assists were five more than her previous career high.
 - Her career-high 10 assists was the most assists recorded in a game to that point in the season among all players in the Southeastern Conference.
 - Her 21-point game marked just the third instance in her career she has recorded 20+ points.
 - She became just the sixth Kentucky player since the turn of the century to record
 a double-double on points and assists, while her 21 points were the fourth-most
 points recorded among all-time Kentucky players who have recorded a double-double on points and assists.
 - Also in that game, she went 3-of-3 from long range.

DIRTY JOBS (FOR A CAUSE)

- After a three-hour practice and just one day before its home game against UNC-Greensboro, all 15 of the University of Kentucky women's basketball players volunteered two hours at the Lexington Hope Center on Dec. 3.
- This wasn't just your average-joe volunteering, either, these Cats got their hands dirty.
- First, the team cleaned almost 100 mattress pads.
 - Using disinfectant wipes, Clorox spray and paper towels, the Cats made an assembly line in order to clean both sides of almost a hundred mattress pads that homeless folks regularly use to find a spot on the floor and sleep on at the Lexington Hope Center.
- Second, the team scrubbed two hallways worth of windows, walls and floors.
 - They sprayed down the windows and the walls, wiping them clean, attacked the base boards, swept the hallways and even mopped.
- Fun Fact: Kyra Elzy is on the board of the Lexington Hope Center. Less than a week prior
 to the team volunteering there, the program hosted the inaugural Hoops and Heels
 event on Nov. 29, connecting female business leaders with our players. Thanks to the
 event, more than 300 pairs of heels were also donated to the Lexington Hope Center
 that night.

TRACKIN' TURNOVERS

- The Wildcats have won the turnover battle in seven of eight games this season.
 - The Cats have forced all eight of its opponents into at least 17 turnovers.
 - The Cats have forced seven of its eight opponents into at least 20 turnovers.
 - The Cats have forced four of its eight opponents into at least 25 turnovers.
 - The Cats have forced two of its eight opponents into at least 30 turnovers.
- Kentucky leads the Southeastern Conference and are ranked in the top-10 nationally in turnovers forced per game (25.0).
 - UK is first in the SEC and 21st nationally in turnover margin (7.88).
- UK has outscored its opponents, 219-96, off turnovers.





02/27/20

THE RETURNING FIVE

- Kentucky women's basketball has five returners in guards Robyn Benton, Blair Green, Emma King and Jada Walker and forward Nyah Leveretter.
 - Green is returning for her fifth year. She sat out last season with a ruptured Achille's tendon suffered in the preseason. Green, who was a member of the Class of 2018 alongside best friend and roommate Rhyne Howard, who was selected the WNBA's No. 1 draft pick, has played in 90 games and made 25 starts during her three active seasons at Kentucky (2018-21). She averaged 5.7 points on 41.2 percent shooting from the field, including 59 3-pointers on 33.3 percent shooting
 - The Wildcats are expecting point guard Walker to step into a greater leadership role despite being just a sophomore. In 2021-22, the rookie played in 31 games and made 22 starts, including the last 18 straight games of the season. That included Kentucky's 10-game win streak en route to its 2022 Southeastern Conference Women's Basketball Tournament title, a run that included knocking off four straight teams (Mississippi State, LSU, Tennessee, South Carolina) in the tournament to win the title. Walker averaged 10.4 points per game and 3.0 rebounds per game last season and combined for 64 assists and 47 steals. She was named a 2022 SEC All-Freshman Team member last season, Kentucky's first since Green and Howard were both named to the list in 2019.
 - Benton returned to the Bluegrass for her fifth year of collegiate eligibility and her third year as a Cat. She played in 25 games last season, making nine starts, providing 8.8 points per game and 2.5 rebounds per game. Benton hit a season-high trio of 3s in Kentucky's win over Tennessee in the 2022 SEC Tournament. Meanwhile, she made 25 of her 67 attempts from long range last season.
 - King took on a larger role as a junior last season, playing in a career-high 26 games and making two starts. She scored 58 points on the season, adding 32 rebounds, 31 assists, nine steals and eight blocks.
 - Junior Leveretter is stronger and more confident than ever before. She played in 25 games last season, earning 11 starts, making a big impact on the boards, combing for 65 rebounds in 2021-22. She went 50.0 percent from the field, too, connecting on 16 of her 32 shots last season.

WE HAVE OUR HANDS FULL, LITERALLY!

- Kentucky brought in 10 newcomers (six freshmen, four transfers) for 2022-23.
 - UK's newcomers include two former Miss Kentucky Basketball's in Amiya Jenkins (freshman) and Maddie Scherr (junior transfer).
 - UK's four transfers come from prominent programs in Adebola Adeyeye (Buffalo), Ajae Petty (LSU), Maddie Scherr (Oregon) and Eniya Russell (South Carolina).
 - Fun Fact: Kentucky's four transfers actually have one more combined starts (45) than its five returners from 2021-22, so it may be a new team, but it has experience.
- Kentucky is tied with Georgia for the most newcomers in the Southeastern Conference this season.

Newcomers in the SEC (Freshmen and Transfers)

No.	Team	No.	Team
3	Arkansas	7	Florida
3	South Carolina	7	Mississippi State
3	Missouri	9	Ole Miss
4	Texas A&M	9	LSU
5	Vanderbilt	9	Auburn
6	Tennessee	10	Kentucky
6	Alabama	10	Georgia

20-POINT SCORING GAMES JADA WALKER 01/30/22 at LSU 21 21 vs. Mississippi State 03/03/22 21 vs. Coastal Carolina 11/13/22 20 vs. UNC-Greensboro 12/04/22 **BLAIR GREEN** vs. Vanderbilt 01/17/21 **ROBYN BENTON** vs. DePaul 12/9/21 23

vs. Missouri





UK IN NCAA/SEC STATS

TEAM (AS OF DEC. 8)				
Category	NCAA Rank	SEC Rank	Stat	
Ast/TO Ratio	73	5	1.05	
Asts/game	21	2	18	
Blks/game	75	8	4	
FG%	70	8	44.2	
FG% defense	119	13	38.3	
Fouls/game	300	13	20.1	
FT Attempts	133	10	18.12	
FT%	222	9	67.6	
FT Made/game	144	10	12.25	
Reb. margin	191	12	0.1	
Def. Rebs/game	269	14	23.4	
Off. Rebs/game	76	8	13.9	
Rebs/game	186	11	37.25	
Scoring Def.	97	9	60	
Scoring Margin	50	7	15.4	
Scoring Off.	62	8	75.4	
Steals/game	19	2	12.4	
3FG Atm./game	236	7	17.5	
3FG%	303	14	25	
3FG% defense	128	9	29.1	
3FG/game	295	12	4.4	
TO margin	21	1	7.88	
TOs Forced	10	1	25	
TOs/game	215	11	17.1	
W-L%	30	6	87.5	

INDIVIDUAL	NCAA	SEC	STAT
Assist/TO Ratio			
Maddie Scherr	18	1	2.94
Jada Walker	213	13	1.30
Assists			
Maddie Scherr	23	1	50
Assists Per Game			
Maddie Scherr	16	1	6.2
Jada Walker	153	8	3.8
Field-Goal Percentage			
Jada Walker	70	5	53.0
Robyn Benton	159	11	46.0
Free-Throw Percentage			
Jada Walker	112	1	82.4
Points Per Game			
Jada Walker	153	8	15.4
Robyn Benton	191	11	14.8
Steals			
Jada Walker	17	1	27
Robyn Benton	121	10	18
Steals Per Game			
Jada Walker	15	1	3.38
Robyn Benton	117	4	2.25
Maddie Scherr	158	8	2.00

PORTAL PICKUP

- Kentucky's four transfers have made an immediate impact, despite three of the four transfers coming off the bench to start the season.
 - Adebola Adeyeye came off the bench for Kentucky's first four games, but she earned the starting nod against then-No. 14/14 Virginia Tech in The Bahamas and hasn't looked back since.
- Through the exhibition game and eight games this season, UK's four transfers have accounted for 33.2 percent of its scoring efforts (231 of 6196) and 47.3 percent of its rebounding efforts (169 of 357).
 - Every transfer has contributed to <u>both</u> scoring and rebounding in all but one game they have played in this season.
 - The only game a transfer did not contribute in both scoring and rebounding this season was at Minnesota, because Adeyeye had three fouls early so she played just four minutes in the game and Russell was coming off an illness and played just three minutes in the game.
- The four transfers are averaging more than 17.6 minutes per game through the exhibition game and eight games thus far in 2022-23.

Transfers Leading Kentucky in 2022-23

Name	Pts	Rbs	Asts	Stls	Blks
Adebola Adeyeye		2		1	
Ajae Petty		4			3
Eniya Russell					1
Maddie Scherr	1	2	7	2	3

BALTIMORE BABIES

- Ajae Petty, a junior transfer from LSU, and Eniya Russell, a junior transfer from South Carolina, are reunited at last.
- The pair of Baltimore natives first met while playing on their middle school basketball team. They played several seasons together until they were separated by high school transfers and college commitments, only to be finally reunited as teammates this season.
 - "Living with Eniya has made this transfer a lot smoother for me, especially with having someone to relate to," Petty said.
 - This duo joined the team with a secret weapon knowing what to expect from one another at all times.
 - "I know when she wants the ball and where she wants it," Russell said. "I know what she's capable of. We've been playing together for so long, I just know her game."
- Fun Fact: If you ask them both the biggest difference between their prior programs and Kentucky, they will simultaneously say, "conditioning!"





STARTING LINEUP RECORDS						
Team	G	G	G	G	F	Result
PIKEVILLE (EXH) RADFORD MOREHEAD ST. COASTAL CAROLINA BELLARMINE vs. No. 14/14 Va. Tech vs. Dayton UNC-GREENSBORO at Minnesota LOUISVILLE MURRAY STATE FGCU OHIO UNIVERSITY at Missouri ARKANSAS at Georgia LSU SOUTH CAROLINA at Florida at Mississippi State AUBURN MISSOURI at South Carolina ALABAMA at Ole Miss GEORGIA at Vanderbilt at Texas A&M TENNESSEE	WALKER WALKER WALKER WALKER WALKER	SCHERR SCHERR SCHERR SCHERR SCHERR SCHERR SCHERR	BENTON BENTON BENTON BENTON BENTON BENTON BENTON BENTON	G GREEN GREEN GREEN GREEN GREEN GREEN GREEN	LEVERETTER LEVERETTER LEVERETTER LEVERETTER ADEYEYE ADEYEYE ADEYEYE ADEYEYE	Result W, 93-45 W, 82-78 W, 73-48 W, 79-53 W, 63-45 L, 82-74 W, 70-44 W, 82-56 W, 80-74
Record by Lineups: 4-0	WALKER	SCHERR	BENTON	GREEN	LEVERETTER	

bold indicates last starting lineup used

-14

-14

-14

-14

-14

3-1

COMEBACK CATS (LARGEST COMEBACKS)

GREEN

ADEYEYE

WALKER SCHERR BENTON

1.	-19	Miami (Ohio), 53-34, 16:27 in second half, (won, 77-71) 11/21/00
2.	-18	Miami (Ohio), 14:35 in second half, (won, 108-102, OT) 12/21/02
	-18	Middle Tenn., 31-13, 3:54 in first half, (won, 68-66) 1/8/89
4.	-17	Oregon State, 38-21, 2:29 in first half (won 73-70) 11/25/04
	-17	WKU, 30-47, 17:09 in second half, (won 76-63) 12/22/03
	-17	Villanova, 19-2, 11:52 in first half (won 63-54) 12/29/96
7.	-16	Louisville, 32-16, 6:44 in first half (won 77-68) 12/7/14
	-16	South Carolina, 30-46 in second half, (won, 78-74) 2/14/13
	-16	Vanderbilt, 53-37, 11:19 in second half (won, 74-68) 1/6/89
	-16	Ole Miss, 24-8, 6:51 in first half (won, 69-61) 2/8/07
11.	-15	South Carolina, 45-30, 4:45 in third quarter (won, 64-62) 03/06/22
	-15	Mississippi State, 72-57, 7:10 in fourth quarter (won, 81-74) 2/15/22
	-15	Mississippi State, 54-39, 15:18 in second half (won, 76-67) 3/6/15
12.	-14	Baylor, 40-26, 18:31 in the second half (won, 74-64) 11/17/14
	-14	Louisville, 21-7, 11:16 in first half (won 69-64) 12/1/13
	-14	Louisville, 35-21, 15:08 in second half (won, 48-47) 2/2/12

Florida, 20-6, 12:46 in first half (won, 71-67) 3/2/12

Mississippi St., 40-26, 18:52 in second half, (won, 76-65) 3/6/10

Indiana, 28-14, 6:44 in second quarter (won 72-68) 12/6/2020

Xavier, 40-26, 18:49 in second half (won, 67-62) 3/24/05

Toledo, 32-18, 5:43 in second half (won, 85-76) 3/24/90 Auburn, 22-8, 8:36 in first half (won 91-90 2OT) 2/2/86

STAT SUPERLATIVES

UK career statistical superlatives among current players:

Most Games Played for UK: Blair Green, 98

Most Games Started:

Jada Walker, 30

Consecutive Games Started:

Blair Green, 26 Jada Walker, 26

Games with Double-Figure Scoring:

	<u> 2022-23</u>	Career
Robyn Benton	8	47
Blair Green	4	21
Jada Walker	7	24
Ajae Petty	4	5
Maddie Scherr	1	5
Eniya Russell		2
Adebola Adeyeye		22

Current Streak of Consecutive Games Played with Double-Figure Scoring:

Robyn Benton, 8 Jada Walker, 6 Ajae Petty, 4

Current Streak of Consecutive Games with Double-Figure Rebounding:

Ajae Petty, 2

Games with a Double-Double:

<u> 2022-23</u>	Career
	6
2	2
1	1

Current Streak of Consecutive Games with Double-Double:

40-point games:	2022-23	Career
30-point games:	<u>2022-23</u> 	Career
20-point games:	2022-23	Career
Jada Walker	2	4
Robyn Benton		2
Blair Green		1

Current Streak of Consecutive 20-point games:

Current Streak of Consecutive Games with a 3-pointer:

Blair Green, 5 Robyn Benton, 3

Current Streak of Consecutive Games with at least one steal:

Jada Walker, 11 Maddie Scherr, 10 Amiya Jenkins, 4 Robyn Benton, 3 Ajae Petty, 3





OPEN-HEART SURGERY: TIONNA HERRON

- Tionna Herron, a freshman center, is recovering from successful open-heart surgery.
- The Wildcat, who was operated on on Aug. 24, returned to campus on Oct. 1, where she is continuing rehabilitation until she receives the all-clear to return to normal activity.
- Prior to Herron arriving in Lexington in June, she was made aware
 of a structural abnormality involving her heart. When she got
 to campus to begin her collegiate career, UK Athletics consulted
 second opinions and surgical repair was recommended before
 returning to athletics at a high level. Herron underwent successful
 open-heart surgery at Texas Children's Hospital in Houston, Texas.
- Herron, a 6-4 post from DeSoto, Texas, signed with Kentucky during the early signing period in November 2021. She was labeled a four-star prospect by ESPN.com and was ranked the 11th-best post player and 69th-best overall player in the class of 2022. The athletic newcomer joined the program after leading DeSoto High School to back-to-back 6A Texas State Championships, including a 28-2 record in 2020-21 and a 35-2 record in 2021-22. Last season, she started for a squad that was ranked No. 1 in MaxPreps' Preseason Top 25 and No. 2 in MaxPreps' Final Top 25.
 - Herron was named a two-time Texas Association of Basketball Coaches All-State selection her junior and senior years, averaging 16.0 points, 8.0 rebounds and 2.0 blocks last season.
- There is no timetable on her return to game action.
- Fun Fact: Kenneth Horsey, starting offensive guard and team captain on the Kentucky football team, also had successful open-heart surgery in 2018. He reached out to Herron on Twitter, unprompted, on his own, wishing her well and offering to talk with her about the tribulations she may be going through whenever she needs it.

BLUE HEART AWARD

- Kentucky head coach Kyra Elzy and the coaching staff give out a "Blue Heart Award" to one player after every game in honor of Tionna Herron (and her Big Blue Heart).
- The player that is recognized with the Blue Heart Award will have displayed resiliency and toughness in the game.

LEADERSHIP COMMITTEE

- The coaching staff formed a "leadership committee" over the summer. It includes returners Blair Green, Emma King, Nyah Leveretter and Jada Walker and transfers Maddie Scherr and Adebola Adeyeye.
 - It was just the four returners on the committee at first –
 King, Green, Walker, Leveretter but coach told them they
 could vote two more members onto the committee before
 practice officially began in September. That was Scherr and
 Adeyeye, a testament to their early impressions on the program.

THE "BUILT DIFFERENT" CHALLENGE

Kentucky uses a point system in practice to measure performance named the "Built Different" challenge, which is honored to one player each week.

Week-by-Week Challenge Winners

Week	Winner(s)
1.	Nyah Leveretter
2.	Cassidy Rowe
3.	Cassidy Rowe
4.	Emma King
5.	Cassidy Rowe
6.	Emma King
7.	Adebola Adeyeye
8.	Jada Walker
9.	Emma King
10.	Jada Walker

Point Breakdown

Point(s)	Action
1 point	Winning a practice drill
	Sprint winner
	50-50 plays
	Hustle plays
	100 shots outside of practice (max 5 pts / 500 shots)
3 points	Making 10 FTs in a row in one minute during shooting drill
4 points	Steal & score in live drill
5 points	Charge in live drill
	Force a defensive 5-sec. call in live drill
	Winning a "mini-game scenario"
	Black press execution

MAMBA & MAMBACITA SKILLS ACADEMY

- The Mamba & Mambacita Sports Foundation partnered with the
 University of Kentucky men's and women's basketball programs
 to put on its second ever Mamba & Mambacita Sports Foundation
 Skills Academy on Oct. 23. Held at the Joe Craft Center and historic Memorial Coliseum, the event hosted 175 underserved kids
 – 100 girls and 75 boys from the Lexington area.
- Mamba & Mambacita Sports Foundation Ambassador Natalia
 Bryant and Mamba & Mambacita Sports Foundation Executive
 Director Kat Conlon represented the foundation on site, interacting with the campers throughout the afternoon.
- The event began with a spirited introduction of the Mamba & Mambacita Sports Foundation by Kentucky women's basketball head coach Kyra Elzy. That was followed by a moving speech about the Mamba Mentality Five Pillars by Kentucky men's basketball head coach John Calipari.
- The campers were then divided into 10 teams, led by the Wildcats'
 men's and women's basketball coaches, staff and players. The 10
 teams rotated through as many stations during the two hours,
 where the campers learned a Kobe Bryant-inspired principle, and
 then took part in a practice drill related to that principle, at each
 stop.
- Printed materials with Kobe Bryant quotes and action photos complimented each station to serve as a visual representation of the basketball legend.





606 STRONG

- Freshman guard and Virgie, Kentucky, native Cassidy Rowe's family and community were directly affected by the Eastern Kentucky floods.
 - She tells a great story about how her parents had to trudge through knee-deep water to evacuate to their neighbor's house on higher ground.
 - Meanwhile, Rowe texted her father to see if her childhood basketball goal was ok. He told her it wasn't, it had been washed away. He ended up finding it floating down the flood stream.
 - Her home ended up being ok, just some property damage.
 However, many, many folks around neighborhood were not so fortunate.
 - Rowe and her family were and continue to be very active in their community in the aftermath of the flooding, handing out meals and cleaning.
- Rowe, Blair Green, Emma King and alumna Maci Morris all natives of Eastern Kentucky or otherwise known as the 606 - hosted a "606 Camp" for 606 residents at North Laurel High School in August.
 - The cost to attend was \$40 per player or \$60 for two in a family, while all proceeds from the camp went directly to the Foundation for Appalachian Kentucky Crisis Fund.

BUILDING CHEMISTRY IN THE OFFSEASON

- With 10 newcomers, you need a lot of team bonding and this team has had it.
 - They took a boxing class early on... if you ask the girls they
 might tell you it was not all that fun, it was actually hard work!
 - The team took a trip to KingsIsland.
 - They went bowling at Lex Live.
 - They painted together at Painting with a Twist.
 - The team partnered with the men's basketball team to host a
 Kentucky Flood Relief Telethon to support those affected by the
 Eastern Kentucky flooding. UK raised more than 2 million dollars in one night of hosting the telethon (\$2,410,000).
 - One of the more popular team bonding activities the team
 did was they took a trip to Eastern Kentucky to support those
 affected by the flood devastation. First, in Letcher County, the
 players and coaches cleaned children's feet and fitted those kiddos for new shoes. Then, the team went over to Perry County
 and hosted a fun day at the park where local kids were encouraged to stop by, grab some free children's books and meet
 players and staff.
 - The team also spent an hour and a half at the Lexington Walk to End Alzheimers, playing with kids in the kids zone. Elzy is very passionate about Alzheimers because of her close relationship with the late and great Pat Summitt, but many others in our program are, too, including Emma King who treated an Alzheimers patient.
 - The Wildcats went to the Lexington Roots & Heritage Festival to meet fans in the community.

THE MAGIC "80"

- UK holds a remarkable 377-26 (.935) record since 1974 when scoring 80 points or more.
 - The last loss came vs. DePaul on Dec. 9, 2021 when the Cats fell 94-85. UK is 10-1 this year.
- This season, the Wildcats are 3-0 when they record at least 80 points.
 - The Cats have scored at least 80 points in their last two straight games.

UK IN OVERTIME

 UK is 31-28 all-time in overtime games, including 1-1 under Kyra Elzy.

KENTUCKY ALL-TIME

• Kentucky is 889-570 (.609) in its 49th year of varsity competition.

KENTUCKY ALL-TIME AT HOME

- UK is 516-183 all-time at home (.709). Kentucky is 486-164 (.747) all-time in Memorial Coliseum and 30-21 (.588) all-time in Rupp Arena.
- If you do the math, you will notice UK's losses in Memorial Coliseum and Rupp Arena are 2 more than UK has home losses. That reason is UK's NCAA Tournament Sweet 16 game vs. Washington at Rupp Arena on March 25, 2016 and its NCAA Tournament game vs. Indiana on March 18, 1983 at Memorial Coliseum cannot count towards UK's home record.

ASSISTANT COACH JEN HOOVER

- Head coach Kyra Elzy hired an assistant coach in the offseason in Jen Hoover.
- Hoover, who was the head coach of Wake Forest from 2012-22, is the Demon Deacons' all-time winningest head coach. Hoover has 20 years of experience in Division I coaching, which included stints at California, Virginia and Memphis to name a few.
 - While at Cal, Hoover helped coach Kentucky alumna and current coaching video coordinator DeNesha Stallworth.
- Hoover has an impressive reputation for developing forwards at the highest level, in part because of her own playing career. She was inducted into the Wake Forest Sports Hall of Fame in 2002.
- Fun Fact: Hoover's daughter owns a horse and is a competitive horse rider, so the move to Lexington couldn't have been more ideal for her family. Their first mission before moving to the Bluegrass was to find a barn for the horse.





74 YEARS OF COLLEGIATE COACHING EXPERIENCE

- Of the four Kentucky coaches, three have seen time at head coach at major Power Five programs.
 - Kyra Elzy is in her third season as the head coach, then associate head coach Niya Butts was the head coach at Arizona from 2008-16, and finally, Jen Hoover was the head coach at High Point in 2011-12, then Wake Forest from 2012-22.
- Between the four of them, they have a combined 74 years of collegiate coaching experience as a full-time assistant coach or head coach.
- Fun Fact: Between Elzy, Butts and Smith, the three coaches have a combined 35 years of experience at Kentucky as a student-athlete, staff member and coach, a testament to the culture of the program and the athletic department.

#ELZYERA IS HERE TO STAY

- In just two seasons as the head coach, she has crafted an unprecedented resume.
- Elzy became the first head coach in program history to lead Kentucky to back-to-back NCAA Tournaments in their first two seasons. Before earning their second straight bid to the tournament the Wildcats accomplished something perhaps even more exciting under her tutelage. Elzy led Kentucky to its second SEC Tournament title in program history, and its first since 1982, when it defeated No. 1 South Carolina, 64-62, at Bridgestone Arena in Nashville, Tennessee, on March 6, 2022. Elzy became the fifth coach in league history to win the tournament title in the first two seasons on the job, joining Joe Ciampi (Auburn), Jim Foster (Vanderbilt), Melanie Balcomb (Vanderbilt) and Holly Warlick (Tennessee).
- Kentucky, which was the seventh seed at the conference tournament, became the second-lowest seed to ever win the SEC Women's Basketball Tournament, while Elzy's Wildcats became the only No. 7 seed in any power-five conference tournament to ever defeat the No. 1, 2, and 3 seeds en route to the conference tournament title. Moreover, the Wildcats became the fourth team to ever defeat the No. 1 team in the Associated Press Poll in the SEC Tournament championship game. In defeating the top-ranked Gamecocks, Elzy aided UK to just its second win ever against a No. 1 team in the AP Poll.
- In addition, Elzy guided Kentucky to a 10-game win streak en route to that tournament title, UK's longest win streak in conference action in a decade (2011-12).
- Her first season at the helm of the program was just as exciting
 for Big Blue Nation, as she led the 2020-21 Wildcats to a 6-0 start,
 including a win against top-15 ranked Indiana. The six straight
 wins to start the year were the second most in program history
 for a first-year head coach. For her efforts that season, which
 featured an 18-6 record, including a 9-6 mark in the SEC, she was
 tabbed the Women's Basketball Coaches Association Spalding
 Maggie Dixon Division I NCAA Rookie Coach of the Year.
- The successful first season of the "Elzy Era" was highlighted by UK earning a top-20 ranking in the Associated Press Top 25 and USA Today / Coaches Top 25 polls all season long. In 2020-21, Kentucky defeated five ranked opponents, including back-to-back triumphs against top-15 teams for the first time since 2013. The two wins led Elzy to be named the espnW National Coach of the Week and

the United States Basketball Writers Association tabbed UK its first-ever team of the week. UK was one of 10 teams in the nation to have four wins against top-25 NCAA NET teams entering the tournament. Elzy also became the first UK women's basketball head coach to lead her team to the NCAA Tournament in their first season at the helm.

CATS SHINE IN THE CLASSROOM

- The Wildcats have had a 3.0 team GPA or better each of the last 18 semesters, including four semesters under Kyra Elzy.
- Elzy has put an emphasis on academics since arriving on campus as an assistant coach several years ago. In 10 seasons with Coach Elzy on staff (2008-12, (2016-pres.), UK has a 100 percent graduation rate among four-year players.

Team GPA Under Head Coach Kyra Elzy

Semester	GPA	
Fall 2020	3.253	
Spring 2021	3.390	
Fall 2021	3.179	
Spring 2022	3.000	

18 STRAIGHT YEARS TOP 25 IN ATTENDANCE

- Kentucky has averaged 4,500 or more fans every year since 2009-10 (the 2020-21 season is not included due to COVID-19 attendance restrictions).
- The Wildcats have continuously pushed the school's attendance numbers to new altitudes, sitting inside the nation's top 25 in attendance over the last 18 seasons.
- Kentucky was involved in two of the top-25 most attended games in the nation during the 2019-20 season, including 11,256 fans against Louisville at Rupp Arena, which ranked 23rd.

ELZY CONTINUES SEC WIN CHALLENGE FOR WE BACK PACK

- In Spring 2022, head coach Kyra Elzy and her husband Dexter led the SEC Win Challenge for the 10th straight year.
- The SEC Win Challenge helps raise awareness and funds for Alzheimer's research through the Pat Summitt Foundation.





KENTUCKY SIGNS FOUR-STAR GUARD

- The University of Kentucky women's basketball program inked an athletic and versatile guard to its incoming class during the early signing period.
- Jordy Griggs of Moreno Valley, California, will join the program in the fall of 2023.
- Griggs, a 6-2 guard from Moreno Valley, California, is a four-star prospect with a 91-scout grade by ESPN.com. Griggs, who plays for Club Durant on the NIKE EYBL circuit under the guidance of Tamika Dudley, is a combo guard with size, length and versatility.
- In January, she was named the 2022 She Got Game Classic Most Valuable Player after scoring 33 points and grabbing 23 rebounds in the game. Last summer, Griggs was one of 34 athletes invited to the 2021 USA U16 Trials. She was also invited to the WOOTTEN Top 150 Camp and the Steph Curry Underrated Camp.
- Griggs, who previously attended Mater Dei High School in Santa Ana, California, and Spain Park High School in Hoover, Alabama, attended Osborne High School in Marietta, Georgia, as a junior in 2021-22. There, she was named to the region six first team after recording 21.0 points per game, 9.6 rebounds per game, 2.5 steals per game, 2.5 blocks per game and 2.3 assists per game through 25 games.
- She will begin her senior season at Montverde Academy in Montverde, Florida, this winter, a team that is coming off of the 2022 GEICO High School Nationals championship title.
- The Wildcat picked Kentucky over offers from numerous Power Five programs.



WHEN WAS THE LAST TIME ...

SCORING

A player scored 40+ points: 43, Rhyne Howard, at Alabama, 1-9-20 A player scored 30+ points: 32, Rhyne Howard vs. LSU, 3-4-22 A player scored 25+ points: 27, Dre'una Edwards vs. S. Carolina, 3-6-22 A player scored 20+ points: 20, Jada Walker vs. UNC-Greensboro, 12-4-22

Player came off the bench to score 20 or more points: 27, Dre'una Edwards vs. S. Carolina, 3-6-22

Two players score 20 or more points in a game: 32, Rhyne Howard; 25, Dre'una Edwards vs. Auburn, 2-30-22

Three players had 20 or more points in a game: vs. Morehead St., 11-18-15 (28, Alexis Jennings; 22, Janee Thompson; 21 Makayla Epps)

Two players score 30 points or more in a game: n/a

A player record five or more consecutive 20-plus point games: 8 by Rhyne Howard (20 at Arkansas, 2-9-20; 26 vs. MSU, 2-16-20; 21 at Ole Miss, 2-20-20; 24 vs. SC, 2-23-20; 25 vs. UGA, 2-27-20; 26 at VU, 3-1-20; 24 vs. Tennessee, 3-6-20; 26 vs. Miss. St., 3-7-20)

A player record four or more consecutive 20-plus point games: 4 by Rhyne Howard (24 vs. Ole Miss, 1-23-22; 29 at Auburn, 1-25-22; 25 at Vanderbilt, 1-27-22; 23 at LSU, 1-30-22)

A player record three or more consecutive 20-plus point games: 3 by Dre'una Edwards (24 at Alabama, 2-13-22; 23 vs. Miss. State, 2-15-22; 20 vs. Vanderbilt, 2-17-22)

A player record back-to-back 20-plus point games: 2 by Rhyne Howard (32 vs. LSU, 3-4-22; 24 vs. Tennessee, 3-5-22)

A player record four or more consecutive 25-plus point games: 5 by Rhyne Howard (26 vs. UofL, 12-15-19; 29 at Cal, 12-21-19; 28 at South Carolina, 1-2-20; 37 vs. Tennessee, 1-5-20; 43 at Alabama, 1-9-20)

A player record back-to-back 30-plus point games: Rhyne Howard 37 vs. Tennessee, 1-5-20; 43 at Alabama, 1-9-20

A player score 20+ points in the 1st half: 24, Rhyne Howard vs. Auburn, 2-27-22

A player score 20+ points in the 2nd half and OT: 20, Dre'una Edwards at Mizzou, 2-24-22

A player hit a last-second shot to win the game: Dre'una Edwards vs. S. Carolina, 3-6-22 (hit the game-winning 3 with 4.4 remaining in the contest to put Kentucky up 64-62)

A freshman score 25 points or more: 25, Rhyne Howard vs. Missouri, 3-8-19

All five starters in double figures: vs. Oklahoma, 3-21-16 No player scored in double figures: vs. LSU, 1-16-03

DOUBLE-DOUBLES

A player record a double-double: Ajae Petty (16pts/12rbs) at Minnesota, 12-7-22

10-20 Game: Evelyn Akhator (14pts/23rebs) vs. Ohio State, 3-19-17
20-20 Game: Valerie Still (42 pts/20 rbs) vs. Charleston, 12-19-82
20-10 Game: Jada Walker (21pts/10asts) vs. Coastal Carolina, 11-13-22
30-10 Game: Dre'una Edwards (30pts/10rebs) at Mizzou, 2-24-22
More than one player with a double-double in the same game:
Rhyne Howard (19pts/12rebs) and Dre'una Edwards

Three players with a double-double in the same game: Alexis
Jennings (28pts/13rebs), Evelyn Akhator (12pts, 16rebs),
Makayla Epps (21pts, 11rebs,12asts) vs. Morehead State, 11-18-15

A player record back-to-back double-doubles: Ajae Petty (10pts/12rebs) vs. UNC-Greensboro, 12-4-22; (16pts/12rebs) at Minnesota, 12-7-22

More than one player record back-to-back double-doubles:

(30pts/10rebs) at Mizzou, 2-24-22

Rhyne Howard (29pts/10rebs) and Dre'una Edwards (17pts/13rebs)at Arkansas, 2-20-22; Rhyne Howard (19pts/12rebs) and Dre'una Edwards (30pts/10rebs) at Mizzou, 2-24-22

Double-Double in Points and Rebs: Ajae Petty (16pts/12rebs) at Minnesota, 12-7-22

Double-Double in Points and Assists: Jada Walker (21pts/10asts) vs. Coastal Carolina, 11-13-22

Double-Double in Points and Blocks: n/a

Double-Double in Points and Steals: Chasity Patterson (17pts/10stls) vs. Wofford, 12-19-30

A player record four or more consecutive double-doubles: 5 by Dre'una Edwards (11pts/12rebs) vs. SC Upstate, 12-19-21; (14pts/14rebs) vs. UofL, 12-12-21, (17pts/11rebs) vs. Merrimack, 12-5-21, (19pts/10rebs) vs. WVU, 12-1-21, (122pts/11rebs) vs. La Salle, 11-27-21

A player record five or more consecutive double-doubles: 5 by Dre'una Edwards (11pts/12rebs) vs. SC Upstate, 12-19-21; (14pts/14rebs) vs. UofL, 12-12-21, (17pts/11rebs) vs. Merrimack, 12-5-21, (19pts/10rebs) vs. WVU, 12-1-21, (122pts/11rebs) vs. La Salle, 11-27-21

A player record a triple-double in a game: (3rd in school history) Rhyne Howard, vs. Winthrop, (22pts, 10ast, 10 rebs) 11-21-21

FIELD GOALS

Made 12 FG in a game: 14, Dre'una Edwards at Mizzou, 2-24-22
Made 13 FG in a game: 14, Dre'una Edwards at Mizzou, 2-24-22
Made 14 FG in a game: 14, Dre'una Edwards at Mizzou, 2-24-22
Made 15 FG in a game: 18, Makayla Epps vs. Mississippi State, 1-12-15
Made 16 FG in a game: 18, Makayla Epps vs. Mississippi State, 1-12-15
Made 17 FG in a game: 18, Makayla Epps vs. Mississippi State, 1-12-15
Made 18 FG in a game: 18, Makayla Epps vs. Mississippi State, 1-12-15
A player record a perfect game (at least five FGs made): Makayla Epps vs. Middle Tennessee, 12-12-14 (6-of-6 FGs)
5 or more players score in double figures: 5 at Ole Miss (2-20-20) - Howard (21), Green (10), Patterson (15), Haines (15), Roper (10)

6 or more players score in double figures: 6 vs. WCU (12-18-18) - Wyatt (16), Morris (13), Howard (18), Murray (11), Paschal (11), Roper (12)
7 or more players score in double figures: 8 vs. Lipscomb

(11-21-13) - Stallworth (14), Walker (10), Thompson (16), Goss (18), Evans (12), O'Neill (11), Pinkett (15), Harper (12)

FIELD GOALS ATTEMPTED

Attempted 29 FG in a game: 30, Makayla Epps vs. Miss. State, 1-12-15 Attempted 28 FG in a game: 30, Makayla Epps vs. Miss. State, 1-12-15 Attempted 27 FG in a game: 27, Rhyne Howard vs. Tennessee, 1-5-20 Attempted 26 FG in a game: 26, Rhyne Howard at Ole Miss, 2-4-21 Attempted 25 FG in a game: 25, Rhyne Howard vs. Ole Miss, 2-28-21 Attempted 24 FG in a game: 24, Rhyne Howard vs. Georgia, 3-5-21 Attempted 23 FG in a game: 23, Rhyne Howard vs. Ole Miss, 1-23-22 Attempted 22 FG in a game: 21, Dre'una Edwards vs. S. Carolina, 3-6-22 Attempted 20 FG in a game: 21, Dre'una Edwards vs. S. Carolina, 3-6-22

THREE-POINTERS

A player with 5 in a game: 6, Rhyne Howard vs. LSU, 3-4-22
A player with 6 in a game: 6, Rhyne Howard vs. LSU, 3-4-22
A player with 7 in a game: *8, Rhyne Howard vs. Auburn, 2-27-22
A player with 8 in a game: *8, Rhyne Howard vs. Auburn, 2-27-22
Attempted 10 or more in a game: 13, Rhyne Howard vs. Auburn, 2-27-22
Made 7+ in back-to-back games: *7, Rhyne Howard vs. Tennessee, 1-5-20; 7, Rhyne Howard at Alabama, 1-9-20

FREE THROWS

Made 10 FT in a game: 10, Rhyne Howard at Ole Miss, 2-4-21 Made 11 FT in a game: 12, Chasity Patterson vs. Murray St., 11-25-20 Made 12+ FT in a game: 12, Chasity Patterson vs. Murray St., 11-25-20





WHEN WAS THE LAST TIME ...

Attempted 10 FT in a game: 10, Rhyne Howard vs. S. Carolina, 3-6-22 Attempted 11 FT in a game: 11, Rhyne Howard vs. Ole Miss, 2-28-21 Attempted 12 FT in a game: 14, Rhyne Howard at Ole Miss, 2-4-21 Attempted 15+ FTs in a game: 15, Makayla Epps vs. Miami,11-11-16 Hit 100% (10+ attempts): Jaida Roper, 02-27-20 (11-11) vs. Georgia

REBOUNDS

A player with 10+ rebounds: 12, Ajae Petty at Minnesota, 12-7-22 A player with 11+ rebounds: 12, Ajae Petty at Minnesota, 12-7-22 A player with 12+ rebounds: 12, Ajae Petty at Minnesota, 12-7-22 A player with 13+ rebounds: 14, Edwards vs. Miss. State, 3-3-22 A player with 14+ rebounds: 14, Edwards vs. Miss. State, 3-3-22 A player with 15+ rebounds: 16, Rhyne Howard vs. Ole Miss, 2-28-21 A player with 16+ rebounds: 16, Rhyne Howard vs. Ole Miss, 2-28-21 A player with 17+ rebounds: 23, Evelyn Akhator vs. Ohio St., 3-19-17 A player with 18+ rebounds: 23, Evelyn Akhator vs. Ohio St., 3-19-17 A player with 19+ rebounds: 23, Evelyn Akhator vs. Ohio St., 3-19-17 A player with 20+ rebounds: 23, Evelyn Akhator vs. Ohio St., 3-19-17 A player with 21+ rebounds: 23, Evelyn Akhator vs. Ohio St., 3-19-17 A player with 25+ rebounds: *27, Valerie Still vs. National College, 2-9-82 A player with back-to-back games with 15+ rebounds: Evelyn Akhator 15 rebs at Alabama (1-12-17); 16 rebs vs. Georgia (1-15-17) 10+ Rebs in 3 consecutive games: 3, Rhyne Howard (Jan. 27-Feb. 6, 2022) 10+ Rebs in four consecutive games: 5, Dre'una Edwards (Nov. 27-Dec. 19, 2022)

10+ Rebs in five consecutive games: 5, Dre'una Edwards (Nov. 27-Dec. 19, 2022)

10+ Rebs in six consecutive games: 7, Eleia Roddy (2008)
Two players grab 10+ rebounds in a game: 12, Rhyne Howard and 10,
Dre'una Edwards at Mizzou, 2-24-22

Three players grab 10+ rebounds in a game: 16, Akhator; 13, Jennings; 11, Epps vs. Morehead State, 11-18-15

ASSISTS

A player with 8+ assists in a game: 11, Maddie Scherr, 11-23-22
A player with 9+ assists in a game: 11, Maddie Scherr, 11-23-22
A player with 10+ assists in a game: 11, Maddie Scherr, 11-23-22
A player with 11+ assists in a game: 11, Maddie Scherr, 11-23-22
A player with 12+ assists in a game: 12, Makayla Epps vs. Morehead State, 11-18-15

BLOCKS

A player with 5 or more blocks in a game: 6, Nyah Leveretter at Vanderbilt, 1-27-22

A player with 6 or more blocks in a game: 6, Nyah Leveretter at Vanderbilt, 1-27-22

A player with 7 or more blocks in a game: *7, DeNesha Stallworth vs. Texas A&M, 2-18-13

STEALS

A player with 5 steals in a game: 5, Maddie Scherr at Minnesota, 12-4-22 A player with 6 steals in a game: 6, Robyn Benton vs. Morehead State, 11-11-22

A player with 7 steals in a game: 7, Rhyne Howard vs. Tennessee, 2-11-21
A player with 8 steals in a game: 10, Chasity Patterson vs. Wofford, 12-19-20
A player with 9 steals in a game: 10, Chasity Patterson vs. Wofford, 12-19-20
A player with 10 steals in a game: 10, Chasity Patterson vs. Wofford, 12-19-20
A player with 11 or more steals in a game: *11, Leslie Nichols vs.
Louisville, 2-14-86

MINUTES

Played every minute of a game: 40, Rhyne Howard vs. S. Carolina, 3-6-21 Played over 40 minutes: 44, Rhyne Howard vs. TAMU, 2-6-22

Played over 45 minutes: 45, Makayla Epps & Makenzie Cann at Louisville, 12-4-16

Played over 50 minutes: 51, Kastine Evans vs. Baylor - 4OT, 12-6-13

FOULS

Four or more UK players foul out in a game: Jennifer Humphrey, Sarah Elliott, Chanté Bowman, Brittany Edelen vs. Louisville, 12-3-06

THE LAST TIME KENTUCKY...

Won a game by 20 or more pts: +26 (82-56) vs. UNC-Greensboro, 12-4-22

Won an SEC game by 20 or more pts: +28 (90-62) vs. Auburn, 2-27-22
Won a game by 30 or more pts: +34 (90-56) vs. Merrimack, 12-5-21
Won an SEC game by 30 or more pts: +42 (94-52) at Ole Miss, 2-20-20
Won a game by 40 or more pts: +45 (92-47) vs. Winthrop, 11-21-21
Won an SEC game by 40 or more points: +42 (94-52) at Ole Miss, 2-20-20
Won a game by 50 or more pts: +61 (98-37) vs. Wofford, 12/19/20
Won an SEC game by 50 or more pts: *+53 (100-47) vs. Miss. St., 1-17-13
Won a game by 60 or more pts: +61 (98-37) vs. Wofford, 12/19/20
Won a game by 70 or more pts: +75 (100-25) vs. Jacksonville St.,11-15-11
Scored 100 pts or more in a game: 100 vs. Evansville, 12-5-17
Scored 100 pts or more in an SEC game: 108 vs. Ole Miss, 2-13-14
Scored 90 points or more in a game: 90 vs. Auburn, 2-27-22
Scored 90 points or more in three straight games: 96 vs. Wagner,
11-10-13; 103 vs. Georgia Southern, 11-13-13; 96 vs. Central
Michigan, 11-17-13

Scored 90 points or more in four straight games: 4 - 96 vs. Wagner, 11-10-13; 103 vs. Georgia Southern, 11-13-13; 96 vs. Central Michigan, 11-17-13, 116 vs. Lipscomb 11-12-13

Scored 80 points or more in a game: 80 at Minnesota, 12-7-22 Scored 50 points or more in the first half: 50 vs. Winthrop, 11-21-21 Scored 50 points or more in the second half: 51 vs. Virginia Tech, 11-21-22

Scored 60 points or more in first half: 60 vs. Grambling, 12-29-13
Scored 60 points or more in second half: 63 vs. UNA, 11-11-21
Lost a game by 20 or more points: -25 (77-52) vs. Florida, 1-20-22
Lost a game by 30 or more points: -30 (93-63) vs. South Carolina, 3-5-16
Lost a game by 40 or more points: -44 (39-83) vs. Tennessee, 1-27-2001
Lost an SEC game by 40 or more pts: -44 (39-83) vs. Tennessee, 1-27-01
Lost a game by 50 or more points: -72 (38-110) vs. Tennessee, 1-21-01
Lost a game by 60 or more points: -72 (38-110) vs. Tennessee, 1-21-01
Lost a game by 70 or more points: -72 (38-110) vs. Tennessee, 1-21-01
Allowed 100 points: 103 by Arkansas, 2-3-20
Allowed 90 or more points: 94 by DePaul, 12-9-21
Scored fewer than 50 points: 50 vs. S. Carolina, 2-10-22
Scored fewer than 40 points: 36 vs. LSU, 12-18-2005
Scored fewer than 25 points in a half: 23 (1st) vs. Virginia Tech, 11-21-

Scored fewer than 20 points in a half: 17 (1st) vs. S. Carolina, 2-10-22
Held opponent to 50 points or fewer: 44 vs. Dayton, 11-23-22
Held opponent to 40 points or fewer: 44 vs. SC Upstate, 12-19-21
Held opponent to 30 points or fewer: 24 by Jackson St., 11-29-15
Held opponent to 20 pts or fewer in the 1st half: 17 vs. Dayton, 11-23-22
Held opponent to 20 pts or fewer in the 2nd half: 16 vs. Presby., 11-9-21
Held SEC opp. to 20 pts or fewer in the 1st half: 18 vs. Missouri, 1-31-21
Held an opponent to 10 points or fewer in the first half: *9 by
Charleston Southern, 12-10-04

Held an opponent to 10 points or fewer in the second half: *7 by Jackson St., 11-29-15

Won a game after trailing at the half: South Carolina, 3-6-22 (30-21) Won a game after trailing 10+ at the half: Indiana, 12-6-20 (36-23) Won an SEC game after trailing at the half: South Carolina, 3-6-22 (30-21) Won after trailing at the half at home: Vanderbilt, 2-17-22 (36-34)





WHEN WAS THE LAST TIME ...

Won after trailing at the half on the road: at K-State, 12-3-20 (27-25) Scored 100 or more points and lost: n/a Scored 80 points or more and lost: vs. DePaul, 12-9-21 (94-85) Scored 50 points or fewer and won: 50 at Virginia, 11-16-19 Game decided by one point: vs. Louisville, 12-15-19 (L, 67-66) Game decided by two points: vs. S. Carolina, 3-6-22 (64-62) Game decided by three points: at Virginia, 11-16-19 (50-47) Shot 50 percent or better vs. nonconference opponent: 58.2% (32-of-55) vs. UNC-Greensboro, 12-4-22 Shot 50 percent or better vs. SEC opponent: 52.9% (36-of-68) vs. Mississippi State, 3-3-22 Shot 50 percent or better in consecutive games: 50.9% (29-57), vs. WVU, 12-1-21; 53.7% (36-67), vs. Merrimack, 12-5-21 Shot 55 percent or better: 58.2% (32-of-55) vs. UNC-Greensboro, 12-4-Shot 60 percent or better: 64.7 vs. Alabama, 1-25-18 Shot 70 percent or higher in a half: 71.4 (1st half) vs. Middle Tenn., 12-15-18 Shot 60 percent or higher from 3: 60.0 vs. Middle Tenn., 12-15-18 **Shot 30 percent or lower:** 27.3 vs. Florida, (18-of-66), 1-20-22 Shot 20 percent or lower: 20.0 vs. Georgia, (12-of-60), 3-02-07 Shot 15 percent or lower in a half: 13.6 (1st half) vs. USC (3-of-22), 3-2-08 Held an opponent to lower than 30 percent: 26.4% (14-of-53) by Dayton, 11-23-22 Held an opponent to lower than 20 percent: 15.6% (7-of-45) by Jackson State, 11-29-15 Held an opponent to lower than 15 percent in a half: 8.5% (1st half) vs. Wofford, 12-19-20 Opponent shot 50 percent or better: 53.6% vs. Radford, 11/7/22 Opponent shot 60 percent or better: 61.0% by SC (36-of-59), 1-2-20 Opponent shot 50 percent or better in consecutive games: Two straight - Florida, 58.0% (29-of-50), 1-31-16; South Carolina, 52.0% (26-of-50), 2-4-16 Did not hit a 3-pointer: vs. DePaul, 12-9-21 (0-of-14) Held opponent without a 3-pointer: South Carolina, 12-23-20 (0-of-5) Held consecutive opponents without a 3-pointer: Delaware State, 11-10-12 (0-of-0) and Baylor, 11-13-12 (0-3) Opponent hit 10 or more 3-pointers: 11 by Miss. State, 2-15-22 Hit 10 or more 3-pointers: 10 vs. Morehead State, 11-11-22 Hit 11 or more 3-pointers: 12 vs. Tennessee, 3-5-21 Hit 12 or more 3-pointers: 12 vs. Tennessee, 3-5-21 Hit 13 or more 3-pointers: 14 at Miss. State, 1-3-21 Hit 16 or more 3-pointers: *16 at Alabama, 1-9-20 Hit 10+ 3s in three straight games: *Four straight - Charlotte 10 (12/04), Samford 11 (12/08), Winthrop 13 (12/11), UofL (12/15) Pulled down 60 or more rebounds: *67 vs. Morehead State, 11-18-15 Pulled down 65 or more rebounds: *67 vs. Morehead State, 11-18-15 Had 20 or more Reb. than Opp: 23 vs. UNA, 11-11-21 (50-27) Had 30 or more assists in a game: 30 vs. Merrimack, 12-5-21 Had 20 or more assists in a game: 24 vs. Morehead State, 11-11-22 Had 20 or more assists in three straight games: 3 - 23 vs. Auburn, 2-27-2022; 20 vs. Miss. State, 3-3-22; 20 vs. LSU, 3-4-22 Had 20 or more assists in four straight games: 32 vs. Morehead St., 11-18-15; 24 vs. Colorado 11-22-15; 26 vs. Eastern Michigan 11-25-15; 22 vs. Jackson State 11-29-15 Had 20 or more assists in five straight games: 26 vs. Louisville (2/23/82); 25 vs. Alabama (2/26/82); 29 vs. LSU (2/27/82), 27 vs. Tennessee (2/28/82) and 24 vs. Illinois (3/14/82) Had 19 or more blocks in a game: *19 vs. North Carolina A&T, 12-6-05 Had 10 or more blocks in a game: 10 vs. WVU, 12-1-21

Opponent had 10 or more blocks in a game: 10 vs. S.Carolina, 1-10-21

Had 15 or more steals in a game: 16 vs. Dayton, 11-23-22

Had 20 or more steals in a game: 23 vs. Alabama State, 11-7-18
Had 25 or more steals in a game: *28 vs. West Virginia, 12-12-93
Opponent had 15 or more steals in a game: 17 by LSU, 1-17-19
Forced 30 or more turnovers in a game: 32 vs. Coastal Carolina, 11-11-22
Forced 30 or more turnovers in an SEC game: 31 vs. Tennessee, 3-3-13
Forced 40 or more turnovers in a game: 43 vs. Alabama State, 11-7-18
Committed 30 or more turnovers in a game: 30 at Florida, 1-31-16
Committed 30 or more turnovers and won: 34 vs. Green Bay, 3-19-12
Committed five turnovers or fewer: 5 vs. NC State, 3-25-19
Committed 10 turnovers or fewer in a noncon game: 10 vs. Radford, 11/7/22
Committed 10 turnovers or fewer in an SEC game: 7 vs. Tennessee, 3-5-21
Opponent committed fewer than 10 turnovers: 8 by LSU, 1-30-22
Attempted 40 FT: 42 vs. Tennessee St., 3-20-15
Attempted fewer than five FT: 4 vs. South Carolina, 1-13-11

Made 40 FT: 49* vs. Baylor, 12-6-13
Hit 100 percent from the free-throw line (min. 10 made): *12-of-12
vs. Missouri, 1-13-13
Won an overtime game: at Miss. State, 1-3-21, (92-86) (A) 10T

Made 30 FT: 31 vs. Tennessee St., 3-20-15

Lost an overtime game: vs. Missouri, 3-8-19 (70-68) (N) 1OT
Played a double-overtime game: vs. Miss. State, 2-12-15 (92-90) (H)
Played a triple-overtime game: vs. Baylor, 12-6-13 (133-130) (N) 4OT
Played a quadruple-overtime game: vs. Baylor, 12-6-13 (133-130) (N) 4OT
Started three freshmen in a game: (Evans, Conwright, Drake) vs. UTC, 12-11-10

Started four freshmen in a game: (Mendeng, Helm, Hawthorne, Stoglin) vs. Tennessee, 1-27-2001

Defeated a Top-5 opponent: 3-6-22 - NR UK 64 - #1/1 vs. S. Carolina 62 (N) - SEC Tournament Championship

Defeated a Top-10 opponent: 3-6-22 - NR UK 64 - #1/1 vs. S. Carolina 62 (N) - SEC Tournament Championship

Defeated a Top-25 opponent: 3-6-22 - NR UK 64 - #1/1 vs. S. Carolina 62 (N) - SEC Tournament Championship

Defeated a Top-25 non-conference opponent at home: 1-6-22 - #21/20 UK 84 - vs. #15/14 Georgia 76 (H)

Defeated a Top-25 non-conference opponent on the road: 11-15-15 - #17/18 UK 68 - #15/15 Arizona State 64 (A)

Defeated a Top-25 opponent at a neutral site: 3-6-22 - NR UK 64 - #1/1 vs. S. Carolina 62 (N) - SEC Tournament Championship

Defeated a Top-10 SEC opponent at home: 2-11-21 - #20/18 UK 71 - vs. #16/19 Tennessee 64 (H)

Defeated a Top-25 SEC opponent at home: 1-6-22- #21/20 UK 84 - vs. #15/14 Georgia 76 (H)

Defeated a Top-25 opponent on the road: 2-25-21- #19/17 UK 62 - vs. #17/18 Georgia 58 (A)

Defeated a Top-25 SEC opponent on the road: 1-3-21- #13/11 UK 92 - vs. #12/13 Mississippi State 86 (A)

Defeated a Top-10 opponent on the road: 12-7-14 - UK 77 - #7/7 Louisville 68 (A)

Defeated a Top-10 SEC opponent on the road: 2-16-14 - UK 75 - #8/8 Tennessee 71 (A)

Was defeated by an unranked opp. (while ranked) at home: vs. Ole Miss (63-54), 1-23-22 (#23/22)

Was defeated by an unranked opp. (while ranked) on the road: at Ole Miss (60-72), 2-4-21 (#15/14)

Was defeated by an unranked opp. (while ranked) at a neutral site: vs. lowa (86-72), 3-23-21 (#18/19)

* Denotes a school record







Memorial Coliseum (8,000)

- The Coliseum covers an entire city block and has as much space as a sevenstory office building. It currently has a capacity of 8,000.
- The Coliseum was built in 1950 and serves as a memorial to every Kentuckian who lost their life serving their country.
- A massive new LED video board spanning approximately 1,800 square feet with dimensions of 30 feet by 60 feet was installed in Memorial Coliseum in 2018.
- Wildcat fans are passionate about their basketball, that's why UK has ranked in the nation's top 20 and in the SEC's top four in attendance 11 straight years.
- UK averaged 5,186 fans per game in 2017-18 which ranked 15th nationally.
- UK drew 116,164 fans for its home games in 2015-16 the second-highest total attendance in school history.



Rupp Arena (20,500)

- Rupp Arena is entering its 48th season.
- An awesome structure in sight and scope, the arena is divided into two seating areas. The lower level features 10,000 cushioned theater seats while the upper arena has new chairback seats on the sidelines. The latter can be visually isolated to provide more natural setting for small shows.
- The Wildcats command an exclusive and updated state-of-the-art locker room, while other amenities include six team-size dressing rooms and eight smaller units.
- In 2013-14, UK set the new single-game attendance record when 23,706 fans saw UK face No. 2 Duke in Rupp Arena on Dec. 22, 2013. The attendance marked the largest crowd ever to see a college women's hoops game in the Commonwealth the previous mark was 22,152 for the first Kentucky-Louisville game played in the KFC Yum! Center on Dec. 5, 2010.
- In 2015-16, Kentucky packed 17,150 fans in Rupp Arena on Dec. 20 against
 Duke, which was the fourth-largest home crowd in program history. On Dec. 10,
 the Wildcats had 14,425 fans at the historic arena, which was the sixth-largest
 home crowd in school history.

TOP-10 HOME GAMES ATTENDANCES (! INCLUDES RUPP ARENA)

1.	23,705	Duke!	12/22/13
2.	22,075	Baylor!	11/17/14
3.	18,488	DePaul!	12/07/12
4.	17,150	Duke!	12/20/15
5.	14,508	Duke!	12/08/11
6.	14,425	Louisville!	12/10/15
7.	13,689	Tennessee!	01/26/06
8.	10,622	Old Dominion	02/05/83
9.	10,390	Rutgers!	01/12/80
10.	10,192	Louisville!	12/28/06

TOP-10 MEMORIAL COLISEUM ATTENDANCES

1.	10,622	Old Dominion	02/06/83
2.	8,429	Tennessee	01/29/04
3.	8,223	Auburn	02/18/83
4.	8,200	Tennessee	02/09/83
5.	8,130	Tennessee	01/23/00
6.	7,965	Tennessee	03/03/13
7.	7,963	Louisville	12/11/13
8.	7,961	Tennessee	01/12/12
9.	7,951	Louisville	12/04/11
10.	7,888	Florida	01/22/12

HOME COURT WINNING STREAKS (INCLUDES RUPP ARENA)

	Games	Began	Ended
1.	34	Feb. 13, 2011	Feb. 3, 2013
2	30	Feb. 12, 1980	Jan. 31, 1982
3.	25	March 19, 2009	Jan. 9, 2010
4.	19	Feb. 23, 1982	Feb. 9, 1983
5.	14	Jan. 31, 1990	Jan. 27, 1991
6.	13	Jan. 30, 1984	Jan. 13, 1985
	13	March 2, 2014	Jan. 29, 2015
8.	11	Feb. 7, 1987	Jan. 7, 1988
	11	Feb. 10, 1979	Feb. 2, 1980
10.	10	Nov. 19, 2004	Jan. 27, 2005

KENTUCKY ATTENDANCE AVERAGES LAST 19 YEARS

	7-10-0	JENJI ZJIEN	
Year	Total	(Games) Rank	Avg. PG
2003-04	72,533	(14 games) 16th	5,182
2004-05	90,663	(19 games) 20th	4,772
2005-06	77,411	(15 games) 20th	5,161
2006-07	87,943	(15 games) 13th	5,863
2007-08	85,769	(18 games) 23rd	4,756
2008-09	75,194	(17 games) 21st	4,423
2009-10	95,615	(17 games) 14th	5,624
2010-11	95,453	(15 games) 11th	6,364
2011-12	113,068	(18 games) 13th	6,282
2012-13	104,447	(17 games) 11th	6,144
2013-14	121,089*	(18 games) 9th	6,727*
2014-15	108,436	(17 games) 8th	6,379
2015-16	116,164	(18 games) 8th	6,454
2016-17	104,252	(20 games) 14th	5,213
2017-18	82,984	(16 games) 15th	5,187
2018-19	85,807	(18 games) 18th	4,767
2019-20	80,853	(17 games) 19th	4,756
2020-21	16,416	(13 games)	1,263
2021-22	61,869	(16 games) 22nd	3,867

* - SCHOOL RECORD





MISCELLANEOUS AND SPECIALTY STATS

LEADING SCORER	
Jada Walker	5
Maddie Scherr	1
Blair Green	1
Robyn Benton	1
LEADING REBOUNDER	
Ajae Petty	4
Adebola Adeyeye	2
Maddie Scherr	2
Robyn Benton	1
Blair Green	1
Jada Walker	1
LEADER IN ASSISTS	
Maddie Scherr	7
Jada Walker	2
CHARGES DRAWN	
Kentucky	14
Emma King	4
Jada Walker	3
Saniah Tyler	3
Cassidy Rowe	2
Adebola Adeyeye	2
Opponent	7
10-SEC. BACKCOURT VIOLATION FO	JRCED 1
Opponent	
Орронен	
5-SEC. OUT-OF-BOUNDS CALLS FO	ORCED
Kentucky	
Opponent	
SHOT CLOCK VIOLATIONS FOR	RCFD
Kentucky	5
Opponent	1
	_
20-POINT SCORING GAMES	
Jada Walker	2
30-POINT SCORING GAMES	
40 DOINT COODING CANASS	
40-POINT SCORING GAMES	
DOUBLE-FIGURE SCORING GA	
Robyn Benton	8
Jada Walker	7
Blair Green	4
Ajae Petty	4
Maddie Scherr	1
DOUBLE-FIGURE REBOUND G	AMES
Ajae Petty	2
20-PLUS REBOUNDING GAME	s
CEACON DOUBLE DOUBLES	
SEASON DOUBLE-DOUBLES Ajae Petty	2
Jada Walker	1
Jaua Waikei	1
TECHNICAL FOULS	
Kentucky	
Opponent	
UK'S FIRST SUBSTITUTION	
Adebola Adeyeye	4
Ajae Petty	3
Emma King	2
Nyah Leveretter	1
Amiya Jenkins	1
FIRST TO SCORE	
FIRST TO SCORE Blair Green	3
Robyn Benton	2
Jada Walker	2
Maddie Scherr	1
Maddic Schen	

MISCELLANEOUS I	AN
JUMP BALLS CONTROLLED Kentucky 4	_
Opponent 4	_
RUNS OF 10 OR BETTER	_
Kentucky 8 Opponent 1	-
vs. UNC-Greensboro 27	_
LARGEST HALFTIME LEAD (SEC)	_
vs. No. 14/14 Virginia Tech -21	_
LARGEST HALFTIME DEFICIT (SEC)	_
LARGEST UK LEAD vs. Coastal Carolina 38	_
LARGEST UK WIN	_
vs. Coastal Carolina 26 vs. Dayton 26	
vs. Dayton 26 vs. UNC-Greensboro 26	
LARGEST UK WIN (SEC)	_
LABORET HE DEFICIT	
vs. No. 14/14 Virginia Tech -28	-
LARGEST UK DEFICIT (SEC)	_
LARGEST UK LOSS vs. No. 14/14 Virginia Tech -8	_
LARGEST UK LOSS (SEC)	_
MOST CONSECUTIVE POINTS vs. Morehead State 18	_
MOST CONSECUTIVE POINTS (SEC	<u>)</u>
MOST CONSECUTIVE OPP. POINTS vs. Coastal Carolina 10	<u>; </u>
MOST CONSECUTIVE OPP. PTS (SEC)_
LARGEST LEAD IN 1ST HALF vs. UNC-Greensboro 29	_
LARGEST DEFICIT IN 1ST HALF vs. No. 14/14 Virginia Tech -28	_
LARGEST LEAD IN 2ND HALF vs. Coastal Carolina 38	_
LARGEST DEFICIT IN 2ND HALF vs. No. 14/14 Virginia Tech -23	_
LARGEST LEAD IN LOSS	_
LARGEST 1ST HALF DEFICIT IN WIN at Minnesota -7	1
LARGEST 2ND HALF DEFICIT IN WIN at Minnesota -1	_
LARGEST 1ST HALF DEFICIT IN SEC WII	N
LARGEST 2ND HALF DEFICIT IN SEC WII	N

SPECIALTY STATS

PP - Points in the paint; POT - Points off turnovers; 2nd - Second-chance points; FB - Fast break points; BP - Bench points

KENTUCKY/OPPONENT											
Opponent PP POT 2nd FB BP											
Radford	56/40	18/10	21/12	6/2	25/12						
Morehead State	30/28	38/14	4/14	6/4	31/33						
Coastal Carolina	42/26	27/10	10/14	26/2	25/17						
Bellarmine	22/24	24/8	16/8	16/0	15/14						
No. 14/14 Virginia Tech	48/40	29/14	10/19	5/12	27/9						
Dayton	32/26	28/9	12/9	18/3	28/14						
UNC-Greensboro	44/32	29/10	20/11	10/6	27/26						
at Minnesota	44/36	26/21	12/9	12/21	26/2						
TOTAL	318/252	219/96	105/96	99/50	204/127						

CLUTCH FREE THROWS - INDIVIDUAL/SEASON TOTALS

		•						
(final three minutes of regulation and overtime in a six-point game)								
Player	FT-FTA	Pct.						
Cassidy Rowe	4-4	1.000						
Eniya Russell	2-2	1.000						
Amiya Jenkins	2-2	1.000	_					
Nyah Leveretter	2-2	1.000	_					
Jada Walker	6-8	.750	_					
Blair Green	1-2	.500						
Kennedy Cambridge	1-2	.500						
Zennia Thomas	1-4	.250						
TOTAL	19-26	.731						

LONGEST WINNING	STREAK
Nov. 7 - Nov. 17	1 games

LONGEST SEC WINNING STREAK

LONGEST LOSING STREAK Nov. 21 1 game

LARGEST ROAD CROWD

2,495 at Minnesota





2022-23 COMBINED STATS



2022-23 Kentucky Women's Basketball Combined Team Statistics All games

Page 1/1 as of Dec 08, 2022

Game Records

Record	Overall	Home	Away	Neutral
ALL GAMES	7-1	5-0	1-0	1-1
CONFERENCE	0-0	0-0	0-0	0-0
NON-CONFERENCE	7-1	5-0	1-0	1-1

Score by Periods									
Team	1st	2nd	3rd	4th	ОТ	тот			
Kentucky	143	146	183	131	0	603			
Opponents	119	92	137	132	0	480			

Team Box Score

No. Player					Tota	ıl	3-Poir	nt	F-Th	row		Rebo	unds									
NO.	. Player	GP-GS	MIN	AVG	FG-FGA	FG%	3FG-3FGA	3FG%	FT-FTA	FT%	OFF	DEF	тот	AVG	PF	DQ	Α	то	BLK	STL	PTS	AVG
11	WALKER, Jada	8-8	212:13	26.5	44-83	.530	7-18	.389	28-34	.824	8	16	24	3.0	23	0	30	23	3	27	123	15.4
1	BENTON, Robyn	8-8	208:51	26.1	46-100	.460	9-33	.273	17-22	.773	8	14	22	2.8	11	0	17	14	2	18	118	14.8
5	GREEN, Blair	8-8	205:27	25.7	37-84	.440	7-29	.241	2-6	.333	11	17	28	3.5	17	0	9	15	2	2	83	10.4
13	PETTY, Ajae	8-0	141:51	17.7	30-54	.556	0-0	.000	7-19	.368	18	32	50	6.3	21	0	5	17	5	7	67	8.4
3	CAMBRIDGE, Kennedy	2-0	27:24	13.7	5-6	.833	1-2	.500	3-4	.750	3	4	7	3.5	3	0	2	2	1	1	14	7.0
22	SCHERR, Maddie	8-8	207:07	25.9	19-53	.358	6-21	.286	6-8	.750	15	27	42	5.3	22	1	50	17	7	16	50	6.3
4	RUSSELL, Eniya	6-0	87:24	14.6	12-31	.387	1-9	.111	8-13	.615	5	4	9	1.5	9	1	10	9	3	3	33	5.5
20	JENKINS, Amiya	8-0	92:34	11.6	15-37	.405	1-10	.100	10-16	.625	4	7	11	1.4	8	0	5	12	1	7	41	5.1
25	ADEYEYE, Adebola	8-4	134:26	16.8	16-31	.516	0-0	.000	4-4	1.000	12	24	36	4.5	20	1	4	5	1	9	36	4.5
21	LEVERETTER, Nyah	8-4	126:55	15.9	4-18	.222	0-0	.000	8-10	.800	11	12	23	2.9	13	0	3	8	5	3	16	2.0
2	TYLER, Saniah	5-0	19:29	3.9	2-10	.200	2-6	.333	0-1	.000	0	2	2	0.4	6	0	0	1	0	2	6	1.2
34	KING, Emma	8-0	87:08	10.9	4-19	.211	1-11	.091	0-0	.000	0	3	3	0.4	3	0	7	7	2	3	9	1.1
23	ROWE, Cassidy	5-0	30:16	6.1	0-3	.000	0-1	.000	4-4	1.000	0	2	2	0.4	3	0	2	3	0	1	4	0.8
24	THOMAS, Zennia	5-0	18:55	3.8	1-3	.333	0-0	.000	1-4	.250	2	3	5	1.0	2	0	0	1	0	0	3	0.6
Team											14	20	34					3				
Total		8	1600		235-532	.442	35-140	.250	98-145	.676	111	187	298	37.3	161	3	144	137	32	99	603	75.4
Op	ponents	8	1600		176-460	.383	30-103	.291	98-143	.685	104	193	297	37.1	153	5	105	200	30	48	480	60.0

Team Statistics

	UK	OPP
Scoring	603	480
Points per game	75.4	60.0
Scoring margin	+15.4	-
Field goals-att	235-532	176-460
Field goal pct	.442	.383
3 point fg-att	35-140	30-103
3-point FG pct	.250	.291
3-pt FG made per game	4.4	3.8
Free throws-att	98-145	98-143
Free throw pct	.676	.685
F-Throws made per game	12.3	12.3
Rebounds	298	297
Rebounds per game	37.3	37.1
Rebounding margin	+0.1	-
Assists	144	105
Assists per game	18.0	13.1
Turnovers	137	200
Turnovers per game	17.1	25.0
Turnover margin	+7.9	-
Assist/turnover ratio	1.1	0.5
Steals	99	48
Steals per game	12.4	6.0
Blocks	32	30
Blocks per game	4.0	3.8
Winning streak	3	-
Home win streak	5	-
Attendance	14831	2495
Home games-Avg/Game	5-2966	1-2495
Neutral site-Avg/Game	-	2-0

Team Results

ream nesuits				
Date	Opponent		Score	Att.
11/07/2022	Radford	W	82-78	2911
11/11/2022	Morehead St.	W	73-48	3015
11/13/2022	Coastal Carolina	W	79-53	3012
11/17/2022	Bellarmine	W	63-45	2935
11/21/2022	vs Virginia Tech	L	74-82	0
11/23/2022	vs Dayton	w	70-44	0
12/04/2022	UNC Greensboro	W	82-56	2958
12/07/2022	at Minnesota	W	80-74	2495



25.0% 0.0% 0.0% 50% 33.3% 25.0% 100% 53.8% 0.0% 77.8% 9.1%

0-2 0-0 3-15 0-5 2-4 4-12 1-4 4-4 7-13 0-0 7-9 17-52 1-11

7-12 3-5 0-0 4-14 1-5 0-4 12-19 4-7 0-1 7-13 2-8 3-6 30-58 10-23

at FG%
3PT%
FT%
and FG%
3PT%
FT%
3PT%
FT%
3PT%
FT%
3PT%
FT%
3PT%
FT%
3PT%
FT%

KENTUCKY 72, MOREHEAD STATE 48 - FINAL

Nov. 11, 2022 • Lexington, Ky. (Memorial Coliseum)

Official Basketball Box Score - Final Morehead St. at Kentucky

2022-23 GAME-BY-GAME BOX SCORES

EXH KENTUCKY 93, PIKEVILLE 45 - FINAL [EXH]

Nov. 2, 2022 • Lexington, Ky. (Memorial Coliseum)

																Of	Ticlals	: Titta	y Bird, Je	Bery S	nith, Dran	don Enterl
ike	ille - 45		Re	cord: 0-			_			_		_	_	_	_	_		_	_			
				FG M.A	3P	FT			Inds		uls	TP	AS	то	ST	Blo	CKS	+/-			ng By Pı	
	Name	-	Min	M-A 1-8	M-A 0-2	M-A	OR O	DR 1		O.			Ţ,				1	-		3% 2T%	3-16	18.8%
21	Bailey Frazier	F	19:25	0-2	0-2	3-3	5	0	1 5	1	0	5	1	4	0	1		-39 -18		P1%	1-6	16.79
22	Morgan Stamper	G					2	3	5		3	6	0				1	-18				
3	Hailey Free		21:56	2-4	0-0	2-2				0				1	0	0	0		2 nd F		2-14	14.39
10	Mary Englert	G	23:36	4-18	1-7	3-4	2	1	3	1	3	12	1	5		0	0	-27		PT%	1-7	14.39
30	Sierra Feltner	G	24:39	2-7	1-3	0-0	3	4	7	2	1	5	2	4	0	1	1	-33		T%	2-4	509
33	Hannah Roberts		17:49	1-9	0-3	2-2	0	2	2	0	2	4	1	0	2	0	0	-8	3rd F	G%	4-16	25.09
32	Katie Collopy		12:08	1-1	0-0	3-4	0	3	3	2	3	5	0	1	0	0	0	-7	31	PT%	1-5	20.09
23	Abby Adkins		10:52	0-1	0-0	0.0	1	0	1	1	1	0	0	1	0	0	0	-15	F	T%	5-5	1009
2	Allie Stone		15:47	0-4	0-1	0.0	0	1	1	1	3	0	0	2	0	0	1	-22	4th F	G%	4-16	25.09
34	Willa Davis		09:49	0-0	0-0	0.0	0	0	0	5	0	0	0	2	0	0	0	-21	31	PT%	0-2	0.09
20	Julia Parker		09:03	0-2	0-2	0.0	0	0	0	0	0	0	1	0	0	0	0	-2	F	T%	9-11	81.89
14	Sheridan Robbins		05:32	1-3	1-1	0-0	0	0	0	0	0	3	0	1	0	0	0	-13	GM F	G%	13-62	21.09
0	Bailey Birchfield		07:28	0-0	0-0	0-0	0	2	2	1	0	0	0	0	0	0	0	-5	38	2616	3-20	15.09
	Brooklyn Frazier		80:80	1-3	0-1	3-5	0	2	2	0	3	5	0	1	0	0	0	-1	F	T%	16-20	80.09
11 ea	п		08:08				2	3	5			0		0				Ė			16-20 Ball Rebo	
	п		08:08			3-5 16-20		3		14			6	0 25	3	2	4	-1 -48 ONE				80.09 ounds: 3,
ota	п				3-20	16-20	15	3 22	5		21	0 45	6 Te	0 25 echn	3 ical	2 Fou	4 ls::N	-48 ONE		Dead		ounds: 3.
ota	n ils			13-62 cord: 0-	3-20		2 15	3 22 bou	37	14 For	21	0	6	0 25 echn	3	2 Fou	4	-48	s	Dead	Ball Rebo	ounds: 3,
ota	n uls ucky - 93	F	Re	13-62 cord: 0-	3-20 0 3P	16-20	2 15	3 22 bou	5 37 nds	14 For	21 uls	0 45	6 Te	0 25 echn	3 ical	2 Four	4 ls::N	-48 ONE	S 1st F	Dead	Ball Rebo	ariod
ota	n ils seky - 93	F	Re	13-62 cord: 0- FG M-A	3-20 0 3P M-A	16-20 FT B-A	15 Re	3 22 bou	5 37 nds Tot	14 For	21 uls	0 45 TP	6 Te	0 25 schn	3 ical	Four Blc as	4 ls::N	-48 ONE	9 1 st F	Dead I	ng By Po	ariod 44.41 33.31
ota ota ent 21	n seky - 93 Name Nyah Leveretter		Min 13:53	13-62 cord: 0- FG M-A 3-4	3-20 0 3P M-A	16-20 FT M-A 0-0	15 Re on 2	3 22 bou pr	5 37 nds tor 3	For 3	21 uls	0 45 TP 6	6 Te	0 25 echn TO	3 ical ST	Fou Blc BS	4 ls::N lcks lla 0	-48 ONE +/-	31 t F	Dead I	ng By Pr 12-27 1-3	ariod 44.41 33.31
ota ota ent 21 1 5	n seky - 93 Name Nyah Leveretter Robyn Benton	G	Min 13:53 20:22	13-62 cord: 0- FG M-A 3-4 6-12	3-20 3P M-A 0-0 1-2	FT N-A 0-0 1-1	2 15 Re on 2	3 22 bou pr 1	5 37 nds tot 3 2	For pr 3	21 uls FD	0 45 TP 6 14	AS	TO 0	3 ical ST 0 3	Four Blo	4 ls::N lcks BA 0 0	-48 ONE +/- 19 32	S 1 st F 3i F 2 rd F	Dead I	ng By Pr 12-27 1-3 0-0	arlod 44.49 33.39 50.09
000 21 1 5	n seky - 93 Name Nyah Leveretter Robyn Benton Blair Green	G	Min 13:53 20:22 20:19	13-62 cord: 0- FG M-A 3-4 6-12 4-14	3-20 0 3P M-A 0-0 1-2 0-5	FT M-A 0-0 1-1 0-0	2 15 Re on 2	3 22 bou pr 1 1 4	5 37 nds 101 3 2 7	14 For pr 3 1 2	21 uls ro 1 1	0 45 TP 6 14 8	6 Te	0 25 chn 0 0 0 3	ST 0 3 0	Blc ns	4 Is::N Is::	-48 ONE +/- 19 32 21	1 st F 3i F 2 nd F	Dead I	ng By Pr 12-27 1-3 0-0 9-18	ariod 44.49 33.39 50.09 0.09
000 21 1 5 11 22	n sis seeky - 93 Name Nyah Leveretter Robyn Benton Blair Green Jada Walker	G G	Min 13:53 20:22 20:19 18:50	13-62 cord: 0- FG M-A 3-4 6-12 4-14 7-12	3-20 3P M-A 0-0 1-2 0-5 0-1	FT M-A 0-0 1-1 0-0 0-0	2 15 08 2 1 3	3 22 bou pr 1 1 4 2	5 37 nds 101 3 2 7 3	14 For pr 3 1 2 2	21 uls ro 1 1 0	0 45 TP 6 14 8 14	6 Te	0 25 schri	3 ical ST 0 3 0	Blc BS 0 0 0	4 Is::N EA 0 0 1	+/+ 19 32 21 25	S 1 st F 3i F 2 nd F 3i F	hootii G% PT% T% G% PT%	ng By Pr 12-27 1-3 0-0 9-18 0-2 0-0	ariod 44.41 33.31 01 50.01 01
000 21 1 5 11 22 13	n seky - 93 Name Nyah Leveretter Robyn Benton Blair Green Jada Walker Maddie Scherr	G G	Min 13:53 20:22 20:19 18:50 19:19	13-62 cord: 0- FG M-A 3-4 6-12 4-14 7-12 5-7	3-20 3P M-A 0-0 1-2 0-5 0-1 2-2	FT M-A 0-0 1-1 0-0 1-1	2 15 08 2 1 3 1	3 22 bou pr 1 1 4 2 2	5 37 nds 101 3 2 7 3 3	14 For 3 1 2 2	21 uls ro 1 1 0 1 2	0 45 TP 6 14 8 14 13	6 Te	0 25 schn 0 0 3 1 0	3 ical ST 0 3 0 1 2	Blc BS 0 0 0 0 3	4 Is::N Is::	-48 ONE 19 32 21 25 34	S 1 st F 3s F 3s ^d F 3s ^d F	hootis G% PT% T% G% PT% T%	ng By Pr 12-27 1-3 0-0 9-18 0-2 0-0 14-20	ariod 44.49 33.39 99 50.09 0.09
100 100 100 110 111 122 133 125	n Name Nyah Leveretter Robyn Benton Blair Green Jada Walker Maddie Scherr Ajae Petty	G G	Min 13:53 20:22 20:19 18:50 19:19 21:25	13-62 FG M-A 3-4 6-12 4-14 7-12 5-7 7-10	3-20 3P M-A 0-0 1-2 0-5 0-1 2-2 0-0	FT MA 0-0 1-1 0-0 0-0 1-1 1-5	2 15 08 2 1 3 1 1 3	3 22 bou pr 1 1 4 2 2 3	5 37 nds 101 3 2 7 3 3 6	14 For 3 1 2 2 0 3	21 uls rD 1 1 0 1 2 4	0 45 TP 6 14 8 14 13 15	6 Te	0 25 chn 0 0 3 1 0 3	3 ical ST 0 3 0 1 2 4	Blc ns 0 0 0 0 3	4 Is::N Eks EA 0 0 1 0 0 0	-48 ONE 19 32 21 25 34 27	3 1 st F 3 2 ^{sd} F 3 3 F 3 S F 3 S F	hootii G% PT% T% G% PT% T%	ng By Pr 12-27 1-3 0-0 9-18 0-2 0-0 14-20 2-3	ariod 44.41 33.31 50.01 0.01 70.01 68.71
100 100 100 110 111 122 133 125	n Is Name Nyah Laveretter Robyn Benton Blair Green Jada Walker Maddie Scherr Ajae Petty Adebola Adeyeye	G G	Min 13:53 20:22 20:19 18:50 19:19 21:25 18:23	13-62 FG M-A 3-4 6-12 4-14 7-12 5-7 7-10 4-9	3-20 3P M-A 0-0 1-2 0-5 0-1 2-2 0-0 0-0	FT B-A 0-0 1-1 0-0 1-1 1-5 0-0	2 15 08 2 1 3 1 1 3 7	3 22 bou pr 1 1 4 2 2 3 8	5 37 nds ror 3 2 7 3 3 6 15	14 For 3 1 2 2 0 3 2	21 uls ro 1 1 0 1 2 4 0	0 45 TP 6 14 8 14 13 15 8	6 Te AS 1 2 0 0 3 1 3	0 25 schn 0 0 3 1 0 3 0	3 ical ST 0 3 0 1 2 4 1	2 Foul Blc 0 0 0 0 3 1	4 ds::N	-48 ONE 19 32 21 25 34 27 29	3 rd F 2 rd F 3 rd F 3 rd F 3 rd F	Dead I	ng By Pr 12-27 1-3 0-0 9-18 0-2 0-0 14-20 2-3 1-1	seriod 44.49 33.39 09 50.09 09 70.09 66.79 1009
000 21 1 5 11 22 13 25 34 4	n Name Nyah Leveretter Robyn Benton Blair Green Jada Walker Adebola Adeyeye Emma King	G G	Min 13:53 20:22 20:19 18:50 19:19 21:25 18:23 17:10	13-62 FG M-A 3-4 6-12 4-14 7-12 5-7 7-10 4-9 2-6	3-20 3P M-A 0-0 1-2 0-5 0-1 2-2 0-0 0-0 0-2	FT M-A 0-0 1-1 0-0 1-1 1-5 0-0 0-0	2 15 08 2 1 3 1 1 3 7 0	3 22 bou pr 1 1 4 2 2 3 8 1	5 37 nds 107 3 2 7 3 3 6 15	14 For pr 3 1 2 2 0 3 2 1	21 uls ro 1 1 0 1 2 4 0 0	0 45 TP 6 14 8 14 13 15 8 4	AS 1 2 0 0 3 1 3 2	0 25 TO 0 0 3 1 0 3 0 0	3 ical ST 0 3 0 1 2 4 1 0	2 Foul Blc BS 0 0 0 0 3 1 0 0	4 ls::N lcks BA 0 0 0 1 0 0 0 0 0	-48 ONE 19 32 21 25 34 27 29 13	3 1 st F 3 1 5 5 5 5 5 5 5 5 5 5 5 5 5 5 5 5 5 5	hootings, pro-	ng By Pr 12-27 1-3 0-0 9-18 0-2 0-0 14-20 2-3 1-1 8-24	seriod 44.49 33.39 09 50.09 09 70.09 66.79 1009 33.39
000 000 21 1 5 11 22 13 25 34 4 20	n his	G G	Min 13:53 20:22 20:19 18:50 19:19 21:25 18:23 17:10 19:30	13-62 FG M-A 3-4 6-12 4-14 7-12 5-7 7-10 4-9 2-6 4-9 1-4	3-20 3P M-A 0-0 1-2 0-5 0-1 2-2 0-0 0-0 0-2 0-0	FT B-A 0-0 1-1 0-0 1-1 1-5 0-0 1-3 0-0	2 15 0 1 3 1 1 3 7 0 3 1	3 22 bou pr 1 1 4 2 2 3 8 1 5	5 37 nds ror 3 2 7 3 3 6 15 1 8	14 For pr 3 1 2 2 0 3 2 1 2	21 uls rD 1 1 0 1 2 4 0 0 2 0	0 45 14 8 14 13 15 8 4 9 2	AS 1 2 0 0 3 1 3 2 3 3 3	0 25 TO 0 0 3 1 0 3 0 0 4 1	3 ical 0 3 0 1 2 4 1 0 1 0	2 Foul Blc 0 0 0 0 0 3 1 0 0 0	4 ls::N locks BA 0 0 1 0 0 0 0 0 1 1	-48 ONE 19 32 21 25 34 27 29 13 17	1 st F 3st F 2 rd F 3s rd F 3s rd F 3s rd F	Dead I De	ng By Pr 12-27 1-3 0-0 9-18 0-2 0-0 14-20 2-3 1-1 8-24 0-5	artiod 44.49 33.39 09 50.09 00 70.09 66.79 1009 33.39 0.09
000 21 1 5 11 22 13 25 34 4 20 23	n Is Is Name Robyn Benton Blair Green Jadde Walker Madde Scherr Alae Petry Adebola Adeyeye Emma King Emiya Bussel Amiya Jerkins Cassidy Rowe Cassidy Rowe	G G	Min 13:53 20:22 20:19 18:50 19:19 21:25 18:23 17:10 19:30 14:49	13-62 FG M-A 3-4 6-12 4-14 7-12 5-7 7-10 4-9 2-6 4-9 1-4 0-2	3-20 0 3P M-A 0-0 1-2 0-5 0-1 2-2 0-0 0-0 0-0 0-0 0-0 0-0	FT M-A 0-0 1-1 0-0 1-1 1-5 0-0 0-0 1-3 0-0	2 15 0 1 3 1 1 3 7 0 3 1 0 3	3 22 bou pr 1 1 4 2 2 3 8 1 5 3	5 37 nds Tor 3 2 7 3 3 6 15 1 8 4	14 For 3 1 2 2 0 3 2 1 2 3 2 3 2 3	21 uls FD 1 1 0 1 2 4 0 0 2	0 45 14 8 14 13 15 8 4 9 2 0	AS 1 2 0 0 3 1 3 2 3	0 25 schn 0 0 3 1 0 3 0 4 1 1	3 ical 3 0 1 2 4 1 0 1 0 0	2 Foul Blc 0 0 0 0 3 1 0 0 0 0	4 ds::N	-48 ONE 19 32 21 25 34 27 29 13 17 17	3 rd F 3 rd F 3 rd F 3 rd F 3 rd F	hootings, pro-	ng By Pr 12-27 1-3 0-0 9-18 0-2 0-0 14-20 2-3 1-1 8-24 0-5 3-9	artiod 44.49 33.39 50.09 0.09 70.09 66.79 1009 33.39 0.09 33.39
000 000 21 1 5 11 22 13 25 34 4 20	n his	G G	Min 13:53 20:22 20:19 18:50 19:19 21:25 18:23 17:10 19:30 14:49 12:30	13-62 FG M-A 3-4 6-12 4-14 7-12 5-7 7-10 4-9 2-6 4-9 1-4	3-20 3P M-A 0-0 1-2 0-5 0-1 2-2 0-0 0-0 0-2 0-0	FT B-A 0-0 1-1 0-0 1-1 1-5 0-0 1-3 0-0	2 15 0 1 3 1 1 3 7 0 3 1	3 22 bou pr 1 1 4 2 2 3 8 1 5 3 2	5 37 nds tot 3 2 7 3 3 6 15 1 8 4 2	14 For 3 1 2 2 0 3 2 1 2 3 1 2 1 2	21 uls rD 1 1 0 1 2 4 0 0 2 0 2	0 45 14 8 14 13 15 8 4 9 2	6 Te AS 1 2 0 0 3 1 3 2 3 3 3 3	0 25 TO 0 0 3 1 0 3 0 0 4 1	3 ical 0 3 0 1 2 4 1 0 1 0	2 Foul Blc 0 0 0 0 0 3 1 0 0 0	4 s::N BA 0 0 0 0 0 0 0 1 0 0	-48 ONE 19 32 21 25 34 27 29 13 17	3 1st F 3 2st F 3 3st F 3 st F 4 th F 5 GM F	hootings, pro-	ng By Pr 12-27 1-3 0-0 9-18 0-2 0-0 14-20 2-3 1-1 8-24 0-5	ounds: 3,

1 KENTUCKY 82, RADFORD 78 - FINAL

Nov. 7, 2022 • Lexington, Ky. (Memorial Coliseum) # FG% 3PT% FT% od FG% 3PT% FT% d FG% 3PT% FT% 3PT% FT% 3PT% FT% 3PT% FT% 7-14 0-1 7-14 0-2 6-7 6-12 3-6 1-4 10-16 2-6 4-5 30-56 7-18 series | Ser

										Dead Ball Rebounds: 6, 0 Totals 30-58 10-23 3-1	1 4	23 2	27 1	8
UK	Points from	RAD	UK	Peri	od b	y Pe	riod	Sco	oring	•				
(3 rd 1:23)	Turnovers	10	18		1st	2nd	3rd	4th	TOT	EAG UK Points from	- 11	EAG	ш	11
	Paint	40	56	RAD	10	200	10	20	TO	Biggest lead 0 (1st 10:00) 31 (4th 5:44) Turnovers		14	38	41
	Second Chance	12	21	nau	10	20	10	20	70	Best Scoring Run 9(3rd 4:10) 18(3rd 6:03) Paint	\rightarrow	28	30	41
	Fast Breaks	2	6	HK	10	24	21	10	82	Lead Changes 0 Second Ch			30	41
32:43	Bench	12	25	UK	10	24	21	15	02	Times Tied 0 Fast Break		14	4	41
										Time with Lead 00:00 38:47 Bench		33	31	41
										lime with Lead 00:00 38:47 Bench	_	33	31	J٤

2

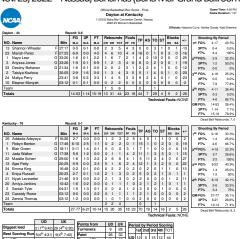
NC44

3 KENTUCKY 79, COASTAL CAROLINA 53 - FINAL



6	Kentucky 70, Dayton 44 - FINAL

Nov. 23, 2022 • Nassau, Bahamas (Baha Mar Grand Ballroom)



KENTUCKY 63, BELLARMINE 45 - FINAL

VC	24						Be	llarr 122 M	nine morial 3 Wor	at I	Cen	uck	у		_				on. Nekeeba Tho	Game Di Attend	me: 7:00 PM tration: 2:04 fance: 2,935
ellan	mine - 45		Res	ord: 0-	3										0	mea	is: unc	brews			
				FG	3P	FT		bou		Fo	uls	TP	AS	то	ST		cks	+/-		ng By P	
	Name	F	Min 23:10	M-A 3-10	M-A 0-0	M-A 0-0	OR 3	DR 4	7		n n				-	n	DA 1		1 st FG% 3PT%	4-12 0-2	33.3%
	Cam Browning									3		6	0	1	1			-5	3P1%	1-2	50%
	Sheniqua Coatney	F	24:45	0-1	0-0	3-4 0-0	1	6	7	5	6	3	0	5	0	0	0	-11	and FG%	3.14	
	Claire Knies	G	20:45	3-8	0-1	3.3	0	0	2	2	2	9	2	1	0	0	0	-18 -19			21.4%
	Jayla Butler	G		1-8	1-3	4-6	1	4	5	3	5	7	3	10	0	1	1	-19	3PT% FT%	1-1	100.0%
	Hayley Harrison	G	36:23		0-0				6	1	2	7	0	0	0	2		-13		1-2	50%
	Gracie Merkle		14:52	3-3	0-0	1-3	1	5	6		4	4	0				0		3rd FG%	6-13	46.2%
	Miyah Brown Mackenzie Keelin		24:02	2-6	1-4	0-2	2	3	4	4	0	3	0	1	0	0	1	-4	3PT%	1-2	50.0%
	Mackenzie Keelin Bralee Trice		24:01 03:47	0-0	0-0	0-0		3	0	0	0		0		0	0			FT%	3-4	75%
					0-0		0		0	0	1	0	0	1	0	0	0	1 -2	4th FG%	3-12	25.0%
	Amaya Curry		01:17	0-0		0.0	0	0						1		0	0		3PT%	0-4	0.0%
	Lydia Reimbold		00:59	0-0	0-0	0-0	3	0	1	0	0	0	0	0	0	0	0	-2	FT%	6-10	60%
Cear									5					0	_	_	_		GM FG%	16-51	31.4%
Total	ls			16-51	2.9	11-18	13	30	43	20	20	45	8	27	1	3	4	-18 ONE	3PT% FT%	2-9	22.2% 61.1%
																					ounds: 3, 1
				FG	3P	FT			ınds		ouls	TP	ΔS	то	ST		ocks	46-		ng By Pi	eriod
	Name		Min	M-A	M-A	M-A	OF	R DR	тот	PF	FD					85	DA	+/-	1st FG%	ng By Pi 3-18	eriod 16.7%
21	Nyah Leveretter	F	13:40	M-A 0-2	M-A 0-0	M-A 2-2	2	DR O	TOT 2	2	2	2	0	1	0	0	0	+/- 5	1st FG% 3PT%	3-18 0-6	16.7% 0.0%
21	Nyah Leveretter Robyn Benton	G	13:40 26:38	M-A 0-2 5-13	M-A 0-0 1-7	M-A 2-2 0-2	2	0 2	2 2	2 1	2	2	0	1 1	0 2	0 0	0 0	21	1 st FG% 3PT% FT%	3-18 0-6 6-10	16.7% 0.0% 60%
21 1 5	Nyah Leveretter Robyn Benton Blair Green	G	13:40 26:38 26:59	M-A 0-2 5-13 6-15	M-A 0-0 1-7 2-7	M-A 2-2 0-2 1-2	0 0 3	0 2 2	2 2 5	2 1 2	2 1 1	2 11 15	0 1	1 1 2	0 2 0	0 0 1	0 0 0	21 16	1st FG% 3PT% FT% 2nd FG%	3-18 0-6 6-10 11-16	16.7% 0.0% 60% 68.8%
21 1 5	Nyah Leveretter Robyn Benton Blair Green Jada Walker	G	13:40 26:38 26:59 27:44	M-A 0-2 5-13 6-15 4-12	M-A 0-0 1-7 2-7 0-4	M-A 2-2 0-2 1-2 6-6	0 0 3 5	0 2 2 2	2 2 5 7	2 1 2 3	2 1 1 4	2 11 15 14	0 1 1 2	1 1 2 2	0 2 0 5	0 0 1 0	0 0 0 1	21 16 17	1st FG% 3PT% FT% 2nd FG% 3PT%	3-18 0-6 6-10 11-16	16.7% 0.0% 60% 68.8% 25.0%
21 1 5 11 22	Nyah Leveretter Robyn Benton Blair Green Jada Walker Maddie Scherr	G	13:40 26:38 26:59 27:44 30:52	M-A 0-2 5-13 6-15 4-12 2-7	M-A 0-0 1-7 2-7 0-4 0-3	M-A 2-2 0-2 1-2 6-6 2-2	2 0 3 5	0 2 2 2 2 2	2 2 5 7 5	2 1 2 3 0	2 1 1 4 2	2 11 15 14 6	0 1 1 2 8	1 2 2 2	0 2 0 5 2	0 0 1 0	0 0 0 1	21 16 17 18	1st FG% 3PT% FT% 2nd FG% 3PT% FT%	3-18 0-6 6-10 11-16 1-4 2-2	16.7% 0.0% 60% 68.8% 25.0% 100%
21 1 5 11 22 25	Nyah Leveretter Robyn Benton Blair Green Jada Walker Maddie Scherr Adebola Adeyeye	G	13:40 26:38 26:59 27:44 30:52 16:30	M-A 0-2 5-13 6-15 4-12 2-7 2-4	M-A 0-0 1-7 2-7 0-4 0-3 0-0	M-A 2-2 0-2 1-2 6-6 2-2 2-2	2 0 3 5 3	0 2 2 2 2 4	2 2 5 7 5 5	2 1 2 3 0 2	2 1 1 4 2 2	2 11 15 14 6	0 1 1 2 8 0	1 2 2 2 1	0 2 0 5 2	0 0 1 0 1 0	0 0 0 1 0	21 16 17 18 0	1st FG% 3PT% FT% 2nd FG% 3PT% FT% 3rd FG%	3-18 0-6 6-10 11-16 1-4 2-2 6-19	16.7% 0.0% 60% 68.8% 25.0% 100% 31.6%
21 1 5 11 22 25 34	Nyah Leveretter Robyn Benton Blair Green Jada Walker Maddie Scherr Adebola Adeyeye Emma King	G	13:40 26:38 26:59 27:44 30:52 16:30 13:34	M-A 0-2 5-13 6-15 4-12 2-7 2-4 0-1	M-A 0-0 1-7 2-7 0-4 0-3 0-0 0-1	M-A 2-2 0-2 1-2 6-6 2-2 2-2 0-0	2 0 3 5 3 1	0 2 2 2 2 4 0	2 2 5 7 5 5 0	2 1 2 3 0 2	2 1 1 4 2 2 3	2 11 15 14 6 6	0 1 1 2 8 0	1 1 2 2 2 1	0 2 0 5 2 0	0 0 1 0 1 0	0 0 0 1 0 0	21 16 17 18 0 -3	1st FG% 3PT% FT% 2nd FG% 3PT% FT% 3rd FG% 3PT%	3-18 0-6 6-10 11-16 1-4 2-2 6-19 1-6	16.7% 0.0% 60% 68.8% 25.0% 100% 31.6%
21 1 5 11 22 25 34 13	Nyah Leveretter Robyn Benton Blair Green Jada Walker Maddie Scherr Adebola Adeyeye Emma King Ajae Petty	G	13:40 26:38 26:59 27:44 30:52 16:30 13:34 18:36	M-A 0-2 5-13 6-15 4-12 2-7 2-4 0-1 2-7	M-A 0-0 1-7 2-7 0-4 0-3 0-0 0-1 0-0	M-A 2-2 0-2 1-2 6-6 2-2 2-2 0-0 1-2	2 0 3 5 3 1 0 3	0 2 2 2 2 4 0 4	2 2 5 7 5 5 0 7	2 1 2 3 0 2 1 3	2 1 1 4 2 2 3 2	2 11 15 14 6 6 0 5	0 1 1 2 8 0 0	1 1 2 2 2 1 0 2	0 2 0 5 2 0 1	0 0 1 0 1 0 1	0 0 0 1 0 0 0	21 16 17 18 0 -3 14	1st FG% 3PT% FT% 2nd FG% 3PT% FT% 3rd FG% 3PT% FT%	3-18 0-6 6-10 11-16 1-4 2-2 6-19 1-6 2-2	16.7% 0.0% 60% 68.8% 25.0% 100% 31.6% 16.7% 100%
21 1 5 11 22 25 34 13	Nyah Leveretter Robyn Benton Blair Green Jada Walker Maddie Scherr Adebola Adeyeye Emma King Ajae Petty Amiya Jenkins	G	13:40 26:38 26:59 27:44 30:52 16:30 13:34 18:36 12:42	M-A 0-2 5-13 6-15 4-12 2-7 2-4 0-1 2-7 0-3	M-A 0-0 1-7 2-7 0-4 0-3 0-0 0-1 0-0	M-A 2-2 0-2 1-2 6-6 2-2 2-2 0-0 1-2 1-2	2 0 3 5 3 1 0 3	0 2 2 2 2 4 0 4 2	2 2 5 7 5 5 0 7 2	2 1 2 3 0 2 1 3 2	2 1 1 4 2 2 3 2	2 11 15 14 6 6 0 5	0 1 1 2 8 0 0 1	1 1 2 2 2 1 0 2	0 2 0 5 2 0 1 2	0 0 1 0 1 0 1 0	0 0 0 1 0 0 0 1 0	21 16 17 18 0 -3 14 -1	1st FG% 3PT% FT% 2nd FG% 3PT% FT% 3rd FG% 3PT% FT% 4th FG%	3-18 0-6 6-10 11-16 1-4 2-2 6-19 1-6 2-2 1-14	25.0% 18.7% 0.0% 60% 68.8% 25.0% 100% 31.6% 18.7% 100% 7.1%
21 1 5 11 22 25 34 13 20 2	Nyah Leveretter Robyn Benton Blair Green Jada Walker Maddie Scherr Adebola Adeyeye Emma King Ajae Petty Amiya Jenkins Saniah Tyler	G	13:40 26:38 26:59 27:44 30:52 16:30 13:34 18:36 12:42 04:15	M-A 0-2 5-13 6-15 4-12 2-7 2-4 0-1 2-7 0-3 0-1	M-A 0-0 1-7 2-7 0-4 0-3 0-0 0-1 0-0 0-1	M-A 2-2 0-2 1-2 6-6 2-2 2-2 0-0 1-2 1-2 0-0	0 0 3 5 3 1 0 3 0 0 0	0 2 2 2 2 4 0 4 2 1	2 2 5 7 5 5 0 7 2	2 1 2 3 0 2 1 3 2 3	2 1 1 4 2 2 3 2 1 0	2 11 15 14 6 6 0 5	0 1 1 2 8 0 0 1 0	1 1 2 2 2 1 0 2 1	0 2 0 5 2 0 1 2 0	0 0 1 0 1 0 1 0 0	0 0 0 1 0 0 0 0 1 0	21 16 17 18 0 -3 14 -1	1st FG% 3PT% FT% 2nd FG% 3PT% FT% 3rd FG% 3PT% FT% 4th FG% 3PT%	3-18 0-6 6-10 11-16 1-4 2-2 6-19 1-6 2-2 1-14 1-8	25.0% 16.7% 0.0% 60% 68.8% 25.0% 100% 31.6% 16.7% 100% 7.1%
21 1 5 11 22 25 34 13 20 2 23	Nyah Leveretter Robyn Benton Blair Green Jada Walker Maddie Scherr Adebola Adeyeye Emma King Ajae Petty Amiya Jenkins Saniah Tyler Cassidy Rowe	G	13:40 26:38 26:59 27:44 30:52 16:30 13:34 18:36 12:42 04:15 04:15	M-A 0-2 5-13 6-15 4-12 2-7 2-4 0-1 2-7 0-3 0-1 0-1	M-A 0-0 1-7 2-7 0-4 0-3 0-0 0-1 0-0 0-1 0-0 0-1	M-A 2-2 0-2 1-2 6-6 2-2 2-2 0-0 1-2 1-2 0-0 2-2	2 0 3 5 3 1 0 3 0 0	0 2 2 2 4 0 4 2 1 1	2 2 5 7 5 5 0 7 2 1	2 1 2 3 0 2 1 3 2 3 0 2 1 3 0 2	2 1 4 2 2 3 2 1 0	2 11 15 14 6 6 0 5 1 0 2	0 1 1 2 8 0 0 1 0 0	1 1 2 2 2 1 0 2 1 1	0 2 0 5 2 0 1 2 0 1	0 0 1 0 1 0 0 0 0 0	0 0 0 1 0 0 0 0 1 0	21 16 17 18 0 -3 14 -1 1	1st FG% SPT% FT% 2nd FG% SPT% FT% 3rd FG% SPT% FT% 4th FG% SPT% FT%	3-18 0-6 6-10 11-16 1-4 2-2 6-19 1-6 2-2 1-14 1-8 8-10	26/04 16.7% 0.0% 60% 68.8% 25.0% 100% 31.6% 16.7% 100% 7.1% 12.5% 80%
21 5 11 22 25 34 13 20 2 23 24	Nyah Leveretter Robyn Benton Blair Green Jada Walker Maddie Scherr Adebola Adeyeye Emma King Ajae Pethy Amiya Jenkins Sariah Tyler Cassidy Rowe Zennia Thomas	G	13:40 26:38 26:59 27:44 30:52 16:30 13:34 18:36 12:42 04:15	M-A 0-2 5-13 6-15 4-12 2-7 2-4 0-1 2-7 0-3 0-1	M-A 0-0 1-7 2-7 0-4 0-3 0-0 0-1 0-0 0-1	M-A 2-2 0-2 1-2 6-6 2-2 2-2 0-0 1-2 1-2 0-0	2 0 3 5 3 1 0 0 0 0	0 2 2 2 4 0 4 2 1 1 2	TOT 2 2 5 7 5 5 0 7 2 1 1	2 1 2 3 0 2 1 3 2 3	2 1 1 4 2 2 3 2 1 0	2 11 15 14 6 6 0 5 1 0 2	0 1 1 2 8 0 0 1 0	1 1 2 2 2 1 0 2 1 1 0 0	0 2 0 5 2 0 1 2 0	0 0 1 0 1 0 1 0 0	0 0 0 1 0 0 0 0 1 0	21 16 17 18 0 -3 14 -1	1st FG% 3PT% FT% 2nd FG% 3PT% FT% 3rd FG% 3PT% FT% 4th FG% 3PT% FT% GM FG%	3-18 0-6 6-10 11-16 1-4 2-2 6-19 1-6 2-2 1-14 1-8 8-10 21-67	876d 16.7% 0.0% 60% 68.8% 25.0% 100% 31.6% 100% 7.1% 12.5% 80% 31.3%
21 1 5 11 22 25 34 13 20 2 23 24	Nyah Loveretter Robyn Benton Blair Green Jada Walker Maddie Scherr Adebola Adeyeye Emma King Ajae Petly Amiya Jerkins Sariah Tyler Casaidy Rowe Zennia Thomas 1	G	13:40 26:38 26:59 27:44 30:52 16:30 13:34 18:36 12:42 04:15 04:15	M-A 0-2 5-13 6-15 4-12 2-7 2-4 0-1 2-7 0-3 0-1 0-1 0-1	M-A 0-0 1-7 2-7 0-4 0-3 0-0 0-1 0-0 0-1 0-0	M-A 2-2 0-2 1-2 6-6 2-2 2-2 0-0 1-2 1-2 0-0 2-2 1-2	0F 2 0 3 5 3 1 0 0 0 0	DR D	TOT 2 2 5 7 5 5 0 7 2 1 1 2 4	2 1 2 3 0 2 1 3 2 3 0 1 1 3 1	2 1 1 4 2 2 3 2 1 0 1 1	2 11 15 14 6 6 0 5 1 0 2 1	0 1 1 2 8 0 0 1 0 0 0	1 1 2 2 2 1 0 2 1 1 0 0 0	0 2 0 5 2 0 1 2 0 1 0	0 0 1 0 1 0 1 1 0 0 0 0 0 0 0 0 0 0 0 0	0 0 0 0 1 0 0 0 1 0 0	21 16 17 18 0 -3 14 -1 1	1st FG% SPT% FT% 2nd FG% SPT% FT% 3rd FG% SPT% FT% 4th FG% SPT% FT% GM FG% SPT% SPT% GM FG% SPT%	3-18 0-6 6-10 11-16 1-4 2-2 6-19 1-6 2-2 1-14 1-8 8-10 21-67 3-24	eriod 16.7% 0.0% 60% 68.8% 25.0% 10.0% 31.6% 16.7% 10.0% 7.1% 12.5% 80% 31.3%
21 1 5 11 22 25 34 13 20 2 23 24	Nyah Loveretter Robyn Benton Blair Green Jada Walker Maddie Scherr Adebola Adeyeye Emma King Ajae Petly Amiya Jerkins Sariah Tyler Casaidy Rowe Zennia Thomas 1	G	13:40 26:38 26:59 27:44 30:52 16:30 13:34 18:36 12:42 04:15 04:15	M-A 0-2 5-13 6-15 4-12 2-7 2-4 0-1 2-7 0-3 0-1 0-1	M-A 0-0 1-7 2-7 0-4 0-3 0-0 0-1 0-0 0-1 0-0 0-1	M-A 2-2 0-2 1-2 6-6 2-2 2-2 0-0 1-2 1-2 0-0 2-2	2 0 3 5 3 1 0 0 0 0	DR D	TOT 2 2 5 7 5 5 0 7 2 1 1	2 1 2 3 0 2 1 3 2 3 0 1 1 3 1	2 1 4 2 2 3 2 1 0	2 11 15 14 6 6 0 5 1 0 2	0 1 1 2 8 0 0 1 0 0 0 0	1 1 2 2 2 1 0 2 1 1 0 0 0	0 2 0 5 2 0 1 2 0 1 0 0	0 0 1 0 1 0 1 1 0 0 0 0 0 0 0 0 0 0 0 0	0 0 0 0 1 0 0 0 0 1 0 0 0 0 1 0 0 0 0 0	21 16 17 18 0 -3 14 -1 1 1	1st FO% 3PT% FT% 2nd FO% 3PT% FT% 3rd FO% 3PT% FT% 4th FO% 3PT% FT% GM FO% 3PT% FT% FT% FT% FT% FT%	3-18 0-6 6-10 11-16 1-4 2-2 6-19 1-6 2-2 1-14 1-8 8-10 21-67 3-24 18-24	25.0% 60% 68.8% 25.0% 100% 31.6% 100% 7.1% 12.5% 80% 31.2% 75.0%
21 1 5 11 22 25 34 13 20 2 23	Nyah Loveretter Robyn Benton Blair Green Jada Walker Maddie Scherr Adebola Adeyeye Emma King Ajae Petly Amiya Jerkins Sariah Tyler Casaidy Rowe Zennia Thomas 1	G	13:40 26:38 26:59 27:44 30:52 16:30 13:34 18:36 12:42 04:15 04:15	M-A 0-2 5-13 6-15 4-12 2-7 2-4 0-1 2-7 0-3 0-1 0-1 0-1	M-A 0-0 1-7 2-7 0-4 0-3 0-0 0-1 0-0 0-1 0-0	M-A 2-2 0-2 1-2 6-6 2-2 2-2 0-0 1-2 1-2 0-0 2-2 1-2	0F 2 0 3 5 3 1 0 0 0 0	DR D	TOT 2 2 5 7 5 5 0 7 2 1 1 2 4	2 1 2 3 0 2 1 3 2 3 0 1 1 3 1	2 1 1 4 2 2 3 2 1 0 1 1	2 11 15 14 6 6 0 5 1 0 2 1	0 1 1 2 8 0 0 1 0 0 0 0	1 1 2 2 2 1 0 2 1 1 0 0 0	0 2 0 5 2 0 1 2 0 1 0 0	0 0 1 0 1 0 1 1 0 0 0 0 0 0 0 0 0 0 0 0	0 0 0 0 1 0 0 0 0 1 0 0 0 0 1 0 0 0 0 0	21 16 17 18 0 -3 14 -1 1	1st FO% 3PT% FT% 2nd FO% 3PT% FT% 3rd FO% 3PT% FT% 4th FO% 3PT% FT% GM FO% 3PT% FT% FT% FT% FT% FT%	3-18 0-6 6-10 11-16 1-4 2-2 6-19 1-6 2-2 1-14 1-8 8-10 21-67 3-24 18-24	eriod 16.7% 0.0% 60% 68.8% 25.0% 10.0% 31.6% 16.7% 10.0% 7.1% 12.5% 80% 31.3%
21 1 5 11 22 25 34 13 20 2 23 24 Team	Nyah Loveretter Robyn Benton Blair Green Jada Walker Maddie Scherr Adebola Adeyeye Emma King Ajae Petly Amiya Jerkins Sariah Tyler Casaidy Rowe Zennia Thomas 1	G	13:40 26:38 26:59 27:44 30:52 16:30 13:34 18:36 12:42 04:15 04:15	M-A 0-2 5-13 6-15 4-12 2-7 2-4 0-1 2-7 0-3 0-1 0-1 0-1	M-A 0-0 1-7 2-7 0-4 0-3 0-0 0-1 0-0 0-1 0-0 0-1 0-0 0-1 0-0	M-A 2-2 0-2 1-2 6-6 2-2 2-2 0-0 1-2 1-2 0-0 2-2 1-2	0F 2 0 3 5 3 1 0 0 0 0 0 1 1 1 1 1 1 1 1 1 1 1 1 1	DR D	TOT 2 2 5 7 5 5 0 7 2 1 1 2 4 43	2 1 2 3 0 2 1 3 2 3 0 1 3 2 1 2 3 1 2 1 2 1 2 1 2 1 2 1 1 2 1 1 1 1	2 1 1 4 2 2 3 2 1 0 1 1	2 11 15 14 6 6 0 5 1 0 2 1	0 1 1 2 8 0 0 1 0 0 0 0	1 1 2 2 2 1 0 2 1 1 0 0 0 0	0 2 0 5 2 0 1 2 0 1 0 0 1 13 iical	0 0 1 0 1 0 1 1 0 0 0 0 4	0 0 0 0 1 0 0 0 1 0 0 0 1 0 0 0 0 0 0 0	21 16 17 18 0 -3 14 -1 1 1	1st FO% 3PT% FT% 2nd FO% 3PT% FT% 3rd FO% 3PT% FT% 4th FO% 3PT% FT% GM FO% 3PT% FT% FT% FT% FT% FT%	3-18 0-6 6-10 11-16 1-4 2-2 6-19 1-6 2-2 1-14 1-8 8-10 21-67 3-24 18-24	25.0% 60% 68.8% 25.0% 100% 31.6% 100% 7.1% 12.5% 80% 31.2% 75.0%
21 1 5 11 22 25 34 13 20 2 23 24 Team	Nyah Loveretter Robyn Benton Blair Green Jada Walker Maddie Scherr Adebola Adeyeye Emma King Ajae Petly Amiya Jenkins Sariah Tyler Cassidy Rowe Zennia Thomas a	G G G	13:40 26:38 26:59 27:44 30:52 16:30 13:34 18:36 12:42 04:15 04:15 04:15	M-A 0-2 5-13 6-15 4-12 2-7 2-4 0-1 2-7 0-3 0-1 0-1 0-1	M-A 0-0 1-7 2-7 0-4 0-3 0-0 0-1 0-0 0-1 0-0 0-1 0-0 0-1 0-0 0-1 0-0 0-1 0-0 0-1 0-0 0-1 0-0 0-1 0-0 0-1 0-0 0-1 0-0 0-1 0-1	M-A 2-2 0-2 1-2 6-6 2-2 2-2 0-0 1-2 1-2 0-0 2-2 1-2 18-24	0F 2 0 3 5 3 1 0 0 0 0 0 1 1 1 1 1 1 1 1 1 1 1 1 1	0 2 2 2 2 2 4 4 9 1 1 1 1 2 3 3 25	TOT 2 2 5 7 5 5 0 7 2 1 1 2 4 43	2 1 2 3 0 2 1 3 2 3 0 1 3 2 1 2 3 1 2 1 2 1 2 1 2 1 2 1 1 2 1 1 1 1	2 1 1 4 2 2 3 2 1 0 1 1	2 11 15 14 6 6 0 5 1 0 2 1 0	0 1 1 2 8 0 0 1 0 0 0 0 1 1 3 To	1 1 2 2 2 1 0 0 2 1 1 0 0 0 13 sechn	0 2 0 5 2 0 1 2 0 1 0 0 1 13 ical	0 0 1 0 1 0 0 0 0 0 0 0 0 0 0 0 0 0 0 0	0 0 0 1 0 0 0 1 0 0 1 0 0 0 1 0 0 0 1 0	21 16 17 18 0 -3 14 -1 1 1	1st FO% 3PT% FT% 2nd FO% 3PT% FT% 3rd FO% 3PT% FT% 4th FO% 3PT% FT% GM FO% 3PT% FT% FT% FT% FT% FT%	3-18 0-6 6-10 11-16 1-4 2-2 6-19 1-6 2-2 1-14 1-8 8-10 21-67 3-24 18-24	25.0% 60% 68.8% 25.0% 100% 31.6% 100% 7.1% 12.5% 80% 31.2% 75.0%
21 1 5 11 22 25 34 13 20 2 23 24 Team Total	Nyah Leveretter Robyn Benton Blac Green Jada Walker Madde Scherr Adobbol Adveye Emma King Ajap Petty Amiya Jenkins Sariah Tyler Cassidy Rowe Zennia Thomas Is BEL est lead 2 (1 ¹⁶ 3-46	G G G	13:40 26:38 26:59 27:44 30:52 16:30 13:34 18:36 12:42 04:15 04:15 04:15	M-A 0-2 5-13 6-15 4-12 2-7 2-4 0-1 2-7 0-3 0-1 0-1 0-1	M-A 0-0 1-7 2-7 0-4 0-3 0-0 0-1 0-0 0-1 0-0 0-1 0-0 0-1 0-0	M-A 2-2 0-2 1-2 6-6 2-2 2-2 0-0 1-2 1-2 0-0 2-2 1-2 18-24	0F 2 0 3 5 3 1 0 0 0 0 0 1 1 1 1 1 1 1 1 1 1 1 1 1	0 2 2 2 2 4 0 0 4 4 2 1 1 1 2 3 3 25	TOT 2 2 5 7 5 5 5 0 7 2 1 1 2 4 43	2 1 2 3 0 2 1 3 2 3 0 1 3 2 1 2 3 1 2 1 2 1 2 1 2 1 2 1 1 2 1 1 1 1	2 1 1 4 2 2 3 2 1 0 1 1	2 11 15 14 6 6 0 5 1 0 2 1	0 1 1 2 8 0 0 1 0 0 0 0	1 1 2 2 2 1 0 0 2 1 1 0 0 0 13 sechn	0 2 0 5 2 0 1 2 0 1 0 0 1 13 iical	0 0 1 0 1 0 0 0 0 0 0 0 0 0 0 0 0 0 0 0	0 0 0 1 0 0 0 1 0 0 1 0 0 0 1 0 0 0 1 0	21 16 17 18 0 -3 14 -1 1 1	1st FO% 3PT% FT% 2nd FO% 3PT% FT% 3rd FO% 3PT% FT% 4th FO% 3PT% FT% GM FO% 3PT% FT% FT% FT% FT% FT%	3-18 0-6 6-10 11-16 1-4 2-2 6-19 1-6 2-2 1-14 1-8 8-10 21-67 3-24 18-24	25.0% 60% 68.8% 25.0% 100% 31.6% 100% 7.1% 12.5% 80% 31.2% 75.0%
21 1 5 11 22 25 34 13 20 2 23 24 Team Total	Nyah Leverelter Robyn Berston Beiter Green Beiter Green Jack Wilse Beiter Green Jack Wilse Jack Wilse Beiter Green Addobol Adoryey Emma King Ajas Petry Addobol Adoryey Emma King Ajas Petry Agarban Jericha Saraian Tyler Cassidy Rose Serian Thomas s te BEL BEL BEL BEL BEL BEL BEL BE	G G G G	13:40 26:38 26:59 27:44 30:52 16:30 13:34 18:36 12:42 04:15 04:15 04:15	M-A 0-2 5-13 6-15 4-12 2-7 2-4 0-1 2-7 0-3 0-1 0-1 21-67	M-A 0-0 1-7 2-7 0-4 0-3 0-0 0-1 0-0 0-1 0-0 0-1 0-0 0-1 0-0 0-1 0-0	8-A 2-2 0-2 1-2 6-6 2-2 2-2 0-0 1-2 1-2 0-0 2-2 1-2 1-2 1-2 0-0	0 0 3 5 3 1 0 0 0 0 0 1 1 1 E	0 2 2 2 2 4 0 0 4 4 2 1 1 1 2 3 3 25	7 5 5 0 7 2 1 1 2 4 43 UK' 24 22	2 1 2 3 0 2 1 3 2 3 0 1 1 2 3 0 0 1 1 2 1 2 1 3 1 2 1 1 1 1 1 1 1 1 1 1 1	2 1 1 4 2 2 3 2 1 0 1 1	2 11 15 14 6 6 0 5 1 0 2 1 0	0 1 1 2 8 0 0 1 0 0 0 0 1 1 3 To	1 1 2 2 2 1 0 0 2 1 1 0 0 0 13 sechn	0 2 0 5 2 0 1 2 0 1 0 0 1 13 ical	0 0 1 0 1 0 0 0 0 0 0 0 0 0 0 0 0 0 0 0	0 0 0 1 0 0 1 1 0 0 0 1 1 0 0 0 1 1 0 0 0 1 1 0 0 0 0 1 1 0	21 16 17 18 0 -3 14 -1 1 1	1st FO% 3PT% FT% 2nd FO% 3PT% FT% 3rd FO% 3PT% FT% 4th FO% 3PT% FT% GM FO% 3PT% FT% FT% FT% FT% FT%	3-18 0-6 6-10 11-16 1-4 2-2 6-19 1-6 2-2 1-14 1-8 8-10 21-67 3-24 18-24	25.0% 60% 68.8% 25.0% 100% 31.6% 100% 7.1% 12.5% 80% 31.2% 75.0%
21 1 5 11 22 25 34 13 20 2 23 24 Team Total	Nyah Leveretter Robyn Benton Blac Green Jada Walker Madde Scherr Adobbol Adveye Emma King Ajap Petty Amiya Jenkins Sariah Tyler Cassidy Rowe Zennia Thomas Is BEL est lead 2 (1 ¹⁶ 3-46	G G G	13:40 26:38 26:59 27:44 30:52 16:30 13:34 18:36 12:42 04:15 04:15 04:15	M-A 0-2 5-13 6-15 4-12 2-7 2-4 0-1 0-1 0-1 0-1 0-1 0-1 21-67	M-A 0-0 1-7 2-7 0-4 0-3 0-0 0-1 0-0 0-1 0-0 0-1 0-0 0-1 0-0 0-1 0-0	8-A 2-2 0-2 1-2 6-6 2-2 2-2 2-2 1-2 0-0 1-2 1-2 18-24	0 0 3 5 3 1 0 0 0 0 0 1 1 1 E	0 2 2 2 2 4 0 0 4 4 2 1 1 1 2 3 3 25	TOT 2 2 5 7 5 5 5 0 7 2 1 1 2 4 43	2 1 2 3 0 2 1 3 2 3 0 1 2 1 2 1 2 1 2 1 2 1 2 1 2 1 2 1 2 1	2 1 1 4 2 2 3 2 1 0 1 1 1	2 11 15 14 6 6 0 5 1 0 2 1 0 63	0 1 1 2 8 0 0 0 1 0 0 0 0 1 13 To	1 1 2 2 2 2 1 0 0 2 1 1 1 0 0 0 13 archin	0 2 0 5 2 0 1 2 0 1 0 0 1 13 ical	0 0 1 0 1 0 1 1 0 0 0 0 0 4 Four	0 0 0 1 0 0 1 1 0 0 0 1 1 0 0 0 1 1 0 0 0 1 1 0 0 0 0 1 1 0	21 16 17 18 0 -3 14 -1 1 1	1st FO% 3PT% FT% 2nd FO% 3PT% FT% 3rd FO% 3PT% FT% 4th FO% 3PT% FT% GM FO% 3PT% FT% FT% FT% FT% FT%	3-18 0-6 6-10 11-16 1-4 2-2 6-19 1-6 2-2 1-14 1-8 8-10 21-67 3-24 18-24	25.0% 60% 68.8% 25.0% 100% 31.6% 100% 7.1% 12.5% 80% 31.2% 75.0%

//
KENTUCKY 82, UNC-GREENSBORO 56 - FINAL

	c. 4, 2022	_	•	LC	^ 111	Ξ,	Mici	al Ba	sketbe	ii Bo	x Scc	re-F	inal		-11	-	וכ	10	ii CC	Game 1	Inne: 1:00 P
									nsb emorie					y							dance: 2,95
WC	44						120	2022	emorus 23 Wor	nen's	Bask	ethal	pon								
_																	omo	date: C	ric Kach, Time	thy Greene	Cara Segg
INC	Greensboro - 56		Re	cord: 4-																	
				FG	3P	FT		bou			uls	TP	AS	то	ST	Blo		+/-		ling By F	
	Name		Min	M-A	M-A	M-A	OR		TOT		FD		-	-			DA		1 st FG%	7-16	43.8%
14		F	22:19	2-11	0.3	0.0	2	0	2	2	0	4	1	2	1	0	0	-7	3PT%	1-4	25.0%
	Khalis Cain	F	20:44	4-4	0.0	0-2	3	2	5	5	5	8	0	1	0	1	0	-15	FT%	0-2	0%
3			27:21	4-9	0.0	0.0	2	4	6	4	1	8	4	5	0	0	0	-16	2 nd FG%	3-18	16.7%
			27:30	1:12	1-4	1.2	0	0	0	1	3	4	5	4	2	0	1	-18	3PT%	0-1	0.0%
44		G	19:09	3-6	0-1	0-3	3	1	4	4	3	6	2	0	1	0	1	-4	FT%	0-0	0%
21	Nitzan Amar		08:12	0.2	0.0	0.0	0	2	2	0	1	0	0	1	0	0	0	-18	3 rd FG%	7-16	43.8%
1	Faith Price		23:43	3-7	3-6	0.0	0	1	1	0	0	9	1	0	0	0	1	-22	3PT%	1-4	25.0%
4	Anna Terron		12:08	1-4	0.0	1-2	1	0	1	0	1	3	1	5	0	0	1	-10	FT%	3-6	50%
2	Antoniette Emma-Nnopu		11:41	3-4	0.0	0.0	4	1	5	1	3	6	0	2	1	0	0	-2	4th FG%	6-17	35.3%
	Jailah Clark-Jones		12:31	1-4	0.0	0.0	2	0	2	1	0	2	0	1	1	0	0	-8	3PT%	2-5	40.0%
45	Jay1in Hastings		07:35	0-1	0.0	2.2	1	1	2	3	1	2	1	1	0	0	0	-9	FT%	3-5	60%
5	Jordan Releford		03:58	0.2	0.0	2.2	0	0	0	0	1	2	0	0	0	0	0	-1	GM FG%	23-67	34.3%
20	Amber Redmond		02:47	1-1	0.0	0.0	0	0	0	2	0	2	0	1	0	0	0	0	3PT%	4-14	28.6%
11	Excellanxt Green		00:22	0	0.0	0.0	0	0	0	0	0	0	0	0	0	0	0	0	FT%	6-13	46.2%
								0	4												
							4					0		1					Dea	d Ball Reb	ounds: 3, 1
Tota	ls .		_	23-67	4-14	6-13	22		34	23	19	0 56	15 Te	24	6 ical	1 Foul	4 s::N	-26 ONE	Dea	d Ball Reb	ounds: 3, 1
ota			Re	23-67 cord: 6-		6-13 FT	22	12			19 ouls		Te	24 echn	ical	Foul				i Ball Reb	
Fota	ls .		Re	cord: 6-	1		22 R	12	34 unds	F				24		Foul	s::N				
Fota	ilis reky - 82 Name	F		cord: 6-	1 3P	FT	22 R	12 ebox	34 unds	F	ouls		Te	24 echn	ical	Foul	s::N		Shoo	ing By F	teriod .
ent.	lds Licky - 82 Name Adebola Adeyeye		Min	FG M-A	3P M-A	FT M-A	22 R	ebor	34 unds	F	ouls	56 TP	AS	TO 0	ical ST	Blo	s::N	one	Shoo 1st FG%	ing By F 12-17	reriod 70.6%
ents NO.	lis Name Adebola Adeyeye Robyn Benton		Min 14:18	FG M-A	3P M-A	FT M-A	22 R oi	ebox on	34 unds tot	F PF	ouls FD	56 TP	AS 1	24 rechn	ST 4	Blo as	s::N cks na 0	+/- 17	Shoo 1st FG% 3PT%	ing By F 12-17 2-4	reriod 70.6% 50.0%
NO.	ls Name Adebola Adeyeye Robyn Benton Blair Green	G	Min 14:18 20:50	FG M-A 4-4 6-12	3P M-A 0-0 2-3	FT M-A 0-0 0-0	22 R oi 2	ebon a pa	34 unds tot 5	F P1	ouls F FD	56 TP 8 14	AS	TO 0	ST 4 1	Blo Bs 0	s::N cks na 0	+/- 17 19	Shoo 1st FG% 3PT% FT%	ing By F 12-17 2-4 1-2	Period 70.6% 50.0% 50%
Tota Sentu NO. 25 1 5 11	los Name Adebola Adeyeye Robyn Berton Blair Green Jada Walker	G	Min 14:18 20:50 31:30	FG M-A 4-4 6-12 4-6	3P M-A 0-0 2-3 1-2	FT M-A 0-0 0-0 0-0	22 0 0	12 ebox 3 1 2 3	34 unds тот 5 1	F 50 0	ouls F FD	56 TP 8 14 9	AS 1 1 2	TO 0 0 2	ST 4 1	Blo BS 0 0	s::N cks na 0 1	+/- 17 19 30	Shoo 1st FG% 3PT% FT% 2nd FG%	ing By F 12-17 2-4 1-2 8-13	Period 70.6% 50.0% 50% 61.5%
Tota Sentu NO. 25 1 5 11	los Name Adebola Adeyeye Robyn Berton Blair Green Jada Walker	GGG	Min 14:18 20:50 31:30 26:51	FG M-A 4-4 6-12 4-6 7-9	3P M-A 0-0 2-3 1-2 1-2	FT M-A 0-0 0-0 0-0 5-6	22 0 0 0	12 ebox 3 1 2 3	34 unds tot 5 1 2	F P1 5 0 0 0 3	ouls F FD	56 TP 8 14 9 20	AS 1 1 2 4	24 echn 0 0 2 1	ST 4 1 1	Blo ns 0 0 1	s::N eks na 0 1 0	+/- 17 19 30 22	Shoo 1st FG% SPT% FT% 2nd FG% SPT% FT%	ing By F 12-17 2-4 1-2 8-13 0-2	70.6% 50.0% 50% 61.5% 0.0%
NO. 25 1 5 11 22	kseky - 82 Name Adebbla Adeyeye Robyn Berton Blair Green Jada Walker Maddle Scherr	GGG	Min 14:18 20:50 31:30 26:51 19:31	FG M-A 4-4 6-12 4-6 7-9 2-5	3P M-A 0-0 2-3 1-2 1-2 0-2	FT N-A 0-0 0-0 0-0 5-6 0-0 0-0	22 0 0 0 2	12 ebor 3 1 2 3 1	34 tot 5 1 2 3	5 0 0	0 0 0 0 1 1 1 1 1 1 1 1 1 1 1 1 1 1 1 1	TP 8 14 9 20 4	AS 1 1 2 4 5	70 0 0 2 1 2	ST 4 1 1 1	Blo ns 0 0 1 0	s::N eks ex 0 1 0 0	+/- 17 19 30 22 18	Shoo 1 ⁸¹ FG% 3PT% FT% 2 ⁸⁰ FG% 3PT%	ing By F 12-17 2-4 1-2 8-13 0-2 5-6	70.6% 50.0% 50% 61.5% 0.0% 83.3%
Tota Kents 25 1 5 11 22 20 21	ls Leky - 82 Adebola Adeyeye Robyn Benton Blair Green Jada Walker Maddle Scherr Amilya Jenkins	GGG	Min 14:18 20:50 31:30 26:51 19:31 15:52	FG B-A 4-4 6-12 4-6 7-9 2-5 3-7	3P M-A 0-0 2-3 1-2 1-2 0-2 0-3	FT M-A 0-0 0-0 0-0 5-6 0-0 2-4	22 0 0 0 2 1	12 ebor 3 1 2 3 1 1 0	34 unds TOT 5 1 2 3 3 2	F PF 55 00 00 33 22 11	0 0 8 1 3 1	56 TP 8 14 9 20 4 8	AS 1 1 2 4 5 1	TO 0 0 2 1 2 1	ST 4 1 1 1 1 1 1	Blo as 0 0 1 0 0	s::N eks na 0 1 0 0 0	+/* 17 19 30 22 18 7	Shoo 1st FG% SPT% FT% 2nd FG% SPT% FT% 3rd FG%	12-17 2-4 1-2 8-13 0-2 5-6 7-13	70.6% 50.0% 50% 61.5% 0.0% 83.3% 53.8%
Tota Kents 25 1 5 11 22 20 21	Is Name Adebola Adeyeye Robyn Benton Blair Green Jada Walker Maddie Scherr Amlya Jenkins Nyya Lenventer	GGG	Min 14:18 20:50 31:30 26:51 19:31 15:52 14:38	FG M-A 4-4 6-12 4-6 7-9 2-5 3-7 0-1	3P M-A 0-0 2-3 1-2 1-2 0-2 0-3 0-0	FT M-A 0-0 0-0 0-0 5-6 0-0 2-4 0-2	22 0 0 0 2 1	12 ebox 3 DR 3 1 1 2 3 1 1 0	34 unds TOT 5 1 2 3 3 2 1	F P 50 00 00 33 22 11 11	0 0 8 1 3 1	TP 8 14 9 20 4 8 0	AS 1 1 2 4 5 1 0	70 0 0 2 1 2 1 2	ST 4 1 1 1 1 1 1 1	Blo BS 0 0 1 0 0 0	s::N eks na 0 1 0 0 0 0	+/* 17 19 30 22 18 7	Shoo 1st FG% 3PT% FT% 2nd FG% 3PT% FT% 3PT% SPT% SPT%	ing By F 12-17 2-4 1-2 8-13 0-2 5-6 7-13 2-6 4-8	70.6% 50.0% 50% 61.5% 0.0% 83.3% 53.8% 33.3%
NO. 25 1 5 11 22 20 21 34	Is Name Adebola Adeyeye Robyn Berton Blair Green Jada Walker Amdyle Jerkins Nyah Lerventher Emma King	GGG	Min 14:18 20:50 31:30 26:51 19:31 15:52 14:38 13:37	FG M-A 4-4 6-12 4-6 7-9 2-5 3-7 0-1 0-1	3P M-A 0-0 2-3 1-2 1-2 0-2 0-3 0-0 0-1	FT M-A 0-0 0-0 0-0 5-6 0-0 2-4 0-2 0-0	22 0 0 0 2 1 1	12 ebo 3 DR 3 1 1 2 3 1 1 0 1 1	34 unds Tot 5 1 2 3 3 2 1	50 00 33 22 11 11	0 0 8 1 3 1 2 2	TP 8 14 9 20 4 8 0 0	AS 1 1 2 4 5 1 0 2	TO 0 0 2 1 2 1 2 3	ST 4 1 1 1 1 1 0	Blo ns 0 0 1 0 0 0	0 1 0 0 0 0 0 0 0	+/- 17 19 30 22 18 7 7	Shoo 1st FG% SPT% FT% 2nd FG% SPT% FT% 3nd FG% SPT%	ing By F 12-17 2-4 1-2 8-13 0-2 5-8 7-13 2-6 4-8 5-12	70.6% 50.0% 50% 61.5% 0.0% 83.3% 53.8% 50% 41.7%
NO. 25 1 5 11 22 20 21 34 3	ks voky - 82 Name Adebota Adeyeye Robyn Benton Blar Green Jada Walker Mackle Scherr Amiya Jenkins Nyah Lerwenter Emma King Kennedy Cambridge	GGGG	Min 14:18 20:50 31:30 26:51 19:31 15:52 14:38 13:37 15:18	FG B-A 4-4 6-12 4-6 7-9 2-5 3-7 0-1 0-1 3-4	3P M-A 0-0 2-3 1-2 1-2 0-2 0-3 0-0 0-1 0-1	FT M-A 0-0 0-0 0-0 5-6 0-0 2-4 0-2 0-0 3-4	22 0 0 0 2 1 1 1 0 3	12 eboo 3 DR 3 3 1 1 0 0 1 1 9	34 TOT 5 1 2 3 3 2 1 1 4	F P 5 0 0 0 0 3 2 2 1 1 1 2 1 1	ouls 1 0 0 1 3 1 2 2 4	TP 8 14 9 20 4 8 0 0 9	AS 1 1 2 4 5 1 0 2 1	TO 0 0 2 1 2 1 2 3 0	ST 4 1 1 1 1 1 0 0	Blo ns 0 0 1 0 0 0 0	0 1 0 0 0 0 0 0 0 0 0 0 0 0 0 0 0 0 0 0	+/- 17 19 30 22 18 7 7 4	Shoo 1st FG% 3PT% FT% 2nd FG% 3PT% FT% 3nd FG% 3PT% FT% 4th FG%	fing By F 12-17 2-4 1-2 8-13 0-2 5-6 7-13 2-6 4-8 5-12 0-2	Period 70.6% 50.0% 50% 61.5% 0.0% 83.3% 53.8% 33.3% 50% 41.7%
Tota NO. 25 1 5 11 22 20 21 34 3 13	Is Name Adebola Adeyeye Robyn Benton Blair Green Jada Walker Amadie Scherr Amiya Jenkins Nyah Lenvereter Emma King Kennedy Cambridge Ajae Petty	GGGG	Min 14:18 20:50 31:30 26:51 19:31 15:52 14:38 13:37 15:18 15:35	FG B-A 4-4 6-12 4-6 7-9 2-5 3-7 0-1 0-1 3-4 3-5	3P M-A 0-0 2-3 1-2 1-2 0-2 0-3 0-0 0-1 0-1 0-0	FT M-A 0-0 0-0 0-0 5-6 0-0 2-4 0-2 0-0 3-4 4-6	22 0 0 0 2 1 1 0 3	12 ebor 3 pa 3 1 1 2 3 1 1 1 0 1 1 1 1 9 9 0	34 TOT 5 1 2 3 3 2 1 1 4 12	F P P 5 0 0 0 3 2 2 1 1 1 2 1 4 4	ouls F FD 0 0 8 8 1 1 2 2 4 4	56 TP 8 14 9 20 4 8 0 0 9	AS 1 1 2 4 5 1 0 2 1 1 1	TO 0 0 2 1 2 1 2 3 0 5	ST 4 1 1 1 1 1 1 0 0 2	Bic as 0 0 1 0 0 0 0 1 2	0 0 0 0 0 0 0 0 0 0 0 0 0 0 0 0 0 0 0	+/- 17 19 30 22 18 7 7 4 13 0	Shoo 1st FG% 3PT% 2nd FG% 3PT% FT% 3rd FG% 3PT% 4th FG% 3PT% FT%	12-17 12-17 12-4 1-2 8-13 0-2 5-6 7-13 2-6 4-8 5-12 0-2 4-8	Period 70.6% 50.0% 50% 61.5% 0.0% 83.3% 53.8% 50% 41.7% 0.0%
NO. 25 1 5 11 22 20 21 34 3 13 2	ks voky - 82 Name Adebois Adeyeye Robyn Benton Blair Green Jada Walber Ambya Jenkins Nyah Leventor Emma King Kennedy Cambridge Ajao Petty Sanish Tyler	GGGG	Min 14:18 20:50 31:30 26:51 19:31 15:52 14:38 13:37 15:18 15:35 01:45	FG M-A 4-4 6-12 4-6 7-9 2-5 3-7 0-1 0-1 3-4 3-5 0-0	3P M-A 0-0 2-3 1-2 1-2 0-2 0-3 0-0 0-1 0-1 0-0 0-0	FT M-A 0-0 0-0 0-0 5-6 0-0 2-4 0-2 0-0 3-4 4-6 0-0	22 0 0 0 2 1 1 0 3 3	12 eboo 1	34 TOT 5 1 2 3 3 2 1 1 4 12 0	F PM 5 0 0 0 0 3 3 2 2 1 1 1 2 2 1 4 4 0 0 0	ouls F FD 0 0 8 8 1 3 1 2 2 4 4 0 0	TP 8 14 9 20 4 8 0 0 9 10 0	AS 1 1 2 4 5 1 0 2 1 1 0 0	TO 0 0 2 1 2 1 2 3 0 5 0	ST 4 1 1 1 1 1 1 0 0 2 0	Bic as 0 0 1 0 0 0 0 1 2 0 0	0 0 0 0 0 0 0 0 0 0 0 0 0 0 0 0 0 0 0	+/- 17 19 30 22 18 7 7 4 13 0	Shoo 1st FG% 3PT% FT% 2nd FG% 3PT% FG% 3PT% FG% 3PT% FG% 3PT% GM FG%	fing By F 12-17 2-4 1-2 8-13 0-2 5-6 7-13 2-6 4-8 5-12 0-2	70.6% 50.0% 50.0% 61.5% 0.0% 83.3% 53.8% 53.8% 50% 41.7% 0.0% 50% 58.2%
NO. 25 1 5 11 22 20 21 34 3 13 2 23 24	se Name Adeboia Adoyeye Adeboia Adoyeye Robyn Benton Blair Groen Jada Wallon Blair Groen Jada Wallon Andro Wallon Amiya Jenkins Nyah Laveneter Emma King Kennedy Cambridge Ajae Petty Sariah Tyler Cassidy Rowe Zeneia Thomas	GGGG	Min 14:18 20:50 31:30 26:51 19:31 15:52 14:38 13:37 15:18 15:35 01:45 06:16	FG M-A 4-4 6-12 4-6 7-9 2-5 3-7 0-1 0-1 3-4 3-5 0-0 0-1	3P M-A 0-0 2-3 1-2 1-2 0-2 0-3 0-0 0-1 0-1 0-0 0-0	FT M-A 0-0 0-0 0-0 5-6 0-0 2-4 0-2 0-0 3-4 4-6 0-0 0-0 0-0	22 0 0 0 0 2 1 1 1 0 0 0 0 0 0 0 0 0 0 0	12 eboo 3 DR 3 1 1 2 3 1 1 0 0 1 1 1 1 9 0 0 1 1	34 TOT 5 1 2 3 3 2 1 1 4 12 0 0	F P P S S S S S S S S S S S S S S S S S	ouls F FD 0 0 8 8 1 3 1 2 2 4 4 0 0	TP 8 14 9 20 4 8 0 0 9 10 0 0	AS 1 1 2 4 5 1 0 2 1 1 0 0	TO 0 0 2 1 2 1 2 3 0 5 0 1 1	ST 4 1 1 1 1 1 1 0 0 2 0 1 1	Blo 85 0 0 0 1 0 0 0 0 1 2 0 0 0 0 0 0 0 0 0 0	0 0 0 0 0 0 0 0 0 0 0 0 0 0 0 0 0 0 0	4/- 17 19 30 22 18 7 7 4 13 0 -1	Shoo 1st FG% 3PT% FT% 2nd FG% 3PT% FG% 3PT% 4th FG% 3PT% GM FG% 3PT%	12-17 2-4 1-2 8-13 0-2 5-6 7-13 2-6 4-8 5-12 4-8 32-55 4-14	Period 70.6% 50.0% 50% 61.5% 0.0% 83.3% 50% 41.7% 0.0% 50.5% 53.8% 50% 53.8% 50% 50.5% 53.8% 50% 50.5% 53.8% 50% 50.5% 53.8%
Tota Sents. NO. 25 1 5 11 22 20 21 34 3 13 2 23 24 Tear	ke roky - 82 Name Adobola Adeyeye Adobola Adeyeye Rokyn Barton Blair Green Jada Walker Maddie Scherr Amnya Jenkins Nyah Levereter Emma King Kennedy Cambridge Kennedy Cambridge Ajao Pethy Zannia Thomas n	GGGG	Min 14:18 20:50 31:30 26:51 19:31 15:52 14:38 13:37 15:18 15:35 01:45 06:16	FG M-A 4-4 6-12 4-6 7-9 2-5 3-7 0-1 0-1 3-4 3-5 0-0 0-1 0-0	3P M-A 0-0 2-3 1-2 1-2 0-2 0-3 0-0 0-1 0-1 0-0 0-0	FT M-A 0-0 0-0 0-0 5-6 0-0 2-4 0-2 0-0 3-4 4-6 0-0 0-0 0-0	22 0 0 0 0 2 1 1 0 3 3 0 0 0	12 eboor 3 DR 3 3 1 1 0 1 1 9 0 1 1	34 unds TOT 5 1 2 3 3 2 1 1 4 12 0 0 1 3	F PM 55 0 0 0 0 0 1 1 1 1 1 1 1 1 1 1 1 1 1	ouls FD O O O O O O O O O	TP 8 14 9 20 4 8 0 0 9 10 0 0 0	AS 1 1 2 4 5 1 0 2 1 1 0 0	TO 0 0 2 1 2 1 2 3 0 5 0 1 0	ST 4 1 1 1 1 1 0 0 2 0 1 0	Blo 85 0 0 0 1 0 0 0 0 1 2 0 0 0 0 0 0 0 0 0 0	0 0 0 0 0 0 0 0 0 0 0 0 0 0 0 0 0 0 0	17 19 30 22 18 7 7 4 13 0 -1 -4 -2	Shoo yet FO% SPT% FT% 2nd FO% SPT% FT% 3nd FO% SPT% FT% OM FO% SPT% FT% FT%	12-17 2-4 1-2 8-13 0-2 5-6 7-13 2-6 4-8 5-12 0-2 4-8 32-55 4-14 14-24	Feriod 70.6% 50.0% 50% 61.5% 0.0% 83.3% 50% 41.7% 0.0% 59% 58.5% 58.3%
Tota Sents. NO. 25 1 5 11 22 20 21 34 3 13 2 23 24 Tear	ke roky - 82 Name Adobola Adeyeye Adobola Adeyeye Rokyn Barton Blair Green Jada Walker Maddie Scherr Amnya Jenkins Nyah Levereter Emma King Kennedy Cambridge Kennedy Cambridge Ajao Pethy Zannia Thomas n	GGGG	Min 14:18 20:50 31:30 26:51 19:31 15:52 14:38 13:37 15:18 15:35 01:45 06:16	FG M-A 4-4 6-12 4-6 7-9 2-5 3-7 0-1 0-1 3-4 3-5 0-0 0-1	3P M-A 0-0 2-3 1-2 1-2 0-2 0-3 0-0 0-1 0-0 0-0 0-0 0-0 0-0 0-0 0-0 0-0	FT M-A 0-0 0-0 0-0 5-6 0-0 2-4 0-2 0-0 3-4 4-6 0-0 0-0 0-2	22 0 0 0 2 1 1 0 3 3 0 0 0 2 2 1 2 2 0 0 0 0 0 0 0 0 0 0 0 0	12 eboor 3 DR 3 3 1 1 0 1 1 9 0 1 1	34 unds TOT 5 1 2 3 3 2 1 1 4 12 0 0 1 3	F PM 55 0 0 0 0 0 1 1 1 1 1 1 1 1 1 1 1 1 1	ouls F FD 0 0 8 8 1 3 1 2 2 4 4 0 0	TP 8 14 9 20 4 8 0 0 9 10 0 0 0 0	AS 1 1 2 4 5 1 0 0 0 0 18	24 cchm 0 0 0 2 1 2 3 0 5 0 1 0 0 17	ST 4 1 1 1 1 1 1 1 0 0 2 0 1 1 0 0 1 3	Bio 8 0 0 0 1 0 0 0 0 1 2 0 0 0 0 0 0 0 0 0 0	5::N cks BA 0 1 0 0 0 0 0 0 0 0	0NE 17 19 30 22 18 7 7 4 13 0 -1 -4 -2	Shoo yet FO% SPT% FT% 2nd FO% SPT% FT% 3nd FO% SPT% FT% OM FO% SPT% FT% FT%	12-17 2-4 1-2 8-13 0-2 5-6 7-13 2-6 4-8 5-12 0-2 4-8 32-55 4-14 14-24	Period 70.6% 50.0% 50% 61.5% 0.0% 83.3% 50% 41.7% 0.0% 50.5% 53.8% 50% 53.8% 50% 50.5% 53.8% 50% 50.5% 53.8% 50% 50.5% 53.8%
Tota Sents. NO. 25 1 5 11 22 20 21 34 3 13 2 23 24 Tear	Alexandria (Alexandria (Alexan	GGGG	Min 14:18 20:50 31:30 26:51 19:31 15:52 14:38 13:37 15:18 15:35 01:45 06:16 03:59	FG M-A 4-4 6-12 4-6 7-9 2-5 3-7 0-1 0-1 3-4 3-5 0-0 0-1 0-0	3P M-A 0-0 2-3 1-2 1-2 0-2 0-3 0-0 0-1 0-0 0-0 0-0 0-0 0-0 0-0 0-0 0-0	FT M-A 0-0 0-0 0-0 5-6 0-0 2-4 0-2 0-0 3-4 4-6 0-0 0-0 0-2	22 0 0 0 2 1 1 0 3 3 0 0 0 2 2 1 2 2 0 0 0 0 0 0 0 0 0 0 0 0	12 eboor 3 DR 3 3 1 1 0 1 1 9 0 1 1	34 unds TOT 5 1 2 3 3 2 1 1 4 12 0 0 1 3	F PM 55 0 0 0 0 0 1 1 1 1 1 1 1 1 1 1 1 1 1	ouls FD O O O O O O O O O	TP 8 14 9 20 4 8 0 0 9 10 0 0 0 0	AS 1 1 2 4 5 1 0 0 0 0 18	24 cchm 0 0 0 2 1 2 3 0 5 0 1 0 0 17	ST 4 1 1 1 1 1 1 1 0 0 2 0 1 1 0 0 1 3	Bic as 0 0 0 1 0 0 0 0 1 2 0 0 0 0 0 0 0 0 0 0	5::N cks BA 0 1 0 0 0 0 0 0 0 0	0NE 17 19 30 22 18 7 7 4 13 0 -1 -4 -2	Shoo yet FO% SPT% FT% 2nd FO% SPT% FT% 3nd FO% SPT% FT% OM FO% SPT% FT% FT%	12-17 2-4 1-2 8-13 0-2 5-6 7-13 2-6 4-8 5-12 0-2 4-8 32-55 4-14 14-24	Feriod 70.6% 50.0% 50% 61.5% 0.0% 83.3% 50% 41.7% 0.0% 59% 58.5% 58.3%
NO. 25 1 5 11 22 20 21 34 3 13 2 23 24 Tear	As Name Adebia Adey ye Roby Bear Control and Adep Adep Adebia Adep Adep Adebia Adep Adep Adep Adep Adep Adep Adep Adep	GGGG	Min 14:18 20:50 31:30 26:51 19:31 15:52 14:38 13:37 15:18 15:35 01:45 06:16	FG M-A 4-4 6-12 4-6 7-9 2-5 3-7 0-1 0-1 3-4 3-5 0-0 0-1 32-55	3P M-A 0-0 2-3 1-2 1-2 0-2 0-3 0-0 0-1 0-0 0-0 0-0 0-0 0-0 0-0 0-0 0-0	FT MA 0-0 0-0 0-0 0-0 0-0 0-0 0-0 0-0 0-0 0-	22 0 0 0 0 2 1 1 1 0 0 0 0 0 2 1 1 1 1 0 0 0 0	12 eboor 3 DR 3 3 1 1 0 1 1 9 0 1 1	34 TOT 5 1 2 3 3 2 1 4 12 0 0 1 3 3 3 3 3 4 12 0 13 14 15 16 16 16 17 18 18 18 18 18 18 18 18 18 18	F PH 00 00 33 22 11 11 44 00 00 00 11 11 11 11 11 11 11 11 11 11	0 0 1 0 0 1 1 1 1 1 1 1 1 1 1 1 1 1 1 1	TP 8 14 9 20 4 8 0 0 0 0 0 0 0 82	AS 1 1 2 4 5 1 0 0 0 0 18 Te	24 pechno 0 0 0 2 1 2 1 2 3 0 5 0 1 1 0 0 17 pechno 0 17	ST 4 1 1 1 1 1 1 0 0 2 0 1 1 0 1 3 ical	Bio	5::N cks BA 0 1 0 0 0 0 0 0 0 0	0NE 17 19 30 22 18 7 7 4 13 0 -1 -4 -2	Shoo yet FO% SPT% FT% 2nd FO% SPT% FT% 3nd FO% SPT% FT% OM FO% SPT% FT% FT%	12-17 2-4 1-2 8-13 0-2 5-6 7-13 2-6 4-8 5-12 0-2 4-8 32-55 4-14 14-24	Period 70.6% 50.0% 50.0% 61.5% 0.0% 83.3% 50% 41.7% 0.0% 50% 58.2% 58.3% 58.3%
NO. 25 1 5 11 22 20 21 34 3 13 2 23 24 Tear	Selvy - ES Name Adobbla Adoy eye Robyn Bentron Ellar Cheen Bard Selven Maddes Scherr Amnya Jenkins Nyah Liveretor Ermas King Kennedy Careldye Kennedy Careldye Kennedy Careldye Kennedy Careldye Kennedy Careldye Kenned Namas	G G G G	Min 14:18 20:50 31:30 26:51 19:31 15:52 14:38 13:37 15:18 15:35 01:45 06:16 03:59	6-12 4-6 7-9 2-5 3-7 0-1 0-1 3-4 3-5 0-0 0-1 0-0	1 3P MA 0-0 2-3 1-2 0-2 0-3 0-0 0-1 0-0 0-0 0-0 0-0 0-0 0-0	FT N-A 0-0 0-0 0-0 5-6 0-0 2-4 0-2 0-0 3-4 4-6 0-0 0-0 0-2 14-24	22 0 0 0 0 2 1 1 1 0 0 0 0 0 2 1 1 1 1 0 0 0 0	12 eboi 3 DR 3 1 1 2 3 1 1 0 0 0 1 1 1 1 2 3 1 1 1 1 1 1 1 1 1 1 1 1 1 1	34 TOT 5 1 2 3 3 2 1 1 4 12 0 0 1 3 3 8 White is a second of the sec	F PM 55 00 00 00 00 00 00 00 00 00 00 00 00	0 0 1 0 0 1 1 1 1 1 1 1 1 1 1 1 1 1 1 1	TP 8 14 9 20 4 8 0 0 0 0 0 0 0 82	AS 1 1 2 4 5 1 0 0 0 0 18 Te	24 TO 0 0 2 1 2 2 3 0 5 0 1 0 0 17 rechn	ST 4 1 1 1 1 1 1 1 1 1 1 1 1 1 1 1 1 1 1	Foul Bid as 0 0 0 1 0 0 0 0 1 2 0 0 0 0 1 4 Foul	5::N cks BA 0 1 0 0 0 0 0 0 0 0	0NE 17 19 30 22 18 7 7 4 13 0 -1 -4 -2	Shoo yet FO% SPT% FT% 2nd FO% SPT% FT% 3nd FO% SPT% FT% OM FO% SPT% FT% FT%	12-17 2-4 1-2 8-13 0-2 5-6 7-13 2-6 4-8 5-12 0-2 4-8 32-55 4-14 14-24	Period 70.6% 50.0% 50.0% 61.5% 0.0% 83.3% 50% 41.7% 0.0% 50% 58.2% 58.3% 58.3%
NO. 25 1 5 11 22 20 21 34 3 13 2 23 24 Tear	Active Ac	G G G G	Min 14:18 20:50 31:30 26:51 19:31 19:31 15:52 14:38 13:37 15:18 15:35 01:45 06:16 03:59	FG M-A 4-4 6-12 4-6 7-9 3-7 0-1 0-1 3-4 5-5 5-5 8-8 8 7 7 7 7 7 7 7 7 7 7 7 7 7 7 7 7 7	3P M-A 0-0 2-3 1-2 0-2 0-2 0-3 0-0 0-1 0-0 0-0 0-0 0-0 0-0 0-0	FT N-A 0-0 0-0 0-0 5-6 0-0 2-4 0-2 0-0 3-4 4-6 0-0 0-0 0-0 14-24	22 0 0 0 0 2 1 1 1 0 0 0 0 0 2 1 1 1 1 0 0 0 0	12 ebox 3 ps 1 1 2 3 1 1 0 0 1 1 1 1 1 24	34 unds TOT 5 1 2 3 3 2 1 1 4 4 12 0 0 1 3 38 UK	F PR 5 0 0 0 3 2 2 1 1 1 2 1 4 0 0 0 0 0 1 1 5 1	0 0 1 0 0 1 1 1 1 1 1 1 1 1 1 1 1 1 1 1	TP 8 14 9 20 4 8 0 0 0 0 0 0 0 82	AS 1 1 2 4 5 1 0 0 0 0 18 Te	24 TO 0 0 2 1 2 2 3 0 5 0 1 0 0 17 rechn	ST 4 1 1 1 1 1 1 1 1 1 1 1 1 1 1 1 1 1 1	Bio	5::N cks BA 0 1 0 0 0 0 0 0 0 0	0NE 17 19 30 22 18 7 7 4 13 0 -1 -4 -2	Shoo yet FO% SPT% FT% 2nd FO% SPT% FT% 3nd FO% SPT% FT% OM FO% SPT% FT% FT%	12-17 2-4 1-2 8-13 0-2 5-6 7-13 2-6 4-8 5-12 0-2 4-8 32-55 4-14 14-24	Feriod 70.6% 50.0% 50% 61.5% 0.0% 83.3% 50% 41.7% 0.0% 59% 58.5% 58.3%
Tota NO. 25 1 5 11 22 20 21 34 3 13 2 24 Tear Tota	As Selvy - E2 Name Adobbla Adoryope Robyn Bentron Ellar Cheen Bard Cheen Maddes Scherre Amnya Jeenkre Nyah Livereter Emma King Kennedy Careldye Kennedy Careldye Kennedy Careldye Kennedy Careldye Kennedy Careldye Kenned Ca	G G G G	Min 14:18 20:50 31:30 26:51 19:31 15:52 14:38 15:35 01:45 06:16 03:59	Cord: 6-FG M-A 4-4 6-12 4-6 7-9 2-5 3-7 0-1 3-4 3-5 0-0 0-1 32-55	3P M-A 0-0 2-3 1-2 0-2 0-3 0-0 0-1 0-0 0-0 0-0 0-0 0-0 0-0	FT M-A 0-0 0-0 0-0 0-0 5-6 0-0 2-4 0-2 0-0 3-4 4-6 0-0 0-0 0-2 14-24	22 0 0 0 0 2 1 1 0 0 0 0 2 1 1 1 0 0 0 0	12 ebox 3 DR 3 1 1 2 3 1 1 0 0 0 1 1 1 24 UNC	34 unds TOT 5 1 2 3 3 2 1 1 4 12 0 0 1 1 3 38 UN 29 44	F PR 50 0 0 0 3 2 2 1 1 1 4 0 0 0 0 0 1 1 5	0 0 1 0 0 1 1 1 1 1 1 1 1 1 1 1 1 1 1 1	56 S S S S S S S S S S S S S S S S S S S	AS 1 1 2 4 5 1 0 0 0 0 18 Te	24 TO 0 0 2 1 2 2 3 0 5 0 1 0 0 17 rechn	ST 4 1 1 1 1 1 1 1 1 1 1 1 1 1 1 1 1 1 1	Foul Bid as 0 0 0 1 0 0 0 0 1 2 0 0 0 0 1 4 Foul	5::N cks BA 0 1 0 0 0 0 0 0 0 0	0NE 17 19 30 22 18 7 7 4 13 0 -1 -4 -2	Shoo yet FO% SPT% FT% 2nd FO% SPT% FT% 3nd FO% SPT% FT% OM FO% SPT% FT% FT%	12-17 2-4 1-2 8-13 0-2 5-6 7-13 2-6 4-8 5-12 0-2 4-8 32-55 4-14 14-24	Feriod 70.6% 50.0% 50% 61.5% 0.0% 83.3% 50% 41.7% 0.0% 59% 58.5% 58.3%
Tota Sent. NO. 25 1 5 11 22 20 21 34 3 13 2 23 24 Teaar Tota Begg	As Selv - E2 Name Adobbla Adoyeye Robyn Bentron Ellar Cirean Blard Cirean Maddis Scherr Amhya Jenkins Nyah Liveretire Erma King Erma King Zanria Thomas to UNC Jenria Thomas to Seoring Rhun (22) (1" 9.56); Seoring Rhun (22) (1" 9.56); Seoring Rhun (22) (1" 9.56);	G G G G G	Min 14:18 20:50 31:30 26:51 19:31 19:31 15:52 14:38 13:37 15:18 15:35 01:45 06:16 03:59	Cord: 8- FG M-A 4-4 6-12 4-6 7-9 2-5 3-7 0-1 3-4 3-5 0-0 0-1 0-0 32-55	3P M-A 0-0 2-3 1-2 0-2 0-3 0-0 0-1 0-0 0-0 0-0 0-0 0-0 0-0	FT M-A 0-0 0-0 0-0 0-0 5-6 0-0 0-2-4 0-2 4-6 0-0 0-0 0-2 14-24 14-24 Ifrom	22 0 0 0 0 2 1 1 0 0 0 0 2 1 1 1 0 0 0 0	12 ebox 3 ps 1 1 2 3 1 1 0 0 1 1 1 1 1 24	34 unds TOT 5 1 2 3 3 2 1 1 4 4 12 0 0 1 3 38 UK	F PF 50 00 00 32 22 11 11 22 11 44 00 00 00 115	ouls 1 0 0 1 0 1 1 1 2 2 2 4 1 0 0 1 1 1 1 1 1 1 1 1 1 1 1 1 1 1 1	56 S S S S S S S S S S S S S S S S S S S	AS 1 1 2 4 5 1 0 0 0 18 Te	24 TO 0 0 2 1 1 2 2 3 0 5 0 1 1 0 0 17 echnological and a seriod of 1 3rd	ST 4 1 1 1 1 1 1 0 0 2 0 1 1 0 0 13 ical	Blo	5::N Cks BA 0 1 0 0 0 0 0 0 0 0 1	0NE 17 19 30 22 18 7 7 4 13 0 -1 -4 -2	Shoo yet FO% SPT% FT% 2nd FO% SPT% FT% 3nd FO% SPT% FT% OM FO% SPT% FT% FT%	12-17 2-4 1-2 8-13 0-2 5-6 7-13 2-6 4-8 5-12 0-2 4-8 32-55 4-14 14-24	Period 70.6% 50.0% 50.0% 61.5% 0.0% 83.3% 50% 41.7% 0.0% 50% 58.2% 58.3% 58.3%

No. 14/14 Virginia Tech 82, Kentucky 74 - FINAL


	v. 21, 2																				
									kettel											Game Tin Game Da	
M	~AA						1/22	laha I	Aar Con	west	ion C	order,		NU.							
							- 2	1022-2	3 Wom	en's	Dasko	tosl							InConnell Mark		
Conti	acky - 74		Re	cord: 4	4											Omio	BIR: M	crass s	cuonnes, seare	Hesch, Ra	ineena i
	,			FG	3P	FT	Re	bou	nds	For	ıls					Blo	cks		Shooti	ina By P	eriod
NO.	. Name		Min	M-A	M-A	M-A	OR	DR	тот	PF	FD	TP	AS	то	ST	DS	DA	+/-	1 st FG%	4-15	26.
25	Adebola Adeys	eye F	24:18	1-6	0.0	0.0	4	1	5	3	1	2	2	1	1	0	1	-27	3PT%	0-0	0.
1	Robyn Benton	G	32:09	5-15	0.3	3-3	1	1	2	4	3	13	2	4	0	0	0	-5	FT%	0-1	
5	Blair Green	G		4-5	1-1	0-1	0	1	1	4	1	9	0	1	0	0	0	-2	2nd FG%	7-19	36.1
11	Jada Walker	G		6-13	1-3	4-5	1	0		4	5	17	4	4	5	1	1	0	3PT%	0.4	0.1
	Maddie Schen	r G	20:41	3-10	0.2	0.0	0	7	7	5	1	6	4	2	1	0	0	-17	FT%	1-1	100
13	Ajae Petty		17:50	6-8	0.0	0-1	1	3		2	1	12	0	1	0	1	0	-3	and FG%	11-17	64.3
34	Emma King		02:06	0.0	0.0	0.0	0	0	0	0	0	0	1	0	1	0	0	-3	3PT%	0.0	0.1
4	Eniya Russell		15:03	2-4	0.0	2-3	0	1	1	5	2	6	0	2	0	1	1	3	FT%	4.9	44.
21	Nyah Leverett		15:18	1-3	0.0	0.0	1	3	4	1	1	2	1	0	1	1	0	5	ath FG%	8-17	47.
20	Amiya Jenkins		13:31	2-4	0.0	3-5	1	3	4	1	4	7	0	3	2	0	0	9	3PT%	2-5	40.1
Tear	m						2	1	3			0		0					FT%	7-7	10
Tota	nis			30-68	50	12-18	11						14	18		4	3				
								21	32	29	19	74						-8	GM FG%	30-68	
					2.0	12-10	11	21	32	29	19	74			ical	-	-	-8 ONE	GM FG% 3PT%	30-68 2-9	
					1200	12-10	11	21	32	29	19	74			ical	-	-				22:
						12:10	11	21	32	29	19	74			ical	-	-		3PT% FT%	2.9	22. 66.
/irgir	nia Tech - 82		Re	cord: 4-	0				-			74			ical	Fou	is:N		3PT% FT% Dead	2-9 12-18 Ball Rebo	22.1 66.1 ounds:
				cord: 4	0 3P	FT	Re	ebou	inds	Fo	uls	TP			st	Fou	is: N		Shooti	2-9 12-18 Ball Rebr ing By Pr	66. ounds:
	. Name	F	Min	cord: 4-	0		Re	ebou	-	Fo		TP	Т	TO	_	Fou Blo	is:N	ONE	3PT% FT% Dead	2-9 12-18 Ball Rebo	22 68 ounds: ariod 61.
NO.	Name Taylor Soule		Min 26:29	FG M-A 7-12	3P M-A	FT M-A	Ri on 5	pa pa 2	inds TOT 7	Fo pr	uls FD	TP 15	AS	TO 3	ST 1	Blo ns	is: N	+/- 13	3PT% FT% Dead Shooti 1st FG%	2-9 12-18 Ball Rebo ing By Pi 11-18 4-6	22 66 ounds: ariod 61. 66.
NO. 13 33	Name Taylor Soule Elizabeth Kitle	y C	Min 26:29 38:24	FG M-A 7-12 8-15	3P M-A 0-0	FT M-A 1-1 9-10	Ri on 5	obou DR	inds	Fo pr 5	uls FD 5	TP	AS	TO 3 3	ST	Blo ns 0	is: N	+/- 13 7	3PT% FT% Dead Shooti 1st FG% 3PT% FT%	2-9 12-18 Ball Rebo ing By Pr 11-18 4-6 3-6	22 66 ounds: ariod 61. 66. 5
NO. 13 33 5	Name Taylor Soule Elizabeth Kitler Georgia Amoo	y C	Min 26:29 38:24 37:22	FG M-A 7-12 8-15 4-11	3P M-A 0-0 0-0 2-6	FT M-A	Re on 5 3	DR 2 10 1	rot 7 13 1	Fo pr 5 2 3	uls FD	TP 15 25 14	AS 1 1 4	TO 3 3 4	ST 1 1 1 1	Blo ns 0 3 0	is: N	+/- 13 7 2	3PT% FT% Dead Shooti 1st FG% 3PT% FT% 2nd FG%	2-9 12-18 Ball Rebo ing By Pr 11-18 4-6 3-6 6-17	22. 66. bunds: ariod 61. 66. 5
NO. 13 33	Name Taylor Soule Elizabeth Kitle	y C	Min 26:29 38:24 37:22 32:52	FG M-A 7-12 8-15	3P M-A 0-0	FT M-A 1-1 9-10 4-5	Ri on 5	DR 2	nds TOT 7	Fo pr 5	uls FD 5 6 7	TP 15 25	AS	TO 3 3	ST 1	Blo ns 0	is: N	+/- 13 7	3PT% FT% Dead Shooti 1st FG% 3PT% FT%	2-9 12-18 Ball Rebs ing By Pi 11-18 4-6 3-6 6-17 0-3	22. 66. bunds: ariod 61. 66. 5 35. 0.
NO. 13 33 5 15	Name Taylor Soule Elizabeth Kitle Georgia Amoo Ashley Owusi.	y Core G	Min 26:29 38:24 37:22 32:52	FG M-A 7-12 8-15 4-11 6-12	0 M-A 0-0 0-0 2-6 1-2	FT M-A 1-1 9-10 4-5 3-6	Bi 5 3 0 3	DR 2 10 1 3	101 7 13 1	Fo pr 5 2 3 2	uls 5 6 7	TP 15 25 14 16	AS 1 1 4 2	TO 3 3 4 3	ST 1 1 1 0	Blo BS 0 3 0	is: N	+/* 13 7 2 14	3PT% FT% Dead Shooti 1st F0% 3PT% FT% 2nd F0% 3PT% FT%	2-9 12-18 Ball Rebs ing By Pi 11-18 4-6 3-6 6-17 0-3 3-4	22. 66. bunds: ariod 61. 66. 5 35. 0. 7
NO. 13 33 5 15 22	Name Taylor Soule Elizabeth Kitle Georgia Amoo Ashley Owusu Cayla King Kayana Traylo	y Core G	Min 26:29 38:24 37:22 32:52 17:25	FG M-A 7-12 8-15 4-11 6-12 1-2	0 M-A 0-0 0-0 2-6 1-2 1-2	FT M-A 1-1 9-10 4-5 3-6 0-0	Re 08 5 3 0 3 0	DR 2 10 1 3 1	7 13 1 6	Fo pr 5 2 3 2 4	uls 5 6 7 4	TP 15 25 14 16 3	AS 1 1 4 2 1	TO 3 4 3 1	ST 1 1 1 0 0	Blo ns 0 3 0 0	is: N	+/- 13 7 2 14 -10	SPT% FT% Dead Shooti 1st FO% SPT% FT% 2nd FO% SPT% SPT% 3PT% SPT% SPT% SPT%	2.9 12.18 Ball Rebo ing By Pi 11.18 4.6 3.6 6-17 0.3 3.4 8-14	22. 66. bunds: ariod 61. 66. 5 35. 0. 7
NO. 13 33 5 15 22 23	. Name Taylor Soule Elizabeth Kitle Georgia Amoo Ashley Owusi. Cayla King	y Core Gu Gu G	Min 26:29 38:24 37:22 32:52 17:25 33:46	FG M-A 7-12 8-15 4-11 6-12 1-2 3-10	3P M-A 0-0 0-0 2-6 1-2 1-2 0-4	FT 8-A 1-1 9-10 4-5 3-6 0-0 3-4	84 08 5 3 0 3 0	2 10 1 3 1 7	13 1 6 1 7	Fo pr 5 2 3 2 4 3	uls 5 6 7 4 0 5	TP 15 25 14 16 3	AS 1 1 4 2 1 7	TO 3 3 4 3 1 2	ST 1 1 1 0 0 1 1	Bic BS 0 3 0 0	1 0 0 1 0 2	*/* 13 7 2 14 -10 12	3PT% FT% Dead Shooti 1st F0% 3PT% FT% 2nd F0% 3PT% FT%	2-9 12-18 Bell Rebs ing By Pi 11-18 4-6 3-6 6-17 0-3 3-4	22 66 bunds 81 66 5 35 0 7
NO. 13 33 5 15 22 23 11	Taylor Soule Elizabeth Kitle Georgia Amoo Ashley Owusu Cayla King Kayana Traylo D'asia Gregg Taylor Geimar	y Core Gu Gu G	Min 26:29 38:24 37:22 32:52 17:25 33:46 10:18	FG M-A 7-12 8-15 4-11 6-12 1-2 3-10 0-0	3P M-A 0-0 0-0 2-6 1-2 1-2 0-4 0-0	FT M-A 1-1 9-10 4-5 3-6 0-0 3-4 0-0	Record 5 3 0 3 0 0 1	2 10 1 3 1 7	13 1 6 1 7	Fo pr 5 2 3 2 4 3 0	uls 5 6 7 4 0 5	TP 15 25 14 16 3 9	AS 1 1 4 2 1 7 0	TO 3 3 4 3 1 2 4	ST 1 1 1 0 0 1 0 1 0	Blc as 0 0 0 0 0 0 0	1 0 0 1 0 2 0	+/* 13 7 2 14 -10 12 0	SPT% FT% Dead Shooti 1st FG% SPT% FT% 2nd FG% SPT% FT% STT% STT% STT% FT% FT% SPT% SPT%	2.9 12.18 Ball Rebo ing By Pi 11.18 4.6 3.6 6-17 0.3 3.4 8-14 0.3 7.8	22 66 ounds: ariod 61 66 5 35 0 7 57 0. 87
NO. 13 33 5 15 22 23 11 35 Tear	Taylor Scule Elizabeth Kitle Georgia Amoo Ashley Owust. Cayla King Kayana Traylo D'asia Gregg Taylor Geiman	y Core Gu Gu G	Min 26:29 38:24 37:22 32:52 17:25 33:46 10:18	FG M-A 7-12 8-15 4-11 6-12 1-2 3-10 0-0 0-0	3P M-A 0-0 0-0 2-6 1-2 1-2 0-4 0-0	FT M-A 1-1 9-10 4-5 3-6 0-0 3-4 0-0 0-0	Ricon 5 3 0 0 1 1 0 1 1	DR 2 10 1 3 1 7 2 0 4	13 1 6 1 7 3 0	F0 pr 5 2 3 2 4 3 0 0	uls 5 6 7 4 0 5	TP 15 25 14 16 3 9 0	AS 1 1 4 2 1 7 0	TO 3 3 4 3 1 2 4 0	ST 1 1 1 0 0 1 0 1 0	Bic 85 0 3 0 0 0 0 0 0 0	1 0 0 1 0 2 0	+/* 13 7 2 14 -10 12 0 2	3PT% FT% Dead Shooti 1st FG% 3PT% FT% 2nd FG% 3PT% FT% 3rd FG% 3PT% FT% 4th FG%	2-9 12-18 Ball Rebs ing By Pr 11-18 4-6 3-6 6-17 0-3 3-4 8-14 0-3 7-8 4-13	22.: 66.: sunds: eriod 61.: 66.: 51.: 75.: 57.: 0.1 87.: 30.1
NO. 13 33 5 15 22 23 11 35	Taylor Scule Elizabeth Kitle Georgia Amoo Ashley Owust. Cayla King Kayana Traylo D'asia Gregg Taylor Geiman	y Core Gu Gu G	Min 26:29 38:24 37:22 32:52 17:25 33:46 10:18	FG M-A 7-12 8-15 4-11 6-12 1-2 3-10 0-0	3P M-A 0-0 0-0 2-6 1-2 1-2 0-4 0-0	FT M-A 1-1 9-10 4-5 3-6 0-0 3-4 0-0	Ricon 5 3 0 0 1 1 0 1 1	DR 2 10 1 3 1 7 2 0 4	13 1 6 1 7 3	Fo pr 5 2 3 2 4 3 0	uls 5 6 7 4 0 5	TP 15 25 14 16 3 9 0 0 0	AS 1 1 4 2 1 7 0 1 1 17	TO 3 3 4 3 1 2 4 0 0 0 20	ST 1 1 1 0 0 0 1 0 0 0 4	Bic 85 0 0 0 0 0 0 0 0 0 0	1 0 0 1 0 2 0 0 0 4	+/- 13 7 2 14 -10 12 0 2	3PT% FT% Dead Shooti 1st FG% 3PT% FT% 2sd FG% 3PT% FT% 3PT% FT% 3PT% 4th FG% 3PT% 4th FG%	2.9 12.18 Ball Rebo ing By Pi 11.18 4.6 3.6 6-17 0.3 3.4 8-14 0.3 7.8	22. 66. 5 sunds: 61. 66. 5 35. 0. 7 57. 0. 87. 30.
NO. 13 33 5 15 22 23 11 35 Tear	Taylor Scule Elizabeth Kitle Georgia Amoo Ashley Owust. Cayla King Kayana Traylo D'asia Gregg Taylor Geiman	y Core Gu Gu G	Min 26:29 38:24 37:22 32:52 17:25 33:46 10:18	FG M-A 7-12 8-15 4-11 6-12 1-2 3-10 0-0 0-0	3P M-A 0-0 0-0 2-6 1-2 1-2 0-4 0-0	FT M-A 1-1 9-10 4-5 3-6 0-0 3-4 0-0 0-0	Ricon 5 3 0 0 1 1 0 1 1	DR 2 10 1 3 1 7 2 0 4	13 1 6 1 7 3 0	F0 pr 5 2 3 2 4 3 0 0	uls 5 6 7 4 0 5	TP 15 25 14 16 3 9 0 0 0	AS 1 1 4 2 1 7 0 1 1 17	TO 3 3 4 3 1 2 4 0 0 0 20	ST 1 1 1 0 0 0 1 0 0 0 4	Bic 85 0 0 0 0 0 0 0 0 0 0	1 0 0 1 0 2 0 0 0 4	+/* 13 7 2 14 -10 12 0 2	9PT% FT% Dead Shooti 1st FG% 3PT% FT% 2sd FG% 3PT% FT% 3sd FG% 3PT% FT% 4sd FG% 3PT% FT% 4sd FG% 3PT% FT%	2.9 12:18 Ball Rebr 11:18 4.6 3.6 6-17 0.3 3.4 8-14 0.3 7-8 4-13 0.2 7-8	22. 68. 5 punds: 61. 68. 5 35. 0. 7 57. 0. 87. 30. 0. 87.
NO. 13 33 5 15 22 23 11 35 Tear	Taylor Scule Elizabeth Kitle Georgia Amoo Ashley Owust. Cayla King Kayana Traylo D'asia Gregg Taylor Geiman	y Core Gu Gu G	Min 26:29 38:24 37:22 32:52 17:25 33:46 10:18	FG M-A 7-12 8-15 4-11 6-12 1-2 3-10 0-0 0-0	3P M-A 0-0 0-0 2-6 1-2 1-2 0-4 0-0	FT M-A 1-1 9-10 4-5 3-6 0-0 3-4 0-0 0-0	Ricon 5 3 0 0 1 1 0 1 1	DR 2 10 1 3 1 7 2 0 4	13 1 6 1 7 3 0	F0 pr 5 2 3 2 4 3 0 0	uls 5 6 7 4 0 5	TP 15 25 14 16 3 9 0 0 0	AS 1 1 4 2 1 7 0 1 1 17	TO 3 3 4 3 1 2 4 0 0 0 20	ST 1 1 1 0 0 0 1 0 0 0 4	Bic 85 0 0 0 0 0 0 0 0 0 0	1 0 0 1 0 2 0 0 0 4	+/- 13 7 2 14 -10 12 0 2	9PT% FT% Dead Shooti 1st FG% 3PT% FT% 2sd FG% 3PT% FT% 3PT% FT% 4sh FG% 3PT% FT% 4sh FG% 3PT% FT%	2-9 12-18 Ball Rebr ing By Pr 11-18 4-6 3-6 6-17 0-3 3-4 8-14 0-3 7-8 4-13 0-2	22. 68. 5 sunds: eriod 61. 66. 5 35. 0. 7 57. 0. 87. 30. 0. 87.
NO. 13 33 5 15 22 23 11 35 Tear	Taylor Scule Elizabeth Kitle Georgia Amoo Ashley Owust. Cayla King Kayana Traylo D'asia Gregg Taylor Geiman	y Core Gu Gu G	Min 26:29 38:24 37:22 32:52 17:25 33:46 10:18	FG M-A 7-12 8-15 4-11 6-12 1-2 3-10 0-0 0-0	3P M-A 0-0 0-0 2-6 1-2 1-2 0-4 0-0	FT M-A 1-1 9-10 4-5 3-6 0-0 3-4 0-0 0-0	Ricon 5 3 0 0 1 1 0 1 1	DR 2 10 1 3 1 7 2 0 4	13 1 6 1 7 3 0	F0 pr 5 2 3 2 4 3 0 0	uls 5 6 7 4 0 5	TP 15 25 14 16 3 9 0 0 0	AS 1 1 4 2 1 7 0 1 1 17	TO 3 3 4 3 1 2 4 0 0 0 20	ST 1 1 1 0 0 0 1 0 0 0 4	Bic 85 0 0 0 0 0 0 0 0 0 0	1 0 0 1 0 2 0 0 0 4	+/- 13 7 2 14 -10 12 0 2	9PT% FT% Dead Shooti 1st FG% 3PT% FT% 2sd FG% 3PT% FT% 3sd FG% 3PT% FT% 4sd FG% 3PT% FT% 4sd FG% 3PT% FT%	2.9 12:18 Ball Rebo ing By Pr 11:18 4.6 3.6 6-17 0.3 3.4 8.14 0.3 7.8 4-13 0.2 7.8 29:62	22. 68. 5 sunds: eriod 61. 66. 5 35. 0. 7 57. 0. 87. 30. 0. 87. 46.
NO. 13 33 5 15 22 23 11 35 Tear	Taylor Scule Elizabeth Kitle Georgia Amoo Ashley Owust. Cayla King Kayana Traylo D'asia Gregg Taylor Geiman	y Core Gu Gu G	Min 26:29 38:24 37:22 32:52 17:25 33:46 10:18	FG M-A 7-12 8-15 4-11 6-12 1-2 3-10 0-0 0-0	3P M-A 0-0 0-0 2-6 1-2 1-2 0-4 0-0	FT M-A 1-1 9-10 4-5 3-6 0-0 3-4 0-0 0-0	Ricon 5 3 0 0 1 1 0 1 1	DR 2 10 1 3 1 7 2 0 4	13 1 6 1 7 3 0	F0 pr 5 2 3 2 4 3 0 0	uls 5 6 7 4 0 5	TP 15 25 14 16 3 9 0 0 0	AS 1 1 4 2 1 7 0 1 1 17	TO 3 3 4 3 1 2 4 0 0 0 20	ST 1 1 1 0 0 0 1 0 0 0 4	Bic 85 0 0 0 0 0 0 0 0 0 0	1 0 0 1 0 2 0 0 0 4	+/- 13 7 2 14 -10 12 0 2	9PT% FU% Dead Shooti 1st FO% 3PT% FU% 2nd FO% 3PT% FU% 3PT% 5PT% 5PT% 5PT% 5PT% 5PT% 5PT% 5PT% 5	29 12:18 Ball Rebo ing By Pr 11:18 48 6-17 0.3 3.4 8-14 0.3 7-8 4-13 0.2 7-8 4-13 0.2 4-14	22: 66: 66: 66: 66: 77: 67: 77: 67: 78: 78: 78: 78: 78: 78: 78: 78: 78: 7
NO. 13 33 5 15 22 23 11 35 Tear	Taylor Scule Elizabeth Kitle Georgia Amoo Ashley Owust. Cayla King Kayana Traylo D'asia Gregg Taylor Geiman	y Core Gu Gu G	Min 26:29 38:24 37:22 32:52 17:25 33:46 10:18	eord: 4 FG MA 7-12 8-15 4-11 6-12 1-2 3-10 0-0 0-0	0 3P M-A 00 00 2-6 1-2 1-2 0-4 00 00 4-14	FT 8-A 1-1 9-10 4-5 3-6 0-0 3-4 0-0 0-0 20-26	Bit 088 5 3 0 0 0 1 0 0 1 1 13	2 10 1 3 1 7 2 0 4	13 1 6 1 7 3 0 5 43	Fo pr 5 2 3 2 4 3 0 0	uls 5 6 7 4 0 5 1 1	TP 15 25 14 16 3 9 0 0 0 82	AS 1 1 4 2 1 7 0 1 1 17 To	TO 3 3 4 3 1 2 4 0 0 20 sechr	ST 1 1 1 0 0 0 1 0 0 0 0 0 0 0 0 0 0 0 0	Bic as 0 3 0 0 0 0	1 0 0 1 0 0 0 0 0 0 0 0 0 0 0 0 0 0 0 0	+/- 13 7 2 14 -10 12 0 2	9PT% FU% Dead Shooti 1st FO% 3PT% FU% 2nd FO% 3PT% FU% 3PT% 5PT% 5PT% 5PT% 5PT% 5PT% 5PT% 5PT% 5	2.9 12.18 Ball Rebo ing By P 11.18 4.6 3.6 6.17 0.3 3.4 8.14 0.3 7.8 4.13 0.2 7.8 4.14 0.2 4.14 29.62 4.14 20.26	81.: 86.: 56.: 57.: 57.: 0.0 87.: 46.1 28.0 76.5
NO. 13 33 5 15 22 23 11 35 Tear	Name Taylor Soule Elizabeth Kitle Georgia Amoo Ashley Owuss Cayla King Kayana Traylo D'asia Gregg Taylor Geiman m	y Core G	Min 26:29 38:24 37:22 32:52 17:25 33:46 10:18 03:24	Coord: 4- FG MA 7-12 8-15 4-11 6-12 1-2 1-2 0-0 0-0	0 3P M-A 0-0 0-0 2-6 1-2 1-2 0-4 0-0 0-0	FT 8-A 1-1 9-10 4-5 3-6 0-0 3-4 0-0 0-0 20-26	Bit 088 5 3 0 0 1 0 1 1 13	2 10 1 3 1 7 2 0 4 30	13 1 6 1 7 3 0 5	Fo pr 5 2 3 2 4 3 0 0 119	uls 5 6 7 4 0 5 1 1	TP 15 25 14 16 3 9 0 0 0 82	AS 1 1 4 2 1 7 0 1 1 17 To	TO 3 3 4 3 1 2 4 0 0 20 behr	ST 1 1 1 0 0 1 0 0 0 0 0 0 0 0 0 0 0 0 0	Bic as 0 3 0 0 0 0 0 0 0 0 0 0 0 0 0 0 0 0 0	is: N icks iii iii iii iii iii iii iii i	+/- 13 7 2 14 -10 12 0 2	9PT% FU% Dead Shooti 1st FO% 3PT% FU% 2nd FO% 3PT% FU% 3PT% 5PT% 5PT% 5PT% 5PT% 5PT% 5PT% 5PT% 5	2.9 12.18 Ball Rebo ing By P 11.18 4.6 3.6 6.17 0.3 3.4 8.14 0.3 7.8 4.13 0.2 7.8 4.14 0.2 4.14 29.62 4.14 20.26	22: 66: 66: 66: 66: 77: 67: 77: 67: 78: 78: 78: 78: 78: 78: 78: 78: 78: 7
NO. 13 33 5 15 22 23 11 35 Tear Tota	Name Taylor Soule Elizabeth Kitle Georgia Amoo Ashley Owusi Cayla King Kayana Traylor D'asia Grogg Taylor Gelman m als	y C G G J G G G G G G G G G G G G G G G G	Min 26:29 38:24 37:22 32:52 17:25 33:46 10:18 03:24	FG MA 7-12 8-15 4-11 6-12 1-2 1-2 29-62 29-62	0 3P M-A 0-0 0-0 2-6 1-2 1-2 0-4 0-0 0-0 0-0	FT 8-A 1-1 9-10 4-5 3-6 0-0 0-0 20-26 s from	Bit 088 5 3 0 0 1 0 1 1 13	2 10 1 3 1 7 2 0 4 30	101 TOT 7 13 1 6 1 7 3 0 5 43	Fo pr 5 2 3 2 4 3 0 0	uls 5 6 7 4 0 5 1 1	TP 15 25 14 16 3 9 0 0 0 82	AS 1 1 4 2 1 7 0 1 1 17 To	TO 3 3 4 3 1 2 4 0 0 20 behr	ST 1 1 1 0 0 1 0 0 0 0 0 0 0 0 0 0 0 0 0	Bic as 0 3 0 0 0 0 0 0 0 0 0 0 0 0 0 0 0 0 0	is: N icks iii iii iii iii iii iii iii i	+/- 13 7 2 14 -10 12 0 2	9PT% FU% Dead Shooti 1st FO% 3PT% FU% 2nd FO% 3PT% FU% 3PT% 5PT% 5PT% 5PT% 5PT% 5PT% 5PT% 5PT% 5	2.9 12.18 Ball Rebo ing By P 11.18 4.6 3.6 6.17 0.3 3.4 8.14 0.3 7.8 4.13 0.2 7.8 4.14 0.2 4.14 29.62 4.14 20.26	22: 66: 66: 66: 66: 77: 67: 77: 67: 78: 78: 78: 78: 78: 78: 78: 78: 78: 7
NO. 13 33 5 15 22 23 11 35 Tear Tota	Name Taylor Soule Elizabeh Kille Georgia Amo Ashley Ownes Cayla King Kayana Traylor D'asia Gregg Taylor Geimarm als gest lead	y C C C C C C C C C C C C C C C C C C C	Min 26:29 38:24 37:22 32:52 17:25 33:46 10:18 03:24 VT 28 (2 nd : 9(1 st 1:	eord: 4- FG M-A 7-12 8-15 4-11 1-2 3-10 0-0 0-0 29-62	0 3P M-A 0-0 0-0 2-6 1-2 1-2 0-4 0-0 0-0 0-0 4-14	FT 84A 1-1 9-10 4-5 3-4 0-0 0-0 20-26 s from	Recommend	2 10 1 3 1 7 2 0 4 30	7 13 1 6 1 7 3 0 5 43	Fo pr 5 2 3 2 4 3 0 0	uls 5 6 7 4 0 5 1 1	TP 15 25 14 16 3 9 0 0 0 82 82	AS 1 1 4 2 1 7 0 1 1 17 To	TO 3 3 4 3 1 2 4 0 0 20 sochr	ST 1 1 1 0 0 0 1 0 0 0 0 0 0 0 0 0 0 0 0	Bic BS 0 3 0 0 0 0 0 0 0 TO	Is: N Cks BA 1 0 0 2 0 4 Is::N	+/- 13 7 2 14 -10 12 0 2	9PT% FU% Dead Shooti 1st FO% 3PT% FU% 2nd FO% 3PT% FU% 3PT% 5PT% 5PT% 5PT% 5PT% 5PT% 5PT% 5PT% 5	2.9 12.18 Ball Rebo ing By P 11.18 4.6 3.6 6.17 0.3 3.4 8.14 0.3 7.8 4.13 0.2 7.8 4.14 0.2 4.14 29.62 4.14 20.26	22: 66: 66: 66: 66: 77: 67: 77: 67: 78: 78: 78: 78: 78: 78: 78: 78: 78: 7
NO. 13 33 5 15 22 23 11 35 Tear Tota Bigg	Name Taylor Soule Elizabeth Killer Elizabeth Killer Georgia Amou Ashriey Owusu Cayla King Kayara Traylor D'asia Grogg Taylor Geiman m gest lead t Scoring Run d Changes	y C C C C C C C C C C C C C C C C C C C	Min 26:29 38:24 37:22 32:52 17:25 33:46 10:18 03:24	eord: 4- FG M-A 7-12 8-15 4-11 1-2 3-10 0-0 0-0 29-62	0 3P M-A 000 00 26 1-2 1-2 0-4 00 00 4-14	FT MA 1-1 9-10 4-5 3-6 0-0 3-4 0-0 0-0 20-26 s from	Recommon 5 3 0 0 0 1 0 1 1 1 1 3 1 1 3 1 1 3 1 1 1 3 1 1 1 1	DR 2 10 1 3 1 7 2 0 4 30 4 10 4 10 4 10 10 10 10 10 10 10 10 10 10 10 10 10	7 13 1 6 1 7 3 0 5 43	Fo PF 5 2 3 2 4 3 0 0 19 19	uls 5 6 7 4 0 5 1 1	TP 15 25 14 16 3 9 0 0 0 82 riod	AS 1 1 1 4 2 1 7 7 1 To	TO 3 3 4 3 1 2 4 0 0 20 sochr	ST 1 1 1 0 0 0 1 0 0 0 0 0 0 0 0 0 0 0 0	Bic BS 0 3 0 0 0 0 0 0 0 TO	Is: N Cks BA 1 0 0 2 0 4 Is::N	+/- 13 7 2 14 -10 12 0 2	9PT% FU% Dead Shooti 1st FO% 3PT% FU% 2nd FO% 3PT% FU% 3PT% 5PT% 5PT% 5PT% 5PT% 5PT% 5PT% 5PT% 5	2.9 12.18 Ball Rebo ing By P 11.18 4.6 3.6 6.17 0.3 3.4 8.14 0.3 7.8 4.13 0.2 7.8 4.14 0.2 4.14 29.62 4.14 20.26	22 66. sounds: eriod 61. 66. 57. 77. 57. 0. 87. 30. 687. 46. 28. 76.
NO. 13 33 5 15 22 23 11 35 Tear Tota Bigg Best	Name Taylor Soule Elizabeh Kille Georgia Amo Ashley Ownes Cayla King Kayana Traylor D'asia Gregg Taylor Geimarm als gest lead	y C C C C C C C C C C C C C C C C C C C	Min 26:29 38:24 37:22 32:52 17:25 33:46 10:18 03:24	ecord: 4 FG MA 7-12 8-15 4-11 6-12 1-2 3-10 0-0 0-0 29-62	0 3P M-A 000 00 26 1-2 1-2 0-4 00 00 4-14	FT 8-A 1-1 9-10 3-6 0-0 0-0 0-0 20-26 s from seriouvers	Recommon 5 3 0 0 0 1 0 1 1 1 1 3 1 1 3 1 1 3 1 1 1 3 1 1 1 1	2 10 1 3 1 7 2 0 4 30	7 13 1 6 1 7 3 0 5 43	Fo PF 5 2 3 2 4 3 0 0 19 19 19	uls 5 6 7 4 0 5 1 1	TP 15 25 14 16 3 9 0 0 0 82 11st 2 8	AS 1 1 1 4 2 1 7 0 1 1 17 To	TO 3 3 4 3 1 2 4 0 0 20 20 behr	ST 1 1 1 0 0 0 1 0 0 0 1 4 1 1 1 1 1 1 1 1	Blic BS 0 3 0 0 0 0 0 0 0 0 0 0 0 0 0 0 0 0 0	1s: N 10 0 1 0 0 1 0 0 1 0 0 1 0 0 1 0 0 0 1 0 0 0 1 1 0 0 1 1 1 1 1 1 1 1 1 1 1 1 1	+/- 13 7 2 14 -10 12 0 2	9PT% FU% Dead Shooti 1st FO% 3PT% FU% 2nd FO% 3PT% FU% 3PT% 5PT% 5PT% 5PT% 5PT% 5PT% 5PT% 5PT% 5	2.9 12.18 Ball Rebo ing By P 11.18 4.6 3.6 6.17 0.3 3.4 8.14 0.3 7.8 4.13 0.2 7.8 4.14 0.2 4.14 29.62 4.14 20.26	22 66. sounds: eriod 61. 66. 57. 77. 57. 0. 87. 30. 687. 46. 28. 76.

8 KENTUCKY 80, MINNESOTA 74 - FINAL

NC	7AA						Ke	ntuc	ketbal ky a lilams i Wom	t Mi	nne	sot	a						Cian Consu	Game	Time: 7:0 Duration: ndance: 3
Centi	ucky - 80		Re	cord: 7	a												-	rous.	CITES CITES	reaca ann	
	,		1	FG	3P	FT	B	ebou	nds	Fo	uls	TP	AS			Blo	ocks	٠.	Sho	oting By	Period
NO.	. Name		Min	M-A	M-A	M-A	or	DR	TOT	PF	FD	IP	AS	то	ST	DS	DA	+/-	1st FG	6 9-17	52.5
25	Adebola Adey	reye	F 04:06	0-0	0.0	0-0	0	0	0	3	0	0	0	1	0	0	0	ė	3P1	% 0-1	0.0
1	Robyn Bentor			7-14	2.4	2.2	2	2	4	1	1	18	3	1	2	0	0	-5	FT9	5-6	83.5
5	Blair Green			5-15	1-4	0.0	3	4	7	3	0	11	1	2	0	0	1	9	2 nd FG	6 8-21	38.
11	Jada Walker		33:40	6-16	0.2	7-8	0	5	5	2	7	19	3	6	3	0	1	11	3P1	% 0-3	0.0
22	Maddie Scher	rr (2-5	0.0	2-2	3	2	5	2	2	6	5	3	5	2	1	-2	FT9	5 2-2	100
13	Ajae Petty		30:02	8-14	0-0	0.3	5	7	12	2	3	16	1	3	1	0	2	19	3rd FG	s 9-16	56.3
20	Amiya Jenkin		08:02	1-2	0-0	2-2	0	0	0	1	1	4	3	1	1	1	0	14	3P1	% 4-6	66.7
4	Eniya Russell	1	03:11	0.0	0-0	1-2	0	0	0	0	1	1	0	0	0	1	0	1	FT9	6 1-2	50
34	Emma King		01:39	0-0	0.0	0-0	0	0	0	0	0	0	0	0	0	0	0	-7	4th FG	6 5-14	35.7
21	Nyah Leveret		11:45	0-0	0.0	0.0	0	- 1	1	3	0	0	0	3	0	1	0	-6	3P1		0.0
3	Kennedy Can	nbridge	12:06	2-2	1-1	0.0	0	3	3	2	0	5	1	2	1	0	0	5	FT	6-9	66.7
Tear	m						2	7	9			0		0					GM FG	6 31-68	45.6
Tota	ıls			31-68	4-11	14-19	15	31	46	19	15	80	17	22	13	5	5	9	3P1	% 4-11	36.4
						_													FTS	6 14-19	73.7
dinn	esota - 74		Re	cord: 5		er	п.		I	F			Те	echn	ical			ONE	De	ad Ball Re	bounds:
	esota - 74 Name		Re	FG M-A	-4 3P M-A	FT M-A		bout		Fou		TP			ST	Blo		#/=	She	ad Ball Re	bounds:
		SLIX	T	FG	3P					PF I	го	TP 17				Blo	cks		De	oting By	Period 66.
NO.	. Name		Min	FG M-A	3P M-A	M-A		DR	тот	2	3		AS	то		Blo	cks BA	+/-	She 1st FG	ned Ball Re noting By 6 10-15 % 1-1	Period 66.7
NO.	Name Alanna Miche	r	Min F 29:41 F 36:55	FG M-A 7-13	3P M-A 0-0	M-A 3-6	on 1	DR 8	тот 9	2	3	17	AS 0	TO 4	ST 1	Blo ss	cks BA	+/-	Shi 1 st FG ¹ 3P1	nad Ball Re noting By 6 10-15 % 1-1 6 0-0	Period 68.7 100.6
NO. 4 24	Name Alanna Miche Mallory Heyer	r	Min F 29:41 F 36:55 3 34:21	FG M-A 7-13 7-9	3P M-A 0-0 3-3	M-A 3-6 0-0	0R 1 0	8 3	9 3	2 1 2	3 0 5	17 17	AS 0 1	TO 4 0	ST 1 0	Blo ss 3 0	cks BA 0	+/- 0 3	Shi 1 st FG' 3P1 FT'	ned Ball Re soting By 1 4 10-15 % 1-1 4 0-0 6 7-19	Period 66. 100.6
NO. 4 24 3	Name Alanna Miche Mallory Heyer Amaya Battle		Min F 29:41 F 36:55 3 34:21 3 35:36	FG M-A 7-13 7-9 4-10	3P M-A 0-0 3-3 0-0	M-A 3-6 0-0 0-1	0 0 0	8 3 2	9 3 2	2 1 2	3 0 5 2	17 17 8	AS 0 1 6	TO 4 0 4	ST 1 0 2	Blo 85 3 0	0 0 1	*/* 0 3 -2	Shirt FG' 3P1 FT' 2nd FG'	ned Ball Re soting By 6 10-15 % 1-1 6 0-0 6 7-19 % 3-3	Period 66.1 100.0 36.1 100.0
NO. 4 24 3 10	Alanna Miche Mallory Heyer Amaya Battle Mara Braun	r 1 (Min F 29:41 F 36:55 3 34:21 3 35:36	FG M-A 7-13 7-9 4-10 5-13	3P M-A 0-0 3-3 0-0 2-3	M-A 3-6 0-0 0-1 2-2	0 0 0 1	8 3 2 3	9 3 2 4	2 1 2 1 4	3 0 5 2	17 17 8 14	0 1 6 8	TO 4 0 4 6	ST 1 0 2 1	Blo 85 3 0 0	0 0 1 2	+/- 0 3 ·2 ·5	She 1 st FG ^s 3P1 FT ^s 2 nd FG ^s 3P1	ned Ball Re soting By 6 10-15 % 1-1 6 0-0 6 7-19 % 3-3 6 1-2	Period 66: 100.1 () 36.1 () 56
NO. 4 24 3 10 23	Alanna Miche Mallory Heyer Amaya Battle Mara Braun Katle Borowio	r (cz (cz)	Min F 29:41 F 36:55 3 34:21 3 35:36 3 30:50	FG M-A 7-13 7-9 4-10 5-13 6-13	3P M-A 0-0 3-3 0-0 2-3 3-6	M-A 3-6 0-0 0-1 2-2 1-2	0 0 0 1 0	8 3 2 3 2	9 3 2 4 2	2 1 2 1 4 1	3 0 5 2 7	17 17 8 14	0 1 6 8 5	TO 4 0 4 6 4	ST 1 0 2 1 5	Blo 85 3 0 0 0	0 0 1 2 0	** 0 3 ·2 ·5 ·5	2nd FG: 3P1 2nd FG: 3P1 2nd FG: 3P1	ned Ball Re soting By I 6 10-15 % 1-1 6 0-0 6 7-19 % 3-3 6 1-2 6 7-16	Period 66: 100:1 36:1 100:1 5: 43:1
NO. 4 24 3 10 23 13	Name Alanna Miche Mallory Heyer Amaya Battle Mara Braun Katle Borowic Destinee Obe	r ((zz (erg	Min F 29:41 F 36:55 3 34:21 3 35:36 3 30:50 03:40	FG M-A 7-13 7-9 4-10 5-13 6-13 0-0	3P M-A 0-0 3-3 0-0 2-3 3-6 0-0	M-A 3-6 0-0 0-1 2-2 1-2 0-0	0 0 0 1 0 0 0	8 3 2 3 2 0	9 3 2 4 2	2 1 2 1 4 1	3 0 5 2 7	17 17 8 14 16 0	AS 0 1 6 8 5	TO 4 0 4 6 4	ST 1 0 2 1 5 0	Blo 85 3 0 0 0 0	0 0 1 2 0 0	+/- 0 3 ·2 ·5 ·5 ·8	She 1st FG' 3P1 FT' 2nd FG' 3P1 FT' 3rd FG'	ned Ball Re soting By I 6 10-15 % 1-1 6 0-0 6 7-19 % 3-3 6 1-2 6 7-16 % 1-4	Period 66: 100:1 36:1 100:5 43:1 25:1
NO. 4 24 3 10 23 13 21	Name Alanna Miche Mallory Heyer Amaya Battle Mara Braun Katle Borowic Destinee Obe Mi'Cole Cayto	zz (Min F 29:41 F 36:55 G 34:21 G 35:36 G 30:50 03:40 04:42	FG M-A 7-13 7-9 4-10 5-13 6-13 0-0 0-1	3P M-A 0-0 3-3 0-0 2-3 3-6 0-0 0-0	M-A 3-6 0-0 0-1 2-2 1-2 0-0 0-0	0 0 1 0 0 1 1 0 0	8 3 2 3 2 0 0	9 3 2 4 2 0 1 4	2 1 2 1 4 1 1 2	3 0 5 2 7 0	17 17 8 14 16 0 0 2	AS 0 1 6 8 5 0	TO 4 0 4 6 4 1 1 1	ST 1 0 2 1 5 0 0	Blo 85 3 0 0 0 0 0	0 0 1 2 0 0 1	# 0 3 2 5 5 8 10	Shirt FG' 3P1 FT' 2 nd FG' 3P1 FT' 3rd FG' 3P1	not Bull Re noting By 1 6 10-15 % 1-1 6 0-0 6 7-19 % 3-3 6 1-2 6 7-16 % 1-4 6 5-8	Period 66: 100:0 1 100
NO. 4 24 3 10 23 13 21 14	Name Alanna Miche Mallory Heyer Amaya Battle Mara Braun Katle Borowic Destinee Obe MrCole Caylt Isabelle Grad Maggie Czina	zz (Min F 29:41 F 36:55 G 34:21 G 35:36 G 30:50 03:40 04:42 14:31	FG M-A 7-13 7-9 4-10 5-13 6-13 0-0 0-1 1-3	3P M-A 0-0 3-3 0-0 2-3 3-6 0-0 0-0	M-A 3-6 0-0 0-1 2-2 1-2 0-0 0-0	0 0 0 1 0 0 1 1	8 3 2 3 2 0 0	9 3 2 4 2 0 1	2 1 2 1 4 1 1 2	3 0 5 2 7 0 1	17 17 8 14 16 0 2	AS 0 1 6 8 5 0 0	TO 4 0 4 6 4 1 1 1 1	ST 1 0 2 1 5 0 0 0	Blo 85 3 0 0 0 0 0 0	0 0 1 2 0 0 1 0 0 1	*** 0 3 ·2 ·5 ·5 ·8 ·10 ·6	Shi 1st FG' 3P1 2nd FG' 3P1 FT' 3rd FG' 3P1 FT'	not Ball Re noting By 6 10-15 % 1-1 6 0-0 6 7-19 % 3-3 6 1-2 6 7-16 % 1-4 6 5-8 6 6-15	Period 66: 100: 6 36: 100: 6 43: 43: 40: 6 43: 40: 6 43: 6 43: 6 40: 6 43: 6 43: 6 40: 6 43: 6 40: 6 43: 6 40: 6 43: 6 40: 6 43: 6 40: 6 43: 6 40: 6 43: 6 43: 6 40: 6 43: 6 4
NO. 4 24 3 10 23 13 21 14 5	. Name Alanna Miche Mallory Heyer Mallory Heyer Amaya Battle Mara Braun Katie Borowic Destinee Obe MirCole Cayte Isabelle Grad Maggie Czina	zz (Min F 29:41 F 36:55 G 34:21 G 35:36 G 30:50 03:40 04:42 14:31	FG M-A 7-13 7-9 4-10 5-13 6-13 0-0 0-1 1-3	3P M-A 0-0 3-3 0-0 2-3 3-6 0-0 0-0 0-0	M-A 3-6 0-0 0-1 2-2 1-2 0-0 0-0 0-0	0 0 1 0 0 1 1 0 0	8 3 2 3 2 0 0 0	9 3 2 4 2 0 1 4	2 1 2 1 4 1 1 2	3 0 5 2 7 0 1 1	17 17 8 14 16 0 0 2 0	AS 0 1 6 8 5 0 0 1 0	TO 4 0 4 6 4 1 1 1	ST 1 0 2 1 5 0 0 0	Blo 85 3 0 0 0 0 0 0	0 0 1 2 0 0 1 0 0 1	*** 0 3 ·2 ·5 ·5 ·8 ·10 ·6	Shirt FG' 3P1 2nd FG' 3P1 FT' 3rd FG' 3P1 FT' 4th FG'	not Ball Re soting By 6 10-15 % 1-1 6 0-0 6 7-19 % 3-3 6 1-2 6 7-16 % 1-4 6 5-6 6 6-15 % 3-5	Period 66: 100: 6 100:
NO. 4 24 3 10 23 13 21 14 5 Tear	. Name Alanna Miche Mallory Heyer Mallory Heyer Amaya Battle Mara Braun Katie Borowic Destinee Obe MirCole Cayte Isabelle Grad Maggie Czina	zz (Min F 29:41 F 36:55 G 34:21 G 35:36 G 30:50 03:40 04:42 14:31	FG M-A 7-13 7-9 4-10 5-13 6-13 0-0 0-1 1-3 0-3	3P M-A 0-0 3-3 0-0 2-3 3-6 0-0 0-0 0-0	M-A 3-6 0-0 0-1 2-2 1-2 0-0 0-0 0-0	0 0 1 0 0 1 1 0 3	8 3 2 3 2 0 0 3 0	9 3 2 4 2 0 1 4 0 8	2 1 2 1 4 1 1 2	3 0 5 2 7 0 1 1	17 17 8 14 16 0 0 2 0	AS 0 1 6 8 5 0 0 1 0	TO 4 0 4 6 4 1 1 1 0 0 21	ST 1 0 2 1 5 0 0 0 0 0	Blo us 3 0 0 0 0 0 0 0 2 0 0 5	0 0 1 2 0 0 1 0 1 0 1	+/* 0 3 -2 -5 -5 -8 -10 -6 -7	She	ned Ball Re soting By 6 10-15 % 1-1 6 0-0 6 7-19 % 3-3 6 7-16 % 1-4 6 5-6 6 6-15 % 3-5 6 0-3	Period 66.1 100.1
NO. 4 24 3 10 23 13 21 14 5 Tear	. Name Alanna Miche Mallory Heyer Mallory Heyer Amaya Battle Mara Braun Katie Borowic Destinee Obe MirCole Cayte Isabelle Grad Maggie Czina	zz (Min F 29:41 F 36:55 G 34:21 G 35:36 G 30:50 03:40 04:42 14:31	FG M-A 7-13 7-9 4-10 5-13 6-13 0-0 0-1 1-3 0-3	3P M-A 0-0 3-3 0-0 2-3 3-6 0-0 0-0 0-0	M-A 3-6 0-0 0-1 2-2 1-2 0-0 0-0 0-0	0 0 1 0 0 1 1 0 3	8 3 2 3 2 0 0 3 0	9 3 2 4 2 0 1 4 0 8	2 1 2 1 4 1 1 2	3 0 5 2 7 0 1 1	17 17 8 14 16 0 0 2 0	AS 0 1 6 8 5 0 0 1 0	TO 4 0 4 6 4 1 1 1 0 0 21	ST 1 0 2 1 5 0 0 0 0 0	Blo us 3 0 0 0 0 0 0 0 2 0 0 5	0 0 1 2 0 0 1 0 1 5	+/* 0 3 -2 -5 -5 -8 -10 -6 -7	She	sed Ball Resoluting By 16 10-15 14 1-1 1-1 1-1 1-1 1-1 1-1 1-1 1-1 1-1	Period 66.1 100.1
NO. 4 24 3 10 23 13 21 14 5 Tear	. Name Alanna Miche Mallory Heyer Mallory Heyer Amaya Battle Mara Braun Katie Borowic Destinee Obe MirCole Cayte Isabelle Grad Maggie Czina	zz (Min F 29:41 F 36:55 G 34:21 G 35:36 G 30:50 03:40 04:42 14:31	FG M-A 7-13 7-9 4-10 5-13 6-13 0-0 0-1 1-3 0-3	3P M-A 0-0 3-3 0-0 2-3 3-6 0-0 0-0 0-0	M-A 3-6 0-0 0-1 2-2 1-2 0-0 0-0 0-0	0 0 1 0 0 1 1 0 3	8 3 2 3 2 0 0 3 0	9 3 2 4 2 0 1 4 0 8	2 1 2 1 4 1 1 2	3 0 5 2 7 0 1 1	17 17 8 14 16 0 0 2 0	AS 0 1 6 8 5 0 0 1 0	TO 4 0 4 6 4 1 1 1 0 0 21	ST 1 0 2 1 5 0 0 0 0 0	Blo us 3 0 0 0 0 0 0 0 2 0 0 5	0 0 1 2 0 0 1 0 1 5	+/* 0 3 -2 -5 -5 -8 -10 -6 -7	Shell	nad Ball Re soting By 6 10-15 % 1-1 6 0-0 6 3-3 6 7-16 % 1-4 6 5-8 6 6-15 % 3-5 6 0-3 6 30-85 % 8-13	Period 66: 100: 1 100:
NO. 4 24 3 10 23 13 21 14 5 Tear	. Name Alanna Miche Mallory Heyer Mallory Heyer Amaya Battle Mara Braun Katie Borowic Destinee Obe MirCole Cayte Isabelle Grad Maggie Czina	zz (Min F 29:41 F 36:55 G 34:21 G 35:36 G 30:50 03:40 04:42 14:31	FG M-A 7-13 7-9 4-10 5-13 6-13 0-0 0-1 1-3 0-3	3P M-A 0-0 3-3 0-0 2-3 3-6 0-0 0-0 0-0	M-A 3-6 0-0 0-1 2-2 1-2 0-0 0-0 0-0	0 0 1 0 0 1 1 0 3	8 3 2 3 2 0 0 3 0	9 3 2 4 2 0 1 4 0 8	2 1 2 1 4 1 1 2	3 0 5 2 7 0 1 1	17 17 8 14 16 0 0 2 0	AS 0 1 6 8 5 0 0 1 0	TO 4 0 4 6 4 1 1 1 0 0 0 21	ST 1 0 2 1 5 0 0 0 0 0	Blo us 3 0 0 0 0 0 0 0 2 0 0 5	0 0 1 2 0 0 1 0 1 5	+/* 0 3 -2 -5 -5 -8 -10 -6 -7	Shink FG SP1 FT9 FT9 SP1 FT9 SP1 FT9	nad Ball Re soting By 6 10-15 % 1-1 6 0-0 6 3-3 6 7-16 % 1-4 6 5-8 6 6-15 % 3-5 6 0-3 6 30-85 % 8-13	Period 66: 100: 1 100:
NO. 4 24 3 10 23 13 21 14 5 Tear	. Name Alanna Miche Mallory Heyer Mallory Heyer Amaya Battle Mara Braun Katie Borowic Destinee Obe MirCole Cayte Isabelle Grad Maggie Czina	zz (Min F 29:41 F 36:55 G 34:21 G 35:36 G 30:50 03:40 04:42 14:31	FG M-A 7-13 7-9 4-10 5-13 6-13 0-0 0-1 1-3 0-3 30-65	3P M-A 0-0 3-3 0-0 2-3 3-6 0-0 0-0 0-1 8-13	M-A 3-6 0-0 0-1 2-2 1-2 0-0 0-0 0-0 0-0	0R 1 0 0 1 0 0 1 1 0 3 7	B 8 3 2 3 2 0 0 3 0 5 26	9 3 2 4 2 0 1 4 0 8 33 3	2 1 2 1 4 1 1 2 1 1 15	3 0 5 2 7 0 1 1 0	17 17 8 14 16 0 0 2 0 0	AS 0 1 6 8 5 0 0 1 0 21 To	TO 4 0 4 6 4 1 1 1 0 0 21 sechn	ST 1 0 2 1 5 0 0 0 0 0 9 ical	8lo 85 3 0 0 0 0 0 0 0 0 5 Four	0 0 1 2 0 0 1 0 1 5	+/* 0 3 -2 -5 -5 -8 -10 -6 -7	Shink FG SP1 FT9 FT9 SP1 FT9 SP1 FT9	not Bail Re soting By 6 10-15 6 10-11 6 0-0 6 7-19 8 3-3 6 1-2 6 16-15 8 3-5 6 0-3 8 30-85 6 8-13 6 6-11	Period 66: 100: 1 100:
NO. 4 24 3 10 23 13 21 14 5 Tear	. Name Alanna Miche Mallory Heyer Mallory Heyer Amaya Battle Mara Braun Katie Borowic Destinee Obe MirCole Cayte Isabelle Grad Maggie Czina	er (Min F 29:41 F 36:55 G 34:21 G 35:36 G 30:50 03:40 04:42 14:31 09:44	FG M-A 7-13 7-9 4-10 5-13 6-13 0-0 0-1 1-3 0-3 30-65	3P M-A 0-0 3-3 0-0 2-3 3-6 0-0 0-0 0-0	M-A 3-6 0-0 0-1 2-2 1-2 0-0 0-0 0-0 6-11	0R 1 0 0 1 0 0 1 1 0 0 3 7	B 8 3 2 3 2 0 0 3 0 5 26	9 3 2 4 2 0 1 4 0 8 33	2 1 2 1 4 1 1 2 1 1 15	3 0 5 2 7 0 1 1 0	17 17 8 14 16 0 0 2 0 74	AS 0 1 6 8 5 0 0 1 1 0 To	TO 4 0 4 6 4 1 1 1 0 0 21 sechn	ST 1 0 2 1 5 0 0 0 0 9 sical	8lo 85 3 0 0 0 0 0 0 0 0 5 Four	0 0 1 2 0 0 1 1 5 Is::N	+/* 0 3 -2 -5 -5 -8 -10 -6 -7	Shink FG SP1 FT9 FT9 SP1 FT9 SP1 FT9	not Bail Re soting By 6 10-15 6 10-11 6 0-0 6 7-19 8 3-3 6 1-2 6 16-15 8 3-5 6 0-3 8 30-85 6 8-13 6 6-11	Period 66: 100: 1 100:
NO. 4 24 3 10 23 13 21 14 5 Tear	. Name Alarina Miche Mallory Heyer Amaya Battle Mara Braun Katie Borowic Destineo Obe MiCole Caylt Isabelle Grad Maggie Czina m	zz (grant) (gr	Min F 29:41 F 36:55 G 34:21 G 35:36 G 30:50 03:40 04:42 14:31 09:44	FG M-A 7-13 7-9 4-10 5-13 6-13 0-0 0-1 1-3 0-3 30-65	3P M-A 0-0 3-3 0-0 2-3 3-6 0-0 0-0 0-1 8-13	M-A 3-6 0-0 0-1 2-2 1-2 0-0 0-0 0-0 6-11	0R 1 0 0 1 0 0 1 1 0 0 3 7	BR 8 3 2 3 2 0 0 5 5 26 ent	9 3 2 4 2 0 1 4 0 8 33 3	2 1 2 1 4 1 1 1 2 1 1 1 5 1 1 5 1 1 5 1 1 1 1 1 1	7 0 1 1 0 19 19 19 19	17 17 8 14 16 0 0 2 0 0 74	AS 0 1 6 8 5 0 0 1 0 21 To 2nd	TO 4 0 4 6 4 1 1 1 0 0 21 sechnological 3rd	ST 1 0 2 1 5 0 0 0 0 9 sical Scool	8lo 85 3 0 0 0 0 0 0 0 2 0 Four	0 0 1 2 0 0 1 1 5 Is::N	+/* 0 3 -2 -5 -5 -8 -10 -6 -7	Shink FG SP1 FT9 FT9 SP1 FT9 SP1 FT9	not Bail Re soting By 6 10-15 6 10-11 6 0-0 6 7-19 8 3-3 6 1-2 6 16-15 8 3-5 6 0-3 8 30-85 6 8-13 6 6-11	Period 66: 100: 1 100:
NO. 4 24 3 10 23 13 21 14 5 Tear Tota	Name Alanna Miche Mallony Heyer Mallony Heyer Amaya Battle Mara Braun Katle Borowic Destinee Obe Micole Cayte Isabelle Grad Maggie Czham	zz (grant) (gr	Min F 29:41 F 36:55 G 34:21 G 35:36 G 30:50 03:40 04:42 14:31 09:44 Minn 7 (1 st 7:3	FG 8-A 7-13 7-9 4-10 5-13 6-13 0-0 0-1 1-3 0-3 30-65 Tu	3P M-A A O O O O O O O O O O O O O O O O O O	MAA 3-6 0-0 0-1 2-2 1-2 0-0 0-0 0-0 0-0 0-0 0-0 0-0 0-0 0-0 0	OR 1 0 0 1 1 0 0 3 7	B 8 3 2 3 2 0 0 5 5 26 ent 26	9 3 2 4 2 0 1 4 0 8 33 33	2 1 2 1 4 1 1 1 2 1 1 1 5 1 1 5 1 1 5 1 1 1 1 1 1	3 0 5 2 7 0 1 1 0	17 17 8 14 16 0 0 2 0 74	AS 0 1 6 8 5 0 0 1 1 0 To	TO 4 0 4 6 4 1 1 1 0 0 21 sechn	ST 1 0 2 1 5 0 0 0 0 9 sical	8lo 85 3 0 0 0 0 0 0 0 0 5 Four	0 0 1 2 0 0 1 1 5 Is::N	+/* 0 3 -2 -5 -5 -8 -10 -6 -7	Shink FG SP1 FT9 FT9 SP1 FT9 SP1 FT9	not Bail Re soting By 6 10-15 6 10-11 6 0-0 6 7-19 8 3-3 6 1-2 6 16-15 8 3-5 6 0-3 8 30-85 6 8-13 6 6-11	Period 66: 100: 1 100:
NO. 4 24 3 10 23 13 21 14 5 Tear Tota	Name Alanna Miche Alanna Miche Alanna Miche Alanna Miche Amaya Battile Mara Braun Katie Borowic Destineo Obe Mi'Cole Caylt: Isabele Grad Maggie Czina m als gest lead t Scoring Run	C C C C C C C C C C	Min F 29:41 F 36:55 G 34:21 G 35:36 G 30:50 03:40 04:42 14:31 09:44 Minn 7 (1 st 7:3	FG 8-A 7-13 7-9 4-10 5-13 6-13 0-0 0-1 1-3 0-3 30-65 TT	3P M-A 0-0 3-3 0-0 2-3 3-6 0-0 0-0 0-1 i 8-13	MA 3-6 0-0 0-1 2-2 1-2 0-0 0-0 0-0 0-0 0-0 0-0 0-0 0-0 0-0 0	0 0 1 0 0 1 1 0 3 7	B 3 2 3 2 0 0 5 26 ent 26 44	9 3 2 4 2 0 1 4 0 8 33 33 Minn 21 36	2 1 2 1 2 1 4 1 1 2 1 1 1 2 1 1 1 1 1 1	7 0 1 1 0 19 19 19 19	17 17 8 14 16 0 0 2 0 0 74	AS 0 1 6 8 5 0 0 1 0 21 To 2nd	TO 4 0 4 6 4 1 1 1 0 0 21 sechnological 3rd	ST 1 0 2 1 5 0 0 0 0 9 sical Scool	8lo 85 3 0 0 0 0 0 0 0 2 0 Four	0 0 1 2 0 0 1 1 5 Is::N	+/* 0 3 -2 -5 -5 -8 -10 -6 -7	Shink FG SP1 FT9 FT9 SP1 FT9 SP1 FT9	not Bail Re soting By 6 10-15 6 10-11 6 0-0 6 7-19 8 3-3 6 1-2 6 16-15 8 3-5 6 0-3 8 30-85 6 8-13 6 6-11	Period 68.7 100.0 () 38.8 100.0 50 43.8 25.0 83.3 40.0 60.0 () 46.2 61.5 54.5







	YEAR-BY-YEAR AS HEAD COACH										
Year	School	Position	Record	SEC	Postseason						
2022-23	Kentucky	Head Coach	7-1								
2021-22	Kentucky	Head Coach	19-12	8-8	SEC Tournament Champions/NCAA 1st Rd.						
2020-21	Kentucky	Head Coach	18-9	9-6	SEC Tournament QF/NCAA 2nd Round						
Total	at UK	Head Coach	44-22 (.667)								
	vs. SEC	Head Coach	17-14 (.548)								
	Overall	Head Coach	44-22 (.667)								

	,	YEAR-BY-YEAR	AS AS	SISTANT COACH
Year	School	Position	Record	SEC/Conf. Postseason
2019-20	Kentucky	Associate Head Coach	22-8	10-6 SEC Tournament SF/NCAA canceled
2018-19	Kentucky	Associate Head Coach	25-8	11-5 SEC Tournament QF/NCAA 2nd Rd.
2017-18	Kentucky	Associate Head Coach	15-17	6-10 SEC Tournament QF
2016-17	Kentucky	Associate Head Coach	22-11	11-5 SEC Tournament SF/NCAA 2nd Rd.
2015-16	Tennessee	Associate Head Coach	22-14	8-8 NCAA Elite Eight
2014-15	Tennessee	Assistant Coach	30-6	15-1 SEC Reg. Season Champ./NCAA Elite Eight
2013-14	Tennessee	Assistant Coach	29-6	13-3 SEC Tournament Champ./NCAA Sweet 16
2012-13	Tennessee	Assistant Coach	27-8	14-3 SEC Reg. Season Champ./NCAA Elite Eight
2011-12	Kentucky	Associate Head Coach	28-7	13-3 SEC Reg. Season Champ./NCAA Elite Eight
2010-11	Kentucky	Associate Head Coach	25-9	11-5 SEC Tournament Finals/NCAA 2nd Rd.
2009-10	Kentucky	Assistant Coach	28-8	11-5 SEC Tournament Finals/NCAA Elite Eight
2008-09	Kentucky	Assistant Coach	16-16	5-9 WNIT Second Round
2007-08	Kansas	Assistant Coach	17-16	4-12 WNIT Third Round
2006-07	Kansas	Assistant Coach	11-20	4-12 Big 12 Tournament 2nd Rd.
2005-06	Kansas	Assistant Coach	17-13	5-11 WNIT First Round
2004-05	Kansas	Assistant Coach	12-16	5-11 Big 12 Tournament 1st Rd.
2003-04	WKU	Assistant Coach	20-14	12-2 Sun Belt Tourn. Runner-up/WNIT Third Rd.
2002-03	WKU	Assistant Coach	22-9	12-2 Sun Belt Tourn. Champ./NCAA 1st Rd.
Total	at UK	Assistant Coach	181-94 (.	.658)
	Overall	Assistant Coach	388-206 ((.653)

DID YOU KNOW?

- Kyra Elzy is in the Kentucky High School
 Basketball Hall of Fame for her storied career
 at Oldham County High School. During her high
 school days, she was a two-time All-American
 selection by Parade Magazine and Street & Smith
 and considered by some to be the best high
 school basketball player in Kentucky history.
 She led her Oldham County team to two KHSAA
 regional titles and a semifinal appearance in the
 1993 KHSAA Sweet 16. Overall, she scored 3,000
 points with 1,700 rebounds, 449 assists and 516
 steals over a stellar career.
- An all-around athlete, Kyra also saw success in cross country and track and field where she was a state champion in the 400-meter dash as a junior in high school.
- Elzy holds a bachelor's degree in psychology from Tennessee in 1999 and a master's degree in cultural studies and education with an emphasis in sports psychology from UT in 2001.
- As a student-athlete at UT from 1996-2001, Elzy's game excelled under Hall of Famer Pat Summitt.
 A four-year letterwinner, Elzy was a member of two national championship teams (1997, 1998), a national runner-up squad (2000), four SEC regular-season championships (1998, 1999, 2000, 2001) and three SEC Tournament titles (1998, 1999, 2000).
- During her time in Knoxville, she played in 126 games and earned the Holly Warlick Defensive Player of the Year award in 1997 and the Unsung Hero Award in 1998. Elzy became just the fifth freshman in Tennessee history to start her first game as a Lady Vol when she started at guard in the 1996-97 season opener against Austin Peay. She also earned another distinction during her playing career, becoming the first UT player to earn her master's degree while still playing.

AWARDS & HONORS

- Kyra Elzy produced the program's first ever No. 1 WNBA Draft pick in Rhyne Howard, who was taken first
 overall by the Atlanta Dream on April 11, 2022.
 - In the process, Elzy helped UK become one of just 16 programs in the nation to produce a No. 1 WNBA Draft Pick.
- Kyra Elzy is the only coach in program history to lead her team to back-to-back NCAA Tournaments in her first two years at the helm of the program, doing so in 2020-21 and 2021-22.
- In 2022, Kyra Elzy led the Kentucky women's basketball program to its second SEC Tournament Title in program history, and its first since 1982, when it defeated No. 1 South Carolina, 64-62, at Bridgestone Arena in Nashville, Tenn., on March 6, 2022.
 - Elzy, who holds an impressive 5-1 record in her two-year tenure in the SEC Tournament, guided UK to the championship game for the first time since 2014.
 - Elzy became the fifth coach in league history to win the tournament title in the first two seasons on the job, joining Joe Ciampi (Auburn), Jim Foster (Vanderbilt), Melanie Balcomb (Vanderbilt) and Holly Warlick (Tennessee).
 - Kentucky, who was the seventh seed at the conference tournament, became the second-lowest seed to ever win the SEC Women's Basketball Tournament.
 - Elzy's Wildcats became the only No. 7 seed in any power five conference tournament ever to defeat the No. 1, 2, and 3 seeds to earn the conference tournament title.
 - Moreover, the Wildcats became the fourth team to ever defeat the No. 1 team in the Associated Press Poll in the SEC Tournament championship game.
 - In defeating the top-ranked Gamecocks, Elzy aided UK to just its second win ever against a No. 1 team in the AP Poll.
- In just her second season at the helm of the program (2021-22), Kyra Elzy helped Kentucky to a 10-game win streak, UK's longest win streak in conference action in a decade (2011-12).
- WBCA Rookie Coach of the Year in 2021 after becoming the first UK head coach to lead their team to the NCAA Tournament in their first season at the helm.
- Named espnW National Coach of the Week on January 4, 2021, after back-to-back top-12 wins to start
 conference action (then-No. 10 Arkansas and then-No. 12 Mississippi State). It marked the first time
 Kentucky has ever earned back-to-back wins against teams ranked in the top-12 of the AP poll.
- Became the eighth head coach in UK women's basketball history as UK AD Mitch Barnhart named her head coach on Dec. 14, 2020 following the retirement of Matthew Mitchell.
- Kyra Elzy married Dexter Lander in August 2012 and the couple have one son Jackson, who was born in 2016.



TIONNA HERRON

#O • CENTER • FR • 6-4
DESOTO, TEXAS / DESOTO HS

2022-23 (FRESHMAN)

Currently unavailable after undergoing successful open-heart surgery on Aug. 24.









TREEvibess

EXTRA STATS...

22-23 Career

10+ Points

15+ Points

20+ Points

25+ Points

30+ Points

35+ Points

40+ Points

Made 3+ 3FG

10+ Rebs

Double-dbls

3+ Assists

2+ Steals

Led UK in Pts

Led UK in Rebs

Led UK in Asts

Led UK in Stls

Led UK in Blks

CAREER HIGHS POINTS: FGM: FGA: FTM: FTA: 3FGM: 3FGA: 0-REBOUNDS: D-REBOUNDS: TOTAL REBOUNDS: ASSISTS: BLOCKS: STEALS: MINUTES:

SEASON HIGHS
POINTS:
FGM:
FGA:
FTM:
FTA:
3FGM:
3FGA:
O-REBOUNDS:
D-REBOUNDS:
TOTAL REBOUNDS:
ASSISTS:
BLOCKS:
STEALS:
MINUTES:



ROBYN BENTON

#1 • GUARD • GR • 5-9

CONYERS, GA. / GREATER ATLANTA CHRISTIAN / AUBURN

2022-23 (GRADUATE)



BIO/GBG STATS





Scored 18 points in first true road game of the season at Minnesota, including 12 points in the third quarter, adding four rebounds, three assists and two steals ... Had 14 points against UNC-Greensboro, adding a rebound, an assist and a steal ... Led Kentucky in scoring with 15 points against Dayton in the Bahamas, adding two rebounds, two steals and an assist ... Had 13 points , two rebounds and two assists against then-No. 14/14 Virginia Tech in the Bahamas ... Scored 11 points against Bellarmine, adding two steals, two rebounds and an assist ... Produced 19 points on 6-of-10 shooting and 7-of-8 from the line against Coastal Carolina, adding five rebounds, four steals, two blocks and two assists ... Had 11 points against Morehead State, adding six steals, three rebounds and three assists ... Scored 17 points in season opener against Radford, adding three rebounds and four assists ... Recorded 14 points in Kentucky's exhibition game against Pikeville, adding three steals, two rebounds and two assists.

EXTRA 9	TAT	'S
	22-23	Career
10+ Points	8	47
15+ Points	4	12
20+ Points		2
25+ Points		
30+ Points		
35+ Points		
40+ Points		
Made 3+ 3FG		10
10+ Rebs		
Double-dbls		
3+ Assists	3	18
2+ Steals	5	42
Led UK in Pts	1	3
Led UK in Reb	s 1	1
Led UK in Asts	;	2
Led UK in Stls	1	9
Led UK in Blks	1	5

	CAREER HIGHS
POINTS:	23 AT MISSOURI, 02/27/20
FGM:	11 vs. DePaul, 12/09/21
FGA:	17 AT SOUTH CAROLINA, 02/13/20
FTM:	8 AT ALABAMA, 02/09/20
FTA:	8 (3x) last vs. Coastal Carolina, 11/13/22
3FGM:	5 AT ELON, 12/22/18
3FGA:	8 (2x) LAST VS. OLE MISS, 01/23/20
O-REBOUNDS:	4 (5x) last vs. South Carolina, 02/13/20
D-REBOUNDS:	5 AT DEPAUL, 12/16/20
TOTAL REBOUNDS:	7 (3x) last vs. La Salle, 11/27/21
ASSISTS:	5 vs. Mississippi State, 2/15/22
Вьоскя:	2 (5x) last vs. Coastal Carolina, 11/13/22
STEALS:	6 (3x) last vs. Morehead State, 11/11/22
MINUTES:	38 vs. Mississippi State, 2/20/20

	SEASON HIGHS
POINTS:	19 vs. Coastal Carolina, 11/13/22
FGM:	7 AT MINNESOTA, 12/07/22
FGA:	15 (2x) last vs. Virginia Tech, 11/21/22
FTM:	7 vs. Coastal Carolina, 11/13/22
FTA:	8 vs. Coastal Carolina, 11/13/22
3FGM:	2 (3x) last at Minnesota, 12/07/22
3FGA:	7 vs. Bellarmine, 11/17/22
O-REBOUNDS:	3 vs. Coastal Carolina, 11/13/22
D-REBOUNDS:	3 vs. Morehead State, 11/11/22
TOTAL REBOUNDS:	5 vs. Coastal Carolina, 11/13/22
ASSISTS:	4 vs. Radford, 11/07/22
BLOCKS:	2 vs. Coastal Carolina, 11/13/22
STEALS:	6 vs. Morehead State, 11/11/22
MINUTES:	32 (2x) last at Minnesota, 12/07/22

				Field G	oals	3-Poii	nt	F-Thro	WS		Rebo	unds							Sco	ring
SEASON	TEAM	GP-GS	MIN/AVG	FG-FGA	FG%	3FG-3FGA	3FG%	FT-FTA	FT%	OFF	DEF	TOT	AVG	PF-FO	Α	то	BLK	STL	PTS	AVG
2018-19	AUB	32-0	454/14.2	64-167	.383	35-94	.372	24-34	.706	16	26	42	1.3	41-0	18	15	3	34	187	5.8
2019-20	AUB	20-14	532/26.6	66-200	.330	27-85	.318	43-51	.843	35	22	57	2.9	44-0	28	34	10	56	202	10.1
2020-21	UK	26-0	468/18.0	60-158	.380	23-76	.303	29-37	.784	22	42	64	2.5	39-0	27	32	6	23	172	6.6
2021-22	UK	25-9	611/24.4	87-200	.435	25-67	.373	22-30	.733	25	38	63	2.5	38-1	37	33	13	31	221	8.8
2022-23	UK	8-8	209/26.1	46-100	.460	9-33	.273	17-22	.773	8	14	22	2.8	11-0	17	14	2	18	118	14.8
TOTAL F	OR UK	59-17	1287/21.8	193-458	.421	57-176	.324	68-89	.764	55	94	149	2.5	88-1	81	79	21	72	511	8.7
тот	٩L	111-31	2273/20.5	323-825	.392	119-355	.335	135-174	.776	106	142	248	2.2	173-1	127	128	34	162	900	8.1



SANIAH TYLER

#2 • GUARD • FR • 5-6

FLORISSANT, MO. / INCARNATE WORD ACADEMY

2022-23 (FRESHMAN)

Knocked down a 3-pointer against Dayton in the Bahamas, adding a steal ... Recorded a rebound and a steal against Bellarmine ... Had a rebound against Coastal Carolina, playing for more than two minutes ... Knocked down the first 3-pointer of her career in collegiate debut against Morehead State, playing for more than six minutes ... Dished out one assist and recorded one rebound in Kentucky's exhibition game against Pikeville, playing for more than three minutes.





_saniah_tyler31

EXTRA STATS ...

22-23 Career

10+ Points

15+ Points

20+ Points

25+ Points

30+ Points

35+ Points

40+ Points

Made 3+ 3FG

10+ Rebs

Double-dbls

3+ Assists

2+ Steals

Led UK in Pts

Led UK in Rebs

Led UK in Asts

Led UK in Stls

Led UK in Blks

	CAREER HIGHS
POINTS:	3 (2x) LAST VS. DAYTON, 11/23/22
FGM:	1 (2x) LAST VS. DAYTON, 11/23/22
FGA:	5 vs. Dayton, 11/23/22
FTM:	
FTA:	1 vs. Dayton, 11/23/22
3FGM:	1 (2x) LAST VS. DAYTON, 11/23/22
3FGA:	3 vs. Dayton, 11/23/22
O-REBOUNDS:	
D-REBOUNDS:	1 (2x) last vs. Bellarmine, 11/17/22
TOTAL REBOUNDS:	1 (2x) last vs. Bellarmine, 11/17/22
ASSISTS:	
BLOCKS:	
STEALS:	1 (2x) LAST VS. DAYTON, 11/23/22
MINUTES:	6 vs. Morehead State, 11/11/22

	SEASON HIGHS
POINTS:	3 (2x) last vs. Dayton, 11/23/22
FGM:	1 (2x) LAST VS. DAYTON, 11/23/22
FGA:	5 vs. Dayton, 11/23/22
FTM:	
FTA:	1 vs. Dayton, 11/23/22
3FGM:	1 (2x) LAST VS. DAYTON, 11/23/22
3FGA:	3 vs. Dayton, 11/23/22
O-REBOUNDS:	
D-REBOUNDS:	1 (2x) last vs. Bellarmine, 11/17/22
TOTAL REBOUNDS:	1 (2x) last vs. Bellarmine, 11/17/22
ASSISTS:	
Вьоскя:	
STEALS:	1 (2x) last vs. Dayton, 11/23/22
MINUTES:	6 vs. Morehead State, 11/11/22

				Field G	ioals	3-Poir	nt	F-Throws		Rebounds					Scoring				
SEASON	TEAM	GP-GS	MIN/AVG	FG-FGA	FG%	3FG-3FGA	3FG%	FT-FTA	FT%	OFF	DEF	TOT AVG	PF-FO	Α	то	BLK	STL	PTS A	١VG
2022-23	UK	5-0	19/3.9	2-10	.200	2-6	.333	0-1	.000	0	2	2 0.4	6-0	0	1	0	2	6	1.2
TOTA	٩L	5-0	19/3.9	2-10	.200	2-6	.333	0-1	.000	0	2	2 0.4	6-0	0	1	0	2	6	1.2





KENNEDY CAMBRIDGE

#3 • GUARD • FR • 5-8

NASHVILLE, TENN. / ENSWORTH HS

2022-23 (FRESHMAN)

Played 12 minutes in first true road game of the season at Minnesota, including the final three minutes of the game, recording five points, three rebounds, one steal and one assist ... Scored nine points on 3-of-4 from the field in her collegiate debut against UNC-Greensboro, adding four rebounds, an assist and a block ... Unavailable first two games of the season against Radford and Morehead State.



BIO/GBG STATS



kennedycambridge



@kencambridge_

EXTRA STATS...

22-23 Career

10+ Points

15+ Points

20+ Points

25+ Points

30+ Points

35+ Points

40+ Points

Made 3+ 3FG

10+ Rebs

Double-dbls

3+ Assists

2+ Steals

Led UK in Pts

Led UK in Rebs

Led UK in Asts

Led UK in Stls

Led UK in Blks

	CAREER HIGHS
POINTS:	9 vs. UNC-Greensboro, 12/04/22
FGM:	3 vs. UNC-GREENSBORO, 12/04/22
FGA:	4 vs. UNC-Greensboro, 12/04/22
FTM:	3 vs. UNC-GREENSBORO, 12/04/22
FTA:	4 vs. UNC-Greensboro, 12/04/22
3FGM:	1 AT MINNESOTA, 12/07/22
3FGA:	1 (2x) last at Minnesota, 12/07/22
O-REBOUNDS:	3 vs. UNC-GREENSBORO, 12/04/22
D-REBOUNDS:	3 AT MINNESOTA, 12/07/22
TOTAL REBOUNDS:	4 vs. UNC-Greensboro, 12/04/22
ASSISTS:	1 (2x) last at Minnesota, 12/07/22
BLOCKS:	1 vs. UNC-Greensboro, 12/04/22
STEALS:	1 AT MINNESOTA, 12/07/22
MINUTES:	15 vs. UNC-GREENSBORO, 12/04/22

	SEASON HIGHS
POINTS:	9 vs. UNC-Greensboro, 12/04/22
FGM:	3 vs. UNC-GREENSBORO, 12/04/22
FGA:	4 vs. UNC-Greensboro, 12/04/22
FTM:	3 vs. UNC-GREENSBORO, 12/04/22
FTA:	4 vs. UNC-Greensboro, 12/04/22
3FGM:	1 AT MINNESOTA, 12/07/22
3FGA:	1 (2x) last at Minnesota, 12/07/22
O-REBOUNDS:	3 vs. UNC-GREENSBORO, 12/04/22
D-REBOUNDS:	3 AT MINNESOTA, 12/07/22
TOTAL REBOUNDS:	4 vs. UNC-Greensboro, 12/04/22
ASSISTS:	1 (2x) last at Minnesota, 12/07/22
Вьоскя:	1 vs. UNC-Greensboro, 12/04/22
STEALS:	1 AT MINNESOTA, 12/07/22
MINUTES:	15 vs. UNC-GREENSBORO, 12/04/22

	Field Goals					3-Point F-Throws				R	Rebo						Scoring			
SEASON	TEAM	GP-GS	MIN/AVG	FG-FGA	FG%	3FG-3FGA	3FG%	FT-FTA	FT%	OFF	DEF	тот	AVG	PF-FO	Α	то	BLK	STL	PTS	AVG
2022-23	UK	2-0	27/13.7	5-6	.833	1-2	.500	3-4	.750	3	4	7	3.5	3-0	2	2	1	1	14	7.0
TOTA	\L	2-0	27/13.7	5-6	.833	1-2	.500	3-4	.750	3	4	7	3.5	3-0	2	2	1	1	14	7.0



ENIYA RUSSELL

#4 • GUARD • JR •6-1

BALTIMORE, MD. / ST. VINCENT PALLOTTI HS / S. CAROLINA

2022-23 (JUNIOR)



BIO/GBG STATS





Unavailable against UNC-Greensboro with an illness ... Scored five points against Dayton in the Bahamas, adding three rebounds and a steal ... Had six points and a block against then-No. 14/14 Virginia Tech in the Bahamas ... Unavailable against Bellarmine, healing from a wisdom tooth extraction ... Had five points against Coastal Carolina, adding four assists, a rebound, a block and a steal ... Scored seven points against Morehead State, adding three assists and two rebounds ... Had nine points in season opener against Radford, adding a pair of rebounds, three assists and a steal ... Scored nine points and had eight rebounds in Kentucky's exhibition game against Pikeville, adding three assists and a steal.

EXTRA STATS... 22-23 Career 10+ Points 15+ Points 20+ Points 25+ Points 30+ Points 35+ Points 40+ Points Made 3+3FG 10+ Rebs Double-dbls 3+ Assists 5 2 2+ Steals Led UK in Pts Led UK in Rebs Led UK in Asts Led UK in Stls Led UK in Blks 1

	CAREER HIGHS
POINTS:	14 vs. College of Charleston, 11/25/20
FGM:	4 (2x) LAST VS. COLLEGE OF CHARLESTON, 11/25/20
FGA:	9 vs. Coastal Carolina, 11/13/22
FTM:	5 vs. College of Charleston, 11/25/20
FTA:	8 vs. College of Charleston, 11/25/20
3FGM:	1 (10x) las vs. Morehead State, 11/11/22
3FGA:	3 (3x) last vs. Coastal Carolina, 11/13/22
O-REBOUNDS:	2 (3x) LAST VS. DAYTON, 11/23/22
D-REBOUNDS:	4 (3x) LAST VS. NC A&T, 11/29/21
TOTAL REBOUNDS:	5 vs. Elon, 11/26/21
ASSISTS:	4 (2x) last vs. Coastal Carolina, 11/13/22
BLOCKS:	1 (7x) last vs. Virginia Tech, 11/21/22
STEALS:	2 (3x) LAST VS. OLE MISS, 2/25/21
MINUTES:	21 vs. Coastal Carolina, 11/13/22

	SEASON HIGHS
POINTS:	9 vs. Radford, 11/07/22
FGM:	3 (2x) last vs. Morehead State, 11/11/22
FGA:	9 vs. Coastal Carolina, 11/13/22
FTM:	3 vs. Radford, 11/07/22
FTA:	4 vs. Radford, 11/07/22
3FGM:	1 vs. Morehead State, 11/11/22
3FGA:	3 (2x) last vs. Coastal Carolina, 11/13/22
O-REBOUNDS:	2 (2x) LAST VS. DAYTON, 11/23/22
D-REBOUNDS:	2 vs. Morehead State, 11/11/22
TOTAL REBOUNDS:	3 vs. Dayton, 11/23/22
ASSISTS:	4 vs. Coastal Carolina, 11/13/22
BLOCKS:	1 (2x) last vs. Virginia Tech, 11/21/22
STEALS:	1 (3x) LAST VS. DAYTON, 11/23/22
MINUTES:	21 vs. Coastal Carolina, 11/13/22

Fi					ioals	3-Poir	F-Thr	Rebounds									Scoring			
SEASON	TEAM	GP-GS	MIN/AVG	FG-FGA	FG%	3FG-3FGA	3FG%	FT-FTA	FT%	OFF	DEF	тот	AVG	PF-FO	Α	то	BLK	STL	PTS	AVG
2020-21	USC	26-0	168/6.5	22-66	.333	4-20	.200	21-35	.600	3	21	24	0.9	21-0	7	15	3	8	69	2.7
2021-22	USC	23-0	177/7.7	19-45	.422	5-12	.417	10-17	.588	5	25	30	1.3	18-0	19	16	2	4	53	2.3
2022-23	UK	6-0	87/14.6	12-31	.387	1-9	.111	8-13	.615	5	4	9	1.5	9-1	10	9	3	3	33	5.5
TOTAL FO	OR UK	6-0	87/14.6	12-31	.387	1-9	.111	8-13	.615	5	4	9	1.5	9-1	10	9	3	3	33	5.5
TOTA	\L	55-0	433/7.9	53-142	.373	10-41	.244	39-65	.600	13	50	63	1.1	48-1	36	40	8	15	155	2.8



BLAIR GREEN

#5 • GUARD • GR • 6-0

HARLAN COUNTY, KY. / HARLAN COUNTY HS

2022-23 (GRADUATE)







Scored 11 points and grabbed seven rebounds in first true road game of the season at Minnesota, adding an assist ... Scored nine points on 4-of-6 shooting against UNC-Greensboro, adding two rebounds, two assists, a steal and a block ... Scored seven points against Dayton in the Bahamas, adding an assist ... Had nine points on 4-of-5 shooting against then-No. 14/14 Virginia Tech in the Bahamas, adding a rebound ... Led Kentucky with 15 points against Bellarmine, adding five rebounds, an assist and a block ... Had 10 points on 5-of-9 from the field against Coastal Carolina, adding five rebounds ... Scored 12 points against Morehead State, adding four rebounds, an assist and a steal ... Returned to game action for the first time in more than a year after sitting out last season with a ruptured Achilles, recording nine points, four rebounds and three assists in season opener against Radford ... Scored eight points in exhibition game against Pikeville, adding seven rebounds.

EXTRA STATS ... 22-23 Career 10+ Points 4 21 15+ Points 1 4 20+ Points 1 Made 3+ 3FG 4 10+ Rebs Double-dbls 8 3+ Assists 1 2+ Steals 10 Led UK in Pts 1 4 Led UK in Rebs 1 2 4 Led UK in Asts 4 Led UK in Stls Led UK in Blks 11

	CAREER HIGHS
POINTS:	22 vs. Vanderbilt, 01/17/21
FGM:	8 vs. Marshall, 12/09/20
FGA:	15 (2x) last at Minnesota, 12/07/22
FTM:	5 vs. Morehead, 11/21/19
FTA:	8 vs. Morehead, 11/21/19
3FGM:	4 vs. Vanderbilt, 01/17/21
3FGA:	7 vs. Bellarmine, 11/17/22
O-REBOUNDS:	3 (6x) last at Minnesota, 12/07/22
D-REBOUNDS:	5 AT MISSOURI, 01/30/20
TOTAL REBOUNDS:	7 AT MISSOURI, 01/30/20
ASSISTS:	5 AT ALABAMA, 01/09/20
BLOCKS:	3 vs. Arkansas, 12/31/20
STEALS:	3 (2x) last at Missouri, 01/30/20
MINUTES:	39 vs. Vanderbilt, 01/17/21

:	SEASON HIGHS
POINTS:	15 vs. Bellarmine, 11/17/22
FGM:	6 (2x) last vs. Bellarmine, 11/17/22
FGA:	15 (2x) last at Minnesota, 12/07/22
FTM:	1 (2x) last vs. Bellarmine, 11/17/22
FTA:	2 (2x) last vs. Bellarmine, 11/17/22
3FGM:	2 vs. Bellarmine, 11/17/22
3FGA:	7 vs. Bellarmine, 11/17/22
O-REBOUNDS:	3 (3x) last at Minnesota, 12/07/22
D-REBOUNDS:	4 (2x) last at Minnesota, 12/07/22
TOTAL REBOUNDS:	7 AT MINNESOTA, 12/07/22
ASSISTS:	3 vs. Radford, 11/07/22
BLOCKS:	1 (2x) LAST VS. UNC-GREENSBORO, 12/04/22
STEALS:	1 (2x) LAST VS. UNC-GREENSBORO, 12/04/22
MINUTES:	32 vs. UNC-GREENSBORO, 12/04/22

				Field Goals 3-Point			F-Throws Rebounds									Scoring				
SEASON	TEAM	GP-GS	MIN/AVG	FG-FGA	FG%	3FG-3FGA	3FG%	FT-FTA	FT%	OFF	DEF	TOT	AVG	PF-FO	Α	то	BLK	STL	PTS	AVG
2018-19	UK	33-0	581/17.6	72-169	.426	16-44	.364	15-17	.882	14	52	66	2.0	48-1	13	41	8	20	175	5.3
2019-20	UK	30-7	577/19.2	66-176	.375	22-70	.314	19-29	.655	24	41	65	2.2	44-0	30	23	6	17	173	5.8
2020-21	UK	27-18	553/20.5	63-143	.441	21-63	.333	15-18	.833	9	34	43	1.6	23-0	27	24	7	9	162	6.0
2022-23	UK	8-8	205/25.7	37-84	.440	7-29	.241	2-6	.333	11	17	28	3.5	17-0	9	15	2	2	83	10.4
TOT	AL	98-33	1916/19.6	238-572	.416	66-206	.320	51-70	.729	58	144	202	2.1	132-1	79	103	23	48	593	6.1



JADA WALKER

#11 • GUARD • 50 • 5-7

RICHMOND. VA. / HENRICO HIGH SCHOOL

- SEC All-Freshman Team
- SEC Freshman of the Week (2/22)

BIO/GBG STATS



jadawallker



jadawalkr11

EXTRA STATS ...

LAIRA	JIAI	<i>-</i>
	22-23	Career
10+ Points	7	24
15+ Points	5	12
20+ Points	2	4
25+ Points		
30+ Points		
35+ Points		
40+ Points		
Made 3+ 3FG	1	3
10+ Rebs		
Double-dbls	1	1
3+ Assists	5	14
2+ Steals	6	21
Led UK in Pts	5	6
Led UK in Reb	os 1	2
Led UK in Ast	s 2	5
Led UK in Stls	4	10
Led UK in Blk	s 2	4

2022-23 (SOPHOMORE)

Led Kentucky with 19 points in first true road game of the season at Minnesota, adding five rebounds, three assists and three steals ... Led Kentucky with 20 points against UNC-Greensboro, adding three rebounds, four assists and a steal ... Scored 11 points against Dayton in the Bahamas, adding three steals, a rebound and an assist ... Led Kentucky with 17 points against then-No. 14/14 Virginia Tech in the Bahamas, adding five steals, four assists, a block and a rebound ... Scored 14 points against Bellarmine, adding seven rebounds, five steals and two steals ... Recorded her first career double-double on 21 points and 10 assists against Coastal Carolina, adding five steals, three rebounds and a block ... Played for just 12 minutes because of foul trouble against Morehead State, recording four assists and a steal ... Led Kentucky in scoring with 19 points on 8-of-11 shooting in the season opener against Radford, adding four rebounds, four steals, two assists and a block ... Scored 14 points on 7-of-12 from the field in Kentucky's exhibition game against Pikeville, adding three rebounds and a steal.

	CAREER HIGHS
POINTS:	21 (3x) last vs. Coastal Carolina, 11/13/22
FGM:	8 vs. Radford, 11/07/22
FGA:	18 vs. DePaul, 12/09/21
FTM:	7 AT MINNESOTA, 12/07/22
FTA:	8 AT MINNESOTA, 12/07/22
3FGM:	4 AT LSU, 1/30/22
3FGA:	7 vs. Vanderbilt, 2/17/22
O-REBOUNDS:	5 vs. Bellarmine, 11/17/22
D-REBOUNDS:	8 vs. Auburn, 2/27/22
TOTAL REBOUNDS:	9 vs. Auburn, 2/27/22
ASSISTS:	10 vs. Coastal Carolina, 11/13/22
Вьоскя:	1 (8x) last vs. Virginia Tech, 11/21/22
STEALS:	6 vs. Princeton, 3/19/22
MINUTES:	36 (2x) LAST VS. PRINCETON, 3/19/22

S	EASON HIGHS
POINTS:	21 vs. Coastal Carolina, 11/13/22
FGM:	8 vs. Radford, 11/07/22
FGA:	16 AT MINNESOTA, 12/07/22
FTM:	7 AT MINNESOTA, 12/07/22
FTA:	8 AT MINNESOTA, 12/07/22
3FGM:	3 vs. Coastal Carolina, 11/13/22
3FGA:	4 vs. Bellarmine, 11/17/22
O-REBOUNDS:	5 vs. Bellarmine, 11/17/22
D-REBOUNDS:	5 AT MINNESOTA, 12/07/22
TOTAL REBOUNDS:	7 vs. Bellarmine, 11/17/22
ASSISTS:	10 vs. Coastal Carolina, 11/13/22
BLOCKS:	1 (3x) last vs. Virginia Tech, 11/21/22
STEALS:	5 (3x) last vs. Virginia Tech, 11/21/22
MINUTES:	34 (2x) last at Minnesota, 12/07/22

				Field Goals 3-Point				F-Throws Rebounds									Scoring			
SEASON	TEAM	GP-GS	MIN/AVG	FG-FGA	FG%	3FG-3FGA	3FG%	FT-FTA	FT%	OFF	DEF	TOT	AVG	PF-FO	Α	то	BLK	STL	PTS	AVG
2021-22	UK	31-22	856/27.6	121-292	.414	33-93	.355	48-65	.738	23	69	92	3.0	72-1	64	71	5	47	323	10.4
2022-23	UK	8-8	212/26.5	44-83	.530	7-18	.389	28-34	.824	8	16	24	3.0	23-0	30	23	3	27	123	15.4
TOT	AL	39-30	1068/27.4	165-375	.440	40-111	.360	76-99	.768	31	85	116	3.0	95-1	94	94	8	74	446	11.4



AJAE PETTY

#13 • FORWARD • JR • 6-3

BALTIMORE, MD. / BALTIMORE POLYTECHNIC INST. / LSU 2022-23 (JUNIOR)



BIO/GBG STATS



ajaepetty



AjaePetty15

Recorded second straight double-double in first true road game of the season at Minnesota, recording 16 points, 12
rebounds, an assist and a steal Had her first career double-double against UNC-Greensboro, recording 10 points,
12 rebounds, two block, two steals and an assist Scored 12 points against Dayton in the Bahamas, adding six
rebounds, two steals and an assist Scored 12 points on 6-of-8 shooting against then-No. 14/14 Virginia Tech in the
Bahamas, adding four rebounds and a block Had five points and seven rebounds against Bellarmine, adding two
steals, an assist and a block \dots Recorded five rebounds against Coastal Carolina, adding two points and a block \dots Had
four points on 2-of-3 from the field against Morehead State, adding a rebound Scored six points in season opener
against Radford, adding three rebounds and an assist Scored a team-high 15 points on 7-of-10 shooting in Ken-
tucky's exhibition game against Pikeville, adding six rebounds, four steals, a block and an assist.

EXTRA STATS ... 22-23 Career 10+ Points 4 5 15+ Points 1 20+ Points 25+ Points 30+ Points 35+ Points 40+ Points Made 3+ 3FG 10+ Rebs 2 2 Double-dbls 2 2 3+ Assists 2+ Steals 3 Led UK in Pts 4 Led UK in Rebs 4 Led UK in Asts Led UK in Stls Led UK in Blks 3

	CAREER HIGHS
POINTS:	16 AT MINNESOTA, 12/07/22
FGM:	8 AT MINNESOTA, 12/07/22
FGA:	14 AT MINNESOTA, 12/07/22
FTM:	4 (2x) LAST VS. UNC-GREENSBORO, 12/04/22
FTA:	8 vs. Alcorn, 12/15/21
3FGM:	
3FGA:	
O-REBOUNDS:	5 (2x) last at Minnesota, 12/07/22
D-REBOUNDS:	9 vs. UNC-Greensboro, 12/04/22
TOTAL REBOUNDS:	12 (2x) last at Minnesota, 12/07/22
Assists:	1 (7x) last at Minnesota, 12/07/22
BLOCKS:	2 (2x) LAST VS. UNC-GREENSBORO, 12/04/22
STEALS:	2 (3x) LAST VS. UNC-GREENSBORO, 12/04/22
MINUTES:	30 AT MINNESOTA, 12/07/22

CADEED HIGHE

:	SEASON HIGHS
POINTS:	16 AT MINNESOTA, 12/07/22
FGM:	8 AT MINNESOTA, 12/07/22
FGA:	14 AT MINNESOTA, 12/07/22
FTM:	4 vs. UNC-GREENSBORO, 12/04/22
FTA:	6 vs. UNC-GREENSBORO, 12/04/22
3FGM:	
3FGA:	
O-REBOUNDS:	5 (2x) last at Minnesota, 12/07/22
D-REBOUNDS:	9 vs. UNC-Greensboro, 12/04/22
TOTAL REBOUNDS:	12 (2x) last at Minnesota, 12/07/22
ASSISTS:	1 (5x) last at Minnesota, 12/07/22
Вьоскя:	2 vs. UNC-GREENSBORO, 12/04/22
STEALS:	2 (3x) LAST VS. UNC-GREENSBORO, 12/04/22
MINUTES:	30 AT MINNESOTA, 12/07/22_

				Field Goals		3-Poir	nt	F-Thr	ows	I	Rebo	unds	5						Scoring	
SEASON	TEAM	GP-GS	MIN/AVG	FG-FGA	FG%	3FG-3FGA	3FG%	FT-FTA	FT%	OFF	DEF	тот	AVG	PF-FO	Α	то	BLK	STL	PTS	AVG
2020-21	LSU	19-0	96/5.1	8-17	.471	0-0	.000	1-3	.333	8	10	18	0.9	11-0	1	7	2	0	17	0.9
2021-22	LSU	12-0	68/5.6	9-16	.563	0-0	.000	11-21	.524	8	21	29	2.4	6-0	1	4	4	2	29	2.4
2022-23	UK	8-0	142/17.7	30-54	.556	0-0	.000	7-19	.368	18	32	50	6.3	21-0	5	17	5	7	67	8.4
TOTAL F	OR UK	8-0	142/17.7	30-54	.556	0-0	.000	7-19	.368	18	32	50	6.3	21-0	5	17	5	7	67	8.4
ТОТ	AL.	39-0	306/7.8	47-87	.540	0-0	.000	19-43	.442	34	63	97	2.5	38-0	7	28	11	9	113	2.9



AMIYA JENKINS

#20 • GUARD • FR • 5-10

LEXINGTON, KY. / ANDERSON COUNTY HS

2022-23 (FRESHMAN)

BIO/GBG STATS





Amiy_aaa

Scored four points in first true road game of the season at Minnesota, adding three assists, a block and a steal ... Scored eight points against UNC-Greensboro, adding two rebounds, a steal and an assist ... Had two points, a rebound, an assist and a steal against Dayton in the Bahamas ... Came off the bench to play some big minutes in the second half against then-No. 14/14 Virginia Tech in the Bahamas, recording seven points, four rebounds and two steals ... Grabbed two rebounds against Bellarmine, adding a point ... Scored seven points against Coastal Carolina, adding two rebounds ... Scored eight points on 3-of-4 from the field against Morehead State, knocking down her first career 3-pointer ... Had four points in her collegiate debut in the season opener against Radford, adding two steals ... Scored two points in Kentucky's exhibition game against Pikeville, adding four rebounds and three assists.

EXTRA STATS ...

10+ Points 15+ Points 20+ Points

22-23 Career

25+ Points 30+ Points

35+ Points

40+ Points

Made 3+ 3FG

10+ Rebs

Double-dbls

3+ Assists 1 1 2+ Steals 2 2

2+ Steals Led UK in Pts Led UK in Rebs Led UK in Asts Led UK in Stls

Led UK in Blks

	CAREER HIGHS
POINTS:	8 (2x) LAST VS. UNC-GREENSBORO, 12/04/22
FGM:	3 (3x) LAST VS. UNC-GREENSBORO, 12/04/22
FGA:	7 vs. UNC-Greensboro, 12/04/22
FTM:	3 vs. Virginia Tech, 11/21/22
FTA:	5 vs. Virginia Tech, 11/21/22
3FGM:	1 vs. Morehead State, 11/11/22
3FGA:	3 vs. UNC-GREENSBORO, 12/04/22
O-REBOUNDS:	2 vs. Coastal Carolina, 11/13/22
D-REBOUNDS:	3 vs. Virginia Tech, 11/21/22
TOTAL REBOUNDS:	4 vs. Virginia Tech, 11/21/22
ASSISTS:	3 AT MINNESOTA, 12/07/22
BLOCKS:	1 AT MINNESOTA, 12/07/22
STEALS:	2 (2x) last vs. Virginia Tech, 11/21/22
MINUTES:	16 vs. UNC-Greensboro, 12/04/22

	SEASON HIGHS
POINTS:	8 (2x) last vs. UNC-Greensboro, 12/04/22
FGM:	3 (3x) LAST VS. UNC-GREENSBORO, 12/04/22
FGA:	7 vs. UNC-Greensboro, 12/04/22
FTM:	3 vs. Virginia Tech, 11/21/22
FTA:	5 vs. Virginia Tech, 11/21/22
3FGM:	1 vs. Morehead State, 11/11/22
3FGA:	3 vs. UNC-Greensboro, 12/04/22
O-REBOUNDS:	2 vs. Coastal Carolina, 11/13/22
D-REBOUNDS:	3 vs. Virginia Tech, 11/21/22
TOTAL REBOUNDS:	4 vs. Virginia Tech, 11/21/22
ASSISTS:	3 AT MINNESOTA, 12/07/22
Вьоскя:	1 AT MINNESOTA, 12/07/22
STEALS:	2 (2x) last vs. Virginia Tech, 11/21/22
MINUTES:	16 vs. UNC-Greensboro, 12/04/22

	Field G	ioals	3-Point		F-Throws		Rebounds					Scoring							
SEASON TEAM	GP-GS	MIN/AVG	FG-FGA	FG%	3FG-3FGA	3FG%	FT-FTA	FT%	OFF	DEF	тот	AVG	PF-FO	Α	то	BLK	STL	PTS	AVG
2022-23 UK	8-0	93/11.6	15-37	.405	1-10	.100	10-16	.625	4	7	11	1.4	8-0	5	12	1	7	41	5.1
TOTAL	8-0	93/11.6	15-37	.405	1-10	.100	10-16	.625	4	7	11	1.4	8-0	5	12	1	7	41	5.1



NYAH LEVERETTER

#21 • FORWARD • JR • 6-3

BLYTHEWOOD, S.C. / WESTWOOD HS

BIO/GBG STATS



nyahh.levv



nyahlev02

2022-23 (JUNIOR)

Recorded a rebound and a steal in first true road game of the season at Minnesota ... Had one rebound and one steal against UNC-Greensboro ... Grabbed three rebounds against Dayton in the Bahamas, adding two points and a block ... Came off the bench for the first time this season against then-No. 14/14 Virginia Tech in the Bahamas, recording two points, four rebounds, an assist, a steal and a block ... Recorded two points and two rebounds against Bellarmine ... Had four rebounds, two assists and two blocks against Coastal Carolina ... Had a couple points against Morehead State, adding a rebound and a steal ... Scored eight points in season opener against Radford, adding seven boards ... Had six points in exhibition game against Pikeville, adding three rebounds and an assist.

EXTRA STATS...

22-23 Career 10+ Points 15+ Points 20+ Points 25+ Points 30+ Points 35+ Points 40+ Points Made 3+ 3FG 10+ Rebs Double-dbls 3+ Assists 2+ Steals 1 Led UK in Pts Led UK in Rebs 2 Led UK in Asts Led UK in Stls Led UK in Blks

	CAREER HIGHS
POINTS:	8 (2x) last vs. Radford, 11/07/22
FGM:	3 (3x) LAST VS. RADFORD, 11/07/22
FGA:	8 vs. Wofford, 12/19/20
FTM:	4 vs. Auburn, 2/27/22
FTA:	5 vs. Wofford, 12/19/20
3FGM:	
3FGA:	
O-REBOUNDS:	7 vs. Wofford, 12/19/20
D-REBOUNDS:	6 AT ALABAMA, 2/13/22
TOTAL REBOUNDS:	9 vs. Wofford, 12/19/20
ASSISTS:	2 (2x) last vs. Coastal Carolina, 11/13/22
BLOCKS:	6 AT VANDERBILT, 1/27/22
STEALS:	3 AT ALABAMA, 2/13/22
MINUTES:	37 AT VANDERBILT, 1/27/22

CADEED MICHS

	SEASON HIGHS
POINTS:	8 vs. Radford, 11/07/22
FGM:	3 vs. Radford, 11/07/22
FGA:	7 vs. Radford, 11/07/22
FTM:	2 (4x) LAST VS. DAYTON, 11/23/22
FTA:	2 (5x) LAST VS. UNC-GREENSBORO, 12/04/22
3FGM:	
3FGA:	
O-REBOUNDS:	5 vs. Radford, 11/07/22
D-REBOUNDS:	4 vs. Coastal Carolina, 11/13/22
TOTAL REBOUNDS:	7 vs. Radford, 11/07/22
ASSISTS:	2 vs. Coastal Carolina, 11/13/22
BLOCKS:	2 vs. Coastal Carolina, 11/13/22
STEALS:	1 (3x) LAST VS. UNC-GREENSBORO, 12/04/22
MINUTES:	23 vs. Radford, 11/07/22

				Field G	ioals	3-Poii	nt	F-Throws Rebounds					5						Sco	ring
SEASON	TEAM	GP-GS	MIN/AVG	FG-FGA	FG%	3FG-3FGA	3FG%	FT-FTA	FT%	OFF	DEF	TOT	AVG	PF-FO	Α	то	BLK	STL	PTS	AVG
2020-21	UK	14-0	94/6.7	5-14	.357	0-0	.000	4-9	.444	14	12	26	1.9	14-0	1	5	3	0	14	1.0
2021-22	UK	25-11	444/17.7	16-32	.500	0-0	.000	23-33	.697	23	42	65	2.6	51-0	10	25	17	8	55	2.2
2022-23	UK	8-4	127/15.9	4-18	.222	0-0	.000	8-10	.800	11	12	23	2.9	13-0	3	8	5	3	16	2.0
TOT	AL	47-15	665/14.1	25-64	.391	0-0	.000	35-52	.673	48	66	114	2.4	78-0	14	38	25	11	85	1.8



MADDIE SCHERR

#22 • GUARD • JR • 5-11

FLORENCE, KY. / RYLE HS / OREGON

2022-23 (JUNIOR)







Had five rebounds, five assists and five steals in first true road game of the season at Minnesota, adding six points and two blocks ... Dished out five assists against UNC-Greensboro, adding four points, three rebounds and an assist ... Had 11 assists and eight rebounds against Dayton in the Bahamas, adding five points and four steals ... Led Kentucky with seven rebounds against then-No. 14/14 Virginia Tech in the Bahamas, adding six points, four assists and a steal ... Had eight assists against Bellarmine, adding six points, five rebounds, two steals and a block ... Scored five points against Coastal Carolina, adding two rebounds, a steal, a block and an assist ... Had a full stat line against Morehead State, leading the team with 14 points on 5-of-7 from the field, including a perfect 4-of-4 from long range, adding nine assists, six rebounds, three blocks and a steal ... Had seven assists in season opener against Radford, adding four points, six rebounds and a steal ... Scored 13 points on 5-of-7 shooting and 2-of-2 from long range, adding three rebounds, three blocks, three assists and a steal.

EXTRA STATS ...

	22-23	Career
10+ Points	1	5
15+ Points		1
20+ Points		
25+ Points		
30+ Points		
35+ Points		
40+ Points		
Made 3+ 3FG	i 1	2
10+ Rebs		
Double-dbls		
3+ Assists	7	31
2+ Steals	3	28
Led UK in Pts	1	1
Led UK in Rel	os 2	2
Led UK in Ast	s 7	7
Led UK in Stl	2	2
Led UK in Blk	s 3	3

	CAREER HIGHS
POINTS:	16 AT KANSAS ST., 12/18/21
FGM:	6 vs. Idaho St., 11/09/21
FGA:	12 (2x) LAST VS. UC DAVIS, 12/01/21
FTM:	5 vs. Long Beach St., 12/11/21
FTA:	6 vs. Long Beach St., 12/11/21
3FGM:	4 (2x) last vs. Morehead State, 11/11/22
3FGA:	8 AT KANSAS ST., 12/18/21
O-REBOUNDS:	4 AT WASHINGTON ST., 2/09/22
D-REBOUNDS:	7 vs. Virginia Tech, 11/21/22
TOTAL REBOUNDS:	8 (2x) LAST VS. DAYTON, 11/23/22
ASSISTS:	11 vs. Dayton, 11/23/22
BLOCKS:	3 vs. Morehead State, 11/11/22
STEALS:	6 vs. Carroll (MT), 1/02/22
MINUTES:	40 vs. Belmont, 3/19/22

CADEED MICHE

	SEASON HIGHS
POINTS:	14 vs. Morehead State, 11/11/22
FGM:	5 vs. Morehead State, 11/11/22
FGA:	10 vs. Virginia Tech, 11/21/22
FTM:	2 (3x) last at Minnesota, 12/07/22
FTA:	2 (4x) last at Minnesota, 12/07/22
3FGM:	4 vs. Morehead State, 11/11/22
3FGA:	5 vs. Coastal Carolina, 11/13/22
O-REBOUNDS:	3 (2x) last at Minnesota, 12/07/22
D-REBOUNDS:	7 vs. Virginia Tech, 11/21/22
TOTAL REBOUNDS:	8 vs. Dayton, 11/23/22
ASSISTS:	11 vs. Dayton, 11/23/22
Вьоскя:	3 vs. Morehead State, 11/11/22
STEALS:	5 AT MINNESOTA, 12/07/22
MINUTES:	34 AT MINNESOTA, 12/07/22

						Field Goals 3-Point			F-Throws			unds							Scor	ring
SEASON	TEAM	GP-GS	MIN/AVG	FG-FGA	FG%	3FG-3FGA	3FG%	FT-FTA	FT%	OFF	DEF	TOT	AVG	PF-FO	Α	то	BLK	STL	PTS	AVG
2020-21	Oregon	22-4	336/15.3	17-59	.288	6-19	.316	11-14	.786	16	25	41	1.9	31-0	36	27	2	25	51	2.3
2021-22	Oregon	31-28	848/27.4	55-160	.344	22-67	.328	15-19	.789	33	82	115	3.7	68-3	102	54	10	46	147	4.7
2022-23	UK	8-8	207/25.9	19-53	.358	6-21	.286	6-8	.750	15	27	42	5.3	22-1	50	17	7	16	50	6.3
TOTAL I	FOR UK	8-8	207/25.9	19-53	.358	6-21	.286	6-8	.750	15	27	42	5.3	22-1	50	17	7	16	50	6.3
T01	ΓAL	61-40	1391/22.8	91-272	.335	34-107	.318	32-41	.780	64	134	198	3.2	121-4	188	98	19	87	248	4.1



CASSIDY ROWE

#23 • GUARD • FR • 5-6

VIRGIE, KY. / SHELBY VALLEY HS

2022-23 (FRESHMAN)

Had her first career steal against UNC-Greensboro ... Went 2-of-2 from the line against Dayton in the Bahamas, adding a rebound and an assist ... Went 2-of-2 from the line against Bellarmine, adding a rebound ... Made one steal in collegiate debut against Morehead State, playing for more than 10 minutes ... Had three assists in Kentucky's exhibition game against Pikeville, adding two rebounds.





crowe_523

EXTRA STATS...

22-23 Career

10+ Points

15+ Points

20+ Points 25+ Points

30+ Points 35+ Points

40+ Points

Made 3+ 3FG

10+ Rebs

Double-dbls

3+ Assists

2+ Steals

Led UK in Pts

Led UK in Rebs

Led UK in Asts

Led UK in Stls

Led UK in Blks

	CAREER HIGHS
POINTS:	2 (2x) LAST VS. DAYTON, 11/23/22
FGM:	
FGA:	1 (2x) last vs. Bellarmine, 11/17/22
FTM:	2 (2x) LAST VS. DAYTON, 11/23/22
FTA:	2 (2x) LAST VS. DAYTON, 11/23/22
3FGM:	
3FGA:	1 vs. Bellarmine, 11/17/22
O-REBOUNDS:	
D-REBOUNDS:	1 (2x) LAST VS. DAYTON, 11/23/22
TOTAL REBOUNDS:	1 (2x) LAST VS. DAYTON, 11/23/22
ASSISTS:	1 (2x) LAST VS. DAYTON, 11/23/22
BLOCKS:	
STEALS:	1 vs. UNC-Greensboro, 12/04/22
MINUTES:	11 vs. Morehead State, 11/11/22

	SEASON HIGHS
POINTS:	2 (2x) LAST VS. DAYTON, 11/23/22
FGM:	
FGA:	1 (2x) last vs. Bellarmine, 11/17/22
FTM:	2 (2x) LAST VS. DAYTON, 11/23/22
FTA:	2 (2x) LAST VS. DAYTON, 11/23/22
3FGM:	
3FGA:	1 vs. Bellarmine, 11/17/22
O-REBOUNDS:	
D-REBOUNDS:	1 (2x) LAST VS. DAYTON, 11/23/22
TOTAL REBOUNDS:	1 (2x) LAST VS. DAYTON, 11/23/22
Assists:	1 (2x) LAST VS. DAYTON, 11/23/22
Вьоскя:	
STEALS:	1 vs. UNC-Greensboro, 12/04/22
MINUTES:	11 vs. Morehead State, 11/11/22

				Field G	ioals	3-Poir	nt	F-Thi	rows	F	Rebo	unds	5				Sco	ring		
SEASON	TEAM	GP-GS	MIN/AVG	FG-FGA	FG%	3FG-3FGA	3FG%	FT-FTA	FT%	OFF	DEF	тот	AVG	PF-FO	Α	то	BLK	STL	PTS	AVG
2022-23	UK	5-0	30/6.1	0-3	.000	0-1	.000	4-4	1.000	0	2	2	0.4	3-0	2	3	0	1	4	0.8
TOTA	\L	5-0	30/6.1	0-3	.000	0-1	.000	4-4	1.000	0	2	2	0.4	3-0	2	3	0	1	4	8.0





ZENNIA THOMAS

#24 • FORWARD • FR • 6-2

LYNDHURST, OHIO / WARRENSVILLE HEIGHTS HS

2022-23 (FRESHMAN)

BIO/GBG STATS

Had a rebound against UNC-Greensboro ... Scored her first career field goal against Dayton in the Bahamas, adding a rebound ... Recorded a point and two rebounds against Bellarmine ... Had her first career rebound against Coastal Carolina ... Made her collegiate debut against Morehead State, playing for more than two minutes ... Came in for one play in Kentucky's exhibition game against Pikeville.



zenniathomas



ThomasZennia

EXTRA STATS ...

22-23 Career

10+ Points

15+ Points

20+ Points

25+ Points

30+ Points

35+ Points

40+ Points

Made 3+ 3FG

10+ Rebs

Double-dbls

3+ Assists

2+ Steals

Led UK in Pts

Led UK in Rebs

Led UK in Asts

Led UK in Stls

Led UK in Blks

	CAREER HIGHS
POINTS:	2 vs. Dayton, 11/23/22
FGM:	1 vs. Dayton, 11/23/22
FGA:	2 vs. Dayton, 11/23/22
FTM:	1 vs. Bellarmine, 11/17/22
FTA:	2 vs. Bellarmine, 11/17/22
3FGM:	
3FGA:	
O-REBOUNDS:	1 vs. Coastal Carolina, 11/13/22
D-REBOUNDS:	2 vs. Bellarmine, 11/17/22
TOTAL REBOUNDS:	2 vs. Bellarmine, 11/17/22
ASSISTS:	
BLOCKS:	
STEALS:	
MINUTES:	5 vs. Coastal Carolina, 11/13/22

	SEASON HIGHS
POINTS:	2 vs. Dayton, 11/23/22
FGM:	1 vs. Dayton, 11/23/22
FGA:	2 vs. Dayton, 11/23/22_
FTM:	1 vs. Bellarmine, 11/17/22_
FTA:	2 vs. Bellarmine, 11/17/22_
3FGM:	
3FGA:	
O-REBOUNDS:	1 vs. Coastal Carolina, 11/13/22
D-REBOUNDS:	2 vs. Bellarmine, 11/17/22_
TOTAL REBOUNDS:	2 vs. Bellarmine, 11/17/22_
Assists:	
Вьоскя:	
STEALS:	
MINUTES:	5 vs. Coastal Carolina, 11/13/22

				Field G	oals	3-Poir	nt	F-Thr	ows	F	Rebo	unds	;					Sco	ring
SEASON T	EAM	GP-GS	MIN/AVG	FG-FGA	FG%	3FG-3FGA	3FG%	FT-FTA	FT%	OFF	DEF	тот	AVG	PF-FO	A T	O BLI	K STL	PTS	AVG
2022-23	UK	5-0	19/3.8	1-3	.333	0-0	.000	1-4	.250	2	3	5	1.0	2-0	0	1 (0 0	3	0.6
TOTAL	-	5-0	19/3.8	1-3	.333	0-0	.000	1-4	.250	2	3	5	1.0	2-0	0	1 (0	3	0.6



ADEBOLA ADEYEYE

#25 • FORWARD • GR • 6-2

BRAMPTON, ONTARIO / THE ROCK SCHOOL / BUFFALO

2022-23 (GRADUATE)





rachel2beauty

Had four steals against UNC-Greensboro, adding eight points on 4-of-4 shooting, five rebounds and an assist
Scored four points against Dayton in the Bahamas, adding three rebounds and a steal Earned her first Kentucky
start against then-No. 14/14 Virginia Tech in the Bahamas, recording two points, five rebounds, two assists and a
steal Recorded six points against Bellarmine, adding five rebounds Contributed six points against Coastal Caroli-
na, adding two rebounds Scored four points and recorded seven rebounds against Morehead State, adding three
steals and an assist Recorded nine rebounds in the season opener against Radford, adding six points Had 15
rebounds in Kentucky's exhibition game against Pikeville, adding eight points, three assists and a steal.

EXTRA STATS... 22-23 Career 22 10+ Points 15+ Points 20+ Points 25+ Points 30+ Points 35+ Points 40+ Points Made 3+ 3FG 10+ Rebs 12 Double-dbls 6 3+ Assists 2+ Steals 1 15 Led UK in Pts 2 Led UK in Rebs Led UK in Asts Led UK in Stls 1 1 Led UK in Blks

	CAREER HIGHS
POINTS:	17 AT AKRON, 3/02/22
FGM:	8 (4x)
FGA:	14 vs. Oklahoma, 11/21/21
FTM:	5 (2x) last vs. Miami (OH), 2/26/20
FTA:	8 AT WESTERN MICH., 2/12/20
3FGM:	
3FGA:	1 AT AKRON, 3/04/20
O-REBOUNDS:	9 vs. Oklahoma, 11/21/21
D-REBOUNDS:	10 vs. Eastern Mcihigan, 1/18/20
TOTAL REBOUNDS:	14 (2x) LAST VS. EASTERN MICH., 1/18/20
ASSISTS:	2 (5x) last vs. Virginia Tech, 11/21/22
BLOCKS:	4 vs. Toledo, 1/23/21
STEALS:	4 (2x) LAST VS. UNC-GREENSBORO, 12/04/22
MINUTES:	33 vs. Eastern Michigan, 1/18/20

S	EASON HIGHS
POINTS:	8 vs. UNC-GREENSBORO, 12/04/22
FGM:	4 vs. UNC-GREENSBORO, 12/04/22
FGA:	7 vs. Dayton, 11/23/22
FTM:	2 (2x) last vs. Bellarmine, 11/17/22
FTA:	2 (2x) last vs. Bellarmine, 11/17/22
3FGM:	
3FGA:	
O-REBOUNDS:	4 vs. Virginia Tech, 11/21/22
D-REBOUNDS:	7 vs. Radford, 11/07/22
TOTAL REBOUNDS:	9 vs. Radford, 11/07/22
ASSISTS:	2 vs. Virginia Tech, 11/21/22
BLOCKS:	1 (2x) last vs. Virginia Tech, 11/21/22
STEALS:	4 vs. UNC-Greensboro, 12/04/22
MINUTES:	24 vs. Virginia Tech, 11/21/22

				Field G	oals	3-Poi	nt	F-Thr	ows		Rebo	unds							Sco	ring
SEASON	TEAM	GP-GS	MIN/AVG	FG-FGA	FG%	3FG-3FGA	3FG%	FT-FTA	FT%	OFF	DEF	TOT	AVG	PF-FO	Α	то	BLK	STL	PTS	AVG
2018-19	UB	33-24	352/10.7	27-61	.443	0-0	.000	13-21	.619	42	58	100	3.0	70-0	3	26	12	11	67	2.0
2019-20	UB	31-23	612/19.7	77-140	.550	0-1	.000	28-49	.571	95	110	205	6.6	111-8	13	38	14	15	182	5.9
2020-21	UB	24-19	413/17.2	51-90	.567	0-0	.000	19-34	.559	49	61	110	4.6	80-2	4	16	15	11	121	5.0
2021-22	UB	28-17	566/20.2	82-146	.562	0-0	.000	17-30	.567	78	94	172	6.1	93-6	9	22	16	23	181	6.5
2022-23	UK	8-4	134/16.8	16-31	.516	0-0	.000	4-4	1.000	12	24	36	4.5	20-1	4	5	1	9	36	4.5
TOTAL F	OR UK	8-4	134/16.8	16-31	.516	0-0	.000	4-4	1.000	12	24	36	4.5	20-1	4	5	1	9	36	4.5
TOTA	AL.	124-87	2077/16.8	253-468	.541	0-1	.000	81-138	.587	276	347	623	5.0	374-17	33	107	58	69	587	4.7

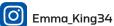


EMMA KING

#34 • GUARD • SR • 5-10 STANFORD, KY. / LINCOLN COUNTY HS

2022-23 (SENIOR)







EXTRA STATS .	
22-23 Car	eer
10+ Points	1
15+ Points	
20+ Points	
25+ Points	
30+ Points	
35+ Points	
40+ Points	
Made 3+ 3FG	
10+ Rebs	
Double-dbls	
3+ Assists	5
2+ Steals	1
Led UK in Pts	
Led UK in Rebs	
Led UK in Asts	1
Led UK in Stls	1
Led UK in Blks 1	3

Had two assists and a rebound against UNC-Greensboro ... Huge defensively against Dayton in the Bahamas, adding two rebounds, two assists, a steal and a block ... Recorded one assist and one steal in two minutes of action against then-No. 14/14 Virginia Tech in the Bahamas ... Had a block and a steal against Bellarmine ... Scored four points against Coastal Carolina ... Had five points and two assists against Morehead State ... Scored four points in Kentucky's exhibition game against Pikeville, adding two assists and a rebound.

	CAREER HIGHS
POINTS:	10 vs. Auburn, 1/25/22
FGM:	5 vs. Auburn, 1/25/22
FGA:	13 vs. Auburn, 1/25/22
FTM:	2 vs. Idaho State, 03/21/21
FTA:	2 (5x) last at Alabama, 2/13/22
3FGM:	2 vs. Mount St. Mary's, 11/05/19
3FGA:	8 AT VANDERBILT, 1/27/22
O-REBOUNDS:	2 AT VANDERBILT, 1/27/22
D-REBOUNDS:	3 (2x) last vs. Auburn, 1/25/22
TOTAL REBOUNDS:	4 vs. Auburn, 1/25/22
ASSISTS:	4 at Alabama, 2/13/22
BLOCKS:	2 (3x) last at Vanderbilt, 1/27/22
STEALS:	2 vs.Vanderbilt, 2/17/22
MINUTES:	33 AT LSU, 1/30/22

	SEASON HIGHS
POINTS:	5 vs. Morehead State, 11/11/22
FGM:	2 (2x) last vs. Coastal Carolina, 11/13/22
FGA:	8 vs. Coastal Carolina, 11/13/22
FTM:	
FTA:	
3FGM:	1 vs. Morehead State, 11/11/22
3FGA:	4 vs. Morehead State, 11/11/22
O-REBOUNDS:	
D-REBOUNDS:	2 vs. Dayton, 11/23/22
TOTAL REBOUNDS:	2 vs. Dayton, 11/23/22
Assists:	2 (3x) LAST VS. UNC-GREENSBORO, 12/04/22
BLOCKS:	1 (2x) LAST VS. DAYTON, 11/23/22
STEALS:	1 (3x) LAST VS. DAYTON, 11/23/22
MINUTES:	18 (2x) last vs. Coastal Carolina, 11/13/22

				Field Goals		3-Point		F-Throws		Rebounds									Scoring	
SEASON	TEAM	GP-GS	MIN/AVG	FG-FGA	FG%	3FG-3FGA	3FG%	FT-FTA	FT%	OFF	DEF	тот	AVG	PF-FO	Α	то	BLK	STL	PTS	AVG
2019-20	UK	15-0	105/7.0	7-31	.226	4-19	.211	3-5	.600	0	3	3	0.2	11-0	6	4	0	2	21	1.4
2020-21	UK	5-2	44/8.8	0-12	.000	0-4	.000	2-2	1.000	0	5	5	1.0	5-0	5	4	0	2	2	0.4
2021-22	UK	26-2	359/13.8	26-78	.333	3-32	.094	3-5	.600	6	26	32	1.2	23-0	31	29	8	9	58	2.2
2022-23	UK	8-0	87/10.9	4-19	.211	1-11	.091	0-0	.000	0	3	3	0.4	3-0	7	7	2	3	9	1.1
TOTAL		54-4	595/11.0	37-140	.264	8-66	.121	8-12	.667	6	37	43	0.8	42-0	49	44	10	16	90	1.7