# YALE BASKETBALL

Strategic Communications Box 208216 New Haven, CT 06520-8216 Basketball Contact: Tim Bennett (203) 432-1457, phone (203) 376-6203, cell



#### 2022-23 SCHEDULE

Nov. 7	SARAH LAWRENCE W	7, 96-41
11	vs. E. Washington W	7, 74-60
13	vs. Miss. Valley State W	7, 80-51
14	at Hawaii W	7, 62-59
20	JOHN JAY W,	112-55
22	VERMONT W	7,73-44
27	' at Colorado I	2, 62-65
30	HOWARD W	7, 86-40
Dec. 3	at Stony Brook W	7, 77-72
6	at Butler I	2, 61-71
10	at Kentucky	1 p.m.
12	at Fairfield	7 p.m.
22	at Monmouth	7 p.m.
31	at Columbia	Noon
Jan. 6	DARTMOUTH	7 p.m.
7	HARVARD	7 p.m.
13	at Cornell	5 p.m.
16	BROWN	5 p.m.
21	PENN	6 p.m.
28	PRINCETON	7 p.m.
Feb. 3	at Harvard	TBD
4	at Dartmouth	6 p.m.
11	COLUMBIA	7 p.m.
17	'at Penn	7 p.m.
18	at Princeton	6 p.m.
25	CORNELL	7 p.m.
Mar. 4	at Brown	TBD
10-12	Ivy Tournament	
	(at Princeton)	

(at Princeton)



YALE TALE

with the victory.

victory for Butler.

# at KENTUCKY Sat., Dec. 10, 2022 - 1 p.m. Rupp Arena Lexington, Ky. TV: SEC Network



#### **Stats Comparison**

Yale Category UK
8-2
0-0 League Record 0-0
78.3 Points/G 82.0
55.8 Pts. Allowed/G 64.8
49.0% FG% 46.5%
34.5%
70.6% FT% 68.4%
40.5 Reb Avg
+10.7Reb. Margin +8.5
17.1 Assts/G 18.9
10.9 Turnovers/G 12.4
4.7 Blocks/G 6.1
7.3 Steals/G 8.3

which lost for the second time this season. The only other blemish for the Bulldogs was a close, 65-62 loss at Colorado over Thanksgiving weekend.

Mbeng and EJ Jarvis and each had 14 points to pace Yale,

A busy week for the Yale men's basketball team continues

with a trip back to the Midwest and another visit to an iconic arena. Yale faces No. 16 Kentucky on Saturday at Rupp Arena. The Bulldogs (8-2) played in historic Hinkle Fieldhouse on Tuesday, dropping a hard-fought 71-61 decision to Butler in a battle of Bulldogs. Yale played well, but Butler used a strong start and some clutch shooting down the stretch to escape

After falling behind 22-7 early, the Bulldogs made several pushes, and when Bez Mbeng drove to the basket and scored with 3:24 left, Yale was within eight and seemed to have the momentum on its side. Simon Lukosius, though, hit back-to-back long three-pointers late in the shot clock to seal the

The Bulldogs have been dominant in a majority of their

eight victories and are sixth in the nation in scoring margin (22.5). Yale also is among the national leaders in rebound margin (8th, +10.7) and scoring defense (8th, 55.8).

The Bulldogs also lead the Ivy League in assist/turnover ratio (1.57), blocks per game (4.7), field goal percentage defense (.369) and three-point percentage defense (.288).

Yale's 8-1 start to the season was the best since the 1945-46 team posted a 14-1 record on its way to a New England Championship.

The early success, though, shouldn't come as a surprise. Yale is in the midst of the most successful era in its long history. Over the last seven seasons, the Bulldogs have posted a 74-24 (.755) Ivy League record, won four Ivy championships, two Ivy League Tournament titles and earned four NCAA Tournament berths, including notching the first NCAA victory in school history – over Baylor in 2016.

Yale won 19 games a year ago, captured the Ivy League Tournament title with a thrilling victory over Princeton in the championship game and earned an NCAA Tournament bid for the third straight season.

Despite losing two All-Ivy selections from last year's team – Jalen Gabbidon '22 and Azar Swain '22 - the Bulldogs have continued to thrive.

Yale is playing the third of six straight road games. The Bulldogs are at Fairfield on Monday before a break for exams. Yale, which won its first four games in the friendly confines of the John J. Lee Amphitheater, does not have a home game in the month of December.

# **Probable Starters**



August MahoneyBez MbengGuardGuardJr. • 6-4 • 190So. • 6-4 •Saratoga Springs, N.Y.Potomac, Mo



Bez MbengJohn PoulakidasGuardGuardSo. • 6-4 • 195So. • 6-5 • 190Potomac, Md.Naperville, Ill.



Forward

Jr. • 6-5 • 195

Ellington, Conn.



EJ Jarvis Forward Sr. • 6-8 • 220 Washington, D.C

#### **UNIVERSITY FACTS**

School: Yale University Founded: 1701 Location: New Haven, CT 06520 Enrollment: 5,100 undergrad/5,200 grad Nickname: Bulldogs, Elis Colors: Yale Blue and White President: Peter Salovey Director of Athletics: Victoria M "Vicky" Chun Conference: Ivy League Home Court: John J. Lee Amphitheater Capacity: 2,532

#### **BASKETBALL FACTS**

Head Coach: James Jones Alma Mater/Year: University at Albany '86 Overall & Yale Record/Years: 360-291/24th year Jones' Ivy Record/Years: 191-117/24th year Basketball Office Phone: (203) 432-1485 Associate Head Coach: Matt Kingsley (Wesleyan '98), Assistant Coaches: Justin Simon (Yale '04) Alington Paul (Wells College '14) Director of Operations: Matt Elkin (Wisconsin '14)

#### STRATEGIC COMMUNICATION FACTS

Men's Basketball Contact: Tim Bennett Bennett's Home Phone: (203) 484-7358 Bennett's Cell Phone: (203) 376-6203 E-Mail Address: timothy.bennett@yale.edu Home Page: yalebulldogs.com

#### **DID YOU KNOW?**

• Yale University, founded in 1701, is the third oldest college in the United States and one of the foremost research universities in the world. First known as the Collegiate School, it changed its name in 1718 to honor benefactor Elihu Yale.

• In 1889, Yale students adopted the first college mascot, Handsome Dan, a ferocious and enthusiastic fan at early football games. Handsome Dan inspired Cole Porter to write Yale's famous fight song, "Bulldog, Bulldog." Today, the original Handsome Dan continues his reign from the lobby of Payne Whitney Gymnasium. Yale students also adopted the first school colors (1853), fielded the first cheerleaders (1890) and developed the first school fight song (1892).

• Five U.S. Presidents have ties to Yale. William Howard Taft (1878), George H.W. Bush (1948) and George W. Bush (1968) all received their undergraduate degrees from Yale, while Gerald Ford (1941) and Bill Clinton (1973) are both graduates of Yale Law School.

• Chris Dudley, who played 16 seasons in the NBA, is a 1987 Yale graduate. He was a three-time first team All-Ivy selection for the Bulldogs, and in his career with the Cleveland Cavaliers, New Jersey Nets, New York Knicks, Phoenix Suns and Portland TrailBlazers scored 3,473 points and collected 5,457 rebounds.

# The Probable Lineup

START	ERS	Cl.	Hometown	Min.	ppg. rp	<u>g. apg.</u>
F 22	Matt Knowling	Jr.	Ellington, Conn.	26.4	16.2 4	.7 2.1
F 15	EJ Jarvis	Sr.	Washington, D.C.	18.2	10.0 3	.8 0.9
G 2	Bez Mbeng	So.	Potomac, Md.	24.9	6.4 4	.3 3.5
G 3	August Mahoney	Jr.	Saratoga Springs, N.Y.	23.7	8.4 2	.7 1.6
G 4	John Poulakidas	So.	Naperville, Ill.	25.9	10.8 3	.3 1.1
OFF TH	HE BENCH					
F 35	Isaiah Kelly	Sr.	Augusta, Ga.	19.0	6.8 4	.4 1.8
G 11	Michael Feinberg	Sr.	Hidden Hills, Calif.	13.0	2.5 3	.4 0.9
F 33	Jack Molloy	So.	Greenwich, Conn.	12.9	4.2 2	.6 0.6
G 24	Yassine Gharram	So.	San Diego, Calif.	13.4	3.2 1	.9 2.4
F 23	Yussif Basa-Ama	So.	Bolgatanga, Ghana	7.6	4.5 2	.7 0.5
F 1	Danny Wolf	Fy.	Glencoe, Ill.	5.8	2.0 1	.7 0.9
F 21	Luke Kolaja	So.	Montclair, N.J.	6.2	0.3 0	.7 0.7
G 11	Emir Buyukhanli	So.	Ankara, Turkey	7.9	2.8 1	.4 0.0
G 12	Teo Rice	So.	Bethesda, Md.	7.6	2.0 1	.2 0.4
F 42	Nick Townsend	Fy.	Chappaqua, N.Y.	7.1	4.6 2	.8 0.6
G 44	Devon Arlington	Fy.	San Marcos, Calif.	6.6	1.8 2	.0 1.2

#### HISTORY LESSONS

The Bulldogs are playing Kentucky for just the second time in school history. The first meeting came in 1961, a 79-58 Wildcat victory in Lexington. Yale went on to finish 13-1 in Ivy play that season and captured the league championship. The Bulldogs played a memorable NCAA Tournament game that year, falling to Wake Forest 92-82 in overtime at The Palestra in Philadelphia. Wake Forest went on to reach the Final Four.

#### SCOUTING KENTUCKY

The Wildcats (6-2) will have had nearly a week off after edging Michigan 73-69 in London last Sunday. UK's only losses have come to Michigan State (86-77 in 2OT) and at Gonzaga (88-72). Yale and Kentucky have one common opponent – Howard. The Bulldogs beat the Bison 86-40 in New Haven on Nov. 30, and UK was a 95-63 winner over Howard on Nov. 7 at Rupp Arena. Four Wildcats average double figures in scoring, led by Antonio Reeves at 14.4 ppg. Cason Wallace ranks 12th nationally with 2.62 steals per game. Kentucky is a perfect 85-0 under head coach John Calipari when holding the opponent to 55 points or fewer, including 2-0 this season after limiting Duquesne to 52 points and Bellarmine to 41. The Wildcats are 207-9 (95.8%) under Calipari when limiting the opponent to 63 points or less, including 5-0 this season.

#### BULLDOGS CAPTURE RAINBOW CLASSIC IN HAWAII

The Bulldogs traveled to Hawaii in early November and captured the Outrigger Rainbow Classic, defeating Eastern Washington, Mississippi Valley State and the University of Hawaii. The Rainbow Classic title is the second in school history for Yale. The Bulldogs won the 1969 event, defeating Hawaii and San Francisco in the first two games before earning a memorable 97-94 victory over LSU in the championship game. Jim Morgan '71 scored 35 points for Yale in the title game, outdueling LSU's Pete Maravich, who scored 34. Matt Knowling was named the tournament most valuable player after averaging 21.3 points in the three games. Isaiah Kelly was selected to the all-tournament team.

#### KNOWLING NAMED FIRST IVY PLAYER OF WEEK

Matt Knowling, who scored at least 20 points in each of Yale's first three games, was named this season's first Ivy League Player of the Week. Knowling averaged 22 points while shooting 74.4 percent (29-of-39) from the field in helping the Bulldogs to three wins in the first week of teh season. In Yale's 74-60 victory over Eastern Washington at the Rainbow Classic in Hawaii, he scored a career-high 26 points and grabbed six rebounds in 28 minutes. He followed that up with a 20-point, five-rebound, two-steal effort in an 80-51 win over Mississippi Valley State on Sunday.

#### **RECENT SUCCESS**

It has been a remarkable stretch of recent success for Yale, which over the last seven seasons has posted a 74-24 (.755) Ivy League record, won four Ivy championships, two Ivy League Tournament titles and earned four NCAA Tournament berths, including notching the first NCAA victory in school history – over Baylor in 2016.

The Bulldogs won 19 games a year ago, captured the Ivy League Tournament title with a thrilling victory over Princeton in the championship game and earned an NCAA Tournament bid for the third straight season.

#### OFF COURT SUCCESS, INCLUDES TWO RHODES SCHOLARS

In addition to success on the court, Yale players have shined off it as well. During James Jones' tenure as head coach, two Yale players have been named Rhodes Scholars. The most recent is J.T. Flowers, who played for Yale in 2013-14, and was a 2018 Rhodes Scholar. In 2014-15, Matt Townsend '15 was selected as a Rhodes Scholar and was named the men's basketball Academic All-American of the Year. Javier Duren '15 was a candidate for the 2014-15 Allstate Good Works Team. In 2015-16, Justin Sears was a finalist for the national Senior CLASS Award, Trey Phills was a candidate for the Senior Class Award last year and also was named to the National Association of Basketball Coaches 2019 Give Back Team, which recognized 10 men's student-athletes from across the nation for their outstanding community service efforts.

#### 2022-23 SCHEDULE

Year in and year out, James Jones, the Joel E. Smilow, Class of 1954 Head Coach of the Bulldogs, puts together a schedule to challenge his team and prepare them for the rigors of Ivy League play. That is certainly the case again in 2022-23. The Bulldogs face three opponents that reached the postseason a year ago, four that won at least 20 games and 10 that posted a winning overall record.

The season opened on Nov. 7 when Sarah Lawrence visited the John J. Lee Amphitheater, the first of 11 home dates in the historic arena.

Then came a trip to Hawaii for the Outrigger Rainbow Classic. The Bulldogs faced Eastern Washington (Nov. 11), Mississippi Valley State (Nov. 13) and the University of Hawaii (Nov. 14) in Honolulu.

Two home games await the return from paradise, including a Nov. 22 matchup with Vermont. The Bulldogs and Catamounts have been among the most successful teams in New England in recent years, and both made the NCAA Tournament a year ago.

The Bulldogs visit Colorado on Nov. 27 where they will catch up with Jalen Gabbidon '22, Yale's two-time captain who is using his final year of eligibility to play for CU as a graduate student. The Buffaloes won 21 games last year and advanced to the postseason NIT.

The final home game of 2022 brings a visit from Howard. The two teams played in Washington, DC on Martin Luther King Day in 2020 before having last year's scheduled game in New Haven cancelled.

Yale plays only road games in the month of December starting on Dec. 3 at Stony Brook. Then comes the Bulldogs' first trip to Butler since 1970 on Dec. 6 followed by their first trip to Kentucky since 1961 on Dec. 10.

On Dec. 12, Yale plays its first game in Fairfield's new on-campus arena set to open in November. The Bulldogs and Stags are meeting for the first time since 2015. The final non-conference game brings Yale to New Jersey to meet Monmouth on Dec. 22.

Ivy League play begins on New Year's Eve when the Bulldogs visit Columbia. Five of Yale's first seven league games will be in the friendly confines of Lee Amphitheater, including a Jan. 7 matchup with Harvard. Also included in the stretch is a Martin Luther King Day meeting with Brown on Jan. 16.

The regular season wraps up on Mar. 4 at Brown.

The Ivy League Tournament, which will be held at Princeton, is set for Mar. 10-12. The top four finishers in the regular season advance to the tournament.

#### The Last Time....

A Yale player scored: 25 points in a game

30 points in a game 35 points in a game

40 points in a game

50 points in a game

A Yale player had: 15 rebounds in a game

20 rebounds in a game

25 rebounds in a game

A triple double

#### A Yale team: Scored 100 points

(vs. Div. I opponent)

Allowed 100 points

Allowed 110 points

Won in OT

Lost in OT

Played two OTs

Played three OTs

Beat a top-25 ranked

Matt Knowling vs. E. Washington Nov. 11, 2022 (26) Jalen Gabbidon vs. Penn Feb. 18, 2022 (32) Azar Swain vs. Columbia Jan. 25, 2022 (37) John Lee vs. Harvard Mar. 5, 1958 (40) Tony Lavelli vs. Williams Feb. 26, 1949 (52)

Jordan Bruner vs. North Carolina Dec. 30, 2019 (15) Greg Mangano vs. St. Joseph's Jan. 8, 2012 (22) Ed Robinson vs. Harvard Mar. 10, 1956 (32) Jordan Bruner Feb. 21, 2020 at Cornell (14-11-10)

112 vs. John Jay Nov. 20, 2022 (112-55) 100 vs. Siena Nov. 20, 2019 (100-89) 109 vs. Memphis Nov. 24, 2001 (102-116) 116 vs. George Washington Nov. 17, 2018 (102-109 2ot) 62-59 at Hawaii Nov. 14, 2022 85-88 vs. Southern Utah Nov. 23, 2021 100-89 vs. Siena Nov 20 2019 (3 ot) 100-89 vs. Siena Nov. 20, 2019 (3 ot) AP - 79-75 vs. Baylor vs. No. 21 Baylor Mar. 17, 2016 (NCAA Tourney) Coach - 79-75 vs. Baylor vs. No. 21 Baylor Mar. 17, 2016 (NCAA Tourney)

#### 2022-23 Ivy League Standings

		lvy		C	Overa	all
	W	L	.Pct	W	L	.Pct
Yale	0	0	.000	8	2	.800
Cornell	0	0	.000	7	2	.778
Princeton	0	0	.000	7	2	.778
Harvard	0	0	.000	7	3	.700
Brown	0	0	.000	6	4	.600
Penn	0	0	.000	5	7	.417
Dartmouth	0	0	.000	4	6	.400
Columbia	0	0	.000	4	8	.333

<u>Sat., Dec. 10</u>

Yale at Kentucky Temple at Penn Brown at Michigan State Monmouth at Princeton Mon., Dec. 12 Yale at Fairfield Columbia at Lafayette

<u>Tues., Dec. 13</u> Dartmouth at Boston Univ. Princeton at Iona

# 2022-23 Yale University Men's Basketball Roster

No.	Name	Pos.	Cl	Ht	Wt	Hometown/High School
1	Danny Wolf	F	Fy.	6-11	250	Glencoe, Ill./Northfield Mount Hermon
2	Bez Mbeng	G	So.	6-4	195	Potomac, Md./Our Lady of Good Counsel
3	August Mahoney	G	Jr.	6-4	190	Saratoga Springs, N.Y./Albany Academy
4	John Poulakidas	G	So.	6-5	190	Naperville, Ill./Neuqua Valley
10	Matthue Cotton	G	Sr.	6-5	200	Voorhees, N.J./Eastern Regional
11	Emir Buyukhanli	G	So.	6-5	210	Ankara, Turkey/Ted Ankara College Foundation
12	Teo Rice	G	So.	6-2	190	Bethesda, Md./Maret School/Phillips Exeter
13	Michael Feinberg	G	Sr.	6-4	195	Hidden Hills, Calif./Sierra Canyon/Viewpoint
15	EJ Jarvis	F	Sr.	6-8	220	Washington, DC/ Maret School
21	Luke Kolaja	F	So.	6-8	225	Montclair, N.J./Blair Academy
22	Matt Knowling	F	Jr.	6-6	205	Ellington, Conn./East Catholic
23	Yussif Basa-Ama	F	Jr.	6-8	200	Bolgatanga, Ghana/Saint Andrew's School
24	Yassine Gharram	G	So.	6-3	185	San Diego, Calif./Foothills Christian
33	Jack Molloy	F	So.	6-8	225	Greenwich, Conn./Hotchkiss School
35	Isaiah Kelly	F	Sr.	6-7	215	Augusta, Ga./Pace Academy
42	Nick Townsend	F	Fy.	6-7	225	Chappaqua, N.Y./Horace Greeley/Hotchkiss
44	Devon Arlington	G	Fy.	6-3	195	San Marcos, Calif./San Marcos

Head Coach: James Jones Associate Head Coach: Matt Kingsley Assistant Coaches: Justin Simon, Al Paul Director of Basketball Operations: Matt Elkin Captain: Michael Feinberg '23

### PRONUNCIATION GUIDE

### **Players**

•	
Bez Mbeng	.M-Bang
John Poulakidas	.Pool-ah-key-dhas
Emir Buyukhanli	.Bh-you-Khan-leh
Teo Rice	.Tay-o
Matt Knowling	.Know-ling
Matthue Cotton	.Matthew
Yassine Gharram,	.Ya-seen Garr-am
Michael Feinberg	.Fine-berg
Yussif Basa-Ama	.You-Siff
Luke Kolaja	.Co-lie-ah

# HEAD COACH JAMES JONES



• Longest tenured head coach in the Ivy League. In his 24th year at the helm in 2022-23.

• Winningest men's basketball coach in school history. Second winningest coach in Ivy League history. His 191 Ivy wins are the second most in league history.

• Has guided the Bulldogs to five Ivy League championships – 2002, 2015, 2016, 2019, 2020 - four NCAA Tournament berths – 2016, 2019, 2020, 2022 - and seven postseason appearances.

• 2019 recipient of the Ben Jobe Award as the top minority coach in Division I men's basketball.

• A three-time Ivy League Coach of the Year (2015, 2016, 2020) and also has been named the NABC District 13 Coach of the Year three times.

• Mentored numerous players who have gone on to play professionally, including Miye Oni, who in 2019 became the first Ivy Leaguer selected in the NBA draft since Penn's Jerome Allen in 1995. Oni, the 2019 Ivy League Player of the Year, was picked in the second round with the 58th overall selection and is currently a member of the Utah Jazz.

• Has presided over the most successful era in the long history of Yale Basketball. Over the last seven seasons, the Bulldogs have posted a 74-24 (.755) Ivy record. During that stretch, they have won four league championships, two Ivy League Tournament titles and earned four NCAA Tournament berths, including notching the first NCAA victory in school history – over Baylor in 2016.

• In 2015-16, led the Bulldogs to the most successful season in school history. Yale won 23 games, the most since 1906-07, captured a second straight Ivy League title with a 13-1 record, matching the 1961-62 team for the best in school history, and advanced to the NCAA Tournament for the first time in 54 years where the Bulldogs upset Baylor.

• In 2014-15, guided the Bulldogs to 22 wins and a share of the Ivy title. One of the victories came over defending national champion UConn, just the second time an Ivy League team knocked off a defending NCAA champion.

• In 2001-02, Jones led the Bulldogs to their first Ivy title since 1962-63 and the first postseason victory in school history. The team won 21 games and reached the second round of the NIT after a victory at Rutgers in the first round.

• Inducted into the New England Basketball Hall of Fame in 2015.

• Served as an assistant coach for the United States team that captured the gold medal at the 2021 FIBA U19 World Cup for men in Riga, Latvia. Was an assistant coach for the 2007 USA Basketball Men's Pan American Games Team

• 1986 University at Albany graduate. Earned master's in educational administration from Albany in 1995. Played for and coached with the legendary Dr. Richard Sauers at Albany.

• Younger brother Joe spent seven seasons as the head coach at Ivy League rival Columbia and is currently the head coach at Boston University.

# 2022-23 Yale Results

Date	Opponent	W/L	Score	High Scorer	High Rebounder	Attd.
11/7	SARAH LAWRENCE	W	96-41	Knowling - 20	Kelly, Townsend - 6	695
11/11	vs. Eastern Washington	W	74-60	Knowling - 26	Molloy, Knowling - 6	-
11/13	vs. Miss. Valley State	W	80-51	Knowling - 20	Poulakidas - 7	-
11/14	at Hawaii	W	62-59	Knowling - 18	Kelly, Mbeng - 7	4,421
11/20	JOHN JAY	W	112-55	Knowling, Townsend -	15 Knowling, Arlington - 6	602
11/22	VERMONT	W	73-44	Knowling - 22	Feinberg, Knowling - 6	678
11/27	at Colorado	L	63-65	Poulakidas - 22	Mbeng - 8	5,780
11/30	HOWARD	W	86-40	Mahoney - 18	Jarvis - 7	752
12/3	at Stony Brook	W	77-72	Jarvis - 17	Mbeng, Kelly - 5	2,515
12/6	at Butler	L	61-71	Jarvis, Mbeng - 14	Knowling - 10	7,042

#### Attendance

	Total	Avg.
Home	2,727	682
Away	19,758	4,940
Total	22,485	2,249

# **Miscellaneous Statistics**

- **Double-figure scoring games:** Knowling 8, Poulakidas 6, Jarvis 6, Molloy 1, Basa-Ama 1, Mahoney 2, Kelly 1, Townsend 1, Mbeng 2
- 30+ scoring games:
- 20+ scoring games: Knowling 4, Poulakidas 1
- Double-figure rebound games: Knowling 1
- Double-Doubles:
- Triple-Doubles:
- Led team in scoring: Knowling 6, Townsend 1, Poulakidas 1, Mahoney 1, Jarvis 2, Mbeng 1
- Led team in rebounding: Knowling 4, Townsend 1, Molloy 1, Poulakidas 1, Kelly 3, Mbeng 3, Feinberg 2, Arlington 1, Jarvis 1

#### YALE'S RECORD WHEN...

	2022-23	Under Jones
At home	4-0	
Away		
At neutral site	2-0	
Leads at half	6-0	
Trails at half	2-2	
Tied at half	0-0	
Playing Overtime	1-0	N/A
Outrebounds opponents		
It's outrebounded		
Rebounds are equal	1-0	
Has fewer turnovers		
Has more turnovers	0-2	152-191
Turnovers are equal	2-0	
Makes more 3-pointers	6-1	
Makes fewer 3-pointers	2-1	145-167
3-pointers are equal		
Leads with 5:00 left		
Trails with 5:00 left	1-2	
Tied with 5:00 left	0-0	
In November		
In December	1-1	
In January		
In February		
In March		
In April	0-0	1-1



#### 2022-23 Yale Men's Basketball **Combined Team Statistics** All games

Game Records				Score by Periods								
Record	Overall	Home	Away	Neutral	Team	1st	2nd	ОТ	тот			
ALL GAMES	8-2	4-0	2-2	2-0		378	394	11	783			
CONFERENCE	0-0	0-0	0-0	0-0	Yale			11				
NON-CONFERENCE	8-2	4-0	2-2	2-0	Opponents	278	272	8	558			

#### Team Box Score

No	Player				Tota	I	3-Poir	nt	F-Thr	ow	Rebounds											
NO.	Player	GP-GS	MIN	AVG	FG-FGA	FG%	3FG-3FGA	3FG%	FT-FTA	FT%	OFF	DEF	тот	AVG	PF	DQ	Α	то	BLK	STL	PTS	AVG
22	KNOWLING, Matt	10-10	264:01	26.4	73-113	.646	3-9	.333	13-20	.650	5	42	47	4.7	16	0	21	16	2	10	162	16.2
4	POULAKIDAS, John	10-10	258:33	25.9	38-86	.442	24-53	.453	8-11	.727	8	25	33	3.3	16	0	11	6	3	4	108	10.8
15	JARVIS, EJ	10-2	182:29	18.2	42-65	.646	3-9	.333	13-15	.867	14	24	38	3.8	18	1	9	5	15	6	100	10.0
3	MAHONEY, August	10-10	236:49	23.7	27-54	.500	20-41	.488	10-10	1.000	5	22	27	2.7	22	0	16	8	1	6	84	8.4
35	KELLY, Isaiah	10-8	190:17	19.0	29-55	.527	2-6	.333	8-17	.471	15	29	44	4.4	18	1	18	13	11	2	68	6.8
2	MBENG, Bez	10-10	249:27	24.9	24-69	.348	7-36	.194	9-12	.750	3	40	43	4.3	23	1	35	24	4	12	64	6.4
42	TOWNSEND, Nick	5-0	35:27	7.1	10-16	.625	1-2	.500	2-5	.400	6	8	14	2.8	5	0	3	1	2	3	23	4.6
23	BASA-AMA, Yussif	6-0	45:29	7.6	11-17	.647	1-5	.200	4-6	.667	7	9	16	2.7	6	0	3	2	3	3	27	4.5
33	MOLLOY, Jack	10-0	129:17	12.9	14-42	.333	8-28	.286	6-8	.750	9	17	26	2.6	15	0	6	5	2	6	42	4.2
24	GHARRAM, Yassine	10-0	133:58	13.4	11-25	.440	6-14	.429	4-8	.500	6	13	19	1.9	13	0	24	7	1	10	32	3.2
11	BUYUKHANLI, Emir	5-0	39:30	7.9	5-12	.417	4-10	.400	0-0	.000	0	7	7	1.4	4	0	0	1	1	0	14	2.8
13	FEINBERG, Michael	10-0	129:47	13.0	10-33	.303	3-18	.167	2-2	1.000	12	22	34	3.4	6	0	9	6	0	4	25	2.5
12	RICE, Teo	5-0	37:50	7.6	3-10	.300	2-9	.222	2-2	1.000	1	5	6	1.2	2	0	2	4	1	3	10	2.0
1	WOLF, Danny	7-0	40:50	5.8	5-12	.417	1-6	.167	3-4	.750	6	6	12	1.7	4	0	6	5	0	2	14	2.0
44	ARLINGTON, Devon	5-0	32:47	6.6	2-9	.222	1-2	.500	4-4	1.000	2	8	10	2.0	0	0	6	3	0	2	9	1.8
21	KOLAJA, Luke	3-0	18:30	6.2	0-2	.000	0-1	.000	1-2	.500	1	1	2	0.7	2	0	2	1	1	0	1	0.3
Теа	im										8	19	27					2				
Tot	al	10	2025		304-620	.490	86-249	.345	89-126	.706	108	297	405	40.5	170	3	171	109	47	73	783	78.3
Ор	ponents	10	2025		200-542	.369	57-198	.288	101-157	.643	78	220	298	29.8	144	2	92	133	26	56	558	55.8

#### **Team Statistics**

	YALE	OPP
Scoring	783	558
Points per game	78.3	55.8
Scoring margin	+22.5	-
Field goals-att	304-620	200-542
Field goal pct	.490	.369
3 point fg-att	86-249	57-198
3-point FG pct	.345	.288
3-pt FG made per game	8.6	5.7
Free throws-att	89-126	101-157
Free throw pct	.706	.643
F-Throws made per game	8.9	10.1
Rebounds	405	298
Rebounds per game	40.5	29.8
Rebounding margin	+10.7	-
Assists	171	92
Assists per game	17.1	9.2
Turnovers	109	133
Turnovers per game	10.9	13.3
Turnover margin	+2.4	-
Assist/turnover ratio	1.6	0.7
Steals	73	56
Steals per game	7.3	5.6
Blocks	47	26
Blocks per game	4.7	2.6
Winning streak	0	-
Home win streak	4	-
Attendance	2727	19758
Home games-Avg/Game	4-682	4-4940
Neutral site-Avg/Game	-	2-0

<b>Team Results</b>	ł			
Date	Opponent		Score	Att.
11/07/2022	Sarah Lawrence	W	96-41	695
11/11/2022	vs Eastern Wash.	W	74-60	0
11/13/2022	vs Mississippi Val.	w	80-51	0
11/14/2022	at Hawaii	Wot	62-59	4421
11/20/2022	John Jay	w	112-55	602
11/22/2022	Vermont	w	73-44	678
11/27/2022	at Colorado	L	62-65	5780
11/30/2022	Howard	w	86-40	752
12/03/2022	at Stony Brook	w	77-72	2515
12/06/2022	at Butler	L	61-71	7042





#### 2022-23 Yale Men's Basketball Season/Career Statistics All games

Totals			S	eason S	tatistic	s					C	areer S	tatistic	5		
Player	O-REB	D-REB	-	PF	FO	A	то	A/TO	O-REB	D-REB	-	PF	FO	A	то	A/TO
ARLINGTON, Devon	2	8	10	0	0	6	3	2.0	2	8	10	0	0	6	3	2.0
BASA-AMA, Yussif	7	9	16	6	0	3	2	1.5	23	42	65	40	0	16	18	0.9
BUYUKHANLI, Emir	0	7	7	4	0	0	1	0.0	0	11	11	4	0	1	3	0.3
FEINBERG, Michael	12	22	34	6	0	9	6	1.5	30	57	87	30	0	28	20	1.4
GHARRAM, Yassine	6	13	19	13	0	24	7	3.4	9	19	28	17	0	28	10	2.8
JARVIS, EJ	14	24	38	18	1	9	5	1.8	64	92	156	73	2	34	22	1.5
KELLY, Isaiah	15	29	44	18	1	18	13	1.4	63	127	190	108	3	66	71	0.9
KNOWLING, Matt	5	42	47	16	0	21	16	1.3	32	139	171	52	0	63	40	1.6
KOLAJA, Luke	1	1	2	2	0	2	1	2.0	2	3	5	2	0	3	4	0.8
MAHONEY, August	5	22	27	22	0	16	8	2.0	21	121	142	109	0	64	53	1.2
MBENG, Bez	3	40	43	23	1	35	24	1.5	12	117	129	77	3	87	66	1.3
MOLLOY, Jack	9	17	26	15	0	6	5	1.2	15	27	42	29	0	7	12	0.6
POULAKIDAS, John	8	25	33	16	0	11	6	1.8	10	32	42	23	0	13	7	1.9
RICE, Teo	1	5	6	2	0	2	4	0.5	1	6	7	2	0	2	4	0.5
TOWNSEND, Nick	6	8	14	5	0	3	1	3.0	6	8	14	5	0	3	1	3.0
WOLF, Danny	6	6	12	4	0	6	5	1.2	6	6	12	4	0	6	5	1.2





#### 2022-23 Yale Men's Basketball Team Game-by-Game All games

				Tota	I	3-Pointe	ers	Free th	rows		Rebo	ounds								
Opponent	Date	Score		FG-FGA	РСТ	3FG-3FGA	РСТ	FT-FTA	РСТ	OFF	DEF	тот	AVG	PF	Α	то	BLK	STL	PTS	AVG
Sarah Lawrence	11/07/2022	96-41	W	39-68	.574	11-28	.393	7-13	.538	15	40	55	55.0	14	29	16	8	11	96	96.0
vs Eastern Wash.	11/11/2022	74-60	W	24-53	.453	10-24	.417	16-21	.762	9	27	36	45.5	23	14	16	0	7	74	85.0
vs Mississippi Val.	11/13/2022	80-51	W	31-61	.508	9-31	.290	9-16	.563	12	29	41	44.0	24	19	10	6	7	80	83.3
at Hawaii	11/14/2022	62-59	Wot	24-64	.375	3-16	.188	11-16	.688	6	27	33	41.3	18	9	8	7	6	62	78.0
John Jay	11/20/2022	112-55	W	44-70	.629	11-27	.407	13-19	.684	18	32	50	43.0	9	28	6	9	9	112	84.8
Vermont	11/22/2022	73-44	W	30-58	.517	5-19	.263	8-11	.727	9	32	41	42.7	16	11	9	1	8	73	82.8
at Colorado	11/27/2022	62-65	L	27-60	.450	7-20	.350	1-1	1.000	7	30	37	41.9	17	9	14	4	6	62	79.9
Howard	11/30/2022	86-40	W	31-63	.492	18-41	.439	6-6	1.000	12	32	44	42.1	14	27	11	4	9	86	80.6
at Stony Brook	12/03/2022	77-72	W	29-63	.460	6-23	.261	13-18	.722	11	23	34	41.2	18	13	5	3	6	77	80.2
at Butler	12/06/2022	61-71	L	25-60	.417	6-20	.300	5-5	1.000	9	25	34	40.5	17	12	14	5	4	61	78.3
Total		783		304-620	.490	86-249	.345	89-126	.706	108	297	405	40.5	170	171	109	47	73	783	78.3
Opponents		558		200-542	.369	57-198	.288	101-157	.643	78	220	298	29.8	144	92	133	26	56	558	55.8

#### **Yale Averages**

Games Played	Points/ game	FG Pct	3FG Pct	FT Pct	Rebounds/ game	Assists/ game	Turnovers/ game	Assist/Turnover ratio	Steals/ game	Blocks/ game
10	78.3	49.0	34.5	70.6	40.5	17.1	10.9	1.6	7.3	4.7





# Yale - Game Highs

<u>_</u>			· · · · · · · · · · · · · · · · · · ·
POINTS	112		John Jay (11/20/2022)
	96		Sarah Lawrence (11/07/2022)
	86		Howard (11/30/2022)
	80		vs Mississippi Val. (N) (11/13/2022)
	77		at Stony Brook (12/03/2022)
FIELD GOALS MADE	44		John Jay (11/20/2022)
	39		Sarah Lawrence (11/07/2022)
FIELD GOAL ATTEMPTS	70		John Jay (11/20/2022)
	68		Sarah Lawrence (11/07/2022)
FIELD GOAL PERCENTAGE	.629	(44-70)	John Jay (11/20/2022)
	.574	(39-68)	
3 PT FG MADE	18		Howard (11/30/2022)
	11		John Jay (11/20/2022)
	11		Sarah Lawrence (11/07/2022)
3 PT FG ATTEMPTS	41		Howard (11/30/2022)
	31		vs Mississippi Val. (N) (11/13/2022)
3 PT FG PERCENTAGE	.439	(18-41)	
	.417		
FREE THROWS MADE	16		vs Eastern Wash. (N) (11/11/2022)
	13		at Stony Brook (12/03/2022)
	13		John Jay (11/20/2022)
FREE THROW ATTEMPTS	21		vs Eastern Wash. (N) (11/11/2022)
	19		John Jay (11/20/2022)
FREE THROW PERCENTAGE	1.000	(6-6)	Howard (11/30/2022)
	1.000	(5-5)	at Butler (12/06/2022)
	1.000	(1-1)	at Colorado (11/27/2022)
REBOUNDS	55		Sarah Lawrence (11/07/2022)
	50		John Jay (11/20/2022)
ASSISTS	29		Sarah Lawrence (11/07/2022)
	28		John Jay (11/20/2022)
STEALS	11		Sarah Lawrence (11/07/2022)
	9		Howard (11/30/2022)
	9		John Jay (11/20/2022)
BLOCKED SHOTS	9		John Jay (11/20/2022)
	8		Sarah Lawrence (11/07/2022)
TURNOVERS	16		vs Eastern Wash. (N) (11/11/2022)
	16		Sarah Lawrence (11/07/2022)
FOULS	24		vs Mississippi Val. (N) (11/13/2022)
	23		vs Eastern Wash. (N) (11/11/2022)





#### **Opponent - Game Highs**

opponent - Game nighs			
POINTS	72		at Stony Brook (12/03/2022)
	71		at Butler (12/06/2022)
	65		at Colorado (11/27/2022)
	60		vs Eastern Wash. (N) (11/11/2022)
	59		at Hawaii (11/14/2022)
FIELD GOALS MADE	25		at Butler (12/06/2022)
	25		at Colorado (11/27/2022)
FIELD GOAL ATTEMPTS	67		at Hawaii (11/14/2022)
	61		John Jay (11/20/2022)
	61		Sarah Lawrence (11/07/2022)
FIELD GOAL PERCENTAGE	.500	(25-50)	at Butler (12/06/2022)
	.447	(21-47)	at Stony Brook (12/03/2022)
3 PT FG MADE	11		at Stony Brook (12/03/2022)
	8		John Jay (11/20/2022)
3 PT FG ATTEMPTS	32		Sarah Lawrence (11/07/2022)
	25		vs Eastern Wash. (N) (11/11/2022)
3 PT FG PERCENTAGE	.550	(11-20)	at Stony Brook (12/03/2022)
	.500	(7-14)	at Butler (12/06/2022)
FREE THROWS MADE	19		at Stony Brook (12/03/2022)
	18		vs Mississippi Val. (N) (11/13/2022)
FREE THROW ATTEMPTS	29		vs Mississippi Val. (N) (11/13/2022)
	23		at Stony Brook (12/03/2022)
FREE THROW PERCENTAGE	.833	(15-18)	vs Eastern Wash. (N) (11/11/2022)
	.826	(19-23)	at Stony Brook (12/03/2022)
REBOUNDS	53		at Hawaii (11/14/2022)
	34		at Stony Brook (12/03/2022)
ASSISTS	14		at Butler (12/06/2022)
	13		at Stony Brook (12/03/2022)
STEALS	11		at Butler (12/06/2022)
	8		at Colorado (11/27/2022)
BLOCKED SHOTS	5		at Colorado (11/27/2022)
	5		at Hawaii (11/14/2022)
TURNOVERS	17		at Hawaii (11/14/2022)
	16		Howard (11/30/2022)
	16		vs Eastern Wash. (N) (11/11/2022)
	16		Sarah Lawrence (11/07/2022)
FOULS	22		vs Eastern Wash. (N) (11/11/2022)
	20		at Hawaii (11/14/2022)





#### Yale - Game Lows

POINTS	61 62		at Butler (12/06/2022)
	62		
	02		at Colorado (11/27/2022)
	62		at Hawaii (11/14/2022)
	73		Vermont (11/22/2022)
	74		vs Eastern Wash. (N) (11/11/2022)
FIELD GOALS MADE	24		at Hawaii (11/14/2022)
	24		vs Eastern Wash. (N) (11/11/2022)
FIELD GOAL ATTEMPTS	53		vs Eastern Wash. (N) (11/11/2022)
	58		Vermont (11/22/2022)
FIELD GOAL PERCENTAGE	.375	(24-64)	at Hawaii (11/14/2022)
	.417	(25-60)	at Butler (12/06/2022)
3 PT FG MADE	3		at Hawaii (11/14/2022)
	5		Vermont (11/22/2022)
3 PT FG ATTEMPTS	16		at Hawaii (11/14/2022)
	19		Vermont (11/22/2022)
3 PT FG PERCENTAGE	.188	(3-16)	at Hawaii (11/14/2022)
	.261	(6-23)	at Stony Brook (12/03/2022)
FREE THROWS MADE	1		at Colorado (11/27/2022)
	5		at Butler (12/06/2022)
FREE THROW ATTEMPTS	1		at Colorado (11/27/2022)
	5		at Butler (12/06/2022)
FREE THROW PERCENTAGE	.538	(7-13)	Sarah Lawrence (11/07/2022)
	.563	(9-16)	vs Mississippi Val. (N) (11/13/2022)
REBOUNDS	33		at Hawaii (11/14/2022)
	34		at Butler (12/06/2022)
	34		at Stony Brook (12/03/2022)
ASSISTS	9		at Colorado (11/27/2022)
	9		at Hawaii (11/14/2022)
STEALS	4		at Butler (12/06/2022)
	6		at Stony Brook (12/03/2022)
	6		at Colorado (11/27/2022)
	6		at Hawaii (11/14/2022)
BLOCKED SHOTS	0		vs Eastern Wash. (N) (11/11/2022)
	1		Vermont (11/22/2022)
TURNOVERS	5		at Stony Brook (12/03/2022)
	6		John Jay (11/20/2022)
FOULS	9		John Jay (11/20/2022)
	14		Howard (11/30/2022)
	14		Sarah Lawrence (11/07/2022)





### **Opponent - Game Lows**

POINTS	40		Howard (11/30/2022)
	41		Sarah Lawrence (11/07/2022)
	44		Vermont (11/22/2022)
	51		vs Mississippi Val. (N) (11/13/2022)
	55		John Jay (11/20/2022)
FIELD GOALS MADE	16		vs Mississippi Val. (N) (11/13/2022)
	16		Sarah Lawrence (11/07/2022)
FIELD GOAL ATTEMPTS	47		at Stony Brook (12/03/2022)
	47		vs Mississippi Val. (N) (11/13/2022)
	47		vs Eastern Wash. (N) (11/11/2022)
FIELD GOAL PERCENTAGE	.262	(16-61)	Sarah Lawrence (11/07/2022)
	.328	(20-61)	John Jay (11/20/2022)
	.328	(22-67)	at Hawaii (11/14/2022)
3 PT FG MADE	1		vs Mississippi Val. (N) (11/13/2022)
	3		Howard (11/30/2022)
3 PT FG ATTEMPTS	6		vs Mississippi Val. (N) (11/13/2022)
	14		at Butler (12/06/2022)
3 PT FG PERCENTAGE	.167	(4-24)	Vermont (11/22/2022)
	.167	(1-6)	vs Mississippi Val. (N) (11/13/2022)
FREE THROWS MADE	1		Howard (11/30/2022)
	3		Sarah Lawrence (11/07/2022)
FREE THROW ATTEMPTS	8		Howard (11/30/2022)
	8		Vermont (11/22/2022)
FREE THROW PERCENTAGE	.125	(1-8)	Howard (11/30/2022)
	.231	(3-13)	Sarah Lawrence (11/07/2022)
REBOUNDS	19		John Jay (11/20/2022)
	23		Vermont (11/22/2022)
ASSISTS	2		vs Mississippi Val. (N) (11/13/2022)
	6		Sarah Lawrence (11/07/2022)
STEALS	1		at Stony Brook (12/03/2022)
	4		Howard (11/30/2022)
	4		John Jay (11/20/2022)
	4		at Hawaii (11/14/2022)
BLOCKED SHOTS	0		vs Mississippi Val. (N) (11/13/2022)
	1		at Stony Brook (12/03/2022)
	1		Howard (11/30/2022)
	1		John Jay (11/20/2022)
TURNOVERS	8		at Colorado (11/27/2022)
	10		at Butler (12/06/2022)
FOULS	8		at Colorado (11/27/2022)
	11		Howard (11/30/2022)
	11		Sarah Lawrence (11/07/2022)





#### **ARLINGTON, Devon**

				Field C	Goals	3-Poi	nt	F-Th	rows		Rebo	unds	5			Scoring				
SEASON	TEAM	GP-GS	MIN/AVG	FG-FGA	FG%	3FG-3FGA	3FG%	FT-FTA	FT%	OFF	DEF	тот	AVG	PF-FO	A	то	BLK	STL	PTS A	VG
2022-23	Yale	5-0	33/6.6	2-9	.222	1-2	.500	4-4	1.000	2	8	10	2.0	0-0	6	3	0	2	9 :	1.8
тот	AL	5-0	33/6.6	2-9	.222	1-2	.500	4-4	1.000	2	8	10	2.0	0-0	6	3	0	2	9 1	L.8

### Single Game Highs

Statistic	Value	
Points	3	vs Howard 11/30/22
Rebounds	6	vs John Jay 11/20/22
Assists	3	vs Sarah Lawrence 11/07/22, vs John Jay 11/20/22
Steals	2	vs Sarah Lawrence 11/07/22
FG Made	1	vs Sarah Lawrence 11/07/22, vs Howard 11/30/22
FG Attempts	3	vs Sarah Lawrence 11/07/22
3FG Made	1	vs Howard 11/30/22
3FG Attempts	1	vs Mississippi Val. 11/13/22, vs Howard 11/30/22
FT Made	2	vs Mississippi Val. 11/13/22, vs John Jay 11/20/22
FT Attempts	2	vs Mississippi Val. 11/13/22, vs John Jay 11/20/22

#### **BASA-AMA**, Yussif

				Field G	ioals	3-Poir	nt	F-Thr	ows		Rebo	unds	5						Scoring		
SEASON	TEAM	GP-GS	MIN/AVG	FG-FGA	FG%	3FG-3FGA	3FG%	FT-FTA	FT%	OFF	DEF	тот	AVG	PF-FO	Α	то	BLK	STL	PTS	AVG	
2021-22	Yale	22-0	197/8.9	22-36	.611	0-5	.000	1-7	.143	16	33	49	2.2	34-0	13	16	12	8	45	2.0	
2022-23	Yale	6-0	45/7.6	11-17	.647	1-5	.200	4-6	.667	7	9	16	2.7	6-0	3	2	3	3	27	4.5	
тоти	AL	28-0	242/8.6	33-53	.623	1-10	.100	5-13	.385	23	42	65	2.3	40-0	16	18	15	11	72	2.6	

Statistic	Value	
Points	12	vs Mississippi Val. 11/13/22
Rebounds	8	at Cornell 02/26/22
Assists	2	vs Vassar 11/09/21, vs Monmouth 12/14/21, vs John Jay 11/20/22
Steals	2	at Saint Mary's (CA) 12/28/21, at Colorado 11/27/22
Blocks	3	vs Vassar 11/09/21
FG Made	5	vs Mississippi Val. 11/13/22
FG Attempts	5	5 times
3FG Made	1	vs Mississippi Val. 11/13/22
3FG Attempts	1	10 times
FT Made	2	vs Sarah Lawrence 11/07/22
FT Attempts	3	vs Sarah Lawrence 11/07/22





### **BUYUKHANLI, Emir**

				Field C	Goals	3-Poi	nt	F-Thr	ows	F	Rebo	unds	5						Sco	ring
SEASON	TEAM	GP-GS	MIN/AVG	FG-FGA	FG%	3FG-3FGA	3FG%	FT-FTA	FT%	OFF	DEF	тот	AVG	PF-FO	A	то	BLK	STL	PTS	AVG
2021-22	Yale	6-0	16/2.7	2-2	1.000	1-1	1.000	0-0	.000	0	4	4	0.7	0-0	1	2	0	1	5	0.8
2022-23	Yale	5-0	40/7.9	5-12	.417	4-10	.400	0-0	.000	0	7	7	1.4	4-0	0	1	1	0	14	2.8
тоти	AL	11-0	56/5.1	7-14	.500	5-11	.455	0-0	.000	0	11	11	1.0	4-0	1	3	1	1	19	1.7

### Single Game Highs

Statistic	Value	
Points	8	vs John Jay 11/20/22
Rebounds	2	at Columbia 02/12/22, vs Sarah Lawrence 11/07/22, vs Howard 11/30/22
Assists	1	at Columbia 02/12/22
Steals	1	vs Massachusetts 11/12/21
Blocks	1	vs John Jay 11/20/22
FG Made	3	vs John Jay 11/20/22
FG Attempts	6	vs John Jay 11/20/22
3FG Made	2	vs John Jay 11/20/22
3FG Attempts	5	vs John Jay 11/20/22

#### **COTTON, Matthue**

				Field G	oals	3-Poi	nt	F-Thr	ows		Rebo	unds							Sco	Scoring	
SEASON	TEAM	GP-GS	MIN/AVG	FG-FGA	FG%	3FG-3FGA	3FG%	FT-FTA	FT%	OFF	DEF	тот	AVG	PF-FO	Α	то	BLK	STL	PTS	AVG	
2018-19	Yale	16-0	88/5.5	5-25	.200	2-16	.125	1-2	.500	5	11	16	1.0	9-0	4	4	1	2	13	0.8	
2019-20	Yale	30-1	579/19.3	82-201	.408	45-128	.352	19-32	.594	13	65	78	2.6	35-0	28	21	5	18	228	7.6	
2021-22	Yale	31-13	700/22.6	77-228	.338	44-138	.319	23-34	.676	18	95	113	3.6	38-1	30	23	4	16	221	7.1	
тот	AL	77-14	1367/17.7	164-454	.361	91-282	.323	43-68	.632	36	171	207	2.7	82-1	62	48	10	36	462	6.0	

Statistic	Value	
Points	23	vs Massachusetts 11/12/21
Rebounds	9	vs UAlbany 12/07/21
Assists	4	vs Vermont 12/01/19, at Massachusetts 12/11/19, vs Cornell 01/15/22
Steals	3	vs Columbia 01/31/20
Blocks	2	vs JWU (Providence) 01/12/20
FG Made	8	vs Massachusetts 11/12/21
FG Attempts	15	vs Massachusetts 11/12/21
3FG Made	6	vs Columbia 01/31/20
3FG Attempts	10	vs Columbia 01/31/20, at Brown 01/24/20, vs Massachusetts 11/12/21
FT Made	5	vs Cornell 01/15/22
FT Attempts	7	at San Francisco 11/11/19





### FEINBERG, Michael

				Field G	ioals	3-Poir	nt	F-Thr	ows		Rebo	und	5						Sco	ring
SEASON	TEAM	GP-GS	MIN/AVG	FG-FGA	FG%	3FG-3FGA	3FG%	FT-FTA	FT%	OFF	DEF	тот	AVG	PF-FO	Α	то	BLK	STL	PTS	AVG
2018-19	Yale	8-0	13/1.7	0-3	.000	0-0	.000	2-2	1.000	1	2	3	0.4	1-0	2	1	0	0	2	0.3
2019-20	Yale	11-0	46/4.1	8-12	.667	2-4	.500	7-10	.700	5	10	15	1.4	7-0	5	4	0	0	25	2.3
2021-22	Yale	23-0	188/8.2	15-37	.405	5-10	.500	4-7	.571	12	23	35	1.5	16-0	12	9	2	5	39	1.7
2022-23	Yale	10-0	130/13.0	10-33	.303	3-18	.167	2-2	1.000	12	22	34	3.4	6-0	9	6	0	4	25	2.5
тоти	AL	52-0	376/7.2	33-85	.388	10-32	.313	15-21	.714	30	57	87	1.7	30-0	28	20	2	9	91	1.8

### Single Game Highs

Statistic	Value	
Points	12	vs Milwaukee 11/24/21
Rebounds	8	vs JWU (Providence) 01/12/20
Assists	3	vs JWU (Providence) 01/12/20, vs Howard 11/30/22
Steals	2	at Siena 11/16/21, vs Mississippi Val. 11/13/22
Blocks	1	vs Stony Brook 11/28/21, vs UAlbany 12/07/21
FG Made	4	vs JWU (Providence) 01/12/20, vs Milwaukee 11/24/21
FG Attempts	7	vs Milwaukee 11/24/21, vs John Jay 11/20/22
3FG Made	2	vs Milwaukee 11/24/21, at Stony Brook 12/03/22
3FG Attempts	5	vs Milwaukee 11/24/21, at Stony Brook 12/03/22
FT Made	4	vs Oberlin 11/08/19
FT Attempts	6	vs Oberlin 11/08/19

#### **GHARRAM**, Yassine

				Field G	ioals	3-Poi	nt	F-Thr	ows		Rebo	unds						Sco	ring
SEASON	TEAM	GP-GS	MIN/AVG	FG-FGA	FG%	3FG-3FGA	3FG%	FT-FTA	FT%	OFF	DEF	ΤΟΤ Αν	G PF-	•O A	то	BLK	STL	PTS	AVG
2021-22	Yale	9-0	24/2.7	2-4	.500	0-0	.000	2-4	.500	3	6	91	0 4	-0 4	3	0	3	6	0.7
2022-23	Yale	10-0	134/13.4	11-25	.440	6-14	.429	4-8	.500	6	13	19 1	9 13	-0 24	7	1	10	32	3.2
тоти	4L	19-0	158/8.3	13-29	.448	6-14	.429	6-12	.500	9	19	28 1.	5 17	-0 28	: 10	1	13	38	2.0

Statistic	Value	
Points	8	vs John Jay 11/20/22
Rebounds	6	at Hawaii 11/14/22
Assists	6	vs Mississippi Val. 11/13/22
Steals	2	4 times
Blocks	1	at Hawaii 11/14/22
FG Made	3	vs John Jay 11/20/22, vs Vermont 11/22/22
FG Attempts	5	vs Vermont 11/22/22
3FG Made	2	vs John Jay 11/20/22, vs Howard 11/30/22
3FG Attempts	4	vs Howard 11/30/22
FT Made	3	vs Eastern Wash. 11/11/22
FT Attempts	4	vs Eastern Wash. 11/11/22





### JARVIS, Ej

-																					
				Field G	oals	3-Poii	nt	F-Thr	ows		Rebo	ounds	5						Sco	Scoring	
SEASON	TEAM	GP-GS	MIN/AVG	FG-FGA	FG%	3FG-3FGA	3FG%	FT-FTA	FT%	OFF	DEF	тот	AVG	PF-FO	Α	то	BLK	STL	PTS	AVG	
2019-20	Yale	10-0	43/4.3	7-15	.467	0-1	.000	7-13	.538	8	10	18	1.8	7-0	3	2	0	1	21	2.1	
2021-22	Yale	22-5	374/17.0	62-131	.473	0-7	.000	21-39	.538	42	58	100	4.5	48-1	22	15	18	10	145	6.6	
2022-23	Yale	10-2	182/18.2	42-65	.646	3-9	.333	13-15	.867	14	24	38	3.8	18-1	9	5	15	6	100	10.0	
тот	AL	42-7	599/14.3	111-211	.526	3-17	.176	41-67	.612	64	92	156	3.7	73-2	34	22	33	17	266	6.3	

Statistic	Value	
Points	17	at Stony Brook 12/03/22
Rebounds	11	at Harvard 02/09/22, vs Penn 02/18/22
Assists	4	vs Lehigh 12/01/21
Steals	3	vs Harvard 02/05/22
Blocks	4	vs Princeton 02/19/22, at Hawaii 11/14/22
FG Made	7	at Stony Brook 12/03/22
FG Attempts	12	at Stony Brook 12/03/22, at Butler 12/06/22
3FG Made	1	vs Eastern Wash. 11/11/22, vs Vermont 11/22/22, at Butler 12/06/22
3FG Attempts	2	4 times
FT Made	4	vs Oberlin 11/08/19
FT Attempts	9	vs Oberlin 11/08/19





### KELLY, Isaiah

				Field G	oals	3-Poir	nt	F-Thre	ows		Rebo	unds							Sco	ring
SEASON	TEAM	GP-GS	MIN/AVG	FG-FGA	FG%	3FG-3FGA	3FG%	FT-FTA	FT%	OFF	DEF	тот	AVG	PF-FO	Α	то	BLK	STL	PTS	AVG
2018-19	Yale	15-0	67/4.5	9-22	.409	1-5	.200	4-6	.667	2	9	11	0.7	13-0	2	5	2	3	23	1.5
2019-20	Yale	16-0	78/4.9	9-17	.529	0-1	.000	7-15	.467	4	5	9	0.6	7-0	1	7	1	2	25	1.6
2021-22	Yale	30-27	648/21.6	67-141	.475	7-21	.333	42-67	.627	42	84	126	4.2	70-2	45	46	26	8	183	6.1
2022-23	Yale	10-8	190/19.0	29-55	.527	2-6	.333	8-17	.471	15	29	44	4.4	18-1	18	13	11	2	68	6.8
тоти	۱L	71-35	984/13.9	114-235	.485	10-33	.303	61-105	.581	63	127	190	2.7	108-3	66	71	40	15	299	4.2

#### **Single Game Highs**

Statistic	Value	
Points	18	vs Cornell 01/15/22
Rebounds	11	at Penn 01/22/22
Assists	4	vs Lehigh 12/01/21, vs Sarah Lawrence 11/07/22, vs Howard 11/30/22
Steals	2	vs Oberlin 11/08/19
Blocks	3	at Siena 11/16/21, vs Harvard 02/05/22, vs Sarah Lawrence 11/07/22
FG Made	8	vs Cornell 01/15/22
FG Attempts	11	vs Cornell 01/15/22, at Hawaii 11/14/22, at Colorado 11/27/22
3FG Made	3	at Auburn 12/04/21
3FG Attempts	4	at Auburn 12/04/21
FT Made	5	vs Oberlin 11/08/19
FT Attempts	9	at Penn 01/22/22

#### KNOWLING, Matt

				Field G	oals	3-Poiı	nt	F-Thr	ows		Rebo	unds							Sco	ring
SEASON	TEAM	GP-GS	MIN/AVG	FG-FGA	FG%	3FG-3FGA	3FG%	FT-FTA	FT%	OFF	DEF	тот	AVG	PF-FO	A	то	BLK	STL	PTS	AVG
2021-22	Yale	31-18	664/21.4	92-152	.605	1-2	.500	37-54	.685	27	97	124	4.0	36-0	42	24	7	15	222	7.2
2022-23	Yale	10-10	264/26.4	73-113	.646	3-9	.333	13-20	.650	5	42	47	4.7	16-0	21	16	2	10	162	16.2
тот	۹L	41-28	928/22.6	165-265	.623	4-11	.364	50-74	.676	32	139	171	4.2	52-0	63	40	9	25	384	9.4

Statistic	Value	
Points	26	vs Eastern Wash. 11/11/22
Rebounds	10	at Brown 01/17/22, at Butler 12/06/22
Assists	5	vs Princeton 03/13/22
Steals	2	5 times
Blocks	2	at Penn 01/22/22, vs Columbia 01/25/22
FG Made	10	vs Sarah Lawrence 11/07/22, vs Eastern Wash. 11/11/22, vs Vermont 11/22/22
FG Attempts	17	at Hawaii 11/14/22
3FG Made	2	vs Eastern Wash. 11/11/22
3FG Attempts	3	vs Eastern Wash. 11/11/22, vs Mississippi Val. 11/13/22
FT Made	5	vs Cornell 01/15/22
FT Attempts	6	at Harvard 02/09/22





#### KOLAJA, Luke

				Field G	ioals	3-Poir	nt	F-Thr	ows	l	Rebo	unds	5						Sco	ring
SEASON	TEAM	GP-GS	MIN/AVG	FG-FGA	FG%	3FG-3FGA	3FG%	FT-FTA	FT%	OFF	DEF	тот	AVG	PF-FO	A	то	BLK	STL	PTS	AVG
2021-22	Yale	8-0	21/2.7	3-11	.273	3-10	.300	0-0	.000	1	2	3	0.4	0-0	1	3	0	0	9	1.1
2022-23	Yale	3-0	19/6.2	0-2	.000	0-1	.000	1-2	.500	1	1	2	0.7	2-0	2	1	1	0	1	0.3
TOTA	AL	11-0	40/3.6	3-13	.231	3-11	.273	1-2	.500	2	3	5	0.5	2-0	3	4	1	0	10	0.9

### Single Game Highs

Statistic	Value	
Points	3	at Seton Hall 11/14/21, at Siena 11/16/21, at Columbia 02/12/22
Rebounds	2	vs Vassar 11/09/21
Assists	1	at Siena 11/16/21, vs Sarah Lawrence 11/07/22, vs Howard 11/30/22
Blocks	1	vs Sarah Lawrence 11/07/22
FG Made	1	at Seton Hall 11/14/21, at Siena 11/16/21, at Columbia 02/12/22
FG Attempts	5	vs Vassar 11/09/21
3FG Made	1	at Seton Hall 11/14/21, at Siena 11/16/21, at Columbia 02/12/22
3FG Attempts	4	vs Vassar 11/09/21
FT Made	1	vs Sarah Lawrence 11/07/22
FT Attempts	2	vs Sarah Lawrence 11/07/22

#### MAHONEY, August

				Field G	oals	3-Poi	nt	F-Th	ows		Rebo	ounds							Sco	ring
SEASON	TEAM	GP-GS	MIN/AVG	FG-FGA	FG%	3FG-3FGA	3FG%	FT-FTA	FT%	OFF	DEF	тот	AVG	PF-FO	Α	то	BLK	STL	PTS	AVG
2019-20	Yale	29-0	313/10.8	37-69	.536	18-40	.450	13-15	.867	7	33	40	1.4	39-0	22	14	2	7	105	3.6
2021-22	Yale	29-1	428/14.7	37-92	.402	22-59	.373	20-25	.800	9	66	75	2.6	48-0	26	31	0	6	116	4.0
2022-23	Yale	10-10	237/23.7	27-54	.500	20-41	.488	10-10	1.000	5	22	27	2.7	22-0	16	8	1	6	84	8.4
тот	AL	68-11	977/14.4	101-215	.470	60-140	.429	43-50	.860	21	121	142	2.1	109-0	64	53	3	19	305	4.5

Statistic	Value	
Points	18	vs Howard 11/30/22
Rebounds	7	vs Massachusetts 11/12/21, at Vermont 11/19/21
Assists	5	vs Sarah Lawrence 11/07/22
Steals	2	vs Sarah Lawrence 11/07/22
Blocks	1	vs Oberlin 11/08/19, at Cornell 02/21/20, vs John Jay 11/20/22
FG Made	6	vs JWU (Providence) 01/12/20, vs Howard 11/30/22
FG Attempts	10	vs Howard 11/30/22
3FG Made	6	vs Howard 11/30/22
3FG Attempts	10	vs Howard 11/30/22
FT Made	6	at Hawaii 11/14/22
FT Attempts	6	at Hawaii 11/14/22





### MBENG, Bez

				Field G	oals	3-Poi	nt	F-Thr	ows		Rebo	unds							Sco	ring
SEASON	TEAM	GP-GS	MIN/AVG	FG-FGA	FG%	3FG-3FGA	3FG%	FT-FTA	FT%	OFF	DEF	тот	AVG	PF-FO	Α	то	BLK	STL	PTS	AVG
2021-22	Yale	28-17	556/19.9	44-102	.431	7-26	.269	38-53	.717	9	77	86	3.1	54-2	52	42	9	36	133	4.8
2022-23	Yale	10-10	249/24.9	24-69	.348	7-36	.194	9-12	.750	3	40	43	4.3	23-1	35	24	4	12	64	6.4
тот	AL	38-27	806/21.2	68-171	.398	14-62	.226	47-65	.723	12	117	129	3.4	77-3	87	66	13	48	197	5.2

#### Single Game Highs

Statistic	Value	
Points	17	vs Princeton 02/19/22
Rebounds	11	vs Princeton 03/13/22
Assists	8	vs Howard 11/30/22
Steals	3	5 times
Blocks	2	vs Penn 02/18/22, vs Sarah Lawrence 11/07/22
FG Made	6	vs Princeton 02/19/22, at Butler 12/06/22
FG Attempts	11	vs Princeton 02/19/22, at Butler 12/06/22
3FG Made	3	vs Howard 11/30/22
3FG Attempts	7	at Stony Brook 12/03/22
FT Made	4	at Princeton 01/29/22, vs Princeton 03/13/22
FT Attempts	6	at Brown 01/17/22, vs Brown 03/05/22

#### MOLLOY, Jack

				Field G	ioals	3-Poir	nt	F-Thr	ows		Rebo	unds	5						Sco	ring
SEASON	TEAM	GP-GS	MIN/AVG	FG-FGA	FG%	3FG-3FGA	3FG%	FT-FTA	FT%	OFF	DEF	тот	AVG	PF-FO	A	то	BLK	STL	PTS	AVG
2021-22	Yale	11-0	76/6.9	10-24	.417	3-8	.375	6-9	.667	6	10	16	1.5	14-0	1	7	2	2	29	2.6
2022-23	Yale	10-0	129/12.9	14-42	.333	8-28	.286	6-8	.750	9	17	26	2.6	15-0	6	5	2	6	42	4.2
ΤΟΤΑ	AL 🛛	21-0	205/9.8	24-66	.364	11-36	.306	12-17	.706	15	27	42	2.0	29-0	7	12	4	8	71	3.4

Statistic	Value	
Points	10	vs Sarah Lawrence 11/07/22
Rebounds	6	vs Eastern Wash. 11/11/22
Assists	2	at Stony Brook 12/03/22
Steals	2	vs Vassar 11/09/21
Blocks	2	vs Mississippi Val. 11/13/22
FG Made	4	vs Sarah Lawrence 11/07/22
FG Attempts	7	vs Sarah Lawrence 11/07/22
3FG Made	2	vs Sarah Lawrence 11/07/22, vs Mississippi Val. 11/13/22
3FG Attempts	5	vs Howard 11/30/22
FT Made	3	at Stony Brook 12/03/22
FT Attempts	4	at Stony Brook 12/03/22





#### POULAKIDAS, John

				Field G	ioals	3-Poir	nt	F-Thr	ows	I	Rebo	unds	5						Sco	ring
SEASON	TEAM	GP-GS	MIN/AVG	FG-FGA	FG%	3FG-3FGA	3FG%	FT-FTA	FT%	OFF	DEF	тот	AVG	PF-FO	Α	то	BLK	STL	PTS	AVG
2021-22	Yale	20-0	102/5.1	14-37	.378	6-19	.316	3-3	1.000	2	7	9	0.5	7-0	2	1	1	2	37	1.9
2022-23	Yale	10-10	259/25.9	38-86	.442	24-53	.453	8-11	.727	8	25	33	3.3	16-0	11	6	3	4	108	10.8
тот	AL	30-10	360/12.0	52-123	.423	30-72	.417	11-14	.786	10	32	42	1.4	23-0	13	7	4	6	145	4.8

### Single Game Highs

Statistic	Value	
Points	22	at Colorado 11/27/22
Rebounds	7	vs Mississippi Val. 11/13/22
Assists	3	at Butler 12/06/22
Steals	1	6 times
Blocks	2	vs Howard 11/30/22
FG Made	8	at Colorado 11/27/22
FG Attempts	12	at Hawaii 11/14/22, at Colorado 11/27/22
3FG Made	6	at Colorado 11/27/22
3FG Attempts	8	at Colorado 11/27/22, vs Howard 11/30/22
FT Made	3	vs Mississippi Val. 11/13/22
FT Attempts	4	vs Mississippi Val. 11/13/22

#### **RICE, Teo**

				Field C	Goals	3-Poir	nt	F-Th	ows	I	Rebo	ounds	5						Sco	ring
SEASON	TEAM	GP-GS	MIN/AVG	FG-FGA	FG%	3FG-3FGA	3FG%	FT-FTA	FT%	OFF	DEF	тот	AVG	PF-FO	A	то	BLK	STL	PTS	AVG
2021-22	Yale	3-0	5/1.5	1-1	1.000	0-0	.000	0-0	.000	0	1	1	0.3	0-0	0	0	0	1	2	0.7
2022-23	Yale	5-0	38/7.6	3-10	.300	2-9	.222	2-2	1.000	1	5	6	1.2	2-0	2	4	1	3	10	2.0
тот	AL	8-0	42/5.3	4-11	.364	2-9	.222	2-2	1.000	1	6	7	0.9	2-0	2	4	1	4	12	1.5

Statistic	Value	
Points	6	vs Sarah Lawrence 11/07/22
Rebounds	3	vs Howard 11/30/22
Assists	1	vs Sarah Lawrence 11/07/22, vs Howard 11/30/22
Steals	2	vs John Jay 11/20/22
Blocks	1	vs John Jay 11/20/22
FG Made	2	vs Sarah Lawrence 11/07/22
FG Attempts	4	vs Sarah Lawrence 11/07/22
3FG Made	2	vs Sarah Lawrence 11/07/22
3FG Attempts	4	vs Sarah Lawrence 11/07/22
FT Made	2	vs John Jay 11/20/22
FT Attempts	2	vs John Jay 11/20/22





#### **TOWNSEND**, Nick

				Field G	ioals	3-Poi	nt	F-Throws		Rebounds									Scoring	
SEASON	TEAM	GP-GS	MIN/AVG	FG-FGA	FG%	3FG-3FGA	3FG%	FT-FTA	FT%	OFF	DEF	тот	AVG	PF-FO	A	то	BLK	STL	PTS	AVG
2022-23	Yale	5-0	35/7.1	10-16	.625	1-2	.500	2-5	.400	6	8	14	2.8	5-0	3	1	2	3	23	4.6
тот	4L	5-0	35/7.1	10-16	.625	1-2	.500	2-5	.400	6	8	14	2.8	5-0	3	1	2	3	23	4.6

### Single Game Highs

Statistic	Value	
Points	15	vs John Jay 11/20/22
Rebounds	6	vs Sarah Lawrence 11/07/22
Assists	3	vs John Jay 11/20/22
Steals	2	vs John Jay 11/20/22
Blocks	2	vs Sarah Lawrence 11/07/22
FG Made	6	vs John Jay 11/20/22
FG Attempts	8	vs John Jay 11/20/22
3FG Made	1	vs John Jay 11/20/22
3FG Attempts	1	vs Sarah Lawrence 11/07/22, vs John Jay 11/20/22
FT Made	2	vs John Jay 11/20/22
FT Attempts	3	vs John Jay 11/20/22

### WOLF, Danny

				Field G	ioals	3-Poi	nt	F-Thr	ows	F	Rebo	ounds				Scoring			
SEASON	TEAM	GP-GS	MIN/AVG	FG-FGA	FG%	3FG-3FGA	3FG%	FT-FTA	FT%	OFF	DEF	TOT AVG	PF-FO	Α	то	BLK	STL	PTS	AVG
2022-23	Yale	7-0	41/5.8	5-12	.417	1-6	.167	3-4	.750	6	6	12 1.7	4-0	6	5	0	2	14	2.0
TOTA	AL	7-0	41/5.8	5-12	.417	1-6	.167	3-4	.750	6	6	12 1.7	4-0	6	5	0	2	14	2.0

Statistic	Value	
Points	7	vs Sarah Lawrence 11/07/22
Rebounds	5	vs Sarah Lawrence 11/07/22
Assists	3	vs John Jay 11/20/22
Steals	1	vs Vermont 11/22/22, at Colorado 11/27/22
FG Made	3	vs Sarah Lawrence 11/07/22
FG Attempts	5	vs Sarah Lawrence 11/07/22
3FG Made	1	vs Sarah Lawrence 11/07/22
3FG Attempts	2	vs Sarah Lawrence 11/07/22, vs John Jay 11/20/22
FT Made	2	vs John Jay 11/20/22
FT Attempts	2	vs Eastern Wash. 11/11/22, vs John Jay 11/20/22



# Team Records

# **POINTS SCORED**

Half	66	vs Allegheny, Nov. 12, 2006 (98-55)
Game	114	vs Middlebury, Jan. 5, 1980 (114-74)
Combined	237	at Stanford, Dec. 6, 1985 (108-129)
Season	2427	2018-19

#### **POINTS ALLOWED** MOST

11001		
Half	70	at Stanford, Dec. 6, 1985
Game	129	at Stanford, Dec. 6, 1985 (108-129)
Season	2288	2017-18

### LEAST

10	vs Swarthmore, Dec. 8, 1990 (78-35)
2	vs. Cornell, Jan. 19, 1901 (22-2)
31	vs Brown, Jan. 19, 1991 (52-31)
2	vs. Cornell, Jan. 19, 1901 (22-2)
1394	1949-50 (26 games)
	2 31 2

# LARGEST MARGIN

Of Victory	65	twice (most recent vs. Curry, 11/19/17 (107-42)
Of Defeat	54	at Clemson, Nov. 26, 1976 (104-50)

# FIELD GOALS

Attempted		
Game	99	vs Rhode Isl., Mar. 2, 1955 (37 made) at Marshall, Dec. 21, 1968 (29)
		at Old Dominion, Dec. 27, 1973 (36)
Season	2467	
MADE		
Game	48	vs Middlebury, Jan. 5, 1980
Season	893	2018-19 (1812 attempted)
Percentage		
Game	.716	vs Swarthmore, Jan. 12, 1989
~	-10	(48 made, 67 att,)
Season	.518	1982-83 (781 made, 1509 attempted)

# Three Point FGs

Attempts
----------

Game	41	vs. Howard, Nov. 30, 2022
Season	759	2017-18 (252 made)

#### MADE

Game	18	vs. Howard, Nov. 30, 2022 (41 att.)
Season	265	2019-20 (714 att.)

#### Percentage

Game	.750	vs Case Western, Dec. 1, 1989 (9-12)
Season	.422	1986-87 (111 made, 263 att.)

# Free Throws

#### Attempts

Game	48	
Season	854	vs Army, Jan. 14, 1956 2013-14 (592 made)
MADE		

Game	37	vs Fairfield, Jan. 22, 1982
Season	592	2013-14 (854 attempted)


Percentage	(min. 20	attempts)
Game	.957	vs Princeton, Feb. 10, 1967
		(22 made, 23 att.)
Season	.736	2002-03 (377 made, 512 attempted)

# **GAMES PLAYED**

Single Season		
Most Played	38	1906-07 (30-7-1 record)
Most Won	30	1906-07 (30-7-1 record)
Most Lost	22	1998-99 (4-22 record)
Most OT Played 5		1997-98 (won 3, lost 2)

#### Streaks

Winning Streak 13	1906-07	
Losing Streak 12	Last two.	, 1934-35; first 10, 1935-36



# **Individual Records**

# **POINTS SCORED**

	<b>MLD</b>	
Game	52	Tony Lavelli vs Williams,
		Feb. 26, 1949
by a Freshman	39	Tony Lavelli vs Army,
		Feb. 2, 1946
by a Sophomore	41	John Lee vs Harvard,
		March 10, 1956
by a Junior	39	Butch Graves vs Harvard,
·		March 5, 1983
by a Senior	52	Tony Lavelli vs Williams,
·		Feb. 26, 1949
by an Opponent	45	Rick Barry, Miami
		Dec. 28, 1964
Home	52	Tony Lavelli vs Williams,
		Feb. 26, 1949
Away	36	Larry Downs at Columbia,
·		Feb. 20, 1959
		Rick Kaminsky at Tulane,
		Dec. 23, 1963
Neutral Site	35	Jim Morgan vs LSU,
		Dec. 30, 1969
Ivy Game	41	John Lee vs Harvard,
·		March 10, 1956
Non-Ivy Game	52	Tony Lavelli vs Williams,
·		Feb. 26, 1949
One Half	33	Tony Lavelli vs Williams,
		Feb. 26, 1949 (2nd)
<b>By Two Players</b>	76	John Lee (40) and
		Larry Downs (36)
		vs Harvard, March 5, 1958
Season	671	Tony Lavelli, 1948-49
by a Freshman	458	Ed Petersen, 1988-89
by a Sophomore	605	John Lee, 1955-56
by a Junior	606	Butch Graves, 1982-83
by a Senior	671	Tony Lavelli, 1948-49
Career	2090	ButchGraves,1980-84(4years)
1 5 1 0 7' 1 5 1	0.60 =1 (2	``````````````````````````````````````

1510Jim Morgan, 1968-71 (3 years)

# **SCORING AVERAGE**

Season	24.9	Rick Kaminsky, 1963-64
		(24 games, 598 points)
Career	20.7	Jim Morgan, 1968-71
		(73 games, 1510 points)

# **DOUBLE FIGURE SCORING GAMES**

Season	30	Paul Atkinson, 2019-20
Career	93	Butch Graves, 1980-84
Consecutive	46	Tony Lavelli, 1946-47-1948-49

# 20-POINT GAMES

Season	19	Tony Lavelli, 1948-49
Career	54	Butch Graves, 1980-84
Consecutive	14	Rick Kaminsky, 1962-63, '63-64

# **30-POINT GAMES**

	UANES	
Season	5	Butch Graves, 1983-84;
		Jim Morgan, 1969-70
Career	12	Butch Graves, 1980-84
Consecutive	2	Tony Lavelli, 1948-49;
		Rick Kaminsky, 1963-64, twice
		Jim Morgan, 1969-70;
		Butch Graves, 1983-84
		Miye Oni, 2018-19
40-Point	Games	
Season	2	Tony Lavelli, 1948-49

# 4


Season	2	Tony Lavelli, 1948-49
Career	2	Tony Lavelli, 1945-49;
		John Lee, 1955-58

# FIELD GOALS

37	John Lee vs Princeton,
	Feb. 22, 1956 (11 made)
684	John Lee, 1955-56 (218 made)
1635	Butch Graves, 1980-84 (816)
20	Tony Lavelli vs Williams,
	Feb. 26, 1949
246	Butch Graves, 1983-84 (518 att.)
816	Butch Graves, 1980-84 (1635 att.)
	684 1635 20 246

### **PERCENTAGE** (min. 8 att/game)

Game	1.000	Paul Atkinson
		vs Iona, Dec. 22, 2018 (10-10)
Season	.697	Paul Atkinson, 2018-19 (106-152)
Career	.661	Paul Atkinson, 2017-20 (422-638)



# **Individual Records**

# THREE-POINT FIELD GOALS

### Rebounds

Game

Attempts		
Game	13	Azar Swain at Penn State Nov. 23, 2019 (6 made) Chris Leanza at Vermont Dec. 7, 2000 (8 made)
Season	240	Azar Swain, 2019-20 (93 made)
Career	568	Eric Flato, 2004-08 (213 made)
Made		
Game	8	Chris Leanza at Vermont Dec. 7, 2000 Matt Ricketts vs. Cornell Feb. 20, 1998 (11 attempts)
Season	93	Azar Swain, 2019-20 (240 attempted)
Career	230	Azar Swain, (536 attempted)

#### **PERCENTAGE** (min. 4 att/game)

Game	1.000	many players (4-4) most recent
		Jack Montague vs. Baruch Jan. 11, 2014
Season	.510	Ed Peterson, 1988-89 (53-104)
Career	.471	Paul Maley, 1986-88 (56-119)

# Free Throws

Attempts		
Game	24	Dave Hobson vs Harvard, Feb. 26, 1956 (17 made)
Season	261	Tony Lavelli, 1948-49 (215 made)
Career	722	Tony Lavelli, 1946-49 (564 made)
MADE		
Game	21	John Lee vs Oregon State, Dec. 27, 1957 (21 attempted)
Season	215	Tony Lavelli, 1948-49 (261 attempts)
Career	564	Tony Lavelli, 1946-49

#### **PERCENTAGE** (min. 2.5 att/game)

	(	8 /
Game	1.000	John Lee vs Oregon State,
		Dec. 27, 1957 (21-21)
Season	.912	Austin Morgan, 2012-13 (93-102)
Career	.859	Austin Morgan, 2009-13 (310-361)
Consecutive	40	Alex Copeland, 2017-18 - 2018-19

(722 attempts)

Season	433	Ed Robinson, 1955-56
Career	1182	Ed Robinson, 1954-57
Assists		
Game	17	Peter White vs Harvard,
		Feb. 7, 1987
Season	225	Larry Zigarelli, 1979-80
Career	611	Peter White, 1984-87
Blocked	Shots	
Game	9	Chris Dudley at Cornell,

Ed Robinson vs Harvard,

March 10, 1956

32

9	Chills Dudley at Collien,
	Feb. 14, 1987
85	Greg Mangano, 2010-11
213	Greg Mangano, 2008-12

# **Steals**

Season Career


Game	8	Dean Campbell vs Bucknell, Jan. 4, 1989
Season	65	Reggie Willhite, 2011-12
Career	167	Alex Zampier, 2006-10

# **PERSONAL FOULS**

Season	110	Travis McCready, 1989-90
Career	360	Travis McCready, 1987-91

# **DISQUALIFICATIONS**

Season	15	Spencer Schnaitter, 1952-53
Career	43	Spencer Schnaitter, 1951-54



# **Postseason Honors**

### **First-Team All-Ivy Selections**

	·		
1956	John Lee	1985	Chris Dudley
1957	John Lee	1986	Chris Dudley
1958	Larry Downs	1987	Chris Dudley
	John Lee		Paul Maley
1959	Larry Downs	1988	Paul Maley
1961	Bill Madden	1990	Dean Campbell
1962	Bill Madden	1992	Ed Petersen
1963	Rick Kaminsky		Casey Cammann
1964	Rick Kaminsky	1998	Emerson Whitley
1967	Rick Johnson	2005	Edwin Draughan
1980	Larry Zigerelli	2006	Dominick Martin
1981	Tim Daaleman	2007	Eric Flato
1983	Butch Graves	2011	Greg Mangano
1984	Butch Graves	2012	Greg Mangano

2014	Justin Sears
2015	Justin Sears
	Javier Duren
2016	Justin Sears
	Makai Mason
	Brandon Sherrod
2018	Miye Oni
2019	Miye Oni
	Alex Copeland
2020	Paul Atkinson
	Jordan Bruner
	Azar Swain
2022	Azar Swain



Justin Sears '16

# **Ivy Player of the Year** 1988 Paul Maley

- 2015 Justin Sears
- 2016 Justin Sears
- 2019 Miye Oni
- 2020 Paul Atkinson

### Ivy Rookies of the Year

- 1979 Tim Daaleman
- 1980 Steve Leondis
- 1989 Ed Petersen
- 1995 Gabe Hunterton
- 2002 Alex Gamboa

### Ivy Defensive Player of the Year

- 2012 Reggie Willhite
- 2020 Jalen Gabbidon

# Ivy Coach of the Year 2015 James Jones

- 2016 James Jones
- 2020 James Jones

### **Rhodes Scholarships**

- 1968 Robert McCallum
- 1974 Mike Oristaglio
- James McGuire 2015 Matt Townsend
- 2017 JT Flowers