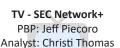


# KENTUCKY WOMEN'S BASKETBALL®

# Kentucky Wildcats V5. UNC-Greensboro Spartans December 4 at 1 p.m. ET Memorial Coliseum (8,000) in Lexington, Ky.

UK Athletics Communication and Public Relations  $\cdot$  (859) 396-0368  $\cdot$  UKathletics.com Cami Moore  $\cdot$  (859) 396-0368  $\cdot$  camiranmoore@uky.edu



Radio - UK Sports Network PBP: Darren Headrick 98.5 FM (Lexington) **Live Stats** kentuckystats.com Tickets (home games) UKathletics.com/tickets Reserved - \$10 General Admission - \$8 Kids/Seniors - \$5

Follow the Cats
Twitter: @KentuckyWBB
Instagram: @KentuckyWBB

Instagram: <u>@Ke</u>ntuckyWBB Facebook<mark>: /Kent</mark>uckyWBB

### **2022-23 KENTUCKY SCHEDULE**

	CUCC-C3 KENIUL	.KY SCHEDULE		ı
Novembe	er			
2	PIKEVILLE (EXH)		W, 93-45	
7	RADFORD	SEC NETWORK+	W, 82-78	
11	MOREHEAD STATE	SEC NETWORK+	W, 73-48	
13	COASTAL CAROLINA	SEC NETWORK+	W, 79-53	
17	BELLARMINE	SEC NETWORK+	W, 63-45	
21	vs. No. 14/14 Virginia Tech^	FloHoops	L, 82-74	
23	vs. Dayton^	FloHoops	W, 70-44	1
	,	•	,	
Decembe	r			
4	UNC-GREENSBORO	SEC NETWORK+	1 P.M.	
7	at Minnesota		8 p.m.	
11	LOUISVILLE	ESPN	1 P.M.	
16	MURRAY STATE	SEC NETWORK	7 P.M.	
18	FLORIDA GULF COAST	SEC NETWORK+	1 P.M.	
21	OHIO UNIVERSITY	SEC NETWORK+	11 A.M.	
29	at Missouri*	SEC Network	9 p.m.	
January				•
1	ARKANSAS*	SEC NETWORK+	2 P.M.	
5	at Georgia*	SEC Network	7 p.m.	
8	LSU*	SEC NETWORK+	2 P.M.	•
12	SOUTH CAROLINA*	SEC NETWORK+	7 P.M.	
15	at Florida*	SEC Network	3 p.m.	
22	at Mississippi State*	SEC Network	1 p.m.	
26	AUBURN*	SEC NETWORK+	7 P.M.	
29	MISSOURI*	SEC NETWORK	3 P.M.	
February				
2	at South Carolina*	SEC Netowork	7 p.m.	
9	ALABAMA*	SEC NETWORK+	7 P.M.	
13	at Ole Miss*	SEC Network	7 p.m.	
16	GEORGIA*	SEC NETWORK+	7 P.M.	
19	at Vanderbilt*	SEC Network+	3 p.m.	
23	at Texas A&M*	SEC Network	7 p.m.	
26	TENNESSEE*	SEC NETWORK	2 P.M.	
	12111123322	JEC HET WORK	21	
March				
1-5	SEC Tournament	SEC Network		
15-16	NCAA First Four			
17-20	NCAA First, Second Rounds			•
24-27	NCAA Regionals			
31	NCAA Final Four			
_				
April				
_				

All time in ET

2

**BOLD / ALL CAPS** – Home game

^ – Baha Mar Hoops Pink Flamingo Championship

NCAA Championship

\* - SEC game



**Record:** 5-1, 0-0 SEC

Home: 4-0 | Away: 0-0 | Neutral: 1-1 Ranking: NR (AP) / NR (Coaches) Last Game: def. Dayton, 70-44

Head Coach: Kyra Elzy (Tennessee, '99/'01) Overall: 42-22 (.656) (Third Season) at UK: 42-22 (.656) (Third Season)



Record: 4-3, 0-0 SoCon

Home: 3-1 | Away: 1-2 | Neutral: 0-0 Ranking: NR (AP) / NR (Coaches)

**Last Game:** def. by Presbyterian, 67-54 (OT) **Head Coach:** Trina Patterson (Virginia, '87)

**Overall:** 271-399 (25th Season)

at UNCG: 88-99 (.471) (Seventh Season)

### **QUICK FACTS**

- The University of Kentucky women's basketball team is in its 49th season in 2022-23, holding a 887-570 (.609) overall record.
- The Wildcats returned to the stateside after going 1-1 at the Baha Mar Hoops Pink Flamingo Championship in Nassau, The Bahamas, during the Thanksgiving week, losing to then-No. 14/14 Virginia Tech, 82-74, and defeating Dayton, 70-44.
- Following a 10-day hiatus, UK will host UNC-Greensboro on Sunday, Dec. 4 at 1 p.m. ET inside Memorial Coliseum. UK will celebrate #NationalSockDay by giving away Kentucky women's basketball themed socks to the first 1,000 in attendance. Fans are also encouraged to participate in Trivia Day activities for a grand prize. Big Blue Nation should download the BBNFX app to join in on the fun.
- Kentucky is off to a 5-1 start on the season, with Robyn Benton leading the team in scoring with 14.3 points per game. The graduate has scored in double digits in all six games this season. Jada Walker (14.0) and Blair Green (10.5) are also averaging double-digit scoring. Maddie Scherr is leading the team in rebounding (5.7).
- The Wildcats are ranked first in the Southeastern Conference and 10th nationally in turnovers forced per game (25.83), while their first in the league and 11th nationally in turnover margin (9.50).
   The Cats have outscored their opponents, 164-65, off turnovers.
   Walker is wreaking havoc on that side of the ball, leading the SEC and ranked fourth nationally in steals per game (3.83).
- Of Kentucky's 172 field goals this season, 109 have been complemented with an assist, as UK is second in the SEC and 16th nationally in assists per game (18.2). Scherr has done a bulk of the work, ranking first in the SEC and 11th nationally in assists per game (6.7).
- The Wildcats are coming off a historical run last season, claiming the 2022 SEC Women's Basketball Tournament title when, defeating No. 1 South Carolina, 64-62, at Bridgestone Arena in Nashville, Tennessee, last March.





## **2022-23 KENTUCKY ROSTER**

	NUMERICAL								
No.	Name	Pos.	CI.	Ht.	Hometown / High School / Previous College				
0	Tionna Herron	С	6-4	Fr.	Desoto, Texas / Desoto High School				
1	Robyn Benton	G	5-9	Gr.	Conyers, Ga. / Greater Atl. Christian Aca. / Auburn				
2	Saniah Tyler	G	5-6	Fr.	Florissant, Mo. / Incarnate Word Academy				
3	Kennedy Cambridge	G	5-8	Fr.	Nashville, Tenn. / Ensworth HS				
4	Eniya Russell	G	6-1	Jr.	Baltimore, Md. / Saint Vincent Pallotti HS / S. Carolina				
5	Blair Green	G	6-2	Gr.	Harlan County, Ky. / Harlan County HS				
11	Jada Walker	G	5-7	So.	Richmond, Va. / Henrico HS				
13	Ajae Petty	F	6-3	Jr.	Baltimore, Md. / Baltimore Polytechnic Inst. / LSU				
20	Amiya Jenkins	G	5-10	Fr.	Lawrenceburg, Ky. / Anderson County HS				
21	Nyah Leveretter	F	6-3	Jr.	Blythewood, S.C. / Westwood HS				
22	Maddie Scherr	G	5-11	Jr.	Florence, Ky. / Ryle HS / Oregon				
23	Cassidy Rowe	G	5-6	Fr.	Virgie, Ky. / Shelby Valley HS				
24	Zennia Thomas	F	6-2	Fr.	Lyndhurst, Ohio / Warrensville Heights HS				
25	Adebola Adeyeye	F	6-2	Gr.	Brampton, Ontario / The Rock School / Buffalo				
34	Emma King	G	5-10	Sr.	Stanford, Ky. / Lincoln County HS				

ALPHABETICAL								
No.	Name	Pos.	CI.	Ht.	Hometown / High School / Previous College			
25	Adebola Adeyeye	F	6-2	Gr.	Brampton, Ontario / The Rock School / Buffalo			
1	Robyn Benton	G	5-9	Gr.	Conyers, Ga. / Greater Atl. Christian Aca. / Auburn			
3	Kennedy Cambridge	G	5-8	Fr.	Nashville, Tenn. / Ensworth HS			
5	Blair Green	G	6-2	Gr.	Harlan County, Ky. / Harlan County HS			
0	Tionna Herron	С	6-4	Fr.	Desoto, Texas / Desoto High School			
20	Amiya Jenkins	G	5-10	Fr.	Lawrenceburg, Ky. / Anderson County HS			
34	Emma King	G	5-10	Sr.	Stanford, Ky. / Lincoln County HS			
21	Nyah Leveretter	F	6-3	Jr.	Blythewood, S.C. / Westwood HS			
13	Ajae Petty	F	6-3	Jr.	Baltimore, Md. / Baltimore Polytechnic Inst. / LSU			
23	Cassidy Rowe	G	5-6	Fr.	Virgie, Ky. / Shelby Valley HS			
4	Eniya Russell	G	6-1	Jr.	Baltimore, Md. / Saint Vincent Pallotti HS / S. Carolina			
22	Maddie Scherr	G	5-11	Jr.	Florence, Ky. / Ryle HS / Oregon			
24	Zennia Thomas	F	6-2	Fr.	Lyndhurst, Ohio / Warrensville Heights HS			
2	Saniah Tyler	G	5-6	Fr.	Florissant, Mo. / Incarnate Word Academy			
11	Jada Walker	G	5-7	So.	Richmond, Va. / Henrico HS			

### **Coaching Staff**

**Head Coach:** Kyra Elzy (Tennessee, 1999, 2001) – 3rd season, 11th at Kentucky **Assoc. Head Coach:** Niya Butts (Tennessee, 2000; Tennessee Tech, 2002) – 2nd season, 12th at UK **Assistant Coach:** Amber Smith (Kentucky, 2011) – 5th season, 12th at UK (*player/support staff*) **Assistant Coach:** Jen Hoover (Wake Forest, 1991) – 1st season

### **PRONUNCIATION**

**ADEBOLA ADEYEYE ADD-IE-BOLA ADD-IE-YAY-YAY TIONNA HERRON TEA-ON-UH HAIR-IN AMIYA JENKINS UH-ME-UH NYAH LEVERETTER NIGH-UH LEV-ER-ETT-ER ENIYA RUSSELL EH-NIGH-UH MADDIE SCHERR SHEER ZENNIA THOMAS** ZE-NIGH-UH **SANIAH TYLER** SUH-NIGH-UH

### **BY CLASS**

### Graduate Students (3)

Adebola Adeyeye Robyn Benton Blair Green

### Seniors (1)

Emma King

### Juniors (4)

Nyah Leveretter Ajae Petty Eniya Russell Maddie Scherr

### Sophomores (1)

Jada Walker

### Freshmen (6)

Kennedy Cambridge
Tionna Herron
Amiya Jenkins
Cassidy Rowe
Zennia Thomas
Saniah Tyler

### **BY HEIGHT**

5-6	Cassidy Rowe
	Saniah Tyler
5-7	Jada Walker
5-8	Kennedy Cambridge
5-9	Robyn Benton
5-10	Amiya Jenkins
	Emma King
5-11	Maddie Scherr
6-1	Eniya Russell
	Adebola Adeyeye
	Blair Green
	Zennia Thomas
6-3	Nyah Leveretter
	Ajae Petty
6-4	Tionna Herron





# 2022-23 KENTUCKY TV / RADIO CHART



C - 6-4 - Fr.

Desoto, Texas



G - 5-9 - Gr. Conyers, Ga. (Greater Atlanta Christian/Auburn)



G - 5-6 - Fr. Florissant, Mo. (Incarnate Word Academy)



G - 5-8 - Fr. Nashville, Tenn. (Ensworth HS)

CAMBRIDGE



G - 6-1 - Jr. Baltimore, Md. (Saint Vincent Pallotti HS/ South Carolina)



G - 6-2 - Gr. Harlan County, Ky. (Harlan County HS)



Richmond, Va.



F - 6-3 - Jr. Baltimore, Md. (Baltimore Polytechnic Inst./LSU)



G - 5-10 - Fr. Lawrenceburg, Ky. (Anderson County HS)



F - 6-3 - Jr. Blythewood, S.C. (Westwood HS)



G - 5-11 - Jr. Florence, Ky. (Ryle HS/Oregon)



G - 5-6 - Fr. Virgie, Ky. (Shelby Valley HS)



F - 6-2 - Fr. Lyndhurst, Ohio (Warrensville Heights HS)



F - 6-2 - Gr. Brampton, Ontario (The Rock School/Buffalo)



G - 5-10 - Sr. Stanford, Ky. (Lincoln County HS)



Head Coach Third Season (11th Overall at Kentucky)



Associate Head Coach Seventh Season (12th Overall at Kentucky)



Assistant Coach Fifth Season (12th Overall at Kentucky)



Assistant Coach First Season (First Overall at Kentucky)



Assistant Athletics Director Director of Operations Ninth Season (14th Overall at Kentucky)





### NATIONAL POLLS (WEEK FOUR)

	THE ASSOCIATED PRESS TOP 25	
1	South Carolina	6-0
2	Stanford	8-1
3	UConn	5-0
4	Ohio State	6-0
5 6	Indiana	7-0
	North Carolina	6-0
7	Notre Dame	6-0
8	Iowa State	5-1
9	Virginia Tech	6-0
10	lowa	5-2
11	LSU	7-0
12	NC State	6-1
13	Creighton	6-0
14	Arizona	6-0
15	UCLA	7-0
16	Utah	6-0
17	Michigan	7-0
18	Louisville	5-2
19	Oregon	5-1
20	Maryland	6-2
21	Baylor	5-2
22	Texas	3-3
23	Gonzaga	5-1
24	Marquette	6-1
25	Villanova	6-1

Other UK opps receiving votes: Arkansas 36, Tennessee 12

	USA TODAY/COACHES PRESEASON TOP 25	
1	South Carolina	6-0
2	Stanford	8-1
3	UConn	5-0
4	Indiana	7-0
5	Ohio State	6-0
6	North Carolina	6-0
7	Notre Dame	6-0
8	Iowa State	5-1
9	Virginia Tech	6-0
10	lowa	5-2
11	NC State	6-1
12	LSU	7-0
13	Arizona	6-0
14	Creighton	6-0
15	Louisville	5-2
16	Utah	6-0
17	UCLA	7-0
18	Texas	3-3
19	Oregon	5-1
20	Michigan	7-0
21	Maryland	6-2
22	Baylor	5-2
23	Oklahoma	5-1
24	Marquette	6-1
25	Gonzaga	6-1

Other UK opps receiving votes: Tennessee 45, Florida Gulf Coast 30, Arkansas 21

	WEEK-BY-WEEK	
DATE	AP	COACHES
Preseason		RV
Week 2		
Week 3		
Week 4		

# BY THE BIG BLUE NUMBERS

Kentucky natives on the team

wins in Kentucky Women's Basketball history

number of wins for Kentucky inside Memorial Coliseum

former Miss Kentucky Basketballs on the team

percent graduation rate for four-year players under Coach Elzy at Kentucky

years of collegiate coaching experience as a full-time assistant or head coach for Elzy, Butts, Smith and Hoover combined

wins by Kyra Elzy as head coach of the Kentucky Wildcats

straight semesters with a overall team GPA above a 3.0

number of newcomers on the team

straight seasons ranking top 25 in national attendance

NCAA Tournament appearances since 2009-10 season

Kyra Elzy is the eighth head coach in program history





### **GAME NOTES**

### THE KENTUCKY-UNC-GREENSBORO SERIES

• The game will mark the first all-time meeting between Kentucky and UNC-Greensboro.

### KENTUCKY VS. CURRENT ALIGNMENT OF THE SOCON

- Kentucky has a 19-1 all-time record against the current alignment of the Southern Conference.
  - UK's Ione loss came against East Tennessee State, 59-50, Dec. 12, 2008 in Memorial Coliseum.
- The Wildcats do not have another SoCon opponent on the schedule this season.

### **BIG BLUE BAHAMAS**

### **KENTUCKY GOES 1-1**

- Kentucky rallied in the final three quarters against No. 14/14 Virginia Tech, but came up short, falling, 82-74, in the first game of the Baha Mar Hoops Pink Flamingo Championship.
  - The Wildcats trailed by 18 points entering the final period but outscored the Hokies, 25-15, in the stanza.
  - The Cats got 17 points from Jada Walker and 13 points from Robyn Benton. Ajae
    Petty had 12 points, while Maddie Scherr had six points, seven rebounds and four
    assists before fouling out.
- Kentucky earned a win over Dayton, 70-44, in its final game of the championship, as the Wildcats held the Flyers to the fewest amount of points they have held a team to all season.
  - Maddie Scherr had an outstanding all-around game for the Cats. She scored just five points but dished out 11 assists, grabbed eight rebounds and had four steals.
     Jada Walker had 11 points and three steals in the game.

### **PETTY IN PARADISE**

- Ajae Petty had a career outing in The Bahamas.
- The junior transfer from LSU put together back-to-back, 12-point scoring games to tie her career high in scoring.
  - It marked the first instance this season she had scored in double figures, doing it not once, but twice.
- During the championship, she also set career highs in field-goals made (6 vs. Tech), field-goal attempts (9 vs. Dayton), offensive rebounds (5 vs. Dayton) and minutes played (20 vs. Dayton).
  - She also tied her career high in assists (1 vs. Dayton) and steals (2 vs. Dayton).

### **FUN IN THE SUN**

- The Wildcats enjoyed seven days and six nights at the luxurious Baha Mar Resort in Nassau, The Bahamas, during the Thanksgiving week.
- While basketball was at the forefront of the "business trip," there was no shortage of free time to explore all that the resort had to offer - and there was plenty to explore!
  - With just a short walk from their rooms, the team and staff enjoyed half a dozen
    pools, the stunning shorelines, a beachfront waterpark, water activities, more
    restaurants than you can count on two hands and so much more.
- The team also enjoyed one dinner off the resort at "Twisted Lime," while they also recovered from all of their fun in the sun with a yoga session in the middle of their stay.
- The tropical triumph against Dayton made their Thanksgiving Day celebrations, the next
  day, all the more merrier, as the team and staff (and all the families that traveled, too,
  there was so many!) gathered for their last meal together on the island before departing Friday.





### **KENTUCKY UNDER COACH ELZY**

(2021-Present) Total	
Home Games	26-7
Memorial Coliseum	
Rupp ArenaRoad Games	
Neutral Sites	
SEC Games	
Home	
Road	
Regular season, nonconference	19-5
Road	1-7
Neutral	
vs. ranked teams in nonconference	
SEC Tournament	
NCAA Tournament Leading or tied at halftime	1-2
Trailing at halftime	
Shoot 50 percent or higher	14-1
Shoot less than 50 percent	28-21
Shoot higher percentage than opp	
Shoot lower percentage than opp	
Opp. shoots worse than 50 percent	39-17
Opp. shoots 50 percent or higher	
Score fewer than 60 points	0-9
Score 60 or more points	
Score 70 or more points	34-5
Score 80 or more points	
Score 100 or more points	
Opp. scores up to 30 or fewer points	0-0
Opp. scores up to 40 or fewer points	
Opp. scores up to 50 or fewer points	8-0
Opp. scores up to 60 or fewer points	
Opp. scores up to 80 or fewer points	
Opp. scores at least 60 or more points	21-20
Opp. scores at least 70 or more points	
Opp. scores at least 80 or more points	2-6
Opp. scores at least 90 or more points Outrebounds or same as opponent	
Outrebounded by opponent	15-15
Commits fewer turnovers than opp	31-11
Commits same turnovers as opp	1-0
Commits more turnovers than opp	
Force 30 or more turnovers	
Makes 5 or fewer 3-pointers	
Game decided by 10 pts or fewer	15-12
Game decided by 1-5 pts	
Game decided by 6-10 pts	7-9
Game decided by 11-15 pts	20-7
Overtime games	1-0
Televised games (including SECN+)	42-20
Games vs. ranked opponents	9-14
Games vs. top 10 ranked opponents	
Games following a loss	12-8 27 <sub>-</sub> 1/1
More points in the paint than opp	22-2
Fewer points in the paint than opp	17-18
Same points in the paint than opp	3-2
More bench points than opp	31-11
Fewer bench points than opp	9-8
More 2nd-chance points than opp	24-9
Fewer 2nd-chance points than opp	16-13
Same 2nd-chance points as opp	2-0
On Monday	
On Tuesday On Wednesday	
On Thursday	
On Friday	
On Saturday	
On Sunday	
In November	
In January	
In February	
In March	
In April	0-0

### I'LL HAVE THE COMBO

- Returning sophomore guard Jada Walker and junior transfer guard Maddie Scherr have taken on familiar, yet new, roles this season, playing as combo guards.
- The two are tit-for-tat through Week 4.
  - Scherr leads the Southeastern Conference game highs in three-point field goal percentage, while Walker is second behind her. Similarly, Scherr leads the conference game highs in assists, while Walker is second behind her.
- Those game highs have added up, as the combo guards are also leading the conference in several categories on the season.
  - Scherr is first in the SEC and 13th nationally in assist/turnover ratio (3.3).
  - Scherr is first in the SEC and 11th nationally in assists per game (6.7).
  - Walker is first in the SEC and 16th nationally in steals (23).
  - Walker is first in the SEC and fourth nationally in steals per game (3.8).

### SEC Individual Game Highs (as of Dec. 2)

3FG Percentage	Value	Opponent			
1. Maddie Scherr	1.000 (4-4)	Morehead State			
2. Jada Walker	1.000 (3-3)	Coastal Carolina			
Assists	Value	Opponent			
Assists  1. Maddie Scherr	Value 11	Opponent Dayton			

### JADA WALKER'S DOUBLE-DOUBLE

- In her third game of the season against Coastal Carolina on Nov. 13, Jada Walker recorded the first double-double of her career, leading Kentucky with a career-high tying 21 points and a career-high 10 assists. She also added a season-high five steals, three rebounds and a block.
  - Her career-high 10 assists were five more than her previous career high.
  - Her career-high 10 assists was the most assists recorded in a game to that point in the season among all players in the Southeastern Conference.
  - Her 21-point game marked just the third instance in her career she has recorded 20+ points.
  - She became just the sixth Kentucky player since the turn of the century to record
    a double-double on points and assists, while her 21 points were the fourth-most
    points recorded among all-time Kentucky players who have recorded a double-double on points and assists.
  - Also in that game, she went 3-of-3 from long range.

### THE RETURNING FIVE

- Kentucky women's basketball has five returners in guards Robyn Benton, Blair Green,
   Emma King and Jada Walker and forward Nyah Leveretter.
  - Green is returning for her fifth year. She sat out last season with a ruptured
    Achille's tendon suffered in the preseason. Green, who was a member of the Class
    of 2018 alongside best friend and roommate Rhyne Howard, who was selected
    the WNBA's No. 1 draft pick, has played in 90 games and made 25 starts during
    her three active seasons at Kentucky (2018-21). She averaged 5.7 points on 41.2
    percent shooting from the field, including 59 3-pointers on 33.3 percent shooting
    from long range.
  - The Wildcats are expecting point guard Walker to step into a greater leadership role despite being just a sophomore. In 2021-22, the rookie played in 31 games and made 22 starts, including the last 18 straight games of the season.
     That included Kentucky's 10-game win streak en route to its 2022 Southeastern Conference Women's Basketball Tournament title, a run that included knocking off four straight teams (Mississippi State, LSU, Tennessee, South Carolina) in the tour-





nament to win the title. Walker averaged 10.4 points per game and 3.0 rebounds per game last season and combined for 64 assists and 47 steals. She was named a 2022 SEC All-Freshman Team member last season, Kentucky's first since Green and Howard were both named to the list in 2019.

- Benton returned to the Bluegrass for her fifth year of collegiate eligibility and her
  third year as a Cat. She played in 25 games last season, making nine starts, providing 8.8 points per game and 2.5 rebounds per game. Benton hit a season-high trio
  of 3s in Kentucky's win over Tennessee in the 2022 SEC Tournament. Meanwhile,
  she made 25 of her 67 attempts from long range last season.
- King took on a larger role as a junior last season, playing in a career-high 26 games and making two starts. She scored 58 points on the season, adding 32 rebounds, 31 assists, nine steals and eight blocks.
- Junior Leveretter is stronger and more confident than ever before. She played
  in 25 games last season, earning 11 starts, making a big impact on the boards,
  combing for 65 rebounds in 2021-22. She went 50.0 percent from the field, too,
  connecting on 16 of her 32 shots last season.

### WE HAVE OUR HANDS FULL, LITERALLY!

- Kentucky brought in 10 newcomers (six freshmen, four transfers) for 2022-23.
  - UK's newcomers include two former Miss Kentucky Basketball's in Amiya Jenkins (freshman) and Maddie Scherr (junior transfer).
  - UK's four transfers come from prominent programs in Adebola Adeyeye (Buffalo),
     Ajae Petty (LSU), Maddie Scherr (Oregon) and Eniya Russell (South Carolina).
    - Fun Fact: Kentucky's four transfers actually have one more combined starts (45) than its five returners from 2021-22, so it may be a new team, but it has experience.
- Kentucky is tied with Georgia for the most newcomers in the Southeastern Conference this season.

### Newcomers in the SEC (Freshmen and Transfers)

No.	Team	No.	Team
3	Arkansas	7	Florida
3	South Carolina	7	Mississippi State
3	Missouri	9	Ole Miss
4	Texas A&M	9	LSU
5	Vanderbilt	9	Auburn
6	Tennessee	10	Kentucky
6	Alabama	10	Georgia

### **PORTAL PICKUP**

- Kentucky's four transfers have made an immediate impact, despite three of the four transfers coming off the bench to start the season.
  - Adebola Adeyeye came off the bench for Kentucky's first four games, but she earned the starting nod against then-No. 14/14 Virginia Tech in The Bahamas and hasn't looked back since.
- Through the exhibition game and six games this season, UK's four transfers have accounted for 34.8 percent of its scoring efforts and 48.4 percent of its rebounding efforts.
  - Every transfer has contributed to both scoring and rebounding in every game they have played in this season.
- The four transfers are averaging more than 21 minutes per game through the exhibition game and six games thus far in 2022-23.

### **Transfers Leading Kentucky in 2022-23**

Name	Pts	Rbs	Asts	Stls	Blks
Adebola Adeyeye		2			
Ajae Petty		2			2
Eniya Russell					1
Maddie Scherr	1	2	5	1	2

ANDING	<b>5</b> (DEC. 2	)
SEC	Pct.	All
		9-0
		8-0
		7-0
		8-1
		7-1
		7-1
		7-1
		5-1
		6-2
		5-2
		5-2
		6-4
		4-3
		4-4
	SEC	

CAREER DOUBLE-DOUBLES					
ADEBOLA ADEYEYE (6 CAREER)					
	14 rbs, 16 pts				
1/18/20	14 rbs, 14 pts				
12/13/20	10 rbs, 14, pts				
11/21/21	13 rbs, 12 pts				
1/19/22	10 rbs, 16 pts				
1/24/22	10 rbs, 12 pts				
,	21 pts, 10 asts				
	1/04/20 1/18/20 1/18/20 12/13/20 11/21/21 1/19/22				





20	)-POINT SCORING G	AMES			
JADA WAI	LKER	3			
21	vs. Coastal Carolina	11/13/22			
21	vs. Mississippi State	03/03/22			
21	at LSU	01/30/22			
BLAIR GRI	EEN	1			
22	vs. Vanderbilt	01/17/21			
ROBYN BENTON 2					
22	vs. DePaul	12/9/21			
	10. 20. 44.				

### **BOSTON BABIES**

- Ajae Petty, a junior transfer from LSU, and Eniya Russell, a junior transfer from South Carolina, are reunited at last.
- The pair of Baltimore natives first met while playing on their middle school basketball team. They played several seasons together until they were separated by high school transfers and college commitments, only to be finally reunited as teammates this season.
  - "Living with Eniya has made this transfer a lot smoother for me, especially with having someone to relate to," Petty said.
  - This duo joined the team with a secret weapon knowing what to expect from one another at all times.
  - "I know when she wants the ball and where she wants it," Russell said. "I know what she's capable of. We've been playing together for so long, I just know her game."
- Fun Fact: If you ask them both the biggest difference between their prior programs and Kentucky, they will simultaneously say, "conditioning!"

### **OPEN-HEART SURGERY: TIONNA HERRON**

- Tionna Herron, a freshman center, is recovering from successful open-heart surgery.
- The Wildcat, who was operated on on Aug. 24, returned to campus on Oct. 1, where she is continuing rehabilitation until she receives the all-clear to return to normal activity.
- Prior to Herron arriving in Lexington in June, she was made aware of a structural abnormality involving her heart. When she got to campus to begin her collegiate career,
  UK Athletics consulted second opinions and surgical repair was recommended before
  returning to athletics at a high level. Herron underwent successful open-heart surgery
  at Texas Children's Hospital in Houston, Texas.
- Herron, a 6-4 post from DeSoto, Texas, signed with Kentucky during the early signing period in November 2021. She was labeled a four-star prospect by ESPN.com and was ranked the 11th-best post player and 69th-best overall player in the class of 2022. The athletic newcomer joined the program after leading DeSoto High School to back-to-back 6A Texas State Championships, including a 28-2 record in 2020-21 and a 35-2 record in 2021-22. Last season, she started for a squad that was ranked No. 1 in MaxPreps' Preseason Top 25 and No. 2 in MaxPreps' Final Top 25.
  - Herron was named a two-time Texas Association of Basketball Coaches All-State selection her junior and senior years, averaging 16.0 points, 8.0 rebounds and 2.0 blocks last season.
- There is no timetable on her return to game action.
- Fun Fact: Kenneth Horsey, starting offensive guard and team captain on the Kentucky football team, also had successful open-heart surgery in 2018. He reached out to Herron on Twitter, unprompted, on his own, wishing her well and offering to talk with her about the tribulations she may be going through whenever she needs it.

### **BLUE HEART AWARD**

- Kentucky head coach Kyra Elzy and the coaching staff give out a "Blue Heart Award" to
  one player after every game in honor of Tionna Herron (and her Big Blue Heart).
- The player that is recognized with the Blue Heart Award will have displayed resiliency and toughness in the game.

### LEADERSHIP COMMITTEE

- The coaching staff formed a "leadership committee" over the summer. It includes returners Blair Green, Emma King, Nyah Leveretter and Jada Walker and transfers Maddie Scherr and Adebola Adeyeye.
  - It was just the four returners on the committee at first King, Green, Walker, Leveretter – but coach told them they could vote two more members onto the committee before practice officially began in September. That was Scherr and Adeyeye, a testament to their early impressions on the program.





**2022-23 AWARDS & HONORS** 

### **BUILDING CHEMISTRY IN THE OFFSEASON**

- With 10 newcomers, you need a lot of team bonding and this team has had it.
  - They took a boxing class early on... if you ask the girls they might tell you it was not all that fun, it was actually hard work!
  - The team took a trip to KingsIsland.
  - They went bowling at Lex Live.
  - They painted together at Painting with a Twist.
  - The team partnered with the men's basketball team to host a Kentucky Flood Relief Telethon to support those affected by the Eastern Kentucky flooding.
     UK raised more than 2 million dollars in one night of hosting the telethon (\$2,410,000).
  - One of the more popular team bonding activities the team did was they took a
    trip to Eastern Kentucky to support those affected by the flood devastation. First,
    in Letcher County, the players and coaches cleaned children's feet and fitted
    those kiddos for new shoes. Then, the team went over to Perry County and hosted a fun day at the park where local kids were encouraged to stop by, grab some
    free children's books and meet players and staff.
  - The team also spent an hour and a half at the Lexington Walk to End Alzheimers, playing with kids in the kids zone. Elzy is very passionate about Alzheimers because of her close relationship with the late and great Pat Summitt, but many others in our program are, too, including Emma King who treated an Alzheimers patient.
  - The Wildcats went to the Lexington Roots & Heritage Festival to meet fans in the community.

### **606 STRONG**

- Freshman guard and Virgie, Kentucky, native Cassidy Rowe's family and community were directly affected by the Eastern Kentucky floods.
  - She tells a great story about how her parents had to trudge through knee-deep water to evacuate to their neighbor's house on higher ground.
  - Meanwhile, Rowe texted her father to see if her childhood basketball goal was ok.
     He told her it wasn't, it had been washed away. He ended up finding it floating down the flood stream.
  - Her home ended up being ok, just some property damage. However, many, many folks around neighborhood were not so fortunate.
  - Rowe and her family were and continue to be very active in their community in the aftermath of the flooding, handing out meals and cleaning.
- Rowe, Blair Green, Emma King and alumna Maci Morris all natives of Eastern Kentucky or otherwise known as the 606 - hosted a "606 Camp" for 606 residents at North Laurel High School in August.
  - The cost to attend was \$40 per player or \$60 for two in a family, while all proceeds from the camp went directly to the Foundation for Appalachian Kentucky Crisis Fund.

### THE "BUILT DIFFERENT" CHALLENGE

Kentucky uses a point system in practice to measure performance named the "Built Different" challenge, which is honored to one player each week.

### Week-by-Week Challenge Winners

Week	Winner(s)
1.	Nyah Leveretter
2.	Cassidy Rowe
3.	Cassidy Rowe
4.	Emma King
5.	Cassidy Rowe
6.	Emma King
7.	Adebola Adeyeye
8.	Jada Walker
9.	Emma King





UK IN NCAA/SEC STATS					
TE	AM (AS O	F DEC.	2)		
Category	NCAA Ra	nk SE	C Rank	Stat	
Ast/TO Ratio	56		5	1.11	
Asts/game	16		2	18.2	
Blks/game	98		10	3.8	
FG%	127		11	42.1	
FG% defense	106		8	37.5	
Fouls/game	310		14	20.5	
FT Attempts	173		11	17	
FT%	198		7	68.6	
FT Made/game	190		12	11.67	
Reb. margin	242		14	-2.7	
Def. Rebs/game	308		14	22	
Off. Rebs/game	85		8	13.7	
Rebs/game	231		12	35.67	
			9		
Scoring Def.	71		-	58.3	
Scoring Margin	55		10	15.2	
Scoring Off.	85		10	73.5	
Steals/game	24		3	12.2	
3FG Atm./game	184		7	19.2	
3FG%	318		14	23.5	
3FG% defense	23		3	23.7	
3FG/game	278		13	4.5	
TO margin	11		1	9.5	
TOs Forced	10		1	25.83	
TOs/game	173		11	16.3	
W-L%	56		8	83.3	
VV-L76	30		0	03.3	
INDIVIDUAL Assist/TO Ratio		NCAA	SEC	STAT	
Maddie Scherr		13	1	3.33	
Assists					
Maddie Scherr		28	4	40	
Assists Per Game Maddie Scherr		11	1	6.7	
Jada Walker		147	9	3.8	
Field-Goal Percent	age				
Jada Walker		105	6	55.6	
Free-Throw Percent Jada Walker	itage	163	4	80.0	
Points Per Game		103		80.0	
Robyn Benton	_	223	11	14.3	
Jada Walker		246	12	14.0	
Steals					
Jada Walker Robyn Benton		16 146	<u>1</u> 14	23 15	
Steals Per Game					
Jada Walker		4	1	3.83	
Robyn Benton		71	3	2.50	

### **Point Breakdown**

Point(s)	Action
1 point	Winning a practice drill
	Sprint winner
	50-50 plays
	Hustle plays
	100 shots outside of practice (max 5 pts / 500 shots)
3 points	Making 10 FTs in a row in one minute during shooting drill
4 points	Steal & score in live drill
5 points	Charge in live drill
	Force a defensive 5-sec. call in live drill
	Winning a "mini-game scenario"
	Black press execution

### THE MAGIC "80"

- UK holds a remarkable 375-26 (.935) record since 1974 when scoring 80 points or more.
  - The last loss came vs. DePaul on Dec. 9, 2021 when the Cats fell 94-85. UK is 10-1 this year.
- This season, the Wildcats are 1-0 when they record at least 80 points.

### **UK IN OVERTIME**

• UK is 31-28 all-time in overtime games, including 1-1 under Elzy.

### **KENTUCKY ALL-TIME**

• Kentucky is 887-570 (.609) in its 49th year of varsity competition.

### **KENTUCKY ALL-TIME AT HOME**

- UK is 515-183 all-time at home (.737). Kentucky is 485-164 (.747) all-time in Memorial Coliseum and 30-21 (.588) all-time in Rupp Arena.
- If you do the math, you will notice UK's losses in Memorial Coliseum and Rupp Arena are 2 more than UK has home losses. That reason is UK's NCAA Tournament Sweet 16 game vs. Washington at Rupp Arena on March 25, 2016 and its NCAA Tournament game vs. Indiana on March 18, 1983 at Memorial Coliseum cannot count towards UK's home record.

### **ASSISTANT COACH JEN HOOVER**

- Head coach Kyra Elzy hired an assistant coach in the offseason in Jen Hoover.
- Hoover, who was the head coach of Wake Forest from 2012-22, is the Demon Deacons'
  all-time winningest head coach. Hoover has 20 years of experience in Division I coaching, which included stints at California, Virginia and Memphis to name a few.
  - While at Cal, Hoover helped coach Kentucky alumna and current coaching video coordinator DeNesha Stallworth.
- Hoover has an impressive reputation for developing forwards at the highest level, in part because of her own playing career. She was inducted into the Wake Forest Sports Hall of Fame in 2002.
- Fun Fact: Hoover's daughter owns a horse and is a competitive horse rider, so the move to Lexington couldn't have been more ideal for her family. Their first mission before moving to the Bluegrass was to find a barn for the horse.





STARTING LINEUP RECORDS						
Team	G	G	G	G	F	Result
PIKEVILLE (EXH) RADFORD MOREHEAD ST. COASTAL CAROLINA BELLARMINE vs. No. 14/14 Va. Tech vs. Dayton	WALKER	SCHERR SCHERR SCHERR SCHERR SCHERR SCHERR SCHERR	BENTON BENTON BENTON BENTON BENTON BENTON BENTON	GREEN GREEN GREEN GREEN GREEN GREEN	LEVERETTER LEVERETTER LEVERETTER LEVERETTER LEVERETTER ADEYEYE ADEYEYE	W, 93-45 W, 82-78 W, 73-48 W, 79-53 W, 63-45 L, 82-74 W, 70-44
UNC-GREENSBORO						

at Minnesota LOUISVILLE **MURRAY STATE FGCU OHIO UNIVERSITY** 

at Missouri **ARKANSAS** at Georgia LSU

**SOUTH CAROLINA** at Florida

at Mississippi State **AUBURN** 

**MISSOURI** 

at South Carolina **ALABAMA** 

at Ole Miss **GEORGIA** 

at Vanderbilt at Texas A&M **TENNESSEE** 

Record by Lineups:

4-0 WALKER SCHERR BENTON GREEN **LEVERETTER** 1-1 WALKER SCHERR BENTON **GREEN ADEYEYE** 

**bold** indicates last starting lineup used

### **COMEBACK CATS** (LARGEST COMEBACKS)

- 1. -19 Miami (Ohio), 53-34, 16:27 in second half, (won, 77-71) 11/21/00
- 2. -18 Miami (Ohio), 14:35 in second half, (won, 108-102, OT) 12/21/02
  - -18 Middle Tenn., 31-13, 3:54 in first half, (won, 68-66) 1/8/89
- Oregon State, 38-21, 2:29 in first half (won 73-70) 11/25/04 4. -17
  - WKU, 30-47, 17:09 in second half, (won 76-63) 12/22/03 -17
  - -17 Villanova, 19-2, 11:52 in first half (won 63-54) 12/29/96
- 7. -16 Louisville, 32-16, 6:44 in first half (won 77-68) 12/7/14
  - South Carolina, 30-46 in second half, (won, 78-74) 2/14/13 -16
  - -16 Vanderbilt, 53-37, 11:19 in second half (won, 74-68) 1/6/89
  - Ole Miss, 24-8, 6:51 in first half (won, 69-61) 2/8/07 -16
- -15 South Carolina, 45-30, 4:45 in third quarter (won, 64-62) 03/06/22 11.
  - Mississippi State, 72-57, 7:10 in fourth guarter (won, 81-74) 2/15/22 -15
  - -15 Mississippi State, 54-39, 15:18 in second half (won, 76-67) 3/6/15
- 12. -14 Baylor, 40-26, 18:31 in the second half (won, 74-64) 11/17/14
  - -14 Louisville, 21-7, 11:16 in first half (won 69-64) 12/1/13
  - Louisville, 35-21, 15:08 in second half (won, 48-47) 2/2/12
  - Florida, 20-6, 12:46 in first half (won, 71-67) 3/2/12
  - -14 Mississippi St., 40-26, 18:52 in second half, (won, 76-65) 3/6/10
  - Xavier, 40-26, 18:49 in second half (won, 67-62) 3/24/05 -14
  - Toledo, 32-18, 5:43 in second half (won, 85-76) 3/24/90 -14
  - -14 Auburn, 22-8, 8:36 in first half (won 91-90 2OT) 2/2/86
  - Indiana, 28-14, 6:44 in second quarter (won 72-68) 12/6/2020

### STAT SUPERLATIVES

UK career statistical superlatives among current players:

Most Games Played for UK:

Blair Green, 96

**Most Games Started:** 

Jada Walker, 28

**Consecutive Games Started:** 

Blair Green, 24 Jada Walker, 24

Games with Double-Figure Scoring:

	<u>2022-23</u>	Career
Robyn Benton	6	45
Blair Green	3	20
Jada Walker	5	22
Maddie Scherr	1	5
Ajae Petty	2	3
Eniya Russell		2
Adebola Adeyeye		22

**Current Streak of Consecutive Games Played** with Double-Figure Scoring:

Robyn Benton, 6 Jada Walker, 4 Ajae Petty, 2

**Current Streak of Consecutive Games with Double-Figure Rebounding:** 

Games with a Double-Double:

	2022-23	Career
Adebola Adeyeye		6
Jada Walker	1	1

**Current Streak of Consecutive Games with** Double-Double:

40-point games: 2022-23 Career

30-point games: 2022-23 Career

20-point games: 2022-23 Career Jada Walker 1 3 Robyn Benton 2 Blair Green

**Current Streak of Consecutive 20-point games:** 

Current Streak of Consecutive Games with a 3-pointer:

Blair Green, 2 Jada Walker, 2

**Current Streak of Consecutive Games with at** least one steal:

Jada Walker, 9 Maddie Scherr, 8 Adebola Adeyeye, 2 Saniah Tyler, 2





### 74 YEARS OF COLLEGIATE COACHING EXPERIENCE

- Of the four Kentucky coaches, three have seen time at head coach at major Power Five programs.
  - Kyra Elzy is in her third season as the head coach, then associate head coach Niya Butts was the head coach at Arizona from 2008-16, and finally, Jen Hoover was the head coach at High Point in 2011-12, then Wake Forest from 2012-22.
- Between the four of them, they have a combined 74 years of collegiate coaching experience as a full-time assistant coach or head coach.
- Fun Fact: Between Elzy, Butts and Smith, the three coaches have a combined 35 years of experience at Kentucky as a student-athlete, staff member and coach, a testament to the culture of the program and the athletic department.

### **#ELZYERA IS HERE TO STAY**

- In just two seasons as the head coach, she has crafted an unprecedented resume.
- Elzy became the first head coach in program history to lead Kentucky to back-to-back NCAA Tournaments in their first two seasons. Before earning their second straight bid to the tournament the Wildcats accomplished something perhaps even more exciting under her tutelage. Elzy led Kentucky to its second SEC Tournament title in program history, and its first since 1982, when it defeated No. 1 South Carolina, 64-62, at Bridgestone Arena in Nashville, Tennessee, on March 6, 2022. Elzy became the fifth coach in league history to win the tournament title in the first two seasons on the job, joining Joe Ciampi (Auburn), Jim Foster (Vanderbilt), Melanie Balcomb (Vanderbilt) and Holly Warlick (Tennessee).
- Kentucky, which was the seventh seed at the conference tournament, became the second-lowest seed to ever win the SEC Women's Basketball Tournament, while Elzy's Wildcats became the only No. 7 seed in any power-five conference tournament to ever defeat the No. 1, 2, and 3 seeds en route to the conference tournament title. Moreover, the Wildcats became the fourth team to ever defeat the No. 1 team in the Associated Press Poll in the SEC Tournament championship game. In defeating the top-ranked Gamecocks, Elzy aided UK to just its second win ever against a No. 1 team in the AP Poll.
- In addition, Elzy guided Kentucky to a 10-game win streak en route to that tournament title, UK's longest win streak in conference action in a decade (2011-12).
- Her first season at the helm of the program was just as exciting
  for Big Blue Nation, as she led the 2020-21 Wildcats to a 6-0 start,
  including a win against top-15 ranked Indiana. The six straight
  wins to start the year were the second most in program history
  for a first-year head coach. For her efforts that season, which
  featured an 18-6 record, including a 9-6 mark in the SEC, she was
  tabbed the Women's Basketball Coaches Association Spalding
  Maggie Dixon Division I NCAA Rookie Coach of the Year.
- The successful first season of the "Elzy Era" was highlighted by UK earning a top-20 ranking in the Associated Press Top 25 and USA Today / Coaches Top 25 polls all season long. In 2020-21, Kentucky defeated five ranked opponents, including back-to-back triumphs against top-15 teams for the first time since 2013. The two wins led Elzy to be named the espnW National Coach of the Week and

the United States Basketball Writers Association tabbed UK its first-ever team of the week. UK was one of 10 teams in the nation to have four wins against top-25 NCAA NET teams entering the tournament. Elzy also became the first UK women's basketball head coach to lead her team to the NCAA Tournament in their first season at the helm.

### CATS SHINE IN THE CLASSROOM

- The Wildcats have had a 3.0 team GPA or better each of the last 18 semesters, including four semesters under Kyra Elzy.
- Elzy has put an emphasis on academics since arriving on campus as an assistant coach several years ago. In 10 seasons with Coach Elzy on staff (2008-12, (2016-pres.), UK has a 100 percent graduation rate among four-year players.

### Team GPA Under Head Coach Kyra Elzy

Semester	GPA	
Fall 2020	3.253	
Spring 2021	3.390	
Fall 2021	3.179	
Spring 2022	3 000	

### **18 STRAIGHT YEARS TOP 25 IN ATTENDANCE**

- Kentucky has averaged 4,500 or more fans every year since 2009-10 (the 2020-21 season is not included due to COVID-19 attendance restrictions).
- The Wildcats have continuously pushed the school's attendance numbers to new altitudes, sitting inside the nation's top 25 in attendance over the last 18 seasons.
- Kentucky was involved in two of the top-25 most attended games in the nation during the 2019-20 season, including 11,256 fans against Louisville at Rupp Arena, which ranked 23rd.

# ELZY CONTINUES SEC WIN CHALLENGE FOR WE BACK PACK

- In Spring 2022, head coach Kyra Elzy and her husband Dexter led the SEC Win Challenge for the 10th straight year.
- The SEC Win Challenge helps raise awareness and funds for Alzheimer's research through the Pat Summitt Foundation.



### **KENTUCKY SIGNS FOUR-STAR GUARD**

- The University of Kentucky women's basketball program inked an athletic and versatile guard to its incoming class during the early signing period.
- Jordy Griggs of Moreno Valley, California, will join the program in the fall of 2023.
- Griggs, a 6-2 guard from Moreno Valley, California, is a four-star
  prospect with a 91-scout grade by ESPN.com. Griggs, who plays
  for Club Durant on the NIKE EYBL circuit under the guidance of
  Tamika Dudley, is a combo guard with size, length and versatility.
- In January, she was named the 2022 She Got Game Classic Most Valuable Player after scoring 33 points and grabbing 23 rebounds in the game. Last summer, Griggs was one of 34 athletes invited to the 2021 USA U16 Trials. She was also invited to the WOOTTEN Top 150 Camp and the Steph Curry Underrated Camp.
- Griggs, who previously attended Mater Dei High School in Santa Ana, California, and Spain Park High School in Hoover, Alabama, attended Osborne High School in Marietta, Georgia, as a junior in 2021-22. There, she was named to the region six first team after recording 21.0 points per game, 9.6 rebounds per game, 2.5 steals per game, 2.5 blocks per game and 2.3 assists per game through 25 games.
- She will begin her senior season at Montverde Academy in Montverde, Florida, this winter, a team that is coming off of the 2022 GEICO High School Nationals championship title.
- The Wildcat picked Kentucky over offers from numerous Power Five programs.



### WHEN WAS THE LAST TIME ...

### **SCORING**

A player scored 40+ points: 43, Rhyne Howard, at Alabama, 1-9-20 A player scored 30+ points: 32, Rhyne Howard vs. LSU, 3-4-22 A player scored 25+ points: 27, Dre'una Edwards vs. S. Carolina, 3-6-22 A player scored 20+ points: 21, Jada Walker vs. Coastal Carolina, 11-13-22

Player came off the bench to score 20 or more points: 27, Dre'una Edwards vs. S. Carolina, 3-6-22

Two players score 20 or more points in a game: 32, Rhyne Howard; 25, Dre'una Edwards vs. Auburn, 2-30-22

Three players had 20 or more points in a game: vs. Morehead St., 11-18-15 (28, Alexis Jennings; 22, Janee Thompson; 21 Makayla Epps)

Two players score 30 points or more in a game: n/a

A player record five or more consecutive 20-plus point games: 8 by Rhyne Howard (20 at Arkansas, 2-9-20; 26 vs. MSU, 2-16-20; 21 at Ole Miss, 2-20-20; 24 vs. SC, 2-23-20; 25 vs. UGA, 2-27-20; 26 at VU, 3-1-20; 24 vs. Tennessee, 3-6-20; 26 vs. Miss. St., 3-7-20)

A player record four or more consecutive 20-plus point games: 4 by Rhyne Howard (24 vs. Ole Miss, 1-23-22; 29 at Auburn, 1-25-22; 25 at Vanderbilt, 1-27-22; 23 at LSU, 1-30-22)

A player record three or more consecutive 20-plus point games: 3 by Dre'una Edwards (24 at Alabama, 2-13-22; 23 vs. Miss. State, 2-15-22; 20 vs. Vanderbilt, 2-17-22)

A player record back-to-back 20-plus point games: 2 by Rhyne Howard (32 vs. LSU, 3-4-22; 24 vs. Tennessee, 3-5-22)

A player record four or more consecutive 25-plus point games: 5 by Rhyne Howard (26 vs. UofL, 12-15-19; 29 at Cal, 12-21-19; 28 at South Carolina, 1-2-20; 37 vs. Tennessee, 1-5-20; 43 at Alabama, 1-9-20)

A player record back-to-back 30-plus point games: Rhyne Howard 37 vs. Tennessee, 1-5-20; 43 at Alabama, 1-9-20

A player score 20+ points in the 1st half: 24, Rhyne Howard vs. Auburn, 2-27-22

A player score 20+ points in the 2nd half and OT: 20, Dre'una Edwards at Mizzou, 2-24-22

A player hit a last-second shot to win the game: Dre'una Edwards vs. S. Carolina, 3-6-22 (hit the game-winning 3 with 4.4 remaining in the contest to put Kentucky up 64-62)

A freshman score 25 points or more: 25, Rhyne Howard vs. Missouri, 3-8-19

All five starters in double figures: vs. Oklahoma, 3-21-16 No player scored in double figures: vs. LSU, 1-16-03

### **DOUBLE-DOUBLES**

A player record a double-double: Jada Walker (21pts/10asts) vs. Coastal Carolina, 11-13-22

10-20 Game: Evelyn Akhator (14pts/23rebs) vs. Ohio State, 3-19-17 20-20 Game: Valerie Still (42 pts/20 rbs) vs. Charleston, 12-19-82 20-10 Game: Jada Walker (21pts/10asts) vs. Coastal Carolina, 11-13-22 30-10 Game: Dre'una Edwards (30pts/10rebs) at Mizzou, 2-24-22 More than one player with a double-double in the same game:

Rhyne Howard (19pts/12rebs) and Dre'una Edwards (30pts/10rebs) at Mizzou, 2-24-22

Three players with a double-double in the same game: Alexis
Jennings (28pts/13rebs), Evelyn Akhator (12pts, 16rebs),
Makayla Epps (21pts, 11rebs,12asts) vs. Morehead State, 11-18-15

A player record back-to-back double-doubles: Dre'una Edwards (18pts/14rebs) vs. MSU, 3-3-22; (13pts/10rebs) vs. LSU, 3-4-22

More than one player record back-to-back double-doubles: Rhyne Howard (29pts/10rebs) and Dre'una Edwards (17pts/13rebs)at Arkansas, 2-20-22; Rhyne Howard (19pts/12rebs) and Dre'una Edwards (30pts/10rebs) at Mizzou, 2-24-22

**Double-Double in Points and Rebs:** Dre'una Edwards (16pts/12rebs)

vs. Princeton, 3-19-22

**Double-Double in Points and Assists:** Jada Walker (21pts/10asts) vs. Coastal Carolina, 11-13-22

Double-Double in Points and Blocks: n/a

**Double-Double in Points and Steals:** Chasity Patterson (17pts/10stls) vs. Wofford, 12-19-30

A player record four or more consecutive double-doubles: 5 by Dre'una Edwards (11pts/12rebs) vs. SC Upstate, 12-19-21; (14pts/14rebs) vs. UofL, 12-12-21, (17pts/11rebs) vs. Merrimack, 12-5-21, (19pts/10rebs) vs. WVU, 12-1-21, (122pts/11rebs) vs. La Salle, 11-27-21

A player record five or more consecutive double-doubles: 5 by Dre'una Edwards (11pts/12rebs) vs. SC Upstate, 12-19-21; (14pts/14rebs) vs. UofL, 12-12-21, (17pts/11rebs) vs. Merrimack, 12-5-21, (19pts/10rebs) vs. WVU, 12-1-21, (122pts/11rebs) vs. La Salle, 11-27-21

A player record a triple-double in a game: (3rd in school history) Rhyne Howard, vs. Winthrop, (22pts, 10ast, 10 rebs) 11-21-21

### **FIELD GOALS**

Made 12 FG in a game: 14, Dre'una Edwards at Mizzou, 2-24-22
Made 13 FG in a game: 14, Dre'una Edwards at Mizzou, 2-24-22
Made 14 FG in a game: 14, Dre'una Edwards at Mizzou, 2-24-22
Made 15 FG in a game: 18, Makayla Epps vs. Mississippi State, 1-12-15
Made 16 FG in a game: 18, Makayla Epps vs. Mississippi State, 1-12-15
Made 17 FG in a game: 18, Makayla Epps vs. Mississippi State, 1-12-15
Made 18 FG in a game: 18, Makayla Epps vs. Mississippi State, 1-12-15
A player record a perfect game (at least five FGs made): Makayla
Epps vs. Middle Tennessee, 12-12-14 (6-of-6 FGs)

**5 or more players score in double figures:** 5 at Ole Miss (2-20-20) - Howard (21), Green (10), Patterson (15), Haines (15), Roper (10)

6 or more players score in double figures: 6 vs. WCU (12-18-18) - Wyatt (16), Morris (13), Howard (18), Murray (11), Paschal (11), Roper (12)

7 or more players score in double figures: 8 vs. Lipscomb (11-21-13) - Stallworth (14), Walker (10), Thompson (16), Goss (18), Evans (12), O'Neill (11), Pinkett (15), Harper (12)

### FIELD GOALS ATTEMPTED

Attempted 29 FG in a game: 30, Makayla Epps vs. Miss. State, 1-12-15 Attempted 28 FG in a game: 30, Makayla Epps vs. Miss. State, 1-12-15 Attempted 27 FG in a game: 27, Rhyne Howard vs. Tennessee, 1-5-20 Attempted 26 FG in a game: 26, Rhyne Howard at Ole Miss, 2-4-21 Attempted 25 FG in a game: 25, Rhyne Howard vs. Ole Miss, 2-28-21 Attempted 24 FG in a game: 24, Rhyne Howard vs. Georgia, 3-5-21 Attempted 23 FG in a game: 23, Rhyne Howard vs. Ole Miss, 1-23-22 Attempted 22 FG in a game: 21, Dre'una Edwards vs. S. Carolina, 3-6-22 Attempted 20 FG in a game: 21, Dre'una Edwards vs. S. Carolina, 3-6-22

### THREE-POINTERS

A player with 5 in a game: 6, Rhyne Howard vs. LSU, 3-4-22
A player with 6 in a game: 6, Rhyne Howard vs. LSU, 3-4-22
A player with 7 in a game: \*8, Rhyne Howard vs. Auburn, 2-27-22
A player with 8 in a game: \*8, Rhyne Howard vs. Auburn, 2-27-22
Attempted 10 or more in a game: 13, Rhyne Howard vs. Auburn, 2-27-22
Made 7+ in back-to-back games: \*7, Rhyne Howard vs. Tennessee, 1-5-20; 7, Rhyne Howard at Alabama, 1-9-20

### **FREE THROWS**

Made 10 FT in a game: 10, Rhyne Howard at Ole Miss, 2-4-21 Made 11 FT in a game: 12, Chasity Patterson vs. Murray St., 11-25-20 Made 12+ FT in a game: 12, Chasity Patterson vs. Murray St., 11-25-20 Attempted 10 FT in a game: 10, Rhyne Howard vs. S. Carolina, 3-6-22





### WHEN WAS THE LAST TIME ...

Attempted 11 FT in a game: 11, Rhyne Howard vs. Ole Miss, 2-28-21 Attempted 12 FT in a game: 14, Rhyne Howard at Ole Miss, 2-4-21 Attempted 15+ FTs in a game: 15, Makayla Epps vs. Miami,11-11-16 Hit 100% (10+ attempts): Jaida Roper, 02-27-20 (11-11) vs. Georgia

### **REBOUNDS**

A player with 10+ rebounds: 12, Dre'una Edwards vs. Princeton, 3-19-22 A player with 11+ rebounds: 12, Dre'una Edwards vs. Princeton, 3-19-22 A player with 12+ rebounds: 12, Dre'una Edwards vs. Princeton, 3-19-22 A player with 13+ rebounds: 14, Edwards vs. Miss. State, 3-3-22 A player with 14+ rebounds: 14, Edwards vs. Miss. State, 3-3-22 A player with 15+ rebounds: 16, Rhyne Howard vs. Ole Miss, 2-28-21 A player with 16+ rebounds: 16, Rhyne Howard vs. Ole Miss, 2-28-21 A player with 17+ rebounds: 23, Evelyn Akhator vs. Ohio St., 3-19-17 A player with 18+ rebounds: 23, Evelyn Akhator vs. Ohio St., 3-19-17 A player with 19+ rebounds: 23, Evelyn Akhator vs. Ohio St., 3-19-17 A player with 20+ rebounds: 23, Evelyn Akhator vs. Ohio St., 3-19-17 A player with 21+ rebounds: 23, Evelyn Akhator vs. Ohio St., 3-19-17 A player with 25+ rebounds: \*27, Valerie Still vs. National College, 2-9-82 A player with back-to-back games with 15+ rebounds: Evelyn Akhator 15 rebs at Alabama (1-12-17); 16 rebs vs. Georgia (1-15-17) 10+ Rebs in 3 consecutive games: 3, Rhyne Howard (Jan. 27-Feb. 6) 10+ Rebs in four consecutive games: 5, Dre'una Edwards (11-27 - Present) 10+ Rebs in five consecutive games: 5, Dre'una Edwards (11-27 - Present) 10+ Rebs in six consecutive games: 7, Eleia Roddy (2008) Two players grab 10+ rebounds in a game: 12, Rhyne Howard and 10, Dre'una Edwards at Mizzou, 2-24-22

### **ASSISTS**

A player with 8+ assists in a game: 11, Maddie Scherr, 11-23-22
A player with 9+ assists in a game: 11, Maddie Scherr, 11-23-22
A player with 10+ assists in a game: 11, Maddie Scherr, 11-23-22
A player with 11+ assists in a game: 11, Maddie Scherr, 11-23-22
A player with 12+ assists in a game: 12, Makayla Epps vs. Morehead State, 11-18-15

Three players grab 10+ rebounds in a game: 16, Akhator; 13, Jennings;

11, Epps vs. Morehead State, 11-18-15

### **BLOCKS**

A player with 5 or more blocks in a game: 6, Nyah Leveretter at Vanderbilt, 1-27-22

A player with 6 or more blocks in a game: 6, Nyah Leveretter at Vanderbilt, 1-27-22

A player with 7 or more blocks in a game: \*7, DeNesha Stallworth vs. Texas A&M, 2-18-13

### STEALS

A player with 5 steals in a game: 5, Jada Walker vs. Virginia Tech, 11-21-22 A player with 6 steals in a game: 6, Robyn Benton vs. Morehead State, 11-11-22

A player with 7 steals in a game: 7, Rhyne Howard vs. Tennessee, 2-11-21
A player with 8 steals in a game: 10, Chasity Patterson vs. Wofford, 12-19-20
A player with 9 steals in a game: 10, Chasity Patterson vs. Wofford, 12-19-20
A player with 10 steals in a game: 10, Chasity Patterson vs. Wofford, 12-19-20
A player with 11 or more steals in a game: \*11, Leslie Nichols vs.
Louisville, 2-14-86

### MINUTES

Played every minute of a game: 40, Rhyne Howard vs. S. Carolina, 3-6-21 Played over 40 minutes: 44, Rhyne Howard vs. TAMU, 2-6-22 Played over 45 minutes: 45, Makayla Epps & Makenzie Cann at Louisville, 12-4-16

Played over 50 minutes: 51, Kastine Evans vs. Baylor - 40T, 12-6-13

### **FOULS**

Four or more UK players foul out in a game: Jennifer Humphrey, Sarah Elliott, Chanté Bowman, Brittany Edelen vs. Louisville, 12-3-06

### THE LAST TIME KENTUCKY...

Won a game by 20 or more pts: +26 (70-44) vs. Dayton, 11-23-22 Won an SEC game by 20 or more pts: +28 (90-62) vs. Auburn, 2-27-22 Won a game by 30 or more pts: +34 (90-56) vs. Merrimack, 12-5-21 Won an SEC game by 30 or more pts: +42 (94-52) at Ole Miss, 2-20-20 Won a game by 40 or more pts: +45 (92-47) vs. Winthrop, 11-21-21 Won an SEC game by 40 or more points: +42 (94-52) at Ole Miss, 2-20-20 Won a game by 50 or more pts: +61 (98-37) vs. Wofford, 12/19/20 Won an SEC game by 50 or more pts: \*+53 (100-47) vs. Miss. St., 1-17-13 Won a game by 60 or more pts: +61 (98-37) vs. Wofford, 12/19/20 Won a game by 70 or more pts: +75 (100-25) vs. Jacksonville St.,11-15-11 Scored 100 pts or more in a game: 100 vs. Evansville, 12-5-17 Scored 100 pts or more in an SEC game: 108 vs. Ole Miss, 2-13-14 Scored 90 points or more in a game: 90 vs. Auburn, 2-27-22 Scored 90 points or more in three straight games: 96 vs. Wagner, 11-10-13; 103 vs. Georgia Southern, 11-13-13; 96 vs. Central Michigan, 11-17-13

Scored 90 points or more in four straight games: 4 - 96 vs. Wagner, 11-10-13; 103 vs. Georgia Southern, 11-13-13; 96 vs. Central Michigan, 11-17-13, 116 vs. Lipscomb 11-12-13

Scored 80 points or more in a game: 82 vs. Radford, 11/7/22 Scored 50 points or more in the first half: 50 vs. Winthrop, 11-21-21 Scored 50 points or more in the second half: 51 vs. Virginia Tech, 11-21-22

Scored 60 points or more in first half: 60 vs. Grambling, 12-29-13
Scored 60 points or more in second half: 63 vs. UNA, 11-11-21
Lost a game by 20 or more points: -25 (77-52) vs. Florida, 1-20-22
Lost a game by 30 or more points: -30 (93-63) vs. South Carolina, 3-5-16
Lost a game by 40 or more points: -44 (39-83) vs. Tennessee, 1-27-2001
Lost an SEC game by 40 or more pts: -44 (39-83) vs. Tennessee, 1-27-01
Lost a game by 50 or more points: -72 (38-110) vs. Tennessee, 1-21-01
Lost a game by 60 or more points: -72 (38-110) vs. Tennessee, 1-21-01
Lost a game by 70 or more points: -72 (38-110) vs. Tennessee, 1-21-01
Lost a game by 70 or more points: -72 (38-110) vs. Tennessee, 1-21-01
Allowed 100 points: 103 by Arkansas, 2-3-20
Allowed 90 or more points: 94 by DePaul, 12-9-21
Scored fewer than 50 points: 50 vs. S. Carolina, 2-10-22
Scored fewer than 40 points: 36 vs. LSU, 12-18-2005
Scored fewer than 25 points in a half: 23 (1st) vs. Virginia Tech, 11-21-

Scored fewer than 20 points in a half: 17 (1st) vs. S. Carolina, 2-10-22
Held opponent to 50 points or fewer: 44 vs. Dayton, 11-23-22
Held opponent to 40 points or fewer: 44 vs. SC Upstate, 12-19-21
Held opponent to 30 points or fewer: 24 by Jackson St., 11-29-15
Held opponent to 20 pts or fewer in the 1st half: 17 vs. Dayton, 11-23-22
Held opponent to 20 pts or fewer in the 2nd half: 16 vs. Presby., 11-9-21
Held SEC opp. to 20 pts or fewer in the 1st half: 18 vs. Missouri, 1-31-21
Held an opponent to 10 points or fewer in the first half: \*9 by
Charleston Southern, 12-10-04

Held an opponent to 10 points or fewer in the second half: \*7 by Jackson St., 11-29-15

Won a game after trailing at the half: South Carolina, 3-6-22 (30-21) Won a game after trailing 10+ at the half: Indiana, 12-6-20 (36-23) Won an SEC game after trailing at the half: South Carolina, 3-6-22 (30-21) Won after trailing at the half at home: Vanderbilt, 2-17-22 (36-34) Won after trailing at the half on the road: at K-State, 12-3-20 (27-25) Scored 100 or more points and lost: n/a Scored 80 points or more and lost: vs. DePaul, 12-9-21 (94-85)

Scored 50 points or fewer and won: 50 at Virginia, 11-16-19





### WHEN WAS THE LAST TIME ...

Game decided by one point: vs. Louisville, 12-15-19 (L, 67-66)
Game decided by two points: vs. S. Carolina, 3-6-22 (64-62)
Game decided by three points: at Virginia, 11-16-19 (50-47)
Shot 50 percent or better vs. nonconference opponent: 51.7% (30-of-58) vs. Morehead State, 11-11-22

**Shot 50 percent or better vs. SEC opponent:** 52.9% (36-of-68) vs. Mississippi State, 3-3-22

**Shot 50 percent or better in consecutive games:** 50.9% (29-57), vs. WVU, 12-1-21; 53.7% (36-67), vs. Merrimack, 12-5-21

Shot 55 percent or better: 56.7 vs. Austin Peay, 12-1-19 Shot 60 percent or better: 64.7 vs. Alabama, 1-25-18

Shot 70 percent or higher in a half: 71.4 (1st half) vs. Middle Tenn., 12-15-18

Shot 60 percent or higher from 3: 60.0 vs. Middle Tenn., 12-15-18 Shot 30 percent or lower: 27.3 vs. Florida, (18-of-66), 1-20-22 Shot 20 percent or lower: 20.0 vs. Georgia, (12-of-60), 3-02-07 Shot 15 percent or lower in a half: 13.6 (1st half) vs. USC (3-of-22), 3-2-08

Held an opponent to lower than 30 percent: 26.4% (14-of-53) by Dayton, 11-23-22

Held an opponent to lower than 20 percent: 15.6% (7-of-45) by Jackson State, 11-29-15

Held an opponent to lower than 15 percent in a half: 8.5% (1st half) vs. Wofford, 12-19-20

Opponent shot 50 percent or better: 53.6% vs. Radford, 11/7/22

Opponent shot 60 percent or better: 61.0% by SC (36-of-59), 1-2-20 Opponent shot 50 percent or better in consecutive games: Two straight - Florida, 58.0% (29-of-50), 1-31-16; South Carolina, 52.0%

(26-of-50), 2-4-16 **Did not hit a 3-pointer:** vs. DePaul, 12-9-21 (0-of-14)

Held opponent without a 3-pointer: South Carolina, 12-23-20 (0-of-5)

Held consecutive opponents without a 3-pointer: Delaware State, 11-10-12 (0-of-0) and Baylor, 11-13-12 (0-3)

Opponent hit 10 or more 3-pointers: 11 by Miss. State, 2-15-22 Hit 10 or more 3-pointers: 10 vs. Morehead State, 11-11-22

Hit 11 or more 3-pointers: 12 vs. Tennessee, 3-5-21 Hit 12 or more 3-pointers: 12 vs. Tennessee, 3-5-21 Hit 13 or more 3-pointers: 14 at Miss. State, 1-3-21 Hit 16 or more 3-pointers: \*16 at Alabama, 1-9-20

Hit 10+ 3s in three straight games: \*Four straight - Charlotte 10 (12/04), Samford 11 (12/08), Winthrop 13 (12/11), UofL (12/15)

Pulled down 60 or more rebounds: \*67 vs. Morehead State, 11-18-15 Pulled down 65 or more rebounds: \*67 vs. Morehead State, 11-18-15

Had 20 or more Reb. than Opp: 23 vs. UNA, 11-11-21 (50-27) Had 30 or more assists in a game: 30 vs. Merrimack, 12-5-21

Had 20 or more assists in a game: 24 vs. Morehead State, 11-11-22

**Had 20** or more assists in three straight games: 3 - 23 vs. Auburn, 2-27-2022; 20 vs. Miss. State, 3-3-22; 20 vs. LSU, 3-4-22

Had 20 or more assists in four straight games: 32 vs. Morehead St., 11-18-15; 24 vs. Colorado 11-22-15; 26 vs. Eastern Michigan 11-25-15; 22 vs. Jackson State 11-29-15

Had 20 or more assists in five straight games: 26 vs. Louisville (2/23/82); 25 vs. Alabama (2/26/82); 29 vs. LSU (2/27/82), 27 vs. Tennessee (2/28/82) and 24 vs. Illinois (3/14/82)

Had 19 or more blocks in a game: \*19 vs. North Carolina A&T, 12-6-05

Had 10 or more blocks in a game: 10 vs. WVU, 12-1-21

Opponent had 10 or more blocks in a game: 10 vs. S.Carolina, 1-10-21

Had 15 or more steals in a game: 16 vs. Dayton, 11-23-22

Had 20 or more steals in a game: 23 vs. Alabama State, 11-7-18 Had 25 or more steals in a game: \*28 vs. West Virginia, 12-12-93

Opponent had 15 or more steals in a game: 17 by LSU, 1-17-19

Forced 30 or more turnovers in a game: 32 vs. Coastal Carolina, 11-11-22

Forced 30 or more turnovers in an SEC game: 31 vs. Tennessee, 3-3-13

Forced 40 or more turnovers in a game: 43 vs. Alabama State, 11-7-18 Committed 30 or more turnovers in a game: 30 at Florida, 1-31-16 Committed 30 or more turnovers and won: 34 vs. Green Bay, 3-19-12 Committed five turnovers or fewer: 5 vs. NC State, 3-25-19 Committed 10 turnovers or fewer in a noncon game: 10 vs. Radford, 11/7/22

Committed 10 turnovers or fewer in an SEC game: 7 vs. Tennessee, 3-5-21 Opponent committed fewer than 10 turnovers: 8 by LSU, 1-30-22

Attempted 40 FT: 42 vs. Tennessee St., 3-20-15

Attempted fewer than five FT: 4 vs. South Carolina, 1-13-11

Made 30 FT: 31 vs. Tennessee St., 3-20-15

Made 40 FT: 49\* vs. Baylor, 12-6-13

Hit 100 percent from the free-throw line (min. 10 made): \*12-of-12 vs. Missouri, 1-13-13

Won an overtime game: at Miss. State, 1-3-21, (92-86) (A) 1OT Lost an overtime game: vs. Missouri, 3-8-19 (70-68) (N) 1OT Played a double-overtime game: vs. Miss. State, 2-12-15 (92-90) (H) Played a triple-overtime game: vs. Baylor, 12-6-13 (133-130) (N) 4OT Played a quadruple-overtime game: vs. Baylor, 12-6-13 (133-130) (N) 4OT Started three freshmen in a game: (Evans, Conwright, Drake) vs. UTC, 12-11-10

Started four freshmen in a game: (Mendeng, Helm, Hawthorne, Stoglin) vs. Tennessee, 1-27-2001

**Defeated a Top-5 opponent:** 3-6-22 - NR UK 64 - #1/1 vs. S. Carolina 62 (N) - SEC Tournament Championship

**Defeated a Top-10 opponent:** 3-6-22 - NR UK 64 - #1/1 vs. S. Carolina 62 (N) - SEC Tournament Championship

**Defeated a Top-25 opponent:** 3-6-22 - NR UK 64 - #1/1 vs. S. Carolina 62 (N) - SEC Tournament Championship

Defeated a Top-25 non-conference opponent at home: 1-6-22 - #21/20 UK 84 - vs. #15/14 Georgia 76 (H)

Defeated a Top-25 non-conference opponent on the road: 11-15-15 - #17/18 UK 68 - #15/15 Arizona State 64 (A)

Defeated a Top-25 opponent at a neutral site: 3-6-22 - NR UK 64 - #1/1 vs. S. Carolina 62 (N) - SEC Tournament Championship

**Defeated a Top-10 SEC opponent at home:** 2-11-21 - #20/18 UK 71 - vs. #16/19 Tennessee 64 (H)

**Defeated a Top-25 SEC opponent at home:** 1-6-22- #21/20 UK 84 - vs. #15/14 Georgia 76 (H)

**Defeated a Top-25 opponent on the road:** 2-25-21- #19/17 UK 62 - vs. #17/18 Georgia 58 (A)

Defeated a Top-25 SEC opponent on the road: 1-3-21-#13/11 UK 92 - vs. #12/13 Mississippi State 86 (A)

**Defeated a Top-10 opponent on the road:** 12-7-14 - UK 77 - #7/7 Louisville 68 (A)

Defeated a Top-10 SEC opponent on the road: 2-16-14 - UK 75 - #8/8 Tennessee 71 (A)

Was defeated by an unranked opp. (while ranked) at home: vs. Ole Miss (63-54), 1-23-22 (#23/22)

Was defeated by an unranked opp. (while ranked) on the road: at Ole Miss (60-72), 2-4-21 (#15/14)

Was defeated by an unranked opp. (while ranked) at a neutral site: vs. Iowa (86-72), 3-23-21 (#18/19)

\* Denotes a school record







### Memorial Coliseum (8,000)

- The Coliseum covers an entire city block and has as much space as a sevenstory office building. It currently has a capacity of 8,000.
- The Coliseum was built in 1950 and serves as a memorial to every Kentuckian who lost their life serving their country.
- A massive new LED video board spanning approximately 1,800 square feet with dimensions of 30 feet by 60 feet was installed in Memorial Coliseum in 2018.
- Wildcat fans are passionate about their basketball, that's why UK has ranked in the nation's top 20 and in the SEC's top four in attendance 11 straight years.
- UK averaged 5,186 fans per game in 2017-18 which ranked 15th nationally.
- UK drew 116,164 fans for its home games in 2015-16 the second-highest total attendance in school history.



## Rupp Arena (20,500)

- Rupp Arena is entering its 48th season.
- An awesome structure in sight and scope, the arena is divided into two seating areas. The lower level features 10,000 cushioned theater seats while the upper arena has new chairback seats on the sidelines. The latter can be visually isolated to provide more natural setting for small shows.
- The Wildcats command an exclusive and updated state-of-the-art locker room, while other amenities include six team-size dressing rooms and eight smaller units.
- In 2013-14, UK set the new single-game attendance record when 23,706 fans saw UK face No. 2 Duke in Rupp Arena on Dec. 22, 2013. The attendance marked the largest crowd ever to see a college women's hoops game in the Commonwealth the previous mark was 22,152 for the first Kentucky-Louisville game played in the KFC Yum! Center on Dec. 5, 2010.
- In 2015-16, Kentucky packed 17,150 fans in Rupp Arena on Dec. 20 against
  Duke, which was the fourth-largest home crowd in program history. On Dec. 10,
  the Wildcats had 14,425 fans at the historic arena, which was the sixth-largest
  home crowd in school history.

### TOP-10 HOME GAMES ATTENDANCES (! INCLUDES RUPP ARENA)

1.	23,705	Duke!	12/22/13
2.	22,075	Baylor!	11/17/14
3.	18,488	DePaul!	12/07/12
4.	17,150	Duke!	12/20/15
5.	14,508	Duke!	12/08/11
6.	14,425	Louisville!	12/10/15
7.	13,689	Tennessee!	01/26/06
8.	10,622	Old Dominion	02/05/83
9.	10,390	Rutgers!	01/12/80
10.	10,192	Louisville!	12/28/06

# TOP-10 MEMORIAL COLISEUM ATTENDANCES

1.	10,622	Old Dominion	02/06/83
2.	8,429	Tennessee	01/29/04
3.	8,223	Auburn	02/18/83
4.	8,200	Tennessee	02/09/83
5.	8,130	Tennessee	01/23/00
6.	7,965	Tennessee	03/03/13
7.	7,963	Louisville	12/11/13
8.	7,961	Tennessee	01/12/12
9.	7,951	Louisville	12/04/11
10	. 7,888	Florida	01/22/12

# HOME COURT WINNING STREAKS (INCLUDES RUPP ARENA)

			/ 11 1 THE 1 TO 1
	Games	Began	Ended
1.	34	Feb. 13, 2011	Feb. 3, 2013
2	30	Feb. 12, 1980	Jan. 31, 1982
3.	25	March 19, 2009	Jan. 9, 2010
4.	19	Feb. 23, 1982	Feb. 9, 1983
5.	14	Jan. 31, 1990	Jan. 27, 1991
6.	13	Jan. 30, 1984	Jan. 13, 1985
	13	March 2, 2014	Jan. 29, 2015
8.	11	Feb. 7, 1987	Jan. 7, 1988
	11	Feb. 10, 1979	Feb. 2, 1980
10.	10	Nov. 19, 2004	Jan. 27, 2005

### KENTUCKY ATTENDANCE AVERAGES LAST 19 YEARS

Year	Total	(Games) Rank	Avg. PG
2003-04	72,533	(14 games) 16th	5,182
2004-05	90,663	(19 games) 20th	4,772
2005-06	77,411	(15 games) 20th	5,161
2006-07	87,943	(15 games) 13th	5,863
2007-08	85,769	(18 games) 23rd	4,756
2008-09	75,194	(17 games) 21st	4,423
2009-10	95,615	(17 games) 14th	5,624
2010-11	95,453	(15 games) 11th	6,364
2011-12	113,068	(18 games) 13th	6,282
2012-13	104,447	(17 games) 11th	6,144
2013-14	121,089*	(18 games) 9th	6,727*
2014-15	108,436	(17 games) 8th	6,379
2015-16	116,164	(18 games) 8th	6,454
2016-17	104,252	(20 games) 14th	5,213
2017-18	82,984	(16 games) 15th	5,187
2018-19	85,807	(18 games) 18th	4,767
2019-20	80,853	(17 games) 19th	4,756
2020-21	16,416	(13 games)	1,263
2021-22	61,869	(16 games) 22nd	3,867

\* - SCHOOL RECORD





### SPECIALTY STATS

LEADING SCORER  Jada Walker 3 Maddie Scherr 1 Blair Green 1 Robyn Benton 1  LEADING REBOUNDER  Adebola Adeyeye 2 Ajae Petty 2 Maddie Scherr 2 Robyn Benton 1 Blair Green 1 Jada Walker 1  LEADER IN ASSISTS  Maddie Scherr 5 Jada Walker 2  CHARGES DRAWN  Kentucky 13 Jada Walker 3 Emma King 3 Saniah Tyler 3 Cassidy Rowe 2 Adebola Adeyeye 2 Opponent 5  10-SEC. BACKCOURT VIOLATION FORCED Kentucky 1 Opponent  S-SEC. OUT-OF-BOUNDS CALLS FORCED Kentucky 4 Opponent 1  20-POINT SCORING GAMES		
Jada Walker 3 Maddie Scherr 1 Blair Green 1 Robyn Benton 1  LEADING REBOUNDER Adebola Adeyeye 2 Ajae Petty 2 Maddie Scherr 2 Robyn Benton 1 Blair Green 1 Jada Walker 1 LEADER IN ASSISTS Maddie Scherr 5 Jada Walker 2  CHARGES DRAWN Kentucky 13 Jada Walker 3 Emma King 3 Cassidy Rowe 2 Adebola Adeyeye 2 Adebola Adeyeye 2 Opponent 5  JOSEC. BACKCOURT VIOLATION FORCED Kentucky 1 Opponent 1  SHOT CLOCK VIOLATIONS FORCED Kentucky 4 Opponent 1  20-POINT SCORING GAMES	LEADING SCORER	
Maddie Scherr 1 Blair Green 1 Robyn Benton 1  LEADING REBOUNDER  Adebola Adeyeye 2 Ajae Petty 2 Maddie Scherr 2 Robyn Benton 1 Blair Green 1 Jada Walker 1  LEADER IN ASSISTS  Maddie Scherr 5 Jada Walker 2  CHARGES DRAWN  Kentucky 13 Jada Walker 3 Emma King 3 Saniah Tyler 3 Cassidy Rowe 2 Adebola Adeyeye 2 Opponent 5  IO-SEC BACKCOURT VIOLATION FORCED Kentucky 1 Opponent  S-SEC. OUT-OF-BOUNDS CALLS FORCED Kentucky 4 Opponent 1  20-POINT SCORING GAMES		3
Blair Green		
Robyn Benton 1  LEADING REBOUNDER  Adebola Adeyeye 2 Ajae Petty 2 Maddie Scherr 2 Robyn Benton 1 Blair Green 1 Jada Walker 1  LEADER IN ASSISTS  Maddie Scherr 5 Jada Walker 2  CHARGES DRAWN  Kentucky 13 Jada Walker 3 Emma King 3 Cassidy Rowe 2 Adebola Adeyeye 2 Opponent 5  10-SEC. BACKCOURT VIOLATION FORCED  Kentucky 1 Opponent  S-SEC. OUT-OF-BOUNDS CALLS FORCED  Kentucky 1 Opponent 1  20-POINT SCORING GAMES		
LEADING REBOUNDER  Adebola Adeyeye 2 Ajae Petty 2 Maddie Scherr 2 Robyn Benton 1 Blair Green 1 Jada Walker 1  LEADER IN ASSISTS  Maddie Scherr 5 Jada Walker 2  CHARGES DRAWN  Kentucky 13 Jada Walker 3 Emma King 3 Saniah Tyler 3 Cassidy Rowe 2 Adebola Adeyeye 2 Opponent 5  10-SEC. BACKCOURT VIOLATION FORCED Kentucky 1 Opponent  S-SEC. OUT-OF-BOUNDS CALLS FORCED Kentucky 4 Opponent  SHOT CLOCK VIOLATIONS FORCED Kentucky 4 Opponent 1  20-POINT SCORING GAMES  40-POINT SCORING GAMES  DOUBLE-FIGURE SCORING GAMES Robyn Benton 6 Jada Walker 5 Blair Green 3 Ajae Petty 2 Maddie Scherr 1  DOUBLE-FIGURE REBOUND GAMES  SEASON DOUBLE-DOUBLES Jada Walker 1  DOUBLE-FIGURE REBOUND GAMES  20-PLUS REBOUNDING GAMES  SEASON DOUBLE-DOUBLES Jada Walker 1  TECHNICAL FOULS KECHUCKY		_
Adebola Adeyeye Ajae Petty Ajae Petty Addie Scherr Robyn Benton Blair Green Jada Walker  LEADER IN ASSISTS Maddie Scherr Jada Walker  CHARGES DRAWN  Kentucky Jada Walker  Emma King Saniah Tyler Adebola Adeyeye Adebola Adeyeye  Opponent  S-SEC. OUT-OF-BOUNDS CALLS FORCED Kentucky Opponent  CHOPOINT SCORING GAMES   DOUBLE-FIGURE SCORING GAMES  DOUBLE-FIGURE SCORING GAMES  DOUBLE-FIGURE REBOUND GAMES  CO-PLUS REBOUNDING GAMES  DOUBLE-FIGURE REBOUND GAMES  DOU	Robyii Belitoli	_
Ajae Petty 2 Maddie Scherr 2 Robyn Benton 1 Blair Green 1 Jada Walker 1  LEADER IN ASSISTS  Maddie Scherr 5 Jada Walker 2  CHARGES DRAWN  Kentucky 13 Jada Walker 3 Emma King 3 Saniah Tyler 3 Cassidy Rowe 2 Adebola Adeyeye 2 Opponent 5  10-SEC BACKCOURT VIOLATION FORCED Kentucky Opponent  S-SEC. OUT-OF-BOUNDS CALLS FORCED Kentucky Opponent 1  20-POINT SCORING GAMES 40-POINT SCORING GAMES  DOUBLE-FIGURE SCORING GAMES  DOUBLE-FIGURE REBOUND GAMES  DOUBLE-FIGURE G	LEADING REBOUNDER	
Maddie Scherr 2 Robyn Benton 1 Blair Green 1 Jada Walker 1  LEADER IN ASSISTS  Maddie Scherr 5 Jada Walker 2  CHARGES DRAWN  Kentucky 13 Jada Walker 3 Emma King 3 Saniah Tyler 3 Cassidy Rowe 2 Adebola Adeyeye 2 Opponent 5  10-SEC. BACKCOURT VIOLATION FORCED Kentucky Opponent  S-SEC. OUT-OF-BOUNDS CALLS FORCED Kentucky Opponent 1  20-POINT SCORING GAMES 40-POINT SCORING GAMES  40-POINT SCORING GAMES  DOUBLE-FIGURE SCORING GAMES  DOUBLE-FIGURE SCORING GAMES  DOUBLE-FIGURE REBOUND GAMES  DOUBLE-FIGURE REBOUND GAMES  20-PLUS REBOUNDING GAMES  DOUBLE-FIGURE REBOUND GAMES  TECHNICAL FOULS Kentucky Opponent  DOUBLE-FIGURE REBOUND GAMES  1  DOUBLE-FIGURE REBOUND GAMES  SEASON DOUBLE-DOUBLES Jada Walker 1  TECHNICAL FOULS Kentucky Opponent  DUK'S FIRST SUBSTITUTION  Adebola Adeyeye 4 Ajae Petty 2 Emma King 1  FIRST TO SCORE Blair Green 2 Robyn Benton 2 Jada Walker 1	Adebola Adeyeye	2
Robyn Benton 1 Blair Green 1 Jada Walker 1  LEADER IN ASSISTS  Maddie Scherr 5 Jada Walker 2  CHARGES DRAWN  Kentucky 13 Jada Walker 3 Emma King 3 Saniah Tyler 3 Cassidy Rowe 2 Adebola Adeyeye 2 Opponent 5  IO-SEC. BACKCOURT VIOLATION FORCED Kentucky 1 Opponent  S-SEC. OUT-OF-BOUNDS CALLS FORCED Kentucky 4 Opponent 1  20-POINT SCORING GAMES	Ajae Petty	2
Blair Green 1 Jada Walker 1  LEADER IN ASSISTS  Maddie Scherr 5 Jada Walker 2  CHARGES DRAWN  Kentucky 13 Jada Walker 3 Emma King 3 Saniah Tyler 3 Cassidy Rowe 2 Adebola Adeyeye 2 Opponent 5  10-SEC. BACKCOURT VIOLATION FORCED Kentucky 1 Opponent  SHOT CLOCK VIOLATIONS FORCED Kentucky 4 Opponent 1  20-POINT SCORING GAMES Jada Walker 1  30-POINT SCORING GAMES  40-POINT SCORING GAMES  5Blair Green 3 Ajae Petty 2 Maddie Scherr 1  DOUBLE-FIGURE REBOUND GAMES  5EASON DOUBLE-DOUBLES Jada Walker 1 TECHNICAL FOULS Kentucky Opponent  VIK'S FIRST SUBSTITUTION Adebola Adeyeye 4 Ajae Petty 2 Emma King 1  FIRST TO SCORE Blair Green 2 Robyn Benton 2 Robyn Benton 1 FIRST TO SCORE Blair Green 2 Robyn Benton 2 Robyn Benton 2 Jada Walker 1	Maddie Scherr	2
Jada Walker 5  LEADER IN ASSISTS  Maddie Scherr 5 Jada Walker 2  CHARGES DRAWN  Kentucky 13 Jada Walker 3 Emma King 3 Saniah Tyler 3 Cassidy Rowe 2 Adebola Adeyeye 2 Opponent 5  10-SEC. BACKCOURT VIOLATION FORCED Kentucky 1 Opponent  S-SEC. OUT-OF-BOUNDS CALLS FORCED Kentucky 4 Opponent  SHOT CLOCK VIOLATIONS FORCED Kentucky 4 Opponent 1  20-POINT SCORING GAMES Jada Walker 1  30-POINT SCORING GAMES	Robyn Benton	1
LEADER IN ASSISTS  Maddie Scherr 5 Jada Walker 2  CHARGES DRAWN  Kentucky 13 Jada Walker 3 Emma King 3 Saniah Tyler 3 Cassidy Rowe 2 Adebola Adeyeye 2 Opponent 5  10-SEC BACKCOURT VIOLATION FORCED Kentucky Opponent  S-SEC. OUT-OF-BOUNDS CALLS FORCED Kentucky Opponent 1  20-POINT SCORING GAMES 40-POINT SCORING GAMES  DOUBLE-FIGURE SCORING GAMES  10-DUBLE-FIGURE SCORING GAMES  DOUBLE-FIGURE REBOUND GAMES  DOUBLE-FIGURE REBOUND GAMES  DOUBLE-FIGURE REBOUND GAMES  1 DOUBLE-FIGURE REBOUND GAMES  20-PLUS REBOUNDING GAMES  20-PLUS REBOUNDING GAMES  TECHNICAL FOULS Kentucky Opponent  LECHNICAL FOULS Kentucky Opponent  DOUBLE-FIGURE REBOUND GAMES  21 DOUBLE-FIGURE REBOUND GAMES  21 DOUBLE-FIGURE REBOUND GAMES  21 DOUBLE-FIGURE REBOUND GAMES  21 DOUBLE-FIGURE REBOUND GAMES  22 D-PLUS REBOUNDING GAMES  24 D-PLUS REBOUNDING GAMES  25 EASON DOUBLE-DOUBLES Jada Walker 1  TECHNICAL FOULS Kentucky Opponent  26 D-PLUS REBOUNDING GAMES  27 D-PLUS REBOUNDING GAMES  28 D-PLUS REBOUNDING GAMES  29 D-PLUS REBOUNDING GAMES  20 D-PLUS REBOUNDING GAMES	Blair Green	1
Maddie Scherr Jada Walker 2  CHARGES DRAWN  Kentucky 13 Jada Walker 3 Emma King 3 Saniah Tyler 3 Cassidy Rowe 2 Adebola Adeyeye 2 Opponent 5  IO-SEC. BACKCOURT VIOLATION FORCED Kentucky 1 Opponent  S-SEC. OUT-OF-BOUNDS CALLS FORCED Kentucky Opponent 1  ZO-POINT SCORING GAMES	Jada Walker	1
Maddie Scherr Jada Walker 2  CHARGES DRAWN  Kentucky 13   Jada Walker 3   Emma King 3   Saniah Tyler 3   Cassidy Rowe 2   Adebola Adeyeye 2  Opponent 5  IO-SEC. BACKCOURT VIOLATION FORCED Kentucky 1   Opponent  S-SEC. OUT-OF-BOUNDS CALLS FORCED Kentucky Opponent 1  ZO-POINT SCORING GAMES	LEADED IN ACCICES	
Jada Walker 2  CHARGES DRAWN  Kentucky 13   Jada Walker 3   Emma King 3   Saniah Tyler 3   Cassidy Rowe 2   Adebola Adeyeye 2 Opponent 5  10-SEC. BACKCOURT VIOLATION FORCED Kentucky 1 Opponent  5-SEC. OUT-OF-BOUNDS CALLS FORCED Kentucky Opponent 1  20-POINT SCORING GAMES Jada Walker 1  30-POINT SCORING GAMES		
CHARGES DRAWN  Kentucky 13 Jada Walker 3 Emma King 3 Saniah Tyler 3 Cassidy Rowe 2 Adebola Adeyeye 2 Opponent 5  10-SEC. BACKCOURT VIOLATION FORCED Kentucky 1 Opponent  S-SEC. OUT-OF-BOUNDS CALLS FORCED Kentucky 4 Opponent  SHOT CLOCK VIOLATIONS FORCED Kentucky 4 Opponent 1  20-POINT SCORING GAMES Jada Walker 1  30-POINT SCORING GAMES		2
Kentucky 13 Jada Walker 3 Emma King 3 Saniah Tyler 3 Cassidy Rowe 2 Adebola Adeyeye 2 Opponent 5  10-SEC. BACKCOURT VIOLATION FORCED Kentucky 1 Opponent  S-SEC. OUT-OF-BOUNDS CALLS FORCED Kentucky Opponent 1  20-POINT SCORING GAMES Jada Walker 1  30-POINT SCORING GAMES  40-POINT SCORING GAMES  10-BUBLE-FIGURE SCORING GAMES DOUBLE-FIGURE SCORING GAMES DOUBLE-FIGURE REBOUND GAMES DOUBLE-FIGURE REBOUND GAMES  20-PLUS REBOUNDING GAMES  20-PLUS REBOUNDING GAMES  1  DOUBLE-FIGURE REBOUND GAMES  20-PLUS REBOUNDING GAMES  1  DOUBLE-FIGURE REBOUND GAMES  20-PLUS REBOUNDING GAMES  20-PLUS REBOUNDING GAMES  20-PLUS REBOUNDING GAMES  1  DOUBLE-FIGURE REBOUND GAMES  20-PLUS REBOUNDING GAMES  20-PLUS REBOUNDING GAMES  21  POUBLE-FIGURE REBOUND GAMES  21  BOUBLE-FIGURE REBOUND GAMES  22  BOUBLE-FIGURE REBOUND GAMES  23  BEASON DOUBLE-DOUBLES  Jada Walker 1  TECHNICAL FOULS  Kentucky  QUEDEN GAMES  22  BOUBLE-FIGURE REBOUND GAMES  23  BOUBLE-FIGURE REBOUND GAMES  24  BOUBLE-FIGURE REBOUND GAMES  25  BOUBLE-FIGURE REBOUND GAMES  20  BOUBLE	Jaua Walkei	2
Jada Walker 3 Emma King 3 Saniah Tyler 3 Cassidy Rowe 2 Adebola Adeyeye 2 Opponent 5  IO-SEC. BACKCOURT VIOLATION FORCED Kentucky 1 Opponent  S-SEC. OUT-OF-BOUNDS CALLS FORCED Kentucky Opponent 1  SHOT CLOCK VIOLATIONS FORCED Kentucky 4 Opponent 1  20-POINT SCORING GAMES Jada Walker 1  30-POINT SCORING GAMES	CHARGES DRAWN	
Jada Walker 3 Emma King 3 Saniah Tyler 3 Cassidy Rowe 2 Adebola Adeyeye 2 Opponent 5  IO-SEC. BACKCOURT VIOLATION FORCED Kentucky 1 Opponent  S-SEC. OUT-OF-BOUNDS CALLS FORCED Kentucky Opponent 1  SHOT CLOCK VIOLATIONS FORCED Kentucky 4 Opponent 1  20-POINT SCORING GAMES Jada Walker 1  30-POINT SCORING GAMES	Kentucky	13
Emma King 3 Saniah Tyler 3 Cassidy Rowe 2 Adebola Adeyeye 2 Opponent 5  10-SEC. BACKCOURT VIOLATION FORCED Kentucky 1 Opponent  5-SEC. OUT-OF-BOUNDS CALLS FORCED Kentucky Opponent 1  20-POINT SCORING GAMES Jada Walker 1 30-POINT SCORING GAMES		3
Saniah Tyler Cassidy Rowe Adebola Adeyeye 2 Adebola Adeyeye 2 Opponent 5  10-SEC. BACKCOURT VIOLATION FORCED Kentucky Opponent  5-SEC. OUT-OF-BOUNDS CALLS FORCED Kentucky Opponent  SHOT CLOCK VIOLATIONS FORCED Kentucky 4 Opponent 1  20-POINT SCORING GAMES Jada Walker 1  30-POINT SCORING GAMES  40-POINT SCORING GAMES  DOUBLE-FIGURE SCORING GAMES Robyn Benton Jada Walker 5 Blair Green 3 Ajae Petty 2 Maddie Scherr 1  DOUBLE-FIGURE REBOUND GAMES  20-PLUS REBOUNDING GAMES  20-PLUS REBOUNDING GAMES  20-PLUS REBOUNDING GAMES  1  TECHNICAL FOULS Kentucky Opponent  UK'S FIRST SUBSTITUTION Adebola Adeyeye 4 Ajae Petty 2 Emma King 1  FIRST TO SCORE Blair Green 2 Robyn Benton 2 Rob		
Cassidy Rowe Adebola Adeyeye 2 Opponent 5  10-SEC. BACKCOURT VIOLATION FORCED Kentucky 1 Opponent  5-SEC. OUT-OF-BOUNDS CALLS FORCED Kentucky 4 Opponent  SHOT CLOCK VIOLATIONS FORCED Kentucky 4 Opponent 1  20-POINT SCORING GAMES Jada Walker 1  30-POINT SCORING GAMES   40-POINT SCORING GAMES  DOUBLE-FIGURE SCORING GAMES  DOUBLE-FIGURE SCORING GAMES  DOUBLE-FIGURE SCORING GAMES  DOUBLE-FIGURE REBOUND GAMES  DOUBLE-FIGURE REBOUND GAMES  20-PLUS REBOUNDING GAMES  20-PLUS REBOUNDING GAMES  SEASON DOUBLE-DOUBLES Jada Walker 1  TECHNICAL FOULS Kentucky Opponent  VIK'S FIRST SUBSTITUTION Adebola Adeyeye 4 Ajae Petty 2 Emma King 1  FIRST TO SCORE Blair Green 2 Robyn Benton 2 Jada Walker 1		
Adebola Adeyeye 2 Opponent 5  10-SEC. BACKCOURT VIOLATION FORCED Kentucky Opponent  S-SEC. OUT-OF-BOUNDS CALLS FORCED Kentucky Opponent  SHOT CLOCK VIOLATIONS FORCED Kentucky 4 Opponent 1  20-POINT SCORING GAMES Jada Walker 1  30-POINT SCORING GAMES  40-POINT SCORING GAMES  DOUBLE-FIGURE SCORING GAMES  DOUBLE-FIGURE SCORING GAMES  DOUBLE-FIGURE REBOUND GAMES  DOUBLE-FIGURE REBOUND GAMES  20-PLUS REBOUNDING GAMES  20-PLUS REBOUNDING GAMES  TECHNICAL FOULS Kentucky Opponent  SEASON DOUBLE-DOUBLES Jada Walker 1  TECHNICAL FOULS Kentucky Opponent  SEASON DOUBLE-DOUBLES Jada Walker 1  TECHNICAL FOULS Kentucky Opponent  SEASON DOUBLE-DOUBLES Jada Walker 1  TECHNICAL FOULS Kentucky Opponent  SEASON DOUBLE-DOUBLES Jada Walker 1  TECHNICAL FOULS Kentucky Opponent  SEASON DOUBLE-DOUBLES Jada Walker 1  TECHNICAL FOULS Kentucky Opponent  SEASON DOUBLE-DOUBLES Jada Walker 1  TECHNICAL FOULS Kentucky Opponent  SEASON DOUBLE-DOUBLES Jada Walker 1  TECHNICAL FOULS Kentucky Opponent  SEASON DOUBLE-DOUBLES Jada Walker 1		
Opponent 5  10-SEC. BACKCOURT VIOLATION FORCED Kentucky 1 Opponent  5-SEC. OUT-OF-BOUNDS CALLS FORCED Kentucky Opponent  SHOT CLOCK VIOLATIONS FORCED Kentucky 4 Opponent 1  20-POINT SCORING GAMES Jada Walker 1  30-POINT SCORING GAMES		
10-SEC. BACKCOURT VIOLATION FORCED Kentucky 1 Opponent  5-SEC. OUT-OF-BOUNDS CALLS FORCED Kentucky Opponent  SHOT CLOCK VIOLATIONS FORCED Kentucky 4 Opponent 1  20-POINT SCORING GAMES Jada Walker 1  30-POINT SCORING GAMES		
Kentucky 1 Opponent  5-SEC. OUT-OF-BOUNDS CALLS FORCED Kentucky Opponent  SHOT CLOCK VIOLATIONS FORCED Kentucky 4 Opponent 1  20-POINT SCORING GAMES Jada Walker 1  30-POINT SCORING GAMES 40-POINT SCORING GAMES DOUBLE-FIGURE SCORING GAMES Robyn Benton 6 Jada Walker 5 Blair Green 3 Ajae Petty 2 Maddie Scherr 1  DOUBLE-FIGURE REBOUND GAMES  20-PLUS REBOUNDING GAMES  20-PLUS REBOUNDING GAMES  SEASON DOUBLE-DOUBLES Jada Walker 1  TECHNICAL FOULS Kentucky Opponent  UK'S FIRST SUBSTITUTION Adebola Adeyeye 4 Ajae Petty 2 Emma King 1  FIRST TO SCORE Blair Green 2 Robyn Benton 3 Robyn Benton 3 Robyn Benton 3 Robyn Benton 3 Robyn Benton 4 Robyn Benton	- Pa	,
Opponent  S-SEC. OUT-OF-BOUNDS CALLS FORCED Kentucky Opponent  SHOT CLOCK VIOLATIONS FORCED Kentucky 4 Opponent 1  20-POINT SCORING GAMES Jada Walker 1  30-POINT SCORING GAMES  40-POINT SCORING GAMES  DOUBLE-FIGURE SCORING GAMES Robyn Benton 6 Jada Walker 5 Blair Green 3 Ajae Petty 2 Maddie Scherr 1  DOUBLE-FIGURE REBOUND GAMES  20-PLUS REBOUNDING GAMES  SEASON DOUBLE-DOUBLES Jada Walker 1  TECHNICAL FOULS Kentucky Opponent  UK'S FIRST SUBSTITUTION Adebola Adeyeye 4 Ajae Petty 2 Emma King 1  FIRST TO SCORE Blair Green 2 Robyn Benton 2 Jada Walker 1		
S-SEC. OUT-OF-BOUNDS CALLS FORCED Kentucky Opponent  SHOT CLOCK VIOLATIONS FORCED Kentucky 4 Opponent 1  20-POINT SCORING GAMES Jada Walker 1  30-POINT SCORING GAMES 40-POINT SCORING GAMES DOUBLE-FIGURE SCORING GAMES Blair Green 3 Ajae Petty 2 Maddie Scherr 1  DOUBLE-FIGURE REBOUND GAMES SEASON DOUBLE-DOUBLES Jada Walker 1  TECHNICAL FOULS Kentucky Opponent  SEASON DOUBLE-DOUBLES Jada Walker 1  TECHNICAL FOULS Kentucky Opponent  UK'S FIRST SUBSTITUTION Adebola Adeyeye 4 Ajae Petty 2 Emma King 1  FIRST TO SCORE Blair Green 2 Robyn Benton 2 Jada Walker 1	,	1
Kentucky Opponent  SHOT CLOCK VIOLATIONS FORCED Kentucky 4 Opponent 1  20-POINT SCORING GAMES Jada Walker 1  30-POINT SCORING GAMES	Opponent	
Opponent  SHOT CLOCK VIOLATIONS FORCED Kentucky 4 Opponent 1  20-POINT SCORING GAMES Jada Walker 1  30-POINT SCORING GAMES	5-SEC. OUT-OF-BOUNDS CALLS FO	DRCED
SHOT CLOCK VIOLATIONS FORCED Kentucky 4 Opponent 1  20-POINT SCORING GAMES Jada Walker 1  30-POINT SCORING GAMES	Kentucky	
Kentucky 4 Opponent 1  20-POINT SCORING GAMES Jada Walker 1  30-POINT SCORING GAMES	Opponent	
Kentucky 4 Opponent 1  20-POINT SCORING GAMES Jada Walker 1  30-POINT SCORING GAMES		
Opponent 1  20-POINT SCORING GAMES Jada Walker 1  30-POINT SCORING GAMES	SHOT CLOCK VIOLATIONS FO	RCED
20-POINT SCORING GAMES Jada Walker 1  30-POINT SCORING GAMES	Kentucky	4
Jada Walker 1  30-POINT SCORING GAMES	Opponent	1
Jada Walker 1  30-POINT SCORING GAMES	20 DOINT COODING CANASS	
30-POINT SCORING GAMES		
40-POINT SCORING GAMES	Jaua Waiker	1
40-POINT SCORING GAMES	30-POINT SCORING GAMES	
DOUBLE-FIGURE SCORING GAMES Robyn Benton 6 Jada Walker 5 Blair Green 3 Ajae Petty 2 Maddie Scherr 1  DOUBLE-FIGURE REBOUND GAMES		
DOUBLE-FIGURE SCORING GAMES Robyn Benton 6 Jada Walker 5 Blair Green 3 Ajae Petty 2 Maddie Scherr 1  DOUBLE-FIGURE REBOUND GAMES		
Robyn Benton 6 Jada Walker 5 Blair Green 3 Ajae Petty 2 Maddie Scherr 1  DOUBLE-FIGURE REBOUND GAMES	40-POINT SCORING GAMES	
Robyn Benton 6 Jada Walker 5 Blair Green 3 Ajae Petty 2 Maddie Scherr 1  DOUBLE-FIGURE REBOUND GAMES	<del></del>	
Jada Walker 5 Blair Green 3 Ajae Petty 2 Maddie Scherr 1  DOUBLE-FIGURE REBOUND GAMES	DOUBLE-FIGURE SCORING GA	MES
Blair Green 3 Ajae Petty 2 Maddie Scherr 1  DOUBLE-FIGURE REBOUND GAMES	Robyn Benton	6
Ajae Petty 2 Maddie Scherr 1  DOUBLE-FIGURE REBOUND GAMES	Jada Walker	5
Ajae Petty 2 Maddie Scherr 1  DOUBLE-FIGURE REBOUND GAMES	Blair Green	3
Maddie Scherr 1  DOUBLE-FIGURE REBOUND GAMES  20-PLUS REBOUNDING GAMES  SEASON DOUBLE-DOUBLES Jada Walker 1  TECHNICAL FOULS  Kentucky Opponent  UK'S FIRST SUBSTITUTION  Adebola Adeyeye 4  Ajae Petty 2  Emma King 1  FIRST TO SCORE  Blair Green 2  Robyn Benton 2  Jada Walker 1		
ZO-PLUS REBOUNDING GAMES		
ZO-PLUS REBOUNDING GAMES	DOUBLE FIGURE BEROUND O	A B 4 = 0
		AIVIES
		_
Jada Walker         1           TECHNICAL FOULS           Kentucky            Opponent            UK'S FIRST SUBSTITUTION           Adebola Adeyeye         4           Ajae Petty         2           Emma King         1           FIRST TO SCORE           Blair Green         2           Robyn Benton         2           Jada Walker         1	20-PLUS REBOUNDING GAME	.S
Jada Walker         1           TECHNICAL FOULS           Kentucky            Opponent            UK'S FIRST SUBSTITUTION           Adebola Adeyeye         4           Ajae Petty         2           Emma King         1           FIRST TO SCORE           Blair Green         2           Robyn Benton         2           Jada Walker         1		
TECHNICAL FOULS           Kentucky            Opponent            UK'S FIRST SUBSTITUTION           Adebola Adeyeye         4           Ajae Petty         2           Emma King         1           FIRST TO SCORE           Blair Green         2           Robyn Benton         2           Jada Walker         1		
Kentucky            Opponent            UK'S FIRST SUBSTITUTION           Adebola Adeyeye         4           Ajae Petty         2           Emma King         1           FIRST TO SCORE           Blair Green         2           Robyn Benton         2           Jada Walker         1	Jada Walker	1
Kentucky            Opponent            UK'S FIRST SUBSTITUTION           Adebola Adeyeye         4           Ajae Petty         2           Emma King         1           FIRST TO SCORE           Blair Green         2           Robyn Benton         2           Jada Walker         1	TECHNICAL FOUR	
Opponent            UK'S FIRST SUBSTITUTION         4           Adebola Adeyeye         4           Ajae Petty         2           Emma King         1           FIRST TO SCORE           Blair Green         2           Robyn Benton         2           Jada Walker         1		
UK'S FIRST SUBSTITUTION           Adebola Adeyeye         4           Ajae Petty         2           Emma King         1           FIRST TO SCORE           Blair Green         2           Robyn Benton         2           Jada Walker         1		
Adebola Adeyeye       4         Ajae Petty       2         Emma King       1         FIRST TO SCORE         Blair Green       2         Robyn Benton       2         Jada Walker       1	Opponent	
Adebola Adeyeye       4         Ajae Petty       2         Emma King       1         FIRST TO SCORE         Blair Green       2         Robyn Benton       2         Jada Walker       1	LIK'S FIRST SHRSTITHTION	
Ajae Petty       2         Emma King       1         FIRST TO SCORE         Blair Green       2         Robyn Benton       2         Jada Walker       1		Λ
Emma King 1  FIRST TO SCORE  Blair Green 2 Robyn Benton 2 Jada Walker 1		
FIRST TO SCORE Blair Green 2 Robyn Benton 2 Jada Walker 1		
Blair Green 2 Robyn Benton 2 Jada Walker 1	Emma King	1
Blair Green 2 Robyn Benton 2 Jada Walker 1	FIRST TO SCORE	
Robyn Benton 2 Jada Walker 1		2
Jada Walker 1	Blair Green	
	Robyn Benton	2

MISCELLANEOUS AND
JUMP BALLS CONTROLLED
Kentucky 4 Opponent 2
RUNS OF 10 OR BETTER  Kentucky 5 Opponent 1
LARGEST HALFTIME LEAD vs. Coastal Carolina 20
LARGEST HALFTIME LEAD (SEC)
LARGEST HALFTIME DEFICIT vs. No. 14/14 Virginia Tech -21
LARGEST HALFTIME DEFICIT (SEC)
LARGEST UK LEAD vs. Coastal Carolina 38
vs. Coastal Carolina, vs. Dayton 26
LARGEST UK WIN (SEC)
LARGEST UK DEFICIT vs. No. 14/14 Virginia Tech -28
LARGEST UK DEFICIT (SEC)
LARGEST UK LOSS vs. No. 14/14 Virginia Tech -8
LARGEST UK LOSS (SEC)
MOST CONSECUTIVE POINTS vs. Morehead State 18
MOST CONSECUTIVE POINTS (SEC)
MOST CONSECUTIVE OPP. POINTS vs. Coastal Carolina 10
MOST CONSECUTIVE OPP. PTS (SEC)
LARGEST LEAD IN 1ST HALF vs. Coastal Carolina 20
vs. No. 14/14 Virginia Tech -28
vs. Coastal Carolina 38
vs. No. 14/14 Virginia Tech -23
LARGEST LEAD IN LOSS

LARGEST 1ST HALF DEFICIT IN WIN

LARGEST 2ND HALF DEFICIT IN WIN

LARGEST 1ST HALF DEFICIT IN SEC WIN

LARGEST 2ND HALF DEFICIT IN SEC WIN

LONGEST WINNING STREAK

vs. Radford

PP - Points in the pai FB - Fast break point			overs; 2nd -	Second-cl	nance points;					
KENTUCKY/OPPONENT										
Opponent	PP	POT	2nd	FB	BP					
Radford	56/40	18/10	21/12	6/2	25/12					
Morehead State	30/28	38/14	4/14	6/4	31/33					

**SPECIALTY STATS** 

	RENTOCKTOTTONENT										
Opponent	PP	POT	2nd	FB	BP						
Radford	56/40	18/10	21/12	6/2	25/12						
Morehead State	30/28	38/14	4/14	6/4	31/33						
Coastal Carolina	42/26	27/10	10/14	26/2	25/17						
Bellarmine	22/24	24/8	16/8	16/0	15/14						
No. 14/14 Virginia Tech	48/40	29/14	10/19	5/12	27/9						
Dayton	32/26	28/9	12/9	18/3	28/14						
TOTAL	230/184	164/65	73/76	77/23	151/99						

### **CLUTCH FREE THROWS - INDIVIDUAL/SEASON TOTALS** (final three minutes of regulation and overtime in a six-point game)

Player	FT-FTA	Pct.	
Jada Walker	4-6	.667	
Blair Green	1-2	.500	
Nyah Leveretter	2-2	1.000	
Zennia Thomas	1-2	.500	
Cassidy Rowe	4-4	1.000	
Eniya Russell	2-2	1.000	

2-2

16-20

1.000

.625

Nov. 7 - Nov. 17

### LONGEST SEC WINNING STREAK

LONGEST LOSING STREAK

LARGEST ROAD CROWD

Amiya Jenkins

TOTAL





### 2022-23 COMBINED STATS



### 2022-23 Kentucky Women's Basketball Combined Team Statistics All games

Page 1/1 as of Nov 23, 2022

**Game Records** 

Guille Records				
Record	Overall	Home	Away	Neutral
ALL GAMES	5-1	4-0	0-0	1-1
CONFERENCE	0-0	0-0	0-0	0-0
NON-CONFERENCE	5-1	4-0	0-0	1-1

Score by Periods						
Team	1st	2nd	3rd	4th	ОТ	тот
Kentucky	93	107	140	101	0	441
Opponents	83	68	99	100	0	350

### **Team Box Score**

	<b>D</b> I				Tota	I	3-Poir	nt	F-Thi	row		Reb	ounds	3								
NO.	Player	GP-GS	MIN	AVG	FG-FGA	FG%	3FG-3FGA	3FG%	FT-FTA	FT%	OFF	DEF	тот	AVG	PF	DQ	Α	то	BLK	STL	PTS	AVG
1	BENTON, Robyn	6-6	156:17	26.0	33-74	.446	5-26	.192	15-20	.750	6	11	17	2.8	10	0	13	13	2	15	86	14.3
11	WALKER, Jada	6-6	151:42	25.3	31-58	.534	6-14	.429	16-20	.800	8	8	16	2.7	18	0	23	16	3	23	84	14.0
5	GREEN, Blair	6-6	143:55	24.0	28-63	.444	5-23	.217	2-6	.333	8	11	19	3.2	14	0	6	11	1	1	63	10.5
13	PETTY, Ajae	6-0	96:14	16.0	19-35	.543	0-0	.000	3-10	.300	10	16	26	4.3	15	0	3	9	3	4	41	6.8
22	SCHERR, Maddie	6-6	153:53	25.6	15-43	.349	6-19	.316	4-6	.667	10	24	34	5.7	18	1	40	12	5	10	40	6.7
4	RUSSELL, Eniya	5-0	84:13	16.8	12-31	.387	1-9	.111	7-11	.636	5	4	9	1.8	9	1	10	9	2	3	32	6.4
20	JENKINS, Amiya	6-0	68:40	11.4	11-28	.393	1-7	.143	6-10	.600	3	6	9	1.5	6	0	1	10	0	5	29	4.8
25	ADEYEYE, Adebola	6-2	116:02	19.3	12-27	.444	0-0	.000	4-4	1.000	10	21	31	5.2	12	0	3	4	1	5	28	4.7
21	LEVERETTER, Nyah	6-4	100:32	16.8	4-17	.235	0-0	.000	8-8	1.000	10	11	21	3.5	9	0	3	3	4	2	16	2.7
2	TYLER, Saniah	4-0	17:44	4.4	2-10	.200	2-6	.333	0-1	.000	0	2	2	0.5	6	0	0	1	0	2	6	1.5
34	KING, Emma	6-0	71:52	12.0	4-18	.222	1-10	.100	0-0	.000	0	2	2	0.3	1	0	5	4	2	3	9	1.5
23	ROWE, Cassidy	4-0	24:00	6.0	0-2	.000	0-1	.000	4-4	1.000	0	2	2	0.5	3	0	2	2	0	0	4	1.0
24	THOMAS, Zennia	4-0	14:56	3.7	1-3	.333	0-0	.000	1-2	.500	2	2	4	1.0	2	0	0	1	0	0	3	0.8
Tea	m										10	12	22					3				
Tot	al	6	1200		172-409	.421	27-115	.235	70-102	.686	82	132	214	35.7	123	2	109	98	23	73	441	73.5
Op	ponents	6	1200		123-328	.375	18-76	.237	86-119	.723	75	155	230	38.3	115	4	69	155	24	33	350	58.3

### **Team Statistics**

	UK	OPF
Scoring	441	350
Points per game	73.5	58.3
Scoring margin	+15.2	-
Field goals-att	172-409	123-328
Field goal pct	.421	.375
3 point fg-att	27-115	18-76
3-point FG pct	.235	.237
3-pt FG made per game	4.5	3.0
Free throws-att	70-102	86-119
Free throw pct	.686	.723
F-Throws made per game	11.7	14.3
Rebounds	214	230
Rebounds per game	35.7	38.3
Rebounding margin	-2.7	-
Assists	109	69
Assists per game	18.2	11.5
Turnovers	98	155
Turnovers per game	16.3	25.8
Turnover margin	+9.5	-
Assist/turnover ratio	1.1	0.4
Steals	73	33
Steals per game	12.2	5.5
Blocks	23	24
Blocks per game	3.8	4.0
Winning streak	1	-
Home win streak	4	-
Attendance	11873	0
Home games-Avg/Game	4-2968	0-0
Neutral site-Avg/Game	-	2-0

### **Team Results**

Date	Opponent		Score	Att.
11/07/2022	Radford	W	82-78	2911
11/11/2022	Morehead St.	W	73-48	3015
11/13/2022	Coastal Carolina	W	79-53	3012
11/17/2022	Bellarmine	W	63-45	2935
11/21/2022	vs Virginia Tech	L	74-82	0
11/23/2022	vs Dayton	W	70-44	0





### 2022-23 GAME-BY-GAME BOX SCORES

**EXH** KENTUCKY 93, PIKEVILLE 45 - FINAL [EXH]

Nov. 2, 2022 • Lexington, Kv. (Memorial Coliseum)

W	ZAA						P	ikev 22 M	ille a	t Ke	entu	Lexin	,								Game Do	me: 7:00 l iration: 2: ndance: 0
liker	rille - 45		Res	cord: 0-	0											0	fficials	: Tiffar	y Bird,	Jellery S	mth, Bran	don Enterl
	. Name		Min	FG M-A	3P M-A	FT N-A		pa	nds	Fo	uls	TP	AS	то	ST	Blo	cks	+/-		Shooti	ng By P	eriod 18.89
21	Bailey Frazier	F	19:25	1-8	0-2	3-3	0	1	1	0	2	5	1	4	0	1	1	-39	Ι.	3PT%	1-6	16.79
22	Morgan Stamper	E	13:48	0-2	0-0	0.0	5	0	5	1	0	0	0	3	0	0	1	-18		FT%	0.0	09
3	Hailey Free	G	21:56	2-4	0-0	2.2	2	3	5	0	3	6	0	1	0	0	0	-29	200	FG%	2-14	14.35
10	Mary Englert	G	23:36	4-18	1-7	3-4	2	1	3	1	3	12	1	5	1	0	0	-27	1	3PT%	1-7	14.35
30	Sierra Feltner	G	24:39	2-7	1-3	0.0	3	4	7	2	1	5	2	4	0	1	1	-33		FT%	2-4	509
33	Hannah Roberts		17:49	1-9	0-3	2-2	0	2	2	0	2	4	1	0	2	0	0	-8	ord	FG%	416	25.09
32	Katie Collopy		12:08	1-1	0-0	3-4	0	3	3	2	3	5	0	1	0	0	0	-7	ľ	3PT%	1-5	20.09
23	Abby Adkins		10:52	0-1	0-0	0.0	1	0	1	1	1	0	0	1	0	0	0	-15		FT%	5-5	1009
2	Allie Stone		15:47	0-4	0-1	0.0	0	1	1	1	3	0	0	2	0	0	1	-22	ath	FG%	4.16	25.09
34	Willa Davis		09:49	0-0	0-0	0.0	0	0	0	5	0	0	0	2	0	0	0	-21	1	3PT%	0-2	0.09
20	Julia Parker		09:03	0-2	0-2	0.0	0	0	0	0	0	0	1	0	0	0	0	-2		FT%	9-11	81.85
14	Sheridan Robbins		05:32	1-3	1-1	0-0	0	0	0	0	0	3	0	1	0	0	0	-13	GM	FG%	13-62	21.09
0	Bailey Birchfield		07:28	0-0	0-0	0-0	0	2	2	1	0	0	0	0	0	0	0	-5		3PT%	3-20	15.09
	Brooklyn Frazier		08:08	1-3	0-1	3-5	0	2	2	0	3	5	0	1	0	0	0	-1		FT%	16.20	80.09
			00.00	113	0,1	ņ				0	3		5					-				
	m		00.00	113	0-1	3.0	2	3	5	0	3	0	٥	0	>	Ü	•	-1	_		16-20 Ball Rebo	
ea ota			00.00	13-62	3-20	16-20		3		14			6	0 25	3	2	4	-48	_			
ota				13-62 cord: 0-	3-20	16-20	15	22	37	14	21	0	6	0 25	3	2 Fou	4 ls::N	_	_	Dead	Ball Rebo	ounds: 3
ota	ucky - 93		Res	13-62 cord: 0-	3-20 0 3P	16-20	2 15	3 22	5 37 nds	14 For	21 uls	0	6	0 25	3	Fou Blo	4 ls::N	-48		Dead	Ball Rebo	ounds: 3
oti oti	als ucky - 93 . Name		Re	13-62 cord: 0- FG M-A	3-20 0 3P M-A	16-20 FT B-A	15 Re on	3 22 bou	5 37 nds	14 For	21 uls	0 45 TP	6 Te	0 25 schn	3 ical	2 Fou Blo	4 ls::N	-48 ONE	1 <sup>st</sup>	Dead Shooti FG%	ng By Pr	ounds: 3
oti oti	ucky - 93  Name Nyah Leveretter	F	Min 13:53	13-62 cord: 0- FG M-A 3-4	3-20 0 3P M-A 0-0	16-20 FT M-A 0-0	2 15	3 22	5 37 nds Tot 3	For 3	21 uls FD	0 45 TP 6	6 To AS	0 25 echn TO	3 ical ST	Four Blooms 0	4 Is: N ocks	-48 ONE +/-	1 <sup>st</sup>	Shooti FG% 3PT%	ng By Pr 12-27 1-3	eriod 44.4
ota ota ota ota ota ota ota ota	ucky - 93  Name Nyah Leveretter Robyn Benton	G	Min 13:53 20:22	13-62 cord: 0- FG M-A 3-4 6-12	3-20 0 3P M-A 0-0 1-2	FT N-A 0-0 1-1	2 15 on 2 1	3 22 bou pr 1	5 37 nds 101 3 2	For pr 3	21 uls ro	0 45 TP 6 14	AS	TO 0	3 ical ST 0 3	Blo BS 0	4 Is: N ocks na 0	-48 ONE +/-	1 <sup>st</sup>	Dead Shooti FG% 3PT% FT%	ng By Pr 12-27 1-3 0-0	ariod 44.41 33.31
00 00 00 00 00 00 00 01 01 01 01 01 01 0	ucky - 93  Name Nyah Leveretter Robyn Benton Blair Green	G	Min 13:53 20:22 20:19	13-62 cord: 0- FG M-A 3-4 6-12 4-14	3-20 0 3P M-A 0-0 1-2 0-5	FT M-A 0-0 1-1 0-0	2 15 on 2 1 3	3 22 bou pr 1 1 4	5 37 nds 101 3 2 7	14 For pr 3 1 2	21 uls FD 1 1	0 45 TP 6 14 8	6 To AS 1 2 0	0 25 echn 0 0 0 3	3 ical ST 0 3 0	Bld BS 0 0	4 Is: N Ocks BA 0 0	-48 ONE 19 32 21	1 <sup>st</sup>	Deed Shooti FG% 3PT% FT% FG%	ng By Po 12-27 1-3 0-0 9-18	ariod 44.41 33.31 50.01
00 00 21 1 5	ucky - 93  Name Nyah Leveretter Robyn Benton	G	Min 13:53 20:22 20:19 18:50	13-62 cord: 0- FG M-A 3-4 6-12 4-14 7-12	3-20 0 3P M-A 0-0 1-2	FT N-A 0-0 1-1	2 15 on 2 1	3 22 bou pr 1	5 37 nds 101 3 2	14 For pr 3 1 2 2	21 uls FD 1 1 0	0 45 TP 6 14 8 14	6 To AS 1 2 0 0	0 25 schri	3 ical ST 0 3 0	Bld BS 0 0 0	4 Is: N ocks na 0	-48 ONE +/-	1 <sup>st</sup>	Deed Shooti FG% 3PT% FT% FG% 3PT%	ng By Pr 12-27 1-3 0-0 9-18 0-2	ariod 44.49 33.39 50.09 0.09
000 21 1 5 11 22	ucky - 93  Name Nyah Leveretter Robyn Benton Blair Green Jada Walker Maddie Scherr	G G	Min 13:53 20:22 20:19 18:50 19:19	13-62 cord: 0- FG M-A 3-4 6-12 4-14	3-20 3P M-A 0-0 1-2 0-5 0-1	FT M-A 0-0 1-1 0-0 0-0	2 15 0R 2 1 3	3 22 bou pr 1 1 4 2	5 37 nds 101 3 2 7 3	14 For 3 1 2 2	21 uls FD 1 1	0 45 TP 6 14 8 14 13	6 To AS 1 2 0	0 25 schn 0 0 3 1 0	3 ical ST 0 3 0	Bld BS 0 0	4 Is::N Ocks 0 0 1 0 0	-48 ONE 19 32 21 25 34	1 <sup>st</sup> 2 <sup>nd</sup>	Shooti FG% 3PT% FT% FG% 3PT% FT%	ng By Pr 12-27 1-3 0-0 9-18 0-2 0-0	ariod 44.4 33.3 0 50.0 0.0
000 000 000 000 000 000 000 000 000 00	neky - 93  Name Nyah Leveretter Robyn Benton Blair Green Jada Walker	G G	Min 13:53 20:22 20:19 18:50	13-62 FG M-A 3-4 6-12 4-14 7-12 5-7	3-20 3P M-A 0-0 1-2 0-5 0-1 2-2	FT M-A 0-0 1-1 0-0 1-1	2 15 0R 2 1 3 1	3 22 bou pr 1 1 4 2	5 37 nds 101 3 2 7 3 3	14 For pr 3 1 2 2	21 uls FD 1 1 0 1 2	0 45 TP 6 14 8 14	6 Te AS 1 2 0 0 3	0 25 schri	3 ical ST 0 3 0 1 2	2 Fou 88 0 0 0 0 0 3	4 Is: N Ocks BA 0 0 1	-48 ONE +/- 19 32 21 25	1 <sup>st</sup> 2 <sup>nd</sup>	Dead Shooti FG% 3PT% FG% 3PT% FT% FG%	ng By Pr 12-27 1-3 0-0 9-18 0-2 0-0 14-20	ariod 44.41 33.31 01 50.01 0.01 70.01
000 21 1 5 11 22 13 25	nis  Name Nyah Leveretter Robyn Benton Blair Green Jada Walker Maddie Scherr Ajae Petty	G G	Min 13:53 20:22 20:19 18:50 19:19 21:25	13-62 FG M-A 3-4 6-12 4-14 7-12 5-7 7-10	3-20 3P M-A 0-0 1-2 0-5 0-1 2-2 0-0	FT MA 0-0 1-1 0-0 0-0 1-1 1-5	2 15 08 2 1 3 1 1 3	3 22 bbou pr 1 1 4 2 2 3	5 37 nds 101 3 2 7 3 3 6	14 For 3 1 2 2 0 3	21 uls rp 1 1 0 1 2 4	0 45 TP 6 14 8 14 13 15	6 To AS 1 2 0 0 3 1	0 25 chn 0 0 3 1 0 3	3 ical ST 0 3 0 1 2 4	2 Fou 85 0 0 0 0 3 1	4 Is::N cks na 0 0 1 0 0 0	-48 ONE 19 32 21 25 34 27	1 <sup>st</sup> 2 <sup>nd</sup>	Dead FG% 3PT% FG% 3PT% FT% FG% 3PT%	ng By Pr 12-27 1-3 0-0 9-18 0-2 0-0 14-20 2-3	seriod 44.41 33.31 01 50.01 01 70.01 68.71
000 21 1 5 11 22 13 25	sis  Name Nyah Leveretter Robyn Benton Blair Green Jada Walker Maddie Scherr Ajae Petty Adebola Adeyeye	G G	Min 13:53 20:22 20:19 18:50 19:19 21:25 18:23	13-62 FG M-A 3-4 6-12 4-14 7-12 5-7 7-10 4-9	3-20 3P M-A 0-0 1-2 0-5 0-1 2-2 0-0 0-0	FT B-A 0-0 1-1 0-0 1-1 1-5 0-0	Re on 2 1 3 1 1 3 7	3 22 pr 1 1 4 2 2 3 8	5 37 nds TOT 3 2 7 3 3 6 15	14 For 3 1 2 2 0 3 2	21 uls FD 1 1 0 1 2 4 0	0 45 TP 6 14 8 14 13 15 8	AS 1 2 0 0 3 1 3	0 25 schn 0 0 3 1 0 3 0	3 ical ST 0 3 0 1 2 4 1	2 Blk 85 0 0 0 0 3 1	4 Is: N O 0 0 1 0 0 0	-48 ONE 19 32 21 25 34 27 29	1 <sup>st</sup> 2 <sup>nd</sup>	Dead Shooti FG% 3PT% FT% SPT% FG% 3PT% FG% 3PT%	ng By Pr 12-27 1-3 0-0 9-18 0-2 0-0 14-20 2-3 1-1	ariod 44.49 33.39 50.09 70.09 66.79
000 21 1 5 11 22 13 25 34 4	nacky - 93  Name Nyah Leveretter Robyn Benton Blair Green Jada Walker Maddie Scherr Ajae Petty Adebola Adeyeye Emma King	G G	Min 13:53 20:22 20:19 18:50 19:19 21:25 18:23 17:10	13-62 FG M-A 3-4 6-12 4-14 7-12 5-7 7-10 4-9 2-6	3-20 3P M-A 0-0 1-2 0-5 0-1 2-2 0-0 0-0 0-2	FT M-A 0-0 1-1 0-0 1-1 1-5 0-0 0-0	2 15 08 2 1 3 1 1 3 7 0	3 22 pr 1 1 4 2 2 3 8 1	5 37 nds Tot 3 2 7 3 3 6 15	14 For 9F 3 1 2 2 0 3 2 1	21 1 1 1 1 2 4 0 0	0 45 TP 6 14 8 14 13 15 8 4	6 Te AS 1 2 0 0 3 1 3 2	0 25 TO 0 0 3 1 0 3 0 0	3 str 0 3 0 1 2 4 1 0	2 Fou 85 0 0 0 0 3 1 0 0	4 Is::N 0 0 0 1 0 0 0 0 0	-48 ONE 19 32 21 25 34 27 29 13	1 <sup>st</sup> 2 <sup>nd</sup> 3 <sup>rd</sup>	Deed Shooti FG% SPT% FG% SPT% FG% SPT% FT% FG%	ng By Pr 12:27 1:3 0:0 9:18 0:2 0:0 14:20 2:3 1:1 8:24	ariod 44.41 33.31 91 50.01 0.01 70.01 66.71 1001 33.31
000 21 1 5 11 22 13 25 34 4 20	sis  Name Nyah Leveretter Robyn Benton Blair Green Jada Walker Maddie Scherr Ajae Petty Adebola Adeyeye Emma King Eniya Russell	G G	Min 13:53 20:22 20:19 18:50 19:19 21:25 18:23 17:10 19:30	13-62 FG M-A 3-4 6-12 4-14 7-12 5-7 7-10 4-9 2-6 4-9	3-20 3P M-A 0-0 1-2 0-5 0-1 2-2 0-0 0-0 0-2 0-0	FT M-A 0-0 1-1 0-0 1-1 1-5 0-0 0-0 1-3	2 15 08 2 1 3 1 1 3 7 0 3	3 22 08 08 1 1 4 2 2 3 8 1 5	5 37 37 3 2 7 3 3 6 15 1 8	14 For pr 3 1 2 2 0 3 2 1 2	21 uls FD 1 1 0 1 2 4 0 0 2	0 45 TP 6 14 8 14 13 15 8 4 9	6 Te AS 1 2 0 0 3 1 3 2 3	0 25 TO 0 0 3 1 0 3 0 4	3 ical ST 0 3 0 1 2 4 1 0 1	2 Fou 85 0 0 0 0 3 1 0 0 0	4	-48 ONE 19 32 21 25 34 27 29 13 17	1 <sup>st</sup> 2 <sup>rd</sup> 3 <sup>rd</sup>	Dend  Shooti FG% 3PT% FG% 3PT% FG% 3PT% FG% 3PT% FG% 3PT% FG% 3PT%	ng By P 12-27 1-3 0-0 9-18 0-2 0-0 14-20 2-3 1-1 8-24 0-5	seriod 44.41 33.31 91 50.01 0.01 70.01 66.71 1001 33.31 0.01
100 100 100 11 100 11 11 12 13 13 13 13 13 14	acky - 93  Name Nyah Leveretter Robyn Benton Blair Green Jada Walker Maddie Scherr Ajae Petty Adebola Adeyeye Emma King Eniya Russell Amiya Jerkins	G G	Min 13:53 20:22 20:19 18:50 19:19 21:25 18:23 17:10 19:30 14:49	13-62 FG M-A 3-4 6-12 4-14 7-12 5-7 7-10 4-9 2-6 4-9 1-4	3-20 3P M-A 0-0 1-2 0-5 0-1 2-2 0-0 0-0 0-2 0-0 0-0	FT B-A 0-0 1-1 0-0 1-1 1-5 0-0 1-3 0-0	2 15 0R 2 1 3 1 1 3 7 0 3 1	3 22 bour 1 1 4 2 2 3 8 1 5 3	5 37 nds ror 3 2 7 3 3 6 15 1 8 4	14 For 3 1 2 2 0 3 2 1 2 3 2 3 2 3	21 uls FD 1 1 0 1 2 4 0 0 2 0	0 45 14 8 14 13 15 8 4 9 2	6 Te AS 1 2 0 0 3 1 3 2 3 3 3	0 25 TO 0 0 3 1 0 3 0 0 4 1	3 ical ST 0 3 0 1 2 4 1 0 1 0	2 Bid BS 0 0 0 0 3 1 0 0 0 0	4	-48 ONE 19 32 21 25 34 27 29 13 17 17	1 <sup>st</sup> 2 <sup>rd</sup> 3 <sup>rd</sup>	Dend  Shooti FG% 3PT% FG% 3PT% FG% 3PT% FG% 3PT% FG% 3PT% FG% 3PT% FT%	ng By P 12-27 1-3 0-0 9-18 0-2 0-0 14-20 2-3 1-1 8-24 0-5 3-9	arlod 44.41 33.31 50.01 0.01 70.01 66.71 1001 33.31 0.01 33.31
000 000 21 1 5 11 22 13 25 34 4 20 23 2	sks  Name Nyah Leveretter Robyn Benton Blair Green Jada Walker Maddie Scherr Adae De Scherr Adae De Scherr Adae Petty Adebola Adeyeye Emma King Eriya Russell Amiya Jerkims Cassidy Rowe	G G	Min 13:53 20:22 20:19 18:50 19:19 21:25 18:23 17:10 19:30 14:49 12:30	13-62 cord: 0-1 FG M-A 3-4 6-12 4-14 7-12 5-7 7-10 4-9 2-6 4-9 1-4 0-2	3-20 3P M-A 0-0 1-2 0-5 0-1 2-2 0-0 0-0 0-2 0-0 0-0 0-1	FT M-A 0-0 1-1 0-0 1-1 1-5 0-0 0-0 1-3 0-0	2 15 0 1 3 1 1 3 7 0 3 1 0 3 1	3 22 bbou pr 1 1 4 2 2 3 8 1 5 3 2	5 37 37 3 2 7 3 3 6 15 1 8 4 2	14 For 3 1 2 2 0 3 2 1 2 3 1 2 1 2	21 uls ro 1 1 0 1 2 4 0 0 2 0 2	0 45 14 8 14 13 15 8 4 9 2 0	6 Te AS 1 2 0 0 3 1 3 2 3 3 3 3	0 25 TO 0 0 3 1 0 3 0 0 4 1 1	3 ical ST 0 3 0 1 2 4 1 0 0 1 0 0	2 Blooms 0 0 0 0 3 1 0 0 0 0 0 0	4   4   1s::N   0   0   0   0   0   0   0   0   0	-48 ONE 19 32 21 25 34 27 29 13 17 17 3	1 <sup>st</sup> 2 <sup>rd</sup> 3 <sup>rd</sup> 4 <sup>th</sup>	Dead Shooti FG% 3PT% FG% 3PT% FG% 3PT% FG% 3PT% FG% 5PT% FG% 5PT% FG%	ng By Pr 12-27 1-3 0-0 9-18 0-2 0-0 14-20 2-3 1-1 8-24 0-5 3-9 43-89	arlod 44.41 33.31 50.01 0.01 70.01 66.71 1001 33.31 48.31
000 21 1 5 11 22 13 25 34 4 20 23	sis sucky - 93  Name Nyah Leveretter Nyah Leveretter Robyn Benton Blar Green Jade Walker Maddis Scherr Alaen Pethy Adebola Adeyeye Emma King Ernya Russel Amiya Jerkins Casasky Rowe Saraish Tyler Zennia Thomas	G G	Min 13:53 20:22 20:19 18:50 19:19 21:25 18:23 17:10 19:30 14:49 12:30 03:18	13-62 FG M-A 3-4 6-12 4-14 7-12 5-7 7-10 4-9 2-6 4-9 1-4 0-2 0-0	3-20 3P M-A 0-0 1+2 0-5 0-1 2-2 0-0 0-0 0-0 0-0 0-0 0-0 0-0	16-20 FT M-A 0-0 1-1 1-5 0-0 0-0 1-3 0-0 0-0 0-0	2 15 08 2 1 3 1 1 3 7 0 3 1 0 0	3 22 bbou pr 1 1 4 2 2 3 8 1 5 3 2	5 37 37 3 2 7 3 3 6 15 1 8 4 2 1	14 For 3 1 2 2 0 3 2 1 2 3 1 1 2 1 2 1 1 2 1 1 1 1 1 1 1	21 uls rp 1 1 0 1 2 4 0 0 2 0 2 1	TP 6 14 8 14 13 15 8 4 9 2 0 0	AS 1 2 0 0 3 1 3 2 3 3 3 1	0 25 cchn 0 0 0 3 1 0 3 0 0 4 1 1	3 ical ST 0 3 0 1 2 4 1 0 0 0 0 0	2 Blooms 0 0 0 0 0 0 0 0 0 0 0 0 0	4 Is::N  Ocks  BA  0  0  1  0  0  1  0  0  0  1  0  0  0	-48 ONE 19 32 21 25 34 27 29 13 17 17 17 3	1 <sup>st</sup> 2 <sup>rd</sup> 3 <sup>rd</sup> 4 <sup>th</sup>	Dend  Shooti FG% 3PT% FG% 3PT% FG% 3PT% FG% 3PT% FG% 3PT% FG% 3PT% FT%	ng By P 12-27 1-3 0-0 9-18 0-2 0-0 14-20 2-3 1-1 8-24 0-5 3-9	ounds: 3,

KENTUCKY 82, RADFORD 78 - FINAL

VC	ZAA						Ra	dfor 2 Mem	d at	t Ken Colseu en's Ba	tuck	y						ov Gubervan, Asi	Game Du Attend	me: 7:00 PN ration: 2:00 lance: 2,91
ladfor	ard - 78		Re	cord: 0-			_		_		_		_	_	_		una. m			
NO	Name		Min	FG M-A	3P M-A	FT M-A		boun		Foul		AS	то	ST	Blo	CKS BA	+/-	Shooti	7.14	50.0%
	Rachel I al onde	F	28:41	8-11	3-3	1-1	3	2	5	3		3	1	0	2	0	3	3PT%	2.4	50.0%
50	Jackie Christ	C	18:29	6-7	0.0	0.2	2	0	2	2 5	12		1	0	0	0	-4	FT%	0.1	0%
	Olivia Wagner	G	35:33	3-9	0.3	2.2	0		5	2 2		6	5	1	1	1	-6	and FG%	7-14	50.0%
	Ashlyn Traylor	G	17:43	4.5	2.2	0-1			0	5 3			3	0	0	0	5	3PT%	0.2	0.0%
	Carmen Williams	G	34:35	5-10	1.3	5-7	0		1	0 6		4	0	0	0	0	-2	ET%	6-7	85.7%
4	Zahra Daniel		09:23	0.2	0-0	2.2	0	0	0	2 1		1	3	0	0	0	-15	and FG%	6.12	50.0%
	Vanessa Blake		17:27	0-1	0-0	0.0	1		4	1 0		0	1	0	0	0	3	3PT%	3.6	50.0%
12	Ashley Panem		09:52	0-0	0-0	0-0	0	0	0	0 0	0	1	1	0	0	0	0	ET%	1.4	25%
24	Trinity Klock		15:23	3-5	0-1	1-2	1	2	3	0	7	0	1	0	4	0	-10	4th FG%	10.16	62.5%
							0	1	1	1 0	3	1	1	1	1	0	6			
25	Tatiana Beaumont		12:54	1-6	1-6	0.0														
			12:54	1-6	1-6	0-0	1	6	7		0	Ė	0	Ė	-	-	ь	3PT% FT%	2-6 4-5	33.3%
Геат	n		12:54			11-17	1	6		16 2	0	20	0	2	8	1	4			
Геат	n		12:54				1	6	7		0		17				4	FT%	4-5	80%
25 Team Total	n		12:54				1	6	7		0		17			1	4	FT% GM FG%	4-5 30-56	80% 53.6%
Total	n ds			30-56	7-18		1	6	7		0		17			1	4	FT% GM FG% 3PT% FT%	4-5 30-56 7-18 11-17	80% 53.6% 38.9%
Total	n			30-56 cord: 1-	7-18 0	11-17	8	6 20 :	7 28	16 2	0 78	Т	17	ical	Fou	1 ls::N	4	FT% GM FG% 3PT% FT% Dead	4-5 30-56 7-18 11-17 Ball Rebo	80% 53.6% 38.9% 64.7% sunds: 2, 0
Total Total	n ds			30-56	7-18		1 8	6	7 28 ids		0 78	Т	17		Fou	1	4	FT% GM FG% 3PT% FT% Dead	4-5 30-56 7-18 11-17	80% 53.6% 38.9% 64.7% sunds: 2, 0
Total Centur	n ils seky - 82	F	Re	30-56 cord: 1-	7-18 0 3P	11-17	1 8	6 20 :	7 28 ids	16 2	0 78	Т	17 echn	ical	Fou	1 ls::N	4	FT% GM FG% 3PT% FT% Dead	4-5 30-56 7-18 11-17 Ball Rebo	80% 53.6% 38.9% 64.7% sunds: 2, 0
Total Centur NO.	n ils reky - 82 Name	FG	Re	30-56 cord: 1- FG M-A	7-18 0 3P M-A	11-17 FT N-A	1 8 Rei on	6 20 : boun	7 28 ids	16 2	0 78	AS 0	17 echn	ST	Ble	1 ls::N	-4 ONE	FT% GM FG% 3PT% FT% Dead Shooti	4-5 30-56 7-18 11-17 Ball Rebo	80% 53.6% 38.9% 64.7% nunds: 2, 0 priod 36.4%
Fotal Fotal Sentus NO. 21	n ils seky - 82 Name Nyah Leveretter		Re Min 23:04	30-56 cord: 1- FG M-A 3-7	7-18 0 3P M-A	11-17 FT M-A 2-2	Rei on 5	boun	7 28 ods ror 7	Foul	0 78	AS 0	TO 0	ST 0	Ble BS	1 ls::N	-4 ONE +/-	FT% GM FG% 3PT% FT% Dead Shooti	4-5 30-56 7-18 11-17 Ball Rebo ng By Pe 8-22 1-6	80% 53.6% 38.9% 64.7% sunds: 2, 0 rriod 36.4% 16.7%
Fotal Fotal Sentur NO. 21 1 5	n ds sicky - 82 Name Nyah Leveretter Robyn Benton	G	Min 23:04 31:07	30-56 cord: 1- FG M-A 3-7 6-15	7-18 0 3P M-A 0-0 1-5	FT M-A 2-2 4-5	Rei on 5	6 20 : boun pn 1 2 1 2	7 28 1ds 107 7 3	Foul	0 78 0 78 1 8 1 11 2 9	AS 0 4 3	TO 0	ST 0	Ble BS 0	1 ls: N	-4 ONE -6 7	FT% GM FG% 3PT% FT% Dead Shooti 1st FG% 3PT% FT%	4-5 30-56 7-18 11-17 Ball Rebo ng By Pe 8-22 1-6 1-2	80% 53.6% 38.9% 64.7% sunds: 2, 0 priod 36.4% 16.7% 50%
NO. 21 1 5	n ils sucky - 82 Name Nyah Leveretter Robyn Benton Blair Green	G	Min 23:04 31:07 25:28	30-56 ecord: 1- FG M-A 3-7 6-15 4-12	7-18 0 3P M-A 0-0 1-5 0-4	FT M-A 2-2 4-5 1-2	Re on 5 2 2 2 2	6 20 : boun pn 1 2 1 2 2 4	7 28 eds rot 7 3 4	Foul PF F 3 4 2 2 2	0 78 0 78 1 8 1 11 2 9 5 19 0 4	AS 0 4 3 2 7	17 echn 0 1 1 2 2	ST 0 1 0 4 1	Bli BS 0 0 0 1	1 ls: N ecks ex 2 1 2 0 0	-4 ONE -6 7 3	FT% GM FG% 3PT% FT% Dead Shooti 1st FG% 3PT% FT% 2nd FG%	4-5 30-56 7-18 11-17 Ball Rebo ng By Pe 8-22 1-6 1-2 10-19	80% 53.6% 38.9% 64.7% sunds: 2, 0 riod 36.4% 16.7% 50% 52.6%
Total  NO. 21 1 5 11 22 25	n lits  Name Nyah Leveretter Robyn Benton Blair Green Jada Walker Maddio Scherr Adebola Adeyeye	G	Min 23:04 31:07 25:28 33:16 27:26 20:44	30-56 FG M-A 3-7 6-15 4-12 8-11	7-18 0 3P M-A 0-0 1-5 0-4 1-2	FT M-A 2-2 4-5 1-2 2-4	Rei on 5 2 2 2 2 2	boun pn 1 2 1 2 2	7 28 105 7 3 4 4 6 9	Foul PF F 3 4 2 3 1 3 1 1	0 0 78 5 TF 1 8 1 13 9 9 1 16	0 4 3 2 7 0	17 echn 0 1 1 2 2	ST 0 1 0 4 1 0	Ble 85 0 0 0 1 0 0 0	1 ls: N ocks BA 2 1 2 0	-4 ONE -6 7 3 15	FT% GM FG% 3PT% FT% Dead Shooti 1st FG% 3PT% FT% 2nd FG% 3PT%	4-5 30-56 7-18 11-17 Ball Rebo ng By Pe 8-22 1-6 1-2 10-19 1-4	80% 53.6% 38.9% 64.7% unds: 2, 0 viod 36.4% 16.7% 50% 52.6% 25.0%
Total  NO. 21 1 5 11 22 25	n lis lis lisky - 82 Name Nyah Leveretter Robyn Benton Blair Green Jada Walker Maddie Scherr	G	Min 23:04 31:07 25:28 33:16 27:26	30-56 ecord: 1- FG M-A 3-7 6-15 4-12 8-11 2-7	7-18 3P M-A 0-0 1-5 0-4 1-2 0-2	FT M-A 2-2 4-5 1-2 2-4 0-0	Re on 5 2 2 2 2	6 20 : boun pn 1 2 1 2 2 4	7 28 105 7 3 4 4 6	Foul PF F 3 4 2 3 1 3 1 3 1	0 0 78 TE	AS 0 4 3 2 7 0 3	17 echnology 0 1 1 2 2 0 3	ST 0 1 0 4 1 0 1	Ble 85 0 0 0 1 0 0 0 0 0	1 ls: N ecks ex 2 1 2 0 0	-4 ONE -6 7 3 15	FT% GM FG% 3PT% FT% Dead Shooti 1st FG% 3PT% FT% 2nd FG% 3PT% FT%	4-5 30-56 7-18 11-17 Ball Rebo ng By Pe 8-22 1-6 1-2 10-19 1-4 3-4	80% 53.6% 58.9% 64.7% unds: 2, 0 riod 36.4% 16.7% 50% 52.6% 25.0% 75%
Total  NO. 21 1 5 11 22 25 4 34	n is  Name Nyah Leveretter Robyn Benton Blair Green Jada Walker Maddle Scherr Maddle Scherr Adebola Adeyeye Eniya Pussell Emma King	G	Min 23:04 31:07 25:28 33:16 27:26 20:44 14:55 03:22	30-56 FG M-A 3-7 6-15 4-12 8-11 2-7 2-3 3-6 0-1	7-18 3P M-A 0-0 1-5 0-4 1-2 0-2 0-0 0-3 0-1	FT M-A 2-2 4-5 1-2 2-4 0-0 2-2 3-4 0-0	Record 5 2 2 2 2 2 2 0 0	boun 2 1 2 2 4 7 0 0 0	7 28 105 7 3 4 4 6 9 2 0	Foul PF F 3 4 - 2 : 3 ! 1 : 1 : 1 : 1	0 0 78	AS 0 4 3 2 7 0 3 0	17 echnology 0 1 1 2 2 0 3 0	ST 0 1 0 4 1 0 1 0	Bis 0 0 0 1 0 0 0 0 0	1	-4 ONE -6 7 3 15 -5 13 -1 -4	FT% GM FG% 3PT% FT% Dead Shooti 1st FG% 3PT% FT% 2nd FG% 3PT% 5T% 3PT% 3PT% 3PT% 3PT% 3PT% 3PT% 3PT% 3P	4-5 30-56 7-18 11-17 Ball Rebo ng By Pe 8-22 1-6 1-2 10-19 1-4 3-4 8-17	80% 53.6% 58.9% 64.7% unds: 2, 0 winds 36.4% 16.7% 50% 52.6% 25.0% 47.1%
Team Total NO. 21 1 5 11 22 25 4 34 13	n is selv - 82 Name Robyn Benton Blair Green Jadá Walker Madde Scherr Addobal Adopye Ernya Russell Emma King Ajac Petry Alexa Petry	G	Min 23:04 31:07 25:28 33:16 27:26 20:44 14:55 03:22 12:48	30-56 FG M-A 3-7 6-15 4-12 8-11 2-7 2-3 3-6 0-1 3-6	7-18 0 3P M-A 0-0 1-5 0-4 1-2 0-2 0-0 0-3 0-1 0-0	FT M-A 2-2 4-5 1-2 2-4 0-0 2-2 3-4 0-0 0-0	Rei on 5 2 2 2 2 2 2 0 0	bounn 1 2 1 2 2 4 7 0 0 3	7 28 10 3 4 4 6 9 2 0 3	Foul PF F S 3 4 2 3 1 1 1 1 1 1 1 1 1 1 1 1 1 1 1 1 1 1	0 78 5 TE 11 8 11 8 11 6 11 6 11 6 11 6 11 6 11 6 11 6	AS 0 4 3 3 2 7 0 3 3 0 1	17 echnology 0 1 1 2 2 0 3 0 0	ST 0 1 0 4 1 0 0 0 0	Bid BS 0 0 0 0 0 0 0 0 0 0 0	1 Is::N Ocks BA 2 1 2 0 0 0 0 0 2	-4 ONE -6 7 3 15 -5 13 -1 -4 0	FT% GM FG% 3PT% FT% Dead Shooti 1st FG% 3PT% FT% 2nd FG% 3PT% 5rt% 3rt FG% 3PT% 3rt FG% 3PT%	4-5 30-56 7-18 11-17 Ball Rebo 8-22 1-6 1-2 10-19 1-4 3-4 8-17 0-5	80% 53.6% 38.9% 64.7% sunds: 2, 0 wiled 36.4% 50% 52.6% 47.1% 0.0%
Team Total NO. 21 1 5 11 22 25 4 34 13 20	Name Nyah Leveretter Rebyn Berton Blark Green Jada Walker Madde Scherr Addedia Adebyee Eriya Ruszell Erma King Ajae Petry Amiya Jenkins	G	Min 23:04 31:07 25:28 33:16 27:26 20:44 14:55 03:22	30-56 FG M-A 3-7 6-15 4-12 8-11 2-7 2-3 3-6 0-1	7-18 3P M-A 0-0 1-5 0-4 1-2 0-2 0-0 0-3 0-1	FT M-A 2-2 4-5 1-2 2-4 0-0 2-2 3-4 0-0	Recom 5 2 2 2 2 2 0 0 0 0	boun 2 1 2 2 4 7 0 0 0	7 28 10 10 10 10 10 10 10 10 10 10 10 10 10	Foul PF F 3 4 - 2 : 3 ! 1 : 1 : 1 : 1	0 78 5 TF 11 8 11 12 9 9 10 10 10 10 10 10 10 10 10 10 10 10 10	AS 0 4 3 2 7 0 3 0	17 echnology 0 1 1 2 2 0 3 0 0 0	ST 0 1 0 4 1 0 1 0	Bis 0 0 0 1 0 0 0 0 0	1	-4 ONE -6 7 3 15 -5 13 -1 -4	FT% GM FG% 3PT% FT% Dead Shooti 1** FG% 3PT% FT% 2** 4FG% 3PT% 5** 5** 5** 5** 5** 5** 5** 5** 5** 5**	4-5 30-56 7-18 11-17 Ball Rebo 8-22 1-6 1-2 10-19 1-4 3-4 8-17 0-5 5-5	80% 53.6% 38.9% 64.7% sunds: 2, 0 wiled 36.4% 50% 52.6% 47.1% 0.0% 100%
Team Total  Sentus  NO. 21 1 5 11 22 25 4 34 13 20 Team	n ds  Name Nyah Leveretter Robyn Benton Blair Green Jada Walker Adobola Adeyeye Ernya Russel Erma Ring Ajae Petty Amiya Jenkins	G	Min 23:04 31:07 25:28 33:16 27:26 20:44 14:55 03:22 12:48	30-56 FG M-A 3-7 6-15 4-12 8-11 2-7 2-3 3-6 0-1 3-6 2-5	7-18 0 3P M-A 0-0 1-5 0-4 1-2 0-2 0-0 0-3 0-1 0-0	FT M-A 2-2 4-5 1-2 2-4 0-0 2-2 3-4 0-0 0-0 0-0	Rei on 5 2 2 2 2 2 0 0 0	6 20 : 20 : 2	7 228 105 7 3 4 4 6 9 2 0 3 0 3	Foul PF F 3 4 2 3 1 1 1 1 3 0 1 3 0 1	0 78 5 TF 1 8 17 2 9 9 19 10 10 10 10 10 10 10 10 10 10 10 10 10	AS 0 4 3 3 2 7 0 3 0 1 0	17 0 1 1 2 2 0 3 0 0 0	ST 0 1 0 4 1 0 0 0 2	Bid BS 0 0 0 0 0 0 0 0 0 0 0	1 Is::N Ocks BA 2 1 2 0 0 0 0 0 2	-4 ONE -6 7 3 15 -5 13 -1 -4 0 -2	FT% GM FG% 3PT% FT% Dead Shooti 1st FG% 3PT% FT% 2nd FG% 39T% FT% 3rd FG% 3PT% FT% 4th FG%	4-5 30-56 7-18 11-17 Ball Rebo eng By Pe 8-22 1-6 1-2 10-19 1-4 3-4 8-17 0-5 5-5 7-15	80% 53.6% 38.9% 64.7% sunds: 2, 0 priod 36.4% 16.7% 50% 52.6% 47.1% 0.0% 40.7%
Team Total NO. 21 1 5 11 22 25 4 34 13	n ds  Name Nyah Leveretter Robyn Benton Blair Green Jada Walker Adobola Adeyeye Ernya Russel Erma Ring Ajae Petty Amiya Jenkins	G	Min 23:04 31:07 25:28 33:16 27:26 20:44 14:55 03:22 12:48	30-56 FG M-A 3-7 6-15 4-12 8-11 2-7 2-3 3-6 0-1 3-6	7-18 0 3P M-A 0-0 1-5 0-4 1-2 0-2 0-0 0-3 0-1 0-0	FT M-A 2-2 4-5 1-2 2-4 0-0 2-2 3-4 0-0 0-0	Recom 5 2 2 2 2 2 2 2 2 2 2 2 2 2 2 2 2 2 2	6 20 : 20 : 2	7 28 10 10 10 10 10 10 10 10 10 10 10 10 10	Foul PF F S 3 4 2 3 1 1 1 1 1 1 1 1 1 1 1 1 1 1 1 1 1 1	0 78 5 TF 1 8 17 2 9 9 19 10 10 10 10 10 10 10 10 10 10 10 10 10	AS 0 4 3 3 2 7 0 3 0 1 0	17 echnology 0 1 1 2 2 0 3 0 0 0	ST 0 1 0 4 1 0 0 0 0	Bid BS 0 0 0 0 0 0 0 0 0 0 0	1 Is::N Ocks BA 2 1 2 0 0 0 0 0 2	-4 ONE -6 7 3 15 -5 13 -1 -4 0	FT% GM FG%, SPT%, FT% Dead Shooti 1st FG%, SPT%, FT% 2ed FG%, SPT%, FT%, 3rd FG%, SPT%, FT%, 4th FG%, SPT%, SPT%,	4-5 30-56 7-18 11-17 Ball Rebc ng By Po 8-22 1-6 1-2 10-19 1-4 3-4 8-17 0-5 5-5 7-15 0-3	80% 53.6% 38.9% 64.7% sunds: 2, 0 sriod 36.4% 16.7% 50% 52.6% 47.1% 0.0% 46.7% 0.0%

KENTUCKY 72, MOREHEAD STATE 48 - FINAL Nov. 11, 2022 • Lexington, Ky. (Memorial Coliseum)

NC	'AA					- 1	Mor	ehea /22 Me 2022-2:	nd St mortal	at Cols	Ker	tuc	ky			01	Tirtala	Marr	net Tieman, William	Atten	uration: 1:5 dance: 3,01
Morel	head St 48		Re	cord: 0	-2													,			,
				FG	3P	FT		ebou			댦	TP	ΔS	TO	ST		ocks	4/-		ng By P	
	Name		Min	M-A	M-A	M-A			TOT	PF	го				;	85	DA		1st FG%	3-12	25.0%
12	Tolisha Walke			0.2	0.0	0-0	0	3	3	1	0	0	0	2	0	0	0	-23	3PT%	0.2	0.0%
0	Veronica Char			0-6	0.2	2-2	1	2	3	3	1	2	3	7	1	0	1	-23	FT%	0-0	0%
3	Sandra Lin	9		2-7	1-3	0-0	0	1	1 9	0	4	5	2	8	4	0	1	-23	2nd FG%	3-15	20.0%
13	Crystal Corley Hallin Rhodes			3-9	0-1	0-0	1 2	8	9	0	1 2	6	0	0	1	0	0	-13 -17	3PT% FT%	0.5	0.0%
14	Sophie Benha		32:06	6-12	0-0	5-6	3	4	7	5	6	17	2	5	1	0	1	-17			
24	Janav Rose	rouga	04:08	0-12	0-3	0-0	0	0	0	0	0	0	0	1	0	1	0	-5	3rd FG%	4-12	33.3%
10	Erola Aliberch		18:31	1-2	0-0	0-0	0	1	1	2	0	2	1	1	1	0	0	-5	3PT% FT%	1-4	25.0%
15	Aina Subirats		07:08	0.0	0.0	3-4	0	0	0	0	1	3	0	1	0	0	0	0			100%
33	Isabel Gonzak		10:26	3-4	0-0	0-1	3	0	3	0	1	6	0	0	1	0	0	1	4th FG%	7-13	53.8%
5	Sophie Bayda		11:57	1.5	0-1	3-4	1	0	1	0	2	5	0	0	0	0	0	6	3PT%	0-0	0.0%
11	Javden Rhode		04:59	0-1	0-0	0-0	0	2	2	1	0	0	0	2	1	0	0	-2	FT%	7-9	77.8%
Tear		D.	04.00	0-1	0.0	0.0	2	2	4	٠	U	0	٥	0	-	0	0	12	GM FG% 3PT%	17-52	32.7% 9.1%
Tota				17-52	1:11	13-17	13		38	10	18	48	8	30	11	1	4	-25			
1018	lis			17/02	12.11	13117	13	20	30	12	10	40							FT%	13-17	76.5%
	ocky - 73		_										- 11	ecnn	ıcaı	FOU	IIS::IN	ONE	Dead	Dali Nebi	ounds: 2, 2
Centu	жку - 73		He	cord: 2		-						_				-		_	Observe	0-0	led
	,			FG	3P	FT		ebou			uls	TP	AS	то	ST		ocks	+/-		ng By P	
NO.	Name		Min	FG M-A	3P M-A	M-A	on	DR	тот	PF	FD				ï	85	DA		1 <sup>st</sup> FG%	7-12	58.3%
NO.	Name Nyah Leverett		Min 11:49	FG M-A 0-1	3P M-A 0-0	M-A 2-2	0	DR 1	тот	2	2	2	0	1	1	0	0	6	1 <sup>st</sup> FG% 3PT%	7-12 3-5	58.3% 60.0%
NO. 21 1	Name Nyah Leverett Robyn Benton		Min 11:49 24:59	FG 8-A 0-1 5-11	3P M-A 0-0 1-5	M-A 2-2 0-1	0 0	1 3	1 3	2 1	2 1	2	0	1	ï	0 0	0	6	1 <sup>st</sup> FG% 3PT% FT%	7-12 3-5 0-0	58.3% 60.0% 0%
NO. 21 1 5	Name Nyah Leverett Robyn Benton Blair Green		Min 11:49 24:59 27:25	FG M-A 0-1 5-11 6-11	3P M-A 0-0 1-5 1-4	M-A 2-2 0-1 0-0	0 0 0	1 3 4	1 3 4	2 1 1	2 1 1	2 11 13	0 3	1 3 4	1 6 1	0 0	0 0 0	6 19 25	1 <sup>st</sup> FG% 3PT% FT% 2 <sup>nd</sup> FG%	7-12 3-5 0-0 4-14	58.3% 60.0% 0% 28.6%
NO. 21 1	Name Nyah Leverett Robyn Benton	0	Min 11:49 24:59 27:25 12:08	FG 8-A 0-1 5-11	3P M-A 0-0 1-5	M-A 2-2 0-1	0 0	1 3	1 3	2 1	2 1	2	0	1	1	0 0	0	6	1 <sup>st</sup> FG% 3PT% FT% 2 <sup>nd</sup> FG% 3PT%	7-12 3-5 0-0 4-14 1-5	58.3% 60.0% 0% 28.6% 20.0%
NO. 21 1 5	Name Nyah Leverett Robyn Benton Blair Green Jada Walker Maddie Schen	i 0	Min 11:49 24:59 27:25 12:08 28:54	FG M-A 0-1 5-11 6-11 1-4	3P M-A 0-0 1-5 1-4 0-0	M-A 2-2 0-1 0-0 0-0 0-2	0 0 0 0 0 2	1 3 4 0 4	1 3 4 0	2 1 1 4 2	2 1 1 0	2 11 13 2 14	0 3 1 4 9	1 3 4 2 2	1 6 1 1 1	0 0 0 3	0 0 0 0	6 19 25 21 28	1 <sup>st</sup> FG% 3PT% FT% 2 <sup>nd</sup> FG% 3PT% FT%	7-12 3-5 0-0 4-14 1-5 0-4	58.3% 60.0% 0% 28.6% 20.0%
NO. 21 1 5 11 22	Name Nyah Leverett Robyn Benton Blair Green Jada Walker Maddie Schen Adebola Adeyo	i 0	Min 11:49 24:59 27:25 12:08	FG M-A 0-1 5-11 6-11 1-4 5-7	3P M-A 0-0 1-5 1-4 0-0 4-4 0-0	M-A 2-2 0-1 0-0 0-0	0 0 0	1 3 4 0	1 3 4 0 6	2 1 1 4	2 1 1 0	2 11 13 2 14 4	0 3 1 4 9	1 3 4 2	1 6 1	0 0 0	0 0 0 0	6 19 25 21	1 <sup>st</sup> FG% 3PT% FT% 2 <sup>rd</sup> FG% 3PT% FT% 3 <sup>rd</sup> FG%	7-12 3-5 0-0 4-14 1-5 0-4 12-19	58.3% 60.0% 0% 28.6% 20.0% 0% 63.2%
NO. 21 1 5 11 22 25 34	Name Nyah Leverett Robyn Benton Blair Green Jada Walker Maddie Schen Adebola Adey Emma King	i 0	Min 11:49 24:59 27:25 12:08 28:54 19:05 18:20	FG N-A 0-1 5-11 6-11 1-4 5-7 2-3 2-6	3P M-A 0-0 1-5 1-4 0-0 4-4 0-0 1-4	M-A 2-2 0-1 0-0 0-0 0-2 0-0	0 0 0 0 2 1	1 3 4 0 4 6	1 3 4 0 6 7	2 1 1 4 2 2 0	2 1 1 0 1 0	2 11 13 2 14 4 5	0 3 1 4 9 1	1 3 4 2 2 0 1	1 6 1 1 3 0	0 0 0 0 3 1	0 0 0 0 0	6 19 25 21 28 25 7	1 <sup>86</sup> FG% 3PT% FT% 2 <sup>86</sup> FG% 3PT% FT% 3 <sup>86</sup> FG% 3PT%	7-12 3-5 0-0 4-14 1-5 0-4 12-19 4-7	58.3% 60.0% 0% 28.6% 20.0% 0% 63.2% 57.1%
NO. 21 1 5 11 22 25	Name Nyah Leverett Robyn Benton Blair Green Jada Walker Maddie Schen Adebola Adeyo	r G	Min 11:49 24:59 27:25 12:08 28:54 19:05	FG M-A 0-1 5-11 6-11 1-4 5-7 2-3	3P M-A 0-0 1-5 1-4 0-0 4-4 0-0	0-1 0-0 0-0 0-2 0-0 0-0	0 0 0 0 2 1	1 3 4 0 4 6	1 3 4 0 6 7	2 1 1 4 2	2 1 1 0 1 0	2 11 13 2 14 4	0 3 1 4 9	1 3 4 2 2 0	1 6 1 1 1 3	0 0 0 0 3 1	0 0 0 0 0 0	6 19 25 21 28 25	1 <sup>st</sup> FG% 3PT% FT% 2 <sup>nd</sup> FG% 3PT% FT% 3 <sup>rd</sup> FG% 3PT% FT%	7-12 3-5 0-0 4-14 1-5 0-4 12-19 4-7 0-1	58.3% 60.0% 0% 28.6% 20.0% 63.2% 57.1% 0%
NO. 21 1 5 11 22 25 34 4	Name Nyah Leverett Robyn Benton Blair Green Jada Walker Maddie Schen Adebola Adeys Emma King Eniya Russell	r G	Min 11:49 24:59 27:25 12:08 28:54 19:05 18:20 13:17	FG 8-A 0-1 5-11 6-11 1-4 5-7 2-3 2-6 3-5	3P M-A 0-0 1-5 1-4 0-0 4-4 0-0 1-4 1-2	M-A 2-2 0-1 0-0 0-0 0-2 0-0 0-0 0-0	0 0 0 0 2 1 0	1 3 4 0 4 6 0 2	1 3 4 0 6 7 0 2	2 1 1 4 2 2 0 0	2 1 1 0 1 0 1 0	2 11 13 2 14 4 5 7	0 3 1 4 9 1 2 3	1 3 4 2 2 0 1	1 6 1 1 3 0 0	0 0 0 0 3 1 0	0 0 0 0 0 0 0	6 19 25 21 28 25 7 8	1 <sup>st</sup> FG% 3PT% FT% 2 <sup>nd</sup> FG% 3PT% FT% 3 <sup>rd</sup> FG% 3PT% FT%	7-12 3-5 0-0 4-14 1-5 0-4 12-19 4-7 0-1 7-13	58.3% 60.0% 0% 28.6% 20.0% 63.2% 57.1% 0% 53.8%
NO. 21 1 5 11 22 25 34 4 23	Name Nyah Leverett Robyn Benton Blair Green Jada Walker Maddie Schen Adebola Adeys Emma King Eniya Russell Cassidy Rowe	r G	Min 11:49 6 24:59 6 27:25 6 12:08 6 28:54 19:05 18:20 13:17 10:36	FG 8-A 0-1 5-11 6-11 1-4 5-7 2-3 2-6 3-5 0-0	3P M-A 0-0 1-5 1-4 0-0 4-4 0-0 1-4 1-2 0-0	M-A 2-2 0-1 0-0 0-0 0-2 0-0 0-0 0-0	0 0 0 0 2 1 0 0	1 3 4 0 4 6 0 2	1 3 4 0 6 7 0 2	2 1 1 4 2 2 0 0 1	2 1 1 0 1 0 1 0 1	2 11 13 2 14 4 5 7	0 3 1 4 9 1 2 3	1 3 4 2 2 0 1 0 2	1 6 1 1 3 0 0 0	0 0 0 0 3 1 0 0	0 0 0 0 0 0 0	6 19 25 21 28 25 7 8 0	1 <sup>st</sup> FG% 3PT% FT% 2 <sup>nd</sup> FG% 3PT% FT% 3 <sup>rd</sup> FG% 3PT% 4 <sup>th</sup> FG% 3PT%	7-12 3-5 0-0 4-14 1-5 0-4 12-19 4-7 0-1 7-13 2-8	58.3% 60.0% 0% 28.6% 20.0% 63.2% 57.1% 0% 53.8% 33.3%
NO. 21 1 5 11 22 25 34 4 23 13	Name Nyah Leverett Robyn Benton Blair Green Jada Walker Maddie Schen Adebola Adeys Emma King Eniya Russell Cassidy Row Ajae Petty	r G	Min 11:49 6 24:59 6 27:25 6 12:08 6 28:54 19:05 18:20 13:17 10:36 15:51	FG M-A 0-1 5-11 6-11 1-4 5-7 2-3 2-6 3-5 0-0 2-3	3P M-A 0-0 1-5 1-4 0-0 4-4 0-0 1-4 1-2 0-0 0-0	M-A 2-2 0-1 0-0 0-0 0-2 0-0 0-0 0-0 0-0	0 0 0 0 2 1 0 0 0	1 3 4 0 4 6 0 2 0	1 3 4 0 6 7 0 2 0	2 1 1 4 2 2 0 0 1 3	2 1 1 0 1 0 1 0 1 2	2 11 13 2 14 4 5 7 0	0 3 1 4 9 1 2 3 1	1 3 4 2 2 0 1 0 2	1 6 1 1 3 0 0 0 0	0 0 0 0 3 1 0 0	0 0 0 0 0 0 0 0 0	6 19 25 21 28 25 7 8 0 -11	1 <sup>st</sup> FG% 3PT% FT% 2 <sup>sd</sup> FG% 3PT% FT% 3 <sup>rd</sup> FG% 3PT% FT% 4 <sup>th</sup> FG% 3PT% FT%	7-12 3-5 0-0 4-14 1-5 0-4 12-19 4-7 0-1 7-13 2-8 3-6	58.3% 60.0% 0% 28.6% 20.0% 63.2% 57.1% 0% 53.8% 33.3%
NO. 21 1 5 11 22 25 34 4 23 13 20 2	Name Nyah Leverett Robyn Benton Blair Green Jada Walker Maddie Schen Adebola Adeys Emma King Eniya Russell Cassidy Rowe Ajae Petty Amiya Jenkins Saniah Tyler	o Correspondentes	Min 11:49 24:59 27:25 12:08 28:54 19:05 18:20 13:17 10:36 15:51 08:43	FG M-A 0-1 5-11 6-11 1-4 5-7 2-3 2-6 3-5 0-0 2-3 3-4	3P M-A 0-0 1-5 1-4 0-0 4-4 0-0 1-4 1-2 0-0 0-0 1-2	M-A 2-2 0-1 0-0 0-0 0-2 0-0 0-0 0-0 0-0 1-2	0 0 0 0 0 2 1 0 0 0 0	1 3 4 0 4 6 0 2 0	1 3 4 0 6 7 0 2 0 1	2 1 1 4 2 2 0 0 1 3 1	2 1 1 0 1 0 1 0 1 2	2 11 13 2 14 4 5 7 0 4 8	0 3 1 4 9 1 2 3 1 0	1 3 4 2 2 0 1 0 2 1	1 6 1 1 3 0 0 0 0 0	0 0 0 0 3 1 0 0 0 0	0 0 0 0 0 0 0 0 0 1 0 0	6 19 25 21 28 25 7 8 0 -11	1 <sup>st</sup> FG% 3PT% FT% 2 <sup>sd</sup> FG% 3PT% FT% 3 <sup>rd</sup> FG% 3PT% FT% 4 <sup>th</sup> FG% 3PT% FT% GM FG%	7-12 3-5 0-0 4-14 1-5 0-4 12-19 4-7 0-1 7-13 2-6 3-6 30-58	58.3% 60.0% 0% 28.6% 20.0% 63.2% 57.1% 0% 53.8% 33.3% 50% 51.7%
NO. 21 1 5 11 22 25 34 4 23 13 20 2	Name Nyah Leverett Robyn Benton Blair Green Jada Walker Maddie Schen Adebola Adey Emma King Eniya Russell Cassidy Rowe Ajae Petty Amiya Jenkins Saniah Tyler Zennia Thoma	o Correspondentes	Min 11:49 24:59 27:25 12:08 28:54 19:05 18:20 13:17 10:36 15:51 08:43 06:11	FG M-A 0-1 5-11 6-11 1-4 5-7 2-3 2-6 3-5 0-0 2-3 3-4 1-3	3P M-A 0-0 1-5 1-4 0-0 4-4 0-0 1-4 1-2 0-0 0-0 1-2 1-2	M-A 2-2 0-1 0-0 0-0 0-2 0-0 0-0 0-0 0-4 1-2 0-0	0 0 0 0 0 0 0 0 0 0 0 0 0 0 0 0 0 0 0	1 3 4 0 4 6 0 2 0 1 0	1 3 4 0 6 7 0 2 0 1 0	2 1 1 4 2 2 0 0 1 3 1	2 1 1 0 1 0 1 0 1 2 1 2	2 11 13 2 14 4 5 7 0 4 8 3	0 3 1 4 9 1 2 3 1 0 0	1 3 4 2 0 1 0 2 1 2	1 6 1 1 1 3 0 0 0 0	0 0 0 0 3 1 0 0 0 0 0	0 0 0 0 0 0 0 0 0 0	6 19 25 21 28 25 7 8 0 -11 3	1 <sup>st</sup> FG% 3PT% FT% 2 <sup>nd</sup> FG% 3PT% FT% 3 <sup>nd</sup> FG% 3PT% FT% 4 <sup>th</sup> FG% 3PT% GM FG% 3PT%	7-12 3-5 0-0 4-14 1-5 0-4 12-19 4-7 0-1 7-13 2-6 3-6 30-58 10-23	58.3% 60.0% 0% 28.6% 20.0% 63.2% 57.1% 0% 53.8% 53.8% 50% 51.7% 43.5%
NO. 21 1 5 11 22 25 34 4 23 13 20 2	Name Nyah Leverett Robyn Benton Blair Green Jada Walker Maddie Schen Adebola Adeys Emma King Emiya Russell Cassidy Row Ajae Petty Amiya Jenkins Saniah Tyler Zennia Thoma	o Correspondentes	Min 11:49 24:59 27:25 12:08 28:54 19:05 18:20 13:17 10:36 15:51 08:43 06:11	FG M-A 0-1 5-11 6-11 1-4 5-7 2-3 2-6 3-5 0-0 2-3 3-4 1-3	3P M-A 0-0 1-5 1-4 0-0 4-4 0-0 1-4 1-2 0-0 0-0 1-2 1-2	M-A 2-2 0-1 0-0 0-0 0-2 0-0 0-0 0-0 0-4 1-2 0-0 0-0	0 0 0 0 0 0 0 0 0 0 0 0 0 0 0 0 0 0 0	1 3 4 0 4 6 0 2 0 1 0 0	1 3 4 0 6 7 0 2 0 1 0 0 0 0	2 1 1 4 2 2 0 0 1 3 1	2 1 1 0 1 0 1 0 1 2 1 2 0	2 11 13 2 14 4 5 7 0 4 8 3	0 3 1 4 9 1 2 3 1 0 0	1 3 4 2 2 0 1 0 2 1 2 0 0	1 6 1 1 1 3 0 0 0 0	0 0 0 0 3 1 0 0 0 0 0	0 0 0 0 0 0 0 0 0 0	6 19 25 21 28 25 7 8 0 -11 3	1 <sup>st</sup> FO% 3PT% FT% 2 <sup>nd</sup> FO% 3PT% FT% 3 <sup>nd</sup> FO% 3PT% FT% GM FO% 3PT% FT%	7-12 3-5 0-0 4-14 1-5 0-4 12-19 4-7 0-1 7-13 2-6 3-6 30-58 10-23 3-11	58.3% 60.0% 0% 28.6% 0% 63.2% 57.1% 0% 53.8% 53.8% 51.7% 43.5% 27.3%
NO. 21 1 5 11 22 25 34 4 23 13 20 2 24 Tear	Name Nyah Leverett Robyn Benton Blair Green Jada Walker Maddie Schen Adebola Adeys Emma King Emiya Russell Cassidy Row Ajae Petty Amiya Jenkins Saniah Tyler Zennia Thoma	o Correspondentes	Min 11:49 24:59 27:25 12:08 28:54 19:05 18:20 13:17 10:36 15:51 08:43 06:11	FG M-A 0-1 5-11 1-4 5-7 2-3 2-6 3-5 0-0 2-3 3-4 1-3 0-0	3P M-A 0-0 1-5 1-4 0-0 4-4 0-0 1-4 1-2 0-0 0-0 1-2 1-2	M-A 2-2 0-1 0-0 0-0 0-2 0-0 0-0 0-0 0-4 1-2 0-0 0-0	0 0 0 0 0 0 0 0 0 0 0 0 0 0 0 0 0 0 0	1 3 4 0 4 6 0 2 0 1 0 0	1 3 4 0 6 7 0 2 0 1 0 0 0 0 3	2 1 1 4 2 2 0 0 1 3 1 1 0	2 1 1 0 1 0 1 0 1 2 1 2 0	2 11 13 2 14 4 5 7 0 4 8 3 0	0 3 1 4 9 1 2 3 1 0 0 0	1 3 4 2 2 0 1 0 2 1 2 0 0 0 1 1 2 0 0	1 6 1 1 1 3 0 0 0 0 0	0 0 0 0 3 1 0 0 0 0 0 0 0 0 0 0 0 0 0 0	0 0 0 0 0 0 0 0 0 0 0 0 0 0 0 0 0 0	6 19 25 21 28 25 7 8 0 -11 3 -4 -2	1 <sup>st</sup> FO% 3PT% FT% 2 <sup>nd</sup> FO% 3PT% FT% 3 <sup>nd</sup> FO% 3PT% FT% GM FO% 3PT% FT%	7-12 3-5 0-0 4-14 1-5 0-4 12-19 4-7 0-1 7-13 2-6 3-6 30-58 10-23 3-11	58.3% 60.0% 0% 28.6% 20.0% 63.2% 57.1% 0% 53.8% 53.8% 50% 51.7% 43.5%
NO. 21 1 5 11 22 25 34 4 23 13 20 2 24 Tear	Name Nyah Leverett Robyn Benton Blair Green Jada Walker Maddie Schen Adebola Adeys Emma King Emiya Russell Cassidy Row Ajae Petty Amiya Jenkins Saniah Tyler Zennia Thoma	r G	Min 11:49 6 24:59 6 27:25 6 12:08 6 28:54 19:05 18:20 13:17 10:36 15:51 08:43 06:11 02:42	FG M-A 0-1 5-11 1-4 5-7 2-3 2-6 3-5 0-0 2-3 3-4 1-3 0-0	3P M-A 0-0 1-5 1-4 0-0 4-4 0-0 1-4 1-2 0-0 0-0 1-2 1-2	M-A 2-2 0-1 0-0 0-0 0-2 0-0 0-0 0-0 0-4 1-2 0-0 0-0	0 0 0 0 0 0 0 0 0 0 0 0 0 0 0 0 0 0 0	1 DR 1 3 4 0 4 6 0 2 0 1 0 0 0 2 23	1 3 4 0 6 7 0 2 0 1 0 0 0 0 1 0 0 0 0 2	2 1 1 4 2 2 0 0 1 3 1 1 0	2 1 1 0 1 0 1 0 1 2 1 2 0	2 11 13 2 14 4 5 7 0 4 8 3 0	0 3 1 4 9 1 2 3 1 0 0 0	1 3 4 2 2 0 1 0 2 1 2 0 0 0 1 1 2 0 0	1 6 1 1 1 3 0 0 0 0 0	0 0 0 0 3 1 0 0 0 0 0 0 0 0 0 0 0 0 0 0	0 0 0 0 0 0 0 0 0 0 0 0 0 0 0 0 0 0	6 19 25 21 28 25 7 8 0 -11 3 -4 -2	1 <sup>st</sup> FO% 3PT% FT% 2 <sup>nd</sup> FO% 3PT% FT% 3 <sup>nd</sup> FO% 3PT% FT% GM FO% 3PT% FT%	7-12 3-5 0-0 4-14 1-5 0-4 12-19 4-7 0-1 7-13 2-6 3-6 30-58 10-23 3-11	58.3% 60.0% 0% 28.6% 0% 63.2% 57.1% 0% 53.8% 53.8% 51.7% 43.5% 27.3%
NO. 21 1 5 11 22 25 34 4 23 13 20 2 24 Tear Tota	Name Nyah Laverett Robyn Benton Blair Green Jada Walker Maddie Schen Adebola Adeys Emma King Emiya Russell Emiya Russell Sanjah Petty Amiya Jenkins Saniah Tyler Zenria Thoma III	r core	Min 11:49 6 24:59 6 12:08 6 12:08 6 12:08 13:17 10:36 15:51 08:43 06:11 02:42	FG 8-A 0-1 5-11 6-11 1-4 5-7 2-3 2-6 3-5 0-0 2-3 3-4 1-3 0-0	3P MA 0-0 1-5 1-4 0-0 4-4 0-0 1-2 0-0 1-2 1-2 0-0 0-0 1-2 1-2 0-0 0-0 1-2 1-2 0-0 0-0 1-2 1-2 0-0 0-0 1-2 1-2 1-2 0-0 1-2 1-2 1-2 0-0 1-2 1-2 1-2 1-2 1-2 1-2 1-2 1-2 1-2 1-2	8-A 2-2 0-1 0-0 0-0 0-2 0-0 0-0 0-0 0-4 1-2 0-0 0-0 0-0	0 0 0 0 0 0 0 0 0 0 0 0 0 0 0 0 0 0 0	1 DR 1 3 4 0 0 4 6 0 0 2 0 0 1 0 0 0 2 23	1 3 4 0 6 7 0 2 0 1 0 0 0 3 27	2 1 1 4 2 2 0 0 1 3 1 1 0	1 0 1 0 1 2 1 2 0 12	2 11 13 2 14 4 5 7 0 4 8 3 0 7 7	0 3 1 4 9 1 2 3 1 0 0 0	1 3 4 2 2 0 1 0 2 1 2 0 0 0 1 1 2 0 0	1 6 1 1 1 3 0 0 0 0 0 0 0 0 0 0 0 13 ical	0 0 0 0 0 0 0 0 0 0 0 0 0 0 0 0 0 0 0	0 0 0 0 0 0 0 0 0 0 0 0 0 0 0 0 0 0 0	6 19 25 21 28 25 7 8 0 -11 3 -4 -2	1 <sup>st</sup> FO% 3PT% FT% 2 <sup>nd</sup> FO% 3PT% FT% 3 <sup>nd</sup> FO% 3PT% FT% GM FO% 3PT% FT%	7-12 3-5 0-0 4-14 1-5 0-4 12-19 4-7 0-1 7-13 2-6 3-6 30-58 10-23 3-11	58.3% 60.0% 0% 28.6% 0% 0% 0% 0% 0% 0% 0% 0% 0% 0% 0% 0% 0%
NO. 21 1 5 11 22 25 34 4 23 13 20 2 24 Tear Tota	Name Nyah Leverett Robyn Benton Bair Green Jada Walker Maddie Schen Adebola Adep Emiya Russell Cassidy Row Ajae Petty Amiya Jenkin Sanish Tyler Zernia Thoma Tils Jest lead	C C C C C C C C C C C C C C C C C C C	Min 11:49 6 24:59 6 12:08 6 12:08 6 12:08 6 13:17 10:36 15:51 10:42 UK 31 (4 <sup>th</sup> 5	FG B-A 0-1 5-11 6-11 1-4 5-7 2-3 3-5 0-0 2-3 3-4 1-3 0-0 30-58	3P MA 0-0 1-5 1-4 0-0 1-4 1-2 0-0 0-0 1-2 1-2 0-0 10-22 1-2 1-2 1-2 1-2 1-2 1-2 1-2 1-2 1-2	8-A 2-2 0-1 0-0 0-0 0-2 0-0 0-0 0-0 0-4 1-2 0-0 0-0 0-0	0 0 0 0 0 0 0 0 0 0 0 0 0 0 0 0 0 0 0	1 0R 1 3 4 4 0 4 6 6 0 2 0 0 1 0 0 0 2 23	1 3 4 0 0 6 7 0 2 0 0 1 0 0 0 3 27	2 1 1 4 2 2 0 0 1 3 1 1 0 18	1 0 1 0 1 2 1 2 0 12	2 11 13 2 14 4 5 7 0 4 8 3 0 0 73	0 3 1 4 9 1 2 3 1 0 0 0	1 3 4 2 2 0 1 0 2 1 2 0 0 1 2 0 0 1 1 2 0 0 0 0	1 6 1 1 1 3 0 0 0 0 0 0 0 0 0 0 0 0 0 0 0 0	0 0 0 0 0 0 0 0 0 0 0 0 0 0 0 0 0 0 0	0 0 0 0 0 0 0 0 0 0 0 0 0 0 0 0 0 0 0	6 19 25 21 28 25 7 8 0 -11 3 -4 -2	1 <sup>st</sup> FO% 3PT% FT% 2 <sup>nd</sup> FO% 3PT% FT% 3 <sup>nd</sup> FO% 3PT% FT% GM FO% 3PT% FT%	7-12 3-5 0-0 4-14 1-5 0-4 12-19 4-7 0-1 7-13 2-6 3-6 30-58 10-23 3-11	58.3% 60.0% 0% 28.6% 0% 0% 0% 0% 0% 0% 0% 0% 0% 0% 0% 0% 0%
NO. 21 1 5 11 22 25 34 4 23 13 20 2 24 Tear Tota	Name Nyah Leverett Robyn Benton Bair Green Jada Walker Maddie Schen Adebola Adeyn Emma King Emma Ring Emma	EAG 0 (1 <sup>st</sup> 10:00) 9(3 <sup>rd</sup> 4:10)	Min 11:49 24:59 27:25 12:08 28:54 19:05 18:20 13:17 10:36 15:51 06:43 06:11 02:42 UK 31 (4 <sup>th</sup> 5 18(3 <sup>rd</sup> 6	FG BA 0-1 5-11 1-4 5-7 2-3 2-6 3-5 0-0 3-58 3-4 1-3 0-0 30-58	3P MA 0-0 1-5 1-4 0-0 1-4 1-2 0-0 0-0 1-2 1-2 0-0 10-22 Turnor Paint	8-A 2-2 0-1 0-0 0-0 0-0 0-0 0-0 0-0 0-0 0-0 0-0	000 000 000 000 000 000 000 114	1 3 4 0 4 6 0 2 0 1 1 0 0 0 2 23 EAG 14 28	1 3 4 0 6 6 7 0 2 2 0 0 1 0 0 0 3 27 27 4 38 36 36	2 1 1 4 2 2 0 0 1 3 1 1 0 18	1 0 1 0 1 2 1 2 0 12	2 11 13 2 14 4 5 7 0 4 8 3 0 0 73	0 3 1 4 9 1 2 3 1 0 0 0 0	1 3 4 2 2 0 0 1 0 2 1 2 0 0 0 18 echnological distribution of the control of the	1 6 1 1 1 3 0 0 0 0 0 0 0 0 0 0 0 0 0 0 0 0	0 0 0 0 0 0 0 0 0 0 0 0 0 0 0 0 0 0 0	0 0 0 0 0 0 0 0 0 0 0 0 0 0 0 0 0 0 0	6 19 25 21 28 25 7 8 0 -11 3 -4 -2	1 <sup>st</sup> FO% 3PT% FT% 2 <sup>nd</sup> FO% 3PT% FT% 3 <sup>nd</sup> FO% 3PT% FT% GM FO% 3PT% FT%	7-12 3-5 0-0 4-14 1-5 0-4 12-19 4-7 0-1 7-13 2-6 3-6 30-58 10-23 3-11	58.3% 60.0% 0% 28.6% 0% 0% 0% 0% 0% 0% 0% 0% 0% 0% 0% 0% 0%
NO. 21 1 5 11 22 25 34 4 23 13 20 2 24 Tear Tota Bigg	Name Nyah Leverett Robyn Benton Bair Green Jada Walker Maddie Schen Adebola Adey Emma King Emma King Emina King Emina King Anjae Petty Anjae Petty Anjae Petty Anjae Petty Emma King Emina King Eniya Russel Sanish Tyler Zenria Thoma n Is Secring Run I Scoring Run I Changes	EAG 0 (1 <sup>st</sup> 10:00) 9(3 <sup>sd</sup> 4:10)	Min 11:49 6 27:25 6 12:08 6 28:54 19:05 18:20 06:11 102:42 UK	FG BA 0-1 5-11 6-11 1-4 5-7 2-3 2-6 3-5 0-0 2-3 3-4 1-3 0-0 30-58	3P MA A 0-0 1-5 1-4 0-0 1-4 1-2 0-0 1-2 1-2 0-0 1-2 1-2 Secon	8-A 2-2 0-1 0-0 0-0 0-0 0-0 0-0 0-0 0-0 0-0 0-0	000 000 000 000 000 000 000 114	1 3 4 0 4 6 0 2 0 1 1 0 0 0 2 23 EAG 14 28 14	1 3 4 0 6 6 7 0 2 0 1 0 0 0 3 27 27	2 1 1 4 2 2 0 0 1 3 1 1 0 18	1 1 0 1 1 0 1 1 2 1 2 0 Per	2 11 13 2 14 4 5 7 0 4 8 3 0 0 73	0 3 1 4 9 1 2 3 1 0 0 0 0	1 3 4 2 2 0 0 1 0 2 1 2 0 0 0 18 echnological distribution of the control of the	1 6 1 1 1 3 0 0 0 0 0 0 0 0 0 0 0 0 0 0 0 0	0 0 0 0 0 0 0 0 0 0 0 0 0 0 0 0 0 0 0	0 0 0 0 0 0 0 0 0 0 0 0 0 0 0 0 0 0 0	6 19 25 21 28 25 7 8 0 -11 3 -4 -2	1 <sup>st</sup> FO% 3PT% FT% 2 <sup>nd</sup> FO% 3PT% FT% 3 <sup>nd</sup> FO% 3PT% FT% GM FO% 3PT% FT%	7-12 3-5 0-0 4-14 1-5 0-4 12-19 4-7 0-1 7-13 2-6 3-6 30-58 10-23 3-11	58.3% 60.0% 0% 28.6% 0% 0% 0% 0% 0% 0% 0% 0% 0% 0% 0% 0% 0%
NO. 21 1 5 11 22 25 34 4 23 13 20 2 24 Tear Tota Beigg	Name Nyah Leverett Robyn Benton Bair Green Jada Walker Maddie Schen Adebola Adeyn Emma King Emma Ring Emma	EAG 0 (1 <sup>st</sup> 10:00) 9(3 <sup>rd</sup> 4:10)	Min 11:49 6 27:25 6 12:08 6 28:54 19:05 18:20 06:11 102:42 UK	FG MA 0-1 5-11 5-11 1-4 5-7 2-3 2-6 3-5 0-0 2-3 3-4 1-3 0-0 30-58	3P MA 0-0 1-5 1-4 0-0 1-4 1-2 0-0 0-0 1-2 1-2 0-0 10-22 Turnor Paint	8-A 2-2 0-1 0-0 0-0 0-0 0-0 0-0 0-0 0-0 0-0 0-0	000 000 000 000 000 000 000 114	1 3 4 0 4 6 0 2 0 1 1 0 0 0 2 23 EAG 14 28	1 3 4 0 6 6 7 0 2 2 0 0 1 0 0 0 3 27 27 4 38 36 36	2 1 1 4 2 2 0 0 1 3 1 1 0	1 1 0 1 1 0 1 1 2 1 2 0 Per	2 11 13 2 14 4 5 7 0 4 8 3 0 0 73	0 3 1 4 9 1 2 3 1 0 0 0 0 Tel by F Tel by F 8 8 8	1 3 4 2 2 0 1 0 2 1 2 0 0 0 18 echnological distribution of the control of the co	1 6 1 1 1 3 0 0 0 0 0 0 0 0 0 0 0 0 0 0 0 0	0 0 0 0 0 0 0 0 0 0 0 0 0 0 0 0 0 0 0	0 0 0 0 0 0 0 0 0 0 0 0 0 0 0 0 0 0 0	6 19 25 21 28 25 7 8 0 -11 3 -4 -2	1 <sup>st</sup> FO% 3PT% FT% 2 <sup>nd</sup> FO% 3PT% FT% 3 <sup>nd</sup> FO% 3PT% FT% GM FO% 3PT% FT%	7-12 3-5 0-0 4-14 1-5 0-4 12-19 4-7 0-1 7-13 2-6 3-6 30-58 10-23 3-11	58.3% 60.0% 0% 28.6% 0% 63.2% 57.1% 0% 53.8% 53.8% 51.7% 43.5% 27.3%

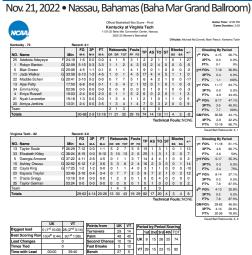
KENTUCKY 79, COASTAL CAROLINA 53 - FINAL

wc	'AA					Co	1/13	al C	aroli aroli mortal 3 Worn	na Cols	at K	enti	uck	,		Micial	le: Pui	slani Sp	urlock	Ween, K	Game Du	me: 1:00 F tration: 2: fance: 3,0
Coast	al Carolina - 53		Re	cord: 0-																		
NO.	Name		Min	FG M-A	3P M-A	FT N-A	Re	bou	nds TOT	Fo	uls	TP	AS	то	ST	Blo	cks	+/-	ınt	Shooti FG%	ng By Pi 3-12	25.0%
21	Aia Blount	F	23:04	4-12	0-1	1-1	2	6	8	0	1	9	1	1	0	0	1	-10	·	3PT%	0-1	0.0%
3	Anaya Barney	G	25:24	1-8	1-4	0.0	1	3	4	2	2	3	1	3	1	2	1	-30		FT%	5-5	100%
4	Arin Freeman	G	20:44	4-11	0.0	0.0	1	1	2	4	0	8	2	7	1	0	3	-8	200	FG%	5-13	38.5%
5	Deala Richardson	G	17:22	0-2	0-0	2.2	2	1	3	3	1	2	0	4	2	0	0	-19	Г	3PT%	2.4	50.0%
11	Angie Juste-Jean	G	20:33	4-8	1-2	5-5	2	1	3	3	3	14	0	6	2	0	1	3		FT%	0-0	0%
34	B'Aunce Carter		20:45	3-4	0-0	6-8	2	2	4	3	5	12	1	4	2	0	1	-14	ond	FG%	6.16	37.5%
0	Helena Delaruelle		19-14	1-4	1-2	2.2	0	0	0	1	3	5	1	3	1	0	1	-21	1	3PT%	0.1	0.09
31	Arielle-Vadrelle Belinga		12:30	0-2	0.0	0.0	2	3	5	2	1	0	0	1	0	1	0	-14		50°1%	4.5	804
20	Miriam Recarte		09:30	0-0	0.0	0.0	0	1	1	1	0	0	0	1	0	1	0	3		FG%	3.13	23 19
23	Amaya Adams		16:49	0-2	0.0	0-4	1	0	1	2	2	0	1	2	2	0	0	-19	g.o.	3PT%	1-4	25.09
1	Brali Simmons		02:58	0-0	0-0	0.0	0	0	0	1	0	0	0	0	0	0	0	-1		3P1%	7.12	25.09 58.39
2	Jordyn Newsome		11:07	0-1	0-1	0.0	0	0	0	3	0	0	2	0	0	0	0	0		F1%		31.59
ean						-	2	1	3	-	_	0	-	0	,		_		- GM	3PT%	17-54	31.59
ota		_			3-10	16-22	15	19	34	25	18	53	q	32	11	4	8	-26	٠ ا	3P1%	16.22	72.79
entu	cky - 79		Re	cord: 3		er	l n-						T	echn	ical		ls::N	ONE	_	Dead		
	eky - 79 Name		Re	FG M-A	3P M-A	FT N-A		bou	inds TOT	Fo	uls ro	ΤP	AS	TO	ST	Blo		⊕/•	, at	-102	ng By Pi	eriod
NO.		F		FG	3P							TP 0	_	_	_	Blo	cks	+/-	1 <sup>st</sup>	Shooti	ng By Pı	ariod 50.09
NO.	Name	F	Min	FG M-A	3P M-A	M-A	OR	DR	тот	PF	го	TP 0 19	AS	_	ST	Blo	cks DA	+/-	1 <sup>nt</sup>	Shooti FG%	ng By Pi 8-16	
NO.	Name Nyah Leveretter		Min 14:55	FG M-A 0-1	3P M-A 0-0	M-A 0-0	on 0	on 4	TOT 4	per 1	7D		AS 2	то	ST 0	Blo BS	cks BA	+/-	ľ	Shooti FG% 3PT%	ng By Pi 8-16 0-4	50.09 0.09 1009
NO. 21 1 5	Name Nyah Leveretter Robyn Benton	G	Min 14:55 23:38	FG M-A 0-1 6-10	3P M-A 0-0 0-1	M-A 0-0 7-8	0 3	DR 4 2	4 5	1 0	3 8	19	<b>AS</b> 2 2	TO 1 4	ST 0 4	Blo ns 2 2	cks BA 1	+/- 19 44	ľ	Shooti FG% 3PT% FT%	8-16 0-4 5-5	50.0% 0.0%
NO. 21 1 5	Name Nyah Leveretter Robyn Benton Blair Green	G	Min 14:55 23:38 20:46	FG M-A 0-1 6-10 5-9	3P M-A 0-0 0-1 0-3	0-0 7-8 0-0	0 3 3	9 4 2 2 2	10T 4 5 5	1 0 2	3 8 1	19	AS 2 2 0	TO 1 4 3	ST 0 4 0	Blo ns 2 2 0	cks BA 1 0	+/- 19 44 21	ľ	Shooti FG% 3PT% FT%	8-16 0-4 5-5 8-16	50.09 0.09 1009 50.09 25.09
NO. 21 1 5 11 22	Name Nyah Leveretter Robyn Benton Blair Green Jada Walker	G	Min 14:55 23:38 20:46 26:59	FG M-A 0-1 6-10 5-9 7-9	3P 8-A 0-0 0-1 0-3 3-3	M-A 0-0 7-8 0-0 4-5	0 3 3	4 2 2 3	4 5 5 3	1 0 2 0	3 8 1 5	19 10 21	2 2 0 10	TO 1 4 3 3	ST 0 4 0 5	Blo BS 2 2 0	0 1 0	+/- 19 44 21 38	200	Shooti FG% 3PT% FT% FG% 3PT%	8-16 0-4 5-5 8-16 1-4	50.0% 0.0% 100% 50.0% 25.0% 71.4%
NO. 21 1 5 11 22 25	Name Nyah Leveretter Robyn Benton Blair Green Jada Walker Maddie Scherr	G	Min 14:55 23:38 20:46 26:59 17:00	FG M-A 0-1 6-10 5-9 7-9 2-6	3P M-A 0-0 0-1 0-3 3-3 1-5	M-A 0-0 7-8 0-0 4-5 0-0	OR 0 3 3 0 1	4 2 2 3 1	TOT 4 5 5 3 2	1 0 2 0 4	3 8 1 5	19 10 21 5	2 2 0 10	TO 1 4 3 3 2	ST 0 4 0 5 1	2 2 0 1	0 1 0 0 0	+/- 19 44 21 38 18	200	Shooti FG% 3PT% FT% 1FG% 3PT% FT%	8-16 0-4 5-5 8-16 1-4 5-7 12-18	50.09 0.09 1009 50.09 25.09 71.49 66.79
NO. 21 1 5 11 22 25	Name Nyah Leveretter Robyn Benton Blair Green Jada Walker Maddie Scherr Adebola Adeyeye	G	Min 14:55 23:38 20:46 26:59 17:00 18:58	FG M-A 0-1 6-10 5-9 7-9 2-6 3-4	3P M-A 0-0 0-1 0-3 3-3 1-5 0-0	M-A 0-0 7-8 0-0 4-5 0-0 0-0	OR 0 3 3 0 1 1	DR 4 2 2 3 1 1	TOT 4 5 5 3 2 2 2	1 0 2 0 4 2	3 8 1 5 1	19 10 21 5 6	2 2 0 10 1	TO 1 4 3 3 2 1	ST 0 4 0 5 1 0	2 2 0 1 1	0 1 0 0 0 0	+/- 19 44 21 38 18	200	Shooti FG% 3PT% FT% FG% 3PT% FT%	8-16 0-4 5-5 8-16 1-4 5-7	50.09 0.09 1009 50.09 25.09 71.49 68.79 42.99
NO. 21 1 5 11 22 25 34	Name Nyah Leveretter Robyn Benton Blair Green Jada Walker Maddle Scherr Adebola Adeyeye Emma King	G	Min 14:55 23:38 20:46 26:59 17:00 18:58 17:42	FG M-A 0-1 6-10 5-9 7-9 2-6 3-4 2-8	3P 8-A 0-0 0-1 0-3 3-3 1-5 0-0 0-3	M-A 0-0 7-8 0-0 4-5 0-0 0-0	OR 0 3 3 0 1 1 0	DR 4 2 2 3 1 1 0	5 5 3 2 2	1 0 2 0 4 2 0	8 1 5 1 0 2	19 10 21 5 6 4	2 2 0 10 1 0	TO 1 4 3 3 2 1 3	ST 0 4 0 5 1 0 0	Blo 85 2 2 0 1 1 0 0	0 1 0 0 0 1 1	+/- 19 44 21 38 18 16 -6	2nd	Shooti FG% 3PT% FT% 1FG% 3PT% FG% 3PT% FG%	8-16 0-4 5-5 8-16 1-4 5-7 12-18 3-7	50.0% 0.0% 100% 50.0% 50.0% 71.4% 68.7% 42.9% 75%
NO. 21 1 5 11 22 25 34 4	Name Nyah Loveretter Robyn Benton Blair Green Jada Walker Maddle Scherr Adebola Adøyeye Emma King Eniya Russell	G	Min 14:55 23:38 20:46 26:59 17:00 18:58 17:42 20:35	FG M-A 0-1 6-10 5-9 7-9 2-6 3-4 2-8 2-9	3P M-A 0-0 0-1 0-3 3-3 1-5 0-0 0-3 0-3	M-A 0-0 7-8 0-0 4-5 0-0 0-0 1-2	OR 0 3 3 0 1 1 0 1	9 4 2 2 3 1 1 0 0	TOT 4 5 5 3 2 2 0 1	1 0 2 0 4 2 0 3	8 1 5 1 0 2 2	19 10 21 5 6 4 5	2 2 0 10 1 0 0 4	TO 1 4 3 3 2 1 3 2	ST 0 4 0 5 1 0 0 1	2 2 0 1 1 0 0	0 1 0 0 0 1 0 0 0 1 0 0 0 0 0 0 0 0 0 0	+/- 19 44 21 38 18 16 -6 -7	2nd	Shooti FG% 3PT% FG% 3PT% FG% 3PT% FG% FF% FG%	8-16 0-4 5-5 8-16 1-4 5-7 12-18 3-7 3-4 3-16	50.09 0.09 1009 50.09 50.09 71.49 68.79 42.99 759
NO. 21 1 5 11 22 25 34 4 13 20	Name Nyah Leveretter Robyn Benton Blair Green Jada Walker Maddle Scherr Adebola Adeyeye Emma King Eniya Russell Ajae Petty	G	Min 14:55 23:38 20:46 26:59 17:00 18:58 17:42 20:35 10:44	FG M-A 0-1 6-10 5-9 7-9 2-6 3-4 2-8 2-9 1-2	3P 8-A 0-0 0-1 0-3 3-3 1-5 0-0 0-3 0-3 0-0	M-A 0-0 7-8 0-0 4-5 0-0 0-0 1-2 0-0	OR 0 3 3 0 1 1 0 1 1 1	9 4 2 2 3 1 1 0 0 4	4 5 5 3 2 2 0 1 5	1 0 2 0 4 2 0 3 2	3 8 1 5 1 0 2 2	19 10 21 5 6 4 5	2 2 0 10 1 0 4 0	TO 1 4 3 3 2 1 3 2 2	ST 0 4 0 5 1 0 0 1 0	Blo ns 2 2 0 1 1 0 0 1	0 1 0 0 0 1 0 0 0 0 0 0 0 0 0 0 0 0 0 0	+/- 19 44 21 38 18 16 -6 -7 9	2nd	Shooti FG% 3PT% FG% 3PT% FG% 3PT% FG% 3PT% FG% 3PT%	8-16 0-4 5-5 8-16 1-4 5-7 12-18 3-7 3-4 3-16 0-5	50.09 0.09 1009 50.09 25.09 71.49 68.79 42.99 759 18.89
NO. 21 1 5 11 22 25 34 4 13 20	Name Nyah Leveretter Robyn Benton Blair Green Jada Walker Maddie Scherr Adebola Addryeye Emma King Eniya Russell Ajae Petty Amiya Jenkins	G	Min 14:55 23:38 20:46 26:59 17:00 18:58 17:42 20:35 10:44 15:12	FG M-A 0-1 6-10 5-9 7-9 2-6 3-4 2-8 2-9 1-2 3-6	3P 8-A 0-0 0-1 0-3 3-3 1-5 0-0 0-3 0-3 0-0 0-1	M-A 0-0 7-8 0-0 4-5 0-0 0-0 1-2 0-0 1-1	OR 0 3 3 0 1 1 0 1 1 2	9 4 2 2 3 1 1 0 0 4 0	TOT 4 5 5 3 2 2 2 0 1 5	1 0 2 0 4 2 0 3 2 1	3 8 1 5 1 0 2 2 0 2	19 10 21 5 6 4 5 2 7	2 2 0 10 1 0 4 0 0	TO 1 4 3 3 2 1 3 2 2 2	ST 0 4 0 5 1 0 0 1 0 0	Blo 85 2 2 0 1 1 0 0 1 1	0 1 0 0 0 1 0 0 1 1 0 0 0 1 1 0 0 0 1 1 0 0 0 1 1 0 0 0 1 1 0 0 0 1 1 0 0 0 1 1 0 0 0 0 1 1 0 0 0 0 1 1 0 0 0 0 1 1 0 0 0 0 0 1 1 0	+/- 19 44 21 38 18 16 -6 -7 9 5	2nd 3nd 4th	Shooti FG% 3PT% FT% 3PT% FG% 3PT% FG% 3PT% FG% 3PT% FG% 3PT% FG%	8-16 0-4 5-5 8-16 1-4 5-7 12-18 3-7 3-4 3-16 0-5 0-0	50.09 0.09 1009 50.09 25.09 71.49 66.79 42.99 759 18.89 0.09
NO. 21 1 5 11 22 25 34 4 13 20 23 2	Name Nyah Leveretter Robyn Benton Blair Green Jada Walker Maddie Scherr Adebola Aderyeye Emma King Emiya Russell Ajae Petty Amiya Jenkins Cassidy Rowe	G	Min 14:55 23:38 20:46 26:59 17:00 18:58 17:42 20:35 10:44 15:12 05:57	FG M-A 0-1 6-10 5-9 7-9 2-6 3-4 2-8 2-9 1-2 3-6 0-1	3P 8-A 0-0 0-1 0-3 3-3 1-5 0-0 0-3 0-3 0-0 0-1 0-0	M-A 0-0 7-8 0-0 4-5 0-0 0-0 1-2 0-0 1-1 0-0	OR 0 3 3 0 1 1 0 1 1 2 0	4 2 2 3 1 1 0 0 4 0	TOT 4 5 5 3 2 2 0 1 5 2	1 0 2 0 4 2 0 3 2 1 1	3 8 1 5 1 0 2 2 0 2	19 10 21 5 6 4 5 2 7	AS 2 2 0 10 1 0 0 4 0 0 0 0	TO 1 4 3 2 1 3 2 2 2 0	ST 0 4 0 5 1 0 0 0 0 0	Bio 2 2 2 0 1 1 0 0 1 1 0 0	0 1 0 0 0 1 0 0 0 1 0 0 0 0 0 0 0 0 0 0	+/- 19 44 21 38 18 16 -6 -7 9 5	2nd 3nd 4th	Shooti FG% 3PT% FT% 3PT% FG% 3PT% FG% 3PT% FG% 3PT% FG%	8-16 0-4 5-5 8-16 1-4 5-7 12-18 3-7 3-4 3-16 0-5 0-0 31-66	50.09 0.09 1009 50.09 25.09 71.49 66.79 42.99 759 18.89 0.09 09
NO. 21 1 5 11 22 25 34 4 13 20 23 2 24	Name Nyah Leveretter Robyn Benton Blair Green Jada Walker Maddie Scherr Addebola Addyeye Emma King Emiya Russell Ajae Petty Amiya Jerkins Cassidy Rowe Saraiah Tyler Zennia Thomas	G	Min 14:55 23:38 20:46 26:59 17:00 18:58 17:42 20:35 10:44 15:12 05:57 02:47	FG M-A 0-1 6-10 5-9 7-9 2-6 3-4 2-8 2-9 1-2 3-6 0-1 0-1	3P 8-A 0-0 0-1 0-3 3-3 1-5 0-0 0-3 0-3 0-0 0-1 0-0	M-A 0-0 7-8 0-0 4-5 0-0 0-0 1-2 0-0 1-1 0-0	OR 0 3 3 0 1 1 0 1 1 2 0 0 0	0R 4 2 2 3 1 1 0 0 4 0 0 1	TOT 4 5 5 3 2 2 0 1 5 2 0 1	1 0 2 0 4 2 0 3 2 1 1 1	3 8 1 5 1 0 2 2 0 2 1 0	19 10 21 5 6 4 5 2 7 0	AS 2 2 0 10 1 0 0 4 0 0 0 0 0	TO 1 4 3 3 2 1 3 2 2 2 0 0	ST 0 4 0 5 1 0 0 0 0 0 0 0	Bio 2 2 2 0 1 1 0 0 1 1 0 0 0	Cks BA 1 0 1 0 0 0 0 1 0 0 0 0 0	+/- 19 44 21 38 16 -6 -7 9 5 -12 -5	2nd 3nd 4th	Shooti FG% 3PT% FT% 3PT% FG% 3PT% FG% 3PT% FG% 3PT% FG% 3PT% FG%	8-16 0-4 5-5 8-16 1-4 5-7 12-18 3-7 3-4 3-16 0-5 0-0 31-66 4-20	50.0% 0.0% 100% 50.0% 50.0% 71.4% 66.7% 42.9% 75% 18.8% 0.0% 0.0% 47.0% 20.0%
NO. 21 1 5 11 22 25 34 4 13 20 23	Name Nyah Leveretter Robyn Benton Blair Green Jada Walker Maddie Scherr Adebola Adeyeye Emma King Eritya Russell Ajao Petty Amiya Jenkins Cassidy Rowe Saniah Tyler	G	Min 14:55 23:38 20:46 26:59 17:00 18:58 17:42 20:35 10:44 15:12 05:57 02:47	FG M-A 0-1 6-10 5-9 7-9 2-6 3-4 2-8 2-9 1-2 3-6 0-1 0-1	3P 8-A 0-0 0-1 0-3 3-3 1-5 0-0 0-3 0-3 0-0 0-1 0-0	M-A 0-0 7-8 0-0 4-5 0-0 0-0 1-2 0-0 1-1 0-0	OR 0 3 3 0 1 1 0 1 1 2 0 0 0	0R 4 2 2 3 1 1 0 0 4 0 0 1	TOT 4 5 5 3 2 2 0 1 5 2 0 1	1 0 2 0 4 2 0 3 2 1 1 1	3 8 1 5 1 0 2 2 0 2 1 0	19 10 21 5 6 4 5 2 7 0	AS 2 2 0 10 1 0 0 4 0 0 0 0 0	TO 1 4 3 3 2 1 3 2 2 2 0 0	ST 0 4 0 5 1 0 0 0 0 0 0 0	Bio 2 2 2 0 1 1 0 0 1 1 0 0 0	Cks BA 1 0 1 0 0 0 0 1 0 0 0 0 0	+/- 19 44 21 38 16 -6 -7 9 5 -12 -5	2nd 3nd 4th	Shooti FG% 3PT% FT% 3PT% FG% 3PT% FG% 3PT% FG% 3PT% FG%	8-16 0-4 5-5 8-16 1-4 5-7 12-18 3-7 3-4 3-16 0-5 0-0 31-66	50.09 0.09 1009 50.09 25.09 71.49 66.79 42.99 759 18.89 0.09 0.99
NO. 21 1 5 11 22 25 34 4 13 20 23 2 24	Name Nyah Leveretter Robyn Benton Blair Green Jada Walker Adebola Adeyeye Emma King Eniya Russell Ajae Petty Amiya Jerkins Cassidy Rowe Sariah Tyler Zennia Thomas	G	Min 14:55 23:38 20:46 26:59 17:00 18:58 17:42 20:35 10:44 15:12 05:57 02:47	FG M-A 0-1 6-10 5-9 7-9 2-6 3-4 2-8 2-9 1-2 3-6 0-1 0-1	3P M-A 0-0 0-1 0-3 3-3 1-5 0-0 0-3 0-3 0-0 0-1 0-0 0-1	M-A 0-0 7-8 0-0 4-5 0-0 0-0 1-2 0-0 1-1 0-0	OR 0 3 3 0 1 1 0 1 1 2 0 0 1 1	9 0 0 0 1 0 0 0 0 0 0 0 0 0 0 0 0 0 0 0	TOT 4 5 5 3 2 2 0 1 5 2 0 1 1 1	1 0 2 0 4 2 0 3 2 1 1 1	3 8 1 5 1 0 2 2 0 2 1 0	19 10 21 5 6 4 5 2 7 0	AS 2 2 0 10 1 0 0 0 0 0 0 0 0 19	TO 1 4 3 3 2 1 3 2 2 2 0 0 1 1 1 25	ST 0 4 0 5 1 0 0 0 0 0 0 0 0 0 0 0 0 0 0 0 0 0	Bio 85 2 2 0 1 1 0 0 1 1 0 0 0 0 0 8	0 0 0 1 0 0 0 0 0 0 0 0 0 0 0 0 0 0 0 0	+/- 19 44 21 38 16 -6 -7 9 5 -12 -5	2nd 3nd 4th	Shooti FG% 3PT% FG% 3PT% FG% 3PT% FG% 3PT% FG% 3PT% FG% 3PT% FG% 3PT% FG%	8-16 0-4 5-5 8-16 1-4 5-7 12-18 3-7 3-4 3-16 0-5 0-0 31-66	50.09 0.09 1009 50.09 25.09 71.49 66.79 42.99 759 18.89 0.09 47.09 20.09 81.39
NO. 21 1 5 11 22 25 34 4 13 20 23 2 24	Name Nyah Leveretter Nyah Leveretter Robyn Benton Blac Green Jasta Walker Madde Schere Adobola Aderyey Emma King Emya Russell Ajas Petty Amiya Jarkins Cassidy Rowe Sariah Tyler Zennia Thomas n Is	G	Min 14:55 23:38 20:46 26:59 17:00 18:58 17:42 20:35 10:44 15:12 05:57 02:47 04:47	FG M-A 0-1 6-10 5-9 7-9 2-6 3-4 2-8 2-9 1-2 3-6 0-1 0-1	3P M-A 0-0 0-1 0-3 3-3 1-5 0-0 0-3 0-3 0-0 0-1 0-0 0-1	M-A 0-0 7-8 0-0 4-5 0-0 0-0 1-2 0-0 1-1 0-0 0-0	OR 0 3 3 0 1 1 1 0 1 1 2 0 0 1 1 2	0R 4 2 2 3 1 1 0 0 4 0 0 1 0 3	TOT 4 5 5 5 3 2 2 2 0 1 5 2 0 1 1 5 5	1 0 2 0 4 2 0 3 2 1 1 1 1 1	8 1 5 1 0 2 2 0 2 1 0 0	19 10 21 5 6 4 5 2 7 0 0	AS 2 2 0 10 1 0 0 0 0 0 0 0 0 19	TO 1 4 3 3 2 1 3 2 2 2 0 0 1 1 1 25	ST 0 4 0 5 1 0 0 0 0 0 0 0 0 0 0 0 0 0 0 0 0 0	Bio 85 2 2 0 1 1 0 0 1 1 0 0 0 0 0 8	0 0 0 1 0 0 0 0 0 0 0 0 0 0 0 0 0 0 0 0	+/- 19 44 21 38 18 16 -6 -7 9 5 -12 -5 -10	2nd 3nd 4th	Shooti FG% 3PT% FG% 3PT% FG% 3PT% FG% 3PT% FG% 3PT% FG% 3PT% FG% 3PT% FG%	8-16 0-4 5-5 8-16 1-4 5-7 12-18 3-7 3-4 3-16 0-5 0-0 31-66 4-20 13-16	50.09 0.09 1009 50.09 25.09 71.49 66.79 42.99 759 18.89 0.09 47.09 20.09 81.39
NO. 21 1 5 11 22 25 34 4 13 20 23 2 24 Team	Name Nyah Leventier Nyah Leventier Nyah Leventier Robyn Benton Blair Groen Jadd Walker Madde Scherr Adebola Adeyye Emma King Emya Russell Ajae Petty Anniya Jenkins Cassidy Rowe Saniah Tyler Zennia Thomas Is	G G G G	Min 14:55 23:38 20:46 26:59 17:00 18:58 17:42 20:35 10:44 15:12 05:57 02:47 04:47	FG M-A 0-1 6-10 5-9 7-9 2-6 3-4 2-8 2-9 1-2 3-6 0-1 0-1 0-0	3P M-A 0-0 0-1 0-3 3-3 1-5 0-0 0-3 0-3 0-0 0-1 0-0 0-1	M-A 0-0 7-8 0-0 4-5 0-0 0-0 1-2 0-0 1-1 0-0 0-0	OR 0 3 3 0 1 1 1 0 1 1 2 0 0 1 1 2	0R 4 2 2 3 1 1 0 0 4 0 0 1 0 3	101 4 5 5 3 2 2 2 0 1 1 5 2 0 1 1 5 3 3 2 3 6 6 1 1 1 1 1 1 1 1 1 1 1 1 1 1 1 1 1	1 0 2 0 4 2 0 3 2 1 1 1 1 1 1 1 1 1 1 1 1 1 1 1 1 1 1	3 8 1 5 1 0 2 2 0 2 1 0 0	19 10 21 5 6 4 5 2 7 0 0 0 79	AS 2 2 0 10 1 0 0 4 0 0 0 0 0 0 19 To	TO  1 4 3 3 2 1 3 2 2 2 0 0 1 1 25 echn	ST 0 4 0 5 1 0 0 0 0 0 0 0 0 0 0 0 0 0 0 0 0 0	Bio 85 2 2 0 1 1 0 0 1 1 0 0 0 0 0 8	0 1 0 0 0 0 1 0 0 0 0 0 0 0 0 0 0 0 0 0	+/- 19 44 21 38 18 16 -6 -7 9 5 -12 -5 -10	2nd 3nd 4th	Shooti FG% 3PT% FG% 3PT% FG% 3PT% FG% 3PT% FG% 3PT% FG% 3PT% FG% 3PT% FG%	8-16 0-4 5-5 8-16 1-4 5-7 12-18 3-7 3-4 3-16 0-5 0-0 31-66 4-20 13-16	50.09 0.09 1009 50.09 25.09 71.49 66.79 42.99 759 18.89 0.09 47.09 20.09 81.39
NO. 21 1 5 11 22 25 34 4 13 20 23 2 24 Fean Fota	Name Nyah Leveretter Nyah Leveretter Robyn Benton Blair Green Jada Walker Madde Scherr Adobola Adoboya Emma King Emya Russell Ajae Petty Aniya Jerkina Cassidy Powe Cassidy Powe Cassidy Towas Is  CC Cct est lead 0 (1** 1000	G G G G	Min 14:55 23:38 20:46 26:59 17:00 18:58 17:42 20:35 10:44 15:12 05:57 02:47 04:47	FG M-A 0-1 6-10 5-9 7-9 2-6 3-4 2-8 2-9 1-2 3-6 0-1 0-1 0-0	3P 8-A 0-0 0-1 0-3 3-3 1-5 0-0 0-3 0-3 0-0 0-1 0-0 0-1 0-0 0-1 0-0 0-1 0-0 0-1 0-0 0-1 0-0 0-1 0-0 0-1 0-0 0-0	M-A 0-0 7-8 0-0 4-5 0-0 0-0 1-2 0-0 1-1 0-0 0-0 1-3-16	OR 0 3 3 0 1 1 1 0 1 1 2 0 0 1 1 2	DR 4 2 2 3 1 1 0 0 4 0 0 1 0 3 21	101 4 5 5 3 2 2 2 0 1 1 5 2 0 1 1 5 3 3 2 3 6 6 1 1 1 1 1 1 1 1 1 1 1 1 1 1 1 1 1	1 0 2 0 4 2 0 3 2 1 1 1 1 1 1 1 1 1 1 1 1 1 1 1 1 1 1	3 8 1 5 1 0 2 2 0 2 1 0 0	19 10 21 5 6 4 5 2 7 0 0 0 79	AS 2 2 0 10 1 0 0 0 0 0 0 0 0 19 To	TO  1 4 3 3 2 1 3 2 2 2 0 0 1 1 25 echn	ST 0 4 0 5 1 0 0 0 0 0 0 0 111 ical	Blo ss 2 2 0 1 1 0 0 1 1 0 0 0 8 Fou	0 1 0 0 0 1 0 0 0 0 0 0 0 0 0 0 0 0 0 0	+/- 19 44 21 38 18 16 -6 -7 9 5 -12 -5 -10	2nd 3nd 4th	Shooti FG% 3PT% FG% 3PT% FG% 3PT% FG% 3PT% FG% 3PT% FG% 3PT% FG% 3PT% FG%	8-16 0-4 5-5 8-16 1-4 5-7 12-18 3-7 3-4 3-16 0-5 0-0 31-66 4-20 13-16	50.09 0.09 1009 50.09 25.09 71.49 66.79 42.99 759 18.89 0.09 47.09 20.09 81.39
NO. 21 1 5 11 22 25 34 4 13 20 23 2 24 Team	Name Nyah Leventier Nyah Leventier Nyah Leventier Robyn Benton Blair Groen Jadd Walker Madde Scherr Adebola Adeyye Emma King Emya Russell Ajae Petty Anniya Jenkins Cassidy Rowe Saniah Tyler Zennia Thomas Is	G G G G	Min 14:55 23:38 20:46 26:59 17:00 18:58 17:42 20:35 10:44 15:12 05:57 02:47 04:47	FG M-A 0-1 6-10 5-9 7-9 2-6 3-4 2-8 2-9 1-2 3-6 0-1 0-1 0-0 31-66	3P M-A 0-0 0-1 0-3 3-3 1-5 0-0 0-3 0-3 0-0 0-1 0-0 0-1 0-0 0-1 0-0 0-1 0-0 0-1 0-0 0-1 0-0 0-0	M-A 0-0 7-8 0-0 4-5 0-0 0-0 1-2 0-0 1-1 0-0 0-0 1-3-16	OR 0 3 3 0 1 1 1 0 1 1 2 0 0 1 1 2	DR 4 2 2 3 1 1 0 0 0 4 0 0 0 1 0 3 21 CCC	101 4 5 5 3 2 2 2 0 1 1 5 2 0 1 1 5 3	1 0 2 0 4 2 0 3 2 1 1 1 1 1 1 1 1 1 1 1 1 1 1 1 1 1 1	8 1 5 1 0 2 2 0 2 1 0 0 Per	19 10 21 5 6 4 5 2 7 0 0 0 0 79	AS 2 2 0 10 1 0 0 4 0 0 0 0 0 To by P 2nd	TO 1 4 3 3 2 1 3 2 2 2 0 0 1 1 25 echn	ST 0 4 0 5 1 0 0 0 0 0 0 11 ical	Bio 85 2 2 0 1 1 0 0 0 0 0 0 Fou	0 1 0 0 0 1 0 0 0 0 1 0 0 0 0 0 0 0 0 0	+/- 19 44 21 38 18 16 -6 -7 9 5 -12 -5 -10	2nd 3nd 4th	Shooti FG% 3PT% FG% 3PT% FG% 3PT% FG% 3PT% FG% 3PT% FG% 3PT% FG% 3PT% FG%	8-16 0-4 5-5 8-16 1-4 5-7 12-18 3-7 3-4 3-16 0-5 0-0 31-66 4-20 13-16	50.09 0.09 1009 50.09 25.09 71.49 66.79 42.99 759 18.89 0.09 47.09 20.09 81.39
NO. 21 1 5 11 22 25 34 4 13 20 23 2 24 Fean Fota	Name Nyah Leveretter Nyah Leveretter Robyn Benton Blair Green Juda Walker Madde Scherr Adobtola Adobtola Adobtoye Emma King Eriya Russell Ajas Petty Alayse Aminy Jenkins Sarish Tyler Zennia Thomas n Is  CC cest lead  0 (1**1000	G G G G	Min 14:55 23:38 20:46 26:59 17:00 18:58 17:42 20:35 10:44 15:12 05:57 02:47 04:47	FG M-A 0-1 6-10 5-9 2-6 3-4 2-8 2-9 1-2 3-6 0-1 0-1 0-0 31-66	3P 8-A 0-0 0-1 0-3 3-3 1-5 0-0 0-3 0-3 0-0 0-1 0-0 0-1 0-0 0-1 0-0 0-1 0-0 0-1 0-3 0-3 0-3 0-3 0-3 0-1 0-1 0-1 0-1 0-1 0-1 0-1 0-1	M-A 0-0 7-8 0-0 4-5 0-0 0-0 1-2 0-0 1-1 0-0 0-0 1-3-16	0 R 0 3 3 0 1 1 1 0 1 1 2 0 0 1 1 2 15	DR 4 2 2 3 1 1 0 0 4 0 0 1 0 3 21 CCC	TOT 4 5 5 5 3 2 2 0 0 1 1 5 5 2 0 0 1 1 1 5 5 36	1 0 2 0 4 2 0 3 2 1 1 1 1 1 1 1 1 1 1 1 1 1 1 1 1 1 1	3 8 1 5 1 0 2 2 0 2 1 0 0	19 10 21 5 6 4 5 2 7 0 0 0 79	AS 2 2 0 10 1 0 0 0 0 0 0 0 0 19 To	TO  1 4 3 3 2 1 3 2 2 2 0 0 1 1 25 echn	ST 0 4 0 5 1 0 0 0 0 0 0 0 111 ical	Blo ss 2 2 0 1 1 0 0 1 1 0 0 0 8 Fou	0 1 0 0 0 1 0 0 0 0 1 0 0 0 0 0 0 0 0 0	+/- 19 44 21 38 18 16 -6 -7 9 5 -12 -5 -10	2nd 3nd 4th	Shooti FG% 3PT% FG% 3PT% FG% 3PT% FG% 3PT% FG% 3PT% FG% 3PT% FG% 3PT% FG%	8-16 0-4 5-5 8-16 1-4 5-7 12-18 3-7 3-4 3-16 0-5 0-0 31-66 4-20 13-16	50.09 0.09 1009 50.09 25.09 71.49 66.79 42.99 759 18.89 0.09 47.09 20.09 81.39
NO. 21 1 5 11 22 25 34 4 13 20 23 2 24 Coan Tota	Name Nyah Lewester Nyah Lewester Robyn Benton Blair Green Jadds Walker Madds Scherr Adobbia Adobyaye Emma King Emya Russel Apa Petty Amnya Jenkins Cassidy Rowe Sariah Tyler Zennia Thomas n Is  CC est lead  0 (1 <sup>st</sup> 10:00 Sooring Rum 10(4 <sup>st</sup> 0:5 Sooring Rum 10(4 <sup>st</sup> 0:5 Sooring Rum 10(4 <sup>st</sup> 0:5	G G G G	Min 14:55 23:38 20:46 26:59 17:00 18:58 17:42 20:35 10:44 15:12 05:57 02:47 04:47	FG M-A 0-1 6-10 5-9 7-9 2-6 3-4 2-8 2-9 1-2 3-6 0-1 0-1 0-0 31-66	3P 8-A 0-0 0-1 0-3 3-3 1-5 0-0 0-3 0-3 0-0 0-1 0-0 0-1 0-0 0-1 0-0 0-1 0-0 0-1 0-3 0-3 0-3 0-3 0-3 0-1 0-1 0-1 0-1 0-1 0-1 0-1 0-1	8-A 0-0 7-8 0-0 4-5 0-0 0-0 0-0 1-2 0-0 0-0 1-1 13-16	0 R 0 3 3 0 1 1 1 0 1 1 2 0 0 1 1 2 15	0R 4 2 2 3 1 1 0 0 4 0 0 1 0 3 21 CCC 10 26	TOT 4 5 5 5 3 2 2 2 0 1 1 5 5 2 0 1 1 1 5 5 36	1 0 2 0 4 2 0 3 2 1 1 1 1 1 1 1 1 1 1 1 1 1 1 1 1 1 1	8 1 5 1 0 2 2 0 2 1 0 0 Per	19 10 21 5 6 4 5 2 7 0 0 0 79	AS 2 2 0 10 1 0 0 4 0 0 0 0 0 To by P 2nd	TO 1 4 3 3 2 1 3 2 2 2 0 0 1 1 25 echn	ST 0 4 0 5 1 0 0 0 0 0 0 11 ical	Bio 85 2 2 0 1 1 0 0 0 0 0 0 Fou	cks BA 1 0 1 0 0 0 0 1 0 0 0 0 0 0 0 0 0 0 0	+/- 19 44 21 38 18 16 -6 -7 9 5 -12 -5 -10	2nd 3nd 4th	Shooti FG% 3PT% FG% 3PT% FG% 3PT% FG% 3PT% FG% 3PT% FG% 3PT% FG% 3PT% FG%	8-16 0-4 5-5 8-16 1-4 5-7 12-18 3-7 3-4 3-16 0-5 0-0 31-66 4-20 13-16	50.09 0.09 1009 50.09 71.49 66.79 42.99 759 18.89 0.09 47.09 81.39

KENTUCKY 63, BELLARMINE 45 - FINAL

NC	<b>244</b>						Bell 1/17/2	Baskette armine 2 Memoria 22-23 Wor	at Ke	ntuc Lexit	ky							Game D	ime: 7:00 P uration: 2:0 dance: 2,93
	mine - 45			cord: 0-			20	22-23 110		N. W. L. W.			o	Micials: I	ric Brew	ton, N	lykesha Tho	impeon, S	iarah Wilam
4011gir	mine - 45		nei	FG	3P	FT	Reb	ounds	Fouls	-		**	ST	Block		1 6	Shootin	ng By P	eriod
	Name		Min	M-A	M-A	M-A	OR E		PF FD	IP	AS	то	51	DS 0.		h	at FG%	4-12	33.3%
34	Cam Browning	F	23:10	3-10	0-0	0-0	3	4 7	3 0	6	0	1	1	0 1	-5	Ш	3PT%	0.2	0.0%
	Sheniqua Coatney	F	24:45	0-1	0-0	3-4		6 7	5 6	3	0	5	0	0 0	-11	ш	FT%	1-2	50%
	Claire Knies	G		3-8	0-1	0.0		0 0	2 0	6	3	1	0	0 1	-18	2	nd FG%	3-14	21.4%
	Jayla Butler	G	20:09	3-7	0-0	3-3		2 2	2 2	9	2	10	0	0 0	-19	ш	3PT%	1-1	100.0%
	Hayley Harrison	G		1-8	1-3	4-6		4 5	3 5	7	3	4	0	1 1	-13	ш	FT%	1-2	50%
	Gracie Merkle		14:52	3-3	0-0	1-3		5 6	1 2	7	0	0	0	2 0	-10	3	rd FG%	6-13	46.2%
	Miyah Brown		24:52	2-6	0-1	0.2		4 6	4 4	4	0	1	0	0 0	-4	П	3PT%	1-2	50.0%
	Mackenzie Keelin		24:01	1-8	1-4	0.0		3 4	0 0	3	0	3	0	0 1	-7	П	FT%	3-4	75%
	Bralee Trice		03:47	0-0	0-0	0-0		0 0	0 0	0	0	1	0	0 0	1	4	th FG%	3-12	25.0%
	Amaya Curry		01:17	0-0	0-0	0.0		0 0	0 1	0	0	1	0	0 0	-2	ш	3PT%	0-4	0.0%
	Lydia Reimbold		00:59	0-0	0-0	0.0		0 1	0 0	0	0	0	0	0 0	-2	Ш	FT%	6-10	60%
Tean	n						3	2 5		0		0				l	M FG%	16-51	31.4%
<b>Total</b>	ls			16-51	2.9	11-18	13 3	0 43	20 20	45	8	27	1	3 4	-18	11	3PT%	2.9	22.2%
				cord: 4-														Light Preparation	ounds: 3, 1
				FG	3P	FT		bounds			AS	то	ST	Block		ır	Shootin	ng By P	eriod
	Name		Min	FG M-A	3P M-A	M-A	OR	DR TOT	PF F	, TF				05 D	A +/*	] [,	Shootii	ng By P 3-18	eriod 16.7%
21	Nyah Leveretter	F	13:40	FG M-A 0-2	3P M-A 0-0	M-A 2-2	on 2	0 2	2 2	2	0	1	0	0 1	A +/*	ļ,	Shootii et FG% 3PT%	3-18 0-6	16.7% 0.0%
21 1	Nyah Leveretter Robyn Benton	G	13:40 26:38	FG M-A 0-2 5-13	3P M-A 0-0 1-7	M-A 2-2 0-2	on 2 0	0 2 2 2	2 2 1 1	2 11	0	1 1	0 2	0 0	A +/* 0 5 0 21	lľ	Shootii st FG% 3PT% FT%	3-18 0-6 6-10	16.7% 0.0% 60%
21 1 5	Nyah Leveretter Robyn Benton Blair Green	G	13:40 26:38 26:59	FG M-A 0-2 5-13 6-15	3P M-A 0-0 1-7 2-7	M-A 2-2 0-2 1-2	2 0 3	0 2 2 2 2 5	2 2 1 1 2 1	2 11 15	0 1	1 1 2	0 2 0	0 0 0 0 1 0	5 21 16	lľ	Shooting FG% SPT% FT% and FG%	3-18 0-6 6-10 11-16	16.7% 0.0% 60% 68.8%
21 1 5	Nyah Leveretter Robyn Benton Blair Green Jada Walker	G	13:40 26:38 26:59 27:44	FG M-A 0-2 5-13 6-15 4-12	3P M-A 0-0 1-7 2-7 0-4	M-A 2-2 0-2 1-2 6-6	2 0 3 5	0 2 2 2 2 5 2 7	2 2 1 1 2 1 3 4	11 15 14	0 1 1 2	1 1 2 2	0 2 0 5	0 0 0 0 1 0	A +/- 0 5 0 21 0 16 1 17	lľ	Shooting FG% SPT% FT% and FG% SPT%	3-18 0-6 6-10 11-16 1-4	16.7% 0.0% 60% 68.8% 25.0%
21 1 5 11 22	Nyah Leveretter Robyn Benton Blair Green Jada Walker Maddie Scherr	G	13:40 26:38 26:59 27:44 30:52	FG M-A 0-2 5-13 6-15 4-12 2-7	3P M-A 0-0 1-7 2-7 0-4 0-3	M-A 2-2 0-2 1-2 6-6 2-2	2 0 3 5	0 2 2 2 2 5 2 7 2 5	2 1 1 2 1 3 4 0 2	11 15 14 6	0 1 1 2 8	1 2 2 2	0 2 0 5 2	0 0 0 1 1 1 0 1 1 1 1 1 1 1 1 1 1 1 1 1	A +/- 0 5 0 21 0 16 1 17 0 18	2	Shooting FG% 3PT% FT% and FG% 3PT% FT%	3-18 0-6 6-10 11-16 1-4 2-2	16.7% 0.0% 60% 68.8% 25.0%
21 5 11 22 25	Nyah Leveretter Robyn Benton Blair Green Jada Walker Maddie Scherr Adebola Adeyeye	G	13:40 26:38 26:59 27:44 30:52 16:30	FG M-A 0-2 5-13 6-15 4-12 2-7 2-4	3P M-A 0-0 1-7 2-7 0-4 0-3 0-0	M-A 2-2 0-2 1-2 6-6 2-2 2-2	0R 2 0 3 5 3 1	0 2 2 2 2 5 2 7 2 5 4 5	2 2 1 1 2 1 3 4 0 2 2 2 2	11 15 14 6	0 1 1 2 8 0	1 2 2 2 1	0 2 0 5 2	0 1 1 1 0 1 1 1 1 1 1 1 1 1 1 1 1 1 1 1	A +/- 0 5 0 21 0 16 1 17 0 18 0 0	2	Shooting FG% SPT% FT% and FG% SPT% FT% and FG% SPT% FG% and FG% specific for FG% specific f	3-18 0-6 6-10 11-16 1-4 2-2 6-19	16.7% 0.0% 60% 68.8% 25.0% 100% 31.6%
21 1 5 11 22 25 34	Nyah Leveretter Robyn Benton Blair Green Jada Walker Maddie Scherr Adebola Adeyeye Emma King	G	13:40 26:38 26:59 27:44 30:52 16:30 13:34	FG M-A 0-2 5-13 6-15 4-12 2-7 2-4 0-1	3P M-A 0-0 1-7 2-7 0-4 0-3 0-0 0-1	M-A 2-2 0-2 1-2 6-6 2-2 2-2 0-0	2 0 3 5 3 1	0 2 2 2 2 5 2 7 2 5 4 5 0 0	2 2 1 1 2 1 3 4 0 2 2 1 1 3	11 15 14 6 6	0 1 1 2 8 0 0	1 1 2 2 2 1	0 2 0 5 2 0	0 0 0 1 0 0 0 0 1 0 0 0 1 0 0 0 0 1 0	A +/- 0 5 0 21 0 16 1 17 0 18 0 0 1 3	2	Shooting FG% SPT% FT% SPT% FG% SPT% FG% SPT%	3-18 0-6 6-10 11-16 1-4 2-2 6-19 1-6	16.7% 0.0% 60% 68.8% 25.0% 100% 31.6%
21 5 11 22 25 34 13	Nyah Leveretter Robyn Benton Blair Green Jada Walker Maddie Scherr Adebola Adeyeye Emma King Ajae Petty	G	13:40 26:38 26:59 27:44 30:52 16:30 13:34 18:36	FG M-A 0-2 5-13 6-15 4-12 2-7 2-4 0-1 2-7	3P M-A 0-0 1-7 2-7 0-4 0-3 0-0 0-1 0-0	M-A 2-2 0-2 1-2 6-6 2-2 2-2 0-0 1-2	2 0 3 5 3 1 0 3	DR TOT 0 2 2 2 2 5 2 7 2 5 4 5 0 0 4 7	2 1 1 2 1 3 4 0 2 2 1 3 3 2 3 3 2 3	15 15 14 6 6 6 7 7	0 1 1 2 8 0 0	1 1 2 2 2 1 0 2	0 2 0 5 2 0 1 2	0 0 0 0 1 0 0 0 1 0 0 0 1 0 0 0 1 0 0 0 1 0 0 0 1 0 0 0 0 1 0	A +/- 0 5 0 21 0 16 17 18 0 18 0 0 1 3 1 4	2	Shooting FG% SPT% FT% SPT% FG% SPT% FG% SPT% FG% SPT% FT% FG% SPT% FT% FG% SPT% FT% FT% FT% FT% FT% SPT% SPT% FT% SPT% SPT% FT% SPT% SPT% SPT% FT% SPT% SPT% SPT% SPT% SPT% SPT% SPT% SP	3-18 0-6 6-10 11-16 1-4 2-2 6-19 1-6 2-2	16.7% 0.0% 60% 68.8% 25.0% 100% 31.6% 16.7%
21 5 11 22 25 34 13 20	Nyah Leveretter Robyn Benton Blair Green Jada Walker Maddie Scherr Adebola Adeyeye Emma King Ajae Petty Amiya Jenkins	G	13:40 26:38 26:59 27:44 30:52 16:30 13:34 18:36 12:42	FG M-A 0-2 5-13 6-15 4-12 2-7 2-4 0-1 2-7 0-3	3P M-A 0-0 1-7 2-7 0-4 0-3 0-0 0-1 0-0	M-A 2-2 0-2 1-2 6-6 2-2 2-2 0-0 1-2 1-2	0R 2 0 3 5 3 1 0 3	DR TOT 0 2 2 2 2 2 5 2 7 2 5 4 5 0 0 4 7 2 2	2 1 1 2 1 3 4 0 2 2 1 3 2 2 1 3 2 2 1	11 15 14 6 6 6 7 7	0 1 1 2 8 0 0 1	1 1 2 2 2 1 0 2	0 2 0 5 2 0 1 2	0 0 0 0 0 0 1 0 0 0 0 1 0 0 0 0 1 0 0 0 0 1 0	A +/- 0 5 0 21 0 16 1 17 0 18 0 0 0 0 -3 1 14 0 -1	2	Shootin  FG%  3PT%  FT%  ad FG%  3PT%  FT%  rd FG%  3PT%  FT%  th FG%	3-18 0-6 6-10 11-16 1-4 2-2 6-19 1-6 2-2 1-14	16.7% 0.0% 60% 68.8% 25.0% 100% 31.6% 10.7% 10.7%
21 1 5 11 22 25 34 13 20 2	Nyah Leveretter Robyn Benton Blair Green Jada Walker Maddie Scherr Adebola Adeyeye Emma King Ajae Petty Amiya Jenkins Saniah Tyler	G	13:40 26:38 26:59 27:44 30:52 16:30 13:34 18:36 12:42 04:15	FG M-A 0-2 5-13 6-15 4-12 2-7 2-4 0-1 2-7 0-3 0-1	3P M-A 0-0 1-7 2-7 0-4 0-3 0-0 0-1 0-0 0-1	M-A 2-2 0-2 1-2 6-6 2-2 2-2 0-0 1-2 1-2 0-0	0R 2 0 3 5 3 1 0 3 0	DR TOT 0 2 2 2 2 5 2 7 2 5 4 5 0 0 0 4 7 2 2 1 1	2 2 1 3 4 0 2 2 1 3 4 3 2 1 3 6 3 6 6 6 6 6 6 6 6 6 6 6 6 6 6 6 6	11 15 14 6 6 6 7 1	0 1 1 2 8 0 0 1 0	1 1 2 2 2 1 0 2 1	0 2 0 5 2 0 1 2 0	0 ( 0 ( 0 ( 0 ( 0 ( 0 ( 0 ( 0 ( 0 ( 0 (	A +/- 0 5 0 21 0 16 0 18 0 0 3 1 14 0 -1	2	Shootin  FG%  SPT%  FT%  rd FG%  SPT%  FT%  rd FG%  SPT%  FT%  spT%  FT%  SPT%  SPT%  SPT%  SPT%	ng By P 3-18 0-6 6-10 11-16 1-4 2-2 6-19 1-6 2-2 1-14 1-8	eriod 16.7% 0.0% 60% 68.8% 25.0% 100% 31.8% 10.7% 10.0%
21 5 11 22 25 34 13 20 2 23	Nyah Leveretter Robyn Benton Blair Green Jada Walker Maddie Scherr Adebola Adeyeye Emma King Ajae Petty Amiya Jenkins Saniah Tyler Cassidy Rowe	G	13:40 26:38 26:59 27:44 30:52 16:30 13:34 18:36 12:42 04:15 04:15	FG M-A 0-2 5-13 6-15 4-12 2-7 2-4 0-1 2-7 0-3 0-1 0-1	3P M-A 0-0 1-7 2-7 0-4 0-3 0-0 0-1 0-0 0-1 0-0	M-A 2-2 0-2 1-2 6-6 2-2 2-2 0-0 1-2 1-2 0-0 2-2	0R 2 0 3 5 3 1 0 3 0 0	DR TOT 0 2 2 2 5 5 2 7 2 5 4 5 0 0 0 4 7 2 2 1 1 1 1 1	2 1 1 2 1 3 4 0 2 2 2 1 3 6 0 1 3 0 1	11 15 14 6 6 6 7 1 1 1 1 1 1 1 1 1 1 1 1 1 1 1 1	0 1 1 2 8 0 0 1 0 0	1 1 2 2 2 1 0 2 1 1 0	0 2 0 5 2 0 1 2 0 1	0 1 0 1 0 1 0 1 0 1 0 1 0 1 0 1 0 1 0 1	A +/- 0 5 0 21 0 16 0 18 0 0 0 0 -3 1 14 0 -1 1 1	3	Shootin  FG%  SPT%  FT%  rd FG%  SPT%  FT%  FF%  rd FG%  SPT%  FF%  SPT%  FF%  SPT%  FF%	ng By P 3-18 0-6 6-10 11-16 1-4 2-2 6-19 1-6 2-2 1-14 1-8 8-10	18.7% 0.0% 60% 68.8% 100% 31.6% 100% 7.1% 80%
21 5 11 22 25 34 13 20 2 23 24	Nyah Leveretter Robyn Benton Blair Green Jada Walker Maddie Scherr Adebola Adaysye Emma King Ajae Petly Amiya Jerkins Saniah Tyler Cassidy Rowe Zennia Thomas	G	13:40 26:38 26:59 27:44 30:52 16:30 13:34 18:36 12:42 04:15	FG M-A 0-2 5-13 6-15 4-12 2-7 2-4 0-1 2-7 0-3 0-1	3P M-A 0-0 1-7 2-7 0-4 0-3 0-0 0-1 0-0 0-1	M-A 2-2 0-2 1-2 6-6 2-2 2-2 0-0 1-2 1-2 0-0	OR 2 0 3 5 3 1 0 0 0 0 0 0	DR TOTO 0 2 2 2 2 5 2 7 2 5 4 5 0 0 0 4 7 2 2 1 1 1 1 2 2	2 2 1 3 4 0 2 2 1 3 4 3 2 1 3 6 3 6 6 6 6 6 6 6 6 6 6 6 6 6 6 6 6	11 15 14 6 6 6 0 5 1 0 2	0 1 1 2 8 0 0 1 0	1 1 2 2 2 1 0 2 1 1 0 0	0 2 0 5 2 0 1 2 0	0 ( 0 ( 0 ( 0 ( 0 ( 0 ( 0 ( 0 ( 0 ( 0 (	A +/- 0 5 0 21 0 16 0 18 0 0 0 0 -3 1 14 0 -1 1 1	3	Shootii at FG% 3PT% FT% and FG% 3PT% FT% 3PT% FT% 3PT% FT% th FG% 3PT% FT%	ng By P 3-18 0-6 6-10 11-16 1-4 2-2 6-19 1-6 2-2 1-14 1-8 8-10 21-67	16.7% 0.0% 60% 68.8% 25.0% 100% 31.6% 7.1% 12.5% 80% 31.3%
21 1 5 11 22 25 34 13 20 2 23 24 Team	Nyah Leveretter Robyn Benton Bair Green Jada Walker Maddle Scherr Adebola Adeyeye Emma King Ajae Petty Amiya Jerkims Saniah Tyler Cassidy Rowe Zennia Thomas n	G	13:40 26:38 26:59 27:44 30:52 16:30 13:34 18:36 12:42 04:15 04:15	FG M-A 0-2 5-13 6-15 4-12 2-7 2-4 0-1 2-7 0-3 0-1 0-1	3P M-A 0-0 1-7 2-7 0-4 0-3 0-0 0-1 0-0 0-1 0-0 0-1 0-0	M-A 2-2 0-2 1-2 6-6 2-2 2-2 0-0 1-2 1-2 0-0 2-2 1-2	OR 2 0 3 5 3 1 0 0 0 0 0 1	DR TOTO 0 2 2 2 2 5 2 7 2 5 4 5 0 0 4 7 2 2 1 1 1 1 2 2 3 4	2 2 1 3 4 0 2 2 2 1 3 6 0 1 1 1 1	15 14 15 14 15 16 16 16 16 16 16 16 16 16 16 16 16 16	0 1 1 2 8 0 0 1 0 0 0	1 1 2 2 2 1 0 2 1 1 0 0 0	0 2 0 5 2 0 1 2 0 1 0	0 0 0 0 0 0 0 0 0 0 0 0 0 0 0 0 0 0 0	A +/- 0 5 0 21 0 16 0 18 0 0 -3 1 14 0 -1 1 1 0 1	3	Shootii  FO%  3PT%  FT%  od FO%  3PT%  FT%  d FO%  3PT%  FF%  SPT%  SPT%  SPT%  SPT%  MFO%  3PT%  3PT%	3-18 0-6 6-10 11-16 1-4 2-2 6-19 1-6 2-2 1-14 1-8 8-10 21-67 3-24	16.7% 0.0% 60% 68.8% 25.0% 100% 31.6% 10.7% 10.7% 12.5% 80% 31.3%
21 1 5 11 22 25 34 13 20 2 23 24 Team	Nyah Leveretter Robyn Benton Bair Green Jada Walker Maddle Scherr Adebola Adeyeye Emma King Ajae Petty Amiya Jerkims Saniah Tyler Cassidy Rowe Zennia Thomas n	G	13:40 26:38 26:59 27:44 30:52 16:30 13:34 18:36 12:42 04:15 04:15	FG M-A 0-2 5-13 6-15 4-12 2-7 2-4 0-1 2-7 0-3 0-1 0-1	3P M-A 0-0 1-7 2-7 0-4 0-3 0-0 0-1 0-0 0-1 0-0	M-A 2-2 0-2 1-2 6-6 2-2 2-2 0-0 1-2 1-2 0-0 2-2	OR 2 0 3 5 3 1 0 0 0 0 0 1	DR TOTO 0 2 2 2 2 5 2 7 2 5 4 5 0 0 0 4 7 2 2 1 1 1 1 2 2	2 1 1 2 1 3 4 0 2 2 2 1 3 6 0 1 3 0 1	15 14 15 14 15 16 16 16 16 16 16 16 16 16 16 16 16 16	0 1 1 2 8 0 0 1 0 0 0	1 1 2 2 2 1 0 2 1 1 0 0 0	0 2 0 5 2 0 1 2 0 1 0 0	0 0 0 0 0 0 0 0 0 0 0 0 0 0 0 0 0 0 0	A +/-	2 3	Shootii  FO%  SPT%  FT%  ond FO%  SPT%  FT%  of FO%  SPT%  FF%  SPT%  FF%  MM FO%  SPT%  FT%  MM FO%  SPT%  FT%  FT%	3-18 0-6 6-10 11-16 1-4 2-2 6-19 1-6 2-2 1-14 1-8 8-10 21-67 3-24 18-24	eriod 16.7%, 0.0%, 68.8%, 25.0%, 100%, 31.8%, 100%, 7.1%, 12.5%, 80%, 75.0%,
21 1 5 11 22 25 34 13 20 2 23 24 Team	Nyah Leveretter Robyn Benton Bair Green Jada Walker Maddle Scherr Adebola Adeyeye Emma King Ajae Petty Amiya Jerkims Saniah Tyler Cassidy Rowe Zennia Thomas n	G	13:40 26:38 26:59 27:44 30:52 16:30 13:34 18:36 12:42 04:15 04:15	FG M-A 0-2 5-13 6-15 4-12 2-7 2-4 0-1 2-7 0-3 0-1 0-1	3P M-A 0-0 1-7 2-7 0-4 0-3 0-0 0-1 0-0 0-1 0-0 0-1 0-0	M-A 2-2 0-2 1-2 6-6 2-2 2-2 0-0 1-2 1-2 0-0 2-2 1-2	OR 2 0 3 5 3 1 0 0 0 0 0 1	DR TOTO 0 2 2 2 2 5 2 7 2 5 4 5 0 0 4 7 2 2 1 1 1 1 2 2 3 4	2 2 1 3 4 0 2 2 2 1 3 6 0 1 1 1 1	15 14 15 14 15 16 16 16 16 16 16 16 16 16 16 16 16 16	0 1 1 2 8 0 0 1 0 0 0	1 1 2 2 2 1 0 2 1 1 0 0 0	0 2 0 5 2 0 1 2 0 1 0 0	0 0 0 0 0 0 0 0 0 0 0 0 0 0 0 0 0 0 0	A +/-	2 3	Shootii  FO%  SPT%  FT%  ond FO%  SPT%  FT%  of FO%  SPT%  FF%  SPT%  FF%  MM FO%  SPT%  FT%  MM FO%  SPT%  FT%  FT%	3-18 0-6 6-10 11-16 1-4 2-2 6-19 1-6 2-2 1-14 1-8 8-10 21-67 3-24 18-24	16.7% 0.0% 60% 68.8% 25.0% 100% 31.6% 10.7% 10.7% 12.5% 80% 31.3%
21 1 5 11 22 25 34 13 20 2 23 24 Team	Nyah Leveretter Robyn Benton Bair Green Jada Walker Maddle Scherr Adebola Adeyeye Emma King Ajae Petty Amiya Jerkims Saniah Tyler Cassidy Rowe Zennia Thomas n	G	13:40 26:38 26:59 27:44 30:52 16:30 13:34 18:36 12:42 04:15 04:15	FG M-A 0-2 5-13 6-15 4-12 2-7 2-4 0-1 2-7 0-3 0-1 0-1 0-1	3P M-A 0-0 1-7 2-7 0-4 0-3 0-0 0-1 0-0 0-1 0-0 3-24	M-A 2-2 0-2 1-2 6-6 2-2 2-2 0-0 1-2 1-2 0-0 2-2 1-2	0R 2 0 3 5 3 1 0 0 0 0 0 1 1 18	DR TOTO  0 2 2 2 2 5 2 7 2 5 4 5 0 0 4 7 2 2 2 1 1 1 1 2 2 2 3 4 25 43	PF F 2 2 1 1 2 1 2 1 3 4 0 2 2 2 1 3 3 2 1 3 0 1 1 1 1 1 20 20 2	TF 2 11 15 14 15 14 15 16 16 16 16 16 16 16 16 16 16 16 16 16	0 1 1 2 8 0 0 0 1 0 0 0 0 0 T T T	1 1 2 2 2 2 1 0 2 1 1 0 0 0 0	0 2 0 5 2 0 1 2 0 1 0 0 0 13 mical	0 1 0 1 0 1 0 1 0 1 0 1 0 1 0 1 0 1 0 1	A +/-	2 3	Shootii  FO%  SPT%  FT%  ond FO%  SPT%  FT%  of FO%  SPT%  FF%  SPT%  FF%  MM FO%  SPT%  FT%  MM FO%  SPT%  FT%  FT%	3-18 0-6 6-10 11-16 1-4 2-2 6-19 1-6 2-2 1-14 1-8 8-10 21-67 3-24 18-24	eriod 16.7%, 0.0%, 68.8%, 25.0%, 100%, 31.8%, 100%, 7.1%, 12.5%, 80%, 75.0%,
21 1 5 11 22 25 34 13 20 2 23 24 Team	Nyah Leveretter Robyn Benton Blair Green Jack Walker Maddie Scherr Adebola Adaysye Emma King Ajao Petly Amiya Jenkins Saniah Tylor Cassidy Rowe Zennia Thomas n Is	G G G G	13:40 26:38 26:59 27:44 30:52 16:30 13:34 18:36 12:42 04:15 04:15	FG M-A 0-2 5-13 6-15 4-12 2-7 2-4 0-1 2-7 0-3 0-1 0-1 0-1	3P M-A 0-0 1-7 2-7 0-4 0-3 0-0 0-1 0-0 0-1 0-0 0-1 0-0 3-24	M-A 2-2 0-2 1-2 6-6 2-2 2-2 0-0 1-2 1-2 0-0 2-2 1-2	0R 2 0 3 5 3 1 0 0 0 0 0 0 1 18	DR TOTO  0 2 2 2 2 5 2 7 2 5 4 5 0 0 4 7 2 2 1 1 1 1 2 2 3 4 4 25 43	PF F 2 2 1 1 1 2 1 1 3 4 0 2 2 2 1 3 3 2 2 1 1 3 1 1 1 1 1 2 2 0 2	TF 2 11 15 14 15 14 15 16 16 16 16 16 16 16 16 16 16 16 16 16	0 1 1 2 8 0 0 0 1 0 0 0 0 0 0 0 0 0 0 0 0 0 0 0	1 1 2 2 2 1 0 0 2 1 1 0 0 0 13 sechn	0 2 0 5 2 0 1 2 0 1 0 0 13 hical	0 1 0 1 0 1 0 1 0 1 0 1 0 1 0 1 0 1 0 1	A +/-	2 3	Shootii  FO%  SPT%  FT%  ond FO%  SPT%  FT%  of FO%  SPT%  FF%  SPT%  FF%  MM FO%  SPT%  FT%  MM FO%  SPT%  FT%  FT%	3-18 0-6 6-10 11-16 1-4 2-2 6-19 1-6 2-2 1-14 1-8 8-10 21-67 3-24 18-24	eriod 16.7%, 0.0%, 68.8%, 25.0%, 100%, 31.8%, 100%, 7.1%, 12.5%, 80%, 75.0%,
21 1 5 11 22 25 34 13 20 2 23 24 Team Total	Nyah Leveretter Robyn Beriton Blair Green Blair Green Jada Walker Maddie Schere Adebola Aderyer Emma King Filmma King Ajae Petty Anniya Jevikins Sanriah Tyler Cassidy Rowe Zennia Thomas Is  BEL est lead 2 (1 <sup>st</sup> 3.4 <sup>t</sup> 1.5 <sup>t</sup>	G G G G G	13:40 26:38 26:59 27:44 30:52 16:30 13:34 18:36 12:42 04:15 04:15 04:15	FG M-A 0-2 5-13 6-15 4-12 2-7 2-4 0-1 2-7 0-3 0-1 0-1 0-1 0-1	3P M-A 0-0 1-7 2-7 0-4 0-3 0-0 0-1 0-0 0-1 0-0 0-1 0-0 0-1 0-0 0-1 0-0 0-1 0-0 0-1 0-0 0-1 0-0 0-1 0-1	M-A 2-2 0-2 1-2 6-6 2-2 2-2 0-0 1-2 1-2 0-0 2-2 1-2	OR 2 0 3 5 3 1 0 0 0 0 0 1 18	DR TOTO  0 2 2 2 2 5 2 7 2 5 4 5 6 4 7 2 2 1 1 1 1 2 2 3 4 4 3 4 4 4 7 4 5 5 4 5 6 6 6 6 6 6 6 6 6 6 6 6 6 6 6	PF F 2 2 1 1 1 2 1 1 3 4 0 2 2 2 1 3 3 2 2 1 3 0 0 1 1 1 1 1 1 1 1 1 1 1 1 1 1 1 1	TF 2 11 15 14 15 14 15 16 16 16 16 16 16 16 16 16 16 16 16 16	0 1 1 2 8 0 0 0 1 0 0 0 0 0 0 0 0 0 0 0 0 0 0 0	1 1 2 2 2 1 0 0 2 1 1 0 0 0 13 sechn	0 2 0 5 2 0 1 2 0 1 0 0 13 hical	0 1 0 1 0 1 0 1 0 1 0 1 0 1 0 1 0 1 0 1	A +/-	2 3	Shootii  FO%  SPT%  FT%  ond FO%  SPT%  FT%  of FO%  SPT%  FF%  SPT%  FF%  MM FO%  SPT%  FT%  MM FO%  SPT%  FT%  FT%	3-18 0-6 6-10 11-16 1-4 2-2 6-19 1-6 2-2 1-14 1-8 8-10 21-67 3-24 18-24	eriod 16.7%, 0.0%, 60%, 68.8%, 25.0%, 100%, 31.8%, 100%, 7.1%, 10.5%, 80%, 31.3%, 12.5%, 75.0%,
21 1 5 11 22 25 34 13 20 2 23 24 Team Total	Nyah Leveretter Relayn Benton Blair Green Judak Walker Maddie Scherr Addebola Adeyeye Emma King Ajae Petty Ajae Ketty Ajae Ketty Sarain Tyler Czestof Rowe Zennia Thomas n Ise  BEL Lest lead  BEL Scoring Run glex Scoring Run glex Scoring Run glex	G G G G G G H 122	13:40 26:38 26:59 27:44 30:52 16:30 13:34 18:36 12:42 04:15 04:15	FG M-A 0-2 5-13 6-15 4-12 2-7 2-4 0-1 0-1 0-1 0-1 21-67 P P	3P M-A 0-0 1-7 2-7 0-4 0-3 0-0 0-1 0-0 0-1 0-0 0-1 0-0 0-1 0-0 0-1 0-0 0-1 0-0 0-1 0-0 0-0	M-A 2-2 0-2 1-2 6-6 2-2 2-2 0-0 1-2 1-2 0-0 2-2 1-2 18-24	OR 2 0 3 5 5 3 1 0 0 0 0 0 1 1 18	DR TOTO  0 2 2 2 2 5 2 7 2 5 4 5 0 0 4 7 2 2 2 1 1 1 1 1 2 2 3 4 4 2 2 5 4 3 4 4 2 4 2 4 2 4 2 4 2 4 2 4 2 4 2 4	2 1 1 1 2 1 3 4 0 2 2 2 1 1 3 3 0 0 1 1 1 1 1 20 2	15 14 15 14 15 16 16 16 16 16 16 16 16 16 16 16 16 16	0 1 1 2 8 0 0 0 1 0 0 0 0 0 0 0 0 0 0 0 0 0 0 0	1 1 2 2 2 1 0 0 2 1 1 0 0 0 13 sechn	0 2 0 5 2 0 1 2 0 1 0 0 13 hical	0 1 0 1 0 1 0 1 0 1 0 1 0 1 0 1 0 1 0 1	A +/-	2 3	Shootii  FO%  SPT%  FT%  ond FO%  SPT%  FT%  of FO%  SPT%  FF%  SPT%  FF%  MM FO%  SPT%  FT%  MM FO%  SPT%  FT%  FT%	3-18 0-6 6-10 11-16 1-4 2-2 6-19 1-6 2-2 1-14 1-8 8-10 21-67 3-24 18-24	eriod 16.7%, 0.0%, 60%, 68.8%, 25.0%, 100%, 31.8%, 100%, 7.1%, 10.5%, 80%, 31.3%, 12.5%, 75.0%,
21 1 5 11 22 25 34 13 20 2 23 24 Team Total	Nyah Leveretter Robyn Beriton Blair Green Blair Green Jada Walker Maddie Schere Adebola Aderyer Emma King Filmma King Ajae Petty Anniya Jevikins Sanriah Tyler Cassidy Rowe Zennia Thomas Is  BEL est lead 2 (1 <sup>st</sup> 3.4 <sup>t</sup> 1.5 <sup>t</sup>	G G G G G	13:40 26:38 26:59 27:44 30:52 16:30 13:34 18:36 12:42 04:15 04:15 04:15	FG M-A 0-2 5-13 6-15 4-12 2-7 2-4 0-1 2-7 0-3 0-1 0-1 0-1 21-67	3P M-A 0-0 1-7 2-7 0-4 0-3 0-0 0-1 0-0 0-1 0-0 0-1 0-0 0-1 0-0 0-1 0-0 0-1 0-0 0-1 0-0 0-0	M-A 2-2 0-2 1-2 6-6 2-2 2-2 0-0 1-2 1-2 1-2 1-2 1-2 1-2 1-2 1-2 1-2 1-2	OR 2 0 3 5 3 1 0 0 0 0 0 1 1 18	DR TOTO  0 2 2 2 2 5 2 7 2 5 4 5 6 4 7 2 2 1 1 1 1 2 2 3 4 4 3 4 4 4 7 4 5 5 4 5 6 6 6 6 6 6 6 6 6 6 6 6 6 6 6	2 1 1 1 2 1 3 4 4 0 2 2 2 1 1 3 6 0 1 1 1 1 2 0 2 2 Y	15 14 15 14 15 16 16 16 16 16 16 16 16 16 16 16 16 16	0 1 1 2 8 0 0 0 1 0 0 0 0 0 0 0 0 0 0 0 0 0 0 0	1 1 2 2 2 2 1 0 0 2 1 1 1 0 0 0 13 archin	0 2 0 5 2 0 1 2 0 1 0 0 1 13 inical	0 0 0 0 1 0 0 0 1 0 0 0 0 0 0 0 0 0 0 0	A +/-	2 3	Shootii  FO%  SPT%  FT%  ond FO%  SPT%  FT%  of FO%  SPT%  FF%  SPT%  FF%  MM FO%  SPT%  FT%  MM FO%  SPT%  FT%  FT%	3-18 0-6 6-10 11-16 1-4 2-2 6-19 1-6 2-2 1-14 1-8 8-10 21-67 3-24 18-24	eriod 16.7%, 0.0%, 60%, 68.8%, 25.0%, 100%, 31.8%, 100%, 7.1%, 10.5%, 80%, 31.3%, 12.5%, 75.0%,

No. 14/14 Virginia Tech 82, Kentucky 74 - FINAL



6 KENTUCKY 70, DAYTON 44 - FINAL

Nov. 23, 2022 • Nassau, Bahamas (Baha Mar Grand Ballroom)

WC	244					22 Bahr	ton at	t Ker	ntuc	ky nter,				on	icials	Natas	ha Cur		Game Du	me: 4:30 P iration: 1> alei Enterli
layto	ın - 44	R	ecord: 0-							_	_	_	_							
			FG	3P	FT	Rebo		Fot		TP	AS	то	ST	Blo		46			ng By P	
	Name	Min	M-A	M-A	M-A	OR D			FD					85	DA		1 <sup>88</sup>	FG%	4-17	23.5%
13		27:17	0-5	0-1	0-0	2 3		4	3	0	0	3	1	0	1	-13		3PT%	0-4	0.0%
23	Mariah Perez		6-9	0.0	4-5	4 6		4		16	0	1	0	3	0	-16		FT%	4-4	100%
1	Nayo Lear (		1-6	0-1	2-2	1 6		2	1	4	2	10	2	0	0	-25	2 <sup>nc</sup>	FG%	2-9	22.2%
3	Anyssa Jones (		1-9	0-1	6-9	1 2		4	6	8	0		0	0	1	-19 -12		3PT%	1-2	50.0%
33	Destiny Bohanon (		1-6	0-1	0.0				1	2		4	1	0	0			FT%	0-0	0%
2	Taisiya Kozlova	30:05	2-9	1-6	0.0	1 3		3	0	5	1	4	0	1	0	-20	3 <sup>rd</sup>	FG%	4-16	25.0%
24	Maliya Perry	23:41	3-8	0-3	3-3	1 4	- 5	3	3	9	2	4	0	1	0	-23		3PT%	0-5	0.0%
	Eleanor Monyek	03:12	0-1	0-1	0-0	0 2		0	0	0	0	0	0	0	0	-2		FT%	7-9	77.8%
ear						1 5	- 6			0		1					4 <sup>th</sup>	FG%	4-11	38.4%
ota	ils		14-53	1-14	15-19	13 3	44	23	18	44	7	29	4	5	2	-26		3PT%	0-3	0.09
											Te	echn	ical	Foul	s::N	ONE		FT%	4-6	66.79
																	GM	FG%	14-53	26.49
																		3PT%	1-14	7.19
																		FT%	15-19	78.99
entu	icky - 70	R	ecord: 5		_						_		_				_	Dead	Ball Rebo	
	ncky - 70 Name	Min	FG M-A	3P M-A	FT M-A	Rebi	unds	For	uls ro	TP	AS	то	ST	Blo	cks BA	4/-	1 ==	Dead	ng By Po	
10.	Name Adebola Adeyeye	Min 16:26	FG M-A 2-7	3P		OR D	тот 3			TP 4	AS 0	1	1	0		4/* 2	1 <sup>st</sup>	Dead Shootis	ng By Pı	ariod 33.39
10.	Name Adebola Adeyeye Robyn Benton	Min 16:26	FG M-A	3P M-A	M-A	OR D	тот 3	PF	FD	4		1 0	1 2	BS	BA		1 at	Shootin	ng By Pi 6-18	33.39 25.09
<b>10</b> .	Name Adebola Adeyeye Robyn Benton Blair Green	Min 16:26 17:46	FG M-A 2-7	3P M-A 0-0 2-5 1-4	M-A 0-0	OR D	3 2	2 0 3	5 1	4	0	1 0 0	1 2 0	0 0	BA O	2	ľ	Shootin FG% 3PT%	ng By Pi 6-18 1-4	33.39 25.09 68.79
10. 25 1 5	Name Adebola Adeyeye Robyn Benton Blair Green Jada Walker  O	Min 16:26 17:46 18:11	FG M-A 2-7 6-10	3P M-A 0-0 2-5 1-4 1-2	M-A 0-0 1-1	0 2 0 2 0 0	3 2 0 1	pr 2 0	5 1	4 15 7 11	0	1 0 0 3	1 2	0 0	0	2 19 15 15	ľ	Shootii FG% 3PT% FT%	6-18 1-4 4-6	33.39 25.09 68.79 22.29
10. 25 1 5	Name Adebola Adeyeye Robyn Benton Blair Green	Min 16:26 17:46 18:11	FG M-A 2-7 6-10 3-11	3P M-A 0-0 2-5 1-4	M-A 0-0 1-1 0-1	0 2 0 0 0 1 2 6	3 2 0 1	2 0 3	5 1	4 15 7	0 1 1	1 0 0 3 2	1 2 0 3 4	0 0 0 0 0	0 0	2 19 15	ľ	Shootii FG% 3PT% FT%	6-18 1-4 4-6 4-18	33.39 25.09 68.79 22.29 28.69
25 1 5 11 22	Name Adebola Adeyeye Robyn Benton Blair Green Jada Walker  O	Min 16:26 17:46 18:11	FG M-A 2-7 6-10 3-11 5-9 1-6 5-9	3P M-A 0-0 2-5 1-4 1-2	M-A 0-0 1-1 0-1 0-0	0 2 0 2 0 0	3 2 0 1	2 0 3 4	5 1 1 2	4 15 7 11	0 1 1 1 1 11 1	1 0 0 3	1 2 0 3	0 0 0 0	0 0 0 1	2 19 15 15	2 <sup>ne</sup>	Shootii FG% 3PT% FT% FG% 3PT%	6-18 1-4 4-6 4-18 2-7	33.39 25.09 68.79 22.29 28.69 1009
10. 25 1 5 11 22 13	Name Adebola Adeyeye Robyn Benton Stair Green G Jada Walker Maddie Scherr G	Min 16:26 17:46 18:11 17:38 29:00	FG 8-A 2-7 6-10 3-11 5-9 1-6	3P M-A 0-0 2-5 1-4 1-2 1-3	M-A 0-0 1-1 0-1 0-0 2-2 2-3 0-0	0 2 0 0 0 1 2 6	3 2 2 0 1 1 8 6 2	2 0 3 4 4	5 1 1 2 1 4 2	4 15 7 11 5 12 0	0 1 1 1 1 11 1 2	1 0 0 3 2 3 0	1 2 0 3 4 2 1	0 0 0 0 0 0	0 0 0 1	2 19 15 15 27	2 <sup>ne</sup>	Shootii FG% 3PT% FT% FG% 3PT% FT%	6-18 1-4 4-6 4-18 2-7 2-2	33.39 25.09 68.79 22.29 28.69 1009 40.99
10. 25 1 5 11 22 13	Name Adebola Adeyeye Robyn Benton Blair Green Jada Walker Maddle Scherr Ajae Petty	Min 16:26 17:46 18:11 17:38 29:00 20:25	FG M-A 2-7 6-10 3-11 5-9 1-6 5-9	3P M-A 0-0 2-5 1-4 1-2 1-3 0-0	M-A 0-0 1-1 0-1 0-0 2-2 2-3	0 0 0 0 0 0 1 2 6 5 1	3 2 2 0 1 6 8 6	2 0 3 4 4 2	5 1 1 2 1 4 2 2	4 15 7 11 5 12 0 5	0 1 1 1 1 11 1	1 0 0 3 2 3	1 2 0 3 4 2	0 0 0 0 0	0 0 0 1 0	2 19 15 15 27 22	2 <sup>ne</sup>	Shootii FG% 3PT% FT% FG% 3PT% FT% FT% FG%	6-18 1-4 4-6 4-18 2-7 2-2 9-22	25.09 68.79 22.29 28.69 1009 40.99 25.09
25 1 5 11 22 13 34 4 21	Name Adebola Adeyeye Robyn Beriton Blair Green Gada Walker Gada Wa	Min 16:26 17:46 18:11 17:38 29:00 20:25 16:48 20:23 21:46	FG M-A 2-7 6-10 3-11 5-9 1-6 5-9 0-2 2-7 0-3	3P M-A 0-0 2-5 1-4 1-2 1-3 0-0 0-1 0-1 0-0	M-A 0-0 1-1 0-1 0-0 2-2 2-3 0-0 1-2 2-2	OR D  1 2 0 2 0 0 1 2 6 5 1 0 2 2 1 2 1	1 3 2 2 0 1 1 8 6 2 3 3	2 0 3 4 4 2 0 0	5 1 1 2 1 4 2 2 2	4 15 7 11 5 12 0 5 2	0 1 1 1 1 1 1 2 0	1 0 0 3 2 3 0 2	1 2 0 3 4 2 1 1 0	0 0 0 0 0 0 0 1	0 0 0 1 0 0 0 1 2	2 19 15 15 27 22 13 1	2 <sup>nc</sup> 3rd	Shootii FG% 3PT% FT% FG% 3PT% FT% FG% 3PT%	6-18 1-4 4-6 4-18 2-7 2-2 9-22 1-4	25.09 66.79 22.29 28.69 1009 40.99 25.09 509
25 1 5 11 22 13 34 4 21 20	Name Adebola Adeyeye Robyn Benton Blair Green Jada Walker Maddle Scherr Ajae Petly Emma King Eniya Russell Nyah Leveretter Amiya Jenkins	Min 16:26 6 17:46 6 18:11 6 17:38 6 29:00 20:25 16:48 20:23 21:46 10:42	FG 8-A 2-7 6-10 3-11 5-9 1-6 5-9 0-2 2-7 0-3 1-6	3P M-A 0-0 2-5 1-4 1-2 1-3 0-0 0-1 0-1 0-0 0-2	M-A 0-0 1-1 0-1 0-0 2-2 2-3 0-0 1-2 2-2 0-0	OR D  1 2 0 2 0 0 1 2 6 5 1 0 2 2 1 2 1 0 1	1 3 2 2 0 1 1 8 6 2 3 3 1	2 0 3 4 4 2 0 0 1	5 1 1 2 1 4 2 2 0	4 15 7 11 5 12 0 5 2 2	0 1 1 1 1 1 1 2 0 0	1 0 0 3 2 3 0 2 0 2	1 2 0 3 4 2 1 1 0	0 0 0 0 0 0 0 1 0	0 0 0 1 0 0 0 1 2	2 19 15 15 27 22 13 1 11	2 <sup>nc</sup> 3rd	Shootin FG% 3PT% FG% 3PT% FG% 3PT% FG% 3PT% FG%	6-18 1-4 4-6 4-18 2-7 2-2 9-22 1-4 1-2	25.09 66.79 22.29 28.69 1009 40.99 25.09 509
25 1 5 11 22 13 34 4 21 20 2	Name Adebola Adeyeye Robyn Berton Blair Green Jada Walker Gescher Ajae Petty Emma King Emiya Russell Nyah Leveretter Amiya Jerkins Sariah Tyler	Min 16:26 6 17:46 6 18:11 6 17:38 6 29:00 20:25 16:48 20:23 21:46 10:42 04:31	FG M-A 2-7 6-10 3-11 5-9 1-6 5-9 0-2 2-7 0-3 1-6 1-5	3P M-A 0-0 2-5 1-4 1-2 1-3 0-0 0-1 0-1 0-0 0-2 1-3	M-A 0-0 1-1 0-1 0-0 2-2 2-3 0-0 1-2 2-2 0-0 0-1	OR D  1 2 0 0 0 0 1 2 6 1 0 2 1 1 2 1 1 0 0 0 1 1 0 0 0 1 1 1 1	1 0 1 1 1 1 1 1 1 1 1 1 1 1 1 1 1 1 1 1	2 0 3 4 4 2 0 0 1	FD 5 1 1 2 1 4 2 2 2 0 2	4 15 7 11 5 12 0 5 2 2 3	0 1 1 1 1 1 1 2 0 0 1	1 0 0 3 2 3 0 2 0 2	1 2 0 3 4 2 1 1 0 1	0 0 0 0 0 0 0 1 0 1	0 0 0 1 0 0 0 1 2 1	2 19 15 15 27 22 13 1 11 1 0	2 <sup>nc</sup> 3rd	Shootin FG% 3PT% FG% 3PT% FG% 3PT% FG% 3PT% FG%	6-18 1-4 4-6 4-18 2-7 2-2 9-22 1-4 1-2 8-19	25.09 66.79 22.29 28.69 1009 40.99 25.09 509 42.19
25 1 5 11 22 13 34 4 21 20 2	Name Addoola Adeyeye Robyn Benton Blair Green Jada Walker Maddie Scherr Ajae Petty Emma King Eniya Russell Nyah Leveretier Amiya Jerkins Sariah Tyler Cassidy Rowe	Min 16:26 6 17:46 6 18:11 6 17:38 6 29:00 20:25 16:46 20:23 21:46 10:42 04:31 03:12	FG M-A 2-7 6-10 3-11 5-9 1-6 5-9 0-2 2-7 0-3 1-6 1-5 0-0	3P M-A 0-0 2-5 1-4 1-2 1-3 0-0 0-1 0-1 0-0 0-2 1-3 0-0	M-A 0-0 1-1 0-1 0-0 2-2 2-3 0-0 1-2 2-2 0-0 0-1 2-2	OR D  1 2 0 0 0 1 2 6 1 0 2 1 0 1 0 0 0 1 0 0 1 0 0 1 0 0 1 0 1	1 3 2 2 1 0 1 8 6 2 3 3 1 0 1 0	2 0 3 4 4 2 0 0 1 1	5 1 1 2 1 4 2 2 2 0 2 1	4 15 7 11 5 12 0 5 2 2 3 2	0 1 1 1 1 1 1 2 0 0 1 0	1 0 0 3 2 3 0 2 0 2 0	1 2 0 3 4 2 1 1 0 1 1 0 0	0 0 0 0 0 0 0 1 0 1 0 0	0 0 0 1 0 0 0 1 2 1 0	2 19 15 15 27 22 13 1 11 1 0 2	2 <sup>nd</sup> 3rd	Shootii FG% 3PT% FG% 3PT% FG% 3PT% FG% 3PT% FG% 3PT% FG% 3PT%	ng By Pr 8-18 1-4 4-6 4-18 2-7 2-2 9-22 1-4 1-2 8-19 2-6	25.09 68.79 22.29 28.69 1009 40.99 25.09 509 42.19 33.39 759
10. 25 1 5 11 22 13 34 4 21 20 2 23 24	Name Adebola Adeyeye Robyn Benton Blair Green Galacia Makher Galac	Min 16:26 6 17:46 6 18:11 6 17:38 6 29:00 20:25 16:48 20:23 21:46 10:42 04:31	FG M-A 2-7 6-10 3-11 5-9 1-6 5-9 0-2 2-7 0-3 1-6 1-5	3P M-A 0-0 2-5 1-4 1-2 1-3 0-0 0-1 0-1 0-0 0-2 1-3	M-A 0-0 1-1 0-1 0-0 2-2 2-3 0-0 1-2 2-2 0-0 0-1	OR D  1 2 0 0 0 0 1 0 1 0 1 0 0 1 0 1 0 1 0 1	8 TOT 2 2 0 1 8 6 2 3 3 1 0 1 1 1	2 0 3 4 4 2 0 0 1	FD 5 1 1 2 1 4 2 2 2 0 2	4 15 7 11 5 12 0 5 2 2 3 2 2	0 1 1 1 1 1 1 2 0 0 1	1 0 0 3 2 3 0 2 0 2	1 2 0 3 4 2 1 1 0 1	0 0 0 0 0 0 0 1 0 1	0 0 0 1 0 0 0 1 2 1	2 19 15 15 27 22 13 1 11 1 0	2 <sup>nd</sup> 3rd	Shootii FG% 3PT% FG% 3PT% FG% 3PT% FG% 3PT% FG% 3PT% FG% 3PT% FG%	ng By Pr 8-18 1-4 4-6 4-18 2-7 2-2 9-22 1-4 1-2 8-19 2-6 3-4	25.0% 25.0% 68.7% 22.2% 28.6% 100% 40.9% 25.0% 50% 42.1% 33.3% 75% 35.1%
10. 25 1 5 11 22 13 34 4 21 20 2 23 24	Name Adebola Adeyeye Robyn Benton Blair Green Galacia Makher Galac	Min 16:26 6 17:46 6 18:11 6 17:38 6 29:00 20:25 16:46 20:23 21:46 10:42 04:31 03:12	FG M-A 2-7 6-10 3-11 5-9 1-6 5-9 0-2 2-7 0-3 1-6 1-5 0-0	3P M-A 0-0 2-5 1-4 1-2 1-3 0-0 0-1 0-1 0-0 0-2 1-3 0-0	M-A 0-0 1-1 0-1 0-0 2-2 2-3 0-0 1-2 2-2 0-0 0-1 2-2	OR D  1 2 0 0 0 1 2 6 1 0 2 1 0 1 0 0 0 1 0 0 1 0 0 1 0 0 1 0 1	8 TOT 2 2 0 1 8 6 2 3 3 1 0 1 1 1	2 0 3 4 4 2 0 0 1 1	5 1 1 2 1 4 2 2 2 0 2 1	4 15 7 11 5 12 0 5 2 2 3 2	0 1 1 1 1 1 1 2 0 0 1 0	1 0 0 3 2 3 0 2 0 2 0	1 2 0 3 4 2 1 1 0 1 1 0 0	0 0 0 0 0 0 0 1 0 1 0 0	0 0 0 1 0 0 0 1 2 1 0	2 19 15 15 27 22 13 1 11 1 0 2	2 <sup>nd</sup> 3rd	Dead Shootil FG% 3PT% FG% 3PT% FG% 3PT% FG% 3PT% FG% 3PT% FG% 3PT% FG%	6-18 1-4 4-6 4-18 2-7 2-2 9-22 1-4 1-2 8-19 2-6 3-4 27-77	25.0% 66.7% 22.2% 28.6% 100% 40.9% 25.0% 50% 42.1% 33.3% 75% 35.1% 28.6%
NO. 25 1 5 11 22 13 34 4 21 20 2 23 24	Name Adebola Adeyeye Robyn Bertion Blair Green () Jada Wiler Alexer	Min 16:26 6 17:46 6 18:11 6 17:38 6 29:00 20:25 16:46 20:23 21:46 10:42 04:31 03:12	FG M-A 2-7 6-10 3-11 5-9 1-6 5-9 0-2 2-7 0-3 1-6 1-5 0-0	3P M-A 0-0 2-5 1-4 1-2 1-3 0-0 0-1 0-1 0-0 0-2 1-3 0-0	M-A 0-0 1-1 0-1 0-0 2-2 2-3 0-0 1-2 2-2 0-0 0-1 2-2	OR D  1 2 0 0 0 0 1 0 1 0 1 0 0 1 0 1 0 1 0 1	8 TOT 2 2 0 1 1 8 6 2 3 3 1 0 1 1 1 1 1	2 0 3 4 4 2 0 0 1 1	5 1 1 2 1 4 2 2 2 0 2 1 0	4 15 7 11 5 12 0 5 2 2 3 2 2	0 1 1 1 1 1 1 1 2 0 0 0 1 1 0	1 0 0 3 2 3 0 2 0 0 0 0 1 14	1 2 0 3 4 2 1 1 0 0 1 1 1 0 0 0 16	0 0 0 0 0 0 0 1 0 1 0 0 0 0	0 0 0 1 0 0 0 1 2 1 0 0 0 0	2 19 15 15 27 22 13 1 11 1 0 2 2	2 <sup>nd</sup> 3rd	Dead I Shootin FG% 3PT% FG% 3PT% FG% 3PT% FG% 3PT% FG% 3PT% FG% 3PT% FG% 3PT% FG% 3PT% FG% 3PT%	6-18 1-4 4-6 4-18 2-7 2-2 9-22 1-4 1-2 8-19 2-6 3-4 27-77 6-21 10-14	25.0% 66.7% 22.2% 28.6% 100% 40.9% 25.0% 50% 42.1% 33.3% 75% 36.1% 28.6% 71.4%
NO. 25 1 5 11 22 13 34 4 21 20 2 23 24 Team Tota	Name Adobola Adoyeye Adobola Adoyeye Robyn Berton Blair Green Jada Walker George Angale Robyn Berton Madde Scherr Angale Robyn Emma King	Min 16:26 6 17:46 6 18:11 6 17:38 6 29:00 20:25 16:46 20:23 21:46 10:42 04:31 03:12	PG M-A 2-7 6-10 3-11 5-9 0-2 2-7 0-3 1-6 1-5 0-0 1-2 27-77 PR 1-2 27-7	3P M-A 0-0 2-5 1-4 1-2 1-3 0-0 0-1 0-0 0-2 1-3 0-0 0-0 0-0 0-0 0-0 0-0 0-0 0-0 0-0 0	M-A 0-0 1-1 0-1 0-0 2-2 2-3 0-0 1-2 2-2 0-0 0-1 2-2 0-0 10-14	OR DO	8 TOT 2 2 0 1 1 8 6 2 3 3 1 0 1 1 1 1 1	PF 2 0 3 3 4 4 4 2 0 0 0 1 1 1 1 0 1 8	5 1 1 2 1 4 2 2 2 0 2 1 0 23	4 15 7 11 5 12 0 5 2 2 3 2 2 0 70	0 1 1 1 1 1 1 2 0 0 0 1 1 0 0 1 1 0 0 Te 2nd	1 0 0 3 2 3 0 2 0 0 0 1 1 1 4 echn	1 2 0 3 4 2 1 1 0 0 1 1 1 0 0 Sco	0 0 0 0 0 0 1 0 1 0 0 0 0 0 0 0 0 0 0 0	0 0 0 1 0 0 0 1 2 1 0 0 0 0	2 19 15 15 27 22 13 1 11 1 0 2 2	2 <sup>nd</sup> 3rd	Dead I Shootin FG% 3PT% FG% 3PT% FG% 3PT% FG% 3PT% FG% 3PT% FG% 3PT% FG% 3PT% FG% 3PT% FG% 3PT%	6-18 1-4 4-6 4-18 2-7 2-2 9-22 1-4 1-2 8-19 2-6 3-4 27-77 6-21 10-14	25.0% 66.7% 22.2% 28.6% 100% 40.9% 25.0% 50% 42.1% 33.3% 75%







	YEAR-BY-YEAR AS HEAD COACH									
Year	School	Position	Record	SEC	Postseason					
2022-23	Kentucky	Head Coach	5-1							
2021-22	Kentucky	Head Coach	19-12	8-8	SEC Tournament Champions/NCAA 1st Rd.					
2020-21	Kentucky	Head Coach	18-9	9-6	SEC Tournament QF/NCAA 2nd Round					
Total	at UK	<b>Head Coach</b>	42-22 (.656)							
	vs. SEC	<b>Head Coach</b>	17-14 (.548)							
	Overall	<b>Head Coach</b>	42-22 (.656)							

	,	YEAR-BY-YEAR	AS AS	SISTA	NT COACH
Year	School	Position	Record	SEC/Co	nf. Postseason
2019-20	Kentucky	Associate Head Coach	22-8	10-6	SEC Tournament SF/NCAA canceled
2018-19	Kentucky	Associate Head Coach	25-8	11-5	SEC Tournament QF/NCAA 2nd Rd.
2017-18	Kentucky	Associate Head Coach	15-17	6-10	SEC Tournament QF
2016-17	Kentucky	Associate Head Coach	22-11	11-5	SEC Tournament SF/NCAA 2nd Rd.
2015-16	Tennessee	Associate Head Coach	22-14	8-8	NCAA Elite Eight
2014-15	Tennessee	Assistant Coach	30-6	15-1 S	EC Reg. Season Champ./NCAA Elite Eight
2013-14	Tennessee	Assistant Coach	29-6	13-3 S	EC Tournament Champ./NCAA Sweet 16
2012-13	Tennessee	Assistant Coach	27-8	14-3 S	EC Reg. Season Champ./NCAA Elite Eight
2011-12	Kentucky	Associate Head Coach	28-7	13-3 S	EC Reg. Season Champ./NCAA Elite Eight
2010-11	Kentucky	Associate Head Coach	25-9	11-5	SEC Tournament Finals/NCAA 2nd Rd.
2009-10	Kentucky	Assistant Coach	28-8	11-5 S	SEC Tournament Finals/NCAA Elite Eight
2008-09	Kentucky	Assistant Coach	16-16	5-9	WNIT Second Round
2007-08	Kansas	Assistant Coach	17-16	4-12	WNIT Third Round
2006-07	Kansas	Assistant Coach	11-20	4-12	Big 12 Tournament 2nd Rd.
2005-06	Kansas	Assistant Coach	17-13	5-11	WNIT First Round
2004-05	Kansas	Assistant Coach	12-16	5-11	Big 12 Tournament 1st Rd.
2003-04	WKU	Assistant Coach	20-14	12-2 Si	un Belt Tourn. Runner-up/WNIT Third Rd.
2002-03	WKU	Assistant Coach	22-9	12-2	Sun Belt Tourn. Champ./NCAA 1st Rd.
Total	at UK	Assistant Coach	181-94 (.	558)	
	Overall	Assistant Coach	388-206	.653)	

### **DID YOU KNOW?**

- Kyra Elzy is in the Kentucky High School
  Basketball Hall of Fame for her storied career
  at Oldham County High School. During her high
  school days, she was a two-time All-American
  selection by Parade Magazine and Street & Smith
  and considered by some to be the best high
  school basketball player in Kentucky history.
  She led her Oldham County team to two KHSAA
  regional titles and a semifinal appearance in the
  1993 KHSAA Sweet 16. Overall, she scored 3,000
  points with 1,700 rebounds, 449 assists and 516
  steals over a stellar career.
- An all-around athlete, Kyra also saw success in cross country and track and field where she was a state champion in the 400-meter dash as a junior in high school.
- Elzy holds a bachelor's degree in psychology from Tennessee in 1999 and a master's degree in cultural studies and education with an emphasis in sports psychology from UT in 2001.
- As a student-athlete at UT from 1996-2001, Elzy's game excelled under Hall of Famer Pat Summitt.
   A four-year letterwinner, Elzy was a member of two national championship teams (1997, 1998), a national runner-up squad (2000), four SEC regular-season championships (1998, 1999, 2000, 2001) and three SEC Tournament titles (1998, 1999, 2000).
- During her time in Knoxville, she played in 126 games and earned the Holly Warlick Defensive Player of the Year award in 1997 and the Unsung Hero Award in 1998. Elzy became just the fifth freshman in Tennessee history to start her first game as a Lady Vol when she started at guard in the 1996-97 season opener against Austin Peay. She also earned another distinction during her playing career, becoming the first UT player to earn her master's degree while still playing.

### **AWARDS & HONORS**

- Kyra Elzy produced the program's first ever No. 1 WNBA Draft pick in Rhyne Howard, who was taken first
  overall by the Atlanta Dream on April 11, 2022.
  - In the process, Elzy helped UK become one of just 16 programs in the nation to produce a No. 1 WNBA Draft Pick.
- Kyra Elzy is the only coach in program history to lead her team to back-to-back NCAA Tournaments in her first two years at the helm of the program, doing so in 2020-21 and 2021-22.
- In 2022, Kyra Elzy led the Kentucky women's basketball program to its second SEC Tournament Title in program history, and its first since 1982, when it defeated No. 1 South Carolina, 64-62, at Bridgestone Arena in Nashville, Tenn., on March 6, 2022.
  - Elzy, who holds an impressive 5-1 record in her two-year tenure in the SEC Tournament, guided UK to the championship game for the first time since 2014.
  - Elzy became the fifth coach in league history to win the tournament title in the first two seasons on the job, joining Joe Ciampi (Auburn), Jim Foster (Vanderbilt), Melanie Balcomb (Vanderbilt) and Holly Warlick (Tennessee).
  - Kentucky, who was the seventh seed at the conference tournament, became the second-lowest seed to ever win the SEC Women's Basketball Tournament.
  - Elzy's Wildcats became the only No. 7 seed in any power five conference tournament ever to defeat the No. 1, 2, and 3 seeds to earn the conference tournament title.
  - Moreover, the Wildcats became the fourth team to ever defeat the No. 1 team in the Associated Press Poll in the SEC Tournament championship game.
  - In defeating the top-ranked Gamecocks, Elzy aided UK to just its second win ever against a No. 1 team in the AP Poll.
- In just her second season at the helm of the program (2021-22), Kyra Elzy helped Kentucky to a 10-game win streak, UK's longest win streak in conference action in a decade (2011-12).
- WBCA Rookie Coach of the Year in 2021 after becoming the first UK head coach to lead their team to the NCAA Tournament in their first season at the helm.
- Named espnW National Coach of the Week on January 4, 2021, after back-to-back top-12 wins to start
  conference action (then-No. 10 Arkansas and then-No. 12 Mississippi State). It marked the first time
  Kentucky has ever earned back-to-back wins against teams ranked in the top-12 of the AP poll.
- Became the eighth head coach in UK women's basketball history as UK AD Mitch Barnhart named her head coach on Dec. 14, 2020 following the retirement of Matthew Mitchell.
- Kyra Elzy married Dexter Lander in August 2012 and the couple have one son Jackson, who was born in 2016.



# **TIONNA HERRON**

#O • CENTER • FR • 6-4
DESOTO, TEXAS / DESOTO HS

### 2022-23 (FRESHMAN)

Currently unavailable after undergoing successful open-heart surgery on Aug. 24.









TREEvibess

### **EXTRA STATS...**

22-23 Career

10+ Points

15+ Points

20+ Points

25+ Points

30+ Points

35+ Points

40+ Points

Made 3+ 3FG

10+ Rebs

Double-dbls

3+ Assists

2+ Steals

Led UK in Pts

Led UK in Rebs

Led UK in Asts

Led UK in Stls

Led UK in Blks

# CAREER HIGHS POINTS: FGM: FGA: FTM: FTA: 3FGM: 3FGA: 0-REBOUNDS: D-REBOUNDS: TOTAL REBOUNDS: ASSISTS: BLOCKS: STEALS: MINUTES:

SEASON HIGHS
POINTS:
FGM:
FGA:
FTM:
FTA:
3FGM:
3FGA:
O-REBOUNDS:
D-REBOUNDS:
TOTAL REBOUNDS:
ASSISTS:
BLOCKS:
STEALS:
MINUTES:



# **ROBYN BENTON**

#1 • GUARD • GR • 5-9

### CONYERS, GA. / GREATER ATLANTA CHRISTIAN / AUBURN

### 2022-23 (GRADUATE)



**BIO/GBG STATS** 





Led Kentucky in scoring with 15 points against Dayton in the Bahamas, adding two rebounds, two steals and an assist ... Had 13 points , two rebounds and two assists against then-No. 14/14 Virginia Tech in the Bahamas ... Scored 11 points against Bellarmine, adding two steals, two rebounds and an assist ... Produced 19 points on 6-of-10 shooting and 7-of-8 from the line against Coastal Carolina, adding five rebounds, four steals, two blocks and two assists ... Had 11 points against Morehead State, adding six steals, three rebounds and three assists ... Scored 17 points in season opener against Radford, adding three rebounds and four assists ... Recorded 14 points in Kentucky's exhibition game against Pikeville, adding three steals, two rebounds and two assists.

EXTRA S	STAT	'S
	22-23	Career
10+ Points	6	45
15+ Points	3	11
20+ Points		2
25+ Points		
30+ Points		
35+ Points		
40+ Points		
Made 3+ 3FG		10
10+ Rebs		
Double-dbls		
3+ Assists	2	17
2+ Steals	4	41
Led UK in Pts	1	3
Led UK in Reb	s 1	1
Led UK in Asts	5	2
Led UK in Stls	1	9
Led UK in Blks	1	5

	CAREER HIGHS
POINTS:	23 AT MISSOURI, 02/27/20
FGM:	11 vs. DePaul, 12/09/21
FGA:	17 AT SOUTH CAROLINA, 02/13/20
FTM:	8 at Alabama, 02/9/20
FTA:	8 (3x) last vs. Coastal Carolina, 11/13/22
3FGM:	5 AT ELON, 12/22/18
3FGA:	8 (2x) LAST VS. OLE MISS, 01/23/20
O-REBOUNDS:	4 (5x) last vs. South Carolina, 02/13/20
D-REBOUNDS:	5 AT DEPAUL, 12/16/20
TOTAL REBOUNDS:	7 (3x) last vs. La Salle, 11/27/21
ASSISTS:	5 vs. Mississippi State, 2/15/22
BLOCKS:	2 (5x) last vs. Coastal Carolina, 11/13/22
STEALS:	6 (3x) last vs. Morehead State, 11/11/22
MINUTES:	38 vs. Mississippi State, 2/20/20

	SEASON HIGHS
POINTS:	19 vs. Coastal Carolina, 11/13/22
FGM:	6 (3x) LAST VS. DAYTON, 11/23/22
FGA:	15 (2x) last vs. Virginia Tech, 11/21/22
FTM:	7 vs. Coastal Carolina, 11/13/22
FTA:	8 vs. Coastal Carolina, 11/13/22
3FGM:	2 vs. Dayton, 11/23/22
3FGA:	7 vs. Bellarmine, 11/17/22
O-REBOUNDS:	3 vs. Coastal Carolina, 11/13/22
D-REBOUNDS:	3 vs. Morehead State, 11/11/22
TOTAL REBOUNDS:	5 vs. Coastal Carolina, 11/13/22
Assists:	4 vs. Radford, 11/7/22
Вьоскя:	2 vs. Coastal Carolina, 11/13/22
STEALS:	6 vs. Morehead State, 11/11/22
MINUTES:	32 vs. Virginia Tech, 11/21/22

				Field G	oals	3-Poi	nt	F-Thro	ws		Rebo	unds							Sco	ring
SEASON	TEAM	GP-GS	MIN/AVG	FG-FGA	FG%	3FG-3FGA	3FG%	FT-FTA	FT%	OFF	DEF	TOT	AVG	PF-FO	Α	то	BLK	STL	PTS	AVG
2018-19	AUB	32-0	454/14.2	64-167	.383	35-94	.372	24-34	.706	16	26	42	1.3	41-0	18	15	3	34	187	5.8
2019-20	AUB	20-14	532/26.6	66-200	.330	27-85	.318	43-51	.843	35	22	57	2.9	44-0	28	34	10	56	202	10.1
2020-21	UK	26-0	468/18.0	60-158	.380	23-76	.303	29-37	.784	22	42	64	2.5	39-0	27	32	6	23	172	6.6
2021-22	UK	25-9	611/24.4	87-200	.435	25-67	.373	22-30	.733	25	38	63	2.5	38-1	37	33	13	31	221	8.8
2022-23	UK	6-6	156/26.0	33-74	.446	5-26	.192	15-20	.750	6	11	17	2.8	10-0	13	13	2	15	86	14.3
TOTAL F	OR UK	57-15	1234/21.7	180-432	.417	53-169	.314	66-87	.759	53	91	144	2.5	87-1	77	78	21	69	479	8.4
TOT	AL	109-29	2220/20.4	310-799	.388	115-348	.330	133-172	.773	104	139	243	2.2	172-1	123	127	34	159	868	8.0



# **SANIAH TYLER**

#2 • GUARD • FR • 5-6

### FLORISSANT, MO. / INCARNATE WORD ACADEMY

### 2022-23 (FRESHMAN)

minutes.

Knocked down a 3-pointer against Dayton in the Bahamas, adding a steal ... Recorded a rebound and a steal against

**BIO/GBG STATS** 



stthepg\_



\_saniah\_tyler31

### **EXTRA STATS...**

22-23 Career

10+ Points

15+ Points

20+ Points

25+ Points

30+ Points

35+ Points

40+ Points

Made 3+ 3FG

10+ Rebs

Double-dbls

3+ Assists

2+ Steals

Led UK in Pts Led UK in Rebs

Led UK in Asts

Led UK in Stls

Led UK in Blks

	CAREER HIGHS
POINTS:	3 (2x) LAST VS. DAYTON, 11/23/22
FGM:	1 (2x) LAST VS. DAYTON, 11/23/22
FGA:	5 vs. Dayton, 11/23/22
FTM:	
FTA:	1 vs. Dayton, 11/23/22
3FGM:	1 (2x) LAST VS. DAYTON, 11/23/22
3FGA:	3 vs. Dayton, 11/23/22
O-REBOUNDS:	
D-REBOUNDS:	1 (2x) last vs. Bellarmine, 11/17/22
TOTAL REBOUNDS:	1 (2x) last vs. Bellarmine, 11/17/22
ASSISTS:	
BLOCKS:	
STEALS:	1 (2x) LAST VS. DAYTON, 11/23/22
MINUTES:	6 vs. Morehead State, 11/11/22

	SEASON HIGHS
POINTS:	3 (2x) LAST VS. DAYTON, 11/23/22
FGM:	1 (2x) LAST VS. DAYTON, 11/23/22
FGA:	5 vs. Dayton, 11/23/22
FTM:	
FTA:	1 vs. Dayton, 11/23/22
3FGM:	1 (2x) LAST VS. DAYTON, 11/23/22
3FGA:	3 vs. Dayton, 11/23/22
O-REBOUNDS:	
D-REBOUNDS:	1 (2x) last vs. Bellarmine, 11/17/22
TOTAL REBOUNDS:	1 (2x) last vs. Bellarmine, 11/17/22
ASSISTS:	
Вьоскя:	
STEALS:	1 (2x) LAST VS. DAYTON, 11/23/22
MINUTES:	6 vs. Morehead State, 11/11/22

			Field Goals			3-Point F-Throws				R					Scoring			
SEASON	TEAM	GP-GS	MIN/AVG	FG-FGA	FG%	3FG-3FGA	3FG%	FT-FTA	FT%	OFF I	DEF	TOT AVG	PF-FO	Α	то	BLK	STL	PTS AVG
2022-23	UK	4-0	18/4.4	2-10	.200	2-6	.333	0-1	.000	0	2	2 0.5	6-0	0	1	0	2	6 1.5
TOT	AL.	4-0	18/4.4	2-10	.200	2-6	.333	0-1	.000	0	2	2 0.5	6-0	0	1	0	2	6 1.5



# **KENNEDY CAMBRIDGE**

#3 • GUARD • FR • 5-8

**NASHVILLE, TENN. / ENSWORTH HS** 

### 2022-23 (FRESHMAN)

Unavailable first two games of the season against Radford and Morehead State.



**BIO/GBG STATS** 



kennedycambridge



@kencambridge\_

### **EXTRA STATS...**

22-23 Career

10+ Points

101 1 011163

15+ Points 20+ Points

25+ Points

30+ Points

35+ Points

40+ Points

Made 3+ 3FG

10+ Rebs

Double-dbls

3+ Assists

2+ Steals

Led UK in Pts

Led UK in Rebs

Led UK in Asts

Led UK in Stls

Led UK in Blks

# POINTS: FGM: FGA: FTM: FTA: 3FGM: 3FGA: O-REBOUNDS: D-REBOUNDS: TOTAL REBOUNDS: ASSISTS: BLOCKS: STEALS: MINUTES:

SEASON HIGHS
POINTS:
FGM:
FGA:
FTM:
FTA:
3FGM:
3FGA:
O-REBOUNDS:
D-REBOUNDS:
TOTAL REBOUNDS:
ASSISTS:
BLOCKS:
STEALS:
MINUTES:



# **ENIYA RUSSELL**

#4 • GUARD • JR •6-1

### BALTIMORE, MD. / ST. VINCENT PALLOTTI HS / S. CAROLINA

Scored five points against Dayton in the Bahamas, adding three rebounds and a steal ... Had six points and a block against then-No. 14/14 Virginia Tech in the Bahamas ... Unavailable against Bellarmine, healing from a wisdom tooth

### 2022-23 (JUNIOR)





extraction ... Had five points against Coastal Carolina, adding four assists, a rebound, a block and a steal ... Scored seven points against Morehead State, adding three assists and two rebounds ... Had nine points in season opener against Radford, adding a pair of rebounds, three assists and a steal ... Scored nine points and had eight rebounds in Kentucky's exhibition game against Pikeville, adding three assists and a steal.

# eniyar1 EXTRA 5

EXTRA 5	rat≤	i
22	2-23 C	areer
10+ Points		2
15+ Points		
20+ Points		
25+ Points		
30+ Points		
35+ Points		
40+ Points		
Made 3+ 3FG		
10+ Rebs		
Double-dbls		
3+ Assists	3	5
2+ Steals		2
Led UK in Pts		
Led UK in Rebs		
Led UK in Asts		
Led UK in Stls		
Led UK in Blks	1	1

	CAREER HIGHS
POINTS:	14 vs. College of Charleston, 11/25/20
FGM:	4 (2x) LAST VS. COLLEGE OF CHARLESTON, 11/25/20
FGA:	9 vs. Coastal Carolina, 11/13/22
FTM:	5 vs. College of Charleston, 11/25/20
FTA:	8 vs. College of Charleston, 11/25/20
3FGM:	1 (10x) las vs. Morehead State, 11/11/22
3FGA:	3 (3x) last vs. Coastal Carolina, 11/13/22
O-REBOUNDS:	2 (3x) LAST VS. DAYTON, 11/23/22
D-REBOUNDS:	4 (3x) LAST VS. NC A&T, 11/29/21
TOTAL REBOUNDS:	5 vs. Elon, 11/26/21
ASSISTS:	4 (2x) last vs. Coastal Carolina, 11/13/22
Вьоскя:	1 (7x) last vs. Virginia Tech, 11/21/22
STEALS:	2 (3x) last vs. Ole Miss, 2/25/21
MINUTES:	21 vs. Coastal Carolina, 11/13/22

	SEASON HIGHS
POINTS:	9 vs. Radford, 11/7/22
FGM:	3 (2x) last vs. Morehead State, 11/11/22
FGA:	9 vs. Coastal Carolina, 11/13/22
FTM:	3 vs. Radford, 11/7/22
FTA:	4 vs. Radford, 11/7/22
3FGM:	1 vs. Morehead State, 11/11/22
3FGA:	3 (2x) last vs. Coastal Carolina, 11/13/22
O-REBOUNDS:	2 (2x) LAST VS. DAYTON, 11/23/22
D-REBOUNDS:	2 vs. Morehead State, 11/11/22
TOTAL REBOUNDS:	3 vs. Dayton, 11/23/22
ASSISTS:	4 vs. Coastal Carolina, 11/13/22
BLOCKS:	1 (2x) last vs. Virginia Tech, 11/21/22
STEALS:	1 (3x) LAST VS. DAYTON, 11/23/22
MINUTES:	21 vs. Coastal Carolina, 11/13/22

				Field G	ioals	3-Poi	nt	F-Thr	ows	I	Rebo	unds	5						Sco	ring
SEASON	TEAM	GP-GS	MIN/AVG	FG-FGA	FG%	3FG-3FGA	3FG%	FT-FTA	FT%	OFF	DEF	тот	AVG	PF-FO	Α	TO	BLK	STL	PTS	AVG
2020-21	USC	26-0	168/6.5	22-66	.333	4-20	.200	21-35	.600	3	21	24	0.9	21-0	7	15	3	8	69	2.7
2021-22	USC	23-0	177/7.7	19-45	.422	5-12	.417	10-17	.588	5	25	30	1.3	18-0	19	16	2	4	53	2.3
2022-23	UK	5-0	84/16.8	12-31	.387	1-9	.111	7-11	.636	5	4	9	1.8	9-1	10	9	2	3	32	6.4
TOTAL FO	OR UK	5-0	84/16.8	12-31	.387	1-9	.111	7-11	.636	5	4	9	1.8	9-1	10	9	2	3	32	6.4
TOTA	AL.	54-0	430/8.0	53-142	.373	10-41	.244	38-63	.603	13	50	63	1.2	48-1	36	40	7	15	154	2.9



# **BLAIR GREEN**

#5 • GUARD • GR • 6-0

### HARLAN COUNTY, KY. / HARLAN COUNTY HS

### 2022-23 (GRADUATE)

**BIO/GBG STATS** 





Scored seven points against Dayton in the Bahamas, adding an assist ... Had nine points on 4-of-5 shooting against then-No. 14/14 Virginia Tech in the Bahamas, adding a rebound ... Led Kentucky with 15 points against Bellarmine, adding five rebounds, an assist and a block ... Had 10 points on 5-of-9 from the field against Coastal Carolina, adding five rebounds ... Scored 12 points against Morehead State, adding four rebounds, an assist and a steal ... Returned to game action for the first time in more than a year after sitting out last season with a ruptured Achilles, recording nine points, four rebounds and three assists in season opener against Radford ... Scored eight points in exhibition game against Pikeville, adding seven rebounds.

EXTRA 9	TAT	'S
	22-23	Career
10+ Points	3	20
15+ Points	1	4
20+ Points		1
Made 3+ 3FG		4
10+ Rebs		
Double-dbls		
3+ Assists	1	8
2+ Steals		10
Led UK in Pts	1	4
Led UK in Reb	s 1	2
Led UK in Asts	í	4
Led UK in Stls		4
Led UK in Blks	1	11

	CAREER HIGHS
POINTS:	22 vs. Vanderbilt, 01/17/21
FGM:	8 vs. Marshall, 12/09/20
FGA:	15 vs. Bellarmine, 11/17/22
FTM:	5 vs. Morehead, 11/21/19
FTA:	8 vs. Morehead, 11/21/19
3FGM:	4 vs. Vanderbilt, 01/17/21
3FGA:	7 vs. Bellarmine, 11/17/22
O-REBOUNDS:	3 (5x) last vs. Bellarmine, 11/17//22
D-REBOUNDS:	5 AT MISSOURI, 01/30/20
TOTAL REBOUNDS:	7 AT MISSOURI, 01/30/20
ASSISTS:	5 AT ALABAMA, 01/9/20
Вьоскя:	3 vs. Arkansas, 12/31/20
STEALS:	3 (2x) LAST AT MISSOURI, 01/30/20
MINUTES:	39 vs. Vanderbilt, 01/17/21

	SEASON HIGHS
POINTS:	15 vs. Bellarmine, 11/17/22
FGM:	6 (2x) last vs. Bellarmine, 11/17/22
FGA:	15 vs. Bellarmine, 11/17/22
FTM:	1 (2x) last vs. Bellarmine, 11/17/22
FTA:	2 (2x) last vs. Bellarmine, 11/17/22
3FGM:	2 vs. Bellarmine, 11/17/22
3FGA:	7 vs. Bellarmine, 11/17/22
O-REBOUNDS:	3 (2x) last vs. Bellarmine, 11/17/22
D-REBOUNDS:	4 vs. Morehead State, 11/11/22
TOTAL REBOUNDS:	5 (2x) last vs. Bellarmine, 11/17/22
ASSISTS:	3 vs. Radford, 11/7/22
BLOCKS:	1 vs. Bellarmine, 11/17/22
STEALS:	1 vs. Morehead State, 11/11/22
MINUTES:	27 (2x) last vs. Bellarmine, 11/17/22

				Field G	oals	3-Poi	nt	F-Thr	ows		Rebo	unds			Sco	ring				
SEASON	TEAM	GP-GS	MIN/AVG	FG-FGA	FG%	3FG-3FGA	3FG%	FT-FTA	FT%	OFF	DEF	TOT	AVG	PF-FO	Α	то	BLK	STL	PTS	AVG
2018-19	UK	33-0	581/17.6	72-169	.426	16-44	.364	15-17	.882	14	52	66	2.0	48-1	13	41	8	20	175	5.3
2019-20	UK	30-7	577/19.2	66-176	.375	22-70	.314	19-29	.655	24	41	65	2.2	44-0	30	23	6	17	173	5.8
2020-21	UK	27-18	553/20.5	63-143	.441	21-63	.333	15-18	.833	9	34	43	1.6	23-0	27	24	7	9	162	6.0
2022-23	UK	6-6	144/24.0	28-63	.444	5-23	.217	2-6	.333	8	11	19	3.2	14-0	6	11	1	1	63	10.5
TOTA	۸L	96-31	1855/19.3	229-551	.416	64-200	.320	51-70	.729	55	138	193	2.0	129-1	76	99	22	47	573	6.0



# **JADA WALKER**

#11 • GUARD • 50 • 5-7

### RICHMOND, VA. / HENRICO HIGH SCHOOL

- SEC All-Freshman Team
- SEC Freshman of the Week (2/22)

# • SEC Freshman of the We

Scored 11 points against Dayton in the Bahamas, adding three steals, a rebound and an assist ... Led Kentucky with 17 points against then-No. 14/14 Virginia Tech in the Bahamas, adding five steals, four assists, a block and a rebound ... Scored 14 points against Bellarmine, adding seven rebounds, five steals and two steals ... Recorded her first career double-double on 21 points and 10 assists against Coastal Carolina, adding five steals, three rebounds and a block ... Played for just 12 minutes because of foul trouble against Morehead State, recording four assists and a steal ... Led Kentucky in scoring with 19 points on 8-of-11 shooting in the season opener against Radford, adding four rebounds, four steals, two assists and a block ... Scored 14 points on 7-of-12 from the field in Kentucky's exhibition game against Pikeville, adding three rebounds and a steal.





### **EXTRA STATS...**

	22-23	Career
10+ Points	5	22
15+ Points	3	10
20+ Points	1	3
25+ Points		
30+ Points		
35+ Points		
40+ Points		
Made 3+ 3FG	i 1	3
10+ Rebs		
Double-dbls	1	1
3+ Assists	3	12
2+ Steals	5	20
Led UK in Pts	3	4
Led UK in Rel	os 1	2
Led UK in Ast	s 2	5
Led UK in Stl	6 4	10
Led UK in Blk	s 2	4

	CAREER HIGHS
POINTS:	21 (3x) last vs. Coastal Carolina, 11/13/22
FGM:	8 vs. Radford, 11/7/22
FGA:	18 vs. DePaul, 12/09/21
FTM:	6 (2x) last vs. Bellarmine, 11/17/22
FTA:	6 (4x) last vs. Bellarmine, 11/17/22
3FGM:	4 AT LSU, 1/30/22
3FGA:	7 vs.Vanderbilt, 2/17/22
O-REBOUNDS:	5 vs. Bellarmine, 11/17/22
D-REBOUNDS:	8 vs. Auburn, 2/27/22
TOTAL REBOUNDS:	9 vs. Auburn, 2/27/22
ASSISTS:	10 vs. Coastal Carolina, 11/13/22
Вьоскя:	1 (8x) last vs. Virginia Tech, 11/21/22
STEALS:	6 vs. Princeton, 3/19/22
MINUTES:	36 (2x) LAST VS. PRINCETON, 3/19/22

	SEASON HIGHS
POINTS:	21 vs. Coastal Carolina, 11/13/22
FGM:	8 vs. Radford, 11/7/22
FGA:	13 vs. Virginia Tech, 11/21/22
FTM:	6 vs. Bellarmine, 11/17/22
FTA:	6 vs. Bellarmine, 11/17/22
3FGM:	3 vs. Coastal Carolina, 11/13/22
3FGA:	4 vs. Bellarmine, 11/17/22
O-REBOUNDS:	5 vs. Bellarmine, 11/17/22
D-REBOUNDS:	3 vs. Coastal Carolina, 11/13/22
TOTAL REBOUNDS:	7 vs. Bellarmine, 11/17/22
ASSISTS:	10 vs. Coastal Carolina, 11/13/22
Вьоскя:	1 (3x) LAST VS. VIRGINIA TECH, 11/21/22
STEALS:	5 (3x) LAST VS. VIRGINIA TECH, 11/21/22
MINUTES:	34 vs. Virginia Tech, 11/21/22

				Field G	oals	3-Poir	nt	F-Thr	ows		Rebo	unds								ring
SEASON	I TEAM	GP-GS	MIN/AVG	FG-FGA	FG%	3FG-3FGA	3FG%	FT-FTA	FT%	OFF	DEF	TOT	AVG	PF-FO	Α	то	BLK	STL	PTS	AVG
2021-22	UK	31-22	856/27.6	121-292	.414	33-93	.355	48-65	.738	23	69	92	3.0	72-1	64	71	5	47	323	10.4
2022-23	UK	6-6	152/25.3	31-58	.534	6-14	.429	16-20	.800	8	8	16	2.7	18-0	23	16	3	23	84	14.0
тот	AL	37-28	1008/27.2	152-350	.434	39-107	.364	64-85	.753	31	77	108	2.9	90-1	87	87	8	70	407	11.0







# **AJAE PETTY**

#13 • FORWARD • JR • 6-3

### **BALTIMORE MD. / BALTIMORE POLYTECHNIC INST. / LSU**

# 2022-23 (JUNIOR)





ajaepetty



AjaePetty15

### **EXTRA STATS...** 22-23 Career 10+ Points 2 15+ Points 20+ Points 25+ Points 30+ Points 35+ Points 40+ Points Made 3+ 3FG 10+ Rebs Double-dbls 3+ Assists 2+ Steals 2 2 Led UK in Pts 2 Led UK in Rebs Led UK in Asts Led UK in Stls Led UK in Blks 2 2

	CAREER HIGHS
POINTS:	12 (3x) last vs. Dayton, 11/23/22
FGM:	6 vs. Virginia Tech, 11/21/22
FGA:	9 vs. Dayton, 11/23/22
FTM:	4 vs. Alcorn, 12/15/21
FTA:	8 vs. Alcorn, 12/15/21
3FGM:	
3FGA:	
O-REBOUNDS:	5 vs. Dayton, 11/23/22
D-REBOUNDS:	5 vs. Texas Southern, 12/12/21
TOTAL REBOUNDS:	7 vs. Bellarmine, 11/17/22
ASSISTS:	1 (5x) LAST VS. DAYTON, 11/23/22
Вьоскя:	2 vs. Auburn, 12/31/20
STEALS:	2 (2x) LAST VS. DAYTON, 11/23/22
MINUTES:	20 vs. Dayton, 11/23/22

5	EASON HIGHS
POINTS:	12 (2x) LAST VS. DAYTON, 11/23/22
FGM:	6 vs. Virginia Tech, 11/21/22
FGA:	9 vs. Dayton, 11/23/22
FTM:	2 vs. Dayton, 11/23/22
FTA:	3 vs. Dayton, 11/23/22
3FGM:	
3FGA:	
O-REBOUNDS:	5 vs. Dayton, 11/23/22
D-REBOUNDS:	4 (2x) last vs. Bellarmine, 11/17/22
TOTAL REBOUNDS:	7 vs. Bellarmine, 11/17/22
ASSISTS:	1 (3x) LAST VS. DAYTON, 11/23/22
Вьоскя:	1 (3x) last vs. Virginia Tech, 11/21/22
STEALS:	2 (2x) LAST VS. DAYTON, 11/23/22
MINUTES:	20 vs. Dayton, 11/23/22

				Field G	ioals	3-Poii	nt	F-Thr	ows		Rebo	unds	5		Sco	ring				
SEASON	TEAM	GP-GS	MIN/AVG	FG-FGA	FG%	3FG-3FGA	3FG%	FT-FTA	FT%	OFF	DEF	тот	AVG	PF-FO	Α	то	BLK	STL	PTS	AVG
2020-21	LSU	19-0	96/5.1	8-17	.471	0-0	.000	1-3	.333	8	10	18	0.9	11-0	1	7	2	0	17	0.9
2021-22	LSU	12-0	68/5.6	9-16	.563	0-0	.000	11-21	.524	8	21	29	2.4	6-0	1	4	4	2	29	2.4
2022-23	UK	6-0	96/16.0	19-35	.543	0-0	.000	3-10	.300	10	16	26	4.3	15-0	3	9	3	4	41	6.8
TOTAL F	OR UK	6-0	96/16.0	19-35	.543	0-0	.000	3-10	.300	10	16	26	4.3	15-0	3	9	3	4	41	6.8
TOTA	AL.	37-0	260/7.0	36-68	.529	0-0	.000	15-34	.441	26	47	73	2.0	32-0	5	20	9	6	87	2.4



# **AMIYA JENKINS**

#20 • GUARD • FR • 5-10

### **LEXINGTON, KY. / ANDERSON COUNTY HS**

### 2022-23 (FRESHMAN)







Had two points, a rebound, an assist and a steal against Dayton in the Bahamas ... Came off the bench to play some big minutes in the second half against then-No. 14/14 Virginia Tech in the Bahamas, recording seven points, four rebounds and two steals ... Grabbed two rebounds against Bellarmine, adding a point ... Scored seven points against Coastal Carolina, adding two rebounds ... Scored eight points on 3-of-4 from the field against Morehead State, knocking down her first career 3-pointer ... Had four points in her collegiate debut in the season opener against Radford, adding two steals ... Scored two points in Kentucky's exhibition game against Pikeville, adding four rebounds and three assists.

### **EXTRA STATS ...**

22-23 Career

10+ Points

15+ Points

20+ Points

25+ Points

30+ Points

35+ Points

40+ Points

Made 3+ 3FG

10+ Rebs

Double-dbls

3+ Assists

2+ Steals

Led UK in Pts

Led UK in Rebs

Led UK in Asts

Led UK in Stls

Led UK in Blks

	CAREER HIGHS
POINTS:	8 vs. Morehead State, 11/11/22
FGM:	3 (2x) last vs. Coastal Carolina, 11/13/22
FGA:	6 vs. Dayton, 11/23/22
FTA:	5 vs. Virginia Tech, 11/21/22
3FGM:	1 vs. Morehead State, 11/11/22
3FGA:	2 (2x) LAST VS. DAYTON, 11/23/22
O-REBOUNDS:	2 vs. Coastal Carolina, 11/13/22
D-REBOUNDS:	3 vs. Virginia Tech, 11/21/22
TOTAL REBOUNDS:	4 vs. Virginia Tech, 11/21/22
ASSISTS:	1 vs. Dayton, 11/23/22
Вьоскя:	
STEALS:	2 (2x) last vs. Virginia Tech, 11/21/22
MINUTES:	15 vs. Coastal Carolina, 11/13/22

	SEASON HIGHS
POINTS:	8 vs. Morehead State, 11/11/22
FGM:	3 (2x) LAST VS. COASTAL CAROLINA, 11/13/22
FGA:	6 vs. Dayton, 11/23/22
FTA:	5 vs. Virginia Tech, 11/21/22
3FGM:	1 vs. Morehead State, 11/11/22
3FGA:	2 (2x) LAST VS. DAYTON, 11/23/22
O-REBOUNDS:	2 vs. Coastal Carolina, 11/13/22
D-REBOUNDS:	3 vs. Virginia Tech, 11/21/22
TOTAL REBOUNDS:	4 vs. Virginia Tech, 11/21/22
ASSISTS:	1 vs. Dayton, 11/23/22
Вьоскя:	
STEALS:	2 (2x) last vs. Virginia Tech, 11/21/22
MINUTES:	15 vs. Coastal Carolina, 11/13/22

					Field G	ioals	3-Poir	nt	F-Thr	ows	R	ebo	unds	,						Scoring
SE	ASON	TEAM	GP-GS	MIN/AVG	FG-FGA	FG%	3FG-3FGA	3FG%	FT-FTA	FT%	OFF I	DEF	TOT	AVG	PF-FO	Α	ΤO	BLK	STL	PTS AVG
20	)22-23	UK	6-0	69/11.4	11-28	.393	1-7	.143	6-10	.600	3	6	9	1.5	6-0	1	10	0	5	29 4.8
	TOTA	۸L	6-0	69/11.4	11-28	.393	1-7	.143	6-10	.600	3	6	9	1.5	6-0	1	10	0	5	29 4.8



# **NYAH LEVERETTER**

#21 • FORWARD • JR • 6-3

# **BLYTHEWOOD, S.C. / WESTWOOD HS**

**BIO/GBG STATS** 



nyahh.levv



nyahlev02

### 2022-23 (JUNIOR)

Grabbed three rebounds against Dayton in the Bahamas, adding two points and a block ... Came off the bench for the first time this season against then-No. 14/14 Virginia Tech in the Bahamas, recording two points, four rebounds, an assist, a steal and a block ... Recorded two points and two rebounds against Bellarmine ... Had four rebounds, two assists and two blocks against Coastal Carolina ... Had a couple points against Morehead State, adding a rebound and a steal ... Scored eight points in season opener against Radford, adding seven boards ... Had six points in exhibition game against Pikeville, adding three rebounds and an assist.

### **EXTRA STATS...**

22-23 Career 10+ Points 15+ Points 20+ Points 25+ Points 30+ Points 35+ Points 40+ Points Made 3+ 3FG 10+ Rebs Double-dbls 3+ Assists 2+ Steals 1 Led UK in Pts Led UK in Rebs 2 Led UK in Asts Led UK in Stls

3

Led UK in Blks

	CAREER HIGHS
POINTS:	8 (2x) last vs. Radford, 11/7/22
FGM:	3 (3x) LAST VS. RADFORD, 11/7/22
FGA:	8 vs. Wofford, 12/19/20
FTM:	4 vs. Auburn, 2/27/22
FTA:	5 vs. Wofford, 12/19/20
3FGM:	
3FGA:	
O-REBOUNDS:	7 vs. Wofford, 12/19/20
D-REBOUNDS:	6 at Alabama, 2/13/22
TOTAL REBOUNDS:	9 vs. Wofford, 12/19/20
ASSISTS:	2 (2x) last vs. Coastal Carolina, 11/13/22
BLOCKS:	6 AT VANDERBILT, 1/27/22
STEALS:	3 AT ALABAMA, 2/13/22
MINUTES:	37 AT VANDERBILT, 1/27/22

	SEASON HIGHS
POINTS:	8 vs. Radford, 11/7/22
FGM:	3 vs. Radford, 11/7/22
FGA:	7 vs. Radford, 11/7/22
FTM:	2 (4x) LAST VS. DAYTON, 11/23/22
FTA:	2 (4x) LAST VS. DAYTON, 11/23/22
3FGM:	
3FGA:	
O-REBOUNDS:	5 vs. Radford, 11/7/22
D-REBOUNDS:	4 vs. Coastal Carolina, 11/13/22
TOTAL REBOUNDS:	7 vs. Radford, 11/7/22
ASSISTS:	2 vs. Coastal Carolina, 11/13/22
Вьоскя:	2 vs. Coastal Carolina, 11/13/22
STEALS:	1 (2x) last vs. Virginia Tech, 11/21/22
MINUTES:	23 vs. Radford, 11/7/22

				Field G	ioals	3-Poi	nt	F-Thr	ows		Rebo	unds	5						Scoring		
SEASON	TEAM	GP-GS	MIN/AVG	FG-FGA	FG%	3FG-3FGA	3FG%	FT-FTA	FT%	OFF	DEF	TOT	AVG	PF-FO	Α	то	BLK	STL	PTS	AVG	
2020-21	UK	14-0	94/6.7	5-14	.357	0-0	.000	4-9	.444	14	12	26	1.9	14-0	1	5	3	0	14	1.0	
2021-22	UK	25-11	444/17.7	16-32	.500	0-0	.000	23-33	.697	23	42	65	2.6	51-0	10	25	17	8	55	2.2	
2022-23	UK	6-4	101/16.8	4-17	.235	0-0	.000	8-8	1.000	10	11	21	3.5	9-0	3	3	4	2	16	2.7	
TOTA	AL.	45-15	638/14.2	25-63	.397	0-0	.000	35-50	.700	47	65	112	2.5	74-0	14	33	24	10	85	1.9	



# MADDIE SCHERR

#22 • GUARD • JR • 5-11

### FLORENCE, KY. / RYLE HS / OREGON

### 2022-23 (JUNIOR)

**BIO/GBG STATS** 



maddlescherr maddlescherr

Had 11 assists and eight rebounds against Dayton in the Bahamas, adding five points and four steals ... Led Kentucky with seven rebounds against then-No. 14/14 Virginia Tech in the Bahamas, adding six points, four assists and a steal ... Had eight assists against Bellarmine, adding six points, five rebounds, two steals and a block ... Scored five points against Coastal Carolina, adding two rebounds, a steal, a block and an assist ... Had a full stat line against Morehead State, leading the team with 14 points on 5-of-7 from the field, including a perfect 4-of-4 from long range, adding nine assists, six rebounds, three blocks and a steal ... Had seven assists in season opener against Radford, adding four points, six rebounds and a steal ... Scored 13 points on 5-of-7 shooting and 2-of-2 from long range, adding three rebounds, three blocks, three assists and a steal.

### **EXTRA STATS ...** 22-23 Career 5 10+ Points 1 15+ Points 1 20+ Points 25+ Points 30+ Points 35+ Points 40+ Points Made 3+3FG 2 1 10+ Rebs Double-dbls 5 3+ Assists 29 27 2+ Steals 2 Led UK in Pts 1 1 Led UK in Rebs 2 2 Led UK in Asts 5 5 1 Led UK in Stls 1 2 Led UK in Blks 2

LAREER HIGHS
16 AT KANSAS ST., 12/18/21
6 vs. Idaho St., 11/09/21
12 (2x) LAST VS. UC DAVIS, 12/01/21
5 vs. Long Beach St., 12/11/21
6 vs. Long Beach St., 12/11/21
4 (2x) last vs. Morehead State, 11/11/22
8 AT KANSAS ST., 12/18/21
4 AT WASHINGTON ST., 2/09/22
7 vs. Virginia Tech, 11/21/22
8 (2x) LAST VS. DAYTON, 11/23/22
11 vs. Dayton, 11/23/22
3 vs. Morehead State, 11/11/22
6 vs. Carroll (MT), 1/02/22
40 vs. Belmont, 3/19/22

CADEED MICHE

	SEASON HIGHS
POINTS:	14 vs. Morehead State, 11/11/22
FGM:	5 vs. Morehead State, 11/11/22
FGA:	10 vs. Virginia Tech, 11/21/22
FTM:	2 (2x) LAST VS. DAYTON, 11/23/22
FTA:	2 (3x) LAST VS. DAYTON, 11/23/22
3FGM:	4 vs. Morehead State, 11/11/22
3FGA:	5 vs. Coastal Carolina, 11/13/22
O-REBOUNDS:	3 vs. Bellarmine, 11/17/22
D-REBOUNDS:	7 vs. Virginia Tech, 11/21/22
TOTAL REBOUNDS:	8 vs. Dayton, 11/23/22
ASSISTS:	11 vs. Dayton, 11/23/22
Вьоскя:	3 vs. Morehead State, 11/11/22
STEALS:	4 vs. Dayton, 11/23/22
MINUTES:	29 (2x) LAST VS. DAYTON, 11/23/22

				Field G	oals	3-Poi	nt	F-Thr	ows		Rebo	unds							Sco	Scoring		
SEASON	TEAM	GP-GS	MIN/AVG	FG-FGA	FG%	3FG-3FGA	3FG%	FT-FTA	FT%	OFF	DEF	TOT	AVG	PF-FO	Α	то	BLK	STL	PTS	AVG		
2020-21	Oregon	22-4	336/15.3	17-59	.288	6-19	.316	11-14	.786	16	25	41	1.9	31-0	36	27	2	25	51	2.3		
2021-22	Oregon	31-28	848/27.4	55-160	.344	22-67	.328	15-19	.789	33	82	115	3.7	68-3	102	54	10	46	147	4.7		
2022-23	UK	6-6	154/25.6	15-43	.349	6-19	.316	4-6	.667	10	24	34	5.7	18-1	40	12	5	10	40	6.7		
TOTAL I	FOR UK	6-6	154/25.6	15-43	.349	6-19	.316	4-6	.667	10	24	34	5.7	18-1	40	12	5	10	40	6.7		
TOT	ΓAL	59-38	1338/22.7	87-262	.332	34-105	.324	30-39	.769	59	131	190	3.2	117-4	178	93	17	81	238	4.0		



# **CASSIDY ROWE**

#23 • GUARD • FR • 5-6

### **VIRGIE, KY. / SHELBY VALLEY HS**

### 2022-23 (FRESHMAN)

Went 2-of-2 from the line against Dayton in the Bahamas, adding a rebound and an assist ... Went 2-of-2 from the line against Bellarmine, adding a rebound ... Made one steal in collegiate debut against Morehead State, playing for more than 10 minutes ... Had three assists in Kentucky's exhibition game against Pikeville, adding two rebounds.







crowe\_523

### **EXTRA STATS...**

22-23 Career

10+ Points

15+ Points

20+ Points

25+ Points

30+ Points

35+ Points

40+ Points

Made 3+ 3FG

10+ Rebs

Double-dbls

3+ Assists

2+ Steals

Led UK in Pts

Led UK in Rebs

Led UK in Asts

Led UK in Stls Led UK in Blks

	CAREER HIGHS
POINTS:	2 (2x) LAST VS. DAYTON, 11/23/22
FGM:	
FGA:	1 (2x) last vs. Bellarmine, 11/17/22
FTM:	2 (2x) LAST VS. DAYTON, 11/23/22
FTA:	2 (2x) LAST VS. DAYTON, 11/23/22
3FGM:	
3FGA:	1 vs. Bellarmine, 11/17/22
O-REBOUNDS:	
D-REBOUNDS:	1 (2x) LAST VS. DAYTON, 11/23/22
TOTAL REBOUNDS:	1 (2x) LAST VS. DAYTON, 11/23/22
ASSISTS:	1 (2x) LAST VS. DAYTON, 11/23/22
Вьоскя:	
STEALS:	
MINUTES:	11 vs. Morehead State, 11/11/22

	SEASON HIGHS
POINTS:	2 (2x) LAST VS. DAYTON, 11/23/22
FGM:	
FGA:	1 (2x) last vs. Bellarmine, 11/17/22
FTM:	2 (2x) LAST VS. DAYTON, 11/23/22
FTA:	2 (2x) LAST VS. DAYTON, 11/23/22
3FGM:	
3FGA:	1 vs. Bellarmine, 11/17/22
O-REBOUNDS:	
D-REBOUNDS:	1 (2x) LAST VS. DAYTON, 11/23/22
TOTAL REBOUNDS:	1 (2x) LAST VS. DAYTON, 11/23/22
ASSISTS:	1 (2x) LAST VS. DAYTON, 11/23/22
BLOCKS:	
STEALS:	
MINUTES:	11 vs. Morehead State, 11/11/22

		-		Field G	ioals	3-Poir	nt	F-Thr	ows	F	lebo	und	5					Scoring		
SEASON	TEAM	GP-GS	MIN/AVG	FG-FGA	FG%	3FG-3FGA	3FG%	FT-FTA	FT%	OFF	DEF	TOT	AVG	PF-FO	Α	то	BLK	STL	PTS /	٩VG
2022-23	UK	4-0	24/6.0	0-2	.000	0-1	.000	4-4	1.000	0	2	2	0.5	3-0	2	2	0	0	4	1.0
TOTA	۱L	4-0	24/6.0	0-2	.000	0-1	.000	4-4	1.000	0	2	2	0.5	3-0	2	2	0	0	4	1.0



# **ZENNIA THOMAS**

#24 • FORWARD • FR • 6-2

### LYNDHURST, OHIO / WARRENSVILLE HEIGHTS HS

### 2022-23 (FRESHMAN)

BIO/GBG STATS

Scored her first career field goal against Dayton in the Bahamas, adding a rebound ... Recorded a point and two rebounds against Bellarmine ... Had her first career rebound against Coastal Carolina ... Made her collegiate debut against Morehead State, playing for more than two minutes ... Came in for one play in Kentucky's exhibition game against Pikeville.



zenniathomas



ThomasZennia

### **EXTRA STATS ...**

22-23 Career

10+ Points

15+ Points

20+ Points

25+ Points

30+ Points

35+ Points

40+ Points

Made 3+ 3FG

10+ Rebs

Double-dbls

3+ Assists

2+ Steals

Led UK in Pts

Led UK in Rebs

Led UK in Asts

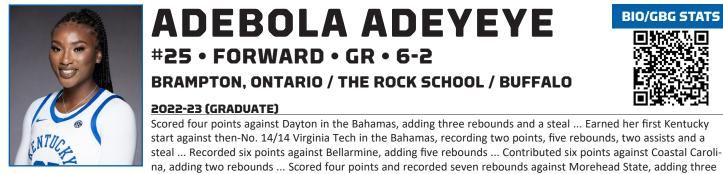
Led UK in Stls

Led UK in Blks

	CAREER HIGHS
POINTS:	2 vs. Dayton, 11/23/22
FGM:	1 vs. Dayton, 11/23/22
FGA:	2 vs. Dayton, 11/23/22
FTM:	1 vs. Bellarmine, 11/17/22
FTA:	2 vs. Bellarmine, 11/17/22
3FGM:	
3FGA:	
O-REBOUNDS:	1 vs. Coastal Carolina, 11/13/22
D-REBOUNDS:	2 vs. Bellarmine, 11/17/22
TOTAL REBOUNDS:	2 vs. Bellarmine, 11/17/22
ASSISTS:	
Вьоскя:	
STEALS:	
MINUTES:	5 vs. Coastal Carolina, 11/13/22

5	EASON HIGHS
POINTS:	2 vs. Dayton, 11/23/22
FGM:	1 vs. Dayton, 11/23/22
FGA:	2 vs. Dayton, 11/23/22
FTM:	1 vs. Bellarmine, 11/17/22
FTA:	2 vs. Bellarmine, 11/17/22
3FGM:	
3FGA:	
O-REBOUNDS:	1 vs. Coastal Carolina, 11/13/22
D-REBOUNDS:	2 vs. Bellarmine, 11/17/22
TOTAL REBOUNDS:	2 vs. Bellarmine, 11/17/22
Assists:	
Вьоскя:	
STEALS:	
MINUTES:	5 vs. Coastal Carolina, 11/13/22

				Field G	ioals	3-Poii	nt	F-Thr	ows	R	lebo	unds					Scoring	
SEASON	TEAM	GP-GS	MIN/AVG	FG-FGA	FG%	3FG-3FGA	3FG%	FT-FTA	FT%	OFF I	DEF	TOT AVG	PF-FO	Α	то	BLK	STL	PTS AVG
2022-23	UK	4-0	15/3.7	1-3	.333	0-0	.000	1-2	.500	2	2	4 1.0	2-0	0	1	0	0	3 0.8
TOTA	AL.	4-0	15/3.7	1-3	.333	0-0	.000	1-2	.500	2	2	4 1.0	2-0	0	1	0	0	3 0.8



# **ADEBOLA ADEYEYE**

#25 • FORWARD • GR • 6-2

### **BRAMPTON, ONTARIO / THE ROCK SCHOOL / BUFFALO**

steals and an assist ... Recorded nine rebounds in the season opener against Radford, adding six points ... Had 15

rebounds in Kentucky's exhibition game against Pikeville, adding eight points, three assists and a steal.

# **2022-23 (GRADUATE)**



**BIO/GBG STATS** 







EXTRA STATS									
22	-23 C	areer							
10+ Points		22							
15+ Points		7							
20+ Points									
25+ Points									
30+ Points									
35+ Points									
40+ Points									
Made 3+ 3FG									
10+ Rebs		12							
Double-dbls		6							
3+ Assists									
2+ Steals	1	15							
Led UK in Pts									
Led UK in Rebs	2	2							
Led UK in Asts									
Led UK in Stls									
Led UK in Blks									

	CAREER HIGHS
POINTS:	17 AT AKRON, 3/02/22
FGM:	8 (4x)
FGA:	14 vs. Oklahoma, 11/21/21
FTM:	5 (2x) last vs. Miami (OH), 2/26/20
FTA:	8 AT WESTERN MICH., 2/12/20
3FGM:	
3FGA:	1 AT AKRON, 3/04/20
O-REBOUNDS:	9 vs. Oklahoma, 11/21/21
D-REBOUNDS:	10 vs. Eastern Mcihigan, 1/18/20
TOTAL REBOUNDS:	14 (2x) LAST VS. EASTERN MICH., 1/18/20
ASSISTS:	2 (5x) last vs. Virginia Tech, 11/21/22
BLOCKS:	4 vs. Toledo, 1/23/21
STEALS:	4 vs. Bowling Green, 3/05/22
MINUTES:	33 vs. Eastern Michigan, 1/18/20

5	EASON HIGHS
POINTS:	6 (3x) last vs. Bellarmine, 11/17/22
FGM:	3 vs. Coastal Carolina, 11/13/22
FGA:	7 vs. Dayton, 11/23/22
FTM:	2 (2x) last vs. Bellarmine, 11/17/22
FTA:	2 (2x) last vs. Bellarmine, 11/17/22
3FGM:	
3FGA:	
O-REBOUNDS:	4 vs. Virginia Tech, 11/21/22
D-REBOUNDS:	7 vs. Radford, 11/7/22
TOTAL REBOUNDS:	9 vs. Radford, 11/7/22
ASSISTS:	2 vs. Virginia Tech, 11/21/22
Вьоскя:	1 (2x) last vs. Virginia Tech, 11/21/22
STEALS:	3 vs. Morehead State, 11/11/22
MINUTES:	24 vs. Virginia Tech, 11/21/22

				Field G	oals	3-Poi	nt	F-Thr	ows		Rebo	unds							Scoring	
SEASON	TEAM	GP-GS	MIN/AVG	FG-FGA	FG%	3FG-3FGA	3FG%	FT-FTA	FT%	OFF	DEF	TOT	AVG	PF-FO	Α	то	BLK	STL	PTS	AVG
2018-19	UB	33-24	352/10.7	27-61	.443	0-0	.000	13-21	.619	42	58	100	3.0	70-0	3	26	12	11	67	2.0
2019-20	UB	31-23	612/19.7	77-140	.550	0-1	.000	28-49	.571	95	110	205	6.6	111-8	13	38	14	15	182	5.9
2020-21	UB	24-19	413/17.2	51-90	.567	0-0	.000	19-34	.559	49	61	110	4.6	80-2	4	16	15	11	121	5.0
2021-22	UB	28-17	566/20.2	82-146	.562	0-0	.000	17-30	.567	78	94	172	6.1	93-6	9	22	16	23	181	6.5
2022-23	UK	6-2	116/19.3	12-27	.444	0-0	.000	4-4	1.000	10	21	31	5.2	12-0	3	4	1	5	28	4.7
TOTAL F	OR UK	6-2	116/19.3	12-27	.444	0-0	.000	4-4	1.000	10	21	31	5.2	12-0	3	4	1	5	28	4.7
тот	٩L	122-85	2059/16.9	249-464	.537	0-1	.000	81-138	.587	274	344	618	5.1	366-16	32	106	58	65	579	4.7



# **EMMA KING**

#34 • GUARD • SR • 5-10

# STANFORD, KY. / LINCOLN COUNTY HS

BIO/GBG STATS



### 2022-23 (SENIOR)

Huge defensively against Dayton in the Bahamas, adding two rebounds, two assists, a steal and a block ... Recorded one assist and one steal in two minutes of action against then-No. 14/14 Virginia Tech in the Bahamas ... Had a block and a steal against Bellarmine ... Scored four points against Coastal Carolina ... Had five points and two assists against Morehead State ... Scored four points in Kentucky's exhibition game against Pikeville, adding two assists and



Emma\_King34

EXTRA STATS	
22-23 Caree	r
10+ Points	1
15+ Points	
20+ Points	
25+ Points	
30+ Points	
35+ Points	
40+ Points	
Made 3+ 3FG	
10+ Rebs	
Double-dbls	
3+ Assists	5
2+ Steals	1
Led UK in Pts	
Led UK in Rebs	
Led UK in Asts	1
Led UK in Stls	1
Led UK in Blks 1	3

	CAREER HIGHS
POINTS:	10 vs. Auburn, 1/25/22
FGM:	5 vs. Auburn, 1/25/22
FGA:	13 vs. Auburn, 1/25/22
FTM:	2 vs. Idaho State, 03/21/21
FTA:	2 (5x) last at Alabama, 2/13/22
3FGM:	2 vs. Mount St. Mary's, 11/05/19
3FGA:	8 AT VANDERBILT, 1/27/22
O-REBOUNDS:	2 AT VANDERBILT, 1/27/22
D-REBOUNDS:	3 (2x) last vs. Auburn, 1/25/22
TOTAL REBOUNDS:	4 vs. Auburn, 1/25/22
ASSISTS:	4 at Alabama, 2/13/22
BLOCKS:	2 (3x) last at Vanderbilt, 1/27/22
STEALS:	2 vs.Vanderbilt, 2/17/22
MINUTES:	33 AT LSU, 1/30/22

	SEASON HIGHS
POINTS:	5 vs. Morehead State, 11/11/22
FGM:	2 (2x) last vs. Coastal Carolina, 11/13/22
FGA:	8 vs. Coastal Carolina, 11/13/22
FTM:	
FTA:	
3FGM:	1 vs. Morehead State, 11/11/22
3FGA:	4 vs. Morehead State, 11/11/22
O-REBOUNDS:	
D-REBOUNDS:	2 vs. Dayton, 11/23/22
TOTAL REBOUNDS:	2 vs. Dayton, 11/23/22
ASSISTS:	2 (2x) LAST VS. DAYTON, 11/23/22
BLOCKS:	1 (2x) LAST VS. DAYTON, 11/23/22
STEALS:	1 (3x) LAST VS. DAYTON, 11/23/22
MINUTES:	18 (2x) last vs. Coastal Carolina, 11/13/22

				Field G	ioals	3-Poir	nt	F-Thr	ows	l	Rebo	unds	5				Scorin			
SEASON	TEAM	GP-GS	MIN/AVG	FG-FGA	FG%	3FG-3FGA	3FG%	FT-FTA	FT%	OFF	DEF	тот	AVG	PF-FO	Α	то	BLK	STL	PTS	AVG
2019-20	UK	15-0	105/7.0	7-31	.226	4-19	.211	3-5	.600	0	3	3	0.2	11-0	6	4	0	2	21	1.4
2020-21	UK	5-2	44/8.8	0-12	.000	0-4	.000	2-2	1.000	0	5	5	1.0	5-0	5	4	0	2	2	0.4
2021-22	UK	26-2	359/13.8	26-78	.333	3-32	.094	3-5	.600	6	26	32	1.2	23-0	31	29	8	9	58	2.2
2022-23	UK	6-0	72/12.0	4-18	.222	1-10	.100	0-0	.000	0	2	2	0.3	1-0	5	4	2	3	9	1.5
TOTA	\L	52-4	580/11.1	37-139	.266	8-65	.123	8-12	.667	6	36	42	8.0	40-0	47	41	10	16	90	1.7