# << 2022-23 GAMECOCK BASKETBALL >>

#### 2022-23 SCHEDULE

**OVERALL**: 7-8 | **SEC**: 0-2

HOME: 6-1 | AWAY: 1-3 | NEUTRAL: 0-4 | NET: 264

#### NOVEMBER

2	-/-	Mars Hill (exhibition)	W, 80-41
7	-/-	SC State	W, 80-77
11	-/-	Clemson	W, 60-58
17	-/-	vs. Colorado State ^	L, 53-80
18	-/-	vs. Davidson ^	L, 60-69
20	-/-	vs. Furman ^	L, 60-79
25	-/-	USC Upstate	W, 68-53
30	-/-	at George Washington	L, 55-79
1			

#### **DECEMBER**

3	-/-	at Georgetown	W, 74-71 (OT)
11	-/-	Presbyterian	W, 68-57
14	-/-	at UAB	L, 70-84
17	-/-	vs. East Carolina %	L, 56-64
22	-/-	Western Kentucky	W, 65-58
30	-/-	Eastern Michigan	W, 64-54

#### JANUARY

3	-/-	at Vanderbilt*	L, 79-84 (OT)
7	-/-	#8/9 Tennessee*	L, 42-85
10	-/-	at Kentucky	7 p.m. • ESPN2
14	-/-	Texas A&M*	6 p.m. • SECN
17	-/-	Ole Miss*	6:30 p.m. • SECN
21	-/-	#21/22 Auburn*	3:30 p.m. • SECN
25	-/-	at Florida*	7 p.m. • ESPN2/U
28	-/-	at Georgia*	6 p.m. • SECN
31	-/-	vs. Mississippi State*	6:30 p.m. • SECN

#### FEBRUARY

4	-/-	#15/16 Arkansas*	3:30 p.m. • SECN
7	-/-	at Missouri*	9 p.m. • SECN
11	-/-	at Ole Miss*	1 p.m. • SECN
14	-/-	Vanderbilt*	6:30 p.m. • SECN
18	-/-	at LSU*	1 p.m. • SECN
22	-/-	#4/4 Alabama*	9 p.m. • ESPN/2/U
25	-/-	at #5/5 Tennessee*	6 p.m. • SECN
28	-/-	at Mississippi State*	9 p.m. • SECN

#### MARCH

1-3 -/-

MARCH		
4 -/-	Georgia* 1 p.m.	• SECN
8-12 -/-	vs. SEC Tournament &	TBA
16-17 -/-	NCAA Tournament First Round =	TBA
18-19 -/-	NCAA Tournament Second Round =	TBA
23-24 -/-	Sweet 16 #	TBA
25-26 -/-	Elite 8 #	TBA
APRIL		

Final Four /

All home games in **bold** | All times listed Eastern | **SECN**+ - SEC Network + | **SECN** - SEC Network | **CBSSN** - CBS Sports Network | \* indicates SEC contest | ^ - Charleston Classic (Charleston, S.C.) | % - Greenville Winter Inv. (Greenville, S.C.) | & - SEC Tournament (Nashville, Tenn.) | = - NCAA Tournament First and Second Rounds (various sites) | # - NCAA Regionals (various sites) | / - Final Four (Houston, Texas) | \*\* rankings listed are at time of game

# GAMECOCK. BASKETBALL

#### ASSOCIATE DIRECTOR

#### **COMMUNICATIONS & PUBLIC RELATIONS:**

 ${\tt MICHAEL\ DeBATES\ /\!/\ MDEBATES@MAILBOX.SC.EDU}$ 

CELL: 712-348-5863 // TWITTER: @MDEBATES

#### CAROLINA MEN'S BASKETBALL ON SOCIAL MEDIA:

#GAMECOCKS // #FOREVERTOTHEE

TWITTER AND INSTAGRAM: @GAMECOCKMBB

FACEBOOK: /GAMECOCKMBB

ON THE WEB: GAMECOCKSONLINE.COM



7-8, 0-2 SEC SOUTH CAROLINA

**HEAD COACH:** Lamont Paris (Wooster, '96;

Indiana State, '00)

AT CAROLINA: 7-8 (1st season)

CAREER: 94-80 (6th season)

**VS. UK:** 0-0

TOP SCORER: Jackson II (15.7 ppg)
TOP REBOUNDER: Jackson II (7.1 rpg)
TOP ASSIST MAKER: Johnson (3.5 apg)
TOP SHOT BLOCKER: Gray, Jackson II (0.9 bpg)
TOP STEALS LEADER: Brown (0.9 spg)

COMMUNICATIONS/PR: Michael DeBates
TWITTER UPDATES: @GamecockMBB

at



10-5, 1-2 SEC KENTUCKY HEAD COACH: John Calipari (Clarion State, '82)
AT TENN: 375-106 (14th season)
CAREER: 820-246 (31st season)

**CAREER:** 820-246 (31st season **VS. CAROLINA:** 16-4

**TOP SCORER:** Tshiebwe (15.8 ppg) **TOP REBOUNDER:** Tshiebwe (13.2 rpg) **TOP ASSIST MAKER:** Wheeler (6.6 apg)

**TOP SHOT BLOCKER:** Onyenso (1.3 bpg) **TOP STEALS LEADER:** Wallace (2.2 spg)

COMMUNICATIONS/PR: Deb Moore & Brett Rybak
TWITTER UPDATES: @KentuckyMBB

#### **TIPOFF NOTABLES**

- > *A New Chapter* of Gamecock Men's Basketball is underway with first-year head coach Lamont Paris this season.
- > Paris, who has been a part of nine NCAA Division I Tournaments and 17 twenty-win seasons as a college head and assistant coach, was named the University of South Carolina's 33rd head coach by Director of Athletics Ray Tanner on Thursday, March 24, 2022.
- > This new-look Gamecock squad features eight new players (four transfers and four freshman) headlined by standout freshman forward Gregory "GG" Jackson II, the highest rated recruit in program history (recruit rankings started in early 2000s). He joined former Carolina standout PJ Dozier (2015-17) as the only five-star signees in program history.

# GAME 16

VENUE: Rupp Arena (20,545)
BROADCAST: ESPN2 (on-site)
PLAY-BY-PLAY: Karl Ravech
ANALYST: Jimmy Dykes
RADIO: Gamecock Radio Network
IN COLUMBIA: 107.5 The Game
PLAY-BY-PLAY: Derek Scott
ANALYST: Casey Manning
SIRIUSXM: 387 | SXM APP: 977
WATCH: ESPN. com/watch

**WATCH:** ESPN.com/watch **LIVE STATS:** GamecocksOnline.com

SERIES: UK leads, 54-13
IN LEXINGTON: UK leads, 29-2
NEUTRAL: UK leads, 4-2
SERIES TREND: UK has won eight

straight on its home floor in the series dating back to 2010

**LAST MEETING:** 86-76 Kentucky win on Feb. 8, 2022 at CLA

#### NUMBERS OF NOTE

- .691 New head coach Lamont Paris spent the past five seasons as head coach at Chattanooga. He led the team to a 65-29 record the last three seasons and a berth in the 2022 NCAA Tournament after winning the SoCon Tournament Championship.
- 12 Paris was an assistant for 17 seasons prior to becoming a head coach in 2017-18. He was a part of 12 NCAA Tournament appearances (Division I and II) as an assistant, including a pair of Final Fours at Wisconsin in 2014 and 2015.
- 17 In 22 seasons as a head or assistant coach in college, Paris has been a part of 17 teams that have won 20-or-more games in a season.
- 8 Carolina's roster features eight new players, including four transfers: Benjamin Bosmans-Verdonk (Illinois), Hayden Brown (The Citadel), Ebrima Dibba (Coastal Carolina) and Meechie Johnson (Ohio State).

#### PROBABLE GAMECOCK STARTERS (BASED ON PREVIOUS GAME)

#	Name	Ht.	Wt.	Cl.	Hometown	PPG	RPG	Misc.
5	Meechie Johnson	6-2	180	So.	Cleveland, Ohio	12.2	4.2	Career-high 25 points vs. WKU (Dec. 22); made 6 3s in game
2	Chico Carter Jr.	6-3	192	Sr.	Columbia, S.C.	11.8	2.1	32-of-61 from 3 (52.5 %); hit game-winner vs. Clemson
10	Hayden Brown	6-5	234	Gr.	Greer, S.C.	11.2	5.1	Part of 1,400 point-700 rebound club at The Citadel
23	Gregory "GG" Jackson 1	II 6-9	215	Fr.	Columbia, S.C.	15.7*	7.1*	Second leading freshmen scorer in the country
31	Benjamin Bosmans-Verdor	nk 6-9	250	RJr.	Lommel, Belgium	3.4	4.2	Graduated in 3 years from Illinois; currently in law school
* in	dicates team leader							

#### COMING UP NEXT

> South Carolina returns to Colonial Life Arena to face Texas A&M (10-5, 2-0 SEC) on Saturday at 6 p.m. (ET). Courtney Lyle (pxp) and Joe Kleine (analyst) will be on the call for the SEC Network broadcast.

#### 2022-23 SOUTH CAROLINA BASKETBALL BROADCAST SPOT CHART

22-23

22-23

Career

Career

22-23

Career

22-23 Career 28.6

19.9

31.5 19.7

2.8

75

31.8

Hayden Brown

248

Zachary Davis

12.0

Meechie Johnson

6.1

8.5

**PTS** 

0.0

1.9

12.2 5.3

**PTS** 

12.5

#### Ebrima Dibba Ee-BRIME-uh DEEB-ah CAROLINA MIN **PTS REB** AST FG% 3FG% FT%

**AST** 

1.9

1.9

**AST** 

1.6

**BLK** 

0.3

0.4

3.5

1.4

AST

16

**AST** 

0.5

FG%

35.9

33.7

49.6

47.7

0.0

67.6

FG%

35 9

34.0

491

34.5

// THE CITADEL

<u>3FG%</u>

27.0

26.3

44.2

0.0 0.0

30.9

32.6

28.3

// DENMARK-OLAR

FG% 3FG%

FG% 3FG%

FG% 3FG%

**FG%** 3FG%

FT%

78.9

74.5

FT%

57.1 79.2

FT%

0.0

18.2

63.3

61.8

FT%

674

Career Highs: 19 points, 10 rebounds, 12 assists, 6 steals

REB

1.9

Career Highs: 14 points\*, 6 rebounds, 6 assists, 2 steals

2.1 1.4

REB

0.3

1.9

4.2

1.8

**REB** 

6.5

REB

2.2

Season Highs: 7 points, 6 rebounds, 2 assists, 2 blocks, 1 steal

Career Highs: 37 points, 21 rebounds, 7 assists, 4 steals, 3 blocks

Career Highs: 25 points, 8 assists, 7 rebounds, 4 steals

Career Highs: 8 points, 6 rebounds, 3 blocks, 2 steals

Career Highs: 27 points, 6 rebounds, 9 assists, 3 steals

• Suffered season-ending Achilles injury in summer workouts; had successful surgey and will miss the entire 2022-23 season

• Played in 90 career games at Coastal Carolina (2018-22)

Averaged 8.2 points, 5.2 assists and 4.8 rebounds per game over his four seasons as a Chant

• Standout student and was named to President's List (4.0 GPA) while at Coastal in 2021

• Started vs. Upstate (Nov. 25) and had 10 points, matching career high for minutes played (38) Jacobi Wright Came off the bench vs. Clemson (Nov. 11) and had 10 points, knocking down pair of 3s T MILL

Started in the opener vs. SC State (Nov. 8) and scored a career-high 14 points, going 4-for-7

from the floor and 3-for-5 behind the arc; also had five rebounds and four assists

• Appeared in 31 games making nine starts in first season on campus in 2021-22

• Logged four games in SEC play with four assists in 2021-22; team was 4-0 in those games

 $\bullet$  Shooting 50.0 percent (33-of-66) from behind the arc; 7 double-figure outings; 2 20-point games Chico Carter Jr.

Has six games this season with 3 or more made 3s
Had 24 points in SEC opener at Vandy (Jan. 3); went 4-of-6 from 3, had 6 rebounds & 4 assists
Was 1-point shy of tying career-high with 26 points vs. Davidson (Nov. 18); was 6-of-8 from 3 (both career highs) and went 9-for-14 from the field in the game

• 16 points in 60-58 win vs. Clemson (Nov. 11) ; was 4-of-6 from 3 & hit game-winner with 0.9 seconds left

• Played in 14 games in 2021-22 with a pair of starts, averaging 2.0 points and 1.9 rebounds per game Tre-Vaughn Minott MY-not • Shot 81.3 percent from the floor (13-of-16) last season

Made six appearances in SEC play scoring four points at Miss. State (Feb. 1, 2022) and four points vs. No. 22/20 Tennessee (Feb. 5, 2022)
Had a career-high eight points in blowout win vs. Army (Dec. 22, 2021); Had six rebounds (tied

career high) and three blocks (career high) at Clemson (Dec. 18, 2021)

 $\bullet$  Has scored in double figures eight-straight games (career best) ; leads team in assists at 3.5 per game Hit 6 3s and had a career-high 25 points in 65-58 win over WKU (Dec. 22)
Scored 17 points with 8 assists and 7 rebounds (both career highs) in OT win at Georgetown (Dec. 3)

• Played in 43 games in two seasons at Ohio State (2020-22) making five starts

Shot 34.4 percent (33-of-96) from 3-point range while in a Buckeye uniform
Moving back to point guard for the Gamecocks, his more natural position from the two-guard spot

• In 111 career games at The Citadel (2017-2022), averaged 12.6 points, 6.7 rebounds and 1.7 assists while shooting 50.1 percent (516-of-1030) from the floor Scored 1,402 career points for The Citadel over five seasons, which is the seventh-most in program history
 Became the second player in The Citadel's program history to score 1,400 points and collect 700 rebounds
 Two-time First Team All-Southern Conference selection (2021, 2022)

• Nearly averaged a double-double during the 2021-22 season, averaging 18.8 points and 9.5 rebounds

• Pulled down career-high six rebounds and had his first career block vs. EMU (Dec. 30) Made first career start vs. Upstate (Nov. 25); had seven points and four rebounds in 25 minutes

• Three-star prospect, rated fourth-best player in the state via 247Sports and On3 • As a senior, led Denmark-Olar to an 18-7 record after averaging 24.2 points, 9.3 rebounds, 8.2 assists,

3.1 steals and 2.6 blocks per game ; dad, Hercules, was high school coach ; two-time all-state pick

• Named 2022 1A Boys South Carolina Basketball Coaches Association Player of the Year Played in six games, averaging 3.3 points and 4.2 rebounds per contest in 2021-22

Ja'Von Benson JUH-Von 22-23 2.9 7.1 8.0 8.0 0.0 16.7 0.0 25.0 22 2.6 Career 0.5

18.2 34.3 30.0 Career Highs: 8 points, 8 rebounds, 2 blocks, 1 steal

• Had six points and five rebounds in season-high 17 minutes at Clemson (Dec. 18, 2021) • Scored career-high eight points vs. Allen (Dec. 14, 2021); went 3-for-6 from the floor

• Pulled down a career-high eight rebounds in season-opening win vs. USC Upstate (Nov. 9, 2021)

• Led Ridge View to back-to-back state titles his junior and senior year of high school

Has scored in double-figures in 14 of 15 games as Gamecock; team's leading scorer/rebounder
Had career-high 24 points in 74-64 win vs. EMU (Dec. 30), making four 3s; also had game-high nine rebounds
Pulled down career-high 16 rebounds vs. WKU (Dec. 22); most rebounds in game since Chris Silva (17 - 3/5/19 at A&M)
Had 22 points (all in second half) in comeback road win at Georgetown (Dec. 3)
Scored 18 points and pulled down 10 rebounds for double-double in his collegiate debut against SC State (Nov. 8); had
12 points & eight rebounds vs. Clemson (Nov. 11); named SEC Freshman of the Week
Highest ranked incoming freshman in program history and joined former standout PJ Dozier as the only five-star signees
Was named MVP of the 2022 National Basketball Players Association (NBPA) Top 100 Camp in early July Gregory "GG" Jackson II FR. - F - 6-9 - 215 - COLUMBIA, S.C. // RIDGE VIEW REB BLK FG% 3FG%

Season Highs: 24 points, 16 rebounds, 3 steals, 3 blocks, 2 assists

Daniel Hankins-Sanford // JULIUS L. CHAMBERS FR. - F - 6-8 - 233 - CHARLOTTE, N.C. **REB** FG% 3FG% FT% BLK 9.0 2.5 3.1 0.1 27.0

**Season Highs:** 8 points, 8 rebounds, 3 assists, 1 block

• Came off the bench and scored a career-high eight points in 74-64 win over EMU (Dec. 30) Had career-high eight rebounds (three offensive) in just 12 minutes of action vs. WKU (Dec. 22) • Three-star prospect, rated in the top-200 nationally and fifth in the state of the North Carolina via 247Sports • Played varsity all four years at Julius L. Chambers High School (2018-22) • As a senior, led the Cougars to a 22-7 overall record after averaging 16.5 points, 7.9 rebounds, 1.9 steals and 1.8 assists per game; averaged 21.4 points, 9.9 rebounds, 2.4 assists and 2.0 blocks as a junior

Benjamin Bosmans-Verdonk BOSE-mans-ver-DONK RJR. - F - 6-9 - 250 - LOMMEL, BELGIUM // ILLINOIS

BLK FG% 3FG% FT% 22-23 4.2 2.2 40.9 0.2 0.0 1.8 Career 9.4 0.1 42.6 0.0 47.5

• Matched career-high with eight points vs. Upstate (Nov. 25); added seven rebounds, eight assists, pair of steals and a block; team was +22 in his 30 minutes on the floor
• Graduated in three years from Illinois and is currently enrolled in South Carolina School of Law
• Saw limited action in 41 games with two starts in three seasons at Illinois (2019-22)
• Played in a career-high 24 games for the Illini in 2021-22, averaging 1.6 points and 2.1 rebounds in 7.8 minutes per contest • Shot 47.2 percent (17-for-36) from the floor in redshirt sophomore season at Illinois • Was on pair of NCAA Tournament teams (2021, 2022) Big Ten Champion squads (2021, 2022) Career Highs: 8 points, 10 rebounds, 6 assists, 2 steals, 2 blocks

• Had game-high 10 rebounds in just 19 minutes vs. Clemson (Nov. 11); second career double-figure JOSH GRAY rebounding game; also tied career-high with three blocks; did it three times during the 2021-22 season JR. - F - 7-0 - 255 - BROOKLYN, N.Y. // LSU

• Saw action in 25 games (three starts) during first season in Garnet and Black in 2021-22 MIN **REB BLK** FG% PTS 3FG% FT% Averaged 2.9 points and 3.5 rebounds per game in 21-22; was 30-for-58 from the field (51.7 percent) 0.0 4.0 0.9 55.6 9.7 2.4 3.2 0.6 52.7 0.0 39.7 Pulled down a career-high 11 rebounds at Arkansas (Jan. 18, 2022); also had eight points and was 4-of-6 from the field

Career Highs: 9 points, 11 rebounds, 3 blocks, 2 steals, 2 assists • Had a career-high nine points in 80-67 win vs. Georgetown (Dec. 5, 2021) Has played in a career high 10 games so far this season for the Gamecocks

N.C. // MISSOURI STATE • Played 16 minutes off the bench in 74-71 overtime road win at Georgetown (Dec. 3) **REB** FG% 3FG% FT% • Had four points and a pair of rebounds vs. USC Upstate (Nov. 25) in 28 minutes of

action, his most in three seasons at South Carolina • Played one season at Missouri State (2019-20) and saw action in 27 games, making five starts

FORD COOPER JR. 22-23 8.2 0.6 0.8 0.2 12.5 8.3 100 26.2 Career 10.6 1.5 0.9 0.9 Career Highs: 7 points, 7 rebounds, 5 assists, 3 steals, 1 block

ELI SPARKMAN

FR. - G - 6-0 - 153 CLEVELAND, TENN.

Joined team as

walkon prior to

academic year

- projected starters shaded in gray
- projected starters based on previous game
- \* career high reached this season

31

#### STAT COMPARISON NCAA CAROLINA Rank Record 10-5 227/95 Conference Record Current Streak Scoring Avg. 64.3 76.9 329/75 Opponent Scoring Avg. 71.1 67.3 233/131 Scoring Margin -6.9 +9.6 325/70 39.6 45.9 Field Goal % 336/108 Opponent Field Goal % 46.2 41.9 315/122 3-Point Field Goal % 31.1 38.1 302/34 Opponent 3-Point Field Goal % 35.7 34.1 292/227 3-Point Field Goals Made PG 7.6 7.8 169/149 3-Point Field Goal Attempts PG 20.5 78/238 24.4 Free Throw % 62.8 66.4 337/294 Opponent Free Throw % 64.4 72.1 Rebounding Avg. 36.0 39.8 156/27 Opponent Rebounding Avg. 34.8 31.7 Rebounding Margin +1.2 Turnovers Avg. 12.9 11.9 178/79 12.7 Opponent Turnover Avg. 11.1 316/222 17.1 Assists Avg. 11.0 320/19 Blocks Avg. 3.1 4.5 186/52 4.7 7.1 335/137 Steals Avg.

NCAA stats games through Wednesday, Jan. 8

#### INTERVIEW POLICIES

All interview requests must be made in advance to Associate Director Michael DeBates in the South Carolina Athletics Communications and Public Relations Office.

Post-Game Interview Policy: After each home game, the South Carolina student-athletes will address the media first, then head coach Lamont Paris. Visiting team press conferences may be conducted via Zoom. Each team will provide a link to its own press conference. There may be exceptions in which the visiting head coach will come to the media room for an in-person press conference. (Depending on deadline, this may be altered on a game-by-game basis).

Road Interview Policy: Interviews with coach Paris and Gamecock student-athletes while on the road will be scheduled according to the home/event post-game media procedure (non-conference play).

All interviews are to be coordinated through the Communications and Public Relations Office. This allows the staff to arrange the interview when it best suits the student-athlete's and the reporter's schedules. Please contact the Communications and Public Relations Office in advance to make your interview requests. Media are not permitted to contact student-athletes on their own at any time.

All interviews will take place at the designated media interview site for that day as listed in the weekly availability schedule.

Dormitory, apartment and cell phone numbers for student-athletes will not be provided to the media. Should you need to conduct a telephone interview with a student-athlete, a call will be placed to you from the student-athlete at a mutually agreeable time.

#### SOUTH CAROLINA MEDIA RELATIONS

Michael DeBates, primary contact Associate Director

cell: 712-348-5863

e-mail: mdebates@mailbox.sc.edu Twitter: @mdebates

#### SOUTH CAROLINA MEN'S BASKETBALL ONLINE

Website: www.GamecocksOnline.com/sports/mens-basketball Facebook: www.Facebook.com/GamecockMBB Twitter: @GamecockMBB Instagram: @GamecockMBB

#### **NOTABLE NUMBERS**

## *50.0%*

> Chico Carter Jr. is shooting 50.0 percent from behind the arc this season. He's 33-of-66 from long range. His 33 made 3-point FGs lead the team and are T-7th in the SEC. > Head coach Lamont Paris has been a part of nine NCAA Tournament teams as an assistant coach or head coach at the NCAA Divison I level. He was on the Wisconsin staff that made back-to-back Final Four appearances in 2014 and *14.9%* 

> South Carolina returns just 14.9 percent of its scoring from the 2021-22 season (327 of 2,200 total points).

> The Gamecocks bring back just 18.4 percent of the team's minutes from the 2021-22 season (1,447 of 6,225 total minutes played).

## A SOUTH CAROLINA WIN WOULD ...

- Be just the third win all-time for South Carolina at Kentucky
- Mark first victory at Rupp Arena since Jan. 31, 2009, a 78-77 win in which Zam Fredrick had 24 points and Devan Downey had 23
- Snap a two-game losing skid and be Lamont Paris' first SEC win

# FREE THROWS FREE THROWS FREE THROWS FREE THROWS

> Vanderbilt took a hard-fought game over the Gamecocks on SEC opening night (Jan. 3), 84-79 in overtime at Memorial Gym. Hayden Brown forced OT with a made alley-op with .03 seconds remaining. In OT, the Commodores went 13-of-14 at the free throw line, nearly shooting as many free throws as Carolina did the entire game (15). Chico Carter Jr. led the Gamecocks with 24 points, six rebounds and four assists. It was Carter's first career 20-point game in SEC play.

#### REAL RECOGNIZE REAL

> GG Jackson was named the CBS Sports/ USBWA Freshman of the Week for the second time this season on Tuesday, Jan. 3, fresh off a game in which he scored a career-high 24 points in the non-conference finale vs. Eastern Michigan (Dec. 30), squaring off against the Eagles' Emoni Bates. Jackson had a game-high nine rebounds and also made a career-best four 3s in the contest.

#### **GG WAS HITTIN' FROM THREE**

> GG Jackson scored a career-high 24 points in the team's 74-64 win over Emoni Bates and Eastern Michigan in the non-conference finale. He made a career-high four 3s and also pulled down a game-high nine rebounds. Carolina had its best first half of the season, scoring 40 points while shooting 54.8 percent (17-of-31) in building a double-digit advantage over the Eagles. The Gamecocks were dominate on the glass again with a 46-30 advantage. Chico Carter Jr. has 15 points and was an efficient 6-of-7 from the floor. Meechie Johnson had 10 to extend his double-figure scoring streak to six games. Carloina finished the non-conference slate a perfect 6-0 at CLA.

#### **MEECHIE ON THE NICE LIST**

> Meechie Johnson scored a career-high 25 points, going 6-of-11 from downtown, in a 65-58 victory over Western Kentucky (Dec. 22) right before Christmas. He had 15 points in the first half after going 5-of-8 from behind the arc. GG Jackson pulled down a career-high 16 rebounds (most by a Gamecock since Chris Silva had 17 at A&M on 3/5/19) and added 12 points for his second double-double of the season. The Gamecocks pulled down a season-high 51 rebounds and also limited the Hilltoppers to just 36.4 percent shooting and 20 made field goals, both season lows for opponents. WKU came into the game fourth in the nation in 3-point shooting at 42.1 percent. The Gamecocks limited the Hilltoppers to just 13.6 percent (3-of-22) from distance.

#### **GRINDIN' IT OUT**

> After trailing by three, 44-41, with just over 12 minutes to go, South Carolina took control thanks to a 14-0 run over a 6-minute stretch to defeat Presbyterian, 68-57, on Sunday, Dec. 11. The Gamecocks moved to 4-0 at home with the win. Freshman GG Jackson led the way again with 18 points on 6-of-12 shooting. Junior Meechie Johnson added 16 points while graduate transfer Hayden Brown had 14 points. The Gamecocks are 2-0 when the trio scores in double figures. Junior big Josh Gray added valuable minutes off the bench with a team-high seven rebounds in 21 minutes of action.

#### **ROAD DAWGS**

> Carolina bounced back from a tough road loss to start its two-game D.C. road swing with a 74-71 overtime victory at Georgetown (Dec. 3). Meechie Johnson made the go-ahead, 3-point basket with 25 seconds to

#### CAROLINA BENCH PRODUCTION

			SC HIGH
	SC-OPP	DIFF.	BENCH SCORER
SC State	13-40	-27	Hankins-Sanford, 5
Clemson	18-17	+1	Wright, 10
vs. Colorado State	15-27	-12	Wright, 8
vs. Davidson	4-15	-9 Gr	ay, Hankins-Sanford, 2
vs. Furman	12-31	-19	Wright, 7
USC Upstate	6-18	-12	Cooper Jr., 4
at George Washingto	n 20-9	+11	Johnson, 6
at Georgetown	8-6	+2	Wright, 6
Presbyterian	10-21	-11	Wright, 6
at UAB	6-11	-5	Wright, 6
vs. East Carolina	4-8	-4	Gray, Wright, 2
Western Kentucky	5-8	-3	Wright, 3
Eastern Michigan	17-7	+10	Hankins-Sanford, 8
at Vanderbilt	10-64	-54	Gray, 5
Tennessee	12-35	-23	Wright, 7
at Kentucky			
Texas A&M			
Ole Miss			
Auburn			
at Florida			
at Georiga			
Miss. State			
Arkansas			
at Missouri			
at Ole Miss			
Vanderbilt			
at LSU			
Alabama			
at Tennessee			
at Miss. State			
Georgia			

#### **CAROLINA SPECIALTY STATS**

(PP) points in paint; (OT) points off turnovers; (2nd) second chance points; (FB) fast break points

(South Carolina-Opponent)

GAME	PP	OT	2ND	FB
C State	34-22	16-15	24-6	17-18
Clemson	20-30	16-25	8-6	4-12
s. Colorado State	14-54	11-19	11-5	0-7
vs. Davidson	30-28	14-14	10-8	11-2
vs. Furman	32-24	4-23	10-10	3-18
USC Upstate	40-36	13-4	10-12	5-2
at George Washington	22-34	10-11	6-23	11-16
at Georgetown	34-36	4-23	21-11	4-10
Presbyterian	36-36	14-10	12-3	8-4
at UAB	26-40	19-14	12-19	10-6
vs. East Carolina	26-22	6-16	16-4	0-10
Western Kentucky	20-26	7-10	11-7	7-11
Eastern Michigan	34-10	14-7	12-4	12-6
at Vanderbilt	32-36	14-11	8-6	4-20
Tennessee	16-36	4-20	2-20	6-8
at Kentucky				
Texas A&M				
Ole Miss				
Auburn				
at Florida				
at Georiga				
Miss. State				
Arkansas				
at Missouri				
at Ole Miss				
Vanderbilt				
at LSU				
Alabama				
at Tennessee				
at Miss. State				
Georgia				
SC Total	416	173	184	109
SC Average	27.7	11.5	12.3	7.3
		222	144	150
Opp Total	430	222	144	1 ) 0



## SOUTHEASTERN CONFERENCE STANDINGS

As of Monday, Jan. 9 2022

Team	Conference	Overall
Alabama	3-0	13-2
Tennessee	3-0	13-2
Texas A&M	2-0	10-5
Auburn	2-1	12-3
Missouri	2-1	13-2
Georgia	1-1	11-4
Vanderbilt	1-1	8-7
Arkansas	1-2	12-3
Florida	1-2	8-7
Kentucky	1-2	10-5
LSU	1-2	12-3
Mississippi State	1-2	12-3
Ole Miss	0-3	8-7
South Carolina	0-2	7-8

#### SCORES AND SCHEDULE IN THE SEC

#### Saturday, January 7

- \*at #20 Missouri 85, Vanderbilt 82
- \*at Florida 82, Georgia 75
- \*at #7 Alabama 75, Kentucky 52
- \*at Mississippi State 64, Ole Miss 54
- \*#8 Tennessee 85, at South Carolina 42
- \*at Texas A&M 69, LSU 56
- \*at #22 Auburn 72, #13 Arkansas 59

#### Tuesday, January 10

- \*South Carolina at Kentucky ESPN2 7:00 pm
- \*Florida at LSU SECN 7:00 pm
- \*Vanderbilt at Tennessee SECN 9:00 pm
- \*Auburn at Ole Miss ESPN2/U 9:00 pm

#### Wednesday, January 11

- \*Mississippi State at Georgia SECN 6:30 pm
- \*Alabama at Arkansas ESPN2 7:00 pm
- \*Missouri at Texas A&M SECN 8:30 pm

## Saturday, January 14

- \*Kentucky at Tennessee ESPN 12:00 pm
- \*Georgia at Ole Miss SECN 1:00 pm
- \*Arkansas at Vanderbilt ESPN2/U 2:00 pm
- \*Missouri at Florida SECN 3:30 pm
- \*LSU at Alabama ESPN/2 4:00 pm
- \*Texas A&M at South Carolina SECN 6:00 pm
- \*Mississippi State at Auburn SECN 8:30 pm

#### Tuesday, January 17

- \*Ole Miss at South Carolina SECN 6:30 pm
- \*Tennessee at Mississippi State ESPN/2/U 7:00 pm
- \*Alabama at Vanderbilt SECN 8:30 pm
- \*Georgia at Kentucky ESPN 9:00 pm

#### Wednesday, January 18

- \*Auburn at LSU ESPN2/U 7:00 pm
- \*Florida at Texas A&M SECN 7:00 pm
- \*Arkansas at Missouri SECN 9:00 pm

#### **ASSOCIATED PRESS TOP 25**

Week 10 (Jan. 9, 2022)

RK	TEA	М	REC	PTS	TREND
1	44	Houston (34)	16-1	1457	1
2	*	Kansas (22)	14-1	1440	11
3	20	Purdue (4)	15-1	1386	<b>4</b> 2
4	A	Alabama	13-2	1288	1 ↑3
5	T	Tennessee	13-2	1231	1 ↑3
6	8	UConn	15-2	1206	<b>4</b> 2
7	Mofa	UCLA	14-2	1108	1 ↑3
8	(B)	Gonzaga	14-3	1070	11
9	A.	Arizona	14-2	1049	<b>4</b> 4
10	$\forall$	Texas	13-2	940	↓4
11	7	Kansas State	14-1	818	115
12	X	Xavier	13-3	793	↑6
13	¥	Virginia	11-3	712	<b>↓</b> 2
14	4	Iowa State	12-2	697	111
15	•	Arkansas	12-3	613	<b>4</b> 2
16	U	Miami	13-2	604	↓4
17	TOU	TCU	13-2	553	27
18	W	Wisconsin	11-3	448	₩4
19	4	Providence	14-3	358	17
20	9	Missouri	13-2	317	_
21	B	Auburn	12-3	256	1
22	8	Charleston	16-1	246	11
23	49-	San Diego State	12-3	222	1 ↑3
24	D	Duke	12-4	221	√8
25	I[U]	Marquette	13-4	131	11

Others receiving votes: Baylor 93, Clemson 43, Florida Atlantic 33, Indiana 30, Saint Mary's 24, Michigan State 24, Northwestern 21, Illinois 13, Mississippi State 13, Rutgers 13, Ohio State 9, Creighton 4, North Carolina 4, NC State 4, LSU 3, Pittsburgh 2, New Mexico 2, Nevada 1

Dropped from rankings: Indiana 15, Baylor 19, New Mexico 21, Ohio State 24

#### **COACHES POLL TOP 25**

Week 10 (Jan. 9, 2022)

#### SERIES BREAKDOWN

- > The Gamecocks' last win at Rupp was Jan. 31, 2009, a 78-77 victory in which Zam Fredrick had 24 points and Devan Downey had 23
- > Carolina's first win in Lexington came on March 2, 1997, an 84-79 vicotry over the 3rd-ranked Wildcats (Gamecocks were ranked 6th); it gave SC the outright SEC title and it was UK's first home loss on Senior Day in 33 years; BJ McKie scored 22 and Larry Davis had 20; the Gamecocks went 33-of-44 at the

#### VS. KENTUCKY (54-13, WILDCATS LEAD) H: 9-21 ; A: 2-29 ; N: 2-4

Last 10 games in the series...

M. 1, 2014 J. 24, 2015 F. 14, 2015 F. 13, 2016 J. 21, 2017 J. 16, 2018 F. 5, 2019 J. 15, 2020 M. 6, 2021	H H A H A H A	72-67 43-58 43-77 62-89 69-85 76-68 48-76 81-78 64-92	W W W	L L L L
F. 8, 2022	Н	76-86		L

#### TRACKING GG

> Highly touted freshman Gregory "GG" Jackson II is currently one of two freshmen in the country averaging at least 15.0 points and 7.0 rebounds per game. Alabama's Brandon Miller (19.1 points, 8.5 rebounds) is the only other player on the list. Jackon's 15.7 points per game average is sixth nationally amongst freshmen behind only Miller. Jackson and Miller have each had five 20-point games this season.

#### NATIONAL FRESHMEN SCORING LEADERS

1. Brandon Miller (Alabama) - 19.1 ppg 2. Keyonte George (Baylor) - 16.8 ppg 3. Brice Sensabaugh (Ohio State) - 16.7 ppg 4. Nate Calmese (Lamar) - 16.4 ppg 5. Judah Mintz (Syracuse) - 15.9 ppg 6. Gregory "GG" Jackson II (South Carolina) - 15.7 ppg 7. Gradey Dick (Kansas) - 14.7 ppg 8. Jackson Paveletzke (Wofford) - 14.6 ppg 9. Asher Woods (VMI) - 14.6 ppg 10. Taylor Hendricks (UCF) - 14.5 ppg

Through games played Sunday, Jan. 8\*



#### **NOTABLE NUMBERS**

Five-star freshman Gregory "GG" Jackson II is averaging 15.7 points per game (T-6th in SEC), the sixth-most by any freshman in the country. He's led the team in scoring seven times and has five 20-point games.

go. He had a career day with 17 points, eight

assists and seven rebounds - all career highs. GG

Jackson scored a team-high 22 points (9-for-19

FGs), all coming in the second half after going

0-for-5 the first 20 minutes. The Gamecocks

trailed by 11 at the half. In the second half and

overtime, South Carolina combined to shoot

20-of-37 (54.1 percent) from the field. The

Gamecocks were 15-for-21 (71.4 percent) on

2-point shots in the second half and overtime

combined. It was the team's first true road win

and first win away from Colonial Life Arena this

During his 22 seasons as a head or assistant coach, Paris has been a part of 17 teams that have won 20-or-more sin, 5x Akron, 2x Chattanoo-

16s (2011-12, 2016-17). > Forward Gregory "GG" Jackson II was named SEC Freshman of the Week on Monday, Nov. 14, after leading the Gamecocks to a pair of wins the first week of the season. He averaged 15.0 points and 9.0 rebounds.

Paris was a part of the Wisconsin

straight appearances in the NCAA

coaching staff that made seven

Tournament. Included in that

stretch was a National Champi-

onship Game appearance (2015),

Final Four (2014) and four Sweet

games in a season (7x Wisconga, 2x IUP, 1x Wooster).

## CASH MONEY CARTER CLOSES OUT TI-**GERS IN RIVALRY MATCHUP AT CLA**

> Chico Carter Jr. went the length of the floor and made a contested jumper with 0.9 seconds left to lead South Carolina to victory over instate rival Clemson, 60-58. The Columbia, S.C., native scored a game-high 16 points and went 4-of-6 from deep. Gregory "GG" Jackson II had 12 points and eight rebounds. Jacobi Wright added 10 points off the bench and Josh Gray contributed with a game-high 10 rebounds and three blocks. It marked the team's first win at home vs. the Tigers since a 68-45 victory on Dec. 19, 2014. New head coach Lamont Paris became the first Gamecock coach since Dave Odom (won 81-59 on 12/8/01 at Clemson) to defeat Clemson in his first season.

#### **HOME SWEET HOME**

season.

> The Gamecocks snapped a three-game skid with a big comeback victory at home, 68-53, over USC Upstate on Black Friday (Nov. 25). Trailing by three at halftime, Carolina dominated the final 20 minutes, outscoring the Spartans 40-22 in the second half. The Gamecocks shot 58.1 percent (18-for-31) in half two. Freshman sensation Gregory "GG" Jackson II scored a career-high 22 points with an efficient 8-for-14 shooting day, including 3-of-6 shooting from behind the arc. Carolina was shorthanded, missing two starters in Chico Carter Jr. and Meechie Johnson. Sophomore Jacobi Wright and freshman Zachary Davis started in their place. Wright had 10 points and Davis had seven points and four rebounds. Davis and Jackson in the starting five marked the first time since Nov. 30, 2018 two freshmen cracked the starting lineup (Keyshawn Bryant and AJ Lawson) for Carolina.

#### TOUGH TRIP TO THE LOWCOUNTRY

> South Carolina was handed three tough losses to a trio of good teams in the Charleston Classic vs. Colorado State (Nov. 17), Davidson (Nov. 18) and Furman (Nov. 20). Turnovers and poor shooting plagued the Gamecocks at TD Arena. Freshman GG Jackson continued his strong start, averaging 17.0 points and 7.3 rebounds while shooting 46.7 percent (21-for-45). Chico Carter Jr. had a pair of strong performances with 26 points vs. Davidson and 17 points vs. Furman. He was 10-for-16 from behind the arc in the tournament (62.5 percent).

#### EXTRA! EXTRA! READ ALL ABOUT HIM -JACKSON II EARNS SEC FRESHMAN OF THE WEEK

#### **NEWCOMERS SHINE NIGHT ONE**

> The team opened the season with an 80-77 victory over SC State on Tuesday night led by the oldest player on the team, graduate transfer Hayden Brown, and the youngest player on the team, freshman Gregory "GG" Jackson II ; Brown had 21 to lead all scorers and Jackson had 18 points and a game-high 10 rebounds for his first career double-double; sophomore Jacobi Wright had a career-high 14 points after going 3-for-5 behind the arc in the first victory of the Lamont Paris era.

#### PARIS WELCOMES TWO PALMETTO PRODUCTS ON SIGNING DAY

> Arden Convers and Collin Murray-Boyles, both Palmetto State products, each signed National Letters of Intent to continue their athletic careers as Gamecocks in the fall of 2023 on Nov. 9 as a part of the early signing period. They're the first high school signees in Garnet & Black under Paris' watch at Carolina. Conyers, a 6-6, 180-pound guard from Blythewood, S.C., is the third ranked player in the state per 247Sports and No. 4 by On3.com. He ranks just outside the top-200 nationally. An all-region pick last season at Westwood High School, he averaged 18.5 points, 5.8 rebounds and 1.5 assists per game for the Redhawks. He will hit the 1,000-career point mark in his senior season. He was recently named one of five to the South Carolina Basketball Coaches Association (SCBA) Elite Boys Preseason Team. Murray-Boyles, a 6-7, 200-pound forward from Columbia, S.C. is the third-ranked player in the state and No. 117 in his class via On3.com. He is set to finish his high school career this winter at Wasatch Academy in Mount Pleasant, Utah after prepping at AC Flora the past three seasons. He helped lead the Falcons to a 24-7 record as a junior and appearance in the state title game. Murray-Boyles averaged 18.3 points, 11.4 rebounds, 5.3 blocks and 2.5 assists per game last season at Flora. His older brother played collegiately at UNC Pembroke.

#### ORDER ON THE COURT

- > The Honorable L. Casey Manning enters his 30th season as an analyst for men's basketball games on the Gamecock Radio Network. He joined the broadcast team for the 1993-94 season and worked alongside legendary South Carolina play-by-play man Bob Fulton. Manning has worked alongside current play-by-play man Derek Scott since 2016-17. The Gamecocks advanced to the school's first ever Final Four their first year working together. Manning, a Dillon, S.C. native, played for the Gamecocks from 1970-73 and made history as the first African-American scholarship player in program history. He graduated from the South Carolina School of Law in 1977 and has served as Circuit Court Judge for the Fifth Judicial Court since 1994. Manning retired on Dec. 31, 2022.
- > On Dec. 8, 2022, at a retirement function at the USC Alumni Center, Manning received the Order of the Plametto from Gov. Henry McMaster, the highest civilian honor granted in the state of South Carolina.
- > Two streets were also named after him, one in downtwon Columbia near the courthouse he worked in and the other in his hometown of Dillon, S.C.
- > On May 7, 2022, Manning received an honorary doctor of laws degree from the Board of Trustees at commencement. It is the highest degree you can receive from the university.
- > He joins Dave Kellum (33rd season as Ole Miss pxp) as the only members of the 30-year club on radio broadcast in the SEC.

#### **WATCH LIST SZN**

> GG Jackson was one of 20 players in the country to be named to the Karl Malone Power Forward of the Year Award Watch List on Oct. 27, 2022. He joined former Gamecock Chris Silva (2015-19) as the only Carolina players on the watch list in the nine-year history of the award.

#### **BY THE NUMBERS**

**6-0 -** Carloina finished the non-conference slate a perfect 6-0 at CLA.

**50.0%** - Chico Carter Jr. is 33-of-66 from behind the arc, good for a team-leading 50.0

percent field goal percentage from distance.

- **24 -** GG Jackson scored a career-high 24 points in a 74-64 win vs. Eastern Michigan (Dec. 30). He knocked down a career-high four 3s.
- **51** The Gamecocks had a season-high 51 rebounds vs. WKU (Dec. 22). It's the second time the team has had 50-plus rebounds this season.
- 16 GG Jackson pulled down a career-high 16 rebounds in a win over WKU (Dec. 22). It was the most rebounds in a game by a Gamecock since Chris Silva had 17 boards on March 5, 2019 in a victory at Texas A&M. Jackson added 12 points in the game for his team leading second double-double.
- **4-0** South Carolina is 4-0 this season in games with 10 or fewer turnovers.
- **20 -** Gregory "GG" Jackson II has five 20-point performances on his resume so far this season. He's scored in double-figures in 14 of 15 games this season and has led the team in scoring seven times.
- **3.5** Meechie Johnson is currently averaging 3.5 assists per game (13th in the SEC). The last Gamecock to average 4.0 or more assists per game was Devan Downey (4.5) during the 2008-09 season.
- **50** South Carolina had 50 rebounds vs. Clemson (Nov. 11), the first 50+ rebound game for the Gamecocks vs. a Power Five opponent since pulling down 52 vs. Alabama (Feb. 7, 2017), a game that went four overtime periods.
- **6 &** 7 Gregory "GG" Jackson II, a Columbia native, steps on campus ranked No. 6 in the final 247Sports and No. 7 in the final On3 player rankings for the 2022 class after reclassifying from 2023 over the summer.
- **18 & 10** Jackson got his career going in emphatic fashion with 18 points and 10 rebounds in his debut as a Gamecock, an 80-77 win over SC State (Nov. 8) in the opener at CLA.
- **1,402** Graduate transfer Hayden Brown scored 1,402 career points for The Citadel over five seasons, which is the seventh-most in program history.
- **2** Brown is one of two players in The Citadel's history to score 1,400 points and collect 700 rebounds in his career. A 6-5, 234-pound forward, he averaged 18.8 points and 9.5 rebounds per game in 2021-22.
- **.691** New head coach Lamont Paris spent the past five seasons as head coach at Chattanooga. He led the team to a 65-29 record the last three seasons and a berth in the 2022 NCAA Tournament after winning the SoCon Tournament Championship.
- 12 Paris was an assistant for 17 seasons prior to becoming a head coach in 2017-18. He was a part of 12 NCAA Tournament appearances as an assistant (NCAA Division I and II), including a pair of Final Fours at Wisconsin in 2014 and 2015.

17 - In 22 seasons as a head or assistant coach in college, Paris has been a part of 17 teams

that have won 20-or-more games in a season.

**8** - Carolina's roster features eight new players, including four transfers: Benjamin Bosmans-Verdonk (Illinois), Hayden Brown (The Citadel), Ebrima Dibba (Coastal Carolina) and Meechie Johnson (Ohio State).

#### **KEY STAT**

South Carolina had a season-low six turnovers in the team's win over Presbyterian on Dec. 11. The Gamecocks are 4-0 in games with 10 or fewer turnovers this season.

## ROSTER BREAKDOWN

#### **Returning Letterwinners (6)**

Ja'Von Benson

Chico Carter Jr.

Ford Cooper Jr.

Josh Gray

Tre-Vaughn Minott

Jacobi Wright

#### Guards (7)

Chico Carter Jr.

Ford Cooper Jr.

Zachary Davis

Ebrima Dibba

Meechie Johnson

Eli Sparkman

Jacobi Wright

#### Forwards (7)

Ja'Von Benson

Benjamin Bosmans-Verdonk

Hayden Brown

Josh Gray

Daniel Hankins-Sanford

Gregory "GG" Jackson

Tre-Vaughn Minott

#### By Height

Eli Sparkman (6-0)

Chico Carter Jr. (6-2)

Meechie Johnson (6-2)

Jacobi Wright (6-2)

Ford Cooper Jr. (6-3)

Ebrima Dibba (6-5)

Hayden Brown (6-5)

Ja'Von Benson (6-7)

Zachary Davis (6-7)

Daniel Hankins-Sanford (6-7)

Tre-Vaughn Minott (6-8)

Benjamin Bosmans-Verdonk (6-9)

Gregory "GG" Jackson (6-9)

Josh Gray (7-0)

### 2022-23 SOUTH CAROLINA MEN'S BASKETBALL ROSTER

#### Alphabetical Roster

No.	Name	Pos.	Ht.	Wt.	Cl.	Exp.	Hometown // Last School
21	Ja'Von Benson	F	6-7	253	JR	2L	Columbia, S.C. // Ridge View
31	Benjamin Bosmans-Verdonl	κF	6-9	250	RJR	3L	Lommel, Belgium // Illinois
10	Hayden Brown	F	6-5	234	GR	4L	Greer, S.C. // The Citadel
2	Chico Carter Jr.	G	6-2	192	SR	3L	Columbia, S.C. // Murray State
44	Ford Cooper Jr.	G	6-3	193	SR	1L	Charlotte, N.C. // Missouri State
12	Zachary Davis	G	6-8	192	FR	HS	Denmark, S.C. // Denmark-Olar
0	Ebrima Dibba	G	6-5	214	RSR	4L	Bredäng, Sweden // Coastal Carolina
33	Josh Gray	F	7-0	255	JR	2L	Brooklyn, N.Y. // LSU
30	Daniel-Hankins Sanford	F	6-7	233	FR	HS	Charlotte, N.C. // Julius L. Chambers (Charlotte, N.C.)
23	Gregory "GG" Jackson II	F	6-9	215	FR	HS	Columbia, S.C. // Ridge View
5	Meechie Johnson	G	6-2	180	SO	2L	Cleveland, Ohio // Ohio State
4	Tre-Vaughn Minott	F	6-8	258	JR	2L	Montreal, Quebec // NBA Academy Latin America (Mexico City)
14	Eli Sparkman	G	6-0	153	FR	HS	Cleveland, Tenn. // Baylor School (Chattanooga, Tenn.)
1	Jacobi Wright	G	6-2	188	SO	1L	Fort Mill, S.C. // Legacy Early Colleg

#### Numerical Roster

11411	iciicai icostci						
No.	Name	Pos.	Ht.	Wt.	Cl.	Exp.	Hometown // Last School
0	Ebrima Dibba	G	6-5	214	RSR	4L	Bredäng, Sweden // Coastal Carolina
1	Jacobi Wright	G	6-2	188	SO	1L	Fort Mill, S.C. // Legacy Early College
2	Chico Carter Jr.	G	6-2	192	SR	3L	Columbia, S.C. // Murray State
4	Tre-Vaughn Minott	F	6-8	258	JR	2L	Montreal, Quebec // NBA Academy Latin America (Mexico City)
5	Meechie Johnson	G	6-2	180	SO	2L	Cleveland, Ohio // Ohio State
10	Hayden Brown	F	6-5	234	GR	4L	Greer, S.C. // The Citadel
12	Zachary Davis	G	6-8	192	FR	HS	Denmark, S.C. // Denmark-Olar
14	Eli Sparkman	G	6-0	153	FR	HS	Cleveland, Tenn. // Baylor School (Chattanooga, Tenn.)
21	Ja'Von Benson	F	6-7	253	JR	2L	Columbia, S.C. // Ridge View
23	Gregory "GG" Jackson II	F	6-9	215	FR	HS	Columbia, S.C. // Ridge View
30	Daniel-Hankins Sanford	F	6-7	233	FR	HS	Charlotte, N.C. // Julius L. Chambers (Charlotte, N.C.)
31	Benjamin Bosmans-Verdonk	κF	6-9	250	RJR	3L	Lommel, Belgium // Illinois
33	Josh Gray	F	7-0	255	JR	2L	Brooklyn, N.Y. // LSU
44	Ford Cooper Jr.	G	6-3	193	SR	1L	Charlotte, N.C. // Missouri State

Head Coach: Lamont Paris (Wooster, '96; Indiana State '00)

Assistant Coach: Tim Buckley (Bemidji State, '88)

Assistant Coach: Tanner Bronson (Wisconsin, '08)

Assistant Coach: Eddie Shannon (Florida, '99)

Strength & Conditioning Coach: Scott Greenawalt (Muskingum College, '98)

Director of Basketball Operations: Colby Arendale (Chattanooga, '18)

**Director of Player Development:** David McKinley (Ohio, '13)

Director of Video Services: Roman DiPasquale (Wisconsin, '11)

Athletic Trainer: Mark Rodger (Buffalo, '01)

**Special Assistant to the Head Coach:** Carey Rich (South Carolina, '95)

Associate Director of Athletics Communications and Public Relations: Michael DeBates (Iowa State, '14)

#### TOP RETURNING ...

Scorer	
Rebounder	Benson, 4.2 rpg
Assist Maker	Wright, 1.8 apg
FG Shooter *	Carter Jr., 40.7%
3-Point FG Shooter \$	Carter Jr, 37.9%
FT Shooter \$	Carter Jr., 82.6%
Shot Blocker	Gray, 0.7 bpg
Steal Maker	Wright, 0.5 spg

<sup>\*</sup> at least 75 attempts \$ at least 20 attempts

#### **PRONUNCIATION GUIDE**

- JUH-Von Benson
- Ee-BRIME-uh DEEB-ah
- Tre-Vaughn MY-not
- Benjamin BOSE-mans-ver-DONK



## **HEAD COACH LAMONT PARIS**

HEAD COACH | SIXTH SEASON OVERALL | 94-80 (.540) | FIRST SEASON AT SOUTH CAROLINA | 7-8 (.467)

#### THE PARIS FILE

#### COACHING

Experience 26th year

College Head Coach Experience

6th season

Hire Date At Carolina
Thursday, March 24, 2022

#### PERSONAL

<u>Hometown</u>

Findlay, Ohio

<u>Alma Mater</u>

Wooster, 1996 (Bachelors - Economics) Indiana State, 2000 (Masters - Rec. & Sport Mgmt.)

#### **COACHING RESUME**

<u>College Assistant Coach</u> Wooster, 1997-98

DePauw, 1998-99

IUP, 2000-04 Akron, 2004-10

Wisconsin, 2010-17

Wisconsin, 2010-17

College Head Coach Chattanooga, 2017-22

South Carolina, 2022-present

Lamont Paris, who has been a part of nine NCAA Division I Tournaments and 17 twenty-win seasons as a college head and assistant coach, was named the University of South Carolina's 33rd head coach by Director of Athletics Ray Tanner on Thursday, March 24, 2022.

Paris, 47, is the first African-American head coach in the history of the Gamecock men's basketball program.

Paris comes to Carolina after five seasons as the head coach at University of Tennessee at Chattanooga, coaching the Mocs to an 87-72 overall record (.547), including a 65-29 mark the last three seasons.

This past season, he led the Mocs to their first Southern Conference title and NCAA berth since 2016. Chattanooga finished the season with a 27-8 mark. He was one of 20 finalists for the Hugh Durham Award, given by CollegeInsider.com to the top Division I mid-major coach in college basketball. The Mocs' NCAA NET ranking improved in each of his seasons at Chattanooga, finishing with a 63 ranking this season.

In his 17 seasons as a collegiate assistant coach prior to becomming head coach at Chattanooga, teams associated with Paris were 497-217 (.696) with five conference titles and 12 NCAA Tournament appearances (Division I and II), reaching two Final Fours.

Paris spent seven seasons as an assistant at Wisconsin from 2010-17 working for Bo Ryan and Greg Gard. The Badgers went to the NCAA Tournament every year with four Sweet 16 appearances and back-to-back trips to the Final Four in 2014 and 2015. Wisconsin played for the National Championship in 2015 after going 36-4 and winning both the Big Ten regular season and tournament titles. The Badgers took down No. 1 overall seed Kentucky in the National Semifinal, ending the Wildcats' previously undefeated season.

Prior to joining the Wisconsin staff, he was an assistant coach at Akron for five seasons (2005-10) under head coach Keith Drambrot (coached LeBron James at St. Vincent-St. Mary High School for two seasons).

Paris was on the Zips staff in 2005-06 season when the squad achieved its first 20-win season since 1974-75, going 23-10. Akron won 20-or-more games in each of Paris' years on the staff. The Zips were 2009 Mid-American Conference Champions and earned NIT bids in 2006 and 2008 and went to the CBI in 2010.



PARIS' CAR	EER RECOR	D, YEAR-BY-YEAR		
SEASON	RECORD	<b>CONFERENCE (FINISH)</b>	POSTSEASON	
<b>2017-18</b> (CHATT)	10-23	3-15 (10th)	-	
<b>2018-19</b> (CHATT)	12-20	7-11 (5th)	-	
<b>2019-20</b> (CHATT)	20-13	10-8 (T-5th)	-	
<b>2020-21</b> (CHATT)	18-7	9-7 (4th)	-	
<b>2021-22</b> (CHATT)	27-8	14-4 (1st)	0-1; NCAA First Round	
<b>2022-23</b> (SC)	7-8	0-2	-	
Totals	94-80 (.540)	43-47 (.478)	0-1 (.000) • 1 NCAA	

#### GAMECOCK SUPERLATIVES UNDER PARIS

#### Most Field Goals Made

Test doas Mate 1. 30, at Vanderbilt, Jan. 5, 2023 T2. 28, vs. Eastern Michigan, Dec. 30, 2022 T2. 28, at Georgetown, Dec. 3, 2022 T2. 28, vs. USC Upstate, Nov. 25, 2022 5. 27, vs. Presbyterian, Dec. 11, 2022

Most Field Goals Attempted 1. 72, at Vanderbilt, Jan. 5, 2023 2. 65, at George Washington, Nov. 30, 2022 T3. 64, vs. WKU, Dec. 22, 2022 T3. 64, vs. Clemson, Nov. 11, 2022 5. 63, vs. Eastern Michigan, Dec. 30, 2022

#### **Highest Field Goal Percent** 1. 49.1 percent (27-55), vs. Presbyterian, Dec. 11, 2022

2. 47.5 percent (28-59), vs. USC Upstate, Nov. 25, 2022 3. 45.2 percent (28-62), at Georgetown, Dec. 3, 2022 4. 44.9 percent (22-49), vs. Furman, Nov. 20, 2022 5. 44.4 percent (28-63), vs. Eastern Michigan, Dec. 30, 2022

#### **Lowest Field Goal Percent**

1. 25.0 percent (12-48), vs. #8/9 Tennessee, Jan. 7, 2023 2. 31.1 perecent (19-61), vs. Colorado State, Nov. 17, 2022 3. 32.3 percent (21-65), at George Washington, Nov. 30, 2022 T4. 34.4 percent (22-64), vs. WKU, Dec. 22, 2022 T4. 34.4 percent (22-64) vs. Clemson, Nov. 11, 2022

#### Most 3-Point Field Goals Made

T1. 10, at UAB, Dec. 14, 2022 T1. 10, at Georgetown, Dec. 3, 2022 T1. 10, vs. Clemson, Nov. 11, 2022 T4. 9, at Vanderbilt, Jan. 5, 2023 T4. 9, vs. WKU, Dec. 22, 2022

Most 3-Point Field Goals Attempted 1. 31, at Georgetown, Dec. 3, 2022 1. 51, at Georgetown, Dec. 5, 2022 2. 29, at Vanderbilt, Jan. 5, 2023 3. 28, vs. WKU, Dec. 22, 2022 T4. 26, vs. #8/9 Tennessee, Jan. 7, 2023 T4. 26, vs. Colorado State, Nov. 17, 2022 T4. 26, vs. Clemson, Nov. 11, 2022

#### Highest 3-Point Field Goal Percentage (min. 10 attempts)

1. 40.0 (10-25), at UAB, Dec. 14, 2022 2. 38.5 (10-26), vs. Clemson, Nov. 11, 2022 3. 36.4 (8-22), vs. Presbyterian, Dec. 11, 2022 4. 35.0 percent (7-20), vs. SC State, Nov. 8, 2022 5. 33.3 percent (6-18), vs. Davidson, Nov. 18, 2022

#### Most Free Throws Made

1. 21, vs. SC State, Nov. 8, 2022 2. 14, vs. #8/9 Tennessee, Jan. 7, 2023 3. 12, vs. WKU, Dec. 22, 2022 T4. 10, at Vanderbilt, Jan. 5, 2023 T4. 10, vs. Eastern Michigan, Dec. 30, 2022 T4. 10, vs. Davidson, Nov. 18, 2022

#### Most Free Throws Attempted

1. 30, vs. SC State, Nov. 8, 2022 2. 25, vs. WKU, Dec. 22, 2022 3. 17, vs. Eastern Michigan, Dec. 30, 2022 4. 16, vs. Furman, Nov. 20, 2022 T5. 15, vs. #8/9 Tennessee, Jan. 7, 2023 T5. 15, at Vanderbilt, Jan. 5, 2023 T5. 15, vs. Davidson, Nov. 18, 2022

Highest Free Throw Percentage (min. 10 attempts)
1. 93.3 percent (14-15), vs. #8/9 Tennessee, Jan. 7, 2023
2. 72.7 percent (8-11), vs. USC Upstate, Nov. 25, 2022
T3. 66.7 percent (10-15), at Vanderbilt, Jan. 5, 2023
T3. 66.7 percent (10-15), vs. Davidson, Nov. 18, 2022 5. 65.6 percent (21-32), vs. SC State, Nov. 8, 2022

#### Most Offensive Rebounds

1. 19, vs. Clemson, Nov. 11, 2022 2. 18, vs. Eastern Michigan, Dec. 30, 2022 3. 17, vs. WKU, Dec. 22, 2022 T4. 15, vs. ECU, Dec. 17, 2022 T4. 15, at Georgetown, Dec. 3, 2022 T4. 15, at George Washington, Nov. 30, 2022

#### Most Defensive Rebounds

1. 38, at Vanderbilt, Jan. 5, 2023 2. 34, vs. WKU, Dec. 22, 2022 3. 31, vs. Clemson, Nov. 11, 2022 4. 28, vs. Eastern Michigan, Dec. 30, 2022 5. 26, vs. SC State, Nov. 8, 2022

#### Most Total Rebounds

1. 51, vs. WKU, Dec. 22, 2022 2. 50, vs. Clemson, Nov. 11, 2022 3. 46, vs. Eastern Michigan, Dec. 30, 2022 4. 40, vs. SC State, Nov. 8, 2022 5. 39, at Georgetown, Dec. 3, 2022

#### Most Personal Fouls

1. 25, at Vanderbilt, Jan. 5, 2023 2. 22, vs. WKU, Dec. 22, 2022 T3. 19, at Georgetown, Dec. 3, 2022 T3. 19, vs. Colorado State, Nov. 17, 2022 5. 18, vs. Davidson, Nov. 18, 2022

#### **Most Points**

1. 80, vs. SC State, Nov. 8, 2022 2. 79, at Vanderbilt, Jan. 5, 2023 T3. 74, vs. Eastern Michigan, Dec. 30, 2022 T3. 74, at Georgetown, Dec. 3, 2022 5. 70, at UAB, Dec. 14, 2022

#### **Fewest Points**

1. 42, vs. #8/9 Tennessee, Jan. 7, 2023 2. 53, vs. Colorado State, Nov. 17, 2022 3. 55, at George Washington, Nov. 30, 2022 4. 56, vs. ECU, Dec. 17, 2022 T5. 60, vs. Clemson, Nov. 11, 2022 T5. 60, vs. Furman, Nov. 20, 2022 T5. 60, vs. Davidson, Nov. 18, 2022

#### Most Assists

1. 18, at Georgetown, Dec. 3, 2022 2. 15, at UAB, Dec. 14, 2022 T3. 13, at George Washington, Nov. 30, 2022 T3. 13, vs. Clemson, Nov. 11, 2022 T3. 13, vs. Furman, Nov. 20, 2022

#### Fewest Turnovers

1. 6, vs. Presbyterian, Dec. 11, 2022 2. 8, vs. USC Upstate, Nov. 25, 2022 3. 9, vs. Eastern Michigan, Dec. 30, 2022 4. 10, vs. WKU, Dec. 22, 2022 T5. 11, at Vanderbilt, Jan. 5, 2023 T5. 11, at George Washington, Nov. 30, 2022 T5. 11, vs. SC State, Nov. 8, 2022

#### Most Turnovers

1. 19, vs. Clemson, Nov. 11, 2022 2. 18, vs. #8/9 Tennessee, Jan. 7, 2023 3. 17, vs. Furman, Nov. 20, 2022 T4. 16, at Georgetown, Dec. 3, 2022 T4. 16, vs. Davidson, Nov. 18, 2022 T4. 16, vs. Colorado State, Nov. 17, 2022

#### Most Blocks

1. 7, vs. Davidson, Nov. 18, 2022 2. 5, vs. #8/9 Tennessee, Jan. 7, 2023 2. 5, vs. SC State, Nov. 8, 2022 T3. 4, at UAB, Dec. 14, 2022 T3. 4, at George Washington, Nov. 30, 2022 T3. 4, vs. USC Upstate, Nov. 25, 2022 T3. 4, vs. Clemson, Nov. 11, 2022

#### Most Steals

1. 10, vs. #8/9 Tennessee, Jan. 7, 2023 2. 9, vs. ECU, Dec. 17, 2022 3. 8, vs. Davidson, Nov. 18, 2022 4. 6, vs. Clemson, Nov. 11, 2022 T5. 5, at George Washington, Nov. 30, 2022 T5. 5, vs. USC Upstate, Nov. 25, 2022 T5. 5, vs. Presbyterian, Dec. 11, 2022

#### Most Points By Opponent

T1. 85, #8/9 Tennessee, Jan. 7, 2023 T1. 85, Colorado State, Nov. 17, 2022 T3. 84, at Vanderbilt, Jan. 5, 2023 T3. 84, at UAB, Dec. 14, 2022 T5. 79, at George Washington, Nov. 30, 2022 T5. 79, Furman, Nov. 20, 2022

#### Fewest Points By Opponent

1. 53, USC Upstate, Nov. 25, 2022 2. 57, Presbyterian, Dec. 11, 2022 3. 58, WKU, Dec. 22, 2022 4. 60, Clemson, Nov. 11, 2022 T5. 64, Eastern Michigan, Dec. 30, 2022 T5. 64, ECU, Dec. 17, 2022

#### Most Field Goals Made By Opponent

T1. 35, #8/9 Tennessee, Jan. 7, 2023 T1. 35, Colorado State, Nov. 17, 2022 T3. 30, at UAB, Dec. 14, 2022 T3. 30, at George Washington, Nov. 30, 2022 T3. 30, Furman, Nov. 20, 2022

#### Fewest Field Goals Made By Opponent

1. 20, WKU, Dec. 22, 2022 2. 22, ECU, Dec. 17, 2022 3. 23, Clemson, Nov. 11, 2022 T4. 24, Presbyterian, Dec. 11, 2022 T4. 24, USC Upstate, Nov. 25, 2022

#### Highest Opponent Field Goal Percent

1. 58.3 (35-60), Colorado State, Nov. 17, 2022 2. 52.2 (24-46), Presbyterian, Dec. 11, 2022 3. 51.5 (35-68), #8/9 Tennessee, Jan. 7, 2023 T4. 50.8 (30-59), at George Washington, Nov. 30, 2022 T4. 50.8 (30-59), Furman, Nov. 20, 2022

#### Lowest Opponent Field Goal Percent

1. 36.4 percent (20-55), WKU, Dec. 22, 2022 2. 37.3 percent (23-61), Clemson, Nov. 11, 2022 3. 39.7 percent (25-63), Eastern Michigan, Dec. 30, 2022 4. 43.1 percent (28-65), at Georgetown, Dec. 3, 2022 5. 43.8 percent (28-64), SC State, Nov. 8, 2022

#### Most Rebounds By Opponent

1. 48, #8/9 Tennessee, Jan. 7, 2023 2. 44, at Vanderbilt, Jan. 5, 2023 3. 41, at UAB, Dec. 14, 2022 T4. 40, at George Washington, Nov. 30, 2022 T4. 40, Colorado State, Nov. 17, 2022

#### Fewest Rebounds By Opponent

1. 25, Presbyterian, Dec. 11, 2022 T2. 28, ECU, Dec. 17, 2022 T2. 28, USC Upstate, Nov. 25, 2022 4. 30, Eastern Michigan, Dec. 30, 2022 5. 31, WKU, Dec. 22, 2022

## Most Turnovers By Opponent T1. 14, #8/9 Tennessee, Jan. 7, 2023

T1. 14, at Vanderbilt, Jan. 5, 2023 T3. 13, USC Upstate, Nov. 25, 2022 T3. 13, Davidson, Nov. 18, 2022 T3. 13, Clemson, Nov. 11, 2022

#### GAMECOCK BASKETBALL ASSISTANT COACHES & SUPPORT STAFF



#### > Tanner Bronson, Assistant Coach (Wisconsin, '08)

- Served in same capacity at Chattanooga the past five seasons (2017-22) under Paris
- Was assistant at St. Louis (2012-16) prior to joining the Mocs; team won 103 games in his five seasons there and made three NCAA appearances, winning a game each time
- Went from manager, to walk-on to scholarship player at Wisconsin under Bo Ryan ; was on four NCAA teams (Elite Eight in 05' and Sweet Sixteen in 08')



#### > Tim Buckley, Assistant Coach (Bemidji State, '88)

- Most recently was at UNLV (2019-22); was a scout for two seasons with the Minnesota Timberwolves (2017-19)
- Was on staff for the entire Tom Crean tenure at Indiana where he was a part of two Big Ten titles (2013, 2016), four NCAA Appearances, including three trips to the Sweet Sixteen; the Hooisers went 138-69 (.667) the last six seasons he was there
- Has had two stints as a head coach at Ball State (2000-06) and Rockford (1989-93)



#### > Eddie Shannon, Assistant Coach (Florida, '99)

- Served in same capacity at Chattanooga the past three seasons (2019-22) under Paris; also was assistant at Canisius (2017-19)
- Played professionally overseas for 10 seasons with stops in Italy, France, Russia, Sweden, Croatia, Latvia, Greece, Australia, and Cyprus
- Four-year starter at Florida (1995-99), helping usher in the Billy Donovan era in Gainesville; scored 1,168 career points and left as the career leader in steals (204); only player in school history with 200+ steals and he was also second in assists (493)



#### > Colby Arendale, Director of Operations (Chattanooga, '18)

- Served in the same capacity at Chattanooga under Paris for the past three seasons (2019-22)
- Was a student manager in 2017-18 and then a graduate manager for the Mocs from 2018-19
- Recently completed his MBA



#### > David McKinley, Director of Player Development (Ohio, '13)

- Was on Paris' staff at Chattanooga for five seasons (2017-22) in variety of roles
  Served as an assistant coach for the Mocs the last three seasons (2019-22)
- Played collegiately at Ohio University where he was a four-year letterwinner from 2010-13; team captain his last two years and member of Bobcat team that won school record 29 games and advanced to the Sweet Sixteen



#### > Carey Rich, Special Assistant to the Head Coach (South Carolina, '95)

- First official hire of the Paris era at South Carolina
- Served the past seven years as rec superintendent with the City of Columbia's Parks and Recreation Department;
- Played one season at Western Carolina before returning home to finish his career with the Gamecocks (1993-95); scored 784 career points in Garnet & Black and dished out 340 assists in 79 games; his 4.30 assists per game average is sixth all-time at Carolina



#### > Roman DiPasquale, Director of Video Services (Wisconsin, '11)

- Was on the Chattanooga staff the last five seasons (2017-22) in a variety of roles
- Worked as the video coordinator at Stanford (2014-16)
- Also has stints in the NBA with Portland (2013-14) and Philadelphia (2011-12); was a student manager at Wiscon-



#### > Scott Greenawalt, Strength & Conditioning Coach (Muskingum College, '98)

- Enters his 11th season with men's basketball program in 2022-23; worked with men's and women's basketball at Kansas State from 2006-12 before coming to South Carolina with head coach Frank Martin
- Was a part of the staff for the best season in school history which culminated with a trip to the 2017 Final Four



Rodger Athletic Trainer



Jack Samonsky Graduate Assistant



Michael DeBates Associate Director Communications & Public Relations



Joe O'Clair Assistant AD Marketing & Fan Experience



Danie Carter Creative Media Producer



Leevy Johnson Life Coach/ Director of Team Development



Jeremy **Ford** Sports Dietician



## COLONIAL LIFE ARENA (CELEBRATING 20 YEARS THIS SEASON)

HOME OF GAMECOCK BASKETBALL [COLONIAL LIFE ARENA RECORD: 229-107 (.682)]

#### FUN FACTS ABOUT COLONIAL LIFE ARENA

- > 16,880 cubic yards of earth moved, which is enough to fill 222 swimming pools
- > 3,848 tons of steel, which would weigh equal to 96,200 quarters, which would equal \$24,050
- > 125 miles of cable, which would stretch between Columbia and Folly Beach
- > 1,872 tons of cooling, which would cool an average of 12 grocery stores
- > 205,384 bricks and 60,137 concrete blocks, which would stretch the entire length of Lake Murray (41 miles)
- > 8,750 gallons of paint, which would paint approximately 115 average Columbia 2-story houses
- > 4,781 square yards of carpet, which would carpet approximately the field at Williams-Brice Stadium
- > 443 people working on building the arena at a given time, which would staff 44 fast food restaurants
- > 1,158,000 man-hours to complete Colonial Life Arena, which would equal two working hours from each person living in the Columbia Metro area



CHRIS SILVA THROWS IN A SILVA SLAM FOR TWO OF HIS 27 POINTS THAT LED THE GAMECOCKS TO VICTORY VS. NO. 18 KENTUCKY, 76-68, ON JAN. 16, 2018. CAROLINA TRAILED BY AS MANY AS 14 POINTS IN THE SECOND HALF.

#### KEY ARENA DATES/ MEMORABLE MOMENTS

- > April 2001 Construction begins
- > **Nov. 24, 2002 -** Carolina defeates ETSU, 71-66, in its first contest in the building
- > **Jan. 8, 2003** The Gamecocks post a 55-49 win in the first SEC contest at the building over Ole Miss.
- > March 15, 2006 Carolina defeats Western Kentucky, 74-55, in the first round of the Postseason NIT. The Gamecocks would go on to win their second straight NIT Championship later that month.
- > **Jan. 21, 2009** Zam Fredrick scores on a last second lay-in to propel the Gamecocks past Florida, 70-69, at the buzzer. Carolina would go on to capture the 2009 SEC Eastern Division Co-Championship.
- > **Jan. 26, 2010** Led by heralded senior Devan Downey, Carolina posted its first win over a No. 1 ranked opponent (AP poll) in school history when it defeated top-ranked Kentucky, 68-62.
- > **Feb. 7, 2017** The Gamecocks would battle Alabama into a four-overtime contest, with the Crimson Tide eventually closing the 90-86 win. Senior guard Sindarius Thornwell scored 44 points and pulled down 21 rebounds in the game. Carolina would go on to its first Final Four in program history later that season.
- > Nov. 15, 2019 Carolina captures its 200th victory at Colonial Life Arena with a 90-63 win over Cleveland State.





DEVAN DOWNEY VS. KENTUCKY, JAN. 26, 2010 - HE SCORED 30 POINTS AS CAROLINA BEAT THE TOP-RANKED WILDCATS, 68-62.



SINDARIUS THORNWELL HIGH FIVES FANS AFTER SOUTH CAROLINA'S 61-46 WIN VS. NO. 25/24 MICHIGAN ON NOV. 23,

## 2022-23 GAMECOCK SUPERLATIVES

GAMECOCKS'	
RECORD WHEN	
At home	6-1
On the road	1-3
At neutral sites	0-4
In overtime	0-0
vs. Top 25 team vs. Top 10 team	0-0
vs. Top 3 team	0-0
Leading at half	5-1
Trailing at half	2-7
Tied at half	0-0
Shooting 50% or better	0-0
Shooting between 39-49.9%	5-4
Shooting less than 39%	2-4
Opp. shooting 50% or better	1-5
Opp. shooting between 39-49.9% Opp. shooting less than 39%	4-3 2-0
Shooting better than opp.	4-(
Shooting worse then/equal to opp.	3-8
Starters out-score opp. starter	6-2
Opp. starters score/equal more	1-6
Bench out-scores opp. bench	3-1
Opp. bench scores/equals more	4-7
Having more FTs than opp.	5-3
Having equal/less FTs than opp.	2-5
Have more TOs than opp.	5-7
Having equal/less TOs than opp.	2-1
Having more rebounds than opp.  Having equal/less rebounds than opp.	6-2
Making 6 or more 3FGs	6-7
Having 15 or more assists	1-1
Score more points in paint than opp.	3-2
Scoring equal/less points in paint than opp.	4-0
Scoring more points off TOs than opp.	4-2
Scoring equal/less points off TOs than opp.	3-6
Scoring more 2nd-chance points than opp.	5-4
Scoring equal/less 2nd-chance points than opp.	2-4
Scoring more fast break points than opp.	3-2 4-6
Scoring equal/less fast break points than opp. Wearing White uniforms	6-4
Wearing Garnet uniforms	1-2
Wearing Black uniforms	0-2
Wearing Throwback White uniforms	1-2
Wearing Throwback Garnet uniforms	0-0
Playing on live TV/live broadcast	7-8
Playing in November	3-4
Playing in December	4-2
Playing in January	0-2
Playing in February	0-0
Playing in March	0-0
Playing a day-game Playing a night-game	2-3 5-5
Playing on Sunday	1-(
Playing on a Monday	0-0
Playing on a Tuesday	1-1
Playing on a Wednesday	0-2
Playing on a Thursday	1-1
Playing on a Friday	3-1
Playing on a Saturday	1-2
Playing on a Sunday	0-1
Scoring margin is 5 points or less Margin is between 6-10	3-1 2-2
Margin is between 11-20	2-2
Margin is more than 20	0-3
Scoring 59 points or less	0-4
Scoring 60-69 points	4-2
Scoring 70-79 points	2-1
Scoring 80-89 points	1-(
Scoring 90-99 points	0-0
Scoring 100+ points	0-0
MISCELLANEOUS	
Current streak	L2
Home court streak	L1
Away streak	L2
Neutral court streak	L4

Scoring Leaders	'22-23	Career
Chico Carter Gregory "GG" Jackson II	4 7	16 7
Hayden Brown Meechie Johnson	2 2	2* 2*
Rebounding Leaders	'22-23	Career
Gregory "GG" Jackson II Josh Gray	9 5	9 8*
Hayden Brown Benjamin Bosmans-Verdonk	2 1	2* 1*
Ja'Von Benson	_	1
Assists Leaders	'22-23	Career
Jacobi Wright Meechie Johnson	5 7	13 7*
Chico Carter Benjamin Bosmans-Verdonk	4 2	6* 2*
Zachary Davis Ja'Von Benson	1	1 1
Blocks Leaders	'22-23	Career
Josh Gray	7	11*
Gregory "GG" Jackson II Tre-Vaughn Minott	5	5 4
Hayden Brown Benjamin Bosmans-Verdonk	4 2	4* 2*
Zachary Davis Ja'Von Benson	2	2 1
Jacobi Wright		1
Steals Leaders	'22-23	Career
Chico Carter Gregory "GG" Jackson II	5 7 6	10* 7
Hayden Brown Meechie Johnson	6 5	6* 5*
Zachary Davis Josh Gray	3	3 3*
Benjamin Bosmans-Verdonk	2	2*
Jacobi Wright Ford Cooper Jr.	1 1	2 1
Tre-Vaughn Minott Ja'Von Benson		1 1
Double-Figure Scoring	'22-23	Career
Hayden Brown Chico Carter	9 7	74 35
Gregory "GG" Jackson II	14 8	14 10
Meechie Johnson Jacobi Wright	3	5
20+ points	'22-23	Career
Hayden Brown Chico Carter	1 2	24 10
Gregory "GG" Jackson II Meechie Johnson	5 1	5 1
30+ points	'22-23	Career 4
Hayden Brown	222.22	_
Double-Figure Rebounding Hayden Brown	'22-23	Career 29
Gregory "GG" Jackson II Josh Gray	2 1	2 2
5+ assists Hayden Brown	'22-23	Career 8
Chico Carter Jr.	2	4
Meechie Johnson Jacobi Wright	3	3 1
3+ steals	'22-23	Career
Hayden Brown Chico Carer		9 4
Meechie Johnson Gregory "GG" Jackson II	1 1	2 1
2+ blocks	'22-23	Career
Josh Gray Hayden Brown	3	6
Gregory "GG" Jackson II	5	5
Zachary Davis Tre-Vaughn Minott	1	1
Ja'Von Benson		1

Miscellaneo	ous
Largest Half	time Lead
SČ	10 - vs. Eastern Michigan, Dec. 30, 2022
Орр	22 - vs. No. 8/9 Tennessee, Jan. 7, 2023
Smallest Ha	lftime Lead
SC	2 - vs. WKU, Dec. 22, 2022
	2 - at Vanderbilt, Jan. 3, 2023
Fewest Poin	ts In First Half
SC	18 - vs. ECU, Dec. 17, 2022
Орр	25 - vs. Davidson, Nov. 18, 2022
Most Points	In First Half
SC	40 - vs. Eastern Michigan, Dec. 30, 2022
Орр	43 - vs. No. 8/9 Tennessee, Jan. 7, 2023
Fewest Poin	ts In Second Half
	21 - vs. No. 8/9 Tennessee, Jan. 7, 2023
Opp	22 - vs. USC Upstate, Nov. 25, 2022
Most Points	In Second Half
SC	44 - vs. SC State, Nov. 8, 2022
	45 - vs. Colorado State, Nov. 17, 2022
	in Overtime
SC	12 - at Vanderbilt, Jan. 3, 2023
Opp	17 - at Vanderbilt, Jan. 3, 2023
	gin of Victory
SČ	15 - vs. USC Upstate, Nov. 25, 2022
Opp	43 - vs. No. 8/9 Tennessee, Jan. 7, 2023
	rgin of Victory
SC	2 - vs. Clemson, Nov. 11, 2022
Opp	5 - at Vanderbilt, Jan. 3, 2023

Double-Doubles	'22-23	Career
Hayden Brown		28
Gregory "GG" Jackson II	2	2
_		_
Dunks	'22-23	Career
Tre-Vaughn Minott		11
Gregory "GG" Jackson II	11	11
Josh Gray	4	8*
Hayden Brown	6	6*
JaVon Benson		2
Zachary Davis	2	2
Daniel Hankins-Sanford	2	2
Benjamin-Bosmans Verdonk	1	1*

tied for team lead also included \* indicates at Carolina

					202	22-23	GAME	-BY-	GAME								
	Date	Result	FG-A	Pct	3FG-A	Pct	FT-A	Pct	O-D-Total	PF	Pts	A	то	Blk	Stl	Min	Half
C State			28-64	.438	11-26	.423	10-16	.625	10-23-33	24	77	17	10	6	5	200	33
outh Carolina	Nov. 8, 2022	W, 80-77	26-59	.441	7-20	.350	21-32	.656	14-26-40	17	80	12	11	5	3	200	36
lemson			23-61	.377	7-18	.389	5-9	.556	9-23-32	17	58	13	13	4	9	200	26
outh Carolina	Nov. 11, 2022	W, 60-58	22-64	.344	10-26	.385	6-13	.462	19-31-50	15	60	12	19	4	6	200	35
olorado State e	<b>,</b>		35-60	.583	6-20	.300	9-15	.600	5-35-40	16	85	18	8	2	7	200	40
outh Carolina	Nov. 17, 2022	L, 53-85	19-61	.311	8-26	.308	7-9	.778	9-25-34	19	53	11	16	2	3	200	19
avidson &			26-58	.448	9-25	.360	8-9	.889	8-24-32	14	69	17	13	1	7	200	25
outh Carolina	Nov. 18, 2022	L, 60-69	22-56	.393	6-18	.333	10-15	.667	12-24-36	18	60	7	16	7	8	200	29
urman &			30-59	.508	12-27	.444	7-9	.778	10-24-34	15	79	22	12	3	9	200	38
outh Carolina	Nov. 20, 2022	L, 60-79	22-49	.449	7-22	.318	9-16	.563	5-19-24	10	60	13	17	3	3	200	31
SC Upstate			24-52	.462	2-12	.167	3-9	.333	10-18-28	13	53	8	13	2	3	200	3
outh Carolina	Nov. 25, 2022	W, 68-53	28-59	.475	4-18	.222	8-11	.727	13-21-34	15	68	10	8	4	5	200	28
eorge Washing	on		30-59	.508	12-27	.444	7-10	.700	11-29-40	11	79	21	12	3	6	200	40
outh Carolina	Nov. 30, 2022	L, 55-79	21-65	.323	8-25	.320	5-9	.556	15-20-35	11	55	13	11	4	5	200	20
eorgetown			28-65	.431	3-18	.167	12-19	.632	15-21-36	14	71	10	9	2	13	205	37
outh Carolina	Dec. 3, 2022 V	W, 74-71 (OT)	28-62	.452	10-31	.323	8-13	.615	15-24-39	19	74	18	16	0	3	205	20
resbyterian			24-46	.522	5-13	.385	4-7	.571	5-20-25	13	57	11	11	2	3	200	33
outh Carolina	Dec. 11, 2022	W, 68-57	27-55	.491	8-22	.364	6-10	.600	9-16-25	9	68	10	6	2	5	200	3
AB			30-67	.448	8-20	.400	16-17	.941	17-24-41	13	84	16	12	4	6	200	42
outh Carolina	Dec. 14, 2022	L, 70-84	26-61	.426	10-25	.400	8-13	.615	12-20-32	17	70	15	14	4	4	200	28
ast Carolina ^			22-44	.500	9-22	.409	11-20	.550	5-23-28	16	64	14	11	1	9	200	37
outh Carolina	Dec. 17, 2022	L, 56-64	21-55	.382	6-24	.250	8-13	.615	15-20-35	15	56	6	12	1	5	200	18
Vestern Kentuck	y		20-55	.364	3-22	.136	15-25	.600	5-26-31	18	58	4	8	6	5	200	32
outh Carolina	Dec. 22, 2022	W, 65-58	22-64	.344	9-28	.321	12-25	.480	17-34-51	22	65	10	10	2	2	200	34
astern Michiga	1		25-63	.397	10-28	.357	4-9	.444	10-20-30	15	64	9	8	3	6	200	30
U	Dec. 30, 2022	W, 74-64	28-63	.444	8-26	.308	10-17	.588	18-28-46	10	74	12	9	3	5	200	40
anderbilt			27-60	.450	7-19	.368	23-35	.657	14-30-44	15	84	13	13	7	3	200	34
outh Carolina	Jan. 3, 2023 L	, 79-84 (OT)	30-72	.417	9-29	.310	10-15	.667	14-24-38	25	79	11	11	1	4	200	32
o. 8/9 Tennesse	,	,,,,,,,,,,,,,,,,,,,,,,,,,,,,,,,,,,,,,,,	35-68	.515	10-22	.455	5-7	.714	18-30-48	18	85	19	14	3	13	200	43
outh Carolina	Jan. 7, 2023	L, 42-85	12-48	.250	4-26	.154	14-15	.933	7-14-21	11	42	5	18	5	10	200	2



## 2022-23 SOUTH CAROLINA BASKETBALL

OVERALL: 7-8 // SEC: 0-2 // HOME: 6-1 // AWAY: 1-3 // NEUTRAL: 0-4

DATE	OPP.	W/L	SCORE	RECORD (SEC)	POINTS	REBOUNDS	ASSISTS	BLOCKS	STEALS	ATTENDANCE
11/8/22	SC State	W	80-77	1-0	H. Brown (21)	GG Jackson II (10)	J. Wright (4)	J. Gray (2)	Three tied (1)	12,012
11/11/22	Clemson	W	60-58	2-0	C. Carter Jr. (16)	J. Gray (10)	Carter Jr. (3)	J. Gray (3) C. Ca	rter Jr. // GG Jackson	II (2) 13,380
11/17/22	&Colorado State	L	53-85	2-1	GG Jackson II (20)	GG Jackson II (7)	M. Johnson (4)	H. Brown // J. Gray (2)	M. Johnson (2)	5,017
11/18/22	&Davidson	L	60-69	2-2	C. Carter Jr. (26)	GG Jackson II (9)	Three tied (2)	H. Brown (3)	GG Jackson II (3)	3,459
11/20/22	&Furman	L	60-79	2-3	GG Jackson II (19)	GG Jackson II (6)	M. Johnson (5)	Three tied (1)	Three tied (1)	1,621
11/25/22	USC Upstate	$\mathbf{W}$	68-53	3-3	GG Jackson II (22)	H. Brown (9)	Bosmans-Verdonk (4	i) GG Jackson II (2)Bos	mans-Verdonk // Brow	rn (2) 9,347
11/30/22	at George Washingtor	n L	55-79	3-4	C. Carter Jr. (13)GG	Jackson II // Bosmans-Verdo	nk (6)J. Wright (4)	GG Jackson II (3)	Five tied (1)	2,216
12/3/22	t Georgetown	W	74-71 (OT)	4-4	GG Jackson II (22)H	. Brown // GG Jackson II	(8) M. Johnson (8)	-	Three tied (1)	5,391
12/11/22	vs. Presbyterian	W	68-57	5-4	GG Jackson II (18)	J. Gray (7)	M. Johnson (4) J.	Gray // Bosmans-Verdonk (	1) Carter Jr. (2)	9,276
12/14/22	at UAB	L	70-84	5-5	GG Jackson II (20)	J. Gray (7)	M. Johnson (7)	J. Gray // GG Jackson II (2)	M. Johnson (3)	5,126
12/17/22	^ECU	L	56-64	5-6	H. Brown (15)	J. Gray (7)	M. Johnson (3)	J. Gray (1)	GG Jackson II (2)	4,117
12/22/22	vs. Western Kentuc	ckyW	65-58	6-6	M. Johnson (25)	GG Jackson II (16)J	. Wright // C. Cartes	(3)GG Jackson II (2)	I. Brown // Z. Davis (1	9,163
12/30/22	vs. Eastern Michiga	an W	74-64	7-6	GG Jackson II (24)	GG Jackson II (9)N	1. Johnson // J. Wrig	ht (3) Three tied (1)	Carter Jr. (2)	9,023
1/3/23 at	Vanderbilt	L	79-84 (OT)	7-7 (0-1)	C. Carter Jr. (24)	GG Jackson II (7)	C. Carter Jr. (4)	H. Brown (1)	GG Jackson II (2)	6,344
1/7/23 vs	. No. 8/9 Tennessee	L	42-85	7-8 (0-2)	M. Johnson (19)	J. Gray (5)	Z. Davis (2)	Z. Davis (2)	Four tied (2)	10,704

 $<sup>\</sup>dot{\mathscr{C}'} - \textit{Charleston Classic (Charleston, S.C.)} \mid \land - \textit{Greenville Winter Inv. (Greenville, S.C.)} \mid \ \ast - \textit{indicates SEC conteset} \quad \mid \ \textit{home games in bold}$ 



80



#### GAME 1

Columbia, S.C. Colonial Life Arena Nov. 8, 2022 Brown, Jackson II Power Gamecocks to First Win of Paris Era

COLUMBIA, S.C. (AP) — Hayden Brown scored 21 points, freshman Gregory Jackson II had 18 points and 10 rebounds in his debut and South Carolina beat South Carolina State 80-77 on Tuesday night for the first victory for coach Lamont Paris.

S.C. State's Davion Everett tipped in a miss with 4.5 seconds left to pull within 79-77, and the Bulldogs fouled Jacobi Wright, who made 1 of 2 free throws. South Carolina elected to foul Rakeim Gary in the backcourt and it paid off as he missed the first free throw and the second was waived off after a lane violation.

Wright added 14 points and Meechie Johnson, a transfer from Ohio State, scored nine points for South Carolina. Jackson, who was rated the country's sixth-best college prospect by ESPN.com, was 7 of 15 from the field.

Lesown Hallums led South Carolina State with 20 points. Rahsaan Edwards added 13 points, Gary had 12 and Everett scored 11.

Paris, who spent the past five seasons coaching Chattanooga, leads a relatively new roster as eight players, including all five starters, departed.

South Carolina faces state rival Clemson on Nov. 11, then plays in the Charleston Classic, an in-state, eightteam tournament that also features ACC Tournament champion Virginia Tech and Penn State of the Big Ten.







#### **GAME 2**

Columbia, S.C.
Colonial Life Arena
Nov. 11, 2022
Carter Jr.'s Late Bucket Lifts South
Carolina over Clemson

**COLUMBIA, S.C.** (**AP**) — Chico Carter Jr. had 16 points, including a turn-around basket with 0.9 seconds left to lift South Carolina to a 60-58 win over rival Clemson on Friday night.

The Tigers (1-1) were down nine points at the half and trailed 58-51 with less than three minutes to play. But they tied the game on Brevin Galloway's two foul shots with 7.8 to play. That's when Carter dribbled the ball down the left side into a defender, then turned to loft a soft shot that sent the crowd into hysterics.

Clemson didn't get off a final shot in time.

Carter, among the few holdovers from last year's team for new coach Lamont Paris, had four of the Gamecocks (2-0) 10 3-pointers. Carter's last one followed a three from Hayden Brown to put South Carolina ahead 55-49 with 5:04 remaining.

The Tigers fell to the Gamecocks for the first time in three meetings — and on Paris' 48th birthday.

Paris became South Carolina's first first-year head coach to win the rivalry game since Dave Odom did it in 2001.

Freshman Gregory "GG" Jackson II had 12 points and eight rebounds while Josh Gray led the team with 10 rebounds and three of its four blocks.

Clemson, picked 11th in the Atlantic Coast Conference this season, was down 35-26 at the half and trailed throughout the second half. The Tigers got within two points twice, the last at 58-56 on PJ Hall's basket with 1:19 to play.





## 25

Charleston S

Charleston, S.C.
TD Arena
Nov. 17, 2022
Rams shot nearly 60 percent against
the Gamecocks at TD Arena

CHARLESTON, S.C. (AP) — James Moors scored a career-high 24 points and grabbed nine rebounds, and Colorado State beat South Carolina 85-53 on Thursday in the Charleston Classic.

Colorado State (4-0) scored 54 points in the paint — one more than South Carolina's point total. The Gamecocks turned it over 16 times and made 19 field goals.

Colorado State made nine straight shots in the first half and led 40-19 at halftime as South Carolina went the final five minutes, 20 seconds without scoring. The Gamecocks had seven field goals and 10 turnovers in the half.

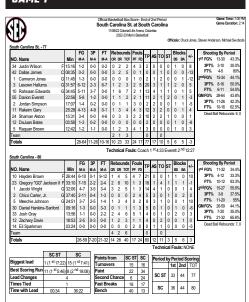
Meechie Johnson made South Carolina's fourth 3-pointer in the opening four minutes of the second half to cap a 9-0 run to get within 48-34. But the Rams stayed hot, making 11 of their first 18 field goals to build a 66-38 lead.

John Tonje added 14 points and Isaiah Rivera and Chico Carter Jr. each scored 12 for Colorado State. The Rams led by as many as 34 points.

G.G. Jackson II, a highly regarded freshman forward from Columbia, had 20 points and seven rebounds for South Carolina (2-1). He was the only player for the Gamecocks in double figures.

#### GAME 1

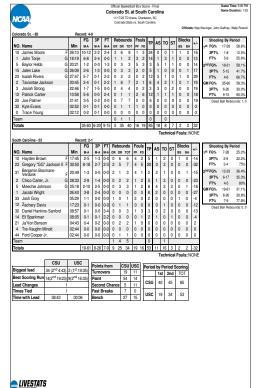
GAMECOCK





<u> </u>								skeb						_							Time: 7:00 F Duration: 20
111								onial Li												Atten	dance: 13,38
リリン							202	2-23 N	len's	Bask	lede										
		_												Offi	idals:	Terry	Ogles	by, Vi	dimir Vo	rard-Tad	al, Jerry Heat
lemson - 58		ME	cord: 1	-1 3P	FT	D.	bou	nda.	For	ola.	_		_	_	Blo	alea.		-	Shooti	on Du I	Porlad
NO. Name		Min	M-A	M-A	M-A		DOUI			FD.	TP	AS	то	ST		BA	+/-		FG%	10-28	35.7%
5 Hunter Tyson	F		4-11	2-5	0-1	0	4	4	4	3	10	2	3	1	0	1	10	ll'	3PT%	4-9	44,4%
10 Ben Middlebro			1-3	0-0	0-2	1	1	2	0	1	2	0	0	2	1	1	-9		FT%	2-3	66.7%
Chase Hunter			5-12	0-0	3-4	1	4	5	1	5	13	5	1	1	0	1	4	200	FG%	13-33	39.4%
11 Brevin Gallow			4-9	3-6	2-2	1	2	3	4		13	2	2	2	1	0	6	П	3PT%	3-9	33.3%
12 Alex Hemenw			1-2	1-1	0-0	0	3	3	2	2	3	2	2	0	1	0	6		FT%	3-6	50%
22 RJ Godfrev	-, -	08:24	0-2	0-1	0-0	0	1	1	1	0	0	0	0	0	0	0	-7	GN	IFG%	23-61	37.7%
24 P.I Hall		22-12	7-12	1-4	0-0	1	4	5	3	2	15	0	2	1	1	0	8	Ш	3PT%	7-18	38.9%
2 Dillon Hunter		07:26	0-1	0-0	0-0	0	0	0	1	0	0	1	0	0	0	0	-11	L	FT%	5-9	55.6%
Josh Readle		14:29	0-4	0-0	0-0	1	1	2	0	1	0	0	1	2	0	0	-5		Dead 8	lall Reb	ounds: 2, 2
4 Ian Schieffelin		11:31	0-4	0-0	0-0	1	1	2	0	0	0	1	1	0	0	1	-9				
21 Chauncey Wi		02:37	1-1	0-0	0-0	0	0	0	1	0	2	0	1	0	0	0	-3				
eam	00	1				3	2	5	÷	Ť	0	-	0	_	÷	_	-				
otals			23-61	7-18	5-9	_	23	-	17	16	-	13	13	9	4	4	-2				
Outio			2001	, 10	00	Ü	LU	UL.		10	ω,		chn								
outh Carolina - 60			cond: 2										-Calli	ICai	· oui	0. IV	UIVE				
outh Carolina - 60		PE	FG.	3P	FT	Тр	aba	unds	le.	ouls					Dic	cks			Shooti	nn Ry I	Period
IO Namo		Min	M.A	MA	M.						TP	AS	TO	ST			+/-	451	FQ%		
		Min 27:22	M-A	M-A	M-J	\ a	R DR	TOT	PF	FD.					BS	BA	+/-	151	FG%	12-32	37.5%
10 Hayden Brow		27:22	3-12	2-6	1-2	3	R DR	6	PF 4	3 3	9	1	3	1	<b>BS</b>	BA 1	5	151	FG% 3PT% FT%		
10 Hayden Brown 23 Gregory "GG"	Jackson II F	27:22 33:55	3-12 4-13	2-6 1-3	1-2 3-4	2 3	R DR	6 8	PF 4 1	3 4	9	1	3	1 2	0 0	1 1	-1	ľ	3PT%	12-32 6-14	37.5% 42.9%
10 Hayden Brown 23 Gregory "GG" 31 Benjamin Bos Verdonk	Jackson II F mans-	27:22 33:55 15:28	3-12 4-13 1-1	2-6 1-3 0-0	1-2 3-4 0-0	A 01 2 3 3 3 1 1	R DR	6 8 4	4 1 4	3 4 1	9 12 2	1 0 2	3 1 7	1 2 0	0 0 0	1 1 0	-1 -5	ľ	3PT% FT% FG% 3PT%	12-32 6-14 5-11 10-32 4-12	37.5% 42.9% 45.5% 31.3% 33.3%
10 Hayden Brown 23 Gregory "GG" 31 Benjamin Bos Verdonk 2 Chico Carter,	Jackson II F mans- Jr. G	27:22 33:55 15:28 30:57	3-12 4-13 1-1 6-9	2-6 1-3 0-0 4-6	1-2 3-4 0-0	A 00 2 3 3 3 0 1	R DR	6 8 4	4 1 4	3 4 1	9 12 2 16	1 0 2	3 1 7 3	1 2 0 2	0 0 0 0	1 1 0	-1 -5 2	200	3PT% FT% FG% 3PT% FT%	12-32 6-14 5-11 10-32 4-12 1-2	37.5% 42.9% 45.5% 31.3% 33.3% 50%
10 Hayden Brown 23 Gregory "GG" 31 Benjamin Bos Verdonk 2 Chico Carter, 5 Meechie John	Jackson II F mans- F Jr. G son G	27:22 33:55 15:28 30:57 31:15	3-12 4-13 1-1 6-9 1-8	2-6 1-3 0-0 4-6 1-6	1-2 3-4 0-0 0-1	A 01 2 3 3 3 0 1 0 0	R DR 3 3 5 3 1 3 1 4	6 8 4 1 5	4 1 4 0 3	3 4 1 1 3	9 12 2 16 3	1 0 2 3 2	3 1 7 3 4	1 2 0 2	0 0 0 0	1 1 0 1 0	-1 -5 2	200	3PT% FT% FG% 3PT% FT%	12-32 6-14 5-11 10-32 4-12 1-2 22-64	37.5% 42.9% 45.5% 31.3% 33.3% 50% 34.4%
10 Hayden Brow 23 Gregory "GG" 31 Benjamin Bos Verdonk 2 Chico Carter, 5 Meechie John 1 Jacobi Wright	Jackson II F mans- F Jr. G son G	27:22 33:55 15:28 30:57 31:15 22:32	3-12 4-13 1-1 6-9 1-8 4-8	2-6 1-3 0-0 4-6 1-6 2-2	1-2 3-4 0-0 0-1 0-0	A 01 2 3 3 3 0 1 0 0 1 1	R DR 3 3 3 5 1 3 1 4 1 4	6 8 4 1 5	4 1 4 0 3	3 4 1 1 3 0	9 12 2 16 3	1 0 2 3 2 2	3 1 7 3 4 1	1 2 0 2 0	0 0 0 0 1	1 1 0 1 0	-1 -5 2 0 8	200	3PT% FT% 3PT% FT% 1FG% 3PT%	12-32 6-14 5-11 10-32 4-12 1-2 22-64 10-26	37.5% 42.9% 45.5% 31.3% 33.3% 50% 34.4% 38.5%
10 Hayden Brow 23 Gregory "GG" 31 Benjamin Bos Verdonk 2 Chico Carter, 5 Maechie John 1 Jacobi Wright 12 Zachary Davis	Jackson II F mans- F Jr. G son G	27:22 33:55 15:28 30:57 31:15 22:32 12:28	3-12 4-13 1-1 6-9 1-8 4-8 0-2	2-6 1-3 0-0 4-6 1-6 2-2 0-2	1-2 3-4 0-0 0-1 0-0 0-1	A 01 2 3 3 3 0 1 0 0 1 1 1 1	R DR 3 3 5 3 1 3 1 4 1 3 1 2	6 8 4 1 5 4 3	PF 4 1 4 0 3 1 1 0	3 4 1 1 3 0	9 12 2 16 3 10 0	1 0 2 3 2 2	3 1 7 3 4 1 0	1 2 0 2 0 0	0 0 0 0 1 0	1 1 0 1 0 0 0 0 0	-1 -5 2 0 8 -3	200	3PT% FT% 3PT% FT% 1FG% 3PT% FT%	12-32 6-14 5-11 10-32 4-12 1-2 22-64 10-26 6-13	37.5% 42.9% 45.5% 31.3% 33.3% 50% 34.4% 38.5% 46.2%
10 Hayden Brow 23 Gregory "GG" 31 Benjamin Bos Verdonk 2 Chico Carter, 5 Meechie John 1 Jacobi Wright 12 Zachary Davis 33 Josh Gray	Jackson II F mans- F Jr. G son G	27:22 33:55 15:28 30:57 31:15 22:32 12:28 19:03	3-12 4-13 1-1 6-9 1-8 4-8 0-2 2-6	2-6 1-3 0-0 4-6 1-6 2-2 0-2	1-2 3-4 0-0 0-1 0-0 0-1 2-5	2 3 3 3 3 3 1 1 1 1 1 1 1 1 1 1 1 1 1 1 1	R DR 3	6 8 4 1 5 4 3 10	4 1 4 0 3 1 0 1	3 4 1 1 3 0 1 4	9 12 2 16 3 10 0 6	1 0 2 3 2 2 1 1	3 1 7 3 4 1 0	1 2 0 2 0 1 0	0 0 0 0 1 0 0 3	1 1 0 1 0 0 0	-1 -5 2 0 8 -3 7	200	3PT% FT% 3PT% FT% 1FG% 3PT% FT%	12-32 6-14 5-11 10-32 4-12 1-2 22-64 10-26 6-13	37.5% 42.9% 45.5% 31.3% 33.3% 50% 34.4% 38.5%
10 Hayden Brow 23 Gregory "GG" 31 Benjamin Bos Verdonk 2 Chico Carler, 5 Meechie John 1 Jacobi Wright 12 Zachary Davis 33 Josh Gray 30 Daniel Hankin	Jackson II F mans- F Jr. G son G	27:22 33:55 15:28 30:57 31:15 22:32 12:28	3-12 4-13 1-1 6-9 1-8 4-8 0-2	2-6 1-3 0-0 4-6 1-6 2-2 0-2	1-2 3-4 0-0 0-1 0-0 0-1	22 3 3 3 3 3 3 3 3 3 3 3 3 3 3 3 3 3 3 3	R DR 3 3 5 3 1 4 4 1 3 5 5 4	6 8 4 1 5 4 3 10	PF 4 1 4 0 3 1 1 0	3 4 1 1 3 0 1 4	9 12 2 16 3 10 0 6 2	1 0 2 3 2 2	3 1 7 3 4 1 0 0	1 2 0 2 0 0	0 0 0 0 1 0	1 1 0 1 0 0 0 0 0	-1 -5 2 0 8 -3	200	3PT% FT% 3PT% FT% 1FG% 3PT% FT%	12-32 6-14 5-11 10-32 4-12 1-2 22-64 10-26 6-13	37.5% 42.9% 45.5% 31.3% 33.3% 50% 34.4% 38.5% 46.2%
10 Hayden Brow 23 Gregory "GG" 31 Benjamin Bos Verdonk 2 Chico Carter, 5 Meechie John 1 Jacobi Wright 12 Zachary Davis 33 Josh Gray 30 Daniel Hankin Feem	Jackson II F mans- F Jr. G son G	27:22 33:55 15:28 30:57 31:15 22:32 12:28 19:03	3-12 4-13 1-1 6-9 1-8 4-8 0-2 2-6 1-5	2-6 1-3 0-0 4-6 1-6 2-2 0-2 0-0 0-1	1-2 3-4 0-0 0-1 0-0 0-1 2-5 0-0	A 01 22 3 3 3 3 3 1 1 1 1 1 1 1 1 1 1 3 3	R DR 3 3 3 5 5 1 3 1 3 1 1 2 1 2 1 4 1 3 1 1 3 1 1 3 1 1 3 1 1 1 3 1 1 3 1 1 3 1	6 8 4 1 5 4 3 10 5 4	PF 4 1 4 0 3 3 1 1 0 1 1 1	3 4 1 1 3 0 1 4 0	9 12 2 16 3 10 0 6 2	1 0 2 3 2 2 1 1	3 1 7 3 4 1 0 0 0	1 2 0 2 0 1 0 0	0 0 0 0 1 0 0 3 0	BA 1 1 0 0 0 0 0 1 1	-1 -5 2 0 8 -3 7 -3	200	3PT% FT% 3PT% FT% 1FG% 3PT% FT%	12-32 6-14 5-11 10-32 4-12 1-2 22-64 10-26 6-13	37.5% 42.9% 45.5% 31.3% 33.3% 50% 34.4% 38.5% 46.2%
10 Hayden Brow 23 Gregory "GG" 31 Benjamin Bos Verdonk 2 Chico Carter, 5 Meechie John 1 Jacobi Wright 12 Zachary Davis 33 Josh Gray 30 Daniel Hankin Feem	Jackson II F mans- F Jr. G son G	27:22 33:55 15:28 30:57 31:15 22:32 12:28 19:03	3-12 4-13 1-1 6-9 1-8 4-8 0-2 2-6	2-6 1-3 0-0 4-6 1-6 2-2 0-2	1-2 3-4 0-0 0-1 0-0 0-1 2-5 0-0	A 01 22 3 3 3 3 3 1 1 1 1 1 1 1 1 1 1 3 3	R DR 3 3 5 3 1 4 4 1 3 5 5 4	6 8 4 1 5 4 3 10 5 4	PF 4 1 4 0 3 3 1 1 0 1 1 1	3 4 1 1 3 0 1 4	9 12 2 16 3 10 0 6 2	1 0 2 3 2 2 1 1 0	3 1 7 3 4 1 0 0 0 0	1 2 0 2 0 0 1 0 0	0 0 0 0 1 0 0 3 0	BA 1 1 0 0 0 0 0 1 1 4	-1 -5 2 0 8 -3 7 -3	200	3PT% FT% 3PT% FT% 1FG% 3PT% FT%	12-32 6-14 5-11 10-32 4-12 1-2 22-64 10-26 6-13	37.5% 42.9% 45.5% 31.3% 33.3% 50% 34.4% 38.5% 46.2%
10 Hayden Brow 23 Gregory "GG" 31 Benjamin Bos Verdonk 2 Chico Carter, 5 Meechie John 1 Jacobi Wright 12 Zachary Davis 33 Josh Gray 30 Daniel Hankin Feem	Jackson II F mans- F Jr. G son G s s-Sanford	27:22 33:55 15:28 30:57 31:15 22:32 12:28 19:03 07:00	3-12 4-13 1-1 6-9 1-8 4-8 0-2 2-6 1-5	2-6 1-3 0-0 4-6 1-6 2-2 0-2 0-0 0-1	1-2 3-4 0-0 0-1 0-0 0-1 2-5 0-0	A 01 22 3 3 3 3 3 1 1 1 1 1 1 1 1 1 1 3 3	R DR 3 3 3 5 5 1 3 1 3 1 1 2 1 2 1 4 1 3 1 1 3 1 1 3 1 1 3 1 1 1 3 1 1 3 1 1 3 1	6 8 4 1 5 4 3 10 5 4	PF 4 1 4 0 3 3 1 1 0 1 1 1	3 4 1 1 3 0 1 4 0	9 12 2 16 3 10 0 6 2	1 0 2 3 2 2 1 1 0	3 1 7 3 4 1 0 0 0	1 2 0 2 0 0 1 0 0	0 0 0 0 1 0 0 3 0	BA 1 1 0 0 0 0 0 1 1 4	-1 -5 2 0 8 -3 7 -3	200	3PT% FT% 3PT% FT% 1FG% 3PT% FT%	12-32 6-14 5-11 10-32 4-12 1-2 22-64 10-26 6-13	37.5% 42.9% 45.5% 31.3% 33.3% 50% 34.4% 38.5% 46.2%
10 Hayden Brow 23 Gregory "GG" 31 Benjamin Bos Verdonk 2 Chico Carter, 5 Meschie John 1 Jacobi Wright 12 Zachary Davis 33 Josh Gray 30 Daniel Hankin Feam	Jackson II F mans- F Jr. G son G s s-Sanford	27:22 33:55 15:28 30:57 31:15 22:32 12:28 19:03 07:00	3-12 4-13 1-1 6-9 1-8 4-8 0-2 2-6 1-5	2-6 1-3 0-0 4-6 1-6 2-2 0-2 0-0 0-1	1-2 3-4 0-0 0-1 0-0 0-1 2-5 0-0	2 3 3 3 1 3 0 1 1 1 1 1 1 1 3 3 3 19	R DR DR 3 3 3 5 5 1 3 1 4 1 4 1 2 1 2 1 2 1 4 1 4 1 4 1 4 1 4	6 8 4 1 5 4 3 10 5 4	PF 4 1 4 0 3 1 1 0 1 1 1 1 5	3 4 1 1 3 0 1 4 0	9 12 2 16 3 10 0 6 2 0	1 0 2 3 2 2 1 1 0	3 1 7 3 4 1 0 0 0	1 2 0 2 0 1 1 0 0 6 ical	0 0 0 1 0 0 3 0	BA 1 1 0 0 0 0 0 1 1 4 s: N	-1 -5 2 0 8 -3 7 -3	2 <sup>n</sup>	3PT% FT% 3PT% FT% 1FG% 3PT% FT%	12-32 6-14 5-11 10-32 4-12 1-2 22-64 10-26 6-13	37.5% 42.9% 45.5% 31.3% 33.3% 50% 34.4% 38.5% 46.2%
10 Hayden Brow 23 Gregory "GG" 31 Benjamin Bos Verdonk 2 Chico Carter, 5 Meschie John 1 Jacobi Wright 12 Zachary Davis 33 Josh Gray 30 Daniel Hankin Feam	Jackson II F mans- F Jr. G son G s s-Sanford	27:22 33:55 15:28 30:57 31:15 22:32 12:28 19:03 07:00	3-12 4-13 1-1 6-9 1-8 4-8 0-2 2-6 1-5	2-6 1-3 0-0 4-6 1-6 2-2 0-2 0-0 0-1	1-2 3-4 0-0 0-1 0-1 0-1 2-5 0-0	2 3 3 2 3 3 1 1 1 1 1 1 1 1 1 1 1 1 1 1	R DR DR 3 3 3 5 5 1 3 1 4 1 4 1 2 1 2 1 2 1 4 1 4 1 4 1 4 1 4	6 8 4 1 5 4 3 10 5 4 4 1 50	9F 4 1 4 0 3 1 0 1 1 1	3 4 1 1 3 0 1 1 4 0	9 12 2 16 3 10 0 6 2 0	1 0 2 3 2 2 1 1 0	3 1 7 3 4 1 0 0 0 0	1 2 0 2 0 0 1 0 0 6 ical	0 0 0 1 0 0 3 0 0 Foul	BA 1 1 0 1 0 0 0 0 1 1 4 SS: N	-1 -5 2 0 8 -3 7 -3	2 <sup>n</sup>	3PT% FT% 3PT% FT% 1FG% 3PT% FT%	12-32 6-14 5-11 10-32 4-12 1-2 22-64 10-26 6-13	37.5% 42.9% 45.5% 31.3% 33.3% 50% 34.4% 38.5% 46.2%
10 Hayden Brow 23 Gregory "GG" 31 Benjamin Bos Verdonk 2 Chico Carter 5 Meechie John 1 Jacobi Wright 12 Zachary Davis 33 Josh Gray 30 Daniel Hankin Totals	Jackson II F mans- F Jr. G sson G s- s-Sanford  CLEM 6 (1 st 14:18	27:22 33:55 15:28 30:57 31:15 22:32 12:28 19:03 07:00	3-12 4-13 1-1 6-9 1-8 4-8 0-2 2-6 1-5 22-64	2-6 1-3 0-0 4-6 1-6 2-2 0-2 0-0 0-1	1-2 3-4 0-0 0-1 0-1 0-1 2-5 0-0	2 3 3 2 3 3 1 1 1 1 1 1 1 1 1 1 1 1 1 1	R DR DR 3 3 3 5 5 1 3 1 4 1 4 1 2 1 2 1 2 1 4 1 4 1 4 1 4 1 4	6 8 4 1 5 4 3 10 5 4 1 50	9F 4 1 4 0 3 1 1 0 1 1 1 1 5	3 4 1 1 1 3 0 0 1 1 4 0 0 SC	9 12 2 16 3 10 0 6 2 0	1 0 2 3 2 2 1 1 0 Te	3 1 7 3 4 1 0 0 0 0 19	1 2 0 2 0 0 1 0 0 0 6 ical	0 0 0 1 0 0 3 0	BA 1 1 0 0 0 0 0 1 1 Scc N	-1 -5 2 0 8 -3 7 -3	2 <sup>n</sup>	3PT% FT% 3PT% FT% 1FG% 3PT% FT%	12-32 6-14 5-11 10-32 4-12 1-2 22-64 10-26 6-13	37.5% 42.9% 45.5% 31.3% 33.3% 50% 34.4% 38.5% 46.2%
10 Hayden Brow 23 Gregory "GG" 31 Benjamin Bos Verdonk 2 Chico Carter 5 Meechie John 1 Jacobi Wright 12 Zachary Davis 33 Josh Gray 30 Daniel Hankin Feam Totals  Biggest lead  Best Scoring Rur	Jackson II F mans- F Jr. G sson G s s-Sanford  CLEM 6 (1 st 14:18 7 (2 nd 0:07	27:22 33:55 15:28 30:57 31:15 22:32 12:28 19:03 07:00 S	3-12 4-13 1-1 6-9 1-8 4-8 0-2 2-6 1-5 22-64	2-6 1-3 0-0 4-6 1-6 2-2 0-2 0-0 0-1 10-26	1-2 3-4 0-0 0-1 0-1 0-1 2-5 0-0	2 3 1 3 2 3 1 1 1 1 1 1 1 1 1 1 1 1 1 1	R DR 3 3 3 5 1 3 1 3 1 4 1 2 1 2 1 2 1 2 1 4 3 1 1 4 1 3 1 1 9 31	6 8 4 1 5 4 3 10 5 4 1 50 CLE	9F 4 1 4 0 3 1 1 0 1 1 1 1 5	3 4 1 1 1 3 0 0 1 1 4 0 0 SC 16	9 12 2 16 3 10 0 6 2 0	1 0 2 3 2 2 1 1 0 Te	3 1 7 3 4 1 0 0 0	1 2 0 2 0 0 1 0 0 6 ical	0 0 0 1 0 0 3 0 0 Foul	BA 1 1 0 0 0 0 0 1 1 Scc N	-1 -5 2 0 8 -3 7 -3	2 <sup>n</sup>	3PT% FT% 3PT% FT% 1FG% 3PT% FT%	12-32 6-14 5-11 10-32 4-12 1-2 22-64 10-26 6-13	37.5% 42.9% 45.5% 31.3% 33.3% 50% 34.4% 38.5% 46.2%
Verdonk Chico Carter, Meechie John Jacobi Wright	Jackson II F mans- Jr. G son G s-Sanford  CLEM 6 (1 st 14:18 7 (2 nd 0:07	27:22 33:55 15:28 30:57 31:15 22:32 12:28 19:03 07:00 8) 9 (1 street) 9 (1 street) 1 street) 1 street)	3-12 4-13 1-1 6-9 1-8 4-8 0-2 2-6 1-5 22-64	2-6 1-3 0-0 4-6 1-6 2-2 0-2 0-0 0-1 10-26 Poir Tur Pair Sec	1-2 3-4 0-0 0-1 0-0 0-1 2-8 0-0	2 3 3 3 3 1 1 1 1 1 1 1 1 1 1 1 1 1 1 1	R DR 3 3 3 5 5 1 3 1 3 1 1 4 1 3 1 1 2 1 2 1 2 1 2 1 2 1 1 2 1 1 2 1 1 2 1 1 2 1 1 2 1	6 8 4 1 5 4 3 10 5 4 1 50 CLE 25 30 6	PF 4 1 4 0 3 1 1 0 1 1 1 1 5 1 5 1 5 1 5 1 1 5 1 5 1	3 4 1 1 1 3 0 0 1 1 4 0 SC 16 20 8	9 12 2 16 3 10 0 6 2 0	1 0 2 3 2 2 1 1 1 0 Te	3 1 7 3 4 1 0 0 0 0 19 echn	1 2 0 2 0 0 1 0 0 0 6 ical vy Pe	88 0 0 0 0 1 0 0 3 0 4 Foul	1 1 0 0 0 0 0 1 1 SEN I SCO	-1 -5 2 0 8 -3 7 -3 2 ONE	2 <sup>n</sup>	3PT% FT% 3PT% FT% 1FG% 3PT% FT%	12-32 6-14 5-11 10-32 4-12 1-2 22-64 10-26 6-13	37.5% 42.9% 45.5% 31.3% 33.3% 50% 34.4% 38.5% 46.2%
10 Hayden Brow 23 Gregory (GG* 31 Verdonk 2 Chico Carter, 5 Meechie John 1 Jacobi Wright 1 Jacobi Wright 1 Jacobi Wright 2 Zachary Davit 33 Josh Gray 30 Daniel Hankin Team Totals  Biggest lead  Best Scoring Rur Lead Changes	Jackson II F mans- Jr. G son G s-Sanford  CLEM 6 (1 st 14:18 7 (2 nd 0:07	27:22 33:55 15:28 30:57 31:15 22:32 12:28 19:03 07:00 S	3-12 4-13 1-1 6-9 1-8 4-8 0-2 2-6 1-5 22-64 (-0:01) 3:59)	2-6 1-3 0-0 4-6 1-6 2-2 0-2 0-0 0-1 10-26 Poir Tur Pair Sec	1-2 3-4 0-0 0-1 0-1 0-0 0-1 2-5 0-0 nts ff	2 3 3 3 3 1 1 1 1 1 1 1 1 1 1 1 1 1 1 1	R DR 3 3 3 5 5 1 3 1 3 1 1 4 1 3 1 1 2 1 2 1 2 1 2 1 2 1 1 2 1 1 2 1 1 2 1 1 2 1	6 8 4 1 5 4 3 10 5 4 50 CLE	PF 4 1 4 0 3 3 1 1 0 1 1 1 1 5 5 5 5 5 5 5 5 5 5 5 5 5	3 4 1 1 1 3 0 0 1 1 4 0 0 5 17 SCC 16 20	9 12 2 16 3 10 0 6 2 0	1 0 2 3 2 2 1 1 0 Te	3 1 7 3 4 1 0 0 0 0 19 echn	1 2 0 2 0 0 1 0 0 0 6 ical	88 0 0 0 0 1 0 0 3 0 4 Foul	1 1 0 0 0 0 0 1 1 SEN I SCO	-1 -5 2 0 8 -3 7 -3	2 <sup>n</sup>	3PT% FT% 3PT% FT% 1FG% 3PT% FT%	12-32 6-14 5-11 10-32 4-12 1-2 22-64 10-26 6-13	37.5% 42.9% 45.5% 31.3% 33.3% 50% 34.4% 38.5% 46.2%

#### GAME 3



GAMECOCK







#### **GAME 4** Charleston, S.C.

TD Arena Nov. 18, 2022 Wildcats outscored Gamecocks 44-31 in final 20 minutes of the game

CHARLESTON, S.C. (AP) — Foster Loyer scored 18 points and Sam Mennenga scored 15 and Davidson used a 10-2 run in the second half to beat South Carolina 69-60 on Friday night.

The Gamecocks led 29-25 halftime, but after the break Connor Kochera made a layup and followed with a 3-pointer to give Davidson (4-1) a 42-38 lead and the Wildcats stayed ahead the rest of the game.

Kochera scored 12 points on 4-for-8 shooting.

Davidson sank mid-range baskets and 3s against the Gamecocks' zone defense and continued their strong shooting when South Carolina (2-2) went to man-to-man. The Wildcats moved the ball effectively distributing 17 assists on 26-made baskets.

The Wildcats held off South Carolina's Chico Carter Jr. who missed tying his career high with 26 points on 9-for-14 shooting including 6 of 8 from 3-point range.

Gregory "GG" Jackson II scored 12 points and Hayden Brown 10 for South Carolina.







#### **GAME 5**

Charleston, S.C. TD Arena Nov. 20, 2022

Rams shot nearly 60 percent against the Gamecocks at TD Arena

CHARLESTON, S.C. (AP) – Garrett Hien came off the bench and scored 13 of his career-high 20 points in the second half and Furman pulled away from South Carolina in the seventh-place game of the Charleston

Hien made 8-of-12 shots, including 3-of-4 3-pointers and had five rebounds and three assists.

Both teams entered the Charleston Classic with 2-0 records. The Gamecocks lost to Colorado State 85-53 and Davidson 69-60. The Paladins fell to Penn State 73-68 and Old Dominion 82-77.

Jalen Slawson had 14 points, seven rebounds, five assists and two blocks for the Paladins. Tyrese Hughey added 12 points and Mike Bothwell had 11 points, five rebounds, eight assists and two steals.

GG Jackson II scored 19 points and grabbed six rebounds for the Gamecocks and Chico Carter Jr., added 17 points.

Hughey hit a 3-pointer with 12 1/2 minutes to play to put Furman ahead 56-45 and the Paladins were up by double figures the rest of the way.

Marcus Foster scored all eight of his points and three players had seven as the Paladins took a 38-31 halftime lead. Carter and Jackson both had 12 points for the Gamecocks on 5-of-7 shooting but their teammates were a combined 2 of 11.

Furman took the lead when Foster's 3-pointer started a 15-0 run for a 30-18 lead. Six different players scored in that five-minute stretch that saw South Carolina miss three shots of commit three turnovers.

South Carolina shot 42% in the second half while Furman shot 58%, going 7-of-13 from 3-point range. The Paladins finished at 51%, including 12-of-27 behind





#### **GAME 6**

Columbia, S.C. Colonial Life Arena Nov. 25, 2022 Jackson scores career-high 22 points and

was an efficient 8-of-14 from the floor

COLUMBIA, S.C. (AP) - Freshman Gregory "GG" Jackson II scored 22 points, Hayden Brown added 15 points, and South Carolina snapped a three-game losing streak with a 68-53 victory over USC Upstate on Friday.

Jackson, averaging 16.5 ppg coming in, bettered his previous high of 20 set in a 32-point loss to Colorado State last week.

Jacobi Wright scored 10 points for South Carolina (3-3) and Brown had a team-high nine rebounds.

There were 11 lead changes in the first half and Upstate led 31-28 at the break. The Gamecocks took the lead for good with a 10-2 run to open the second half. The Spartans were unable to string together consecutive baskets at any point in the second half while the Gamecocks gradually increased their lead. The largest margin was 17 points with about 1 1/2 minutes to go.

Ahmir Langlais had 14 points and seven rebounds off the bench for the Spartans (2-4) and Jordan Gainey added 13 points.

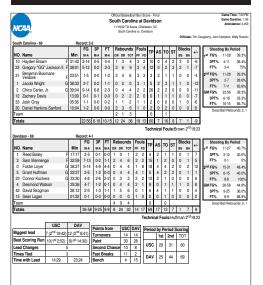
South Carolina committed only eight turnovers.

South Carolina was coming off consecutive losses to Colorado State, Davidson and Furman at the Charleston Classic.

South Carolina will play out of state for the first time this season when the Gamecocks travel to Washington, D.C., to play George Washington on Wednesday.

#### **GAME 4**

<u>a Livestats</u>



#### GAME 5

<u> LIVESTATS</u>

								al Basi												Game Tir	ration: 12
								man :												Oanie D	
W	<b>A</b> A						11/	Furma					SC:								
								1 91110			·						Officia	is: Art	inio Petty, Brook	s Wels, J	ohn Hampto
urm	an - 79		Res	cord: 3																	
	Name		Min	FG M-A	3P M-A	FT M-A		DR T		Fo	uls FD	TP	AS	то	ST	Blo	cks BA	+/-	Shooti	ng By P 15-33	eriod 45.5%
4	Ben VanderWal	F	07:21	0-2	0-1	2-2	1	U	1	0	1	2	1	0	1	U.	1 1	-5	3PT%	F-14	35.7%
	Tyrese Hughey	F	18:24	5-8	2-4	0-0		1	2	3	0	12	0	0	1	0	0	8	3P1% FT%	3-4	75%
	Jalen Slawson	F	32-50	6-11	1-4	1-2	2	5	7	3	3	14	5	4	1	2	0	18	2nd FG%	15-26	57.7%
	JP Peques	G	28:56	3-7	1-3	2.2		5	5	2	2	9	1	1	1	1	0	9	3PT%	7-13	53.8%
	Mike Bothwell	G	35:50	4-10	2-5	1-1	2	3	5	1	2	11	8	3	2	0	0	11	3P1% FT%	4-5	80%
	Marcus Foster	u	28:51	3-6	2-4	0-0		3	3	1	0	8	0	0	1	0	1	23	GM FG%	30-59	50.8%
	Garrett Hien		26:07	8-12	3-4	1-2	3	2	5	3	1	20	3	4	1	0	1	13		12-27	44.4%
	Carter Whitt		09:44	0-12	0-1	0-0	0	1	1	0	0	0	2	0	0	0	0	9	FT%	7.9	77.8%
	Joe Anderson		11:57	1-1	1-1	0-0		1	1	2	0	3	2	0	1	0	0	9			unds: 2.1
Tear			11.07	1-1	1 1-1	0-0	1	3	4	-	0	0	-	0	÷	٥	-	0	Dead	Ball Heo	ounos: 2, 1
Tota	İs			30-59	12-27	7-9	10	24	34	15	9	79	22	12	9	3	3	19			
				•							Ter	hni	al F	ouls	Slav	vsor	2 <sup>nd</sup>	3:29			
South	Carolina - 60		Rec	cord: 2	3																
				FG	3P	FT		boun		Fo		TP	AS	то	ST	Blo		+/-		ng By P	
	Name		Min	M-A	M-A	M-A		DR 1		PF			-	-	-	BS	BA		1 <sup>st</sup> FG%	12-25	48.0%
	Hayden Brown	F	34:04	2-5	1-4	0-2	1	4	5	3	ε	5	1	4	1	1	0	-17	3PT%	5-13	38.5%
23	Gregory "GG" Jackson	III F	34:36	8-15	2-5	1-2	1	5	6	0	2	19	1	5	1	1	0	-13	FT%	2-5	40%
31	Benjamin Bosmans- Verdonk	F	19:24	0-0	0-0	4-5	2	2	4	0	3	4	1	1	0	0	0	-8	2 <sup>nd</sup> FG%	10-24	41.7%
2	Chico Carter, Jr.	G	32:28	7-11	3-4	0-0	0	2	2	1	1	17	2	2	0	0	2	-9	3PT%	2-9	22.2%
	Meechie Johnson	G	25:36	1-7	1-6	0-0	0	1	1	2	1	3	5	2	0	0	0	-20	FT%	7-11	63.6%
	Jacobi Wright		24:44	2-4	0-1	3-4	0	2	2	2	2	7	0	1	0	0	0	-12	GM FG%	22-49	44.9%
	Daniel Hankins-Sanfon	d	14:20	1-5	0-2	0-1	1	1	2	0	1	2	3	0	0	0	0	-9	3PT%	7-22	31.8%
	Josh Gray		09:11	1-1	0-0	1-2	0	1	1	1	1	3	0	2	0	1	0	-9	FT%	9-16	56.3%
	Zachary Davis		04:13	0-1	0-0	0-0	0	1	1	1	0	0	0	0	1	0	1	1	Dead	Ball Reb	ounds: 4, 0
	Ford Cooper Jr.		01:24	0-0	0-0	0-0	0	0	0	0	0	0	0	0	0	0	0	1			
Tear					11	-	0	0	0	_	•	0		0	•	_	•	Ė			
Tota	ls			22-49	7-22	9-16	5	19	24	10	14	60	13	17	3	3	3	-19			
	•							-		-		Tec	hnica	d Fo			2 <sup>nd</sup>	3:29			
	FUR	-	USC							_						,	_				
Dian	est lead 21 (2 <sup>nd</sup> (		7 (1# 15	_	Points		_	FUF			Pe	riod	by F	erio	d S	corin	ıg				
	- (-	- 1	_			ers					Г		1st	2r	nd	TOT	П				
	- 10(1 -		7(1 <sup>st</sup> 5:								F	UR	38	4	1	79	7				
											Ľ			Ľ	_		4				
			07:5								U	ISC	31	2	9	60					
								1	1.	_	۰		_	_			_				
Best Lead Time	est lead 21 (2 or 6) Scoring Run 15(1 d 6) I Changes is Tied with Lead 30:30	35) 1	7 (1*15 7(1*5: 07:5	:18)	Turnov Paint Second Fast B Bench	d Cha		23 32 10 18 31	3	0	Ŀ		38	4	1	79					

#### GAME 6

T	7						102		Coloria												
יוני	ע							202	2-231	Wents	Best	etal							ony Greene.		
USC	Upstate - 53		Re	ecord: 2	-4												Umi	385:1	any Greene,	viii Howa	10, 14001
				FG	3P	FT		bou		For		TP	AS	то	ST		ocks	+/-		ting By	
_	. Name		Min	M-A	M-A	M-A	OR	DR		PF			-			BS	BA		1st FG%		
0	Khydarius Sm			2-3	0-0	0-0	1	1	2	0	2	4	0	1	0	2	1	-10	3PT FT%		33
1			28:42	3-7	1-3	0-1	0	2	2	3	1	7	0	2	0	0	1	-11	and FG%		
	Jordan Gainey				1-2	0-0	0	0	0	3	0	13	1	2	1	0	0	-13			
	Trae Broadna			3-10	0-3	1-4	4	5	9	2	3	7	3	6	0	0	0	-19	3PT FT%		0
	Floyd Rideau .	Jr. G		2-7	0-2	0-0		1	3	1	2	4	3	1	2	0	2	-11	GMFG%		2 46
	Justin Bailey		25:00	1-3	0-1	2-3	0	1	1	1	1	4	0	0	0	0	0	-8	GMFG9		
	Jordyn Surratt		07:33	0-0	0-0	0-0	1	0	1	2	2	0	0	1	0	0	0	2	FT%		33
	Ahmir Langlais		24:30	7-9	0-0	0-1	2	5	7	1	4	14	0	0	0	0	0	-5		Rall Re	
22	Thomas Sheic	la	05:56	0-1	0-1	0-0	0	1	1	0	0	0	1	0	0	0	0	0	Deal	Dali No	DOGINO
Tear							0	2	2			0		0							
Tota	als			24-52	2-12	3-9	10	18	28	13	15	53	8	13	3	2	4	-15			
													T								
	h Carolina - 68													eam	ıcaı	FUL	115. IV	ONE			
Sout	ii Carollila • 00		- 100	cord: 3		ET	D.		de	Ir.	.de	_			_			ONE	Chara	dan D.	D. d.
Π				FG	3P	FT			ınds		uls	TP			_	В	ocks	+/-		ting By	
NO.	. Name		Min	FG M-A	3P M-A	M-A	OR	DR	TOT	PF	FD		AS	то	ST	BI	ocks BA	+/-	1st FG%	10-2	3 3
<b>NO</b> .	Name Hayden Brown		Min 30:20	FG M-A 6-9	3P M-A 0-1	M-A	OR 3	DR 6	<b>TOT</b>	PF 5	FD 2	15	AS 2	TO 1	ST 2	BI BS	ocks BA	+/-		10-2	35
NO. 10 23	Name Hayden Brown Gregory "GG"	Jackson II F	Min 30:20 33:04	FG M-A 6-9 8-14	3P M-A 0-1 3-6	M-A 3-3 3-4	3 1	DR	9 6	5 2	2 3	15	<b>AS</b> 2	TO 1 3	<b>ST</b> 2 0	BI	ocks BA	+/- 12 18	1st FG% 3PT FT%	10-2 6 2-10 6-7	3 35 1 20 85
<b>NO</b> .	Name Hayden Brown	Jackson II F	Min 30:20	FG M-A 6-9	3P M-A 0-1	M-A	OR 3	DR 6	<b>TOT</b>	PF 5	FD 2	15	AS 2	TO 1	ST 2	BI BS	ocks BA	+/-	1 <sup>st</sup> FG% 3PT	10-2 6 2-10 6-7 18-3	3 35 20 85 1 58
NO. 10 23 31	Name Hayden Brown Gregory "GG". Beniamin Bos	Jackson II F mans- F	Min 30:20 33:04 29:52	FG M-A 6-9 8-14	3P M-A 0-1 3-6	M-A 3-3 3-4	3 1	6 5	9 6	5 2	2 3	15	<b>AS</b> 2	TO 1 3	<b>ST</b> 2 0	BI BS 0 2	ocks BA 0	+/- 12 18	1 <sup>st</sup> FG% 3PT FT% 2 <sup>nd</sup> FG%	10-2 6 2-10 6-7 18-3 6 2-8	3 35 20 85 1 56 25
NO. 10 23 31	Name Hayden Brown Gregory "GG". Benjamin Bos Verdonk	Jackson II F mans- F G	Min 30:20 33:04 29:52 37:47	FG M-A 6-9 8-14 4-7	3P M-A 0-1 3-6 0-0	M-A 3-3 3-4 0-0	3 1 3	6 5 4	9 6 7	5 2 2	2 3 2	15 22 8	2 1 4	1 3 2	ST 2 0 2	BI BS 0 2	O O	+/- 12 18 22	1 <sup>st</sup> FG% 3PT FT% 2 <sup>nd</sup> FG% 3PT	10-2 6 2-10 6-7 18-3 6 2-8 2-4	3 35 1 20 85 1 56 25
NO. 10 23 31 1	Name Hayden Brown Gregory "GG". Benjamin Bosi Verdonk Jacobi Wright	Jackson II F mans- F G	Min 30:20 33:04 29:52 37:47	FG M-A 6-9 8-14 4-7 5-12	3P M-A 0-1 3-6 0-0 0-3	M-A 3-3 3-4 0-0 0-1	3 1 3 0	6 5 4 2	9 6 7 2	5 2 2	2 3 2 2	15 22 8 10	2 1 4 2	1 3 2 0	ST 2 0 2	BI BS 0 2 1 0	0 0 1 1	+/- 12 18 22 17	1st FG% 3PT FT% 2nd FG% 3PT FT%	10-2 6 2-10 6-7 18-3 6 2-8 2-4 28-5	3 35 1 20 85 1 56 25 9 47
NO. 10 23 31 1 12 33	Name Hayden Brown Gregory "GG". Benjamin Bosi Verdonk Jacobi Wright Zachary Davis	Jackson II F mans- F G G	Min 30:20 33:04 29:52 37:47 24:32	FG M-A 6-9 8-14 4-7 5-12 3-8	3P M-A 0-1 3-6 0-0 0-3 1-5	M-A 3-3 3-4 0-0 0-1 0-0	3 1 3 0 2	6 5 4 2	9 6 7 2 4	5 2 2 2	2 3 2 2	15 22 8 10 7	2 1 4 2	1 3 2 0	ST 2 0 2 1 0	BI 88 0 2 1 0 0	0 0 1 1 0	+/- 12 18 22 17	1st FG% 3PT' FT% 2nd FG% 3PT' FT% GMFG%	10-2 6 2-10 6-7 18-3 6 2-8 2-4 28-5 6 4-18	3 35 20 85 1 58 25 25 27 27 28
NO. 10 23 31 1 12 33 44	Name Hayden Brown Gregory "GG" Benjamin Bos Verdonk Jacobi Wright Zachary Davis Josh Gray	Jackson II F mans- F G G	Min 30:20 33:04 29:52 37:47 24:32 08:36	FG M-A 6-9 8-14 4-7 5-12 3-8 1-2 1-5	3P M-A 0-1 3-6 0-0 0-3 1-5 0-0	M-A 3-3 3-4 0-0 0-1 0-0 0-1	3 1 3 0 2 1	6 5 4 2 2	9 6 7 2 4 2	5 2 2 2 1	2 3 2 2 1	15 22 8 10 7 2	2 1 4 2 1 0	1 3 2 0 0	ST 2 0 2 1 0 0	BI BS 0 2 1 0 0 1	0 0 0 1 1 0	+/- 12 18 22 17 7 -6	1st FG% 3PT FT% 2nd FG% 3PT FT% GMFG% 3PT FT%	10-2 6 2-10 6-7 18-3 6 2-8 2-4 28-5 6 4-18	3 35 1 20 85 1 58 25 25 27 27 27 27
NO. 10 23 31 1 12 33 44	Name Hayden Brown Gregory "GG" Benjamin Bos Verdonk Jacobi Wright Zachary Davis Josh Gray Ford Cooper J	Jackson II F mans- F G G Ir. s-Sanford	Min 30:20 33:04 29:52 37:47 324:32 08:36 28:20	FG M-A 6-9 8-14 4-7 5-12 3-8 1-2 1-5	3P M-A 0-1 3-6 0-0 0-3 1-5 0-0 0-3	M-A 3-3 3-4 0-0 0-1 0-0 0-1 2-2	3 1 3 0 2 1	6 5 4 2 2 1	9 6 7 2 4 2 2	5 2 2 1 1	2 3 2 2 1 1	15 22 8 10 7 2 4	AS 2 1 4 2 1 0 0	1 3 2 0 0 0 0 0	2 0 2 1 0 0	BI BS 0 2 1 0 0 1 0	0 0 1 1 0 0 0 0	+/- 12 18 22 17 7 -6 4	1st FG% 3PT FT% 2nd FG% 3PT FT% GMFG% 3PT FT%	10-2 6 2-10 6-7 18-3 6 2-8 2-4 28-5 6 4-18 8-11	3 35 1 20 85 1 58 25 25 27 27 27 27
NO. 10 23 31 1 12 33 44 30 4	Name Hayden Brown Gregory "GG" Benjamin Bosi Verdonk Jacobi Wright Zachary Davis Josh Gray Ford Cooper J Daniel Hankins	Jackson II F mans- F G G Ir. s-Sanford	Min 30:20 33:04 29:52 37:47 6 24:32 08:36 28:20 05:00	FG M-A 6-9 8-14 4-7 5-12 3-8 1-2 1-5 0-2	3P M-A 0-1 3-6 0-0 0-3 1-5 0-0 0-3 0-0	M-A 3-3 3-4 0-0 0-1 0-0 0-1 2-2 0-0	0R 3 1 3 0 2 1 1 1 2	6 5 4 2 2 1 1 0	9 6 7 2 4 2 2 2	2 2 2 1 1 1 0	2 3 2 1 1 1	15 22 8 10 7 2 4 0	AS 2 1 4 2 1 0 0 0	1 3 2 0 0 0 0	ST 2 0 2 1 0 0 0 0 0	BI BS 0 2 1 0 0 1 0 0	0 0 1 1 0 0 0 0 0 0	+/- 12 18 22 17 7 -6 4 0	1st FG% 3PT FT% 2nd FG% 3PT FT% GMFG% 3PT FT%	10-2 6 2-10 6-7 18-3 6 2-8 2-4 28-5 6 4-18 8-11	3 35 1 20 85 1 58 25 25 27 27 27 27
NO. 10 23 31 1 12 33 44 30 4	Name Hayden Brown Gregory "GG" Benjamin Bos Verdonk Jacobi Wright Zachary Davis Josh Gray Ford Cooper J Daniel Hankins Tre-Vaughn M Eli Sparkman	Jackson II F mans- F G G Ir. s-Sanford	Min 30:20 33:04 29:52 37:47 24:32 08:36 28:20 05:00 00:41	FG M-A 6-9 8-14 4-7 5-12 3-8 1-2 1-5 0-2 0-0	3P M-A 0-1 3-6 0-0 0-3 1-5 0-0 0-3 0-0 0-0	M-A 3-3 3-4 0-0 0-1 0-0 0-1 2-2 0-0 0-0	0R 3 1 3 0 2 1 1 1 2 0	6 5 4 2 2 1 1 0 0	9 6 7 2 4 2 2 2 0	5 2 2 2 1 1 1 0	2 3 2 2 1 1 1 1 0	15 22 8 10 7 2 4 0	2 1 4 2 1 0 0	1 3 2 0 0 0 0 1 0	2 0 2 1 0 0 0 0	BI BS 0 2 1 0 0 1 0 0 0 0	0 0 1 1 0 0 0	+/- 12 18 22 17 7 -6 4 0 -1	1st FG% 3PT FT% 2nd FG% 3PT FT% GMFG% 3PT FT%	10-2 6 2-10 6-7 18-3 6 2-8 2-4 28-5 6 4-18 8-11	3 35 1 20 85 1 58 25 25 27 27 27 27
NO. 10 23 31 1 12 33 44 30 4 14	Name Hayden Brown Gregory "GG" Benjamin Bos Verdonk Jacobi Wright Zachary Davis Josh Gray Ford Cooper J Daniel Hankins Tre-Vaughn M Eli Sparkman	Jackson II F mans- F G G Ir. s-Sanford	Min 30:20 33:04 29:52 37:47 24:32 08:36 28:20 05:00 00:41	FG M-A 6-9 8-14 4-7 5-12 3-8 1-2 1-5 0-2 0-0	3P M-A 0-1 3-6 0-0 0-3 1-5 0-0 0-3 0-0 0-0 0-0	M-A 3-3 3-4 0-0 0-1 0-0 0-1 2-2 0-0 0-0 0-0	3 1 3 0 2 1 1 1 2 0 0	6 5 4 2 2 1 1 0 0 0 0 0	9 6 7 2 4 2 2 2 0 0	5 2 2 2 1 1 1 0 1	2 3 2 2 1 1 1 1 0	15 22 8 10 7 2 4 0 0 0	AS 2 1 4 2 1 0 0 0 0 0 0	1 3 2 0 0 0 0 1 0 0 0 1 1	2 0 2 1 0 0 0 0	BI BS 0 2 1 0 0 1 0 0 0 0	0 0 1 1 0 0 0	+/- 12 18 22 17 7 -6 4 0 -1	1st FG% 3PT FT% 2nd FG% 3PT FT% GMFG% 3PT FT%	10-2 6 2-10 6-7 18-3 6 2-8 2-4 28-5 6 4-18 8-11	3 30 20 80 81 56 25 25 25 75 75 75 75 75 75 75 75 75 75 75 75 75
NO. 10 23 31 1 12 33 44 30 4 14 Tear	Name Hayden Brown Gregory "GG" Benjamin Bos Verdonk Jacobi Wright Zachary Davis Josh Gray Ford Cooper J Daniel Hankins Tre-Vaughn M Eli Sparkman	Jackson II F mans- F G G Ir. s-Sanford	Min 30:20 33:04 29:52 37:47 24:32 08:36 28:20 05:00 00:41	FG M-A 6-9 8-14 4-7 5-12 3-8 1-2 1-5 0-2 0-0	3P M-A 0-1 3-6 0-0 0-3 1-5 0-0 0-3 0-0 0-0 0-0	M-A 3-3 3-4 0-0 0-1 0-0 0-1 2-2 0-0 0-0 0-0	3 1 3 0 2 1 1 1 2 0 0	6 5 4 2 2 1 1 0 0 0 0 0	9 6 7 2 4 2 2 2 0 0	5 2 2 2 1 1 1 0 1	PD 2 3 2 2 1 1 1 1 0 0	15 22 8 10 7 2 4 0 0 0	AS 2 1 4 2 1 0 0 0 0 0 10	1 3 2 0 0 0 0 1 0 0 1 8	ST 2 0 2 1 0 0 0 0 0 0 0 5	BB 0 2 1 0 0 1 0 0 0 0 0 0	0 0 1 1 0 0 0 0 0 0 0 0 0	+/- 12 18 22 17 7 -6 4 0 -1 2	1st FG% 3PT FT% 2nd FG% 3PT FT% GMFG% 3PT FT%	10-2 6 2-10 6-7 18-3 6 2-8 2-4 28-5 6 4-18 8-11	3 30 20 80 81 56 25 25 25 75 75 75 75 75 75 75 75 75 75 75 75 75
NO. 10 23 31 1 12 33 44 30 4 14 Tear	Name Hayden Brown Gregory "GG" Benjamin Bos Verdonk Jacobi Wright Zachary Davis Josh Gray Ford Cooper J Daniel Hankins Tre-Vaughn M Eli Sparkman	Jackson II F mans- F G G Ir. s-Sanford	Min 30:20 33:04 29:52 37:47 24:32 08:36 28:20 05:00 00:41 01:48	FG M-A 6-9 8-14 4-7 5-12 3-8 1-2 1-5 0-2 0-0	3P M-A 0-1 3-6 0-0 0-3 1-5 0-0 0-3 0-0 0-0 0-0	M-A 3-3 3-4 0-0 0-1 0-0 0-1 2-2 0-0 0-0 0-0 0-0	0R 3 1 3 0 2 1 1 1 2 0 0 0	6 5 4 2 2 1 1 0 0 0 0 0 1 21	9 6 7 2 4 2 2 2 0 0	5 2 2 2 1 1 1 0 1 0 1 5 0 1 5 1 5 1 5 1 5 1 5 1	2 3 2 2 1 1 1 0 0	15 22 8 10 7 2 4 0 0 0 0	AS 2 1 4 2 1 0 0 0 0 0 Te	1 3 2 0 0 0 0 1 0 0 1 8 echn	ST 2 0 2 1 0 0 0 0 0 0 5 ical	BB 0 2 1 0 0 1 0 0 0 4 For	0 0 0 0 0 0 0 0 0 0 0 0 0 0 0 0 0 0 0	12 18 22 17 7 -6 4 0 -1 2	1st FG9) 3PT' FT% 2nd FG9) 3PT' FT% GMFG9) 3PT' FT% CMFG9) 3PT' FT% Dead	10-2 6 2-10 6-7 18-3 6 2-8 2-4 28-5 6 4-18 8-11	3 30 20 80 81 56 25 25 25 75 75 75 75 75 75 75 75 75 75 75 75 75
NO. 10 23 31 1 12 33 44 30 4 14 Tear Tota	Name Hayden Brown Gregory "GG" Benjamin Bos Verdork Benjamin Bos Verdork Jacobi Wright Zachary Davis Josh Gray Ford Cooper J Daniel Hankins Tre-Vaughn M Eli Sperkman m	Jackson II F mans- F G G G Ir. s-Sanford	Min 30:20 33:04 29:52 37:47 24:32 08:36 28:20 05:00 00:41 01:48	FG MA 6-9 8-14 4-7 5-12 3-8 1-2 1-5 0-2 0-0 0-0 USC	3P MA 0-1 3-6 0-0 0-3 1-5 0-0 0-3 0-0 0-0 0-0	M-A 3-3 3-4 0-0 0-1 0-0 0-1 2-2 0-0 0-0 0-0 8-11	0R 3 1 3 0 2 1 1 2 0 0 0 1 3	DR 6 5 4 2 2 1 1 0 0 0 0 0 1 21	9 6 7 2 4 2 2 2 0 0	2 2 2 1 1 1 0 1 0	2 3 2 2 1 1 1 0 0	15 22 8 10 7 2 4 0 0 0 0 68	AS 2 1 4 2 1 0 0 0 0 0 Te	1 3 2 0 0 0 0 1 0 0 1 8 echn	ST 2 0 2 1 0 0 0 0 0 5 ical	BI BS 0 2 1 0 0 0 0 0 0 Per	0 0 0 0 0 0 0 0 0 0 0 0 0 0 0 0 0 0 0	+/- 12 18 22 17 7 -6 4 0 -1 2  15 ONE	1st FG9) 3PT' FT% 2nd FG9) 3PT' FT% GM FG9) 3PT' FT% Dead	10-2 6 2-10 6-7 18-3 6 2-8 2-4 28-5 6 4-18 8-11	3 30 20 80 81 56 25 25 25 75 75 75 75 75 75 75 75 75 75 75 75 75
NO. 10 23 31 1 12 33 44 30 4 14 Tear	Name Hayden Brown Gregory "GG" Benjamin Bos Verdonk Jacobi Wright Zachary Davis Josh Gray Ford Cooper J Daniel Harkins Tre-Vaughn M Eli Sperkman m als	Jackson II F mans- F G G ir. s-Sanford inott  UPS 5 (2 <sup>nd</sup> 19:4)	Min 30:20 33:04 29:52 37:47 6 24:32 08:36 28:20 05:00 00:41 01:48	FG MA 6-9 8-14 4-7 5-12 3-8 1-2 1-5 0-2 0-0 0-0 USC 2 nd 1:2	3P M-A 0-1 3-6 0-0 0-3 1-5 0-0 0-3 0-0 0-0 0-0 0-0 0-0 0-0	M-A 3-3 3-4 0-0 0-1 0-0 0-1 2-2 0-0 0-0 0-0 8-11	0R 3 1 3 0 2 1 1 1 2 0 0 0 1 3 1 1 2 0 0 0 0 0 0 0 0 0 0 0 0 0 0 0 0 0	DR 6 5 4 2 2 1 1 0 0 0 0 0 1 21	9 6 7 2 4 2 2 2 0 0	9F 5 2 2 2 2 1 1 1 0 1 0 0	2 3 2 2 1 1 1 0 0	15 22 8 10 7 2 4 0 0 0 0 68	AS 2 1 4 2 1 0 0 0 0 0 Te	1 3 2 0 0 0 0 1 0 0 1 8 echn	ST 2 0 2 1 0 0 0 0 0 0 5 ical	BI BS 0 2 1 0 0 0 0 0 0 Per	0 0 0 0 0 0 0 0 0 0 0 0 0 0 0 0 0 0 0	12 18 22 17 7 -6 4 0 -1 2	1st FG9) 3PT' FT% 2nd FG9) 3PT' FT% GM FG9) 3PT' FT% Dead	10-2 6 2-10 6-7 18-3 6 2-8 2-4 28-5 6 4-18 8-11	3 30 20 80 81 56 25 25 25 75 75 75 75 75 75 75 75 75 75 75 75 75
NO. 10 23 31 1 12 33 44 30 4 14 Tear Tota	Name Hayden Brown Gregory 'GG'' Benjamin Bos Verdonk Jacobi Wright Zachary Davis Josh Gray Ford Cooper Tor-Vaughn M Eli Sperkman m als gest lead t Scoring Run	Jackson II F mans- F G G ir. s-Sanford inott  UPS 5 (2 <sup>nd</sup> 19:4)	Min 30:20 33:04 29:52 37:47 24:32 08:36 28:20 00:04 01:48	FG MA 6-9 8-14 4-7 5-12 3-8 1-2 1-5 0-2 0-0 0-0 USC 2 nd 1:2	3P M-A 0-1 3-6 0-0 0-3 1-5 0-0 0-3 0-0 0-0 0-0 0-0 0-0 0-0	M-A 3-3 3-4 0-0 0-1 0-0 0-1 2-2 0-0 0-0 0-0 8-11	0R 3 1 3 0 2 1 1 1 2 0 0 0 1 3 1 1 2 0 0 0 0 0 0 0 0 0 0 0 0 0 0 0 0 0	6 5 4 2 2 1 1 0 0 0 0 0 0 0 1 21 21 Prom	9 6 7 2 4 2 2 2 0 0 0 34	2 2 2 1 1 1 0 1 0	2 3 2 2 1 1 1 0 0	15 22 8 10 7 2 4 0 0 0 0 68	AS 2 1 4 2 1 0 0 0 0 Te	1 3 2 0 0 0 0 1 0 0 1 8 echn	ST 2 0 2 1 0 0 0 0 0 5 ical	Bil Bis 0 2 1 0 0 0 1 0 0 0 0 Per tt	0 0 0 0 0 0 0 0 0 0 0 0 0 0 0 0 0 0 0	+/- 12 18 22 17 7 -6 4 0 -1 2  15 ONE	1st FG9 3PT FT% 2nd FG9 3PT FT% GM FG9 3PT FT% Desc	10-2 6 2-10 6-7 18-3 6 2-8 2-4 28-5 6 4-18 8-11	3 30 20 80 81 56 25 25 25 75 75 75 75 75 75 75 75 75 75 75 75 75
NO. 10 23 31 1 12 33 44 30 4 14 Tear Tota Bigg	Name Hayden Brown Gregory "GG" Benjamin Bos Verdonk Jacobi Wright Zachary Davis Josh Gray Ford Cooper J Daniel Harkins Tre-Vaughn M Eli Sperkman m als	Jackson II F mans- F G G ir. s-Sanford inott  UPS 5 (2 <sup>nd</sup> 19:4)	Min 30:20 33:04 29:52 37:47 6 24:32 08:36 28:20 05:00 00:41 01:48	FG MA 6-9 8-14 4-7 5-12 3-8 1-2 1-5 0-2 0-0 0-0 USC 2 nd 1:2	3P M-A 0-1 3-6 0-0 0-3 1-5 0-0 0-3 0-0 0-0 0-0 0-0 0-0 0-0	M-A 3-3 3-4 0-0 0-1 0-0 0-1 2-2 0-0 0-0 0-0 Turr Pain	0R 3 1 3 0 2 1 1 2 0 0 0 1 3 1 1 2 0 1 1 1 1 1 1 1 1 1 1 1 1 1 1 1 1	6 5 4 2 2 1 1 0 0 0 0 1 21 Cha	9 6 7 2 4 2 2 2 0 0 0 34	9F 5 2 2 2 1 1 1 0 1 0 1 0	2 3 2 2 1 1 1 0 0	15 22 8 10 7 2 4 0 0 0 0 68	AS 2 1 4 2 1 0 0 0 0 0 Te	1 3 2 0 0 0 0 1 0 0 0 1 8 echn	ST 2 0 2 1 0 0 0 0 0 0 0 1 ical	BI BS 0 2 1 0 0 0 0 0 0 0 Pen tt 1	0 0 0 1 1 0 0 0 0 0 0 0 0 0 0 0 0 0 0 0	+/- 12 18 22 17 7 -6 4 0 -1 2 15 ONE	1st FG9 3PT FT% 2nd FG9 3PT FT% GM FG9 3PT FT% Dead	10-2 6 2-10 6-7 18-3 6 2-8 2-4 28-5 6 4-18 8-11	3 30 20 80 81 56 25 25 25 75 75 75 75 75 75 75 75 75 75 75 75 75

GAMECOCK





#### **GAME 7**

Washington, D.C. Charles E. Smith Center Nov. 30, 2022

Gamecocks shot just 32.3 percent compared to 50.8 percent for the Colonials

WASHINGTON (AP) — James Bishop IV scored 15 of his 24 points in the first half when George Washington took a 20-point lead and didn't look back, beating South Carolina 79-55 on Wednesday night.

Bishop was 8-of-19 shooting, made 5 of 8 3-point attempts, and had eight assists for the Colonials (5-2), who shot 51%. Brendan Adams added four more 3-pointers and finished with 18 points while Ricky Lindo Jr. had 15.

Chico Carter Jr., who missed the Gamecocks' previous game, scored 13 points with three 3-pointers. Freshman Gregory "GG" Jackson II, who came in averaging over 17 points per game, finished with 11 on 4-of-17 shooting and had just two points in the first half when South Carolina (3-4) fell behind 40-20. The Gamecocks shot just 32%.

George Washington never trailed in the game and led by as many 35 in the second half.

The Colonials took their first win over a Power 5 team since beating Florida in the 2016 NIT quarterfinals.







#### **GAME 8**

Washington, D.C. Capital One Arena Dec. 3, 2022

Gamecocks trailed by 11 at halftime and shot over 70 percent from 2-point range the final 25 minutes

WASHINGTON (AP) - Meechie Johnson hit a long 3-pointer with 25.9 seconds to go and Georgetown missed two 3s in the closing seconds and South Carolina rallied to defeat the Hoyas 74-71 in overtime on Saturday.

After Jay Heath made two free throws for Georgetown to tie the game at 71 with 52.7 seconds left, South Carolina put up a 3 from the left corner but Benjamin Bosmans-Verdonk snagged the rebound and found Johnson on the right wing.

South Carolina (4-4) rallied from an 11-point second-half defi-cit behind Gregory "GC" Jackson II, who scored all 22 of his points after halftime. Johnson had 17 points, eight assists and seven rebounds. Hayden Brown added 16 points and matched Jackson's eight rebounds.

Heath had 23 points to lead the Hoyas (4-5), who have been outscored by 67 points in the second half of their five losses. Primo Spears added 18 points and Brandon Murray 13.

It was a wild finish at regulation. After South Carolina missed the front end of a one-and-one with 24 seconds left, Spears had a mean cross-over outside the left elbow that led to a pull-up jumper at the foul line to give Georgetown a 65-64 lead at 5.6

South Carolina threw the ball away on a long pass. However, after lengthy review, it was determined that Heath pulled Brown's jersey, keeping him from reaching the throw. A flagrant-two foul call led to free throws for Brown at 3.8 seconds and he made 1 of 2 to tie it.

On the ensuing possession, Jackson missed a 10-foot turn-around jumper as time expired.

South Carolina shot 32% and had 10 turnovers to trail 37-26 at the half. Jackson came to life with two quick buckets and at one point scored 11-straight before Johnson hit a 3-pointer to make it a one-point game with 5:25 to play.

After a Georgetown turnover, Jackson fed Brown for a layup to put the Gamecocks up 62-61, their first lead since 10-7. Another turnover led to a Jacobi Wright basket for a 64-61 lead. But Murray scored with 1:02 to play and the then Spears gave the

Georgetown is home against Siena on Wednesday, South Carolina has a week off before hosting Presbyterian on Dec. 11.





#### GAME 9

Columbia, S.C. Colonial Life Arena Dec. 11, 2022

Trio of Jackson (18), Johnson (16) and Brown (14) combine for 48 of the team's 68 points

COLUMBIA, S.C. (AP) - Freshman Gregory "GG" Jackson II scored 18 points, Meechie Johnson added 16 and South Carolina used a 14-0 run midway through the second half to pull away for a 68-57 win over Presbyterian on Sunday night.

Jackson has scored in double figures in each game as a member of the Gamecocks and went into the game leading the team in scoring (17.0 per game) and rebounding (7.5).

Jackson threw down a dunk with about 12 minutes remaining to spark the big run — including seven points by Hayden Brown — over the next 6 minutes that gave South Carolina a 55-44 lead. Marquis Barnett hit a 3-pointer that trimmed Presbyterian's deficit to 63-55 with 2:41 left, but the Blue Hose got no closer.

Brown, a graduate transfer who scored 1,402 career points for The Citadel over five seasons, finished with 14 points — 11 in the second half - for South Carolina (5-4).

Winston Hill made 8 of 10 from the field and led Presbyterian (2-9) with 18 points and five assists. Terrell Ard Jr. added 13 points on 6-of-13 shooting.

South Carolina committed a season-low six turnovers

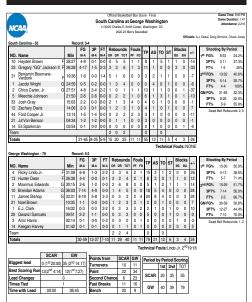
Benjamin Bosmans-Verdonk made back-to-back baskets before he blocked a shot by Ard that led to a fast-break dunk by Jackson to give South Carolina a 6-0 lead less than 90 seconds into the game.

Jackson and Johnson scored five points apiece - and each hit a 3-pointer — in a 10-3 spurt that made it 16-5 with 14 minutes left in the first half. Jackson made another 3 to give the Gamecocks a 13-point lead with 5 minutes before halftime but Presbyterian scored 11 straight points before a Jackson layup made it 37-33 at the break.

Owen McCormack hit a 3 and Trevon Reddish-Rhone followed with four consecutive points to open the second half — while South Carolina missed its first six shots - to give the Blue Hose their first lead of the game at 40-37 with 17 minutes to play.

#### GAME 7

<u>a Livestats</u>



#### GAME 8

<u> LIVEST</u>ATS

NC	ΖΑΑ						Sou	uth	Card Card 2 Capi 2022-1	olina tal On	at I	Geo	rge lashin	town	n		or	icials	Mkel	Roberts, John G	Game Di Atten	ne: 12:00 PM anation: 2:21 dance: 5,391 mar Simoson
South	Carolina - 74			Rec	ord: 4-	4																
					FG	3P	FT	Re	bou	nds	Fo	uls	ΤP	AS	TO	CT	Blo	cks	. 1	Shooti	ng By P	eriod
	Name			Min	M-A	M-A	M-A			TOT	PF						88	ВА	+1-	1 <sup>st</sup> FG%	8-25	32.0%
	Hayden Brow			36:23	6-10	3-5	1-2	2	6	8	5	ε	16	1	1	0	0	1	18	3PT%	5-15	33.3%
23	Gregory "GG"		F 3	38:36	9-19	2-5	2-3	3	5	8	2	3	22	2	3	1	0	0	4	FT%	5-6	83.3%
31	Benjamin Bos Verdonk		н.	19:20	2-4	0-0	0-1	5	1	6	4	1	4	2	2	0	0	0	-4	2 <sup>nd</sup> FG% 3PT%	16-31 4-13	51.6%
				32:36	3-10	1-8	0-0	1	2	3	1	2	7	3	3	0	0	0	0	FT%	3-7	42.9%
5	Meechie John	ison i		10:36	5-13	4-10	3-5	2	5	7	1	4	17	8	3	1	0	1	7	:OTFG%	4-6	66.7%
	Josh Gray			06:14	1-1	0-0	0-0	1	0	1	1	0	2	1	1	0	0	0	-8	3PT%	1-3	33.3%
	Jacobi Wright			31:25	2-3	0-1	2-2	0	3	3	4	1	6	1	1	0	0	0	1	FT%	0-0	0%
	Zachary Davi			03:45 16:05	0-1	0-1	0-0	0	0	0	0	0	0	0	0	0	0	0	-6 3	GM FG%	28-62	45.2%
		lr.	1	16:05	0-1	0-1	0-0	0	1		1	0	0	0	2	1	0	0	3	3PT%	10-31	32.3%
Tear				_			8-13		_	2	_		,	_		_		_		FT%	8-13	61.5%
Tota	ls				28-62	10-31	8-13	15	24	39	19	14	74	18	16	3	0	2	3	Dead	Ball Reb	ounds: 3, 1
Georg	setown - 71			Dec	ord: 4-									Te	echn	ical	Foul	s::N	ONE			
0.0.,	genomii - 1 i		Т	1100	FG	3P	FT	Re	hou	nds	Fo	uls					Ble	cks		Shooti	na By P	eriod
NO.	Name		П	Min	M-A	M-A	M-A	OR	DR	TOT	PF	FD	TP	AS	то	ST	BS	ВА	+/-	1st FG%	14-31	45.2%
11	Akok Akok		F 4	10:40	3-5	0-1	0-1	3	4	7	2	2	6	2	3	2	1	0	-9	3PT%	1-8	12.5%
34	Qudus Wahab	)	C 2	24:37	2-6	0-0	1-3	3	6	9	2	3	5	0	1	2	0	0	3	FT%	8-12	66.7%
0	Brandon Murr	ay i	G 4	11:48	5-14	0-5	3-5	1	0	1	1	6	13	5	3	3	1	0	-7	and FG%	12-26	46.2%
1	Primo Spears		G 4	11:07	8-18	0-2	2-2	2	2	4	3	2	18	3	0	3	0	0	-3	3PT%	2-7	28.6%
5	Jay Heath			12:30	7-14	3-9	6-6	0	6	6	4	3	23	0	1	1	0	0	-3	FT%	2-4	50%
	Bryson Mozo			38:27	0-1	0-1	0-0	0	1	1	0	1	0	0	0	0	0	0	6	:OTFG%	2-8	25.0%
				9:55	3-5	0-0	0-2	2	1	3	0	1	6	0	0	1	0	0	-3	3PT%	0-3	0.0%
				15:30	0-2	0-0	0-0	3	1	4	2	1	0	0	0	1	0	0	2	FT%	2-3	66.7%
4	Denver Anglin	1	0	00:26	0-0	0-0	0-0	0	0	0	0	0	0	0	0	0	0	0	-1	GM FG%	28-65	43.1%
Tear								1	0	1			0		1					3PT%	3-18	16.7%
Tota	ls				28-65	3-18	12-19	15	21	36	14	19	71	10	9	13	2	0	-3	FT%	12-19	63.2%
														Te	echn	ical	Foul	s::N	ONE	Dead	Ball Rebi	ounds: 4, 0
_		USC		GEO	ш,	Points	from		usc	GE	O	Dos	riod	by P	torio	40.	orin	-				
Bigg	jest lead	3 (1st 15:24)	11	(1 <sup>st</sup> 1	48)	Turno	vers		4	2	3	rei		st 2			TO					
	Scoring Run			(1 <sup>st</sup> 11		Paint			34	36		US	- 1	-	39	9	74	1				
	I Changes		5			Secon		nce	21	11		-				_	Ţ	1				
	s Tied		7			Fast B			4	10		GE	0	37 2	28	6	71					
Time	with Lead	07:33	L	30:31	الـــــــــــــــــــــــــــــــــــــ	Bench			8	6	J	Ľ				-	Ľ	J				

## ring Run 11 (1 st 0:46) 14 (2 nd 6:27)

NO. Name

10 Hayden Bro
23 Gregory "Gi 31 Benjamin B Verdonk

2 Chico Carter, Jr.

GAME 9

Game Time: 6:00 Game Duration: 1 Attendance

ST FG%
SPT%
FF%
SPT%
FF%
MFG%
SPT%
FF% 14-27 3-7 2-4 10-19 2-6 2-3 24-46 5-13 4-7

5-10 2-6 12-28 3-12 4-4 27-55 8-22 6-10 FT% MFG% 3PT% FT% MFG% 3PT% FT%

GAMECOCK.





#### **GAME 10**

Birmingham, Ala. Bartow Arena Dec. 14, 2022

Gregory "GG" Jackson II led South Carolina with 20 points, 15 coming in the second half

BIRMINGHAM, Ala. - UAB's sixth ranked scoring offense (87.9 ppg) held suit as the Blazers (8-2) defeated South Carolina (5-5), 84-70, Wednesday night at Bartow Arena.

The Blazers led 24-20 at the 8:21 mark in the opening half and closed the half on an 18-8 run to take a 14-point lead at the break, 42-28. The Gamecocks would pull within 11 early in the half but could not get over the hump and get it to single digits.

UAB out-rebounded Carolina 22-11 in the second half and held a 19-12 advantage in second chance points and 40-26 edge in points in the paint for the game.

The Gamecocks shot it well in the second half at 51.6 percent (16-for-31), but couldn't get the stops the team needed on the defensive end of the floor.

Carolina's game in Birmingham tonight was the team's first since Feb. 8, 1986.







#### **GAME 11**

Greenville, S.C. Bon Secours Wellness Arena Dec. 17, 2022

Hayden Brown led South Carolina with 15 points in tough shooting day for the team

GREENVILLE, S.C. - South Carolina (5-6) fell 64-56 to East Carolina (8-4) on Saturday in the inaugural Greenville Winter Invitational. The Pirates started the game on a 12-0 run and led by 19 at the half.

The Gamecocks battled back in the second half however, going on a 15-2 run to pull within seven, 44-37, at the 11:07 mark. Carolina would cut it to seven again, 53-46, with 4:01 to go but could not get the deficit trimmed beyond that as ECU had a quick 5-0 spurt thanks to RJ Felton that pushed its lead to 12 with 1:50 on the clock.

Carolina shot 48.3 percent (14-for-29) in the second half but was plagued by a poor shooting performance in half one (26.9 percent, 7-for-26). The Gamecocks were just 6-for-24 (25.0 percent) from behind the arc.

Graduate transfer Hayden Brown (15), sophomore Meechie Johnson (13) and freshman Gregory "GG" Jackson II (13) scored in double figures for the Gamecocks. The rest of the team scored just four points and went 6-for-19 (31.6 percent) from the field.

Felton scored a game-high 21 points on 8-of-13 shooting. Javon Small was the only other player in double figures for the Pirates with 12 points.





#### **GAME 12**

Columbia, S.C. Colonial Life Arena Dec. 22, 2022

Sophomore guard had 15 points in the first half, going 6-of-11 from downtown

COLUMBIA, S.C. (AP) — Meechie Johnson hit six 3-pointers and finished with 25 points - both career bests - and freshman Gregory Jackson II added 12 points and a season-high 16 rebounds to help South Carolina beat Western Kentucky 65-58 Thursday night.

Hayden Brown scored 11 points but shot just 3 of 11 from the field and 0 for 6 from 3-point range for South Carolina (6-6). The Gamecocks shot 34% (22 of 64) from the field and made just 12 of 25 (48%) from the free-throw line but hit nine 3-pointers and outrebounded Western Kentucky 51-31.

Emmanuel Akot hit a 3-pointer that capped an 9-0 run and gave Western Kentucky a 49-44 lead midway through the second half but the Hilltoppers went without a made field goal for the next 7-plus minutes. Jacobi Wright answered with a 3 and Johnson hit another in a 15-2 spurt that culminated when Johnson converted a traditional three-point play that gave South Carolina a 10-point lead with 2:15 remaining.

Dayvion McKnight scored 28 points with eight rebounds and three steals for Western Kentucky (8-3). The 6-foot-1 junior was 10-of-16 shooting — 0 for 5 from 3-point range — and is averaging 28.3 points on 61.8% shooting over the last three games.

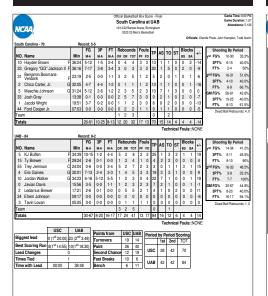
The Hilltoppers shot 36% (20 of 55), made just 3 of 22 (14%) behind the arc and hit 15 of 25 from the foul line.

Jamarion Sharp scored six points before Luke Frampton hit a 3-pointer to cap Western Kentucky's 11-2 opening run as the Gamecocks made just one of their first 10 field-goal attempts. Johnson hit two 3-pointers and Chico Carter Jr. added another 3 as South Carolina responded with a 12-2 spurt to take a 14-13 lead with 12 minutes left in the first half.

The Hilltoppers, who had their five-game win streak snapped with a 93-84 loss at Louisville on Dec. 14, have lost back-toback games for the first time this season

#### **GAME 10**

<u>a Livestats</u>



#### GAME 11

NO. Nam 2 Ezra 23 Bran 3 RJ F 5 Benji 12 Javo	ina - 64									keba na a					ıa						Game Ti Game Di	ne: 2:00 PN ration: 1:58
NO. Nam 2 Ezra 23 Bran 3 RJ F 5 Benji	ina - 64						12/17/22	Bon S	Secou	rs Wel	hess	Aren	a, Gre	envile								
NO. Nam 2 Ezra 23 Bran 3 RJ F 5 Benji	ina - 64							202	2 Gre	enville	Wrts	rinvi	tationa	1			om	cials:	Jerem	y Mosier, James	Barker, D	avis Maxwel
2 Ezra 23 Bran 3 RJ F 5 Benji				Re	cord: 8-																	
2 Ezra 23 Bran 3 RJ F 5 Benji				Min	FG M-A	3P M-A	FT M-A			inds TOT	Fo		TP	AS	то	ST	Blo	cks BA	+/-	Shooti	14-26	riod 53.8%
23 Bran 3 RJ F 5 Benja			F	22:20	3-3	0-0	2-6	1	3	4	PF 3	3	8	0	1	4	1	0	11	1 <sup>94</sup> PG%	7-13	53.8%
3 RJF 5 Benja		enn	F	38:17	2-6	2-6	0-1	1	4	5	3	2	6	1	2	0	0	0	10	3P1%	2-4	50%
5 Benja		3011	G	32:38	8-13	3-6	2-2	0	1	1	2	1	21	3	1	3	0	0	7	and FG%	8-18	44 4%
		ela	G	18:03	2-5	1-4	4-5	0	0	0	0	2	9	0	0	2	0	0	7	3PT%	2-9	22.2%
			G	36:51	5-11	2-5	0-0	0	4	4	4	1	12	6	4	0	0	0	7	FT%	9-16	56.3%
21 Jade	en Walker			31:46	2-6	1-1	1-2	2	5	7	2	2	6	3	0	0	0	1	4	GM FG%	22-44	50.0%
24 Ludg				08:35	0-0	0-0	1-2	0	3	3	2	3	1	1	3	0	0	0	2	3PT%	9-22	40.9%
	ntino Pine	do		07:23	0-0	0-0	1-2	0	0	0	0	1	1	0	0	0	0	0	-8	FT%	11-20	55.0%
	LaCount			04:07	0-0	0-0	0-0	0	0	0	0	0	0	0	0	0	0	0	0	Dead	Ball Rebo	unds: 6, 0
Team								1	3	4			0		0			_				
Totals					22-44	9-22	11-20	5	23	28	16	15	64	14	11	9	1	1	8			
												Ter	chni	cal F	ouls	:Joh	nso	n 1 <sup>st</sup> 1	0:39			
South Caro	lina - 56			Re	cord: 5-	6																
					FG	3P	FT		bou		Fou		TP	AS	то	ет	Blo		+/-		ng By Pi	riod
NO. Nam				Min	M-A	M-A	M-A		DR		PF	FD		-	-	-	BS	BA		1st FG%	7-26	26.9%
	den Brow		F	38:52	6-11	0-3	3-3	2	3	5			15	0	3	0	0	0	óο	3PT%	2-13	15.4%
		Jackson II	F	31:42	5-14	2-6	1-3	1	4	5	4	5	13	0	2	2	0	0	-4	FT%	2-3	66.7%
31 Benja	jamin Bos tonk	mans-	F	15:53	2-3	0-0	2-3	2	1	3	1	2	6	0	1	1	0	0	-5	2 <sup>nd</sup> FG%	14-29	48.3%
	o Carter.		G	21:51	2-7	1-4	0-1	0	1	1	2	2	5	1	1	1	0	1	-14	3PT%	4-11	36.4%
	chie John		G	36:18	4-11	3-9	2-2	0	5	5			13	3	2	0	0	0	-7	FT%	6-10	60%
1 Jaco	bi Wright			30:23	1-5	0-2	0-0	1	0	1	1	1	2	2	1	1	0	0	2	GM FG% 3PT%	21-55 6-24	38.2% 25.0%
33 Josh	Gray			17:21	1-3	0-0	0-1	4	3	7	3	1	2	0	1	0	1	0	2	3P1% FT%	8-13	61.5%
12 Zach	nary Davis	3		02:47	0-0	0-0	0-0	0	1	1	0	0	0	0	1	0	0	0	-1			unds: 1.0
	iel Hankin			03:44	0-1	0-0	0-0	1	1	2		0	0	0	0	0	0	0	0	5445	Digiti I Helion	1,0
	Cooper J	lr.		01:09	0-0	0-0	0-0	0	0	0	0	0	0	0	0	0	0	0	-5			
Team								4	1	5		_	0		0	_		_				
Totals					21-55	6-24	8-13	15	20	35	15	16	56	6	12	5	1	1	-8			
														Te	echn	ical	Foul	ls::N	ONE			
		ECU		SI	С	Doin	ts fron	m	TE/	cul	SC	-					_	_				
Biggest le	ead	21 (2 <sup>nd</sup> 17:	36)	0 (1 <sup>st</sup> 2	20:00)		overs			6	6	۲	erio	15	Peri	oa s Ind	TC					
Best Scor	rina Run	12(1 <sup>st</sup> 14:5	(8)	8/2 <sup>nd</sup> 1	15:00)	Pain					26	H		18	_	_	10	"				
Lead Cha	inges	.=(	0		,		nd Ch	nanc			16	ı	ECU	3	7 :	27	6	1				
Times Tie			0				Break			0	0	H	_	+	+	_	_	-				
Time with		38:38	_	00:	00	Beno		_		3	4		SC	1	В :	38	58	3				
			_					_														

#### **GAME 12**

												ne - F									Game Ti Game Du	me: 7:00
									y. at					а								aration: dance: 5
NC	44					12	22/22	Colo	rial Life th Care	Ares Inn 1	a, Co	lumbi	a, S.C.									
C	<b>"</b>					-	22-2	3 300	n Car	eru r	MAT S	DIGIR	WIDEI				official	le: Pot	Arts	ams, James E	Iraarlinn D	loun Sir
Neste	em Ky 58		Re	cord: 8-	3																	
				FG	3P	FT	Re	bou	nds	Fo	uls					Blo	ocks		1 [	Shooti	ng By Pr	eriod
NO.	Name		Min	M-A	M-A	M-A	OR	DR	TOT	PF	FD	TP	AS	то	ST	BS	BA	+/-	Ш	1st FG%	11-26	42
3	Jairus Hamilto			2-6	0-2	0-2	0	4	4	5	2	4	1	1	0	0	1	-1	11	3PT%	2-10	20.
	Jamarion Sha			3-4	0-0	4-9	2	3	5	3	9	10	0	1	0	3	0	-4	Ш	FT%	8-14	57.
	Emmanuel Ak			2-11	1-5	0-0	2	1	3	2	1	5	1	1	0	1	1	-10	П	2 <sup>nd</sup> FG%	9-29	31.
	Luke Frampto			1-5	1-2	0-0	0	4	4	2	2	3	0	0	0	1	0	-2	Ш	3PT%	1-12	8.
	Dayvion McKr		35:03	10-16	0-5	8-10	1	7	8	3	6	28	1	3	3	0	0	-5	Ш	FT%	7-11	63.
	Khristian Land Tyrone Marsh		07:26	0-0	1-6	0-0	0	2	2	0	0	3	0	0	1	0	0	-7 -1	П	GM FG%	20-55 3-22	36.
	Jordan Rawls	idii	09:55	1-3	0-0	3-4	0	1	1	0	2	5	1	2	0	0	0	-5	Ш	3P1% FT%	3-22 15-25	13.
	Dontaie Allen		07:59	0-2	0-2	0-0	0	0	0	1	0	0	0	0	0	0	0	-1	ľ		Ball Rebo	
	Fallou Diagne		02:10	0-0	0-0	0-0	0	0	0	1	0	0	0	0	0	0	0	1	ı	Desid	Dan Francis	20102
Tean	n						0	2	2	Т		0		0				_	1			
Total	ıls			20-55	3-22	15-25	5	26	31	18	22	58	4	8	5	6	2	-7	1			
													Te				lo-N	ONE	•			
South	Carolina - 65		Re	cord: 6-	6																	
				FG	3P	FT	Re	bou	nds	Fo	uls					Blo	ocks		1 [	Shooti	ng By Pr	eriod
NO.	Name		Min	M-A	MA	M-A		DR			FD	TP	AS	TO	ST	BS	BA	+/-	Ш	1 <sup>st</sup> FG%	12-36	33.
10	Hayden Brown	n F	33:08	3-14	0-6	5-9	4	1	5	4	7	11	1	3	1	0	3	11	11	3PT%	7-20	35
23	Gregory "GG"	Jackson II F	32:13	4-14	1-3	3-5	2	14	16	2	3	12	1	2	0	2	2	4	Ш	FT%	3-5	6
31	Benjamin Bos Verdonk	mans-	12:13	2-3	0-0	0-0	4	1	5	4	0	4	0	1	0	0	1	0	Ш	2 <sup>nd</sup> FG%	10-28	35.
	Chico Carter.		1	3-5	1-2	1-2	0	1	1	4	1	8	3	0	0	0	0	6	Ш	3PT%	2-8	25.
	Meechie John			8-16	6-11	3-5	1	5	6	4	4	25	1	0	0	0	0	8	Ш	FT%	9-20	4
	Jacobi Wright		31:38	1-6	1-5	0-0		5	5	0	0	3	3	1	0	0	0	9	П	GM FG%	22-64	34
	Josh Grav		06:22	0-0	0-0	0-0	1	1	2	1	0	0	1	0	0	0	0	4	Ш	3PT% FT%	9-28 12-25	32 48
30	Daniel Hankin	is-Sanford	12:27	1-4	0-0	0-4	3	5	8	1	3	2	0	1	0	0	0	-10	ľ		Ball Rebo	
44	Ford Cooper J	Jr.	04:58	0-1	0-1	0-0	0	0	0	1	0	0	0	0	0	0	0	3	ı	Dead	Dali Neu	ulius
	Zachary Davis	S	06:46	0-1	0-0	0-0	1	1	2	1	0	0	0	1	1	0	0	0	1			
Tean							1	0	1			0		1					1			
Tota	ils			22-64	9-28	12-25	17	34	51	22	18	65	10	10	2	2	6	7	1			
													Te	echr	ical	Fou	ls::N	ONE				
		WKU	USC		Dalas	s from		wĸ	ulu	SC.	_			_		_	_					
Bigg	jest lead	9 (1 <sup>st</sup> 16:26)	10 (2 <sup>nd</sup> :		Turno			10		,	Pe	riod	by F									
Best	Scoring Run		10/2 <sup>nd</sup> 7		Paint	Weis	_	26		0	H		1s	t 2	nd	TO	I					
	Changes	5 5	10(2 )			nd Cha	nce	7	1		W	ΚU	32	1 2	26	58	1					
	es Tied	7				Breaks		11		,	Н	_	+	+	$\dashv$	_	+					
	with Lead	13:16	22:1		Benc		_	8			L	SC	34	1 3	31	65						

<u>LIVESTATS</u>



#### GAME 13

Columbia, S.C. Colonial Life Arena Dec. 30, 2022

Freshman sensation scored a career-high 24 points, his fifth 20-point game of the season

COLUMBIA, S.C. (AP) — Gregory Jackson II threw down three dunks in the first half and knocked down four 3-pointers in the second to score a career-high 24 points and help South Carolina power its way past Eastern Michigan, 74-64 on Friday night.

The game featured a pair of highly rated recruits. Jackson, originally the top-rated recruit in the Class of 2023 before reclassifying himself and committing to South Carolina for the 2022-23 season, finished with a career-high 24 points. Sophomore Emoni Bates, the No. 3 recruit from the Class of 2021 who played at Memphis as a freshman, hit 8 of 15 from 3-point range and posted a career-high 36 points to lead Eastern Michigan.

Jackson, who turned 18 years old December 17 and is the highest-rated recruit in program history, was 9 of 19 from the field and hit 4 of 9 from beyond the arc while pulling down nine rebounds.

South Carolina built a 10-point lead in the first half and held a 40-30 advantage at intermission.

Chico Carter Jr. had 15 points for the Gamecocks (7-6). Meechie Johnson added 10 points, six rebounds and three assists.

Eastern Michigan had trouble finding offense outside of Bates, who shot 13 of 25 from the field, including 8 of 15 from distance, and was the only player to reach double-figure scoring. As a team the Eagles were 25 of 63 from the field (39.7%).





# **79**

84

#### **GAME 14** Nashville, Tenn. Memorial Gym Jan. 3, 2023

Chico Carter Jr. led South Carolina with 24 points

NASHVILLE, Tenn. (AP) — Reserve Ezra Manjon scored 24 points and fellow backup Liam Robbins scored 22 points and Vanderbilt used overtime to create safe space for an 84-79 win over South Carolina on Tuesday night.

In an SEC opener for both teams, Vanderbilt (8-6, 1-0) built its largest lead of the game at 82-75 with 21 seconds left in the extra session.

Despite their 22-for-35 effort from the free-throw line, the Commodores went 12 for 15 from the line in over-time to seal it with Manjon and Robbins the only Vandy players going to the line.

Reserve Jordan Wright scored 13 points for Vanderbilt, which saw its bench account for 64 points. Tyrin Lawrence was the only starter to score in double figures with 10 points.

South Carolina tied it at the end of regulation on its frantic final possession when Meechie Johnson found a wide-open Hayden Brown who laid it in underneath the basket without landing on the ground upon the receiving the pass with .3 seconds left.

Johnson recovered the loose ball after Robbins blocked Chico Carter Jr.'s 3-point attempts with a second left. Carter recovered the long rebound after Johnson missed a deep 3 with four seconds left.

Robbins' put-back basket following Manjon's miss on a reverse-layup attempt put Vanderbilt ahead 63-61 with 3:20 left, its first lead in more than 13 minutes.

Carter scored 24 points, Johnson 18, Gregory Jackson II 13 and Brown 12 for the Gamecocks (7-7, 0-1).

South Carolina coach Lamont Paris was seeking to become the first coach in program history to win his first SEC road opener. The Gamecocks joined the league in 1991-92.

South Carolina host No. 8 Tennessee on Saturday.





Columbia, S.C. Colonial Life Arena Jan. 7, 2023 Meechie Johnson scored 19 points to

**GAME 15** 

lead the Gamecocks

COLUMBIA, S.C. (AP) - Olivier Nkamhoua scored a season-high 21 points on 10-of-10 shooting and No. 8 Tennessee dominated from the start for an 85-42 victory over South Carolina on Saturday.

The Vols (13-2) started 3-0 in the Southeastern Conference for the first time in four seasons and showed the depth and talent to think that streak in the rugged league could continue.

Nkamhoua, a 6-foot-9 senior forward, led Tennessee with 10 rebounds for his second double-double this season.

Nkamhoua, who went 5 for 5 for 10 points in an 83-57 win over Mississippi State on Tuesday, continued his run of perfection against the Gamecocks

He was a major part in the Vols' quick start, scoring seven points the first 10 minutes as Tennessee built a 24-7 lead on the way to its ninth victory in the past 10 games with South Carolina (7-8, 0-2).

The Vols broke out to a 15-3 lead and never looked back.

South Carolina missed 10 of 11 shots during one stretch and settled for outside shots, which the Gamecocks struggled to connect on as they were 1 of 13 on 3s the first 20 minutes.

Tennessee took advantage of South Carolina's defensive lapses to build a 43-21 lead at the break.

Nkamhoua hit all five of his shots and the Vols shot 60.7% (17 of 28) in the opening half.

Tennessee was in such command that coach Rick Barnes called a timeout — the Vols led 40-21 — with 15.5 seconds before halftime to practice a late-game situation. It worked perfectly as the Vols worked the ball around to Santiago Vescovi, who drained an uncontested 3-pointer as the clock ran out.

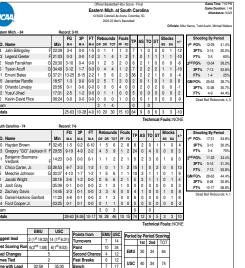
Jonas Aidoo had 15 points, while Vescovi and Josiah-Jordan James added 12 apiece for the Vols, who shot better than 50% for the third time in the past four games.

Meechie Johnson had 19 points for South Carolina.

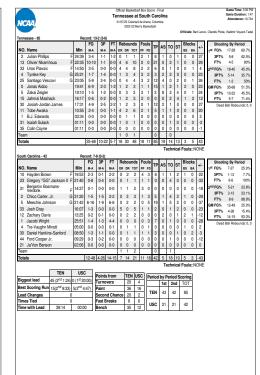
GAME 9

#### GAME 8

<u>a Livestats</u>



							uth		orial C			, Nasi									Game Du Attend	dance: 6		
													DAME.											
NC	44					61				n's Ba														
	<b>"</b>							1022	23 Me	ns Be	SALATE	5211				ons	riale: I	Zurk.	Innes	Steven Ar	nderson F	105a St		
	Carolina - 79		D-	ord: 7-	7 /0 10											· · · ·			20190	Janes	Maraut, L			
ouu	Carollila - 79		ne	FG. 7	3P	FT	n.		nds	For	de.					DI-	cks			Chasti	na By Pe	esie d		
NO	Name		Min	M-A	M-A	M.A		DR		PF		TP	AS	TO	ST		BA	+/-	, et	FG%	13-36	36		
	Havden Brown	n F		5-14	2-6	0-0	0	4	4	5	0	12	1	1	1	1	0	6	1-	3PT%	6-14	42.9		
	Gregory "GG"			6-16	0-7	1-3	2	5	7	3	6	13	1	2	2	0	0	-4		FT%	0-14	42		
	Beniamin Bos							-												FG%	14-31	45.		
31	Verdonk	imans-	20:33	0-2	0-0	2-2	4	0	4	5	2	2	1	2	0	0	1	-4	2"	3PT%	3-14	21.		
2	Chico Carter,	Jr. G	36:13	9-14	4-6	2-4	3	3	6	2	2	24	4	0	0	0	3	4		FT%	4-7	57.		
5	Meechie John	nson G	40:55	7-15	2-6	2-2	1	4	5	3	3	18	3	4	0	0	1	4		TFG%	3.5	60.		
1	Jacobi Wright		30:21	0-5	0-3	2-2	0	3	3	3	1	2	1	0	1	0	1	-12	:0	3PT%	0-1	00.		
33	Josh Gray		06:10	2-2	0-0	1-2	1	2	3	3	1	5	0	1	0	0	0	-5		SP1%	6-8	7		
12	Zachary Davis	s	09:34	1-1	1-1	0-0	0	1	1	0	0	3	0	0	0	0	0	-7	^1	I FG%	30-72	41.		
21	Ja'Von Benso	n	00:17	0-0	0-0	0-0	0	0	0	0	0	0	0	0	0	0	0	-3	Gii	3PT%	9-29	31.		
30	Daniel Hankin	s-Sanford	07:55	0-3	0-0	0-0	1	0	1	1	0	0	0	0	0	0	1	-4		FT%	10-15	66		
еал	n						2	2	4			0		1					Н		Rall Rebo			
Total	ls			30-72	9-29	10-15	14	24	38	25	15	79	11	11	4	1	7	-5		Dead	Digit Francis	Juitus		
-	-						-	_	-								la : M							
														Cilli	icai	rou	1514	UNL						
anot	STDIIT - 84		нь	FG	3P		_			Technical Fouls:														
																D.				AL	D - D			
						FT			nds	Fo		ΤP	AS	то	ST		ocks	+/-			ng By Po			
			Min	M-A	M-A	M-A	OR	DR	TOT	PF	FD					BS	BA	+/-	1 <sup>st</sup>	FG%	13-27	48.		
1	Colin Smith	F	15:56	M-A 1-6	M-A 1-5	M-A 0-0	OR 3	DR 1	тот 4	PF 1	FD 1	3	2	0	2	BS 0	BA 0	+/- -5	1 <sup>st</sup>	FG% 3PT%	13-27 5-10	48. 50.		
1	Colin Smith Myles Stute	F	15:56 30:18	M-A 1-6 2-7	M-A 1-5 1-5	M-A 0-0 0-0	0R 3 1	DR 1 7	TOT 4 8	PF 1 3	1 0	3 5	2	0	2	0	0 0	3	1	FG% 3PT% FT%	13-27 5-10 3-8	48. 50. 37.		
1 10 42	Colin Smith Myles Stute Quentin Millon	a-Brown F	15:56 30:18 16:16	M-A 1-6 2-7 1-1	M-A 1-5 1-5 0-0	M-A 0-0 0-0 0-0	OR 3 1 4	1 7 3	4 8 7	1 3 2	1 0 2	3 5 2	2 1 0	0 1 3	2 0 0	0 0 0	0 0 0	3	1	FG% 3PT% FT% FG%	13-27 5-10 3-8 12-30	48. 50. 37. 40.		
1 10 42 0	Colin Smith Myles Stute Quentin Millon Tyrin Lawrence	ra-Brown F	15:56 30:18 16:16 33:04	M-A 1-6 2-7 1-1 3-11	M-A 1-5 1-5 0-0 1-3	M-A 0-0 0-0 0-0 3-7	0R 3 1 4 0	1 7 3	4 8 7 3	1 3 2 1	1 0 2 4	3 5 2	2 1 0	0 1 3 0	2 0 0	0 0 0 0	0 0 0 1	3 5 3	1	FG% 3PT% FT% FG% 3PT%	13-27 5-10 3-8 12-30 2-9	48. 50. 37. 40. 22.		
1 10 42 0 12	Colin Smith Myles Stute Quentin Millor Tyrin Lawrenc Trey Thomas	ra-Brown F ce G	15:56 30:18 16:16 33:04 18:54	M-A 1-6 2-7 1-1 3-11 0-2	M-A 1-5 1-5 0-0 1-3 0-1	M-A 0-0 0-0 0-0 3-7 0-0	OR 3 1 4 0	1 7 3 3	4 8 7 3 2	PF 1 3 2 1 0	1 0 2 4 0	3 5 2 10 0	2 1 0 0	0 1 3 0	2 0 0 0 0	0 0 0 0	0 0 0 1	3 5 9 5	2 <sup>nc</sup>	FG% 3PT% FT% FG% 3PT% FT%	13-27 5-10 3-8 12-30 2-9 7-13	48. 50. 37. 40. 22. 53.		
1 10 42 0 12 4	Colin Smith Myles Stute Quentin Millon Tyrin Lawrenc Trey Thomas Jordan Wright	ra-Brown F ce G	15:56 30:18 16:16 33:04 18:54 29:45	M-A 1-6 2-7 1-1 3-11 0-2 4-9	M-A 1-5 1-5 0-0 1-3 0-1 3-4	M-A 0-0 0-0 0-0 3-7 0-0 2-4	OR 3 1 4 0 1	1 7 3 3 1	4 8 7 3 2 3	PF 1 3 2 1 0 4	1 0 2 4 0 2	3 5 2 10 0	2 1 0 0 0 3	0 1 3 0 0 3	2 0 0 0 0 0	0 0 0 0 0	0 0 0 1 0	3 5 3 5 6	2 <sup>nc</sup>	FG% 3PT% FT% FG% 3PT% FT%	13-27 5-10 3-8 12-30 2-9 7-13 2-3	48. 50. 37. 40. 22. 53. 66.		
1 10 42 0 12 4 5	Colin Smith Myles Stute Quentin Millon Tyrin Lawrend Trey Thomas Jordan Wright Ezra Manjon	ra-Brown F ce G G	15:56 30:18 16:16 33:04 18:54 29:45 32:21	M-A 1-6 2-7 1-1 3-11 0-2 4-9 8-13	M-A 1-5 1-5 0-0 1-3 0-1 3-4 0-0	M-A 0-0 0-0 0-0 3-7 0-0 2-4 8-9	OR 3 1 4 0 1 0	1 7 3 3 1 3 4	4 8 7 3 2 3 4	1 3 2 1 0 4 3	1 0 2 4 0 2 6	3 5 2 10 0 13 24	2 1 0 0 0 3 3	0 1 3 0 0 3 3	2 0 0 0 0 0 0 0	0 0 0 0 0 0	0 0 0 1 0 0	3 5 5 5 6 11	2 <sup>nc</sup>	FG% 3PT% FT% 4 FG% 3PT% FT% 1 FG% 3PT%	13-27 5-10 3-8 12-30 2-9 7-13 2-3 0-0	48. 50. 37. 40. 22. 53. 66. 0.		
1 10 42 0 12 4 5	Colin Smith Myles Stute Quentin Millon Tyrin Lawrenc Trey Thomas Jordan Wright Ezra Manjon Liam Robbins	ra-Brown F ce G G	15:56 30:18 16:16 33:04 18:54 29:45 32:21 28:44	M-A 1-6 2-7 1-1 3-11 0-2 4-9 8-13 6-8	M-A 1-5 1-5 0-0 1-3 0-1 3-4 0-0 0-0	M-A 0-0 0-0 0-0 3-7 0-0 2-4 8-9 10-15	OR 3 1 4 0 1 0 3	DR 7 3 3 1 3 4 4	TOT 4 8 7 3 2 3 4 7	1 3 2 1 0 4 3	1 0 2 4 0 2 6 10	3 5 2 10 0 13 24 22	2 1 0 0 0 3 3 4	0 1 3 0 0 3 3 3	2 0 0 0 0 0	0 0 0 0 0 0 0	BA 0 0 0 0 1 0 0 0 0 0 0	3 -5 -3 -5 6 11	2 <sup>nc</sup>	FG% 3PT% FT% 4FG% 3PT% FT% 1FG% 3PT% FT%	13-27 5-10 3-8 12-30 2-9 7-13 2-3 0-0 13-14	48. 50. 37. 40. 22. 53. 66. 0. 92.		
1 10 42 0 12 4 5 21 2	Colin Smith Myles Stute Quentin Millor Tyrin Lawrenc Trey Thomas Jordan Wright Ezra Manjon Liam Robbins Noah Shelby	Fra-Brown Foe G	15:56 30:18 16:16 33:04 18:54 29:45 32:21 28:44 08:12	M-A 1-6 2-7 1-1 3-11 0-2 4-9 8-13 6-8 1-1	M-A 1-5 1-5 0-0 1-3 0-1 3-4 0-0 0-0 1-1	M-A 0-0 0-0 0-0 3-7 0-0 2-4 8-9 10-15 0-0	OR 3 1 4 0 1 0 0 3 0	DR 1 7 3 3 1 3 4 4 4 0	4 8 7 3 2 3 4 7	PF 1 3 2 1 0 4 3 1	1 0 2 4 0 2 6 10 0	3 5 2 10 0 13 24 22 3	2 1 0 0 3 3 4 0	0 1 3 0 0 3 3 0 0	2 0 0 0 0 0 1 0	0 0 0 0 0 0 0 0	BA 0 0 0 1 0 0 0 0 0 0 0	3 -5 -5 6 11 10	2 <sup>nc</sup>	FG% SPT% FT% FG% SPT% FT% SPT% FF% SPT% FT%	13-27 5-10 3-8 12-30 2-9 7-13 2-3 0-0 13-14 27-60	48. 50. 37. 40. 22. 53. 66. 0. 92.		
1 10 42 0 12 4 5 21 2	Colin Smith Myles Stute Quentin Millor. Tyrin Lawrenc Trey Thomas Jordan Wright Ezra Manjon Liam Robbins Noah Shelby Emmanuel An	Fra-Brown Foe G	15:56 30:18 16:16 33:04 18:54 29:45 32:21 28:44	M-A 1-6 2-7 1-1 3-11 0-2 4-9 8-13 6-8	M-A 1-5 1-5 0-0 1-3 0-1 3-4 0-0 0-0	M-A 0-0 0-0 0-0 3-7 0-0 2-4 8-9 10-15	0R 3 1 4 0 1 0 0 3 0 1	DR 1 7 3 3 1 3 4 4 0 2	TOT 4 8 7 3 2 3 4 7 0 3 3	1 3 2 1 0 4 3	1 0 2 4 0 2 6 10	3 5 2 10 0 13 24 22 3 2	2 1 0 0 0 3 3 4	0 1 3 0 0 3 3 0 0	2 0 0 0 0 0	0 0 0 0 0 0 0	BA 0 0 0 0 1 0 0 0 0 0 0	3 -5 -3 -5 6 11	2 <sup>nc</sup>	FG% 3PT% FG% 3PT% FT% TFG% 3PT% FT% 1FG% 3PT%	13-27 5-10 3-8 12-30 2-9 7-13 2-3 0-0 13-14 27-60 7-19	48. 50. 37. 40. 22. 53. 66. 0. 92. 45. 36.		
1 10 42 0 12 4 5 21 2 20 Team	Colin Smith Myles Stufe Quentin Millor. Tyrin Lawrenc Trey Thomas Jordan Wright Ezra Manjon Liam Robbins Noah Shelby Emmanuel An	Fra-Brown Foe G	15:56 30:18 16:16 33:04 18:54 29:45 32:21 28:44 08:12	M-A 1-6 2-7 1-1 3-11 0-2 4-9 8-13 6-8 1-1 1-2	M-A 1-5 1-5 0-0 1-3 0-1 3-4 0-0 0-0 1-1 0-0	M-A 0-0 0-0 3-7 0-0 2-4 8-9 10-15 0-0	0R 3 1 4 0 1 0 0 3 0 1	DR 1 7 3 3 1 3 4 4 0 2 2	TOT 4 8 7 3 2 3 4 7 0 3 3 3	1 3 2 1 0 4 3 1 0 0	1 0 2 4 0 2 6 10 0 0	3 5 2 10 0 13 24 22 3 2	2 1 0 0 3 3 4 0	0 1 3 0 0 3 3 0 0 1 2	2 0 0 0 0 0 1 0	0 0 0 0 0 0 0 0 1	BA 0 0 0 0 1 0 0 0 0 0 0 0 0	3 -5 -5 6 11 10 10	2 <sup>nc</sup>	FG% 3PT% FF% 4FG% 3PT% FF% 3PT% FF% 3PT% FF% 3PT% FF%	13-27 5-10 3-8 12-30 2-9 7-13 2-3 0-0 13-14 27-60 7-19 23-35	48. 50. 37. 40. 22. 53. 66. 0. 92. 45. 36. 65.		
1 10 42 0 12 4 5 21 2 20 Team	Colin Smith Myles Stufe Quentin Millor. Tyrin Lawrenc Trey Thomas Jordan Wright Ezra Manjon Liam Robbins Noah Shelby Emmanuel An	Fra-Brown Foe G	15:56 30:18 16:16 33:04 18:54 29:45 32:21 28:44 08:12	M-A 1-6 2-7 1-1 3-11 0-2 4-9 8-13 6-8 1-1	M-A 1-5 1-5 0-0 1-3 0-1 3-4 0-0 0-0 1-1 0-0	M-A 0-0 0-0 0-0 3-7 0-0 2-4 8-9 10-15 0-0	0R 3 1 4 0 1 0 0 3 0 1	DR 1 7 3 3 1 3 4 4 0 2	TOT 4 8 7 3 2 3 4 7 0 3 3	PF 1 3 2 1 0 4 3 1	1 0 2 4 0 2 6 10 0 0	3 5 2 10 0 13 24 22 3 2	2 1 0 0 3 3 4 0 0	0 1 3 0 0 3 3 0 0 1 1 2	2 0 0 0 0 0 1 0 0	0 0 0 0 0 0 0 0 1	BA 0 0 0 0 1 0 0 0 0 0 0 0 1	3 -5 -3 -5 6 11 10 10 3	2 <sup>nc</sup>	FG% 3PT% FF% 4FG% 3PT% FF% 3PT% FF% 3PT% FF% 3PT% FF%	13-27 5-10 3-8 12-30 2-9 7-13 2-3 0-0 13-14 27-60 7-19	48. 50. 37. 40. 22. 53. 66. 0. 92. 45. 36. 65.		
1 10 42 0 12 4 5 21 2 20 Team	Colin Smith Myles Stufe Quentin Millor. Tyrin Lawrenc Trey Thomas Jordan Wright Ezra Manjon Liam Robbins Noah Shelby Emmanuel An	Fra-Brown Foe G	15:56 30:18 16:16 33:04 18:54 29:45 32:21 28:44 08:12	M-A 1-6 2-7 1-1 3-11 0-2 4-9 8-13 6-8 1-1 1-2	M-A 1-5 1-5 0-0 1-3 0-1 3-4 0-0 0-0 1-1 0-0	M-A 0-0 0-0 3-7 0-0 2-4 8-9 10-15 0-0	0R 3 1 4 0 1 0 0 3 0 1	DR 1 7 3 3 1 3 4 4 0 2 2	TOT 4 8 7 3 2 3 4 7 0 3 3 3	1 3 2 1 0 4 3 1 0 0	1 0 2 4 0 2 6 10 0 0	3 5 2 10 0 13 24 22 3 2	2 1 0 0 3 3 4 0 0	0 1 3 0 0 3 3 0 0 1 1 2	2 0 0 0 0 0 1 0 0	0 0 0 0 0 0 0 0 1	BA 0 0 0 0 1 0 0 0 0 0 0 0 0	3 -5 -3 -5 6 11 10 10 3	2 <sup>nc</sup>	FG% 3PT% FF% 4FG% 3PT% FF% 3PT% FF% 3PT% FF% 3PT% FF%	13-27 5-10 3-8 12-30 2-9 7-13 2-3 0-0 13-14 27-60 7-19 23-35	48. 50. 37. 40. 22. 53. 66. 0. 92. 45. 36. 65.		
1 10 42 0 12 4 5 21 2 20 Team	Colin Smith Myles Stufe Quentin Millor. Tyrin Lawrenc Trey Thomas Jordan Wright Ezra Manjon Liam Robbins Noah Shelby Emmanuel An	Fra-Brown Foe G	15:56 30:18 16:16 33:04 18:54 29:45 32:21 28:44 08:12	M-A 1-6 2-7 1-1 3-11 0-2 4-9 8-13 6-8 1-1 1-2	M-A 1-5 1-5 0-0 1-3 0-1 3-4 0-0 0-0 1-1 0-0	M-A 0-0 0-0 0-0 3-7 0-0 2-4 8-9 10-15 0-0 0-0	OR 3 1 4 0 1 0 0 3 0 1 1 1 1	1 7 3 3 1 3 4 4 0 2 2	TOT 4 8 7 3 2 3 4 7 0 3 3 3 44	1 3 2 1 0 4 3 1 0 0	1 0 2 4 0 2 6 10 0 0 25	3 5 2 10 0 13 24 22 3 2 0 84	2 1 0 0 3 3 4 0 0	0 1 3 0 0 3 3 0 0 1 2	2 0 0 0 0 0 1 0 0 3	0 0 0 0 0 0 0 6 0 1	BA 0 0 0 0 1 0 0 0 0 0 0 1 ls::N	3 -5 -3 -5 6 11 10 10 3	2 <sup>nc</sup>	FG% 3PT% FF% 4FG% 3PT% FF% 3PT% FF% 3PT% FF% 3PT% FF%	13-27 5-10 3-8 12-30 2-9 7-13 2-3 0-0 13-14 27-60 7-19 23-35	48. 50. 37. 40. 22. 53. 66. 0. 92. 45. 36. 65.		
1 10 42 0 12 4 5 21 2 20 Team	Colin Smith Myles Stufe Quentin Millor. Tyrin Lawrenc Trey Thomas Jordan Wright Ezra Manjon Liam Robbins Noah Shelby Emmanuel An	ra-Brown F ce G d t	15:56 30:18 16:16 33:04 18:54 29:45 32:21 28:44 08:12 11:30	M-A 1-6 2-7 1-1 3-11 0-2 4-9 8-13 6-8 1-1 1-2 27-60	M-A 1-5 1-5 0-0 1-3 0-1 3-4 0-0 0-0 1-1 0-0 7-19	M-A 0-0 0-0 0-0 3-7 0-0 2-4 8-9 10-15 0-0 0-0	OR 3 1 4 0 1 0 0 3 0 1 1 1 1	1 7 3 3 1 3 4 4 0 2 2	7 3 2 3 4 7 0 3 3 444	1 3 2 1 0 4 3 1 0 0 15	1 0 2 4 0 2 6 10 0 0 25	3 5 2 10 0 13 24 22 3 2 0 84	2 1 0 0 3 3 4 0 0	0 1 3 0 0 3 3 0 0 1 2 13	2 0 0 0 0 0 0 1 0 0 0	0 0 0 0 0 0 0 6 0 1 7 Four	BA 0 0 0 0 1 1 0 0 0 0 0 0 1 ls::N	3 -5 -3 -5 6 11 10 10 3	2 <sup>nc</sup>	FG% 3PT% FF% 4FG% 3PT% FF% 3PT% FF% 3PT% FF% 3PT% FF%	13-27 5-10 3-8 12-30 2-9 7-13 2-3 0-0 13-14 27-60 7-19 23-35	48. 50. 37. 40. 22. 53. 66. 0. 92. 45. 36. 65.		
1 10 42 0 12 4 5 21 2 20 Team	Colin Smith Myles Stute Quentin Milon Tyrin Lawreno Trey Thomas Jordan Wright Ezra Manjon Liam Robbins Noah Shelby Emmanuel An In	Fra-Brown F F G G G G G G G G G G G G G G G G G	15:56 30:18 16:16 33:04 18:54 29:45 32:21 28:44 08:12 11:30	M-A 1-6 2-7 1-1 3-11 0-2 4-9 8-13 6-8 1-1 1-2 27-60	M-A 1-5 1-5 0-0 1-3 0-1 3-4 0-0 0-0 1-1 0-0 7-19	M-A 0-0 0-0 0-0 3-7 0-0 2-4 8-9 10-15 0-0 0-0 23-35	OR 3 1 4 0 1 0 0 3 0 1 1 1 1	1 7 3 3 1 3 4 4 0 2 2 30 US	7 3 2 3 4 7 0 3 3 3 44 44 SCC 7	1 3 2 1 0 4 3 1 0 0 15 15 /AN	1 0 2 4 0 2 6 10 0 0 25	3 5 2 10 0 13 24 22 3 2 0 84	2 1 0 0 3 3 4 0 0	0 1 3 0 0 3 3 0 0 1 2	2 0 0 0 0 0 0 1 0 0 0	0 0 0 0 0 0 0 6 0 1 7 Four	BA 0 0 0 0 1 0 0 0 0 0 0 1 ls::N	3 -5 -3 -5 6 11 10 10 3	2 <sup>nc</sup>	FG% 3PT% FF% 4FG% 3PT% FF% 3PT% FF% 3PT% FF% 3PT% FF%	13-27 5-10 3-8 12-30 2-9 7-13 2-3 0-0 13-14 27-60 7-19 23-35	48. 50. 37. 40. 22. 53. 66. 0. 92. 45. 36. 65.		
10 42 0 12 4 5 21 2 20 Team Total	Colin Smith Myles Stute Quertin Milor Tyrin Lawrency Trey Thomas Jordan Wright Ezra Marijon Liam Robbins Noah Shelby Emmanuel An Is est lead Scoring Run	Fa-Brown F G G G t t S G G G G G G G G G G G G G G	15:56 30:18 16:16 33:04 18:54 29:45 32:21 28:44 08:12 11:30	M-A 1-6 2-7 1-1 3-11 0-2 4-9 8-13 6-8 1-1 1-2 27-60	M-A 1-5 1-5 0-0 1-3 0-1 3-4 0-0 0-0 1-1 0-0 7-19	M-A 0-0 0-0 0-0 3-7 0-0 2-4 8-9 10-15 0-0 0-0 23-35	OR 3 1 4 0 1 0 0 3 0 1 1 1 14	1 7 3 3 1 3 4 4 0 2 2 30 US	TOT 4 8 7 3 2 3 4 7 7 0 3 3 3 44 4 4 8 6 C 1 2	1 3 2 1 0 4 3 1 0 0 15 MAN 11 36	1 0 2 4 0 2 6 10 0 0 25	3 5 2 10 0 13 24 22 3 2 0 84	2 1 0 0 3 3 4 0 0	0 1 3 0 0 3 3 0 0 1 2 13	2 0 0 0 0 0 0 1 0 0 0	0 0 0 0 0 0 0 6 0 1 T	BA 0 0 0 0 1 1 0 0 0 0 0 0 1 ls::N	3 -5 -3 -5 6 11 10 10 3	2 <sup>nc</sup>	FG% 3PT% FF% 4FG% 3PT% FF% 3PT% FF% 3PT% FF% 3PT% FF%	13-27 5-10 3-8 12-30 2-9 7-13 2-3 0-0 13-14 27-60 7-19 23-35	48. 50. 37. 40. 22. 53. 66. 0. 92. 45. 36. 65.		
1 10 42 0 12 4 5 21 2 20 Team Total Bigg	Colin Smith Myles Stute Quentin Milor Tyrin Lawrency Trey Thomas Jordan Wright Ezra Manjon Liam Robbins Noaih Shelby Emmanuel An Is est lead Scoring Run Changes	Fra-Brown F G G t S G G G G G G G G G G G G G G G G	15:56 30:18 16:16 33:04 18:54 29:45 32:21 28:44 08:12 11:30 VA 7 (1st O 8(1st)	M-A 1-6 2-7 1-1 3-11 0-2 4-9 8-13 6-8 1-1 1-2 27-60	M-A 1-5 1-5 0-0 1-3 0-1 3-4 0-0 0-0 1-1 0-0 7-19	M-A 0-0 0-0 0-0 3-7 0-0 2-4 8-9 10-15 0-0 0-0 23-35 mass from novers at tond Ch	0R 3 1 4 0 1 0 0 3 0 1 1 1 1 1	1 7 3 3 1 3 4 4 4 0 2 2 30 UI	TOT 4 8 7 3 2 3 4 7 0 3 3 3 444 SSC 9 4 12 8	1 3 2 1 0 4 3 1 0 0 0 15 MAN 11 36 6	1 0 2 4 0 2 6 10 0 0 25	3 5 2 10 0 13 24 22 3 2 0 84	2 1 0 0 0 3 3 4 0 0	0 1 3 0 0 3 3 0 0 1 2 13 echn	2 0 0 0 0 0 0 1 0 0 0 3 ical	0 0 0 0 0 0 0 6 0 1 T	BA 0 0 0 0 1 0 0 0 0 0 0 0 1 ls::N	3 -5 -3 -5 6 11 10 10 3	2 <sup>nc</sup>	FG% 3PT% FF% 4FG% 3PT% FF% 3PT% FF% 3PT% FF% 3PT% FF%	13-27 5-10 3-8 12-30 2-9 7-13 2-3 0-0 13-14 27-60 7-19 23-35	48. 50. 37. 40. 22. 53. 66. 0. 92. 45. 36. 65.		
1 10 42 0 12 4 5 21 2 20 Team Total Bigg	Colin Smith Myles Stute Quertin Milor Tyrin Lawrency Trey Thomas Jordan Wright Ezra Marijon Liam Robbins Noah Shelby Emmanuel An Is est lead Scoring Run	Fra-Brown F G G t S G G G G G G G G G G G G G G G G	15:56 30:18 16:16 33:04 18:54 29:45 32:21 28:44 08:12 11:30	M-A 1-6 2-7 1-1 3-11 0-2 4-9 8-13 6-8 1-1 1-2 27-60 N	M-A 1-5 1-5 0-0 1-3 0-1 3-4 0-0 0-0 1-1 0-0 7-19	M-A 0-0 0-0 0-0 3-7 0-0 2-4 8-9 10-15 0-0 0-0 23-35 tts from novers at terminates from	0R 3 1 4 0 1 0 0 3 0 1 1 1 1 1	1 7 3 3 1 3 4 4 4 0 2 2 30 UI	TOT 4 8 7 3 2 3 4 4 7 0 3 3 3 44 4 4 4 4 4 4 4 4 4 4 4 4 4 4	1 3 2 1 0 4 3 1 0 0 15 15 1/AN 11 36	1 0 2 4 0 2 6 10 0 0 P	3 5 2 10 0 13 24 22 3 2 0 84	2 1 0 0 0 3 3 4 0 0	0 1 3 0 0 3 3 0 0 1 2 13 echn	2 0 0 0 0 0 0 1 0 0 0 3 ical	0 0 0 0 0 0 0 0 6 0 1 Test	BA 0 0 0 0 1 0 0 0 0 0 0 0 1 ls::N	3 -5 -3 -5 6 11 10 10 3	2 <sup>nc</sup>	FG% 3PT% FF% 4FG% 3PT% FF% 3PT% FF% 3PT% FF% 3PT% FF%	13-27 5-10 3-8 12-30 2-9 7-13 2-3 0-0 13-14 27-60 7-19 23-35	48. 50. 37. 40. 22. 53. 66. 0. 92. 45. 36. 65.		



<u>LIVESTATS</u>

<u>a Livestats</u>

GAME 7

## THE LAST TIME IN SOUTH CAROLINA BASKETBALL...

#### AN INDIVIDUAL ...

Scored 20 or more points:	South Carolina: Chico Carter Jr. (24), at Vanderbilt (Jan. 3, 2023), in Nashville, Tenn.
	Opponent: Olivier Nkamhoua (21), No. 8/9 Tennessee (Jan. 7, 2023), in Columbia, S.C.
Scored 30 or more points:	South Carolina: Jermaine Couisnard (33) vs. LSU (Feb. 19, 2022) in Columbia, S.C.
0 105	Opponent: Devontae Shuler (31), vs. Ole Miss (Feb. 13, 2021), in Columbia, S.C.
Scored 35 or more points:	South Carolina: Sindarius Thornwell (44) vs. Alabama (Feb. 7, 2017) in Columbia, S.C.
C 1/0	Opponent: Emoni Bates (36), Eastern Michigan (Dec. 30, 2022), in Columbia, S.C.
Scored 40 or more points:	South Carolina: Sindarius Thornwell (44), vs. Alabama (Feb. 7, 2017) in Columbia, S.C.
Collected 20 or more rebounds:	Opponent: Austin Carr (43), Notre Dame (Dec. 30, 1969) in New Orleans, La.
Collected 20 or more rebounds:	South Carolina: Sindarius Thornwell (21), vs. Alabama (Feb. 7, 2017) in Columbia, S.C. Opponent: Ekpe Udoh (20), Baylor, (Jan. 2, 2010) in Columbia, S.C.
Collected 15 or more rebounds:	outh Carolina: Gregory "GG" Jackson II (16), vs. Western Kentucky (Dec. 22, 2022), in Columbia, S.C.
Concetcu 1) of more rebounds.	Opponent: Henry Coleman III (15), Texas A&M (Jan. 29, 2022) in College Station, Texas
Made 12 or more field goals:	South Carolina: Jermaine Couisnard (12) vs. LSU (Feb. 19, 2022) in Columbia, S.C.
Trade 12 of more nord goddor	Opponent: Emoni Bates (13), Eastern Michigan (Dec. 30, 2022), in Columbia, S.C.
Made 10 or more field goals:	South Carolina: Jermaine Couisnard (12), vs. LSU (Feb. 19, 2022) in Columbia, S.C.
<b>8</b>	Opponent: Olivier Nkamhoua (10), No. 8/9 Tennessee (Jan. 7, 2023), in Columbia, S.C.
Attempted 20 or more field goals:	South Carolina: AJ Lawson (20), at Tennessee (Feb. 17, 2021), in Knoxville, Tenn.
	Opponent: Iverson Molinar (20), Mississippi State (March 10, 2022) in Tampa, Fla.
Attempted 25 or more field goals:	South Carolina: Sindarius Thornwell (25), vs. Alabama (Feb. 7, 2017) in Columbia, S.C.
	Opponent: Emoni Bates (25), Eastern Michigan (Dec. 30, 2022), in Columbia, S.C.
Dished 10 or more assists:	South Carolina: Jermaine Couisnard (10), vs. Miss. State (March 3, 2020) in Columbia, S.C.
	Opponent: Kennedy Chandler (10), No. 22/20 Tennessee (Feb. 5, 2022) in Columbia, S.C.
Swiped 5 or more steals:	South Carolina: Erik Stevenson (6), vs. Princeton (Nov. 12, 2021) in Asheville, N.C.
	Opponent: J.D. Notae (5), Arkansas (March 2, 2021) in Columbia, S.C.
Blocked 5 or more shots:	South Carolina: Maik Kotsar (6), vs. North Greenville (Dec. 31, 2018) in Columbia, S.C.
	Opponent: Liam Robbins (6), Vanderbilt (Jan. 3, 2023), in Nashville, Tenn.
Made 5 or more 3-point field goals:	South Carolina: Meechie Johnson (6), vs. Western Kentucky (Dec. 22, 2022), in Columbia, S.C.
	Opponent: Emoni Bates (8), Eastern Michigan (Dec. 30, 2022), in Columbia, S.C.
Attempted 8 or more 3-point field goals:	South Carolina: Meechie Johnson (9), vs. No. 8/9 Tennessee (Jan. 7, 2023), in Columbia, S.C.
	Opponent: Emoni Bates (15), Eastern Michigan (Dec. 30, 2022), in Columbia, S.C.
Made 10 or more free throws:	South Carolina: AJ Lawson (12), vs. Cleveland State (Nov. 15, 2019) in Columbia, S.C.
	Opponent: Liam Robbins (10), Vanderbilt (Jan. 3, 2023), in Nashville, Tenn.
Attempted 15 or more free throws:	South Carolina: Chris Silva (16), vs. Georgia (March 9, 2019) in Columbia, S.C.
71 1 11 /0	Opponent: Liam Robbins (15), Vanderbilt (Jan. 3, 2023), in Nashville, Tenn.
Played all 40 minutes of regulation:	South Carolina: AJ Lawson, at LSU (Jan. 16, 2021) in Baton Rouge, La.
A -112 -1	Opponent: Dwight Murray, Jr., Rider (Nov. 28, 2021) in Columbia, S.C.
A player hit a last-second shot (within 3 seconds) to win a game:	South Carolina: Chico Carter Jr. (10-foot transition jumper), vs. Clemson, (Nov. 11, 2022), in Columbia, S.C.
A player had a double-double: South Carolina: Gre	Opponent: JJ Frazier (Free Throws), Georgia (March 11, 2016) in Nashville, Tenn. egory "GG" Jackson II (12 points, 16 rebounds), vs. Western Kentucky (Dec. 22, 2022), in Columbia, S.C.
	onent: Olivier Nkamhoua (21 points, 10 rebounds), No. 8/9 Tennessee (Jan. 7, 2023), in Columbia, S.C.
**	19 points, 10 rebounds) & Keyshawn Bryant (16 points, 10 rebounds), vs. Georgia (Feb. 26, 2020) in Columbia, S.C.
	10 rebounds) & Derek Ogbeide (11 points, 10 rebounds), Georgia (March 9, 2019) in Columbia, S.C
	olina: Sam Muldrow (16 points, 14 rebounds, 10 blocks) vs. Vanderbilt (Jan. 8, 2011) in Columbia, S.C.
	iel Hackett (Southern California - 22 points, 10 rebounds, 10 assists) (Nov. 17, 2007) in Columbia, S.C.
**	na history (Chuck Eidson (25 points, 10 rebounds, 10 assists) vs. SC State (Nov. 29, 2002) in Columbia, S.C
Scored 30 or more points in back-to-back games:	South Carolina: Devan Downey, 30 vs. Kentucky (Jan. 26, 2010) in Columbia, S.C.
	33 vs. Georgia (Jan. 30, 2010) in Columbia, S.C.
Scored 25 or more points in back-to-back games:	South Carolina: AJ Lawson, 25 vs. Florida A&M (Jan. 2, 2021)
	30 vs. Texas A&M (Jan. 6, 2021)

#### A TEAM ...

Scored 100 or more points:	South Carolina: 105 vs. Army (Dec. 22, 2021) in Columbia, S.C.
	Opponent: 101, Arkansas (March 2, 2021) in Columbia, S.C.
Scored 50 points or less:	South Carolina: 42, vs. No. 8/9 Tennessee (Jan. 7, 2023), in Columbia, S.C.
	Opponent: 32, Wyoming (Nov. 10, 2019) in Columbia, S.C.
Scored 50 points in a half:	South Carolina: 61 (1st half), vs. Army (Dec. 22, 2021) in Columbia, S.C.
	Opponent: 56 (2nd half), Kentucky (March 6, 2021) in Lexington, Ky.
Failed to score 25 points in a half:	South Carolina: 21 (1st and 2nd half), vs. No. 8/9 Tennessee (Jan. 7, 2023), in Columbia, S.C.
	Opponent: 24 (2nd half), Presbyterian (Dec. 11, 2022), in Columbia, S.C.

Collected 50 or more rebounds:	South Carolina: 51, vs. Western Kentucky (Dec. 22, 2022), in Columbia, S.C.
Shot 60% or better from the field:	Opponent: 51, Clemson (Dec. 18, 2021) in Clemson, S.C. South Carolina: 60.0% (39-65), vs. High Point (March 15, 2016) in Columbia, S.C.
Shot 50% or better from the field:	Opponent: 69.6% (32-46) Missouri (Feb. 28, 2013) in Columbia, S.C. South Carolina: 51.0% (26-51), vs. LSU (Feb. 19, 2022) in Columbia, S.C.
Shot less than 30% from the field:	Opponent: 51.5% (35-68), No. 8/9 Tennessee (Jan. 7, 2023), in Columbia, S.C. South Carolina: 25.0% (12-48), vs. No. 8/9 Tennessee (Jan. 7, 2023), in Columbia, S.C.
Shot 50% or better from 3-point range (at least 10 attempts):	Opponent: 27.3% (15-55), Texas A&M (Feb. 8, 2020) in Columbia, S.C. South Carolina: 53.3% (8-15), vs. Army (Dec. 22, 2021) in Columbia, S.C.
Shot 20% or less from 3-point range (at least 10 attempts):	Opponent: 51.9% (14-27), No. 22/20 Tennessee, (Feb. 5, 2022), in Columbia, S.C. South Carolina: 15.4% (4-26), No. 8/9 Tennessee (Jan. 7, 2023), in Columbia, S.C.
	Opponent: 13.6% (3-22), Western Kentucky (Dec. 22, 2022), in Columbia, S.C.
Dished 20 or more assists:	South Carolina: 21, at Georgia (Feb. 14, 2022) in Athens, Ga. Opponent: 21, George Washington (Nov. 30, 2022), in Washington, D.C.
Made 35 or more shots:	South Carolina: 45, vs. Allen (Dec. 14, 2021) in Columbia, S.C. Opponent: 35, No. 8/9 Tennessee (Jan. 7, 2023), in Columbia, S.C.
Attempted 80 or more shots:	South Carolina: 82, vs. No. 5/4 Kentucky, (Feb. 8, 2022) in Columbia, S.C.  Opponent: 83, LSU (Feb. 10, 1996) in Columbia, S.C.
Attempted 70 or more shots:	South Carolina: 72, at Vanderbilt (Jan. 3, 2023), in Nashville, Tenn.
Made 10 or more 3-pointers:	Opponent: 72, Army (Dec. 22, 2021) in Columbia, S.C. South Carolina: 10, at UAB (Dec. 14, 2022), in Birmingham, Ala.
Did not make a 3-pointer:	Opponent: 10, No. 8/9 Tennessee (Jan. 7, 2023), in Columbia, S.C. South Carolina: vs. USC Upstate (Nov. 6, 2018) in Columbia
Attempted 30 or more 3-pointers:	Opponent: Mississippi State (Feb. 23, 2022) in Columbia, S.C. South Carolina: 31, at Georgetown (Dec. 3, 2022), in Washington, D.C.
Attempted 50 of more 5-pointers.	Opponent: 35, Wofford (Nov. 23, 2021) in Columbia, S.C.
Attempted 25 or more 3-pointers:	South Carolina: 26, vs. No. 8/9 Tennessee (Jan. 7, 2023), in Columbia, S.C. Opponent: 28, Eastern Michigan (Dec. 30, 2022), in Columbia, S.C.
Made 30 or more free throws:	South Carolina: 35, vs. Alabama (Feb. 7, 2017) in Columbia, S.C. Opponent: 34, Ole Miss (Feb. 13, 2021) in Columbia, S.C.
Attempted 40 or more free throws:	South Carolina: 50, vs. Alabama (Feb. 7, 2017) in Columbia, S.C.
Swiped 15 or more steals:	Opponent: 44, Ole Miss (Feb. 13, 2021) in Columbia, S.C. South Carolina: 15, at Georgia (Feb. 27, 2021) in Athens, Ga.
Blocked 12 or more shots:	Opponent: 17, Western Kentucky (Nov. 14, 2021) in Asheville, N.C. South Carolina: 12, vs. Coastal Carolina (Nov. 30, 2018) in Coulmbia, S.C.
	Opponent: 12, Florida (Feb. 3, 2021) in Gainesvlle, Fla.
Blocked 8 or more shots:	South Carolina: 8, vs. Army (Dec. 22, 2021) in Columbia, S.C. Opponent: 11, Florida (Jan. 15, 2022) in Columbia, S.C.
Won by 30 or more points:	South Carolina: 30, vs. Army (Dec. 22, 2021) in Columbia, S.C. Opponent: 32, Colorado State (Nov. 17, 2022) in Charleston, S.C.
Won by 20 or more points:	South Carolina: 30, vs. Army (Dec. 22, 2021) in Columbia, S.C.
Played a single overtime game:	Opponent: 24, George Washington (Nov. 30, 2022), in Washington, D.C. Win: 74-71, at Georgetown (Dec. 3, 2022), in Washington, D.C.
Played a double overtime game:	Loss: 84-79 at Vanderbilt (Jan. 3, 2023), in Nashville, Tenn. Win: 87-85 vs. WKU (Nov. 27, 2010) in Bowling Green, Ky.
	Loss: 98-88 vs. Louisville (Feb. 20, 1988) in Columbia, S.C.
South Carolina played a No. 1 Team in the country:	Win: 68-62 vs. No. 1/1 Kentucky (Jan. 26, 2010) in Columbia, S.C. Loss: 85-73 loss to No. 1/1 Tennessee (Feb. 13, 2019) in Knoxville, Tenn.
South Carolina played a top-5 opponent:	Win: 68-62 vs. No. 1/1 Kentucky, (Jan. 26, 2010) in Columbia, S.C.
South Carolina played a top-10 opponent:	Loss: 86-76 loss to No. 5/4 Kentucky, (Feb. 8, 2022) in Columbia, S.C. Win: 81-78 win vs. No. 10/12 Kentucky (Jan. 15, 2020) in Columbia, S.C.
South Carolina played a top-25 opponent:	Loss: 85-42 loss vs. No. 8/9 Tennessee (Jan. 7, 2023), in Columbia, S.C. Win: 77-62 win at No. 22/23 Florida (Feb. 3, 2021) in Gainesvlle, Fla.
. ,	Loss: 81-57 loss vs. No. 22/20 Tennessee (Feb. 5, 2022) in Columbia, S.C
South Carolina defeated a ranked opponent:	Home: 81-78 win vs. No. 10/12 Kentucky (Jan. 15, 2020) in Columbia, S.C. Away: 77-62 win at Florida (Feb. 3, 2021) in Gainesvlle, Fla.
	Neutral: 77-70 vs. No. 20/17 Florida (March 26, 2017) in New York City
	SEC Home: 81-78 win vs. No. 10/12 Kentucky (Jan. 15, 2020) in Columbia, S.C.
	SEC Away: 77-72 win at No. 20/22 Florida (Jan. 24, 2018) in Gainesville, Fla. Non-conference away: 70-59 win at No. 9/7 Virginia (Dec. 22, 2019) in Charlottesville, Va.
South Carolina defeated a top-10 opponent:	Home: 81-78 win vs. No. 10/12 Kentucky (Jan. 15, 2020) in Columbia, S.C.
	Away: 70-59 win at No. 9/7 Virginia (Dec. 22, 2019) in Charlottesville, Va. Neutral: 88-81 win vs. No. 7/7 Duke (March 19, 2017) in Greenville, S.C.
A South Carolina win opened the season:	Home: 80-77 win vs. SC State (Nov. 8, 2022), in Columbia, S.C.
•	Away: 73-52 win at Wofford (Nov. 10, 2017) in Spartanburg, S.C.
	Neutral: 74-61 win vs. Chaminade (Nov. 19, 2001) in Maui, Hawaii (Maui Invite)
South Carolina opened SEC play:	Home: 85-42 loss vs. No. 8/9 Tennessee (Jan. 7, 2023), in Columbia, S.C. Away: 84-79 OT loss at Vanderbilt (Jan. 3, 2023), in Nashville, Tenn.
	, , , , , , , , , , , , , , , , , , , ,

# 21 JA'VON BENSON JUH-Von

#### Jr. • Forward • 6-7 • 253 • Columbia, S.C. // Ridge View

CAREER HIGHS		
Single Game Highs		
Statistic	Value	
Points	8	vs Allen 12/14/21
Rebounds	8	vs USC Upstate 11/09/21
Assists	2	vs Florida A&M 01/02/21
Steals	1	at Clemson 12/18/21, vs Tennessee 02/05/22
Blocks	2	vs Army West Point 12/22/21
FG Made	3	vs Allen 12/14/21, at Clemson 12/18/21
FG Attempts	6	vs Allen 12/14/21, at Clemson 12/18/21
3FG Made	1	vs Florida A&M 01/02/21, at George Washington 11/30/22
3FG Attempts	2	4 times
FT Made	2	vs Allen 12/14/21
FT Attempts	4	vs Florida A&M 01/02/21, vs Allen 12/14/21

	'22-23	Caree
Double-figure scoring	-	-
Double-figure rebounding	-	-
Double-double	-	-
2+ blocks	-	1
Team high scoring	-	-
Team high rebounding	-	1
Team high blocks	-	1
Team high assists	-	1
Team high steals	_	1



INSTAGRAM: jbreeezzy
TWITTER: @jbrezzzzy

includes led, or shared team high

#### 2022-23 GAME-BY-GAME

				Tota	al	3-Pointe	ers	Free th	rows		Rebo	und	s							
Opponent	Date	GS	MIN	FG-FGA	PCT	3FG-3FGA	PCT	FT-FTA	PCT	OFF	DEF	тот	AVG	PF	Α	то	BLK	STL	PTS	AVG
vs Colorado St.	11/17/2022		04:43	0-4	.000	0-2	.000	0-0	.000	0	2	2	2.0	1	0	0	0	0	0	0.0
at George Washington	11/30/2022		04:34	1-2	.500	1-2	.500	0-0	.000	0	1	1	1.5	0	0	0	0	0	3	1.5
at Vanderbilt	01/03/2023		00:17	0-0	.000	0-0	.000	0-0	.000	0	0	0	1.0	0	0	0	0	0	0	1.0
Tennessee	01/07/2023		02:06	0-0	.000	0-0	.000	0-0	.000	0	0	0	0.8	0	0	0	0	0	0	0.8
Totals		0	11:40	1-6	.167	1-4	.250	0-0	.000	0	3	3	0.8	1	0	0	0	0	3	0.8

**Player Averages** 

Games Played	Minutes/ game	Points/ game	FG Pct	3FG Pct	FT Pct	Rebounds/ game	Assists/ game	Turnovers/ game	Assist/Turnover ratio	Steals/ game	Blocks/ game
4	2.9	0.8	16.7	25.0	0.0	0.8	0.0	0.0	0.0	0.0	0.0

#### PLAYER BIO

#### 2022-23

• Saw first action of the season vs. Colorado State (Nov. 17)

#### 2021-2

- Played in six games, averaging 3.3 points and 4.2 rebounds per contest
- Had six points and five rebounds in season-high 17 minutes at Clemson (Dec. 18)
- Scored career-high eight points vs. Allen (Dec. 14); went 3-for-6 from the floor
- Pulled down a career-high eight rebounds in season-opening win vs. USC Upstate (Nov. 9)

#### **CAREER HIGHLIGHTS**

- > Saw action in three games during rookie season (2020-21)
- > Helped high school team post back-to-back state championships during junior and senior seasons
- > Averaged 17.5 points and 11.2 rebounds per game as a senior en route to Class 4A Player of the Year honors

#### PERSONAL

- > Son of James Benson and Rennè Outen-Pinckney
- > Has four brothers, Kwali, Michael, Miles and Mali, and a sister, La'La
- > Credits Lebron James as his inspiration in his basketball career
- > His advice to young people is to "be yourself and be you!"
- > After basketball, would like to be a coach
- > Began playing basketball at the age of five
- > Chose South Carolina because "they believed in my academic and athletic abilities"
- > Major is undecided

				Field G	ioals	3-Poi	nt	F-Thr	ows	F	lebo	unds	5						Sco	ring
SEASON	TEAM	GP-GS	MIN/AVG	FG-FGA	FG%	3FG-3FGA	3FG%	FT-FTA	FT%	OFF	DEF	тот	AVG	PF-FO	Α	то	BLK	STL	PTS	AVG
2020-21	USC	3-0	23/7.7	2-7	.286	1-3	.333	1-4	.250	3	3	6	2.0	1-0	2	0	1	0	6	2.0
2021-22	USC	6-0	57/9.6	9-22	.409	0-4	.000	2-6	.333	7	18	25	4.2	10-0	2	8	5	2	20	3.3
2022-23	USC	4-0	12/2.9	1-6	.167	1-4	.250	0-0	.000	0	3	3	0.8	1-0	0	0	0	0	3	0.8
TOTA	λL	13-0	92/7.1	12-35	.343	2-11	.182	3-10	.300	10	24	34	2.6	12-0	4	8	6	2	29	2.2

## BENJAMIN BOSMANS-VERDONK BOSE-mans-ver-DONK

#### RJr. • Forward • 6-9 • 250 • Lommel, Belgium // Illinois // KA Pegasus

CAREER HIG	HS	
Single Game Hig	hs	
Statistic	Value	
Points	8	vs Arkansas St. 11/12/21, vs Michigan St. 01/25/22, vs USC Upstate 11/25/22
Rebounds	10	vs Jackson St. 11/09/21, vs Arkansas St. 11/12/21
Assists	6	vs UTRGV 11/26/21
Steals	2	vs Hampton 11/23/19, vs Purdue 01/17/22, vs USC Upstate 11/25/22
Blocks	2	vs The Citadel 11/20/19
FG Made	4	vs Michigan St. 01/25/22, vs USC Upstate 11/25/22
FG Attempts	7	vs Michigan St. 01/25/22, vs USC Upstate 11/25/22
3FG Attempts	1	vs Nicholls 11/05/19, vs The Citadel 11/20/19
FT Made	4	vs Furman 11/20/22
FT Attempts	5	vs Furman 11/20/22

SUPERLATIVES		
	'22-23	Career
Double-figure scoring	-	-
Double-figure rebounding	-	2
Double-double	-	-
5+ assists	-	1
2+ blocks	-	1
Team high scoring	-	-
Team high rebounding	1	1*
Team high blocks	2	2*
Team high assists	1	1*



includes led, or shared team high \*at Carolina only

#### 2022-23 GAME-BY-GAME

		_								_				_						$\overline{}$
				Tot	al	3-Point	ers	Free ti	hrows		Rebo	unds	5							
Opponent	Date	GS	MIN	FG-FGA	PCT	3FG-3FGA	PCT	FT-FTA	PCT	OFF	DEF	тот	AVG	PF	Α	то	BLK	STL	PTS	AVG
Clemson	11/11/2022	*	15:28	1-1	1.000	0-0	.000	0-0	.000	1	3	4	4.0	4	2	7	0	0	2	2.0
vs Colorado St.	11/17/2022	*	20:49	1-3	.333	0-0	.000	0-0	.000	2	1	3	3.5	4	2	1	0	0	2	2.0
vs Davidson	11/18/2022	*	23:51	1-5	.200	0-0	.000	1-2	.500	2	4	6	4.3	3	2	1	0	1	3	2.3
vs Furman	11/20/2022	*	19:24	0-0	.000	0-0	.000	4-5	.800	2	2	4	4.3	0	1	1	0	0	4	2.8
USC Upstate	11/25/2022	*	29:52	4-7	.571	0-0	.000	0-0	.000	3	4	7	4.8	2	4	2	1	2	8	3.8
at George Washington	11/30/2022	*	19:38	1-6	.167	0-0	.000	1-4	.250	5	1	6	5.0	0	2	1	0	1	3	3.7
at Georgetown	12/03/2022	*	19:20	2-4	.500	0-0	.000	0-1	.000	5	1	6	5.1	4	2	2	0	0	4	3.7
Presbyterian	12/11/2022	*	08:52	2-4	.500	0-0	.000	0-0	.000	2	0	2	4.8	3	0	3	1	1	4	3.8
at UAB	12/14/2022	*	23:19	2-5	.400	0-0	.000	1-1	1.000	3	2	5	4.8	1	2	0	0	1	5	3.9
vs East Carolina	12/17/2022	*	15:53	2-3	.667	0-0	.000	2-3	.667	2	1	3	4.6	1	0	1	0	1	6	4.1
Western Ky.	12/22/2022	*	12:13	2-3	.667	0-0	.000	0-0	.000	4	1	5	4.6	4	0	1	0	0	4	4.1
Eastern Mich.	12/30/2022	*	14:23	0-0	.000	0-0	.000	0-1	.000	1	1	2	4.4	2	2	3	1	0	0	3.8
at Vanderbilt	01/03/2023	*	20:33	0-2	.000	0-0	.000	2-2	1.000	4	0	4	4.4	5	1	2	0	0	2	3.6
Tennessee	01/07/2023	*	14:37	0-1	.000	0-0	.000	0-0	.000	1	1	2	4.2	3	0	0	0	0	0	3.4
Totals		14	258:13	18-44	.409	0-0	.000	11-19	.579	37	22	59	4.2	36	20	25	3	7	47	3.4

Player Averages

. luye. r	ivelages										
Games Played	Minutes/ game	Points/ game	FG Pct	3FG Pct	FT Pct	Rebounds/ game	Assists/ game	Turnovers/ game	Assist/Turnover ratio	Steals/ game	Blocks/ game
14	18.4	3.4	40.9	0.0	57.9	4.2	1.4	1.8	0.8	0.5	0.2

#### PLAYER BIO

#### 2022-23

- Had four points, six rebounds and two assists in just 19 minutes of action in a comeback, road win at Georgetown (Dec. 3)
- Matched career high with eight points, adding seven rebounds and a team-high four assists in victory over USC Upstate (Nov. 25); also had pair of steals and a block; led the team with a +/- of 22 in his 30 minutes on the floor
- Pulled down season-high six rebounds vs. Davidson (Nov. 18)
- Made Gamecock debut in 60-58 win vs. Clemson (Nov. 11)

#### PRE-SOUTH CAROLINA

- Saw limited action in 41 games with two starts in three seasons at Illinois (2019-22)
- Played in a career-high 24 games for the Illini in 2021-22, averaging 1.6 points and 2.1 rebounds in 7.8 minutes per contest
- Shot 47.2 percent (17-for-36) from the floor in redshirt sophomore season at Illinois
- $\bullet$  Was on pair of NCAA Tournament teams (2021, 2022) and a member of the 2021 Big Ten Tournament Champions and 2022 Big Ten Regular Season Co-Champions
- Scored career high eight points twice: vs. Arkansas State (11/12/21) and vs. Michigan State (1/25/22)
- Pulled down career-high 10 rebounds in back-to-back games to open the 2021-22 season vs. Jackson State (11/9/21) and Arkansas State (11/12/21)
- Dished out a career-high six assists vs. Texas-Rio Grande Valley (11/26/21)

#### PERSONAL

- Son of Rony Verdonk and Luana Bosmans
- Has a younger brother, Mauro
- Played handball, soccer and swam competitively growing up
- · List playing the piano as one of his hobbies Graduated from Illinois in three years with a degree in psychology
- · Currently enrolled in the University of South Carolina School of Law

				Field G	ioals	3-Poir	nt	F-Thr	ows		Rebo	ounds	;						Sco	ring
SEASON	TEAM	GP-GS	MIN/AVG	FG-FGA	FG%	3FG-3FGA	3FG%	FT-FTA	FT%	OFF	DEF	TOT	AVG	PF-FO	Α	то	BLK	STL	PTS	AVG
2019-20	Illini	9-0	57/6.3	4-11	.364	0-2	.000	3-4	.750	6	4	10	1.1	6-0	6	5	2	3	11	1.2
2020-21	Illini	8-0	18/2.2	1-3	.333	0-0	.000	0-0	.000	1	2	3	0.4	0-0	0	1	0	0	2	0.3
2021-22	Illini	24-2	186/7.8	17-36	.472	0-0	.000	5-17	.294	25	26	51	2.1	33-0	15	5	0	7	39	1.6
2022-23	USC	14-14	258/18.4	18-44	.409	0-0	.000	11-19	.579	37	22	59	4.2	36-1	20	25	3	7	47	3.4
TOTAL FO	R USC	14-14	258/18.4	18-44	.409	0-0	.000	11-19	.579	37	22	59	4.2	36-1	20	25	3	7	47	3.4
TOTA	<b>AL</b>	55-16	519/9.4	40-94	.426	0-2	.000	19-40	.475	69	54	123	2.2	75-1	41	36	5	17	99	1.8

# 10 HAYDEN BROWN

#### Gr. • Forward • 6-5 • 234 • Greer, S.C. // The Citadel // Byrnes HS (Duncan, S.C.)

#### **CAREER HIGHS**

Single Game Highs		
Statistic	Value	
Points	37	vs Chattanooga 01/09/21
Rebounds	21	vs Columbia Int'l 12/07/20
Assists	7	vs Columbia Int'l 12/07/20
Steals	4	4 times
Blocks	3	vs Davidson 11/18/22
FG Made	13	vs Columbia Int'l 12/07/20, vs Samford 02/05/22
FG Attempts	26	vs South Carolina St. 12/20/21
3FG Made	7	vs Chattanooga 01/09/21
3FG Attempts	10	vs Chattanooga 01/09/21
FT Made	11	at Longwood 12/19/20, vs Mercer 01/17/22
FT Attempts	14	vs Mercer 01/17/22

SUPERLATIVES		
	'22-23	Career
Double-figure scoring	9	74
Double-figure rebounding	-	29
Double-double	-	28
2+ blocks	1	5
2+ steals	3	3*
Team high scoring	2	2*
Team high rebounding	2	2
Team high blocks	3	3
Team high steals	6	6*

includes led, or shared team high ; \*at Carolina only



**INSTAGRAM:** haybrochill **TWITTER:** @haybrochill

#### 2022-23 GAME-BY-GAME

				Tota	ıl	3-Pointe	ers	Free ti	hrows		Rebo	unds	5							
Opponent	Date	GS	MIN	FG-FGA	PCT	3FG-3FGA	PCT	FT-FTA	PCT	OFF	DEF	тот	AVG	PF	Α	то	BLK	STL	PTS	AVG
South Carolina St.	11/08/2022	*	26:44	6-10	.600	0-1	.000	9-12	.750	1	4	5	5.0	4	0	0	1	1	21	21.0
Clemson	11/11/2022	*	27:22	3-12	.250	2-6	.333	1-2	.500	3	3	6	5.5	4	1	3	0	1	9	15.0
vs Colorado St.	11/17/2022	*	17:45	2-5	.400	1-3	.333	0-0	.000	0	6	6	5.7	4	1	2	1	0	5	11.7
vs Davidson	11/18/2022	*	31:42	3-14	.214	0-5	.000	4-4	1.000	1	3	4	5.3	3	0	4	3	2	10	11.3
vs Furman	11/20/2022	*	34:04	2-5	.400	1-4	.250	0-2	.000	1	4	5	5.2	3	1	4	1	1	5	10.0
USC Upstate	11/25/2022	*	30:20	6-9	.667	0-1	.000	3-3	1.000	3	6	9	5.8	5	2	1	0	2	15	10.8
at George Washington	11/30/2022	*	28:27	4-8	.500	0-1	.000	0-0	.000	0	5	5	5.7	1	1	5	1	1	8	10.4
at Georgetown	12/03/2022	*	36:23	6-10	.600	3-5	.600	1-2	.500	2	6	8	6.0	5	1	1	0	0	16	11.1
Presbyterian	12/11/2022	*	35:18	6-11	.545	2-4	.500	0-0	.000	0	3	3	5.7	1	3	1	0	0	14	11.4
at UAB	12/14/2022	*	36:24	5-12	.417	1-5	.200	2-4	.500	0	4	4	5.5	3	1	1	0	0	13	11.6
vs East Carolina	12/17/2022	*	38:52	6-11	.545	0-3	.000	3-3	1.000	2	3	5	5.5	2	0	3	0	0	15	11.9
Western Ky.	12/22/2022	*	33:08	3-14	.214	0-6	.000	5-9	.556	4	1	5	5.4	4	1	3	0	1	11	11.8
Eastern Mich.	12/30/2022	*	32:45	1-5	.200	0-2	.000	6-10	.600	1	5	6	5.5	2	2	0	1	1	8	11.5
at Vanderbilt	01/03/2023	*	32:36	5-14	.357	2-6	.333	0-0	.000	0	4	4	5.4	5	1	1	1	1	12	11.6
Tennessee	01/07/2023	*	19:53	2-3	.667	0-1	.000	2-2	1.000	0	2	2	5.1	4	1	1	1	2	6	11.2
Totals		15	461:43	60-143	.420	12-53	.226	36-53	.679	18	59	77	5.1	50	16	30	10	13	168	11.2

**Player Averages** 

Games Played	Minutes/ game	Points/ game	FG Pct	3FG Pct	FT Pct	Rebounds/ game	Assists/ game	Turnovers/ game	Assist/Turnover ratio	Steals/ game	Blocks/ game
15	30.8	11.2	42.0	22.6	67.9	5.1	1.1	2.0	0.5	0.9	0.7

#### **PLAYER BIO**

#### 2022-23

- Had season-high 16 points and pulled down eight rebounds in comeback road win at Georgetown (Dec. 3)
- Scored 15 points and led team with nine rebounds in victory vs. USC Upstate (Nov. 25)
- Had 10 points, four rebounds and a career-high three blocks vs. Davidson (Nov. 18)
- $\bullet$  Shined in Gamecock debut with game-high 21 points in an 80-77 win over SC State (Nov. 8)

#### PRE-SOUTH CAROLINA

- In 111 career games at The Citadel (2017-2022), averaged 12.6 points, 6.7 rebounds and 1.7 assists while shooting 50.1 percent (516-of-1030) from the floor
- $\bullet$  Scored 1,402 career points for The Citadel over five seasons, which is the seventh-most in program history
- $\bullet$  Became the second player in The Citadel's program history to score 1,400 points and collect 700 rebounds

Two-time First Team All-Southern Conference selection (2021, 2022)

- Nearly averaged a double-double during the 2021-22 season, averaging 18.8 points and 9.5 rebounds per game
- Averaged a double-double in 2020-21 with 18.8 points and 10.5 rebounds per game
- Scored 20 or more points in 24 career games, including 30 points or more on four different occasions
- Notched 28 career double-doubles for The Citadel, which is a program record
- Grabbed 10 or more rebounds 29 times over the course of five
- Scored 20 points or more and grabbed 10 or more rebounds 13 times at The Citadel
- A standout off the court in the classroom, Brown made the Dean's List five times at The Citadel and was a three-time SoCon Honor Roll selection

#### PERSONAI

- Son of Jeff and Jackie
- Has a brother, Janson, who played lacrosse at Lincoln Memorial University
- Earned a degree in business administration from The Citadel

				Field Go	als	3-Poir	nt	F-Thro	ws		Rebo	unds	5						Sco	ring
SEASON	TEAM	GP-GS	MIN/AVG	FG-FGA	FG%	3FG-3FGA	3FG%	FT-FTA	FT%	OFF	DEF	TOT	AVG	PF-FO	Α	то	BLK	STL	PTS	AVG
2017-18	Cit	29-9	390/13.4	56-130	.431	12-43	.279	26-37	.703	22	57	79	2.7	55-3	26	31	6	23	150	5.2
2018-19	Cit	22-13	437/19.9	63-128	.492	15-52	.288	17-22	.773	46	65	111	5.0	68-4	19	28	8	23	158	7.2
2019-20	Cit	6-5	112/18.7	31-57	.544	8-19	.421	10-14	.714	4	16	20	3.3	13-0	7	16	2	8	80	13.3
2020-21	Cit	24-24	755/31.5	159-313	.508	26-91	.286	107-152	.704	55	197	252	10.5	67-3	67	60	9	27	451	18.8
2021-22	Cit	30-30	964/32.1	207-402	.515	33-116	.284	116-185	.627	67	219	286	9.5	74-3	68	68	5	33	563	18.8
2022-23	USC	15-15	462/30.8	60-143	.420	12-53	.226	36-53	.679	18	59	77	5.1	50-3	16	30	10	13	168	11.2
TOTAL FO	OR USC	15-15	462/30.8	60-143	.420	12-53	.226	36-53	.679	18	59	77	5.1	50-3	16	30	10	13	168	11.2
TOT	AL	126-96	3120/24.8	576-1173	.491	106-374	.283	312-463	.674	212	613	825	6.5	327-16	203	233	40	127	1570	12.5

# 2 CHICO CARTER JR.

#### Sr. • Guard • 6-3 • 192 • Columbia, S.C. // Murray State // Cardinal Newman School (Columbia, S.C.)

#### **CAREER HIGHS**

Statistic	Value	
Points	27	at Tennessee Tech 02/27/21
Rebounds	6	at Vanderbilt 01/03/23
Assists	9	vs Brescia 11/16/19
Steals	3	4 times
Blocks	1	9 times
FG Made	9	5 times
FG Attempts	18	at Tennessee Tech 02/27/21
3FG Made	6	vs Davidson 11/18/22
3FG Attempts	8	at Georgetown 12/03/22, vs Davidson 11/18/22
FT Made	9	at Clemson 12/18/21
FT Attempts	10	at Clemson 12/18/21

	'22-23	Career
Double-figure scoring	7	35
Double-figure rebounding	-	-
Double-double	-	-
3+ assists	5	24
2+ steals	4	22
Team high scoring	4	16
Team high rebounding	-	-
Team high assists	2	2
Team high steals	7	7*

includes led, or shared team high \* indicates at South Carolina

**INSTAGRAM:** chicocarterjr **TWITTER:** @ccarterjr3

#### 2022-23 GAME-BY-GAME

				Tota	al	3-Point	ers	Free th	irows		Rebo	unds	5							
Opponent	Date	GS	MIN	FG-FGA	PCT	3FG-3FGA	PCT	FT-FTA	PCT	OFF	DEF	тот	AVG	PF	Α	то	BLK	STL	PTS	AVG
South Carolina St.	11/08/2022	*	37:40	2-11	.182	0-4	.000	1-3	.333	0	0	0	0.0	2	3	0	0	1	5	5.0
Clemson	11/11/2022	*	30:57	6-9	.667	4-6	.667	0-0	.000	0	1	1	0.5	0	3	3	0	2	16	10.5
vs Colorado St.	11/17/2022	*	28:33	2-9	.222	1-4	.250	0-0	.000	0	2	2	1.0	1	1	3	0	0	5	8.7
vs Davidson	11/18/2022	*	39:04	9-14	.643	6-8	.750	2-3	.667	0	4	4	1.8	2	2	2	0	0	26	13.0
vs Furman	11/20/2022	*	32:28	7-11	.636	3-4	.750	0-0	.000	0	2	2	1.8	1	2	2	0	0	17	13.8
at George Washington	11/30/2022	*	27:51	4-8	.500	3-4	.750	2-2	1.000	1	0	1	1.7	1	1	1	0	0	13	13.7
at Georgetown	12/03/2022	*	32:36	3-10	.300	1-8	.125	0-0	.000	1	2	3	1.9	1	3	3	0	0	7	12.7
Presbyterian	12/11/2022	*	36:28	2-4	.500	2-4	.500	0-0	.000	2	2	4	2.1	1	0	1	0	2	6	11.9
at UAB	12/14/2022	*	32:05	4-7	.571	4-4	1.000	1-2	.500	0	1	1	2.0	1	1	1	0	0	13	12.0
vs East Carolina	12/17/2022	*	21:51	2-7	.286	1-4	.250	0-1	.000	0	1	1	1.9	2	1	1	0	1	5	11.3
Western Ky.	12/22/2022	*	25:14	3-5	.600	1-2	.500	1-2	.500	0	1	1	1.8	4	3	0	0	0	8	11.0
Eastern Mich.	12/30/2022	*	28:53	6-7	.857	2-3	.667	1-2	.500	1	0	1	1.8	1	1	0	0	2	15	11.3
at Vanderbilt	01/03/2023	*	36:13	9-14	.643	4-6	.667	2-4	.500	3	3	6	2.1	2	4	0	0	0	24	12.3
Tennessee	01/07/2023	*	31:20	1-5	.200	1-5	.200	2-2	1.000	0	3	3	2.1	1	1	4	1	2	5	11.8
Totals		14	441:13	60-121	.496	33-66	.500	12-21	.571	8	22	30	2.1	20	26	21	1	10	165	11.8

**Player Averages** 

. idyc. r	tre. ages										
Games Played	Minutes/ game	Points/ game	FG Pct	3FG Pct	FT Pct	Rebounds/ game	Assists/ game	Turnovers/ game	Assist/Turnover ratio	Steals/ game	Blocks/ game
	_		_								
14	31.5	11.8	49.6	50.0	57.1	2.1	1.9	1.5	1.2	0.7	0.1

#### PLAYER BIO

#### 2022-23

- Missed Upstate game (Nov. 25) with ankle injury
- Went 7-of-11 and 3-for-4 from distance, scoring 17 points vs. Furman (Nov. 20) in the team's final game of the Charleston Classic
- Had season-high 26 points vs. Davidson (Nov. 18), with six makes on eight attempts from behind the arc (both career highs)
- $\bullet$  Hit game-winning bucket with 0.9 seconds left to knockoff in-state rival Clemson (Nov. 11), 60-58 ; had game-high 16 points and was 4-of-6 from 3

#### 2021-2

- Saw action in 24 games, making his lone start in a 105-75 rout of Army (Dec. 22); was 7-of-13 from the field and had 20 points
- Averaged 4.2 points per game in limited minutes
- Scored season-high 21 points at Clemson (Dec. 18); went 9-of-10 at the free throw line (both career highs) in the game
- $\bullet$  Had one double figure outing in SEC play, scoring 12 points vs. Florida (Jan. 15) on 5-of-9 shooting

#### PRE-SOUTH CAROLINA

- Earned two letters at Murray State, averaging 9.7 points, 1.6 rebounds and 2.1 assists in 21.3 minutes per game (48 games played)
- As a sophomore for the Racers, started the final nine games of the season, averaging 16.9 points during the stretch, hitting 51.8 percent (57-110) of his attempts from the field
- As a freshman, saw action in 22 games, averaging 6.3 points per game with 51 assists on the year
- Played high school basketball at Cardinal Newman School where he left the school's all-time leading scorer (1,868 points)
- Averaged 24.5 points, 5.6 rebounds and 4.0 assists per game as a senior when he helped Cardinal Newman to the state title

#### PERSONAL

- Son of Chico Sr. and Kitty Carter
- Has a sister, Cierra
- Both parents played basketball at Morris College, and his sister played basketball at Furman University
- Cierra had a standout career on the court for Furman (2015-18), earning several postseason accolades
- After basketball, he would like to coach, or own his own business
- Chose South Carolina because "I'm from Columbia, so when I got the opportunity to come back I couldn't pass it up. Coach Martin and I had a relationship coming out of high school, so that played a part in my coming to South Carolina as well."
- A sociology major


				Field G	oals	3-Poi	nt	F-Thre	ows		Rebo	unds							Sco	ring
SEASON	TEAM	GP-GS	MIN/AVG	FG-FGA	FG%	3FG-3FGA	3FG%	FT-FTA	FT%	OFF	DEF	TOT	AVG	PF-FO	Α	то	BLK	STL	PTS	AVG
2019-20	MUR	22-2	396/18.0	48-108	.444	13-34	.382	29-33	.879	3	31	34	1.5	39-0	51	34	3	13	138	6.3
2020-21	MUR	26-9	626/24.1	122-240	.508	46-104	.442	39-48	.813	3	41	44	1.7	36-0	50	52	3	29	329	12.7
2021-22	USC	24-1	228/9.5	35-86	.407	11-29	.379	19-23	.826	1	12	13	0.5	13-0	14	19	2	10	100	4.2
2022-23	USC	14-14	441/31.5	60-121	.496	33-66	.500	12-21	.571	8	22	30	2.1	20-0	26	21	1	10	165	11.8
TOTAL FO	R USC	38-15	669/17.6	95-207	.459	44-95	.463	31-44	.705	9	34	43	1.1	33-0	40	40	3	20	265	7.0
TOTA	<b>AL</b>	86-26	1691/19.7	265-555	.477	103-233	.442	99-125	.792	15	106	121	1.4	108-0	141	126	9	62	732	8.5

# 44 FORD COOPER JR.

#### Sr. • Guard • 6-3 • 193 • Charlotte, N.C. // Missouri State // United Faith Christian Academy (Charlotte, N.C.)

CAREER HIGH	S	
Single Game Highs		
Statistic	Value	
Points	7	at Evansville 01/18/20
Rebounds	7	vs Valparaiso 01/23/20
Assists	5	at Drake 01/26/20
Steals	3	vs Bradley 01/15/20
Blocks	1	vs Murray St. 12/03/19
FG Made	2	vs Bradley 01/15/20, vs Saint Joseph's 11/22/19
FG Attempts	5	5 times
3FG Made	2	vs Bradley 01/15/20, vs Saint Joseph's 11/22/19
3FG Attempts	4	at UNI 01/29/20, vs Bradley 01/15/20, at George Washington 11/30/22
FT Made	5	at Evansville 01/18/20
FT Attempts	5	at Evansville 01/18/20

	'22-23	Career
Double-figure scoring	-	-
Double-figure rebounding	-	-
Double-double	-	-
2+ assists	1	11
Team high scoring*	-	-
Team high rebounding*	-	-
Team high assists*	-	-
Team high steals*	1	1





INSTAGRAM: fordcooper1\_
TWITTER: -

#### 2022-23 GAME-BY-GAME

				Tota	al	3-Point	ers	Free t	hrows		Rebo	unds	;							
Opponent	Date	GS	MIN	FG-FGA	PCT	3FG-3FGA	PCT	FT-FTA	PCT	OFF	DEF	тот	AVG	PF	Α	тοі	BLK	STL	PTS	AVG
vs Colorado St.	11/17/2022		02:44	0-0	.000	0-0	.000	0-0	.000	0	1	1	1.0	0	0	0	0	0	0	0.0
vs Furman	11/20/2022		01:24	0-0	.000	0-0	.000	0-0	.000	0	0	0	0.5	0	0	0	0	0	0	0.0
USC Upstate	11/25/2022		28:20	1-5	.200	0-3	.000	2-2	1.000	1	1	2	1.0	1	0	0	0	0	4	1.3
at George Washington	11/30/2022		13:14	1-5	.200	1-4	.250	0-0	.000	0	2	2	1.3	2	1	0	0	0	3	1.8
at Georgetown	12/03/2022		16:04	0-1	.000	0-1	.000	0-0	.000	0	1	1	1.2	1	0	0	0	1	0	1.4
Presbyterian	12/11/2022		02:39	0-0	.000	0-0	.000	0-0	.000	0	0	0	1.0	1	0	0	0	0	0	1.2
at UAB	12/14/2022		07:03	0-0	.000	0-0	.000	0-0	.000	0	2	2	1.1	1	1	1	0	0	0	1.0
vs East Carolina	12/17/2022		01:09	0-0	.000	0-0	.000	0-0	.000	0	0	0	1.0	0	0	0	0	0	0	0.9
Western Ky.	12/22/2022		04:58	0-1	.000	0-1	.000	0-0	.000	0	0	0	0.9	1	0	0	0	0	0	0.8
Eastern Mich.	12/30/2022		03:25	0-1	.000	0-1	.000	0-0	.000	0	1	1	0.9	0	0	0	0	0	0	0.7
Tennessee	01/07/2023		09:29	0-3	.000	0-2	.000	0-0	.000	0	0	0	0.8	0	0	1	0	0	0	0.6
Totals		0	90:29	2-16	.125	1-12	.083	2-2	1.000	1	8	9	0.8	7	2	2	0	1	7	0.6

Player Averages

riayei A	werages										
Games Played	Minutes/ game	Points/ game	FG Pct	3FG Pct	FT Pct	Rebounds/ game	Assists/ game	Turnovers/ game	Assist/Turnover ratio	Steals/ game	Blocks/ game
11	8.2	0.6	12.5	83	100.0	0.8	0.2	0.2	1.0	0.1	0.0

#### PLAYER BIO

#### 2022-23

- Had first career steal as a Gamecock at Georgetown (Dec. 3)
- Played career-high 28 minutes in a Gamecock uniform in comeback victory over USC Upstate (Nov. 25); had four points and pair of rebounds
- Made his first two appearnces of the season at the Charleston Classic vs. Colorado State (Nov. 18) and Furman (Nov. 20)
- Has not played yet this season

#### 2021-22

• Made season debut in blowout win vs. Allen (Dec. 14); scored first career points as a Gamecock knocking down a corner three; also had two assists in seven minutes of action

#### 2020-2

• Saw first action career action in Garnet & Black vs. Texas A&M (Jan. 6)

#### PRE-SOUTH CAROLINA

- $\bullet\,$  Spent freshman season at Missouri State where he played in 27 games with five starts
- His 2.9 assist-to-turnover ratio in MVC games ranked third in the league (20 assists, 7 turnovers) in 2019-20

#### PERSONAL

- Son of Ruby and Ford Cooper Sr.
- Has two sisters, Riley and Elle
- His advice to young people is "never stop imagining"
- Credits Mexico as his favorite vacation destination, and his favorite dessert is cake
- An African American Studies major

				Field C	Goals	3-Poi	nt	F-Thi	rows	ı	Rebo	und	5						Sco	ring
SEASON	TEAM	GP-GS	MIN/AVG	FG-FGA	FG%	3FG-3FGA	3FG%	FT-FTA	FT%	OFF	DEF	тот	AVG	PF-FO	Α	то	BLK	STL	PTS	AVG
2019-20	MOST	27-5	323/12.0	14-48	.292	13-35	.371	9-11	.818	2	24	26	1.0	38-1	31	21	1	14	50	1.9
2020-21	USC	1-0	2/1.6	0-0	.000	0-0	.000	0-0	.000	0	0	0	0.0	0-0	0	0	0	0	0	0.0
2021-22	USC	1-0	7/7.4	1-1	1.000	1-1	1.000	0-0	.000	0	0	0	0.0	0-0	2	1	0	0	3	3.0
2022-23	USC	11-0	90/8.2	2-16	.125	1-12	.083	2-2	1.000	1	8	9	0.8	7-0	2	2	0	1	7	0.6
TOTAL FO	OR USC	13-0	99/7.7	3-17	.176	2-13	.154	2-2	1.000	1	8	9	0.7	7-0	4	3	0	1	10	0.8
TOT	AL	40-5	423/10.6	17-65	.262	15-48	.313	11-13	.846	3	32	35	0.9	45-1	35	24	1	15	60	1.5

# 12 ZACHARY DAVIS

#### Fr. • 6-8 • 192 • Orangeburg, S.C. // Denmark-Olar (Denmark, S.C.)

#### **CAREER HIGHS**

Single Game Highs

Statistic	Value	
Points	7	vs USC Upstate 11/25/22
Rebounds	6	vs Eastern Mich. 12/30/22
Assists	2	vs Tennessee 01/07/23
Steals	1	6 times
Blocks	2	vs Tennessee 01/07/23
FG Made	3	vs USC Upstate 11/25/22
FG Attempts	8	vs USC Upstate 11/25/22
3FG Made	1	vs USC Upstate 11/25/22, at Vanderbilt 01/03/23
3FG Attempts	5	vs USC Upstate 11/25/22
FT Attempts	1	vs Clemson 11/11/22

#### **SUPERLATIVES**

Double-figure scoring Double-figure rebounding Double-double 3+ assists 2+ steals Team high scoring Team high assists 1
Team high steals 3

includes led, or shared team high

**INSTAGRAM:** therealzloo **TWITTER:** @ ZachDavis12

#### 2022-23 GAME-BY-GAME

				Tot	:al	3-Point	ers	Free th	rows		Rebo	unds	5							
Opponent	Date	GS	MIN	FG-FGA	PCT	3FG-3FGA	PCT	FT-FTA	PCT	OFF	DEF	тот	AVG	PF	Α	то	BLK	STL	PTS	AVG
South Carolina St.	11/08/2022		18:53	2-5	.400	0-3	.000	0-0	.000	1	2	3	3.0	1	0	2	0	0	4	4.0
Clemson	11/11/2022		12:28	0-2	.000	0-2	.000	0-1	.000	1	2	3	3.0	0	1	0	0	1	0	2.0
vs Colorado St.	11/17/2022		17:23	0-1	.000	0-0	.000	0-0	.000	0	1	1	2.3	0	0	1	0	0	0	1.3
vs Davidson	11/18/2022		13:09	0-1	.000	0-1	.000	0-0	.000	0	2	2	2.3	2	1	1	0	1	0	1.0
vs Furman	11/20/2022		04:13	0-1	.000	0-0	.000	0-0	.000	0	1	1	2.0	1	0	0	0	1	0	0.8
USC Upstate	11/25/2022	*	24:32	3-8	.375	1-5	.200	0-0	.000	2	2	4	2.3	1	1	0	0	0	7	1.8
at George Washington	11/30/2022		14:06	2-3	.667	0-1	.000	0-0	.000	1	2	3	2.4	1	1	0	0	1	4	2.1
at Georgetown	12/03/2022		03:45	0-1	.000	0-1	.000	0-0	.000	0	0	0	2.1	0	0	0	0	0	0	1.9
vs East Carolina	12/17/2022		02:47	0-0	.000	0-0	.000	0-0	.000	0	1	1	2.0	0	0	1	0	0	0	1.7
Western Ky.	12/22/2022		06:46	0-1	.000	0-0	.000	0-0	.000	1	1	2	2.0	1	0	1	0	1	0	1.5
Eastern Mich.	12/30/2022		14:45	2-3	.667	0-1	.000	0-0	.000	3	3	6	2.4	0	1	0	1	0	4	1.7
at Vanderbilt	01/03/2023		09:34	1-1	1.000	1-1	1.000	0-0	.000	0	1	1	2.3	0	0	0	0	0	3	1.8
Tennessee	01/07/2023		13:25	0-2	.000	0-1	.000	0-0	.000	0	2	2	2.2	0	2	0	2	1	0	1.7
Totals		1	155:46	10-29	.345	2-16	.125	0-1	.000	9	20	29	2.2	7	7	6	3	6	22	1.7

**Player Averages** 

I luyer r	verages										
Games	Minutes/	Points/	FG Pct	3FG	FT	Rebounds/	Assists/	Turnovers/	Assist/Turnover	Steals/	Blocks/
Played	game	game		Pct	Pct	game	game	game	ratio	game	game
13	12.0	1.7	34.5	12.5	0.0	2.2	0.5	0.5	1.2	0.5	0.2

#### PLAYER BIO

#### 2022-23

- $\bullet$  Logged first career start vs. USC Upstate (Nov. 25) ; had seven points and four rebounds
- Made Gamecock debut in 80-77 win vs. SC State (Nov. 8); had four points and three rebounds in 19 minutes of action

#### PRE-SOUTH CAROLINA

- $\bullet$  Three-star prospect, rated fourth-best player in the state via 247Sports and On3
- As a senior, led Denmark-Olar to an 18-7 record after averaging 24.2 points, 9.3 rebounds, 8.2 assists, 3.1 steals and 2.6 blocks per game
- Named 2022 1A Boys South Carolina Basketball Coaches Association Player of the Year
- Two-time all-state selection and three-time all-region pick
- Averaged 16.9 points per game as a junior and 16.6 points per game as a sophomore for the Vikings

#### Personal

- Son of Hercules and Karla Davis has an older sister, Danielle
- Dad was his high school coach at Denmark-Olar
- Earned a spot on the A-B honor roll every year of high school
- Born on July 28
- Mass communication major

				Field G	ioals	3-Poi	nt	F-Thr	ows		Rebo	unds	5					Scor	ing
<b>SEASON</b>	TEAM	GP-GS	MIN/AVG	FG-FGA	FG%	3FG-3FGA	3FG%	FT-FTA	FT%	OFF	DEF	тот	AVG	PF-FO A	١T	O BLI	( STL	PTS A	AVG
2022-23	USC	13-1	156/12.0	10-29	.345	2-16	.125	0-1	.000	9	20	29	2.2	7-0	7	6 3	6	22	1.7
TOTA	AL	13-1	156/12.0	10-29	.345	2-16	.125	0-1	.000	9	20	29	2.2	7-0	7	6 3	6	22	1.7

# 33 JOSH GRAY

#### Jr. • Forward • 7-0 • 255 • Brooklyn, N.Y. // LSU // Putnam Science Academy (Putnam, Conn.)

CAREER HIGHS												
Single Game Hig	hs											
Statistic	Value											
Points	9	vs Georgetown 12/05/21										
Rebounds	11	at Arkansas 01/18/22										
Assists	2	vs USC Upstate 11/09/21, vs Wofford 11/23/21, at UAB 12/14/22										
Steals	2	at Coastal Carolina 12/01/21, at Auburn 03/05/22, vs Tennessee 01/07/23										
Blocks	3	4 times										
FG Made	4	vs USC Upstate 11/09/21, at Arkansas 01/18/22										
FG Attempts	7	vs USC Upstate 11/09/21, vs Army West Point 12/22/21										
3FG Attempts	1	vs Western Ky. 11/14/21										
FT Made	3	vs Georgetown 12/05/21										
FT Attemnts	6	vs Georgetown 12/05/21, vs Vanderhilt 01/26/22										

SUPERLATIVES		
	'22-23	Career
Double-figure scoring	_	_
Double-figure rebounding	1	2
Double-double	-	-
2+ blocks	3	6
Team high scoring	-	-
Team high rebounding	4	7*
Team high blocks	5	9*

includes led, or shared team high \* at South Carolina



**INSTAGRAM:** joshgrayofficial **TWITTER:** @NWNBJosh

#### 2022-23 GAME-BY-GAME

				Total		3-Pointers		Free ti	hrows	- 1	Rebo	unds	5							
Opponent	Date	GS	MIN	FG-FGA	PCT	3FG-3FGA	PCT	FT-FTA	PCT	OFF	DEF	тот	AVG	PF	Α	то	BLK	STL	PTS	AVG
South Carolina St.	11/08/2022		13:56	1-1	1.000	0-0	.000	2-2	1.000	2	4	6	6.0	5	0	1	2	0	4	4.0
Clemson	11/11/2022		19:03	2-6	.333	0-0	.000	2-5	.400	5	5	10	8.0	1	1	0	3	0	6	5.0
vs Colorado St.	11/17/2022		05:29	1-1	1.000	0-0	.000	0-0	.000	1	0	1	5.7	3	0	0	1	0	2	4.0
vs Davidson	11/18/2022		05:36	1-1	1.000	0-0	.000	0-2	.000	1	1	2	4.8	1	0	0	1	0	2	3.5
vs Furman	11/20/2022		09:11	1-1	1.000	0-0	.000	1-2	.500	0	1	1	4.0	1	0	2	1	0	3	3.4
USC Upstate	11/25/2022		08:36	1-2	.500	0-0	.000	0-1	.000	1	1	2	3.7	1	0	0	1	0	2	3.2
at George Washington	11/30/2022		15:03	2-2	1.000	0-0	.000	0-0	.000	2	1	3	3.6	4	0	1	0	0	4	3.3
at Georgetown	12/03/2022		06:14	1-1	1.000	0-0	.000	0-0	.000	1	0	1	3.3	1	1	1	0	0	2	3.1
Presbyterian	12/11/2022		20:56	1-2	.500	0-0	.000	2-2	1.000	3	4	7	3.7	3	0	0	1	1	4	3.2
at UAB	12/14/2022		13:38	0-1	.000	0-0	.000	0-0	.000	2	5	7	4.0	3	2	1	2	0	0	2.9
vs East Carolina	12/17/2022		17:21	1-3	.333	0-0	.000	0-1	.000	4	3	7	4.3	3	0	1	1	0	2	2.8
Western Ky.	12/22/2022		06:22	0-0	.000	0-0	.000	0-0	.000	1	1	2	4.1	1	1	0	0	0	0	2.6
Eastern Mich.	12/30/2022		05:39	0-1	.000	0-0	.000	0-0	.000	2	1	3	4.0	1	0	0	0	0	0	2.4
at Vanderbilt	01/03/2023		06:10	2-2	1.000	0-0	.000	1-2	.500	1	2	3	3.9	3	0	1	0	0	5	2.6
Tennessee	01/07/2023		16:07	1-3	.333	0-0	.000	0-0	.000	5	0	5	4.0	1	0	1	0	2	2	2.5
Totals		0	169:21	15-27	.556	0-0	.000	8-17	.471	31	29	60	4.0	32	5	9	13	3	38	2.5

**Player Averages** 

Games Played	Minutes/ game	Points/ game	FG Pct	3FG Pct	FT Pct	Rebounds/ game	Assists/ game	Turnovers/ game	Assist/Turnover ratio	Steals/ game	Blocks/ game
15	11.3	2.5	55.6	0.0	47.1	4.0	0.3	0.6	0.6	0.2	0.9

#### PLAYER BIO

#### 2022-23

 Gave the team big minutes off the bench in 60-58 rivalry game win vs. Clemson (Nov. 11); had six points, 10 rebounds (second career double figure rebounding performance) and matched his career high with three blocks

#### 2021-22

- Saw action in 25 games during first season in Garnet and Black;
   started the first three games then came off the bench the remainder of the season, averaging 11.3 minutes per contest
- Averaged 2.9 points and 3.5 rebounds per game ; was 30-for-58 from the field (51.7 percent)
- Had a career-high three blocks on three separate occasions: vs. Rider (Nov. 28), vs. Vanderbilt (Jan. 26) and at No. 5/5 Auburn (March 5)
- Pulled down a career-high 11 rebounds at Arkansas (Jan. 18) ; also had eight points and was 4-of-6 from the field
- Had a career-high nine points in 80-67 win vs. Georgetown (Dec. 5)

#### PRE-SOUTH CAROLINA

- $\bullet$  Played freshman season at LSU where he averaged 0.8 points and 1.2 rebounds in 10 games
- Prior to college career, spent a season at Putnam Science Academy (Connecticut) helping his team capture the co-National Prep Championship and a 36-4 overall record
- At Putnam, averaged 9.8 points, 8.9 rebounds and 2.1 blocks per game
- Also participated in track and soccer in high school

#### PERSONAL

- Son of Mr. and Mrs. Gray
- Is the youngest of three siblings
- Lists Giannis Antetokounmpo as his favorite professional basketball player
- His favorite dessert is cheesecake, and his favorite vacation spot is France
- A mass communications major

				Field G	ioals	3-Poi	nt	F-Thr	ows		Rebo	unds	;					Scoring		
SEASON	TEAM	GP-GS	MIN/AVG	FG-FGA	FG%	3FG-3FGA	3FG%	FT-FTA	FT%	OFF	DEF	TOT	AVG	PF-FO	Α	то	BLK	STL	PTS	AVG
2020-21	LSU	10-0	33/3.3	3-6	.500	0-0	.000	2-7	.286	5	7	12	1.2	7-0	0	2	1	0	8	0.8
2021-22	USC	25-3	284/11.3	30-58	.517	0-1	.000	13-34	.382	36	51	87	3.5	37-0	9	12	17	11	73	2.9
2022-23	USC	15-0	169/11.3	15-27	.556	0-0	.000	8-17	.471	31	29	60	4.0	32-1	5	9	13	3	38	2.5
TOTAL FO	R USC	40-3	453/11.3	45-85	.529	0-1	.000	21-51	.412	67	80	147	3.7	69-1	14	21	30	14	111	2.8
TOTA	\L	50-3	486/9.7	48-91	.527	0-1	.000	23-58	.397	72	87	159	3.2	76-1	14	23	31	14	119	2.4

# 30 DANIEL HANKINS-SANFORD

#### Fr. • Forward • 6-8 • 233 • Charlotte, N.C. // Julius L. Chambers (Charlotte, N.C.)

#### **CAREER HIGHS**

Single Game Highs		
Statistic	Value	
Points	8	vs Eastern Mich. 12/30/22
Rebounds	8	vs Western Ky. 12/22/22
Assists	3	vs Furman 11/20/22
Steals	1	vs Tennessee 01/07/23
Blocks	1	vs South Carolina St. 11/08/22
FG Made	4	vs Eastern Mich. 12/30/22
FG Attempts	8	vs Eastern Mich. 12/30/22
3FG Made	1	vs Tennessee 01/07/23
3FG Attempts	2	vs Furman 11/20/22

#### SUPERLATIVES

	'22-23
Double-figure scoring	-
Double-figure rebounding	-
Double-double	-
2+ blocks	-
2+ steals	-
Team high scoring	-
Team high rebounding	-
Team high blocks	-
Team high steals	-
=	

includes led, or shared team high

# 

**INSTAGRAM:** danwitthestackzz **TWITTER:** @danielsanford30

#### 2022-23 GAME-BY-GAME

				Total		3-Pointers		Free th	irows	-	Rebo	unds	5							
Opponent	Date	GS	MIN	FG-FGA	PCT	3FG-3FGA	PCT	FT-FTA	PCT	OFF	DEF	тот	AVG	PF	Α	то	BLK	STL	PTS	AVG
South Carolina St.	11/08/2022		09:15	1-3	.333	0-0	.000	3-3	1.000	0	1	1	1.0	1	0	1	1	0	5	5.0
Clemson	11/11/2022		07:00	1-5	.200	0-1	.000	0-0	.000	1	4	5	3.0	1	0	0	0	0	2	3.5
vs Colorado St.	11/17/2022		08:57	0-1	.000	0-0	.000	3-4	.750	3	0	3	3.0	1	0	2	0	0	3	3.3
vs Davidson	11/18/2022		10:04	1-2	.500	0-0	.000	0-0	.000	3	3	6	3.8	1	0	2	0	0	2	3.0
vs Furman	11/20/2022		14:20	1-5	.200	0-2	.000	0-1	.000	1	1	2	3.4	0	3	0	0	0	2	2.8
USC Upstate	11/25/2022		05:00	0-2	.000	0-0	.000	0-0	.000	2	0	2	3.2	0	0	1	0	0	0	2.3
vs East Carolina	12/17/2022		03:44	0-1	.000	0-0	.000	0-0	.000	1	1	2	3.0	0	0	0	0	0	0	2.0
Western Ky.	12/22/2022		12:27	1-4	.250	0-0	.000	0-4	.000	3	5	8	3.6	1	0	1	0	0	2	2.0
Eastern Mich.	12/30/2022		11:20	4-8	.500	0-1	.000	0-0	.000	2	1	3	3.6	0	0	0	0	0	8	2.7
at Vanderbilt	01/03/2023		07:55	0-3	.000	0-0	.000	0-0	.000	1	0	1	3.3	1	0	0	0	0	0	2.4
Tennessee	01/07/2023		08:50	1-3	.333	1-1	1.000	0-0	.000	0	1	1	3.1	1	0	0	0	1	3	2.5
Totals		0	98:53	10-37	.270	1-5	.200	6-12	.500	17	17	34	3.1	7	3	7	1	1	27	2.5

**Player Averages** 

Games Played	Minutes/ game	Points/ game	FG Pct	3FG Pct	FT Pct	Rebounds/ game	Assists/ game	Turnovers/ game	Assist/Turnover ratio	Steals/ game	Blocks/ game
11	9.0	2.5	27.0	20.0	50.0	3.1	0.3	0.6	0.4	0.1	0.1

#### PLAYER BIO

#### 2022-23

- Grabbed a career-high eight rebounds in 65-58 win over WKU (Dec. 22) in just 12 minutes of action
- Did not travel due to illness and missed both of team's games on D.C. roadtrip: at George Washington (Nov. 30) and at Georgetown (Dec. 3)
- Had season-high six rebounds in just 10 minutes of action vs. Davidson (Nov. 18)
- Pulled down five rebounds in just 7 minutes of game time in a 60-58 win vs. in-state rival Clemson (Nov. 11)
- Made Gamecock debut in 80-77 win vs. SC State (Nov. 8); had five points, a rebound and a block in 9 minutes of action

#### PRE-SOUTH CAROLINA

- Three-star prospect, rated in the top-200 nationally and fifth in the state of the North Carolina via 247Sports
- Played varsity all four years at Julius L. Chambers High School (2018-22)
- As a senior, led the Cougars to a 22-7 overall record after averaging 16.5 points, 7.9 rebounds, 1.9 steals and 1.8 assists per game
- As a junior, averaged 21.4 points, 9.9 rebounds, 2.4 assists and 2.0 blocks per game

#### Personal

• Sport and entertainment management major

				Field G	Goals 3-Point			F-Thr	R	lebo	unds				Scoring				
SEASON	TEAM	GP-GS	MIN/AVG	FG-FGA	FG%	3FG-3FGA	3FG%	FT-FTA	FT%	OFF I	DEF	TOT AV	G PF-F	0 A	TO	BLK	STL	PTS	AVG
2022-23	USC	11-0	99/9.0	10-37	.270	1-5	.200	6-12	.500	17	17	34 3.	1 7-	0 3	7	1	1	27	2.5
TOTA	<b>AL</b>	11-0	99/9.0	10-37	.270	1-5	.200	6-12	.500	17	17	34 3.	1 7-0	3 0	7	1	1	27	2.5

# GREGORY "GG" JACKSON II

#### Jr. • Forward • 6-9 • 215 • Columbia, S.C. // Ridge View (Columbia, S.C.)

CAREER HIGHS																	
TOTAL 15-15 495	/33.0 90-22	.404	25-78	.321	31-49	.633	31	75	106	7.1	28-0	9	40	13	12	236	15.7
Single Game Highs																	
Statistic	Value																
Points	24	vs Eas	tern Micl	n. 12/3	30/22												
Rebounds	16	vs We	stern Ky.	12/22	/22												
Assists	2	at Ge	rgetown	12/03	/22												
Steals	3	vs Da	idson 11	/18/22	2												
Blocks	3	at Ge	rge Was	hingto	n 11/3	0/22											
FG Made	9	at Ge	rgetown	12/03	/22, vs	East	ern I	4ich	. 12/	30/2	2						
FG Attempts	19	at Ge	rgetown	12/03	/22, vs	East	ern I	4ich	. 12/	30/2	2						
3FG Made	4	vs Eas	tern Micl	n. 12/3	30/22												
3FG Attempts	9	vs Eas	tern Micl	n. 12/3	30/22												
FT Made	4	vs Pre	sbyteriar	12/1	1/22												
FT Attempts	6	vs Pre	sbvteriar	12/1	1/22												

SUPERLATIVES		
	'22-23	
Double-figure scoring	14	
Double-figure rebounding	2	
Double-double	2	
2+ blocks	5	
2+ steals	4	
Team high scoring	8	
Team high rebounding	9	
Team high blocks	4	
Team high steals	7	

includes led, or shared team high



INSTAGRAM: gregupnxt TWITTER: @\_ggjackson

#### 2022-23 GAME-BY-GAME

				Total		3-Point	ers	Free ti	hrows		Rebo	ounds	5							
Opponent	Date	GS	MIN	FG-FGA	PCT	3FG-3FGA	PCT	FT-FTA	PCT	OFF	DEF	тот	AVG	PF	Α	то	BLK	STL	PTS	AVG
South Carolina St.	11/08/2022	*	33:10	7-15	.467	2-2	1.000	2-4	.500	2	8	10	10.0	1	1	4	1	1	18	18.0
Clemson	11/11/2022	*	33:55	4-13	.308	1-3	.333	3-4	.750	3	5	8	9.0	1	0	1	0	2	12	15.0
vs Colorado St.	11/17/2022	*	30:50	8-18	.444	2-7	.286	2-3	.667	2	5	7	8.3	4	0	3	0	0	20	16.7
vs Davidson	11/18/2022	*	38:01	5-12	.417	0-2	.000	2-3	.667	3	6	9	8.5	3	0	2	2	3	12	15.5
vs Furman	11/20/2022	*	34:36	8-15	.533	2-5	.400	1-2	.500	1	5	6	8.0	0	1	5	1	1	19	16.2
USC Upstate	11/25/2022	*	33:04	8-14	.571	3-6	.500	3-4	.750	1	5	6	7.7	2	1	3	2	0	22	17.2
at George Washington	11/30/2022	*	26:28	4-17	.235	1-5	.200	2-3	.667	3	3	6	7.4	1	1	0	3	0	11	16.3
at Georgetown	12/03/2022	*	38:36	9-19	.474	2-5	.400	2-3	.667	3	5	8	7.5	2	2	3	0	1	22	17.0
Presbyterian	12/11/2022	*	33:55	6-12	.500	2-6	.333	4-6	.667	1	4	5	7.2	0	0	0	0	0	18	17.1
at UAB	12/14/2022	*	36:16	7-17	.412	3-8	.375	3-4	.750	3	0	3	6.8	3	1	5	2	0	20	17.4
vs East Carolina	12/17/2022	*	31:42	5-14	.357	2-6	.333	1-3	.333	1	4	5	6.6	4	0	2	0	2	13	17.0
Western Ky.	12/22/2022	*	32:13	4-14	.286	1-3	.333	3-5	.600	2	14	16	7.4	2	1	2	2	0	12	16.6
Eastern Mich.	12/30/2022	*	29:55	9-19	.474	4-9	.444	2-2	1.000	4	5	9	7.5	1	0	4	0	0	24	17.2
at Vanderbilt	01/03/2023	*	40:26	6-16	.375	0-7	.000	1-3	.333	2	5	7	7.5	3	1	2	0	2	13	16.9
Tennessee	01/07/2023	*	21:40	0-8	.000	0-4	.000	0-0	.000	0	1	1	7.1	1	0	4	0	0	0	15.7
Totals		15	494:47	90-223	.404	25-78	.321	31-49	.633	31	75	106	7.1	28	9	40	13	12	236	15.7

**Player Averages** 

Games Minutes/ Played game		Points/ game	FG Pct	3FG Pct	FT Pct	Rebounds/ game	Assists/ game	Turnovers/ game	Assist/Turnover ratio	Steals/ game	Blocks/ game
layea	guine	guine				guine	guine	guine	Tatio	game	guine
15	33.0	15.7	40.4	32.1	63.3	7.1	0.6	2.7	0.2	0.8	0.9

#### PLAYER BIO

#### 2022-23

- Matched career high with 22 points (all in the second half) in a comeback road win at Georgetown (Dec. 3); went 9-fo-19 from the floor (both career highs) and led team with eight rebounds
- Had career-high 22 points in win over USC Upstate (Nov. 25); went 8-of-14 and 3-of-6 from 3 in the game
- Has scored in double figures in every game as a Gamecock
- Went 8-for-15 (53.3 percent) and scored 19 points vs. Furman (Nov. 20) in the team's final game of Charleston Classic
- Recorded 12 points, nine rebounds, three steals and a pair of blocks vs. Davidson (Nov. 18)
- Had first career 20 point game vs. Colorado State (Nov. 17)
   Named SEC Freshman of the Week (Nov. 14)
- Had 12 points, eight rebounds and a pair of steals in a 60-58 win vs. in-state rival Clemson (Nov. 11); had 10 points in the first half and helped Gamecocks jump out to 9-point lead at halftime
- Had 18 points and 10 rebounds in Gamecock debut, a 80-77 victory vs. SC State (Nov. 8)

#### PRE-SOUTH CAROLINA

- The consensus top player in the 2023 class, reclassified in late July to become a part of the 2022 class
- A five-star prospect, ranked No. 6 in the final 247Sports and No. 7 in the final On3 player rankings for the 2022 class
- Highest ranked incoming freshman in program history and joined former standout PJ Dozier as the only five-star signees all-time for the Gamecocks (recruit rankings started in early 2000s)
- Played in the Nike Elite Youth Basketball League for Team CP3; in 20 games, averaged 12.8 points, 10.6 rebounds (led the league) and 1.9 blocks per game while shooting 49.5 percent from the
- field and 35.1 percent from behind the arc

   Was named MVP of the 2022 National Basketball Players Association (NBPA) Top 100 Camp in early July; over 300 alums have gone on to successful careers in the NBA since 1994

  • Part of Team USA squad that brought home the Gold Medal at
- the 2022 FIBA U18 Americas Championship in Tijuana, Mexico Helped lead Ridge View to back-to-back state titles in 2021 and 2022
- As a junior, averaged 22.1 points, 10.9 rebounds and 2.3 blocks per game in helping lead the Blazers to the 2022 South Carolina Class 5A State Championship
- 2021-22 South Carolina Boys Basketball Gatorade Player of the Year; 2022 5A Boys South Carolina Basketball Coaches Association Player of the Year

#### Personal

- Son of Gregory Jackson and LaKeysha Alston
- Has an older sister, Nyla, who is also a student at the University of South Carolina
- Born on Dec. 17, 2004
- Sport and entertainment management major

#### CAREER STATS

## JACKSON II, Gregory "gg"

	Field Goals	3-Point	F-Throws	Rebounds		Scoring
SEASON TEAM GP-GS MIN/AVG	FG-FGA FG%	3FG-3FGA 3FG%	FT-FTA FT%	OFF DEF TOT AVG	PF-FO A TO BLK STL	PTS AVG
2022-23 USC 15-15 495/33 0	90-223 404	25-78 321	31-49 633	31 75 106 7 1	28-0 9 40 13 12	236 15 7

## 5

## MEECHIE JOHNSON

#### So. • Guard • 6-2 • 180 • Cleveland, Ohio // Ohio State // Garfield Heights (Cleveland, Ohio)

CAREER HIGHS		
Single Game Highs		
Statistic	Value	
Points	25	vs Western Ky. 12/22/22
Rebounds	7	at Georgetown 12/03/22
Assists	8	at Georgetown 12/03/22
Steals	4	vs Bowling Green 11/15/21
Blocks	1	5 times
FG Made	8	vs Western Ky. 12/22/22
FG Attempts	17	vs Presbyterian 12/11/22
3FG Made	6	vs Western Ky. 12/22/22
3FG Attempts	11	vs Western Ky. 12/22/22
FT Made	6	vs Tennessee 01/07/23

6 vs Tennessee 01/07/23

SUPERLATIVES		
	'22-23	Career
Double-figure scoring	8	10
Double-figure rebounding	-	-
Double-double	-	-
3+ assists	9	9
2+ steals	3	4
Team high scoring	2	2
Team high assists	7	7*
Team high steals	5	5*

includes led, or shared team high \* at South Carolina



**INSTAGRAM:** meechie.1 **TWITTER:** @MeechieJohnson0

#### 2022-23 GAME-BY-GAME

FT Attempts

				Tota	al	3-Pointe	ers	Free throws					5							
Opponent	Date	GS	MIN	FG-FGA	PCT	3FG-3FGA	PCT	FT-FTA	PCT	OFF	DEF	тот	AVG	PF	Α	то	BLK	STL	PTS	AVG
South Carolina St.	11/08/2022	*	24:51	3-7	.429	2-5	.400	1-4	.250	1	3	4	4.0	0	3	1	0	0	9	9.0
Clemson	11/11/2022	*	31:15	1-8	.125	1-6	.167	0-1	.000	1	4	5	4.5	3	2	4	1	0	3	6.0
vs Colorado St.	11/17/2022	*	25:18	2-10	.200	2-5	.400	0-0	.000	0	3	3	4.0	1	4	3	0	2	6	6.0
vs Furman	11/20/2022	*	25:36	1-7	.143	1-6	.167	0-0	.000	0	1	1	3.3	2	5	2	0	0	3	5.3
at George Washington	11/30/2022		21:50	2-8	.250	2-6	.333	0-0	.000	0	2	2	3.0	1	1	3	0	1	6	5.4
at Georgetown	12/03/2022	*	40:36	5-13	.385	4-10	.400	3-5	.600	2	5	7	3.7	1	8	3	0	1	17	7.3
Presbyterian	12/11/2022	*	37:56	7-17	.412	2-8	.250	0-1	.000	1	2	3	3.6	0	4	1	0	1	16	8.6
at UAB	12/14/2022	*	31:24	5-12	.417	2-6	.333	1-2	.500	2	3	5	3.8	2	7	1	0	3	13	9.1
vs East Carolina	12/17/2022	*	36:18	4-11	.364	3-9	.333	2-2	1.000	0	5	5	3.9	2	3	2	0	0	13	9.6
Western Ky.	12/22/2022	*	35:01	8-16	.500	6-11	.545	3-5	.600	1	5	6	4.1	4	1	0	0	0	25	11.1
Eastern Mich.	12/30/2022	*	30:37	4-13	.308	1-7	.143	1-2	.500	1	5	6	4.3	1	3	1	0	1	10	11.0
at Vanderbilt	01/03/2023	*	40:55	7-15	.467	2-6	.333	2-2	1.000	1	4	5	4.3	3	3	4	0	0	18	11.6
Tennessee	01/07/2023	*	31:42	6-16	.375	1-9	.111	6-6	1.000	0	2	2	4.2	0	1	5	0	2	19	12.2
Totals		12	413:20	55-153	.359	29-94	.309	19-30	.633	10	44	54	4.2	20	45	30	1	11	158	12.2

**Player Averages** 

Games Played	Minutes/ game	Points/ game	FG Pct	3FG Pct	FT Pct	Rebounds/ game	Assists/ game	Turnovers/ game	Assist/Turnover ratio	Steals/ game	Blocks/ game
13	31.8	12.2	35.9	30.9	63.3	4.2	3.5	2.3	1.5	0.8	0.1

#### PLAYER BIO

#### 2022-23

- Led team with 19 points (6-for-6 FT line) vs. No. 8/9 Tennessee (Jan. 7); marked his eighth-straight game in double-figures
- Had career-high 25 points and made 6 3s in a 65-58 win over Western Kentucky (Jan. 9)
- Played best game in college to date with career highs in points (17), assists (8) and rebounds (7) in a comeback road win at Georgetown (Dec. 3); went 4-of-10 from 3 and played 41 minutes of OT contest
- Missed Davidson (Nov. 18) and Upstate games (Nov. 25) with ankle injury
- Dished out career-high five assists vs. Furman (Nov. 20)
- Matched career high with five rebounds in 60-58 win vs. Clemson (Nov. 11)
- Made Gamecock debut vs. SC State (Nov. 8) and had nine points, four rebounds and three assists in a 80-77 win over the Bulldogs

#### PRE-SOUTH CAROLINA

- Played in 43 games in two seasons at Ohio State (2020-22) making five starts; saw action off the bench in both of the team's NCAA Tournament games in 2022
- Finished high school early and joined the Buckeyes for the start of Big Ten play in January of 2020
- Scored 10 or more points twice in a OSU uniform
- Scored a career-high 14 points against Xavier on Nov. 18, 2021
- Also scored in double figures on Nov. 15, 2021, against Bowling Green when he put up 13 points
- Shot 34.4 percent (33-of-96) from 3-point range as a Buckeye
- Collected five or more rebounds twice and swiped multiple steals in five games, including a career-high four steals against Bowling Green (11/15/21)
- Averaged 23 points per game as a sophomore at Garfield Heights before suffering a knee injury; did not compete as a junior while recovering from the injury
- Elected to forgo his senior season of high school to enroll early at Ohio State
- As a freshman in just his second high school game, scored 50 points vs. Benedictine

#### PERSONAL.

- Son of Meechie Johnson Sr. and Mannuella Cooper
- Full name is Demterius Johnson but goes by Meechie
- Enjoys spending time with family and attending church

				Field G	ioals	3-Poi	nt	F-Thr	ows		Rebo	ounds	;						Sco	ring
SEASON	TEAM	GP-GS	MIN/AVG	FG-FGA	FG%	3FG-3FGA	3FG%	FT-FTA	FT%	OFF	DEF	TOT	AVG	PF-FO	Α	то	BLK	STL	PTS	AVG
2020-21	OSU	17-0	100/5.9	7-18	.389	6-12	.500	1-6	.167	1	6	7	0.4	6-0	3	5	1	3	21	1.2
2021-22	OSU	26-5	461/17.7	37-120	.308	27-84	.321	14-19	.737	8	32	40	1.5	40-0	31	35	3	17	115	4.4
2022-23	USC	13-12	413/31.8	55-153	.359	29-94	.309	19-30	.633	10	44	54	4.2	20-0	45	30	1	11	158	12.2
TOTAL FO	R USC	13-12	413/31.8	55-153	.359	29-94	.309	19-30	.633	10	44	54	4.2	20-0	45	30	1	11	158	12.2
TOTA	<b>AL</b>	56-17	974/17.4	99-291	.340	62-190	.326	34-55	.618	19	82	101	1.8	66-0	79	70	5	31	294	5.3

## 4

# TRE-VAUGHN MINOTT MY-not

#### Jr. • Forward • 6-9 • 258 • Montreal, Quebec, Canada // NBA Academy Latin America

CAREER HIGHS		
Single Game Highs		
Statistic	Value	
Points	8	vs Army West Point 12/22/21
Rebounds	6	vs Arkansas 03/02/21, at Clemson 12/18/21
Assists	1	at Mississippi St. 02/01/22, vs Tennessee 02/05/22
Steals	2	at Mississippi St. 02/01/22
Blocks	3	at Clemson 12/18/21
FG Made	4	vs Army West Point 12/22/21
FG Attempts	4	4 times
FT Made	2	vs Allen 12/14/21
FT Attempts	2	4 times

SUPERLATIVES		
	'22-23	Career
Double-figure scoring	-	-
Double-figure rebounding	-	-
Double-double	-	-
2+ blocks	-	1
Team high scoring	-	-
Team high rebounding	-	-
Team high blocks	-	2

includes led, or shared team high



**INSTAGRAM:** 4\_realtv **TWITTER:** @4\_realtv

#### 2022-23 GAME-BY-GAME

				Tota	al	3-Point	ers	Free th	rows		Rebo	unds	5							
Opponent	Date	GS	MIN	FG-FGA	PCT	3FG-3FGA	PCT	FT-FTA	PCT	OFF	DEF	тот	AVG	PF	Α	то	BLK	STL	PTS	AVG
vs Colorado St.	11/17/2022		02:44	0-0	.000	0-0	.000	0-0	.000	0	0	0	0.0	0	0	0	0	0	0	0.0
USC Upstate	11/25/2022		00:41	0-0	.000	0-0	.000	0-0	.000	0	0	0	0.0	1	0	0	0	0	0	0.0
Tennessee	01/07/2023		05:00	0-0	.000	0-0	.000	0-1	.000	0	1	1	0.3	0	0	0	1	0	0	0.0
Totals		0	08:25	0-0	.000	0-0	.000	0-1	.000	0	1	1	0.3	1	0	0	1	0	0	0.0

#### Plaver Averages

riayei A	iverages										
Games Played	Minutes/ game	Points/ game		3FG Pct		Rebounds/	Assists/ game	Turnovers/	Assist/Turnover ratio	Steals/ game	Blocks/ game
riayeu	gaine	gaine	FCC	FCC	FCC	gaine	gaine	gaine	Tatio	gaine	gaine
3	2.0	0.0	0.0	0.0	0.0	0.3	0.0	0.0	0.0	0.0	0.2

#### PLAYER BIO

#### 2022-23

• Made first appearance of the season vs. Colorado State (Nov. 17)

#### 2021-2

- $\bullet$  Played in 14 games with a pair of starts, averaging 2.0 points and 1.9 rebounds per game
- Shot 81.3 percent from the floor (13-of-16)
- Made six appearances in SEC play scoring four points at Miss. State (Feb. 1) and four points vs. No. 22/20 Tennessee (Feb. 5)
- Had a career-high eight points in blowout win vs. Army (Dec. 22)
- Had six rebounds (tied career high) and three blocks (career high) at Clemson (Dec. 18)

#### PERSONAL

- Son of Michelle Minott
- Has one sister, Ann-Marie Wright
- His advice to young people is: "Keep working. Your time will come and neveral feel discouraged. Someone is out there watching you and they'll find you in time, just keep working and keep a positive spirit."
- Can play seven instruments: piano, drums, bass guitar, acoustic guitar, trumpet, tenor saxophone and the flute
- Wears jersey number four because it is the number of his birth month of April
- His favorite professional basketball player is LeBron James
- Began playing basketball at age seven
- Chose South Carolina because "I felt it was the perfect fit for the way I play."
- A sport and entertainment management major

				Field G	ioals	3-Poir	nt	F-Thr	ows		Rebo	unds	5						Sco	ring
SEASON	TEAM	GP-GS	MIN/AVG	FG-FGA	FG%	3FG-3FGA	3FG%	FT-FTA	FT%	OFF	DEF	тот	AVG	PF-FO	Α	то	BLK	STL	PTS	AVG
2020-21	USC	8-3	73/9.1	10-18	.556	0-0	.000	0-2	.000	8	11	19	2.4	9-0	0	3	4	0	20	2.5
2021-22	USC	14-2	106/7.5	13-16	.813	0-0	.000	2-8	.250	10	17	27	1.9	21-0	2	9	6	4	28	2.0
2022-23	USC	3-0	8/2.8	0-0	.000	0-0	.000	0-1	.000	0	1	1	0.3	1-0	0	0	1	0	0	0.0
TOT	AL	25-5	187/7.5	23-34	.676	0-0	.000	2-11	.182	18	29	47	1.9	31-0	2	12	11	4	48	1.9

# 14 ELI SPARKMAN

#### Fr. • Guard • 6-0 • 153 • Cleveland, Tenn. // Baylor School (Chattanooga, Tenn.)

#### **CAREER HIGHS**

Single Game Highs												
Statistic	Value											
Points	2	vs Colorado St. 11/17/22										
Assists	1	vs South Carolina St. 11/08/22, vs Colorado St. 11/17/22, at George Washington 11/30/22										
Steals	1	vs Colorado St. 11/17/22										
FG Attempts	1	vs Colorado St. 11/17/22, at George Washington 11/30/22										
3FG Attempts	1	vs Colorado St. 11/17/22										
FT Made	2	vs Colorado St. 11/17/22										
FT Attempts	2	vs Colorado St. 11/17/22										

#### SUPERLATIVES

	'22-23
Double-figure scoring	-
Double-figure rebounding	-
Double-double	-
3+ assists	-
2+ steals	-
Team high scoring	-
Team high assists	-
Team high stelas	-

includes led, or shared team high

**INSTAGRAM:** elisparkmann **TWITTER:** @SparkmanEli

#### 2022-23 GAME-BY-GAME

	1					3-Point	ers	Free t	hrows	F	Rebo	ound	s							
Opponent	Date	GS	MIN	FG-FGA	PCT	3FG-3FGA	PCT	FT-FTA	PCT	OFF	DEF	тот	AVG	PF	Α	то	BLK	STL	PTS	AVG
South Carolina St.	11/08/2022		03:24	0-0	.000	0-0	.000	0-0	.000	0	0	0	0.0	2	1	1	0	0	0	0.0
vs Colorado St.	11/17/2022		08:05	0-1	.000	0-1	.000	2-2	1.000	0	0	0	0.0	0	1	0	0	1	2	1.0
USC Upstate	11/25/2022		01:48	0-0	.000	0-0	.000	0-0	.000	0	0	0	0.0	0	0	0	0	0	0	0.7
at George Washington	11/30/2022		03:54	0-1	.000	0-0	.000	0-0	.000	0	0	0	0.0	0	1	0	0	0	0	0.5
Totals		0	17:11	0-2	.000	0-1	.000	2-2	1.000	0	0	0	0.0	2	3	1	0	1	2	0.5

**Player Averages** 

,											
Games Played	Minutes/ game	Points/ game	FG Pct	3FG Pct	FT Pct	Rebounds/ game	Assists/ game	Turnovers/ game	Assist/Turnover ratio	Steals/ game	Blocks/ game
4	4.3	0.5	0.0	0.0	100.0	0.0	0.8	0.3	3.0	0.3	0.0

#### PLAYER BIO

#### 2022-23

- $\bullet$  Made Gamecock debut in 80-77 win vs. SC State (Nov. 8) ; had his first career assist in 3 minutes of action
- Joined the Gamecocks as a walk-on prior to the start of the academic year

#### PRE-SOUTH CAROLINA

- •Was a three-year starter for the Baylor School
- Member of the D2-AA East All-Region Team
- Led the Red Raiders to a state semifinal appearance and a pair of quarterfinal appearances
- Member of the National Honor Society

#### Personal

- Son of Jon and Libby Sparkman
- Has an older brother, Ben, who was his high school teammate at the Baylor School
- Born on Jan. 23, 2004
- International business major

				Field G	ioals	3-Poir	nt	F-Th	rows	l	Rebo	unds	5						Scori	ng
SEASON	TEAM	GP-GS	MIN/AVG	FG-FGA	FG%	3FG-3FGA	3FG%	FT-FTA	FT%	OFF	DEF	тот	AVG	PF-FO	A	то	BLK	STL	PTS A	١VG
2022-23	USC	4-0	17/4.3	0-2	.000	0-1	.000	2-2	1.000	0	0	0	0.0	2-0	3	1	0	1	2	0.5
TOT	٩L	4-0	17/4.3	0-2	.000	0-1	.000	2-2	1.000	0	0	0	0.0	2-0	3	1	0	1	2 (	0.5

# JACOBI WRIGHT

#### So. • Guard • 6-2 • 188 • Fort Mill, S.C. // Legacy Early College (Greenville, S.C.)

#### **CAREER HIGHS**

Single Game H	ighs	
Statistic	Value	
Points	14	vs South Carolina St. 11/08/22
Rebounds	6	vs Georgetown 12/05/21, vs Eastern Mich. 12/30/22
Assists	6	vs Georgetown 12/05/21
Steals	2	vs Army West Point 12/22/21, at Vanderbilt 01/08/22, at Ole Miss 02/15/22
Blocks	1	vs Florida 01/15/22, vs Davidson 11/18/22
FG Made	5	vs USC Upstate 11/25/22
FG Attempts	12	vs USC Upstate 11/25/22
3FG Made	3	at Coastal Carolina 12/01/21, vs South Carolina St. 11/08/22
3FG Attempts	5	at Coastal Carolina 12/01/21, vs South Carolina St. 11/08/22, vs Western Ky. 12/22/22
FT Made	4	vs Georgia 01/22/22, vs Tennessee 02/05/22, vs Tennessee 01/07/23
FT Attempts	5	vs Georgetown 12/05/21

SUPERLATIVES		
	'22-23	Caree
Double-figure scoring	3	5
Double-figure rebounding	-	-
Double-double	-	-
3+ assists	5	15
2+ steals	-	3
Team high scoring	-	_
Team high rebounding	-	_
Team high assists	4	12

includes led, or shared team high



INSTAGRAM: \_jacobi TWITTER: @JacobiWright

#### 2020-21 GAME-BY-GAME

				Tota	al	3-Point	ers	Free ti	hrows	-	Rebo	unds	5							
Opponent	Date	GS	MIN	FG-FGA	PCT	3FG-3FGA	PCT	FT-FTA	PCT	OFF	DEF	тот	AVG	PF	Α	то	BLK	STL	PTS	AVG
South Carolina St.	11/08/2022	*	32:06	4-7	.571	3-5	.600	3-4	.750	3	2	5	5.0	1	4	1	0	0	14	14.0
Clemson	11/11/2022		22:32	4-8	.500	2-2	1.000	0-0	.000	1	3	4	4.5	1	2	1	0	0	10	12.0
vs Colorado St.	11/17/2022		26:40	3-8	.375	2-4	.500	0-0	.000	0	0	0	3.0	0	2	0	0	0	8	10.7
vs Davidson	11/18/2022	*	38:33	2-7	.286	0-2	.000	1-1	1.000	0	0	0	2.3	3	2	3	1	1	5	9.3
vs Furman	11/20/2022		24:44	2-4	.500	0-1	.000	3-4	.750	0	2	2	2.2	2	0	1	0	0	7	8.8
USC Upstate	11/25/2022	*	37:47	5-12	.417	0-3	.000	0-1	.000	0	2	2	2.2	2	2	0	0	1	10	9.0
at George Washington	11/30/2022	*	24:55	0-5	.000	0-2	.000	0-0	.000	1	3	4	2.4	0	4	0	0	1	0	7.7
at Georgetown	12/03/2022		31:25	2-3	.667	0-1	.000	2-2	1.000	0	3	3	2.5	4	1	1	0	0	6	7.5
Presbyterian	12/11/2022		23:56	3-5	.600	0-0	.000	0-1	.000	0	0	0	2.2	0	3	0	0	0	6	7.3
at UAB	12/14/2022		19:51	3-7	.429	0-2	.000	0-0	.000	1	1	2	2.2	3	0	2	0	0	6	7.2
vs East Carolina	12/17/2022		30:23	1-5	.200	0-2	.000	0-0	.000	1	0	1	2.1	1	2	1	0	1	2	6.7
Western Ky.	12/22/2022		31:38	1-6	.167	1-5	.200	0-0	.000	0	5	5	2.3	0	3	1	0	0	3	6.4
Eastern Mich.	12/30/2022		28:18	2-6	.333	1-2	.500	0-0	.000	0	6	6	2.6	2	3	1	0	1	5	6.3
at Vanderbilt	01/03/2023		30:21	0-5	.000	0-3	.000	2-2	1.000	0	3	3	2.6	3	1	0	0	1	2	6.0
Tennessee	01/07/2023		25:51	1-4	.250	1-3	.333	4-4	1.000	0	0	0	2.5	0	0	1	0	0	7	6.1
Totals		4	429:00	33-92	.359	10-37	.270	15-19	.789	7	30	37	2.5	22	29	13	1	6	91	6.1

Player Averages

Games Played	Minutes/ game	Points/ game	FG Pct	3FG Pct	FT Pct	Rebounds/ game	Assists/ game	Turnovers/ game	Assist/Turnover ratio	Steals/ game	Blocks/ game
15	28.6	6.1	35.9	27.0	78.9	2.5	1.9	0.9	2.2	0.4	0.1

#### PLAYER BIO

#### 2022-23

- Started and scored 10 points in 38 minutes in victory over USC Upstate (Nov .25)
- Played career high 39 minutes vs. Davidson (Nov. 18)
- Had 10 points and four rebounds off the bench in a 60-58 rivalry game win vs. Clemson (Nov. 11)
- Tallied career-high 14 points in a 80-77 win vs. SC State (Nov. 8); led the team with four assists and also had five rebounds

- Appeared in 31 games making nine starts in first season on campus
- Averaged 3.4 points, 1.8 assists and 1.6 rebounds per game Scored season-high 11 points at Coastal Carolina (Dec. 1) and vs.
- Had eight points, six rebounds and six assists (both season highs) in a 80-67 win vs. Georgetown (Dec. 5)
- Logged four games in SEC play with four assists ; team was 4-0 in those games
- Named to the SEC Community Service Team

#### PRE-SOUTH CAROLINA

- > A four star prospect according to ESPN.com and the No. 4 prospect in the state
- > Spent junior and senior seasons at Legacy Early College High School
- > Averaged 16.4 points, 3.6 rebounds, 3.7 assists and 1.2 steals per game as a senior; team captain as a senior
- > As a junior, averaged 17.4 points, 3.7 rebounds, 5.3 assists and 1.7 steals per game
- > Spent sophomore season at Fort Mill High School, averaging 25.3 points per game

#### Personal

- > Son of Chris and Mikisha Wright
- > Has a sister, Kiana
- > His advice to young people is "believe in yourself, or nobody else will, everyone's journey is different."
- > Chose South Carolina because "it feels like home, the family environment. I felt like I fit the system, and I felt like the coaching staff and style fit me. I wanted to play at the highest level in the SEC."
- > Began playing basketball at the age of five
- > Lists Devin Booker as his favorite professional basketball player
- > A sport and entertainment management major

				Field G		3-Poir		F-Thr				unds	-						Sco	
SEASON	TEAM	GP-GS	MIN/AVG	FG-FGA	FG%	3FG-3FGA	3FG%	FT-FTA	FT%	OFF	DEF	TOT	AVG	PF-FO	Α	то	BLK	STL	PTS	AVG
2021-22	USC	30-9	465/15.5	36-113	.319	11-43	.256	20-28	.714	7	40	47	1.6	36-0	55	38	1	15	103	3.4
2022-23	USC	15-4	429/28.6	33-92	.359	10-37	.270	15-19	.789	7	30	37	2.5	22-0	29	13	1	6	91	6.1
TOTA	AL.	45-13	894/19.9	69-205	.337	21-80	.263	35-47	.745	14	70	84	1.9	58-0	84	51	2	21	194	4.3



#### 2022-23 South Carolina Men's Basketball Combined Team Statistics All games

Page 1/1 as of Jan 07, 2023

**Game Records** 

Record	Overall	Home	Away	Neutral
ALL GAMES	7-8	6-1	1-3	0-4
CONFERENCE	0-2	0-1	0-1	0-0
NON-CONFERENCE	7-6	6-0	1-2	0-4

Score by Periods

4	Team	1st	2nd	ОТ	тот
l	South Carolina	434	509	21	964
١	Opponents	521	523	23	1067

**Team Box Score** 

No	Player				Tota	ıl	3-Poi	nt	F-Thr	ow		Rebo	unds									
NO.	D. Flayer	GP-GS	MIN	AVG	FG-FGA	FG%	3FG-3FGA	3FG%	FT-FTA	FT%	OFF	DEF	TOT	AVG	PF	DQ	Α	то	BLK	STL	PTS	AVG
23	JACKSON II, Gregory "GG"	15-15	494:47	33.0	90-223	.404	25-78	.321	31-49	.633	31	75	106	7.1	28	0	9	40	13	12	236	15.7
5	JOHNSON, Meechie	13-12	413:20	31.8	55-153	.359	29-94	.309	19-30	.633	10	44	54	4.2	20	0	45	30	1	11	158	12.2
2	CARTER, JR., Chico	14-14	441:13	31.5	60-121	.496	33-66	.500	12-21	.571	8	22	30	2.1	20	0	26	21	1	10	165	11.8
10	BROWN, Hayden	15-15	461:43	30.8	60-143	.420	12-53	.226	36-53	.679	18	59	77	5.1	50	3	16	30	10	13	168	11.2
1	WRIGHT, Jacobi	15-4	429:00	28.6	33-92	.359	10-37	.270	15-19	.789	7	30	37	2.5	22	0	29	13	1	6	91	6.1
31	BOSMANS-VERDONK, Benjamin	14-14	258:13	18.4	18-44	.409	0-0	.000	11-19	.579	37	22	59	4.2	36	1	20	25	3	7	47	3.4
33	GRAY, Josh	15-0	169:21	11.3	15-27	.556	0-0	.000	8-17	.471	31	29	60	4.0	32	1	5	9	13	3	38	2.5
30	HANKINS-SANFORD, Daniel	11-0	98:53	9.0	10-37	.270	1-5	.200	6-12	.500	17	17	34	3.1	7	0	3	7	1	1	27	2.5
12	DAVIS, Zachary	13-1	155:46	12.0	10-29	.345	2-16	.125	0-1	.000	9	20	29	2.2	7	0	7	6	3	6	22	1.7
21	BENSON, Ja'Von	4-0	11:40	2.9	1-6	.167	1-4	.250	0-0	.000	0	3	3	0.8	1	0	0	0	0	0	3	0.8
44	COOPER JR., Ford	11-0	90:29	8.2	2-16	.125	1-12	.083	2-2	1.000	1	8	9	8.0	7	0	2	2	0	1	7	0.6
14	SPARKMAN, Eli	4-0	17:11	4.3	0-2	.000	0-1	.000	2-2	1.000	0	0	0	0.0	2	0	3	1	0	1	2	0.5
4	MINOTT, Tre-Vaughn	3-0	08:25	2.8	0-0	.000	0-0	.000	0-1	.000	0	1	1	0.3	1	0	0	0	1	0	0	0.0
Tea	am										25	16	41					10				
Tot	tal	15	3050		354-893	.396	114-366	.311	142-226	.628	194	346	540	36.0	233	5	165	194	47	71	964	64.3
Op	ponents	15	3050		407-881	.462	114-319	.357	139-216	.644	152	370	522	34.8	232	2	212	167	49	104	1067	71.1

#### **Team Statistics**

	USC	OPI
Scoring	964	1067
Points per game	64.3	71.1
Scoring margin	-6.9	-
Field goals-att	354-893	407-881
Field goal pct	.396	.462
3 point fg-att	114-366	114-319
3-point FG pct	.311	.357
3-pt FG made per game	7.6	7.6
Free throws-att	142-226	139-216
Free throw pct	.628	.644
F-Throws made per game	9.5	9.3
Rebounds	540	522
Rebounds per game	36.0	34.8
Rebounding margin	+1.2	-
Assists	165	212
Assists per game	11.0	14.1
Turnovers	194	167
Turnovers per game	12.9	11.1
Turnover margin	-1.8	-
Assist/turnover ratio	0.9	1.3
Steals	71	104
Steals per game	4.7	6.9
Blocks	47	49
Blocks per game	3.1	3.3
Winning streak	0	
Home win streak	0	
Attendance	72905	19077
Home games-Avg/Game	7-10415	4-4769
Neutral site-Avg/Game	-	4-3554

#### **Team Results**

Date	Opponent		Score	Att.
11/08/2022	South Carolina St.	W	80-77	12012
11/11/2022	Clemson	w	60-58	13380
11/17/2022	vs Colorado St.	L	53-85	5017
11/18/2022	vs Davidson	L	60-69	3459
11/20/2022	vs Furman	L	60-79	1621
11/25/2022	USC Upstate	w	68-53	9347
11/30/2022	at George Washington	L	55-79	2216
12/03/2022	at Georgetown	Wot	74-71	5391
12/11/2022	Presbyterian	w	68-57	9276
12/14/2022	at UAB	L	70-84	5126
12/17/2022	vs East Carolina	L	56-64	4117
12/22/2022	Western Ky.	W	65-58	9163
12/30/2022	Eastern Mich.	w	74-64	9023
01/03/2023	at Vanderbilt	Lot	79-84	6344
01/07/2023	Tennessee	L	42-85	10704





#### 2022-23 South Carolina Men's Basketball Combined Team Statistics In Conference games

Page 1/1 as of Jan 08, 2023

**Game Records** 

Record	Overall	Home	Away	Neutral
ALL GAMES	0-2	0-1	0-1	0-0
CONFERENCE	0-2	0-1	0-1	0-0
NON-CONFERENCE	0-0	0-0	0-0	0-0

Score by Periods	core by Periods										
Team	1st	2nd	ОТ	тот							
South Carolina	53	56	12	121							
Opponents	77	75	17	169							

**Team Box Score** 

N.	Blaver				Tota	al	3-Poi	nt	F-Th	row		Rebo	und	s								
NO.	Player	GP-GS	MIN	AVG	FG-FGA	FG%	3FG-3FGA	3FG%	FT-FTA	FT%	OFF	DEF	тот	AVG	PF	DQ	Α	то	BLK	STL	PTS	AVG
5	JOHNSON, Meechie	2-2	72:37	36.3	13-31	.419	3-15	.200	8-8	1.000	1	6	7	3.5	3	0	4	9	0	2	37	18.5
2	CARTER, JR., Chico	2-2	67:33	33.8	10-19	.526	5-11	.455	4-6	.667	3	6	9	4.5	3	0	5	4	1	2	29	14.5
10	BROWN, Hayden	2-2	52:29	26.2	7-17	.412	2-7	.286	2-2	1.000	0	6	6	3.0	9	1	2	2	2	3	18	9.0
23	JACKSON II, Gregory "GG"	2-2	62:06	31.0	6-24	.250	0-11	.000	1-3	.333	2	6	8	4.0	4	0	1	6	0	2	13	6.5
1	WRIGHT, Jacobi	2-0	56:12	28.1	1-9	.111	1-6	.167	6-6	1.000	0	3	3	1.5	3	0	1	1	0	1	9	4.5
33	GRAY, Josh	2-0	22:17	11.1	3-5	.600	0-0	.000	1-2	.500	6	2	8	4.0	4	0	0	2	0	2	7	3.5
12	DAVIS, Zachary	2-0	22:59	11.5	1-3	.333	1-2	.500	0-0	.000	0	3	3	1.5	0	0	2	0	2	1	3	1.5
30	HANKINS-SANFORD, Daniel	2-0	16:45	8.4	1-6	.167	1-1	1.000	0-0	.000	1	1	2	1.0	2	0	0	0	0	1	3	1.5
31	BOSMANS-VERDONK, Benjamin	2-2	35:10	17.6	0-3	.000	0-0	.000	2-2	1.000	5	1	6	3.0	8	1	1	2	0	0	2	1.0
4	MINOTT, Tre-Vaughn	1-0	05:00	5.0	0-0	.000	0-0	.000	0-1	.000	0	1	1	1.0	0	0	0	0	1	0	0	0.0
21	BENSON, Ja'Von	2-0	02:23	1.2	0-0	.000	0-0	.000	0-0	.000	0	0	0	0.0	0	0	0	0	0	0	0	0.0
44	COOPER JR., Ford	1-0	09:29	9.5	0-3	.000	0-2	.000	0-0	.000	0	0	0	0.0	0	0	0	1	0	0	0	0.0
Tea	am										3	3	6					2				
Tot	tal	2	425		42-120	.350	13-55	.236	24-30	.800	21	38	59	29.5	36	2	16	29	6	14	121	60.5
Op	ponents	2	425		62-128	.484	17-41	.415	28-42	.667	32	60	92	46.0	33	0	32	27	10	16	169	84.5

#### **Team Statistics**

	USC	OPP
Scoring	121	169
Points per game	60.5	84.5
Scoring margin	-24.0	-
Field goals-att	42-120	62-128
Field goal pct	.350	.484
3 point fg-att	13-55	17-41
3-point FG pct	.236	.415
3-pt FG made per game	6.5	8.5
Free throws-att	24-30	28-42
Free throw pct	.800	.667
F-Throws made per game	12.0	14.0
Rebounds	59	92
Rebounds per game	29.5	46.0
Rebounding margin	-16.5	-
Assists	16	32
Assists per game	8.0	16.0
Turnovers	29	27
Turnovers per game	14.5	13.5
Turnover margin	-1.0	-
Assist/turnover ratio	0.6	1.2
Steals	14	16
Steals per game	7.0	8.0
Blocks	6	10
Blocks per game	3.0	5.0
Winning streak	0	-
Home win streak	0	-
Attendance	10704	6344
Home games-Avg/Game	1-10704	1-6344
Neutral site-Avg/Game	-	0-0

#### **Team Results**

Date	Opponent	Score	Att.	
01/03/2023	at Vanderbilt	Lot	79-84	6344
01/07/2023	Tennessee	L	42-85	10704





#### 2022-23 South Carolina Men's Basketball Category Leaders All games

Page 1/3 as of Jan 08, 2023

	าts

##	Player	G	Pts	Pts/G
23	Jackson II, Gregory "GG"	15	236	15.7
10	Brown, Hayden	15	168	11.2
2	Carter, Jr., Chico	14	165	11.8
5	Johnson, Meechie	13	158	12.2
1	Wright, Jacobi	15	91	6.1
31	Bosmans-Verdonk, Benjamin	14	47	3.4
33	Gray, Josh	15	38	2.5
30	Hankins-Sanford, Daniel	11	27	2.5
12	Davis, Zachary	13	22	1.7
44	Cooper Jr., Ford	11	7	0.6
21	Benson, Ja'Von	4	3	0.8
14	Sparkman, Eli	4	2	0.5

**Field Goal Percentage** 

	a courrercontage			
##	Player	FG	Att	Pct
33	Gray, Josh	15	27	.556
2	Carter, Jr., Chico	60	121	.496
10	Brown, Hayden	60	143	.420
31	Bosmans-Verdonk, Benjamin	18	44	.409
23	Jackson II, Gregory "GG"	90	223	.404
5	Johnson, Meechie	55	153	.359
1	Wright, Jacobi	33	92	.359
12	Davis, Zachary	10	29	.345
30	Hankins-Sanford, Daniel	10	37	.270
21	Benson, Ja'Von	1	6	.167
44	Cooper Jr., Ford	2	16	.125

3-Point FG Percentage

##	Player	3FG	Att	Pct
2	Carter, Jr., Chico	33	66	.500
23	Jackson II, Gregory "GG"	25	78	.321
5	Johnson, Meechie	29	94	.309
1	Wright, Jacobi	10	37	.270
21	Benson, Ja'Von	1	4	.250
10	Brown, Hayden	12	53	.226
30	Hankins-Sanford, Daniel	1	5	.200
12	Davis, Zachary	2	16	.125
44	Cooper Jr., Ford	1	12	.083

**Scoring Average** 

##	Player	G	Pts	Pts/G
23	Jackson II, Gregory "GG"	15	236	15.7
5	Johnson, Meechie	13	158	12.2
2	Carter, Jr., Chico	14	165	11.8
10	Brown, Hayden	15	168	11.2
1	Wright, Jacobi	15	91	6.1
31	Bosmans-Verdonk, Benjamin	14	47	3.4
33	Gray, Josh	15	38	2.5
30	Hankins-Sanford, Daniel	11	27	2.5
12	Davis, Zachary	13	22	1.7
21	Benson, Ja'Von	4	3	0.8
44	Cooper Jr., Ford	11	7	0.6
14	Sparkman, Eli	4	2	0.5

**Field Goal Attempts** 

##	Player	G	Att	Att/G
23	Jackson II, Gregory "GG"	15	223	14.9
5	Johnson, Meechie	13	153	11.8
10	Brown, Hayden	15	143	9.5
2	Carter, Jr., Chico	14	121	8.6
1	Wright, Jacobi	15	92	6.1

#### Field Goals Made

##	Player	G	Made	Made/G
23	Jackson II, Gregory "GG"	15	90	6.0
2	Carter, Jr., Chico	14	60	4.3
10	Brown, Hayden	15	60	4.0
5	Johnson, Meechie	13	55	4.2
1	Wright, Jacobi	15	33	2.2

3-Point FG Attempts

##	Player	G	Att	Att/G
5	Johnson, Meechie	13	94	7.2
23	Jackson II, Gregory "GG"	15	78	5.2
2	Carter, Jr., Chico	14	66	4.7
10	Brown, Hayden	15	53	3.5
1	Wright, Jacobi	15	37	2.5

#### 3-Point FG Made

J-F (	Jilit I G Made			
##	Player	G	Made	Made/G
2	Carter, Jr., Chico	14	33	2.4
5	Johnson, Meechie	13	29	2.2
23	Jackson II, Gregory "GG"	15	25	1.7
10	Brown, Hayden	15	12	0.8
1	Wright, Jacobi	15	10	0.7





### 2022-23 South Carolina Men's Basketball Category Leaders All games

Page 2/3 as of Jan 08, 2023

Eroo	Throw	Percentage	
rree	inrow	Percentage	ł

##	Player	Made	Att	Pct
44	Cooper Jr., Ford	2	2	1.000
14	Sparkman, Eli	2	2	1.000
1	Wright, Jacobi	15	19	.789
10	Brown, Hayden	36	53	.679
5	Johnson, Meechie	19	30	.633
23	Jackson II, Gregory "GG"	31	49	.633
31	Bosmans-Verdonk, Benjamin	11	19	.579
2	Carter, Jr., Chico	12	21	.571
30	Hankins-Sanford, Daniel	6	12	.500
33	Gray, Josh	8	17	.471

#### **Free Throw Attempts**

##	Player	G	Att	Att/G
10	Brown, Hayden	15	53	3.5
23	Jackson II, Gregory "GG"	15	49	3.3
5	Johnson, Meechie	13	30	2.3
2	Carter, Jr., Chico	14	21	1.5
1	Wright, Jacobi	15	19	1.3

#### **Free Throws Made**

	100 1111011011011			
##	Player	G	Made	Made/G
10	Brown, Hayden	15	36	2.4
23	Jackson II, Gregory "GG"	15	31	2.1
5	Johnson, Meechie	13	19	1.5
1	Wright, Jacobi	15	15	1.0
2	Carter, Jr., Chico	14	12	0.9

#### Rebounds

##	Player	G	Reb	Reb/G
23	Jackson II, Gregory "GG"	15	106	7.1
10	Brown, Hayden	15	77	5.1
33	Gray, Josh	15	60	4.0
31	Bosmans-Verdonk, Benjamin	14	59	4.2
5	Johnson, Meechie	13	54	4.2

#### Assists

##	Player	G	Ast	Ast/G
5	Johnson, Meechie	13	45	3.5
1	Wright, Jacobi	15	29	1.9
2	Carter, Jr., Chico	14	26	1.9
31	Bosmans-Verdonk, Benjamin	14	20	1.4
10	Brown, Hayden	15	16	1.1

#### **Rebounds Average**

##	Player	G	Reb	Reb/G
23	Jackson II, Gregory "GG"	15	106	7.1
10	Brown, Hayden	15	77	5.1
31	Bosmans-Verdonk, Benjamin	14	59	4.2
5	Johnson, Meechie	13	54	4.2
33	Gray, Josh	15	60	4.0

#### **Steals**

##	Player	G	Stl	StI/G
10	Brown, Hayden	15	13	0.9
23	Jackson II, Gregory "GG"	15	12	0.8
5	Johnson, Meechie	13	11	0.8
2	Carter, Jr., Chico	14	10	0.7
31	Bosmans-Verdonk, Benjamin	14	7	0.5

#### Offensive Rebounds

Citation (Coounido				
##	Player	G	OReb	OReb/G
31	Bosmans-Verdonk, Benjamin	14	37	2.6
23	Jackson II, Gregory "GG"	15	31	2.1
33	Gray, Josh	15	31	2.1
10	Brown, Hayden	15	18	1.2
30	Hankins-Sanford, Daniel	11	17	1.5

#### **Blocked Shots**

Dio	acca Silots			
##	Player	G	Blk	Blk/G
33	Gray, Josh	15	13	0.9
23	Jackson II, Gregory "GG"	15	13	0.9
10	Brown, Hayden	15	10	0.7
31	Bosmans-Verdonk, Benjamin	14	3	0.2
12	Davis, Zachary	13	3	0.2

#### **Defensive Rebounds**

##	Player	G	DReb	DReb/G
23	Jackson II, Gregory "GG"	15	75	5.0
10	Brown, Hayden	15	59	3.9
5	Johnson, Meechie	13	44	3.4
1	Wright, Jacobi	15	30	2.0
33	Gray, Josh	15	29	1.9

#### Minutes

##	Player	G	Min	Min/G
23	Jackson II, Gregory "GG"	15	495	32:59
10	Brown, Hayden	15	462	30:47
2	Carter, Jr., Chico	14	441	31:31
1	Wright, Jacobi	15	429	28:36
5	Johnson, Meechie	13	413	31:48

#### Fouls

##	Player	G	PF	PF/G
10	Brown, Hayden	15	50	3.3
31	Bosmans-Verdonk, Benjamin	14	36	2.6
33	Gray, Josh	15	32	2.1
23	Jackson II, Gregory "GG"	15	28	1.9
1	Wright, Jacobi	15	22	1.5

#### **Turnovers**

IuII	IUVEIS			
##	Player	G	TO	TO/G
23	Jackson II, Gregory "GG"	15	40	2.7
5	Johnson, Meechie	13	30	2.3
10	Brown, Hayden	15	30	2.0
31	Bosmans-Verdonk, Benjamin	14	25	1.8
2	Carter, Jr., Chico	14	21	1.5





## 2022-23 South Carolina Men's Basketball Category Leaders All games

Page 3/3 as of Jan 08, 2023

#### **Foul Outs**

##	Player	G	FO
10	Brown, Hayden	15	3
31	Bosmans-Verdonk, Benjamin	14	1
33	Gray, Josh	15	1





Page 1/4 as of Jan 08, 2023

**South Carolina - Game Highs** 

South Carolina - Game Highs			
POINTS	80		South Carolina St. (11/08/2022)
	79		at Vanderbilt (01/03/2023)
	74		Eastern Mich. (12/30/2022)
	74		at Georgetown (12/03/2022)
	70		at UAB (12/14/2022)
FIELD GOALS MADE	30		at Vanderbilt (01/03/2023)
	28		Eastern Mich. (12/30/2022)
	28		at Georgetown (12/03/2022)
	28		USC Upstate (11/25/2022)
FIELD GOAL ATTEMPTS	72		at Vanderbilt (01/03/2023)
	65		at George Washington (11/30/2022)
FIELD GOAL PERCENTAGE	.491	(27-55)	Presbyterian (12/11/2022)
	.475	(28-59)	USC Upstate (11/25/2022)
3 PT FG MADE	10		at UAB (12/14/2022)
	10		at Georgetown (12/03/2022)
	10		Clemson (11/11/2022)
3 PT FG ATTEMPTS	31		at Georgetown (12/03/2022)
	29		at Vanderbilt (01/03/2023)
3 PT FG PERCENTAGE	.400	(10-25)	at UAB (12/14/2022)
	.385	(10-26)	Clemson (11/11/2022)
FREE THROWS MADE	21		South Carolina St. (11/08/2022)
	14		Tennessee (01/07/2023)
FREE THROW ATTEMPTS	32		South Carolina St. (11/08/2022)
	25		Western Ky. (12/22/2022)
FREE THROW PERCENTAGE	.933	(14-15)	Tennessee (01/07/2023)
	.778	(7-9)	vs Colorado St. (N) (11/17/2022)
REBOUNDS	51		Western Ky. (12/22/2022)
	50		Clemson (11/11/2022)
ASSISTS	18		at Georgetown (12/03/2022)
	15		at UAB (12/14/2022)
STEALS	10		Tennessee (01/07/2023)
	8		vs Davidson (N) (11/18/2022)
BLOCKED SHOTS	7		vs Davidson (N) (11/18/2022)
	5		Tennessee (01/07/2023)
	5		South Carolina St. (11/08/2022)
TURNOVERS	19		Clemson (11/11/2022)
	18		Tennessee (01/07/2023)
FOULS	25		at Vanderbilt (01/03/2023)
	22		Western Ky. (12/22/2022)





Page 2/4 as of Jan 08, 2023

**Opponent - Game Highs** 

Opponent - Game Highs			
POINTS	85		Tennessee (01/07/2023)
	85		vs Colorado St. (N) (11/17/2022)
	84		at Vanderbilt (01/03/2023)
	84		at UAB (12/14/2022)
	79		at George Washington (11/30/2022)
	79		vs Furman (N) (11/20/2022)
FIELD GOALS MADE	35		Tennessee (01/07/2023)
	35		vs Colorado St. (N) (11/17/2022)
FIELD GOAL ATTEMPTS	68		Tennessee (01/07/2023)
	67		at UAB (12/14/2022)
FIELD GOAL PERCENTAGE	.583	(35-60)	vs Colorado St. (N) (11/17/2022)
	.522	(24-46)	Presbyterian (12/11/2022)
3 PT FG MADE	12		at George Washington (11/30/2022)
	12		vs Furman (N) (11/20/2022)
3 PT FG ATTEMPTS	28		Eastern Mich. (12/30/2022)
	27		at George Washington (11/30/2022)
	27		vs Furman (N) (11/20/2022)
3 PT FG PERCENTAGE	.455	(10-22)	Tennessee (01/07/2023)
	.444	(12-27)	
	.444	(12-27)	vs Furman (N) (11/20/2022)
FREE THROWS MADE	23		at Vanderbilt (01/03/2023)
	16		at UAB (12/14/2022)
FREE THROW ATTEMPTS	35		at Vanderbilt (01/03/2023)
	25		Western Ky. (12/22/2022)
FREE THROW PERCENTAGE	.941	(16-17)	at UAB (12/14/2022)
	.889	(8-9)	vs Davidson (N) (11/18/2022)
REBOUNDS	48		Tennessee (01/07/2023)
	44		at Vanderbilt (01/03/2023)
ASSISTS	22		vs Furman (N) (11/20/2022)
	21		at George Washington (11/30/2022)
STEALS	13		Tennessee (01/07/2023)
	13		at Georgetown (12/03/2022)
BLOCKED SHOTS	7		at Vanderbilt (01/03/2023)
	6		Western Ky. (12/22/2022)
	6		South Carolina St. (11/08/2022)
TURNOVERS	14		Tennessee (01/07/2023)
	13		at Vanderbilt (01/03/2023)
	13		USC Upstate (11/25/2022)
	13		vs Davidson (N) (11/18/2022)
	13		Clemson (11/11/2022)
FOULS	24		South Carolina St. (11/08/2022)
	18		Tennessee (01/07/2023)
	18		Western Ky. (12/22/2022)





Page 3/4 as of Jan 08, 2023

#### South Carolina - Game Lows

South Carolina - Game Lows			
POINTS	42		Tennessee (01/07/2023)
	53		vs Colorado St. (N) (11/17/2022)
	55		at George Washington (11/30/2022)
	56		vs East Carolina (N) (12/17/2022)
	60		vs Furman (N) (11/20/2022)
	60		vs Davidson (N) (11/18/2022)
	60		Clemson (11/11/2022)
FIELD GOALS MADE	12		Tennessee (01/07/2023)
	19		vs Colorado St. (N) (11/17/2022)
FIELD GOAL ATTEMPTS	48		Tennessee (01/07/2023)
	49		vs Furman (N) (11/20/2022)
FIELD GOAL PERCENTAGE	.250	(12-48)	Tennessee (01/07/2023)
	.311	(19-61)	vs Colorado St. (N) (11/17/2022)
3 PT FG MADE	4		Tennessee (01/07/2023)
	4		USC Upstate (11/25/2022)
3 PT FG ATTEMPTS	18		USC Upstate (11/25/2022)
	18		vs Davidson (N) (11/18/2022)
3 PT FG PERCENTAGE	.154	(4-26)	Tennessee (01/07/2023)
	.222	(4-18)	USC Upstate (11/25/2022)
FREE THROWS MADE	5		at George Washington (11/30/2022)
	6		Presbyterian (12/11/2022)
	6		Clemson (11/11/2022)
FREE THROW ATTEMPTS	9		at George Washington (11/30/2022)
	9		vs Colorado St. (N) (11/17/2022)
FREE THROW PERCENTAGE	.462	(6-13)	Clemson (11/11/2022)
	.480	(12-25)	Western Ky. (12/22/2022)
REBOUNDS	21		Tennessee (01/07/2023)
	24		vs Furman (N) (11/20/2022)
ASSISTS	5		Tennessee (01/07/2023)
	6		vs East Carolina (N) (12/17/2022)
STEALS	2		Western Ky. (12/22/2022)
	3		at Georgetown (12/03/2022)
	3		vs Furman (N) (11/20/2022)
	3		vs Colorado St. (N) (11/17/2022)
	3		South Carolina St. (11/08/2022)
BLOCKED SHOTS	0		at Georgetown (12/03/2022)
	1		at Vanderbilt (01/03/2023)
	1		vs East Carolina (N) (12/17/2022)
TURNOVERS	6		Presbyterian (12/11/2022)
	8		USC Upstate (11/25/2022)
FOULS	9		Presbyterian (12/11/2022)
	10		Eastern Mich. (12/30/2022)
	10		vs Furman (N) (11/20/2022)





Page 4/4 as of Jan 08, 2023

**Opponent - Game Lows** 

Opponent - Game Lows			
POINTS	53		USC Upstate (11/25/2022)
	57		Presbyterian (12/11/2022)
	58		Western Ky. (12/22/2022)
	58		Clemson (11/11/2022)
	64		Eastern Mich. (12/30/2022)
	64		vs East Carolina (N) (12/17/2022)
FIELD GOALS MADE	20		Western Ky. (12/22/2022)
	22		vs East Carolina (N) (12/17/2022)
FIELD GOAL ATTEMPTS	44		vs East Carolina (N) (12/17/2022)
	46		Presbyterian (12/11/2022)
FIELD GOAL PERCENTAGE	.364	(20-55)	Western Ky. (12/22/2022)
	.377	(23-61)	Clemson (11/11/2022)
3 PT FG MADE	2		USC Upstate (11/25/2022)
	3		Western Ky. (12/22/2022)
	3		at Georgetown (12/03/2022)
3 PT FG ATTEMPTS	12		USC Upstate (11/25/2022)
	13		Presbyterian (12/11/2022)
3 PT FG PERCENTAGE	.136	(3-22)	Western Ky. (12/22/2022)
	.167	(3-18)	at Georgetown (12/03/2022)
	.167	(2-12)	USC Upstate (11/25/2022)
FREE THROWS MADE	3		USC Upstate (11/25/2022)
	4		Eastern Mich. (12/30/2022)
	4		Presbyterian (12/11/2022)
FREE THROW ATTEMPTS	7		Tennessee (01/07/2023)
	7		Presbyterian (12/11/2022)
FREE THROW PERCENTAGE	.333	(3-9)	USC Upstate (11/25/2022)
	.444	(4-9)	Eastern Mich. (12/30/2022)
REBOUNDS	25		Presbyterian (12/11/2022)
	28		vs East Carolina (N) (12/17/2022)
	28		USC Upstate (11/25/2022)
ASSISTS	4		Western Ky. (12/22/2022)
	8		USC Upstate (11/25/2022)
STEALS	3		at Vanderbilt (01/03/2023)
	3		Presbyterian (12/11/2022)
	3		USC Upstate (11/25/2022)
BLOCKED SHOTS	1		vs East Carolina (N) (12/17/2022)
	1		vs Davidson (N) (11/18/2022)
TURNOVERS	8		Eastern Mich. (12/30/2022)
	8		Western Ky. (12/22/2022)
	8		vs Colorado St. (N) (11/17/2022)
FOULS	11		at George Washington (11/30/2022)
	13		at UAB (12/14/2022)
	13		Presbyterian (12/11/2022)
	13		USC Upstate (11/25/2022)





Page 1/3 as of Jan 07, 2023

South Carolina - Individual Game Highs

South Carolina - Individual Game Highs			
POINTS	26		Chico Carter, Jr. vs Davidson (N) (11/18/2022)
	25		Meechie Johnson vs Western Ky. (12/22/2022)
	24		Chico Carter, Jr. at Vanderbilt (01/03/2023)
	24		Gregory "GG" Jackson II vs Eastern Mich. (12/30/2022)
	22		Gregory "GG" Jackson II at Georgetown (12/03/2022)
	22		Gregory "GG" Jackson II vs USC Upstate (11/25/2022)
FIELD GOALS MADE	9		Chico Carter, Jr. at Vanderbilt (01/03/2023)
	9		Gregory "GG" Jackson II vs Eastern Mich. (12/30/2022)
	9		Gregory "GG" Jackson II at Georgetown (12/03/2022)
	9		Chico Carter, Jr. vs Davidson (N) (11/18/2022)
FIELD GOAL ATTEMPTS	19		Gregory "GG" Jackson II vs Eastern Mich. (12/30/2022)
	19		Gregory "GG" Jackson II at Georgetown (12/03/2022)
FIELD GOAL PERCENTAGE (min 5 made)	.857	(6-7)	Chico Carter, Jr. vs Eastern Mich. (12/30/2022)
,	.667	(6-9)	Hayden Brown vs USC Upstate (11/25/2022)
	.667	(6-9)	Chico Carter, Jr. vs Clemson (11/11/2022)
3 PT FG MADE	6	(= -/	Meechie Johnson vs Western Ky. (12/22/2022)
5111G1M22	6		Chico Carter, Jr. vs Davidson (N) (11/18/2022)
3 PT FG ATTEMPTS	11		Meechie Johnson vs Western Ky. (12/22/2022)
31110 ATTEM 13	10		Meechie Johnson at Georgetown (12/03/2022)
3 PT FG PERCENTAGE (min 2 made)	1.000	(4-4)	Chico Carter, Jr. at UAB (12/14/2022)
STITUTERCENTAGE (IIIII 2 IIIaue)	1.000	(2-2)	Jacobi Wright vs Clemson (11/11/2022)
	1.000	(2-2)	Gregory "GG" Jackson II vs South Carolina St. (11/08/2022)
FREE THROWS MADE	9	(2-2)	Hayden Brown vs South Carolina St. (11/08/2022)
FREE THROWS MADE	6		Meechie Johnson vs Tennessee (01/07/2023)
	6		Hayden Brown vs Eastern Mich. (12/30/2022)
FREE THROW ATTEMPTS	12		Hayden Brown vs South Carolina St. (11/08/2022)
FREE ITROW ATTEMPTS	10		Hayden Brown vs Sauth Carolina 3t. (11/06/2022)
FREE THROW PERCENTAGE (min 3 made)	1.000	(6-6)	Meechie Johnson vs Tennessee (01/07/2023)
TREE TIROW PERCENTAGE (IIIII 5 IIIade)	1.000	(4-4)	Jacobi Wright vs Tennessee (01/07/2023)
	1.000	(4-4)	Hayden Brown vs Davidson (N) (11/18/2022)
	1.000	(3-3)	Hayden Brown vs East Carolina (N) (12/17/2022)
	1.000	(3-3)	Hayden Brown vs USC Upstate (11/25/2022)
	1.000	(3-3)	Daniel Hankins-Sanford vs South Carolina St. (11/08/2022)
REBOUNDS	16	(3 3)	Gregory "GG" Jackson II vs Western Ky. (12/22/2022)
REDOUNDS	10		Josh Gray vs Clemson (11/11/2022)
	10		Gregory "GG" Jackson II vs South Carolina St. (11/08/2022)
ASSISTS	8		Meechie Johnson at Georgetown (12/03/2022)
A331313	7		Meechie Johnson at UAB (12/14/2022)
STEALS	3		Meechie Johnson at UAB (12/14/2022)
STEALS	3		Gregory "GG" Jackson II vs Davidson (N) (11/18/2022)
	3		Gregory "GG" Jackson II at George Washington
BLOCKED SHOTS	3		(11/30/2022)
	3		Hayden Brown vs Davidson (N) (11/18/2022)
	3		Josh Gray vs Clemson (11/11/2022)
TURNOVERS	7		Benjamin Bosmans-Verdonk vs Clemson (11/11/2022)
	5		Meechie Johnson vs Tennessee (01/07/2023)
	5		Gregory "GG" Jackson II at UAB (12/14/2022)
	5		Hayden Brown at George Washington (11/30/2022)
	5		Gregory "GG" Jackson II vs Furman (N) (11/20/2022)
FOULS	5		Hayden Brown at Vanderbilt (01/03/2023)
10020			Benjamin Bosmans-Verdonk at Vanderbilt (01/03/2023)
			- Demanini Dosinans verdonk at validerblit (01/03/2023)
	5		
	5		Hayden Brown at Georgetown (12/03/2022)





Page 2/3 as of Jan 07, 2023

**Opponent - Individual Game Highs** 

Opponent - Individual Game Highs			
POINTS	36		Emoni Bates vs Eastern Mich. (12/30/2022)
	28		Dayvion McKnight vs Western Ky. (12/22/2022)
	25		KJ Buffen at UAB (12/14/2022)
	24		Ezra Manjon at Vanderbilt (01/03/2023)
	24		James Bishop at George Washington (11/30/2022)
	24		James Moors vs Colorado St. (N) (11/17/2022)
FIELD GOALS MADE	13		Emoni Bates vs Eastern Mich. (12/30/2022)
· · · · · · · · · · · · · · · · · · ·	10		Olivier Nkamhoua vs Tennessee (01/07/2023)
	10		Dayvion McKnight vs Western Ky. (12/22/2022)
	10		KJ Buffen at UAB (12/14/2022)
	10		James Moors vs Colorado St. (N) (11/17/2022)
FIELD GOAL ATTEMPTS	25		Emoni Bates vs Eastern Mich. (12/30/2022)
FIELD GOAL ATTEMPTS	1		
FIFT D COAL DEDCENTAGE (: F	19	(10.10)	James Bishop at George Washington (11/30/2022)
FIELD GOAL PERCENTAGE (min 5 made)	1.000	(10-10)	Olivier Nkamhoua vs Tennessee (01/07/2023)
	.833	(10-12)	James Moors vs Colorado St. (N) (11/17/2022)
	.833	(5-6)	Patrick Cartier vs Colorado St. (N) (11/17/2022)
3 PT FG MADE	8		Emoni Bates vs Eastern Mich. (12/30/2022)
	5		Jordan Walker at UAB (12/14/2022)
	5		James Bishop at George Washington (11/30/2022)
3 PT FG ATTEMPTS	15		Emoni Bates vs Eastern Mich. (12/30/2022)
	12		Jordan Walker at UAB (12/14/2022)
3 PT FG PERCENTAGE (min 2 made)	1.000	(2-2)	James Moors vs Colorado St. (N) (11/17/2022)
, , , , , , , , , , , , , , , , , , , ,	.750	(3-4)	Jordan Wright at Vanderbilt (01/03/2023)
	.750	(3-4)	Garrett Hien vs Furman (N) (11/20/2022)
FREE THROWS MADE	10	(3 1)	Liam Robbins at Vanderbilt (01/03/2023)
TREE TIMONS PIADE	8		Ezra Manjon at Vanderbilt (01/03/2023)
	8		Dayvion McKnight vs Western Ky. (12/22/2022)
FREE THROW ATTEMPTS	15		Liam Robbins at Vanderbilt (01/03/2023)
FREE THROW ATTEMPTS			1
	10	(6.6)	Dayvion McKnight vs Western Ky. (12/22/2022)
FREE THROW PERCENTAGE (min 3 made)	1.000	(6-6)	Jay Heath at Georgetown (12/03/2022)
	1.000	(5-5)	Jordan Walker at UAB (12/14/2022)
	1.000	(4-4)	KJ Buffen at UAB (12/14/2022)
	1.000	(4-4)	Foster Loyer vs Davidson (N) (11/18/2022)
	1.000	(3-3)	Eric Gaines at UAB (12/14/2022)
	1.000	(3-3)	James Bishop at George Washington (11/30/2022)
REBOUNDS	10		Olivier Nkamhoua vs Tennessee (01/07/2023)
	9		Qudus Wahab at Georgetown (12/03/2022)
	9		Trae Broadnax vs USC Upstate (11/25/2022)
	9		James Moors vs Colorado St. (N) (11/17/2022)
ASSISTS	8		Zakai Zeigler vs Tennessee (01/07/2023)
	8		James Bishop at George Washington (11/30/2022)
	8		Mike Bothwell vs Furman (N) (11/20/2022)
STEALS	4		Zakai Zeigler vs Tennessee (01/07/2023)
	4		Jahmai Mashack vs Tennessee (01/07/2023)
	4		Ezra Ausar vs East Carolina (N) (12/17/2022)
BLOCKED SHOTS	6		Liam Robbins at Vanderbilt (01/03/2023)
	3		Jamarion Sharp vs Western Ky. (12/22/2022)
	3		Trey Jemison at UAB (12/14/2022)
TURNOVERS	6		Trae Broadnax vs USC Upstate (11/25/2022)
1 Onite This	4		Javon Small vs East Carolina (N) (12/17/2022)
	-		
	4		Brendan Adams at George Washington (11/30/2022)
	4		James Bishop at George Washington (11/30/2022)
	4		Garrett Hien vs Furman (N) (11/20/2022)
	4		Jalen Slawson vs Furman (N) (11/20/2022)
	4		Foster Loyer vs Davidson (N) (11/18/2022)





Page 3/3 as of Jan 07, 2023

**Opponent - Individual Game Highs** 

<u> </u>		
FOULS	5	Jairus Hamilton vs Western Ky. (12/22/2022)
	5	Baylor Hebb vs Colorado St. (N) (11/17/2022)

