Kentucky Wildcats vs. Missouri Tigers January 29 at 3 p.m. ET Memorial Coliseum (8,000) in Lexington, Ky.

UK Athletics Communication and Public Relations · (859) 396-0368 · UKathletics.com Cami Moore · (859) 396-0368 · camiranmoore@uky.edu

TV - SEC Network PBP: Sam Gore Analyst: Tamika Catchings

PIKEVILLE (EXH)

MOREHEAD STATE

UNC-GREENSBORO

RV/#24 LOUISVILLE

OHIO UNIVERSITY

MURRAY STATE

NR/RV FGCU

at Missouri*

COASTAL CAROLINA

vs. #14/14 Virginia Tech^

RADFORD

BELLARMINE

vs. Dayton^

at Minnesota

November

December

2

7

11

13

17

21

23

4

7

11

16

18

21

29

1

5

8

January

ENTUCKY

WOMEN'S BASKETBALL[®]

Radio - UK Sports Network **PBP: Darren Headrick** 630AM WLAP (Lexington)

SEC NETWORK+

SEC NETWORK+

SEC NETWORK+

SEC NETWORK+

SEC NETWORK+

Big Ten Network+

SEC NETWORK

SEC NETWORK+

SEC NETWORK+

SEC Network

SEC Netowork

FloHoops

FloHoops

ESPN

2022-23 KENTUCKY SCHEDULE

Live Stats kentuckystats.com

W, 93-45

W, 82-78

W, 73-48

W, 79-53

W, 63-45

L, 82-74

W, 70-44

W, 82-56

W, 80-74

L. 86-72

L, 51-44

L, 69-63

W, 95-86

L, 74-71

L, 71-50

L. 64-60

L, 67-48

L, 95-66

W, 81-75

L, 77-76

L, 71-68

3 P.M.

7 p.m.

7 P.M.

7 p.m.

7 P.M.

3 p.m.

7 p.m.

2 P.M.

Tickets (home games) UKathletics.com/tickets Reserved - \$10 General Admission - \$8 Kids/Seniors - \$5

Follow the Cats Twitter: @KentuckyWBB Instagram: @KentuckyWBB Facebook: /KentuckyWBB

Record: 9-11. 1-7 SEC Home: 6-7 | Away: 2-3 | Neutral: 1-1 Ranking: NR (AP) / NR (Coaches) Last Game: def. by Auburn (H), 71-68 Head Coach: Kyra Elzy (Tennessee, '99/'01) Overall: 46-32 (.590) (Third Season) at UK: 46-32 (.590) (Third Season)

Record: 14-7, 3-5 SEC

R

Home: 8-4 | Away: 4-2 | Neutral: 2-1 Ranking: NR (AP) / NR (Coaches) Last Game: def. by Georgia (A), 62-51 Head Coach: Robin Pingeton (St. Ambrose, 1990) Overall: 221-174 (.559) (13th Season) at Mizzou: 556-331 (.627) (28th Season)

QUICK FACTS

The University of Kentucky women's basketball team is in its 49th season in 2022-23, holding a 891-580 (.605) overall record. The Wildcats will play host to the Tigers on National Girls and Women in Sports Day. Kentucky is coming off a loss to Auburn, 71-68, at home last Thursday. The Wildcats allowed a pair of 11-0 runs, one in the second quarter and one in the third quarter, to give the Tigers momentum. UK spent the entire fourth guarter trying to chip into the AU lead. The Cats would get within two on four occasions, including on a

pair of free throws with 40 seconds left by Jada Walker. On the ensuing possession, Kentucky forced an Auburn turnover with 15.5 seconds left, giving the Cats one possession to tie or take the lead. However, the Cats failed to get a shot off and came up just short.

The Wildcats, who are the youngest team in the league with 10 newcomers and six freshmen, have been so close, holding at least a 10-point lead in four of their eight Southeastern Conference losses this season, and the Cats have lost by less than six points in five of their eight SEC losses in 2022-23.

• The Wildcats are ranked first in the conference and 11th nationally in turnovers forced per game (21.7), while they're also ranked first in the league in steals per game (10.6). The Cats have outscored their opponents, 454-364, in points off turnovers this season, while more than 32.5 percent of their points scored have been off turnovers.

Meanwhile, a trio of Cats are ranked in the league's top five in ٠ steals, including Walker (1st, 48), Scherr (2nd, 47) and Benton (5th, 37).

The Wildcats began to find a groove from behind the arc in confer-• ence action. The Cats have knocked down at least six shots from long range in five of their eight SEC games. They only accomplished that feat in four of their 12 nonconference games this season. Scherr is leading that effort in conference action on 15-of-37 (.405).

The Wildcats are coming off a historical run last season, claiming the 2022 SEC Women's Basketball Tournament title when, defeating No. 1 South Carolina, 64-62, at Bridgestone Arena in Nashville, Tennessee, last March.

26	TENNESSEE*	
March		

at South Carolina*

IVIALCI		
1-5	SEC Tournament	SEC Network
15-16	NCAA First Four	
17-20	NCAA First, Second Rounds	
24-27	NCAA Regionals	
31	NCAA Final Four	
April		
2	NCAA Championship	

All time in ET

#24/23 ARKANSAS* **SEC NETWORK+** SEC Network at Georgia* #7/6 LSU* SEC NETWORK+ #1/1 SOUTH CAROLINA* 12 SEC NETWORK+ 15 at Florida* SEC Network

22 at Mississippi State* SEC Network 26 AUBURN* SEC NETWORK+ 29 **MISSOURI* SEC NETWORK**

February

2

9

2

ALABAMA* **SEC NETWORK+** 13 at Ole Miss* SEC Network **GEORGIA* SEC NETWORK+** 16 19 at Vanderbilt* SEC Network+ 23 at Texas A&M* SEC Network **SEC NETWORK**



2022-23 KENTUCKY ROSTER

	NUMERICAL							
No.	Name	Pos.	CI.	Ht.	Hometown / High School / Previous College			
0	Tionna Herron	С	6-4	Fr.	Desoto, Texas / Desoto High School			
1	Robyn Benton	G	5-9	Gr.	Conyers, Ga. / Greater Atl. Christian Aca. / Auburn			
2	Saniah Tyler	G	5-6	Fr.	Florissant, Mo. / Incarnate Word Academy			
3	Kennedy Cambridge	G	5-8	Fr.	Nashville, Tenn. / Ensworth HS			
4	Eniya Russell	G	6-1	Jr.	Baltimore, Md. / Saint Vincent Pallotti HS / S. Carolina			
5	Blair Green	G	6-2	Gr.	Harlan County, Ky. / Harlan County HS			
11	Jada Walker	G	5-7	So.	Richmond, Va. / Henrico HS			
13	Ajae Petty	F	6-3	Jr.	Baltimore, Md. / Baltimore Polytechnic Inst. / LSU			
20	Amiya Jenkins	G	5-10	Fr.	Lawrenceburg, Ky. / Anderson County HS			
21	Nyah Leveretter	F	6-3	Jr.	Blythewood, S.C. / Westwood HS			
22	Maddie Scherr	G	5-11	Jr.	Florence, Ky. / Ryle HS / Oregon			
23	Cassidy Rowe	G	5-6	Fr.	Virgie, Ky. / Shelby Valley HS			
24	Zennia Thomas	F	6-2	Fr.	Lyndhurst, Ohio / Warrensville Heights HS			
25	Adebola Adeyeye	F	6-2	Gr.	Brampton, Ontario / The Rock School / Buffalo			
34	Emma King	G	5-10	Sr.	Stanford, Ky. / Lincoln County HS			

ALPHABETICAL

No.	Name	Pos.	CI.	Ht.	Hometown / High School / Previous College
25	Adebola Adeyeye	F	6-2	Gr.	Brampton, Ontario / The Rock School / Buffalo
1	Robyn Benton	G	5-9	Gr.	Conyers, Ga. / Greater Atl. Christian Aca. / Auburn
3	Kennedy Cambridge	G	5-8	Fr.	Nashville, Tenn. / Ensworth HS
5	Blair Green	G	6-2	Gr.	Harlan County, Ky. / Harlan County HS
0	Tionna Herron	С	6-4	Fr.	Desoto, Texas / Desoto High School
20	Amiya Jenkins	G	5-10	Fr.	Lawrenceburg, Ky. / Anderson County HS
34	Emma King	G	5-10	Sr.	Stanford, Ky. / Lincoln County HS
21	Nyah Leveretter	F	6-3	Jr.	Blythewood, S.C. / Westwood HS
13	Ajae Petty	F	6-3	Jr.	Baltimore, Md. / Baltimore Polytechnic Inst. / LSU
23	Cassidy Rowe	G	5-6	Fr.	Virgie, Ky. / Shelby Valley HS
4	Eniya Russell	G	6-1	Jr.	Baltimore, Md. / Saint Vincent Pallotti HS / S. Carolina
22	Maddie Scherr	G	5-11	Jr.	Florence, Ky. / Ryle HS / Oregon
24	Zennia Thomas	F	6-2	Fr.	Lyndhurst, Ohio / Warrensville Heights HS
2	Saniah Tyler	G	5-6	Fr.	Florissant, Mo. / Incarnate Word Academy
11	Jada Walker	G	5-7	So.	Richmond, Va. / Henrico HS

Coaching Staff

ENTUCKY

Head Coach: Kyra Elzy (Tennessee, 1999, 2001) – 3rd season, 11th at Kentucky
Assoc. Head Coach: Niya Butts (Tennessee, 2000; Tennessee Tech, 2002) – 2nd season, 12th at UK
Assistant Coach: Amber Smith (Kentucky, 2011) – 5th season, 12th at UK (*player/support staff*)
Assistant Coach: Jen Hoover (Wake Forest, 1991) – 1st season

PRONUNCIATION

ADEBOLA ADEYEYE TIONNA HERRON AMIYA JENKINS NYAH LEVERETTER ENIYA RUSSELL MADDIE SCHERR ZENNIA THOMAS SANIAH TYLER

ADD-IE-BOLA ADD-IE-YAY-YAY TEA-ON-UH HAIR-IN UH-ME-UH NIGH-UH LEV-ER-ETT-ER EH-NIGH-UH SHEER ZE-NIGH-UH SUH-NIGH-UH

BY CLASS

Graduate Students (3)

Adebola Adeyeye Robyn Benton Blair Green

Seniors (1)

Emma King

Juniors (4)

Nyah Leveretter Ajae Petty Eniya Russell Maddie Scherr

Sophomores (1)

Jada Walker

Freshmen (6)

Kennedy Cambridge Tionna Herron Amiya Jenkins Cassidy Rowe Zennia Thomas Saniah Tyler

BY HEIGHT

5-6	Cassidy Rowe
	Saniah Tyler
5-7	Jada Walker
5-8	Kennedy Cambridge
5-9	Robyn Benton
5-10	Amiya Jenkins
	Emma King
5-11	Maddie Scherr
6-1	Eniya Russell
6-2	Adebola Adeyeye
	Blair Green
	Zennia Thomas
6-3	Nyah Leveretter
	Ajae Petty
6-4	Tionna Herron





2022-23 KENTUCKY TV / RADIO CHART



TIONNA HERRON 0

C - 6-4 - Fr. Desoto, Texas (Desoto High School)



G - 5-9 - Gr. Conyers, Ga. (Greater Atlanta Christian/Auburn)



G - 5-6 - Fr. Florissant, Mo. (Incarnate Word Academy)



G - 5-8 - Fr. Nashville, Tenn. (Ensworth HS)





BLAIR GREEN

G - 6-2 - Gr. Harlan County, Ky. (Harlan County HS)



G - 5-11 - Jr. Florence, Ky. (Ryle HS/Oregon)



KYRA ELZY

Head Coach Third Season (11th Overall at Kentucky)



G - 5-7 - So. Richmond, Va. (Henrico HS)



G - 5-6 - Fr. Virgie, Ky. (Shelby Valley HS)



NIYA BUTTS

Associate Head Coach Seventh Season (12th Overall at Kentucky)



F - 6-3 - Jr. Baltimore, Md. (Baltimore Polytechnic Inst./LSU)



F - 6-2 - Fr. Lyndhurst, Ohio (Warrensville Heights HS)



AMBER SMITH

Assistant Coach Fifth Season (12th Overall at Kentucky)



G - 5-10 - Fr.



F - 6-2 - Gr. Brampton, Ontario (The Rock School/Buffalo)



JEN HOOVER

Assistant Coach First Season (First Overall at Kentucky)



NYAH LEVERETTER

F - 6-3 - Jr. Blythewood, S.C. (Westwood HS)

21



G - 5-10 - Sr. Stanford, Ky. (Lincoln County HS)



Assistant Athletics Director **Director of Operations** Ninth Season (14th Overall at Kentucky)



KENTUCKY women's basketball



BY THE BIG BLUE NUMBERS

Kentucky na<mark>tives</mark> on the team

wins in Kentucky Women's Basketball history

number of wins for Kentucky inside Memorial Coliseum

former Miss Kentucky Basketballs on the team

percent graduation rate for four-year players under Coach Elzy at Kentucky

years of collegiate coaching experience as a full-time assistant or head coach for Elzy, Butts, Smith and Hoover combined

wins by Kyra Elzy as head coach of the Kentucky Wildcats

straight semesters with a overall team GPA above a 3.0

number of newcomers on the team

straight seasons ranking top 25 in national attendance

NCAA Tournament appearances since 2009-10 season

Kyra Elzy is the eighth head coach in program history

		,
1	South Carolina(28)	20-0
2	Ohio State	19-0
3	Stanford	19-2
4	LSU	19-0
5	UConn	17-2
6	Indiana	17-1
7	Notre Dame	16-2
8	UCLA	17-3
9	Utah	16-2
10	lowa	15-4
11	Maryland	16-4
12	Virginia Tech	16-3
13	Michigan	16-3
14	Oklahoma	16-2
15	North Carolina	14-5
16	Duke	17-2
17	Gonzaga	19-2
18	Iowa State	13-4
19	Arizona	15-4
20	NC State	15-5
21	Villanova	18-3
22	Illinois	16-4
23	Middle Tennessee	16-2
24	Florida State	18-4
25	Colorado	15-4

NATIONAL POLLS (WEEK 12) THE ASSOCIATED PRESS TOP 25

Other UK opps receiving votes: Tennessee 47, Arkansas 2, Alabama 1

	USA TODAY/COACHES PRESEASON TOP 25	
1	South Carolina(32)	20-0
2	Stanford	19-2
3	LSU	20-0
4	UConn	18-2
5	Ohio State	19-1
6	Indiana	18-1
7	Notre Dame	16-2
8	lowa	16-4
9	Utah	17-2
10	Virginia Tech	16-3
11	Maryland	16-4
12	Oklahoma	16-2
13	UCLA	17-3
14	Arizona	15-4
15	Iowa State	13-4
16	Duke	17-2
17	Michigan	16-4
18	NC State	15-5
19	North Carolina	14-5
20	Gonzaga	19-2
21	Villanova	18-3
22	Illinois	16-4
23	Oregon	13-6
24	Arkansas	17-5
25	South Florida	18-4

Other UK opps receiving votes: Tennessee 40, Florida Gulf Coast 18, Louisville 1

	WEEK-BY-WEEK	
DATE	AP	COACHES
Preseason		RV
Week 2		
Week 3		
Week 4		
Week 5		
Week 6		
Week 7		
Week 8		
Week 9		
Week 10		
Week 11		
Week 12		





GAME NOTES

THE KENTUCKY-MISSOURI SERIES

INSIDE THE SERIES

- Kentucky leads the all-time meetings with Missouri, 10-5, in a series that began in 1989.
 In six games played in Lexington, Kentucky has never lost to Missouri at home.
- The Wildcats have won three of the last four meetings with the Tigers, but dropped their most recent appearance on Dec. 29, 2022, at Missouri, 74-71, in both teams' Southeastern Conference opener.
- Kentucky's largest margin of victory was +26 on Jan. 13, 2013 at home, 69-43.
- Kentucky's largest margin of defeat was -34 on Nov. 25, 2000 at a natural site, 86-51.

The Last 10 Meetings: Kentucky-Missouri

Date Score Outcome (Outcome (Site)	Date	Score	Outcome (Site)
12/29/22 74-71 L(A)		1/24/19	52-41	W (H)	
2/24/22	78-63	W (A)	2/8/18	78-83	L (A)
1/31/21	61-55	W (H)	1/30/17	73-67	L (A)
1/30/20	62-47	W (A)	1/5/17	64-62	W (H)
3/8/19	68-70	LOT (A)	2/25/16	69-69	W (H)

LAST TIME AGAINST MISSOURI

- Robyn Benton scored 22 points and Jada Walker had 15 points, but a late rally came up just short as Kentucky lost at Missouri, 74-71, on Dec. 29.
 - Blair Green had 13 points for the Cats, and Maddie Scherr had 11 points, five rebounds and three assists.
- Kentucky used its pressure defense to force Missouri to commit 25 turnovers and the Cats turned those into 36 points.
 - However, Missouri was able to control the boards, grabbing 41 rebounds compared to just 27 for Kentucky. The Tigers had 19 second-chance points compared to just five for the Cats.
- Things started well for the Cats early in the game. After Missouri scored first, Kentucky went on a 15-2 run, fueled by a pair of threes from Green. Kentucky would extend the lead to 17-5 on a Green layup and the Cats led 19-10 after 10 minutes of action.

HOT HANDS

Three Wildcats had hot hands in the middle of January action, resetting career highs in scoring in four straight games.

Four Straight Games, Four Straight Career Highs

Date	Points	Name	Opponent
Jan. 8	22 pts	Maddie Scherr	vs. LSU
Jan. 12	25 pts	Maddie Scherr	vs. South Carolina
Jan. 15	29 pts	Robyn Benton	at Florida
Jan. 22	22 pts	Jada Walker	at Mississippi State

PROBABLE STARTERS

#1 R	OBYN BEI	NTON G	GR. 5-9)				
	PPG	RPG	APG	SPR	MPG			
YR	17.1	2.6	2.3	1.9	29.4			
SEC	19 1	21	21	21	31.1			

Coming off 19 points against former school Auburn on Jan. 26 ... Third the SEC in FT% (81.4) ... Has scored in double digits in all 19 games she has played in this season ... Has made a 3-pointer in the last 14 straight games ... Joined the 1,000-point club after 19 points at Georgia on Jan. 5.

#5 B	LAIR GRE	EN G G	R. 6-2					
	PPG	RPG	APG	SPR	MPG			
YR	8.2	2.4	0.8	0.4	26.0			
SEC	6.6	1.4	0.8	0.5	27.7			

Has hit a 3-pointer in eight of the last 10 games ... Sat out last season with a ruptured Achilles.

#11	#11 JADA WALKER G SO 5-7						
	PPG	RPG	APG	SPR	MPG		
YR	13.5	3.2	3.1	2.4	29.8		
SEC	14.0	3.0	2.0	1.8	31.9		

Coming off four straight games of at least 14 points (17 vs. USC, 19 at Florida, 22 at MSU, 14 vs. Auburn) ... Leading the conference in steals (48) ... Second in the conference in free-throw percentage (81.7) ... Has scored in double digits in 15 games this season.

#21 NYAH LEVERETTER F JR 6-3						
	PPG	RPG	SPG	BPR	MPG	
YR	2.3	4.1	0.5	0.7	19.0	
SEC	2.4	4.8	0.8	0.6	20.4	

Had a career-high 11 rebounds against Auburn on Jan. 26, including six offensive and five defensive, adding five points.

#22	#22 MADDIE SCHERR G JR 5-11					
	PPG	RPG	APG	SPR	MPG	
YR	10.8	5.8	4.8	2.4	31.7	
SEC	16.0	6.1	3.8	3.0	36.2	

Had 16 points, eight rebounds, three assists, two steals and two blocks against Auburn on Jan. 26 ... Six straight games in double-digit scoring ... Second in the SEC with 4.8 assists per game ... Has dished out at least three assists in 18 games this season ... Second in the SEC in both steals per game (2.4) and steals (47).

KENTUCKY



SEC 0-2 1-5

0-0

0-0

1-7 0-0

1-7 1-6

0-1

0-1 0-2

1-5 1-2

1-0

0-0 0-0

0-0

1-7 1-7

1-5 0-1

0-1

0-0 0-3 1-4

1-2 0-1 0-4

0-0

1-3 0-2 0-0

0-5 1-2

1-2 0-5

1-4

0-4

1-0 0-0 0-3 0-0 1-7

0-4 N/A

Ó-0 0-0

0-0

1-3 0-3 0-1 1-5 0-2

0-2 0-0 1-7 0-0 1-2 0-5

0-0 0-0 1-7 0-0 0-1

1-4 0-2 1-7 1-7 1-4

0-1 0-0 0-0 0-0 0-0 0-0 0-0 0-4 0-0

0-0 0-0 1-3 0-0 0-1 1-6

0-0 0-0

0-0

RENTOCKT S RECORD	WHEN.
Loading or tigd at halftime	ALL 8-2
Leading or tied at halftime Trailing at halftime	8-2 1-9
Shoot 50 percent or higher	2-0
Shoot 60 percent or higher	0-0
Shoot less than 50 percent	7-11 4-1
Shoot higher percentage than opp. Shoot lower percentage than opp	5-10
Opp. shoot worse than 50 percent	7-10
Opp. shoot 50 percent or higher	2-1
Opp. shoot 60 percent or higher	1-1
Score less than 60 points Score 60 or more points	0-3 9-8
Score 70 or more points	8-4
Score 80 or more points	5-0
Score 90 or more points	1-0
Score 100 or more points	0-0 3-0
Opp. score less than 50 points Opp. score 50 or more points	6-11
Opp. score 60 or more points	4-10
Opp. score 70 or more points Opp. score 80 or more points	4-7
Opp. score 80 or more points	1-3
Opp. score 90 or more points Opp. score 100 or more points	0-1 0-0
Outrebound or same as opponent	6-4
Outrebound or same as opponent Outrebounded by opponent	3-7
Commit fewer turnovers than opp.	8-5
Commit same turnovers as opp. Commit more turnovers than opp.	0-1 1-5
Commit single digit turnovers	0-0
Force 20 or more turnovers	8-4
Force 25 or more turnovers	4-2
Force 30 or more turnovers	2-0
Make 6 or more 3-pointers Make 5 or fewer 3-pointers	3-6 6-5
Opp. make 6 or more 3-pointers	4-3
Opp. make 5 or fewer 3-pointers	5-8
Game decided by 10 pts or less:	4-7
Game decided by 1-5 pts:	1-4
Game decided by 6-10 pts: Game decided by 11-15 pts:	3-3 0-1
Game decided by 16+ pts:	5-3
Overtime games:	0-0
Televised games:	8-10
SEC Network+	6-5 1-0
Big Ten Network+ ESPNU	0-0
ESPN2	0-0
ESPN	0-1
SEC Network Games vs. AP ranked opponents:	1-4 0-4
Games vs. AP Top 10	0-4
Games following a loss:	3-7
Games following a win:	5-4
More points in the paint than opp.: Fewer points in the paint than opp.:	6-2 3-8
Same points in the paint than opp.:	0-1
More points off turnovers:	9-3
Fewer points off turnovers:	0-7
Same points off turnovers:	0-1 7-3
More bench points than opp.: Fewer bench points than opp.:	2-8
Same bench points as opp.:	0-0
More 2nd-chance points than opp.:	6-4
Fewer 2nd-chance points than opp.:	3-5
Same 2nd-chance points as opp.: At least one UK player scores 10+:	0-2 9-11
At least two UK players score 10+:	9-11
At least three UK players score 10+	8-6
At least four UK players score 10+:	2-1
At least five UK players score 10+: At least six UK players score 10+:	1-0 0-0
At least seven UK players score 10+:	0-0
At least eight UK players score 10+:	0-0
On Monday:	1-1
On Tuesday: On Wednesday:	0-0 3-0
On Thursday:	3-0 1-4
On Friday:	1-1
On Saturday:	0-0
On Sunday: In November:	3-5 5-1
In December:	3-4
In January:	1-6
In February:	0-0
In March: In April:	0-0 0-0
	0-0

SCHERR EFFORT: STUFF THE STATS

- Junior guard Maddie Scherr has taken on a new role since the start of the Southeastern Conference schedule.
 - From averaging 7.3 points per game in the nonconference season, she is averaging 16.0 points per game in conference action.
 - She is coming off five straight games scoring at least 15 points and six straight games scoring in double digits.
 - That includes back-to-back games of resetting her career high in points scored (22 pts, 25 pts) and field goals (10 FG, 10 FG), both of which came against top-five ranked opponents (LSU, South Carolina).
- The Florence, Kentucky, native is the only player in the Southeastern Conference that has at least 90 assists (96) **and** 40 steals (47). She is also just shy of averaging at least 5.0 in three statistical categories.
 - 10.8 points per game
 - 5.8 rebounds per game (leads the team)
 - 4.8 assists per game (leads the team)
 - She is ranked in the top three of four the league's statistical categories:
 - Third in the SEC in assists (96).
 - Second in the SEC in assists per game (4.8).
 - Second in the SEC steals (47).
 - Second in the SEC in steals per game (2.4).

PRIMETIME OR SHOWTIME

- Her nickname is primetime, but coach calls her showtime.
 - Regardless of what you call her, Robyn Benton is known for turning on in big moments.
 - That is evident by her 22.4 points per game in UK's five true road games this season, including the top two scoring performances of her career (29 at Florida, 24 at Mississippi State).
- Benton scored a career-high 29 points, including 17 points in the fourth quarter, in Kentucky's win at Florida on Jan. 15.
 - She also went 10-of-10 from the line in that game. It marked the second time this season she has made 10 free throws *(first at Missouri on Dec. 29)*. Meanwhile, she is shooting 87.9 percent from the line in SEC action this season (29-33).
 - She made at least one 3-pointer for the 12th straight game.
- The graduate guard has scored in double digits in all 19 games that she has played in this season, and she has led Kentucky in scoring in 10 games in 2022-23.
 - Before this season, she had only led UK in scoring on two instances.
- She eclipsed 1,000 career points at Georgia on Jan. 5.
 - She is the only current Wildcat with at least 1,000 career points.
- Fun Fact: Benton has a degree in broadcast journalism and is currently working on a masters in business administration.

FRESHMAN FEVER

- Kennedy Cambridge, a freshman guard from Nashville, Tennessee, has won the heart of Big Blue Nation for her gritty and scrappy style of play.
 - It may never show up on the stat sheet, but Cambridge is going to get on the floor and make momentum-changing hustle plays.
- Some of her single-game career highs this season include nine points, eight rebounds, three assists and three steals.
- Midway through the season, she joked that she wanted people to start calling her, "lil' foh," like "little four."
- Fun Fact: There are seven Cambridge brothers and sisters, including her, and they're all athletic. Her two older brothers, Desmond and Devan, are playing basketball at Arizona State. Her older sister, Jordyn, is an All-Southeastern Conference Defensive Teamer at Vanderbilt and her younger sister, Jaloni, is ESPN's Class of 2024 No. 1 high school girls basketball player in the country.



KENTUCKY.



WHAT KYRA ELZY IS PREACHING RIGHT NOW ...

- You have to have a "built different" mentality.
- I am looking for progression, not perfection.
- I'm not coaching effort; they want to win.
- We have been knocked down, but we are not defeated.
- Stay the course, we are doing some good things.
- You win together, you lose together.
- We brought 10 new people into the fold and we still have solid team chemistry.

COMEBACK CATS

- Kentucky had a huge road win at Florida, 81-75, on Jan. 15 to snap a five-game losing streak and earn its first win in the Southeastern Conference this season.
- The Wildcats, who were down 16 points in the second quarter and six points at halftime, only led the game for 10 minutes and 33 seconds.
 - It marked Kentucky's largest deficit overcome in a win against an SEC opponent in program history (16 points).
 - It marked the fourth comeback of 16 points in a win against an SEC opponent in program history, most recently on Feb. 14, 2013 against South Carolina.
 - It tied Kentucky's largest deficit overcome in a win in an SEC road game (16 points). Kentucky also came back from 16 points down at Ole Miss on Feb. 8, 2007 in a victory.
 - For the first time this season, three Cats scored at least 15 points.
 - Robyn Benton led UK with a career high 29 points, while she scored 17 of those 29 points in the fourth quarter alone. Benton also went 10-of-10 from the line.
 - Jada Walker added 19 points, while Maddie Scherr contributed 18 points.
- The Wildcats forced the Gators to commit 24 turnovers, while committing just 15 themselves, while the Cats outscored the Gators, 28-13, in points off turnovers.
 - Kentucky made a season-high 17 steals in the game.

WORK IN PROGRESS

WE DON'T MAKE IT EASY

- Of Kentucky's 11 losses this season...
 - Seven were by 10 points or less.
 - Six were to teams either ranked or receiving votes in one or both of the national polls.
 - In five, Kentucky tied or led its opponent in the second half.
- Of Kentucky's eight SEC losses this season...
 - In four, it has held at least a 10-point lead in the game
 - at Missouri ... at Georgia ... vs. South Carolina ... at Mississippi State
 - In five, it was by six points or less.

"ROLL UP YOUR SLEEVES & EARN YOUR BLUE"

- After Kentucky's loss to Murray State on Dec. 16, head coach Kyra Elzy had a message to her team, "Roll up your sleeves and earn your blue."
 - This has remained a motivational theme since then.
- That very next day, and every practice and shootaround until Monday, Dec. 26 (when they earned their blue back), the team wore solid black and solid green jerseys.

RAGE ROOM

- After Kentucky's loss at Georgia on Jan. 5, the coaching staff surprised the team with a day off practice... but not a day off.
- Sometimes you just have to mix it up and do something different.
 - The program went to "LexRage" to let off some steam. The coaching staff and players huddled in a circle and disclosed the things they wanted to "let go." Then, they separated into several rage rooms and let off some steam! They put on protective gear, cranked up the music and used bats to hit everything from printers to TVs; they even got to throw bottles at walls.

KENTUCKY UNDER COACH ELZY

KENTUCKT UNDER COACH ELZY
(2021-Present) Total
Home Games
Memorial Coliseum
Rupp Arena2-4
Road Games11-14
Neutral Sites5-4
SEC Games
Home9-10
Road9-11
Regular season, nonconference
Home19-4
Road2-3
Neutral1-1
vs. ranked teams in nonconference 2-4
SEC Tournament5-1
NCAA Tournament1-2
Leading or tied at halftime
Trailing at halftime6-23
Shoot 50 percent or higher 15-1
Shoot less than 50 percent
Shoot higher percentage than opp
Shoot lower percentage than opp 16-27
Shooting same percentage as opp0-0
Opp. shoots worse than 50 percent
Opp. shoots 50 percent or higher
Score fewer than 60 points0-12
Score 60 or more points
Score 70 or more points
Score 80 or more points23-2
Score 90 or more points7-0
Score 100 or more points0-0
Opp. scores 30 or fewer points0-0
Opp. scores 40 or fewer points
Opp. scores 50 or fewer points
Opp. scores 60 or fewer points
Opp. scores 60 or more points
Opp. scores 70 or more points 11-23
Opp. scores 80 or more points
Opp. scores 90 or more points0-2 Outrebounds or same as opponent
Outrebounded by opponent
Commits fewer turnovers than opp
Commits same turnovers as opp
Commits more turnovers than opp
Force 30 or more turnovers
Makes 6 or more 3-pointers 32-13
Makes 5 or fewer 3-pointers15-19
Game decided by 10 pts or fewer
Game decided by 1-5 pts8-7
Game decided by 6-10 pts 10-11
Game decided by 11-15 pts6-4
Game decided by 16+ pts21-10
Overtime games1-0
Televised games (including SECN+)45-30
Games vs. ranked opponents9-18
Games vs. top 10 ranked opponents2-10
Games following a loss14-15
Games following a win29-17
More points in the paint than opp24-3
Fewer points in the paint than opp19-26
Same points in the paint than opp
More bench points than opp
Fewer bench points than opp10-16 Same bench points as opp2-2
More 2nd-chance points than opp2-2
Fewer 2nd-chance points than opp17-17 Same 2nd-chance points as opp2-2
On Monday
On Tuesday
On Wednesday
On Thursday
On Friday
On Saturday
On Sunday
In November
In November
In December11-7
In December
In December

KENTUCKY



SEC STANDINGS (JAN. 27)

Team	SEC	Pct.	All
LSU	8-0	1.000	20-0
South Carolina	8-0	1.000	20-0
Tennessee	8-0	1.000	16-7
Ole Miss	6-2	.750	17-4
Alabama	5-3	.625	16-5
Arkansas	4-4	.500	17-6
Mississippi State	4-4	.500	15-6
Georgia	3-5	.375	14-8
Missouri	3-5	.375	14-7
Florida	2-5	.286	13-7
Auburn	2-6	.250	12-8
KENTUCKY	1-7	.125	9-11
Texas A&M	1-7	.125	6-12
Vanderbilt	0-7	.000	9-12

CAREER DOUBLE-DOUBLES ADEBOLA ADEYEYE (6 CAREER) 2019-20 (2) 01/04/20 at Miami (OH) 16 pts, 14 rbs Eastern Michigan 01/18/20 14 pts, 14 rbs 2020-21 (1) 12/13/20 Akron 14 pts, 10 rbs 2021-22 (3) Oklahoma 11/21/21 12 pts, 13 rbs Akron 01/19/22 16 pts, 10 rbs at Ohio 01/24/22 12 pts, 10 rbs JADA WALKER (1 CAREER) 2022-23 (1) 11/13/22 Coastal Carolina 21 pts, 10 asts AJAE PETTY (2 CAREER) 2022-23 (2) **UNC-Greensboro** 12/04/22 10 pts, 12 rbs at Minnesota 12/07/22 16 pts, 12 rbs

TRACKIN' TURNOVERS

- The Wildcats have won or tied the turnover battle in 14 of 20 games this season.
 - The Cats have forced 17 of their 20 opponents into at least 17 turnovers.
 - The Cats have forced 12 of their 20 opponents into at least 20 turnovers.
 - The Cats have forced six of their 20 opponents into at least 25 turnovers.
 - The Cats have forced two of their 20 opponents into at least 30 turnovers.
- Kentucky leads the Southeastern Conference in turnovers forced per game (21.7).
- More than 32.5 percent of the Cats' points have been off turnovers.
 - The Wildcats have outscored their opponents in points off turnovers, or on one occasion, tied their opponent in points off turnovers, in 13 of 20 games this season.
 - The Wildcats have outscored their opponents, 454-363, in points off turnovers in 2022-23.

I'LL HAVE THE COMBO

- Returning sophomore guard Jada Walker and junior transfer guard Maddie Scherr have taken on familiar, yet new, roles this season, playing as combo guards.
 - Walker is known for her speed, attacking and explosive play making, while Scherr is known for being methodical, picking a part the defense and making opponents pay for their defensive mistakes.
- Fun Fact: Both guards have had games recording double-digit assists this season.

RING SEASON

- A 2022 SEC Championship ring simply wasn't enough for Blair Green, so she added another.
- University of Kentucky men's basketball guard CJ Fredrick proposed to Green over the Christmas break.
 - The two hit it off in the training room last season, both recovering from injuries, and they have been inseparable ever since.

PORTAL PICKUP

- Kentucky's four transfers have made an immediate impact, despite three of the four transfers coming off the bench for most of the season.
 - Maddie Scherr has started every game this season, while Adebola Adeyeye has made five starts this season, but is currently not in the starting lineup.
- Through the exhibition game and 20 games this season, UK's four transfers have accounted for 33.6 percent of its scoring efforts (501 of 1,490) and 46.0 percent of its rebounding efforts (346 of 752).
 - The transfers had their best collective performance this season in both points and rebounds against Ohio on Dec. 21. The four Cats were responsible for 41 points of 95 total points and 23 rebounds of 36 total rebounds.
 - All four transfers contributed to both points and rebounds in the game.
- The four transfers are averaging more than 18.3 minutes per game through the exhibition game and 20 games thus far in 2022-23.
 - All four transfers have played in every game this season except for Eniya Russell, who has had a couple of minor health setbacks.

Transfers Leading Kentucky Through 20 Games in 2022-23

Name	Pts	Rbs	Asts	Stls	Blks
Adebola Adeyeye		3		2	3
Ajae Petty		8			6
Eniya Russell					1
Maddie Scherr	3	5	16	10	9



WHAT YOU DON'T KNOW ABOUT NYAH LEVERETTER

- Junior forward Nyah Leveretter is never late and lives a very structured life. Coming from a military family, the lessons she has learned about organization and discipline directly translate to her life as a student athlete.
 - The junior was born at Fort Campbell, Kentucky, an Army base that sits right on the border of Tennessee and the Bluegrass State. She lived there for a few years and moved to Japan once she turned five.
- Being in a military family, there are some ideals and practices that become so normal you don't realize it.
 - "I'm a very structured person. Like very. And I didn't realize it until I was around other people who weren't as structured," Leveretter said. "I felt like I was a structure maniac, and they weren't and it drives me insane. When people are late to things, it makes me tick so bad. And I didn't realize it was because I was raised this way."
- This shows up for her as a student as well.
 - "Even when I'm turning in assignments, I don't like turning things in late,"
 Leveretter said. "I don't ever do that. If I don't have an A, or at least a B, I'm mad at myself, like really mad."

SKKRRRTT SKKRRRTT, ROAD WIN

- Kentucky defeated Minnesota, 80-74, on Dec. 7 at Williams Arena in Minneapolis, Minn.
 - The Wildcats defeated their first Big Ten Conference opponent in a true road game since Dec. 1, 2004, when Kentucky won at Northwestern, 70-63.
 - The Wildcats scored their most points in a true road game against a Power Five nonconference opponent (80) since Nov. 19, 1998 at Ohio State (92).
- Four Wildcats scored in double digits for the first time this season, as the Cats scored at least 80 points for the third time this season (their 3-0 this season when scoring at least 80 points).
 - Jada Walker led with 19 points, while Robyn Benton scored 18 points, including 12 points in the third quarter. Ajae Petty had a career-high 16 points (and 12 rebounds for her second straight double-double), as Blair Green added 11 points.

BIG BLUE BAHAMAS (NOV. 19-25)

KENTUCKY GOES 1-1

- Kentucky rallied in the final three quarters against No. 14/14 Virginia Tech, but came up short, falling, 82-74, in the first game of the Baha Mar Hoops Pink Flamingo Championship.
 - The Wildcats trailed by 18 points entering the final period but outscored the Hokies, 25-15, in the stanza.
 - The Cats got 17 points from Jada Walker and 13 points from Robyn Benton. Ajae Petty had 12 points, while Maddie Scherr had six points, seven rebounds and four assists before fouling out.
- Kentucky earned a win over Dayton, 70-44, in its final game of the championship, as the Wildcats held the Flyers to the fewest amount of points they have held a team to all season.
 - Maddie Scherr had an outstanding all-around game for the Cats. She scored just five points but dished out 11 assists, grabbed eight rebounds and had four steals. Jada Walker had 11 points and three steals in the game.

20-POINT SCORING GAMES

ROBYN BENT	ON	7
23	vs. Missouri	02/27/20
22	vs. DePaul	12/09/21
20	vs. Louisville	12/11/22
22	vs. Ohio	12/21/22
22	at Missouri	12/29/22
29	at Florida	01/15/23
24	at Mississippi State	01/22/23
JADA WALKE	R	5
21	at LSU	01/30/22
21	vs. Mississippi State	03/03/22
21	vs. Coastal Carolina	11/13/22
20	vs. UNC-Greensboro	12/04/22
22	at Mississippi State	01/22/23
MADDIE SCH	ERR	2
22	vs. LSU	01/08/22
25	vs. South Carolina	01/12/23
BLAIR GREEN	I	1
22	vs. Vanderbilt	01/17/21

KENTUCKY

UK IN NCAA/SEC STATS

UK IN	NCAA/9	SEC S	TATS	
TEA	AM (AS OF	JAN.	27)	
Category	NCAA Rar	nk S	EC Rank	Stat
Ast/TO Ratio	152		10	0.83
Asts/game	89		5	14.7
Blks/game	69		8	4
FG%	145		10	41.3
FG% defense	291		13	42.7
Fouls/game	331		14	20.7
FT Attempts	111		9	18.25
FT%	145		3	71.2
FT Made/game	103		9	13
Reb. margin	251		11	-2.1
Def. Rebs/game	341		14	21
Off. Rebs/game	56		6	13.6
Rebs/game	265		13	34.65
Scoring Def.	274		14	68.3
Scoring Margin	182		12	1.6
Scoring Off.	104		10	69.8
Steals/game	25		1	10.6
3FG Atm./game	220		6	17.8
3FG%	301		13	27.2
3FG% defense	258		12	32.2
3FG/game	265		11	4.8
-				
TO margin	45		2	4.05
TOs Forced	11		1	21.7
TOs/game	265		13	17.6
W-L%	214		12	45
INDIVIDUAL	1	NCAA	SEC	STAT
Assist/TO Ratio				
Maddie Scherr Assists		129	8	1.66
Maddie Scherr		43	3	96
Assists Per Game			-	
Maddie Scherr Field Goal Percent		45	2	4.8
Robyn Benton	uge	205	12	40.8
Field Goals		102	0	115
Robyn Benton Free-Throw Percer	ntage	102	9	115
Robyn Benton	0	112	2	81.7
Jada Walker Free Throws		119	3	81.4
Robyn Benton		103	7	70
Points		00		227
Robyn Benton Points Per Game		89	9	327
Robyn Benton		72	6	17.2
Steals		29	1	10
Jada Walker Maddie Scherr		42	2	48 47
Robyn Benton		144	5	37
Steals Per Game Jada Walker		48	2	2.40
Maddia Schorr		=+0 E 0	2	2.40

58

144

3

7

2.35

1.95

Maddie Scherr

Robyn Benton

FUN IN THE SUN

.

- The Wildcats enjoyed seven days and six nights at the luxurious Baha Mar Resort in Nassau, The Bahamas, during the Thanksgiving week.
- While basketball was at the forefront of the "business trip," there was no shortage of free time to explore all that the resort had to offer and there was plenty to explore!
 - With just a short walk from their rooms, the team and staff enjoyed half a dozen pools, the stunning shorelines, a beachfront waterpark, water activities, more restaurants than you can count on two hands and so much more.
- The team also enjoyed one dinner off the resort at "Twisted Lime," while they also recovered from all of their fun in the sun with a yoga session in the middle of their stay.
- The tropical triumph against Dayton made their Thanksgiving Day celebrations, the next day, all the more merrier, as the team and staff (and all the families that traveled, too, there was so many!) gathered for their last meal together on the island before departing Friday.

AJAE PETTY STEPPIN' UP

PETTY IN PARADISE

- Ajae Petty had a career outing in The Bahamas (Nov. 19-25).
 - The junior transfer from LSU put together back-to-back, 12-point scoring games to tie her career high in scoring against both then-No. 14 Virginia Tech and Dayton.
 - It marked the first instance this season she had scored in double figures, doing it not once, but twice.
- During the championship, she also set career highs in field-goals made (6 vs. Tech), field-goal attempts (9 vs. Dayton), offensive rebounds (5 vs. Dayton) and minutes played (20 vs. Dayton).
 - She also tied her career high in assists (1 vs. Dayton) and steals (2 vs. Dayton).

DOUBLE-DOUBLE STREAK

.

- Petty came off the bench to record her first career double-double on 10 points and a career-high 12 points in just 16 minutes against UNC-Greensboro on Dec. 4.
 - It marked the third straight game she scored in double digits.
 - It marked the third game this season she has led the team in rebounds.
 - She has made at least two steals the last three straight games.
 - She added two blocks and two steals.
- Petty had her second straight double-double on a career-high 16 points and a careerhigh tying 12 rebounds on a career-high 30 minutes at Minnesota on Dec. 7.
 - The last time a player had back-to-back double-doubles was Dre'una Edwards (18 points, 14 rebounds) against Mississippi State on March 3, 2022 and (13 points, 10 rebounds) against LSU on March 4, 2022.
 - It marked the fourth straight game she scored in double digits.
 - It marked the fourth game this season she has led the team in rebounds.
 - She added one assist and one steal.

JADA WALKER'S DOUBLE-DOUBLE

- In her third game of the season against Coastal Carolina on Nov. 13, Jada Walker recorded the first double-double of her career, leading Kentucky with a career-high tying 21 points and a career-high 10 assists. She also added a season-high five steals, three rebounds and a block.
 - Her career-high 10 assists were five more than her previous career high.
 - Her career-high 10 assists was the most assists recorded in a game to that point in the season among all players in the Southeastern Conference.
 - Her 21-point game marked just the third instance in her career she has recorded 20+ points.
 - She became just the sixth Kentucky player since the turn of the century to record a double-double on points and assists, while her 21 points were the fourth-most points recorded among all-time Kentucky players who have recorded a double-double on points and assists.
 - Also in that game, she went 3-of-3 from long range.



KENTUCKY.

DIRTY JOBS (FOR A CAUSE)

- After a three-hour practice and just one day before its home game against UNC-Greensboro, all 15 of the University of Kentucky women's basketball players volunteered two hours at the Lexington Hope Center on Dec. 3.
- This wasn't just your average-joe volunteering, either, these Cats got their hands dirty.
 First, the team cleaned almost 100 mattress pads.
 - Using disinfectant wipes, Clorox spray and paper towels, the Cats made an assembly line in order to clean both sides of almost a hundred mattress pads that homeless folks regularly use to find a spot on the floor and sleep on at the Lexington Hope Center.
 - Second, the team scrubbed two hallways worth of windows, walls and floors.
 - They sprayed down the windows and the walls, wiping them clean, attacked the base boards, swept the hallways and even mopped.
- **Fun Fact:** Kyra Elzy is on the board of the Lexington Hope Center. Less than a week prior to the team volunteering there, the program hosted the inaugural Hoops and Heels event on Nov. 29, connecting female business leaders with our players. Thanks to the event, more than 300 pairs of heels were also donated to the Lexington Hope Center that night.

THE RETURNING FIVE

- Kentucky women's basketball has five returners in guards Robyn Benton, Blair Green, Emma King and Jada Walker and forward Nyah Leveretter.
 - Green is returning for her fifth year. She sat out last season with a ruptured Achille's tendon suffered in the preseason. Green, who was a member of the Class of 2018 alongside best friend and roommate Rhyne Howard, who was selected the WNBA's No. 1 draft pick, has played in 90 games and made 25 starts during her three active seasons at Kentucky (2018-21). She averaged 5.7 points on 41.2 percent shooting from the field, including 59 3-pointers on 33.3 percent shooting from long range.
 - The Wildcats are expecting point guard Walker to step into a greater leadership role despite being just a sophomore. In 2021-22, the rookie played in 31 games and made 22 starts, including the last 18 straight games of the season. That included Kentucky's 10-game win streak en route to its 2022 Southeastern Conference Women's Basketball Tournament title, a run that included knocking off four straight teams (Mississippi State, LSU, Tennessee, South Carolina) in the tournament to win the title. Walker averaged 10.4 points per game and 3.0 rebounds per game last season and combined for 64 assists and 47 steals. She was named a 2022 SEC All-Freshman Team member last season, Kentucky's first since Green and Howard were both named to the list in 2019.
 - Benton returned to the Bluegrass for her fifth year of collegiate eligibility and her third year as a Cat. She played in 25 games last season, making nine starts, providing 8.8 points per game and 2.5 rebounds per game. Benton hit a season-high trio of 3s in Kentucky's win over Tennessee in the 2022 SEC Tournament. Meanwhile, she made 25 of her 67 attempts from long range last season.
 - King took on a larger role as a junior last season, playing in a career-high 26 games and making two starts. She scored 58 points on the season, adding 32 rebounds, 31 assists, nine steals and eight blocks.
 - Junior Leveretter is stronger and more confident than ever before. She played in 25 games last season, earning 11 starts, making a big impact on the boards, combing for 65 rebounds in 2021-22. She went 50.0 percent from the field, too, connecting on 16 of her 32 shots last season.

STAT SUPERLATIVES

UK career statistical superlatives among current players:

Most Games Played for UK: Blair Green, 110

Most Games Started: Jada Walker, 42

Consecutive Games Started: Blair Green, 38 Jada Walker, 38

Games with Double-Figure Scoring:

	<u>2022-23</u>	Career
Robyn Benton	19	58
Jada Walker	15	32
Maddie Scherr	9	13
Blair Green	7	24
Ajae Petty	7	8
Eniya Russell	1	3
Adébola Adeyeye		22

Current Streak of Consecutive Games Played with Double-Figure Scoring: Robyn Benton, 19 Maddie Scherr, 6 Jada Walker, 4

Current Streak of Consecutive Games with Double-Figure Rebounding: Nyah Leveretter, 1

Games with a Double-Double:

Maddie Scherr

Blair Green

Games with a Double-Double.					
	2022-23	Career			
Adebola Adeyeye		6			
Ajae Petty	2	2			
Jada Walker	1	1			
Current Streak of Conse Double-Double:	ecutive Game	es with			
40-point games:	<u>2022-23</u> 	Career 			
30-point games:	2022-23	Career			
20-point games: Robyn Benton Jada Walker	<u>2022-23</u> 5 3	Career 7 5			

Current Streak of Consecutive 20-point games:

2

2

1

Current Streak of Consecutive Games with a 3-pointer: Robyn Benton, 14 Blair Green, 3 Maddie Scherr, 2 Emma King, 1

Current Streak of Consecutive Games with at least one steal: Maddie Scherr, 11 Jada Walker, 7 Kennedy Cambridge, 7 Adebola Adeyeye, 1







WE HAVE OUR HANDS FULL, LITERALLY!

- UK has the youngest team in the conference in 2022-23.
- Kentucky brought in 10 newcomers (six freshmen, four transfers) for 2022-23.
 - UK's newcomers include two former Miss Kentucky Basketball's in Amiya Jenkins (freshman) and Maddie Scherr (junior transfer).
 - UK's four transfers come from prominent programs in Adebola Adeyeye (Buffalo), Ajae Petty (LSU), Maddie Scherr (Oregon) and Eniya Russell (South Carolina).
 - Fun Fact: Kentucky's four transfers actually have one more combined starts (45) than its five returners from 2021-22, so it may be a new team, but it has experience.
- Kentucky is tied with Georgia for the most newcomers in the Southeastern Conference this season.

Newcomers in the SEC (Freshmen and Transfers)

No.	Team	No.	Team
3	Arkansas	7	Florida
3	South Carolina	7	Mississippi State
3	Missouri	9	Ole Miss
4	Texas A&M	9	LSU
5	Vanderbilt	9	Auburn
6	Tennessee	10	Kentucky
6	Alabama	10	Georgia

BALTIMORE BABIES

- Ajae Petty, a junior transfer from LSU, and Eniya Russell, a junior transfer from South Carolina, are reunited at last.
- The pair of Baltimore natives first met while playing on their middle school basketball team. They played several seasons together until they were separated by high school transfers and college commitments, only to be finally reunited as teammates this season.
 - "Living with Eniya has made this transfer a lot smoother for me, especially with having someone to relate to," Petty said.
 - This duo joined the team with a secret weapon knowing what to expect from one another at all times.
 - "I know when she wants the ball and where she wants it," Russell said. "I know what she's capable of. We've been playing together for so long, I just know her game."
- Fun Fact: If you ask them both the biggest difference between their prior programs and Kentucky, they will simultaneously say, "conditioning!"

OPEN-HEART SURGERY: TIONNA HERRON

- Tionna Herron, a freshman center, is recovering from successful open-heart surgery.
- The Wildcat, who was operated on on Aug. 24, returned to campus on Oct. 1, where she is continuing rehabilitation until she receives the all-clear to return to normal activity.
- Prior to Herron arriving in Lexington in June, she was made aware of a structural abnormality involving her heart. When she got to campus to begin her collegiate career, UK Athletics consulted second opinions and surgical repair was recommended before returning to athletics at a high level. Herron underwent successful open-heart surgery at Texas Children's Hospital in Houston, Texas.
- Herron, a 6-4 post from DeSoto, Texas, signed with Kentucky during the early signing period in November 2021. She was labeled a four-star prospect by ESPN.com and was ranked the 11th-best post player and 69th-best overall player in the class of 2022. The athletic newcomer joined the program after leading DeSoto High School to back-to-back 6A Texas State Championships, including a 28-2 record in 2020-21 and a 35-2 record in 2021-22. Last season, she started for a squad that was ranked No. 1 in MaxPreps' Preseason Top 25 and No. 2 in MaxPreps' Final Top 25.
 - Herron was named a two-time Texas Association of Basketball Coaches All-State selection her junior and senior years, averaging 16.0 points, 8.0 rebounds and 2.0 blocks last season.
- There is no timetable on her return to game action.
- **Fun Fact:** Kenneth Horsey, starting offensive guard and team captain on the Kentucky football team, also had successful open-heart surgery in 2018. He reached out to Herron on Twitter, unprompted, on his own, wishing her well and offering to talk with her about the tribulations she may be going through whenever she needs it.

BLUE HEART AWARD

- Kentucky head coach Kyra Elzy and the coaching staff give out a "Blue Heart Award" to one player after every game in honor of Tionna Herron (and her Big Blue Heart).
- The player that is recognized with the Blue Heart Award will have displayed resiliency and toughness in the game.

LEADERSHIP COMMITTEE

- The coaching staff formed a "leadership committee" over the summer. It includes returners Blair Green, Emma King, Nyah Leveretter and Jada Walker and transfers Maddie Scherr and Adebola Adeyeye.
 - It was just the four returners on the committee at first King, Green, Walker, Leveretter – but coach told them they could vote two more members onto the committee before practice officially began in September. That was Scherr and Adeyeye, a testament to their early impressions on the program.

KENTUCKY.



THE "BUILT DIFFERENT" WIN CHALLENGE

Kentucky uses a point system in practice to measure performance named the "Built Different" win challenge, which is honored to one player each week. The weekly winners get to sit out of sprints in practice.

Week-by-Week Challenge Winners

Week	Winner(s)	Week	Winner(s)
1.	Nyah Leveretter	11.	Amiya Jenkins, Zennia Thomas
2.	Cassidy Rowe	12.	Adebola Adeyeye
3.	Cassidy Rowe	13.	Cassidy Rowe, Jada Walker
4.	Emma King	14.	Adebola Adeyeye, Jada Walker
5.	Cassidy Rowe	15.	Nyah Leveretter
6.	Emma King	16.	Eniya Russell
7.	Adebola Adeyeye		
8.	Jada Walker		
9.	Emma King		
10.	Jada Walker		

Point Breakdown

Point(s)	Action
1 point	Winning a practice drill
	Sprint winner
	50-50 plays
	Hustle plays
	100 shots outside of practice (max 5 pts / 500 shots)
3 points	Making 10 FTs in a row in one minute during shooting drill
4 points	Steal & score in live drill
5 points	Charge in live drill
	Force a defensive 5-sec. call in live drill
	Winning a "mini-game scenario"
	Black press execution

MAMBA & MAMBACITA SKILLS ACADEMY

- The Mamba & Mambacita Sports Foundation partnered with the University of Kentucky men's and women's basketball programs to put on its second ever Mamba & Mambacita Sports Foundation Skills Academy on Oct. 23. Held at the Joe Craft Center and historic Memorial Coliseum, the event hosted 175 underserved kids – 100 girls and 75 boys – from the Lexington area.
- Mamba & Mambacita Sports Foundation Ambassador Natalia Bryant and Mamba & Mambacita Sports Foundation Executive Director Kat Conlon represented the foundation on site, interacting with the campers throughout the afternoon.
- The event began with a spirited introduction of the Mamba & Mambacita Sports Foundation by Kentucky women's basketball head coach Kyra Elzy. That was followed by a moving speech about the Mamba Mentality Five Pillars by Kentucky men's basketball head coach John Calipari.
- The campers were then divided into 10 teams, led by the Wildcats' men's and women's basketball coaches, staff and players. The 10 teams rotated through as many stations during the two hours, where the campers learned a Kobe Bryant-inspired principle, and then took part in a practice drill related to that principle, at each stop.
- Printed materials with Kobe Bryant quotes and action photos complimented each station to serve as a visual representation of the basketball legend.

606 STRONG

- Freshman guard and Virgie, Kentucky, native Cassidy Rowe's family and community were directly affected by the Eastern Kentucky floods.
 - She tells a great story about how her parents had to trudge through knee-deep water to evacuate to their neighbor's house on higher ground.
 - Meanwhile, Rowe texted her father to see if her childhood basketball goal was ok. He told her it wasn't, it had been washed away. He ended up finding it floating down the flood stream.
 - Her home ended up being ok, just some property damage. However, many, many folks around neighborhood were not so fortunate.
 - Rowe and her family were and continue to be very active in their community in the aftermath of the flooding, handing out meals and cleaning.
- Rowe, Blair Green, Emma King and alumna Maci Morris all natives of Eastern Kentucky or otherwise known as the 606 - hosted a "606 Camp" for 606 residents at North Laurel High School in August.
 - The cost to attend was \$40 per player or \$60 for two in a family, while all proceeds from the camp went directly to the Foundation for Appalachian Kentucky Crisis Fund.

BUILDING CHEMISTRY IN THE OFFSEASON

- With 10 newcomers, you need a lot of team bonding and this team has had it.
 - They took a boxing class early on... if you ask the girls they might tell you it was not all that fun, it was actually hard work!
 - The team took a trip to KingsIsland.
 - They went bowling at Lex Live.
 - They painted together at Painting with a Twist.
 - The team partnered with the men's basketball team to host a Kentucky Flood Relief Telethon to support those affected by the Eastern Kentucky flooding. UK raised more than 2 million dollars in one night of hosting the telethon (\$2,410,000).
 - One of the more popular team bonding activities the team did was they took a trip to Eastern Kentucky to support those affected by the flood devastation. First, in Letcher County, the players and coaches cleaned children's feet and fitted those kiddos for new shoes. Then, the team went over to Perry County and hosted a fun day at the park where local kids were encouraged to stop by, grab some free children's books and meet players and staff.
 - The team also spent an hour and a half at the Lexington Walk to End Alzheimers, playing with kids in the kids zone. Elzy is very passionate about Alzheimers because of her close relationship with the late and great Pat Summitt, but many others in our program are, too, including Emma King who treated an Alzheimers patient.
 - The Wildcats went to the Lexington Roots & Heritage Festival to meet fans in the community.

KENTUCKY WOMEN'S BASKETBALL



MISS KENTUCKY

The program currently has two Miss Kentucky Basketball honorees reppin' Blue and White. Something to note about Miss Kentucky Basketball is there is only one! The commonwealth does not name a Miss Kentucky Basketball per class.

All-Time Miss Kentucky Basketballs Who Played at Kentucky

2022	Amiya Jenkins	Anderson County HS
2021	Maddie Scherr	Ryle HS
2015	Maci Morris	Bell County HS
2013	Makayla Epps	Marion County HS
2010	Sarah Beth Barnette	Lexington Christian Academy
2009	A'dia Mathies	Louisville Iroquois
2007	Rebecca Gray	Scott County HS
2006	Arnika Brown	Christian County HS
2005	Carly Ormerod	Sacred Heart HS
1992	Becky McKinley	Bullitt East HS
1986	Kris Miller	Owensboro Catholic
1980	Lisa Collins	Lauren County HS
1977	Geri Grigsby	McDowell HS
Year	Name	High School

THE MAGIC "80"

- UK holds a remarkable 379-26 (.936) record since 1974 when scoring 80 points or more.
 - The last loss came vs. DePaul on Dec. 9, 2021 when the Cats fell 94-85. UK is 10-1 this year.
- This season, the Wildcats are 5-0 when they record at least 80 points.

UK IN OVERTIME

• UK is 31-28 all-time in overtime games, including 1-1 under Kyra Elzy.

KENTUCKY ALL-TIME

• Kentucky is 891-580 (.605) in its 49th year of varsity competition.

KENTUCKY ALL-TIME AT HOME

- UK is 517-190 all-time at home (.731). Kentucky is 487-169 (.739) all-time in Memorial Coliseum and 30-23 (.566) all-time in Rupp Arena.
- If you do the math, you will notice UK's losses in Memorial Coliseum and Rupp Arena are 2 more than UK has home losses. That reason is UK's NCAA Tournament Sweet 16 game vs. Washington at Rupp Arena on March 25, 2016 and its NCAA Tournament game vs. Indiana on March 18, 1983 at Memorial Coliseum cannot count towards UK's home record.

ASSISTANT COACH JEN HOOVER

- Head coach Kyra Elzy hired an assistant coach in the offseason in Jen Hoover.
- Hoover, who was the head coach of Wake Forest from 2012-22, is the Demon Deacons' all-time winningest head coach. Hoover has 20 years of experience in Division I coaching, which included stints at California, Virginia and Memphis to name a few.
 - While at Cal, Hoover helped coach Kentucky alumna and current coaching video coordinator DeNesha Stallworth.
- Hoover has an impressive reputation for developing forwards at the highest level, in part because of her own playing career. She was inducted into the Wake Forest Sports Hall of Fame in 2002.
- Fun Fact: Hoover's daughter owns a horse and is a competitive horse rider, so the move to Lexington couldn't have been more ideal for her family. Their first mission before moving to the Bluegrass was to find a barn for the horse.

74 YEARS OF COLLEGIATE COACHING EXPERIENCE

- Of the four Kentucky coaches, three have seen time at head coach at major Power Five programs.
 - Kyra Elzy is in her third season as the head coach, then associate head coach Niya Butts was the head coach at Arizona from 2008-16, and finally, Jen Hoover was the head coach at High Point in 2011-12, then Wake Forest from 2012-22.
- Between the four of them, they have a combined 74 years of collegiate coaching experience as a full-time assistant coach or head coach.
- Fun Fact: Between Elzy, Butts and Smith, the three coaches have a combined 35 years of experience at Kentucky as a student-athlete, staff member and coach, a testament to the culture of the program and the athletic department.

#ELZYERA IS HERE TO STAY

- In just two seasons as the head coach, she has crafted an unprecedented resume.
- Elzy became the first head coach in program history to lead Kentucky to back-to-back NCAA Tournaments in their first two seasons. Before earning their second straight bid to the tournament the Wildcats accomplished something perhaps even more exciting under her tutelage. Elzy led Kentucky to its second SEC Tournament title in program history, and its first since 1982, when it defeated No. 1 South Carolina, 64-62, at Bridgestone Arena in Nashville, Tennessee, on March 6, 2022. Elzy became the fifth coach in league history to win the tournament title in the first two seasons on the job, joining Joe Ciampi (Auburn), Jim Foster (Vanderbilt), Melanie Balcomb (Vanderbilt) and Holly Warlick (Tennessee).
- Kentucky, which was the seventh seed at the conference tournament, became the second-lowest seed to ever win the SEC Women's Basketball Tournament, while Elzy's Wildcats became the only No. 7 seed in any power-five conference tournament to ever defeat the No. 1, 2, and 3 seeds en route to the conference tournament title. Moreover, the Wildcats became the fourth team to ever defeat the No. 1 team in the Associated Press Poll in the SEC Tournament championship game. In defeating the top-ranked Gamecocks, Elzy aided UK to just its second win ever against a No. 1 team in the AP Poll.





- In addition, Elzy guided Kentucky to a 10-game win streak en route to that tournament title, UK's longest win streak in conference action in a decade (2011-12).
- Her first season at the helm of the program was just as exciting for Big Blue Nation, as she led the 2020-21 Wildcats to a 6-0 start, including a win against top-15 ranked Indiana. The six straight wins to start the year were the second most in program history for a firstyear head coach. For her efforts that season, which featured an 18-6 record, including a 9-6 mark in the SEC, she was tabbed the Women's Basketball Coaches Association Spalding Maggie Dixon Division I NCAA Rookie Coach of the Year.
- The successful first season of the "Elzy Era" was highlighted by UK earning a top-20 ranking in the Associated Press Top 25 and USA Today / Coaches Top 25 polls all season long. In 2020-21, Kentucky defeated five ranked opponents, including back-to-back triumphs against top-15 teams for the first time since 2013. The two wins led Elzy to be named the espnW National Coach of the Week and the United States Basketball Writers Association tabbed UK its first-ever team of the week. UK was one of 10 teams in the nation to have four wins against top-25 NCAA NET teams entering the tournament. Elzy also became the first UK women's basketball head coach to lead her team to the NCAA Tournament in their first season at the helm.

CATS SHINE IN THE CLASSROOM

- The Wildcats have had a 3.0 team GPA or better each of the last 19 semesters, including five semesters under Kyra Elzy.
- Elzy has put an emphasis on academics since arriving on campus as an assistant coach several years ago. In 10 seasons with Coach Elzy on staff (2008-12, (2016-pres.), UK has a 100 percent graduation rate among four-year players.

Team GPA Under Head Coach Kyra Elzy

Semester	GPA
Fall 2020	3.253
Spring 2021	3.390
Fall 2021	3.179
Spring 2022	3.000
Fall 2022	3.144

PLAYING WITH DEGREES

- Three Wildcats are currently playing with undergraudate degrees and working on a masters and/or a certificate.
 - Robyn Benton has a degree in broadcast journalism and a minor in communications. She is currently working on a master's in business administration.
 - Adebola Adeyeye has a degree (from Buffalo) in social science interdisciplinary with a concentration in early childhood development. She is currently working on a health coaching graduate certificate.
 - Blair Green has two degrees in both kinesiology and human communications. She is currently working on a high performance training certificate.

18 STRAIGHT YEARS TOP 25 IN ATTENDANCE

- Kentucky has averaged 4,500 or more fans every year since 2009-10 (the 2020-21 season is not included due to COVID-19 attendance restrictions).
- The Wildcats have continuously pushed the school's attendance numbers to new altitudes, sitting inside the nation's top 25 in attendance over the last 18 seasons.
- Kentucky was involved in two of the top-25 most attended games in the nation during the 2019-20 season, including 11,256 fans against Louisville at Rupp Arena, which ranked 23rd.

ELZY CONTINUES SEC WIN CHALLENGE FOR WE BACK PACK

- In Spring 2022, head coach Kyra Elzy and her husband Dexter led the SEC Win Challenge for the 10th straight year.
- The SEC Win Challenge helps raise awareness and funds for Alzheimer's research through the Pat Summitt Foundation.

KENTUCKY SIGNS FOUR-STAR GUARD

- The University of Kentucky women's basketball program inked an athletic and versatile guard to its incoming class during the early signing period.
- Jordy Griggs of Moreno Valley, California, will join the program in the fall of 2023.
- Griggs, a 6-2 guard from Moreno Valley, California, is a four-star prospect with a 91-scout grade by ESPN.com. Griggs, who plays for Club Durant on the NIKE EYBL circuit under the guidance of Tamika Dudley, is a combo guard with size, length and versatility.
- In January, she was named the 2022 She Got Game Classic Most Valuable Player after scoring 33 points and grabbing 23 rebounds in the game. Last summer, Griggs was one of 34 athletes invited to the 2021 USA U16 Trials. She was also invited to the WOOTTEN Top 150 Camp and the Steph Curry Underrated Camp.
- Griggs, who previously attended Mater Dei High School in Santa Ana, California, and Spain Park High School in Hoover, Alabama, attended Osborne High School in Marietta, Georgia, as a junior in 2021-22. There, she was named to the region six first team after recording 21.0 points per game, 9.6 rebounds per game, 2.5 steals per game, 2.5 blocks per game and 2.3 assists per game through 25 games.
- She will begin her senior season at Montverde Academy in Montverde, Florida, this winter, a team that is coming off of the 2022 GEICO High School Nationals championship title.
- The Wildcat picked Kentucky over offers from numerous Power Five programs.

1 T 111:K



		STARTIN	G LINEUP RECO	RDS		
Team	G	G	G	G	F	Result
Team PIKEVILLE (EXH) RADFORD MOREHEAD ST. COASTAL CAROLINA BELLARMINE vs. No. 14/14 Va. Tech vs. Dayton UNC-GREENSBORO at Minnesota RV/NO. 24 LOUISVILLE MURRAY STATE NR/RV FGCU OHIO UNIVERSITY at Missouri NO. 24/23 ARKANSAS at Georgia NO. 7/6 LSU NO. 1/1 S. CAROLINA at Florida at Mississippi State AUBURN MISSOURI at South Carolina ALABAMA at Ole Miss GEORGIA at Vanderbilt at Texas A&M TENNESSEE	G WALKER	G SCHERR	G BENTON	G GREEN	F LEVERETTER LEVERETTER LEVERETTER LEVERETTER ADEYEYE ADEYEYE ADEYEYE LEVERETTER LEVERETTER LEVERETTER LEVERETTER LEVERETTER LEVERETTER LEVERETTER LEVERETTER LEVERETTER LEVERETTER LEVERETTER LEVERETTER LEVERETTER LEVERETTER LEVERETTER LEVERETTER	Result W, 93-45 W, 82-78 W, 73-48 W, 79-53 W, 63-45 L, 82-74 W, 70-44 W, 82-56 W, 80-74 L, 86-72 L, 51-44 L, 69-63 W, 95-86 L, 74-71 L, 71-50 L, 64-60 L, 67-48 L, 95-66 W, 81-75 L, 77-76 L, 71-68
Record by Lineups: 6-8 0-1 3-2	WALKER WALKER WALKER	SCHERR SCHERR SCHERR	BENTON KING BENTON	GREEN GREEN GREEN	LEVERETTER LEVERETTER ADEYEYE	

COMEBACK CATS (LARGEST COMEBACKS)

- -19 Miami (Ohio), 53-34, 16:27 in second half, (won, 77-71) 11/21/00 1.
- 2. -18 Miami (Ohio), 14:35 in second half, (won, 108-102, OT) 12/21/02
- -18 Middle Tenn., 31-13, 3:54 in first half, (won, 68-66) 1/8/89
- 4. -17 Oregon State, 38-21, 2:29 in first half (won 73-70) 11/25/04
 - -17 WKU, 30-47, 17:09 in second half, (won 76-63) 12/22/03
- -17 Villanova, 19-2, 11:52 in first half (won 63-54) 12/29/96

7.

- -16 Florida, 30-14, 8:09 in second quarter (won 81-75) 01/15/23
- -16 Louisville, 32-16, 6:44 in first half (won 77-68) 12/7/14
- -16 South Carolina, 30-46 in second half, (won, 78-74) 2/14/13
- Vanderbilt, 53-37, 11:19 in second half (won, 74-68) 1/6/89 -16
- Ole Miss, 24-8, 6:51 in first half (won, 69-61) 2/8/07 -16
- 11. -15 South Carolina, 45-30, 4:45 in third quarter (won, 64-62) 03/06/22 -15 Mississippi State, 72-57, 7:10 in fourth quarter (won, 81-74) 2/15/22 -15 Mississippi State, 54-39, 15:18 in second half (won, 76-67) 3/6/15
 - -14 Baylor, 40-26, 18:31 in the second half (won, 74-64) 11/17/14
- 12. -14 Louisville, 21-7, 11:16 in first half (won 69-64) 12/1/13
 - Louisville, 35-21, 15:08 in second half (won, 48-47) 2/2/12 -14
 - Florida, 20-6, 12:46 in first half (won, 71-67) 3/2/12 -14
 - -14
 - Mississippi St., 40-26, 18:52 in second half (won, 76-65) 3/6/10
 - Xavier, 40-26, 18:49 in second half (won, 67-62) 3/24/05 -14
 - -14 Toledo, 32-18, 5:43 in second half (won, 85-76) 3/24/90
 - -14 Auburn, 22-8, 8:36 in first half (won 91-90 2OT) 2/2/86
 - Indiana, 28-14, 6:44 in second quarter (won 72-68) 12/6/2020 -14

KENTUCKY.



WHEN WAS THE LAST TIME ...

SCORING

A player scored 40+ points: 43, Rhyne Howard, at Alabama, 1-9-20 A player scored 30+ points: 32, Rhyne Howard vs. LSU, 3-4-22 A player scored 25+ points: 29, Robyn Benton at Florida, 1-15-23

A player scored 20+ points: 29, Robyn Benton; 22, Jada Walker at Mississippi State, 1-22-23

Player came off the bench to score 20 or more points: 27, Dre'una Edwards vs. S. Carolina, 3-6-22

Two players score 20 or more points in a game: 24, Robyn Benton; 22, Jada Walker at Mississippi State, 1-22-23

- Three players had 20 or more points in a game: vs. Morehead St., 11-18-15 (28, Alexis Jennings; 22, Janee Thompson; 21 Makayla Epps) Two players score 30 points or more in a game: n/a
- A player record five or more consecutive 20-plus point games: 8 by Rhyne Howard (20 at Arkansas, 2-9-20; 26 vs. MSU, 2-16-20; 21 at Ole Miss, 2-20-20; 24 vs. SC, 2-23-20; 25 vs. UGA, 2-27-20; 26 at VU, 3-1-20; 24 vs. Tennessee, 3-6-20; 26 vs. Miss. St., 3-7-20)
- A player record four or more consecutive 20-plus point games: 4 by Rhyne Howard (24 vs. Ole Miss, 1-23-22; 29 at Auburn, 1-25-22; 25 at Vanderbilt, 1-27-22; 23 at LSU, 1-30-22)
- A player record three or more consecutive 20-plus point games: 3 by Dre'una Edwards (24 at Alabama, 2-13-22; 23 vs. Miss. State, 2-15-22; 20 vs. Vanderbilt, 2-17-22)

A player record back-to-back 20-plus point games: Robyn Benton (29, at Florida, 1-15-23; 24, at Mississippi State, 1-22-23)

- A player record four or more consecutive 25-plus point games: 5 by Rhyne Howard (26 vs. UofL, 12-15-19; 29 at Cal, 12-21-19; 28 at South Carolina, 1-2-20; 37 vs. Tennessee, 1-5-20; 43 at Alabama, 1-9-20)
- A player record back-to-back 30-plus point games: Rhyne Howard 37 vs. Tennessee, 1-5-20; 43 at Alabama, 1-9-20

A player score 20+ points in the 1st half: 24, Rhyne Howard vs. Auburn, 2-27-22

- A player score 20+ points in the 2nd half and OT: 20, Dre'una Edwards at Mizzou, 2-24-22
- A player hit a last-second shot to win the game: Dre'una Edwards vs. S. Carolina, 3-6-22 (hit the game-winning 3 with 4.4 remaining in the contest to put Kentucky up 64-62)
- A freshman score 25 points or more: 25, Rhyne Howard vs. Missouri, 3-8-19

All five starters in double figures: vs. Oklahoma, 3-21-16 No player scored in double figures: vs. LSU, 1-16-03

DOUBLE-DOUBLES

A player record a double-double: Ajae Petty (16pts/12rbs) at Minnesota, 12-7-22

10-20 Game: Evelyn Akhator (14pts/23rebs) vs. Ohio State, 3-19-17
20-20 Game: Valerie Still (42 pts/20 rbs) vs. Charleston, 12-19-82
20-10 Game: Jada Walker (21pts/10asts) vs. Coastal Carolina, 11-13-22

30-10 Game: Dre'una Edwards (30pts/10rebs) at Mizzou, 2-24-22

More than one player with a double-double in the same game: Rhyne Howard (19pts/12rebs) and Dre'una Edwards (30pts/10rebs) at Mizzou, 2-24-22

- Three players with a double-double in the same game: Alexis Jennings (28pts/13rebs), Evelyn Akhator (12pts, 16rebs), Makayla Epps (21pts, 11rebs,12asts) vs. Morehead State, 11-18-15
- A player record back-to-back double-doubles: Ajae Petty

(10pts/12rebs) vs. UNC-Greensboro, 12-4-22; (16pts/12rebs) at Minnesota, 12-7-22

More than one player record back-to-back double-doubles: Rhyne Howard (29pts/10rebs) and Dre'una Edwards (17pts/13rebs)at Arkansas, 2-20-22; Rhyne Howard (19pts/12rebs) and Dre'una Edwards (30pts/10rebs) at Mizzou, 2-24-22

_ Double-Double in Points and Rebs: Ajae Petty (16pts/12rebs) at

Minnesota, 12-7-22

Double-Double in Points and Assists: Jada Walker (21pts/10asts) vs. Coastal Carolina, 11-13-22

Double-Double in Points and Blocks: n/a

- **Double-Double in Points and Steals:** Chasity Patterson (17pts/10stls) vs. Wofford, 12-19-30
- A player record four or more consecutive double-doubles: 5 by Dre'una Edwards (11pts/12rebs) vs. SC Upstate, 12-19-21; (14pts/14rebs) vs. UofL, 12-12-21, (17pts/11rebs) vs. Merrimack, 12-5-21, (19pts/10rebs) vs. WVU, 12-1-21, (122pts/11rebs) vs. La Salle, 11-27-21
- A player record five or more consecutive double-doubles: 5 by Dre'una Edwards (11pts/12rebs) vs. SC Upstate, 12-19-21; (14pts/14rebs) vs. UofL, 12-12-21, (17pts/11rebs) vs. Merrimack, 12-5-21, (19pts/10rebs) vs. WVU, 12-1-21, (122pts/11rebs) vs. La Salle, 11-27-21
- A player record a triple-double in a game: (3rd in school history) Rhyne Howard, vs. Winthrop, (22pts, 10ast, 10 rebs) 11-21-21

FIELD GOALS

Made 12 FG in a game: 14, Dre'una Edwards at Mizzou, 2-24-22
Made 13 FG in a game: 14, Dre'una Edwards at Mizzou, 2-24-22
Made 14 FG in a game: 14, Dre'una Edwards at Mizzou, 2-24-22
Made 15 FG in a game: 18, Makayla Epps vs. Mississippi State, 1-12-15
Made 16 FG in a game: 18, Makayla Epps vs. Mississippi State, 1-12-15
Made 17 FG in a game: 18, Makayla Epps vs. Mississippi State, 1-12-15
Made 18 FG in a game: 18, Makayla Epps vs. Mississippi State, 1-12-15
Made 18 FG in a game: 18, Makayla Epps vs. Mississippi State, 1-12-15
A player record a perfect game (at least five FGs made): Makayla Epps vs. Middle Tennessee, 12-12-14 (6-of-6 FGs)
5 or more players score in double figures: 5 vs. Ohio (12-21-22) - Benton (22), Petty (15), Walker (14), Green (14), Russell (14)
6 or more players score in double figures: 6 vs. WCU (12-18-18) - Wyatt (16), Morris (13), Howard (18), Murray (11), Paschal (11), Roper (12)

7 or more players score in double figures: 8 vs. Lipscomb (11-21-13) - Stallworth (14), Walker (10), Thompson (16), Goss (18), Evans (12), O'Neill (11), Pinkett (15), Harper (12)

FIELD GOALS ATTEMPTED

Attempted 29 FG in a game: 30, Makayla Epps vs. Miss. State, 1-12-15 Attempted 28 FG in a game: 30, Makayla Epps vs. Miss. State, 1-12-15 Attempted 27 FG in a game: 27, Rhyne Howard vs. Tennessee, 1-5-20 Attempted 26 FG in a game: 26, Rhyne Howard at Ole Miss, 2-4-21 Attempted 25 FG in a game: 25, Rhyne Howard vs. Ole Miss, 2-28-21 Attempted 24 FG in a game: 24, Rhyne Howard vs. Ole Miss, 2-28-21 Attempted 23 FG in a game: 23, Rhyne Howard vs. Ole Miss, 1-23-22 Attempted 22 FG in a game: 22, Robyn Benton vs. Ohio, 12-21-22 Attempted 21 FG in a game: 22, Robyn Benton vs. Ohio, 12-21-22 Attempted 20 FG in a game: 22, Robyn Benton vs. Ohio, 12-21-22 Attempted 20 FG in a game: 22, Robyn Benton vs. Ohio, 12-21-22

THREE-POINTERS

A player with 5 in a game: 5, Maddie Scherr vs. South Carolina, 1-12-23 A player with 6 in a game: 6, Rhyne Howard vs. LSU, 3-4-22 A player with 7 in a game: *8, Rhyne Howard vs. Auburn, 2-27-22 A player with 8 in a game: *8, Rhyne Howard vs. Auburn, 2-27-22 Attempted 10 or more in a game: 13, Rhyne Howard vs. Auburn, 2-27-22 Made 7+ in back-to-back games: *7, Rhyne Howard vs. Tennessee, 1-5-20; 7, Rhyne Howard at Alabama, 1-9-20

FREE THROWS

Made 10 FT in a game: 10, Robyn Benton at Florida, 1-15-23 Made 11 FT in a game: 12, Chasity Patterson vs. Murray St., 11-25-20 Made 12+ FT in a game: 12, Chasity Patterson vs. Murray St., 11-25-20

KENTUCKY.



WHEN WAS THE LAST TIME ...

Attempted 10 FT in a game: 10, Robyn Benton at Florida, 1-15-23 Attempted 11 FT in a game: 11, Robyn Benton at Missouri, 12-29-22 Attempted 12 FT in a game: 14, Rhyne Howard at Ole Miss, 2-4-21 Attempted 15+ FTs in a game: 15, Makayla Epps vs. Miami,11-11-16 Hit 100% (10+ attempts): 10-of-10, Robyn Benton at Florida, 1-15-23

REBOUNDS

A player with 10+ rebounds: 11, Nyah Leveretter vs. Auburn, 1-22-23 A player with 11+ rebounds: 11, Nyah Leveretter vs. Auburn, 1-22-23 A player with 12+ rebounds: 12, Ajae Petty at Minnesota, 12-7-22 A player with 13+ rebounds: 14, Edwards vs. Miss. State, 3-3-22 A player with 13+ rebounds: 14, Edwards vs. Miss. State, 3-3-22 A player with 15+ rebounds: 16, Rhyne Howard vs. Ole Miss, 2-28-21 A player with 16+ rebounds: 16, Rhyne Howard vs. Ole Miss, 2-28-21 A player with 16+ rebounds: 23, Evelyn Akhator vs. Ohio St., 3-19-17 A player with 18+ rebounds: 23, Evelyn Akhator vs. Ohio St., 3-19-17 A player with 19+ rebounds: 23, Evelyn Akhator vs. Ohio St., 3-19-17 A player with 19+ rebounds: 23, Evelyn Akhator vs. Ohio St., 3-19-17 A player with 20+ rebounds: 23, Evelyn Akhator vs. Ohio St., 3-19-17 A player with 21+ rebounds: 23, Evelyn Akhator vs. Ohio St., 3-19-17 A player with 25+ rebounds: 27, Valerie Still vs. National College, 2-9-82 A player with back-to-back games with 15+ rebounds: Evelyn Akhator 15 rebs at Alabama (1-12-17); 16 rebs vs. Georgia (1-15-17)

10+ Rebs in 3 consecutive games: 3, Rhyne Howard (Jan. 27-Feb. 6, 2022)

10+ Rebs in four consecutive games: 5, Dre'una Edwards (Nov. 27-Dec. 19, 2022)

10+ Rebs in five consecutive games: 5, Dre'una Edwards (Nov. 27-Dec. 19, 2022)

10+ Rebs in six consecutive games: 7, Eleia Roddy (2008)

Two players grab 10+ rebounds in a game: 12, Rhyne Howard and 10, Dre'una Edwards at Mizzou, 2-24-22

Three players grab 10+ rebounds in a game: 16, Akhator; 13, Jennings; 11, Epps vs. Morehead State, 11-18-15

ASSISTS

A player with 8+ assists in a game: 8, Jada Walker, 12-21-22 A player with 9+ assists in a game: 11, Maddie Scherr, 11-23-22

A player with 10+ assists in a game: 11, Maddie Scherr, 11-23-22 A player with 11+ assists in a game: 11, Maddie Scherr, 11-23-22

A player with 12+ assists in a game: 12, Makayla Epps vs. Morehead State, 11-18-15

BLOCKS

- A player with 5 or more blocks in a game: 6, Nyah Leveretter at Vanderbilt, 1-27-22
- A player with 6 or more blocks in a game: 6, Nyah Leveretter at Vanderbilt, 1-27-22
- A player with 7 or more blocks in a game: *7, DeNesha Stallworth vs. Texas A&M, 2-18-13

STEALS

A player with 5 steals in a game: 5, Maddie Scherr at Mississippi State, 1-22-23

A player with 6 steals in a game: 6, Robyn Benton vs. Morehead State, 11-11-22

A player with 7 steals in a game: 7, Rhyne Howard vs. Tennessee, 2-11-21 A player with 8 steals in a game: 10, Chasity Patterson vs. Wofford, 12-19-20 A player with 9 steals in a game: 10, Chasity Patterson vs. Wofford, 12-19-20 A player with 10 steals in a game: 10, Chasity Patterson vs. Wofford, 12-19-20 A player with 10 steals in a game: 10, Chasity Patterson vs. Wofford, 12-19-20

A player with 11 or more steals in a game: *11, Leslie Nichols vs. Louisville, 2-14-86

MINUTES

Played every minute of a game: 40, Rhyne Howard vs. S. Carolina, 3-6-21

Played over 40 minutes: 44, Rhyne Howard vs. TAMU, 2-6-22Played over 45 minutes: 45, Makayla Epps & Makenzie Cann at Louisville, 12-4-16

Played over 50 minutes: 51, Kastine Evans vs. Baylor - 4OT, 12-6-13

FOULS

Four or more UK players foul out in a game: Jennifer Humphrey, Sarah Elliott, Chanté Bowman, Brittany Edelen vs. Louisville, 12-3-06

THE LAST TIME KENTUCKY...

Won a game by 20 or more pts: +26 (82-56) vs. UNC-Greensboro, 12-4-22

Won an SEC game by 20 or more pts: +28 (90-62) vs. Auburn, 2-27-22 Won a game by 30 or more pts: +34 (90-56) vs. Merrimack, 12-5-21 Won an SEC game by 30 or more pts: +42 (94-52) at Ole Miss, 2-20-20 Won a game by 40 or more pts: +45 (92-47) vs. Winthrop, 11-21-21 Won an SEC game by 40 or more points: +42 (94-52) at Ole Miss, 2-20-20 Won a game by 50 or more pts: +61 (98-37) vs. Wofford, 12/19/20 Won an SEC game by 50 or more pts: +53 (100-47) vs. Miss. St., 1-17-13 Won a game by 60 or more pts: +61 (98-37) vs. Wofford, 12/19/20 Won a game by 60 or more pts: +61 (98-37) vs. Wofford, 12/19/20 Won a game by 70 or more pts: +75 (100-25) vs. Jacksonville St.,11-15-11 Scored 100 pts or more in a game: 100 vs. Evansville, 12-5-17 Scored 100 pts or more in an SEC game: 108 vs. Ole Miss, 2-13-14 Scored 90 points or more in a game: 95 vs. Ohio, 12-21-22

Scored 90 points or more in three straight games: 96 vs. Wagner, 11-10-13; 103 vs. Georgia Southern, 11-13-13; 96 vs. Central Michigan, 11-17-13

Scored 90 points or more in four straight games: 4 - 96 vs. Wagner, 11-10-13; 103 vs. Georgia Southern, 11-13-13; 96 vs. Central Michigan, 11-17-13, 116 vs. Lipscomb 11-12-13

Scored 80 points or more in a game: 81 at Florida, 1-15-23 Scored 50 points or more in the first half: 50 vs. Winthrop, 11-21-21 Scored 50 points or more in the second half: 51 at Florida, 1-15-23 Scored 60 points or more in first half: 60 vs. Grambling, 12-29-13 Scored 60 points or more in second half: 62 vs. Ohio, 12-21-22 Lost a game by 20 or more points: -29 (95-66) vs. South Carolina, 1-12-23

Lost a game by 30 or more points: -30 (93-63) vs. South Carolina, 3-5-16 Lost a game by 40 or more points: -44 (39-83) vs. Tennessee, 1-27-2001 Lost an SEC game by 40 or more pts: -44 (39-83) vs. Tennessee, 1-27-01 Lost a game by 50 or more points: -72 (38-110) vs. Tennessee, 1-21-01 Lost a game by 60 or more points: -72 (38-110) vs. Tennessee, 1-21-01 Lost a game by 70 or more points: -72 (38-110) vs. Tennessee, 1-21-01 Allowed 100 points: 103 by Arkansas, 2-3-20

Allowed 90 or more points: 95 by South Carolina, 1-12-23 Scored fewer than 50 points: 48 vs. LSU, 1-8-23 Scored fewer than 40 points: 36 vs. LSU, 12-18-2005 Scored fewer than 25 points in a half: 17 (1st) vs. LSU, 1-8-23 Scored fewer than 20 points in a half: 17 (1st) vs. LSU, 1-8-23 Held opponent to 50 points or fewer: 44 vs. Dayton, 11-23-22 Held opponent to 40 points or fewer: 44 vs. SC Upstate, 12-19-21 Held opponent to 30 points or fewer: 24 by Jackson St., 11-29-15 Held opponent to 20 pts or fewer in the 1st half: 17 vs. Dayton, 11-23-22 Held opponent to 20 pts or fewer in the 1st half: 16 vs. Presby, 11-9-21 Held SEC opp. to 20 pts or fewer in the 1st half: 18 vs. Missouri, 1-31-21 Held an opponent to 10 points or fewer in the first half: *9 by Charleston Southern, 12-10-04

Held an opponent to 10 points or fewer in the second half: *7 by Jackson St., 11-29-15

Won a game after trailing at the half: at Florida, 1-15-23 (36-30) Won a game after trailing 10+ at the half: Indiana, 12-6-20 (36-23) Won an SEC game after trailing at the half: at Florida, 1-15-23 (36-30) Won after trailing at the half at home: Vanderbilt, 2-17-22 (36-34)

WOMEN'S BASKETBAL



	E LAST TIME
WOMEN'S BASKETBALL WOMEN'S BASKETBALL WOMEN'S BASKETBALL WOM after trailing at the half on the road: at Florida, 1-15-23 (36-30) Scored 100 or more points and lost: vs. DePaul, 12-9-21 (94-85) Scored 50 points or fewer and won: 50 at Virginia, 11-16-19 Game decided by one point: at Mississippi State, 1/22/23 (77-76) Game decided by three points: vs. S. Carolina, 3-6-22 (64-62) Game decided by three points: vs. Auburn, 1-22-223 (L, 71-68) Shot 50 percent or better vs. Nonconference opponent: 58.2% (32-of- 55) vs. UNC-Greensboro, 12-4-22 Shot 50 percent or better vs. SEC opponent: 52.9% (36-of-68) vs. Mississippi State, 3-3-22 Shot 50 percent or better: 58.2% (32-of-55) vs. UNC-Greensboro, 12-4- 22 Shot 50 percent or better: 58.2% (32-of-55) vs. UNC-Greensboro, 12-4- 22 Shot 60 percent or better: 64.7 vs. Alabama, 1-25-18 Shot 70 percent or higher from 3: 60.0 vs. Middle Tenn., 12-15-18 Shot 30 percent or lower: 26.2 vs. Arkansas, (17-of-65), 1-1-23 Shot 20 percent or lower: 26.2 vs. Arkansas, (17-of-65), 1-1-23 Shot 20 percent or lower: 16.1 vs. Georgia, (12-of-60), 3-02-07 Shot 15 percent or lower in a half: 13.6 (1st half) vs. USC (3-of-22), 3-2-08 Held an opponent to lower than 20 percent: 15.6% (7-of-45) by Jackson State, 11-29-15 Held an opponent to lower than 20 percent: 15.6% (7-of-45) by Jackson State, 11-29-15 Held an opponent to lower than 15 percent in a half: 8.5% (1st half) vs. Wofford, 12-19-20 Opponent shot 50 percent or better: 63.6% by South Carolina, 1/12/23 Opponent shot 50 percent or better: 63.6% by South Carolina, 1/12/23 Opponent shot 50 percent or better: 63.6% by South Carolina, 1/12/23 Opponent shot 50 percent or better: 63.6% by South Carolina, 52.0% (26-of-50), 2-4-16 Did not hit a 3-pointer: vs. DePaul, 12-9-21 (0-of-14) Held opponent without a 3-pointer: 10 at Missouri, 12-29-20 Hit 10 or more 3-pointers: 10 at Missouri, 12-29-22 Hit 10 or more 3-pointers: 11 by Miss. State, 2-15-22 Hit 10 or more 3-pointers: 12 vs. Tennessee, 3-5-21 Hit 10 or	Had 20 or more steals in a game: 23 vs. Alabama State, 11-7-18 Had 25 or more steals in a game: *28 vs. West Virginia, 12-12-93 Opponent had 15 or more steals in a game: 17 by LSU, 1-17-19 Forced 30 or more turnovers in a game: 32 vs. Coastal Carolina, 11-11-27 Forced 30 or more turnovers in a game: 34 vs. Alabama State, 11-7-18 Committed 30 or more turnovers in a game: 30 at Florida, 1-31-16 Committed 30 or more turnovers and won: 34 vs. Green Bay, 3-19-12 Committed 10 turnovers or fewer: 5 vs. NC State, 3-25-19 Committed 10 turnovers or fewer in a noncon game: 10 vs. Radford, 11/7/22 Committed 10 turnovers or fewer in a noncon game: 10 vs. Radford, 11/7/22 Committed 10 turnovers or fewer in an SEC game: 7 vs. Tennessee, 3-5-21 Opponent committed fewer than 10 turnovers: 8 by LSU, 1-30-22 Attempted 40 FT: 42 vs. Tennessee St., 3-20-15 Made 40 FT: 49 vs. Baylor, 12-6-13 Hit 100 percent from the free-throw line (min. 10 made): *12-of-12 vs. Missouri, 1-13-13 Won an overtime game: at Miss. State, 1-3-21, (92-86) (A) 10T Lost an overtime game: vs. Missouri, 3-8-19 (70-68) (N) 10T Played a double-overtime game: vs. Baylor, 12-6-13 (133-130) (N) 40T Started three freshmen in a game: (Kendeng, Helm, Hawthorne, Stoglin) vs. Tennessee, 1-27-2001 Defeated a Top-50 opponent: 3-6-22 - NR UK 64 - #1/1 vs. S. Carolina 62 (N) - SEC Tournament Championship Defeated a Top-25 opponent: 3-6-22 - NR UK 64 - #1/1 vs. S. Carolina 62 (N) - SEC Tournament Championship Defeated a Top-25 opponent: 3-6-22 - NR UK 64 - #1/1 vs. S. Carolina 62 (N) - SEC Tournament Championship Defeated a Top-25 opponent: 3-6-22 - NR UK 64 - #1/1 vs. S. Carolina 62 (N) - SEC Tournament Championship Defeated a Top-25 opponent: 3-6-22 - NR UK 64 - #1/1 vs. S. Carolina 62 (N) - SEC Tournament Championship Defeated a Top-25 opponent: 3-6-22 - NR UK 64 - #1/1 vs. S. Carolina 62 (N) - SEC Tournament Championship Defeated a Top-25 opponent: 3-6-22 - NR UK 64 - #1/1 vs. S. Carolina 62 (N) - SEC Tournament Championship Defeated a Top-25 opponent at neutral site: 3-
 Held consecutive opponents without a 3-pointer: Delaware State, 11-10-12 (0-of-0) and Baylor, 11-13-12 (0-3) Opponent hit 10 or more 3-pointers: 11 by Miss. State, 2-15-22 Hit 10 or more 3-pointers: 10 at Missouri, 12-29-22 Hit 11 or more 3-pointers: 12 vs. Tennessee, 3-5-21 Hit 12 or more 3-pointers: 12 vs. Tennessee, 3-5-21 Hit 13 or more 3-pointers: 14 at Miss. State, 1-3-21 Hit 16 or more 3-pointers: *16 at Alabama, 1-9-20 	 Defeated a Top-25 non-conference opponent on the road: 11-15-15 - #17/18 UK 68 - #15/15 Arizona State 64 (A) Defeated a Top-25 opponent at a neutral site: 3-6-22 - NR UK 64 - #1/1 vs. S. Carolina 62 (N) - SEC Tournament Championship Defeated a Top-10 SEC opponent at home: 2-11-21 - #20/18 UK 71 - vs. #16/19 Tennessee 64 (H) Defeated a Top-25 SEC opponent at home: 1-6-22- #21/20 UK 84 - vs. #15/14 Georgia 76 (H)
 Hit 10+ 3s in three straight games: *Four straight - Charlotte 10 (12/04), Samford 11 (12/08), Winthrop 13 (12/11), UofL (12/15) Pulled down 60 or more rebounds: *67 vs. Morehead State, 11-18-15 Pulled down 65 or more rebounds: *67 vs. Morehead State, 11-18-15 Had 20 or more Reb. than Opp: 23 vs. UNA, 11-11-21 (50-27) Had 20 or more assists in a game: 30 vs. Merrimack, 12-5-21 Had 20 or more assists in a game: 25 vs. Ohio, 12-21-22 Had 20 or more assists in three straight games: 3 - 23 vs. Auburn, 2-27-2022; 20 vs. Miss. State, 3-3-22; 20 vs. LSU, 3-4-22 Had 20 or more assists in four straight games: 32 vs. Morehead St., 11-18-15; 24 vs. Colorado 11-22-15; 26 vs. Eastern Michigan 11-25-15; 22 vs. Jackson State 11-29-15 Had 20 or more assists in five straight games: 26 vs. Louisville (2/23/82); 25 vs. Alabama (2/26/82); 29 vs. LSU (2/27/82), 27 vs. Tennessee (2/28/82) and 24 vs. Illinois (3/14/82) Had 19 or more blocks in a game: 10 vs. WVU, 12-1-21 Opponent had 10 or more blocks in a game: 17 at Florida, 1-15-23 	 Defeated a Top-25 opponent on the road: 2-25-21- #19/17 UK 62 - vs. #17/18 Georgia 58 (A) Defeated a Top-25 SEC opponent on the road: 1-3-21- #13/11 UK 92 - vs. #12/13 Mississippi State 86 (A) Defeated a Top-10 opponent on the road: 12-7-14 - UK 77 - #7/7 Louisville 68 (A) Defeated a Top-10 SEC opponent on the road: 2-16-14 - UK 75 - #8/8 Tennessee 71 (A) Was defeated by an unranked opp. (while ranked) at home: vs. Ole Miss (63-54), 1-23-22 (#23/22) Was defeated by an unranked opp. (while ranked) on the road: at Ole Miss (60-72), 2-4-21 (#15/14) Was defeated by an unranked opp. (while ranked) at a neutral site: vs. lowa (86-72), 3-23-21 (#18/19) * Denotes a school record





Memorial Coliseum (8,000)

- The Coliseum covers an entire city block and has as much space as a sevenstory office building. It currently has a capacity of 8,000.
- The Coliseum was built in 1950 and serves as a memorial to every Kentuckian who lost their life serving their country.
- A massive new LED video board spanning approximately 1,800 square feet with dimensions of 30 feet by 60 feet was installed in Memorial Coliseum in 2018.
- Wildcat fans are passionate about their basketball, that's why UK has ranked in the nation's top 20 and in the SEC's top four in attendance 11 straight years.
- UK averaged 5,186 fans per game in 2017-18 which ranked 15th nationally.
- UK drew 116,164 fans for its home games in 2015-16 the second-highest total attendance in school history.



Rupp Arena (20,500)

- Rupp Arena is entering its 48th season.
- An awesome structure in sight and scope, the arena is divided into two seating areas. The lower level features 10,000 cushioned theater seats while the upper arena has new chairback seats on the sidelines. The latter can be visually isolated to provide more natural setting for small shows.
- The Wildcats command an exclusive and updated state-of-the-art locker room, while other amenities include six team-size dressing rooms and eight smaller units.
- In 2013-14, UK set the new single-game attendance record when 23,706 fans saw UK face No. 2 Duke in Rupp Arena on Dec. 22, 2013. The attendance marked the largest crowd ever to see a college women's hoops game in the Commonwealth — the previous mark was 22,152 for the first Kentucky-Louisville game played in the KFC Yum! Center on Dec. 5, 2010.
- In 2015-16, Kentucky packed 17,150 fans in Rupp Arena on Dec. 20 against Duke, which was the fourth-largest home crowd in program history. On Dec. 10, the Wildcats had 14,425 fans at the historic arena, which was the sixth-largest home crowd in school history.

TOP-10 HOME GAMES ATTENDANCES (! INCLUDES RUPP ARENA)

		LUDES KUPP AKEI	
1.	23,705	Duke !	12/22/13
2.	22,075	Baylor !	11/17/14
3.	18,488	DePaul !	12/07/12
4.	17,150	Duke !	12/20/15
5.	14,508	Duke !	12/08/11
6.	14,425	Louisville !	12/10/15
7.	13,689	Tennessee !	01/26/06
8.	10,622	Old Dominion	02/05/83
9.	10,390	Rutgers !	01/12/80
10.	10,192	Louisville !	12/28/06

TOP-10 MEMORIAL COLISEUM ATTENDANCES 10,622 Old Dominion 02/06/83 1. 2. 8,429 Tennessee 01/29/04 3. 8,223 Auburn 02/18/83 4. 02/09/83 8.200 Tennessee 5. 8.130 Tennessee 01/23/00 6. 7,965 Tennessee 03/03/13 7. 7,963 12/11/13 Louisville 8. 7,961 Tennessee 01/12/12 9. 7,951 Louisville 12/04/11

Florida

10.

7.888

	HOME COURT WINNING STREAKS (INCLUDES RUPP ARENA)					
	Games	Began	Ended			
1.	34	Feb. 13, 2011	Feb. 3, 2013			
2	30	Feb. 12, 1980	Jan. 31, 1982			
3.	25	March 19, 2009	Jan. 9, 2010			
4.	19	Feb. 23, 1982	Feb. 9, 1983			
5.	14	Jan. 31, 1990	Jan. 27, 1991			
6.	13	Jan. 30, 1984	Jan. 13, 1985			
	13	March 2, 2014	Jan. 29, 2015			
8.	11	Feb. 7, 1987	Jan. 7, 1988			
	11	Feb. 10, 1979	Feb. 2, 1980			
10	. 10	Nov. 19, 2004	Jan. 27, 2005			

KENTUCKY ATTENDANCE AVERAGES LAST 19 YEARS

	/ERAGE	S LAST 19 YEA	RS
Year	Total	(Games) Rank	Avg. PG
2003-04	72,533	(14 games) 16th	5,182
2004-05	90,663	(19 games) 20th	4,772
2005-06	77,411	(15 games) 20th	5,161
2006-07	87,943	(15 games) 13th	5,863
2007-08	85,769	(18 games) 23rd	4,756
2008-09	75,194	(17 games) 21st	4,423
2009-10	95,615	(17 games) 14th	5,624
2010-11	95,453	(15 games) 11th	6,364
2011-12	113,068	(18 games) 13th	6,282
2012-13	104,447	(17 games) 11th	6,144
2013-14	121,089*	(18 games) 9th	6,727*
2014-15	108,436	(17 games) 8th	6,379
2015-16	116,164	(18 games) 8th	6,454
2016-17	104,252	(20 games) 14th	5,213
2017-18	82,984	(16 games) 15th	5,187
2018-19	85,807	(18 games) 18th	4,767
2019-20	80,853	(17 games) 19th	4,756
2020-21	16,416	(13 games)	1,263
2021-22	61,869	(16 games) 22nd	3,867

* - SCHOOL RECORD



01/22/12

KENTUCKY.



MISCELLANEOUS AND SPECIALTY STATS

LEADING SCORER 10 Robyn Benton Jada Walker 5 Maddie Scherr 3 Blair Green 2 LEADING REBOUNDER Ajae Petty 8 Maddie Scherr 5 Nyah Leveretter 4 Adebola Adeyeye 3 Robyn Benton 1 Blair Green 1 Jada Walker 1 Kennedy Cambridge 1 LEADER IN ASSISTS 16 Maddie Scherr Jada Walker 6 Kennedy Cambridge 1 Robyn Benton 1 CHARGES DRAWN 23 Kentucky Emma King 6 Jada Walker 6 Saniah Tyler 3 Adebola Adeyeye 3 Cassidy Rowe 2 Maddie Scherr 1 Kennedy Cambridge 1 Robyn Benton 1 Opponent 16 10-SEC. BACKCOURT VIOLATION FORCED Kentuckv 2 Opponent 5-SEC. OUT-OF-BOUNDS CALLS FORCED Kentucky Opponent 2 SHOT CLOCK VIOLATIONS FORCED Kentucky 9 Opponent 10 **20-POINT SCORING GAMES Robyn Benton** 5 Jada Walker 3 Maddie Scherr 2 30-POINT SCORING GAMES **40-POINT SCORING GAMES** DOUBLE-FIGURE SCORING GAMES Robyn Benton 19 Jada Walker 15 Maddie Scherr 9 Ajae Petty 7 Blair Green 7 Eniya Russell 1 DOUBLE-FIGURE REBOUND GAMES Aiae Petty 2 Maddie Scherr 1 Nyah Leveretter 1 20-PLUS REBOUNDING GAMES SEASON DOUBLE-DOUBLES Ajae Petty 2

1

Jada Walker

TECHNICAL FOULS	
Kentucky Robyn Benton	1 1
UK'S FIRST SUBSTITUTION Adebola Adeyeye	11
Ajae Petty Emma King	6 3
Kennedy Cambridge Nyah Leveretter	2 1
Amiya Jenkins	1
FIRST TO SCORE Jada Walker	8
Blair Green Robyn Benton	5 4
Maddie Scherr	3
JUMP BALLS CONTROLLED Kentucky	8
Opponent	12
RUNS OF 10 OR BETTER Kentucky	10
Opponent	10
LARGEST HALFTIME LEAD vs. UNC-Greensboro	27
LARGEST HALFTIME LEAD (SE	
at Georgia	6
LARGEST HALFTIME DEFICIT vs. No. 14/14 Virginia Tech	-21
LARGEST HALFTIME DEFICIT (
vs. No. 24/23 Arkansas vs. No. 7/6 LSU	-15 -15
LARGEST UK LEAD	
vs. Coastal Carolina	38
LARGEST UK WIN	
LARGEST UK WIN vs. Coastal Carolina vs. Dayton	26 26
LARGEST UK WIN vs. Coastal Carolina vs. Dayton vs. UNC-Greensboro	26
LARGEST UK WIN vs. Coastal Carolina vs. Dayton	26 26
LARGEST UK WIN vs. Coastal Carolina vs. Dayton vs. UNC-Greensboro LARGEST UK WIN (SEC) at Florida LARGEST UK DEFICIT	26 26 26 6
LARGEST UK WIN vs. Coastal Carolina vs. Dayton vs. UNC-Greensboro LARGEST UK WIN (SEC) at Florida	26 26 26
LARGEST UK WIN vs. Coastal Carolina vs. Dayton vs. UNC-Greensboro LARGEST UK WIN (SEC) at Florida LARGEST UK DEFICIT vs. No. 1/1 LSU vs. No. 1/1 South Carolina LARGEST UK DEFICIT (SEC)	26 26 26 6 -29 -29
LARGEST UK WIN vs. Coastal Carolina vs. Dayton vs. UNC-Greensboro LARGEST UK WIN (SEC) at Florida LARGEST UK DEFICIT vs. No. 1/1 LSU vs. No. 1/1 South Carolina	26 26 26 6 -29
LARGEST UK WIN vs. Coastal Carolina vs. Dayton vs. UNC-Greensboro LARGEST UK WIN (SEC) at Florida LARGEST UK DEFICIT vs. No. 1/1 LSU vs. No. 1/1 South Carolina LARGEST UK DEFICIT (SEC) vs. No. 1/1 LSU	26 26 26 6 -29 -29 -29
LARGEST UK WIN vs. Coastal Carolina vs. Dayton vs. UNC-Greensboro LARGEST UK WIN (SEC) at Florida LARGEST UK DEFICIT vs. No. 1/1 LSU vs. No. 1/1 South Carolina LARGEST UK DEFICIT (SEC) vs. No. 1/1 South Carolina LARGEST UK LOSS	26 26 26 -29 -29 -29
LARGEST UK WIN vs. Coastal Carolina vs. Dayton vs. UNC-Greensboro LARGEST UK WIN (SEC) at Florida LARGEST UK DEFICIT vs. No. 1/1 LSU vs. No. 1/1 South Carolina LARGEST UK DEFICIT (SEC) vs. No. 1/1 LSU vs. No. 1/1 South Carolina LARGEST UK LOSS vs. No. 1/1 South Carolina LARGEST UK LOSS (SEC)	26 26 26 -29 -29 -29 -29 -29
LARGEST UK WIN vs. Coastal Carolina vs. Dayton vs. UNC-Greensboro LARGEST UK WIN (SEC) at Florida LARGEST UK DEFICIT vs. No. 1/1 LSU vs. No. 1/1 South Carolina LARGEST UK DEFICIT (SEC) vs. No. 1/1 South Carolina LARGEST UK LOSS vs. No. 1/1 South Carolina LARGEST UK LOSS (SEC) vs. No. 1/1 South Carolina MOST CONSECUTIVE POINTS	26 26 26 -29 -29 -29 -29 -29 -29 -29 -29 -29 -29
LARGEST UK WIN vs. Coastal Carolina vs. Dayton vs. UNC-Greensboro LARGEST UK WIN (SEC) at Florida LARGEST UK DEFICIT vs. No. 1/1 LSU vs. No. 1/1 South Carolina LARGEST UK DEFICIT (SEC) vs. No. 1/1 South Carolina LARGEST UK LOSS vs. No. 1/1 South Carolina LARGEST UK LOSS vs. No. 1/1 South Carolina LARGEST UK LOSS (SEC) vs. No. 1/1 South Carolina MOST CONSECUTIVE POINTS vs. No. 1/1 South Carolina MOST CONSECUTIVE POINTS vs. No. 1/1 South Carolina	26 26 26 -29 -29 -29 -29 -29 -29 -29 -29 -29 -29
LARGEST UK WIN vs. Coastal Carolina vs. Dayton vs. UNC-Greensboro LARGEST UK WIN (SEC) at Florida LARGEST UK DEFICIT vs. No. 1/1 LSU vs. No. 1/1 South Carolina LARGEST UK DEFICIT (SEC) vs. No. 1/1 South Carolina LARGEST UK LOSS vs. No. 1/1 South Carolina LARGEST UK LOSS vs. No. 1/1 South Carolina MOST CONSECUTIVE POINTS vs. No. 1/1 South Carolina	26 26 26 -29 -29 -29 -29 -29 -29 -29 -29 -29 -29
LARGEST UK WIN vs. Coastal Carolina vs. Dayton vs. UNC-Greensboro LARGEST UK WIN (SEC) at Florida LARGEST UK DEFICIT vs. No. 1/1 LSU vs. No. 1/1 South Carolina LARGEST UK DEFICIT (SEC) vs. No. 1/1 South Carolina LARGEST UK LOSS vs. No. 1/1 South Carolina LARGEST UK LOSS vs. No. 1/1 South Carolina LARGEST UK LOSS (SEC) vs. No. 1/1 South Carolina MOST CONSECUTIVE POINTS vs. No. 1/1 South Carolina	26 26 26 -29 -29 -29 -29 -29 -29 -29 -29 -29 -29

FB - Fast break points; BP - Bench points					
	KENTUCKY/OPPONENT				
Opponent	PP	POT	2nd	FB	BP
Radford	56/40	18/10	21/12	6/2	25/12
Morehead State	30/28	38/14	4/14	6/4	31/33
Coastal Carolina	42/26	27/10	10/14	26/2	25/17
Bellarmine	22/24	24/8	16/8	16/0	15/14
No. 14/14 Virginia Tech	48/40	29/14	10/19	5/12	27/9
Dayton	32/26	28/9	12/9	18/3	28/14
UNC-Greensboro	44/32	29/10	20/11	10/6	27/26
at Minnesota	44/36	26/21	12/9	12/21	26/2
RV/No. 24 Louisville	38/38	14/14	19/22	2/6	22/25
Murray State	30/26	9/11	8/7	2/2	14/10
NR/RV FGCU	28/30	14/32	14/6	8/4	10/22
Ohio	42/44	25/9	23/2	5/4	39/27
at Missouri	18/32	36/22	5/19	4/12	8/19
No. 24/23 Arkansas	28/34	10/33	9/9	10/4	8/12
at Georgia	24/28	18/30	13/14	5/13	13/14
No. 7/6 LSU	18/34	22/29	12/14	2/14	5/10
No. 1/1 S. Carolina	32/62	20/25	17/17	2/21	10/39
at Florida	38/40	28/13	12/14	10/9	10/13
at Mississippi State	20/46	21/18	7/15	16/8	7/17
Auburn	26/42	18/32	11/6	2/13	11/28
TOTAL	660/708	454/364	255/241	167/160	361/363

SPECIALTY STATS PP - Points in the paint; POT - Points off turnovers; 2nd - Second-chance points;

CLUTCH FREE THROWS - INDIVIDUAL/SEASON TOTALS

	of regulation and overti	me in a six-point game)
Player	FT-FTA	Pct.
Cassidy Rowe	4-4	1.000
Eniya Russell	2-2	1.000
Amiya Jenkins	2-2	1.000
Nyah Leveretter	2-2	1.000
Eniya Russell	2-2	1.000
Maddie Scherr	10-11	.909
Robyn Benton	9-11	.818
Jada Walker	8-11	.727
Kennedy Cambridge	1-4	.250
Blair Green	1-2	.500
Zennia Thomas	1-4	.250
Adebola Adeyeye	1-2	.500
Ajae Petty	0-1	.000
TOTAL	43-57	.754
TOTAL	43-57	.754

29

LARGEST LEAD IN 1ST HALF vs. UNC-Greensboro

LARGEST DEFICIT IN 1ST HALF vs. No. 14/14 Virginia Tech -28

LARGEST LEAD IN 2ND HALF vs. Coastal Carolina 38

LARGEST DEFICIT IN 2ND HALF vs. No. 1/1 South Carolina -29

LARGEST LEAD IN LOSS at Missouri 12

LARGEST 1ST HALF DEFICIT IN WIN at Florida -16

LARGEST 2ND HALF DEFICIT IN WIN at Florida -6

LARGEST 1ST HALF DEFICIT IN SEC WIN at Florida -16

LARGEST 2ND HALF DEFICIT IN SEC WIN at Florida -6

LONGEST WINNING STREAK Nov. 7 - Nov. 17 4 games LONGEST SEC WINNING STREAKJan. 154 games

LONGEST LOSING STREAK Dec. 29 - Jan. 12 5 games

LARGEST ROAD CROWD at Mississippi State 5,130





2022-23 COMBINED STATS



2022-23 Kentucky Women's Basketball Combined Team Statistics All games

Page 1/1 as of Jan 27, 2023

Game Records					Score by Periods						
Record	Overall	Home	Away	Neutral	Team	1st	2nd	3rd	4th	ОТ	тот
ALL GAMES	9-11	6-7	2-3	1-1		-	212			0	
CONFERENCE	1-7	0-4	1-3	0-0	Kentucky	311	313	390	383	0	1397
NON-CONFERENCE	8-4	6-3	1-0	1-1	Opponents	302	312	363	389	0	1366

Геа	m Box Score																					
No	Player				Tota	I	3-Poi	nt	F-Thr	ow		Rebo	ounds	5								
NO.	Player	GP-GS	MIN	AVG	FG-FGA	FG%	3FG-3FGA	3FG%	FT-FTA	FT%	OFF	DEF	тот	AVG	PF	DQ	Α	то	BLK	STL	PTS	AVG
1	BENTON, Robyn	19-19	558:08	29.4	115-282	.408	27-99	.273	70-86	.814	17	32	49	2.6	40	0	44	40	7	37	327	17.2
11	WALKER, Jada	20-20	596:37	29.8	98-219	.447	16-48	.333	58-71	.817	16	47	63	3.2	58	3	62	58	4	48	270	13.5
22	SCHERR, Maddie	20-20	634:06	31.7	73-192	.380	24-75	.320	45-49	.918	40	75	115	5.8	54	3	96	58	20	47	215	10.8
5	GREEN, Blair	20-20	520:39	26.0	69-180	.383	18-72	.250	8-15	.533	20	27	47	2.4	42	0	16	29	4	7	164	8.2
13	PETTY, Ajae	20-0	290:31	14.5	51-95	.537	0-0	.000	14-37	.378	39	61	100	5.0	40	0	12	40	15	12	116	5.8
25	ADEYEYE, Adebola	20-5	334:53	16.7	32-58	.552	0-0	.000	11-18	.611	29	51	80	4.0	58	3	9	16	8	16	75	3.8
4	RUSSELL, Eniya	14-0	142:51	10.2	17-49	.347	3-15	.200	13-23	.565	9	10	19	1.4	19	1	14	19	3	5	50	3.6
20	JENKINS, Amiya	16-0	136:38	8.5	20-55	.364	2-13	.154	12-18	.667	5	9	14	0.9	14	0	6	15	1	7	54	3.4
3	CAMBRIDGE, Kennedy	14-0	182:37	13.0	17-31	.548	3-8	.375	6-12	.500	12	18	30	2.1	23	1	18	15	1	15	43	3.1
21	LEVERETTER, Nyah	20-15	379:08	19.0	15-45	.333	0-0	.000	16-25	.640	44	37	81	4.1	44	1	3	30	14	10	46	2.3
34	KING, Emma	17-1	151:57	8.9	10-37	.270	2-19	.105	2-2	1.000	0	10	10	0.6	10	0	12	13	4	5	24	1.4
2	TYLER, Saniah	6-0	21:02	3.5	2-10	.200	2-6	.333	0-1	.000	0	2	2	0.3	7	0	0	1	0	2	6	1.0
24	THOMAS, Zennia	5-0	18:55	3.8	1-3	.333	0-0	.000	1-4	.250	2	3	5	1.0	2	0	0	1	0	0	3	0.6
23	ROWE, Cassidy	7-0	31:59	4.6	0-3	.000	0-1	.000	4-4	1.000	0	2	2	0.3	3	0	2	3	0	1	4	0.6
Tea	m										40	36	76					15				
Tot	al	20	4000		520-1259	.413	97-356	.272	260-365	.712	273	420	693	34.7	414	12	294	353	81	212	1397	69.9
Ор	ponents	20	4000		485-1135	.427	88-273	.322	308-420	.733	254	481	735	36.8	367	9	289	434	86	131	1366	68.3

Toom Statistics

	UK	OPP	Date	Opponent		Scor
Scoring	1397	1366	11/07/2022	Radford	W	82-78
Points per game	69.9	68.3	11/11/2022	Morehead St.	W	73-48
Scoring margin	+1.6	-	11/13/2022	Coastal Carolina	W	79-53
Field goals-att	520-1259	485-1135	11/17/2022	Bellarmine	W	63-45
Field goal pct	.413	.427	11/21/2022	vs Virginia Tech	L	74-82
3 point fg-att	97-356	88-273	11/23/2022	vs Dayton	w	70-44
3-point FG pct	.272	.322	12/04/2022	UNC Greensboro	w	82-56
3-pt FG made per game	4.9	4.4	12/07/2022	at Minnesota	w	80-74
Free throws-att	260-365	308-420	12/11/2022	Louisville	L	72-86
Free throw pct	.712	.733	12/16/2022	Murray St.	L	44-51
F-Throws made per game	13.0	15.4	12/18/2022	FGCU	L	63-69
Rebounds	693	735	12/21/2022	Ohio	w	95-86
Rebounds per game	34.7	36.8	12/29/2022	at Missouri	L	71-74
Rebounding margin	-2.1	-	01/01/2023	Arkansas	L	50-71
Assists	294	289	01/05/2023	at Georgia	L	60-64
Assists per game	14.7	14.5	01/08/2023	LSU	L	48-67
Turnovers	353	434	01/12/2023	South Carolina	L	66-95
Turnovers per game	17.7	21.7	01/15/2023	at Florida	W	81-75
Turnover margin	+4.1	21.7	01/22/2023	at Mississippi St.	L	76-77
Assist/turnover ratio	0.8	0.7	01/26/2023	Auburn	L	68-71
Steals	212	131				
Steals per game	10.6	6.6				
Blocks	81	86				
Blocks per game	4.1	4.3				
Winning streak	0	-				
Home win streak	0	-				
Attendance	46162	14439				
Home games-Avg/Game	13-3551	5-2888				
Neutral site-Avg/Game	-	2-200				





2022-23 SEC COMBINED STATS



2022-23 Kentucky Women's Basketball Combined Team Statistics In Conference games

Page 1/1 as of Jan 27, 2023

Game Records					Score by Periods						
Record	Overall	Home	Away	Neutral	Team	1st	2nd	3rd	4th	от	тот
ALL GAMES	1-7	0-4	1-3	0-0		118	108	130	164	0	520
CONFERENCE	1-7	0-4	1-3	0-0	Kentucky	-				0	
NON-CONFERENCE	0-0	0-0	0-0	0-0	Opponents	114	152	159	169	0	594

Геа	m Box Score						1															
No	Player				Tota	l I	3-Poi	nt	F-Thr	ow		Rebo	ounds									
140.	riayei	GP-GS	MIN	AVG	FG-FGA	FG%	3FG-3FGA	3FG%	FT-FTA	FT%	OFF	DEF	тот	AVG	PF	DQ	Α	то	BLK	STL	PTS	AVG
1	BENTON, Robyn	7-7	217:32	31.1	42-109	.385	10-39	.256	40-48	.833	6	9	15	2.1	19	0	15	18	3	15	134	19.1
22	SCHERR, Maddie	8-8	289:25	36.2	42-98	.429	15-37	.405	29-31	.935	14	35	49	6.1	22	1	30	32	7	24	128	16.0
11	WALKER, Jada	8-8	255:35	31.9	43-104	.413	8-22	.364	18-23	.783	6	18	24	3.0	21	1	16	18	0	14	112	14.0
5	GREEN, Blair	8-8	221:33	27.7	21-62	.339	9-33	.273	2-2	1.000	6	5	11	1.4	18	0	7	10	2	4	53	6.6
25	ADEYEYE, Adebola	8-0	144:31	18.1	12-19	.632	0-0	.000	2-8	.250	12	19	31	3.9	28	2	4	10	6	7	26	3.3
3	CAMBRIDGE, Kennedy	8-0	110:22	13.8	7-16	.438	2-6	.333	3-8	.375	7	10	17	2.1	15	1	9	12	0	11	19	2.4
21	LEVERETTER, Nyah	8-8	163:24	20.4	6-18	.333	0-0	.000	7-13	.538	22	16	38	4.8	23	1	0	15	5	6	19	2.4
34	KING, Emma	6-1	44:55	7.5	5-11	.455	1-4	.250	0-0	.000	0	5	5	0.8	6	0	1	5	2	1	11	1.8
13	PETTY, Ajae	8-0	91:37	11.5	5-18	.278	0-0	.000	2-7	.286	8	18	26	3.3	9	0	4	14	7	4	12	1.5
20	JENKINS, Amiya	7-0	30:25	4.3	1-11	.091	0-1	.000	2-2	1.000	1	1	2	0.3	5	0	1	3	0	0	4	0.6
4	RUSSELL, Eniya	5-0	28:57	5.8	1-8	.125	0-2	.000	0-0	.000	2	3	5	1.0	5	0	1	9	0	0	2	0.4
23	ROWE, Cassidy	2-0	01:43	0.9	0-0	.000	0-0	.000	0-0	.000	0	0	0	0.0	0	0	0	0	0	0	0	0.0
Tea	im										17	11	28					9				
Tot	al	8	1600		185-474	.390	45-144	.313	105-142	.739	101	150	251	31.4	171	6	88	155	32	86	520	65.0
Op	ponents	8	1600		211-456	.463	35-99	.354	137-186	.737	108	195	303	37.9	137	2	128	162	42	66	594	74.3

Team Statistics

Team Results

	UK	OPP
Scoring	520	594
Points per game	65.0	74.3
Scoring margin	-9.3	-
Field goals-att	185-474	211-456
Field goal pct	.390	.463
3 point fg-att	45-144	35-99
3-point FG pct	.313	.354
3-pt FG made per game	5.6	4.4
Free throws-att	105-142	137-186
Free throw pct	.739	.737
F-Throws made per game	13.1	17.1
Rebounds	251	303
Rebounds per game	31.4	37.9
Rebounding margin	-6.5	-
Assists	88	128
Assists per game	11.0	16.0
Turnovers	155	162
Turnovers per game	19.4	20.3
Turnover margin	+0.9	-
Assist/turnover ratio	0.6	0.8
Steals	86	66
Steals per game	10.8	8.3
Blocks	32	42
Blocks per game	4.0	5.3
Winning streak	0	-
Home win streak	0	-
Attendance	13833	11944
Home games-Avg/Game	4-3458	4-2986
Neutral site-Avg/Game	-	0-0

eam Results				
Date	Opponent		Score	Att.
12/29/2022	at Missouri	L	71-74	3258
01/01/2023	Arkansas	L	50-71	3284
01/05/2023	at Georgia	L	60-64	1931
01/08/2023	LSU	L	48-67	3410
01/12/2023	South Carolina	L	66-95	4016
01/15/2023	at Florida	W	81-75	1625
01/22/2023	at Mississippi St.	L	76-77	5130
01/26/2023	Auburn	L	68-71	3123

KENTUCKY

EXH

NCAA

NO. Name 21 Bailey Fr

cky - 93

Name Nyah L

3

NC44

Aja Blo

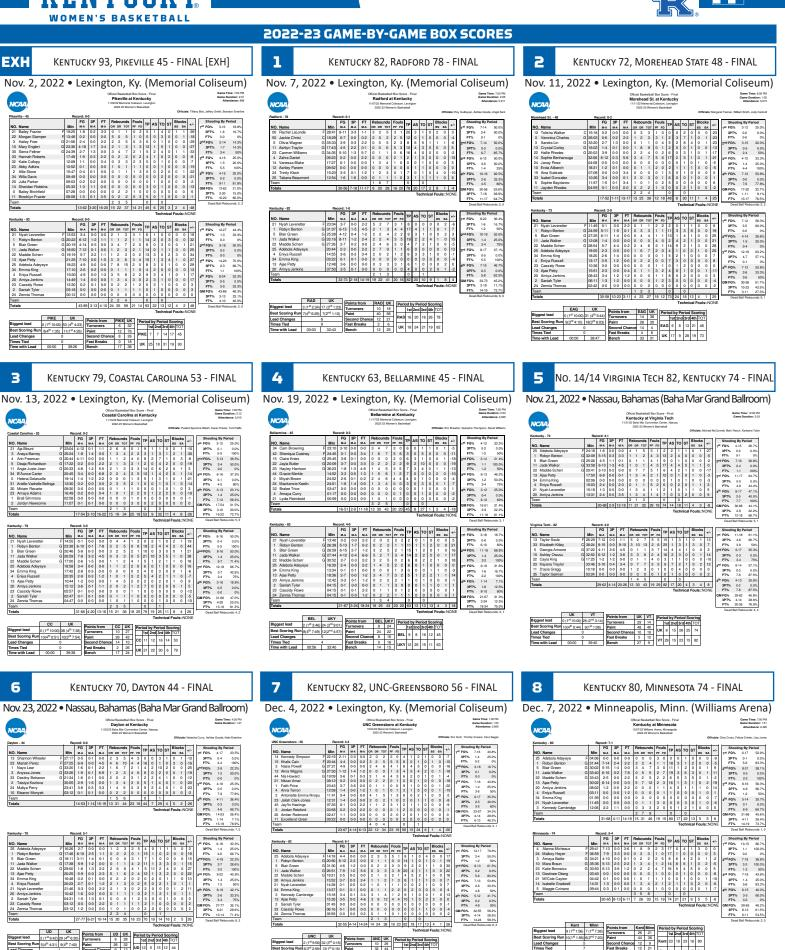
entucky - 79

NO. Name 21 Nyah Levere 1 Robyn Bentt 5 Blair Green 11 Jada Walker 22 Maddie Sch 25 Adebola Ade

6

NCA

NO. Name 25 Adebola Ade



Paint Second Char Fast Breaks

 UD
 UK
 Period ty Period Scoreg

 2 (1⁴⁰ 942) (2⁴⁰ 620)
 Temnores
 9
 20

 5 (2⁴⁰ 621) (2⁴⁰ 620)
 Pariet
 20
 181 Brid Src 488 [07]

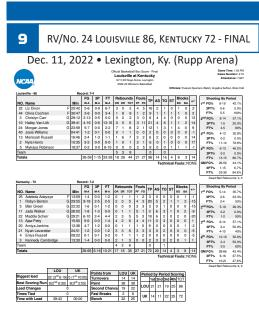
 5 (2⁴⁰ 621) (2⁴⁰ 620)
 Pariet
 20
 22
 181 Brid Src 488 [07]

 1
 Bocnd Charac
 26
 22
 10
 12
 4

 0000 (Data)
 8000 (Data)
 15
 15
 14
 4

 0000 (Bata)
 98.20
 15
 15
 17
 20
 17

NTUĽ WOMEN'S BASKETBALL



2022-23 GAME-BY-GAME BOX SCORES 10 MURRAY STATE 51, KENTUCKY 44 - FINAL Dec. 16, 2022 • Lexington, Ky. (Memorial Coliseum) Game Time: 7:00 PM Game Duration: 1:59 Attendance: 3,178 Official Basketball Box Score - Fina Murray St. at Kentucky 121622 Memoral Collegum, Lexington NCAA ray St. -Shoold FGS 3PTS FTS 4 FGS 3PTS FTS 4 FGS 3PTS FTS 5 FTS 8 FGS 3PTS FTS 5 FTS riod 42.9% 68.7% 0% 30.8% 50% 25.0% 68.7% 0% 33.3% 50.0% 50.0% 50.0% 2-14 2-3 0-0 4-13 0-2 3-8 4-16 2-3 0-0 4-12 1-2 7-10 18-55 5-10



c. 18, 20)22	<u>2</u> •	Le	ex	in	gt	on	, I	٢y		(1	M	le	n	nc	or	ial C	oli	ise
NCAA						F 2/18.5	GCU a GCU a 2 Memoria 22-23 Wo	Ken	tuck	y xingt								Game Du Attend	me: 1:00 P ination: 2:1 fance: 3,2
-GCU - 69		Be	cord: 9												Officia	la: Kev	in Pethol, Kriste	n Bel, Tir	othy Greet
			FG	3P	FT		bounds			TP	AS	то	ST		ocks	16		ng By P	eriod
NO. Name		Min	M-A	M-A	M-A		DR TO	PF	FD		-		51	85	BA	·	1 st FG%	8-16	50.0%
1 Alyza Winston	G	32:56	4-9	0.2	6-8	1	2 3	1		14	0	4	1	0	0	4	3PT%	2-9	22.2%
2 Sophia Stiles 4 Tishara Morehouse	G	21:17 27:43	2-5 4-10	0.2	1.2	1	4 5 5	3		5	2	3	0	0	1	8	FT% 2 nd FG%	0-0 6-15	40.0%
20 Sha Carter	G	34:09	6-12	2.4	2.2	2	1 3	2		16	6	2	1	0	1	3	2"" FG% 3PT%	6-15 4-8	40.0%
32 Emma List	G	17:10	0.0	0.0	0.0	ō	1 1	5		0	1	2	0	0	0	3	ETS	3-4	75%
0 Kaela Webb		23:53	4-9	2.7	3.3	0	4 4	3			2	2	0	0	1	4	grd FG%	5-13	38.5%
11 Maddle Antenucci		13:55	1-4	1-3	0.0	1	1 2	0		3	2	0	1	1	0	3	3PT%	2.6	33.3%
42 Uju Ezeudu		04:49	0.2	0.1	0.0	0	0 0	0			0	0	0	0	1	-8	FT%	2-3	66.7%
22 Brylee Bartram 21 Kierra Adams		11:07	2.3	2.2	0.0	1	2 3	2		6	2	1	0	0	1	1 7	4th FG%	4-11	36.4%
Zi Kena Adella Team	-	10.01		1.01	0.0	1	2 3	12		0		2	5	14	0	14	3PT%	0-2	0.0%
Totals			23-55	8-25	15-19	7	22 29	20			16	19	4	3	6	6	FT%	10-12	83.3%
Iotais			23-55	8-25	15-19	7		20				19			6 Is::N		FT% GM FG% 3PT%	10-12 23-55 8-25	83.3% 41.8% 32.0%
Iotais			23-55	8-25	15-19	7		20				19					GM FG%	23-55	41.8%
					15-19	7		20				19					GM FG% 3PT% FT%	23-55 8-25 15-19	41.8%
Totals Kentucky - 63		Re	cord: 7	4			22 29		20 6	39	Те	19 chn	ical	Fou	ls::N		GM FG% 3PT% FT% Dead	23-55 8-25 15-19 Ball Reb	41.8% 32.0% 78.9% ounds: 4, 1
		Re Min			15-19 FT N-A	Re		Fo	20 (IIS ,	39		19		Fou			GM FG% 3PT% FT% Dead	23-55 8-25 15-19	41.8% 32.0% 78.9% ounds: 4, 1
Gentucky - 63 NO. Name 21 Nyah Leveretter	F	Min 33:27	FG M-A 3-3	4 3P M-A	FT N-A 0-0	Re oR 4	22 29 bounds <u>DR TO</u> 4 8	For pr	20 (IS 1 1	59 FP	Te AS 0	19 schn TO 2	st 0	Fou Blo BS 2	ls::N	+/+ +9	GM FG% 3PT% FT% Dead Shooti	23-55 8-25 15-19 Ball Rebi ng By P 5-12 0-2	41.8% 32.0% 78.9% sunds: 4, 1
Centucky - 63 NO. Name 21 Nyah Loveretter 1 Robyn Benton	G	Min 33:27 35:19	FG M-A 3-3 4-18	4 3P M-A 0-0 1-7	FT M-A 0-0 9-9	Re oR 4	22 29 bounds pa to: 4 8 3 3	For pr 2 1	20 (FD 1 7 '	6 18	Te AS 0 1	19 schn TO 2 2	ST 0 2	Fou Blo Blo 2 1	ls::N BA 0 1	+/+ -9 -6	GM FG% 3PT% FT% Dead Shooti 1 ⁴⁴ FG% 3PT% FT%	23-55 8-25 15-19 Ball Rebi 5-12 0-2 2-2	41.8% S2.0% 78.9% ounds: 4, 1 ariod 41.7% 0.0% 100%
Sentucky - 63 NO. Name 21 Nyah Lavoretter 1 Robyn Benton 5 Blair Green	G	Min 33:27 35:19 30:09	500001: 7- FG M-A 3-3 4-18 4-15	4 3P M-A 0-0 1-7 1-4	FT M-A 9-9 0-0	Re oR 4 0 2	22 29 bounds DR TO 4 8 3 3 2 4	For pr 2 1 2	20 (FD 1 7 · 1	6 18 9	Te AS 0 1 0	19 chn 2 2 2	5T 0 2 0	Foul as 2 1 0	ls::N DCks DA 0 1 2	+/+ -9 -6	GM FG% 3PT% FT% Dead Shooti 1 st FG% 3PT% FT% 2 nd FG%	23-55 8-25 15-19 Ball Rebi 5-12 0-2 2-2 5-11	41.8% 32.0% 78.9% ounds: 4, 1 ariod 41.7% 0.0% 100% 45.5%
Kentucky - 63 NO. Name 21 Nyah Loveretter 1 Robyn Benten 5 Blair Green 11 Jada Walker	G	Min 33:27 35:19 30:09 33:57	Cord: 7 FG M-A 3-3 4-18 4-15 3-7	4 3P N-A 0-0 1-7 1-4 0-0	FT N-A 0-0 9-9 0-0 8-10	Re 0R 4 0 2 0	22 29 bounds 0R TO 4 8 3 3 2 4 5 5	For PF 2 1 2 5	20 6 FD 1 7 1 6 1	6 18 9	Te AS 0 1 2	19 chn 2 2 2 6	5T 0 2 0	Foul 85 2 1 0 0	0 1 2 0	+/+ -9 -6 -7	GM FG% 3PT% FT% Dead Shooti 1 st FG% 3PT% FT% 2 nd FG% 3PT%	23-55 8-25 15-19 Ball Rebi 5-12 0-2 2-2 5-11 0-4	41.8% 32.0% 78.9% sunds: 4, 1 41.7% 0.0% 100% 45.5% 0.0%
Kentacky - 63 NO. Name 21 Nyah Loveretter 11 Robyn Benton 5 Blair Green 11 Jada Walker 22 Maddie Scherr	G	Min 33:27 35:19 30:09 33:57 36:33	Cord: 7 FG M-A 3-3 4-18 4-15 3-7 1-10	4 3P M-A 0-0 1-7 1-4 0-0 0-3	FT 9-9 0-0 8-10 4-4	Re 0R 4 0 2 0 4	22 29 bounds pr to: 4 8 3 3 2 4 5 5 5 9	For pr 2 1 2 5 1	20 6 FD 1 7 1 6 1 3	6 18 9 14 6	AS 0 1 2 2	19 schn 2 2 6 3	5T 0 2 0 3	Foul 85 2 1 0 2	0 1 2 0 0	+/+ -9 -6 -7 -3	GM FG% 3PT% FT% Dead Shooti 1 ⁴⁵ FG% 3PT% FT% 2 nd FG% 3PT% FT%	23-55 8-25 15-19 Ball Reb 5-12 0-2 2-2 5-11 0-4 9-11	41.8% \$2.0% 78.9% sunds: 4, 1 eriod 41.7% 0.0% 100% 45.5% 0.0% 81.8%
Kentucky - 63 NO. Name 21 Nyah Leveretter 1 Robyn Benton 5 Biar Green 11 Jada Walker 22 Maddie Scherr 34 Emma King	G	Min 33:27 35:19 30:09 33:57 36:33 03:22	Cord: 7 FG M-A 3-3 4-18 4-15 3-7 1-10 0-1	4 3P M-A 0-0 1-7 1-4 0-0 0-3 0-0	FT M-A 0-0 9-9 0-0 8-10 4-4 0-0	Re or 4 0 2 0 4 0	22 29 bounds 08 TO 4 8 3 3 2 4 5 5 5 9 0 0	For PF 2 1 2 5 1 0	20 1 FD 1 7 1 6 1 3 0	6 18 9 14 6 0	Te AS 0 1 0 2 2 1	19 cohn 2 2 2 6 3 1	57 0 2 0 3 0	Foul Blc as 2 1 0 2 0 2 0 2 0	0 1 2 0 0 0 0	+/+ -9 -6 -7 -3 0	GM FG% 3PT% FT% Dead Shooti 1 st FG% 3PT% FT% 2 nd FG% 3PT% FT% 3 rd FG%	23-55 8-25 15-19 Ball Reb 5-12 0-2 2-2 5-11 0-4 9-11 5-17	41.8% \$2.0% 78.9% sunde: 4, 1 eriod 41.7% 0.0% 100% 45.5% 81.8% 29.4%
Kentacky - 63 NO. Name 21 Nyah Loveretter 11 Robyn Benton 5 Blair Green 11 Jada Walker 22 Maddie Scherr	G	Min 33:27 35:19 30:09 33:57 36:33	Cord: 7 FG M-A 3-3 4-18 4-15 3-7 1-10	4 3P M-A 0-0 1-7 1-4 0-0 0-3	FT 9-9 0-0 8-10 4-4	Re 0R 4 0 2 0 4	22 29 bounds pr to: 4 8 3 3 2 4 5 5 5 9	For pr 2 1 2 5 1	20 1 1 1 7 1 1 6 3 0 1	6 18 9 14 6	AS 0 1 2 2	19 schn 2 2 6 3	5T 0 2 0 3	Foul 85 2 1 0 2 2	0 1 2 0 0	+/+ -9 -6 -7 -3	GM FG% 3PT% FT% Dead Shooti 1 st FG% 3PT% FT% 3PT% 3PT% 3PT%	23-55 8-25 15-19 Ball Reb 5-12 0-2 2-2 5-11 0-4 9-11 5-17 2-4	41.8% \$2.0% 78.9% sunds: 4, 1 eriod 41.7% 0.0% 100% 45.5% 0.0% 81.8% 29.4% 50.0%
Kenucky - 63 NO. Name 21 Nyah Levrertter 1 Rotyn Benton 5 Blair Green 11 Jada Wafker 22 Maddie Scherr 24 Emma King 3 Kennedy Cambridge	G	Min 33:27 35:19 30:09 33:57 36:33 03:22 13:30	Cord: 7 FG M-A 3-3 4-18 4-15 3-7 1-10 0-1 3-3	4 3P 1-7 1-4 0-0 0-3 0-0 0-0 0-0	FT M-A 0-0 9-9 0-0 8-10 4-4 0-0 0-0	Re 0R 4 0 2 0 4 0 0	22 29 bounds 08 TO 4 8 3 3 2 4 5 5 5 9 0 0 1 1	For PF 2 1 2 5 1 0 4	20 1 FD 1 7 1 6 1 3 0 1 1 1	69 14 6 6	AS 0 1 0 2 2 1 1	19 cohn 2 2 2 6 3 1 0	5T 0 2 0 3 0 1	Blc as 2 1 0 2 0 0 0	0 1 2 0 0 0 0 0 0	+/* ·9 ·6 ·7 ·3 0 ·4	GM FG% 3PT% FT% Dead Shooti 1 st FG% 3PT% FT% 2 nd FG% 3PT% FT% 3 rd FG%	23-55 8-25 15-19 Ball Reb 5-12 0-2 2-2 5-11 0-4 9-11 5-17	41.8% \$2.0% 78.9% sunde: 4, 1 eriod 41.7% 0.0% 100% 45.5% 81.8% 29.4%
Sentucky - 63 NO. Name 21 Nyah Leveretter 1 Bobyn Benton 5 Biar Green 11 Jada Walker 22 Madole Scherr 34 Emma King 3 Kennedy Cambridge 25 Adabola Adayeye	G	Min 33:27 35:19 30:09 33:57 36:33 03:22 13:30 11:16	FG M-A 3-3 4-18 4-15 3-7 1-10 0-1 3-3 1-1	4 3P N-A 0-0 1-7 1-4 0-0 0-3 0-0 0-0 0-0 0-0 0-0	FT 9-9 0-0 8-10 4-4 0-0 0-0 2-2	Re 0R 4 0 2 0 4 0 0 1	22 29 bounds 08 TO 4 8 3 3 2 4 5 5 5 9 0 0 1 1 3 4	For PF 2 1 2 5 1 0 4 4	20 i 10 1 1 7 1 6 3 0 1 1 1 0	6 18 9 14 6 0 6 4	AS 0 1 0 2 2 1 1 0	19 chn 2 2 2 6 3 1 0 1	5T 0 2 0 3 0 1 0	Blc es 2 1 0 2 0 2 0 1	0 1 2 0 0 0 0 0 0 0 0 0 0 0 0 0 0 0 0 0	+/* -9 -6 -7 -3 0 -4 3	GM FG% 3PT% FT% Dead \$hooti 1 st FG% 3PT% FT% 2 nd FG% 3PT% FT% ST% FT%	23-55 8-25 15-19 Ball Reb 5-12 0-2 2-2 5-11 0-4 9-11 5-17 2-4 8-6	41.8% \$2.0% 78.9% sunds: 4, 1 eriod 41.7% 0.0% 45.5% 0.0% 81.8% 29.4% 50.0% 100%
Kenucky - 63 NO. Name 21 Nyah Laveretter 1 Robyn Benton 5 Blair Green 11 Jada Walker 22 Maddie Scherr 34 Emma King 3 Kennedy Gambridge 25 Adabola Adeysye 13 Ajae Petry	G	Min 33:27 35:19 30:09 33:57 36:33 03:22 13:30 11:16	FG M-A 3-3 4-18 4-15 3-7 1-10 0-1 3-3 1-1	4 3P N-A 0-0 1-7 1-4 0-0 0-3 0-0 0-0 0-0 0-0 0-0	FT M-A 0-0 9-9 0-0 8-10 4-4 0-0 0-0 2-2 0-0	Re or 4 0 2 0 4 0 1 0 2	22 29 bounds 0R TO 4 8 3 3 2 4 5 5 5 9 0 0 1 1 3 4 1 1	For pr 2 1 2 5 1 0 4 4 1 1	20 i FD 1 1 7 1 6 3 0 1 1 1 1 0	6 18 9 14 6 0 6 4 0	AS 0 1 0 2 2 1 1 0	19 chn 2 2 2 6 3 1 0 1 2	5T 0 2 0 3 0 1 0	Blc es 2 1 0 2 0 2 0 1	0 1 2 0 0 0 0 0 0 0 0 0 0 0 0 0 0 0 0 0	+/* -9 -6 -7 -3 0 -4 3	0M F0% 3PT% FT% Dead Shooti 1 st F0% 3PT% FT% 3 ^{od} F0% 3PT% FT% 4 th F0%	23-55 8-25 15-19 Ball Reb 5-12 0-2 2-2 5-11 0-4 9-11 5-17 2-4 8-6 4-18	41.8% 52.0% 78.9% sunds: 4, 1 eriod 41.7% 0.0% 100% 81.8% 50.0% 100% 22.2%
Kentucky - 63 NO. Name 21 Nyah Leveretter 1 Bolbyn Benton 5 Blair Green 11 Jada Waker 22 Maddis Scherr 34 Emma King 3 Kennedy Gambridge 25 Adebola Adøyrøye 13 Ajae Petty Team	G	Min 33:27 35:19 30:09 33:57 36:33 03:22 13:30 11:16	Cord: 7 FG M-A 3-3 4-18 4-15 3-7 1-10 0-1 3-3 1-1 0-0	4 3P N-A 0-0 1-7 1-4 0-0 0-3 0-0 0-0 0-0 0-0 0-0	FT M-A 0-0 9-9 0-0 8-10 4-4 0-0 0-0 2-2 0-0	Re or 4 0 2 0 4 0 1 0 2	22 29 bounds <u>DR TO</u> 4 8 3 3 2 4 5 5 5 9 0 0 1 1 3 4 1 1 1 3	For pr 2 1 2 5 1 0 4 4 1 1	20 i FD 1 1 7 1 6 3 0 1 1 1 1 0	59 6 18 9 14 6 0 6 4 0 0	AS 0 1 0 2 1 1 0 0 7	19 chn 2 2 2 2 6 3 1 0 1 2 1 20	5T 0 2 0 3 0 1 0 0 5 0 5 0 0 0 5 0 0 0 0 5 0 0 0 0	Foul Blc as 2 1 0 0 2 0 0 1 0 6	000ks 00 1 2 0 0 0 0 0 0 0 0 0 0 0 0	+/* -9 -6 -7 -3 0 -4 3 2 -6	GM FGN, 3PT%, FT% Bhooti 14 FGN, 3PT%, FT% 2nd FGN, 3PT%, FT% 4 th FGN, 3PT%, FT% 4 th FGN, 3PT%, FT% GM FGN, 3PT%,	23-55 8-25 15-19 Ball Reb 5-12 0-2 2-2 5-11 0-4 9-11 5-17 2-4 6-6 4-18 0-4	41.8% 52.0% 78.9% ounde: 4, 1 ariod 41.7% 100% 45.5% 0.0% 81.8% 50.0% 100% 22.4% 100% 22.8% 100% 22.8%
Kentucky - 63 NO. Name 21 Nyah Leveretter 1 Bolbyn Benton 5 Blair Green 11 Jada Waker 22 Maddis Scherr 34 Emma King 3 Kennedy Gambridge 25 Adebola Adøyrøye 13 Ajae Petty Team	G	Min 33:27 35:19 30:09 33:57 36:33 03:22 13:30 11:16	Cord: 7 FG M-A 3-3 4-18 4-15 3-7 1-10 0-1 3-3 1-1 0-0	4 3P N-A 0-0 1-7 1-4 0-0 0-3 0-0 0-0 0-0 0-0 0-0	FT M-A 0-0 9-9 0-0 8-10 4-4 0-0 0-0 2-2 0-0	Re or 4 0 2 0 4 0 1 0 2	22 29 bounds <u>DR TO</u> 4 8 3 3 2 4 5 5 5 9 0 0 1 1 3 4 1 1 1 3	For pr 2 1 2 5 1 0 4 4 1 1	20 i FD 1 1 7 1 6 3 0 1 1 1 1 0	59 6 18 9 14 6 0 6 4 0 0	AS 0 1 0 2 1 1 0 0 7	19 chn 2 2 2 2 6 3 1 0 1 2 1 20	5T 0 2 0 3 0 1 0 0 5 0 5 0 0 0 5 0 0 0 0 5 0 0 0 0	Foul Blc as 2 1 0 0 2 0 0 1 0 6	15::N 0 0 1 2 0 0 0 0 0 0 0 0 0 0 0 0 0	+/* -9 -6 -7 -3 0 -4 3 2 -6	GM FGN, 3PT%, FT% FGN, Dead Shooli \$# FGN, 3PT%, FT% 294 FGN, 3PT%, FT%,	23-55 8-25 15-19 Ball Reb 9-11 5-12 0-2 2-2 5-11 0-4 9-11 5-17 2-4 6-6 4-18 0-4 8-6 19-58 2-14	41.8% 52.0% 78.9% surds: 4, 1 eriod 41.7% 0.0% 45.5% 0.0% 81.8% 29.4% 50.0% 100% 22.2% 0.0% 100% 100% 22.2% 0.0% 100%
Kentucky - 63 NO. Name 21 Nyah Leveretter 1 Bolbyn Benton 5 Blair Green 11 Jada Waker 22 Maddis Scherr 34 Emma King 3 Kennedy Gambridge 25 Adebola Adøyrøye 13 Ajae Petty Team	G	Min 33:27 35:19 30:09 33:57 36:33 03:22 13:30 11:16	Cord: 7 FG M-A 3-3 4-18 4-15 3-7 1-10 0-1 3-3 1-1 0-0	4 3P N-A 0-0 1-7 1-4 0-0 0-3 0-0 0-0 0-0 0-0 0-0	FT M-A 0-0 9-9 0-0 8-10 4-4 0-0 0-0 2-2 0-0	Re or 4 0 2 0 4 0 1 0 2	22 29 bounds <u>DR TO</u> 4 8 3 3 2 4 5 5 5 9 0 0 1 1 3 4 1 1 1 3	For pr 2 1 2 5 1 0 4 4 1 1	20 i FD 1 1 7 1 6 3 0 1 1 1 1 0	59 6 18 9 14 6 0 6 4 0 0	AS 0 1 0 2 1 1 0 0 7	19 chn 2 2 2 2 6 3 1 0 1 2 1 20	5T 0 2 0 3 0 1 0 0 5 0 5 0 0 0 5 0 0 0 0 5 0 0 0 0	Foul Blc as 2 1 0 0 2 0 0 1 0 6	15::N 0 0 1 2 0 0 0 0 0 0 0 0 0 0 0 0 0	+/* -9 -6 -7 -3 0 -4 3 2 -6	GM FGN, 3PT%, FT% 70 mm Shootii 1 st FGN, SPT%, 77 mm S	23-55 8-25 15-19 Ball Reb 5-12 0-2 2-2 2-2 5-11 0-4 9-11 5-17 2-4 8-6 4-18 0-4 8-6 19-58 2-14 23-25	41.8% 52.0% 78.9% surde: 4, 1 eriod 41.7% 0.0% 45.5% 0.0% 81.8% 50.0% 100% 22.2% 0.0% 100% 50.0% 100% 52.8% 100% 52.2% 0.0% 100% 52.2% 0.0% 100% 52.2% 0.0% 100% 52.2% 0.0% 100% 52.2% 50.0
Kentucky - 63 NO. Name 21 Nysh Lovretter 1 Robyn Benton 5 Bar Green 11 Jada Waker 20 Marchael Greg 3 Kennody (cambridge 26 Adobba Adkryny 13 Agae Pety Team Totals	G G G	Min 33:27 35:19 30:09 33:57 36:33 03:22 13:30 11:16 02:27	Cord: 7 FG M-A 3-3 4-18 4-15 3-7 1-10 0-1 3-3 1-1 0-0	4 3P N-A 0-0 1-7 1-4 0-0 0-3 0-0 0-0 0-0 0-0 0-0	FT M-A 0-0 9-9 0-0 8-10 4-4 0-0 0-0 2-2 0-0	Re or 4 0 2 0 4 0 1 0 2	22 29 bounds <u>DR TO</u> 4 8 3 3 2 4 5 5 5 9 0 0 1 1 3 4 1 1 1 3	For pr 2 1 2 5 1 0 4 4 1 1	20 i FD 1 1 7 1 6 3 0 1 1 1 1 0	59 6 18 9 14 6 0 6 4 0 0	AS 0 1 0 2 1 1 0 0 7	19 chn 2 2 2 2 6 3 1 0 1 2 1 20	5T 0 2 0 3 0 1 0 0 5 0 5 0 0 0 5 0 0 5 0 0 5 0 0 5 0 0 5 0 0 5 0 0 5 0 0 0 0 5 0 5 0 5 0 5 0 5 0 5 0 5 0 5 0 5 0 5 0 5 0 5 0 0 5 0 5 0 5 0 5 0 5 0 5 0 5 0 5 0 5 0 5 0 5 0 5 0 0 5 0 0 5 0 5 0 5 0 5 0 0 5 0 0 5 0 0 5 0 0 5 0 0 5 0 0 5 0 0 5 0 0 5 0 0 5 0 0 5 0	Foul Blc as 2 1 0 0 2 0 0 1 0 6	15::N 0 0 1 2 0 0 0 0 0 0 0 0 0 0 0 0 0	+/* -9 -6 -7 -3 0 -4 3 2 -6	GM FGN, 3PT%, FT% 70 mm Shootii 1 st FGN, SPT%, 77 mm S	23-55 8-25 15-19 Ball Reb 5-12 0-2 2-2 2-2 5-11 0-4 9-11 5-17 2-4 8-6 4-18 0-4 8-6 19-58 2-14 23-25	41.8% S2.0% 78.9% surds: 4, 1 eriod 41.7% 0.0% 45.5% 0.0% 81.8% 29.4% 50.0% 100% 22.2% 0.0% 100% 100% 22.2% 0.0% 100% 100% 100% 22.2% 100% 10% 1
Kontucky - 63 NO. Namo 1 - Nyng Inventier 21 - Nyng Inventier 21 - Stater 25 - Bair Green 11 Jack Waker 25 - Adoba Adoryse 25 - Adoba Adoryse 13 - Agar Paty Team Totals	GGG	Min 33:27 35:19 30:09 33:57 36:33 03:22 13:30 11:16 02:27 UK	cord: 7 FG 8-A 3-3 4-18 4-15 3-7 1-10 0-1 3-3 1-1 0-0 19-58	4 3P M-A 0-0 1-7 1-4 0-0 0-0 0-0 0-0 0-0 0-0 0-0 0-0 0-0 0	FT 8-A 0-0 9-9 0-0 8-10 0-0 0-0 2-2 0-0 23-25 from	Re or 4 0 2 0 4 0 1 0 2 13	22 29 bounds 08 Tor 4 8 3 3 4 5 5 5 9 0 0 1 1 1 3 4 1 1 1 3 25 38 GCU	For pr 2 1 2 5 1 1 2 5 1 0 4 4 1 20	20 1 1 1 7 1 1 6 3 0 1 1 0 20 1	6 18 9 14 6 0 6 4 0 0 33	Te AS 0 1 0 2 2 1 1 0 0 7 Te	19 chn 2 2 2 2 6 3 1 0 1 2 1 20	5T 0 2 0 3 0 1 0 6 6	Foul Blc as 2 1 0 0 2 0 0 1 0 Foul Foul	Is::N BA 0 1 2 0 0 0 0 0 0 0 0 0 0 1 1 2 0 0 0 0 0 0 0 0 0 0 0 0 0	+/* -9 -6 -7 -3 0 -4 3 2 -6	GM FGN, 3PT%, FT% 70 mm Shootii 1 st FGN, SPT%, 77 mm S	23-55 8-25 15-19 Ball Reb 5-12 0-2 2-2 2-2 5-11 0-4 9-11 5-17 2-4 8-6 4-18 0-4 8-6 19-58 2-14 23-25	41.8% 52.0% 78.9% surde: 4, 1 eriod 41.7% 0.0% 45.5% 0.0% 81.8% 50.0% 100% 22.2% 0.0% 100% 50.0% 100% 52.8% 100% 52.2% 0.0% 100% 52.2% 0.0% 100% 52.2% 0.0% 100% 52.2% 0.0% 100% 52.2% 50.0
Kentucky - 63 NO. Name I Robyn Barkon I Robyn Barkon S Bar Groen S Bar S Astrong Cambridge S Addoba Adarynye I J Agae Pety Team Totals Biggest lead I 1 (2*)	G G G CU d 6:27)	Min 33:27 35:19 30:09 33:57 36:33 03:22 13:30 11:16 02:27 UK	eard: 7 FG 8-A 3-3 4-18 4-15 3-7 1-10 0-1 3-3 1-1 0-0 19-58 59 59 50 50 50 50 50 50 50 50 50 50	4 3P M-A 0-0 1-7 1-4 0-0 0-0 0-0 0-0 0-0 0-0 0-0 0-0 0-0 0	FT 8-A 0-0 9-9 0-0 8-10 0-0 0-0 2-2 0-0 23-25 from	Re or 4 0 2 0 4 0 1 0 2 13	22 29 bounds 0R To: 4 8 5 5 5 9 0 0 1 1 3 4 5 5 5 9 0 0 1 1 1 3 4 1 1 1 3 2 5 38 6 CCU 1 32	For PF 2 1 2 5 1 1 2 5 1 1 2 2 0 2 0 2 0 2 0 2 0 2 0 2 0 2 0 2	20 1 1 1 7 1 1 6 3 0 1 1 0 20 1	6 18 9 14 6 0 6 4 0 0 1 1 1 1 1 1 1 1 1 1 1 1 1 1 1 1 1	Te AS 0 1 0 2 2 1 1 0 0 7 Te	19 schn 2 2 2 2 6 3 1 2 1 20 schn	ical ST 0 2 0 0 3 0 1 0 0 6 ical ical	Bic as 2 1 0 0 2 0 0 1 0 1 0 Foul Score	Is::N BA 0 1 2 0 0 0 0 0 0 0 0 0 0 1 1 2 0 0 0 0 0 0 0 0 0 0 0 0 0	+/* -9 -6 -7 -3 0 -4 3 2 -6	GM FGN, 3PT%, FT% 70 mm Shootii 1 st FGN, SPT%, 77 mm S	23-55 8-25 15-19 Ball Reb 5-12 0-2 2-2 2-2 5-11 0-4 9-11 5-17 2-4 8-6 4-18 0-4 8-6 19-58 2-14 23-25	41.8% 52.0% 78.9% surde: 4, 1 eriod 41.7% 0.0% 45.5% 0.0% 81.8% 50.0% 100% 22.2% 0.0% 100% 50.0% 100% 52.8% 100% 52.2% 0.0% 100% 52.2% 0.0% 100% 52.2% 0.0% 100% 52.2% 0.0% 100% 52.2% 50.0
Antucky - 63 MO. Name 27. Nysia Lowentar 1. Robyn Banton 5. Blar Green 11. Jada Waker 23. Machio Scherr 24. Machio Scherr 24. Machio Scherr 24. Machio Scherr 25. Additio Scherr 26. Additional Addynys Totals Biggest lead 11. g(2 ⁴) Biggest Scoring Run 3(2 ⁴)	G G G CU ^d 6.27) 8:19)	Min 33:27 35:19 30:09 33:57 36:33 03:22 13:30 11:16 02:27 UK	Card: 7. FG BA 3-3 4-18 4-15 3-3 1-10 0-1 3-3 1-10 0-1 3-3 1-10 0-1 3-3 1-10 0-1 3-3 1-10 0-1 3-3 1-10 0-1 3-3 1-10 0-1 1-10	4 3P M-A 0-0 0-1-7 1-4 0-0 0-0 0-0 0-0 0-0 0-0 0-0 0-0 0-0 0	FT 8-A 0-0 9-9 0-0 8-10 4-4 0-0 0-0 2-2 0-0 23-25 23-25 from wers	Re oR 4 0 2 0 1 0 1 1 3 F	22 29 bounds DR To: 4 8 5 5 9 0 1 1 3 4 1 1 1 3 4 5 38 GCU 1 32 30	Fo PF 2 1 2 5 1 0 4 4 1 20 JK 14 28	20 1 15 1 1 7 1 1 1 1 1 1 1 1 0 20 1 Per	59 6 18 9 14 6 6 6 4 0 0 53 10 0	Te AS 0 1 0 2 2 1 1 0 0 7 Te by	19 chn 2 2 2 6 3 1 0 1 2 0 1 2 0 1 2 0 0 1 2 0 0 1 2 0 0 0 1 2 0 0 1 0 1	6 0 0 0 0 0 0 0 0 0 0 0 0 0 0 0 0 0 0 0	Foul Bl(c as 2 1 0 0 2 0 0 1 0 1 0 Foul Scor 4th	Is::N ocks 0 1 2 0 0 0 0 0 0 0 0 0 0 0 0 0	+/* -9 -6 -7 -3 0 -4 3 2 -6	GM FGN, 3PT%, FT% 70 mm Shootii 1 st FGN, SPT%, 77 mm S	23-55 8-25 15-19 Ball Reb 5-12 0-2 2-2 2-2 5-11 0-4 9-11 5-17 2-4 8-6 4-18 0-4 8-6 19-58 2-14 23-25	41.8% 52.0% 78.9% surde: 4, 1 eriod 41.7% 0.0% 45.5% 0.0% 81.8% 50.0% 100% 22.2% 0.0% 100% 50.0% 100% 52.8% 100% 52.2% 0.0% 100% 52.2% 0.0% 100% 52.2% 0.0% 100% 52.2% 0.0% 100% 52.2% 50.0
Antucky - 63 WO. Name V. Name	G G G G d 627) 8:19) 2	Min 33:27 35:19 30:09 33:57 36:33 03:22 13:30 11:16 02:27 UK 1 (3 rd 6	eerd: 7. FG 3-3 4-18 4-15 3-7 1-10 0-1 3-3 1-1 0-0 19-58 39) 1-58 50 50 50 50 50 50 50 50 50 50	4 3P M-A 0-0 1-7 1-4 0-0 0-0 0-0 0-0 0-0 0-0 0-0 0	FT 8-A 0-0 9-9 0-0 8-10 4-4 0-0 0-0 2-2 0-0 23-25 23-25 from wers d Char	Re oR 4 0 2 0 1 0 1 1 3 F	22 29 boundd 08 Tor 4 8 3 3 2 4 5 5 5 9 0 0 0 1 1 1 1 3 25 38 GCU 1 32 30 6	For per 2 1 2 5 1 0 4 4 1 20 JK 14 28 14	20 1 1 1 7 1 1 6 3 0 1 1 0 20 1	59 6 18 9 14 6 6 6 4 0 0 53 10 0	Te AS 0 1 0 2 2 1 1 0 0 7 Te by	19 chn TO 2 2 2 2 3 1 2 1 2 0 1 2 2 0 1 2 2 2 5 3 1 2 2 0 1 2 2 2 5 3 1 2 2 2 5 5 5 1 1 2 2 2 5 5 5 1 1 2 2 2 5 5 5 5 5 5 5 5 5 5 5 5 5	6 0 0 0 0 0 0 0 0 0 0 0 0 0 0 0 0 0 0 0	Bic as 2 1 0 0 2 0 0 1 0 1 0 Foul Score	Is::N DCks BA 0 1 2 0 0 0 0 0 0 0 0 0 0 0 0 1 1 2 0 0 0 0 0 0 0 0 0 0 0 0 0	+/* -9 -6 -7 -3 0 -4 3 2 -6	GM FGN, 3PT%, FT% 70 mm Shootii 1 st FGN, SPT%, 77 mm S	23-55 8-25 15-19 Ball Reb 5-12 0-2 2-2 2-2 5-11 0-4 9-11 5-17 2-4 8-6 4-18 0-4 8-6 19-58 2-14 23-25	41.8% 52.0% 78.9% surde: 4, 1 eriod 41.7% 0.0% 45.5% 0.0% 81.8% 50.0% 100% 22.2% 0.0% 100% 50.0% 100% 52.8% 100% 52.2% 0.0% 100% 52.2% 0.0% 100% 52.2% 0.0% 100% 52.2% 0.0% 100% 52.2% 50.0
Antucky - 63 NO. Name 21 Nyth Leventher 1 Robyn Benton 55 Bair Green 11 Jada Waker 22 Maddie Scherr 34 Emma King 35 Astrondy Cambridge 35 Astrondy Cambridge 35 Astrondy Cambridge 35 Astrondy Cambridge 36 Astrondy Cambridge 36 Astrondy Cambridge 37 Astrondy Cambridge 38 Astrondy Cambridge 38 Astrondy Cambridge 39 Astrondy Cambridge 39 Astrondy Cambridge 39 Astrondy Cambridge 39 Astrondy Cambridge 39 Astrondy Cambridge 30 Astrondy Camb	G G G G d 627) 8:19) 2 3	Min 33:27 35:19 30:09 33:57 36:33 03:22 13:30 11:16 02:27 UK 1 (3 rd 6	Cord: 7. FG M-A 3-3 4-18 4-15 3-7 1-10 0-1 3-7 1-11 0-0 19-58 39) 1 5 5 5 5 5 5 5 5 5 5 5 5 5	4 3P M-A 0-0 0-1-7 1-4 0-0 0-0 0-0 0-0 0-0 0-0 0-0 0-0 0-0 0	FT N-A 0-0 9-9 8-10 4-4 0-0 2-2 0-0 23-25 trom vers d Char reaks	Re oR 4 0 2 0 1 0 1 1 3 F	22 29 boundd 4 8 3 3 2 4 5 5 5 9 0 0 0 1 1 1 3 4 5 5 5 9 0 0 0 1 1 1 3 25 38 6 6 6 4	Fo PF 2 1 2 5 1 0 4 4 1 20 JK 14 28	20 1 15 1 1 7 1 1 1 1 1 1 1 1 0 20 1 Per	6 18 9 14 6 0 6 4 0 0 53 10 0 11 0 11 0 11 0 11 0 11 0 11	Te AS 0 1 0 2 2 1 1 0 0 7 Te by 18	19 schn 2 2 2 6 3 1 2 1 20 schn 1 2 1 20 schn 1 2 1 20 schn 1 20 20 1 20 1 20 20 20 20 20 20 20 20 20 20	5T 0 2 0 0 3 0 1 0 0 0 3 0 1 0 0 0 0 1 0 0 0 0	Foul Bl(c as 2 1 0 0 2 0 0 1 0 1 0 Foul Scor 4th	Is::N ocks 0 1 2 0 0 0 0 0 0 0 0 0 0 0 0 0	+/* -9 -6 -7 -3 0 -4 3 2 -6	GM FGN, 3PT%, FT% 70 mm Shootii 1 st FGN, SPT%, 77 mm S	23-55 8-25 15-19 Ball Reb 5-12 0-2 2-2 2-2 5-11 0-4 9-11 5-17 2-4 8-6 4-18 0-4 8-6 19-58 2-14 23-25	41.8% 52.0% 78.9% surde: 4, 1 eriod 41.7% 0.0% 45.5% 0.0% 81.8% 50.0% 100% 22.2% 0.0% 100% 50.0% 100% 52.8% 100% 52.2% 0.0% 100% 52.2% 0.0% 100% 52.2% 0.0% 100% 52.2% 0.0% 100% 52.2% 50.0

14

15				/ E I			M	05		0				20	-	C 1 1	NAL			
			ſ	\EI		UC	Κĭ	95	,	U	н	IIC		sc) -	ГП	NAL	•		
ec.	21, 1	2022	•	Le	exi	ng	tc	on,	K	ý	. ((N	4	er	nc	ria	al C	oli	seu	m)
NCA	4						1221/2	Basketba Dhio at 2 Memorial 92-23 Wor	Ker Cols	tuc	ky Lexin							Gam	Time: 11:00 / Duration: 2 lendance: 3,1	03
							-	42-23 HU							Offic	ale: Erk	Brewton, N	atasha Cam	y, Royce Blev	ns
Ohio - 86	5		Pie	FG	3P	FT	Bel	bounds	Fo	uls	-	<u> </u>		<u> </u>	Block		Sł	ooting Br	Period	1
NO. Na	ame		Min	M-A	M-A	M-A	OR		PF		TP	AS	то	ST	BS B		1 st FC	% 6-1	1 54.5%	
	la Pope	F	24:34	2.4	0.2	1-1	0	6 6	3	2	5	2	0	0	2 (T% 1-4		
	xby Garnett wa Felder	F	20:03	4-4	0.0	3-3	1	1 2	3	2	11	1	3	0	0 0		2 nd FC			
	ativn Kroll	G	37:02	5.8	46	2.2	0	3 3	3	4	16	5	4	1	0 1			75 7-1 T% 2.4		
	ate Dennis	G	25:27	3.7	1-4	0.0	o	1 1	4	0	7	ő	1	0	0 0		57			
0 Ja	ya McClure		23:35	5-10	3-5	2.2	0	3 3	3	1	15	3	2	0	0 0	-4	and FC			
	smine Hale		21:15	2.2	0.0	1.2	0	0 0	з	1	5	1	з	0	0 0		38	T% 54		
	andali Hale		17:55	3-4	1-1	0-0	1	0 1	1	0	7	0	2	1	0 0	5	FI	% 1-1	100%	
Team							1	2 3			0		0				4 th FC	94 9-1	3 69.2%	
Totals				31-50	9.21	15-17	3	17 20	23	18	86	16	20	4	2	-9		T% 1-3		
												Т	schr	lical	Fouls:	NON	E F1 GM F0			
																		PS 31-5 T% 9.2		
																	5			
																		lead Ball R	lebounds: 2,	2
Kentucky	- 95		Re	cord: 8			-					-		-	·					-
NO No			Min	FG	3P MA	FT		DR TOT		FD	TP	AS	то	ST	Block		st FC	ooting By		
	anne vah Leverett	er F		0.0	0-0	0-0	1	0 1	2	0	0	0	3	0		2 3		7% /-2 T% 0-7		
	byn Benton			8-22		2.2	1	1 2	4	2	22	4	1	0		14	FT			
	air Green	G	27:06	5-10	1-4	3-5	1	2 3	0	4	14	0	0	0		8	2nd FC	1% 7-1	3 53.8%	
	da Walker	G		5.7	0.2	4-4	2	3 5	1	5	14	8	1	3		-1	35	T% 1-3	33.3%	
	addie Scher		36:05	2.8	0.4	2.2	3	2 5	2	2	6	5	2	1		1 9	FI			
	iebola Adey	eye	19:46	2.3	0-0	2.2	3	3 6	1	2	6	1	0	0		8 0	3rd FC			1
	ae Petty nma King		18:05	6-8 1-4	0-0	3.5	5	3 8	4	4	15	3	2	0		0 -2		T% 48		1
	nma King annedv Cam		01:03	1-4	0.3	0.0	0	0 0	0	1	4	1	0	1		0 -1	F1			
	nnedy Cam tiva Russell	onage	15:01	4.7	2-3	46	2	2 4	4	3	14	3	1	2		0 7	4 th FC			
* EI Team	iya Hussei		10.01	417	2.3	*0	2	0 2	*	3	0	3	1	-	0	, ,	- 35	T% 2-3 % 11.1		
Totals				22.60	7.25	22.28	20		10	23	95	25	11	7	1	2 9	GM FC			
101013				00.00	1.80	LL'LU	20	10 50	10	2.0	33		mhr	ical	Fouls			n 33-0 T% 7.2		
													~~~~	iicui	· ouia.		- FI	% 22.5	8 78.6%	
																		lead Ball R	lebounds: 3,	0
		OU	UK		Points f	rom	10	UUK	По											
Biggest	t lead	6 (1 st 2:40) 12	? (4 th 7:1		furnow			9 25	Ηŀ			y Pe 2nd			TOT					
Best Sc	oring Run	6(1 st 8:27) 8	(2 nd 3:3		Paint			4 42	٦ŀ	-										
Lead Cl		8			Second	Chan	ce	2 23	٦ŀ	DU	16	17	24	29	86					
Times 1		3			Fast Bre	eaks		4 5	11	шк	17	16	29	33	95					
Time w	ith Lead	09:43	26:22	٦٦	Bench		12	27 39	11	υĸ	17	10	28	33	:0					
-																				

		-		_			-	_	_	-	-	-	_	-	-	-	_	_			
3			M	ISS	0	JRI	1.	74	ŀ,	K	E	N	τι	JC	СК	Y	7	1	- FIN	ΙAι	-
Dec.	29, 2	0	22	•	C	ol	u	m	۱b	oia	a,		V	0		(	M	iz	zou	Ar	ena
NCAA						c	K 12	entu 29/22	ketba <b>icky</b> Mizza 2 Wor	at I	Miss na, Co		1						s Brian Hall, Tift	Game D Atten	ime: 8:00 PM aration: 2:08 dance: 3,258
Kentucky - 71			Br	cord-1	5.00.1															.,	
				FG	3P	FT	B	ebo	unds	Fo	ouls	TP	49	то	ST	Bb	ocks		Shooti	ng By P	eriod
NO. Name			Min	M-A	M-A	M-A		R DR		PF				10	101	85	24	+/-	1 st FG%	7-16	43.8%
21 Nyah Ler		F	18:08	1-4	0.0	0.0	6		7	0	3	2	0	1	1	1	0	-5	3PT%	2-6	33.3%
1 Robyn B		G	28:46	5-14	2.7	10-11	1		1	3	6	22	0	1	6	2	3	7	FT%	3-3	100%
5 Blair Gre		G	32:46	5-10	3-6	0-0	2		3	2	0	13	2	0	1	0	0	12	2 nd FG%	3-14	21.4%
11 Jada Wa		G	34:51	5-13	3-5	2.2	0		3	3	4	15	6	5	0	0	2	3	3PT%	1-5	20.0%
22 Maddle S		G	39:07	4-8	2.5	1.2	1		5	3	2	11	3	2	2	0	0	-1	FTS	4.4	100%
25 Adebola			21:23	1-1	0.0	0-0	1		2	3	0	2	1	0	2	2	0	1	3 rd FG%	9-19	47.4%
	Cambridge		02.26	0-1	0-1	0.0	0		0	1	0	0	1	0	0	0	0	-1	3PT%	4-8	50.0%
13 Ajae Pet			05:27	0-0	0-0	0-0	0		0	0	0	0	0	2	0	0	0	-7	FTS	0-0	0%
34 Emma K			13:23	3-6	0-1	0-0	0		2	1	1	6	0	2	0	0	0	-18	4 th FG%	5-11	45.5%
4 Eniya Ru			02:48	0.2	0-1	0-0	0		0	2		0	0	0	0	0	0	-3	3PT%	3-7	42.9%
20 Amiya Ja	nkins		00:55	0-1	0-0	0-0	0		0	0	0	0	0	0	0	0	0	-3	FT%	6-8	75%
Team							3		4			0		1					GM FG%	24-60	40.0%
Totals				24-60	10-2	13-15	5 14	\$ 13	27	18	16	71	13	14	12	5	5	-3	3PT%	10-26	38.5%
											1	Tech	nica	I Fo	ulsce	Bent	on 2ª	d7:04	FTS	13-15	85.7%
																			Dead	Ball Reb	ounds: 1, 0
Missouri - 74		_	Re	FG	3P	FT		shou	- 4-	1.5-	uls	_	r –	r –	r –		ocks	<u> </u>			
NO. Name			Min	PG M-A	3P M-A	FI MFA		DOU			FD	TP	AS	то	ST	BB	BA	+/+	1 st FG%	ng By P	28.6%
20 Sarah Li	dbacum.	F		1.2	0.0	0.0	0	0	0	1	0	2	0	0	0	0	0	-8	10.14	0.3	0.0%
43 Havley F		Ē		6-16	2.7	6-6	2	4	6	3	4	20	1	2	1	1	1	-2	ETS	2-3	66.7%
1 Lauren H		G		6-13	3.7	3-4	1	5	6	5	3	18	1	7	2	0	-	7	and FQ%	7-14	50.0%
10 Kativn G		G		3.5	1-1	0.0	2	2	4	1	0	7	4	5	4	2	1	-6	2072	5.0	55.0%
13 Haley Tr		G		2.3	0.0	4.5	2	3	5	2	3	8	6	3	2	ò	÷.	13	FTS	10-11	20.2%
32 Javia Ke			10:20	1.2	0.0	0.0	1	2	3	1	0	2	1	3	0	2	0	0	nd FQ%	9-14	64.3%
2 Sara-Ro			19:07	2.5	0.1	1-4	5	2	7	1	2	5	1	2	0	ò	1	-13	310 PUS	1.3	33.3%
24 Ashton J			23:27	3.6	1-1	5.6	2	1	3	1	5	12	0	3	0	0	0	6	SPTS. FTS	1-3	33.3%
21 Averi Kri	enke		10:41	0-1	0.0	0-0	ō	2	2	1	0	0	2	0	0	0	0	18	P FOS	4.11	36.4%
Team		-					4	1	5	Ľ	<i>.</i>	0	1	0	Ľ	<u> </u>	-		4** PG%	4-11	50.0%
Totals		-		24-5	3 7-17	19-25	19	22	41	16	17	74	16	25	9	5	5	3	SPTS. FTS	7-11	50.0%
I WORKS		_	-	1++-31	qr-u	10.50	1.0	-	-	1.0								IONE	OM FOS	24-53	45.3%
													т	echr	vcal	FOU	#\$::N	IONE	GM FGS.	24-53	45.3%
																			SPTS. FTS	7-17	41.2%
	KEN	T	Mizzo								_								Dead	pan Reb	ounds: 3, 1
Discost land		-				from		KEN		206	ЭГ	Per	lod I	by P	erio	d So	orin	9			
Biggest lead	12 (1#2:1		10 (4 th 5		Turno	vers		36	:	22	٦ŀ	-					th T				
Best Scoring	Run 10(4th 3:1)	3)	8/2 nd 3	47)	Paint			18	1	32	٦ŀ				-	-	_	_			
Lead Change		2			Secon	d Char	100	5	1	19	ור	KE	N	19 1	11 2	22	19 7	М			
Times Tied		4			Fast 8	reaks		4	1	12	٦Ŀ				· .						
												Ai22		0 3		19	16 3	14			

Best Scoring Run	10(4 th 3:13)	8(2nd 3:47)	Paint	18	32	1			_	-	-	-
Lead Changes		2	Second Chance	5	19	1	KEN	19	11	22	19	1
Times Tied		4	Fast Breaks	4	12	1	Mizzou	40		40		74
Time with Lead	13:55	22:14	Bench	8	19	1	MI2200	10	29	19	10	14

1 20	23 •	. 1.	٥v	in	σt	$\sim$	n	k	<u>ر،</u>	,	(	Ν/	ما	n	<b>n</b>	٦r	i a	I Co	lic	2
. 1, 20	25 -	Ľ.			0						`						10			
							al Dasi rkans												Game D.	ime: 2:00 antifan: 1
NCAA						01/01	23 Me	norial	Cole	eum, i	Lexin								Attend	dance: 2,
							2022-2	Wor	en's	Baske	6al							Cross, Karen		
irkanasa - 71		Be	cord: 1-	L3 (1.1												Officia	is: Git	a Cross, Karen	Preato, Fra	ank Sterat
		1	FG	3P	FT	B	bour	nds	Fo	uls	тр				Blo	ocks		Shoot	ng By Pi	eriod
NO. Name		Min	M-A	M-A	M-A	OR	DR	тот	PF	FD	IP	AS	то	ST	85	DA.	+/-	FG%	7-16	43.87
4 Erynn Barnun			7-11	0.0	3.4	4	4	8	2	4	17	7	3	0	3	1	20	3PT%	1-7	14.37
0 Saylor Potteni			8-17	0-3	1-1	2	5	7	2	4	17	3	6	0	2	0	15	FT%	1-1	1007
2 Samara Spen			1-8	1-4	3-4	0	2	2	2	3	6	5	1	2	0	1	22	2nd FG%	8-21	38.11
34 Chrissy Carr	G		3-10	2.8	0-0	0	4	4	2	3	8	1	3	1	0	0	18	3PT%	2-9	22.27
43 Makayla Dani			3-8	3-7	2.2	1	1	2	4	2	11	4	2	0	0	1	15	FT%	0-0	07
11 Rylee Langerr		22:54	24	2.3	0-0	2	5	7	0	0	6	1	1	1	0	0	23	3 rd FG%	7-17	41.21
24 Jersey Wolfer		14:55	2.5	0-0	0-0	0	3	3	2	2	4	0	2	0	0	1	-2	3PT%	4-6	66.71
30 Maryam Dauc	da -	10:43	1-1	0-0	0-0	1	2	3	1	0	2	1	0	0	2	0	1	FT%	1-2	501
55 Emrie Ellis				0-0	0-0	0	1	1		0	0	0	0	0	0	0	-5	4 th FG%	5-10	50.0
22 Avery Hughes	1	00:40	0-0	0-0	0-0	0	0	0	0	0	0	0	1	0	0	0	-2	3PT%	1-3	33.3
Team			_	-	_	2	2	4	_		0		0		_		_	FT%	7-8	87.57
Totals			27-64	8-25	9-11	12	29	41	15	18	71	22	19	4	7	4	21	GM FG%	27-64	42.2
													achn					3PT%	8-25	32.0
																190.14	OIVE	FTS	9-11	
instantin #																190.14	ONE		9-11 Ball Rebi	
Gentucky - 50		Re	cord: 8	6 (0-2) 3P	FT	в	ebou	nds	Fo	uls								Dead	Ball Reb	ounds: 4
		Re Min	FG	3P	FT	B	ebou			uls	тр	AS		ST		cks	+/*	Dead	Ital Reb	ounds: 4 eriod
NO. Name	ter E	Min	FG M-A	3P M-A	NF-A	OF	DR	тот	PF	FD		AS	то	ST	Blo	cks BA	+/-	Dead Shoot 1 st FG%	ng By Pr 3-12	eriod 25.0
		Min 18.52	FG M-A 1-4	3P	N-A 3-6	0F			PF 2		TP 5		то 3	ST 1	Blc ps	cks		Dead	Ital Reb	eriod 25.0 0.0
NO. Name 21 Nyah Leverett	G	Min 18:52 33:00	FG M-A 1-4 5-19	3P M-A 0-0 2-6	M-A 3-6 2-2	6 1	3 1	тот 9	2 3	FD 3	5 14	AS 0 1	<b>TO</b> 3 3	ST 1 2	Blc ps 1 0	cks BA 0 1	+/- -7 -13	Dead Shoot 1 ⁴¹ FG% 3PT% FT%	al Reb <b>ng By P</b> 3-12 0-2 2-3	eriod 25.0 0.0 66.7
NO. Name 21 Nyah Leverett 5 Blair Green	G	Min 18:52 33:00 33:17	FG M-A 1-4 5-19 6-14	3P M-A 0-0 2-6 0-1	M-A 3-6 2-2 1-2	6 1	3 1 0	9 2	2 3 2	FD 3 1 2	5 14 13	AS 0 1 2	<b>TO</b> 3 3 4	ST 1 2 2	Blc 85 1 0 0	cks 8A 0 1 2	+/+ -7 -13	Dead Shoot 1 ⁴⁷ FG% 3PT% FT% 2 ^{ed} FG%	ng By Pr 3-12 0-2 2-3 5-17	eriod 25.0 0.0 66.7 29.4
NO. Name 21 Nyah Leverett 5 Blair Green 11 Jada Walker 22 Maddie Scher	G G Y G	Min 18:52 33:00 33:17 37:51	FG M-A 1-4 5-19 6-14 1-11	3P M-A 0-0 2-6 0-1 0-5	N-A 3-6 2-2 1-2 6-7	6 1 1 4	3 1 0 6	9 2 1	PF 2 3 2 2	FD 3 1 2 4	5 14 13 8	AS 0 1 2 3	<b>TO</b> 3 4 5	ST 1 2 5	Blc es 1 0 0	cks 8A 0 1 2	+/- -7 -13 -10 -15	Dead Shoot 1 ⁴⁷ FG% 3PT% FT% 2 nd FG% 3PT%	ng By Pr 3-12 0-2 2-3 5-17 1-3	eriod 25.07 0.07 68.77 29.47 33.37
NO. Name 21 Nyah Laverett 5 Blair Green 11 Jada Walker 22 Maddle Scher 34 Emma King	G	Min 18:52 33:00 33:17 37:51	FG M-A 1-4 5-19 6-14	3P M-A 0-0 2-6 0-1 0-5 0-1	N-A 3-6 2-2 1-2 6-7 0-0	6 1 1 4 0	3 1 0 6	9 2 1 10	2 3 2 2 1	FD 3 1 2 4 0	5 14 13 8 2	AS 0 1 2 3 0	<b>TO</b> 3 4 5 0	ST 1 2 5 1	Blc ps 1 0 0 2	0 1 2 1 0	+/- -7 -13 -10 -15 -12	Dead Shoot 1 ⁴⁴ FG% 3PT% FT% 2 ^{ed} FG% 3PT% FT%	Ball Rebo 3-12 0-2 2-3 5-17 1-3 0-0	eriod 25.0 0.0 66.7 29.4 33.3 0
NO. Name 21 Nyah Leverett 5 Blair Green 11 Jada Walker 22 Maddie Scher 34 Emma King 13 Ajae Petty	G G Y G	Min 18:52 33:00 33:17 37:51 17:41 14:21	FG M-A 1-4 5-19 6-14 1-11 1-3 2-7	3P MA 0-0 2-6 0-1 0-5 0-1 0-0	M-A 3-6 2-2 1-2 6-7 0-0 0-0	6 1 1 4 0 3	3 1 0 6 1 5	9 2 1 10 1 8	PF 2 3 2 2 1 0	FD 3 1 2 4 0 2	5 14 13 8 2 4	AS 0 1 2 3 0 0	<b>TO</b> 3 4 5 0 3	ST 1 2 5 1 2	Blc BS 1 0 0 2 1	cks 8A 0 1 2 1 0 3	+/* -7 -13 -10 -15 -12 -22	Dead Shoot 1 ⁴¹ FG's 3PT's FT's 2 ⁴⁴ FG's 3PT's FT's 3 ⁴⁵ FG's	Ball Rebo 3-12 0-2 2-3 5-17 1-3 0-0 4-14	eriod 25.07 0.07 68.77 29.47 33.37 07 28.67
NO. Name 21 Nyah Leverett 5 Blair Green 11 Jada Walker 22 Maddle Scher 34 Emma King 13 Ajae Petty 25 Adebola Adey	G G Y G G	Min 18:52 33:00 33:17 37:51 17:41 14:21 13:47	FG MA 1.4 5-19 6-14 1-11 1.3 2-7 0-1	3P MA 0-0 2-6 0-1 0-5 0-1 0-0 0-0	M-A 3-6 2-2 1-2 6-7 0-0 0-0 0-0 0-0	6 1 1 4 0 3 2	3 1 0 6 1 5	9 2 1 10 1 8 3	PF 2 3 2 2 1 0 4	FD 3 1 2 4 0	5 14 13 8 2 4 0	AS 0 1 2 3 0 0 0	<b>TO</b> 3 4 5 0 3 2	ST 1 2 5 1 2 0	Blc BS 1 0 0 2 1 0	0 1 2 1 0 3 0	+/* -7 -13 -10 -15 -12 -22 0	Dead Shoot 1 ⁴¹ FG% 3PT% FT% 2 nd FG% 3PT% 3 rd FG% 3PT%	Ball Reb 3-12 0-2 2-3 5-17 1-3 0-0 4-14 0-4	eriod 25.07 0.07 68.77 29.47 33.37 07 28.67 0.07
NO. Name 21 Nyah Leverett 5 Blair Green 11 Jada Walker 22 Maddie Scher 34 Emma King 13 Ajae Petty	G G Y G G eye	Min 18:52 33:00 33:17 37:51 17:41 14:21	FG M-A 1-4 5-19 6-14 1-11 1-3 2-7	3P MA 0-0 2-6 0-1 0-5 0-1 0-0	M-A 3-6 2-2 1-2 6-7 0-0 0-0	6 1 1 4 0 3	3 1 0 6 1 5	9 2 1 10 1 8	PF 2 3 2 2 1 0	FD 3 1 2 4 0 2 0	5 14 13 8 2 4	AS 0 1 2 3 0 0	<b>TO</b> 3 4 5 0 3	ST 1 2 5 1 2	Blc BS 1 0 0 2 1	cks 8A 0 1 2 1 0 3	+/* -7 -13 -10 -15 -12 -22	Dead Shoot 1 ⁴⁷ FGS 3PT% FT% 2 nd FG% 3PT% FT% 3 rd FG% 3PT% FT%	Ball Reb 3-12 0-2 2-3 5-17 1-3 0-0 4-14 0-4 1-2	eriod 25.07 0.07 68.77 29.47 33.37 07 28.67 0.07 507
NO. Name 21 Nyah Leverett 5 Blar Green 11 Jada Walker 22 Maddle Scher 34 Emma King 13 Ajae Petty 25 Adebola Adey 4 Eniya Russell	G G Y G eye bridge	Min 1852 33:00 33:17 37:51 17:41 14:21 13:47 13:10	FG MA 1-4 5-19 6-14 1-11 1-3 2-7 0-1 0-1	3P MA 0-0 2-6 0-1 0-5 0-1 0-0 0-0 0-0 0-0	MA 3-6 2-2 1-2 6-7 0-0 0-0 0-0 0-0 0-0	6 1 4 0 3 2 0	3 1 0 6 1 5 1 3	9 2 1 10 1 8 3 3	PF 2 3 2 2 1 0 4 1	FD 3 1 2 4 0 2 0 1	5 14 13 8 2 4 0 0	AS 0 1 2 3 0 0 0 1	TO 3 3 4 5 0 3 2 3	ST 1 2 5 1 2 0 0	Bic as 1 0 0 2 1 0 0 0 0	0 1 2 1 0 3 0 0	+/+ -7 -13 -10 -15 -12 -22 0 -19	Dead Shoot 1 ⁴⁷ FG's 3PT's FT's 2 ⁴⁴ FG's 3PT's FT's 3PT's FT's 4 ⁴⁶ FG's	Ball Rebi 3-12 0-2 2-3 5-17 1-3 0-0 4-14 0-4 1-2 5-22	eriod 25.0 0.0 65.7 29.4 33.3 0 28.6 0.0 50 50
NO. Name 21 Nyah Leverett 5 Biał Green 11 Jada Walker 22 Maddie Scher 34 jane Petty 25 Adebola Adey 4 Enlya Russell 3 Kennedy Cam 20 Amlya Jerkire	G G Y G eye bridge	Min 1852 33:00 33:17 37:51 17:41 14:21 13:47 13:10 05:01	FG MA 1.4 5-19 6-14 1-11 1-3 2-7 0-1 0-1 0-1 0-0	3P M-A 0-0 2-6 0-1 0-5 0-1 0-0 0-0 0-0 0-0 0-0	MA 3-6 2-2 1-2 6-7 0-0 0-0 0-0 0-0 0-0 0-0	6 1 4 0 3 2 0	3 1 0 6 1 5 1 3 0	9 2 1 10 1 8 3 3 0	PF 2 3 2 2 1 0 4 1 1	FD 3 1 2 4 0 2 0 1 0	5 14 13 8 2 4 0 0 4	AS 0 1 2 3 0 0 0 1	TO 3 4 5 0 3 2 3 0 0	ST 1 2 2 5 1 2 0 0 1	Blc as 1 0 0 2 1 0 0 0 0	Cks RA 0 1 2 1 0 3 0 0 0 0	+/+ -7 -13 -10 -15 -12 -22 0 -19 -4	Dead Shoot 1 ⁴¹ FGS 3PT% FT% 2 ^{ed} FG% 3PT% FT% 3 rd FG% 3PT% 4 th FG% 3PT%	Ball Rebi 3-12 0-2 2-3 5-17 1-3 0-0 4-14 0-4 1-2 5-22 1-5	eriod 25.0 0.0 66.7 29.4 33.3 0 28.6 0.0 50 50 22.7 20.0
NO. Name 21 Nyah Levenett 5 Blair Green 11 Jada Walker 22 Maddie Scher 34 Emma King 13 Ajae Petty 25 Adebola Adey 4 Eniya Russell 3 Kennedy Cam 20 Amiya Jenkire Team	G G Y G eye bridge	Min 1852 33:00 33:17 37:51 17:41 14:21 13:47 13:10 05:01	FG MA 1.4 5.19 6.14 1.11 1.3 2.7 0.1 0.1 0.0 1.5	3P M-A 0-0 2-6 0-1 0-5 0-1 0-0 0-0 0-0 0-0 0-0 0-0 0-1	HA 3-6 2-2 1-2 6-7 0-0 0-0 0-0 0-0 0-0 0-0 2-2	0F 6 1 1 4 0 3 2 2 0 0 0 0 1 1	3 1 0 6 1 5 1 3 0 1 1	TOT 9 2 1 10 1 8 3 3 0 2 2	PF 2 3 2 2 1 0 4 1 1 2	FD 3 1 2 4 0 2 0 1 0 2	5 14 13 8 2 4 0 0 0 4 0	AS 0 1 2 3 0 0 0 1 0 1	<b>TO</b> 3 4 5 0 3 2 3 0 0 0	ST 1 2 5 1 2 0 0 1 0	Blc 0 0 2 1 0 0 0 0 0 0 0 0 0 0 0 0 0	cks 8A 0 1 2 1 0 3 0 0 0 0 0 0	+/+ -7 -13 -10 -15 -12 -12 -19 -4 -3	Dend Shoot 1 st FO's 3PT's FT's 3PT's FT's 3PT's FT's 3PT's FT's 3PT's FT's 3PT's FT's	Ball Rebi 3-12 0-2 2-3 5-17 1-3 0-0 4-14 0-4 1-2 5-22 1-5 11-14	eriod 25.0 0.0 29.4 33.3 0 28.6 0.0 50 50 50 50 50 50 50 50 50 50 50 50 50
NO. Name 21 Nyah Leverett 5 Biał Green 11 Jada Walker 22 Maddie Scher 34 jane Petty 25 Adebola Adey 4 Enlya Russell 3 Kennedy Cam 20 Amlya Jerkire	G G Y G eye bridge	Min 1852 33:00 33:17 37:51 17:41 14:21 13:47 13:10 05:01	FG MA 1.4 5.19 6.14 1.11 1.3 2.7 0.1 0.1 0.0 1.5	3P M-A 0-0 2-6 0-1 0-5 0-1 0-0 0-0 0-0 0-0 0-0 0-0 0-1	MA 3-6 2-2 1-2 6-7 0-0 0-0 0-0 0-0 0-0 0-0	0F 6 1 1 4 0 3 2 2 0 0 0 0 1 1	3 1 0 6 1 5 1 3 0 1 1	9 2 1 10 1 8 3 3 0 2	PF 2 3 2 2 1 0 4 1 1 2	FD 3 1 2 4 0 2 0 1 0	5 14 13 8 2 4 0 0 4	AS 0 1 2 3 0 0 0 1 0 1 0 1 8	TO 3 4 5 0 3 2 3 0 0 0 0 23	ST 1 2 5 1 2 0 0 1 0 1 0	Blc ps 1 0 0 2 1 0 0 0 0 0 4	cks BA 0 1 2 1 0 3 0 0 0 0 0 7	+/+ -7 -13 -10 -15 -12 -22 0 -19 -4 -3 -21	Dend Shoot 1 ⁴⁴ FGS 3PTS FTS 2 ⁴⁴ FGS 3PTS FTS 4 ⁴⁵ FGS 3PTS FTS 4 ⁴⁵ FGS 3PTS FTS CM FGS	Ball Rebi 3-12 0-2 2-3 5-17 1-3 0-0 4-14 0-4 1-2 5-22 1-5 11-14 17-65	eriod 25.0 0.0 29.4 33.3 0 28.6 0.0 50 50 50 50 22.7 20.0 78.6 26.2
NO. Name 21 Nyah Levenett 5 Blair Green 11 Jada Walker 22 Maddie Scher 34 Emma King 13 Ajae Petty 25 Adebola Adey 4 Eniya Russell 3 Kennedy Cam 20 Amiya Jenkire Team	G G Y G eye bridge	Min 1852 33:00 33:17 37:51 17:41 14:21 13:47 13:10 05:01	FG MA 1.4 5.19 6.14 1.11 1.3 2.7 0.1 0.1 0.0 1.5	3P M-A 0-0 2-6 0-1 0-5 0-1 0-0 0-0 0-0 0-0 0-0 0-0 0-1	HA 3-6 2-2 1-2 6-7 0-0 0-0 0-0 0-0 0-0 0-0 2-2	0F 6 1 1 4 0 3 2 2 0 0 0 0 1 1	3 1 0 6 1 5 1 3 0 1 1	TOT 9 2 1 10 1 8 3 3 0 2 2	PF 2 3 2 2 1 0 4 1 1 2	FD 3 1 2 4 0 2 0 1 0 2	5 14 13 8 2 4 0 0 0 4 0	AS 0 1 2 3 0 0 0 1 0 1 0 1 8	TO 3 4 5 0 3 2 3 0 0 0 0 23	ST 1 2 5 1 2 0 0 1 0 1 0	Blc ps 1 0 0 2 1 0 0 0 0 0 4	cks 8A 0 1 2 1 0 3 0 0 0 0 0 0	+/+ -7 -13 -10 -15 -12 -22 0 -19 -4 -3 -21	Dend Shool 1 ⁴¹ FGS: 3PTS FTS 2 ^{ed} FGS: 3PTS FTS 3PTS FTS 4 th FGS: 3PTS 5TS 600 FGS: 3PTS	Ball Rebi ng By P 3-12 0-2 2-3 5-17 1-3 0-0 4-14 0-4 1-2 5-22 1-5 11-14 17-65 2-14	eriod 25.07 0.07 58.77 29.47 33.37 07 28.67 507 507 20.07 78.67 26.27 14.37
NO. Name 21 Nyah Levenett 5 Blair Green 11 Jada Walker 22 Maddie Scher 34 Emma King 13 Ajae Petty 25 Adebola Adey 4 Eniya Russell 3 Kennedy Cam 20 Amiya Jenkire Team	G G Y G eye bridge	Min 1852 33:00 33:17 37:51 17:41 14:21 13:47 13:10 05:01	FG MA 1.4 5.19 6.14 1.11 1.3 2.7 0.1 0.1 0.0 1.5	3P M-A 0-0 2-6 0-1 0-5 0-1 0-0 0-0 0-0 0-0 0-0 0-0 0-1	HA 3-6 2-2 1-2 6-7 0-0 0-0 0-0 0-0 0-0 0-0 2-2	0F 6 1 1 4 0 3 2 2 0 0 0 0 1 1	3 1 0 6 1 5 1 3 0 1 1	TOT 9 2 1 10 1 8 3 3 0 2 2	PF 2 3 2 2 1 0 4 1 1 2	FD 3 1 2 4 0 2 0 1 0 2	5 14 13 8 2 4 0 0 0 4 0	AS 0 1 2 3 0 0 0 1 0 1 0 1 8	TO 3 4 5 0 3 2 3 0 0 0 0 23	ST 1 2 5 1 2 0 0 1 0 1 0	Blc ps 1 0 0 2 1 0 0 0 0 0 4	cks BA 0 1 2 1 0 3 0 0 0 0 0 7	+/+ -7 -13 -10 -15 -12 -22 0 -19 -4 -3 -21	Dead Shoot 1 st FCS 3PT% FTS 2 ^{sd} FCS 3PT% FTS 3PT% FTS 4 th FCS 3PT% FT% 3PT% FT% 3PT% FT%	Ball Rebi ng By P 3-12 0-2 2-3 5-17 1-3 0-0 4-14 0-4 1-2 5-22 1-5 11-14 17-65 2-14 14-19	eriod 25.07 0.07 66.77 29.47 33.37 0.7 28.67 0.07 20.77 20.77 20.77 26.27 14.37
NO. Name 21 Nyah Levenett 5 Blair Green 11 Jada Walker 22 Maddie Scher 34 Emma King 13 Ajae Petty 25 Adebola Adey 4 Eniya Russell 3 Kennedy Cam 20 Amiya Jenkire Team	G G Y G eye hbridge s	Min 1852 33:00 33:17 37:51 17:41 14:21 13:47 13:10 05:01 13:00	FG MA 1.4 5.19 6.14 1.11 1.3 2.7 0.1 0.1 0.0 1.5 17.65	3P 60 26 0.1 0.5 0.1 0.0 0.0 0.0 0.0 0.0 0.0 0.0	MA 3-6 2-2 1-2 6-7 0-0 0-0 0-0 0-0 0-0 2-2 14-19	0F 6 1 1 4 0 3 2 2 0 0 0 0 1 1	DR 3 1 0 6 1 5 1 3 0 1 1 1 22	TOT 9 2 1 10 1 8 3 3 0 2 2 41	PF 2 3 2 2 1 0 4 1 1 2 18	FD 3 1 2 4 0 2 0 1 0 2	5 14 13 8 2 4 0 0 0 4 0	AS 0 1 2 3 0 0 0 1 0 1 0 1 8	TO 3 4 5 0 3 2 3 0 0 0 0 23	ST 1 2 5 1 2 0 0 1 0 1 0	Blc ps 1 0 0 2 1 0 0 0 0 0 4	cks BA 0 1 2 1 0 3 0 0 0 0 0 7	+/+ -7 -13 -10 -15 -12 -22 0 -19 -4 -3 -21	Dead Shoot 1 st FCS 3PT% FTS 2 ^{sd} FCS 3PT% FTS 3PT% FTS 4 th FCS 3PT% FT% 3PT% FT% 3PT% FT%	Ball Rebi ng By P 3-12 0-2 2-3 5-17 1-3 0-0 4-14 0-4 1-2 5-22 1-5 11-14 17-65 2-14	eriod 25.07 0.07 66.77 29.47 33.37 0.7 28.67 0.07 20.77 20.77 20.77 26.27 14.37
NO. Name 21 Nyah Lavarett 5 Blair Green 11 Jada Walker 22 Maddis Scher 34 Emma King 34 Emma King 25 Adabola Adöy 25 Adabola Adöy 26 Adabola Adöy 26 Adabola Adöy 20 Amiya Jenkin: Team Totals	G G Y G bridge S	Min 1852 33:00 33:17 37:51 17:41 14:21 13:47 13:10 05:01 13:00	FG M-A 1-4 5-19 6-14 1-11 1-3 2-7 0-1 0-1 0-0 1-5 17-65	3P 64 0-0 2-6 0-1 0-5 0-1 0-0 0-0 0-0 0-0 0-0 0-1 2-14 0-1 0-0 0-0 0-0 0-1 0-0 0-0 0-0	M-A 3-6 2-2 1-2 6-7 0-0 0-0 0-0 0-0 0-0 0-0 2-2 14-19	0F 6 1 1 4 0 3 2 2 0 0 0 0 1 1	DR 3 1 0 6 1 5 1 3 0 1 1 22 AR	TOT 9 2 1 10 1 8 3 3 0 2 2 41	PF 2 3 2 2 1 0 4 1 1 2 18	FD 3 1 2 4 0 2 0 1 0 2 15	5 14 13 8 2 4 0 0 4 0 4 0 50	AS 0 1 2 3 0 0 0 1 0 1 0 1 8	TO 3 4 5 0 3 2 3 0 0 0 23 schn	ST 1 2 5 1 2 0 0 1 0 1 0 1 1 4 1 4	Blc as 1 0 0 0 0 0 0 0 0 0 0 0 0 0	cks BA 0 1 2 1 0 3 0 0 0 0 0 7	+/+ -7 -13 -10 -15 -12 -22 0 -19 -4 -3 -21	Dead Shoot 1 st FCS 3PT% FTS 2 ^{sd} FCS 3PT% FTS 3PT% FTS 4 th FCS 3PT% FT% 3PT% FT% 3PT% FT%	Ball Rebi ng By P 3-12 0-2 2-3 5-17 1-3 0-0 4-14 0-4 1-2 5-22 1-5 11-14 17-65 2-14 14-19	eriod 25.07 0.07 66.77 29.47 33.37 0.7 28.67 0.07 20.77 20.77 20.77 26.27 14.37
NO. Name 21 Nyah Levereti 5 Biair Green 11 Jada Walker 22 Maddie Scher 34 Erma Rivale Scher 34 Erma Riva Patrix 55 Adebola Adoy 4 Enlya Russel 3 Kennedy Cam 20 Amlya Jenkin Totals Biggest lead	G G Y G bridge s 27 (3 st 2.45) 2	Min 18:52 33:00 33:17 37:51 17:41 13:47 13:10 05:01 13:00 UK 2 (1 ^{#1} 52	FG MA. 1.4 5-19 6-14 1-11 1.3 2.7 0-1 0.1 0.0 1.5 17-65 17-65	3P 6-0 0-1 0-5 0-1 0-0 0-0 0-0 0-0 0-0 0-0 0-1 2-14 0-1 0-0 0-0 0-0 0-0 0-1 0-0 0-0	M-A 3-6 2-2 1-2 6-7 0-0 0-0 0-0 0-0 0-0 0-0 2-2 14-19	0F 6 1 1 4 0 3 2 2 0 0 0 0 1 1	1 DR 3 1 0 6 1 5 1 3 0 1 1 1 22 AR 33	101 9 2 1 10 1 8 3 3 0 2 2 41 UK	PF 2 3 2 2 1 0 4 1 1 2 18	FD 3 1 2 4 0 2 0 1 0 2 15 Period	5 14 13 8 2 4 0 0 4 0 4 0 50	AS 0 1 2 3 0 0 0 1 1 0 1 1 8 8 7	TO 3 3 4 5 0 2 3 0 0 23 schn	ST 1 2 5 1 2 0 0 1 2 0 1 1 0 1 1 4 1 2 5 5 1 2 0 0 1 1 2 5 1 2 0 0 1 1 2 5 5 1 2 0 0 1 1 0 1 5 5 5 5 5 5 5 5 5 5 5 5 5 5	Blc as 1 0 0 0 0 0 0 0 0 0 0 0 0 0	cks BA 0 1 2 1 0 3 0 0 0 0 0 7	+/+ -7 -13 -10 -15 -12 -22 0 -19 -4 -3 -21	Dead Shoot 1 st FCS 3PT% FTS 2 ^{sd} FCS 3PT% FTS 3PT% FTS 4 th FCS 3PT% FT% 3PT% FT% 3PT% FT%	Ball Rebi ng By P 3-12 0-2 2-3 5-17 1-3 0-0 4-14 0-4 1-2 5-22 1-5 11-14 17-65 2-14 14-19	eriod 25.07 0.07 66.77 29.47 33.37 0.7 28.67 0.07 20.77 20.77 20.77 26.27 14.37
NO. Name 21 Nyah Lavarett 5 Blair Green 11 Jada Walker 22 Maddis Scher 34 Emma King 34 Emma King 25 Adabola Adöy 25 Adabola Adöy 26 Adabola Adöy 26 Adabola Adöy 20 Amiya Jenkin: Team Totals	G G Y G bridge s 27 (3 st 2.45) (	Min 1852 33:00 33:17 37:51 17:41 14:21 13:47 13:10 05:01 13:00	FG MA. 1.4 5-19 6-14 1-11 1.3 2.7 0-1 0.1 0.0 1.5 17-65 17-65	3P 64 0-0 2-6 0-1 0-5 0-1 0-0 0-0 0-0 0-0 0-0 0-1 2-14 0-1 0-0 0-0 0-0 0-1 0-0 0-0 0-0	M-A 3-6 2-2 1-2 6-7 0-0 0-0 0-0 0-0 0-0 0-0 2-2 14-19	0F 6 1 1 4 0 3 2 2 0 0 0 0 1 1	DR 3 1 0 6 1 5 1 3 0 1 1 22 AR	TOT 9 2 1 10 1 8 3 3 0 2 2 41	PF 2 3 2 2 1 0 4 1 1 2 18	FD 3 1 2 4 0 2 0 1 0 2 1 5 Period	5 14 13 8 2 4 0 0 4 0 4 0 50 50	AS 0 1 2 3 0 0 0 1 0 1 0 1 1 8 To 1 2 2 0 0 1 1 2 3 0 0 0 1 2 3 0 0 0 1 2 3 0 0 0 1 2 3 0 0 0 1 1 2 3 0 0 0 1 1 2 0 0 0 1 1 0 0 0 1 1 1 2 0 0 0 1 1 0 0 0 0	TO 3 4 5 0 2 3 0 0 0 2 3 schn fied	ST 1 2 5 1 2 0 0 1 0 14 14 Soc	Bic as 1 0 0 2 1 0 0 0 0 0 0 0 0 0 0 0 0 0	cks BA 0 1 2 1 0 3 0 0 0 0 0 7	+/+ -7 -13 -10 -15 -12 -22 0 -19 -4 -3 -21	Dead Shoot 14 FGS 3PT% FTS 24 FGS 3PT% FTS 3PT% FTS 4 th FGS 3PT% FTS 3PT% FTS 50 PT% STS 50 PT%	Ball Rebi ng By P 3-12 0-2 2-3 5-17 1-3 0-0 4-14 0-4 1-2 5-22 1-5 11-14 17-65 2-14 14-19	eriod 25.07 0.07 66.77 29.47 33.37 0.7 28.67 0.07 20.77 20.77 20.77 26.27 14.37
NO. Name 21 Nyah Levereti 5 Biair Green 11 Jada Walker 22 Maddie Scher 34 Erma Riva Reise 5 Adebola Adoy 4 Enhya Russel 3 Kennedy Can 20 Amiya Jenkin Totals Biggest lead	G G Y G bridge s 27 (3 st 2.45) 2	Min 18:52 33:00 33:17 37:51 17:41 13:47 13:10 05:01 13:00 UK 2 (1 ⁴¹ 52	FG MA 1.4 5-19 6-14 1.11 1.3 2.7 0-1 0.1 0.0 1.5 17-65 P T P	3P 8A 00 26 01 05 01 00 00 00 00 00 00 00 01 2114 2114	M-A 3-6 2-2 1-2 6-7 0-0 0-0 0-0 0-0 0-0 0-0 2-2 14-19	0F 6 1 4 0 3 2 0 0 0 1 1 1 1 5	1 DR 3 1 0 6 1 5 1 3 0 1 1 1 22 AR 33	101 9 2 1 10 1 8 3 3 0 2 2 41 UK	PF 2 3 2 2 1 0 4 1 1 2 18	FD 3 1 2 4 0 2 0 1 0 2 1 5 Period	5 14 13 8 2 4 0 0 4 0 4 0 50	AS 0 1 2 3 0 0 0 1 1 0 1 1 8 8 7	TO 3 4 5 0 2 3 0 0 0 2 3 schn fied	ST 1 2 5 1 2 0 0 1 2 0 1 1 0 1 1 4 1 2 5 5 1 2 0 0 1 1 2 5 1 2 0 0 1 1 2 5 5 1 2 0 0 1 1 0 1 5 5 5 5 5 5 5 5 5 5 5 5 5 5	Blc ps 1 0 0 2 1 0 0 0 0 0 4 Fou	cks BA 0 1 2 1 0 3 0 0 0 0 0 7	+/+ -7 -13 -10 -15 -12 -22 0 -19 -4 -3 -21	Dead Shoot 14 FGS 3PT% FTS 24 FGS 3PT% FTS 3PT% FTS 4 th FGS 3PT% FTS 3PT% FTS 50 PT% STS 50 PT%	Ball Rebi ng By P 3-12 0-2 2-3 5-17 1-3 0-0 4-14 0-4 1-2 5-22 1-5 11-14 17-65 2-14 14-19	eriod 25.07 0.07 66.77 29.47 33.37 0.7 28.67 0.07 20.77 20.77 20.77 26.27 14.37
NO. Name 21 Nyah Leveneti 5 Blair Green 11 Jada Walker 22 Maddie Scher 34 Ernma Kunder 55 Adebola Adey 13 Ajae Petty 25 Adebola Adey 25 Adebola Adey 26 Antiya Jenkin Team Tetats Biggest lead Best Scoring Run	G G Y G ibridge s 27 (3 rd 2.45) 16(2 rd 7.03)	Min 18:52 33:00 33:17 37:51 17:41 13:47 13:10 05:01 13:00 UK 2 (1 ⁴¹ 52	FG MA 1-4 5-19 6-14 1-11 1-3 2-7 0-1 1-5 17-65 9 17-65 9 17-65 9 17-65 9 10 15 9 15 19 15 19 10 10 10 10 10 10 10 10 10 10	3P 8A 00 26 01 05 01 00 00 00 00 00 00 00 01 2114 2114	84A 36 2.2 1.2 6.7 0.0 0.0 0.0 0.0 0.0 0.0 0.0 0.0 0.0 2.2 14.19 14.19	0F 6 1 4 0 3 2 0 0 0 1 1 1 1 5	1 DR 3 1 0 6 1 5 1 3 0 1 1 1 1 22 AR 33 34	101 9 2 1 10 1 8 3 3 0 2 2 41 <b>UK</b> 10 28	PF 2 3 2 2 1 0 4 1 1 2 18	FD 3 1 2 4 0 2 0 1 0 2 1 5 7 8 8 8 8 8	5 14 13 8 2 4 0 0 4 0 4 0 50 50	AS 0 1 2 3 0 0 0 1 0 1 0 1 1 8 To 1 2 2 0 0 1 1 2 3 0 0 0 1 2 3 0 0 0 1 2 3 0 0 0 1 2 3 0 0 0 1 1 2 3 0 0 0 1 1 2 0 0 0 1 1 1 0 0 0 1 1 1 0 0 0 1 1 1 0 0 0 0 1 1 0 0 0 0 1 1 0 0 0 0 0 0 0 0 0 0 0 0 0 0 0 0 0 0 0 0	TO 3 3 4 5 0 0 0 23 schn 19	ST 1 2 5 1 2 0 0 1 0 14 14 Soc	Bic as 1 0 0 2 1 0 0 0 0 0 0 0 0 0 0 0 0 0	cks BA 0 1 2 1 0 3 0 0 0 0 0 7	+/+ -7 -13 -10 -15 -12 -22 0 -19 -4 -3 -21	Dead Shoot 14 FGS 3PT% FTS 24 FGS 3PT% FTS 3PT% FTS 4 th FGS 3PT% FTS 3PT% FTS 50 PT% STS 50 PT%	Ball Rebi ng By P 3-12 0-2 2-3 5-17 1-3 0-0 4-14 0-4 1-2 5-22 1-5 11-14 17-65 2-14 14-19	eriod 25.07 0.07 29.47 33.37 07 28.67 28.67 507 20.07 78.67 26.27 14.37 73.75

NO. 24/23 ARKANSAS 71, KENTUCKY 50 - FINAL

15		G	EOI	RG	IA	6	4,	K	EN	τι	JC	K١	16	50	) -	FI	NAL		
Jan. 5,	2023	3•	At	th	en	s,	(	Ga	. (	St	e	ge	en	na	ar	n (	Colis	eu	m)
	Citical Basketeal Box Score - Final Game Time: 750 PM Kentucky at Georgia Game Dumation: 200 010707 Days Offene phase																		
NC44	01:05:23 Steperan Colesun, Attens Attendance: 1,031 2022-23 Women's Baskeball																		
ientucky - 60	Officials: Joseph Vaszly, Felicis Grinter, Argel Kent Record: 8-7 (0-3)																		
NO. Name		Min	FG M-A	3P M-A	FT M-A		DR		Fouls	TP	AS	то	ST	Blo	DCKS BA	+/-	Shooti 1 st FG%	6-13	eriod 46.2%
21 Nyah Leveretter	r F	12:49	1.1	0-0	0-0	0	0	0	2 0	2	0	1	0	2	0	-3	3PT%	2.6	33.3%
1 Robyn Benton	G	34:48	5-16	3-10	6-8	0	1	1	4 7	19	2	4	3	0	3	-3	FT%	2.4	50%
5 Blair Green	G	39:32	3-7	0.2	0-0	1	0	1	2 0	6	2	4	1	0	0	-5	2 nd FG%	5-13	38.5%
11 Jada Walker	G	21:45	3.7	2.3	0-0	0	2	2	5 3	8	3	3	1	0	0	-7	3PT%	1-7	14.3%
22 Maddie Scherr	G	38:05	4-9	2-4	2.2	2	4	6	3 3	12	6	6	3	1	0	2	FT%	2.2	100%
25 Adebola Adeyey	/c	22:05	4-5	0.0	0-0	2	5		2 0	8	0	2	1	1	0	-3	and FG%	7-11	63.6%
		05:05	0-1	0-1	0-0	0	2	2	1 0	0	1	1	0	0	0	9	3PT%	4.5	80.0%
34 Emma King		01:35	0-0	0.0	0-0	0	0	0	1 0	0	0	1	0	0	0	-6	FT%	0-1	0%
20 Amiya Jenkins			2.3	1.2	0-1	4	4		2 3	5	3	2	1	0	0			4.13	30.8%
	ridge	18:42	2.3	1.2		4	4	8								-7	ath FO%		
20 Amiya Jenkins	ridge	18:42 05:34	0-1	0-0	0-1	1	2	3	0 0	0	0	1	0	2	0	3			
20 Amiya Jenkins 3 Kennedy Camb	ridge										ō	1	0	2			4 th FG% 3PT% FT%	4-13 1-4 4-4	25.0%
20 Amiya Jenkins 3 Kennedy Camb 13 Ajae Petty	ridge			0-0	0-0	1	2	3 4		0	0		0	2			3PT%	1-4	25.0%
20 Amiya Jenkins 3 Kennedy Camb 13 Ajae Petty Team	ridge		0-1	0-0	0-0	1	2	3 4	0 0	0	17	2	10	6	0	3	3PT% FT%	1-4 4-4	25.0% 100%
20 Amiya Jenkins 3 Kennedy Camb 13 Ajae Petty Team	ridge		0-1	0-0	0-0	1	2	3 4	0 0	0	17	2	10	6	0	3	3PT% FT% GM FG%	1-4 4-4 22-50	25.0% 100% 44.0%
20 Amiya Jenkins 3 Kennedy Camb 13 Ajae Petty Team Totals	ridge	05:34	0-1	0-0	0-0 8-11	1	2	3 4	0 0	0	17	2	10	6	0	3	3PT% FT% GM FG% 3PT% FT%	1-4 4-4 22-50 8-22 8-11	25.0% 100% 44.0% 36.4%
20 Amiya Jenkins 3 Kennedy Camb 13 Ajae Petty Team	ridge	05:34	0-1 22-50	0-0 8-22	0-0	1 3 13	2 1 21	3 4 34	0 0	0	17	2	10	6 Fou	0 3 1s::N	3	3PT% FT% GM FG% 3PT% FT% Dead	1-4 4-4 22-50 8-22 8-11 Ball Reb	25.0% 100% 44.0% 36.4% 72.7% ounds: 3, 1
20 Amiya Jenkins 3 Kennedy Camb 13 Ajae Petty Team Totals	ridge	05:34 Re	0-1 22-50 cord: 12 FG	0-0 8-22 5 (1-2 3P	0-0 8-11	1 3 13	2 1 21	3 4 34	0 0 22 16	0	17	2 27 echn	10	6 Fou Blo	0 3 (s::N	3	3PT% FT% GM FG% 3PT% FT% Dead	1.4 4.4 22-50 8-22 8-11 Ball Reb	25.0% 100% 44.0% 38.4% 72.7% ounds: 3, 1 eriod
20 Amiya Jenkins 3 Kennedy Camb 13 Ajae Petty Team Totals leorgia - 64 NO. Name		05:34 Re Min	0-1 22-50 cord: 12 FG M-A	0-0 8-22 5 (1-2 3P M-A	0-0 8-11 FT M-A	1 3 13 Re on	2 1 21 bour	3 4 34	0 0 22 16 Fouls	0 0 60	17 To AS	2 27 schn	10 ical ST	6 Fou Blo ss	0 3 is:N cks sA	3 -4 ONE	SPT% FT% GM FG% SPT% FT% Dead Shoot 1 st FG%	1-4 4-4 22-50 8-22 8-11 Ball Reb ing By P 4-12	25.0% 100% 44.0% 36.4% 72.7% ounds: 3, 1 eriod 33.3%
20 Amiya Jenkins 3 Kennedy Camb 13 Ajae Petty Team Totals keorgia - 64 NO. Name 20 Jordan Isaacs	F	05:34 Re Min 22:56	0-1 22-50 cord: 12 FG M-A 0-1	0-0 8-22 5 (1-2 3P M-A 0-0	0-0 8-11 FT M-A 0-0	1 3 13 8e on 0	2 1 21 bour pn	3 4 34 34	0 0 22 16 Fouls pr ro 1 0	0	17 To AS 1	2 27 schn TO 2	10 ical ST	6 Fou Blo BS 0	0 3 fs::N cks BA 0	3 -4 ONE +/*	3PT% FT% GM FG% 3PT% Dead Shoot 1 st FG% 3PT%	1.4 4.4 22-50 8-22 8-11 Ball Reb ing By P 4-12 0-1	25.0% 100% 44.0% 36.4% 72.7% ounds: 3, 1 eriod 33.3% 0.0%
20 Amiya Jenkins 3 Kennedy Camb 13 Ajae Petty Team Totals keorgia - 64 NO. Name 20 Jordan Issaes 24 Britiney Smith	F	05:34 Re Min 22:56 29:28	0-1 22-50 FG M-A 0-1 6-10	0-0 8-22 5 (1-2 3P M-A 0-0 0-0	0-0 8-11 FT 8-A 0-0 5-6	1 3 13 13 0 8 0 1	2 1 21 bour pa 2	3 4 34 34 0 3	0 0 22 16 Fouls pr ro 1 0 5 5	0 60 TP 0 17	17 To AS 1 0	2 27 schn 2 2 3	10 ical ST 3 0	6 Fou Blo ss 0 1	0 3 (s::N cks 8A 0 2	3 -4 ONE +/* 9 2	3PT% FT% GM FG% 3PT% E1% Dead Shoot 1 st FG% 3PT% FT%	1.4 44 22-50 8-22 8-11 Ball Reb 10 84 Peb 4-12 0-1 2-6	25.0% 100% 44.0% 36.4% 72.7% ounds: 3, 1 eriod 33.3% 0.0% 33.3%
20 Amiya Jenkins 3 Kennedy Camb 13 Ajae Petty Team Totals NO. Name 20 Jordan Isaacs 24 Britiney Smith 1 Chice Chapman	F	05:34 Re Min 22:56 29:28 19:02	0-1 22-50 FG M-A 0-1 6-10 1-2	0-0 8-22 5 (1-2 3P M-A 0-0 0-0 0-1	0-0 8-11 FT M-A 0-0 5-6 1-2	1 3 13 13 Re on 0 1 0	2 1 21 0 2 1	3 4 34 34 0 3 1	0 0 22 16 Fouls Pr rD 1 0 5 5 1 2	0 60 TP 0 17 3	17 To AS 1 0 2	2 27 schn 2 2 3 4	10 ical ST 3 0 2	6 Fou Blo as 0 1 0	0 3 is:N cks BA 0 2 0	3 -4 ONE +/- 9 2 -10	3PT% FT% GM FG% 3PT% FT% Dead Shoot 1 st FG% 3PT% FT% 2 nd FG%	1.4 44 22-50 8-22 8-11 Ball Reb 10-1 2-6 4-13	25.0% 100% 44.0% 36.4% 72.7% ounds: 3, 1 eriod 33.3% 0.0% 33.3% 30.8%
20 Amiya Jenkins 3 Kennedy Camb 13 Ajae Petty Team Totals No. Name 20 Jordan Isaacs 24 Brittney Smith 1 Chice Chapman 3 Diamond Battles	F F G G	05:34 Re Min 22:56 29:28 19:02 35:37	0-1 22-50 FG M-A 0-1 6-10 1-2 7-14	0-0 8-22 3P M-A 0-0 0-0 0-1 1-2	0-0 8-11 FT M-A 0-0 5-6 1-2 4-6	1 3 13 13 8 6 0 7 0 1 0 0 0	2 1 21 0 2 1 2	3 4 34 34 0 3 1 2	0 0 22 16 Fouls Pr ro 1 0 5 5 1 2 1 6	0 60 60 17 3 19	17 To AS 1 2 1	2 27 echn 2 3 4 2	10 ical ST 3 0 2 4	6 Fou Blo 85 0 1 0 1	0 3 is::N cks BA 0 2 0 0	3 -4 ONE +/* 9 2 -10 3	3PT% FT% GM FG% 3PT% FT% Dead Shoot 1 st FG% 3PT% FT% 2 nd FG% 3PT%	1.4 4.4 22.50 8-22 8-11 Ball Reb 10 4.12 0-1 2.6 4-13 1-1	25.0% 100% 44.0% 36.4% 72.7% ounds: 3, 1 eriod 33.3% 0.0% 33.3% 30.8% 100.0%
20 Amiya Jenkins 3 Kennody Camb 13 Ajae Petty Team Totals NO. Name 20 Jordan Isaacs 24 Brittney Smith 1 Chloc Chapman 3 Diamond Battles 1 Audrey Warren	F F G G G	Re Min 22:56 29:28 19:02 35:37 27:57	0-1 22-50 FG M-A 0-1 6-10 1-2 7-14 4-9	8-22 5 (1-2 3P M-A 0-0 0-1 1-2 2-3	0-0 8-11 FT M-A 0-0 5-6 1-2 4-6 1-2	1 3 13 13 8 e on 0 1 0 3	2 1 21 bour 0 2 1 2 2	3 4 34 34 0 3 1 2 5	0 0 22 16 Fouls pr ro 1 0 5 5 1 2 1 6 3 4	0 0 60 TP 0 17 3 19 11	17 To AS 1 0 2 1 5	2 27 echn 2 2 3 4 2 2	10 ical ST 3 0 2 4 2	6 Fou 8 1 0 1 1 1	0 3 3 5:N 6 8 4 0 2 0 0 1	3 -4 ONE +/* 9 2 -10 3 8	3PT% FT% GM FG% 3PT% FT% Dead \$hoos 1 st FG% 3PT% FT% 2 nd FG% 3PT% FT%	1.4 44 22.50 8-22 8-11 Ball Reb ing By P 4-12 0-1 2-6 4-13 1-1 4-5	25.0% 100% 44.0% 36.4% 72.7% ounds: 3, 1 eriod 33.3% 0.0% 33.3% 30.8% 100.0% 80%
20. Annya Jerkins 3. Kennedy Camb 13. Ajap Petty Team Totals keorgia - 64 NO. Name 20. Jorden Isaacs 24. Brithwy Smith 1. Chice Chapman 3. Diamond Battler 31. Audrey Warnen 3. Javyn Nicholson 3. Javyn Nicholson	F F G G G	Re Min 22:56 29:28 19:02 35:37 27:57 20:26	0-1 22-50 FG M-A 0-1 6-10 1-2 7-14 4-9 2-4	0-0 8-22 3P M-A 0-0 0-1 1-2 2-3 0-0	0-0 8-11 FT 8-A 0-0 5-6 1-2 4-6 1-2 2-2	1 3 13 13 13 8 6 0 7 0 1 0 0 3 4	2 1 21 bour 0 2 1 2 3	3 4 34 34 0 3 1 2 5 7	0 0 22 16 Fouls PF FD 1 0 5 5 1 2 1 6 3 4 3 1	0 60 17 17 19 11 6	17 T AS 1 0 2 1 5 0	2 27 echn 2 2 3 4 2 2 5	10 ical 3 0 2 4 2 1	6 Fou 85 0 1 0 1 1 0	0 3 1s::N 0 2 0 0 1 1	3 -4 ONE -10 3 8 1	3PT% FT% OM FG% 3PT% FT% Dead 5hoot 1 ⁴¹ FG% 3PT% 2 ⁴⁴ FG% 3PT% FT% 3 ⁴¹ FG%	1.4 4.4 22.50 8-22 8-11 Ball Reb ing By P 4-12 0-1 2.6 4.13 1.1 4.5 7-15	25.0% 100% 44.0% 36.4% 72.7% cunda: 3, 1 eriod 33.3% 0.0% 33.3% 100.0% 80% 46.7%
20. Annya Jerkins 3. Kennody Camb 13. Ajae Patty Team Totals Meorgia - 64 NO. Name 20. Jordan Isaacs 24. Brittney Smith 1. Chioc Cragman 3. Diamond Battler 1. Audrey Warren 35. Javyn Nichlobco 0. Zoesha Smith	F F G G G G	05:34 Min 22:56 29:28 19:02 35:37 27:57 20:26 19:07	0-1 22-50 FG M-A 0-1 6-10 1-2 7-14 4-9 2-4 2-9	0-0 8-22 3P M-A 0-0 0-0 0-1 1-2 2-3 0-0 0-1	0-0 8-11 FT 8-A 0-0 5-6 1-2 4-6 1-2 2-2 1-2	1 3 13 13 13 13 0 0 1 0 1 0 3 4 2	2 1 21 21 0 2 1 2 2 3 1	3 4 34 34 0 3 1 2 5 7 3	0 0 22 16 Fouls Pr ro 1 0 5 5 1 2 1 6 3 4 3 1 0 3	0 60 17 3 19 11 6 5	17 T AS 1 0 2 1 5 0 1	2 27 schn 20 2 3 4 2 2 5 0	10 ical 3 0 2 4 2 1 0	6 Fou 85 0 1 0 1 1 0 0	0 3 is:N cks nA 0 2 0 0 1 1 2	3 -4 ONE +/* 9 2 -10 3 8 1 -3	3PT% FT% GM FG% 3PT% FT% Detail Shoot 1 st FG% 3PT% FT% 3 st FG% 3 st SPT% 3 st SPT%	1.4 4.4 22-50 8-22 8-11 Ball Reb 4-12 0-1 2-6 4-13 1-1 4-5 7-15 0-2	25.0% 100% 44.0% 36.4% 72.7% curids: 3, 1 eriod 33.3% 0.0% 33.3% 100.0% 80% 46.7% 0.0%
20. Annya Jerkins 3. Kennody Camb 13. Ajao Petty Team Totals Mo. Name 20. Jordan Isaacs 20. Jordan Isaacs 20. Jordan Isaacs 21. Ordan Isaacs 24. Britheo Smith Brithey Smith 11. Audrey Warten 35. Javyn Nicholson 0. Zoesha Smith 0. DerMaur Floum	F F G G G G	05:34 Min 22:56 29:28 19:02 35:37 27:57 20:26 19:07 05:56	0-1 22-50 FG M-A 0-1 6-10 1-2 7-14 4-9 2-4 2-9 0-1	8-22 8-22 3P M-A 0-0 0-0 0-1 1-2 2-3 0-0 0-1 0-0 0-1 0-0	0-0 8-11 FT 8-A 0-0 5-6 1-2 4-6 1-2 2-2 1-2 0-2	1 3 13 13 13 13 0 0 1 0 1 0 3 4 2 0	2 1 21 21 0 2 1 2 2 3 1 0	3 4 34 34 0 3 1 2 5 7 3 0	0 0 22 16 Fouls pr ro 1 0 5 5 1 2 1 6 3 4 3 1 0 3 1 1	0 0 60 17 17 19 11 6 5 0	17 T AS 1 0 2 1 5 0 1 2	2 27 echn 2 3 4 2 5 0 1	10 ical 3 0 2 4 2 1 0 1	6 Fou 8 0 1 0 1 1 0 0 0 0	0 3 15:N 6ks 8A 0 2 0 0 1 1 2 0 0	3 -4 ONE +/- 9 2 -10 3 8 1 -3 3 3	3PT% FT% GM FG% 3PT% FT% 2 nd FG% 3PT% FT% 2 nd FG% 3PT% FT% ST%	1.4 44 22.50 8-22 8-11 Ball Reb 10-1 2-6 4-12 0-1 2-6 4-13 1.1 4-5 7-15 0-2 4-6	25.0% 100% 44.0% 36.4% 72.7% curida: 3, 1 eriod 33.3% 0.0% 33.3% 100.0% 80% 46.7%
20. Annya Jerkims 3. Kennody Camb 13. Ajae Petty Team Totals Meorgla - 64 NO. Name 20. Jordan Isaacs 24. Brittney Smith 1. Chioc Chapman 3. Diamond Battley 1. Audrey Warren 35. Javyn Nicholsco 2. Zoesha Smith 10. DerMaur Flouzm 2. Alsha Lowis 3. Alsha Lowis	F F G G G G	Re Min 22:56 29:28 19:02 35:37 27:57 20:26 19:07 05:56 12:21	0-1 22-50 FG M-A 0-1 6-10 1-2 7-14 4-9 2-4 2-9 0-1 1-1	0-0 8-22 3P M-A 0-0 0-1 1-2 2-3 0-0 0-1 1-2 2-3 0-0 0-1 1-1	0-0 8-11 FT 8-A 0-0 5-6 1-2 4-6 1-2 2-2 1-2 0-2 0-0	1 3 13 13 13 13 0 0 1 0 1 0 0 3 4 2 0 0 0	2 1 21 0 2 1 2 2 3 1 0 1 0 1	ads tor 0 3 1 2 5 7 3 0 1 1	0 0 22 16 Fouls pr rD 1 0 5 5 1 2 1 6 3 4 3 1 0 3 1 1 0 0	0 0 60 17 3 19 11 6 5 0 3	17 T AS 1 0 2 1 5 0 1 2 3	2 27 27 27 20 3 4 2 2 5 0 1 1	10 ical 3 0 2 4 2 1 0 1 1	6 Fou 8 0 1 0 1 1 0 0 0 0 0 0 0 0	0 3 55:N 6455 8A 0 2 0 0 1 1 2 0 0 1 1 2 0 0	3 -4 ONE +/- 9 2 -10 3 8 1 -3 3 11	3PT% FT% GM FG% 3PT% FT% 2 nd FG% 3 ^{pd} FG% 3 rd FG% 4 th FG%	1.4 44 22.50 8-22 8-11 Ball Reb 99 P 4-12 0-1 2-6 4-13 1.1 4-5 7-15 0-2 4-6 8-12	25.0% 100% 44.0% 36.4% 72.7% ounds: 3, 1 eriod 33.3% 0.0% 33.3% 30.8% 100.0% 80% 46.7% 66.7%
20. Annya Jenkims 3. Kennedy Camb 13. Ajae Petty Team Totals NO. Name 20. Jordan Isaacs 24. Brittney Smith 1. Chice Chapman 31. Juamond Battles 31. Audrey Warnen 32. Javyn Nicholsco 0. Zoesha Smith 0. Berlmaur Floum 23. Alsha Lewis 30. Annya Evans	F F G G G G	05:34 Min 22:56 29:28 19:02 35:37 27:57 20:26 19:07 05:56	0-1 22-50 FG M-A 0-1 6-10 1-2 7-14 4-9 2-4 2-9 0-1 1-1 0-1	8-22 8-22 3P M-A 0-0 0-0 0-1 1-2 2-3 0-0 0-1 0-0 0-1 0-0	0-0 8-11 FT 8-A 0-0 5-6 1-2 2-2 2-2 1-2 0-2 0-0 0-0 0-0	1 3 13 13 13 13 0 0 1 0 0 1 0 0 3 4 2 0 0 0 0 0 0	2 1 21 0 2 1 2 2 3 1 0 1 1 1	ads ror 0 3 1 2 5 7 3 0 1 1 1	0 0 22 16 Fouls pr ro 1 0 5 5 1 2 1 6 3 4 3 1 0 3 1 1 0 0 0 0	0 0 60 17 3 19 11 6 5 0 3 0	17 T AS 1 0 2 1 5 0 1 2 3 0	2 27 echn 2 3 4 2 5 0 1	10 ical 3 0 2 4 2 1 0 1	6 Fou 8 0 1 0 1 1 0 0 0 0	0 3 15:N 6ks 8A 0 2 0 0 1 1 2 0 0	3 -4 ONE +/- 9 2 -10 3 8 1 -3 3 11 -7	3PT% FT% 3PT% FT% Dead 5hood 1 ⁴¹ F0% 3PT% 2 ⁴⁴ F0% 3PT% 5PT% 3 ⁴⁴ F0% 3PT% 5PT% 3PT% 5PT%	1.4 4.4 22.50 8.22 8.11 Ball Reb 99 P 4.12 0.1 2.6 4.13 1.1 4.5 7.15 0.2 4.6 8.12 3.4	25.0% 100% 44.0% 36.4% 72.7% conda: 3, 1 eriod 33.3% 33.3% 33.3% 30.8% 100.0% 80% 46.7% 66.7% 66.7% 75.0%
20 Annya Jerkims 31 Kennody Camb 13 Ajae Petty Tetals Totals Mon Name 20 Jorden Isaacs 24 Brittney Smith 1 Chice Chapman 3 Jiamond Battley 1 Audrey Warten 35 Javyn Nicholson 0 Zoesha Smith 10 DerMauri Flouan 0 Zoesha Smith 10 DerMauri Flouan 2 Aisha Lowis 30 Annya Evans 2 Kari Nikhack	F F G G G G	Re Min 22:56 29:28 19:02 35:37 27:57 20:26 19:07 05:56 19:07 05:56 19:21 03:32	0-1 22-50 FG M-A 0-1 6-10 1-2 7-14 4-9 2-4 2-9 0-1 1-1	8-22 5 (1-2 3P MA 0-0 0-1 1-2 2-3 0-0 0-1 1-2 2-3 0-0 0-1 1-2 2-3 0-0 0-1 1-2 2-3 0-0 0-1 1-2 2-3 0-0 0-1 1-2 2-3 1-2 1-2 1-2 1-2 1-2 1-2 1-2 1-2	0-0 8-11 FT 8-A 0-0 5-6 1-2 4-6 1-2 2-2 1-2 0-2 0-0	1 3 13 13 13 13 0 0 1 0 0 1 0 0 3 4 2 0 0 0 0 0 0 0 0 0 0 0 0	2 1 21 0 2 1 2 2 3 1 0 1 1 0 1 1 0	3 4 34 34 34 34 34 34 34 3 1 2 5 7 3 0 1 1 0 1 0 1 0 1 0 1 0 1 0 1 0 1 0 1 0 1 0 1 0 1 0 1 0 1 0 1 0 1 0 1 0 1 0 1 0 1 0 1 0 1 0 1 0 1 0 1 0 1 0 1 0 1 0 1 0 1 0 1 0 1 0 1 0 1 0 1 0 1 0 1 0 1 0 1 0 1 0 1 0 1 0 1 0 1 0 1 0 1 0 1 0 1 0 1 0 1 0 1 0 1 0 1 0 1 0 1 0 1 0 1 0 1 0 1 0 1 0 1 0 1 0 1 0 1 0 1 0 1 0 1 0 1 0 1 0 1 0 1 0 1 0 1 0 1 0 1 0 1 0 1 0 1 0 1 0 1 0 1 0 1 0 1 0 1 0 1 0 1 0 1 0 1 0 1 0 1 0 1 0 1 0 1 0 1 0 1 0 1 0 1 0 1 0 1 0 1 0 1 0 1 0 1 0 1 0 1 0 1 0 1 0 1 0 1 0 1 0 1 0 1 0 1 0 1 0 1 0 1 0 1 1 1 1 1 1 1 1 1 1 1 1 1	0 0 22 16 Fouls pr ro 1 0 5 5 1 2 1 6 3 4 3 1 0 3 1 1 0 0 0 0	0 0 60 60 17 3 19 11 6 5 0 3 0 0	17 T AS 1 0 2 1 5 0 1 2 3	2 27 echn 2 2 3 4 2 2 5 0 1 1 0 0 0	10 ical 3 0 2 4 2 1 0 1 1 0	6 Fou 85 0 1 0 1 1 0 0 0 0 0 0 0	0 3 55:N 0 2 0 0 1 1 2 0 0 0 1 1 2 0 0 0 0	3 -4 ONE +/- 9 2 -10 3 8 1 -3 3 11	3PT% FT% 3PT% 5PT% 2 nd F0% 3PT% FT% 2 nd F0% 3PT% FT% 3 nd F0% 3PT% FT% 5PT%	1.4 4.4 22.50 8.22 8.11 Ball Reb 99 P 4.12 0.1 2.6 4.13 1.1 4.5 7.15 0.2 4.6 8.12 4.6 8.12 3.4 4.5	25.0% 100% 44.0% 36.4% 72.7% ounds: 3, 1 eriod 33.3% 0.0% 33.3% 100.0% 80% 46.7% 66.7% 66.7% 66.7% 80%
20. Annya Jerkims 3. Kennedy Camb 13. Ajae Petty Team Totals NO. Name 20. Jordan Isaacs 24. Britiney Smith 1. Chice Chapma 24. Britiney Smith 1. Chice Chapma 31. Audrey Waren 31. Jouannof Battle 33. Javyn Nicholsco 0. Zoesha Smith DerMaul Floum 23. Alsha Lewis 23. Arniya Evans 26. Arni Niblack Team	F F G G G G	Re Min 22:56 29:28 19:02 35:37 27:57 20:26 19:07 05:56 19:07 05:56 19:21 03:32	0-1 22-50 FG M-A 0-1 6-10 1-2 7-14 4-9 2-4 2-9 0-1 1-1 0-1 0-0	8-22 8-22 3P M-A 0-0 0-1 1-2 2-3 0-0 0-1 1-2 2-3 0-0 0-1 1-2 2-3 0-0 0-1 1-2 2-3 0-0 0-1 1-2 2-3 0-0 0-1 1-2 2-3 0-0 0-0 1-2 1-2 1-2 1-2 1-2 1-2 1-2 1-2	0-0 8-11 FT M-A 0-0 5-6 1-2 4-6 1-2 2-2 1-2 0-2 0-0 0-0 0-0 0-0 0-0 0-0 0	1 3 13 13 13 0 8 0 0 1 0 1 0 1 0 0 1 0 0 3 4 2 0 0 0 2	2 1 21 0 2 1 2 2 3 1 0 1 1 0 2 1 2 2 3 1 0 1 1 0 2	3 4 34 34 34 34 34 34 3 1 2 5 7 3 0 1 1 0 4 3 4 3 4 3 4 3 4 3 4 3 4 3 4 3 4 3 4 3 4 3 4 3 4 3 4 3 4 3 4 3 4 3 4 5 5 5 5 5 5 5 5 5 5 5 5 5	0 0 22 16 Fouls pr rD 1 0 5 5 1 2 1 6 3 4 3 1 3 1 1 1 0 0 0 0 0 0 1 0	0 0 60 17 17 3 19 11 6 5 0 3 0 0 0 0	17 T AS 1 0 2 1 5 0 1 2 3 0 0	2 27 echn 2 2 3 4 2 2 5 0 1 1 0 0 0	10 ical 3 0 2 4 2 1 0 1 1 0 0 0	6 Fou 85 0 1 0 1 0 1 0 0 0 0 0 0 0 0 0	0 3 3 5 5 5 5 6 5 5 7 6 5 5 7 7 7 7 7 7 7 7 7	3 -4 ONE +/- 9 2 -10 3 8 1 -3 3 11 -7 3	3PT% FT% 3PT% 5PT% 5PT% 5PT% 2 nd F0% 3PT% 5PT% 2 nd F0% 3PT% 5PT% 4 th F0% 3PT% 5PT% 4 th F0%	1.4 4.4 22-50 8-22 8-11 Ball Reb 9 P 4-12 0-1 2-8 4-13 1-1 4-5 7-15 0-2 4-6 8-12 4-6 8-12 4-5 23-52	25.0% 100% 44.0% 36.4% 72.7% curida: 3, 1 eriod 33.3% 30.0% 33.3% 30.0% 46.7% 66.7% 66.7% 66.7% 66.7% 66.7% 66.7% 66.7%
20 Annya Jerkims 31 Kennody Camb 13 Ajae Petty Tetals Totals Mon Name 20 Jorden Isaacs 24 Brittney Smith 1 Chice Chapman 3 Jiamond Battley 1 Audrey Warten 35 Javyn Nicholson 0 Zoesha Smith 10 DerMauri Flouan 0 Zoesha Smith 10 DerMauri Flouan 2 Aisha Lowis 30 Annya Evans 2 Kari Nikhack	F F G G G G	Re Min 22:56 29:28 19:02 35:37 27:57 20:26 19:07 05:56 19:07 05:56 19:21 03:32	0-1 22-50 FG M-A 0-1 6-10 1-2 7-14 4-9 2-4 2-9 0-1 1-1 0-1	8-22 8-22 3P M-A 0-0 0-1 1-2 2-3 0-0 0-1 1-2 2-3 0-0 0-1 1-2 2-3 0-0 0-1 1-2 2-3 0-0 0-1 1-2 2-3 0-0 0-1 1-2 2-3 0-0 0-0 1-2 1-2 1-2 1-2 1-2 1-2 1-2 1-2	0-0 8-11 FT 8-A 0-0 5-6 1-2 2-2 2-2 1-2 0-2 0-0 0-0 0-0	1 3 13 13 13 0 8 0 0 1 0 1 0 1 0 0 1 0 0 3 4 2 0 0 0 2	2 1 21 0 2 1 2 2 3 1 0 1 1 0 2 1 2 2 3 1 0 1 1 0 2	3 4 34 34 34 34 34 34 3 1 2 5 7 3 0 1 1 0 4 3 4 3 4 3 4 3 4 3 4 3 4 3 4 3 4 3 4 3 4 3 4 3 4 3 4 3 4 3 4 3 4 5 5 5 7 3 1 2 5 5 7 3 1 1 2 5 5 7 3 1 1 1 1 1 1 1 1 1 1 1 1 1	0 0 22 16 Fouls pr ro 1 0 5 5 1 2 1 6 3 4 3 1 0 3 1 1 0 0 0 0	0 0 60 60 17 3 19 11 6 5 0 3 0 0	17 T AS 1 0 2 1 5 0 1 2 3 0 0 1 5 0 1 2 3 0 0	2 27 27 27 20 7 0 1 2 3 4 2 2 5 0 1 1 0 0 0 20	10 ical 3 0 2 4 2 1 0 1 1 0 0 1 1	6 Fou 810 85 0 1 0 1 1 0 0 0 0 0 0 0 0 0 3	0 3 3 15:N 0 2 0 0 1 1 2 0 0 0 1 1 2 0 0 0 0 0 0 0	3 -4 ONE +/- 9 2 -10 3 8 1 -3 3 11 -7 3 4	3PT% FT% 3PT% 3PT% FT% 3PT% 3PT% 3PT% 3PT% 3PT% 3PT% 3PT% 3P	14 44 22:50 8:22 8:11 Bail Rab Bail Rab Bail Rab 4:12 0:1 2:6 4:13 1:1 1:4 4:5 7:15 0:2 4:6 8:12 3:4 8:12 3:4 5 4:5 23:52 4:8	25.0% 100% 44.0% 36.4% 72.7% cunda: 3, 1 ariod 33.3% 0.0% 33.3% 100.0% 80% 46.7% 66.7% 75.0% 80% 42.2%
20. Annya Jerkims 3. Kennedy Camb 13. Ajae Petty Team Totals NO. Name 20. Jordan Isaacs 24. Britiney Smith 1. Chice Chapma 24. Britiney Smith 1. Chice Chapma 31. Audrey Waren 31. Jouannof Battle 33. Javyn Nicholsco 0. Zoesha Smith DerMaul Floum 23. Alsha Lewis 23. Ariya Evans 26. Arris Nicholsco 30. Arniya Evans 27. Arris Nicholsco 30. Arniya Evans 28. Arris Nicholsco 30. Arniya Evans 29. Arris Nicholsco 30. Arniya Evans 30. Arniya	F F G G G G	Re Min 22:56 29:28 19:02 35:37 27:57 20:26 19:07 05:56 19:07 05:56 19:21 03:32	0-1 22-50 FG M-A 0-1 6-10 1-2 7-14 4-9 2-4 2-9 0-1 1-1 0-1 0-0	8-22 8-22 3P M-A 0-0 0-1 1-2 2-3 0-0 0-1 1-2 2-3 0-0 0-1 1-2 2-3 0-0 0-1 1-2 2-3 0-0 0-1 1-2 2-3 0-0 0-1 1-2 2-3 0-0 0-0 1-2 1-2 1-2 1-2 1-2 1-2 1-2 1-2	0-0 8-11 FT M-A 0-0 5-6 1-2 4-6 1-2 2-2 1-2 0-2 0-0 0-0 0-0 0-0 0-0 0-0 0	1 3 13 13 13 0 8 0 0 1 0 1 0 1 0 0 1 0 0 3 4 2 0 0 0 2	2 1 21 0 2 1 2 2 3 1 0 1 1 0 2 1 2 2 3 1 0 1 1 0 2	3 4 34 34 34 34 34 34 3 1 2 5 7 3 0 1 1 0 4 3 4 3 4 3 4 3 4 3 4 3 4 3 4 3 4 3 4 3 4 3 4 3 4 3 4 3 4 3 4 3 4 5 5 5 7 3 1 2 5 5 7 3 1 1 2 5 5 7 3 1 1 1 1 1 1 1 1 1 1 1 1 1	0 0 22 16 Fouls pr rD 1 0 5 5 1 2 1 6 3 4 3 1 3 1 1 1 0 0 0 0 0 0 1 0	0 0 60 17 17 3 19 11 6 5 0 3 0 0 0 0	17 T AS 1 0 2 1 5 0 1 2 3 0 0 1 5 0 1 2 3 0 0	2 27 27 27 20 7 0 1 2 3 4 2 2 5 0 1 1 0 0 0 20	10 ical 3 0 2 4 2 1 0 1 1 0 0 1 1	6 Fou 810 85 0 1 0 1 1 0 0 0 0 0 0 0 0 0 3	0 3 3 5 5 5 5 6 5 5 7 6 5 5 7 7 7 7 7 7 7 7 7	3 -4 ONE +/- 9 2 -10 3 8 1 -3 3 11 -7 3 4	3PT% FT% GM FG% 3PT% FT% Shoot 1 ⁴¹ FG% 3PT% FT% 3 ⁴⁴ FG% 3PT% FT% 4 ⁴⁶ FG% 3PT% FT% FT%	1.4 1.4 4.4 22.50 8.22 8.11 8.8 8.8 1.8 8.12 2.6 4.13 1.1 4.5 7.15 0.2 8.8 12 4.6 8.12 3.4 4.5 2.3 52 4.8 8.12 3.4 4.5 2.3 4.8 8.12 8.11 8.11 8.11 8.11 8.11 8.11 8.	25.0% 100% 44.0% 36.4% 72.7% ounds: 3, 1 eriod 33.3% 0.0% 33.3% 30.8% 100.0% 80% 46.7% 66.7% 66.7% 66.7% 66.7% 66.7% 66.7% 50.0% 80% 44.2% 50.0% 53.6%
20. Annya Jerkims 3. Kennedy Camb 13. Ajae Petty Team Totals NO. Name 20. Jordan Isaacs 24. Britiney Smith 1. Chice Chapma 24. Britiney Smith 1. Chice Chapma 31. Audrey Waren 31. Jouannof Battle 33. Javyn Nicholsco 0. Zoesha Smith DerMaul Floum 23. Alsha Lewis 23. Ariya Evans 26. Arris Nicholsco 30. Arniya Evans 27. Arris Nicholsco 30. Arniya Evans 28. Arris Nicholsco 30. Arniya Evans 29. Arris Nicholsco 30. Arniya Evans 30. Arniya	F F G G G G	Re Min 22:56 29:28 19:02 35:37 27:57 20:26 19:07 05:56 19:07 05:56 19:21 03:32	0-1 22-50 FG MA 0-1 1-2 7-14 4-9 0-1 1-1 0-1 0-1 0-1 0-1 23-52	8-22 3P M-A 0-0 0-1 1-2 2-3 0-0 0-1 1-2 2-3 0-0 0-1 1-1 0-0 0-0 0-0 0-1 1-4 8-22 2-3 0-0 0-0 0-0 0-0 0-0 0-0 0-0 0	0-0 8-11 FT M-A 0-0 5-6 1-2 2-2 1-2 2-2 1-2 0-0 0-0 0-0 0-0 14-22	1 3 13 13 13 13 13 13 13 13 0 1 0 1 0 1	2 1 21 0 2 1 2 2 3 1 0 1 1 0 2 1 5	3 3 4 34 34 34 34 0 3 1 2 5 7 3 0 1 1 0 4 27 3	0 0 22 16 Fouls pr ro 1 0 5 5 1 2 1 6 3 4 3 1 0 0 0 0 1 0 1 0 1 0 0 0 1 0 1	0 0 60 17 3 19 11 6 5 0 3 0 0 0 64	17 AS 1 0 2 1 5 0 1 2 3 0 0 1 2 3 0 0 1 5	2 27 achn 22 3 4 2 2 5 0 1 1 0 0 0 20 20	10 ical 3 0 2 4 2 1 0 1 1 0 0 1 1 1 0 0	6 Fou 8 0 1 0 1 0 0 0 0 0 0 0 0 0 0 0 0 0 0 0	0 3 3 5 5 8 4 0 2 0 0 1 1 2 0 0 0 1 1 2 0 0 0 1 1 2 0 0 0 1 5 ::N	3 -4 ONE +/- 9 2 -10 3 8 1 -3 3 11 -7 3 4	3PT% FT% GM FG% 3PT% FT% Shoot 1 ⁴¹ FG% 3PT% FT% 3 ⁴⁴ FG% 3PT% FT% 4 ⁴⁶ FG% 3PT% FT% FT%	1.4 1.4 4.4 22.50 8.22 8.11 8.8 8.8 1.8 8.12 2.6 4.13 1.1 4.5 7.15 0.2 8.8 12 4.6 8.12 3.4 4.5 2.3 52 4.8 8.12 3.4 4.5 2.3 4.8 8.12 8.11 8.11 8.11 8.11 8.11 8.11 8.	25.0% 100% 44.0% 36.4% 72.7% cunda: 3, 1 ariod 33.3% 0.0% 33.3% 100.0% 80% 46.7% 66.7% 75.0% 80% 42.2%
20 Arriya Jarrisha 31 Alae Petry Totals Totals NO. Name 20 Jordan Isaaci 20 Jordan	F F G G G oy	Rea Min 22:56 29:28 19:02 35:37 20:26 19:07 05:56 19:07 05:56 19:07 03:32 03:38 UGA	0-1 22:50 FG MA 0-1 6-10 1-2 7-14 2-4 2-9 0-1 1-1 0-1 0-1 23-52 23-52	8-22 3P M-A 0-0 0-1 1-2 2-3 0-0 0-1 1-2 2-3 0-0 0-1 1-1 0-0 0-0 1-1 0-0 0-0	0-0 8-11 FT 8-4 0-0 5-5 1-2 4-6 1-2 2-2 2-2 0-0 0-0 0-0 0-0 0-0 0-0 0-0 0	1 3 13 13 13 13 13 13 13 13 0 1 0 1 0 1	2 1 21 0 2 1 2 2 3 1 0 1 1 0 2 1 5 UK	3 3 4 34 34 0 34 0 3 1 2 5 5 7 3 0 1 1 2 5 5 7 3 0 1 1 0 4 2 2 7 3 0 1 2 2 5 7 7 3 0 1 1 0 9 4	0 0 22 16 Fouls pr ro 1 0 5 5 1 2 1 6 3 4 3 1 0 0 0 0 1 0 1 0 1 0 0 0 1 0 1	0 0 60 17 3 19 11 6 5 0 3 0 0 0 64	AS 1 0 2 1 5 0 1 2 3 0 0 15 To by Pro-	2 27 27 27 20 2 3 4 2 2 5 0 1 1 0 0 0 20 20 20	10 ical 3 0 2 4 2 1 0 1 1 0 0 1 1 1 0 0 1 1 1 0 0 1 1 1 0 0 1 1 1 0 1 1 1 1 1 1 1 1 1 1 1 1 1 1 1 1 1 1 1 1	6 Fou Blo BS 0 1 0 1 1 0 0 0 0 0 0 0 0 0 0 0 0 0 0	0 3 3 5 5 8 4 5 7 0 0 0 0 0 0 0 0 0 0 0 0 0 0 0 0 0 0	3 -4 ONE +/- 9 2 -10 3 8 1 -3 3 11 -7 3 4	3PT% FT% GM FG% 3PT% FT% Shoot 1 ⁴¹ FG% 3PT% FT% 3 ⁴⁴ FG% 3PT% FT% 4 ⁴⁶ FG% 3PT% FT% FT%	1.4 1.4 4.4 22.50 8.22 8.11 8.8 8.8 1.8 8.12 2.6 4.13 1.1 4.5 7.15 0.2 8.8 12.4 8.8 12.4 8.8 12.4 8.4 8.4 1.4 5 23.52 24.8 8 14.4 24.50 8.22 8.11 8.4 1.4 1.4 1.5 8.4 1.4 1.5 8.4 1.4 1.5 8.4 1.5 8.4 1.5 8.4 1.5 8.4 1.5 8.4 1.5 8.4 1.5 8.5 1.5 8.5 1.5 8.5 1.5 8.5 1.5 8.5 1.5 8.5 1.5 8.5 1.5 8.5 1.5 8.5 1.5 8.5 1.5 8.5 1.5 8.5 1.5 8.5 1.5 8.5 1.5 8.5 1.5 8.5 1.5 8.5 1.5 8.5 1.5 8.5 1.5 8.5 1.5 8.5 1.5 8.5 1.5 8.5 1.5 8.5 1.5 8.5 1.5 8.5 1.5 8.5 1.5 8.5 1.5 8.5 1.5 8.5 1.5 8.5 1.5 8.5 1.5 8.5 1.5 8.5 1.5 8.5 1.5 8.5 1.5 8.5 1.5 8.5 1.5 8.5 8.5 8.5 1.5 8.5 1.5 8.5 8.5 8.5 8.5 8.5 8.5 8.5 8.5 8.5 8	25.0% 100% 44.0% 36.4% 72.7% ounds: 3, 1 eriod 33.3% 0.0% 33.3% 30.8% 100.0% 80% 46.7% 66.7% 66.7% 66.7% 66.7% 66.7% 66.7% 50.0% 80% 44.2% 50.0% 53.6%
20 Annya Javrisna 31 Alene Petry Gam Totals 20 Jorden Haases 24 Brithurg Minit 31 Alene Varian 20 Jorden Haases 24 Brithurg Minit 31 Alender Varian 31 Jamord Batta 31 Alender Varian 30 Annya Faran 32 Alenta Petra 30 Annya Faran 32 Alenta Petra 30 Annya Faran 32 Alenta Petra 30 Annya Faran 32 Alenta Petra 30 Annya Faran 30 Annya Faran 30 Annya Faran 10 Alender Petra 30 Annya Faran 30 Annya Far	F F G G G G O Y	Rea Min 22:56 29:28 19:02 35:37 20:26 19:07 05:56 19:07 03:32 03:38 03:38 03:38	0-1 22-50 FG M-A 0-1 6-10 1-2 7-14 4 2-9 0-1 1-2 1-2 1-2 9 0-1 1-2 1-2 1-2 1-2 1-2 1-2 1-2 1-2 1-2 1	8-22 3P M-A 0-0 0-0 0-0 0-0 0-0 0-0 0-1 0-0 0-0	0-0 8-11 FT 8-4 0-0 5-5 1-2 4-6 1-2 2-2 2-2 0-0 0-0 0-0 0-0 0-0 0-0 0-0 0	1 3 13 13 13 13 13 13 13 13 13 13 13 13	2 1 21 0 0 2 1 2 2 3 1 0 1 1 0 2 1 5 1 5 1 1 0 2 1 1 1 2 1 2 1 2 1 2 1 2 1 2 1 2	3 3 4 3 4 3 4 3 4 5 7 3 0 1 2 5 7 3 0 1 1 0 4 2 5 7 3 0 1 1 0 4 3 4 1 0 1 1 2 5 7 3 0 1 1 1 0 1 1 1 0 1 1 1 1 1 1 1 1 1 1 1 1 1	0 0 22 16 Fouls pr ro 1 0 5 5 1 2 1 6 3 4 3 1 0 0 0 0 1 0 1 0 1 0 0 0 1 0 1	0 0 60 17 3 19 11 6 5 0 3 0 0 0 64	AS 1 0 2 1 5 0 1 2 3 0 0 15 To by Pro-	2 27 achn 22 3 4 2 2 5 0 1 1 0 0 0 20 20	10 ical 3 0 2 4 2 1 0 1 1 0 0 1 1 1 0 0 1 1 1 0 0 1 1 1 0 0 1 1 1 0 1 1 1 1 1 1 1 1 1 1 1 1 1 1 1 1 1 1 1 1	6 Fou 8 0 1 0 1 0 0 0 0 0 0 0 0 0 0 0 0 0 0 0	0 3 3 5 5 8 4 5 7 0 0 0 0 0 0 0 0 0 0 0 0 0 0 0 0 0 0	3 -4 ONE +/- 9 2 -10 3 8 1 -3 3 11 -7 3 4	3PT% FT% GM FG% 3PT% FT% Shoot 1 ⁴¹ FG% 3PT% FT% 3 ⁴⁴ FG% 3PT% FT% 4 ⁴⁶ FG% 3PT% FT% FT%	1.4 1.4 4.4 22.50 8.22 8.11 8.8 8.8 1.8 8.12 2.6 4.13 1.1 4.5 7.15 0.2 8.8 12.4 8.8 12.4 8.8 12.4 8.4 8.4 1.4 5 23.52 24.8 8 14.4 24.50 8.22 8.11 8.4 1.4 1.4 1.5 8.4 1.4 1.5 8.4 1.4 1.5 8.4 1.5 8.4 1.5 8.4 1.5 8.4 1.5 8.4 1.5 8.4 1.5 8.5 1.5 8.5 1.5 8.5 1.5 8.5 1.5 8.5 1.5 8.5 1.5 8.5 1.5 8.5 1.5 8.5 1.5 8.5 1.5 8.5 1.5 8.5 1.5 8.5 1.5 8.5 1.5 8.5 1.5 8.5 1.5 8.5 1.5 8.5 1.5 8.5 1.5 8.5 1.5 8.5 1.5 8.5 1.5 8.5 1.5 8.5 1.5 8.5 1.5 8.5 1.5 8.5 1.5 8.5 1.5 8.5 1.5 8.5 1.5 8.5 1.5 8.5 1.5 8.5 1.5 8.5 1.5 8.5 1.5 8.5 1.5 8.5 1.5 8.5 1.5 8.5 8.5 8.5 1.5 8.5 1.5 8.5 8.5 8.5 8.5 8.5 8.5 8.5 8.5 8.5 8	25.0% 100% 44.0% 36.4% 72.7% ounds: 3, 1 eriod 33.3% 0.0% 33.3% 30.8% 100.0% 80% 46.7% 66.7% 66.7% 66.7% 66.7% 66.7% 66.7% 50.0% 80% 44.2% 50.0% 53.6%
20 Arriya Javrins, a Si Karrad, Carla Si Karrad, Si Karad, Si Karrad, Si Karrad, Si Ka		Rea Min 22:56 29:28 19:02 35:37 20:26 19:07 05:56 19:07 05:56 19:07 03:32 03:38 UGA	0-1 22-50 FG MA 0-1 6-10 1-2 7-14 4-9 2-4 0-1 1-1 0-1 0-1 2-5 0-1 1-2 2-5 0-1 1-2 2-5 0-1 0-1 0-1 0-1 0-1 0-1 0-1 0-1	8-22 3P M-A 0-0 0-1 1-2 2-3 0-0 0-1 1-1 0-0 0-1 1-1 0-0 0-1 1-1 0-0 0-1 1-1 0-0 0-1 1-2 3P M-A 0-0 0-1 1-2 3P M-A 0-0 0-0 0-1 1-2 3P M-A 0-0 0-0 0-0 0-0 0-0 0-0 0-0 0	0-0 8-11 FT 8-A 0-0 5-6 1-2 2-2 1-2 0-2 0-0 0-0 0-0 14-22 from ters	1 3 13 13 13 13 13 13 13 13 13 13 13 13	2 1 21 0 0 2 1 2 2 3 1 0 1 2 2 3 1 0 1 1 0 2 1 5 0 1 2 2 3 1 1 2 2 1 0 2 1 1 2 1 2 1 0 2 1 1 2 1 0 2 1 1 2 1 0 2 1 1 2 1 1 2 1 1 2 1 2	dds ads ror 0 3 1 2 5 7 3 0 1 1 0 4 27 UGA 30 28	0 0 22 16 Fouls pr ro 1 0 5 5 1 2 1 6 3 4 3 1 0 0 0 0 1 0 1 0 1 0 0 0 1 0 1	0 0 60 17 3 19 11 6 0 0 0 64 15 15	AS 1 1 1 1 1 1 1 2 1 5 0 1 2 3 0 0 1 1 5 0 1 2 3 0 0 1 5 0 1 5 0 1 5 0 1 5 0 1 5 0 1 5 0 1 5 0 1 5 0 1 5 0 1 5 0 1 5 0 1 5 0 1 5 0 1 5 0 1 5 0 1 5 0 1 5 0 1 5 0 1 5 0 1 5 0 1 5 0 1 5 0 1 5 0 1 5 0 1 5 0 1 5 0 1 5 0 1 5 0 1 5 0 1 5 0 1 5 0 1 5 0 1 5 0 1 5 0 1 5 0 1 5 0 1 1 5 0 1 5 0 1 1 1 5 0 1 1 5 0 1 1 5 0 1 1 5 0 1 1 5 0 1 1 5 0 1 1 1 5 0 1 1 1 1 1 1 1 1 1 1 1 1 1	2 27 27 27 20 2 3 4 2 2 5 0 1 1 0 0 0 20 20 20	10 ical 3 0 2 4 2 1 0 1 1 0 0 1 1 1 0 0 1 1 1 0 0 1 1 1 0 0 1 1 1 0 1 1 1 1 1 1 1 1 1 1 1 1 1 1 1 1 1 1 1 1	6 Fou Blo BS 0 1 0 1 1 0 0 0 0 0 0 0 0 0 0 0 0 0 0	0 3 15::N cks av 0 2 0 0 1 2 0 0 0 0 0 0 0 0 0 0 0 0 0	3 -4 ONE +/- 9 2 -10 3 8 1 -3 3 11 -7 3 4	3PT% FT% GM FG% 3PT% FT% Shoot 1 ⁴¹ FG% 3PT% FT% 3 ⁴⁴ FG% 3PT% FT% 4 ⁴⁶ FG% 3PT% FT% FT%	1.4 1.4 4.4 22.50 8.22 8.11 8.8 8.8 1.8 8.12 2.6 4.13 1.1 4.5 7.15 0.2 8.8 12.4 8.8 12.4 8.8 12.4 8.4 8.4 1.4 5 23.52 24.8 8 14.4 24.50 8.22 8.11 8.4 1.4 1.4 1.5 8.4 1.4 1.5 8.4 1.4 1.5 8.4 1.5 8.4 1.5 8.4 1.5 8.4 1.5 8.4 1.5 8.4 1.5 8.5 1.5 8.5 1.5 8.5 1.5 8.5 1.5 8.5 1.5 8.5 1.5 8.5 1.5 8.5 1.5 8.5 1.5 8.5 1.5 8.5 1.5 8.5 1.5 8.5 1.5 8.5 1.5 8.5 1.5 8.5 1.5 8.5 1.5 8.5 1.5 8.5 1.5 8.5 1.5 8.5 1.5 8.5 1.5 8.5 1.5 8.5 1.5 8.5 1.5 8.5 1.5 8.5 1.5 8.5 1.5 8.5 1.5 8.5 1.5 8.5 1.5 8.5 1.5 8.5 1.5 8.5 1.5 8.5 1.5 8.5 1.5 8.5 1.5 8.5 1.5 8.5 8.5 8.5 1.5 8.5 1.5 8.5 8.5 8.5 8.5 8.5 8.5 8.5 8.5 8.5 8	25.0% 100% 44.0% 36.4% 72.7% ounds: 3, 1 eriod 33.3% 0.0% 33.3% 30.8% 100.0% 80% 46.7% 66.7% 66.7% 66.7% 66.7% 66.7% 66.7% 50.0% 80% 44.2% 50.0% 53.6%
20 Arrity Jorvins 31 April 2015 California 2015 California 2015 2015 2015 2015 2015 2015 2015 2015	F F G G G G G G U K U K U K U K S S G S G S G S G S G S G S G S G S G	Rea Min 22:56 29:28 19:02 35:37 20:26 19:07 05:56 19:07 03:32 03:38 03:38 03:38	0-1 22-50 22-50 FG MA 0-1 6-10 1-2 2-4 2-9 2-4 2-9 0-1 1-1 0-1 0-0 23-52 99 FT 1 99 TT 1 5 6 5 6 5 6 5 6 5 6 5 6 5 6 5 6 5 6 5	8-22 3P M-A 0-0 0-0 0-0 0-1 1-2 2-3 0-0 0-1 1-2 2-3 0-0 0-1 1-2 2-3 0-0 0-1 1-2 2-3 0-0 0-1 1-2 2-3 0-0 0-1 1-2 2-3 0-0 0-1 1-2 2-3 0-0 0-1 1-2 2-3 0-0 0-1 1-1 1-2 2-3 0-0 0-1 1-1 1-2 2-3 0-0 0-1 1-1 1-2 2-3 0-0 0-1 1-1 1-2 2-3 0-0 0-1 1-1 1-2 2-3 0-0 0-1 1-1 1-2 2-3 0-0 0-1 1-1 1-2 2-3 0-0 0-0 0-1 1-1 1-2 2-3 0-0 0-0 0-1 1-1 1-2 2-3 0-0 0-0 0-0 0-1 1-1 0-0 0-0 0-0	0-0 8-11 FT M-A 0-0 5-6 1-2 4-6 1-2 2-2 1-2 0-2 0-0 0-0 0-0 14-22 from from	1 3 13 13 13 13 13 13 13 13 13 13 13 13	2 1 21 bour 0 2 1 2 2 3 1 0 2 1 0 2 1 0 2 1 0 2 1 0 2 1 0 2 1 0 2 1 0 2 1 0 1 0 1 0 1 0 0 1 0 1 0 0 1 0 0 1 0 0 1 0 0 1 0 0 0 1 0 0 0 0 0 0 0 0 0 0 0 0 0	dds ror 0 3 1 2 5 7 3 0 1 2 5 7 3 0 1 1 0 4 27 UGA 30 28 14	0 0 22 16 Fouls PF FD 1 0 5 5 1 2 3 4 3 1 0 3 1 1 0 0 0 0 1 0 1 0 5 5 1 2 1 6 2 1 6 7 7 7 7 7 7 7 7 7 7 7 7 7	0 0 60 17 3 19 11 6 0 0 0 64 15 15	AS 1 1 1 1 1 1 1 2 1 5 0 1 2 3 0 0 1 1 5 0 1 2 3 0 0 1 5 0 1 5 0 1 5 0 1 5 0 1 5 0 1 5 0 1 5 0 1 5 0 1 5 0 1 5 0 1 5 0 1 5 0 1 5 0 1 5 0 1 5 0 1 5 0 1 5 0 1 5 0 1 5 0 1 5 0 1 5 0 1 5 0 1 5 0 1 5 0 1 5 0 1 5 0 1 5 0 1 5 0 1 5 0 1 5 0 1 5 0 1 5 0 1 5 0 1 5 0 1 5 0 1 5 0 1 1 5 0 1 5 0 1 1 1 5 0 1 1 5 0 1 1 5 0 1 1 5 0 1 1 5 0 1 1 5 0 1 1 1 5 0 1 1 1 1 1 1 1 1 1 1 1 1 1	2 27 27 27 27 20 2 3 4 2 2 3 4 2 2 5 0 1 1 0 0 20 20 20 20 20 20 20 20	10 ical 3 0 2 4 2 1 0 1 1 0 0 1 1 1 0 0 1 1 1 0 0 1 1 1 0 0 1 1 1 1 0 1 0 1 1 1 1 1 1 1 1 1 1 1 1 1 1 1 1 1 1 1 1	6 Fou 0 1 0 1 0 0 0 0 0 0 0 0 0 0 0 0 0 0 0	0 3 15::N cks av 0 2 0 0 1 2 0 0 0 0 0 0 0 0 0 0 0 0 0	3 -4 ONE +/- 9 2 -10 3 8 1 -3 3 11 -7 3 4	3PT% FT% GM FG% 3PT% FT% Shoot 1 ⁴¹ FG% 3PT% FT% 3 ⁴⁴ FG% 3PT% FT% 4 ⁴⁶ FG% 3PT% FT% FT%	1.4 1.4 4.4 22.50 8.22 8.11 8.8 8.8 1.8 8.12 2.6 4.13 1.1 4.5 7.15 0.2 8.8 12.4 8.8 12.4 8.8 12.4 8.4 8.4 1.4 5 23.52 24.8 8 14.4 24.50 8.22 8.11 8.4 1.4 1.4 1.5 8.4 1.4 1.5 8.4 1.4 1.5 8.4 1.5 8.4 1.5 8.4 1.5 8.4 1.5 8.4 1.5 8.4 1.5 8.5 1.5 8.5 1.5 8.5 1.5 8.5 1.5 8.5 1.5 8.5 1.5 8.5 1.5 8.5 1.5 8.5 1.5 8.5 1.5 8.5 1.5 8.5 1.5 8.5 1.5 8.5 1.5 8.5 1.5 8.5 1.5 8.5 1.5 8.5 1.5 8.5 1.5 8.5 1.5 8.5 1.5 8.5 1.5 8.5 1.5 8.5 1.5 8.5 1.5 8.5 1.5 8.5 1.5 8.5 1.5 8.5 1.5 8.5 1.5 8.5 1.5 8.5 1.5 8.5 1.5 8.5 1.5 8.5 1.5 8.5 1.5 8.5 1.5 8.5 1.5 8.5 8.5 8.5 1.5 8.5 1.5 8.5 8.5 8.5 8.5 8.5 8.5 8.5 8.5 8.5 8	25.0% 100% 44.0% 36.4% 72.7% ounds: 3, 1 eriod 33.3% 0.0% 33.3% 30.8% 100.0% 80% 46.7% 66.7% 66.7% 66.7% 66.7% 66.7% 66.7% 50.0% 80% 44.2% 50.0% 53.6%
20 Arriya Javrins, a Si Karrad, Carla Si Karrad, Si Karad, Si Karrad, Si Karrad, Si Ka		Rea Min 22:56 29:28 19:02 35:37 20:26 19:07 05:56 19:07 03:32 03:38 03:38 03:38	0-1 22-50 EG MAA 0-1 6-10 7-14 4-9 0-1 1-1 1-1 1-1 0-0 23-52 EG MAA EG M	8-22 3P M-A 0-0 0-1 1-2 2-3 0-0 0-1 1-1 0-0 0-1 1-1 0-0 0-1 1-1 0-0 0-1 1-1 0-0 0-1 1-1 0-0 0-1 1-2 2-3 0-0 0-1 1-2 2-3 0-0 0-0 0-0 0-0 0-0 0-0 0-0 0	0-0 8-11 FT M-A 0-0 5-6 1-2 4-6 1-2 2-2 1-2 0-2 0-0 0-0 0-0 14-22 from from	1 3 13 13 13 13 13 13 13 13 13 13 13 13	2 1 21 0 0 2 1 2 2 3 1 0 1 2 2 3 1 0 1 1 0 2 1 5 0 1 2 2 3 1 1 2 2 1 0 2 1 1 2 1 2 1 0 2 1 1 2 1 0 2 1 1 2 1 0 2 1 1 2 1 1 2 1 1 2 1 2	dds 3 4 34 34 34 34 0 0 3 1 2 5 7 3 0 1 1 0 4 27 30 28 30	0 0 22 16 Fouls PF FD 1 0 5 5 1 2 3 4 3 1 0 3 1 1 0 0 0 0 1 0 1 0 5 5 1 2 1 6 2 1 6 7 7 7 7 7 7 7 7 7 7 7 7 7	0 0 60 17 19 11 6 5 0 3 0 0 0 64 15 0 15 16 15 16 15 15 16 15 15 15 15 15 15 15 15 15 15	17 T AS 1 0 2 1 5 0 1 2 3 0 0 1 1 5 0 1 1 5 0 1 1 5 0 1 1 5 0 1 5 0 1 5 0 1 5 0 1 5 0 1 5 0 1 5 0 1 5 0 0 1 5 0 0 1 5 0 0 1 5 0 0 1 5 0 0 1 5 0 0 1 5 0 0 1 5 0 0 1 5 0 0 1 5 0 0 1 5 0 0 0 1 5 0 0 0 1 5 0 0 1 5 0 0 0 0 1 5 0 0 0 0 0 0 0 0 0 0 0 0 0	27 schr 27 3 4 2 2 5 0 1 1 0 0 0 20 schr 1 3 r c 1 3 r c 1 1 8 r 1 8 r 1 8 r 1 8 r 1 8 r 1 8 r 1 8 r 1 8 r 1 8 r 1 8 r 1 8 r 1 8 r 1 8 r 1 8 r 1 8 r 1 8 r 1 8 r 1 8 r 1 8 r 1 8 r 1 8 r 1 8 r 1 8 r 1 8 r 1 8 r 1 8 r 1 8 r 1 8 r 1 8 r 1 8 r 1 8 r 1 8 r 1 8 r 1 8 r 1 8 r 1 8 r 1 8 r 1 8 r 1 8 r 1 8 r 1 8 r 1 8 r 1 8 r 1 8 r 1 8 r 1 8 r 1 8 r 1 8 r 1 8 r 1 8 r 1 8 r 1 8 r 1 8 r 1 8 r 1 8 r 1 8 r 1 8 r 1 8 r 1 8 r 1 8 r 1 8 r 1 8 r 1 8 r 1 8 r 1 8 r 1 8 r 1 8 r 1 8 r 1 8 r 1 8 r 1 8 r 1 8 r 1 8 r 1 8 r 1 8 r 1 8 r 1 8 r 1 8 r 1 8 r 1 8 r 1 8 r 1 8 r 1 8 r 1 8 r 1 8 r 1 8 r 1 8 r 1 8 r 1 8 r 1 8 r 1 8 r 1 8 r 1 8 r 1 8 r 1 8 r 1 8 r 1 8 r 1 8 r 1 8 r 1 8 r 1 8 r 1 8 r 1 8 r 1 8 r 1 8 r 1 8 r 1 8 r 8 r	10 ical 3 0 2 4 2 1 0 1 1 0 0 1 1 1 0 0 1 1 1 0 0 1 1 1 0 0 1 1 1 1 0 1 0 1 1 1 1 1 1 1 1 1 1 1 1 1 1 1 1 1 1 1 1	6 Fou 0 1 0 1 0 0 0 0 0 0 0 0 0 0 0 0 0 0 0	0 3 45::N 0 2 0 0 1 1 2 0 0 0 0 6 6 5::N 8 4 5::N 0 0 0 0 6 6 7 1 1 2	3 -4 ONE +/- 9 2 -10 3 8 1 -3 3 11 -7 3 4	3PT% FT% GM FG% 3PT% FT% Shoot 1 ⁴¹ FG% 3PT% FT% 3 ⁴⁴ FG% 3PT% FT% 4 ⁴⁶ FG% 3PT% FT% FT%	1.4 1.4 4.4 22.50 8.22 8.11 8.8 8.8 1.8 8.12 2.6 4.13 1.1 4.5 7.15 0.2 8.8 12.4 8.8 12.4 8.8 12.4 8.4 8.4 1.4 5 23.52 24.8 8 14.4 24.50 8.22 8.11 8.4 1.4 1.4 1.5 8.4 1.4 1.5 8.4 1.4 1.5 8.4 1.5 8.4 1.5 8.4 1.5 8.4 1.5 8.4 1.5 8.4 1.5 8.5 1.5 8.5 1.5 8.5 1.5 8.5 1.5 8.5 1.5 8.5 1.5 8.5 1.5 8.5 1.5 8.5 1.5 8.5 1.5 8.5 1.5 8.5 1.5 8.5 1.5 8.5 1.5 8.5 1.5 8.5 1.5 8.5 1.5 8.5 1.5 8.5 1.5 8.5 1.5 8.5 1.5 8.5 1.5 8.5 1.5 8.5 1.5 8.5 1.5 8.5 1.5 8.5 1.5 8.5 1.5 8.5 1.5 8.5 1.5 8.5 1.5 8.5 1.5 8.5 1.5 8.5 1.5 8.5 1.5 8.5 1.5 8.5 1.5 8.5 1.5 8.5 8.5 8.5 1.5 8.5 1.5 8.5 8.5 8.5 8.5 8.5 8.5 8.5 8.5 8.5 8	25.0% 100% 44.0% 36.4% 72.7% ounds: 3, 1 eriod 33.3% 0.0% 33.3% 30.8% 100.0% 80% 46.7% 66.7% 66.7% 66.7% 66.7% 66.7% 66.7% 50.0% 80% 44.2% 50.0% 53.6%

1(					7/																	
	Jan	. 8, 2	20	02	3 •	•	Le	xi	n	gt	o	n,	k	ίv	. (	R	u	p	о <i>і</i>	Are	na)	)
_		,								skets					`			• •				Time: 2:00 PM
										Uat											Game	Duration: 2:10
NC	20.0									3 Rup											AD	endance: 3,410
-									2022-	23 Wo	men's	Eask	ettal				01111	alar Da	un Karri	ner Brian Ga	iard Men	daw Overstawi
LSU - (	67			Bec	ord: 16	0 (44	0)										0	ana. U1	ne roans	ner, anarrora	1910, 1969	SAN OVER SEVEN
			Т		FG	3P	FT	B	ebou	unds	Fc	uls	TP		**		Bk	ocks		Shor	ting By	Period
NO.	Name			Min	M-A	M-A	M-A	07	DR	тот	PF	FD	TP	AS	то	ST	85	BA	+/-	1 st FG%	5-12	41.7%
0	LaDazhia Willi			27:18	2.5	0.0	0.2	1	2	3	3	1	4	0	0	2	0	0	6	3PT9		0.0%
	Angel Reese			36:40	5-14	0-0	16-17	4	9	13	2	11	26	3	3	2	3	1	27	FT%	7-8	87.5%
	Jasmine Cars			18:02	0-3	0-2	0-0	0	0	0	1	0	0	2	1	0	0	0	6	2nd FG%		
	Flau'jae Johns			33:55	10-18	2-5	4-4	4		8	4	4	26	1	2	2	0	2	14	3PT		0.0%
	Alexis Morris			15:51	0-1	0-0	1-4	0	1	1	0	2	1	2	6	1	0	0	0	FT%	0-0	0%
	Kateri Poole			27:04	1-4	0-0	2.2	0	5	5	1	2	4	1	2	3	0	1	15	3rd FG%	5-12	
	Last-Tear Poa Sa'Myah Smit			25:08	1-1	0-0	2.2	0	3	3	1	3	4	1	7	0	0	0	22 5	3PT		50.0%
		șn.	P	16:02	1+4	0-0	0-0			10	2	U	2	U	3	0	3	1	ъ	FT%	11-1	
Team								5	5												3.10	30.0%
								-			-									4 th FG%		
Total	ls				20-50	2.7	25-31	15	30	45	14	23	67	10 T	25 echn	10 nical	6 Fou	5 ls::N	19 ONE	4 th FG% 3PT% FT% GM FG% 3PT% FT%	0-0 7-9 20-5	0.0% 77.8% 0 40.0% 28.6%
	ls cky - 48			Rec	20-50			15			14	23								3PT% FT% GM FG% 3PT% FT%	0.0 7.9 20.5 2.7 25.3	0.0% 77.8% 0 40.0% 28.6%
Kentuc	cky - 48				FG	8 (0-4) 3P	FT	Re	bour	45 nds	For	uls	67	Т	echr		Fou	ls:N		3PT% FT% GM FG% 3PT% FT% Dec	0.0 7.9 20.5 2.7 25.3 id Ball R sting By	0.0% 77.8% 0 40.0% 28.6% 1 80.6% ebounda: 4, 1 Period
Kentuc NO.	cky - 48 Name			Min	FG M-A	8 (0-4) 3P M-A	FT II-A	Re	bour pa	45 nds ToT	For	uls FD	67 TP	AS	TO	ST	Fou Blo ss	cks	•/*	SPT% FT% GM FG% SPT% FT% De Short	6 0-0 7-9 20-5 6 2-7 25-3 ad Ball R 6 Ball R 5-16	0.0% 77.8% 0 40.0% 28.6% 1 80.6% abounda: 4, 1 Period 3 31.3%
Kentuc NO. 21	cky - 48 Name Nyah Leverett		F 2	Min 26:50	FG M-A 1-3	8 (0-4) 3P M-A 0-0	FT N-A	Re on	bour pr 4	45 nds TOT 5	For PF	uls rp 3	67 TP 3	AS 0	TO 1	ST	Blo as 0	cks nA	+/* -4	SPT% GM FG% SPT% FT% De Shore 1** FG% SPT%	4 0.0 7.9 20.5 4 2.7 25.3 ad Ball R sting By 5.16 4 2.6	0.0% 77.8% 0 40.0% 28.6% 1 80.6% abounds: 4, 1 Period 1 31.3% 33.3%
NO. 21	cky - 48 Name	1 (	Fia	Min	FG M-A	8 (0-4) 3P M-A	FT N-A 0 1-3 5 0-0	Re on 1	bour pr 4	45 nds ToT	For PF	uls ro 3	67 TP	AS	TO	ST 1	Blo ss 0	cks BA 1 2	+/* +/* -29	SPT% FT% GM FG% SPT% FT% De Short	6 0-0 7-9 20-5 6 2-7 25-3 ad Ball R 6 Ball R 5-16	0.0% 77.8% 0 40.0% 28.6% 1 80.6% abounds: 4, 1 Period i 31.3% 33.3% 0%
NO. 21 1 5	cky - 48 Name Nyah Leverett Robyn Benton	1 (	FGGG	Min 26:50 27:09	FG M-A 1-3 5-14	8 (0-4) 3P M-A 0-0 1-5	FT N-A 0 1-3 5 0-0 4 0-0	Re on	bour pr 4	45 nds 1	For PF	als FD 3 0	67 TP 3 11	AS 0 1	<b>TO</b>	ST	Blo as 0	cks nA	+/* -4	SPT% GM FG% SPT% FT% De Shor 1* FG% SPT%	4 0.0 7.9 20.5 4 2.7 25.3 ad Ball R 5.16 4 2.6 0.1 2.16	0.0% 77.8% 0 40.0% 28.6% 1 80.6% ibbounds: 4, 1 <b>Period</b> 33.3% 0% 8 12.5%
NO. 21 1 5 11	cky - 48 Name Nyah Leverett Robyn Benton Blair Green	n (	F 2 2 2 2	Min 26:50 27:09 23:24	FG M-A 1-3 5-14 1-4	8 (0-4) 3P M-A 0-0 1-5 1-4	FT N-A 1-3 5 0-0 2 0-0	Re on 1 0	bour pr 4 1 0	45 nds 107 5 1	For Pfr 4 2	als FD 3 0 4 3	67 TP 3 11 3	AS 0 1 0	TO 1 3 1	ST 1 1	Blo as 0 2	cks BA 1 2 0	+/* -4 -29 -12	SPT% GM FG% SPT% De De Shoe 1# FG% SPT% FT% 2rd FG%	4 0.0 7.9 20.5 4 2.7 25.3 ad Ball R 5.16 4 2.6 0.1 2.16	0.0% 77.8% 0 40.0% 28.6% 1 80.6% abounds: 4, 1 Period i 31.3% 33.3% 0%
NO. 21 1 5 11 22	oky - 48 Name Nyah Leverett Robyn Bentom Bair Green Jada Walker	а ( ( ( () () () () () () () () () () () (	F G G G G G	Min 26:50 27:09 23:24 28:59 34:23 12:54	FG M-A 1-3 5-14 1-4 2-10	8 (0-4) 3P M-A 0-0 1-5 1-4 0-2	FT N-A 0 1-3 0-0 0-0 0-0 0-0 0-0 0-0 0-0 0-0 0-0 0	Re 08 1 0 0	0 0 1 2 1	45 101 1	For 97 4 2 2 4 3 5	als mo 3 0 4 3 2 1	67 3 11 3 4 22 0	AS 0 1 0 1 3 1	TO 1 3 5 1	ST 1 1 2	Blo 85 0 0 2 0 0 0	cks 8A 1 2 0 1	+/- -4 -12 -8	SPT' FT% GM FG% SPT' FT% De Shor 1st FG% SPT' FT% 2nd FG% SPT'	4 0.0 7.9 20.5 4 2.7 25.3 ad Ball R 5.16 5.2.6 0.1 2.46 0.1 2.46 4 1.6 0.0	0.0% 77.8% 0 40.0% 28.6% 1 80.6% ebounda: 4, 1 Period i 31.3% 33.3% 0% 5 12.5% 16.7% 0%
NO. 21 1 5 11 22 25	cky - 48 Name Nyah Leverett Robyn Benton Blair Green Jada Walker Maddie Scher	n ( ( tr ( reye	F G G G G G	Min 26:50 27:09 23:24 28:59 34:23	FG M-A 1-3 5-14 1-4 2-10 8-15	8 (0-4) 3P 0-0 1-5 1-4 0-2 4-6	FT N-A 0 1-3 5 0-0 4 0-0 2 0-0 5 2-2 0 0-2	Re 0R 1 0 0 2	bour pr 4 1 0 1 2	45 10 1 4	For PT 4 2 4 3	als FD 3 0 4 3 2	67 TP 3 11 3 4 22 0 2	AS 0 1 0 1 3	TO 1 3 1 3 5	ST 1 1 1 2 2 0 1	Blo 85 0 0 0 0 0 0 0 0 0	cks BA 1 2 0 1 0 0 0 0	+/- -4 -12 -15 -15	3PT' FT% GM FG% 3PT' FT% 0 1* FG% 3PT FT% 2* FG% 3PT' FT%	4 0.0 7.9 20.5 4 2.7 25.3 d Ball R 5.16 5 2.6 0.1 2.16 4 1.6 0.0 4.11	0.0% 77.8% 0 40.0% 28.6% 1 80.6% ebounda: 4, 1 Period i 31.3% 33.3% 0% 5 12.5% 16.7% 0%
NO. 21 1 22 25 3 13	oky - 48 Nyah Leverett Robyn Benton Blair Green Jada Walker Maddie Scher Adebola Adey Kennedy Cam Ajae Petty	n () () rr () reye 1bridge	F G G G G 1 1 1	Min 26:50 27:09 23:24 28:59 34:23 12:54 17:53 16:52	FG M-A 1-3 5-14 1-4 2-10 8-15 0-0 1-2 1-4	8 (0-4) 3P M-A 0-0 1-5 1-4 0-2 4-6 0-0 0-0 0-0 0-0	FT N-A 0 1-3 6 0-0 2 0-0 5 2-2 0 0-2 0 0-2 0 0-0 0 1-2	Re 08 1 0 0 2 0 1 1	30 bour pr 4 1 2 1 2 2	45 10 1 1 3 3	For PF 4 2 4 3 5 2 1	als rp 3 0 4 3 2 1 0 1	67 3 11 3 4 22 0 2 3	AS 0 1 0 1 3 1 2 1	TO 1 3 1 3 5 1 2 4	ST 1 1 2 2 0 1 1	Bio 0 0 0 0 0 0 0 0 0 0 0 0 0	cks BA 1 2 0 1 0 0 0 2	+/+ -4 -29 -12 -8 -8 -15 1 -7	3PT FT% GM FG% 3PT FT% 0 1 ⁴¹ FG% 2 nd FG% 3 ⁷⁰ FG%	4 0.0 7.9 20.5 4 2.7 25.3 d Ball R 5.16 5 2.6 0.1 2.16 4 1.6 0.0 4.11	0.0% 77.8% 0 40.0% 28.6% 1 80.6% sbounds: 4, 1 Period i 31.3% 33.3% 0% 5 12.5% 16.5% 16.5% 0% 36.4%
NO. 21 1 5 11 22 25 3 13 20	cky - 48 Nyah Leverett Robyn Benton Blair Green Jada Walker Maddie Scher Adebola Adey Kennedy Cam Ajae Petty Amiya Jerkin	n ( ( rr ( reye nbridge s	F 3 3 3 3 1 1 1 0	Min 26:50 27:09 23:24 28:59 34:23 12:54 17:53 16:52 03:32	FG M-A 1-3 5-14 1-4 2-10 8-15 0-0 1-2 1-4 0-1	8 (0-4) 3P M-A 0-0 1-5 1-4 0-2 4-6 0-0 0-0 0-0 0-0 0-0 0-0	FT N-A 0 1-3 5 0-0 2 0-0 5 2-2 0 0-2 0 0-2 0 0-0 0 1-2 0 0-0	Re 0R 1 0 0 2 0 1 1 0	30 boun pn 4 1 2 1 2 2 0	45 10 1 4 1 3 0 0	For PF 4 2 4 3 5 2 1 0	als ro 3 0 4 3 2 1 0 1 0	67 TP 3 11 3 4 22 0 2 3 0	AS 0 1 0 1 3 1 2 1 0	TO 1 3 1 3 5 1 2 4 0	ST 1 1 2 2 0 1 1 0	Bio 0 0 0 0 0 0 0 0 0 0 0 0 0	cks BA 1 2 0 1 0 0 0 2 0	+/+ -4 -29 -12 -8 -8 -15 1 -7 -2	SPT FT% GM FG% SPT FT% Date Shot 1tf FG% SPT FT% SPT FT% S rd FG% SPT	4 0.0 7.9 205 4 2.7 253 d Ball R 5.16 4 2.6 0.1 2.16 4 1.6 0.0 4.11 4 0.1	0.0% 77.8% 0 40.0% 28.6% 1 80.6% i 31.3% 33.3% 0% 6 12.5% 16.7% 0% 36.4% 0.0% 33.3%
NO. 21 1 5 11 22 25 3 13 20 4	cky - 48 Name Nyah Leverett Robyn Benton Blair Green Jada Walker Maddie Scher Adebola Adey Kennedy Cam Ajae Petty Amiya Jerkint Eniya Russell	n ( ( rr ( reye nbridge s	F 3 3 3 3 1 1 1 0	Min 26:50 27:09 23:24 28:59 34:23 12:54 17:53 16:52	FG M-A 1-3 5-14 1-4 2-10 8-15 0-0 1-2 1-4	8 (0-4) 3P M-A 0-0 1-5 1-4 0-2 4-6 0-0 0-0 0-0 0-0	FT N-A 0 1-3 5 0-0 2 0-0 5 2-2 0 0-2 0 0-2 0 0-0 0 1-2 0 0-0	Re on 0 0 2 0 1 1 0 1	30 boun pn 4 1 2 1 2 2 0 0	45 10 1 4 1 3 0 1 1 1 1 1 1 1 1 1 1 1 1 1	For PF 4 2 4 3 5 2 1	als rp 3 0 4 3 2 1 0 1	67 TP 3 11 3 4 22 0 2 3 0 0 0	AS 0 1 0 1 3 1 2 1	TO 1 3 1 3 5 1 2 4 0 3	ST 1 1 2 2 0 1 1	Bio 0 0 0 0 0 0 0 0 0 0 0 0 0	cks BA 1 2 0 1 0 0 2	+/+ -4 -29 -12 -8 -8 -15 1 -7	3PT FT% GM FG% 3PT FT% 2nt FG% 3PT FT% 3rd FG% 3PT FT% 3rd FG% 3PT FT% 5PT 5PT 5PT	4 0.0 7.9 20.5 4 2.7 25.3 ad Ball R 5.16 4 2.6 0.1 2.16 4 0.1 2.16 4 0.1 2.6 0.0 0.0 4.11 4.01 2.6 8.12 4.34	0.0% 77.8% 0 40.0% 28.6% 1 80.6% #bounds: 4, 1 Period i 31.3% 0% 33.3% 12.5% 18.7% 0% 36.4% 0.0% 33.3% 12.5% 19.5%
NO. 21 1 5 11 22 25 3 13 20 4 Team	cky - 48 Name Nyah Leverett Blair Green Jadk Walker Maddie Scher Adebola Adey Kennedy Cam Ajae Petty Amiya Jenkin: Eniya Russell	n ( ( rr ( reye nbridge s	F 3 3 3 3 1 1 1 0	Min 26:50 27:09 23:24 28:59 34:23 12:54 17:53 16:52 03:32	FG M-A 1-3 5-14 1-4 2-10 8-15 0-0 1-2 1-4 0-1 0-2	8 (0-4) 3P M-A 0-0 1-5 1-4 0-2 4-6 0-0 0-0 0-0 0-0 0-0 0-0 0-0	FT 1-30 5 0-0 5 0-0 5 2-2 1 0-2 1 0-0 0 0-0 0 0-0 0 0-0 0 0-0	Re on 1 0 2 0 1 1 1 0 1 2	30 bourn pr 4 1 2 1 2 2 0 0 2	45 10 1 1 1 1 1 1 1 1 1 1 1 1 1	For PF 4 2 4 3 5 2 1 0 0	als no 3 0 4 3 2 1 0 1 0 0	67 TP 3 11 3 4 22 0 2 3 0 0 0 0	AS 0 1 0 1 3 1 2 1 0 0	TO 1 3 1 3 5 1 2 4 0 3 2	ST 1 1 1 0 2 2 0 1 1 1 0 0 0	Blo as 0 0 2 0 0 0 0 0 0 0 0 0 0 0 0 0	cks BA 1 2 0 1 0 0 0 0 0 0	+/- -4 -29 -12 -8 -8 -15 1 -7 -2 -11	3PT FT% GM FG% 3PT% TT% 2nd FG% 3PT 5PT% 3rd FG% 3PT 5PT% 3rd FG% 3PT 5PT% 5PT% 5PT%	4 0.0 7.9 20.5 4 2.7 25.3 dd Ball R 5.16 5.16 6 2.6 0.1 2.16 6 1.6 0.0 4.11 4 0.1 2.6 8.12 4.34 2.2	0.0% 77.8% 0 40.0% 28.6% 1 80.6% abounds:4,1 90% 33.3% 0% 8 12.5% 16.7% 0% 33.3% 0% 33.3% 16.7% 0% 33.3% 16.7% 0% 0% 33.3% 16.7% 16.7% 16.7% 16.7% 16.7% 16.7% 16.7% 16.7% 16.7% 16.7% 16.7% 16.7% 16.7% 16.7% 16.7% 16.7% 16.7% 16.7% 16.7% 16.7% 16.7% 16.7% 16.7% 16.7% 16.7% 16.7% 16.7% 16.7% 16.7% 16.7% 16.7% 16.7% 16.7% 16.7% 16.7% 16.7% 16.7% 16.7% 16.7% 16.7% 16.7% 16.7% 16.7% 16.7% 16.7% 16.7% 16.7% 16.7% 16.7% 16.7% 16.7% 16.7% 16.7% 16.7% 16.7% 16.7% 16.7% 16.7% 16.7% 16.7% 16.7% 16.7% 17.7% 17.7% 16.7% 16.7% 16.7% 16.7% 16.7% 16.7% 16.7% 16.7% 16.7% 16.7% 16.7% 16.7% 16.7% 16.7% 16.7% 16.7% 16.7% 16.7% 16.7% 16.7% 16.7% 16.7% 16.7% 17.7% 16.7% 16.7% 16.7% 16.7% 16.7% 16.7% 16.7% 16.7% 16.7% 16.7% 16.7% 16.7% 16.7% 16.7% 16.7% 16.7% 16.7% 16.7% 16.7% 16.7% 16.7% 16.7% 16.7% 16.7% 16.7% 16.7% 16.7% 16.7% 16.7% 16.7% 16.7% 16.7% 16.7% 16.7% 16.7% 16.7% 16.7% 16.7% 16.7% 16.7% 16.7% 16.7% 16.7% 16.7% 16.7% 16.7% 16.7% 16.7% 16.7% 17.7% 17.7% 17.7% 17.7% 17.7% 17.7% 17.7% 17.7% 17.7% 17.7% 17.7% 17.7% 17.7% 17.7% 17.7% 17.7% 17.7% 17.7% 17.7% 17.7% 17.7% 17.7% 17.7% 17.7% 17.7% 17.7% 17.7% 17.7% 17.7% 17.7% 17.7% 17.7% 17.7% 17.7% 17.7% 17.7% 17.7% 17.7% 17.7% 17.7% 17.7% 17.7% 17.7% 17.7% 17.7% 17.7% 17.7% 17.7% 17.7% 17.7% 17.7% 17.7% 17.7% 17.7% 17.7% 17.7% 17.7% 17.7% 17.7% 17.7% 17.7% 17.7% 17.7% 17.7% 17.7% 17.7% 17.7% 17.7% 17.7% 17.7% 17.7% 17.7% 17.7% 17.7% 17.7% 17.7% 17.7% 17.7% 17.7% 17.7% 17.7% 17.7% 17.7% 17.7% 17.7% 17.7% 17.7% 17.7% 17.7% 17.7% 17.7% 17.7% 17.7% 17.7% 17.7% 17.7% 17.7% 17.7% 17.7% 17.7% 17.7% 17.7% 17.7% 17.7% 17.7% 17.7% 17.7% 17.7% 17.7% 17.7% 17.7% 17.7% 17.7% 17.7% 17.7% 17.7% 17.7% 17.7% 17.7% 17.7% 17.7% 17.7% 17.7% 17.7% 17.7% 17.7% 17.7% 17.7% 17.7% 17.7% 17.7% 17.7% 17.7% 17.7% 17.7% 17.7% 17.7% 17.7% 17.7% 17.7% 17.7% 17.7% 17.7% 17.7% 17.7% 17.7% 17.7% 17.7% 17.7% 17.7% 17.7% 17.7% 17.7% 17.7% 17.7% 17.7% 17.7% 17.7% 17.7% 17.7% 17.7% 17.7% 17.7% 17.7% 17.7% 17.7% 17.7% 17.7% 17.7% 17.7% 17.7% 17.7% 17.7% 17.7% 17.7% 17.7% 17.7% 17.7% 17.7% 17.7% 17.7% 17.7% 17.7% 17%
NO. 21 1 5 11 22 25 3 13 20 4	cky - 48 Name Nyah Leverett Blair Green Jadk Walker Maddie Scher Adebola Adey Kennedy Cam Ajae Petty Amiya Jenkin: Eniya Russell	n ( ( rr ( reye nbridge s	F 3 3 3 3 1 1 1 0	Min 26:50 27:09 23:24 28:59 34:23 12:54 17:53 16:52 03:32	FG M-A 1-3 5-14 1-4 2-10 8-15 0-0 1-2 1-4 0-1	8 (0-4) 3P M-A 0-0 1-5 1-4 0-2 4-6 0-0 0-0 0-0 0-0 0-0 0-0 0-0	FT 1-30 5 0-0 5 0-0 5 2-2 1 0-2 1 0-0 0 0-0 0 0-0 0 0-0 0 0-0	Re on 0 0 2 0 1 1 0 1	30 boun pn 4 1 2 1 2 2 0 0	45 10 1 4 1 3 0 1 1 1 1 1 1 1 1 1 1 1 1 1	For PF 4 2 4 3 5 2 1 0	als no 3 0 4 3 2 1 0 1 0 0	67 TP 3 11 3 4 22 0 2 3 0 0 0	AS 0 1 0 1 3 1 2 1 0 0 9	TO 1 3 1 2 4 0 3 2 25	ST 1 1 1 0 2 2 0 1 1 1 0 0 8	Blo 85 0 0 0 0 0 0 0 0 0 0 0 0 0	cks BA 1 2 0 1 0 0 0 0 0 0 0 0 0 0 0	+/- -4 -29 -12 -8 -8 -15 1 -7 -2 -11 -19	3PT FT% SPT FT% SPT FT% 2rd FG% SPT FT% 3rd FG% SPT FT% 4 th FG% SPT FT% GM FG%	6 0.0 7.9 205 6 2.7 253 ad Ball R 5.16 6 2.6 0.1 2.16 6 1.6 0.0 4.11 6 0.1 2.6 8 32 6 32 6 32 7 9 5.15 8 2.6 0.1 1.0 1.0 1.0 1.0 1.0 1.0 1.0 1.0 1.0	0.0% 77.8% 0 40.0% 28.6% 1 80.6% abounds: 4, 1 Period i 31.3% 33.3% 0% 6 12.5% 0% 6 12.5% 0% 36.4% 0.0% 33.8% 2 66.7% 75.0% 100% 5 34.5%
NO. 21 1 5 11 22 25 3 13 20 4 Team	cky - 48 Name Nyah Leverett Blair Green Jadk Walker Maddie Scher Adebola Adey Kennedy Cam Ajae Petty Amiya Jenkin: Eniya Russell	n ( ( rr ( reye nbridge s	F 3 3 3 3 1 1 1 0	Min 26:50 27:09 23:24 28:59 34:23 12:54 17:53 16:52 03:32	FG M-A 1-3 5-14 1-4 2-10 8-15 0-0 1-2 1-4 0-1 0-2	8 (0-4) 3P M-A 0-0 1-5 1-4 0-2 4-6 0-0 0-0 0-0 0-0 0-0 0-0 0-0	FT 1-30 5 0-0 5 0-0 5 2-2 1 0-2 1 0-0 0 0-0 0 0-0 0 0-0 0 0-0	Re on 1 0 2 0 1 1 1 0 1 2	30 bourn pr 4 1 2 1 2 2 0 0 2	45 10 1 1 1 1 1 1 1 1 1 1 1 1 1	For PF 4 2 4 3 5 2 1 0 0	als no 3 0 4 3 2 1 0 1 0 0	67 TP 3 11 3 4 22 0 2 3 0 0 0 0	AS 0 1 0 1 3 1 2 1 0 0 9	TO 1 3 1 2 4 0 3 2 25	ST 1 1 1 0 2 2 0 1 1 1 0 0 8	Blo 85 0 0 0 0 0 0 0 0 0 0 0 0 0	cks BA 1 2 0 1 0 0 0 0 0 0	+/- -4 -29 -12 -8 -8 -15 1 -7 -2 -11 -19	SPT FT% SPT FT% De Shot 1 st FO% SPT FT% 3 rd FO% SPT FT% 4 th FO% SPT FT% SPT FT% SPT SPT	4 0.0 7.9 20.5 4 2.7 253 3 d Ball R 5.16 4 2.6 0.1 2.16 4 1.6 0.0 0 0 0 0 0 0 0 0 0 0 0 0 0 0 0 0 0	0.0% 77.8% 0 40.0% 28.8% 1 80.6% ebounds: 4, 1 9eriod 33.3% 0% 5 12.5% 16.7% 0.0% 33.3% 16.7% 0.0% 33.3% 5 34.5% 5 34.5%
NO. 21 1 5 11 22 25 3 13 20 4 Team	cky - 48 Name Nyah Leverett Blair Green Jadk Walker Maddie Scher Adebola Adey Kennedy Cam Ajae Petty Amiya Jenkin: Eniya Russell	n ( ( rr ( reye nbridge s	F 3 3 3 3 1 1 1 0	Min 26:50 27:09 23:24 28:59 34:23 12:54 17:53 16:52 03:32	FG M-A 1-3 5-14 1-4 2-10 8-15 0-0 1-2 1-4 0-1 0-2	8 (0-4) 3P M-A 0-0 1-5 1-4 0-2 4-6 0-0 0-0 0-0 0-0 0-0 0-0 0-0	FT 1-30 5 0-0 5 0-0 5 2-2 1 0-2 1 0-0 0 0-0 0 0-0 0 0-0 0 0-0	Re on 1 0 2 0 1 1 1 0 1 2	30 bourn pr 4 1 2 1 2 2 0 0 2	45 10 1 1 1 1 1 1 1 1 1 1 1 1 1	For PF 4 2 4 3 5 2 1 0 0	als no 3 0 4 3 2 1 0 1 0 0	67 TP 3 11 3 4 22 0 2 3 0 0 0 0	AS 0 1 0 1 3 1 2 1 0 0 9	TO 1 3 1 2 4 0 3 2 25	ST 1 1 1 0 2 2 0 1 1 1 0 0 8	Blo 85 0 0 0 0 0 0 0 0 0 0 0 0 0	cks BA 1 2 0 1 0 0 0 0 0 0 0 0 0 0 0	+/- -4 -29 -12 -8 -8 -15 1 -7 -2 -11 -19	SPT FT% SPT FT% De Sho 1 st FG% SPT FT% SPT FT% SPT FT% SPT FT% SPT FT% SPT FT% SPT FT%	6 00 7.9 205 6 27 205 6 27 205 5.16 6 26 0.1 2.16 6 1.6 0.1 2.16 6 1.6 0.0 0.1 2.16 6 4.16 8.12 2.6 6 4.11 2.6 6 4.11 2.6 7 6 4.11 2.6 7 6 4.11 2.6 7 6 4.11 2.6 7 6 4.11 2.6 7 7 7 7 7 7 7 7 7 7 7 7 7 7 7 7 7 7 7	0.0% 77.8% 0 40.0% 28.6% 1 80.0% bbscunds:4,1 Period i 31.3% 33.3% 0% 8 12.5% 16.7% 98.4% 0.0% 33.3% 26.6% 75.0% 100% 5 34.5% 7 35.3%
NO. 21 1 5 11 22 25 3 13 20 4 Team	cky - 48 Name Nyah Leverett Blair Green Jadk Walker Maddie Scher Adebola Adey Kennedy Cam Ajae Petty Amiya Jenkin: Eniya Russell	n ( ( rr ( reye nbridge s	F 3 3 3 3 1 1 1 0	Min 26:50 27:09 23:24 28:59 34:23 12:54 17:53 16:52 03:32	sord: 84 FG 1-3 5-14 2-10 8-15 0-0 1-2 1-4 0-1 0-2 19-55	8 (0-4) 3P M-A 0-0 1-5 1-4 0-2 4-6 0-0 0-0 0-0 0-0 0-0 0-0 0-0 0-0 0-0 0	FT 1-3 0-0 5 0-0 5 0-0 5 0-0 5 0-2 0 0-0 0 0-0 0 1-2 0 0-0 0 0-0 0 1-2 0 0-0 0 0-0 0 1-3 0 0-0 0 0-0 0 1-3 0 0-0 0 0-0 0 0 0-0 0 0 0 0-0 0 0 0 0 0 0 0 0 0 0 0 0 0	Re 08 1 0 0 2 0 1 1 0 1 2 8	30 boui pr 4 1 2 1 2 2 0 0 2 2 15	45 10 1 4 1 3 0 1 4 23	For PF 4 2 4 3 5 2 1 0 0 23	uls rp 3 0 4 3 2 1 0 1 0 1 0 1 1 1 1 1 1 1 1 1 1 1 1 1	67 TP 3 11 3 4 22 0 2 3 0 0 0 48	AS 0 1 0 1 3 1 2 1 0 0 9 9	TO 1 3 1 2 4 0 3 2 25 schr	ST 1 1 2 2 0 1 1 0 0 0 1 1 0 0 0	Blo 0 0 0 0 0 0 0 0 0 0 0 0 0	cks BA 1 2 0 1 0 0 0 0 0 0 0 0 0 0 0 0 0	+/- -4 -29 -12 -8 -8 -15 1 -7 -2 -11 -19	SPT FT% SPT FT% De Sho 1 st FG% SPT FT% SPT FT% SPT FT% SPT FT% SPT FT% SPT FT% SPT FT%	6 00 7.9 205 6 27 205 6 27 205 5.16 6 26 0.1 2.16 6 1.6 0.1 2.16 6 1.6 0.0 0.1 2.16 6 4.16 8.12 2.6 6 4.11 2.6 6 4.11 2.6 7 6 4.11 2.6 7 6 4.11 2.6 7 6 4.11 2.6 7 6 4.11 2.6 7 7 7 7 7 7 7 7 7 7 7 7 7 7 7 7 7 7 7	0.0% 77.8% 0 40.0% 28.8% 1 80.6% ebounds: 4, 1 9eriod 33.3% 0% 5 12.5% 16.7% 0.0% 33.3% 16.7% 0.0% 33.3% 5 34.5% 5 34.5%
NO. 21 1 5 11 22 25 3 13 20 4 Team Total	cky - 48 Name Nyah Leverett Blair Green Jadk Walker Maddie Scher Adebola Adey Kennedy Cam Ajae Petty Amiya Jenkin: Eniya Russell	n ( ) rr ( ) reye tbridge s	F 3 3 3 3 3 1 1 0 0	Min 26:50 27:09 23:24 28:59 34:23 12:54 17:53 16:52 03:32 08:04	cord: 84 FG MA 1-3 5-14 1-4 2-10 8-15 0-0 0-1 1-2 1-4 0-1 0-2 19-55	8 (0-4) 3P M-A 0-0 1-5 1-4 0-2 4-6 0-0 0-0 0-0 0-0 0-0 0-0 0-0 0	FT 1-3	Re 08 1 0 0 2 0 1 1 0 1 2 8	30 bourn pr 4 1 2 1 2 2 0 0 2	45 10 1 4 1 3 0 1 4 23 U	For PF 4 2 4 3 5 2 1 0 0 23 K	uls rp 3 0 4 3 2 1 0 1 0 1 0 1 1 1 1 1 1 1 1 1 1 1 1 1	67 TP 3 11 3 4 22 0 2 3 0 0 0 0 48	AS 0 1 0 1 3 1 2 1 0 0 9 9	TO 1 3 1 2 4 0 3 2 25 schr	ST 1 1 2 2 0 1 1 0 0 0 8 mical	Bio Bio Bio Bio Bio Bio Bio Bio	cks nA 1 2 0 1 0 0 0 0 0 0 0 0 0 0 0 0 0	+/- -4 -29 -12 -8 -8 -15 1 -7 -2 -11 -19	SPT FT% SPT FT% De Sho 1 st FG% SPT FT% SPT FT% SPT FT% SPT FT% SPT FT% SPT FT% SPT FT%	6 00 7.9 205 6 27 205 6 27 205 5.16 6 26 0.1 2.16 6 1.6 0.1 2.16 6 1.6 0.0 0.1 2.16 6 4.16 8.12 2.6 6 4.11 2.6 6 4.11 2.6 7 6 4.11 2.6 7 6 4.11 2.6 7 6 4.11 2.6 7 6 4.11 2.6 7 7 7 7 7 7 7 7 7 7 7 7 7 7 7 7 7 7 7	0.0% 77.8% 0 40.0% 28.6% 1 80.0% bbscunds:4,1 Period i 31.3% 33.3% 0% 8 12.5% 16.7% 98.4% 0.0% 33.3% 26.6% 75.0% 100% 5 34.5% 7 35.3%
Kentuc 21 1 5 11 22 25 3 13 20 4 Team Total Bigge	cky - 48 Name Noby Benton Biar Green Jack Walker Madie Schwaker Madie Schwaker Madie Schwaker Madie Schwaker Alebola Aday Amiya Jerkin Eniya Russell n Is est lead	n ( ) reye s LSU	F 2 2 2 2 3 2 3 3 1 1 1 0 0	Min 26:50 27:09 23:24 28:59 34:23 12:54 17:53 16:52 03:32 08:04	Sord: 84 FG 1-3 5-14 1-4 2-10 0-0 1-2 1-4 0-1 0-2 19-55 19-55	8 (0-4) 3P M-A 0-0 1-5 1-4 0-2 4-6 0-0 0-0 0-0 0-0 0-0 0-0 0-0 0	FT 1-3 0-0 5 0-0 5 0-0 5 0-0 5 0-2 0 0-0 0 0-0 0 1-2 0 0-0 0 0-0 0 1-2 0 0-0 0 0-0 0 1-3 0 0-0 0 0-0 0 1-3 0 0-0 0 0-0 0 0 0-0 0 0 0 0-0 0 0 0 0 0 0 0 0 0 0 0 0 0	Re 08 1 0 0 2 0 1 1 0 1 2 8	30 bour 07 4 1 0 1 2 2 0 0 2 2 15	45 10 1 4 1 3 0 1 4 23 U L	For PF 4 2 4 3 5 2 1 0 0 23	als rp 3 0 4 3 2 1 0 1 0 1 1 1 Per	67 TP 3 11 3 4 22 0 2 3 0 0 0 48	AS 0 1 0 1 3 1 2 1 0 0 9 To by P	TO 1 3 1 2 4 0 3 2 25 schr	ST 1 1 1 2 2 0 1 1 1 0 0 8 mical	Blo Blo Blo 0 0 0 0 0 0 0 0 0 0 0 0 0	ds::N ds::N ds::N 1 2 0 0 0 0 0 0 0 0 0 0 0 0 0	+/- -4 -29 -12 -8 -8 -15 1 -7 -2 -11 -19	SPT FT% SPT FT% De Sho 1 st FG% SPT FT% SPT FT% SPT FT% SPT FT% SPT FT% SPT FT% SPT FT%	6 00 7.9 205 6 27 205 6 27 205 5.16 6 26 0.1 2.16 6 1.6 0.1 2.16 6 1.6 0.0 0.1 2.16 6 4.16 8.12 2.6 6 4.11 2.6 6 4.11 2.6 7 6 4.11 2.6 7 6 4.11 2.6 7 6 4.11 2.6 7 6 4.11 2.6 7 7 7 7 7 7 7 7 7 7 7 7 7 7 7 7 7 7 7	0.0% 77.8% 0 40.0% 28.6% 1 80.0% bbscunds:4,1 Period i 31.3% 33.3% 0% 8 12.5% 16.7% 98.4% 0.0% 33.3% 26.6% 75.0% 100% 5 34.5% 7 35.3%
NO.         21           1         5           11         22           25         3           13         20           4         Team           Total         Bigge           Bigge         Best	cky - 48 Name Noby Benton Biar Green Jack Walker Madie Schwaker Madie Schwaker Madie Schwaker Madie Schwaker Alebola Aday Amiya Jerkin Eniya Russell n Is est lead	n ( or reye s LSU 29 (4 th 9:49)	F 2 2 3 2 3 3 1 1 1 1 0 0 (0 8)	Min 26:50 27:09 23:24 28:59 34:23 12:54 17:53 16:52 08:04 UK (1 st 10:	Cond: 8-4 FG M-A 1-3 5-14 1-4 2-10 8-15 0-0 1-2 1-4 0-1 0-2 19-55 19-55 19-55	8 (0-4) 3P M-A 0-0 1-5 1-4 0-2 4-6 0-0 0-0 0-0 0-0 0-0 0-0 0-0 0	FT 1-3	Re ort 0 0 0 2 0 1 1 0 1 2 8	30 bour pr 4 1 2 2 0 0 2 15 LSi 29	45 10 1 4 1 3 0 1 4 23 U U U	For PF 4 2 4 3 5 2 1 0 0 23 IK 2	uls rp 3 0 4 3 2 1 0 1 0 1 0 1 1 1 1 1 1 1 1 1 1 1 1 1	67 TP 3 11 3 4 22 0 2 3 0 0 0 48	AS 0 1 0 1 3 1 2 1 0 0 9 To by P	TO 1 3 1 3 5 1 2 4 0 3 2 25 schr	ST 1 1 1 2 2 0 1 1 0 0 1 1 0 0 1 1 0 0 1 1 0 0 0 1 1 0 0 0 0 0 0 0 0 0 0 0 0 0	Blo Blo Blo 0 0 0 0 0 0 0 0 0 0 0 0 0	ds::N ds::N ds::N 1 2 0 0 0 0 0 0 0 0 0 0 0 0 0	+/- -4 -29 -12 -8 -8 -15 1 -7 -2 -11 -19	SPT FT% SPT FT% De Sho 1 st FG% SPT FT% SPT FT% SPT FT% SPT FT% SPT FT% SPT FT% SPT FT%	6 00 7.9 205 6 27 205 6 27 205 5.16 6 26 0.1 2.16 6 1.6 0.1 2.16 6 1.6 0.0 0.1 2.16 6 4.16 8.12 2.6 6 4.11 2.6 6 4.11 2.6 7 6 4.11 2.6 7 6 4.11 2.6 7 6 4.11 2.6 7 6 4.11 2.6 7 7 7 7 7 7 7 7 7 7 7 7 7 7 7 7 7 7 7	0.0% 77.8% 0 40.0% 28.6% 1 80.0% bbscunds:4,1 Period i 31.3% 33.3% 0% 8 12.5% 16.7% 98.4% 0.0% 33.3% 26.6% 75.0% 100% 5 34.5% 7 35.3%
NO. 21 1 5 11 22 5 13 20 4 Team Bigge Best Lead	cky - 48 Name Nyah Laverett Robyn Benton Blair Green Jada Walker Maddio Scher Adabola Adey Amiya Jarkins Eniya Russell n Is est lead Scoring Run	a (0 rr (1 reye bridge 5 1 29 (4 th 9:49) 12(2 nd 2:17)	F 3 3 3 3 3 1 1 1 0 0 ( 8(	Min 26:50 27:09 23:24 28:59 34:23 12:54 17:53 16:52 08:04 UK (1 st 10:	50rd: 84 FG MA 1-3 5-14 1-4 2-10 1-2 19-55 F F S S S S S S S S S S S S S	8 (0-4) 3 P 5 A A 0 - 0 1 - 5 1 - 4 0 - 0 0 - 0 0 0 - 0 0 0 - 0 0 0 0 0 0 0 0 0 0 0 0 0 0	FT N-A 0 1-3 0 0-0 0 0-0 0-0 0-0 0-0 0-0 0-0 0-0 0	Re ort 0 0 2 0 1 1 0 1 2 8	30 bour pr 4 1 2 2 0 0 2 15 LS	45 45 10 1 4 1 3 0 1 4 23 U U U 4 1 1 4 1 1 1 1 1 1 1 1 1 1 1 1 1	For PF 4 2 2 4 3 5 2 1 0 0 23 IK 22 8	als rp 3 0 4 3 2 1 0 1 0 1 1 1 Per	TP 3 11 3 4 22 0 2 3 0 0 0 0 15 U 11 11 11 11 11 11 11 11 11	AS 0 1 0 1 3 1 2 1 0 0 9 9 To by P 1 4 1 1 1 2 1 1 1 1 2 1 1 1 1 1 2 1 1 1 1 1 1 1 1 1 1 1 1 1	TO 1 3 1 2 4 0 3 2 25 schr	ST 1 1 2 2 0 1 1 0 0 1 1 0 0 0 1 1 0 0 0 1 1 0 0 0 0 1 1 0 0 0 0 0 1 1 0 0 0 0 0 0 0 0 0 0 0 0 0	Blo Blo Blo Blo Blo Blo Blo Blo	cks 1 2 0 1 0 0 0 0 0 0 0 0 0 0 0 0 0 0	+/- -4 -29 -12 -8 -8 -15 1 -7 -2 -11 -19	SPT FT% SPT FT% De Sho 1 st FG% SPT FT% SPT FT% SPT FT% SPT FT% SPT FT% SPT FT% SPT FT%	6 00 7.9 205 6 27 205 6 27 205 5.16 6 26 0.1 2.16 6 1.6 0.1 2.16 6 1.6 0.0 0.1 2.16 6 4.16 8.12 2.6 6 4.11 2.6 6 4.11 2.6 7 6 4.11 2.6 7 6 4.11 2.6 7 6 4.11 2.6 7 6 4.11 2.6 7 7 7 7 7 7 7 7 7 7 7 7 7 7 7 7 7 7 7	0.0% 77.8% 0 40.0% 28.6% 1 80.0% bbscunds:4,1 Period i 31.3% 33.3% 0% 8 12.5% 16.7% 98.4% 0.0% 33.3% 26.6% 75.0% 100% 5 34.5% 7 35.3%

ın. 12,	2023	•	Le	xi	ng	to	or	۱,	K	y.	(	N	1e	en	าด	or	ia	l Col	ise	um
Converting Backwhall Bits Score - Pinal Convert South Carolina at Kentucky 00/1223 Munerius Galauna, Carolyn 2022 23 Women's Backstraal 00fficatie: Aropita Schwe, Bach											Game Tir Game Du Attend	me: 7:00 PM Iration: 2:00 Jance: 4,010								
South Carolina - 95 Record: 17-0 (5-0)																				
NO. Name		Min	FG	3P M-A	FT		bou		Fo PF		TP	AS	то	ST	Blo	CKS DA	+/-	Shootin 1 ^{at} FO%	9.14	eriod 64.3%
	F		9-11	0.0	3.4	1	10	11			21	3	3		4		-	1** PG% 3PT%	9-14	64.3%
									2	3				1		0	23			
5 Victaria Saxto			1-2	0.0	0.0	1	4	5	0	2	2	4	0	0	3	0	18	FT%	2.2	100%
1 Zia Cooke	G	30:20	8-14	1-4	3-4	1	1	2	3	4	20	3	4	0	0	1	19	2nd FG%	7-14	50.0%
12 Brea Beal	G	20:31	1-2	0.0	6-7	0	2	2	2	4	8	1	0	0	0	0	28	3PT%	1-2	50.0%
41 Kierra Fletche		14:09	1-2	0-0	3-4	1	1	2	1	3	5	1	0	1	1	0	6	FT%	2-4	50%
10 Kamilla Cardo		14:48	5-8	0-0	2.3	3	1	4	0	3	12	2	2	0	1	0	7	3rd FG%	6-10	60.0%
15 Laeticia Amih	ere	23:00	3-7	0-0	5-5	2	1	3	3	4	11	1	3	1	2	0	13	3PT%	1-2	50.0%
23 Bree Hall		16:58	2-4	0-0	0.0	0	1	1	1	0	4	0	0	0	0	0	12	FT%	9-10	90%
25 Raven Johnse		19:18	4-4	1-1	0-0	0	0	0	1	0	9	7	1	3	0	0	19	4 th FG%	13-17	76.5%
2 Ashlyn Watkin		04:10	0-0	0-0	0.0	0	1	1	0	0	0	0	1	1	0	0	-12	3PT%	0-0	0.0%
11 Talaysia Coop	per	03:26	1-1	0.0	0-0	0	1	1	0	0	2	0	0	0	0	0	5	FT%	10-13	76.9%
21 Chipe Kitts		02:55	0-0	0-0	1-2	0	0	0	0	1	1	0	0							
Team									v			0		0	0	0	7	GM FG%	35-55	63.6%
Totals				_		1	2	3			0		0	0		0		GM FG% 3PT%	35-55 2-5	63.6% 40.0%
			35-55	2-5	23-29		2 25		13			22		7	0	0	7 29			
					23-29			3			0	22	0 14	7	11	1		3PT% FT%	2-5 23-29	40.0%
Centucky - 66		Re	cord: 8-	9 (0-5)		10	25	3 35	13	24	0	22	0 14	7	11 Fou	1 (s::N	29	SPT% FT% Dead	2-5 23-29 Ball Rebo	40.0% 79.3% sunds: 1, 1
			cord: 8-	9 (0-5) 3P	FT	10 Re	25 bou	3 35 nds	13 Fo	24 uls	0 95	22 Te	0 14	7	11 Fou	1 Is::N	29	3PT% FT% Dead	2-5 23-29 Ball Rebo	40.0% 79.3% ounds: 1, 1
NO. Name		Min	FG M-A	9 (0-5) 3P M-A	FT M-A	10 Re	25 bou	3 35 nds ToT	13 Fo	24 uls ro	0 95 TP	22 Tr	0 14 echr	7 nical ST	11 Fou Blo	1 Is::N cks BA	29 ONE +/*	3PT% FT% Dead Shootin 1 st FG%	2-5 23-29 Ball Rebo ng By Pe 7-16	40.0% 79.3% sunds: 1, 1 ariod 43.8%
NO. Name 21 Nyah Leveret		Min 16:59	FG M-A 1-1	9 (0-5) 3P M-A 0-0	FT M-A 0-0	10 Re on	25 bou DR 0	3 35 nds <u>tot</u> 0	13 Fo pr 4	24 uls FD 0	0 95 TP 2	22 Tr AS 0	0 14 echr TO 0	7 nical ST 1	11 Fou Blo ss	1 is::N cks BA 0	29 ONE +/- 2	3PT% FT% Dead Shootii 1# FG% 3PT%	2-5 23-29 Ball Rebo ng By Pe 7-16 1-3	40.0% 79.3% ounds: 1, 1 ariod 43.8% 33.3%
NO. Name 21 Nyah Leveret 1 Robyn Bentor	n G	Min 16:59 18:59	FG M-A 1-1 3-11	9 (0-5) 3P M-A 0-0 1-2	FT M-A 0-0 3-4	10 08 0	25 bou DR 0 1	3 35 nds 101 0 2	13 Fo pr 4 3	24 uls rp 0 4	0 95 TP 2 10	22 To AS 0 2	0 14 echr TO 0 3	7 nical ST 1 0	11 Fou Blo 1 0	1 Is::N EA 0 2	29 ONE +/+ 2 -19	3PT% FT% Dead Shootii 1 st FG% 3PT% FT%	2-5 23-29 Ball Rebo ng By Pe 7-16 1-3 2-4	40.0% 79.3% sunds: 1, 1 43.8% 33.3% 50%
NO. Name 21 Nyah Leveret 1 Robyn Bentor 5 Blair Green	n G G	Min 16:59 18:59 16:51	FG M-A 1-1 3-11 1-4	9 (0-5) 3P M-A 0-0 1-2 0-3	FT M-A 0-0 3-4 0-0	10 08 0 1	25 bou pr 0 1	3 35 nds tot 0 2 2	13 Fo PF 4 3 3	24 15 E 0 4 0	0 95 TP 2 10 2	22 To AS 0 2 0	0 14 echr TO 0 3 1	7 ical ST 1 0	Blc as 1 0	1 Is::N EA 0 2 0	29 ONE +/* 2 -19 -22	3PT% FT% Dead \$hootin 1 st FG% 3PT% FT% 2 nd FG%	2-5 23-29 Ball Rebo 7-16 1-3 2-4 7-16	40.0% 79.3% ounds: 1, 1 43.8% 33.3% 50% 43.8%
NO. Name 21 Nyah Leveret 1 Robyn Bentor 5 Blair Green 11 Jada Walker	n G G	Min 16:59 18:59 16:51 35:34	FG M-A 1-1 3-11 1-4 8-18	9 (0-5) 3P M-A 0-0 1-2 0-3 0-1	FT M-A 0-0 3-4 0-0 1-2	10 08 0 1 1 2	25 bou pr 0 1 1 1	3 35 nds tot 0 2 2 3	13 Fo PF 4 3 3 0	24 35 E 0 4 0 3	0 95 TP 2 10 2 17	22 To AS 0 2 0 1	0 14 echr 70 0 3 1 1	7 nical ST 1 0 2	11 Fou Blc BS 1 0 0 0	1 is::N BA 0 2 0 5	29 ONE +/- 2 -19 -22 -26	397% FT% Dead 1 st FG% 397% FT% 2 nd FG% 397%	2-5 23-20 Ball Rebo 7-16 1-3 2-4 7-16 2-5	40.0% 79.3% sunds: 1, 1 43.8% 33.3% 50% 43.8% 40.0%
NO. Name 21 Nyah Leveret 1 Robyn Bentor 5 Blair Green 11 Jada Walker 22 Maddie Scher	n G G rr G	Min 16:59 18:59 16:51 35:34 30:58	FG MA 1-1 3-11 1-4 8-18 10-15	9 (0-5) 3P M-A 0-0 1-2 0-3 0-1 5-7	FT M-A 0-0 3-4 0-0 1-2 0-0	10 08 0 1 1 2 1	25 bou pr 0 1 1 1 3	3 35 nds 101 0 2 2 3 4	13 Fo pr 4 3 0 2	24 115 0 4 0 3 0	0 95 TP 2 10 2 17 25	22 T AS 0 2 0 1 6	0 14 echr 70 0 3 1 1 3	7 ical ST 1 0 2 1	11 Fou ns 1 0 0 0	1 is::N is::N is: is: is: is: is: is: is: is: is: is:	29 ONE +/* 2 -19 -22 -26 -19	3PT% FT% Dead 1** FG% 3PT% FT% 2** FG% 3PT% FT%	2-5 23-29 Ball Rebc 7-16 1-3 2-4 7-16 2-5 0-0	40.0% 79.3% xunds:1,1 43.8% 33.3% 50% 43.8% 40.0% 0%
NO. Name 21 Nyah Leveret 1 Robyn Bentor 5 Blair Green 11 Jada Walker 22 Maddie Schei 3 Kennedy Can	n G G rr G nbridge	Min 16:59 18:59 16:51 35:34 30:58 22:21	FG MA 1-1 3-11 1-4 8-18 10-15 0-2	9 (0-5) 3P M-A 0-0 1-2 0-3 0-1 5-7 0-1	FT M-A 0-0 3-4 0-0 1-2 0-0 1-2	10 Re or 1 1 2 1 1	25 bou DR 0 1 1 1 3 2	3 35 nds 101 0 2 2 3 4 3	13 Fo PF 4 3 0 2 2	24 15 FD 0 4 0 3 0 3	0 95 TP 2 10 2 17 25 1	22 Te AS 0 2 0 1 6 2	0 14 echr 0 3 1 1 3 1 3	7 st 1 0 2 1 2	11 Fou 810 1 0 0 0 0 0	1 ds::N BA 0 2 0 5 0 0	29 ONE +/* 2 -19 -22 -26 -19 1	397% FT% Dead 1 st FG% 397% FT% 2 nd FG% 397%	2-5 23-20 Ball Rebo 7-16 1-3 2-4 7-16 2-5	40.0% 79.3% sunds: 1, 1 43.8% 33.3% 50% 43.8% 40.0%
NO. Name 21 Nyah Leveret 1 Robyn Bentor 5 Blair Green 11 Jada Walker 22 Maddie Schei 3 Kennedy Cam 25 Adebola Adey	n G G rr G nbridge	Min 16:59 18:59 16:51 35:34 30:58 22:21 26:01	FG MA 1-1 3-11 1-4 8-18 10-15 0-2 2-5	9 (0-5) 3P M-A 0-0 1-2 0-3 0-1 5-7 0-1 0-0	FT M-A 0-0 3-4 0-0 1-2 0-0 1-2 0-0 1-2	10 0R 0 1 1 2 1 1 2	25 bou 0 1 1 1 3 2 2	3 35 nds tot 0 2 2 3 4 3 4 3 4	13 Fo PT 4 3 3 0 2 2 4	24 uls rp 0 4 0 3 0 3 1	0 95 10 2 17 25 1 4	22 Tr AS 0 2 0 1 6 2 1	0 14 echr 0 3 1 1 3 1 0	7 ST 1 0 2 1 2 1	11 Fou ns 1 0 0 0 0 0 0	1 ds::N 0 2 0 5 0 1	29 ONE +/- 2 -19 -22 -26 -19 1 -34	3PT% FT% Dead 1** FG% 3PT% FT% 2** FG% 3PT% FT%	2-5 23-29 Ball Rebc 7-16 1-3 2-4 7-16 2-5 0-0	40.0% 79.3% xunds:1,1 43.8% 33.3% 50% 43.8% 40.0% 0%
NO. Name 21 Nyah Leveret 1 Bobyn Bentor 5 Blair Green 11 Jada Walker 22 Maddie Schei 3 Kennedy Can 25 Adebola Adey 13 Ajae Petty	n G G rr G nbridge reye	Min 16:59 18:59 16:51 35:34 30:58 22:21 26:01 18:25	FG M-A 1-1 3-11 1-4 8-18 10-15 0-2 2-5 1-1	9 (0-5) 3P M-A 0-0 1-2 0-3 0-1 5-7 0-1 0-0 0-0 0-0	FT M-A 0-0 3-4 0-0 1-2 0-0 1-2 0-0 1-2 0-2 1-4	10 Re on 0 1 1 2 1 2 2	25 bou DR 0 1 1 1 3 2 2 5	3 35 <b>nds</b> <b>tot</b> 0 2 2 3 4 3 4 3 4 7	13 Fo PT 4 3 0 2 2 4 4 4	24 <b>IS FD</b> 0 4 0 3 0 3 1 2	0 95 2 10 2 17 25 1 4 3	22 Tr AS 0 2 0 1 6 2 1 2	0 14 TO 0 3 1 1 3 1 0 2	7 hical 5T 1 0 2 1 2 1 2 1 0	11 Fou Blc BS 1 0 0 0 0 0 0 0 0	1 is::N oks 0 2 0 5 0 0 1 0	29 ONE +/- 2 -19 -22 -26 -19 1 -34 -3	3PT% FT% Dead \$hootin 1 st FG% 3PT% FT% 2 nd FG% 3PT% FT% 3 nd FG%	2-5 23-29 Ball Rebo 7-16 1-3 2-4 7-16 2-5 0-0 8-21	40.0% 79.3% vands: 1, 1 ariod 43.8% 33.3% 50% 43.8% 40.0% 0% 38.1%
NO. Name 21 Nyah Leveret 1 Robyn Bentor 5 Blair Green 11 Jada Walker 22 Maddle Sches 3 Kennedy Cam 25 Adebola Adey	n G G rr G nbridge reye	Min 16:59 18:59 16:51 35:34 30:58 22:21 26:01	FG MA 1-1 3-11 1-4 8-18 10-15 0-2 2-5	9 (0-5) 3P M-A 0-0 1-2 0-3 0-1 5-7 0-1 0-0	FT M-A 0-0 3-4 0-0 1-2 0-0 1-2 0-0 1-2	10 0R 0 1 1 2 1 1 2	25 bou 0 1 1 1 3 2 2	3 35 nds tot 0 2 2 3 4 3 4 3 4	13 Fo PT 4 3 3 0 2 2 4	24 uls rp 0 4 0 3 0 3 1	0 95 7 10 2 17 25 1 4 3 0	22 Tr AS 0 2 0 1 6 2 1	0 14 echr 0 3 1 1 3 1 0 2 0	7 ST 1 0 2 1 2 1	11 Fou ns 1 0 0 0 0 0 0	1 ds::N 0 2 0 5 0 1	29 ONE +/- 2 -19 -22 -26 -19 1 -34	3PT% FT% Dead Shootin 1 st FG% 3PT% FT% 2 nd FG% 3PT% FT% 3 rd FG% 3PT%	2-5 23-29 Ball Rebo 7-16 1-3 2-4 7-16 2-5 0-0 8-21 1-3	40.0% 79.3% sunds:1,1 43.8% 50% 43.8% 40.0% 0% 38.1% 33.3%
NO. Name 21 Nyah Leveret 1 Bobyn Bentor 5 Blair Green 11 Jada Walker 22 Maddie Schei 3 Kennedy Can 25 Adebola Adey 13 Ajae Petty	n G G rr G nbridge reye s	Min 16:59 18:59 16:51 35:34 30:58 22:21 26:01 18:25	FG M-A 1-1 3-11 1-4 8-18 10-15 0-2 2-5 1-1	9 (0-5) 3P M-A 0-0 1-2 0-3 0-1 5-7 0-1 0-0 0-0 0-0	FT M-A 0-0 3-4 0-0 1-2 0-0 1-2 0-0 1-2 0-2 1-4	10 Re on 0 1 1 2 1 2 2	25 bou DR 0 1 1 1 3 2 2 5	3 35 <b>nds</b> <b>tot</b> 0 2 2 3 4 3 4 3 4 7	13 Fo pr 4 3 0 2 2 4 4 4	24 <b>IS FD</b> 0 4 0 3 0 3 1 2	0 95 7 10 2 17 25 1 4 3 0 2	22 Tr AS 0 2 0 1 6 2 1 2	0 14 TO 0 3 1 1 3 1 0 2	7 hical 5T 1 0 2 1 2 1 2 1 0	11 Fou Blc BS 1 0 0 0 0 0 0 0 0	1 is::N oks 0 2 0 5 0 0 1 0	29 ONE +/- 2 -19 -22 -26 -19 1 -34 -3	3PT% FT% Dead 1** F0% 3PT% FT% 2** F0% 3PT% FT% 3PT% FT%	2-5 23-29 Ball Rebo 7-16 1-3 2-4 7-16 2-5 0-0 8-21 1-3 1-4	40.0% 79.3% sunds:1,1 43.8% 50% 43.8% 40.0% 0% 38.1% 33.3% 25%
NO. Name 21 Nyah Leveret 1 Bobyn Bentor 5 Bair Green 11 Jada Walker 22 Maddie Scher 3 Kennedy Gam 25 Adebola Adey 13 Ajae Petty 20 Amiya Jenkin	n G G rr G nbridge reye s I	Min 16:59 18:59 16:51 35:34 30:58 22:21 26:01 18:25 08:02	FG MA 1-1 3-11 1-4 8-18 10-15 0-2 2-5 1-1 0-4	9 (0-5) 3P M-A 0-0 1-2 0-3 0-1 5-7 0-1 0-0 0-0 0-0 0-0	FT M-A 0-0 3-4 0-0 1-2 0-0 1-2 0-0 1-2 0-2 1-4 0-0	10 Re on 0 1 1 2 1 2 0 0	25 bou DR 0 1 1 1 1 3 2 2 5 0	3 35 nds tot 0 2 2 3 4 3 4 3 4 7 0	13 Fo PF 4 3 3 0 2 2 4 4 1	24 35 FD 0 4 0 3 0 3 1 2 0	0 95 7 10 2 17 25 1 4 3 0	22 T AS 0 2 0 1 6 2 1 2 0	0 14 echr 0 3 1 1 3 1 0 2 0	7 hical 5T 1 0 2 1 2 1 2 1 0 0	11 Fou Blc BS 1 0 0 0 0 0 0 0 0 0 0 0	1 is::N ocks DA 0 2 0 5 0 0 1 0 3	29 ONE +/* 2 -19 -22 -25 -19 1 -34 -3 -8	3PT% FT% Dead 1 ⁴¹ FG% 3PT% FT% 2 ⁴⁴ FG% 3PT% 5T% 3PT% 5T% 3PT% 5F% 4 ⁴⁶ FG%	2-5 23-29 Ball Rebo 7-16 1-3 2-4 7-16 2-5 0-0 8-21 1-3 1-4 5-11	40.0% 79.3% ands:1,1 43.8% 33.3% 50% 43.8% 40.0% 38.1% 33.3% 25% 45.5%
NO. Name 21 Nyah Leveret 1 Robyn Bentor 5 Blair Green 11 Jada Walker 22 Maddle Schet 3 Kennedy Cam 25 Adebola Adey 13 Ajae Petty 20 Amiya Jenkin 4 Eniya Russell	n G G rr G nbridge reye s I	Min 16:59 18:59 16:51 35:34 30:58 22:21 26:01 18:25 08:02 04:08	FG MA 1-1 3-11 1-4 8-18 10-15 0-2 2-5 1-1 0-4 1-3	9 (0-5) 3P M-A 0-0 1-2 0-3 0-1 5-7 0-1 0-0 0-0 0-0 0-0 0-1	FT M-A 0-0 3-4 0-0 1-2 0-0 1-2 0-2 1-4 0-0 0-0	10 Re 00 1 1 2 1 1 2 2 0 1 1	25 bou pr 0 1 1 1 1 3 2 2 5 0 0 0	3 35 <b>TOT</b> 0 2 2 3 4 3 4 3 4 7 0 1	13 Fo PF 4 3 3 0 2 2 4 4 1 1	24 35 FD 0 4 0 3 0 3 1 2 0 0	0 95 7 10 2 17 25 1 4 3 0 2	22 Te AS 0 2 0 1 6 2 1 2 0 0	0 14 echr 0 3 1 1 3 1 0 2 0 2	7 str 1 0 2 1 2 1 2 1 0 0 0 0 0	11 Fou Blo Blo 0 0 0 0 0 0 0 0 0 0 0 0 0 0 0 0 0	1 ds::N bA 0 2 0 5 0 0 1 0 3 0 0	29 ONE +/* 2 -19 -22 -26 -19 1 -34 -3 -8 -13	3P1% FT% Dead 14 FG% 3PT% FT% 2 nd FG% 3PT% FT% 3PT% 4 th FG% 3PT% 5PT%	2-5 23-29 Ball Rebo 7-16 1-3 2-4 7-56 2-5 0-0 8-21 1-3 1-4 5-11 2-4	40.0% 79.3% aunds: 1, 1 43.8% 33.3% 50% 43.8% 40.0% 0% 38.1% 33.3% 25% 45.5% 50.0%
NO. Name 21 Nyah Leveret 1 Robyn Bentor 5 Blair Green 11 Jada Walker 22 Maddie Scher 3 Kennedy Cam 25 Adebola Adey 13 Ajae Pethy 20 Amiya Jenkin 4 Eniya Russel 23 Cassidy Row	n G G rr G nbridge reye s I	Min 16:59 18:59 16:51 35:34 30:58 22:21 26:01 18:25 08:02 04:08	FG MA 1-1 3-11 1-4 8-18 10-15 0-2 2-5 1-1 0-4 1-3	9 (0-5) 3P M-A 0-0 1-2 0-3 0-1 5-7 0-1 0-0 0-0 0-0 0-0 0-1	FT M-A 0-0 3-4 0-0 1-2 0-0 1-2 0-2 1-4 0-0 0-0 0-0 0-0	10 Re or 0 1 1 2 1 1 2 2 0 1 0 1 0	25 bou pr 0 1 1 1 1 3 2 2 5 0 0 0 0 0	3 35 TOT 0 2 2 3 4 3 4 3 4 7 0 1 0	13 Fo PF 4 3 3 0 2 2 4 4 1 1	24 35 FD 0 4 0 3 0 3 1 2 0 0	0 95 7 10 2 17 25 1 4 3 0 2 0 2 0	22 Te AS 0 2 0 1 6 2 1 2 0 0	0 14 echr 0 3 1 1 3 1 0 2 0 2 0 2 0	7 str 1 0 2 1 2 1 2 1 0 0 0 0 0	11 Fou Blo Blo 0 0 0 0 0 0 0 0 0 0 0 0 0 0 0 0 0 0	1 ds::N bA 0 2 0 5 0 0 1 0 3 0 0	29 ONE +/* 2 -19 -22 -26 -19 1 -34 -3 -8 -13	3P7% FT% Dead 3hootij 1* FG% 3P7% F7% 2 rd FG% 3P7% FT% 4 th FG% 3P7% FT%	2-5 23-29 Ball Rebo 7-16 1-3 2-4 7-16 2-5 0-0 8-21 1-3 1-4 5-11 2-4 3-6	40.0% 79.3% xunds:1,1 43.8% 33.3% 50% 43.8% 40.0% 0% 38.1% 33.3% 25% 45.5% 50%
NO. Name 21 Nyah Leveret 1 Robyn Bentor 5 Biar Green 11 Jada Waker 22 Maddie Scher 3 Kennedy Can 25 Adebola Adoy 23 Ajae Pethy 20 Amiya Jenkin 4 Eniya Russel 23 Cassidy Row Team	n G G rr G nbridge reye s I	Min 16:59 18:59 16:51 35:34 30:58 22:21 26:01 18:25 08:02 04:08	FG MA 1-1 3-11 1-4 8-18 10-15 0-2 2-5 1-1 0-4 1-3 0-0	9 (0-5) 3P M-A 0-0 1-2 0-3 0-1 5-7 0-1 0-0 0-0 0-0 0-0 0-0 0-0	FT M-A 0-0 3-4 0-0 1-2 0-0 1-2 0-2 1-4 0-0 0-0 0-0 0-0	10 Re or 1 1 2 1 1 2 0 1 2 0 1 0 3	25 bou pr 0 1 1 1 1 1 3 2 2 5 0 0 0 0 0 0	3 35 <b>ror</b> 0 2 2 3 4 3 4 3 4 7 0 1 0 3	13 Fo PT 4 3 0 2 2 4 4 4 1 1 0	24 15 FD 0 4 0 3 0 3 1 2 0 0 0	0 95 7 10 2 17 25 1 4 3 0 2 0 0 0	22 Tr AS 0 2 0 1 6 2 1 2 0 0 0 1 14	0 14 echr 70 0 3 1 1 3 1 0 2 0 2 0 2 15	7 5T 1 0 2 1 2 1 2 1 2 1 0 0 0 0 0 7	11 Fou as 1 0 0 0 0 0 0 0 0 0 0 1	1 is::N is::N is::N is::N is::N is::N is::N is::N is::N is::N is::N is::N is::N is::N is::N is::N is::N is::N is::N is::N is::N is::N is::N is::N is::N is::N is::N is::N is::N is::N is::N is::N is::N is::N is::N is::N is::N is::N is::N is::N is::N is::N is::N is::N is::N is::N is::N is::N is::N is::N is::N is::N is::N is::N is::N is::N is::N is::N is::N is::N is::N is::N is::N is::N is::N is::N is::N is::N is::N is::N is::N is::N is::N is::N is::N is::N is::N is::N is::N is::N is::N is::N is::N is::N is::N is::N is::N is::N is::N is::N is::N is::N is::N is::N is::N is::N is::N is::N is::N is::N is::N is::N is::N is::N is::N is::N is::N is::N is::N is::N is::N is::N is::N is::N is::N is::N is::N is::N is::N is::N is::N is::N is::N is::N is::N is::N is::N is::N is::N is::N is::N is::N is::N is::N is::N is::N is::N is::N is::N is::N is::N is::N is::N is::N is::N is::N is::N is::N is::N is::N is::N is::N is::N is::N is::N is::N is::N is::N is::N is::N is::N is::N is::N is::N is::N is::N is::N is::N is::N is::N is::N is::N is::N is::N is::N is::N is::N is::N is::N is::N is::N is::N is::N is::N is::N is::N is::N is::N is::N is::N is::N is::N is::N is::N is::N is::N is::N is::N is::N is::N is::N is::N is::N is::N is::N is::N is::N is::N is::N is::N is::N is::N is::N is::N is::N is::N is::N is::N is::N is::N is::N is::N is::N is::N is::N is::N is::N is::N is::N is::N is::N is::N is::N is::N is::N is::N is::N is::N is::N is::N is::N is::N is::N is::N is::N is::N is::N is::N is::N is::N is::N is::N is::N is::N is::N is::N is::N is::N is::N is::N is::N is::N is::N is::N is::N is::N is::N is::N is::N is::N is::N is::N is::N is::N is::N is::N is::N is::N is::N is::N is::N is::N is::N is::N is::N is::N is::N is::N is::N is::N is::N is::N	29 ONE 4 ⁴ 2 19 22 26 19 1 34 3 8 13 4 29	397% FT% Dead 14 FG% 397% FT% 2 nd FG% 397% FT% 397% FT% 4 th FG% 397% FT% 4 th FG%	2-5 23-20 Ball Rebo 7-16 1-3 2-4 7-16 2-5 0-0 8-21 1-3 1-4 5-11 2-4 3-6 27-64	40.0% 79.3% xunds:1,1 43.8% 33.3% 50% 43.8% 40.0% 0% 38.1% 33.3% 25% 45.5% 50% 42.2%
NO. Name 21 Nyah Leveret 1 Robyn Bentor 5 Biar Green 11 Jada Waker 22 Maddie Scher 3 Kennedy Can 25 Adebola Adoy 23 Ajae Pethy 20 Amiya Jenkin 4 Eniya Russel 23 Cassidy Row Team	n G G rr G nbridge reye s I	Min 16:59 18:59 16:51 35:34 30:58 22:21 26:01 18:25 08:02 04:08	FG MA 1-1 3-11 1-4 8-18 10-15 0-2 2-5 1-1 0-4 1-3 0-0	9 (0-5) 3P M-A 0-0 1-2 0-3 0-1 5-7 0-1 0-0 0-0 0-0 0-0 0-0 0-0	FT M-A 0-0 3-4 0-0 1-2 0-0 1-2 0-2 1-4 0-0 0-0 0-0 0-0	10 Re or 1 1 2 1 1 2 0 1 2 0 1 0 3	25 bou pr 0 1 1 1 1 1 3 2 2 5 0 0 0 0 0 0	3 35 <b>TOT</b> 0 2 2 3 4 3 4 3 4 7 0 1 0 3	13 Fo PT 4 3 0 2 2 4 4 4 1 1 0	24 15 FD 0 4 0 3 0 3 1 2 0 0 0	0 95 7 10 2 17 25 1 4 3 0 2 0 0 0	22 Tr AS 0 2 0 1 6 2 1 2 0 0 0 1 14	0 14 echr 70 0 3 1 1 3 1 0 2 0 2 0 2 15	7 5T 1 0 2 1 2 1 2 1 2 1 0 0 0 0 0 7	11 Fou as 1 0 0 0 0 0 0 0 0 0 0 1	1 is::N is::N is::N is::N is::N is::N is::N is::N is::N is::N is::N is::N is::N is::N is::N is::N is::N is::N is::N is::N is::N is::N is::N is::N is::N is::N is::N is::N is::N is::N is::N is::N is::N is::N is::N is::N is::N is::N is::N is::N is::N is::N is::N is::N is::N is::N is::N is::N is::N is::N is::N is::N is::N is::N is::N is::N is::N is::N is::N is::N is::N is::N is::N is::N is::N is::N is::N is::N is::N is::N is::N is::N is::N is::N is::N is::N is::N is::N is::N is::N is::N is::N is::N is::N is::N is::N is::N is::N is::N is::N is::N is::N is::N is::N is::N is::N is::N is::N is::N is::N is::N is::N is::N is::N is::N is::N is::N is::N is::N is::N is::N is::N is::N is::N is::N is::N is::N is::N is::N is::N is::N is::N is::N is::N is::N is::N is::N is::N is::N is::N is::N is::N is::N is::N is::N is::N is::N is::N is::N is::N is::N is::N is::N is::N is::N is::N is::N is::N is::N is::N is::N is::N is::N is::N is::N is::N is::N is::N is::N is::N is::N is::N is::N is::N is::N is::N is::N is::N is::N is::N is::N is::N is::N is::N is::N is::N is::N is::N is::N is::N is::N is::N is::N is::N is::N is::N is::N is::N is::N is::N is::N is::N is::N is::N is::N is::N is::N is::N is::N is::N is::N is::N is::N is::N is::N is::N is::N is::N is::N is::N is::N is::N is::N is::N is::N is::N is::N is::N is::N is::N is::N is::N is::N is::N is::N is::N is::N is::N is::N is::N is::N is::N is::N is::N is::N is::N is::N is::N is::N is::N is::N is::N is::N is::N is::N is::N is::N is::N is::N is::N is::N is::N is::N is::N is::N is::N is::N is::N is::N is::N is::N is::N is::N is::N is::N is::N is::N is::N is::N is::N is::N is::N is::N is::N is::N is::N is::N is::N is::N is::N is::N is::N is::N is::N is::N is::N is::N is::N is::N is::N is::N is::N	29 ONE +/- 2 -19 -22 5-19 1 -34 -3 -8 -13 -4	3PT% FT% Dendi 14 FG% 3PT% FT% 5PT% 5PT% 5PT% 5PT% 5PT% 5PT% 5PT% 5P	2-5 23-29 Ball Rube 7-16 1.3 2-4 7-16 2-5 0-0 8-21 1.3 1-4 5-11 2-4 5-11 2-4 3-6 27-64 6-15 6-14	40.0% 79.3% xunds: 1, 1 43.8% 43.8% 43.8% 40.0% 0% 33.3% 25% 45.5% 50.0% 50.0% 50.0% 50.0%
NO. Name 21 Nyah Leveret 1 Robyn Bentor 5 Biar Green 11 Jada Waker 22 Maddie Scher 3 Kennedy Can 25 Adebola Adoy 23 Ajae Pethy 20 Amiya Jenkin 4 Eniya Russel 23 Cassidy Row Team	n G G rr G nbridge reye s I	Min 16:59 18:59 16:51 35:34 30:58 22:21 26:01 18:25 08:02 04:08	ord: 8- FG MA 1-1 3-11 1-4 8-18 10-15 0-2 2-5 1-1 0-4 1-3 0-0 27-64	9 (0-5) 3P M-A 0-0 1-2 0-3 0-1 5-7 0-1 0-0 0-0 0-0 0-0 0-0 0-0 0-0	FT M-A 0-0 3-4 0-0 1-2 0-2 1-2 0-2 1-4 0-0 0-0 0-0 0-0 6-14	10 Re 08 0 1 1 2 1 1 2 0 1 1 2 0 1 1 2 0 1 1 2 1 1 2 0 1 1 2 1 1 2 1 1 2 1 1 1 2 1 1 1 2 1 1 1 1 1 1 1 1 1 1 1 1 1	25 bou pr 0 1 1 1 1 3 2 2 5 0 0 0 0 0 0 15	3 35 TOT 0 2 2 3 4 3 4 7 0 1 0 3 2 9	13 Fo 4 3 0 2 2 4 4 1 1 0 24	24 <b>IS FD</b> 0 4 0 3 0 3 1 2 0 0 0 13	0 95 2 10 2 17 25 1 4 3 0 2 0 0 0 66	22 T AS 0 2 0 1 6 2 1 2 0 0 0 14	0 14 echr 0 3 1 1 3 1 0 2 0 2 0 2 0 2 15 echr	7 5T 1 0 2 1 2 1 0 0 0 0 0 7 mical	11 Fou 0 0 0 0 0 0 0 0 0 0 0 0 0 0 0 0 0 0 0	1 dks 0 2 0 5 0 0 1 0 3 0 0 1 1 1 4 5 N	29 ONE 4 ⁴ 2 19 22 26 19 1 34 3 8 13 4 29	3PT% FT% Dendi 14 FG% 3PT% FT% 5PT% 5PT% 5PT% 5PT% 5PT% 5PT% 5PT% 5P	2-5 23-29 Ball Rube 7-16 1.3 2-4 7-16 2-5 0-0 8-21 1.3 1-4 5-11 2-4 5-11 2-4 3-6 27-64 6-15 6-14	40.0% 79.3% sunda: 1, 1 43.8% 33.3% 50% 43.8% 40.0% 38.1% 33.3% 25% 45.5% 50.0% 50% 45.5% 50.0% 50% 42.2%
NO. Name 21 Nyah Leveret 1 Robyn Bentio 5 Bia'r Green 11 Jada Waker 22 Maddie Scher 23 Kennedy Can 25 Adebola Adey 24 Achoba Adey 23 Ajae Pethy 20 Amiya Jenkin 4 Eniya Russoll 23 Cassidy Row Team Totals	n G G nr G nbridge s i e <b>SC</b>	Min 16:59 18:59 16:51 35:34 30:58 22:21 26:01 18:25 08:02 04:08 01:42 UK	Coord: 8- FG MA 1-1 3-11 1-4 8-18 10-15 0-2 2-5 1-1 0-4 1-3 0-0 27-64	9 (0-5) 3P M-A 0-0 1-2 0-3 0-1 5-7 0-1 0-0 0-0 0-0 0-0 0-0 0-0 0-0	FT M-A 0-0 3-4 0-0 1-2 0-2 1-2 0-2 1-4 0-0 0-0 0-0 0-0 6-14 s from	10 Re 08 0 1 1 2 1 1 2 0 1 1 2 0 1 1 2 0 1 1 2 1 1 2 0 1 1 2 1 1 2 1 1 2 1 1 1 2 1 1 1 2 1 1 1 1 1 1 1 1 1 1 1 1 1	25 bou pr 0 1 1 1 3 2 2 5 0 0 0 0 0 0 15	3 35 10 2 2 3 4 3 4 7 0 1 0 3 2 9	13 Fo PF 4 3 3 0 2 2 4 4 1 1 0 2 2 4 4 1 1 0 2 2 4 5 7 8 7 8 7 8 7 8 7 8 7 8 7 8 7 8 7 8 7	24 <b>IS FD</b> 0 4 0 3 0 3 1 2 0 0 0 13	0 95 7 10 2 17 25 1 4 3 0 2 0 0 66	22 Tr AS 0 2 0 1 6 2 1 2 0 0 0 14 Tr by T	0 14 echr 0 3 1 1 3 1 0 2 0 2 0 2 15 echr	7 ST 1 0 2 1 2 1 2 1 0 0 0 0 0 0 7 7 mical	11 Fou Blo Blo 0 0 0 0 0 0 0 0 0 0 0 0 0	1 dks 0 2 0 5 0 0 1 0 3 0 0 1 1 1 1 1 1 1 1 1 1 1 1 1	29 ONE 4 ⁴ 2 19 22 26 19 1 34 3 8 13 4 29	3PT% FT% Dendi 14 FG% 3PT% FT% 5PT% 5PT% 5PT% 5PT% 5PT% 5PT% 5PT% 5P	2-5 23-29 Ball Rube 7-16 1.3 2-4 7-16 2-5 0-0 8-21 1.3 1-4 5-11 2-4 5-11 2-4 3-6 27-64 6-15 6-14	40.0% 79.3% sunda: 1, 1 43.8% 33.3% 50% 43.8% 40.0% 38.1% 33.3% 25% 45.5% 50.0% 50% 45.5% 50.0% 50% 42.2%
NO. Name 21 Nyah Laveret 1 Robyn Bentör 5 Biar Green 11 Jada Wakker 22 Maddle Scher 3 Kennedy Cam 3 Kennedy Cam 3 Ageo Petty 23 Cassidy Row 23 Cassidy Row Team Totals Biggest lead	n G G nbridge reye is i e <u>SC</u> 29 (4 th 0:25)	Min 16:59 18:59 16:51 35:34 35:34 35:34 22:21 18:25 08:02 04:08 01:42 UK UK	cord: 8- FG MA 1-1 3-11 1-4 8-18 10-15 0-2 2-5 1-1 0-4 1-3 0-0 27-64 27-64	9 (0-5) 3P M-A 0-0 1-2 0-3 0-1 5-7 0-1 0-0 0-0 0-0 0-0 0-1 0-0 0-0	FT N-A 0-0 3-4 0-0 1-2 0-0 1-2 0-0 1-2 0-0 1-2 0-0 1-2 0-0 0-0 0-0 0-0 0-0 0-0 0-0 0-0 0-0 0	10 Re 08 0 1 1 2 1 1 2 0 1 1 2 0 1 1 2 0 1 1 2 1 1 2 0 1 1 2 1 1 2 1 1 2 1 1 1 2 1 1 1 2 1 1 1 1 1 1 1 1 1 1 1 1 1	25 bou DR 0 1 1 1 1 3 2 2 5 0 0 0 0 0 15 22	3 35 10 2 2 3 4 3 4 7 0 2 2 3 4 3 4 7 0 1 0 3 2 2 3 4 2 2 3 4 3 5 2 2 2 3 4 3 5 2 2 2 3 4 3 5 2 2 2 3 4 3 5 2 2 2 3 4 3 5 2 2 2 3 4 3 5 2 2 2 3 4 3 5 2 2 2 3 4 3 4 5 2 2 2 3 4 3 4 5 2 2 2 3 4 3 4 5 2 2 3 3 4 5 2 2 2 3 3 4 5 2 2 2 3 3 5 2 2 2 3 3 2 2 2 3 3 2 2 2 3 3 3 2 2 2 3 3 3 2 2 3 3 3 2 2 2 3 3 3 2 2 2 2 3 3 3 2 2 2 2 2 3 3 3 3 3 3 3 2 2 3 3 3 3 3 3 3 3 3 3 3 3 3	13 Fo pr 4 3 3 0 2 2 4 4 1 1 0 2 2 4 4 1 1 0 2 2 4 5 4 5 2 4 5 5 5 5 7 5 7 5 7 5 7 5 7 5 7 5 7 5 7	24 <b>IS FD</b> 0 4 0 3 0 3 1 2 0 0 0 13	0 95 2 10 2 17 25 1 4 3 0 2 0 0 0 66	22 Tr AS 0 2 0 1 6 2 1 2 0 0 0 14 Tr by T	0 14 echr 0 3 1 1 3 1 0 2 0 2 0 2 15 echr	7 ST 1 0 2 1 2 1 2 1 0 0 0 0 0 0 7 7 mical	11 Fou Blo Blo 0 0 0 0 0 0 0 0 0 0 0 0 0	1 dks 0 2 0 5 0 0 1 0 3 0 0 1 1 1 1 1 1 1 1 1 1 1 1 1	29 ONE 4 ⁴ 2 19 22 26 19 1 34 3 8 13 4 29	3PT% FT% Dendi 14 FG% 3PT% FT% 5PT% 5PT% 5PT% 5PT% 5PT% 5PT% 5PT% 5P	2-5 23-29 Ball Rube 7-16 1.3 2-4 7-16 2-5 0-0 8-21 1.3 1-4 5-11 2-4 5-11 2-4 3-6 27-64 6-15 6-14	40.0% 79.3% sunda: 1, 1 43.8% 33.3% 50% 43.8% 40.0% 38.1% 33.3% 25% 45.5% 50.0% 50% 45.5% 50.0% 50% 42.2%
21 Nyah Leveret 1 Robyn Bento 5 Blar Green 11 Jada Wakee 22 Maddie Scher 32 Kennedy Cam 25 Adebola Aday 13 Ajae Petty 20 Amyla Jenkin 23 Cassidy Row Team Totals Biggest lead Best Scoring Run	n G G rr G nbridge reye s I e 29 (4 ⁰ 0.25) 16(2 rd 1.10)	Min 16:59 18:59 16:51 35:34 30:58 22:21 26:01 18:25 08:02 04:08 01:42 UK	cord: 8- FG MA 1-1 3-11 1-4 8-18 10-15 0-2 2-5 1-1 0-4 1-3 0-0 27-64 3:27) (56)	9 (0-5) 3P M-A 0-0 1-2 0-3 0-1 5-7 0-1 0-0 0-0 0-0 0-0 0-0 0-0 0-0	FT N-A 0-0 3-4 0-0 1-2 0-0 1-2 0-0 1-2 0-2 1-4 0-0 0-0 0-0 0-0 0-0 0-0 0-0	10 Re or 0 1 1 2 1 1 2 0 1 1 2 0 1 1 2 0 1 1 2 2 0 1 1 2 2 0 1 1 2 2 0 1 1 2 2 0 1 1 2 2 0 1 1 2 2 0 1 1 2 2 0 1 1 2 2 0 1 1 2 2 1 1 2 2 1 1 2 2 1 1 2 2 1 1 2 2 1 1 2 2 1 1 2 2 1 1 2 2 1 1 2 2 1 1 2 2 1 1 2 2 1 1 2 2 1 1 2 2 2 1 1 2 2 1 1 2 2 2 1 1 2 2 2 1 1 2 2 2 1 1 2 2 2 1 1 2 2 2 1 1 2 2 2 1 1 2 2 2 1 1 2 2 2 1 1 2 2 2 1 1 2 2 2 1 1 2 2 2 2 1 1 2 2 2 2 1 1 2 2 2 2 1 1 2 2 2 2 2 2 2 2 2 2 2 2 2	25 bou 0 1 1 1 3 2 2 5 0 0 0 0 15 5 6 2 2 5	3 35 10 2 2 3 4 3 4 7 0 1 0 3 2 2 3 4 5 2 2 3 4 3 4 7 0 1 0 2 2 2 3 4 3 4 5 2 2 2 3 4 5 5 5 5 5 5 5 5 5 5 5 5 5	13 Fo pr 4 3 0 2 2 4 4 1 1 0 24 1 1 24 JK 20 32	24 uls FD 0 4 0 3 0 3 1 2 0 0 0 13	0 95 10 2 17 25 1 4 3 0 2 0 0 66 1 1 1 1 1 1 3	22 T AS 0 2 0 1 6 2 1 2 0 0 0 1 4 T by I 2 0	0 14 echr 0 3 1 1 3 1 0 2 0 2 0 2 0 2 15 echr Peric	7 1 1 0 2 1 2 1 0 0 0 0 0 0 7 7 1 1 0 0 0 0 0 0 0 0 0 0 0 0 0	11 Fou 810 0 0 0 0 0 0 0 0 0 0 0 0 0 0 0 0 0 0	1 ds::N ds: 0 2 0 2 0 0 2 0 0 1 0 0 1 1 1 1 1 1 1 1 1 1 1 1 1	29 ONE 4 ⁴ 2 19 22 26 19 1 34 3 8 13 4 29	3PT% FT% Dendi 14 FG% 3PT% FT% 5PT% 5PT% 5PT% 5PT% 5PT% 5PT% 5PT% 5P	2-5 23-29 Ball Rube 7-16 1.3 2-4 7-16 2-5 0-0 8-21 1.3 1-4 5-11 2-4 5-11 2-4 3-6 27-64 6-15 6-14	40.0% 79.3% sunda: 1, 1 43.8% 33.3% 50% 43.8% 40.0% 38.1% 33.3% 25% 45.5% 50.0% 50% 45.5% 50.0% 50% 42.2%
NO. Name 21 Nyah Loventi 3 Blar Green 11 Jada Wakker 22 Maddie Scher 3 Kennedy Cam 3 Kennedy Cam 3 Kennedy Cam 3 Age Petty 3 Age Petty 4 Ego Agge Petty 5 Age Petty	n G G G nbridge reve s i e 29 (4 th 0:25) 16(2 rd 1:10)	Min 16:59 18:59 16:51 35:34 35:34 35:34 22:21 18:25 08:02 04:08 01:42 UK UK	ord: 8- FG MA 1-1 3-11 1-4 8-18 10-15 0-2 2-5 1-1 0-4 1-3 0-0 27-64 5:27) 5:565	9 (0-5) 3P M-A 0-0 1-2 0-3 0-1 5-7 0-1 0-0 0-0 0-0 0-1 0-0 0-1 0-0 0-1 0-0 0-1 0-0 0-1 0-0 0-0	FT 8-A 0-0 3-4 0-0 1-2 0-0 1-2 0-2 1-4 0-0 0-0 0-0 0-0 0-0 0-0 0-0 0-0 0-0 0	10 Re on 0 1 1 2 2 0 1 1 2 2 0 1 1 2 2 0 1 1 2 2 0 1 1 2 2 0 1 1 2 2 0 1 1 2 2 0 1 1 2 2 0 1 1 2 2 0 1 1 2 2 1 1 1 2 2 1 1 1 2 2 1 1 1 2 2 1 1 1 2 2 1 1 1 2 2 1 1 1 2 2 1 1 1 2 2 1 1 1 2 2 1 1 1 2 2 1 1 1 2 2 1 1 1 2 2 1 1 1 2 2 1 1 1 2 2 1 1 1 2 2 1 1 1 2 2 1 1 1 2 2 1 1 1 2 2 1 1 1 2 2 1 1 1 2 2 1 1 1 2 2 1 1 1 2 2 1 1 1 2 2 1 1 1 2 2 1 1 1 2 2 1 1 1 2 2 1 1 1 2 2 1 1 1 2 2 1 1 1 2 2 1 1 1 2 2 1 1 1 1 2 2 1 1 1 1 1 1 2 2 1 1 1 1 1 1 1 1 1 1 1 1 1	25 bou DR 0 1 1 1 3 2 2 5 0 0 0 1 5 5 6 1 1 5 5 1 1 5 5 1 1 1 5 5 1 5 1 5 1 5 1 5 1 5 1 5 1 5 1 5 1 5 1 5 1 5 1 5 1 5 1 5 1 5 1 5 1 5 1 5 1 5 1 5 1 5 1 5 1 5 1 5 1 5 1 5 1 5 1 5 1 5 1 5 1 5 1 5 1 5 1 5 1 5 1 5 1 5 1 5 1 5 1 5 1 5 1 5 1 5 1 5 1 5 1 5 1 5 1 5 1 5 1 5 1 5 1 5 1 5 1 5 1 5 1 5 1 5 1 5 1 5 1 5 1 5 1 5 1 5 1 5 1 5 1 5 1 5 1 5 1 5 1 5 1 5 1 5 1 5 1 5 1 5 1 5 1 5 1 5 1 5 1 5 1 5 1 5 1 5 1 5 1 5 1 5 1 5 1 5 1 5 1 5 1 5 1 5 1 5 1 5 1 5 1 5 1 5 1 5 1 5 1 5 1 5 1 5 1 5 1 5 1 5 1 5 1 5 1 5 1 5 1 5 1 5 1 5 1 5 1 5 1 5 1 5 1 5 1 5 1 5 1 5 1 5 1 5 1 5 1 5 1 5 1 5 1 5 1 5 1 5 1 5 1 5 1 5 1 5 1 5 1 5 1 5 1 5 1 5 1 5 1 5 1 5 1 5 1 5 1 5 1 5 1 5 1 5 1 5 1 5 1 5 1 5 1 5 1 5 1 5 1 5 1 5 1 5 1 5 1 5 1 5 1 5 1 5 1 5 1 5 1 5 1 5 1 5 1 5 1 5 1 5 1 5 1 5 1 5 1 5 1 5 1 5 1 5 1 5 1 5 1 5 1 5 1 5 1 5 1 5 1 5 1 5 1 5 1 5 1 5 1 5 1 5 1 5 1 5 1 5 1 5 1 5 1 5 1 5 1 5 1 5 1 5 1 5 1 5 1 5 1 5 1 5 1 5 1 5 1 5 1 5 1 5 1 5 1 5 1 5 1 5 1 5 1 5 1 5 1 5 1 5 1 5 1 5 1 5 1 5 1 5 1 5 1 5 1 5 1 5 1 5 1 5 1 5 1 5 1 5 1 5 1 5 1 5 1 5 1 5 1 5 1 5 1 5 1 5 1 5 1 1 1 1 1 1 1 1 1 1 1 1 1	3 35 107 2 2 3 4 3 4 7 0 1 0 3 29 C L 5 2 3 4 7 1 0 2 2 3 4 7 0 1 0 2 2 3 4 3 4 7 0 1 0 1 0 1 0 1 0 1 0 1 0 1 0 1 0 1 0 1 0 1 0 1 0 1 0 1 0 1 0 1 0 1 0 1 0 1 0 1 0 1 0 1 0 1 0 1 0 1 0 1 0 1 0 1 0 1 0 1 0 1 0 1 0 1 0 1 0 1 0 1 0 1 0 1 0 1 0 1 0 1 0 1 0 1 0 1 0 1 0 1 0 1 0 1 0 1 0 1 0 1 0 1 0 1 0 1 0 1 0 1 0 1 0 1 0 1 0 1 0 1 0 1 0 1 0 1 0 1 1 0 1 0 1 0 1 0 1 0 1 0 1 0 1 0 1 0 1 0 1 0 1 0 1 0 1 0 1 0 1 0 1 0 1 0 1 0 1 0 1 0 1 0 1 0 1 0 1 0 1 0 1 0 1 0 1 0 1 0 1 0 1 0 1 0 1 0 1 0 1 0 1 0 1 0 1 0 1 0 1 1 1 1 1 1 1 1 1 1 1 1 1	13 Fo pr 4 3 0 2 2 4 4 1 1 0 24 1 1 24 JK 20 32 17	24 <b>IS FD</b> 0 4 0 3 0 3 1 2 0 0 0 13	0 95 10 2 17 25 1 4 3 0 2 0 0 66 1 1 1 1 1 1 3	22 Tr AS 0 2 0 1 6 2 1 2 0 0 0 14 Tr by T	0 14 echr 0 3 1 1 3 1 0 2 0 2 0 2 0 2 15 echr Peric	7 1 1 0 2 1 2 1 0 0 0 0 0 0 7 7 1 1 0 0 0 0 0 0 0 0 0 0 0 0 0	11 Fou 810 0 0 0 0 0 0 0 0 0 0 0 0 0 0 0 0 0 0	1 ds::N ds: 0 2 0 2 0 0 2 0 0 1 0 0 1 1 1 1 1 1 1 1 1 1 1 1 1	29 ONE 4 ⁴ 2 19 22 26 19 1 34 3 8 13 4 29	3PT% FT% Dendi 14 FG% 3PT% FT% 5PT% 5PT% 5PT% 5PT% 5PT% 5PT% 5PT% 5P	2-5 23-29 Ball Rube 7-16 1.3 2-4 7-16 2-5 0-0 8-21 1.3 1-4 5-11 2-4 5-11 2-4 3-6 27-64 6-15 6-14	40.0% 79.3% sunda: 1, 1 43.8% 33.3% 50% 43.8% 40.0% 38.1% 33.3% 25% 45.5% 50.0% 50% 45.5% 50.0% 50% 42.2%
NO. Name 21 Nyah Leveret 1 Robyn Bentio 5 Blair Green 11 Jada Waker 22 Maddle Scher 3 Kennedy Cam 25 Adebola Aday 26 Adebola Aday 27 Adebola Aday 20 Armya Jenkin 23 Cassidy Row Team Totals Biggest lead Best Scoring Run	n G G rr G nbridge reye s I e 29 (4 ⁰ 0.25) 16(2 rd 1.10)	Min 16:59 18:59 16:51 35:34 35:34 35:34 22:21 18:25 08:02 04:08 01:42 UK UK	ord: 8- FG MA 1-1 3-11 1-4 8-18 10-15 0-2 2-5 1-1 0-4 1-3 0-0 27-64 5:27) 5:565	9 (0-5) 3P M-A 0-0 1-2 0-3 0-1 5-7 0-1 0-0 0-0 0-0 0-1 0-0 0-1 0-0 0-1 0-0 0-1 0-0 0-1 0-0 0-0	FT N-A 0-0 3-4 0-0 1-2 0-0 1-2 0-0 1-2 0-2 1-4 0-0 0-0 0-0 0-0 0-0 0-0 0-0	10 Re on 0 1 1 2 2 0 1 1 2 2 0 1 1 2 2 0 1 1 2 2 0 1 1 2 2 0 1 1 2 2 0 1 1 2 2 0 1 1 2 2 0 1 1 2 2 0 1 1 2 2 1 1 1 2 2 1 1 1 2 2 1 1 1 2 2 1 1 1 2 2 1 1 1 2 2 1 1 1 2 2 1 1 1 2 2 1 1 1 2 2 1 1 1 2 2 1 1 1 2 2 1 1 1 2 2 1 1 1 2 2 1 1 1 2 2 1 1 1 2 2 1 1 1 2 2 1 1 1 2 2 1 1 1 2 2 1 1 1 2 2 1 1 1 2 2 1 1 1 2 2 1 1 1 2 2 1 1 1 2 2 1 1 1 2 2 1 1 1 2 2 1 1 1 2 2 1 1 1 2 2 1 1 1 2 2 1 1 1 2 2 1 1 1 2 2 1 1 1 1 2 2 1 1 1 1 1 1 2 2 1 1 1 1 1 1 1 1 1 1 1 1 1	25 bou 0 1 1 1 3 2 2 5 0 0 0 0 15 5 6 2 2 5	3 35 107 2 2 3 4 3 4 7 0 1 0 3 29 C L 5 2 3 4 7 1 0 2 2 3 4 7 0 1 0 2 2 3 4 3 4 7 0 1 0 1 0 1 0 1 0 1 0 1 0 1 0 1 0 1 0 1 0 1 0 1 0 1 0 1 0 1 0 1 0 1 0 1 0 1 0 1 0 1 0 1 0 1 0 1 0 1 0 1 0 1 0 1 0 1 0 1 0 1 0 1 0 1 0 1 0 1 0 1 0 1 0 1 0 1 0 1 0 1 0 1 0 1 0 1 0 1 0 1 0 1 0 1 0 1 0 1 0 1 0 1 0 1 0 1 0 1 0 1 0 1 0 1 0 1 0 1 0 1 0 1 0 1 0 1 0 1 1 0 1 0 1 0 1 0 1 0 1 0 1 0 1 0 1 0 1 0 1 0 1 0 1 0 1 0 1 0 1 0 1 0 1 0 1 0 1 0 1 0 1 0 1 0 1 0 1 0 1 0 1 0 1 0 1 0 1 0 1 0 1 0 1 0 1 0 1 0 1 0 1 0 1 0 1 0 1 0 1 1 1 1 1 1 1 1 1 1 1 1 1	13 Fo pr 4 3 0 2 2 4 4 1 1 0 24 1 1 24 JK 20 32	24 uls FD 0 4 0 3 0 3 1 2 0 0 0 13	0 95 10 2 17 25 1 4 3 0 2 0 0 66 1 1 1 2 0 0 0 0 0 0 0 0 0 0 0 0 0 0 0 0	22 T AS 0 2 0 1 6 2 1 2 0 0 0 1 4 T by I 2 0	0 14 echr TO 0 3 1 1 3 1 0 2 0 2 0 2 15 echr Peric d 3n r 22	7 1 0 2 1 2 1 0 0 0 0 0 0 0 0 0 0 0 0 0	11 Fou Blo as 1 0 0 0 0 0 0 0 0 0 0 0 0 0	1 des: N 0 2 0 1 0 0 1 0 0 1 1 1 1 1 5 0 0 1 1 1 1 5 0 0 1 1 5 0 0 1 0 5 0 0 1 0 5 0 0 1 0 1 0 0 5 0 0 1 0 0 1 0 0 1 0 0 5 0 0 0 1 0 0 1 0 0 1 0 0 0 1 0 0 0 1 0 0 0 0 0 0 0 0 0 0 0 0 0	29 ONE 4 ⁴ 2 19 22 26 19 1 34 3 8 13 4 29	3PT% FT% Dendi 14 FG% 3PT% FT% 5PT% 5PT% 5PT% 5PT% 5PT% 5PT% 5PT% 5P	2-5 23-29 Ball Rube 7-16 1.3 2-4 7-16 2-5 0-0 8-21 1.3 1-4 5-11 2-4 5-11 2-4 3-6 27-64 6-15 6-14	40.0% 79.3% sunda: 1, 1 43.8% 33.3% 50% 43.8% 40.0% 38.1% 33.3% 25% 45.5% 50.0% 50% 45.5% 50.0% 50% 42.2%






2022-23 GAME-BY-GAME BOX SCORES											
18	Kentucky 81, Florida 75 - FINAL	19 MISSISSIPPI STATE 77, KENTUCKY 76 - FINAL	20 AUBURN 71, KENTUCKY 68 - FINAL								
Jan. 15, 2	023 • Gainesville, Fla. (Stephen C. O'Connell)	Jan. 22, 2023 • Starkville, Miss. (Humphrey Coliseum)	Jan. 26, 2023 • Lexington, Ky. (Memorial Coliseum)								
NCAA	Official Baakdated Bon Score - Final Generation: 2017 Hottocky af Florida Generation: 2017 801/0225 Exateck Area Staphro L O Consol Gener, Samora Anna Anna Anna Anna Anna Anna Anna An	Const baseded bis Store - Fraid Kentucky at Mississippi St. Generative: 2017 10223 Harryn Santer, Starke 2023 Warryn Landard 2023 Warryn Landard Ottober - Avoids after Turber Ster Strong	Official basical factor final Gana Tanzi Yung Automat Kentucky Protocol Stamour Gana, Langen Protocol Stamour Gana, Langen Official Langen Format Official Langen For								
Kentucky - 81 NO. Name 21 Nynh Leveretter 1 Babyn Benton 1 Babyn Benton 1 Babyn Benton 21 Maddis Gherr 25 Adabbia Adatyngr 3 Kannowg Cambrid 3 Ajae Petty 34 Emma King 20 Anitya Jenkina 21 Cassidy Rowe Team Totals	Neurot: 54 (1-5)           Neurot: 54 (1-5)         P         F         Redounds         Fouring top         P         Stock	Number         Process 191(-9)         Status 201 (-9)         Status 201 (-9) <td>Autor: 7         Nord: 018/01         Total of a transmission         Found and a transmission</td>	Autor: 7         Nord: 018/01         Total of a transmission         Found and a transmission								
Reida - 75 25 Faih Dut 24 Ra Shaya Kyle 3 Kirsten Deans 5 Note Rindal 15 Nica Rickards 2 Tatyan Wyche 23 Leilan Corra 00 Tatyah Wyche 20 Jerah Waren 1 Myka Perry Team Totals	Beack 134 (1-4)         Total relation         Fords         For	Table Tabuna 2.1           Data Tabuna 2.1           No. Name         Name         Status 2.5           A J. Name         Name         Status 2.5         Status 2.5           A J. Name         Name         Status 2.5         Status 2.5 <t< td=""><td>Normé - 91         Normé - 911 (5)*         Normé - 911 (5)*</td></t<>	Normé - 91         Normé - 911 (5)*								
Biggest lead 8 (4 Best Scoring Run 8(4 Lead Changes Times Tied	KBI         FLA         Points from         KEN         FLA         Period by Period Scena         Dard Brit Resourch 8, 1           P 50.0)         672 e001         Turnovers         38         13         Turnovers         28         10         Turnovers         28         13         Turnovers         28         10         10         29         28         8           1         Boood Dated 22         14         KR (10         20         28         8         10         20         28         8         10         20         28         8         10         20         28         8         10         20         27         29         8         10         20         27         20         27         20         27         20         20         10         10         10         10         20         27         20         20         20         20         20         20         20         20         20         20         20         20         20         20         20         20         20	UK         MSU         Points from         UK         MSU         Points from         UK         MSU         Points from         UK         MSU         Frain Sector         Data for Monore it is in the frain Sector         Data for Monore it is in the frain Sector         Data for Monore it is in the frain Sector         Data for Monore it is in the frain Sector         Data for Monore it is in the frain Sector         Data for Monore it is in the frain Sector         Data for Monore it is in the frain Sector         Data for Monore it is in the frain Sector         Data for Monore it is in the frain Sector         Data for Monore it is in the frain Sector         Data for Monore it is in the frain Sector         Data for Monore it is in the frain Sector         Data for Monore it is in the frain Sector         Data for Monore it is in the frain Sector         Data for Monore it is in the frain Sector         Data for Monore it is in the frain Sector         Data for Monore it is in the frain Sector         Data for Monore it is in the frain Sector         Data for Monore it is in the frain Sector         Data for Monore it is in the frain Sector         Data for Monore it is in the frain Sector         Data for Monore it is in the frain Sector         Data for Monore it is in the frain Sector         Data for Monore it is in the frain Sector         Data for Monore it is in the frain Sector         Data for Monore it is in the frain Sector         Data for Monore it is in the for Monore	AUB         KK         Points from         AUB         KK         Period typ Period Scoring           Begret lead         0 (1 + 2)(2) (1 + 1)(3)         1 (1 + 2)(2) (1 + 1)(3)         1 (1 + 2)(2)(2)(3)         1 (1 + 2)(2)(2)(3)           Bert Scoring Fund (1 + 2) ⁴ / ₂ /2) (1 + 2)(2)         1 (1 + 2)(2)(2)(2)(2)(3)         1 (1 + 2)(2)(2)(2)(2)(2)(2)(2)(2)(2)(2)(2)(2)(2								

# Head Coach KYRA ELZY





#### **DID YOU KNOW?**

- Kyra Elzy is in the Kentucky High School Basketball Hall of Fame for her storied career at Oldham County High School. During her high school days, she was a two-time All-American selection by Parade Magazine and Street & Smith and considered by some to be the best high school basketball player in Kentucky history. She led her Oldham County team to two KHSAA regional titles and a semifinal appearance in the 1993 KHSAA Sweet 16. Overall, she scored 3,000 points with 1,700 rebounds, 449 assists and 516 steals over a stellar career.
- An all-around athlete, Kyra also saw success in cross country and track and field where she was a state champion in the 400-meter dash as a junior in high school.
- Elzy holds a bachelor's degree in psychology from Tennessee in 1999 and a master's degree in cultural studies and education with an emphasis in sports psychology from UT in 2001.
- As a student-athlete at UT from 1996-2001, Elzy's game excelled under Hall of Famer Pat Summitt. A four-year letterwinner, Elzy was a member of two national championship teams (1997, 1998), a national runner-up squad (2000), four SEC regular-season championships (1998, 1999, 2000, 2001) and three SEC Tournament titles (1998, 1999, 2000).
- During her time in Knoxville, she played in 126 games and earned the Holly Warlick Defensive Player of the Year award in 1997 and the Unsung Hero Award in 1998. Elzy became just the fifth freshman in Tennessee history to start her first game as a Lady Vol when she started at guard in the 1996-97 season opener against Austin Peay. She also earned another distinction during her playing career, becoming the first UT player to earn her master's degree while still playing.

	YEAR-BY-YEAR AS HEAD COACH												
Year	School	Position	Record	SEC	Postseason								
2022-23	Kentucky	Head Coach	9-11	1-7									
2021-22	Kentucky	Head Coach	19-12	8-8	SEC Tournament Champions/NCAA 1st Rd.								
2020-21	Kentucky	Head Coach	18-9	9-6	SEC Tournament QF/NCAA 2nd Round								
Total	at UK	Head Coach	46-32 (.590)										
	vs. SEC	Head Coach	18-20 (.473)										
	Overall	Head Coach	46-32 (.590)										

	,	YEAR-BY-YEAR	AS AS	SIST	ANT COACH
Year	School	Position	Record	SEC/	Conf. Postseason
2019-20	Kentucky	Associate Head Coach	22-8	10-6	SEC Tournament SF/NCAA canceled
2018-19	Kentucky	Associate Head Coach	25-8	11-5	SEC Tournament QF/NCAA 2nd Rd.
2017-18	Kentucky	Associate Head Coach	15-17	6-10	SEC Tournament QF
2016-17	Kentucky	Associate Head Coach	22-11	11-5	SEC Tournament SF/NCAA 2nd Rd.
2015-16	Tennessee	Associate Head Coach	22-14	8-8	NCAA Elite Eight
2014-15	Tennessee	Assistant Coach	30-6	15-1	SEC Reg. Season Champ./NCAA Elite Eight
2013-14	Tennessee	Assistant Coach	29-6	13-3	SEC Tournament Champ./NCAA Sweet 16
2012-13	Tennessee	Assistant Coach	27-8	14-3	SEC Reg. Season Champ./NCAA Elite Eight
2011-12	Kentucky	Associate Head Coach	28-7	13-3	SEC Reg. Season Champ./NCAA Elite Eight
2010-11	Kentucky	Associate Head Coach	25-9	11-5	SEC Tournament Finals/NCAA 2nd Rd.
2009-10	Kentucky	Assistant Coach	28-8	11-5	SEC Tournament Finals/NCAA Elite Eight
2008-09	Kentucky	Assistant Coach	16-16	5-9	WNIT Second Round
2007-08	Kansas	Assistant Coach	17-16	4-12	WNIT Third Round
2006-07	Kansas	Assistant Coach	11-20	4-12	Big 12 Tournament 2nd Rd.
2005-06	Kansas	Assistant Coach	17-13	5-11	WNIT First Round
2004-05	Kansas	Assistant Coach	12-16	5-11	Big 12 Tournament 1st Rd.
2003-04	WKU	Assistant Coach	20-14	12-2	Sun Belt Tourn. Runner-up/WNIT Third Rd.
2002-03	WKU	Assistant Coach	22-9	12-2	Sun Belt Tourn. Champ./NCAA 1st Rd.
Total	at UK	Assistant Coach	181-94 (.	658)	
	Overall	Assistant Coach	388-206	(.653)	

#### AWARDS & HONORS

- Kyra Elzy produced the program's first ever No. 1 WNBA Draft pick in Rhyne Howard, who was taken first overall by the Atlanta Dream on April 11, 2022.
- In the process, Elzy helped UK become one of just 16 programs in the nation to produce a No. 1 WNBA Draft Pick.
- Kyra Elzy is the only coach in program history to lead her team to back-to-back NCAA Tournaments in her first two years at the helm of the program, doing so in 2020-21 and 2021-22.
- In 2022, Kyra Elzy led the Kentucky women's basketball program to its second SEC Tournament Title in program history, and its first since 1982, when it defeated No. 1 South Carolina, 64-62, at Bridgestone Arena in Nashville, Tenn., on March 6, 2022.
  - Elzy, who holds an impressive 5-1 record in her two-year tenure in the SEC Tournament, guided UK to the championship game for the first time since 2014.
  - Elzy became the fifth coach in league history to win the tournament title in the first two seasons on the job, joining Joe Ciampi (Auburn), Jim Foster (Vanderbilt), Melanie Balcomb (Vanderbilt) and Holly Warlick (Tennessee).
  - Kentucky, who was the seventh seed at the conference tournament, became the second-lowest seed to ever win the SEC Women's Basketball Tournament.
  - Elzy's Wildcats became the only No. 7 seed in any power five conference tournament ever to defeat the No. 1, 2, and 3 seeds to earn the conference tournament title.
  - Moreover, the Wildcats became the fourth team to ever defeat the No. 1 team in the Associated Press Poll in the SEC Tournament championship game.
- In defeating the top-ranked Gamecocks, Elzy aided UK to just its second win ever against a No. 1 team in the AP Poll.
- In just her second season at the helm of the program (2021-22), Kyra Elzy helped Kentucky to a 10-game win streak, UK's longest win streak in conference action in a decade (2011-12).
- WBCA Rookie Coach of the Year in 2021 after becoming the first UK head coach to lead their team to the NCAA Tournament in their first season at the helm.
- Named espnW National Coach of the Week on January 4, 2021, after back-to-back top-12 wins to start conference action (then-No. 10 Arkansas and then-No. 12 Mississippi State). It marked the first time Kentucky has ever earned back-to-back wins against teams ranked in the top-12 of the AP poll.
- Became the eighth head coach in UK women's basketball history as UK AD Mitch Barnhart named her head coach on Dec. 14, 2020 following the retirement of Matthew Mitchell.
- Kyra Elzy married Dexter Lander in August 2012 and the couple have one son Jackson, who was born in 2016.



# **TIONNA HERRON** #0 • CENTER • FR • 6-4

#### DESOTO, TEXAS / DESOTO HS

#### 2022-23 (FRESHMAN)

Currently unavailable after undergoing successful open-heart surgery on Aug. 24.



treevibess



EXTRA STATS
22-23 Career
10+ Points
15+ Points
20+ Points
25+ Points
30+ Points
35+ Points
40+ Points
Made 3+ 3FG
10+ Rebs
Double-dbls
3+ Assists
2+ Steals
Led UK in Pts
Led UK in Rebs
Led UK in Asts
Led UK in Stls
Led UK in Blks

#### **CAREER HIGHS**

FGM:         FGA:         FTM:         FTA:         3FGM:         3FGA:         O-REBOUNDS:         D-REBOUNDS:
FTM:         FTA:         3FGM:         3FGA:         O-REBOUNDS:         D-REBOUNDS:
FTA: 3FGM: 3FGA: O-REBOUNDS: D-REBOUNDS:
3FGM: 3FGA: O-REBOUNDS: D-REBOUNDS:
3FGA: O-REBOUNDS: D-REBOUNDS:
O-REBOUNDS: D-REBOUNDS:
D-REBOUNDS:
Total Rebounds:
Assists:
BLOCKS:
STEALS:
MINUTES:



# SEASON HIGHS POINTS: FGM: FGA: FTM: FTA: 3FGM: 3FGA: O-REBOUNDS: D-REBOUNDS: TOTAL REBOUNDS: BLOCKS: STEALS: MINUTES:



iamrobynnnn

#### EXTRA STATS ...

IAmRobynnnn

22-23	Career	2
19	58	i
13	21	t
5	7	ł
1	1	r F
		ā
		1
		0
5 2	12	ć
6	21	
10	47	
10	12	
bs 1	1	
ts 1	3	
s 3	11	
s 2	6	
	19 13 5 1 6 2 6 10 5 10 5 10 5 10 5 1 10 5 1 10 5 1 10 5 10 5 10 5 10 5 10 5 10 5 10 5 10 5 10 5 10 5 10 5 10 5 10 5 10 5 10 5 10 5 10 5 10 5 10 5 10 5 10 5 10 5 10 5 10 5 10 5 10 5 10 5 10 5 10 5 10 5 10 5 10 5 10 5 10 5 10 5 10 5 10 5 10 5 10 5 10 5 10 5 10 5 10 5 10 5 10 5 10 5 10 5 10 5 10 5 10 5 10 5 5 10 5 10 5 10 5 10 5 10 5 10 5 10 5 10 5 10 5 10 5 10 5 10 5 10 5 10 5 10 5 10 5 10 5 10 5 10 5 10 5 10 5 10 5 10 5 10 5 10 5 10 5 10 5 10 5 10 5 10 5 10 5 10 5 10 5 10 5 10 5 10 5 10 5 10 5 10 5 10 5 10 5 10 5 10 5 10 5 10 5 10 5 10 5 10 5 10 5 10 5 10 5 10 5 10 5 10 5 10 5 10 5 10 5 10 5 10 5 10 5 10 5 10 5 10 5 10 5 10 5 10 5 10 5 10 5 10 5 10 5 10 5 10 5 10 5 10 5 10 5 10 5 10 5 10 5 10 5 10 10 10 10 10 10 10 10 10 10 10 10 10	$ \begin{array}{cccccccccccccccccccccccccccccccccccc$

## **ROBYN BENTON** #1 • GUARD • GR • 5-9



CONYERS, GA. / GREATER ATLANTA CHRISTIAN / AUBURN

#### 2022-23 (GRADUATE)

Led Kentucky with 19 points against Auburn, adding three rebounds, an assist and a block ... Led Kentucky with 24 points at Mississippi State, adding seven assists, two steals and two rebounds ... Scored 29 points at Florida, including 17 points in the fourth quarter ... In that game, went 10-of-10 from the line, adding five rebounds, three steals and two assists ... Sat almost the entire first half against then-No. 1/1 South Carolina in foul trouble, but still added 10 points, two rebounds and two assists to the game ... Had 11 points against then-No. 7/6 LSU ... Returned to game action at Georgia, leading Kentucky with 19 points, which helped her eclipse 1,000 career points, adding two assists and a steal ... Unavailable against then-No. 24/23 Arkansas with a finger dislocation ... Led Kentucky in scoring with 22 points at Missouri, adding six steals, two blocks and a rebound ... Led Kentucky in scoring with 22 points against Ohio, including knocking down four 3-pointers, adding four assists and four rebounds ... Led Kentucky in scoring with 18 points against then-NR/RV FGCU, adding three rebounds, two steals, an assist and a steal ... Led Kentucky in scoring with 15 points against Murray State, adding two rebounds, two assists and a steal ... Led Kentucky in scoring with 20 points against then-RV/No. 24 Louisville, adding five rebounds, five assists, a steal and a block ... Scored 18 points in first true road game of the season at Minnesota, including 12 points in the third quarter, adding four rebounds, three assists and two steals ... Had 14 points against UNC-Greensboro, adding a rebound, an assist and a steal ... Led Kentucky in scoring with 15 points against Dayton in the Bahamas, adding two rebounds, two steals and an assist ... Had 13 points , two rebounds and two assists against then-No. 14/14 Virginia Tech in the Bahamas ... Scored 11 points against Bellarmine, adding two steals, two rebounds and an assist ... Produced 19 points on 6-of-10 shooting and 7-of-8 from the line against Coastal Carolina, adding five rebounds, four steals, two blocks and two assists ... Had 11 points against Morehead State, adding six steals, three rebounds and three assists ... Scored 17 points in season opener against Radford, adding three rebounds and four assists ... Recorded 14 points in Kentucky's exhibition game against Pikeville, adding three steals, two rebounds and two assists.

	CAREER HIGHS
POINTS:	29 AT FLORIDA, 01/15/23
FGM:	11 vs. DePaul, 12/09/21
FGA:	22 vs. Оню, 12/21/22
FTM:	10 (2x) last at Florida, 01/15/23
FTA:	11 AT MISSOURI, 12/29/22
3FGM:	5 at Elon, 12/22/18
3FGA:	10 AT GEORGIA, 01/05/23
O-REBOUNDS:	4 (5x) last vs. South Carolina, 02/13/20
D-REBOUNDS:	5 AT DEPAUL, 12/16/20
Total Rebounds:	7 (3x) last vs. La Salle, 11/27/21
ASSISTS:	7 AT MISSISSIPPI STATE, 01/22/23
BLOCKS:	2 (6x) last at Missouri, 12/29/22
STEALS:	6 (4x) last at Missouri, 12/29/22
MINUTES:	38 (2x) last at Mississippi State, 01/22/23

	SEASON HIGHS
POINTS:	29 at Florida, 01/15/23
FGM:	9 at Florida, 01/15/23
FGA:	22 vs. Оніо, 12/21/22
FTM:	10 (2x) last at Florida, 01/15/23
FTA:	11 at Missouri, 12/29/22
3FGM:	4 vs. Оніо, 12/21/22
3FGA:	10 AT GEORGIA, 01/05/23
O-REBOUNDS:	3 (2x) last at Florida, 01/15/23
D-REBOUNDS:	3 (3x) last vs. Auburn, 01/26/23
TOTAL REBOUNDS:	5 (3x) last at Florida, 01/15/23
Assists:	7 AT MISSISSIPPI STATE, 01/22/23
BLOCKS:	2 (2x) last at Missouri, 12/29/22
STEALS:	6 (2x) last at Missouri, 12/29/22
MINUTES:	38 AT MISSISSIPPI STATE, 01/22/23

				Field Go	Field Goals 3-Point		F-Throws		Rebounds									Scor	ring	
SEASON	TEAM	GP-GS	MIN/AVG	FG-FGA	FG%	3FG-3FGA	3FG%	FT-FTA	FT%	OFF	DEF	тот	AVG	PF-FO	Α	то	BLK	STL	PTS	AVG
2018-19	AUB	32-0	454/14.2	64-167	.383	35-94	.372	24-34	.706	16	26	42	1.3	41-0	18	15	3	34	187	5.8
2019-20	AUB	20-14	532/26.6	66-200	.330	27-85	.318	43-51	.843	35	22	57	2.9	44-0	28	34	10	56	202	10.1
2020-21	UK	26-0	468/18.0	60-158	.380	23-76	.303	29-37	.784	22	42	64	2.5	39-0	27	32	6	23	172	6.6
2021-22	UK	25-9	611/24.4	87-200	.435	25-67	.373	22-30	.733	25	38	63	2.5	38-1	37	33	13	31	221	8.8
2022-23	UK	19-19	558/29.4	115-282	.408	27-99	.273	70-86	.814	17	32	49	2.6	40-0	44	40	7	37	327	17.2
TOTAL F	OR UK	70-28	1636/23.4	262-640	.409	75-242	.310	121-153	.791	64	112	176	2.5	117-1	108	105	26	91	720	10.3
тот	AL	122-42	2622/21.5	392-1007	.389	137-421	.325	188-238	.790	115	160	275	2.3	202-1	154	154	39	181	1109	9.1



stthepg_

0

# **SANIAH TYLER** #2 • GUARD • FR • 5-6

FLORISSANT, MO. / INCARNATE WORD ACADEMY

#### 2022-23 (FRESHMAN)

Knocked down a 3-pointer against Dayton in the Bahamas, adding a steal ... Recorded a rebound and a steal against Bellarmine ... Had a rebound against Coastal Carolina, playing for more than two minutes ... Knocked down the first 3-pointer of her career in collegiate debut against Morehead State, playing for more than six minutes ... Dished out one assist and recorded one rebound in Kentucky's exhibition game against Pikeville, playing for more than three minutes.

y_saniah_tyler31
EXTRA STATS
22-23 Caree
10+ Points
15+ Points
20+ Points
25+ Points
30+ Points
35+ Points
40+ Points
Made 3+ 3FG
10+ Rebs
Double-dbls
3+ Assists
2+ Steals
Led UK in Pts
Led UK in Rebs
Led UK in Asts
Led UK in Stls
Led UK in Blks
L

	CAREER HIGHS	
POINTS:	3 (2x) last vs. Dayton, 11/23/22	PO
FGM:	1 (2x) LAST VS. DAYTON, 11/23/22	FG
FGA:	5 vs. Dayton, 11/23/22	FG
FTM:		FT
FTA:	1 vs. Dayton, 11/23/22	<u>FT</u> /
3FGM:	1 (2x) LAST VS. DAYTON, 11/23/22	<u>3</u> F
3FGA:	3 vs. Dayton, 11/23/22	<u>3</u> F
O-REBOUNDS:		<u>0-</u>
D-REBOUNDS:	1 (2x) last vs. Bellarmine, 11/17/22	<u>D-</u>
TOTAL REBOUNDS:	1 (2x) last vs. Bellarmine, 11/17/22	TO
Assists:		As
BLOCKS:		BL
STEALS:	1 (2x) LAST VS. DAYTON, 11/23/22	<u>Sti</u>
MINUTES:	6 vs. Morehead State, 11/11/22	<u>M</u> I

	SEASON HIGHS
POINTS:	3 (2x) last vs. Dayton, 11/23/22
FGM:	1 (2x) LAST VS. DAYTON, 11/23/22
FGA:	5 vs. Dayton, 11/23/22
FTM:	
FTA:	1 vs. Dayton, 11/23/22
3FGM:	1 (2x) LAST VS. DAYTON, 11/23/22
3FGA:	3 vs. Dayton, 11/23/22
O-REBOUNDS:	
D-REBOUNDS:	1 (2x) last vs. Bellarmine, 11/17/22
TOTAL REBOUNDS:	1 (2x) last vs. Bellarmine, 11/17/22
Assists:	
BLOCKS:	
STEALS:	1 (2x) LAST VS. DAYTON, 11/23/22
Minutes:	6 vs. Morehead State, 11/11/22

**BIO/GBG STATS** 

				Field G	ioals	3-Poir	nt	F-Thr	ows	R	ebo	unds	;						Sco	ring
SEASON	TEAM	GP-GS	MIN/AVG	FG-FGA	FG%	3FG-3FGA	3FG%	FT-FTA	FT%	OFF [	DEF	тот	AVG	PF-FO	A	то	BLK	STL	PTS	AVG
2022-23	UK	6-0	21/3.5	2-10	.200	2-6	.333	0-1	.000	0	2	2	0.3	7-0	0	1	0	2	6	1.0
тот	۹L	6-0	21/3.5	2-10	.200	2-6	.333	0-1	.000	0	2	2	0.3	7-0	0	1	0	2	6	1.0



kennedycambridge

@kencambridge_

22-23 Career

EXTRA STATS ...

O'

#### **KENNEDY CAMBRIDGE BIO/GBG STATS** #3 • GUARD • FR • 5-8

NASHVILLE, TENN. / ENSWORTH HS

#### 2022-23 (FRESHMAN)



Rallied a couple of rebounds and a couple of points against Auburn, adding an assist and a steal ... Had seven points at Mississippi State on 2-of-2 from the field, including 1-of-1 from the arc, while also going 2-of-2 from the line, adding two steals ... Recorded three steals, two points and a rebound at Florida ... Had three rebounds, two assists, two steals and a point against then-No. 1/1 South Carolina ... Had three rebounds and two assists against then-No. 7/6 LSU, adding two points and a steal ... Came off the bench at Georgia to record eight rebounds, five points, three assists and a steal ... Scored six points against then-NR/RV FGCU, adding a rebound, an assist and a steal ... Dished out three assists against Murray State, adding two points and two rebounds ... Dished out three assists against then-RV/ No. 24 Louisville, adding three rebounds, two points and two steals ... Played 12 minutes in first true road game of the season at Minnesota, including the final three minutes of the game, recording five points, three rebounds, one steal and one assist ... Scored nine points on 3-of-4 from the field in her collegiate debut against UNC-Greensboro, adding four rebounds, an assist and a block ... Unavailable first two games of the season against Radford and Morehead State.

10+ Points		
15+ Points		
20+ Points		
25+ Points		
30+ Points		
35+ Points		
40+ Points		
Made 3+ 3FG		
10+ Rebs		
Double-dbls		
3+ Assists	3	3
2+ Steals	4	4
Led UK in Pts		
Led UK in Rebs	1	1
Led UK in Asts	1	1
Led UK in Stls	1	1
Led UK in Blks		

	CAREER HIGHS	SEASON HIGHS
POINTS:	9 vs. UNC-Greensboro, 12/04/22	POINTS: 9 vs. UNC-GREENSBORO, 12/04/22
FGM:	3 (2x) LAST VS. FGCU, 12/18/22	FGM: 3 (2x) LAST VS. FGCU, 12/18/22
FGA:	4 (3x) last vs. Auburn, 01/26/23	FGA: 4 (3x) LAST VS. AUBURN, 01/26/23
FTM:	3 vs. UNC-GREENSBORO, 12/04/22	FTM: 3 vs. UNC-GREENSBORO, 12/04/22
FTA:	4 vs. UNC-GREENSBORO, 12/04/22	FTA: 4 vs. UNC-Greensboro, 12/04/22
3FGM:	1 (3x) last at Mississippi State, 01/22/23	3FGM: 1 (3x) LAST AT MISSISSIPPI STATE, 01/22/23
3FGA:	2 AT GEORGIA, 01/05/23	3FGA: 2 AT GEORGIA, 01/05/23
O-REBOUNDS:	4 at Georgia, 01/05/23	O-REBOUNDS: 4 AT GEORGIA, 01/05/23
D-REBOUNDS:	4 at Georgia, 01/05/23	D-REBOUNDS: 4 AT GEORGIA, 01/05/23
TOTAL REBOUNDS:	8 AT GEORGIA, 01/05/23	TOTAL REBOUNDS: 8 AT GEORGIA, 01/05/23
Assists:	3 (3x) last at Georgia, 01/05/23	ASSISTS: 3 (3X) LAST AT GEORGIA, 01/05/23
BLOCKS:	1 vs. UNC-GREENSBORO, 12/04/22	BLOCKS: 1 VS. UNC-GREENSBORO, 12/04/22
STEALS:	3 at Florida, 01/15/23	Steals: 3 at Florida, 01/15/23
MINUTES:	22 vs. South Carolina, 01/12/23	MINUTES: 22 VS. SOUTH CAROLINA, 01/12/23

			Field Goals 3-Point			F-Thr	Rebounds									Scoring				
SEASON	TEAM	GP-GS	MIN/AVG	FG-FGA	FG%	3FG-3FGA	3FG%	FT-FTA	FT%	OFF	DEF	тот	AVG	PF-FO	Α	то	BLK	STL	PTS	AVG
2022-23	UK	14-0	183/13.0	17-31	.548	3-8	.375	6-12	.500	12	18	30	2.1	23-1	18	15	1	15	43	3.1
TOTA	L	14-0	183/13.0	17-31	.548	3-8	.375	6-12	.500	12	18	30	2.1	23-1	18	15	1	15	43	3.1



#### 0 nixxel._



EXTRA	STAT	' <b>s</b>
	22-23	Career
10+ Points	1	3
15+ Points		
20+ Points		
25+ Points		
30+ Points		
35+ Points		
40+ Points		
Made 3+ 3FG	i	
10+ Rebs		
Double-dbls		
3+ Assists	3	5
2+ Steals		2
Led UK in Pts		
Led UK in Reb	os	
Led UK in Ast	S	
Led UK in Stls	5	
Led UK in Blk	s 1	1

## **ENIYA RUSSELL** #4 • GUARD • JR •6-1



#### 2022-23 (JUNIOR)

Recorded three rebounds and an assists against then-No.24/23 Arkansas ... Had 14 points against Ohio, adding four rebounds, three assists and two steals ... Unavailable against UNC-Greensboro with an illness ... Scored five points against Dayton in the Bahamas, adding three rebounds and a steal ... Had six points and a block against then-No. 14/14 Virginia Tech in the Bahamas ... Unavailable against Bellarmine, healing from a wisdom tooth extraction ... Had five points against Coastal Carolina, adding four assists, a rebound, a block and a steal ... Scored seven points against Morehead State, adding three assists and two rebounds ... Had nine points in season opener against Radford, adding a pair of rebounds, three assists and a steal ... Scored nine points and had eight rebounds in Kentucky's exhibition game against Pikeville, adding three assists and a steal.

	CAREER HIGHS
POINTS:	14 (2x) last vs. Оню, 12/21/22
FGM:	4 (3x) last vs. Ohio, 12/21/22
FGA:	9 vs. Coastal Carolina, 11/13/22
FTM:	5 vs. College of Charleston, 11/25/20
FTA:	8 vs. College of Charleston, 11/25/20
3FGM:	2 vs. Оніо, 12/21/22
3FGA:	З (4x) LAST VS. ОНІО, 12/21/22
O-REBOUNDS:	2 (4x) last vs. Ohio, 12/21/22
D-REBOUNDS:	4 (4x) last vs. Ohio, 12/21/22
TOTAL REBOUNDS:	5 vs. Elon, 11/26/21
Assists:	4 (2x) last vs. Coastal Carolina, 11/13/22
BLOCKS:	1 (7x) last vs. Virginia Tech, 11/21/22
STEALS:	2 (4x) last vs. Ohio, 12/21/22
MINUTES:	21 vs. Coastal Carolina, 11/13/22

	SEASON HIGHS
POINTS:	14 vs. Оню, 12/21/22
FGM:	4 vs. Оню, 12/21/22
FGA:	9 vs. Coastal Carolina, 11/13/22
FTM:	4 vs. Оню, 12/21/22
FTA:	6 vs. Оню, 12/21/22
3FGM:	2 vs. Оню, 12/21/22
3FGA:	3 (3x) last vs. Ohio, 12/21/22
O-REBOUNDS:	2 (3x) last vs. Ohio, 12/21/22
D-REBOUNDS:	3 vs. Arkansas, 01/01/23
TOTAL REBOUNDS:	4 vs. Оню, 12/21/22
Assists:	4 vs. Coastal Carolina, 11/13/22
BLOCKS:	1 (2x) last vs. Virginia Tech, 11/21/22
STEALS:	2 vs. Оню, 12/21/22
MINUTES:	21 vs. Coastal Carolina, 11/13/22

**BIO/GBG STATS** 

					ioals	3-Point		F-Throws		Rebounds									Scoring	
SEASON	TEAM	GP-GS	MIN/AVG	FG-FGA	FG%	3FG-3FGA	3FG%	FT-FTA	FT%	OFF	DEF	тот	AVG	PF-FO	Α	то	BLK	STL	PTS	AVG
2020-21	USC	26-0	168/6.5	22-66	.333	4-20	.200	21-35	.600	3	21	24	0.9	21-0	7	15	3	8	69	2.7
2021-22	USC	23-0	177/7.7	19-45	.422	5-12	.417	10-17	.588	5	25	30	1.3	18-0	19	16	2	4	53	2.3
2022-23	UK	14-0	143/10.2	17-49	.347	3-15	.200	13-23	.565	9	10	19	1.4	19-1	14	19	3	5	50	3.6
TOTAL FO	OR UK	14-0	143/10.2	17-49	.347	3-15	.200	13-23	.565	9	10	19	1.4	19-1	14	19	3	5	50	3.6
TOTA	AL	63-0	488/7.8	58-160	.363	12-47	.255	44-75	.587	17	56	73	1.2	58-1	40	50	8	17	172	2.7



# 0 blair.green5

greenblair32

#### EXTRA STATS ...

	22-23	Career	
10+ Points	7	24	
15+ Points	1	4	
20+ Points		1	
Made 3+ 3FG	i 1	5	
10+ Rebs			
Double-dbls			
3+ Assists	1	8	
2+ Steals	1	11	
Led UK in Pts	2	5	
Led UK in Rel	os 1	2	
Led UK in Ast	S	4	
Led UK in Stls	5	4	
Led UK in Blk	s 1	11	

# **BLAIR GREEN** #5 • GUARD • GR • 6-0



HARLAN COUNTY, KY. / HARLAN COUNTY HS

#### 2022-23 (GRADUATE)

Had seven points at Mississippi State, adding a rebound ... Recorded two blocks against then-No.7/6 LSU, adding a 3-pointer ... Had six points, two assists, a steal and a rebound at Georgia ... Led Kentucky with 14 points against then-No. 24/23 Arkansas, adding two rebounds, two steals and an assist ... Had 13 points on 5-of-10 from the floor and 3-of-6 from the arc at Missouri, adding three rebounds, two assists and a steal ... Scored 14 points against Ohio, adding three rebounds ... Had nine points against then-NR/RV FGCU, adding four rebounds ... Scored 11 points and grabbed seven rebounds in first true road game of the season at Minnesota, adding an assist ... Scored nine points on 4-of-6 shooting against UNC-Greensboro, adding two rebounds, two assists, a steal and a block ... Scored seven points against Dayton in the Bahamas, adding an assist ... Had nine points on 4-of-5 shooting against then-No. 14/14 Virginia Tech in the Bahamas, adding a rebound ... Led Kentucky with 15 points against Bellarmine, adding five rebounds, an assist and a block ... Had 10 points on 5-of-9 from the field against Coastal Carolina, adding five rebounds ... Scored 12 points against Morehead State, adding four rebounds, an assist and a steal ... Returned to game action for the first time in more than a year after sitting out last season with a ruptured Achilles, recording nine points, four rebounds and three assists in season opener against Radford ... Scored eight points in exhibition game against Pikeville, adding seven rebounds.

	CAREER HIGHS
POINTS:	22 vs. Vanderbilt, 01/17/21
FGM:	8 vs. Marshall, 12/09/20
FGA:	19 vs. Arkansas, 01/01/23
FTM:	5 vs. Morehead, 11/21/19
FTA:	8 vs. Morehead, 11/21/19
3FGM:	4 vs. Vanderbilt, 01/17/21
3FGA:	7 vs. Bellarmine, 11/17/22
O-REBOUNDS:	3 (6x) last at Minnesota, 12/07/22
D-REBOUNDS:	5 at Missouri, 01/30/20
Total Rebounds:	7 at Missouri, 01/30/20
Assists:	5 ат Аlabama, 01/09/20
BLOCKS:	3 vs. Arkansas, 12/31/20
STEALS:	3 (2x) last at Missouri, 01/30/20
MINUTES:	39 (2x) last at Georgia, 01/05/23

	SEASON HIGHS
Points:	15 vs. Bellarmine, 11/17/22
FGM:	6 (2x) last vs. Bellarmine, 11/17/22
FGA:	19 vs. Arkansas, 01/01/23
FTM:	3 vs. Оніо, 12/21/22
FTA:	5 vs. Оніо, 12/21/22
3FGM:	3 at Missouri, 12/29/22
3FGA:	7 vs. Bellarmine, 11/17/22
O-REBOUNDS:	3 (3x) last at Minnesota, 12/07/22
D-REBOUNDS:	4 (2x) last at Minnesota, 12/07/22
Total Rebounds:	7 at Minnesota, 12/07/22
Assists:	3 vs. Radford, 11/07/22
BLOCKS:	2 vs. LSU, 01/08/23
STEALS:	2 vs. Arkansas, 01/01/23
MINUTES:	39 (2x) last at Georgia, 01/05/23

				Field G	oals	3-Poii	nt	F-Thr	ows		Rebo	unds							Sco	ring
SEASON	TEAM	GP-GS	MIN/AVG	FG-FGA	FG%	3FG-3FGA	3FG%	FT-FTA	FT%	OFF	DEF	тот	AVG	PF-FO	Α	то	BLK	STL	PTS	AVG
2018-19	UK	33-0	581/17.6	72-169	.426	16-44	.364	15-17	.882	14	52	66	2.0	48-1	13	41	8	20	175	5.3
2019-20	UK	30-7	577/19.2	66-176	.375	22-70	.314	19-29	.655	24	41	65	2.2	44-0	30	23	6	17	173	5.8
2020-21	UK	27-18	553/20.5	63-143	.441	21-63	.333	15-18	.833	9	34	43	1.6	23-0	27	24	7	9	162	6.0
2022-23	UK	20-20	521/26.0	69-180	.383	18-72	.250	8-15	.533	20	27	47	2.4	42-0	16	29	4	7	164	8.2
тоти	AL	110-45	2231/20.3	270-668	.404	77-249	.309	57-79	.722	67	154	221	2.0	157-1	86	117	25	53	674	6.1



jadawallker

jadawalkr11

EXTRA STATS ...

22-23 Career

32

16

5

5

1

18

28

6 2

9

14

4

15

9

3

3

1

9

13

5

1

6

8

2

O.

10+ Points

15+ Points

20+ Points

25+ Points

30+ Points

35+ Points

40+ Points

10+ Rebs Double-dbls

3+ Assists 2+ Steals

Led UK in Pts

Led UK in Rebs

Led UK in Asts

Led UK in Stls

Led UK in Blks

Made 3+ 3FG

## **JADA WALKER** #11 • GUARD • 50 • 5-7 Richmond, VA. / HENRICO HIGH SCHOOL



- SEC All-Freshman Team
- SEC Freshman of the Week (2/22)

#### 2022-23 (SOPHOMORE)

Had 14 points against Auburn, adding three rebounds and a steal ... Scored 22 points at Mississippi State, adding four rebounds, three steals and an assist ... Put up 19 points at Florida, adding seven rebounds, three steals and two assists ... Scored 17 points against then-No. 1/1 South Carolina, adding three rebounds, two steals and an assist ... Put up eight points at Georgia, adding three assists, two rebounds and a steal ... Recorded 13 points against then-No. 24/23 Arkansas, adding two assists, two steals and a rebound ... Had 15 points, including three makes from long range, against Missouri, adding six assists and three rebounds ... Scored 14 points against Ohio, adding eight assists, five rebounds and three steals ... Had 14 points against then-NR/RV FGCU, adding five rebound and two assists ... Dished out six assists against then-RV/No. 24 Louisville, adding three points, a rebound and a steal ... Led Kentucky with 19 points in first true road game of the season at Minnesota, adding five rebounds, three assists and three steals ... Led Kentucky with 20 points against UNC-Greensboro, adding three rebounds, four assists and a steal ... Scored 11 points against Dayton in the Bahamas, adding three steals, a rebound and an assist ... Led Kentucky with 17 points against then-No. 14/14 Virginia Tech in the Bahamas, adding five steals, four assists, a block and a rebound ... Scored 14 points against Bellarmine, adding seven rebounds, five steals and two steals ... Recorded her first career double-double on 21 points and 10 assists against Coastal Carolina, adding five steals, three rebounds and a block ... Played for just 12 minutes because of foul trouble against Morehead State, recording four assists and a steal ... Led Kentucky in scoring with 19 points on 8-of-11 shooting in the season opener against Radford, adding four rebounds, four steals, two assists and a block ... Scored 14 points on 7-of-12 from the field in Kentucky's exhibition game against Pikeville, adding three rebounds and a steal.

	CAREER HIGHS
POINTS:	22 AT MISSISSIPPI STATE, 01/22/23
FGM:	8 (3x) last at Florida, 01/15/23
FGA:	19 AT FLORIDA, 01/15/23
FTM:	8 vs. FGCU, 12/18/22
FTA:	10 vs. FGCU, 12/18/22
3FGM:	4 at LSU, 1/30/22
3FGA:	7 vs. Vanderbilt, 2/17/22
O-REBOUNDS:	5 vs. Bellarmine, 11/17/22
D-REBOUNDS:	8 vs. Auburn, 2/27/22
Total Rebounds:	9 vs. Auburn, 2/27/22
ASSISTS:	10 vs. Coastal Carolina, 11/13/22
BLOCKS:	1 (9x) last vs. Murray State, 12/16/22
STEALS:	6 vs. Princeton, 3/19/22
MINUTES:	37 at Florida, 01/15/23

	SEASON HIGHS
POINTS:	22 AT MISSISSIPPI STATE, 01/22/23
FGM:	8 (3x) last at Florida, 01/15/23
FGA:	19 at Florida, 01/15/23
FTM:	8 vs. FGCU, 12/18/22
FTA:	10 vs. FGCU, 12/18/22
<u>3FGM:</u>	3 (3x) last at Mississippi State, 01/22/23
<u>3FGA:</u>	5 (2x) last at Mississippi State, 01/22/23
O-REBOUNDS:	5 vs. Bellarmine, 11/17/22
D-REBOUNDS:	7 at Florida, 01/15/23
TOTAL REBOUNDS:	7 (2x) last at Florida, 01/15/23
ASSISTS:	10 vs. Coastal Carolina, 11/13/22
BLOCKS:	1 (4x) last vs. Murray State, 12/16/22
STEALS:	5 (3x) last vs. Virginia Tech, 11/21/22
MINUTES:	37 at Florida, 01/15/23

				Field G	oals	3-Poi	nt	F-Thro	ws		Rebo	unds							Sco	ring
SEASON	TEAM	GP-GS	MIN/AVG	FG-FGA	FG%	3FG-3FGA	3FG%	FT-FTA	FT%	OFF	DEF	тот	AVG	PF-FO	Α	то	BLK	STL	PTS	AVG
2021-22	UK	31-22	856/27.6	121-292	.414	33-93	.355	48-65	.738	23	69	92	3.0	72-1	64	71	5	47	323	10.4
2022-23	UK	20-20	597/29.8	98-219	.447	16-48	.333	58-71	.817	16	47	63	3.2	58-3	62	58	4	48	270	13.5
TOTA	AL	51-42	1453/28.5	219-511	.429	49-141	.348	106-136	.779	39	116	155	3.0	130-4	126	129	9	95	593	11.6



ajaepetty

AjaePetty15

EXTRA STATS ...

22-23 Career

8

2

2

2

1

4

8

7

2

2

2

1

4

8

Ő

10+ Points

15+ Points

20+ Points 25+ Points 30+ Points 35+ Points 40+ Points Made 3+ 3FG 10+ Rebs

Double-dbls

Led UK in Pts Led UK in Rebs

3+ Assists

2+ Steals

STEALS:

MINUTES:

# AJAE PETTY #13 • FORWARD • JR • 6-3



**BALTIMORE, MD. / BALTIMORE POLYTECHNIC INST. / LSU** 

#### 2022-23 (JUNIOR)

Grabbed four rebounds at Mississippi State ... Led Kentucky with seven rebounds against then-No. 1/1 South Carolina, adding three points and two assists ... Had three rebound, three blocks and three points against then-No. 7/6 LSU, adding a steal and an assist ... Recorded three rebounds and two blocks in less than six minutes at Georgia ... Grabbed eight rebounds against then-No. 24/23 Arkansas, adding four points, two steals and a block ... Scored 15 points on 6-of-8 shooting against Ohio, adding eight rebounds, three assists and a block ... Had 11 points and nine rebounds against Murray State, adding two blocks and a steal ... Had 11 points against then-RV/No. 24 Louisville, adding six rebounds ... Recorded second straight double-double in first true road game of the season at Minnesota, recording 16 points, 12 rebounds, an assist and a steal ... Had her first career double-double against UNC-Greensboro, recording 10 points, 12 rebounds, two block, two steals and an assist ... Scored 12 points against Dayton in the Bahamas, adding six rebounds, two steals and an assist ... Scored 12 points on 6-of-8 shooting against then-No. 14/14 Virginia Tech in the Bahamas, adding four rebounds and a block ... Had five points and seven rebounds against Bellarmine, adding two steals, an assist and a block ... Recorded five rebounds against Coastal Carolina, adding two points and a block ... Had four points on 2-of-3 from the field against Morehead State, adding a rebound ... Scored six points in season opener against Radford, adding three rebounds and an assist ... Scored a team-high 15 points on 7-of-10 shooting in Kentucky's exhibition game against Pikeville, adding six rebounds, four steals, a block and an assist.

Led UK in Asts	0	0	
Led UK in Stls			
Led UK in Blks	7	7	
	C	ARE	ER HIG
Points:			16 A
FGM:			8 A
FGA:			14 A
FTM:		4 (2x) ı	LAST VS. UNC
FTA:			
3FGM:			
3FGA:			
O-REBOUNDS:			5 (3x)
D-REBOUNDS:			9 vs. UNC
TOTAL REBOUNDS	:	1	12 (2x) last <i>i</i>
Assists:			
BLOCKS:			
6			2 (2.)

	SEASON HIGHS
POINTS:	16 AT MINNESOTA, 12/07/22
FGM:	8 AT MINNESOTA, 12/07/22
FGA:	14 AT MINNESOTA, 12/07/22
FTM:	4 vs. UNC-GREENSBORO, 12/04/22
FTA:	6 vs. UNC-GREENSBORO, 12/04/22
3FGM:	
3FGA:	
O-REBOUNDS:	5 (3x) last vs. Ohio, 12/21/22
D-REBOUNDS:	9 vs. UNC-GREENSBORO, 12/04/22
Total Rebounds:	12 (2x) last at Minnesota, 12/07/22
Assists:	3 vs. Оніо, 12/21/22
BLOCKS:	3 vs. LSU, 01/08/23
STEALS:	2 (4x) last vs. Arkansas, 01/01/23
MINUTES:	30 at Minnesota, 12/07/22

				Field G	ioals	3-Poir	nt	F-Thr	ows		Rebo	ounds	5						Scor	ring
SEASON	TEAM	GP-GS	MIN/AVG	FG-FGA	FG%	3FG-3FGA	3FG%	FT-FTA	FT%	OFF	DEF	тот	AVG	PF-FO	Α	то	BLK	STL	PTS	AVG
2020-21	LSU	19-0	96/5.1	8-17	.471	0-0	.000	1-3	.333	8	10	18	0.9	11-0	1	7	2	0	17	0.9
2021-22	LSU	12-0	68/5.6	9-16	.563	0-0	.000	11-21	.524	8	21	29	2.4	6-0	1	4	4	2	29	2.4
2022-23	UK	20-0	291/14.5	51-95	.537	0-0	.000	14-37	.378	39	61	100	5.0	40-0	12	40	15	12	116	5.8
TOTAL F	OR UK	20-0	291/14.5	51-95	.537	0-0	.000	14-37	.378	39	61	100	5.0	40-0	12	40	15	12	116	5.8
тоти	۹L	51-0	454/8.9	68-128	.531	0-0	.000	26-61	.426	55	92	147	2.9	57-0	14	51	21	14	162	3.2

2 (3x) LAST VS. ARKANSAS, 01/01/23

30 AT MINNESOTA, 12/07/22



itsamiy.aaa

Amiy_aaa

EXTRA STATS ...

Ö

## **AMIYA JENKINS** #20 · GUARD · FR · 5-10



**LEXINGTON, KY. / ANDERSON COUNTY HS** 

#### 2022-23 (FRESHMAN)

Had four points, two rebounds and an assist against then-No. 24/23 Arkansas ... Unavailable against Murray State, then-NR/RV FGCU and Ohio (*coaches decision*) ... Had nine points against then-RV/No. 24 Louisville, adding a rebound ... Scored four points in first true road game of the season at Minnesota, adding three assists, a block and a steal ... Scored eight points against UNC-Greensboro, adding two rebounds, a steal and an assist ... Had two points, a rebound, an assist and a steal against Dayton in the Bahamas ... Came off the bench to play some big minutes in the second half against then-No. 14/14 Virginia Tech in the Bahamas, recording seven points, four rebounds and two steals ... Grabbed two rebounds against Bellarmine, adding a point ... Scored seven points against Coastal Carolina, adding two rebounds ... Scored eight points on 3-of-4 from the field against Morehead State, knocking down her first career 3-pointer ... Had four points in her collegiate debut in the season opener against Radford, adding two steals ... Scored two points in Kentucky's exhibition game against Pikeville, adding four rebounds and three assists.

	22-23	Career
10+ Points		
15+ Points		
20+ Points		
25+ Points		
30+ Points		
35+ Points		
40+ Points		
Made 3+ 3FG	i	
10+ Rebs		
Double-dbls		
3+ Assists	1	1
2+ Steals	2	2
Led UK in Pts		
Led UK in Rel	os	
Led UK in Ast	S	
Led UK in Stls	5	
Led UK in Blk	S	

	CAREER HIGHS
POINTS:	9 vs. Louisville, 12/11/22
FGM:	3 (3x) last vs. UNC-Greensboro, 12/04/22
FGA:	7 vs. UNC-GREENSBORO, 12/04/22
FTM:	3 vs. Virginia Tech, 11/21/22
FTA:	5 vs. Virginia Tech, 11/21/22
3FGM:	1 vs. Morehead State, 11/11/22
3FGA:	3 vs. UNC-GREENSBORO, 12/04/22
O-REBOUNDS:	2 vs. Coastal Carolina, 11/13/22
D-REBOUNDS:	3 vs. Virginia Tech, 11/21/22
Total Rebounds:	4 vs. Virginia Tech, 11/21/22
Assists:	3 AT MINNESOTA, 12/07/22
BLOCKS:	1 AT MINNESOTA, 12/07/22
STEALS:	2 (2x) last vs. Virginia Tech, 11/21/22
MINUTES:	16 vs. UNC-Greensboro, 12/04/22

	SEASON HIGHS
POINTS:	9 vs. Louisville, 12/11/22
FGM:	3 (3x) last vs. UNC-Greensboro, 12/04/22
FGA:	7 vs. UNC-GREENSBORO, 12/04/22
FTM:	3 vs. Virginia Tech, 11/21/22
FTA:	5 vs. Virginia Tech, 11/21/22
3FGM:	1 vs. Morehead State, 11/11/22
3FGA:	3 vs. UNC-GREENSBORO, 12/04/22
O-REBOUNDS:	2 vs. Coastal Carolina, 11/13/22
D-REBOUNDS:	3 vs. Virginia Tech, 11/21/22
TOTAL REBOUNDS:	4 vs. Virginia Tech, 11/21/22
Assists:	3 at Minnesota, 12/07/22
BLOCKS:	1 AT MINNESOTA, 12/07/22
STEALS:	2 (2x) last vs. Virginia Tech, 11/21/22
MINUTES:	16 vs. UNC-GREENSBORO, 12/04/22

			Field Goals		3-Point		F-Throws		R		Scoring								
SEASON	TEAM	GP-GS	MIN/AVG	FG-FGA	FG%	3FG-3FGA	3FG%	FT-FTA	FT%	OFF [	DEF TOT	AVG	PF-FO	Α	то	BLK	STL	PTS	AVG
2022-23	UK	16-0	137/8.5	20-55	.364	2-13	.154	12-18	.667	5	9 14	0.9	14-0	6	15	1	7	54	3.4
тот	AL	16-0	137/8.5	20-55	.364	2-13	.154	12-18	.667	5	9 14	0.9	14-0	6	15	1	7	54	3.4



nyahh.levv

nyahlev02

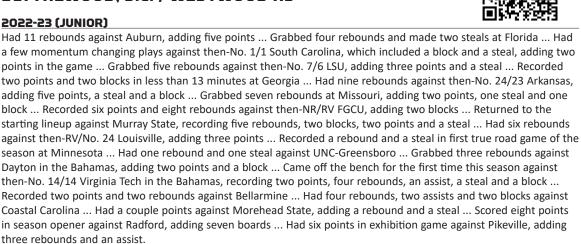
EXTRA STATS ...

O.

# NYAH LEVERETTER #21 • FORWARD • JR • 6-3



#### 2022-23 (JUNIOR)



**BIO/GBG STATS** 

	22-23	Career	
10+ Points			
15+ Points			
20+ Points			
25+ Points			
30+ Points			
35+ Points			
40+ Points			
Made 3+ 3FG	i		
10+ Rebs	1	1	
Double-dbls			
3+ Assists			
2+ Steals	1	2	
Led UK in Pts			
Led UK in Reb	os 4	6	
Led UK in Ast	S		
Led UK in Stls	;		
Led UK in Blk	s 7	8	

(	CAREER HIGHS
POINTS:	8 (2x) last vs. Radford, 11/07/22
FGM:	3 (4x) last vs. FGCU, 12/18/22
FGA:	8 vs. Wofford, 12/19/20
FTM:	4 vs. Auburn, 2/27/22
FTA:	6 vs. Arkansas, 01/01/23
3FGM:	
<u>3FGA:</u>	
O-REBOUNDS:	7 vs. Wofford, 12/19/20
D-REBOUNDS:	6 ат Аlabama, 2/13/22
TOTAL REBOUNDS:	11 vs. Auburn, 01/26/23
Assists:	2 (2x) last vs. Coastal Carolina, 11/13/22
BLOCKS:	6 at Vanderbilt, 1/27/22
STEALS:	3 at Alabama, 2/13/22
Minutes:	37 at Vanderbilt, 1/27/22

	SEASON HIGHS
POINTS:	8 vs. Radford, 11/07/22
FGM:	3 (2x) LAST VS. FGCU, 12/18/22
FGA:	7 vs. Radford, 11/07/22
FTM:	3 (2X) LAST vs. Auburn, 01/26/23
FTA:	6 vs. Arkansas, 01/01/23
3FGM:	
3FGA:	
O-REBOUNDS:	6 (3X) LAST vs. AUBURN, 01/26/23
D-REBOUNDS:	5 vs. Auburn, 01/26/23
TOTAL REBOUNDS:	11 vs. Auburn, 01/26/23
Assists:	2 vs. Coastal Carolina, 11/13/22
BLOCKS:	2 (4x) last at Georgia, 01/05/23
STEALS:	2 at Florida, 01/15/23
MINUTES:	33 vs. FGCU, 12/18/22

				Field G	ioals	3-Poir	nt	F-Thr	ows		Rebo	ounds	;						Scoring		
SEASON	TEAM	GP-GS	MIN/AVG	FG-FGA	FG%	3FG-3FGA	3FG%	FT-FTA	FT%	OFF	DEF	тот	AVG	PF-FO	Α	то	BLK	STL	PTS	AVG	
2020-21	UK	14-0	94/6.7	5-14	.357	0-0	.000	4-9	.444	14	12	26	1.9	14-0	1	5	3	0	14	1.0	
2021-22	UK	25-11	444/17.7	16-32	.500	0-0	.000	23-33	.697	23	42	65	2.6	51-0	10	25	17	8	55	2.2	
2022-23	UK	20-15	379/19.0	15-45	.333	0-0	.000	16-25	.640	44	37	81	4.1	44-1	3	30	14	10	46	2.3	
тот	۹L	59-26	917/15.5	36-91	.396	0-0	.000	43-67	.642	81	91	172	2.9	109-1	14	60	34	18	115	1.9	



maddiescherr

maddlescherr

EXTRA STATS ...

22-23 Career

13

7

2

1

4

1

42

37

3

5

16

10

9

9

6

2

1

3

1

18

12

3

5

16

10

9

O.

10+ Points

15+ Points

20+ Points

25+ Points

30+ Points

35+ Points

40+ Points

10+ Rebs

2+ Steals

Double-dbls 3+ Assists

Led UK in Pts

Led UK in Rebs

Led UK in Asts

Led UK in Stls Led UK in Blks

Made 3+ 3FG

# #22 · GUARD · JR · 5-11



FLORENCE, KY. / RYLE HS / OREGON

#### 2022-23 (JUNIOR)

Covered the board against Auburn, recording 16 points, eight rebounds, three assists, two steals and two blocks ... Scored 16 points at Mississippi State, adding six rebounds, five steals, three assists and a block ... Produced 18 points, also going 8-of-8 from the line, adding six rebounds, four steals, three blocks and three assists at Florida ... Reset her career high in points for the second straight game, leading Kentucky with 25 points against then-No. 1/1 South Carolina, making five 3-pointers, adding six assists, four rebounds and a steal ... Led Kentucky with 22 points against then-No. 7/6 LSU, knocking down four 3-pointers, adding four rebounds, three assists and two steals ... Scored 12 points at Georgia, adding six rebounds, six assists, three steals and a block ... Grabbed 10 rebounds against then-No. 24/23 Arkansas, adding eight points, five steals and three assists ... Scored 11 points against Missouri, adding five rebounds, three assists and two steals ... Had six points, five rebounds, five assists and a steal against Ohio ... Led Kentucky in rebounds (9), assists (2), steals (3) and blocks (2) against then-NR/RV FGCU, adding six points ... Had seven points and five rebounds against Murray State, adding three assists, three steals and two blocks ... Produced an all-around game against then-RV/No. 24 Louisville, recording 18 points on 6-of-10 shooting, six assists, five rebounds and two blocks ... Had five rebounds, five assists and five steals in first true road game of the season at Minnesota, adding six points and two blocks ... Dished out five assists against UNC-Greensboro, adding four points, three rebounds and an assist ... Had 11 assists and eight rebounds against Dayton in the Bahamas, adding five points and four steals ... Led Kentucky with seven rebounds against then-No. 14/14 Virginia Tech in the Bahamas, adding six points, four assists and a steal ... Had eight assists against Bellarmine, adding six points, five rebounds, two steals and a block ... Scored five points against Coastal Carolina, adding two rebounds, a steal, a block and an assist ... Had a full stat line against Morehead State, leading the team with 14 points on 5-of-7 from the field, including a perfect 4-of-4 from long range, adding nine assists, six rebounds, three blocks and a steal ... Had seven assists in season opener against Radford, adding four points, six rebounds and a steal ... Scored 13 points on 5-of-7 shooting and 2-of-2 from long range, adding three rebounds, three blocks, three assists and a steal.

	CAREER HIGHS
POINTS:	25 vs. South Carolina, 01/12/23
FGM:	10 vs. South Carolina, 01/12/23
FGA:	17 at Florida, 01/15/23
FTM:	8 at Florida, 01/15/23
FTA:	8 at Florida, 01/15/23
3FGM:	5 vs. South Carolina, 01/12/23
3FGA:	8 at Kansas St., 12/18/21
O-REBOUNDS:	4 (3x) last vs. Arkansas, 01/01/23
D-REBOUNDS:	7 (2x) last vs. Auburn, 01/26/23
TOTAL REBOUNDS:	10 vs. Arkansas, 01/01/23
Assists:	11 vs. Dayton, 11/23/22
BLOCKS:	3 (2x) last at Florida, 01/15/23
STEALS:	6 vs. Carroll (MT), 1/02/22
MINUTES:	40 vs. Belmont, 3/19/22

	SEASON HIGHS
POINTS:	25 vs. South Carolina, 01/12/23
FGM:	10 vs. South Carolina, 01/12/23
FGA:	17 at Florida, 01/15/23
FTM:	8 at Florida, 01/15/23
FTA:	8 at Florida, 01/15/23
3FGM:	5 vs. South Carolina, 01/12/23
3FGA:	7 vs. South Carolina, 01/12/23
O-REBOUNDS:	4 (2x) last vs. Arkansas, 01/01/23
D-REBOUNDS:	7 (2x) last vs. Auburn, 01/26/23
TOTAL REBOUNDS:	10 vs. Arkansas, 01/01/23
Assists:	11 vs. Dayton, 11/23/22
BLOCKS:	3 (2x) last at Florida, 01/15/23
STEALS:	5 (3x) last at Mississippi State, 01/22/23
MINUTES:	39 at Missouri, 12/29/22

				Field Goals		3-Point		F-Throws		Rebounds									Sco	ring
SEASON	TEAM	GP-GS	MIN/AVG	FG-FGA	FG%	3FG-3FGA	3FG%	FT-FTA	FT%	OFF	DEF	тот	AVG	PF-FO	Α	то	BLK	STL	PTS	AVG
2020-21	Oregon	22-4	336/15.3	17-59	.288	6-19	.316	11-14	.786	16	25	41	1.9	31-0	36	27	2	25	51	2.3
2021-22	Oregon	31-28	848/27.4	55-160	.344	22-67	.328	15-19	.789	33	82	115	3.7	68-3	102	54	10	46	147	4.7
2022-23	UK	20-20	634/31.7	73-192	.380	24-75	.320	45-49	.918	40	75	115	5.8	54-3	96	58	20	47	215	10.8
TOTAL F	FOR UK	20-20	634/31.7	73-192	.380	24-75	.320	45-49	.918	40	75	115	5.8	54-3	96	58	20	47	215	10.8
тот	<b>FAL</b>	73-52	1818/24.9	145-411	.353	52-161	.323	71-82	.866	89	182	271	3.7	153-6	234	139	32	118	413	5.7



# CASSIDY ROWE



#### VIRGIE, KY. / SHELBY VALLEY HS

#### 2022-23 (FRESHMAN)

Had her first career steal against UNC-Greensboro ... Went 2-of-2 from the line against Dayton in the Bahamas, adding a rebound and an assist ... Went 2-of-2 from the line against Bellarmine, adding a rebound ... Made one steal in collegiate debut against Morehead State, playing for more than 10 minutes ... Had three assists in Kentucky's exhibition game against Pikeville, adding two rebounds.



crowe_523

Crowe_5

22-23 Career
10+ Points
15+ Points
20+ Points
25+ Points
30+ Points
35+ Points
40+ Points
Made 3+ 3FG
10+ Rebs
Double-dbls
3+ Assists
2+ Steals
Led UK in Pts
Led UK in Rebs
Led UK in Asts
Led UK in Stls
Led UK in Blks

	CAREER HIGHS	
POINTS:	2 (2x) last vs. Dayton, 11/23/22	POINTS:
FGM:		FGM:
FGA:	1 (2x) last vs. Bellarmine, 11/17/22	FGA:
FTM:	2 (2x) LAST VS. DAYTON, 11/23/22	FTM:
FTA:	2 (2x) LAST VS. DAYTON, 11/23/22	FTA:
3FGM:		<u>3FGM:</u>
3FGA:	1 vs. Bellarmine, 11/17/22	3FGA:
O-REBOUNDS:		O-REBOUNDS:
D-REBOUNDS:	1 (2x) LAST VS. DAYTON, 11/23/22	D-REBOUNDS:
TOTAL REBOUNDS:	1 (2x) LAST VS. DAYTON, 11/23/22	TOTAL REBOUNDS:
ASSISTS:	1 (2x) LAST VS. DAYTON, 11/23/22	Assists:
BLOCKS:		BLOCKS:
STEALS:	1 vs. UNC-GREENSBORO, 12/04/22	STEALS:
MINUTES:	11 vs. Morehead State, 11/11/22	MINUTES:

				Field Goals		3-Point		F-Throws		Rebounds					Scoring					
SEASON	TEAM	GP-GS	MIN/AVG	FG-FGA	FG%	3FG-3FGA	3FG%	FT-FTA	FT%	OFF	DEF	тот	AVG	PF-FO	A	то	BLK	STL	PTS	AVG
2022-23	UK	7-0	32/4.6	0-3	.000	0-1	.000	4-4	1.000	0	2	2	0.3	3-0	2	3	0	1	4	0.6
тот	۹L	7-0	32/4.6	0-3	.000	0-1	.000	4-4	1.000	0	2	2	0.3	3-0	2	3	0	1	4	0.6



## **ZENNIA THOMAS** #24 • FORWARD • FR • 6-2

#### LYNDHURST, OHIO / WARRENSVILLE HEIGHTS HS

#### 2022-23 (FRESHMAN)

Had a rebound against UNC-Greensboro ... Scored her first career field goal against Dayton in the Bahamas, adding a rebound ... Recorded a point and two rebounds against Bellarmine ... Had her first career rebound against Coastal Carolina ... Made her collegiate debut against Morehead State, playing for more than two minutes ... Came in for one play in Kentucky's exhibition game against Pikeville.



zenniathomas

#### ThomasZennia

22-23 0
10+ Points
15+ Points
20+ Points
25+ Points
30+ Points
35+ Points
40+ Points
Made 3+ 3FG
10+ Rebs
Double-dbls
3+ Assists
2+ Steals
Led UK in Pts
Led UK in Rebs
Led UK in Asts
Led UK in Stls
Led UK in Blks

C	AREER HIGHS		
POINTS:	2 vs. Dayton, 11/23/22		POINTS:
FGM:	1 vs. Dayton, 11/23/22		FGM:
FGA:	2 vs. Dayton, 11/23/22		FGA:
FTM:	1 vs. Bellarmine, 11/17/22		FTM:
FTA:	2 vs. Bellarmine, 11/17/22		FTA:
3FGM:			3FGM:
3FGA:			3FGA:
O-REBOUNDS:	1 vs. Coastal Carolina, 11/13/22		O-REBOUNDS:
D-REBOUNDS:	2 vs. Bellarmine, 11/17/22		D-REBOUNDS:
TOTAL REBOUNDS:	2 vs. Bellarmine, 11/17/22		TOTAL REBOUNDS
Assists:			Assists:
BLOCKS:			BLOCKS:
STEALS:			STEALS:
MINUTES:	5 vs. Coastal Carolina, 11/13/22		MINUTES:
		I	

	SEASON HIGHS
Points:	2 vs. Dayton, 11/23/22
FGM:	1 vs. Dayton, 11/23/22
FGA:	2 vs. Dayton, 11/23/22
FTM:	1 vs. Bellarmine, 11/17/22
FTA:	2 vs. Bellarmine, 11/17/22
3FGM:	
3FGA:	
O-REBOUNDS:	1 vs. Coastal Carolina, 11/13/22
D-REBOUNDS:	2 vs. Bellarmine, 11/17/22
Total Rebounds:	2 vs. Bellarmine, 11/17/22
Assists:	
BLOCKS:	
STEALS:	
Minutes:	5 vs. Coastal Carolina, 11/13/22

**BIO/GBG STATS** 

			Field G	ioals	3-Poiı	nt	F-Thr	ows	R	eboı	unds						Scoring	
SEASON	TEAM	GP-GS	MIN/AVG	FG-FGA	FG%	3FG-3FGA	3FG%	FT-FTA	FT%	OFF [	DEF 1	ΓΟΤ Ανα	FF-FO	Α	TO E	BLK	STL	PTS AVG
2022-23	UK	5-0	19/3.8	1-3	.333	0-0	.000	1-4	.250	2	3	5 1.0	2-0	0	1	0	0	3 0.6
TOTA	L	5-0	19/3.8	1-3	.333	0-0	.000	1-4	.250	2	3	5 1.0	2-0	0	1	0	0	3 0.6



rachel2beauty

EXTRA STATS ...

12 22 Caraar

## **ADEBOLA ADEYEYE** #25 • FORWARD • GR • 6-2

**BRAMPTON, ONTARIO / THE ROCK SCHOOL / BUFFALO** 

#### 2022-23 (GRADUATE)

Had an all-around night off the bench against Auburn, recording six points, six rebounds, two steals, two blocks and an assist ... Led Kentucky with eight rebounds at Florida, adding six points and a steal ... Had a couple timely pull-up jumpers against then-No. 1/1 South Carolina, scoring four points, adding four rebounds, an assist and a steal ... Had eight points and seven rebounds at Georgia, adding an assist and a steal ... Recorded two points, two rebounds, two blocks, two steals and an assist at Missouri ... Had six points and six rebounds against Ohio, added an assist ... Recorded four points and four rebounds against then-NR/RV FGCU, adding a block ... Had four steals against UNC-Greensboro, adding eight points on 4-of-4 shooting, five rebounds and an assist ... Scored four points against Dayton in the Bahamas, adding three rebounds and a steal ... Earned her first Kentucky start against then-No. 14/14 Virginia Tech in the Bahamas, recording two points, five rebounds, two assists and a steal ... Recorded six points against Bellarmine, adding five rebounds ... Contributed six points against Coastal Carolina, adding two rebounds ... Scored four points and recorded seven rebounds against Morehead State, adding three steals and an assist ... Recorded nine rebounds in the season opener against Radford, adding six points ... Had 15 rebounds in Kentucky's exhibition game against Pikeville, adding eight points, three assists and a steal.

	22-23	Career	:11
10+ Points		22	ille
15+ Points		7	
20+ Points			
25+ Points			
30+ Points			
35+ Points			
40+ Points			
Made 3+ 3FG	ì		
10+ Rebs		12	
Double-dbls		6	
3+ Assists			
2+ Steals	3	17	
Led UK in Pts			
Led UK in Rel	os 3	3	
Led UK in Ast	S		
Led UK in Stls	5 2	2	
Led UK in Blk	s 3	3	

	CAREER HIGHS
POINTS:	17 at Akron, 3/02/22
FGM:	8 (4x)
FGA:	14 vs. Oklahoma, 11/21/21
FTM:	5 (2x) last vs. Miami (OH), 2/26/20
FTA:	8 AT WESTERN MICH., 2/12/20
3FGM:	
3FGA:	1 AT AKRON, 3/04/20
O-REBOUNDS:	9 vs. Oklahoma, 11/21/21
D-REBOUNDS:	10 vs. Eastern Mcihigan, 1/18/20
Total Rebounds:	14 (2x) last vs. Eastern Mich., 1/18/20
Assists:	2 (5x) last vs. Virginia Tech, 11/21/22
BLOCKS:	4 vs. Toledo, 1/23/21
Steals:	4 (2x) LAST VS. UNC-GREENSBORO, 12/04/22
Minutes:	33 vs. Eastern Michigan, 1/18/20

	SEASON HIGHS
POINTS:	8 (2x) last at Georgia, 01/05/23
FGM:	4 (2x) last at Georgia, 01/05/23
FGA:	7 vs. Dayton, 11/23/22
FTM:	2 (5x) last at Florida, 01/15/23
FTA:	4 at Florida, 01/15/23
3FGM:	
3FGA:	
O-REBOUNDS:	4 vs. Virginia Tech, 11/21/22
D-REBOUNDS:	7 vs. Radford, 11/07/22
TOTAL REBOUNDS:	9 vs. Radford, 11/07/22
Assists:	2 vs. Virginia Tech, 11/21/22
BLOCKS:	2 (2x) last vs. Auburn, 01/26/23
STEALS:	4 vs. UNC-GREENSBORO, 12/04/22
Minutes:	26 vs. South Carolina, 01/12/23

**BIO/GBG STATS** 

				Field G	oals	3-Poir	nt	F-Thre	ows		Rebo	unds							Sco	ring
SEASON	TEAM	GP-GS	MIN/AVG	FG-FGA	FG%	3FG-3FGA	3FG%	FT-FTA	FT%	OFF	DEF	тот	AVG	PF-FO	Α	то	BLK	STL	PTS	AVG
2018-19	UB	33-24	352/10.7	27-61	.443	0-0	.000	13-21	.619	42	58	100	3.0	70-0	3	26	12	11	67	2.0
2019-20	UB	31-23	612/19.7	77-140	.550	0-1	.000	28-49	.571	95	110	205	6.6	111-8	13	38	14	15	182	5.9
2020-21	UB	24-19	413/17.2	51-90	.567	0-0	.000	19-34	.559	49	61	110	4.6	80-2	4	16	15	11	121	5.0
2021-22	UB	28-17	566/20.2	82-146	.562	0-0	.000	17-30	.567	78	94	172	6.1	93-6	9	22	16	23	181	6.5
2022-23	UK	20-5	335/16.7	32-58	.552	0-0	.000	11-18	.611	29	51	80	4.0	58-3	9	16	8	16	75	3.8
TOTAL F	OR UK	20-5	335/16.7	32-58	.552	0-0	.000	11-18	.611	29	51	80	4.0	58-3	9	16	8	16	75	3.8
тот	AL	136-88	2278/16.7	269-495	.543	0-1	.000	88-152	.579	293	374	667	4.9	412-19	38	118	65	76	626	4.6



# **EMMA KING** #34 • GUARD • SR • 5-10



#### **STANFORD, KY. / LINCOLN COUNTY HS**

#### 2022-23 (SENIOR)

Knocked down a 3-pointer against Auburn ... Grabbed two rebounds and dished out an assist in five minutes at Georgia ... Made her first start this season against then-No. 24/23 Arkansas, recording two points, two blocks, a rebound and a steal ... Had six points and two rebounds at Missouri ... Scored four points against Ohio, adding an assist and a steal ... Had two assists and a rebound against UNC-Greensboro ... Huge defensively against Dayton in the Bahamas, adding two rebounds, two assists, a steal and a block ... Recorded one assist and one steal in two minutes of action against then-No. 14/14 Virginia Tech in the Bahamas ... Had a block and a steal against Bellarmine ... Scored four points against Coastal Carolina ... Had five points and two assists against Morehead State ... Scored four points in Kentucky's exhibition game against Pikeville, adding two assists and a rebound.

EXT	RA	STA	<b>\TS</b>	

Emma_King34

Emma_King34

 $\left( O\right)$ 

22-23	Career
10+ Points	1
15+ Points	
20+ Points	
25+ Points	
30+ Points	
35+ Points	
40+ Points	
Made 3+ 3FG	
10+ Rebs	
Double-dbls	
3+ Assists	5
2+ Steals	1
Led UK in Pts	
Led UK in Rebs	
Led UK in Asts	1
Led UK in Stls	1
Led UK in Blks 2	4

C/	AREER HIGHS
POINTS:	10 vs. Auburn, 1/25/22
FGM:	5 vs. Auburn, 1/25/22
FGA:	13 vs. Auburn, 1/25/22
FTM:	2 v(2x) last vs. Ohio, 12/21/22
FTA:	2 (6x) last vs. Ohio, 12/21/22
3FGM:	2 vs. Mount St. Mary's, 11/05/19
<u>3FGA:</u>	8 at Vanderbilt, 1/27/22
O-REBOUNDS:	2 at Vanderbilt, 1/27/22
D-REBOUNDS:	3 (2x) last vs. Auburn, 1/25/22
Total Rebounds:	4 vs. Auburn, 1/25/22
Assists:	4 AT ALABAMA, 2/13/22
BLOCKS:	2 (4x) last vs. Arkansas, 01/01/23
STEALS:	2 vs. Vanderbilt, 2/17/22
MINUTES:	33 AT LSU, 1/30/22

-	SEASON HIGHS
POINTS:	6 at Missouri, 12/29/22
FGM:	3 at Missouri, 12/29/22
FGA:	8 vs. Coastal Carolina, 11/13/22
FTM:	2 vs. Оню, 12/21/22
FTA:	2 vs. Оню, 12/21/22
<u>3FGM:</u>	1 (2x) last vs. Auburn, 01/26/23
<u>3FGA:</u>	4 vs. Morehead State, 11/11/22
O-REBOUNDS:	
D-REBOUNDS:	2 (3x) last at Georgia, 01/05/23
TOTAL REBOUNDS:	2 (3x) last at Georgia, 01/05/23
ASSISTS:	2 (3x) last vs. UNC-Greensboro, 12/04/22
BLOCKS:	2 vs. Arkansas, 01/01/23
STEALS:	1 (5x) last vs. Arkansas, 01/01/23
MINUTES:	18 (2x) last vs. Coastal Carolina, 11/13/22

				Field Goals		3-Point		F-Throws		Rebounds									Scoring	
SEASON	TEAM	GP-GS	MIN/AVG	FG-FGA	FG%	3FG-3FGA	3FG%	FT-FTA	FT%	OFF	DEF	тот	AVG	PF-FO	Α	то	BLK	STL	PTS	AVG
2019-20	UK	15-0	105/7.0	7-31	.226	4-19	.211	3-5	.600	0	3	3	0.2	11-0	6	4	0	2	21	1.4
2020-21	UK	5-2	44/8.8	0-12	.000	0-4	.000	2-2	1.000	0	5	5	1.0	5-0	5	4	0	2	2	0.4
2021-22	UK	26-2	359/13.8	26-78	.333	3-32	.094	3-5	.600	6	26	32	1.2	23-0	31	29	8	9	58	2.2
2022-23	UK	17-1	152/8.9	10-37	.270	2-19	.105	2-2	1.000	0	10	10	0.6	10-0	12	13	4	5	24	1.4
TOTAL		63-5	660/10.5	43-158	.272	9-74	.122	10-14	.714	6	44	50	0.8	49-0	54	50	12	18	105	1.7