Kentucky Wildcats vs. Auburn Tigers January 26 at 7 p.m. ET Memorial Coliseum (8,000) in Lexington, Ky.

UK Athletics Communication and Public Relations · (859) 396-0368 · UKathletics.com Cami Moore · (859) 396-0368 · camiranmoore@uky.edu

TV - SEC Network+ **PBP: Jeff Piecoro** Analyst: Christi Thomas

November

2

Radio - UK Sports Network **PBP: Darren Headrick** 630AM WLAP (Lexington)

2022-23 KENTUCKY SCHEDULE

Live Stats kentuckystats.com

Tickets (home games) UKathletics.com/tickets Reserved - \$10 General Admission - \$8 Kids/Seniors - \$5

Follow the Cats Twitter: @KentuckyWBB Instagram: @KentuckyWBB Facebook: /KentuckyWBB

PIKEVILLE (EXH) W, 93-45 RADFORD W, 82-78 **SEC NETWORK+** W, 73-48 SEC NETWORK+ W, 79-53 COASTAL CAROLINA SEC NETWORK+ BELLARMINE SEC NETWORK+ W, 63-45 L, 82-74 **FloHoops FloHoops** W, 70-44 W, 82-56 SEC NETWORK+ W, 80-74 Big Ten Network+ L. 86-72 **ESPN** SEC NETWORK L, 51-44 **SEC NETWORK+** L, 69-63 **OHIO UNIVERSITY SEC NETWORK+** W, 95-86 SEC Network L, 74-71 **SEC NETWORK+** L, 71-50 L, 64-60 SEC Network SEC NETWORK+ L, 67-48 SEC NETWORK+ L, 95-66 W, 81-75 at Florida* SEC Network at Mississippi State* SEC Network L, 77-76 AUBURN* SEC NETWORK+ 7 P.M. MISSOURI* **SEC NETWORK** 3 P.M. at South Carolina* SEC Netowork 7 p.m. **SEC NETWORK+** 7 P.M. SEC Network 7 p.m. **SEC NETWORK+** 7 P.M. at Vanderbilt* 3 p.m. SEC Network+ at Texas A&M* SEC Network 7 p.m. 2 P.M. **TENNESSEE* SEC NETWORK** • SEC Tournament SEC Network NCAA First Four ---• NCAA First, Second Rounds NCAA Regionals

April	
2	

* - SEC game

23

26

1-5

15-16

17-20

24-27

31

March

All time in ET BOLD / ALL CAPS - Home game ^ – Baha Mar Hoops Pink Flamingo Championship



NCAA Final Four

NCAA Championship

7 **MOREHEAD STATE** 11 13 17 21 vs. #14/14 Virginia Tech^ 23 vs. Dayton^ December **UNC-GREENSBORO** 4 7 at Minnesota **RV/#24 LOUISVILLE** 11 16 **MURRAY STATE** NR/RV FGCU 18 21 29 at Missouri* January 1 #24/23 ARKANSAS* 5 at Georgia* 8 #7/6 LSU* **#1/1 SOUTH CAROLINA*** 12 15 22 26 29 February 2 9 ALABAMA* 13 at Ole Miss* 16 **GEORGIA*** 19

WOMEN'S BASKETBALL[®]

Record: 9-10, 1-6 SEC Home: 6-6 | Away: 2-3 | Neutral: 1-1 Ranking: NR (AP) / NR (Coaches) Last Game: def. by Mississippi State (A), 77-76 Head Coach: Kyra Elzy (Tennessee, '99/'01) Overall: 46-31 (.597) (Third Season) at UK: 46-31 (.597) (Third Season)

Record: 11-8, 1-6 SEC Home: 10-3 | Away: 0-4 | Neutral: 1-1 Ranking: NR (AP) / NR (Coaches) Last Game: def. Ole Miss (H), 77-76 (OT) Head Coach: Johnnie Harris (Arkansas Baptist, '96) Overall: 21-26 (.447) (Second Season) at Auburn: 21-26 (.447) (Second Season)

QUICK FACTS

The University of Kentucky women's basketball team is in its 49th season in 2022-23, holding a 891-579 (.606) overall record. Kentucky plays host to Auburn for its annual We Back Pat game. During the matchup, the Pat Summitt Foundation is rewarding the University of Kentucky's Sanders-Brown Center on Aging with a \$25,000 grant. Kentucky is coming off a brutal loss at Mississippi State, 77-76, on the road last Sunday. The Wildcats led for more than 22 minutes in the game, but a foul and the Bulldogs' make at the line with under five seconds remaining in the game left the Cats heartbroken. The Wildcats, who are the youngest team in the league with 10 newcomers and six freshmen, have been so close, holding at least a 10-point lead in four of its six Southeastern Conference losses this season. For just the second time this season and for the second straight game, three players scored at least 15 points, including Robyn Benton (24), Jada Walker (22) and Maddie Scherr (16). It also marked the first game this season that two players scored at least 20 points. Three Cats have reset their career highs in scoring over the last four games, including Scherr (22 vs. LSU, 25 vs. USC), Benton (29 at Florida) and Walker (22 at Mississippi State). The Wildcats are ranked first in the conference and eighth nationally in turnovers forced per game (22.0), while their also ranked first --in the league in steals per game (10.8). The Cats have outscored --their opponents, 436-332, in points off turnovers this season, while more than 32.8 percent of their points scored have been off turnovers. Meanwhile, a trio of Cats are ranked in the league's top five in . --steals and steals per game, including Walker (1st 47, 1st 2.47), Scherr (2nd 45, 2nd 2.37) and Benton (5th 37, 4th 2.06). • The Wildcats are beginning to find a groove from behind the arc. The Cats have knocked down at least six shots from long range in six of their eight SEC games. They only accomplished that feat in four of their 12 nonconference games this season. The Wildcats are coming off a historical run last season, claiming .

the 2022 SEC Women's Basketball Tournament title when, defeating No. 1 South Carolina, 64-62, at Bridgestone Arena in Nashville, Tennessee, last March.

R



ENTUCKY



2022-23 KENTUCKY ROSTER

	NUMERICAL						
No.	Name	Pos.	CI.	Ht.	Hometown / High School / Previous College		
0	Tionna Herron	С	6-4	Fr.	Desoto, Texas / Desoto High School		
1	Robyn Benton	G	5-9	Gr.	Conyers, Ga. / Greater Atl. Christian Aca. / Auburn		
2	Saniah Tyler	G	5-6	Fr.	Florissant, Mo. / Incarnate Word Academy		
3	Kennedy Cambridge	G	5-8	Fr.	Nashville, Tenn. / Ensworth HS		
4	Eniya Russell	G	6-1	Jr.	Baltimore, Md. / Saint Vincent Pallotti HS / S. Carolina		
5	Blair Green	G	6-2	Gr.	Harlan County, Ky. / Harlan County HS		
11	Jada Walker	G	5-7	So.	Richmond, Va. / Henrico HS		
13	Ajae Petty	F	6-3	Jr.	Baltimore, Md. / Baltimore Polytechnic Inst. / LSU		
20	Amiya Jenkins	G	5-10	Fr.	Lawrenceburg, Ky. / Anderson County HS		
21	Nyah Leveretter	F	6-3	Jr.	Blythewood, S.C. / Westwood HS		
22	Maddie Scherr	G	5-11	Jr.	Florence, Ky. / Ryle HS / Oregon		
23	Cassidy Rowe	G	5-6	Fr.	Virgie, Ky. / Shelby Valley HS		
24	Zennia Thomas	F	6-2	Fr.	Lyndhurst, Ohio / Warrensville Heights HS		
25	Adebola Adeyeye	F	6-2	Gr.	Brampton, Ontario / The Rock School / Buffalo		
34	Emma King	G	5-10	Sr.	Stanford, Ky. / Lincoln County HS		

ALPHABETICAL

No.	Name	Pos.	CI.	Ht.	Hometown / High School / Previous College
25	Adebola Adeyeye	F	6-2	Gr.	Brampton, Ontario / The Rock School / Buffalo
1	Robyn Benton	G	5-9	Gr.	Conyers, Ga. / Greater Atl. Christian Aca. / Auburn
3	Kennedy Cambridge	G	5-8	Fr.	Nashville, Tenn. / Ensworth HS
5	Blair Green	G	6-2	Gr.	Harlan County, Ky. / Harlan County HS
0	Tionna Herron	С	6-4	Fr.	Desoto, Texas / Desoto High School
20	Amiya Jenkins	G	5-10	Fr.	Lawrenceburg, Ky. / Anderson County HS
34	Emma King	G	5-10	Sr.	Stanford, Ky. / Lincoln County HS
21	Nyah Leveretter	F	6-3	Jr.	Blythewood, S.C. / Westwood HS
13	Ajae Petty	F	6-3	Jr.	Baltimore, Md. / Baltimore Polytechnic Inst. / LSU
23	Cassidy Rowe	G	5-6	Fr.	Virgie, Ky. / Shelby Valley HS
4	Eniya Russell	G	6-1	Jr.	Baltimore, Md. / Saint Vincent Pallotti HS / S. Carolina
22	Maddie Scherr	G	5-11	Jr.	Florence, Ky. / Ryle HS / Oregon
24	Zennia Thomas	F	6-2	Fr.	Lyndhurst, Ohio / Warrensville Heights HS
2	Saniah Tyler	G	5-6	Fr.	Florissant, Mo. / Incarnate Word Academy
11	Jada Walker	G	5-7	So.	Richmond, Va. / Henrico HS

Coaching Staff

ENTUCKY

Head Coach: Kyra Elzy (Tennessee, 1999, 2001) – 3rd season, 11th at Kentucky
Assoc. Head Coach: Niya Butts (Tennessee, 2000; Tennessee Tech, 2002) – 2nd season, 12th at UK
Assistant Coach: Amber Smith (Kentucky, 2011) – 5th season, 12th at UK (*player/support staff*)
Assistant Coach: Jen Hoover (Wake Forest, 1991) – 1st season

PRONUNCIATION

ADEBOLA ADEYEYE TIONNA HERRON AMIYA JENKINS NYAH LEVERETTER ENIYA RUSSELL MADDIE SCHERR ZENNIA THOMAS SANIAH TYLER

ADD-IE-BOLA ADD-IE-YAY-YAY TEA-ON-UH HAIR-IN UH-ME-UH NIGH-UH LEV-ER-ETT-ER EH-NIGH-UH SHEER ZE-NIGH-UH SUH-NIGH-UH

BY CLASS

Graduate Students (3)

Adebola Adeyeye Robyn Benton Blair Green

Seniors (1)

Emma King

Juniors (4)

Nyah Leveretter Ajae Petty Eniya Russell Maddie Scherr

Sophomores (1)

Jada Walker

Freshmen (6)

Kennedy Cambridge Tionna Herron Amiya Jenkins Cassidy Rowe Zennia Thomas Saniah Tyler

BY HEIGHT

5-6	Cassidy Rowe
	Saniah Tyler
5-7	Jada Walker
5-8	Kennedy Cambridge
5-9	Robyn Benton
5-10	Amiya Jenkins
	Emma King
5-11	Maddie Scherr
6-1	Eniya Russell
6-2	Adebola Adeyeye
	Blair Green
	Zennia Thomas
6-3	Nyah Leveretter
	Ajae Petty
6-4	Tionna Herron





2022-23 KENTUCKY TV / RADIO CHART



TIONNA HERRON 0

C - 6-4 - Fr. Desoto, Texas (Desoto High School)



G - 5-9 - Gr. Conyers, Ga. (Greater Atlanta Christian/Auburn)



G - 5-6 - Fr. Florissant, Mo. (Incarnate Word Academy)



G - 5-8 - Fr. Nashville, Tenn. (Ensworth HS)



G - 6-1 - Jr. Baltimore, Md. (Saint Vincent Pallotti HS/ South Carolina)



BLAIR GREEN

G - 6-2 - Gr. Harlan County, Ky. (Harlan County HS)



G - 5-11 - Jr. Florence, Ky. (Ryle HS/Oregon)



KYRA ELZY

Head Coach Third Season (11th Overall at Kentucky)



G - 5-7 - So. Richmond, Va. (Henrico HS)



G - 5-6 - Fr. Virgie, Ky. (Shelby Valley HS)



NIYA BUTTS

Associate Head Coach Seventh Season (12th Overall at Kentucky)



F - 6-3 - Jr. Baltimore, Md. (Baltimore Polytechnic Inst./LSU)



F - 6-2 - Fr. Lyndhurst, Ohio (Warrensville Heights HS)



AMBER SMITH

Assistant Coach Fifth Season (12th Overall at Kentucky)



G - 5-10 - Fr. Lawrenceburg, Ky.

(Anderson County HS)



F - 6-2 - Gr. Brampton, Ontario (The Rock School/Buffalo)



JEN HOOVER

Assistant Coach First Season (First Overall at Kentucky)



NYAH LEVERETTER

> F - 6-3 - Jr. Blythewood, S.C. (Westwood HS)

21



G - 5-10 - Sr. Stanford, Ky. (Lincoln County HS)



Assistant Athletics Director **Director of Operations** Ninth Season (14th Overall at Kentucky)

KENTUCKY women's basketball



BY THE BIG BLUE NUMBERS

Kentucky na<mark>tives</mark> on the team

wins in Kentucky Women's Basketball history

number of wins for Kentucky inside Memorial Coliseum

former Miss Kentucky Basketballs on the team

percent graduation rate for four-year players under Coach Elzy at Kentucky

years of collegiate coaching experience as a full-time assistant or head coach for Elzy, Butts, Smith and Hoover combined

wins by Kyra Elzy as head coach of the Kentucky Wildcats

straight semesters with a overall team GPA above a 3.0

number of newcomers on the team

straight seasons ranking top 25 in national attendance

NCAA Tournament appearances since 2009-10 season

Kyra Elzy is the eighth head coach in program history

		,
1	South Carolina(28)	20-0
2	Ohio State	19-0
3	Stanford	19-2
4	LSU	19-0
5	UConn	17-2
6	Indiana	17-1
7	Notre Dame	16-2
8	UCLA	17-3
9	Utah	16-2
10	lowa	15-4
11	Maryland	16-4
12	Virginia Tech	16-3
13	Michigan	16-3
14	Oklahoma	16-2
15	North Carolina	14-5
16	Duke	17-2
17	Gonzaga	19-2
18	Iowa State	13-4
19	Arizona	15-4
20	NC State	15-5
21	Villanova	18-3
22	Illinois	16-4
23	Middle Tennessee	16-2
24	Florida State	18-4
25	Colorado	15-4

NATIONAL POLLS (WEEK 12) THE ASSOCIATED PRESS TOP 25

Other UK opps receiving votes: Tennessee 47, Arkansas 2, Alabama 1

	USA TODAY/COACHES PRESEASON TOP 25	
1	South Carolina(32)	20-0
2	Stanford	19-2
3	LSU	20-0
4	UConn	18-2
5	Ohio State	19-1
6	Indiana	18-1
7	Notre Dame	16-2
8	lowa	16-4
9	Utah	17-2
10	Virginia Tech	16-3
11	Maryland	16-4
12	Oklahoma	16-2
13	UCLA	17-3
14	Arizona	15-4
15	Iowa State	13-4
16	Duke	17-2
17	Michigan	16-4
18	NC State	15-5
19	North Carolina	14-5
20	Gonzaga	19-2
21	Villanova	18-3
22	Illinois	16-4
23	Oregon	13-6
24	Arkansas	17-5
25	South Florida	18-4

Other UK opps receiving votes: Tennessee 40, Florida Gulf Coast 18, Louisville 1

	WEEK-BY-WEEK	
DATE	AP	COACHES
Preseason		RV
Week 2		
Week 3		
Week 4		
Week 5		
Week 6		
Week 7		
Week 8		
Week 9		
Week 10		
Week 11		
Week 12		





GAME NOTES

THE KENTUCKY-AUBURN SERIES

INSIDE THE SERIES

- Kentucky and Auburn are tied in the all-time meetings, 26-26, in a series that began in 1980.
 - UK leads AU in games played in Lexington, 12-10.
- The Wildcats have won 15 of the last 16 matchups against the Tigers, including the last eight straight.
- Kentucky's largest margin of victory is +44 (97-53) on Jan. 20, 2013 at home.
- Kentucky's largest margin of defeat is -42 (46-88) on Feb. 10, 1996 at Auburn.

The Last 10 Meetings: Kentucky-Auburn

Date	Score	Outcome (Site)	Date	Score	Outcome (Site)
2/27/22	90-62	W(H)	2/1/18	65-48	W(H)
1/25/22	67-55	W(A)	1/2/17	64-60	W(A)
1/21/21	76-71	W(A)	1/17/16	54-47	W(H)
1/27/20	68-61	W(H)	1/3/16	61-66	L(A)
2/07/19	78-68	W(A)	1/8/15	78-57	W(H)

LAST TIME AGAINST AUBURN

- Former Wildcat Rhyne Howard made a school record eight three-pointers in her final home game on her way to a season-high 32 points as Kentucky thumped Auburn, 90-62, on Feb. 27, 2022 at Memorial Coliseum.
 - Howard started quickly, scoring 16 points in the first period and 24 in the first half. For the game, she made 11-of-20 from the field, including eight of 13 from behind the arc and two of three at the line on her way to 32 points.
- Former Wildcats Dre'una Edwards had 25 points and seven rebounds in the win, while then-freshman Jada Walker had 15 points and a career-high nine rebounds.
- Kentucky made 32-of-63 (50.8 percent) from the floor, including 10-of-20 (50 percent) from behind the arc in the game, which was UK's sixth straight win.
 - Auburn made just 21 of its 72 shots (29.2 percent), including just two of nine (22.2 percent) from long range.
- The Cats' bench outscored the Tiger's reserves 34-10, while Kentucky also held a 15-11 advantage in fast-break points.

WE BACK PAT & SEC WIN CHALLENGE

- Kentucky is celebrating We Back Pat week when it hosts Auburn on Jan. 26.
 - It is a week-long initiative focused on bringing awareness and recognition to the Pat Summitt Foundation, which supports nonprofit organizations delivering care to patients with Alzheimer's disease, providing resources for caregivers and families and conducting research for treatment and care.
 - The cause is near and dear to the UK women's basketball program, as Kyra Elzy and Niya Butts are products of the Pat Summitt era.
- During the Wildcats-Tigers matchup, the Pat Summitt Foundation will be rewarding UK's Sanders-Brown Center on Aging with a \$25,000 grant.
- In conjunction with We Back Pat week, University of Kentucky women's basketball head coach Kyra Elzy and her husband Dexter Lander created the SEC Win Challenge.
 - For more than 10 years now, the SEC Win Challenge calls on coaches and fans in the league to take part in the initiative by pledging an amount per win of their favorite team. As a result, the SEC Win Challenge has raised hundreds of thousands of dollars for the Pat Summitt Foundation.

PROBABLE STARTERS



Coming off back-to-back, 20-plus scoring games (29 at Florida, 24 at Mississippi State) ... Also had a careerhigh seven assists at MSU on Jan. 22 ... Second the SEC in FT% (82.5) ... Has scored in double digits in all 18 games she has played in this season ... Has made a 3-pointer in the last 13 straight games ... Joined the 1,000-point club after 19 points at Georgia on Jan. 5.

	AIR GREEN	G GR.	6-2	
PPG	RPG	APG	SPR	MPG
8.5	2.5	0.7	0.4	26.3

Has hit a 3-pointer in seven of the last nine games ... Coming off seven points at Mississippi State on Jan. 22 ... Sat out last season with a ruptured Achilles.

#11 JA	ADA WALKE	R G SO	5-7	
PPG	RPG	APG	SPR	MPG
13.5	3.2	3.3	2.5	29.9

Coming off three straight games of at least 17 points (17 vs. USC, 19 at Florida, 22 at MSU) ... Leading the conference in steals (47) and steals per game (2.5) ... Third in the conference in free-throw percentage (81.2) ... Has scored in double digits in 14 games this season ... Recorded first career double-double on points (21) and assists (10) against Coastal Carolina on Nov. 13.



Had four rebounds and two steals in win at Florida ... Has made a block in four of the last seven games.

		23		
#22 N	IADDIE SCH	IERR G J	R 5-11	
PPG	RPG	APG	SPR	MPG
10.5	5.6	4.9	2.4	31.4

Had 16 points, six rebounds, five steals and three assists at Mississippi State on Jan. 22 ... Five straight games of at least 15 points ... Second in the SEC with 4.9 assists per game ... Has dished out at least three assists in 17 games this season ... Second in the SEC in both steals per game (2.37) and steals (45).



SEC 0-2 1-4

0-0 0-0 1-6 0-0

1-6 1-5

0-1

0-1 0-2

1-4 1-2

1-0

0-0 0-0

0-0

1-6 1-6

1-4 0-1

0-1 0-0

0-0 0-2 1-4 1-2 0-1 0-3

0-0 1-3 0-2 0-0 0-5

1-1

1-2 0-4 1-3 0-3

1-0 0-0 0-3 0-0 1-6

0-3 N/A

0-0 0-0 0-0

1-3 0-3 0-1 1-4 0-2

0-2 0-0 1-6 0-0 1-2 0-4

0-4 0-0 1-6 0-0 0-0

1-4 0-2 1-6 1-6 1-3

0-1 0-0 0-0 0-0 0-0

0-0 0-0 0-0 0-3 0-0

0-0 1-3 0-0

0-0 0-1 1-5 0-0 0-0 0-0

KENTUCKT S RECORD	WHEN.
	ALL
Leading or tied at halftime	8-2
Trailing at halftime	1-8
Shoot 50 percent or higher	2-0
Shoot 60 percent or higher	0-0
Shoot less than 50 percent	7-10
Shoot higher percentage than opp.	4-1
Shoot lower percentage than opp	5-9
Opp. shoot worse than 50 percent	7-9
Opp. shoot 50 percent or higher	2-1
Opp. shoot 60 percent or higher	1-1
Score less than 60 points	0-3
Score 60 or more points	9-7
Score 70 or more points	8-4
Score 80 or more points	5-0
Score 90 or more points	1-0
Score 100 or more points	0-0 3-0
Opp. score less than 50 points	6-10
Opp. score 50 or more points Opp. score 60 or more points	4-9
Opp. score 70 or more points	4-9
Opp. score 80 or more points	1-3
Opp. score 90 or more points	0-1
Opp. score 100 or more points	0-0
Outrebound or same as opponent	6-3
Outrebounded by opponent	3-7
Commit fewer turnovers than opp.	8-5
Commit same turnovers as opp.	0-1
Commit more turnovers than opp.	1-4
Commit single digit turnovers	0-0
Force 20 or more turnovers	8-4
Force 25 or more turnovers	4-2
Force 30 or more turnovers	2-0
Make 6 or more 3-pointers	3-6
Make 5 or fewer 3-pointers	6-4
Opp. make 6 or more 3-pointers	4-3
Opp. make 5 or fewer 3-pointers	5-7
Game decided by 10 pts or less: Game decided by 1-5 pts:	4-6
Game decided by 1-5 pts:	1-3
Game decided by 6-10 pts:	3-3
Game decided by 11-15 pts:	0-1
Game decided by 16+ pts:	5-3
Overtime games:	0-0
Televised games:	8-9
SEC Network+	6-4
Big Ten Network+	1-0
ESPNU	0-0
ESPN2	0-0
ESPN SEC Network	0-1 1-4
SEC Network	
Games vs. AP ranked opponents: Games vs. AP Top 10	0-4 0-2
Games following a loss:	3-6
Games following a win:	5-4
More points in the paint than opp.:	6-2
Fewer points in the paint than opp.:	3-7
Same points in the paint than opp.:	0-1
More points off turnovers:	9-3
Fewer points off turnovers:	0-6
Same points off turnovers:	0-1
More bench points than opp.:	7-3
Fewer bench points than opp.:	2-7
Same bench points as opp.:	0-0
More 2nd-chance points than opp.:	6-3
Fewer 2nd-chance points than opp.:	3-5
Same 2nd-chance points as opp.:	0-2
At least one UK player scores 10+:	9-10
At least two UK players score 10+:	9-10
At least two UK players score 10+: At least three UK players score 10+	9-10 8-5
At least two UK players score 10+: At least three UK players score 10+ At least four UK players score 10+:	9-10 8-5 2-1
At least two UK players score 10+: At least three UK players score 10+ At least four UK players score 10+: At least five UK players score 10+:	9-10 8-5 2-1 1-0
At least two UK players score 10+: At least three UK players score 10+ At least four UK players score 10+: At least five UK players score 10+: At least six UK players score 10+:	9-10 8-5 2-1 1-0 0-0
At least two UK players score 10+: At least three UK players score 10+ At least four UK players score 10+: At least five UK players score 10+: At least six UK players score 10+: At least seven UK players score 10+:	9-10 8-5 2-1 1-0 0-0 0-0
At least two UK players score 10+: At least three UK players score 10+ At least four UK players score 10+: At least five UK players score 10+: At least six UK players score 10+: At least seven UK players score 10+: At least eight UK players score 10+:	9-10 8-5 2-1 1-0 0-0 0-0 0-0 0-0
At least two UK players score 10+: At least three UK players score 10+ At least four UK players score 10+: At least five UK players score 10+: At least six UK players score 10+: At least seven UK players score 10+: At least eight UK players score 10+: On Monday:	9-10 8-5 2-1 1-0 0-0 0-0 0-0 1-1
At least two UK players score 10+: At least three UK players score 10+ At least four UK players score 10+: At least five UK players score 10+: At least six UK players score 10+: At least seven UK players score 10+: At least seven UK players score 10+: On Monday: On Tuesday:	9-10 8-5 2-1 1-0 0-0 0-0 0-0 1-1 0-0
At least two UK players score 10+: At least three UK players score 10+ At least four UK players score 10+: At least five UK players score 10+: At least six UK players score 10+: At least seven UK players score 10+: At least eight UK players score 10+: On Monday: On Tuesday: On Wednesday:	9-10 8-5 2-1 1-0 0-0 0-0 0-0 1-1 0-0 3-0
At least two UK players score 10+: At least three UK players score 10+ At least four UK players score 10+: At least five UK players score 10+: At least six UK players score 10+: At least seven UK players score 10+: At least eight UK players score 10+: On Monday: On Tuesday: On Tuesday: On Thursday:	9-10 8-5 2-1 1-0 0-0 0-0 1-1 0-0 3-0 1-3
At least two UK players score 10+: At least three UK players score 10+ At least four UK players score 10+: At least five UK players score 10+: At least six UK players score 10+: At least seven UK players score 10+: At least seven UK players score 10+: On Monday: On Tuesday: On Tuesday: On Friday:	9-10 8-5 2-1 1-0 0-0 0-0 0-0 1-1 0-0 3-0 1-3 1-1
At least two UK players score 10+: At least three UK players score 10+ At least four UK players score 10+: At least five UK players score 10+: At least six UK players score 10+: At least seven UK players score 10+: At least seven UK players score 10+: On Monday: On Tuesday: On Tuesday: On Thursday: On Friday: On Saturday:	9-10 8-5 2-1 1-0 0-0 0-0 1-1 0-0 3-0 1-3
At least two UK players score 10+: At least three UK players score 10+ At least four UK players score 10+: At least five UK players score 10+: At least six UK players score 10+: At least seven UK players score 10+: At least seven UK players score 10+: On Monday: On Tuesday: On Tuesday: On Friday:	9-10 8-5 2-1 1-0 0-0 0-0 1-1 0-0 3-0 1-3 1-1 0-0
At least two UK players score 10+: At least three UK players score 10+ At least four UK players score 10+: At least five UK players score 10+: At least six UK players score 10+: At least six UK players score 10+: At least eight UK players score 10+: On Monday: On Tuesday: On Tuesday: On Thursday: On Friday: On Saturday: On Saturday: On Sunday:	9-10 8-5 2-1 1-0 0-0 0-0 0-0 1-1 0-0 3-0 1-3 1-1 0-0 3-5
At least two UK players score 10+: At least three UK players score 10+ At least four UK players score 10+: At least five UK players score 10+: At least six UK players score 10+: At least six UK players score 10+: At least eight UK players score 10+: On Monday: On Tuesday: On Tuesday: On Friday: On Friday: On Saturday: On Saturday: On Sunday: In November:	$\begin{array}{c} 9-10\\ 8-5\\ 2-1\\ 1-0\\ 0-0\\ 0-0\\ 1-1\\ 0-0\\ 3-0\\ 1-3\\ 1-1\\ 0-0\\ 3-5\\ 5-1\\ \end{array}$
At least two UK players score 10+: At least three UK players score 10+ At least four UK players score 10+: At least five UK players score 10+: At least six UK players score 10+: At least seven UK players score 10+: At least seven UK players score 10+: On Monday: On Tuesday: On Tuesday: On Tursday: On Friday: On Saturday: On Saturday: In November: In December:	$\begin{array}{c} 9-10\\ 8-5\\ 2-1\\ 1-0\\ 0-0\\ 0-0\\ 1-1\\ 0-0\\ 3-0\\ 1-3\\ 1-1\\ 0-0\\ 3-5\\ 5-1\\ 3-4\\ 1-5\\ 0-0\\ \end{array}$
At least two UK players score 10+: At least three UK players score 10+ At least four UK players score 10+: At least five UK players score 10+: At least six UK players score 10+: At least six UK players score 10+: At least eight UK players score 10+: On Monday: On Tuesday: On Tuesday: On Friday: On Friday: On Saturday: On Saturday: In November: In December: In January: In February: In March:	$\begin{array}{c} 9-10\\ 8-5\\ 2-1\\ 1-0\\ 0-0\\ 0-0\\ 1-1\\ 0-0\\ 3-0\\ 1-3\\ 1-1\\ 0-0\\ 3-5\\ 5-1\\ 3-4\\ 1-5\\ 0-0\\ 0-0\\ \end{array}$
At least two UK players score 10+: At least three UK players score 10+ At least four UK players score 10+: At least five UK players score 10+: At least six UK players score 10+: At least six UK players score 10+: At least eight UK players score 10+: On Monday: On Tuesday: On Tuesday: On Thursday: On Friday: On Saturday: On Saturday: On Saturday: In November: In December: In January: In February:	$\begin{array}{c} 9-10\\ 8-5\\ 2-1\\ 1-0\\ 0-0\\ 0-0\\ 1-1\\ 0-0\\ 3-0\\ 1-3\\ 1-1\\ 0-0\\ 3-5\\ 5-1\\ 3-4\\ 1-5\\ 0-0\\ \end{array}$
At least two UK players score 10+: At least three UK players score 10+ At least four UK players score 10+: At least five UK players score 10+: At least six UK players score 10+: At least six UK players score 10+: At least eight UK players score 10+: On Monday: On Tuesday: On Tuesday: On Friday: On Friday: On Saturday: On Saturday: In November: In December: In January: In February: In March:	$\begin{array}{c} 9-10\\ 8-5\\ 2-1\\ 1-0\\ 0-0\\ 0-0\\ 1-1\\ 0-0\\ 3-0\\ 1-3\\ 1-1\\ 0-0\\ 3-5\\ 5-1\\ 3-4\\ 1-5\\ 0-0\\ 0-0\\ \end{array}$

SCHERR EFFORT: STUFF THE STATS

- Junior guard Maddie Scherr is coming off five straight games scoring at least 15 points including back-to-back games of resetting her career high in both points scored (22 pts, 25 pts) and field goals (10 FG, 10 FG). Meanwhile, both of those 20-plus scoring games came against top-five ranked opponents (LSU, South Carolina).
- The Florence, Kentucky, native is the only player in the Southeastern Conference that has at least 90 assists (93) **and** 40 steals (45). She is also just shy of averaging at least 5.0 in three statistical categories.
 - 10.5 points per game
 - 5.6 rebounds per game (leads the team)
 - 4.9 assists per game (leads the team)
- She is ranked second three of the league's statistical categories:
 - Second in the SEC in assists per game (4.9).
 - Second in the SEC steals (45).
 - Second in the SEC in steals per game (2.37).

PRIMETIME OR SHOWTIME

- Her nickname is primetime, but coach calls her showtime.
 - Regardless of what you call her, Robyn Benton is known for turning on in big moments.
- That is evident by her 22.4 points per game in UK's five true road games this season, including the top two scoring performances of her career (29 at Florida, 24 at Mississippi State).
- Benton scored a career-high 29 points, including 17 points in the fourth quarter, in Kentucky's win at Florida on Jan. 15.
 - She also went 10-of-10 from the line in that game. It marked the second time this season she has made 10 free throws *(first at Missouri on Dec. 29)*. Meanwhile, she is shooting 87.9 percent from the line in SEC action this season (29-33).
 - She made at least one 3-pointer for the 12th straight game.
- The graduate guard has scored in double digits in all 18 games that she has played in this season, and she has led Kentucky in scoring in nine games in 2022-23.
 - Before this season, she had only led UK in scoring on two instances.
 - She eclipsed 1,000 career points at Georgia on Jan. 5.
 - She is the only current Wildcat with at least 1,000 career points.
- Fun Fact: Benton has a degree in broadcast journalism and is currently working on a masters in business administration.

FRESHMAN FEVER

- Kennedy Cambridge, a freshman guard from Nashville, Tennessee, has won the heart of Big Blue Nation for her gritty and scrappy style of play.
 - It may never show up on the stat sheet, but Cambridge is going to get on the floor and make momentum-changing hustle plays.
- Some of her single-game career highs this season include nine points, eight rebounds, three assists and three steals.
- Midway through the season, she joked that she wanted people to start calling her, "lil' foh," like "little four."
- Fun Fact: There are seven Cambridge brothers and sisters, including her, and they're all athletic. Her two older brothers, Desmond and Devan, are playing basketball at Arizona State. Her older sister, Jordyn, is an All-Southeastern Conference Defensive Teamer at Vanderbilt and her younger sister, Jaloni, is ESPN's Class of 2024 No. 1 high school girls basketball player in the country.





WHAT KYRA ELZY IS PREACHING RIGHT NOW ...

- You have to have a "built different" mentality.
- I am looking for progression, not perfection.
- I'm not coaching effort; they want to win.
- We have been knocked down, but we are not defeated.
- Stay the course, we are doing some good things.
- You win together, you lose together.
- We brought 10 new people into the fold and we still have solid team chemistry.

COMEBACK CATS

- Kentucky had a huge road win at Florida, 81-75, on Jan. 15 to snap a five-game losing streak and earn its first win in the Southeastern Conference this season.
- The Wildcats, who were down 16 points in the second quarter and six points at halftime, only led the game for 10 minutes and 33 seconds.
 - It marked Kentucky's largest deficit overcome in a win against an SEC opponent in program history (16 points).
 - It marked the fourth comeback of 16 points in a win against an SEC opponent in program history, most recently on Feb. 14, 2013 against South Carolina.
 - It tied Kentucky's largest deficit overcome in a win in an SEC road game (16 points). Kentucky also came back from 16 points down at Ole Miss on Feb. 8, 2007 in a victory.
 - For the first time this season, three Cats scored at least 15 points.
 - Robyn Benton led UK with a career high 29 points, while she scored 17 of those 29 points in the fourth quarter alone. Benton also went 10-of-10 from the line.
 - Jada Walker added 19 points, while Maddie Scherr contributed 18 points.
- The Wildcats forced the Gators to commit 24 turnovers, while committing just 15 themselves, while the Cats outscored the Gators, 28-13, in points off turnovers.
 - Kentucky made a season-high 17 steals in the game.

WORK IN PROGRESS

WE DON'T MAKE IT EASY

- Of Kentucky's 10 losses this season...
 - Six of those 10 losses were by 10 points or less.
 - Six of those 10 losses were to teams either ranked or receiving votes in one or both of the national polls.
 - In four of those 10 losses, Kentucky tied or led its opponent in the second half.
- Of Kentucky's six SEC losses this season, it has held at least a 10-point lead in four of those games (at Missouri, at Georgia, vs. South Carolina, at Mississippi State).

"ROLL UP YOUR SLEEVES & EARN YOUR BLUE"

- After Kentucky's loss to Murray State on Dec. 16, head coach Kyra Elzy had a message to her team, "Roll up your sleeves and earn your blue."
 - This has remained a motivational theme since then.
- That very next day, and every practice and shootaround until Monday, Dec. 26 (when they earned their blue back), the team wore solid black and solid green jerseys.

RAGE ROOM

- After Kentucky's loss at Georgia on Jan. 5, the coaching staff surprised the team with a day off practice... but not a day off.
- Sometimes you just have to mix it up and do something different.
 - The program went to "LexRage" to let off some steam. The coaching staff and players huddled in a circle and disclosed the things they wanted to "let go." Then, they separated into several rage rooms and let off some steam! They put on protective gear, cranked up the music and used bats to hit everything from printers to TVs; they even got to throw bottles at walls.

KENTUCKY UNDER COACH ELZY

KENTOCKY UNDER COACH ELZY
(2021-Present) Total Home Games
Memorial Coliseum26-9
Rupp Arena2-4
Road Games 11-14
Neutral Sites 5-4
SEC Games
Home9-9
Road9-11
Regular season, nonconference21-8
Home
Road2-3
Neutral1-1
vs. ranked teams in nonconference
SEC Tournament5-1
NCAA Tournament1-2
Leading or tied at halftime
Trailing at halftime
Shoot 50 percent or higher15-1
Shoot less than 50 percent
Shoot higher percentage than opp
Shoot lower percentage than opp
Shooting same percentage as opp0-0
Opp. shoots worse than 50 percent
Opp. shoots 50 percent or higher
Score fewer than 60 points
Score 60 or more points
Score 70 or more points
Score 80 or more points
Score 90 or more points
Score 100 or more points
Opp. scores 30 or fewer points0-0
Opp. scores 40 or fewer points
Opp. scores 50 or fewer points
Opp. scores 60 or fewer points
Opp. scores 60 or more points
Opp. scores 70 or more points 11-22
Opp. scores 80 or more points
Opp. scores 90 or more points0-2
Outrebounds or same as opponent
Outrebounded by opponent
Commits fewer turnovers than opp
Commits same turnovers as opp1-1
Commits more turnovers than opp 11-15
Force 30 or more turnovers
Makes 6 or more 3-pointers
Makes 5 or fewer 3-pointers
Game decided by 10 pts or fewer
Game decided by 1-5 pts
Game decided by 6-10 pts 10-11
Game decided by 11-15 pts 6-4
Game decided by 16+ pts 21-10
Overtime games
Televised games (including SECN+)45-29
Games vs. ranked opponents9-18
Games vs. top 10 ranked opponents
Games following a loss
Games following a win
More points in the paint than opp24-3
Fewer points in the paint than opp19-25
Same points in the paint than opp3-3
More bench points than opp
Fewer bench points than opp 10-15
Same bench points as opp2-2
More 2nd-chance points than opp27-12
Fewer 2nd-chance points than opp 17-17
Same 2nd-chance points as opp2-2
On Monday
On Tuesday2-1
On Wednesday6-1
On Thursday
On Friday
On Saturday
On Sunday
In November12-2
In December11-7
In January
In February
In March
In April0-0



SEC STANDINGS (JAN. 22)

Team	SEC	Pct.	All
LSU	8-0	1.000	20-0
South Carolina	8-0	1.000	20-0
Tennessee	8-0	1.000	16-6
Ole Miss	5-2	.714	16-4
Alabama	4-3	.571	15-5
Arkansas	4-3	.571	17-5
Mississippi State	4-3	.571	15-5
Missouri	3-4	.429	14-6
Georgia	2-5	.286	13-8
Florida	2-5	.286	13-7
Auburn	1-6	.143	11-8
KENTUCKY	1-6	.143	9-10
Texas A&M	1-7	.125	6-12
Vanderbilt	0-7	.000	9-12

CAREER DOUBLE-DOUBLES ADEBOLA ADEYEYE (6 CAREER) 2019-20 (2) 01/04/20 at Miami (OH) 16 pts, 14 rbs Eastern Michigan 01/18/20 14 pts, 14 rbs 2020-21 (1) 12/13/20 Akron 14 pts, 10 rbs 2021-22 (3) Oklahoma 11/21/21 12 pts, 13 rbs Akron 01/19/22 16 pts, 10 rbs at Ohio 01/24/22 12 pts, 10 rbs JADA WALKER (1 CAREER) 2022-23 (1) 11/13/22 Coastal Carolina 21 pts, 10 asts AJAE PETTY (2 CAREER) 2022-23 (2) **UNC-Greensboro** 12/04/22 10 pts, 12 rbs at Minnesota 12/07/22 16 pts, 12 rbs

TRACKIN' TURNOVERS

- The Wildcats have won or tied the turnover battle in 14 of 19 games this season.
 - The Cats have forced 17 of their 19 opponents into at least 17 turnovers.
 - The Cats have forced 12 of their 19 opponents into at least 20 turnovers.
 - The Cats have forced six of their 19 opponents into at least 25 turnovers.
 - The Cats have forced two of their 19 opponents into at least 30 turnovers.
- Kentucky leads the Southeastern Conference in turnovers forced per game (22.0).
- More than 32.8 percent of the Cats' points have been off turnovers.
 - The Wildcats have outscored their opponents in points off turnovers, or on one occasion, tied their opponent in points off turnovers, in 13 of 19 games this season.
 - The Wildcats have outscored their opponents, 436-332, in points off turnovers in 2022-23.

I'LL HAVE THE COMBO

- Returning sophomore guard Jada Walker and junior transfer guard Maddie Scherr have taken on familiar, yet new, roles this season, playing as combo guards.
 - Walker is known for her speed, attacking and explosive play making, while Scherr is known for being methodical, picking a part the defense and making opponents pay for their defensive mistakes.
- Fun Fact: Both guards have had games recording double-digit assists this season.

RING SEASON

- A 2022 SEC Championship ring simply wasn't enough for Blair Green, so she added another.
- University of Kentucky men's basketball guard CJ Fredrick proposed to Green over the Christmas break.
 - The two hit it off in the training room last season, both recovering from injuries, and they have been inseparable ever since.

PORTAL PICKUP

- Kentucky's four transfers have made an immediate impact, despite three of the four transfers coming off the bench for most of the season.
 - Maddie Scherr has started every game this season, while Adebola Adeyeye has made five starts this season, but is currently not in the starting lineup.
- Through the exhibition game and 19 games this season, UK's four transfers have accounted for 32.6 percent of its scoring efforts (479 of 1,422) and 46.4 percent of its rebounding efforts (332 of 716).
 - The transfers had their best collective performance this season in both points and rebounds against Ohio on Dec. 21. The four Cats were responsible for 41 points of 95 total points and 23 rebounds of 36 total rebounds.
 - All four transfers contributed to both points and rebounds in the game.
- The four transfers are averaging more than 18.4 minutes per game through the exhibition game and 19 games thus far in 2022-23.
 - All four transfers have played in every game this season except for Eniya Russell, who has had a couple of minor health setbacks.

Transfers Leading Kentucky Through 19 Games in 2022-23

Name	Pts	Rbs	Asts	Stls	Blks
Adebola Adeyeye		3		1	2
Ajae Petty		8			6
Eniya Russell					1
Maddie Scherr	3	5	15	9	8



WHAT YOU DON'T KNOW ABOUT NYAH LEVERETTER

- Junior forward Nyah Leveretter is never late and lives a very structured life. Coming from a military family, the lessons she has learned about organization and discipline directly translate to her life as a student athlete.
 - The junior was born at Fort Campbell, Kentucky, an Army base that sits right on the border of Tennessee and the Bluegrass State. She lived there for a few years and moved to Japan once she turned five.
- Being in a military family, there are some ideals and practices that become so normal you don't realize it.
 - "I'm a very structured person. Like very. And I didn't realize it until I was around other people who weren't as structured," Leveretter said. "I felt like I was a structure maniac, and they weren't and it drives me insane. When people are late to things, it makes me tick so bad. And I didn't realize it was because I was raised this way."
- This shows up for her as a student as well.
 - "Even when I'm turning in assignments, I don't like turning things in late,"
 Leveretter said. "I don't ever do that. If I don't have an A, or at least a B, I'm mad at myself, like really mad."

SKKRRRTT SKKRRRTT, ROAD WIN

- Kentucky defeated Minnesota, 80-74, on Dec. 7 at Williams Arena in Minneapolis, Minn.
 - The Wildcats defeated their first Big Ten Conference opponent in a true road game since Dec. 1, 2004, when Kentucky won at Northwestern, 70-63.
 - The Wildcats scored their most points in a true road game against a Power Five nonconference opponent (80) since Nov. 19, 1998 at Ohio State (92).
- Four Wildcats scored in double digits for the first time this season, as the Cats scored at least 80 points for the third time this season (their 3-0 this season when scoring at least 80 points).
 - Jada Walker led with 19 points, while Robyn Benton scored 18 points, including 12 points in the third quarter. Ajae Petty had a career-high 16 points (and 12 rebounds for her second straight double-double), as Blair Green added 11 points.

BIG BLUE BAHAMAS (NOV. 19-25)

KENTUCKY GOES 1-1

- Kentucky rallied in the final three quarters against No. 14/14 Virginia Tech, but came up short, falling, 82-74, in the first game of the Baha Mar Hoops Pink Flamingo Championship.
 - The Wildcats trailed by 18 points entering the final period but outscored the Hokies, 25-15, in the stanza.
 - The Cats got 17 points from Jada Walker and 13 points from Robyn Benton. Ajae Petty had 12 points, while Maddie Scherr had six points, seven rebounds and four assists before fouling out.
- Kentucky earned a win over Dayton, 70-44, in its final game of the championship, as the Wildcats held the Flyers to the fewest amount of points they have held a team to all season.
 - Maddie Scherr had an outstanding all-around game for the Cats. She scored just five points but dished out 11 assists, grabbed eight rebounds and had four steals. Jada Walker had 11 points and three steals in the game.

20-POINT SCORING GAMES

ROBYN BENT	ON	7
23	vs. Missouri	02/27/20
22	vs. DePaul	12/09/21
20	vs. Louisville	12/11/22
22	vs. Ohio	12/21/22
22	at Missouri	12/29/22
29	at Florida	01/15/23
24	at Mississippi State	01/22/23
JADA WALKE	R	5
21	at LSU	01/30/22
21	vs. Mississippi State	03/03/22
21	vs. Coastal Carolina	11/13/22
20	vs. UNC-Greensboro	12/04/22
22	at Mississippi State	01/22/23
MADDIE SCH	ERR	2
22	vs. LSU	01/08/22
25	vs. South Carolina	01/12/23
BLAIR GREEN	I	1
22	vs. Vanderbilt	01/17/21

UK IN NCAA/SEC STATS

UK IN	NCAA/S	SEC S	STATS	
TE/	AM (AS OF	JAN.	24)	
Category	NCAA Ran	k S	EC Rank	Stat
Ast/TO Ratio	141		10	0.86
Asts/game	77		5	15
Blks/game	77		8	3.9
FG%	146		11	41.3
FG% defense	287		13	42.6
			14	20.7
Fouls/game	329			
FT Attempts	120		9	18.05
FT%	148		4	71.1
FT Made/game	117		10	12.84
Reb. margin	258		11	-2.5
Def. Rebs/game	341		14	20.9
Off. Rebs/game	57		6	13.7
Rebs/game	262		13	34.58
Scoring Def.	272		14	68.2
Scoring Margin	178		12	1.8
Scoring Off.	105		10	69.9
Steals/game	22		1	10.8
	215		6	17.9
3FG Atm./game				
3FG%	292		13	27.4
3FG% defense	264		12	32.3
3FG/game	262		11	4.9
TO margin	35		2	4.47
TOs Forced	8		1	22
TOs/game	257		13	17.5
W-L%	201		12	47.4
			656	CTAT
INDIVIDUAL Assist/TO Ratio	r	ICAA	SEC	STAT
Maddie Scherr		132	8	1.66
Jada Walker		249	14	1.11
Assists Maddie Scherr		42	4	93
Assists Per Game				
Maddie Scherr		40 244	2	4.9
Jada Walker Field Goal Percent	age	244	12	3.3
Robyn Benton	0	202	12	40.9
Field Goals Robyn Benton		116	10	108
Free-Throw Percer	ntage	110	10	100
Robyn Benton		100	2	82.5
Jada Walker Free Throws		121	3	81.2
Robyn Benton		105	7	66
Points		07		200
Robyn Benton Points Per Game		97	9	308
Robyn Benton		74	5	17.1
Steals		25	1	47
Jada Walker Maddie Scherr		35 44	<u>1</u> 2	47
Robyn Benton		129	5	37
Steals Per Game		12	1	2 / 7

Jada Walker

Maddie Scherr

Robyn Benton

FUN IN THE SUN

.

- The Wildcats enjoyed seven days and six nights at the luxurious Baha Mar Resort in Nassau, The Bahamas, during the Thanksgiving week.
 - While basketball was at the forefront of the "business trip," there was no shortage of free time to explore all that the resort had to offer and there was plenty to explore!
 - With just a short walk from their rooms, the team and staff enjoyed half a dozen pools, the stunning shorelines, a beachfront waterpark, water activities, more restaurants than you can count on two hands and so much more.
- The team also enjoyed one dinner off the resort at "Twisted Lime," while they also recovered from all of their fun in the sun with a yoga session in the middle of their stay.
- The tropical triumph against Dayton made their Thanksgiving Day celebrations, the next day, all the more merrier, as the team and staff (and all the families that traveled, too, there was so many!) gathered for their last meal together on the island before departing Friday.

AJAE PETTY STEPPIN' UP

PETTY IN PARADISE

- Ajae Petty had a career outing in The Bahamas (Nov. 19-25).
 - The junior transfer from LSU put together back-to-back, 12-point scoring games to tie her career high in scoring against both then-No. 14 Virginia Tech and Dayton.
 - It marked the first instance this season she had scored in double figures, doing it not once, but twice.
- During the championship, she also set career highs in field-goals made (6 vs. Tech), field-goal attempts (9 vs. Dayton), offensive rebounds (5 vs. Dayton) and minutes played (20 vs. Dayton).
 - She also tied her career high in assists (1 vs. Dayton) and steals (2 vs. Dayton).

DOUBLE-DOUBLE STREAK

.

2.47

2.37

2.06

43

54

119

2

4

- Petty came off the bench to record her first career double-double on 10 points and a career-high 12 points in just 16 minutes against UNC-Greensboro on Dec. 4.
 - It marked the third straight game she scored in double digits.
 - It marked the third game this season she has led the team in rebounds.
 - She has made at least two steals the last three straight games.
 - She added two blocks and two steals.
- Petty had her second straight double-double on a career-high 16 points and a career-high tying 12 rebounds on a career-high 30 minutes at Minnesota on Dec. 7.
 - The last time a player had back-to-back double-doubles was Dre'una Edwards (18 points, 14 rebounds) against Mississippi State on March 3, 2022 and (13 points, 10 rebounds) against LSU on March 4, 2022.
 - It marked the fourth straight game she scored in double digits.
 - It marked the fourth game this season she has led the team in rebounds.
 - She added one assist and one steal.

JADA WALKER'S DOUBLE-DOUBLE

- In her third game of the season against Coastal Carolina on Nov. 13, Jada Walker recorded the first double-double of her career, leading Kentucky with a career-high tying 21 points and a career-high 10 assists. She also added a season-high five steals, three rebounds and a block.
 - Her career-high 10 assists were five more than her previous career high.
 - Her career-high 10 assists was the most assists recorded in a game to that point in the season among all players in the Southeastern Conference.
 - Her 21-point game marked just the third instance in her career she has recorded 20+ points.
 - She became just the sixth Kentucky player since the turn of the century to record a double-double on points and assists, while her 21 points were the fourth-most points recorded among all-time Kentucky players who have recorded a double-double on points and assists.
 - Also in that game, she went 3-of-3 from long range.



KENTUCKY. WOMEN'S BASKETBALL

DIRTY JOBS (FOR A CAUSE)

- After a three-hour practice and just one day before its home game against UNC-Greensboro, all 15 of the University of Kentucky women's basketball players volunteered two hours at the Lexington Hope Center on Dec. 3.
- This wasn't just your average-joe volunteering, either, these Cats got their hands dirty.
 First, the team cleaned almost 100 mattress pads.
 - Using disinfectant wipes, Clorox spray and paper towels, the Cats made an assembly line in order to clean both sides of almost a hundred mattress pads that homeless folks regularly use to find a spot on the floor and sleep on at the Lexington Hope Center.
 - Second, the team scrubbed two hallways worth of windows, walls and floors.
 - They sprayed down the windows and the walls, wiping them clean, attacked the base boards, swept the hallways and even mopped.
- **Fun Fact:** Kyra Elzy is on the board of the Lexington Hope Center. Less than a week prior to the team volunteering there, the program hosted the inaugural Hoops and Heels event on Nov. 29, connecting female business leaders with our players. Thanks to the event, more than 300 pairs of heels were also donated to the Lexington Hope Center that night.

THE RETURNING FIVE

- Kentucky women's basketball has five returners in guards Robyn Benton, Blair Green, Emma King and Jada Walker and forward Nyah Leveretter.
 - Green is returning for her fifth year. She sat out last season with a ruptured Achille's tendon suffered in the preseason. Green, who was a member of the Class of 2018 alongside best friend and roommate Rhyne Howard, who was selected the WNBA's No. 1 draft pick, has played in 90 games and made 25 starts during her three active seasons at Kentucky (2018-21). She averaged 5.7 points on 41.2 percent shooting from the field, including 59 3-pointers on 33.3 percent shooting from long range.
 - The Wildcats are expecting point guard Walker to step into a greater leadership role despite being just a sophomore. In 2021-22, the rookie played in 31 games and made 22 starts, including the last 18 straight games of the season. That included Kentucky's 10-game win streak en route to its 2022 Southeastern Conference Women's Basketball Tournament title, a run that included knocking off four straight teams (Mississippi State, LSU, Tennessee, South Carolina) in the tournament to win the title. Walker averaged 10.4 points per game and 3.0 rebounds per game last season and combined for 64 assists and 47 steals. She was named a 2022 SEC All-Freshman Team member last season, Kentucky's first since Green and Howard were both named to the list in 2019.
 - Benton returned to the Bluegrass for her fifth year of collegiate eligibility and her third year as a Cat. She played in 25 games last season, making nine starts, providing 8.8 points per game and 2.5 rebounds per game. Benton hit a season-high trio of 3s in Kentucky's win over Tennessee in the 2022 SEC Tournament. Meanwhile, she made 25 of her 67 attempts from long range last season.
 - King took on a larger role as a junior last season, playing in a career-high 26 games and making two starts. She scored 58 points on the season, adding 32 rebounds, 31 assists, nine steals and eight blocks.
 - Junior Leveretter is stronger and more confident than ever before. She played in 25 games last season, earning 11 starts, making a big impact on the boards, combing for 65 rebounds in 2021-22. She went 50.0 percent from the field, too, connecting on 16 of her 32 shots last season.

STAT SUPERLATIVES

UK career statistical superlatives among current players:

Most Games Played for UK: Blair Green, 109

Most Games Started: Jada Walker, 41

Consecutive Games Started: Blair Green, 37 Jada Walker, 37

Games with Double-Figure Scoring:

	<u>2022-23</u>	Career
Robyn Benton	18	57
Jada Walker	14	31
Maddie Scherr	8	12
Blair Green	7	24
Ajae Petty	7	8
Eniya Russell	1	3
Adebola Adeyeye		22

Current Streak of Consecutive Games Played with Double-Figure Scoring: Robyn Benton, 18 Maddie Scherr, 5 Jada Walker, 3

Current Streak of Consecutive Games with Double-Figure Rebounding:

Games with a Double-Double:

	<u>2022-23</u>	Career
Adebola Adeyeye		6
Ajae Petty	2	2
Jada Walker	1	1
Current Streak of Co	onsecutive Gan	nes with

Current Streak of Consecutive Games with Double-Double:

40-point games: 	<u>2022-23</u> 	Career
30-point games:	<u>2022-23</u>	Career
20-point games:	2022-23	Career
Robyn Benton	5	7
Jada Walker	3	5
Maddie Scherr	2	2
Blair Green		1

Current Streak of Consecutive 20-point games: Robyn Benton, 2

Current Streak of Consecutive Games with a 3-pointer: Robyn Benton, 13 Blair Green, 2 Jada Walker, 1 Maddie Scherr, 1 Kennedy Cambridge, 1

Current Streak of Consecutive Games with at least one steal: Maddie Scherr, 10 Jada Walker, 6 Kennedy Cambridge, 6 Robyn Benton, 2 Ajae Petty, 1







WE HAVE OUR HANDS FULL, LITERALLY!

- UK has the youngest team in the conference in 2022-23.
- Kentucky brought in 10 newcomers (six freshmen, four transfers) for 2022-23.
 - UK's newcomers include two former Miss Kentucky Basketball's in Amiya Jenkins (freshman) and Maddie Scherr (junior transfer).
 - UK's four transfers come from prominent programs in Adebola Adeyeye (Buffalo), Ajae Petty (LSU), Maddie Scherr (Oregon) and Eniya Russell (South Carolina).
 - Fun Fact: Kentucky's four transfers actually have one more combined starts (45) than its five returners from 2021-22, so it may be a new team, but it has experience.
- Kentucky is tied with Georgia for the most newcomers in the Southeastern Conference this season.

Newcomers in the SEC (Freshmen and Transfers)

	-		
No.	Team	No.	Team
3	Arkansas	7	Florida
3	South Carolina	7	Mississippi State
3	Missouri	9	Ole Miss
4	Texas A&M	9	LSU
5	Vanderbilt	9	Auburn
6	Tennessee	10	Kentucky
6	Alabama	10	Georgia

BALTIMORE BABIES

- Ajae Petty, a junior transfer from LSU, and Eniya Russell, a junior transfer from South Carolina, are reunited at last.
- The pair of Baltimore natives first met while playing on their middle school basketball team. They played several seasons together until they were separated by high school transfers and college commitments, only to be finally reunited as teammates this season.
 - "Living with Eniya has made this transfer a lot smoother for me, especially with having someone to relate to," Petty said.
 - This duo joined the team with a secret weapon knowing what to expect from one another at all times.
 - "I know when she wants the ball and where she wants it," Russell said. "I know what she's capable of. We've been playing together for so long, I just know her game."
- Fun Fact: If you ask them both the biggest difference between their prior programs and Kentucky, they will simultaneously say, "conditioning!"

OPEN-HEART SURGERY: TIONNA HERRON

- Tionna Herron, a freshman center, is recovering from successful open-heart surgery.
- The Wildcat, who was operated on on Aug. 24, returned to campus on Oct. 1, where she is continuing rehabilitation until she receives the all-clear to return to normal activity.
- Prior to Herron arriving in Lexington in June, she was made aware of a structural abnormality involving her heart. When she got to campus to begin her collegiate career, UK Athletics consulted second opinions and surgical repair was recommended before returning to athletics at a high level. Herron underwent successful open-heart surgery at Texas Children's Hospital in Houston, Texas.
- Herron, a 6-4 post from DeSoto, Texas, signed with Kentucky during the early signing period in November 2021. She was labeled a four-star prospect by ESPN.com and was ranked the 11th-best post player and 69th-best overall player in the class of 2022. The athletic newcomer joined the program after leading DeSoto High School to back-to-back 6A Texas State Championships, including a 28-2 record in 2020-21 and a 35-2 record in 2021-22. Last season, she started for a squad that was ranked No. 1 in MaxPreps' Preseason Top 25 and No. 2 in MaxPreps' Final Top 25.
 - Herron was named a two-time Texas Association of Basketball Coaches All-State selection her junior and senior years, averaging 16.0 points, 8.0 rebounds and 2.0 blocks last season.
- There is no timetable on her return to game action.
- **Fun Fact:** Kenneth Horsey, starting offensive guard and team captain on the Kentucky football team, also had successful open-heart surgery in 2018. He reached out to Herron on Twitter, unprompted, on his own, wishing her well and offering to talk with her about the tribulations she may be going through whenever she needs it.

BLUE HEART AWARD

- Kentucky head coach Kyra Elzy and the coaching staff give out a "Blue Heart Award" to one player after every game in honor of Tionna Herron (and her Big Blue Heart).
- The player that is recognized with the Blue Heart Award will have displayed resiliency and toughness in the game.

LEADERSHIP COMMITTEE

- The coaching staff formed a "leadership committee" over the summer. It includes returners Blair Green, Emma King, Nyah Leveretter and Jada Walker and transfers Maddie Scherr and Adebola Adeyeye.
 - It was just the four returners on the committee at first King, Green, Walker, Leveretter – but coach told them they could vote two more members onto the committee before practice officially began in September. That was Scherr and Adeyeye, a testament to their early impressions on the program.



THE "BUILT DIFFERENT" WIN CHALLENGE

Kentucky uses a point system in practice to measure performance named the "Built Different" win challenge, which is honored to one player each week. The weekly winners get to sit out of sprints in practice.

Week-by-Week Challenge Winners

Week	Winner(s)	Week	Winner(s)
1.	Nyah Leveretter	11.	Amiya Jenkins, Zennia Thomas
2.	Cassidy Rowe	12.	Adebola Adeyeye
3.	Cassidy Rowe	13.	Cassidy Rowe, Jada Walker
4.	Emma King	14.	Adebola Adeyeye, Jada Walker
5.	Cassidy Rowe	15.	Nyah Leveretter
6.	Emma King	16.	Eniya Russell
7.	Adebola Adeyeye		
8.	Jada Walker		
9.	Emma King		
10.	Jada Walker		

Point Breakdown

Point(s)	Action
1 point	Winning a practice drill
	Sprint winner
	50-50 plays
	Hustle plays
	100 shots outside of practice (max 5 pts / 500 shots)
3 points	Making 10 FTs in a row in one minute during shooting drill
4 points	Steal & score in live drill
5 points	Charge in live drill
	Force a defensive 5-sec. call in live drill
	Winning a "mini-game scenario"
	Black press execution

MAMBA & MAMBACITA SKILLS ACADEMY

- The Mamba & Mambacita Sports Foundation partnered with the University of Kentucky men's and women's basketball programs to put on its second ever Mamba & Mambacita Sports Foundation Skills Academy on Oct. 23. Held at the Joe Craft Center and historic Memorial Coliseum, the event hosted 175 underserved kids – 100 girls and 75 boys – from the Lexington area.
- Mamba & Mambacita Sports Foundation Ambassador Natalia Bryant and Mamba & Mambacita Sports Foundation Executive Director Kat Conlon represented the foundation on site, interacting with the campers throughout the afternoon.
- The event began with a spirited introduction of the Mamba & Mambacita Sports Foundation by Kentucky women's basketball head coach Kyra Elzy. That was followed by a moving speech about the Mamba Mentality Five Pillars by Kentucky men's basketball head coach John Calipari.
- The campers were then divided into 10 teams, led by the Wildcats' men's and women's basketball coaches, staff and players. The 10 teams rotated through as many stations during the two hours, where the campers learned a Kobe Bryant-inspired principle, and then took part in a practice drill related to that principle, at each stop.
- Printed materials with Kobe Bryant quotes and action photos complimented each station to serve as a visual representation of the basketball legend.

606 STRONG

- Freshman guard and Virgie, Kentucky, native Cassidy Rowe's family and community were directly affected by the Eastern Kentucky floods.
 - She tells a great story about how her parents had to trudge through knee-deep water to evacuate to their neighbor's house on higher ground.
 - Meanwhile, Rowe texted her father to see if her childhood basketball goal was ok. He told her it wasn't, it had been washed away. He ended up finding it floating down the flood stream.
 - Her home ended up being ok, just some property damage. However, many, many folks around neighborhood were not so fortunate.
 - Rowe and her family were and continue to be very active in their community in the aftermath of the flooding, handing out meals and cleaning.
- Rowe, Blair Green, Emma King and alumna Maci Morris all natives of Eastern Kentucky or otherwise known as the 606 - hosted a "606 Camp" for 606 residents at North Laurel High School in August.
 - The cost to attend was \$40 per player or \$60 for two in a family, while all proceeds from the camp went directly to the Foundation for Appalachian Kentucky Crisis Fund.

BUILDING CHEMISTRY IN THE OFFSEASON

- With 10 newcomers, you need a lot of team bonding and this team has had it.
 - They took a boxing class early on... if you ask the girls they might tell you it was not all that fun, it was actually hard work!
 - The team took a trip to KingsIsland.
 - They went bowling at Lex Live.
 - They painted together at Painting with a Twist.
 - The team partnered with the men's basketball team to host a Kentucky Flood Relief Telethon to support those affected by the Eastern Kentucky flooding. UK raised more than 2 million dollars in one night of hosting the telethon (\$2,410,000).
 - One of the more popular team bonding activities the team did was they took a trip to Eastern Kentucky to support those affected by the flood devastation. First, in Letcher County, the players and coaches cleaned children's feet and fitted those kiddos for new shoes. Then, the team went over to Perry County and hosted a fun day at the park where local kids were encouraged to stop by, grab some free children's books and meet players and staff.
 - The team also spent an hour and a half at the Lexington Walk to End Alzheimers, playing with kids in the kids zone. Elzy is very passionate about Alzheimers because of her close relationship with the late and great Pat Summitt, but many others in our program are, too, including Emma King who treated an Alzheimers patient.
 - The Wildcats went to the Lexington Roots & Heritage Festival to meet fans in the community.

KENTUCKY WOMEN'S BASKETBALL



MISS KENTUCKY

The program currently has two Miss Kentucky Basketball honorees reppin' Blue and White. Something to note about Miss Kentucky Basketball is there is only one! The commonwealth does not name a Miss Kentucky Basketball per class.

All-Time Miss Kentucky Basketballs Who Played at Kentucky

2022	Amiya Jenkins	Anderson County HS
2021	Maddie Scherr	Ryle HS
2015	Maci Morris	Bell County HS
2013	Makayla Epps	Marion County HS
2010	Sarah Beth Barnette	Lexington Christian Academy
2009	A'dia Mathies	Louisville Iroquois
2007	Rebecca Gray	Scott County HS
2006	Arnika Brown	Christian County HS
2005	Carly Ormerod	Sacred Heart HS
1992	Becky McKinley	Bullitt East HS
1986	Kris Miller	Owensboro Catholic
1980	Lisa Collins	Lauren County HS
1977	Geri Grigsby	McDowell HS
Year	Name	High School

THE MAGIC "80"

- UK holds a remarkable 379-26 (.936) record since 1974 when scoring 80 points or more.
 - The last loss came vs. DePaul on Dec. 9, 2021 when the Cats fell 94-85. UK is 10-1 this year.
- This season, the Wildcats are 5-0 when they record at least 80 points.

UK IN OVERTIME

• UK is 31-28 all-time in overtime games, including 1-1 under Kyra Elzy.

KENTUCKY ALL-TIME

• Kentucky is 891-579 (.606) in its 49th year of varsity competition.

KENTUCKY ALL-TIME AT HOME

- UK is 517-189 all-time at home (.732). Kentucky is 487-168 (.743) all-time in Memorial Coliseum and 30-23 (.566) all-time in Rupp Arena.
- If you do the math, you will notice UK's losses in Memorial Coliseum and Rupp Arena are 2 more than UK has home losses. That reason is UK's NCAA Tournament Sweet 16 game vs. Washington at Rupp Arena on March 25, 2016 and its NCAA Tournament game vs. Indiana on March 18, 1983 at Memorial Coliseum cannot count towards UK's home record.

ASSISTANT COACH JEN HOOVER

- Head coach Kyra Elzy hired an assistant coach in the offseason in Jen Hoover.
- Hoover, who was the head coach of Wake Forest from 2012-22, is the Demon Deacons' all-time winningest head coach. Hoover has 20 years of experience in Division I coaching, which included stints at California, Virginia and Memphis to name a few.
 - While at Cal, Hoover helped coach Kentucky alumna and current coaching video coordinator DeNesha Stallworth.
- Hoover has an impressive reputation for developing forwards at the highest level, in part because of her own playing career. She was inducted into the Wake Forest Sports Hall of Fame in 2002.
- Fun Fact: Hoover's daughter owns a horse and is a competitive horse rider, so the move to Lexington couldn't have been more ideal for her family. Their first mission before moving to the Bluegrass was to find a barn for the horse.

74 YEARS OF COLLEGIATE COACHING EXPERIENCE

- Of the four Kentucky coaches, three have seen time at head coach at major Power Five programs.
 - Kyra Elzy is in her third season as the head coach, then associate head coach Niya Butts was the head coach at Arizona from 2008-16, and finally, Jen Hoover was the head coach at High Point in 2011-12, then Wake Forest from 2012-22.
- Between the four of them, they have a combined 74 years of collegiate coaching experience as a full-time assistant coach or head coach.
- Fun Fact: Between Elzy, Butts and Smith, the three coaches have a combined 35 years of experience at Kentucky as a student-athlete, staff member and coach, a testament to the culture of the program and the athletic department.

#ELZYERA IS HERE TO STAY

- In just two seasons as the head coach, she has crafted an unprecedented resume.
- Elzy became the first head coach in program history to lead Kentucky to back-to-back NCAA Tournaments in their first two seasons. Before earning their second straight bid to the tournament the Wildcats accomplished something perhaps even more exciting under her tutelage. Elzy led Kentucky to its second SEC Tournament title in program history, and its first since 1982, when it defeated No. 1 South Carolina, 64-62, at Bridgestone Arena in Nashville, Tennessee, on March 6, 2022. Elzy became the fifth coach in league history to win the tournament title in the first two seasons on the job, joining Joe Ciampi (Auburn), Jim Foster (Vanderbilt), Melanie Balcomb (Vanderbilt) and Holly Warlick (Tennessee).
- Kentucky, which was the seventh seed at the conference tournament, became the second-lowest seed to ever win the SEC Women's Basketball Tournament, while Elzy's Wildcats became the only No. 7 seed in any power-five conference tournament to ever defeat the No. 1, 2, and 3 seeds en route to the conference tournament title. Moreover, the Wildcats became the fourth team to ever defeat the No. 1 team in the Associated Press Poll in the SEC Tournament championship game. In defeating the top-ranked Gamecocks, Elzy aided UK to just its second win ever against a No. 1 team in the AP Poll.





- In addition, Elzy guided Kentucky to a 10-game win streak en route to that tournament title, UK's longest win streak in conference action in a decade (2011-12).
- Her first season at the helm of the program was just as exciting for Big Blue Nation, as she led the 2020-21 Wildcats to a 6-0 start, including a win against top-15 ranked Indiana. The six straight wins to start the year were the second most in program history for a firstyear head coach. For her efforts that season, which featured an 18-6 record, including a 9-6 mark in the SEC, she was tabbed the Women's Basketball Coaches Association Spalding Maggie Dixon Division I NCAA Rookie Coach of the Year.
- The successful first season of the "Elzy Era" was highlighted by UK earning a top-20 ranking in the Associated Press Top 25 and USA Today / Coaches Top 25 polls all season long. In 2020-21, Kentucky defeated five ranked opponents, including back-to-back triumphs against top-15 teams for the first time since 2013. The two wins led Elzy to be named the espnW National Coach of the Week and the United States Basketball Writers Association tabbed UK its first-ever team of the week. UK was one of 10 teams in the nation to have four wins against top-25 NCAA NET teams entering the tournament. Elzy also became the first UK women's basketball head coach to lead her team to the NCAA Tournament in their first season at the helm.

CATS SHINE IN THE CLASSROOM

- The Wildcats have had a 3.0 team GPA or better each of the last 19 semesters, including five semesters under Kyra Elzy.
- Elzy has put an emphasis on academics since arriving on campus as an assistant coach several years ago. In 10 seasons with Coach Elzy on staff (2008-12, (2016-pres.), UK has a 100 percent graduation rate among four-year players.

Team GPA Under Head Coach Kyra Elzy

Semester	GPA
Fall 2020	3.253
Spring 2021	3.390
Fall 2021	3.179
Spring 2022	3.000
Fall 2022	3.144

PLAYING WITH DEGREES

- Three Wildcats are currently playing with undergraudate degrees and working on a masters and/or a certificate.
 - Robyn Benton has a degree in broadcast journalism and a minor in communications. She is currently working on a master's in business administration.
 - Adebola Adeyeye has a degree (from Buffalo) in social science interdisciplinary with a concentration in early childhood development. She is currently working on a health coaching graduate certificate.
 - Blair Green has two degrees in both kinesiology and human communications. She is currently working on a high performance training certificate.

18 STRAIGHT YEARS TOP 25 IN ATTENDANCE

- Kentucky has averaged 4,500 or more fans every year since 2009-10 (the 2020-21 season is not included due to COVID-19 attendance restrictions).
- The Wildcats have continuously pushed the school's attendance numbers to new altitudes, sitting inside the nation's top 25 in attendance over the last 18 seasons.
- Kentucky was involved in two of the top-25 most attended games in the nation during the 2019-20 season, including 11,256 fans against Louisville at Rupp Arena, which ranked 23rd.

ELZY CONTINUES SEC WIN CHALLENGE FOR WE BACK PACK

- In Spring 2022, head coach Kyra Elzy and her husband Dexter led the SEC Win Challenge for the 10th straight year.
- The SEC Win Challenge helps raise awareness and funds for Alzheimer's research through the Pat Summitt Foundation.

KENTUCKY SIGNS FOUR-STAR GUARD

- The University of Kentucky women's basketball program inked an athletic and versatile guard to its incoming class during the early signing period.
- Jordy Griggs of Moreno Valley, California, will join the program in the fall of 2023.
- Griggs, a 6-2 guard from Moreno Valley, California, is a four-star prospect with a 91-scout grade by ESPN.com. Griggs, who plays for Club Durant on the NIKE EYBL circuit under the guidance of Tamika Dudley, is a combo guard with size, length and versatility.
- In January, she was named the 2022 She Got Game Classic Most Valuable Player after scoring 33 points and grabbing 23 rebounds in the game. Last summer, Griggs was one of 34 athletes invited to the 2021 USA U16 Trials. She was also invited to the WOOTTEN Top 150 Camp and the Steph Curry Underrated Camp.
- Griggs, who previously attended Mater Dei High School in Santa Ana, California, and Spain Park High School in Hoover, Alabama, attended Osborne High School in Marietta, Georgia, as a junior in 2021-22. There, she was named to the region six first team after recording 21.0 points per game, 9.6 rebounds per game, 2.5 steals per game, 2.5 blocks per game and 2.3 assists per game through 25 games.
- She will begin her senior season at Montverde Academy in Montverde, Florida, this winter, a team that is coming off of the 2022 GEICO High School Nationals championship title.
- The Wildcat picked Kentucky over offers from numerous Power Five programs.

4 T 11 I I H



STARTING LINEUP RECORDS													
Team	G	G	G	G	F	Result							
Team PIKEVILLE (EXH) RADFORD MOREHEAD ST. COASTAL CAROLINA BELLARMINE vs. No. 14/14 Va. Tech vs. Dayton UNC-GREENSBORO at Minnesota RV/NO. 24 LOUISVILLE MURRAY STATE NR/RV FGCU OHIO UNIVERSITY at Missouri NO. 24/23 ARKANSAS at Georgia NO. 7/6 LSU NO. 1/1 S. CAROLINA at Florida at Mississippi State AUBURN MISSOURI at South Carolina ALABAMA at Ole Miss GEORGIA at Vanderbilt at Texas A&M TENNESSEE	G WALKER	G SCHERR	G BENTON	G GREEN GREEN GREEN GREEN GREEN GREEN GREEN GREEN GREEN GREEN GREEN GREEN GREEN GREEN GREEN GREEN GREEN GREEN GREEN	F LEVERETTER LEVERETTER LEVERETTER LEVERETTER ADEYEYE ADEYEYE ADEYEYE ADEYEYE LEVERETTER LEVERETTER LEVERETTER LEVERETTER LEVERETTER LEVERETTER LEVERETTER LEVERETTER LEVERETTER LEVERETTER LEVERETTER LEVERETTER LEVERETTER LEVERETTER	Result W, 93-45 W, 82-78 W, 73-48 W, 79-53 W, 63-45 L, 82-74 W, 70-44 W, 82-56 W, 80-74 L, 86-72 L, 51-44 L, 69-63 W, 95-86 L, 74-71 L, 71-50 L, 64-60 L, 67-48 L, 95-66 W, 81-75 L, 77-76							
Record by Lineups: 6-7 0-1 3-2	WALKER WALKER WALKER	SCHERR SCHERR SCHERR	BENTON KING BENTON	GREEN GREEN GREEN	LEVERETTER LEVERETTER ADEYEYE								

COMEBACK CATS (LARGEST COMEBACKS)

- -19 Miami (Ohio), 53-34, 16:27 in second half, (won, 77-71) 11/21/00 1.
- 2. -18 Miami (Ohio), 14:35 in second half, (won, 108-102, OT) 12/21/02
- -18 Middle Tenn., 31-13, 3:54 in first half, (won, 68-66) 1/8/89
- 4. -17 Oregon State, 38-21, 2:29 in first half (won 73-70) 11/25/04
 - -17 WKU, 30-47, 17:09 in second half, (won 76-63) 12/22/03
- -17 Villanova, 19-2, 11:52 in first half (won 63-54) 12/29/96

7.

- -16 Florida, 30-14, 8:09 in second quarter (won 81-75) 01/15/23
- -16 Louisville, 32-16, 6:44 in first half (won 77-68) 12/7/14
 - -16 South Carolina, 30-46 in second half, (won, 78-74) 2/14/13
 - Vanderbilt, 53-37, 11:19 in second half (won, 74-68) 1/6/89 -16
- Ole Miss, 24-8, 6:51 in first half (won, 69-61) 2/8/07 -16
- 11. -15 South Carolina, 45-30, 4:45 in third quarter (won, 64-62) 03/06/22 -15 Mississippi State, 72-57, 7:10 in fourth quarter (won, 81-74) 2/15/22 -15 Mississippi State, 54-39, 15:18 in second half (won, 76-67) 3/6/15
 - -14 Baylor, 40-26, 18:31 in the second half (won, 74-64) 11/17/14
- 12. -14 Louisville, 21-7, 11:16 in first half (won 69-64) 12/1/13
 - Louisville, 35-21, 15:08 in second half (won, 48-47) 2/2/12 -14
 - Florida, 20-6, 12:46 in first half (won, 71-67) 3/2/12 -14
 - -14 Mississippi St., 40-26, 18:52 in second half (won, 76-65) 3/6/10
 - Xavier, 40-26, 18:49 in second half (won, 67-62) 3/24/05 -14
 - Toledo, 32-18, 5:43 in second half (won, 85-76) 3/24/90 -14
 - -14 Auburn, 22-8, 8:36 in first half (won 91-90 2OT) 2/2/86
 - Indiana, 28-14, 6:44 in second quarter (won 72-68) 12/6/2020 -14



WHEN WAS THE LAST TIME ...

SCORING

A player scored 40+ points: 43, Rhyne Howard, at Alabama, 1-9-20 A player scored 30+ points: 32, Rhyne Howard vs. LSU, 3-4-22 A player scored 25+ points: 29, Robyn Benton at Florida, 1-15-23

A player scored 20+ points: 29, Robyn Benton; 22, Jada Walker at Mississippi State, 1-22-23

Player came off the bench to score 20 or more points: 27, Dre'una Edwards vs. S. Carolina, 3-6-22

Two players score 20 or more points in a game: 24, Robyn Benton; 22, Jada Walker at Mississippi State, 1-22-23

- Three players had 20 or more points in a game: vs. Morehead St., 11-18-15 (28, Alexis Jennings; 22, Janee Thompson; 21 Makayla Epps) Two players score 30 points or more in a game: n/a
- A player record five or more consecutive 20-plus point games: 8 by Rhyne Howard (20 at Arkansas, 2-9-20; 26 vs. MSU, 2-16-20; 21 at Ole Miss, 2-20-20; 24 vs. SC, 2-23-20; 25 vs. UGA, 2-27-20; 26 at VU, 3-1-20; 24 vs. Tennessee, 3-6-20; 26 vs. Miss. St., 3-7-20)
- A player record four or more consecutive 20-plus point games: 4 by Rhyne Howard (24 vs. Ole Miss, 1-23-22; 29 at Auburn, 1-25-22; 25 at Vanderbilt, 1-27-22; 23 at LSU, 1-30-22)
- A player record three or more consecutive 20-plus point games: 3 by Dre'una Edwards (24 at Alabama, 2-13-22; 23 vs. Miss. State, 2-15-22; 20 vs. Vanderbilt, 2-17-22)

A player record back-to-back 20-plus point games: Robyn Benton (29, at Florida, 1-15-23; 24, at Mississippi State, 1-22-23)

- A player record four or more consecutive 25-plus point games: 5 by Rhyne Howard (26 vs. UofL, 12-15-19; 29 at Cal, 12-21-19; 28 at South Carolina, 1-2-20; 37 vs. Tennessee, 1-5-20; 43 at Alabama, 1-9-20)
- A player record back-to-back 30-plus point games: Rhyne Howard 37 vs. Tennessee, 1-5-20; 43 at Alabama, 1-9-20

A player score 20+ points in the 1st half: 24, Rhyne Howard vs. Auburn, 2-27-22

- A player score 20+ points in the 2nd half and OT: 20, Dre'una Edwards at Mizzou, 2-24-22
- A player hit a last-second shot to win the game: Dre'una Edwards vs. S. Carolina, 3-6-22 (hit the game-winning 3 with 4.4 remaining in the contest to put Kentucky up 64-62)
- A freshman score 25 points or more: 25, Rhyne Howard vs. Missouri, 3-8-19

All five starters in double figures: vs. Oklahoma, 3-21-16 No player scored in double figures: vs. LSU, 1-16-03

DOUBLE-DOUBLES

A player record a double-double: Ajae Petty (16pts/12rbs) at Minnesota, 12-7-22

10-20 Game: Evelyn Akhator (14pts/23rebs) vs. Ohio State, 3-19-17
20-20 Game: Valerie Still (42 pts/20 rbs) vs. Charleston, 12-19-82
20-10 Game: Jada Walker (21pts/10asts) vs. Coastal Carolina, 11-13-22

30-10 Game: Dre'una Edwards (30pts/10rebs) at Mizzou, 2-24-22

More than one player with a double-double in the same game: Rhyne Howard (19pts/12rebs) and Dre'una Edwards (30pts/10rebs) at Mizzou, 2-24-22

- Three players with a double-double in the same game: Alexis Jennings (28pts/13rebs), Evelyn Akhator (12pts, 16rebs), Makayla Epps (21pts, 11rebs,12asts) vs. Morehead State, 11-18-15
- A player record back-to-back double-doubles: Ajae Petty

(10pts/12rebs) vs. UNC-Greensboro, 12-4-22; (16pts/12rebs) at Minnesota, 12-7-22

More than one player record back-to-back double-doubles: Rhyne Howard (29pts/10rebs) and Dre'una Edwards (17pts/13rebs)at Arkansas, 2-20-22; Rhyne Howard (19pts/12rebs) and Dre'una Edwards (30pts/10rebs) at Mizzou, 2-24-22

_ Double-Double in Points and Rebs: Ajae Petty (16pts/12rebs) at

Minnesota, 12-7-22

Double-Double in Points and Assists: Jada Walker (21pts/10asts) vs. Coastal Carolina, 11-13-22

Double-Double in Points and Blocks: n/a

- **Double-Double in Points and Steals:** Chasity Patterson (17pts/10stls) vs. Wofford, 12-19-30
- A player record four or more consecutive double-doubles: 5 by Dre'una Edwards (11pts/12rebs) vs. SC Upstate, 12-19-21; (14pts/14rebs) vs. UofL, 12-12-21, (17pts/11rebs) vs. Merrimack, 12-5-21, (19pts/10rebs) vs. WVU, 12-1-21, (122pts/11rebs) vs. La Salle, 11-27-21
- A player record five or more consecutive double-doubles: 5 by Dre'una Edwards (11pts/12rebs) vs. SC Upstate, 12-19-21; (14pts/14rebs) vs. UofL, 12-12-21, (17pts/11rebs) vs. Merrimack, 12-5-21, (19pts/10rebs) vs. WVU, 12-1-21, (122pts/11rebs) vs. La Salle, 11-27-21
- A player record a triple-double in a game: (3rd in school history) Rhyne Howard, vs. Winthrop, (22pts, 10ast, 10 rebs) 11-21-21

FIELD GOALS

Made 12 FG in a game: 14, Dre'una Edwards at Mizzou, 2-24-22
Made 13 FG in a game: 14, Dre'una Edwards at Mizzou, 2-24-22
Made 14 FG in a game: 14, Dre'una Edwards at Mizzou, 2-24-22
Made 15 FG in a game: 18, Makayla Epps vs. Mississippi State, 1-12-15
Made 16 FG in a game: 18, Makayla Epps vs. Mississippi State, 1-12-15
Made 17 FG in a game: 18, Makayla Epps vs. Mississippi State, 1-12-15
Made 18 FG in a game: 18, Makayla Epps vs. Mississippi State, 1-12-15
Made 18 FG in a game: 18, Makayla Epps vs. Mississippi State, 1-12-15
A player record a perfect game (at least five FGs made): Makayla Epps vs. Middle Tennessee, 12-12-14 (6-of-6 FGs)
5 or more players score in double figures: 5 vs. Ohio (12-21-22) - Benton (22), Petty (15), Walker (14), Green (14), Russell (14)
6 or more players score in double figures: 6 vs. WCU (12-18-18) - Wyatt (16), Morris (13), Howard (18), Murray (11), Paschal (11), Roper (12)

7 or more players score in double figures: 8 vs. Lipscomb (11-21-13) - Stallworth (14), Walker (10), Thompson (16), Goss (18), Evans (12), O'Neill (11), Pinkett (15), Harper (12)

FIELD GOALS ATTEMPTED

Attempted 29 FG in a game: 30, Makayla Epps vs. Miss. State, 1-12-15 Attempted 28 FG in a game: 30, Makayla Epps vs. Miss. State, 1-12-15 Attempted 27 FG in a game: 27, Rhyne Howard vs. Tennessee, 1-5-20 Attempted 26 FG in a game: 26, Rhyne Howard at Ole Miss, 2-4-21 Attempted 25 FG in a game: 25, Rhyne Howard vs. Ole Miss, 2-28-21 Attempted 24 FG in a game: 24, Rhyne Howard vs. Ole Miss, 2-28-21 Attempted 23 FG in a game: 23, Rhyne Howard vs. Ole Miss, 1-23-22 Attempted 22 FG in a game: 22, Robyn Benton vs. Ohio, 12-21-22 Attempted 21 FG in a game: 22, Robyn Benton vs. Ohio, 12-21-22 Attempted 20 FG in a game: 22, Robyn Benton vs. Ohio, 12-21-22 Attempted 20 FG in a game: 22, Robyn Benton vs. Ohio, 12-21-22

THREE-POINTERS

A player with 5 in a game: 5, Maddie Scherr vs. South Carolina, 1-12-23 A player with 6 in a game: 6, Rhyne Howard vs. LSU, 3-4-22 A player with 7 in a game: *8, Rhyne Howard vs. Auburn, 2-27-22 A player with 8 in a game: *8, Rhyne Howard vs. Auburn, 2-27-22 Attempted 10 or more in a game: 13, Rhyne Howard vs. Auburn, 2-27-22 Made 7+ in back-to-back games: *7, Rhyne Howard vs. Tennessee, 1-5-20; 7, Rhyne Howard at Alabama, 1-9-20

FREE THROWS

Made 10 FT in a game: 10, Robyn Benton at Florida, 1-15-23 Made 11 FT in a game: 12, Chasity Patterson vs. Murray St., 11-25-20 Made 12+ FT in a game: 12, Chasity Patterson vs. Murray St., 11-25-20



WHEN WAS THE LAST TIME ...

Attempted 10 FT in a game: 10, Robyn Benton at Florida, 1-15-23 Attempted 11 FT in a game: 11, Robyn Benton at Missouri, 12-29-22 Attempted 12 FT in a game: 14, Rhyne Howard at Ole Miss, 2-4-21 Attempted 15+ FTs in a game: 15, Makayla Epps vs. Miami,11-11-16 Hit 100% (10+ attempts): 10-of-10, Robyn Benton at Florida, 1-15-23

REBOUNDS

A player with 10+ rebounds: 10, Maddie Scherr vs. Arkansas, 1-1-23 A player with 11+ rebounds: 12, Ajae Petty at Minnesota, 12-7-22 A player with 12+ rebounds: 12, Ajae Petty at Minnesota, 12-7-22 A player with 13+ rebounds: 14, Edwards vs. Miss. State, 3-3-22 A player with 13+ rebounds: 14, Edwards vs. Miss. State, 3-3-22 A player with 15+ rebounds: 16, Rhyne Howard vs. Ole Miss, 2-28-21 A player with 16+ rebounds: 16, Rhyne Howard vs. Ole Miss, 2-28-21 A player with 16+ rebounds: 23, Evelyn Akhator vs. Ohio St., 3-19-17 A player with 18+ rebounds: 23, Evelyn Akhator vs. Ohio St., 3-19-17 A player with 19+ rebounds: 23, Evelyn Akhator vs. Ohio St., 3-19-17 A player with 19+ rebounds: 23, Evelyn Akhator vs. Ohio St., 3-19-17 A player with 20+ rebounds: 23, Evelyn Akhator vs. Ohio St., 3-19-17 A player with 21+ rebounds: 23, Evelyn Akhator vs. Ohio St., 3-19-17 A player with 25+ rebounds: 27, Valerie Still vs. National College, 2-9-82 A player with back-to-back games with 15+ rebounds: Evelyn Akhator 15 rebs at Alabama (1-12-17); 16 rebs vs. Georgia (1-15-17)

10+ Rebs in 3 consecutive games: 3, Rhyne Howard (Jan. 27-Feb. 6, 2022)

10+ Rebs in four consecutive games: 5, Dre'una Edwards (Nov. 27-Dec. 19, 2022)

10+ Rebs in five consecutive games: 5, Dre'una Edwards (Nov. 27-Dec. 19, 2022)

10+ Rebs in six consecutive games: 7, Eleia Roddy (2008)

Two players grab 10+ rebounds in a game: 12, Rhyne Howard and 10, Dre'una Edwards at Mizzou, 2-24-22

Three players grab 10+ rebounds in a game: 16, Akhator; 13, Jennings; 11, Epps vs. Morehead State, 11-18-15

ASSISTS

A player with 8+ assists in a game: 8, Jada Walker, 12-21-22 A player with 9+ assists in a game: 11, Maddie Scherr, 11-23-22

A player with 10+ assists in a game: 11, Maddie Scherr, 11-23-22

A player with 11+ assists in a game: 11, Maddie Scherr, 11-23-22 A player with 12+ assists in a game: 12, Makayla Epps vs. Morehead State, 11-18-15

BLOCKS

- A player with 5 or more blocks in a game: 6, Nyah Leveretter at Vanderbilt, 1-27-22
- A player with 6 or more blocks in a game: 6, Nyah Leveretter at Vanderbilt, 1-27-22
- A player with 7 or more blocks in a game: *7, DeNesha Stallworth vs. Texas A&M, 2-18-13

STEALS

A player with 5 steals in a game: 5, Maddie Scherr at Mississippi State, 1-22-23

A player with 6 steals in a game: 6, Robyn Benton vs. Morehead State, 11-11-22

A player with 7 steals in a game: 7, Rhyne Howard vs. Tennessee, 2-11-21 A player with 8 steals in a game: 10, Chasity Patterson vs. Wofford, 12-19-20 A player with 9 steals in a game: 10, Chasity Patterson vs. Wofford, 12-19-20 A player with 10 steals in a game: 10, Chasity Patterson vs. Wofford, 12-19-20 A player with 10 steals in a game: 11, Chasity Patterson vs. Wofford, 12-19-20

A player with 11 or more steals in a game: *11, Leslie Nichols vs. Louisville, 2-14-86

MINUTES

Played every minute of a game: 40, Rhyne Howard vs. S. Carolina, 3-6-21

Played over 40 minutes: 44, Rhyne Howard vs. TAMU, 2-6-22Played over 45 minutes: 45, Makayla Epps & Makenzie Cann at Louisville, 12-4-16

Played over 50 minutes: 51, Kastine Evans vs. Baylor - 4OT, 12-6-13

FOULS

Four or more UK players foul out in a game: Jennifer Humphrey, Sarah Elliott, Chanté Bowman, Brittany Edelen vs. Louisville, 12-3-06

THE LAST TIME KENTUCKY ...

Won a game by 20 or more pts: +26 (82-56) vs. UNC-Greensboro, 12-4-22

Won an SEC game by 20 or more pts: +28 (90-62) vs. Auburn, 2-27-22 Won a game by 30 or more pts: +34 (90-56) vs. Merrimack, 12-5-21 Won an SEC game by 30 or more pts: +42 (94-52) at Ole Miss, 2-20-20 Won a game by 40 or more pts: +45 (92-47) vs. Winthrop, 11-21-21 Won an SEC game by 40 or more points: +42 (94-52) at Ole Miss, 2-20-20 Won a game by 50 or more pts: +61 (98-37) vs. Wofford, 12/19/20 Won an SEC game by 50 or more pts: +53 (100-47) vs. Miss. St., 1-17-13 Won a game by 60 or more pts: +61 (98-37) vs. Wofford, 12/19/20 Won a game by 60 or more pts: +61 (98-37) vs. Wofford, 12/19/20 Won a game by 70 or more pts: +75 (100-25) vs. Jacksonville St.,11-15-11 Scored 100 pts or more in a game: 100 vs. Evansville, 12-5-17 Scored 100 pts or more in an SEC game: 108 vs. Ole Miss, 2-13-14 Scored 90 points or more in a game: 95 vs. Ohio, 12-21-22

Scored 90 points or more in three straight games: 96 vs. Wagner, 11-10-13; 103 vs. Georgia Southern, 11-13-13; 96 vs. Central Michigan, 11-17-13

Scored 90 points or more in four straight games: 4 - 96 vs. Wagner, 11-10-13; 103 vs. Georgia Southern, 11-13-13; 96 vs. Central Michigan, 11-17-13, 116 vs. Lipscomb 11-12-13

Scored 80 points or more in a game: 81 at Florida, 1-15-23 Scored 50 points or more in the first half: 50 vs. Winthrop, 11-21-21 Scored 50 points or more in the second half: 51 at Florida, 1-15-23 Scored 60 points or more in first half: 60 vs. Grambling, 12-29-13 Scored 60 points or more in second half: 62 vs. Ohio, 12-21-22 Lost a game by 20 or more points: -29 (95-66) vs. South Carolina, 1-12-23

Lost a game by 30 or more points: -30 (93-63) vs. South Carolina, 3-5-16 Lost a game by 40 or more points: -44 (39-83) vs. Tennessee, 1-27-2001 Lost an SEC game by 40 or more pts: -44 (39-83) vs. Tennessee, 1-27-01 Lost a game by 50 or more points: -72 (38-110) vs. Tennessee, 1-21-01 Lost a game by 60 or more points: -72 (38-110) vs. Tennessee, 1-21-01 Lost a game by 70 or more points: -72 (38-110) vs. Tennessee, 1-21-01 Allowed 100 points: 103 by Arkansas, 2-3-20

Allowed 90 or more points: 95 by South Carolina, 1-12-23 Scored fewer than 50 points: 48 vs. LSU, 1-8-23 Scored fewer than 40 points: 36 vs. LSU, 12-18-2005 Scored fewer than 25 points in a half: 17 (1st) vs. LSU, 1-8-23 Scored fewer than 20 points in a half: 17 (1st) vs. LSU, 1-8-23 Held opponent to 50 points or fewer: 44 vs. Dayton, 11-23-22 Held opponent to 40 points or fewer: 44 vs. SC Upstate, 12-19-21 Held opponent to 30 points or fewer: 24 by Jackson St., 11-29-15 Held opponent to 20 pts or fewer in the 1st half: 17 vs. Dayton, 11-23-22 Held opponent to 20 pts or fewer in the 1st half: 16 vs. Presby, 11-9-21 Held SEC opp. to 20 pts or fewer in the 1st half: 18 vs. Missouri, 1-31-21 Held an opponent to 10 points or fewer in the first half: *9 by Charleston Southern, 12-10-04

Held an opponent to 10 points or fewer in the second half: *7 by Jackson St., 11-29-15

Won a game after trailing at the half: at Florida, 1-15-23 (36-30) Won a game after trailing 10+ at the half: Indiana, 12-6-20 (36-23) Won an SEC game after trailing at the half: at Florida, 1-15-23 (36-30) Won after trailing at the half at home: Vanderbilt, 2-17-22 (36-34)



WOMEN'S BASKETBALL	
WHEN WAS TH	E LAST TIME
Won after trailing at the half on the road: at Florida, 1-15-23 (36-30)	Had 20 or more steals in a game: 23 vs. Alabama State, 11-7-18
Scored 100 or more points and lost: n/a	Had 25 or more steals in a game: *28 vs. West Virginia, 12-12-93
Scored 80 points or more and lost: h/a Scored 80 points or more and lost: vs. DePaul, 12-9-21 (94-85)	Opponent had 15 or more steals in a game: 12 vs. west virginia, 12-12-95
Scored 50 points of fiber and iost vs. Ber adi, 12 5 21 (54 65) Scored 50 points or fewer and won: 50 at Virginia, 11-16-19	Forced 30 or more turnovers in a game: 32 vs. Coastal Carolina, 11-11-22
Game decided by one point: at Mississippi State, 1/22/23 (77-76)	Forced 30 or more turnovers in an SEC game: 31 vs. Tennessee, 3-3-13
Game decided by two points: vs. S. Carolina, 3-6-22 (64-62)	Forced 40 or more turnovers in a game: 43 vs. Alabama State, 11-7-18
Game decided by three points: at Missouri, 12-29-22 (L, 74-71)	Committed 30 or more turnovers in a game: 30 at Florida, 1-31-16
Shot 50 percent or better vs. nonconference opponent: 58.2% (32-of-	Committed 30 or more turnovers and won: 34 vs. Green Bay, 3-19-12
55) vs. UNC-Greensboro, 12-4-22	Committed five turnovers or fewer: 5 vs. NC State, 3-25-19
Shot 50 percent or better vs. SEC opponent: 52.9% (36-of-68) vs.	Committed 10 turnovers or fewer in a noncon game: 10 vs. Radford,
Mississippi State, 3-3-22	11/7/22
Shot 50 percent or better in consecutive games: 50.9% (29-57), vs.	Committed 10 turnovers or fewer in an SEC game: 7 vs. Tennessee, 3-5-21
WVU, 12-1-21; 53.7% (36-67), vs. Merrimack, 12-5-21	Opponent committed fewer than 10 turnovers: 8 by LSU, 1-30-22
Shot 55 percent or better: 58.2% (32-of-55) vs. UNC-Greensboro, 12-4-	Attempted 40 FT: 42 vs. Tennessee St., 3-20-15
22	Attempted fewer than five FT: 4 vs. Murray State, 12-16-22
Shot 60 percent or better: 64.7 vs. Alabama, 1-25-18	Made 30 FT: 31 vs. Tennessee St., 3-20-15
Shot 00 percent of better. 04.7 vs. Alabama, 1-20-18 Shot 70 percent or higher in a half: 71.4 (1st half) vs. Middle Tenn.,	Made 40 FT: 49* vs. Baylor, 12-6-13
12-15-18	Hit 100 percent from the free-throw line (min. 10 made): *12-of-12
Shot 60 percent or higher from 3: 60.0 vs. Middle Tenn., 12-15-18	vs. Missouri, 1-13-13
Shot 30 percent of lower: 26.2 vs. Arkansas, (17-of-65), 1-1-23	Won an overtime game: at Miss. State, 1-3-21, (92-86) (A) 10T
Shot 20 percent of lower: 20.2 vs. Arkansas, (17-01-05), 1-1-2.5 Shot 20 percent or lower: 20.0 vs. Georgia, (12-of-60), 3-02-07	Lost an overtime game: vs. Missouri, 3-8-19 (70-68) (N) 10T
Shot 15 percent or lower in a half: 13.6 (1st half) vs. USC (3-of-22),	Played a double-overtime game: vs. Missouri, 5 6 15 (76 66) (N) 161 Played a double-overtime game: vs. Miss. State, 2-12-15 (92-90) (H)
3-2-08	Played a triple-overtime game: vs. Baylor, 12-6-13 (133-130) (N) 4OT
Held an opponent to lower than 30 percent: 26.4% (14-of-53) by	Played a quadruple-overtime game: vs. Baylor, 12-0-13 (133-130) (N) 401 Played a quadruple-overtime game: vs. Baylor, 12-6-13 (133-130) (N) 401
Dayton, 11-23-22	Started three freshmen in a game: (Evans, Conwright, Drake) vs. UTC,
Held an opponent to lower than 20 percent: 15.6% (7-of-45)	12-11-10
by Jackson State, 11-29-15	Started four freshmen in a game: (Mendeng, Helm, Hawthorne,
Held an opponent to lower than 15 percent in a half: 8.5% (1st half)	Stoglin) vs. Tennessee, 1-27-2001
vs. Wofford, 12-19-20	Defeated a Top-5 opponent: 3-6-22 - NR UK 64 - #1/1 vs. S. Carolina
Opponent shot 50 percent or better: 63.6% by South Carolina, 1/12/23	62 (N) - SEC Tournament Championship
Opponent shot 60 percent or better: 63.6% by South Carolina, 1/12/23	Defeated a Top-10 opponent: 3-6-22 - NR UK 64 - #1/1 vs. S. Carolina
Opponent shot 50 percent or better in consecutive games: Two	62 (N) - SEC Tournament Championship
straight - Florida, 58.0% (29-of-50), 1-31-16; South Carolina, 52.0%	Defeated a Top-25 opponent: 3-6-22 - NR UK 64 - #1/1 vs. S. Carolina
(26-of-50), 2-4-16	62 (N) - SEC Tournament Championship
Did not hit a 3-pointer: vs. DePaul, 12-9-21 (0-of-14)	Defeated a Top-25 non-conference opponent at home: 1-6-22 -
Held opponent without a 3-pointer: South Carolina, 12-23-20 (0-of-5)	#21/20 UK 84 - vs. #15/14 Georgia 76 (H)
Held consecutive opponents without a 3-pointer: Delaware State,	Defeated a Top-25 non-conference opponent on the road: 11-15-15 -
11-10-12 (0-of-0) and Baylor, 11-13-12 (0-3)	#17/18 UK 68 - #15/15 Arizona State 64 (A)
Opponent hit 10 or more 3-pointers: 11 by Miss. State, 2-15-22	Defeated a Top-25 opponent at a neutral site: 3-6-22 - NR UK 64 -
Hit 10 or more 3-pointers: 10 at Missouri, 12-29-22	#1/1 vs. S. Carolina 62 (N) - SEC Tournament Championship
Hit 11 or more 3-pointers: 12 vs. Tennessee, 3-5-21	Defeated a Top-10 SEC opponent at home: 2-11-21 - #20/18 UK 71 -
Hit 12 or more 3-pointers: 12 vs. Tennessee, 3-5-21	vs. #16/19 Tennessee 64 (H)
Hit 13 or more 3-pointers: 14 at Miss. State, 1-3-21	Defeated a Top-25 SEC opponent at home: 1-6-22- #21/20 UK 84 - vs.
Hit 16 or more 3-pointers: *16 at Alabama, 1-9-20	#15/14 Georgia 76 (H)
Hit 10+ 3s in three straight games: *Four straight - Charlotte 10	Defeated a Top-25 opponent on the road: 2-25-21- #19/17 UK 62 - vs.
(12/04), Samford 11 (12/08), Winthrop 13 (12/11), UofL (12/15)	#17/18 Georgia 58 (A)
Pulled down 60 or more rebounds: *67 vs. Morehead State, 11-18-15	Defeated a Top-25 SEC opponent on the road: 1-3-21- #13/11 UK 92 -
Pulled down 65 or more rebounds: *67 vs. Morehead State, 11-18-15	vs. #12/13 Mississippi State 86 (A)
Had 20 or more Reb. than Opp: 23 vs. UNA, 11-11-21 (50-27)	Defeated a Top-10 opponent on the road: 12-7-14 - UK 77 - #7/7
Had 30 or more assists in a game: 30 vs. Merrimack, 12-5-21	Louisville 68 (A)
Had 30 of more assists in a game: 35 vs. Merrinack, 12-3-21 Had 20 or more assists in a game: 25 vs. Ohio, 12-21-22	Defeated a Top-10 SEC opponent on the road: 2-16-14 - UK 75 - #8/8
Had 20 or more assists in a game. 25 vs. Onlo, 12-21-22 Had 20 or more assists in three straight games: 3 - 23 vs. Auburn,	Tennessee 71 (A)
2-27-2022; 20 vs. Miss. State, 3-3-22; 20 vs. LSU, 3-4-22	Was defeated by an unranked opp. (while ranked) at home: vs.
Had 20 or more assists in four straight games: 32 vs. Morehead St.,	Ole Miss (63-54), 1-23-22 (#23/22)
11-18-15; 24 vs. Colorado 11-22-15; 26 vs. Eastern Michigan 11-25-	Was defeated by an unranked opp. (while ranked) on the road:
11-18-19, 24 vs. Colorado 11-22-15, 26 vs. Eastern Michigan 11-25- 15; 22 vs. Jackson State 11-29-15	at Ole Miss (60-72), 2-4-21 (#15/14)
Had 20 or more assists in five straight games: 26 vs. Louisville	Was defeated by an unranked opp. (while ranked) at a neutral site:
(2/23/82); 25 vs. Alabama (2/26/82); 29 vs. LSU (2/27/82), 27 vs.	vs. lowa (86-72), 3-23-21 (#18/19)
(2/23/82); 25 vs. Alabama (2/26/82); 29 vs. LSO (2/27/82), 27 vs. Tennessee (2/28/82) and 24 vs. Illinois (3/14/82)	v3. 10Wa (00-12), 3-23-21 (#10/13)
Had 19 or more blocks in a game: *19 vs. North Carolina A&T, 12-6-05	* Denotes a school record
Had 19 or more blocks in a game: 19 vs. North Carolinia AQ1, 12-0-05 Had 10 or more blocks in a game: 10 vs. WVU, 12-1-21	

Opponent had 10 or more blocks in a game: 10 vs. S.Carolina, 1-10-21 Had 15 or more steals in a game: 17 at Florida, 1-15-23





Memorial Coliseum (8,000)

- The Coliseum covers an entire city block and has as much space as a sevenstory office building. It currently has a capacity of 8,000.
- The Coliseum was built in 1950 and serves as a memorial to every Kentuckian who lost their life serving their country.
- A massive new LED video board spanning approximately 1,800 square feet with dimensions of 30 feet by 60 feet was installed in Memorial Coliseum in 2018.
- Wildcat fans are passionate about their basketball, that's why UK has ranked in the nation's top 20 and in the SEC's top four in attendance 11 straight years.
- UK averaged 5,186 fans per game in 2017-18 which ranked 15th nationally.
- UK drew 116,164 fans for its home games in 2015-16 the second-highest total attendance in school history.



Rupp Arena (20,500)

- Rupp Arena is entering its 48th season.
- An awesome structure in sight and scope, the arena is divided into two seating areas. The lower level features 10,000 cushioned theater seats while the upper arena has new chairback seats on the sidelines. The latter can be visually isolated to provide more natural setting for small shows.
- The Wildcats command an exclusive and updated state-of-the-art locker room, while other amenities include six team-size dressing rooms and eight smaller units.
- In 2013-14, UK set the new single-game attendance record when 23,706 fans saw UK face No. 2 Duke in Rupp Arena on Dec. 22, 2013. The attendance marked the largest crowd ever to see a college women's hoops game in the Commonwealth — the previous mark was 22,152 for the first Kentucky-Louisville game played in the KFC Yum! Center on Dec. 5, 2010.
- In 2015-16, Kentucky packed 17,150 fans in Rupp Arena on Dec. 20 against Duke, which was the fourth-largest home crowd in program history. On Dec. 10, the Wildcats had 14,425 fans at the historic arena, which was the sixth-largest home crowd in school history.

TOP-10 HOME GAMES ATTENDANCES (! INCLUDES RUPP ARENA)

		LUDES KUPP AKEI	
1.	23,705	Duke !	12/22/13
2.	22,075	Baylor !	11/17/14
3.	18,488	DePaul !	12/07/12
4.	17,150	Duke !	12/20/15
5.	14,508	Duke !	12/08/11
6.	14,425	Louisville !	12/10/15
7.	13,689	Tennessee !	01/26/06
8.	10,622	Old Dominion	02/05/83
9.	10,390	Rutgers !	01/12/80
10.	10,192	Louisville !	12/28/06

TOP-10 MEMORIAL COLISEUM ATTENDANCES 10,622 Old Dominion 02/06/83 1. 2. 8,429 Tennessee 01/29/04 3. 8,223 Auburn 02/18/83 4. 02/09/83 8.200 Tennessee 5. 8.130 Tennessee 01/23/00 6. 7,965 Tennessee 03/03/13 7. 7,963 12/11/13 Louisville 8. 7,961 Tennessee 01/12/12 9. 7,951 Louisville 12/04/11

Florida

10.

7.888

	(IN	HOME COU WINNING STR ICLUDES RUPF	EAKS
	Games	Began	Ended
1.	34	Feb. 13, 2011	Feb. 3, 2013
2	30	Feb. 12, 1980	Jan. 31, 1982
3.	25	March 19, 2009	Jan. 9, 2010
4.	19	Feb. 23, 1982	Feb. 9, 1983
5.	14	Jan. 31, 1990	Jan. 27, 1991
6.	13	Jan. 30, 1984	Jan. 13, 1985
	13	March 2, 2014	Jan. 29, 2015
8.	11	Feb. 7, 1987	Jan. 7, 1988
	11	Feb. 10, 1979	Feb. 2, 1980
10	. 10	Nov. 19, 2004	Jan. 27, 2005

KENTUCKY ATTENDANCE AVERAGES LAST 19 YEARS

	/ERAGE	S LAST 19 YEA	RS
Year	Total	(Games) Rank	Avg. PG
2003-04	72,533	(14 games) 16th	5,182
2004-05	90,663	(19 games) 20th	4,772
2005-06	77,411	(15 games) 20th	5,161
2006-07	87,943	(15 games) 13th	5,863
2007-08	85,769	(18 games) 23rd	4,756
2008-09	75,194	(17 games) 21st	4,423
2009-10	95,615	(17 games) 14th	5,624
2010-11	95,453	(15 games) 11th	6,364
2011-12	113,068	(18 games) 13th	6,282
2012-13	104,447	(17 games) 11th	6,144
2013-14	121,089*	(18 games) 9th	6,727*
2014-15	108,436	(17 games) 8th	6,379
2015-16	116,164	(18 games) 8th	6,454
2016-17	104,252	(20 games) 14th	5,213
2017-18	82,984	(16 games) 15th	5,187
2018-19	85,807	(18 games) 18th	4,767
2019-20	80,853	(17 games) 19th	4,756
2020-21	16,416	(13 games)	1,263
2021-22	61,869	(16 games) 22nd	3,867

* - SCHOOL RECORD



01/22/12

EN'S BASKETB

LEADING SCORER

Opponent



MISCELLANEOUS AND SPECIALTY STATS

SPECIALTY STATS

PP - Points in the paint; POT - Points off turnovers; 2nd - Second-chance points; FB - Fast break points; BP - Bench points

LEADING SCORER		<u>UK'S FIRST SUBSTITU</u>
Robyn Benton	9	Adebola Adeyeye
Jada Walker	5	Ajae Petty
Maddie Scherr	3	Emma King
Blair Green	2	Nyah Leveretter
		Amiya Jenkins
LEADING REBOUNDER		Kennedy Cambridge
Ajae Petty	8	
Maddie Scherr	5	FIRST TO SCORE
Nyah Leveretter	3	Jada Walker
Adebola Adeyeye	3	Blair Green
Robyn Benton	1	Robyn Benton
Blair Green	1	Maddie Scherr
Jada Walker	1	
Kennedy Cambridge	1	JUMP BALLS CONTRO
		Kentucky
LEADER IN ASSISTS		Opponent
Maddie Scherr	15	
Jada Walker	6	RUNS OF 10 OR BETT
Kennedy Cambridge	1	Kentucky
Robyn Benton	1	Opponent
	-	opponent
CHARGES DRAWN		LARGEST HALFTIME
Kentucky	21	vs. UNC-Greensboro
Emma King	5	
Jada Walker	5	LARGEST HALFTIME
Saniah Tyler	3	at Georgia
Adebola Adeyeye	3	at Georgia
Cassidy Rowe	2	LARGEST HALFTIME
Maddie Scherr	1	vs. No. 14/14 Virginia
	1	vs. NO. 14/14 Virginia
Kennedy Cambridge		
Robyn Benton	<u> </u>	LARGEST HALFTIME
Opponent	15	vs. No. 24/23 Arkansas
		vs. No. 7/6 LSU
10-SEC. BACKCOURT VIOLATIC	-	
Kentucky	2	LARGEST UK LEAD
Opponent		vs. Coastal Carolina
5-SEC. OUT-OF-BOUNDS CAL	LS FORCED	LARGEST UK WIN
Kentucky		vs. Coastal Carolina
Opponent	2	vs. Dayton
		vs. UNC-Greensboro
SHOT CLOCK VIOLATIONS		
Kentucky	8	LARGEST UK WIN (SE
Opponent	9	at Florida
20-POINT SCORING GAM		LARGEST UK DEFICIT
Robyn Benton	5	vs. No. 1/1 LSU
Jada Walker	3	vs. No. 1/1 South Caro
Maddie Scherr	2	
		LARGEST UK DEFICIT
30-POINT SCORING GAM	ES	vs. No. 1/1 LSU
		vs. No. 1/1 South Caro
40-POINT SCORING GAM	ES	LARGEST UK LOSS
		vs. No. 1/1 South Caro
DOUBLE-FIGURE SCORING	G GAMES	LARGEST UK LOSS (S
Robyn Benton	18	vs. No. 1/1 South Caro
Jada Walker	14	
Maddie Scherr	8	MOST CONSECUTIVE
Ajae Petty	7	vs. Morehead State
Blair Green	7	
Eniya Russell	1	MOST CONSECUTIVE
		vs. No. 1/1 South Caro
DOUBLE-FIGURE REBOUN	ID GAMES	
Ajae Petty	2	MOST CONSECUTIVE
Maddie Scherr	1	vs. No. 24/23 Arkansas
		vs. No. 1/1 South Caro
20-PLUS REBOUNDING G	AMES	
		MOST CONSECUTIVE
		vs. No. 24/23 Arkansas
SEASON DOUBLE-DOUBL	ES	vs. No. 1/1 South Caro
Ajae Petty		_,
Jada Walker	2	
		LARGEST LEAD IN 15
	2 1	LARGEST LEAD IN 1S vs. UNC-Greensboro
TECHNICAL FOULS		LARGEST LEAD IN 15 vs. UNC-Greensboro
TECHNICAL FOULS		vs. UNC-Greensboro
Kentucky	1	vs. UNC-Greensboro
	1	vs. UNC-Greensboro

UK'S FIRST SUBSTITUTION Adebola Adeyeye	10
Ajae Petty	6
Emma King	3
Nyah Leveretter	1
Amiya Jenkins	1
Kennedy Cambridge	1
FIRST TO SCORE Jada Walker	8
Blair Green	5
Robyn Benton	3
Maddie Scherr	3
JUMP BALLS CONTROLLED	
Kentucky	8
Opponent	11
RUNS OF 10 OR BETTER	
Kentucky Opponent	10
Opponent	0
LARGEST HALFTIME LEAD vs. UNC-Greensboro	27
	c)
LARGEST HALFTIME LEAD (SE at Georgia	<u>6</u>
LARGEST HALFTIME DEFICIT	
vs. No. 14/14 Virginia Tech	-21
LARGEST HALFTIME DEFICIT (
vs. No. 24/23 Arkansas vs. No. 7/6 LSU	-15 -15
vs. INO. 770 LSO	-15
LARGEST UK LEAD	
vs. Coastal Carolina	38
LARGEST UK WIN	
vs. Coastal Carolina	26
vs. Dayton	26
vs. UNC-Greensboro	26
LARGEST UK WIN (SEC) at Florida	6
LARGEST UK DEFICIT	20
vs. No. 1/1 LSU vs. No. 1/1 South Carolina	-29 -29
vs. ivo. 1/1 South Carolina	25
LARGEST UK DEFICIT (SEC)	
vs. No. 1/1 LSU	-29
vs. No. 1/1 South Carolina	-29
LARGEST UK LOSS	
vs. No. 1/1 South Carolina	-29
LARGEST UK LOSS (SEC)	
vs. No. 1/1 South Carolina	-29
MOST CONSECUTIVE POINTS	
vs. Morehead State	18
MOST CONSECUTIVE POINTS	(SEC)
vs. No. 1/1 South Carolina	16
MOST CONSECUTIVE OPP. PO	INTS
vs. No. 24/23 Arkansas	16
vs. No. 1/1 South Carolina	16
MOST CONSECUTIVE OPP. PTS	(SEC)
vs. No. 24/23 Arkansas	16
vs. No. 1/1 South Carolina	16
LARGEST LEAD IN 1ST HALF	
vs. UNC-Greensboro	29
LARGEST DEFICIT IN 1ST HALI	F
vs. No. 14/14 Virginia Tech	-28
_	

KENTUCKY/OPPONENT											
Opponent	PP	POT	2nd	FB	BP						
Radford	56/40	18/10	21/12	6/2	25/12						
Morehead State	30/28	38/14	4/14	6/4	31/33						
Coastal Carolina	42/26	27/10	10/14	26/2	25/17						
Bellarmine	22/24	24/8	16/8	16/0	15/14						
No. 14/14 Virginia Tech	48/40	29/14	10/19	5/12	27/9						
Dayton	32/26	28/9	12/9	18/3	28/14						
UNC-Greensboro	44/32	29/10	20/11	10/6	27/26						
at Minnesota	44/36	26/21	12/9	12/21	26/2						
RV/No. 24 Louisville	38/38	14/14	19/22	2/6	22/25						
Murray State	30/26	9/11	8/7	2/2	14/10						
NR/RV FGCU	28/30	14/32	14/6	8/4	10/22						
Ohio	42/44	25/9	23/2	5/4	39/27						
at Missouri	18/32	36/22	5/19	4/12	8/19						
No. 24/23 Arkansas	28/34	10/33	9/9	10/4	8/12						
at Georgia	24/28	18/30	13/14	5/13	13/14						
No. 7/6 LSU	18/34	22/29	12/14	2/14	5/10						
No. 1/1 S. Carolina	32/62	20/25	17/17	2/21	10/39						
at Florida	38/40	28/13	12/14	10/9	10/13						
at Mississippi State	20/46	21/18	7/15	16/8	7/17						
TOTAL	634/666	436/332	244/235	165/147	350/335						

CLUTCH FREE THROWS - INDIVIDUAL/SEASON TOTALS

(final <u>three</u> minutes of regulation and overtime in a six-point game)							
Player	FT-FTA	Pct.					
Cassidy Rowe	4-4	1.000					
Eniya Russell	2-2	1.000					
Amiya Jenkins	2-2	1.000					
Nyah Leveretter	2-2	1.000					
Eniya Russell	2-2	1.000					
Maddie Scherr	10-11	.909					
Robyn Benton	9-11	.818					
Jada Walker	6-8	.750					
Kennedy Cambridge	1-2	.500					
Blair Green	1-2	.500					
Zennia Thomas	1-4	.250					
Adebola Adeyeye	1-2	.500					
Ajae Petty	0-1	.000					
TOTAL	41-53	.774					

LARGEST LEAD IN 2ND HALF vs. Coastal Carolina 38

LARGEST ROAD CROWD at Mississippi State

LARGEST DEFICIT IN 2ND HALF -29 vs. No. 1/1 South Carolina

LARGEST LEAD IN LOSS at Missouri 12

LARGEST 1ST HALF DEFICIT IN WIN at Florida -16

LARGEST 2ND HALF DEFICIT IN WIN at Florida -6

LARGEST 1ST HALF DEFICIT IN SEC WIN at Florida -16

LARGEST 2ND HALF DEFICIT IN SEC WIN at Florida -6

LONGEST WINNING STREAK Nov. 7 - Nov. 17 4 games

LONGEST SEC WINNING STREAK Jan. 15 4 games

LONGEST LOSING STREAK Dec. 29 - Jan. 12 5 games 5,130





2022-23 COMBINED STATS



2022-23 Kentucky Women's Basketball Combined Team Statistics All games

Page 1/1 as of Jan 22, 2023

Game Records	Score by Periods										
Record	Overall	Home	Away	Neutral	Team	1st	2nd	3rd	4th	ОТ	тот
ALL GAMES	9-10	6-6	2-3	1-1		293	296	375	365	0	-
CONFERENCE	1-6	0-3	1-3	0-0	Kentucky					0	1329
NON-CONFERENCE	8-4	6-3	1-0	1-1	Opponents	287	289	342	377	0	1295

Геа	m Box Score																					
No	Player				Tota	I	3-Poi	nt	F-Thr	ow		Rebo	ounds	5								
NO.	Player	GP-GS	MIN	AVG	FG-FGA	FG%	3FG-3FGA	3FG%	FT-FTA	FT%	OFF	DEF	тот	AVG	PF	DQ	Α	то	BLK	STL	PTS	AVG
1	BENTON, Robyn	18-18	523:19	29.1	108-264	.409	26-93	.280	66-80	.825	17	29	46	2.6	39	0	43	36	6	37	308	17.1
11	WALKER, Jada	19-19	568:22	29.9	94-209	.450	16-47	.340	52-64	.813	14	46	60	3.2	54	3	62	56	4	47	256	13.5
22	SCHERR, Maddie	19-19	596:25	31.4	67-181	.370	23-72	.319	42-46	.913	39	68	107	5.6	52	3	93	56	18	45	199	10.5
5	GREEN, Blair	19-19	498:54	26.3	68-175	.389	17-68	.250	8-15	.533	20	27	47	2.5	42	0	14	29	4	7	161	8.5
13	PETTY, Ajae	19-0	277:44	14.6	51-94	.543	0-0	.000	14-37	.378	39	61	100	5.3	39	0	11	40	14	12	116	6.1
4	RUSSELL, Eniya	13-0	142:04	10.9	17-49	.347	3-15	.200	13-23	.565	9	10	19	1.5	18	1	14	18	3	5	50	3.8
25	ADEYEYE, Adebola	19-5	318:32	16.8	29-53	.547	0-0	.000	11-18	.611	27	47	74	3.9	53	2	8	13	6	14	69	3.6
20	JENKINS, Amiya	15-0	134:39	9.0	20-55	.364	2-13	.154	12-18	.667	5	9	14	0.9	13	0	6	13	1	7	54	3.6
3	CAMBRIDGE, Kennedy	13-0	167:58	12.9	16-27	.593	3-7	.429	6-10	.600	12	16	28	2.2	21	1	17	13	1	14	41	3.2
21	LEVERETTER, Nyah	19-14	353:44	18.6	14-43	.326	0-0	.000	13-21	.619	38	32	70	3.7	42	1	3	27	14	10	41	2.2
34	KING, Emma	16-1	146:23	9.1	9-36	.250	1-18	.056	2-2	1.000	0	10	10	0.6	9	0	12	13	4	5	21	1.3
2	TYLER, Saniah	6-0	21:02	3.5	2-10	.200	2-6	.333	0-1	.000	0	2	2	0.3	7	0	0	1	0	2	6	1.0
24	THOMAS, Zennia	5-0	18:55	3.8	1-3	.333	0-0	.000	1-4	.250	2	3	5	1.0	2	0	0	1	0	0	3	0.6
23	ROWE, Cassidy	7-0	31:59	4.6	0-3	.000	0-1	.000	4-4	1.000	0	2	2	0.3	3	0	2	3	0	1	4	0.6
Теа	m										38	35	73					14				
Tot	al	19	3800		496-1202	.413	93-340	.274	244-343	.711	260	397	657	34.6	394	11	285	333	75	206	1329	69.9
Op	ponents	19	3800		458-1076	.426	86-266	.323	293-400	.733	245	460	705	37.1	349	9	275	418	82	120	1295	68.2

Toom Statistics

	UK	OPP	Date	Opponent		Score	Att
Scoring	1329	1295	11/07/2022	Radford	W	82-78	2911
Points per game	69.9	68.2	11/11/2022	Morehead St.	W	73-48	3015
Scoring margin	+1.8	-	11/13/2022	Coastal Carolina	W	79-53	3012
Field goals-att	496-1202	458-1076	11/17/2022	Bellarmine	W	63-45	2935
Field goal pct	.413	.426	11/21/2022	vs Virginia Tech	L	74-82	200
3 point fg-att	93-340	86-266	11/23/2022	vs Dayton	w	70-44	200
3-point FG pct	.274	.323	12/04/2022	UNC Greensboro	w	82-56	2958
3-pt FG made per game	4.9	4.5	12/07/2022	at Minnesota	w	80-74	2495
Free throws-att	244-343	293-400	12/11/2022	Louisville	L	72-86	7927
Free throw pct	.711	.733	12/16/2022	Murray St.	L	44-51	3178
F-Throws made per game	12.8	15.4	12/18/2022	FGCU	L	63-69	3267
Rebounds	657	705	12/21/2022	Ohio	W	95-86	3126
Rebounds per game	34.6	37.1	12/29/2022	at Missouri	L	71-74	3258
Rebounding margin	-2.5	-	01/01/2023	Arkansas	L	50-71	3284
Assists	285	275	01/05/2023	at Georgia	L	60-64	1931
Assists per game	15.0	14.5	01/08/2023	LSU	L	48-67	3410
Turnovers	333	418	01/12/2023	South Carolina	L	66-95	4016
Turnovers per game	17.5	22.0	01/15/2023	at Florida	W	81-75	1625
Turnover margin	+4.5	-	01/22/2023	at Mississippi St.	L	76-77	5130
Assist/turnover ratio	0.9	0.7					
Steals	206	120					
Steals per game	10.8	6.3					
Blocks	75	82					
Blocks per game	3.9	4.3					
Winning streak	0	-					
Home win streak	0	-					
Attendance	43039	14439					
Home games-Avg/Game	12-3587	5-2888					
Neutral site-Avg/Game		2-200					





2022-23 SEC COMBINED STATS



2022-23 Kentucky Women's Basketball Combined Team Statistics In Conference games

Page 1/1 as of Jan 22, 2023

Game Records					Score by Periods						
Record	Overall	Home	Away	Neutral	Team	1st	2nd	3rd	4th	ОТ	тот
ALL GAMES	1-6	0-3	1-3	0-0	Kentucky	100	91	115	146	0	452
CONFERENCE	1-6	0-3	1-3	0-0	,		51	115		0	
NON-CONFERENCE	0-0	0-0	0-0	0-0	Opponents	99	129	138	157	0	523

Теа	m Box Score																					
No	Player				Tota	ıl	3-Poi	nt	F-Thr	ow		Reb	ounds	5								
NO.	Player	GP-GS	MIN	AVG	FG-FGA	FG%	3FG-3FGA	3FG%	FT-FTA	FT%	OFF	DEF	тот	AVG	PF	DQ	Α	то	BLK	STL	PTS	AVG
1	BENTON, Robyn	6-6	182:43	30.5	35-91	.385	9-33	.273	36-42	.857	6	6	12	2.0	18	0	14	14	2	15	115	19.2
22	SCHERR, Maddie	7-7	251:43	36.0	36-87	.414	14-34	.412	26-28	.929	13	28	41	5.9	20	1	27	30	5	22	112	16.0
11	WALKER, Jada	7-7	227:21	32.5	39-94	.415	8-21	.381	12-16	.750	4	17	21	3.0	17	1	16	16	0	13	98	14.0
5	GREEN, Blair	7-7	199:48	28.5	20-57	.351	8-29	.276	2-2	1.000	6	5	11	1.6	18	0	5	10	2	4	50	7.1
25	ADEYEYE, Adebola	7-0	128:10	18.3	9-14	.643	0-0	.000	2-8	.250	10	15	25	3.6	23	1	3	7	4	5	20	2.9
3	CAMBRIDGE, Kennedy	7-0	95:43	13.7	6-12	.500	2-5	.400	3-6	.500	7	8	15	2.1	13	1	8	10	0	10	17	2.4
21	LEVERETTER, Nyah	7-7	137:60	19.7	5-16	.313	0-0	.000	4-9	.444	16	11	27	3.9	21	1	0	12	5	6	14	2.0
13	PETTY, Ajae	7-0	78:50	11.3	5-17	.294	0-0	.000	2-7	.286	8	18	26	3.7	8	0	3	14	6	4	12	1.7
34	KING, Emma	5-1	39:21	7.9	4-10	.400	0-3	.000	0-0	.000	0	5	5	1.0	5	0	1	5	2	1	8	1.6
20	JENKINS, Amiya	6-0	28:27	4.7	1-11	.091	0-1	.000	2-2	1.000	1	1	2	0.3	4	0	1	1	0	0	4	0.7
4	RUSSELL, Eniya	4-0	28:10	7.0	1-8	.125	0-2	.000	0-0	.000	2	3	5	1.3	4	0	1	8	0	0	2	0.5
23	ROWE, Cassidy	2-0	01:43	0.9	0-0	.000	0-0	.000	0-0	.000	0	0	0	0.0	0	0	0	0	0	0	0	0.0
Теа	im										15	10	25					8				
Tot	al	7	1400		161-417	.386	41-128	.320	89-120	.742	88	127	215	30.7	151	5	79	135	26	80	452	64.6
Op	ponents	7	1400		184-397	.463	33-92	.359	122-166	.735	99	174	273	39.0	119	2	114	146	38	55	523	74.7

Team Statistics

Team Result

	UK	OPP	Date
Scoring	452	523	12/29/2022
Points per game	64.6	74.7	01/01/2023
Scoring margin	-10.1	-	01/05/2023
Field goals-att	161-417	184-397	01/08/2023
Field goal pct	.386	.463	01/12/2023
3 point fg-att	41-128	33-92	01/15/2023
3-point FG pct	.320	.359	01/22/2023
3-pt FG made per game	5.9	4.7	
Free throws-att	89-120	122-166	
Free throw pct	.742	.735	
F-Throws made per game	12.7	17.4	
Rebounds	215	273	
Rebounds per game	30.7	39.0	
Rebounding margin	-8.3	-	
Assists	79	114	
Assists per game	11.3	16.3	
Turnovers	135	146	
Turnovers per game	19.3	20.9	
Turnover margin	+1.6	-	
Assist/turnover ratio	0.6	0.8	
Steals	80	55	
Steals per game	11.4	7.9	
Blocks	26	38	
Blocks per game	3.7	5.4	
Winning streak	0	-	
Home win streak	0	-	
Attendance	10710	11944	
Home games-Avg/Game	3-3570	4-2986	
Neutral site-Avg/Game	-	0-0	

eam Results				
Date	Opponent		Score	Att.
12/29/2022	at Missouri	L	71-74	3258
01/01/2023	Arkansas	L	50-71	3284
01/05/2023	at Georgia	L	60-64	1931
01/08/2023	LSU	L	48-67	3410
01/12/2023	South Carolina	L	66-95	4016
01/15/2023	at Florida	w	81-75	1625
01/22/2023	at Mississippi St.	L	76-77	5130

EXH

NCAA

NO. Name 21 Bailey Fr

cky - 93

Name Nyah L

3

NC44

Aja Blo

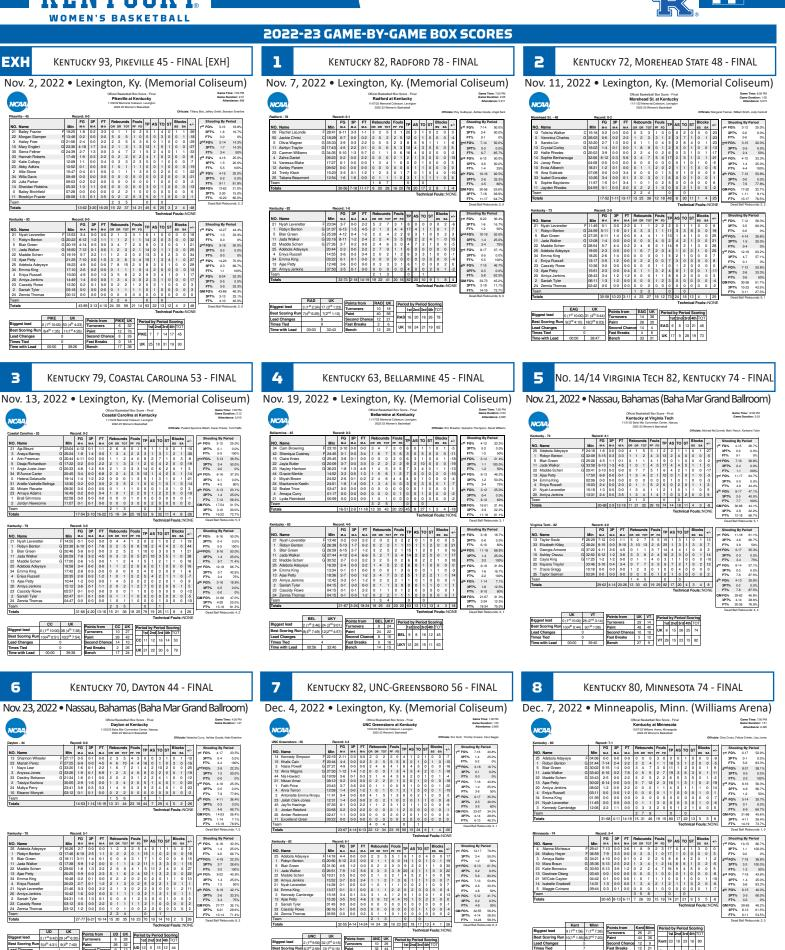
entucky - 79

NO. Name 21 Nyah Levere 1 Robyn Bentt 5 Blair Green 11 Jada Walker 22 Maddie Sch 25 Adebola Ade

6

NCA

NO. Name 25 Adebola Ade



Paint Second Char Fast Breaks

 UD
 UK
 Period ty Period Scoreg

 2 (1⁴⁰ 942) (2⁴⁰ 620)
 Tumores
 9
 20

 5(2⁴⁰ 42) (2⁴⁰ 620)
 Pariet
 20
 Tel Bard Society

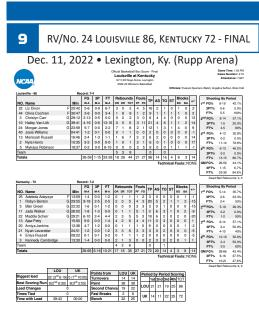
 5(2⁴⁰ 42) (2⁴⁰ 620)
 Pariet
 20
 20
 Tel Bard Society

 1
 Boond Chance
 20
 12
 10
 12
 4

 0000
 Testes
 2
 10
 12
 5
 15
 14

 0000
 Boond
 Pariet
 10
 10
 12
 21
 12

NTUĽ WOMEN'S BASKETBALL



2022-23 GAME-BY-GAME BOX SCORES 10 MURRAY STATE 51, KENTUCKY 44 - FINAL Dec. 16, 2022 • Lexington, Ky. (Memorial Coliseum) Game Time: 7:00 PM Game Duration: 1:59 Attendance: 3,178 Official Basketball Box Score - Fina Murray St. at Kentucky 121622 Memoral Collegum, Lexington NCAA ray St. -Shoold FGS 3PTS FTS 4 FGS 3PTS FTS 4 FGS 3PTS FTS 5 FTS 8 FGS 3PTS FTS 5 FTS riod 42.9% 68.7% 0% 30.8% 0.0% 50% 68.7% 0% 33.3% 50.0% 50.0% 50.0% 50.0% 2-14 2-3 0-0 4-13 0-2 3-8 4-16 2-3 0-0 4-12 1-2 7-10 18-55 5-10



c. 18, 20)22	<u>2</u> •	Le	ex	in	gt	on	, I	٢y		(1	M	le	n	nc	or	ial C	oli	ise
NCAA						F 2/18.5	GCU a GCU a 2 Memoria 22-23 Wo	Ken	tuck	y xingt								Game Du Attend	me: 1:00 P ination: 2:1 fance: 3,2
-GCU - 69		Be	cord: 9												Officia	la: Kev	in Pethol, Kriste	n Bel, Tir	othy Greet
			FG	3P	FT		bounds			TP	AS	то	ST		ocks	16		ng By P	eriod
NO. Name		Min	M-A	M-A	M-A		DR TO	PF	FD		-		51	85	BA	·	1 st FG%	8-16	50.0%
1 Alyza Winston	G	32:56	4-9	0.2	6-8	1	2 3	1		14	0	4	1	0	0	4	3PT%	2-9	22.2%
2 Sophia Stiles 4 Tishara Morehouse	G	21:17 27:43	2-5 4-10	0.2	1.2	1	4 5 5	3		5	2	3	0	0	1	8	FT% 2 nd FG%	0-0 6-15	40.0%
20 Sha Carter	G	34:09	6-12	2.4	2.2	2	1 3	2		16	6	2	1	0	1	3	2"" FG% 3PT%	6-15 4-8	40.0%
32 Emma List	G	17:10	0.0	0.0	0.0	ō	1 1	5		0	1	2	0	0	0	3	ETS	3-4	75%
0 Kaela Webb		23:53	4-9	2.7	3.3	0	4 4	3			2	2	0	0	1	4	grd FG%	5-13	38.5%
11 Maddle Antenucci		13:55	1-4	1-3	0.0	1	1 2	0		3	2	0	1	1	0	3	3PT%	2.6	33.3%
42 Uju Ezeudu		04:49	0.2	0.1	0.0	0	0 0	0			0	0	0	0	1	-8	FT%	2-3	66.7%
22 Brylee Bartram 21 Kierra Adams		11:07	2.3	2.2	0.0	1	2 3	2		6	2	1	0	0	1	1 7	4th FG%	4-11	36.4%
Zi Kena Adella Team	-	10.01		1.01	0.0	1	2 3	12		0		2	5	14	0	14	3PT%	0-2	0.0%
Totals			23-55	8-25	15-19	7	22 29	20			16	19	4	3	6	6	FT%	10-12	83.3%
Iotais			23-55	8-25	15-19	7		20				19			6 Is::N		FT% GM FG% 3PT%	10-12 23-55 8-25	83.3% 41.8% 32.0%
Iotais			23-55	8-25	15-19	7		20				19					GM FG%	23-55	41.8%
					15-19	7		20				19					GM FG% 3PT% FT%	23-55 8-25 15-19	41.8%
Totals Kentucky - 63		Re	cord: 7	4			22 29		20 6	39	Те	19 chn	ical	Fou	ls::N		GM FG% 3PT% FT% Dead	23-55 8-25 15-19 Ball Reb	41.8% 32.0% 78.9% ounds: 4, 1
		Re Min			15-19 FT N-A	Re		Fo	20 (IIS ,	39		19		Fou			GM FG% 3PT% FT% Dead	23-55 8-25 15-19	41.8% 32.0% 78.9% ounds: 4, 1
Gentucky - 63 NO. Name 21 Nyah Leveretter	F	Min 33:27	FG M-A 3-3	4 3P M-A	FT N-A 0-0	Re oR 4	22 29 bounds <u>DR TO</u> 4 8	For pr 2	20 (IS 1 1	59 FP	Te AS 0	19 schn TO 2	st 0	Fou Blo BS 2	ls::N	+/+ -9	GM FG% 3PT% FT% Dead Shooti	23-55 8-25 15-19 Ball Rebi ng By P 5-12 0-2	41.8% 32.0% 78.9% sunds: 4, 1
Centucky - 63 NO. Name 21 Nyah Loveretter 1 Robyn Benton	G	Min 33:27 35:19	FG M-A 3-3 4-18	4 3P M-A 0-0 1-7	FT M-A 0-0 9-9	Re oR 4	22 29 bounds pa to: 4 8 3 3	For pr 2 1	20 (FD 1 7 '	6 18	Te AS 0 1	19 schn TO 2 2	ST 0 2	Fou Blo Blo 2 1	ls::N BA 0 1	+/+ -9 -6	GM FG% 3PT% FT% Dead Shooti 1 ⁴⁴ FG% 3PT% FT%	23-55 8-25 15-19 Ball Rebi 5-12 0-2 2-2	41.8% S2.0% 78.9% ounds: 4, 1 ariod 41.7% 0.0% 100%
Sentucky - 63 NO. Name 21 Nyah Lavoretter 1 Robyn Benton 5 Blair Groen	G	Min 33:27 35:19 30:09	500001: 7- FG M-A 3-3 4-18 4-15	4 3P M-A 0-0 1-7 1-4	FT M-A 9-9 0-0	Re oR 4 0 2	22 29 bounds DR TO 4 8 3 3 2 4	For pr 2 1 2	20 (FD 1 7 · 1	6 18 9	Te AS 0 1 0	19 chn 2 2 2	5T 0 2 0	Foul as 2 1 0	ls::N DCks DA 0 1 2	+/+ -9 -6	GM FG% 3PT% FT% Dead Shooti 1 st FG% 3PT% FT% 2 nd FG%	23-55 8-25 15-19 Ball Rebi 5-12 0-2 2-2 5-11	41.8% 32.0% 78.9% ounds: 4, 1 ariod 41.7% 0.0% 100% 45.5%
Kentucky - 63 NO. Name 21 Nyah Loveretter 1 Robyn Benten 5 Blair Green 11 Jada Walker	G	Min 33:27 35:19 30:09 33:57	eord: 7 FG M-A 3-3 4-18 4-15 3-7	4 3P N-A 0-0 1-7 1-4 0-0	FT N-A 0-0 9-9 0-0 8-10	Re 0R 4 0 2 0	22 29 bounds 0R TO 4 8 3 3 2 4 5 5	For PF 2 1 2 5	20 6 FD 1 7 1 6 1	6 18 9	Te AS 0 1 2	19 chn 2 2 2 6	5T 0 2 0	Foul 85 2 1 0 0	0 1 2 0	+/+ -9 -6 -7	GM FG% 3PT% FT% Dead Shooti 1 st FG% 3PT% FT% 2 nd FG% 3PT%	23-55 8-25 15-19 Ball Rebi 5-12 0-2 2-2 5-11 0-4	41.8% 32.0% 78.9% sunds: 4, 1 ariod 41.7% 0.0% 100% 45.5% 0.0%
Kentacky - 63 NO. Name 21 Nyah Loveretter 11 Robyn Benton 5 Blair Green 11 Jada Walker 22 Maddie Scherr	G	Min 33:27 35:19 30:09 33:57 36:33	Cord: 7 FG M-A 3-3 4-18 4-15 3-7 1-10	4 3P M-A 0-0 1-7 1-4 0-0 0-3	FT 9-9 0-0 8-10 4-4	Re 0R 4 0 2 0 4	22 29 bounds pr to: 4 8 3 3 2 4 5 5 5 9	For pr 2 1 2 5 1	20 6 FD 1 7 1 6 1 3	6 18 9 14 6	AS 0 1 2 2	19 schn 2 2 6 3	5T 0 2 0 3	Foul 85 2 1 0 2	0 1 2 0 0	+/+ -9 -6 -7 -3	GM FG% 3PT% FT% Dead Shooti 1 ⁴⁵ FG% 3PT% FT% 2 nd FG% 3PT% FT%	23-55 8-25 15-19 Ball Reb 5-12 0-2 2-2 5-11 0-4 9-11	41.8% \$2.0% 78.9% sunds: 4, 1 eriod 41.7% 0.0% 100% 45.5% 0.0% 81.8%
Kentucky - 63 NO. Name 21 Nyah Leveretter 1 Robyn Benton 5 Biar Green 11 Jada Walker 22 Maddie Scherr 34 Emma King	G	Min 33:27 35:19 30:09 33:57 36:33 03:22	Cord: 7 FG M-A 3-3 4-18 4-15 3-7 1-10 0-1	4 3P M-A 0-0 1-7 1-4 0-0 0-3 0-0	FT M-A 0-0 9-9 0-0 8-10 4-4 0-0	Re or 4 0 2 0 4 0	22 29 bounds 08 TO 4 8 3 3 2 4 5 5 5 9 0 0	For PF 2 1 2 5 1 0	20 1 FD 1 7 1 6 1 3 0	6 18 9 14 6 0	Te AS 0 1 0 2 2 1	19 cohn 2 2 2 6 3 1	57 0 2 0 3 0	Foul Blc as 2 1 0 2 0 2 0 2 0	0 1 2 0 0 0 0	+/+ -9 -6 -7 -3 0	GM FG% 3PT% FT% Dead Shooti 1 st FG% 3PT% FT% 2 nd FG% 3PT% FT% 3 rd FG%	23-55 8-25 15-19 Ball Reb 5-12 0-2 2-2 5-11 0-4 9-11 5-17	41.8% \$2.0% 78.9% sunde: 4, 1 eriod 41.7% 0.0% 100% 45.5% 81.8% 29.4%
Kentacky - 63 NO. Name 21 Nyah Loveretter 11 Robyn Benton 5 Blair Green 11 Jada Walker 22 Maddie Scherr	G	Min 33:27 35:19 30:09 33:57 36:33	Cord: 7 FG M-A 3-3 4-18 4-15 3-7 1-10	4 3P M-A 0-0 1-7 1-4 0-0 0-3	FT 9-9 0-0 8-10 4-4	Re 0R 4 0 2 0 4	22 29 bounds pr to: 4 8 3 3 2 4 5 5 5 9	For pr 2 1 2 5 1	20 1 1 1 7 1 1 6 3 0 1	6 18 9 14 6	AS 0 1 2 2	19 schn 2 2 6 3	5T 0 2 0 3	Foul 85 2 1 0 2 2	0 1 2 0 0	+/+ -9 -6 -7 -3	GM FG% 3PT% FT% Dead Shooti 1 st FG% 3PT% FT% 3PT% 3PT% 3PT%	23-55 8-25 15-19 Ball Reb 5-12 0-2 2-2 5-11 0-4 9-11 5-17 2-4	41.8% \$2.0% 78.9% sunds: 4, 1 eriod 41.7% 0.0% 100% 45.5% 0.0% 81.8% 29.4% 50.0%
Kenucky - 63 NO. Name 21 Nyah Levrertter 1 Rotyn Benton 5 Blair Green 11 Jada Wafker 22 Maddie Scherr 24 Emma King 3 Kennedy Cambridge	G	Min 33:27 35:19 30:09 33:57 36:33 03:22 13:30	Cord: 7 FG M-A 3-3 4-18 4-15 3-7 1-10 0-1 3-3	4 3P 1-7 1-4 0-0 0-3 0-0 0-0 0-0	FT M-A 0-0 9-9 0-0 8-10 4-4 0-0 0-0	Re 0R 4 0 2 0 4 0 0	22 29 bounds 08 TO 4 8 3 3 2 4 5 5 5 9 0 0 1 1	For PF 2 1 2 5 1 0 4	20 1 FD 1 7 1 6 1 3 0 1 1 1	69 14 6 6	AS 0 1 0 2 2 1 1	19 cohn 2 2 2 6 3 1 0	5T 0 2 0 3 0 1	Blc as 2 1 0 2 0 0 0	0 1 2 0 0 0 0 0 0	+/* ·9 ·6 ·7 ·3 0 ·4	GM FG% 3PT% FT% Dead Shooti 1 st FG% 3PT% FT% 2 nd FG% 3PT% FT% 3 rd FG%	23-55 8-25 15-19 Ball Reb 5-12 0-2 2-2 5-11 0-4 9-11 5-17	41.8% \$2.0% 78.9% sunde: 4, 1 eriod 41.7% 0.0% 100% 45.5% 81.8% 29.4%
Sentucky - 63 NO. Name 21 Nyah Leveretter 1 Bobyn Benton 5 Biar Green 11 Jada Walker 22 Madole Scherr 34 Emma King 3 Kennedy Cambridge 25 Adabola Adayeye	G	Min 33:27 35:19 30:09 33:57 36:33 03:22 13:30 11:16	FG M-A 3-3 4-18 4-15 3-7 1-10 0-1 3-3 1-1	4 3P 1-7 1-4 0-0 0-3 0-0 0-0 0-0 0-0 0-0	FT 9-9 0-0 8-10 4-4 0-0 0-0 2-2	Re 0R 4 0 2 0 4 0 0 1	22 29 bounds 08 TO 4 8 3 3 2 4 5 5 5 9 0 0 1 1 3 4	For PF 2 1 2 5 1 0 4 4	20 i 10 1 1 7 1 6 3 0 1 1 1 0	6 18 9 14 6 0 6 4	AS 0 1 0 2 2 1 1 0	19 chn 2 2 2 6 3 1 0 1	5T 0 2 0 3 0 1 0	Blc es 2 1 0 2 0 2 0 1	0 1 2 0 0 0 0 0 0 0 0 0 0 0 0 0 0 0 0 0	+/* -9 -6 -7 -3 0 -4 3	GM FG% 3PT% FT% Dead \$hooti 1 st FG% 3PT% FT% 2 nd FG% 3PT% FT% ST% FT%	23-55 8-25 15-19 Ball Reb 5-12 0-2 2-2 5-11 0-4 9-11 5-17 2-4 8-6	41.8% \$2.0% 78.9% sunds: 4, 1 eriod 41.7% 0.0% 100% 45.5% 0.0% 81.8% 29.4% 50.0% 100%
Kenucky - 63 NO. Name 21 Nyah Laveretter 1 Robyn Benton 5 Blair Green 11 Jada Walker 22 Maddie Scherr 34 Emma King 3 Kennedy Gambridge 25 Adebola Adeysye 13 Ajae Petry	G	Min 33:27 35:19 30:09 33:57 36:33 03:22 13:30 11:16	FG M-A 3-3 4-18 4-15 3-7 1-10 0-1 3-3 1-1	4 3P N-A 0-0 1-7 1-4 0-0 0-3 0-0 0-0 0-0 0-0 0-0	FT M-A 0-0 9-9 0-0 8-10 4-4 0-0 0-0 2-2 0-0	Re or 4 0 2 0 4 0 1 0 2	22 29 bounds 0R TO 4 8 3 3 2 4 5 5 5 9 0 0 1 1 3 4 1 1	For pr 2 1 2 5 1 0 4 4 1 1	20 i FD 1 1 7 1 6 3 0 1 1 1 1 0	6 18 9 14 6 0 6 4 0	AS 0 1 0 2 2 1 1 0	19 chn 2 2 2 6 3 1 0 1 2	5T 0 2 0 3 0 1 0	Blc es 2 1 0 2 0 2 0 1	0 1 2 0 0 0 0 0 0 0 0 0 0 0 0 0 0 0 0 0	+/* -9 -6 -7 -3 0 -4 3	0M F0% 3PT% FT% Dead Shooti 1 st F0% 3PT% FT% 3 st F0% 3PT% FT% 4 st F0%	23-55 8-25 15-19 Ball Reb 5-12 0-2 2-2 5-11 0-4 9-11 5-17 2-4 8-6 4-18	41.8% 52.0% 78.9% sunds: 4, 1 eriod 41.7% 0.0% 100% 81.8% 50.0% 100% 22.2%
Kentucky - 63 NO. Name 21 Nyah Levoretter 1 Bolbyn Benton 5 Blair Green 11 Jada Waker 22 Maddis Scherr 34 Emma King 3 Kennedy Gambridge 25 Adebola Adøyrøye 13 Ajae Petty Team	G	Min 33:27 35:19 30:09 33:57 36:33 03:22 13:30 11:16	Cord: 7 FG M-A 3-3 4-18 4-15 3-7 1-10 0-1 3-3 1-1 0-0	4 3P N-A 0-0 1-7 1-4 0-0 0-3 0-0 0-0 0-0 0-0 0-0	FT M-A 0-0 9-9 0-0 8-10 4-4 0-0 0-0 2-2 0-0	Re or 4 0 2 0 4 0 1 0 2	22 29 bounds <u>DR TO</u> 4 8 3 3 2 4 5 5 5 9 0 0 1 1 3 4 1 1 1 3	For pr 2 1 2 5 1 0 4 4 1 1	20 i FD 1 1 7 1 6 3 0 1 1 1 1 0	59 6 18 9 14 6 0 6 4 0 0	AS 0 1 0 2 1 1 0 0 7	19 chn 2 2 2 2 6 3 1 0 1 2 1 20	5T 0 2 0 3 0 1 0 0 5 0 5 0 0 0 5 0 0 5 0 0 5 0 0 5 0 0 5 0 0 5 0 0 5 0 0 0 0 5 0 5 0 5 0 5 0 5 0 5 0 5 0 5 0 5 0 5 0 5 0 5 0 0 5 0 5 0 5 0 5 0 5 0 5 0 5 0 5 0 5 0 5 0 5 0 5 0 0 5 0 0 5 0 5 0 5 0 5 0 0 5 0 0 5 0 0 5 0 0 5 0 0 5 0 0 5 0 0 5 0 0 5 0 0 5 0 0 5 0	Foul Blc as 2 1 0 0 2 0 0 1 0 6	000ks 00 1 2 0 0 0 0 0 0 0 0 0 0 0	+/* -9 -6 -7 -3 0 -4 3 2 -6	GM FGN, 3PT%, FT% Bhooti 14 FGN, 3PT%, FT% 2nd FGN, 3PT%, FT% 4 th FGN, 3PT%, FT% 4 th FGN, 3PT%, FT% GM FGN, 3PT%,	23-55 8-25 15-19 Ball Reb 5-12 0-2 2-2 5-11 0-4 9-11 5-17 2-4 6-6 4-18 0-4	41.8% 52.0% 78.9% ounds: 4, 1 ariod 41.7% 0.0% 100% 45.5% 0.0% 81.8% 50.0% 100% 22.4% 100% 22.8% 100% 32.8%
Kentucky - 63 NO. Name 21 Nyah Levoretter 1 Bolbyn Benton 5 Blair Green 11 Jada Waker 22 Maddis Scherr 34 Emma King 3 Kennedy Gambridge 25 Adebola Adøyrøye 13 Ajae Petty Team	G	Min 33:27 35:19 30:09 33:57 36:33 03:22 13:30 11:16	Cord: 7 FG M-A 3-3 4-18 4-15 3-7 1-10 0-1 3-3 1-1 0-0	4 3P N-A 0-0 1-7 1-4 0-0 0-3 0-0 0-0 0-0 0-0 0-0	FT M-A 0-0 9-9 0-0 8-10 4-4 0-0 0-0 2-2 0-0	Re or 4 0 2 0 4 0 1 0 2	22 29 bounds <u>DR TO</u> 4 8 3 3 2 4 5 5 5 9 0 0 1 1 3 4 1 1 1 3	For pr 2 1 2 5 1 0 4 4 1 1	20 i FD 1 1 7 1 6 3 0 1 1 1 1 0	59 6 18 9 14 6 0 6 4 0 0	AS 0 1 0 2 1 1 0 0 7	19 chn 2 2 2 2 6 3 1 0 1 2 1 20	5T 0 2 0 3 0 1 0 0 5 0 5 0 0 0 5 0 0 5 0 0 5 0 0 5 0 0 5 0 0 5 0 0 5 0 0 0 0 5 0 5 0 5 0 5 0 5 0 5 0 5 0 5 0 5 0 5 0 5 0 5 0 0 5 0 5 0 5 0 5 0 5 0 5 0 5 0 5 0 5 0 5 0 5 0 5 0 0 5 0 0 5 0 5 0 5 0 5 0 0 5 0 0 5 0 0 5 0 0 5 0 0 5 0 0 5 0 0 5 0 0 5 0 0 5 0 0 5 0	Foul Blc as 2 1 0 0 2 0 0 1 0 6	15::N 0 0 1 2 0 0 0 0 0 0 0 0 0 0 0 0 0	+/* -9 -6 -7 -3 0 -4 3 2 -6	GM FGN, 3PT%, FT% FGN, Dead Shooli \$# FGN, 3PT%, FT% 294 FGN, 3PT%, FT%, 3PT%, FT%,	23-55 8-25 15-19 Ball Reb 9-11 5-12 0-2 2-2 5-11 0-4 9-11 5-17 2-4 6-6 4-18 0-4 8-6 19-58 2-14	41.8% S2.0% 78.9% surds: 4, 1 eriod 41.7% 0.0% 45.5% 0.0% 81.8% 29.4% 50.0% 100% 22.2% 0.0% 100% 100% 22.2% 100%
Kentucky - 63 NO. Name 21 Nyah Levoretter 1 Bolbyn Benton 5 Blair Green 11 Jada Waker 22 Maddis Scherr 34 Emma King 3 Kennedy Gambridge 25 Adebola Adøyrøye 13 Ajae Petty Team	G	Min 33:27 35:19 30:09 33:57 36:33 03:22 13:30 11:16	Cord: 7 FG M-A 3-3 4-18 4-15 3-7 1-10 0-1 3-3 1-1 0-0	4 3P N-A 0-0 1-7 1-4 0-0 0-3 0-0 0-0 0-0 0-0 0-0	FT M-A 0-0 9-9 0-0 8-10 4-4 0-0 0-0 2-2 0-0	Re or 4 0 2 0 4 0 1 0 2	22 29 bounds <u>DR TO</u> 4 8 3 3 2 4 5 5 5 9 0 0 1 1 3 4 1 1 1 3	For pr 2 1 2 5 1 0 4 4 1 1	20 i FD 1 1 7 1 6 3 0 1 1 1 1 0	59 6 18 9 14 6 0 6 4 0 0	AS 0 1 0 2 1 1 0 0 7	19 chn 2 2 2 2 6 3 1 0 1 2 1 20	5T 0 2 0 3 0 1 0 0 5 0 5 0 0 0 5 0 0 0 0 5 0 0 0 0	Foul Blc as 2 1 0 0 2 0 0 1 0 6	15::N 0 0 1 2 0 0 0 0 0 0 0 0 0 0 0 0 0	+/* -9 -6 -7 -3 0 -4 3 2 -6	GM FGN, 3PT%, FT% Dead Shooti 1 st FG% 3PT%, FT% 3 st FG% 3PT%, FT% 3PT% FT% 3PT% SPT% FT% GM FG% 3PT% FT%	23-55 8-25 15-19 Ball Reb 5-12 0-2 2-2 2-2 5-11 0-4 9-11 5-17 2-4 8-6 4-18 0-4 8-6 19-58 2-14 23-25	41.8% 52.0% 78.9% surde: 4, 1 eriod 41.7% 0.0% 45.5% 0.0% 81.8% 50.0% 100% 22.2% 0.0% 100% 50.0% 100% 52.8% 100% 52.2% 0.0% 100% 52.2% 0.0% 100% 52.2% 0.0% 100% 52.2% 0.0% 100% 52.2% 50.0
Kentucky - 63 NO. Name 21 Nyla Lovretter 1 Robyn Benton 5 Bar Green 11 Jada Waker 20 Marchael Greg 3 Kennody (cambridge 26 Adobbak Adaryny 13 Agae Petry Team Totals	G G G	Min 33:27 35:19 30:09 33:57 36:33 03:22 13:30 11:16 02:27	Cord: 7 FG M-A 3-3 4-18 4-15 3-7 1-10 0-1 3-3 1-1 0-0	4 3P N-A 0-0 1-7 1-4 0-0 0-3 0-0 0-0 0-0 0-0 0-0	FT M-A 0-0 9-9 0-0 8-10 4-4 0-0 0-0 2-2 0-0	Re or 4 0 2 0 4 0 1 0 2	22 29 bounds <u>DR TO</u> 4 8 3 3 2 4 5 5 5 9 0 0 1 1 3 4 1 1 1 3	For pr 2 1 2 5 1 0 4 4 1 1	20 i FD 1 1 7 1 6 3 0 1 1 1 1 0	59 6 18 9 14 6 0 6 4 0 0	AS 0 1 0 2 1 1 0 0 7	19 chn 2 2 2 2 6 3 1 0 1 2 1 20	5T 0 2 0 3 0 1 0 0 5 0 5 0 0 0 5 0 0 0 0 5 0 0 0 0	Foul Blc as 2 1 0 0 2 0 0 1 0 6	15::N 0 0 1 2 0 0 0 0 0 0 0 0 0 0 0 0 0	+/* -9 -6 -7 -3 0 -4 3 2 -6	GM FGN, 3PT%, FT% Dead Shooti 1 st FG% 3PT%, FT% 3 st FG% 3PT%, FT% 3PT% FT% 3PT% SPT% FT% GM FG% 3PT% FT%	23-55 8-25 15-19 Ball Reb 5-12 0-2 2-2 2-2 5-11 0-4 9-11 5-17 2-4 8-6 4-18 0-4 8-6 19-58 2-14 23-25	41.8% S2.0% 78.9% surds: 4, 1 eriod 41.7% 0.0% 45.5% 0.0% 81.8% 29.4% 50.0% 100% 22.2% 0.0% 100% 100% 22.2% 100%
Kontucky - 63 NO. Namo 1 - Nyng Inventier 21 - Nyng Inventier 21 - Status 25 - Bair Green 11 Jack Waker 25 - Adoba Adoryse 25 - Adoba Adoryse 13 - Agar Paty Team Totals	GGG	Min 33:27 35:19 30:09 33:57 36:33 03:22 13:30 11:16 02:27 UK	cord: 7 FG 8-A 3-3 4-18 4-15 3-7 1-10 0-1 3-3 1-1 0-0 19-58	4 3P M-A 0-0 1-7 1-4 0-0 0-0 0-0 0-0 0-0 0-0 0-0 0-0 0-0 0	FT 8-A 0-0 9-9 0-0 8-10 0-0 0-0 2-2 0-0 23-25 from	Re or 4 0 2 0 4 0 1 0 2 13	22 29 bounds 08 Tor 4 8 3 3 4 5 5 5 9 0 0 1 1 1 3 4 1 1 1 3 25 38 GCU	For pr 2 1 2 5 1 1 2 5 1 0 4 4 1 20	20 1 1 1 7 1 1 6 3 0 1 1 0 20 1	6 18 9 14 6 0 6 4 0 0 33	Te AS 0 1 0 2 2 1 1 0 0 7 Te	19 chn 2 2 2 2 6 3 1 0 1 2 1 20	5T 0 2 0 3 0 1 0 6 6	Foul Blc as 2 1 0 0 2 0 0 1 0 Foul Foul	Is::N BA 0 1 2 0 0 0 0 0 0 0 0 0 0 1 1 2 0 0 0 0 0 0 0 0 0 0 0 0 0	+/* -9 -6 -7 -3 0 -4 3 2 -6	GM FGN, 3PT%, FT% Dead Shooti 1 st FG% 3PT%, FT% 3 st FG% 3PT%, FT% 3PT% FT% 3PT% SPT% FT% GM FG% 3PT% FT%	23-55 8-25 15-19 Ball Reb 5-12 0-2 2-2 2-2 5-11 0-4 9-11 5-17 2-4 8-6 4-18 0-4 8-6 19-58 2-14 23-25	41.8% 52.0% 78.9% surde: 4, 1 eriod 41.7% 0.0% 45.5% 0.0% 81.8% 50.0% 100% 22.2% 0.0% 100% 50.0% 100% 52.8% 100% 52.2% 0.0% 100% 52.2% 0.0% 100% 52.2% 0.0% 100% 52.2% 0.0% 100% 52.2% 50.0
Kentucky - 63 NO. Name I Robyn Barkon I Robyn Barkon S Bar Groen S Bar S Marcha Scherr S Astronoly Cambridge S Addoba Adarynye I J Agae Pety Team Totals Biggest lead I 1 (2*)	G G G CU d 6:27)	Min 33:27 35:19 30:09 33:57 36:33 03:22 13:30 11:16 02:27 UK	eard: 7 FG 8-A 3-3 4-18 4-15 3-7 1-10 0-1 3-3 1-1 0-0 19-58 59 59 50 50 50 50 50 50 50 50 50 50	4 3P M-A 0-0 1-7 1-4 0-0 0-0 0-0 0-0 0-0 0-0 0-0 0-0 0-0 0	FT 8-A 0-0 9-9 0-0 8-10 0-0 0-0 2-2 0-0 23-25 from	Re or 4 0 2 0 4 0 1 0 2 13	22 29 bounds 0R To: 4 8 5 5 5 9 0 0 1 1 3 4 5 5 5 9 0 0 1 1 1 3 4 1 1 1 3 2 5 38 6 CCU 1 32	For PF 2 1 2 5 1 1 2 5 1 1 2 2 0 2 0 2 0 2 0 2 0 2 0 2 0 2 0 2	20 1 1 1 7 1 1 6 3 0 1 1 0 20 1	6 18 9 14 6 0 6 4 0 0 1 1 1 1 1 1 1 1 1 1 1 1 1 1 1 1 1	Te AS 0 1 0 2 2 1 1 0 0 7 Te	19 schn 2 2 2 2 6 3 1 0 1 2 1 20 schn	6 od 5	Bic as 2 1 0 0 2 0 0 1 0 1 0 Foul Score	Is::N BA 0 1 2 0 0 0 0 0 0 0 0 0 0 1 1 2 0 0 0 0 0 0 0 0 0 0 0 0 0	+/* -9 -6 -7 -3 0 -4 3 2 -6	GM FGN, 3PT%, FT% Dead Shooti 1 st FG% 3PT%, FT% 3 st FG% 3PT%, FT% 3PT% FT% 3PT% SPT% FT% GM FG% 3PT% FT%	23-55 8-25 15-19 Ball Reb 5-12 0-2 2-2 2-2 5-11 0-4 9-11 5-17 2-4 8-6 4-18 0-4 8-6 19-58 2-14 23-25	41.8% 52.0% 78.9% surde: 4, 1 eriod 41.7% 0.0% 45.5% 0.0% 81.8% 50.0% 100% 22.2% 0.0% 100% 50.0% 100% 52.8% 100% 52.2% 0.0% 100% 52.2% 0.0% 100% 52.2% 0.0% 100% 52.2% 0.0% 100% 52.2% 50.0
Antucky - 63 MO. Name 27. Nysia Lowentar 1. Robyn Banton 5. Blar Green 11. Jada Waker 23. Machio Scherr 24. Machio Scherr 24. Machio Scherr 24. Machio Scherr 25. Additio Scherr 26. Additional Addynys Totals Biggest lead 11. g(2 ⁴) Biggest Scoring Run 3(2 ⁴)	G G G CU ^d 6.27) 8:19)	Min 33:27 35:19 30:09 33:57 36:33 03:22 13:30 11:16 02:27 UK	Card: 7. FG BA 3-3 4-18 4-15 3-3 1-10 0-1 3-3 1-10 0-1 3-3 1-10 0-1 3-3 1-10 0-1 3-3 1-10 0-1 3-3 1-10 0-1 3-3 1-10 0-1 1-10	4 3P M-A 0-0 0-1-7 1-4 0-0 0-0 0-0 0-0 0-0 0-0 0-0 0-0 0-0 0	FT 8-A 0-0 9-9 0-0 8-10 4-4 0-0 0-0 2-2 0-0 23-25 23-25 from wers	Re oR 4 0 2 0 1 0 1 1 3 F	22 29 bounds DR To: 4 8 5 5 9 0 1 1 3 4 1 1 1 3 4 5 38 GCU 1 32 30	Fo PF 2 1 2 5 1 0 4 4 1 20 JK 14 28	20 1 15 1 1 7 1 1 1 1 1 1 1 1 0 20 1 Per	59 6 18 9 14 6 6 6 4 0 0 53 10 0	Te AS 0 1 0 2 2 1 1 0 0 7 Te by	19 chn 2 2 2 6 3 1 0 1 2 0 1 2 0 1 2 0 0 1 2 0 0 1 2 0 0 0 1 2 0 0 1 0 1	6 0 0 0 0 0 0 0 0 0 0 0 0 0 0 0 0 0 0 0	Foul Bl(c as 2 1 0 0 2 0 0 1 0 1 0 Foul Scor 4th	Is::N ocks 0 1 2 0 0 0 0 0 0 0 0 0 0 0 0 0	+/* -9 -6 -7 -3 0 -4 3 2 -6	GM FGN, 3PT%, FT% Dead Shooti 1 st FG% 3PT%, FT% 3 st FG% 3PT%, FT% 3PT% FT% 3PT% SPT% FT% GM FG% 3PT% FT%	23-55 8-25 15-19 Ball Reb 5-12 0-2 2-2 2-2 5-11 0-4 9-11 5-17 2-4 8-6 4-18 0-4 8-6 19-58 2-14 23-25	41.8% 52.0% 78.9% surde: 4, 1 eriod 41.7% 0.0% 45.5% 0.0% 81.8% 50.0% 100% 22.2% 0.0% 100% 50.0% 100% 52.8% 100% 52.2% 0.0% 100% 52.2% 0.0% 100% 52.2% 0.0% 100% 52.2% 0.0% 100% 52.2% 50.0
Antucky - 63 WO. Name V. Name	G G G G d 627) 8:19) 2	Min 33:27 35:19 30:09 33:57 36:33 03:22 13:30 11:16 02:27 UK	Gend: 7. FG 3-3 4-18 4-15 3-7 1-10 0-1 3-3 1-1 0-0 19-58 39) 19-58 39) 19-58 39) 19-58 39) 19-58 39) 19-58 39) 19-58 39) 19-58 39 39 39 39 39 39 39 39 39 39	4 3P M-A 0-0 1-7 1-4 0-0 0-0 0-0 0-0 0-0 0-0 0-0 0	FT 8-A 0-0 9-9 0-0 8-10 4-4 0-0 0-0 2-2 0-0 23-25 23-25 from wers d Char	Re oR 4 0 2 0 1 0 1 1 3 F	22 29 boundd 08 Tor 4 8 3 3 2 4 5 5 5 9 0 0 0 1 1 1 1 3 25 38 GCU 1 32 30 6	For per 2 1 2 5 1 0 4 4 1 20 JK 14 28 14	20 1 1 1 7 1 1 6 3 0 1 1 0 20 1	59 6 18 9 14 6 6 6 4 0 0 53 10 0	Te AS 0 1 0 2 2 1 1 0 0 7 Te by	19 chn TO 2 2 2 2 3 1 2 1 2 0 1 2 2 0 1 2 2 2 5 3 1 2 2 0 1 2 2 2 5 3 1 2 2 2 5 5 5 1 1 2 2 2 5 5 5 1 1 2 2 2 5 5 5 5 5 5 5 5 5 5 5 5 5	6 0 0 0 0 0 0 0 0 0 0 0 0 0 0 0 0 0 0 0	Bic as 2 1 0 0 2 0 0 1 0 1 0 Foul Score	Is::N BA 0 1 2 0 0 0 0 0 0 0 0 0 0 0 0 0	+/* -9 -6 -7 -3 0 -4 3 2 -6	GM FGN, 3PT%, FT% Dead Shooti 1 st FG% 3PT%, FT% 3 st FG% 3PT%, FT% 3PT% FT% 3PT% SPT% FT% GM FG% 3PT% FT%	23-55 8-25 15-19 Ball Reb 5-12 0-2 2-2 2-2 5-11 0-4 9-11 5-17 2-4 8-6 4-18 0-4 8-6 19-58 2-14 23-25	41.8% 52.0% 78.9% surde: 4, 1 eriod 41.7% 0.0% 45.5% 0.0% 81.8% 50.0% 100% 22.2% 0.0% 100% 50.0% 100% 52.8% 100% 52.2% 0.0% 100% 52.2% 0.0% 100% 52.2% 0.0% 100% 52.2% 0.0% 100% 52.2% 50.0
Antucky - 63 NO. Name 21 Nyth Leventher 1 Robyn Benton 55 Bair Green 11 Jada Waker 22 Maddie Scherr 34 Emma King 35 Astrondy Cambridge 35 Astrondy Cambridge 35 Astrondy Cambridge 35 Astrondy Cambridge 36 Astrondy Cambridge 36 Astrondy Cambridge 37 Astrondy Cambridge 38 Astrondy Cambridge 38 Astrondy Cambridge 39 Astrondy Cambridge 39 Astrondy Cambridge 39 Astrondy Cambridge 39 Astrondy Cambridge 39 Astrondy Cambridge 30 Astrondy Camb	G G G G d 627) 8:19) 2 3	Min 33:27 35:19 30:09 33:57 36:33 03:22 13:30 11:16 02:27 UK	Cord: 7. FG M-A 3-3 4-18 4-15 3-7 1-10 0-1 3-7 1-11 0-0 19-58 39) 1 5 5 5 5 5 5 5 5 5 5 5 5 5	4 3P M-A 0-0 0-1-7 1-4 0-0 0-0 0-0 0-0 0-0 0-0 0-0 0-0 0-0 0	FT N-A 0-0 9-9 8-10 4-4 0-0 2-2 0-0 23-25 trom vers d Char reaks	Re oR 4 0 2 0 1 0 1 1 3 F	22 29 boundd 4 8 3 3 2 4 5 5 5 9 0 0 0 1 1 1 3 4 5 5 5 9 0 0 0 1 1 1 3 25 38 6 6 6 4	Fo PF 2 1 2 5 1 0 4 4 1 20 JK 14 28	20 1 15 1 1 7 1 1 1 1 1 1 1 1 0 20 1 Per	6 18 9 14 6 0 6 4 0 0 53 10 0 11 0 11 0 11 0 11 0 11 0 11	Te AS 0 1 0 2 2 1 1 0 0 7 Te by 18	19 schn 2 2 2 6 3 1 2 1 20 schn 1 2 1 20 schn 1 2 1 20 schn 1 20 1 20 1 20 1 20 1 20 1 20 1 20 1 20 1 20 1 20 1 20 20 1 20 20 20 20 20 20 20 20 20 20	5T 0 2 0 0 3 0 1 0 0 0 3 0 1 0 0 0 0 1 0 0 0 0	Foul Bl(c as 2 1 0 0 2 0 0 1 0 1 0 Foul Scor 4th	Is::N ocks 0 1 2 0 0 0 0 0 0 0 0 0 0 0 0 0	+/* -9 -6 -7 -3 0 -4 3 2 -6	GM FGN, 3PT%, FT% Dead Shooti 1 st FG% 3PT%, FT% 3 st FG% 3PT%, FT% 3PT% FT% 3PT% SPT% FT% GM FG% 3PT% FT%	23-55 8-25 15-19 Ball Reb 5-12 0-2 2-2 2-2 5-11 0-4 9-11 5-17 2-4 8-6 4-18 0-4 8-6 19-58 2-14 23-25	41.8% 52.0% 78.9% surde: 4, 1 eriod 41.7% 0.0% 45.5% 0.0% 81.8% 50.0% 100% 22.2% 0.0% 100% 50.0% 100% 52.8% 100% 52.2% 0.0% 100% 52.2% 0.0% 100% 52.2% 0.0% 100% 52.2% 0.0% 100% 52.2% 50.0

14

15				/ E I			M	05		0				20	-	C 1 1	NAL			
			ſ	\EI		UC	Κĭ	95	,	U	н	IIC		sc) -	ГП	NAL	•		
ec.	21, 1	2022	•	Le	exi	ng	tc	on,	K	ý	. ((N	4	er	nc	ri	al C	oli	seu	m)
NCA	4						1221/2	Basketba Dhio at 2 Memorial 92-23 Wor	Ker Cols	tuc	ky Lexin							Gam	Time: 11:00 / Duration: 2 lendance: 3,1	03
							-	42-23 HU							Offic	ale: Erk	Brewton, N	atasha Cam	y, Royce Blev	ns
Ohio - 86	5		Pie	FG	3P	FT	Bel	bounds	Fo	uls	-	<u> </u>		<u> </u>	Block		Sł	ooting Br	Period	1
NO. Na	ame		Min	M-A	M-A	M-A	OR		PF		TP	AS	то	ST	BS B		1 st FC	% 6-1	1 54.5%	
	la Pope	F	24:34	2.4	0.2	1-1	0	6 6	3	2	5	2	0	0	2 (T% 1-4		
	xby Garnett wa Felder	F	20:03	4-4	0.0	3-3	1	1 2	3	2	11	1	3	0	0 0		2 nd FC			
	ativn Kroll	G	37:02	5.8	46	2.2	0	3 3	3	4	16	5	4	1	0 1			75 7-1 T% 2.4		
	ate Dennis	G	25:27	3.7	1-4	0.0	o	1 1	4	0	7	ő	1	0	0 0		57			
0 Ja	ya McClure		23:35	5-10	3-5	2.2	0	3 3	3	1	15	3	2	0	0 0	-4	and FC			
	smine Hale		21:15	2.2	0.0	1.2	0	0 0	з	1	5	1	з	0	0 0		38	T% 54		
	andali Hale		17:55	3-4	1-1	0-0	1	0 1	1	0	7	0	2	1	0 0	5	FI	% 1-1	100%	
Team							1	2 3			0		0				4 th FC	94 9-1	3 69.2%	
Totals				31-50	9.21	15-17	3	17 20	23	18	86	16	20	4	2	-9		T% 1-3		
												Т	schr	lical	Fouls:	NON	E F1 GM F0			
																		PS 31-5 T% 9.2		
																	5			
																		lead Ball R	lebounds: 2,	2
Kentucky	- 95		Re	cord: 8			-					-		-	·					-
NO No			Min	FG	3P MA	FT		DR TOT		FD	TP	AS	то	ST	Block		st FC	ooting By		
	anne vah Leverett	er F		0.0	0-0	0-0	1	0 1	2	0	0	0	3	0		2 3		7% /-2 T% 0-7		
	byn Benton			8-22		2.2	1	1 2	4	2	22	4	1	0		14	FT			
	air Green	G	27:06	5-10	1-4	3-5	1	2 3	0	4	14	0	0	0		8	2nd FC	1% 7-1	3 53.8%	
	da Walker	G		5.7	0.2	4-4	2	3 5	1	5	14	8	1	3		-1	35	T% 1-3	33.3%	
	addie Scher		36:05	2-8	0.4	2.2	3	2 5	2	2	6	5	2	1		1 9	FI			
	iebola Adey	eye	19:46	2.3	0-0	2.2	3	3 6	1	2	6	1	0	0		8 0	3rd FC			1
	ae Petty nma King		18:05	6-8 1-4	0-0	3.5	5	3 8	4	4	15	3	2	0		0 -2		T% 48		1
	nma King annedv Cam		01:03	1-4	0.3	0.0	0	0 0	0	1	4	1	0	1		0 -1	F1			
	nnedy Cam tiva Russell	onage	15:01	4.7	2-3	46	2	2 4	4	3	14	3	1	2		0 7	4 th FC			
* EI Team	iya Hussei		10.01	417	2.3	*0	2	0 2	*	3	0	3	1	-	0	, ,	- 35	T% 2-3 % 11.1		
Totals				22.60	7.25	22.28	20		10	23	95	25	11	7	1	2 9	GM FC			
101013				00.00	1.80	LL'LU	20	10 50	10	2.0	33		mhr	ical	Fouls			n 33-0 T% 7.2		
													~~~~	iicui	· ouia.		FI	% 22.5	8 78.6%	
																		lead Ball R	lebounds: 3,	0
		OU	UK		Points f	rom	10	UUK	По											
Biggest	t lead	6 (1 st 2:40) 12	? (4 th 7:1		furnow			9 25	Ηŀ			y Pe 2nd			TOT					
Best Sc	oring Run	6(1 st 8:27) 8	(2 nd 3:3		Paint			4 42	٦ŀ	-										
Lead Cl		8			Second	Chan	ce	2 23	٦ŀ	DU	16	17	24	29	86					
Times 1		3			Fast Bre	eaks		4 5	11	шк	17	16	29	33	95					
Time w	ith Lead	09:43	26:22	٦٦	Bench		12	27 39	11	υĸ	17	10	28	33	:0					
-																				

		-		_			-	_	_	-	-	-	_	-	-	-	_	_			
3			M	ISS	0	JRI	1.	74	ŀ,	K	E	N	τι	JC	СК	Y	7	1	- FIN	ΙAι	-
Dec.	29, 2	0	22	•	C	ol	u	m	۱b	oia	a,		V	0		(	M	iz	zou	Ar	ena
NCAA						c	K 12	entu 29/22	ketba <b>icky</b> Mizza 2 Wor	at I	Miss na, Co		1						s Brian Hall, Tift	Game D Atten	ime: 8:00 PM aration: 2:08 dance: 3,258
Kentucky - 71			Br	cord-1	5.00.1															.,	
				FG	3P	FT	B	ebo	unds	Fo	ouls	TP	49	то	ST	Bb	ocks		Shooti	ng By P	eriod
NO. Name			Min	M-A	M-A	M-A		R DR		PF				10	191	85	24	+/-	1 st FG%	7-16	43.8%
21 Nyah Ler		F	18:08	1-4	0.0	0.0	6		7	0	3	2	0	1	1	1	0	-5	3PT%	2-6	33.3%
1 Robyn B		G	28:46	5-14	2.7	10-11	1		1	3	6	22	0	1	6	2	3	7	FT%	3-3	100%
5 Blair Gre		G	32:46	5-10	3-6	0-0	2		3	2	0	13	2	0	1	0	0	12	2 nd FG%	3-14	21.4%
11 Jada Wa		G	34:51	5-13	3-5	2.2	0		3	3	4	15	6	5	0	0	2	3	3PT%	1-5	20.0%
22 Maddle S		G	39:07	4-8	2.5	1.2	1		5	3	2	11	3	2	2	0	0	-1	FTS	4.4	100%
25 Adebola			21:23	1-1	0.0	0-0	1		2	3	0	2	1	0	2	2	0	1	3 rd FG%	9-19	47.4%
	Cambridge		02.26	0-1	0-1	0.0	0		0	1	0	0	1	0	0	0	0	-1	3PT%	4-8	50.0%
13 Ajae Pet			05:27	0-0	0-0	0-0	0		0	0	0	0	0	2	0	0	0	-7	FTS	0-0	0%
34 Emma K			13:23	3-6	0-1	0-0	0		2	1	1	6	0	2	0	0	0	-18	4 th FG%	5-11	45.5%
4 Eniya Ru			02:48	0-2	0-1	0-0	0		0	2		0	0	0	0	0	0	-3	3PT%	3-7	42.9%
20 Amiya Ja	nkins		00:55	0-1	0-0	0-0	0		0	0	0	0	0	0	0	0	0	-3	FT%	6-8	75%
Team							3		4			0		1					GM FG%	24-60	40.0%
Totals				24-60	10-2	13-15	5 14	\$ 13	27	18	16	71	13	14	12	5	5	-3	3PT%	10-26	38.5%
											1	Tech	nica	I Fo	ulsce	Bert	on 2ª	d7:04	FTS	13-15	85.7%
																			Dead	Ball Reb	ounds: 1, 0
Missouri - 74		_	Re	FG	3P	FT		shou	- 4-	1.5-	uls	_	r –	r –	r –		ocks	<u> </u>			
NO. Name			Min	PG M-A	3P M-A	FI MFA		DOU			FD	TP	AS	то	ST	BB	BA	+/+	1 st FG%	ng By P	28.6%
20 Sarah Li	dbacum.	F		1.2	0.0	0.0	0	0	0	1	0	2	0	0	0	0	0	-8	10.14	0.3	0.0%
43 Havley F		Ē		6-16	2.7	6-6	2	4	6	3	4	20	1	2	1	1	1	-2	ETS	2-3	66.7%
1 Lauren H		G		6-13	3.7	3-4	1	5	6	5	3	18	1	7	2	0	-	7	and FQ%	7-14	50.0%
10 Kativn G		G		3.5	1-1	0.0	2	2	4	1	0	7	4	5	4	2	1	-6	2072	5.0	55.0%
13 Haley Tr		G		2.3	0.0	4.5	2	3	5	2	3	8	6	3	2	ò	÷.	13	FTS	10-11	20.2%
32 Javia Ke			10:20	1.2	0.0	0.0	1	2	3	1	0	2	1	3	0	2	0	0	nd FQ%	9-14	64.3%
2 Sara-Ro			19:07	2.5	0.1	1-4	5	2	7	1	2	5	1	2	0	ò	1	-13	310 PUS	1.3	33.3%
24 Ashton J			23:27	3.6	1-1	5.6	2	1	3	1	5	12	0	3	0	0	0	6	SPTS. FTS	1-3	33.3%
21 Averi Kri	enke		10:41	0-1	0.0	0-0	ō	2	2	1	0	0	2	0	0	0	0	18	P FOS	4.11	36.4%
Team		-					4	1	5	Ľ	<i>.</i>	0	1	0	Ľ	<u> </u>	-		4** PG%	4-11	50.0%
Totals		-		24-5	3 7-17	19-25	19	22	41	16	17	74	16	25	9	5	5	3	SPTS. FTS	7-11	50.0%
1 Change		_	-	1++-31	qr-u	10.50	1.0	-	-	1.0								IONE	OM FOS	24-53	45.3%
													т	echr	vcal	FOU	#\$::N	IONE	GM FGS.	24-53	45.3%
																			SPTS. FTS	7-17	41.2%
	KEN	T	Mizzo								_								Dead	pan Reb	ounds: 3, 1
Discost land		-				from		KEN		206	ЭГ	Per	lod I	by P	erio	d So	orin	9			
Biggest lead	12 (1#2:1		10 (4 th 5		Turno	vers		36	:	22	٦ŀ	-					th T				
Best Scoring	Run 10(4th 3:1)	3)	8/2 nd 3	47)	Paint			18	1	32	٦ŀ				-	-	_	_			
Lead Change		2			Secon	d Char	100	5	1	19	ור	KE	N	19 1	11 2	22	19 7	М			
Times Tied		4			Fast 8	reaks		4	1	12	٦Ŀ				· .						
												Ai22		0 3		19	16 3	14			

Best Scoring Run	10(4 th 3:13)	8(2nd 3:47)	Paint	18	32	1			_	-	-	-
Lead Changes		2	Second Chance	5	19	1	KEN	19	11	22	19	1
Times Tied		4	Fast Breaks	4	12	1	Mizzou	40		10		74
Time with Lead	13:55	22:14	Bench	8	19	1	MI2200	10	29	19	10	14

1 20	23 •	. 1.	٥v	in	σt	$\sim$	n	k	<u>ر،</u>	,	(	Ν/	ما	n	<b>n</b>	٦r	i a	I Co	lic	0
. 1, 20	25 -	Ľ.			0						`						10			
							al Dasi rkans												Game D.	ime: 2:00 antifan: 1
NCAA						01/01	23 Me	norial	Cole	eum, i	Lexin								Attend	dance: 2,
							2022-2	Wor	en's	Baske	6al							Cross, Karen		
irkanasa - 71		Be	cord: 1-	L3 (1.1												Officia	is: Git	a Cross, Karen	Preato, Fra	ank Sterat
		1	FG	3P	FT	B	bour	nds	Fo	uls	тр				Blo	ocks		Shoot	ng By Pi	eriod
NO. Name		Min	M-A	M-A	M-A	OR	DR	тот	PF	FD	IP	AS	то	ST	85	DA.	+/-	FG%	7-16	43.87
4 Erynn Barnun			7-11	0.0	3.4	4	4	8	2	4	17	7	3	0	3	1	20	3PT%	1-7	14.37
0 Saylor Potteni			8-17	0-3	1-1	2	5	7	2	4	17	3	6	0	2	0	15	FT%	1-1	1007
2 Samara Spen			1-8	1-4	3-4	0	2	2	2	3	6	5	1	2	0	1	22	2nd FG%	8-21	38.11
34 Chrissy Carr	G		3-10	2.8	0-0	0	4	4	2	3	8	1	3	1	0	0	18	3PT%	2-9	22.27
43 Makayla Dani			3-8	3-7	2.2	1	1	2	4	2	11	4	2	0	0	1	15	FT%	0-0	07
11 Rylee Langerr		22:54	24	2.3	0-0	2	5	7	0	0	6	1	1	1	0	0	23	3 rd FG%	7-17	41.21
24 Jersey Wolfer		14:55	2.5	0-0	0-0	0	3	3	2	2	4	0	2	0	0	1	-2	3PT%	4-6	66.71
30 Maryam Dauc	da -	10:43	1-1	0-0	0-0	1	2	3	1	0	2	1	0	0	2	0	1	FT%	1-2	501
55 Emrie Ellis				0-0	0-0	0	1	1		0	0	0	0	0	0	0	-5	4 th FG%	5-10	50.0
22 Avery Hughes	1	00:40	0-0	0-0	0-0	0	0	0	0	0	0	0	1	0	0	0	-2	3PT%	1-3	33.3
Team			_	-	_	2	2	4	_		0		0		_		_	FT%	7-8	87.57
Totals			27-64	8-25	9-11	12	29	41	15	18	71	22	19	4	7	4	21	GM FG%	27-64	42.2
													achn					3PT%	8-25	32.0
																190.14	OIVE	FTS	9-11	
instantin #																190.14	ONE		9-11 Ball Rebi	
Gentucky - 50		Re	cord: 8	6 (0-2) 3P	FT	в	ebou	nds	Fo	uls								Dead	Ball Reb	ounds: 4
		Re Min	FG	3P	FT	B	ebou			uls	тр	AS		ST		cks	+/*	Dead	Ital Reb	ounds: 4 eriod
NO. Name	ter E	Min	FG M-A	3P M-A	NF-A	OF	DR	тот	PF	FD		AS	то	ST	Blo	cks BA	+/-	Dead Shoot 1 st FG%	ng By Pr 3-12	eriod 25.0
		Min 18.52	FG M-A 1-4	3P	N-A 3-6	0F			PF 2		TP 5		то 3	ST 1	Blc ps	cks		Dead	Ital Reb	eriod 25.0 0.0
NO. Name 21 Nyah Leverett	G	Min 18:52 33:00	FG M-A 1-4 5-19	3P M-A 0-0 2-6	M-A 3-6 2-2	6 1	3 1	тот 9	2 3	FD 3	5 14	AS 0 1	<b>TO</b> 3 3	ST 1 2	Blc ps 1 0	cks BA 0 1	+/- -7 -13	Dead Shoot 1 ⁴¹ FG% 3PT% FT%	al Reb <b>ng By P</b> 3-12 0-2 2-3	eriod 25.0 0.0 66.7
NO. Name 21 Nyah Leverett 5 Blair Green	G	Min 18:52 33:00 33:17	FG M-A 1-4 5-19 6-14	3P M-A 0-0 2-6 0-1	M-A 3-6 2-2 1-2	6 1	3 1 0	9 2	2 3 2	FD 3 1 2	5 14 13	AS 0 1 2	<b>TO</b> 3 3 4	ST 1 2 2	Blc 85 1 0 0	cks 8A 0 1 2	+/+ -7 -13	Dead Shoot 1 ⁴⁷ FG% 3PT% FT% 2 ^{ed} FG%	ng By Pr 3-12 0-2 2-3 5-17	eriod 25.0 0.0 66.7 29.4
NO. Name 21 Nyah Leverett 5 Blair Green 11 Jada Walker 22 Maddie Scher	G G Y G	Min 18:52 33:00 33:17 37:51	FG M-A 1-4 5-19 6-14 1-11	3P M-A 0-0 2-6 0-1 0-5	N-A 3-6 2-2 1-2 6-7	6 1 1 4	3 1 0 6	9 2 1	PF 2 3 2 2	FD 3 1 2 4	5 14 13 8	AS 0 1 2 3	<b>TO</b> 3 4 5	ST 1 2 5	Blc es 1 0 0	cks 8A 0 1 2	+/- -7 -13 -10 -15	Dead Shoot 1 ⁴⁷ FG% 3PT% FT% 2 nd FG% 3PT%	ng By Pr 3-12 0-2 2-3 5-17 1-3	eriod 25.07 0.07 68.77 29.47 33.37
NO. Name 21 Nyah Laverett 5 Blair Green 11 Jada Walker 22 Maddle Scher 34 Emma King	G	Min 18:52 33:00 33:17 37:51	FG M-A 1-4 5-19 6-14	3P M-A 0-0 2-6 0-1 0-5 0-1	M-A 3-6 2-2 1-2 6-7 0-0	6 1 1 4 0	3 1 0 6	9 2 1 10	2 3 2 2 1	FD 3 1 2 4 0	5 14 13 8 2	AS 0 1 2 3 0	<b>TO</b> 3 4 5 0	ST 1 2 5 1	Blc ps 1 0 0 2	0 1 2 1 0	+/- -7 -13 -10 -15 -12	Dead Shoot 1 ⁴⁴ FG% 3PT% FT% 2 ^{ed} FG% 3PT% FT%	Ball Rebo 3-12 0-2 2-3 5-17 1-3 0-0	eriod 25.0 0.0 66.7 29.4 33.3 0
NO. Name 21 Nyah Leverett 5 Blair Green 11 Jada Walker 22 Maddie Scher 34 Emma King 13 Ajae Petty	G G Y G	Min 18:52 33:00 33:17 37:51 17:41 14:21	FG M-A 1-4 5-19 6-14 1-11 1-3 2-7	3P MA 0-0 2-6 0-1 0-5 0-1 0-0	M-A 3-6 2-2 1-2 6-7 0-0 0-0	6 1 1 4 0 3	3 1 0 6 1 5	9 2 1 10 1 8	PF 2 3 2 2 1 0	FD 3 1 2 4 0 2	5 14 13 8 2 4	AS 0 1 2 3 0 0	<b>TO</b> 3 4 5 0 3	ST 1 2 5 1 2	Blc BS 1 0 0 2 1	cks 8A 0 1 2 1 0 3	+/* -7 -13 -10 -15 -12 -22	Dead Shoot 1 ⁴¹ FG's 3PT's FT's 2 ⁴⁴ FG's 3PT's FT's 3 ⁴⁵ FG's	Ball Rebo 3-12 0-2 2-3 5-17 1-3 0-0 4-14	eriod 25.07 0.07 68.77 29.47 33.37 07 28.67
NO. Name 21 Nyah Leverett 5 Blair Green 11 Jada Walker 22 Maddle Scher 34 Emma King 13 Ajae Petty 25 Adebola Adey	G G Y G G	Min 18:52 33:00 33:17 37:51 17:41 14:21 13:47	FG MA 1.4 5-19 6-14 1-11 1.3 2-7 0-1	3P MA 0-0 2-6 0-1 0-5 0-1 0-0 0-0	M-A 3-6 2-2 1-2 6-7 0-0 0-0 0-0 0-0	6 1 1 4 0 3 2	3 1 0 6 1 5	9 2 1 10 1 8 3	PF 2 3 2 2 1 0 4	FD 3 1 2 4 0	5 14 13 8 2 4 0	AS 0 1 2 3 0 0 0	<b>TO</b> 3 4 5 0 3 2	ST 1 2 5 1 2 0	Blc BS 1 0 0 2 1 0	0 1 2 1 0 3 0	+/* -7 -13 -10 -15 -12 -22 0	Dead Shoot 1 ⁴¹ FG% 3PT% FT% 2 nd FG% 3PT% 5T% 3 rd FG% 3PT%	Ball Reb 3-12 0-2 2-3 5-17 1-3 0-0 4-14 0-4	eriod 25.07 0.07 68.77 29.47 33.37 07 28.67 0.07
NO. Name 21 Nyah Leverett 5 Blair Green 11 Jada Walker 22 Maddie Scher 34 Emma King 13 Ajae Petty	G G Y G G eye	Min 18:52 33:00 33:17 37:51 17:41 14:21	FG M-A 1-4 5-19 6-14 1-11 1-3 2-7	3P MA 0-0 2-6 0-1 0-5 0-1 0-0	M-A 3-6 2-2 1-2 6-7 0-0 0-0	6 1 1 4 0 3	3 1 0 6 1 5	9 2 1 10 1 8	PF 2 3 2 2 1 0	FD 3 1 2 4 0 2 0	5 14 13 8 2 4	AS 0 1 2 3 0 0	<b>TO</b> 3 4 5 0 3	ST 1 2 5 1 2	Blc BS 1 0 0 2 1	cks 8A 0 1 2 1 0 3	+/* -7 -13 -10 -15 -12 -22	Dead Shoot 1 ⁴⁷ FGS 3PT% FT% 2 nd FG% 3PT% FT% 3 rd FG% 3PT% FT%	Ball Reb 3-12 0-2 2-3 5-17 1-3 0-0 4-14 0-4 1-2	eriod 25.07 0.07 68.77 29.47 33.37 07 28.67 0.07 507
NO. Name 21 Nyah Leverett 5 Blar Green 11 Jada Walker 22 Maddle Scher 34 Emma King 13 Ajae Petty 25 Adebola Adey 4 Eniya Russell	G G Y G eye bridge	Min 1852 33:00 33:17 37:51 17:41 14:21 13:47 13:10	FG MA 1-4 5-19 6-14 1-11 1-3 2-7 0-1 0-1	3P MA 0-0 2-6 0-1 0-5 0-1 0-0 0-0 0-0 0-0	MA 3-6 2-2 1-2 6-7 0-0 0-0 0-0 0-0 0-0	6 1 4 0 3 2 0	3 1 0 6 1 5 1 3	9 2 1 10 1 8 3 3	PF 2 3 2 2 1 0 4 1	FD 3 1 2 4 0 2 0 1	5 14 13 8 2 4 0 0	AS 0 1 2 3 0 0 0 1	TO 3 3 4 5 0 3 2 3	ST 1 2 5 1 2 0 0	Bic as 1 0 0 2 1 0 0 0 0	0 1 2 1 0 3 0 0	+/+ -7 -13 -10 -15 -12 -22 0 -19	Dead Shoot 1 ⁴⁷ FG's 3PT's FT's 2 ⁴⁴ FG's 3PT's FT's 3PT's FT's 4 ⁴⁶ FG's	Ball Rebi 3-12 0-2 2-3 5-17 1-3 0-0 4-14 0-4 1-2 5-22	eriod 25.0 0.0 65.7 29.4 33.3 0 28.6 0.0 50 50
NO. Name 21 Nyah Leverett 5 Biał Green 11 Jada Walker 22 Maddie Scher 34 jane Petty 25 Adebola Adey 4 Enlya Russell 3 Kennedy Cam 20 Amlya Jerkire	G G Y G eye bridge	Min 1852 33:00 33:17 37:51 17:41 14:21 13:47 13:10 05:01	FG MA 1.4 5-19 6-14 1-11 1-3 2-7 0-1 0-1 0-1 0-0	3P M-A 0-0 2-6 0-1 0-5 0-1 0-0 0-0 0-0 0-0 0-0	MA 3-6 2-2 1-2 6-7 0-0 0-0 0-0 0-0 0-0 0-0	6 1 4 0 3 2 0	3 1 0 6 1 5 1 3 0	9 2 1 10 1 8 3 3 0	PF 2 3 2 2 1 0 4 1 1	FD 3 1 2 4 0 2 0 1 0	5 14 13 8 2 4 0 0 4	AS 0 1 2 3 0 0 0 1	TO 3 4 5 0 3 2 3 0 0	ST 1 2 2 5 1 2 0 0 1	Blc as 1 0 0 2 1 0 0 0 0 0	Cks RA 0 1 2 1 0 3 0 0 0 0	+/+ -7 -13 -10 -15 -12 -22 0 -19 -4	Dead Shoot 1 ⁴¹ FG% 3PT% FT% 2 ^{ed} FG% 3PT% FT% 3 rd FG% 3PT% 4 th FG% 3PT%	Ball Rebi 3-12 0-2 2-3 5-17 1-3 0-0 4-14 0-4 1-2 5-22 1-5	eriod 25.0 0.0 66.7 29.4 33.3 0 28.6 0.0 50 50 22.7 20.0
NO. Name 21 Nyah Leverett 5 Blair Green 11 Jada Walker 22 Maddie Scher 34 Emma King 13 Ajae Petty 25 Adebola Adey 4 Eniya Russell 3 Kennedy Cam 20 Amiya Jenkire Team	G G Y G eye bridge	Min 1852 33:00 33:17 37:51 17:41 14:21 13:47 13:10 05:01	FG MA 1.4 5.19 6.14 1.11 1.3 2.7 0.1 0.1 0.0 1.5	3P M-A 0-0 2-6 0-1 0-5 0-1 0-0 0-0 0-0 0-0 0-0 0-0 0-1	HA 3-6 2-2 1-2 6-7 0-0 0-0 0-0 0-0 0-0 0-0 2-2	0F 6 1 1 4 0 3 2 2 0 0 0 0 1 1	3 1 0 6 1 5 1 3 0 1 1	TOT 9 2 1 10 1 8 3 3 0 2 2	PF 2 3 2 2 1 0 4 1 1 2	FD 3 1 2 4 0 2 0 1 0 2	5 14 13 8 2 4 0 0 0 4 0	AS 0 1 2 3 0 0 0 1 0 1	<b>TO</b> 3 4 5 0 3 2 3 0 0 0	ST 1 2 5 1 2 0 0 1 0	Blc 0 0 2 1 0 0 0 0 0 0 0 0 0 0 0 0 0	cks 8A 0 1 2 1 0 3 0 0 0 0 0 0	+/+ -7 -13 -10 -15 -12 -12 -19 -4 -3	Dend Shoot 1 st FO's 3PT's FT's 3PT's FT's 3PT's FT's 3PT's FT's 3PT's FT's 3PT's FT's	Ball Rebi 3-12 0-2 2-3 5-17 1-3 0-0 4-14 0-4 1-2 5-22 1-5 11-14	eriod 25.0 0.0 29.4 33.3 0 28.6 0.0 50 50 50 50 78.6
NO. Name 21 Nyah Leverett 5 Biał Green 11 Jada Walker 22 Maddie Scher 34 jane Petty 25 Adebola Adey 4 Enlya Russell 3 Kennedy Cam 20 Amlya Jerkire	G G Y G eye bridge	Min 1852 33:00 33:17 37:51 17:41 14:21 13:47 13:10 05:01	FG MA 1.4 5.19 6.14 1.11 1.3 2.7 0.1 0.1 0.0 1.5	3P M-A 0-0 2-6 0-1 0-5 0-1 0-0 0-0 0-0 0-0 0-0 0-0 0-1	MA 3-6 2-2 1-2 6-7 0-0 0-0 0-0 0-0 0-0 0-0	0F 6 1 1 4 0 3 2 2 0 0 0 0 1 1	3 1 0 6 1 5 1 3 0 1 1	9 2 1 10 1 8 3 3 0 2	PF 2 3 2 2 1 0 4 1 1 2	FD 3 1 2 4 0 2 0 1 0	5 14 13 8 2 4 0 0 4	AS 0 1 2 3 0 0 0 1 0 1 0 1 8	TO 3 4 5 0 3 2 3 0 0 0 0 23	ST 1 2 5 1 2 0 0 1 0 1 0	Blc ps 1 0 0 2 1 0 0 0 0 0 4	cks BA 0 1 2 1 0 3 0 0 0 0 0 7	+/+ -7 -13 -10 -15 -12 -22 0 -19 -4 -3 -21	Dend Shoot 1 ⁴⁴ FGS 3PTS FTS 2 ⁴⁴ FGS 3PTS FTS 4 ⁴⁵ FGS 3PTS FTS 4 ⁴⁵ FGS 3PTS FTS CM FGS	Ball Rebi 3-12 0-2 2-3 5-17 1-3 0-0 4-14 0-4 1-2 5-22 1-5 11-14 17-65	eriod 25.0 0.0 29.4 33.3 0 28.6 0.0 50 50 50 50 22.7 20.0 78.6 26.2
NO. Name 21 Nyah Levenett 5 Blair Green 11 Jada Walker 22 Maddie Scher 34 Emma King 13 Ajae Petty 25 Adebola Adey 4 Eniya Russell 3 Kennedy Cam 20 Amiya Jenkire Team	G G Y G eye bridge	Min 1852 33:00 33:17 37:51 17:41 14:21 13:47 13:10 05:01	FG MA 1.4 5.19 6.14 1.11 1.3 2.7 0.1 0.1 0.0 1.5	3P M-A 0-0 2-6 0-1 0-5 0-1 0-0 0-0 0-0 0-0 0-0 0-0 0-1	HA 3-6 2-2 1-2 6-7 0-0 0-0 0-0 0-0 0-0 0-0 2-2	0F 6 1 1 4 0 3 2 2 0 0 0 0 1 1	3 1 0 6 1 5 1 3 0 1 1	TOT 9 2 1 10 1 8 3 3 0 2 2	PF 2 3 2 2 1 0 4 1 1 2	FD 3 1 2 4 0 2 0 1 0 2	5 14 13 8 2 4 0 0 0 4 0	AS 0 1 2 3 0 0 0 1 0 1 0 1 8	TO 3 4 5 0 3 2 3 0 0 0 0 23	ST 1 2 5 1 2 0 0 1 0 1 0	Blc ps 1 0 0 2 1 0 0 0 0 0 4	cks 8A 0 1 2 1 0 3 0 0 0 0 0 0	+/+ -7 -13 -10 -15 -12 -22 0 -19 -4 -3 -21	Dend Shool 1 ⁴¹ FGS: 3PTS PTS 2 ^{ed} FGS: 3PTS 3PTS 4 th FGS: 3PTS 5TS 6 M FGS: 3PTS	Ball Rebi ng By P 3-12 0-2 2-3 5-17 1-3 0-0 4-14 0-4 1-2 5-22 1-5 11-14 17-65 2-14	eriod 25.07 0.07 58.77 29.47 33.37 07 28.67 507 507 20.07 78.67 26.27 14.37
NO. Name 21 Nyah Levenett 5 Blair Green 11 Jada Walker 22 Maddie Scher 34 Emma King 13 Ajae Petty 25 Adebola Adey 4 Eniya Russell 3 Kennedy Cam 20 Amiya Jenkire Team	G G Y G eye bridge	Min 1852 33:00 33:17 37:51 17:41 14:21 13:47 13:10 05:01	FG MA 1.4 5.19 6.14 1.11 1.3 2.7 0.1 0.1 0.0 1.5	3P M-A 0-0 2-6 0-1 0-5 0-1 0-0 0-0 0-0 0-0 0-0 0-0 0-1	HA 3-6 2-2 1-2 6-7 0-0 0-0 0-0 0-0 0-0 0-0 2-2	0F 6 1 1 4 0 3 2 2 0 0 0 0 1 1	3 1 0 6 1 5 1 3 0 1 1	TOT 9 2 1 10 1 8 3 3 0 2 2	PF 2 3 2 2 1 0 4 1 1 2	FD 3 1 2 4 0 2 0 1 0 2	5 14 13 8 2 4 0 0 0 4 0	AS 0 1 2 3 0 0 0 1 0 1 0 1 8	TO 3 4 5 0 3 2 3 0 0 0 0 23	ST 1 2 5 1 2 0 0 1 0 1 0	Blc ps 1 0 0 2 1 0 0 0 0 0 4	cks BA 0 1 2 1 0 3 0 0 0 0 0 7	+/+ -7 -13 -10 -15 -12 -22 0 -19 -4 -3 -21	Dead Shoot 14 FGS 3PTS FTS 24 FGS 3PTS FTS 3PTS FTS 4 th FGS 3PTS FTS 3PTS FTS 50 PTS FTS	Ball Rebi ng By P 3-12 0-2 2-3 5-17 1-3 0-0 4-14 0-4 1-2 5-22 1-5 11-14 17-65 2-14 14-19	eriod 25.07 0.07 66.77 29.47 33.37 0.7 28.67 0.07 20.77 20.77 20.77 26.27 14.37
NO. Name 21 Nyah Levenett 5 Blair Green 11 Jada Walker 22 Maddie Scher 34 Emma King 13 Ajae Petty 25 Adebola Adey 4 Eniya Russell 3 Kennedy Cam 20 Amiya Jenkire Team	G G Y G eye hbridge s	Min 1852 33:00 33:17 37:51 17:41 14:21 13:47 13:10 05:01 13:00	FG MA 1.4 5.19 6.14 1.11 1.3 2.7 0.1 0.1 0.0 1.5 17.65	3P 60 26 0.1 0.5 0.1 0.0 0.0 0.0 0.0 0.0 0.0 0.0	MA 3-6 2-2 1-2 6-7 0-0 0-0 0-0 0-0 0-0 2-2 14-19	0F 6 1 1 4 0 3 2 2 0 0 0 0 1 1	DR 3 1 0 6 1 5 1 3 0 1 1 1 22	TOT 9 2 1 10 1 8 3 3 0 2 2 41	PF 2 3 2 2 1 0 4 1 1 2 18	FD 3 1 2 4 0 2 0 1 0 2	5 14 13 8 2 4 0 0 0 4 0	AS 0 1 2 3 0 0 0 1 0 1 0 1 8	TO 3 4 5 0 3 2 3 0 0 0 0 23	ST 1 2 5 1 2 0 0 1 0 1 0	Blc ps 1 0 0 2 1 0 0 0 0 0 4	cks BA 0 1 2 1 0 3 0 0 0 0 0 7	+/+ -7 -13 -10 -15 -12 -22 0 -19 -4 -3 -21	Dead Shoot 14 FGS 3PTS FTS 24 FGS 3PTS FTS 3PTS FTS 4 th FGS 3PTS FTS 3PTS FTS 50 PTS FTS	Ball Rebi ng By P 3-12 0-2 2-3 5-17 1-3 0-0 4-14 0-4 1-2 5-22 1-5 11-14 17-65 2-14	eriod 25.07 0.07 66.77 29.47 33.37 0.7 28.67 0.07 20.77 20.77 20.77 26.27 14.37
NO. Name 21 Nyah Lavarett 5 Blair Green 11 Jada Walker 22 Maddis Scher 34 Emma King 34 Emma King 25 Adabola Adöy 25 Adabola Adöy 26 Adabola Adöy 26 Adabola Adöy 20 Amiya Jenkin: Team Totals	G G Y G bridge S	Min 1852 33:00 33:17 37:51 17:41 14:21 13:47 13:10 05:01 13:00	FG M-A 1-4 5-19 6-14 1-11 1-3 2-7 0-1 0-1 0-0 1-5 17-65	3P 64 0-0 2-6 0-1 0-5 0-1 0-0 0-0 0-0 0-0 0-0 0-1 2-14 0-1 0-0 0-0 0-0 0-1 0-0 0-0 0-0	M-A 3-6 2-2 1-2 6-7 0-0 0-0 0-0 0-0 0-0 0-0 2-2 14-19	0F 6 1 1 4 0 3 2 2 0 0 0 0 1 1	DR 3 1 0 6 1 5 1 3 0 1 1 22 AR	TOT 9 2 1 10 1 8 3 3 0 2 2 41	PF 2 3 2 2 1 0 4 1 1 2 18	FD 3 1 2 4 0 2 0 1 0 2 15	5 14 13 8 2 4 0 0 4 0 4 0 50	AS 0 1 2 3 0 0 0 1 0 1 0 1 8	TO 3 4 5 0 3 2 3 0 0 0 23 schn	ST 1 2 5 1 2 0 0 1 0 1 0 1 1 4 1 4	Blc as 1 0 0 0 0 0 0 0 0 0 0 0 0 0	cks BA 0 1 2 1 0 3 0 0 0 0 0 7	+/+ -7 -13 -10 -15 -12 -22 0 -19 -4 -3 -21	Dead Shoot 14 FGS 3PTS FTS 24 FGS 3PTS FTS 3PTS FTS 4 th FGS 3PTS FTS 3PTS FTS 50 PTS FTS	Ball Rebi ng By P 3-12 0-2 2-3 5-17 1-3 0-0 4-14 0-4 1-2 5-22 1-5 11-14 17-65 2-14 14-19	eriod 25.07 0.07 66.77 29.47 33.37 0.7 28.67 0.07 20.77 20.77 20.77 26.27 14.37
NO. Name 21 Nyah Levereti 5 Biair Green 11 Jada Walker 22 Maddie Scher 34 Erma Rivale Scher 34 Erma Riva Patrix 55 Adebola Adoy 4 Enlya Russel 3 Kennedy Cam 20 Amlya Jenkin Totals Biggest lead	G G Y G bridge s 27 (3 st 2.45) 2	Min 18:52 33:00 33:17 37:51 17:41 13:47 13:10 05:01 13:00 UK 2 (1 ^{#1} 52	FG MA. 1.4 5-19 6-14 1-11 1.3 2.7 0-1 0.1 0.0 1.5 17-65 17-65	3P 64 0-0 2-6 0-1 0-5 0-1 0-0 0-0 0-0 0-0 0-0 0-1 2-14 0-1 0-0 0-0 0-0 0-1 0-0 0-0 0-0	M-A 3-6 2-2 1-2 6-7 0-0 0-0 0-0 0-0 0-0 0-0 2-2 14-19	0F 6 1 1 4 0 3 2 2 0 0 0 0 1 1	1 DR 3 1 0 6 1 5 1 3 0 1 1 1 22 AR 33	101 9 2 1 10 1 8 3 3 0 2 2 41 UK	PF 2 3 2 2 1 0 4 1 1 2 18	FD 3 1 2 4 0 2 0 1 0 2 15 Period	5 14 13 8 2 4 0 0 4 0 4 0 50	AS 0 1 2 3 0 0 0 1 1 0 1 1 8 8 7	TO 3 3 4 5 0 2 3 0 0 23 schn	ST 1 2 5 1 2 0 0 1 2 0 1 1 0 1 1 4 1 2 5 5 1 2 0 0 1 1 2 5 1 2 0 0 1 1 2 5 5 1 2 0 0 1 1 0 1 5 5 5 5 5 5 5 5 5 5 5 5 5 5	Blc as 1 0 0 0 0 0 0 0 0 0 0 0 0 0	cks BA 0 1 2 1 0 3 0 0 0 0 0 7	+/+ -7 -13 -10 -15 -12 -22 0 -19 -4 -3 -21	Dead Shoot 1 st FCS 3PT% FTS 2 ^{sd} FCS 3PT% FTS 3PT% FTS 4 th FCS 3PT% FT% 3PT% FT% 3PT% FT%	Ball Rebi ng By P 3-12 0-2 2-3 5-17 1-3 0-0 4-14 0-4 1-2 5-22 1-5 11-14 17-65 2-14 14-19	eriod 25.07 0.07 66.77 29.47 33.37 0.7 28.67 0.07 20.77 20.77 20.77 26.27 14.37
NO. Name 21 Nyah Lavarett 5 Blair Green 11 Jada Walker 22 Maddis Scher 34 Emma King 34 Emma King 25 Adabola Adöy 25 Adabola Adöy 26 Adabola Adöy 26 Adabola Adöy 20 Amiya Jenkin: Team Totals	G G Y G bridge s 27 (3 st 2.45) (	Min 1852 33:00 33:17 37:51 17:41 14:21 13:47 13:10 05:01 13:00	FG MA. 1.4 5-19 6-14 1-11 1.3 2.7 0-1 0.1 0.0 1.5 17-65 17-65	3P 64 0-0 2-6 0-1 0-5 0-1 0-0 0-0 0-0 0-0 0-0 0-1 2-14 0-1 0-0 0-0 0-0 0-1 0-0 0-0 0-0	M-A 3-6 2-2 1-2 6-7 0-0 0-0 0-0 0-0 0-0 0-0 2-2 14-19	0F 6 1 1 4 0 3 2 2 0 0 0 0 1 1	DR 3 1 0 6 1 5 1 3 0 1 1 22 AR	TOT 9 2 1 10 1 8 3 3 0 2 2 41	PF 2 3 2 2 1 0 4 1 1 2 18	FD 3 1 2 4 0 2 0 1 0 2 1 5 Period	5 14 13 8 2 4 0 0 4 0 4 0 50 50	AS 0 1 2 3 0 0 0 1 0 1 0 1 1 8 To 1 2 2 0 0 1 1 2 3 0 0 0 1 2 3 0 0 0 1 2 3 0 0 0 1 2 3 0 0 0 1 1 2 3 0 0 0 1 1 2 0 0 0 1 1 0 0 0 0 1 1 0 0 0 0	TO 3 4 5 0 2 3 0 0 0 2 3 schn fied	ST 1 2 5 1 2 0 0 1 0 14 14 Soc	Bic as 1 0 0 2 1 0 0 0 0 0 0 0 0 0 0 0 0 0	cks BA 0 1 2 1 0 3 0 0 0 0 0 7	+/+ -7 -13 -10 -15 -12 -22 0 -19 -4 -3 -21	Dead Shoot 1 st FCS 3PT% FTS 2 ^{sd} FCS 3PT% FTS 3PT% FTS 4 th FCS 3PT% FT% 3PT% FT% 3PT% FT%	Ball Rebi ng By P 3-12 0-2 2-3 5-17 1-3 0-0 4-14 0-4 1-2 5-22 1-5 11-14 17-65 2-14 14-19	eriod 25.07 0.07 66.77 29.47 33.37 0.7 28.67 0.07 20.77 20.77 20.77 26.27 14.37
NO. Name 21 Nyah Levereti 5 Biair Green 11 Jada Walker 22 Maddie Scher 34 Erma Rivale Scher 34 Erma Riva Patrix 55 Adebola Adoy 4 Enlya Russel 3 Kennedy Cam 20 Amlya Jenkin Totals Biggest lead	G G Y G bridge s 27 (3 st 2.45) 2	Min 18:52 33:00 33:17 37:51 17:41 13:47 13:10 05:01 13:00 UK 2 (1 ^{#1} 52	FG MA 1.4 5-19 6-14 1.11 1.3 2.7 0-1 0.1 0.0 1.5 17-65 P T P	3P 8A 00 26 01 05 01 00 00 00 00 00 00 00 01 2114 2114	M-A 3-6 2-2 1-2 6-7 0-0 0-0 0-0 0-0 0-0 0-0 2-2 14-19	0F 6 1 4 0 3 2 0 0 0 1 1 1 1 5	1 DR 3 1 0 6 1 5 1 3 0 1 1 1 22 AR 33	101 9 2 1 10 1 8 3 3 0 2 2 41 UK	PF 2 3 2 2 1 0 4 1 1 2 18	FD 3 1 2 4 0 2 0 1 0 2 1 5 Period	5 14 13 8 2 4 0 0 4 0 4 0 50	AS 0 1 2 3 0 0 0 1 1 0 1 1 8 8 7	TO 3 4 5 0 2 3 0 0 0 2 3 schn fied	ST 1 2 5 1 2 0 0 1 2 0 1 1 0 1 1 4 1 2 5 5 1 2 0 0 1 1 2 5 1 2 0 0 1 1 2 5 5 1 2 0 0 1 1 0 1 5 5 5 5 5 5 5 5 5 5 5 5 5 5	Blc ps 1 0 0 2 1 0 0 0 0 0 4 Fou	cks BA 0 1 2 1 0 3 0 0 0 0 0 7	+/+ -7 -13 -10 -15 -12 -22 0 -19 -4 -3 -21	Dead Shoot 1 st FCS 3PT% FTS 2 ^{sd} FCS 3PT% FTS 3PT% FTS 4 th FCS 3PT% FT% 3PT% FT% 3PT% FT%	Ball Rebi ng By P 3-12 0-2 2-3 5-17 1-3 0-0 4-14 0-4 1-2 5-22 1-5 11-14 17-65 2-14 14-19	eriod 25.07 0.07 66.77 29.47 33.37 0.7 28.67 0.07 20.77 20.77 20.77 26.27 14.37
NO. Name 21 Nyah Levereti 5 Blair Green 11 Jada Walker 22 Maddie Scher 34 Ernma Kunder 55 Adebola Adey 13 Ajae Petty 25 Adebola Adey 25 Adebola Adey 26 Antiya Jerkin Team Tetats Biggest lead Best Scoring Run	G G Y G ibridge s 27 (3 rd 2.45) 16(2 rd 7.03)	Min 18:52 33:00 33:17 37:51 17:41 13:47 13:10 05:01 13:00 UK 2 (1 ^{#1} 52	FG MA 1-4 5-19 6-14 1-11 1-3 2-7 0-1 1-5 17-65 9 17-65 9 17-65 9 17-65 9 10 15 9 15 19 15 19 10 10 10 10 10 10 10 10 10 10	3P 8A 00 26 01 05 01 00 00 00 00 00 00 00 01 2114 2114	84A 36 2.2 1.2 6.7 0.0 0.0 0.0 0.0 0.0 0.0 0.0 0.0 0.0 2.2 14.19 14.19	0F 6 1 4 0 3 2 0 0 0 1 1 1 1 5	1 DR 3 1 0 6 1 5 1 3 0 1 1 1 1 22 AR 33 34	101 9 2 1 10 1 8 3 3 0 2 2 41 <b>UK</b> 10 28	PF 2 3 2 2 1 0 4 1 1 2 18	FD 3 1 2 4 0 2 0 1 0 2 1 5 15 Perio	5 14 13 8 2 4 0 0 4 0 4 0 50 50	AS 0 1 2 3 0 0 0 1 0 1 1 8 To 9 2nd	TO 3 3 4 5 0 0 0 23 schn 19	ST 1 2 5 1 2 0 0 1 0 14 14 Soc	Bic as 1 0 0 2 1 0 0 0 0 0 0 0 0 0 0 0 0 0	cks BA 0 1 2 1 0 3 0 0 0 0 0 7	+/+ -7 -13 -10 -15 -12 -22 0 -19 -4 -3 -21	Dead Shoot 1 st FCS 3PT% FTS 2 ^{sd} FCS 3PT% FTS 3PT% FTS 4 th FCS 3PT% FT% 3PT% FT% 3PT% FT%	Ball Rebi ng By P 3-12 0-2 2-3 5-17 1-3 0-0 4-14 0-4 1-2 5-22 1-5 11-14 17-65 2-14 14-19	eriod 25.07 0.07 29.47 33.37 07 28.67 28.67 507 20.07 78.67 26.27 14.37 73.75

NO. 24/23 ARKANSAS 71, KENTUCKY 50 - FINAL

_																			
15		G	EOI	RG	IA	6	4,	K	EN	τι	JC	K١	16	50	) -	FI	NAL		
Jan. 5,	2023	3•	At	th	en	s,	(	Ga	. (	St	e	ge	en	na	ar	n (	Colis	eu	m)
									Box Sc at Ge			-						Game D	ime: 7:00 P1 uration: 2:0
NC44									Colses		era								dance: 1,93
ientucky - 60		Re	cord: 8-	7 (0-3)											Officia	als: Jor	ueph Vaszily, Pe	ricia Gritti	sr, Angel Ken
NO. Name		Min	FG M-A	3P M-A	FT M-A		DR		Fouls	TP	AS	то	ST	Blo	DCKS BA	+/-	Shooti 1 st FG%	6-13	eriod 46.2%
21 Nyah Leveretter	r F	12:49	1.1	0-0	0-0	0	0	0	2 0	2	0	1	0	2	0	-3	3PT%	2.6	33.3%
1 Robyn Benton	G	34:48	5-16	3-10	6-8	0	1	1	4 7	19	2	4	3	0	3	-3	FT%	2.4	50%
5 Blair Green	G	39:32	3-7	0.2	0-0	1	0	1	2 0	6	2	4	1	0	0	-5	2 nd FG%	5-13	38.5%
11 Jada Walker	G	21:45	3.7	2.3	0-0	0	2	2	5 3	8	3	3	1	0	0	-7	3PT%	1-7	14.3%
22 Maddie Scherr	G	38:05	4-9	2-4	2.2	2	4	6	3 3	12	6	6	3	1	0	2	FT%	2.2	100%
25 Adebola Adeyey	/c	22:05	4-5	0.0	0-0	2	5		2 0	8	0	2	1	1	0	-3	and FG%	7-11	63.6%
		05:05	0-1	0-1	0-0	0	2	2	1 0	0	1	1	0	0	0	9	3PT%	4.5	80.0%
34 Emma King		01:35	0-0	0.0	0-0	0	0	0	1 0	0	0	1	0	0	0	-6	FT%	0-1	0%
20 Amiya Jenkins			2.3	1.2	0-1	4	4		2 3	5	3	2	1	0	0			4.13	30.8%
	ridge	18:42	2.3	1.2		4	4	8								-7	ath FO%		
20 Amiya Jenkins	ridge	18:42 05:34	0-1	0-0	0-1	1	2	3	0 0	0	0	1	0	2	0	3			
20 Amiya Jenkins 3 Kennedy Camb	ridge										ō	1	0	2			4 th FG% 3PT% FT%	4-13 1-4 4-4	25.0%
20 Amiya Jenkins 3 Kennedy Camb 13 Ajae Petty	ridge			0-0	0-0	1	2	3 4		0	0		0	2			3PT%	1-4	25.0%
20 Amiya Jenkins 3 Kennedy Camb 13 Ajae Petty Team	ridge		0-1	0-0	0-0	1	2	3 4	0 0	0	17	2	10	6	0	3	3PT% FT%	1-4 4-4	25.0% 100%
20 Amiya Jenkins 3 Kennedy Camb 13 Ajae Petty Team	ridge		0-1	0-0	0-0	1	2	3 4	0 0	0	17	2	10	6	0	3	3PT% FT% GM FG%	1-4 4-4 22-50	25.0% 100% 44.0%
20 Amiya Jenkins 3 Kennedy Camb 13 Ajae Petty Team Totals	ridge	05:34	0-1	0-0	0-0 8-11	1	2	3 4	0 0	0	17	2	10	6	0	3	3PT% FT% GM FG% 3PT% FT%	1-4 4-4 22-50 8-22 8-11	25.0% 100% 44.0% 36.4%
20 Amiya Jenkins 3 Kennedy Camb 13 Ajae Petty Team	ridge	05:34	0-1 22-50	0-0 8-22	0-0	1 3 13	2 1 21	3 4 34	0 0	0	17	2	10	6 Fou	0 3 1s::N	3	3PT% FT% GM FG% 3PT% FT% Dead	1-4 4-4 22-50 8-22 8-11 Ball Reb	25.0% 100% 44.0% 36.4% 72.7% ounds: 3, 1
20 Amiya Jenkins 3 Kennedy Camb 13 Ajae Petty Team Totals	ridge	05:34 Re	0-1 22-50 cord: 12 FG	0-0 8-22 5 (1-2 3P	0-0 8-11	1 3 13	2 1 21	3 4 34	0 0 22 16	0	17	2 27 echn	10	6 Fou Blo	0 3 (s::N	3	3PT% FT% GM FG% 3PT% FT% Dead	1.4 4.4 22-50 8-22 8-11 Ball Reb	25.0% 100% 44.0% 38.4% 72.7% ounds: 3, 1 eriod
20 Amiya Jenkins 3 Kennedy Camb 13 Ajae Petty Team Totals leorgia - 64 NO. Name		05:34 Re Min	0-1 22-50 cord: 12 FG M-A	0-0 8-22 5 (1-2 3P M-A	0-0 8-11 FT M-A	1 3 13 Re on	2 1 21 bour	3 4 34	0 0 22 16 Fouls	0 0 60	17 To AS	2 27 schn	10 ical ST	6 Fou Blo ss	0 3 is:N cks sA	3 -4 ONE	SPT% FT% GM FG% SPT% FT% Dead Shoot 1 st FG%	1-4 4-4 22-50 8-22 8-11 Ball Reb ing By P 4-12	25.0% 100% 44.0% 36.4% 72.7% ounds: 3, 1 eriod 33.3%
20 Amiya Jenkins 3 Kennedy Camb 13 Ajae Petty Team Totals keorgia - 64 NO. Name 20 Jordan Isaacs	F	05:34 Re Min 22:56	0-1 22-50 cord: 12 FG M-A 0-1	0-0 8-22 5 (1-2 3P M-A 0-0	0-0 8-11 FT M-A 0-0	1 3 13 8e on 0	2 1 21 bour pn	3 4 34 34	0 0 22 16 Fouls pr ro 1 0	0	17 To AS 1	2 27 schn TO 2	10 ical ST	6 Fou Blo BS 0	0 3 fs::N cks BA 0	3 -4 ONE +/*	3PT% FT% GM FG% 3PT% Dead Shoot 1 st FG% 3PT%	1.4 4.4 22-50 8-22 8-11 Ball Reb ing By P 4-12 0-1	25.0% 100% 44.0% 36.4% 72.7% ounds: 3, 1 eriod 33.3% 0.0%
20 Amiya Jenkins 3 Kennedy Camb 13 Ajae Petty Team Totals keorgia - 64 NO. Name 20 Jordan Issaes 24 Britiney Smith	F	05:34 Re Min 22:56 29:28	0-1 22-50 FG M-A 0-1 6-10	0-0 8-22 5 (1-2 3P M-A 0-0 0-0	0-0 8-11 FT 8-A 0-0 5-6	1 3 13 13 0 8 0 1	2 1 21 bour pa 2	3 4 34 34 0 3	0 0 22 16 Fouls pr ro 1 0 5 5	0 60 TP 0 17	17 To AS 1 0	2 27 schn 2 2 3	10 ical ST 3 0	6 Fou Blo ss 0 1	0 3 (s::N cks 8A 0 2	3 -4 ONE +/* 9 2	3PT% FT% GM FG% 3PT% E1% Dead Shoot 1 st FG% 3PT% FT%	1.4 44 22-50 8-22 8-11 Ball Reb 10 84 Peb 4-12 0-1 2-6	25.0% 100% 44.0% 36.4% 72.7% ounds: 3, 1 eriod 33.3% 0.0% 33.3%
20 Amiya Jenkins 3 Kennedy Camb 13 Ajae Petty Team Totals NO. Name 20 Jordan Isaacs 24 Britiney Smith 1 Chice Chapman	F	05:34 Re Min 22:56 29:28 19:02	0-1 22-50 FG M-A 0-1 6-10 1-2	0-0 8-22 5 (1-2 3P M-A 0-0 0-0 0-1	0-0 8-11 FT M-A 0-0 5-6 1-2	1 3 13 13 Re on 0 1 0	2 1 21 0 2 1	3 4 34 34 0 3 1	0 0 22 16 Fouls Pr rD 1 0 5 5 1 2	0 60 TP 0 17 3	17 To AS 1 0 2	2 27 schn 2 2 3 4	10 ical ST 3 0 2	6 Fou Blo as 0 1 0	0 3 is:N cks BA 0 2 0	3 -4 ONE +/- 9 2 -10	3PT% FT% GM FG% 3PT% FT% Dead Shoot 1 st FG% 3PT% FT% 2 nd FG%	1.4 44 22-50 8-22 8-11 Ball Reb 10-1 2-6 4-13	25.0% 100% 44.0% 36.4% 72.7% ounds: 3, 1 eriod 33.3% 0.0% 33.3% 30.8%
20 Amiya Jenkins 3 Kennedy Camb 13 Ajae Petty Team Totals No. Name 20 Jordan Isaacs 24 Brittney Smith 1 Chice Chapman 3 Diamond Battles	F F G G	05:34 Re Min 22:56 29:28 19:02 35:37	0-1 22-50 FG M-A 0-1 6-10 1-2 7-14	0-0 8-22 3P M-A 0-0 0-0 0-1 1-2	0-0 8-11 FT M-A 0-0 5-6 1-2 4-6	1 3 13 13 8 6 0 7 0 1 0 0 0	2 1 21 0 2 1 2	3 4 34 34 0 3 1 2	0 0 22 16 Fouls Pr ro 1 0 5 5 1 2 1 6	0 60 60 17 3 19	17 To AS 1 2 1	2 27 echn 2 3 4 2	10 ical ST 3 0 2 4	6 Fou Blo 85 0 1 0 1	0 3 is::N cks BA 0 2 0 0	3 -4 ONE +/* 9 2 -10 3	3PT% FT% GM FG% 3PT% FT% Dead Shoot 1 st FG% 3PT% FT% 2 nd FG% 3PT%	1.4 4.4 22.50 8-22 8-11 Ball Reb 10 4.12 0-1 2.6 4-13 1-1	25.0% 100% 44.0% 36.4% 72.7% ounds: 3, 1 eriod 33.3% 0.0% 33.3% 30.8% 100.0%
20 Amiya Jenkins 3 Kennody Camb 13 Ajae Petty Team Totals NO. Name 20 Jordan Isaacs 24 Brittney Smith 1 Chloc Chapman 3 Diamond Battles 1 Audrey Warren	F F G G G	Re Min 22:56 29:28 19:02 35:37 27:57	0-1 22-50 FG M-A 0-1 6-10 1-2 7-14 4-9	8-22 5 (1-2 3P M-A 0-0 0-1 1-2 2-3	0-0 8-11 FT M-A 0-0 5-6 1-2 4-6 1-2	1 3 13 13 8 e on 0 1 0 3	2 1 21 bour 0 2 1 2 2	3 4 34 34 0 3 1 2 5	0 0 22 16 Fouls pr ro 1 0 5 5 1 2 1 6 3 4	0 0 60 TP 0 17 3 19 11	17 To AS 1 0 2 1 5	2 27 echn 2 2 3 4 2 2	10 ical ST 3 0 2 4 2	6 Fou 8 1 0 1 1 1	0 3 3 5:N 6 8 4 0 2 0 0 1	3 -4 ONE +/* 9 2 -10 3 8	3PT% FT% GM FG% 3PT% FT% Dead \$hoos 1 st FG% 3PT% FT% 2 nd FG% 3PT% FT%	1.4 44 22.50 8-22 8-11 Ball Reb ing By P 4-12 0-1 2-6 4-13 1-1 4-5	25.0% 100% 44.0% 36.4% 72.7% ounds: 3, 1 eriod 33.3% 0.0% 33.3% 30.8% 100.0% 80%
20. Annya Jerkins 3. Kennedy Camb 13. Ajap Petty Team Totals keorgia - 64 NO. Name 20. Jorden Isaacs 24. Britney Smith 1. Chice Chapman 3. Diamond Battler 31. Audrey Warnen 3. Javyn Nicholson 3. Javyn Nicholson	F F G G G	Re Min 22:56 29:28 19:02 35:37 27:57 20:26	0-1 22-50 FG M-A 0-1 6-10 1-2 7-14 4-9 2-4	0-0 8-22 3P M-A 0-0 0-1 1-2 2-3 0-0	0-0 8-11 FT 8-A 0-0 5-6 1-2 4-6 1-2 2-2	1 3 13 13 13 8 6 0 7 0 1 0 0 3 4	2 1 21 bour 0 2 1 2 3	3 4 34 34 0 3 1 2 5 7	0 0 22 16 Fouls PF FD 1 0 5 5 1 2 1 6 3 4 3 1	0 60 17 17 19 11 6	17 T AS 1 0 2 1 5 0	2 27 echn 2 2 3 4 2 2 5	10 ical 3 0 2 4 2 1	6 Fou 85 0 1 0 1 1 0	0 3 1s::N 0 2 0 0 1 1	3 -4 ONE -10 3 8 1	3PT% FT% OM FG% 3PT% FT% Dead 5hoot 1 ⁴¹ FG% 3PT% 2 ⁴⁴ FG% 3PT% FT% 3 ⁴¹ FG%	1.4 4.4 22.50 8-22 8-11 Ball Reb ing By P 4-12 0-1 2.6 4.13 1.1 4.5 7-15	25.0% 100% 44.0% 36.4% 72.7% cunda: 3, 1 eriod 33.3% 0.0% 33.3% 100.0% 80% 46.7%
20. Annya Jerkins 3. Kennody Camb 13. Ajae Patty Team Totals Meorgia - 64 NO. Name 20. Jordan Isaacs 24. Brittney Smith 1. Chioc Cragman 3. Diamond Battler 1. Audrey Warren 35. Javyn Nichlobco 0. Zoesha Smith	F F G G G G	05:34 Min 22:56 29:28 19:02 35:37 27:57 20:26 19:07	0-1 22-50 FG M-A 0-1 6-10 1-2 7-14 4-9 2-4 2-9	0-0 8-22 3P M-A 0-0 0-0 0-1 1-2 2-3 0-0 0-1	0-0 8-11 FT 8-A 0-0 5-6 1-2 4-6 1-2 2-2 1-2	1 3 13 13 13 13 0 0 1 0 1 0 3 4 2	2 1 21 21 0 2 1 2 2 3 1	3 4 34 34 0 3 1 2 5 7 3	0 0 22 16 Fouls Pr ro 1 0 5 5 1 2 1 6 3 4 3 1 0 3	0 60 17 3 19 11 6 5	17 T AS 1 0 2 1 5 0 1	2 27 schn 20 2 3 4 2 2 5 0	10 ical 3 0 2 4 2 1 0	6 Fou 85 0 1 0 1 1 0 0	0 3 is:N cks nA 0 2 0 0 1 1 2	3 -4 ONE +/* 9 2 -10 3 8 1 -3	3PT% FT% GM FG% 3PT% FT% Detail Shoot 1 st FG% 3PT% FT% 3 st FG% 3 st SPT% 3 st SPT%	1.4 4.4 22-50 8-22 8-11 Ball Reb 4-12 0-1 2-6 4-13 1-1 4-5 7-15 0-2	25.0% 100% 44.0% 36.4% 72.7% curids: 3, 1 eriod 33.3% 0.0% 33.3% 100.0% 80% 46.7% 0.0%
20. Annya Jerkins 3. Kennody Camb 13. Ajao Petty Team Totals Mo. Name 20. Jordan Isaacs 20. Jordan Isaacs 20. Jordan Isaacs 21. Ordan Isaacs 24. Britheo Smith Brithey Smith 10. August 21. August 2	F F G G G G	05:34 Min 22:56 29:28 19:02 35:37 27:57 20:26 19:07 05:56	0-1 22-50 FG M-A 0-1 6-10 1-2 7-14 4-9 2-4 2-9 0-1	8-22 8-22 3P M-A 0-0 0-0 0-1 1-2 2-3 0-0 0-1 0-0 0-1 0-0	0-0 8-11 FT 8-A 0-0 5-6 1-2 4-6 1-2 2-2 1-2 0-2	1 3 13 13 13 13 0 0 1 0 1 0 3 4 2 0	2 1 21 21 0 2 1 2 2 3 1 0	3 4 34 34 0 3 1 2 5 7 3 0	0 0 22 16 Fouls pr ro 1 0 5 5 1 2 1 6 3 4 3 1 0 3 1 1	0 0 60 17 17 19 11 6 5 0	17 T AS 1 0 2 1 5 0 1 2	2 27 echn 2 3 4 2 5 0 1	10 ical 3 0 2 4 2 1 0 1	6 Fou 8 0 1 0 1 1 0 0 0 0	0 3 15:N 6ks 8A 0 2 0 0 1 1 2 0 0	3 -4 ONE +/- 9 2 -10 3 8 1 -3 3 3	3PT% FT% GM FG% 3PT% FT% 2 nd FG% 3PT% FT% 2 nd FG% 3PT% FT% ST%	1.4 44 22.50 8-22 8-11 Ball Reb 10-1 2-6 4-12 0-1 2-6 4-13 1.1 4-5 7-15 0-2 4-6	25.0% 100% 44.0% 36.4% 72.7% curida: 3, 1 eriod 33.3% 0.0% 33.3% 100.0% 80% 46.7%
20. Annya Jerkims 3. Kennody Camb 13. Ajae Petty Team Totals Meorgla - 64 NO. Name 20. Jordan Isaacs 24. Brittney Smith 1. Chioc Chapman 3. Diamond Battley 1. Audrey Warren 35. Javyn Nicholsco 2. Zoesha Smith 10. DerMaur Flouzm 2. Alsha Lowis 3. Alsha Lowis	F F G G G G	Re Min 22:56 29:28 19:02 35:37 27:57 20:26 19:07 05:56 12:21	0-1 22-50 FG M-A 0-1 6-10 1-2 7-14 4-9 2-4 2-9 0-1 1-1	0-0 8-22 3P M-A 0-0 0-1 1-2 2-3 0-0 0-1 1-2 2-3 0-0 0-1 1-1	0-0 8-11 FT 8-A 0-0 5-6 1-2 4-6 1-2 2-2 1-2 0-2 0-0	1 3 13 13 13 13 0 0 1 0 1 0 0 3 4 2 0 0 0	2 1 21 0 2 1 2 2 3 1 0 1 0 1	ads tor 0 3 1 2 5 7 3 0 1 1	0 0 22 16 Fouls pr rD 1 0 5 5 1 2 1 6 3 4 3 1 0 3 1 1 0 0	0 0 60 17 3 19 11 6 5 0 3	17 T AS 1 0 2 1 5 0 1 2 3	2 27 27 27 20 3 4 2 2 5 0 1 1	10 ical 3 0 2 4 2 1 0 1 1	6 Fou 8 0 1 0 1 1 0 0 0 0 0 0 0 0	0 3 55:N 6455 8A 0 2 0 0 1 1 2 0 0 1 1 2 0 0	3 -4 ONE +/- 9 2 -10 3 8 1 -3 3 11	3PT% FT% GM FG% 3PT% FT% 2 nd FG% 3 ^{pd} FG% 3 rd FG% 4 th FG%	1.4 44 22.50 8-22 8-11 Ball Reb 99 P 4-12 0-1 2-6 4-13 1.1 4-5 7-15 0-2 4-6 8-12	25.0% 100% 44.0% 36.4% 72.7% ounds: 3, 1 eriod 33.3% 0.0% 33.3% 30.8% 100.0% 80% 46.7% 66.7%
20. Anniya, Jerkims 3. Kennedy Camb 13. Ajae Petty Team Totals NO. Name 20. Jordan Isaacs 24. Brittney Smith 1. Chice Chapman 31. Juamond Battles 31. Audrey Warnen 32. Javyn Nicholsco 0. Zoesha Smith 0. Berlmaur Floum 23. Alsha Lewis 30. Anniya Evans	F F G G G G	05:34 Min 22:56 29:28 19:02 35:37 27:57 20:26 19:07 05:56	0-1 22-50 FG M-A 0-1 6-10 1-2 7-14 4-9 2-4 2-9 0-1 1-1 0-1	8-22 8-22 3P M-A 0-0 0-0 0-1 1-2 2-3 0-0 0-1 0-0 0-1 0-0	0-0 8-11 8-11 0-0 5-6 1-2 2-2 2-2 1-2 0-2 0-0 0-0 0-0	1 3 13 13 13 13 0 0 1 0 0 1 0 0 3 4 2 0 0 0 0 0 0	2 1 21 0 2 1 2 2 3 1 0 1 1 1	ads ror 0 3 1 2 5 7 3 0 1 1 1	0 0 22 16 Fouls pr ro 1 0 5 5 1 2 1 6 3 4 3 1 0 3 1 1 0 0 0 0	0 0 60 17 3 19 11 6 5 0 3 0	17 T AS 1 0 2 1 5 0 1 2 3 0	2 27 echn 2 3 4 2 5 0 1	10 ical 3 0 2 4 2 1 0 1	6 Fou 8 0 1 0 1 1 0 0 0 0	0 3 15:N 6ks 8A 0 2 0 0 1 1 2 0 0	3 -4 ONE +/- 9 2 -10 3 8 1 -3 3 11 -7	3PT% FT% 3PT% FT% Dead 5hood 1 ⁴¹ F0% 3PT% 2 ⁴⁴ F0% 3PT% 5PT% 3 ⁴⁴ F0% 3PT% 5PT% 3PT% 5PT%	1.4 4.4 22.50 8.22 8.11 Ball Reb 99 P 4.12 0.1 2.6 4.13 1.1 4.5 7.15 0.2 4.6 8.12 3.4	25.0% 100% 44.0% 36.4% 72.7% conds: 3, 1 eriod 33.3% 33.3% 33.3% 30.8% 100.0% 80% 46.7% 66.7% 66.7% 75.0%
20 Annya Jerkima 31 Kennody Camb 13 Ajae Petty Tetals Totals Mon Name 20 Jorden Isaacs 24 Brittney Smith 1 Chice Chapman 3 Jaurden Varren 35 Javyn Nicholson 0 Zoesha Smith 10 DerMauri Flouan 0 Zoesha Smith 10 DerMauri Flouan 2 Aisha Lowis 30 Annya Evans 2 Kari Nikhack	F F G G G G	Re Min 22:56 29:28 19:02 35:37 27:57 20:26 19:07 05:56 19:07 05:56 19:21 03:32	0-1 22-50 FG M-A 0-1 6-10 1-2 7-14 4-9 2-4 2-9 0-1 1-1	8-22 5 (1-2 3P MA 0-0 0-1 1-2 2-3 0-0 0-1 1-2 2-3 0-0 0-1 1-2 2-3 0-0 0-1 1-2 2-3 0-0 0-1 1-2 2-3 0-0 0-1 1-2 2-3 1-2 1-2 1-2 1-2 1-2 1-2 1-2 1-2	0-0 8-11 FT 8-A 0-0 5-6 1-2 4-6 1-2 2-2 1-2 0-2 0-0	1 3 13 13 13 13 0 0 1 0 0 1 0 0 3 4 2 0 0 0 0 0 0 0 0 0 0 0 0	2 1 21 0 2 1 2 2 3 1 0 1 1 0 1 1 0	3 4 34 34 34 34 34 34 34 3 1 2 5 7 3 0 1 1 0 1 0 1 0 1 0 1 0 1 0 1 0 1 0 1 0 1 0 1 0 1 0 1 0 1 0 1 0 1 0 1 0 1 0 1 0 1 0 1 0 1 0 1 0 1 0 1 0 1 0 1 0 1 0 1 0 1 0 1 0 1 0 1 0 1 0 1 0 1 0 1 0 1 0 1 0 1 0 1 0 1 0 1 0 1 0 1 0 1 0 1 0 1 0 1 0 1 0 1 0 1 0 1 0 1 0 1 0 1 0 1 0 1 0 1 0 1 0 1 0 1 0 1 0 1 0 1 0 1 0 1 0 1 0 1 0 1 0 1 0 1 0 1 0 1 0 1 0 1 0 1 0 1 0 1 0 1 0 1 0 1 0 1 0 1 0 1 0 1 0 1 0 1 0 1 0 1 0 1 0 1 0 1 0 1 0 1 0 1 0 1 0 1 0 1 0 1 0 1 0 1 0 1 0 1 0 1 0 1 0 1 0 1 0 1 0 1 0 1 0 1 0 1 0 1 0 1 0 1 0 1 1 1 1 1 1 1 1 1 1 1 1 1	0 0 22 16 Fouls pr ro 1 0 5 5 1 2 1 6 3 4 3 1 0 3 1 1 0 0 0 0	0 0 60 60 17 3 19 11 6 5 0 3 0 0	17 T AS 1 0 2 1 5 0 1 2 3	2 27 echn 2 2 3 4 2 2 5 0 1 1 0 0 0	10 ical 3 0 2 4 2 1 0 1 1 0	6 Fou 85 0 1 0 1 1 0 0 0 0 0 0 0	0 3 55:N 0 2 0 0 1 1 2 0 0 0 1 1 2 0 0 0 0	3 -4 ONE +/- 9 2 -10 3 8 1 -3 3 11	3PT% FT% 3PT% 5PT% 2 nd F0% 3PT% FT% 2 nd F0% 3PT% FT% 3 nd F0% 3PT% FT% 5PT%	1.4 4.4 22.50 8.22 8.11 Ball Reb 99 P 4.12 0.1 2.6 4.13 1.1 4.5 7.15 0.2 4.6 8.12 3.4 4.5	25.0% 100% 44.0% 36.4% 72.7% ounds: 3, 1 eriod 33.3% 0.0% 33.3% 100.0% 80% 46.7% 66.7% 66.7% 66.7% 80%
20. Annya Jerkims 3. Kennedy Camb 13. Ajae Petty Team Totals NO. Name 20. Jordan Isaacs 24. Britiney Smith 1. Chice Chapma 24. Britiney Smith 1. Chice Chapma 31. Audrey Waren 31. Jouannof Battle 33. Javyn Nicholsco 0. Zoesha Smith DerMaul Floum 23. Alsha Lewis 23. Ariya Evans 26. Arris Nicholsco 30. Arniya Evans 27. Arris Nicholsco 30. Arniya Evans 28. Arris Nicholsco 30. Arniya Evans 29. Arris Nicholsco 30. Arniya Evans 30. Arniya	F F G G G G	Re Min 22:56 29:28 19:02 35:37 27:57 20:26 19:07 05:56 19:07 05:56 19:21 03:32	0-1 22-50 FG M-A 0-1 6-10 1-2 7-14 4-9 2-4 2-9 0-1 1-1 0-1 0-0	8-22 8-22 3P M-A 0-0 0-1 1-2 2-3 0-0 0-1 1-2 2-3 0-0 0-1 1-2 2-3 0-0 0-1 1-2 2-3 0-0 0-1 1-2 2-3 0-0 0-1 1-2 2-3 0-0 0-0 1-2 1-2 1-2 1-2 1-2 1-2 1-2 1-2	0-0 8-11 FT M-A 0-0 5-6 1-2 4-6 1-2 2-2 1-2 0-2 0-0 0-0 0-0 0-0 0-0 0-0 0	1 3 13 13 13 0 8 0 0 1 0 1 0 1 0 1 0 1 0 1 0 1 0 0 3 4 2 0 0 0 2	2 1 21 0 2 1 2 2 3 1 0 1 1 0 2 1 2 2 3 1 0 1 1 0 2	3 4 34 34 34 34 34 34 3 1 2 5 7 3 0 1 1 0 4 3 4 3 4 3 4 3 4 3 4 3 4 3 4 3 4 3 4 3 4 3 4 3 4 3 4 3 4 3 4 3 4 3 4 5 5 5 5 5 5 5 5 5 5 5 5 5	0 0 22 16 Fouls pr rD 1 0 5 5 1 2 1 6 3 4 3 1 3 1 1 1 0 0 0 0 0 0 1 0	0 0 60 17 17 3 19 11 6 5 0 3 0 0 0 0	17 T AS 1 0 2 1 5 0 1 2 3 0 0	2 27 echn 2 2 3 4 2 2 5 0 1 1 0 0 0	10 ical 3 0 2 4 2 1 0 1 1 0 0 0	6 Fou 85 0 1 0 1 0 1 0 0 0 0 0 0 0 0 0	0 3 3 5 5 5 5 6 5 5 7 6 5 5 7 7 7 7 7 7 7 7 7	3 -4 ONE -4/- 9 2 -10 3 8 1 -3 3 11 -7 3	3PT% FT% 3PT% 5PT% 5PT% 5PT% 2 nd F0% 3PT% 5PT% 3 nd F0% 3PT% 5PT% 4 th F0% 3PT% 5PT% 4 th F0%	1.4 4.4 22-50 8-22 8-11 Ball Reb 9 P 4-12 0-1 2-8 4-13 1-1 4-5 7-15 0-2 4-6 8-12 4-6 8-12 4-5 23-52	25.0% 100% 44.0% 36.4% 72.7% curida: 3, 1 eriod 33.3% 30.0% 33.3% 30.0% 46.7% 66.7% 66.7% 66.7% 66.7% 66.7% 66.7%
20 Annya Jerkima 31 Kennody Camb 13 Ajae Petty Tetals Totals Mon Name 20 Jorden Isaacs 24 Brittney Smith 1 Chice Chapman 3 Jaurden Varren 35 Javyn Nicholson 0 Zoesha Smith 10 DerMauri Flouan 0 Zoesha Smith 10 DerMauri Flouan 2 Aisha Lowis 30 Annya Evans 2 Kari Nikhack	F F G G G G	Re Min 22:56 29:28 19:02 35:37 27:57 20:26 19:07 05:56 19:07 05:56 19:21 03:32	0-1 22-50 FG M-A 0-1 6-10 1-2 7-14 4-9 2-4 2-9 0-1 1-1 0-1	8-22 8-22 3P M-A 0-0 0-1 1-2 2-3 0-0 0-1 1-2 2-3 0-0 0-1 1-2 2-3 0-0 0-1 1-2 2-3 0-0 0-1 1-2 2-3 0-0 0-1 1-2 2-3 0-0 0-0 1-2 1-2 1-2 1-2 1-2 1-2 1-2 1-2	0-0 8-11 FT 8-A 0-0 5-6 1-2 2-2 2-2 1-2 0-2 0-0 0-0 0-0	1 3 13 13 13 0 8 0 0 1 0 1 0 1 0 1 0 1 0 1 0 1 0 0 3 4 2 0 0 0 2	2 1 21 0 2 1 2 2 3 1 0 1 1 0 2 1 2 2 3 1 0 1 1 0 2	3 4 34 34 34 34 34 34 3 1 2 5 7 3 0 1 1 0 4 3 4 3 4 3 4 3 4 3 4 3 4 3 4 3 4 3 4 3 4 3 4 3 4 3 4 3 4 3 4 3 4 3 4 5 5 5 5 5 5 5 5 5 5 5 5 5	0 0 22 16 Fouls pr ro 1 0 5 5 1 2 1 6 3 4 3 1 0 3 1 1 0 0 0 0	0 0 60 60 17 3 19 11 6 5 0 3 0 0	17 T AS 1 0 2 1 5 0 1 2 3 0 0 1 5 0 1 2 3 0 0	2 27 27 27 20 7 0 1 2 3 4 2 2 5 0 1 1 0 0 0 20	10 ical 3 0 2 4 2 1 0 1 1 0 0 1 1	6 Fou 810 85 0 1 0 1 1 0 0 0 0 0 0 0 0 0 3	0 3 3 15:N 0 2 0 0 1 1 2 0 0 0 1 1 2 0 0 0 0 0 0 0	3 -4 ONE +/- 9 2 -10 3 8 1 -3 3 11 -7 3 4	3PT% FT% 3PT% 3PT% FT% 3PT% 3PT% 3PT% 3PT% 3PT% 3PT% 3PT% 3P	14 44 22:50 8:22 8:11 Bail Rab Bail Rab Bail Rab 4:12 0:1 2:6 4:13 1:1 1:4 4:5 7:15 0:2 4:6 8:12 3:4 8:12 3:4 5 4:5 23:52 4:8	25.0% 100% 44.0% 36.4% 72.7% cunda: 3, 1 ariod 33.3% 0.0% 33.3% 100.0% 80% 46.7% 66.7% 75.0% 80% 42.2%
20. Annya Jerkims 3. Kennedy Camb 13. Ajae Petty Team Totals NO. Name 20. Jordan Isaacs 24. Britiney Smith 1. Chice Chapma 24. Britiney Smith 1. Chice Chapma 31. Audrey Waren 31. Jouannof Battle 33. Javyn Nicholsco 0. Zoesha Smith DerMaul Floum 23. Alsha Lewis 23. Ariya Evans 26. Arris Nicholsco 30. Arniya Evans 27. Arris Nicholsco 30. Arniya Evans 28. Arris Nicholsco 30. Arniya Evans 29. Arris Nicholsco 30. Arniya Evans 30. Arniya	F F G G G G	Re Min 22:56 29:28 19:02 35:37 27:57 20:26 19:07 05:56 19:07 05:56 19:21 03:32	0-1 22-50 FG M-A 0-1 6-10 1-2 7-14 4-9 2-4 2-9 0-1 1-1 0-1 0-0	8-22 8-22 3P M-A 0-0 0-1 1-2 2-3 0-0 0-1 1-2 2-3 0-0 0-1 1-2 2-3 0-0 0-1 1-2 2-3 0-0 0-1 1-2 2-3 0-0 0-1 1-2 2-3 0-0 0-0 1-2 1-2 1-2 1-2 1-2 1-2 1-2 1-2	0-0 8-11 FT M-A 0-0 5-6 1-2 4-6 1-2 2-2 1-2 0-2 0-0 0-0 0-0 0-0 0-0 0-0 0	1 3 13 13 13 0 8 0 0 1 0 1 0 1 0 1 0 1 0 1 0 1 0 0 3 4 2 0 0 0 2	2 1 21 0 2 1 2 2 3 1 0 1 1 0 2 1 2 2 3 1 0 1 1 0 2	3 4 34 34 34 34 34 34 3 1 2 5 7 3 0 1 1 0 4 3 4 3 4 3 4 3 4 3 4 3 4 3 4 3 4 3 4 3 4 3 4 3 4 3 4 3 4 3 4 3 4 3 4 5 5 5 5 5 5 5 5 5 5 5 5 5	0 0 22 16 Fouls pr rD 1 0 5 5 1 2 1 6 3 4 3 1 3 1 1 1 0 0 0 0 0 0 1 0	0 0 60 17 17 3 19 11 6 5 0 3 0 0 0 0	17 T AS 1 0 2 1 5 0 1 2 3 0 0 1 5 0 1 2 3 0 0	2 27 27 27 20 7 0 1 2 3 4 2 2 5 0 1 1 0 0 0 20	10 ical 3 0 2 4 2 1 0 1 1 0 0 1 1	6 Fou 810 85 0 1 0 1 1 0 0 0 0 0 0 0 0 0 3	0 3 3 5 5 5 5 6 5 5 7 6 5 5 7 7 7 7 7 7 7 7 7	3 -4 ONE +/- 9 2 -10 3 8 1 -3 3 11 -7 3 4	3PT% FT% GM FG% 3PT% FT% Shoot 1 ⁴¹ FG% 3PT% FT% 3 ⁴⁴ FG% 3PT% FT% 4 ⁴⁶ FG% 3PT% FT% FT%	1.4 1.4 4.4 22.50 8.22 8.11 8.8 8.8 1.8 8.12 2.6 4.13 1.1 4.5 7.15 0.2 8.4 8.12 3.4 4.5 2.3 5.2 3.4 4.5 2.3 4.5 2.3 4.5 8.12 3.4 4.5 2.3 4.5 8.12 3.4 4.5 8.12 3.4 8.12 8.11 8.11 8.11 8.11 8.11 8.11 8.11	25.0% 100% 44.0% 36.4% 72.7% ounds: 3, 1 eriod 33.3% 0.0% 33.3% 30.8% 100.0% 80% 46.7% 66.7% 66.7% 66.7% 66.7% 66.7% 66.7% 50.0% 80% 44.2% 50.0% 53.6%
20. Annya Jerkims 3. Kennedy Camb 13. Ajae Petty Team Totals NO. Name 20. Jordan Isaacs 24. Britiney Smith 1. Chice Chapma 24. Britiney Smith 1. Chice Chapma 31. Audrey Waren 31. Jouannof Battle 33. Javyn Nicholsco 0. Zoesha Smith DerMaul Floum 23. Alsha Lewis 23. Ariya Evans 26. Arris Nicholsco 30. Arniya Evans 27. Arris Nicholsco 30. Arniya Evans 28. Arris Nicholsco 30. Arniya Evans 29. Arris Nicholsco 30. Arniya Evans 30. Arniya	F F G G G G	Re Min 22:56 29:28 19:02 35:37 27:57 20:26 19:07 05:56 19:07 05:56 19:21 03:32	0-1 22-50 FG MA 0-1 1-2 7-14 4-9 0-1 1-1 0-1 0-1 0-1 0-1 23-52	8-22 3P M-A 0-0 0-1 1-2 2-3 0-0 0-1 1-2 2-3 0-0 0-1 1-1 0-0 0-0 0-0 0-1 1-4 8-22 2-3 0-0 0-0 0-0 0-0 0-0 0-0 0-0 0	0-0 8-11 FT M-A 0-0 5-6 1-2 2-2 1-2 0-2 0-0 0-0 0-0 14-22	1 3 13 13 13 13 13 13 13 0 1 0 1 0 1 0 1	2 1 21 0 2 1 2 2 3 1 0 1 1 0 2 1 5	3 3 4 34 34 34 34 0 3 1 2 5 7 3 0 1 1 0 4 27 3	0 0 22 16 Fouls pr ro 1 0 5 5 1 2 1 6 3 4 3 1 0 0 0 0 1 0 1 0 1 0 0 0 1 0 1	0 0 60 17 3 19 11 6 5 0 3 0 0 0 64	17 AS 1 0 2 1 5 0 1 2 3 0 0 1 2 3 0 0 1 5	2 27 achn 22 3 4 2 2 5 0 1 1 0 0 0 20 20	10 ical 3 0 2 4 2 1 0 1 1 0 0 1 1 1 0 0	6 Fou 8 0 1 0 1 0 0 0 0 0 0 0 0 0 0 0 0 0 0 0	0 3 3 5 5 8 4 0 2 0 0 1 1 2 0 0 0 1 1 2 0 0 0 1 1 2 0 0 0 1 5 ::N	3 -4 ONE +/- 9 2 -10 3 8 1 -3 3 11 -7 3 4	3PT% FT% GM FG% 3PT% FT% Shoot 1 ⁴¹ FG% 3PT% FT% 3 ⁴⁴ FG% 3PT% FT% 4 ⁴⁶ FG% 3PT% FT% FT%	1.4 1.4 4.4 22.50 8.22 8.11 8.8 8.8 1.8 8.12 2.6 4.13 1.1 4.5 7.15 0.2 8.4 8.12 3.4 4.5 2.3 5.2 3.4 4.5 2.3 4.5 2.3 4.5 8.12 3.4 4.5 2.3 4.5 8.12 3.4 4.5 8.12 3.4 8.12 8.11 8.11 8.11 8.11 8.11 8.11 8.11	25.0% 100% 44.0% 36.4% 72.7% cunda: 3, 1 ariod 33.3% 0.0% 33.3% 100.0% 80% 46.7% 66.7% 75.0% 80% 42.2%
20 Arriya Jarrisha 31 Alae Petry Totals Totals NO. Name 20 Jordan Isaaci 20 Jordan	F F G G G oy	Rea Min 22:56 29:28 19:02 35:37 20:26 19:07 05:56 19:07 05:56 19:07 03:32 03:38 UGA	0-1 22:50 FG MA 0-1 6-10 1-2 7-14 2-4 2-9 0-1 1-1 0-1 0-1 23-52 23-52	8-22 3P M-A 0-0 0-1 1-2 2-3 0-0 0-1 1-2 2-3 0-0 0-1 1-1 0-0 0-0 1-1 0-0 0-0	0-0 8-11 FT 8-4 0-0 5-5 1-2 4-6 1-2 2-2 2-2 0-0 0-0 0-0 0-0 0-0 0-0 0-0 0	1 3 13 13 13 13 13 13 13 0 1 0 1 0 1 0 1	2 1 21 0 2 1 2 2 3 1 0 1 1 0 2 1 5 UK	3 3 4 34 34 0 34 0 3 1 2 5 5 7 3 0 1 1 2 5 5 7 3 0 1 1 0 4 2 2 7 3 0 1 2 2 5 7 7 3 0 1 1 0 9 4	0 0 22 16 Fouls pr ro 1 0 5 5 1 2 1 6 3 4 3 1 0 0 0 0 1 0 1 0 1 0 0 0 1 0 1	0 0 60 17 3 19 11 6 5 0 3 0 0 0 64	AS 1 0 2 1 5 0 1 2 3 0 0 15 To by Pro-	2 27 27 27 20 2 3 4 2 2 5 0 1 1 0 0 0 20 20 20	10 ical 3 0 2 4 2 1 0 1 1 0 0 1 1 1 0 0 1 1 1 0 0 1 1 1 0 0 1 1 1 0 1 1 1 1 1 1 1 1 1 1 1 1 1 1 1 1 1 1 1 1	6 Fou Blo BS 0 1 0 1 1 0 0 0 0 0 0 0 0 0 0 0 0 0 0	0 3 3 5 5 8 4 5 7 0 0 0 0 0 0 0 0 0 0 0 0 0 0 0 0 0 0	3 -4 ONE +/- 9 2 -10 3 8 1 -3 3 11 -7 3 4	3PT% FT% GM FG% 3PT% FT% Shoot 1 ⁴¹ FG% 3PT% FT% 3 ⁴⁴ FG% 3PT% FT% 4 ⁴⁶ FG% 3PT% FT% FT%	1.4 1.4 4.4 22.50 8.22 8.11 8.8 8.8 1.8 8.12 2.6 4.13 1.1 4.5 7.15 0.2 8.4 8.12 3.4 4.5 2.3 5.2 3.4 4.5 2.3 4.5 2.3 4.5 8.12 3.4 4.5 2.3 4.5 8.12 3.4 4.5 8.12 3.4 8.12 8.11 8.11 8.11 8.11 8.11 8.11 8.11	25.0% 100% 44.0% 36.4% 72.7% ounds: 3, 1 eriod 33.3% 0.0% 33.3% 30.8% 100.0% 80% 46.7% 66.7% 66.7% 66.7% 66.7% 66.7% 66.7% 50.0% 80% 44.2% 50.0% 53.6%
20 Annya Javrisna 31 Alene Petry Gam Totals 20 Jorden Haases 24 Brithurg Minit 31 Alene Varian 20 Jorden Haases 24 Brithurg Minit 31 Alender Varian 31 Jamord Batta 31 Alender Varian 30 Annya Faran 32 Alenta Petra 30 Annya Faran 32 Alenta Petra 30 Annya Faran 32 Alenta Petra 30 Annya Faran 32 Alenta Petra 30 Annya Faran 30 Annya Faran 30 Annya Faran 10 Alender Petra 30 Annya Faran 30 Annya Far	F F G G G G O V K O (3 rd 9:11)	Rea Min 22:56 29:28 19:02 35:37 20:26 19:07 05:56 19:07 03:32 03:38 03:38 03:38	0-1 22-50 FG M-A 0-1 6-10 1-2 7-14 4 2-9 0-1 1-2 1-2 1-2 9 0-1 1-2 1-2 1-2 9 0-1 1 0-1 0-1 1-2 1-2 1-2 1-2 1-2 1-2 1-2 1-2 1-2 1	8-22 3P M-A 0-0 0-0 0-0 0-0 0-0 0-0 0-1 0-0 0-0	0-0 8-11 FT 8-4 0-0 5-5 1-2 4-6 1-2 2-2 2-2 0-0 0-0 0-0 0-0 0-0 0-0 0-0 0	1 3 13 13 13 13 13 13 13 13 13 13 13 13	2 1 21 0 0 2 1 2 2 3 1 0 1 1 0 2 1 5 1 5 1 1 0 2 1 1 1 2 1 2 1 2 1 2 1 2 1 2 1 2	3 3 4 3 4 3 4 3 4 5 7 3 0 1 2 5 7 3 0 1 1 0 4 2 5 7 3 0 1 1 0 4 3 4 1 0 1 1 0 1 1 0 1 1 0 1 1 1 0 1 1 1 0 1 1 1 1 1 1 1 1 1 1 1 1 1	0 0 22 16 Fouls pr ro 1 0 5 5 1 2 1 6 3 4 3 1 0 0 0 0 1 0 1 0 1 0 0 0 1 0 1	0 0 60 17 3 19 11 6 5 0 3 0 0 0 64	AS 1 0 2 1 5 0 1 2 3 0 0 15 To by Pro-	2 27 achn 22 3 4 2 2 5 0 1 1 0 0 0 20 20	10 ical 3 0 2 4 2 1 0 1 1 0 0 1 1 1 0 0 1 1 1 0 0 1 1 1 0 0 1 1 1 0 1 1 1 1 1 1 1 1 1 1 1 1 1 1 1 1 1 1 1 1	6 Fou 8 0 1 0 1 0 0 0 0 0 0 0 0 0 0 0 0 0 0 0	0 3 3 5 5 8 4 5 7 0 0 0 0 0 0 0 0 0 0 0 0 0 0 0 0 0 0	3 -4 ONE +/- 9 2 -10 3 8 1 -3 3 11 -7 3 4	3PT% FT% GM FG% 3PT% FT% Shoot 1 ⁴¹ FG% 3PT% FT% 3 ⁴⁴ FG% 3PT% FT% 4 ⁴⁶ FG% 3PT% FT% FT%	1.4 1.4 4.4 22.50 8.22 8.11 8.8 8.8 1.8 8.12 2.6 4.13 1.1 4.5 7.15 0.2 8.4 8.12 3.4 4.5 2.3 5.2 3.4 4.5 2.3 4.5 2.3 4.5 8.12 3.4 4.5 2.3 4.5 8.12 3.4 4.5 8.12 3.4 8.12 8.11 8.11 8.11 8.11 8.11 8.11 8.11	25.0% 100% 44.0% 36.4% 72.7% ounds: 3, 1 eriod 33.3% 0.0% 33.3% 30.8% 100.0% 80% 46.7% 66.7% 66.7% 66.7% 66.7% 66.7% 66.7% 50.0% 80% 44.2% 50.0% 53.6%
20 Arriya Javrins, a Si Karrad, Carla Si Karrad, Si Karad, Si Karrad, Si Karrad, Si Ka		Rea Min 22:56 29:28 19:02 35:37 20:26 19:07 05:56 19:07 05:56 19:07 03:32 03:38 UGA	0-1 22-50 FG MA 0-1 6-10 1-2 7-14 4-9 2-4 0-1 1-1 0-1 0-1 2-5 0-1 1-2 2-5 0-1 1-2 2-5 0-1 0-1 0-1 0-1 0-1 0-1 0-1 0-1	8-22 3P M-A 0-0 0-1 1-2 2-3 0-0 0-1 1-1 0-0 0-1 1-1 0-0 0-1 1-1 0-0 0-1 1-1 0-0 0-1 1-1 0-0 0-1 1-2 2-3 0-0 0-1 1-2 2-3 0-0 0-0 0-0 0-0 0-0 0-0 0-0 0	0-0 8-11 FT 8-A 0-0 5-6 1-2 2-2 1-2 0-2 0-0 0-0 0-0 14-22 from ters	1 3 13 13 13 13 13 13 13 13 13 13 13 13	2 1 21 0 0 2 1 2 2 3 1 0 1 2 2 3 1 0 1 1 0 2 1 5 0 1 2 2 3 1 1 2 2 1 0 2 1 1 2 1 2 1 0 2 1 1 2 1 0 2 1 1 2 1 0 2 1 1 2 1 1 2 1 1 2 1 2	dds 3 4 34 34 34 34 0 0 3 1 2 5 7 3 0 1 1 0 4 27 30 28 30	0 0 22 16 Fouls pr ro 1 0 5 5 1 2 1 6 3 4 3 1 0 0 0 0 1 0 1 0 1 0 0 0 1 0 1	0 0 60 17 3 19 11 6 0 0 0 64 15 15	AS 1 1 1 1 1 1 1 2 1 5 0 1 2 3 0 0 1 5 0 1 2 3 0 0 1 5 0 1 5 0 1 5 0 1 5 0 1 5 0 1 5 0 1 5 0 1 5 0 1 5 0 1 5 0 1 5 0 1 5 0 1 5 0 1 5 0 1 5 0 1 5 0 1 5 0 1 5 0 1 5 0 1 5 0 1 5 0 1 5 0 1 5 0 1 5 0 1 5 0 1 5 0 1 5 0 1 5 0 1 5 0 1 5 0 1 5 0 1 5 0 1 5 0 1 5 0 1 5 0 1 5 0 1 5 0 1 5 0 1 1 5 1 1 5 0 1 1 5 0 1 1 5 0 1 1 5 0 1 1 5 0 1 1 5 0 1 1 5 0 1 1 5 0 1 1 5 0 1 1 5 0 1 1 5 0 1 1 5 0 1 1 5 0 1 1 5 0 1 1 1 5 0 1 1 5 0 1 1 5 1 1 1 1 1 1 1 1 1 1 1 1 1	2 27 27 27 20 2 3 4 2 2 5 0 1 1 0 0 0 20 20 20	10 ical 3 0 2 4 2 1 0 1 1 0 0 1 1 1 0 0 1 1 1 0 0 1 1 1 0 0 1 1 1 0 1 1 1 1 1 1 1 1 1 1 1 1 1 1 1 1 1 1 1 1	6 Fou Blo BS 0 1 0 1 1 0 0 0 0 0 0 0 0 0 0 0 0 0 0	0 3 15::N cks av 0 2 0 0 1 2 0 0 0 0 0 0 0 0 0 0 0 0 0	3 -4 ONE +/- 9 2 -10 3 8 1 -3 3 11 -7 3 4	3PT% FT% GM FG% 3PT% FT% Shoot 1 ⁴¹ FG% 3PT% FT% 3 ⁴⁴ FG% 3PT% FT% 4 ⁴⁶ FG% 3PT% FT% FT%	1.4 1.4 4.4 22.50 8.22 8.11 8.8 8.8 1.8 8.12 2.6 4.13 1.1 4.5 7.15 0.2 8.4 8.12 3.4 4.5 2.3 5.2 3.4 4.5 2.3 4.5 2.3 4.5 8.12 3.4 4.5 2.3 4.5 8.12 3.4 4.5 8.12 3.4 8.12 8.11 8.11 8.11 8.11 8.11 8.11 8.11	25.0% 100% 44.0% 36.4% 72.7% ounds: 3, 1 eriod 33.3% 0.0% 33.3% 30.8% 100.0% 80% 46.7% 66.7% 66.7% 66.7% 66.7% 66.7% 66.7% 50.0% 80% 44.2% 50.0% 53.6%
20 Arrity Jorvins 31 April 2015 California 2015 California 2015 2015 2015 2015 2015 2015 2015 2015	F F G G G G G G U K U K U K U K S S G S G S G S G S G S G S G S G S G	Rea Min 22:56 29:28 19:02 35:37 20:26 19:07 05:56 19:07 03:32 03:38 03:38 03:38	0-1 22-50 22-50 FG MA 0-1 6-10 1-2 2-4 2-9 2-4 2-9 0-1 1-1 0-1 0-0 23-52 99 FT 1 99 TT 1 5 6 5 6 5 6 5 6 5 6 5 6 5 6 5 6 5 6 5	8-22 3P M-A 0-0 0-0 0-0 0-1 1-2 2-3 0-0 0-1 1-2 2-3 0-0 0-1 1-2 2-3 0-0 0-1 1-2 2-3 0-0 0-1 1-2 2-3 0-0 0-1 1-2 2-3 0-0 0-1 1-2 2-3 0-0 0-1 1-2 2-3 0-0 0-1 1-1 1-2 2-3 0-0 0-1 1-1 1-2 2-3 0-0 0-1 1-1 1-2 2-3 0-0 0-1 1-1 1-2 2-3 0-0 0-1 1-1 1-2 2-3 0-0 0-1 1-1 1-2 2-3 0-0 0-1 1-1 1-2 2-3 0-0 0-0 0-1 1-1 1-2 2-3 0-0 0-0 0-1 1-1 1-2 2-3 0-0 0-0 0-0 0-0 0-0 0-0 0-0 0	0-0 8-11 FT M-A 0-0 5-6 1-2 4-6 1-2 2-2 1-2 0-2 0-0 0-0 0-0 14-22 from from	1 3 13 13 13 13 13 13 13 13 13 13 13 13	2 1 21 bour 0 2 1 2 2 3 1 0 2 1 0 2 1 0 2 1 0 2 1 0 2 1 0 2 1 0 2 1 0 2 1 0 1 0 1 0 1 0 0 1 0 1 0 0 1 0 0 1 0 0 1 0 0 1 0 0 0 1 0 0 0 0 0 0 0 0 0 0 0 0 0	dds ror 0 3 1 2 5 7 3 0 1 2 5 7 3 0 1 1 0 4 27 UGA 30 28 14	0 0 22 16 Fouls PF FD 1 0 5 5 1 2 3 4 3 1 0 3 1 1 0 0 0 0 1 0 1 0 5 5 1 2 1 6 2 1 6 7 7 7 7 7 7 7 7 7 7 7 7 7	0 0 60 17 3 19 11 6 0 0 0 64 15 15	AS 1 1 1 1 1 1 1 2 1 5 0 1 2 3 0 0 1 5 0 1 2 3 0 0 1 5 0 1 5 0 1 5 0 1 5 0 1 5 0 1 5 0 1 5 0 1 5 0 1 5 0 1 5 0 1 5 0 1 5 0 1 5 0 1 5 0 1 5 0 1 5 0 1 5 0 1 5 0 1 5 0 1 5 0 1 5 0 1 5 0 1 5 0 1 5 0 1 5 0 1 5 0 1 5 0 1 5 0 1 5 0 1 5 0 1 5 0 1 5 0 1 5 0 1 5 0 1 5 0 1 5 0 1 5 0 1 5 0 1 1 5 1 1 5 0 1 1 5 0 1 1 5 0 1 1 5 0 1 1 5 0 1 1 5 0 1 1 5 0 1 1 5 0 1 1 5 0 1 1 5 0 1 1 5 0 1 1 5 0 1 1 5 0 1 1 5 0 1 1 1 5 0 1 1 5 0 1 1 5 1 1 1 1 1 1 1 1 1 1 1 1 1	2 27 27 27 27 20 2 3 4 2 2 3 4 2 2 5 0 1 1 0 0 20 20 20 20 20 20 20 20	10 ical 3 0 2 4 2 1 0 1 1 0 0 1 1 1 0 0 1 1 1 0 0 1 1 1 0 0 1 1 1 1 0 1 0 1 1 1 1 1 1 1 1 1 1 1 1 1 1 1 1 1 1 1 1	6 Fou 0 1 0 1 0 0 0 0 0 0 0 0 0 0 0 0 0 0 0	0 3 15::N cks av 0 2 0 0 1 2 0 0 0 0 0 0 0 0 0 0 0 0 0	3 -4 ONE +/- 9 2 -10 3 8 1 -3 3 11 -7 3 4	3PT% FT% GM FG% 3PT% FT% Shoot 1 ⁴¹ FG% 3PT% FT% 3 ⁴⁴ FG% 3PT% FT% 4 ⁴⁶ FG% 3PT% FT% FT%	1.4 1.4 4.4 22.50 8.22 8.11 8.8 8.8 1.8 8.12 2.6 4.13 1.1 4.5 7.15 0.2 8.4 8.12 3.4 4.5 2.3 5.2 3.4 4.5 2.3 4.5 2.3 4.5 8.12 3.4 4.5 2.3 4.5 8.12 3.4 4.5 8.12 3.4 8.12 8.11 8.11 8.11 8.11 8.11 8.11 8.11	25.0% 100% 44.0% 36.4% 72.7% ounds: 3, 1 eriod 33.3% 0.0% 33.3% 30.8% 100.0% 80% 46.7% 66.7% 66.7% 66.7% 66.7% 66.7% 66.7% 50.0% 80% 44.2% 50.0% 53.6%
20 Arriya Javrins, a Si Karrad, Carla Si Karrad, Si Karad, Si Karrad, Si Karrad, Si Ka		Rea Min 22:56 29:28 19:02 35:37 20:26 19:07 05:56 19:07 03:32 03:38 03:38 03:38	0-1 22-50 EG MAA 0-1 6-10 7-14 4-9 0-1 1-1 1-1 1-1 0-0 23-52 EG MAA EG M	8-22 3P M-A 0-0 0-1 1-2 2-3 0-0 0-1 1-1 0-0 0-1 1-1 0-0 0-1 1-1 0-0 0-1 1-1 0-0 0-1 1-1 0-0 0-1 1-2 2-3 0-0 0-1 1-2 2-3 0-0 0-0 0-0 0-0 0-0 0-0 0-0 0	0-0 8-11 FT M-A 0-0 5-6 1-2 4-6 1-2 2-2 1-2 0-2 0-0 0-0 0-0 14-22 from from	1 3 13 13 13 13 13 13 13 13 13 13 13 13	2 1 21 0 0 2 1 2 2 3 1 0 1 2 2 3 1 0 1 1 0 2 1 5 0 1 2 2 3 1 1 2 2 1 0 2 1 1 2 1 2 1 0 2 1 1 2 1 0 2 1 1 2 1 0 2 1 1 2 1 1 2 1 1 2 1 2	dds ads ror 0 3 1 2 5 7 3 0 1 1 0 4 27 UGA 30 28	0 0 22 16 Fouls PF FD 1 0 5 5 1 2 3 4 3 1 0 3 1 1 0 0 0 0 1 0 1 0 5 5 1 2 1 6 2 1 6 7 7 7 7 7 7 7 7 7 7 7 7 7	0 0 60 17 19 11 6 5 0 3 0 0 0 0 64	17 T AS 1 0 2 1 5 0 1 2 3 0 0 1 1 5 0 1 1 5 0 1 1 5 0 1 1 5 0 1 5 0 1 5 0 1 5 0 1 5 0 1 5 0 1 5 0 1 5 0 1 5 0 1 5 0 1 5 0 1 5 0 1 5 0 1 5 0 1 5 0 1 5 0 1 5 0 1 5 0 1 5 0 1 5 0 1 5 0 1 5 0 1 5 0 1 5 0 1 5 0 1 5 0 1 5 0 1 5 1 5 1 5 1 5 1 5 1 5 1 5 1 5 1 5 1 5 1 5 1 5 1 5 1 5 1 5 1 5 1 5 1 5 1 5 1 5 1 5 1 5 1 5 1 5 1 5 1 5 1 5 1 5 1 5 1 5 1 5 1 5 1 5 1 5 1 5 1 5 1 5 1 5 1 5 1 5 1 5 1 5 1 5 1 5 1 5 1 5 1 5 1 5 1 5 1 5 1 5 1 5 1 5 1 5 1 5 1 5 1 5 1 5 1 5 1 5 1 5 1 5 1 5 1 5 1 5 1 5 1 5 1 5 1 5 1 5 1 5 1 5 1 5 1 5 1 5 1 5 1 5 1 5 1 5 1 5 1 5 1 5 1 5 1 5 1 5 1 5 1 5 1 5 1 5 1 5 1 5 1 5 1 5 1 5 1 5 1 5 1 5 1 5 1 5 1 5 1 5 1 5 1 5 1 5 1 5 1 5 1 5 1 5 1 5 1 5 1 5 1 5 1 5 1 5 1 5 1 5 1 5 1 5 1 5 1 5 1 5 1 5 1 5 1 5 1 5 1 5 1 5 1 5 1 5 1 5 1 5 1 5 1 5 1 5 1 5 1 5 1 5 1 5 1 5 1 5 1 5 1 5 1 5 1 5 1 5 1 5 1 5 1 5 1 5 1 5 1 5 1 5 1 5 1 5 1 5 1 5 1 5 1 5 1 5 1 5 1 5 1 5 1 5 1 5 1 5 1 5 1 5 1 5 1 5 1 5 1 5 1 5 1 5 1 5 1 5 1 5 1 5 1 5 1 5 1 5 1 5 1 5 1 5 1 5 1 5 1 5 1 5 1 5 1 5 1 5 1 5 1 5 1 5 1 5 1 5 1 5 1 5 1 5 1 5 1 5 1 5 1 5 1 5 1 5 1 5 1 1 1 1 1 1 1 1 1 1 1 1 1	27 schr 27 3 4 2 2 5 0 1 1 0 0 0 20 schr 1 3 r c 1 3 r c 1 8 r 1 8 r 1 8 r 1 8 r 1 8 r 1 8 r 1 8 r 1 8 r 1 8 r 1 8 r 1 8 r 1 8 r 1 8 r 1 8 r 1 8 r 1 8 r 1 8 r 1 8 r 1 8 r 1 8 r 1 8 r 1 8 r 1 8 r 1 8 r 1 8 r 1 8 r 1 8 r 1 8 r 1 8 r 1 8 r 1 8 r 1 8 r 1 8 r 1 8 r 1 8 r 1 8 r 1 8 r 1 8 r 1 8 r 1 8 r 1 8 r 1 8 r 1 8 r 1 8 r 1 8 r 1 8 r 1 8 r 1 8 r 1 8 r 1 8 r 1 8 r 1 8 r 1 8 r 1 8 r 1 8 r 1 8 r 1 8 r 1 8 r 1 8 r 1 8 r 1 8 r 1 8 r 1 8 r 1 8 r 1 8 r 1 8 r 1 8 r 1 8 r 1 8 r 1 8 r 1 8 r 1 8 r 1 8 r 1 8 r 1 8 r 1 8 r 1 8 r 1 8 r 1 8 r 1 8 r 1 8 r 1 8 r 1 8 r 1 8 r 1 8 r 1 8 r 1 8 r 1 8 r 1 8 r 1 8 r 1 8 r 1 8 r 1 8 r 1 8 r 1 8 r 1 8 r 1 8 r 1 8 r 1 8 r 1 8 r 1 8 r 1 8 r 1 8 r 1 8 r 1 8 r 1 8 r 1 8 r 1 8 r 8 r	10 ical 3 0 2 4 2 1 0 1 1 0 0 1 1 1 0 0 1 1 1 0 0 1 1 1 0 0 1 1 1 1 0 1 0 1 1 1 1 1 1 1 1 1 1 1 1 1 1 1 1 1 1 1 1	6 Fou 0 1 0 1 0 0 0 0 0 0 0 0 0 0 0 0 0 0 0	0 3 45::N 0 2 0 0 1 1 2 0 0 0 0 6 6 5::N 8 4 5::N 0 0 0 0 6 6 7 1 1 2	3 -4 ONE +/- 9 2 -10 3 8 1 -3 3 11 -7 3 4	3PT% FT% GM FG% 3PT% FT% Shoot 1 ⁴¹ FG% 3PT% FT% 3 ⁴⁴ FG% 3PT% FT% 4 ⁴⁶ FG% 3PT% FT% FT%	1.4 1.4 4.4 22.50 8.22 8.11 8.8 8.8 1.8 8.12 2.6 4.13 1.1 4.5 7.15 0.2 8.4 8.12 3.4 4.5 2.3 5.2 3.4 4.5 2.3 4.5 2.3 4.5 8.12 3.4 4.5 2.3 4.5 8.12 3.4 4.5 8.12 3.4 8.12 8.11 8.11 8.11 8.11 8.11 8.11 8.11	25.0% 100% 44.0% 36.4% 72.7% ounds: 3, 1 eriod 33.3% 0.0% 33.3% 30.8% 100.0% 80% 46.7% 66.7% 66.7% 66.7% 66.7% 66.7% 66.7% 50.0% 80% 44.2% 50.0% 53.6%

1(					7/																	
	Jan	. 8, 2	20	02	3 •	•	Le	xi	n	gt	o	n,	k	ίv	. (	R	u	p	о <i>і</i>	Are	na)	)
_		,								skets					`			• •				Time: 2:00 PM
										Uat											Game	Duration: 2:10
NC	20.0									3 Rup											AD	endance: 3,410
-									2022-	23 Wo	men's	Eask	ettal				01111	alar Da	un Karri	ner Brian Ga	iard Men	daw Overstawi
LSU - (	67			Bec	ord: 16	0 (44	0)										0	ana. U1	ne roans	ner, aner da	1910, 1969	SAN OVER SEVEN
			Т		FG	3P	FT	B	ebou	unds	Fc	uls	TP		**		Bk	ocks		Shor	ting By	Period
NO.	Name			Min	M-A	M-A	M-A	07	DR	тот	PF	FD	TP	AS	то	ST	85	BA	+/-	1 st FG%	5-12	41.7%
0	LaDazhia Willi			27:18	2.5	0.0	0.2	1	2	3	3	1	4	0	0	2	0	0	6	3PT9		0.0%
	Angel Reese			36:40	5-14	0-0	16-17	4	9	13	2	11	26	3	3	2	3	1	27	FT%	7-8	87.5%
	Jasmine Cars			18:02	0-3	0-2	0-0	0	0	0	1	0	0	2	1	0	0	0	6	2nd FG%		
	Flau'jae Johns			33:55	10-18	2-5	4-4	4		8	4	4	26	1	2	2	0	2	14	3PT		0.0%
	Alexis Morris			15:51	0-1	0-0	1-4	0	1	1	0	2	1	2	6	1	0	0	0	FT%	0-0	0%
	Kateri Poole			27:04	1-4	0-0	2.2	0	5	5	1	2	4	1	2	3	0	1	15	3rd FG%	5-12	
	Last-Tear Poa Sa'Myah Smit			25:08	1-1	0-0	2.2	0	3	3	1	3	4	1	7	0	0	0	22 5	3PT		50.0%
		șn.	P	16:02	1+4	0-0	0-0			10	2	U	2	U	3	0	3	1	ъ	FT%	11-1	
Team								5	5												3.10	30.0%
								-			-									4 th FG%		
Total	ls				20-50	2.7	25-31	15	30	45	14	23	67	10 T	25 echn	10 nical	6 Fou	5 ls::N	19 ONE	4 th FG% 3PT% FT% GM FG% 3PT% FT%	0-0 7-9 20-5	0.0% 77.8% 0 40.0% 28.6%
	ls cky - 48			Rec	20-50			15			14	23								3PT% FT% GM FG% 3PT% FT%	0.0 7.9 20.5 2.7 25.3	0.0% 77.8% 0 40.0% 28.6%
Kentuc	cky - 48				FG	8 (0-4) 3P	FT	Re	bour	45 nds	For	uls	67	Т	echr		Fou	ls:N		3PT% FT% GM FG% 3PT% FT% Dec	0.0 7.9 20.5 2.7 25.3 id Ball R sting By	0.0% 77.8% 0 40.0% 28.6% 1 80.6% ebounda: 4, 1 Period
Kentuc NO.	cky - 48 Name			Min	FG M-A	8 (0-4) 3P M-A	FT II-A	Re	bour pa	45 nds ToT	For	uls FD	67 TP	AS	TO	ST	Fou Blo ss	cks	•/*	SPT% FT% GM FG% SPT% FT% De Short	6 0-0 7-9 20-5 6 2-7 25-3 ad Ball R bing By 5-16	0.0% 77.8% 0 40.0% 28.6% 1 80.6% abounda: 4, 1 Period 3 31.3%
Kentuc NO. 21	cky - 48 Name Nyah Leverett		F 2	Min 26:50	FG M-A 1-3	8 (0-4) 3P M-A 0-0	FT N-A	Re on	bour pr 4	45 nds TOT 5	For PF	uls rp 3	67 TP 3	AS 0	TO 1	ST	Blo as 0	cks nA	+/* -4	SPT% FT% GM FG% SPT% De De Shore 1** FG% SPT%	4 0.0 7.9 20.5 4 2.7 25.3 ad Ball R sting By 5.16 4 2.6	0.0% 77.8% 0 40.0% 28.6% 1 80.6% abounds: 4, 1 Period 1 31.3% 33.3%
NO. 21	cky - 48 Name	1 (	Fia	Min	FG M-A	8 (0-4) 3P M-A	FT N-A 0 1-3 5 0-0	Re on 1	bour pr 4	45 nds ToT	For PF	uls ro 3	67 TP	AS	TO	ST 1	Blo ss 0	cks BA 1 2	+/* +/* -29	SPT% FT% GM FG% SPT% FT% De Short	6 0-0 7-9 20-5 6 2-7 25-3 ad Ball R bing By 5-16	0.0% 77.8% 0 40.0% 28.6% 1 80.6% abounds: 4, 1 Period i 31.3% 33.3% 0%
NO. 21 1 5	cky - 48 Name Nyah Leverett Robyn Benton	1 (	FGGG	Min 26:50 27:09	FG M-A 1-3 5-14	8 (0-4) 3P M-A 0-0 1-5	FT N-A 0 1-3 5 0-0 4 0-0	Re on	bour pr 4	45 nds 1	For PF	als FD 3 0	67 TP 3 11	AS 0 1	<b>TO</b>	ST	Blo as 0	cks nA	+/* -4	SPT% GM FG% SPT% FT% De Shor 1* FG% SPT%	4 0.0 7.9 20.5 4 2.7 25.3 ad Ball R 5.16 4 2.6 0.1 2.16	0.0% 77.8% 0 40.0% 28.6% 1 80.6% ibbounds: 4, 1 <b>Period</b> 33.3% 0% 8 12.5%
NO. 21 1 5 11	cky - 48 Name Nyah Leverett Robyn Benton Blair Green	n (	F 2 2 2 2	Min 26:50 27:09 23:24	FG M-A 1-3 5-14 1-4	8 (0-4) 3P M-A 0-0 1-5 1-4	FT N-A 1-3 5 0-0 2 0-0	Re on 1 0	bour pr 4 1 0	45 101 0	For Pfr 4 2	als FD 3 0 4 3	67 TP 3 11 3	AS 0 1 0	TO 1 3 1	ST 1 1	Blo as 0 2	cks BA 1 2 0	+/* -4 -29 -12	SPT% GM FG% SPT% De De Shoe 1# FG% SPT% FT% 2rd FG%	4 0.0 7.9 20.5 4 2.7 25.3 ad Ball R 5.16 4 2.6 0.1 2.16	0.0% 77.8% 0 40.0% 28.6% 1 80.6% abounds: 4, 1 Period i 31.3% 33.3% 0%
NO. 21 1 5 11 22	oky - 48 Name Nyah Leverett Robyn Bentom Bair Green Jada Walker	а ( ( ( () () () () () () () () () () () (	F G G G G G	Min 26:50 27:09 23:24 28:59 34:23 12:54	FG M-A 1-3 5-14 1-4 2-10	8 (0-4) 3P M-A 0-0 1-5 1-4 0-2	FT N-A 0 1-3 0-0 0-0 0-0 0-0 0-0 0-0 0-0 0-0 0-0 0	Re 08 1 0 0	0 0 1 2 1	45 101 1	For 97 4 2 2 4 3 5	als mo 3 0 4 3 2 1	67 3 11 3 4 22 0	AS 0 1 0 1 3 1	TO 1 3 5 1	ST 1 1 2	Blo 85 0 0 2 0 0 0	cks 8A 1 2 0	+/- -4 -12 -8	SPT' FT% GM FG% SPT' FT% De Shor 1st FG% SPT' FT% 2nd FG% SPT'	4 0.0 7.9 20.5 4 2.7 25.3 ad Ball R 5.16 5.2.6 0.1 2.46 0.1 2.46 4 1.6 0.0	0.0% 77.8% 0 40.0% 28.6% 1 80.6% ebounda: 4, 1 Period i 31.3% 33.3% 0% 5 12.5% 16.7% 0%
NO. 21 1 5 11 22 25	cky - 48 Name Nyah Leverett Robyn Benton Blair Green Jada Walker Maddie Scher	n ( ( tr ( reye	F G G G G G	Min 26:50 27:09 23:24 28:59 34:23	FG M-A 1-3 5-14 1-4 2-10 8-15	8 (0-4) 3P 0-0 1-5 1-4 0-2 4-6	FT N-A 0 1-3 5 0-0 4 0-0 2 0-0 5 2-2 0 0-2	Re 0R 1 0 0 2	bour pr 4 1 0 1 2	45 10 1 4	For PT 4 2 4 3	als FD 3 0 4 3 2	67 TP 3 11 3 4 22 0 2	AS 0 1 0 1 3	TO 1 3 1 3 5	ST 1 1 1 2 2 0 1	Blo 85 0 0 0 0 0 0 0 0 0	cks BA 1 2 0 1 0 0 0 0	+/- -4 -12 -15 -15	3PT' FT% GM FG% 3PT' FT% 0 1* FG% 3PT FT% 2* FG% 3PT' FT%	4 0.0 7.9 20.5 4 2.7 25.3 d Ball R 5.16 5 2.6 0.1 2.16 4 1.6 0.0 4.11	0.0% 77.8% 0 40.0% 28.6% 1 80.6% ebounda: 4, 1 Period i 31.3% 33.3% 0% 5 12.5% 16.7% 0%
NO. 21 1 22 25 3 13	oky - 48 Nyah Leverett Robyn Benton Blair Green Jada Walker Maddie Scher Adebola Adey Kennedy Cam Ajae Petty	n () () rr () reye 1bridge	F G G G G 1 1 1	Min 26:50 27:09 23:24 28:59 34:23 12:54 17:53 16:52	FG M-A 1-3 5-14 1-4 2-10 8-15 0-0 1-2 1-4	8 (0-4) 3P M-A 0-0 1-5 1-4 0-2 4-6 0-0 0-0 0-0 0-0	FT N-A 0 1-3 5 0-0 2 0-0 5 2-2 0 0-2 0 0-2 0 0-0 0 1-2	Re 08 1 0 0 2 0 1 1	30 bour pr 4 1 2 1 2 2	45 10 1 1 3 3	For PF 4 2 4 3 5 2 1	als rp 3 0 4 3 2 1 0 1	67 3 11 3 4 22 0 2 3	AS 0 1 0 1 3 1 2 1	TO 1 3 1 3 5 1 2 4	ST 1 1 2 2 0 1 1	Bio 0 0 0 0 0 0 0 0 0 0 0 0 0	cks BA 1 2 0 1 0 0 0 2	+/+ -4 -29 -12 -8 -8 -15 1 -7	3PT FT% GM FG% 3PT FT% 0 1 ⁴¹ FG% 2 nd FG% 3 ⁷⁰ FG%	4 0.0 7.9 20.5 4 2.7 25.3 d Ball R 5.16 5 2.6 0.1 2.16 4 1.6 0.0 4.11	0.0% 77.8% 0 40.0% 28.6% 1 80.6% sbounds: 4, 1 Period i 31.3% 33.3% 0% 5 12.5% 16.5% 16.5% 0% 36.4%
NO. 21 1 5 11 22 25 3 13 20	cky - 48 Nyah Leverett Robyn Benton Blair Green Jada Walker Maddie Scher Adebola Adey Kennedy Cam Ajae Petty Amiya Jerkin	n ( ( rr ( reye nbridge s	F 3 3 3 3 1 1 1 0	Min 26:50 27:09 23:24 28:59 34:23 12:54 17:53 16:52 03:32	FG M-A 1-3 5-14 1-4 2-10 8-15 0-0 1-2 1-4 0-1	8 (0-4) 3P M-A 0-0 1-5 1-4 0-2 4-6 0-0 0-0 0-0 0-0 0-0 0-0	FT N-A 0 1-3 6 0-0 2 0-0 5 2-2 0 0-2 0 0-2 0 0-0 0 1-2 0 0-0	Re 0R 1 0 0 2 0 1 1 0	30 boun pn 4 1 2 1 2 2 0	45 10 1 4 1 3 0 0	For PF 4 2 4 3 5 2 1 0	als ro 3 0 4 3 2 1 0 1 0	67 TP 3 11 3 4 22 0 2 3 0	AS 0 1 0 1 3 1 2 1 0	TO 1 3 1 3 5 1 2 4 0	ST 1 1 2 2 0 1 1 0	Bio 0 0 0 0 0 0 0 0 0 0 0 0 0	cks BA 1 2 0 1 0 0 0 2 0	+/+ -4 -29 -12 -8 -8 -15 1 -7 -2	SPT FT% GM FG% SPT FT% Date Shot 1tf FG% SPT FT% SPT FT% S rd FG% SPT	4 0.0 7.9 205 4 2.7 253 d Ball R 5.16 4 2.6 0.1 2.16 4 1.6 0.0 4.11 4 0.1	0.0% 77.8% 0 40.0% 28.6% 1 80.6% i 31.3% 33.3% 0% 6 12.5% 16.7% 0% 36.4% 0.0% 33.3%
NO. 21 1 5 11 22 25 3 13 20 4	cky - 48 Name Nyah Leverett Robyn Benton Blair Green Jada Walker Maddie Scher Adebola Adey Kennedy Cam Ajae Petty Amiya Jerkint Eniya Russell	n ( ( rr ( reye nbridge s	F 3 3 3 3 1 1 1 0	Min 26:50 27:09 23:24 28:59 34:23 12:54 17:53 16:52	FG M-A 1-3 5-14 1-4 2-10 8-15 0-0 1-2 1-4	8 (0-4) 3P M-A 0-0 1-5 1-4 0-2 4-6 0-0 0-0 0-0 0-0	FT N-A 0 1-3 6 0-0 2 0-0 5 2-2 0 0-2 0 0-2 0 0-0 0 1-2 0 0-0	Re on 0 0 2 0 1 1 0 1	30 boun pn 4 1 2 1 2 2 0 0	45 10 1 4 1 3 0 1	For PF 4 2 4 3 5 2 1	als rp 3 0 4 3 2 1 0 1	67 TP 3 11 3 4 22 0 2 3 0 0 0	AS 0 1 0 1 3 1 2 1	TO 1 3 1 3 5 1 2 4 0 3	ST 1 1 2 2 0 1 1	Bio 0 0 0 0 0 0 0 0 0 0 0 0 0	cks BA 1 2 0 1 0 0 0 2	+/+ -4 -29 -12 -8 -8 -15 1 -7	3PT FT% GM FG% 3PT FT% 2nt FG% 3PT FT% 3rd FG% 3PT FT% 3rd FG% 3PT FT% 5PT 5PT 5PT	4 0.0 7.9 20.5 4 2.7 25.3 ad Ball R 5.16 4 2.6 0.1 2.16 4 0.1 2.16 4 0.1 2.6 0.0 0.0 4.11 4.01 2.6 8.12 4.34	0.0% 77.8% 0 40.0% 28.6% 1 80.6% #bounds: 4, 1 Period i 31.3% 0% 33.3% 12.5% 18.7% 0% 36.4% 0.0% 33.3% 12.5% 19.5%
NO. 21 1 5 11 22 25 3 13 20 4 Team	cky - 48 Name Nyah Leverett Blair Green Jadk Walker Maddie Scher Adebola Adey Kennedy Cam Ajae Petty Amiya Jenkin: Eniya Russell	n ( ( rr ( reye nbridge s	F 3 3 3 3 1 1 1 0	Min 26:50 27:09 23:24 28:59 34:23 12:54 17:53 16:52 03:32	FG M-A 1-3 5-14 1-4 2-10 8-15 0-0 1-2 1-4 0-1 0-2	8 (0-4) 3P M-A 0-0 1-5 1-4 0-2 4-6 0-0 0-0 0-0 0-0 0-0 0-0 0-0	FT 1-30 5 0-0 5 0-0 5 2-2 1 0-2 1 0-0 0 0-0 0 0-0 0 0-0 0 0-0	Re on 1 0 2 0 1 1 1 0 1 2	30 bourn pr 4 1 2 1 2 2 0 0 2	45 10 1 1 1 1 1 1 1 1 1 1 1 1 1	For PF 4 2 4 3 5 2 1 0 0	als no 3 0 4 3 2 1 0 1 0 0	67 TP 3 11 3 4 22 0 2 3 0 0 0 0	AS 0 1 0 1 3 1 2 1 0 0	TO 1 3 1 3 5 1 2 4 0 3 2	ST 1 1 1 0 2 2 0 1 1 1 0 0 0	Blo as 0 0 2 0 0 0 0 0 0 0 0 0 0 0 0 0	cks BA 1 2 0 1 0 0 0 0 0 0	+/- -4 -29 -12 -8 -8 -15 1 -7 -2 -11	3PT FT% GM FG% 3PT% TT% 2nd FG% 3PT 5PT% 3rd FG% 3PT 5PT% 3rd FG% 3PT 5PT% 5PT% 5PT%	4 0.0 7.9 20.5 4 2.7 25.3 dd Ball R 5.16 5.16 6 2.6 0.1 2.16 6 1.6 0.0 4.11 4 0.1 2.6 8.12 4.34 2.2	0.0% 77.8% 0 40.0% 28.6% 1 80.6% abounds:4,1 90% 33.3% 0% 8 12.5% 16.7% 0% 33.3% 0% 33.3% 16.7% 0% 33.3% 16.7% 0% 0% 33.3% 16.7% 16.7% 16.7% 16.7% 16.7% 16.7% 16.7% 16.7% 16.7% 16.7% 16.7% 16.7% 16.7% 16.7% 16.7% 16.7% 16.7% 16.7% 16.7% 16.7% 16.7% 16.7% 16.7% 16.7% 16.7% 16.7% 16.7% 16.7% 16.7% 16.7% 16.7% 16.7% 16.7% 16.7% 16.7% 16.7% 16.7% 16.7% 16.7% 16.7% 16.7% 16.7% 16.7% 16.7% 16.7% 16.7% 16.7% 16.7% 16.7% 16.7% 16.7% 16.7% 16.7% 16.7% 16.7% 16.7% 16.7% 16.7% 16.7% 16.7% 16.7% 16.7% 17.7% 17.7% 16.7% 16.7% 16.7% 16.7% 16.7% 16.7% 16.7% 16.7% 16.7% 16.7% 16.7% 16.7% 16.7% 16.7% 16.7% 16.7% 16.7% 16.7% 16.7% 16.7% 16.7% 16.7% 16.7% 17.7% 16.7% 16.7% 16.7% 16.7% 16.7% 16.7% 16.7% 16.7% 16.7% 16.7% 16.7% 16.7% 16.7% 16.7% 16.7% 16.7% 16.7% 16.7% 16.7% 16.7% 16.7% 16.7% 16.7% 16.7% 16.7% 16.7% 16.7% 16.7% 16.7% 16.7% 16.7% 16.7% 16.7% 16.7% 16.7% 16.7% 16.7% 16.7% 16.7% 16.7% 16.7% 16.7% 16.7% 16.7% 16.7% 16.7% 16.7% 16.7% 16.7% 17.7% 17.7% 17.7% 17.7% 17.7% 17.7% 17.7% 17.7% 17.7% 17.7% 17.7% 17.7% 17.7% 17.7% 17.7% 17.7% 17.7% 17.7% 17.7% 17.7% 17.7% 17.7% 17.7% 17.7% 17.7% 17.7% 17.7% 17.7% 17.7% 17.7% 17.7% 17.7% 17.7% 17.7% 17.7% 17.7% 17.7% 17.7% 17.7% 17.7% 17.7% 17.7% 17.7% 17.7% 17.7% 17.7% 17.7% 17.7% 17.7% 17.7% 17.7% 17.7% 17.7% 17.7% 17.7% 17.7% 17.7% 17.7% 17.7% 17.7% 17.7% 17.7% 17.7% 17.7% 17.7% 17.7% 17.7% 17.7% 17.7% 17.7% 17.7% 17.7% 17.7% 17.7% 17.7% 17.7% 17.7% 17.7% 17.7% 17.7% 17.7% 17.7% 17.7% 17.7% 17.7% 17.7% 17.7% 17.7% 17.7% 17.7% 17.7% 17.7% 17.7% 17.7% 17.7% 17.7% 17.7% 17.7% 17.7% 17.7% 17.7% 17.7% 17.7% 17.7% 17.7% 17.7% 17.7% 17.7% 17.7% 17.7% 17.7% 17.7% 17.7% 17.7% 17.7% 17.7% 17.7% 17.7% 17.7% 17.7% 17.7% 17.7% 17.7% 17.7% 17.7% 17.7% 17.7% 17.7% 17.7% 17.7% 17.7% 17.7% 17.7% 17.7% 17.7% 17.7% 17.7% 17.7% 17.7% 17.7% 17.7% 17.7% 17.7% 17.7% 17.7% 17.7% 17.7% 17.7% 17.7% 17.7% 17.7% 17.7% 17.7% 17.7% 17.7% 17.7% 17.7% 17.7% 17.7% 17.7% 17.7% 17.7% 17.7% 17.7% 17.7% 17.7% 17.7% 17.7% 17.7% 17.7% 17.7% 17.7% 17.7% 17.7% 17.7% 17.7% 17.7% 17.7% 17.7% 17.7% 17.7% 17.7% 17.7% 17%
NO. 21 1 5 11 22 25 3 13 20 4	cky - 48 Name Nyah Leverett Blair Green Jadk Walker Maddie Scher Adebola Adey Kennedy Cam Ajae Petty Amiya Jenkin: Eniya Russell	n ( ( rr ( reye nbridge s	F 3 3 3 3 1 1 1 0	Min 26:50 27:09 23:24 28:59 34:23 12:54 17:53 16:52 03:32	FG M-A 1-3 5-14 1-4 2-10 8-15 0-0 1-2 1-4 0-1	8 (0-4) 3P M-A 0-0 1-5 1-4 0-2 4-6 0-0 0-0 0-0 0-0 0-0 0-0 0-0	FT 1-30 5 0-0 5 0-0 5 2-2 1 0-2 1 0-0 0 0-0 0 0-0 0 0-0 0 0-0	Re on 0 0 2 0 1 1 0 1	30 boun pn 4 1 2 1 2 2 0 0	45 10 1 4 1 3 0 1	For PF 4 2 4 3 5 2 1 0	als no 3 0 4 3 2 1 0 1 0 0	67 TP 3 11 3 4 22 0 2 3 0 0 0	AS 0 1 0 1 3 1 2 1 0 0 9	TO 1 3 1 2 4 0 3 2 25	ST 1 1 1 0 2 2 0 1 1 1 0 0 8	Blo 85 0 0 0 0 0 0 0 0 0 0 0 0 0	cks BA 1 2 0 1 0 0 0 0 0 0 0 0 0 0 0	+/- -4 -29 -12 -8 -8 -15 1 -7 -2 -11 -19	3PT FT% SPT FT% SPT FT% 2rd FG% SPT FT% 3rd FG% SPT FT% 4 th FG% SPT FT% GM FG%	6 0.0 7.9 205 6 2.7 253 ad Ball R 5.16 6 2.6 0.1 2.16 6 1.6 0.0 4.11 6 0.1 2.6 8 32 6 32 6 32 7 9 5.15 8 2.6 0.1 2.16 8 0.1 2.16 8 0.16 8 0.1 2.16 8 0.16 8 0.16 10 10 10 10 10 10 10 10 10 10 10 10 10	0.0% 77.8% 0 40.0% 28.6% 1 80.6% abounds: 4, 1 Period i 31.3% 33.3% 0% 6 12.5% 0% 6 12.5% 0% 36.4% 0.0% 33.8% 2 66.7% 75.0% 100% 5 34.5%
NO. 21 1 5 11 22 25 3 13 20 4 Team	cky - 48 Name Nyah Leverett Blair Green Jadk Walker Maddie Scher Adebola Adey Kennedy Cam Ajae Petty Amiya Jenkin: Eniya Russell	n ( ( rr ( reye nbridge s	F 3 3 3 3 1 1 1 0	Min 26:50 27:09 23:24 28:59 34:23 12:54 17:53 16:52 03:32	FG M-A 1-3 5-14 1-4 2-10 8-15 0-0 1-2 1-4 0-1 0-2	8 (0-4) 3P M-A 0-0 1-5 1-4 0-2 4-6 0-0 0-0 0-0 0-0 0-0 0-0 0-0	FT 1-30 5 0-0 5 0-0 5 2-2 1 0-2 1 0-0 0 0-0 0 0-0 0 0-0 0 0-0	Re on 1 0 2 0 1 1 1 0 1 2	30 bourn pr 4 1 2 1 2 2 0 0 2	45 10 1 1 1 1 1 1 1 1 1 1 1 1 1	For PF 4 2 4 3 5 2 1 0 0	als no 3 0 4 3 2 1 0 1 0 0	67 TP 3 11 3 4 22 0 2 3 0 0 0 0	AS 0 1 0 1 3 1 2 1 0 0 9	TO 1 3 1 2 4 0 3 2 25	ST 1 1 1 0 2 2 0 1 1 1 0 0 8	Blo 85 0 0 0 0 0 0 0 0 0 0 0 0 0	cks BA 1 2 0 1 0 0 0 0 0 0	+/- -4 -29 -12 -8 -8 -15 1 -7 -2 -11 -19	SPT FT% SPT FT% De Shot 1 st FO% SPT FT% 3 rd FO% SPT FT% 4 th FO% SPT FT% SPT FT% SPT SPT	4 0.0 7.9 20.5 4 2.7 253 3 d Ball R 5.16 4 2.6 0.1 2.16 4 1.6 0.0 0 0 0 0 0 0 0 0 0 0 0 0 0 0 0 0 0	0.0% 77.8% 0 40.0% 28.8% 1 80.6% ebounds: 4, 1 9eriod 33.3% 0% 5 12.5% 16.7% 0.0% 33.3% 16.7% 0.0% 33.3% 5 34.5% 5 34.5%
NO. 21 1 5 11 22 25 3 13 20 4 Team	cky - 48 Name Nyah Leverett Blair Green Jadk Walker Maddie Scher Adebola Adey Kennedy Cam Ajae Petty Amiya Jenkin: Eniya Russell	n ( ( rr ( reye nbridge s	F 3 3 3 3 1 1 1 0	Min 26:50 27:09 23:24 28:59 34:23 12:54 17:53 16:52 03:32	FG M-A 1-3 5-14 1-4 2-10 8-15 0-0 1-2 1-4 0-1 0-2	8 (0-4) 3P M-A 0-0 1-5 1-4 0-2 4-6 0-0 0-0 0-0 0-0 0-0 0-0 0-0	FT 1-30 5 0-0 5 0-0 5 2-2 1 0-2 1 0-0 0 0-0 0 0-0 0 0-0 0 0-0	Re on 1 0 2 0 1 1 1 0 1 2	30 bourn pr 4 1 2 1 2 2 0 0 2	45 10 1 1 1 1 1 1 1 1 1 1 1 1 1	For PF 4 2 4 3 5 2 1 0 0	als no 3 0 4 3 2 1 0 1 0 0	67 TP 3 11 3 4 22 0 2 3 0 0 0 0	AS 0 1 0 1 3 1 2 1 0 0 9	TO 1 3 1 2 4 0 3 2 25	ST 1 1 1 0 2 2 0 1 1 1 0 0 8	Blo 85 0 0 0 0 0 0 0 0 0 0 0 0 0	cks BA 1 2 0 1 0 0 0 0 0 0 0 0 0 0 0	+/- -4 -29 -12 -8 -8 -15 1 -7 -2 -11 -19	SPT FT% SPT FT% De Sho 1 st FG% SPT FT% SPT FT% SPT FT% SPT FT% SPT FT% SPT FT% SPT FT%	6 00 7.9 205 6 27 205 6 27 21 5.16 6 26 0.1 2.16 6 1.6 0.1 2.16 6 1.6 0.0 0.1 2.16 6 4.1 8.12 2.6 6 4.1 2.6 6 4.1 2.6 6 4.1 4.9 2.6 5.16 6 6.1 2.1 2.1 5.16 6 6.1 1.2 6 7.9 5.16 6 2.7 2.1 5.16 6 2.7 2.1 5.16 6 2.7 2.1 5.16 6 2.7 2.1 5.16 6 2.1 7.9 5.16 6 2.7 2.1 5.16 6 2.1 7.9 5.16 6 2.7 2.1 5.16 6 2.1 7.9 5.16 6 2.1 7.9 5.16 6 2.1 7.9 5.16 6 2.1 7.9 5.16 6 2.1 7.9 5.16 6 2.1 7.9 7.9 7.9 7.9 7.9 7.9 7.9 7.9 7.9 7.9	0.0% 77.8% 0 40.0% 28.6% 1 80.0% bbscunds:4,1 Period i 31.3% 33.3% 0% 8 12.5% 16.7% 98.4% 0.0% 33.3% 26.6% 75.0% 100% 5 34.5% 7 35.3%
NO. 21 1 5 11 22 25 3 13 20 4 Team	cky - 48 Name Nyah Leverett Blair Green Jadk Walker Maddie Scher Adebola Adey Kennedy Cam Ajae Petty Amiya Jenkin: Eniya Russell	n ( ( rr ( reye nbridge s	F 3 3 3 3 1 1 1 0	Min 26:50 27:09 23:24 28:59 34:23 12:54 17:53 16:52 03:32	sord: 84 FG 1-3 5-14 2-10 8-15 0-0 1-2 1-4 0-1 0-2 19-55	8 (0-4) 3P M-A 0-0 1-5 1-4 0-2 4-6 0-0 0-0 0-0 0-0 0-0 0-0 0-0 0-0 0-0 0	FT 1-3 0-0 5 0-0 5 0-0 5 0-0 5 0-2 0 0-0 0 0-0 0 1-2 0 0-0 0 0-0 0 1-2 0 0-0 0 0-0 0 1-3 0 0-0 0 0-0 0 1-3 0 0-0 0 0-0 0 0 0-0 0 0 0 0-0 0 0 0 0 0 0 0 0 0 0 0 0 0	Re 08 1 0 0 2 0 1 1 0 1 2 8	30 boui pr 4 1 2 1 2 2 0 0 2 2 15	45 10 1 4 1 3 0 1 4 23	For PF 4 2 4 3 5 2 1 0 0 23	uls rp 3 0 4 3 2 1 0 1 0 1 0 1 1 1 1 1 1 1 1 1 1 1 1 1	67 TP 3 11 3 4 22 0 2 3 0 0 0 48	AS 0 1 0 1 3 1 2 1 0 0 9 9	TO 1 3 1 2 4 0 3 2 25 schr	ST 1 1 2 2 0 1 1 0 0 0 1 1 0 0 0	Blo 0 0 0 0 0 0 0 0 0 0 0 0 0	cks BA 1 2 0 1 0 0 0 0 0 0 0 0 0 0 0 0 0	+/- -4 -29 -12 -8 -8 -15 1 -7 -2 -11 -19	SPT FT% SPT FT% De Sho 1 st FG% SPT FT% SPT FT% SPT FT% SPT FT% SPT FT% SPT FT% SPT FT%	6 00 7.9 205 6 27 205 6 27 21 5.16 6 26 0.1 2.16 6 1.6 0.1 2.16 6 1.6 0.0 0.1 2.16 6 4.1 8.12 2.6 6 4.1 2.6 6 4.1 2.6 6 4.1 4.9 2.6 5.16 6 6.1 2.1 2.1 5.16 6 6.1 1.2 6 7.9 5.16 6 2.7 2.1 5.16 6 2.7 2.1 5.16 6 2.7 2.1 5.16 6 2.7 2.1 5.16 6 2.1 7.9 5.16 6 2.7 2.1 5.16 6 2.1 7.9 5.16 6 2.7 2.1 5.16 6 2.1 7.9 5.16 6 2.1 7.9 5.16 6 2.1 7.9 5.16 6 2.1 7.9 5.16 6 2.1 7.9 5.16 6 2.1 7.9 7.9 7.9 7.9 7.9 7.9 7.9 7.9 7.9 7.9	0.0% 77.8% 0 40.0% 28.8% 1 80.6% ebounds: 4, 1 9eriod 33.3% 0% 5 12.5% 16.7% 0.0% 33.3% 16.7% 0.0% 33.3% 5 34.5% 5 34.5%
NO. 21 1 5 11 22 25 3 13 20 4 Team Total	cky - 48 Name Nyah Leverett Blair Green Jadk Walker Maddie Scher Adebola Adey Kennedy Cam Ajae Petty Amiya Jenkin: Eniya Russell	n ( ) rr ( ) reye tbridge s	F 3 3 3 3 3 1 1 0 0	Min 26:50 27:09 23:24 28:59 34:23 12:54 17:53 16:52 03:32 08:04	cord: 84 FG MA 1-3 5-14 1-4 2-10 8-15 0-0 0-2 1-2 1-2 1-2 19-55	8 (0-4) 3P M-A 0-0 1-5 1-4 0-2 4-6 0-0 0-0 0-0 0-0 0-0 0-0 0-0 0	FT 1-3	Re 08 1 0 0 2 0 1 1 0 1 2 8	30 bourn pr 4 1 2 1 2 2 0 0 2	45 10 1 4 1 3 0 1 4 23 U	For PF 4 2 4 3 5 2 1 0 0 23 K	uls rp 3 0 4 3 2 1 0 1 0 1 0 1 1 1 1 1 1 1 1 1 1 1 1 1	67 TP 3 11 3 4 22 0 2 3 0 0 0 0 48	AS 0 1 0 1 3 1 2 1 0 0 9 9	TO 1 3 1 2 4 0 3 2 25 schr	ST 1 1 2 2 0 1 1 0 0 0 8 mical	Bio Bio Bio Bio Bio Bio Bio Bio	cks nA 1 2 0 1 0 0 0 0 0 0 0 0 0 0 0 0 0	+/- -4 -29 -12 -8 -8 -15 1 -7 -2 -11 -19	SPT FT% SPT FT% De Sho 1 st FG% SPT FT% SPT FT% SPT FT% SPT FT% SPT FT% SPT FT% SPT FT%	6 00 7.9 205 6 27 205 6 27 21 5.16 6 26 0.1 2.16 6 1.6 0.1 2.16 6 1.6 0.0 0.1 2.16 6 4.1 8.12 2.6 6 4.1 2.6 6 4.1 2.6 6 4.1 4.9 2.6 5.16 6 6.1 2.1 2.1 5.16 6 6.1 1.2 6 7.9 5.16 6 2.7 2.1 5.16 6 2.7 2.1 5.16 6 2.7 2.1 5.16 6 2.7 2.1 5.16 6 2.1 7.9 5.16 6 2.7 2.1 5.16 6 2.1 7.9 5.16 6 2.7 2.1 5.16 6 2.1 7.9 5.16 6 2.1 7.9 5.16 6 2.1 7.9 5.16 6 2.1 7.9 5.16 6 2.1 7.9 5.16 6 2.1 7.9 7.9 7.9 7.9 7.9 7.9 7.9 7.9 7.9 7.9	0.0% 77.8% 0 40.0% 28.6% 1 80.0% bbscunds:4,1 Period i 31.3% 33.3% 0% 8 12.5% 16.7% 98.4% 0.0% 33.3% 26.6% 75.0% 100% 5 34.5% 7 35.3%
Kentuc 21 1 5 11 22 25 3 13 20 4 Team Total Bigge	cky - 48 Name Noby Benton Biar Green Jack Walker Madie Schwaker Madie Schwaker Madie Schwaker Madie Schwaker Alebola Aday Amiya Jerkin Ereiya Russell n Is est lead	n ( ) reye s LSU	F 2 2 2 2 3 2 3 3 1 1 1 0 0	Min 26:50 27:09 23:24 28:59 34:23 12:54 17:53 16:52 03:32 08:04	Sord: 84 FG 1-3 5-14 1-4 2-10 0-0 1-2 1-4 0-1 0-2 19-55 19-55	8 (0-4) 3P M-A 0-0 1-5 1-4 0-2 4-6 0-0 0-0 0-0 0-0 0-0 0-0 0-0 0	FT 1-3 0-0 5 0-0 5 0-0 5 0-0 5 0-2 0 0-0 0 0-0 0 1-2 0 0-0 0 0-0 0 1-2 0 0-0 0 0-0 0 1-3 0 0-0 0 0-0 0 1-3 0 0-0 0 0-0 0 0 0-0 0 0 0 0-0 0 0 0 0 0 0 0 0 0 0 0 0 0	Re 08 1 0 0 2 0 1 1 0 1 2 8	30 bour 07 4 1 0 1 2 2 0 0 2 2 15	45 10 1 4 1 3 0 1 4 23 U L	For PF 4 2 4 3 5 2 1 0 0 23	als rp 3 0 4 3 2 1 0 1 0 1 1 1 Per	67 TP 3 11 3 4 22 0 2 3 0 0 0 48	AS 0 1 0 1 3 1 2 1 0 0 9 To by P	TO 1 3 1 2 4 0 3 2 25 schr	ST 1 1 1 2 2 0 1 1 0 0 1 1 0 0 1 1 0 0 0 1 1 0 0 0 0 0 0 0 0 0 0 0 0 0	Blo Blo Blo 0 0 0 0 0 0 0 0 0 0 0 0 0	ds::N ds::N ds::N 1 2 0 0 0 0 0 0 0 0 0 0 0 0 0	+/- -4 -29 -12 -8 -8 -15 1 -7 -2 -11 -19	SPT FT% SPT FT% De Sho 1 st FG% SPT FT% SPT FT% SPT FT% SPT FT% SPT FT% SPT FT% SPT FT%	6 00 7.9 205 6 27 205 6 27 205 5.16 6 26 0.1 2.16 6 1.6 0.1 2.16 6 1.6 0.0 0.1 2.16 6 4.16 8.12 2.6 6 4.11 2.6 6 4.11 2.6 7 6 4.11 2.6 7 6 4.11 2.6 7 6 4.11 2.6 7 6 4.11 2.6 7 7 7 7 7 7 7 7 7 7 7 7 7 7 7 7 7 7 7	0.0% 77.8% 0 40.0% 28.6% 1 80.0% bbscunds:4,1 Period i 31.3% 33.3% 0% 8 12.5% 16.7% 98.4% 0.0% 33.3% 26.6% 75.0% 100% 5 34.5% 7 35.3%
NO.         21           1         5           11         22           25         3           13         20           4         Team           Total         Bigge           Bigge         Best	cky - 48 Name Noby Benton Biar Green Jack Walker Madie Schwaker Madie Schwaker Madie Schwaker Madie Schwaker Alebola Aday Amiya Jerkin Ereiya Russell n Is est lead	n ( or reye s LSU 29 (4 th 9:49)	F 2 2 3 2 3 3 1 1 1 1 0 0 (0 8)	Min 26:50 27:09 23:24 28:59 34:23 12:54 17:53 16:52 08:04 UK (1 st 10:	Cond: 8-4 FG M-A 1-3 5-14 1-4 2-10 8-15 0-0 1-2 1-4 0-1 0-2 19-55 19-55 19-55	8 (0-4) 3P M-A 0-0 1-5 1-4 0-2 4-6 0-0 0-0 0-0 0-0 0-0 0-0 0-0 0	FT 1-3	Re ort 0 0 2 0 1 1 0 1 2 8	30 bour pr 4 1 2 2 0 0 2 15 LSi 29	45 10 1 4 1 3 0 1 4 23 U U U	For PF 4 2 4 3 5 2 1 0 0 23 IK 2	uls rp 3 0 4 3 2 1 0 1 0 1 0 1 1 1 1 1 1 1 1 1 1 1 1 1	67 TP 3 11 3 4 22 0 2 3 0 0 0 48	AS 0 1 0 1 3 1 2 1 0 0 9 To by P	TO 1 3 1 3 5 1 2 4 0 3 2 25 schr	ST 1 1 1 2 2 0 1 1 0 0 1 1 0 0 1 1 0 0 0 1 1 0 0 0 0 0 0 0 0 0 0 0 0 0	Blo Blo Blo 0 0 0 0 0 0 0 0 0 0 0 0 0	ds::N ds::N ds::N 1 2 0 0 0 0 0 0 0 0 0 0 0 0 0	+/- -4 -29 -12 -8 -8 -15 1 -7 -2 -11 -19	SPT FT% SPT FT% De Sho 1 st FG% SPT FT% SPT FT% SPT FT% SPT FT% SPT FT% SPT FT% SPT FT%	6 00 7.9 205 6 27 205 6 27 205 5.16 6 26 0.1 2.16 6 1.6 0.1 2.16 6 1.6 0.0 0.1 2.16 6 4.16 8.12 2.6 6 4.11 2.6 6 4.11 2.6 7 6 4.11 2.6 7 6 4.11 2.6 7 6 4.11 2.6 7 6 4.11 2.6 7 7 7 7 7 7 7 7 7 7 7 7 7 7 7 7 7 7 7	0.0% 77.8% 0 40.0% 28.6% 1 80.0% bbounds:4,1 bbounds:4,1 bbounds:4,1 18.7% 0% 33.3% 0% 33.3% 0% 33.3% 0% 33.3% 10.0% 5 34.5% 7.50% 100% 5 34.5%
NO. 21 1 5 11 22 5 13 20 4 Team Bigge Best Lead	cky - 48 Name Nyah Laverett Robyn Benton Blair Green Jada Walker Maddio Scher Addobla Adbu Amiya Jarkins Eniya Russell n Is est lead Scoring Run	a (0 rr (1 reye bridge 5 1 29 (4 th 9:49) 12(2 nd 2:17)	F 3 3 3 3 3 1 1 1 0 0 ( 8(	Min 26:50 27:09 23:24 28:59 34:23 12:54 17:53 16:52 08:04 UK (1 st 10:	50rd: 84 FG MA 1-3 5-14 1-4 2-10 1-2 19-55 F F S S S S S S S S S S S S S	8 (0-4) 3 P 5 A A 0 - 0 1 - 5 1 - 4 0 - 0 0 - 0 0 0 - 0 0 0 - 0 0 0 0 0 0 0 0 0 0 0 0 0 0	FT N-A 0 1-3 0 0-0 0 0-0 0 0-0 0-0 0-0 0-0 0-0 0-0	Re ort 0 0 2 0 1 1 0 1 2 8	30 bour pr 4 1 2 2 0 0 2 15 LSI	45 45 10 1 4 1 3 0 1 4 23 U U U 4 1 1 4 1 1 1 1 1 1 1 1 1 1 1 1 1	For PF 4 2 2 4 3 5 2 1 0 0 23 IK 22 8	als rp 3 0 4 3 2 1 0 1 0 1 1 1 Per	TP 3 11 3 4 22 0 2 3 0 0 0 0 15 U 11 11 11 11 11 11 11 11 11	AS 0 1 0 1 3 1 2 1 0 0 9 9 To by P 1 4 1 1 1 2 1 1 1 1 2 1 1 1 1 1 2 1 1 1 1 1 1 1 1 1 1 1 1 1	TO 1 3 1 2 4 0 3 2 25 schr	ST 1 1 2 2 0 1 1 0 0 1 1 0 0 0 1 1 0 0 0 1 1 0 0 0 0 1 1 0 0 0 0 0 0 1 1 0 0 0 0 0 0 0 0 0 0 0 0 0	Blo Blo Blo Blo Blo Blo Blo Blo	cks 1 2 0 1 0 0 0 0 0 0 0 0 0 0 0 0 0 0	+/- -4 -29 -12 -8 -8 -15 1 -7 -2 -11 -19	SPT FT% SPT FT% De Sho 1 st FG% SPT FT% SPT FT% SPT FT% SPT FT% SPT FT% SPT FT% SPT FT%	6 00 7.9 205 6 27 205 6 27 205 5.16 6 26 0.1 2.16 6 1.6 0.1 2.16 6 1.6 0.0 0.1 2.16 6 4.16 8.12 2.6 6 4.11 2.6 6 4.11 2.6 7 6 4.11 2.6 7 6 4.11 2.6 7 6 4.11 2.6 7 6 4.11 2.6 7 7 7 7 7 7 7 7 7 7 7 7 7 7 7 7 7 7 7	0.0% 77.8% 0 40.0% 28.6% 1 80.0% bbounds:4,1 bbounds:4,1 bbounds:4,1 18.7% 0% 33.3% 0% 33.3% 0% 33.3% 0% 33.3% 10.0% 5 34.5% 7.50% 100% 5 34.5%

ın. 12,	2023	•	Le	xi	ng	to	or	۱,	K	y.	(	N	1e	en	าด	or	ia	l Col	ise	um
NCAA					5	Offici	al Bar h C: 123 M	aketba arolii aroria	ill Bo na a	s Soc at Ko	entu Lexing	nal cky							Game Tir Game Du Attend	me: 7:00 PM Iration: 2:00 Jance: 4,010
South Carolina - 95 Record: 17-0 (5-0)																				
NO. Name		Min	FG	3P M-A	FT		bou		Fo PF		TP	AS	то	ST	Blo	CKS DA	+/-	Shootin 1 ^{at} FO%	9.14	eriod 64.3%
	F		9-11	0.0	3.4	1	10	11			21	3	3		4		-	1** PG% 3PT%	9-14	64.3%
									2	3				1		0	23			
5 Victaria Saxto			1-2	0.0	0.0	1	4	5	0	2	2	4	0	0	3	0	18	FT%	2.2	100%
1 Zia Cooke	G	30:20	8-14	1-4	3-4	1	1	2	3	4	20	3	4	0	0	1	19	2nd FG%	7-14	50.0%
12 Brea Beal	G	20:31	1-2	0.0	6-7	0	2	2	2	4	8	1	0	0	0	0	28	3PT%	1-2	50.0%
41 Kierra Fletche		14:09	1-2	0-0	3-4	1	1	2	1	3	5	1	0	1	1	0	6	FT%	2-4	50%
10 Kamilla Cardo		14:48	5-8	0-0	2.3	3	1	4	0	3	12	2	2	0	1	0	7	3rd FG%	6-10	60.0%
15 Laeticia Amih	ere	23:00	3-7	0-0	5-5	2	1	3	3	4	11	1	3	1	2	0	13	3PT%	1-2	50.0%
23 Bree Hall		16:58	2-4	0-0	0.0	0	1	1	1	0	4	0	0	0	0	0	12	FT%	9-10	90%
25 Raven Johnse		19:18	4-4	1-1	0-0	0	0	0	1	0	9	7	1	3	0	0	19	4 th FG%	13-17	76.5%
2 Ashlyn Watkin		04:10	0-0	0-0	0.0	0	1	1	0	0	0	0	1	1	0	0	-12	3PT%	0-0	0.0%
11 Talaysia Coop	per	03:26	1-1	0.0	0-0	0	1	1	0	0	2	0	0	0	0	0	5	FT%	10-13	76.9%
21 Chipe Kitts		02:55	0-0	0-0	1-2	0	0	0	0	1	1	0	0							
Team									v			0		0	0	0	7	GM FG%	35-55	63.6%
Totals				_		1	2	3			0		0	0		0		GM FG% 3PT%	35-55 2-5	63.6%
			35-55	2-5	23-29		2 25		13			22		7	0	0	7 29			
					23-29			3			0	22	0 14	7	11	1		3PT% FT%	2-5 23-29	40.0%
Centucky - 66		Re	cord: 8-	9 (0-5)		10	25	3 35	13	24	0	22	0 14	7	11 Fou	1 (s::N	29	SPT% FT% Dead	2-5 23-29 Ball Rebo	40.0% 79.3% sunds: 1, 1
			cord: 8-	9 (0-5) 3P	FT	10 Re	25 bou	3 35 nds	13 Fo	24 uls	0 95	22 Te	0 14	7	11 Fou	1 ls::N	29	3PT% FT% Dead	2-5 23-29 Ball Rebo	40.0% 79.3% ounds: 1, 1
NO. Name		Min	FG M-A	9 (0-5) 3P M-A	FT M-A	10 Re	25 bou	3 35 nds ToT	13 Fo	24 uls ro	0 95 TP	22 Tr	0 14 echr	7 nical ST	11 Fou Blo	1 Is::N cks BA	29 ONE +/*	3PT% FT% Dead Shootin 1 st FG%	2-5 23-29 Ball Rebo ng By Pe 7-16	40.0% 79.3% sunds: 1, 1 ariod 43.8%
NO. Name 21 Nyah Leveret		Min 16:59	FG M-A 1-1	9 (0-5) 3P M-A 0-0	FT M-A 0-0	10 Re on	25 bou DR 0	3 35 nds <u>tot</u> 0	13 Fo pr 4	24 uls FD 0	0 95 TP 2	22 Tr AS 0	0 14 echr TO 0	7 nical ST 1	11 Fou Blo ss	1 is::N cks BA 0	29 ONE +/- 2	3PT% FT% Dead Shootii 1# FG% 3PT%	2-5 23-29 Ball Rebo ng By Pe 7-16 1-3	40.0% 79.3% ounds: 1, 1 ariod 43.8% 33.3%
NO. Name 21 Nyah Leveret 1 Robyn Bentor	n G	Min 16:59 18:59	FG M-A 1-1 3-11	9 (0-5) 3P M-A 0-0 1-2	FT M-A 0-0 3-4	10 08 0	25 bou DR 0 1	3 35 nds 101 0 2	13 Fo pr 4 3	24 uls rp 0 4	0 95 TP 2 10	22 To AS 0 2	0 14 echr TO 0 3	7 nical ST 1 0	11 Fou Blo 1 0	1 Is::N EA 0 2	29 ONE +/+ 2 -19	3PT% FT% Dead Shootii 1 st FG% 3PT% FT%	2-5 23-29 Ball Rebo ng By Pe 7-16 1-3 2-4	40.0% 79.3% sunds: 1, 1 43.8% 33.3% 50%
NO. Name 21 Nyah Leveret 1 Robyn Bentor 5 Blair Green	n G G	Min 16:59 18:59 16:51	FG M-A 1-1 3-11 1-4	9 (0-5) 3P M-A 0-0 1-2 0-3	FT M-A 0-0 3-4 0-0	10 08 0 1	25 bou pr 0 1	3 35 nds tot 0 2 2	13 Fo PF 4 3 3	24 15 E 0 4 0	0 95 TP 2 10 2	22 To AS 0 2 0	0 14 echr TO 0 3 1	7 ical ST 1 0	Blc as 1 0	1 Is::N EA 0 2 0	29 ONE +/* 2 -19 -22	3PT% FT% Dead \$hootin 1 st FG% 3PT% FT% 2 nd FG%	2-5 23-29 Ball Rebo 7-16 1-3 2-4 7-16	40.0% 79.3% ounds: 1, 1 43.8% 33.3% 50% 43.8%
NO. Name 21 Nyah Leveret 1 Robyn Bentor 5 Blair Green 11 Jada Walker	n G G	Min 16:59 18:59 16:51 35:34	FG M-A 1-1 3-11 1-4 8-18	9 (0-5) 3P M-A 0-0 1-2 0-3 0-1	FT M-A 0-0 3-4 0-0 1-2	10 08 0 1 1 2	25 bou pr 0 1 1 1	3 35 nds tot 0 2 2 3	13 Fo PF 4 3 3 0	24 35 E 0 4 0 3	0 95 TP 2 10 2 17	22 To AS 0 2 0 1	0 14 echr 70 0 3 1 1	7 nical ST 1 0 2	11 Fou Blc BS 1 0 0 0	1 is::N BA 0 2 0 5	29 ONE +/- 2 -19 -22 -26	397% FT% Dead 1 st FG% 397% FT% 2 nd FG% 397%	2-5 23-20 Ball Rebo 7-16 1-3 2-4 7-16 2-5	40.0% 79.3% sunds: 1, 1 43.8% 33.3% 50% 43.8% 40.0%
NO. Name 21 Nyah Leveret 1 Robyn Bentor 5 Blair Green 11 Jada Walker 22 Maddie Scher	n G G rr G	Min 16:59 18:59 16:51 35:34 30:58	FG MA 1-1 3-11 1-4 8-18 10-15	9 (0-5) 3P M-A 0-0 1-2 0-3 0-1 5-7	FT M-A 0-0 3-4 0-0 1-2 0-0	10 08 0 1 1 2 1	25 bou pr 0 1 1 1 3	3 35 nds 101 0 2 2 3 4	13 Fo pr 4 3 0 2	24 115 0 4 0 3 0	0 95 TP 2 10 2 17 25	22 T AS 0 2 0 1 6	0 14 echr 70 0 3 1 1 3	7 st 1 0 2 1	11 Fou ns 1 0 0 0	1 is::N is::N is: is: is: is: is: is: is: is: is: is:	29 ONE +/* 2 -19 -22 -26 -19	3PT% FT% Dead 1** FG% 3PT% FT% 2** FG% 3PT% FT%	2-5 23-29 Ball Rebc 7-16 1-3 2-4 7-16 2-5 0-0	40.0% 79.3% sunds: 1, 1 43.8% 33.3% 50% 43.8% 40.0% 0%
NO. Name 21 Nyah Leveret 1 Robyn Bentor 5 Blair Green 11 Jada Walker 22 Maddie Schei 3 Kennedy Can	n G G rr G nbridge	Min 16:59 18:59 16:51 35:34 30:58 22:21	FG MA 1-1 3-11 1-4 8-18 10-15 0-2	9 (0-5) 3P M-A 0-0 1-2 0-3 0-1 5-7 0-1	FT M-A 0-0 3-4 0-0 1-2 0-0 1-2	10 Re or 1 1 2 1 1	25 bou DR 0 1 1 1 3 2	3 35 nds 101 0 2 2 3 4 3 4 3	13 Fo PF 4 3 0 2 2	24 15 FD 0 4 0 3 0 3	0 95 TP 2 10 2 17 25 1	22 Te AS 0 2 0 1 6 2	0 14 echr 0 3 1 1 3 1 3	7 st 1 0 2 1 2	11 Fou 810 1 0 0 0 0 0	1 ds::N BA 0 2 0 5 0 0	29 ONE +/* 2 -19 -22 -26 -19 1	397% FT% Dead 1 st FG% 397% FT% 2 nd FG% 397%	2-5 23-20 Ball Rebo 7-16 1-3 2-4 7-16 2-5	40.0% 79.3% sunds: 1, 1 43.8% 33.3% 50% 43.8% 40.0%
NO. Name 21 Nyah Leveret 1 Robyn Bentor 5 Blair Green 11 Jada Walker 22 Maddie Schei 3 Kennedy Cam 25 Adebola Adey	n G G rr G nbridge	Min 16:59 18:59 16:51 35:34 30:58 22:21 26:01	FG MA 1-1 3-11 1-4 8-18 10-15 0-2 2-5	9 (0-5) 3P M-A 0-0 1-2 0-3 0-1 5-7 0-1 0-0	FT M-A 0-0 3-4 0-0 1-2 0-0 1-2 0-0 2-2	10 0R 0 1 1 2 1 1 2	25 bou 0 1 1 1 3 2 2	3 35 nds tot 0 2 2 3 4 3 4 3 4	13 Fo PT 4 3 3 0 2 2 4	24 uls rp 0 4 0 3 0 3 1	0 95 10 2 17 25 1 4	22 Tr AS 0 2 0 1 6 2 1	0 14 echr 0 3 1 1 3 1 0	7 ST 1 0 2 1 2 1	11 Fou ns 1 0 0 0 0 0 0	1 ds::N 0 2 0 5 0 1	29 ONE +/- 2 -19 -22 -26 -19 1 -34	3PT% FT% Dead 1** FG% 3PT% FT% 2** FG% 3PT% FT%	2-5 23-29 Ball Rebc 7-16 1-3 2-4 7-16 2-5 0-0	40.0% 79.3% sunds: 1, 1 43.8% 33.3% 50% 43.8% 40.0% 0%
NO. Name 21 Nyah Leveret 1 Bobyn Bentor 5 Blair Green 11 Jada Walker 22 Maddie Schei 3 Kennedy Can 25 Adebola Adey 13 Ajae Petty	n G G rr G nbridge reye	Min 16:59 18:59 16:51 35:34 30:58 22:21 26:01 18:25	FG M-A 1-1 3-11 1-4 8-18 10-15 0-2 2-5 1-1	9 (0-5) 3P M-A 0-0 1-2 0-3 0-1 5-7 0-1 0-0 0-0 0-0	FT M-A 0-0 3-4 0-0 1-2 0-0 1-2 0-0 1-2 0-2 1-4	10 Re on 0 1 1 2 1 2 2	25 bou DR 0 1 1 1 3 2 2 5	3 35 <b>nds</b> <b>tot</b> 0 2 2 3 4 3 4 3 4 7	13 Fo PT 4 3 0 2 2 4 4 4	24 <b>IS P</b> 0 4 0 3 0 3 1 2	0 95 2 10 2 17 25 1 4 3	22 Tr AS 0 2 0 1 6 2 1 2	0 14 <b>TO</b> 3 1 1 3 1 2	7 bical 5T 1 0 2 1 2 1 2 1 0	11 Fou Blc BS 1 0 0 0 0 0 0 0 0	1 is::N oks 0 2 0 5 0 0 1 0	29 ONE +/- 2 -19 -22 -26 -19 1 -34 -3	3PT% FT% Dead \$hootin 1 st FG% 3PT% FT% 2 nd FG% 3PT% FT% 3 nd FG%	2-5 23-29 Ball Rebo 7-16 1-3 2-4 7-16 2-5 0-0 8-21	40.0% 79.3% vands: 1, 1 ariod 43.8% 33.3% 50% 43.8% 40.0% 0% 38.1%
NO. Name 21 Nyah Leveret 1 Robyn Bentor 5 Blair Green 11 Jada Walker 22 Maddle Sches 3 Kennedy Cam 25 Adebola Adey	n G G rr G nbridge reye	Min 16:59 18:59 16:51 35:34 30:58 22:21 26:01	FG MA 1-1 3-11 1-4 8-18 10-15 0-2 2-5	9 (0-5) 3P M-A 0-0 1-2 0-3 0-1 5-7 0-1 0-0	FT M-A 0-0 3-4 0-0 1-2 0-0 1-2 0-0 2-2	10 0R 0 1 1 2 1 1 2	25 bou 0 1 1 1 3 2 2	3 35 nds tot 0 2 2 3 4 3 4 3 4	13 Fo PT 4 3 3 0 2 2 4	24 uls rp 0 4 0 3 0 3 1	0 95 7 10 2 17 25 1 4 3 0	22 Tr AS 0 2 0 1 6 2 1	0 14 echr 0 3 1 1 3 1 0 2 0	7 ST 1 0 2 1 2 1	11 Fou ns 1 0 0 0 0 0 0	1 ds::N 0 2 0 5 0 1	29 ONE +/- 2 -19 -22 -26 -19 1 -34	3PT% FT% Dead Shootin 1 st FG% 3PT% FT% 2 nd FG% 3PT% FT% 3 rd FG% 3PT%	2-5 23-29 Ball Rebo 7-16 1-3 2-4 7-16 2-5 0-0 8-21 1-3	40.0% 79.3% sunds:1,1 43.8% 50% 43.8% 40.0% 0% 38.1% 33.3%
NO. Name 21 Nyah Leveret 1 Bobyn Bentor 5 Blair Green 11 Jada Walker 22 Maddie Schei 3 Kennedy Can 25 Adebola Adey 13 Ajae Petty	n G G rr G nbridge reye s	Min 16:59 18:59 16:51 35:34 30:58 22:21 26:01 18:25	FG M-A 1-1 3-11 1-4 8-18 10-15 0-2 2-5 1-1	9 (0-5) 3P M-A 0-0 1-2 0-3 0-1 5-7 0-1 0-0 0-0 0-0	FT M-A 0-0 3-4 0-0 1-2 0-0 1-2 0-0 1-2 0-2 1-4	10 Re on 0 1 1 2 1 2 2	25 bou DR 0 1 1 1 3 2 2 5	3 35 <b>nds</b> <b>tot</b> 0 2 2 3 4 3 4 3 4 7	13 Fo PT 4 3 0 2 2 4 4 4	24 <b>IS P</b> 0 4 0 3 0 3 1 2	0 95 7 10 2 17 25 1 4 3 0 2	22 Tr AS 0 2 0 1 6 2 1 2	0 14 TO 0 3 1 1 3 1 0 2	7 hical 5T 1 0 2 1 2 1 2 1 0	11 Fou Blc BS 1 0 0 0 0 0 0 0 0	1 is::N oks 0 2 0 5 0 0 1 0	29 ONE +/- 2 -19 -22 -26 -19 1 -34 -3	3PT% FT% Dead 1** F0% 3PT% FT% 2** F0% 3PT% FT% 3PT% FT%	2-5 23-29 Ball Rebo 7-16 1-3 2-4 7-16 2-5 0-0 8-21 1-3 1-4	40.0% 79.3% sunds:1,1 43.8% 50% 43.8% 40.0% 0% 38.1% 33.3% 25%
NO. Name 21 Nyah Leveret 1 Bobyn Bentor 5 Bair Green 11 Jada Walker 22 Maddie Scher 3 Kennedy Gam 25 Adebola Adey 13 Ajae Petty 20 Amiya Jenkin	n G G rr G nbridge reye s I	Min 16:59 18:59 16:51 35:34 30:58 22:21 26:01 18:25 08:02	FG MA 1-1 3-11 1-4 8-18 10-15 0-2 2-5 1-1 0-4	9 (0-5) 3P M-A 0-0 1-2 0-3 0-1 5-7 0-1 0-0 0-0 0-0 0-0	FT M-A 0-0 3-4 0-0 1-2 0-0 1-2 0-0 1-2 0-2 1-4 0-0	10 Re on 0 1 1 2 1 1 2 0 0	25 bou DR 0 1 1 1 1 3 2 2 5 0	3 35 nds tot 0 2 2 3 4 3 4 3 4 7 0	13 Fo PF 4 3 3 0 2 2 4 4 1	24 35 FD 0 4 0 3 0 3 1 2 0	0 95 7 10 2 17 25 1 4 3 0	22 T AS 0 2 0 1 6 2 1 2 0	0 14 echr 0 3 1 1 3 1 0 2 0	7 hical 5T 1 0 2 1 2 1 2 1 0 0	11 Fou Blc BS 1 0 0 0 0 0 0 0 0 0 0 0	1 is::N ocks DA 0 2 0 5 0 0 1 0 3	29 ONE +/* 2 -19 -22 -25 -19 1 -34 -3 -8	3PT% FT% Dead 1 ⁴¹ FG% 3PT% FT% 2 ⁴⁴ FG% 3PT% 5T% 3PT% 5T% 3PT% 5F% 4 ⁴⁶ FG%	2-5 23-29 Ball Rebo 7-16 1-3 2-4 7-16 2-5 0-0 8-21 1-3 1-4 5-11	40.0% 79.3% ands:1,1 43.8% 33.3% 50% 43.8% 40.0% 38.1% 33.3% 25% 45.5%
NO. Name 21 Nyah Leveret 1 Robyn Bentor 5 Blair Green 11 Jada Walker 22 Maddle Schet 3 Kennedy Cam 25 Adebola Adey 13 Ajae Petty 20 Amiya Jenkin 4 Eniya Russell	n G G rr G nbridge reye s I	Min 16:59 18:59 16:51 35:34 30:58 22:21 26:01 18:25 08:02 04:08	FG MA 1-1 3-11 1-4 8-18 10-15 0-2 2-5 1-1 0-4 1-3	9 (0-5) 3P M-A 0-0 1-2 0-3 0-1 5-7 0-1 0-0 0-0 0-0 0-0 0-1	FT M-A 0-0 3-4 0-0 1-2 0-0 1-2 0-2 1-4 0-0 0-0	10 Re 00 1 1 2 1 1 2 2 0 1 1	25 bou pr 0 1 1 1 1 3 2 2 5 0 0 0	3 35 <b>TOT</b> 0 2 2 3 4 3 4 3 4 7 0 1	13 Fo PF 4 3 3 0 2 2 4 4 1 1	24 35 FD 0 4 0 3 0 3 1 2 0 0	0 95 7 10 2 17 25 1 4 3 0 2	22 T AS 0 2 0 1 6 2 1 2 0 0	0 14 echr 0 3 1 1 3 1 0 2 0 2	7 str 1 0 2 1 2 1 2 1 0 0 0 0 0	11 Fou Blo Blo 0 0 0 0 0 0 0 0 0 0 0 0 0 0 0 0 0	1 ds::N bA 0 2 0 5 0 0 1 0 3 0 0	29 ONE +/* 2 -19 -22 -26 -19 1 -34 -3 -8 -13	3P1% FT% Dead 14 FG% 3PT% FT% 2 nd FG% 3PT% FT% 3PT% 4 th FG% 3PT% 3PT%	2-5 23-29 Ball Rebo 7-16 1-3 2-4 7-56 2-5 0-0 8-21 1-3 1-4 5-11 2-4	40.0% 79.3% aunds: 1, 1 43.8% 33.3% 50% 43.8% 40.0% 0% 38.1% 33.3% 25% 45.5% 50.0%
NO. Name 21 Nyah Leveret 1 Robyn Bentor 5 Blair Green 11 Jada Walker 22 Maddie Scher 3 Kennedy Cam 25 Adebola Adey 13 Ajae Pethy 20 Amiya Jenkin 4 Eniya Russel 23 Cassidy Row	n G G rr G nbridge reye s I	Min 16:59 18:59 16:51 35:34 30:58 22:21 26:01 18:25 08:02 04:08	FG MA 1-1 3-11 1-4 8-18 10-15 0-2 2-5 1-1 0-4 1-3	9 (0-5) 3P M-A 0-0 1-2 0-3 0-1 5-7 0-1 0-0 0-0 0-0 0-0 0-1	FT M-A 0-0 3-4 0-0 1-2 0-0 1-2 0-2 1-4 0-0 0-0 0-0 0-0	10 Re or 0 1 1 2 1 1 2 2 0 1 0 1 0	25 bou pr 0 1 1 1 1 3 2 2 5 0 0 0 0 0	3 35 TOT 0 2 2 3 4 3 4 3 4 7 0 1 0	13 Fo PF 4 3 3 0 2 2 4 4 1 1	24 35 FD 0 4 0 3 0 3 1 2 0 0	0 95 7 10 2 17 25 1 4 3 0 2 0 2 0	22 Te AS 0 2 0 1 6 2 1 2 0 0	0 14 echr 0 3 1 1 3 1 0 2 0 2 0 2 0	7 str 1 0 2 1 2 1 2 1 0 0 0 0 0	11 Fou Blo Blo 0 0 0 0 0 0 0 0 0 0 0 0 0 0 0 0 0	1 ds::N bA 0 2 0 5 0 0 1 0 3 0 0	29 ONE +/* 2 -19 -22 -26 -19 1 -34 -3 -8 -13	3P7% FT% Dead 3hootij 1* FG% 3P7% F7% 2 rd FG% 3P7% FT% 4 th FG% 3P7% FT%	2-5 23-29 Ball Rebo 7-16 1-3 2-4 7-16 2-5 0-0 8-21 1-3 1-4 5-11 2-4 3-6	40.0% 79.3% xunds:1,1 43.8% 33.3% 50% 43.8% 40.0% 0% 38.1% 33.3% 25% 45.5% 50%
NO. Name 21 Nyah Leveret 1 Robyn Bentor 5 Biar Green 11 Jada Waker 22 Maddie Scher 3 Kennedy Can 25 Adebola Adoy 23 Ajae Pethy 20 Amiya Jenkin 4 Eniya Russel 23 Cassidy Row Team	n G G rr G nbridge reye s I	Min 16:59 18:59 16:51 35:34 30:58 22:21 26:01 18:25 08:02 04:08	FG MA 1-1 3-11 1-4 8-18 10-15 0-2 2-5 1-1 0-4 1-3 0-0	9 (0-5) 3P M-A 0-0 1-2 0-3 0-1 5-7 0-1 0-0 0-0 0-0 0-0 0-0 0-0	FT M-A 0-0 3-4 0-0 1-2 0-0 1-2 0-2 1-4 0-0 0-0 0-0 0-0	10 Re or 1 1 2 1 1 2 0 1 2 0 1 0 3	25 bou pr 0 1 1 1 1 1 3 2 2 5 0 0 0 0 0 0	3 35 <b>ror</b> 0 2 2 3 4 3 4 3 4 7 0 1 0 3	13 Fo PT 4 3 0 2 2 4 4 4 1 1 0	24 15 FD 0 4 0 3 0 3 1 2 0 0 0	0 95 7 10 2 17 25 1 4 3 0 2 0 0 0	22 Tr AS 0 2 0 1 6 2 1 2 0 0 0 1 14	0 14 echr 70 0 3 1 1 3 1 0 2 0 2 0 2 15	7 5T 1 0 2 1 2 1 2 1 0 0 0 0 0 7	11 Fou as 1 0 0 0 0 0 0 0 0 0 0 1	1 is::N is::N is::N is::N is::N is::N is::N is::N is::N is::N is::N is::N is::N is::N is::N is::N is::N is::N is::N is::N is::N is::N is::N is::N is::N is::N is::N is::N is::N is::N is::N is::N is::N is::N is::N is::N is::N is::N is::N is::N is::N is::N is::N is::N is::N is::N is::N is::N is::N is::N is::N is::N is::N is::N is::N is::N is::N is::N is::N is::N is::N is::N is::N is::N is::N is::N is::N is::N is::N is::N is::N is::N is::N is::N is::N is::N is::N is::N is::N is::N is::N is::N is::N is::N is::N is::N is::N is::N is::N is::N is::N is::N is::N is::N is::N is::N is::N is::N is::N is::N is::N is::N is::N is::N is::N is::N is::N is::N is::N is::N is::N is::N is::N is::N is::N is::N is::N is::N is::N is::N is::N is::N is::N is::N is::N is::N is::N is::N is::N is::N is::N is::N is::N is::N is::N is::N is::N is::N is::N is::N is::N is::N is::N is::N is::N is::N is::N is::N is::N is::N is::N is::N is::N is::N is::N is::N is::N is::N is::N is::N is::N is::N is::N is::N is::N is::N is::N is::N is::N is::N is::N is::N is::N is::N is::N is::N is::N is::N is::N is::N is::N is::N is::N is::N is::N is::N is::N is::N is::N is::N is::N is::N is::N is::N is::N is::N is::N is::N is::N is::N is::N is::N is::N is::N is::N is::N is::N is::N is::N is::N is::N is::N is::N is::N is::N is::N is::N is::N is::N is::N is::N is::N is::N is::N is::N is::N is::N is::N is::N is::N is::N is::N is::N is::N is::N is::N is::N is::N is::N is::N is::N is::N is::N is::N is::N is::N is::N is::N is::N is::N is::N is::N is::N is::N is::N is::N is::N is::N is::N is::N is::N is::N is::N is::N is::N is::N is::N is::N is::N is::N is::N is::N is::N is::N is::N is::N is::N is::N is::N is::N is::N is::N is::N is::N is::N is::N is::N is::N is::N is::N is::N is::N	29 ONE 4 ⁴ 2 19 22 26 19 1 34 3 8 13 4 29	397% FT% Dead 14 FG% 397% FT% 2 nd FG% 397% FT% 2 nd FG% 397% FT% 4 th FG% 397% FT% CM FG%	2-5 23-20 Ball Rebo 7-16 1-3 2-4 7-16 2-5 0-0 8-21 1-3 1-4 5-11 2-4 3-6 27-64	40.0% 79.3% xunds:1,1 43.8% 33.3% 50% 43.8% 40.0% 0% 38.1% 33.3% 25% 45.5% 50% 42.2%
NO. Name 21 Nyah Leveret 1 Robyn Bentor 5 Biar Green 11 Jada Waker 22 Maddie Scher 3 Kennedy Can 25 Adebola Adoy 23 Ajae Pethy 20 Amiya Jenkin 4 Eniya Russel 23 Cassidy Row Team	n G G rr G nbridge reye s I	Min 16:59 18:59 16:51 35:34 30:58 22:21 26:01 18:25 08:02 04:08	FG MA 1-1 3-11 1-4 8-18 10-15 0-2 2-5 1-1 0-4 1-3 0-0	9 (0-5) 3P M-A 0-0 1-2 0-3 0-1 5-7 0-1 0-0 0-0 0-0 0-0 0-0 0-0	FT M-A 0-0 3-4 0-0 1-2 0-0 1-2 0-2 1-4 0-0 0-0 0-0 0-0	10 Re or 1 1 2 1 1 2 0 1 2 0 1 0 3	25 bou pr 0 1 1 1 1 1 3 2 2 5 0 0 0 0 0 0	3 35 <b>ror</b> 0 2 2 3 4 3 4 3 4 7 0 1 0 3	13 Fo PT 4 3 0 2 2 4 4 4 1 1 0	24 15 FD 0 4 0 3 0 3 1 2 0 0 0	0 95 7 10 2 17 25 1 4 3 0 2 0 0 0	22 Tr AS 0 2 0 1 6 2 1 2 0 0 0 1 14	0 14 echr 70 0 3 1 1 3 1 0 2 0 2 0 2 15	7 5T 1 0 2 1 2 1 2 1 0 0 0 0 0 7	11 Fou as 1 0 0 0 0 0 0 0 0 0 0 1	1 is::N is::N is::N is::N is::N is::N is::N is::N is::N is::N is::N is::N is::N is::N is::N is::N is::N is::N is::N is::N is::N is::N is::N is::N is::N is::N is::N is::N is::N is::N is::N is::N is::N is::N is::N is::N is::N is::N is::N is::N is::N is::N is::N is::N is::N is::N is::N is::N is::N is::N is::N is::N is::N is::N is::N is::N is::N is::N is::N is::N is::N is::N is::N is::N is::N is::N is::N is::N is::N is::N is::N is::N is::N is::N is::N is::N is::N is::N is::N is::N is::N is::N is::N is::N is::N is::N is::N is::N is::N is::N is::N is::N is::N is::N is::N is::N is::N is::N is::N is::N is::N is::N is::N is::N is::N is::N is::N is::N is::N is::N is::N is::N is::N is::N is::N is::N is::N is::N is::N is::N is::N is::N is::N is::N is::N is::N is::N is::N is::N is::N is::N is::N is::N is::N is::N is::N is::N is::N is::N is::N is::N is::N is::N is::N is::N is::N is::N is::N is::N is::N is::N is::N is::N is::N is::N is::N is::N is::N is::N is::N is::N is::N is::N is::N is::N is::N is::N is::N is::N is::N is::N is::N is::N is::N is::N is::N is::N is::N is::N is::N is::N is::N is::N is::N is::N is::N is::N is::N is::N is::N is::N is::N is::N is::N is::N is::N is::N is::N is::N is::N is::N is::N is::N is::N is::N is::N is::N is::N is::N is::N is::N is::N is::N is::N is::N is::N is::N is::N is::N is::N is::N is::N is::N is::N is::N is::N is::N is::N is::N is::N is::N is::N is::N is::N is::N is::N is::N is::N is::N is::N is::N is::N is::N is::N is::N is::N is::N is::N is::N is::N is::N is::N is::N is::N is::N is::N is::N is::N is::N is::N is::N is::N is::N is::N is::N is::N is::N is::N is::N is::N is::N is::N is::N is::N is::N is::N is::N is::N is::N is::N is::N is::N is::N is::N is::N is::N is::N is::N is::N is::N is::N is::N	29 ONE +/- 2 -19 -22 5-19 1 -34 -3 -8 -13 -4	3PT% FT% Dendi 14 FG% 3PT% FT% 5PT% 5PT% 5PT% 5PT% 5PT% 5PT% 5PT% 5P	2-5 23-29 Ball Rube 7-16 1.3 2-4 7-16 2-5 0-0 8-21 1.3 1-4 5-11 2-4 5-11 2-4 3-6 27-64 6-15 6-14	40.0% 79.3% xunds: 1, 1 43.8% 43.8% 43.8% 40.0% 0% 33.3% 25% 45.5% 50.0% 50.0% 50.0% 50.0%
NO. Name 21 Nyah Leveret 1 Robyn Bentor 5 Biar Green 11 Jada Waker 22 Maddie Scher 3 Kennedy Can 25 Adebola Adoy 23 Ajae Pethy 20 Amiya Jenkin 4 Eniya Russel 23 Cassidy Row Team	n G G rr G nbridge reye s I	Min 16:59 18:59 16:51 35:34 30:58 22:21 26:01 18:25 08:02 04:08	ord: 8- FG MA 1-1 3-11 1-4 8-18 10-15 0-2 2-5 1-1 0-4 1-3 0-0 27-64	9 (0-5) 3P M-A 0-0 1-2 0-3 0-1 5-7 0-1 0-0 0-0 0-0 0-0 0-0 0-0 0-0	FT M-A 0-0 3-4 0-0 1-2 0-2 1-2 0-2 1-4 0-0 0-0 0-0 0-0 6-14	10 Re 08 0 1 1 2 1 1 2 0 1 1 2 0 1 1 2 0 1 1 2 1 1 2 0 1 1 2 1 1 2 1 1 2 1 1 1 2 1 1 1 2 1 1 1 1 1 1 1 1 1 1 1 1 1	25 bou pr 0 1 1 1 1 3 2 2 5 0 0 0 0 0 0 15	3 35 TOT 0 2 2 3 4 3 4 7 0 1 0 3 2 9	13 Fo 4 3 0 2 2 4 4 1 1 0 24	24 <b>IS FD</b> 0 4 0 3 0 3 1 2 0 0 0 13	0 95 2 10 2 17 25 1 4 3 0 2 0 0 0 66	22 T AS 0 2 0 1 6 2 1 2 0 0 0 14	0 14 echr 0 3 1 1 3 1 0 2 0 2 0 2 0 2 15 echr	7 5T 1 0 2 1 2 1 0 0 0 0 0 7 mical	11 Fou 0 0 0 0 0 0 0 0 0 0 0 0 0 0 0 0 0 0 0	1 dks 0 2 0 5 0 0 1 0 3 0 0 1 1 1 4 5 N	29 ONE 4 ⁴ 2 19 22 26 19 1 34 3 8 13 4 29	3PT% FT% Dendi 14 FG% 3PT% FT% 5PT% 5PT% 5PT% 5PT% 5PT% 5PT% 5PT% 5P	2-5 23-29 Ball Rube 7-16 1.3 2-4 7-16 2-5 0-0 8-21 1.3 1-4 5-11 2-4 5-11 2-4 3-6 27-64 6-15 6-14	40.0% 79.3% sunda: 1, 1 43.8% 33.3% 50% 43.8% 40.0% 38.1% 33.3% 25% 45.5% 50.0% 50% 45.5% 50.0% 50% 42.2%
NO. Name 21 Nyah Leveret 1 Robyn Bentio 5 Bia'r Green 11 Jada Waker 22 Maddie Scher 23 Kennedy Can 25 Adebola Adey 24 Achoba Adey 23 Ajac Pethy 20 Amiya Jonkin 4 Eniya Russoll 23 Cassidy Row Team Totals	n G G nr G nbridge s i e <b>SC</b>	Min 16:59 18:59 16:51 35:34 30:58 22:21 26:01 18:25 08:02 04:08 01:42 UK	Coord: 8- FG MA 1-1 3-11 1-4 8-18 10-15 0-2 2-5 1-1 0-4 1-3 0-0 27-64	9 (0-5) 3P M-A 0-0 1-2 0-3 0-1 5-7 0-1 0-0 0-0 0-0 0-0 0-0 0-0 0-0	FT M-A 0-0 3-4 0-0 1-2 0-2 1-2 0-2 1-4 0-0 0-0 0-0 0-0 6-14 s from	10 Re 08 0 1 1 2 1 1 2 0 1 1 2 0 1 1 2 0 1 1 2 1 1 2 0 1 1 2 1 1 2 1 1 2 1 1 1 2 1 1 1 2 1 1 1 1 1 1 1 1 1 1 1 1 1	25 bou pr 0 1 1 1 3 2 2 5 0 0 0 0 0 0 15	3 35 10 2 2 3 4 3 4 7 0 1 0 3 2 9	13 Fo PF 4 3 3 0 2 2 4 4 1 1 0 2 2 4 4 1 1 0 2 2 4 5 7 8 7 8 7 8 7 8 7 8 7 8 7 8 7 8 7 8 7	24 <b>IS FD</b> 0 4 0 3 0 3 1 2 0 0 0 13	0 95 7 10 2 17 25 1 4 3 0 2 0 0 66	22 Tr AS 0 2 0 1 6 2 1 2 0 0 0 14 Tr by T	0 14 echr 0 3 1 1 3 1 0 2 0 2 0 2 15 echr	7 ST 1 0 2 1 2 1 2 1 0 0 0 0 0 0 7 7 mical	11 Fou Blo Blo 0 0 0 0 0 0 0 0 0 0 0 0 0	1 dks 0 2 0 5 0 0 1 0 3 0 0 1 1 1 1 1 1 1 1 1 1 1 1 1	29 ONE 4 ⁴ 2 19 22 26 19 1 34 3 8 13 4 29	3PT% FT% Dendi 14 FG% 3PT% FT% 5PT% 5PT% 5PT% 5PT% 5PT% 5PT% 5PT% 5P	2-5 23-29 Ball Rube 7-16 1.3 2-4 7-16 2-5 0-0 8-21 1.3 1-4 5-11 2-4 5-11 2-4 3-6 27-64 6-15 6-14	40.0% 79.3% sunds: 1, 1 43.8% 33.3% 50% 43.8% 40.0% 38.1% 33.3% 25% 45.5% 50.0% 50% 45.5% 50.0% 50% 42.2%
NO. Name 21 Nyah Laveret 1 Robyn Bentör 5 Biar Green 11 Jada Wakker 22 Maddle Scher 3 Kennedy Cam 3 Kennedy Cam 3 Ageo Petty 23 Cassidy Row 23 Cassidy Row Team Totals Biggest lead	n G G nbridge reye is i e <u>SC</u> 29 (4 th 0:25)	Min 16:59 18:59 16:51 35:34 35:34 35:34 22:21 18:25 08:02 04:08 01:42 UK UK	cord: 8- FG MA 1-1 3-11 1-4 8-18 10-15 0-2 2-5 1-1 0-4 1-3 0-0 27-64 3-27/0	9 (0-5) 3P M-A 0-0 1-2 0-3 0-1 5-7 0-1 0-0 0-0 0-0 0-0 0-1 0-0 0-0	FT N-A 0-0 3-4 0-0 1-2 0-0 1-2 0-0 1-2 0-0 1-2 0-0 1-2 0-0 0-0 0-0 0-0 0-0 0-0 0-0 0-0 0-0 0	10 Re 08 0 1 1 2 1 1 2 0 1 1 2 0 1 1 2 0 1 1 2 1 1 2 0 1 1 2 1 1 2 1 1 2 1 1 1 2 1 1 1 2 1 1 1 1 1 1 1 1 1 1 1 1 1	25 bou DR 0 1 1 1 1 3 2 2 5 0 0 0 0 0 15 22	3 35 10 2 2 3 4 3 4 7 0 2 2 3 4 3 4 7 0 1 0 3 2 2 3 4 2 2 3 4 3 5 2 2 2 3 4 3 5 2 2 2 3 4 3 5 2 2 2 3 4 3 5 2 2 2 3 4 3 5 2 2 2 3 4 3 5 2 2 2 3 4 3 5 2 2 2 3 4 3 5 2 2 2 3 4 3 5 2 2 2 3 3 4 5 2 2 3 3 4 5 2 2 2 3 3 4 5 2 2 2 3 3 5 2 2 2 3 3 5 2 2 2 3 3 2 2 2 3 3 3 2 2 2 3 3 3 2 2 3 3 3 3 2 2 2 3 3 3 3 2 2 2 2 3 3 3 2 2 2 2 2 3 3 3 3 3 3 3 2 2 3 3 3 3 3 3 3 3 3 3 3 3 3	13 Fo pr 4 3 3 0 2 2 4 4 1 1 0 2 2 4 4 1 1 0 2 2 4 5 4 5 2 4 5 5 5 5 7 5 7 5 7 5 7 5 7 5 7 5 7 5 7	24 <b>IS FD</b> 0 4 0 3 0 3 1 2 0 0 0 13	0 95 2 10 2 17 25 1 4 3 0 2 0 0 0 66	22 Tr AS 0 2 0 1 6 2 1 2 0 0 0 14 Tr by T	0 14 echr 0 3 1 1 3 1 0 2 0 2 0 2 15 echr	7 ST 1 0 2 1 2 1 2 1 0 0 0 0 0 0 7 7 mical	11 Fou Blo Blo 0 0 0 0 0 0 0 0 0 0 0 0 0	1 dks 0 2 0 5 0 0 1 0 3 0 0 1 1 1 1 1 1 1 1 1 1 1 1 1	29 ONE 4 ⁴ 2 19 22 26 19 1 34 3 8 13 4 29	3PT% FT% Dendi 14 FG% 3PT% FT% 5PT% 5PT% 5PT% 5PT% 5PT% 5PT% 5PT% 5P	2-5 23-29 Ball Rube 7-16 1.3 2-4 7-16 2-5 0-0 8-21 1.3 1-4 5-11 2-4 5-11 2-4 3-6 27-64 6-15 6-14	40.0% 79.3% sunds: 1, 1 43.8% 33.3% 50% 43.8% 40.0% 38.1% 33.3% 25% 45.5% 50.0% 50% 45.5% 50.0% 50% 42.2%
21 Nyah Leveret 1 Robyn Bento 5 Blar Green 11 Jada Wakee 22 Maddie Scher 32 Kennedy Cam 25 Adebola Aday 13 Ajae Petty 20 Amyla Jenkin 23 Cassidy Row Team Totals Biggest lead Best Scoring Run	n G G rr G nbridge reye s I e 29 (4 ⁰ 0.25) 16(2 rd 1.10)	Min 16:59 18:59 16:51 35:34 30:58 22:21 26:01 18:25 08:02 04:08 01:42 UK	cord: 8- FG MA 1-1 3-11 1-4 8-18 10-15 0-2 2-5 1-1 0-4 1-3 0-0 27-64 3:27) (56)	9 (0-5) 3P M-A 0-0 1-2 0-3 0-1 5-7 0-1 0-0 0-0 0-0 0-0 0-0 0-0 0-0	FT N-A 0-0 3-4 0-0 1-2 0-0 1-2 0-0 1-2 0-2 1-4 0-0 0-0 0-0 0-0 0-0 0-0 0-0	10 Re or 0 1 1 2 1 1 2 0 1 1 2 0 1 1 2 0 1 1 2 0 1 1 2 2 0 1 1 2 2 0 1 1 2 2 0 1 1 2 2 0 1 1 1 2 2 0 1 1 1 2 2 0 1 1 1 2 2 0 1 1 1 2 2 0 1 1 1 2 2 0 1 1 1 2 2 0 1 1 1 2 2 0 1 1 1 2 2 0 1 1 1 2 2 0 1 1 1 2 2 0 1 1 1 2 2 0 1 1 1 2 2 0 1 1 1 2 2 0 1 1 1 2 2 0 1 1 1 2 2 0 1 1 1 2 2 0 1 1 1 2 2 0 1 1 1 2 2 0 1 1 1 2 2 0 1 1 1 2 2 0 1 1 1 2 2 0 1 1 1 2 2 0 1 1 1 2 2 0 1 1 1 2 2 0 1 1 1 2 2 0 1 1 1 2 2 0 1 1 1 2 2 0 1 1 1 2 2 1 1 1 2 2 0 1 1 1 1 1 2 2 1 1 1 1 1 1 1 1 1 1 1 1 1	25 bou 0 1 1 1 3 2 2 5 0 0 0 0 15 5 6 2 2 5	3 35 10 2 2 3 4 3 4 7 0 1 0 3 2 2 3 4 5 2 2 3 4 3 4 7 0 1 0 2 2 2 3 4 3 4 5 2 2 2 3 4 5 5 5 5 5 5 5 5 5 5 5 5 5	13 Fo pr 4 3 0 2 2 4 4 1 1 0 24 1 1 24 JK 20 32	24 uls FD 0 4 0 3 0 3 1 2 0 0 0 13	0 95 10 2 17 25 1 4 3 0 2 0 0 66 1 1 1 1 1 1 3	22 T AS 0 2 0 1 6 2 1 2 0 0 0 1 4 T by I 2 0	0 14 echr 0 3 1 1 3 1 0 2 0 2 0 2 0 2 0 2 15 echr	7 1 1 0 2 1 2 1 0 0 0 0 0 0 7 7 1 1 0 0 0 0 0 0 0 0 0 0 0 0 0	11 Fou 810 0 0 0 0 0 0 0 0 0 0 0 0 0 0 0 0 0 0	1 ds::N ds: 0 2 0 2 0 0 2 0 0 1 0 0 1 1 1 1 1 1 1 1 1 1 1 1 1	29 ONE 4 ⁴ 2 19 22 26 19 1 34 3 8 13 4 29	3PT% FT% Dendi 14 FG% 3PT% FT% 5PT% 5PT% 5PT% 5PT% 5PT% 5PT% 5PT% 5P	2-5 23-29 Ball Rube 7-16 1.3 2-4 7-16 2-5 0-0 8-21 1.3 1-4 5-11 2-4 5-11 2-4 3-6 27-64 6-15 6-14	40.0% 79.3% sunds: 1, 1 43.8% 33.3% 50% 43.8% 40.0% 38.1% 33.3% 25% 45.5% 50.0% 50% 45.5% 50.0% 50% 42.2%
NO. Name 21 Nyah Loventi 3 Blar Green 11 Jada Wakker 22 Maddie Scher 3 Kennedy Cam 3 Kennedy Cam 3 Kennedy Cam 3 Age Petty 3 Age Petty 4 Ego Agge Petty 5 Age Petty	n G G G nbridge reve s i e 29 (4 th 0:25) 16(2 rd 1:10)	Min 16:59 18:59 16:51 35:34 35:34 35:34 22:21 18:25 08:02 04:08 01:42 UK UK	ord: 8- FG MA 1-1 3-11 1-4 8-18 10-15 0-2 2-5 1-1 0-4 1-3 0-0 27-64 5:27) 5:565	9 (0-5) 3P M-A 0-0 1-2 0-3 0-1 5-7 0-1 0-0 0-0 0-0 0-1 0-0 0-1 0-0 0-1 0-0 0-1 0-0 0-1 0-0 0-0	FT 8-A 0-0 3-4 0-0 1-2 0-0 1-2 0-2 1-4 0-0 0-0 0-0 0-0 0-0 0-0 0-0 0-0 0-0 0	10 Re on 0 1 1 2 2 0 1 1 2 2 0 1 1 2 2 0 1 1 2 2 0 1 1 2 2 0 1 1 2 2 0 1 1 2 2 0 1 1 2 2 0 1 1 2 2 0 1 1 2 2 0 1 1 2 2 1 1 1 2 2 1 1 1 2 2 1 1 1 2 2 1 1 1 2 2 1 1 1 2 2 1 1 1 2 2 1 1 1 2 2 1 1 1 2 2 1 1 1 2 2 1 1 1 2 2 1 1 1 2 2 1 1 1 2 2 1 1 1 2 2 1 1 1 2 2 1 1 1 2 2 1 1 1 2 2 1 1 1 2 2 1 1 1 2 2 1 1 1 2 2 1 1 1 2 2 1 1 1 2 2 1 1 1 2 2 1 1 1 2 2 1 1 1 2 2 1 1 1 2 2 1 1 1 2 2 1 1 1 2 2 1 1 1 2 2 1 1 1 1 2 2 1 1 1 1 1 1 2 2 1 1 1 1 1 1 1 1 1 1 1 1 1	25 bou DR 0 1 1 1 3 2 2 5 0 0 0 1 5 5 6 1 1 5 5 1 1 5 5 1 1 1 5 5 1 5 1 5 1 5 1 5 1 5 1 5 1 5 1 5 1 5 1 5 1 5 1 5 1 5 1 5 1 5 1 5 1 5 1 5 1 5 1 5 1 5 1 5 1 5 1 5 1 5 1 5 1 5 1 5 1 5 1 5 1 5 1 5 1 5 1 5 1 5 1 5 1 5 1 5 1 5 1 5 1 5 1 5 1 5 1 5 1 5 1 5 1 5 1 5 1 5 1 5 1 5 1 5 1 5 1 5 1 5 1 5 1 5 1 5 1 5 1 5 1 5 1 5 1 5 1 5 1 5 1 5 1 5 1 5 1 5 1 5 1 5 1 5 1 5 1 5 1 5 1 5 1 5 1 5 1 5 1 5 1 5 1 5 1 5 1 5 1 5 1 5 1 5 1 5 1 5 1 5 1 5 1 5 1 5 1 5 1 5 1 5 1 5 1 5 1 5 1 5 1 5 1 5 1 5 1 5 1 5 1 5 1 5 1 5 1 5 1 5 1 5 1 5 1 5 1 5 1 5 1 5 1 5 1 5 1 5 1 5 1 5 1 5 1 5 1 5 1 5 1 5 1 5 1 5 1 5 1 5 1 5 1 5 1 5 1 5 1 5 1 5 1 5 1 5 1 5 1 5 1 5 1 5 1 5 1 5 1 5 1 5 1 5 1 5 1 5 1 5 1 5 1 5 1 5 1 5 1 5 1 5 1 5 1 5 1 5 1 5 1 5 1 5 1 5 1 5 1 5 1 5 1 5 1 5 1 5 1 5 1 5 1 5 1 5 1 5 1 5 1 5 1 5 1 5 1 5 1 5 1 5 1 5 1 5 1 5 1 5 1 5 1 5 1 5 1 5 1 5 1 5 1 5 1 5 1 5 1 5 1 5 1 5 1 5 1 5 1 5 1 5 1 5 1 5 1 5 1 5 1 5 1 5 1 5 1 5 1 5 1 5 1 5 1 5 1 5 1 5 1 5 1 5 1 5 1 5 1 5 1 5 1 5 1 5 1 5 1 5 1 5 1 5 1 5 1 5 1 5 1 5 1 5 1 5 1 5 1 5 1 5 1 5 1 5 1 5 1 5 1 5 1 5 1 5 1 5 1 1 1 1 1 1 1 1 1 1 1 1 1	3 35 107 2 2 3 4 3 4 7 0 1 0 3 29 C L 5 2 3 4 7 1 0 2 2 3 4 7 0 1 0 2 2 3 4 3 4 7 0 1 0 1 0 1 0 1 0 1 0 1 0 1 0 1 0 1 0 1 0 1 0 1 0 1 0 1 0 1 0 1 0 1 0 1 0 1 0 1 0 1 0 1 0 1 0 1 0 1 0 1 0 1 0 1 0 1 0 1 0 1 0 1 0 1 0 1 0 1 0 1 0 1 0 1 0 1 0 1 0 1 0 1 0 1 0 1 0 1 0 1 0 1 0 1 0 1 0 1 0 1 0 1 0 1 0 1 0 1 0 1 0 1 0 1 0 1 0 1 0 1 0 1 0 1 0 1 0 1 1 0 1 0 1 0 1 0 1 0 1 0 1 0 1 0 1 0 1 0 1 0 1 0 1 0 1 0 1 0 1 0 1 0 1 0 1 0 1 0 1 0 1 0 1 0 1 0 1 0 1 0 1 0 1 0 1 0 1 0 1 0 1 0 1 0 1 0 1 0 1 0 1 0 1 0 1 0 1 0 1 1 1 1 1 1 1 1 1 1 1 1 1	13 Fo pr 4 3 0 2 2 4 4 1 1 0 24 1 1 24 JK 20 32 17	24 <b>IS FD</b> 0 4 0 3 0 3 1 2 0 0 0 13	0 95 10 2 17 25 1 4 3 0 2 0 0 66 1 1 1 1 1 1 3	22 Tr AS 0 2 0 1 6 2 1 2 0 0 0 14 Tr by T	0 14 echr 0 3 1 1 3 1 0 2 0 2 0 2 0 2 0 2 15 echr	7 1 1 0 2 1 2 1 0 0 0 0 0 0 7 7 1 1 0 0 0 0 0 0 0 0 0 0 0 0 0	11 Fou 810 0 0 0 0 0 0 0 0 0 0 0 0 0 0 0 0 0 0	1 ds::N ds: 0 2 0 2 0 0 2 0 0 1 0 0 1 1 1 1 1 1 1 1 1 1 1 1 1	29 ONE 4 ⁴ 2 19 22 26 19 1 34 3 8 13 4 29	3PT% FT% Dendi 14 FG% 3PT% FT% 5PT% 5PT% 5PT% 5PT% 5PT% 5PT% 5PT% 5P	2-5 23-29 Ball Rube 7-16 1.3 2-4 7-16 2-5 0-0 8-21 1.3 1-4 5-11 2-4 5-11 2-4 3-6 27-64 6-15 6-14	40.0% 79.3% sunds: 1, 1 43.8% 33.3% 50% 43.8% 40.0% 38.1% 33.3% 25% 45.5% 50.0% 50% 45.5% 50.0% 50% 42.2%
NO. Name 21 Nyah Leveret 1 Robyn Bentio 5 Blair Green 11 Jada Waker 22 Maddle Scher 3 Kennedy Cam 25 Adebola Aday 26 Adebola Aday 27 Adebola Aday 20 Armya Jenkin 23 Cassidy Row Team Totals Biggest lead Best Scoring Run	n G G rr G nbridge reye s I e 29 (4 ⁰ 0.25) 16(2 rd 1.10)	Min 16:59 18:59 16:51 35:34 35:34 35:34 22:21 18:25 08:02 04:08 01:42 UK UK	ord: 8- FG MA 1-1 3-11 1-4 8-18 10-15 0-2 2-5 1-1 0-4 1-3 0-0 27-64 5:27) 5:565	9 (0-5) 3P M-A 0-0 1-2 0-3 0-1 5-7 0-1 0-0 0-0 0-0 0-1 0-0 0-1 0-0 0-1 0-0 0-1 0-0 0-1 0-0 0-0	FT N-A 0-0 3-4 0-0 1-2 0-0 1-2 0-0 1-2 0-2 1-4 0-0 0-0 0-0 0-0 0-0 0-0 0-0	10 Re on 0 1 1 2 2 0 1 1 2 2 0 1 1 2 2 0 1 1 2 2 0 1 1 2 2 0 1 1 2 2 0 1 1 2 2 0 1 1 2 2 0 1 1 2 2 0 1 1 2 2 0 1 1 2 2 1 1 1 2 2 1 1 1 2 2 1 1 1 2 2 1 1 1 2 2 1 1 1 2 2 1 1 1 2 2 1 1 1 2 2 1 1 1 2 2 1 1 1 2 2 1 1 1 2 2 1 1 1 2 2 1 1 1 2 2 1 1 1 2 2 1 1 1 2 2 1 1 1 2 2 1 1 1 2 2 1 1 1 2 2 1 1 1 2 2 1 1 1 2 2 1 1 1 2 2 1 1 1 2 2 1 1 1 2 2 1 1 1 2 2 1 1 1 2 2 1 1 1 2 2 1 1 1 2 2 1 1 1 2 2 1 1 1 2 2 1 1 1 1 2 2 1 1 1 1 1 1 2 2 1 1 1 1 1 1 1 1 1 1 1 1 1	25 bou 0 1 1 1 3 2 2 5 0 0 0 0 15 5 6 2 2 5	3 35 107 2 2 3 4 3 4 7 0 1 0 3 29 C L 5 2 3 4 7 1 0 2 2 3 4 7 0 1 0 2 2 3 4 3 4 7 0 1 0 1 0 1 0 1 0 1 0 1 0 1 0 1 0 1 0 1 0 1 0 1 0 1 0 1 0 1 0 1 0 1 0 1 0 1 0 1 0 1 0 1 0 1 0 1 0 1 0 1 0 1 0 1 0 1 0 1 0 1 0 1 0 1 0 1 0 1 0 1 0 1 0 1 0 1 0 1 0 1 0 1 0 1 0 1 0 1 0 1 0 1 0 1 0 1 0 1 0 1 0 1 0 1 0 1 0 1 0 1 0 1 0 1 0 1 0 1 0 1 0 1 0 1 0 1 0 1 1 0 1 0 1 0 1 0 1 0 1 0 1 0 1 0 1 0 1 0 1 0 1 0 1 0 1 0 1 0 1 0 1 0 1 0 1 0 1 0 1 0 1 0 1 0 1 0 1 0 1 0 1 0 1 0 1 0 1 0 1 0 1 0 1 0 1 0 1 0 1 0 1 0 1 0 1 0 1 0 1 1 1 1 1 1 1 1 1 1 1 1 1	13 Fo pr 4 3 0 2 2 4 4 1 1 0 24 1 1 24 JK 20 32	24 uls FD 0 4 0 3 0 3 1 2 0 0 0 13	0 95 10 2 17 25 1 4 3 0 2 0 0 66 1 1 1 2 2 0 0 0 0 0 0 0 0 0 0 0 0 0 0 0	22 T AS 0 2 0 1 6 2 1 2 0 0 0 1 4 T by I 2 0	0 14 echr TO 0 3 1 1 3 1 0 2 0 2 0 2 15 echr Peric d 3n r 22	7 1 0 2 1 2 1 0 0 0 0 0 0 0 0 0 0 0 0 0	11 Fou Blo as 1 0 0 0 0 0 0 0 0 0 0 0 0 0	1 des: N 0 2 0 1 0 0 1 0 0 1 1 1 1 1 5 0 0 1 1 1 1 5 0 0 1 1 5 0 0 1 0 5 0 0 1 0 5 0 0 1 0 1 0 0 5 0 0 1 0 0 1 0 0 1 0 0 5 0 0 0 1 0 0 1 0 0 0 1 0 0 0 1 0 0 0 0 1 0 0 0 0 0 0 0 0 0 0 0 0 0	29 ONE 4 ⁴ 2 19 22 26 19 1 34 3 8 13 4 29	3PT% FT% Dendi 14 FG% 3PT% FT% 5PT% 5PT% 5PT% 5PT% 5PT% 5PT% 5PT% 5P	2-5 23-29 Ball Rube 7-16 1.3 2-4 7-16 2-5 0-0 8-21 1.3 1-4 5-11 2-4 5-11 2-4 3-6 27-64 6-15 6-14	40.0% 79.3% sunds: 1, 1 43.8% 33.3% 50% 43.8% 40.0% 38.1% 33.3% 25% 45.5% 50.0% 50% 45.5% 50.0% 50% 42.2%






	2022-23 GAME-BY-GAME BOX SCORES
KENTUCKY 81, FLORIDA 75 - FINAL	19 MISSISSIPPI STATE 77, KENTUCKY 76 - FINAL
<section-header><text><text><text><text><text><text><text></text></text></text></text></text></text></text></section-header>	Jane 22, 2023 • Starkvile, Miss. (Humphrey Coliseum) Determine the set of th
Description 7.7         Neuronic 124 (1-4)         Neuronic	Bioch         Bioch <th< td=""></th<>
KEN         IA.0         Points tram         Field	UK         MSU         Bounds mode         Water           Biggest law         [11 ¹⁰ /27 ² /30] (4 ¹⁰ /27 ¹⁰ )         Bounds mode         21 ¹⁰ Fairboard by Period Scoring           Biest Scoring Rus         21 ¹⁰ /241)         [10 ¹⁰ /27 ¹⁰ /201         Bounds mode         21 ¹⁰ /241           Lead Changes         21 ¹⁰ /241         Fairboards Rus         16         16         15         15         14         15         15         16         15         17         10 ¹⁰ Times With Lead         22:37         10:10         Bench         7         17         MSU 8         10         12         17

033-33 CAME-DV-CAME DOV CCODE

# Head Coach





#### **DID YOU KNOW?**

- Kyra Elzy is in the Kentucky High School Basketball Hall of Fame for her storied career at Oldham County High School. During her high school days, she was a two-time All-American selection by Parade Magazine and Street & Smith and considered by some to be the best high school basketball player in Kentucky history. She led her Oldham County team to two KHSAA regional titles and a semifinal appearance in the 1993 KHSAA Sweet 16. Overall, she scored 3,000 points with 1,700 rebounds, 449 assists and 516 steals over a stellar career.
- An all-around athlete, Kyra also saw success in cross country and track and field where she was a state champion in the 400-meter dash as a junior in high school.
- Elzy holds a bachelor's degree in psychology from Tennessee in 1999 and a master's degree in cultural studies and education with an emphasis in sports psychology from UT in 2001.
- As a student-athlete at UT from 1996-2001, Elzy's game excelled under Hall of Famer Pat Summitt. A four-year letterwinner, Elzy was a member of two national championship teams (1997, 1998), a national runner-up squad (2000), four SEC regular-season championships (1998, 1999, 2000, 2001) and three SEC Tournament titles (1998, 1999, 2000).
- During her time in Knoxville, she played in 126 games and earned the Holly Warlick Defensive Player of the Year award in 1997 and the Unsung Hero Award in 1998. Elzy became just the fifth freshman in Tennessee history to start her first game as a Lady Vol when she started at guard in the 1996-97 season opener against Austin Peay. She also earned another distinction during her playing career, becoming the first UT player to earn her master's degree while still playing.

YEAR-BY-YEAR AS HEAD COACH									
Year	School	Position	Record	SEC	Postseason				
2022-23	Kentucky	Head Coach	9-10	1-6					
2021-22	Kentucky	Head Coach	19-12	8-8	SEC Tournament Champions/NCAA 1st Rd.				
2020-21	Kentucky	Head Coach	18-9	9-6	SEC Tournament QF/NCAA 2nd Round				
Total	at UK	Head Coach	46-31 (.597)						
	vs. SEC	Head Coach	18-20 (.473)						
	Overall	Head Coach	46-31 (.597)						

	,	YEAR-BY-YEAR	AS AS	SIST	ANT COACH
Year	School	Position	Record	SEC/	Conf. Postseason
2019-20	Kentucky	Associate Head Coach	22-8	10-6	SEC Tournament SF/NCAA canceled
2018-19	Kentucky	Associate Head Coach	25-8	11-5	SEC Tournament QF/NCAA 2nd Rd.
2017-18	Kentucky	Associate Head Coach	15-17	6-10	SEC Tournament QF
2016-17	Kentucky	Associate Head Coach	22-11	11-5	SEC Tournament SF/NCAA 2nd Rd.
2015-16	Tennessee	Associate Head Coach	22-14	8-8	NCAA Elite Eight
2014-15	Tennessee	Assistant Coach	30-6	15-1	SEC Reg. Season Champ./NCAA Elite Eight
2013-14	Tennessee	Assistant Coach	29-6	13-3	SEC Tournament Champ./NCAA Sweet 16
2012-13	Tennessee	Assistant Coach	27-8	14-3	SEC Reg. Season Champ./NCAA Elite Eight
2011-12	Kentucky	Associate Head Coach	28-7	13-3	SEC Reg. Season Champ./NCAA Elite Eight
2010-11	Kentucky	Associate Head Coach	25-9	11-5	SEC Tournament Finals/NCAA 2nd Rd.
2009-10	Kentucky	Assistant Coach	28-8	11-5	SEC Tournament Finals/NCAA Elite Eight
2008-09	Kentucky	Assistant Coach	16-16	5-9	WNIT Second Round
2007-08	Kansas	Assistant Coach	17-16	4-12	WNIT Third Round
2006-07	Kansas	Assistant Coach	11-20	4-12	Big 12 Tournament 2nd Rd.
2005-06	Kansas	Assistant Coach	17-13	5-11	WNIT First Round
2004-05	Kansas	Assistant Coach	12-16	5-11	Big 12 Tournament 1st Rd.
2003-04	WKU	Assistant Coach	20-14	12-2	Sun Belt Tourn. Runner-up/WNIT Third Rd.
2002-03	WKU	Assistant Coach	22-9	12-2	Sun Belt Tourn. Champ./NCAA 1st Rd.
Total	at UK	Assistant Coach	181-94 (.	658)	
	Overall	Assistant Coach	388-206	(.653)	

#### AWARDS & HONORS

- Kyra Elzy produced the program's first ever No. 1 WNBA Draft pick in Rhyne Howard, who was taken first overall by the Atlanta Dream on April 11, 2022.
- In the process, Elzy helped UK become one of just 16 programs in the nation to produce a No. 1 WNBA Draft Pick.
- Kyra Elzy is the only coach in program history to lead her team to back-to-back NCAA Tournaments in her first two years at the helm of the program, doing so in 2020-21 and 2021-22.
- In 2022, Kyra Elzy led the Kentucky women's basketball program to its second SEC Tournament Title in program history, and its first since 1982, when it defeated No. 1 South Carolina, 64-62, at Bridgestone Arena in Nashville, Tenn., on March 6, 2022.
  - Elzy, who holds an impressive 5-1 record in her two-year tenure in the SEC Tournament, guided UK to the championship game for the first time since 2014.
  - Elzy became the fifth coach in league history to win the tournament title in the first two seasons on the job, joining Joe Ciampi (Auburn), Jim Foster (Vanderbilt), Melanie Balcomb (Vanderbilt) and Holly Warlick (Tennessee).
  - Kentucky, who was the seventh seed at the conference tournament, became the second-lowest seed to ever win the SEC Women's Basketball Tournament.
  - Elzy's Wildcats became the only No. 7 seed in any power five conference tournament ever to defeat the No. 1, 2, and 3 seeds to earn the conference tournament title.
  - Moreover, the Wildcats became the fourth team to ever defeat the No. 1 team in the Associated Press Poll in the SEC Tournament championship game.
- In defeating the top-ranked Gamecocks, Elzy aided UK to just its second win ever against a No. 1 team in the AP Poll.
- In just her second season at the helm of the program (2021-22), Kyra Elzy helped Kentucky to a 10-game win streak, UK's longest win streak in conference action in a decade (2011-12).
- WBCA Rookie Coach of the Year in 2021 after becoming the first UK head coach to lead their team to the NCAA Tournament in their first season at the helm.
- Named espnW National Coach of the Week on January 4, 2021, after back-to-back top-12 wins to start conference action (then-No. 10 Arkansas and then-No. 12 Mississippi State). It marked the first time Kentucky has ever earned back-to-back wins against teams ranked in the top-12 of the AP poll.
- Became the eighth head coach in UK women's basketball history as UK AD Mitch Barnhart named her head coach on Dec. 14, 2020 following the retirement of Matthew Mitchell.
- Kyra Elzy married Dexter Lander in August 2012 and the couple have one son Jackson, who was born in 2016.



## **TIONNA HERRON** #0 • CENTER • FR • 6-4

#### DESOTO, TEXAS / DESOTO HS

#### 2022-23 (FRESHMAN)

Currently unavailable after undergoing successful open-heart surgery on Aug. 24.



treevibess



EXTRA STATS
22-23 Career
10+ Points
15+ Points
20+ Points
25+ Points
30+ Points
35+ Points
40+ Points
Made 3+ 3FG
10+ Rebs
Double-dbls
3+ Assists
2+ Steals
Led UK in Pts
Led UK in Rebs
Led UK in Asts
Led UK in Stls
Led UK in Blks

#### **CAREER HIGHS**

FGM:         FGA:         FTM:         FTA:         3FGM:         3FGA:         O-REBOUNDS:         D-REBOUNDS:
FTM:         FTA:         3FGM:         3FGA:         O-REBOUNDS:         D-REBOUNDS:
FTA: 3FGM: 3FGA: O-REBOUNDS: D-REBOUNDS:
3FGM: 3FGA: O-REBOUNDS: D-REBOUNDS:
3FGA: O-REBOUNDS: D-REBOUNDS:
O-REBOUNDS: D-REBOUNDS:
D-REBOUNDS:
Total Rebounds:
Assists:
BLOCKS:
STEALS:
MINUTES:



# SEASON HIGHS POINTS: FGM: FGA: FTM: FTA: 3FGM: 3FGA: O-REBOUNDS: D-REBOUNDS: TOTAL REBOUNDS: BLOCKS: STEALS: MINUTES:



o iamrobynnnn

IAmRobynnnn

#### EXTRA STATS ...

	22-23	Career	ł
10+ Points	18	57	ā
15+ Points	12	20	ć
20+ Points	5	7	r r
25+ Points	1	1	•
30+ Points			t
35+ Points			F
40+ Points			e
Made 3+ 3FG	i 2	12	
10+ Rebs			
Double-dbls			
3+ Assists	6	21	
2+ Steals	10	47	
Led UK in Pts	9	11	
Led UK in Rel	os 1	1	
Led UK in Ast	:s 1	3	
Led UK in Stl	5 3	11	
Led UK in Blk	s 2	6	

## **ROBYN BENTON** #1 • GUARD • GR • 5-9



#### CONYERS, GA. / GREATER ATLANTA CHRISTIAN / AUBURN

#### 2022-23 (GRADUATE)

Led Kentucky with 24 points at Mississippi State, adding seven assists, two steals and two rebounds ... Scored 29 points at Florida, including 17 points in the fourth quarter ... In that game, went 10-of-10 from the line, adding five rebounds, three steals and two assists ... Sat almost the entire first half against then-No. 1/1 South Carolina in foul trouble, but still added 10 points, two rebounds and two assists to the game ... Had 11 points against then-No. 7/6 LSU ... Returned to game action at Georgia, leading Kentucky with 19 points, which helped her eclipse 1,000 career points, adding two assists and a steal ... Unavailable against then-No. 24/23 Arkansas with a finger dislocation ... Led Kentucky in scoring with 22 points at Missouri, adding six steals, two blocks and a rebound ... Led Kentucky in scoring with 22 points against Ohio, including knocking down four 3-pointers, adding four assists and four rebounds ... Led Kentucky in scoring with 18 points against then-NR/RV FGCU, adding three rebounds, two steals, an assist and a steal ... Led Kentucky in scoring with 15 points against Murray State, adding two rebounds, two assists and a steal ... Led Kentucky in scoring with 20 points against then-RV/No. 24 Louisville, adding five rebounds, five assists, a steal and a block ... Scored 18 points in first true road game of the season at Minnesota, including 12 points in the third quarter, adding four rebounds, three assists and two steals ... Had 14 points against UNC-Greensboro, adding a rebound, an assist and a steal ... Led Kentucky in scoring with 15 points against Dayton in the Bahamas, adding two rebounds, two steals and an assist ... Had 13 points , two rebounds and two assists against then-No. 14/14 Virginia Tech in the Bahamas ... Scored 11 points against Bellarmine, adding two steals, two rebounds and an assist ... Produced 19 points on 6-of-10 shooting and 7-of-8 from the line against Coastal Carolina, adding five rebounds, four steals, two blocks and two assists ... Had 11 points against Morehead State, adding six steals, three rebounds and three assists ... Scored 17 points in season opener against Radford, adding three rebounds and four assists ... Recorded 14 points in Kentucky's exhibition game against Pikeville, adding three steals, two rebounds and two assists.

C	AREER HIGHS
POINTS:	29 at Florida, 01/15/23
FGM:	11 vs. DePaul, 12/09/21
FGA:	22 vs. Оніо, 12/21/22
FTM:	10 (2x) last at Florida, 01/15/23
FTA:	11 AT MISSOURI, 12/29/22
3FGM:	5 at Elon, 12/22/18
3FGA:	10 at Georgia, 01/05/23
O-REBOUNDS:	4 (5x) last vs. South Carolina, 02/13/20
D-REBOUNDS:	5 AT DEPAUL, 12/16/20
TOTAL REBOUNDS:	7 (3x) last vs. La Salle, 11/27/21
Assists:	7 at Mississippi State, 01/22/23
BLOCKS:	2 (6x) last at Missouri, 12/29/22
STEALS:	6 (4x) last at Missouri, 12/29/22
MINUTES:	38 (2x) last at Mississippi State, 01/22/23

	SEASON HIGHS
POINTS:	29 at Florida, 01/15/23
FGM:	9 at Florida, 01/15/23
FGA:	22 vs. Оню, 12/21/22
FTM:	10 (2x) last at Florida, 01/15/23
FTA:	11 AT MISSOURI, 12/29/22
3FGM:	4 vs. Оню, 12/21/22
3FGA:	10 AT GEORGIA, 01/05/23
O-REBOUNDS:	3 (2x) last at Florida, 01/15/23
D-REBOUNDS:	3 (2x) last vs. Louisville, 12/11/22
TOTAL REBOUNDS:	5 (3x) last at Florida, 01/15/23
Assists:	7 AT MISSISSIPPI STATE, 01/22/23
BLOCKS:	2 (2x) last at Missouri, 12/29/22
STEALS:	6 (2x) last at Missouri, 12/29/22
MINUTES:	38 AT MISSISSIPPI STATE, 01/22/23

				Field G	oals	3-Poir	nt	F-Thro	ws		Rebo	unds						Scoring		
SEASON	TEAM	GP-GS	MIN/AVG	FG-FGA	FG%	3FG-3FGA	3FG%	FT-FTA	FT%	OFF	DEF	тот	AVG	PF-FO	Α	то	BLK	STL	PTS	AVG
2018-19	AUB	32-0	454/14.2	64-167	.383	35-94	.372	24-34	.706	16	26	42	1.3	41-0	18	15	3	34	187	5.8
2019-20	AUB	20-14	532/26.6	66-200	.330	27-85	.318	43-51	.843	35	22	57	2.9	44-0	28	34	10	56	202	10.1
2020-21	UK	26-0	468/18.0	60-158	.380	23-76	.303	29-37	.784	22	42	64	2.5	39-0	27	32	6	23	172	6.6
2021-22	UK	25-9	611/24.4	87-200	.435	25-67	.373	22-30	.733	25	38	63	2.5	38-1	37	33	13	31	221	8.8
2022-23	UK	18-18	523/29.1	108-264	.409	26-93	.280	66-80	.825	17	29	46	2.6	39-0	43	36	6	37	308	17.1
TOTAL F	OR UK	69-27	1602/23.2	255-622	.410	74-236	.314	117-147	.796	64	109	173	2.5	116-1	107	101	25	91	701	10.2
тоти	4L	121-41	2587/21.4	385-989	.389	136-415	.328	184-232	.793	115	157	272	2.2	201-1	153	150	38	181	1090	9.0



stthepg_

0

## **SANIAH TYLER** #2 • GUARD • FR • 5-6

FLORISSANT, MO. / INCARNATE WORD ACADEMY

#### 2022-23 (FRESHMAN)

Knocked down a 3-pointer against Dayton in the Bahamas, adding a steal ... Recorded a rebound and a steal against Bellarmine ... Had a rebound against Coastal Carolina, playing for more than two minutes ... Knocked down the first 3-pointer of her career in collegiate debut against Morehead State, playing for more than six minutes ... Dished out one assist and recorded one rebound in Kentucky's exhibition game against Pikeville, playing for more than three minutes.

y_saniah_tyler31
EXTRA STATS
22-23 Caree
10+ Points
15+ Points
20+ Points
25+ Points
30+ Points
35+ Points
40+ Points
Made 3+ 3FG
10+ Rebs
Double-dbls
3+ Assists
2+ Steals
Led UK in Pts
Led UK in Rebs
Led UK in Asts
Led UK in Stls
Led UK in Blks
L

	CAREER HIGHS	
POINTS:	3 (2x) last vs. Dayton, 11/23/22	PO
FGM:	1 (2x) LAST VS. DAYTON, 11/23/22	FG
FGA:	5 vs. Dayton, 11/23/22	FG
FTM:		FT
FTA:	1 vs. Dayton, 11/23/22	<u>FT</u> /
3FGM:	1 (2x) LAST VS. DAYTON, 11/23/22	<u>3</u> F
3FGA:	3 vs. Dayton, 11/23/22	<u>3</u> F
O-REBOUNDS:		<u>0-</u>
D-REBOUNDS:	1 (2x) last vs. Bellarmine, 11/17/22	<u>D-</u>
TOTAL REBOUNDS:	1 (2x) last vs. Bellarmine, 11/17/22	TO
Assists:		As
BLOCKS:		BL
STEALS:	1 (2x) LAST VS. DAYTON, 11/23/22	<u>Sti</u>
MINUTES:	6 vs. Morehead State, 11/11/22	<u>M</u> I

	SEASON HIGHS
POINTS:	3 (2x) last vs. Dayton, 11/23/22
FGM:	1 (2x) LAST VS. DAYTON, 11/23/22
FGA:	5 vs. Dayton, 11/23/22
FTM:	
FTA:	1 vs. Dayton, 11/23/22
3FGM:	1 (2x) LAST VS. DAYTON, 11/23/22
3FGA:	3 vs. Dayton, 11/23/22
O-REBOUNDS:	
D-REBOUNDS:	1 (2x) last vs. Bellarmine, 11/17/22
TOTAL REBOUNDS:	1 (2x) last vs. Bellarmine, 11/17/22
Assists:	
BLOCKS:	
STEALS:	1 (2x) LAST VS. DAYTON, 11/23/22
Minutes:	6 vs. Morehead State, 11/11/22

**BIO/GBG STATS** 

	Field Goals		3-Poir	F-Thr	Rebounds								Scoring							
SEASON	TEAM	GP-GS	MIN/AVG	FG-FGA	FG%	3FG-3FGA	3FG%	FT-FTA	FT%	OFF [	DEF	тот	AVG	PF-FO	A	то	BLK	STL	PTS	AVG
2022-23	UK	6-0	21/3.5	2-10	.200	2-6	.333	0-1	.000	0	2	2	0.3	7-0	0	1	0	2	6	1.0
тот	۹L	6-0	21/3.5	2-10	.200	2-6	.333	0-1	.000	0	2	2	0.3	7-0	0	1	0	2	6	1.0



## **KENNEDY CAMBRIDGE**BIO/GBG STATS

NASHVILLE, TENN. / ENSWORTH HS

#### 2022-23 (FRESHMAN)

Had seven points at Mississippi State on 2-of-2 from the field, including 1-of-1 from the arc, while also going 2-of-2 from the line, adding two steals ... Recorded three steals, two points and a rebound at Florida ... Had three rebounds, two assists, two steals and a point against then-No. 1/1 South Carolina ... Had three rebounds and two assists against then-No. 7/6 LSU, adding two points and a steal ... Came off the bench at Georgia to record eight rebounds, five points, three assists and a steal ... Scored six points against then-NR/RV FGCU, adding a rebound, an assist and a steal ... Dished out three assists against Murray State, adding two points and two steals ... Played 12 minutes in first true road game of the season at Minnesota, including the final three minutes of the game, recording five points, three rebounds, one steal and one assist ... Scored nine points on 3-of-4 from the field in her collegiate debut against UNC-Greensboro, adding four rebounds, an assist and a block ... Unavailable first two games of the season against Radford and Morehead State.



kennedycambridge

@kencambridge_

(O)

	22-23	Career				
10+ Points						
15+ Points						
20+ Points						
25+ Points						
30+ Points						
35+ Points						
40+ Points						
Made 3+ 3FG						
10+ Rebs						
Double-dbls						
3+ Assists	3	3				
2+ Steals	4	4				
Led UK in Pts						
Led UK in Reb	os 1	1				
Led UK in Ast	s 1	1				
Led UK in Stls	: 1	1				
Led UK in Blk	S					

	CAREER HIGHS	
POINTS:	9 vs. UNC-GREENSBORO, 12/04/22	PO
FGM:	3 (2x) LAST VS. FGCU, 12/18/22	FG
FGA:	4 (2x) last vs. Louisville, 12/11/22	FG
FTM:	3 vs. UNC-GREENSBORO, 12/04/22	FT
FTA:	4 vs. UNC-GREENSBORO, 12/04/22	<u>FT</u>
<u>3FGM:</u>	1 (3x) last at Mississippi State, 01/22/23	<u>3</u> F
<u>3FGA:</u>	2 AT GEORGIA, 01/05/23	<u>3</u> F
O-REBOUNDS:	4 AT GEORGIA, 01/05/23	<u>0-</u>
D-REBOUNDS:	4 AT GEORGIA, 01/05/23	<u>D-</u>
TOTAL REBOUNDS:	8 AT GEORGIA, 01/05/23	To
Assists:	3 (3x) last at Georgia, 01/05/23	As
BLOCKS:	1 vs. UNC-GREENSBORO, 12/04/22	<u>BL</u>
STEALS:	3 at Florida, 01/15/23	<u>Sт</u>
MINUTES:	22 vs. South Carolina, 01/12/23	M

	SEASON HIGHS
POINTS:	9 vs. UNC-GREENSBORO, 12/04/22
GM:	3 (2x) LAST VS. FGCU, 12/18/22
GA:	4 (2x) last vs. Louisville, 12/11/22
TM:	3 vs. UNC-GREENSBORO, 12/04/22
TA:	4 vs. UNC-GREENSBORO, 12/04/22
BFGM:	1 (3x) last at Mississippi State, 01/22/23
BFGA:	2 at Georgia, 01/05/23
D-Rebounds:	4 AT GEORGIA, 01/05/23
D-Rebounds:	4 AT GEORGIA, 01/05/23
Total Rebounds:	8 AT GEORGIA, 01/05/23
Assists:	3 (3x) last at Georgia, 01/05/23
BLOCKS:	1 vs. UNC-GREENSBORO, 12/04/22
STEALS:	3 at Florida, 01/15/23
Minutes:	22 vs. South Carolina, 01/12/23

	F		Field G	Field Goals 3		3-Point		F-Throws		Rebounds							Scoring			
SEASON	TEAM	GP-GS	MIN/AVG	FG-FGA	FG%	3FG-3FGA	3FG%	FT-FTA	FT%	OFF	DEF	тот	AVG	PF-FO	Α	то	BLK	STL	PTS	AVG
2022-23	UK	13-0	168/12.9	16-27	.593	3-7	.429	6-10	.600	12	16	28	2.2	21-1	17	13	1	14	41	3.2
тот	AL	13-0	168/12.9	16-27	.593	3-7	.429	6-10	.600	12	16	28	2.2	21-1	17	13	1	14	41	3.2



#### 0 nixxel._



EXTRA	STAT	' <b>s</b>
	22-23	Career
10+ Points	1	3
15+ Points		
20+ Points		
25+ Points		
30+ Points		
35+ Points		
40+ Points		
Made 3+ 3FG	i	
10+ Rebs		
Double-dbls		
3+ Assists	3	5
2+ Steals		2
Led UK in Pts		
Led UK in Rel	os	
Led UK in Ast	S	
Led UK in Stls	5	
Led UK in Blk	s 1	1

## **ENIYA RUSSELL** #4 • GUARD • JR •6-1



#### 2022-23 (JUNIOR)

Recorded three rebounds and an assists against then-No.24/23 Arkansas ... Had 14 points against Ohio, adding four rebounds, three assists and two steals ... Unavailable against UNC-Greensboro with an illness ... Scored five points against Dayton in the Bahamas, adding three rebounds and a steal ... Had six points and a block against then-No. 14/14 Virginia Tech in the Bahamas ... Unavailable against Bellarmine, healing from a wisdom tooth extraction ... Had five points against Coastal Carolina, adding four assists, a rebound, a block and a steal ... Scored seven points against Morehead State, adding three assists and two rebounds ... Had nine points in season opener against Radford, adding a pair of rebounds, three assists and a steal ... Scored nine points and had eight rebounds in Kentucky's exhibition game against Pikeville, adding three assists and a steal.

	CAREER HIGHS
POINTS:	14 (2x) last vs. Оню, 12/21/22
FGM:	4 (3x) last vs. Ohio, 12/21/22
FGA:	9 vs. Coastal Carolina, 11/13/22
FTM:	5 vs. College of Charleston, 11/25/20
FTA:	8 vs. College of Charleston, 11/25/20
3FGM:	2 vs. Оніо, 12/21/22
3FGA:	З (4x) last vs. Оню, 12/21/22
O-REBOUNDS:	2 (4x) last vs. Ohio, 12/21/22
D-REBOUNDS:	4 (4x) last vs. Ohio, 12/21/22
TOTAL REBOUNDS:	5 vs. Elon, 11/26/21
Assists:	4 (2x) last vs. Coastal Carolina, 11/13/22
BLOCKS:	1 (7x) last vs. Virginia Tech, 11/21/22
STEALS:	2 (4x) last vs. Ohio, 12/21/22
MINUTES:	21 vs. Coastal Carolina, 11/13/22

	SEASON HIGHS
POINTS:	14 vs. Оню, 12/21/22
FGM:	4 vs. Оню, 12/21/22
FGA:	9 vs. Coastal Carolina, 11/13/22
FTM:	4 vs. Оню, 12/21/22
FTA:	6 vs. Оню, 12/21/22
3FGM:	2 vs. Оню, 12/21/22
3FGA:	3 (3x) last vs. Ohio, 12/21/22
O-REBOUNDS:	2 (3x) last vs. Ohio, 12/21/22
D-REBOUNDS:	3 vs. Arkansas, 01/01/23
TOTAL REBOUNDS:	4 vs. Оню, 12/21/22
Assists:	4 vs. Coastal Carolina, 11/13/22
BLOCKS:	1 (2x) last vs. Virginia Tech, 11/21/22
STEALS:	2 vs. Оню, 12/21/22
MINUTES:	21 vs. Coastal Carolina, 11/13/22

**BIO/GBG STATS** 

				Field G	ioals	3-Poir	nt	F-Thr	ows		Rebo	unds	5						Sco	ring
SEASON	TEAM	GP-GS	MIN/AVG	FG-FGA	FG%	3FG-3FGA	3FG%	FT-FTA	FT%	OFF	DEF	тот	AVG	PF-FO	Α	то	BLK	STL	PTS	AVG
2020-21	USC	26-0	168/6.5	22-66	.333	4-20	.200	21-35	.600	3	21	24	0.9	21-0	7	15	3	8	69	2.7
2021-22	USC	23-0	177/7.7	19-45	.422	5-12	.417	10-17	.588	5	25	30	1.3	18-0	19	16	2	4	53	2.3
2022-23	UK	13-0	142/10.9	17-49	.347	3-15	.200	13-23	.565	9	10	19	1.5	18-1	14	18	3	5	50	3.8
TOTAL FO	OR UK	13-0	142/10.9	17-49	.347	3-15	.200	13-23	.565	9	10	19	1.5	18-1	14	18	3	5	50	3.8
TOTA	AL .	62-0	487/7.9	58-160	.363	12-47	.255	44-75	.587	17	56	73	1.2	57-1	40	49	8	17	172	2.8



## 0 blair.green5

greenblair32

#### EXTRA STATS ...

	22-23	Career	
10+ Points	7	24	
15+ Points	1	4	
20+ Points		1	
Made 3+ 3FG	i 1	5	
10+ Rebs			
Double-dbls			
3+ Assists	1	8	
2+ Steals	1	11	
Led UK in Pts	2	5	
Led UK in Rel	os 1	2	
Led UK in Ast	S	4	
Led UK in Stle	5	4	
Led UK in Blk	s 1	11	

## **BLAIR GREEN** #5 • GUARD • GR • 6-0



HARLAN COUNTY, KY. / HARLAN COUNTY HS

#### 2022-23 (GRADUATE)

Had seven points at Mississippi State, adding a rebound ... Recorded two blocks against then-No.7/6 LSU, adding a 3-pointer ... Had six points, two assists, a steal and a rebound at Georgia ... Led Kentucky with 14 points against then-No. 24/23 Arkansas, adding two rebounds, two steals and an assist ... Had 13 points on 5-of-10 from the floor and 3-of-6 from the arc at Missouri, adding three rebounds, two assists and a steal ... Scored 14 points against Ohio, adding three rebounds ... Had nine points against then-NR/RV FGCU, adding four rebounds ... Scored 11 points and grabbed seven rebounds in first true road game of the season at Minnesota, adding an assist ... Scored nine points on 4-of-6 shooting against UNC-Greensboro, adding two rebounds, two assists, a steal and a block ... Scored seven points against Dayton in the Bahamas, adding an assist ... Had nine points on 4-of-5 shooting against then-No. 14/14 Virginia Tech in the Bahamas, adding a rebound ... Led Kentucky with 15 points against Bellarmine, adding five rebounds ... Scored 12 points against Morehead State, adding four rebounds, an assist and a steal ... Returned to game action for the first time in more than a year after sitting out last season with a ruptured Achilles, recording nine points, four rebounds and three assists in season opener against Radford ... Scored eight points in exhibition game against Pikeville, adding seven rebounds.

	CAREER HIGHS
POINTS:	22 vs. Vanderbilt, 01/17/21
FGM:	8 vs. Marshall, 12/09/20
FGA:	19 vs. Arkansas, 01/01/23
FTM:	5 vs. Morehead, 11/21/19
FTA:	8 vs. Morehead, 11/21/19
3FGM:	4 vs. Vanderbilt, 01/17/21
3FGA:	7 vs. Bellarmine, 11/17/22
O-REBOUNDS:	3 (6x) last at Minnesota, 12/07/22
D-REBOUNDS:	5 at Missouri, 01/30/20
TOTAL REBOUNDS:	7 at Missouri, 01/30/20
Assists:	5 at Alabama, 01/09/20
BLOCKS:	3 vs. Arkansas, 12/31/20
STEALS:	3 (2x) last at Missouri, 01/30/20
MINUTES:	39 (2x) last at Georgia, 01/05/23

	SEASON HIGHS
POINTS:	15 vs. Bellarmine, 11/17/22
FGM:	6 (2x) last vs. Bellarmine, 11/17/22
FGA:	19 vs. Arkansas, 01/01/23
FTM:	3 vs. Оніо, 12/21/22
FTA:	5 vs. Оніо, 12/21/22
3FGM:	3 at Missouri, 12/29/22
3FGA:	7 vs. Bellarmine, 11/17/22
O-REBOUNDS:	3 (3x) last at Minnesota, 12/07/22
D-REBOUNDS:	4 (2x) last at Minnesota, 12/07/22
Total Rebounds:	7 at Minnesota, 12/07/22
Assists:	3 vs. Radford, 11/07/22
BLOCKS:	2 vs. LSU, 01/08/23
STEALS:	2 vs. Arkansas, 01/01/23
MINUTES:	39 (2x) last at Georgia, 01/05/23

				Field G	oals	3-Poii	nt	F-Thr	ows	Rebounds				Rebounds									Scoring		
SEASON	TEAM	GP-GS	MIN/AVG	FG-FGA	FG%	3FG-3FGA	3FG%	FT-FTA	FT%	OFF	DEF	тот	AVG	PF-FO	Α	то	BLK	STL	PTS	AVG					
2018-19	UK	33-0	581/17.6	72-169	.426	16-44	.364	15-17	.882	14	52	66	2.0	48-1	13	41	8	20	175	5.3					
2019-20	UK	30-7	577/19.2	66-176	.375	22-70	.314	19-29	.655	24	41	65	2.2	44-0	30	23	6	17	173	5.8					
2020-21	UK	27-18	553/20.5	63-143	.441	21-63	.333	15-18	.833	9	34	43	1.6	23-0	27	24	7	9	162	6.0					
2022-23	UK	19-19	499/26.3	68-175	.389	17-68	.250	8-15	.533	20	27	47	2.5	42-0	14	29	4	7	161	8.5					
тоти	AL.	109-44	2210/20.3	269-663	.406	76-245	.310	57-79	.722	67	154	221	2.0	157-1	84	117	25	53	671	6.2					



jadawallker

jadawalkr11

EXTRA STATS ...

22-23 Career

31

16

5

5

1

18

28

6 2

9

14

4

14

9

3

3

1

9

13

5

1

6

8

2

O.

10+ Points

15+ Points

20+ Points

25+ Points

30+ Points

35+ Points

40+ Points Made 3+ 3FG

10+ Rebs Double-dbls

3+ Assists 2+ Steals

Led UK in Pts

Led UK in Rebs

Led UK in Asts

Led UK in Stls

Led UK in Blks

### **JADA WALKER** #11 • GUARD • 50 • 5-7 Richmond, VA. / HENRICO HIGH SCHOOL



- SEC All-Freshman Team
- SEC Freshman of the Week (2/22)

#### 2022-23 (SOPHOMORE)

Scored 22 points at Mississippi State, adding four rebounds, three steals and an assist ... Put up 19 points at Florida, adding seven rebounds, three steals and two assists ... Scored 17 points against then-No. 1/1 South Carolina, adding three rebounds, two steals and an assist ... Put up eight points at Georgia, adding three assists, two rebounds and a steal ... Recorded 13 points against then-No. 24/23 Arkansas, adding two assists, two steals and a rebound ... Had 15 points, including three makes from long range, against Missouri, adding six assists and three rebounds ... Scored 14 points against Ohio, adding eight assists, five rebounds and three steals ... Had 14 points against then-NR/RV FGCU, adding five rebound and two assists ... Dished out six assists against then-RV/No. 24 Louisville, adding three points, a rebound and a steal ... Led Kentucky with 19 points in first true road game of the season at Minnesota, adding five rebounds, three assists and three steals ... Led Kentucky with 20 points against UNC-Greensboro, adding three rebounds, four assists and a steal ... Scored 11 points against Dayton in the Bahamas, adding three steals, a rebound and an assist ... Led Kentucky with 17 points against then-No. 14/14 Virginia Tech in the Bahamas, adding five steals, four assists, a block and a rebound ... Scored 14 points against Bellarmine, adding seven rebounds, five steals and two steals ... Recorded her first career double-double on 21 points and 10 assists against Coastal Carolina, adding five steals, three rebounds and a block ... Played for just 12 minutes because of foul trouble against Morehead State, recording four assists and a steal ... Led Kentucky in scoring with 19 points on 8-of-11 shooting in the season opener against Radford, adding four rebounds, four steals, two assists and a block ... Scored 14 points on 7-of-12 from the field in Kentucky's exhibition game against Pikeville, adding three rebounds and a steal.

	CAREER HIGHS
POINTS:	22 AT MISSISSIPPI STATE, 01/22/23
FGM:	8 (3x) last at Florida, 01/15/23
FGA:	19 AT FLORIDA, 01/15/23
FTM:	8 vs. FGCU, 12/18/22
FTA:	10 vs. FGCU, 12/18/22
3FGM:	4 at LSU, 1/30/22
3FGA:	7 vs. Vanderbilt, 2/17/22
O-REBOUNDS:	5 vs. Bellarmine, 11/17/22
D-REBOUNDS:	8 vs. Auburn, 2/27/22
TOTAL REBOUNDS:	9 vs. Auburn, 2/27/22
Assists:	10 vs. Coastal Carolina, 11/13/22
BLOCKS:	1 (9x) last vs. Murray State, 12/16/22
STEALS:	6 vs. Princeton, 3/19/22
Minutes:	37 at Florida, 01/15/23

	SEASON HIGHS
POINTS:	22 AT MISSISSIPPI STATE, 01/22/23
FGM:	8 (3x) last at Florida, 01/15/23
FGA:	19 AT FLORIDA, 01/15/23
FTM:	8 vs. FGCU, 12/18/22
FTA:	10 vs. FGCU, 12/18/22
3FGM:	3 (3x) last at Mississippi State, 01/22/23
3FGA:	5 (2x) last at Mississippi State, 01/22/23
O-REBOUNDS:	5 vs. Bellarmine, 11/17/22
D-REBOUNDS:	7 at Florida, 01/15/23
TOTAL REBOUNDS:	7 (2x) last at Florida, 01/15/23
Assists:	10 vs. Coastal Carolina, 11/13/22
BLOCKS:	1 (4x) last vs. Murray State, 12/16/22
STEALS:	5 (3x) last vs. Virginia Tech, 11/21/22
MINUTES:	37 at Florida, 01/15/23

				Field G	oals	3-Poiı	nt	F-Thro	ws		Rebo	unds							Sco	ring
SEASON	TEAM	GP-GS	MIN/AVG	FG-FGA	FG%	3FG-3FGA	3FG%	FT-FTA	FT%	OFF	DEF	тот	AVG	PF-FO	Α	то	BLK	STL	PTS	AVG
2021-22	UK	31-22	856/27.6	121-292	.414	33-93	.355	48-65	.738	23	69	92	3.0	72-1	64	71	5	47	323	10.4
2022-23	UK	19-19	568/29.9	94-209	.450	16-47	.340	52-64	.813	14	46	60	3.2	54-3	62	56	4	47	256	13.5
TOTA	\L	50-41	1424/28.5	215-501	.429	49-140	.350	100-129	.775	37	115	152	3.0	126-4	126	127	9	94	579	11.6



ajaepetty

AjaePetty15

EXTRA STATS ...

## **AJAE PETTY** #13 • FORWARD • JR • 6-3



BALTIMORE, MD. / BALTIMORE POLYTECHNIC INST. / LSU

#### 2022-23 (JUNIOR)

Grabbed four rebounds at Mississippi State ... Led Kentucky with seven rebounds against then-No. 1/1 South Carolina, adding three points and two assists ... Had three rebound, three blocks and three points against then-No. 7/6 LSU, adding a steal and an assist ... Recorded three rebounds and two blocks in less than six minutes at Georgia ... Grabbed eight rebounds against then-No. 24/23 Arkansas, adding four points, two steals and a block ... Scored 15 points on 6-of-8 shooting against Ohio, adding eight rebounds, three assists and a block ... Had 11 points and nine rebounds against Murray State, adding two blocks and a steal ... Had 11 points against then-RV/No. 24 Louisville, adding six rebounds ... Recorded second straight double-double in first true road game of the season at Minnesota, recording 16 points, 12 rebounds, an assist and a steal ... Had her first career double-double against DAVC-Greensboro, recording 10 points, 12 rebounds, two block, two steals and an assist ... Scored 12 points against then-No. 14/14 Virginia Tech in the Bahamas, adding four rebounds and a block ... Had five points and seven rebounds against Bellarmine, adding two steals, an assist and a block ... Had five points and seven rebounds against Bellarmine, adding two steals, an assist and a block ... Recorded five rebounds against Coastal Carolina, adding two points and a block ... Had four points on 2-of-3 from the field against Morehead State, adding a rebound ... Scored six points in season opener against Radford, adding three rebounds and an assist ... Scored a team-high 15 points on 7-of-10 shooting in Kentucky's exhibition game against Pikeville, adding six rebounds, four steals, a block and an assist.

	22-23	Career	t
10+ Points	7	8	•
15+ Points	2	2	C F
20+ Points			'
25+ Points			
30+ Points			
35+ Points			
40+ Points			
Made 3+ 3FG	i		
10+ Rebs	2	2	
Double-dbls	2	2	
3+ Assists	1	1	
2+ Steals	4	4	
Led UK in Pts			
Led UK in Rel	os 8	8	
Led UK in Ast	S		
Led UK in Stle	5		
Led UK in Blk	s 7	7	

	CAREER HIGHS
POINTS:	16 at Minnesota, 12/07/22
FGM:	8 AT MINNESOTA, 12/07/22
FGA:	14 AT MINNESOTA, 12/07/22
FTM:	4 (2x) last vs. UNC-Greensboro, 12/04/22
FTA:	8 vs. Alcorn, 12/15/21
3FGM:	
3FGA:	
O-REBOUNDS:	5 (3x) last vs. Оню, 12/21/22
D-REBOUNDS:	9 vs. UNC-GREENSBORO, 12/04/22
TOTAL REBOUNDS:	12 (2x) last at Minnesota, 12/07/22
Assists:	3 vs. Оніо, 12/21/22
BLOCKS:	3 vs. LSU, 01/08/23
STEALS:	2 (3x) last vs. Arkansas, 01/01/23
MINUTES:	30 at Minnesota, 12/07/22

	SEASON HIGHS
POINTS:	16 AT MINNESOTA, 12/07/22
FGM:	8 AT MINNESOTA, 12/07/22
FGA:	14 AT MINNESOTA, 12/07/22
FTM:	4 vs. UNC-GREENSBORO, 12/04/22
FTA:	6 vs. UNC-GREENSBORO, 12/04/22
3FGM:	
3FGA:	
O-REBOUNDS:	5 (3x) last vs. Ohio, 12/21/22
D-REBOUNDS:	9 vs. UNC-GREENSBORO, 12/04/22
Total Rebounds:	12 (2x) last at Minnesota, 12/07/22
Assists:	3 vs. Оніо, 12/21/22
BLOCKS:	3 vs. LSU, 01/08/23
STEALS:	2 (4x) last vs. Arkansas, 01/01/23
MINUTES:	30 at Minnesota, 12/07/22

				Field G	ioals	3-Poir	nt	F-Thr	ows		Rebo	ounds	5						Sco	ring
SEASON	TEAM	GP-GS	MIN/AVG	FG-FGA	FG%	3FG-3FGA	3FG%	FT-FTA	FT%	OFF	DEF	тот	AVG	PF-FO	Α	то	BLK	STL	PTS	AVG
2020-21	LSU	19-0	96/5.1	8-17	.471	0-0	.000	1-3	.333	8	10	18	0.9	11-0	1	7	2	0	17	0.9
2021-22	LSU	12-0	68/5.6	9-16	.563	0-0	.000	11-21	.524	8	21	29	2.4	6-0	1	4	4	2	29	2.4
2022-23	UK	19-0	278/14.6	51-94	.543	0-0	.000	14-37	.378	39	61	100	5.3	39-0	11	40	14	12	116	6.1
TOTAL FO	OR UK	19-0	278/14.6	51-94	.543	0-0	.000	14-37	.378	39	61	100	5.3	39-0	11	40	14	12	116	6.1
ТОТА	L	50-0	441/8.8	68-127	.535	0-0	.000	26-61	.426	55	92	147	2.9	56-0	13	51	20	14	162	3.2



itsamiy.aaa

Amiy_aaa

EXTRA STATS ...

Ö

## **AMIYA JENKINS** #20 · GUARD · FR · 5-10



**LEXINGTON, KY. / ANDERSON COUNTY HS** 

#### 2022-23 (FRESHMAN)

Had four points, two rebounds and an assist against then-No. 24/23 Arkansas ... Unavailable against Murray State, then-NR/RV FGCU and Ohio (*coaches decision*) ... Had nine points against then-RV/No. 24 Louisville, adding a rebound ... Scored four points in first true road game of the season at Minnesota, adding three assists, a block and a steal ... Scored eight points against UNC-Greensboro, adding two rebounds, a steal and an assist ... Had two points, a rebound, an assist and a steal against Dayton in the Bahamas ... Came off the bench to play some big minutes in the second half against then-No. 14/14 Virginia Tech in the Bahamas, recording seven points, four rebounds and two steals ... Grabbed two rebounds against Bellarmine, adding a point ... Scored seven points against Coastal Carolina, adding two rebounds ... Scored eight points on 3-of-4 from the field against Morehead State, knocking down her first career 3-pointer ... Had four points in her collegiate debut in the season opener against Radford, adding two steals ... Scored two points in Kentucky's exhibition game against Pikeville, adding four rebounds and three assists.

	22-23	Career
10+ Points		
15+ Points		
20+ Points		
25+ Points		
30+ Points		
35+ Points		
40+ Points		
Made 3+ 3FG	i	
10+ Rebs		
Double-dbls		
3+ Assists	1	1
2+ Steals	2	2
Led UK in Pts		
Led UK in Rel	os	
Led UK in Ast	S	
Led UK in Stle	6	
Led UK in Blk	S	

	CAREER HIGHS
POINTS:	9 vs. Louisville, 12/11/22
FGM:	3 (3x) last vs. UNC-Greensboro, 12/04/22
FGA:	7 vs. UNC-Greensboro, 12/04/22
FTM:	3 vs. Virginia Tech, 11/21/22
FTA:	5 vs. Virginia Tech, 11/21/22
3FGM:	1 vs. Morehead State, 11/11/22
3FGA:	3 vs. UNC-GREENSBORO, 12/04/22
O-REBOUNDS:	2 vs. Coastal Carolina, 11/13/22
D-REBOUNDS:	3 vs. Virginia Tech, 11/21/22
Total Rebounds:	4 vs. Virginia Tech, 11/21/22
Assists:	3 at Minnesota, 12/07/22
BLOCKS:	1 AT MINNESOTA, 12/07/22
STEALS:	2 (2x) last vs. Virginia Tech, 11/21/22
MINUTES:	16 vs. UNC-Greensboro, 12/04/22

	SEASON HIGHS
POINTS:	9 vs. Louisville, 12/11/22
FGM:	3 (3x) last vs. UNC-Greensboro, 12/04/22
FGA:	7 vs. UNC-GREENSBORO, 12/04/22
FTM:	3 vs. Virginia Tech, 11/21/22
FTA:	5 vs. Virginia Tech, 11/21/22
3FGM:	1 vs. Morehead State, 11/11/22
3FGA:	3 vs. UNC-GREENSBORO, 12/04/22
O-REBOUNDS:	2 vs. Coastal Carolina, 11/13/22
D-REBOUNDS:	3 vs. Virginia Tech, 11/21/22
TOTAL REBOUNDS:	4 vs. Virginia Tech, 11/21/22
Assists:	3 at Minnesota, 12/07/22
BLOCKS:	1 AT MINNESOTA, 12/07/22
STEALS:	2 (2x) last vs. Virginia Tech, 11/21/22
MINUTES:	16 vs. UNC-Greensboro, 12/04/22

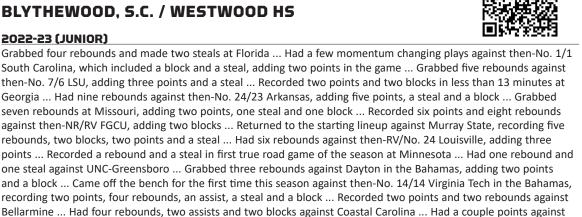
				Field Goals		3-Point		F-Throws		Rebounds					Scoring					
SEASON	TEAM	GP-GS	MIN/AVG	FG-FGA	FG%	3FG-3FGA	3FG%	FT-FTA	FT%	OFF	DEF T	ГОТ	AVG	PF-FO	A	то	BLK	STL	PTS	AVG
2022-23	UK	15-0	135/9.0	20-55	.364	2-13	.154	12-18	.667	5	9	14	0.9	13-0	6	13	1	7	54	3.6
тот	AL	15-0	135/9.0	20-55	.364	2-13	.154	12-18	.667	5	9	14	0.9	13-0	6	13	1	7	54	3.6



## NYAH LEVERETTER #21 • FORWARD • JR • 6-3

**BLYTHEWOOD, S.C. / WESTWOOD HS** 

#### 2022-23 (JUNIOR)



**BIO/GBG STATS** 

nyahlev02

nyahh.levv

O.

#### EXTRA STATS ...

	22-23	Career	Bellarmine Had four rebounds, two assists and two blocks against Coastal Carolina Had a couple po
10+ Points			Morehead State, adding a rebound and a steal Scored eight points in season opener against Radford,
15+ Points			boards Had six points in exhibition game against Pikeville, adding three rebounds and an assist.
20+ Points			
25+ Points			
30+ Points			
35+ Points			
40+ Points			
Made 3+ 3FG	ì		
10+ Rebs			
Double-dbls			
3+ Assists			
2+ Steals	1	2	
Led UK in Pts			
Led UK in Rel	os 3	5	
Led UK in Ast	S		
Led UK in Stl	5		
Led UK in Blk	s 7	8	

Led UK in Blks 7	8
	CAREER HIGHS
POINTS:	8 (2x) last vs. Radford, 11/07/22
FGM:	3 (4x) last vs. FGCU, 12/18/22
FGA:	8 vs. Wofford, 12/19/20
FTM:	4 vs. Auburn, 2/27/22
FTA:	6 vs. Arkansas, 01/01/23
3FGM:	
3FGA:	
O-REBOUNDS:	7 vs. Wofford, 12/19/20
D-REBOUNDS:	6 ат Аlabama, 2/13/22
Total Rebounds:	9 (2x) last vs. Arkansas, 01/01/23
Assists:	2 (2x) last vs. Coastal Carolina, 11/13/22
BLOCKS:	6 AT VANDERBILT, 1/27/22
STEALS:	З АТ АLАВАМА, 2/13/22
MINUTES:	37 at Vanderbilt, 1/27/22

	SEASON HIGHS
POINTS:	8 vs. Radford, 11/07/22
FGM:	3 (2x) LAST VS. FGCU, 12/18/22
FGA:	7 vs. Radford, 11/07/22
FTM:	3 vs. Arkansas, 01/01/23
FTA:	6 vs. Arkansas, 01/01/23
3FGM:	
3FGA:	
O-REBOUNDS:	6 (2x) last vs. Arkansas, 01/01/23
D-REBOUNDS:	4 (3x) last vs. LSU, 01/08/23
TOTAL REBOUNDS:	9 vs. Arkansas, 01/01/23
Assists:	2 vs. Coastal Carolina, 11/13/22
BLOCKS:	2 (4x) last at Georgia, 01/05/23
STEALS:	2 at Florida, 01/15/23
MINUTES:	33 vs. FGCU, 12/18/22

				Field G	ioals	3-Poii	nt	F-Thr	ows		Rebo	ounds	;						Sco	ring
SEASON	TEAM	GP-GS	MIN/AVG	FG-FGA	FG%	3FG-3FGA	3FG%	FT-FTA	FT%	OFF	DEF	тот	AVG	PF-FO	Α	то	BLK	STL	PTS	AVG
2020-21	UK	14-0	94/6.7	5-14	.357	0-0	.000	4-9	.444	14	12	26	1.9	14-0	1	5	3	0	14	1.0
2021-22	UK	25-11	444/17.7	16-32	.500	0-0	.000	23-33	.697	23	42	65	2.6	51-0	10	25	17	8	55	2.2
2022-23	UK	19-14	354/18.6	14-43	.326	0-0	.000	13-21	.619	38	32	70	3.7	42-1	3	27	14	10	41	2.2
TOTA	۹L	58-25	891/15.4	35-89	.393	0-0	.000	40-63	.635	75	86	161	2.8	107-1	14	57	34	18	110	1.9



maddiescherr

maddlescherr

EXTRA STATS ...

22-23 Career

12

6

2

1

4

1

41

36

3

5

15 9

8

8

5

2

1

3

1

17

11

3

5

15

9

8

O.

10+ Points

15+ Points

20+ Points

25+ Points

30+ Points

35+ Points

40+ Points

10+ Rebs

2+ Steals

Double-dbls 3+ Assists

Led UK in Pts

Led UK in Rebs

Led UK in Asts

Led UK in Stls Led UK in Blks

Made 3+ 3FG

# #22 · GUARD · JR · 5-11



FLORENCE, KY. / RYLE HS / OREGON

#### 2022-23 (JUNIOR)

Scored 16 points at Mississippi State, adding six rebounds, five steals, three assists and a block ... Produced 18 points, also going 8-of-8 from the line, adding six rebounds, four steals, three blocks and three assists at Florida ... Reset her career high in points for the second straight game, leading Kentucky with 25 points against then-No. 1/1 South Carolina, making five 3-pointers, adding six assists, four rebounds and a steal ... Led Kentucky with 22 points against then-No. 7/6 LSU, knocking down four 3-pointers, adding four rebounds, three assists and two steals ... Scored 12 points at Georgia, adding six rebounds, six assists, three steals and a block ... Grabbed 10 rebounds against then-No. 24/23 Arkansas, adding eight points, five steals and three assists ... Scored 11 points against Missouri, adding five rebounds, three assists and two steals ... Had six points, five rebounds, five assists and a steal against Ohio ... Led Kentucky in rebounds (9), assists (2), steals (3) and blocks (2) against then-NR/RV FGCU, adding six points ... Had seven points and five rebounds against Murray State, adding three assists, three steals and two blocks ... Produced an all-around game against then-RV/No. 24 Louisville, recording 18 points on 6-of-10 shooting, six assists, five rebounds and two blocks ... Had five rebounds, five assists and five steals in first true road game of the season at Minnesota, adding six points and two blocks ... Dished out five assists against UNC-Greensboro, adding four points, three rebounds and an assist ... Had 11 assists and eight rebounds against Dayton in the Bahamas, adding five points and four steals ... Led Kentucky with seven rebounds against then-No. 14/14 Virginia Tech in the Bahamas, adding six points, four assists and a steal ... Had eight assists against Bellarmine, adding six points, five rebounds, two steals and a block ... Scored five points against Coastal Carolina, adding two rebounds, a steal, a block and an assist ... Had a full stat line against Morehead State, leading the team with 14 points on 5-of-7 from the field, including a perfect 4-of-4 from long range, adding nine assists, six rebounds, three blocks and a steal ... Had seven assists in season opener against Radford, adding four points, six rebounds and a steal ... Scored 13 points on 5-of-7 shooting and 2-of-2 from long range, adding three rebounds, three blocks, three assists and a steal.

	CAREER HIGHS
POINTS:	25 vs. South Carolina, 01/12/23
FGM:	10 vs. South Carolina, 01/12/23
FGA:	17 at Florida, 01/15/23
FTM:	8 at Florida, 01/15/23
FTA:	8 at Florida, 01/15/23
3FGM:	5 vs. South Carolina, 01/12/23
3FGA:	8 at Kansas St., 12/18/21
O-REBOUNDS:	4 (3x) last vs. Arkansas, 01/01/23
D-REBOUNDS:	7 vs. Virginia Tech, 11/21/22
TOTAL REBOUNDS:	10 vs. Arkansas, 01/01/23
Assists:	11 vs. Dayton, 11/23/22
BLOCKS:	3 (2x) last at Florida, 01/15/23
STEALS:	6 vs. Carroll (MT), 1/02/22
MINUTES:	40 vs. Belmont, 3/19/22

	SEASON HIGHS
POINTS:	25 vs. South Carolina, 01/12/23
FGM:	10 vs. South Carolina, 01/12/23
FGA:	17 at Florida, 01/15/23
FTM:	8 at Florida, 01/15/23
FTA:	8 at Florida, 01/15/23
3FGM:	5 vs. South Carolina, 01/12/23
3FGA:	7 vs. South Carolina, 01/12/23
O-REBOUNDS:	4 (2x) last vs. Arkansas, 01/01/23
D-REBOUNDS:	7 vs. Virginia Tech, 11/21/22
TOTAL REBOUNDS:	10 vs. Arkansas, 01/01/23
Assists:	11 vs. Dayton, 11/23/22
BLOCKS:	3 (2x) last at Florida, 01/15/23
STEALS:	5 (3x) last at Mississippi State, 01/22/23
MINUTES:	39 AT MISSOURI, 12/29/22

				Field Goals		3-Point		F-Throws		Rebounds									Sco	ring
SEASON	TEAM	GP-GS	MIN/AVG	FG-FGA	FG%	3FG-3FGA	3FG%	FT-FTA	FT%	OFF	DEF	тот	AVG	PF-FO	Α	то	BLK	STL	PTS	AVG
2020-21	Oregon	22-4	336/15.3	17-59	.288	6-19	.316	11-14	.786	16	25	41	1.9	31-0	36	27	2	25	51	2.3
2021-22	Oregon	31-28	848/27.4	55-160	.344	22-67	.328	15-19	.789	33	82	115	3.7	68-3	102	54	10	46	147	4.7
2022-23	UK	19-19	596/31.4	67-181	.370	23-72	.319	42-46	.913	39	68	107	5.6	52-3	93	56	18	45	199	10.5
TOTAL F	OR UK	19-19	596/31.4	67-181	.370	23-72	.319	42-46	.913	39	68	107	5.6	52-3	93	56	18	45	199	10.5
тот	AL	72-51	1781/24.7	139-400	.348	51-158	.323	68-79	.861	88	175	263	3.7	151-6	231	137	30	116	397	5.5



# CASSIDY ROWE



#### VIRGIE, KY. / SHELBY VALLEY HS

#### 2022-23 (FRESHMAN)

Had her first career steal against UNC-Greensboro ... Went 2-of-2 from the line against Dayton in the Bahamas, adding a rebound and an assist ... Went 2-of-2 from the line against Bellarmine, adding a rebound ... Made one steal in collegiate debut against Morehead State, playing for more than 10 minutes ... Had three assists in Kentucky's exhibition game against Pikeville, adding two rebounds.



crowe_523

Crowe_5

22-23 Career
10+ Points
15+ Points
20+ Points
25+ Points
30+ Points
35+ Points
40+ Points
Made 3+ 3FG
10+ Rebs
Double-dbls
3+ Assists
2+ Steals
Led UK in Pts
Led UK in Rebs
Led UK in Asts
Led UK in Stls
Led UK in Blks

	CAREER HIGHS	
POINTS:	2 (2x) last vs. Dayton, 11/23/22	POINTS:
FGM:		FGM:
FGA:	1 (2x) last vs. Bellarmine, 11/17/22	FGA:
FTM:	2 (2x) LAST VS. DAYTON, 11/23/22	FTM:
FTA:	2 (2x) LAST VS. DAYTON, 11/23/22	FTA:
3FGM:		<u>3FGM:</u>
3FGA:	1 vs. Bellarmine, 11/17/22	3FGA:
O-REBOUNDS:		O-REBOUNDS:
D-REBOUNDS:	1 (2x) LAST VS. DAYTON, 11/23/22	D-REBOUNDS:
TOTAL REBOUNDS:	1 (2x) LAST VS. DAYTON, 11/23/22	TOTAL REBOUNDS:
ASSISTS:	1 (2x) LAST VS. DAYTON, 11/23/22	Assists:
BLOCKS:		BLOCKS:
STEALS:	1 vs. UNC-GREENSBORO, 12/04/22	STEALS:
MINUTES:	11 vs. Morehead State, 11/11/22	MINUTES:

				Field Goals		3-Point		F-Throws		Rebounds									Scoring	
SEASON	TEAM	GP-GS	MIN/AVG	FG-FGA	FG%	3FG-3FGA	3FG%	FT-FTA	FT%	OFF	DEF	тот	AVG	PF-FO	A	то	BLK	STL	PTS	AVG
2022-23	UK	7-0	32/4.6	0-3	.000	0-1	.000	4-4	1.000	0	2	2	0.3	3-0	2	3	0	1	4	0.6
тот	۹L	7-0	32/4.6	0-3	.000	0-1	.000	4-4	1.000	0	2	2	0.3	3-0	2	3	0	1	4	0.6



## **ZENNIA THOMAS** #24 • FORWARD • FR • 6-2

#### LYNDHURST, OHIO / WARRENSVILLE HEIGHTS HS

#### 2022-23 (FRESHMAN)

Had a rebound against UNC-Greensboro ... Scored her first career field goal against Dayton in the Bahamas, adding a rebound ... Recorded a point and two rebounds against Bellarmine ... Had her first career rebound against Coastal Carolina ... Made her collegiate debut against Morehead State, playing for more than two minutes ... Came in for one play in Kentucky's exhibition game against Pikeville.



zenniathomas

#### ThomasZennia

22-23 0
10+ Points
15+ Points
20+ Points
25+ Points
30+ Points
35+ Points
40+ Points
Made 3+ 3FG
10+ Rebs
Double-dbls
3+ Assists
2+ Steals
Led UK in Pts
Led UK in Rebs
Led UK in Asts
Led UK in Stls
Led UK in Blks

C	AREER HIGHS		
POINTS:	2 vs. Dayton, 11/23/22		POINTS:
FGM:	1 vs. Dayton, 11/23/22		FGM:
FGA:	2 vs. Dayton, 11/23/22		FGA:
FTM:	1 vs. Bellarmine, 11/17/22		FTM:
FTA:	2 vs. Bellarmine, 11/17/22		FTA:
3FGM:			3FGM:
3FGA:			3FGA:
O-REBOUNDS:	1 vs. Coastal Carolina, 11/13/22		O-REBOUNDS:
D-REBOUNDS:	2 vs. Bellarmine, 11/17/22		D-REBOUNDS:
TOTAL REBOUNDS:	2 vs. Bellarmine, 11/17/22		TOTAL REBOUNDS
Assists:			Assists:
BLOCKS:			BLOCKS:
STEALS:			STEALS:
MINUTES:	5 vs. Coastal Carolina, 11/13/22		MINUTES:
		I	

	SEASON HIGHS
Points:	2 vs. Dayton, 11/23/22
FGM:	1 vs. Dayton, 11/23/22
FGA:	2 vs. Dayton, 11/23/22
FTM:	1 vs. Bellarmine, 11/17/22
FTA:	2 vs. Bellarmine, 11/17/22
3FGM:	
3FGA:	
O-REBOUNDS:	1 vs. Coastal Carolina, 11/13/22
D-REBOUNDS:	2 vs. Bellarmine, 11/17/22
Total Rebounds:	2 vs. Bellarmine, 11/17/22
Assists:	
BLOCKS:	
STEALS:	
Minutes:	5 vs. Coastal Carolina, 11/13/22

**BIO/GBG STATS** 

Field Goals				3-Point F-Throws			R					Scoring						
SEASON	TEAM	GP-GS	MIN/AVG	FG-FGA	FG%	3FG-3FGA	3FG%	FT-FTA	FT%	OFF [	DEF 1	ΓΟΤ Ανα	FF-FO	Α	TO E	BLK	STL	PTS AVG
2022-23	UK	5-0	19/3.8	1-3	.333	0-0	.000	1-4	.250	2	3	5 1.0	2-0	0	1	0	0	3 0.6
TOTA	L	5-0	19/3.8	1-3	.333	0-0	.000	1-4	.250	2	3	5 1.0	2-0	0	1	0	0	3 0.6



rachel2beauty

EXTRA STATS ...

## **ADEBOLA ADEYEYE** #25 • FORWARD • GR • 6-2

**BRAMPTON, ONTARIO / THE ROCK SCHOOL / BUFFALO** 

#### 2022-23 (GRADUATE)

Led Kentucky with eight rebounds at Florida, adding six points and a steal ... Had a couple timely pull-up jumpers against then-No. 1/1 South Carolina, scoring four points, adding four rebounds, an assist and a steal ... Had eight points and seven rebounds at Georgia, adding an assist and a steal ... Recorded two points, two rebounds, two blocks, two steals and an assist at Missouri ... Had six points and six rebounds against Ohio, added an assist ... Recorded four points and four rebounds against then-NR/RV FGCU, adding a block ... Had four steals against UNC-Greensboro, adding eight points on 4-of-4 shooting, five rebounds and an assist ... Scored four points against Dayton in the Bahamas, adding three rebounds and a steal ... Earned her first Kentucky start against then-No. 14/14 Virginia Tech in the Bahamas, recording two points, five rebounds, two assists and a steal ... Recorded six points against Bellarmine, adding five rebounds ... Contributed six points against Coastal Carolina, adding two rebounds ... Scored four points and recorded seven rebounds against Morehead State, adding three steals and an assist ... Recorded nine rebounds in the season opener against Radford, adding six points ... Had 15 rebounds in Kentucky's exhibition game against Pikeville, adding eight points, three assists and a steal.

	22-23	Career	ad
10+ Points		22	
15+ Points		7	
20+ Points			
25+ Points			
30+ Points			
35+ Points			
40+ Points			
Made 3+ 3FG			
10+ Rebs		12	
Double-dbls		6	
3+ Assists			
2+ Steals	2	16	
Led UK in Pts			
Led UK in Reb	s 3	3	
Led UK in Ast	S		
Led UK in Stls	1	1	
Led UK in Blks	5 2	2	

	CAREER HIGHS
POINTS:	17 AT AKRON, 3/02/22
FGM:	<u>8 (4x)</u>
FGA:	14 vs. Oklahoma, 11/21/21
FTM:	5 (2x) last vs. Miami (OH), 2/26/20
FTA:	8 AT WESTERN MICH., 2/12/20
3FGM:	
3FGA:	1 AT AKRON, 3/04/20
O-REBOUNDS:	9 vs. Oklahoma, 11/21/21
D-REBOUNDS:	10 vs. Eastern Mcihigan, 1/18/20
TOTAL REBOUNDS:	14 (2x) last vs. Eastern Mich., 1/18/20
Assists:	2 (5x) last vs. Virginia Tech, 11/21/22
BLOCKS:	4 vs. Toledo, 1/23/21
STEALS:	4 (2x) last vs. UNC-Greensboro, 12/04/22
MINUTES:	33 vs. Eastern Michigan, 1/18/20

	SEASON HIGHS
POINTS:	8 (2x) last at Georgia, 01/05/23
FGM:	4 (2x) last at Georgia, 01/05/23
FGA:	7 vs. Dayton, 11/23/22
FTM:	2 (5x) last at Florida, 01/15/23
FTA:	4 at Florida, 01/15/23
3FGM:	
3FGA:	
O-REBOUNDS:	4 vs. Virginia Tech, 11/21/22
D-REBOUNDS:	7 vs. Radford, 11/07/22
TOTAL REBOUNDS:	9 vs. Radford, 11/07/22
Assists:	2 vs. Virginia Tech, 11/21/22
BLOCKS:	2 at Missouri, 12/29/22
STEALS:	4 vs. UNC-GREENSBORO, 12/04/22
MINUTES:	26 vs. South Carolina, 01/12/23

**BIO/GBG STATS** 

				Field G	oals	3-Poir	nt	F-Thre	ows		Rebo	unds							Sco	ring
SEASON	TEAM	GP-GS	MIN/AVG	FG-FGA	FG%	3FG-3FGA	3FG%	FT-FTA	FT%	OFF	DEF	тот	AVG	PF-FO	Α	то	BLK	STL	PTS	AVG
2018-19	UB	33-24	352/10.7	27-61	.443	0-0	.000	13-21	.619	42	58	100	3.0	70-0	3	26	12	11	67	2.0
2019-20	UB	31-23	612/19.7	77-140	.550	0-1	.000	28-49	.571	95	110	205	6.6	111-8	13	38	14	15	182	5.9
2020-21	UB	24-19	413/17.2	51-90	.567	0-0	.000	19-34	.559	49	61	110	4.6	80-2	4	16	15	11	121	5.0
2021-22	UB	28-17	566/20.2	82-146	.562	0-0	.000	17-30	.567	78	94	172	6.1	93-6	9	22	16	23	181	6.5
2022-23	UK	19-5	319/16.8	29-53	.547	0-0	.000	11-18	.611	27	47	74	3.9	53-2	8	13	6	14	69	3.6
TOTAL F	OR UK	19-5	319/16.8	29-53	.547	0-0	.000	11-18	.611	27	47	74	3.9	53-2	8	13	6	14	69	3.6
тот	AL	135-88	2261/16.8	266-490	.543	0-1	.000	88-152	.579	291	370	661	4.9	407-18	37	115	63	74	620	4.6







#### **STANFORD, KY. / LINCOLN COUNTY HS**

#### 2022-23 (SENIOR)

Grabbed two rebounds and dished out an assist in five minutes at Georgia ... Made her first start this season against then-No. 24/23 Arkansas, recording two points, two blocks, a rebound and a steal ... Had six points and two rebounds at Missouri ... Scored four points against Ohio, adding an assist and a steal ... Had two assists and a rebound against UNC-Greensboro ... Huge defensively against Dayton in the Bahamas, adding two rebounds, two assists, a steal and a block ... Recorded one assist and one steal in two minutes of action against then-No. 14/14 Virginia Tech in the Bahamas ... Had a block and a steal against Bellarmine ... Scored four points against Coastal Carolina ... Had five points and two assists against Morehead State ... Scored four points in Kentucky's exhibition game against Pikeville, adding two assists and a rebound.

EXT	RA	ST/	<b>ATS</b>	

Emma_King34

Emma_King34

0

	22-23	Career
10+ Points		1
15+ Points		
20+ Points		
25+ Points		
30+ Points		
35+ Points		
40+ Points		
Made 3+ 3FG	ì	
10+ Rebs		
Double-dbls		
3+ Assists		5
2+ Steals		1
Led UK in Pts		
Led UK in Rel	bs	
Led UK in Ast	S	1
Led UK in Stl	5	1
Led UK in Blk	s 2	4

	CAREER HIGHS
POINTS:	10 vs. Auburn, 1/25/22
FGM:	5 vs. Auburn, 1/25/22
FGA:	13 vs. Auburn, 1/25/22
FTM:	2 v(2x) last vs. Ohio, 12/21/22
FTA:	2 (6x) last vs. Ohio, 12/21/22
<u>3FGM:</u>	2 vs. Mount St. Mary's, 11/05/19
<u>3FGA:</u>	8 at Vanderbilt, 1/27/22
O-REBOUNDS:	2 at Vanderbilt, 1/27/22
D-REBOUNDS:	3 (2x) last vs. Auburn, 1/25/22
TOTAL REBOUNDS:	4 vs. Auburn, 1/25/22
Assists:	4 at Alabama, 2/13/22
BLOCKS:	2 (4x) last vs. Arkansas, 01/01/23
STEALS:	2 vs. Vanderbilt, 2/17/22
Minutes:	33 at LSU, 1/30/22

-	SEASON HIGHS
POINTS:	6 at Missouri, 12/29/22
FGM:	3 at Missouri, 12/29/22
FGA:	8 vs. Coastal Carolina, 11/13/22
FTM:	2 vs. Оню, 12/21/22
FTA:	2 vs. Оню, 12/21/22
3FGM:	1 vs. Morehead State, 11/11/22
3FGA:	4 vs. Morehead State, 11/11/22
O-REBOUNDS:	
D-REBOUNDS:	2 (3x) last at Georgia, 01/05/23
TOTAL REBOUNDS:	2 (3x) last at Georgia, 01/05/23
ASSISTS:	2 (3x) last vs. UNC-Greensboro, 12/04/22
BLOCKS:	2 vs. Arkansas, 01/01/23
STEALS:	1 (5x) last vs. Arkansas, 01/01/23
MINUTES:	18 (2x) last vs. Coastal Carolina, 11/13/22

				Field Goals		3-Point		F-Throws		Rebounds									Scoring	
SEASON	TEAM	GP-GS	MIN/AVG	FG-FGA	FG%	3FG-3FGA	3FG%	FT-FTA	FT%	OFF	DEF	тот	AVG	PF-FO	Α	то	BLK	STL	PTS	AVG
2019-20	UK	15-0	105/7.0	7-31	.226	4-19	.211	3-5	.600	0	3	3	0.2	11-0	6	4	0	2	21	1.4
2020-21	UK	5-2	44/8.8	0-12	.000	0-4	.000	2-2	1.000	0	5	5	1.0	5-0	5	4	0	2	2	0.4
2021-22	UK	26-2	359/13.8	26-78	.333	3-32	.094	3-5	.600	6	26	32	1.2	23-0	31	29	8	9	58	2.2
2022-23	UK	16-1	146/9.1	9-36	.250	1-18	.056	2-2	1.000	0	10	10	0.6	9-0	12	13	4	5	21	1.3
TOTAL		62-5	654/10.6	42-157	.268	8-73	.110	10-14	.714	6	44	50	0.8	48-0	54	50	12	18	102	1.6