



# Kentucky Wildcats VS. No. 7/6 LSU Tigers

January 8 at 2 p.m. ET Rupp Arena (20,500) in Lexington, Ky.

UK Athletics Communication and Public Relations  $\cdot$  (859) 396-0368  $\cdot$  UKathletics.com Cami Moore  $\cdot$  (859) 396-0368  $\cdot$  camiranmoore@uky.edu



TV - SEC Network+ PBP: Darren Headrick Radio - UK Sports Network PBP: Darren Headrick 630AM WLAP (Lexington) **Live Stats** kentuckystats.com

Tickets (home games) UKathletics.com/tickets Reserved - \$10 General Admission - \$8 Kids/Seniors - \$5 Follow the Cats
Twitter: @KentuckyWBB
Instagram: @KentuckyWBB
Facebook: /KentuckyWBB

# **2022-23 KENTUCKY SCHEDULE**

Novembe	er		
2	PIKEVILLE (EXH)		W, 93-45
7	RADFORD	SEC NETWORK+	W, 82-78
11	MOREHEAD STATE	SEC NETWORK+	W, 73-48
13	COASTAL CAROLINA	SEC NETWORK+	W, 79-53
17	BELLARMINE	SEC NETWORK+	W, 63-45
21	vs. #14/14 Virginia Tech^	FloHoops	L, 82-74
23	vs. Dayton^	FloHoops	W, 70-44
Decembe			
4	UNC-GREENSBORO	SEC NETWORK+	W, 82-56
7	at Minnesota	Big Ten Network+	W, 80-74
11	RV/#24 LOUISVILLE	ESPN	L, 86-72
16	MURRAY STATE	SEC NETWORK	L, 51-44
18	NR/RV FGCU	SEC NETWORK+	L, 69-63
21	OHIO UNIVERSITY	SEC NETWORK+	W, 95-86
29	at Missouri*	SEC Network	Ĺ, 74-71
			_,
January			
1	#24/23 ARKANSAS*	SEC NETWORK+	L, 71-50
5	at Georgia*	SEC Network	L, 64-60
8	LSU*	SEC NETWORK+	2 P.M.
12	SOUTH CAROLINA*	SEC NETWORK+	7 P.M.
15	at Florida*	SEC Network	3 p.m.
22	at Mississippi State*	SEC Network	1 p.m.
26	AUBURN*	SEC NETWORK+	7 P.M.
29	MISSOURI*	SEC NETWORK	3 P.M.
February			
2	at South Carolina*	SEC Netowork	7 p.m.
9	ALABAMA*	SEC NETWORK+	7 P.M.
13	at Ole Miss*	SEC Network	7 p.m.
16	GEORGIA*	SEC NETWORK+	7 P.M.
19	at Vanderbilt*	SEC Network+	3 p.m.
23	at Texas A&M*	SEC Network	7 p.m.
26	TENNESSEE*	SEC NETWORK	2 P.M.
March			
1-5	SEC Tournament	SEC Network	
15-16	NCAA First Four		
17-20			
	NCAA First, Second Rounds		
24-27	NCAA Regionals		
31	NCAA Final Four		
April			
2	NCAA Championship		



**BOLD / ALL CAPS** – Home game

^ – Baha Mar Hoops Pink Flamingo Championship

\* - SEC game



Record: 8-7, 0-3 SEC Home: 6-4 | Away: 1-2 | Neutral: 1-1 Ranking: NR (AP) / NR (Coaches) Last Game: def. by Georgia (A), 64-60 Head Coach: Kyra Elzy (Tennessee, '99/'01)

Overall: 45-28 (.616) (Third Season) at UK: 45-28 (.616) (Third Season)



Record: 15-0. 3-0 SEC

Home: 9-0 | Away: 2-0 | Neutral: 4-0 Ranking: 7th (AP) / 6th (Coaches) Last Game: def. Texas A&M (H), 74-34 Head Coach: Kim Mulkey (LA Tech, '84) Overall: 672-110 (.859) (22nd Season) at LSU: 41-6 (.872) (Second Season)

# **QUICK FACTS**

- The University of Kentucky women's basketball team is in its 49th season in 2022-23, holding a 890-576 (.607) overall record.
- Kentucky is coming off a loss tough loss at Georgia, 64-60, at Stegeman Coliseum in Athens, Georgia, last Thursday. The Wildcats led the Lady Bulldogs for more than 28 minutes in the game, shooting 44.0 percent, knocking down eight 3-pointers and outrebounding them, 34-27, but the Cats allowed the Dogs to make a 23-13 run in the fourth guarter.
- The Wildcats have an 8-7 overall record and a 0-3 conference record this season, with Benton leading the team in scoring with 16.7 points per game. She has scored in double digits in every game that she has played in this season, and she just eclipsed 1,000 career points at Georgia. Jada Walker, who has led UK in scoring in five games this season, is also averaging double-digit scoring with 12.9 points per game.
- The Wildcats are ranked first in the Southeastern Conference and 12th nationally in turnovers forced per game (22.4) and first in the league and 32nd nationally in turnover margin (4.93). The Cats have outscored their opponents, 345-247, in points off turnovers, while more than 32.6 percent of their points scored this season have been off turnovers.
- Kentucky is wreaking havoc on that side of the ball, with the league's top three leaders in steals per game, including Walker (1st, 2.47), Benton (2nd, 2.21) and Maddie Scherr (3rd, 2.20).
- Of Kentucky's 398 field goals this season, 61.3 percent have been complemented with an assist, as UK is fourth in the SEC in assists per game (16.3). Scherr has done a bulk of the work, ranking second in the league in assists per game (5.2).
- UK is fourth in the SEC in field-goal percentage (70.9), while it is shooting 81.6 percent from the line over the last four games (80of-98).
- The Wildcats are coming off a historical run last season, claiming the 2022 SEC Women's Basketball Tournament title when, defeating No. 1 South Carolina, 64-62, at Bridgestone Arena in Nashville, Tennessee, last March.





# **2022-23 KENTUCKY ROSTER**

			<u> </u>	IUN	1ERICAL
No.	Name	Pos.	CI.	Ht.	Hometown / High School / Previous College
0	Tionna Herron	С	6-4	Fr.	Desoto, Texas / Desoto High School
1	Robyn Benton	G	5-9	Gr.	Conyers, Ga. / Greater Atl. Christian Aca. / Auburn
2	Saniah Tyler	G	5-6	Fr.	Florissant, Mo. / Incarnate Word Academy
3	Kennedy Cambridge	G	5-8	Fr.	Nashville, Tenn. / Ensworth HS
4	Eniya Russell	G	6-1	Jr.	Baltimore, Md. / Saint Vincent Pallotti HS / S. Carolina
5	Blair Green	G	6-2	Gr.	Harlan County, Ky. / Harlan County HS
11	Jada Walker	G	5-7	So.	Richmond, Va. / Henrico HS
13	Ajae Petty	F	6-3	Jr.	Baltimore, Md. / Baltimore Polytechnic Inst. / LSU
20	Amiya Jenkins	G	5-10	Fr.	Lawrenceburg, Ky. / Anderson County HS
21	Nyah Leveretter	F	6-3	Jr.	Blythewood, S.C. / Westwood HS
22	Maddie Scherr	G	5-11	Jr.	Florence, Ky. / Ryle HS / Oregon
23	Cassidy Rowe	G	5-6	Fr.	Virgie, Ky. / Shelby Valley HS
24	Zennia Thomas	F	6-2	Fr.	Lyndhurst, Ohio / Warrensville Heights HS
25	Adebola Adeyeye	F	6-2	Gr.	Brampton, Ontario / The Rock School / Buffalo
34	Emma King	G	5-10	Sr.	Stanford, Ky. / Lincoln County HS

			AL	PH	ABETICAL
No.	Name	Pos.	CI.	Ht.	Hometown / High School / Previous College
25	Adebola Adeyeye	F	6-2	Gr.	Brampton, Ontario / The Rock School / Buffalo
1	Robyn Benton	G	5-9	Gr.	Conyers, Ga. / Greater Atl. Christian Aca. / Auburn
3	Kennedy Cambridge	G	5-8	Fr.	Nashville, Tenn. / Ensworth HS
5	Blair Green	G	6-2	Gr.	Harlan County, Ky. / Harlan County HS
0	Tionna Herron	С	6-4	Fr.	Desoto, Texas / Desoto High School
20	Amiya Jenkins	G	5-10	Fr.	Lawrenceburg, Ky. / Anderson County HS
34	Emma King	G	5-10	Sr.	Stanford, Ky. / Lincoln County HS
21	Nyah Leveretter	F	6-3	Jr.	Blythewood, S.C. / Westwood HS
13	Ajae Petty	F	6-3	Jr.	Baltimore, Md. / Baltimore Polytechnic Inst. / LSU
23	Cassidy Rowe	G	5-6	Fr.	Virgie, Ky. / Shelby Valley HS
4	Eniya Russell	G	6-1	Jr.	Baltimore, Md. / Saint Vincent Pallotti HS / S. Carolina
22	Maddie Scherr	G	5-11	Jr.	Florence, Ky. / Ryle HS / Oregon
24	Zennia Thomas	F	6-2	Fr.	Lyndhurst, Ohio / Warrensville Heights HS
2	Saniah Tyler	G	5-6	Fr.	Florissant, Mo. / Incarnate Word Academy
11	Jada Walker	G	5-7	So.	Richmond, Va. / Henrico HS

# **Coaching Staff**

**Head Coach:** Kyra Elzy (Tennessee, 1999, 2001) – 3rd season, 11th at Kentucky **Assoc. Head Coach:** Niya Butts (Tennessee, 2000; Tennessee Tech, 2002) – 2nd season, 12th at UK **Assistant Coach:** Amber Smith (Kentucky, 2011) – 5th season, 12th at UK (*player/support staff*) **Assistant Coach:** Jen Hoover (Wake Forest, 1991) – 1st season

# **PRONUNCIATION**

**ADEBOLA ADEYEYE ADD-IE-BOLA ADD-IE-YAY-YAY TIONNA HERRON TEA-ON-UH HAIR-IN AMIYA JENKINS UH-ME-UH NYAH LEVERETTER NIGH-UH LEV-ER-ETT-ER ENIYA RUSSELL EH-NIGH-UH MADDIE SCHERR SHEER ZENNIA THOMAS** ZE-NIGH-UH **SANIAH TYLER** SUH-NIGH-UH

# **BY CLASS**

# Graduate Students (3)

Adebola Adeyeye Robyn Benton Blair Green

# Seniors (1)

Emma King

# Juniors (4)

Nyah Leveretter Ajae Petty Eniya Russell Maddie Scherr

# Sophomores (1)

Jada Walker

# Freshmen (6)

Kennedy Cambridge
Tionna Herron
Amiya Jenkins
Cassidy Rowe
Zennia Thomas
Saniah Tyler

# **BY HEIGHT**

5-6	Cassidy Rowe
	Saniah Tyler
5-7	Jada Walker
5-8	Kennedy Cambridge
5-9	Robyn Benton
5-10	Amiya Jenkins
	Emma King
5-11	Maddie Scherr
6-1	Eniya Russell
	Adebola Adeyeye
	Blair Green
	Zennia Thomas
6-3	Nyah Leveretter
	Ajae Petty
	Tionna Herron





# 2022-23 KENTUCKY TV / RADIO CHART



C - 6-4 - Fr.

Desoto, Texas



G - 5-9 - Gr. Conyers, Ga. (Greater Atlanta Christian/Auburn)



G - 5-6 - Fr. Florissant, Mo. (Incarnate Word Academy)



G - 5-8 - Fr. Nashville, Tenn. (Ensworth HS)

CAMBRIDGE



G - 6-1 - Jr. Baltimore, Md. (Saint Vincent Pallotti HS/ South Carolina)



G - 6-2 - Gr. Harlan County, Ky. (Harlan County HS)



Richmond, Va.



F - 6-3 - Jr. Baltimore, Md. (Baltimore Polytechnic Inst./LSU)



G - 5-10 - Fr. Lawrenceburg, Ky. (Anderson County HS)



F - 6-3 - Jr. Blythewood, S.C. (Westwood HS)



G - 5-11 - Jr. Florence, Ky. (Ryle HS/Oregon)



G - 5-6 - Fr. Virgie, Ky. (Shelby Valley HS)



F - 6-2 - Fr. Lyndhurst, Ohio (Warrensville Heights HS)



F - 6-2 - Gr. Brampton, Ontario (The Rock School/Buffalo)



G - 5-10 - Sr. Stanford, Ky. (Lincoln County HS)



Head Coach Third Season (11th Overall at Kentucky)



Associate Head Coach Seventh Season (12th Overall at Kentucky)



Assistant Coach Fifth Season (12th Overall at Kentucky)



Assistant Coach First Season (First Overall at Kentucky)



Assistant Athletics Director Director of Operations Ninth Season (14th Overall at Kentucky)





# **NATIONAL POLLS (WEEK NINE)**

	THE ASSOCIATED PRESS TOP 25	
1	South Carolina	13-0
2	Stanford	14-1
3	Ohio State	15-0
4	Notre Dame	12-1
4 5	UConn	11-2
6	Indiana	13-1
7	LSU	14-0
8	Utah	14-0
9	Virginia Tech	12-2
10	NC State	12-2
11	Iowa State	9-2
12	UCLA	13-2
13	Maryland	11-3
14	Michigan	12-2
15	Arizona	12-1
16	lowa	11-4
17	Oklahoma	11-1
18	Oregon	11-3
19	Duke	13-1
20	Gonzaga	14-2
21	Kansas	11-1
22	North Carolina	9-4
23	Baylor	10-3
24	St. John's	13-0
25	Creighton	9-4

Other UK opps receiving votes: Arkansas 24, Tennessee 2

	USA TODAY/COACHES PRESEASON TOP 25	
1	South Carolina	14-0
2	Stanford	15-1
3	Ohio State	15-0
4	Notre Dame	12-1
5 6	UConn	11-2
6	LSU	14-0
7	Indiana	13-1
8	Utah	14-0
9	NC State	12-2
10	Virginia Tech	12-2
11	Iowa State	9-2
12	Iowa	11-4
13	Arizona	12-2
14	Maryland	12-3
15	UCLA	13-2
16	Oklahoma	11-1
17	Oregon	11-3
18	North Carolina	9-4
19	Michigan	12-2
20	Gonzaga	14-2
21	Baylor	10-3
22	Duke	13-1
23	St. John's	13-0
24	Creighton	9-4
25	Kansas	11-1

Other UK opps receiving votes: Arkansas 44, Florida Gulf Coast 20, Louisville 9

	WEEK-BY-WEEK	
DATE	AP	COACHES
Preseason		RV
Week 2		
Week 3		
Week 4		
Week 5		
Week 6		
Week 7		
Week 8		
Week 9		

# BY THE BIG BLUE NUMBERS

Kentucky natives on the team

wins in Kentucky Women's Basketball history

number of wins for Kentucky inside Memorial Coliseum

former Miss Kentucky Basketballs on the team

percent graduation rate for four-year players under Coach Elzy at Kentucky

years of collegiate coaching experience as a full-time assistant or head coach for Elzy, Butts, Smith and Hoover combined

wins by Kyra Elzy as head coach of the Kentucky Wildcats

straight semesters with a overall team GPA above a 3.0

number of newcomers on the team

straight seasons ranking top 25 in national attendance

NCAA Tournament appearances since 2009-10 season

Kyra Elzy is the eighth head coach in program history





# **GAME NOTES**

# THE KENTUCKY-LSU SERIES

# **INSIDE THE SERIES**

- Kentucky trails in the all-time meetings with LSU, 18-35, in a series that began in 1982.
  - UK trails LSU, 11-9, in games played in Lexington.
- The Wildcats have won six of the last nine meetings with the Tigers, including three of the last five.
  - The Cats last defeated the Tigers on March 4, 2022, 78-63, in the 2022 SEC Tournament Quarterfinal.
  - The Tigers last defeated the Cats on Jan. 30, 2022, 78-69, in Baton Rouge.

### LAST TIME AGAINST LSU

- Former Wildcat Rhyne Howard scored 32 points as seventh-seeded Kentucky topped second-seeded LSU, 78-63, on March 4, 2022, in the 2022 SEC Women's Basketball Tournament Quarterfinals at Bridgestone Arena in Nashville, Tennessee.
  - The triumph marked Kentucky's eighth straight in a 10-game win series.
  - Howard hit 11-of-18 from the floor, including six of eight from behind the arc, and made all four of her free throws on her way to 32 points. In addition, she had three rebounds, three assists and two blocks.
- Former Wildcat Dre'una Edwards had a double-double with 13 points and 10 rebounds, while Treasure Hunt had 13 points.
- Makes from behind the arc was one of the big keys to the win.
  - The Cats hit nine of 19 (47.4 percent) from behind the arc, while the Tigers made just three of 10 (30.0 percent) of its long-range shots.

# **KENTUCKY VS. RANKED OPPONENTS**

- The Wildcats are 81-233 all-time against ranked opponents.
  - UK is 0-3 against ranked opponents this season.
    - In its last ranked game of the season, Kentucky fell to then-No. 24/23 Arkansas, 71-50, in Memorial Coliseum on Jan. 1.
- Kentucky went 4-7 against ranked teams in 2021-22, including defeating three of its last four ranked opponents of the season.
  - The Wildcats' latest ranked win was against then-No. 1 South Carolina, 64-62, to win the 2022 Southeastern Conference Tournament in Nashville, Tennessee, on March 6, 2022.
    - That was also Kentucky's last ranked win when UK was unranked.
- Kentucky is 4-21 all-time against a ranked-LSU team.

# WHAT KYRA ELZY IS PREACHING RIGHT NOW...

- You have to have a "built different" mentality.
- I'm not coaching effort; they want to win.
- We have been knocked down, but we are not out.
- Stay the course, we are doing some good things.
- You win together, you lose together.
- We brought 10 new people into the fold and we still have solid team chemistry.

# PRIMETIME OR SHOWTIME

- Her nickname is primetime, but coach calls her showtime.
  - Regardless of what you call her, Robyn Benton is known for turning on in big moments.
- The graduate guard has scored in double digits in all 14 games that she has played in this season, and she has led Kentucky in scoring in seven games in 2022-23.
  - Before this season, she had only led UK in scoring on two instances.
- She eclipsed 1,000 career points at Georgia on Jan. 5.
  - She would be the only current Wildcat with at least 1,000 career points.
- Fun Fact: Benton has a degree in broadcast journalism and is currently working on a masters in business administration.

# **PROBABLE STARTERS**



Returned to game action at Georgia on Jan. 5 after a finger dislocation sustained at Missouri on Dec. 29 ... Joined the 1,000-point club after 19 points at Georgia ... Has scored in double digits in all 14 games this season ... Has made a 3-pointer in the last nine straight games ... Has made three-plus steals in the last two straight games.



BLAIR (	GREEN   G	GR.   6-2		
PPG	RPG	APG	SPR	MPG
9.6	2.8	0.9	0.5	27.0

Led Kentucky in scoring for the second time this season in SEC home opener against Arkansas on Jan. 1 ... Has scored in double digits in three of the last games ... Had made an assist and a steal in the last three straight games ... Sat out last season with a ruptured Achilles.



JADA V	VALKER   G	SO   5-7		
PPG	RPG	APG	SPR	MPG
28.7	3.0	3.8	2.5	28.7

Leading the conference in steals (37) and steals per game (2.5) ... Has dished out at least two assists in five straight games ... Has scored in double digits in 11 games this season ... Recorded first career double-double on points (21) and assists (10) against Coastal Carolina on Nov. 13.



NYAHI	LEVERETTER	R   F   JR   6	5-3	
PPG	RPG	SPG	BPR	MPG
2.4	3.9	0.4	0.9	17.7

Coming off a career-high tying nine rebounds in SEC home opener against Arkansas on Jan. 1, adding five points, a block and a steal ... Has made a block in the last three straight games ... Has four games this season making at least two blocks.



MADDIE	SCHERR	G   JR	5-11	
PPG	RPG	APG	SPR	MPG
7.9	5.8	5.2	2.2	30.6

Coming off 12 points, six rebounds, six assists, three steals and a block at Georgia ... Second in the SEC with 5.2 assists per game ... Has dished out at least three assists in 13 games this season ... Leads Kentucky with an active streak of six straight games recording a steal.





### **KENTUCKY'S RECORD WHEN...** ALL SEC Leading or tied at halftime 0 - 1Trailing at halftime Shoot 50 percent or higher 0-6 0-2 2-0 0-0 Shoot 60 percent or higher 0-0 0-0 6-7 4-1 0-3 0-0 Shoot less than 50 percent Shoot higher percentage than opp. Shoot lower percentage than opp 4-6 0-3 Opp. shoot worse than 50 percent 6-7 0-3 Opp. shoot 50 percent or higher 2-0 0-0 Opp. shoot 60 percent or higher 1-0 0-2 0-0 0-1 Score less than 60 points 8-5 7-3 0-2 Score 60 or more points Score 70 or more points Score 80 or more points 4-0 0-0 Score 90 or more points 1-0 0-0 0-0 Score 100 or more points 0-0 Opp. score less than 50 points 3-0 0-0 0-3 Opp. score 50 or more points 0-3 Opp. score 60 or more points 3-4 1-2 0-2 0-0 Opp. score 70 or more points Opp. score 80 or more points 0-0 0-0 Opp. score 90 or more points 0-0 Opp. score 100 or more points 0-0 Outrebound or same as opponent Outrebounded by opponent 2-4 0-1 7-4 Commit fewer turnovers than opp 0 - 10-0 0-0 Commit same turnovers as opp. Commit more turnovers than opp Commit single digit turnovers 0-0 0-0 Force 20 or more turnovers 7-3 0-2 4-1 Force 25 or more turnovers 0-12-0 Force 30 or more turnovers 0-0 3-3 Make 6 or more 3-pointers 0-2 Make 5 or fewer 3-pointers Opp. make 6 or more 3-pointers Opp. make 5 or fewer 3-pointers 3-3 5-4 0-2 0-13-5 0-2 Game decided by 10 pts or less: Game decided by 1-5 pts: Game decided by 6-10 pts: 0-1 Game decided by 11-15 pts: 0-0 Game decided by 16+ pts: 5-1 0 - 10-0 0 - 0Overtime games: Televised games: 7-6 SEC Network+ Big Ten Network+ 1-0 N/A 0-0 0-0 ESPN2 0-0 0-0 0-1 **ESPN** 0-0 SEC Network Games vs. AP ranked opponents: Games vs. AP Top 10 0-0 0-0 Games following a loss: 0-2 2-4 5-3 Games following a win: 0-1 More points in the paint than opp.: 0-0 Fewer points in the paint than opp.: 2-4 0-3 0-1 Same points in the paint than opp.: 0 - 00-1 0-2 More points off turnovers 8-2 Fewer points off turnovers: 0-0 Same points off turnovers: More bench points than opp.: 7-3 0-0 Fewer bench points than opp.: 0 - 30-0 0-0 Same bench points as opp. More 2nd-chance points than opp.: 6-3 0-0 Fewer 2nd-chance points than opp.: Same 2nd-chance points as opp. 0-1 0-3 8-7 At least one UK player scores 10+: 8-7 At least two UK players score 10+: 0 - 3At least three UK players score 10+ 7-3 0-1 At least four UK players score 10+: At least five UK players score 10+: 1-0 0-0 At least six UK players score 10+: At least seven UK players score 10+: 0 - 00-0 0 - 00-0 At least eight UK players score 10+: 0-0 0-0 On Monday: On Tuesday: 0-0 0-0 0-0 0-2 On Wednesday: 3-0 1-2 On Thursday: On Friday: 1-1 0-0 On Saturday: 0-0 0-0 On Sunday: 2-3 5-1 In November: 0-0 3-4 0-1 0-2 In December: 0-2 In January: In February: 0-0 0-0 In March: In April: 0-0

# **RING SEASON**

- A 2022 SEC Championship ring simply wasn't enough for Blair Green, so she added another.
- University of Kentucky men's basketball guard CJ Fredrick proposed to Green over the Christmas break.
  - The two hit it off in the training room last season, both recovering from injuries, and they have been inseparable ever since.

# **WORK IN PROGRESS**

# "ROLL UP YOUR SLEEVES & EARN YOUR BLUE"

- After Kentucky's loss to Murray State on Dec. 16, head coach Kyra Elzy had a message to her team, "Roll up your sleeves and earn your blue."
- That very next day, and every practice and shootaround until Monday, Dec. 26 (when they earned their blue), the team wore solid black and solid green jerseys.

### IT'S THE SMALL THINGS...

- In three of Kentucky's toughest losses this season, you can point to just a couple of "small things" that ended up making the biggest difference in the game.
  - On Nov. 21, the Wildcats tied the then-No. 14/14 Hokies in scoring in the second quarter and outscored the Hokies in both the third and the fourth quarters. However, Kentucky struggled to find offensive rhythm (which then affected them on the defense) in the first quarter after committing six fouls in the first 10 minutes, including two players with two fouls apiece, sending them both to the bench early in the game.
  - On Dec. 12, in Kentucky's second loss of the season to then-RV/No. 24 Louisville, the Cardinals went to the line 18 more times than the Wildcats did. Aside from that, UK made two more field goals than UofL did, and five more 3-pointers than UofL did. UK also outscored UofL in second-chance points, fastbreak points and bench points, and tied UofL in turnover points and paint points.
  - On Dec. 29, Kentucky held a 12-point lead at Missouri in the first quarter. In fact, the Wildcats outscored the Tigers in the first, third and fourth quarters. They tied in field-goal makes and made three more 3-pointers than the Tigers. However, UK was outrebounded by Mizzou, 41-27, and was outscored, 19-5, on second-chance points. Missouri also made it to the line 10 more times than Kentucky did.

# WE DON'T MAKE IT EASY

- Of Kentucky's six losses this season...
  - Four of those six losses were by 10 points or less.
  - Four of those six losses were to teams either ranked or receiving votes in one or both of the national polls.
  - In three of those six losses, Kentucky tied or led its opponent in the second half.

# SKKRRRTT SKKRRRTT, ROAD WIN

- Kentucky defeated Minnesota, 80-74, on Dec. 7 at Williams Arena in Minneapolis, Minn.
  - The Wildcats defeated their first Big Ten Conference opponent in a true road game since Dec. 1, 2004, when Kentucky won at Northwestern, 70-63.
  - The Wildcats scored their most points in a true road game against a Power Five nonconference opponent (80) since Nov. 19, 1998 at Ohio State (92).
- Four Wildcats scored in double digits for the first time this season, as the Cats scored at least 80 points for the third time this season (their 3-0 this season when scoring at least 80 points).
  - Jada Walker led with 19 points, while Robyn Benton scored 18 points, including 12 points in the third quarter. Ajae Petty had a career-high 16 points (and 12 rebounds for her second straight double-double), as Blair Green added 11 points.





# **BIG BLUE BAHAMAS (NOV. 19-25)**

# **KENTUCKY GOES 1-1**

- Kentucky rallied in the final three quarters against No. 14/14 Virginia Tech, but came up short, falling, 82-74, in the first game of the Baha Mar Hoops Pink Flamingo Championship.
  - The Wildcats trailed by 18 points entering the final period but outscored the Hokies, 25-15, in the stanza.
  - The Cats got 17 points from Jada Walker and 13 points from Robyn Benton. Ajae
     Petty had 12 points, while Maddie Scherr had six points, seven rebounds and four assists before fouling out.
- Kentucky earned a win over Dayton, 70-44, in its final game of the championship, as the Wildcats held the Flyers to the fewest amount of points they have held a team to all season.
  - Maddie Scherr had an outstanding all-around game for the Cats. She scored just five points but dished out 11 assists, grabbed eight rebounds and had four steals.
     Jada Walker had 11 points and three steals in the game.

### **FUN IN THE SUN**

- The Wildcats enjoyed seven days and six nights at the luxurious Baha Mar Resort in Nassau, The Bahamas, during the Thanksgiving week.
- While basketball was at the forefront of the "business trip," there was no shortage of free time to explore all that the resort had to offer - and there was plenty to explore!
  - With just a short walk from their rooms, the team and staff enjoyed half a dozen
    pools, the stunning shorelines, a beachfront waterpark, water activities, more
    restaurants than you can count on two hands and so much more.
- The team also enjoyed one dinner off the resort at "Twisted Lime," while they also recovered from all of their fun in the sun with a yoga session in the middle of their stav.
- The tropical triumph against Dayton made their Thanksgiving Day celebrations, the next
  day, all the more merrier, as the team and staff (and all the families that traveled, too,
  there was so many!) gathered for their last meal together on the island before departing Friday.

# AJAE PETTY STEPPIN' UP

# **PETTY IN PARADISE**

- Ajae Petty had a career outing in The Bahamas (Nov. 19-25).
- The junior transfer from LSU put together back-to-back, 12-point scoring games to tie her career high in scoring against both then-No. 14 Virginia Tech and Dayton.
  - It marked the first instance this season she had scored in double figures, doing it not once, but twice.
- During the championship, she also set career highs in field-goals made (6 vs. Tech), field-goal attempts (9 vs. Dayton), offensive rebounds (5 vs. Dayton) and minutes played (20 vs. Dayton).
  - She also tied her career high in assists (1 vs. Dayton) and steals (2 vs. Dayton).

# **KENTUCKY UNDER COACH ELZY**

(2021-Present) Total

Home Games	20 11
Mamarial Calisaum	76.0
Memorial Coliseum	
Rupp Arena	
Road Games	
Neutral Sites	5-4
SEC Games	
Home	
Road	
Nodu	0-10
Regular season, nonconference	21-8
Home	
Road	2-3
Neutral	1-1
vs. ranked teams in nonconference	2-4
SEC Tournament	
NCAA Tournament	1-2
Leading or tied at halftime	39-8
Trailing at halftime	5-20
Shoot 50 percent or higher	15-1
Shoot less than 50 percent	30-27
Shoot higher percentage than opp	30-5
Shoot lower percentage than one	15 22
Shoot lower percentage than opp	
Shooting same percentage as opp	0-0
Opp. shoots worse than 50 percent	41-23
Opp. shoots 50 percent or higher	3-5
Opp. shoots 50 percent or higher	0-11
Score 60 or more points	ΔΛ <sub>-</sub> 1Γ
See 2. 70	27.7
Score 70 or more points	3/-7
Score 80 or more points	
Score 90 or more points	7-0
Score 100 or more points	
Opp. scores 30 or fewer points	
Opp. scores 30 or fewer points	0-0
Opp. scores 40 or fewer points	1-0
Opp. scores 50 or fewer points	8-0
Opp. scores 60 or fewer points	21-3
Opp. scores 60 or more points	23-24
Opp. scores 70 or more points	
Opp. scores 80 or more points	
Opp. scores 90 or more points	0-1
Outrebounds or same as opponent	30-10
Outrebounded by opponent	15-18
Outrebounded by opponent	15-18
Outrebounded by opponentCommits fewer turnovers than opp	15-18 33-14
Outrebounded by opponent Commits fewer turnovers than opp Commits same turnovers as opp	15-18 33-14 1-0
Outrebounded by opponent	15-18 33-14 1-0 11-14
Outrebounded by opponent	15-18 33-14 1-0 11-14
Outrebounded by opponent	15-18 33-14 1-0 11-14 4-0 32-10
Outrebounded by opponent	15-18 33-14 1-0 11-14 4-0 32-10
Outrebounded by opponent	15-18 33-14 1-0 11-14 4-0 32-10 14-18
Outrebounded by opponent	15-18 33-14 1-0 11-14 4-0 32-10 14-18 17-16
Outrebounded by opponent. Commits fewer turnovers than opp	15-18 33-14 1-0 11-14 4-0 32-10 14-18 17-16
Outrebounded by opponent Commits fewer turnovers than opp	15-18 33-14 1-0 11-14 4-0 32-10 14-18 17-16 8-5 9-11
Outrebounded by opponent Commits fewer turnovers than opp Commits same turnovers as opp Commits more turnovers than opp Force 30 or more turnovers Makes 6 or more 3-pointers Makes 5 or fewer 3-pointers. Game decided by 10 pts or fewer Game decided by 1-5 pts Game decided by 6-10 pts Game decided by 11-15 pts	15-18 33-14 1-0 11-14 4-0 32-10 14-18 17-16 8-5 9-11
Outrebounded by opponent	15-18 33-14 1-0 11-14 4-0 32-10 14-18 17-16 8-5 9-11 6-4
Outrebounded by opponent	15-18 33-14 1-0 11-14 4-0 32-10 14-18 17-16 8-5 9-11 6-4
Outrebounded by opponent	15-18 33-14 1-0 11-14 4-0 32-10 14-18 17-16 8-5 9-11 6-4
Outrebounded by opponent Commits fewer turnovers than opp	15-18 33-14 1-0 11-14 4-0 32-10 14-18 17-16 8-5 9-11 6-4 21-8 1-0 44-26
Outrebounded by opponent Commits fewer turnovers than opp	15-18 33-14 1-0 11-14 32-10 14-18 17-16 8-5 9-11 6-4 21-8 1-0 44-26
Outrebounded by opponent Commits fewer turnovers than opp	15-18 33-14 1-0 11-14 32-10 14-18 17-16 8-5 9-11 6-4 21-8 1-0 44-26 9-16
Outrebounded by opponent. Commits fewer turnovers than opp	15-18 33-14 1-0 11-14 4-0 32-10 14-18 17-16 9-11 6-4 21-8 1-0 44-26 21-8 1-0
Outrebounded by opponent. Commits fewer turnovers than opp	15-18 33-14 1-0 11-14 4-0 32-10 14-18 17-16 9-11 6-4 21-8 1-0 44-26 21-8 1-0
Outrebounded by opponent. Commits fewer turnovers than opp	15-1833-141-011-144-032-1014-1817-168-59-116-421-81-04-269-1621-81-04-26
Outrebounded by opponent Commits fewer turnovers than opp	15-1833-141-011-144-032-1017-168-59-116-421-81-04-262-81-02-81-12-81-12-81-12-81-12-81-12-8
Outrebounded by opponent Commits fewer turnovers than opp	15-1833-141-011-144-032-1014-1817-168-59-116-421-81-044-262-813-1229-162-813-1229-16
Outrebounded by opponent Commits fewer turnovers than opp	15-18 33-14 1-0 11-14 14-0 32-10 14-18 17-16 8-5 9-11 6-4 21-8 1-0 44-26 2-8 13-12 29-16 2-8 13-12 29-16 24-3 18-22 18-22
Outrebounded by opponent. Commits fewer turnovers than opp	15-1833-141-101-11-144-032-1017-168-59-116-421-81-81-162-813-1229-1624-318-223-334-13
Outrebounded by opponent. Commits fewer turnovers than opp	15-1833-141-101-11-144-032-1017-168-59-116-421-81-81-162-813-1229-1624-318-223-334-13
Outrebounded by opponent. Commits fewer turnovers than opp	15-1833-141-011-144-032-1014-1817-168-59-116-421-81-044-269-1629-1629-1624-318-223-334-139-12
Outrebounded by opponent. Commits fewer turnovers than opp	15-1833-1431-1011-144-032-1014-1817-166-49-116-49-162-181-044-262-182-182-182-182-183-192-334-133-123-334-13
Outrebounded by opponent. Commits fewer turnovers than opp	15-1833-141-01-11-144-032-1014-1817-168-59-116-41-044-269-162-81-1229-1629-1624-318-1229-163-334-139-12
Outrebounded by opponent. Commits fewer turnovers than opp	15-1831-144-032-1014-1817-168-59-116-421-818-213-1229-1624-318-223-334-139-1227-1216-15
Outrebounded by opponent. Commits fewer turnovers than opp	15-1833-141-011-144-032-1014-1817-168-59-116-421-81-044-269-1624-318-223-334-139-1227-1216-15
Outrebounded by opponent. Commits fewer turnovers than opp	15-1833-141-011-144-032-1014-1817-168-59-116-421-81-044-269-1624-318-2218-2234-139-122-12-1
Outrebounded by opponent Commits fewer turnovers than opp	15-1833-1431-141011-1432-1032-1014-1817-168-59-116-421-81-02-813-1229-1624-318-223-334-139-1227-1216-1521-10
Outrebounded by opponent Commits fewer turnovers than opp	15-1833-1431-141011-1432-1032-1014-1817-168-59-116-421-81-02-813-1229-1624-318-223-334-139-1227-1216-1521-10
Outrebounded by opponent. Commits fewer turnovers than opp	15-1833-141-01-11-144-032-1017-168-59-116-41-04-269-162-181-04-2629-1629-1629-1629-1629-1629-1629-1629-1629-163-334-13
Outrebounded by opponent. Commits fewer turnovers than opp	15-1833-141-1011-144-032-1014-1817-168-59-116-421-81-044-269-1629-1624-318-223-334-139-1227-1216-15213-13-1
Outrebounded by opponent. Commits fewer turnovers than opp	15-1833-141-011-144-032-1014-1817-168-59-116-421-81-044-269-1629-1624-318-223-19-122-13-19-122-116-152-12-13-12-13-12-2
Outrebounded by opponent. Commits fewer turnovers than opp	15-1833-141-011-144-032-1032-108-59-116-421-81-044-269-1624-318-223-1334-139-122-11-103-13-13-13-13-13-13-1
Outrebounded by opponent. Commits fewer turnovers than opp	15-1833-1431-144-032-1011-144-032-1014-1817-168-59-111-044-261-044-2621-81-044-2629-1629-1629-1629-1629-163-131
Outrebounded by opponent. Commits fewer turnovers than opp	15-1833-1431-144-032-1011-144-032-1014-1817-168-59-111-044-261-044-2621-81-044-2629-1629-1629-1629-1629-163-131
Outrebounded by opponent. Commits fewer turnovers than opp	15-1831-144-032-1014-1817-168-59-116-421-818-23-334-139-1229-1624-33-139-1227-1221-13-133-139-123-13-139-123-13-139-123-13-139-123-13-139-123-13-139-123-13-139-123-13-139-123-13-139-123-13-139-123-13-139-123-13-139-123-13-139-123-13-139-123-13-13-139-123-13-13-139-123-13-13-13-139-123-13-13-13-13-139-123-13-13-13-13-13-139-123-13-13-13-13-13-13-13-13-13-13-13-13-13
Outrebounded by opponent. Commits fewer turnovers than opp	15-1833-1431-1011-144-032-1014-1817-168-59-116-421-81-044-269-1624-318-223-334-139-1227-1216-15213-13-13-13-13-13-13-13-13-13-13-1
Outrebounded by opponent. Commits fewer turnovers than opp	15-1833-141-011-144-032-1032-108-59-116-421-81-04-269-1624-318-2229-1624-334-1334-
Outrebounded by opponent. Commits fewer turnovers than opp	15-1833-1431-144-032-1014-1817-168-59-116-421-81-044-2629-1629-1629-1629-1629-1629-163-1
Outrebounded by opponent. Commits fewer turnovers than opp	15-1831-144-032-1014-184-02-189-114-261-04-2629-1629-1629-1629-1629-1629-1629-1629-163-334-139-1229-163-334-139-1218-223-334-139-1216-152-13-
Outrebounded by opponent. Commits fewer turnovers than opp	15-1831-144-032-1014-184-02-189-114-261-04-2629-1629-1629-1629-1629-1629-1629-1629-163-334-139-1229-163-334-139-1218-223-334-139-1216-152-13-





SEC ST	ANDING	<b>5</b> (JAN. 6	5)
Team	SEC	Pct.	All
LSU	3-0		15-0
Ole Miss	3-0		14-2
Missouri	3-0		14-2
South Carolina	3-0		15-0
Tennessee	3-0		11-6
Arkansas	2-1		15-3
Alabama	1-2		12-4
Florida	1-2		12-4
Georgia	1-2		12-5
Mississippi State	1-2		12-4
Auburn	0-3		10-5
KENTUCKY	0-3		8-7
Texas A&M	0-3		5-8
Vanderbilt	0-3		9-8

	CAREER DOUBLE-DOUBLES					
ADEBOLA ADEYEYE (6 CAREER) 2019-20 (2)						
	at Miami (OH)	01/04/20	16 pts, 14 rbs			
	Eastern Michigan	01/18/20	14 pts, 14 rbs			
	2020-21 (1)					
	Akron	12/13/20	14 pts, 10 rbs			
	2024 22 (2)					
	2021-22 (3)					
	Oklahoma	11/21/21	12 pts, 13 rbs			
	Akron	01/19/22	16 pts, 10 rbs			
	at Ohio	01/24/22	12 pts, 10 rbs			
		2552)				
	JADA WALKER (1 CA 2022-23 (1)	REER)				
	Coastal Carolina	11/13/22	21 pts, 10 asts			
	_					
	AJAE PETTY (2 CARE	ER)				
	2022-23 (2)					
	UNC-Greensboro	12/04/22	10 pts, 12 rbs			

12/07/22

16 pts, 12 rbs

at Minnesota

# **DOUBLE-DOUBLE STREAK**

- Petty came off the bench to record her first career double-double on 10 points and a career-high 12 points in just 16 minutes against UNC-Greensboro on Dec. 4.
  - It marked the third straight game she scored in double digits.
  - It marked the third game this season she has led the team in rebounds.
  - She has made at least two steals the last three straight games.
  - She added two blocks and two steals.
- Petty had her second straight double-double on a career-high 16 points and a career-high tying 12 rebounds on a career-high 30 minutes at Minnesota on Dec. 7.
  - The last time a player had back-to-back double-doubles was Dre'una Edwards (18 points, 14 rebounds) against Mississippi State on March 3, 2022 and (13 points, 10 rebounds) against LSU on March 4, 2022.
  - It marked the fourth straight game she scored in double digits.
  - It marked the fourth game this season she has led the team in rebounds.
  - She added one assist and one steal.

# STEADY, PETTY

- Petty has scored in double digits in seven of the last 11 games since Nov. 21.
  - Before this season, the transfer from LSU had scored in double digits just once in her career.
- Petty has led the team in rebounds in seven of 15 games this season.

# I'LL HAVE THE COMBO

- Returning sophomore guard Jada Walker and junior transfer guard Maddie Scherr have taken on familiar, yet new, roles this season, playing as combo guards.
  - Walker is known for her speed, attacking and explosive play making, while Scherr
    is known for being methodical, picking a part the defense and making opponents
    pay for their defensive mistakes.
- Fun Fact: Both guards have had games recording double-digit assists this season.

# JADA WALKER'S DOUBLE-DOUBLE

- In her third game of the season against Coastal Carolina on Nov. 13, Jada Walker
  recorded the first double-double of her career, leading Kentucky with a career-high
  tying 21 points and a career-high 10 assists. She also added a season-high five steals,
  three rebounds and a block.
  - Her career-high 10 assists were five more than her previous career high.
  - Her career-high 10 assists was the most assists recorded in a game to that point in the season among all players in the Southeastern Conference.
  - Her 21-point game marked just the third instance in her career she has recorded 20+ points.
  - She became just the sixth Kentucky player since the turn of the century to record
    a double-double on points and assists, while her 21 points were the fourth-most
    points recorded among all-time Kentucky players who have recorded a double-double on points and assists.
  - Also in that game, she went 3-of-3 from long range.





# **DIRTY JOBS (FOR A CAUSE)**

- After a three-hour practice and just one day before its home game against UNC-Greensboro, all 15 of the University of Kentucky women's basketball players volunteered two hours at the Lexington Hope Center on Dec. 3.
- This wasn't just your average-joe volunteering, either, these Cats got their hands dirty.
- First, the team cleaned almost 100 mattress pads.
  - Using disinfectant wipes, Clorox spray and paper towels, the Cats made an
    assembly line in order to clean both sides of almost a hundred mattress pads
    that homeless folks regularly use to find a spot on the floor and sleep on at the
    Lexington Hope Center.
- Second, the team scrubbed two hallways worth of windows, walls and floors.
  - They sprayed down the windows and the walls, wiping them clean, attacked the base boards, swept the hallways and even mopped.
- Fun Fact: Kyra Elzy is on the board of the Lexington Hope Center. Less than a week prior to the team volunteering there, the program hosted the inaugural Hoops and Heels event on Nov. 29, connecting female business leaders with our players. Thanks to the event, more than 300 pairs of heels were also donated to the Lexington Hope Center that night.

# **TRACKIN' TURNOVERS**

- The Wildcats have won the turnover battle in 11 of 15 games this season.
  - The Cats have forced 14 of their 15 opponents into at least 17 turnovers.
  - The Cats have forced 10 of their 15 opponents into at least 20 turnovers.
  - The Cats have forced five of their 15 opponents into at least 25 turnovers.
  - The Cats have forced two of their 15 opponents into at least 30 turnovers.
- Kentucky leads the Southeastern Conference in both turnovers forced per game (22.4) and turnover margin (4.93).
- More than 32.6 percent of the Cats' points have been off turnovers.
  - The Wildcats have outscored their opponents in points off turnovers, or on one occasion, tied their opponent in points off turnovers, in 11 of 15 games this season.
  - The Wildcats have outscored their opponents, 345-247, in points off turnovers in 2022-23.

# THE RETURNING FIVE

- Kentucky women's basketball has five returners in guards Robyn Benton, Blair Green,
   Emma King and Jada Walker and forward Nyah Leveretter.
  - Green is returning for her fifth year. She sat out last season with a ruptured
    Achille's tendon suffered in the preseason. Green, who was a member of the Class
    of 2018 alongside best friend and roommate Rhyne Howard, who was selected
    the WNBA's No. 1 draft pick, has played in 90 games and made 25 starts during
    her three active seasons at Kentucky (2018-21). She averaged 5.7 points on 41.2
    percent shooting from the field, including 59 3-pointers on 33.3 percent shooting
    from long range.
  - The Wildcats are expecting point guard Walker to step into a greater leader-ship role despite being just a sophomore. In 2021-22, the rookie played in 31 games and made 22 starts, including the last 18 straight games of the season. That included Kentucky's 10-game win streak en route to its 2022 Southeastern Conference Women's Basketball Tournament title, a run that included knocking off four straight teams (Mississippi State, LSU, Tennessee, South Carolina) in the tournament to win the title. Walker averaged 10.4 points per game and 3.0 rebounds per game last season and combined for 64 assists and 47 steals. She was named a 2022 SEC All-Freshman Team member last season, Kentucky's first since Green and Howard were both named to the list in 2019.
  - Benton returned to the Bluegrass for her fifth year of collegiate eligibility and her third year as a Cat. She played in 25 games last season, making nine starts, providing 8.8 points per game and 2.5 rebounds per game. Benton hit a season-high trio of 3s in Kentucky's win over Tennessee in the 2022 SEC Tournament. Meanwhile, she made 25 of her 67 attempts from long range last season.

20-POINT SCORING GAMES						
JADA WA	ALKER	4				
21	at LSU	01/30/22				
21	vs. Mississippi State	03/03/22				
21	vs. Coastal Carolina	11/13/22				
20	vs. UNC-Greensboro	12/04/22				
BLAIR GREEN 1						
22	vs. Vanderbilt	01/17/21				
ROBYN E	BENTON	5				
23	vs. Missouri	02/27/20				
22	vs. DePaul	12/09/21				
20	vs. Louisville	12/11/22				
22	vs. Ohio	12/21/22				
22	vs. Missouri	12/29/22				





# **UK IN NCAA/SEC STATS**

TEAM (AS OF JAN. 6)					
Category	NCAA Rank	SEC Rank	Stat		
Ast/TO Ratio	107	8	0.93		
Asts/game	48	4	16.3		
Blks/game	55	7	4.3		
FG%	148	12	41.5		
FG% defense	233	13	41		
Fouls/game	317	14	20.1		
FT Attempts	135	10	17.87		
FT%	153	4	70.9		
FT Made/game	127	9	12.67		
Reb. margin	194	11	0.2		
Def. Rebs/game	330	14	21.7		
Off. Rebs/game	37	6	14.5		
Rebs/game	221	13	36.27		
Scoring Def.	216	12	65.4		
Scoring Margin	142	12	5.1		
Scoring Off.	105	10	70.5		
Steals/game	33	3	10.8		
3FG Atm./game	205	5	18.3		
3FG%	310	14	26.3		
3FG% defense	247	13	32.1		
3FG/game	269	12	4.8		
TO margin	32	1	4.93		
TOs Forced	12	1	22.4		
TOs/game	244	13	17.5		
W-L%	170	12	53.3		
I .					

INDIVIDUAL	NCAA	SEC	STAT
Assist/TO Ratio			
Maddie Scherr	81	6	2.0
Assists			
Maddie Scherr	27	3	78
Jada Walker	107	9	57
Assists Per Game			
Maddie Scherr	29	2	5.2
Jada Walker	143	7	3.8
Free-Throw Percentage			
Jada Walker	113	2	82.7
Robyn Benton	139	5	80.7
Points			
Robyn Benton	92	11	234
Points Per Game			
Robyn Benton	83	5	16.7
Steals			
Jada Walker	32	1	37
Maddie Scherr	64	2	33
Robyn Benton	89	5	31
Steals Per Game			
Jada Walker	53	1	2.47
Robyn Benton	99	2	2.21
Maddie Scherr	105	3	2.20

- King took on a larger role as a junior last season, playing in a career-high 26 games and making two starts. She scored 58 points on the season, adding 32 rebounds, 31 assists, nine steals and eight blocks.
- Junior Leveretter is stronger and more confident than ever before. She played
  in 25 games last season, earning 11 starts, making a big impact on the boards,
  combing for 65 rebounds in 2021-22. She went 50.0 percent from the field, too,
  connecting on 16 of her 32 shots last season.

# WE HAVE OUR HANDS FULL, LITERALLY!

- Kentucky brought in 10 newcomers (six freshmen, four transfers) for 2022-23.
  - UK's newcomers include two former Miss Kentucky Basketball's in Amiya Jenkins (freshman) and Maddie Scherr (junior transfer).
  - UK's four transfers come from prominent programs in Adebola Adeyeye (Buffalo),
     Ajae Petty (LSU), Maddie Scherr (Oregon) and Eniva Russell (South Carolina).
    - Fun Fact: Kentucky's four transfers actually have one more combined starts (45) than its five returners from 2021-22, so it may be a new team, but it has experience.
- Kentucky is tied with Georgia for the most newcomers in the Southeastern Conference this season.

### **Newcomers in the SEC** (Freshmen and Transfers)

No.	Team	No.	Team
3	Arkansas	7	Florida
3	South Carolina	7	Mississippi State
3	Missouri	9	Ole Miss
4	Texas A&M	9	LSU
5	Vanderbilt	9	Auburn
6	Tennessee	10	Kentucky
6	Alabama	10	Georgia

# **PORTAL PICKUP**

- Kentucky's four transfers have made an immediate impact, despite three of the four transfers coming off the bench for most of the season.
  - Maddie Scherr has started every game this season, while Adebola Adeyeye has made five starts this season, but is currently not in the starting lineup.
- Through the exhibition game and 15 games this season, UK's four transfers have accounted for 32.8 percent of its scoring efforts (378 of 1,151) and 46.7 percent of its rebounding efforts (282 of 603).
  - The transfers had their best collective performance this season in both points and rebounds against Ohio on Dec. 21. The four Cats were responsible for 41 points of 95 total points and 23 rebounds of 36 total rebounds.
    - All four transfers contributed to both points and rebounds in the game.
- The four transfers are averaging more than 18.5 minutes per game through the exhibition game and 15 games thus far in 2022-23.
  - All four transfers have played in every game this season except for Eniya Russell, who has had a couple of minor health setbacks.

# Transfers Leading Kentucky Through 14 Games in 2022-23

Name	Pts	Rbs	Asts	Stls	Blks
Adebola Adeyeye		2		1	1
Ajae Petty		7			5
Eniya Russell					1
Maddie Scherr	1	4	12	6	6





	STA	RTING LI	NEUP RE	CORDS		
Team	G	G	G	G	F	Result
PIKEVILLE (EXH)	WALKER	SCHERR	BENTON	GREEN	LEVERETTER	W, 93-45
• •			_	_		•
RADFORD	WALKER	SCHERR	BENTON	GREEN	LEVERETTER	W, 82-78
MOREHEAD ST.	WALKER	SCHERR	BENTON	GREEN	LEVERETTER	W, 73-48
COASTAL CAROLINA	WALKER	SCHERR	BENTON	GREEN	LEVERETTER	W, 79-53
BELLARMINE	WALKER	SCHERR	BENTON	GREEN	LEVERETTER	W, 63-45
vs. No. 14/14 Va. Tech	WALKER	SCHERR	BENTON	GREEN	<b>ADEYEYE</b>	L, 82-74
vs. Dayton	WALKER	SCHERR	BENTON	GREEN	<b>ADEYEYE</b>	W, 70-44
UNC-GREENSBORO	WALKER	SCHERR	BENTON	GREEN	<b>ADEYEYE</b>	W, 82-56
at Minnesota	WALKER	SCHERR	BENTON	GREEN	<b>ADEYEYE</b>	W, 80-74
<b>RV/NO. 24 LOUISVILLE</b>	WALKER	SCHERR	BENTON	GREEN	<b>ADEYEYE</b>	L, 86-72
MURRAY STATE	WALKER	SCHERR	BENTON	GREEN	LEVERETTER	L, 51-44
NR/RV FGCU	WALKER	SCHERR	BENTON	GREEN	LEVERETTER	L, 69-63
OHIO UNIVERSITY	WALKER	SCHERR	BENTON	GREEN	LEVERETTER	W, 95-86
at Missouri	WALKER	SCHERR	BENTON	GREEN	LEVERETTER	L, 74-71
NO. 24/23 ARKANSAS	WALKER	SCHERR	KING	GREEN	LEVERETTER	L, 71-50
at Georgia	WALKER	SCHERR	BENTON	GREEN	LEVERETTER	L, 64-40
LSU						
SOUTH CAROLINA						
at Florida						

at Mississippi State

**AUBURN** 

MISSOURI

at South Carolina

**ALABAMA** 

at Ole Miss

**GEORGIA** 

at Vanderbilt

at Texas A&M

**TENNESSEE** 

### Record by Lineups:

5-4	WALKER	SCHERR	BENTON	GREEN	LEVERETTER
0-1	WALKER	SCHERR	KING	GREEN	LEVERETTER
3-2	WALKER	SCHERR	BENTON	GREEN	<b>ADEYEYE</b>

# **COMEBACK CATS** (LARGEST COMEBACKS)

- 1. -19 Miami (Ohio), 53-34, 16:27 in second half, (won, 77-71) 11/21/00
- 2. -18 Miami (Ohio), 14:35 in second half, (won, 108-102, OT) 12/21/02
  - -18 Middle Tenn., 31-13, 3:54 in first half, (won, 68-66) 1/8/89
- Oregon State, 38-21, 2:29 in first half (won 73-70) 11/25/04 4. -17
  - WKU, 30-47, 17:09 in second half, (won 76-63) 12/22/03 -17
- -17 Villanova, 19-2, 11:52 in first half (won 63-54) 12/29/96
- 7. -16 Louisville, 32-16, 6:44 in first half (won 77-68) 12/7/14
  - -16 South Carolina, 30-46 in second half, (won, 78-74) 2/14/13
  - -16 Vanderbilt, 53-37, 11:19 in second half (won, 74-68) 1/6/89
  - Ole Miss, 24-8, 6:51 in first half (won, 69-61) 2/8/07 -16
- South Carolina, 45-30, 4:45 in third quarter (won, 64-62) 03/06/22 11. -15
  - Mississippi State, 72-57, 7:10 in fourth guarter (won, 81-74) 2/15/22 -15
  - -15 Mississippi State, 54-39, 15:18 in second half (won, 76-67) 3/6/15
- 12. -14 Baylor, 40-26, 18:31 in the second half (won, 74-64) 11/17/14
  - -14 Louisville, 21-7, 11:16 in first half (won 69-64) 12/1/13
  - -14 Louisville, 35-21, 15:08 in second half (won, 48-47) 2/2/12
  - Florida, 20-6, 12:46 in first half (won, 71-67) 3/2/12
  - -14 Mississippi St., 40-26, 18:52 in second half, (won, 76-65) 3/6/10
  - Xavier, 40-26, 18:49 in second half (won, 67-62) 3/24/05 -14
  - Toledo, 32-18, 5:43 in second half (won, 85-76) 3/24/90 -14
  - -14 Auburn, 22-8, 8:36 in first half (won 91-90 2OT) 2/2/86
  - Indiana, 28-14, 6:44 in second quarter (won 72-68) 12/6/2020

# STAT SUPERLATIVES

UK career statistical superlatives among current players:

Most Games Played for UK:

Blair Green, 105

**Most Games Started:** 

Jada Walker, 37

**Consecutive Games Started:** 

Blair Green, 33 Jada Walker, 33

Games with Double-Figure Scoring:

	<u> 2022-23</u>	Career
Robyn Benton	14	53
Jada Walker	11	28
Blair Green	7	24
Ajae Petty	7	8
Maddie Scherr	4	8
Eniya Russell	1	3
Adebola Adeyeye		22

**Current Streak of Consecutive Games Played** with Double-Figure Scoring:

Robyn Benton, 14 Maddie Scherr, 1

**Current Streak of Consecutive Games with Double-Figure Rebounding:** 

Games with a Double-Double:

2022-23	Career
	6
2	2
1	1
	2022-23  2 1

# **Current Streak of Consecutive Games with** Double-Double:

40-point games: 2022-23 Career

30-point games: 2022-23 Career

20-point games: 2022-23 Career Robyn Benton 5 Jada Walker 2 4 Blair Green

**Current Streak of Consecutive 20-point games:** 

Current Streak of Consecutive Games with a 3-pointer:

Robyn Benton, 9 Jada Walker, 1 Maddie Scherr, 1 Kennedy Cambridge, 1

**Current Streak of Consecutive Games with at** least one steal:

Maddie Scherr, 6 Blair Green, 3 Robyn Benton, 2 Jada Walker, 2 Kennedy Cambridge, 2 Adebola Adeyeye, 1





# **BALTIMORE BABIES**

- Ajae Petty, a junior transfer from LSU, and Eniya Russell, a junior transfer from South Carolina, are reunited at last.
- The pair of Baltimore natives first met while playing on their middle school basketball team. They played several seasons together until they were separated by high school transfers and college commitments, only to be finally reunited as teammates this season.
  - "Living with Eniya has made this transfer a lot smoother for me, especially with having someone to relate to," Petty said.
  - This duo joined the team with a secret weapon knowing what to expect from one another at all times.
  - "I know when she wants the ball and where she wants it,"
     Russell said. "I know what she's capable of. We've been
     playing together for so long, I just know her game."
- Fun Fact: If you ask them both the biggest difference between their prior programs and Kentucky, they will simultaneously say, "conditioning!"

# **OPEN-HEART SURGERY: TIONNA HERRON**

- Tionna Herron, a freshman center, is recovering from successful open-heart surgery.
- The Wildcat, who was operated on on Aug. 24, returned to campus on Oct. 1, where she is continuing rehabilitation until she receives the all-clear to return to normal activity.
- Prior to Herron arriving in Lexington in June, she was made aware
  of a structural abnormality involving her heart. When she got
  to campus to begin her collegiate career, UK Athletics consulted
  second opinions and surgical repair was recommended before
  returning to athletics at a high level. Herron underwent successful
  open-heart surgery at Texas Children's Hospital in Houston, Texas.
- Herron, a 6-4 post from DeSoto, Texas, signed with Kentucky during the early signing period in November 2021. She was labeled a four-star prospect by ESPN.com and was ranked the 11th-best post player and 69th-best overall player in the class of 2022. The athletic newcomer joined the program after leading DeSoto High School to back-to-back 6A Texas State Championships, including a 28-2 record in 2020-21 and a 35-2 record in 2021-22. Last season, she started for a squad that was ranked No. 1 in MaxPreps' Preseason Top 25 and No. 2 in MaxPreps' Final Top 25.
  - Herron was named a two-time Texas Association of Basketball Coaches All-State selection her junior and senior years, averaging 16.0 points, 8.0 rebounds and 2.0 blocks last season.
- There is no timetable on her return to game action.
- Fun Fact: Kenneth Horsey, starting offensive guard and team captain on the Kentucky football team, also had successful open-heart surgery in 2018. He reached out to Herron on Twitter, unprompted, on his own, wishing her well and offering to talk with her about the tribulations she may be going through whenever she needs it.

# **BLUE HEART AWARD**

- Kentucky head coach Kyra Elzy and the coaching staff give out a "Blue Heart Award" to one player after every game in honor of Tionna Herron (and her Big Blue Heart).
- The player that is recognized with the Blue Heart Award will have displayed resiliency and toughness in the game.

# **LEADERSHIP COMMITTEE**

- The coaching staff formed a "leadership committee" over the summer. It includes returners Blair Green, Emma King, Nyah Leveretter and Jada Walker and transfers Maddie Scherr and Adebola Adeyeye.
  - It was just the four returners on the committee at first –
    King, Green, Walker, Leveretter but coach told them they
    could vote two more members onto the committee before
    practice officially began in September. That was Scherr and
    Adeyeye, a testament to their early impressions on the program.

# THE "BUILT DIFFERENT" WIN CHALLENGE

Kentucky uses a point system in practice to measure performance named the "Built Different" win challenge, which is honored to one player each week.

# Week-by-Week Challenge Winners

Week	Winner(s)	Week	Winner(s)
1.	Nyah Leveretter	11.	Amiya Jenkins, Zennia Thomas
2.	Cassidy Rowe	12.	Adebola Adeyeye
3.	Cassidy Rowe	13.	Cassidy Rowe, Jada Walker
4.	Emma King		
5.	Cassidy Rowe		
6.	Emma King		
7.	Adebola Adeyeye		
8.	Jada Walker		
9.	Emma King		
10.	Jada Walker		

# **Point Breakdown**

Point(s)	Action
1 point	Winning a practice drill
	Sprint winner
	50-50 plays
	Hustle plays
	100 shots outside of practice (max 5 pts / 500 shots)
3 points	Making 10 FTs in a row in one minute during shooting drill
4 points	Steal & score in live drill
5 points	Charge in live drill
	Force a defensive 5-sec. call in live drill
	Winning a "mini-game scenario"
	Black press execution





# **MAMBA & MAMBACITA SKILLS ACADEMY**

- The Mamba & Mambacita Sports Foundation partnered with the
  University of Kentucky men's and women's basketball programs
  to put on its second ever Mamba & Mambacita Sports Foundation
  Skills Academy on Oct. 23. Held at the Joe Craft Center and historic
  Memorial Coliseum, the event hosted 175 underserved kids 100
  girls and 75 boys from the Lexington area.
- Mamba & Mambacita Sports Foundation Ambassador Natalia Bryant and Mamba & Mambacita Sports Foundation Executive Director Kat Conlon represented the foundation on site, interacting with the campers throughout the afternoon.
- The event began with a spirited introduction of the Mamba & Mambacita Sports Foundation by Kentucky women's basketball head coach Kyra Elzy. That was followed by a moving speech about the Mamba Mentality Five Pillars by Kentucky men's basketball head coach John Calipari.
- The campers were then divided into 10 teams, led by the Wildcats'
  men's and women's basketball coaches, staff and players. The 10
  teams rotated through as many stations during the two hours, where
  the campers learned a Kobe Bryant-inspired principle, and then took
  part in a practice drill related to that principle, at each stop.
- Printed materials with Kobe Bryant quotes and action photos complimented each station to serve as a visual representation of the basketball legend.

# **606 STRONG**

- Freshman guard and Virgie, Kentucky, native Cassidy Rowe's family and community were directly affected by the Eastern Kentucky floods.
  - She tells a great story about how her parents had to trudge through knee-deep water to evacuate to their neighbor's house on higher ground.
  - Meanwhile, Rowe texted her father to see if her childhood basketball goal was ok. He told her it wasn't, it had been washed away. He ended up finding it floating down the flood stream.
  - Her home ended up being ok, just some property damage.
     However, many, many folks around neighborhood were not so fortunate.
  - Rowe and her family were and continue to be very active in their community in the aftermath of the flooding, handing out meals and cleaning.
- Rowe, Blair Green, Emma King and alumna Maci Morris all natives of Eastern Kentucky or otherwise known as the 606 - hosted a "606 Camp" for 606 residents at North Laurel High School in August.
  - The cost to attend was \$40 per player or \$60 for two in a family, while all proceeds from the camp went directly to the Foundation for Appalachian Kentucky Crisis Fund.

# **BUILDING CHEMISTRY IN THE OFFSEASON**

- With 10 newcomers, you need a lot of team bonding and this team has had it.
  - They took a boxing class early on... if you ask the girls they might tell you it was not all that fun, it was actually hard work!
  - The team took a trip to KingsIsland.
  - They went bowling at Lex Live.
  - They painted together at Painting with a Twist.
  - The team partnered with the men's basketball team to host a Kentucky Flood Relief Telethon to support those affected by the Eastern Kentucky flooding. UK raised more than 2 million dollars in one night of hosting the telethon (\$2,410,000).
  - One of the more popular team bonding activities the team did was they took a trip to Eastern Kentucky to support those affected by the flood devastation. First, in Letcher County, the players and coaches cleaned children's feet and fitted those kiddos for new shoes. Then, the team went over to Perry County and hosted a fun day at the park where local kids were encouraged to stop by, grab some free children's books and meet players and staff.
  - The team also spent an hour and a half at the Lexington
    Walk to End Alzheimers, playing with kids in the kids zone.
    Elzy is very passionate about Alzheimers because of her
    close relationship with the late and great Pat Summitt, but
    many others in our program are, too, including Emma King
    who treated an Alzheimers patient.
  - The Wildcats went to the Lexington Roots & Heritage Festival to meet fans in the community.

# THE MAGIC "80"

- UK holds a remarkable 378-26 (.936) record since 1974 when scoring 80 points or more.
  - The last loss came vs. DePaul on Dec. 9, 2021 when the Cats fell 94-85. UK is 10-1 this year.
- This season, the Wildcats are 4-0 when they record at least 80 points.

# **UK IN OVERTIME**

 UK is 31-28 all-time in overtime games, including 1-1 under Kyra Elzy.

# **KENTUCKY ALL-TIME**

Kentucky is 890-576 (.607) in its 49th year of varsity competition.





# **KENTUCKY ALL-TIME AT HOME**

- UK is 517-187 all-time at home (.734). Kentucky is 487-167 (.745) all-time in Memorial Coliseum and 30-22 (.577) all-time in Rupp Arena.
- If you do the math, you will notice UK's losses in Memorial
  Coliseum and Rupp Arena are 2 more than UK has home losses. That reason is UK's NCAA Tournament Sweet 16 game vs.
  Washington at Rupp Arena on March 25, 2016 and its NCAA
  Tournament game vs. Indiana on March 18, 1983 at Memorial
  Coliseum cannot count towards UK's home record.

# **ASSISTANT COACH JEN HOOVER**

- Head coach Kyra Elzy hired an assistant coach in the offseason in Jen Hoover.
- Hoover, who was the head coach of Wake Forest from 2012-22, is the Demon Deacons' all-time winningest head coach. Hoover has 20 years of experience in Division I coaching, which included stints at California, Virginia and Memphis to name a few.
  - While at Cal, Hoover helped coach Kentucky alumna and current coaching video coordinator DeNesha Stallworth.
- Hoover has an impressive reputation for developing forwards at the highest level, in part because of her own playing career. She was inducted into the Wake Forest Sports Hall of Fame in 2002.
- Fun Fact: Hoover's daughter owns a horse and is a competitive horse rider, so the move to Lexington couldn't have been more ideal for her family. Their first mission before moving to the Bluegrass was to find a barn for the horse.

# 74 YEARS OF COLLEGIATE COACHING EXPERIENCE

- Of the four Kentucky coaches, three have seen time at head coach at major Power Five programs.
  - Kyra Elzy is in her third season as the head coach, then associate head coach Niya Butts was the head coach at Arizona from 2008-16, and finally, Jen Hoover was the head coach at High Point in 2011-12, then Wake Forest from 2012-22.
- Between the four of them, they have a combined 74 years of collegiate coaching experience as a full-time assistant coach or head coach.
- Fun Fact: Between Elzy, Butts and Smith, the three coaches have a combined 35 years of experience at Kentucky as a student-athlete, staff member and coach, a testament to the culture of the program and the athletic department.

# **#ELZYERA IS HERE TO STAY**

- In just two seasons as the head coach, she has crafted an unprecedented resume.
- Elzy became the first head coach in program history to lead Kentucky to back-to-back NCAA Tournaments in their first two seasons. Before earning their second straight bid to the tournament the Wildcats accomplished something perhaps even more exciting under her tutelage. Elzy led Kentucky to its second SEC

- Tournament title in program history, and its first since 1982, when it defeated No. 1 South Carolina, 64-62, at Bridgestone Arena in Nashville, Tennessee, on March 6, 2022. Elzy became the fifth coach in league history to win the tournament title in the first two seasons on the job, joining Joe Ciampi (Auburn), Jim Foster (Vanderbilt), Melanie Balcomb (Vanderbilt) and Holly Warlick (Tennessee).
- Kentucky, which was the seventh seed at the conference tournament, became the second-lowest seed to ever win the SEC Women's Basketball Tournament, while Elzy's Wildcats became the only No. 7 seed in any power-five conference tournament to ever defeat the No. 1, 2, and 3 seeds en route to the conference tournament title. Moreover, the Wildcats became the fourth team to ever defeat the No. 1 team in the Associated Press Poll in the SEC Tournament championship game. In defeating the top-ranked Gamecocks, Elzy aided UK to just its second win ever against a No. 1 team in the AP Poll.
- In addition, Elzy guided Kentucky to a 10-game win streak en route to that tournament title, UK's longest win streak in conference action in a decade (2011-12).
- Her first season at the helm of the program was just as exciting
  for Big Blue Nation, as she led the 2020-21 Wildcats to a 6-0 start,
  including a win against top-15 ranked Indiana. The six straight
  wins to start the year were the second most in program history
  for a first-year head coach. For her efforts that season, which
  featured an 18-6 record, including a 9-6 mark in the SEC, she was
  tabbed the Women's Basketball Coaches Association Spalding
  Maggie Dixon Division I NCAA Rookie Coach of the Year.
- The successful first season of the "Elzy Era" was highlighted by UK earning a top-20 ranking in the Associated Press Top 25 and USA Today / Coaches Top 25 polls all season long. In 2020-21, Kentucky defeated five ranked opponents, including back-to-back triumphs against top-15 teams for the first time since 2013. The two wins led Elzy to be named the espnW National Coach of the Week and the United States Basketball Writers Association tabbed UK its first-ever team of the week. UK was one of 10 teams in the nation to have four wins against top-25 NCAA NET teams entering the tournament. Elzy also became the first UK women's basketball head coach to lead her team to the NCAA Tournament in their first season at the helm.

# CATS SHINE IN THE CLASSROOM

- The Wildcats have had a 3.0 team GPA or better each of the last 19 semesters, including five semesters under Kyra Elzy.
- Elzy has put an emphasis on academics since arriving on campus as an assistant coach several years ago. In 10 seasons with Coach Elzy on staff (2008-12, (2016-pres.), UK has a 100 percent graduation rate among four-year players.

### Team GPA Under Head Coach Kyra Elzy

Semester	GPA	
Fall 2020	3.253	
Spring 2021	3.390	
Fall 2021	3.179	
Spring 2022	3.000	
Fall 20223	3.144	





# **18 STRAIGHT YEARS TOP 25 IN ATTENDANCE**

- Kentucky has averaged 4,500 or more fans every year since 2009-10 (the 2020-21 season is not included due to COVID-19 attendance restrictions).
- The Wildcats have continuously pushed the school's attendance numbers to new altitudes, sitting inside the nation's top 25 in attendance over the last 18 seasons.
- Kentucky was involved in two of the top-25 most attended games in the nation during the 2019-20 season, including 11,256 fans against Louisville at Rupp Arena, which ranked 23rd.

# ELZY CONTINUES SEC WIN CHALLENGE FOR WE BACK PACK

- In Spring 2022, head coach Kyra Elzy and her husband Dexter led the SEC Win Challenge for the 10th straight year.
- The SEC Win Challenge helps raise awareness and funds for Alzheimer's research through the Pat Summitt Foundation.

# **KENTUCKY SIGNS FOUR-STAR GUARD**

- The University of Kentucky women's basketball program inked an athletic and versatile guard to its incoming class during the early signing period.
- Jordy Griggs of Moreno Valley, California, will join the program in the fall of 2023.
- Griggs, a 6-2 guard from Moreno Valley, California, is a four-star
  prospect with a 91-scout grade by ESPN.com. Griggs, who plays for
  Club Durant on the NIKE EYBL circuit under the guidance of Tamika
  Dudley, is a combo guard with size, length and versatility.
- In January, she was named the 2022 She Got Game Classic Most Valuable Player after scoring 33 points and grabbing 23 rebounds in the game. Last summer, Griggs was one of 34 athletes invited to the 2021 USA U16 Trials. She was also invited to the WOOTTEN Top 150 Camp and the Steph Curry Underrated Camp.
- Griggs, who previously attended Mater Dei High School in Santa Ana, California, and Spain Park High School in Hoover, Alabama, attended Osborne High School in Marietta, Georgia, as a junior in 2021-22. There, she was named to the region six first team after recording 21.0 points per game, 9.6 rebounds per game, 2.5 steals per game, 2.5 blocks per game and 2.3 assists per game through 25 games.
- She will begin her senior season at Montverde Academy in Montverde, Florida, this winter, a team that is coming off of the 2022 GEICO High School Nationals championship title.
- The Wildcat picked Kentucky over offers from numerous Power Five programs.





# WHEN WAS THE LAST TIME ...

### **SCORING**

A player scored 40+ points: 43, Rhyne Howard, at Alabama, 1-9-20 A player scored 30+ points: 32, Rhyne Howard vs. LSU, 3-4-22 A player scored 25+ points: 27, Dre'una Edwards vs. S. Carolina, 3-6-22

A player scored 20+ points: 22, Robyn Benton at Missouri, 12/29/22

Player came off the bench to score 20 or more points: 27, Dre'una Edwards vs. S. Carolina, 3-6-22

**Two players score 20 or more points in a game:** 32, Rhyne Howard; 25, Dre'una Edwards vs. Auburn, 2-30-22

Three players had 20 or more points in a game: vs. Morehead St., 11-18-15 (28, Alexis Jennings; 22, Janee Thompson; 21 Makayla Epps)

Two players score 30 points or more in a game: n/a

A player record five or more consecutive 20-plus point games: 8 by Rhyne Howard (20 at Arkansas, 2-9-20; 26 vs. MSU, 2-16-20; 21 at Ole Miss, 2-20-20; 24 vs. SC, 2-23-20; 25 vs. UGA, 2-27-20; 26 at VU, 3-1-20; 24 vs. Tennessee, 3-6-20; 26 vs. Miss. St., 3-7-20)

A player record four or more consecutive 20-plus point games: 4 by Rhyne Howard (24 vs. Ole Miss, 1-23-22; 29 at Auburn, 1-25-22; 25 at Vanderbilt, 1-27-22; 23 at LSU, 1-30-22)

A player record three or more consecutive 20-plus point games: 3 by Dre'una Edwards (24 at Alabama, 2-13-22; 23 vs. Miss. State, 2-15-22; 20 vs. Vanderbilt, 2-17-22)

A player record back-to-back 20-plus point games: Robyn Benton (22 vs. Ohio, 12-21-22; 22 at Missouri, 12-29-22)

A player record four or more consecutive 25-plus point games: 5 by Rhyne Howard (26 vs. UofL, 12-15-19; 29 at Cal, 12-21-19; 28 at South Carolina, 1-2-20; 37 vs. Tennessee, 1-5-20; 43 at Alabama, 1-9-20)

A player record back-to-back 30-plus point games: Rhyne Howard 37 vs. Tennessee, 1-5-20; 43 at Alabama, 1-9-20

A player score 20+ points in the 1st half: 24, Rhyne Howard vs. Auburn, 2-27-22

A player score 20+ points in the 2nd half and OT: 20, Dre'una Edwards at Mizzou, 2-24-22

A player hit a last-second shot to win the game: Dre'una Edwards vs. S. Carolina, 3-6-22 (hit the game-winning 3 with 4.4 remaining in the contest to put Kentucky up 64-62)

A freshman score 25 points or more: 25, Rhyne Howard vs. Missouri, 3-8-19

All five starters in double figures: vs. Oklahoma, 3-21-16 No player scored in double figures: vs. LSU, 1-16-03

### **DOUBLE-DOUBLES**

A player record a double-double: Ajae Petty (16pts/12rbs) at Minnesota, 12-7-22

10-20 Game: Evelyn Akhator (14pts/23rebs) vs. Ohio State, 3-19-17 20-20 Game: Valerie Still (42 pts/20 rbs) vs. Charleston, 12-19-82 20-10 Game: Jada Walker (21pts/10asts) vs. Coastal Carolina, 11-13-22 30-10 Game: Dre'una Edwards (30pts/10rebs) at Mizzou, 2-24-22 More than one player with a double-double in the same game:

Rhyne Howard (19pts/12rebs) and Dre'una Edwards (30pts/10rebs) at Mizzou, 2-24-22

Three players with a double-double in the same game: Alexis
Jennings (28pts/13rebs), Evelyn Akhator (12pts, 16rebs),
Makayla Epps (21pts, 11rebs,12asts) vs. Morehead State, 11-18-15

A player record back-to-back double-doubles: Ajae Petty (10pts/12rebs) vs. UNC-Greensboro, 12-4-22; (16pts/12rebs) at Minnesota, 12-7-22

More than one player record back-to-back double-doubles: Rhyne Howard (29pts/10rebs) and Dre'una Edwards (17pts/13rebs)at Arkansas, 2-20-22; Rhyne Howard (19pts/12rebs)

and Dre'una Edwards (30pts/10rebs) at Mizzou, 2-24-22

Double-Double in Points and Rebs: Ajae Petty (16pts/12rebs) at

Minnesota, 12-7-22

**Double-Double in Points and Assists:** Jada Walker (21pts/10asts) vs. Coastal Carolina, 11-13-22

Double-Double in Points and Blocks: n/a

**Double-Double in Points and Steals:** Chasity Patterson (17pts/10stls) vs. Wofford, 12-19-30

A player record four or more consecutive double-doubles: 5 by Dre'una Edwards (11pts/12rebs) vs. SC Upstate, 12-19-21; (14pts/14rebs) vs. UofL, 12-12-21, (17pts/11rebs) vs. Merrimack, 12-5-21, (19pts/10rebs) vs. WVU, 12-1-21, (122pts/11rebs) vs. La Salle, 11-27-21

A player record five or more consecutive double-doubles: 5 by Dre'una Edwards (11pts/12rebs) vs. SC Upstate, 12-19-21; (14pts/14rebs) vs. UofL, 12-12-21, (17pts/11rebs) vs. Merrimack, 12-5-21, (19pts/10rebs) vs. WVU, 12-1-21, (122pts/11rebs) vs. La Salle, 11-27-21

A player record a triple-double in a game: (3rd in school history) Rhyne Howard, vs. Winthrop, (22pts, 10ast, 10 rebs) 11-21-21

### **FIELD GOALS**

Made 12 FG in a game: 14, Dre'una Edwards at Mizzou, 2-24-22
Made 13 FG in a game: 14, Dre'una Edwards at Mizzou, 2-24-22
Made 14 FG in a game: 14, Dre'una Edwards at Mizzou, 2-24-22
Made 15 FG in a game: 18, Makayla Epps vs. Mississippi State, 1-12-15
Made 16 FG in a game: 18, Makayla Epps vs. Mississippi State, 1-12-15
Made 17 FG in a game: 18, Makayla Epps vs. Mississippi State, 1-12-15
Made 18 FG in a game: 18, Makayla Epps vs. Mississippi State, 1-12-15
A player record a perfect game (at least five FGs made): Makayla
Epps vs. Middle Tennessee, 12-12-14 (6-of-6 FGs)

5 or more players score in double figures: 5 vs. Ohio (12-21-22) -Benton (22), Petty (15), Walker (14), Green (14), Russell (14)

6 or more players score in double figures: 6 vs. WCU (12-18-18) - Wyatt (16), Morris (13), Howard (18), Murray (11), Paschal (11), Roper (12)

7 or more players score in double figures: 8 vs. Lipscomb (11-21-13) - Stallworth (14), Walker (10), Thompson (16), Goss (18), Evans (12), O'Neill (11), Pinkett (15), Harper (12)

# FIELD GOALS ATTEMPTED

Attempted 29 FG in a game: 30, Makayla Epps vs. Miss. State, 1-12-15 Attempted 28 FG in a game: 30, Makayla Epps vs. Miss. State, 1-12-15 Attempted 27 FG in a game: 27, Rhyne Howard vs. Tennessee, 1-5-20 Attempted 26 FG in a game: 26, Rhyne Howard at Ole Miss, 2-4-21 Attempted 25 FG in a game: 25, Rhyne Howard vs. Ole Miss, 2-28-21 Attempted 24 FG in a game: 24, Rhyne Howard vs. Georgia, 3-5-21 Attempted 23 FG in a game: 23, Rhyne Howard vs. Ole Miss, 1-23-22 Attempted 22 FG in a game: 22, Robyn Benton vs. Ohio, 12-21-22 Attempted 21 FG in a game: 22, Robyn Benton vs. Ohio, 12-21-22 Attempted 20 FG in a game: 22, Robyn Benton vs. Ohio, 12-21-22

# THREE-POINTERS

A player with 5 in a game: 6, Rhyne Howard vs. LSU, 3-4-22
A player with 6 in a game: 6, Rhyne Howard vs. LSU, 3-4-22
A player with 7 in a game: \*8, Rhyne Howard vs. Auburn, 2-27-22
A player with 8 in a game: \*8, Rhyne Howard vs. Auburn, 2-27-22
Attempted 10 or more in a game: 13, Rhyne Howard vs. Auburn, 2-27-22
Made 7+ in back-to-back games: \*7, Rhyne Howard vs. Tennessee, 1-5-20; 7, Rhyne Howard at Alabama, 1-9-20

### **FREE THROWS**

Made 10 FT in a game: 10, Robyn Benton at Missouri, 12-29-22 Made 11 FT in a game: 12, Chasity Patterson vs. Murray St., 11-25-20 Made 12+ FT in a game: 12, Chasity Patterson vs. Murray St., 11-25-20 Attempted 10 FT in a game: 11, Robyn Benton at Missouri, 12-29-22





# WHEN WAS THE LAST TIME ...

Attempted 11 FT in a game: 11, Robyn Benton at Missouri, 12-29-22 Attempted 12 FT in a game: 14, Rhyne Howard at Ole Miss, 2-4-21 Attempted 15+ FTs in a game: 15, Makayla Epps vs. Miami,11-11-16 Hit 100% (10+ attempts): Jaida Roper, 02-27-20 (11-11) vs. Georgia

### **REBOUNDS**

A player with 10+ rebounds: 10, Maddie Scherr vs. Arkansas, 1-1-23 A player with 11+ rebounds: 12, Ajae Petty at Minnesota, 12-7-22 A player with 12+ rebounds: 12, Ajae Petty at Minnesota, 12-7-22 A player with 13+ rebounds: 14, Edwards vs. Miss. State, 3-3-22 A player with 14+ rebounds: 14, Edwards vs. Miss. State, 3-3-22 A player with 15+ rebounds: 16, Rhyne Howard vs. Ole Miss, 2-28-21 A player with 16+ rebounds: 16, Rhyne Howard vs. Ole Miss, 2-28-21 A player with 17+ rebounds: 23, Evelyn Akhator vs. Ohio St., 3-19-17 A player with 18+ rebounds: 23, Evelyn Akhator vs. Ohio St., 3-19-17 A player with 19+ rebounds: 23, Evelyn Akhator vs. Ohio St., 3-19-17 A player with 20+ rebounds: 23, Evelyn Akhator vs. Ohio St., 3-19-17 A player with 21+ rebounds: 23, Evelyn Akhator vs. Ohio St., 3-19-17 A player with 25+ rebounds: \*27, Valerie Still vs. National College, 2-9-82 A player with back-to-back games with 15+ rebounds: Evelyn Akhator 15 rebs at Alabama (1-12-17); 16 rebs vs. Georgia (1-15-17) 10+ Rebs in 3 consecutive games: 3, Rhyne Howard (Jan. 27-Feb. 6, 2022) 10+ Rebs in four consecutive games: 5, Dre'una Edwards (Nov. 27-Dec. 19, 2022)

**10+ Rebs in five consecutive games:** 5, Dre'una Edwards (Nov. 27-Dec. 19, 2022)

10+ Rebs in six consecutive games: 7, Eleia Roddy (2008)Two players grab 10+ rebounds in a game: 12, Rhyne Howard and 10, Dre'una Edwards at Mizzou, 2-24-22

Three players grab 10+ rebounds in a game: 16, Akhator; 13, Jennings; 11, Epps vs. Morehead State, 11-18-15

### **ASSISTS**

A player with 8+ assists in a game: 8, Jada Walker, 12-21-22
A player with 9+ assists in a game: 11, Maddie Scherr, 11-23-22
A player with 10+ assists in a game: 11, Maddie Scherr, 11-23-22
A player with 11+ assists in a game: 11, Maddie Scherr, 11-23-22
A player with 12+ assists in a game: 12, Makayla Epps vs. Morehead State, 11-18-15

### **BLOCKS**

A player with 5 or more blocks in a game: 6, Nyah Leveretter at Vanderbilt, 1-27-22

A player with 6 or more blocks in a game: 6, Nyah Leveretter at Vanderbilt, 1-27-22

A player with 7 or more blocks in a game: \*7, DeNesha Stallworth vs. Texas A&M, 2-18-13

### STEALS

A player with 5 steals in a game: 5, Maddie Scherr at Minnesota, 1-1-23 A player with 6 steals in a game: 6, Robyn Benton vs. Morehead State, 11-11-22

A player with 7 steals in a game: 7, Rhyne Howard vs. Tennessee, 2-11-21
A player with 8 steals in a game: 10, Chasity Patterson vs. Wofford, 12-19-20
A player with 9 steals in a game: 10, Chasity Patterson vs. Wofford, 12-19-20
A player with 10 steals in a game: 10, Chasity Patterson vs. Wofford, 12-19-20
A player with 11 or more steals in a game: \*11, Leslie Nichols vs.
Louisville, 2-14-86

# MINUTES

Played every minute of a game: 40, Rhyne Howard vs. S. Carolina, 3-6-21 Played over 40 minutes: 44, Rhyne Howard vs. TAMU, 2-6-22 Played over 45 minutes: 45, Makayla Epps & Makenzie Cann at Louisville, 12-4-16

Played over 50 minutes: 51, Kastine Evans vs. Baylor - 4OT, 12-6-13

### **FOULS**

Four or more UK players foul out in a game: Jennifer Humphrey, Sarah Elliott, Chanté Bowman, Brittany Edelen vs. Louisville, 12-3-06

### THE LAST TIME KENTUCKY...

Won a game by 20 or more pts: +26 (82-56) vs. UNC-Greensboro, 12-4-22

Won an SEC game by 20 or more pts: +28 (90-62) vs. Auburn, 2-27-22 Won a game by 30 or more pts: +34 (90-56) vs. Merrimack, 12-5-21 Won an SEC game by 30 or more pts: +42 (94-52) at Ole Miss, 2-20-20 Won a game by 40 or more pts: +45 (92-47) vs. Winthrop, 11-21-21 Won an SEC game by 40 or more points: +42 (94-52) at Ole Miss, 2-20-20 Won a game by 50 or more pts: +61 (98-37) vs. Wofford, 12/19/20 Won an SEC game by 50 or more pts: \*+53 (100-47) vs. Miss. St., 1-17-13 Won a game by 60 or more pts: +61 (98-37) vs. Wofford, 12/19/20 Won a game by 70 or more pts: +75 (100-25) vs. Jacksonville St.,11-15-11 Scored 100 pts or more in a game: 100 vs. Evansville, 12-5-17 Scored 100 pts or more in an SEC game: 108 vs. Ole Miss, 2-13-14 Scored 90 points or more in a game: 95 vs. Ohio, 12-21-22 Scored 90 points or more in three straight games: 96 vs. Wagner, 11-10-13; 103 vs. Georgia Southern, 11-13-13; 96 vs. Central

Michigan, 11-17-13

Scored 90 points or more in four straight games: 4 - 96 vs. Wagner, 11-10-13; 103 vs. Georgia Southern, 11-13-13; 96 vs. Central

11-10-13; 103 vs. Georgia Southern, 11-13-13; 96 vs. Central Michigan, 11-17-13, 116 vs. Lipscomb 11-12-13

Scored 80 points or more in a game: 95 vs. Ohio, 12-21-22

Scored 50 points or more in the first half: 50 vs. Winthrop, 11-21-21

Scored 50 points or more in the second half: 62 vs. Ohio, 12-21-22 Scored 60 points or more in first half: 60 vs. Grambling, 12-29-13 Scored 60 points or more in second half: 62 vs. Ohio, 12-21-22 Lost a game by 20 or more points: -21 (71-50) vs. Arkansas, 1-1-23

Lost a game by 30 or more points: -30 (93-63) vs. South Carolina, 3-5-16 Lost a game by 40 or more points: -44 (39-83) vs. Tennessee, 1-27-2001 Lost an SEC game by 40 or more pts: -44 (39-83) vs. Tennessee, 1-27-01 Lost a game by 50 or more points: -72 (38-110) vs. Tennessee, 1-21-01 Lost a game by 60 or more points: -72 (38-110) vs. Tennessee, 1-21-01 Lost a game by 70 or more points: -72 (38-110) vs. Tennessee, 1-21-01

Allowed 100 points: 103 by Arkansas, 2-3-20 Allowed 90 or more points: 94 by DePaul, 12-9-21 Scored fewer than 50 points: 44 vs. Murray State 1

Scored fewer than 50 points: 44 vs. Murray State, 12-16-22 Scored fewer than 40 points: 36 vs. LSU, 12-18-2005

Scored fewer than 25 points in a half: 19 (1st) vs. Arkansas, 1-1-23 Scored fewer than 20 points in a half: 19 (1st) vs. Arkansas, 1-1-23 Held opponent to 50 points or fewer: 44 vs. Dayton, 11-23-22

Held opponent to 40 points or fewer: 44 vs. SC Upstate, 12-19-21 Held opponent to 30 points or fewer: 24 by Jackson St., 11-29-15 Held opponent to 20 pts or fewer in the 1st half: 17 vs. Dayton, 11-23-22

Held opponent to 20 pts or fewer in the 2nd half: 16 vs. Presby., 11-9-21 Held SEC opp. to 20 pts or fewer in the 1st half: 18 vs. Missouri, 1-31-21 Held an opponent to 10 points or fewer in the first half: \*9 by Charleston Southern, 12-10-04

Held an opponent to 10 points or fewer in the second half: \*7 by Jackson St., 11-29-15

Won a game after trailing at the half: South Carolina, 3-6-22 (30-21) Won a game after trailing 10+ at the half: Indiana, 12-6-20 (36-23) Won an SEC game after trailing at the half: South Carolina, 3-6-22 (30-21) Won after trailing at the half at home: Vanderbilt, 2-17-22 (36-34) Won after trailing at the half on the road: at K-State, 12-3-20 (27-25) Scored 100 or more points and lost: n/a Scored 80 points or more and lost: vs. DePaul, 12-9-21 (94-85)





# WHEN WAS THE LAST TIME ...

11/7/22

Scored 50 points or fewer and won: 50 at Virginia, 11-16-19 Game decided by one point: vs. Louisville, 12-15-19 (L, 67-66) Game decided by two points: vs. S. Carolina, 3-6-22 (64-62) Game decided by three points: at Missouri, 12-29-22 (L, 74-71) Shot 50 percent or better vs. nonconference opponent: 58.2% (32-of-55) vs. UNC-Greensboro, 12-4-22

**Shot 50 percent or better vs. SEC opponent:** 52.9% (36-of-68) vs. Mississippi State, 3-3-22

**Shot 50 percent or better in consecutive games:** 50.9% (29-57), vs. WVU, 12-1-21; 53.7% (36-67), vs. Merrimack, 12-5-21

**Shot 55 percent or better:** 58.2% (32-of-55) vs. UNC-Greensboro, 12-4-22

Shot 60 percent or better: 64.7 vs. Alabama, 1-25-18

Shot 70 percent or higher in a half: 71.4 (1st half) vs. Middle Tenn., 12-15-18

Shot 60 percent or higher from 3: 60.0 vs. Middle Tenn., 12-15-18 Shot 30 percent or lower: 26.2 vs. Arkansas, (17-of-65), 1-1-23

**Shot 20 percent or lower:** 20.0 vs. Georgia, (12-of-60), 3-02-07 **Shot 15 percent or lower in a half:** 13.6 (1st half) vs. USC (3-of-22), 3-2-08

Held an opponent to lower than 30 percent: 26.4% (14-of-53) by Dayton, 11-23-22

Held an opponent to lower than 20 percent: 15.6% (7-of-45) by Jackson State, 11-29-15

Held an opponent to lower than 15 percent in a half: 8.5% (1st half) vs. Wofford, 12-19-20

Opponent shot 50 percent or better: 62.0% vs. Ohio, 12/21/22 Opponent shot 60 percent or better: 62.0% vs. Ohio, 12/21/22

Opponent shot 50 percent or better in consecutive games: Two straight - Florida, 58.0% (29-of-50), 1-31-16; South Carolina, 52.0% (26-of-50), 2-4-16

**Did not hit a 3-pointer:** vs. DePaul, 12-9-21 (0-of-14)

Held opponent without a 3-pointer: South Carolina, 12-23-20 (0-of-5) Held consecutive opponents without a 3-pointer: Delaware State,

11-10-12 (0-of-0) and Baylor, 11-13-12 (0-3)

Opponent hit 10 or more 3-pointers: 11 by Miss. State, 2-15-22

Hit 10 or more 3-pointers: 10 at Missouri, 12-29-22 Hit 11 or more 3-pointers: 12 vs. Tennessee, 3-5-21 Hit 12 or more 3-pointers: 12 vs. Tennessee, 3-5-21 Hit 13 or more 3-pointers: 14 at Miss. State, 1-3-21 Hit 16 or more 3-pointers: \*16 at Alabama, 1-9-20

Hit 10+ 3s in three straight games: \*Four straight - Charlotte 10 (12/04), Samford 11 (12/08), Winthrop 13 (12/11), UofL (12/15)

Pulled down 60 or more rebounds: \*67 vs. Morehead State, 11-18-15 Pulled down 65 or more rebounds: \*67 vs. Morehead State, 11-18-15

Had 20 or more Reb. than Opp: 23 vs. UNA, 11-11-21 (50-27) Had 30 or more assists in a game: 30 vs. Merrimack, 12-5-21

Had 20 or more assists in a game: 25 vs. Ohio, 12-21-22

**Had 20** or more assists in three straight games: 3 - 23 vs. Auburn, 2-27-2022; 20 vs. Miss. State, 3-3-22; 20 vs. LSU, 3-4-22

Had 20 or more assists in four straight games: 32 vs. Morehead St., 11-18-15; 24 vs. Colorado 11-22-15; 26 vs. Eastern Michigan 11-25-15; 22 vs. Jackson State 11-29-15

Had 20 or more assists in five straight games: 26 vs. Louisville (2/23/82); 25 vs. Alabama (2/26/82); 29 vs. LSU (2/27/82), 27 vs. Tennessee (2/28/82) and 24 vs. Illinois (3/14/82)

Had 19 or more blocks in a game: \*19 vs. North Carolina A&T, 12-6-05

Had 10 or more blocks in a game: 10 vs. WVU, 12-1-21

Opponent had 10 or more blocks in a game: 10 vs. S.Carolina, 1-10-21

Had 15 or more steals in a game: 16 vs. Dayton, 11-23-22

Had 20 or more steals in a game: 23 vs. Alabama State, 11-7-18 Had 25 or more steals in a game: \*28 vs. West Virginia, 12-12-93 Opponent had 15 or more steals in a game: 17 by LSU, 1-17-19

Forced 30 or more turnovers in a game: 32 vs. Coastal Carolina, 11-11-22 Forced 30 or more turnovers in an SEC game: 31 vs. Tennessee, 3-3-13 Forced 40 or more turnovers in a game: 43 vs. Alabama State, 11-7-18 Committed 30 or more turnovers in a game: 30 at Florida, 1-31-16 Committed 30 or more turnovers and won: 34 vs. Green Bay, 3-19-12 Committed five turnovers or fewer: 5 vs. NC State, 3-25-19 Committed 10 turnovers or fewer in a noncon game: 10 vs. Radford,

Committed 10 turnovers or fewer in an SEC game: 7 vs. Tennessee, 3-5-21 Opponent committed fewer than 10 turnovers: 8 by LSU, 1-30-22

Attempted 40 FT: 42 vs. Tennessee St., 3-20-15

Attempted fewer than five FT: 4 vs. Murray State, 12-16-22

Made 30 FT: 31 vs. Tennessee St., 3-20-15

Made 40 FT: 49\* vs. Baylor, 12-6-13

Hit 100 percent from the free-throw line (min. 10 made): \*12-of-12 vs. Missouri, 1-13-13

Won an overtime game: at Miss. State, 1-3-21, (92-86) (A) 1OT Lost an overtime game: vs. Missouri, 3-8-19 (70-68) (N) 1OT Played a double-overtime game: vs. Miss. State, 2-12-15 (92-90) (H) Played a triple-overtime game: vs. Baylor, 12-6-13 (133-130) (N) 4OT Played a quadruple-overtime game: vs. Baylor, 12-6-13 (133-130) (N) 4OT Started three freshmen in a game: (Evans, Conwright, Drake) vs. UTC, 12-11-10

Started four freshmen in a game: (Mendeng, Helm, Hawthorne, Stoglin) vs. Tennessee, 1-27-2001

**Defeated a Top-5 opponent:** 3-6-22 - NR UK 64 - #1/1 vs. S. Carolina 62 (N) - SEC Tournament Championship

**Defeated a Top-10 opponent:** 3-6-22 - NR UK 64 - #1/1 vs. S. Carolina 62 (N) - SEC Tournament Championship

**Defeated a Top-25 opponent:** 3-6-22 - NR UK 64 - #1/1 vs. S. Carolina 62 (N) - SEC Tournament Championship

Defeated a Top-25 non-conference opponent at home: 1-6-22 - #21/20 UK 84 - vs. #15/14 Georgia 76 (H)

Defeated a Top-25 non-conference opponent on the road: 11-15-15 - #17/18 UK 68 - #15/15 Arizona State 64 (A)

Defeated a Top-25 opponent at a neutral site: 3-6-22 - NR UK 64 - #1/1 vs. S. Carolina 62 (N) - SEC Tournament Championship

Defeated a Top-10 SEC opponent at home: 2-11-21 - #20/18 UK 71 - vs. #16/19 Tennessee 64 (H)

**Defeated a Top-25 SEC opponent at home:** 1-6-22- #21/20 UK 84 - vs. #15/14 Georgia 76 (H)

**Defeated a Top-25 opponent on the road:** 2-25-21- #19/17 UK 62 - vs. #17/18 Georgia 58 (A)

Defeated a Top-25 SEC opponent on the road: 1-3-21- #13/11 UK 92 - vs. #12/13 Mississippi State 86 (A)

Defeated a Top-10 opponent on the road: 12-7-14 - UK 77 - #7/7 Louisville 68 (A)

Defeated a Top-10 SEC opponent on the road: 2-16-14 - UK 75 - #8/8 Tennessee 71 (A)

Was defeated by an unranked opp. (while ranked) at home: vs. Ole Miss (63-54), 1-23-22 (#23/22)

Was defeated by an unranked opp. (while ranked) on the road: at Ole Miss (60-72), 2-4-21 (#15/14)

Was defeated by an unranked opp. (while ranked) at a neutral site: vs. Iowa (86-72), 3-23-21 (#18/19)

\* Denotes a school record







# Memorial Coliseum (8,000)

- The Coliseum covers an entire city block and has as much space as a sevenstory office building. It currently has a capacity of 8,000.
- The Coliseum was built in 1950 and serves as a memorial to every Kentuckian who lost their life serving their country.
- A massive new LED video board spanning approximately 1,800 square feet with dimensions of 30 feet by 60 feet was installed in Memorial Coliseum in 2018.
- Wildcat fans are passionate about their basketball, that's why UK has ranked in the nation's top 20 and in the SEC's top four in attendance 11 straight years.
- UK averaged 5,186 fans per game in 2017-18 which ranked 15th nationally.
- UK drew 116,164 fans for its home games in 2015-16 the second-highest total attendance in school history.



# Rupp Arena (20,500)

- Rupp Arena is entering its 48th season.
- An awesome structure in sight and scope, the arena is divided into two seating areas. The lower level features 10,000 cushioned theater seats while the upper arena has new chairback seats on the sidelines. The latter can be visually isolated to provide more natural setting for small shows.
- The Wildcats command an exclusive and updated state-of-the-art locker room, while other amenities include six team-size dressing rooms and eight smaller units.
- In 2013-14, UK set the new single-game attendance record when 23,706 fans saw UK face No. 2 Duke in Rupp Arena on Dec. 22, 2013. The attendance marked the largest crowd ever to see a college women's hoops game in the Commonwealth the previous mark was 22,152 for the first Kentucky-Louisville game played in the KFC Yum! Center on Dec. 5, 2010.
- In 2015-16, Kentucky packed 17,150 fans in Rupp Arena on Dec. 20 against
  Duke, which was the fourth-largest home crowd in program history. On Dec. 10,
  the Wildcats had 14,425 fans at the historic arena, which was the sixth-largest
  home crowd in school history.

# TOP-10 HOME GAMES ATTENDANCES (! INCLUDES RUPP ARENA)

1.	23,705	Duke!	12/22/13
2.	22,075	Baylor!	11/17/14
3.	18,488	DePaul!	12/07/12
4.	17,150	Duke!	12/20/15
5.	14,508	Duke!	12/08/11
6.	14,425	Louisville!	12/10/15
7.	13,689	Tennessee!	01/26/06
8.	10,622	Old Dominion	02/05/83
9.	10,390	Rutgers!	01/12/80
10.	10,192	Louisville!	12/28/06

# TOP-10 MEMORIAL COLISEUM ATTENDANCES

1.	10,622	Old Dominion	02/06/83
2.	8,429	Tennessee	01/29/04
3.	8,223	Auburn	02/18/83
4.	8,200	Tennessee	02/09/83
5.	8,130	Tennessee	01/23/00
6.	7,965	Tennessee	03/03/13
7.	7,963	Louisville	12/11/13
8.	7,961	Tennessee	01/12/12
9.	7,951	Louisville	12/04/11
10.	7,888	Florida	01/22/12

# HOME COURT WINNING STREAKS (INCLUDES RUPP ARENA)

	Games	Began	Ended
1.	34	Feb. 13, 2011	Feb. 3, 2013
2	30	Feb. 12, 1980	Jan. 31, 1982
3.	25	March 19, 2009	Jan. 9, 2010
4.	19	Feb. 23, 1982	Feb. 9, 1983
5.	14	Jan. 31, 1990	Jan. 27, 1991
6.	13	Jan. 30, 1984	Jan. 13, 1985
	13	March 2, 2014	Jan. 29, 2015
8.	11	Feb. 7, 1987	Jan. 7, 1988
	11	Feb. 10, 1979	Feb. 2, 1980
10.	10	Nov. 19, 2004	Jan. 27, 2005

# KENTUCKY ATTENDANCE AVERAGES LAST 19 YEARS

	7-10-0	JENJI ZJIEN	
Year	Total	(Games) Rank	Avg. PG
2003-04	72,533	(14 games) 16th	5,182
2004-05	90,663	(19 games) 20th	4,772
2005-06	77,411	(15 games) 20th	5,161
2006-07	87,943	(15 games) 13th	5,863
2007-08	85,769	(18 games) 23rd	4,756
2008-09	75,194	(17 games) 21st	4,423
2009-10	95,615	(17 games) 14th	5,624
2010-11	95,453	(15 games) 11th	6,364
2011-12	113,068	(18 games) 13th	6,282
2012-13	104,447	(17 games) 11th	6,144
2013-14	121,089*	(18 games) 9th	6,727*
2014-15	108,436	(17 games) 8th	6,379
2015-16	116,164	(18 games) 8th	6,454
2016-17	104,252	(20 games) 14th	5,213
2017-18	82,984	(16 games) 15th	5,187
2018-19	85,807	(18 games) 18th	4,767
2019-20	80,853	(17 games) 19th	4,756
2020-21	16,416	(13 games)	1,263
2021-22	61,869	(16 games) 22nd	3,867

\* - SCHOOL RECORD





.500

.500

.250

.777

# MISCELLANEOUS AND SPECIALTY STATS

LEADING COORER	
LEADING SCORER	7
Robyn Benton Jada Walker	
Blair Green	5 2
Maddie Scherr	1
Widdele Schen	-
LEADING REBOUNDER	
Ajae Petty	7
Maddie Scherr	4
Adebola Adeyeye	2
Nyah Leveretter Robyn Benton	2 1
Blair Green	1
Jada Walker	1
Kennedy Cambridge	1
, 3	-
LEADER IN ASSISTS Maddie Scherr	12
Jada Walker	6
	1
Kennedy Cambridge	1
CHARGES DRAWN	
Kentucky	17
Emma King	5
Jada Walker	4
Saniah Tyler	3
Cassidy Rowe	2
Adebola Adeyeye	2
Maddie Scherr Opponent	1 12
Орронент	12
10-SEC. BACKCOURT VIOLATION Kentucky	FORCED 2
Opponent	
5-SEC. OUT-OF-BOUNDS CALLS I	ORCED
Kentucky	
Opponent	2
SHOT CLOCK VIOLATIONS FO	ORCED
SHOT CLOCK VIOLATIONS FOR Kentucky	ORCED 7
Kentucky Opponent	7
Kentucky Opponent 20-POINT SCORING GAMES	7 5
Kentucky Opponent	7
Kentucky Opponent 20-POINT SCORING GAMES Robyn Benton Jada Walker	7 5
Kentucky Opponent  20-POINT SCORING GAMES Robyn Benton	7 5
Kentucky Opponent  20-POINT SCORING GAMES Robyn Benton Jada Walker  30-POINT SCORING GAMES	7 5
Kentucky Opponent 20-POINT SCORING GAMES Robyn Benton Jada Walker	7 5
Kentucky Opponent  20-POINT SCORING GAMES Robyn Benton Jada Walker  30-POINT SCORING GAMES 40-POINT SCORING GAMES	3 2 
Kentucky Opponent  20-POINT SCORING GAMES Robyn Benton Jada Walker  30-POINT SCORING GAMES 40-POINT SCORING GAMES DOUBLE-FIGURE SCORING G	7 5 3 2 
Kentucky Opponent  20-POINT SCORING GAMES Robyn Benton Jada Walker  30-POINT SCORING GAMES  40-POINT SCORING GAMES  DOUBLE-FIGURE SCORING G Robyn Benton	7 5 3 2 
Kentucky Opponent  20-POINT SCORING GAMES Robyn Benton Jada Walker  30-POINT SCORING GAMES  40-POINT SCORING GAMES  DOUBLE-FIGURE SCORING G Robyn Benton Jada Walker	7 5 3 2 
Kentucky Opponent  20-POINT SCORING GAMES Robyn Benton Jada Walker  30-POINT SCORING GAMES  40-POINT SCORING GAMES  DOUBLE-FIGURE SCORING G Robyn Benton Jada Walker Ajae Petty	7 5 3 2  GAMES 14 11 7
Kentucky Opponent  20-POINT SCORING GAMES Robyn Benton Jada Walker  30-POINT SCORING GAMES  40-POINT SCORING GAMES  DOUBLE-FIGURE SCORING G Robyn Benton Jada Walker Ajae Petty Blair Green	7 5 3 2  6AMES 14 11 7 7
Kentucky Opponent  20-POINT SCORING GAMES Robyn Benton Jada Walker  30-POINT SCORING GAMES  40-POINT SCORING GAMES  DOUBLE-FIGURE SCORING G Robyn Benton Jada Walker Ajae Petty Blair Green Maddie Scherr	7 5 3 2   SAMES 14 11 7 7 7 4
Kentucky Opponent  20-POINT SCORING GAMES Robyn Benton Jada Walker  30-POINT SCORING GAMES  40-POINT SCORING GAMES  DOUBLE-FIGURE SCORING G Robyn Benton Jada Walker Ajae Petty Blair Green	7 5 3 2  6AMES 14 11 7 7
Kentucky Opponent  20-POINT SCORING GAMES Robyn Benton Jada Walker  30-POINT SCORING GAMES  40-POINT SCORING GAMES  DOUBLE-FIGURE SCORING G Robyn Benton Jada Walker Ajae Petty Blair Green Maddie Scherr	7 5 3 2   SAMES 14 11 7 7 4 1
Kentucky Opponent  20-POINT SCORING GAMES Robyn Benton Jada Walker  30-POINT SCORING GAMES  40-POINT SCORING GAMES  DOUBLE-FIGURE SCORING G Robyn Benton Jada Walker Ajae Petty Blair Green Maddie Scherr Eniya Russell	7 5 3 2   SAMES 14 11 7 7 4 1
Kentucky Opponent  20-POINT SCORING GAMES Robyn Benton Jada Walker  30-POINT SCORING GAMES  40-POINT SCORING GAMES  DOUBLE-FIGURE SCORING G Robyn Benton Jada Walker Ajae Petty Blair Green Maddie Scherr Eniya Russell  DOUBLE-FIGURE REBOUND	7 5 3 2  6AMES 14 11 7 7 4 1
Kentucky Opponent  20-POINT SCORING GAMES Robyn Benton Jada Walker  30-POINT SCORING GAMES  40-POINT SCORING GAMES  DOUBLE-FIGURE SCORING G Robyn Benton Jada Walker Ajae Petty Blair Green Maddie Scherr Eniya Russell  DOUBLE-FIGURE REBOUND Ajae Petty	7 5 3 2  SAMES 14 11 7 7 4 1 1 GAMES 2 1
Kentucky Opponent  20-POINT SCORING GAMES Robyn Benton Jada Walker  30-POINT SCORING GAMES  40-POINT SCORING GAMES  DOUBLE-FIGURE SCORING G Robyn Benton Jada Walker Ajae Petty Blair Green Maddie Scherr Eniya Russell  DOUBLE-FIGURE REBOUND Ajae Petty Maddie Scherr	7 5 3 2  SAMES 14 11 7 7 4 1 1 GAMES 2 1
Kentucky Opponent  20-POINT SCORING GAMES Robyn Benton Jada Walker  30-POINT SCORING GAMES  40-POINT SCORING GAMES  DOUBLE-FIGURE SCORING G Robyn Benton Jada Walker Ajae Petty Blair Green Maddie Scherr Eniya Russell  DOUBLE-FIGURE REBOUND Ajae Petty Maddie Scherr	7 5 3 2  SAMES 14 11 7 7 4 1 1 GAMES 2 1
Kentucky Opponent  20-POINT SCORING GAMES Robyn Benton Jada Walker  30-POINT SCORING GAMES  40-POINT SCORING GAMES  DOUBLE-FIGURE SCORING G Robyn Benton Jada Walker Ajae Petty Blair Green Maddie Scherr Eniya Russell  DOUBLE-FIGURE REBOUND Ajae Petty Maddie Scherr  20-PLUS REBOUNDING GAM	7 5 3 2  SAMES 14 11 7 7 4 1 1 GAMES 2 1
Centucky Opponent  20-POINT SCORING GAMES Robyn Benton Jada Walker  30-POINT SCORING GAMES  40-POINT SCORING GAMES  DOUBLE-FIGURE SCORING G Robyn Benton Jada Walker Ajae Petty Blair Green Maddie Scherr Eniya Russell  DOUBLE-FIGURE REBOUND Ajae Petty Maddie Scherr  20-PLUS REBOUNDING GAM  SEASON DOUBLE-DOUBLES	7 5 3 2  6AMES 14 11 7 7 4 1 1 6AMES 2 1
ZO-POINT SCORING GAMES Robyn Benton Jada Walker  30-POINT SCORING GAMES  40-POINT SCORING GAMES  40-POINT SCORING GAMES  DOUBLE-FIGURE SCORING G Robyn Benton Jada Walker Ajae Petty Blair Green Maddie Scherr Eniya Russell  DOUBLE-FIGURE REBOUND Ajae Petty Maddie Scherr  20-PLUS REBOUNDING GAM  SEASON DOUBLE-DOUBLES Ajae Petty Jada Walker	7 5 3 2  SAMES 14 11 7 7 4 1 1 SGAMES 2 1
ZO-POINT SCORING GAMES Robyn Benton Jada Walker  30-POINT SCORING GAMES  40-POINT SCORING GAMES  DOUBLE-FIGURE SCORING G Robyn Benton Jada Walker Ajae Petty Blair Green Maddie Scherr Eniya Russell  DOUBLE-FIGURE REBOUND Ajae Petty Maddie Scherr  20-PLUS REBOUNDING GAM  SEASON DOUBLE-DOUBLES Ajae Petty Jada Walker  TECHNICAL FOULS	7 5 3 2  6AMES 14 11 7 7 4 1 1 6GAMES 2 1
ZO-POINT SCORING GAMES Robyn Benton Jada Walker  30-POINT SCORING GAMES  40-POINT SCORING GAMES  DOUBLE-FIGURE SCORING G Robyn Benton Jada Walker Ajae Petty Blair Green Maddie Scherr Eniya Russell  DOUBLE-FIGURE REBOUND Ajae Petty Maddie Scherr  20-PLUS REBOUNDING GAM  SEASON DOUBLE-DOUBLES Ajae Petty Jada Walker  TECHNICAL FOULS Kentucky	7 5 3 2  SAMES 14 11 7 7 4 1 1 SGAMES 2 1
ZO-POINT SCORING GAMES Robyn Benton Jada Walker  30-POINT SCORING GAMES  40-POINT SCORING GAMES  DOUBLE-FIGURE SCORING G Robyn Benton Jada Walker Ajae Petty Blair Green Maddie Scherr Eniya Russell  DOUBLE-FIGURE REBOUND Ajae Petty Maddie Scherr  20-PLUS REBOUNDING GAM  SEASON DOUBLE-DOUBLES Ajae Petty Jada Walker  TECHNICAL FOULS	7 5 3 2 GAMES 14 11 7 7 4 1 GAMES 2 1 HES 1 1

UK'S FIRST SUBSTITUTION	
Adebola Adeyeye	7
Ajae Petty Emma King	6 3
Nyah Leveretter	1
Amiya Jenkins	1
FIRST TO SCORE	
Blair Green	5
Jada Walker	5 3
Robyn Benton	
Maddie Scherr	2
JUMP BALLS CONTROLLED	
Kentucky	7
Opponent	8
RUNS OF 10 OR BETTER	
Kentucky	9
Opponent	4
LARGEST HALFTIME LEAD	
vs. UNC-Greensboro	27
LARGEST HALFTIME LEAD (SEC	-)
at Georgia	6
vs. No. 14/14 Virginia Tech	-21
LARGEST HALFTIME DEFICIT (S	EC)
vs. No. 24/23 Arkansas	-15
LARGEST UK LEAD	38
vs. Coastal Carolina	38
LARGEST UK WIN	
vs. Coastal Carolina	26
vs. Dayton vs. UNC-Greensboro	26 26
vs. one-dieensporo	20
LARGEST UK WIN (SEC)	
LARGEST UK DEFICIT	
vs. No. 14/14 Virginia Tech	-28
LARGEST UK DEFICIT (SEC)	
vs. No. 24/23 Arkansas	-27
vs. No. 24/23 Arkansas	-21
vs. NO. 24/23 AFRAIISAS	-21
LARGEST UK LOSS (SEC)	
vs. No. 24/23 Arkansas	-21
MOST CONSECUTIVE POINTS	
vs. Morehead State	18
	(0.00)
MOST CONSECUTIVE POINTS ( at Missouri	10
MOST CONSECUTIVE OPP. POI	
vs. No. 24/23 Arkansas	16
MOST CONSECUTIVE OPP. PTS	(SEC)
vs. No. 24/23 Arkansas	16
LARGEST LEAD IN 1ST HALF	
vs. UNC-Greensboro	29
LARGEST DEFICIT IN 1ST HALF	-28
vs. No. 14/14 Virginia Tech	-20
LARGEST LEAD IN 2ND HALF	
vs. Coastal Carolina	38

SPECIALTY STATS									
PP - Points in the paint; POT - Points off turnovers; 2nd - Second-chance points;									
FB - Fast break points; BP - Bench points									
KENTUCKY/OPPONENT									
Opponent	PP	POT	2nd	FB	BP				
Radford	56/40	18/10	21/12	6/2	25/12				
Morehead State	30/28	38/14	4/14	6/4	31/33				
Coastal Carolina	42/26	27/10	10/14	26/2	25/17				
Bellarmine	Bellarmine 22/24 24/8 16/8 16/0 15/14								
No. 14/14 Virginia Tech	48/40	29/14	10/19	5/12	27/9				
Dayton	32/26	28/9	12/9	18/3	28/14				
UNC-Greensboro									
at Minnesota	44/36	26/21	12/9	12/21	26/2				
RV/No. 24 Louisville	38/38	14/14	19/22	2/6	22/25				
Murray State	30/26	9/11	8/7	2/2	14/10				
NR/RV FGCU	28/30	14/32	14/6	8/4	10/22				
Ohio	42/44	25/9	23/2	5/4	39/27				
at Missouri	18/32	36/22	5/19	4/12	8/19				
No. 24/23 Arkansas	28/34	10/33	9/9	10/4	8/12				
at Georgia	24/28	18/30	13/14	5/13	13/14				
TOTAL	526/484	345/247	196/175	135/95	318/256				
CLUTCH FRE	E THROV	VS - INDIVI	DUAL/SEAS	SON TOTA	LS				
(final three minu	tes of regu	lation and	overtime in	a six-point	game)				
Player		FT-FTA		Pct.					
Cassidy Rowe		4-4		1.000					
Eniya Russell		2-2		1.000					
Amiya Jenkins		2-2		1.000					
Nyah Leveretter	Nyah Leveretter 2-2 1.000								
Eniya Russell		2-2		1.000					
Maddie Scherr		10-11		.909					
Robyn Benton		4-5		.800					
Jada Walker	Jada Walker 6-8 .750								
Kannady Cambridge 1.2 F00									

1-2

1-2

1-4

0-1 35-45

SS
12
EFICIT IN WIN -7
FICIT IN WIN
-1
ICIT IN SEC WIN
ICIT IN SEC WIN
TREAK
4 games
NG STREAK
REAK
3 games
3 games

LARGEST ROAD CROWD

at Missouri

3,258

Kennedy Cambridge

Blair Green Zennia Thomas

Ajae Petty
TOTAL

LARGEST DEFICIT IN 2ND HALF vs. No. 24/23 Arkansas -27





# 2022-23 COMBINED STATS



# 2022-23 Kentucky Women's Basketball Combined Team Statistics All games

Page 1/1 as of Jan 06, 2023

Game Records						
Record	Overall	Home	Away	Neutral		
ALL GAMES	8-7	6-4	1-2	1-1		
CONFERENCE	0-3	0-1	0-2	0-0		
NON-CONFERENCE	8-4	6-3	1-0	1-1		

Score by Periods						
Team	1st	2nd	3rd	4th	ОТ	тот
Kentucky	236	240	309	273	0	1058
Opponents	224	220	260	277	0	981

	DI				Tota	ı	3-Poir	nt	F-Thr	ow		Rebo	unds	;								
NO.	Player	GP-GS	MIN	AVG	FG-FGA	FG%	3FG-3FGA	3FG%	FT-FTA	FT%	OFF	DEF	тот	AVG	PF	DQ	Α	то	BLK	STL	PTS	AVG
1	BENTON, Robyn	14-14	404:10	28.9	83-203	.409	22-77	.286	46-57	.807	12	24	36	2.6	28	0	31	27	6	31	234	16.7
11	WALKER, Jada	15-15	430:55	28.7	69-149	.463	13-35	.371	43-52	.827	11	34	45	3.0	47	3	57	52	4	37	194	12.9
5	GREEN, Blair	15-15	404:24	27.0	61-154	.396	14-53	.264	8-15	.533	18	24	42	2.8	31	0	14	26	2	7	144	9.6
22	SCHERR, Maddie	15-15	459:45	30.6	40-122	.328	13-52	.250	25-29	.862	33	54	87	5.8	40	2	78	39	14	33	118	7.9
13	PETTY, Ajae	15-0	224:16	15.0	48-85	.565	0-0	.000	12-30	.400	35	50	85	5.7	31	0	8	32	11	10	108	7.2
20	JENKINS, Amiya	12-0	121:43	10.1	20-50	.400	2-13	.154	12-18	.667	5	9	14	1.2	12	0	6	13	1	7	54	4.5
4	RUSSELL, Eniya	11-0	129:52	11.8	16-44	.364	3-14	.214	13-23	.565	7	10	17	1.5	17	1	14	13	3	5	48	4.4
25	ADEYEYE, Adebola	15-5	247:37	16.5	25-46	.543	0-0	.000	9-10	.900	22	39	61	4.1	39	1	6	10	5	12	59	3.9
3	CAMBRIDGE, Kennedy	9-0	98:24	10.9	12-19	.632	2-5	.400	3-5	.600	9	12	21	2.3	12	0	13	5	1	6	29	3.2
21	LEVERETTER, Nyah	15-10	265:33	17.7	12-36	.333	0-0	.000	12-18	.667	34	25	59	3.9	25	0	3	20	13	6	36	2.4
34	KING, Emma	14-1	143:10	10.2	9-36	.250	1-18	.056	2-2	1.000	0	10	10	0.7	7	0	12	11	4	5	21	1.5
2	TYLER, Saniah	6-0	21:02	3.5	2-10	.200	2-6	.333	0-1	.000	0	2	2	0.3	7	0	0	1	0	2	6	1.0
23	ROWE, Cassidy	5-0	30:16	6.1	0-3	.000	0-1	.000	4-4	1.000	0	2	2	0.4	3	0	2	3	0	1	4	0.8
24	THOMAS, Zennia	5-0	18:55	3.8	1-3	.333	0-0	.000	1-4	.250	2	3	5	1.0	2	0	0	1	0	0	3	0.6
Tea	am										30	28	58					9				
Tot	tal	15	3000		398-960	.415	72-274	.263	190-268	.709	218	326	544	36.3	301	7	244	262	64	162	1058	70.5
Oρ	ponents	15	3000		348-848	.410	72-224	.321	213-292	.729	189	352	541	36.1	277	9	214	336	59	92	981	65.4

# **Team Statistics**

	UK	OPP
Scoring	1058	981
Points per game	70.5	65.4
Scoring margin	+5.1	-
Field goals-att	398-960	348-848
Field goal pct	.415	.410
3 point fg-att	72-274	72-224
3-point FG pct	.263	.321
3-pt FG made per game	4.8	4.8
Free throws-att	190-268	213-292
Free throw pct	.709	.729
F-Throws made per game	12.7	14.2
Rebounds	544	541
Rebounds per game	36.3	36.1
Rebounding margin	+0.2	-
Assists	244	214
Assists per game	16.3	14.3
Turnovers	262	336
Turnovers per game	17.5	22.4
Turnover margin	+4.9	-
Assist/turnover ratio	0.9	0.6
Steals	162	92
Steals per game	10.8	6.1
Blocks	64	59
Blocks per game	4.3	3.9
Winning streak	0	-
Home win streak	0	-
Attendance	35613	7684
Home games-Avg/Game	10-3561	3-2561
Neutral site-Avg/Game	-	2-200

# **Team Results**

realli Negales				
Date	Opponent		Score	Att.
11/07/2022	Radford	W	82-78	2911
11/11/2022	Morehead St.	W	73-48	3015
11/13/2022	Coastal Carolina	w	79-53	3012
11/17/2022	Bellarmine	W	63-45	2935
11/21/2022	vs Virginia Tech	L	74-82	200
11/23/2022	vs Dayton	W	70-44	200
12/04/2022	UNC Greensboro	W	82-56	2958
12/07/2022	at Minnesota	W	80-74	2495
12/11/2022	Louisville	L	72-86	7927
12/16/2022	Murray St.	L	44-51	3178
12/18/2022	FGCU	L	63-69	3267
12/21/2022	Ohio	W	95-86	3126
12/29/2022	at Missouri	L	71-74	3258
01/01/2023	Arkansas	L	50-71	3284
01/05/2023	at Georgia	L	60-64	1931





# 2022-23 SEC COMBINED STATS



# 2022-23 Kentucky Women's Basketball Combined Team Statistics In Conference games

Page 1/1 as of Jan 06, 2023

**Game Records** 

ounic necessas				
Record	Overall	Home	Away	Neutral
ALL GAMES	0-3	0-1	0-2	0-0
CONFERENCE	0-3	0-1	0-2	0-0
NON-CONFERENCE	0-0	0-0	0-0	0-0

Score by Periods						
Team	1st	2nd	3rd	4th	ОТ	тот
Kentucky	43	35	49	54	0	181
Opponents	36	60	56	57	0	209

# **Team Box Score**

···	III BUX SCUIE																					
NI.	Player				Tota	al	3-Poii	nt	F-Th	row		Reb	ound	s								
NO.	Player	GP-GS	MIN	AVG	FG-FGA	FG%	3FG-3FGA	3FG%	FT-FTA	FT%	OFF	DEF	TOT	AVG	PF	DQ	Α	то	BLK	STL	PTS	AVG
1	BENTON, Robyn	2-2	63:34	31.8	10-30	.333	5-17	.294	16-19	.842	1	1	2	1.0	7	0	2	5	2	9	41	20.5
11	WALKER, Jada	3-3	89:53	30.0	14-34	.412	5-9	.556	3-4	.750	1	5	6	2.0	10	1	11	12	0	3	36	12.0
5	GREEN, Blair	3-3	105:18	35.1	13-36	.361	5-14	.357	2-2	1.000	4	2	6	2.0	7	0	5	7	0	4	33	11.0
22	SCHERR, Maddie	3-3	115:03	38.3	9-28	.321	4-14	.286	9-11	.818	7	14	21	7.0	8	0	12	13	1	10	31	10.3
25	ADEYEYE, Adebola	3-0	57:15	19.1	5-7	.714	0-0	.000	0-0	.000	5	7	12	4.0	9	0	1	4	3	3	10	3.3
21	LEVERETTER, Nyah	3-3	49:49	16.6	3-9	.333	0-0	.000	3-6	.500	12	4	16	5.3	4	0	0	5	4	2	9	3.0
34	KING, Emma	3-1	36:09	12.0	4-10	.400	0-3	.000	0-0	.000	0	5	5	1.7	3	0	1	3	2	1	8	2.7
3	CAMBRIDGE, Kennedy	3-0	26:09	8.7	2-4	.500	1-3	.333	0-1	.000	4	4	8	2.7	4	0	4	2	0	2	5	1.7
13	PETTY, Ajae	3-0	25:22	8.5	2-8	.250	0-0	.000	0-0	.000	4	7	11	3.7	0	0	0	6	3	2	4	1.3
20	JENKINS, Amiya	3-0	15:30	5.2	1-6	.167	0-1	.000	2-2	1.000	1	1	2	0.7	3	0	1	1	0	0	4	1.3
4	RUSSELL, Eniya	2-0	15:58	8.0	0-3	.000	0-1	.000	0-0	.000	0	3	3	1.5	3	0	1	3	0	0	0	0.0
Tea	m										7	3	10					3				
Tot	al	3	600		63-175	.360	20-62	.323	35-45	.778	46	56	102	34.0	58	1	38	64	15	36	181	60.3
Op	ponents	3	600		74-169	.438	19-50	.380	42-58	.724	43	66	109	36.3	47	2	53	64	15	27	209	69.7

# **Team Statistics**

	UK	OPI
Scoring	181	209
Points per game	60.3	69.7
Scoring margin	-9.3	-
Field goals-att	63-175	74-169
Field goal pct	.360	.438
3 point fg-att	20-62	19-50
3-point FG pct	.323	.380
3-pt FG made per game	6.7	6.3
Free throws-att	35-45	42-58
Free throw pct	.778	.724
F-Throws made per game	11.7	14.0
Rebounds	102	109
Rebounds per game	34.0	36.3
Rebounding margin	-2.3	-
Assists	38	53
Assists per game	12.7	17.7
Turnovers	64	64
Turnovers per game	21.3	21.3
Turnover margin	0.0	-
Assist/turnover ratio	0.6	0.8
Steals	36	27
Steals per game	12.0	9.0
Blocks	15	15
Blocks per game	5.0	5.0
Winning streak	0	
Home win streak	0	-
Attendance	3284	5189
Home games-Avg/Game	1-3284	2-2595
Neutral site-Avg/Game	-	0-0

# **Team Results**

l	Date	Opponent		Score	Att.
ĺ	12/29/2022	at Missouri	L	71-74	3258
l	01/01/2023	Arkansas	L	50-71	3284
	01/05/2023	at Georgia	L	60-64	1931



25.0% 0.0% 0.0% 50% 33.3% 25.0% 100% 53.8% 0.0% 77.8% 9.1%

0-2 0-0 3-15 0-5 2-4 4-12 1-4 4-4 7-13 0-0 7-9 17-52 1-11

7-12 3-5 0-0 4-14 1-5 0-4 12-19 4-7 0-1 7-13 2-8 3-6 30-58 10-23

at FG%
3PT%
FT%
and FG%
3PT%
FT%
3PT%
FT%
3PT%
FT%
3PT%
FT%
3PT%
FT%
3PT%
FT%

KENTUCKY 72, MOREHEAD STATE 48 - FINAL

Nov. 11, 2022 • Lexington, Ky. (Memorial Coliseum)

Official Basketball Box Score - Final Morehead St. at Kentucky

# 2022-23 GAME-BY-GAME BOX SCORES

**EXH** KENTUCKY 93, PIKEVILLE 45 - FINAL [EXH]

Nov. 2, 2022 • Lexington, Ky. (Memorial Coliseum)

																Of	Ticlals	: Titta	y Bird, Je	Bery S	nith, Dran	don Enterl
ike	ille - 45		Re	cord: 0-			_			_		_	_	_	_	_		_	_			
				FG M.A	3P	FT			Inds		uls	TP	AS	то	ST	Blo	CKS	+/-			ng By Pı	
	Name	-	Min	M-A 1-8	M-A 0-2	M-A	OR O	DR 1		O.			÷				1	-		3% 2T%	3-16	18.8%
21	Bailey Frazier	F	19:25	0-2	0-2	3-3	5	0	1 5	1	0	5	1	4	0	1		-39 -18		P1%	1-6	16.79
22	Morgan Stamper	G					2	3	5		3	6	0				1	-18				
3	Hailey Free		21:56	2-4	0-0	2-2				0				1	0	0	0		2 <sup>nd</sup> F		2-14	14.39
10	Mary Englert	G	23:36	4-18	1-7	3-4	2	1	3	1	3	12	1	5		0	0	-27		PT%	1-7	14.39
30	Sierra Feltner	G	24:39	2-7	1-3	0-0	3	4	7	2	1	5	2	4	0	1	1	-33		T%	2-4	509
33	Hannah Roberts		17:49	1-9	0-3	2-2	0	2	2	0	2	4	1	0	2	0	0	-8	3rd F	G%	4-16	25.09
32	Katie Collopy		12:08	1-1	0-0	3-4	0	3	3	2	3	5	0	1	0	0	0	-7	31	PT%	1-5	20.09
23	Abby Adkins		10:52	0-1	0-0	0.0	1	0	1	1	1	0	0	1	0	0	0	-15	F	T%	5-5	1009
2	Allie Stone		15:47	0-4	0-1	0.0	0	1	1	1	3	0	0	2	0	0	1	-22	4th F	G%	4-16	25.09
34	Willa Davis		09:49	0-0	0-0	0.0	0	0	0	5	0	0	0	2	0	0	0	-21	31	PT%	0-2	0.09
20	Julia Parker		09:03	0-2	0-2	0.0	0	0	0	0	0	0	1	0	0	0	0	-2	F	T%	9-11	81.89
14	Sheridan Robbins		05:32	1-3	1-1	0-0	0	0	0	0	0	3	0	1	0	0	0	-13	GM F	G%	13-62	21.09
0	Bailey Birchfield		07:28	0-0	0-0	0-0	0	2	2	1	0	0	0	0	0	0	0	-5	38	2616	3-20	15.09
	Brooklyn Frazier		80:80	1-3	0-1	3-5	0	2	2	0	3	5	0	1	0	0	0	-1	F	T%	16-20	80.09
11 ea	п		08:08				2	3	5			0		0				Ė			16-20 Ball Rebo	
	п		08:08			3-5 16-20		3		14			6	0 25	3	2	4	-1 -48 ONE				80.09 ounds: 3,
ota	п				3-20	16-20	15	22	5		21	0 45	6 Te	0 25 echn	3 ical	2 Fou	4 ls::N	-48 ONE		Dead		ounds: 3.
ota	n ils			13-62 cord: 0-	3-20		2 15	3 22 bou	37	14 For	21	0	6	0 25 echn	3	2 Fou	4	-48	s	Dead	Ball Rebo	ounds: 3,
ota	n uls ucky - 93	F	Re	13-62 cord: 0-	3-20 0 3P	16-20	2 15	3 22 bou	5 37 nds	14 For	21 uls	0 45	6 Te	0 25 echn	3 ical	2 Four	4 ls::N	-48 ONE	S 1st F	Dead	Ball Rebo	ariod
ota	n ils seky - 93	F	Re	13-62 cord: 0- FG M-A	3-20 0 3P M-A	16-20 FT B-A	15 Re	3 22 bou	5 37 nds Tot	14 For	21 uls	0 45 TP	6 Te	0 25 schn	3 ical	Four Blc as	4 ls::N	-48 ONE	9 1 <sup>st</sup> F	Dead I	ng By Po	ariod 44.41 33.31
ota ota ent 21	n seky - 93  Name Nyah Leveretter		Min 13:53	13-62 cord: 0- FG M-A 3-4	3-20 0 3P M-A	16-20 FT M-A 0-0	15 Re on 2	3 22 bou pr	5 37 nds tor 3	For 3	21 uls	0 45 TP 6	6 Te	0 25 echn TO	3 ical ST	Fou Blc BS	4 ls::N lcks lla 0	-48 ONE +/-	31 1st Fi	Dead I	ng By Pr 12-27 1-3	ariod 44.41 33.31
ota ota ent 21 1 5	n seky - 93  Name Nyah Leveretter Robyn Benton	G	Min 13:53 20:22	13-62 cord: 0- FG M-A 3-4 6-12	3-20 3P M-A 0-0 1-2	FT N-A 0-0 1-1	2 15 Re on 2	3 22 bou pr 1	5 37 nds 101 3 2	For pr 3	21 uls FD	0 45 TP 6 14	AS	TO 0	3 ical ST 0 3	Four Blo	4 ls::N lcks BA 0 0	-48 ONE +/- 19 32	S 1 <sup>st</sup> F 3i F 2 <sup>rd</sup> F	Dead I	ng By Pr 12-27 1-3 0-0	arlod 44.49 33.39 50.09
000 21 1 5	n seky - 93  Name Nyah Leveretter Robyn Benton Blair Green	G	Min 13:53 20:22 20:19	13-62 cord: 0- FG M-A 3-4 6-12 4-14	3-20 0 3P M-A 0-0 1-2 0-5	FT M-A 0-0 1-1 0-0	2 15 Re on 2	3 22 bou pr 1 1 4	5 37 nds 101 3 2 7	14 For pr 3 1 2	21 uls ro 1 1	0 45 TP 6 14 8	6 Te	0 25 echn 0 0 0 3	ST 0 3 0	Blc ns	4 Is::N Is::	-48 ONE +/- 19 32 21	1 <sup>st</sup> F 3i F 2 <sup>nd</sup> F	Dead I	ng By Pr 12-27 1-3 0-0 9-18	ariod 44.49 33.39 50.09 0.09
000 21 1 5 11 22	n sis seeky - 93  Name Nyah Leveretter Robyn Benton Blair Green Jada Walker	G G	Min 13:53 20:22 20:19 18:50	13-62 cord: 0- FG M-A 3-4 6-12 4-14 7-12	3-20 3P M-A 0-0 1-2 0-5 0-1	FT M-A 0-0 1-1 0-0 0-0	2 15 08 2 1 3	3 22 bou pr 1 1 4 2	5 37 nds 101 3 2 7 3	14 For pr 3 1 2 2	21 uls ro 1 1 0	0 45 TP 6 14 8 14	6 Te	0 25 schri	3 ical ST 0 3 0	Blc BS 0 0 0	4 Is::N Icks IIA 0 0 1	+/+ 19 32 21 25	S 1 <sup>st</sup> F 3i F 2 <sup>nd</sup> F 3i F	hootii G% PT% T% G% PT%	ng By Pr 12-27 1-3 0-0 9-18 0-2 0-0	ariod 44.41 33.31 01 50.01 01
000 21 1 5 11 22 13	n seky - 93  Name Nyah Leveretter Robyn Benton Blair Green Jada Walker Maddie Scherr	G G	Min 13:53 20:22 20:19 18:50 19:19	13-62 cord: 0- FG M-A 3-4 6-12 4-14 7-12 5-7	3-20 3P M-A 0-0 1-2 0-5 0-1 2-2	FT M-A 0-0 1-1 0-0 1-1	2 15 08 2 1 3 1	3 22 bou pr 1 1 4 2 2	5 37 nds 101 3 2 7 3 3	14 For 3 1 2 2	21 uls ro 1 1 0 1 2	0 45 TP 6 14 8 14 13	6 Te	0 25 schn 0 0 3 1 0	3 ical ST 0 3 0 1 2	Blc BS 0 0 0 0 3	4 Is::N Is::	-48 ONE 19 32 21 25 34	S 1 <sup>st</sup> F 3s F 3s <sup>d</sup> F 3s <sup>d</sup> F	hootii G% PT% T% G% PT%	ng By Pr 12-27 1-3 0-0 9-18 0-2 0-0 14-20	ariod 44.49 33.39 99 50.09 0.09 70.09
100 100 100 110 111 122 133 125	n  Name Nyah Leveretter Robyn Benton Blair Green Jada Walker Maddie Scherr Ajae Petty	G G	Min 13:53 20:22 20:19 18:50 19:19 21:25	13-62 FG M-A 3-4 6-12 4-14 7-12 5-7 7-10	3-20 3P M-A 0-0 1-2 0-5 0-1 2-2 0-0	FT MA 0-0 1-1 0-0 0-0 1-1 1-5	2 15 08 2 1 3 1 1 3	3 22 bou pr 1 1 4 2 2 3	5 37 nds 101 3 2 7 3 3 6	14 For 3 1 2 2 0 3	21 uls rD 1 1 0 1 2 4	0 45 TP 6 14 8 14 13 15	6 Te	0 25 chn 0 0 3 1 0 3	3 ical ST 0 3 0 1 2 4	Blc ns 0 0 0 0 3	4 Is::N Eks EA 0 0 1 0 0 0	-48 ONE 19 32 21 25 34 27	3 1 <sup>st</sup> F 3 2 <sup>sd</sup> F 3 3 F 3 S F 3 S F	hootii G% PT% T% G% PT% T%	ng By Pr 12-27 1-3 0-0 9-18 0-2 0-0 14-20 2-3	ariod 44.41 33.31 50.01 0.01 70.01 68.71
100 100 100 110 111 122 133 125	n Is Is Name Nyah Laveretter Robyn Benton Blair Green Jada Walker Maddie Scherr Ajae Petty Adebola Adeyeye	G G	Min 13:53 20:22 20:19 18:50 19:19 21:25 18:23	13-62 FG M-A 3-4 6-12 4-14 7-12 5-7 7-10 4-9	3-20 3P M-A 0-0 1-2 0-5 0-1 2-2 0-0 0-0	FT N-A 0-0 1-1 0-0 0-0 1-1 1-5 0-0	2 15 08 2 1 3 1 1 3 7	3 22 bou pr 1 1 4 2 2 3 8	5 37 nds ror 3 2 7 3 3 6 15	14 For 3 1 2 2 0 3 2	21 uls ro 1 1 0 1 2 4 0	0 45 TP 6 14 8 14 13 15 8	6 Te AS 1 2 0 0 3 1 3	0 25 schn 0 0 3 1 0 3 0	3 ical ST 0 3 0 1 2 4 1	2 Four Blc 85 0 0 0 0 0 3 1	4 ds::N	-48 ONE 19 32 21 25 34 27 29	3 <sup>rd</sup> F 2 <sup>rd</sup> F 3 <sup>rd</sup> F 3 <sup>rd</sup> F 3 <sup>rd</sup> F	Dead I	ng By Pr 12-27 1-3 0-0 9-18 0-2 0-0 14-20 2-3 1-1	seriod 44.49 33.39 09 50.09 09 70.09 66.79 1009
000 21 1 5 11 22 13 25 34 4	n  Name Nyah Leveretter Robyn Benton Blair Green Jada Walker Adebola Adeyeye Emma King	G G	Min 13:53 20:22 20:19 18:50 19:19 21:25 18:23 17:10	13-62 FG M-A 3-4 6-12 4-14 7-12 5-7 7-10 4-9 2-6	3-20 3P M-A 0-0 1-2 0-5 0-1 2-2 0-0 0-0 0-2	FT M-A 0-0 1-1 0-0 1-1 1-5 0-0 0-0	2 15 08 2 1 3 1 1 3 7 0	3 22 bou 08 1 1 4 2 2 3 8 1	5 37 nds 107 3 2 7 3 3 6 15	14 For pr 3 1 2 2 0 3 2 1	21 uls ro 1 1 0 1 2 4 0 0	0 45 TP 6 14 8 14 13 15 8 4	AS 1 2 0 0 3 1 3 2	0 25 TO 0 0 3 1 0 3 0 0	3 ical ST 0 3 0 1 2 4 1 0	2 Foul Blc BS 0 0 0 0 3 1 0 0	4 ls::N lcks BA 0 0 0 1 0 0 0 0 0	-48 ONE 19 32 21 25 34 27 29 13	1 <sup>st</sup> F 31 2 <sup>nd</sup> F 31 F 3 <sup>rd</sup> F 31 F	hootings, pro-	ng By Pr 12-27 1-3 0-0 9-18 0-2 0-0 14-20 2-3 1-1 8-24	seriod 44.49 33.39 09 50.09 09 70.09 66.79 1009 33.39
000 000 21 1 5 11 22 13 25 34 4 20	n his	G G	Min 13:53 20:22 20:19 18:50 19:19 21:25 18:23 17:10 19:30	13-62 FG M-A 3-4 6-12 4-14 7-12 5-7 7-10 4-9 2-6 4-9 1-4	3-20 3P M-A 0-0 1-2 0-5 0-1 2-2 0-0 0-0 0-2 0-0	FT B-A 0-0 1-1 0-0 1-1 1-5 0-0 1-3 0-0	2 15 0 8 2 1 3 1 1 3 7 0 3 1	3 22 bou pr 1 1 4 2 2 3 8 1 5	5 37 nds ror 3 2 7 3 3 6 15 1 8	14 For pr 3 1 2 2 0 3 2 1 2	21 uls rD 1 1 0 1 2 4 0 0 2 0	0 45 14 8 14 13 15 8 4 9 2	AS 1 2 0 0 3 1 3 2 3 3 3	0 25 TO 0 0 3 1 0 3 0 0 4 1	3 ical 0 3 0 1 2 4 1 0 1 0	2 Foul Blc 0 0 0 0 0 3 1 0 0 0	4 ls::N locks BA 0 0 1 0 0 0 0 0 1 1	-48 ONE 19 32 21 25 34 27 29 13 17	1 <sup>st</sup> F 3st F 2 <sup>rd</sup> F 3s <sup>rd</sup> F 3s <sup>rd</sup> F 3s <sup>rd</sup> F	Dead I De	ng By Pr 12-27 1-3 0-0 9-18 0-2 0-0 14-20 2-3 1-1 8-24 0-5	artiod 44.49 33.39 09 50.09 00 70.09 66.79 1009 33.39 0.09
000 21 5 11 22 13 25 34 4 20 23	n Is  Is  Name Robyn Benton Blair Green Jadde Walker Madde Scherr Alae Petry Adebola Adeyeye Emma King Emiya Bussel Amiya Jerkins Cassidy Rowe Cassidy Rowe	G G	Min 13:53 20:22 20:19 18:50 19:19 21:25 18:23 17:10 19:30 14:49	13-62 FG M-A 3-4 6-12 4-14 7-12 5-7 7-10 4-9 2-6 4-9 1-4 0-2	3-20 0 3P M-A 0-0 1-2 0-5 0-1 2-2 0-0 0-0 0-0 0-0 0-0 0-0	FT M-A 0-0 1-1 0-0 1-1 1-5 0-0 0-0 1-3 0-0	2 15 0 1 3 1 1 3 7 0 3 1 0 3	3 22 bou pr 1 1 4 2 2 3 8 1 5 3	5 37 nds Tor 3 2 7 3 3 6 15 1 8 4	14 For 3 1 2 2 0 3 2 1 2 3 2 3 2 3	21 uls FD 1 1 0 1 2 4 0 0 2	0 45 14 8 14 13 15 8 4 9 2 0	AS 1 2 0 0 3 1 3 2 3	0 25 schn 0 0 3 1 0 3 0 4 1 1	3 ical 3 0 1 2 4 1 0 1 0 0	2 Foul Blc 0 0 0 0 3 1 0 0 0 0	4 ds::N	-48 ONE 19 32 21 25 34 27 29 13 17 17	3 <sup>rd</sup> F 3 <sup>rd</sup> F 3 <sup>rd</sup> F 3 <sup>rd</sup> F 3 <sup>rd</sup> F	hootings, pro-	ng By Pr 12-27 1-3 0-0 9-18 0-2 0-0 14-20 2-3 1-1 8-24 0-5 3-9	artiod 44.49 33.39 50.09 0.09 70.09 66.79 1009 33.39 0.09 33.39
000 000 21 1 5 11 22 13 25 34 4 20	n his	G G	Min 13:53 20:22 20:19 18:50 19:19 21:25 18:23 17:10 19:30 14:49 12:30	13-62 FG M-A 3-4 6-12 4-14 7-12 5-7 7-10 4-9 2-6 4-9 1-4	3-20 3P M-A 0-0 1-2 0-5 0-1 2-2 0-0 0-0 0-2 0-0	FT B-A 0-0 1-1 0-0 1-1 1-5 0-0 1-3 0-0	2 15 0 8 2 1 3 1 1 3 7 0 3 1	3 22 bou pr 1 1 4 2 2 3 8 1 5 3 2	5 37 nds tot 3 2 7 3 3 6 15 1 8 4 2	14 For 3 1 2 2 0 3 2 1 2 3 1 2 1 2	21 uls rD 1 1 0 1 2 4 0 0 2 0 2	0 45 14 8 14 13 15 8 4 9 2	6 Te AS 1 2 0 0 3 1 3 2 3 3 3 3	0 25 TO 0 0 3 1 0 3 0 0 4 1	3 ical 0 3 0 1 2 4 1 0 1 0	2 Foul Blc 0 0 0 0 0 3 1 0 0 0	4   s::N   BA   0   0   0   0   0   0   0   1   0   0	-48 ONE 19 32 21 25 34 27 29 13 17	3 1st F 3 2sd F 3 3sd F 3 sd F 3 sd F 4 st F GM F	hootings, pro-	ng By Pr 12-27 1-3 0-0 9-18 0-2 0-0 14-20 2-3 1-1 8-24 0-5	ounds: 3,

1 KENTUCKY 82, RADFORD 78 - FINAL

Nov. 7, 2022 • Lexington, Ky. (Memorial Coliseum) # FG% 3PT% FT% od FG% 3PT% FT% d FG% 3PT% FT% 3PT% FT% 3PT% FT% 3PT% FT% 7-14 0-1 7-14 0-2 6-7 6-12 3-6 1-4 10-16 2-6 4-5 30-56 7-18 series (1986) (1 

										Dead Ball Rebounds: 6, 0 Totals 30-58   10-23   3-1	1 4	23 2	27 1	8
UK	Points from	RAD	UK	Peri	od b	y Pe	riod	Sco	oring	•	-			
(3 <sup>rd</sup> 1:23)	Turnovers	10	18		1st	2nd	3rd	4th	TOT	EAG UK Points from	- 11	EAG	ш	11
	Paint	40	56	RAD	10	200	10	20	TO	Biggest lead 0 (1st 10:00) 31 (4th 5:44) Turnovers		14	38	41
	Second Chance	12	21	nau	10	20	10	20	70	Best Scoring Run 9(3rd 4:10) 18(3rd 6:03) Paint	$\rightarrow$	28	30	41
	Fast Breaks	2	6	HK	10	24	21	10	82	Lead Changes 0 Second Ch			30	41
32:43	Bench	12	25	UK	10	24	21	15	02	Times Tied 0 Fast Break		14	4	41
										Time with Lead 00:00 38:47 Bench		33	31	41
										lime with Lead 00:00 38:47 Bench	_	33	31	J٤

2

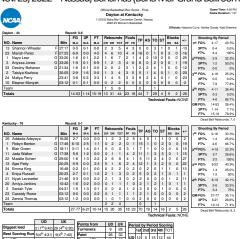
NC44

3 KENTUCKY 79, COASTAL CAROLINA 53 - FINAL



6	Kentucky 70, Dayton 44 - FINAL

Nov. 23, 2022 • Nassau, Bahamas (Baha Mar Grand Ballroom)



KENTUCKY 63, BELLARMINE 45 - FINAL

VC	24						Be	llarr 122 M	nine morial 3 Wor	at I	Cen	uck	у		_				on. Nekeeba Tho	Game Di Attend	me: 7:00 PM tration: 2:04 fance: 2,935
ellan	mine - 45		Res	ord: 0-	3										0	mea	is: unc	brews			
				FG	3P	FT		bou		Fo	uls	TP	AS	то	ST		cks	+/-		ng By P	
	Name	F	Min 23:10	M-A 3-10	M-A 0-0	M-A 0-0	OR 3	DR 4	7		n n				-	n	DA 1		1 <sup>st</sup> FG% 3PT%	4-12 0-2	33.3%
	Cam Browning									3		6	0	1	1			-5	3P1%	1-2	50%
	Sheniqua Coatney	F	24:45	0-1	0-0	3-4 0-0	1	6	7	5	6	3	0	5	0	0	0	-11	and FG%	3.14	
	Claire Knies	G	20:45	3-8	0-1	3.3	0	0	2	2	2	9	2	1	0	0	0	-18 -19			21.4%
	Jayla Butler	G		1-8	1-3	4-6	1	4	5	3	5	7	3	10	0	1	1	-19	3PT% FT%	1-1	100.0%
	Hayley Harrison	G	36:23		0-0				6	1	2	7	0	0	0	2		-13		1-2	50%
	Gracie Merkle		14:52	3-3	0-0	1-3	1	5	6		4	4	0				0		3rd FG%	6-13	46.2%
	Miyah Brown Mackenzie Keelin		24:02	2-6	1-4	0-2	2	3	4	4	0	3	0	1	0	0	1	-4	3PT%	1-2	50.0%
	Mackenzie Keelin Bralee Trice		24:01 03:47	0-0	0-0	0-0		3	0	0	0		0		0	0			FT%	3-4	75%
					0-0		0		0	0	1	0	0	1	0	0	0	1 -2	4th FG%	3-12	25.0%
	Amaya Curry		01:17	0-0		0.0	0	0						1		0	0		3PT%	0-4	0.0%
	Lydia Reimbold		00:59	0-0	0-0	0-0	3	0	1	0	0	0	0	0	0	0	0	-2	FT%	6-10	60%
Cear									5					0	_	_	_		GM FG%	16-51	31.4%
<b>Total</b>	ls			16-51	2.9	11-18	13	30	43	20	20	45	8	27	1	3	4	-18 ONE	3PT% FT%	2-9	22.2% 61.1%
																					ounds: 3, 1
				FG	3P	FT			ınds		ouls	TP	ΔS	то	ST		ocks	4/-		ng By Pi	eriod
	Name		Min	M-A	M-A	M-A	OF	R DR	тот	PF	FD					85	DA	+/-	1st FG%	ng By Pi 3-18	eriod 16.7%
21	Nyah Leveretter	F	13:40	M-A 0-2	M-A 0-0	M-A 2-2	2	DR O	TOT 2	2	2	2	0	1	0	0	0	+/- 5	1st FG% 3PT%	3-18 0-6	16.7% 0.0%
21	Nyah Leveretter Robyn Benton	G	13:40 26:38	M-A 0-2 5-13	M-A 0-0 1-7	M-A 2-2 0-2	2	0 2	2 2	2 1	2	2	0	1 1	0 2	0 0	0 0	21	1 <sup>st</sup> FG% 3PT% FT%	3-18 0-6 6-10	16.7% 0.0% 60%
21 1 5	Nyah Leveretter Robyn Benton Blair Green	G	13:40 26:38 26:59	M-A 0-2 5-13 6-15	M-A 0-0 1-7 2-7	M-A 2-2 0-2 1-2	0 0 3	0 2 2	2 2 5	2 1 2	2 1 1	2 11 15	0 1	1 1 2	0 2 0	0 0 1	0 0 0	21 16	1st FG% 3PT% FT% 2nd FG%	3-18 0-6 6-10 11-16	16.7% 0.0% 60% 68.8%
21 1 5	Nyah Leveretter Robyn Benton Blair Green Jada Walker	G	13:40 26:38 26:59 27:44	M-A 0-2 5-13 6-15 4-12	M-A 0-0 1-7 2-7 0-4	M-A 2-2 0-2 1-2 6-6	0 0 3 5	0 2 2 2	2 2 5 7	2 1 2 3	2 1 1 4	2 11 15 14	0 1 1 2	1 1 2 2	0 2 0 5	0 0 1 0	0 0 0 1	21 16 17	1st FG% 3PT% FT% 2nd FG% 3PT%	3-18 0-6 6-10 11-16	16.7% 0.0% 60% 68.8% 25.0%
21 1 5 11 22	Nyah Leveretter Robyn Benton Blair Green Jada Walker Maddie Scherr	G	13:40 26:38 26:59 27:44 30:52	M-A 0-2 5-13 6-15 4-12 2-7	M-A 0-0 1-7 2-7 0-4 0-3	M-A 2-2 0-2 1-2 6-6 2-2	2 0 3 5	0 2 2 2 2 2	2 2 5 7 5	2 1 2 3 0	2 1 1 4 2	2 11 15 14 6	0 1 1 2 8	1 2 2 2	0 2 0 5 2	0 0 1 0	0 0 0 1	21 16 17 18	1st FG% 3PT% FT% 2nd FG% 3PT% FT%	3-18 0-6 6-10 11-16 1-4 2-2	16.7% 0.0% 60% 68.8% 25.0% 100%
21 1 5 11 22 25	Nyah Leveretter Robyn Benton Blair Green Jada Walker Maddie Scherr Adebola Adeyeye	G	13:40 26:38 26:59 27:44 30:52 16:30	M-A 0-2 5-13 6-15 4-12 2-7 2-4	M-A 0-0 1-7 2-7 0-4 0-3 0-0	M-A 2-2 0-2 1-2 6-6 2-2 2-2	2 0 3 5 3	0 2 2 2 2 4	2 2 5 7 5 5	2 1 2 3 0 2	2 1 1 4 2 2	2 11 15 14 6	0 1 1 2 8 0	1 2 2 2 1	0 2 0 5 2	0 0 1 0 1 0	0 0 0 1 0	21 16 17 18 0	1st FG% 3PT% FT% 2nd FG% 3PT% FT% 3rd FG%	3-18 0-6 6-10 11-16 1-4 2-2 6-19	16.7% 0.0% 60% 68.8% 25.0% 100% 31.6%
21 1 5 11 22 25 34	Nyah Leveretter Robyn Benton Blair Green Jada Walker Maddie Scherr Adebola Adeyeye Emma King	G	13:40 26:38 26:59 27:44 30:52 16:30 13:34	M-A 0-2 5-13 6-15 4-12 2-7 2-4 0-1	M-A 0-0 1-7 2-7 0-4 0-3 0-0 0-1	M-A 2-2 0-2 1-2 6-6 2-2 2-2 0-0	2 0 3 5 3 1	0 2 2 2 2 4 0	2 2 5 7 5 5 0	2 1 2 3 0 2	2 1 1 4 2 2 3	2 11 15 14 6 6	0 1 1 2 8 0	1 1 2 2 2 1	0 2 0 5 2 0	0 0 1 0 1 0	0 0 0 1 0 0	21 16 17 18 0 -3	1st FG% 3PT% FT% 2nd FG% 3PT% FT% 3rd FG% 3PT%	3-18 0-6 6-10 11-16 1-4 2-2 6-19 1-6	16.7% 0.0% 60% 68.8% 25.0% 100% 31.6%
21 1 5 11 22 25 34 13	Nyah Leveretter Robyn Benton Blair Green Jada Walker Maddie Scherr Adebola Adeyeye Emma King Ajae Petty	G	13:40 26:38 26:59 27:44 30:52 16:30 13:34 18:36	M-A 0-2 5-13 6-15 4-12 2-7 2-4 0-1 2-7	M-A 0-0 1-7 2-7 0-4 0-3 0-0 0-1 0-0	M-A 2-2 0-2 1-2 6-6 2-2 2-2 0-0 1-2	2 0 3 5 3 1 0 3	0 2 2 2 2 4 0 4	2 2 5 7 5 5 0 7	2 1 2 3 0 2 1 3	2 1 1 4 2 2 3 2	2 11 15 14 6 6 0 5	0 1 1 2 8 0 0	1 1 2 2 2 1 0 2	0 2 0 5 2 0 1	0 0 1 0 1 0 1	0 0 0 1 0 0 0	21 16 17 18 0 -3 14	1st FG% 3PT% FT% 2nd FG% 3PT% FT% 3rd FG% 3PT% FT%	3-18 0-6 6-10 11-16 1-4 2-2 6-19 1-6 2-2	16.7% 0.0% 60% 68.8% 25.0% 100% 31.6% 16.7% 100%
21 1 5 11 22 25 34 13	Nyah Leveretter Robyn Benton Blair Green Jada Walker Maddie Scherr Adebola Adeyeye Emma King Ajae Petty Amiya Jenkins	G	13:40 26:38 26:59 27:44 30:52 16:30 13:34 18:36 12:42	M-A 0-2 5-13 6-15 4-12 2-7 2-4 0-1 2-7 0-3	M-A 0-0 1-7 2-7 0-4 0-3 0-0 0-1 0-0	M-A 2-2 0-2 1-2 6-6 2-2 2-2 0-0 1-2 1-2	2 0 3 5 3 1 0 3	0 2 2 2 2 4 0 4 2	2 2 5 7 5 5 0 7 2	2 1 2 3 0 2 1 3 2	2 1 1 4 2 2 3 2	2 11 15 14 6 6 0 5	0 1 1 2 8 0 0 1	1 1 2 2 2 1 0 2	0 2 0 5 2 0 1 2	0 0 1 0 1 0 1 0	0 0 0 1 0 0 0 0	21 16 17 18 0 -3 14 -1	1st FG% 3PT% FT% 2nd FG% 3PT% FT% 3rd FG% 3PT% FT% 4th FG%	3-18 0-6 6-10 11-16 1-4 2-2 6-19 1-6 2-2 1-14	25.0% 18.7% 0.0% 60% 68.8% 25.0% 100% 31.6% 18.7% 100% 7.1%
21 1 5 11 22 25 34 13 20 2	Nyah Leveretter Robyn Benton Blair Green Jada Walker Maddie Scherr Adebola Adeyeye Emma King Ajae Petty Amiya Jenkins Saniah Tyler	G	13:40 26:38 26:59 27:44 30:52 16:30 13:34 18:36 12:42 04:15	M-A 0-2 5-13 6-15 4-12 2-7 2-4 0-1 2-7 0-3 0-1	M-A 0-0 1-7 2-7 0-4 0-3 0-0 0-1 0-0 0-1	M-A 2-2 0-2 1-2 6-6 2-2 2-2 0-0 1-2 1-2 0-0	0 0 3 5 3 1 0 3 0 0 0	0 2 2 2 2 4 0 4 2 1	2 2 5 7 5 5 0 7 2	2 1 2 3 0 2 1 3 2 3	2 1 1 4 2 2 3 2 1 0	2 11 15 14 6 6 0 5	0 1 1 2 8 0 0 1 0	1 1 2 2 2 1 0 2 1	0 2 0 5 2 0 1 2 0	0 0 1 0 1 0 1 1 0 0	0 0 0 1 0 0 0 0 1 0	21 16 17 18 0 -3 14 -1	1st FG% 3PT% FT% 2nd FG% 3PT% FT% 3rd FG% 3PT% FT% 4th FG% 3PT%	3-18 0-6 6-10 11-16 1-4 2-2 6-19 1-6 2-2 1-14 1-8	25.0% 16.7% 0.0% 60% 68.8% 25.0% 100% 31.6% 16.7% 100% 7.1%
21 1 5 11 22 25 34 13 20 2 23	Nyah Leveretter Robyn Benton Blair Green Jada Walker Maddie Scherr Adebola Adeyeye Emma King Ajae Petty Amiya Jenkins Saniah Tyler Cassidy Rowe	G	13:40 26:38 26:59 27:44 30:52 16:30 13:34 18:36 12:42 04:15 04:15	M-A 0-2 5-13 6-15 4-12 2-7 2-4 0-1 2-7 0-3 0-1 0-1	M-A 0-0 1-7 2-7 0-4 0-3 0-0 0-1 0-0 0-1 0-0 0-1	M-A 2-2 0-2 1-2 6-6 2-2 2-2 0-0 1-2 1-2 0-0 2-2	2 0 3 5 3 1 0 3 0 0	2 2 2 4 0 4 2 1 1	2 2 5 7 5 5 0 7 2 1	2 1 2 3 0 2 1 3 2 3 0 2 1 3 0 2	2 1 4 2 2 3 2 1 0	2 11 15 14 6 6 0 5 1 0 2	0 1 1 2 8 0 0 1 0 0	1 1 2 2 2 1 0 2 1 1	0 2 0 5 2 0 1 2 0 1	0 0 1 0 1 0 0 0 0 0	0 0 0 1 0 0 0 0 1 0	21 16 17 18 0 -3 14 -1 1	1st FG% SPT% FT% 2nd FG% SPT% FT% 3rd FG% SPT% FT% 4th FG% SPT% FT%	3-18 0-6 6-10 11-16 1-4 2-2 6-19 1-6 2-2 1-14 1-8 8-10	26/04 16.7% 0.0% 60% 68.8% 25.0% 100% 31.6% 16.7% 100% 7.1% 12.5% 80%
21 5 11 22 25 34 13 20 2 23 24	Nyah Leveretter Robyn Benton Blair Green Jada Walker Maddie Scherr Adebola Addreyve Emma King Ajae Pethy Amiya Jenkins Sariah Tyler Cassidy Rowe Zennia Thomas	G	13:40 26:38 26:59 27:44 30:52 16:30 13:34 18:36 12:42 04:15	M-A 0-2 5-13 6-15 4-12 2-7 2-4 0-1 2-7 0-3 0-1	M-A 0-0 1-7 2-7 0-4 0-3 0-0 0-1 0-0 0-1	M-A 2-2 0-2 1-2 6-6 2-2 2-2 0-0 1-2 1-2 0-0	2 0 3 5 3 1 0 0 0 0	0 2 2 2 4 0 4 2 1 1 2	TOT 2 2 5 7 5 5 0 7 2 1 1	2 1 2 3 0 2 1 3 2 3	2 1 1 4 2 2 3 2 1 0	2 11 15 14 6 6 0 5 1 0 2	0 1 1 2 8 0 0 1 0	1 1 2 2 2 1 0 2 1 1 0 0	0 2 0 5 2 0 1 2 0	0 0 1 0 1 0 1 0 1 0	0 0 0 1 0 0 0 0 1 0	21 16 17 18 0 -3 14 -1	1st FG% 3PT% FT% 2nd FG% 3PT% FT% 3rd FG% 3PT% FT% 4th FG% 3PT% FT% GM FG%	3-18 0-6 6-10 11-16 1-4 2-2 6-19 1-6 2-2 1-14 1-8 8-10 21-67	80% 60% 60% 68.8% 25.0% 100% 31.6% 100% 7.1% 12.5% 80% 31.3%
21 1 5 11 22 25 34 13 20 2 23 24	Nyah Loveretter Robyn Benton Blair Green Jada Walker Maddie Scherr Adebola Adeyeye Emma King Ajae Petly Amiya Jerkins Sariah Tyler Casaidy Rowe Zennia Thomas 1	G	13:40 26:38 26:59 27:44 30:52 16:30 13:34 18:36 12:42 04:15 04:15	M-A 0-2 5-13 6-15 4-12 2-7 2-4 0-1 2-7 0-3 0-1 0-1 0-1	M-A 0-0 1-7 2-7 0-4 0-3 0-0 0-1 0-0 0-1 0-0	M-A 2-2 0-2 1-2 6-6 2-2 2-2 0-0 1-2 1-2 0-0 2-2 1-2	0F 2 0 3 5 3 1 0 0 0 0	DR D	TOT 2 2 5 7 5 5 0 7 2 1 1 2 4	2 1 2 3 0 2 1 3 2 3 0 1 1 3 1	2 1 1 4 2 2 3 2 1 0 1 1	2 11 15 14 6 6 0 5 1 0 2 1	0 1 1 2 8 0 0 1 0 0 0	1 1 2 2 2 1 0 2 1 1 0 0 0	0 2 0 5 2 0 1 2 0 1 0	0 0 1 0 1 0 1 1 0 0 0 0 0 0 0 0 0 0 0 0	0 0 0 1 0 0 0 1 0 0 0	21 16 17 18 0 -3 14 -1 1	1st FG% SPT% FT% 2nd FG% SPT% FT% 3rd FG% SPT% FT% 4th FG% SPT% FT% GM FG% SPT% GM FG% SPT%	3-18 0-6 6-10 11-16 1-4 2-2 6-19 1-6 2-2 1-14 1-8 8-10 21-67 3-24	eriod 16.7% 0.0% 60% 68.8% 25.0% 10.0% 31.6% 16.7% 10.0% 7.1% 12.5% 80% 31.3%
21 1 5 11 22 25 34 13 20 2 23 24	Nyah Loveretter Robyn Benton Blair Green Jada Walker Maddie Scherr Adebola Adeyeye Emma King Ajae Petly Amiya Jerkins Sariah Tyler Casaidy Rowe Zennia Thomas 1	G	13:40 26:38 26:59 27:44 30:52 16:30 13:34 18:36 12:42 04:15 04:15	M-A 0-2 5-13 6-15 4-12 2-7 2-4 0-1 2-7 0-3 0-1 0-1	M-A 0-0 1-7 2-7 0-4 0-3 0-0 0-1 0-0 0-1 0-0 0-1	M-A 2-2 0-2 1-2 6-6 2-2 2-2 0-0 1-2 1-2 0-0 2-2	2 0 3 5 3 1 0 0 0 0	DR D	TOT 2 2 5 7 5 5 0 7 2 1 1	2 1 2 3 0 2 1 3 2 3 0 1 1 3 1	2 1 4 2 2 3 2 1 0	2 11 15 14 6 6 0 5 1 0 2	0 1 1 2 8 0 0 1 0 0 0	1 1 2 2 2 1 0 2 1 1 0 0 0	0 2 0 5 2 0 1 2 0 1 0 0	0 0 1 0 1 0 1 1 0 0 0 0 0 0 0 0 0 0 0 0	0 0 0 0 1 0 0 0 0 1 0 0 0 0 1 0 0 0 0 0	21 16 17 18 0 -3 14 -1 1 1	1st FO% 3PT% FT% 2nd FO% 3PT% FT% 3rd FO% 3PT% FT% 4th FO% 3PT% FT% GM FO% 3PT% FT% FT% FT% FT% FT%	3-18 0-6 6-10 11-16 1-4 2-2 6-19 1-6 2-2 1-14 1-8 8-10 21-67 3-24 18-24	25.0% 60% 68.8% 25.0% 100% 31.6% 100% 7.1% 12.5% 80% 31.2% 75.0%
21 1 5 11 22 25 34 13 20 2 23	Nyah Loveretter Robyn Benton Blair Green Jada Walker Maddie Scherr Adebola Adeyeye Emma King Ajae Petly Amiya Jerkins Sariah Tyler Casaidy Rowe Zennia Thomas 1	G	13:40 26:38 26:59 27:44 30:52 16:30 13:34 18:36 12:42 04:15 04:15	M-A 0-2 5-13 6-15 4-12 2-7 2-4 0-1 2-7 0-3 0-1 0-1 0-1	M-A 0-0 1-7 2-7 0-4 0-3 0-0 0-1 0-0 0-1 0-0	M-A 2-2 0-2 1-2 6-6 2-2 2-2 0-0 1-2 1-2 0-0 2-2 1-2	0F 2 0 3 5 3 1 0 0 0 0	DR D	TOT 2 2 5 7 5 5 0 7 2 1 1 2 4	2 1 2 3 0 2 1 3 2 3 0 1 1 3 1	2 1 1 4 2 2 3 2 1 0 1 1	2 11 15 14 6 6 0 5 1 0 2 1	0 1 1 2 8 0 0 1 0 0 0	1 1 2 2 2 1 0 2 1 1 0 0 0	0 2 0 5 2 0 1 2 0 1 0 0	0 0 1 0 1 0 1 1 0 0 0 0 0 0 0 0 0 0 0 0	0 0 0 0 1 0 0 0 0 1 0 0 0 0 1 0 0 0 0 0	21 16 17 18 0 -3 14 -1 1	1st FO% 3PT% FT% 2nd FO% 3PT% FT% 3rd FO% 3PT% FT% 4th FO% 3PT% FT% GM FO% 3PT% FT% FT% FT% FT% FT%	3-18 0-6 6-10 11-16 1-4 2-2 6-19 1-6 2-2 1-14 1-8 8-10 21-67 3-24 18-24	eriod 16.7% 0.0% 60% 68.8% 25.0% 10.0% 31.6% 16.7% 10.0% 7.1% 12.5% 80% 31.3%
21 1 5 11 22 25 34 13 20 2 23 24 Team	Nyah Loveretter Robyn Benton Blair Green Jada Walker Maddie Scherr Adebola Adeyeye Emma King Ajae Petly Amiya Jerkins Sariah Tyler Casaidy Rowe Zennia Thomas 1	G	13:40 26:38 26:59 27:44 30:52 16:30 13:34 18:36 12:42 04:15 04:15	M-A 0-2 5-13 6-15 4-12 2-7 2-4 0-1 2-7 0-3 0-1 0-1 0-1	M-A 0-0 1-7 2-7 0-4 0-3 0-0 0-1 0-0 0-1 0-0 0-1 0-0 0-1 0-0	M-A 2-2 0-2 1-2 6-6 2-2 2-2 0-0 1-2 1-2 0-0 2-2 1-2	0F 2 0 3 5 3 1 0 0 0 0 0 1 1 1 1 1 1 1 1 1 1 1 1 1	DR D	TOT 2 2 5 7 5 5 0 7 2 1 1 2 4 43	2 1 2 3 0 2 1 3 2 3 0 1 2 1 3 2 1 2 1 2 1 2 1 2 1 2 1 2 1 1 2 1 2	2 1 1 4 2 2 3 2 1 0 1 1	2 11 15 14 6 6 0 5 1 0 2 1	0 1 1 2 8 0 0 1 0 0 0 0	1 1 2 2 2 1 0 2 1 1 0 0 0 0	0 2 0 5 2 0 1 2 0 1 0 0 1 13 iical	0 0 1 0 1 0 1 1 0 0 0 0 4	0 0 0 0 1 0 0 0 1 0 0 0 1 0 0 0 0 0 0 0	21 16 17 18 0 -3 14 -1 1 1	1st FO% 3PT% FT% 2nd FO% 3PT% FT% 3rd FO% 3PT% FT% 4th FO% 3PT% FT% GM FO% 3PT% FT% FT% FT% FT% FT%	3-18 0-6 6-10 11-16 1-4 2-2 6-19 1-6 2-2 1-14 1-8 8-10 21-67 3-24 18-24	25.0% 60% 68.8% 25.0% 100% 31.6% 100% 7.1% 12.5% 80% 31.2% 75.0%
21 1 5 11 22 25 34 13 20 2 23 24 Team	Nyah Loveretter Robyn Benton Blair Green Jada Walker Maddie Scherr Adebola Adeyeye Emma King Ajae Petly Amiya Jenkins Sariah Tyler Cassidy Rowe Zennia Thomas a	G G G	13:40 26:38 26:59 27:44 30:52 16:30 13:34 18:36 12:42 04:15 04:15 04:15	M-A 0-2 5-13 6-15 4-12 2-7 2-4 0-1 2-7 0-3 0-1 0-1 0-1	M-A 0-0 1-7 2-7 0-4 0-3 0-0 0-1 0-0 0-1 0-0 0-1 0-0 0-1 0-0 0-1 0-0 0-1 0-0 0-1 0-0 0-1 0-0 0-1 0-0 0-1 0-0 0-1 0-1	M-A 2-2 0-2 1-2 6-6 2-2 2-2 0-0 1-2 1-2 0-0 2-2 1-2 18-24	0F 2 0 3 5 3 1 0 0 0 0 0 1 1 1 1 1 1 1 1 1 1 1 1 1	0 2 2 2 2 2 4 4 9 1 1 1 1 2 3 3 25	TOT 2 2 5 7 5 5 0 7 2 1 1 2 4 43	2 1 2 3 0 2 1 3 2 3 0 1 2 1 3 2 1 2 1 2 1 2 1 2 1 2 1 2 1 1 2 1 2	2 1 1 4 2 2 3 2 1 0 1 1	2 11 15 14 6 6 0 5 1 0 2 1 0	0 1 1 2 8 0 0 1 0 0 0 0 1 1 3 To	1 1 2 2 2 1 0 0 2 1 1 0 0 0 13 sechn	0 2 0 5 2 0 1 2 0 1 0 0 1 13 ical	0 0 1 0 1 0 1 1 0 0 0 0 1 1 0 0 0 0 0 1 0	0 0 0 0 1 0 0 0 1 0 0 0 1 0 0 0 1 0	21 16 17 18 0 -3 14 -1 1 1	1st FO% 3PT% FT% 2nd FO% 3PT% FT% 3rd FO% 3PT% FT% 4th FO% 3PT% FT% GM FO% 3PT% FT% FT% FT% FT% FT%	3-18 0-6 6-10 11-16 1-4 2-2 6-19 1-6 2-2 1-14 1-8 8-10 21-67 3-24 18-24	25.0% 60% 68.8% 25.0% 100% 31.6% 100% 7.1% 12.5% 80% 31.2% 75.0%
21 1 5 11 22 25 34 13 20 2 23 24 Team Total	Nyah Leveretter Robyn Benton Blac Green Jada Walker Madde Scherr Adobbol Adveye Emma King Ajap Petty Amiya Jenkins Sariah Tyler Cassidy Rowe Zennia Thomas Is  BEL est lead 2 (1 <sup>16</sup> 3-46	G G G	13:40 26:38 26:59 27:44 30:52 16:30 13:34 18:36 12:42 04:15 04:15 04:15	M-A 0-2 5-13 6-15 4-12 2-7 2-4 0-1 2-7 0-3 0-1 0-1 0-1	M-A 0-0 1-7 2-7 0-4 0-3 0-0 0-1 0-0 0-1 0-0 0-1 0-0 0-1 0-0	M-A 2-2 0-2 1-2 6-6 2-2 2-2 0-0 1-2 1-2 0-0 2-2 1-2 18-24	0F 2 0 3 5 3 1 0 0 0 0 0 1 1 1 1 1 1 1 1 1 1 1 1 1	0 2 2 2 2 4 0 0 4 4 2 1 1 1 2 3 3 25	TOT 2 2 5 7 5 5 5 0 7 2 1 1 2 4 43	2 1 2 3 0 2 1 3 2 3 0 1 2 1 3 2 1 2 1 2 1 2 1 2 1 2 1 2 1 1 2 1 2	2 1 1 4 2 2 3 2 1 0 1 1	2 11 15 14 6 6 0 5 1 0 2 1	0 1 1 2 8 0 0 1 0 0 0 0	1 1 2 2 2 1 0 0 2 1 1 0 0 0 13 sechn	0 2 0 5 2 0 1 2 0 1 0 0 1 13 iical	0 0 1 0 1 0 1 1 0 0 0 0 1 1 0 0 0 0 0 1 0	0 0 0 0 1 0 0 0 1 0 0 0 1 0 0 0 1 0	21 16 17 18 0 -3 14 -1 1 1	1st FO% 3PT% FT% 2nd FO% 3PT% FT% 3rd FO% 3PT% FT% 4th FO% 3PT% FT% GM FO% 3PT% FT% FT% FT% FT% FT%	3-18 0-6 6-10 11-16 1-4 2-2 6-19 1-6 2-2 1-14 1-8 8-10 21-67 3-24 18-24	25.0% 60% 68.8% 25.0% 100% 31.6% 100% 7.1% 12.5% 80% 31.2% 75.0%
21 1 5 11 22 25 34 13 20 2 23 24 Team Total	Nyah Leverelter Robyn Berston Beiter Green Beiter Green Jack Wilse Beiter Green Jack Wilse Jack Wilse Madde Schorr Addobola Adoyeye Emma King Ajae Petry Addobola Adoyeye Emma King Ajae Petry Sarain Tyler Cassidy Rose Serian Thomas  s te  BEL  BEL  BEL  BEL  Sooring Rum Ja(4" 7-28)  Sooring Rum Ja(4" 7-28)	G G G G	13:40 26:38 26:59 27:44 30:52 16:30 13:34 18:36 12:42 04:15 04:15 04:15	M-A 0-2 5-13 6-15 4-12 2-7 2-4 0-1 2-7 0-3 0-1 0-1 21-67	M-A 0-0 1-7 2-7 0-4 0-3 0-0 0-1 0-0 0-1 0-0 0-1 0-0 0-1 0-0 0-1 0-0	8-A 2-2 0-2 1-2 6-6 2-2 2-2 0-0 1-2 1-2 0-0 2-2 1-2 1-2 1-2 0-0	0 0 3 5 3 1 0 0 0 0 0 1 1 1 E	0 2 2 2 2 4 0 0 4 4 2 1 1 1 2 3 3 25	7 5 5 0 7 2 1 1 2 4 43 UK' 24 22	2 1 2 3 0 2 1 3 2 3 0 1 1 20 Y	2 1 1 4 2 2 3 2 1 0 1 1	2 11 15 14 6 6 0 5 1 0 2 1 0	0 1 1 2 8 0 0 1 0 0 0 0 1 1 3 To	1 1 2 2 2 1 0 0 2 1 1 0 0 0 13 sechn	0 2 0 5 2 0 1 2 0 1 0 0 1 13 ical	0 0 1 0 1 0 1 1 0 0 0 0 1 1 0 0 0 0 0 1 0	0 0 0 0 1 0 0 0 1 1 0 0 0 0 1 1 0 0 0 0	21 16 17 18 0 -3 14 -1 1 1	1st FO% 3PT% FT% 2nd FO% 3PT% FT% 3rd FO% 3PT% FT% 4th FO% 3PT% FT% GM FO% 3PT% FT% FT% FT% FT% FT%	3-18 0-6 6-10 11-16 1-4 2-2 6-19 1-6 2-2 1-14 1-8 8-10 21-67 3-24 18-24	25.0% 60% 68.8% 25.0% 100% 31.6% 100% 7.1% 12.5% 80% 31.2% 75.0%
21 1 5 11 22 25 34 13 20 2 23 24 Team Total	Nyah Leveretter Robyn Benton Blac Green Jada Walker Madde Scherr Adobbol Adveye Emma King Ajap Petty Amiya Jenkins Sariah Tyler Cassidy Rowe Zennia Thomas Is  BEL est lead 2 (1 <sup>16</sup> 3-46	G G G	13:40 26:38 26:59 27:44 30:52 16:30 13:34 18:36 12:42 04:15 04:15 04:15	M-A 0-2 5-13 6-15 4-12 2-7 2-4 0-1 0-1 0-1 0-1 0-1 0-1 21-67	M-A 0-0 1-7 2-7 0-4 0-3 0-0 0-1 0-0 0-1 0-0 0-1 0-0 0-1 0-0 0-1 0-0	8-A 2-2 0-2 1-2 6-6 2-2 2-2 2-2 1-2 0-0 1-2 1-2 18-24	0 0 3 5 3 1 0 0 0 0 0 1 1 1 E	0 2 2 2 2 4 0 0 4 4 2 1 1 1 2 3 3 25	TOT 2 2 5 7 5 5 5 0 7 2 1 1 2 4 43	2 1 2 3 0 2 1 3 2 3 0 1 2 1 2 1 2 1 2 1 2 1 2 1 2 1 2 1 2 1	2 1 1 4 2 2 3 2 1 0 1 1 1	2 11 15 14 6 6 0 5 1 0 2 1 0 63	0 1 1 2 8 0 0 0 1 0 0 0 0 1 13 To	1 1 2 2 2 2 1 0 0 2 1 1 1 0 0 0 13 archin	0 2 0 5 2 0 1 2 0 1 0 0 1 13 ical	0 0 1 0 1 0 1 1 0 0 0 0 0 4 Four	0 0 0 0 1 0 0 0 1 1 0 0 0 0 1 1 0 0 0 0	21 16 17 18 0 -3 14 -1 1 1	1st FO% 3PT% FT% 2nd FO% 3PT% FT% 3rd FO% 3PT% FT% 4th FO% 3PT% FT% GM FO% 3PT% FT% FT% FT% FT% FT%	3-18 0-6 6-10 11-16 1-4 2-2 6-19 1-6 2-2 1-14 1-8 8-10 21-67 3-24 18-24	25.0% 60% 68.8% 25.0% 100% 31.6% 100% 7.1% 12.5% 80% 31.2% 75.0%

//
KENTUCKY 82, UNC-GREENSBORO 56 - FINAL

	c. 4, 2022					UN	otici IC (	al Ba	sketba ensbe	I Bo	ox Sco	re - F	inal uck							Game Ti	me: 1:00 Pl aration: 1:0 dance: 2,90
W	AA,								23 Won				guon								
			_														Offic	date: 0	Iric Koch, Timoth	y Greene,	Cara Segg
INC (	Greensboro - 56	_	He	FG	3P	FT	n.	hou		F-	uils.	_	_		_	Blo	-1		01	na By P	and a st
NΩ	Name		Min	N-A	M-A	M-A	OR		TOT		FD	TP	AS	TO	ST		DA	+/-	nst FG%	7-16	43.8%
	Kennedy Simpson	F	22:19	2:11	0.3	0.0	2	0	2	2	0	4	1	2	1	0	0	-7	3PT%	1.4	25.0%
	Khalis Cain	F	20:44	4-4	0.0	0.2	3	2	5	5	5	8	0	1	0	1	0	-15	FT%	0-2	0%
		Ġ	27:21	4-9	0.0	0.0	2	4	6	4	1	8	4	5	0	0	0	-16	and provi	3.18	16.7%
12	Akira Wiopins	G	27:30	1-12	1-4	1.2	0	0	0	1	3	4	5	4	2	0	1	-18	3PT%	0.1	0.0%
44	Nia Howard	G	19:09	3-6	0-1	0-3	3	1	4	4	3	6	2	0	1	0	1	-4	FT%	0.0	0%
21	Nitzan Amar		08:12	0.2	0.0	0.0	0	2	2	0	1	0	0	1	0	0	0	-18	and Ether	7.16	43.8%
1	Faith Price		23:43	3-7	3-6	0.0	0	1	1	0	0	9	1	0	0	0	1	-22	3PT%	1.4	25.0%
4	Anna Terron		12:08	1-4	0.0	1.2	1	0	1	0	1	3	1	5	0	0	1	-10	FT%	3.6	50%
2	Antoniette Emma-Nnoou		11:41	3-4	0.0	0.0	4	1	5	1	3	6	0	2	1	0	0	-2	4th FON	6-17	35.3%
23	Jallah Clark-Jones		12:31	1-4	0.0	0.0	2	0	2	1	0	2	0	1	1	0	0	-8	9PT%	2.5	40.0%
45	Jay'lin Hastings		07:35	0-1	0.0	2.2	1	1	2	3	1	2	1	1	0	0	0	-9	5P1%	3.5	60%
5	Jordan Releford		03:58	0.2	0.0	2.2	0	0	0	0	1	2	0	0	0	0	0	-1	GM FG%	23.67	34.3%
20	Amber Redmond		02:47	1-1	0.0	0.0	0	0	0	2	0	2	0	1	0	0	0	0	39T%	4.14	28.6%
11	Excellenxt Green		00:22	0.0	0.0	0.0	0	0	0	0	0	0	0	0	0	0	0	0	FT%	6-13	46.2%
Tean	n						4	0	4			0		1					David	Oatt Date	acceptor 7 7
Tota	ls .			23-67	4-14	6-13	22		34	23	19	56	15 Te	24	6 lical	1 Foul	4 ls::N	-26 ONE	Dead	Ball Reb	ounds: 3, 1
Tota			Re	23-67 cord: 6-		6-13 FT	22	12			19 ouls		Т	24 echr	ical	Foul				Ball Reb	
Tota	ls .		Re	cord: 6-	1		22 R	12	34 unds		ouls			24		Foul	ls::N				
Tota Sentu	cky - 82	F		cord: 6-	1 3P	FT	22 R	12 ebox	34 unds	F	ouls		Т	24 echr	ical	Foul	ls::N		Shoot	ng By P	eriod
Tota Sentu NO. 25	cky - 82  Name  Adebola Adeyeye	FG	Min	FG M-A	3P M-A 0-0 2-3	FT M-A	22 R	ebor	34 unds	F	ouls	56 TP	AS	TO 0	ST	Blo	s::N	one +/-	Shooti	ng By P 12-17	eriod 70.6%
NO.	ks  Name  Adebola Adeyeye  Robyn Benton  Blair Green	G	Min 14:18	FG M-A	3P M-A 0-0 2-3 1-2	FT M-A	22 R oi	ebox on	34 unds TOT 5	F pt	ouls r ro	56 TP	AS	24 echr	ST 4	Blo ns 0	s::N cks na 0	+/= 17	Shooti 1st FG% 3PT%	ng By P 12-17 2-4	eriod 70.6% 50.0%
NO. 25 1 5	ks  key - 82  Name  Adebola Adeyeye  Robyn Berton  Blair Green  Jada Walker	GGG	Min 14:18 20:50 31:30 26:51	FG M-A 4-4 6-12 4-6 7-9	3P M-A 0-0 2-3 1-2 1-2	FT M-A 0-0 0-0 0-0 5-6	22 0 0 0	12 ebox 3 1 2 3	34 unds TOT 5 1 2	F 0 0 0 3	ouls F FD 1 0 0	56 TP 8 14 9 20	AS 1 1 2 4	24 echr 0 0 2 1	ST 4 1 1 1	Blo ns 0 0 1	s::N ecks na 0 1 0	+/- 17 19 30 22	Shooti 1st FG% 3PT% FT%	ng By P 12-17 2-4 1-2	eriod 70.6% 50.0% 50%
NO. 25 1 5	ks  key - 82  Name  Adebola Adeyeye  Robyn Berton  Blair Green  Jada Walker	G	Min 14:18 20:50 31:30	FG M-A 4-4 6-12 4-6	3P M-A 0-0 2-3 1-2	FT M-A 0-0 0-0 0-0	22 0 0	12 ebox 3 1 2 3	34 unds TOT 5 1	F PF 0 0	ouls F FD 1 0 0	56 TP 8 14 9	AS 1 1 2	TO 0 0 2	ST 4 1	Blo BS 0 0	ocks na 0 1	+/* 17 19 30 22 18	Shooti 1st FG% 3PT% FT% 2nd FG%	ng By P 12-17 2-4 1-2 8-13	70.6% 50.0% 50% 61.5%
NO. 25 1 5 11 22 20	ks Name Adebola Adeyeye Robyn Benton Blair Green Jada Walker Maddle Scherr Amlya Jenkins	GGG	Min 14:18 20:50 31:30 26:51 19:31 15:52	FG B-A 4-4 6-12 4-6 7-9 2-5 3-7	3P M-A 0-0 2-3 1-2 1-2 0-2 0-3	FT M-A 0-0 0-0 0-0 5-6 0-0 2-4	22 0 0 0 2 1	12 ebor 3 1 2 3 1	34 unds Tot 5 1 2 3 3 2	F PR 55 0 0 0 3 2 2 1 1	ouls F FD 1 0 0 0 0 8 8 2 1	TP 8 14 9 20 4 8	AS 1 1 2 4 5	24 echr 0 0 2 1 2	ST 4 1 1 1 1 1 1	Blo as 0 0 1 0 0	scks na 0 1 0 0	+/* 17 19 30 22 18 7	Shooti 1 <sup>st</sup> FG% 3PT% FT% 2 <sup>nd</sup> FG% 3PT%	ng By P 12-17 2-4 1-2 8-13 0-2	eriod 70.6% 50.0% 50% 61.5% 0.0%
NO. 25 1 5 11 22 20 21	ks  ky - 82  Name  Adebola Adeyeye  Robyn Benton  Blair Green  Jada Walker  Maddie Scherr  Amlya Jenkins  Nyah Lenventer	GGG	Min 14:18 20:50 31:30 26:51 19:31 15:52 14:38	FG M-A 4-4 6-12 4-6 7-9 2-5 3-7 0-1	3P M-A 0-0 2-3 1-2 1-2 0-2 0-3 0-0	FT M-A 0-0 0-0 0-0 5-6 0-0 2-4 0-2	22 0 0 0 2 1	12 ebor 3 1 2 3 1 1 0	34 unds TOT 5 1 2 3 3 2 1	F PF 0 0 0 3 2 1 1	ouls F FD 0 0 0 8 8 1 3 1	56 TP 8 14 9 20 4 8 0	AS 1 1 2 4 5 1 0	24 echr 0 0 2 1 2 1 2	ST 4 1 1 1 1 1 1 1 1	Blo BS 0 0 1 0 0 0	0 1 0 0 0 0	+/- 17 19 30 22 18 7	Shoot 1st FO% 3PT% FT% 2nd FO% 3PT% FT%	ng By P 12-17 2-4 1-2 8-13 0-2 5-6	90.6% 50.0% 50% 61.5% 0.0% 83.3%
Tota  Kentu  NO. 25 1 5 11 22 20 21 34	ks  ky + 82  Name  Adebola Adeyeye  Robyn Benton  Blair Green  Jada Walker  Ambyla Jenkins  Kyah Lenventher  Emma King	GGG	Min 14:18 20:50 31:30 26:51 19:31 15:52 14:38 13:37	FG M-A 4-4 6-12 4-6 7-9 2-5 3-7 0-1 0-1	3P M-A 0-0 2-3 1-2 1-2 0-2 0-3 0-0 0-1	FT M-A 0-0 0-0 0-0 5-6 0-0 2-4 0-2 0-0	22 0 0 0 2 1 1	12 ebox 3 DR 3 1 1 2 3 1 1 0	34 unds Tot 5 1 2 3 3 2	F PR 55 0 0 0 3 2 2 1 1	ouls F FD 0 0 0 0 8 8 1 3 1 2	56 TP 8 14 9 20 4 8 0	AS 1 1 2 4 5 1 0 2	70 0 0 2 1 2 1 2 3	ST 4 1 1 1 1 1 0	Blo as 0 0 1 0 0	0 1 0 0 0 0 0 0 0	+/- 17 19 30 22 18 7 7	Shooti 1st FO% 3PT% FT% 2nd FO% 3PT% FT% 3rd FO%	ng By P 12-17 2-4 1-2 8-13 0-2 5-8 7-13	970.6% 50.0% 50% 61.5% 0.0% 83.3% 53.8%
NO. 25 1 5 11 22 20 21 34 3	ks - 82  Name Adeboix Adoyeye Robyn Benton Blair Green Jada Walker Mackle Scherr Amiya Jenkins Nyah Lerventer Emma King Kennedy Cambridge	GGG	Min 14:18 20:50 31:30 26:51 19:31 15:52 14:38 13:37 15:18	FG B-A 4-4 6-12 4-6 7-9 2-5 3-7 0-1 0-1 3-4	3P M-A 0-0 2-3 1-2 1-2 0-2 0-3 0-0 0-1 0-1	FT M-A 0-0 0-0 0-0 5-6 0-0 2-4 0-2 0-0 3-4	22 0 0 0 2 1 1 1 0 3	12 ebo 3 DR 3 1 1 2 3 1 1 0 1 1	34 unds TOT 5 1 2 3 3 2 1	F PR 5 0 0 0 3 2 2 1 1 2 1	ouls F FD 0 0 0 0 8 8 1 3 1 2 2 2	56 TP 8 14 9 20 4 8 0 0	AS 1 1 2 4 5 1 0 2 1	TO 0 0 2 1 2 1 2 3 0	ST 4 1 1 1 1 1 1 0 0	Blo ns 0 0 1 0 0 0 0	0 0 0 0 0 0 0 0 0 0 0 0 0 0 0 0 0 0 0	+/- 17 19 30 22 18 7 7 4 13	Shooti 1 <sup>st</sup> FO% 3PT% FT% 2 <sup>nd</sup> FO% 3PT% 5 <sup>nd</sup> FO% 3PT%	ng By P 12-17 2-4 1-2 8-13 0-2 5-6 7-13 2-6	eriod 70.6% 50.0% 50% 61.5% 0.0% 83.3% 53.8% 33.3%
NO. 25 1 5 11 22 20 21 34 3 13	ks cky - 82  Name Adobola Adoyeye Robyn Benton Blair Green Jada Walker Maddie Scherr Amlya Jenkins Kyah Lenvereter Emma King Kennedy Cambridge Ajae Petty	GGG	Min 14:18 20:50 31:30 26:51 19:31 15:52 14:38 13:37 15:18 15:35	FG B-A 4-4 6-12 4-6 7-9 2-5 3-7 0-1 0-1 3-4 3-5	3P M-A 0-0 2-3 1-2 1-2 0-2 0-3 0-0 0-1 0-1 0-0	FT M-A 0-0 0-0 0-0 5-6 0-0 2-4 0-2 0-0 3-4 4-6	22 0 0 0 2 1 1 0 3	12 eboo 3 DR 3 3 1 1 0 0 1 1 9	34 TOT 5 1 2 3 3 2 1 1 4 12	F PR 5 0 0 0 3 2 2 1 1 1 2 1 4	ouls F FD 5 1 0 0 0 8 8 2 1 3 1 2 2 4 4	56 TP 8 14 9 20 4 8 0 0 9	AS 1 1 2 4 5 1 0 2 1 1 1	TO 0 0 2 1 2 1 2 3 0 5	ST 4 1 1 1 1 1 1 0 0 2	Bic as 0 0 1 0 0 0 0 1 2	0 0 0 0 0 0 0 0 0 0 0 0 0 0 0 0 0 0 0	+/+ 17 19 30 22 18 7 7 4 13 0	Shooti 1 <sup>st</sup> FO% 3PT% FT% 2 <sup>st</sup> FO% 3PT% FT% 3 <sup>st</sup> FO% 3PT%	ng By P 12-17 2-4 1-2 8-13 0-2 5-8 7-13 2-6 4-8	eriod 70.6% 50.0% 50% 61.5% 0.0% 83.3% 53.8% 33.3%
NO. 25 1 5 11 22 20 21 34 3 13 2	key -82  Name Adebois Adeyeye Robyn Benton Blair Green Jada Walsen Jada Walsen Amiya Jenkins Kyah Leeventor Emma King Kennedy Cambridge Ajae Petty Sanish Tyler	GGG	Min 14:18 20:50 31:30 26:51 19:31 15:52 14:38 13:37 15:18 15:35 01:45	FG M-A 4-4 6-12 4-6 7-9 2-5 3-7 0-1 0-1 3-4 3-5 0-0	3P M-A 0-0 2-3 1-2 1-2 0-2 0-3 0-0 0-1 0-1 0-0 0-0	FT M-A 0-0 0-0 0-0 5-6 0-0 2-4 0-2 0-0 3-4	22 0 0 0 2 1 1 1 0 3	12 eboo 3 DR 3 3 1 1 0 0 1 1 9	34 TOT 5 1 2 3 3 2 1 1 4 12 0	F PR 50 0 0 0 3 2 2 1 1 2 1 4 4 0 0	F FD 0 0 0 0 0 0 0 0 0 0 0 0 0 0 0 0 0 0	56 TP 8 14 9 20 4 8 0 0 9 10 0	AS 1 1 2 4 5 1 0 2 1 1 0 0	TO 0 0 2 1 2 3 0 5 0	ST 4 1 1 1 1 1 1 0 0	Bic as 0 0 1 0 0 0 0 1 2 0 0	0 0 0 0 0 0 0 0 0 0 0 0 0 0 0 0 0 0 0	17 19 30 22 18 7 7 4 13 0	Shoot 1st FO% 3PT% FT% 2sd FO% 3PT% FT% 3rd FO% 3PT% FT%	ng By P 12-17 2-4 1-2 8-13 0-2 5-6 7-13 2-6 4-8 5-12	eriod 70.8% 50.0% 50% 61.5% 0.0% 83.3% 53.8% 53.8% 41.7%
NO. 25 1 5 11 22 20 21 34 3 13 2 23	ky - 82  Name Adebola Adeyeye Robyn Bertion Blair Green Jada Walker Maddie Scherr Madd	GGG	Min 14:18 20:50 31:30 26:51 19:31 15:52 14:38 13:37 15:18 15:35 01:45 06:16	FG M-A 4-4 6-12 4-6 7-9 2-5 3-7 0-1 0-1 3-4 3-5 0-0 0-1	3P M-A 0-0 2-3 1-2 1-2 0-2 0-3 0-0 0-1 0-1 0-0 0-0	FT M-A 0-0 0-0 0-0 5-6 0-0 2-4 0-2 0-0 3-4 4-6 0-0 0-0 0-0	22 0 0 0 0 2 1 1 1 0 0 0 0 0 0 0 0 0 0 0	12 ebox 3 DR 3 3 1 1 2 3 1 1 1 0 0 1 1 1 1 9 9 0 0 0	34 TOT 5 1 2 3 3 2 1 1 4 12	F P 5 0 0 0 3 2 2 1 1 2 1 4 0 0 0 0 0 0 0 0 0 0 0 0 0 0 0 0 0 0	Gouls F FD 0 0 0 0 0 0 0 0 1 1 1 1 2 1 1 1 2 1 1 1 2 1 1 1 2 1	56 TP 8 14 9 20 4 8 0 0 9 10 0	AS 1 1 2 4 5 1 0 2 1 1 0 0 0	TO 0 0 2 1 2 3 0 5 0 1 1	ST 4 1 1 1 1 1 1 1 0 0 2 0 1 1	Blo 85 0 0 0 1 0 0 0 0 1 2 0 0 0 0 0	0 1 0 0 0 0 0 0 0 0 0 0 0 0 0 0 0 0 0 0	+/- 17 19 30 22 18 7 7 4 13 0 -1 -4	Shooti 1 <sup>81</sup> FG% 3PT% FT% 2 <sup>80</sup> FG% 3PT% FT% 3PT% FT% 4 <sup>80</sup> FG% 3PT%	ng By P 12-17 2-4 1-2 8-13 0-2 5-8 7-13 2-6 4-8 5-12 0-2	eriod 70.6% 50.0% 50% 61.5% 0.0% 83.3% 53.8% 53.8% 41.7%
NO. 25 1 5 11 22 20 21 34 3 13 2 23 24	te cky - 62 Name Adebola Adoyeye Robyn Benton Blair Green Jadic Wallow Blair Green Jadic Wallow House Wallow	GGG	Min 14:18 20:50 31:30 26:51 19:31 15:52 14:38 13:37 15:18 15:35 01:45	FG M-A 4-4 6-12 4-6 7-9 2-5 3-7 0-1 0-1 3-4 3-5 0-0	3P M-A 0-0 2-3 1-2 1-2 0-2 0-3 0-0 0-1 0-1 0-0 0-0	FT M-A 0-0 0-0 0-0 5-6 0-0 2-4 0-2 0-0 3-4 4-6 0-0	22 0 0 0 0 2 1 1 0 3 3 0 0 0	12 eboo 3 DR 3 1 1 2 3 1 1 0 0 1 1 1 9 0 0	34 Tot 5 1 2 3 3 2 1 1 4 12 0 0	F PR 50 0 0 0 3 2 2 1 1 2 1 4 4 0 0	Gouls F FD 0 0 0 0 0 0 0 0 1 1 1 1 2 1 1 1 2 1 1 1 2 1 1 1 2 1	56 TP 8 14 9 20 4 8 0 0 9 10 0 0	AS 1 1 2 4 5 1 0 2 1 1 0 0	TO 0 0 2 1 2 3 0 5 0 1 0	ST 4 1 1 1 1 1 1 0 0 2 0	Bic as 0 0 1 0 0 0 0 1 2 0 0	0 0 0 0 0 0 0 0 0 0 0 0 0 0 0 0 0 0 0	17 19 30 22 18 7 7 4 13 0	Shooti 1st FG% 59T% FT% 2sd FG% 59T% FT% 3sd FG% 59T% FF% 4sh FG% 59T% FF%	ng By P 12:17 2:4 1:2 8:13 0:2 5:6 7:13 2:6 4:8 5:12 0:2 4:8	eriod 70.6% 50.0% 50% 61.5% 0.0% 83.3% 53.8% 50% 41.7% 0.0%
NO. 25 1 5 11 22 20 21 34 3 13 2 23 24	te cky - 62 Name Adebola Adoyeye Robyn Benton Blair Green Jadic Wallow Blair Green Jadic Wallow House Wallow	GGG	Min 14:18 20:50 31:30 26:51 19:31 15:52 14:38 13:37 15:18 15:35 01:45 06:16	FG M-A 4-4 6-12 4-6 7-9 2-5 3-7 0-1 0-1 3-4 3-5 0-0 0-1	3P M-A 0-0 2-3 1-2 1-2 0-2 0-3 0-0 0-1 0-1 0-0 0-0	FT M-A 0-0 0-0 0-0 5-6 0-0 2-4 0-2 0-0 3-4 4-6 0-0 0-0 0-0	22 0 0 0 0 2 1 1 1 0 0 0 0 0 0 0 0 0 0 0	12 eboo 3 DR 3 1 1 2 3 1 1 0 0 1 1 1 1 9 0 0 1 1	34 TOT 5 1 2 3 3 2 1 1 4 12 0 0	F P 5 0 0 0 3 2 2 1 1 2 1 4 0 0 0 0 0 0 0 0 0 0 0 0 0 0 0 0 0 0	Gouls F FD 0 0 0 0 0 0 0 0 1 1 1 1 2 1 1 1 2 1 1 1 2 1 1 1 2 1	56 TP 8 14 9 20 4 8 0 0 9 10 0	AS 1 1 2 4 5 1 0 2 1 1 0 0 0	TO 0 0 2 1 2 3 0 5 0 1 1	ST 4 1 1 1 1 1 1 1 0 0 2 0 1 1	Blo 85 0 0 0 1 0 0 0 0 1 2 0 0 0 0 0	0 1 0 0 0 0 0 0 0 0 0 0 0 0 0 0 0 0 0 0	+/- 17 19 30 22 18 7 7 4 13 0 -1 -4	Shooti 1st FG% 39T% FF% 2sd FG% 39T% FF% 3sd FG% 39T% FF% 4h FG% 3sf FG%	ng By P 12:17 24 1-2 8-13 0-2 5-6 7-13 2-6 4-8 5-12 0-2 4-8 32:55	870.6% 50.0% 50.0% 61.5% 0.0% 83.3% 53.8% 33.3% 50% 41.7% 0.0% 50%
NO. 25 1 5 11 22 20 21 34 3 13 2 23	Se cky - 82  Name Adebola Adeyeye Adebola Adeyeye Rebyn Berton Blair Green Jada Walker Manda Scherr Amhya Jenkins Nyah Leveretre Emma King Kennedy Cambridge Alap Petry Sanish Tyler Cassidy Rowe Zanria Thomas n	GGG	Min 14:18 20:50 31:30 26:51 19:31 15:52 14:38 13:37 15:18 15:35 01:45 06:16	FG M-A 4-4 6-12 4-6 7-9 2-5 3-7 0-1 0-1 3-4 3-5 0-0 0-1	3P M-A 0-0 2-3 1-2 1-2 0-2 0-3 0-0 0-1 0-1 0-0 0-0	FT M-A 0-0 0-0 0-0 5-6 0-0 2-4 0-2 0-0 3-4 4-6 0-0 0-0 0-0	22 0 0 0 0 2 1 1 0 3 3 0 0 0	12 eboor 3 DR 3 3 1 1 0 1 1 9 0 1 1	34 unds TOT 5 1 2 3 3 2 1 1 4 12 0 0 1 3	F PN 5 0 0 0 3 2 2 1 1 1 2 1 4 0 0 0 0 0 0	Gouls F FD 0 0 0 0 0 0 0 0 1 1 1 1 2 1 1 1 2 1 1 1 2 1 1 1 2 1	56 TP 8 14 9 20 4 8 0 0 9 10 0 0	AS 1 1 2 4 5 1 0 2 1 1 0 0 0	TO 0 0 2 1 2 3 0 5 0 1 0	ST 4 1 1 1 1 1 1 1 0 0 2 0 1 1	Blo 85 0 0 0 1 0 0 0 0 1 2 0 0 0 0 0 0 0 0 0 0	0 1 0 0 0 0 0 0 0 0 0 0 0 0 0 0 0 0 0 0	+/- 17 19 30 22 18 7 7 4 13 0 -1 -4	Shoot 14 FG% 3PT% FT% 2nd FG% 3PT% FT% 3PT% FT% 4h FG% 3PT% FT% FT% FT% FT% FT% FT%	ng By P 12-17 2-4 1-2 8-13 0-2 5-6 7-13 2-6 4-8 5-12 0-2 4-8 32-55 4-14 14-24	eriod 70.6% 50.0% 50% 61.5% 0.0% 83.3% 53.3% 50% 41.7% 0.0% 58.2% 58.3%
NO. 25 1 5 11 22 20 21 34 3 13 2 23 24 Team	cky - 62  Name Adabbla Adayeye Robyn Barrion Blar Green Jada Walker Maddle Scherr Amiya Jeerkins Whyal Levender Kannod, Cambridge Ajae Petry Saniah Tyler Cassidy Rowe Zannia Thomas 15 16	GGG	Min 14:18 20:50 31:30 26:51 19:31 15:52 14:38 13:37 15:18 15:35 01:45 06:16 03:59	FG M-A 4-4 6-12 4-6 7-9 2-5 3-7 0-1 0-1 3-4 3-5 0-0 0-1 0-0	3P M-A 0-0 2-3 1-2 1-2 0-2 0-3 0-0 0-1 0-0 0-0 0-0 0-0 0-0 0-0 0-0 0-0	FT M-A 0-0 0-0 0-0 5-6 0-0 2-4 0-2 0-0 3-4 4-6 0-0 0-0 0-2	22 0 0 0 2 1 1 0 3 3 0 0 0 2 2 1 2 2 0 0 0 0 0 0 0 0 0 0 0 0	12 eboor 3 DR 3 3 1 1 0 1 1 9 0 1 1	34 unds TOT 5 1 2 3 3 2 1 1 4 12 0 0 1 3	F PN 5 0 0 0 3 2 2 1 1 1 2 1 4 0 0 0 0 0 0	F FD 0 0 0 0 0 0 0 0 0 0 0 0 0 0 0 0 0 0	56 TP 8 14 9 20 4 8 0 0 9 10 0 0	To AS  1 1 2 4 5 1 0 2 1 1 0 0 0 0 18	24 echr TO 0 0 2 1 2 3 0 5 0 1 0 1 1 1 1 1 1 1 1 1 1 1 1 1	ST 4 1 1 1 1 1 1 1 1 0 0 0 2 0 1 1 0 0 1 3	Bid as 0 0 0 1 0 0 0 0 1 2 0 0 0 0 0 0 0 0 0 0	0 0 0 0 0 0 0 0 0 0 0 0 0 0 0 0 0 0 0	17 19 30 22 18 7 7 4 13 0 -1 -4 -2	Shoot 14 FG% 3PT% FT% 2nd FG% 3PT% FT% 3PT% FT% 4h FG% 3PT% FT% FT% FT% FT% FT% FT%	ng By P 12-17 2-4 1-2 8-13 0-2 5-6 7-13 2-6 4-8 5-12 0-2 4-8 32-55 4-14 14-24	eriod 70.6% 50.0% 50% 61.5% 0.0% 83.3% 53.3% 50% 41.7% 0.0% 58.2% 58.3%
NO. 25 1 5 11 22 20 21 34 3 13 2 23 24 Team	Se cky - 82  Name Adebola Adeyeye Adebola Adeyeye Rebyn Berton Blair Green Jada Walker Manda Scherr Amhya Jenkins Nyah Leveretre Emma King Kennedy Cambridge Alap Petry Sanish Tyler Cassidy Rowe Zanria Thomas n	GGG	Min 14:18 20:50 31:30 26:51 19:31 15:52 14:38 13:37 15:18 15:35 01:45 06:16	FG M-A 4-4 6-12 4-6 7-9 2-5 3-7 0-1 0-1 3-4 3-5 0-0 0-1 32-55	3P MA 0-0 2-3 1-2 1-2 0-2 0-3 0-0 0-1 0-0 0-0 0-0 0-0	FT MA 0-0 0-0 0-0 0-0 0-0 0-0 0-0 0-0 0-0 0-	22 0 0 0 0 2 1 1 1 0 0 0 0 2 1 1 1 1 0 0 0 0	12 eboi 3 DR 3 1 1 2 3 1 1 0 0 1 1 1 1 9 0 0 1 1 1 1 2 2 4 1 1 1 1 1 1 1 1 1 1 1 1 1	34 TOT 5 1 2 3 3 2 1 1 4 12 0 0 1 3 3 3 3 3 3 4 1 1 1 1 1 1 1 1 1 1 1 1 1	F PR 50 0 0 0 3 2 1 1 1 2 1 4 0 0 0 0 0 1 1 1 1 1 1 1 1 1 1 1 1 1	F FD 0 0 0 0 0 0 1 1 2 1 2 2 1 4 4 4 0 0 0 0 1 1 9 23	56 8 14 9 20 4 8 0 0 0 9 10 0 0 0 0 82	AS 1 1 2 4 5 1 0 0 0 0 18 To	24 echr TO 0 0 2 1 2 1 2 3 0 5 0 1 0 1 0 1 1 0 1 1 0 1 1 0 1 0 1 0 1 0 1 0 0 0 1 0 0 0 0 0 0 0 0 0 0 0 0 0	ST 4 1 1 1 1 1 1 1 1 0 0 2 0 1 1 0 1 3 ical	Foul Bio	s::N cks BA 0 1 0 0 0 0 0 0 0 0 0 0 1 1 1 1 1 1 1 1 1 1 1 1 1	17 19 30 22 18 7 7 4 13 0 -1 -4 -2	Shoot 14 FG% 3PT% FT% 2nd FG% 3PT% FT% 3PT% FT% 4h FG% 3PT% FT% FT% FT% FT% FT% FT%	ng By P 12-17 2-4 1-2 8-13 0-2 5-6 7-13 2-6 4-8 5-12 0-2 4-8 32-55 4-14 14-24	eriod 70.6% 50.0% 50% 61.5% 0.0% 83.3% 53.3% 50% 41.7% 0.0% 58.2% 58.3%
NO. 25 1 5 11 22 20 21 34 3 13 2 23 24 Team	cky - 62  Name Adobbia Aday-ye Robyn Banton Blair Green Jada Walker Maddis Scherr Amiya Jeekins Nyah Leveretor Emma King Kennedy Carelin Tyry Casaldy Powe Casaldy Powe Casaldy Powe Levere Thomas  Levere Thomas  Levere Thomas	GGG	Min 14:18 20:50 31:30 26:51 19:31 15:52 14:38 15:35 01:45 06:16 03:59	6-12 4-6 7-9 2-5 3-7 0-1 0-1 3-4 3-5 0-0 0-1 0-0	1 3P MA 0-0 2-3 1-2 0-2 0-3 0-0 0-1 0-0 0-0 0-0 0-0 0-0 0-0	FT N-A 0-0 0-0 0-0 5-6 0-0 2-4 0-2 0-0 3-4 4-6 0-0 0-0 0-2 14-24	22 0 0 0 0 2 1 1 1 0 0 0 0 2 1 1 1 1 0 0 0 0	12 eboi	34 unds TOT 5 1 2 3 3 2 1 1 4 12 0 0 1 3 38 UK	F PR 50 0 0 0 3 2 1 1 1 2 1 4 0 0 0 0 0 1 1 1 1 1 1 1 1 1 1 1 1 1	F FD 0 0 0 0 0 0 1 1 2 1 2 2 1 4 4 4 0 0 0 0 1 1 9 23	TP 8 14 9 20 4 8 0 0 0 0 0 0 0 82	AS 1 1 1 2 4 5 1 0 0 0 0 18 Toy Pr	24 pechr TO 0 0 2 1 2 1 2 3 0 5 0 1 0 1 7 1 1 1 1 1 1 1 1 1 1 1 1 1	ST 4 1 1 1 1 1 1 1 1 1 1 1 1 1 1 1 1 1 1	Foul Bid as 0 0 0 1 0 0 0 0 1 2 0 0 0 0 1 4 Foul	s::N cks BA 0 1 0 0 0 0 0 0 0 0 0 0 1 1 1 1 1 1 1 1 1 1 1 1 1	17 19 30 22 18 7 7 4 13 0 -1 -4 -2	Shoot 14 FG% 3PT% FT% 2nd FG% 3PT% FT% 3PT% FT% 4h FG% 3PT% FT% FT% FT% FT% FT% FT%	ng By P 12-17 2-4 1-2 8-13 0-2 5-6 7-13 2-6 4-8 5-12 0-2 4-8 32-55 4-14 14-24	20.6% 50.0% 50.0% 61.5% 0.0% 83.3% 53.8% 53.8% 50% 41.7% 0.0% 58.2% 58.2%
NO. 25 1 5 11 22 20 21 34 3 13 2 23 24 Team Tota	cky - 62  Name Adobbia Adsyeye Robyn Baroton Blaic Green Jasia Walker Maddis Scherr Arniya Jerleniris Emma King Emma	G G G G	Min 14:18 20:50 31:30 26:51 19:31 19:31 15:52 14:38 13:37 15:18 15:35 01:45 06:16 03:59	FG M-A 4-4 6-12 4-6 7-9 3-7 0-1 0-1 3-4 5-5 5-5 8-8 8 7 7 7 7 7 7 7 7 7 7 7 7 7 7 7 7 7	3P M-A 0-0 2-3 1-2 0-2 0-2 0-3 0-0 0-1 0-0 0-0 0-0 0-0 0-0 0-0	FT N-A 0-0 0-0 0-0 5-6 0-0 2-4 0-2 0-0 3-4 4-6 0-0 0-0 0-2 14-24	22 0 0 0 0 2 1 1 1 0 0 0 0 2 1 1 1 1 0 0 0 0	12 ebox 3 ps 1 1 2 3 1 1 0 0 1 1 1 1 1 24	34 unds ToT 5 1 2 3 3 2 1 1 4 12 0 0 1 3 38 UKK 29	F PR 50 0 0 0 3 2 1 1 1 2 1 4 0 0 0 0 0 1 1 1 1 1 1 1 1 1 1 1 1 1	F FD 0 0 0 0 0 0 1 1 2 1 2 2 1 4 4 4 0 0 0 0 1 1 9 23	56 8 14 9 20 4 8 0 0 0 9 10 0 0 0 0 82	AS 1 1 1 2 4 5 1 0 0 0 0 18 Toy Pr	24 echr TO 0 0 2 1 2 1 2 3 0 5 0 1 0 1 0 1 1 0 1 1 0 1 1 0 1 0 1 0 1 0 1 0 0 0 1 0 0 0 0 0 0 0 0 0 0 0 0 0	ST 4 1 1 1 1 1 1 1 1 1 1 1 1 1 1 1 1 1 1	Foul Bio	s::N cks BA 0 1 0 0 0 0 0 0 0 0 0 0 1 1 1 1 1 1 1 1 1 1 1 1 1	17 19 30 22 18 7 7 4 13 0 -1 -4 -2	Shoot 14 FG% 3PT% FT% 2nd FG% 3PT% FT% 3PT% FT% 4h FG% 3PT% FT% FT% FT% FT% FT% FT%	ng By P 12-17 2-4 1-2 8-13 0-2 5-6 7-13 2-6 4-8 5-12 0-2 4-8 32-55 4-14 14-24	eriod 70.6% 50.0% 50% 61.5% 0.0% 83.3% 53.3% 50% 41.7% 0.0% 58.2% 58.3%
NO. 25 1 5 11 22 20 21 34 3 13 2 23 24 Team Total	cky - 62  Name Adobola Adoyeye Robyn Benton Biar Cirem Ambola Chem Amania Chem Amania Chem Amania Chem Amania Jenkins Nyah Luvereter Emma King Emma King Carrida Carsiah Tyder Cassish Rowe Zornia Thomas In to Lucius Carrida Carsiana Nyah Luvereter Emma King Carrida Power Cassish Power Cassish Power Cassish Power Cassish Power Cassish Power Cassish Carrida November 1 (1999) (1999	G G G G G	Min 14:18 20:50 31:30 26:51 19:31 15:52 14:38 15:35 01:45 06:16 03:59	Cord: 6-FG M-A 4-4 6-12 4-6 7-9 2-5 3-7 0-1 3-4 3-5 0-0 0-1 32-55	3P M-A 0-0 2-3 1-2 0-2 0-3 0-0 0-1 0-0 0-0 0-0 0-0 0-0 0-0	FT M-A 0-0 0-0 0-0 0-0 5-6 0-0 2-4 0-2 0-0 3-4 4-6 0-0 0-0 0-2 14-24	22 0 0 0 0 2 1 1 0 0 0 0 2 1 1 1 0 0 0 0	12 ebox 3 DR 3 1 1 2 3 1 1 0 0 0 1 1 1 24 UNC	34 unds TOT 5 1 2 3 3 2 1 1 4 12 0 0 1 3 38 UK 29 44	F PR 50 0 0 0 3 2 1 1 1 2 1 4 0 0 0 0 0 1 1 1 1 1 1 1 1 1 1 1 1 1	F FD 0 0 0 0 0 0 1 1 2 1 2 2 1 4 4 4 0 0 0 0 1 1 9 23	56 8 14 9 20 4 8 0 0 0 0 0 0 0 82 lod b	AS 1 1 1 2 4 5 1 0 0 0 0 18 Toy Pr	24 pechr TO 0 0 2 1 2 1 2 3 0 5 0 1 0 1 7 1 1 1 1 1 1 1 1 1 1 1 1 1	ST 4 1 1 1 1 1 1 1 1 1 1 1 1 1 1 1 1 1 1	Foul Bid as 0 0 0 1 0 0 0 0 1 2 0 0 0 0 1 4 Foul	s::N cks BA 0 1 0 0 0 0 0 0 0 0 0 0 1 1 1 1 1 1 1 1 1 1 1 1 1	17 19 30 22 18 7 7 4 13 0 -1 -4 -2	Shoot 14 FG% 3PT% FT% 2nd FG% 3PT% FT% 3PT% FT% 4h FG% 3PT% FT% FT% FT% FT% FT% FT%	ng By P 12-17 2-4 1-2 8-13 0-2 5-6 7-13 2-6 4-8 5-12 0-2 4-8 32-55 4-14 14-24	870.6% 50.0% 50% 61.5% 0.0% 83.3% 53.8% 53.8% 50% 41.7% 0.0% 58.2% 58.3%
NO. 25 1 5 11 22 20 21 34 3 13 2 23 24 Team Total	cky - E2  Name Adabbis Addy ye Adabbis Addy ye Risk Classin Risk Class	G G G G	Min 14:18 20:50 31:30 26:51 19:31 19:31 15:52 14:38 13:37 15:18 15:35 01:45 06:16 03:59	Cord: 8- FG M-A 4-4 6-12 4-6 7-9 2-5 3-7 0-1 3-4 3-5 0-0 0-1 0-0 32-55	3P M-A 0-0 2-3 1-2 0-2 0-3 0-0 0-1 0-0 0-0 0-0 0-0 0-0 0-0	FT M-A 0-0 0-0 0-0 0-0 5-6 0-0 0-2-4 0-2 4-6 0-0 0-0 0-2 14-24 14-24 Ifrom	22 0 0 0 0 2 1 1 0 0 0 0 2 1 1 1 0 0 0 0	12 ebox 3 ps 1 1 2 3 1 1 0 0 1 1 1 1 1 24	34 unds ToT 5 1 2 3 3 2 1 1 4 12 0 0 1 3 38 UKK 29	F PR 50 0 0 0 3 2 1 1 1 2 1 4 0 0 0 0 0 1 1 1 1 1 1 1 1 1 1 1 1 1	F FD 1 0 0 0 0 0 8 8 8 1 1 1 1 2 2 1 2 4 4 0 0 0 0 0 1 1 Peri	56 8 14 9 20 4 8 0 0 0 0 0 0 0 82 lod b	AS 1 1 1 2 4 5 1 0 0 0 0 18 To yy Pre 2no	24 echr  TO  0 0 2 1 2 1 2 3 0 5 0 1 0 17 echr	ST 4 1 1 1 1 1 1 1 1 0 0 2 0 1 1 0 0 13 iical 4 Sci	Blo	s::N cks BA 0 1 0 0 0 0 0 0 0 0 0 0 1 1 1 1 1 1 1 1 1 1 1 1 1	17 19 30 22 18 7 7 4 13 0 -1 -4 -2	Shoot 14 FG% 3PT% FT% 2nd FG% 3PT% FT% 3PT% FT% 4h FG% 3PT% FT% FT% FT% FT% FT% FT%	ng By P 12-17 2-4 1-2 8-13 0-2 5-6 7-13 2-6 4-8 5-12 0-2 4-8 32-55 4-14 14-24	eriod 70.6% 50.0% 50% 61.5% 0.0% 83.3% 53.3% 50% 41.7% 0.0% 58.2% 58.3%

NO. 14/14 VIRGINIA TECH 82, KENTUCKY 74 - FINAL

NC	244						(en	tuci	iketba ky at Aar Co 13 Word	Vir	gini ion C	a Te	ch	su su						Game Tin Game Di	
								1000-0	u won	9013	LISTA	ecas				Offici	als: M	ichael 1	foConnell, Mark	Resch, Kr	irleena 1
Kentu	acky - 74		Re	ecord: 4	-1 3P	FT	D.	hou	nde	Fo	ule I	_	_		_	Rio	cke		Choose	na By Pi	wind
NO	. Name		Min	M-A	M-A	M-A		DR		PF		TP	AS	то	ST	DS	DA	+/-	1 <sup>st</sup> FG%	4-15	26.
	Adebola Adev	reve		1-6	0.0	0.0	4	1	5	3	1	2	2	1	1	0	1	-27	3PT%	0-0	0.
1	Robyn Benton	n (	32:09	5-15	0.3	3-3	1	1	2	4	3	13	2	4	0	0	0	-5	FT%	0-1	
5	Blair Green		25:06	4-5	1-1	0-1	0	1	1	4	1	9	0	1	0	0	0	-2	and FG%	7-19	36.
11	Jada Walker		33:58	6-13	1-3	4-5	1	0	1	4	5	17	4	4	5	1	1	0	3PT%	0.4	0.
22	Maddie Scher	rr (	20:41	3-10	0.2	0.0	0	7	7	5	1	6	4	2	1	0	0	-17	FT%	1-1	10
13	Ajae Petty		17:50	6-8	0.0	0-1	1	3	4	2	1	12	0	1	0	1	0	-3	and FG%	11-17	64.
34	Emma King		02:06	0.0	0.0	0.0	0	0	0	0	0	0	1	0	1	0	0	-3	39T%	0.0	
4	Eniya Russell		15:03	2-4	0.0	2-3	0	1	1	5	2	6	0	2	0	1	1	3	FT%	4-9	44.
21	Nyah Leveret	ter	15:18	1-3	0.0	0.0	1	3	4	1	1	2	1	0	1	1	0	5	Ath FOS	8.17	47
20	Amiya Jenkin	5	13:31	2-4	0.0	3-5	1	3	4	1	4	7	0	3	2	0	0	9	39T%	2.5	40
Tear	m						2	1	3			0		0					FT%	7-7	10
Tota	als			30-68	2.9	12-18	11	21	32	29	19	74	14	18	11	4	3	-8	GM FG%	30-68	44.
										_			Τ.	schr	ical	Eou	le: N	ONE	39T%	2.0	22
													Te	echr	ical	Fou	is::N	ONE	3PT% FT%	2-9 12-18	
											•		Te	echr	ical	Fou	is:N	ONE	FT%		22. 66. ounds:
/irgir	nia Tech - 82		Re	cord: 4									Ti	echr	ical			ONE	FT% Dead	12-18 Ball Rebo	66. ounds:
				FG	3P	FT			ınds	Fo	uls	TP	AS	TO	ST	Blo	icks	ONE	FT% Dead Shooti	12-18 Ball Rebo	66. ounds
NO.	. Name		Min	FG M-A	3P M-A	M-A	on	DR	тот	Fo	FD		AS	то	ST	Blo	icks DA	+/-	FT% Dead Shooti	12-18 Ball Rebo ng By Pr 11-18	66. ounds ariod 61.
NO.	Name Taylor Soule		Min 26:29	FG M-A 7-12	3P M-A	M-A 1-1	on 5	DR 2	тот 7	Fo pr	5	15	AS	то	ST 1	Blo as	cks BA	+/-	FT% Dead Shooti	12-18 Ball Rebo ng By Pi 11-18 4-6	66. ounds ariod 61. 66.
NO. 13 33	Name Taylor Soule Elizabeth Kitle	zy (	Min 26:29 38:24	FG M-A 7-12 8-15	3P M-A 0-0	M-A 1-1 9-10	5 3	2 10	7 13	Fo pr 5	5 6	15 25	AS	TO 3 3	ST 1	Blo es 0 3	ncks BA 1	+/- 13 7	FT% Dead Shooti 1st FG% 3PT% FT%	12-18 Ball Rebo ng By Pi 11-18 4-6 3-6	66. bunds ariod 61. 66.
NO. 13 33 5	Name Taylor Soule Elizabeth Kitle Georgia Amor	ore (	Min 26:29 38:24 37:22	FG M-A 7-12 8-15 4-11	3P M-A 0-0 0-0 2-6	M-A 1-1 9-10 4-5	5 3 0	2 10 1	7 13 1	F0 PF 5 2 3	5 6 7	15 25 14	AS 1 1	TO 3 3 4	ST 1 1 1 1	Blo ns 0 3 0	BA 1 0 0	+/- 13 7 2	FT% Dead Shooti 1st FG% 3PT% FT% 2nd FG%	12-18 Ball Rebo ng By Pr 11-18 4-6 3-6 6-17	66. bunds 61. 66. 5
NO. 13 33 5 15	Name Taylor Soule Elizabeth Kitle Georgia Amor Ashley Owus	ore 0	Min 26:29 38:24 3 37:22 3 32:52	FG M-A 7-12 8-15 4-11 6-12	3P M-A 0-0 0-0 2-6 1-2	M-A 1-1 9-10 4-5 3-6	5 3 0 3	2 10 1 3	7 13 1 6	Fc 5 2 3 2	5 6 7 4	15 25 14 16	AS 1 1 4 2	3 3 4 3	ST 1 1 1 0	Blc 85 0 3 0	DA 1 0 0 1	+/* 13 7 2 14	FT% Dead Shooti 1st FG% 3PT% FT% 2nd FG% 3PT%	12-18 Ball Rebr ng By Pr 11-18 4-6 3-6 6-17 0-3	66. ounds 61. 66. 5 35.
NO. 13 33 5 15 22	Name Taylor Soule Elizabeth Kitle Georgia Amor Ashley Owus Cayla King	ore 0	Min 26:29 38:24 37:22 3 32:52 3 17:25	FG M-A 7-12 8-15 4-11 6-12 1-2	3P M-A 0-0 0-0 2-6 1-2 1-2	M-A 1-1 9-10 4-5 3-6 0-0	5 3 0 3	2 10 1 3 1	7 13 1 6 1	Fc pr 5 2 3 2 4	5 6 7 4 0	15 25 14 16 3	AS 1 1 4 2	3 3 4 3	ST 1 1 1 0 0	Bic 0 3 0 0	0 0 1 0	+/- 13 7 2 14 -10	FT% Dead Shooti 1st F0% 3PT% FT% 2nd F0% 3PT% FT%	12-18 Ball Rebo ng By Pr 11-18 4-6 3-6 6-17 0-3 3-4	66. 61. 66. 5 35. 0.
NO. 13 33 5 15 22 23	Name Taylor Soule Elizabeth Kitle Georgia Amor Ashley Owus Cayla King Kayana Trayle	ore 0	Min 26:29 38:24 37:22 32:52 17:25 33:46	FG M-A 7-12 8-15 4-11 6-12 1-2 3-10	3P M-A 0-0 0-0 2-6 1-2 1-2 0-4	M-A 1-1 9-10 4-5 3-6 0-0 3-4	5 3 0 3 0	2 10 1 3 1 7	7 13 1 6 1 7	Fc pr 5 2 3 2 4 3	5 6 7 4 0 5	15 25 14 16 3 9	AS 1 1 4 2 1 7	TO 3 3 4 3 1 2	1 1 1 0 0	Blc BS 0 3 0 0 0	1 0 0 1 0 2	+/- 13 7 2 14 -10	FT% Dead Shooti 1st F0% 3PT% FT% 2nd F0% 3PT% FT% 3PT% 3PT% 3PT% FT%	12-18 Ball Rebo ng By Pi 11-18 4-6 3-6 6-17 0-3 3-4 8-14	66. sunds 61. 66. 5 35. 0. 7
NO. 13 33 5 15 22 23 11	Name Taylor Soule Elizabeth Kitle Georgia Amor Ashley Owus Cayla King Kayana Trayle D'asia Gregg	ore (	Min 26:29 38:24 37:22 32:52 17:25 33:46 10:18	FG M-A 7-12 8-15 4-11 6-12 1-2 3-10 0-0	3P M-A 0-0 0-0 2-6 1-2 1-2 0-4 0-0	M-A 1-1 9-10 4-5 3-6 0-0 3-4 0-0	5 3 0 3 0 1	2 10 1 3 1 7 2	7 13 1 6 1 7 3	FC PF 5 2 3 2 4 3 0	5 6 7 4 0 5	15 25 14 16 3 9	AS 1 1 4 2 1 7	TO 3 3 4 3 1 2 4	ST 1 1 1 0 0 1 1 0	Bic 0 3 0 0 0	0 0 1 0 2 0	+/- 13 7 2 14 -10 12 0	FT% Dead Shooti 1st FG% 3PT% FT% 2nd FG% 3PT% FT% 3rd FG% 3PT% 5T% 3PT%	12-18 Ball Rebo ng By Pi 11-18 46 36 6-17 0-3 3-4 8-14 0-3	66. sunds 61. 66. 5 35. 0. 7 57.
NO. 13 33 5 15 22 23 11 35	Name Taylor Soule Elizabeth Kitle Georgia Amor Ashley Owus Cayla King Kayana Trayle D'asia Gregg Taylor Geima	ore (	Min 26:29 38:24 37:22 32:52 17:25 33:46	FG M-A 7-12 8-15 4-11 6-12 1-2 3-10	3P M-A 0-0 0-0 2-6 1-2 1-2 0-4	M-A 1-1 9-10 4-5 3-6 0-0 3-4	5 3 0 3 0 1	2 10 1 3 1 7 2	7 13 1 6 1 7 3 0	Fc pr 5 2 3 2 4 3	5 6 7 4 0 5	15 25 14 16 3 9 0	AS 1 1 4 2 1 7	TO 3 3 4 3 1 2 4 0	1 1 1 0 0	Blc BS 0 3 0 0 0	1 0 0 1 0 2	+/- 13 7 2 14 -10	FT% Dead Shooti 1st FG% 3PT% FT% 2nd FG% 3PT% FT% 3PT% FT% 3PT% FT%	12-18 Ball Rebo ng By Pr 11-18 4-6 3-6 6-17 0-3 3-4 8-14 0-3 7-8	66. sunds 61. 66. 5 35. 0. 7 57. 0. 87.
NO. 13 33 5 15 22 23 11 35 Tear	Name Taylor Soule Elizabeth Kitle Georgia Amor Ashley Owus Cayla King Kayana Traylo D'asia Gregg Taylor Geima	ore (	Min 26:29 38:24 37:22 32:52 17:25 33:46 10:18	FG M-A 7-12 8-15 4-11 6-12 1-2 3-10 0-0 0-0	3P M-A 0-0 0-0 2-6 1-2 1-2 0-4 0-0	M-A 1-1 9-10 4-5 3-6 0-0 3-4 0-0	5 3 0 3 0 1 0	2 10 1 3 1 7 2 0	7 13 1 6 1 7 3 0	Fc 97 5 2 3 2 4 3 0 0	5 6 7 4 0 5 1	15 25 14 16 3 9 0	AS 1 1 4 2 1 7 0 1	TO 3 3 4 3 1 2 4 0 0	ST 1 1 1 0 0 1 0 0 0	Bic 0 3 0 0 0 0 0	1 0 0 1 0 2 0 0	13 7 2 14 -10 12 0 2	FF% Dead Shootil 1st FG% 397% FT% 2nd FG% 397% FT% 37d FG% 397% FT% 4th FG%	12-18 Ball Rebo ng By Pr 11-18 46 36 6-17 0-3 3-4 8-14 0-3 7-8 4-13	66. sunds 61. 66. 5 35. 0. 7 57. 0. 87. 30.
NO. 13 33 5 15 22 23 11 35	Name Taylor Soule Elizabeth Kitle Georgia Amor Ashley Owus Cayla King Kayana Traylo D'asia Gregg Taylor Geima	ore (	Min 26:29 38:24 37:22 32:52 17:25 33:46 10:18	FG M-A 7-12 8-15 4-11 6-12 1-2 3-10 0-0	3P M-A 0-0 0-0 2-6 1-2 1-2 0-4 0-0	M-A 1-1 9-10 4-5 3-6 0-0 3-4 0-0	5 3 0 3 0 1 0	2 10 1 3 1 7 2	7 13 1 6 1 7 3 0	Fc 97 5 2 3 2 4 3 0 0	5 6 7 4 0 5	15 25 14 16 3 9 0	AS 1 1 4 2 1 7 0 1 1 17	TO 3 3 4 3 1 2 4 0 0	ST 1 1 1 0 0 1 0 0 4	Bic 0 3 0 0 0 0 0 0 0 0 0 0 0 0	0 0 1 0 1 0 2 0 0	+/- 13 7 2 14 -10 12 0 2	FT% Doad Shooti 1st FG% 3PT% FT% 2nd FG% 3PT% FT% 3rd FG% 3PT% FT% 3rd FG% 3PT% 4th FG% 3PT%	12-18 Ball Rebs  ng By Pi 11-18 46 36 6-17 0.3 3-4 8-14 0.3 7-8 4-13 0.2	66. sunds 61. 66. 5 35. 0. 7 57. 0. 87. 30.
NO. 13 33 5 15 22 23 11 35 Tear	Name Taylor Soule Elizabeth Kitle Georgia Amor Ashley Owus Cayla King Kayana Traylo D'asia Gregg Taylor Geima	ore (	Min 26:29 38:24 37:22 32:52 17:25 33:46 10:18	FG M-A 7-12 8-15 4-11 6-12 1-2 3-10 0-0 0-0	3P M-A 0-0 0-0 2-6 1-2 1-2 0-4 0-0	M-A 1-1 9-10 4-5 3-6 0-0 3-4 0-0	5 3 0 3 0 1 0	2 10 1 3 1 7 2 0	7 13 1 6 1 7 3 0	Fc 97 5 2 3 2 4 3 0 0	5 6 7 4 0 5 1	15 25 14 16 3 9 0	AS 1 1 4 2 1 7 0 1 1 17	TO 3 3 4 3 1 2 4 0 0	ST 1 1 1 0 0 1 0 0 4	Bic 0 3 0 0 0 0 0 0 0 0 0 0 0 0	0 0 1 0 1 0 2 0 0	13 7 2 14 -10 12 0 2	FT% Dead Shooti 1st FG% SPT% FT% 2sd FG% SPT% FT% 3sd FG% SPT% FT% 4sd FG% SPT% FT% FT% FT% FT% FT% FT%	12-18 Ball Rebo ng By Pr 11-18 46 36 6-17 0-3 3-4 8-14 0-3 7-8 4-13 0-2 7-8	66. sunds eriod 61. 65. 55. 0. 77. 57. 0. 87. 30. 0. 87.
NO. 13 33 5 15 22 23 11 35 Tear	Name Taylor Soule Elizabeth Kitle Georgia Amor Ashley Owus Cayla King Kayana Traylo D'asia Gregg Taylor Geima	ore (	Min 26:29 38:24 37:22 32:52 17:25 33:46 10:18	FG M-A 7-12 8-15 4-11 6-12 1-2 3-10 0-0 0-0	3P M-A 0-0 0-0 2-6 1-2 1-2 0-4 0-0	M-A 1-1 9-10 4-5 3-6 0-0 3-4 0-0	5 3 0 3 0 1 0	2 10 1 3 1 7 2 0	7 13 1 6 1 7 3 0	Fc 97 5 2 3 2 4 3 0 0	5 6 7 4 0 5 1	15 25 14 16 3 9 0	AS 1 1 4 2 1 7 0 1 1 17	TO 3 3 4 3 1 2 4 0 0	ST 1 1 1 0 0 1 0 0 4	Bic 0 3 0 0 0 0 0 0 0 0 0 0 0 0	0 0 1 0 1 0 2 0 0	+/- 13 7 2 14 -10 12 0 2	FT% Dead Shooti 1st FG% 3PT% FT% 2nd FG% 3PT% FT% 3PT% FT% 4th FG% 3PT% FT% 4th FG% 3PT% FT%	12-18 Ball Rebs ng By Pr 11-18 4-8 3-6 6-17 0-3 3-4 8-14 0-3 7-8 4-13 0-2 7-8 29-62	66. counds ariod 61. 65. 55. 0. 77. 57. 0. 87. 46. 87. 46.
NO. 13 33 5 15 22 23 11 35 Tear	Name Taylor Soule Elizabeth Kitle Georgia Amor Ashley Owus Cayla King Kayana Traylo D'asia Gregg Taylor Geima	ore (	Min 26:29 38:24 37:22 32:52 17:25 33:46 10:18	FG M-A 7-12 8-15 4-11 6-12 1-2 3-10 0-0 0-0	3P M-A 0-0 0-0 2-6 1-2 1-2 0-4 0-0	M-A 1-1 9-10 4-5 3-6 0-0 3-4 0-0	5 3 0 3 0 1 0	2 10 1 3 1 7 2 0	7 13 1 6 1 7 3 0	Fc 97 5 2 3 2 4 3 0 0	5 6 7 4 0 5 1	15 25 14 16 3 9 0	AS 1 1 4 2 1 7 0 1 1 17	TO 3 3 4 3 1 2 4 0 0	ST 1 1 1 0 0 1 0 0 4	Bic 0 3 0 0 0 0 0 0 0 0 0 0 0 0	0 0 1 0 1 0 2 0 0	+/- 13 7 2 14 -10 12 0 2	FT% Dead Shooti 1st FG% 3PT% FT% 2sd FG% 3PT% FT% 3sd FG% 3PT% FT% 4sh FG% 3PT% FT% GM FG% 3PT% 3PT%	12-18 Ball Rebs ng By Pr 11-18 4-8 3-8 6-17 0-3 3-4 8-14 0-3 7-8 4-13 0-2 7-8 29-82 4-14	86. ounds ariod 61. 65. 57. 0. 87. 30. 0. 87. 46. 28.
NO. 13 33 5 15 22 23 11 35 Tear	Name Taylor Soule Elizabeth Kitle Georgia Amor Ashley Owus Cayla King Kayana Traylo D'asia Gregg Taylor Geima	ore (	Min 26:29 38:24 37:22 32:52 17:25 33:46 10:18	FG M-A 7-12 8-15 4-11 6-12 1-2 3-10 0-0 0-0	3P M-A 0-0 0-0 2-6 1-2 1-2 0-4 0-0	M-A 1-1 9-10 4-5 3-6 0-0 3-4 0-0	5 3 0 3 0 1 0	2 10 1 3 1 7 2 0	7 13 1 6 1 7 3 0	Fc 97 5 2 3 2 4 3 0 0	5 6 7 4 0 5 1	15 25 14 16 3 9 0	AS 1 1 4 2 1 7 0 1 1 17	TO 3 3 4 3 1 2 4 0 0	ST 1 1 1 0 0 1 0 0 4	Bic 0 3 0 0 0 0 0 0 0 0 0 0 0 0	0 0 1 0 1 0 2 0 0	+/- 13 7 2 14 -10 12 0 2	FT%  Dead  Shooti 1st FG% 3PT% FT% 2sd FG% 3PT% FT% 3ST% FT% 3ST% FT% 3ST% FT% 3ST% FT% 3ST% FT% SST% FT% SST% FT% SST% FT%	12-18 Ball Rebo ng By P 11-18 46 36 6-17 0-3 3-4 8-14 0-3 7-8 4-13 0-2 7-8 29-62 4-14 20-26	66. springs 61. 66. 5 35. 0. 7 57. 0. 87. 46. 28. 76.
NO. 13 33 5 15 22 23 11 35 Tear	Name Taylor Soule Elizabeth Kitle Georgia Amor Ashley Owus Cayla King Kayana Traylo D'asia Gregg Taylor Geima	ore (	Min 26:29 38:24 37:22 32:52 31:25 33:46 10:18 03:24	FG M-A 7-12 8-15 4-11 6-12 1-2 3-10 0-0 0-0	3P M-A 0-0 0-0 2-6 1-2 1-2 0-4 0-0 0-0 0-0	M-A 1-1 9-10 4-5 3-6 0-0 3-4 0-0 0-0	5 3 0 3 0 1 0	DR 2 10 1 3 1 7 2 0 4 30	TOT 7 13 1 6 1 7 3 0 5 43	Fc PF 5 2 3 2 4 3 0 0	5 6 7 4 0 5 1	15 25 14 16 3 9 0	AS 1 1 4 2 1 7 0 1 1 17	TO 3 3 4 3 1 2 4 0 0	ST 1 1 1 0 0 1 0 0 4	Bic 0 3 0 0 0 0 0 0 0 0 0 0 0 0	0 0 1 0 1 0 2 0 0	+/- 13 7 2 14 -10 12 0 2	FT%  Dead  Shooti 1st FG% 3PT% FT% 2sd FG% 3PT% FT% 3ST% FT% 3ST% FT% 3ST% FT% 3ST% FT% 3ST% FT% SST% FT% SST% FT% SST% FT%	12-18 Ball Rebs ng By Pr 11-18 4-8 3-8 6-17 0-3 3-4 8-14 0-3 7-8 4-13 0-2 7-8 29-82 4-14	66. springs 61. 66. 5 35. 0. 7 57. 0. 87. 46. 28. 76.
NO. 13 33 5 15 22 23 11 35 Tear	Name Taylor Soule Elizabeth Kitle Georgia Amor Ashley Owus Cayla King Kayana Trayle Pasia Gregg Taylor Geima m	ore (in the control of the control o	Min 25:29 38:24 37:22 32:52 31:25 33:46 10:18 03:24	FG M-A 7-12 8-15 4-11 6-12 1-2 3-10 0-0 0-0	3P M-A 0-0 0-0 2-6 1-2 1-2 0-4 0-0 0-0 4-14	8-A 1-1 9-10 4-5 3-6 0-0 3-4 0-0 0-0	5 3 0 3 0 1 0	2 10 1 3 1 7 2 0 4 30	77 13 1 6 1 7 3 0 5 5 43	Fo PF 5 2 3 2 4 3 0 0 19	5 6 7 4 0 5 1 1 29	15 25 14 16 3 9 0 0 0 82	AS 1 1 4 2 1 7 0 1 1 17	TO 3 3 4 3 1 2 4 0 0 20 cchr	ST 1 1 1 0 0 0 1 0 0 0 4 4 dical	Bic os 3 0 0 0 0 0 0 0 0 0 0 0 0 0 0 0 0 0 0	0 0 0 0 0 0 0 0 0 0 0 0 0 0 0 0 0 0 0	+/- 13 7 2 14 -10 12 0 2	FT%  Dead  Shooti 1st FG% 3PT% FT% 2sd FG% 3PT% FT% 3ST% FT% 3ST% FT% 3ST% FT% 3ST% FT% 3ST% FT% SST% FT% SST% FT% SST% FT%	12-18 Ball Rebo ng By P 11-18 46 36 6-17 0-3 3-4 8-14 0-3 7-8 4-13 0-2 7-8 29-62 4-14 20-26	66. springs 61. 66. 5 35. 0. 7 57. 0. 87. 46. 28. 76.
NO. 13 33 5 15 22 23 11 35 Tear Tota	Name Taylor Soule Elizabeth Kitie Georgia Amora Ashley Owus Cayla King Kayana Trayla Kayana Trayla Traylor Gelma m alis	py   1   1   1   1   1   1   1   1   1	Min 26:29 38:24 37:22 33:46 10:18 03:24	FG M-A 7-12 8-15 4-11 6-12 1-2 3-10 0-0 29-62	3P M-A 0-0 0-0 2-6 1-2 1-2 0-4 0-0 0-0 0-0 Turn	8-A 1-1 9-10 4-5 3-6 0-0 3-4 0-0 0-0 20-26	5 3 0 3 0 1 0	DR 2 10 1 3 1 7 2 0 4 30	77 13 1 6 1 7 3 0 5 43	Fc PF 5 2 3 2 4 3 0 0 19	5 6 7 4 0 5 1 1 29	15 25 14 16 3 9 0 0 0 82	AS 1 1 4 2 1 7 0 1 17 To	3 3 4 3 1 2 4 0 0 20 echr	ST 1 1 1 0 0 0 1 0 0 0 0 0 0 0 0 0 0 0 0	Bic ss 0 3 0 0 0 0 0 0 0 0	0 0 0 0 0 0 0 0 0 0 0 0 0 0 0 0 0 0 0	+/- 13 7 2 14 -10 12 0 2	FT%  Dead  Shooti 1st FG% 3PT% FT% 2sd FG% 3PT% FT% 3ST% FT% 3ST% FT% 3ST% FT% 3ST% FT% 3ST% FT% SST% FT% SST% FT% SST% FT%	12-18 Ball Rebo ng By P 11-18 46 36 6-17 0-3 3-4 8-14 0-3 7-8 4-13 0-2 7-8 29-62 4-14 20-26	66. springs 61. 66. 5 35. 0. 7 57. 0. 87. 46. 28. 76.
NO. 13 33 5 15 22 23 11 35 Tear Tota	Name Taylor Soule Elizabeth Kitle Georgia Amo Ashley Owus Cayla King Kayana Traylor D'asia Gregg Taylor Geima mals gest lead	UK 0 (1st 10:00) 10(4 <sup>th</sup> 0:44)	Min 26:29 38:24 37:22 33:46 10:18 03:24 VT 28 (2 <sup>nd</sup> 9(1 <sup>st</sup> 1)	FG M-A 7-12 8-15 4-11 6-12 1-2 3-10 0-0 29-62	3P M-A 0-0 0-0 2-6 1-2 1-2 0-4 0-0 0-0 1-2 1-2 1-2 1-2 1-2 1-2 1-2 1-2 1-2 1-2	8-A 1-1 9-10 4-5 3-6 0-0 3-4 0-0 0-0 20-26	5 3 0 3 0 1 0 1 1 13	2 10 1 3 1 7 2 0 4 30	77 13 1 6 1 7 3 0 5 43	Fc PF 5 2 3 2 4 3 0 0 19 19	FD 5 6 7 4 0 5 1 1 29	15 25 14 16 3 9 0 0 0 82	AS 1 1 4 2 1 7 0 1 17 To	3 3 4 3 1 2 4 0 0 20 cchr	ST 1 1 1 0 0 0 1 0 0 4 4 1 4 1 4 1	8ic ss 0 3 0 0 0 0 0 0 0 0 0 0 0 0 0 0 0 0	0 0 1 0 0 0 0 0 0 0 0 0 0 0 0 0 0 0 0 0	+/- 13 7 2 14 -10 12 0 2	FT%  Dead  Shooti 1st FG% 3PT% FT% 2sd FG% 3PT% FT% 3ST% FT% 3ST% FT% 3ST% FT% 3ST% FT% 3ST% FT% SST% FT% SST% FT% SST% FT%	12-18 Ball Rebo ng By P 11-18 46 36 6-17 0-3 3-4 8-14 0-3 7-8 4-13 0-2 7-8 29-62 4-14 20-26	66. springs 61. 66. 5 35. 0. 7 57. 0. 87. 46. 28. 76.
NO. 13 33 5 15 22 23 11 35 Tear Tota Bigg	Name Taylor Scule Elizabeth Kitic Georgia Amo Ashley King Cayla Kinyana Traylo D'asia Grogg Taylor Geima m gest lead t Scoring Run d Changes	UK 0 (1 <sup>st</sup> 10:00)	Min 26:29 38:24 37:22 33:46 10:18 03:24 VT 28 (2nd 9(1nd 1))	FG M-A 7-12 8-15 4-11 6-12 1-2 3-10 0-0 29-62	3P M-A 0-0 0-0 2-6 1-2 1-2 0-4 0-0 0-0 4-14 Point Turn Paint Seco	8-A 1-1 9-10 4-5 3-6 0-0 3-4 0-0 0-0 20-26	5 3 0 3 0 1 0 1 1 13	2 10 1 3 1 7 2 0 4 30	7 7 13 1 6 1 7 7 3 0 5 5 43	Fo PF 5 2 3 2 4 3 0 0 19 19 19	5 6 7 4 0 5 1 1 29	15 25 14 16 3 9 0 0 0 82	AS 1 1 4 2 1 7 0 1 17 To	3 3 4 3 1 2 4 0 0 20 cchr	ST 1 1 1 0 0 0 1 0 0 4 4 1 4 1 4 1	8ic ss 0 3 0 0 0 0 0 0 0 0 0 0 0 0 0 0 0 0	0 0 1 0 0 0 0 0 0 0 0 0 0 0 0 0 0 0 0 0	+/- 13 7 2 14 -10 12 0 2	FT%  Dead  Shooti 1st FG% 3PT% FT% 2sd FG% 3PT% FT% 3ST% FT% 3ST% FT% 3ST% FT% 3ST% FT% 3ST% FT% SST% FT% SST% FT% SST% FT%	12-18 Ball Rebo ng By P 11-18 46 36 6-17 0-3 3-4 8-14 0-3 7-8 4-13 0-2 7-8 29-62 4-14 20-26	66. springs 61. 66. 5 35. 0. 7 57. 0. 87. 46. 28. 76.
NO. 13 33 5 15 22 23 11 35 Tear Tota Bigg	Name Taylor Soule Elizabeth Kitle Georgia Amo Ashley Owus Cayla King Kayana Traylor D'asia Gregg Taylor Geima mals gest lead	UK 0 (1st 10:00) 10(4 <sup>th</sup> 0:44)	Min 26:29 38:24 37:22 33:46 10:18 03:24 VT 28 (2nd 9(1nd 1))	FG M-A 7-12 8-15 4-11 6-12 1-2 3-10 0-0 29-62	3P M-A 0-0 0-0 2-6 1-2 1-2 0-4 0-0 0-0 4-14 Point Turn Paint Seco	8-A 1-1 9-10 4-5 3-6 0-0 3-4 0-0 0-0 20-26	5 3 0 3 0 1 0 1 1 13	2 10 1 3 1 7 2 0 4 30	7 7 13 1 6 1 7 7 3 0 5 5 43	Fc PF 5 2 3 2 4 3 0 0 19 19	FD 5 6 7 4 0 5 1 1 29	15 25 14 16 3 9 0 0 0 82	AS 1 1 4 2 1 7 0 1 17 To	3 3 4 3 1 2 4 0 0 20 sechr	ST 1 1 1 0 0 0 1 0 0 0 0 0 0 0 0 0 0 0 0	8ic 85 7.	1 0 0 0 1 0 0 0 0 0 0 0 0 0 0 0 0 0 0 0	+/- 13 7 2 14 -10 12 0 2	FT%  Dead  Shooti 1st FG% 3PT% FT% 2sd FG% 3PT% FT% 3ST% FT% 3ST% FT% 3ST% FT% 3ST% FT% 3ST% FT% SST% FT% SST% FT% SST% FT%	12-18 Ball Rebo ng By P 11-18 46 36 6-17 0-3 3-4 8-14 0-3 7-8 4-13 0-2 7-8 29-62 4-14 20-26	66. springs 61. 66. 5 35. 0. 7 57. 0. 87. 46. 28. 76.

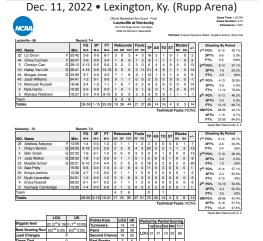
8 KENTUCKY 80, MINNESOTA 74 - FINAL

NC	ZAA						Ke	ntuc	ketbal ky a lilams i Wom	t Mi	nne	sot	a						Cian Consu	Game	Time: 7:0 Duration: ndance: 3
Centi	ucky - 80		Re	cord: 7	a												-	rous.	CITES CITES	reaca ann	
	,		1	FG	3P	FT	B	ebou	nds	Fo	uls	TP	AS			Blo	ocks	٠.	Sho	oting By	Period
NO.	. Name		Min	M-A	M-A	M-A	or	DR	TOT	PF	FD	IP	AS	то	ST	DS	DA	+/-	1st FG	6 9-17	52.5
25	Adebola Adey	reye	F 04:06	0-0	0.0	0-0	0	0	0	3	0	0	0	1	0	0	0	ė	3P1	% 0-1	0.0
1	Robyn Bentor			7-14	2.4	2.2	2	2	4	1	1	18	3	1	2	0	0	-5	FT9	5-6	83.5
5	Blair Green			5-15	1-4	0.0	3	4	7	3	0	11	1	2	0	0	1	9	2 <sup>nd</sup> FG	6 8-21	38.
11	Jada Walker		33:40	6-16	0.2	7-8	0	5	5	2	7	19	3	6	3	0	1	11	3P1	% 0-3	0.0
22	Maddie Scher	rr (		2-5	0.0	2-2	3	2	5	2	2	6	5	3	5	2	1	-2	FT9	5 2-2	100
13	Ajae Petty		30:02	8-14	0-0	0.3	5	7	12	2	3	16	1	3	1	0	2	19	3rd FG	s 9-16	56.3
20	Amiya Jenkin		08:02	1-2	0-0	2-2	0	0	0	1	1	4	3	1	1	1	0	14	3P1	% 4-6	66.7
4	Eniya Russell	1	03:11	0.0	0-0	1-2	0	0	0	0	1	1	0	0	0	1	0	1	FT9	6 1-2	50
34	Emma King		01:39	0-0	0.0	0-0	0	0	0	0	0	0	0	0	0	0	0	-7	4th FG	6 5-14	35.7
21	Nyah Leveret		11:45	0-0	0.0	0.0	0	- 1	1	3	0	0	0	3	0	1	0	-6	3P1		0.0
3	Kennedy Can	nbridge	12:06	2-2	1-1	0.0	0	3	3	2	0	5	1	2	1	0	0	5	FT	6-9	66.7
Tear	m						2	7	9			0		0					GM FG	6 31-68	45.6
Tota	ıls			31-68	4-11	14-19	15	31	46	19	15	80	17	22	13	5	5	9	3P1	% 4-11	36.4
						_													FTS	6 14-19	73.7
dinn	esota - 74		Re	cord: 5		er	п.		I	F			Те	echn	ical			ONE	De	ad Ball Re	bounds:
	esota - 74 Name		Re	FG M-A	-4 3P M-A	FT M-A		bout		Fou		TP			ST	Blo		#/=	She	ad Ball Re	bounds:
		SLIX	T	FG	3P					PF I	го	TP 17				Blo	cks		De	oting By	Period 66.
NO.	. Name		Min	FG M-A	3P M-A	M-A		DR	тот	2	3		AS	то		Blo	cks BA	+/-	She 1st FG	ned Ball Re noting By   6 10-15 % 1-1	Period 66.7
NO.	Name Alanna Miche	r	Min F 29:41 F 36:55	FG M-A 7-13	3P M-A 0-0	M-A 3-6	on 1	DR 8	тот 9	2	3	17	AS 0	то	ST 1	Blo ss	cks BA	+/-	Shi 1 <sup>st</sup> FG <sup>1</sup> 3P1	nad Ball Re noting By   6 10-15 % 1-1 6 0-0	Period 68.7 100.6
NO. 4 24	Name Alanna Miche Mallory Heyer	r	Min F 29:41 F 36:55 3 34:21	FG M-A 7-13 7-9	3P M-A 0-0 3-3	M-A 3-6 0-0	0R 1 0	8 3	9 3	2 1 2	3 0 5	17 17	AS 0 1	TO 4 0	ST 1 0	Blo ss 3 0	cks BA 0	+/- 0 3	Shi 1 <sup>st</sup> FG' 3P1 FT'	ned Ball Re soting By 1 4 10-15 % 1-1 4 0-0 6 7-19	Period 66. 100.6
NO. 4 24 3	Name Alanna Miche Mallory Heyer Amaya Battle		Min F 29:41 F 36:55 3 34:21 3 35:36	FG M-A 7-13 7-9 4-10	3P M-A 0-0 3-3 0-0	M-A 3-6 0-0 0-1	0 0 0	8 3 2	9 3 2	2 1 2	3 0 5 2	17 17 8	<b>AS</b> 0 1 6	TO 4 0 4	ST 1 0 2	Blo 85 3 0	0 0 1	*/* 0 3 -2	Shirt FG' 3P1 FT' 2nd FG'	ned Ball Re soting By   6 10-15 % 1-1 6 0-0 6 7-19 % 3-3	Period 66.1 100.0 36.1 100.0
NO. 4 24 3 10	Alanna Miche Mallory Heyer Amaya Battle Mara Braun	r 1 (	Min F 29:41 F 36:55 3 34:21 3 35:36	FG M-A 7-13 7-9 4-10 5-13	3P M-A 0-0 3-3 0-0 2-3	M-A 3-6 0-0 0-1 2-2	0 0 0 1	8 3 2 3	9 3 2 4	2 1 2 1 4	3 0 5 2	17 17 8 14	0 1 6 8	TO 4 0 4 6	ST 1 0 2 1	Blo 85 3 0 0	0 0 1 2	+/- 0 3 ·2 ·5	She 1 <sup>st</sup> FG <sup>s</sup> 3P1 FT <sup>s</sup> 2 <sup>nd</sup> FG <sup>s</sup> 3P1	ned Ball Re soting By   6 10-15 % 1-1 6 0-0 6 7-19 % 3-3 6 1-2	Period 66: 100.1 ( ) 36.1 ( ) 56
NO. 4 24 3 10 23	Alanna Miche Mallory Heyer Amaya Battle Mara Braun Katle Borowio	r (cz (cz)	Min F 29:41 F 36:55 3 34:21 3 35:36 3 30:50	FG M-A 7-13 7-9 4-10 5-13 6-13	3P M-A 0-0 3-3 0-0 2-3 3-6	M-A 3-6 0-0 0-1 2-2 1-2	0 0 0 1 0	8 3 2 3 2	9 3 2 4 2	2 1 2 1 4 1	3 0 5 2 7	17 17 8 14	0 1 6 8 5	TO 4 0 4 6 4	ST 1 0 2 1 5	Blo 85 3 0 0 0	0 0 1 2 0	** 0 3 ·2 ·5 ·5	2nd FG: 3P1 2nd FG: 3P1 2nd FG: 3P1	ned Ball Re soting By I 6 10-15 % 1-1 6 0-0 6 7-19 % 3-3 6 1-2 6 7-16	Period 66: 100:0 1 100
NO. 4 24 3 10 23 13	Name Alanna Miche Mallory Heyer Amaya Battle Mara Braun Katle Borowic Destinee Obe	r ( (zz (erg	Min F 29:41 F 36:55 3 34:21 3 35:36 3 30:50 03:40	FG M-A 7-13 7-9 4-10 5-13 6-13 0-0	3P M-A 0-0 3-3 0-0 2-3 3-6 0-0	M-A 3-6 0-0 0-1 2-2 1-2 0-0	0 0 0 1 0 0 0	8 3 2 3 2 0	9 3 2 4 2	2 1 2 1 4 1	3 0 5 2 7	17 17 8 14 16 0	AS 0 1 6 8 5	TO 4 0 4 6 4	ST 1 0 2 1 5 0	Blo 85 3 0 0 0 0	0 0 1 2 0 0	+/- 0 3 ·2 ·5 ·5 ·8	She 1st FG' 3P1 FT' 2nd FG' 3P1 FT' 3rd FG'	ned Ball Re soting By I 6 10-15 % 1-1 6 0-0 6 7-19 % 3-3 6 1-2 6 7-16 % 1-4	Period 66: 100:0 36:1 100:0 5: 43:1 25:1
NO. 4 24 3 10 23 13 21	Name Alanna Miche Mallory Heyer Amaya Battle Mara Braun Katle Borowic Destinee Obe Mi'Cole Cayto	zz (	Min F 29:41 F 36:55 G 34:21 G 35:36 G 30:50 03:40 04:42	FG M-A 7-13 7-9 4-10 5-13 6-13 0-0 0-1	3P M-A 0-0 3-3 0-0 2-3 3-6 0-0 0-0	M-A 3-6 0-0 0-1 2-2 1-2 0-0 0-0	0 0 1 0 0 1 1 0 0	8 3 2 3 2 0 0	9 3 2 4 2 0 1 4	2 1 2 1 4 1 1 2	3 0 5 2 7 0	17 17 8 14 16 0 0 2	AS 0 1 6 8 5 0	TO 4 0 4 6 4 1 1 1	ST 1 0 2 1 5 0 0	Blo 85 3 0 0 0 0 0	0 0 1 2 0 0 1	# 0 3 2 5 5 8 10	Shirt FG' 3P1 FT' 2 <sup>nd</sup> FG' 3P1 FT' 3 <sup>rd</sup> FG' 3P1	not Bull Re noting By 1 6 10-15 % 1-1 6 0-0 6 7-19 % 3-3 6 1-2 6 7-16 % 1-4 6 5-8	Period 66: 100:0 1 100
NO. 4 24 3 10 23 13 21 14	Name Alanna Miche Mallory Heyer Amaya Battle Mara Braun Katle Borowic Destinee Obe MrCole Caylt Isabelle Grad Maggie Czina	zz (	Min F 29:41 F 36:55 G 34:21 G 35:36 G 30:50 03:40 04:42 14:31	FG M-A 7-13 7-9 4-10 5-13 6-13 0-0 0-1 1-3	3P M-A 0-0 3-3 0-0 2-3 3-6 0-0 0-0	M-A 3-6 0-0 0-1 2-2 1-2 0-0 0-0	0 0 0 1 0 0 1 1	8 3 2 3 2 0 0	9 3 2 4 2 0 1	2 1 2 1 4 1 1 2	3 0 5 2 7 0 1	17 17 8 14 16 0 2	AS 0 1 6 8 5 0 0	TO 4 0 4 6 4 1 1	ST 1 0 2 1 5 0 0 0	Blo 85 3 0 0 0 0 0 0	0 0 1 2 0 0 1 0 0 1	*** 0 3 ·2 ·5 ·5 ·8 ·10 ·6	Shi 1st FG' 3P1 2nd FG' 3P1 FT' 3rd FG' 3P1 FT'	not Ball Re noting By   6 10-15 % 1-1 6 0-0 6 7-19 % 3-3 6 1-2 6 7-16 % 1-4 6 5-8 6 6-15	Period 66: 100: 6 36: 100: 6 43: 43: 40: 6 43: 40: 6 43: 6 43: 6 40: 6 43: 6 43: 6 40: 6 43: 6 40: 6 43: 6 40: 6 43: 6 43: 6 43: 6 40: 6 43: 6 4
NO. 4 24 3 10 23 13 21 14 5	. Name Alanna Miche Mallory Heyer Mallory Heyer Amaya Battle Mara Braun Katie Borowic Destinee Obe MirCole Cayte Isabelle Grad Maggie Czina m	zz (	Min F 29:41 F 36:55 G 34:21 G 35:36 G 30:50 03:40 04:42 14:31	FG M-A 7-13 7-9 4-10 5-13 6-13 0-0 0-1 1-3	3P M-A 0-0 3-3 0-0 2-3 3-6 0-0 0-0 0-0	M-A 3-6 0-0 0-1 2-2 1-2 0-0 0-0 0-0	0 0 1 0 0 1 1 0 0	8 3 2 3 2 0 0 0	9 3 2 4 2 0 1 4	2 1 2 1 4 1 1 2	3 0 5 2 7 0 1 1	17 17 8 14 16 0 0 2 0	AS 0 1 6 8 5 0 0 1 0	TO 4 0 4 6 4 1 1 1	ST 1 0 2 1 5 0 0 0	Blo 85 3 0 0 0 0 0 0	0 0 1 2 0 0 1 0 0 1	*** 0 3 ·2 ·5 ·5 ·8 ·10 ·6	Shirt FG' 3P1 2nd FG' 3P1 FT' 3rd FG' 3P1 FT' 4th FG'	not Ball Re  noting By   6 10-15 % 1-1 6 0-0 6 7-19 % 3-3 6 1-2 6 7-16 % 1-4 6 5-6 6 6-15 % 3-5	Period 66: 100: 6 100:
NO. 4 24 3 10 23 13 21 14 5 Tear	. Name Alanna Miche Mallory Heyer Mallory Heyer Amaya Battle Mara Braun Katie Borowic Destinee Obe MirCole Cayte Isabelle Grad Maggie Czina m	zz (	Min F 29:41 F 36:55 G 34:21 G 35:36 G 30:50 03:40 04:42 14:31	FG M-A 7-13 7-9 4-10 5-13 6-13 0-0 0-1 1-3 0-3	3P M-A 0-0 3-3 0-0 2-3 3-6 0-0 0-0 0-0	M-A 3-6 0-0 0-1 2-2 1-2 0-0 0-0 0-0	0 0 1 0 0 1 1 0 3	8 3 2 3 2 0 0 3 0	9 3 2 4 2 0 1 4 0 8	2 1 2 1 4 1 1 2	3 0 5 2 7 0 1 1	17 17 8 14 16 0 0 2 0	AS 0 1 6 8 5 0 0 1 0	TO 4 0 4 6 4 1 1 1 0 0 21	ST 1 0 2 1 5 0 0 0 0 0	Blo us 3 0 0 0 0 0 0 0 2 0 0 5	0 0 1 2 0 0 1 0 1 0 1	+/* 0 3 -2 -5 -5 -8 -10 -6 -7	She	ned Ball Re soting By   6 10-15 % 1-1 6 0-0 6 7-19 % 3-3 6 7-16 % 1-4 6 5-6 6 6-15 % 3-5 6 0-3	Period 66.1 100.1
NO. 4 24 3 10 23 13 21 14 5 Tear	. Name Alanna Miche Mallory Heyer Mallory Heyer Amaya Battle Mara Braun Katie Borowic Destinee Obe MirCole Cayte Isabelle Grad Maggie Czina m	zz (	Min F 29:41 F 36:55 G 34:21 G 35:36 G 30:50 03:40 04:42 14:31	FG M-A 7-13 7-9 4-10 5-13 6-13 0-0 0-1 1-3 0-3	3P M-A 0-0 3-3 0-0 2-3 3-6 0-0 0-0 0-0	M-A 3-6 0-0 0-1 2-2 1-2 0-0 0-0 0-0	0 0 1 0 0 1 1 0 3	8 3 2 3 2 0 0 3 0	9 3 2 4 2 0 1 4 0 8	2 1 2 1 4 1 1 2	3 0 5 2 7 0 1 1	17 17 8 14 16 0 0 2 0	AS 0 1 6 8 5 0 0 1 0	TO 4 0 4 6 4 1 1 1 0 0 21	ST 1 0 2 1 5 0 0 0 0 0	Blo us 3 0 0 0 0 0 0 0 2 0 0	0 0 1 2 0 0 1 0 1 5	+/* 0 3 -2 -5 -5 -8 -10 -6 -7	She	sed Ball Resoluting By 16 10-15 14 1-1 1-1 1-1 1-1 1-1 1-1 1-1 1-1 1-1	Period 66.1 100.1
NO. 4 24 3 10 23 13 21 14 5 Tear	. Name Alanna Miche Mallory Heyer Mallory Heyer Amaya Battle Mara Braun Katie Borowic Destinee Obe MirCole Cayte Isabelle Grad Maggie Czina m	zz (	Min F 29:41 F 36:55 G 34:21 G 35:36 G 30:50 03:40 04:42 14:31	FG M-A 7-13 7-9 4-10 5-13 6-13 0-0 0-1 1-3 0-3	3P M-A 0-0 3-3 0-0 2-3 3-6 0-0 0-0 0-0	M-A 3-6 0-0 0-1 2-2 1-2 0-0 0-0 0-0	0 0 1 0 0 1 1 0 3	8 3 2 3 2 0 0 3 0	9 3 2 4 2 0 1 4 0 8	2 1 2 1 4 1 1 2	3 0 5 2 7 0 1 1	17 17 8 14 16 0 0 2 0	AS 0 1 6 8 5 0 0 1 0	TO 4 0 4 6 4 1 1 1 0 0 0 21	ST 1 0 2 1 5 0 0 0 0 0	Blo us 3 0 0 0 0 0 0 0 2 0 0	0 0 1 2 0 0 1 0 1 5	+/* 0 3 -2 -5 -5 -8 -10 -6 -7	Shell	nad Ball Re soting By 6 10-15 % 1-1 6 0-0 6 3-3 6 7-16 % 1-4 6 5-8 6 6-15 % 3-5 6 0-3 6 30-85 % 8-13	Period 66: 100: 1 100:
NO. 4 24 3 10 23 13 21 14 5 Tear	. Name Alanna Miche Mallory Heyer Mallory Heyer Amaya Battle Mara Braun Katie Borowic Destinee Obe MirCole Cayte Isabelle Grad Maggie Czina m	zz (	Min F 29:41 F 36:55 G 34:21 G 35:36 G 30:50 03:40 04:42 14:31	FG M-A 7-13 7-9 4-10 5-13 6-13 0-0 0-1 1-3 0-3	3P M-A 0-0 3-3 0-0 2-3 3-6 0-0 0-0 0-0	M-A 3-6 0-0 0-1 2-2 1-2 0-0 0-0 0-0	0 0 1 0 0 1 1 0 3	8 3 2 3 2 0 0 3 0	9 3 2 4 2 0 1 4 0 8	2 1 2 1 4 1 1 2	3 0 5 2 7 0 1 1	17 17 8 14 16 0 0 2 0	AS 0 1 6 8 5 0 0 1 0	TO 4 0 4 6 4 1 1 1 0 0 0 21	ST 1 0 2 1 5 0 0 0 0 0	Blo us 3 0 0 0 0 0 0 0 2 0 0	0 0 1 2 0 0 1 0 1 5	+/* 0 3 -2 -5 -5 -8 -10 -6 -7	Shink FG SP1 FT9 FT9 SP1 FT9 SP1 FT9 SP1 FT9 FT9 FT9 FT9 FT9 SP1 FT9	nad Ball Re soting By 6 10-15 % 1-1 6 0-0 6 3-3 6 7-16 % 1-4 6 5-8 6 6-15 % 3-5 6 0-3 6 30-85 % 8-13	Period 66: 100: 1 100:
NO. 4 24 3 10 23 13 21 14 5 Tear	. Name Alanna Miche Mallory Heyer Mallory Heyer Amaya Battle Mara Braun Katie Borowic Destinee Obe MirCole Cayte Isabelle Grad Maggie Czina m	zz (	Min F 29:41 F 36:55 G 34:21 G 35:36 G 30:50 03:40 04:42 14:31	FG M-A 7-13 7-9 4-10 5-13 6-13 0-0 0-1 1-3 0-3 30-65	3P M-A 0-0 3-3 0-0 2-3 3-6 0-0 0-0 0-1 8-13	M-A 3-6 0-0 0-1 2-2 1-2 0-0 0-0 0-0 0-0	0R 1 0 0 1 0 0 1 1 0 3 7	B 8 3 2 3 2 0 0 3 0 5 26	9 3 2 4 2 0 1 4 0 8 33 3	2 1 2 1 4 1 1 2 1 1 15	3 0 5 2 7 0 1 1 0	17 17 8 14 16 0 0 2 0 0	AS 0 1 6 8 5 0 0 1 0 21 To	TO 4 0 4 6 4 1 1 1 0 0 21 sechn	ST 1 0 2 1 5 0 0 0 0 0 9 ical	8lo 85 3 0 0 0 0 0 0 0 0 5 Four	0 0 1 2 0 0 1 0 1 5	+/* 0 3 -2 -5 -5 -8 -10 -6 -7	Shink FG SP1 FT9 FT9 SP1 FT9 SP1 FT9 SP1 FT9 FT9 FT9 FT9 FT9 SP1 FT9	not Ball Re  soting By    6 10-15  6 10-11  6 0-0  6 7-19  8 3-3  6 1-2  6 16-15  8 3-5  6 0-3  8 30-85  6 8-13  6 6-11	Period 66: 100: 1 100:
NO. 4 24 3 10 23 13 21 14 5 Tear	. Name Alanna Miche Mallory Heyer Mallory Heyer Amaya Battle Mara Braun Katie Borowic Destinee Obe MirCole Cayte Isabelle Grad Maggie Czina	er (	Min F 29:41 F 36:55 G 34:21 G 35:36 G 30:50 03:40 04:42 14:31 09:44	FG M-A 7-13 7-9 4-10 5-13 6-13 0-0 0-1 1-3 0-3 30-65	3P M-A 0-0 3-3 0-0 2-3 3-6 0-0 0-0 0-0	M-A 3-6 0-0 0-1 2-2 1-2 0-0 0-0 0-0 6-11	0R 1 0 0 1 0 0 1 1 0 0 3 7	B 8 3 2 3 2 0 0 3 0 5 26	9 3 2 4 2 0 1 4 0 8 33	2 1 2 1 4 1 1 2 1 1 15	3 0 5 2 7 0 1 1 0	17 17 8 14 16 0 0 2 0 74	AS 0 1 6 8 5 0 0 1 1 0 21 To	TO 4 0 4 6 4 1 1 1 0 0 21 sechn	ST 1 0 2 1 5 0 0 0 0 9 sical	8lo 85 3 0 0 0 0 0 0 0 0 5 Four	0 0 1 2 0 0 1 1 5 Is::N	+/* 0 3 -2 -5 -5 -8 -10 -6 -7	Shink FG SP1 FT9 FT9 SP1 FT9 SP1 FT9 SP1 FT9 FT9 FT9 FT9 FT9 SP1 FT9	not Ball Re  soting By    6 10-15  6 10-11  6 0-0  6 7-19  8 3-3  6 1-2  6 16-15  8 3-5  6 0-3  8 30-85  6 8-13  6 6-11	Period 66: 100: 1 100:
NO. 4 24 3 10 23 13 21 14 5 Tear	. Name Alarina Miche Mallory Heyer Amaya Battle Mara Braun Katie Borowic Destineo Obe MiCole Caylt Isabelle Grad Maggie Czina m	zz (grant) (gr	Min F 29:41 F 36:55 G 34:21 G 35:36 G 30:50 03:40 04:42 14:31 09:44	FG M-A 7-13 7-9 4-10 5-13 6-13 0-0 0-1 1-3 0-3 30-65	3P M-A 0-0 3-3 0-0 2-3 3-6 0-0 0-0 0-1 8-13	M-A 3-6 0-0 0-1 2-2 1-2 0-0 0-0 0-0 6-11	0R 1 0 0 1 0 0 1 1 0 0 3 7	BR 8 3 2 3 2 0 0 5 5 26 ent	9 3 2 4 2 0 1 4 0 8 33 3	2 1 2 1 4 1 1 2 1 1 1 5 1 1 5 1 1 5 1 1 5 1 1 5 1 1 5 1 1 5 1	7 0 1 1 0 19 19 19 19	17 17 8 14 16 0 0 2 0 0 74	AS 0 1 6 8 5 0 0 1 0 21 To 21 2nd	TO 4 0 4 6 4 1 1 1 0 0 21 sechnological 3rd	ST 1 0 2 1 5 0 0 0 0 9 sical Scool	8lo 85 3 0 0 0 0 0 0 0 2 0 Four	0 0 1 2 0 0 1 1 5 Is::N	+/* 0 3 -2 -5 -5 -8 -10 -6 -7	Shink FG SP1 FT9 FT9 SP1 FT9 SP1 FT9 SP1 FT9 FT9 FT9 FT9 FT9 SP1 FT9	not Ball Re  soting By    6 10-15  6 10-11  6 0-0  6 7-19  8 3-3  6 1-2  6 16-15  8 3-5  6 0-3  8 30-85  6 8-13  6 6-11	Period 66: 100: 1 100:
NO. 4 24 3 10 23 13 21 14 5 Tear Tota	Name Alanna Miche Mallony Heyer Mallony Heyer Amaya Battle Mara Braun Katle Borowic Destinee Obe Micole Cayte Isabelle Grad Maggie Czham	zz (grant) (gr	Min F 29:41 F 36:55 G 34:21 G 35:36 G 30:50 03:40 04:42 14:31 09:44 Minn 7 (1 <sup>st</sup> 7:3	FG 8-A 7-13 7-9 4-10 5-13 6-13 0-0 0-1 1-3 0-3 30-65 Tu	3P M-A A O O O O O O O O O O O O O O O O O O	MAA 3-6 0-0 0-1 2-2 1-2 0-0 0-0 0-0 0-0 0-0 0-0 0-0 0-0 0-0 0	OR 1 0 0 1 1 0 0 3 7	B 8 3 2 3 2 0 0 5 5 26 ent 26	9 3 2 4 2 0 1 4 0 8 33 33	2 1 2 1 4 1 1 2 1 1 1 5 1 1 5 1 1 5 1 1 5 1 1 5 1 1 5 1 1 5 1	3 0 5 2 7 0 1 1 0	17 17 8 14 16 0 0 2 0 74	AS 0 1 6 8 5 0 0 1 1 0 21 To	TO 4 0 4 6 4 1 1 1 0 0 21 sechn	ST 1 0 2 1 5 0 0 0 0 9 sical	8lo 85 3 0 0 0 0 0 0 0 0 5 Four	0 0 1 2 0 0 1 1 5 Is::N	+/* 0 3 -2 -5 -5 -8 -10 -6 -7	Shink FG SP1 FT9 FT9 SP1 FT9 SP1 FT9 SP1 FT9 FT9 FT9 FT9 FT9 SP1 FT9	not Bail Re  soting By    6 10-15  6 10-11  6 0-0  6 7-19  8 3-3  6 1-2  6 16-15  8 3-5  6 0-3  8 30-85  6 8-13  6 6-11	Period 66: 100: 1 100:
NO. 4 24 3 10 23 13 21 14 5 Tear Tota	Name Alanna Miche Alanna Miche Alanna Miche Alanna Miche Amaya Battile Mara Braun Katie Borowic Destineo Obe Mi'Cole Caylt: Isabele Grad Maggie Czina m als gest lead t Scoring Run	C   C   C   C   C   C   C   C   C   C	Min F 29:41 F 36:55 G 34:21 G 35:36 G 30:50 03:40 04:42 14:31 09:44 Minn 7 (1 <sup>st</sup> 7:3	FG 8-A 7-13 7-9 4-10 5-13 6-13 0-0 0-1 1-3 0-3 30-65 TT	3P M-A 0-0 3-3 0-0 2-3 3-6 0-0 0-0 0-1 i 8-13	MA 3-6 0-0 0-1 2-2 1-2 0-0 0-0 0-0 0-0 0-0 0-0 0-0 0-0 0-0 0	0 0 1 0 0 1 1 0 3 7	B 8 3 2 3 2 0 0 5 26 ent 26 44	9 3 2 4 2 0 1 4 0 8 33 33 Minn 21 36	2 1 2 1 2 1 4 1 1 2 1 1 1 2 1 1 1 1 1 1	7 0 1 1 0 19 19 19 19	17 17 8 14 16 0 0 2 0 0 74	AS 0 1 6 8 5 0 0 1 0 21 To 2nd	TO 4 0 4 6 4 1 1 1 0 0 21 sechnological 3rd	ST 1 0 2 1 5 0 0 0 0 9 sical Scool	8lo 85 3 0 0 0 0 0 0 0 2 0 Four	0 0 1 2 0 0 1 1 5 Is::N	+/* 0 3 -2 -5 -5 -8 -10 -6 -7	Shink FG SP1 FT9 FT9 SP1 FT9 SP1 FT9 SP1 FT9 FT9 FT9 FT9 FT9 SP1 FT9	not Bail Re  soting By    6 10-15  6 10-11  6 0-0  6 7-19  8 3-3  6 1-2  6 16-15  8 3-5  6 0-3  8 30-85  6 8-13  6 6-11	Period 68.7 100.0 ( ) 38.8 100.0 50 43.8 25.0 83.3 40.0 60.0 ( ) 46.2 61.5 54.5





### 9 RV/No. 24 Louisville 86, Kentucky 72 - FINAL



# 2022-23 GAME-BY-GAME BOX SCORES

10 MURRAY STATE 51, KENTUCKY 44 - FINAL

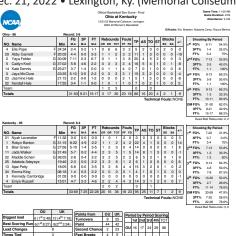
Dec. 16, 2022 • Lexington, Ky. (Memorial Coliseum) Shool of FON SPTN FTN ng By 6 6-14 2-3 0-0 4-13 0-2 3-6 4-16 2-3 0-0 4-12 1-2 7-10 18-55 5-10 42.9% 66.7% 0% 30.8% 50% 55% 25.0% 68.7% 0.33.3% 50.0% 70% 50.0% 50.0% 23.1% 0.0% 50% 33.3% 50.0% 50% 0.0% 0.0% 0.0% 0.0% 0.0%

11 NR/RV FLORIDA GULF COAST 69, KENTUCKY 63 - FINAL



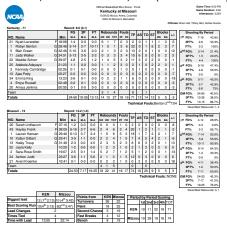
12 KENTUCKY 95, OHIO 86 - FINAL

Dec. 21, 2022 • Lexington, Ky. (Memorial Coliseum)



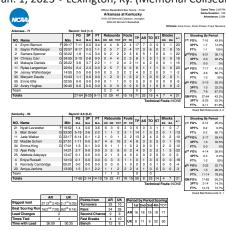
13 MISSOURI 74, KENTUCKY 71 - FINAL

Dec. 29, 2022 • Columbia, Mo. (Mizzou Arena)



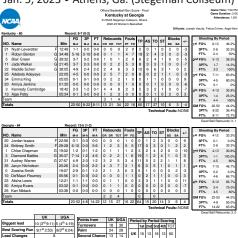
14 No. 24/23 Arkansas 71, Kentucky 50 - FINAL

Jan. 1, 2023 • Lexington, Ky. (Memorial Coliseum)



15 GEORGIA 64, KENTUCKY 60 - FINAL

Jan. 5, 2023 • Athens, Ga. (Stegeman Coliseum)




16 KENTUCKY VS. LSU

17 KENTUCKY VS. SOUTH CAROLINA







		YEAR-E	BY-YEAR A	S HE	AD COACH
Year	School	Position	Record	SEC	Postseason
2022-23	Kentucky	Head Coach	8-7	0-3	
2021-22	Kentucky	Head Coach	19-12	8-8	SEC Tournament Champions/NCAA 1st Rd.
2020-21	Kentucky	Head Coach	18-9	9-6	SEC Tournament QF/NCAA 2nd Round
Total	at UK	<b>Head Coach</b>	45-28 (.616)		
	vs. SEC	<b>Head Coach</b>	17-17 (.500)		
	Overall	<b>Head Coach</b>	45-28 (.616)		

	,	YEAR-BY-YEAR	AS AS	SISTANT COACH
Year	School	Position	Record	SEC/Conf. Postseason
2019-20	Kentucky	Associate Head Coach	22-8	10-6 SEC Tournament SF/NCAA canceled
2018-19	Kentucky	Associate Head Coach	25-8	11-5 SEC Tournament QF/NCAA 2nd Rd.
2017-18	Kentucky	Associate Head Coach	15-17	6-10 SEC Tournament QF
2016-17	Kentucky	Associate Head Coach	22-11	11-5 SEC Tournament SF/NCAA 2nd Rd.
2015-16	Tennessee	Associate Head Coach	22-14	8-8 NCAA Elite Eight
2014-15	Tennessee	Assistant Coach	30-6	15-1 SEC Reg. Season Champ./NCAA Elite Eight
2013-14	Tennessee	Assistant Coach	29-6	13-3 SEC Tournament Champ./NCAA Sweet 16
2012-13	Tennessee	Assistant Coach	27-8	14-3 SEC Reg. Season Champ./NCAA Elite Eight
2011-12	Kentucky	Associate Head Coach	28-7	13-3 SEC Reg. Season Champ./NCAA Elite Eight
2010-11	Kentucky	Associate Head Coach	25-9	11-5 SEC Tournament Finals/NCAA 2nd Rd.
2009-10	Kentucky	Assistant Coach	28-8	11-5 SEC Tournament Finals/NCAA Elite Eight
2008-09	Kentucky	Assistant Coach	16-16	5-9 WNIT Second Round
2007-08	Kansas	Assistant Coach	17-16	4-12 WNIT Third Round
2006-07	Kansas	Assistant Coach	11-20	4-12 Big 12 Tournament 2nd Rd.
2005-06	Kansas	Assistant Coach	17-13	5-11 WNIT First Round
2004-05	Kansas	Assistant Coach	12-16	5-11 Big 12 Tournament 1st Rd.
2003-04	WKU	Assistant Coach	20-14	12-2 Sun Belt Tourn. Runner-up/WNIT Third Rd.
2002-03	WKU	Assistant Coach	22-9	12-2 Sun Belt Tourn. Champ./NCAA 1st Rd.
Total	at UK	Assistant Coach	181-94 (.	.658)
	Overall	Assistant Coach	388-206 (	(.653)

# **DID YOU KNOW?**

- Kyra Elzy is in the Kentucky High School
  Basketball Hall of Fame for her storied career
  at Oldham County High School. During her high
  school days, she was a two-time All-American
  selection by Parade Magazine and Street & Smith
  and considered by some to be the best high
  school basketball player in Kentucky history.
  She led her Oldham County team to two KHSAA
  regional titles and a semifinal appearance in the
  1993 KHSAA Sweet 16. Overall, she scored 3,000
  points with 1,700 rebounds, 449 assists and 516
  steals over a stellar career.
- An all-around athlete, Kyra also saw success in cross country and track and field where she was a state champion in the 400-meter dash as a junior in high school.
- Elzy holds a bachelor's degree in psychology from Tennessee in 1999 and a master's degree in cultural studies and education with an emphasis in sports psychology from UT in 2001.
- As a student-athlete at UT from 1996-2001, Elzy's game excelled under Hall of Famer Pat Summitt.
   A four-year letterwinner, Elzy was a member of two national championship teams (1997, 1998), a national runner-up squad (2000), four SEC regular-season championships (1998, 1999, 2000, 2001) and three SEC Tournament titles (1998, 1999, 2000).
- During her time in Knoxville, she played in 126 games and earned the Holly Warlick Defensive Player of the Year award in 1997 and the Unsung Hero Award in 1998. Elzy became just the fifth freshman in Tennessee history to start her first game as a Lady Vol when she started at guard in the 1996-97 season opener against Austin Peay. She also earned another distinction during her playing career, becoming the first UT player to earn her master's degree while still playing.

# **AWARDS & HONORS**

- Kyra Elzy produced the program's first ever No. 1 WNBA Draft pick in Rhyne Howard, who was taken first overall by the Atlanta Dream on April 11, 2022.
  - In the process, Elzy helped UK become one of just 16 programs in the nation to produce a No. 1 WNBA Draft Pick.
- Kyra Elzy is the only coach in program history to lead her team to back-to-back NCAA Tournaments in her first two years at the helm of the program, doing so in 2020-21 and 2021-22.
- In 2022, Kyra Elzy led the Kentucky women's basketball program to its second SEC Tournament Title in program history, and its first since 1982, when it defeated No. 1 South Carolina, 64-62, at Bridgestone Arena in Nashville, Tenn., on March 6, 2022.
  - Elzy, who holds an impressive 5-1 record in her two-year tenure in the SEC Tournament, guided UK to the championship game for the first time since 2014.
  - Elzy became the fifth coach in league history to win the tournament title in the first two seasons on the job, joining Joe Ciampi (Auburn), Jim Foster (Vanderbilt), Melanie Balcomb (Vanderbilt) and Holly Warlick (Tennessee).
  - Kentucky, who was the seventh seed at the conference tournament, became the second-lowest seed to ever win the SEC Women's Basketball Tournament.
  - Elzy's Wildcats became the only No. 7 seed in any power five conference tournament ever to defeat the No. 1, 2, and 3 seeds to earn the conference tournament title.
  - Moreover, the Wildcats became the fourth team to ever defeat the No. 1 team in the Associated Press Poll in the SEC Tournament championship game.
  - In defeating the top-ranked Gamecocks, Elzy aided UK to just its second win ever against a No. 1 team in the AP Poll.
- In just her second season at the helm of the program (2021-22), Kyra Elzy helped Kentucky to a 10-game win streak, UK's longest win streak in conference action in a decade (2011-12).
- WBCA Rookie Coach of the Year in 2021 after becoming the first UK head coach to lead their team to the NCAA Tournament in their first season at the helm.
- Named espnW National Coach of the Week on January 4, 2021, after back-to-back top-12 wins to start
  conference action (then-No. 10 Arkansas and then-No. 12 Mississippi State). It marked the first time
  Kentucky has ever earned back-to-back wins against teams ranked in the top-12 of the AP poll.
- Became the eighth head coach in UK women's basketball history as UK AD Mitch Barnhart named her head coach on Dec. 14, 2020 following the retirement of Matthew Mitchell.
- Kyra Elzy married Dexter Lander in August 2012 and the couple have one son Jackson, who was born in 2016.



# **TIONNA HERRON**

#O • CENTER • FR • 6-4
DESOTO, TEXAS / DESOTO HS

# 2022-23 (FRESHMAN)

Currently unavailable after undergoing successful open-heart surgery on Aug. 24.









TREEvibess

# **EXTRA STATS...**

22-23 Career

10+ Points

15+ Points

20+ Points

25+ Points

30+ Points

35+ Points

40+ Points

Made 3+ 3FG

10+ Rebs

Double-dbls

3+ Assists

2+ Steals

Led UK in Pts

Led UK in Rebs

Led UK in Asts

Led UK in Stls

Led UK in Blks

MINUTES:

# POINTS: FGM: FGA: FTM: FTA: 3FGM: 3FGA: O-REBOUNDS: D-REBOUNDS: TOTAL REBOUNDS: ASSISTS: BLOCKS: STEALS:

**CAREER HIGHS** 

SEASON HIGHS
POINTS:
FGM:
FGA:
FTM:
FTA:
3FGM:
3FGA:
O-REBOUNDS:
D-REBOUNDS:
TOTAL REBOUNDS:
Assists:
BLOCKS:
STEALS:
MANUTEC



# ROBYN BENTON

#1 • GUARD • GR • 5-9

# CONYERS, GA. / GREATER ATLANTA CHRISTIAN / AUBURN

# 2022-23 (GRADUATE)







EXTRA	<b>STAT</b>	'S
	22-23	Career
10+ Points	14	53
15+ Points	10	18
20+ Points	3	5
25+ Points		
30+ Points		
35+ Points		
40+ Points		
Made 3+ 3FG	i 2	12
10+ Rebs		
Double-dbls		
3+ Assists	5	20
2+ Steals	8	45
Led UK in Pts	7	9
Led UK in Rel	bs 1	1
Led UK in Ast	:S	2
Led UK in Stl	3	11
Led UK in Blk	s 2	6

Returned to game action at Georgia, leading Kentucky with 19 points, which helped her eclipse 1,000 career points, adding two assists and a steal ... Unavailable against then-No. 24/23 Arkansas with a finger dislocation ... Led Kentucky in scoring with 22 points at Missouri, adding six steals, two blocks and a rebound ... Led Kentucky in scoring with 22 points against Ohio, including knocking down four 3-pointers, adding four assists and four rebounds ... Led Kentucky in scoring with 18 points against then-NR/RV FGCU, adding three rebounds, two steals, an assist and a steal ... Led Kentucky in scoring with 15 points against Murray State, adding two rebounds, two assists and a steal ... Led Kentucky in scoring with 20 points against then-RV/No. 24 Louisville, adding five rebounds, five assists, a steal and a block ... Scored 18 points in first true road game of the season at Minnesota, including 12 points in the third quarter, adding four rebounds, three assists and two steals ... Had 14 points against UNC-Greensboro, adding a rebound, an assist and a steal ... Led Kentucky in scoring with 15 points against Dayton in the Bahamas, adding two rebounds, two steals and an assist ... Had 13 points, two rebounds and two assists against then-No. 14/14 Virginia Tech in the Bahamas ... Scored 11 points against Bellarmine, adding two steals, two rebounds and an assist ... Produced 19 points on 6-of-10 shooting and 7-of-8 from the line against Coastal Carolina, adding five rebounds, four steals, two blocks and two assists ... Had 11 points against Morehead State, adding six steals, three rebounds and three assists ... Scored 17 points in season opener against Radford, adding three rebounds and four assists ... Recorded 14 points in Kentucky's exhibition game against Pikeville, adding three steals, two rebounds and two assists.

	CAREER HIGHS
POINTS:	23 AT MISSOURI, 02/27/20
FGM:	11 vs. DePaul, 12/09/21
FGA:	22 vs. Оню, 12/21/22
FTM:	10 AT MISSOURI, 12/29/22
FTA:	11 AT MISSOURI, 12/29/22
3FGM:	5 AT ELON, 12/22/18
3FGA:	10 AT GEORGIA, 01/05/23
O-REBOUNDS:	4 (5x) last vs. South Carolina, 02/13/20
D-REBOUNDS:	5 AT DEPAUL, 12/16/20
TOTAL REBOUNDS:	7 (3x) last vs. La Salle, 11/27/21
ASSISTS:	5 (2x) LAST VS. LOUISVILLE, 12/11/22
BLOCKS:	2 (6x) last at Missouri, 12/29/22
STEALS:	6 (4x) last at Missouri, 12/29/22
MINUTES:	38 vs. Mississippi State, 2/20/20

S	EASON HIGHS
POINTS:	22 (2x) last at Missouri, 12/29/22
FGM:	8 (2x) last vs. Ohio, 12/21/22
FGA:	22 vs. Оню, 12/21/22
FTM:	10 AT MISSOURI, 12/29/22
FTA:	11 AT MISSOURI, 12/29/22
3FGM:	4 vs. Оню, 12/21/22
3FGA:	10 AT GEORGIA, 01/05/23
O-REBOUNDS:	3 vs. Coastal Carolina, 11/13/22
D-REBOUNDS:	3 (2x) LAST VS. LOUISVILLE, 12/11/22
TOTAL REBOUNDS:	5 (2x) LAST VS. LOUISVILLE, 12/11/22
ASSISTS:	5 vs. Louisville, 12/11/22
BLOCKS:	2 (2x) last at Missouri, 12/29/22
STEALS:	6 (2x) last at Missouri, 12/29/22
MINUTES:	35 (3x) last at Georgia, 01/05/23

				Field Goals 3-Point			nt	F-Throws Rebounds				unds								Scoring	
SEASON	TEAM	GP-GS	MIN/AVG	FG-FGA	FG%	3FG-3FGA	3FG%	FT-FTA	FT%	OFF	DEF	TOT	AVG	PF-FO	Α	то	BLK	STL	PTS	AVG	
2018-19	AUB	32-0	454/14.2	64-167	.383	35-94	.372	24-34	.706	16	26	42	1.3	41-0	18	15	3	34	187	5.8	
2019-20	AUB	20-14	532/26.6	66-200	.330	27-85	.318	43-51	.843	35	22	57	2.9	44-0	28	34	10	56	202	10.1	
2020-21	UK	26-0	468/18.0	60-158	.380	23-76	.303	29-37	.784	22	42	64	2.5	39-0	27	32	6	23	172	6.6	
2021-22	UK	25-9	611/24.4	87-200	.435	25-67	.373	22-30	.733	25	38	63	2.5	38-1	37	33	13	31	221	8.8	
2022-23	UK	14-14	404/28.9	83-203	.409	22-77	.286	46-57	.807	12	24	36	2.6	28-0	31	27	6	31	234	16.7	
TOTAL F	OR UK	65-23	1482/22.8	230-561	.410	70-220	.318	97-124	.782	59	104	163	2.5	105-1	95	92	25	85	627	9.6	
TOTA	AL	117-37	2468/21.1	360-928	.388	132-399	.331	164-209	.785	110	152	262	2.2	190-1	141	141	38	175	1016	8.7	



# **SANIAH TYLER**

#2 • GUARD • FR • 5-6

# FLORISSANT, MO. / INCARNATE WORD ACADEMY

# 2022-23 (FRESHMAN)

Knocked down a 3-pointer against Dayton in the Bahamas, adding a steal ... Recorded a rebound and a steal against Bellarmine ... Had a rebound against Coastal Carolina, playing for more than two minutes ... Knocked down the first 3-pointer of her career in collegiate debut against Morehead State, playing for more than six minutes ... Dished out one assist and recorded one rebound in Kentucky's exhibition game against Pikeville, playing for more than three minutes.



stthepg\_



\_saniah\_tyler31

# EXTRA STATS ...

22-23 Career

10+ Points

15+ Points

20+ Points

25+ Points

30+ Points

35+ Points

40+ Points

Made 3+ 3FG

10+ Rebs

Double-dbls

3+ Assists

2+ Steals

Led UK in Pts

Led UK in Rebs

Led UK in Asts

Led UK in Stls

Led UK in Blks

	CAREER HIGHS
POINTS:	3 (2x) LAST VS. DAYTON, 11/23/22
FGM:	1 (2x) LAST VS. DAYTON, 11/23/22
FGA:	5 vs. Dayton, 11/23/22
FTM:	
FTA:	1 vs. Dayton, 11/23/22
3FGM:	1 (2x) LAST VS. DAYTON, 11/23/22
3FGA:	3 vs. Dayton, 11/23/22
O-REBOUNDS:	
D-REBOUNDS:	1 (2x) last vs. Bellarmine, 11/17/22
TOTAL REBOUNDS:	1 (2x) last vs. Bellarmine, 11/17/22
ASSISTS:	
BLOCKS:	
STEALS:	1 (2x) LAST VS. DAYTON, 11/23/22
MINUTES:	6 vs. Morehead State, 11/11/22

	SEASON HIGHS
POINTS:	3 (2x) LAST VS. DAYTON, 11/23/22
FGM:	1 (2x) LAST VS. DAYTON, 11/23/22
FGA:	5 vs. Dayton, 11/23/22
FTM:	
FTA:	1 vs. Dayton, 11/23/22
3FGM:	1 (2x) LAST VS. DAYTON, 11/23/22
3FGA:	3 vs. Dayton, 11/23/22
O-REBOUNDS:	
D-REBOUNDS:	1 (2x) last vs. Bellarmine, 11/17/22
TOTAL REBOUNDS:	1 (2x) last vs. Bellarmine, 11/17/22
ASSISTS:	
BLOCKS:	
STEALS:	1 (2x) LAST VS. DAYTON, 11/23/22
MINUTES:	6 vs. Morehead State, 11/11/22

				Field G	ioals	3-Poir	nt	F-Thr	ows	Rebounds												Scori	ng
SEASON	TEAM	GP-GS	MIN/AVG	FG-FGA	FG%	3FG-3FGA	3FG%	FT-FTA	FT%	OFF	DEF	TOT AV	G PF-F	Α	то	BLK	STL	PTS A	VG				
2022-23	UK	6-0	21/3.5	2-10	.200	2-6	.333	0-1	.000	0	2	2 0.	3 7-0	0	1	0	2	6 1	L.0				
TOTA	AL.	6-0	21/3.5	2-10	.200	2-6	.333	0-1	.000	0	2	2 0.	3 7-0	0	1	0	2	6 1	0				







# **KENNEDY CAMBRIDGE**

#3 • GUARD • FR • 5-8

**NASHVILLE, TENN. / ENSWORTH HS** 

# 2022-23 (FRESHMAN)



@kencambridge\_

Came off the bench at Georgia to record eight rebounds, five points, three assists and a steal ... Scored six points against then-NR/RV FGCU, adding a rebound, an assist and a steal ... Dished out three assists against Murray State, adding two points and two rebounds ... Dished out three assists against then-RV/No. 24 Louisville, adding three rebounds, two points and two steals ... Played 12 minutes in first true road game of the season at Minnesota, including the final three minutes of the game, recording five points, three rebounds, one steal and one assist ... Scored nine points on 3-of-4 from the field in her collegiate debut against UNC-Greensboro, adding four rebounds, an assist and a block ... Unavailable first two games of the season against Radford and Morehead State.

# **EXTRA STATS...**

22-23 Career

10+ Points

15+ Points

20+ Points

25+ Points

30+ Points

35+ Points

40+ Points

Made 3+3FG

10+ Rebs

Double-dbls

3+ Assists 3 2+ Steals 1

1

1

Led UK in Pts Led UK in Rebs

1 Led UK in Asts 1

Led UK in Blks

Led UK in Stls

	CAREER HIGHS
POINTS:	9 vs. UNC-Greensboro, 12/04/22
FGM:	3 (2x) LAST VS. FGCU, 12/18/22
FGA:	4 (2x) last vs. Louisville, 12/11/22
FTM:	3 vs. UNC-Greensboro, 12/04/22
FTA:	4 vs. UNC-Greensboro, 12/04/22
3FGM:	1 (2x) last at Georgia, 01/05/23
3FGA:	2 at Georgia, 01/05/23
O-REBOUNDS:	4 at Georgia, 01/05/23
D-REBOUNDS:	4 at Georgia, 01/05/23
TOTAL REBOUNDS:	8 at Georgia, 01/05/23
Assists:	3 (3x) last at Georgia, 01/05/23
BLOCKS:	1 vs. UNC-Greensboro, 12/04/22
STEALS:	2 vs. Louisville, 12/11/22
MINUTES:	19 AT GEORGIA, 01/05/23

	SEASON HIGHS
POINTS:	9 vs. UNC-Greensboro, 12/04/22
FGM:	3 (2x) LAST VS. FGCU, 12/18/22
FGA:	4 (2x) last vs. Louisville, 12/11/22
FTM:	3 vs. UNC-Greensboro, 12/04/22
FTA:	4 vs. UNC-Greensboro, 12/04/22
3FGM:	1 (2x) last at Georgia, 01/05/23
3FGA:	2 at Georgia, 01/05/23
O-REBOUNDS:	4 at Georgia, 01/05/23
D-REBOUNDS:	4 at Georgia, 01/05/23
TOTAL REBOUNDS:	8 at Georgia, 01/05/23
ASSISTS:	3 (3x) last at Georgia, 01/05/23
Вьоскя:	1 vs. UNC-Greensboro, 12/04/22
STEALS:	2 vs. Louisville, 12/11/22
MINUTES:	19 AT GEORGIA, 01/05/23

				Field G	ioals	3-Poir	nt	F-Thr	ows	Rebounds									ring	
<b>SEASON T</b>	EAM	GP-GS	MIN/AVG	FG-FGA	FG%	3FG-3FGA	3FG%	FT-FTA	FT%	OFF	DEF	тот	AVG	PF-FO	Α	то	BLK	STL	PTS	AVG
2022-23	UK	9-0	98/10.9	12-19	.632	2-5	.400	3-5	.600	9	12	21	2.3	12-0	13	5	1	6	29	3.2
TOTAL	L	9-0	98/10.9	12-19	.632	2-5	.400	3-5	.600	9	12	21	2.3	12-0	13	5	1	6	29	3.2



# **ENIYA RUSSELL**

#4 • GUARD • JR •6-1

# **BALTIMORE, MD. / ST. VINCENT PALLOTTI HS / S. CAROLINA**

# 2022-23 (JUNIOR)







eniyar1

EXTRA 5	TATS	
22	2-23 C	areer
10+ Points	1	3
15+ Points		
20+ Points		
25+ Points		
30+ Points		
35+ Points		
40+ Points		
Made 3+ 3FG		
10+ Rebs		
Double-dbls		
3+ Assists	3	5
2+ Steals		2
Led UK in Pts		
Led UK in Rebs		
Led UK in Asts		
Led UK in Stls		

Led UK in Blks

Recorded three rebounds and an assists against then-No.24/23 Arkansas ... Had 14 points against Ohio, adding four rebounds, three assists and two steals ... Unavailable against UNC-Greensboro with an illness ... Scored five points against Dayton in the Bahamas, adding three rebounds and a steal ... Had six points and a block against then-No. 14/14 Virginia Tech in the Bahamas ... Unavailable against Bellarmine, healing from a wisdom tooth extraction ... Had five points against Coastal Carolina, adding four assists, a rebound, a block and a steal ... Scored seven points against Morehead State, adding three assists and two rebounds ... Had nine points in season opener against Radford, adding a pair of rebounds, three assists and a steal ... Scored nine points and had eight rebounds in Kentucky's exhibition game against Pikeville, adding three assists and a steal.

	CAREER HIGHS
POINTS:	14 (2x) last vs. Ohio, 12/21/22
FGM:	4 (3x) last vs. Ohio, 12/21/22
FGA:	9 vs. Coastal Carolina, 11/13/22
FTM:	5 vs. College of Charleston, 11/25/20
FTA:	8 vs. College of Charleston, 11/25/20
3FGM:	2 vs. Оню, 12/21/22
3FGA:	3 (4x) LAST VS. OHIO, 12/21/22
O-REBOUNDS:	2 (4x) last vs. Ohio, 12/21/22
D-REBOUNDS:	4 (4x) last vs. Ohio, 12/21/22
TOTAL REBOUNDS:	5 vs. Elon, 11/26/21
ASSISTS:	4 (2x) last vs. Coastal Carolina, 11/13/22
BLOCKS:	1 (7x) last vs. Virginia Tech, 11/21/22
STEALS:	2 (4x) last vs. Ohio, 12/21/22
MINUTES:	21 vs. Coastal Carolina, 11/13/22

5	EASON HIGHS
POINTS:	14 vs. Оню, 12/21/22
FGM:	4 vs. Оню, 12/21/22
FGA:	9 vs. Coastal Carolina, 11/13/22
FTM:	4 vs. Оню, 12/21/22_
FTA:	6 vs. Оню, 12/21/22
3FGM:	2 vs. Оню, 12/21/22
3FGA:	3 (3x) last vs. Ohio, 12/21/22
O-REBOUNDS:	2 (3x) last vs. Ohio, 12/21/22
D-REBOUNDS:	3 vs. Arkansas, 01/01/23
TOTAL REBOUNDS:	4 vs. Оню, 12/21/22_
ASSISTS:	4 vs. Coastal Carolina, 11/13/22
BLOCKS:	1 (2x) last vs. Virginia Tech, 11/21/22
STEALS:	2 vs. Оню, 12/21/22
MINUTES:	21 vs. Coastal Carolina, 11/13/22

				Field G	ioals	3-Poi	nt	F-Throws Rebounds								Scoring				
SEASON	TEAM	GP-GS	MIN/AVG	FG-FGA	FG%	3FG-3FGA	3FG%	FT-FTA	FT%	OFF	DEF	тот	AVG	PF-FO	Α	то	BLK	STL	PTS	AVG
2020-21	USC	26-0	168/6.5	22-66	.333	4-20	.200	21-35	.600	3	21	24	0.9	21-0	7	15	3	8	69	2.7
2021-22	USC	23-0	177/7.7	19-45	.422	5-12	.417	10-17	.588	5	25	30	1.3	18-0	19	16	2	4	53	2.3
2022-23	UK	11-0	130/11.8	16-44	.364	3-14	.214	13-23	.565	7	10	17	1.5	17-1	14	13	3	5	48	4.4
TOTAL FO	OR UK	11-0	130/11.8	16-44	.364	3-14	.214	13-23	.565	7	10	17	1.5	17-1	14	13	3	5	48	4.4
TOTA	\L	60-0	475/7.9	57-155	.368	12-46	.261	44-75	.587	15	56	71	1.2	56-1	40	44	8	17	170	2.8



# **BLAIR GREEN**

#5 • GUARD • GR • 6-0

# HARLAN COUNTY, KY. / HARLAN COUNTY HS

# 2022-23 (GRADUATE)



**BIO/GBG STATS** 





7	greenblair32
	•

EXTRA	STAT	<b>'</b> 5
	22-23	Career
10+ Points	7	24
15+ Points	1	4
20+ Points		1
Made 3+ 3FG	i 1	5
10+ Rebs		
Double-dbls		
3+ Assists	1	8
2+ Steals	1	11
Led UK in Pts	2	5
Led UK in Rel	os 1	2

Led UK in Asts Led UK in Stls

Led UK in Blks

4

4

11

Had six points, two assists, a steal and a rebound at Georgia ... Led Kentucky with 14 points against then-No. 24/23 Arkansas, adding two rebounds, two steals and an assist ... Had 13 points on 5-of-10 from the floor and 3-of-6 from the arc at Missouri, adding three rebounds, two assists and a steal ... Scored 14 points against Ohio, adding three rebounds ... Had nine points against then-NR/RV FGCU, adding four rebounds ... Scored 11 points and grabbed seven rebounds in first true road game of the season at Minnesota, adding an assist ... Scored nine points on 4-of-6 shooting against UNC-Greensboro, adding two rebounds, two assists, a steal and a block ... Scored seven points against Dayton in the Bahamas, adding an assist ... Had nine points on 4-of-5 shooting against then-No. 14/14 Virginia Tech in the Bahamas, adding a rebound ... Led Kentucky with 15 points against Bellarmine, adding five rebounds, an assist and a block ... Had 10 points on 5-of-9 from the field against Coastal Carolina, adding five rebounds ... Scored 12 points against Morehead State, adding four rebounds, an assist and a steal ... Returned to game action for the first time in more than a year after sitting out last season with a ruptured Achilles, recording nine points, four rebounds and three assists in season opener against Radford ... Scored eight points in exhibition game against Pikeville, adding seven rebounds.

	CAREER HIGHS
POINTS:	22 vs. Vanderbilt, 01/17/21
FGM:	8 vs. Marshall, 12/09/20
FGA:	19 vs. Arkansas, 01/01/23
FTM:	5 vs. Morehead, 11/21/19
FTA:	8 vs. Morehead, 11/21/19
3FGM:	4 vs. Vanderbilt, 01/17/21
3FGA:	7 vs. Bellarmine, 11/17/22
O-REBOUNDS:	3 (6x) last at Minnesota, 12/07/22
D-REBOUNDS:	5 AT MISSOURI, 01/30/20
TOTAL REBOUNDS:	7 AT MISSOURI, 01/30/20
ASSISTS:	5 AT ALABAMA, 01/09/20
Вьоскя:	3 vs. Arkansas, 12/31/20
STEALS:	3 (2x) LAST AT MISSOURI, 01/30/20
MINUTES:	39 (2x) last at Georgia, 01/05/23

	SEASON HIGHS
POINTS:	15 vs. Bellarmine, 11/17/22
FGM:	6 (2x) last vs. Bellarmine, 11/17/22
FGA:	19 vs. Arkansas, 01/01/23
FTM:	3 vs. Оню, 12/21/22
FTA:	5 vs. Оню, 12/21/22
3FGM:	3 AT MISSOURI, 12/29/22
3FGA:	7 vs. Bellarmine, 11/17/22
O-REBOUNDS:	3 (3x) last at Minnesota, 12/07/22
D-REBOUNDS:	4 (2x) last at Minnesota, 12/07/22
TOTAL REBOUNDS:	7 AT MINNESOTA, 12/07/22
Assists:	3 vs. Radford, 11/07/22
BLOCKS:	1 (2x) LAST VS. UNC-GREENSBORO, 12/04/22
STEALS:	2 vs. Arkansas, 01/01/23
MINUTES:	39 (2x) last at Georgia, 01/05/23

				Field G	oals	3-Point F-Throws			Rebounds										Scoring		
SEASON	TEAM	GP-GS	MIN/AVG	FG-FGA	FG%	3FG-3FGA	3FG%	FT-FTA	FT%	OFF	DEF	TOT	AVG	PF-FO	Α	то	BLK	STL	PTS	AVG	
2018-19	UK	33-0	581/17.6	72-169	.426	16-44	.364	15-17	.882	14	52	66	2.0	48-1	13	41	8	20	175	5.3	
2019-20	UK	30-7	577/19.2	66-176	.375	22-70	.314	19-29	.655	24	41	65	2.2	44-0	30	23	6	17	173	5.8	
2020-21	UK	27-18	553/20.5	63-143	.441	21-63	.333	15-18	.833	9	34	43	1.6	23-0	27	24	7	9	162	6.0	
2022-23	UK	15-15	404/27.0	61-154	.396	14-53	.264	8-15	.533	18	24	42	2.8	31-0	14	26	2	7	144	9.6	
тоти	٩L	105-40	2115/20.1	262-642	.408	73-230	.317	57-79	.722	65	151	216	2.1	146-1	84	114	23	53	654	6.2	



# **JADA WALKER**

#11 • GUARD • 50 • 5-7

# RICHMOND. VA. / HENRICO HIGH SCHOOL

- SEC All-Freshman Team
- SEC Freshman of the Week (2/22)

**BIO/GBG STATS** 



jadawallker



# **EXTRA STATS...**

	22-23	Career
10+ Points	11	28
15+ Points	6	13
20+ Points	2	4
25+ Points		
30+ Points		
35+ Points		
40+ Points		
Made 3+ 3FG	2	4
10+ Rebs		
Double-dbls	1	1
3+ Assists	9	18
2+ Steals	9	24
Led UK in Pts	5	6
Led UK in Rel	os 1	2
Led UK in Ast	s 6	9
Led UK in Stls	6	12
Led UK in Blk	s 2	4

# 2022-23 (SOPHOMORE)

Put up eight points at Georgia, adding three assists, two rebounds and a steal ... Recorded 13 points against then-No. 24/23 Arkansas, adding two assists, two steals and a rebound ... Had 15 points, including three makes from long range, against Missouri, adding six assists and three rebounds ... Scored 14 points against Ohio, adding eight assists, five rebounds and three steals ... Had 14 points against then-NR/RV FGCU, adding five rebound and two assists ... Dished out six assists against then-RV/No. 24 Louisville, adding three points, a rebound and a steal ... Led Kentucky with 19 points in first true road game of the season at Minnesota, adding five rebounds, three assists and three steals ... Led Kentucky with 20 points against UNC-Greensboro, adding three rebounds, four assists and a steal ... Scored 11 points against Dayton in the Bahamas, adding three steals, a rebound and an assist ... Led Kentucky with 17 points against then-No. 14/14 Virginia Tech in the Bahamas, adding five steals, four assists, a block and a rebound ... Scored 14 points against Bellarmine, adding seven rebounds, five steals and two steals ... Recorded her first career double-double on 21 points and 10 assists against Coastal Carolina, adding five steals, three rebounds and a block ... Played for just 12 minutes because of foul trouble against Morehead State, recording four assists and a steal ... Led Kentucky in scoring with 19 points on 8-of-11 shooting in the season opener against Radford, adding four rebounds, four steals, two assists and a block ... Scored 14 points on 7-of-12 from the field in Kentucky's exhibition game against Pikeville, adding three rebounds and a steal.

	CAREER HIGHS
POINTS:	21 (3x) last vs. Coastal Carolina, 11/13/22
FGM:	8 vs. Radford, 11/07/22
FGA:	18 vs. DePaul, 12/09/21
FTM:	8 vs. FGCU, 12/18/22
FTA:	10 vs. FGCU, 12/18/22
3FGM:	4 AT LSU, 1/30/22
3FGA:	7 vs. Vanderbilt, 2/17/22
O-REBOUNDS:	5 vs. Bellarmine, 11/17/22
D-REBOUNDS:	8 vs. Auburn, 2/27/22
TOTAL REBOUNDS:	9 vs. Auburn, 2/27/22
ASSISTS:	10 vs. Coastal Carolina, 11/13/22
BLOCKS:	1 (9x) last vs. Murray State, 12/16/22
STEALS:	6 vs. Princeton, 3/19/22
MINUTES:	36 (2x) last vs. Princeton, 3/19/22

S	EASON HIGHS
POINTS:	21 vs. Coastal Carolina, 11/13/22
FGM:	8 vs. Radford, 11/07/22
FGA:	16 AT MINNESOTA, 12/07/22
FTM:	8 vs. FGCU, 12/18/22
FTA:	10 vs. FGCU, 12/18/22
3FGM:	3 (2x) last at Missouri, 12/29/22
3FGA:	5 AT MISSOURI, 12/29/22
O-REBOUNDS:	5 vs. Bellarmine, 11/17/22
D-REBOUNDS:	5 (2x) LAST VS. FGCU, 12/18/22
TOTAL REBOUNDS:	7 vs. Bellarmine, 11/17/22
ASSISTS:	10 vs. Coastal Carolina, 11/13/22
BLOCKS:	1 (4x) last vs. Murray State, 12/16/22
STEALS:	5 (3x) last vs. Virginia Tech, 11/21/22
MINUTES:	35 (2x) last at Missouri, 12/29/22

	-																		
				Field G	oals	3-Poii	nt	F-Thre	ows		Rebo	unds					Scoring		
SEASOI	N TEAM	GP-GS	MIN/AVG	FG-FGA	FG%	3FG-3FGA	3FG%	FT-FTA	FT%	OFF	DEF	TOT AV	G PF-FO	Α	TO	BLK	STL	PTS	AVG
2021-22	2 UK	31-22	856/27.6	121-292	.414	33-93	.355	48-65	.738	23	69	92 3.	72-1	64	71	5	47	323	10.4
2022-23	3 UK	15-15	431/28.7	69-149	.463	13-35	.371	43-52	.827	11	34	45 3.	47-3	57	52	4	37	194	12.9
TO	ΓAL	46-37	1287/28.0	190-441	.431	46-128	.359	91-117	.778	34	103	137 3.	119-4	121	123	9	84	517	11.2



# **AJAE PETTY**

#13 • FORWARD • JR • 6-3

# **BALTIMORE, MD. / BALTIMORE POLYTECHNIC INST. / LSU**

# 2022-23 (JUNIOR)



**BIO/GBG STATS** 





, u	,	

EXTRA S	TATS	
2	2-23 C	areer
10+ Points	7	8
15+ Points	2	2
20+ Points		
25+ Points		
30+ Points		
35+ Points		
40+ Points		
Made 3+ 3FG		
10+ Rebs	2	2
Double-dbls	2	2
3+ Assists	1	1
2+ Steals	4	4
Led UK in Pts		
Led UK in Rebs	7	7
Led UK in Asts		
Led UK in Stls		

Led UK in Blks

Recorded three rebounds and two blocks in less than six minutes at Georgia ... Grabbed eight rebounds against then-No. 24/23 Arkansas, adding four points, two steals and a block ... Scored 15 points on 6-of-8 shooting against Ohio, adding eight rebounds, three assists and a block ... Had 11 points and nine rebounds against Murray State, adding two blocks and a steal ... Had 11 points against then-RV/No. 24 Louisville, adding six rebounds ... Recorded second straight double-double in first true road game of the season at Minnesota, recording 16 points, 12 rebounds, an assist and a steal ... Had her first career double-double against UNC-Greensboro, recording 10 points, 12 rebounds, two block, two steals and an assist ... Scored 12 points against Dayton in the Bahamas, adding six rebounds, two steals and an assist ... Scored 12 points on 6-of-8 shooting against then-No. 14/14 Virginia Tech in the Bahamas, adding four rebounds and a block ... Had five points and seven rebounds against Bellarmine, adding two steals, an assist and a block ... Recorded five rebounds against Coastal Carolina, adding two points and a block ... Had four points on 2-of-3 from the field against Morehead State, adding a rebound ... Scored six points in season opener against Radford, adding three rebounds and an assist ... Scored a team-high 15 points on 7-of-10 shooting in Kentucky's exhibition game against Pikeville, adding six rebounds, four steals, a block and an assist.

	CAREER HIGHS
POINTS:	16 AT MINNESOTA, 12/07/22
FGM:	8 AT MINNESOTA, 12/07/22
FGA:	14 AT MINNESOTA, 12/07/22
FTM:	4 (2x) LAST VS. UNC-GREENSBORO, 12/04/22
FTA:	8 vs. Alcorn, 12/15/21
3FGM:	
3FGA:	<del></del>
O-REBOUNDS:	5 (3x) last vs. Ohio, 12/21/22
D-REBOUNDS:	9 vs. UNC-GREENSBORO, 12/04/22
TOTAL REBOUNDS:	12 (2x) last at Minnesota, 12/07/22
ASSISTS:	3 vs. Оню, 12/21/22
Вьоскя:	2 (4x) last at Georgia, 01/05/23
STEALS:	2 (3x) last vs. Arkansas, 01/01/23
MINUTES:	30 AT MINNESOTA, 12/07/22

	SEASON HIGHS
POINTS:	16 AT MINNESOTA, 12/07/22
FGM:	8 AT MINNESOTA, 12/07/22
FGA:	14 AT MINNESOTA, 12/07/22
FTM:	4 vs. UNC-Greensboro, 12/04/22
FTA:	6 vs. UNC-Greensboro, 12/04/22
3FGM:	
3FGA:	
O-REBOUNDS:	5 (3x) LAST VS. Оню, 12/21/22
D-REBOUNDS:	9 vs. UNC-GREENSBORO, 12/04/22
TOTAL REBOUNDS:	12 (2x) last at Minnesota, 12/07/22
ASSISTS:	3 vs. Оню, 12/21/22
BLOCKS:	2 (3x) last at Georgia, 01/05/23
STEALS:	2 (4x) last vs. Arkansas, 01/01/23
MINUTES:	30 AT MINNESOTA, 12/07/22

				Field G	ioals	3-Poi	nt	F-Thr	-Throws Rebounds			3							Scoring		
SEASON	TEAM	GP-GS	MIN/AVG	FG-FGA	FG%	3FG-3FGA	3FG%	FT-FTA	FT%	OFF	DEF	TOT	AVG	PF-FO	Α	то	BLK	STL	PTS	AVG	
2020-21	LSU	19-0	96/5.1	8-17	.471	0-0	.000	1-3	.333	8	10	18	0.9	11-0	1	7	2	0	17	0.9	
2021-22	LSU	12-0	68/5.6	9-16	.563	0-0	.000	11-21	.524	8	21	29	2.4	6-0	1	4	4	2	29	2.4	
2022-23	UK	15-0	224/15.0	48-85	.565	0-0	.000	12-30	.400	35	50	85	5.7	31-0	8	32	11	10	108	7.2	
TOTAL F	OR UK	15-0	224/15.0	48-85	.565	0-0	.000	12-30	.400	35	50	85	5.7	31-0	8	32	11	10	108	7.2	
TOTA	<b>AL</b>	46-0	388/8.4	65-118	.551	0-0	.000	24-54	.444	51	81	132	2.9	48-0	10	43	17	12	154	3.3	



# **AMIYA JENKINS**

#20 • GUARD • FR • 5-10

# **LEXINGTON, KY. / ANDERSON COUNTY HS**

# 2022-23 (FRESHMAN)







Had four points, two rebounds and an assist against then-No. 24/23 Arkansas ... Unavailable against Murray State, then-NR/RV FGCU and Ohio (coaches decision) ... Had nine points against then-RV/No. 24 Louisville, adding a rebound ... Scored four points in first true road game of the season at Minnesota, adding three assists, a block and a steal ... Scored eight points against UNC-Greensboro, adding two rebounds, a steal and an assist ... Had two points, a rebound, an assist and a steal against Dayton in the Bahamas ... Came off the bench to play some big minutes in the second half against then-No. 14/14 Virginia Tech in the Bahamas, recording seven points, four rebounds and two steals ... Grabbed two rebounds against Bellarmine, adding a point ... Scored seven points against Coastal Carolina, adding two rebounds ... Scored eight points on 3-of-4 from the field against Morehead State, knocking down her first career 3-pointer ... Had four points in her collegiate debut in the season opener against Radford, adding two steals ... Scored two points in Kentucky's exhibition game against Pikeville, adding four rebounds and three assists.

# **EXTRA STATS...**

EXIKA:	JIAIZ	••••
	22-23 C	areer
10+ Points		
15+ Points		
20+ Points		
25+ Points		
30+ Points		
35+ Points		
40+ Points		
Made 3+ 3FG		
10+ Rebs		
Double-dbls		
3+ Assists	1	1
2+ Steals	2	2
Led UK in Pts		
Led UK in Reb	S	
Led UK in Asts	5	
Led UK in Stls		
Led UK in Blks	5	

	CAREER HIGHS
POINTS:	9 vs. Louisville, 12/11/22
FGM:	3 (3x) LAST VS. UNC-GREENSBORO, 12/04/22
FGA:	7 vs. UNC-Greensboro, 12/04/22
FTM:	3 vs. Virginia Tech, 11/21/22
FTA:	5 vs. Virginia Tech, 11/21/22
3FGM:	1 vs. Morehead State, 11/11/22
3FGA:	3 vs. UNC-Greensboro, 12/04/22
O-REBOUNDS:	2 vs. Coastal Carolina, 11/13/22
D-REBOUNDS:	3 vs. Virginia Tech, 11/21/22
TOTAL REBOUNDS:	4 vs. Virginia Tech, 11/21/22
ASSISTS:	3 AT MINNESOTA, 12/07/22
BLOCKS:	1 AT MINNESOTA, 12/07/22
STEALS:	2 (2x) last vs. Virginia Tech, 11/21/22
MINUTES:	16 vs. UNC-Greensboro, 12/04/22

	SEASON HIGHS
POINTS:	9 vs. Louisville, 12/11/22
FGM:	3 (3x) LAST VS. UNC-GREENSBORO, 12/04/22
FGA:	7 vs. UNC-Greensboro, 12/04/22
FTM:	3 vs. Virginia Tech, 11/21/22
FTA:	5 vs. Virginia Tech, 11/21/22
3FGM:	1 vs. Morehead State, 11/11/22
3FGA:	3 vs. UNC-GREENSBORO, 12/04/22
O-REBOUNDS:	2 vs. Coastal Carolina, 11/13/22
D-REBOUNDS:	3 vs. Virginia Tech, 11/21/22
TOTAL REBOUNDS:	4 vs. Virginia Tech, 11/21/22
ASSISTS:	3 AT MINNESOTA, 12/07/22
BLOCKS:	1 AT MINNESOTA, 12/07/22
STEALS:	2 (2x) last vs. Virginia Tech, 11/21/22
MINUTES:	16 vs. UNC-Greensboro, 12/04/22

		-		Field G	ioals	3-Poi	nt	F-Thr	ows	ı	Rebo	unds	5				Sco	ring		
SEASON	I TEAM	GP-GS	MIN/AVG	FG-FGA	FG%	3FG-3FGA	3FG%	FT-FTA	FT%	OFF	DEF	тот	AVG	PF-FO	Α	то	BLK	STL	PTS	AVG
2022-23	UK	12-0	122/10.1	20-50	.400	2-13	.154	12-18	.667	5	9	14	1.2	12-0	6	13	1	7	54	4.5
ТОТ	AL	12-0	122/10.1	20-50	.400	2-13	.154	12-18	.667	5	9	14	1.2	12-0	6	13	1	7	54	4.5



# **NYAH LEVERETTER**

#21 • FORWARD • JR • 6-3
BLYTHEWOOD, S.C. / WESTWOOD HS

**BIO/GBG STATS** 

nyahlev02

# o nyahh.levv

# **EXTRA STATS ...**

22-23 Career

22-23 Care

10+ Points

15+ Points

20+ Points

25+ Points

30+ Points

35+ Points

40+ Points

Made 3+ 3FG

10+ Rebs

Double-dbls

3+ Assists

2+ Steals Led UK in Pts

Led UK in Rebs

Led UK in Asts

LCG OK III A3G

Led UK in Stls

Led UK in Blks

6

1

4

7

# 2022-23 (JUNIOR)

Recorded two points and two blocks in less than 13 minutes at Georgia ... Had nine rebounds against then-No. 24/23 Arkansas, adding five points, a steal and a block ... Grabbed seven rebounds at Missouri, adding two points, one steal and one block ... Recorded six points and eight rebounds against then-NR/RV FGCU, adding two blocks ... Returned to the starting lineup against Murray State, recording five rebounds, two blocks, two points and a steal ... Had six rebounds against then-RV/No. 24 Louisville, adding three points ... Recorded a rebound and a steal in first true road game of the season at Minnesota ... Had one rebound and one steal against UNC-Greensboro ... Grabbed three rebounds against Dayton in the Bahamas, adding two points and a block ... Came off the bench for the first time this season against then-No. 14/14 Virginia Tech in the Bahamas, recording two points, four rebounds, an assist, a steal and a block ... Recorded two points and two rebounds against Bellarmine ... Had four rebounds, two assists and two blocks against Coastal Carolina ... Had a couple points against Morehead State, adding a rebound and a steal ... Scored eight points in season opener against Radford, adding seven boards ... Had six points in exhibition game against Pikeville, adding three rebounds and an assist.

	CAREER HIGHS
POINTS:	8 (2x) last vs. Radford, 11/07/22
FGM:	3 (4x) LAST VS. FGCU, 12/18/22
FGA:	8 vs. Wofford, 12/19/20
FTM:	4 vs. Auburn, 2/27/22
FTA:	6 vs. Arkansas, 01/01/23
3FGM:	
3FGA:	
O-REBOUNDS:	7 vs. Wofford, 12/19/20
D-REBOUNDS:	6 at Alabama, 2/13/22
TOTAL REBOUNDS:	9 (2x) last vs. Arkansas, 01/01/23
ASSISTS:	2 (2x) last vs. Coastal Carolina, 11/13/22
BLOCKS:	6 AT VANDERBILT, 1/27/22
STEALS:	3 AT ALABAMA, 2/13/22
MINUTES:	37 at Vanderbilt, 1/27/22

	SEASON HIGHS
POINTS:	8 vs. Radford, 11/07/22
FGM:	3 (2x) LAST VS. FGCU, 12/18/22
FGA:	7 vs. Radford, 11/07/22
FTM:	3 vs. Arkansas, 01/01/23
FTA:	6 vs. Arkansas, 01/01/23
3FGM:	
3FGA:	
O-REBOUNDS:	6 (2x) last vs. Arkansas, 01/01/23
D-REBOUNDS:	4 (2x) LAST VS. FGCU, 12/18/22
TOTAL REBOUNDS:	9 vs. Arkansas, 01/01/23
ASSISTS:	2 vs. Coastal Carolina, 11/13/22
BLOCKS:	2 (4x) last at Georgia, 01/05/23
STEALS:	1 (6x) last vs. Arkansas, 01/01/23
MINUTES:	33 vs. FGCU, 12/18/22

				Field G	ioals	3-Poi	nt	F-Thr	ows		Rebo	ounds	;					Sco	ring	
SEASON	TEAM	GP-GS	MIN/AVG	FG-FGA	FG%	3FG-3FGA	3FG%	FT-FTA	FT%	OFF	DEF	TOT	AVG	PF-FO	Α	то	BLK	STL	PTS	AVG
2020-21	UK	14-0	94/6.7	5-14	.357	0-0	.000	4-9	.444	14	12	26	1.9	14-0	1	5	3	0	14	1.0
2021-22	UK	25-11	444/17.7	16-32	.500	0-0	.000	23-33	.697	23	42	65	2.6	51-0	10	25	17	8	55	2.2
2022-23	UK	15-10	266/17.7	12-36	.333	0-0	.000	12-18	.667	34	25	59	3.9	25-0	3	20	13	6	36	2.4
ТОТ	AL	54-21	803/14.9	33-82	.402	0-0	.000	39-60	.650	71	79	150	2.8	90-0	14	50	33	14	105	1.9



# MADDIE SCHERR

#22 • GUARD • JR • 5-11

# FLORENCE, KY. / RYLE HS / OREGON

# 2022-23 (JUNIOR)







maddlescherr

EXTRA 5	TAT	5
2	22-23	Career
10+ Points	4	8
15+ Points	1	2
20+ Points		
25+ Points		
30+ Points		
35+ Points		
40+ Points		
Made 3+ 3FG	1	2
10+ Rebs	1	1
Double-dbls		
3+ Assists	13	37
2+ Steals	8	33
Led UK in Pts	1	1
Led UK in Rebs	6 4	4
Led UK in Asts	12	12
Led UK in Stls	6	6
Led UK in Blks	6	6

Scored 12 points at Georgia, adding six rebounds, six assists, three steals and a block ... Grabbed 10 rebounds against then-No. 24/23 Arkansas, adding eight points, five steals and three assists ... Scored 11 points against Missouri, adding five rebounds, three assists and two steals ... Had six points, five rebounds, five assists and a steal against Ohio ... Led Kentucky in rebounds (9), assists (2), steals (3) and blocks (2) against then-NR/RV FGCU, adding six points ... Had seven points and five rebounds against Murray State, adding three assists, three steals and two blocks ... Produced an all-around game against then-RV/No. 24 Louisville, recording 18 points on 6-of-10 shooting, six assists, five rebounds and two blocks ... Had five rebounds, five assists and five steals in first true road game of the season at Minnesota, adding six points and two blocks ... Dished out five assists against UNC-Greensboro, adding four points, three rebounds and an assist ... Had 11 assists and eight rebounds against Dayton in the Bahamas, adding five points and four steals ... Led Kentucky with seven rebounds against then-No. 14/14 Virginia Tech in the Bahamas, adding six points, four assists and a steal ... Had eight assists against Bellarmine, adding six points, five rebounds, two steals and a block ... Scored five points against Coastal Carolina, adding two rebounds, a steal, a block and an assist ... Had a full stat line against Morehead State, leading the team with 14 points on 5-of-7 from the field, including a perfect 4-of-4 from long range, adding nine assists, six rebounds, three blocks and a steal ... Had seven assists in season opener against Radford, adding four points, six rebounds and a steal ... Scored 13 points on 5-of-7 shooting and 2-of-2 from long range, adding three rebounds, three blocks, three assists and a steal.

	CAREER HIGHS
POINTS:	18 vs. Louisville, 12/11/22
FGM:	6 (2x) last vs. Louisville, 12/11/22
FGA:	13 vs. Murray State, 12/16/22
FTM:	6 vs. Arkansas, 01/01/23
FTA:	7 vs. Arkansas, 01/01/23
3FGM:	4 (2x) last vs. Morehead State, 11/11/22
3FGA:	8 AT KANSAS ST., 12/18/21
O-REBOUNDS:	4 (3x) last vs. Arkansas, 01/01/23
D-REBOUNDS:	7 vs. Virginia Tech, 11/21/22
TOTAL REBOUNDS:	10 vs. Arkansas, 01/01/23
ASSISTS:	11 vs. Dayton, 11/23/22
BLOCKS:	3 vs. Morehead State, 11/11/22
STEALS:	6 vs. Carroll (MT), 1/02/22
MINUTES:	40 vs. Belmont, 3/19/22

9	EASON HIGHS
POINTS:	18 vs. Louisville, 12/11/22
FGM:	6 vs. Louisville, 12/11/22
FGA:	13 vs. Murray State, 12/16/22
FTM:	6 vs. Arkansas, 01/01/23
FTA:	7 vs. Arkansas, 01/01/23
3FGM:	4 vs. Morehead State, 11/11/22
3FGA:	6 vs. Murray State, 12/16/22
O-REBOUNDS:	4 (2x) last vs. Arkansas, 01/01/23
D-REBOUNDS:	7 vs. Virginia Tech, 11/21/22
TOTAL REBOUNDS:	10 vs. Arkansas, 01/01/23
Assists:	11 vs. Dayton, 11/23/22_
BLOCKS:	3 vs. Morehead State, 11/11/22
STEALS:	5 (2x) last vs. Arkansas, 01/01/23
MINUTES:	39 AT MISSOURI, 12/29/22_

				Field G	oals	3-Poi	nt	F-Thr	ows		Rebo	unds						Scoring		
SEASON	TEAM	GP-GS	MIN/AVG	FG-FGA	FG%	3FG-3FGA	3FG%	FT-FTA	FT%	OFF	DEF	TOT	AVG	PF-FO	Α	то	BLK	STL	PTS	AVG
2020-21	Oregon	22-4	336/15.3	17-59	.288	6-19	.316	11-14	.786	16	25	41	1.9	31-0	36	27	2	25	51	2.3
2021-22	Oregon	31-28	848/27.4	55-160	.344	22-67	.328	15-19	.789	33	82	115	3.7	68-3	102	54	10	46	147	4.7
2022-23	UK	15-15	460/30.6	40-122	.328	13-52	.250	25-29	.862	33	54	87	5.8	40-2	78	39	14	33	118	7.9
TOTAL I	FOR UK	15-15	460/30.6	40-122	.328	13-52	.250	25-29	.862	33	54	87	5.8	40-2	78	39	14	33	118	7.9
TO1	AL	68-47	1644/24.2	112-341	.328	41-138	.297	51-62	.823	82	161	243	3.6	139-5	216	120	26	104	316	4.6



# **CASSIDY ROWE**

#23 • GUARD • FR • 5-6

# **VIRGIE, KY. / SHELBY VALLEY HS**

# 2022-23 (FRESHMAN)

Had her first career steal against UNC-Greensboro ... Went 2-of-2 from the line against Dayton in the Bahamas, adding a rebound and an assist ... Went 2-of-2 from the line against Bellarmine, adding a rebound ... Made one steal in collegiate debut against Morehead State, playing for more than 10 minutes ... Had three assists in Kentucky's exhibition game against Pikeville, adding two rebounds.





crowe\_523

# **EXTRA STATS...**

22-23 Career

10+ Points

15+ Points 20+ Points

25+ Points

30+ Points 35+ Points

40+ Points

Made 3+ 3FG

10+ Rebs

Double-dbls

3+ Assists

2+ Steals

Led UK in Pts

Led UK in Rebs

Led UK in Asts

Led UK in Stls

Led UK in Blks

	CAREER HIGHS
POINTS:	2 (2x) LAST VS. DAYTON, 11/23/22
FGM:	
FGA:	1 (2x) last vs. Bellarmine, 11/17/22
FTM:	2 (2x) LAST VS. DAYTON, 11/23/22
FTA:	2 (2x) LAST VS. DAYTON, 11/23/22
3FGM:	
3FGA:	1 vs. Bellarmine, 11/17/22
O-REBOUNDS:	
D-REBOUNDS:	1 (2x) LAST VS. DAYTON, 11/23/22
TOTAL REBOUNDS:	1 (2x) LAST VS. DAYTON, 11/23/22
ASSISTS:	1 (2x) LAST VS. DAYTON, 11/23/22
Вьоскя:	
STEALS:	1 vs. UNC-GREENSBORO, 12/04/22
MINUTES:	11 vs. Morehead State, 11/11/22

	SEASON HIGHS
POINTS:	2 (2x) last vs. Dayton, 11/23/22
FGM:	
FGA:	1 (2x) last vs. Bellarmine, 11/17/22
FTM:	2 (2x) LAST VS. DAYTON, 11/23/22
FTA:	2 (2x) LAST VS. DAYTON, 11/23/22
3FGM:	
3FGA:	1 vs. Bellarmine, 11/17/22
O-REBOUNDS:	
D-REBOUNDS:	1 (2x) LAST VS. DAYTON, 11/23/22
TOTAL REBOUNDS:	1 (2x) LAST VS. DAYTON, 11/23/22
ASSISTS:	1 (2x) LAST VS. DAYTON, 11/23/22
Вьоскя:	
STEALS:	1 vs. UNC-Greensboro, 12/04/22
MINUTES:	11 vs. Morehead State, 11/11/22

				Field G	oals	3-Poi	nt	F-Th	F-Throws		vs Rebounds							
SEASON	TEAM	GP-GS	MIN/AVG	FG-FGA	FG%	3FG-3FGA	3FG%	FT-FTA	FT%	OFF	DEF	TOT AVG	PF-FO	4 T	O BL	K STL	PTS AVG	
2022-23	UK	5-0	30/6.1	0-3	.000	0-1	.000	4-4	1.000	0	2	2 0.4	3-0	2	3 (	) 1	4 0.8	
TOT	AL	5-0	30/6.1	0-3	.000	0-1	.000	4-4	1.000	0	2	2 0.4	3-0	2 :	3 (	) 1	4 0.8	







# **ZENNIA THOMAS**

#24 • FORWARD • FR • 6-2

# LYNDHURST, OHIO / WARRENSVILLE HEIGHTS HS

# 2022-23 (FRESHMAN)

**BIO/GBG STATS** 

Had a rebound against UNC-Greensboro ... Scored her first career field goal against Dayton in the Bahamas, adding a rebound ... Recorded a point and two rebounds against Bellarmine ... Had her first career rebound against Coastal Carolina ... Made her collegiate debut against Morehead State, playing for more than two minutes ... Came in for one play in Kentucky's exhibition game against Pikeville.

# (O)

zenniathomas



ThomasZennia

# **EXTRA STATS ...**

22-23 Career

10+ Points

15+ Points

20+ Points

25+ Points

30+ Points

35+ Points

40+ Points

Made 3+ 3FG

10+ Rebs

Double-dbls

3+ Assists

2+ Steals

Led UK in Pts

Led UK in Rebs

Led UK in Asts

Led UK in Stls

Led UK in Blks

	CAREER HIGHS
POINTS:	2 vs. Dayton, 11/23/22
FGM:	1 vs. Dayton, 11/23/22
FGA:	2 vs. Dayton, 11/23/22
FTM:	1 vs. Bellarmine, 11/17/22
FTA:	2 vs. Bellarmine, 11/17/22
3FGM:	
3FGA:	
O-REBOUNDS:	1 vs. Coastal Carolina, 11/13/22
D-REBOUNDS:	2 vs. Bellarmine, 11/17/22
TOTAL REBOUNDS:	2 vs. Bellarmine, 11/17/22
ASSISTS:	
BLOCKS:	
STEALS:	
MINUTES:	5 vs. Coastal Carolina, 11/13/22

	SEASON HIGHS
POINTS:	2 vs. Dayton, 11/23/22
FGM:	1 vs. Dayton, 11/23/22
FGA:	2 vs. Dayton, 11/23/22_
FTM:	1 vs. Bellarmine, 11/17/22_
FTA:	2 vs. Bellarmine, 11/17/22_
3FGM:	
3FGA:	
O-REBOUNDS:	1 vs. Coastal Carolina, 11/13/22
D-REBOUNDS:	2 vs. Bellarmine, 11/17/22_
TOTAL REBOUNDS:	2 vs. Bellarmine, 11/17/22_
Assists:	
Вьоскя:	
STEALS:	
MINUTES:	5 vs. Coastal Carolina, 11/13/22

				Field C	oals	3-Poii	F-Thr	ows	R	lebo	unds	5						Scor	ing	
SEASON '	TEAM	GP-GS	MIN/AVG	FG-FGA	FG%	3FG-3FGA	3FG%	FT-FTA	FT%	OFF	DEF	тот	AVG	PF-FO	<b>A</b> 1	го в	LK S	TL	PTS	AVG
2022-23	UK	6-0	21/3.5	2-10	.200	2-6	.333	0-1	.000	0	2	2	0.3	7-0	0	1	0	2	6	1.0
TOTA	\L	6-0	21/3.5	2-10	.200	2-6	.333	0-1	.000	0	2	2	0.3	7-0	0	1	0	2	6	1.0



# **ADEBOLA ADEYEYE**

#25 • FORWARD • GR • 6-2

# **BRAMPTON. ONTARIO / THE ROCK SCHOOL / BUFFALO**

**BIO/GBG STATS** 





# 2022-23 (GRADUATE)

Had eight points and seven rebounds at Georgia, adding an assist and a steal ... Recorded two points, two rebounds, two blocks, two steals and an assist at Missouri ... Had six points and six rebounds against Ohio, added an assist ... Recorded four points and four rebounds against then-NR/RV FGCU, adding a block ... Had four steals against UNC-Greensboro, adding eight points on 4-of-4 shooting, five rebounds and an assist ... Scored four points against Dayton in the Bahamas, adding three rebounds and a steal ... Earned her first Kentucky start against then-No. 14/14 Virginia Tech in the Bahamas, recording two points, five rebounds, two assists and a steal ... Recorded six points against Bellarmine, adding five rebounds ... Contributed six points against Coastal Carolina, adding two rebounds ... Scored four points and recorded seven rebounds against Morehead State, adding three steals and an assist ... Recorded nine rebounds in the season opener against Radford, adding six points ... Had 15 rebounds in Kentucky's exhibition game against Pikeville, adding eight points, three assists and a steal.

# EXTRA STATS ...

rachel2beauty

	22-23	Career
10+ Points		22
15+ Points		7
20+ Points		
25+ Points		
30+ Points		
35+ Points		
40+ Points		
Made 3+ 3FG		
10+ Rebs		12
Double-dbls		6
3+ Assists		
2+ Steals	2	16
Led UK in Pts		
Led UK in Reb	s 2	2
Led UK in Ast	S	
Led UK in Stls	1	1
Led UK in Blks	5 1	1

	CAREEK HIGHS
POINTS:	17 AT AKRON, 3/02/22
FGM:	8 (4x)
FGA:	14 vs. Oklahoma, 11/21/21
FTM:	5 (2x) last vs. Miami (OH), 2/26/20
FTA:	8 AT WESTERN MICH., 2/12/20
3FGM:	
3FGA:	1 AT AKRON, 3/04/20
O-REBOUNDS:	9 vs. Oklahoma, 11/21/21
D-REBOUNDS:	10 vs. Eastern Mcihigan, 1/18/20
TOTAL REBOUNDS:	14 (2x) LAST VS. EASTERN MICH., 1/18/20
ASSISTS:	2 (5x) last vs. Virginia Tech, 11/21/22
BLOCKS:	4 vs. Toledo, 1/23/21
STEALS:	4 (2x) LAST VS. UNC-GREENSBORO, 12/04/22
MINUTES:	33 vs. Eastern Michigan, 1/18/20

CADEED MICHE

SE	ASON HIGHS
POINTS:	8 (2x) last at Georgia, 01/05/23
FGM:	4 (2x) last at Georgia, 01/05/23
FGA:	7 vs. Dayton, 11/23/22
FTM:	2 (4x) last vs. Ohio, 12/21/22
FTA:	2 (5x) last vs. Ohio, 12/21/22
3FGM:	
3FGA:	
O-REBOUNDS:	4 vs. Virginia Tech, 11/21/22
D-REBOUNDS:	7 vs. Radford, 11/07/22
TOTAL REBOUNDS:	9 vs. Radford, 11/07/22
ASSISTS:	2 vs. Virginia Tech, 11/21/22
BLOCKS:	2 AT MISSOURI, 12/29/22
STEALS:	4 vs. UNC-Greensboro, 12/04/22
MINUTES:	24 vs. Virginia Tech, 11/21/22

				Field G	oals	3-Poi	nt	F-Thre	ows		Rebo	unds							Sco	ring
SEASON	TEAM	GP-GS	MIN/AVG	FG-FGA	FG%	3FG-3FGA	3FG%	FT-FTA	FT%	OFF	DEF	TOT	AVG	PF-FO	Α	то	BLK	STL	PTS	AVG
2018-19	UB	33-24	352/10.7	27-61	.443	0-0	.000	13-21	.619	42	58	100	3.0	70-0	3	26	12	11	67	2.0
2019-20	UB	31-23	612/19.7	77-140	.550	0-1	.000	28-49	.571	95	110	205	6.6	111-8	13	38	14	15	182	5.9
2020-21	UB	24-19	413/17.2	51-90	.567	0-0	.000	19-34	.559	49	61	110	4.6	80-2	4	16	15	11	121	5.0
2021-22	UB	28-17	566/20.2	82-146	.562	0-0	.000	17-30	.567	78	94	172	6.1	93-6	9	22	16	23	181	6.5
2022-23	UK	15-5	248/16.5	25-46	.543	0-0	.000	9-10	.900	22	39	61	4.1	39-1	6	10	5	12	59	3.9
TOTAL F	OR UK	15-5	248/16.5	25-46	.543	0-0	.000	9-10	.900	22	39	61	4.1	39-1	6	10	5	12	59	3.9
тот	ΔL	131-88	2191/16.7	262-483	.542	0-1	.000	86-144	.597	286	362	648	4.9	393-17	35	112	62	72	610	4.7



# **EMMA KING**

#34 • GUARD • SR • 5-10

# STANFORD, KY. / LINCOLN COUNTY HS

**BIO/GBG STATS** 



Emma\_King34



Emma\_King34

# 2022-23 (SENIOR)

Grabbed two rebounds and dished out an assist in five minutes at Georgia ... Made her first start this season against then-No. 24/23 Arkansas, recording two points, two blocks, a rebound and a steal ... Had six points and two rebounds at Missouri ... Scored four points against Ohio, adding an assist and a steal ... Had two assists and a rebound against UNC-Greensboro ... Huge defensively against Dayton in the Bahamas, adding two rebounds, two assists, a steal and a block ... Recorded one assist and one steal in two minutes of action against then-No. 14/14 Virginia Tech in the Bahamas ... Had a block and a steal against Bellarmine ... Scored four points against Coastal Carolina ... Had five points and two assists against Morehead State ... Scored four points in Kentucky's exhibition game against Pikeville, adding two assists and a rebound.

# **EXTRA STATS...** 22-23 Career 10+ Points 15+ Points 20+ Points 25+ Points 30+ Points 35+ Points 40+ Points Made 3+ 3FG 10+ Rebs Double-dbls 3+ Assists 5 1 2+ Steals Led UK in Pts Led UK in Rebs Led UK in Asts 1 1 Led UK in Stls 4 Led UK in Blks 2

	CAREER HIGHS
POINTS:	10 vs. Auburn, 1/25/22
FGM:	5 vs. Auburn, 1/25/22
FGA:	13 vs. Auburn, 1/25/22
FTM:	2 v(2x) last vs. Ohio, 12/21/22
FTA:	2 (6x) last vs. Ohio, 12/21/22
3FGM:	2 vs. Mount St. Mary's, 11/05/19
3FGA:	8 AT VANDERBILT, 1/27/22
O-REBOUNDS:	2 AT VANDERBILT, 1/27/22
D-REBOUNDS:	3 (2x) last vs. Auburn, 1/25/22
TOTAL REBOUNDS:	4 vs. Auburn, 1/25/22
ASSISTS:	4 AT ALABAMA, 2/13/22
BLOCKS:	2 (4x) last vs. Arkansas, 01/01/23
STEALS:	2 vs. Vanderbilt, 2/17/22
MINUTES:	33 AT LSU, 1/30/22

	SEASON HIGHS
POINTS:	6 AT MISSOURI, 12/29/22
FGM:	3 AT MISSOURI, 12/29/22
FGA:	8 vs. Coastal Carolina, 11/13/22
FTM:	2 vs. Оню, 12/21/22
FTA:	2 vs. Оню, 12/21/22
3FGM:	1 vs. Morehead State, 11/11/22
3FGA:	4 vs. Morehead State, 11/11/22
O-REBOUNDS:	
D-REBOUNDS:	2 (3x) last at Georgia, 01/05/23
TOTAL REBOUNDS:	2 (3x) last at Georgia, 01/05/23
ASSISTS:	2 (3x) LAST VS. UNC-GREENSBORO, 12/04/22
BLOCKS:	2 vs. Arkansas, 01/01/23
STEALS:	1 (5x) last vs. Arkansas, 01/01/23
MINUTES:	18 (2x) last vs. Coastal Carolina, 11/13/22

				Field Goals		3-Point		F-Throws		Rebounds									Scoring	
SEASON	TEAM	GP-GS	MIN/AVG	FG-FGA	FG%	3FG-3FGA	3FG%	FT-FTA	FT%	OFF	DEF	тот	AVG	PF-FO	Α	то	BLK	STL	PTS	AVG
2019-20	UK	15-0	105/7.0	7-31	.226	4-19	.211	3-5	.600	0	3	3	0.2	11-0	6	4	0	2	21	1.4
2020-21	UK	5-2	44/8.8	0-12	.000	0-4	.000	2-2	1.000	0	5	5	1.0	5-0	5	4	0	2	2	0.4
2021-22	UK	26-2	359/13.8	26-78	.333	3-32	.094	3-5	.600	6	26	32	1.2	23-0	31	29	8	9	58	2.2
2022-23	UK	14-1	143/10.2	9-36	.250	1-18	.056	2-2	1.000	0	10	10	0.7	7-0	12	11	4	5	21	1.5
TOTAL		60-5	651/10.9	42-157	.268	8-73	.110	10-14	.714	6	44	50	0.8	46-0	54	48	12	18	102	1.7