

Official Basketball Box Score - Final Kentucky at Texas A&M

02/23/23 Reed Arena, Bryan-College Station 2022-23 Women's Basketball

Officials: Felicia Grinter, Douglas Knight, Timothy Greene

Kentu	ıcky - 67		Ree	cord: 10	-17 (2-	13)												
				FG	3P	FT	Re	ebou	nds	Fo	uls	ΤР	AS	то	ст	Blo	cks	+/-
NO.	Name		Min	M-A	M-A	M-A	OR	DR	тот	PF	FD	16	AS	10	51	BS	ва	+/-
25	Adebola Adeyeye	F	12:53	1-3	0-0	0-0	0	4	4	5	1	2	0	0	0	0	1	-7
5	Blair Green	G	25:36	2-8	1-4	0-0	0	1	1	2	1	5	2	2	2	0	0	-9
11	Jada Walker	G	31:55	3-11	1-3	0-0	0	4	4	1	1	7	4	2	0	0	1	-16
22	Maddie Scherr	G	38:20	5-12	3-7	5-6	1	5	6	2	3	18	2	0	3	1	0	-8
34	Emma King	G	08:39	0-1	0-1	0-0	0	1	1	2	1	0	2	1	0	0	0	-1
4	Eniya Russell		12:37	2-4	0-1	0-0	0	1	1	1	0	4	1	1	0	0	0	8
13	Ajae Petty		27:08	4-6	0-0	2-5	3	4	7	4	3	10	1	2	4	0	0	6
20	Amiya Jenkins		02:23	0-0	0-0	0-0	0	0	0	0	0	0	0	0	0	0	0	-1
1	Robyn Benton		34:01	8-15	4-8	1-2	2	2	4	3	1	21	4	4	2	0	0	-6
24	Zennia Thomas		06:28	0-1	0-0	0-0	0	0	0	1	1	0	1	0	0	0	0	-1
Tear	n						1	0	1			0		0				
Tota	Totals 25-61 9-24 8-13								29	21	12	67	17	12	11	1	2	-7
	Technical Fouls::NONE																	

	0		ula d
		ng By Pe	erioa
1 st	FG%	6-16	37.5%
	3PT%	2-8	25.0%
	FT%	2-5	40%
2 nd	FG%	5-14	35.7%
	3PT%	1-4	25.0%
	FT%	3-4	75%
3 rd	FG%	6-14	42.9%
	3PT%	3-6	50.0%
	FT%	0-0	0%
4 th	FG%	8-17	47.1%
	3PT%	3-6	50.0%
	FT%	3-4	75%
GM	FG%	25-61	41.0%
	3PT%	9-24	37.5%
	FT%	8-13	61.5%

Dead Ball Rebounds: 2, 0

Texas	6 A&M - 74		Re	cord: 7-	18 (2-1	3)												
				FG	3P	FT	Re	bou	nds	Fo	uls	ΤР	46	то	ет	Blo	cks	+/-
NO.	Name		Min	M-A	M-A	M-A	OR	DR	тот	PF	FD	16	AS	10	51	BS	BA	+/-
13	Jada Malone	F	24:37	4-7	0-0	0-1	4	0	4	2	4	8	0	1	0	0	1	5
32	Aaliyah Patty	F	29:31	5-9	1-2	1-4	4	11	15	2	3	12	4	1	1	1	0	3
00	Sydney Bowles	G	21:52	2-7	1-4	0-0	0	5	5	0	0	5	0	2	0	0	0	2
4	Kay Kay Green	G	30:46	5-8	0-1	4-7	1	1	2	2	5	14	10	4	2	0	0	1
24	Sahara Jones	G	32:48	7-11	1-4	3-3	3	8	11	1	4	18	1	2	0	0	0	8
2	Janiah Barker		22:27	7-13	1-1	1-2	0	2	2	3	3	16	0	1	1	1	0	7
3	Tineya Hylton		11:02	0-4	0-2	0-0	2	3	5	0	0	0	2	1	0	0	0	7
23	McKinzie Green		11:41	0-0	0-0	1-2	0	0	0	1	2	1	2	1	0	0	0	3
21	Eriny Kindred		03:25	0-0	0-0	0-0	0	0	0	1	0	0	0	0	0	0	0	-1
1	Mya Petticord		11:51	0-2	0-2	0-0	0	0	0	0	0	0	0	3	1	0	0	0
Tean	n				•		0	2	2			0		2		-		
Tota	ls			30-61	4-16	10-19	14	32	46	12	21	74	19	18	5	2	1	7
					•		•						Те	chn	ical	Foul	s::N	ONE

	Shooti	ng By Pe	eriod
1 st	FG%	9-22	40.9%
	3PT%	2-7	28.6%
	FT%	1-4	25%
2 nd	FG%	7-13	53.8%
	3PT%	1-3	33.3%
	FT%	0-0	0%
3 rd	FG%	6-14	42.9%
	3PT%	0-4	0.0%
	FT%	7-11	63.6%
4 th	FG%	8-12	66.7%
	3PT%	1-2	50.0%
	FT%	2-4	50%
GM	FG%	30-61	49.2%
	3PT%	4-16	25.0%
	FT%	10-19	52.6%

Dead Ball Rebounds: 4, 0

	KENT	TAMU	
Biggest lead	3 (1 st 8:31)	12 (3 rd 6:41)	
Best Scoring Run	5(1 st 8:31)	7(2 nd 1:32)	
Lead Changes		8	
Times Tied		4	
Time with Lead	03:27	33:57	

Points from	KENT	TAMU	Period
Turnovers	13	12	
Paint	24	38	
Second Chance	9	12	KENT
Fast Breaks	5	11	тами
Bench	35	17	IAMU

Perio	d by	Per	iod 🕄	Sco	ring							
	1st 2nd 3rd 4th TOT											
KENT	16	14	15	22	67							
TAMU	21	15	19	19	74							





02/23/23 Reed Arena, Bryan-College Station 2022-23 Women's Basketball

Officials: Felicia Grinter, Douglas Knight, Timothy Greene

Period 1

TAMU	00 Bowles S 4 Gr	reen K	13 Malone J	24 Jones S	32 Patty A
KENT	5 Green B 11 V	Valker J	22 Scherr M	25 Adeyeye A	34 King E
Game Time	ТАМИ	Score	Diff	KE	NT
10:00	32 PATTY A jumpball won			25 ADEYEYE A jumpball lost	
09:51	24 JONES S foul drawn (1)			34 KING E foul personal (1 - 1)	
09:49	24 JONES S 2pt FG in the paint, layup made (2)	2-0	2		
09:49	4 GREEN K assist (1)				
09:25		2-2	0	11 WALKER J 2pt FG in the pair	nt, jump shot made (2)
09:08	13 MALONE J 2pt FG in the paint, driving layup missed	ł			
09:06				25 ADEYEYE A defensive rebou	und (1)
09:01				34 KING E 3pt FG , jump shot m	ssed
08:57	32 PATTY A defensive rebound (1)				
08:43	13 MALONE J foul offensive (1 - 1)			11 WALKER J foul drawn (1)	
08:43	13 MALONE J turnover offensive (1)				
08:31		2-5	-3	5 GREEN B 3pt FG from turnove	r, jump shot made (3)
08:31				11 WALKER J assist (1)	
08:14	24 JONES S 2pt FG outside the paint, pull up jump sho	ot missed			
08:11				22 SCHERR M defensive rebou	nd (1)
07:54				22 SCHERR M 3pt FG , jump sh	ot missed
07:50	00 BOWLES S defensive rebound (1)				
07:46	4 GREEN K 3pt FG , jump shot missed				
07:42	24 JONES S offensive rebound (1)				
07:38	32 PATTY A 3pt FG second chance, jump shot missed				
07:34	13 MALONE J offensive rebound (1)				
07:32	13 MALONE J 2pt FG second chance in the paint, jump missed	o shot			
07:28	32 PATTY A offensive rebound (2)				
07:28	32 PATTY A 2pt FG second chance in the paint, driving made (2)	g layup 4-5	-1		
07:28	32 PATTY A foul drawn (1)			25 ADEYEYE A foul shooting (1	- 2)
07:28				34 KING E substitution out	
07:28				4 RUSSELL E substitution in	
07:28	32 PATTY A free throw 1 - 1 missed				
07:27				11 WALKER J defensive rebour	nd (1)
07:15				11 WALKER J 2pt FG outside th missed	e paint, pull up jump shot
07:12	32 PATTY A defensive rebound (3)				
07:03	13 MALONE J 2pt FG in the paint, driving layup blocker	d			
07:03				22 SCHERR M block (1)	
06:59				11 WALKER J defensive rebour	ud (2)
06:55		4-7	-3	25 ADEYEYE A 2pt FG in the pa	int, layup made (2)
06:55				4 RUSSELL E assist (1)	
06:35	00 BOWLES S 3pt FG , jump shot missed				
06:32	32 PATTY A offensive rebound (4)				
06:32	32 PATTY A 2pt FG second chance in the paint, layup	made (4) 6-7	-1		
06:32	32 PATTY A foul drawn (2)			5 GREEN B foul shooting (1 - 3)	





Game Time		Score	Diff	KENT
06:32	2 BARKER J substitution in			
06:32				25 ADEYEYE A substitution out
06:32				13 PETTY A substitution in
06:32	32 PATTY A free throw 1 - 1 missed			
06:30				13 PETTY A defensive rebound (1)
06:19				22 SCHERR M 3pt FG , jump shot missed
06:15	4 GREEN K defensive rebound (1)			
06:13	00 BOWLES S 3pt FG fast break, jump shot made (3)	9-7	2	
06:13	4 GREEN K assist (2)			
06:02	2 BARKER J steal (1)			11 WALKER J turnover bad pass (1)
05:57	4 GREEN K turnover bad pass (1)			
05:41				4 RUSSELL E turnover travel (1)
05:41				22 SCHERR M substitution out
05:41				20 JENKINS A substitution in
05:22	00 BOWLES S turnover bad pass (1)			
05:11		9-9	0	13 PETTY A 2pt FG from turnover in the paint, driving layup made (2)
05:11				11 WALKER J assist (2)
05:11	2 BARKER J foul shooting (1 - 2)			13 PETTY A foul drawn (1)
05:11	4 GREEN K substitution out			
05:11	13 MALONE J substitution in			
05:11	32 PATTY A substitution out			
05:11	4 GREEN K substitution in			
05:11		9-10	-1	13 PETTY A free throw 1 - 1 made (3)
04:50	00 BOWLES S turnover bad pass (2)			13 PETTY A steal (1)
04:40				4 RUSSELL E 2pt FG from turnover in the paint, jump shot missed
04:37	24 JONES S defensive rebound (2)			
04:28	2 BARKER J 2pt FG outside the paint, step back jump shot made (2)	11-10	1	
04:28	4 GREEN K assist (3)			
04:11				5 GREEN B 3pt FG , jump shot missed
04:08	00 BOWLES S defensive rebound (2)			
04:04	00 BOWLES S 2pt FG in the paint, driving layup missed			
04:01				13 PETTY A defensive rebound (2)
04:01		Timeou	t media	
04:01	00 BOWLES S substitution out			
04:01	4 GREEN K substitution out			
04:01	3 HYLTON T substitution in			
04:01	23 GREEN M substitution in			
04:01				4 RUSSELL E substitution out
04:01				20 JENKINS A substitution out
04:01				1 BENTON R substitution in
04:01				22 SCHERR M substitution in
03:42				13 PETTY A 2pt FG in the paint, layup missed
03:38	3 HYLTON T defensive rebound (1)			
03:34	2 BARKER J 2pt FG in the paint, layup missed			
03:31				22 SCHERR M defensive rebound (2)
03:08				11 WALKER J 2pt FG in the paint, driving layup missed
03:05				13 PETTY A offensive rebound (3)





ame Time 03:03	TAMU 2 BARKER J foul shooting (2 - 3)	Score	Diff	KENT 13 PETTY A foul drawn (2)
03:03	2 BARKER J substitution out			
03:03	32 PATTY A substitution in			
03:03				11 WALKER J substitution out
03:03				34 KING E substitution in
03:03				13 PETTY A free throw 1 - 2 missed
03:03				offensive dead ball rebound (1)
03:03				13 PETTY A free throw 2 - 2 missed
03:01	32 PATTY A defensive rebound (5)			
02:53	24 JONES S 3pt FG , jump shot missed			
02:50				34 KING E defensive rebound (1)
02:41		11-12	-1	13 PETTY A 2pt FG in the paint, hook shot made (5)
02:41				5 GREEN B assist (1)
02:30				5 GREEN B substitution out
02:30				25 ADEYEYE A substitution in
02:30	32 PATTY A 2pt FG in the paint, layup made (6)	13-12	1	
02:24	3 HYLTON T assist (1)	13-12	•	
02:24				34 KING E turnover (1)
02.03	3 HYLTON T 2pt FG from turnover outside the paint, jump shot			
01:51	missed			
01:48				1 BENTON R defensive rebound (1)
01:43	32 PATTY A foul personal (1 - 4)			34 KING E foul drawn (1)
01:39	23 GREEN M foul personal (1 - 5)			1 BENTON R foul drawn (1)
01:39				1 BENTON R free throw 1 - 2 missed
01:39				offensive dead ball rebound (2)
01:39		13-13	0	1 BENTON R free throw 2 - 2 made (1)
01:22	23 GREEN M foul drawn (1)			25 ADEYEYE A foul personal (2 - 4)
01:22				25 ADEYEYE A substitution out
01:22				5 GREEN B substitution in
01:20	3 HYLTON T 2pt FG outside the paint, jump shot missed			
01:18	13 MALONE J offensive rebound (2)			
01:18	13 MALONE J 2pt FG second chance in the paint, layup made (2)	15-13	2	
01:18	13 MALONE J foul drawn (1)			22 SCHERR M foul shooting (1 - 5)
01:18	13 MALONE J free throw 1 - 1 missed			
01:16				13 PETTY A defensive rebound (4)
01:10				1 BENTON R 3pt FG , jump shot missed
01:07	24 JONES S defensive rebound (3)			
00:59	3 HYLTON T 3pt FG , jump shot missed			1
00:57				22 SCHERR M defensive rebound (3)
00:51		15-16	-1	1 BENTON R 3pt FG fast break, jump shot made (4)
00:51				34 KING E assist (1)
00:42	24 JONES S 2pt FG in the paint, driving layup made (4)	17-16	1	
00:42	24 JONES S foul drawn (2)			5 GREEN B foul shooting (2 - 6)
00:42	13 MALONE J substitution out			
00:42	21 KINDRED E substitution in			
00:42				5 GREEN B substitution out
00:42				34 KING E substitution out
00:42				4 RUSSELL E substitution in



02/23/23 Reed Arena, Bryan-College Station 2022-23 Women's Basketball

Game Time	ТАМИ	Score	Diff	KENT								
00:42	24 JONES S free throw 1 - 1 made (5)	18-16	2									
00:32				1 BENTON R 3pt FG , jump shot missed								
00:28	3 HYLTON T defensive rebound (2)											
00:03	32 PATTY A 3pt FG , jump shot made (9)	21-16	5									
00:03	3 HYLTON T assist (2)											
	EN	D OF PERIOD										
	TAMU 21-16 KENT											





Official Basketball Box Score - 1st Period Kentucky at Texas A&M 02/23/23 Reed Arena, Bryan-College Station

2022-23 Women's Basketball

Game Time: 6:00 PM Game Duration: 1:48 Attendance: 2,795

Officials: Felicia Grinter, Douglas Knight, Timothy Greene

			FG	3P	FT	Re	bou	nds	Fo	uls	ТР	AS	то	ет	Blo	cks	• /-
NO.	Name	Min	M-A	M-A	M-A	OR	DR	тот	PF	FD	IF	A3	10	31	BS	ВА	+/-
25	Adebola Adeyeye F	04:36	1-1	0-0	0-0	0	1	1	2	0	2	0	0	0	0	0	0
5	Blair Green G	08:09	1-2	1-2	0-0	0	0	0	2	0	3	1	0	0	0	0	0
11	Jada Walker G	07:40	1-3	0-0	0-0	0	2	2	0	1	2	2	1	0	0	0	-5
22	Maddie Scherr G	08:20	0-2	0-2	0-0	0	3	3	1	0	0	0	0	0	1	0	-6
34	Emma King G	04:52	0-1	0-1	0-0	0	1	1	1	1	0	1	1	0	0	0	1
4	Eniya Russell	04:10	0-1	0-0	0-0	0	0	0	0	0	0	1	1	0	0	0	-6
13	Ajae Petty	06:32	2-3	0-0	1-3	1	3	4	0	2	5	0	0	1	0	0	-6
20	Amiya Jenkins	01:40	0-0	0-0	0-0	0	0	0	0	0	0	0	0	0	0	0	1
1	Robyn Benton	04:01	1-3	1-3	1-2	0	1	1	0	1	4	0	0	0	0	0	-4
Team	1					0	0	0			0		0				
Tota	S		6-16	2-8	2-5	1	11	12	6	5	16	5	3	1	1	0	-5
												-	Faala		F arr	InNI	

Shooti	ng By P	eriod
1 st FG%	6-16	37.5%
3PT%	2-8	25.0%
FT%	2-5	40%
GM FG%	6-16	37.5%
3PT%	2-8	25.0%
FT%	2-5	40.0%

Dead Ball Rebounds: 2, 0

Texas A&M - 21

FG 3P FT Rebounds Fouls Blocks то TΡ AS ST +/-OR DR TOT PF FD NO. Name Min M-A M-A M-A BS BA 13 Jada Malone F 07:56 1-4 0-0 0-1 2 0 2 1 1 2 0 1 0 0 1 0 F 32 Aaliyah Patty 07:52 4-5 1-2 0-2 2 3 5 1 2 9 0 0 0 0 0 4 00 Sydney Bowles G 05:59 1-3 1-2 0-0 0 2 0 0 3 0 2 0 2 0 0 1 4 Kay Kay Green G 05:59 0-1 0-1 0-0 0 0 0 0 3 0 1 1 1 1 0 0 24 Sahara Jones G 2-4 2 5 10:00 0-1 1-1 1 2 3 0 0 0 0 0 0 5 2 Janiah Barker 03:29 1-2 0-0 0-0 0 0 0 2 0 2 0 0 1 0 0 2 0 2 Tineya Hylton 04:01 0-3 0-1 0-0 2 2 0 0 0 3 0 0 0 0 4 4 23 McKinzie Green 04:01 0-0 0-0 0-0 0 0 0 1 1 0 0 0 0 0 0 21 Eriny Kindred 00:43 0-0 0-0 0-0 0 0 0 0 0 0 0 0 0 0 0 4 Геат 0 0 0 0 0 Totals 9-22 5 10 15 5 21 5 4 2-7 6 1 5 1-4 1 0

Technical Fouls::NONE

Shooti	ng By Pe	eriod
1 st FG%	9-22	40.9%
3PT%	2-7	28.6%
FT%	1-4	25%
GM FG%	9-22	40.9%
3PT%	2-7	28.6%
FT%	1-4	25.0%

Dead Ball Rebounds: 0, 0

	KENT	TAMU									
		-	Points from	KENT	TAMU	Perio	d bv	/ Per	iod	Sco	rina
		5 (1 st 0:03)	lamovero	5	0						TOT
Best Scoring Run	5(1 st 8:31)	6(1 st 0:03)	Paint	8	12						
Lead Changes	8	3	Second Chance	0	6	KENT	16	14	15	22	67
Times Tied	;	3	Fast Breaks	3	3	T A 8411	01	15	19	10	74
Time with Lead	03:27	05:07	Bench	9	2	TAMU	21	15	19	19	74

Technical Fouls::NONE





02/23/23 Reed Arena, Bryan-College Station 2022-23 Women's Basketball

Officials: Felicia Grinter, Douglas Knight, Timothy Greene

Period 2

TAMU	00 Bowles S 3	Hylton T	21	Kindred E	23 Green M	32 Patty A
TANIO					20 dieen m	32 Fally A
KENT	1 Benton R 4	Russell E	11	Walker J	13 Petty A	22 Scherr M
Game Time	ТАМО		Score	Diff		KENT
10:00	24 JONES S substitution out					
10:00	00 BOWLES S substitution in					
09:29					1 BENTON R 3pt FG , jump sl	hot missed
09:26					22 SCHERR M offensive rebo	ound (4)
09:26	21 KINDRED E foul shooting (1 - 1)				22 SCHERR M foul drawn (1))
09:26	3 HYLTON T substitution out					
09:26	23 GREEN M substitution out					
09:26	1 PETTICORD M substitution in					
09:26	4 GREEN K substitution in					
09:26			21-17	4	22 SCHERR M free throw 1 -	2 made (1)
09:26			21-18	3	22 SCHERR M free throw 2 -	2 made (2)
09:07	00 BOWLES S 3pt FG , jump shot missed					
09:02	32 PATTY A offensive rebound (6)					
09:02	32 PATTY A turnover lost ball (1)				1 BENTON R steal (1)	
08:57	32 PATTY A steal (1)				1 BENTON R turnover bad pa	ass (1)
08:41	32 PATTY A 2pt FG from turnover outside the paint, j missed	ump shot				
08:38					22 SCHERR M defensive reb	oound (5)
08:26			21-21	0	11 WALKER J 3pt FG , jump s	shot made (5)
08:26					13 PETTY A assist (1)	
08:02	1 PETTICORD M 3pt FG , jump shot missed					
07:59					4 RUSSELL E defensive rebo	ound (1)
07:48					11 WALKER J 2pt FG outside missed	e the paint, pull up jump shot
07:43					1 BENTON R offensive rebou	ind (2)
07:39					22 SCHERR M 3pt FG secon	d chance, jump shot missed
07:35	32 PATTY A defensive rebound (7)					
07:18	21 KINDRED E substitution out					
07:18	13 MALONE J substitution in					
07:18					4 RUSSELL E substitution ou	ıt
07:18					20 JENKINS A substitution in	
07:16	00 BOWLES S 2pt FG outside the paint, jump shot m	nade (5)	23-21	2		
07:16	4 GREEN K assist (4)					
06:56					13 PETTY A turnover lost ball	l (1)
06:35	13 MALONE J foul drawn (2)				13 PETTY A foul personal (1	- 1)
06:35					20 JENKINS A substitution ou	ut
06:35					34 KING E substitution in	
06:27	1 PETTICORD M turnover lost ball (1)				22 SCHERR M steal (1)	
06:17					22 SCHERR M 2pt FG from tu missed	urnover in the paint, driving layup
06:13	32 PATTY A defensive rebound (8)					
06:08	4 GREEN K 2pt FG outside the paint, pull up jump sh	not made (2)	25-21	4		
05:43					13 PETTY A turnover travel (2	2)
05:43	32 PATTY A substitution out					





				Unicials: Pelicia Grinter, Douglas Knight, Finotity Greene
Game Time		Score	Diff	KENT
05:43	2 BARKER J substitution in			
05:12	2 BARKER J 2pt FG from turnover outside the paint, turnaround jump shot made (4)	27-21	6	
05:12	4 GREEN K assist (5)			
04:52				11 WALKER J 3pt FG , jump shot missed
04:49	00 BOWLES S defensive rebound (3)			
04:39	2 BARKER J 2pt FG outside the paint, jump shot missed			
04:37				22 SCHERR M defensive rebound (6)
04:32		Timeou	ut media	
04:11				1 BENTON R 2pt FG in the paint, driving layup missed
04:08				1 BENTON R offensive rebound (3)
04:08		27-23	4	1 BENTON R 2pt FG second chance in the paint, layup made (6)
03:51	2 BARKER J 2pt FG in the paint, layup made (6)	29-23	6	
03:51	4 GREEN K assist (6)			
03:17				11 WALKER J 2pt FG outside the paint, jump shot missed
03:13				13 PETTY A offensive rebound (5)
03:07		29-25	4	13 PETTY A 2pt FG second chance in the paint, layup made (7)
03:07				34 KING E assist (2)
02:48	2 BARKER J foul drawn (1)			34 KING E foul personal (2 - 2)
02:48	1 PETTICORD M substitution out			
02:48	13 MALONE J substitution out			
02:48	24 JONES S substitution in			
02:48	32 PATTY A substitution in			
02:48				34 KING E substitution out
02:48				5 GREEN B substitution in
02:45	00 BOWLES S 2pt FG outside the paint, jump shot missed			
02:42				1 BENTON R defensive rebound (4)
02:36	32 PATTY A foul shooting (2 - 2)			13 PETTY A foul drawn (3)
02:36		29-26	3	13 PETTY A free throw 1 - 2 made (8)
02:36			-	13 PETTY A free throw 2 - 2 missed
02:33	32 PATTY A defensive rebound (9)			
02:25	2 BARKER J 2pt FG in the paint, layup made (8)	31-26	5	
02:25	4 GREEN K assist (7)	01 20		
02:25				13 PETTY A 2pt FG in the paint, layup missed
02:02	00 BOWLES S defensive rebound (4)			
02:02	2 BARKER J 3pt FG , jump shot made (11)	34-26	8	
01:56	4 GREEN K assist (8)	07-20		
01:43				22 SCHERR M 2pt FG outside the paint, jump shot missed
01:43	00 BOWLES S defensive rebound (5)		+	
01:35	4 GREEN K 2pt FG in the paint, driving layup missed		+	
01:32	32 PATTY A offensive rebound (10)			
01:32	32 PATTY A 2pt FG second chance in the paint, layup made	36-26	10	
01:32	(11)	~	-	Timeout 30 Sec
01:32				11 WALKER J substitution out
01:32				4 RUSSELL E substitution in
01:32		36-28	8	4 RUSSELL E 2pt FG outside the paint, jump shot made (2)
01.11		00-20		1 BENTON R assist (1)
01:11				11 BENILON Bassist (1)





02/23/23 Reed Arena, Bryan-College Station 2022-23 Women's Basketball

Game Time	ТАМИ	Score	Diff	KENT
00:52		36-30	6	1 BENTON R 2pt FG fast break from turnover in the paint, driving layup made (8)
00:25	24 JONES S turnover bad pass (1)			22 SCHERR M steal (2)
00:20	4 GREEN K foul drawn (1)			1 BENTON R foul offensive (1 - 3)
00:20				1 BENTON R turnover offensive (2)
		END OF PERIOD		·
		TAMU 36-30 KEN1	Γ	





Official Basketball Box Score - 2nd Period **Kentucky at Texas A&M** 02/23/23 Reed Arena, Bryan-College Station

2/23/23 Reed Arena, Bryan-College Statio 2022-23 Women's Basketball

35.7%

25.0%

35.7%

25.0%

75.0%

75%

Officials: Felicia Grinter, Douglas Knight, Timothy Greene

3PT%

FT%

3PT%

FT%

2nd FG%

GM FG%

Shooting By Period

5-14

1-4

3-4

5-14

1-4

3-4

Dead Ball Rebounds: 0, 0

			FG	3P	FT	Re	bou	nds	Fo	uls	ТР	AS	то	ST	Blo	cks	+/-
NO.	Name	Min	M-A	M-A	M-A	OR	DR	тот	PF	FD	IF	AS	10	51	BS	ВА	+/-
25	Adebola Adeyeye	00:00	0-0	0-0	0-0	0	0	0	0	0	0	0	0	0	0	0	0
5	Blair Green G	02:48	0-0	0-0	0-0	0	0	0	0	0	0	0	0	0	0	0	-2
11	Jada Walker G	08:28	1-4	1-2	0-0	0	0	0	0	0	3	0	0	0	0	0	-5
22	Maddie Scherr G	10:00	0-3	0-1	2-2	1	2	3	0	1	2	0	0	2	0	0	-1
34	Emma King G	03:47	0-0	0-0	0-0	0	0	0	1	0	0	1	0	0	0	0	-2
1	Robyn Benton	10:00	2-4	0-1	0-0	2	1	3	1	0	4	1	2	1	0	0	-1
13	Ajae Petty	10:00	1-2	0-0	1-2	1	0	1	1	1	3	1	2	1	0	0	-1
20	Amiya Jenkins	00:43	0-0	0-0	0-0	0	0	0	0	0	0	0	0	0	0	0	-2
4	Eniya Russell	04:14	1-1	0-0	0-0	0	1	1	0	0	2	0	0	0	0	0	9
Team	1					0	0	0			0		0				
Tota	S		5-14	1-4	3-4	4	4	8	3	2	14	3	4	4	0	0	-1
												٦	Fech	nical	Fou	ls::N	ONE

Texas A&M - 15

FG 3P FT Rebounds Fouls Blocks TΡ AS то ST +/-OR DR TOT PF FD NO. Name Min M-A M-A M-A BS BA 13 Jada Malone F 04:30 0-0 0-0 0-0 0 0 0 0 1 0 0 0 0 0 0 4 F 32 Aaliyah Patty 07:05 1-2 0-0 0-0 2 3 5 1 0 2 0 1 1 0 0 1 00 Sydney Bowles G 10:00 1-3 0-1 0-0 0 3 0 0 2 0 0 3 0 0 0 1 4 Kay Kay Green G 09:26 1-2 0-0 0-0 0 0 0 2 5 0 0 1 0 1 0 0 24 Sahara Jones G 02:48 0 0-0 0-0 0-0 0 0 0 0 0 0 1 0 0 0 2 3 Tineya Hylton 00:34 0-0 0-0 0-0 0 0 0 0 0 0 0 0 0 0 0 0 -5 Eriny Kindred 02:42 0-0 0-0 0-0 0 0 0 21 0 0 0 1 0 0 0 0 McKinzie Green 00:34 23 0-0 0-0 0-0 0 0 0 0 0 0 0 0 0 0 0 0 Mya Petticord 1 06:38 0-1 0-1 0-0 0 0 0 0 0 0 0 1 0 0 0 -1 2 Janiah Barker 05:43 4-5 1-1 0-0 0 9 0 0 0 0 2 0 0 0 1 1 0 0 0 0 0 Team Totals 7-13 1-3 0-0 2 6 8 2 3 15 5 4 1 0 0 1

Shootii	ng By Pe	eriod
2 nd FG%	7-13	53.8%
3PT%	1-3	33.3%
FT%	0-0	0%
GM FG%	7-13	53.8%
3PT%	1-3	33.3%
FT%	0-0	0.0%

Dead Ball Rebounds: 0, 0

KENT	TAMU	P
0 (1 st 10:00)	10 (2 nd 1:32)	T
5(2 nd 8:26)	7(2 nd 1:32)	Ρ
	0	S
	1	Fa
00:00	08:19	В
	0 (1 st 10:00) 5(2 nd 8:26)	0 (1 st 10:00) 10 (2 nd 1:32) 5(2 nd 8:26) 7(2 nd 1:32) 0 1

Points from	KENT	TAMU	Period by Period Scoring						
Turnovers	2	2			1st	2nd	3rd	4th	TOT
Paint	6	6			10			~~	07
Second Chance	6	2	ĸ	ENT	16	14	15	22	67
Fast Breaks	2	0	-		01	15	10	19	74
Bench	9	9	1	AMU	21	15	19	19	74

Technical Fouls::NONE





Official Basketball Box Score - First Half Kentucky at Texas A&M 02/23/23 Reed Arena, Bryan-College Station

2022-23 Women's Basketball

Officials: Felicia Grinter, Douglas Knight, Timothy Greene

+/-

0

-2

-5

-6

0 -10

0 -7

0 -1

0 3

0 -7

0 -1

Technical Fouls::NONE

			FG	3P	FT	Re	ebou	Inds	Fo	uls	ТР	AS	то	ет	Blo	ocks
NO.	Name	Min	M-A	M-A	M-A	OR	DR	тот	PF	FD	IF	AS	10	5	BS	BA
25	Adebola Adeyeye F	04:36	1-1	0-0	0-0	0	1	1	2	0	2	0	0	0	0	0
5	Blair Green G	10:57	1-2	1-2	0-0	0	0	0	2	0	3	1	0	0	0	0
11	Jada Walker G	16:08	2-7	1-2	0-0	0	2	2	0	1	5	2	1	0	0	0
22	Maddie Scherr G	18:20	0-5	0-3	2-2	1	5	6	1	1	2	0	0	2	1	0
34	Emma King G	08:39	0-1	0-1	0-0	0	1	1	2	1	0	2	1	0	0	0
4	Eniya Russell	08:24	1-2	0-0	0-0	0	1	1	0	0	2	1	1	0	0	0
13	Ajae Petty	16:32	3-5	0-0	2-5	2	3	5	1	3	8	1	2	2	0	0
20	Amiya Jenkins	02:23	0-0	0-0	0-0	0	0	0	0	0	0	0	0	0	0	0
1	Robyn Benton	14:01	3-7	1-4	1-2	2	2	4	1	1	8	1	2	1	0	0
Tear	n					0	0	0			0		0			
Tota	ls		11-30	3-12	5-9	5	15	20	9	7	30	8	7	5	1	0

	Shooti	ng By Pe	eriod
1 st	FG%	6-16	37.5%
	3PT%	2-8	25.0%
	FT%	2-5	40%
2 nd	FG%	5-14	35.7%
	3PT%	1-4	25.0%
	FT%	3-4	75%
GM	FG%	11-30	36.7%
	3PT%	3-12	25.0%
	FT%	5-9	55.6%

Dead Ball Rebounds: 2, 0

40.9% 28.6%

Texas A&M - 36

			FG	3P	FT	Re	bou	nds	Fo	uls	ΤР	AS	то	ет	Blo	cks	+/-
NO.	Name	Min	M-A	M-A	M-A	OR	DR	тот	PF	FD	16	AS	10	51	BS	ВА	+/-
13	Jada Malone F	12:26	1-4	0-0	0-1	2	0	2	1	2	2	0	1	0	0	1	4
32	Aaliyah Patty F	14:57	5-7	1-2	0-2	4	6	10	2	2	11	0	1	1	0	0	5
00	Sydney Bowles G	15:59	2-6	1-3	0-0	0	5	5	0	0	5	0	2	0	0	0	2
4	Kay Kay Green G	15:25	1-3	0-1	0-0	0	1	1	0	1	2	8	1	0	0	0	2
24	Sahara Jones G	12:48	2-4	0-1	1-1	1	2	3	0	2	5	0	1	0	0	0	7
2	Janiah Barker	09:12	5-7	1-1	0-0	0	0	0	2	1	11	0	1	1	0	0	4
3	Tineya Hylton	04:35	0-3	0-1	0-0	0	2	2	0	0	0	2	0	0	0	0	4
23	McKinzie Green	04:35	0-0	0-0	0-0	0	0	0	1	1	0	0	0	0	0	0	4
21	Eriny Kindred	03:25	0-0	0-0	0-0	0	0	0	1	0	0	0	0	0	0	0	-1
1	Mya Petticord	06:38	0-1	0-1	0-0	0	0	0	0	0	0	0	1	0	0	0	-1
Tear	n					0	0	0			0		0				
Tota	ls		16-35	3-10	1-4	7	16	23	7	9	36	10	8	2	0	1	6

s	. /		Shooting By Perio											
١	+/-	1 st	FG%	9-22	40.9									
	4		3PT%	2-7	28.0									
	5		FT%	1-4	2									
	2	ond	FG%	7-13	53 9									

25% 53.8% 7-13 FG% 3PT% 1-3 33.3% FT% 0-0 0% GM FG% 16-35 45.7% **3PT%** 3-10 30.0% 25.0% FT% 1-4

Dead Ball Rebounds: 0, 0

	KENT	TAMU				
Biggest lead	3 (1 st 8:31)	10 (2 nd 1:32)				
Best Scoring Run	5(1 st 8:31)	7(2 nd 1:32)				
Lead Changes		8				
Times Tied	4					
Time with Lead	03:27	13:57				

Points from	KENT	TAMU	Per
Turnovers	7	2	-
Paint	14	18	
Second Chance	6	8	KEN
Fast Breaks	5	3	там
Bench	18	11	IAM
Fast Breaks	5	3	ТÆ

Technical Fouls::NONE

_																
Т	TAMU	Perio	Period by Period Scoring													
	2		1st	2nd	3rd	4th	TOT									
	18		4.0				~ 7									
	8	KENT	16	14	15	22	67									
	3	TAMU	01	15	10	10	74									
	11	IAMU	21	15	19	19	74									





02/23/23 Reed Arena, Bryan-College Station 2022-23 Women's Basketball

Officials: Felicia Grinter, Douglas Knight, Timothy Greene

Period 3

Quarter Starte	ers:					
TAMU	00 Bowles S	4 Green K	13 Ma	llone J	24 Jones S	32 Patty A
KENT	1 Benton R	5 Green B	11 Wa	alker J	22 Scherr M	25 Adeyeye A
Game Time	ТАМИ		Score	Diff		KENT
10:00	2 BARKER J substitution out					
10:00	13 MALONE J substitution in					
10:00					4 RUSSELL E substitutio	n out
10:00					13 PETTY A substitution	out
10:00					11 WALKER J substitutio	n in
10:00					25 ADEYEYE A substituti	ion in
09:46	24 JONES S 2pt FG in the paint, layup made (7)		38-30	8		
09:46	32 PATTY A assist (1)					
09:31			38-32	6	5 GREEN B 2pt FG in the	e paint, jump shot made (5)
09:31					1 BENTON R assist (2)	
09:08	32 PATTY A 2pt FG in the paint, hook shot missed					
09:08					25 ADEYEYE A defensiv	
09:07	13 MALONE J foul personal (2 - 1)				25 ADEYEYE A foul draw	vn (1)
08:47	4 GREEN K steal (1)				1 BENTON R turnover los	st ball (3)
08:42	4 GREEN K 2pt FG fast break from turnover outsic jump shot made (4)	le the paint,	40-32	8		
08:28					5 GREEN B 3pt FG , jump	o shot missed
08:25	24 JONES S defensive rebound (4)					
08:05	13 MALONE J 2pt FG in the paint, layup made (4)		42-32	10		
08:05	32 PATTY A assist (2)					
07:41					1 BENTON R 2pt FG outs	side the paint, jump shot missed
07:38	24 JONES S defensive rebound (5)					
07:11	00 BOWLES S 3pt FG , jump shot missed					
07:08					25 ADEYEYE A defensiv	e rebound (3)
07:07					11 WALKER J 2pt FG in t	he paint, driving layup blocked
07:07	32 PATTY A block (1)					
07:02	32 PATTY A defensive rebound (11)					
06:41	13 MALONE J 2pt FG in the paint, layup made (6)		44-32	12		
06:32					Timeout 30 Sec	
06:32			Timeou	ut media		
06:32					11 WALKER J substitutio	n out
06:32					25 ADEYEYE A substituti	ion out
06:32					4 RUSSELL E substitutio	n in
06:32					13 PETTY A substitution	in
06:19	4 GREEN K foul personal (1 - 2)				5 GREEN B foul drawn (1	1)
06:04					5 GREEN B 3pt FG , jump	o shot missed
06:01	24 JONES S defensive rebound (6)					
05:54	24 JONES S turnover bad pass (2)				13 PETTY A steal (3)	
05:51	jump ball situation					
05:44			44-35	9	1 BENTON R 3pt FG from	n turnover, jump shot made (11)
05:44					22 SCHERR M assist (1)	
05:21	32 PATTY A 2pt FG outside the paint, jump shot m	nissed				
05:18					5 GREEN B defensive re	bound (1)





Game Time	TAMU	Score	Diff	KENT
05:09		44-37	7	4 RUSSELL E 2pt FG in the paint, driving layup made (4)
05:06		Timeou	ıt media	
05:06	32 PATTY A substitution out			
05:06	2 BARKER J substitution in			
04:49	2 BARKER J foul drawn (2)			13 PETTY A foul shooting (2 - 1)
04:49	2 BARKER J free throw 1 - 2 missed			
04:49	offensive dead ball rebound (1)			
04:49	2 BARKER J free throw 2 - 2 made (12)	45-37	8	
04:33		45-39	6	13 PETTY A 2pt FG in the paint, layup made (10)
04:33			-	5 GREEN B assist (2)
04:15	2 BARKER J 2pt FG outside the paint, step back jump shot missed			
04:13	24 JONES S offensive rebound (7)			
04:13	24 JONES S foul drawn (3)			4 RUSSELL E foul personal (1 - 2)
04:07	4 GREEN K foul drawn (2)			13 PETTY A foul shooting (3 - 3)
04:07	00 BOWLES S substitution out			
04:07	3 HYLTON T substitution in		1	
04:07				13 PETTY A substitution out
04:07				25 ADEYEYE A substitution in
04:07	4 GREEN K free throw 1 - 2 missed			
04:07	offensive dead ball rebound (2)			
04:07	4 GREEN K free throw 2 - 2 missed			
04:05	13 MALONE J offensive rebound (3)			
03:49	4 GREEN K 2pt FG second chance outside the paint, pull up jump shot missed			
03:45	24 JONES S offensive rebound (8)			
03:40	13 MALONE J foul drawn (3)			25 ADEYEYE A foul personal (3 - 4)
03:36	4 GREEN K foul drawn (3)			25 ADEYEYE A foul personal (4 - 5)
03:36				25 ADEYEYE A substitution out
03:36				24 THOMAS Z substitution in
03:36	4 GREEN K free throw 1 - 2 made (5)	46-39	7	
03:36	4 GREEN K free throw 2 - 2 made (6)	47-39	8	
03:28		47-42	5	1 BENTON R 3pt FG , jump shot made (14)
03:28				22 SCHERR M assist (2)
02:55	4 GREEN K foul drawn (4)			1 BENTON R foul shooting (2 - 6)
02:55	4 GREEN K free throw 1 - 3 made (7)	48-42	6	
02:55	4 GREEN K free throw 2 - 3 missed			
02:55	offensive dead ball rebound (3)			
02:55	4 GREEN K free throw 3 - 3 made (8)	49-42	7	
02:46				5 GREEN B 2pt FG outside the paint, jump shot missed
02:43	2 BARKER J defensive rebound (1)			
02:37	4 GREEN K foul offensive (2 - 3)			24 THOMAS Z foul drawn (1)
02:37	4 GREEN K turnover offensive (2)			
02:28				4 RUSSELL E 3pt FG from turnover, jump shot missed
02:23	24 JONES S defensive rebound (9)			
02:19	24 JONES S foul drawn (4)			22 SCHERR M foul shooting (2 - 7)
02:19	4 GREEN K substitution out			
02:19	23 GREEN M substitution in			
02:19				4 RUSSELL E substitution out
02.13		+		11 WALKER J substitution in





Game Time	ТАМИ	Score	Diff	KENT
02:19	24 JONES S free throw 1 - 2 made (8)	50-42	8	
02:19	24 JONES S free throw 2 - 2 made (9)	51-42	9	
02:03				1 BENTON R turnover bad pass (4)
01:50	3 HYLTON T 3pt FG from turnover, jump shot missed			
01:46	3 HYLTON T offensive rebound (3)			
01:34	24 JONES S 3pt FG from turnover second chance, jump shot missed			
01:29	13 MALONE J offensive rebound (4)			
01:29	13 MALONE J 2pt FG from turnover second chance in the paint, layup made (8)	53-42	11	
01:12		53-45	8	22 SCHERR M 3pt FG , jump shot made (5)
01:12				11 WALKER J assist (3)
00:48	24 JONES S 3pt FG , jump shot missed			
00:44	3 HYLTON T offensive rebound (4)			
00:42	3 HYLTON T turnover bad pass (1)			22 SCHERR M steal (3)
00:38				22 SCHERR M 2pt FG from turnover in the paint, driving layup missed
00:36	3 HYLTON T defensive rebound (5)			
00:29	24 JONES S 2pt FG in the paint, layup made (11)	55-45	10	
00:29	23 GREEN M assist (1)			
00:06				5 GREEN B 2pt FG outside the paint, jump shot missed
00:00	24 JONES S defensive rebound (10)			
	ENI	OF PERIOD		
	ТАМ	U 55-45 KEN	г	





Official Basketball Box Score - 3rd Period **Kentucky at Texas A&M** 02/23/23 Reed Arena, Bryan-College Station

2/23/23 Reed Arena, Bryan-College Statio 2022-23 Women's Basketball Game Time: 6:00 PM Game Duration: 1:48 Attendance: 2,795

Officials: Felicia Grinter, Douglas Knight, Timothy Greene

			FG	3P	FT	Re	bou	nds	Fo	uls	ТР	AS	то	ST	Blo	cks	+/-
NO.	Name	Min	M-A	M-A	M-A	OR	DR	тот	PF	FD	IF	A3	10	31	BS	ВА	+/-
25	Adebola Adeyeye F	03:59	0-0	0-0	0-0	0	2	2	2	1	0	0	0	0	0	0	-6
5	Blair Green G	10:00	1-5	0-2	0-0	0	1	1	0	1	2	1	0	0	0	0	-4
11	Jada Walker G	05:47	0-1	0-0	0-0	0	0	0	0	0	0	1	0	0	0	1	-9
22	Maddie Scherr G	10:00	1-2	1-1	0-0	0	0	0	1	0	3	2	0	1	0	0	-4
34	Emma King G	00:00	0-0	0-0	0-0	0	0	0	0	0	0	0	0	0	0	0	0
1	Robyn Benton	10:00	2-3	2-2	0-0	0	0	0	1	0	6	1	2	0	0	0	-4
4	Eniya Russell	04:13	1-2	0-1	0-0	0	0	0	1	0	2	0	0	0	0	0	5
13	Ajae Petty	02:25	1-1	0-0	0-0	0	0	0	2	0	2	0	0	1	0	0	6
24	Zennia Thomas	03:36	0-0	0-0	0-0	0	0	0	0	1	0	0	0	0	0	0	-4
Tean	1	•		•	•	0	0	0			0		0				
Tota	Totals 6-14 3-6 0-							3	7	3	15	5	2	2	0	1	-4
												٦	Fech	nical	Fou	ls::N	ONE

	Shooting By Period												
3 rd	FG%	6-14	42.9%										
	3PT%	3-6	50.0%										
	FT%	0-0	0%										
GM	FG%	6-14	42.9%										
	3PT%	3-6	50.0%										
	FT%	0-0	0.0%										

Dead Ball Rebounds: 0, 0

Texas A&M - 19

FG 3P FT Rebounds Fouls Blocks то TP AS ST +/-OR DR TOT PF FD NO. Name Min M-A M-A M-A BS BA 13 Jada Malone F 10:00 3-3 0-0 0-0 2 0 2 1 1 6 0 0 0 0 0 4 F 32 Aaliyah Patty 04:54 0-2 0-0 0-0 0 1 1 0 0 0 2 0 0 1 0 1 00 Sydney Bowles G 05:53 0-1 0-1 0-0 0 0 0 0 0 0 0 0 0 0 0 0 4 Kay Kay Green G 07:41 1-2 0-0 4-7 0 0 0 2 3 6 0 0 0 1 1 1 2 24 Sahara Jones G 2-4 0-2 2-2 5 7 10:00 2 0 6 0 1 0 0 0 4 2 Janiah Barker 05:06 0-1 0-0 1-2 0 1 1 0 1 1 0 0 0 0 0 3 3 Tineya Hylton 04:07 0-1 0-0 3 0 0 0 0 0-1 2 1 1 0 0 0 4 23 McKinzie Green 02:19 3 0-0 0-0 0-0 0 0 0 0 0 0 1 0 0 0 0 Team 0 0 0 0 0 Totals 6-14 0-4 7-11 6 8 14 3 7 19 3 3 1 0 4 1 Technical Fouls::NONE

Shootii	Shooting By Period												
3 rd FG%	6-14	42.9%											
3PT%	0-4	0.0%											
FT%	7-11	63.6%											
GM FG%	6-14	42.9%											
3PT%	0-4	0.0%											
FT%	7-11	63.6%											

Dead Ball Rebounds: 3, 0

	KENT	TAMU											
Diggoot lood			Points from	KENI	TAMU	Period by Period Scoring							
Biggest lead 0) (1 ³¹ 10:00)	12 (3 rd 6:41)	Turnovers	3	4	-	1st	2nd	3rd	4th	TOT		
Best Scoring Run 5	5(3 rd 5:09)	6(3 rd 6:41)	Paint	6	10								
Lead Changes	()	Second Chance	0	4	KENT	16	14	15	22	67		
Times Tied	()	Fast Breaks	0	2	ТАМИ	01	15	19	19	74		
Time with Lead	00:00	09:46	Bench	10	1	TAMU	21	15	19	19	74		





02/23/23 Reed Arena, Bryan-College Station 2022-23 Women's Basketball

Officials: Felicia Grinter, Douglas Knight, Timothy Greene

Period 4

Quarter Starte	ers:					
TAMU	2 Barker J 3 H	lylton T	13 M	alone J	23 Green M	24 Jones S
KENT	1 Benton R 11	Walker J	13 P	etty A	22 Scherr M	24 Thomas Z
Game Time	ТАМU	S	core	Diff		KENT
10:00					5 GREEN B substitution ou	t
10:00					13 PETTY A substitution in	
09:40	13 MALONE J substitution out					
09:40	32 PATTY A substitution in					
09:35	2 BARKER J 2pt FG outside the paint, jump shot m	issed				
09:32					11 WALKER J defensive re	bound (3)
09:24					24 THOMAS Z 2pt FG in the	e paint, jump shot missed
09:20	32 PATTY A defensive rebound (12)					
09:05	23 GREEN M turnover bad pass (1)				13 PETTY A steal (4)	
08:50		5	5-47	8	1 BENTON R 2pt FG from t (16)	urnover in the paint, jump shot made
08:22	24 JONES S 3pt FG , jump shot made (14)	5	8-47	11		
08:22	23 GREEN M assist (2)					
08:03		5	8-49	9	11 WALKER J 2pt FG in the	e paint, jump shot made (7)
08:03					1 BENTON R assist (3)	
07:40	2 BARKER J foul drawn (3)				24 THOMAS Z foul persona	al (1 - 1)
07:40	3 HYLTON T substitution out					
07:40	23 GREEN M substitution out					
07:40	1 PETTICORD M substitution in					
07:40	4 GREEN K substitution in					
07:40					24 THOMAS Z substitution	out
07:40					5 GREEN B substitution in	
07:23	2 BARKER J 2pt FG in the paint, layup missed					
07:19	4 GREEN K offensive rebound (2)					
07:19	turnover shot clock (13)					
07:11					22 SCHERR M 3pt FG from	n turnover, jump shot missed
07:08	24 JONES S defensive rebound (11)					
07:06	2 BARKER J 2pt FG in the paint, driving layup miss	sed				
07:04					13 PETTY A defensive rebo	ound (6)
07:04	jump ball situation					
06:53		5	8-52	6	1 BENTON R 3pt FG , jump	shot made (19)
06:53					11 WALKER J assist (4)	
06:32	4 GREEN K 2pt FG outside the paint, pull up jump (10)	shot made 6	0-52	8		
06:11					1 BENTON R 2pt FG in the	paint, jump shot missed
06:08	32 PATTY A defensive rebound (13)					
05:53	4 GREEN K turnover out of bounds (3)					
05:44					11 WALKER J 2pt FG from missed	turnover in the paint, jump shot
05:42	defensive rebound (42)					
05:18	1 PETTICORD M turnover bad pass (2)				5 GREEN B steal (1)	
05:11	4 GREEN K steal (2)				11 WALKER J turnover bac	1 pass (2)
05:07	2 BARKER J 2pt FG fast break from turnover in the layup made (14)	paint, driving 6	2-52	10		





02/23/23 Reed Arena, Bryan-College Station 2022-23 Women's Basketball

Come Time	TAMU	C = = # =	D:#	
Game Time 05:07	TAMU 4 GREEN K assist (9)	Score	Diff	KENT
04:59	4 GILLIN (assist (9)	62-54	8	22 SCHERR M 2pt FG outside the paint, jump shot made (7)
04:50	4 GREEN K foul drawn (5)	02-34	0	11 WALKER J foul personal (1 - 2)
04:50		Timeou	t media	
04:50		Inneou		13 PETTY A substitution out
04:50				25 ADEYEYE A substitution in
04:28	4 GREEN K turnover bad pass (4)			5 GREEN B steal (2)
04:17				5 GREEN B turnover bad pass (1)
04:14	24 JONES S 2pt FG fast break from turnover in the paint, driving layup made (16)	64-54	10	
04:14	32 PATTY A assist (3)			
04:04				5 GREEN B 2pt FG outside the paint, jump shot missed
04:01	32 PATTY A defensive rebound (14)			
03:37	1 PETTICORD M 3pt FG , jump shot missed			
03:33				25 ADEYEYE A defensive rebound (4)
03:29	1 PETTICORD M steal (1)			5 GREEN B turnover bad pass (2)
03:09	2 BARKER J 2pt FG from turnover outside the paint, turnaround jump shot made (16)	66-54	12	
03:09	24 JONES S assist (1)			
03:01				Timeout 30 Sec
03:01				5 GREEN B substitution out
03:01				13 PETTY A substitution in
02:46		66-56	10	22 SCHERR M 2pt FG outside the paint, jump shot made (9)
02:46				1 BENTON R assist (4)
02:38	1 PETTICORD M turnover bad pass (3)			1 BENTON R steal (2)
02:28				25 ADEYEYE A 2pt FG from turnover in the paint, layup blocked
02:28	2 BARKER J block (1)			
02:27				offensive rebound (27)
02:27	1 PETTICORD M substitution out			
02:27	23 GREEN M substitution in			
02:21	24 JONES S foul shooting (1 - 1)			22 SCHERR M foul drawn (2)
02:21		66-57	9	22 SCHERR M free throw 1 - 2 made (10)
02:20				22 SCHERR M free throw 2 - 2 missed
02:19	2 BARKER J defensive rebound (2)			
02:08	32 PATTY A foul drawn (3)			1 BENTON R foul shooting (3 - 3)
02:08	32 PATTY A free throw 1 - 2 missed			
02:08	offensive dead ball rebound (4)			
02:08	32 PATTY A free throw 2 - 2 made (12)	67-57	10	
01:59				1 BENTON R 3pt FG , jump shot missed
01:56				13 PETTY A offensive rebound (7)
01:51	2 BARKER J foul shooting (3 - 2)			22 SCHERR M foul drawn (3)
01:51	2 BARKER J substitution out			
01:51	13 MALONE J substitution in			
01:51		67-58	9	22 SCHERR M free throw 1 - 2 made (11)
01:51		67-59	8	22 SCHERR M free throw 2 - 2 made (12)
01:42	4 GREEN K 2pt FG in the paint, driving layup made (12)	69-59	10	
01:24				25 ADEYEYE A 2pt FG in the paint, jump shot missed
01:24	32 PATTY A defensive rebound (15)			
01:24	13 MALONE J foul drawn (4)			13 PETTY A foul personal (4 - 4)





Game Time	ТАМИ	Score	Diff	KENT
01:22	4 GREEN K 2pt FG fast break in the paint, driving layup made (14)	71-59	12	
01:22	32 PATTY A assist (4)			
01:07		71-61	10	1 BENTON R 2pt FG outside the paint, jump shot made (21)
00:56	turnover sec 5 (18)			
00:55				11 WALKER J 3pt FG from turnover, jump shot missed
00:52	defensive rebound (46)			
00:43	24 JONES S 2pt FG in the paint, driving layup made (18)	73-61	12	
00:43	4 GREEN K assist (10)			
00:33		73-64	9	22 SCHERR M 3pt FG , jump shot made (15)
00:31	23 GREEN M foul drawn (2)			25 ADEYEYE A foul personal (5 - 5)
00:31				25 ADEYEYE A substitution out
00:31				24 THOMAS Z substitution in
00:31	23 GREEN M free throw 1 - 2 made (1)	74-64	10	
00:31	23 GREEN M free throw 2 - 2 missed			
00:29				11 WALKER J defensive rebound (4)
00:29				Timeout 60 Sec
00:19		74-67	7	22 SCHERR M 3pt FG , step back jump shot made (18)
00:19				24 THOMAS Z assist (1)
	EN	ID OF GAME		
	ТАМ	U 74-67 KEN	Г	





Official Basketball Box Score - 4th Period Kentucky at Texas A&M 02/23/23 Reed Arena, Bryan-College Station

2022-23 Women's Basketball

Game Time: 6:00 PM Game Duration: 1:48 Attendance: 2,795

Officials: Felicia Grinter, Douglas Knight, Timothy Greene

			FG	3P	FT	Re	Rebounds		Fo	uls	ТР	AS	то	ет	Blo	ocks	+/-
NO.	Name	Min	M-A	M-A	M-A	OR	DR	тот	PF	FD	IF	AS	10	51	BS	BA	+/-
25	Adebola Adeyeye F	04:18	0-2	0-0	0-0	0	1	1	1	0	0	0	0	0	0	1	-1
5	Blair Green G	04:39	0-1	0-0	0-0	0	0	0	0	0	0	0	2	2	0	0	-3
11	Jada Walker G	10:00	1-3	0-1	0-0	0	2	2	1	0	2	1	1	0	0	0	3
22	Maddie Scherr G	10:00	4-5	2-3	3-4	0	0	0	0	2	13	0	0	0	0	0	3
34	Emma King G	00:00	0-0	0-0	0-0	0	0	0	0	0	0	0	0	0	0	0	0
1	Robyn Benton	10:00	3-5	1-2	0-0	0	0	0	1	0	7	2	0	1	0	0	3
13	Ajae Petty	08:11	0-0	0-0	0-0	1	1	2	1	0	0	0	0	1	0	0	7
24	Zennia Thomas	02:52	0-1	0-0	0-0	0	0	0	1	0	0	1	0	0	0	0	3
Team	1					1	0	1			0		0				
Tota	S		8-17	3-6	3-4	2	4	6	5	2	22	4	3	4	0	1	3
	Technical Fouls::NONE												ONE				

	Shooti	ng By P	eriod
4 th	FG%	8-17	47.1%
	3PT%	3-6	50.0%
	FT%	3-4	75%
GM	FG%	8-17	47.1%
	3PT%	3-6	50.0%
	FT%	3-4	75.0%

Dead Ball Rebounds: 0.0

Texas A&M - 19

🔜 LIVESTATS

FG 3P FT Rebounds Fouls Blocks ΤР AS то ST +/-NO. Name Min M-A M-A M-A OR DR TOT PF FD BS BA 02:11 13 Jada Malone F 0-0 0-0 0-0 0 0 0 0 1 0 0 0 0 0 0 -3 F 32 Aaliyah Patty 09:40 0-0 0-0 1-2 0 4 0 2 0 0 -3 4 1 1 0 0 G 00 Sydney Bowles 00:00 0-0 0-0 0-0 0 0 0 0 0 0 0 0 0 0 0 0 4 Kay Kay Green G 07:40 3-3 0-0 0-0 0 6 2 2 0 -2 1 0 1 1 1 0 24 Sahara Jones G 10:00 3-3 1-1 0-0 0 0 7 1 0 -3 1 1 1 0 0 0 2 Janiah Barker 08:09 2-5 0 0 0-0 0-0 0 1 1 1 1 4 0 0 1 0 3 Tineya Hylton 02:20 0-0 0-0 0-0 0 0 0 0 0 0 0 0 0 0 0 -1 Mya Petticord 05:13 0-1 0-1 0-0 0 0 0 2 1 1 0 0 0 0 1 0 0 04:47 23 McKinzie Green 0-0 0-0 1-2 0 0 0 0 1 1 1 1 0 0 0 -4 Team 2 2 0 2 0 Totals 8-12 1-2 2-4 1 8 9 2 5 19 6 7 2 0 -3 1

	Shooti	ng By P	eriod
4 th	FG%	8-12	66.7%
	3PT%	1-2	50.0%
	FT%	2-4	50%
GM	FG%	8-12	66.7%
	3PT%	1-2	50.0%
	FT%	2-4	50.0%

Dead Ball Rebounds: 1,0

	KENT	TAMU			· · · · · · · · ·								
		-		KENT	TAMU	Period by Period Se					coring		
	, ,	12 (4 th 3:09)	Turnovers	3	6						TOT		
Best Scoring Run	5(4 th 6:53)	4(4 th 5:07)	Paint	4	10		10		45	~~~	07		
Lead Changes	(C	Second Chance	3	0	KENT	16	14	15	22	67		
Times Tied	(C	Fast Breaks	0	6	ТАМИ	01	15	19	19	74		
Time with Lead	00:00	09:35	Bench	7	5	TAMU	21	10	19	19	74		

Technical Fouls::NONE



Official Basketball Box Score - Second Half **Kentucky at Texas A&M** 02/23/23 Reed Arena, Bryan-College Station

2/23/23 Reed Arena, Bryan-College Static 2022-23 Women's Basketball

Officials: Felicia Grinter, Douglas Knight, Timothy Greene

			FG	3P	FT	Re	ebou	Inds	Fo	uls	ТР	AS	то	ет	Blo	cks	+/-
NO.	Name	Min	M-A	M-A	M-A	OR	DR	тот	PF	FD	IF	AS	10	31	BS	BA	+/-
25	Adebola Adeyeye F	08:17	0-2	0-0	0-0	0	3	3	3	1	0	0	0	0	0	1	-7
5	Blair Green G	14:39	1-6	0-2	0-0	0	1	1	0	1	2	1	2	2	0	0	-7
11	Jada Walker G	15:47	1-4	0-1	0-0	0	2	2	1	0	2	2	1	0	0	1	-6
22	Maddie Scherr G	20:00	5-7	3-4	3-4	0	0	0	1	2	16	2	0	1	0	0	-1
34	Emma King G	00:00	0-0	0-0	0-0	0	0	0	0	0	0	0	0	0	0	0	0
1	Robyn Benton	20:00	5-8	3-4	0-0	0	0	0	2	0	13	3	2	1	0	0	-1
4	Eniya Russell	04:13	1-2	0-1	0-0	0	0	0	1	0	2	0	0	0	0	0	5
13	Ajae Petty	10:36	1-1	0-0	0-0	1	1	2	3	0	2	0	0	2	0	0	13
24	Zennia Thomas	06:28	0-1	0-0	0-0	0	0	0	1	1	0	1	0	0	0	0	-1
Tear	n					1	0	1			0		0				
Tota	ls		14-31	6-12	3-4	2	7	9	12	5	37	9	5	6	0	2	-1
												-			-		~

Shooting By Period													
3 rd	FG%	6-14	42.9%										
	3PT%	3-6	50.0%										
	FT%	0-0	0%										
4 th	FG%	8-17	47.1%										
	3PT%	3-6	50.0%										
	FT%	3-4	75%										
GM	FG%	14-31	45.2%										
	3PT%	6-12	50.0%										
	FT%	3-4	75.0%										

Dead Ball Rebounds: 0, 0

Texas A&M - 38

FG 3P FT Rebounds Fouls Blocks AS ST TΡ то +/-OR DR TOT NO. Name Min M-A M-A M-A PF FD BS BA 13 Jada Malone F 12:11 3-3 0-0 0-0 2 0 2 1 2 6 0 0 0 0 1 0 F 32 Aaliyah Patty 14:34 0-2 0-0 1-2 0 5 5 0 1 1 4 0 0 1 0 -2 00 Sydney Bowles G 05:53 0-0 0 0 0 0 0 0 0 0 0 0-1 0-1 0 0 0 4 Kay Kay Green G 15:21 4-5 0-0 4-7 0 2 4 12 2 3 2 0 0 -1 1 1 24 Sahara Jones 20:00 5-7 2 13 G 1-3 2-2 2 6 8 1 1 1 0 0 0 1 2 Janiah Barker 13:15 2-6 0-0 1-2 0 2 2 1 2 5 0 0 0 1 0 3 Tineya Hylton 2 3 0 0 0 0 0 0 3 3 06:27 0-1 0-1 0-0 1 1 0 2 23 McKinzie Green 07:06 0-0 0-0 1-2 0 0 0 0 1 1 1 0 0 0 -1 0 0 2 1 Mya Petticord 05:13 0-1 0-1 0-0 0 0 0 0 0 1 0 0 1 Геат 0 2 2 0 2 14-26 Totals 23 38 1-6 9-15 7 16 5 12 9 10 3 2 0 1

Technical	Fouls::NONE	
1 COI III Oui		

Shooti	ng By Pe	eriod
3 rd FG%	6-14	42.9%
3PT%	0-4	0.0%
FT%	7-11	63.6%
4 th FG%	8-12	66.7%
3PT%	1-2	50.0%
FT%	2-4	50%
GM FG%	14-26	53.8%
3PT%	1-6	16.7%
FT%	9-15	60.0%

Dead Ball Rebounds: 4, 0

	KENT	TAMU									
Dimment land		-		KENT	TAMU	Period by Period S					ring
	, ,	12 (3 rd 6:41)	Turnovers	6	10		1st	2nd	3rd	4th	TOT
Best Scoring Run	5(3 rd 5:09)	6(3 rd 6:41)	Paint	10	20						
Lead Changes	(0	Second Chance	3	4	KENT	16	14	15	22	67
Times Tied		0	Fast Breaks	0	8	ТАМИ	01	15	19	19	74
Time with Lead	00:00	19:46	Bench	17	6	IAMU	21	15	19	19	/4

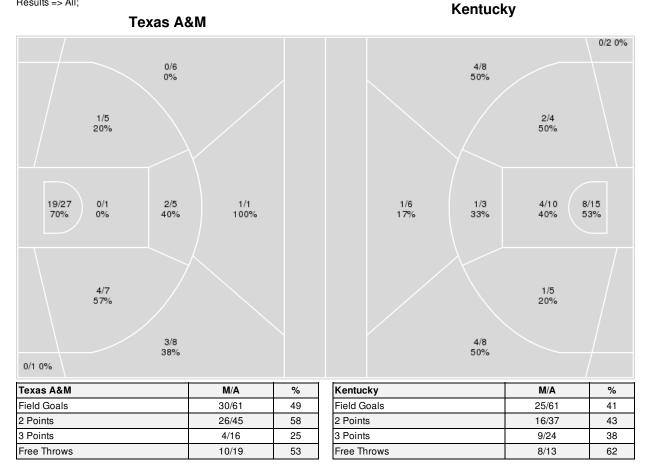
Times Tied 0 Fime with Lead 00:00 19:46

Technical Fouls::NONE





{ Players => 00, 1, 2, 3, 4, 13, 14, 21, 23, 24, 32, 44; } FG Types => All; FG Types => All; } FG Types => All; Results => All; All; Players => All; All; Players => All; Play Results => All;







2022-23 Women's Basketball

Officials: Felicia Grinter, Douglas Knight, Timothy Greene

Kentucky

No	Nomo	Name Mins		Score		Point	s Diff	Points	per Min	Ass	sists	Rebounds		Steals		Turn	overs
NO	Name	On	Off	On	Off	On	Off	On	Off	On	Off	On	Off	On	Off	On	Off
1	Robyn Benton	34:01	05:59	57 - 63	10 - 11	-6	-1	1.68	1.67	14	3	23	6	10	1	10	2
4	Eniya Russell	12:37	27:23	24 - 16	43 - 58	8	-15	1.90	1.57	7	10	9	20	5	6	4	8
5	Blair Green	25:36	14:24	40 - 49	27 - 25	-9	2	1.56	1.88	12	5	17	12	7	4	8	4
11	Jada Walker	31:55	08:05	47 - 63	20 - 11	-16	9	1.47	2.47	11	6	24	5	8	3	10	2
13	Ajae Petty	27:08	12:52	52 - 46	15 - 28	6	-13	1.92	1.17	12	5	22	7	9	2	8	4
20	Amiya Jenkins	02:23	37:37	3 - 4	64 - 70	-1	-6	1.26	1.70	1	16	1	28	1	10	1	11
22	Maddie Scherr	38:20	01:40	64 - 72	3 - 2	-8	1	1.67	1.80	16	1	28	1	10	1	12	0
24	Zennia Thomas	06:28	33:32	13 - 14	54 - 60	-1	-6	2.01	1.61	4	13	2	27	2	9	1	11
25	Adebola Adeyeye	12:53	27:07	20 - 27	47 - 47	-7	0	1.55	1.73	4	13	10	19	2	9	4	8
34	Emma King	08:39	31:21	15 - 16	52 - 58	-1	-6	1.73	1.66	4	13	9	20	1	10	2	10

Texas A&M

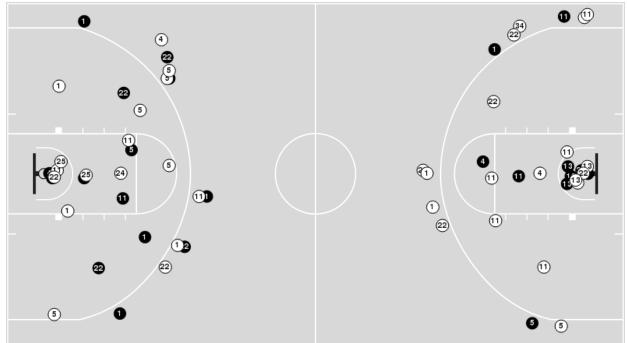
No	Name	Mi	ns	Sc	ore	Point	s Diff	Points	per Min	Ass	sists	Rebo	ounds	Ste	als	Turn	overs
NU	Name	On	Off	On	Off	On	Off	On	Off	On	Off	On	Off	On	Off	On	Off
00	Sydney Bowles	21:52	18:08	35 - 33	39 - 34	2	5	1.60	2.15	10	9	23	23	3	2	9	9
1	Mya Petticord	11:51	28:09	16 - 16	58 - 51	0	7	1.35	2.06	6	13	9	37	3	2	7	11
2	Janiah Barker	22:27	17:33	39 - 32	35 - 35	7	0	1.74	1.99	11	8	26	20	3	2	13	5
3	Tineya Hylton	11:02	28:58	23 - 16	51 - 51	7	0	2.08	1.76	4	15	15	31	0	5	3	15
4	Kay Kay Green	30:46	09:14	55 - 54	19 - 13	1	6	1.79	2.06	15	4	35	11	5	0	16	2
13	Jada Malone	24:37	15:23	48 - 43	26 - 24	5	2	1.95	1.69	11	8	31	15	1	4	7	11
21	Eriny Kindred	03:25	36:35	4 - 5	70 - 62	-1	8	1.17	1.91	1	18	3	43	1	4	1	17
23	McKinzie Green	11:41	28:19	27 - 24	47 - 43	3	4	2.31	1.66	6	13	14	32	0	5	3	15
24	Sahara Jones	32:48	07:12	66 - 58	8 - 9	8	-1	2.01	1.11	16	3	42	4	4	1	16	2
32	Aaliyah Patty	29:31	10:29	57 - 54	17 - 13	3	4	1.93	1.62	15	4	32	14	5	0	15	3



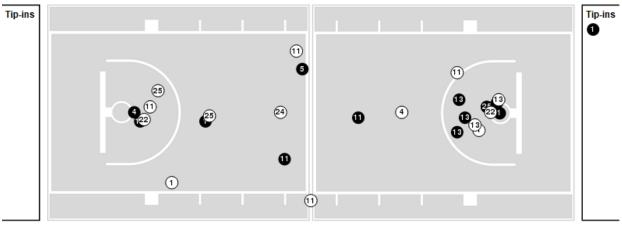


Players => AllFG Types=>AllResults=>All Kentucky





Blow Up Chart



N Made	ΝM	issed
--------	----	-------

N - Player Number

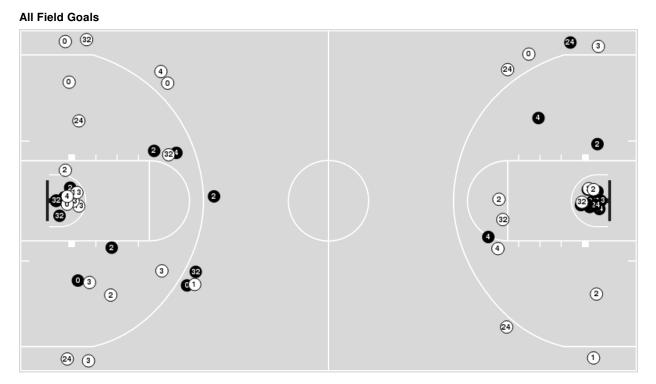
Kentucky	M/A	%	Kentucky	M/A	%
Field Goals	25/61	41	Points in the Paint	24 (12 / 25)	48
2 Points	16/37	43	Fast Break Points	5 (2/2)	100
3 Points	9/24	38	Second Chance Points	9 (7/11)	64
Free Throws	8/13	62	Effective FG%	48	•



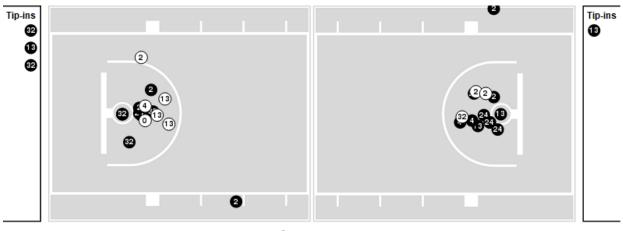


Players => 00, 1, 2, 3, 4, 13, 14, 21, 23, 24, 32, 44FG Types=>AllResults=>All









Nade (N) Missed N - Player Number

Texas A&M M/A Texas A&M % M/A % Field Goals 30/61 49 Points in the Paint 38 (19 / 28) 68 2 Points 26/45 58 Fast Break Points 100 11 (5/5) 12 (7/16) 3 Points Second Chance Points 4/16 25 44 Free Throws 10/19 53 Effective FG% 52





Kentucky												
Lineup	Quarter On	Time On	Quarter Off	Time Off	Time on Court	Score	Score Diff	Reb	Stl	Tov	Ass	PPP
5- Green B/ 11- Walker J/ 22- Scherr M/ 25- Adeyeye A/ 34- King E/	1	10:00	1	07:28	02:32	5-4	1	2	0	0	1	1.2500
4- Russell E/ 5- Green B/ 11- Walker J/ 22- Scherr M/ 25- Adeyeye A/	1	07:28	1	06:32	00:56	2-2	0	2	0	0	1	1.0000
4- Russell E/ 5- Green B/ 11- Walker J/ 13- Petty A/ 22- Scherr M/	1	06:32	1	05:41	00:51	0-3	-3	1	0	2	0	0.0000
4- Russell E/ 5- Green B/ 11- Walker J/ 13- Petty A/ 20- Jenkins A/	1	05:41	1	04:01	01:40	3-2	1	1	1	0	1	0.8721
1- Benton R/ 5- Green B/ 11- Walker J/ 13- Petty A/ 22- Scherr M/	1	04:01	1	03:03	00:58	0-0	0	2	0	0	0	0.0000
1- Benton R/ 5- Green B/ 13- Petty A/ 22- Scherr M/ 34- King E/	1	03:03	1	02:30	00:33	2-0	2	1	0	0	1	1.0638
1- Benton R/ 13- Petty A/ 22- Scherr M/ 25- Adeyeye A/ 34- King E/	1	02:30	1	01:22	01:08	1-2	-1	1	0	1	0	0.5319
1- Benton R/ 5- Green B/ 13- Petty A/ 22- Scherr M/ 34- King E/	1	01:22	1	00:42	00:39	3-4	-1	2	0	0	1	1.5000
1- Benton R/4- Russell E/11- Walker J/13- Petty A/22- Scherr M/	1	00:42	2	07:18	03:25	5-4	1	4	1	1	1	1.0246
1- Benton R/11- Walker J/13- Petty A/20- Jenkins A/22- Scherr M/	2	07:18	2	06:35	00:43	0-2	-2	0	0	1	0	0.0000
1-Benton R/11-Walker J/13-Petty A/22-Scherr M/34-King E/	2	06:35	2	02:48	03:47	4-6	-2	3	1	1	1	0.8000
1- Benton R/ 5- Green B/ 11- Walker J/ 13- Petty A/ 22- Scherr M/	2	02:48	2	01:32	01:16	1-7	-6	1	0	0	0	0.3472
1-Benton R/4-Russell E/5-Green B/13-Petty A/22-Scherr M/	2	01:32	3	10:00	01:32	4-0	4	0	2	1	1	1.3333
1- Benton R/ 5- Green B/ 11- Walker J/ 22- Scherr M/ 25- Adeyeye A/	3	10:00	3	06:32	03:28	2-8	-6	2	0	1	1	0.4000
1-Benton R/4-Russell E/5-Green B/13-Petty A/22-Scherr M/	3	06:32	3	04:07	02:25	7-1	6	1	1	0	2	1.7500
1- Benton R/ 4- Russell E/ 5- Green B/ 22- Scherr M/ 25- Adeyeye A/	3	04:07	3	03:36	00:31	0-0	0	0	0	0	0	0.0000
1- Benton R/ 4- Russell E/ 5- Green B/ 22- Scherr M/ 24- Thomas Z/	3	03:36	3	02:19	01:17	3-4	-1	0	0	0	1	1.0000
1- Benton R/ 5- Green B/ 11- Walker J/ 22- Scherr M/ 24- Thomas Z/	3	02:19	4	10:00	02:19	3-6	-3	0	1	1	1	0.7500
1- Benton R/11- Walker J/13- Petty A/22- Scherr M/24- Thomas Z/	4	10:00	4	07:40	02:20	4-3	1	1	1	0	1	1.3333
1- Benton R/ 5- Green B/ 11- Walker J/ 13- Petty A/ 22- Scherr M/	4	07:40	4	04:50	02:50	5-4	1	1	1	1	1	0.8333
1- Benton R/ 5- Green B/ 11- Walker J/ 22- Scherr M/ 25- Adeyeye A/	4	04:50	4	03:01	01:49	0-4	-4	1	1	2	0	0.0000
1- Benton R/ 11- Walker J/ 13- Petty A/ 22- Scherr M/ 25- Adeyeye A/	4	03:01	4	00:31	02:29	10-7	3	2	1	0	1	1.4793
1- Benton R/11- Walker J/13- Petty A/22- Scherr M/24- Thomas Z/	4	00:31	4	00:00	00:32	3-1	2	1	0	0	1	3.0000





Texas A&M

Lineup	Quarter On	Time On	Quarter Off	Time Off	Time on Court	Score	Score Diff	Reb	Stl	Tov	Ass	PPP
00- Bowles S/ 4- Green K/ 13- Malone J/ 24- Jones S/ 32- Patty A/	1	10:00	1	06:32	03:28	6-7	-1	7	0	1	1	0.8065
00- Bowles S/ 2- Barker J/ 4- Green K/ 24- Jones S/ 32- Patty A/	1	06:32	1	05:11	01:21	3-2	1	1	1	2	1	0.8721
00- Bowles S/ 2- Barker J/ 13- Malone J/ 24- Jones S/ 32- Patty A/	1	05:11	1	05:11	00:00	0-0	0	0	0	0	0	0.0000
00- Bowles S/ 2- Barker J/ 4- Green K/ 13- Malone J/ 24- Jones S/	1	05:11	1	04:01	01:10	2-1	1	2	0	1	1	0.6667
2- Barker J/ 3- Hylton T/ 13- Malone J/ 23- Green M/ 24- Jones S/	1	04:01	1	03:03	00:58	0-0	0	1	0	0	0	0.0000
3- Hylton T/ 13- Malone J/ 23- Green M/ 24- Jones S/ 32- Patty A/	1	03:03	1	00:42	02:20	6-6	0	3	0	0	1	0.9317
3- Hylton T/ 21- Kindred E/ 23- Green M/ 24- Jones S/ 32- Patty A/	1	00:42	2	10:00	00:43	4-0	4	1	0	0	1	2.7778
00- Bowles S/ 3- Hylton T/ 21- Kindred E/ 23- Green M/ 32- Patty A/	2	10:00	2	09:26	00:34	0-0	0	0	0	0	0	0.0000
00- Bowles S/ 1- Petticord M/ 4- Green K/ 21- Kindred E/ 32- Patty A/	2	09:26	2	07:18	02:08	0-5	-5	2	1	1	0	0.0000
00- Bowles S/ 1- Petticord M/ 4- Green K/ 13- Malone J/ 32- Patty A/	2	07:18	2	05:43	01:35	4-0	4	1	0	1	1	1.3333
00- Bowles S/ 1- Petticord M/ 2- Barker J/ 4- Green K/ 13- Malone J/	2	05:43	2	02:48	02:55	4-4	0	1	0	0	2	1.3333
00- Bowles S/ 2- Barker J/ 4- Green K/ 24- Jones S/ 32- Patty A/	2	02:48	3	10:00	02:48	7-5	2	4	0	2	2	1.1667
00- Bowles S/ 4- Green K/ 13- Malone J/ 24- Jones S/ 32- Patty A/	3	10:00	3	05:06	04:54	8-7	1	4	1	1	2	1.0000
00- Bowles S/ 2- Barker J/ 4- Green K/ 13- Malone J/ 24- Jones S/	3	05:06	3	04:07	00:59	1-2	-1	1	0	0	0	1.1364
2- Barker J/ 3- Hylton T/ 4- Green K/ 13- Malone J/ 24- Jones S/	3	04:07	3	02:19	01:48	4-3	1	4	0	1	0	1.2987
2- Barker J/ 3- Hylton T/ 13- Malone J/ 23- Green M/ 24- Jones S/	3	02:19	4	09:40	02:39	6-3	3	5	0	1	1	1.5464
2- Barker J/ 3- Hylton T/ 23- Green M/ 24- Jones S/ 32- Patty A/	4	09:40	4	07:40	02:00	3-4	-1	1	0	1	1	1.0000
1- Petticord M/ 2- Barker J/ 4- Green K/ 24- Jones S/ 32- Patty A/	4	07:40	4	02:27	05:13	8-7	1	5	2	5	3	0.7273
2- Barker J/ 4- Green K/ 23- Green M/ 24- Jones S/ 32- Patty A/	4	02:27	4	01:51	00:36	1-1	0	1	0	0	0	1.1364
4- Green K/ 13- Malone J/ 23- Green M/ 24- Jones S/ 32- Patty A/	4	01:51	4	00:00	01:51	7-10	-3	2	0	1	2	1.4344





Lineup	Time	Score	Score Diff	Pts/Min	Reb	Stl	Tov	Ass	PPP
1- Benton R/ 5- Green B/ 11- Walker J/ 22- Scherr M/ 25- Adeyeye A/	05:17	2-12	-10	0.3785	3	1	3	1	0.2500
1- Benton R/ 5- Green B/ 11- Walker J/ 13- Petty A/ 22- Scherr M/	05:04	6-11	-5	1.1842	4	1	1	1	0.6073
1- Benton R/ 4- Russell E/ 5- Green B/ 13- Petty A/ 22- Scherr M/	03:57	11-1	10	2.7848	1	3	1	3	1.5714
1- Benton R/ 11- Walker J/ 13- Petty A/ 22- Scherr M/ 34- King E/	03:47	4-6	-2	1.0573	3	1	1	1	0.8000
1-Benton R/4-Russell E/11-Walker J/13-Petty A/22-Scherr M/	03:25	5-4	1	1.4634	4	1	1	1	1.0246
1- Benton R/ 11- Walker J/ 13- Petty A/ 22- Scherr M/ 24- Thomas Z/	02:52	7-4	3	2.4419	2	1	0	2	1.7500
5- Green B/ 11- Walker J/ 22- Scherr M/ 25- Adeyeye A/ 34- King E/	02:32	5-4	1	1.9737	2	0	0	1	1.2500
1- Benton R/ 11- Walker J/ 13- Petty A/ 22- Scherr M/ 25- Adeyeye A/	02:29	10-7	3	4.0268	2	1	0	1	1.4793
1- Benton R/ 5- Green B/ 11- Walker J/ 22- Scherr M/ 24- Thomas Z/	02:19	3-6	-3	1.2950	0	1	1	1	0.7500
4- Russell E/ 5- Green B/ 11- Walker J/ 13- Petty A/ 20- Jenkins A/	01:40	3-2	1	1.8000	1	1	0	1	0.8721
1- Benton R/ 4- Russell E/ 5- Green B/ 22- Scherr M/ 24- Thomas Z/	01:17	3-4	-1	2.3377	0	0	0	1	1.0000
1- Benton R/ 5- Green B/ 13- Petty A/ 22- Scherr M/ 34- King E/	01:12	5-4	1	4.1667	3	0	0	2	1.2887
1- Benton R/ 13- Petty A/ 22- Scherr M/ 25- Adeyeye A/ 34- King E/	01:08	1-2	-1	0.8824	1	0	1	0	0.5319
4- Russell E/ 5- Green B/ 11- Walker J/ 22- Scherr M/ 25- Adeyeye A/	00:56	2-2	0	2.1429	2	0	0	1	1.0000
4- Russell E/ 5- Green B/ 11- Walker J/ 13- Petty A/ 22- Scherr M/	00:51	0-3	-3	0.0000	1	0	2	0	0.0000
1- Benton R/11- Walker J/13- Petty A/20- Jenkins A/22- Scherr M/	00:43	0-2	-2	0.0000	0	0	1	0	0.0000
1-Benton R/4-Russell E/5-Green B/22-Scherr M/25-Adeyeye A/	00:31	0-0	0	0.0000	0	0	0	0	0.0000





Texas A&M

Lineup	Time	Score	Score Diff	Pts/Min	Reb	Stl	Tov	Ass	PPP
00- Bowles S/ 4- Green K/ 13- Malone J/ 24- Jones S/ 32- Patty A/	08:22	14-14	0	1.6733	11	1	2	3	0.9067
1- Petticord M/ 2- Barker J/ 4- Green K/ 24- Jones S/ 32- Patty A/	05:13	8-7	1	1.5335	5	2	5	3	0.7273
00- Bowles S/ 2- Barker J/ 4- Green K/ 24- Jones S/ 32- Patty A/	04:09	10-7	3	2.4096	5	1	4	3	1.0593
2- Barker J/ 3- Hylton T/ 13- Malone J/ 23- Green M/ 24- Jones S/	03:37	6-3	3	1.6590	6	0	1	1	1.2295
00- Bowles S/ 1- Petticord M/ 2- Barker J/ 4- Green K/ 13- Malone J/	02:55	4-4	0	1.3714	1	0	0	2	1.3333
3- Hylton T/ 13- Malone J/ 23- Green M/ 24- Jones S/ 32- Patty A/	02:20	6-6	0	2.5714	3	0	0	1	0.9317
00- Bowles S/ 2- Barker J/ 4- Green K/ 13- Malone J/ 24- Jones S/	02:09	3-3	0	1.3953	3	0	1	1	0.7732
00- Bowles S/ 1- Petticord M/ 4- Green K/ 21- Kindred E/ 32- Patty A/	02:08	0-5	-5	0.0000	2	1	1	0	0.0000
2- Barker J/ 3- Hylton T/ 23- Green M/ 24- Jones S/ 32- Patty A/	02:00	3-4	-1	1.5000	1	0	1	1	1.0000
4- Green K/ 13- Malone J/ 23- Green M/ 24- Jones S/ 32- Patty A/	01:51	7-10	-3	3.7838	2	0	1	2	1.4344
2- Barker J/ 3- Hylton T/ 4- Green K/ 13- Malone J/ 24- Jones S/	01:48	4-3	1	2.2222	4	0	1	0	1.2987
00- Bowles S/ 1- Petticord M/ 4- Green K/ 13- Malone J/ 32- Patty A/	01:35	4-0	4	2.5263	1	0	1	1	1.3333
3- Hylton T/21- Kindred E/23- Green M/24- Jones S/32- Patty A/	00:43	4-0	4	5.5814	1	0	0	1	2.7778
2- Barker J/ 4- Green K/ 23- Green M/ 24- Jones S/ 32- Patty A/	00:36	1-1	0	1.6667	1	0	0	0	1.1364
00- Bowles S/ 3- Hylton T/ 21- Kindred E/ 23- Green M/ 32- Patty A/	00:34	0-0	0	0.0000	0	0	0	0	0.0000
00- Bowles S/ 2- Barker J/ 13- Malone J/ 24- Jones S/ 32- Patty A/	00:00	0-0	0	NaN	0	0	0	0	0.0000

