



# Kentucky Wildcats vs. Tennessee Lady Volunteers

February 26 at 2 p.m. ET
Memorial Coliseum (8,000) in Lexington, Ky.

UK Athletics Communication and Public Relations  $\cdot$  (859) 396-0368  $\cdot$  UKathletics.com Cami Moore  $\cdot$  (859) 396-0368  $\cdot$  camiranmoore@uky.edu



Analyst: Tamika Catchings

Radio - UK Sports Network PBP: Darren Headrick 630AM WLAP (Lexington) **Live Stats** kentuckystats.com

Tickets (home games) UKathletics.com/tickets Reserved - \$10 General Admission - \$8 Kids/Seniors - \$5

Follow the Cats
Twitter: @KentuckyWBB
Instagram: @KentuckyWBB
Facebook: /KentuckyWBB

# **2022-23 KENTUCKY SCHEDULE**

	LOLL LUNCH	IN JUIL DOLL	
Novemb	er		
2	PIKEVILLE (EXH)		W, 93-45
7	RADFORD	SEC NETWORK+	W, 82-78
11	MOREHEAD STATE	SEC NETWORK+	W, 73-48
13	COASTAL CAROLINA	SEC NETWORK+	W, 79-53
17	BELLARMINE	SEC NETWORK+	W, 63-45
21			
23	vs. #14/14 Virginia Tech^	FloHoops	L, 82-74
23	vs. Dayton^	FloHoops	W, 70-44
Decembe			
4	UNC-GREENSBORO	SEC NETWORK+	W, 82-56
7	at Minnesota	Big Ten Network+	W, 80-74
11	RV/#24 LOUISVILLE	ESPN	L, 86-72
16	MURRAY STATE	SEC NETWORK	L, 51-44
18	NR/RV FGCU	SEC NETWORK+	L, 69-63
21	OHIO UNIVERSITY	SEC NETWORK+	W, 95-86
29	at Missouri*	SEC Network	L, 74-71
January			
1	#24/23 ARKANSAS*	SEC NETWORK+	L, 71-50
5	at Georgia*	SEC Network	L, 64-60
8	#7/6 LSU*	SEC NETWORK+	L, 67-48
12	#1/1 SOUTH CAROLINA*	SEC NETWORK+	L, 95-66
15	at Florida*	SEC Network	W, 81-75
22	at Mississippi State*	SEC Network	L, 77-76
26	AUBURN*	SEC NETWORK+	L, 71-68
29	MISSOURI*	SEC NETWORK	W, 77-54
23	WIISSOOKI	JLC IVET WORK	VV, 77 34
February	,		
2	at #1/1 South Carolina*	SEC Network	L, 87-69
9	ALABAMA*	SEC NETWORK+	L, 87-09 L, <b>72-65</b>
13	at Ole Miss*		
		SEC Network	L, 74-52
16	GEORGIA*	SEC NETWORK+	L, 50-40
19	at Vanderbilt*	SEC Network+	L, 79-57
23	at Texas A&M*	SEC Network	L, 74-67
26	RV/NR TENNESSEE*	SEC NETWORK	2 P.M.
March			
1-5	SEC Tournament	SEC Network	
15-16	NCAA First Four		
17-20	NCAA First, Second Rounds		
24-27	NCAA Regionals		
31	NCAA Final Four		
April			
2	NCAA Championship		
	·		

# All time in ET

**BOLD / ALL CAPS** – Home game

^ - Baha Mar Hoops Pink Flamingo Championship

\* - SEC game



**Record:** 10-17, 2-13 SEC

Home: 7-9 | Away: 2-7 | Neutral: 1-1 Ranking: NR (AP) / NR (Coaches) Last Game: def. by Texas A&M (A), 74-67 Head Coach: Kyra Elzy (Tennessee, '99/'01) Overall: 47-38 (.553) (Third Season) at UK: 47-38 (.553) (Third Season)



Record: 20-10, 12-3 SEC

Home: 14-4 | Away: 5-4 | Neutral: 1-2 Ranking: RV (AP) / NR (Coaches) Last Game: def. by No. 1/1 USC (H), 73-60 Head Coach: Kellie Harper (Tennessee, '99) Overall: 368-245 (.600) (19th Season)

at UT: 83-37 (.692) (Fourth Season)

# **QUICK FACTS**

- The University of Kentucky women's basketball team is in its 49th season in 2022-23, holding an 892-586 (.604) overall record.
- Kentucky will square off against Tennessee on Sunday, Feb. 26 at 2 p.m. ET in Memorial Coliseum on SEC Network, its last regular-season game of the season.
- Three Wildcats will go through the Senior Day ceremony, including super seniors Adebola Adeyeye, Robyn Benton and Blair Green.
- Benton has a degree in broadcast journalism and a minor in communications. She is currently working on a master's in business administration. Adeyeye has a degree (from Buffalo) in social science interdisciplinary with a concentration in early childhood development. She is currently working on a health coaching graduate certificate. Green has two degrees in both kinesiology and human communications. She is currently working on a high performance training certificate.
- Kentucky is coming off a loss at Texas A&M last Thursday, 74-67, despite the Cats hitting nine shots from long range and leading the Aggies in turnovers forced, points off turnovers and bench points.
- Green was named to the 2022-23 SEC Community Service Team last Wednesday. Meanwhile, assistant coach Amber Smith was selected to the inaugural WBCA Next Generation Institute last Tuesday.
- Benton is fifth in the league in points per game (16.6), while she is sixth in the league in points per game in conference action (17.1).
- Two Wildcats are leading the league in FT% (minimum 2.5 made per game), with Benton in first on 83.0% (93-112) and Jada Walker in second on 83.0% (73-88).
- Walker is second the conference in steals (64) and ranked second in the conference in steals per game (2.4).
- Despite sitting out the last two-and-a-half games, Maddie Scherr is one of only two players in the Southeastern Conference that has at least 105 assists (109) and 50 steals (54).
- Kentucky, the youngest team in the league with 10 newcomers, including six freshmen, have been so close, holding at least a 10-point lead in five of its 13 Southeastern Conference losses this season, and the Cats have lost by seven points or less in six of their 13 SEC losses in 2022-23.
- The Wildcats are coming off a historical run last season, claiming the 2022 SEC Women's Basketball Tournament title when, defeating No. 1 South Carolina, 64-62, at Bridgestone Arena in Nashville, Tennessee, last March.





# **2022-23 KENTUCKY ROSTER**

NUMERICAL						
No.	Name	Pos.	CI.	Ht.	Hometown / High School / Previous College	
0	Tionna Herron	C	6-4	Fr.	Desoto, Texas / Desoto High School	
1	Robyn Benton	G	5-9	Gr.	Conyers, Ga. / Greater Atl. Christian Aca. / Auburn	
2	Saniah Tyler	G	5-6	Fr.	Florissant, Mo. / Incarnate Word Academy	
3	Kennedy Cambridge	G	5-8	Fr.	Nashville, Tenn. / Ensworth HS	
4	Eniya Russell	G	6-1	Jr.	Baltimore, Md. / Saint Vincent Pallotti HS / S. Carolina	
5	Blair Green	G	6-2	Gr.	Harlan County, Ky. / Harlan County HS	
11	Jada Walker	G	5-7	So.	Richmond, Va. / Henrico HS	
13	Ajae Petty	F	6-3	Jr.	Baltimore, Md. / Baltimore Polytechnic Inst. / LSU	
20	Amiya Jenkins	G	5-10	Fr.	Lawrenceburg, Ky. / Anderson County HS	
21	Nyah Leveretter	F	6-3	Jr.	Blythewood, S.C. / Westwood HS	
22	Maddie Scherr	G	5-11	Jr.	Florence, Ky. / Ryle HS / Oregon	
23	Cassidy Rowe	G	5-6	Fr.	Virgie, Ky. / Shelby Valley HS	
24	Zennia Thomas	F	6-2	Fr.	Lyndhurst, Ohio / Warrensville Heights HS	
25	Adebola Adeyeye	F	6-2	Gr.	Brampton, Ontario / The Rock School / Buffalo	
34	Emma King	G	5-10	Sr.	Stanford, Ky. / Lincoln County HS	

ALPHABETICAL						
No.	Name	Pos.	CI.	Ht.	Hometown / High School / Previous College	
25	Adebola Adeyeye	F	6-2	Gr.	Brampton, Ontario / The Rock School / Buffalo	
1	Robyn Benton	G	5-9	Gr.	Conyers, Ga. / Greater Atl. Christian Aca. / Auburn	
3	Kennedy Cambridge	G	5-8	Fr.	Nashville, Tenn. / Ensworth HS	
5	Blair Green	G	6-2	Gr.	Harlan County, Ky. / Harlan County HS	
0	Tionna Herron	C	6-4	Fr.	Desoto, Texas / Desoto High School	
20	Amiya Jenkins	G	5-10	Fr.	Lawrenceburg, Ky. / Anderson County HS	
34	Emma King	G	5-10	Sr.	Stanford, Ky. / Lincoln County HS	
21	Nyah Leveretter	F	6-3	Jr.	Blythewood, S.C. / Westwood HS	
13	Ajae Petty	F	6-3	Jr.	Baltimore, Md. / Baltimore Polytechnic Inst. / LSU	
23	Cassidy Rowe	G	5-6	Fr.	Virgie, Ky. / Shelby Valley HS	
4	Eniya Russell	G	6-1	Jr.	Baltimore, Md. / Saint Vincent Pallotti HS / S. Carolina	
22	Maddie Scherr	G	5-11	Jr.	Florence, Ky. / Ryle HS / Oregon	
24	Zennia Thomas	F	6-2	Fr.	Lyndhurst, Ohio / Warrensville Heights HS	
2	Saniah Tyler	G	5-6	Fr.	Florissant, Mo. / Incarnate Word Academy	
11	Jada Walker	G	5-7	So.	Richmond, Va. / Henrico HS	

# **Coaching Staff**

**Head Coach:** Kyra Elzy (Tennessee, 1999, 2001) – 3rd season, 11th at Kentucky **Assoc. Head Coach:** Niya Butts (Tennessee, 2000; Tennessee Tech, 2002) – 2nd season, 12th at UK **Assistant Coach:** Amber Smith (Kentucky, 2011) – 5th season, 12th at UK (*player/support staff*) **Assistant Coach:** Jen Hoover (Wake Forest, 1991) – 1st season

# **PRONUNCIATION**

ADEBOLA ADEYEYE	ADD-IE-BOLA ADD-IE-YAY-YAY
TIONNA HERRON	TEA-ON-UH HAIR-IN
AMIYA JENKINS	UH-ME-UH
NYAH LEVERETTER	NIGH-UH LEV-ER-ETT-ER
ENIYA RUSSELL	EH-NIGH-UH
MADDIE SCHERR	SHEER
ZENNIA THOMAS	ZE-NIGH-UH
SANIAH TYLER	SUH-NIGH-UH

# **BY CLASS**

# Graduate Students (3)

Adebola Adeyeye Robyn Benton Blair Green

# Seniors (1)

Emma King

# Juniors (4)

Nyah Leveretter Ajae Petty Eniya Russell Maddie Scherr

# Sophomores (1)

Jada Walker

# Freshmen (6)

Kennedy Cambridge
Tionna Herron
Amiya Jenkins
Cassidy Rowe
Zennia Thomas
Saniah Tyler

# **BY HEIGHT**

5-6	Cassidy Rowe
	Saniah Tyler
5-7	Jada Walker
5-8	Kennedy Cambridge
5-9	Robyn Benton
5-10	Amiya Jenkins
	Emma King
5-11	Maddie Scherr
6-1	Eniya Russell
6-2	Adebola Adeyeye
	Blair Green
	Zennia Thomas
6-3	Nyah Leveretter
	Ajae Petty
6-4	Tionna Herron





# 2022-23 KENTUCKY TV / RADIO CHART



C - 6-4 - Fr. Desoto, Texas (Desoto High School)



G - 5-9 - Gr. Conyers, Ga. (Greater Atlanta Christian/Auburn)



G - 5-6 - Fr. Florissant, Mo. (Incarnate Word Academy)



G - 5-8 - Fr. Nashville, Tenn. (Ensworth HS)



G - 6-1 - Jr. Baltimore, Md. (Saint Vincent Pallotti HS/ South Carolina)



G - 6-2 - Gr. Harlan County, Ky. (Harlan County HS)



JADA WALKER 11 G - 5-7 - So.

Richmond, Va.



F - 6-3 - Jr. Baltimore, Md. (Baltimore Polytechnic Inst./LSU)



G - 5-10 - Fr. Lawrenceburg, Ky. (Anderson County HS)



F - 6-3 - Jr. Blythewood, S.C. (Westwood HS)



G - 5-11 - Jr. Florence, Ky. (Ryle HS/Oregon)



G - 5-6 - Fr. Virgie, Ky. (Shelby Valley HS)



F - 6-2 - Fr. Lyndhurst, Ohio (Warrensville Heights HS)



F - 6-2 - Gr. Brampton, Ontario (The Rock School/Buffalo)



G - 5-10 - Sr. Stanford, Ky. (Lincoln County HS)



Head Coach Third Season (11th Overall at Kentucky)



Associate Head Coach Seventh Season (12th Overall at Kentucky)



Assistant Coach

Fifth Season

(12th Overall at Kentucky)



Assistant Coach First Season (First Overall at Kentucky)



Assistant Athletics Director Director of Operations Ninth Season (14th Overall at Kentucky)





# **NATIONAL POLLS (WEEK 16)**

	THE ASSOCIATED PRESS TOP 25	
1	South Carolina (27)	27-0
2	Indiana (1)	26-1
3	Stanford	25-3
4	UConn	24-4
5	LSU	25-1
6	Iowa	22-5
7	Maryland	22-5
8	Utah	23-3
9	Virginia Tech	22-4
10	Notre Dame	22-4
11	Duke	23-4
12	Michigan	20-6
13	Oklahoma	22-4
14	Arizona	21-6
15	Villanova	23-5
16	Ohio State	22-5
17	UCLA	21-6
18	Gonzaga	25-3
19	Texas	21-7
20	Iowa State	17-7
21	Colorado	21-6
22	North Carolina	19-8
23	Florida State	22-7
24	UNLV	25-2
25	Middle Tennessee	22-4
	Illinois	20-7

Other UK opps receiving votes: Tennessee 7, Florida Gulf Coast 7, Louisville 7, Ole Miss 1

IISA T	ODAY	COVCH	IFS DRF	SEASON	TOD 25
USAI	UDAI	LUALE	IES PKE	SEASUN	I I U P 23

USA TODAY/COACHES PRESEASON TOP 25	
South Carolina (31)	27-0
Indiana (1)	26-1
Stanford	26-3
LSU	25-1
UConn	24-4
Iowa	22-5
Utah	23-3
Maryland	22-5
Virginia Tech	22-4
Notre Dame	22-4
Oklahoma	22-4
Duke	23-4
Ohio State	23-5
Arizona	21-6
Villanova	23-5
UCLA	21-7
Michigan	20-7
Gonzaga	25-3
Iowa State	17-7
Texas	21-7
North Carolina	19-8
Colorado	21-6
South Florida	24-5
Florida Gulf Coast	26-3
UNLV	25-2
	South Carolina (31) Indiana (1) Stanford LSU UConn Iowa Utah Maryland Virginia Tech Notre Dame Oklahoma Duke Ohio State Arizona Villanova UCLA Michigan Gonzaga Iowa State Texas North Carolina Colorado South Florida Florida Gulf Coast

Other UK opps receiving votes: Ole Miss 5, Louisville 1

DATE	WEEK-BY-WEEK AP	COACHES
Preseason		RV
Week 2		
Week 3		
Week 4		
Week 5		
Week 6		
Week 7		
Week 8		
Week 9		
Week 10		
Week 11		
Week 12		
Week 13		
Week 14		
Week 15		
Week 16		

# BY THE BIG BLUE NUMBERS

Kentucky natives on the team

wins in Kentucky Women's Basketball history

number of wins for Kentucky inside Memorial Coliseum

former Miss Kentucky Basketballs on the team

percent graduation rate for four-year players under Coach Elzy at Kentucky

years of collegiate coaching experience as a full-time assistant or head coach for Elzy, Butts, Smith and Hoover combined

wins by Kyra Elzy as head coach of the Kentucky Wildcats

straight semesters with a overall team GPA above a 3.0

number of newcomers on the team

straight seasons ranking top 25 in national attendance

NCAA Tournament appearances since 2009-10 season

Kyra Elzy is the eighth head coach in program history





# **GAME NOTES**

# THE KENTUCKY-TENNESSEE SERIES

# **INSIDE THE SERIES**

- Kentucky trails the all-time meetings with Tennessee, 16-57, in a series that began in 1976.
  - UK trails UT in games played in Lexington, 22-10.
- The Wildcats have won six of the last ten meetings with the Lady Volunteers, including five of the last seven.
- Kentucky's largest margin of victory in the series was +14 (UK 96 UT 82) on Jan. 24, 1986 at home
- Tennessee's largest margin of victory in the series was -72 (UT 110 UK 38) on Jan. 21, 2001 at home.

# The Last 10 Meetings: Kentucky-Tennessee

Date	Score	Outcome (Site)	Date	Score	Outcome (Site)
3/5/22	83-74	W (N)	1/5/20	80-76	W (H)
1/16/22	84-58	L (A)	1/10/19	73-71	W (A)
2/11/21	71-56	W (H)	2/31/17	49-63	L (H)
1/24/21	53-70	L (A)	1/1/17	72-65	L (A)
3/6/20	86-65	W (N)	1/25/16	64-63	W (H)

## LAST TIME AGAINST TENNESSEE

- Rhyne Howard scored 24 points, grabbed nine rebounds and dished out seven assists as
  Kentucky won its ninth straight game, beating Tennessee, 83-74, in the semifinals of the
  2022 SEC Women's Basketball Tournament at Bridgestone Arena.
  - With the win, Kentucky advanced to the championship game for the first time since 2014.
- Then-senior Robyn Benton scored 16 points, hitting four three-pointers, while then-freshman Jada Walker scored 16 points and grabbed six rebounds. Former Wildcat Treasure Hunt scored 11 for the Cats as well.
- Kentucky shot the ball well from long range, hitting 12-of-24 (50 percent) from behind the arc.

# NYAH LEVERETTER SUSTAINS ACL TEAR, OUT FOR THE SEASON

- Nyah Leveretter, a junior forward, sustained a torn anterior cruciate ligament in her right knee during the Kentucky-Vanderbilt game in Memorial Gymnasium in Nashville, Tennessee, on Feb. 19.
  - She will miss the remainder of the season.
- The Wildcat has played in all 26 games and made 21 starts this season, including the last 16 straight.
  - She was averaging 2.5 points per game and 3.9 rebounds per game, while adding 2.8 points and 4.2 rebounds per game in conference action.

# 2022-23 SEC COMMUNITY SERVICE TEAM

- Blair Green was selected to the 2022-23 Southeastern Conference Community Service
   Team
- Green, a Harlan County, Kentucky, native, has donated more than 80 hours of community service during her four-and-a-half years with the Blue and White. She has done everything from pack food at God's Pantry, to write Valentine's Day cards for a local nursing home, to participate in several walks to end Alzheimer's, to lead a group of underserved children through the Mamba and Mambacita Skills Academy.
- Several of her most outstanding services include orchestrating a "606 Camp" for Eastern Kentucky flood relief with some fellow teammates, washing children's feet and fitting them for new shoes through Samaritan's Feet International and deep-cleaning the homeless shelter at the Lexington Hope Center.


# **PROBABLE STARTERS**



Coming off 21 points, including making four 3-pointers, at Texas A&M ... Ranked fifth in the league with 16.6 ppg ... Leading the SEC in FT% (83.0, 93-111) ... Has scored in double digits in 24 of 25 games this season ... Has made a 3-pointer in 17 of the last 19 games ... Joined the 1,000-point club after 19 points at Georgia on Jan. 5.



Has dished out at least two assists in the last three straight games ... Recently had back-to-back, double-digit scoring games vs. Georgia on Feb. 16 (12 pts) and at Vanderbilt on Feb. 19 (11 pts) ... Has hit a 3-pointer in 13 of the last 17 games ... Sat out last season with a ruptured Achilles.



Second in the conference in steals (64) and steals per game (2.4) ... Relentless on defense ... Second in league in FT% (83.0, 73-88) ... Has scored in double digits in 17 games this season.



Unavailable against Georgia on Feb. 16 and Vanderbilt on Feb. 19 (illness), but returned at Texas A&M on Feb. 23 to score 18 points, grab six rebounds and force three steals ... Top five in the league in these categories: 109 assists, 4.5 apg, 54 steals and 2.2 spg ... Has dished out at least three assists in 19 games this season ... Leads UK in FT% on season (91.2, 62-68).



Only played 13 minutes at Texas A&M with foul trouble ... Had back-to-back, double-digit scoring games vs. Georgia on Feb. 16 (11 pts) and at Vanderbilt on Feb. 19 (13 pts) ... Had first double-double of season, and seventh of career, with 11 points / 10 rebounds





### **KENTUCKY'S RECORD WHEN...** ALL SEC Leading or tied at halftime 1-3 Trailing at halftime Shoot 50 percent or higher 1-14 1-10 3-0 1-0 Shoot 60 percent or higher 0-0 0-0 7-17 5-1 1-13 1-0 Shoot less than 50 percent Shoot higher percentage than opp. Shoot lower percentage than opp 5-16 1-13 Opp. shoot 50 percent or higher 2-1 0-1 Opp. shoot 60 percent or higher 0-1 Opp. shoot worse than 50 percent 8-15 2-11 Score less than 60 points 0-6 0-5 2-8 2-2 Score 60 or more points 10-11 Score 70 or more points 9-4 Score 80 or more points 5-0 1-0 1-0 0-0 Score 90 or more points 0-0 Score 100 or more points 0-0 3-0 0-0 Opp. score less than 50 points Opp. score 50 or more points 7-17 2-13 1-12 Opp. score 60 or more points Opp. score 70 or more points 4-12 1-10 Opp. score 80 or more points 1-4 0-20-1 0-1 Opp. score 90 or more points Opp. score 100 or more points 0-0 0-0 Outrebound or same as opponent 1-6 Outrebounded by opponent 3-10 1-7 9-9 Commit fewer turnovers than opp 2-6 0-1 0-1 Commit same turnovers as opp. 0-6 Commit more turnovers than opp Commit single digit turnovers 0-0 0-0 Force 20 or more turnovers 9-4 2-3 4-2 Force 25 or more turnovers 0-22-0 Force 30 or more turnovers 0-0 Make 6 or more 3-pointers 1-8 Make 5 or fewer 3-pointers Opp. make 6 or more 3-pointers Opp. make 5 or fewer 3-pointers 2-5 0-8 5-6 5-11 4-10 1-7 Game decided by 10 pts or less: Game decided by 1-5 pts: 1-4 0-4 3-6 Game decided by 6-10 pts: Game decided by 11-15 pts: 0-1 0-0 1-6 0-0 Game decided by 16+ pts: 6-6 0 - 0Overtime games: Televised games: 9-16 2-13 SEC Network+ 0-7 Big Ten Network+ 1-0 N/A 0-0 0-0 ESPN2 0-0 0-0 0-1 **ESPN** 0-0 SEC Network 2-6 Games vs. AP ranked opponents: Games vs. AP Top 10 0-4 0-3 0-5 0 - 3Games following a loss: 4-12 2-10 Games following a win: 5-5 0-3 More points in the paint than opp.: Fewer points in the paint than opp.: 3-13 1-12 Same points in the paint than opp.: 0-1 0-0 More points off turnovers 10-5 2-4 0-9 Fewer points off turnovers: 0-0 Same points off turnovers: 0-1 More bench points than opp.: 7-7 0-4 Fewer bench points than opp.: 2-11 1-10 0-0 0 - 0Same bench points as opp. More 2nd-chance points than opp.: 1-4 Fewer 2nd-chance points than opp.: 1-7 0-2 2-13 2-12 Same 2nd-chance points as opp. 0-2 At least one UK player scores 10+: 10-17 At least two UK players score 10+: 10 - 16At least three UK players score 10+ 9-9 2-7 At least four UK players score 10+: At least five UK players score 10+: 1-0 0-0 At least six UK players score 10+: At least seven UK players score 10+: 0 - 00-0 0 - 00-0 At least eight UK players score 10+: 0-0 0-0 On Monday: On Tuesday: 0-0 0-0 On Wednesday: 3-0 0-0 1-8 0-8 On Thursday: On Friday: 1-1 0-0 On Saturday: 0-0 0-0 On Sunday: 4-6 In November: 5-1 0-0 3-4 0-1 In December:

2-6

In January: In February:

In March:

In April:

2-6

0-6

0-0

0-0

# MEMORIAL COLISEUM APPROVED FOR RENOVATION

- The University of Kentucky Athletics Committee has endorsed the renovation of Memorial Coliseum.
- The construction process for the \$82 million project is expected to begin in March and be complete prior to Fall 2024.

# **SCHERR EFFORT:** STUFF THE STATS

- Junior guard Maddie Scherr has nearly doubled her offensive production since the start
  of the Southeastern Conference schedule.
  - From averaging 7.3 points per game in the nonconference season, she is now averaging 13.9 points per game in conference action.
  - She had nine straight games scoring in double digits leading up to the Kentucky-Ole Miss game on Feb. 13 (she sat out of the second half with an illness).
    - That includes back-to-back games of resetting her career high in points scored (22 pts, 25 pts) and field goals (10 FG, 10 FG), both of which came against top-five ranked opponents (LSU, South Carolina).
- Despite sitting out two-and-a-half games with an illness, the Florence, Kentucky, native
  is one of only two players in the Southeastern Conference that has at least 105 assists
  (109) and 50 steals (54).
- She is ranked in the top five of four the league's statistical categories:
  - Third in the SEC in assists per game (4.4).
  - Fifth in the SEC in assists (109).
  - Fifth in the SEC in steals per game (2.16).
  - Fourth in the SEC in steals (54).

# **PRIMETIME OR SHOWTIME**

- Her nickname is primetime, but coach calls her showtime... Regardless of what you call her, Robyn Benton is known for turning on in big moments.
  - That is evident by her 19.3 points per game in UK's nine true road games this season, including the top two scoring performances of her career (29 at Florida, 24 at Mississippi State and at South Carolina).
    - Benton scored the most points ever by a Kentucky player in a true road game against an opponent ranked No. 1 in the AP Poll when she scored 24 points at South Carolina on Feb. 2. In that same game, her 13 free throws were the most in a single game since Jennifer O'Neill against Baylor on Dec. 6, 2013.
- The graduate guard has scored in double digits in 24 of her 25 games that she has
  played in this season, and she has led Kentucky in scoring in 13 games in 2022-23.
  - Before this season, she had only led UK in scoring on two instances.
- The Wildcat is leading the SEC in FT%, making 83.0 percent on 93-112 at the line.
- She scored a career-high 29 points, including 17 points in the fourth quarter, in Kentucky's win at Florida on Jan. 15.
  - She also went 10-of-10 from the line in that game. It marked the second time this season she has made 10 free throws (first at Missouri on Dec. 29).
- She eclipsed 1,000 career points at Georgia on Jan. 5.
  - She is the only current Wildcat with at least 1,000 career points.
- Fun Fact: Benton has a degree in broadcast journalism and is currently working on a masters in business administration.





# 40 MINUTES OF DREAD: THE JADA WALKER EDITION

- One of, if not the, smallest guards in the Southeastern Conference, Jada Walker is a
  pest on defense.
  - The best part is, she is just a sophomore. Last season, she was baptized by fire, starting in 22 games, including the final 18 games of the season en route to the 2022 SEC Tournament Title.
- Her ability to make players uncomfortable has helped the small but mighty guard rank second in the conference in steals (64) and steals per game (2.4) all season, playing a key role in helping the team rank second in the conference in turnovers.
- Beyond her defense, she is an explosive scorer, known best for her willingness to drive to the basket.
  - She scored a career-high 22 points at Mississippi State on Jan. 22, while she has had three 20-plus point games this season.
- Walker is also a precise FT shooter, ranked second in the league in FT% (83.0, 73-88).
- Fun Fact: Walker is getting coached by the queen of "40 Minutes of Dread" all day, every day, assistant coach Amber Smith. If you don't know, Smith played for the University of Kentucky from 2008-12 and was an intricate part of UK's high-pressure, trapping style of defense that it used to ascend the national stage early in Matthew Mitchell's tenure.

# **FRESHMAN FEVER**

- Kennedy Cambridge, a freshman guard from Nashville, Tennessee, has won the heart of Big Blue Nation for her gritty and scrappy style of play.
  - It may never show up on the stat sheet, but Cambridge is going to get on the floor and make momentum-changing hustle plays.
- She made her first career start in Kentucky's game against Georgia on Feb. 16, recording a career-high eight rebounds in a career-high 32 minutes.
  - Some of her single-game career highs this season include nine points, eight rebounds, three assists and three steals.
- Midway through the season, she joked that she wanted people to start calling her, "lil' foh," like "little four."
- Fun Fact: There are seven Cambridge brothers and sisters, including her, and they're all
  athletic. Her two older brothers, Desmond and Devan, are playing basketball at Arizona
  State. Her older sister, Jordyn, is an All-Southeastern Conference Defensive Teamer at
  Vanderbilt and her younger sister, Jaloni, is ESPN's Class of 2024 No. 1 high school girls
  basketball player in the country.

# **FOOL ME ONCE...**

- Kentucky got sweet "revenge" when it blasted Missouri on Jan. 29, 77-54, at home.
  - The Wildcats opened up their conference season at the Tigers' place on Dec. 29, and despite holding as much as a 12-point lead in the first half, and hanging on for a tie as late as the fourth quarter, UM thumped UK, 74-71, on the road.
- Four players scored in double figures in the latest contest (all four starting guards), as the Cats shot 51.8 percent from the floor (29-of-56) and drained eight 3-pointers.
  - UK improved to 3-0 on the season when it shoots above 50.0 percent.
- Starting guard Blair Green was a difference maker, recording her first 10-plus point game since Jan. 1 on 14 points (6-of-12).
  - She also grabbed five rebounds in the game, the most since pulling down seven in the win at Minnesota on Dec. 7.
- Kentucky used its pressure defense to force Missouri into 22 turnovers in the game and
  the Cats turned those miscues into 28 points. Meanwhile, the Cats turned it over just
  13 times and the Tigers turned those mistakes into just eight points.

# **KENTUCKY UNDER COACH ELZY**

(2021-Present) Total Home Games Memorial Coliseum	29-16
Rupp Arena	
Road Games	11-18
Neutral Sites	
SEC Games	
Home	10-11
Road	9-15
Regular season, nonconference	21-8
Home	
Road	
Neutralvs. ranked teams in nonconference	2-4
SEC Tournament	
NCAA Tournament	1-2
Leading or tied at halftime	40-10
Trailing at halftime	6-28
Shoot 50 percent or higher	
Shoot less than 50 percent	
Shoot higher percentage than opp Shoot lower percentage than opp	16 22
Shooting same percentage as opp	U-U
Opp. shoots worse than 50 percent	43-32
Opp. shoots 50 percent or higher	3-6
Opp. shoots 50 percent or higher Score fewer than 60 points	0-15
Score 60 or more points	46-21
Score 70 or more points	39-8
Score 80 or more pointsScore 90 or more points	23-2
Score 100 or more points	
Opp. scores 30 or fewer points	
Opp. scores 40 or fewer points	1-0
Opp. scores 50 or fewer points	8-1
Opp. scores 60 or fewer points	22-4
Opp. scores 60 or more points	
Opp. scores 70 or more points	
Opp. scores 80 or more points	
Outrebounds or same as opponent	31_1/
Outrebounded by opponent	16-24
Commits fewer turnovers than opp	35-19
Commits same turnovers as opp	1-1
Commits more turnovers than opp	
Force 30 or more turnovers	
4 1 6	4-0
Makes 6 or more 3-pointers	33-16
Makes 6 or more 3-pointers Makes 5 or fewer 3-pointers	33-16 15-22
Makes 6 or more 3-pointers	33-16 15-22 18-21
Makes 6 or more 3-pointers	33-16 15-22 18-21 8-7 10-14
Makes 6 or more 3-pointers	33-16 15-22 18-21 8-7 10-14 6-4
Makes 6 or more 3-pointers	33-16 15-22 18-21 8-7 10-14 6-4 22-13
Makes 6 or more 3-pointers	33-16 15-22 18-21 8-7 10-14 6-4 22-13
Makes 6 or more 3-pointers	33-16 15-22 18-21 8-7 10-14 6-4 22-13 1-0 46-36
Makes 6 or more 3-pointers	33-16 15-22 18-21 8-7 10-14 6-4 22-13 1-0 46-36
Makes 6 or more 3-pointers	33-16 15-22 18-21 8-7 10-14 6-4 22-13 1-0 46-36 9-19
Makes 6 or more 3-pointers	33-16 15-22 18-21 8-7 10-14 6-4 22-13 1-0 46-36 9-19 2-11 15-20
Makes 6 or more 3-pointers	33-16 15-22 18-21 10-14 10-14 22-13 1-0 46-36 9-19 25-14
Makes 6 or more 3-pointers	33-16 15-22 18-21
Makes 6 or more 3-pointers	33-16 15-22 18-21 8-7 10-14 6-4 22-13 1-0 46-36 9-19 2-11 15-20 29-18 25-4 19-31
Makes 6 or more 3-pointers	33-16 15-22 18-21 10-14 6-4 22-13 1-0 46-36 9-19 25-1 15-20 29-18 25-4 19-31 3-3 34-17
Makes 6 or more 3-pointers	33-16 15-22 18-21 8-7 10-14 6-4 22-13 1-0 46-36 9-19 2-11 15-20 29-18 25-4 19-31 3-3 34-17 11-18
Makes 6 or more 3-pointers	33-16 15-22 18-21 8-7 10-14 6-4 22-13 1-0 46-36 9-19 2-11 15-20 29-18 25-4 19-31 3-3 34-17 11-18
Makes 6 or more 3-pointers	33-16 15-22 18-21 8-7 10-14 6-4 22-13 1-0 46-36 9-19 2-11 15-20 29-18 25-4 19-31 3-3 34-17 11-18 2-2 28-16
Makes 6 or more 3-pointers.  Makes 5 or fewer 3-pointers.  Same decided by 10 pts or fewer.  Same decided by 1-5 pts.  Same decided by 1-5 pts.  Same decided by 1-11 pts.  Same decided by 1-11 pts.  Same decided by 1-5 pts.  Same decided by 1-5 pts.  Same decided by 1-5 pts.  Same decided by 1-6+ pts.  Divertime games.  Televised games (including SECN+).  Sames vs. ranked opponents.  Sames vs. top 10 ranked opponents.  Games following a loss.  Games following a win.  More points in the paint than opp.  Fewer points in the paint than opp.  More bench points than opp.  Fewer bench points than opp.  More 2nd-chance points than opp.  Fewer 2nd-chance points than opp.	33-16 15-22 18-21 18-21 10-14 6-4 22-13 10-14 46-36 9-19 15-20 29-18 25-4 19-31 3-3 34-17 11-18 2-2 28-16 17-20
Makes 6 or more 3-pointers	33-16 15-22 18-21 8-7 10-14 6-4 22-13 10-0 9-19 2-11 15-20 29-18 25-4 19-31 3-3 34-17 11-18 2-2 28-16 17-20 3-2
Makes 6 or more 3-pointers	33-16 15-22 18-21 8-7 10-14 6-4 22-13 1-0 46-36 9-19 25-14 15-20 29-18 25-4 19-31 3-3 34-17 11-18 2-2 28-16 17-20 2-2 2-2 3-2 3-2
Makes 6 or more 3-pointers	33-16 15-22 18-21 8-7 10-14 6-4 22-13 1-0 46-36 9-19 2-11 15-20 29-18 25-4 19-31 3-3 34-17 11-18 2-2 28-16 17-20 2-2 2-2 3-2
Makes 6 or more 3-pointers.  Makes 5 or fewer 3-pointers.  Same decided by 10 pts or fewer.  Game decided by 1-5 pts.  Game decided by 1-5 pts.  Game decided by 11-15 pts.  Game decided by 11-15 pts.  Game decided by 16+ pts.  Divertime games.  Televised games (including SECN+).  Games vs. ranked opponents.  Games vs. top 10 ranked opponents.  Games following a loss.  Games following a win.  More points in the paint than opp.  Fewer points in the paint than opp.  Fewer bench points than opp.  Fewer bench points than opp.  Fewer bench points than opp.  Fewer 2nd-chance points than opp.  Fewer 2nd-chance points than opp.  Foame 2nd-chance points as opp.  On Monday.  On Tuesday.  On Thursday.	33-16 15-22 18-21 8-7 10-14 6-4 22-13 10-10 46-36 9-19 2-11 15-20 29-18 25-4 19-31 3-3 34-17 11-18 2-2 28-16 17-20 2-2 3-2 3-2 3-1
Makes 6 or more 3-pointers.  Makes 5 or fewer 3-pointers.  Same decided by 10 pts or fewer.  Game decided by 1-5 pts.  Game decided by 1-15 pts.  Game decided by 11-15 pts.  Game decided by 11-15 pts.  Game decided by 16+ pts.  Divertime games.  Felevised games (including SECN+).  Games vs. ranked opponents.  Games vs. top 10 ranked opponents.  Games following a loss.  Games following a loss.  Games following a hin.  More points in the paint than opp.  Fewer points in the paint than opp.  Fewer bench points than opp.  Fewer bench points than opp.  Fewer bench points than opp.  Fewer 2nd-chance points than opp.  Fewer 2nd-chance points than opp.  Don Monday.  Don Thursday.  Don Friday.	33-16 15-22 18-21 8-7 10-14 6-4 22-13 10-10 46-36 9-19 25-1 15-20 29-18 25-4 19-31 3-3 34-17 11-18 2-2 28-16 17-20 2-2 3-2 3-2 3-2 2-1 13-14
Makes 6 or more 3-pointers.  Makes 5 or fewer 3-pointers.  Same decided by 10 pts or fewer.  Game decided by 1-5 pts.  Game decided by 1-5 pts.  Game decided by 11-15 pts.  Game decided by 11-15 pts.  Game decided by 16+ pts.  Divertime games.  Felevised games (including SECN+).  Games vs. ranked opponents.  Games vs. top 10 ranked opponents.  Games following a loss.  Games following a win.  More points in the paint than opp.  Fewer points in the paint than opp.  More bench points than opp.  Fewer bench points than opp.  Fewer bench points than opp.  Fewer 2nd-chance points than opp.  Same 2nd-chance points than opp.  Don Monday.  Don Tuesday.  Don Trursday.  Don Saturday.	33-16 15-22 18-21 10-14 6-4 22-13 10-0 9-19 2-11 15-20 29-18 25-4 19-31 3-3 34-17 11-18 11-20 2-2 28-16 17-20 2-2 3-2 3-1
Makes 6 or more 3-pointers.  Makes 5 or fewer 3-pointers.  Game decided by 10 pts or fewer.  Game decided by 6-10 pts.  Game decided by 6-10 pts.  Game decided by 16+ pts.  Dovertime games.  Televised games (including SECN+).  Games vs. ranked opponents.  Games vs. top 10 ranked opponents.  Games following a loss.  Games following a win.  More points in the paint than opp.  Fewer points in the paint than opp.  Fewer bench points than opp.  Fewer bench points than opp.  Fewer 2nd-chance points than opp.  Fewer 2nd-chance points than opp.  On Monday.  On Tuesday.  On Friday.  On Friday.  On Saturday.  On Sunday.	33-16 15-22 18-21 8-7 10-14 6-4 22-13 1-0 46-36 9-19 25-14 15-20 29-18 3-3 34-17 11-18 2-2 28-16 17-20 2-2 28-16 17-20 3-2 3-2 3-2 3-1 13-14 13-14 17-17
Makes 6 or more 3-pointers.  Makes 5 or fewer 3-pointers.  Same decided by 10 pts or fewer.  Same decided by 1-5 pts.  Same decided by 1-5 pts.  Same decided by 1-15 pts.  Same decided by 1-15 pts.  Same decided by 1-5 pts.  Overtime games.  Televised games (including SECN+).  Sames vs. ranked opponents.  Sames vs. ranked opponents.  Sames following a loss.  Sames following a loss.  Sames following a win.  More points in the paint than opp.  Same points in the paint than opp.  Same bench points than opp.  Fewer bench points than opp.  Fewer bench points than opp.  Same bench points as opp.  More 2nd-chance points than opp.  Same 2nd-chance points than opp.  Same 2nd-chance points as opp.  On Monday.  On Tuesday.  On Thursday.  On Saturday.  On Saturday.  On Saturday.  On Sonday.  November	33-16 15-22 18-21 18-7 10-14 6-4 22-13 10-0 46-36 9-19 15-20 29-18 25-4 19-31 3-3 34-17 11-18 2-2 28-16 17-20 2-1 13-14 2-2 3-2 3-1 11-14
Makes 6 or more 3-pointers.  Makes 5 or fewer 3-pointers.  Same decided by 10 pts or fewer.  Game decided by 1-5 pts.  Game decided by 6-10 pts.  Game decided by 11-15 pts.  Game decided by 11-15 pts.  Game decided by 16+ pts.  Divertime games.  Televised games (including SECN+).  Games vs. ranked opponents.  Games vs. top 10 ranked opponents.  Games following a loss.  Games following a win.  More points in the paint than opp.  Fewer points in the paint than opp.  More bench points than opp.  Fewer bench points than opp.  Foame 2nd-chance points than opp.  Foame 2nd-chance points than opp.  Don Monday.  Don Tuesday.  Don Thursday.  Don Saturday.  Don Saturday.  Don Saturday.  Don Saturday.  Don November  In December  In January.	33-16 15-22 18-21 8-7 10-14 6-4 22-13 10-0 46-36 9-19 25-1 15-20 29-18 25-4 19-31 3-3 34-17 11-18 2-2 28-16 17-20 2-2 3-2 3-1 13-14 13-14 13-14 13-14 13-14 13-14 13-14 13-14 13-15
Makes 6 or more 3-pointers.  Makes 5 or fewer 3-pointers.  Same decided by 10 pts or fewer.  Game decided by 1-5 pts.  Game decided by 1-15 pts.  Game decided by 11-15 pts.  Game decided by 11-15 pts.  Game decided by 16+ pts.  Dovertime games.  Felevised games (including SECN+).  Games vs. ranked opponents.  Games vs. top 10 ranked opponents.  Games following a loss.  Games following a win.  More points in the paint than opp.  Fewer points in the paint than opp.  More bench points than opp.  Fewer bench points than opp.  Fewer bench points than opp.  Fewer 2nd-chance points than opp.  Fewer 2nd-chance points than opp.  Don Monday.  Don Tuesday.  Don Turesday.  Don Tursday.  Don Saturday.  Don Saturday.  Don Sunday.  In Docember.  In January.  In February.	33-16 15-22 18-21 8-7 10-14 6-4 22-13 10-14 6-36 9-19 2-11 15-20 29-18 25-4 19-31 3-3 34-17 11-18 2-2 28-16 17-20 2-2 3-1 13-14 12-2 3-1 17-17 12-2 11-15 10-15 9-11
Makes 6 or more 3-pointers	33-16 15-22 18-21 18-21 10-14 26-13 10-14 26-13 10-14 26-13 10-14 26-13 10-14 26-13 10-15 29-18 25-4 19-31 3-3 34-17 11-18 2-2 28-16 17-20 2-2 3-2 3-1 11-14 2-2 3-1 11-17 11-18 11-19 10-15 10-15 10-15 10-15





SEC ST.	ANDING	<b>5</b> FEB. 24	4)
Team	SEC	Pct.	All
South Carolina	15-0	1.000	28-0
LSU	14-1	.933	26-1
Tennessee	12-3	.800	20-10
Ole Miss	10-5	.667	21-7
Mississippi State	9-6	.600	20-8
Alabama	9-6	.600	20-8
Georgia	9-6	.600	20-9
Arkansas	6-9	.400	19-11
Missouri	6-9	.400	17-11
Auburn	4-11	.267	14-13
Florida	4-11	.267	15-13
Vanderbilt	3-12	.200	12-17
Texas A&M	2-13	.133	7-18
KENTUCKY	2-13	.133	10-17

CAREER	OUBLES	
ADEBOLA ADEYEYE 2019-20 (2)	(7 CAREER)	
at Miami (OH)	01/04/20	16 pts, 14 rbs
Eastern Michigan	01/18/20	14 pts, 14 rbs
2020-21 (1)		
Akron	12/13/20	14 pts, 10 rbs
2021-22 (3)		
Oklahoma	11/21/21	12 pts, 13 rbs
Akron	01/19/22	16 pts, 10 rbs
at Ohio	01/24/22	12 pts, 10 rbs
2022-23 (1)		
Georgia	02/16/23	11 pts, 10 rbs
JADA WALKER (1 C. 2022-23 (1)	AREER)	
Coastal Carolina	11/13/22	21 pts, 10 asts
AJAE PETTY (2 CAR 2022-23 (2)	EER)	
UNC-Greensboro	12/04/22	10 pts, 12 rbs
at Minnesota	12/07/22	16 pts, 12 rbs

# **HOT HANDS**

Three Wildcats had hot hands in the middle of January action, resetting career highs in scoring in four straight games.

# Four Straight Games, Four Straight Career Highs

Date	Points	Name	Opponent
Jan. 8	22 pts	Maddie Scherr	vs. LSU
Jan. 12	25 pts	Maddie Scherr	vs. South Carolina
Jan. 15	29 pts	Robyn Benton	at Florida
Jan. 22	22 pts	Jada Walker	at Mississippi State

# I'LL HAVE THE COMBO

- Returning sophomore guard Jada Walker and junior transfer guard Maddie Scherr have taken on familiar, yet new, roles this season, playing as combo guards.
  - Walker is known for her speed, attacking and explosive play making, while Scherr
    is known for being methodical, picking a part the defense and making opponents
    pay for their defensive mistakes.
- Fun Fact: Both guards have had games recording double-digit assists this season.

# **COMEBACK CATS**

- Kentucky had a huge road win at Florida, 81-75, on Jan. 15 to snap a five-game losing streak and earn its first win in the Southeastern Conference this season.
- The Wildcats, who were down 16 points in the second quarter and six points at halftime, only led the game for 10 minutes and 33 seconds.
  - It marked Kentucky's largest deficit overcome in a win against an SEC opponent in program history (16 points).
  - It marked the fourth comeback of 16 points in a win against an SEC opponent in program history, most recently on Feb. 14, 2013 against South Carolina.
  - It tied Kentucky's largest deficit overcome in a win in an SEC road game (16 points).
     Kentucky also came back from 16 points down at Ole Miss on Feb. 8, 2007 in a victory.
- For the first time this season, three Cats scored at least 15 points.
  - Robyn Benton led UK with a career high 29 points, while she scored 17 of those 29 points in the fourth quarter alone. Benton also went 10-of-10 from the line.
  - Jada Walker added 19 points, while Maddie Scherr contributed 18 points.
- The Wildcats forced the Gators to commit 24 turnovers, while committing just 15 themselves, while the Cats outscored the Gators, 28-13, in points off turnovers.
  - Kentucky made a season-high 17 steals in the game.

# **WORK IN PROGRESS**

# **WE DON'T MAKE IT EASY**

- Of Kentucky's 17 losses this season...
  - Kentucky lost by 10 points or less in 10 of those 17 losses.
  - Kentucky's opponent was ranked / receiving votes in **seven** of those **17** losses.
  - Kentucky tied or led its opponent in the second half in five of those 17 losses.
    - FGCU, at Missouri, at Georgia, at Mississippi State, Alabama
- Of Kentucky's 13 SEC losses this season...
  - Kentucky lost by seven points or less in six of its 13 SEC losses.
  - Kentucky held at least a 10-point lead in five of its 13 SEC losses.
    - at Missouri, at Georgia, South Carolina, at Mississippi State, Alabama

# "ROLL UP YOUR SLEEVES & EARN YOUR BLUE"

- After Kentucky's loss to Murray State on Dec. 16, head coach Kyra Elzy had a message to her team, "Roll up your sleeves and earn your blue."
  - This has remained a motivational theme since then.
- That very next day, and every practice and shootaround until Monday, Dec. 26 (when they earned their blue back), the team wore solid black and solid green jerseys.





## **RAGE ROOM**

- After Kentucky's loss at Georgia on Jan. 5, the coaching staff surprised the team with a
  day off practice... but not a day off.
- Sometimes you just have to mix it up and do something different.
  - The program went to "LexRage" to let off some steam. The coaching staff and
    players huddled in a circle and disclosed the things they wanted to "let go." Then,
    they separated into several rage rooms and let off some steam! They put on protective gear, cranked up the music and used bats to hit everything from printers
    to TVs; they even got to throw bottles at walls.

# WHAT KYRA ELZY IS PREACHING RIGHT NOW...

- You have to have a "built different" mentality.
- I am looking for progression, not perfection.
- I'm not coaching effort; they want to win.
- We have been knocked down, but we are not defeated.
- Stay the course, we are doing some good things.
- You win together, you lose together.
- We brought 10 new people into the fold and we still have solid team chemistry.

# TRACKIN' TURNOVERS

- The Wildcats have won or tied the turnover battle in 19 of 27 games this season.
  - The Cats have forced 20 of their 27 opponents into at least 17 turnovers.
  - The Cats have forced 13 of their 27 opponents into at least 20 turnovers.
  - The Cats have forced six of their 27 opponents into at least 25 turnovers.
  - The Cats have forced two of their 27 opponents into at least 30 turnovers.
- Kentucky is second in the Southeastern Conference and is 18th in the nation in turnovers forced per game (20.4).
- More than 30.1 percent of the Cats' points have been off turnovers.
  - The Wildcats have outscored their opponents in points off turnovers, or on one occasion, tied their opponent in points off turnovers, in 16 of 27 games this season.
  - The Wildcats have outscored their opponents, 549-470, in points off turnovers in 2022-23.

# **RING SEASON**

- A 2022 SEC Championship ring simply wasn't enough for Blair Green, so she added another.
- University of Kentucky men's basketball guard CJ Fredrick proposed to Green over the Christmas break.
  - The two hit it off in the training room last season, both recovering from injuries, and they have been inseparable ever since.

# **PORTAL PICKUP**

- Kentucky's four transfers have made an immediate impact, despite three of the four transfers coming off the bench for most of the season.
- Through the exhibition game and 27 games this season, UK's four transfers have accounted for 33.9 percent of its scoring efforts (649 of 1,917) and 44.7 percent of its rebounding efforts (439 of 983).
  - The transfers had their best collective performance this season in both points and rebounds against Ohio on Dec. 21. The four Cats were responsible for 41 points of 95 total points and 23 rebounds of 36 total rebounds.
    - All four transfers contributed to both points and rebounds in the game.
- The four transfers are averaging more than 18.5 minutes per game through the exhibition game and 27 games thus far this season, and 18.5 minutes per game through 15 conference games in 2022-23.

20-POINT SCORING GAMES					
<b>ROBYN BENT</b>	ON	9			
23	vs. Missouri	02/27/20			
22	vs. DePaul	12/09/21			
20	vs. Louisville	12/11/22			
22	vs. Ohio	12/21/22			
22	at Missouri	12/29/22			
29	at Florida	01/15/23			
24	at Mississippi State	01/22/23			
24	at South Carolina	02/02/23			
21	at Texas A&M	02/23/23			
<b>JADA WALKE</b>		5_			
21	at LSU	01/30/22			
21	vs. Mississippi State	03/03/22			
21	vs. Coastal Carolina	11/13/22			
20	vs. UNC-Greensboro	12/04/22			
22	at Mississippi State	01/22/23			
MADDIE SCH	ERR	2			
22	vs. LSU	01/08/22			
25	vs. South Carolina	01/12/23			
	BLAIR GREEN 1				
22	vs. Vanderbilt	01/17/21			





### **UK IN NCAA/SEC STATS** TEAM (AS OF FEB. 24) **SEC Rank** Category **NCAA Rank** Stat Ast/TO Ratio 189 11 0.79 Asts/game 137 7 13.7 Blks/game 64 8 4 FG% 195 11 40.1 FG% defense 296 13 42.9 Fouls/game 325 14 19.9 FT Attempts 112 10 18.11 FT% 136 4 72.2 FT Made/game 96 8 13.07 271 12 -3.2 Reb. margin Def. Rebs/game 13 21.4 335 Off. Rebs/game 83 6 12.8 Rebs/game 269 12 34.22 Scoring Def. 284 12 68.7 Scoring Margin 211 12 -1.2 9 Scoring Off. 138 67.6 Steals/game 2 9.9 31 7 3FG Atm./game 224 17.3 3FG% 12 28.9 252 3FG% defense 278 13 33 3FG/game 248 9 5 3 TO margin 65 4 TOs Forced 18 2 20 41 265 13 TOs/game 17.4 W-L% 270 13 37 INDIVIDUAL NCAA SEC STAT Assist/TO Ratio 141 8 1.58 Maddie Scherr Assists Maddie Scherr 94 5 109 Assists Per Game 69 3 4.4 Maddie Scherr **Field Goal Percentage** 237 14 38.9 Robyn Benton Free-Throw Percentage Robyn Benton 82 83.0 Jada Walker 86 2 83.0 Free Throws 112 93 Robyn Benton **Points** 128 416 Robyn Benton 10 Points Per Game 92 5 16.6 Robyn Benton Jada Walker 41 2 64 Maddie Scherr 102 4 54 Steals Per Game 2.37 Jada Walker 53 Maddie Scheri 2.16

144

Robyn Benton

1.92

# Transfers Leading Kentucky Through 27 Games in 2022-23

Name	Pts	Rbs	Asts	Stls	Blks
Adebola Adeyeye	1	6		3	4
Ajae Petty		10		2	7
Eniya Russell			1	1	1
Maddie Scherr	3	5	17	10	10

# WHAT YOU DON'T KNOW ABOUT NYAH LEVERETTER

- Junior forward Nyah Leveretter is never late and lives a very structured life. Coming
  from a military family, the lessons she has learned about organization and discipline
  directly translate to her life as a student athlete.
  - The junior was born at Fort Campbell, Kentucky, an Army base that sits right on the border of Tennessee and the Bluegrass State. She lived there for a few years and moved to Japan once she turned five.
- Being in a military family, there are some ideals and practices that become so normal
  you don't realize it.
  - "I'm a very structured person. Like very. And I didn't realize it until I was around
    other people who weren't as structured," Leveretter said. "I felt like I was a structure maniac, and they weren't and it drives me insane. When people are late to
    things, it makes me tick so bad. And I didn't realize it was because I was raised this
    way."
- This shows up for her as a student as well.
  - "Even when I'm turning in assignments, I don't like turning things in late,"
     Leveretter said. "I don't ever do that. If I don't have an A, or at least a B, I'm mad at myself, like really mad."

# SKKRRRTT SKKRRRTT, ROAD WIN

- Kentucky defeated Minnesota, 80-74, on Dec. 7 at Williams Arena in Minneapolis, Minn.
  - The Wildcats defeated their first Big Ten Conference opponent in a true road game since Dec. 1, 2004, when Kentucky won at Northwestern, 70-63.
  - The Wildcats scored their most points in a true road game against a Power Five nonconference opponent (80) since Nov. 19, 1998 at Ohio State (92).
- Four Wildcats scored in double digits for the first time this season, as the Cats scored at least 80 points for the third time this season (their 3-0 this season when scoring at least 80 points).
  - Jada Walker led with 19 points, while Robyn Benton scored 18 points, including
     12 points in the third quarter. Ajae Petty had a career-high 16 points (and 12 rebounds for her second straight double-double), as Blair Green added 11 points.

# **BIG BLUE BAHAMAS** (NOV. 19-25)

# **KENTUCKY GOES 1-1**

- Kentucky rallied in the final three quarters against No. 14/14 Virginia Tech, but came up short, falling, 82-74, in the first game of the Baha Mar Hoops Pink Flamingo Championship.
  - The Wildcats trailed by 18 points entering the final period but outscored the Hokies, 25-15, in the stanza.
  - The Cats got 17 points from Jada Walker and 13 points from Robyn Benton. Ajae
    Petty had 12 points, while Maddie Scherr had six points, seven rebounds and four
    assists before fouling out.
- Kentucky earned a win over Dayton, 70-44, in its final game of the championship, as the Wildcats held the Flyers to the fewest amount of points they have held a team to all season.
  - Maddie Scherr had an outstanding all-around game for the Cats. She scored just five points but dished out 11 assists, grabbed eight rebounds and had four steals.
     Jada Walker had 11 points and three steals in the game.





## **FUN IN THE SUN**

- The Wildcats enjoyed seven days and six nights at the luxurious Baha Mar Resort in Nassau, The Bahamas, during the Thanksgiving week.
- While basketball was at the forefront of the "business trip," there was no shortage of free time to explore all that the resort had to offer - and there was plenty to explore!
  - With just a short walk from their rooms, the team and staff enjoyed half a dozen
    pools, the stunning shorelines, a beachfront waterpark, water activities, more
    restaurants than you can count on two hands and so much more.
- The team also enjoyed one dinner off the resort at "Twisted Lime," while they also recovered from all of their fun in the sun with a yoga session in the middle of their stav.
- The tropical triumph against Dayton made their Thanksgiving Day celebrations, the next
  day, all the more merrier, as the team and staff (and all the families that traveled, too,
  there was so many!) gathered for their last meal together on the island before departing Friday.

# AJAE PETTY STEPPIN' UP

# **PETTY IN PARADISE**

- Ajae Petty had a career outing in The Bahamas (Nov. 19-25).
- The junior transfer from LSU put together back-to-back, 12-point scoring games to tie her career high in scoring against both then-No. 14 Virginia Tech and Dayton.
  - It marked the first instance this season she had scored in double figures, doing it not once, but twice.
- During the championship, she also set career highs in field-goals made (6 vs. Tech), field-goal attempts (9 vs. Dayton), offensive rebounds (5 vs. Dayton) and minutes played (20 vs. Dayton).
  - She also tied her career high in assists (1 vs. Dayton) and steals (2 vs. Dayton).

# **DOUBLE-DOUBLE STREAK**

- Petty came off the bench to record her first career double-double on 10 points and a career-high 12 points in just 16 minutes against UNC-Greensboro on Dec. 4.
  - It marked the third straight game she scored in double digits.
  - It marked the third game this season she has led the team in rebounds.
  - She has made at least two steals the last three straight games.
  - She added two blocks and two steals.
- Petty had her second straight double-double on a career-high 16 points and a career-high tying 12 rebounds on a career-high 30 minutes at Minnesota on Dec. 7.
  - The last time a player had back-to-back double-doubles was Dre'una Edwards (18 points, 14 rebounds) against Mississippi State on March 3, 2022 and (13 points, 10 rebounds) against LSU on March 4, 2022.
  - It marked the fourth straight game she scored in double digits.
  - It marked the fourth game this season she has led the team in rebounds.
  - She added one assist and one steal.

# JADA WALKER'S DOUBLE-DOUBLE

- In her third game of the season against Coastal Carolina on Nov. 13, Jada Walker recorded the first double-double of her career, leading Kentucky with a career-high tying 21 points and a career-high 10 assists. She also added a season-high five steals, three rebounds and a block.
  - Her career-high 10 assists were five more than her previous career high.
  - Her career-high 10 assists was the most assists recorded in a game to that point in the season among all players in the Southeastern Conference.
  - Her 21-point game marked just the third instance in her career she has recorded 20+ points.
  - She became just the sixth Kentucky player since the turn of the century to record
    a double-double on points and assists, while her 21 points were the fourth-most
    points recorded among all-time Kentucky players who have recorded a double-double on points and assists.
  - Also in that game, she went 3-of-3 from long range.

# **STAT SUPERLATIVES**

UK career statistical superlatives among current players:

# Most Games Played for UK:

Blair Green, 117

## Most Games Started:

Jada Walker, 49

# **Consecutive Games Started:**

Blair Green, 45 Jada Walker, 45

## Games with Double-Figure Scoring:

	<u> 2022-23</u>	Career
Robyn Benton	24	63
Jada Walker	17	34
Maddie Scherr	13	17
Blair Green	11	28
Ajae Petty	8	9
Adebola Adeyeye	2	24
Eniya Russell	1	3

# Current Streak of Consecutive Games Played with Double-Figure Scoring:

Robyn Benton, 1 Ajae Petty, 1 Maddie Scherr, 1

# Current Streak of Consecutive Games with Double-Figure Rebounding:

--

## Games with a Double-Double:

	2022-23	Career
Adebola Adeyeye	1	7
Ajae Petty	2	2
Iada Walker	1	1

# Current Streak of Consecutive Games with Double-Double:

--

40-point games:	2022-23	Career
30-point games:	2022-23	Career
20-point games:	2022-23	Career
Robyn Benton	7	9
Jada Walker	3	5
Maddie Scherr	2	2
Blair Green		1

# **Current Streak of Consecutive 20-point games:** Robyn Benton, 1

# Current Streak of Consecutive Games with a 3-pointer:

Blair Green, 3 Robyn Benton, 1 Maddie Scherr, 1 Jada Walker, 1

# Current Streak of Consecutive Games with at least one steal:

Robyn Benton, 1 Blair Green, 1 Ajae Petty, 1 Maddie Scherr, 1





# **DIRTY JOBS (FOR A CAUSE)**

- After a three-hour practice and just one day before its home game against UNC-Greensboro, all 15 of the University of Kentucky women's basketball players volunteered two hours at the Lexington Hope Center on Dec. 3.
- This wasn't just your average-joe volunteering, either, these Cats got their hands dirty.
- First, the team cleaned almost 100 mattress pads.
  - Using disinfectant wipes, Clorox spray and paper towels, the Cats made an assembly line in order to clean both sides of almost a hundred mattress pads that homeless folks regularly use to find a spot on the floor and sleep on at the Lexington Hope Center.
- Second, the team scrubbed two hallways worth of windows, walls and floors.
  - They sprayed down the windows and the walls, wiping them clean, attacked the base boards, swept the hallways and even mopped.
- Fun Fact: Kyra Elzy is on the board of the Lexington Hope Center.
  Less than a week prior to the team volunteering there, the program hosted the inaugural Hoops and Heels event on Nov. 29, connecting female business leaders with our players. Thanks to the event, more than 300 pairs of heels were also donated to the Lexington Hope Center that night.

# THE RETURNING FIVE

- Kentucky women's basketball has five returners in guards Robyn Benton, Blair Green, Emma King and Jada Walker and forward Nyah Leveretter.
  - Green is returning for her fifth year. She sat out last season with a ruptured Achille's tendon suffered in the preseason. Green, who was a member of the Class of 2018 alongside best friend and roommate Rhyne Howard, who was selected the WNBA's No. 1 draft pick, has played in 90 games and made 25 starts during her three active seasons at Kentucky (2018-21). She averaged 5.7 points on 41.2 percent shooting from the field, including 59 3-pointers on 33.3 percent shooting from long range.
  - The Wildcats are expecting point guard Walker to step into a greater leadership role despite being just a sophomore. In 2021-22, the rookie played in 31 games and made 22 starts, including the last 18 straight games of the season. That included Kentucky's 10-game win streak en route to its 2022 Southeastern Conference Women's Basketball Tournament title, a run that included knocking off four straight teams (Mississippi State, LSU, Tennessee, South Carolina) in the tournament to win the title. Walker averaged 10.4 points per game and 3.0 rebounds per game last season and combined for 64 assists and 47 steals. She was named a 2022 SEC All-Freshman Team member last season, Kentucky's first since Green and Howard were both named to the list in 2019.
  - Benton returned to the Bluegrass for her fifth year of collegiate eligibility and her third year as a Cat. She played in 25 games last season, making nine starts, providing 8.8 points per game and 2.5 rebounds per game. Benton hit a season-high trio of 3s in Kentucky's win over Tennessee in the 2022 SEC Tournament. Meanwhile, she made 25 of her 67 attempts from long range last season.

- King took on a larger role as a junior last season, playing in a career-high 26 games and making two starts. She scored 58 points on the season, adding 32 rebounds, 31 assists, nine steals and eight blocks.
- Junior Leveretter is stronger and more confident than ever before. She played in 25 games last season, earning 11 starts, making a big impact on the boards, combing for 65 rebounds in 2021-22. She went 50.0 percent from the field, too, connecting on 16 of her 32 shots last season.

# WE HAVE OUR HANDS FULL, LITERALLY!

- UK has the youngest team in the conference in 2022-23.
- Kentucky brought in 10 newcomers (six freshmen, four transfers) for 2022-23.
  - UK's newcomers include two former Miss Kentucky
     Basketball's in Amiya Jenkins (freshman) and Maddie Scherr
     (junior transfer).
  - UK's four transfers come from prominent programs in Adebola Adeyeye (Buffalo), Ajae Petty (LSU), Maddie Scherr (Oregon) and Eniya Russell (South Carolina).
    - Fun Fact: Kentucky's four transfers actually have one more combined starts (45) than its five returners from 2021-22, so it may be a new team, but it has experience
- Kentucky is tied with Georgia for the most newcomers in the Southeastern Conference this season.

# **Newcomers in the SEC** (Freshmen and Transfers)

No.	Team	No.	Team
3	Arkansas	7	Florida
3	South Carolina	7	Mississippi State
3	Missouri	9	Ole Miss
4	Texas A&M	9	LSU
5	Vanderbilt	9	Auburn
6	Tennessee	10	Georgia
6	Alabama	10	Kentucky

# **BALTIMORE BABIES**

- Ajae Petty, a junior transfer from LSU, and Eniya Russell, a junior transfer from South Carolina, are reunited at last.
- The pair of Baltimore natives first met while playing on their middle school basketball team. They played several seasons together until they were separated by high school transfers and college commitments, only to be finally reunited as teammates this season.
  - "Living with Eniya has made this transfer a lot smoother for me, especially with having someone to relate to," Petty said.
  - This duo joined the team with a secret weapon knowing what to expect from one another at all times.
  - "I know when she wants the ball and where she wants it,"
    Russell said. "I know what she's capable of. We've been
    playing together for so long, I just know her game."
- Fun Fact: If you ask them both the biggest difference between their prior programs and Kentucky, they will simultaneously say, "conditioning!"





# **OPEN-HEART SURGERY: TIONNA HERRON**

- Tionna Herron, a freshman center, is recovering from successful open-heart surgery.
- The Wildcat, who was operated on on Aug. 24, returned to campus on Oct. 1, where she is continuing rehabilitation until she receives the all-clear to return to normal activity.
- Prior to Herron arriving in Lexington in June, she was made aware
  of a structural abnormality involving her heart. When she got to
  campus to begin her collegiate career, UK Athletics consulted second
  opinions and surgical repair was recommended before returning to
  athletics at a high level. Herron underwent successful open-heart
  surgery at Texas Children's Hospital in Houston, Texas.
- Herron, a 6-4 post from DeSoto, Texas, signed with Kentucky during the early signing period in November 2021. She was labeled a fourstar prospect by ESPN.com and was ranked the 11th-best post player and 69th-best overall player in the class of 2022. The athletic newcomer joined the program after leading DeSoto High School to backto-back 6A Texas State Championships, including a 28-2 record in 2020-21 and a 35-2 record in 2021-22. Last season, she started for a squad that was ranked No. 1 in MaxPreps' Preseason Top 25 and No. 2 in MaxPreps' Final Top 25.
  - Herron was named a two-time Texas Association of Basketball Coaches All-State selection her junior and senior years, averaging 16.0 points, 8.0 rebounds and 2.0 blocks last season.
- There is no timetable on her return to game action.
- Fun Fact: Kenneth Horsey, starting offensive guard and team captain
  on the Kentucky football team, also had successful open-heart surgery in 2018. He reached out to Herron on Twitter, unprompted, on
  his own, wishing her well and offering to talk with her about the tribulations she may be going through whenever she needs it.

# **BLUE HEART AWARD**

- Kentucky head coach Kyra Elzy and the coaching staff give out a "Blue Heart Award" to one player after every game in honor of Tionna Herron (and her Big Blue Heart).
- The player that is recognized with the Blue Heart Award will have displayed resiliency and toughness in the game.

# **LEADERSHIP COMMITTEE**

- The coaching staff formed a "leadership committee" over the summer. It includes returners Blair Green, Emma King, Nyah Leveretter and Jada Walker and transfers Maddie Scherr and Adebola Adeyeye.
  - It was just the four returners on the committee at first King, Green, Walker, Leveretter – but coach told them they could vote two more members onto the committee before practice officially began in September. That was Scherr and Adeyeye, a testament to their early impressions on the program.

# THE "BUILT DIFFERENT" WIN CHALLENGE

Kentucky uses a point system in practice to measure performance named the "Built Different" win challenge, which is honored to one player each week. The weekly winners get to sit out of sprints in practice.

## Week-by-Week Challenge Winners

Week	Winner(s)	Week	Winner(s)
1.	Nyah Leveretter	11.	Amiya Jenkins, Zennia Thomas
2.	Cassidy Rowe	12.	Adebola Adeyeye
3.	Cassidy Rowe	13.	Cassidy Rowe, Jada Walker
4.	Emma King	14.	Adebola Adeyeye, Jada Walker
5.	Cassidy Rowe	15.	Nyah Leveretter
6.	Emma King	16.	Eniya Russell
7.	Adebola Adeyeye	17.	Emma King
8.	Jada Walker	18.	Eniya Russell, Cassidy Rowe
9.	Emma King	19.	Amiya Jenkins
10.	Jada Walker	20.	Saniah Tyler (current week)

## **Point Breakdown**

Point(s)	Action
1 point	Winning a practice drill
	Sprint winner
	50-50 plays
	Hustle plays
	100 shots outside of practice (max 5 pts / 500 shots)
3 points	Making 10 FTs in a row in one minute during shooting drill
4 points	Steal & score in live drill
5 points	Charge in live drill
	Force a defensive 5-sec. call in live drill
	Winning a "mini-game scenario"
	Black press execution

# **MAMBA & MAMBACITA SKILLS ACADEMY**

- The Mamba & Mambacita Sports Foundation partnered with the
  University of Kentucky men's and women's basketball programs
  to put on its second ever Mamba & Mambacita Sports Foundation
  Skills Academy on Oct. 23. Held at the Joe Craft Center and historic Memorial Coliseum, the event hosted 175 underserved kids

   100 girls and 75 boys from the Lexington area.
- Mamba & Mambacita Sports Foundation Ambassador Natalia
  Bryant and Mamba & Mambacita Sports Foundation Executive
  Director Kat Conlon represented the foundation on site, interacting with the campers throughout the afternoon.
- The event began with a spirited introduction of the Mamba & Mambacita Sports Foundation by Kentucky women's basketball head coach Kyra Elzy. That was followed by a moving speech about the Mamba Mentality Five Pillars by Kentucky men's basketball head coach John Calipari.
- The campers were then divided into 10 teams, led by the Wildcats'
  men's and women's basketball coaches, staff and players. The 10
  teams rotated through as many stations during the two hours,
  where the campers learned a Kobe Bryant-inspired principle, and
  then took part in a practice drill related to that principle, at each
  stop.
- Printed materials with Kobe Bryant quotes and action photos complimented each station to serve as a visual representation of the basketball legend.



# **606 STRONG**

- Freshman guard and Virgie, Kentucky, native Cassidy Rowe's family and community were directly affected by the Eastern Kentucky floods.
  - She tells a great story about how her parents had to trudge through knee-deep water to evacuate to their neighbor's house on higher ground.
  - Meanwhile, Rowe texted her father to see if her childhood basketball goal was ok. He told her it wasn't, it had been washed away. He ended up finding it floating down the flood stream.
  - Her home ended up being ok, just some property damage.
     However, many, many folks around neighborhood were not so fortunate.
  - Rowe and her family were and continue to be very active in their community in the aftermath of the flooding, handing out meals and cleaning.
- Rowe, Blair Green, Emma King and alumna Maci Morris all natives of Eastern Kentucky or otherwise known as the 606 - hosted a "606 Camp" for 606 residents at North Laurel High School in August.
  - The cost to attend was \$40 per player or \$60 for two in a family, while all proceeds from the camp went directly to the Foundation for Appalachian Kentucky Crisis Fund.

# **BUILDING CHEMISTRY IN THE OFFSEASON**

- With 10 newcomers, you need a lot of team bonding and this team has had it.
  - They took a boxing class early on... if you ask the girls they might tell you it was not all that fun, it was actually hard work!
  - The team took a trip to KingsIsland.
  - They went bowling at Lex Live.
  - They painted together at Painting with a Twist.
  - The team partnered with the men's basketball team to host a Kentucky Flood Relief Telethon to support those affected by the Eastern Kentucky flooding. UK raised more than 2 million dollars in one night of hosting the telethon (\$2,410,000).
  - One of the more popular team bonding activities the team
    did was they took a trip to Eastern Kentucky to support
    those affected by the flood devastation. First, in Letcher
    County, the players and coaches cleaned children's feet and
    fitted those kiddos for new shoes. Then, the team went over
    to Perry County and hosted a fun day at the park where local
    kids were encouraged to stop by, grab some free children's
    books and meet players and staff.
  - The team also spent an hour and a half at the Lexington
    Walk to End Alzheimers, playing with kids in the kids zone.
    Elzy is very passionate about Alzheimers because of her close
    relationship with the late and great Pat Summitt, but many
    others in our program are, too, including Emma King who
    treated an Alzheimers patient.
  - The Wildcats went to the Lexington Roots & Heritage Festival to meet fans in the community.

# THE MAGIC "80"

- UK holds a remarkable 379-26 (.936) record since 1974 when scoring 80 points or more.
  - The last loss came vs. DePaul on Dec. 9, 2021 when the Cats fell 94-85. UK is 10-1 this year.
- This season, the Wildcats are 5-0 when they record at least 80 points.

# **UK IN OVERTIME**

 UK is 31-28 all-time in overtime games, including 1-1 under Kyra Elzy.

## KENTUCKY ALL-TIME

• Kentucky is 892-586 (.604) in its 49th year of varsity competition.

# **KENTUCKY ALL-TIME AT HOME**

- UK is 518-191 all-time at home (.731). Kentucky is 488-171 (.741) all-time in Memorial Coliseum and 30-23 (.566) all-time in Rupp Arena.
- If you do the math, you will notice UK's losses in Memorial Coliseum and Rupp Arena are 2 more than UK has home losses. That reason is UK's NCAA Tournament Sweet 16 game vs. Washington at Rupp Arena on March 25, 2016 and its NCAA Tournament game vs. Indiana on March 18, 1983 at Memorial Coliseum cannot count towards UK's home record.

# **ASSISTANT COACH JEN HOOVER**

- Head coach Kyra Elzy hired an assistant coach in the offseason in Jen Hoover.
- Hoover, who was the head coach of Wake Forest from 2012-22, is
  the Demon Deacons' all-time winningest head coach. Hoover has
  20 years of experience in Division I coaching, which included stints
  at California, Virginia and Memphis to name a few.
  - While at Cal, Hoover helped coach Kentucky alumna and current coaching video coordinator DeNesha Stallworth.
- Hoover has an impressive reputation for developing forwards at the highest level, in part because of her own playing career. She was inducted into the Wake Forest Sports Hall of Fame in 2002.
- Fun Fact: Hoover's daughter owns a horse and is a competitive horse rider, so the move to Lexington couldn't have been more ideal for her family. Their first mission before moving to the Bluegrass was to find a barn for the horse.

# 74 YEARS OF COLLEGIATE COACHING EXPERIENCE

- Of the four Kentucky coaches, three have seen time at head coach at major Power Five programs.
  - Kyra Elzy is in her third season as the head coach, then associate head coach Niya Butts was the head coach at Arizona from 2008-16, and finally, Jen Hoover was the head coach at High Point in 2011-12, then Wake Forest from 2012-22.
- Between the four of them, they have a combined 74 years of collegiate coaching experience as a full-time assistant coach or head coach.
- Fun Fact: Between Elzy, Butts and Smith, the three coaches have a combined 35 years of experience at Kentucky as a student-athlete, staff member and coach, a testament to the culture of the program and the athletic department.





# **#ELZYERA IS HERE TO STAY**

- In just two seasons as the head coach, she has crafted an unprecedented resume.
- Elzy became the first head coach in program history to lead Kentucky to back-to-back NCAA Tournaments in their first two seasons. Before earning their second straight bid to the tournament the Wildcats accomplished something perhaps even more exciting under her tutelage. Elzy led Kentucky to its second SEC Tournament title in program history, and its first since 1982, when it defeated No. 1 South Carolina, 64-62, at Bridgestone Arena in Nashville, Tennessee, on March 6, 2022. Elzy became the fifth coach in league history to win the tournament title in the first two seasons on the job, joining Joe Ciampi (Auburn), Jim Foster (Vanderbilt), Melanie Balcomb (Vanderbilt) and Holly Warlick (Tennessee).
- Kentucky, which was the seventh seed at the conference tournament, became the second-lowest seed to ever win the SEC Women's Basketball Tournament, while Elzy's Wildcats became the only No. 7 seed in any power-five conference tournament to ever defeat the No. 1, 2, and 3 seeds en route to the conference tournament title. Moreover, the Wildcats became the fourth team to ever defeat the No. 1 team in the Associated Press Poll in the SEC Tournament championship game. In defeating the top-ranked Gamecocks, Elzy aided UK to just its second win ever against a No. 1 team in the AP Poll.
- In addition, Elzy guided Kentucky to a 10-game win streak en route to that tournament title, UK's longest win streak in conference action in a decade (2011-12).
- Her first season at the helm of the program was just as exciting
  for Big Blue Nation, as she led the 2020-21 Wildcats to a 6-0 start,
  including a win against top-15 ranked Indiana. The six straight wins
  to start the year were the second most in program history for a firstyear head coach. For her efforts that season, which featured an 18-6
  record, including a 9-6 mark in the SEC, she was tabbed the Women's
  Basketball Coaches Association Spalding Maggie Dixon Division I
  NCAA Rookie Coach of the Year.
- The successful first season of the "Elzy Era" was highlighted by UK earning a top-20 ranking in the Associated Press Top 25 and USA Today / Coaches Top 25 polls all season long. In 2020-21, Kentucky defeated five ranked opponents, including back-to-back triumphs against top-15 teams for the first time since 2013. The two wins led Elzy to be named the espnW National Coach of the Week and the United States Basketball Writers Association tabbed UK its first-ever team of the week. UK was one of 10 teams in the nation to have four wins against top-25 NCAA NET teams entering the tournament. Elzy also became the first UK women's basketball head coach to lead her team to the NCAA Tournament in their first season at the helm.

# CATS SHINE IN THE CLASSROOM

- The Wildcats have had a 3.0 team GPA or better each of the last 19 semesters, including five semesters under Kyra Elzy.
- Elzy has put an emphasis on academics since arriving on campus as an assistant coach several years ago. In 10 seasons with Coach Elzy on staff (2008-12, (2016-pres.), UK has a 100 percent graduation rate among four-year players.

# Team GPA Under Head Coach Kyra Elzy

Semester	GPA	
Fall 2020	3.253	
Spring 2021	3.390	
Fall 2021	3.179	
Spring 2022	3.000	
Fall 2022	3.144	

# **PLAYING WITH DEGREES**

- Three Wildcats are currently playing with undergraudate degrees and working on a masters and/or a certificate.
  - Robyn Benton has a degree in broadcast journalism and a minor in communications. She is currently working on a master's in business administration.
  - Adebola Adeyeye has a degree (from Buffalo) in social science interdisciplinary with a concentration in early child-hood development. She is currently working on a health coaching graduate certificate.
  - Blair Green has two degrees in both kinesiology and human communications. She is currently working on a high performance training certificate.

# 18 STRAIGHT YEARS TOP 25 IN ATTENDANCE

- Kentucky has averaged 4,500 or more fans every year since 2009-10 (the 2020-21 season is not included due to COVID-19 attendance restrictions).
- The Wildcats have continuously pushed the school's attendance numbers to new altitudes, sitting inside the nation's top 25 in attendance over the last 18 seasons.
- Kentucky was involved in two of the top-25 most attended games in the nation during the 2019-20 season, including 11,256 fans against Louisville at Rupp Arena, which ranked 23rd.





# MISS KENTUCKY

Freshman guard Amiya Jenkins will receive her 2022 Miss Kentucky Basketball ring prior to the Kentucky-Georgia game on Feb. 16. The program currently has two Miss Kentucky Basketball honorees reppin' Blue and White, including Maddie Scherr. Something to note about Miss Kentucky Basketball is there is only one! The commonwealth does not name a Miss Kentucky Basketball per class.

# All-Time Miss Kentucky Basketballs Who Played at Kentucky

Year	Name	High School
1977	Geri Grigsby	McDowell HS
1980	Lisa Collins	Lauren County HS
1986	Kris Miller	Owensboro Catholic
1992	Becky McKinley	Bullitt East HS
2005	Carly Ormerod	Sacred Heart HS
2006	Arnika Brown	Christian County HS
2007	Rebecca Gray	Scott County HS
2009	A'dia Mathies	Louisville Iroquois
2010	Sarah Beth Barnette	Lexington Christian Academy
2013	Makayla Epps	Marion County HS
2015	Maci Morris	Bell County HS
2020	Maddie Scherr	Ryle HS
2022	Amiya Jenkins	Anderson County HS

# ELZY CONTINUES SEC WIN CHALLENGE FOR WE BACK PACK

- In Spring 2022, head coach Kyra Elzy and her husband Dexter led the SEC Win Challenge for the 10th straight year.
- The SEC Win Challenge helps raise awareness and funds for Alzheimer's research through the Pat Summitt Foundation.

# **KENTUCKY SIGNS FOUR-STAR GUARD**

- The University of Kentucky women's basketball program inked an athletic and versatile guard to its incoming class during the early signing period.
- Jordy Griggs of Moreno Valley, California, will join the program in the fall of 2023.
- Griggs, a 6-2 guard from Moreno Valley, California, is a four-star prospect with a 91-scout grade by ESPN.com. Griggs, who plays for Club Durant on the NIKE EYBL circuit under the guidance of Tamika Dudley, is a combo guard with size, length and versatility.
- In January, she was named the 2022 She Got Game Classic Most Valuable Player after scoring 33 points and grabbing 23 rebounds in the game. Last summer, Griggs was one of 34 athletes invited to the 2021 USA U16 Trials. She was also invited to the WOOTTEN Top 150 Camp and the Steph Curry Underrated Camp.
- Griggs, who previously attended Mater Dei High School in Santa Ana, California, and Spain Park High School in Hoover, Alabama, attended Osborne High School in Marietta, Georgia, as a junior in 2021-22. There, she was named to the region six first team after recording 21.0 points per game, 9.6 rebounds per game, 2.5 steals per game, 2.5 blocks per game and 2.3 assists per game through 25 games.
- She will begin her senior season at Montverde Academy in Montverde, Florida, this winter, a team that is coming off of the 2022 GEICO High School Nationals championship title.
- The Wildcat picked Kentucky over offers from numerous Power Five programs.





	STARTING LINEUP RECORDS							
Team	G	G	G	G	F	Result		
PIKEVILLE (EXH) RADFORD MOREHEAD ST. COASTAL CAROLINA BELLARMINE vs. No. 14/14 Va. Tech vs. Dayton UNC-GREENSBORO at Minnesota RV/NO. 24 LOUISVILLE MURRAY STATE NR/RV FGCU OHIO UNIVERSITY at Missouri NO. 24/23 ARKANSAS at Georgia NO. 7/6 LSU NO. 1/1 S. CAROLINA at Florida at Mississippi State AUBURN MISSOURI at No. 1/1 South Carolina	WALKER				LEVERETTER LEVERETTER LEVERETTER LEVERETTER LEVERETTER ADEYEYE ADEYEYE ADEYEYE ADEYEYE ADEYEYE LEVERETTER	Result  W, 93-45  W, 82-78  W, 73-48  W, 79-53  W, 63-45  L, 82-74  W, 70-44  W, 82-56  W, 80-74  L, 86-72  L, 51-44  L, 69-63  W, 95-86  L, 74-71  L, 71-50  L, 64-60  L, 67-48  L, 95-66  W, 81-75  L, 77-76  L, 71-68  W, 77-54  L, 87-69		
ALABAMA at Ole Miss GEORGIA at Vanderbilt at Texas A&M RV/NR TENNESSEE	WALKER WALKER WALKER WALKER WALKER	SCHERR SCHERR CAMBRIDGE BENTON SCHERR	BENTON BENTON GREEN GREEN KING	GREEN GREEN LEVERETTER LEVERETTER GREEN	LEVERETTER LEVERETTER ADEYEYE ADEYEYE ADEYEYE	L, 72-65 L, 74-52 L, 50-40 L, 79-57 L, 74-67		
Record by Lineups: 0-1 0-1 0-1 7-11 0-1 3-2	WALKER WALKER WALKER WALKER WALKER	SCHERR BENTON CAMBRIDGE SCHERR SCHERR SCHERR	KING GREEN GREEN BENTON KING BENTON	GREEN LEVERETTER LEVERETTER GREEN GREEN GREEN	ADEYEYE ADEYEYE ADEYEYE LEVERETTER LEVERETTER ADEYEYE			

bold indicates last starting lineup used

# **COMEBACK CATS (LARGEST COMEBACKS)**

- 1. -19 Miami (Ohio), 53-34, 16:27 in second half, (won, 77-71) 11/21/00
- 2. -18 Miami (Ohio), 14:35 in second half, (won, 108-102, OT) 12/21/02
  - -18 Middle Tenn., 31-13, 3:54 in first half, (won, 68-66) 1/8/89
- 4. -17 Oregon State, 38-21, 2:29 in first half (won 73-70) 11/25/04
  - -17 WKU, 30-47, 17:09 in second half, (won 76-63) 12/22/03
  - -17 Villanova, 19-2, 11:52 in first half (won 63-54) 12/29/96
- 7. -16 Florida, 30-14, 8:09 in second quarter (won 81-75) 01/15/23
  - -16 Louisville, 32-16, 6:44 in first half (won 77-68) 12/7/14
  - -16 South Carolina, 30-46 in second half, (won, 78-74) 2/14/13
  - -16 Vanderbilt, 53-37, 11:19 in second half (won, 74-68) 1/6/89
  - -16 Ole Miss, 24-8, 6:51 in first half (won, 69-61) 2/8/07
- 11. -15 South Carolina, 45-30, 4:45 in third guarter (won, 64-62) 03/06/22
  - -15 Mississippi State, 72-57, 7:10 in fourth quarter (won, 81-74) 2/15/22
  - -15 Mississippi State, 54-39, 15:18 in second half (won, 76-67) 3/6/15
- 12. -14 Baylor, 40-26, 18:31 in the second half (won, 74-64) 11/17/14
  - -14 Louisville, 21-7, 11:16 in first half (won 69-64) 12/1/13
  - -14 Louisville, 35-21, 15:08 in second half (won, 48-47) 2/2/12
  - -14 Florida, 20-6, 12:46 in first half (won, 71-67) 3/2/12
  - -14 Mississippi St., 40-26, 18:52 in second half (won, 76-65) 3/6/10
  - -14 Xavier, 40-26, 18:49 in second half (won, 67-62) 3/24/05
  - -14 Toledo, 32-18, 5:43 in second half (won, 85-76) 3/24/90
  - -14 Auburn, 22-8, 8:36 in first half (won 91-90 2OT) 2/2/86
  - -14 Indiana, 28-14, 6:44 in second quarter (won 72-68) 12/6/2020



# WHEN WAS THE LAST TIME ...

## **SCORING**

A player scored 40+ points: 43, Rhyne Howard, at Alabama, 1-9-20 A player scored 30+ points: 32, Rhyne Howard vs. LSU, 3-4-22 A player scored 25+ points: 29, Robyn Benton at Florida, 1-15-23 A player scored 20+ points: 21, Robyn Benton at Texas A&M, 2-23-23 Player came off the bench to score 20 or more points: 21, Robyn Benton at Texas A&M, 2-23-23

**Two players score 20 or more points in a game:** 24, Robyn Benton; 22, Jada Walker at Mississippi State, 1-22-23

Three players had 20 or more points in a game: vs. Morehead St., 11-18-15 (28, Alexis Jennings; 22, Janee Thompson; 21 Makayla Epps)

Two players score 30 points or more in a game: n/a

A player record five or more consecutive 20-plus point games: 8 by Rhyne Howard (20 at Arkansas, 2-9-20; 26 vs. MSU, 2-16-20; 21 at Ole Miss, 2-20-20; 24 vs. SC, 2-23-20; 25 vs. UGA, 2-27-20; 26 at VU, 3-1-20; 24 vs. Tennessee, 3-6-20; 26 vs. Miss. St., 3-7-20)

A player record four or more consecutive 20-plus point games: 4 by Rhyne Howard (24 vs. Ole Miss, 1-23-22; 29 at Auburn, 1-25-22; 25 at Vanderbilt, 1-27-22; 23 at LSU, 1-30-22)

A player record three or more consecutive 20-plus point games: 3 by Dre'una Edwards (24 at Alabama, 2-13-22; 23 vs. Miss. State, 2-15-22; 20 vs. Vanderbilt, 2-17-22)

A player record back-to-back 20-plus point games: Robyn Benton (29, at Florida, 1-15-23; 24, at Mississippi State, 1-22-23)

A player record four or more consecutive 25-plus point games: 5 by Rhyne Howard (26 vs. UofL, 12-15-19; 29 at Cal, 12-21-19; 28 at South Carolina, 1-2-20; 37 vs. Tennessee, 1-5-20; 43 at Alabama, 1-9-20)

A player record back-to-back 30-plus point games: Rhyne Howard 37 vs. Tennessee, 1-5-20; 43 at Alabama, 1-9-20

A player score 20+ points in the 1st half: 24, Rhyne Howard vs. Auburn, 2-27-22

A player score 20+ points in the 2nd half and OT: 20, Dre'una Edwards at Mizzou, 2-24-22

A player hit a last-second shot to win the game: Dre'una Edwards vs. S. Carolina, 3-6-22 (hit the game-winning 3 with 4.4 remaining in the contest to put Kentucky up 64-62)

A freshman score 25 points or more: 25, Rhyne Howard vs. Missouri, 3-8-19

All five starters in double figures: vs. Oklahoma, 3-21-16 No player scored in double figures: vs. LSU, 1-16-03

## **DOUBLE-DOUBLES**

A player record a double-double: Adebola Adeyeye (11pts/10rbs) vs. Georgia, 02-16-23

10-20 Game: Evelyn Akhator (14pts/23rebs) vs. Ohio State, 3-19-17 20-20 Game: Valerie Still (42 pts/20 rbs) vs. Charleston, 12-19-82 20-10 Game: Jada Walker (21pts/10asts) vs. Coastal Carolina, 11-13-22 30-10 Game: Dre'una Edwards (30pts/10rebs) at Mizzou, 2-24-22 More than one player with a double-double in the same game:

Rhyne Howard (19pts/12rebs) and Dre'una Edwards (30pts/10rebs) at Mizzou, 2-24-22

Three players with a double-double in the same game: Alexis
Jennings (28pts/13rebs), Evelyn Akhator (12pts, 16rebs),
Makayla Epps (21pts, 11rebs,12asts) vs. Morehead State, 11-18-15

A player record back-to-back double-doubles: Ajae Petty (10pts/12rebs) vs. UNC-Greensboro, 12-4-22; (16pts/12rebs) at Minnesota, 12-7-22

More than one player record back-to-back double-doubles:

Rhyne Howard (29pts/10rebs) and Dre'una Edwards (17pts/13rebs)at Arkansas, 2-20-22; Rhyne Howard (19pts/12rebs) and Dre'una Edwards (30pts/10rebs) at Mizzou, 2-24-22

Double-Double in Points and Rebs: Adebola Adeyeye (11pts/10rbs) vs.

Georgia, 02-16-23

**Double-Double in Points and Assists:** Jada Walker (21pts/10asts) vs. Coastal Carolina, 11-13-22

Double-Double in Points and Blocks: n/a

**Double-Double in Points and Steals:** Chasity Patterson (17pts/10stls) vs. Wofford, 12-19-30

A player record four or more consecutive double-doubles: 5 by Dre'una Edwards (11pts/12rebs) vs. SC Upstate, 12-19-21; (14pts/14rebs) vs. UofL, 12-12-21, (17pts/11rebs) vs. Merrimack, 12-5-21, (19pts/10rebs) vs. WVU, 12-1-21, (122pts/11rebs) vs. La Salle, 11-27-21

A player record five or more consecutive double-doubles: 5 by Dre'una Edwards (11pts/12rebs) vs. SC Upstate, 12-19-21; (14pts/14rebs) vs. UofL, 12-12-21, (17pts/11rebs) vs. Merrimack, 12-5-21, (19pts/10rebs) vs. WVU, 12-1-21, (122pts/11rebs) vs. La Salle, 11-27-21

A player record a triple-double in a game: (3rd in school history) Rhyne Howard, vs. Winthrop, (22pts, 10ast, 10 rebs) 11-21-21

## **FIELD GOALS**

Made 12 FG in a game: 14, Dre'una Edwards at Mizzou, 2-24-22
Made 13 FG in a game: 14, Dre'una Edwards at Mizzou, 2-24-22
Made 14 FG in a game: 14, Dre'una Edwards at Mizzou, 2-24-22
Made 15 FG in a game: 18, Makayla Epps vs. Mississippi State, 1-12-15
Made 16 FG in a game: 18, Makayla Epps vs. Mississippi State, 1-12-15
Made 17 FG in a game: 18, Makayla Epps vs. Mississippi State, 1-12-15
Made 18 FG in a game: 18, Makayla Epps vs. Mississippi State, 1-12-15
A player record a perfect game (at least five FGs made): Makayla
Epps vs. Middle Tennessee, 12-12-14 (6-of-6 FGs)

5 or more players score in double figures: 5 vs. Ohio (12-21-22) -Benton (22), Petty (15), Walker (14), Green (14), Russell (14)

6 or more players score in double figures: 6 vs. WCU (12-18-18) - Wyatt (16), Morris (13), Howard (18), Murray (11), Paschal (11), Roper (12)

7 or more players score in double figures: 8 vs. Lipscomb (11-21-13) - Stallworth (14), Walker (10), Thompson (16), Goss (18), Evans (12), O'Neill (11), Pinkett (15), Harper (12)

# FIELD GOALS ATTEMPTED

Attempted 29 FG in a game: 30, Makayla Epps vs. Miss. State, 1-12-15 Attempted 28 FG in a game: 30, Makayla Epps vs. Miss. State, 1-12-15 Attempted 27 FG in a game: 27, Rhyne Howard vs. Tennessee, 1-5-20 Attempted 26 FG in a game: 26, Rhyne Howard at Ole Miss, 2-4-21 Attempted 25 FG in a game: 25, Rhyne Howard vs. Ole Miss, 2-28-21 Attempted 24 FG in a game: 24, Rhyne Howard vs. Georgia, 3-5-21 Attempted 23 FG in a game: 23, Rhyne Howard vs. Ole Miss, 1-23-22 Attempted 22 FG in a game: 22, Robyn Benton vs. Ohio, 12-21-22 Attempted 21 FG in a game: 22, Robyn Benton vs. Ohio, 12-21-22 Attempted 20 FG in a game: 22, Robyn Benton vs. Ohio, 12-21-22

# THREE-POINTERS

A player with 5 in a game: 5, Maddie Scherr vs. South Carolina, 1-12-23
A player with 6 in a game: 6, Rhyne Howard vs. LSU, 3-4-22
A player with 7 in a game: \*8, Rhyne Howard vs. Auburn, 2-27-22
A player with 8 in a game: \*8, Rhyne Howard vs. Auburn, 2-27-22
Attempted 10 or more in a game: 13, Rhyne Howard vs. Auburn, 2-27-22
Made 7+ in back-to-back games: \*7, Rhyne Howard vs. Tennessee, 1-5-20; 7, Rhyne Howard at Alabama, 1-9-20

## **FREE THROWS**

Made 10 FT in a game: 13, Robyn Benton at South Carolina, 2-2-23 Made 11 FT in a game: 13, Robyn Benton at South Carolina, 2-2-23 Made 12+ FT in a game: 13, Robyn Benton at South Carolina, 2-2-23 Made 13+ FT in a game: 13, Robyn Benton at South Carolina, 2-2-23





## WHEN WAS THE LAST TIME ...

Attempted 10 FT in a game: 14, Robyn Benton at South Carolina, 2-2-23 Attempted 11 FT in a game: 14, Robyn Benton at South Carolina, 2-2-23 Attempted 12 FT in a game: 14, Robyn Benton at South Carolina, 2-2-23 Attempted 15+ FTs in a game: 15, Makayla Epps vs. Miami,11-11-16 Hit 100% (10+ attempts): 10-of-10, Robyn Benton at Florida, 1-15-23

### **REBOUNDS**

A player with 10+ rebounds: 10, Adebola Adeyeye vs. Georgia, 02-16-23 A player with 11+ rebounds: 11, Nyah Leveretter vs. Auburn, 1-22-23 A player with 12+ rebounds: 12, Ajae Petty at Minnesota, 12-7-22 A player with 13+ rebounds: 14, Edwards vs. Miss. State, 3-3-22 A player with 14+ rebounds: 14, Edwards vs. Miss. State, 3-3-22 A player with 15+ rebounds: 16, Rhyne Howard vs. Ole Miss, 2-28-21 A player with 16+ rebounds: 16, Rhyne Howard vs. Ole Miss, 2-28-21 A player with 17+ rebounds: 23, Evelyn Akhator vs. Ohio St., 3-19-17 A player with 18+ rebounds: 23, Evelyn Akhator vs. Ohio St., 3-19-17 A player with 19+ rebounds: 23, Evelyn Akhator vs. Ohio St., 3-19-17 A player with 20+ rebounds: 23, Evelyn Akhator vs. Ohio St., 3-19-17 A player with 21+ rebounds: 23, Evelyn Akhator vs. Ohio St., 3-19-17 A player with 25+ rebounds: \*27, Valerie Still vs. National College, 2-9-82 A player with back-to-back games with 15+ rebounds: Evelyn Akhator 15 rebs at Alabama (1-12-17); 16 rebs vs. Georgia (1-15-17) 10+ Rebs in 3 consecutive games: 3, Rhyne Howard (Jan. 27-Feb. 6, 2022) 10+ Rebs in four consecutive games: 5, Dre'una Edwards (Nov. 27-Dec. 19, 2022)

**10+ Rebs in five consecutive games:** 5, Dre'una Edwards (Nov. 27-Dec. 19, 2022)

10+ Rebs in six consecutive games: 7, Eleia Roddy (2008)
Two players grab 10+ rebounds in a game: 12, Rhyne Howard and 10,
Dre'una Edwards at Mizzou, 2-24-22

Three players grab 10+ rebounds in a game: 16, Akhator; 13, Jennings; 11, Epps vs. Morehead State, 11-18-15

# **ASSISTS**

A player with 8+ assists in a game: 8, Maddie Scherr, 1-29-23
A player with 9+ assists in a game: 11, Maddie Scherr, 11-23-22
A player with 10+ assists in a game: 11, Maddie Scherr, 11-23-22
A player with 11+ assists in a game: 11, Maddie Scherr, 11-23-22
A player with 12+ assists in a game: 12, Makayla Epps vs. Morehead State, 11-18-15

# **BLOCKS**

A player with 5 or more blocks in a game: 6, Nyah Leveretter at Vanderbilt, 1-27-22

A player with 6 or more blocks in a game: 6, Nyah Leveretter at Vanderbilt, 1-27-22

A player with 7 or more blocks in a game: \*7, DeNesha Stallworth vs. Texas A&M, 2-18-13

## STEALS

A player with 5 steals in a game: 5, Maddie Scherr at Mississippi State, 1-22-23

A player with 6 steals in a game: 6, Robyn Benton vs. Morehead State, 11-11-22

A player with 7 steals in a game: 7, Rhyne Howard vs. Tennessee, 2-11-21
A player with 8 steals in a game: 10, Chasity Patterson vs. Wofford, 12-19-20
A player with 9 steals in a game: 10, Chasity Patterson vs. Wofford, 12-19-20
A player with 10 steals in a game: 10, Chasity Patterson vs. Wofford, 12-19-20
A player with 11 or more steals in a game: \*11, Leslie Nichols vs.
Louisville, 2-14-86

## **MINUTES**

Played every minute of a game: 40, Rhyne Howard vs. S. Carolina, 3-6-21

Played over 40 minutes: 44, Rhyne Howard vs. TAMU, 2-6-22 Played over 45 minutes: 45, Makayla Epps & Makenzie Cann at Louisville, 12-4-16

Played over 50 minutes: 51, Kastine Evans vs. Baylor - 4OT, 12-6-13

## **FOULS**

Four or more UK players foul out in a game: Jennifer Humphrey, Sarah Elliott, Chanté Bowman, Brittany Edelen vs. Louisville, 12-3-06

## THE LAST TIME KENTUCKY...

Won a game by 20 or more pts: +23 (77-54) vs. Missouri, 1-29-23
Won an SEC game by 20 or more pts: +23 (77-54) vs. Missouri, 1-29-23
Won a game by 30 or more pts: +34 (90-56) vs. Merrimack, 12-5-21
Won an SEC game by 30 or more pts: +42 (94-52) at Ole Miss, 2-20-20
Won a game by 40 or more pts: +45 (92-47) vs. Winthrop, 11-21-21
Won an SEC game by 40 or more points: +42 (94-52) at Ole Miss, 2-20-20
Won a game by 50 or more pts: +61 (98-37) vs. Wofford, 12/19/20
Won an SEC game by 50 or more pts: \*+53 (100-47) vs. Miss. St., 1-17-13
Won a game by 60 or more pts: +61 (98-37) vs. Wofford, 12/19/20
Won a game by 70 or more pts: +75 (100-25) vs. Jacksonville St.,11-15-11
Scored 100 pts or more in a game: 100 vs. Evansville, 12-5-17
Scored 100 pts or more in an SEC game: 108 vs. Ole Miss, 2-13-14
Scored 90 points or more in a game: 95 vs. Ohio, 12-21-22
Scored 90 points or more in three straight games: 96 vs. Wagner, 11-10-13; 103 vs. Georgia Southern, 11-13-13; 96 vs. Central

Michigan, 11-17-13

Scored 90 points or more in four straight games: 4 - 96 vs. Wagner,

11-10-13; 103 vs. Georgia Southern, 11-13-13; 96 vs. Central Michigan, 11-17-13, 116 vs. Lipscomb 11-12-13

Scored 80 points or more in a game: 81 at Florida, 1-15-23
Scored 50 points or more in the first half: 50 vs. Winthrop, 11-21-21
Scored 50 points or more in the second half: 51 at Florida, 1-15-23
Scored 60 points or more in first half: 60 vs. Grambling, 12-29-13
Scored 60 points or more in second half: 62 vs. Ohio, 12-21-22
Lost a game by 20 or more points: -22 (79-57) at Vanderbilt, 2-19-23

Lost a game by 30 or more points: -30 (93-63) vs. South Carolina, 3-5-16 Lost a game by 40 or more points: -44 (39-83) vs. Tennessee, 1-27-2001 Lost an SEC game by 40 or more pts: -44 (39-83) vs. Tennessee, 1-27-01 Lost a game by 50 or more points: -72 (38-110) vs. Tennessee, 1-21-01 Lost a game by 60 or more points: -72 (38-110) vs. Tennessee, 1-21-01 Lost a game by 70 or more points: -72 (38-110) vs. Tennessee, 1-21-01 Allowed 100 points: 103 by Arkansas, 2-3-20

Allowed 90 or more points: 95 by South Carolina, 1-12-23 Scored fewer than 50 points: 40 vs. Georgia, 02-16-23 Scored fewer than 40 points: 36 vs. LSU, 12-18-2005

Scored fewer than 25 points in a half: 22 (1st) at Vanderbilt, 02-19-23 Scored fewer than 20 points in a half: 16 (1st) vs. Georgia, 02-16-23 Held opponent to 50 points or fewer: 50 vs. Georgia, 02-16-23 Held opponent to 40 points or fewer: 44 vs. SC Upstate, 12-19-21 Held opponent to 30 points or fewer: 24 by Jackson St., 11-29-15 Held opponent to 20 pts or fewer in the 1st half: 17 vs. Dayton, 11-23-22 Held opponent to 20 pts or fewer in the 2nd half: 16 vs. Presby, 11-9-21

Held opponent to 20 pts or fewer in the 2nd half: 16 vs. Presby., 11-9-21
Held SEC opp. to 20 pts or fewer in the 1st half: 18 vs. Missouri, 1-31-21
Held an opponent to 10 points or fewer in the first half: \*9 by
Charleston Southern, 12-10-04

**Held an opponent to 10 points or fewer in the second half:** \*7 by Jackson St., 11-29-15

Won a game after trailing at the half: at Florida, 1-15-23 (36-30) Won a game after trailing 10+ at the half: Indiana, 12-6-20 (36-23) Won an SEC game after trailing at the half: at Florida, 1-15-23 (36-30) Won after trailing at the half at home: Vanderbilt, 2-17-22 (36-34) Won after trailing at the half on the road: at Florida, 1-15-23 (36-30) Scored 100 or more points and lost: n/a





# WHEN WAS THE LAST TIME ...

Scored 80 points or more and lost: vs. DePaul, 12-9-21 (94-85) Scored 50 points or fewer and won: 50 at Virginia, 11-16-19 Game decided by one point: at Mississippi State, 1/22/23 (77-76) Game decided by two points: vs. S. Carolina, 3-6-22 (64-62) Game decided by three points: vs. Auburn, 1-22-223 (L, 71-68) Shot 50 percent or better vs. nonconference opponent: 58.2% (32-of-55) vs. UNC-Greensboro, 12-4-22 Shot 50 percent or better vs. SEC opponent: 51.8% (39-of-56) vs. Missouri, 1-29-23 Shot 50 percent or better in consecutive games: 50.9% (29-57), vs. WVU, 12-1-21; 53.7% (36-67), vs. Merrimack, 12-5-21 Shot 55 percent or better: 58.2% (32-of-55) vs. UNC-Greensboro, 12-4-Shot 60 percent or better: 64.7 vs. Alabama, 1-25-18 Shot 70 percent or higher in a half: 71.4 (1st half) vs. Middle Tenn., 12-15-18 Shot 60 percent or higher from 3: 60.0 vs. Middle Tenn., 12-15-18 Shot 30 percent or lower: 28.0 vs. Georgia, 02-16-23 Shot 20 percent or lower: 20.0 vs. Georgia, (12-of-60), 3-02-07 Shot 15 percent or lower in a half: 13.6 (1st half) vs. USC (3-of-22), Held an opponent to lower than 30 percent: 26.4% (14-of-53) by Dayton, 11-23-22 Held an opponent to lower than 20 percent: 15.6% (7-of-45) by Jackson State, 11-29-15 Held an opponent to lower than 15 percent in a half: 8.5% (1st half) vs. Wofford, 12-19-20 **Opponent shot 50 percent or better:** 63.6% by South Carolina, 1/12/23 Opponent shot 60 percent or better: 63.6% by South Carolina, 1/12/23 Opponent shot 50 percent or better in consecutive games: Two straight - Florida, 58.0% (29-of-50), 1-31-16; South Carolina, 52.0% (26-of-50), 2-4-16 Did not hit a 3-pointer: vs. DePaul, 12-9-21 (0-of-14) Held opponent without a 3-pointer: South Carolina, 12-23-20 (0-of-5) Held consecutive opponents without a 3-pointer: Delaware State, 11-10-12 (0-of-0) and Baylor, 11-13-12 (0-3) Opponent hit 10 or more 3-pointers: 13 by Alabama, 2-9-23 Hit 10 or more 3-pointers: 10 at Missouri, 12-29-22 Hit 11 or more 3-pointers: 12 vs. Tennessee, 3-5-21 Hit 12 or more 3-pointers: 12 vs. Tennessee, 3-5-21 Hit 13 or more 3-pointers: 14 at Miss. State, 1-3-21 Hit 16 or more 3-pointers: \*16 at Alabama, 1-9-20 Hit 10+ 3s in three straight games: \*Four straight - Charlotte 10 (12/04), Samford 11 (12/08), Winthrop 13 (12/11), UofL (12/15) Pulled down 60 or more rebounds: \*67 vs. Morehead State, 11-18-15 Pulled down 65 or more rebounds: \*67 vs. Morehead State, 11-18-15

Pulled down 65 or more rebounds: \*67 vs. Morehead State, 11-18-15 Had 20 or more Reb. than Opp: 23 vs. UNA, 11-11-21 (50-27) Had 30 or more assists in a game: 30 vs. Merrimack, 12-5-21 Had 20 or more assists in a game: 25 vs. Ohio, 12-21-22 Had 20 or more assists in three straight games: 3 - 23 vs. Auburn, 2-27-2022; 20 vs. Miss. State, 3-3-22; 20 vs. LSU, 3-4-22 Had 20 or more assists in four straight games: 32 vs. Morehead St., 11-18-15; 24 vs. Colorado 11-22-15; 26 vs. Eastern Michigan 11-25-15; 22 vs. Jackson State 11-29-15 Had 20 or more assists in five straight games: 26 vs. Louisville

(2/23/82); 25 vs. Alabama (2/26/82); 29 vs. LSU (2/27/82), 27 vs. Tennessee (2/28/82) and 24 vs. Illinois (3/14/82)

Had 19 or more blocks in a game: \*19 vs. North Carolina A&T, 12-6-05 Had 10 or more blocks in a game: 10 vs. WVU, 12-1-21

Opponent had 10 or more blocks in a game: 14 at S. Carolina, 2-2-23 Had 15 or more steals in a game: 17 at Florida, 1-15-23

Had 20 or more steals in a game: 23 vs. Alabama State, 11-7-18 Had 25 or more steals in a game: \*28 vs. West Virginia, 12-12-93

Opponent had 15 or more steals in a game: 17 by LSU, 1-17-19
Forced 30 or more turnovers in a game: 32 vs. Coastal Carolina, 11-11-22
Forced 30 or more turnovers in an SEC game: 31 vs. Tennessee, 3-3-13
Forced 40 or more turnovers in a game: 43 vs. Alabama State, 11-7-18
Committed 30 or more turnovers in a game: 30 at Florida, 1-31-16
Committed 30 or more turnovers and won: 34 vs. Green Bay, 3-19-12
Committed five turnovers or fewer: 5 vs. NC State, 3-25-19
Committed 10 turnovers or fewer in a noncon game: 10 vs. Radford,

Committed 10 turnovers or fewer in an SEC game: 7 vs. Tennessee, 3-5-21 Opponent committed fewer than 10 turnovers: 8 by LSU, 1-30-22 Attempted 40 FT: 42 vs. Tennessee St., 3-20-15

Attempted fewer than five FT: 4 vs. Murray State, 12-16-22

Made 30 FT: 31 vs. Tennessee St., 3-20-15

Made 40 FT: 49\* vs. Baylor, 12-6-13

Hit 100 percent from the free-throw line (min. 10 made): \*12-of-12 vs. Missouri, 1-13-13

Won an overtime game: at Miss. State, 1-3-21, (92-86) (A) 1OT Lost an overtime game: vs. Missouri, 3-8-19 (70-68) (N) 1OT Played a double-overtime game: vs. Miss. State, 2-12-15 (92-90) (H) Played a triple-overtime game: vs. Baylor, 12-6-13 (133-130) (N) 4OT Played a quadruple-overtime game: vs. Baylor, 12-6-13 (133-130) (N) 4OT Started three freshmen in a game: (Evans, Conwright, Drake) vs. UTC, 12-11-10

Started four freshmen in a game: (Mendeng, Helm, Hawthorne, Stoglin) vs. Tennessee, 1-27-2001

**Defeated a Top-5 opponent:** 3-6-22 - NR UK 64 - #1/1 vs. S. Carolina 62 (N) - SEC Tournament Championship

**Defeated a Top-10 opponent:** 3-6-22 - NR UK 64 - #1/1 vs. S. Carolina 62 (N) - SEC Tournament Championship

**Defeated a Top-25 opponent:** 3-6-22 - NR UK 64 - #1/1 vs. S. Carolina 62 (N) - SEC Tournament Championship

Defeated a Top-25 non-conference opponent at home: 1-6-22 - #21/20 UK 84 - vs. #15/14 Georgia 76 (H)

Defeated a Top-25 non-conference opponent on the road: 11-15-15 - #17/18 UK 68 - #15/15 Arizona State 64 (A)

Defeated a Top-25 opponent at a neutral site: 3-6-22 - NR UK 64 - #1/1 vs. S. Carolina 62 (N) - SEC Tournament Championship

**Defeated a Top-10 SEC opponent at home:** 2-11-21 - #20/18 UK 71 - vs. #16/19 Tennessee 64 (H)

Defeated a Top-25 SEC opponent at home: 1-6-22- #21/20 UK 84 - vs. #15/14 Georgia 76 (H)

**Defeated a Top-25 opponent on the road:** 2-25-21- #19/17 UK 62 - vs. #17/18 Georgia 58 (A)

Defeated a Top-25 SEC opponent on the road: 1-3-21- #13/11 UK 92 - vs. #12/13 Mississippi State 86 (A)

Defeated a Top-10 opponent on the road: 12-7-14 - UK 77 - #7/7 Louisville 68 (A)

Defeated a Top-10 SEC opponent on the road: 2-16-14 - UK 75 - #8/8 Tennessee 71 (A)

Was defeated by an unranked opp. (while ranked) at home: vs. Ole Miss (63-54), 1-23-22 (#23/22)

Was defeated by an unranked opp. (while ranked) on the road: at Ole Miss (60-72), 2-4-21 (#15/14)

Was defeated by an unranked opp. (while ranked) at a neutral site: vs. Iowa (86-72), 3-23-21 (#18/19)

<sup>\*</sup> Denotes a school record







# Memorial Coliseum (8,000)

- The Coliseum covers an entire city block and has as much space as a sevenstory office building. It currently has a capacity of 8,000.
- The Coliseum was built in 1950 and serves as a memorial to every Kentuckian who lost their life serving their country.
- A massive new LED video board spanning approximately 1,800 square feet with dimensions of 30 feet by 60 feet was installed in Memorial Coliseum in 2018.
- Wildcat fans are passionate about their basketball, that's why UK has ranked in the nation's top 20 and in the SEC's top four in attendance 11 straight years.
- UK averaged 5,186 fans per game in 2017-18 which ranked 15th nationally.
- UK drew 116,164 fans for its home games in 2015-16 the second-highest total attendance in school history.



# Rupp Arena (20,500)

- Rupp Arena is entering its 48th season.
- An awesome structure in sight and scope, the arena is divided into two seating areas. The lower level features 10,000 cushioned theater seats while the upper arena has new chairback seats on the sidelines. The latter can be visually isolated to provide more natural setting for small shows.
- The Wildcats command an exclusive and updated state-of-the-art locker room, while other amenities include six team-size dressing rooms and eight smaller units.
- In 2013-14, UK set the new single-game attendance record when 23,706 fans saw UK face No. 2 Duke in Rupp Arena on Dec. 22, 2013. The attendance marked the largest crowd ever to see a college women's hoops game in the Commonwealth the previous mark was 22,152 for the first Kentucky-Louisville game played in the KFC Yum! Center on Dec. 5, 2010.
- In 2015-16, Kentucky packed 17,150 fans in Rupp Arena on Dec. 20 against
  Duke, which was the fourth-largest home crowd in program history. On Dec. 10,
  the Wildcats had 14,425 fans at the historic arena, which was the sixth-largest
  home crowd in school history.

# TOP-10 HOME GAMES ATTENDANCES (! INCLUDES RUPP ARENA)

1.	23,705	Duke!	12/22/13
2.	22,075	Baylor!	11/17/14
3.	18,488	DePaul!	12/07/12
4.	17,150	Duke!	12/20/15
5.	14,508	Duke!	12/08/11
6.	14,425	Louisville!	12/10/15
7.	13,689	Tennessee!	01/26/06
8.	10,622	Old Dominion	02/05/83
9.	10,390	Rutgers!	01/12/80
10.	10,192	Louisville!	12/28/06

# TOP-10 MEMORIAL COLISEUM ATTENDANCES

1.	10,622	Old Dominion	02/06/83
2.	8,429	Tennessee	01/29/04
3.	8,223	Auburn	02/18/83
4.	8,200	Tennessee	02/09/83
5.	8,130	Tennessee	01/23/00
6.	7,965	Tennessee	03/03/13
7.	7,963	Louisville	12/11/13
8.	7,961	Tennessee	01/12/12
9.	7,951	Louisville	12/04/11
10.	7,888	Florida	01/22/12

# HOME COURT WINNING STREAKS (INCLUDES RUPP ARENA)

	Games	Began	Ended
1.	34	Feb. 13, 2011	Feb. 3, 2013
2	30	Feb. 12, 1980	Jan. 31, 1982
3.	25	March 19, 2009	Jan. 9, 2010
4.	19	Feb. 23, 1982	Feb. 9, 1983
5.	14	Jan. 31, 1990	Jan. 27, 1991
6.	13	Jan. 30, 1984	Jan. 13, 1985
	13	March 2, 2014	Jan. 29, 2015
8.	11	Feb. 7, 1987	Jan. 7, 1988
	11	Feb. 10, 1979	Feb. 2, 1980
10.	10	Nov. 19, 2004	Jan. 27, 2005

# KENTUCKY ATTENDANCE AVERAGES LAST 19 YEARS

	7-10-0	JENJI ZJIEN	
Year	Total	(Games) Rank	Avg. PG
2003-04	72,533	(14 games) 16th	5,182
2004-05	90,663	(19 games) 20th	4,772
2005-06	77,411	(15 games) 20th	5,161
2006-07	87,943	(15 games) 13th	5,863
2007-08	85,769	(18 games) 23rd	4,756
2008-09	75,194	(17 games) 21st	4,423
2009-10	95,615	(17 games) 14th	5,624
2010-11	95,453	(15 games) 11th	6,364
2011-12	113,068	(18 games) 13th	6,282
2012-13	104,447	(17 games) 11th	6,144
2013-14	121,089*	(18 games) 9th	6,727*
2014-15	108,436	(17 games) 8th	6,379
2015-16	116,164	(18 games) 8th	6,454
2016-17	104,252	(20 games) 14th	5,213
2017-18	82,984	(16 games) 15th	5,187
2018-19	85,807	(18 games) 18th	4,767
2019-20	80,853	(17 games) 19th	4,756
2020-21	16,416	(13 games)	1,263
2021-22	61,869	(16 games) 22nd	3,867

\* - SCHOOL RECORD





# MISCELLANEOUS AND SPECIALTY STATS

at Florida

LEADING SCORER	13	SEASON DOUBLE-DOUBLES	2
Robyn Benton Jada Walker	13 7	Ajae Petty Jada Walker	1
Maddie Scherr	3	Adebola Adeyeye	1
Blair Green	3	Adebola Adeyeye	
Adebola Adeyeye	1	TECHNICAL FOULS	
7.4620.47.467676	_	Kentucky	3
LEADING REBOUNDER		Robyn Benton	2
Ajae Petty	10	Kyra Elzy	1
Adebola Adeyeye	6	Opponent	1
Maddie Scherr	5		
Nyah Leveretter	5	UK'S FIRST SUBSTITUTION	
Blair Green	2	Adebola Adeyeye	15
Robyn Benton	1	Ajae Petty	6
Jada Walker	1	Emma King	3
Kennedy Cambridge	1	Kennedy Cambridge Amiya Jenkins	2 2
LEADER IN ASSISTS		Eniya Russell	2
Maddie Scherr	17	Nyah Leveretter	1
Jada Walker	8	Tydii Leverettei	-
Blair Green	2	FIRST TO SCORE	
Robyn Benton	2	Jada Walker	11
Kennedy Cambridge	1	Blair Green	6
Eniya Russell	1	Robyn Benton	6
Cassidy Rowe	1	Maddie Scherr	3
Nyah Leveretter	1	Nyah Leveretter	1
CHARGES DRAWN	- 20	JUMP BALLS CONTROLLED	
Kentucky	30	Kentucky	8
Emma King	7	Opponent	19
Jada Walker Adebola Adeyeye	6 6	RUNS OF 10 OR BETTER	
Saniah Tyler	3	Kentucky	13
Kennedy Cambridge	3	Opponent	15
Cassidy Rowe	2	opponent	20
Maddie Scherr	1	LARGEST HALFTIME LEAD	
Robyn Benton	1	vs. UNC-Greensboro	27
Zennia Thomas	1		
Opponent	20	LARGEST HALFTIME LEAD (SE	(C)
		vs. Missouri	19
10-SEC. BACKCOURT VIOLATION F			
Kentucky	2	LARGEST HALFTIME DEFICIT	24
Opponent		vs. No. 14/14 Virginia Tech	-21
5-SEC. OUT-OF-BOUNDS CALLS F	ORCED	LARGEST HALFTIME DEFICIT	(SEC)
Kentucky		vs. No. 24/23 Arkansas	-15
Opponent	3	vs. No. 7/6 LSU	-15
- PP		at No. 1/1 South Carolina	-15
SHOT CLOCK VIOLATIONS FO	RCED	,	
Kentucky	14	LARGEST UK LEAD	
Opponent			
	12	vs. Coastal Carolina	38
• •	12		38
20-POINT SCORING GAMES		LARGEST UK WIN	
20-POINT SCORING GAMES Robyn Benton	7	LARGEST UK WIN vs. Coastal Carolina	26
20-POINT SCORING GAMES Robyn Benton Jada Walker	7 3	LARGEST UK WIN vs. Coastal Carolina vs. Dayton	26 26
20-POINT SCORING GAMES Robyn Benton	7	LARGEST UK WIN vs. Coastal Carolina	26
20-POINT SCORING GAMES Robyn Benton Jada Walker Maddie Scherr	7 3	vs. Coastal Carolina vs. Dayton vs. UNC-Greensboro	26 26
20-POINT SCORING GAMES Robyn Benton Jada Walker	7 3	LARGEST UK WIN vs. Coastal Carolina vs. Dayton vs. UNC-Greensboro LARGEST UK WIN (SEC)	26 26 26
20-POINT SCORING GAMES Robyn Benton Jada Walker Maddie Scherr	7 3	vs. Coastal Carolina vs. Dayton vs. UNC-Greensboro	26 26
20-POINT SCORING GAMES Robyn Benton Jada Walker Maddie Scherr  30-POINT SCORING GAMES	7 3	LARGEST UK WIN vs. Coastal Carolina vs. Dayton vs. UNC-Greensboro LARGEST UK WIN (SEC)	26 26 26
20-POINT SCORING GAMES Robyn Benton Jada Walker Maddie Scherr	7 3	LARGEST UK WIN vs. Coastal Carolina vs. Dayton vs. UNC-Greensboro  LARGEST UK WIN (SEC) vs. Missouri	26 26 26
20-POINT SCORING GAMES Robyn Benton Jada Walker Maddie Scherr  30-POINT SCORING GAMES	7 3	vs. Coastal Carolina vs. Dayton vs. UNC-Greensboro  LARGEST UK WIN (SEC) vs. Missouri  LARGEST UK DEFICIT	26 26 26 23
20-POINT SCORING GAMES Robyn Benton Jada Walker Maddie Scherr  30-POINT SCORING GAMES	7 3 2	LARGEST UK WIN vs. Coastal Carolina vs. Dayton vs. UNC-Greensboro  LARGEST UK WIN (SEC) vs. Missouri  LARGEST UK DEFICIT vs. No. 1/1 LSU vs. No. 1/1 South Carolina	26 26 26 23
20-POINT SCORING GAMES Robyn Benton Jada Walker Maddie Scherr  30-POINT SCORING GAMES 40-POINT SCORING GAMES DOUBLE-FIGURE SCORING G Robyn Benton	7 3 2 	LARGEST UK WIN vs. Coastal Carolina vs. Dayton vs. UNC-Greensboro  LARGEST UK WIN (SEC) vs. Missouri  LARGEST UK DEFICIT vs. No. 1/1 LSU vs. No. 1/1 South Carolina  LARGEST UK DEFICIT (SEC)	26 26 26 23 -29 -29
20-POINT SCORING GAMES Robyn Benton Jada Walker Maddie Scherr  30-POINT SCORING GAMES 40-POINT SCORING GAMES DOUBLE-FIGURE SCORING G Robyn Benton Jada Walker	7 3 2   AMES 24 17	LARGEST UK WIN vs. Coastal Carolina vs. Dayton vs. UNC-Greensboro  LARGEST UK WIN (SEC) vs. Missouri  LARGEST UK DEFICIT vs. No. 1/1 LSU vs. No. 1/1 South Carolina	26 26 26 23
20-POINT SCORING GAMES Robyn Benton Jada Walker Maddie Scherr  30-POINT SCORING GAMES 40-POINT SCORING GAMES DOUBLE-FIGURE SCORING G Robyn Benton Jada Walker Maddie Scherr	7 3 2 2   AMES 24 17 13	LARGEST UK WIN vs. Coastal Carolina vs. Dayton vs. UNC-Greensboro  LARGEST UK WIN (SEC) vs. Missouri  LARGEST UK DEFICIT vs. No. 1/1 LSU vs. No. 1/1 South Carolina  LARGEST UK DEFICIT (SEC) at Vanderbilt	26 26 26 23 -29 -29
20-POINT SCORING GAMES Robyn Benton Jada Walker Maddie Scherr  30-POINT SCORING GAMES 40-POINT SCORING GAMES DOUBLE-FIGURE SCORING G Robyn Benton Jada Walker Maddie Scherr Blair Green	7 3 2   AMES 24 17 13 11	LARGEST UK WIN vs. Coastal Carolina vs. Dayton vs. UNC-Greensboro  LARGEST UK WIN (SEC) vs. Missouri  LARGEST UK DEFICIT vs. No. 1/1 LSU vs. No. 1/1 South Carolina  LARGEST UK DEFICIT (SEC) at Vanderbilt  LARGEST UK LOSS	26 26 26 23 -29 -29
20-POINT SCORING GAMES Robyn Benton Jada Walker Maddie Scherr  30-POINT SCORING GAMES 40-POINT SCORING GAMES DOUBLE-FIGURE SCORING G Robyn Benton Jada Walker Maddie Scherr Blair Green Ajae Petty	7 3 2   AMES 24 17 13 11 8	LARGEST UK WIN vs. Coastal Carolina vs. Dayton vs. UNC-Greensboro  LARGEST UK WIN (SEC) vs. Missouri  LARGEST UK DEFICIT vs. No. 1/1 LSU vs. No. 1/1 South Carolina  LARGEST UK DEFICIT (SEC) at Vanderbilt	26 26 26 23 -29 -29
20-POINT SCORING GAMES Robyn Benton Jada Walker Maddie Scherr  30-POINT SCORING GAMES  40-POINT SCORING GAMES  DOUBLE-FIGURE SCORING G Robyn Benton Jada Walker Maddie Scherr Blair Green Ajae Petty Adebola Adeyeye	7 3 2 2   AMES 24 17 13 11 8 2	LARGEST UK WIN vs. Coastal Carolina vs. Dayton vs. UNC-Greensboro  LARGEST UK WIN (SEC) vs. Missouri  LARGEST UK DEFICIT vs. No. 1/1 LSU vs. No. 1/1 South Carolina  LARGEST UK DEFICIT (SEC) at Vanderbilt  LARGEST UK LOSS vs. No. 1/1 South Carolina	26 26 26 23 -29 -29
20-POINT SCORING GAMES Robyn Benton Jada Walker Maddie Scherr  30-POINT SCORING GAMES 40-POINT SCORING GAMES DOUBLE-FIGURE SCORING G Robyn Benton Jada Walker Maddie Scherr Blair Green Ajae Petty	7 3 2   AMES 24 17 13 11 8	LARGEST UK WIN vs. Coastal Carolina vs. Dayton vs. UNC-Greensboro  LARGEST UK WIN (SEC) vs. Missouri  LARGEST UK DEFICIT vs. No. 1/1 LSU vs. No. 1/1 South Carolina  LARGEST UK DEFICIT (SEC) at Vanderbilt  LARGEST UK LOSS vs. No. 1/1 South Carolina  LARGEST UK LOSS vs. No. 1/1 South Carolina	26 26 26 23 -29 -29 -30
20-POINT SCORING GAMES Robyn Benton Jada Walker Maddie Scherr  30-POINT SCORING GAMES  40-POINT SCORING GAMES  DOUBLE-FIGURE SCORING G Robyn Benton Jada Walker Maddie Scherr Blair Green Ajae Petty Adebola Adeyeye Eniya Russell	7 3 2 2  AMES 24 17 13 11 8 2 1	LARGEST UK WIN vs. Coastal Carolina vs. Dayton vs. UNC-Greensboro  LARGEST UK WIN (SEC) vs. Missouri  LARGEST UK DEFICIT vs. No. 1/1 LSU vs. No. 1/1 South Carolina  LARGEST UK DEFICIT (SEC) at Vanderbilt  LARGEST UK LOSS vs. No. 1/1 South Carolina	26 26 26 23 -29 -29
20-POINT SCORING GAMES Robyn Benton Jada Walker Maddie Scherr  30-POINT SCORING GAMES  40-POINT SCORING GAMES  DOUBLE-FIGURE SCORING G Robyn Benton Jada Walker Maddie Scherr Blair Green Ajae Petty Adebola Adeyeye Eniya Russell  DOUBLE-FIGURE REBOUND O	7 3 2   AMES 24 17 13 111 8 2 1	LARGEST UK WIN  vs. Coastal Carolina vs. Dayton vs. UNC-Greensboro  LARGEST UK WIN (SEC) vs. Missouri  LARGEST UK DEFICIT vs. No. 1/1 LSU vs. No. 1/1 South Carolina  LARGEST UK DEFICIT (SEC) at Vanderbilt  LARGEST UK LOSS vs. No. 1/1 South Carolina  LARGEST UK LOSS vs. No. 1/1 South Carolina	26 26 26 23 -29 -29 -30 -29
20-POINT SCORING GAMES Robyn Benton Jada Walker Maddie Scherr  30-POINT SCORING GAMES  40-POINT SCORING GAMES  DOUBLE-FIGURE SCORING G Robyn Benton Jada Walker Maddie Scherr Blair Green Ajae Petty Adebola Adeyeye Eniya Russell	7 3 2 2  AMES 24 17 13 11 8 2 1	LARGEST UK WIN vs. Coastal Carolina vs. Dayton vs. UNC-Greensboro  LARGEST UK WIN (SEC) vs. Missouri  LARGEST UK DEFICIT vs. No. 1/1 LSU vs. No. 1/1 South Carolina  LARGEST UK DEFICIT (SEC) at Vanderbilt  LARGEST UK LOSS vs. No. 1/1 South Carolina  LARGEST UK LOSS vs. No. 1/1 South Carolina	26 26 26 23 -29 -29 -30 -29
20-POINT SCORING GAMES Robyn Benton Jada Walker Maddie Scherr  30-POINT SCORING GAMES  40-POINT SCORING GAMES  DOUBLE-FIGURE SCORING G Robyn Benton Jada Walker Maddie Scherr Blair Green Ajae Petty Adebola Adeyeye Eniya Russell  DOUBLE-FIGURE REBOUND G Ajae Petty	7 3 2  AMES 24 17 13 11 8 2 1	LARGEST UK WIN  vs. Coastal Carolina vs. Dayton vs. UNC-Greensboro  LARGEST UK WIN (SEC) vs. Missouri  LARGEST UK DEFICIT vs. No. 1/1 LSU vs. No. 1/1 South Carolina  LARGEST UK DEFICIT (SEC) at Vanderbilt  LARGEST UK LOSS vs. No. 1/1 South Carolina  LARGEST UK LOSS vs. No. 1/1 South Carolina  MOST CONSECUTIVE POINTS	26 26 26 23 -29 -29 -30 -29
20-POINT SCORING GAMES Robyn Benton Jada Walker Maddie Scherr  30-POINT SCORING GAMES  40-POINT SCORING GAMES  DOUBLE-FIGURE SCORING G Robyn Benton Jada Walker Maddie Scherr Blair Green Ajae Petty Adebola Adeyeye Eniya Russell  DOUBLE-FIGURE REBOUND G Ajae Petty Maddie Scherr	7 3 2 2  AMES 24 17 13 11 8 2 1	LARGEST UK WIN  vs. Coastal Carolina vs. Dayton vs. UNC-Greensboro  LARGEST UK WIN (SEC) vs. Missouri  LARGEST UK DEFICIT vs. No. 1/1 LSU vs. No. 1/1 South Carolina  LARGEST UK DEFICIT (SEC) at Vanderbilt  LARGEST UK LOSS vs. No. 1/1 South Carolina  LARGEST UK LOSS vs. No. 1/1 South Carolina  MOST CONSECUTIVE POINTS	26 26 26 23 -29 -29 -30 -29 -29
20-POINT SCORING GAMES Robyn Benton Jada Walker Maddie Scherr  30-POINT SCORING GAMES  40-POINT SCORING GAMES  DOUBLE-FIGURE SCORING G Robyn Benton Jada Walker Maddie Scherr Blair Green Ajae Petty Adebola Adeyeye Eniya Russell  DOUBLE-FIGURE REBOUND G Ajae Petty Maddie Scherr Nyah Leveretter	7 3 2 2  AMES 24 17 13 11 8 2 1 1 GAMES 2 1	LARGEST UK WIN vs. Coastal Carolina vs. Dayton vs. UNC-Greensboro  LARGEST UK WIN (SEC) vs. Missouri  LARGEST UK DEFICIT vs. No. 1/1 LSU vs. No. 1/1 South Carolina  LARGEST UK DEFICIT (SEC) at Vanderbilt  LARGEST UK LOSS vs. No. 1/1 South Carolina  LARGEST UK LOSS vs. No. 1/1 South Carolina  LARGEST UK LOSS (SEC) vs. No. 1/1 South Carolina  MOST CONSECUTIVE POINTS vs. Morehead State	26 26 26 23 -29 -29 -30 -29 -29
20-POINT SCORING GAMES Robyn Benton Jada Walker Maddie Scherr  30-POINT SCORING GAMES  40-POINT SCORING GAMES  DOUBLE-FIGURE SCORING G Robyn Benton Jada Walker Maddie Scherr Blair Green Ajae Petty Adebola Adeyeye Eniya Russell  DOUBLE-FIGURE REBOUND G Ajae Petty Maddie Scherr Nyah Leveretter	7 3 2  AMES 24 17 13 11 8 2 1 5 GAMES 2 1 1	LARGEST UK WIN  vs. Coastal Carolina vs. Dayton vs. UNC-Greensboro  LARGEST UK WIN (SEC) vs. Missouri  LARGEST UK DEFICIT vs. No. 1/1 LSU vs. No. 1/1 South Carolina  LARGEST UK DEFICIT (SEC) at Vanderbilt  LARGEST UK LOSS vs. No. 1/1 South Carolina  LARGEST UK LOSS vs. No. 1/1 South Carolina  MOST CONSECUTIVE POINTS vs. Morehead State  MOST CONSECUTIVE POINTS vs. No. 1/1 South Carolina	26 26 26 23 -29 -29 -30 -29 -29 [SEC]
20-POINT SCORING GAMES Robyn Benton Jada Walker Maddie Scherr  30-POINT SCORING GAMES  40-POINT SCORING GAMES  DOUBLE-FIGURE SCORING G Robyn Benton Jada Walker Maddie Scherr Blair Green Ajae Petty Adebola Adeyeye Eniya Russell  DOUBLE-FIGURE REBOUND O Ajae Petty Maddie Scherr Nyah Leveretter Adebola Adeyeye	7 3 2  AMES 24 17 13 11 8 2 1 5 GAMES 2 1 1	LARGEST UK WIN  vs. Coastal Carolina vs. Dayton vs. UNC-Greensboro  LARGEST UK WIN (SEC) vs. Missouri  LARGEST UK DEFICIT vs. No. 1/1 LSU vs. No. 1/1 South Carolina  LARGEST UK DEFICIT (SEC) at Vanderbilt  LARGEST UK LOSS vs. No. 1/1 South Carolina  LARGEST UK LOSS vs. No. 1/1 South Carolina  MOST CONSECUTIVE POINTS vs. Morehead State  MOST CONSECUTIVE POINTS vs. No. 1/1 South Carolina  MOST CONSECUTIVE POINTS vs. No. 1/1 South Carolina	26 26 26 23 -29 -29 -30 -29 -29 18 (SEC) 16 DINTS
20-POINT SCORING GAMES Robyn Benton Jada Walker Maddie Scherr  30-POINT SCORING GAMES  40-POINT SCORING GAMES  DOUBLE-FIGURE SCORING G Robyn Benton Jada Walker Maddie Scherr Blair Green Ajae Petty Adebola Adeyeye Eniya Russell  DOUBLE-FIGURE REBOUND O Ajae Petty Maddie Scherr Nyah Leveretter Adebola Adeyeye	7 3 2  AMES 24 17 13 11 8 2 1 5 GAMES 2 1 1	LARGEST UK WIN vs. Coastal Carolina vs. Dayton vs. UNC-Greensboro  LARGEST UK WIN (SEC) vs. Missouri  LARGEST UK DEFICIT vs. No. 1/1 LSU vs. No. 1/1 South Carolina  LARGEST UK DEFICIT (SEC) at Vanderbilt  LARGEST UK LOSS vs. No. 1/1 South Carolina  LARGEST UK LOSS vs. No. 1/1 South Carolina  MOST CONSECUTIVE POINTS vs. Morehead State  MOST CONSECUTIVE POINTS vs. No. 1/1 South Carolina  MOST CONSECUTIVE POINTS vs. No. 1/1 South Carolina  MOST CONSECUTIVE POINTS vs. No. 1/1 South Carolina	26 26 26 23 -29 -29 -30 -29 -29 18 (SEC) 16 DINTS 16
20-POINT SCORING GAMES Robyn Benton Jada Walker Maddie Scherr  30-POINT SCORING GAMES  40-POINT SCORING GAMES  DOUBLE-FIGURE SCORING G Robyn Benton Jada Walker Maddie Scherr Blair Green Ajae Petty Adebola Adeyeye Eniya Russell  DOUBLE-FIGURE REBOUND G Ajae Petty Maddie Scherr Nyah Leveretter Adebola Adeyeye	7 3 2  AMES 24 17 13 11 8 2 1 5 GAMES 2 1 1	LARGEST UK WIN  vs. Coastal Carolina vs. Dayton vs. UNC-Greensboro  LARGEST UK WIN (SEC) vs. Missouri  LARGEST UK DEFICIT vs. No. 1/1 LSU vs. No. 1/1 South Carolina  LARGEST UK DEFICIT (SEC) at Vanderbilt  LARGEST UK LOSS vs. No. 1/1 South Carolina  LARGEST UK LOSS vs. No. 1/1 South Carolina  MOST CONSECUTIVE POINTS vs. Morehead State  MOST CONSECUTIVE POINTS vs. No. 1/1 South Carolina  MOST CONSECUTIVE POINTS vs. No. 1/1 South Carolina	26 26 26 23 -29 -29 -30 -29 -29 18 (SEC) 16 DINTS

PP - Points in the paint; POT - Points off turnovers; 2nd - Second-chance points; FB - Fast break points; BP - Bench points						
	KENT	UCKY/OPP	ONENT			
Opponent	PP	POT	2nd	FB	ВР	
Radford	56/40	18/10	21/12	6/2	25/12	
Morehead State	30/28	38/14	4/14	6/4	31/33	
Coastal Carolina	42/26	27/10	10/14	26/2	25/17	
Bellarmine	22/24	24/8	16/8	16/0	15/14	
No. 14/14 Virginia Tech		29/14	10/19	5/12	27/9	
Dayton	32/26	28/9	12/9	18/3	28/14	
UNC-Greensboro	44/32	29/10	20/11	10/6	27/26	
at Minnesota	44/36	26/21	12/9	12/21	26/2	
RV/No. 24 Louisville	38/38	14/14	19/22	2/6	22/25	
Murray State	30/26	9/11	8/7	2/2	14/10	
NR/RV FGCU	28/30	14/32	14/6	8/4	10/22	
Ohio	42/44	25/9	23/2	5/4	39/27	
at Missouri	18/32	36/22	5/19	4/12	8/19	
No. 24/23 Arkansas	28/34	10/33	9/9	10/4	8/12	
at Georgia	24/28	18/30	13/14	5/13	13/14	
No. 7/6 LSU	18/34	22/29	12/14	2/14	5/10	
No. 1/1 S. Carolina	32/62	20/25	17/17	2/21	10/39	
at Florida	38/40	28/13	12/14	10/9	10/13	
at Mississippi State	20/46	21/18	7/15	16/8	7/17	
Auburn	26/42	18/32	11/6	2/13	11/28	
Missouri	26/22	28/8	14/10	10/0	11/19	
at No. 1/1 S. Carolina	14/62	13/17	12/21	11/26	13/48	
Alabama	28/16	16/;13	17/2	2/4	17/15	
at Ole Miss	20/36	11/15	3/16	10/10	30/28	
Georgia	18/26	6/15	8/6	0/8	7/19	
at Vanderbilt	36/42	8/26	16/9	2/12	21/8	
at Texas A&M	24/38	13/12	9/12	5/11	35/17	
TOTAL	826/950	549/470	334/317	207/231	495/517	
CLUTCH FRI			•			
(final <u>three</u> minu	tes of regu		overtime in		game)	
Player		FT-FTA		Pct.		
Cassidy Rowe		4-4		1.000		
Amiya Jenkins		4-4		1.000		
Nyah Leveretter 2-2 1.000						

SPECIALTY STATS

Player	FT-FTA	Pct.
Cassidy Rowe	4-4	1.000
Amiya Jenkins	4-4	1.000
Nyah Leveretter	2-2	1.000
Eniya Russell	2-2	1.000
Maddie Scherr	14-17	.824
Robyn Benton	9-11	.818
Jada Walker	8-11	.727
Eniya Russell	2-3	.667
Adebola Adeyeye	2-3	.667
Kennedy Cambridge	1-4	.250
Blair Green	1-2	.500
Zennia Thomas	1-4	.250
Ajae Petty	0-1	.000
TOTAL	50-67	.746

rijac i citi			
TOTAL	50-	-67 .74	6
MOST CONSECUTIVE OPP. P	TS (SEC)	LARGEST 2ND HALF	DEFICIT IN WIN
vs. No. 24/23 Arkansas	16	at Florida	-6
vs. No. 1/1 South Carolina	16		
at Vanderbilt	16	LARGEST 1ST HALF DE	FICIT IN SEC WIN
		at Florida	-16
<b>LARGEST LEAD IN 1ST HALF</b>			
vs. UNC-Greensboro	29	LARGEST 2ND HALF DI	EFICIT IN SEC WIN
		at Florida	-6
LARGEST DEFICIT IN 1ST HA	\LF		
vs. No. 14/14 Virginia Tech	-28	LONGEST WINNING	STREAK
		Nov. 7 - Nov. 17	4 games
<b>LARGEST LEAD IN 2ND HAL</b>	F		
vs. Coastal Carolina	38	LONGEST SEC WINN	IING STREAK
		Jan. 15	1 game
LARGEST DEFICIT IN 2ND H.	ALF	Jan. 29	1 game
at Vanderbilt	-30		
		LONGEST LOSING ST	TREAK
LARGEST LEAD IN LOSS		Feb. 2 - Present	6 games
at Missouri	12		
		LABORET BOAD CDC	31475

LARGEST 1ST HALF DEFICIT IN WIN

at Florida	-16
LARGEST 2ND HALF DEFICIT at Florida	IN SEC WIN -6
LONGEST WINNING STRE	AK
Nov. 7 - Nov. 17	4 games
LONGEST SEC WINNING	STREAK 1 game 1 game
LONGEST LOSING STREAL Feb. 2 - Present	Ü
LARGEST ROAD CROWD	o games
at No. 1 South Carolina	12,743





# 2022-23 COMBINED STATS



# 2022-23 Kentucky Women's Basketball Combined Team Statistics All games

Page 1/1 as of Feb 24, 2023

Game Records					
Record	Overall	Home	Away	Neutral	
ALL GAMES	10-17	7-9	2-7	1-1	
CONFERENCE	2-13	1-6	1-7	0-0	
NON-CONFERENCE	8-4	6-3	1-0	1-1	

Score by Periods							
Team	1st	2nd	3rd	4th	ОТ	тот	
Kentucky	423	400	495	506	0	1824	
Opponents	410	423	501	522	0	1856	

	DI				Total		3-Poir	nt	F-Thr	ow		Reb	ounds									
NO.	Player	GP-GS	MIN	AVG	FG-FGA	FG%	3FG-3FGA	3FG%	FT-FTA	FT%	OFF	DEF	TOT	AVG	PF	DQ	Α	то	BLK	STL	PTS	AVG
1	BENTON, Robyn	25-24	739:47	29.6	142-365	.389	39-129	.302	93-112	.830	22	42	64	2.6	54	0	55	63	14	48	416	16.6
11	WALKER, Jada	27-27	815:33	30.2	123-305	.403	22-70	.314	73-88	.830	17	65	82	3.0	72	4	78	79	5	64	341	12.6
22	SCHERR, Maddie	25-25	784:11	31.4	87-236	.369	32-95	.337	62-68	.912	41	93	134	5.4	67	3	109	69	23	54	268	10.7
5	GREEN, Blair	27-27	732:24	27.1	91-241	.378	27-97	.278	10-18	.556	24	43	67	2.5	52	0	27	38	7	10	219	8.1
13	PETTY, Ajae	25-0	364:10	14.6	62-116	.534	0-0	.000	19-46	.413	49	74	123	4.9	46	0	15	48	17	18	143	5.7
25	ADEYEYE, Adebola	27-8	457:46	17.0	51-92	.554	0-0	.000	20-29	.690	47	74	121	4.5	85	5	12	22	12	19	122	4.5
4	RUSSELL, Eniya	20-0	219:33	11.0	25-72	.347	4-18	.222	17-30	.567	11	18	29	1.5	25	1	21	29	4	8	71	3.6
20	JENKINS, Amiya	22-0	183:21	8.3	27-70	.386	3-15	.200	18-26	.692	9	18	27	1.2	18	0	6	22	1	8	75	3.4
3	CAMBRIDGE, Kennedy	19-1	273:19	14.4	21-43	.488	3-12	.250	7-20	.350	16	28	44	2.3	31	1	23	26	3	21	52	2.7
21	LEVERETTER, Nyah	26-21	517:20	19.9	20-57	.351	0-0	.000	26-37	.703	51	51	102	3.9	59	1	6	35	15	10	66	2.5
34	KING, Emma	22-2	199:16	9.1	12-42	.286	3-21	.143	3-4	.750	0	12	12	0.5	14	0	14	15	5	5	30	1.4
24	THOMAS, Zennia	9-0	37:44	4.2	4-8	.500	0-0	.000	1-6	.167	2	5	7	0.8	3	0	1	1	1	0	9	1.0
2	TYLER, Saniah	8-0	24:21	3.0	2-11	.182	2-7	.286	0-1	.000	0	2	2	0.3	7	0	0	1	0	2	6	0.8
23	ROWE, Cassidy	11-0	51:16	4.7	1-6	.167	0-3	.000	4-4	1.000	0	2	2	0.2	4	0	4	4	0	1	6	0.5
Tea	m										56	52	108					18				
Tot	al	27	5400		668-1664	.401	135-467	.289	353-489	.722	345	579	924	34.2	537	15	371	470	107	268	1824	67.6
Opi	ponents	27	5400		669-1561	.429	129-391	.330	389-531	.733	341	670	1011	37.4	489	9	397	551	126	179	1856	68.7

T	Statisti	
ı eam	STATISTI	

	UK	OPP
Scoring	1824	1856
Points per game	67.6	68.7
Scoring margin	-1.2	-
Field goals-att	668-1664	669-1561
Field goal pct	.401	.429
3 point fg-att	135-467	129-391
3-point FG pct	.289	.330
3-pt FG made per game	5.0	4.8
Free throws-att	353-489	389-531
Free throw pct	.722	.733
F-Throws made per game	13.1	14.4
Rebounds	924	1011
Rebounds per game	34.2	37.4
Rebounding margin	-3.2	-
Assists	371	397
Assists per game	13.7	14.7
Turnovers	470	551
Turnovers per game	17.4	20.4
Turnover margin	+3.0	-
Assist/turnover ratio	0.8	0.7
Steals	268	179
Steals per game	9.9	6.6
Blocks	107	126
Blocks per game	4.0	4.7
Winning streak	0	-
Home win streak	0	-
Attendance	56661	34836
Home games-Avg/Game	16-3541	9-3871
Neutral site-Avg/Game	-	2-200

# **Team Results**

Date	Opponent		Score	Att.
11/07/2022	Radford	W	82-78	2911
11/11/2022	Morehead St.	W	73-48	3015
11/13/2022	Coastal Carolina	W	79-53	3012
11/17/2022	Bellarmine	W	63-45	2935
11/21/2022	vs Virginia Tech	L	74-82	200
11/23/2022	vs Dayton	W	70-44	200
12/04/2022	UNC Greensboro	w	82-56	2958
12/07/2022	at Minnesota	W	80-74	2495
12/11/2022	Louisville	L	72-86	7927
12/16/2022	Murray St.	L	44-51	3178
12/18/2022	FGCU	L	63-69	3267
12/21/2022	Ohio	W	95-86	3126
12/29/2022	at Missouri	L	71-74	3258
01/01/2023	Arkansas	L	50-71	3284
01/05/2023	at Georgia	L	60-64	1931
01/08/2023	LSU	L	48-67	3410
01/12/2023	South Carolina	L	66-95	4016
01/15/2023	at Florida	W	81-75	1625
01/22/2023	at Mississippi St.	L	76-77	5130
01/26/2023	Auburn	L	68-71	3123
01/29/2023	Missouri	w	77-54	3914
02/02/2023	at South Carolina	L	69-87	12743
02/09/2023	Alabama	L	65-72	3277
02/13/2023	at Ole Miss	L	52-74	2391
02/16/2023	Georgia	L	40-50	3308
02/19/2023	at Vanderbilt	L	57-79	2468
02/23/2023	at Texas A&M	L	67-74	2795





# 2022-23 SEC COMBINED STATS



# 2022-23 Kentucky Women's Basketball Combined Team Statistics In Conference games

Page 1/1 **as of Feb 24, 2023** 

**Game Records** 

Record	Overall	Home	Away	Neutral
ALL GAMES	2-13	1-6	1-7	0-0
CONFERENCE	2-13	1-6	1-7	0-0
NON-CONFERENCE	0-0	0-0	0-0	0-0

Score by Ferious						
Team	1st	2nd	3rd	4th	ОТ	тот
Kentucky	230	195	235	287	0	947
Opponents	222	263	297	302	0	1084

## **Team Box Score**

No Diaver					Tota	ı	3-Poi	nt	F-Thro	ow		Rebo	ounds	;								
No.	Player	GP-GS	MIN	AVG	FG-FGA	FG%	3FG-3FGA	3FG%			OFF	DEF	тот	AVG	PF	DQ	Α	то	BLK	STL	PTS	AVG
1	BENTON, Robyn	13-12	399:11	30.7	69-192	.359	22-69	.319	63-74	.851	11	19	30	2.3	33	0	26	41	10	26	223	17.2
22	SCHERR, Maddie	13-13	439:29	33.8	56-142	.394	23-57	.404	46-50	.920	15	53	68	5.2	35	1	43	43	10	31	181	13.9
11	WALKER, Jada	15-15	474:32	31.6	68-190	.358	14-44	.318	33-40	.825	7	36	43	2.9	35	2	32	39	1	30	183	12.2
5	GREEN, Blair	15-15	433:18	28.9	43-123	.350	18-58	.310	4-5	.800	10	21	31	2.1	28	0	18	19	5	7	108	7.2
25	ADEYEYE, Adebola	15-3	267:24	17.8	31-53	.585	0-0	.000	11-19	.579	30	42	72	4.8	55	4	7	16	10	10	73	4.9
13	PETTY, Ajae	13-0	165:17	12.7	16-39	.410	0-0	.000	7-16	.438	18	31	49	3.8	15	0	7	22	9	10	39	3.0
21	LEVERETTER, Nyah	14-14	301:35	21.5	11-30	.367	0-0	.000	17-25	.680	29	30	59	4.2	38	1	3	20	6	6	39	2.8
3	CAMBRIDGE, Kennedy	13-1	201:04	15.5	11-28	.393	2-10	.200	4-16	.250	11	20	31	2.4	23	1	14	23	2	17	28	2.2
4	RUSSELL, Eniya	11-0	105:40	9.6	9-31	.290	1-5	.200	4-7	.571	4	11	15	1.4	11	0	8	19	1	3	23	2.1
20	JENKINS, Amiya	13-0	77:08	5.9	8-26	.308	1-3	.333	8-10	.800	5	10	15	1.2	9	0	1	10	0	1	25	1.9
34	KING, Emma	11-2	92:15	8.4	7-16	.438	2-6	.333	1-2	.500	0	7	7	0.6	10	0	3	7	3	1	17	1.5
24	THOMAS, Zennia	4-0	18:49	4.7	3-5	.600	0-0	.000	0-2	.000	0	2	2	0.5	1	0	1	0	1	0	6	1.5
23	ROWE, Cassidy	6-0	20:60	3.5	1-3	.333	0-2	.000	0-0	.000	0	0	0	0.0	1	0	2	1	0	0	2	0.3
2	TYLER, Saniah	2-0	03:19	1.7	0-1	.000	0-1	.000	0-0	.000	0	0	0	0.0	0	0	0	0	0	0	0	0.0
Tea	am										33	27	60					12				
Tot	tal	15	3000		333-879	.379	83-255	.325	198-266	.744	173	309	482	32.1	294	9	165	272	58	142	947	63.1
Op	ponents	15	3000		395-882	.448	76-217	.350	218-297	.734	195	384	579	38.6	259	2	236	279	82	114	1084	72.3

# Team Statistics

	UK	OPF
Scoring	947	1084
Points per game	63.1	72.3
Scoring margin	-9.1	-
Field goals-att	333-879	395-882
Field goal pct	.379	.448
3 point fg-att	83-255	76-217
3-point FG pct	.325	.350
3-pt FG made per game	5.5	5.1
Free throws-att	198-266	218-297
Free throw pct	.744	.734
F-Throws made per game	13.2	14.5
Rebounds	482	579
Rebounds per game	32.1	38.6
Rebounding margin	-6.5	-
Assists	165	236
Assists per game	11.0	15.7
Turnovers	272	279
Turnovers per game	18.1	18.6
Turnover margin	+0.5	-
Assist/turnover ratio	0.6	0.8
Steals	142	114
Steals per game	9.5	7.6
Blocks	58	82
Blocks per game	3.9	5.5
Winning streak	0	
Home win streak	0	-
Attendance	24332	32341
Home games-Avg/Game	7-3476	8-4043
Neutral site-Avg/Game	-	0-0

# **Team Results**

Date	Opponent		Score	Att.
12/29/2022	at Missouri	L	71-74	3258
01/01/2023	Arkansas	L	50-71	3284
01/05/2023	at Georgia	L	60-64	1931
01/08/2023	LSU	L	48-67	3410
01/12/2023	South Carolina	L	66-95	4016
01/15/2023	at Florida	W	81-75	1625
01/22/2023	at Mississippi St.	L	76-77	5130
01/26/2023	Auburn	L	68-71	3123
01/29/2023	Missouri	W	77-54	3914
02/02/2023	at South Carolina	L	69-87	12743
02/09/2023	Alabama	L	65-72	3277
02/13/2023	at Ole Miss	L	52-74	2391
02/16/2023	Georgia	L	40-50	3308
02/19/2023	at Vanderbilt	L	57-79	2468
02/23/2023	at Texas A&M	L	67-74	2795



25.0% 0.0% 0.0% 50% 33.3% 25.0% 100% 53.8% 0.0% 77.8% 9.1%

0-2 0-0 3-15 0-5 2-4 4-12 1-4 4-4 7-13 0-0 7-9 17-52 1-11

7-12 3-5 0-0 4-14 1-5 0-4 12-19 4-7 0-1 7-13 2-8 3-6 30-58 10-23

at FG%
3PT%
FT%
and FG%
3PT%
FT%
3PT%
FT%
3PT%
FT%
3PT%
FT%
3PT%
FT%
3PT%
FT%

KENTUCKY 72, MOREHEAD STATE 48 - FINAL

Nov. 11, 2022 • Lexington, Ky. (Memorial Coliseum)

Official Basketball Box Score - Final Morehead St. at Kentucky

# 2022-23 GAME-BY-GAME BOX SCORES

**EXH** KENTUCKY 93, PIKEVILLE 45 - FINAL [EXH]

Nov. 2, 2022 • Lexington, Ky. (Memorial Coliseum)

																Of	Ticlals	: Titta	y Bird, Je	Bery S	nith, Dran	don Enterl
ike	ille - 45		Re	cord: 0-			_			_		_	_	_	_	_		_	_			
				FG M.A	3P	FT			Inds		uls	TP	AS	то	ST	Blo	CKS	+/-			ng By Pı	
	Name	-	Min	M-A 1-8	M-A 0-2	M-A	OR O	DR 1		O.			÷				1	-		3% 2T%	3-16	18.8%
21	Bailey Frazier	F	19:25	0-2	0-2	3-3	5	0	1 5	1	0	5	1	4	0	1		-39 -18		P1%	1-6	16.79
22	Morgan Stamper	G					2	3	5		3	6	0				1	-18				
3	Hailey Free		21:56	2-4	0-0	2-2				0				1	0	0	0		2 <sup>nd</sup> F		2-14	14.39
10	Mary Englert	G	23:36	4-18	1-7	3-4	2	1	3	1	3	12	1	5		0	0	-27		PT%	1-7	14.39
30	Sierra Feltner	G	24:39	2-7	1-3	0-0	3	4	7	2	1	5	2	4	0	1	1	-33		T%	2-4	509
33	Hannah Roberts		17:49	1-9	0-3	2-2	0	2	2	0	2	4	1	0	2	0	0	-8	3rd F	G%	4-16	25.09
32	Katie Collopy		12:08	1-1	0-0	3-4	0	3	3	2	3	5	0	1	0	0	0	-7	31	PT%	1-5	20.09
23	Abby Adkins		10:52	0-1	0-0	0.0	1	0	1	1	1	0	0	1	0	0	0	-15	F	T%	5-5	1009
2	Allie Stone		15:47	0-4	0-1	0.0	0	1	1	1	3	0	0	2	0	0	1	-22	4th F	G%	4-16	25.09
34	Willa Davis		09:49	0-0	0-0	0.0	0	0	0	5	0	0	0	2	0	0	0	-21	31	PT%	0-2	0.09
20	Julia Parker		09:03	0-2	0-2	0.0	0	0	0	0	0	0	1	0	0	0	0	-2	F	T%	9-11	81.89
14	Sheridan Robbins		05:32	1-3	1-1	0-0	0	0	0	0	0	3	0	1	0	0	0	-13	GM F	G%	13-62	21.09
0	Bailey Birchfield		07:28	0-0	0-0	0-0	0	2	2	1	0	0	0	0	0	0	0	-5	38	2616	3-20	15.09
	Brooklyn Frazier		80:80	1-3	0-1	3-5	0	2	2	0	3	5	0	1	0	0	0	-1	F	T%	16-20	80.09
11 ea	п		08:08				2	3	5			0		0				Ė			16-20 Ball Rebo	
	п		08:08			3-5 16-20		3		14			6	0 25	3	2	4	-1 -48 ONE				80.09 ounds: 3,
ota	п				3-20	16-20	15	22	5		21	0 45	6 Te	0 25 echn	3 ical	2 Fou	4 ls::N	-48 ONE		Dead		ounds: 3.
ota	n ils			13-62 cord: 0-	3-20		2 15	3 22 bou	37	14 For	21	0	6	0 25 echn	3	2 Fou	4	-48	s	Dead	Ball Rebo	ounds: 3,
ota	n uls ucky - 93	F	Re	13-62 cord: 0-	3-20 0 3P	16-20	2 15	3 22 bou	5 37 nds	14 For	21 uls	0 45	6 Te	0 25 echn	3 ical	2 Four	4 ls::N	-48 ONE	S 1st F	Dead	Ball Rebo	ariod
ota	n ils seky - 93	F	Re	13-62 cord: 0- FG M-A	3-20 0 3P M-A	16-20 FT B-A	15 Re	3 22 bou	5 37 nds Tot	14 For	21 uls	0 45 TP	6 Te	0 25 schn	3 ical	Four Blc as	4 ls::N	-48 ONE	9 1 <sup>st</sup> F	Dead I	ng By Po	ariod 44.41 33.31
ota ota ent 21	n seky - 93  Name Nyah Leveretter		Min 13:53	13-62 cord: 0- FG M-A 3-4	3-20 0 3P M-A	16-20 FT M-A 0-0	15 Re on 2	3 22 bou pr	5 37 nds tor 3	For 3	21 uls	0 45 TP 6	6 Te	0 25 echn TO	3 ical ST	Fou Blc BS	4 ls::N lcks lla 0	-48 ONE +/-	31 t F	Dead I	ng By Pr 12-27 1-3	ariod 44.41 33.31
ota ota ent 21 1 5	n seky - 93  Name Nyah Leveretter Robyn Benton	G	Min 13:53 20:22	13-62 cord: 0- FG M-A 3-4 6-12	3-20 3P M-A 0-0 1-2	FT N-A 0-0 1-1	2 15 Re on 2	3 22 bou pr 1	5 37 nds tot 3 2	For pr 3	21 uls FD	0 45 TP 6 14	AS	TO 0	3 ical ST 0 3	Four Blo	4 ls::N lcks BA 0 0	-48 ONE +/- 19 32	S 1 <sup>st</sup> F 3i F 2 <sup>rd</sup> F	Dead I	ng By Pr 12-27 1-3 0-0	arlod 44.49 33.39 50.09
000 21 1 5	n seky - 93  Name Nyah Leveretter Robyn Benton Blair Green	G	Min 13:53 20:22 20:19	13-62 cord: 0- FG M-A 3-4 6-12 4-14	3-20 0 3P M-A 0-0 1-2 0-5	FT M-A 0-0 1-1 0-0	2 15 Re on 2	3 22 bou pr 1 1 4	5 37 nds 101 3 2 7	14 For pr 3 1 2	21 uls ro 1 1	0 45 TP 6 14 8	6 Te	0 25 chn 0 0 0 3	ST 0 3 0	Blc ns	4 Is::N Is::	-48 ONE +/- 19 32 21	1 <sup>st</sup> F 3i F 2 <sup>nd</sup> F	Dead I	ng By Pr 12-27 1-3 0-0 9-18	ariod 44.49 33.39 50.09 0.09
000 21 1 5 11 22	n sis seeky - 93  Name Nyah Leveretter Robyn Benton Blair Green Jada Walker	G G	Min 13:53 20:22 20:19 18:50	13-62 cord: 0- FG M-A 3-4 6-12 4-14 7-12	3-20 3P M-A 0-0 1-2 0-5 0-1	FT M-A 0-0 1-1 0-0 0-0	2 15 08 2 1 3	3 22 bou pr 1 1 4 2	5 37 nds 101 3 2 7 3	14 For pr 3 1 2 2	21 uls ro 1 1 0	0 45 TP 6 14 8 14	6 Te	0 25 schri	3 ical ST 0 3 0	Blc BS 0 0 0	4 Is::N Icks IIA 0 0 1	+/+ 19 32 21 25	S 1 <sup>st</sup> F 3i F 2 <sup>nd</sup> F 3i F	hootii G% PT% T% G% PT%	ng By Pr 12-27 1-3 0-0 9-18 0-2 0-0	ariod 44.41 33.31 01 50.01 01
000 21 1 5 11 22 13	n seky - 93  Name Nyah Leveretter Robyn Benton Blair Green Jada Walker Maddie Scherr	G G	Min 13:53 20:22 20:19 18:50 19:19	13-62 cord: 0- FG M-A 3-4 6-12 4-14 7-12 5-7	3-20 3P M-A 0-0 1-2 0-5 0-1 2-2	FT M-A 0-0 1-1 0-0 1-1	2 15 08 2 1 3 1	3 22 bou pr 1 1 4 2 2	5 37 nds 101 3 2 7 3 3	14 For 3 1 2 2	21 uls ro 1 1 0 1 2	0 45 TP 6 14 8 14 13	6 Te	0 25 schm 0 0 3 1 0	3 ical ST 0 3 0 1 2	Blc BS 0 0 0 0 3	4 Is::N Is::	-48 ONE 19 32 21 25 34	S 1 <sup>st</sup> F 3s F 3s <sup>d</sup> F 3s <sup>d</sup> F	hootis G% PT% T% G% PT% T%	ng By Pr 12-27 1-3 0-0 9-18 0-2 0-0 14-20	ariod 44.49 33.39 99 50.09 0.09 70.09
100 100 100 110 111 122 133 125	n  Name Nyah Leveretter Robyn Benton Blair Green Jada Walker Maddie Scherr Ajae Petty	G G	Min 13:53 20:22 20:19 18:50 19:19 21:25	13-62 FG M-A 3-4 6-12 4-14 7-12 5-7 7-10	3-20 3P M-A 0-0 1-2 0-5 0-1 2-2 0-0	FT MA 0-0 1-1 0-0 0-0 1-1 1-5	2 15 08 2 1 3 1 1 3	3 22 bou pr 1 1 4 2 2 3	5 37 nds 101 3 2 7 3 3 6	14 For 3 1 2 2 0 3	21 uls rD 1 1 0 1 2 4	0 45 TP 6 14 8 14 13 15	6 Te	0 25 chn 0 0 3 1 0 3	3 ical ST 0 3 0 1 2 4	2 Four Blc BS 0 0 0 0 0 3	4 Is::N cks nA 0 0 1 0 0 0	-48 ONE 19 32 21 25 34 27	3 1 <sup>st</sup> F 3 2 <sup>sd</sup> F 3 3 F 3 S F 3 S F	hootii G% PT% T% G% PT% T%	ng By Pr 12-27 1-3 0-0 9-18 0-2 0-0 14-20 2-3	ariod 44.41 33.31 50.01 0.01 70.01 68.71
100 100 100 110 111 122 133 125	n Is Is Name Nyah Laveretter Robyn Benton Blair Green Jada Walker Maddie Scherr Ajae Petty Adebola Adeyeye	G G	Min 13:53 20:22 20:19 18:50 19:19 21:25 18:23	13-62 FG M-A 3-4 6-12 4-14 7-12 5-7 7-10 4-9	3-20 3P M-A 0-0 1-2 0-5 0-1 2-2 0-0 0-0	FT B-A 0-0 1-1 0-0 1-1 1-5 0-0	2 15 08 2 1 3 1 1 3 7	3 22 bou pr 1 1 4 2 2 3 8	5 37 nds ror 3 2 7 3 3 6 15	14 For 3 1 2 2 0 3 2	21 uls ro 1 1 0 1 2 4 0	0 45 TP 6 14 8 14 13 15 8	6 Te AS 1 2 0 0 3 1 3	0 25 schn 0 0 3 1 0 3 0	3 ical ST 0 3 0 1 2 4 1	2 Foul Blc 0 0 0 0 3 1	4 ds::N	-48 ONE 19 32 21 25 34 27 29	3 <sup>rd</sup> F 2 <sup>rd</sup> F 3 <sup>rd</sup> F 3 <sup>rd</sup> F 3 <sup>rd</sup> F	Dead I	ng By Pr 12-27 1-3 0-0 9-18 0-2 0-0 14-20 2-3 1-1	seriod 44.49 33.39 09 50.09 09 70.09 66.79 1009
000 21 1 5 11 22 13 25 34 4	n  Name Nyah Leveretter Robyn Benton Blair Green Jada Walker Adebola Adeyeye Emma King	G G	Min 13:53 20:22 20:19 18:50 19:19 21:25 18:23 17:10	13-62 FG M-A 3-4 6-12 4-14 7-12 5-7 7-10 4-9 2-6	3-20 3P M-A 0-0 1-2 0-5 0-1 2-2 0-0 0-0 0-2	FT M-A 0-0 1-1 0-0 1-1 1-5 0-0 0-0	2 15 08 2 1 3 1 1 3 7 0	3 22 bou 08 1 1 4 2 2 3 8 1	5 37 nds TOT 3 2 7 3 3 6 15	14 For pr 3 1 2 2 0 3 2 1	21 uls ro 1 1 0 1 2 4 0 0	0 45 TP 6 14 8 14 13 15 8 4	AS 1 2 0 0 3 1 3 2	0 25 TO 0 0 3 1 0 3 0 0	3 ical ST 0 3 0 1 2 4 1 0	2 Foul Blc BS 0 0 0 0 3 1 0 0	4 ls::N lcks BA 0 0 0 1 0 0 0 0 0	-48 ONE 19 32 21 25 34 27 29 13	3 1 <sup>st</sup> F 3 1 5 5 5 5 5 5 5 5 5 5 5 5 5 5 5 5 5 5	hootings, pro-	ng By Pr 12-27 1-3 0-0 9-18 0-2 0-0 14-20 2-3 1-1 8-24	seriod 44.49 33.39 09 50.09 09 70.09 66.79 1009 33.39
000 000 21 1 5 11 22 13 25 34 4 20	n his	G G	Min 13:53 20:22 20:19 18:50 19:19 21:25 18:23 17:10 19:30	13-62 FG M-A 3-4 6-12 4-14 7-12 5-7 7-10 4-9 2-6 4-9 1-4	3-20 3P M-A 0-0 1-2 0-5 0-1 2-2 0-0 0-0 0-2 0-0	FT B-A 0-0 1-1 0-0 1-1 1-5 0-0 1-3 0-0	2 15 0 8 2 1 3 1 1 3 7 0 3 1	3 22 bou pr 1 1 4 2 2 3 8 1 5	5 37 nds ror 3 2 7 3 3 6 15 1 8	14 For pr 3 1 2 2 0 3 2 1 2	21 uls rD 1 1 0 1 2 4 0 0 2 0	0 45 14 8 14 13 15 8 4 9 2	AS 1 2 0 0 3 1 3 2 3 3 3	0 25 TO 0 0 3 1 0 3 0 0 4 1	3 ical 0 3 0 1 2 4 1 0 1 0	2 Foul Blc 0 0 0 0 0 3 1 0 0 0	4 ls::N locks BA 0 0 1 0 0 0 0 0 1 1	-48 ONE 19 32 21 25 34 27 29 13 17	1 <sup>st</sup> F 3st F 2 <sup>rd</sup> F 3s <sup>rd</sup> F 3s <sup>rd</sup> F 3s <sup>rd</sup> F	Dead I	ng By Pr 12-27 1-3 0-0 9-18 0-2 0-0 14-20 2-3 1-1 8-24 0-5	artiod 44.49 33.39 09 50.09 00 70.09 66.79 1009 33.39 0.09
000 21 1 5 11 22 13 25 34 4 20 23	n Is  Is  Name Robyn Benton Blair Green Jadde Walker Madde Scherr Alae Petry Adebola Adeyeye Emma King Emiya Bussel Amiya Jerkins Cassidy Rowe Cassidy Rowe	G G	Min 13:53 20:22 20:19 18:50 19:19 21:25 18:23 17:10 19:30 14:49	13-62 FG M-A 3-4 6-12 4-14 7-12 5-7 7-10 4-9 2-6 4-9 1-4 0-2	3-20 0 3P M-A 0-0 1-2 0-5 0-1 2-2 0-0 0-0 0-0 0-0 0-0 0-0	FT M-A 0-0 1-1 0-0 1-1 1-5 0-0 0-0 1-3 0-0	2 15 0 1 3 1 1 3 7 0 3 1 0 3	3 22 bou pr 1 1 4 2 2 3 8 1 5 3	5 37 nds Tor 3 2 7 3 3 6 15 1 8 4	14 For 3 1 2 2 0 3 2 1 2 3 2 3 2 3	21 uls FD 1 1 0 1 2 4 0 0 2	0 45 14 8 14 13 15 8 4 9 2 0	AS 1 2 0 0 3 1 3 2 3	0 25 schn 0 0 3 1 0 3 0 4 1 1	3 ical 3 0 1 2 4 1 0 1 0 0	2 Foul Blc 85 0 0 0 0 3 1 0 0 0 0 0 0 0 0 0 0 0 0 0 0	4 ds::N	-48 ONE 19 32 21 25 34 27 29 13 17 17	3 <sup>rd</sup> F 3 <sup>rd</sup> F 3 <sup>rd</sup> F 3 <sup>rd</sup> F 3 <sup>rd</sup> F	hootings, pro-	ng By Pr 12-27 1-3 0-0 9-18 0-2 0-0 14-20 2-3 1-1 8-24 0-5 3-9	artiod 44.49 33.39 50.09 0.09 70.09 66.79 1009 33.39 0.09 33.39
000 000 21 1 5 11 22 13 25 34 4 20	n his	G G	Min 13:53 20:22 20:19 18:50 19:19 21:25 18:23 17:10 19:30 14:49 12:30	13-62 FG M-A 3-4 6-12 4-14 7-12 5-7 7-10 4-9 2-6 4-9 1-4	3-20 3P M-A 0-0 1-2 0-5 0-1 2-2 0-0 0-0 0-2 0-0	FT B-A 0-0 1-1 0-0 1-1 1-5 0-0 1-3 0-0	2 15 0 8 2 1 3 1 1 3 7 0 3 1	3 22 bou pr 1 1 4 2 2 3 8 1 5 3 2	5 37 nds tot 3 2 7 3 3 6 15 1 8 4 2	14 For 3 1 2 2 0 3 2 1 2 3 1 2 1 2	21 uls rD 1 1 0 1 2 4 0 0 2 0 2	0 45 14 8 14 13 15 8 4 9 2	6 Te AS 1 2 0 0 3 1 3 2 3 3 3 3	0 25 TO 0 0 3 1 0 3 0 0 4 1	3 ical 0 3 0 1 2 4 1 0 1 0	2 Foul Blc 0 0 0 0 0 3 1 0 0 0	4   s::N   BA   0   0   0   0   0   0   0   1   0   0	-48 ONE 19 32 21 25 34 27 29 13 17	3 1st F 3 2sd F 3 3sd F 3 sd F 3 sd F 4 st F GM F	hootings, pro-	ng By Pr 12-27 1-3 0-0 9-18 0-2 0-0 14-20 2-3 1-1 8-24 0-5	ounds: 3,

1 KENTUCKY 82, RADFORD 78 - FINAL

Nov. 7, 2022 • Lexington, Ky. (Memorial Coliseum) # FG% 3PT% FT% od FG% 3PT% FT% d FG% 3PT% FT% 3PT% FT% 3PT% FT% 3PT% FT% 7-14 0-1 7-14 0-2 6-7 6-12 3-6 1-4 10-16 2-6 4-5 30-56 7-18 series (1986) (1 

										Dead Ball Rebounds: 6, 0 Totals 30-58   10-23   3-1	1 4	23 2	27 1	8
UK	Points from	RAD	UK	Peri	od b	y Pe	riod	Sco	oring	•				
(3 <sup>rd</sup> 1:23)	Turnovers	10	18		1st	2nd	3rd	4th	TOT	EAG UK Points from	- 11	EAG	ш	11
	Paint	40	56	RAD	10	200	10	20	TO	Biggest lead 0 (1st 10:00) 31 (4th 5:44) Turnovers		14	38	41
	Second Chance	12	21	nau	10	20	10	20	70	Best Scoring Run 9(3rd 4:10) 18(3rd 6:03) Paint	$\rightarrow$	28	30	41
	Fast Breaks	2	6	HK	10	24	21	10	82	Lead Changes 0 Second Ch			30	41
32:43	Bench	12	25	UK	10	24	21	15	02	Times Tied 0 Fast Break		14	4	41
										Time with Lead 00:00 38:47 Bench		33	31	41
										lime with Lead 00:00 38:47 Bench	_	33	31	J٤

2

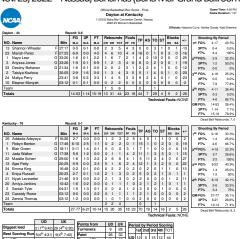
NC44

3 KENTUCKY 79, COASTAL CAROLINA 53 - FINAL



6	Kentucky 70, Dayton 44 - FINAL

Nov. 23, 2022 • Nassau, Bahamas (Baha Mar Grand Ballroom)



KENTUCKY 63, BELLARMINE 45 - FINAL

VC	24						Be	llarr 122 M	nine morial 3 Wor	at I	Cen	uck	у		_				on. Nekeeba Tho	Game Di Attend	me: 7:00 PM tration: 2:04 fance: 2,935
ellan	mine - 45		Res	ord: 0-	3										0	mea	is: unc	brews			
				FG	3P	FT		bou		Fo	uls	TP	AS	то	ST		cks	+/-		ng By P	
	Name	F	Min 23:10	M-A 3-10	M-A 0-0	M-A 0-0	OR 3	DR 4	7		n n				-	n	DA 1		1 <sup>st</sup> FG% 3PT%	4-12 0-2	33.3%
	Cam Browning									3		6	0	1	1			-5	3P1%	1-2	50%
	Sheniqua Coatney	F	24:45	0-1	0-0	3-4 0-0	1	6	7	5	6	3	0	5	0	0	0	-11	and FG%	3.14	
	Claire Knies	G	20:45	3-8	0-1	3.3	0	0	2	2	2	9	2	1	0	0	0	-18 -19			21.4%
	Jayla Butler	G		1-8	1-3	4-6	1	4	5	3	5	7	3	10	0	1	1	-19	3PT% FT%	1-1	100.0%
	Hayley Harrison	G	36:23		0-0				6	1	2	7	0	0	0	2		-13		1-2	50%
	Gracie Merkle		14:52	3-3	0-0	1-3	1	5	6		4	4	0				0		3rd FG%	6-13	46.2%
	Miyah Brown Mackenzie Keelin		24:02	2-6	1-4	0-2	2	3	4	4	0	3	0	1	0	0	1	-4	3PT%	1-2	50.0%
	Mackenzie Keelin Bralee Trice		24:01 03:47	0-0	0-0	0-0		3	0	0	0		0		0	0			FT%	3-4	75%
					0-0		0		0	0	1	0	0	1	0	0	0	1 -2	4th FG%	3-12	25.0%
	Amaya Curry		01:17	0-0		0.0	0	0						1		0	0		3PT%	0-4	0.0%
	Lydia Reimbold		00:59	0-0	0-0	0-0	3	0	1	0	0	0	0	0	0	0	0	-2	FT%	6-10	60%
Cear									5					0	_	_	_		GM FG%	16-51	31.4%
<b>Total</b>	ls			16-51	2.9	11-18	13	30	43	20	20	45	8	27	1	3	4	-18 ONE	3PT% FT%	2-9	22.2% 61.1%
																					ounds: 3, 1
				FG	3P	FT			ınds		ouls	TP	ΔS	то	ST		ocks	46-		ng By Pi	eriod
	Name		Min	M-A	M-A	M-A	OF	R DR	тот	PF	FD					85	DA	+/-	1st FG%	ng By Pi 3-18	eriod 16.7%
21	Nyah Leveretter	F	13:40	M-A 0-2	M-A 0-0	M-A 2-2	2	DR O	TOT 2	2	2	2	0	1	0	0	0	+/- 5	1st FG% 3PT%	3-18 0-6	16.7% 0.0%
21	Nyah Leveretter Robyn Benton	G	13:40 26:38	M-A 0-2 5-13	M-A 0-0 1-7	M-A 2-2 0-2	2	0 2	2 2	2 1	2	2	0	1 1	0 2	0 0	0 0	21	1 <sup>st</sup> FG% 3PT% FT%	3-18 0-6 6-10	16.7% 0.0% 60%
21 1 5	Nyah Leveretter Robyn Benton Blair Green	G	13:40 26:38 26:59	M-A 0-2 5-13 6-15	M-A 0-0 1-7 2-7	M-A 2-2 0-2 1-2	0 0 3	0 2 2	2 2 5	2 1 2	2 1	2 11 15	0 1	1 1 2	0 2 0	0 0 1	0 0 0	21 16	1st FG% 3PT% FT% 2nd FG%	3-18 0-6 6-10 11-16	16.7% 0.0% 60% 68.8%
21 1 5	Nyah Leveretter Robyn Benton Blair Green Jada Walker	G	13:40 26:38 26:59 27:44	M-A 0-2 5-13 6-15 4-12	M-A 0-0 1-7 2-7 0-4	M-A 2-2 0-2 1-2 6-6	0 0 3 5	0 2 2 2	2 2 5 7	2 1 2 3	2 1 1 4	2 11 15 14	0 1 1 2	1 1 2 2	0 2 0 5	0 0 1 0	0 0 0 1	21 16 17	1st FG% 3PT% FT% 2nd FG% 3PT%	3-18 0-6 6-10 11-16	16.7% 0.0% 60% 68.8% 25.0%
21 1 5 11 22	Nyah Leveretter Robyn Benton Blair Green Jada Walker Maddie Scherr	G	13:40 26:38 26:59 27:44 30:52	M-A 0-2 5-13 6-15 4-12 2-7	M-A 0-0 1-7 2-7 0-4 0-3	M-A 2-2 0-2 1-2 6-6 2-2	2 0 3 5	0 2 2 2 2 2	2 2 5 7 5	2 1 2 3 0	2 1 1 4 2	2 11 15 14 6	0 1 1 2 8	1 2 2 2	0 2 0 5 2	0 0 1 0	0 0 0 1	21 16 17 18	1st FG% 3PT% FT% 2nd FG% 3PT% FT%	3-18 0-6 6-10 11-16 1-4 2-2	16.7% 0.0% 60% 68.8% 25.0% 100%
21 1 5 11 22 25	Nyah Leveretter Robyn Benton Blair Green Jada Walker Maddie Scherr Adebola Adeyeye	G	13:40 26:38 26:59 27:44 30:52 16:30	M-A 0-2 5-13 6-15 4-12 2-7 2-4	M-A 0-0 1-7 2-7 0-4 0-3 0-0	M-A 2-2 0-2 1-2 6-6 2-2 2-2	2 0 3 5 3	0 2 2 2 2 4	2 2 5 7 5 5	2 1 2 3 0 2	2 1 1 4 2 2	2 11 15 14 6	0 1 1 2 8 0	1 2 2 2 1	0 2 0 5 2	0 0 1 0 1 0	0 0 0 1 0	21 16 17 18 0	1st FG% 3PT% FT% 2nd FG% 3PT% FT% 3rd FG%	3-18 0-6 6-10 11-16 1-4 2-2 6-19	16.7% 0.0% 60% 68.8% 25.0% 100% 31.6%
21 1 5 11 22 25 34	Nyah Leveretter Robyn Benton Blair Green Jada Walker Maddie Scherr Adebola Adeyeye Emma King	G	13:40 26:38 26:59 27:44 30:52 16:30 13:34	M-A 0-2 5-13 6-15 4-12 2-7 2-4 0-1	M-A 0-0 1-7 2-7 0-4 0-3 0-0 0-1	M-A 2-2 0-2 1-2 6-6 2-2 2-2 0-0	2 0 3 5 3 1	0 2 2 2 2 4 0	2 2 5 7 5 5 0	2 1 2 3 0 2	2 1 1 4 2 2 3	2 11 15 14 6 6	0 1 1 2 8 0	1 1 2 2 2 1	0 2 0 5 2 0	0 0 1 0 1 0	0 0 0 1 0 0	21 16 17 18 0 -3	1st FG% 3PT% FT% 2nd FG% 3PT% FT% 3rd FG% 3PT%	3-18 0-6 6-10 11-16 1-4 2-2 6-19 1-6	16.7% 0.0% 60% 68.8% 25.0% 100% 31.6%
21 1 5 11 22 25 34 13	Nyah Leveretter Robyn Benton Blair Green Jada Walker Maddie Scherr Adebola Adeyeye Emma King Ajae Petty	G	13:40 26:38 26:59 27:44 30:52 16:30 13:34 18:36	M-A 0-2 5-13 6-15 4-12 2-7 2-4 0-1 2-7	M-A 0-0 1-7 2-7 0-4 0-3 0-0 0-1 0-0	M-A 2-2 0-2 1-2 6-6 2-2 2-2 0-0 1-2	2 0 3 5 3 1 0 3	0 2 2 2 2 4 0 4	2 2 5 7 5 5 0 7	2 1 2 3 0 2 1 3	2 1 1 4 2 2 3 2	2 11 15 14 6 6 0 5	0 1 1 2 8 0 0	1 1 2 2 2 1 0 2	0 2 0 5 2 0 1	0 0 1 0 1 0 1	0 0 0 1 0 0 0	21 16 17 18 0 -3 14	1st FG% 3PT% FT% 2nd FG% 3PT% FT% 3rd FG% 3PT% FT%	3-18 0-6 6-10 11-16 1-4 2-2 6-19 1-6 2-2	16.7% 0.0% 60% 68.8% 25.0% 100% 31.6% 16.7% 100%
21 1 5 11 22 25 34 13	Nyah Leveretter Robyn Benton Blair Green Jada Walker Maddie Scherr Adebola Adeyeye Emma King Ajae Petty Amiya Jenkins	G	13:40 26:38 26:59 27:44 30:52 16:30 13:34 18:36 12:42	M-A 0-2 5-13 6-15 4-12 2-7 2-4 0-1 2-7 0-3	M-A 0-0 1-7 2-7 0-4 0-3 0-0 0-1 0-0	M-A 2-2 0-2 1-2 6-6 2-2 2-2 0-0 1-2 1-2	2 0 3 5 3 1 0 3	0 2 2 2 2 4 0 4 2	2 2 5 7 5 5 0 7 2	2 1 2 3 0 2 1 3 2	2 1 1 4 2 2 3 2	2 11 15 14 6 6 0 5	0 1 1 2 8 0 0 1	1 1 2 2 2 1 0 2	0 2 0 5 2 0 1 2	0 0 1 0 1 0 1 0	0 0 0 1 0 0 0 1 0	21 16 17 18 0 -3 14 -1	1st FG% 3PT% FT% 2nd FG% 3PT% FT% 3rd FG% 3PT% FT% 4th FG%	3-18 0-6 6-10 11-16 1-4 2-2 6-19 1-6 2-2 1-14	25.0% 18.7% 0.0% 60% 68.8% 25.0% 100% 31.6% 18.7% 100% 7.1%
21 1 5 11 22 25 34 13 20 2	Nyah Leveretter Robyn Benton Blair Green Jada Walker Maddie Scherr Adebola Adeyeye Emma King Ajae Petty Amiya Jenkins Saniah Tyler	G	13:40 26:38 26:59 27:44 30:52 16:30 13:34 18:36 12:42 04:15	M-A 0-2 5-13 6-15 4-12 2-7 2-4 0-1 2-7 0-3 0-1	M-A 0-0 1-7 2-7 0-4 0-3 0-0 0-1 0-0 0-1	M-A 2-2 0-2 1-2 6-6 2-2 2-2 0-0 1-2 1-2 0-0	0 0 3 3 1 0 3 0 0 0	0 2 2 2 2 4 0 4 2 1	2 2 5 7 5 5 0 7 2	2 1 2 3 0 2 1 3 2 3	2 1 1 4 2 2 3 2 1 0	2 11 15 14 6 6 0 5	0 1 1 2 8 0 0 1 0	1 1 2 2 2 1 0 2 1	0 2 0 5 2 0 1 2 0	0 0 1 0 1 0 1 1 0 0	0 0 0 1 0 0 0 0 1 0	21 16 17 18 0 -3 14 -1	1st FG% 3PT% FT% 2nd FG% 3PT% FT% 3rd FG% 3PT% FT% 4th FG% 3PT%	3-18 0-6 6-10 11-16 1-4 2-2 6-19 1-6 2-2 1-14 1-8	25.0% 16.7% 0.0% 60% 68.8% 25.0% 100% 31.6% 16.7% 100% 7.1%
21 1 5 11 22 25 34 13 20 2 23	Nyah Leveretter Robyn Benton Blair Green Jada Walker Maddie Scherr Adebola Adeyeye Emma King Ajae Petty Amiya Jenkins Saniah Tyler Cassidy Rowe	G	13:40 26:38 26:59 27:44 30:52 16:30 13:34 18:36 12:42 04:15 04:15	M-A 0-2 5-13 6-15 4-12 2-7 2-4 0-1 2-7 0-3 0-1 0-1	M-A 0-0 1-7 2-7 0-4 0-3 0-0 0-1 0-0 0-1 0-0 0-1	M-A 2-2 0-2 1-2 6-6 2-2 2-2 0-0 1-2 1-2 0-0 2-2	2 0 3 5 3 1 0 3 0 0	0 2 2 2 4 0 4 2 1 1	2 2 5 7 5 5 0 7 2 1	2 1 2 3 0 2 1 3 2 3 0 2 1 3 0 2	2 1 4 2 2 3 2 1 0	2 11 15 14 6 6 0 5 1 0 2	0 1 1 2 8 0 0 1 0 0	1 1 2 2 2 1 0 2 1 1	0 2 0 5 2 0 1 2 0 1	0 0 1 0 1 0 0 0 0 0	0 0 0 1 0 0 0 0 1 0	21 16 17 18 0 -3 14 -1 1	1st FG% SPT% FT% 2nd FG% SPT% FT% 3rd FG% SPT% FT% 4th FG% SPT% FT%	3-18 0-6 6-10 11-16 1-4 2-2 6-19 1-6 2-2 1-14 1-8 8-10	26/04 16.7% 0.0% 60% 68.8% 25.0% 100% 31.6% 10.0% 7.1% 12.5% 80%
21 5 11 22 25 34 13 20 2 23 24	Nyah Leveretter Robyn Benton Blair Green Jada Walker Maddie Scherr Adebola Adeyeye Emma King Ajae Pethy Amiya Jenkins Saniah Tyler Cassidy Rowe Zennia Thomas	G	13:40 26:38 26:59 27:44 30:52 16:30 13:34 18:36 12:42 04:15	M-A 0-2 5-13 6-15 4-12 2-7 2-4 0-1 2-7 0-3 0-1	M-A 0-0 1-7 2-7 0-4 0-3 0-0 0-1 0-0 0-1	M-A 2-2 0-2 1-2 6-6 2-2 2-2 0-0 1-2 1-2 0-0	2 0 3 5 3 1 0 0 0 0	0 2 2 2 4 0 4 2 1 1 2	TOT 2 2 5 7 5 5 0 7 2 1 1	2 1 2 3 0 2 1 3 2 3	2 1 1 4 2 2 3 2 1 0	2 11 15 14 6 6 0 5 1 0 2	0 1 1 2 8 0 0 1 0	1 1 2 2 2 1 0 2 1 1 0 0	0 2 0 5 2 0 1 2 0	0 0 1 0 1 0 1 1 0 0	0 0 0 1 0 0 0 0 1 0	21 16 17 18 0 -3 14 -1	1st FG% 3PT% FT% 2nd FG% 3PT% FT% 3rd FG% 3PT% FT% 4th FG% 3PT% FT% GM FG%	3-18 0-6 6-10 11-16 1-4 2-2 6-19 1-6 2-2 1-14 1-8 8-10 21-67	876d 16.7% 0.0% 60% 68.8% 25.0% 100% 31.6% 100% 7.1% 12.5% 80% 31.3%
21 1 5 11 22 25 34 13 20 2 23 24	Nyah Loveretter Robyn Benton Blair Green Jada Walker Maddie Scherr Adebola Adeyeye Emma King Ajae Petly Amiya Jerkins Sariah Tyler Casaidy Rowe Zennia Thomas 1	G	13:40 26:38 26:59 27:44 30:52 16:30 13:34 18:36 12:42 04:15 04:15	M-A 0-2 5-13 6-15 4-12 2-7 2-4 0-1 2-7 0-3 0-1 0-1 0-1	M-A 0-0 1-7 2-7 0-4 0-3 0-0 0-1 0-0 0-1 0-0	M-A 2-2 0-2 1-2 6-6 2-2 2-2 0-0 1-2 1-2 0-0 2-2 1-2	0F 2 0 3 5 3 1 0 0 0 0 0	DR D	TOT 2 2 5 7 5 5 0 7 2 1 1 2 4	2 1 2 3 0 2 1 3 2 3 0 1 1 3 1	2 1 1 4 2 2 3 2 1 0 1 1	2 11 15 14 6 6 0 5 1 0 2 1	0 1 1 2 8 0 0 1 0 0 0	1 1 2 2 2 1 0 2 1 1 0 0 0	0 2 0 5 2 0 1 2 0 1 0	0 0 1 0 1 0 1 1 0 0 0 0 0 0 0 0 0 0 0 0	0 0 0 1 0 0 0 1 0 0 0	21 16 17 18 0 -3 14 -1 1	1st FG% SPT% FT% 2nd FG% SPT% FT% 3rd FG% SPT% FT% 4th FG% SPT% FT% GM FG% SPT% SPT% GM FG% SPT%	3-18 0-6 6-10 11-16 1-4 2-2 6-19 1-6 2-2 1-14 1-8 8-10 21-67 3-24	eriod 16.7% 0.0% 60% 68.8% 25.0% 10.0% 31.6% 16.7% 10.0% 7.1% 12.5% 80% 31.3%
21 1 5 11 22 25 34 13 20 2 23 24	Nyah Loveretter Robyn Benton Blair Green Jada Walker Maddie Scherr Adebola Adeyeye Emma King Ajae Petly Amiya Jerkins Sariah Tyler Casaidy Rowe Zennia Thomas 1	G	13:40 26:38 26:59 27:44 30:52 16:30 13:34 18:36 12:42 04:15 04:15	M-A 0-2 5-13 6-15 4-12 2-7 2-4 0-1 2-7 0-3 0-1 0-1	M-A 0-0 1-7 2-7 0-4 0-3 0-0 0-1 0-0 0-1 0-0 0-1	M-A 2-2 0-2 1-2 6-6 2-2 2-2 0-0 1-2 1-2 0-0 2-2	2 0 3 5 3 1 0 0 0 0	DR D	TOT 2 2 5 7 5 5 0 7 2 1 1	2 1 2 3 0 2 1 3 2 3 0 1 1 3 1	2 1 4 2 2 3 2 1 0	2 11 15 14 6 6 0 5 1 0 2	0 1 1 2 8 0 0 1 0 0 0	1 1 2 2 2 1 0 2 1 1 0 0 0	0 2 0 5 2 0 1 2 0 1 0 0	0 0 1 0 1 0 1 1 0 0 0 0 0 0 0 0 0 0 0 0	0 0 0 0 1 0 0 0 0 1 0 0 0 0 1 0 0 0 0 0	21 16 17 18 0 -3 14 -1 1 1	1st FO% 3PT% FT% 2nd FO% 3PT% FT% 3rd FO% 3PT% FT% 4th FO% 3PT% FT% GM FO% 3PT% FT% FT% FT% FT% FT%	3-18 0-6 6-10 11-16 1-4 2-2 6-19 1-6 2-2 1-14 1-8 8-10 21-67 3-24 18-24	25.0% 60% 68.8% 25.0% 100% 31.6% 100% 7.1% 12.5% 80% 31.2% 75.0%
21 1 5 11 22 25 34 13 20 2 23	Nyah Loveretter Robyn Benton Blair Green Jada Walker Maddie Scherr Adebola Adeyeye Emma King Ajae Petly Amiya Jerkins Sariah Tyler Casaidy Rowe Zennia Thomas 1	G	13:40 26:38 26:59 27:44 30:52 16:30 13:34 18:36 12:42 04:15 04:15	M-A 0-2 5-13 6-15 4-12 2-7 2-4 0-1 2-7 0-3 0-1 0-1 0-1	M-A 0-0 1-7 2-7 0-4 0-3 0-0 0-1 0-0 0-1 0-0	M-A 2-2 0-2 1-2 6-6 2-2 2-2 0-0 1-2 1-2 0-0 2-2 1-2	0F 2 0 3 5 3 1 0 0 0 0 0	DR D	TOT 2 2 5 7 5 5 0 7 2 1 1 2 4	2 1 2 3 0 2 1 3 2 3 0 1 1 3 1	2 1 1 4 2 2 3 2 1 0 1 1	2 11 15 14 6 6 0 5 1 0 2 1	0 1 1 2 8 0 0 1 0 0 0	1 1 2 2 2 1 0 2 1 1 0 0 0	0 2 0 5 2 0 1 2 0 1 0 0	0 0 1 0 1 0 1 1 0 0 0 0 0 0 0 0 0 0 0 0	0 0 0 0 1 0 0 0 0 1 0 0 0 0 1 0 0 0 0 0	21 16 17 18 0 -3 14 -1 1	1st FO% 3PT% FT% 2nd FO% 3PT% FT% 3rd FO% 3PT% FT% 4th FO% 3PT% FT% GM FO% 3PT% FT% FT% FT% FT% FT%	3-18 0-6 6-10 11-16 1-4 2-2 6-19 1-6 2-2 1-14 1-8 8-10 21-67 3-24 18-24	eriod 16.7% 0.0% 60% 68.8% 25.0% 10.0% 31.6% 16.7% 10.0% 7.1% 12.5% 80% 31.3%
21 1 5 11 22 25 34 13 20 2 23 24 Team	Nyah Loveretter Robyn Benton Blair Green Jada Walker Maddie Scherr Adebola Adeyeye Emma King Ajae Petly Amiya Jerkins Sariah Tyler Casaidy Rowe Zennia Thomas 1	G	13:40 26:38 26:59 27:44 30:52 16:30 13:34 18:36 12:42 04:15 04:15	M-A 0-2 5-13 6-15 4-12 2-7 2-4 0-1 2-7 0-3 0-1 0-1 0-1	M-A 0-0 1-7 2-7 0-4 0-3 0-0 0-1 0-0 0-1 0-0 0-1 0-0 0-1 0-0	M-A 2-2 0-2 1-2 6-6 2-2 2-2 0-0 1-2 1-2 0-0 2-2 1-2	0F 2 0 3 5 3 1 0 0 0 0 0 1 1 1 1 1 1 1 1 1 1 1 1 1	0 2 2 2 2 4 0 0 4 1 1 1 2 3 3 25	TOT 2 2 5 7 5 5 0 7 2 1 1 2 4 43	2 1 2 3 0 2 1 3 2 3 0 1 2 1 3 2 1 2 1 2 1 2 1 2 1 2 1 2 1 1 2 1 2	2 1 1 4 2 2 3 2 1 0 1 1	2 11 15 14 6 6 0 5 1 0 2 1	0 1 1 2 8 0 0 1 0 0 0 0	1 1 2 2 2 1 0 2 1 1 0 0 0 0	0 2 0 5 2 0 1 2 0 1 0 0 1 13 iical	0 0 1 0 1 0 1 1 0 0 0 0 4	0 0 0 0 1 0 0 0 1 0 0 0 1 0 0 0 0 0 0 0	21 16 17 18 0 -3 14 -1 1 1	1st FO% 3PT% FT% 2nd FO% 3PT% FT% 3rd FO% 3PT% FT% 4th FO% 3PT% FT% GM FO% 3PT% FT% FT% FT% FT% FT%	3-18 0-6 6-10 11-16 1-4 2-2 6-19 1-6 2-2 1-14 1-8 8-10 21-67 3-24 18-24	25.0% 60% 68.8% 25.0% 100% 31.6% 100% 7.1% 12.5% 80% 31.2% 75.0%
21 1 5 11 22 25 34 13 20 2 23 24 Team	Nyah Loveretter Robyn Benton Blair Green Jada Walker Maddie Scherr Adebola Adeyeye Emma King Ajae Petly Amiya Jenkins Sariah Tyler Cassidy Rowe Zennia Thomas a	G G G	13:40 26:38 26:59 27:44 30:52 16:30 13:34 18:36 12:42 04:15 04:15 04:15	M-A 0-2 5-13 6-15 4-12 2-7 2-4 0-1 2-7 0-3 0-1 0-1 0-1	M-A 0-0 1-7 2-7 0-4 0-3 0-0 0-1 0-0 0-1 0-0 0-1 0-0 0-1 0-0 0-1 0-0 0-1 0-0 0-1 0-0 0-1 0-0 0-1 0-0 0-1 0-0 0-1 0-1	M-A 2-2 0-2 1-2 6-6 2-2 2-2 0-0 1-2 1-2 0-0 2-2 1-2 18-24	0F 2 0 3 5 3 1 0 0 0 0 0 1 1 1 1 1 1 1 1 1 1 1 1 1	0 2 2 2 2 2 4 4 9 1 1 1 1 2 3 3 25	TOT 2 2 5 7 5 5 0 7 2 1 1 2 4 43	2 1 2 3 0 2 1 3 2 3 0 1 2 1 3 2 1 2 1 2 1 2 1 2 1 2 1 2 1 1 2 1 2	2 1 1 4 2 2 3 2 1 0 1 1	2 11 15 14 6 6 0 5 1 0 2 1 0	0 1 1 2 8 0 0 1 0 0 0 0 1 1 3 To	1 1 2 2 2 1 0 0 2 1 1 0 0 0 13 sechn	0 2 0 5 2 0 1 2 0 1 0 0 1 13 ical	0 0 1 0 1 0 1 1 0 0 0 0 1 1 0 0 0 0 0 1 0	0 0 0 1 0 0 0 1 0 0 1 0 0 0 1 0 0 0 1 0	21 16 17 18 0 -3 14 -1 1 1	1st FO% 3PT% FT% 2nd FO% 3PT% FT% 3rd FO% 3PT% FT% 4th FO% 3PT% FT% GM FO% 3PT% FT% FT% FT% FT% FT%	3-18 0-6 6-10 11-16 1-4 2-2 6-19 1-6 2-2 1-14 1-8 8-10 21-67 3-24 18-24	25.0% 60% 68.8% 25.0% 100% 31.6% 100% 7.1% 12.5% 80% 31.2% 75.0%
21 1 5 11 22 25 34 13 20 2 23 24 Team Total	Nyah Leveretter Robyn Benton Blac Green Jada Walker Madde Scherr Adobbol Adveye Emma King Ajap Petty Amiya Jenkins Sariah Tyler Cassidy Rowe Zennia Thomas Is  BEL est lead 2 (1 <sup>16</sup> 3-46	G G G	13:40 26:38 26:59 27:44 30:52 16:30 13:34 18:36 12:42 04:15 04:15 04:15	M-A 0-2 5-13 6-15 4-12 2-7 2-4 0-1 2-7 0-3 0-1 0-1 0-1	M-A 0-0 1-7 2-7 0-4 0-3 0-0 0-1 0-0 0-1 0-0 0-1 0-0 0-1 0-0	M-A 2-2 0-2 1-2 6-6 2-2 2-2 0-0 1-2 1-2 0-0 2-2 1-2 18-24	0F 2 0 3 5 3 1 0 0 0 0 0 1 1 1 1 1 1 1 1 1 1 1 1 1	0 2 2 2 2 4 0 0 4 4 2 1 1 1 2 3 3 25	TOT 2 2 5 7 5 5 5 0 7 2 1 1 2 4 43	2 1 2 3 0 2 1 3 2 3 0 1 2 1 3 2 1 2 1 2 1 2 1 2 1 2 1 2 1 1 2 1 2	2 1 1 4 2 2 3 2 1 0 1 1	2 11 15 14 6 6 0 5 1 0 2 1	0 1 1 2 8 0 0 1 0 0 0 0	1 1 2 2 2 1 0 0 2 1 1 0 0 0 13 sechn	0 2 0 5 2 0 1 2 0 1 0 0 1 13 iical	0 0 1 0 1 0 1 1 0 0 0 0 1 1 0 0 0 0 0 1 0	0 0 0 1 0 0 0 1 0 0 1 0 0 0 1 0 0 0 1 0	21 16 17 18 0 -3 14 -1 1 1	1st FO% 3PT% FT% 2nd FO% 3PT% FT% 3rd FO% 3PT% FT% 4th FO% 3PT% FT% GM FO% 3PT% FT% FT% FT% FT% FT%	3-18 0-6 6-10 11-16 1-4 2-2 6-19 1-6 2-2 1-14 1-8 8-10 21-67 3-24 18-24	25.0% 60% 68.8% 25.0% 100% 31.6% 100% 7.1% 12.5% 80% 31.2% 75.0%
21 1 5 11 22 25 34 13 20 2 23 24 Team Total	Nyah Leverelter Robyn Berston Beiter Green Beiter Green Jack Wilse Beiter Green Jack Wilse Jack Wilse Beiter Green Addobol Adoryey Emma King Ajas Petry Addobol Adoryey Emma King Ajas Petry Agarban Jericha Saraian Tyler Cassidy Rose Serian Thomas  s te  BEL  BEL  BEL  BEL  BEL  BEL  BEL  BE	G G G G	13:40 26:38 26:59 27:44 30:52 16:30 13:34 18:36 12:42 04:15 04:15 04:15	M-A 0-2 5-13 6-15 4-12 2-7 2-4 0-1 2-7 0-3 0-1 0-1 21-67	M-A 0-0 1-7 2-7 0-4 0-3 0-0 0-1 0-0 0-1 0-0 0-1 0-0 0-1 0-0 0-1 0-0	8-A 2-2 0-2 1-2 6-6 2-2 2-2 0-0 1-2 1-2 0-0 2-2 1-2 1-2 1-2 0-0	0 0 3 5 3 1 0 0 0 0 0 1 1 1 E	0 2 2 2 2 4 0 0 4 4 2 1 1 1 2 3 3 25	7 5 5 0 7 2 1 1 2 4 43 UK' 24 22	2 1 2 3 0 2 1 3 2 3 0 1 1 20 Y	2 1 1 4 2 2 3 2 1 0 1 1	2 11 15 14 6 6 0 5 1 0 2 1 0	0 1 1 2 8 0 0 1 0 0 0 0 1 1 3 To	1 1 2 2 2 1 0 0 2 1 1 0 0 0 13 sechn	0 2 0 5 2 0 1 2 0 1 0 0 1 13 ical	0 0 1 0 1 0 1 1 0 0 0 0 1 1 0 0 0 0 0 1 0	0 0 0 1 0 0 0 1 1 0 0 0 0 1 1 0 0 0 0 1 1 0 0 0 0 1 1 0	21 16 17 18 0 -3 14 -1 1 1	1st FO% 3PT% FT% 2nd FO% 3PT% FT% 3rd FO% 3PT% FT% 4th FO% 3PT% FT% GM FO% 3PT% FT% FT% FT% FT% FT%	3-18 0-6 6-10 11-16 1-4 2-2 6-19 1-6 2-2 1-14 1-8 8-10 21-67 3-24 18-24	25.0% 60% 68.8% 25.0% 100% 31.6% 100% 7.1% 12.5% 80% 31.2% 75.0%
21 1 5 11 22 25 34 13 20 2 23 24 Team Total	Nyah Leveretter Robyn Benton Blac Green Jada Walker Madde Scherr Adobbol Adveye Emma King Ajap Petty Amiya Jenkins Sariah Tyler Cassidy Rowe Zennia Thomas Is  BEL est lead 2 (1 <sup>16</sup> 3-46	G G G	13:40 26:38 26:59 27:44 30:52 16:30 13:34 18:36 12:42 04:15 04:15 04:15	M-A 0-2 5-13 6-15 4-12 2-7 2-4 0-1 0-1 0-1 0-1 0-1 0-1 21-67	M-A 0-0 1-7 2-7 0-4 0-3 0-0 0-1 0-0 0-1 0-0 0-1 0-0 0-1 0-0 0-1 0-0	8-A 2-2 0-2 1-2 6-6 2-2 2-2 2-2 1-2 0-0 1-2 1-2 1-8-24 18-24	0 0 3 5 3 1 0 0 0 0 0 1 1 1 E	0 2 2 2 2 4 0 0 4 4 2 1 1 1 2 3 3 25	TOT 2 2 5 7 5 5 5 0 7 2 1 1 2 4 43	2 1 2 3 0 2 1 3 2 3 0 1 2 1 2 1 2 1 2 1 2 1 2 1 2 1 2 1 2 1	2 1 1 4 2 2 3 2 1 0 1 1 1	2 11 15 14 6 6 0 5 1 0 2 1 0 63	0 1 1 2 8 0 0 0 1 0 0 0 0 1 13 To	1 1 2 2 2 2 1 0 0 2 1 1 1 0 0 0 13 archin	0 2 0 5 2 0 1 2 0 1 0 0 1 13 ical	0 0 1 0 1 0 1 1 0 0 0 0 0 4 Four	0 0 0 1 0 0 0 1 1 0 0 0 0 1 1 0 0 0 0 1 1 0 0 0 0 1 1 0	21 16 17 18 0 -3 14 -1 1 1	1st FO% 3PT% FT% 2nd FO% 3PT% FT% 3rd FO% 3PT% FT% 4th FO% 3PT% FT% GM FO% 3PT% FT% FT% FT% FT% FT%	3-18 0-6 6-10 11-16 1-4 2-2 6-19 1-6 2-2 1-14 1-8 8-10 21-67 3-24 18-24	25.0% 60% 68.8% 25.0% 100% 31.6% 100% 7.1% 12.5% 80% 31.2% 75.0%

//
KENTUCKY 82, UNC-GREENSBORO 56 - FINAL

	c. 4, 2022	_	•	LC	<b>^</b> 111	Ξ,	Mici	al Ba	sketbe	ii Bo	x Scc	re-F	inal		-11	-	וכ	10	ii CC	Game 1	Inne: 1:00 P
									nsb emorie					y							dance: 2,95
WC	44						120	2022	emorus 23 Wor	nen's	Bask	ethal	pon								
_																	omo	date: C	ric Kach, Time	thy Greene	Cara Segg
INC	Greensboro - 56		Re	cord: 4-																	
				FG	3P	FT		bou			uls	TP	AS	то	ST	Blo		+/-		ling By F	
	Name		Min	M-A	M-A	M-A	OR		TOT		FD		-	-			DA		1 <sup>st</sup> FG%	7-16	43.8%
14		F	22:19	2-11	0.3	0.0	2	0	2	2	0	4	1	2	1	0	0	-7	3PT%	1-4	25.0%
	Khalis Cain	F	20:44	4-4	0.0	0-2	3	2	5	5	5	8	0	1	0	1	0	-15	FT%	0-2	0%
3			27:21	4-9	0.0	0.0	2	4	6	4	1	8	4	5	0	0	0	-16	2 <sup>nd</sup> FG%	3-18	16.7%
			27:30	1:12	1-4	1.2	0	0	0	1	3	4	5	4	2	0	1	-18	3PT%	0-1	0.0%
44		G	19:09	3-6	0-1	0-3	3	1	4	4	3	6	2	0	1	0	1	-4	FT%	0-0	0%
21	Nitzan Amar		08:12	0.2	0.0	0.0	0	2	2	0	1	0	0	1	0	0	0	-18	3 <sup>rd</sup> FG%	7-16	43.8%
1	Faith Price		23:43	3-7	3-6	0.0	0	1	1	0	0	9	1	0	0	0	1	-22	3PT%	1-4	25.0%
4	Anna Terron		12:08	1-4	0.0	1-2	1	0	1	0	1	3	1	5	0	0	1	-10	FT%	3-6	50%
2	Antoniette Emma-Nnopu		11:41	3-4	0.0	0.0	4	1	5	1	3	6	0	2	1	0	0	-2	4th FG%	6-17	35.3%
	Jailah Clark-Jones		12:31	1-4	0.0	0.0	2	0	2	1	0	2	0	1	1	0	0	-8	3PT%	2-5	40.0%
45	Jay1in Hastings		07:35	0-1	0.0	2.2	1	1	2	3	1	2	1	1	0	0	0	-9	FT%	3-5	60%
5	Jordan Releford		03:58	0.2	0.0	2.2	0	0	0	0	1	2	0	0	0	0	0	-1	GM FG%	23-67	34.3%
20	Amber Redmond		02:47	1-1	0.0	0.0	0	0	0	2	0	2	0	1	0	0	0	0	3PT%	4-14	28.6%
11	Excellanxt Green		00:22	0	0.0	0.0	0	0	0	0	0	0	0	0	0	0	0	0	FT%	6-13	46.2%
								0	4												
							4					0		1					Dea	d Ball Reb	ounds: 3, 1
Tota	ls .		_	23-67	4-14	6-13	22		34	23	19	0 56	15 Te	24	6 ical	1 Foul	4 s::N	-26 ONE	Dea	d Ball Reb	ounds: 3, 1
ota			Re	23-67 cord: 6-		6-13 FT	22	12			19 ouls		Te	24 echn	ical	Foul				i Ball Reb	
Fota	ls .		Re	cord: 6-	1		22 R	12	34 unds	F				24		Foul	s::N				
Fota	ilis reky - 82 Name	F		cord: 6-	1 3P	FT	22 R	12 ebox	34 unds	F	ouls		Te	24 echn	ical	Foul	s::N		Shoo	ing By F	teriod .
ent.	lds Licky - 82 Name Adebola Adeyeye		Min	FG M-A	3P M-A	FT M-A	22 R	ebor	34 unds	F	ouls	56 TP	AS	TO 0	ical ST	Blo	s::N	one	Shoo 1st FG%	ing By F 12-17	reriod 70.6%
ents NO.	lis Name Adebola Adeyeye Robyn Benton		Min 14:18	FG M-A	3P M-A	FT M-A	22 R oi	ebox on	34 unds tot	F PF	ouls FD	56 TP	AS 1	24 rechn	ST 4	Blo ns 0	s::N cks na 0	+/- 17	Shoo 1st FG% 3PT%	ing By F 12-17 2-4	reriod 70.6% 50.0%
NO.	ls  Name  Adebola Adeyeye  Robyn Benton  Blair Green	G	Min 14:18 20:50	FG M-A 4-4 6-12	3P M-A 0-0 2-3	FT M-A 0-0 0-0	22 R oi 2	ebon a pa	34 unds tot 5	F P1	ouls F FD	56 TP 8 14	AS	TO 0	ST 4 1	Blo Bs 0	s::N cks na 0	+/- 17 19	Shoo 1st FG% 3PT% FT%	ing By F 12-17 2-4 1-2	Period 70.6% 50.0% 50%
Tota Sentu NO. 25 1 5 11	los Name Adebola Adeyeye Robyn Berton Blair Green Jada Walker	G	Min 14:18 20:50 31:30	FG M-A 4-4 6-12 4-6	3P M-A 0-0 2-3 1-2	FT M-A 0-0 0-0 0-0	22 0 0	12 ebox 3 1 2 3	34 unds тот 5 1	F 50 0	ouls F FD	56 TP 8 14 9	AS 1 1 2	TO 0 0 2	ST 4 1	Blo BS 0 0	s::N cks na 0 1	+/- 17 19 30	Shoo 1st FG% 3PT% FT% 2nd FG%	ing By F 12-17 2-4 1-2 8-13	Period 70.6% 50.0% 50% 61.5%
Tota Sentu NO. 25 1 5 11	los Name Adebola Adeyeye Robyn Berton Blair Green Jada Walker	GGG	Min 14:18 20:50 31:30 26:51	FG M-A 4-4 6-12 4-6 7-9	3P M-A 0-0 2-3 1-2 1-2	FT M-A 0-0 0-0 0-0 5-6	22 0 0 0	12 ebox 3 1 2 3	34 unds tot 5 1 2	F P1 5 0 0 0 3	ouls F FD	56 TP 8 14 9 20	AS 1 1 2 4	24 echn 0 0 2 1	ST 4 1 1	Blo ns 0 0 1	s::N eks na 0 1 0	+/- 17 19 30 22	Shoo 1st FG% SPT% FT% 2nd FG% SPT% FT%	ing By F 12-17 2-4 1-2 8-13 0-2	70.6% 50.0% 50% 61.5% 0.0%
NO. 25 1 5 11 22	kseky - 82  Name  Adebbla Adeyeye  Robyn Berton  Blair Green  Jada Walker  Maddle Scherr	GGG	Min 14:18 20:50 31:30 26:51 19:31	FG M-A 4-4 6-12 4-6 7-9 2-5	3P M-A 0-0 2-3 1-2 1-2 0-2	FT N-A 0-0 0-0 0-0 5-6 0-0 0-0	22 0 0 0 2	12 ebor 3 1 2 3 1	34 tot 5 1 2 3	5 0 0	0 0 0 0 1 1 1 1 1 1 1 1 1 1 1 1 1 1 1 1	TP 8 14 9 20 4	AS 1 1 2 4 5	70 0 0 2 1 2	ST 4 1 1 1	Blo ns 0 0 1 0	s::N eks ex 0 1 0 0	+/- 17 19 30 22 18	Shoo 1 <sup>81</sup> FG% 3PT% FT% 2 <sup>90</sup> FG% 3PT%	ing By F 12-17 2-4 1-2 8-13 0-2 5-6	70.6% 50.0% 50% 61.5% 0.0% 83.3%
Tota  Kents  25 1 5 11 22 20 21	ls  Leky - 82  Adebola Adeyeye Robyn Benton Blair Green Jada Walker Maddle Scherr Amilya Jenkins	GGG	Min 14:18 20:50 31:30 26:51 19:31 15:52	FG B-A 4-4 6-12 4-6 7-9 2-5 3-7	3P M-A 0-0 2-3 1-2 1-2 0-2 0-3	FT M-A 0-0 0-0 0-0 5-6 0-0 2-4	22 0 0 0 2 1	12 ebor 3 1 2 3 1 1 0	34 unds TOT 5 1 2 3 3 2	F PF 55 00 00 33 22 11	0 0 8 1 3 1	56 TP 8 14 9 20 4 8	AS 1 1 2 4 5 1	TO 0 0 2 1 2 1	ST 4 1 1 1 1 1 1	Blo as 0 0 1 0 0	s::N eks na 0 1 0 0 0	+/* 17 19 30 22 18 7	Shoo 1st FG% SPT% FT% 2nd FG% SPT% FT% 3rd FG%	12-17 2-4 1-2 8-13 0-2 5-6 7-13	70.6% 50.0% 50% 61.5% 0.0% 83.3% 53.8%
Tota  Kents  25 1 5 11 22 20 21	Is  Name Adebola Adeyeye Robyn Benton Blair Green Jada Walker Maddie Scherr Amlya Jenkins Nyya Lenventer	GGG	Min 14:18 20:50 31:30 26:51 19:31 15:52 14:38	FG M-A 4-4 6-12 4-6 7-9 2-5 3-7 0-1	3P M-A 0-0 2-3 1-2 1-2 0-2 0-3 0-0	FT M-A 0-0 0-0 0-0 5-6 0-0 2-4 0-2	22 0 0 0 2 1	12 ebox 3 DR 3 1 1 2 3 1 1 0	34 unds TOT 5 1 2 3 3 2 1	F P 50 00 00 33 22 11 11	0 0 8 1 3 1	TP 8 14 9 20 4 8 0	AS 1 1 2 4 5 1 0	70 0 0 2 1 2 1 2	ST 4 1 1 1 1 1 1 1	Blo BS 0 0 1 0 0 0	s::N eks na 0 1 0 0 0 0	+/* 17 19 30 22 18 7	Shoo 1st FG% 3PT% FT% 2nd FG% 3PT% FT% 3PT% SPT% SPT%	ing By F 12-17 2-4 1-2 8-13 0-2 5-6 7-13 2-6 4-8	70.6% 50.0% 50% 61.5% 0.0% 83.3% 53.8% 33.3%
NO. 25 1 5 11 22 20 21 34	Is  Name Adebola Adeyeye Robyn Berton Blair Green Jada Walker Amdyle Jerkins Nyah Lerventher Emma King	GGG	Min 14:18 20:50 31:30 26:51 19:31 15:52 14:38 13:37	FG M-A 4-4 6-12 4-6 7-9 2-5 3-7 0-1 0-1	3P M-A 0-0 2-3 1-2 1-2 0-2 0-3 0-0 0-1	FT M-A 0-0 0-0 0-0 5-6 0-0 2-4 0-2 0-0	22 0 0 0 2 1 1	12 ebo 3 DR 3 1 1 2 3 1 1 0 1 1	34 unds Tot 5 1 2 3 3 2 1	50 00 33 22 11 11	0 0 8 1 3 1 2 2	TP 8 14 9 20 4 8 0 0	AS 1 1 2 4 5 1 0 2	TO 0 0 2 1 2 1 2 3	ST 4 1 1 1 1 1 0	Blo ns 0 0 1 0 0 0	0 1 0 0 0 0 0 0 0	+/- 17 19 30 22 18 7 7	Shoo 1st FG% SPT% FT% 2nd FG% SPT% FT% 3nd FG% SPT%	ing By F 12-17 2-4 1-2 8-13 0-2 5-8 7-13 2-6 4-8 5-12	70.6% 50.0% 50% 61.5% 0.0% 83.3% 53.8% 50% 41.7%
NO. 25 1 5 11 22 20 21 34 3	ks voky - 82  Name Adebots Adeyeye Robyn Benton Blar Green Jada Walker Mackle Scherr Amiya Jenkins Nyah Lerwenter Emma King Kennedy Cambridge	GGGG	Min 14:18 20:50 31:30 26:51 19:31 15:52 14:38 13:37 15:18	FG B-A 4-4 6-12 4-6 7-9 2-5 3-7 0-1 0-1 3-4	3P M-A 0-0 2-3 1-2 1-2 0-2 0-3 0-0 0-1 0-1	FT M-A 0-0 0-0 0-0 5-6 0-0 2-4 0-2 0-0 3-4	22 0 0 0 2 1 1 1 0 3	12 eboo 3 pr 3 1 1 1 0 1 1 1 9	34 TOT 5 1 2 3 3 2 1 1 4	F P 5 0 0 0 0 3 2 2 1 1 1 2 1 1	ouls   1   0   0   1   3   1   2   2   4	TP 8 14 9 20 4 8 0 0 9	AS 1 1 2 4 5 1 0 2 1	TO 0 0 2 1 2 1 2 3 0	ST 4 1 1 1 1 1 0 0	Blo ns 0 0 1 0 0 0 0	0 1 0 0 0 0 0 0 0 0 0	+/- 17 19 30 22 18 7 7 4	Shoo 1st FG% 3PT% FT% 2nd FG% 3PT% FT% 3nd FG% 3PT% FT% 4th FG%	fing By F 12-17 2-4 1-2 8-13 0-2 5-6 7-13 2-6 4-8 5-12 0-2	Period 70.6% 50.0% 50% 61.5% 0.0% 83.3% 53.8% 33.3% 50% 41.7%
Tota NO. 25 1 5 11 22 20 21 34 3 13	Is  Name Adebola Adeyeye Robyn Benton Blair Green Jada Walker Amadie Scherr Amiya Jenkins Nyah Lenvereter Emma King Kennedy Cambridge Ajae Petty	GGGG	Min 14:18 20:50 31:30 26:51 19:31 15:52 14:38 13:37 15:18 15:35	FG B-A 4-4 6-12 4-6 7-9 2-5 3-7 0-1 0-1 3-4 3-5	3P M-A 0-0 2-3 1-2 1-2 0-2 0-3 0-0 0-1 0-1 0-0	FT M-A 0-0 0-0 0-0 5-6 0-0 2-4 0-2 0-0 3-4 4-6	22 0 0 0 2 1 1 0 3	12 ebor 3 pa 3 1 1 2 3 1 1 1 0 1 1 1 1 9 9 0	34 TOT 5 1 2 3 3 2 1 1 4 12	F P P 5 0 0 0 3 2 2 1 1 1 2 1 4 4	ouls F FD 0 0 8 8 1 1 2 2 4 4	56 TP 8 14 9 20 4 8 0 0 9	AS 1 1 2 4 5 1 0 2 1 1 1	TO 0 0 2 1 2 1 2 3 0 5	ST 4 1 1 1 1 1 1 0 0 2	Bic as 0 0 1 0 0 0 0 1 2	0 0 0 0 0 0 0 0 0 0 0 0 0 0 0 0 0 0 0	+/- 17 19 30 22 18 7 7 4 13 0	Shoo 1st FG% 3PT% 2nd FG% 3PT% FT% 3rd FG% 3PT% 4th FG% 3PT% FT%	12-17 12-17 12-4 1-2 8-13 0-2 5-6 7-13 2-6 4-8 5-12 0-2 4-8	Period 70.6% 50.0% 50% 61.5% 0.0% 83.3% 53.8% 50% 41.7% 0.0%
NO. 25 1 5 11 22 20 21 34 3 13 2	ks voky - 82  Name Adebois Adeyeye Robyn Benton Blair Green Jada Walber Ambya Jenkins Nyah Leventor Emma King Kennedy Cambridge Ajao Petty Sanish Tyler	GGGG	Min 14:18 20:50 31:30 26:51 19:31 15:52 14:38 13:37 15:18 15:35 01:45	FG M-A 4-4 6-12 4-6 7-9 2-5 3-7 0-1 0-1 3-4 3-5 0-0	3P M-A 0-0 2-3 1-2 1-2 0-2 0-3 0-0 0-1 0-1 0-0 0-0	FT M-A 0-0 0-0 0-0 5-6 0-0 2-4 0-2 0-0 3-4 4-6 0-0	22 0 0 0 2 1 1 0 3 3	12 ebox 3 DR 3 3 1 1 2 3 1 1 1 0 0 1 1 1 1 9 9 0 0 0	34 unds Tot 5 1 2 3 3 2 1 1 4 12 0	F PM 5 0 0 0 0 3 3 2 2 1 1 1 2 2 1 4 4 0 0 0	ouls F FD 0 0 8 8 1 3 1 2 2 4 0 0	TP 8 14 9 20 4 8 0 0 9 10 0	AS 1 1 2 4 5 1 0 2 1 1 0 0	TO 0 0 2 1 2 1 2 3 0 5 0	ST 4 1 1 1 1 1 1 0 0 2 0	Bic as 0 0 1 0 0 0 0 1 2 0 0	0 0 0 0 0 0 0 0 0 0 0 0 0 0 0 0 0 0 0	+/- 17 19 30 22 18 7 7 4 13 0	Shoo 1st FG% 3PT% FT% 2nd FG% 3PT% FG% 3PT% FG% 3PT% FG% 3PT% GM FG%	fing By F 12-17 2-4 1-2 8-13 0-2 5-6 7-13 2-6 4-8 5-12 0-2	70.6% 50.0% 50.0% 61.5% 0.0% 83.3% 53.8% 53.8% 50% 41.7% 0.0% 50% 58.2%
NO. 25 1 5 11 22 20 21 34 3 13 2 23 24	se Name Adeboia Adoyeye Adeboia Adoyeye Rdyn Benton Blair Groren Jada Walloren Amiya Jenkins Nyah Lawenter Emma King Kennedy Cambridge Ajaa Petty Sariah Tyler Cassidy Rowe Zannia Thomas	GGGG	Min 14:18 20:50 31:30 26:51 19:31 15:52 14:38 13:37 15:18 15:35 01:45 06:16	FG M-A 4-4 6-12 4-6 7-9 2-5 3-7 0-1 0-1 3-4 3-5 0-0 0-1	3P M-A 0-0 2-3 1-2 1-2 0-2 0-3 0-0 0-1 0-1 0-0 0-0	FT M-A 0-0 0-0 0-0 5-6 0-0 2-4 0-2 0-0 3-4 4-6 0-0 0-0 0-0	22 0 0 0 0 2 1 1 1 0 0 0 0 0 0 0 0 0 0 0	12 eboo 3 DR 3 1 1 2 3 1 1 0 0 1 1 1 1 9 0 0 1 1	34 TOT 5 1 2 3 3 2 1 1 4 12 0 0	F P P S S S S S S S S S S S S S S S S S	ouls F FD 0 0 8 8 1 3 1 2 2 4 4 0 0	TP 8 14 9 20 4 8 0 0 9 10 0 0	AS 1 1 2 4 5 1 0 2 1 1 0 0	TO 0 0 2 1 2 1 2 3 0 5 0 1 1	ST 4 1 1 1 1 1 1 0 0 2 0 1 1	Blo 85 0 0 0 1 0 0 0 0 1 2 0 0 0 0 0	0 0 0 0 0 0 0 0 0 0 0 0 0 0 0 0 0 0 0	4/- 17 19 30 22 18 7 7 4 13 0 -1	Shoo 1st FG% 3PT% FT% 2nd FG% 3PT% FG% 3PT% 4th FG% 3PT% GM FG% 3PT%	12-17 2-4 1-2 8-13 0-2 5-6 7-13 2-6 4-8 5-12 4-8 32-55 4-14	Period 70.6% 50.0% 50% 61.5% 0.0% 83.3% 50% 41.7% 0.0% 50.5% 53.6% 53.6% 50% 53.6% 50% 50% 50.6% 50.6% 50.6% 50.6% 50.6%
Tota  Sents.  NO. 25 1 5 11 22 20 21 34 3 13 2 23 24  Tear	Name Adobola Adeyeye Adobola Adeyeye Adobola Adeyeye Robyn Barton Blair Green Jada Walker Maddie Scherr Amnya Jenkins Nyah Leveretre Emma King Kennedy Cambridge Ajao Petry Saniah Tyler Cassidy Rowe Zenriai Thomas	GGGG	Min 14:18 20:50 31:30 26:51 19:31 15:52 14:38 13:37 15:18 15:35 01:45 06:16	FG M-A 4-4 6-12 4-6 7-9 2-5 3-7 0-1 0-1 3-4 3-5 0-0 0-1 0-0	3P M-A 0-0 2-3 1-2 1-2 0-2 0-3 0-0 0-1 0-1 0-0 0-0	FT M-A 0-0 0-0 0-0 5-6 0-0 2-4 0-2 0-0 3-4 4-6 0-0 0-0 0-0	22 0 0 0 0 2 1 1 0 3 3 0 0 0	12 eboor 3 DR 3 3 1 1 0 1 1 9 0 1 1	34 unds TOT 5 1 2 3 3 2 1 1 4 12 0 0 1 3	F PM 55 0 0 0 0 0 1 1 1 1 1 1 1 1 1 1 1 1 1	ouls   FD   O   O   O   O   O   O   O   O   O	TP 8 14 9 20 4 8 0 0 9 10 0 0 0	AS 1 1 2 4 5 1 0 2 1 1 0 0	TO 0 0 2 1 2 1 2 3 0 5 0 1 0	ST 4 1 1 1 1 1 0 0 2 0 1 0	Blo 85 0 0 0 1 0 0 0 0 1 2 0 0 0 0 0	0 0 0 0 0 0 0 0 0 0 0 0 0 0 0 0 0 0 0	17 19 30 22 18 7 7 4 13 0 -1 -4 -2	Shoo yet FO% SPT% FT% 2nd FO% SPT% FT% 3nd FO% SPT% FT% OM FO% SPT% FT% FT%	12-17 2-4 1-2 8-13 0-2 5-6 7-13 2-6 4-8 5-12 0-2 4-8 32-55 4-14 14-24	Feriod 70.6% 50.0% 50% 61.5% 0.0% 83.3% 50% 41.7% 0.0% 59% 58.5% 58.3%
Tota  Sents.  NO. 25 1 5 11 22 20 21 34 3 13 2 23 24  Tear	Name Adobola Adeyeye Adobola Adeyeye Adobola Adeyeye Robyn Barton Blair Green Jada Walker Maddie Scherr Amnya Jenkins Nyah Leveretre Emma King Kennedy Cambridge Ajao Petry Saniah Tyler Cassidy Rowe Zenriai Thomas	GGGG	Min 14:18 20:50 31:30 26:51 19:31 15:52 14:38 13:37 15:18 15:35 01:45 06:16	FG M-A 4-4 6-12 4-6 7-9 2-5 3-7 0-1 0-1 3-4 3-5 0-0 0-1	3P M-A 0-0 2-3 1-2 1-2 0-2 0-3 0-0 0-1 0-0 0-0 0-0 0-0 0-0 0-0 0-0 0-0	FT M-A 0-0 0-0 0-0 5-6 0-0 2-4 0-2 0-0 3-4 4-6 0-0 0-0 0-2	22 0 0 0 2 1 1 0 3 3 0 0 0 2 2 1 2 2 0 0 0 0 0 0 0 0 0 0 0 0	12 eboor 3 DR 3 3 1 1 0 1 1 9 0 1 1	34 unds TOT 5 1 2 3 3 2 1 1 4 12 0 0 1 3	F PM 55 0 0 0 0 0 1 1 1 1 1 1 1 1 1 1 1 1 1	ouls F FD 0 0 8 8 1 3 1 2 2 4 4 0 0	TP 8 14 9 20 4 8 0 0 9 10 0 0 0 0	AS 1 1 2 4 5 1 0 0 0 0 18	24 cchm 0 0 0 2 1 2 3 0 5 0 1 0 0 17	ST 4 1 1 1 1 1 1 1 0 0 2 0 1 1 0 0 1 3	Bio 8 0 0 0 1 0 0 0 0 1 2 0 0 0 0 0 0 0 0 0 0	5::N Cks BA 0 1 0 0 0 0 0 0 0 0 1	0NE 17 19 30 22 18 7 7 4 13 0 -1 -4 -2	Shoo yet FO% SPT% FT% 2nd FO% SPT% FT% 3nd FO% SPT% FT% OM FO% SPT% FT% FT%	12-17 2-4 1-2 8-13 0-2 5-6 7-13 2-6 4-8 5-12 0-2 4-8 32-55 4-14 14-24	Period 70.6% 50.0% 50% 61.5% 0.0% 83.3% 50% 41.7% 0.0% 50.5% 53.6% 53.6% 50% 53.6% 50% 50% 50.6% 50.6% 50.6% 50.6% 50.6%
Tota  Sents.  NO. 25 1 5 11 22 20 21 34 3 13 2 23 24  Tear	Alexandria (Alexandria (Alexan	GGGG	Min 14:18 20:50 31:30 26:51 19:31 15:52 14:38 13:37 15:18 15:35 01:45 06:16 03:59	FG M-A 4-4 6-12 4-6 7-9 2-5 3-7 0-1 0-1 3-4 3-5 0-0 0-1 0-0	3P M-A 0-0 2-3 1-2 1-2 0-2 0-3 0-0 0-1 0-0 0-0 0-0 0-0 0-0 0-0 0-0 0-0	FT M-A 0-0 0-0 0-0 5-6 0-0 2-4 0-2 0-0 3-4 4-6 0-0 0-0 0-2	22 0 0 0 2 1 1 0 3 3 0 0 0 2 2 1 2 2 0 0 0 0 0 0 0 0 0 0 0 0	12 eboor 3 DR 3 3 1 1 0 1 1 9 0 1 1	34 unds TOT 5 1 2 3 3 2 1 1 4 12 0 0 1 3	F PM 55 0 0 0 0 0 1 1 1 1 1 1 1 1 1 1 1 1 1	ouls   FD   O   O   O   O   O   O   O   O   O	TP 8 14 9 20 4 8 0 0 9 10 0 0 0 0	AS 1 1 2 4 5 1 0 0 0 0 18	24 cchm 0 0 0 2 1 2 3 0 5 0 1 0 0 17	ST 4 1 1 1 1 1 1 1 0 0 2 0 1 1 0 0 1 3	Bic as 0 0 0 1 0 0 0 0 1 2 0 0 0 0 0 0 0 0 0 0	5::N Cks BA 0 1 0 0 0 0 0 0 0 0 1	0NE 17 19 30 22 18 7 7 4 13 0 -1 -4 -2	Shoo yet FO% SPT% FT% 2nd FO% SPT% FT% 3nd FO% SPT% FT% OM FO% SPT% FT% FT%	12-17 2-4 1-2 8-13 0-2 5-6 7-13 2-6 4-8 5-12 0-2 4-8 32-55 4-14 14-24	Feriod 70.6% 50.0% 50% 61.5% 0.0% 83.3% 50% 41.7% 0.0% 59% 58.5% 58.3%
NO. 25 1 5 11 22 20 21 34 3 13 2 23 24 Tear	As Name Adebia Adey ye Roby Benton Bisa Chem Androla Adey ye Robyn Benton Bisa Chem Amrya Benton Bisa Chem Amrya Jenkins Nyah Livereter Emma King Emma King Asa Pithy Cambridge Agair Thomas In Cassidy Rowe Zennia Thomas In In Livered The Cassidy Rowe Zennia Thomas In Inc. In Livered The Cassidy Rowe Zennia Thomas In Inc. In Livered The Cassidy Rowe Zennia Thomas In Inc. In Livered The Cassidy Rowe Zennia Thomas In Livered The Cassidy Rowe Zennia Thomas In Livered Thomas In Liv	GGGG	Min 14:18 20:50 31:30 26:51 19:31 15:52 14:38 13:37 15:18 15:35 01:45 06:16	FG M-A 4-4 6-12 4-6 7-9 2-5 3-7 0-1 0-1 3-4 3-5 0-0 0-1 32-55	3P M-A 0-0 2-3 1-2 1-2 0-2 0-3 0-0 0-1 0-0 0-0 0-0 0-0 0-0 0-0 0-0 0-0	FT MA 0-0 0-0 0-0 0-0 0-0 0-0 0-0 0-0 0-0 0-	22 0 0 0 0 2 1 1 1 0 0 0 0 2 1 1 1 1 0 0 0 0	12 eboor 3 DR 3 3 1 1 0 1 1 9 0 1 1	34 TOT 5 1 2 3 3 2 1 4 12 0 0 1 3 3 3 3 3 3 4 1 1 2 3 3 3 3 4 4 5 6 7 8 8 8 8 8 8 8 8 8 8 8 8 8	F PH 00 00 33 22 11 11 44 00 00 00 11 11 11 11 11 11 11 11 11 11	0 0 1 0 0 1 1 1 1 1 1 1 1 1 1 1 1 1 1 1	TP 8 14 9 20 4 8 0 0 0 0 0 0 0 82	AS 1 1 2 4 5 1 0 0 0 0 18 Te	24 pechno 0 0 0 2 1 2 1 2 3 0 5 0 1 1 0 0 17 pechno 0 17	ST 4 1 1 1 1 1 1 0 0 2 0 1 1 0 1 3 ical	Bio	5::N Cks BA 0 1 0 0 0 0 0 0 0 0 1	0NE 17 19 30 22 18 7 7 4 13 0 -1 -4 -2	Shoo yet FO% SPT% FT% 2nd FO% SPT% FT% 3nd FO% SPT% FT% OM FO% SPT% FT% FT%	12-17 2-4 1-2 8-13 0-2 5-6 7-13 2-6 4-8 5-12 0-2 4-8 32-55 4-14 14-24	Period 70.6% 50.0% 50.0% 61.5% 0.0% 83.3% 50% 41.7% 0.0% 50% 58.2% 58.3% 58.3%
NO. 25 1 5 11 22 20 21 34 3 13 2 23 24 Tear	Selvy - ES  Name Adobbla Adoy eye Robyn Bentron Ellar Cheen Bard Selven Maddes Scherr Amnya Jenkins Nyah Liveretor Ermas King Kennedy Careldye Kennedy Careldye Kennedy Careldye Kennedy Careldye Kennedy Careldye Kenned Namas	G G G G	Min 14:18 20:50 31:30 26:51 19:31 15:52 14:38 13:37 15:18 15:35 01:45 06:16 03:59	6-12 4-6 7-9 2-5 3-7 0-1 0-1 3-4 3-5 0-0 0-1 0-0	3P MA 0-0 2-3 1-2 0-2 0-3 0-0 0-1 0-0 0-0 0-0 0-0 0-0	FT N-A 0-0 0-0 0-0 5-6 0-0 2-4 0-2 0-0 3-4 4-6 0-0 0-0 0-2 14-24	22 0 0 0 0 2 1 1 1 0 0 0 0 2 1 1 1 1 0 0 0 0	12 eboi 3 DR 3 1 1 2 3 1 1 0 0 1 1 1 1 9 0 0 1 1 1 1 2 2 4 1 1 1 1 1 1 1 1 1 1 1 1 1	34 TOT 5 1 2 3 3 2 1 1 4 12 0 0 1 3 3 8 1 1 1 1 1 1 1 1 1 1 1 1 1	F PM 55 00 00 00 00 00 00 00 00 00 00 00 00	0 0 1 0 0 1 1 1 1 1 1 1 1 1 1 1 1 1 1 1	TP 8 14 9 20 4 8 0 0 0 0 0 0 0 82	AS 1 1 2 4 5 1 0 0 0 0 18 Te	24 TO 0 0 2 1 2 2 3 0 5 0 1 0 0 17 rechn	ST 4 1 1 1 1 1 1 1 1 1 1 1 1 1 1 1 1 1 1	Foul Bid as 0 0 0 1 0 0 0 0 1 2 0 0 0 0 1 4 Foul	5::N Cks BA 0 1 0 0 0 0 0 0 0 0 1	0NE 17 19 30 22 18 7 7 4 13 0 -1 -4 -2	Shoo yet FO% SPT% FT% 2nd FO% SPT% FT% 3nd FO% SPT% FT% OM FO% SPT% FT% FT%	12-17 2-4 1-2 8-13 0-2 5-6 7-13 2-6 4-8 5-12 0-2 4-8 32-55 4-14 14-24	Period 70.6% 50.0% 50.0% 61.5% 0.0% 83.3% 50% 41.7% 0.0% 50% 58.2% 58.3% 58.3%
NO. 25 1 5 11 22 20 21 34 3 13 2 23 24 Tear	Active Ac	G G G G	Min 14:18 20:50 31:30 26:51 19:31 19:31 15:52 14:38 13:37 15:18 15:35 01:45 06:16 03:59	FG M-A 4-4 6-12 4-6 7-9 3-7 0-1 0-1 3-4 5-5 5-5 8-8 8 7 7 7 7 7 7 7 7 7 7 7 7 7 7 7 7 7	3P M-A 0-0 2-3 1-2 0-2 0-2 0-3 0-0 0-1 0-0 0-0 0-0 0-0 0-0 0-0	FT N-A 0-0 0-0 0-0 5-6 0-0 2-4 0-2 0-0 3-4 4-6 0-0 0-0 0-2 14-24	22 0 0 0 0 2 1 1 1 0 0 0 0 2 1 1 1 1 0 0 0 0	12 ebox 3 ps 1 1 2 3 1 1 0 0 1 1 1 1 1 24	34 unds TOT 5 1 2 3 3 2 1 1 4 4 12 0 0 1 3 38 UK	F PR 5 0 0 0 3 2 2 1 1 1 2 2 1 4 0 0 0 0 0 1 1 5 1	0 0 1 0 0 1 1 1 1 1 1 1 1 1 1 1 1 1 1 1	TP 8 14 9 20 4 8 0 0 0 0 0 0 0 82	AS 1 1 2 4 5 1 0 0 0 0 18 Te	24 TO 0 0 2 1 2 2 3 0 5 0 1 0 0 17 rechn	ST 4 1 1 1 1 1 1 1 1 1 1 1 1 1 1 1 1 1 1	Bio	5::N Cks BA 0 1 0 0 0 0 0 0 0 0 1	0NE 17 19 30 22 18 7 7 4 13 0 -1 -4 -2	Shoo yet FO% SPT% FT% 2nd FO% SPT% FT% 3nd FO% SPT% FT% OM FO% SPT% FT% FT%	12-17 2-4 1-2 8-13 0-2 5-6 7-13 2-6 4-8 5-12 0-2 4-8 32-55 4-14 14-24	Feriod 70.6% 50.0% 50% 61.5% 0.0% 83.3% 50% 41.7% 0.0% 59% 58.5% 58.3%
Tota  NO. 25 1 5 11 22 20 21 34 3 13 2 24 Tear  Tota	As Selvy - E2  Name Adobbla Adoryope Robyn Bentron Ellar Cheen Bard Cheen Maddes Scherr Amhya Jenkins Nyah Liveretire Emma King Kennedy Careldye Kennedy Careldye Kennedy Careldye Kennedy Careldye Kennedy Careldye Kenned Y	G G G G	Min 14:18 20:50 31:30 26:51 19:31 15:52 14:38 15:35 01:45 06:16 03:59	Cord: 6-FG M-A 4-4 6-12 4-6 7-9 2-5 3-7 0-1 3-4 3-5 0-0 0-1 32-55	3P M-A 0-0 2-3 1-2 0-2 0-3 0-0 0-1 0-0 0-0 0-0 0-0 0-0 0-0	FT M-A 0-0 0-0 0-0 0-0 5-6 0-0 2-4 0-2 0-0 3-4 4-6 0-0 0-0 0-2 14-24	22 0 0 0 2 1 1 0 0 3 3 0 0 0 0 2 1 1 1	12 ebox 3 DR 3 1 1 2 3 1 1 0 0 0 1 1 1 24 UNC	34 unds TOT 5 1 2 3 3 2 1 1 4 12 0 0 1 1 3 38 UN 29 44	F PR 50 0 0 0 3 2 2 1 1 1 2 2 1 4 0 0 0 0 0 1 1 5 1	0 0 1 0 0 1 1 1 1 1 1 1 1 1 1 1 1 1 1 1	56 S S S S S S S S S S S S S S S S S S S	AS 1 1 2 4 5 1 0 0 0 0 18 Te	24 TO 0 0 2 1 2 2 3 0 5 0 1 0 0 17 rechn	ST 4 1 1 1 1 1 1 1 1 1 1 1 1 1 1 1 1 1 1	Foul Bid as 0 0 0 1 0 0 0 0 1 2 0 0 0 0 1 4 Foul	5::N Cks BA 0 1 0 0 0 0 0 0 0 0 1	0NE 17 19 30 22 18 7 7 4 13 0 -1 -4 -2	Shoo yet FO% SPT% FT% 2nd FO% SPT% FT% 3nd FO% SPT% FT% OM FO% SPT% FT% FT%	12-17 2-4 1-2 8-13 0-2 5-6 7-13 2-6 4-8 5-12 0-2 4-8 32-55 4-14 14-24	Feriod 70.6% 50.0% 50% 61.5% 0.0% 83.3% 50% 41.7% 0.0% 59% 58.5% 58.3%
Tota  Sent.  NO. 25 1 5 11 22 20 21 34 3 13 2 23 24 Tear  Tota  Bigg	As Selv - E2  Name Adobbla Adolyeye Robyn Bentron Ellar Cirean Bard Cirean Maddis Scherr Amhya Jenkins Nyah Liveretire Erma King Erma King Zanria Thomas  ta  UNC 21(14'9.56) Scoring Run (22'14'9.56) Scoring Run (22'15'9.56)	G G G G G	Min 14:18 20:50 31:30 26:51 19:31 19:31 15:52 14:38 13:37 15:18 15:35 01:45 06:16 03:59	Cord: 8- FG M-A 4-4 6-12 4-6 7-9 2-5 3-7 0-1 3-4 3-5 0-0 0-1 0-0 32-55	3P M-A 0-0 2-3 1-2 0-2 0-3 0-0 0-1 0-0 0-0 0-0 0-0 0-0 0-0	FT M-A 0-0 0-0 0-0 0-0 5-6 0-0 0-2-4 0-2 4-6 0-0 0-0 0-2 14-24 14-24 Ifrom	22 0 0 0 2 1 1 0 0 3 3 0 0 0 0 2 1 1 1	12 ebox 3 ps 1 1 2 3 1 1 0 0 1 1 1 1 1 24	34 unds TOT 5 1 2 3 3 2 1 1 4 4 12 0 0 1 3 38 UK	F PF 50 0 0 0 3 2 2 1 1 1 2 1 4 4 0 0 0 0 0 1 1 5	ouls 1 0 0 1 0 1 1 1 2 2 2 4 1 0 0 1 1 1 1 1 1 1 1 1 1 1 1 1 1 1 1	56 S S S S S S S S S S S S S S S S S S S	AS 1 1 2 4 5 1 0 0 0 18 Te	24 TO 0 0 2 1 1 2 2 3 0 5 0 1 1 0 0 17 echnological and a seriod of 1 3rd	ST 4 1 1 1 1 1 1 0 0 2 0 1 1 0 0 13 ical	Blo	5::N Cks BA 0 1 0 0 0 0 0 0 0 0 1	0NE 17 19 30 22 18 7 7 4 13 0 -1 -4 -2	Shoo yet FO% SPT% FT% 2nd FO% SPT% FT% 3nd FO% SPT% FT% OM FO% SPT% FT% FT%	12-17 2-4 1-2 8-13 0-2 5-6 7-13 2-6 4-8 5-12 0-2 4-8 32-55 4-14 14-24	Period 70.6% 50.0% 50.0% 61.5% 0.0% 83.3% 50% 41.7% 0.0% 50% 58.2% 58.3% 58.3%

No. 14/14 Virginia Tech 82, Kentucky 74 - FINAL

	v. 21, 2																				
									kettel											Game Tin Game Da	
M	~AA						1/22	laha I	Aar Con	west	ion C	order,		NU.							
							- 2	1022-2	3 Wom	en's	Dask	tosl							InConnell Mark		
Conti	acky - 74		Re	cord: 4	4											Omio	BIR: M	crass s	cuonnes, seare	Hesch, Ra	ineena i
	,			FG	3P	FT	Re	bou	nds	For	ıls					Blo	cks		Shooti	ina By P	eriod
NO.	. Name		Min	M-A	M-A	M-A	OR	DR	тот	PF	FD	TP	AS	то	ST	DS	DA	+/-	1 <sup>st</sup> FG%	4-15	26.
25	Adebola Adeys	eye F	24:18	1-6	0.0	0.0	4	1	5	3	1	2	2	1	1	0	1	-27	3PT%	0-0	0.
1	Robyn Benton	G	32:09	5-15	0.3	3-3	1	1	2	4	3	13	2	4	0	0	0	-5	FT%	0-1	
5	Blair Green	G		4-5	1-1	0-1	0	1	1	4	1	9	0	1	0	0	0	-2	2nd FG%	7-19	36.1
11	Jada Walker	G		6-13	1-3	4-5	1	0		4	5	17	4	4	5	1	1	0	3PT%	0.4	0.1
	Maddie Schen	r G	20:41	3-10	0.2	0.0	0	7	7	5	1	6	4	2	1	0	0	-17	FT%	1-1	100
13	Ajae Petty		17:50	6-8	0.0	0-1	1	3		2	1	12	0	1	0	1	0	-3	and FG%	11-17	64.3
34	Emma King		02:06	0.0	0.0	0.0	0	0	0	0	0	0	1	0	1	0	0	-3	3PT%	0.0	0.1
4	Eniya Russell		15:03	2-4	0.0	2-3	0	1	1	5	2	6	0	2	0	1	1	3	FT%	4.9	44.
21	Nyah Leverett		15:18	1-3	0.0	0.0	1	3	4	1	1	2	1	0	1	1	0	5	ath FG%	8-17	47.
20	Amiya Jenkins		13:31	2-4	0.0	3-5	1	3	4	1	4	7	0	3	2	0	0	9	3PT%	2-5	40.1
Tear	m						2	1	3			0		0					FT%	7-7	10
Tota	nis			30-68	50	12-18	11						14	18		4	3				
								21	32	29	19	74						-8	GM FG%	30-68	
					2.0	12-10	11	21	32	29	19	74			ical		-	-8 ONE	GM FG% 3PT%	30-68 2-9	
					1200	12-10	11	21	32	29	19	74			ical		-				22:
						12:10	11	21	32	29	19	74			ical		-		3PT% FT%	2.9	22. 66.
/irgir	nia Tech - 82		Re	cord: 4-	0				-			74			ical	Fou	is:N		3PT% FT% Dead	2-9 12-18 Ball Rebo	22.1 66.1 ounds:
				cord: 4	0 3P	FT	Re	ebou	inds	Fo	uls	TP			st	Fou	is: N		Shooti	2-9 12-18 Ball Rebr ing By Pr	66. ounds:
	. Name	F	Min	cord: 4-	0		Re	ebou	-	Fo		TP	Т	TO	_	Fou Blo	is:N	ONE	3PT% FT% Dead	2-9 12-18 Ball Rebo	22 68 ounds: ariod 61.
NO.	Name Taylor Soule		Min 26:29	FG M-A 7-12	3P M-A	FT M-A	Ri on 5	pa pa 2	inds TOT 7	Fo pr	uls FD	TP 15	AS	TO 3	ST 1	Blo ns	is: N	+/- 13	3PT% FT% Dead Shooti	2-9 12-18 Ball Rebo ing By Pi 11-18 4-6	22 66 ounds: ariod 61. 66.
NO. 13 33	Name Taylor Soule Elizabeth Kitle	y C	Min 26:29 38:24	FG M-A 7-12 8-15	3P M-A 0-0	FT M-A 1-1 9-10	Ri on 5	ebou DR	inds	Fo pr 5	uls FD 5	TP	AS	TO 3 3	ST	Blo ns 0	is: N	+/- 13 7	3PT% FT% Dead Shooti 1st FG% 3PT% FT%	2-9 12-18 Ball Rebo ing By Pr 11-18 4-6 3-6	22 66 ounds: ariod 61. 66. 5
NO. 13 33 5	Name Taylor Soule Elizabeth Kitler Georgia Amoo	y C	Min 26:29 38:24 37:22	FG M-A 7-12 8-15 4-11	3P M-A 0-0 0-0 2-6	FT M-A	Re on 5 3	DR 2 10 1	rot 7 13 1	Fo pr 5 2 3	uls FD	TP 15 25 14	AS 1 1 4	TO 3 3 4	ST 1 1 1 1	Blo ns 0 3 0	is: N	+/- 13 7 2	3PT% FT% Dead Shooti 1st FG% 3PT% FT% 2nd FG%	2-9 12-18 Ball Rebo ing By Pr 11-18 4-6 3-6 6-17	22. 66. bunds: ariod 61. 66. 5
NO. 13 33	Name Taylor Soule Elizabeth Kitle	y C	Min 26:29 38:24 37:22 32:52	FG M-A 7-12 8-15	3P M-A 0-0	FT M-A 1-1 9-10 4-5	Ri on 5	pr 2 10	nds TOT 7	Fo pr 5	uls FD 5 6 7	TP 15 25	AS	TO 3 3	ST 1	Blo ns 0	is: N	+/- 13 7	3PT% FT% Dead Shooti 1st FG% 3PT% FT%	2-9 12-18 Ball Rebs ing By Pi 11-18 4-6 3-6 6-17 0-3	22. 66. bunds: ariod 61. 66. 5 35. 0.
NO. 13 33 5 15	Name Taylor Soule Elizabeth Kitle Georgia Amoo Ashley Owusi.	y Core G	Min 26:29 38:24 37:22 32:52	FG M-A 7-12 8-15 4-11 6-12	0 M-A 0-0 0-0 2-6 1-2	FT M-A 1-1 9-10 4-5 3-6	Bi 5 3 0 3	DR 2 10 1 3	101 7 13 1	Fo pr 5 2 3 2	uls 5 6 7	TP 15 25 14 16	AS 1 1 4 2	TO 3 3 4 3	ST 1 1 1 0	Blo BS 0 3 0	is: N	+/* 13 7 2 14	3PT% FT% Dead Shooti 1st F0% 3PT% FT% 2nd F0% 3PT% FT%	2-9 12-18 Ball Rebs ing By Pi 11-18 4-6 3-6 6-17 0-3 3-4	22. 66. bunds: ariod 61. 66. 5 35. 0. 7
NO. 13 33 5 15 22	Name Taylor Soule Elizabeth Kitle Georgia Amoo Ashley Owusu Cayla King Kayana Traylo	y Core G	Min 26:29 38:24 37:22 32:52 17:25	FG M-A 7-12 8-15 4-11 6-12 1-2	0 M-A 0-0 0-0 2-6 1-2 1-2	FT M-A 1-1 9-10 4-5 3-6 0-0	Re 08 5 3 0 3 0	DR 2 10 1 3 1	7 13 1 6	Fo pr 5 2 3 2 4	uls 5 6 7 4	TP 15 25 14 16 3	AS 1 1 4 2 1	TO 3 4 3 1	ST 1 1 1 0 0	Blo ns 0 3 0 0	is: N	+/- 13 7 2 14 -10	SPT% FT% Dead Shooti 1st FO% SPT% FT% 2nd FO% SPT% SPT% 3PT% SPT% SPT% SPT% SPT%	2.9 12.18 Ball Rebo ing By Pi 11.18 4.6 3.6 6-17 0.3 3.4 8-14	22. 66. bunds: ariod 61. 66. 5 35. 0. 7
NO. 13 33 5 15 22 23	. Name Taylor Soule Elizabeth Kitle Georgia Amoo Ashley Owusi. Cayla King	y Core Gu Gu G	Min 26:29 38:24 37:22 32:52 17:25 33:46	FG M-A 7-12 8-15 4-11 6-12 1-2 3-10	3P M-A 0-0 0-0 2-6 1-2 1-2 0-4	FT 8-A 1-1 9-10 4-5 3-6 0-0 3-4	84 08 5 3 0 3 0	2 10 1 3 1 7	13 1 6 1 7	Fo pr 5 2 3 2 4 3	uls 5 6 7 4 0 5	TP 15 25 14 16 3	AS 1 1 4 2 1 7	TO 3 3 4 3 1 2	ST 1 1 1 0 0 1 1	Bic BS 0 3 0 0	1 0 0 1 0 2	*/* 13 7 2 14 -10 12	3PT% FT% Dead Shooti 1st F0% 3PT% FT% 2nd F0% 3PT% FT%	2-9 12-18 Ball Rebs ing By Pi 11-18 4-6 3-6 6-17 0-3 3-4	22 66 bunds 81 66 5 35 0 7
NO. 13 33 5 15 22 23 11	Taylor Soule Elizabeth Kitle Georgia Amoo Ashley Owusu Cayla King Kayana Traylo D'asia Gregg Taylor Geimar	y Core Gu Gu G	Min 26:29 38:24 37:22 32:52 17:25 33:46 10:18	FG M-A 7-12 8-15 4-11 6-12 1-2 3-10 0-0	3P M-A 0-0 0-0 2-6 1-2 1-2 0-4 0-0	FT M-A 1-1 9-10 4-5 3-6 0-0 3-4 0-0	Record 5 3 0 3 0 0 1	2 10 1 3 1 7	13 1 6 1 7	Fo pr 5 2 3 2 4 3 0	uls 5 6 7 4 0 5	TP 15 25 14 16 3 9	AS 1 1 4 2 1 7 0	TO 3 3 4 3 1 2 4	ST 1 1 1 0 0 1 0 1 0	Blc 85 0 3 0 0 0 0 0 0	1 0 0 1 0 2 0	+/* 13 7 2 14 -10 12 0	SPT% FT% Dead Shooti 1st FG% SPT% FT% 2nd FG% SPT% FT% STT% STT% FT% FT% FT% FT%	2.9 12.18 Ball Rebo ing By Pi 11.18 4.6 3.6 6-17 0.3 3.4 8-14 0.3 7.8	22 66 ounds: ariod 61 66 5 35 0 7 57 0. 87
NO. 13 33 5 15 22 23 11 35 Tear	Taylor Scule Elizabeth Kitle Georgia Amoo Ashley Owust. Cayla King Kayana Traylo D'asia Gregg Taylor Geiman	y Core Gu Gu G	Min 26:29 38:24 37:22 32:52 17:25 33:46 10:18	FG M-A 7-12 8-15 4-11 6-12 1-2 3-10 0-0 0-0	3P M-A 0-0 0-0 2-6 1-2 1-2 0-4 0-0	FT M-A 1-1 9-10 4-5 3-6 0-0 3-4 0-0 0-0	Re on 5 3 0 0 1 1 0 1	DR 2 10 1 3 1 7 2 0 4	13 1 6 1 7 3 0	F0 pr 5 2 3 2 4 3 0 0	uls 5 6 7 4 0 5	TP 15 25 14 16 3 9 0	AS 1 1 4 2 1 7 0	TO 3 3 4 3 1 2 4 0	ST 1 1 1 0 0 1 0 1 0	Bic 85 0 3 0 0 0 0 0 0 0	1 0 0 1 0 2 0	+/* 13 7 2 14 -10 12 0 2	3PT% FT% Dead Shooti 1st FG% 3PT% FT% 2nd FG% 3PT% FT% 3rd FG% 3PT% FT% 4th FG%	2-9 12-18 Ball Rebs ing By Pr 11-18 4-6 3-6 6-17 0-3 3-4 8-14 0-3 7-8 4-13	22.: 66.: sunds: eriod 61.: 66.: 51.: 75.: 57.: 0.1 87.: 30.1
NO. 13 33 5 15 22 23 11 35	Taylor Scule Elizabeth Kitle Georgia Amoo Ashley Owust. Cayla King Kayana Traylo D'asia Gregg Taylor Geiman	y Core Gu Gu G	Min 26:29 38:24 37:22 32:52 17:25 33:46 10:18	FG M-A 7-12 8-15 4-11 6-12 1-2 3-10 0-0	3P M-A 0-0 0-0 2-6 1-2 1-2 0-4 0-0	FT M-A 1-1 9-10 4-5 3-6 0-0 3-4 0-0	Re on 5 3 0 0 1 1 0 1	DR 2 10 1 3 1 7 2 0 4	13 1 6 1 7 3	Fo pr 5 2 3 2 4 3 0	uls 5 6 7 4 0 5	TP 15 25 14 16 3 9 0 0 0	AS 1 1 4 2 1 7 0 1 1 17	TO 3 3 4 3 1 2 4 0 0 0 20	ST 1 1 1 0 0 0 1 0 0 0 4	Bic 85 0 0 0 0 0 0 0 0 0 0 0	1 0 0 1 0 2 0 0 0 4	+/- 13 7 2 14 -10 12 0 2	3PT% FT% Dead Shooti 1st FG% 3PT% FT% 2sd FG% 3PT% FT% 3PT% 4sh FG% 3PT% 4sh FG% 3PT%	2.9 12.18 Ball Rebo ing By Pi 11.18 4.6 3.6 6-17 0.3 3.4 8-14 0.3 7.8	22. 66. 5 sunds: 61. 66. 5 35. 0. 7 57. 0. 87. 30.
NO. 13 33 5 15 22 23 11 35 Tear	Taylor Scule Elizabeth Kitle Georgia Amoo Ashley Owust. Cayla King Kayana Traylo D'asia Gregg Taylor Geiman	y Core Gu Gu G	Min 26:29 38:24 37:22 32:52 17:25 33:46 10:18	FG M-A 7-12 8-15 4-11 6-12 1-2 3-10 0-0 0-0	3P M-A 0-0 0-0 2-6 1-2 1-2 0-4 0-0	FT M-A 1-1 9-10 4-5 3-6 0-0 3-4 0-0 0-0	Re on 5 3 0 0 1 1 0 1	DR 2 10 1 3 1 7 2 0 4	13 1 6 1 7 3 0	F0 pr 5 2 3 2 4 3 0 0	uls 5 6 7 4 0 5	TP 15 25 14 16 3 9 0 0 0	AS 1 1 4 2 1 7 0 1 1 17	TO 3 3 4 3 1 2 4 0 0 0 20	ST 1 1 1 0 0 0 1 0 0 0 4	Bic 85 0 0 0 0 0 0 0 0 0 0 0	1 0 0 1 0 2 0 0 0 4	+/* 13 7 2 14 -10 12 0 2	9PT% FT% Dead Shooti 1st FG% 3PT% FT% 2sd FG% 3PT% FT% 3sd FG% 3PT% FT% 4sd FG% 3PT% FT% 4sd FG% 3PT% FT%	2.9 12:18 Ball Rebr 11:18 4.6 3.6 6-17 0.3 3.4 8-14 0.3 7-8 4-13 0.2 7-8	22. 68. 5 punds: 61. 68. 5 35. 0. 7 57. 0. 87. 30. 0. 87.
NO. 13 33 5 15 22 23 11 35 Tear	Taylor Scule Elizabeth Kitle Georgia Amoo Ashley Owust. Cayla King Kayana Traylo D'asia Gregg Taylor Geiman	y Core Gu Gu G	Min 26:29 38:24 37:22 32:52 17:25 33:46 10:18	FG M-A 7-12 8-15 4-11 6-12 1-2 3-10 0-0 0-0	3P M-A 0-0 0-0 2-6 1-2 1-2 0-4 0-0	FT M-A 1-1 9-10 4-5 3-6 0-0 3-4 0-0 0-0	Re on 5 3 0 0 1 1 0 1	DR 2 10 1 3 1 7 2 0 4	13 1 6 1 7 3 0	F0 FF 5 2 3 2 4 3 0	uls 5 6 7 4 0 5	TP 15 25 14 16 3 9 0 0 0	AS 1 1 4 2 1 7 0 1 1 17	TO 3 3 4 3 1 2 4 0 0 0 20	ST 1 1 1 0 0 0 1 0 0 0 4	Bic 85 0 0 0 0 0 0 0 0 0 0 0	1 0 0 1 0 2 0 0 0 4	+/- 13 7 2 14 -10 12 0 2	9PT% FT% Dead Shooti 1st FG% 3PT% FT% 2nd FG% 3PT% FT% 3PT% FT% 4th FG% 3PT% FT% 4th FG% 3PT% FT%	2-9 12-18 Ball Rebr ing By Pr 11-18 4-6 3-6 6-17 0-3 3-4 8-14 0-3 7-8 4-13 0-2	22. 68. 5 sunds: eriod 61. 66. 5 35. 0. 7 57. 0. 87. 30. 0. 87.
NO. 13 33 5 15 22 23 11 35 Tear	Taylor Scule Elizabeth Kitle Georgia Amoo Ashley Owust. Cayla King Kayana Traylo D'asia Gregg Taylor Geiman	y Core Gu Gu G	Min 26:29 38:24 37:22 32:52 17:25 33:46 10:18	FG M-A 7-12 8-15 4-11 6-12 1-2 3-10 0-0 0-0	3P M-A 0-0 0-0 2-6 1-2 1-2 0-4 0-0	FT M-A 1-1 9-10 4-5 3-6 0-0 3-4 0-0 0-0	Ricon 5 3 0 0 1 1 0 1 1	DR 2 10 1 3 1 7 2 0 4	13 1 6 1 7 3 0	F0 FF 5 2 3 2 4 3 0	uls 5 6 7 4 0 5	TP 15 25 14 16 3 9 0 0 0	AS 1 1 4 2 1 7 0 1 1 17	TO 3 3 4 3 1 2 4 0 0 0 20	ST 1 1 1 0 0 0 1 0 0 0 4	Bic 85 0 0 0 0 0 0 0 0 0 0 0	1 0 0 1 0 2 0 0 0 4	+/- 13 7 2 14 -10 12 0 2	9PT% FT% Dead Shooti 1st FG% 3PT% FT% 2sd FG% 3PT% FT% 3sd FG% 3PT% FT% 4sd FG% 3PT% FT% 4sd FG% 3PT% FT%	2.9 12:18 Ball Rebo ing By Pr 11:18 4.6 3.6 6-17 0.3 3.4 8.14 0.3 7.8 4-13 0.2 7.8 29:62	22. 68. 5 sunds: eriod 61. 66. 5 35. 0. 7 57. 0. 87. 30. 0. 87. 46.
NO. 13 33 5 15 22 23 11 35 Tear	Taylor Scule Elizabeth Kitle Georgia Amoo Ashley Owust. Cayla King Kayana Traylo D'asia Gregg Taylor Geiman	y Core Gu Gu G	Min 26:29 38:24 37:22 32:52 17:25 33:46 10:18	FG M-A 7-12 8-15 4-11 6-12 1-2 3-10 0-0 0-0	3P M-A 0-0 0-0 2-6 1-2 1-2 0-4 0-0	FT M-A 1-1 9-10 4-5 3-6 0-0 3-4 0-0 0-0	Ricon 5 3 0 0 1 1 0 1 1	DR 2 10 1 3 1 7 2 0 4	13 1 6 1 7 3 0	F0 FF 5 2 3 2 4 3 0	uls 5 6 7 4 0 5	TP 15 25 14 16 3 9 0 0 0	AS 1 1 4 2 1 7 0 1 1 17	TO 3 3 4 3 1 2 4 0 0 0 20	ST 1 1 1 0 0 0 1 0 0 0 4	Bic 85 0 0 0 0 0 0 0 0 0 0 0	1 0 0 1 0 2 0 0 0 4	+/- 13 7 2 14 -10 12 0 2	9PT% FU% Dead Shooti 1st FO% 3PT% FU% 2nd FO% 3PT% FU% 3PT% 5PT% 5PT% 5PT% 5PT% 5PT% 5PT% 5PT% 5	29 12:18 Ball Rebo ing By Pr 11:18 48 6-17 0.3 3.4 8-14 0.3 7-8 4-13 0.2 7-8 4-13 0.2 4-14	22: 66: 66: 66: 66: 77: 67: 77: 67: 78: 78: 78: 78: 78: 78: 78: 78: 78: 7
NO. 13 33 5 15 22 23 11 35 Tear	Taylor Scule Elizabeth Kitle Georgia Amoo Ashley Owust. Cayla King Kayana Traylo D'asia Gregg Taylor Geiman	y Core Gu Gu G	Min 26:29 38:24 37:22 32:52 17:25 33:46 10:18	eord: 4 FG MA 7-12 8-15 4-11 6-12 1-2 3-10 0-0 0-0	0 3P M-A 00 00 2-6 1-2 1-2 0-4 00 00 4-14	FT 84A 1-1 9-10 4-5 3-6 0-0 3-4 0-0 0-0 20-26	Bit 088 5 3 0 0 1 0 1 1 13	2 10 1 3 1 7 2 0 4	13 1 6 1 7 3 0 5 43	Fo pr 5 2 3 2 4 3 0 0	uls 5 6 7 4 0 5 1 1	TP 15 25 14 16 3 9 0 0 0 82	AS 1 1 4 2 1 7 0 1 1 17 To	TO 3 3 4 3 1 2 4 0 0 20 sechr	ST 1 1 1 0 0 0 1 0 0 0 0 0 0 0 0 0 0 0 0	Bic as 0 3 0 0 0 0	1 0 0 1 0 0 0 0 0 0 0 0 0 0 0 0 0 0 0 0	+/- 13 7 2 14 -10 12 0 2	9PT% FU% Dead Shooti 1st FO% 3PT% FU% 2nd FO% 3PT% FU% 3PT% 5PT% 5PT% 5PT% 5PT% 5PT% 5PT% 5PT% 5	2.9 12.18 Ball Rebo ing By P 11.18 4.6 3.6 6.17 0.3 3.4 8.14 0.3 7.8 4.13 0.2 7.8 4.14 0.2 4.14 29.62 4.14 20.26	81.: 86.: 56.: 57.: 57.: 0.0 87.: 46.1 28.1 76.5
NO. 13 33 5 15 22 23 11 35 Tear	Name Taylor Soule Elizabeth Kitle Georgia Amoo Ashley Owuss Cayla King Kayana Traylo D'asia Gregg Taylor Geiman m	y Core G	Min 26:29 38:24 37:22 32:52 17:25 33:46 10:18 03:24	Coord: 4- FG MA 7-12 8-15 4-11 6-12 1-2 1-2 0-0 0-0	0 3P M-A 0-0 0-0 2-6 1-2 1-2 0-4 0-0 0-0	FT 8-A 1-1 9-10 4-5 3-6 0-0 3-4 0-0 0-0 20-26	Bit 088 5 3 0 0 1 0 1 1 13	2 10 1 3 1 7 2 0 4 30	13 1 6 1 7 3 0 5	Fo pr 5 2 3 2 4 3 0 0 119	uls 5 6 7 4 0 5 1 1	TP 15 25 14 16 3 9 0 0 0 82	AS 1 1 4 2 1 7 0 1 1 17 To	TO 3 3 4 3 1 2 4 0 0 20 sehr	ST 1 1 1 0 0 1 0 0 0 0 0 0 0 0 0 0 0 0 0	Bic as 0 3 0 0 0 0 0 0 0 0 0 0 0 0 0 0 0 0 0	is: N icks iii iii iii iii iii iii iii i	+/- 13 7 2 14 -10 12 0 2	9PT% FU% Dead Shooti 1st FO% 3PT% FU% 2nd FO% 3PT% FU% 3PT% 5PT% 5PT% 5PT% 5PT% 5PT% 5PT% 5PT% 5	2.9 12.18 Ball Rebo ing By P 11.18 4.6 3.6 6.17 0.3 3.4 8.14 0.3 7.8 4.13 0.2 7.8 4.14 0.2 4.14 29.62 4.14 20.26	22: 66: 66: 66: 66: 77: 67: 77: 67: 78: 78: 78: 78: 78: 78: 78: 78: 78: 7
NO. 13 33 5 15 22 23 11 35 Tear Tota	Name Taylor Soule Elizabeth Kitle Georgia Amoo Ashley Owusi Cayla King Kayana Traylor D'asia Grogg Taylor Gelman m als	y C G G J G G G G G G G G G G G G G G G G	Min 26:29 38:24 37:22 32:52 17:25 33:46 10:18 03:24	FG MA 7-12 8-15 4-11 6-12 1-2 1-2 29-62 29-62	0 3P M-A 0-0 0-0 2-6 1-2 1-2 0-4 0-0 0-0 0-0	FT 8-A 1-1 9-10 4-5 3-6 0-0 0-0 20-26 s from	Bit 088 5 3 0 0 1 0 1 1 13	2 10 1 3 1 7 2 0 4 30	101 TOT 7 13 1 6 1 7 3 0 5 43	Fo pr 5 2 3 2 4 3 0 0	uls 5 6 7 4 0 5 1 1	TP 15 25 14 16 3 9 0 0 0 82	AS 1 1 4 2 1 7 0 1 1 17 To	TO 3 3 4 3 1 2 4 0 0 20 sehr	ST 1 1 1 0 0 1 0 0 0 0 0 0 0 0 0 0 0 0 0	Bic as 0 3 0 0 0 0 0 0 0 0 0 0 0 0 0 0 0 0 0	is: N icks iii iii iii iii iii iii iii i	+/- 13 7 2 14 -10 12 0 2	9PT% FU% Dead Shooti 1st FO% 3PT% FU% 2nd FO% 3PT% FU% 3PT% 5PT% 5PT% 5PT% 5PT% 5PT% 5PT% 5PT% 5	2.9 12.18 Ball Rebo ing By P 11.18 4.6 3.6 6.17 0.3 3.4 8.14 0.3 7.8 4.13 0.2 7.8 4.14 0.2 4.14 29.62 4.14 20.26	22: 66: 66: 66: 66: 77: 67: 77: 67: 78: 78: 78: 78: 78: 78: 78: 78: 78: 7
NO. 13 33 5 15 22 23 11 35 Tear Tota	Name Taylor Soule Elizabeh Kille Georgia Amo Ashley Owne Cayla King Kayana Traylor D'asia Gregg Taylor Geimarm als gest lead t Scoring Run	y C C C C C C C C C C C C C C C C C C C	Min 26:29 38:24 37:22 32:52 17:25 33:46 10:18 03:24 VT 28 (2 <sup>nd</sup> : 9(1 <sup>st</sup> 1:	eord: 4- FG M-A 7-12 8-15 4-11 1-2 3-10 0-0 0-0 29-62	0 3P M-A 0-0 0-0 2-6 1-2 1-2 0-4 0-0 0-0 0-0 4-14	FT 84A 1-1 9-10 4-5 3-4 0-0 0-0 20-26 s from	Recommend	2 10 1 3 1 7 2 0 4 30	7 13 1 6 1 7 3 0 5 43	Fo pr 5 2 3 2 4 3 0 0	uls 5 6 7 4 0 5 1 1	TP 15 25 14 16 3 9 0 0 0 82 82	AS 1 1 4 2 1 7 0 1 1 17 To	TO 3 3 4 3 1 2 4 0 0 20 sochr	ST 1 1 1 0 0 0 1 0 0 0 0 0 0 0 0 0 0 0 0	Bic BS 0 3 0 0 0 0 0 0 0 TO	Is: N  Cks  BA  1  0  0  2  0  4  Is::N	+/- 13 7 2 14 -10 12 0 2	9PT% FU% Dead Shooti 1st FO% 3PT% FU% 2nd FO% 3PT% FU% 3PT% 5PT% 5PT% 5PT% 5PT% 5PT% 5PT% 5PT% 5	2.9 12.18 Ball Rebo ing By P 11.18 4.6 3.6 6.17 0.3 3.4 8.14 0.3 7.8 4.13 0.2 7.8 4.14 0.2 4.14 29.62 4.14 20.26	22: 66: 66: 66: 66: 77: 67: 77: 67: 78: 78: 78: 78: 78: 78: 78: 78: 78: 7
NO. 13 33 5 15 22 23 11 35 Tear Tota Bigg	Name Taylor Soule Elizabeth Killer Elizabeth Killer Georgia Amou Ashriey Owusu Cayla King Kayara Traylor D'asia Grogg Taylor Geiman m gest lead t Scoring Run d Changes	y C C C C C C C C C C C C C C C C C C C	Min 26:29 38:24 37:22 32:52 17:25 33:46 10:18 03:24	eord: 4- FG M-A 7-12 8-15 4-11 1-2 3-10 0-0 0-0 29-62	0 3P M-A 000 00 26 1-2 1-2 0-4 00 00 4-14	FT MA 1-1 9-10 4-5 3-6 0-0 3-4 0-0 0-0 20-26 s from	Recommon 5 3 0 0 0 1 0 1 1 1 1 3 1 1 3 1 1 3 1 1 1 3 1 1 1 1	DR 2 10 1 3 1 7 2 0 4 30 4 10 4 10 4 10 10 10 10 10 10 10 10 10 10 10 10 10	7 13 1 6 1 7 3 0 5 43	Fo PF 5 2 3 2 4 3 0 0 19 19	uls 5 6 7 4 0 5 1 1	TP 15 25 14 16 3 9 0 0 0 82 riod	AS 1 1 1 4 2 1 7 7 1 To	TO 3 3 4 3 1 2 4 0 0 20 sochr	ST 1 1 1 0 0 0 1 0 0 0 0 0 0 0 0 0 0 0 0	Bic BS 0 3 0 0 0 0 0 0 0 TO	Is: N  Cks  BA  1  0  0  2  0  4  Is::N	+/- 13 7 2 14 -10 12 0 2	9PT% FU% Dead Shooti 1st FO% 3PT% FU% 2nd FO% 3PT% FU% 3PT% 5PT% 5PT% 5PT% 5PT% 5PT% 5PT% 5PT% 5	2.9 12.18 Ball Rebo ing By P 11.18 4.6 3.6 6.17 0.3 3.4 8.14 0.3 7.8 4.13 0.2 7.8 4.14 0.2 4.14 29.62 4.14 20.26	22 66. sounds: eriod 61. 66. 57. 77. 57. 0. 87. 30. 687. 46. 28. 76.
NO.  13 33 5 15 22 23 11 35 Tear Tota Bigg Best	Name Taylor Soule Elizabeh Kille Georgia Amo Ashley Owne Cayla King Kayana Traylor D'asia Gregg Taylor Geimarm als gest lead t Scoring Run	y C C C C C C C C C C C C C C C C C C C	Min 26:29 38:24 37:22 32:52 17:25 33:46 10:18 03:24	ecord: 4 FG MA 7-12 8-15 4-11 6-12 1-2 3-10 0-0 0-0 29-62	0 3P M-A 000 00 26 1-2 1-2 0-4 00 00 4-14	FT 8-A 1-1 9-10 3-6 0-0 0-0 0-0 20-26 s from seriouvers	Recommon 5 3 0 0 0 1 0 1 1 1 1 3 1 1 3 1 1 3 1 1 1 3 1 1 1 1	2 10 1 3 1 7 2 0 4 30	7 13 1 6 1 7 3 0 5 43	Fo PF 5 2 3 2 4 3 0 0 19 19 19	uls 5 6 7 4 0 5 1 1	TP 15 25 14 16 3 9 0 0 0 82 11st 2 8	AS 1 1 1 4 2 1 7 0 1 1 17 To	TO 3 3 4 3 1 2 4 0 0 20 20 behr	ST 1 1 1 0 0 0 1 0 0 0 1 4 1 1 1 1 1 1 1 1	Blic BS 0 3 0 0 0 0 0 0 0 0 0 0 0 0 0 0 0 0 0	1s: N 10 0 1 0 0 1 0 0 1 0 0 1 0 0 1 0 0 0 1 0 0 0 1 1 0 0 1 1 1 1 1 1 1 1 1 1 1 1 1	+/- 13 7 2 14 -10 12 0 2	9PT% FU% Dead Shooti 1st FO% 3PT% FU% 2nd FO% 3PT% FU% 3PT% 5PT% 5PT% 5PT% 5PT% 5PT% 5PT% 5PT% 5	2.9 12.18 Ball Rebo ing By P 11.18 4.6 3.6 6.17 0.3 3.4 8.14 0.3 7.8 4.13 0.2 7.8 4.14 0.2 4.14 29.62 4.14 20.26	22 66. sounds: eriod 61. 66. 57. 77. 57. 0. 87. 30. 687. 46. 28. 76.

8 KENTUCKY 80, MINNESOTA 74 - FINAL

NC	ZAA						Ke	ntuc	ketbal ky a lilams i Wom	t Mi	nne	sot	a						Cian Consu	Game	Time: 7:0 Duration: ndance: 3
Centi	ucky - 80		Re	cord: 7	a												-	rous.	CITES CITES	reaca ann	
	,		1	FG	3P	FT	B	ebou	nds	Fo	uls	TP	AS			Blo	ocks	٠.	Sho	oting By	Period
NO.	. Name		Min	M-A	M-A	M-A	or	DR	TOT	PF	FD	IP	AS	то	ST	DS	DA	+/-	1st FG	6 9-17	52.5
25	Adebola Adey	reye	F 04:06	0-0	0.0	0-0	0	0	0	3	0	0	0	1	0	0	0	ė	3P1	% 0-1	0.0
1	Robyn Bentor			7-14	2.4	2.2	2	2	4	1	1	18	3	1	2	0	0	-5	FT9	5-6	83.5
5	Blair Green			5-15	1-4	0.0	3	4	7	3	0	11	1	2	0	0	1	9	2 <sup>nd</sup> FG	6 8-21	38.
11	Jada Walker		33:40	6-16	0.2	7-8	0	5	5	2	7	19	3	6	3	0	1	11	3P1	% 0-3	0.0
22	Maddie Scher	rr (		2-5	0.0	2-2	3	2	5	2	2	6	5	3	5	2	1	-2	FT9	5 2-2	100
13	Ajae Petty		30:02	8-14	0-0	0.3	5	7	12	2	3	16	1	3	1	0	2	19	3rd FG	s 9-16	56.3
20	Amiya Jenkin		08:02	1-2	0-0	2-2	0	0	0	1	1	4	3	1	1	1	0	14	3P1	% 4-6	66.7
4	Eniya Russell	1	03:11	0.0	0-0	1-2	0	0	0	0	1	1	0	0	0	1	0	1	FT9	6 1-2	50
34	Emma King		01:39	0-0	0.0	0-0	0	0	0	0	0	0	0	0	0	0	0	-7	4th FG	6 5-14	35.7
21	Nyah Leveret		11:45	0-0	0.0	0.0	0	- 1	1	3	0	0	0	3	0	1	0	-6	3P1		0.0
3	Kennedy Can	nbridge	12:06	2-2	1-1	0.0	0	3	3	2	0	5	1	2	1	0	0	5	FT	6-9	66.7
Tear	m						2	7	9			0		0					GM FG	6 31-68	45.6
Tota	ıls			31-68	4-11	14-19	15	31	46	19	15	80	17	22	13	5	5	9	3P1	% 4-11	36.4
						_													FTS	6 14-19	73.7
dinn	esota - 74		Re	cord: 5		er	п.		I	F			Те	echn	ical			ONE	De	ad Ball Re	bounds:
	esota - 74 Name		Re	FG M-A	-4 3P M-A	FT M-A		bout		Fou		TP			ST	Blo		#/=	She	ad Ball Re	bounds:
		SLIX	T	FG	3P					PF I	го	TP 17				Blo	cks		De	oting By	Period 66.
NO.	. Name		Min	FG M-A	3P M-A	M-A		DR	тот	2	3		AS	то		Blo	cks BA	+/-	She 1st FG	ned Ball Re noting By I 6 10-15 % 1-1	Period 66.7
NO.	Name Alanna Miche	r	Min F 29:41 F 36:55	FG M-A 7-13	3P M-A 0-0	M-A 3-6	on 1	DR 8	тот 9	2	3	17	AS 0	TO 4	ST 1	Blo ss	cks BA	+/-	Shi 1 <sup>st</sup> FG <sup>1</sup> 3P1	nad Ball Re noting By   6 10-15 % 1-1 6 0-0	Period 68.7 100.6
NO. 4 24	Name Alanna Miche Mallory Heyer	r	Min F 29:41 F 36:55 3 34:21	FG M-A 7-13 7-9	3P M-A 0-0 3-3	M-A 3-6 0-0	0R 1 0	8 3	9 3	2 1 2	3 0 5	17 17	AS 0 1	TO 4 0	ST 1 0	Blo ss 3 0	cks BA 0	+/- 0 3	Shi 1 <sup>st</sup> FG <sup>s</sup> 3P1 FT <sup>s</sup>	ned Ball Re soting By 1 4 10-15 % 1-1 4 0-0 6 7-19	Period 66. 100.6
NO. 4 24 3	Name Alanna Miche Mallory Heyer Amaya Battle	r (	Min F 29:41 F 36:55 3 34:21 3 35:36	FG M-A 7-13 7-9 4-10	3P M-A 0-0 3-3 0-0	M-A 3-6 0-0 0-1	0 0 0	8 3 2	9 3 2	2 1 2	3 0 5	17 17 8	<b>AS</b> 0 1 6	TO 4 0 4	ST 1 0 2	Blo 85 3 0	0 0 1	*/* 0 3 2	Shirt FG' 3P1 FT' 2nd FG'	ned Ball Re soting By   6 10-15 % 1-1 6 0-0 6 7-19 % 3-3	Period 66.1 100.0 36.1 100.0
NO. 4 24 3 10	Alanna Miche Mallory Heyer Amaya Battle Mara Braun	r 1 (	Min F 29:41 F 36:55 3 34:21 3 35:36	FG M-A 7-13 7-9 4-10 5-13	3P M-A 0-0 3-3 0-0 2-3	M-A 3-6 0-0 0-1 2-2	0 0 0 1	8 3 2 3	9 3 2 4	2 1 2 1 4	3 0 5 2	17 17 8 14	0 1 6 8	TO 4 0 4 6	ST 1 0 2 1	Blo 85 3 0 0	0 0 1 2	+/- 0 3 ·2 ·5	She 1 <sup>st</sup> FG <sup>s</sup> 3P1 FT <sup>s</sup> 2 <sup>nd</sup> FG <sup>s</sup> 3P1	ned Ball Re soting By   6 10-15 % 1-1 6 0-0 6 7-19 % 3-3 6 1-2	Period 66: 100.1 ( ) 36.1 ( ) 56
NO. 4 24 3 10 23	Alanna Miche Mallory Heyer Amaya Battle Mara Braun Katle Borowio	r (cz (cz)	Min F 29:41 F 36:55 3 34:21 3 35:36 3 30:50	FG M-A 7-13 7-9 4-10 5-13 6-13	3P M-A 0-0 3-3 0-0 2-3 3-6	M-A 3-6 0-0 0-1 2-2 1-2	0 0 0 1 0	8 3 2 3 2	9 3 2 4 2	2 1 2 1 4 1	3 0 5 2 7	17 17 8 14	0 1 6 8 5	TO 4 0 4 6 4	ST 1 0 2 1 5	Blo 85 3 0 0 0	0 0 1 2 0	** 0 3 ·2 ·5 ·5	2nd FG: 3P1 2nd FG: 3P1 2nd FG: 3P1	ned Ball Re soting By I 6 10-15 % 1-1 6 0-0 6 7-19 % 3-3 6 1-2 6 7-16	Period 66: 100:1 36:1 100:1 5: 43:1
NO. 4 24 3 10 23 13	Name Alanna Miche Mallory Heyer Amaya Battle Mara Braun Katle Borowic Destinee Obe	r ( (zz ( erg	Min F 29:41 F 36:55 3 34:21 3 35:36 3 30:50 03:40	FG M-A 7-13 7-9 4-10 5-13 6-13 0-0	3P M-A 0-0 3-3 0-0 2-3 3-6 0-0	M-A 3-6 0-0 0-1 2-2 1-2 0-0	0 0 0 1 0 0 0	8 3 2 3 2 0	9 3 2 4 2	2 1 2 1 4 1	3 0 5 2 7	17 17 8 14 16 0	AS 0 1 6 8 5	TO 4 0 4 6 4	ST 1 0 2 1 5 0	Blo 85 3 0 0 0 0	0 0 1 2 0 0	** 0 3 ·2 ·5 ·5 ·8	She 1st FG' 3P1 FT' 2nd FG' 3P1 FT' 3rd FG'	ned Ball Re soting By I 6 10-15 % 1-1 6 0-0 6 7-19 % 3-3 6 1-2 6 7-16 % 1-4	Period 66: 100:0 36:1 100:0 5: 43:1 25:1
NO. 4 24 3 10 23 13 21	Name Alanna Miche Mallory Heyer Amaya Battle Mara Braun Katle Borowic Destinee Obe Mi'Cole Cayto	zz (	Min F 29:41 F 36:55 G 34:21 G 35:36 G 30:50 03:40 04:42	FG M-A 7-13 7-9 4-10 5-13 6-13 0-0 0-1	3P M-A 0-0 3-3 0-0 2-3 3-6 0-0 0-0	M-A 3-6 0-0 0-1 2-2 1-2 0-0 0-0	0 0 1 0 0 1 1 0 0	8 3 2 3 2 0 0	9 3 2 4 2 0 1 4	2 1 2 1 4 1 1 2	3 0 5 2 7 0	17 17 8 14 16 0 0 2	AS 0 1 6 8 5 0	TO 4 0 4 6 4 1 1 1	ST 1 0 2 1 5 0 0	Blo 85 3 0 0 0 0 0	0 0 1 2 0 0 1	# 0 3 2 5 5 8 10	Shirt FG' 3P1 FT' 2 <sup>nd</sup> FG' 3P1 FT' 3 <sup>rd</sup> FG' 3P1	not Bull Re noting By 1 6 10-15 % 1-1 6 0-0 6 7-19 % 3-3 6 1-2 6 7-16 % 1-4 6 5-8	Period 66: 100:0 1 100
NO. 4 24 3 10 23 13 21 14	Name Alanna Miche Mallory Heyer Amaya Battle Mara Braun Katle Borowic Destinee Obe MrCole Caylt Isabelle Grad Maggie Czina	zz (	Min F 29:41 F 36:55 G 34:21 G 35:36 G 30:50 03:40 04:42 14:31	FG M-A 7-13 7-9 4-10 5-13 6-13 0-0 0-1 1-3	3P M-A 0-0 3-3 0-0 2-3 3-6 0-0 0-0	M-A 3-6 0-0 0-1 2-2 1-2 0-0 0-0	0 0 0 1 0 0 1 1	8 3 2 3 2 0 0	9 3 2 4 2 0 1	2 1 2 1 4 1 1 2	3 0 5 2 7 0 1	17 17 8 14 16 0 2	AS 0 1 6 8 5 0 0	TO 4 0 4 6 4 1 1 1 1	ST 1 0 2 1 5 0 0 0	Blo 85 3 0 0 0 0 0 0	0 0 1 2 0 0 1 0 0 1	*** 0 3 ·2 ·5 ·5 ·8 ·10 ·6	Shi 1st FG' 3P1 2nd FG' 3P1 FT' 3rd FG' 3P1 FT'	not Ball Re noting By   6 10-15 % 1-1 6 0-0 6 7-19 % 3-3 6 1-2 6 7-16 % 1-4 6 5-8 6 6-15	Period 66: 100: 6 36: 100: 6 43: 43: 40: 6 43: 40: 6 43: 6 43: 6 40: 6 43: 6 43: 6 40: 6 43: 6 40: 6 43: 6 40: 6 43: 6 40: 6 43: 6 40: 6 43: 6 40: 6 43: 6 43: 6 40: 6 43: 6 4
NO. 4 24 3 10 23 13 21 14 5	. Name Alanna Miche Mallory Heyer Mallory Heyer Amaya Battle Mara Braun Katie Borowic Destinee Obe MirCole Cayte Isabelle Grad Maggie Czina	zz (	Min F 29:41 F 36:55 G 34:21 G 35:36 G 30:50 03:40 04:42 14:31	FG M-A 7-13 7-9 4-10 5-13 6-13 0-0 0-1 1-3	3P M-A 0-0 3-3 0-0 2-3 3-6 0-0 0-0 0-0	M-A 3-6 0-0 0-1 2-2 1-2 0-0 0-0 0-0	0 0 1 0 0 1 1 0 0	8 3 2 3 2 0 0 0	9 3 2 4 2 0 1 4	2 1 2 1 4 1 1 2	3 0 5 2 7 0 1 1	17 17 8 14 16 0 0 2 0	AS 0 1 6 8 5 0 0 1 0	TO 4 0 4 6 4 1 1 1	ST 1 0 2 1 5 0 0 0	Blo 85 3 0 0 0 0 0 0	0 0 1 2 0 0 1 0 0 1	*** 0 3 ·2 ·5 ·5 ·8 ·10 ·6	Shirt FG' 3P1 2nd FG' 3P1 FT' 3rd FG' 3P1 FT' 4th FG'	not Ball Re  noting By   6 10-15 % 1-1 6 0-0 6 7-19 % 3-3 6 1-2 6 7-16 % 1-4 6 5-6 6 6-15 % 3-5	Period 66: 100: 6 100:
NO. 4 24 3 10 23 13 21 14 5 Tear	. Name Alanna Miche Mallory Heyer Mallory Heyer Amaya Battle Mara Braun Katie Borowic Destinee Obe MirCole Cayte Isabelle Grad Maggie Czina	zz (	Min F 29:41 F 36:55 G 34:21 G 35:36 G 30:50 03:40 04:42 14:31	FG M-A 7-13 7-9 4-10 5-13 6-13 0-0 0-1 1-3 0-3	3P M-A 0-0 3-3 0-0 2-3 3-6 0-0 0-0 0-0	M-A 3-6 0-0 0-1 2-2 1-2 0-0 0-0 0-0	0 0 1 0 0 1 1 0 3	8 3 2 3 2 0 0 3 0	9 3 2 4 2 0 1 4 0 8	2 1 2 1 4 1 1 2	3 0 5 2 7 0 1 1	17 17 8 14 16 0 0 2 0	AS 0 1 6 8 5 0 0 1 0	TO 4 0 4 6 4 1 1 1 0 0 21	ST 1 0 2 1 5 0 0 0 0 0	Blo us 3 0 0 0 0 0 0 0 2 0 0	0 0 1 2 0 0 1 0 1 0 1	+/* 0 3 -2 -5 -5 -8 -10 -6 -7	She	ned Ball Re soting By   6 10-15 % 1-1 6 0-0 6 7-19 % 3-3 6 7-16 % 1-4 6 5-6 6 6-15 % 3-5 6 0-3	Period 66.1 100.1
NO. 4 24 3 10 23 13 21 14 5 Tear	. Name Alanna Miche Mallory Heyer Mallory Heyer Amaya Battle Mara Braun Katie Borowic Destinee Obe MirCole Cayte Isabelle Grad Maggie Czina	zz (	Min F 29:41 F 36:55 G 34:21 G 35:36 G 30:50 03:40 04:42 14:31	FG M-A 7-13 7-9 4-10 5-13 6-13 0-0 0-1 1-3 0-3	3P M-A 0-0 3-3 0-0 2-3 3-6 0-0 0-0 0-0	M-A 3-6 0-0 0-1 2-2 1-2 0-0 0-0 0-0	0 0 1 0 0 1 1 0 3	8 3 2 3 2 0 0 3 0	9 3 2 4 2 0 1 4 0 8	2 1 2 1 4 1 1 2	3 0 5 2 7 0 1 1	17 17 8 14 16 0 0 2 0	AS 0 1 6 8 5 0 0 1 0	TO 4 0 4 6 4 1 1 1 0 0 21	ST 1 0 2 1 5 0 0 0 0 0	Blo us 3 0 0 0 0 0 0 0 2 0 0	0 0 1 2 0 0 1 0 1 5	+/* 0 3 -2 -5 -5 -8 -10 -6 -7	She	sed Ball Resoluting By 16 10-15 14 1-1 1-1 1-1 1-1 1-1 1-1 1-1 1-1 1-1	Period 66.1 100.1
NO. 4 24 3 10 23 13 21 14 5 Tear	. Name Alanna Miche Mallory Heyer Mallory Heyer Amaya Battle Mara Braun Katie Borowic Destinee Obe MirCole Cayte Isabelle Grad Maggie Czina	zz (	Min F 29:41 F 36:55 G 34:21 G 35:36 G 30:50 03:40 04:42 14:31	FG M-A 7-13 7-9 4-10 5-13 6-13 0-0 0-1 1-3 0-3	3P M-A 0-0 3-3 0-0 2-3 3-6 0-0 0-0 0-0	M-A 3-6 0-0 0-1 2-2 1-2 0-0 0-0 0-0	0 0 1 0 0 1 1 0 3	8 3 2 3 2 0 0 3 0	9 3 2 4 2 0 1 4 0 8	2 1 2 1 4 1 1 2	3 0 5 2 7 0 1 1	17 17 8 14 16 0 0 2 0	AS 0 1 6 8 5 0 0 1 0	TO 4 0 4 6 4 1 1 1 0 0 21	ST 1 0 2 1 5 0 0 0 0 0	Blo us 3 0 0 0 0 0 0 0 2 0 0	0 0 1 2 0 0 1 0 1 5	+/* 0 3 -2 -5 -5 -8 -10 -6 -7	Shell	nad Ball Re soting By 6 10-15 % 1-1 6 0-0 6 3-3 6 7-16 % 1-4 6 5-8 6 6-15 % 3-5 6 0-3 6 30-85 % 8-13	Period 66: 100: 1 100:
NO. 4 24 3 10 23 13 21 14 5 Tear	. Name Alanna Miche Mallory Heyer Mallory Heyer Amaya Battle Mara Braun Katie Borowic Destinee Obe MirCole Cayte Isabelle Grad Maggie Czina	zz (	Min F 29:41 F 36:55 G 34:21 G 35:36 G 30:50 03:40 04:42 14:31	FG M-A 7-13 7-9 4-10 5-13 6-13 0-0 0-1 1-3 0-3	3P M-A 0-0 3-3 0-0 2-3 3-6 0-0 0-0 0-0	M-A 3-6 0-0 0-1 2-2 1-2 0-0 0-0 0-0	0 0 1 0 0 1 1 0 3	8 3 2 3 2 0 0 3 0	9 3 2 4 2 0 1 4 0 8	2 1 2 1 4 1 1 2	3 0 5 2 7 0 1 1	17 17 8 14 16 0 0 2 0	AS 0 1 6 8 5 0 0 1 0	TO 4 0 4 6 4 1 1 1 0 0 21	ST 1 0 2 1 5 0 0 0 0 0	Blo us 3 0 0 0 0 0 0 0 2 0 0	0 0 1 2 0 0 1 0 1 5	+/* 0 3 -2 -5 -5 -8 -10 -6 -7	Shink FG SP1 FT9 FT9 SP1 FT9 SP1 FT9 SP1 FT9 SP1 FT9 FT9 FT9 FT9 FT9 SP1 FT9	nad Ball Re soting By 6 10-15 % 1-1 6 0-0 6 3-3 6 7-16 % 1-4 6 5-8 6 6-15 % 3-5 6 0-3 6 30-85 % 8-13	Period 66: 100: 1 100:
NO. 4 24 3 10 23 13 21 14 5 Tear	. Name Alanna Miche Mallory Heyer Mallory Heyer Amaya Battle Mara Braun Katie Borowic Destinee Obe MirCole Cayte Isabelle Grad Maggie Czina	zz (	Min F 29:41 F 36:55 G 34:21 G 35:36 G 30:50 03:40 04:42 14:31	FG M-A 7-13 7-9 4-10 5-13 6-13 0-0 0-1 1-3 0-3 30-65	3P M-A 0-0 3-3 0-0 2-3 3-6 0-0 0-0 0-1 8-13	M-A 3-6 0-0 0-1 2-2 1-2 0-0 0-0 0-0 0-0	0R 1 0 0 1 0 0 1 1 0 3 7	B 8 3 2 3 2 0 0 3 0 5 26	9 3 2 4 2 0 1 4 0 8 33 3	2 1 2 1 4 1 1 2 1 1 15	3 0 5 2 7 0 1 1 0	17 17 8 14 16 0 0 2 0 0	AS 0 1 6 8 5 0 0 1 0 21 To	TO 4 0 4 6 4 1 1 1 0 0 21 sechn	ST 1 0 2 1 5 0 0 0 0 0 9 ical	8lo 85 3 0 0 0 0 0 0 0 0 5 Four	0 0 1 2 0 0 1 0 1 5	+/* 0 3 -2 -5 -5 -8 -10 -6 -7	Shink FG SP1 FT9 FT9 SP1 FT9 SP1 FT9 SP1 FT9 SP1 FT9 FT9 FT9 FT9 FT9 SP1 FT9	not Bail Re  soting By    6 10-15  6 10-11  6 0-0  6 7-19  8 3-3  6 1-2  6 16-15  8 3-5  6 0-3  8 30-85  6 8-13  6 6-11	Period 66: 100: 1 100:
NO. 4 24 3 10 23 13 21 14 5 Tear	. Name Alanna Miche Mallory Heyer Mallory Heyer Amaya Battle Mara Braun Katie Borowic Destinee Obe MirCole Cayte Isabelle Grad Maggie Czina	er (	Min F 29:41 F 36:55 G 34:21 G 35:36 G 30:50 03:40 04:42 14:31 09:44	FG M-A 7-13 7-9 4-10 5-13 6-13 0-0 0-1 1-3 0-3 30-65	3P M-A 0-0 3-3 0-0 2-3 3-6 0-0 0-0 0-0	M-A 3-6 0-0 0-1 2-2 1-2 0-0 0-0 0-0 6-11	0R 1 0 0 1 0 0 1 1 0 0 3 7	B 8 3 2 3 2 0 0 3 0 5 26	9 3 2 4 2 0 1 4 0 8 33	2 1 2 1 4 1 1 2 1 1 15	3 0 5 2 7 0 1 1 0	17 17 8 14 16 0 0 2 0 74	AS 0 1 6 8 5 0 0 1 1 0 To	TO 4 0 4 6 4 1 1 1 0 0 21 sechn	ST 1 0 2 1 5 0 0 0 0 9 sical	8lo 85 3 0 0 0 0 0 0 0 0 5 Four	0 0 1 2 0 0 1 1 5 Is::N	+/* 0 3 -2 -5 -5 -8 -10 -6 -7	Shink FG SP1 FT9 FT9 SP1 FT9 SP1 FT9 SP1 FT9 SP1 FT9 FT9 FT9 FT9 FT9 SP1 FT9	not Bail Re  soting By    6 10-15  6 10-11  6 0-0  6 7-19  8 3-3  6 1-2  6 16-15  8 3-5  6 0-3  8 30-85  6 8-13  6 6-11	Period 66: 100: 1 100:
NO. 4 24 3 10 23 13 21 14 5 Tear	. Name Alarina Miche Mallory Heyer Amaya Battle Mara Braun Katie Borowic Destineo Obe MiCole Caylt Isabelle Grad Maggie Czina m	zz (grant) (gr	Min F 29:41 F 36:55 G 34:21 G 35:36 G 30:50 03:40 04:42 14:31 09:44	FG M-A 7-13 7-9 4-10 5-13 6-13 0-0 0-1 1-3 0-3 30-65	3P M-A 0-0 3-3 0-0 2-3 3-6 0-0 0-0 0-1 8-13	M-A 3-6 0-0 0-1 2-2 1-2 0-0 0-0 0-0 6-11	0R 1 0 0 1 0 0 1 1 0 0 3 7	BR 8 3 2 3 2 0 0 5 5 26 ent	9 3 2 4 2 0 1 4 0 8 33 3	2 1 2 1 4 1 1 2 1 1 1 5 1 1 5 1 5 1 5 1 5 1 5 1 5	7 0 1 1 0 19 19 19 19	17 17 8 14 16 0 0 2 0 0 74	AS 0 1 6 8 5 0 0 1 0 21 To 21 2nd	TO 4 0 4 6 4 1 1 1 0 0 21 sechnological 3rd	ST 1 0 2 1 5 0 0 0 0 9 sical Scool	8lo 85 3 0 0 0 0 0 0 0 0 0 0 0 0 0 0 0 0 0 0 0	0 0 1 2 0 0 1 1 5 Is::N	+/* 0 3 -2 -5 -5 -8 -10 -6 -7	Shink FG SP1 FT9 FT9 SP1 FT9 SP1 FT9 SP1 FT9 SP1 FT9 FT9 FT9 FT9 FT9 SP1 FT9	not Bail Re  soting By    6 10-15  6 10-11  6 0-0  6 7-19  8 3-3  6 1-2  6 16-15  8 3-5  6 0-3  8 30-85  6 8-13  6 6-11	Period 66: 100: 1 100:
NO. 4 24 3 10 23 13 21 14 5 Tear Tota	Name Alanna Miche Mallony Heyer Mallony Heyer Amaya Battle Mara Braun Katle Borowic Destinee Obe Micole Cayte Isabelle Grad Maggie Czham	zz (grant) (gr	Min F 29:41 F 36:55 G 34:21 G 35:36 G 30:50 03:40 04:42 14:31 09:44 Minn 7 (1 <sup>st</sup> 7:3	FG 8-A 7-13 7-9 4-10 5-13 6-13 0-0 0-1 1-3 0-3 30-65 Tu	3P M-A A O O O O O O O O O O O O O O O O O O	MAA 3-6 0-0 0-1 2-2 1-2 0-0 0-0 0-0 0-0 0-0 0-0 0-0 0-0 0-0 0	OR 1 0 0 1 1 0 0 3 7	B 8 3 2 3 2 0 0 5 5 26 ent 26	9 3 2 4 2 0 1 4 0 8 33 33	2 1 2 1 4 1 1 2 1 1 1 5 1 1 5 1 5 1 5 1 5 1 5 1 5	3 0 5 2 7 0 1 1 0	17 17 8 14 16 0 0 2 0 74	AS 0 1 6 8 5 0 0 1 1 0 To	TO 4 0 4 6 4 1 1 1 0 0 21 sechn	ST 1 0 2 1 5 0 0 0 0 9 sical	8lo 85 3 0 0 0 0 0 0 0 0 5 Four	0 0 1 2 0 0 1 1 5 Is::N	+/* 0 3 -2 -5 -5 -8 -10 -6 -7	Shink FG SP1 FT9 FT9 SP1 FT9 SP1 FT9 SP1 FT9 SP1 FT9 FT9 FT9 FT9 FT9 SP1 FT9	not Bail Re  soting By    6 10-15  6 10-11  6 0-0  6 7-19  8 3-3  6 1-2  6 16-15  8 3-5  6 0-3  8 30-85  6 8-13  6 6-11	Period 66: 100: 1 100:
NO. 4 24 3 10 23 13 21 14 5 Tear Tota	Name Alanna Miche Alanna Miche Alanna Miche Alanna Miche Amaya Battile Mara Braun Katie Borowic Destineo Obe Mi*Cole Caylt: Isabele Grad Maggie Czina m als gest lead t Scoring Run	C   C   C   C   C   C   C   C   C   C	Min F 29:41 F 36:55 G 34:21 G 35:36 G 30:50 03:40 04:42 14:31 09:44 Minn 7 (1 <sup>st</sup> 7:3	FG 8-A 7-13 7-9 4-10 5-13 6-13 0-0 0-1 1-3 0-3 30-65 TT	3P M-A 0-0 3-3 0-0 2-3 3-6 0-0 0-0 0-1 i 8-13	MA 3-6 0-0 0-1 2-2 1-2 0-0 0-0 0-0 0-0 0-0 0-0 0-0 0-0 0-0 0	0 0 1 0 0 1 1 0 3 7	B 3 2 3 2 0 0 5 26 ent 26 44	9 3 2 4 2 0 1 4 0 8 33 33 Minn 21 36	2 1 2 1 2 1 4 1 1 2 1 1 1 2 1 1 1 1 1 1	7 0 1 1 0 19 19 19 19	17 17 8 14 16 0 0 2 0 0 74	AS 0 1 6 8 5 0 0 1 0 21 To 21 2nd	TO 4 0 4 6 4 1 1 1 0 0 21 sechnological 3rd	ST 1 0 2 1 5 0 0 0 0 9 sical Scool	8lo 85 3 0 0 0 0 0 0 0 0 0 0 0 0 0 0 0 0 0 0 0	0 0 1 2 0 0 1 1 5 Is::N	+/* 0 3 -2 -5 -5 -8 -10 -6 -7	Shink FG SP1 FT9 FT9 SP1 FT9 SP1 FT9 SP1 FT9 SP1 FT9 FT9 FT9 FT9 FT9 SP1 FT9	not Bail Re  soting By    6 10-15  6 10-11  6 0-0  6 7-19  8 3-3  6 1-2  6 16-15  8 3-5  6 0-3  8 30-85  6 8-13  6 6-11	Period 68.7 100.0 ( ) 38.8 100.0 50 43.8 25.0 83.3 40.0 60.0 ( ) 46.2 61.5 54.5

# RV/No. 24 Louisville 86, Kentucky 72 - FINAL

Dec. 11, 2022 • Lexington, Kv. (Rupp Arena)

	CAA					c	Lo 12	uisv	ketbal rille a Rupp - 3 Wom	at K	ent	uck	y		om	clais: I	Pusks	ni Spur	tock-W	Walt. Ang	Game Du Attend	me: 1:00 F ration: 2: lance: 7,9 in, Brian H
ouis	sville - 86		Re	cord: 7-						_									_			
				FG	3P	FT			ınds	Fo		TP	ΔS	то	ST		cks	+/-			ng By P	
NO.	. Name		Min	M-A	M-A	M-A	OR	DR	TOT	PF	FD		č	.0	5	BS	DA	ř	1 <sup>st</sup>	FG%	8-19	42.19
22	Liz Dixon	F	25:42	5-6	0.0	6-7	3	0	3	4	5	16	2	1	0	1	0	2		3PT%	0-6	0.09
44	Olivia Cochran	F	30:47	3-6	0.0	3-4	1	8	9	1	2	9	1	1	1	1	0	3		FT%	5-5	1009
3	Chrislyn Carr	G	29:12	3-13	0-5	0-0	0	2	2	3	0	6	4	4	0	0	0	13	2 <sup>nd</sup>	FG%	8-14	57.19
10	Hailey Van Lith	G	39:41	4-16	0-6	13-15	0	5	5	3	11	21	4	6	1	1	2	14		3PT%	1-5	20.09
24	Morgan Jones	G	23:59	5-7	0-0	2-2	7	1	8	2	1	12	1	3	1	4	0	9		FT%	4-5	809
40	Josie Williams		04:41	1-2	0-1	0.0	0	1	1	0	0	2	0	0	0	0	0	-1	ged	FG%	4-13	30.81
13	Merissah Russell		16:46	2.4	1-3	1-1	1	6	7	3	2	6	2	0	0	0	0	14	1	3PT%	0.2	0.09
2	Nyla Harris		10:35	3-3	0-0	0-0	1	0	1	2	1	6	0	1	0	0	0	17		FT%	11-14	78.69
5	Mykasa Robinson		18:37	0.2	0.0	8-10	0	0	0	3	5	8	0	0	1	1	1	-1	ath	FR%	6.13	46.29
ear	m						5	3	8			0		0					1.	3PT%	0-2	0.09
Tota	nis			26-59	1-15	33-39	18	26	44	21	27	86	14	16	4	8	3	14		FT%	13-15	86.79
						•	_			_		_	Te	ochn	ical	Foul	s-N	ONE	GM	FG%	26-59	44.19
																			1	3PT%	1-15	6.79
																				FT%	33-39	84.69
																			_	Dead	Ball Reb	unds: 3.
ent	ucky - 72		Re	cord: 7-	2																-	
				FG	3P	FT	Re	bou	nds	Fo		TP	ΔS	то	ет	Blo	cks	+/-			ng By P	
	. Name		Min	M-A	M-A	M-A	8	DR	TOT	PF	FD	:	ł	2	5	DS	BA	41-	1 <sup>st</sup>	FG%	5-14	35.79
NO.	Adebola Adeveve	F	13:59	1-4	0.0	1-2	0	1	1	1	2	3	0	0	0	0	1	-1	1	3PT%	2-6	33.39
25							2	3	5	4	3	20	5	2	1	1	3	-15	1	FT%	2.4	
	Robyn Benton	G	29:55	8-18	2-5	2-5																50%
	Robyn Benton Blair Green	G	22:32	1-6	2-5 0-1	1-2	0	0	0	3	3	3	0	1	0	0	0	-15	2 <sup>nd</sup>	FG%	5-19	
25 1	Robyn Benton									3	3	3	0	1	0	0			2 <sup>nd</sup>			26.31
25 1 5 11	Robyn Benton Blair Green	G	22:32	1-6	0-1	1-2	0	0	0								0	-15	2 <sup>nd</sup>	FG%	5-19	26.39 0.09 509
25 1	Robyn Benton Blair Green Jada Walker	G	22:32 28:02	1-6	0-1 1-3	1-2	0	0	0	5	1	3	6	3	1	0	0	-15 -9	Ī	FG% 3PT%	5-19 0-2	26.39

	LOU	UK	Points from	LOU	HK	Peri		_			
Biggest lead	22 (3rd 6:19)	0 (1st 10:00)	Turnovers	14	14			2nd			
Best Scoring Run	8(2 <sup>nd</sup> 6:30)	8(3 <sup>rd</sup> 2:55)	Paint	38	38	_	-				
Lead Changes		0	Second Chance	19	22	LOU	21	21	19	25	86
Times Tied	-	)	Fast Breaks	2	6	UK	.,		22	ne.	72
Time with Lead	39:43	00:00	Bench	22	25	OK	14		22	23	12

# 2022-23 GAME-BY-GAME BOX SCORES

10 MURRAY STATE 51, KENTUCKY 44 - FINAL

Dec. 16, 2022 • Lexington, Ky. (Memorial Coliseum) Dec. 18, 2022 • Lexington, Ky. (Memorial Coliseum)

NC	244						2162	ray :	St. a	at K	ent	uck	y								Atten	uration: 1.5 dance: 3,17
	ıv St 51		Po-	cord: 6-													ome	dalls: C	ina Cr	oss, Felici	is Grinter,	Talisa Gree
	iy 51 51		-	FG	3P	FT	Rel	bour	ıds	For	ıls					Blo	cks		г	Shootii	na By P	eriod
NO.	Name		Min	M-A	M-A	M-A	OR	DR '	тот	PF	FD	TP	AS	то	ST	85	DA	+/-	112	FG%	6-14	42.9%
13	Jaidah Black	F	16:23	1-5	0.0	1-2	1	6	7	1	2	3	0	1	2	0	1	4		3PT%	2-3	66.7%
31	Katelyn Young	F	26:42	5-11	1-1	3-4	2	5	7	4	5	14	0	3	0	1	1	1		FT%	0.0	0%
2	Jordyn Hughes	G	32:40	6-8	3-4	0.0	0	1	1	0	1	15	2	1	0	0	0	8	200	FG%	4-13	30.8%
14	Macey Turley	G	35:04	0-14	0-1	2.2	5	3	8	1	1	2	5	2	0	0	4	10	1	3PT%	0-2	0.0%
21	Bria Sanders-Wo	oods G	36:22	3-7	0-1	1-2	1	2	3	0	2	7	1	4	1	0	1	8		FT%	3-6	50%
22	Hannah McKay		28:44	3-9	1-3	1-2	1	3	4	5	3	8	1	2	1	0	0	4	3rd	FG%	4-16	25.0%
11	Cayson Conner		07:01	0-0	0-0	0.0	0	2	2	2	1	0	0	2	0	0	0	-5	П	3PT%	2-3	66.7%
15	Fruzsina Horvath	h	01:16	0-1	0-0	0-0	0	1	1	0	0	0	0	1	0	0	0	-1	1	FT%	0.0	0%
32	Alexis Burpo		15:48	0-0	0.0	2-4	1	3	4	0	2	2	1	1	1	0	0	6	ath	FG%	4-12	33.3%
Tear	n						3	2	5			0		0					1.	3PT%	1-2	50.0%
Tota	ls			18-55	5-10	10-16	14	28	42	13	17	51	10	17	5	1	7	7		FT%	7-10	70%
							•			•			Te	echn	ical	Foul	k-N	ONE	GN	FG%	18-55	32.7%
																			1	3PT%	5-10	50.0%
																				FT%	10-16	62.5%
Centu	icky - 44		Re	ord: 7-		ET	Dahr	und	- 11	Eoul	- 1		_	_	_	Plo	-be		_	-		
	ncky - 44 Name		Re	FG M-A	3P M-A		Rebo			Foul		TP .	AS	то	ST	Bloo	iks BA	+/-	ınt	-	ng By P 3-13	
NO.	Name Nyah Leveretter	F	Min 18:58	FG M-A 1-4	3P M-A 0-0	M-A 0-0	3 2	R TO	т :	PF F	o 1	2	0	0	1	2	0	-3	1st	Shootii FG% 3PT%	ng By P 3-13 0-4	eriod 23.1% 0.0%
NO. 21 1	Name Nyah Leveretter Robyn Benton	G	Min 18:58 35:16	FG M-A 1-4 7-15	3P M-A 0-0 1-6	M-A 0-0 0-0	3 2 0 2	R TC	T 1	PF F	0 1	2	0 2	0	1 1	2	0 0	-3	ľ	Shootii FG% 3PT% FT%	ng By P 3-13 0-4 1-2	eriod 23.1% 0.0% 50%
NO. 21 1 5	Name Nyah Leveretter Robyn Benton Blair Green	G	Min 18:58 35:16 13:52	FG M-A 1-4 7-15 1-3	3P M-A 0-0 1-6 0-1	M-A 0-0 0-0 0-0	3 2 0 2 0 1	R TC	T 1	1 0	0 1	2 15 2	0 2 0	0 3 1	1 1 1	2 0 0	0 0 0	·7 ·2	ľ	Shootii FG% 3PT% FT%	ng By P 3-13 0-4 1-2 5-15	23.1% 0.0% 50% 33.3%
NO. 21 1 5	Name Nyah Leveretter Robyn Benton Blair Green Jada Walker	G G	Min 18:58 35:16 13:52 35:00	FG M-A 1-4 7-15 1-3 2-10	3P M-A 0-0 1-6 0-1 0-3	M-A 0-0 0-0 0-0	3 2 0 2 0 1 0 4	1 TC	T 1	1 0	1 1	2 15 2 4	0 2 0 0	0 3 1 7	1 1 1 3	2 0 0	80000	-3 -7 -2 -11	ľ	Shootii FG% 3PT% FT% FG% 3PT%	ng By P 3-13 0-4 1-2 5-15 2-4	23.1% 0.0% 50% 33.3% 50.0%
NO. 21 1 5 11 22	Name Nyah Leveretter Robyn Benton Blair Green Jada Walker Maddie Scherr	G	Min 18:58 35:16 13:52 35:00 35:36	FG M-A 1-4 7-15 1-3 2-10 3-13	3P M-A 0-0 1-6 0-1 0-3 1-6	M-A 0-0 0-0 0-0 0-0	3 2 0 2 0 1 0 4 2 3	R TO	T 1	1 0 1 1 2 1 3 1 2 2	1 1	2 15 2 4 7	0 2 0 0 3	0 3 1 7	1 1 1 3 3	2 0 0 1 2	800000	3 -7 -2 -11 -6	200	Shootii FG% 3PT% FT% FG% 3PT% FT%	3-13 0-4 1-2 5-15 2-4 1-2	23.1% 0.0% 50% 33.3% 50.0%
NO. 21 1 5 11 22 13	Name Nyah Leveretter Robyn Benton Blair Green Jada Walker Maddie Scherr Ajae Petty	G G G	Min 18:58 35:16 13:52 35:00 35:36 20:41	FG M-A 1-4 7-15 1-3 2-10 3-13 5-9	3P M-A 0-0 1-6 0-1 0-3 1-6 0-0	M-A 0-0 0-0 0-0 0-0 1-2	3 2 0 2 0 1 0 4 2 3 4 5	R TO	r	PF F	0 1	2 15 2 4 7	0 2 0 0 3	0 3 1 7 2	1 1 3 3 1	2 0 0 1 2 2	0 0 0 0 0 1	3 7 2 11 6 4	200	Shootii FG% 3PT% FT% FG% 3PT% FT%	ng By P 3-13 0-4 1-2 5-15 2-4 1-2 4-14	eriod 23.1% 0.0% 50% 33.3% 50.0% 50% 28.6%
NO. 21 1 5 11 22 13 25	Name Nyah Leveretter Robyn Benton Blair Green Jada Walker Maddle Scherr Ajae Petty Adebola Adeyeye	G G G	Min 18:58 35:16 13:52 35:00 35:36 20:41 10:55	FG M-A 1-4 7-15 1-3 2-10 3-13 5-9 0-0	3P M-A 0-0 1-6 0-1 0-3 1-6 0-0 0-0	M-A 0 0-0 0-0 0-0 0-0 1-2 0-0	3 2 0 2 0 1 0 4 2 3 4 5	R TO	et 1	PF F 1 0 1 1 2 1 3 1 2 2 1 1 4 2	0 1	2 15 2 4 7 11	0 2 0 0 3 0	0 3 1 7 2 2	1 1 1 3 3 1	2 0 0 1 2 2	BA 0 0 0 0 0 1 0	3 -7 -2 -11 -6 -4 0	200	Shooti FG% 3PT% FT% 3PT% FT% FG% 3PT%	ng By P 3-13 0-4 1-2 5-15 2-4 1-2 4-14 0-5	eriod 23.1% 0.0% 50% 33.3% 50.0% 50% 28.6% 0.0%
NO. 21 1 5 11 22 13 25 34	Name Nyah Leveretter Robyn Benton Blair Green Jada Walker Maddie Scherr Ajae Petty Adebola Adeyeye Emma King	G G G G	Min 18:58 35:16 13:52 35:00 35:36 20:41 10:55 08:14	FG M-A 1-4 7-15 1-3 2-10 3-13 5-9 0-0 0-2	3P M-A 0-0 1-6 0-1 0-3 1-6 0-0 0-0 0-1	M-A ( 0-0 0-0 0-0 0-0 1-2 0-0	3 2 0 2 0 1 0 4 2 3 4 5 1 1	R TC	et 1	1 0 1 2 2 3 2 2 1 4 2 1 0	b 1	2 15 2 4 7 11 0	0 2 0 0 3 0 0	0 3 1 7 2 2 0	1 1 1 3 3 1 0	2 0 0 1 2 2 0 0	0 0 0 0 0 1 0	3 7 2 11 6 4 0 0	2 <sup>nd</sup>	Shooti FG% 3PT% FG% 3PT% FT% FG% 3PT% FG% 3PT%	3-13 0-4 1-2 5-15 2-4 1-2 4-14 0-5 0-0	23.1% 0.0% 50% 33.3% 50.0% 50% 28.6% 0.0%
NO. 21 1 5 11 22 13 25 34 3	Name Nyah Leveretter Robyn Benton Blair Green Jada Walker Maddie Scherr Ajae Petty Adebola Adeyeye Emma King Kennedy Cambri	G G G G	Min 18:58 35:16 13:52 35:00 35:36 20:41 10:55 08:14 16:49	FG M-A 1-4 7-15 1-3 2-10 3-13 5-9 0-0 0-2 1-2	3P M-A 0-0 1-6 0-1 0-3 1-6 0-0 0-0 0-1 0-0	M-A ( 0-0 0-0 0-0 0-0 1-2 0-0 0-0	0 2 3 4 5 1 1 1 0 2 0 2 0 2	R TC		PF F 1 0 1 1 2 1 3 5 2 2 1 1 4 2 1 0	D 1	2 15 2 4 7 11 0	0 2 0 0 3 0 0 2 3	0 3 1 7 2 2 0 0	1 1 1 3 3 1 0 0	2 0 0 1 2 2 0 0	0 0 0 0 0 1 0 0 0	3 -7 -2 -11 -6 -4 0 0	2 <sup>nd</sup>	Shooti FO% SPT% FT% FO% SPT% FO% SPT% FO% FO%	ng By P 3-13 0-4 1-2 5-15 2-4 1-2 4-14 0-5 0-0 8-18	23.1% 0.0% 50% 33.3% 50.0% 50% 28.6% 0.0% 0%
NO. 21 1 5 11 22 13 25 34 3	Name Nyah Leveretter Robyn Benton Blair Green Jada Walker Maddie Scherr Ajae Petty Adebola Adeyeye Emma King Kennedy Cambri Eniya Russell	G G G G	Min 18:58 35:16 13:52 35:00 35:36 20:41 10:55 08:14 16:49 03:06	FG M-A 1-4 7-15 1-3 2-10 3-13 5-9 0-0 0-2 1-2 0-2	3P M-A 0-0 1-6 0-1 0-3 1-6 0-0 0-0 0-1 0-0 0-0	M-A ( 0-0 0-0 0-0 0-0 1-2 0-0 0-0 1-2	3 2 0 2 0 1 0 4 2 3 4 5 1 1 0 2 0 2	R TC		2 2 2 2 1 1 1 0 1 0 1 0 1 0 1 0 1 0 1 0	11 11 11 11 11 11 11 11 11 11 11 11 11	2 15 2 4 7 11 0 0 2	0 2 0 0 3 0 0 2 3 0	0 3 1 7 2 2 0 0	1 1 1 3 3 1 0 0	2 0 0 1 2 2 0 0 0	0 0 0 0 1 0 0 0	3 -7 -2 -11 -6 -4 0 0 1	2 <sup>nd</sup>	Shooti FG% 3PT% FT% FG% 3PT% FG% 3PT% FG% 3PT% FG% 3PT%	ng By P 3-13 0-4 1-2 5-15 2-4 1-2 4-14 0-5 0-0 8-18 0-4	23.1% 0.0% 50% 33.3% 50.0% 50% 28.6% 0.0% 0%
NO. 21 1 5 11 22 13 25 34 3 4 2	Name Nyah Leveretter Robyn Benton Blair Green Jada Walker Maddie Scherr Ajae Petty Adebola Adeyey Emma King Kennedy Cambri Eniya Russell Saniah Tyler	G G G G	Min 18:58 35:16 13:52 35:00 35:36 20:41 10:55 08:14 16:49	FG M-A 1-4 7-15 1-3 2-10 3-13 5-9 0-0 0-2 1-2	3P M-A 0-0 1-6 0-1 0-3 1-6 0-0 0-0 0-1 0-0	M-A (0.0) 0-0 (0.0) 0-0 (0.0) 1-2 (0.0) 1-2 (0.0)	3 2 0 2 0 1 0 4 2 3 4 5 1 1 0 2 0 0	R TO	1 1 1 1 1 1 1 1 1 1 1 1 1 1 1 1 1 1 1	PF F 1 0 1 1 2 1 3 5 2 2 1 1 4 2 1 0	11 11 11 11 11 11 11 11 11 11 11 11 11	2 15 2 4 7 11 0 0 2 1	0 2 0 0 3 0 0 2 3	0 3 1 7 2 2 0 0 1 0	1 1 1 3 3 1 0 0	2 0 0 1 2 2 0 0	0 0 0 0 0 1 0 0 0	3 -7 -2 -11 -6 -4 0 0	2 <sup>nd</sup>	Shooti FG% 3PT% FT% FG% 3PT% FG% 3PT% FG% 3PT% FG% 3PT% FG%	ng By P 3-13 0-4 1-2 5-15 2-4 1-2 4-14 0-5 0-0 8-18 0-4 0-0	23.1% 0.0% 50% 33.3% 50.0% 50.0% 0.0% 0.0% 0.0% 0.0%
NO. 21 1 5 11 22 13 25 34 3 4 2	Name Nyah Leveretter Robyn Benton Blair Green Jada Walker Maddle Scherr Ajae Petty Adebola Adeyey Emma King Kennedy Cambri Eniya Russell Saniah Tyler	G G G G	Min 18:58 35:16 13:52 35:00 35:36 20:41 10:55 08:14 16:49 03:06	FG M-A 1-4 7-15 1-3 2-10 3-13 5-9 0-0 0-2 1-2 0-2 0-0	3P 8-A 0-0 1-6 0-1 0-3 1-6 0-0 0-0 0-1 0-0 0-0	M-A 0 0-0 0-0 0-0 0-0 1-2 0-0 1-2 0-0	3 2 0 2 0 1 0 4 2 3 4 5 1 1 0 2 0 0 0 0	R TO	97 3 2 2 3 4 4 4 4 4 5 7 7 8 7 8 7 8 7 8 7 8 7 8 7 8 7 8 7 8	2 2 2 2 2 2 2 2 1 1 1 0 1 0 1 0 1 0 1 0	11 11 11 11 11 11 11 11 11 11 11 11 11	2 115 2 4 7 7 111 0 0 2 1 0	0 2 0 0 3 0 0 2 3 0 0	0 3 1 7 2 2 0 0 1 0	1 1 1 3 3 1 0 0 0 0	2 0 0 1 2 2 0 0 0 0 0	0 0 0 0 0 1 0 0 0 0	3 -7 -2 -11 -6 -4 0 0 1 -2 -1	2 <sup>nd</sup>	Shooti FG% 3PT% FG% 3PT% FG% 3PT% FG% 3PT% FG% 3PT% FG% 1FG%	ng By P 3-13 0-4 1-2 5-15 2-4 1-2 4-14 0-5 0-0 8-18 0-4 0-0 20-80	23.1% 0.0% 50% 33.3% 50.0% 50% 0.0% 0.0% 0.0% 0.0% 0.0% 0.0
NO. 21 1 5 11 22 13 25 34 3 4 2	Name Nyah Leveretter Robyn Benton Blair Green Jada Walker Maddle Scherr Ajae Petty Adebola Adeyey Emma King Kennedy Cambri Eniya Russell Saniah Tyler	G G G G	Min 18:58 35:16 13:52 35:00 35:36 20:41 10:55 08:14 16:49 03:06	FG M-A 1-4 7-15 1-3 2-10 3-13 5-9 0-0 0-2 1-2 0-2	3P 8-A 0-0 1-6 0-1 0-3 1-6 0-0 0-0 0-1 0-0 0-0	M-A 0 0-0 0-0 0-0 0-0 1-2 0-0 1-2 0-0	3 2 0 2 0 1 0 4 2 3 4 5 1 1 0 2 0 0	R TO	97 3 2 2 3 4 4 4 4 4 5 7 7 8 7 8 7 8 7 8 7 8 7 8 7 8 7 8 7 8	2 2 2 2 1 1 1 0 1 0 1 0 1 0 1 0 1 0 1 0	11 11 11 11 11 11 11 11 11 11 11 11 11	2 115 2 4 7 7 111 0 0 2 1 0	0 2 0 0 3 0 0 2 3 0 0	0 3 1 7 2 2 0 0 1 0 0	1 1 1 3 3 1 0 0 0	2 0 0 1 2 2 0 0 0 0 7	0 0 0 0 0 0 1 0 0 0 0	-3 -7 -2 -11 -6 -4 0 0 1 -2 -1	2 <sup>nd</sup>	Shooti FG% SPT% FG% SPT% FG% SPT% FG% SPT% FG% SPT% FG% SPT% FG% SPT%	3-13 0-4 1-2 5-15 2-4 1-2 4-14 0-5 0-0 8-18 0-4 0-0 20-80 2-17	23.1% 0.0% 50% 33.3% 50.0% 50% 28.6% 0.0% 0.0% 0.0% 0.0%
NO. 21 1 5 11 22 13 25 34 3 4 2	Name Nyah Leveretter Robyn Benton Blair Green Jada Walker Maddle Scherr Ajae Petty Adebola Adeyey Emma King Kennedy Cambri Eniya Russell Saniah Tyler	G G G G	Min 18:58 35:16 13:52 35:00 35:36 20:41 10:55 08:14 16:49 03:06	FG M-A 1-4 7-15 1-3 2-10 3-13 5-9 0-0 0-2 1-2 0-2 0-0	3P 8-A 0-0 1-6 0-1 0-3 1-6 0-0 0-0 0-1 0-0 0-0	M-A 0 0-0 0-0 0-0 0-0 1-2 0-0 1-2 0-0	3 2 0 2 0 1 0 4 2 3 4 5 1 1 0 2 0 0 0 0	R TO	97 3 2 2 3 4 4 4 4 4 5 7 7 8 7 8 7 8 7 8 7 8 7 8 7 8 7 8 7 8	2 2 2 2 2 2 2 2 1 1 1 0 1 0 1 0 1 0 1 0	11 11 11 11 11 11 11 11 11 11 11 11 11	2 115 2 4 7 7 111 0 0 2 1 0	0 2 0 0 3 0 0 2 3 0 0	0 3 1 7 2 2 0 0 1 0	1 1 1 3 3 1 0 0 0	2 0 0 1 2 2 0 0 0 0 7	0 0 0 0 0 0 1 0 0 0 0	-3 -7 -2 -11 -6 -4 0 0 1 -2 -1	2 <sup>nd</sup>	Shooti FG% 3PT% FT% 3PT% FG% 3PT% FG% 3PT% FG% 3PT% FG% 3PT% FT% FG% 3PT% FT%	ng By P 3-13 0-4 1-2 5-15 2-4 1-2 4-14 0-5 0-0 8-18 0-4 0-0 20-60 2-17 2-4	23.1% 0.0% 50% 33.3% 50.0% 50% 0.0% 0.0% 0.0% 0.0%
NO. 21 1 5 11 22 13 25 34 3 4 2 Tear	Name Nyah Leveretter Robyn Benton Blair Green Jaida Walker Maddie Scherr Ajaie Petry Adebola Adeyey Emma King Kennedy Cambr Enjay Russell Saniah Tyler	G G G G G M G M G M G M G M G M G M G M	Min 18:58 35:16 13:52 35:00 35:36 20:41 10:55 08:14 16:49 03:06 01:33	FG M-A 1-4 7-15 1-3 2-10 3-13 5-9 0-0 0-2 1-2 0-2 0-0	3P M-A 0-0 1-6 0-1 0-3 1-6 0-0 0-0 0-0 0-0 0-0 0-0 0-0 0-0 0-0 0	M-A 0 0-0 0-0 0-0 0-0 1-2 0-0 0-0 1-2 0-0 1-2 0-0	3 2 0 2 0 1 0 4 5 1 1 1 1 0 2 0 0 0 0 0 0 1 2 1 1 2 0	R TO	17 1 1 1 1 1 1 1 1 1 1 1 1 1 1 1 1 1 1	PF F F F F F F F F F F F F F F F F F F	3 4	2 115 2 4 7 111 0 0 2 1 0 0	0 2 0 0 3 0 0 2 3 0 0 0	0 3 1 7 2 2 0 0 1 0 0	1 1 1 3 3 1 0 0 0 0 0	2 0 0 1 2 2 0 0 0 0 0 7 Foul	0 0 0 0 0 0 1 0 0 0 0	-3 -7 -2 -11 -6 -4 0 0 1 -2 -1	2 <sup>nd</sup>	Shooti FG% 3PT% FT% 3PT% FG% 3PT% FG% 3PT% FG% 3PT% FG% 3PT% FT% FG% 3PT% FT%	ng By P 3-13 0-4 1-2 5-15 2-4 1-2 4-14 0-5 0-0 8-18 0-4 0-0 20-60 2-17 2-4	23.1% 0.0% 50% 50.0% 50.0% 50.0% 0.0% 0.0% 0
NO. 21 1 5 11 22 13 25 34 3 4 2 Tear	Name Nyah Leveretter Robyn Benton Blair Green Jaida Walker Maddie Scherr Ajaie Petry Adebola Adeyey Emma King Kennedy Cambr Enjay Russell Saniah Tyler	G G G G	Min 18:58 35:16 13:52 35:00 35:36 20:41 10:55 08:14 16:49 03:06 01:33	FG M-A 1-4 7-15 1-3 2-10 3-13 5-9 0-0 0-2 1-2 0-2 0-0 20-60	3P 8-A 0-0 1-6 0-1 0-3 1-6 0-0 0-0 0-1 0-0 0-0	MA 0-0 0-0 0-0 0-0 0-0 1-2 0-0 1-2 0-0 1-2 0-0 0-0 0-0 0-0 0-0 0-0 0-0 0-0 0-0 0	3 2 0 2 0 1 0 4 2 3 4 5 1 1 0 2 0 0 0 0	R TO	97 3 2 2 3 4 4 4 4 4 5 7 7 8 7 8 7 8 7 8 7 8 7 8 7 8 7 8 7 8	PF F F F F F F F F F F F F F F F F F F	0 1 1 1 1 1 1 1 1 1 1 1 1 1 1 1 1 1 1 1	2 115 2 4 7 111 0 0 2 1 0 0	0 2 0 0 3 0 0 2 3 0 0 0 7	0 3 1 7 2 2 0 0 1 0 0 0 1 1 6 1 6	1 1 1 3 3 3 1 0 0 0 0 0 0 0 0 0 0 0 0 0	2 0 0 1 2 2 0 0 0 0 0 7 Foul	0 0 0 0 0 0 1 0 0 0 0	-3 -7 -2 -11 -6 -4 0 0 1 -2 -1	2 <sup>nd</sup>	Shooti FG% 3PT% FT% 3PT% FG% 3PT% FG% 3PT% FG% 3PT% FG% 3PT% FT% FG% 3PT% FT%	ng By P 3-13 0-4 1-2 5-15 2-4 1-2 4-14 0-5 0-0 8-18 0-4 0-0 20-60 2-17 2-4	23.1% 0.0% 50% 50.0% 50.0% 50.0% 0.0% 0.0% 0
NO. 21 1 5 11 22 13 25 34 2 Tear	Name Nyah Laveretter Robyn Benton Bislar Green Jada Walker Maddie Scherr Agiae Petty Adebola Adergys Emma King Kennedy Cambri Eniya Russell Saniah Tyler In Issell	G G G G G G G G G G G G G G G G G G G	Min 18:58 35:16 13:52 35:00 35:36 20:41 10:55 08:14 16:49 03:06 01:33	FG M-A 1-4 7-15 1-3 2-10 3-13 5-9 0-0 0-2 1-2 0-2 0-0 20-60	3P 8-A 0-0 1-6 0-1 0-3 1-6 0-0 0-0 0-0 0-0 0-0 0-0 0-0 0	MA 0-0 0-0 0-0 0-0 0-0 1-2 0-0 1-2 0-0 1-2 0-0 0-0 0-0 0-0 0-0 0-0 0-0 0-0 0-0 0	3 2 0 2 0 1 0 4 5 1 1 1 1 0 2 0 0 0 0 0 1 1 2 1 1 2 0 0 1 1 2 1 1 2 0 0 0 0	R TO :	IT I	1 (1 1 1 2 1 2 2 2 2 2 2 2 2 2 2 2 2 2 2	0 1 1 1 1 1 1 1 1 1 1 1 1 1 1 1 1 1 1 1	2 15 2 4 7 7 11 0 0 2 1 0 0 4 4 4 7 7 11 0 0 0 4 4 4 4 7 7	0 2 0 0 3 0 0 2 3 0 0 0 To	0 3 1 7 2 2 0 0 0 1 0 0 0 16 echnological 4	1 1 1 3 3 3 1 0 0 0 0 0 10 lical	2 0 0 1 2 2 0 0 0 0 7 Foul	0 0 0 0 0 0 1 0 0 0 0	-3 -7 -2 -11 -6 -4 0 0 1 -2 -1	2 <sup>nd</sup>	Shooti FG% 3PT% FT% 3PT% FG% 3PT% FG% 3PT% FG% 3PT% FG% 3PT% FT% FG% 3PT% FT%	ng By P 3-13 0-4 1-2 5-15 2-4 1-2 4-14 0-5 0-0 8-18 0-4 0-0 20-60 2-17 2-4	23.1% 0.0% 50% 50.0% 50.0% 50.0% 0.0% 0.0% 0
NO. 21 1 5 11 22 13 25 34 3 4 2 Tear Tota	Name Nyah Laveretter Robyn Benton Bislar Green Jada Walker Maddie Scherr Agiae Petty Adebola Adergys Emma King Kennedy Cambri Eniya Russell Saniah Tyler In Issell	G G G G G G G G G G G G G G G G G G G	Min 18:58 35:16 13:52 35:00 35:36 20:41 10:55 08:14 16:49 03:06 01:33	FG M-A 1-4 7-15 1-3 2-10 3-13 5-9 0-0 0-2 1-2 0-2 0-0 0-0 2-1 2-2 0-60 PG Turn Pai	3P 8-A 0-0 1-6 0-1 0-3 1-6 0-0 0-0 0-0 0-0 0-0 0-0 0-0 0	MA 0-0 0-0 0-0 0-0 0-0 1-2 0-0 1-2 0-0 1-2 0-0 0-0 0-0 0-0 0-0 0-0 0-0 0-0 0-0 0	3 2 0 2 0 1 0 4 2 3 4 5 1 1 1 2 0 2 1 1 1 2 1 1 2 1 1 2 1 1 2 1 1 2 1 1 2 1 1 2 1 1 2 1 1 2 1 1 2 1 1 1 1 2 1 1 1 1 2 1 1 1 1 2 1 1 1 1 2 1 1 1 1 2 1	2	JK 9 30 8	PF F F F F F F F F F F F F F F F F F F	0 1 1 1 1 1 1 1 1 1 1 1 1 1 1 1 1 1 1 1	2 15 2 4 7 7 11 0 0 2 1 0 0 4 4 4 7 7 11 0 0 0 4 4 4 4 7 7	0 2 0 0 3 0 0 2 3 0 0 0 To	0 3 1 7 2 2 0 0 0 1 0 0 0 16 echnological 4	1 1 1 3 3 3 1 0 0 0 0 0 10 lical	2 0 0 1 2 2 0 0 0 0 0 7 Foul	0 0 0 0 0 0 1 0 0 0 0	-3 -7 -2 -11 -6 -4 0 0 1 -2 -1	2 <sup>nd</sup>	Shooti FG% 3PT% FT% 3PT% FG% 3PT% FG% 3PT% FG% 3PT% FG% 3PT% FT% FG% 3PT% FT%	ng By P 3-13 0-4 1-2 5-15 2-4 1-2 4-14 0-5 0-0 8-18 0-4 0-0 20-60 2-17 2-4	23.1% 0.0% 50% 50.0% 50.0% 50.0% 0.0% 0.0% 0
NO. 21 1 5 11 22 13 25 34 2 Tear Tota	Name Nyah Leveretter Robyn Benton Blair Green Jada Walker Maddle Scherr Ajae Petty Adebbia Adeyey Emma King Kennedy Cambri Eniya Russell Saniah Tyler n lest lead 9 ( Scoring Run 9 9	G G G G G G G G G G G G G G G G G G G	Min 18:58 35:16 13:52 35:00 35:36 20:41 10:55 08:14 16:49 03:06 01:33	FG M-A 1-4 7-15 1-3 2-10 0-0 0-2 1-2 0-2 0-0 2 20-60 Point Full Fall Fall Fall Fall Fall Fall Fall	3P 8-A 0-0 1-6 0-1 0-3 1-6 0-0 0-0 0-0 0-0 0-0 0-0 0-0 0	MA 000 000 000 000 000 11-2 000 000 12-2 000 000 12-2 000 000 000 000 000 000 000 000 000	3 2 0 2 0 0 1 0 4 5 1 1 1 2 1 1 1 2 1 1 1 1 2 1 1 1 1 2 1 1 1 1 2 1 1 1 1 2 1 1 1 1 2 1 1 1 1 2 1 1 1 2 1 1 1 1 2 1 1 1 1 2 1 1 1 1 2 1 1 1 1 2 1 1 1 1 2 1 1 1 1 2 1	R TO 2 1 1 1 5 1 1 1 1 1 1 1 1 1 1 1 1 1 1 1	ит в в в в в в в в в в в в в в в в в в в	1 (1 1 1 2 1 2 2 2 2 2 2 2 2 2 2 2 2 2 2	0 1 1 1 1 1 1 1 1 1 1 1 1 1 1 1 1 1 1 1	2 15 2 4 7 7 111 0 0 2 1 0 0 44 4 4 4 4 1 1 1 1 1 1 1 1 1 1 1	0 2 0 0 3 0 0 2 3 0 0 To	0 3 1 7 2 2 0 0 0 1 1 0 0 0 16 schn	1 1 1 3 3 3 1 0 0 0 0 0 0 10 lical	2 0 0 1 2 2 0 0 0 0 7 Foul	0 0 0 0 0 0 1 0 0 0 0	-3 -7 -2 -11 -6 -4 0 0 1 -2 -1	2 <sup>nd</sup>	Shooti FG% 3PT% FT% 3PT% FG% 3PT% FG% 3PT% FG% 3PT% FG% 3PT% FT% FG% 3PT% FT%	ng By P 3-13 0-4 1-2 5-15 2-4 1-2 4-14 0-5 0-0 8-18 0-4 0-0 20-60 2-17 2-4	23.1% 0.0% 50% 50.0% 50.0% 50.0% 0.0% 0.0% 0

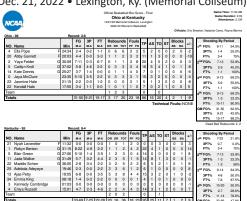


NR/RV FLORIDA GULF COAST 69, KENTUCKY 63 - FINAL

NC	ZAA,						F 2/10/	GC 22 Me	ketball U at I morial i I Wom	Kei	ntuc	ky									ration: fance: 1
GCU	J - 69		Re	cord: 9-	2												Omcis	ac Keu	in Pethael, Krasa	in Bell, Tim	othy Gr
				FG	3P	FT	Re	bou	nds	Fo	uls	ΤP	AS	TO	ST	Bk	ocks		Shooti	ng By P	eriod
NO.	Name		Min	M-A	M-A	M-A	on		TOT	PF	FD	IP	AS	10	51	85	DA	+/-	1st FG%	8-16	50.
1	Alyza Winstor			4-9	0.2	6-8	1	2	3	1	4	14	0	4	1	0	0	4	3PT%	2-9	22.
			21:17	2-5	0.2	1-2	1	4	5	3	1	5	2	3	0	0	1	8	FT%	0-0	
4	Tishara Morel		27:43	4-10	1-3	3-4	0	5	5	4	5	12	0	2	1	0	1	5	2 <sup>nd</sup> FG%	6-15	40.
	Sha Carter	G		6-12	2-4	2-2	2	1	3	2	6	16	6	2	1	0	1	3	3PT%	4-8	50.
	Emma List	G		0.0	0.0	0-0	0	1	1	5	1	0	1	2	0	0	0	3	FT%	3-4	7
	Kaela Webb		23:53	4-9	2-7	3-3	0	4	4	3	2	13	2	2	0	0	-1	4	3rd FG%	5-13	38.
	Maddie Anten	ucci	13:55	1-4	1-3	0-0	1	1	2	0	0	3	2	0	1	1	0	3	3PT%	2-6	33.
	Uju Ezeudu		04:49	0.2	0-1	0-0	0	0	0	0	0	0	0	0	0	0	1	-8	FT%	2-3	66.
	Brylee Bartrar		11:07	2-3	2.2	0-0	1	2	3	0	0	6	2	1	0	0	1	1	4th FG%	4-11	36.
	Kierra Adams		13:01	0-1	0-1	0-0	0	0	0	2	1	0	1	1	0	2	0	7	3PT%	0-2	0.
Tear							1	2	3			0		2					FT%	10-12	83.
Tota	ıls			23-55	8-25	15-19	7	22	29	20	20	69	16	19	4	3	6	6	GM FG%	23-55	41.
													Te	echn	ical	Fou	ls::N	ONE	3PT%	8-25	32
																			Dead	Ball Rebi	punds
Centu	acky - 63		Re	cord: 7-	4 3P	FT	Re	bou	nds	Fo	uls	wo.		**	ov	Bk	ocks			ng By P	
	ucky - 63 Name		Min			FT M-A		DR	тот	PF	FD	ΤP	AS	то	ST	8	BA	+/-		ng By P	eriod
NO.	Name Nyah Leverett		Min 33:27	FG M-A 3-3	3P M-A 0-0	M-A 0-0	on 4	DR 4	TOT 8	2	FD 1	6	0	2	0	2	DA 0	-9	Shooti 1 <sup>st</sup> FG% 3PT%	ng By P 5-12 0-2	eriod 41.
NO. 21 1	Name Nyah Leverett Robyn Benton	1 G	Min 33:27 35:19	FG M-A 3-3 4-18	3P M-A 0-0 1-7	M-A 0-0 9-9	0R	DR 4 3	8 3	2 1	FD 1 7	6 18	0	2 2	0 2	2	0 1	.9 .6	Shooti 1 <sup>st</sup> FG% 3PT% FT%	ng By P 5-12 0-2 2-2	41. 0. 10
NO. 21 1 5	Name Nyah Leverett Robyn Benton Blair Green	ı G	Min 33:27 35:19 30:09	FG M-A 3-3 4-18 4-15	3P M-A 0-0 1-7 1-4	M-A 0-0 9-9 0-0	0 4 0 2	9 4 3 2	8 3 4	2 1 2	1 7 1	6 18 9	0 1 0	2 2 2	0 2 0	2 1 0	0 1 2	o é é	Shooti 1 <sup>st</sup> FG% 3PT% FT% 2 <sup>nd</sup> FG%	ng By P 5-12 0-2 2-2 5-11	41. 0. 10 45.
NO. 21 1 5	Name Nyah Leverett Robyn Benton Blair Green Jada Walker	i G	Min 33:27 35:19 30:09 33:57	FG M-A 3-3 4-18 4-15 3-7	3P M-A 0-0 1-7 1-4 0-0	M-A 0-0 9-9 0-0 8-10	0 2 0	9 4 3 2 5	8 3 4 5	2 1 2 5	1 7 1 6	6 18 9 14	0 1 0 2	2 2 6	0 2 0 0	2 1 0 0	0 1 2 0	9 6 6 7	Shooti 1 <sup>st</sup> FG% 3PT% FT% 2 <sup>nd</sup> FG% 3PT%	ng By P 5-12 0-2 2-2 5-11 0-4	41. 0. 10 45.
NO. 21 1 5 11 22	Name Nyah Leverett Robyn Bentor Blair Green Jada Walker Maddie Scher	i G	Min 33:27 35:19 30:09 33:57 36:33	FG M-A 3-3 4-18 4-15 3-7 1-10	3P M-A 0-0 1-7 1-4 0-0 0-3	M-A 0-0 9-9 0-0 8-10 4-4	0R 4 0 2 0 4	9 4 3 2 5 5 5	8 3 4 5 9	2 1 2 5	1 7 1 6 3	6 18 9 14 6	0 1 0 2 2	2 2 6 3	0 2 0 0 3	2 1 0 0 2	0 1 2 0	9 6 6 7 3	Shooti 1 <sup>st</sup> FG% 3PT% FT% 2nd FG% 3PT% FT%	ng By Po 5-12 0-2 2-2 5-11 0-4 9-11	41. 0. 10 45. 0. 81.
NO. 21 1 5 11 22 34	Name Nyah Leverett Robyn Bentor Blair Green Jada Walker Maddie Scher Emma King	G G T	Min 33:27 35:19 30:09 33:57 36:33 03:22	FG M-A 3-3 4-18 4-15 3-7 1-10 0-1	3P M-A 0-0 1-7 1-4 0-0 0-3 0-0	0-0 9-9 0-0 8-10 4-4 0-0	0 4 0 4 0	DR 4 3 2 5 5 0	8 3 4 5 9	2 1 2 5 1 0	7 1 6 3 0	6 18 9 14 6 0	0 1 0 2 2	2 2 2 6 3	0 2 0 0 3 0	2 1 0 0 2	8A 0 1 2 0 0	966730	Shooti 1 <sup>st</sup> FG% 3PT% FT% 2 <sup>nd</sup> FG% 3PT% FT% 3 <sup>rd</sup> FG%	ng By Po 5-12 0-2 2-2 5-11 0-4 9-11 5-17	41. 0. 10 45. 0. 81.
NO. 21 1 5 11 22 34 3	Name Nyah Leverett Robyn Bentor Blair Green Jada Walker Maddie Scher Emma King Kennedy Cam	n G G T G	Min 33:27 35:19 30:09 33:57 36:33 03:22 13:30	FG M-A 3-3 4-18 4-15 3-7 1-10 0-1 3-3	3P 8-A 0-0 1-7 1-4 0-0 0-3 0-0 0-0	M-A 0-0 9-9 0-0 8-10 4-4 0-0 0-0	0R 4 0 2 0 4 0 0	DR 4 3 2 5 5 0 1	8 3 4 5 9 0	2 1 2 5 1 0 4	7 1 7 1 6 3 0	6 18 9 14 6 0 6	0 1 0 2 2 1 1	2 2 2 6 3 1	0 2 0 0 3 0 1	2 1 0 0 2 0	0 1 2 0 0 0 0 0 0	9667304	Shooti 1 <sup>st</sup> FG% 3PT% FT% 2nd FG% 3PT% FT% 3rd FG% 3PT%	ng By P 5-12 0-2 2-2 5-11 0-4 9-11 5-17 2-4	41. 0. 10 45. 0. 81. 29.
NO. 21 1 5 11 22 34 3 25	Name Nyah Leverett Robyn Bentor Blair Green Jada Walker Maddie Scher Emma King Kennedy Carr Adebola Adey	n G G T G	Min 33:27 35:19 30:09 33:57 36:33 03:22 13:30 11:16	FG M-A 3-3 4-18 4-15 3-7 1-10 0-1 3-3 1-1	3P M-A 0-0 1-7 1-4 0-0 0-3 0-0 0-0	M-A 0-0 9-9 0-0 8-10 4-4 0-0 0-0 2-2	0R 4 0 2 0 4 0 1	DR 4 3 2 5 5 0 1 3	8 3 4 5 9 0 1	2 1 2 5 1 0 4	7 1 6 3 0 1	6 18 9 14 6 0 6 4	0 1 0 2 2 1 1	2 2 2 6 3 1 0	0 2 0 0 3 0 1	2 1 0 0 2 0 1	0 1 2 0 0 0 0 0 0 0	96673043	Shooti 1st FG% 3PT% FT% 2nd FG% 3PT% FT% 3rd FG% 3PT% FT%	ng By Pi 5-12 0-2 2-2 5-11 0-4 9-11 5-17 2-4 6-6	41. 0. 10 45. 0. 81. 29. 50.
NO. 21 1 5 11 22 34 3 25 13	Name Nyah Leverett Robyn Benton Blair Green Jada Walker Maddie Scher Emma King Kennedy Cam Adebola Adey Ajae Petty	n G G T G	Min 33:27 35:19 30:09 33:57 36:33 03:22 13:30	FG M-A 3-3 4-18 4-15 3-7 1-10 0-1 3-3	3P 8-A 0-0 1-7 1-4 0-0 0-3 0-0 0-0	M-A 0-0 9-9 0-0 8-10 4-4 0-0 0-0	0R 4 0 2 0 4 0 0 1	DR 4 3 2 5 5 0 1 3 1	8 3 4 5 9 0 1 4	2 1 2 5 1 0 4	7 1 7 1 6 3 0	6 18 9 14 6 0 6 4 0	0 1 0 2 2 1 1	2 2 2 6 3 1 0 1 2	0 2 0 0 3 0 1	2 1 0 0 2 0	0 1 2 0 0 0 0 0 0	9667304	Shooti 1 <sup>st</sup> FG% 3PT% FT% 2nd FG% 3PT% FT% 3rd FG% 3PT%	ng By P 5-12 0-2 2-2 5-11 0-4 9-11 5-17 2-4	41. 0. 10 45. 0. 81. 29. 50.
NO. 21 1 5 11 22 34 3 25 13 Tear	Name Nyah Leverett Robyn Benton Blair Green Jada Walker Maddie Scher Emma King Kennedy Cam Adebola Adey Ajae Petry	n G G T G	Min 33:27 35:19 30:09 33:57 36:33 03:22 13:30 11:16	FG M-A 3-3 4-18 4-15 3-7 1-10 0-1 3-3 1-1 0-0	3P N-A 0-0 1-7 1-4 0-0 0-3 0-0 0-0 0-0 0-0	MA 0-0 9-9 0-0 8-10 4-4 0-0 0-0 2-2 0-0	0R 4 0 2 0 4 0 1 0	9 4 3 2 5 5 0 1 3 1 1	TOT 8 3 4 5 9 0 1 4 1 3	PF 2 1 2 5 1 0 4 4 1	7 1 6 3 0 1 1 0	6 18 9 14 6 0 6 4 0	0 1 0 2 2 1 1 0 0	2 2 6 3 1 0 1 2	0 2 0 0 3 0 1 0 0	2 1 0 0 2 0 1 0	0 1 2 0 0 0 0 0	9 6 6 7 3 0 4 3 2	Shooti 1st FG% 3PT% FT% 2nd FG% 3PT% FT% 3rd FG% 3PT% FT%	ng By Pi 5-12 0-2 2-2 5-11 0-4 9-11 5-17 2-4 6-6	41. 0. 10 45. 0. 81. 29. 50. 10
NO. 21 1 5 11 22 34 3 25 13	Name Nyah Leverett Robyn Benton Blair Green Jada Walker Maddie Scher Emma King Kennedy Cam Adebola Adey Ajae Petry	n G G T G	Min 33:27 35:19 30:09 33:57 36:33 03:22 13:30 11:16	FG M-A 3-3 4-18 4-15 3-7 1-10 0-1 3-3 1-1	3P M-A 0-0 1-7 1-4 0-0 0-3 0-0 0-0	M-A 0-0 9-9 0-0 8-10 4-4 0-0 0-0 2-2	0R 4 0 2 0 4 0 1 0	DR 4 3 2 5 5 0 1 3 1	8 3 4 5 9 0 1 4	2 1 2 5 1 0 4	7 1 6 3 0 1 1 0	6 18 9 14 6 0 6 4 0	0 1 0 2 2 1 1	2 2 2 6 3 1 0 1 2	0 2 0 0 3 0 1	2 1 0 0 2 0 1	0 1 2 0 0 0 0 0 0 0	96673043	Shooti 1st FG% 3PT% 2nd FG% 3PT% FT% 3rd FG% 3PT% FT% 4th FG% 3PT% FT%	ng By Pr 5-12 0-2 2-2 5-11 0-4 9-11 5-17 2-4 6-6 4-18 0-4 6-6	41. 0. 10 45. 0. 81. 29. 50. 10 22. 0.
NO. 21 1 5 11 22 34 3 25 13 Tear	Name Nyah Leverett Robyn Benton Blair Green Jada Walker Maddie Scher Emma King Kennedy Cam Adebola Adey Ajae Petry	n G G T G	Min 33:27 35:19 30:09 33:57 36:33 03:22 13:30 11:16	FG M-A 3-3 4-18 4-15 3-7 1-10 0-1 3-3 1-1 0-0	3P N-A 0-0 1-7 1-4 0-0 0-3 0-0 0-0 0-0 0-0	MA 0-0 9-9 0-0 8-10 4-4 0-0 0-0 2-2 0-0	0R 4 0 2 0 4 0 1 0	9 4 3 2 5 5 0 1 3 1 1	TOT 8 3 4 5 9 0 1 4 1 3	PF 2 1 2 5 1 0 4 4 1	7 1 6 3 0 1 1 0	6 18 9 14 6 0 6 4 0	0 1 0 2 2 1 1 0 0	2 2 2 6 3 1 0 1 2 1	0 2 0 0 3 0 1 0 0	2 1 0 0 2 0 0 1 0	0 1 2 0 0 0 0 0	9 6 6 7 3 0 4 3 2	Shooti 1st FG% 3PT% FG% 2nd FG% 3PT% FT% 3PT% FT% 4st FG% 3PT% FT% 4st FG% 3PT% FT% 4st FG% 3PT% FT%	ng By Pr 5-12 0-2 2-2 5-11 0-4 9-11 5-17 2-4 6-6 4-18 0-4 6-6 19-58	41. 0. 10 45. 0. 81. 29. 50. 10 22. 0.
NO. 21 1 5 11 22 34 3 25 13 Tear	Name Nyah Leverett Robyn Benton Blair Green Jada Walker Maddie Scher Emma King Kennedy Cam Adebola Adey Ajae Petry	n G G T G	Min 33:27 35:19 30:09 33:57 36:33 03:22 13:30 11:16	FG M-A 3-3 4-18 4-15 3-7 1-10 0-1 3-3 1-1 0-0	3P N-A 0-0 1-7 1-4 0-0 0-3 0-0 0-0 0-0 0-0	M-A 0-0 9-9 0-0 8-10 4-4 0-0 0-0 2-2 0-0	0R 4 0 2 0 4 0 1 0	9 4 3 2 5 5 0 1 3 1 1	TOT 8 3 4 5 9 0 1 4 1 3	PF 2 1 2 5 1 0 4 4 1	7 1 6 3 0 1 1 0	6 18 9 14 6 0 6 4 0	0 1 0 2 2 1 1 0 0	2 2 2 6 3 1 0 1 2 1	0 2 0 0 3 0 1 0 0	2 1 0 0 2 0 0 1 0	0 1 2 0 0 0 0 0 0	9 6 6 7 3 0 4 3 2	Shooti 1st FG% 3PT% 2nd FG% 3PT% FT% 3rd FG% 3PT% FT% 4th FG% 3PT% FC% GM FG% 3PT%	ng By P 5-12 0-2 2-2 5-11 0-4 9-11 5-17 2-4 6-6 4-18 0-4 6-6 19-58 2-14	41. 0. 10 45. 0. 81. 29. 10 22. 0. 10 32. 14.
NO. 21 1 5 11 22 34 3 25 13 Tear	Name Nyah Leverett Robyn Benton Blair Green Jada Walker Maddie Scher Emma King Kennedy Cam Adebola Adey Ajae Petry	n G G T G	Min 33:27 35:19 30:09 33:57 36:33 03:22 13:30 11:16	FG M-A 3-3 4-18 4-15 3-7 1-10 0-1 3-3 1-1 0-0	3P N-A 0-0 1-7 1-4 0-0 0-3 0-0 0-0 0-0 0-0	M-A 0-0 9-9 0-0 8-10 4-4 0-0 0-0 2-2 0-0	0R 4 0 2 0 4 0 1 0	9 4 3 2 5 5 0 1 3 1 1	TOT 8 3 4 5 9 0 1 4 1 3	PF 2 1 2 5 1 0 4 4 1	7 1 6 3 0 1 1 0	6 18 9 14 6 0 6 4 0	0 1 0 2 2 1 1 0 0	2 2 2 6 3 1 0 1 2 1	0 2 0 0 3 0 1 0 0	2 1 0 0 2 0 0 1 0	0 1 2 0 0 0 0 0 0	9 6 6 7 3 0 4 3 2	Shooti 1st FG% 3PT% FT% 2nd FG% 3PT% FT% 3rd FG% 3PT% FT% 4st FG% 3PT% FT% GM FG% 3PT% 5PT% 5PT% 5PT% 5PT% 5PT% 5PT% 5PT% 5	ng By Pr 5-12 0-2 2-2 5-11 0-4 9-11 5-17 2-4 6-8 4-18 0-4 6-8 19-58 2-14 23-25	41. 0. 10 45. 0. 81. 29. 50. 10 32. 14. 92.
NO. 21 1 5 11 22 34 3 25 13 Tear	Name Nyah Leverett Robyn Benton Blair Green Jada Walker Maddie Scher Emma King Kennedy Cam Adebola Adey Ajae Petry	n G G G T G nbridge reyre	Min 33:27 35:19 30:09 33:57 36:33 03:22 13:30 11:16 02:27	FG M-A 3-3 4-18 4-15 3-7 1-10 0-1 3-3 1-1 0-0	3P N-A 0-0 1-7 1-4 0-0 0-3 0-0 0-0 0-0 0-0	M-A 0-0 9-9 0-0 8-10 4-4 0-0 0-0 2-2 0-0	0R 4 0 2 0 4 0 1 0	9 4 3 2 5 5 0 1 3 1 1	TOT 8 3 4 5 9 0 1 4 1 3	PF 2 1 2 5 1 0 4 4 1	7 1 6 3 0 1 1 0	6 18 9 14 6 0 6 4 0	0 1 0 2 2 1 1 0 0	2 2 2 6 3 1 0 1 2 1	0 2 0 0 3 0 1 0 0	2 1 0 0 2 0 0 1 0	0 1 2 0 0 0 0 0 0	9 6 6 7 3 0 4 3 2	Shooti 1st FG% 3PT% FT% 2nd FG% 3PT% FT% 3rd FG% 3PT% FT% 4st FG% 3PT% FT% GM FG% 3PT% 5PT% 5PT% 5PT% 5PT% 5PT% 5PT% 5PT% 5	ng By P 5-12 0-2 2-2 5-11 0-4 9-11 5-17 2-4 6-6 4-18 0-4 6-6 19-58 2-14	41. 0. 10 45. 0. 81. 29. 50. 10 32. 14. 92.
NO. 21 1 5 11 22 34 3 25 13 Tear	Name Nyah Leverett Robyn Bentor Blair Green Jada Walker Maddle Scher Emma King Kennedy Cam Adebola Adey Ajae Petty n	n G G G T G nbridge reyre	Min 33:27 35:19 30:09 33:57 36:33 03:22 13:30 11:16 02:27	FG M-A 3-3 4-18 4-15 3-7 1-10 0-1 3-3 1-1 0-0	3P N-A 0-0 1-7 1-4 0-0 0-3 0-0 0-0 0-0 0-0	MA 0-0 9-9 0-0 8-10 4-4 0-0 0-0 2-2 0-0	OR 4 0 2 0 4 0 0 1 0 2 13	9 4 3 2 5 5 0 1 3 1 1	8 3 4 5 9 0 1 4 1 3 38	2 1 2 5 1 0 4 4 1	1 7 1 6 3 0 1 1 0 20	6 18 9 14 6 0 6 4 0 63	0 1 0 2 2 1 1 0 0	2 2 2 6 3 1 0 1 2 2 2 0 chn	0 2 0 0 3 0 1 0 0	2 1 0 0 2 0 1 0 1 0	0 1 2 0 0 0 0 0 0 0 0 0	9 6 6 7 3 0 4 3 2	Shooti 1st FG% 3PT% FT% 2nd FG% 3PT% FT% 3rd FG% 3PT% FT% 4st FG% 3PT% FT% GM FG% 3PT% 5PT% 5PT% 5PT% 5PT% 5PT% 5PT% 5PT% 5	ng By Pr 5-12 0-2 2-2 5-11 0-4 9-11 5-17 2-4 6-8 4-18 0-4 6-8 19-58 2-14 23-25	41. 0. 10 45. 0. 81. 29. 50. 10 32. 14. 92.
NO. 21 1 5 11 22 34 3 25 13 Tear Tota	Name Nyah Leverett Robyn Bertor Blair Green Jada Walker Maddie Scher Emma King Kennedy Cam Adebola Adey Ajae Petty Tils Ils	FGCU	Min 33:27 35:19 30:09 33:57 36:33 03:22 13:30 11:16 02:27	FG M-A 3-3 4-18 4-15 3-7 1-10 0-1 3-3 1-1 0-0	3P M-A 0-0 1-7 1-4 0-0 0-3 0-0 0-0 0-0 0-0 0-0	M-A 0-0 9-9 0-0 8-10 4-4 0-0 0-0 2-2 0-0	OR 4 0 2 0 4 0 0 1 0 2 13	DR 4 3 2 5 5 0 1 3 1 1 25	8 3 4 5 9 0 1 1 4 1 3 38	2 1 2 5 1 0 4 4 1	1 7 1 6 3 0 1 1 0 20	6 18 9 14 6 0 6 4 0 63	0 1 0 2 2 1 1 0 0	2 2 2 6 3 1 0 1 2 2 2 0 chn	0 2 0 0 3 0 1 0 0 0 ical	2 1 0 0 2 0 0 1 0 6 Fou	0 1 2 0 0 0 0 0 0 0 0 0	9 6 6 7 3 0 4 3 2	Shooti 1st FG% 3PT% FT% 2nd FG% 3PT% FT% 3rd FG% 3PT% FT% 4st FG% 3PT% FT% GM FG% 3PT% 5PT% 5PT% 5PT% 5PT% 5PT% 5PT% 5PT% 5	ng By Pr 5-12 0-2 2-2 5-11 0-4 9-11 5-17 2-4 6-8 4-18 0-4 6-8 19-58 2-14 23-25	41. 0. 10 45. 0. 81. 29. 50. 10 32. 14. 92.
NO. 21 1 5 11 22 34 3 25 13 Tear Tota	Name Nyah Leverett Robyn Benton Blodyn Benton Blada Walker Maddie Scher Emma King Kennedy Carr Adebola Adey n iss	G G G G G G G G G G G G G G G G G G G	Min 33:27 35:19 30:09 33:57 36:33 03:22 13:30 11:16 02:27	FG M-A 3-3 4-18 4-15 3-7 1-10 0-1 3-3 1-1 0-0 19-58	3P M-A 0-0 1-7 1-4 0-0 0-3 0-0 0-0 0-0 0-0 0-0 0-0	M-A 0-0 9-9 0-0 8-10 4-4 0-0 0-0 2-2 0-0 23-25	OR 4 0 2 0 4 0 0 1 0 2 13	9 PGC 32 30	8 3 4 5 9 0 1 1 4 1 3 38	2 1 2 5 1 0 4 4 1 20	1 7 1 6 3 0 1 1 0 20 P	6 18 9 14 6 0 6 4 0 0 63	0 1 0 2 2 1 1 0 0 7 Te	2 2 2 6 3 1 0 1 2 2 2 2 0 6 3 7	0 2 0 0 3 0 1 0 0 0 6 ical	2 1 0 0 2 0 0 1 0 Fou	8A 0 1 2 0 0 0 0 0 0 0 0 1 s::Ni	9 6 6 7 3 0 4 3 2	Shooti 1st FG% 3PT% FT% 2nd FG% 3PT% FT% 3rd FG% 3PT% FT% 4st FG% 3PT% FT% GM FG% 3PT% 5PT% 5PT% 5PT% 5PT% 5PT% 5PT% 5PT% 5	ng By Pr 5-12 0-2 2-2 5-11 0-4 9-11 5-17 2-4 6-8 4-18 0-4 6-8 19-58 2-14 23-25	41. 0. 10 45. 0. 81. 29. 50. 10 32. 14. 92.
NO. 21 1 5 11 22 34 3 25 13 Tear Tota	Name Nyah Leverett Robyn Benton Bair Green Jada Walker Maddie Scher Emma King Kennedy Carr Adebbia Adey Ajao Petty n Is  serial Scher Sche	FGCU 11 (2 <sup>nd</sup> 6:27) 8(1 <sup>nd</sup> 8:19) 2	Min 33:27 35:19 30:09 33:57 36:33 03:22 13:30 11:16 02:27	FG M-A 3-3 4-18 4-15 3-7 1-10 0-1 3-3 1-1 0-0 19-58	3P M-A 0-0 1-7 1-4 0-0 0-3 0-0 0-0 0-0 0-0 0-0 2-14	M-A 0-0 9-9 0-0 8-10 4-4 0-0 0-0 2-2 0-0 23-25	OR 4 0 2 0 4 0 0 1 0 2 13	98 4 3 2 5 5 5 0 1 3 1 1 25 FGC 32 30 6	8 3 4 4 5 9 0 1 1 4 1 3 3 38	2 1 2 5 1 0 4 4 1 1 20 K 4 8 8	1 7 1 6 3 0 1 1 0 20 P	6 18 9 14 6 0 6 4 0 63	0 1 0 2 2 1 1 0 0	2 2 2 6 3 1 0 1 2 1 20 echn	0 2 0 0 3 0 1 0 0 0 6 ical	2 1 0 0 2 0 0 1 0 6 Fou	0 1 2 0 0 0 0 0 0 0 0 1 s::Ni	9 6 6 7 3 0 4 3 2	Shooti 1st FG% 3PT% FT% 2nd FG% 3PT% FT% 3rd FG% 3PT% FT% 4st FG% 3PT% FT% GM FG% 3PT% 5PT% 5PT% 5PT% 5PT% 5PT% 5PT% 5PT% 5	ng By Pr 5-12 0-2 2-2 5-11 0-4 9-11 5-17 2-4 6-8 4-18 0-4 6-8 19-58 2-14 23-25	41. 0. 10 45. 0. 81. 29. 50. 10 32. 14. 92.
NO. 21 1 5 11 22 34 3 25 13 Tear Tota Begg	Name Nyah Leverett Robyn Benton Blodyn Benton Blada Walker Maddie Scher Emma King Kennedy Carr Adebola Adey n iss	G G G G G G G G G G G G G G G G G G G	Min 33:27 35:19 30:09 33:57 36:33 03:22 13:30 11:16 02:27	FG M-A 3-3 4-18 4-15 3-7 1-10 0-1 3-3 1-1 0-0 19-58	3P M-A 0-0 1-7 1-4 0-0 0-3 0-0 0-0 0-0 0-0 0-0 0-0	M-A 0-0 9-9 0-0 8-10 4-4 0-0 0-0 2-2 0-0 23-25	OR 4 0 2 0 4 0 0 1 0 2 13	9 PGC 32 30	8 3 4 5 9 0 1 1 4 1 3 38	2 1 2 5 1 0 4 4 1 1 20	7 1 6 3 0 1 1 0 20 FG	6 18 9 14 6 0 6 4 0 0 63	0 1 0 2 2 1 1 0 0 7 Te	2 2 2 6 3 1 0 1 2 2 2 2 0 6 3 7	0 2 0 0 3 0 1 0 0 0 6 ical od \$3rd	2 1 0 0 2 0 0 1 0 Fou	8A 0 1 2 0 0 0 0 0 0 0 0 1 s::Ni	9 6 6 7 3 0 4 3 2	Shooti 1st FG% 3PT% FT% 2nd FG% 3PT% FT% 3rd FG% 3PT% FT% 4st FG% 3PT% FT% GM FG% 3PT% 5PT% 5PT% 5PT% 5PT% 5PT% 5PT% 5PT% 5	ng By Pr 5-12 0-2 2-2 5-11 0-4 9-11 5-17 2-4 6-8 4-18 0-4 6-8 19-58 2-14 23-25	41. 0. 10 45. 0. 81. 29. 50. 10 32. 14. 92.

12 KENTUCKY 95, OHIO 86 - FINAL

Dec. 21, 2022 • Lexington, Ky. (Memorial Coliseum)

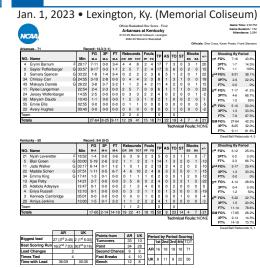


	OU	UK	Points from	OU	UK			bv P			- de
Biggest lead	6 (1 <sup>st</sup> 2:40)	12 (4 <sup>th</sup> 7:18)	Turnovers	9	25			2nd			
Best Scoring Run	6(1 <sup>st</sup> 8:27)	8(2 <sup>nd</sup> 3:34)	Paint	44	42	_	_		_	_	
Lead Changes		8	Second Chance	2	23	ΟU	16	17	24	29	86
Times Tied		3	Fast Breaks	4	5	UK	47		29	33	95
Time with Lead	09:43	26:22	Bench	27	39	UK	17	16	29	33	95

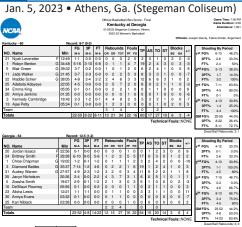
13 MISSOURI 74, KENTUCKY 71 - FINAL

	Dec. 29, 2		) _	۷,			Ke	Basic ntuc 922 M 922-23	etball ky a	Box i	core SSO Colu	- Fin		).	(	IV			c Brian Hall T	Game Ti Game Di Atten	me: 0:00 PM iration: 2:00 fance: 3,256
entu	cky - 71		Res	cord: 8-	-5 (0-1)																
NO.	Name	1	Min	FG M-A	3P M-A	FT M-A		bour		Fot		TP.	AS.	го	ST	Blo	cks DA	+/-	Shoo	Fing By P 7-16	ariod 43.8%
21	Nyah Leveretter	F 1	18:08	1-4	0-0	0-0	6	1	7	0	3 :	2	0	1	1	1	0	-5	3PT%	2-6	33.3%
1	Robyn Benton	G 2	28:46	5-14	2-7	10-11	1	0	1	3	6 2	22	0	1	6	2	3	7	FT%	3-3	100%
5			32:46	5-10	3-6	0-0	2	1	3	2	0 1	13	2	0	1	0	0	12	2 <sup>nd</sup> FG%	3-14	21.4%
			34:51	5-13	3-5	2-2	0	3	3	3	4 1	15	6	5	0	0	2	3	3PT%	1-5	20.0%
22	Maddle Scherr	GЗ	39:07	4-8	2-5	1-2	1	4	5	3		11	3	2	2	0	0	-1	FT%	4.4	100%
25	Adebola Adeyeye	2	21:23	1-1	0-0	0-0	1	1	2	3	0 :	2	1	0	2	2	0	1	and FG%	9-19	47.4%
	Kennedy Cambridge		02:26	0-1	0-1	0-0	0	0	0	1		0		0	0	0	0	-1	3PT%	4-8	50.0%
	Ajae Petty		05:27	0-0	0.0	0-0	0	0	0	0			0	2	0	0	0	-7	FT%	0.0	0%
34	Emma King	1	13:23	3-6	0-1	0-0	0	2	2	1	1	6	0	2	0	0	0	-18	ath FG%	5.11	45 5%
4	Eniya Russell		02:48	0-2	0-1	0-0	0	0	0	2			0	0	0	0	0	-3	39T%		42.9%
20	Amiya Jenkins	0	00:55	0-1	0-0	0-0	0	0	0	0	0	0	0	0	0	0	0	-3	FT%	6-8	75%
ean	1		•				3	1	4		,	0		1					OM FOS	24.60	40.0%
			-	24-60	10-26	13-15	14	13	27	18	16 7	71	13	14	12	5	5				
otal																		-3	3PT%	10-26	38.5%
Total	s			24-00	10-20		1	-		10								-3 <sup>1</sup> 7:04	FT%	13-15	86.7%
	uri - 74		,	cord: 1	2-2 (1-0)						Ter					ento	n 2 <sup>rı</sup>		FT% Dea	13-15 d Ball Reb	86.7% ounds: 1, 0
isso	uri - 74	T	Res	cord: 1	2-2 (1-0 3P	FT	Ret	boun	ıds	Fou	Ter	chn	ical	Fou			n 2 <sup>n</sup>		FT% Dea	13-15 I Ball Reb ling By P	86.7% ounds: 1, 0 arlied
isso	uri - 74 Name		Res	FG M-A	2-2 (1-0 3P M-A	FT M-A	Ret	boun	ids TOT	Fou	Ter	chn	ical	Fou	Is:B	Blo	n 2 <sup>m</sup> cks	<sup>1</sup> 7:04	PT% Dea Shoo	13-15 I Ball Reb Sing By P 4-14	86.7% ounds: 1, 0 ariod 28.6%
isso 10. 20	uri -74 Name Sarah Linthacum	FC	Min 07:10	FG M-A	2-2 (1-0 3P M-A 0-0	FT M-A	Ret on 0	boun on 1	nds ror	Fou	Ter	rp /	AS 1	ro 0	ST 0	Blo ss 0	cks BA	±/- -8	Shoo 1 <sup>st</sup> FG% 3PT%	13-15 1 Bull Reb sing By P 4-14 0-3	86.7% ounds: 1, 0 ariod 28.6% 0.0%
10. 20 43	uri - 74 Name Sarah Linthacum Hayloy Frank	F C	Min 07:10 38:05	FG M-A 1-2 6-16	2-2 (1-0) 3P M-A 0-0 2-7	FT M-A 0-0 6-6	Retion 0	boun on 1 0 4	nds nor 0 6	Four	Ter	rP 2	AS T	ro 0 2	ST 0	Blo ss 0	cks BA 0	+/* -8 -2	PT% Dea Shoo 1st FG% SPT% FT%	13-15 I Ball Reb sing By P 4-14 0-3 2-3	86.7% punds: 1, 0 ariod 28.6% 0.0% 66.7%
10. 20 43	Name Sarah Linthacum Hayloy Frank Lauren Hansen	F G	Min 07:10	FG M-A 1-2 6-16 6-13	2-2 (1-0 3P M-A 0-0 2-7 3-7	FT M-A	Ret on 0	boun on 1 0 4	nds ror	Four PF 1 1 3 5	Ter	2 20 18	AS 1	0 2 7	ST 0 1 2	Blo as 0 1	cks BA 0 1	+/* -8 -2 7	Shoo 1st FG% 3PT% FT% 2nd FG%	13-15 d Ball Reb sing By P 4-14 0-3 2-3 7-14	86.7% ounds: 1, 0 ariod 28.6% 0.0% 66.7% 50.0%
10. 20 43 1	uri -74  Name Sarah Linthacum Hayley Frank Lauren Hansen Katlyn Gilbert	F S G S	Min 07:10 38:05 29:40 29:41	FG M-A 1-2 6-16	2-2 (1-0 3P M-A 0-0 2-7 3-7 1-1	FT M-A 0-0 6-6 3-4	Ret on 0 2 1	boun on 1 0 4	1ds 101 0 6	Four PF 1 3 5 1	Ter	2 20 18 7	AS 1	0 2 7 5	ST 0 1 2 4	Blo ss 0 1 0 2	cks BA 0	+/- -8 -2 7	FT% Dea Shoo 1st FG% 3PT% FT% 2nd FG% 3PT%	13-15 d Ball Reb sing By P 4-14 0-3 2-3 7-14 5-9	86.7% sunds: 1, 0 ariod 28.6% 0.0% 66.7% 50.0% 55.6%
10 10 13	Name Sarah Linthacum Hayley Frank Lauren Hansen Katlyn Gilbert Haley Troup	F 3 G 2 G 3	Min 07:10 38:05 29:40	FG B-A 1-2 6-16 6-13 3-5	2-2 (1-0 3P M-A 0-0 2-7 3-7	FT M-A 0-0 6-6 3-4 0-0	Ret on 0 2	0 4 5 2	0 6 6	Four pr 1 1 3 5 1 2	Ter	2 20 18 7	AS 1 1 1 4 6	0 2 7 5 3	ST 0 1 2 4 2	Blo BS 0 1 0 2	0 1 1 1 1	+/* -8 -2 7 -6 13	FT% Dea Shoo 1st FG% 3PT% FT% 2nd FG% 3PT% FT%	13-15 d Ball Reb sing By P 4-14 0-3 2-3 7-14 5-9 10-11	86.7% sunds: 1, 0 ariod 28.6% 0.0% 66.7% 50.0% 55.6% 90.9%
10 10 13 32	Name Sarah Linthacum Hayley Frank Luren Hansen Katlyn Gilbert Haley Troup Jayla Kelly	F 3 G 2 G 3	Min 07:10 38:05 29:40 29:41 31:49 10:20	FG M-A 1-2 6-16 6-13 3-5 2-3	2-2 (1-0 3P M-A 0-0 2-7 3-7 1-1 0-0 0-0	FT M-A 0-0 6-6 3-4 0-0 4-5	Ret on 0 2 1 2 2 1	5 2 3	0 6 6 4	Four 1 3 5 1 2 1	Tes	2 20 18 7 8	AS 1 1 4 6 1	0 2 7 5 3	ST 0 1 2 4 2 0	Blo us 0 1 0 2 0 2	cks BA 0 1	+/- -8 -2 7 -6 13	Shoot strain of the strain of	13-15 d Ball Reb sing By P 4-14 0-3 2-3 7-14 5-9 10-11 9-14	86.7% punds: 1, 0 ariod 28.6% 0.0% 66.7% 50.0% 55.6% 90.9% 64.3%
10 13 32 2	Name Sarah Linthacum Hayley Frank Lauren Hansen Katlyn Gilbert Haley Troup	F 3 G 2 G 2 G 3	Min 07:10 38:05 29:40 29:41 31:49	FG M-A 1-2 6-16 6-13 3-5 2-3 1-2	2-2 (1-0 3P M-A 0-0 2-7 3-7 1-1 0-0	FT M-A 0-0 6-6 3-4 0-0 4-5 0-0	Retion 0 2 1 2 2	0 4 5 2 3 2	0 6 6 4 5 3	Fou pr 1 3 5 1 2 1 1	Tes	2 20 18 7 8 2	AS 1 1 4 6 1 1	0 2 7 5 3 3 2	ST 0 1 2 4 2 0 0	Blo BS 0 1 0 2 0 2	0 1 1 1 0	+/- -8 -2 7 -6 13 0 -13	Shoot 1st FG% SPT% FT% SPT% SPT% SPT% SPT% SPT% SPT% SPT% SP	13-15 1 Ball Reb ling By P 4-14 0-3 2-3 7-14 5-9 10-11 9-14 1-3	86.7% bunds: 1, 0 arlod 28.6% 0.0% 66.7% 50.0% 55.6% 90.9% 64.3% 33.3%
10 13 13 22 24	uri - 74  Name Sarah Linthacum Hayley Frank Lauren Hansen Katlyn Gilbert Haley Troup Jayla Kelly Sara-Ross Smith	F 3 G 2 G 3 G 3	Min 07:10 38:05 29:40 29:41 31:49 10:20 19:07	FG M-A 1-2 6-16 6-13 3-5 2-3 1-2 2-5	2-2 (1-0 3P M-A 0-0 2-7 3-7 1-1 0-0 0-0 0-1	FT M-A 0-0 6-6 3-4 0-0 4-5 0-0 1-4	Ret on 0 2 1 2 2 1 5	0 4 5 2 3 2	0 6 6 4 5 3	Four PF 1 3 5 1 2 1 1 1 1	Ten To Ten	chn 22 20 18 7 8 2 2 5	AS 1 1 4 6 1 1 0	0 2 7 5 3	ST 0 1 2 4 2 0	Blo us 0 1 0 2 0 2	0 1 1 1 0 1	+/- -8 -2 7 -6 13	FT% Dea  Shoo 1st FG% 3PT% FT% 2nd FG% 3PT% FT% 3rd FG% 3PT% FT% 5PT%	13-15 1 Ball Reb Sing By P 4-14 0-3 2-3 7-14 5-9 10-11 9-14 1-3 0-0	86.7% sunds: 1, 0 28.6% 0.0% 66.7% 50.0% 55.6% 90.9% 64.3% 33.3% 0%
10 13 32 2 24 21	uni - 74  Name Sarah Linthacum Hayley Frank Lauren Hansen Katlyn Gilbert Haley Troup Jayla Kelly Sara-Rose Smith Ashtron Judd Avent Kroenke	F 3 G 2 G 3 G 3	Min 07:10 38:05 29:40 29:41 31:49 10:20 19:07 23:27	FG M-A 1-2 6-16 6-13 3-5 2-3 1-2 2-5 3-6	2-2 (1-0 3P M-A 0-0 2-7 3-7 1-1 0-0 0-0 0-1 1-1	FT M-A 0-0 6-6 3-4 0-0 4-5 0-0 1-4 5-6	Ret on 0 2 1 2 2 1 5 2	0 4 5 2 3 2 1	nds TOT 0 6 6 4 5 3 7	Four PF 1 3 5 1 2 1 1 1 1	Ten To 2 2 2 2 2 2 2 2 2 2 2 2 2 2 2 2 2 2	chn 22 20 18 7 8 2 2 5	0 1 1 4 6 1 1 0 2	0 2 7 5 3 3 2 3	ST 0 1 2 4 2 0 0 0 0	Blo 85 0 1 0 2 0 0 0 0 0	0 1 1 1 0 1 0	+/- -8 -2 7 -6 13 0 -13 6	FT% Don Shoo 1st FG% 3PT% FT% 2nd FG% 3PT% FT% 3nd FG% 3PT% FT% 4st FG%	13-15 d Ball Reb sing By P 4-14 0-3 2-3 7-14 5-9 10-11 9-14 1-3 0-0 4-11	86.7% sunds: 1, 0 28.6% 0.0% 68.7% 55.6% 90.9% 64.3% 33.3% 0%
10 13 32 24 21	uri - 74  Name Sarah Linthacum Hayley Frank Lauren Hansen Katlyn Gibert Haley Troup Jaryla Kelly Sara-Rose Smith Ashton Judd Aveni Kroenke 1	F 3 G 2 G 3 G 3	Min 07:10 38:05 29:40 29:41 31:49 10:20 19:07 23:27	FG M-A 1-2 6-16 6-13 3-5 2-3 1-2 2-5 3-6	2-2 (1-0 3P M-A 0-0 2-7 3-7 1-1 0-0 0-0 0-1 1-1 0-0	FT M-A 0-0 6-6 3-4 0-0 4-5 0-0 1-4 5-6	Ret on 0 2 1 2 2 1 5 2 0 4	boun 0 4 5 2 3 2 2 1 2 1	0 6 6 4 5 3 7	Four PF 1 3 5 1 2 1 1 1 1	Tel	2 2 20 18 7 8 2 5 5 12 0	AS 1 1 1 4 6 1 1 0 2	0 2 7 5 3 3 2 3 0	ST 0 1 2 4 2 0 0 0 0	Blo 85 0 1 0 2 0 0 0 0 0	0 1 1 1 0 1 0	+/- -8 -2 7 -6 13 0 -13 6	FT% Dea  Shoo 1st FG% 3PT% FT% 2nd FG% 3PT% FT% 3rd FG% 3PT% FT% 5PT%	13-15 1 Ball Reb Sing By P 4-14 0-3 2-3 7-14 5-9 10-11 9-14 1-3 0-0	88.7% sunds: 1, 0 aried 28.8% 0.0% 68.7% 50.0% 55.6% 90.9% 64.3% 0% 38.4% 50.0%
10 13 32 24 21	uri - 74  Name Sarah Linthacum Hayley Frank Lauren Hansen Katlyn Gibert Haley Troup Jaryla Kelly Sara-Rose Smith Ashton Judd Aveni Kroenke 1	F 3 G 2 G 3 G 3	Min 07:10 38:05 29:40 29:41 31:49 10:20 19:07 23:27	FG M-A 1-2 6-16 6-13 3-5 2-3 1-2 2-5 3-6 0-1	2-2 (1-0 3P M-A 0-0 2-7 3-7 1-1 0-0 0-0 0-1 1-1 0-0	FT M-A 0-0 6-6 3-4 0-0 4-5 0-0 1-4 5-6 0-0	Ret on 0 2 1 2 2 1 5 2 0 4	boun 0 4 5 2 3 2 2 1 2 1	nds rot 0 6 4 5 3 7 3 2	Four pr 1 3 5 1 2 1 1 1 1 1 1	Tel	2 2 20 18 7 8 2 5 5 12 0	0 1 1 4 6 1 1 0 2 1 1 6	Fou 0 2 7 5 3 3 2 3 0	ST 0 1 2 4 2 0 0 0 0 0 9	Blo 85 0 1 0 2 0 0 2 0 0 0	CKS BA 0 1 1 1 1 0 0 0 5	+/- -8 -2 7 -6 13 0 -13 6 18	FT% Dean Shoo 1st FG% 3PT% FT% 2sd FG% 3PT% FT% 3sd FG% 3PT% FT% 4sh FG% 3PT% FT%	13-15 d Bull Rub ling By P 4-14 0-3 2-3 7-14 5-9 10-11 9-14 1-3 0-0 4-11 1-2 7-11	88.7% punds: 1, 0 priod 28.6% 0.0% 68.7% 55.6% 90.9% 64.3% 33.3% 0% 68.6% 63.6% 63.6%
10 13 32 24 21	uri - 74  Name Sarah Linthacum Hayley Frank Lauren Hansen Katlyn Gibert Haley Troup Jaryla Kelly Sara-Rose Smith Ashton Judd Aveni Kroenke 1	F 3 G 2 G 3 G 3	Min 07:10 38:05 29:40 29:41 31:49 10:20 19:07 23:27	FG M-A 1-2 6-16 6-13 3-5 2-3 1-2 2-5 3-6 0-1	2-2 (1-0 3P M-A 0-0 2-7 3-7 1-1 0-0 0-0 0-1 1-1 0-0	FT M-A 0-0 6-6 3-4 0-0 4-5 0-0 1-4 5-6 0-0	Ret on 0 2 1 2 2 1 5 2 0 4	boun 0 4 5 2 3 2 2 1 2 1	nds rot 0 6 4 5 3 7 3 2	Four pr 1 3 5 1 2 1 1 1 1 1 1	Tel	2 2 20 18 7 8 2 5 5 12 0	0 1 1 4 6 1 1 0 2 1 1 6	Fou 0 2 7 5 3 3 2 3 0	ST 0 1 2 4 2 0 0 0 0 0 9	Blo 85 0 1 0 2 0 2 0 0 0	CKS BA 0 1 1 1 1 0 0 0 5	+/- -8 -2 7 -6 13 0 -13 6 18	F1% Den Shoo 1st F0% 3PT% F1% 2nd F0% 3PT% F1% 3rd F0% 3PT% F1% 4st F0% 3PT%	13-15 d Bull Rub ling By P 4-14 0-3 2-3 7-14 5-9 10-11 9-14 1-3 0-0 4-11 1-2 7-11 24-53	88.7% punds: 1, 0
10 13 32 24 21	uri - 74  Name Sarah Linthacum Hayley Frank Lauren Hansen Katlyn Gibert Haley Troup Jaryla Kelly Sara-Rose Smith Ashton Judd Aveni Kroenke 1	F 3 G 2 G 3 G 3	Min 07:10 38:05 29:40 29:41 31:49 10:20 19:07 23:27	FG M-A 1-2 6-16 6-13 3-5 2-3 1-2 2-5 3-6 0-1	2-2 (1-0 3P M-A 0-0 2-7 3-7 1-1 0-0 0-0 0-1 1-1 0-0	FT M-A 0-0 6-6 3-4 0-0 4-5 0-0 1-4 5-6 0-0	Ret on 0 2 1 2 2 1 5 2 0 4	boun 0 4 5 2 3 2 2 1 2 1	nds rot 0 6 4 5 3 7 3 2	Four pr 1 3 5 1 2 1 1 1 1 1 1	Tel	2 2 20 18 7 8 2 5 5 12 0	0 1 1 4 6 1 1 0 2 1 1 6	Fou 0 2 7 5 3 3 2 3 0	ST 0 1 2 4 2 0 0 0 0 0 9	Blo 85 0 1 0 2 0 2 0 0 0	CKS BA 0 1 1 1 1 0 0 0 5	+/- -8 -2 7 -6 13 0 -13 6 18	FT% Den Shoo 1st FG% 3PT% FT% 2nd FG% 3PT% 5PT% 3nd FG% 3PT% FT% 4th FG% 3PT% FT% GM FG%	13-15 d Bull Rub ling By P 4-14 0-3 2-3 7-14 5-9 10-11 9-14 1-3 0-0 4-11 1-2 7-11 24-53	88.7% punds: 1, 0 priod 28.6% 0.0% 68.7% 55.6% 90.9% 64.3% 33.3% 0% 68.6% 63.6% 63.6%
NO. 20 43 1 10 13 32 2 24 21	uri - 74  Name Sarah Linthacum Hayley Frank Lauren Hansen Katlyn Gibert Haley Troup Jaryla Kelly Sara-Rose Smith Ashton Judd Aveni Kroenke 1	F 3 G 2 G 3 G 3	Min 07:10 38:05 29:40 29:41 31:49 10:20 19:07 23:27	FG M-A 1-2 6-16 6-13 3-5 2-3 1-2 2-5 3-6 0-1	2-2 (1-0 3P M-A 0-0 2-7 3-7 1-1 0-0 0-0 0-1 1-1 0-0	FT M-A 0-0 6-6 3-4 0-0 4-5 0-0 1-4 5-6 0-0	Ret on 0 2 1 2 2 1 5 2 0 4	boun 0 4 5 2 3 2 2 1 2 1	nds rot 0 6 4 5 3 7 3 2	Four pr 1 3 5 1 2 1 1 1 1 1 1	Tel	2 2 20 18 7 8 2 5 5 12 0	0 1 1 4 6 1 1 0 2 1 1 6	Fou 0 2 7 5 3 3 2 3 0	ST 0 1 2 4 2 0 0 0 0 0 9	Blo 85 0 1 0 2 0 2 0 0 0	CKS BA 0 1 1 1 1 0 0 0 5	+/- -8 -2 7 -6 13 0 -13 6 18	FT% Den Shoo 1st FG% 3PT% FT% 2nd FG% 3PT% FT% 3nd FG% 3PT% FT% 4st FG% 3PT% FT% 4st FG% 3PT% FT% 5PT% FT% 5PT% FT% 5PT% FT% 5PT% 5PT% 5PT% 5PT% 5PT% 5PT% 5PT%	13-15 d Bull Reb ling By P 4-14 0-3 2-3 7-14 5-9 10-11 9-14 1-3 0-0 4-11 1-2 7-11 24-53 7-17 19-25	88.7% cunds: 1, 0
NO. 20 43 1 10 13 32 2 24 21	uri - 74  Name Sarah Linthacum Hayley Frank Lauren Hansen Katlyn Gibert Haley Troup Jaryla Kelly Sara-Rose Smith Ashton Judd Aveni Kroenke 1	F G 2 G 3 G 3 G 1 1 2 1	Min 07:10 38:05 29:40 29:41 31:49 10:20 19:07 23:27	FG B-A 1-2 6-16 6-13 3-5 2-3 1-2 2-5 3-6 0-1	2-2 (1-0 3P M-A 0-0 2-7 1-1 0-0 0-1 1-1 0-0 7-17	FT MA 0-0 6-6 3-4 0-0 1-4 5-6 0-0 19-25	Ref or 0 2 1 2 2 1 5 2 0 4	boun 0 4 5 2 3 2 2 1 2 1	o 6 6 4 5 3 7 3 2 5 41	Four PF 1 3 5 1 2 1 1 1 1 1 1 1 1 1 1 1 1 1 1 1 1 1	Tel	2 2 20 18 7 8 2 5 5 12 0	0 1 1 4 6 1 1 0 2 1 1 6	Fou 0 2 7 5 3 3 2 3 0	ST 0 1 2 4 2 0 0 0 0 0 9	Blo 85 0 1 0 2 0 2 0 0 0	CKS BA 0 1 1 1 1 0 0 0 5	+/- -8 -2 7 -6 13 0 -13 6 18	FT% Den Shoo 1st FG% 3PT% FT% 2nd FG% 3PT% FT% 3nd FG% 3PT% FT% 4st FG% 3PT% FT% 4st FG% 3PT% FT% 5PT% FT% 5PT% FT% 5PT% FT% 5PT% 5PT% 5PT% 5PT% 5PT% 5PT% 5PT%	13-15 d Bull Reb ling By P 4-14 0-3 2-3 7-14 5-9 10-11 9-14 1-3 0-0 4-11 1-2 7-11 24-53 7-17 19-25	88.7% punds: 1, 0 priod 28.6% 0.0% 68.7% 50.0% 55.6% 90.9% 64.3% 0% 38.4% 50.0% 63.6% 45.5% 41.2%
10 13 32 2 24 21 ean	Name Sarsh Linthacum Hajyley Farak Luzen Harsen Kaslyn Glibert Halyey Troup Jayla Kelly Sara-Roos Smith Asthon-Judd Avoi Knorske 1.	F G Z G Z G Z G Z G Z G Z G Z G Z G Z G	Min 07:10 38:05 29:40 29:41 31:49 10:20 19:07 23:27 10:41	FG M-A 1-2 6-16 6-13 3-5 2-3 1-2 2-5 3-6 0-1	2-2 (1-0 3P M-A 0-0 2-7 3-7 1-1 0-0 0-0 0-1 1-1 0-0	FT M-A 0-0 6-6 3-4 0-0 1-4 5-6 0-0 19-25	Ret on 0 2 1 2 2 1 5 2 0 4	boun 0 4 5 2 3 2 2 1 2 1	nds rot 0 6 4 5 3 7 3 2	Four pr   1 3 5 1 2 1 1 1 1 1 1 1 1 1 1 1 1 1 1 1 1 1	Tes 5 T 0 2 4 2 1 3 3 1 1 0 3 3 8 3 1 3 5 5 1 0 6 7 7 7	2 2 200 18 7 7 8 8 2 5 5 12 0	0 1 1 4 6 1 1 0 2 1 16 Tes	70 0 2 7 5 3 2 3 0 0 25 25	ST 0 1 2 4 2 0 0 0 0 0 9	Blo 85 0 1 0 2 0 0 0 0 5 Foul	cks BA 0 1 1 1 1 0 0 0 0 0 0 0 0 0 0 0 0 0 0	4/- -8 -2 7 -6 13 0 -13 6 18 3 ONE	FT% Den Shoo 1st FG% 3PT% FT% 2nd FG% 3PT% FT% 3nd FG% 3PT% FT% 4st FG% 3PT% FT% 4st FG% 3PT% FT% 5PT% FT% 5PT% FT% 5PT% FT% 5PT% 5PT% 5PT% 5PT% 5PT% 5PT% 5PT%	13-15 d Bull Reb ling By P 4-14 0-3 2-3 7-14 5-9 10-11 9-14 1-3 0-0 4-11 1-2 7-11 24-53 7-17 19-25	88.7% cunds: 1, 0
10 13 32 22 24 21 ean	win - 74  Name Starth Lithboum Starth Lithboum Starth Lithboum Starth Flatte Lauren Harten Kallyn Gilbert Halley Troop Laylay Kallyn Starth Rose Smith Action Lithbour Start Rose Smith Action Hopenice Is  KEN est lead 12 (***2-13)	F 0 2 2 3 3 1 1 2 1 1 1 1 1 1 1 1 1 1 1 1 1	Min 07:10 38:05 29:40 29:41 31:49 10:20 19:07 23:27 10:41	FG MA 1-2 6-16 6-13 3-5 2-3 1-2 2-5 3-6 0-1 24-53	2-2 (1-0 3P M-A 0-0 2-7 1-1 0-0 0-0 0-1 1-1 0-0	FT M-A 0-0 6-6 3-4 0-0 1-4 5-6 0-0 19-25	Ret on 0 2 1 2 2 1 5 2 0 4	5 2 3 2 2 1 2 1 22 KEN	nds TOT 0 6 6 4 5 3 7 3 2 5 41	Four pr   1 3 5 1 2 1 1 1 1 1 1 1 1 1 1 1 1 1 1 1 1 1	Tes T	2 2 2 2 2 3 8 8 2 5 5 12 0 0 7 4	AS 1 0 1 1 4 6 1 1 1 0 2 1 1 6 Test	Four 0 2 7 5 3 3 2 3 0 0 25 chm	ST 0 1 2 4 2 0 0 0 0 0 0 0 0 0 0 0 0 0 0 0 0 0	810 0 1 0 2 0 2 0 0 0 5 Foul	cks BA 0 1 1 1 1 0 0 0 5 5 Sis::N	4/- -8 -2 -7 -6 13 0 -13 6 18 3 ONE	FT% Den Shoo 1st FG% 3PT% FT% 2nd FG% 3PT% FT% 3nd FG% 3PT% FT% 4st FG% 3PT% FT% 4st FG% 3PT% FT% 5PT% FT% 5PT% FT% 5PT% FT% 5PT% 5PT% 5PT% 5PT% 5PT% 5PT% 5PT%	13-15 d Bull Reb ling By P 4-14 0-3 2-3 7-14 5-9 10-11 9-14 1-3 0-0 4-11 1-2 7-11 24-53 7-17 19-25	88.7% cunds: 1, 0
NO. 20 43 1 10 13 32 2 24 21 Team Fotal	wir - 74  Name Sarah Lithacum Hajyle Frank Lauren Harzen Kollyn Cibert Algyle Koll Sara-Rose Smith Aktion Judd Aven Kroenke 1 15  KEN  KEN  KEN  Sooring Run   122 (1*2-13)	F 0 2 2 G 3 1 1 1 2 1 1 1 1 1 1 1 1 1 1 1 1 1 1 1	Min 07:10 38:05 29:40 29:41 31:49 10:20 19:07 23:27 10:41	FG M-A 1-2 6-16 6-13 3-5 2-3 1-2 2-5 3-6 0-1 24-53	2-2 (1-0 3P M-A 0-0 2-7 3-7 1-1 0-0 0-0 0-1 1-1 0-0 7-17	FT M-A 0-0 6-6 3-4 0-0 4-5 6 0-0 119-25	Ref on 0 2 1 2 2 1 5 2 0 4 19	5 2 3 2 2 1 2 1 22 1 36 18	ods tor 0 6 6 4 5 3 7 3 2 5 41	Four PF 1 3 5 1 2 1 1 1 1 1 1 1 1 1 1 1 1 1 1 1 1 1	Tes T	2 2 200 18 7 7 8 8 2 5 5 12 0	0 1 1 4 6 1 1 0 2 1 16 Tes	Four 0 2 7 5 3 3 2 3 0 0 25 chm	ST 0 1 2 4 2 0 0 0 0 0 0 0 0 0 0 0 0 0 0 0 0 0	810 0 1 0 2 0 2 0 0 0 5 Foul	cks BA 0 1 1 1 1 0 0 0 5 5 Sis::N	4/- -8 -2 -7 -6 13 0 -13 6 18 3 ONE	FT% Den Shoo 1st FG% 3PT% FT% 2nd FG% 3PT% FT% 3nd FG% 3PT% FT% 4st FG% 3PT% FT% 4st FG% 3PT% FT% 5PT% FT% 5PT% FT% 5PT% FT% 5PT% 5PT% 5PT% 5PT% 5PT% 5PT% 5PT% 5P	13-15 d Bull Reb ling By P 4-14 0-3 2-3 7-14 5-9 10-11 9-14 1-3 0-0 4-11 1-2 7-11 24-53 7-17 19-25	88.7% cunds: 1, 0
NO. 20 43 1 10 13 32 2 24 21 Fean Fotal 3 3 6 9 8	wiri - 74  Name Start Littheoum Start Littheoum Start Littheoum Start Littheoum Hally France Kallyn Gilbert Hally Troup Julya Kally Sans Rose Smith Action Judd Aven (Younke 1  KEN 12 (***2-13) Sooring Rim 10(***2-13) Changes	F 0 2 2 G 2 G 3 1 1 2 1 1 1 1 1 1 1 1 1 1 1 1 1 1 1 1	Min 07:10 38:05 29:40 29:41 31:49 10:20 19:07 23:27 10:41	FG M-A 1-2 6-16 6-13 3-5 2-3 1-2 2-5 3-6 0-1 24-53	2-2 (1-0 3P M-A 0-0 2-7 3-7 1-1 0-0 0-0 0-1 1-1 0-0 7-17	FT MA 0-0 6-6 3-4 4-5 0-0 1-4 5-6 0-0 19-25	Ref on 0 2 1 2 2 1 5 2 0 4 19	5 2 3 2 2 1 2 1 22 1 36	nds 1007 0 6 6 4 5 3 7 3 2 5 41	Four PF 1 3 5 1 2 1 1 1 1 1 1 1 1 1 1 1 1 1 1 1 1 1	Tes	2 2 2 2 2 3 8 8 2 5 5 12 0 0 7 4	0 1 1 4 6 1 1 0 2 16 Tee	Four 0 2 7 5 3 3 2 3 0 0 0 25 chm	ST 0 1 2 4 2 0 0 0 0 0 0 0 0 0 0 0 0 0 0 0 0 0	Bio	0 1 1 1 0 0 0 5 is::N	17:04 +/- -8 -2 -7 -6 13 0 -13 6 18 3 ONE	FT% Den Shoo 1st FG% 3PT% FT% 2nd FG% 3PT% FT% 3nd FG% 3PT% FT% 4st FG% 3PT% FT% 4st FG% 3PT% FT% 5PT% FT% 5PT% FT% 5PT% FT% 5PT% 5PT% 5PT% 5PT% 5PT% 5PT% 5PT% 5P	13-15 d Bull Reb ling By P 4-14 0-3 2-3 7-14 5-9 10-11 9-14 1-3 0-0 4-11 1-2 7-11 24-53 7-17 19-25	88.7% cunds: 1, 0

14 No. 24/23 ARKANSAS 71, KENTUCKY 50 - FINA
--



15 GEORGIA 64, KENTUCKY 60 - FINAL



16 No. 7/6 LSU 67, KENTUCKY 48 - FINAL

NC	an.						01	al Baskett LSU al 106/23 Rup 2022-23 W	Kei p Aren	ntuci	ky ington				Officia	ala: De	se Kan	tner, Brian Garl	Game Di Atten	me: 2:00 l aration: 2 dance: 3,4 w Overstr
LSU -	67		Rei	ord: 16																
				FG	3P	FT		bounds		uls	TP	AS	то	ST	Blo		+/-		ing By P	
	Name		Min	M-A	M-A	M-A	OR			FD			Ľ.	Ĭ.	85	BA		1 <sup>st</sup> FG%	5-12	41.79
	LaDazhia Williams	F	27:18	2-5	0.0	0-2	1	2 3	3	1	4	0	0	2	0	0	9	3PT%	0-1 7-8	0.09
	Angel Reese	F	36:40	5-14 0-3	0.0	16-17	4	9 13		11	26	3	3	2	3	1	27			
	Jasmine Carson Flauliae Johnson	G	18:02 33:55	0-3 10-18	0-2 2-5	0-0	4	4 8	1 4	0	26	2	1 2	2	0	2	6	2nd FG%	7-16	43.89
		G		0-1					0	2	1	2	6				0	3PT%	0-2	0.0%
	Alexis Morris Kateri Poole	G	15:51	1-4	0-0	1-4	0	1 1	1	2	4	1	2	1	0	0	15	FT%	5.12	09
	Last-Tear Poa		25:08	1-4	0-0	2-2	0	3 3	1	3	4	1	7	0	0	0	22	3rd FG% 3PT%	5-12	41.79
	Sa'Myah Smith		16:02	1-4	0-0	0-0	1	1 2	2	0	2	0	3	0	3	1	5	3PT%	11.14	
Team			10.02	. **	0.0	0.0	5	5 10		J	0	,	1	3	J	ď	3	eth FG%	3.10	78.69
Total				20-50	2-7	25-31	15	30 45		23	67	10	25	10	6	5	19			30.09
rotai	15			20.00	2.1	20/31	10	JU 40	14	23	0/		-			-		3PT% FT%	0-0 7-9	0.09
												Te	echr	ical	Foul	s::N	ONE	GM FG%	20.50	40.09
																				28.69
																		3PT% FT%	2-7 25-31	80.69
																		FT%		80.69
Kentus	cky - 48		Rei	ord: 8-	8 (0-4	)												FT%	25-31	80.69
				FG	3P	FT		oounds	For		TD	24	TO	eт	Blo	oks	*/*	FT% Dear	25-31 I Ball Reb ling By P	80.6% ounds: 4, eriod
NO.	Name		Min	FG M-A	3P	FT M-A	on I	DR TOT	PF	FD		-		ST	85	BA	+/-	FT% Dear Shoot 1st FG%	25-31 Ball Reb ling By P 5-16	80.69 ounds: 4, eriod 31.39
<b>NO</b> .	Name Nyah Leveretter	F	Min 26:50	FG M-A 1-3	3P M-A	FT M-A	on i	оя тот 4 5	pr 4	3	3	0	1	1	0	BA 1	-4	Shoot 1st FG% 3PT%	25-31 I Ball Reb Ing By P 5-16 2-6	80.69 bunds: 4, eriod 31.39 33.39
NO. 21 1	Name Nyah Leveretter Robyn Benton	G	Min 26:50 27:09	FG M-A 1-3 5-14	3P M-A 0-C 1-5	FT M-A 1-3 0-0	OR 1	DR TOT 4 5 1 1	PF 4 2	3 0	3 11	0	1 3	1 1	0	1 2	-4 -29	Shoot 1st FG% 3PT% FT%	25:31 I Ball Reb ling By P 5:16 2:6 0:1	80.69 bunds: 4, eriod 31.39 33.39 09
NO. 21 1 5	Name Nyah Leveretter Robyn Benton Blair Green	G	Min 26:50 27:09 23:24	FG M-A 1-3 5-14 1-4	3P M-3 0-0 1-5 1-4	FT M-A 0 1-3 0 0-0 0 0-0	0 0 0	0R TOT 4 5 1 1 0 0	pr 4 2 2	3 0 4	3 11 3	0 1 0	1 3 1	1 1 0	0 0 2	1 2 0	-4 -29 -12	Shoot 1st FG% 3PT% FT% 2nd FG%	25:31 I Ball Reb ling By P 5:16 2:6 0:1 2:16	80.69 bunds: 4, eriod 31.39 33.39 09 12.59
NO. 21 1 5	Name Nyah Leveretter Robyn Benton Blair Green Jada Walker	G G	Min 26:50 27:09 23:24 28:59	FG M-A 1-3 5-14 1-4 2-10	3P 0-0 1-5 1-4 0-2	FT M-A 0 1-3 0-0 0-0 0-0	0 0 0 0	0R TOT 4 5 1 1 0 0 1 1	4 2 2 4	3 0 4 3	3 11 3 4	0 1 0	1 3 1 3	1 1 0 2	0 0 2 0	1 2 0 1	-4 -29 -12 -8	FT% Dear Shoot 1st FG% 3PT% FT% 2nd FG% 3PT%	25:31 I Ball Reb Ing By P 5:16 2:6 0:1 2:16 1:6	80.69 bunds: 4, eriod 31.39 33.39 09 12.59 16.79
NO. 21 1 5 11 22	Name Nyah Leveretter Robyn Benton Blair Green Jada Walker Maddie Scherr	G	Min 26:50 27:09 23:24 28:59 34:23	FG M-A 1-3 5-14 1-4 2-10 8-15	3P 8-3 0-0 1-5 1-4 0-2 4-6	FT M-A 0 1-3 6 0-0 1 0-0 2 0-0 2 2-2	0 0 0 0 2	08 TOT 4 5 1 1 0 0 1 1 2 4	PF 4 2 2 4 3	3 0 4 3 2	3 11 3 4 22	0 1 0 1 3	1 3 1 3 5	1 1 0 2 2	0 0 2 0 0	1 2 0 1 0	-4 -29 -12 -8 -8	FT% Dear Shoot 1st FG% 3PT% FT% 2nd FG% 3PT% FT%	25-31 Ball Reb ling By P 5-16 2-6 0-1 2-16 1-6 0-0	80.69 punds: 4, eriod 31.39 33.39 09 12.59 16.79 09
NO. 21 1 5 11 22 25	Name Nyah Leveretter Robyn Benton Blair Green Jada Walker Maddie Scherr Adebola Adeyeye	G G G	Min 26:50 27:09 23:24 28:59 34:23 12:54	FG M-A 1-3 5-14 1-4 2-10 8-15 0-0	3P 8-3 0-0 1-5 1-4 0-2 4-6 0-0	FT M-A 0-0 0-0 0-0 0-0 0-0 0-0 0-0 0-0 0-0 0	0 0 0 0 0 2 0 0	0R TOT 4 5 1 1 0 0 1 1 2 4 1 1	4 2 2 4 3 5	3 0 4 3 2	3 11 3 4 22 0	0 1 0 1 3	1 3 1 3 5 1	1 0 2 2 0	0 0 2 0 0 0	1 2 0 1 0 0 0	-4 -29 -12 -8 -8 -15	FT% Dear Shoot 1st FG% 3PT% FT% 2nd FG% 3PT% FT% 3PT% 3PT%	25-31 Ball Reb ing By P 5-16 2-6 0-1 2-16 1-6 0-0 4-11	80.69 punds: 4, eriod 31.39 33.39 09 12.59 16.79 09 36.49
NO. 21 1 5 11 22 25 3	Name Nyah Leveretter Robyn Benton Blair Green Jada Walker Maddie Scherr Adebola Adeyeye Kennedy Cambridge	G G G	Min 26:50 27:09 23:24 28:59 34:23 12:54 17:53	FG M-A 1-3 5-14 1-4 2-10 8-15 0-0 1-2	3P M-J 0-0 1-5 1-4 0-2 4-6 0-0	FT M-A 1-3 1-3 1-3 1-3 1-3 1-3 1-3 1-3 1-3 1-3	0R 1 0 0 0 0 2 0	0R TOT 4 5 1 1 0 0 1 1 2 4 1 1 2 3	4 2 2 4 3 5	3 0 4 3 2 1	3 11 3 4 22 0	0 1 0 1 3 1 2	1 3 1 3 5 1 2	1 1 0 2 2 0 1	0 0 2 0 0 0 0	1 2 0 1 0 0 0 0	-4 -29 -12 -8 -8 -15	FT% Dear Shoot 1st FG% 3PT% FT% 2nd FG% 3PT% FT% 3PT% 3PT% 3PT%	25:31 Ball Reb ing By P 5:16 2:6 0:1 2:16 1:6 0:0 4:11 0:1	80.69 punda: 4, eriod 31.39 33.39 09 12.59 16.79 09 36.49 0.09
NO. 21 1 5 11 22 25 3 13	Name Nyah Leveretter Robyn Benton Blair Green Jada Walker Maddie Scherr Adebola Adeyeye Kennedy Cambridge Ajae Petty	G G G	Min 26:50 27:09 23:24 28:59 34:23 12:54 17:53 16:52	FG M-A 1-3 5-14 1-4 2-10 8-15 0-0 1-2 1-4	3P 8-3 0-0 1-5 1-4 0-2 4-6 0-0 0-0	FT M-A 1-3 1-3 1-3 1-3 1-3 1-3 1-3 1-3 1-3 1-3	0 0 0 0 0 0 0 1 1 1 1	0R TOT 4 5 1 1 0 0 1 1 2 4 1 1 2 3 2 3	4 2 2 4 3 5 2	3 0 4 3 2 1 0	3 11 3 4 22 0 2	0 1 0 1 3 1 2	1 3 1 3 5 1 2 4	1 1 0 2 2 0 1	0 0 2 0 0 0 0 0 3	1 2 0 1 0 0 0 0 2	-4 -29 -12 -8 -8 -15 1	FT% Dear Shoot 1st FG% 3PT% FT% 2nd FG% 3PT% FT% 3rd FG% 3PT% FT% FT%	25:31 I Ball Reb ing By P 5:16 2:8 0:1 2:16 1:6 0:0 4:11 0:1 2:6	80.69 punds: 4, eriod 31.39 33.39 09 12.59 16.79 09 36.49 0.09 33.39
NO. 21 1 5 11 22 25 3 13 20	Name Nyah Leveretter Robyn Benton Blair Green Jada Walker Maddie Scherr Adebola Adeyeye Kennedy Cambridge Ajae Petty Amiya Jenkins	G G G	Min 26:50 27:09 23:24 28:59 34:23 12:54 17:53 16:52 03:32	FG M-A 1-3 5-14 1-4 2-10 8-15 0-0 1-2 1-4 0-1	3P 8-3 0-0 1-5 1-4 0-2 4-6 0-0 0-0 0-0	FT M-A 0 1-3 0-0 0-0 0-0 0-0 0-0 0-0 0-0 0-0 0-0 0	0 0 0 0 0 2 0 1 1 1 0 0	DR TOT 4 5 1 1 0 0 1 1 2 4 1 1 2 3 2 3 0 0	4 2 2 4 3 5 2 1	3 0 4 3 2 1 0 1	3 11 3 4 22 0 2 3 0	0 1 0 1 3 1 2 1	1 3 1 3 5 1 2 4	1 1 0 2 2 0 1 1	0 0 2 0 0 0 0 0 0	1 2 0 1 0 0 0 2 0	-4 -29 -12 -8 -8 -15 1 -7 -2	FT% Dose  Shoot 1st FG% 3PT% FT% 2nd FG% 3PT% FT% 3rd FG% 3PT% FT% 4th FG%	25:31 I Ball Reb ing By P 5:16 2:6 0:1 2:16 1:6 0:0 4:11 0:1 2:6 8:12	80.69 bunds: 4, eriod 31.39 33.39 09 12.59 16.79 09 36.49 0.09 33.39 66.79
NO. 21 1 5 11 22 25 3 13 20 4	Name Nyah Leveretter Robyn Benton Blair Green Jada Walker Maddie Scherr Adebola Adeyeye Kennedy Cambridge Ajae Petty Amiya Jernkins Eniya Russell	G G G	Min 26:50 27:09 23:24 28:59 34:23 12:54 17:53 16:52	FG M-A 1-3 5-14 1-4 2-10 8-15 0-0 1-2 1-4	3P 8-3 0-0 1-5 1-4 0-2 4-6 0-0 0-0	FT M-A 0 1-3 0-0 0-0 0-0 0-0 0-0 0-0 0-0 0-0 0-0 0	OR 1 0 0 0 2 0 1 1 0	DR TOT 4 5 1 1 0 0 1 1 2 4 1 1 2 3 2 3 0 0 0 1	4 2 2 4 3 5 2	3 0 4 3 2 1 0	3 111 3 4 22 0 2 3 0 0	0 1 0 1 3 1 2	1 3 1 3 5 1 2 4 0 3	1 1 0 2 2 0 1	0 0 2 0 0 0 0 0 3	1 2 0 1 0 0 0 0 2	-4 -29 -12 -8 -8 -15 1	FT% Dear Shoot 1st FG% 3PT% FT% 2nd FG% 3PT% FT% 3rd FG% 3PT% 4st FG% 3PT% 4st FG% 3PT%	25:31 I Ball Reb ing By P 5:16 2:6 0:1 2:16 1:6 0:0 4:11 0:1 2:6 8:12 3:4	80.69 sunda: 4, eriod 31.39 33.39 09 12.59 16.79 09 36.49 0.09 33.39 66.79 75.09
NO. 21 1 5 11 22 25 3 13 20 4 Team	Name Nyah Leveretter Robyn Benton Blair Green Jada Walker Maddie Scherr Adebola Adeyeye Kennedy Cambridge Ajae Petty Amiya Jenkins Eniya Russell	G G G	Min 26:50 27:09 23:24 28:59 34:23 12:54 17:53 16:52 03:32	FG M-A 1-3 5-14 1-4 2-10 8-15 0-0 1-2 1-4 0-1 0-2	3P M-J 0-0 1-5 1-4 0-2 4-6 0-0 0-0 0-0	FT M-A 1-3 0-0 0-0 0-0 1-2 0-0 0-0 0-0 0-0 0-0 0-0 0-0 0-0 0-0 0	0R 1 0 0 0 0 2 0 1 1 0 1	DR TOT 4 5 1 1 0 0 1 1 2 4 1 1 2 3 2 3 0 0 0 1 2 4	4 2 2 4 3 5 2 1 0	3 0 4 3 2 1 0 1 0	3 11 3 4 22 0 2 3 0 0	0 1 0 1 3 1 2 1 0	1 3 1 3 5 1 2 4 0 3	1 1 0 2 2 0 1 1 0 0	0 0 2 0 0 0 0 0 0 0	BA 1 2 0 1 0 0 0 2 0 0 0	-4 -29 -12 -8 -8 -15 1 -7 -2 -11	FT% Dear Shoot 1st FG% 3PT% FT% 2nd FG% 3PT% FT% 3rd FG% 3PT% FT% 4th FG% 3PT% FT%	25:31 I Ball Reb Ing By P 5:16 2:6 0:1 2:16 1:6 0:0 4:11 0:1 2:6 8:12 3:4 2:2	80.69 sunds: 4, eriod 31.39 33.39 09 12.59 16.79 0.09 38.49 0.09 33.39 66.79 75.09
NO. 21 1 5 11 22 25 3 13 20 4	Name Nyah Leveretter Robyn Benton Blair Green Jada Walker Maddie Scherr Adebola Adeyeye Kennedy Cambridge Ajae Petty Amiya Jenkins Eniya Russell	G G G	Min 26:50 27:09 23:24 28:59 34:23 12:54 17:53 16:52 03:32	FG M-A 1-3 5-14 1-4 2-10 8-15 0-0 1-2 1-4 0-1	3P M-J 0-0 1-5 1-4 0-2 4-6 0-0 0-0 0-0	FT M-A 1-3 0-0 0-0 0-0 1-2 0-0 0-0 0-0 0-0 0-0 0-0 0-0 0-0 0-0 0	0R 1 0 0 0 0 2 0 1 1 0 1	DR TOT 4 5 1 1 0 0 1 1 2 4 1 1 2 3 2 3 0 0 0 1	4 2 2 4 3 5 2 1 0	3 0 4 3 2 1 0 1 0	3 11 3 4 22 0 2 3 0 0	0 1 0 1 3 1 2 1 0	1 3 1 3 5 1 2 4 0 3 2 2 2 25	1 1 0 2 2 0 1 1 0 0	0 0 2 0 0 0 0 0 3 0 0	BA 1 2 0 1 0 0 0 0 2 0 0	-4 -29 -12 -8 -8 -15 1 -7 -2 -11	FT% Deir Shoot 1st FG% 3PT% FT% 2nd FG% 3PT% FF% 3nd FG% 3PT% FF% 4st FG% 3PT% FF% GM FG%	25:31 Ball Reb ling By P 5:16 2:6 0:1 2:16 1:6 0:0 4:11 0:1 2:6 8:12 3:4 2:2 19:55	80.69 sunds: 4, eriod 31.39 09 12.59 16.79 09 36.49 0.33.39 66.79 75.09 34.59
NO. 21 1 5 11 22 25 3 13 20 4 Team	Name Nyah Leveretter Robyn Benton Blair Green Jada Walker Maddie Scherr Adebola Adeyeye Kennedy Cambridge Ajae Petty Amiya Jenkins Eniya Russell	G G G	Min 26:50 27:09 23:24 28:59 34:23 12:54 17:53 16:52 03:32	FG M-A 1-3 5-14 1-4 2-10 8-15 0-0 1-2 1-4 0-1 0-2	3P M-J 0-0 1-5 1-4 0-2 4-6 0-0 0-0 0-0	FT M-A 1-3 0-0 0-0 0-0 1-2 0-0 0-0 0-0 0-0 0-0 0-0 0-0 0-0 0-0 0	0R 1 0 0 0 0 2 0 1 1 0 1	DR TOT 4 5 1 1 0 0 1 1 2 4 1 1 2 3 2 3 0 0 0 1 2 4	4 2 2 4 3 5 2 1 0	3 0 4 3 2 1 0 1 0	3 11 3 4 22 0 2 3 0 0	0 1 0 1 3 1 2 1 0	1 3 1 3 5 1 2 4 0 3 2 2 2 25	1 1 0 2 2 0 1 1 0 0	0 0 2 0 0 0 0 0 3 0 0	BA 1 2 0 1 0 0 0 0 2 0 0	-4 -29 -12 -8 -8 -15 1 -7 -2 -11	FT% Dear Shoot 1st FG% 3PT% FT% 2nd FG% 3PT% FT% 3rd FG% 3PT% FF% GM FG% 3PT% GM FG% 3PT% FT% GM FG% 3PT%	25-31 is Ball Reb ing By P 5-16 2-6 0-1 2-16 1-6 0-0 4-11 0-1 2-6 8-12 3-4 2-2 19-55 6-17	80.69 sunds: 4, eriod 31.39 st. 33.39 st. 679
NO. 21 1 5 11 22 25 3 13 20 4 Team	Name Nyah Leveretter Robyn Benton Blair Green Jada Walker Maddie Scherr Adebola Adeyeye Kennedy Cambridge Ajae Petty Amiya Jenkins Eniya Russell	G G G	Min 26:50 27:09 23:24 28:59 34:23 12:54 17:53 16:52 03:32	FG M-A 1-3 5-14 1-4 2-10 8-15 0-0 1-2 1-4 0-1 0-2	3P M-J 0-0 1-5 1-4 0-2 4-6 0-0 0-0 0-0	FT M-A 1-3 0-0 0-0 0-0 1-2 0-0 0-0 0-0 0-0 0-0 0-0 0-0 0-0 0-0 0	0R 1 0 0 0 0 2 0 1 1 0 1	DR TOT 4 5 1 1 0 0 1 1 2 4 1 1 2 3 2 3 0 0 0 1 2 4	4 2 2 4 3 5 2 1 0	3 0 4 3 2 1 0 1 0	3 11 3 4 22 0 2 3 0 0	0 1 0 1 3 1 2 1 0	1 3 1 3 5 1 2 4 0 3 2 2 2 25	1 1 0 2 2 0 1 1 0 0	0 0 2 0 0 0 0 0 3 0 0	BA 1 2 0 1 0 0 0 0 2 0 0	-4 -29 -12 -8 -8 -15 1 -7 -2 -11	F7% Dee Shoot 1st FG% 3PT% FF% 2nd FG% 3PT% F7% 3PT% F7% 4st FG% 3PT% F7% GM FG% 3PT% F7% F7% F7% F7% F7% F7% F7% F7% F7% F7	25:31 i Ball Reb ing By P 5:16 2:6 0:1 2:16 1:6 0:0 4:11 0:1 2:6 8:12 3:4 2:2 19:55 6:17 4:9	80.69 sunda: 4, seriod 31.39 33.39 12.59 16.79 09 36.49 0.09 33.39 66.79 75.09 1009 34.59 35.39 44.49
NO. 21 1 5 11 22 25 3 13 20 4 Team	Name Nyah Leveretter Robyn Berton Biar Green Jada Walker Maddie Scher Adebola Adeyeye Kennedy Cambridg Ajae Petly Amjya Jenkins Eniya Russell n	G G G G	Min 26:50 27:09 23:24 28:59 34:23 12:54 17:53 16:52 03:32 08:04	FG M-A 1-3 5-14 1-4 2-10 8-15 0-0 1-2 1-4 0-1 0-2	3P M-J 0-0 1-5 1-4 0-2 4-6 0-0 0-0 0-0	FT M-A 1-3 0-0 0-0 0-0 1-2 0-0 0-0 0-0 0-0 0-0 0-0 0-0 0-0 0-0 0	0R 1 0 0 0 0 2 0 1 1 0 1	DR TOT 4 5 1 1 0 0 1 1 2 4 1 1 2 3 2 3 0 0 0 1 2 4	4 2 2 4 3 5 2 1 0	3 0 4 3 2 1 0 1 0	3 11 3 4 22 0 2 3 0 0	0 1 0 1 3 1 2 1 0	1 3 1 3 5 1 2 4 0 3 2 2 2 25	1 1 0 2 2 0 1 1 0 0	0 0 2 0 0 0 0 0 3 0 0	BA 1 2 0 1 0 0 0 0 2 0 0	-4 -29 -12 -8 -8 -15 1 -7 -2 -11	F7% Dee Shoot 1st FG% 3PT% FF% 2nd FG% 3PT% F7% 3PT% F7% 4st FG% 3PT% F7% GM FG% 3PT% F7% F7% F7% F7% F7% F7% F7% F7% F7% F7	25-31 is Ball Reb ing By P 5-16 2-6 0-1 2-16 1-6 0-0 4-11 0-1 2-6 8-12 3-4 2-2 19-55 6-17	80.69 sunda: 4, seriod 31.39 33.39 12.59 16.79 09 36.49 0.09 33.39 66.79 75.09 1009 34.59 35.39 44.49
NO. 21 1 5 11 22 25 3 13 20 4 Team	Name Nyah Leveretter Robyn Benton Blair Green Jada Walker Maddie Scherr Adebola Adeyeye Kennedy Cambridg Ajae Petty Amiya Jenkins Eniya Russell	G G G G	Min 26:50 27:09 23:24 28:59 34:23 12:54 17:53 16:52 03:32 08:04	FG M-A 1-3 5-14 1-4 2-10 8-15 0-0 1-2 1-4 0-1 0-2	3P M-J 0-C 1-5 1-4 0-C 0-C 0-C 0-C 0-C 0-C	FT M-A 1-3 0-0 0-0 0-0 1-2 0-0 0-0 0-0 0-0 0-0 0-0 0-0 0-0 0-0 0	0R 1 0 0 0 0 2 0 1 1 0 1	DR TOT 4 5 1 1 0 0 1 1 2 4 1 1 2 3 2 3 0 0 0 1 2 4 15 23	4 2 2 4 3 5 2 1 0	3 0 4 3 2 1 0 1 0 0 0	3 111 3 4 222 0 0 2 3 0 0 0	0 1 0 1 3 1 2 1 0 0	1 3 1 3 5 1 2 4 0 3 2 25 echr	1 1 0 2 2 0 1 1 0 0	0 0 0 2 0 0 0 0 3 0 0 0 Foul	1 2 0 1 0 0 0 2 0 0 0 1 s::N	-4 -29 -12 -8 -8 -15 1 -7 -2 -11	F7% Dee Shoot 1st FG% 3PT% FF% 2nd FG% 3PT% F7% 3PT% F7% 4st FG% 3PT% F7% GM FG% 3PT% F7% F7% F7% F7% F7% F7% F7% F7% F7% F7	25:31 i Ball Reb ing By P 5:16 2:6 0:1 2:16 1:6 0:0 4:11 0:1 2:6 8:12 3:4 2:2 19:55 6:17 4:9	80.69 sunda: 4, seriod 31.39 33.39 12.59 16.79 09 36.49 0.09 33.39 66.79 75.09 1009 34.59 35.39 44.49
NO. 21 1 5 11 22 25 3 13 20 4 Team	Name Nyah Leveretter Robyn Benton Blair Green Jada Walker Maddie Scherr Adebola Adeyeye Kennedy Cambridg- Ajac Pethy Amiya Jenkins Erilya Russell  t est lead 29 (4)	G G G G	Min 26:50 27:09 23:24 28:59 34:23 12:54 17:53 16:52 03:32 08:04	FG MA 1:3 5:14 1:4 2:10 8:15 0:0 1:2 1:4 0:1 0:2 19:55	3P M-J 0-C 1-5 1-4 0-C 0-C 0-C 0-C 0-C 0-C	FT 1 8-A 1 1-3 1 1	0R 1 0 0 0 0 2 0 1 1 0 1	DR TOT  4 5 1 1 0 0 1 1 2 4 1 1 2 3 2 3 0 0 0 1 2 4 15 23	4 2 2 4 3 5 2 1 0 0	3 0 4 3 2 1 0 1 0 0 0	3 111 3 4 4 222 0 2 3 0 0 0	0 1 0 1 3 1 2 1 0 0	1 3 1 3 5 1 2 4 0 3 2 25 echr	1 1 0 2 2 0 1 1 0 0 0 8 nical	0 0 0 2 0 0 0 0 0 0 5 Foul	8A 1 2 0 1 0 0 0 2 0 0 0 0 15::N	-4 -29 -12 -8 -8 -15 1 -7 -2 -11	F7% Dee Shoot 1st FG% 3PT% FF% 2nd FG% 3PT% F7% 3PT% F7% 4st FG% 3PT% F7% GM FG% 3PT% F7% F7% F7% F7% F7% F7% F7% F7% F7% F7	25:31 i Ball Reb ing By P 5:16 2:6 0:1 2:16 1:6 0:0 4:11 0:1 2:6 8:12 3:4 2:2 19:55 6:17 4:9	80.69 ounds: 4, eriod 31.39 33.39 09 12.59 16.79 0.09 38.49 0.09 33.39 66.79 1009 34.59 35.39 44.49
NO. 21 1 5 11 22 25 3 13 20 4 Team	Name Nyah Leveretter Robyn Benton Blair Green Jada Walker Maddie Scherr Adebola Adeyeye Kennedy Cambridg- Ajac Pethy Amiya Jenkins Erilya Russell  t est lead 29 (4)	G G G G	Min 26:50 27:09 23:24 28:59 34:23 12:54 17:53 16:52 03:32 08:04	FG MA 1:3 5:14 1:4 2:10 8:15 0:0 1:2 1:4 0:1 0:2 19:55	3P M-J 0-C 1-5 1-4 0-2 4-6 0-C 0-C 0-C 0-C	FT 1 8-A 1 1-3 1 1	0R 1 0 0 0 0 2 0 1 1 0 1	DR TOT 4 5 1 1 0 0 1 1 2 4 1 1 2 3 2 3 2 3 0 0 0 1 2 4 15 23	98 4 2 2 4 3 5 2 1 0 0 0 23	70 3 0 4 3 2 1 0 1 0 0	3 111 3 4 4 222 0 2 3 0 0 0 0 0	0 1 0 1 3 1 2 1 0 0	1 3 1 3 5 1 2 4 0 3 2 25 echr	1 1 0 2 2 0 1 1 0 0 0 8 sical	0 0 0 0 0 0 0 0 0 0 0 0 0 0 0 0 0 0 0	8A 1 2 0 1 0 0 0 2 0 0 0 0 15::N	-4 -29 -12 -8 -8 -15 1 -7 -2 -11	F7% Dee Shoot 1st FG% 3PT% FF% 2nd FG% 3PT% F7% 3PT% F7% 4st FG% 3PT% F7% GM FG% 3PT% F7% F7% F7% F7% F7% F7% F7% F7% F7% F7	25:31 i Ball Reb ing By P 5:16 2:6 0:1 2:16 1:6 0:0 4:11 0:1 2:6 8:12 3:4 2:2 19:55 6:17 4:9	80.69 ounds: 4, eriod 31.39 33.39 09 12.59 16.79 0.09 38.49 0.09 33.39 66.79 1009 34.59 35.39 44.49
NO. 21 1 5 11 22 25 3 13 20 4 Team Total	Name Nyah Leveretter Robyn Benton Blair Green Jada Walker Maddie Scherr Adebola Adeyeye Kennedy Cambridg- Ajac Pethy Amiya Jenkins Erilya Russell  t est lead 29 (4)	G G G G	Min 26:50 27:09 23:24 28:59 34:23 12:54 17:53 16:52 03:32 08:04	FG MA 1:3 5:14 1:4 2:10 8:15 0:0 1:2 1:4 0:1 0:2 19:55	3P M-J 0-C 1-5 1-4-6 0-C 0-C 0-C 0-C 0-C 0-C 0-C 0-C 0-C 0-C	FT 1 8-A 1 1-3 1 1	OR 1 1 0 0 0 2 0 1 1 1 0 1 2 8	DR TOT  4 5 1 1 0 0 1 1 2 4 1 1 2 3 2 3 0 0 0 1 2 4 15 23  LSU 1 29 34	## 4 2 2 4 3 5 2 1 0 0 0 23	3 0 4 3 2 1 0 1 0 0 0	3 111 3 4 4 222 0 2 3 0 0 0 0 0	0 1 0 1 3 1 2 1 0 0	1 3 1 3 5 1 2 4 0 3 2 25 echr	1 1 0 2 2 0 1 1 0 0 0 8 sical	0 0 0 0 0 0 0 0 0 0 0 0 0 0 0 0 0 0 0	8A 1 2 0 1 0 0 0 2 0 0 0 0 15::N	-4 -29 -12 -8 -8 -15 1 -7 -2 -11	F7% Dee Shoot 1st FG% 3PT% FF% 2nd FG% 3PT% F7% 3PT% F7% 4st FG% 3PT% F7% GM FG% 3PT% F7% F7% F7% F7% F7% F7% F7% F7% F7% F7	25:31 is Ball Reb ing By P 5:16 2:6 0:1 2:16 1:6 0:0 4:11 0:1 2:6 8:12 3:4 2:2 19:55 6:17 4:9	80.69 ounds: 4, eriod 31.39 33.39 09 12.59 16.79 0.09 38.49 0.09 33.39 66.79 1009 34.59 35.39 44.49
NO. 21 1 5 11 22 25 3 13 20 4 Team Total Biggst Lead	Name Nyah Leveretter Robyn Benton Bitar Green Jada Wafker Maddie Sher Adebola Adeyeye Kennedy Cambridga Ajae Pethy Amiya Jenkins Eriya Russell Is Lest lead 29 (4 Sooring Run 12)2**	G G G G G	Min 26:50 27:09 23:24 28:59 34:23 12:54 17:53 16:52 03:32 08:04	FG M-A  1:3 5:14 1:4 2:10 8:15 0:0 1:2 1:4 0:1 0:2 19:55	3P M-J 0-C 1-5 1-4 0-C 0-C 0-C 0-C 0-C 0-C 0-C 0-C	FT 1-3 1-3 1-3 1-3 1-3 1-3 1-3 1-3 1-3 1-3	0R 1 1 0 0 0 2 0 1 1 1 0 1 1 2 8	DR TOT 4 5 1 1 0 0 1 1 2 4 1 1 2 3 2 3 0 0 0 1 2 4 15 23  LSU 1 29 34	## 4 2 2 4 3 5 2 1 0 0 0 23 23 UK	70 3 0 4 3 2 1 0 1 0 0	3 111 3 4 222 0 2 3 0 0 0 0 0 1 1s	0 1 0 1 3 1 2 1 0 0 0	1 3 1 3 5 1 2 4 0 3 2 25 echr	1 1 0 2 2 0 1 1 0 0 0	0 0 0 0 0 0 0 0 0 0 0 0 0 0 0 0 0 0 0	8A 1 2 0 1 0 0 0 0 0 0 0 0 0 0 0	-4 -29 -12 -8 -8 -15 1 -7 -2 -11	F7% Dee Shoot 1st FG% 3PT% FG% 3PT% F7% 2nd FG% 3PT% F7% 3PT% F7% 4st FG% 3PT% F7% GM FG% 3PT% F7% F7% F7% F7% F7% F7% F7% F7%	25:31 is Ball Reb ing By P 5:16 2:6 0:1 2:16 1:6 0:0 4:11 0:1 2:6 8:12 3:4 2:2 19:55 6:17 4:9	80.69 ounds: 4, eriod 31.39 33.39 09 12.59 16.79 0.09 38.49 0.09 33.39 66.79 1009 34.59 35.39 44.49

No. 1/1 South Carolina 95, Kentucky 66 - FINAL

2023 • Lexington, Ky. (Memorial Coliseum)

NC	an a					S	01/1:	th C	aroli temoris 23 Wor	na :	at K	Lexis	icky							Game Ti Game Du Attend	aratio dance
South	Carolina - 95		Re	cord: 17	7-0 (5-	0)											Ot	ficials:	Angelica Suffrer	, Brian Hall	Titts
NO.	Name		Min	FG M-A	3P M-A	FT M-A			inds TOT		uls ro	TP	AS	то	ST	Blo	cks BA	+/-	Shooti	ng By Po	eriod 64
4	Alivah Boston	F	29:44	9-11	0.0	3-4	1	10	11	2	3	21	3	3	1	4	0	23	3PT%	0-1	
5	Victaria Saxton	F	20:41	1-2	0-0	0-0	1	4	5	0	2	2	4	0	0	3	0	18	FT%	2-2	- 1
1	Zia Cooke	G	30:20	8-14	1-4	3-4	1	1	2	3	4	20	3	4	0	0	1	19	2 <sup>nd</sup> FG%	7-14	50
12	Brea Beal	G	20:31	1-2	0-0	6-7	0	2	2	2	4	8	1	0	0	0	0	28	3PT%	1-2	50
41	Kierra Fletcher	G	14:09	1-2	0-0	3-4	1	1	2	1	3	5	1	0	1	1	0	6	FT%	2-4	
10	Kamilla Cardoso		14:48	5-8	0-0	2-3	3	1	4	0	3	12	2	2	0	1	0	7	and FG%	6-10	60
15	Laeticia Amihere		23:00	3-7	0-0	5-5	2	1	3	3	4	11	1	3	1	2	0	13	3PT%	1.2	50
23	Bree Hall		16:58	2-4	0-0	0-0	0	1	1	1	0	4	0	0	0	0	0	12	FT%	9.10	-
25	Raven Johnson		19:18	4-4	1-1	0-0	0	0	0	1	0	9	7	1	3	0	0	19	ath FOS	13.17	76
2	Ashlyn Watkins		04:10	0-0	0-0	0-0	0	1	1	0	0	0	0	1	1	0	0	-12	3PT%	0.0	,
11	Talaysia Cooper		03:26	1-1	0-0	0-0	0	1	1	0	0	2	0	0	0	0	0	5	5P1%	10.13	76
21	Chloe Kitts		02:55	0.0	0-0	1-2	0	0	0	0	1	1	0	0	0	0	0	7	GM EGS.	35.55	63
Теал	n						1	2	3			0		0					3PT%	2.5	40
Total	ls			35-55	2.5	23-29	10	25	35	13	24	96	22	14	7	11	1	29	FT%	23-29	75
	cky - 66			FG	3P	FT			inds			ΤP	AS	_	_	Blo	is::N	e/e	Shooti	ng By Pe	eriod
	Name	_	Min		M-A							_				BS			1 <sup>st</sup> FG%	7-16	43
21	Nyah Leveretter		16:59	1-1	0-0	0-0	n	0	0	4	0	2	0	0	1	1	0	2	3PT%		33
	Robyn Benton	G	18-59	3-11	1.2		ı.		2	3	4	10	2	3	0	0	2	-19	FT%	2.4	-

	cky - 66			FG FG	3P	FT	De	hor	inds	Ec	ule					Blo	cks		Shoot	ing By Pe	erind
NO.	Name		Min	M-A	M-A		OR		TOT			TP	AS	то	ST	BS	BA	+/-	1 <sup>st</sup> FG%	7-16	43.8
21	Nyah Leveretter	F	16:59	1-1	0-0	0-0	0	0	0	4	0	2	0	0	1	1	0	2	3PT%	1-3	33.3
1	Robyn Benton	G	18:59	3-11	1-2	3-4	1	1	2	3	4	10	2	3	0	0	2	-19	FT%	2-4	50
5	Blair Green	G	16:51	1-4	0.3	0-0	1	1	2	3	0	2	0	1	0	0	0	-22	2 <sup>nd</sup> FG%	7-16	43.8
11	Jada Walker	G	35:34	8-18	0-1	1-2	2	1	3	0	3	17	1	1	2	0	5	-26	3PT%	2.5	40.0
22	Maddie Scherr	G	30:58	10-15	5-7	0-0	1	3	4	2	0	25	6	3	1	0	0	-19	FT%	0.0	- 1
3	Kennedy Cambridge		22:21	0-2	0-1	1-2	1	2	3	2	3	1	2	1	2	0	0	1	and FG%	8-21	38.
25	Adebola Adeyeye		26:01	2-5	0-0	0-2	2	2	4	4	1	4	1	0	1	0	1	-34	3PT%	1.3	33.
13	Ajae Petty		18:25	1-1	0.0	1-4	2	5	7	4	2	3	2	2	0	0	0	-3	FT%	1.4	2
20	Amiya Jenkins		08:02	0-4	0.0	0-0	0	0	0	1	0	0	0	0	0	0	3	-8	4th FG%	5.11	45.5
4	Eniya Russell		04:08	1-3	0-1	0-0	1	0	1	1	0	2	0	2	0	0	0	-13	3PT%	2.4	50.1
23	Cassidy Rowe		01:42	0-0	0-0	0-0	0	0	0	0	0	0	0	0	0	0	0	-4	FT%	3.6	50.1
еал	1		•				3	0	3			0		2					GM FG%	27.64	42:
otal	ls			27-64	6-15	6-14	14	15	29	24	13	66	14	15	7	1	11	-29	3PT%	6.15	40.1
										_			т	achr	ical	Eou	der-N	ONE	FT%	6-14	42.5
															···			OIL	Deer	Ball Rebo	nunds:
	SC	:	UK		Point:			s		JK						cori					



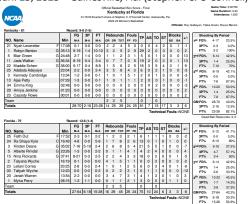


# 2022-23 GAME-BY-GAME BOX SCORES

KENTUCKY 81, FLORIDA 75 - FINAL

Jan. 15, 2023 • Gainesville, Fla. (Stephen C. O'Connell)

18



	KEN	FLA	Points from	KEN	ELA						orina
		16 (2 <sup>nd</sup> 8:09)	Turnovers	28	13						TOT
Best Scoring Run	8(4 <sup>th</sup> 8:52)	7(1st 1:19)	Paint	38	40	_	-				
Lead Changes		1	Second Chance	12	14	KEN	10	20	23	28	81
Times Tied		5	Fast Breaks	10	9	FLA	10	10	10	24	76
Time with Lead	10.22	27-20	Bench	10	12	FLA	10	10	10	24	75

19

MISSISSIPPI STATE 77, KENTUCKY 76 - FINAL Jan. 22, 2023 • Starkville, Miss. (Humphrey Coliseum)

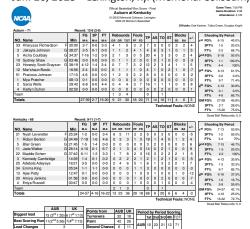
									kette v at												Game Tim Game Du	
									y at i												Attend	ance: 5,1
W	<b>'44</b>								3 Wom				CV MID									
_																	Officia	da: An	gelca Si	uffren, Tin	mothy Dale	y, Dric Koo
Centu	ucky - 76		Re	cord: 9-		i)																
				FG	3P	FT	Re	bou	nds	Fo	uls	TP	AS	Τ0	ет	Blo	cks	‡			ng By Po	riod
	. Name		Min	M-A	M-A	M-A		DR		PF							BA			FG%	6-13	46.2%
21	Nyah Leveretter	F	27:14	0-2	0.0	0-0	1	1	2	4	1	0	0	2	0	0	1	-10		3PT%	3-7	42.9%
1	Robyn Benton	G		8-17	1-5	7-9	1	1	2	4	5	24	7	3	2	0	0	3		FT%	3-3	100%
5	Blair Green	G	29:27	3-6	1-4	0-0	0	1	1	3	0	7	0	0	0	0	1	10	2nd	FG%	4-11	38.4%
11	Jada Walker	G	36:21	7-13	3-5	5-6	1	3	4	3	4	22	1	0	3	0	0	-7		3PT%	2.5	40.0%
22	Maddie Scherr	G	33:19	4-12	1-3	7-7	2	4	6	5	6	16	3	4	5	1	0	0		FT%	5-5	100%
25	Adebola Adeyeye		08:56	0-0	0-0	0.0	0	0	0	1	1	0	0	0	0	1	0	-6	3rd	FG%	5-12	41.7%
3	Kennedy Cambridge		15:46	2-2	1-1	2-2	0	0	0	0	2	7	0	4	2	0	0	-7	Ш	3PT%	0-2	0.0%
13	Ajae Petty		10:42	0-1	0-0	0.0	0	4	4	2	1	0	0	2	0	0	1	11	Ш	FT%	5-7	71.4%
34	Emma King		00:26	0-0	0-0	0-0	0	0	0	0	0	0	0	0	0	0	0	1	4th	FG%	9-17	52.9%
Tear	m						1	2	3			0		1					l l'	3PT%	2.4	50.0%
Tota	als			24-53	7-18	21-24	6	16	22	22	20	76	11	16	12	2	3	-1		FT%	8-9	88.9%
						•	_			_			Te	echn	ical	Foul	ls::N	ONE	GM	FG%	24-53	45.3%
																				3PT%	7-18	38.9%
																				FT%	21-24	87.5%
																				Dead 8	Ball Rebo	unds: 2, 1
lissi	ssippi St 77		Re	cord: 15	5-5 (4-3	1)																
				FG	3P	FT						TP	AC	то	ет		ocks	+			ng By Po	
NO.	. Name		Min	M-A	M-A	M-A			TOT	PF			Č	.0	5	85			1 <sup>st</sup>	FG%	4-13	30.8%
4	Jessika Carter	F	34:09	9-13	0.0	3-4	5	3	8	4	5	21	4	3	1	2	0	-3		3PT%	0.3	0.0%
21	Debreasha Powe	F	34:18	2.9	1-6	1-2	3	4	7	2	3	6	2	2	1	1	0	2		FT%	0-1	0%
0	Anastasia Hayes	G	31:21	4-6	0-0	9-10	0	4	4	4	9	17	1	5	1	0	0	9	2 <sup>nd</sup>	FG%	8-15	53.3%
1	Ahlana Smith	G	24:38	4-12	1-3	0-0	2	3	5	2	0	9	4	3	0	0	- 1	2		3PT%	3-6	50.0%
2	Jerkaila Jordan	G	16:06	3-5	1-1	0-0	0	2	2	2	0	7	0	3	0	0	0	3		FT%	1-2	50%

	UK	MSU	Points from	UK	MSU	Pe	iod I	w Pe	riod	Sor	orina
Biggest lead	11 (2 <sup>nd</sup> 7:36)	6 (4 <sup>th</sup> 1:52)	Turnovers	21	18	-		2nd			
Best Scoring Run	7(1 <sup>st</sup> 0:41)	10(3 <sup>rd</sup> 7:06)	Paint	20	46	+					
Lead Changes	1	0	Second Chance	7	15	UH	18	15	15	28	76
Times Tied		0	Fast Breaks	16	8			20		42	22

20

AUBURN 71, KENTUCKY 68 - FINAL

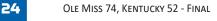
Jan. 26, 2023 • Lexington, Ky. (Memorial Coliseum)



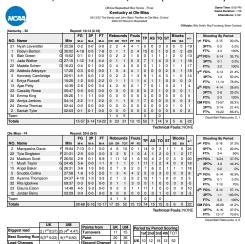
21 KENTUCKY 77, MISSOURI 54 - FINAL

Jan. 29, 2023 • Lexington, Ky. (Memorial Coliseum)





Feb. 13, 2023 • Oxford, Miss. (The Pavilion)



No. 1/1 South Carolina 87, Kentucky 69 - FINAL

Feb. 2, 20						Micial Ba											Game Ti	me: 7:00 PI
						entuck											Game Do	ration: 2:0
мсаа						2/02/23 0				nbia							Attendo	ince: 12,74
						2022	23 Wom	en's Das	ettal							McConnett Dee		
Centucky - 69		D.	cord: 10	0.42 /2									Onici	aug: si	ticruses	MCCONNER, Dee	Kanmer, A	snee Good
outilities y - US			FG	3P	FT	Rebo	unde	Fouls	_		_	_	Rlo	-ke		Shooti	na By P	priori
NO. Name		Min	M-A	M-A	M-A	OR DE		PF FC	TP	AS	то		DS.	DA	+/-	at FG%	5.12	41.7%
21 Nyah Leveretter	F	15:15	0-0	0-0	2-2	0 0	0	4 2	2	0	1	0	0	0	4	3PT%	2-5	40.0%
1 Robyn Benton	G	29:30	5-17	1-5	13-14	0 2	2	1 10	24	1	5	4	2	4	-15	FT%	6-6	100%
5 Blair Green	G	35:33	4-8	3-4	0-0	1 7	8	2 0	11	1	1	0	1	0	-21	2nd FG%	6-15	40.0%
11 Jada Walker	G	29:57	4-14	0-2	0.0	0 3	3	2 1	8	2	2	3	0	4	-17	3PT%	1-2	50.0%
22 Maddie Scherr	G	34:29	1-10	1-5	8-8	0 1	- 1	3 5	11	1	3	1	0	3	-16	FT%	4.4	100%
25 Adebola Adeyeye		10:53	3-5	0-0	0.0	2 0	2	4 1	6	0	2	0	0	1	1	3rd FG%	4-19	21.1%
3 Kennedy Cambridge		14:24	0-1	0-0	0-0	0 2	2	1 0	0	1	1	1	0	0	2	3PT%	2-5	40.0%
4 Eniya Russell		08:54	1-4	1-1	0-0	0 1	- 1	1 0	3	0	0	1	0	0	-11	FT%	5-6	83.3%
13 Ajae Petty		17:27	1-3	0-0	0-0	2 4	6	1 0	2	0	1	1	2	1	-25	4th FG%	4-17	23.5%
20 Amiya Jenkins		02:46	0-1	0-0	2-2	0 0	0	1 1	2	0	0	0	0	1	3	3PT%	1-5	20.0%
24 Zennia Thomas		00:52	0-0	0-0	0-0	0 0	0	0 0	0	0	0	0	0	0	5	FT%	10-10	100%
Team						7 0	7		0		1					GM FG%	19-63	30.2%
Totals			19-63	6-17	25-26	12 20	32	20 20	69	60	17	11	5	14	-18	3PT%	6-17	35.3%
										Te	chni	cal I				FT%	25,26	98.2%
louth Carolina - 87		Re	cord: 2			l n .		le .			_	-			ONE	Dead	Ball Rebo	ounds: 2, 1
			FG	3P	FT	Rebo		Foul	TP			ST	Blo	cks	+/•	Dead	Ball Rebo	eriod
NO. Name		Min	FG M-A	3P M-A	FT M-A	OR DI	тот	PF FI		AS	то	ST	Blo	cks	+/-	Shooti	ng By Pr 9-17	ariod 52.9%
NO. Name 4 Aliyah Boston	F		FG	3P	FT		14	PF FI	14	AS 1		ST 2	Blo ns	cks BA	+/-	Dead	Ball Rebo	eriod
NO. Name 4 Aliyah Boston		Min 22:52	FG M-A 6-11	3P M-A 0-0	FT M-A 2-2	OR DI	14	PF FI		AS	TO 2	ST	Blo	cks	+/-	Shooti 1st FG% 3PT%	ng By Pr 9-17 2-5	52.9% 40.0%
NO. Name 4 Aliyah Boston 5 Victaria Saxton	F	Min 22:52 11:09	FG M-A 6-11 2-5	3P M-A 0-0 0-0	FT M-A 2-2 0-0	7 7 4 0	14 4 0	2 4 3 1	14	AS 1 0	TO 2 1	ST 2 0	Blo ns 3	cks BA 1 0	+/- 12 -7	Shooti 1st FG% 3PT% FT%	ng By Pr 9-17 2-5 6-7 10-22	52.9% 40.0% 85.7% 45.5%
NO. Name  4 Aliyah Boston 5 Victaria Saxton 1 Zia Cooke	F	Min 22:52 11:09 23:09	FG M-A 6-11 2-5 2-9	3P M-A 0-0 0-0 0-3	FT M-A 2-2 0-0 5-5	7 7 4 0 0 0	14 4 0	2 4 3 1 2 3	14 4 9 10 2	AS 1 0 2	TO 2 1	ST 2 0 0	Blo ns 3 0	cks BA 1 0	+/- 12 -7 5	Shooti 1st FG% 3PT% FT% 2nd FG%	ng By Pr 9-17 2-5 6-7	52.9% 40.0% 85.7%
NO. Name  4 Aliyah Boston 5 Victaria Saxton 1 Zia Cooke 12 Brea Beal	G	Min 22:52 11:09 23:09 22:33	FG M-A 6-11 2-5 2-9 3-7	3P M-A 0-0 0-0 0-3 2-5	FT M-A 2:2 0:0 5:5 2:3	7 7 4 0 0 0 1 3	14 4 0 4 2	2 4 3 1 2 3 2 2	14 4 9 10	AS 1 0 2 1	2 1 1 0	ST 2 0 0 0	Blo ns 3 0 0	0 1 0	+/- 12 -7 5	Dead Shooti 1st FG% 3PT% FT% 2nd FG% 3PT%	9-17 2-5 6-7 10-22 0-3	52.9% 40.0% 85.7% 45.5% 0.0%
NO. Name  4 Aliyah Boston  5 Victaria Saxton  1 Zia Cooke  12 Brea Beal  41 Kierra Fletcher	G	Min 22:52 11:09 23:09 22:33 15:45	FG M-A 6-11 2-5 2-9 3-7 1-4	3P M-A 0-0 0-0 0-3 2-5 0-0	FT M-A 2-2 0-0 5-5 2-3 0-0	7 7 4 0 0 0 1 3 1 1	14 4 0 4 2	2 4 3 1 2 3 2 2 1 1	14 4 9 10 2 8 4	1 0 2 1 2	2 1 1 0 3 1	ST 2 0 0 0 2	Blo 85 0 0 1 0 1 2	0 1 0 1	+/- 12 -7 5 14 2 13 20	Dead Shooti 1st FG% 3PT% FT% 2nd FG% 3PT% FT%	9-17 2-5 6-7 10-22 0-3 4-4	52.9% 40.0% 85.7% 45.5% 0.0%
NO. Name  4 Aliyah Boston  5 Victaria Saxton  1 Zia Cooke  12 Brea Beal  41 Kierra Fletcher  2 Ashlyn Watkins  23 Bree Hall  25 Rawen Johnson	G	Min 22:52 11:09 23:09 22:33 15:45 18:00 17:46 18:24	FG M-A 6-11 2-5 2-9 3-7 1-4 3-6 2-2 3-5	3P M-A 0-0 0-0 0-3 2-5 0-0 0-0 0-0	FT M-A 2-2 0-0 5-5 2-3 0-0 2-2 0-0 0-0	7 7 4 0 0 0 1 3 1 1 1 0 3 0 0 0 1 2	14 4 0 4 2 3 0 3	2 4 3 1 2 3 2 2 1 1 2 3 0 0 1 0	14 4 9 10 2 8 4 6	1 0 2 1 2 1 1 4	TO 2 1 1 0 3 1 0 2	ST 2 0 0 0 2 1 1 1	Blo ns 3 0 0 1 0 1 2	0 1 0 1 1 0 0 0 0	+/- 12 -7 5 14 2 13 20 21	Dend Shooti 1st FG% 3PT% FT% 2nd FG% 3PT% FT% 3rd FG%	9-17 2-5 6-7 10-22 0-3 4-4 6-18	52.9% 40.0% 85.7% 45.5% 0.0% 100%
NO. Name  4 Allyah Boston  5 Victaria Saxton  1 Zia Cooke  12 Brea Beal  41 Kierra Fletcher  2 Ashlyn Walkins  23 Bree Hall  25 Raven Johnson  10 Kamila Cardoso	G	Min 22:52 11:09 23:09 22:33 15:45 18:00 17:46 18:24 11:00	FG M-A 6-11 2-5 2-9 3-7 1-4 3-6 2-2 3-5 4-6	3P M-A 0-0 0-0 0-3 2-5 0-0 0-0 0-1 0-0	FT M-A 2-2 0-0 5-5 2-3 0-0 2-2 0-0 0-0 6-7	7 7 4 0 0 0 0 1 3 1 1 1 0 3 0 0 0 1 2 0 3	14 4 0 4 2 3 0 3 3	2 4 3 1 2 3 2 2 1 1 2 3 0 0 1 0 3 5	14 4 9 10 2 8 4 6	1 0 2 1 2 1 1 4 0	2 1 1 0 3 1	2 0 0 0 2 1 1 1	Blo 85 3 0 0 1 0 1 2 0 5	0 1 0 0 0 0 0	+/- 12 -7 5 14 2 13 20 21 9	Dead Shooti 1st FG% 3PT% FT% 2nd FG% 3PT% FT% 3rd FG% 3PT% 3PT%	9-17 2-5 6-7 10-22 0-3 4-4 6-18 0-3	sriod 52.9% 40.0% 85.7% 45.5% 0.0% 100% 33.3% 0.0%
NO. Name  4 Allyah Boston  5 Victaria Saxton  1 Zia Cooke  12 Brea Beal  41 Kierra Fletcher  2 Ashlyn Watkins  23 Bree Hall  25 Raven Johnson  16 Kamilla Cardoso  15 Laeticia Amihere	G	Min 22:52 11:09 23:09 22:33 15:45 18:00 17:46 18:24 11:00 18:36	FG M-A 6-11 2-5 2-9 3-7 1-4 3-6 2-2 3-5 4-6 4-9	3P M-A 0-0 0-0 0-3 2-5 0-0 0-0 0-1 0-0 0-2	FT M-A 2-2 0-0 5-5 2-3 0-0 2-2 0-0 6-7 0-0	7 7 7 4 0 0 0 0 1 3 1 1 1 0 3 0 0 0 1 2 2 4	14 4 0 4 2 3 0 3 6	2 4 3 1 2 3 2 2 2 1 1 1 2 3 0 0 0 1 0 3 5 1 0	14 4 9 10 2 8 4 6 14 8	AS 1 0 2 1 2 1 1 4 0 1	TO 2 1 1 0 3 1 0 2 1 1	ST 2 0 0 0 2 1 1 1 0 1	Blo 85 3 0 1 0 1 2 0 5 1	0 1 0 0 0 0 1	+/- 12 -7 5 14 2 13 20 21 9 15	Dead Shooti 1st FG% 3PT% FT% 2nd FG% 3PT% FT% 3rd FG% 3PT% 4th FG% 3PT%	9-17 2-5 6-7 10-22 0-3 4-4 6-18 0-3 5-6 9-16 0-1	52.9% 40.0% 85.7% 45.5% 0.0% 100% 33.3% 0.0% 83.3% 0.0%
NO. Name  4 Allyah Boston  5 Victaria Saxton  1 Zia Cooke  12 Brea Beal  41 Klerra Fletcher  2 Ashlyn Watkins  23 Bree Hall  25 Rawen Johnson  10 Kamilia Cardoso  15 Laedicia Amihere  20 Saria Faegin	G	Min 22:52 11:09 23:09 22:33 15:45 18:00 17:46 18:24 11:00 18:36 08:18	FG M-A 6-11 2-5 2-9 3-7 1-4 3-6 2-2 3-5 4-6 4-9 3-4	3P M-A 0-0 0-3 2-5 0-0 0-0 0-1 0-0 0-2 0-0	FT M-A 2-2 0-0 5-5 2-3 0-0 2-2 0-0 6-7 0-0 0-0	08 DI 7 7 7 4 0 0 0 1 3 1 1 0 3 0 0 1 2 0 3 2 4 1 2	14 4 0 4 2 3 0 3 6 3	2 4 3 1 2 3 2 2 2 1 1 1 2 3 0 0 0 1 0 3 5 1 0 1 0 0	14 4 9 10 2 8 4 6 14 8 6	AS 1 0 2 1 2 1 1 4 0 1 1	TO 2 1 1 0 3 1 0 2 1 1 1 1	ST 2 0 0 0 2 1 1 1 0 1 0	Blo 85 3 0 0 1 0 1 2 0 5 1 1	0 1 0 0 0 1 0 0 0 0 1 0 0 0 0 0 0 0 0 0	+/- 12 -7 5 14 2 13 20 21 9 15 -3	Denid Shooti 1st FG% 3PT% FT% 2st FG% 3PT% FT% 3st FG% 3PT% 4st FG% 3PT% FT% 5PT%	Ball Rebo ng By Pr 9-17 2-5 6-7 10-22 0-3 4-4 6-18 0-3 5-6 9-16 0-1 2-2	25.9% 40.0% 85.7% 45.5% 0.0% 33.3% 0.0% 83.3% 56.3% 0.0%
NO. Name  4 Allyah Boston  5 Victaria Saxton  1 Zia Cooke  12 Brea Beal  14 Kierra Fleicher  2 Ashlyn Watkins  25 Brow Hall  25 Raven Johnson  10 Kamilla Cardoso  15 Ladelia Almhere  20 Saria Feagin  21 Chloe Kitts	G	Min 22:52 11:09 23:09 22:33 15:45 18:00 17:46 18:24 11:00 18:36 08:18 05:15	FG M-A 6-11 2-5 2-9 3-7 1-4 3-6 2-2 3-5 4-6 4-9 3-4 1-2	3P M-A 0-0 0-0 0-3 2-5 0-0 0-0 0-1 0-0 0-2 0-0 0-0	FT M-A 2-2 0-0 5-5 2-3 0-0 2-2 0-0 0-0 6-7 0-0 0-0 0-0	OR DI 7 7 7 4 0 0 0 1 3 1 1 0 3 0 0 1 2 0 3 2 4 1 2 0 2	14 4 0 4 2 3 0 3 3 6 3 2	2 4 3 1 2 3 2 2 2 1 1 2 3 0 0 0 1 0 3 5 1 0 0 2 0 0 1	14 4 9 10 2 8 4 6 14 8 6	AS 1 0 2 1 2 1 1 4 0 1 1 1 1 1	TO 2 1 1 0 3 1 0 2 1 1 1 2	ST 2 0 0 0 2 1 1 1 0 1 0 0	Blo 85 3 0 1 0 1 2 0 5 1 1 0	0 1 0 0 0 0 0 0 0 0 0 0 0 0 0 0 0 0 0 0	+/- 12 -7 5 14 2 13 20 21 9 15 -3	Daniel Shoot	Ball Rebo 9-17 2-5 6-7 10-22 0-3 4-4 6-18 0-3 5-6 9-16 0-1 2-2 34-73	25.9% 40.0% 85.7% 45.5% 0.0% 100% 33.3% 0.0% 83.3% 0.0% 46.6%
NO. Name  4 Allyah Boston  5 Victaria Saxton  1 Zia Cooke  12 Brea Beal  14 Korra Fletcher  2 Ashlyn Wafkins  28 Reven Johnson  10 Kamilla Cardoso  15 Laedicia Amihere  20 Saria Feagin  21 Chioe Kitts  11 Talaysia Cooper	G	Min 22:52 11:09 23:09 22:33 15:45 18:00 17:46 18:24 11:00 18:36 08:18 05:15 04:27	FG M-A 6-11 2-5 2-9 3-7 1-4 3-6 2-2 3-5 4-6 4-9 3-4 1-2 0-2	3P M-A 0-0 0-0 0-3 2-5 0-0 0-0 0-1 0-0 0-2 0-0 0-0 0-0	FT M-A 2-2 0-0 5-5 2-3 0-0 2-2 0-0 0-0 6-7 0-0 0-0 0-0 0-0	OR DI 7 7 7 4 0 0 0 1 3 1 1 0 3 0 0 1 2 0 3 2 4 1 2 0 2 0 1	14 4 0 4 2 3 0 3 3 6 3 2	2 4 3 1 2 3 2 2 2 1 1 1 2 3 0 0 0 1 0 3 5 1 0 0 1 0 1 0 0 1 0 0 1 0 0 1 0 0 1 0 0 0 1 0 0 0 0 1 0	14 4 9 10 2 8 4 6 14 8 6 2	AS 1 0 2 1 1 2 1 1 4 0 1 1 1 1 1 1	TO 2 1 1 0 3 1 0 2 1 1 1 2 3	ST 2 0 0 0 2 1 1 1 0 0 0 0 0	Blo 0 1 0 1 2 0 5 1 1 0 0	0 1 0 0 0 0 0 0 0 0 0 0 0 0 0 0 0 0 0 0	+/- 12 -7 5 14 2 13 20 21 9 15 -3 -3 -5	Dead Shooti 14 F6% 39T% FT% 2nd F6% 39T% 5T% 3rd F6% 3PT% 4th F6% 3PT% 6M F6% 3PT% 6M F6% 3PT%	Ball Rebs ng By Pr 9-17 2-5 6-7 10-22 0-3 4-4 6-18 0-3 5-6 9-16 0-1 2-2 34-73 2-12	52.9% 40.0% 85.7% 45.5% 0.0% 100% 33.3% 0.0% 83.3% 0.0% 48.6% 16.7%
NO. Name  4 Allyah Boston  5 Victaria Saxton  1 Zia Cooke  12 Broa Beal  14 Kierra Fletcher  2 Asthyin Watkins  23 Broe Hall  25 Raven Johnson  10 Kamilla Cardoso  15 Ladicia Aminere  20 Saria Feagin  21 Chilos Kits  11 Tatsyrsia Cooper  Olivia Thompson  Olivia Thompson	G	Min 22:52 11:09 23:09 22:33 15:45 18:00 17:46 18:24 11:00 18:36 08:18 05:15	FG M-A 6-11 2-5 2-9 3-7 1-4 3-6 2-2 3-5 4-6 4-9 3-4 1-2	3P M-A 0-0 0-0 0-3 2-5 0-0 0-0 0-1 0-0 0-2 0-0 0-0	FT M-A 2-2 0-0 5-5 2-3 0-0 2-2 0-0 0-0 6-7 0-0 0-0 0-0	OR DI 7 7 7 4 00 0 0 1 3 1 1 1 0 3 0 0 1 2 4 1 2 0 2 0 1 0 0	14 4 0 4 2 3 0 3 3 6 3 2 1	2 4 3 1 2 3 2 2 2 1 1 2 3 0 0 0 1 0 3 5 1 0 0 2 0 0 1	14 4 9 10 2 8 4 6 14 8 6 2 0	AS 1 0 2 1 2 1 1 4 0 1 1 1 1 1	TO 2 1 1 0 3 1 0 2 1 1 1 2 3 0	ST 2 0 0 0 2 1 1 1 0 1 0 0	Blo 85 3 0 1 0 1 2 0 5 1 1 0	0 1 0 0 0 0 0 0 0 0 0 0 0 0 0 0 0 0 0 0	+/- 12 -7 5 14 2 13 20 21 9 15 -3	Dead Shooti 1st FG% 3PT% FT% 2st FG% 3PT% FT% 3pT% FT% 3PT% FT% 4st FG% 3PT% FT% GM FG% 3PT% FT% FT% FT% FT% FT% FT% SM FG% 3PT% FT% SM FG% 3PT% FT% SM FG% 3PT% FT% FT% SM FG% 3PT% FT% SM FG% 3PT% FT% FT% FT% FT% FT% FT% FT% FT% FT% F	Ball Rebs 9-17 2-5 6-7 10-22 0-3 4-4 6-18 0-3 5-6 9-16 0-1 2-2 34-73 2-12 17-19	52.9% 40.0% 85.7% 45.5% 0.0% 100% 33.3% 0.0% 83.3% 0.0% 46.6% 16.7% 89.5%
NO. Name  4 Allyah Boston  5 Victaria Gauton  1 Zia Cooke  12 Brea Beal  14 Korra Pilicher  2 Asthyn Watkins  25 Brea Hall  25 Raven Johnson  10 Kamilla Cardoso  15 Laddisia Minibere  20 Saria Faegin  21 Chioe Kitts  11 Tallyaia Cooper  0 Olivia Thompson	G	Min 22:52 11:09 23:09 22:33 15:45 18:00 17:46 18:24 11:00 18:36 08:18 05:15 04:27	FG M-A 6-11 2-5 2-9 3-7 1-4 3-6 2-2 3-5 4-6 4-9 3-4 1-2 0-2 0-1	3P M-A 0-0 0-3 2-5 0-0 0-0 0-1 0-0 0-0 0-0 0-0 0-0	FT M-A 2-2 0-0 5-5 2-3 0-0 2-2 0-0 0-0 0-0 0-0 0-0 0-0 0-0 0-0	OR DI 7 7 4 0 0 0 1 3 1 1 0 3 0 0 1 2 0 3 2 4 1 2 0 2 0 1 0 0 2 3	14 4 0 4 2 3 0 3 3 6 3 2 1 0	PF FI 2 4 3 1 2 3 3 2 2 2 1 1 1 2 3 0 0 0 1 0 0 2 0 0 1 1 0 0 0 0 0 0 0 0 0	14 4 9 10 2 8 4 6 14 8 6 2 0 0	AS 1 0 2 1 1 2 1 1 4 0 0 1 1 1 1 0 0	TO 2 1 1 0 3 1 0 2 1 1 1 2 3 0 0 0	ST 2 0 0 0 2 1 1 1 0 0 0 0 0 0	Blo ss 3 0 1 0 1 2 0 5 1 1 0 0 0	0 1 0 0 0 0 0 0 0 0 0 0 0 0 0 0 0 0 0 0	+/- 12 -7 5 14 2 13 20 21 9 15 -3 -5 -3	Dead Shooti 1st FG% 3PT% FT% 2st FG% 3PT% FT% 3pT% FT% 3PT% FT% 4st FG% 3PT% FT% GM FG% 3PT% FT% FT% FT% FT% FT% FT% SM FG% 3PT% FT% SM FG% 3PT% FT% SM FG% 3PT% FT% FT% SM FG% 3PT% FT% SM FG% 3PT% FT% FT% FT% FT% FT% FT% FT% FT% FT% F	Ball Rebs 9-17 2-5 6-7 10-22 0-3 4-4 6-18 0-3 5-6 9-16 0-1 2-2 34-73 2-12 17-19	52.9% 40.0% 85.7% 45.5% 0.0% 100% 33.3% 0.0% 83.3% 0.0% 48.6% 16.7%
NO. Name  4 Allyah Boston  5 Victaria Saxton  1 Zia Cooke  12 Broa Beal  14 Kierra Fletcher  2 Asthyin Watkins  23 Broe Hall  25 Raven Johnson  10 Kamilla Cardoso  15 Ladicia Aminere  20 Saria Feagin  21 Chilos Kits  11 Tatsyrsia Cooper  Olivia Thompson  Olivia Thompson	G	Min 22:52 11:09 23:09 22:33 15:45 18:00 17:46 18:24 11:00 18:36 08:18 05:15 04:27	FG M-A 6-11 2-5 2-9 3-7 1-4 3-6 2-2 3-5 4-6 4-9 3-4 1-2 0-2	3P M-A 0-0 0-3 2-5 0-0 0-0 0-1 0-0 0-0 0-0 0-0 0-0	FT M-A 2-2 0-0 5-5 2-3 0-0 2-2 0-0 0-0 0-0 0-0 0-0 0-0 0-0 0-0	OR DI 7 7 7 4 00 0 0 1 3 1 1 1 0 3 0 0 1 2 4 1 2 0 2 0 1 0 0	14 4 0 4 2 3 0 3 3 6 3 2 1 0	2 4 3 1 2 3 2 2 1 1 2 3 0 0 1 0 3 5 1 0 2 0 1 1 0 0	14 4 9 10 2 8 4 6 14 8 6 2 0 0	AS 1 0 2 1 2 1 1 4 0 1 1 1 1 0 1 1 1 1 1 1 0	TO 2 1 1 0 3 1 0 2 1 1 1 2 3 0 0 0 18	ST 2 0 0 0 2 1 1 1 0 0 0 0 0 0	Blo BS 3 0 1 0 1 2 0 5 1 1 0 0 1	0 1 0 0 0 0 0 0 5	1/2 -7 5 14 2 13 20 21 9 15 -3 -3 -5 -3	Dead Shooti 1st FG% 3PT% FT% 2st FG% 3PT% FT% 3pT% FT% 3PT% FT% 4st FG% 3PT% FT% GM FG% 3PT% FT% FT% FT% FT% FT% FT% SM FG% 3PT% FT% SM FG% 3PT% FT% SM FG% 3PT% FT% FT% SM FG% 3PT% FT% SM FG% 3PT% FT% FT% FT% FT% FT% FT% FT% FT% FT% F	Ball Rebs 9-17 2-5 6-7 10-22 0-3 4-4 6-18 0-3 5-6 9-16 0-1 2-2 34-73 2-12 17-19	52.9% 40.0% 85.7% 45.5% 0.0% 100% 33.3% 0.0% 83.3% 0.0% 46.6% 16.7% 89.5%
NO. Name  4 Alyah Boston  5 Victaria Saxton  1 Zia Cooke  11 Zia Cooke  12 Brea Beach  14 Korrar Fielcher  2 Arthyn Watkins  25 Raven Johnson  16 Laedicia Amihere  20 Saria Feagin  21 Chloe Kitts  11 Tathysia Cooper  0 Olivia Thompson  Totals	G	Min 22:52 11:09 23:09 22:33 15:45 18:00 17:46 18:24 11:00 18:36 08:18 05:15 04:27 02:46	FG M-A 6-11 2-5 2-9 3-7 1-4 3-6 2-2 3-5 4-6 4-9 3-4 1-2 0-2 0-1	3P M-A 0-0 0-3 2-5 0-0 0-0 0-1 0-0 0-0 0-0 0-0 0-0	FT M-A 2-2 0-0 5-5 2-3 0-0 2-2 0-0 0-0 0-0 0-0 0-0 0-0 0-0 0-0	OR DI 7 7 4 0 0 0 1 3 1 1 0 3 0 0 1 2 0 3 2 4 1 2 0 2 0 1 0 0 2 3	14 4 0 4 2 3 0 3 3 6 3 2 1 0	2 4 3 1 2 3 2 2 1 1 2 3 0 0 1 0 3 5 1 0 2 0 1 1 0 0	14 4 9 10 2 8 4 6 14 8 6 2 0 0	AS 1 0 2 1 1 2 1 1 4 0 0 1 1 1 1 0 0	TO 2 1 1 0 3 1 0 2 1 1 1 2 3 0 0 0 18	ST 2 0 0 0 2 1 1 1 0 0 0 0 0 0	Blo BS 3 0 1 0 1 2 0 5 1 1 0 0 1	0 1 0 0 0 0 0 0 5	1/2 -7 5 14 2 13 20 21 9 15 -3 -3 -5 -3	Dead Shooti 1st FG% 3PT% FT% 2st FG% 3PT% FT% 3pT% FT% 3PT% FT% 4st FG% 3PT% FT% GM FG% 3PT% FT% FT% FT% FT% FT% FT% SM FG% 3PT% FT% SM FG% 3PT% FT% SM FG% 3PT% FT% FT% SM FG% 3PT% FT% SM FG% 3PT% FT% FT% FT% FT% FT% FT% FT% FT% FT% F	Ball Rebs 9-17 2-5 6-7 10-22 0-3 4-4 6-18 0-3 5-6 9-16 0-1 2-2 34-73 2-12 17-19	52.9% 40.0% 85.7% 45.5% 0.0% 100% 33.3% 0.0% 83.3% 0.0% 46.6% 16.7% 89.5%
NO. Name  4 Allyah Boston  5 Victaria Gauton  1 Zia Cooke  12 Brea Beal  14 Korra Pilicher  2 Asthyn Watkins  25 Brea Hall  25 Raven Johnson  10 Kamilla Cardoso  15 Laddisia Minibere  20 Saria Faegin  21 Chioe Kitts  11 Tallyaia Cooper  0 Olivia Thompson	F G G G	Min 22:52 11:09 23:09 22:33 15:45 18:00 17:46 18:24 11:00 18:36 08:18 05:15 04:27 02:46	FG M-A 6-11 2-5 2-9 3-7 1-4 3-6 2-2 3-5 4-6 4-9 3-4 1-2 0-1 34-73	3P M-A 0-0 0-0 0-3 2-5 0-0 0-0 0-1 0-0 0-0 0-0 0-0 0-0 0-0 0-0	FT M-A 2-2 0-0 5-5 2-3 0-0 0-0 6-7 0-0 0-0 0-0 0-0 17-19	OR DI 7 7 4 0 0 0 1 3 1 1 0 3 0 0 1 2 0 3 2 4 1 2 0 2 0 1 0 0 2 3	14 4 0 0 4 4 2 3 0 0 3 3 3 6 6 3 3 1 5 0 5 5 1 5 0	PF FF F	14 4 9 10 2 8 4 6 14 8 6 2 0 0 0	1 0 2 1 1 2 1 1 1 4 0 0 1 1 1 1 1 0 0 1 1 6 Inical I	TO 2 1 1 0 3 1 0 2 1 1 1 2 3 0 0 18 Foul	ST 2 0 0 0 2 1 1 1 0 0 0 0 0 8 s:W	Blo ss 3 0 1 0 1 2 0 5 1 1 0 0 1 1 2 0 5 1 1 0 1 1 1 1 1 1 1 1 1 1 1 1 1	0 1 0 0 0 0 0 0 5	1/2 -7 5 14 2 13 20 21 9 15 -3 -3 -5 -3	Dead Shooti 1st FG% 3PT% FT% 2st FG% 3PT% FT% 3pT% FT% 3PT% FT% 4st FG% 3PT% FT% GM FG% 3PT% FT% FT% FT% FT% FT% FT% SM FG% 3PT% FT% SM FG% 3PT% FT% SM FG% 3PT% FT% FT% SM FG% 3PT% FT% SM FG% 3PT% FT% FT% FT% FT% FT% FT% FT% FT% FT% F	Ball Rebs 9-17 2-5 6-7 10-22 0-3 4-4 6-18 0-3 5-6 9-16 0-1 2-2 34-73 2-12 17-19	52.9% 40.0% 85.7% 45.5% 0.0% 100% 33.3% 0.0% 83.3% 0.0% 46.6% 16.7% 89.5%
NO. Name  4 Alyal Boston  4 Alyal Boston  5 Vetaria Saxton  1 Za Cooke  1 Za Cooke  12 Brea Beal  41 Kierra Fletcher  2 Ashlyn Wasinin  20 Bree Hall  20 Brea Hall  20 Brea Hospo  10 Kamita Cardoxo  10 Kamita Cardoxo  10 Kamita Cardoxo  10 Candin Thompson  Total  Total  KEN	F G G G	Min 22:52 11:09 23:09 22:33 15:45 18:00 17:46 18:24 11:00 18:36 08:18 05:15 04:27 02:46	FG M-A 6-11 2-5 2-9 3-7 1-4 2-2 3-5 4-6 4-9 3-4 1-2 0-1 34-73	3P M-A 0-0 0-3 2-5 0-0 0-0 0-1 0-0 0-0 0-0 0-0 0-0	FT M-A 2-2 0-0 5-5 2-3 0-0 0-0 0-0 0-0 0-0 0-0 17-19	08 DI 7 7 7 4 0 0 0 1 3 1 1 1 0 3 0 0 1 2 0 3 2 4 1 2 0 2 0 1 0 0 2 3 1 1 2 0 2 1 2 1 2 0 1 0 1 0 1 0 1 0 1 0 1 0 1 0 1 0 1 0 1	1 TOT 14 4 4 0 0 4 4 2 2 3 0 3 3 3 6 6 3 3 2 1 0 0 5 5 0 1 50 0 5 0	PF FF F	14 4 9 10 2 8 4 6 14 8 6 2 0 0 0 87	AS 1 0 2 1 1 2 1 1 1 4 0 1 1 1 1 0 1 1 1 1 0 0 1 1 6 Inical I	TO 2 1 1 0 3 1 0 2 1 1 1 2 3 0 0 18 Foul	ST 2 0 0 0 2 1 1 1 0 0 0 0 0 8 s:W	Blo as 3 0 0 1 0 1 2 0 5 1 1 0 0 0 14 atkir	0 1 0 0 0 0 0 0 5	1/2 -7 5 14 2 13 20 21 9 15 -3 -3 -5 -3	Dead Shooti 1st FG% 3PT% FT% 2st FG% 3PT% FT% 3pT% FT% 3PT% FT% 4st FG% 3PT% FT% GM FG% 3PT% FT% FT% FT% FT% FT% FT% SM FG% 3PT% FT% SM FG% 3PT% FT% SM FG% 3PT% FT% FT% SM FG% 3PT% FT% SM FG% 3PT% FT% FT% FT% FT% FT% FT% FT% FT% FT% F	Ball Rebs 9-17 2-5 6-7 10-22 0-3 4-4 6-18 0-3 5-6 9-16 0-1 2-2 34-73 2-12 17-19	52.9% 40.0% 85.7% 45.5% 0.0% 100% 33.3% 0.0% 83.3% 0.0% 46.6% 16.7% 89.5%
NO. Name  4. Allyat Boston  4. Allyat Boston  5. Victaria Saston  1. Zia Cooke  12. Cooke  12. Brea Beal  41. Kernar Pietcher  42. Arbhyn Walder  52. Rahyn Walder  52. Rahyn Walder  53. Rayen Johnson  15. Laeticia Ambrea  15. Laeticia Ambrea  15. Laeticia Ambrea  15. Laeticia Ambrea  16. Kamila Corpor  17. Laeticia Ambrea  18. Cooke  18. Laeticia Ambrea  19. Chica Thompson  Totals  Totals  KEN  KEN  KEN  KEN  KEN  KEN  KEN  KE	F G G G G G G G G G G G G G G G G G G G	Min 22:52 11:09 23:09 22:33 15:45 18:00 17:46 18:24 11:00 18:36 08:18 05:15 04:27 02:46	FG M-A 6-11 2-5 2-9 3-7 1-4 3-6 2-2 3-5 4-6 4-9 1-2 0-1 34-73	3P M-A 0-0 0-0 0-3 2-5 0-0 0-0 0-1 0-0 0-0 0-0 0-0 0-0 0-0 0-0	FT M-A 2-2 0-0 5-5 2-3 0-0 0-0 0-0 0-0 0-0 0-0 17-19	OR DI DI DI OR DI	14 4 0 0 4 4 2 3 0 0 3 3 3 6 6 3 3 1 5 0 5 5 1 5 0	2 4 3 1 2 3 1 2 3 0 0 0 0 1 1 0 0 0 1 1 1 0 0 0 0 0 0 0	14 4 9 10 2 8 4 6 14 8 6 2 0 0 0 87 Fechs iod I st	AS 1 0 2 1 1 2 1 1 1 1 1 1 0 1 16 nical	1 0 3 1 0 2 1 1 1 2 3 0 0 18 Foul	ST 2 0 0 0 2 1 1 1 0 0 0 0 0 8 s:W	810 85 3 0 0 1 1 2 0 5 1 1 0 0 0 1 1 0 0 1 1 1 0 0 1 1 0	0 1 0 0 0 0 0 0 5	1/2 -7 5 14 2 13 20 21 9 15 -3 -3 -5 -3	Dead Shooti 1st FG% 3PT% FT% 2st FG% 3PT% FT% 3pT% FT% 3PT% FT% 4st FG% 3PT% FT% GM FG% 3PT% FT% FT% FT% FT% FT% FT% SM FG% 3PT% FT% SM FG% 3PT% FT% SM FG% 3PT% FT% FT% SM FG% 3PT% FT% SM FG% 3PT% FT% FT% FT% FT% FT% FT% FT% FT% FT% F	Ball Rebs 9-17 2-5 6-7 10-22 0-3 4-4 6-18 0-3 5-6 9-16 0-1 2-2 34-73 2-12 17-19	52.9% 40.0% 85.7% 45.5% 0.0% 100% 33.3% 0.0% 83.3% 0.0% 48.6% 16.7% 89.5%
4 Alyah Boston 5 Victaria Saxton 1 Zia Cooke 1 Zia Cooke 1 Zia Cooke 12 Bras Beal 41 Kierra Fietcher 2 Astriyn Watkins 25 Raven Johnson 16 Laedicia Amihere 20 Savia Feagin 21 Chloe Kitts 11 Tathysia Cooper 10 Olivia Thompson Totats  KEN Biggest lead 2 (148 32 2	F G G G G G G G G G G G G G G G G G G G	Min 22:52 11:09 23:09 22:33 15:45 18:00 17:46 18:24 11:00 18:36 05:15 04:27 02:46 USC	FG M-A 6-11 2-5 2-9 3-7 1-4 3-6 2-2 3-5 4-6 4-9 0-1 34-73 34-73 PP 100 P	3P M-A 0-0 0-0 0-3 2-5 0-0 0-0 0-1 0-0 0-0 0-0 0-0 0-0	FT M-A 2-2 0-0 5-5 2-3 0-0 0-0 0-0 0-0 0-0 0-0 17-19	OR DI	1 101 14 4 0 0 4 4 2 3 0 3 3 3 6 6 3 3 2 1 0 50 1 50	PF FF F	14 4 9 10 2 8 4 6 14 8 6 2 0 0 0 87 Fechs iod I st	AS 1 0 2 1 1 2 1 1 1 4 0 1 1 1 1 0 1 1 1 1 0 0 1 1 6 Inical I	TO 2 1 1 0 3 1 0 2 1 1 1 2 3 0 0 18 Foul	ST 2 0 0 0 2 1 1 1 0 0 0 0 0 8 s:W	Blo as 3 0 0 1 0 1 2 0 5 1 1 0 0 0 14 atkir	0 1 0 0 0 0 0 0 5	1/2 -7 5 14 2 13 20 21 9 15 -3 -3 -5 -3	Dead Shooti 1st FG% 3PT% FT% 2st FG% 3PT% FT% 3pT% FT% 3PT% FT% 4st FG% 3PT% FT% GM FG% 3PT% FT% FT% FT% FT% FT% FT% SM FG% 3PT% FT% SM FG% 3PT% FT% SM FG% 3PT% FT% FT% SM FG% 3PT% FT% SM FG% 3PT% FT% FT% FT% FT% FT% FT% FT% FT% FT% F	Ball Rebs 9-17 2-5 6-7 10-22 0-3 4-4 6-18 0-3 5-6 9-16 0-1 2-2 34-73 2-12 17-19	52.9% 40.0% 85.7% 45.5% 0.0% 100% 33.3% 0.0% 83.3% 0.0% 48.6% 16.7% 89.5%

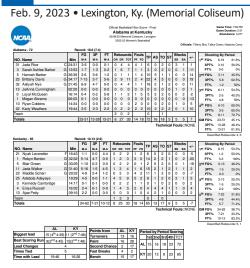
25	Georgia 50, Kentucky 40 - FINAL
	,

2023 • Lexington, Kv. (Memorial Coliseum)

NCAA						0210	ial Bar Seor	gia a	at K	ent	Lexis	,								Game Do	me: 7:00 F aration: 2: fance: 3,3
Seorgia - 50			ecord: 18				2022-1	23 Wor	men's	t Danie	ettal				Officia	la: De	nise Dro	oks, Eric	: Brewto	in, Meado	w Overstre
seorgia - 50		-	FG.	3P	FT	n-	hour		For	te	_	_	_	_	DI-	cks	$\overline{}$		Phantis	na By P	neled
NO. Name		Min	M-A	M-A	M-A		DR '			FD	TP	AS	то	ST	DS.	DA	+/-	ant B		6-11	54.5%
20 Jordan Isaac	ns F			0.0	0.0	c	3	3	3	4	0	2	2	3	1	0	16		PT%	0.0	0.09
24 Brittney Smi	th F	31:2	3-13	0.0	1-2	2	3	5	3	4	7	1	2	2	1	0	-2	F	T%	1-3	33.31
1 Chloe Chaps	man G	24:4	3-5	0.0	0-1	1	3	4	3	2	6	2	1	1	0	0	4	and F	G%	4-17	23.51
3 Diamond Ba	ttles G	38:0	4-15	0.3	1-2	1	4	5	1	5	9	2	0	1	0	0	9	3	PT%	0-3	0.01
31 Audrey Wan	ren G	29:21	4-8	1-2	0-0	1	3	4	1	1	9	3	3	1	2	1	12	F	T%	0-0	01
35 Javyn Nicho	ilson	10:35	1-5	0-0	0.0	3	2	5	3	0	2	0	2	0	0	0	-11	and F	G%	6-16	37.51
22 Malury Bates	s	15:21	2-4	0-0	0.0	0	1	1	3	0	4	1	0	0	3	0	15		PT%	2.3	66.79
23 Alisha Lewis		27:4	3-6	1.2	6-7	0	1	1	3	6	13	2	1	2	0	0	7		T%	3-4	759
25 Kari Niblack		02:1	0-1	0.0	0-0	0	0	0	1	0	0	0	0	0	0	0	0	ath F	0%	4.14	28.61
Team		•		•		1	1	2			0		1						PT%	0.1	0.09
Totals			20-58	2.7	8-12	9	21	30	21	22	50	13	12	10	7	1	10		Т%	4-5	801
										_	_	т	echr	alcal	Fou	is: N	ONE	OME		20.58	34.51
																		3	PT%	2-7	28.61
entucky - 40		B	ecord: 10	15 (2 3P		Re	ehou	nds	Fo	uds	_				Ric	riks				8-12 Ball Reb	ounds: 5,
		Min			FT M-A			TOT	Fo	uls ro	TP	AS	то	ST	Blo	cks BA	+/-		Dead i	Ball Reb	eriod
NO. Name 21 Nyah Levere		Min 37:46	FG M-A	3P M-A 0-0	FT M-A 0-2	on 1	DR 6	тот 7	pr 2	3	2	3	0	0	0	DA 1	-5	S 1st F	Dead I Shootin G% PT%	ng By P 4-15 2-4	26.75 50.05
NO. Name 21 Nyah Levere 25 Adebola Ade	yeye F	Min 37:46 22:18	FG M-A 1-4 3-6	3P M-A 0-0 0-0	FT M-A 0-2 5-6	0R 1 5	6 5	7 10	2 4	3 5	2	3	0	0	0	1 0	·5 ·4	S pet F 3	Dead I	ng By P 4-15 2-4 1-4	26.71 50.01 251
NO. Name 21 Nyah Levere 25 Adebola Ade 3 Kennedy Ca	nyeye F mbridge G	Min 37:46 22:18 31:54	FG M-A 1-4 3-6 0-4	3P M-A 0-0 0-0 0-2	FT M-A 0-2 5-6 0-4	0R 1 5 4	6 5 4	7 10 8	2 4 4	3 5 5	2 11 0	3 2	0 1 4	0 1 0	0 0 1	1 0 0	·5 ·4 ·9	S 1st F 3s F 2nd F	Dead I Shootin G% PT% FT%	ng By P 4-15 2-4 1-4 2-8	26.79 50.09 25.09
NO. Name 21 Nyah Levere 25 Adebola Ade 3 Kennedy Ca 5 Blair Green	nyeye F mbridge G	Min 37:46 22:18 31:54 29:55	FG M-A 1-4 3-6 0-4 4-13	3P M-A 0-0 0-0 0-2 3-8	FT M-A 0-2 5-6 0-4 1-2	0R 1 5 4 0	6 5 4 1	7 10 8 1	2 4 4 4	3 5 5 2	2 11 0 12	3 2 1 3	0 1 4 2	0 1 0 0	0 0 1 0	1 0 0	·5 ·4 ·9 0	S 1st F 3s F 2nd F	Dead I	ng By P 4-15 2-4 1-4	26.79 50.09 25.09
NO. Name 21 Nyah Levere 25 Adebola Ade 3 Kennedy Ca 5 Blair Green 11 Jada Walker	mbridge G	Min 37:46 22:18 31:54 29:55 31:37	FG M-A 1-4 3-6 0-4 4-13 3-10	3P M-A 0-0 0-0 0-2 3-8 1-3	FT M-A 0-2 5-6 0-4 1-2 1-2	0R 1 5 4 0	5 4 1 3	7 10 8 1 3	2 4 4 4 5	5 5 5 2 5	2 11 0 12 8	3 2 1 3	0 1 4 2 6	0 1 0 0 1	0 0 1 0 0	0 0 0 1	-5 -4 -9 0 7	S 1st F 3s F 2nd F 3	Dead I Shootin G% PT% FT%	ng By P 4-15 2-4 1-4 2-8	26.75 50.05 25.05 25.05 0.09
NO. Name 21 Nyah Levere 25 Adebola Ade 3 Kennedy Ca 5 Blair Green 11 Jada Walker 4 Enlya Russe	eyaye F mbridge G G : G	Min 37:46 22:18 31:54 29:55 31:37 09:26	FG M-A 1-4 3-6 0-4 4-13 3-10 0-3	3P M-A 0-0 0-0 0-2 3-8 1-3 0-0	FT M-A 0-2 5-6 0-4 1-2 1-2 0-0	0R 1 5 4 0 0	6 5 4 1 3	7 10 8 1 3 0	2 4 4 4 5 0	5 5 2 5 0	2 11 0 12 8 0	3 2 1 3 1	0 1 4 2 6 3	0 1 0 0 1 1	0 0 1 0 0	0 0 0 1 1	-5 -4 -9 0 7	S 1st F 3s F 2nd F 3	Dead I Shootin G% PT% FT% FG%	Ball Reb 1g By P 4-15 2-4 1-4 2-8 0-1	26.79 50.09 251 25.09 0.09 509
NO. Name 21 Nyah Levere 25 Adebola Ade 3 Kennedy Ca 5 Blair Green 11 Jada Walker 4 Enlya Russe 20 Amiya Jenki	nyeye F mbridge G G - G all ins	Min 37:46 22:18 31:54 29:55 31:37 09:28 14:46	FG M-A 1-4 3-6 0-4 4-13 3-10 0-3 1-5	3P M-A 0-0 0-0 0-2 3-8 1-3 0-0	FT M-A 0-2 5-6 0-4 1-2 1-2 0-0 1-2	0R 1 5 4 0 0 0	6 5 4 1 3 0	7 10 8 1 3 0 4	2 4 4 4 5 0	5 5 2 5 0	2 11 0 12 8 0 3	3 2 1 3 1 1	0 1 4 2 6 3 2	0 1 0 0 1 1 1 1	0 0 1 0 0 0	0 0 0 1 1 1 3	-5 -4 -9 0 7 -5 -17	8 1st F 3 F 2nd F 3 F	Dead I Shootin G% PT% FT% FG%	9 By Pr 4-15 2-4 1-4 2-8 0-1 1-2	26.79 50.09 25.09 25.09 0.09 18.29
NO. Name 21 Nyah Levere 25 Adebola Ade 3 Kennedy Ca 5 Blair Green 11 Jada Walker 4 Eniya Russe 20 Amiya Jenki 23 Cassidy Ros	nyeye F mbridge G G - G all ins	Min 37:46 22:18 31:54 29:55 31:37 09:26 14:46 07:28	FG M-A 1-4 3-6 0-4 4-13 3-10 0-3 1-5 0-1	3P M-A 0-0 0-2 3-8 1-3 0-0 0-0	FT M-A 0-2 5-6 0-4 1-2 1-2 0-0 1-2 0-0	0R 1 5 4 0 0 0 2	6 5 4 1 3 0 2	7 10 8 1 3 0 4 0	2 4 4 4 5 0 1	5 5 2 5 0 1	2 11 0 12 8 0 3	3 2 1 3 1 1 0 0	0 1 4 2 6 3 2 0	0 1 0 0 1 1 1	0 0 1 0 0 0 0	0 0 0 1 1 1 3	-5 -4 -9 0 7 -5 -17	9 1st F 2nd F 2nd F 3rd F 3rd F	Dead I Shootin G% PT% T% G% IPT%	9 Page 1	26.79 50.09 25.09 25.09 0.09 509 18.29 50.09
NO. Name 21 Nyah Levere 25 Adebola Ade 3 Kennedy Ca 5 Blair Green 11 Jada Walker 4 Enlya Russe 23 Cassidy Ros 34 Emma King	nyeye F mbridge G G - G all ins	Min 37:46 22:18 31:54 29:55 31:37 09:26 14:46 07:28 05:40	FG M-A 1-4 3-6 0-4 4-13 3-10 0-3 1-5 0-1	3P M-A 0-0 0-2 3-8 1-3 0-0 0-1 0-0	FT M-A 0-2 5-6 0-4 1-2 1-2 0-0 1-2 0-0 0-0	0R 1 5 4 0 0 0 2 0	6 5 4 1 3 0 2 0	7 10 8 1 3 0 4 0	2 4 4 4 5 0 1	5 5 5 2 5 0 1 0	2 11 0 12 8 0 3 0	3 2 1 3 1 1 0 0	0 1 4 2 6 3 2 0 0	0 1 0 0 1 1 1 0 0	0 0 1 0 0 0 0 0	1 0 0 0 1 1 3 0	-5 -4 -9 0 7 -5 -17 -13 0	9 1st F 2nd F 2nd F 3rd F 3rd F	Dead is bhooting. The PT%	9 By P 4-15 2-4 1-4 2-8 0-1 1-2 2-11 1-2	26.79 50.09 25.09 25.09 50.09 50.09 50.09 50.09 50.09
NO. Name 21 Nyah Levere 25 Adebola Ade 3 Kennedy Ca 5 Blair Green 11 Jada Walker 4 Enlya Russe 20 Amiya Jenki 23 Cassidy Rou 34 Emma King 13 Ajae Petty	nyeye F mbridge G G - G all ins	Min 37:46 22:18 31:54 29:55 31:37 09:26 14:46 07:28	FG M-A 1-4 3-6 0-4 4-13 3-10 0-3 1-5 0-1	3P M-A 0-0 0-2 3-8 1-3 0-0 0-0	FT M-A 0-2 5-6 0-4 1-2 1-2 0-0 1-2 0-0	0R 1 5 4 0 0 0 2 0 0	5 4 1 3 0 2 0 0 3	7 10 8 1 3 0 4 0 0 4	2 4 4 4 5 0 1	5 5 2 5 0 1	2 11 0 12 8 0 3 0 4	3 2 1 3 1 1 0 0	0 1 4 2 6 3 2 0 0 3	0 1 0 0 1 1 1	0 0 1 0 0 0 0	0 0 0 1 1 1 3	-5 -4 -9 0 7 -5 -17	3rd F 2rd F 3rd F 3rd F 3rd F 3rd F	Dead I	Ball Reb 19 By P 4-15 2-4 1-4 2-8 0-1 1-2 2-11 1-2 2-6 6-16 1-7	26.79 50.09 25.09 25.09 50.09 50.09 50.09 33.39 37.59
NO. Name 21 Nyah Levers 25 Adebola Ade 3 Kennedy Ca 5 Blair Green 11 Jada Walker 4 Enlya Russe 20 Amiya Jenki 23 Cassidy Ros 34 Emma King 13 Ajae Petty Team	nyeye F mbridge G G - G all ins	Min 37:46 22:18 31:54 29:55 31:37 09:26 14:46 07:28 05:40	FG M-A 1-4 3-6 0-4 4-13 3-10 0-3 1-5 0-1 0-0 2-4	3P M-A 0-0 0-2 3-8 1-3 0-0 0-0 0-1 0-0	FT M-A 0-2 5-6 0-4 1-2 1-2 0-0 0-0 0-0	0R 1 5 4 0 0 0 2 0 1 3	5 4 1 3 0 2 0 0 3 3	7 10 8 1 3 0 4 0 0 4 6	PF 2 4 4 4 5 0 1 1 1 0	5 5 5 2 5 0 1 0 0	2 11 0 12 8 0 3 0 4	3 2 1 3 1 1 0 0	0 1 4 2 6 3 2 0 0 3 1	0 1 0 0 1 1 0 0 1	0 0 1 0 0 0 0 0	0 0 0 1 1 1 3 0 0	-5 -4 -9 0 7 -5 -17 -13 0 -4	2nd F 2nd F 2nd F 3rd F 3rd F 3rd F 3rd F	Dead I	Ball Reb 19 By P 4-15 2-4 1-4 2-8 0-1 1-2 2-11 1-2 2-6 6-16 1-7 4-6	26.79 50.09 25.09 25.09 50.09 50.09 50.09 50.09 33.39 37.59 14.39 66.79
NO. Name 21 Nyah Levere 25 Adebola Ade 3 Kennedy Ca 5 Blair Green 11 Jada Walker 4 Enlya Russe 20 Amiya Jenki 23 Cassidy Rou 34 Emma King 13 Ajae Petty	nyeye F mbridge G G - G all ins	Min 37:46 22:18 31:54 29:55 31:37 09:26 14:46 07:28 05:40	FG M-A 1-4 3-6 0-4 4-13 3-10 0-3 1-5 0-1	3P M-A 0-0 0-2 3-8 1-3 0-0 0-1 0-0	FT M-A 0-2 5-6 0-4 1-2 1-2 0-0 0-0 0-0	0R 1 5 4 0 0 0 2 0 1 3	5 4 1 3 0 2 0 0 3	7 10 8 1 3 0 4 0 0 4	PF 2 4 4 4 5 0 1 1 1 0	5 5 5 2 5 0 1 0	2 11 0 12 8 0 3 0 4	3 2 1 3 1 1 0 0 0	0 1 4 2 6 3 2 0 0 3 1	0 1 0 0 1 1 1 0 0 1 1	0 0 1 0 0 0 0 0 0	8A 1 0 0 1 1 3 0 0 1	-5 -4 -9 0 7 -5 -17 -13 0 -4	S per F S per S per F	Dead I	Ball Reb 4-15 2-4 1-4 2-8 0-1 1-2 2-11 1-2 2-6 6-16 1-7 4-6 14-50	26.71 50.01 25.01 25.01 0.01 50.01 50.01 33.31 37.51 14.31 66.71 28.01
NO. Name 21 Nyah Levers 25 Adebola Ade 3 Kennedy Ca 5 Blair Green 11 Jada Walker 4 Enlya Russe 20 Amiya Jenki 23 Cassidy Ros 34 Emma King 13 Ajae Petty Team	nyeye F mbridge G G - G all ins	Min 37:46 22:18 31:54 29:55 31:37 09:26 14:46 07:28 05:40	FG M-A 1-4 3-6 0-4 4-13 3-10 0-3 1-5 0-1 0-0 2-4	3P M-A 0-0 0-2 3-8 1-3 0-0 0-0 0-1 0-0	FT M-A 0-2 5-6 0-4 1-2 1-2 0-0 0-0 0-0	0R 1 5 4 0 0 0 2 0 1 3	5 4 1 3 0 2 0 0 3 3	7 10 8 1 3 0 4 0 0 4 6	PF 2 4 4 4 5 0 1 1 1 0	5 5 5 2 5 0 1 0 0	2 11 0 12 8 0 3 0 4	3 2 1 3 1 1 0 0 0	0 1 4 2 6 3 2 0 0 3 1	0 1 0 0 1 1 1 0 0 1 1	0 0 1 0 0 0 0 0 0	8A 1 0 0 1 1 3 0 0 1	-5 -4 -9 0 7 -5 -17 -13 0 -4	S 1st F 2srd F 2srd F 3rd F 3rd F 4th F 3rd F 3r	Dead I	Ball Reb 4-15 2-4 1-4 2-8 0-1 1-2 2-11 1-2 2-6 6-16 1-7 4-6 14-50 4-14	26.71 50.01 25.01 25.01 0.01 50.01 50.01 33.31 37.51 14.31 66.71 28.01 28.61
NO. Name 21 Nyah Levers 25 Adebola Ade 3 Kennedy Ca 5 Blair Green 11 Jada Walker 4 Enlya Russe 20 Amiya Jenki 23 Cassidy Ros 34 Emma King 13 Ajae Petty Team	nyeye F mbridge G G - G all ins	Min 37:46 22:18 31:54 29:55 31:37 09:26 14:46 07:28 05:40	FG M-A 1-4 3-6 0-4 4-13 3-10 0-3 1-5 0-1 0-0 2-4	3P M-A 0-0 0-2 3-8 1-3 0-0 0-0 0-1 0-0	FT M-A 0-2 5-6 0-4 1-2 1-2 0-0 0-0 0-0	0R 1 5 4 0 0 0 2 0 1 3	5 4 1 3 0 2 0 0 3 3	7 10 8 1 3 0 4 0 0 4 6	PF 2 4 4 4 5 0 1 1 1 0	5 5 5 2 5 0 1 0 0	2 11 0 12 8 0 3 0 4	3 2 1 3 1 1 0 0 0	0 1 4 2 6 3 2 0 0 3 1	0 1 0 0 1 1 1 0 0 1 1	0 0 1 0 0 0 0 0 0	8A 1 0 0 1 1 3 0 0 1	-5 -4 -9 0 7 -5 -17 -13 0 -4	S 1st F 2nd F 2nd F 3rd F 3rd F 4th F GM F	Dead I De	tall Reb 4-15 2-4 1-4 2-8 0-1 1-2 2-11 1-2 2-6 6-16 1-7 4-6 14-50 4-14 8-18	26.79 50.09 25.09 25.09 50.09 50.09 50.09 50.09 33.39 37.59 66.79 28.09 28.69
NO. Name 21 Nyah Levers 25 Adebola Ade 3 Kennedy Ca 5 Blair Green 11 Jada Walker 4 Enlya Russe 20 Amiya Jenki 23 Cassidy Ros 34 Emma King 13 Ajae Petty Team	syeye F mbridge G G - G still ins	Min 37:46 22:18 31:54 29:55 31:37 09:26 14:46 07:28 05:40 09:10	FG M-A 1-4 3-6 0-4 4-13 3-10 0-3 1-5 0-1 0-0 2-4	3P M-A 0-0 0-2 3-8 1-3 0-0 0-0 0-1 0-0	FT M-A 0-2 5-6 0-4 1-2 1-2 0-0 0-0 0-0	0R 1 5 4 0 0 0 2 0 1 3	5 4 1 3 0 2 0 0 3 3	7 10 8 1 3 0 4 0 0 4 6	PF 2 4 4 4 5 0 1 1 1 0	5 5 5 2 5 0 1 0 0	2 11 0 12 8 0 3 0 4	3 2 1 3 1 1 0 0 0	0 1 4 2 6 3 2 0 0 3 1	0 1 0 0 1 1 1 0 0 1 1	0 0 1 0 0 0 0 0 0	8A 1 0 0 1 1 3 0 0 1	-5 -4 -9 0 7 -5 -17 -13 0 -4	S 1st F 2nd F 2nd F 3rd F 3rd F 4th F GM F	Dead I De	tall Reb 4-15 2-4 1-4 2-8 0-1 1-2 2-11 1-2 2-6 6-16 1-7 4-6 14-50 4-14 8-18	26.79 50.09 25.09 25.09 50.09 50.09 50.09 50.09 33.39 37.59 66.79 28.09 28.69
NO. Name 21 Nyah Levere 25 Adebola Ade 3 Kennedy Ca 5 Blair Green 11 Jada Walken 12 Enlya Russe 20 Amiya Jenis 23 Cassidy Ros 34 Emma King 13 Ajae Petty Team	syeye F mbridge G G G S Stall Ins S We	Min 37:46 22:18 31:54 29:55 31:37 09:26 07:28 05:40 09:10	FG M-A 1-4 3-6 0-4 4-13 3-10 0-3 1-5 0-1 0-0 2-4	3P M-A 0-0 0-2 3-8 1-3 0-0 0-0 0-1 0-0	FT M-A 0-2 5-6 0-4 1-2 1-2 0-0 1-2 0-0 0-0 0-0 0-0	0R 1 5 4 0 0 0 2 0 1 3	5 4 1 3 0 2 0 0 3 3	7 10 8 1 3 0 4 0 0 4 6	2 4 4 4 5 0 1 1 1 0	5 5 5 2 5 0 1 0 0	2 11 0 12 8 0 3 0 0 4 0 40	3 2 1 3 1 1 0 0 0	0 1 4 2 6 3 2 0 0 3 1 22 echr	0 1 0 0 1 1 1 0 0 1 1 1 5	0 0 1 0 0 0 0 0 0 0 0	8A 1 0 0 0 1 1 1 3 0 0 1 1 7	-5 -4 -9 0 7 -5 -17 -13 0 -4	S 1st F 2nd F 2nd F 3rd F 3rd F 4th F GM F	Dead I De	tall Reb 4-15 2-4 1-4 2-8 0-1 1-2 2-11 1-2 2-6 6-16 1-7 4-6 14-50 4-14 8-18	26.79 50.09 25.09 25.09 50.09 50.09 50.09 50.09 33.39 37.59 66.79 28.09 28.69
NO. Name 21 Nyah Levere 25 Adebola Ade 3 Kennedy Ca 5 Blair Green 11 Jada Walker 4 Enlya Russe 20 Amiya Jenki 23 Cassidy Ros 34 Emma King 13 Ajae Petty Totals  Biggest lead	syeye F mbridge G G S Sll Ins we	Min 37:44 22:18 31:5-5 29:50 31:37 09:28 07:28 07:28 09:10 UH	FG M-A 1-4 3-6 0-4 4-13 3-10 0-3 1-5 0-1 0-0 2-4 14-50	3P M-A 0-0 0-0 0-2 3-8 1-3 0-0 0-1 0-0 0-0 0-0 0-0 0-0 0-0 0-0 0-0	FT M-A 0-2 0-2 0-2 0-2 0-0 0-0 0-0 8-18	0R 1 5 4 0 0 0 2 0 1 3	6 5 4 1 3 0 2 0 0 3 3 3 27	707 710 8 1 3 0 4 0 0 4 6 43	2 4 4 4 5 0 1 1 1 1 0 22	5 5 5 2 5 0 1 0 0	2 11 0 12 8 0 3 0 0 4 0 40	3 2 1 3 1 1 0 0 0	0 1 4 2 6 3 2 0 0 3 1 22 echr	0 1 0 0 1 1 1 0 0 1 1 1 5	0 0 1 0 0 0 0 0 0 0 0 0 0 0 0 0 0 0 0 0	8A 1 0 0 0 1 1 1 3 0 0 1 1 7 7 1 1 5 :: N	-5 -4 -9 0 7 -5 -17 -13 0 -4	S 1st F 2nd F 2nd F 3rd F 3rd F 4th F GM F	Dead I De	tall Reb 4-15 2-4 1-4 2-8 0-1 1-2 2-11 1-2 2-6 6-16 1-7 4-6 14-50 4-14 8-18	26.79 50.09 25.09 25.09 0.09 18.29 50.09 33.39 37.59 14.39 68.79 28.09 28.69
NO. Name 21 Nyah Levere 25 Adebola Ade 3 Kennedy Ca 5 Blair Green 11 Jada Walker 4 Enlya Russe 23 Cassidy Ros 34 Emma King 13 Ajae Petry Team Totals Biggest lead Best Scoring Ru	eyeye F mbridge G G G S S S S S S S S S S S S S S S S S	Min 37:46 22:18 31:54 29:55 31:37 09:26 07:28 05:40 09:10	FG M-A 1-4 3-6 0-4 4-13 3-10 0-3 1-5 0-1 0-0 2-4 14-50	3P M-A 0-0 0-0 0-2 3-8 1-3 0-0 0-1 0-0 0-0 0-0 0-0 0-0 0-0 0-0 0-0	FT M-A 0.2 5-6 0-4 1-2 1-2 0-0 0-0 0-0 8-18	0R 1 5 4 0 0 0 2 0 0 1 1 3	DR 6 5 4 1 1 3 0 0 0 3 3 3 27 GA	707 710 8 1 3 0 4 0 0 4 6 43	2 4 4 4 5 0 1 1 1 1 0 22 KK 5 8	5 5 5 2 5 0 1 0 0	2 11 0 12 8 0 3 0 4 0 40	3 2 1 3 1 1 0 0 0 0 0 11 T	0 1 4 2 6 3 2 0 0 3 1 22 echr	0 1 0 0 1 1 1 1 0 0 1 1 1 5 mical	0 0 1 0 0 0 0 0 0 0 0 0 0 0 0 0 0 0 0 0	8A 1 0 0 0 1 1 1 3 0 0 1 1 7 7 is::N	-5 -4 -9 0 7 -5 -17 -13 0 -4	S 1st F 2nd F 2nd F 3rd F 3rd F 4th F GM F	Dead I De	tall Reb 4-15 2-4 1-4 2-8 0-1 1-2 2-11 1-2 2-6 6-16 1-7 4-6 14-50 4-14 8-18	26.79 50.09 25.09 25.09 0.09 50.09 50.09 33.39 37.59 14.39 68.79 28.09 28.69
25 Adebota Ade 3 Kennedy Ca 5 Blair Green 11 Jada Walker 4 Eniya Rusi 23 Cassidy Ros 34 Emma King 13 Ajae Petry Totals  Biggest lead  Best Scoring Rus Lead Changes	GA 15 (3 <sup>rd</sup> 0:49) n 11 (3 <sup>rd</sup> 1:54) 8	Min 37:44 22:18 31:5-5 29:50 31:37 09:28 07:28 07:28 09:10 UH	FG M-A 1-4 3-6 0-4 4-13 3-10 0-3 1-5 0-1 1-5 0-1 2-4 14-50	3P M-A 0-0 0-0 0-0 0-0 0-0 0-0 0-0 0-0 0-0 0	FT M-A 0.2 5-6 0-4 1-2 1-2 0-0 0-0 0-0 8-18 18	0R 1 5 4 0 0 0 2 0 0 1 1 3	DR 6 5 4 1 1 3 0 0 2 0 0 3 3 3 27 27	7 10 8 1 3 0 4 4 0 0 4 4 6 43 E E E E E E E E E E E E E E E E E E	PF 2 4 4 4 5 0 1 1 1 0 0 22	5 5 2 5 0 1 0 0 0 Pe	2 11 0 12 8 0 3 0 4 0 40	3 2 1 3 1 1 0 0 0 0 TT TT TT	0 1 4 2 6 3 2 0 0 3 1 22 echr	0 1 0 0 1 1 1 1 0 0 1 1 1 5 nical	0 0 0 0 0 0 0 0 0 TO	8A 1 0 0 0 1 1 1 3 0 0 1 1 7 7 is::N	-5 -4 -9 0 7 -5 -17 -13 0 -4	S 1st F 2nd F 2nd F 3rd F 3rd F 4th F GM F	Dead I De	tall Reb 4-15 2-4 1-4 2-8 0-1 1-2 2-11 1-2 2-6 6-16 1-7 4-6 14-50 4-14 8-18	26.79 50.09 25.09 25.09 0.09 50.09 50.09 50.09 33.39 37.59 14.39 66.79 28.09 28.69
NO. Name 21 Nyah Levere 25 Adebola Ade 3 Kennedy Ca 5 Blair Green 11 Jada Walker 4 Enlya Russe 23 Cassidy Ros 34 Emma King 13 Ajae Petry Team Totals Biggest lead Best Scoring Ru	eyeye F mbridge G G G S S S S S S S S S S S S S S S S S	Min 37:44 22:18 31:5-5 29:50 31:37 09:28 07:28 07:28 09:10 UH	FG MA 1-4 3-6 0-4 4-13 3-10 0-3 1-5 0-1 14-50 14-50 FF	3P M-A 0-0 0-0 0-0 0-0 0-0 0-0 0-0 0-0 0-0 0	FT M-A 0-2 5-6 0-4 1-2 1-2 0-0 1-2 0-0 0-0 0-0 8-18	0R 1 5 4 0 0 0 2 0 0 1 1 3	DR 6 5 4 1 1 3 0 0 2 0 0 3 3 3 27 GA	707 710 8 1 3 0 4 0 0 4 6 43	PF 2 4 4 4 5 0 1 1 1 1 0 22 K 5 8 3 0	5 5 2 5 0 1 0 0 0 Pe	2 11 0 12 8 0 3 0 0 4 0 40	3 2 1 3 1 1 0 0 0 0 0 11 T	0 1 4 2 6 3 2 0 0 3 1 22 echr	0 1 0 0 1 1 1 1 0 0 1 1 1 5 nical	0 0 0 0 0 0 0 0 0 TO	0 0 0 1 1 3 0 0 1 1 7 1 5 5 1 N	-5 -4 -9 0 7 -5 -17 -13 0 -4	S 1st F 2nd F 2nd F 3rd F 3rd F 4th F GM F	Dead I De	tall Reb 4-15 2-4 1-4 2-8 0-1 1-2 2-11 1-2 2-6 6-16 1-7 4-6 14-50 4-14 8-18	26.79 50.09 25.09 25.09 50.09 50.09 50.09 50.09 33.39 37.59 66.79 28.09 28.69

23

ALABAMA 72, KENTUCKY 65 - FINAL



26 VANDERBILT 79. KENTUCKY 57 - FINAL

NC	<b>74</b> 4						Official B Kent 2/19/23 N 2023	ucky	at Va	and	erbili Nash	t		omai	alac Ang	pelica	Suffrer	, Frank Sterato		aration: dance: i
Kentu	icky - 57		Re	cord: 1					_			_	_	_						
NO	Name		Min	FG M-A	3P M-A	FT M-A	Rebo		For		TP /	as 1	ro	ST	Bloc	KS DA	+/-	Shoot 1 <sup>st</sup> FG%	ing By P	eriod
	Nyah Leveret	ter I		0.0	0.0	2.2	1 1	2	3	2	2	n	2	0		0	-12	19T%	1.1	100
	Adebola Adev		22:46	56	0.0	3.3	5 4	9	4				1	0	0	1	-10	FT%	2-2	10
1	Robyn Bentor			0.7	0.0	2.2	2 1	3	4	2			9	0		0	-15	and FOR	2.12	16
5	Blair Green		37:18	5.9	1.2	0.0	1 0	1	0	2	11	3	0	0	0	1	-21	SPT%	0.3	0.
11	Jada Walker		35:34	3-14	0.2	2.2	0 2	2	4	1			3	4	0	0	-15	FT%	3-4	7
20	Amiya Jenkin	5	19:54	3-6	0-1	1-2	2 6	8	2	4	7	0	5	0	0	1	-17	and FG%	4-11	36.4
	Emma King		15:23	0.2	0.0	0.0	0 1	1	0	0			0	0	1	1	2	3PT%	0-0	0.
23	Cassidy Row		04:26	1-2	0-1	0.0	0 0	0		0			0	0		0	-7	FT%	5-8	62
4	Eniya Russell		14:19	2-6	0.0	2-5	1 1	2	1	3			1	0		0	-9	4th FG%	10-19	52.6
	Zennia Thoma	as	08:45	3-4	0.0	0-2	0 2	2		0			0	0		0	-5	3PT%	0-2	0.0
2	Saniah Tyler		01:16	0.0	0.0	0.0	0 0	0	0	0			0	0	0	0	-1	FT%	2-4	5
Tear							2 4	6			0		1					GM FG%	22-56	39.
Tota				22-56																
Vande	erbilt - 79		Re	cord: 1:	2-16 (C		14 22	Techi	nical	Fou		-	22 4 <sup>th</sup>	9:16	Coac		-22 19:16		1-6 12-18 Ball Reb	66. ounds
				cord: 1:	2-16 (3P	I-11)	Reb	Techi	Fo	Fou	ls:Bo	intoir		•	Coac	h 4 <sup>1</sup>		FT% Dead Shoot	12-18 Ball Reb ing By P	66. ounds
NO.	Name		Min	cord: 1: FG M-A	2-16 (3P M-A	FT M-A	Reb or o	Techi ounds	Fo	Fou	Is:Bo	AS	4 <sup>th</sup>	9:16 ST	Blo es	h 4 <sup>1</sup> cks	*9:16	FT% Dead Shoot 1 <sup>st</sup> FG%	12-18 Ball Reb ing By P 5-14	66.7 ounds eriod 35.7
NO.	Name Yaubryon Chi		Min 13:17	FG M-A 1-2	3P M-A	FT M-A	Rebi on 0	Techi ounds R TOT	Fo pr	Fou uls ro	TP 2	AS 0	4 <sup>th</sup>	9:16 ST	Blooms 0	h 4 <sup>1</sup> oks	*/* 3	FT% Dead Shoot 1 <sup>st</sup> FG% 3PT%	12-18 Ball Reb ing By P 5-14 0-3	66. cunds eriod 35. 0.
NO. 5 35	Name Yaubryon Cha Sacha Washi	ngton I	Min 13:17 29:08	FG B-A 1-2 6-14	2-16 (3 3P M-A 0-0	FT M-A 0-0 3-4	Rebi	Techi nunds n Tot 1 3 9 15	Fo pr 4 4	Four	TP 2 15	AS 0 2	TO 4	9:16 ST 1 0	Blooms 0 2	h 4 <sup>1</sup>	*/* 3 19	FT% Dead Shoot 1st FG% 3PT% FT%	12-18 Ball Reb ing By P 5-14 0-3 1-2	66. cunds eriod 35. 0. 5
NO. 5 35 11	Name Yaubryon Cha Sacha Washi Ciaja Harbiso	ngton I	Min 13:17 29:08 39:11	FG M-A 1-2 6-14 8-17	2-16 (3 3P M-A 0-0 0-0 1-3	FT M-A 0-0 3-4 7-8	Rebi or 0 2 6 !	Techi n tot 1 3 15 2 2	Fo pr 4 4 0	Four uls FD 0 6 5	TP 2 15 24	AS 0 2 5	4 <sup>th</sup> 2 2	9:16 ST 1 0 4	Blooms 0 2	h 4 <sup>8</sup>	*/* 3 19 22	Shoot 1 <sup>st</sup> FG% 3PT% FT% 2 <sup>nd</sup> FG%	12-18 Ball Reb ing By P 5-14 0-3 1-2 5-13	35.7 0.0 50 38.5
NO. 5 35 11 12	Name Yaubryon Chi Sacha Washi Ciaja Harbiso Demi Washin	ngton I n C gton C	Min 13:17 29:08 39:11 20:06	FG 8-A 1-2 6-14 8-17 3-3	2-16 (3 3P M-A 0-0 0-0 1-3	FT M-A 0-0 3-4 7-8 0-0	Rebion 0 2 6 1	Techi n tot 1 3 9 15 2 2 5 6	Fo pr 4 4 0 4	Fou uls ro 0 6 5	TP 2 15 24 7	AS 0 2 5	4 2 2 1	9:16 ST 1 0 4 1	Blooms 0 2 0	h 4 <sup>1</sup>	9:16 4/s 3 19 22 14	Shoot 1 <sup>st</sup> FG% 3PT% FT% 2 <sup>nd</sup> FG% 3PT%	12-18 Ball Reb ing By P 5-14 0-3 1-2 5-13 0-3	66.7 cunds: eriod 35.7 0.0 50 38.5
NO. 5 35 11 12 14	Name Yaubryon Cha Sacha Washi Ciaja Harbiso	ngton I n C gton C raud C	Min 13:17 29:08 39:11 20:06	FG M-A 1-2 6-14 8-17	2-16 (3 3P M-A 0-0 0-0 1-3	FT M-A 0-0 3-4 7-8	Rebi or 0 2 6 !	Techi n tot 1 3 9 15 2 2 5 6 2 3	Fo pr 4 4 0	Four uls FD 0 6 5	TP 2 15 24	AS 0 2 5	4 <sup>th</sup> 2 2	9:16 ST 1 0 4	Blooms 0 2	0 0 2 0	*/* 3 19 22	FT% Dead Shoot 1 <sup>st</sup> FG% 3PT% FT% 2 <sup>nd</sup> FG% 3PT% FT%	12-18 Ball Reb ing By P 5-14 0-3 1-2 5-13 0-3 3-3	66.7 cunds: eriod 35.7 0.6 56 38.5 0.6 100
NO. 5 35 11 12 14 21	Name Yaubryon Chi Sacha Washi Ciaja Harbiso Demi Washin Marnelle Garr Bella LaChani	ngton I n C gton C raud C	Min 13:17 29:08 39:11 20:06 40:00	FG M-A 1-2 6-14 8-17 3-3 9-17	2-16 (3 3P M-A 0-0 0-0 1-3 1-1 2-7	FT M-A 0-0 3-4 7-8 0-0 3-3	Reb or 0 2 6 ! 0 :	Techi n tot 1 3 9 15 2 2 5 6 2 3 1 1	Fo PF 4 4 0 4	Four uls FD 0 6 5 0 3	TP 2 15 24 7 23	AS 0 2 5 1	4 2 2 1 2	9:16 ST 1 0 4 1 2	Blooms 0 2 0 1	0 0 2 0 1	*/* 3 19 22 14 22	Shoot 1st FO% 3PT% FT% 2nd FO% 3PT% FT% 3PT% FT%	12-18 Ball Reb 5-14 0-3 1-2 5-13 0-3 3-3 11-21	66.7 cunds: eriod 35.7 0.6 56 38.5 0.6 100
NO. 5 35 11 12 14 21 24	Name Yaubryon Chi Sacha Washi Ciaja Harbiso Demi Washin Marnelle Garr Bella LaChani	ngton I n C gton C raud C	Min 13:17 29:08 39:11 20:06 40:00 26:23	FG M-A 1-2 6-14 8-17 3-3 9-17 0-5	2-16 (2 3P M-A 0-0 0-0 1-3 1-1 2-7 0-2	FT M-A 0-0 3-4 7-8 0-0 3-3 2-2	Rebi or 0 2 6 1 1 1 1 1	Techi n tot 1 3 9 15 2 2 5 6 2 3 1 1 2 3	Fo pr 4 4 0 4 1	Foundament of the second of th	TP 2 15 24 7 23 2	AS 0 2 5 1 5 1	TO 4 2 2 1 2 1	9:16 ST 1 0 4 1 2	Blooms 0 2 0 0 1	0 0 2 0 1 0	9:16 3 19 22 14 22 23	FT% Dead Shoot 1 <sup>st</sup> FG% 3PT% FT% 2 <sup>nd</sup> FG% 3PT% FT%	12-18 Ball Reb ing By P 5-14 0-3 1-2 5-13 0-3 3-3	66.7 cunds: eriod 35.7 0.6 56 38.5 0.6 100
NO. 5 35 11 12 14 21 24	Name Yaubryon Cha Sacha Washi Ciaja Harbiso Deni Washin Marnelle Garr Bella LaChan Byanne Allen Jada Brown	ngton I n C gton C raud C	Min 13:17 29:08 39:11 20:06 40:00 26:23 19:59	FG 8-A 1-2 6-14 8-17 3-3 9-17 0-5 1-3	2-16 (3 3P M-A 0-0 0-0 1-3 1-1 2-7 0-2 1-2	FT M-A 0-0 3-4 7-8 0-0 3-3 2-2 0-0	Rebi OR 0 2 6 1 1 1 1 2 0 1	Techi n tot 1 3 9 15 2 2 5 6 2 3 1 1 2 3	Fo pr 4 4 0 4 1 2 3	Four 0 6 5 0 3 2 0	TP 2 15 24 7 23 2 3	AS 0 2 5 1 5	TO 4 2 2 1 2 1 2	9:16 ST 1 0 4 1 2 1 0	Blooms 0 2 0 1 0	0 0 2 0 1 0 0 0	9:16 4/4 3 19 22 14 22 23 10	Shoot 1st FO% 3PT% FT% 2nd FO% 3PT% FT% 3PT% ST% 3PT% ST% 3PT% 3PT% 3PT% 3PT% 3PT% 3PT% 3PT% 3P	12-18 Ball Reb ing By P 5-14 0-3 1-2 5-13 0-3 3-3 11-21 4-9	66.7 cunds: eriod 35.7 0.6 56 38.5 0.6 100 52.4
NO. 5 35 11 12 14 21 24 2	Name Yaubryon Chi Sacha Washi Claja Harbiso Demi Washin Marnelle Gam Bella LaChani Ryanne Allen Jada Brown	ngton I n C gton C raud C	Min 13:17 29:08 39:11 20:06 40:00 26:23 19:59	FG M-A 1-2 6-14 8-17 3-3 9-17 0-5 1-3	2-16 (2 3P M-A 0-0 1-3 1-1 2-7 0-2 1-2	FT M-A 0-0 3-4 7-8 0-0 3-3 2-2 0-0 0-0	Rebi OR 0 2 6 1 1 1 1 2 0 1	Techi n total 1 3 9 15 2 2 5 6 2 3 1 1 2 3 1 1	Fo pr 4 4 0 4 1 2 3 0	Four 0 6 5 0 3 2 0	TP 2 15 24 7 23 2 3 3	AS 0 2 5 1 5	TO 4 2 2 1 2 1 2 0	9:16 ST 1 0 4 1 2 1 0	Blooms 0 2 0 1 0	0 0 2 0 1 0 0 0	9:16 4/4 3 19 22 14 22 23 10	FT% Dead Shoot 1st FG% 3PT% FT% 2nd FG% 3PT% FT% 3PT% FT% 3PT% FT%	12-18 Ball Reb ing By P 5-14 0-3 1-2 5-13 0-3 3-3 11-21 4-9 2-2 8-15	66.7 ounds: eriod 35.7 0.6 56 38.5 100 52.4 44.4 100 53.3
NO. 5 35 11 12 14 21 24 2 Tear	Name Yaubryon Chi Sacha Washi Claja Harbiso Demi Washin Marnelle Gam Bella LaChani Ryanne Allen Jada Brown	ngton I n C gton C raud C	Min 13:17 29:08 39:11 20:06 40:00 26:23 19:59	FG M-A 1-2 6-14 8-17 3-3 9-17 0-5 1-3 1-2	2-16 (2 3P M-A 0-0 1-3 1-1 2-7 0-2 1-2	FT M-A 0-0 3-4 7-8 0-0 3-3 2-2 0-0 0-0	Rebion D	Techi n total 1 3 9 15 2 2 5 6 2 3 1 1 2 3 1 1	Fo pr 4 4 0 4 1 2 3 0	Fou uls FD 0 6 5 0 3 2 0	TP 2 15 24 7 23 2 3 3 0	AS 0 2 5 1 5 1 1 1 1 16	TO 4 2 2 1 2 1 2 0 0 14	9:16 ST 1 0 4 1 2 1 0 1	Blos 85 0 2 0 1 0 1	0 0 0 0 0 0 0 0 0 0 0 0 0 0 0 0 0 0 0	9:16 3 19 22 14 22 23 10 -3	FT% Dead Shoot 1st FG% 3PT% FG% 2nd FG% 3PT% 5T% 5T% 4st FG% 4st FG%	12-18 Ball Reb ing By P 5-14 0-3 1-2 5-13 0-3 3-3 11-21 4-9 2-2	66. ounds 35. 0. 5 38. 0. 10 52 44. 10 53. 100.
NO. 5 35 11 12 14 21 24 2 Tear	Name Yaubryon Chi Sacha Washi Claja Harbiso Demi Washin Marnelle Gam Bella LaChani Ryanne Allen Jada Brown	ngton I n C gton C raud C	Min 13:17 29:08 39:11 20:06 40:00 26:23 19:59	FG M-A 1-2 6-14 8-17 3-3 9-17 0-5 1-3 1-2	2-16 (2 3P M-A 0-0 1-3 1-1 2-7 0-2 1-2	FT M-A 0-0 3-4 7-8 0-0 3-3 2-2 0-0 0-0	Rebion D	Techi n total 1 3 9 15 2 2 5 6 2 3 1 1 2 3 1 1	Fo pr 4 4 0 4 1 2 3 0	Fou uls FD 0 6 5 0 3 2 0 1	TP 2 15 24 7 23 2 3 3 0	AS 0 2 5 1 5 1 1 1 1 16	TO 4 2 2 1 2 1 2 0 0 14	9:16 ST 1 0 4 1 2 1 0 1	Blos 85 0 2 0 0 1 0 1 0	0 0 0 0 0 0 0 0 0 0 0 0 0 0 0 0 0 0 0	9:16 3 19 22 14 22 23 10 -3	FT% Dead Shoot 1st FG% 3PT% FT% 2st FG% 3PT% FT% 3st FG% 3PT% FT% 4st FG% 3PT% 5PT% 3PT% 4st FG% 3PT% 5PT% 3PT% 5PT% 3PT% 5PT% 3PT% 5PT% 3PT% 5PT% 3PT% 3PT% 3PT% 3PT% 3PT% 3PT% 3PT% 3	12-18 Ball Reb ing By P 5-14 0-3 1-2 5-13 0-3 3-3 11-21 4-9 2-2 8-15 2-2	66. curds. eriod 35. 0. 5 38. 0. 10 52. 44. 10 53. 100. 9
NO. 5 35 11 12 14 21 24 2 Tear	Name Yaubryon Chi Sacha Washi Claja Harbiso Demi Washin Marnelle Gam Bella LaChani Ryanne Allen Jada Brown	ngton I n C gton C raud C	Min 13:17 29:08 39:11 20:06 40:00 26:23 19:59	FG M-A 1-2 6-14 8-17 3-3 9-17 0-5 1-3 1-2	2-16 (2 3P M-A 0-0 1-3 1-1 2-7 0-2 1-2	FT M-A 0-0 3-4 7-8 0-0 3-3 2-2 0-0 0-0	Rebion D	Techi n total 1 3 9 15 2 2 5 6 2 3 1 1 2 3 1 1	Fo pr 4 4 0 4 1 2 3 0	Fou uls FD 0 6 5 0 3 2 0 1	TP 2 15 24 7 23 2 3 3 0	AS 0 2 5 1 5 1 1 1 1 16	TO 4 2 2 1 2 1 2 0 0 14	9:16 ST 1 0 4 1 2 1 0 1	Blos 85 0 2 0 0 1 0 1 0	0 0 0 0 0 0 0 0 0 0 0 0 0 0 0 0 0 0 0	9:16 3 19 22 14 22 23 10 -3	FT% Dead Shoot 1st FG% 3PT% FT% 2nd FG% 3PT% FT% 3st FG% 3PT% FT% 4st FG% 3PT% FT% 4st FG% 3PT% FT% GM FG% 3PT%	12-18 Ball Reb ing By P 5-14 0-3 1-2 5-13 0-3 3-3 11-21 4-9 2-2 8-15 2-2 9-10 29-63 6-17	66. conds: eriod 35. 0.) 55. 38.3 0.) 100 52. 44. 100. 99. 46. 35.
NO. 5 35 11 12 14 21 24 2 Tear	Name Yaubryon Chi Sacha Washi Claja Harbiso Demi Washin Marnelle Gam Bella LaChani Ryanne Allen Jada Brown	ngton I n C gton C raud C	Min 13:17 29:08 39:11 20:06 40:00 26:23 19:59	FG M-A 1-2 6-14 8-17 3-3 9-17 0-5 1-3 1-2	2-16 (2 3P M-A 0-0 1-3 1-1 2-7 0-2 1-2	FT M-A 0-0 3-4 7-8 0-0 3-3 2-2 0-0 0-0	Rebion D	Techi n total 1 3 9 15 2 2 5 6 2 3 1 1 2 3 1 1	Fo pr 4 4 0 4 1 2 3 0	Fou uls FD 0 6 5 0 3 2 0 1	TP 2 15 24 7 23 2 3 3 0	AS 0 2 5 1 5 1 1 1 1 16	TO 4 2 2 1 2 1 2 0 0 14	9:16 ST 1 0 4 1 2 1 0 1	Blos 85 0 2 0 0 1 0 1 0	0 0 0 0 0 0 0 0 0 0 0 0 0 0 0 0 0 0 0	9:16 3 19 22 14 22 23 10 -3	FT% Dead Shoot 1 <sup>st</sup> FG% 3PT% FT% 2 <sup>nd</sup> FG% 3PT% FT% 3 <sup>nd</sup> FG% 3PT% FT% 4 <sup>th</sup> FG% 3PT% FT% GM FG%	12-18 Ball Reb ing By P 5-14 0-3 1-2 5-13 0-3 3-3 11-21 4-9 2-2 8-15 2-2 9-10 29-63	66.7 ounds: eriod 35.7 0.6 56 38.5 0.6 100 52.4 44.4
NO. 5 35 11 12 14 21 24 2 Tear	Name Yaubryon Chi Sacha Washi Claja Harbiso Demi Washin Marnelle Gam Bella LaChani Ryanne Allen Jada Brown	ngton I n C glon C raud C	Min 13:17 29:08 39:11 20:06 40:00 26:23 19:59 11:56	FG M-A 1-2 6-14 8-17 3-3 9-17 0-5 1-3 1-2	2-16 (2 3P M-A 0-0 1-3 1-1 2-7 0-2 1-2	FT M-A 0-0 3-4 7-8 0-0 3-3 2-2 0-0 0-0	Rebion D	Techi n total 1 3 9 15 2 2 5 6 2 3 1 1 2 3 1 1	Fo pr 4 4 0 4 1 2 3 0	Fou uls FD 0 6 5 0 3 2 0 1	TP 2 15 24 7 23 2 3 3 0	AS 0 2 5 1 5 1 1 1 1 16	TO 4 2 2 1 2 1 2 0 0 14	9:16 ST 1 0 4 1 2 1 0 1	Blos 85 0 2 0 0 1 0 1 0	0 0 0 0 0 0 0 0 0 0 0 0 0 0 0 0 0 0 0	9:16 3 19 22 14 22 23 10 -3	FT% Dead Shoot 1st FG% 3PT% FT% 2rd FG% 3PT% FT% 3rd FG% 3PT% FT% 4th FG% 3PT% FT% GM FG% 5PT% FT% FT% FT%	12-18 Ball Reb ing By P 5-14 0-3 1-2 5-13 0-3 3-3 11-21 4-9 2-2 8-15 2-2 9-10 29-63 6-17	68. counds eriod 35. 0. 5 5 5 5 5 5 5 5 5 5 5 5 5 5 5 5 5
NO. 5 35 11 12 14 21 24 2 Tear	Name Yaubyon Chi Sacha Washi Claja Harbiso Demi Washi Marnelle Garr Bella LaCham Byanne Allen Jada Brown III	ngton I n ( glon ( raud ( cce	Min 13:17 29:08 39:11 20:06 40:00 26:23 19:59 11:56	FG BA 1-2 6-14 8-17 0-5 1-3 1-2 29-63	2-16 (C 3P M-A 0-0 0-0 1-3 1-1 2-7 0-2 1-2 1-2	FT M-A 0-0 3-4 7-8 0-0 3-3 2-2 0-0 0-0	Rebion D	Techs  Te	Fo pr 4 4 0 4 1 2 3 0 18	Four suls   FD   0   6   5   0   3   2   0   1	TP 2 15 24 7 23 2 3 3 0 79	AS 0 2 5 1 5 1 1 1 1 16 Te	TO 4 2 2 1 2 0 0 14 chm	9:16 ST 1 0 4 1 2 1 0 1	Bloom 85 0 2 0 0 1 0 1 0 0 1 0 0 4 Foulst	0 0 0 0 0 0 0 0 0 0 0 0 0 0 0 0 0 0 0	9:16 3 19 22 14 22 23 10 -3	FT% Dead Shoot 1st FG% 3PT% FT% 2rd FG% 3PT% FT% 3rd FG% 3PT% FT% 4th FG% 3PT% FT% GM FG% 5PT% FT% FT% FT%	12-18 Ball Reb ing By P 5-14 0-3 1-2 5-13 0-3 3-3 11-21 4-9 2-2 8-15 2-2 9-10 29-63 6-17 15-17	68. counds eriod 35. 0. 5 5 5 5 5 5 5 5 5 5 5 5 5 5 5 5 5
NO. 5 35 11 12 14 21 24 2 Tear	Name Yaubryon Chi Sacha Washi Claja Harbiso Demi Washin Marnelle Gam Bella LaChani Ryanne Allen Jada Brown	ngton I n ( glon ( raud ( cce	Min 13:17 29:08 39:11 20:06 40:00 26:23 19:59 11:56	FG BA 1-2 8-17 3-3 9-17 0-5 1-3 1-2 29-63	2-16 (C 3P M-A 0-0 0-0 1-3 1-1 2-7 0-2 1-2 1-2	FT MA 0-0 3-4 7-8 0-0 3-3 2-2 0-0 0-0 15-17	Rebior 0 2 1 1 1 1 1 1 1 1 1 1 1 1 1 1 1 1 1 1	Technounds8 101 3 3 15 2 2 2 3 1 1 1 2 3 3 36	Fo pr 4 4 0 4 1 2 3 0 18	Four suls   FD   0   6   5   0   3   2   0   1	TP 2 15 24 7 23 2 3 3 0 79	AS 0 2 5 1 1 1 1 16 Te	TO 4 2 2 1 2 1 2 0 0 14 chm	9:16 ST 1 0 4 1 2 1 0 1 10 10 10 10 10 10 10 10 10 10 10	Blooms 0 2 0 1 0 1 Fouls	0 0 0 0 0 0 0 0 0 0 0 0 0 0 0 0 0 0 0	9:16 3 19 22 14 22 23 10 -3	FT% Dead Shoot 1st FG% 3PT% FT% 2rd FG% 3PT% FT% 3rd FG% 3PT% FT% 4th FG% 3PT% FT% GM FG% 5PT% FT% FT% FT%	12-18 Ball Reb ing By P 5-14 0-3 1-2 5-13 0-3 3-3 11-21 4-9 2-2 8-15 2-2 9-10 29-63 6-17 15-17	68. counds eriod 35. 0. 5 5 5 5 5 5 5 5 5 5 5 5 5 5 5 5 5
NO. 5 35 11 12 14 21 24 2 Tear Tota	Name Yaubyon Chi Sacha Washi Claja Harbiso Demi Washi Marnelle Garr Bella LaCham Byanne Allen Jada Brown III	ngton ( n ( gton ( raud ( ce  KEN ( 6 (2 <sup>nd</sup> 459)	Min 13:17 29:08 39:11 20:06 40:00 26:23 19:59 11:56	FG BA 1-2 6-14 8-17 3-3 9-17 0-5 1-3 1-2 29-63	2-16 (C 3P M-A 0-0 0-0 1-3 1-1 2-7 0-2 1-2 1-2	FT MA 0-0 3-4 7-8 0-0 3-3 2-2 0-0 0-0 15-17	Rebook 0	Techsounds 8 101 1 3 9 15 2 2 2 5 6 3 1 1 1 3 2 3 36	Fo pr 4 4 0 0 4 1 1 2 3 3 0 18	Four uls FD 0 6 5 0 3 2 0 1 1 17	TP 2 15 24 7 23 2 3 3 0 79 lod b	AS 0 2 5 1 5 1 1 1 1 Te	TO 4 2 2 1 2 0 0 14 chm	9:16 ST 1 0 4 1 2 1 0 1 1 10 1 10 1 10 14 14 14 14 15 16 16 16 16 16 16 16 16 16 16 16 16 16	Blooms 0 2 0 1 0 1 0 Foult	0 0 0 0 0 0 0 0 0 0 0 0 0 0 0 0 0 0 0	9:16 3 19 22 14 22 23 10 -3	FT% Dead Shoot 1st FG% 3PT% FT% 2rd FG% 3PT% FT% 3rd FG% 3PT% FT% 4th FG% 3PT% FT% GM FG% 5PT% FT% FT% FT%	12-18 Ball Reb ing By P 5-14 0-3 1-2 5-13 0-3 3-3 11-21 4-9 2-2 8-15 2-2 9-10 29-63 6-17 15-17	68. counds eriod 35. 0. 5 5 5 5 5 5 5 5 5 5 5 5 5 5 5 5 5
NO. 5 35 11 12 14 21 24 2 Tear Tota	Name Yaubyon Chi Sacha Washi Caja Harbiso Demi Washin Mannele Garr Bela LaChan Ryarne Alen Jada Brown n Ists	ngton ( n ( gton ( raud ( ce  KEN ( 6 (2 <sup>nd</sup> 459)	Min 13:17 29:08 39:11 20:06 40:00 26:23 19:59 11:56 VAN 80 (4 <sup>th</sup> 5	ecord: 1: FG B-A 1-2 5-14 8-17 3-3 9-17 0-5 1-3 1-2 29-63	2-16 (3P M-A 0-0 0-0 1-3 1-1 2-7 0-2 1-2 1-2 1-2	FT MA 0-0 3-4 7-8 0-0 3-3 2-2 0-0 0-0 15-17	Rebior 0 2 2 1 1 1 1 2 1 1 1 2 1 1 1 1 2 1	Techs  Dunds  R 101  1 3 9 15  2 2 2  5 6 3 3  1 1 1  2 3 3 36	Fo pr 4 4 0 0 4 1 1 2 3 0 18	Four suls   FD   0   6   5   0   3   2   0   1	TP 2 15 24 7 23 2 3 3 0 79 lod b	AS 0 2 5 1 1 1 1 16 Te	TO 4 2 2 1 2 1 2 0 0 14 chm	9:16 ST 1 0 4 1 2 1 0 1 10 10 10 10 10 10 10 10 10 10 10	Blooms 0 2 0 1 0 1 0 Foult	0 0 0 0 0 0 0 0 0 0 0 0 0 0 0 0 0 0 0	9:16 3 19 22 14 22 23 10 -3	FT% Dead Shoot 1st FG% 3PT% FT% 2rd FG% 3PT% FT% 3rd FG% 3PT% FT% 4st FG% 3PT% FT% GM FG% 5PT% FT% FT% FT%	12-18 Ball Reb ing By P 5-14 0-3 1-2 5-13 0-3 3-3 11-21 4-9 2-2 8-15 2-2 9-10 29-63 6-17 15-17	66.7 0.0 0.0 35.7 0.0 38.3 0.0 100 52.4 44.4 100.0 90 46.0 93.3 93.3 93.3 94.0 95.3 96.0
NO. 5 35 11 12 14 21 Tear Tota Bigg Best Lead	Name Yaubryon Chi Sacha Washio Ciaja Harbio Demi Washin Mamole Garr Bella LiChana Ryanne Allen Jada Brown Its Its	ngton   n   0   0   0   0   0   0   0   0	Min 13:17 29:08 39:11 20:06 40:00 26:23 19:59 11:56 VAN 80 (4 <sup>th</sup> 5	ecord: 1: FG 8-A 1-2 6-14 8-17 3-3 9-17 0-5 1-3 1-2 29-63	2-16 (C 3P M-A 0-0 0-0 1-3 1-1 2-7 1-2 1-2 1-2 1-2 1-2 1-2	FT MA 0-0 3-4 7-8 0-0 3-3 2-2 0-0 0-0	Rebior 0 2 2 1 1 1 1 2 1 1 1 2 1 1 1 1 2 1	Techrounds  Techro  Te	Fo pr 4 4 0 4 1 1 2 3 0 18	Four uls FD 0 6 5 0 3 2 0 1 1 17	TP 2 15 24 7 23 2 3 3 0 79 lood b 1st 1 15	AS 0 2 5 1 5 1 1 1 1 Te	TO 4 2 2 1 2 0 0 14 chm	9:16 ST 1 0 4 1 2 1 0 1 10 ical	Blooms 0 2 0 1 0 1 0 Foult	0 0 0 0 0 0 0 0 0 0 0 0 0 0 0 0 0 0 0	9:16 3 19 22 14 22 23 10 -3	FT% Dead Shoot 1st FG% 3PT% FT% 2rd FG% 3PT% FT% 3rd FG% 3PT% FT% 4st FG% 3PT% FT% GM FG% 5PT% FT% FT% FT%	12-18 Ball Reb ing By P 5-14 0-3 1-2 5-13 0-3 3-3 11-21 4-9 2-2 8-15 2-2 9-10 29-63 6-17 15-17	68. counds eriod 35. 0. 5 5 5 5 5 5 5 5 5 5 5 5 5 5 5 5 5





27

TEXAS A&M 74, KENTUCKY 67 - FINAL

# Feb. 23, 2022 • Bryan-College Station, Texas (Reed Arena)

NC	ZAA					ca	23/2	3 Rec	d Arens 23 Wor	a, Dr	yan-C	olege	Statio			Otto	ciale: I	Felicia I	Grinter, Dougla	Atten	Suration: 1 ndance: 2, mothy Gre
Kent.	acky - 67		Re	cord: 10	0-17 (2-	13)															
NO	Name		Min	FG M-A	3P	FT M-A			nds				AS	то	ST		cks BA	+/-	Shoo 1st FG%	ting By F 6-16	Period 37.51
25	Adebola Adeveve	F	12:53	1-3	0-0	0.0	0	4	4	5	1	2	0	0	0	0	1	-7	3PT%		25.01
5	Blair Green	G	25:36	2-8	1-4	0-0	0	1	1	2	1	5	2	2	2	0	0	-9	FT%	2.5	409
11	Jada Walker	G	31:55	3-11	1-3	0-0	0	4	4	1	1	7	4	2	0	0	1	-16	2nd FG%	5-14	35.79
22	Maddie Scherr	G	38:20	5-12	3-7	5-6	1	5	6	2	3	18	2	0	3	1	0	-8	3PT9	1-4	25.01
34	Emma King	G	08:39	0-1	0-1	0-0	0	1	1	2	1	0	2	1	0	0	0	-1	FT%	3-4	759
4	Eniya Russell		12:37	2-4	0-1	0-0	0	1	1	1	0	4	1	1	0	0	0	8	ard FG%	6-14	42.95
13	Ajae Petty		27:08	4-6	0.0	2-5	3	4	7	4	3	10	1	2	4	0	0	6	3PT9	3.6	50.09
20	Amiya Jenkins		02:23	0-0	0.0	0-0	0	0	0	0	0	0	0	0	0	0	0	-1	FT%	0.0	01
1	Robyn Benton		34:01	8-15	4-8	1-2	2	2	4	3	1	21	4	4	2	0	0	-6	4th FG%	8-17	47.19
24	Zennia Thomas		06:28	0-1	0-0	0-0	0	0	0	1	1	0	1	0	0	0	0	-1	3PT9	3.6	50.09
Tear	n						1	0	1			0		0					FT%	3.4	759

				FG	3P	FT	Re	bou	nds	Fo	uls	TD	AS	TO	ет	Blo	cks	+/-	Shooti	ng By P	eriod
NO.	Name		Min	M-A	M-A	M-A	OR	DR	TOT	PF	FD	"	жэ	10	31	85	BΑ	+/*	1st FG%	9-22	40.99
13	Jada Malone	Ŧ	24:37	4-7	0-0	0-1	4	0	4	2	4	8	0	1	0	0	1	5	3PT%	2.7	28.69
32	Aaliyah Patty	F	29:31	5-9	1-2	1-4	4	11	15	2	3	12	4	1	1	1	0	3	FT%	1-4	259
00	Sydney Bowles	G	21:52	2-7	1-4	0-0	0	5	5	0	0	5	0	2	0	0	0	2	2nd FG%	7-13	53.89
4	Kay Kay Green	G	30:46	5-8	0-1	4-7	1	1	2	2	5	14	10	4	2	0	0	1	3PT%	1-3	33.39
24	Sahara Jones	G		7-11	1-4	3-3	3	8	11	1	4	18	1	2	0	0	0	8	FT%	0-0	09
2	Janiah Barker		22:27	7-13	1-1	1-2	0	2	2	3	3	16	0	1	1	1	0	7	ard FG%	6-14	42.95
3	Tineya Hylton		11:02	0-4	0-2	0.0	2	3	5	0	0	0	2	1	0	0	0	7	3PT%	0.4	0.09
	McKinzie Green		11:41	0-0	0-0	1-2	0	0	0	1	2	1	2	1	0	0	0	3	FT%	7-11	63.69
21	Eriny Kindred		03:25	0-0	0-0	0-0	0	0	0	1	0	0	0	0	0	0	0	-1	4th FG%	8-12	66.75
1	Mya Petticord		11:51	0-2	0.2	0-0	0	0	0	0	0	0	0	3	1	0	0	0	3PT%	1-2	50.09
Tear							0	2	2			0		2					FT%	2-4	501
Tota	is			30-61	4-16	10-19	14	32	46	12	21	74	19	18	5	2	1	7	GM FG%	30-61	49.21
													To	echn	ical	Foul	s::N	ONE	3PT%	4-16	25.09
																			FT%	10-19	52.69

	KENT	TAMU	1									
			Points from	KENT	TAMU	100	erio	. L.	. Des	and t	C	
Biggest lead	2 /18 0-21	12 (3 <sup>rd</sup> 6:41)										
				13	12	1		1st	2nd	3rd	4th	TO.
Best Scoring Run	5(1st 8:31)	7(2 <sup>nd</sup> 1:32)	Paint	24	38		ENT				-	07
Lead Changes		8	Second Chance	9	12		ENI	16	14	15	22	6/
Times Tied		4	Fast Breaks	5	11	Ψ,	AMU	21	10	10	10	74







		YEAR-E	BY-YEAR A	S HE	AD COACH
Year	School	Position	Record	SEC	Postseason
2022-23	Kentucky	Head Coach	10-17	2-13	
2021-22	Kentucky	Head Coach	19-12	8-8	SEC Tournament Champions/NCAA 1st Rd.
2020-21	Kentucky	Head Coach	18-9	9-6	SEC Tournament QF/NCAA 2nd Round
Total	at UK	<b>Head Coach</b>	47-38 (.552)		
	vs. SEC	<b>Head Coach</b>	19-26 (.422)		
	Overall	<b>Head Coach</b>	47-38 (.552)		

		YEAR-BY-YEAR	AS AS	SIST	ANT COACH
Year	School	Position	Record	SEC/	Conf. Postseason
2019-20	Kentucky	Associate Head Coach	22-8	10-6	SEC Tournament SF/NCAA canceled
2018-19	Kentucky	Associate Head Coach	25-8	11-5	SEC Tournament QF/NCAA 2nd Rd.
2017-18	Kentucky	Associate Head Coach	15-17	6-10	SEC Tournament QF
2016-17	Kentucky	Associate Head Coach	22-11	11-5	SEC Tournament SF/NCAA 2nd Rd.
2015-16	Tennessee	Associate Head Coach	22-14	8-8	NCAA Elite Eight
2014-15	Tennessee	Assistant Coach	30-6	15-1	SEC Reg. Season Champ./NCAA Elite Eight
2013-14	Tennessee	Assistant Coach	29-6	13-3	SEC Tournament Champ./NCAA Sweet 16
2012-13	Tennessee	Assistant Coach	27-8	14-3	SEC Reg. Season Champ./NCAA Elite Eight
2011-12	Kentucky	Associate Head Coach	28-7	13-3	SEC Reg. Season Champ./NCAA Elite Eight
2010-11	Kentucky	Associate Head Coach	25-9	11-5	SEC Tournament Finals/NCAA 2nd Rd.
2009-10	Kentucky	Assistant Coach	28-8	11-5	SEC Tournament Finals/NCAA Elite Eight
2008-09	Kentucky	Assistant Coach	16-16	5-9	WNIT Second Round
2007-08	Kansas	Assistant Coach	17-16	4-12	WNIT Third Round
2006-07	Kansas	Assistant Coach	11-20	4-12	Big 12 Tournament 2nd Rd.
2005-06	Kansas	Assistant Coach	17-13	5-11	WNIT First Round
2004-05	Kansas	Assistant Coach	12-16	5-11	Big 12 Tournament 1st Rd.
2003-04	WKU	Assistant Coach	20-14	12-2	Sun Belt Tourn. Runner-up/WNIT Third Rd.
2002-03	WKU	Assistant Coach	22-9	12-2	Sun Belt Tourn. Champ./NCAA 1st Rd.
Total	at UK	Assistant Coach	181-94 (.	658)	·
	Overall	Assistant Coach	388-206 (	(.653)	

# **DID YOU KNOW?**

- Kyra Elzy is in the Kentucky High School
  Basketball Hall of Fame for her storied career
  at Oldham County High School. During her high
  school days, she was a two-time All-American
  selection by Parade Magazine and Street & Smith
  and considered by some to be the best high
  school basketball player in Kentucky history.
  She led her Oldham County team to two KHSAA
  regional titles and a semifinal appearance in the
  1993 KHSAA Sweet 16. Overall, she scored 3,000
  points with 1,700 rebounds, 449 assists and 516
  steals over a stellar career.
- An all-around athlete, Kyra also saw success in cross country and track and field where she was a state champion in the 400-meter dash as a junior in high school.
- Elzy holds a bachelor's degree in psychology from Tennessee in 1999 and a master's degree in cultural studies and education with an emphasis in sports psychology from UT in 2001.
- As a student-athlete at UT from 1996-2001, Elzy's game excelled under Hall of Famer Pat Summitt.
   A four-year letterwinner, Elzy was a member of two national championship teams (1997, 1998), a national runner-up squad (2000), four SEC regular-season championships (1998, 1999, 2000, 2001) and three SEC Tournament titles (1998, 1999, 2000).
- During her time in Knoxville, she played in 126 games and earned the Holly Warlick Defensive Player of the Year award in 1997 and the Unsung Hero Award in 1998. Elzy became just the fifth freshman in Tennessee history to start her first game as a Lady Vol when she started at guard in the 1996-97 season opener against Austin Peay. She also earned another distinction during her playing career, becoming the first UT player to earn her master's degree while still playing.

## **AWARDS & HONORS**

- Kyra Elzy produced the program's first ever No. 1 WNBA Draft pick in Rhyne Howard, who was taken first
  overall by the Atlanta Dream on April 11, 2022.
  - In the process, Elzy helped UK become one of just 16 programs in the nation to produce a No. 1 WNBA Draft Pick.
- Kyra Elzy is the only coach in program history to lead her team to back-to-back NCAA Tournaments in her first two years at the helm of the program, doing so in 2020-21 and 2021-22.
- In 2022, Kyra Elzy led the Kentucky women's basketball program to its second SEC Tournament Title in program history, and its first since 1982, when it defeated No. 1 South Carolina, 64-62, at Bridgestone Arena in Nashville, Tenn., on March 6, 2022.
  - Elzy, who holds an impressive 5-1 record in her two-year tenure in the SEC Tournament, guided UK to the championship game for the first time since 2014.
  - Elzy became the fifth coach in league history to win the tournament title in the first two seasons on the job, joining Joe Ciampi (Auburn), Jim Foster (Vanderbilt), Melanie Balcomb (Vanderbilt) and Holly Warlick (Tennessee).
  - Kentucky, who was the seventh seed at the conference tournament, became the second-lowest seed to ever win the SEC Women's Basketball Tournament.
  - Elzy's Wildcats became the only No. 7 seed in any power five conference tournament ever to defeat the No. 1, 2, and 3 seeds to earn the conference tournament title.
  - Moreover, the Wildcats became the fourth team to ever defeat the No. 1 team in the Associated Press Poll in the SEC Tournament championship game.
- In defeating the top-ranked Gamecocks, Elzy aided UK to just its second win ever against a No. 1 team in the AP Poll.
- In just her second season at the helm of the program (2021-22), Kyra Elzy helped Kentucky to a 10-game win streak, UK's longest win streak in conference action in a decade (2011-12).
- win streak, OK'S longest win streak in conference action in a decade (2011-12).

  WBCA Rookie Coach of the Year in 2021 after becoming the first UK head coach to lead their team to the NCAA Tournament in their first season at the helm.
- Named espnW National Coach of the Week on January 4, 2021, after back-to-back top-12 wins to start conference action (then-No. 10 Arkansas and then-No. 12 Mississippi State). It marked the first time
- Kentucky has ever earned back-to-back wins against teams ranked in the top-12 of the AP poll.
  Became the eighth head coach in UK women's basketball history as UK AD Mitch Barnhart named her head coach on Dec. 14, 2020 following the retirement of Matthew Mitchell.
- Kyra Elzy married Dexter Lander in August 2012 and the couple have one son Jackson, who was born in 2016.



# **TIONNA HERRON**

#O • CENTER • FR • 6-4
DESOTO, TEXAS / DESOTO HS

# 2022-23 (FRESHMAN)

Currently unavailable after undergoing successful open-heart surgery on Aug. 24.









# **EXTRA STATS...**

22-23 Career

10+ Points

15+ Points

20+ Points

25+ Points

30+ Points

35+ Points

40+ Points

Made 3+ 3FG

10+ Rebs

Double-dbls

3+ Assists

2+ Steals

Led UK in Pts

Led UK in Rebs

Led UK in Asts

Led UK in Stls

Led UK in Blks

# POINTS: FGM: FGA: FTM: FTA: 3FGM: 3FGA: O-REBOUNDS: D-REBOUNDS: TOTAL REBOUNDS: ASSISTS: BLOCKS: STEALS: MINUTES:

SEASON HIGHS
POINTS:
FGM:
FGA:
FTM:
FTA:
3FGM:
3FGA:
O-REBOUNDS:
D-REBOUNDS:
TOTAL REBOUNDS:
ASSISTS:
BLOCKS:
STEALS:
MINUTES:



# **ROBYN BENTON**

#1 • GUARD • GR • 5-9

# CONYERS, GA. / GREATER ATLANTA CHRISTIAN / AUBURN

# 2022-23 (GRADUATE)







•	IAmRobynnnn

EXTRA S	TAT	'S
2	2-23	Career
10+ Points	24	63
15+ Points	16	24
20+ Points	7	9
25+ Points	1	1
30+ Points		
35+ Points		
40+ Points		
Made 3+ 3FG	5	15
10+ Rebs		
Double-dbls		
3+ Assists	7	22
2+ Steals	13	50
Led UK in Pts	13	15
Led UK in Rebs	1	1
Led UK in Asts	2	4
Led UK in Stls	5	13
Led UK in Blks	5	9

Led all scorers at Texas A&M with 21 points, adding four rebounds, four assists and two steals ... Returned to the court at Vanderbilt, leading the team with two blocks ... Unavailable against Georgia (ankle) ... Led Kentucky with 15 points at Ole Miss, including going 7-of-8 from the line, adding a rebound ... Had 24 points at then-No. 1/1 South Carolina, going 13-of-14 from the line, adding four steals, two blocks, two rebounds and an assist ... Scored 13 points against Missouri, adding four steals, three blocks, two assists and two rebounds ... Led Kentucky with 19 points against Auburn, adding three rebounds, an assist and a block ... Led Kentucky with 24 points at Mississippi State, adding seven assists, two steals and two rebounds ... Scored 29 points at Florida, including 17 points in the fourth quarter ... In that game, went 10-of-10 from the line, adding five rebounds, three steals and two assists ... Sat almost the entire first half against then-No. 1/1 South Carolina in foul trouble, but still added 10 points, two rebounds and two assists to the game ... Had 11 points against then-No. 7/6 LSU ... Returned to game action at Georgia, leading Kentucky with 19 points, which helped her eclipse 1,000 career points, adding two assists and a steal ... Unavailable against then-No. 24/23 Arkansas with a finger dislocation ... Led Kentucky in scoring with 22 points at Missouri, adding six steals, two blocks and a rebound ... Led Kentucky in scoring with 22 points against Ohio, including knocking down four 3-pointers, adding four assists and four rebounds ... Led Kentucky in scoring with 18 points against then-NR/RV FGCU, adding three rebounds, two steals, an assist and a steal ... Led Kentucky in scoring with 15 points against Murray State, adding two rebounds, two assists and a steal ... Led Kentucky in scoring with 20 points against then-RV/No. 24 Louisville, adding five rebounds, five assists, a steal and a block ... Scored 18 points in first true road game of the season at Minnesota, including 12 points in the third quarter, adding four rebounds, three assists and two steals ... Had 14 points against UNC-Greensboro, adding a rebound, an assist and a steal ... Led Kentucky in scoring with 15 points against Dayton in the Bahamas, adding two rebounds, two steals and an assist ... Had 13 points, two rebounds and two assists against then-No. 14/14 Virginia Tech in the Bahamas ... Scored 11 points against Bellarmine, adding two steals, two rebounds and an assist ... Produced 19 points on 6-of-10 shooting and 7-of-8 from the line against Coastal Carolina, adding five rebounds, four steals, two blocks and two assists ... Had 11 points against Morehead State, adding six steals, three rebounds and three assists ... Scored 17 points in season opener against Radford, adding three rebounds and four assists ... Recorded 14 points in Kentucky's exhibition game against Pikeville, adding three steals, two rebounds and two assists.

	CAREER HIGHS
POINTS:	29 AT FLORIDA, 01/15/23
FGM:	11 vs. DePaul, 12/09/21
FGA:	22 vs. Оню, 12/21/22
FTM:	13 AT SOUTH CAROLINA, 02/02/23
FTA:	14 AT SOUTH CAROLINA, 02/02/23
3FGM:	5 AT ELON, 12/22/18
3FGA:	10 at Georgia, 01/05/23
O-REBOUNDS:	4 (5x) last vs. South Carolina, 02/13/20
D-REBOUNDS:	5 AT DEPAUL, 12/16/20
TOTAL REBOUNDS:	7 (3x) last vs. La Salle, 11/27/21
ASSISTS:	7 AT MISSISSIPPI STATE, 01/22/23
BLOCKS:	3 vs. Missouri, 01/29/23
STEALS:	6 (4x) last at Missouri, 12/29/22
MINUTES:	38 (2x) last at Mississippi State, 01/22/23

	SEASON HIGHS
POINTS:	29 AT FLORIDA, 01/15/23
FGM:	9 at Florida, 01/15/23
FGA:	22 vs. Оню, 12/21/22
FTM:	13 AT SOUTH CAROLINA, 02/02/23
FTA:	14 AT SOUTH CAROLINA, 02/02/23
3FGM:	4 (3x) last at Texas A&M, 02/23/23
3FGA:	10 at Georgia, 01/05/23
O-REBOUNDS:	3 (2x) last at Florida, 01/15/23
D-REBOUNDS:	3 (3x) last vs. Auburn, 01/26/23
TOTAL REBOUNDS:	5 (3x) last at Florida, 01/15/23
ASSISTS:	7 at Mississippi State, 01/22/23
BLOCKS:	3 vs. Missouri, 01/29/23
STEALS:	6 (2x) last at Missouri, 12/29/22
MINUTES:	38 AT MISSISSIPPI STATE, 01/22/23

				Field Go	als	3-Poi	nt	F-Thro	ws		Rebo	unds						Scoring		
SEASON	TEAM	GP-GS	MIN/AVG	FG-FGA	FG%	3FG-3FGA	3FG%	FT-FTA	FT%	OFF	DEF	TOT	AVG	PF-FO	Α	TO	BLK	STL	PTS	AVG
2018-19	AUB	32-0	454/14.2	64-167	.383	35-94	.372	24-34	.706	16	26	42	1.3	41-0	18	15	3	34	187	5.8
2019-20	AUB	20-14	532/26.6	66-200	.330	27-85	.318	43-51	.843	35	22	57	2.9	44-0	28	34	10	56	202	10.1
2020-21	UK	26-0	468/18.0	60-158	.380	23-76	.303	29-37	.784	22	42	64	2.5	39-0	27	32	6	23	172	6.6
2021-22	UK	25-9	611/24.4	87-200	.435	25-67	.373	22-30	.733	25	38	63	2.5	38-1	37	33	13	31	221	8.8
2022-23	UK	25-24	740/29.6	142-365	.389	39-129	.302	93-112	.830	22	42	64	2.6	54-0	55	63	14	48	416	16.6
TOTAL F	OR UK	76-33	1818/23.9	289-723	.400	87-272	.320	144-179	.804	69	122	191	2.5	131-1	119	128	33	102	809	10.6
тот	AL	128-47	2804/21.9	419-1090	.384	149-451	.330	211-264	.799	120	170	290	2.3	216-1	165	177	46	192	1198	9.4



# **SANIAH TYLER**

#2 • GUARD • FR • 5-6

# FLORISSANT, MO. / INCARNATE WORD ACADEMY

Knocked down a 3-pointer against Dayton in the Bahamas, adding a steal ... Recorded a rebound and a steal against Bellarmine ... Had a rebound against Coastal Carolina, playing for more than two minutes ... Knocked down the first 3-pointer of her career in collegiate debut against Morehead State, playing for more than six minutes ... Dished out one assist and recorded one rebound in Kentucky's exhibition game against Pikeville, playing for more than three min-

# 2022-23 (FRESHMAN)

BIO/GBG STATS





\_saniah\_tyler31

# **EXTRA STATS...**

22-23 Career

10+ Points

15+ Points 20+ Points

25+ Points

30+ Points

35+ Points

40+ Points

Made 3+ 3FG

10+ Rebs

Double-dbls

3+ Assists

2+ Steals

Led UK in Pts

Led UK in Rebs

Led UK in Asts

Led UK in Stls

Led UK in Blks

	CAREER HIGHS
POINTS:	3 (2x) LAST VS. DAYTON, 11/23/22
FGM:	1 (2x) LAST VS. DAYTON, 11/23/22
FGA:	5 vs. Dayton, 11/23/22
FTM:	
FTA:	1 vs. Dayton, 11/23/22
3FGM:	1 (2x) LAST VS. DAYTON, 11/23/22
3FGA:	3 vs. Dayton, 11/23/22
O-REBOUNDS:	
D-REBOUNDS:	1 (2x) last vs. Bellarmine, 11/17/22
TOTAL REBOUNDS:	1 (2x) last vs. Bellarmine, 11/17/22
ASSISTS:	
Вьоскя:	
STEALS:	1 (2x) LAST VS. DAYTON, 11/23/22
MINUTES:	6 vs. Morehead State, 11/11/22

	SEASON HIGHS
POINTS:	3 (2x) last vs. Dayton, 11/23/22
FGM:	1 (2x) LAST VS. DAYTON, 11/23/22
FGA:	5 vs. Dayton, 11/23/22
FTM:	
FTA:	1 vs. Dayton, 11/23/22
3FGM:	1 (2x) LAST VS. DAYTON, 11/23/22
3FGA:	3 vs. Dayton, 11/23/22
O-REBOUNDS:	
D-REBOUNDS:	1 (2x) last vs. Bellarmine, 11/17/22
TOTAL REBOUNDS:	1 (2x) last vs. Bellarmine, 11/17/22
Assists:	
Вьоскя:	
STEALS:	1 (2x) LAST VS. DAYTON, 11/23/22
MINUTES:	6 vs. Morehead State, 11/11/22

				Field G	ioals	3-Poi	nt	F-Thr	ows	R	ebo	unds				Scoring		
SEASON	TEAM	GP-GS	MIN/AVG	FG-FGA	FG%	3FG-3FGA	3FG%	FT-FTA	FT%	OFF [	)EF	TOT AVG	PF-FO	Α	то	BLK	STL	PTS AVG
2022-23	UK	8-0	24/3.0	2-11	.182	2-7	.286	0-1	.000	0	2	2 0.3	7-0	0	1	0	2	6 0.8
TOTA	AL.	8-0	24/3.0	2-11	.182	2-7	.286	0-1	.000	0	2	2 0.3	7-0	0	1	0	2	6 0.8



**BIO/GBG STATS** 



**NASHVILLE, TENN. / ENSWORTH HS** 

#3 • GUARD • FR • 5-8

# 2022-23 (FRESHMAN)

Unavailable at Vanderbilt (coaches decision) and at Texas A&M (illness) ... Made her first career start against Georgia, recording eight rebounds in 32 minutes ... Had nine points at Ole Miss, adding three steals, two rebounds, a block and an assist ... Recorded a couple of rebounds, an assist and a steal at then-No. 1/1 South Carolina ... Rallied a couple of rebounds and a couple of points against Auburn, adding an assist and a steal ... Had seven points at Mississippi State on 2-of-2 from the field, including 1-of-1 from the arc, while also going 2-of-2 from the line, adding two steals ... Recorded three steals, two points and a rebound at Florida ... Had three rebounds, two assists, two steals and a point against then-No. 1/1 South Carolina ... Had three rebounds and two assists against then-No. 7/6 LSU, adding two points and a steal ... Came off the bench at Georgia to record eight rebounds, five points, three assists and a steal ... Scored six points against then-NR/RV FGCU, adding a rebound, an assist and a steal ... Dished out three assists against Murray State, adding two points and two rebounds ... Dished out three assists against then-RV/No. 24 Louisville, adding three rebounds, two points and two steals ... Played 12 minutes in first true road game of the season at Minnesota, including the final three minutes of the game, recording five points, three rebounds, one steal and one assist ... Scored nine points on 3-of-4 from the field in her collegiate debut against UNC-Greensboro, adding four rebounds, an assist and a block ... Unavailable first two games of the season against Radford and Morehead State.

**KENNEDY CAMBRIDGE** 

# kennedycambridge

# **EXTRA STATS ...**

@kencambridge\_

22-23 Career

10+ Points

15+ Points

20+ Points

25+ Points

30+ Points

35+ Points

40+ Points

Made 3+3FG

10+ Rebs

Double-dbls

3+ Assists 3 6 2+ Steals

Led UK in Pts

Led UK in Rebs 1

Led UK in Asts 1 3

1

1

Le Le

ed	UK	in	Stls	3	
ed	UK	in	Blks	1	

	CAREER HIGHS
POINTS:	9 (2x) last at Ole Miss, 02/13/23
FGM:	4 AT OLE MISS, 02/13/23
FGA:	5 AT OLE MISS, 02/13/23
FTM:	3 vs. UNC-GREENSBORO, 12/04/22
FTA:	4 (2x) last last vs. Georgia, 02/16/23
3FGM:	1 (3x) last at Mississippi State, 01/22/23
3FGA:	2 (2x) last vs. Georgia, 02/16/23
O-REBOUNDS:	4 (2x) last vs. Georgia, 02/16/23
D-REBOUNDS:	4 (2x) last vs. Georgia, 02/16/23
TOTAL REBOUNDS:	8 (2x) last vs. Georgia, 02/16/23
ASSISTS:	3 (3x) last at Georgia, 01/05/23
BLOCKS:	1 (3x) last vs. Georgia, 02/16/23
STEALS:	3 (2x) LAST AT OLE MISS, 02/13/23
MINUTES:	32 vs. Georgia, 02/16/23

	SEASON HIGHS
POINTS:	9 (2x) last at Ole Miss, 02/13/23
FGM:	4 AT OLE MISS, 02/13/23
FGA:	5 AT OLE MISS, 02/13/23
FTM:	3 vs. UNC-Greensboro, 12/04/22
FTA:	4 (2x) last vs. Georgia, 02/16/23
3FGM:	1 (3x) last at Mississippi State, 01/22/23
3FGA:	2 (2x) last vs. Georgia, 02/16/23
O-REBOUNDS:	4 (2x) last vs. Georgia, 02/16/23
D-REBOUNDS:	4 (2x) last vs. Georgia, 02/16/23
TOTAL REBOUNDS:	8 (2x) last vs. Georgia, 02/16/23
ASSISTS:	3 (3x) last at Georgia, 01/05/23
Вьоскя:	1 (3x) last vs. Georgia, 02/16/23
STEALS:	3 (2x) last at Ole Miss, 02/13/23
MINUTES:	32 vs. Georgia, 02/16/23

			Field G	ioals	3-Poir	nt	F-Thr	ows	ı	Rebo	und	5						Sco	ring	
SEASON	TEAM	GP-GS	MIN/AVG	FG-FGA	FG%	3FG-3FGA	3FG%	FT-FTA	FT%	OFF	DEF	тот	AVG	PF-FO	Α	то	BLK	STL	PTS	AVG
2022-23	UK	19-1	273/14.4	21-43	.488	3-12	.250	7-20	.350	16	28	44	2.3	31-1	23	26	3	21	52	2.7
TOTA	4L	19-1	273/14.4	21-43	.488	3-12	.250	7-20	.350	16	28	44	2.3	31-1	23	26	3	21	52	2.7



# **ENIYA RUSSELL**

#4 • GUARD • JR •6-1

# BALTIMORE, MD. / ST. VINCENT PALLOTTI HS / S. CAROLINA

# 2022-23 (JUNIOR)





nixxel.\_



eniyar1

against then-No.24/23 Arkansas Had 14 points against Ohio, adding four rebounds, three assists and two steals
Unavailable against UNC-Greensboro with an illness Scored five points against Dayton in the Bahamas, adding three
rebounds and a steal Had six points and a block against then-No. 14/14 Virginia Tech in the Bahamas Unavailable
against Bellarmine, healing from a wisdom tooth extraction Had five points against Coastal Carolina, adding four
assists, a rebound, a block and a steal Scored seven points against Morehead State, adding three assists and two
rebounds Had nine points in season opener against Radford, adding a pair of rebounds, three assists and a steal
Scored nine points and had eight rebounds in Kentucky's exhibition game against Pikeville, adding three assists and a
steal.

## **EXTRA STATS...** 22-23 Career 1 3 10+ Points 15+ Points 20+ Points 25+ Points 30+ Points 35+ Points 40+ Points Made 3+3FG 10+ Rebs Double-dbls 3+ Assists 4 6 2 2+ Steals Led UK in Pts Led UK in Rebs Led UK in Asts 1 1 1 1 Led UK in Stls Led UK in Blks 1 1

	CAREER HIGHS
POINTS:	14 (2x) last vs. Ohio, 12/21/22
FGM:	4 (3x) last vs. Ohio, 12/21/22
FGA:	9 vs. Coastal Carolina, 11/13/22
FTM:	5 vs. College of Charleston, 11/25/20
FTA:	8 vs. College of Charleston, 11/25/20
3FGM:	2 vs. Оню, 12/21/22
3FGA:	3 (4x) last vs. Ohio, 12/21/22
O-REBOUNDS:	2 (4x) last vs. Ohio, 12/21/22
D-REBOUNDS:	4 (5x) last vs. Alabama, 02/09/23
TOTAL REBOUNDS:	5 vs. Elon, 11/26/21
ASSISTS:	4 (3x) last vs. Alabama, 02/09/23
BLOCKS:	1 (8x) last vs. Alabama, 02/09/23
STEALS:	2 (4x) last vs. Ohio, 12/21/22
MINUTES:	21 vs. Coastal Carolina, 11/13/22

CADEED MICHE

S	EASON HIGHS
POINTS:	14 vs. Оню, 12/21/22
FGM:	4 vs. Оню, 12/21/22
FGA:	9 vs. Coastal Carolina, 11/13/22
FTM:	4 vs. Оню, 12/21/22
FTA:	6 vs. Оню, 12/21/22
3FGM:	2 vs. Оню, 12/21/22
3FGA:	3 (3x) LAST VS. OHIO, 12/21/22
O-REBOUNDS:	2 (3x) LAST VS. OHIO, 12/21/22
D-REBOUNDS:	4 vs. Alabama, 02/09/23
TOTAL REBOUNDS:	4 vs. Оню, 12/21/22
ASSISTS:	4 (2x) last vs. Alabama, 02/09/23
BLOCKS:	1 (3x) last vs. Alabama, 02/09/23
STEALS:	2 vs. Оню, 12/21/22
MINUTES:	21 vs. Coastal Carolina, 11/13/22

				Field G	ioals	3-Poii	nt	F-Throws Rebounds					5		Scoring					
SEASON	TEAM	GP-GS	MIN/AVG	FG-FGA	FG%	3FG-3FGA	3FG%	FT-FTA	FT%	OFF	DEF	тот	AVG	PF-FO	Α	то	BLK	STL	PTS	AVG
2020-21	USC	26-0	168/6.5	22-66	.333	4-20	.200	21-35	.600	3	21	24	0.9	21-0	7	15	3	8	69	2.7
2021-22	USC	23-0	177/7.7	19-45	.422	5-12	.417	10-17	.588	5	25	30	1.3	18-0	19	16	2	4	53	2.3
2022-23	UK	20-0	220/11.0	25-72	.347	4-18	.222	17-30	.567	11	18	29	1.5	25-1	21	29	4	8	71	3.6
TOTAL FO	OR UK	20-0	220/11.0	25-72	.347	4-18	.222	17-30	.567	11	18	29	1.5	25-1	21	29	4	8	71	3.6
TOTA	\L	69-0	565/8.2	66-183	.361	13-50	.260	48-82	.585	19	64	83	1.2	64-1	47	60	9	20	193	2.8



# **BLAIR GREEN**

#5 • GUARD • GR • 6-0

# HARLAN COUNTY, KY. / HARLAN COUNTY HS

## 2022-23 (GRADUATE)







# FXTRA STATS

EXIKA	SIAI	<b>5</b>
	22-23	Career
10+ Points	11	28
15+ Points	1	4
20+ Points		1
25+ Points		
30+ Points		
35+ Points		
40+ Points		
Made 3+ 3FG	i 2	6
10+ Rebs		
Double-dbls		
3+ Assists	3	10
2+ Steals	2	12
Led UK in Pts	3	6
Led UK in Rel	os 2	3
Led UK in Ast	s 2	6
Led UK in Stl	6	4
Led UK in Blk	s 2	12

Recorded five points, two assists and two steals at Texas A&M ... Had 11 points and three assists at Vanderbilt ... Knocked down three 3-pointers to lead Kentucky with 12 points against Georgia ... Big night at then-No. 1/1 South Carolina, scoring 11 points on 4-of-8 from the field, including 3-of-4 from the arc, adding eight rebounds, an assist and a block ... Scored 14 points against Missouri, adding five rebounds and one assist ... Had seven points at Mississippi State, adding a rebound ... Recorded two blocks against then-No.7/6 LSU, adding a 3-pointer ... Had six points, two assists, a steal and a rebound at Georgia ... Led Kentucky with 14 points against then-No. 24/23 Arkansas, adding two rebounds, two steals and an assist ... Had 13 points on 5-of-10 from the floor and 3-of-6 from the arc at Missouri, adding three rebounds, two assists and a steal ... Scored 14 points against Ohio, adding three rebounds ... Had nine points against then-NR/RV FGCU, adding four rebounds ... Scored 11 points and grabbed seven rebounds in first true road game of the season at Minnesota, adding an assist ... Scored nine points on 4-of-6 shooting against UNC-Greensboro, adding two rebounds, two assists, a steal and a block ... Scored seven points against Dayton in the Bahamas, adding an assist ... Had nine points on 4-of-5 shooting against then-No. 14/14 Virginia Tech in the Bahamas, adding a rebound ... Led Kentucky with 15 points against Bellarmine, adding five rebounds, an assist and a block ... Had 10 points on 5-of-9 from the field against Coastal Carolina, adding five rebounds ... Scored 12 points against Morehead State, adding four rebounds, an assist and a steal ... Returned to game action for the first time in more than a year after sitting out last season with a ruptured Achilles, recording nine points, four rebounds and three assists in season opener against Radford ... Scored eight points in exhibition game against Pikeville, adding seven rebounds.

	CAREER HIGHS
POINTS:	22 vs. Vanderbilt, 01/17/21
FGM:	8 vs. Marshall, 12/09/20
FGA:	19 vs. Arkansas, 01/01/23
FTM:	5 vs. Morehead, 11/21/19
FTA:	8 vs. Morehead, 11/21/19
3FGM:	4 vs. Vanderbilt, 01/17/21
3FGA:	8 vs. Georgia, 02/16/23
O-REBOUNDS:	3 (6x) last at Minnesota, 12/07/22
D-REBOUNDS:	7 at South Carolina, 02/02/23
TOTAL REBOUNDS:	8 AT SOUTH CAROLINA, 02/02/23
ASSISTS:	5 AT ALABAMA, 01/09/20
BLOCKS:	3 vs. Arkansas, 12/31/20
STEALS:	3 (2x) LAST AT MISSOURI, 01/30/20
MINUTES:	39 (2x) last at Georgia, 01/05/23

	SEASON HIGHS
POINTS:	15 vs. Bellarmine, 11/17/22
FGM:	6 (3x) LAST VS. MISSOURI, 01/29/23
FGA:	19 vs. Arkansas, 01/01/23
FTM:	3 vs. Оню, 12/21/22
FTA:	5 vs. Оню, 12/21/22
3FGM:	3 (3x) last vs. Georgia, 02/16/23
3FGA:	8 vs. Georgia, 02/16/23
O-REBOUNDS:	3 (3x) last at Minnesota, 12/07/22
D-REBOUNDS:	7 AT SOUTH CAROLINA, 02/02/23
TOTAL REBOUNDS:	8 AT SOUTH CAROLINA, 02/02/23
ASSISTS:	3 (3x) last at Vanderbilt, 02/19/23
BLOCKS:	2 (2x) LAST AT OLE MISS, 02/13/23
STEALS:	2 (2x) last at Texas A&M, 02/23/23
MINUTES:	39 (2x) last at Georgia, 01/05/23

				Field G	oals	3-Poi	nt	F-Throws Rebounds									Scoring			
SEASON	TEAM	GP-GS	MIN/AVG	FG-FGA	FG%	3FG-3FGA	3FG%	FT-FTA	FT%	OFF	DEF	TOT	AVG	PF-FO	Α	то	BLK	STL	PTS	AVG
2018-19	UK	33-0	581/17.6	72-169	.426	16-44	.364	15-17	.882	14	52	66	2.0	48-1	13	41	8	20	175	5.3
2019-20	UK	30-7	577/19.2	66-176	.375	22-70	.314	19-29	.655	24	41	65	2.2	44-0	30	23	6	17	173	5.8
2020-21	UK	27-18	553/20.5	63-143	.441	21-63	.333	15-18	.833	9	34	43	1.6	23-0	27	24	7	9	162	6.0
2022-23	UK	27-27	732/27.1	91-241	.378	27-97	.278	10-18	.556	24	43	67	2.5	52-0	27	38	7	10	219	8.1
тоти	AL	117-52	2443/20.9	292-729	.401	86-274	.314	59-82	.720	71	170	241	2.1	167-1	97	126	28	56	729	6.2



# **JADA WALKER**

#11 • GUARD • 50 • 5-7

# RICHMOND, VA. / HENRICO HIGH SCHOOL

- SEC All-Freshman Team
- SEC Freshman of the Week (2/22)

2022-23 (SOPHOMORE) Recorded seven points, four rebounds and four assists at Texas A&M ... Had four steals at Vanderbilt, adding eight points, two rebounds and an assist ... Led Kentucky with 15 points against Alabama, adding four rebounds, two assists, two steals and a block ... Made three steals at then-No. 1/1 South Carolina, adding eight points, three rebounds and two assists ... Led Kentucky with 18 points against Missouri, adding five assists, three steals and two rebounds ... Had 14 points against Auburn, adding three rebounds and a steal ... Scored 22 points at Mississippi State, adding four rebounds, three steals and an assist ... Put up 19 points at Florida, adding seven rebounds, three steals and two assists ... Scored 17 points against then-No. 1/1 South Carolina, adding three rebounds, two steals and an assist ... Put up eight points at Georgia, adding three assists, two rebounds and a steal ... Recorded 13 points against then-No. 24/23 Arkansas, adding two assists, two steals and a rebound ... Had 15 points, including three makes from long range, against Missouri, adding six assists and three rebounds ... Scored 14 points against Ohio, adding eight assists, five rebounds and three steals ... Had 14 points against then-NR/RV FGCU, adding five rebound and two assists ... Dished out six assists against then-RV/No. 24 Louisville, adding three points, a rebound and a steal ... Led Kentucky with 19 points in first true road game of the season at Minnesota, adding five rebounds, three assists and three steals ... Led Kentucky with 20 points against UNC-Greensboro, adding three rebounds, four assists and a steal ... Scored 11 points against Dayton in the Bahamas, adding three steals, a rebound and an assist ... Led Kentucky with 17 points against then-No. 14/14 Virginia Tech in the Bahamas, adding five steals, four assists, a block and a rebound ... Scored 14 points against Bellarmine, adding seven rebounds, five steals and two steals ... Recorded her first career double-double on 21 points and 10 assists against Coastal Carolina, adding five steals, three rebounds and a block ... Played for just 12 minutes because of foul trouble against Morehead State, recording four assists and a steal ... Led Kentucky in scoring with 19 points on 8-of-11 shooting in the season opener against Radford, adding four rebounds, four steals, two assists and a block ... Scored 14 points on 7-of-12 from the field in Kentucky's exhibition game against Pikeville, adding three rebounds and a steal.



jadawalkr11

		rs	

	22-23	Career
10+ Points	17	34
15+ Points	11	18
20+ Points	3	5
25+ Points		
30+ Points		
35+ Points		
40+ Points		
Made 3+ 3FG	i 3	5
10+ Rebs		
Double-dbls	1	1
3+ Assists	11	20
2+ Steals	18	33
Led UK in Pts	7	8
Led UK in Rel	os 1	2
Led UK in Ast	s 8	11
Led UK in Stl	12	18
Led UK in Blk	s 3	5

	CAREEK HIGHS
POINTS:	22 AT MISSISSIPPI STATE, 01/22/23
FGM:	8 (3x) last at Florida, 01/15/23
FGA:	19 AT FLORIDA, 01/15/23
FTM:	8 vs. FGCU, 12/18/22
FTA:	10 vs. FGCU, 12/18/22
3FGM:	4 AT LSU, 1/30/22
3FGA:	7 vs. Vanderbilt, 2/17/22
O-REBOUNDS:	5 vs. Bellarmine, 11/17/22
D-REBOUNDS:	8 vs. Auburn, 2/27/22
TOTAL REBOUNDS:	9 vs. Auburn, 2/27/22
ASSISTS:	10 vs. Coastal Carolina, 11/13/22
BLOCKS:	1 (10x) last vs. Alabama, 02/09/23
STEALS:	6 vs. Princeton, 3/19/22
MINUTES:	37 AT FLORIDA, 01/15/23

CADEED MICHS

	SEASON HIGHS
POINTS:	22 at Mississippi State, 01/22/23
FGM:	8 (3x) last at Florida, 01/15/23
FGA:	19 AT FLORIDA, 01/15/23
FTM:	8 vs. FGCU, 12/18/22
FTA:	10 vs. FGCU, 12/18/22
3FGM:	3 (3x) LAST AT MISSISSIPPI STATE, 01/22/23
3FGA:	5 (3x) last vs. Alabama, 02/09/23
O-REBOUNDS:	5 vs. Bellarmine, 11/17/22
D-REBOUNDS:	7 at Florida, 01/15/23
TOTAL REBOUNDS:	7 (2x) last at Florida, 01/15/23
ASSISTS:	10 vs. Coastal Carolina, 11/13/22
BLOCKS:	1 (6x) last vs. Georgia, 02/16/23
STEALS:	5 (3x) last vs. Virginia Tech, 11/21/22
MINUTES:	37 at Florida, 01/15/23

			Field Goals		3-Point		F-Throws		Rebounds									Scoring		
SEASON	TEAM	GP-GS	MIN/AVG	FG-FGA	FG%	3FG-3FGA	3FG%	FT-FTA	FT%	OFF	DEF	TOT	AVG	PF-FO	Α	то	BLK	STL	PTS	AVG
2021-22	UK	31-22	856/27.6	121-292	.414	33-93	.355	48-65	.738	23	69	92	3.0	72-1	64	71	5	47	323	10.4
2022-23	UK	27-27	816/30.2	123-305	.403	22-70	.314	73-88	.830	17	65	82	3.0	72-4	78	79	5	64	341	12.6
тот	AL	58-49	1671/28.8	244-597	.409	55-163	.337	121-153	.791	40	134	174	3.0	144-5	142	150	10	111	664	11.4







# **AJAE PETTY**

#13 • FORWARD • JR • 6-3

# **BALTIMORE, MD. / BALTIMORE POLYTECHNIC INST. / LSU**

# 2022-23 (JUNIOR)



ajaepetty



EXTRA :	STAT	5
	22-23	Career
10+ Points	8	9
15+ Points	2	2
20+ Points		
25+ Points		
30+ Points		
35+ Points		
40+ Points		
Made 3+ 3FG		
10+ Rebs	2	2
Double-dbls	2	2
3+ Assists	1	1
2+ Steals	5	5
Led UK in Pts		
Led UK in Reb	s 10	10
Led UK in Ast	S	

Led UK in Stls

Led UK in Blks

Had 10 points, seven rebounds and four steals at Texas A&M ... Unavailable at Vanderbilt (ankle) ... Had seven points and six rebounds at Ole Miss ... Played 17 minutes at then-No. 1/1 South Carolina, recording six rebounds, two points, two blocks and one steal ... Grabbed four rebounds at Mississippi State ... Led Kentucky with seven rebounds against then-No. 1/1 South Carolina, adding three points and two assists ... Had three rebound, three blocks and three points against then-No. 7/6 LSU, adding a steal and an assist ... Recorded three rebounds and two blocks in less than six minutes at Georgia ... Grabbed eight rebounds against then-No. 24/23 Arkansas, adding four points, two steals and a block ... Scored 15 points on 6-of-8 shooting against Ohio, adding eight rebounds, three assists and a block ... Had 11 points and nine rebounds against Murray State, adding two blocks and a steal ... Had 11 points against then-RV/ No. 24 Louisville, adding six rebounds ... Recorded second straight double-double in first true road game of the season at Minnesota, recording 16 points, 12 rebounds, an assist and a steal ... Had her first career double-double against UNC-Greensboro, recording 10 points, 12 rebounds, two block, two steals and an assist ... Scored 12 points against Dayton in the Bahamas, adding six rebounds, two steals and an assist ... Scored 12 points on 6-of-8 shooting against then-No. 14/14 Virginia Tech in the Bahamas, adding four rebounds and a block ... Had five points and seven rebounds against Bellarmine, adding two steals, an assist and a block ... Recorded five rebounds against Coastal Carolina, adding two points and a block ... Had four points on 2-of-3 from the field against Morehead State, adding a rebound ... Scored six points in season opener against Radford, adding three rebounds and an assist ... Scored a teamhigh 15 points on 7-of-10 shooting in Kentucky's exhibition game against Pikeville, adding six rebounds, four steals, a block and an assist.

	CAREER HIGHS
POINTS:	16 AT MINNESOTA, 12/07/22
FGM:	8 AT MINNESOTA, 12/07/22
FGA:	14 AT MINNESOTA, 12/07/22
FTM:	4 (2x) LAST VS. UNC-GREENSBORO, 12/04/22
FTA:	8 vs. Alcorn, 12/15/21
3FGM:	
3FGA:	
O-REBOUNDS:	5 (3x) last vs. Ohio, 12/21/22
D-REBOUNDS:	9 vs. UNC-Greensboro, 12/04/22
TOTAL REBOUNDS:	12 (2x) last at Minnesota, 12/07/22
ASSISTS:	3 vs. Оню, 12/21/22
BLOCKS:	3 vs. LSU, 01/08/23
STEALS:	4 AT TEXAS A&M, 02/23/23
MINUTES:	30 AT MINNESOTA, 12/07/22

2

8

2

8

	SEASON HIGHS
POINTS:	16 AT MINNESOTA, 12/07/22
FGM:	8 AT MINNESOTA, 12/07/22
FGA:	14 AT MINNESOTA, 12/07/22
FTM:	4 vs. UNC-Greensboro, 12/04/22
FTA:	6 vs. UNC-Greensboro, 12/04/22
3FGM:	
3FGA:	
O-REBOUNDS:	5 (3x) last vs. Ohio, 12/21/22
D-REBOUNDS:	9 vs. UNC-Greensboro, 12/04/22
TOTAL REBOUNDS:	12 (2x) last at Minnesota, 12/07/22
ASSISTS:	3 vs. Оню, 12/21/22
BLOCKS:	3 vs. LSU, 01/08/23
STEALS:	4 AT TEXAS A&M, 02/23/23
MINUTES:	30 AT MINNESOTA, 12/07/22

				Field G	Field Goals		3-Point		F-Throws		Rebounds							Scoring		
SEASON	TEAM	GP-GS	MIN/AVG	FG-FGA	FG%	3FG-3FGA	3FG%	FT-FTA	FT%	OFF	DEF	TOT	AVG	PF-FO	Α	то	BLK	STL	PTS	AVG
2020-21	LSU	19-0	96/5.1	8-17	.471	0-0	.000	1-3	.333	8	10	18	0.9	11-0	1	7	2	0	17	0.9
2021-22	LSU	12-0	68/5.6	9-16	.563	0-0	.000	11-21	.524	8	21	29	2.4	6-0	1	4	4	2	29	2.4
2022-23	UK	25-0	364/14.6	62-116	.534	0-0	.000	19-46	.413	49	74	123	4.9	46-0	15	48	17	18	143	5.7
TOTAL F	OR UK	25-0	364/14.6	62-116	.534	0-0	.000	19-46	.413	49	74	123	4.9	46-0	15	48	17	18	143	5.7
TOTA	AL.	56-0	528/9.4	79-149	.530	0-0	.000	31-70	.443	65	105	170	3.0	63-0	17	59	23	20	189	3.4



# **AMIYA JENKINS**

#20 • GUARD • FR • 5-10

**LEXINGTON, KY. / ANDERSON COUNTY HS** 

# 2022-23 (FRESHMAN)

**BIO/GBG STATS** 





# **EXTRA STATS ...**

22-23 Career

10+ Points

15+ Points 20+ Points

25+ Points

30+ Points

35+ Points

40+ Points

Made 3+ 3FG

10+ Rebs

Double-dbls

3+ Assists 1 1 2

2+ Steals

Led UK in Pts

Led UK in Rebs

Led UK in Asts

Led UK in Stls 1

1

Led UK in Blks

	Recorded eight rebounds at Vanderbilt, adding seven points Had two points on 2-of-2 from the line at then-No.
	1/1 South Carolina Scored two points against Missouri Had four points, two rebounds and an assist against then-
	No. 24/23 Arkansas Unavailable against Murray State, then-NR/RV FGCU and Ohio (coaches decision) Had nine
	points against then-RV/No. 24 Louisville, adding a rebound Scored four points in first true road game of the season
	at Minnesota, adding three assists, a block and a steal Scored eight points against UNC-Greensboro, adding two
	rebounds, a steal and an assist Had two points, a rebound, an assist and a steal against Dayton in the Bahamas
	Came off the bench to play some big minutes in the second half against then-No. 14/14 Virginia Tech in the Bahamas,
	recording seven points, four rebounds and two steals Grabbed two rebounds against Bellarmine, adding a point
	Scored seven points against Coastal Carolina, adding two rebounds Scored eight points on 3-of-4 from the field
ı	against Morehead State, knocking down her first career 3-pointer Had four points in her collegiate debut in the
l	season opener against Radford, adding two steals Scored two points in Kentucky's exhibition game against Pikeville,
	adding four rebounds and three assists.

	CAREER HIGHS
POINTS:	9 vs. Louisville, 12/11/22
FGM:	4 vs. Louisville, 12/11/22
FGA:	7 (2x) last vs. Louisville, 12/11/22
FTM:	3 vs. Virginia Tech, 11/21/22
FTA:	5 vs. Virginia Tech, 11/21/22
3FGM:	1 (2x) LAST AT OLE MISS, 02/13/23
3FGA:	3 vs. UNC-GREENSBORO, 12/04/22
O-REBOUNDS:	2 (2x) last vs. Georgia, 02/16/23
D-REBOUNDS:	6 at Vanderbilt, 02/19/23
TOTAL REBOUNDS:	8 at Vanderbilt, 02/19/23
ASSISTS:	3 AT MINNESOTA, 12/07/22
BLOCKS:	1 AT MINNESOTA, 12/07/22
STEALS:	2 (2x) last vs. Virginia Tech, 11/21/22
MINUTES:	20 AT VANDERBILT, 02/19/23

	SEASON HIGHS
POINTS:	9 vs. Louisville, 12/11/22
FGM:	4 vs. Louisville, 12/11/22
FGA:	7 (2x) LAST VS. LOUISVILLE, 12/11/22
FTM:	3 vs. Virginia Tech, 11/21/22
FTA:	5 vs. Virginia Tech, 11/21/22
3FGM:	1 (2x) LAST AT OLE MISS, 02/13/23
3FGA:	3 vs. UNC-GREENSBORO, 12/04/22
O-REBOUNDS:	2 (3x) last at Vanderbilt, 02/19/23
D-REBOUNDS:	6 at Vanderbilt, 02/19/23
TOTAL REBOUNDS:	8 at Vanderbilt, 02/19/23
ASSISTS:	3 AT MINNESOTA, 12/07/22
Вьоскя:	1 (2x) at Vanderbilt, 02/19/23
STEALS:	2 (2x) last vs. Virginia Tech, 11/21/22
MINUTES:	20 at Vanderbilt, 02/19/23

				Field G	ioals	3-Poir	nt	F-Thr	ows	Reb	ound	s					Scoring	
	SEASON	TEAM	GP-GS	MIN/AVG	FG-FGA	FG%	3FG-3FGA	3FG%	FT-FTA	FT%	OFF DE	TOT	AVG	PF-FO	A T	O BLK	STL	PTS AVG
	2022-23	UK	22-0	183/8.3	27-70	.386	3-15	.200	18-26	.692	9 18	27	1.2	18-0	6 2	2 1	8	75 3.4
	TOTA	٩L	22-0	183/8.3	27-70	.386	3-15	.200	18-26	.692	9 18	27	1.2	18-0	6 2	2 1	8	75 3.4



# **NYAH LEVERETTER**

#21 • FORWARD • JR • 6-3
BLYTHEWOOD, S.C. / WESTWOOD HS

**BIO/GBG STATS** 

# 2022-23 (JUNIOR)

Sustained a torn ACL at Vanderbilt, out for the season ... Recorded seven rebounds against Georgia, adding three assists and two points ... Had eight points and six rebounds against Missouri, adding a block ... Had 11 rebounds against Auburn, adding five points ... Grabbed four rebounds and made two steals at Florida ... Had a few momentum changing plays against then-No. 1/1 South Carolina, which included a block and a steal, adding two points in the game ... Grabbed five rebounds against then-No. 7/6 LSU, adding three points and a steal ... Recorded two points and two blocks in less than 13 minutes at Georgia ... Had nine rebounds against then-No. 24/23 Arkansas, adding five points, a steal and a block ... Grabbed seven rebounds at Missouri, adding two points, one steal and one block ... Recorded six points and eight rebounds against then-NR/RV FGCU, adding two blocks ... Returned to the starting lineup against Murray State, recording five rebounds, two blocks, two points and a steal ... Had six rebounds against then-RV/No. 24 Louisville, adding three points ... Recorded a rebound and a steal in first true road game of the season at Minnesota ... Had one rebound and one steal against UNC-Greensboro ... Grabbed three rebounds against Dayton in the Bahamas, adding two points and a block ... Came off the bench for the first time this season against then-No. 14/14 Virginia Tech in the Bahamas, recording two points, four rebounds, an assist, a steal and a block ... Recorded two points and two rebounds against Bellarmine ... Had four rebounds, two assists and two blocks against Coastal Carolina ... Had a couple points against Morehead State, adding a rebound and a steal ... Scored eight points in season opener against Radford, adding seven boards ... Had six points in exhibition game against Pikeville, adding three rebounds and an assist.

# nyahh.levv



# **EXTRA STATS...**

22-23 Career 10+ Points 15+ Points 20+ Points 25+ Points 30+ Points 35+ Points 40+ Points Made 3+3FG 10+ Rebs 1 1 Double-dbls 3+ Assists 1 1 2+ Steals 2 1 Led UK in Pts Led UK in Rebs 7 Led UK in Asts Led UK in Stls Led UK in Blks 7

	CAREER HIGHS
POINTS:	8 (3x) last vs. Missouri, 01/29/23
FGM:	3 (5x) LAST LAST VS. MISSOURI, 01/29/23
FGA:	8 vs. Wofford, 12/19/20
FTM:	4 (2x) last vs. Alabama, 02/09/23
FTA:	6 vs. Arkansas, 01/01/23
3FGM:	
3FGA:	
O-REBOUNDS:	7 vs. Wofford, 12/19/20
D-REBOUNDS:	6 (2x) last vs. Georgia, 02/16/23
TOTAL REBOUNDS:	11 vs. Auburn, 01/26/23
ASSISTS:	3 vs. Georgia, 02/16/23
BLOCKS:	6 at Vanderbilt, 1/27/22
STEALS:	3 AT ALABAMA, 2/13/22
MINUTES:	38 vs. Georgia, 02/16/23

	SEASON HIGHS
POINTS:	8 (2x) last vs. Missouri, 01/29/23
FGM:	3 (3x) last vs. Missouri, 01/29/23
FGA:	7 vs. Radford, 11/07/22
FTM:	4 vs. Alabama, 02/09/23
FTA:	6 vs. Arkansas, 01/01/23
3FGM:	
3FGA:	
O-REBOUNDS:	6 (3x) last vs. Auburn, 01/26/23
D-REBOUNDS:	6 vs. Georgia, 02/16/23
TOTAL REBOUNDS:	11 vs. Auburn, 01/26/23
ASSISTS:	3 vs. Georgia, 02/16/23
BLOCKS:	2 (4x) last at Georgia, 01/05/23
STEALS:	2 at Florida, 01/15/23
MINUTES:	38 vs. Georgia, 02/16/23

			Field G	ioals	3-Poir	F-Throws		Rebounds									Scoring			
SEASON	TEAM	GP-GS	MIN/AVG	FG-FGA	FG%	3FG-3FGA	3FG%	FT-FTA	FT%	OFF	DEF	TOT	AVG	PF-FO	Α	то	BLK	STL	PTS	AVG
2020-21	UK	14-0	94/6.7	5-14	.357	0-0	.000	4-9	.444	14	12	26	1.9	14-0	1	5	3	0	14	1.0
2021-22	UK	25-11	444/17.7	16-32	.500	0-0	.000	23-33	.697	23	42	65	2.6	51-0	10	25	17	8	55	2.2
2022-23	UK	26-21	517/19.9	20-57	.351	0-0	.000	26-37	.703	51	51	102	3.9	59-1	6	35	15	10	66	2.5
TOTA	AL	65-32	1055/16.2	41-103	.398	0-0	.000	53-79	.671	88	105	193	3.0	124-1	17	65	35	18	135	2.1



# MADDIE SCHERR

#22 • GUARD • JR • 5-11

# FLORENCE, KY. / RYLE HS / OREGON

# 2022-23 (JUNIOR)



maddiescherr



maddlescherr

EXTRA S	TAT	<b>'</b> 5
2	2-23	Career
10+ Points	13	17
15+ Points	7	8
20+ Points	2	2
25+ Points	1	1
30+ Points		
35+ Points		
40+ Points		
Made 3+ 3FG	4	5
10+ Rebs	1	1
Double-dbls		
3+ Assists	19	43
2+ Steals	14	39
Led UK in Pts	3	3
Led UK in Rebs	5	5
Led UK in Asts	17	17
Led UK in Stls	10	10
Led UK in Blks	10	10

Returned to game action at Texas A&M, recording 18 points, six rebounds, three steals, two assists and a block ... Unavailable against Georgia and at Vanderbilt (ankle) ... Didn't play in the second half at Ole Miss because of illness ... Had 11 points at then-No. 1/1 South Carolina, going 8-of-8 from the line, adding a steal and a rebound ... Had 13 points and eight assists against Missouri, adding three steals and one block ... Covered the board against Auburn, recording 16 points, eight rebounds, three assists, two steals and two blocks ... Scored 16 points at Mississippi State, adding six rebounds, five steals, three assists and a block ... Produced 18 points, also going 8-of-8 from the line, adding six rebounds, four steals, three blocks and three assists at Florida ... Reset her career high in points for the second straight game, leading Kentucky with 25 points against then-No. 1/1 South Carolina, making five 3-pointers, adding six assists, four rebounds and a steal ... Led Kentucky with 22 points against then-No. 7/6 LSU, knocking down four 3-pointers, adding four rebounds, three assists and two steals ... Scored 12 points at Georgia, adding six rebounds. six assists, three steals and a block ... Grabbed 10 rebounds against then-No. 24/23 Arkansas, adding eight points, five steals and three assists ... Scored 11 points against Missouri, adding five rebounds, three assists and two steals ... Had six points, five rebounds, five assists and a steal against Ohio ... Led Kentucky in rebounds (9), assists (2), steals (3) and blocks (2) against then-NR/RV FGCU, adding six points ... Had seven points and five rebounds against Murray State, adding three assists, three steals and two blocks ... Produced an all-around game against then-RV/No. 24 Louisville, recording 18 points on 6-of-10 shooting, six assists, five rebounds and two blocks ... Had five rebounds, five assists and five steals in first true road game of the season at Minnesota, adding six points and two blocks ... Dished out five assists against UNC-Greensboro, adding four points, three rebounds and an assist ... Had 11 assists and eight rebounds against Dayton in the Bahamas, adding five points and four steals ... Led Kentucky with seven rebounds against then-No. 14/14 Virginia Tech in the Bahamas, adding six points, four assists and a steal ... Had eight assists against Bellarmine, adding six points, five rebounds, two steals and a block ... Scored five points against Coastal Carolina, adding two rebounds, a steal, a block and an assist ... Had a full stat line against Morehead State, leading the team with 14 points on 5-of-7 from the field, including a perfect 4-of-4 from long range, adding nine assists, six rebounds, three blocks and a steal ... Had seven assists in season opener against Radford, adding four points, six rebounds and a steal ... Scored 13 points on 5-of-7 shooting and 2-of-2 from long range, adding three rebounds, three blocks, three assists and a steal.

	CAREER HIGHS
POINTS:	25 vs. South Carolina, 01/12/23
FGM:	10 vs. South Carolina, 01/12/23
FGA:	17 AT FLORIDA, 01/15/23
FTM:	8 (2x) last at South Carolina, 02/02/23
FTA:	8 (2x) last at South Carolina, 02/02/23
3FGM:	5 vs. South Carolina, 01/12/23
3FGA:	8 AT KANSAS St., 12/18/21
O-REBOUNDS:	4 (3x) last vs. Arkansas, 01/01/23
D-REBOUNDS:	7 (2x) LAST VS. AUBURN, 01/26/23
TOTAL REBOUNDS:	10 vs. Arkansas, 01/01/23
ASSISTS:	11 vs. Dayton, 11/23/22
BLOCKS:	3 (2x) last at Florida, 01/15/23
STEALS:	6 vs. Carroll (MT), 1/02/22
MINUTES:	40 vs. Belmont, 3/19/22

	SEASON HIGHS
POINTS:	25 vs. South Carolina, 01/12/23
FGM:	10 vs. South Carolina, 01/12/23
FGA:	17 at Florida, 01/15/23
FTM:	8 (2x) last at South Carolina, 02/02/23
FTA:	8 (2x) last at South Carolina, 02/02/23
3FGM:	5 vs. South Carolina, 01/12/23
3FGA:	7 (2x) last at Texas A&M, 02/23/23
O-REBOUNDS:	4 (2x) last vs. Arkansas, 01/01/23
D-REBOUNDS:	7 (2x) last vs. Auburn, 01/26/23
TOTAL REBOUNDS:	10 vs. Arkansas, 01/01/23
ASSISTS:	11 vs. Dayton, 11/23/22
Вьоскя:	3 (2x) last at Florida, 01/15/23
STEALS:	5 (3x) last at Mississippi State, 01/22/23
MINUTES:	39 AT MISSOURI, 12/29/22

				Field G	oals	3-Poi	nt	F-Thro	Rebounds									Sco	ring	
SEASON	TEAM	GP-GS	MIN/AVG	FG-FGA	FG%	3FG-3FGA	3FG%	FT-FTA	FT%	OFF	DEF	TOT	AVG	PF-FO	Α	то	BLK	STL	PTS	AVG
2020-21	Oregon	22-4	336/15.3	17-59	.288	6-19	.316	11-14	.786	16	25	41	1.9	31-0	36	27	2	25	51	2.3
2021-22	Oregon	31-28	848/27.4	55-160	.344	22-67	.328	15-19	.789	33	82	115	3.7	68-3	102	54	10	46	147	4.7
2022-23	UK	25-25	784/31.4	87-236	.369	32-95	.337	62-68	.912	41	93	134	5.4	67-3	109	69	23	54	268	10.7
TOTAL I	FOR UK	25-25	784/31.4	87-236	.369	32-95	.337	62-68	.912	41	93	134	5.4	67-3	109	69	23	54	268	10.7
TOT	TAL .	78-57	1968/25.2	159-455	.349	60-181	.331	88-101	.871	90	200	290	3.7	166-6	247	150	35	125	466	6.0



# **CASSIDY ROWE**

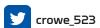
#23 • GUARD • FR • 5-6

# **VIRGIE, KY. / SHELBY VALLEY HS**

# 2022-23 (FRESHMAN)

Had her first career field goal on a jumper at the logo at Vanderbilt ... Had two assists in just five minutes of action at Ole Miss ... Had her first career steal against UNC-Greensboro ... Went 2-of-2 from the line against Dayton in the Bahamas, adding a rebound and an assist ... Went 2-of-2 from the line against Bellarmine, adding a rebound ... Made one steal in collegiate debut against Morehead State, playing for more than 10 minutes ... Had three assists in Kentucky's exhibition game against Pikeville, adding two rebounds.





# **EXTRA STATS...**

22-23 Career

10+ Points

15+ Points 20+ Points

25+ Points

30+ Points 35+ Points

40+ Points

Made 3+ 3FG

10+ Rebs

Double-dbls

3+ Assists

2+ Steals

Led UK in Pts

Led UK in Rebs

Led UK in Asts

1

1

Led UK in Stls

Led UK in Blks

	CAREER HIGHS
POINTS:	2 (3x) last at Vanderbilt, 02/19/23
FGM:	1 last at Vanderbilt, 02/19/23
FGA:	2 at Vanderbilt, 02/19/23
FTM:	2 (2x) LAST VS. DAYTON, 11/23/22
FTA:	2 (2x) LAST VS. DAYTON, 11/23/22
3FGM:	
3FGA:	1 (3x) last at Vanderbilt, 02/19/23
O-REBOUNDS:	
D-REBOUNDS:	1 (2x) LAST VS. DAYTON, 11/23/22
TOTAL REBOUNDS:	1 (2x) LAST VS. DAYTON, 11/23/22
ASSISTS:	2 AT OLE MISS, 02/13/23
BLOCKS:	
STEALS:	1 vs. UNC-Greensboro, 12/04/22
MINUTES:	11 vs. Morehead State, 11/11/22

	SEASON HIGHS
POINTS:	2 (3x) last at Vanderbilt, 02/19/23
FGM:	1 last at Vanderbilt, 02/19/23
FGA:	2 at Vanderbilt, 02/19/23
FTM:	2 (2x) LAST VS. DAYTON, 11/23/22
FTA:	2 (2x) LAST VS. DAYTON, 11/23/22
3FGM:	
3FGA:	1 (3x) last at Vanderbilt, 02/19/23
O-REBOUNDS:	
D-REBOUNDS:	1 (2x) LAST VS. DAYTON, 11/23/22
TOTAL REBOUNDS:	1 (2x) LAST VS. DAYTON, 11/23/22
ASSISTS:	2 AT OLE MISS, 02/13/23
BLOCKS:	
STEALS:	1 vs. UNC-Greensboro, 12/04/22
MINUTES:	11 vs. Morehead State, 11/11/22

				Field G	ioals	3-Point		F-Th	I	Rebo	unds		Scoring						
SEA	SON	TEAM	GP-GS	MIN/AVG	FG-FGA	FG%	3FG-3FGA	3FG%	FT-FTA	FT%	OFF	DEF	TOT AVG	PF-FO	A TO	BLK	STL	PTS A	١VG
202	22-23	UK	11-0	51/4.7	1-6	.167	0-3	.000	4-4	1.000	0	2	2 0.2	4-0	4 4	١ 0	1	6	0.5
	TOTA	۱L	11-0	51/4.7	1-6	.167	0-3	.000	4-4	1.000	0	2	2 0.2	4-0	4 4	0	1	6	0.5







# **ZENNIA THOMAS**

#24 • FORWARD • FR • 6-2

# LYNDHURST, OHIO / WARRENSVILLE HEIGHTS HS

# 2022-23 (FRESHMAN)

**BIO/GBG STATS** 



Had six points at Vanderbilt on 3-of-4 from the floor, adding two rebounds ... Had her first career block at Ole Miss ... Had a rebound against UNC-Greensboro ... Scored her first career field goal against Dayton in the Bahamas, adding a rebound ... Recorded a point and two rebounds against Bellarmine ... Had her first career rebound against Coastal Carolina ... Made her collegiate debut against Morehead State, playing for more than two minutes ... Came in for one play in Kentucky's exhibition game against Pikeville.



# EXTRA STATS ...

22-23 Career

10+ Points

15+ Points

20+ Points

25+ Points

30+ Points

35+ Points

40+ Points

Made 3+ 3FG

10+ Rebs

Double-dbls

3+ Assists

2+ Steals

Led UK in Pts

Led UK in Rebs

Led UK in Asts

Led UK in Stls

Led UK in Blks

	CAREER HIGHS
POINTS:	6 at Vanderbilt, 02/19/23
FGM:	3 at Vanderbilt, 02/19/23
FGA:	4 at Vanderbilt, 02/19/23
FTM:	1 vs. Bellarmine, 11/17/22
FTA:	2 (2x) last at Vanderbilt, 02/19/23
3FGM:	
3FGA:	
O-REBOUNDS:	1 vs. Coastal Carolina, 11/13/22
D-REBOUNDS:	2 (2x) last at Vanderbilt, 02/19/23
TOTAL REBOUNDS:	2 (2x) last at Vanderbilt, 02/19/23
ASSISTS:	1 AT TEXAS A&M, 02/23/23
BLOCKS:	1 AT OLE MISS, 02/13/23
STEALS:	
MINUTES:	9 at Vanderbilt, 02/19/23

	SEASON HIGHS
POINTS:	6 at Vanderbilt, 02/19/23
FGM:	3 at Vanderbilt, 02/19/23
FGA:	4 at Vanderbilt, 02/19/23
FTM:	1 vs. Bellarmine, 11/17/22
FTA:	2 (2x) last at Vanderbilt, 02/19/23
3FGM:	
3FGA:	
O-REBOUNDS:	1 vs. Coastal Carolina, 11/13/22
D-REBOUNDS:	2 (2x) last at Vanderbilt, 02/19/23
TOTAL REBOUNDS:	2 (2x) last at Vanderbilt, 02/19/23
Assists:	1 AT TEXAS A&M, 02/23/23
BLOCKS:	1 AT OLE MISS, 02/13/23_
STEALS:	
MINUTES:	9 at Vanderbilt, 02/19/23

			Field G	ioals	3-Point		F-Throws		F	Rebo		Scoring						
SEASON	TEAM	GP-GS	MIN/AVG	FG-FGA	FG%	3FG-3FGA	3FG%	FT-FTA	FT%	OFF	DEF	TOT AVG	PF-FO	Α	то	BLK	STL	PTS AVG
2022-23	UK	9-0	38/4.2	4-8	.500	0-0	.000	1-6	.167	2	5	7 0.8	3-0	1	1	1	0	9 1.0
TOTAL		9-0	38/4.2	4-8	.500	0-0	.000	1-6	.167	2	5	7 0.8	3-0	1	1	1	0	9 1.0



# **ADEBOLA ADEYEYE**

#25 • FORWARD • GR • 6-2

# **BRAMPTON, ONTARIO / THE ROCK SCHOOL / BUFFALO**

**BIO/GBG STATS** 



rachel2beauty



rachel2beauty

# EXTRA STATS ...

	22-23	Career
10+ Points	2	24
15+ Points		7
20+ Points		
25+ Points		
30+ Points		
35+ Points		
40+ Points		
Made 3+ 3FG	i	
10+ Rebs	1	13
Double-dbls	1	7
3+ Assists		
2+ Steals	3	17
Led UK in Pts	1	1
Led UK in Rel	os 6	6
Led UK in Ast	S	
Led UK in Stls	3	3
Led UK in Blk	s 5	5
Lea OK III DIK		

# 2022-23 (GRADUATE)

Led the Wildcats in both points (13) and rebounds (9) at Vanderbilt ... Picked up her first double-double of the season with 11 points and 10 rebounds against Georgia, adding two assists and a steal ... Had six points and two rebounds at then-No. 1/1 South Carolina ... Scored six points against Missouri, adding three rebounds and one block ... Had an all-around night off the bench against Auburn, recording six points, six rebounds, two steals, two blocks and an assist ... Led Kentucky with eight rebounds at Florida, adding six points and a steal ... Had a couple timely pull-up jumpers against then-No. 1/1 South Carolina, scoring four points, adding four rebounds, an assist and a steal ... Had eight points and seven rebounds at Georgia, adding an assist and a steal ... Recorded two points, two rebounds, two blocks, two steals and an assist at Missouri ... Had six points and six rebounds against Ohio, added an assist ... Recorded four points and four rebounds against then-NR/RV FGCU, adding a block ... Had four steals against UNC-Greensboro, adding eight points on 4-of-4 shooting, five rebounds and an assist ... Scored four points against Dayton in the Bahamas, adding three rebounds and a steal ... Earned her first Kentucky start against then-No. 14/14 Virginia Tech in the Bahamas, recording two points, five rebounds, two assists and a steal ... Recorded six points against Bellarmine, adding five rebounds ... Contributed six points against Coastal Carolina, adding two rebounds ... Scored four points and recorded seven rebounds against Morehead State, adding three steals and an assist ... Recorded nine rebounds in the season opener against Radford, adding six points ... Had 15 rebounds in Kentucky's exhibition game against Pikeville, adding eight points, three assists and a steal.

	CAREER HIGHS
POINTS:	17 AT AKRON, 3/02/22
FGM:	8 (4x)
FGA:	14 vs. Oklahoma, 11/21/21
FTM:	5 (3x) last vs. Georgia, 02/16/23
FTA:	8 AT WESTERN MICH., 2/12/20
3FGM:	<u></u>
3FGA:	1 AT AKRON, 3/04/20
O-REBOUNDS:	9 vs. Oklahoma, 11/21/21
D-REBOUNDS:	10 vs. Eastern Michigan, 1/18/20
TOTAL REBOUNDS:	14 (2x) LAST VS. EASTERN MICH., 1/18/20
ASSISTS:	2 (6x) last vs. Georgia, 02/16/23
BLOCKS:	4 vs. Toledo, 1/23/21
STEALS:	4 (2x) LAST VS. UNC-GREENSBORO, 12/04/22
MINUTES:	33 vs. Eastern Michigan, 1/18/20

SI	EASON HIGHS
POINTS:	13 AT VANDERBILT, 02/19/23
FGM:	5 at Vanderbilt, 02/19/23
FGA:	7 vs. Dayton, 11/23/22
FTM:	5 vs. Georgia, 02/16/23
FTA:	6 vs. Georgia, 02/16/23
3FGM:	
3FGA:	
O-REBOUNDS:	5 (2x) at Vanderbilt, 02/19/23
D-REBOUNDS:	7 vs. Radford, 11/07/22
TOTAL REBOUNDS:	10 vs. Georgia, 02/16/23
ASSISTS:	2 (2x) last vs. Georgia, 02/16/23
BLOCKS:	3 vs. Alabama, 02/09/23
STEALS:	4 vs. UNC-Greensboro, 12/04/22
MINUTES:	26 vs. South Carolina, 01/12/23

				Field Goals		3-Poi	nt	F-Thre	ows		Rebo	unds							Scoring	
SEASON	TEAM	GP-GS	MIN/AVG	FG-FGA	FG%	3FG-3FGA	3FG%	FT-FTA	FT%	OFF	DEF	TOT	AVG	PF-FO	Α	то	BLK	STL	PTS	AVG
2018-19	UB	33-24	352/10.7	27-61	.443	0-0	.000	13-21	.619	42	58	100	3.0	70-0	3	26	12	11	67	2.0
2019-20	UB	31-23	612/19.7	77-140	.550	0-1	.000	28-49	.571	95	110	205	6.6	111-8	13	38	14	15	182	5.9
2020-21	UB	24-19	413/17.2	51-90	.567	0-0	.000	19-34	.559	49	61	110	4.6	80-2	4	16	15	11	121	5.0
2021-22	UB	28-17	566/20.2	82-146	.562	0-0	.000	17-30	.567	78	94	172	6.1	93-6	9	22	16	23	181	6.5
2022-23	UK	27-8	458/17.0	51-92	.554	0-0	.000	20-29	.690	47	74	121	4.5	85-5	12	22	12	19	122	4.5
TOTAL F	OR UK	27-8	458/17.0	51-92	.554	0-0	.000	20-29	.690	47	74	121	4.5	85-5	12	22	12	19	122	4.5
TOTA	<b>AL</b>	143-91	2401/16.8	288-529	.544	0-1	.000	97-163	.595	311	397	708	5.0	439-21	41	124	69	79	673	4.7



# **EMMA KING**

#34 • GUARD • SR • 5-10 STANFORD, KY. / LINCOLN COUNTY HS

**BIO/GBG STATS** 

# 2022-23 (SENIOR)

Scored three points against Missouri on a heads-up jumper and a free throw ... Knocked down a 3-pointer against Auburn ... Grabbed two rebounds and dished out an assist in five minutes at Georgia ... Made her first start this season against then-No. 24/23 Arkansas, recording two points, two blocks, a rebound and a steal ... Had six points and two rebounds at Missouri ... Scored four points against Ohio, adding an assist and a steal ... Had two assists and a rebound against UNC-Greensboro ... Huge defensively against Dayton in the Bahamas, adding two rebounds, two assists, a steal and a block ... Recorded one assist and one steal in two minutes of action against then-No. 14/14 Virginia Tech in the Bahamas ... Had a block and a steal against Bellarmine ... Scored four points against Coastal Carolina ... Had five points and two assists against Morehead State ... Scored four points in Kentucky's exhibition game against Pikeville, adding two assists and a rebound.

Emma\_King34



Emma\_King34

# **EXTRA STATS...**

22-23 Career 10+ Points 15+ Points 20+ Points 25+ Points 30+ Points 35+ Points 40+ Points Made 3+ 3FG 10+ Rebs Double-dbls 3+ Assists 5 1 2+ Steals Led UK in Pts Led UK in Rebs Led UK in Asts 1 1 Led UK in Stls 4 Led UK in Blks 2

	CAREER HIGHS
POINTS:	10 vs. Auburn, 1/25/22
FGM:	5 vs. Auburn, 1/25/22
FGA:	13 vs. Auburn, 1/25/22
FTM:	2 v(2x) last vs. Ohio, 12/21/22
FTA:	2 (6x) LAST VS. OHIO, 12/21/22
3FGM:	2 vs. Mount St. Mary's, 11/05/19
3FGA:	8 AT VANDERBILT, 1/27/22
O-REBOUNDS:	2 AT VANDERBILT, 1/27/22
D-REBOUNDS:	3 (2x) last vs. Auburn, 1/25/22
TOTAL REBOUNDS:	4 vs. Auburn, 1/25/22
ASSISTS:	4 AT ALABAMA, 2/13/22
BLOCKS:	2 (4x) last vs. Arkansas, 01/01/23
STEALS:	2 vs. Vanderbilt, 2/17/22
MINUTES:	33 AT LSU, 1/30/22

	SEASON HIGHS
POINTS:	6 AT MISSOURI, 12/29/22
FGM:	3 AT MISSOURI, 12/29/22
FGA:	8 vs. Coastal Carolina, 11/13/22
FTM:	2 vs. Оню, 12/21/22
FTA:	2 vs. Оню, 12/21/22
3FGM:	1 (3x) LAST AT OLE MISS, 02/13/23
3FGA:	4 vs. Morehead State, 11/11/22
O-REBOUNDS:	
D-REBOUNDS:	2 (3x) last at Georgia, 01/05/23
TOTAL REBOUNDS:	2 (3x) last at Georgia, 01/05/23
ASSISTS:	2 (5x) last at Texas A&M, 02/23/23
BLOCKS:	2 vs. Arkansas, 01/01/23
STEALS:	1 (5x) last vs. Arkansas, 01/01/23
MINUTES:	18 (2x) last vs. Coastal Carolina, 11/13/22

				Field G	oals	3-Poi	nt	F-Thr	ows		Rebo	unds	5						Sco	Scoring	
SEASON	TEAM	GP-GS	MIN/AVG	FG-FGA	FG%	3FG-3FGA	3FG%	FT-FTA	FT%	OFF	DEF	тот	AVG	PF-FO	Α	то	BLK	STL	PTS	AVG	
2019-20	UK	15-0	105/7.0	7-31	.226	4-19	.211	3-5	.600	0	3	3	0.2	11-0	6	4	0	2	21	1.4	
2020-21	UK	5-2	44/8.8	0-12	.000	0-4	.000	2-2	1.000	0	5	5	1.0	5-0	5	4	0	2	2	0.4	
2021-22	UK	26-2	359/13.8	26-78	.333	3-32	.094	3-5	.600	6	26	32	1.2	23-0	31	29	8	9	58	2.2	
2022-23	UK	22-2	199/9.1	12-42	.286	3-21	.143	3-4	.750	0	12	12	0.5	14-0	14	15	5	5	30	1.4	
тот	AL	68-6	707/10.4	45-163	.276	10-76	.132	11-16	.688	6	46	52	0.8	53-0	56	52	13	18	111	1.6	