

MISSISSIPPI STATE 2022-23 BASKETBALL

11 NCAA TOURNAMENT APPEARANCES 1963 • 1991 • 1995 • 1996 • 2002 • 2003 2004 • 2005 • 2008 • 2009 • 2019

MEN'S BASKETBALL CONTACT
MATT DUNAWAY • MDUNAWAY@ATHLETICS.MSSTATE.EDU
CELL (727) 215-3857 • OFFICE (662) 325-8881

26



Mississippi State (17-8 • 5-7 SEC) vs. Kentucky (16-9 • 7-5 SEC)



GAME 26 • HUMPHREY COLISEUM • STARKVILLE, MISSISSIPPI • WEDNESDAY, FEBRUARY 15 • 7:35 PM CT
TV: SEC NETWORK • WATCH ESPN APP • RADIO: 100.9 WKBB-FM • STARKVILLE • ONLINE: HAILSTATE.COM • THE VARSITY NETWORK APP

NOV: 7-0 • DEC: 4-2 • JAN: 3-6 • FEB: 3-0 • MAR: 0-0 HOME: 10-3 • AWAY: 3-4 • NEUTRAL: 4-1 • OT: 1-0

DATE	OPPONENT • TV	SCORE • TIME				
11/07	Texas A&M-Corpus Christi • SEC	N+ W • 63-44				
Barsto	ol Sports Invite • Philadelphia, F	Pennsylvania				
11/11	vs. Akron • Barstool.TV	W • 73-54				
11/13	Arkansas-Pine Bluff • SECN+	W • 80-47				
Fort M	yers Tipoff Regional Round • Sta	arkville				
11/17	South Dakota • SECN	W • 79-42				
Fort M	yers Tipoff • Fort Myers, Florida					
11/21	vs. Marquette • FS1	W • 58-55				
11/23	vs. Utah • FS1	W • 52-49				
11/28	Omaha • SECN+	W • 74-54				
12/03	Mississippi Valley State • SECN-	W • 82-52				
	at Minnesota • BTN	W • 69-51				
Magno	olia Madness • Jackson, Mississip	pi				
12/14	vs. Jackson State • SECN+	W • 69-59				
12/17	Nicholls • SECN	W • 68-66				
Battle	in the Vault • Lincoln, Nebraska					
12/20	vs. Drake • Baller.TV	L • 58-52				
12/28	No. 8 Alabama • SEC • SECN	L • 78-67				
01/03	at No. 8 Tennessee • SEC • ESPN2	L • 87-53				
01/07	Ole Miss • SEC • CBS	W • 64-54				
01/11	at Georgia • SEC • SECN	L • 58-50				
01/14	at No. 21 Auburn • SEC • SECN	L • 69-63				
01/17	No. 9 Tennessee • SEC • ESPN2	L • 70-59				
01/21	Florida • SEC • SECN	L • 61-59				
01/25	at No. 2 Alabama • SEC • SECN	L•66-63				
SEC Ch	allenge/Big 12 Challenge • Stark	cville				
01/28	No. 11 TCU • ESPN2	W • 81-74 • OT				
01/31		W • 66-51				
02/04	Missouri • SEC • SECN	W • 63-52				
02/08	LSU • SEC • SECN	W • 64-53				
02/11	at Arkansas • SEC • ESPNU	W • 70-64				
02/15		7:30 PM				
02/18	at Ole Miss • SEC • SECN	2:30 PM				
02/21	at Missouri • SEC • SECN	6 PM				
02/25	Texas A&M ⋅ SEC ⋅ SECN	2:30 PM				
02/28		8 PM				
03/04		7:30 PM				
	SEC Tournament • Nashville, Tennessee					
03/08-	03/12	TBD				

Home Games in Maroon and Bolded • Rankings reflect AP Top 25 on gameday.

WHAT'S INSIDE • TABLE OF CONTENTS

WHAT SINSIDE . TABLE OF CONTENTS	
Schedule & Results • Projected Starting Five	1
Off The Bench • Stats Comparison	2
TV/Radio Chart • 2022-23 Roster • Pronunciation Gu	ide 3
2022-23 Overall/SEC Stats	4-5
SEC Standings/Leaders • NET Rankings/Breakdown	6
Series History • Kentucky • Matchup Breakdown	7
Team Notebook	8-11
Game-by-Game Stats • Lineups • Lead/Trail/Tied Ha	lf 12
Speciality Stats • Scoring Breakdown	13
MSU/Coach Jans Record When • Top 25	14-15
2022-23 Box Scores	16-22
Coach Jans Records	23-25
Player Career Game-by-Game Stats	26-32
Player Season/Career Highs • Player Pages	33-46
Coach Jans	47

MISSISSIPPI STATE PROJECTED STARTING FIVE • BASED ON PREVIOUS GAME

NO. 10 • DASHAWN DAVIS • G • 6-2 • 195 • SR. • THE BRONX, NEW YORK

2022-23 • 8.3 PPG • 58-150 FG • 32-80 3-PT FG • 34-45 FT • 3.5 APG • 1.9 RPG • 1.6 SPG

LAST GAME • AT ARKANSAS • 17 PTS • 6-11 FG • 2-3 3-PT FG • 3-3 FT • 2 ASST

2021-22 • OREGON STATE • 10.9 PPG • 123-269 FG • 9-48 3-PT FG • 38-58 FT • 5.5 APG • 3.1 RPG • 1.4 SPG

- Davis has started 41 of 49 career GMS between MSU and ORST Posted 2.0 ASST-TO Ratio (5th), 3.9 APG (7th) and 1.8 SPG (T-5th) in SEC GMS (02/14)
- Registered 22 career GMS of 10+ PTS 2 career GMS of 20+ PTS 25 career GMS of 5+ ASST 11 of 24 career GMS with 2+ STL in 2022-23
- Secured a SEC-best 17 PTS at Arkansas (02/11) Posted 16 PTS vs. No. 11 TCU (01/28) Tied season's best 6 ASST vs. LSU (02/08)
- MSU best 15 of 18 PTS in 2nd half where he drained a career-best 6 treys vs. Utah (11/23) 15.0 PPG as Fort Myers Tip-Off All-Tournament Team
- Paced Pac-12 with 5.5 APG in 2021-22 at Oregon State Last ORST player to lead Pac-12 in assists was Gary Payton, a Naismith Hall of Famer
- Played freshman and sophomore seasons at Trinity Valley CC in Texas where he was a 2020-21 NJCAA All-America First-Team pick.

NO. 3 • SHAKEEL MOORE • G • 6-1 • 190 • JR. • GREENSBORO, NORTH CAROLINA 2022-23 • 9.2 PPG • 80-194 FG • 25-87 3-PT FG • 26-33 FT • 3.1 RPG • 2.3 APG • 2.0 SPG LAST GAME • AT ARKANSAS • 12 PTS • 5-11 FG • 2-2 3-PT FG • 0-0 FT • 5 ASST • 5 REB • 1 BLK 2021-22 • 8.8 PPG • 108-271 FG • 44-140 3-PT FG • 39-51 FT • 3.0 RPG • 2.2 APG • 1.6 SPG

- Moore has played in 82 career GMS, while making 35 of 37 starts at MSU 1 of 15 on Naismith Defensive Player of the Year Watch List (01/26)
- 21 of 26 career GMS of 10+ PTS at MSU MSU and NCST are 19-7 when he scores 10+ PTS Provided 12.9 PPG over last 8 GMS (01/17-02/11)
- Top 2 scoring efforts in 5 GM stretch (01/17-01/31) Career-high 22 PTS at SC (01/31) 20 PTS vs. No. 9 TENN (01/17) 100 STL in 56 GMS at MSU
- Recorded 2+ STL in 42 of 82 career GMS; 31X at MSU 2+ treys in 29 career GMS, 22X at MSU 3+ ASST in 23 GMS at MSU; 13x vs. SEC OPP
- 2.0 SPG are T-4th in the SEC (02/14) 1.6 SPG were 12th in the SEC (2021-22) 1.4 SPG were 9th in the ACC (2020-21)

NO. 0 D.J. JEFFRIES • F • 6-7 • 215 • SR. • OLIVE BRANCH, MISSISSIPPI

2022-23: 9.0 PPG • 79-235 FG • 30-108 3-PT FG • 37-64 FT • 6.0 RPG • 1.8 APG • 1.2 SPG

LAST GAME • AT ARKANSAS • 4 PTS • 2-6 FG • 0-1 3-PT FG • 0-0 FT • 4 REB • 2 ASST

2021-22 • 8.9 PPG • 110-260 FG • 29-99 3-PT FG • 53-73 FT • 4.2 RPG • 1.9 APG • 0.7 SPG • 0.5 BPG

- Jeffries has played in 106 career GMS Started 56 of 59 GMS at MSU 10+ PTS in 55 career GMS Surpassed 1,000 career PTS vs. LSU (02/08)
- MSU is 21-8, while MSU and Memphis are 42-13 when he scores 10+ PTS Amassed 10.7 PPG, 6.7 RPG, 2.3 APG in February (02/04-02/11)
- MEM high 23 PTS vs. Ole Miss (11/23/19) MSU high 19 vs. Winthrop (12/21/21) 2022-23 and SEC high 18 PTS vs. LSU (02/08/23)
- 45 career GMS of 5+ REB 25 career GMS with 2+ 3-PT FGs 24 career GMS with 3+ ASST 23 career GMS with 2+ STL 19 career GMS with 2+ BLK
- Teammates with Cameron Matthews at Olive Branch HS where team won the 2017-18 Class 5A state title inside Jackson's Mississippi Coliseum.

NO. 4 • CAMERON MATTHEWS • F • 6-7 • 225 • JR. • OLIVE BRANCH, MISSISSIPPI

2022-23 • 6.9 PPG • 64-136 FG • 4-29 3-PT FG • 41-60 FT • 5.3 RPG • 2.0 APG • 1.7 SPG • 0.7 BPG

LAST GAME • AT ARKANSAS • 10 PTS • 3-6 FG • 0-1 3-PT FG • 4-5 FT • 6 REB • 2 STL

2021-22 • 2.9 PPG • 36-68 FG • 4-13 3-PT FG • 21-36 FT • 3.9 RPG • 1.3 SPG • 1.3 APG • 0.5 BPG

- Matthews has played in 89 career GMS 35 career GMS with 2+ ASST 33 career GMS of 2+ STL 32 career GMS of 5+ REB 8 career GMS of 10+ PTS
- 6 of top 10 scoring efforts have come in 2022-23 Season-high 14 PTS vs. USD (11/17) 1st double-double: 10 PTS and 10 REB vs. No. 11 TCU (01/28)
- Only SEC player in 2022-23 to have 5 ASST, 5 BLK & 5 STL during at least 1 game (02/11) 5 STL vs. LSU (02/08) 5 ASST vs. Ole Miss (01/07)
- 5 BLK vs. TAMU-CC (11/07) Career-high 19 PTS vs. Memphis (03/28/21) SEC career-best 10 PTS on 3 occasions, last time at Arkansas (02/11)
- Teammates with D.J. Jeffries at Olive Branch HS where team won the 2017-18 Class 5A state title inside Jackson's Mississippi Coliseum

NO. 1 • TOLU SMITH • F • 6-11 • 245 • R-SR. • BAY ST. LOUIS, MISSISSIPPI 2022-23 • 14.6 PPG • 136-237 FG • 0-0 3-PT FG • 92-171 FT • 8.3 RPG • 1.8 APG • 0.8 BPG LAST GAME • AT ARKANSAS • 11 PTS • 4-11 FG • 0-0 3-PT FG • 3-8 FT • 8 REB • 3 ASST • 1 STL 2021-22 • 14.2 PPG • 110-191 FG • 0-0 3-PT FG • 78-120 FT • 6.5 RPG • 1.0 SPG • 1.0 APG

• Smith has started 75 of 76 career GMS at MSU • 10+ PTS in 56 of 76 GMS at MSU • 20+ PTS in 15 GMS • 9 of 15 GMS of 20+ PTS vs. SEC OPP

- 2022-23 All-SEC Preseason First-Team 2022-23 and non-con career-high 27 PTS vs. No. 11 TCU (01/28) Career-best 27 PTS vs. Florida (01/16/2021)
- Notched 16.2 PPG (146) and 9.6 RPG (86) in last 9 GMS (01/14-02/011) fueled by 5 double-doubles 2x SEC POW (11/07 and 02/06) in 2022-23
- Smith & UK's Oscar Tshiebwe are only SEC players to rank top 10 in PPG (14.6 10th) along with top 5 in RPG (8.3 3rd) and FG % (57.4 1st) (02/14)
- Career-high 16 REB vs. Marquette (11/21) and Utah (11/23) 20 career double-doubles; 7 in 2022-23 8 career GMS of 20+ PTS & 10+ REB
- 1,000 career PTS vs. Ole Miss (01/07) and 1,000 MSU PTS vs. Missouri (02/04) 6th player since 2017-18 and 42nd overall to reach 1K at MSU
- His 57.3 FG% is 6th at MSU among players with 300+ FGs Led MSU in REB in 48 of 76 GMS Notched 27 PTS and 13 REB vs. No. 11 TCU (01/28)

STATS COMPARISON

MISS	ISSIPPI ST CATEGORY	KENTUCKY
65.6	Points Per Game	74.8
58.7	Opponent Points Per Game	68.0
+6.9	Scoring Margin	+6.8
42.2	Field Goal Percentage	45.6
38.8	Opponent Field Goal Percentage	43.3
28.5	3-Pt. Field Goal Percentage	36.6
30.6	Opponent 3-Pt. Field Goal Percentag	ge 33.3
5.7	3-Pts. Per Game	6.8
7.2	Opponent 3-Pts. Per Game	6.4
62.4	Free Throw Percentage	69.5
11.8	Free Throws Made Per Game	12.5
9.9	Opponent Free Throws Made Per Gai	me 12.6
37.5	Rebounds Per Game	38.2
33.6	Opponent Rebounds Per Game	30.9
+3.9	Rebounding Margin	+7.3
14.6	Assists Per Game	15.9
12.5	Turnovers Per Game	11.4
15.4	Turnovers Forced Per Game	11.7
+2.9	Turnover Margin	+0.3
1.2	Assist/Turnover Ratio	1.4
9.4	Steals Per Game	6.5
3.6	Blocks Per Game	4.1

HALF TOTALS • HIGHS/LOWS

MOST FIRST HALF POINTS

MSU	41	Arkansas-Pine Bluff • 11/13/2022
OPP	46	No. 8 Tennessee • 01/03/2023

FEWEST FIRST HALF POINTS

MSU	19	at Georgia • 01/11/2023
OPP	15	South Dakota • 11/17/2022

MOST SECOND HALF POINTS

MSU	44	Mississippi Valley State • 12/03/2022
OPP	47	No. 9 Tennessee • 01/17/2023

FEWEST SECOND HALF POINTS

MSU	21	vs. Drake • 12/20/2022
OPP	14	Texas A&M Corpus Christi • 11/07/2022

LARGEST HALFTIME LEAD

MSU	23 • 38-15	South Dakota • 11/1//2022
OPP	24 • 46-22	No. 8 Tennessee • 01/03/2023

LARGEST MARGIN OF VICTORY

MSU	37 • 79-42	South Dakota •11/17/2022
OPP	34 • 87-53	No. 8 Tennessee • 01/03/2023

LARGEST DEFICIT ERASED TO WIN

MSU 12 • 20-8 Texas A&M Corpus Christi • 11/07/2022 OPP 11 • 20-9 at No. 2 Alabama • 01/25/2023

ON THE AIR - SOCIAL MEDIA

TELEVISION

- SEC Network ESPN App
- Ch. 611 DirecTV Ch. 220 C-Spire
- Ch. 404/408 Dish Ch. 1026 MaxxSouth Roy Philpott • Play-by-Play Mark Wise • Analyst

RADIO

- WKBB-FM 100.9 Starkville West Point
- · Hail State Live · www.HailState.com/Watch
- Hail State App Varsity Network App Neal Price • Play-by-Play Richard Williams • Analyst

SOCIAL MEDIA

- Facebook
 - www.Facebook.com/HailStateMBK
- Twitter Instagram Coach Jans @HailStateMBK • @CoachChrisJans

MISSISSIPPI STATE OFF THE BENCH • NUMERICAL • TRANFERS • FRESHMEN

NO. 11 • ERIC REED JR. • G • 6-2 • 200 • G-SR. • BATON ROUGE, LOUISIANA
2022-23 • 4.2 PPG • 37-121 FG • 20-81 3-PT FG • 12-18 FT • 2.2 RPG • 1.0 APG
LAST GAME • AT ARKANSAS • 3 PTS • 1-1 FG • 1-1 3-PT FG • 0-0 FT • 1 REB • 1 ASST
2021-22 • SOUTHEAST MISSOURI • 16.1 PPG • 155-367 FG • 71-196 3-PT FG • 101-124 FT • 3.2 RPG • 1.7 APG • 1.0 SPG

- Reed Jr. has started 70 of 81 career GMS between MSU and SEMO Captured 2021-22 OVC First-Team & NABC All-District 18 Second Team
- Season-high 15 PTS versus Marquette (11/21) SEC-best 9 PTS and 8 REB against Ole Miss (01/07) Sits 115 away from 1,000 career PTS
- 39 career GMS of 10+ PTS 14 career GMS of 20+ PTS 42 career GMS with 2+ 3-PT FGs 26 career GMS of 2+ ASST 13 career GMS with 2+ STL
- The only Ohio Valley player in 2021-22 to rank among league's top 10 in PTS (16.1 6th), FT % (81.5 3rd) and 3-PT % (36.2 10th)
- Played freshman and sophomore seasons at Howard College in Texas where he was 2019-20 NJCAA All-Regon selection.

NO. 13 • WILL MCNAIR JR. • F • 6-11 • 265 • R-SR. • PHILADELPHIA, PENNSYLVANIA

2022-23 • 3.9 PPG • 41-86 FG • 3-16 3-PT FG • 13-22 FT • 3.4 RPG

LAST GAME • AT ARKANSAS • 6 PTS • 3-5 FG • 0-0 3-PT FG • 0-0 FT • 3 REB • 1 ASST

2021-22 • NEW MEXICO STATE • 6.6 PPG • 101-184 FG • 4-18 3-PT FG • 19-36 FT • 5.0 RPG • 1.0 APG • 0.7 BPG

- McNair Jr. improved his stat averages during each of his first 3 seasons under Chris Jans at NMST Career-high 18 PTS at UTEP (12/03/21)
- 14 career GMS of 10+ PTS 35 career GMS of 5+ REB 11 career GMS of 2+ BLK 11 career GMS of 2+ ASST 3 career GMS of 2+ STL

Played for 2019-20 and 2021-22 WAC Championship teams at NMST • Connected on 53.8 percent of his field goal attempts

- Top 3 MSU scoring outings all against SEC teams: 13 PTS vs. Ole Miss (01/07), 10 PTS vs. No. 8 Alabama (12/28) and 10 PTS vs. Florida (01/21)
- 15-of-22 shooting in last 7 GMS (01/21-02/11) 11 efforts of 5+ PTS & 8 outings of 5+ REB in 2022-23 Averaging 6.6 PPG in 5 SEC home GMS
- 2 of top 3 rebounding efforts versus SEC teams: 7 REB vs. Ole Miss (01/07), 7 REB No. 8 Alabama (12/28) and 7 REB Arkansas-Pine Bluff (11/13)

NO. 14 • TYLER STEVENSON • F • 6-8 • 220 • G-SR. • COLUMBUS, MISSISSIPPI

2022-23 • 4.6 PPG • 47-100 FG • 0-1 3-PT FG • 20-26 FT • 2.2 RPG

LAST GAME • AT ARKANSAS • 2 PTS • 1-2 FG • 0-0 3-PT FG • 0-0 FT • 1 STL

2021-22 • SOUTHERN MISS • 14.5 PPG • 167-339 FG • 1-7 3-PT FG • 70-104 FT • 7.5 RPG • 1.1 BPG • 0.6 SPG

- Stevenson started 74 of 99 career GMS at USM Notched 2021-22 All-Conference USA Honorable Mention 2021-22 Bailey Howell Trophy Finalist
- 72 career GMS of 10+ PTS 20 career GMS of 10+ REB 18 career double-doubles 8 career GMS 20+ PTS and 10+ REB 13 career GMS of 2+ BLK
- MSU bests are 15 PTS at No. 8 Tennessee (01/03) and 7 REB vs. Omaha (11/28) Collected 9 outings of 5+ PTS and 3 efforts of 5+ REB in 2022-23
- 3 straight GMS with 10+ PTS (01/28-02/04) 19 of 32 PTS in 2nd half over 3-game span 12 PTS on 6-of-10 shooting at South Carolina (01/31)
- Fixture among 2021-22 C-USA leaders in PTS (14.5 13th), FG % (49.3 3rd), REB (7.5 5th), Double-Doubles (9 T-4th) and BLK (1.1 10th)

NO. 5 • KIMANI HAMILTON • F • 6-7 • 215 • FR. • CLINTON, MISSISSIPPI 2022-23 • 2.6 PPG • 10-26 FG • 4-13 3-PT FG • 7-9 FT • 1.0 RPG • 0.6 APG LAST GAME • AT ARKANSAS • DNP • 0 PTS • 0-0 FG • 0-0 3-PT FG • 0-0 FT

- Hamilton prepped for Robert Green at Clinton High School in Mississippi 2021-22 Mississippi Gatorade POY and No. 80 prospect by ESPN.com
- Amassed 18.5 PPG, 9.8 RPG, 4.0 APG and 2.0 SPG as a senior 2020-21 & 2021-22 Class 6A State Champion Scored 24 PTS in 2021-22 title game
- MSU bests are 9 PTS at No. 8 Tennessee (01/03) followed by 5 REB and 4 ASST vs. South Dakota (11/17) 5+ PTS in 4 GMS
- Father, Tang Hamilton (1998-99-2000-01), sits among MSU's top 20 in PTS (1,307 20th) and REB (677 T-16th) Played for Miami Heat in 2001-02

NO. 12 KESHAWN MURPHY • F • 6-10 • 235 • R FR. • BIRMINGHAM, ALABAMA

2022-23 • 4.0 PPG • 20-45 FG • 9-26 3-PT FG • 7-11 FT • 1.9 RPG • 1.0 APG • 0.7 SPG • 0.6 BPG

LAST GAME • AT ARKANSAS • DNP • 0 PTS • 0-0 FG • 0-0 3-PT FG • 0-0 FT

- Murphy prepped for Denton Johnson at Ramsay High School in Alabama ESPN top 100 recruit and a two-time All-State First-Team pick
- Career-high 11 PTS versus No. 8 BAMA (12/28) Added 10 PTS against Jackson State (12/14) Secured 7 PTS and 3 REB versus Ole Miss (01/07)
- Registered 5+ PTS in 5 GMS and tallied 2+ ASST in 4 GMS 2+ treys in 3 GMS Season's best 5 REB versus Mississippi Valley State (12/03)

NO. 21 MARTAVIOUS RUSSELL • G • 6-2 • 185 • FR. • COKER, ALABAMA 2022-23 • 1.7 PPG • 7-23 FG • 2-12 3-PT FG • 1-1 FT • 0.6 RPG LAST GAME • AT ARKANSAS • DNP • 0 PTS • 0-0 FG • 0-0 3-PT FG • 0-0 FT

- Russell prepped for Adrian Scott at Sipsey Valley High School in Alabama 2021-22 Class 5A POY, two-time All-State First-Team pick
- MSU bests are 7 PTS and 2 STL versus UAPB (11/13) One-handed dunk inside final minute was SportCenter Top 10 play (11/14)

NO. 30 • SHAWN JONES JR. • G • 6-5 • 200 • FR. • HOUSTON, TEXAS

2022-23 • 2.5 PPG • 14-40 FG • 8-30 3-PT FG • 2-5 FT • 1.5 RPG • 0.7 SPG

LAST GAME • AT ARKANSAS • 5 PTS • 2-4 FG • 1-2 3-PT FG • 0-0 FT • 3 REB • 1 ASST • 1 BLK • 1 STL

- Jones Jr. prepped for David President at Shadow Creek High School in Texas Team went 29-4 where he earned 6A All-District First-Team in 2021-22
 MSU bests 6 PTS on 3 occasions, most recently versus LSU (02/08) Notched 5.5 PPG and 2.5 RPG in last 2 GMS (02/08-11) Collected 5+ PTS in 5 GMS
- *MOD DESIGN 11 3 OIL 3 O
- Grabbed season-high 5 REB versus Akron (11/11) Picked up a STL in 8 GMS with multiple STL in 3 outings Missed 7 GMS (12/11-01/07) due to injury

2022-23 MISSISSIPPI STATE TV/RADIO ROSTER



D.J. Jeffries F•6-7•215 SR•1L Olive Branch Mississippi



Tolu Smith
F•6-11•245
R SR•2L
Bay St. Louis
Mississippi



Shakeel Moore G•6-1•190 JR•1L Greensboro North Carolina



Cameron Matthews F•6-7•225 JR•2L Olive Branch Mississippi



Kimani Hamilton F•6-7•215 FR•HS Clinton Mississippi



Dashawn Davis
G • 6-2 • 195
SR • TR
The Bronx
New York



Eric Reed Jr.
G • 6-2 • 200
G SR • TR
Baton Rouge
Louisiana



KeShawn Murphy F•6-10•235 R FR•HS Birmingham Alabama



Will McNair Jr.
F•6-11•265
R SR•TR
Philadelphia
Pennsylvania



Tyler Stevenson
F • 6-8 • 220
G SR • TR
Columbus
Mississippi



Justin Rumph
G•6-5•225
G SR•2L
Birmingham
Alabama



Martavious Russell G • 6-2 • 185 FR • HS Coker Alabama



Tyler Brumfield G • 6-2 • 180 SO • 1L Los Angeles California



Isaac Stansbury G • 6-1 • 180 SR • 2L Bowling Green Kentucky



Shawn Jones Jr. G•6-5•200 FR•HS Houston Texas



Chris Jans Head Coach 1st Season



James Miller Assistant Coach 1st Season



David Anwar Assistant Coach 1st Season



George Brooks Assistant Coach 13th Season



Patrice Days
Director of
Recruiting
1st Season



Scott Padgett
Assistant To The
Head Coach
1st Season



Jovan Austin
Director of
Operations
1st Season



Dillon Elder Director of Scouting & Anaytics 1st Season

2022-23 MISSISSIPPI STATE ROSTER

	2022-23 MI33I	Soll	וכוז	AIE	KOSIER
NO.	NAME	POS	HT.	WT.	CLEXP
0	D.J. Jeffries	F	6-7	215	Sr1L*
1	Tolu Smith	F	6-11	245	R Sr2L*
3	Shakeel Moore	G	6-1	190	Jr1L*
4	Cameron Matthews	F	6-7	225	Jr2L*
5	Kimani Hamilton	F	6-7	215	FrHS
10	Dashawn Davis	G	6-2	195	SrTR*
11	Eric Reed Jr.	G	6-2	200	G SrTR
12	KeShawn Murphy	F	6-10	235	R FrHS
13	Will McNair Jr.	F	6-11	265	R SrTR*
14	Tyler Stevenson	F	6-8	220	G SrTR
15	Justin Rumph	G	6-5	225	G Sr2L
21	Martavious Russell	G	6-2	185	FrHS
24	Tyler Brumfield	G	6-2	180	So1L
25	Isaac Stansbury	G	6-1	180	Sr2L
30	Shawn Jones Jr.	G	6-5	200	FrHS

PRONUNCIATON GUIDE

KESHAWN Murphy KIMANI Hamilton MARTAVIOUS Russell TOLU Smith David ANWAR KEY-shawn kuh-MAH-knee MAR-tay-VEE-us TOE-loo ANN-wahr

HOMETOWN [HIGH SCHOOL/PREVIOUS SCHOOL] Olive Branch, Mississippi [Olive Branch HS/Memphis]

Bay St. Louis, Mississippi [Kahuku HS – Hawaii/Western Kentucky]
Greensboro, North Carolina [Moravian Prep/North Carolina State]
Olive Branch, Mississippi [Olive Branch HS]
Clinton, Mississippi [Clinton HS]
The Bronx, N.Y. [Our Saviour Lutheran HS/Oregon State]
Baton Rouge, Louisiana [University Lab School/Southeast Missouri]
Birmingham, Alabama [Ramsay HS]
Philadelphia, Pennsylvania [Martin Luther King HS/New Mexico State]
Columbus, Mississippi [New Hope HS/Southern Miss]
Birmingham, Alabama [Hoover HS/Southern Union State CC]
Coker, Alabama [Sipsey Valley HS]
Los Angeles, California [Montverde Academy – State Team – Florida]

PATRICE Days

puh-TREECE (Like Rece Davis)

Bowling Green, Kentucky [Greenwood HS]

Houston, Texas [Shadow Creek HS]



Joe Rogers



Dominick Walker



Andrew Kegley

COACHES • SUPPORT STAFF

Head Coach: Chris Jans (Loras College, 1991 • 1st)
Assistant Coach: James Miller (Colorado State, 2005 • 1st)
Assistant Coach: David Anwar (Fitchburg State, 1998 • 1st)
Assistant Coach: George Brooks (Mississippi State, 1997 • 13th)

Director of Recruiting: Patrice Days (New Orleans, 2010 • 1st)
Assistant To The Head Coach: Scott Padgett (Kentucky, 1999 • 1st)
Director of Operations: Jovan Austin (Texas A&M-Commerce, 2016 • 1st)
Director of Scouting & Analytics: Dillon Elder (Texas A&M, 2019 • 1st)
Coordinator of Operations: Joe Rogers (Georgia, 2019 • 1st)
Strength & Conditioning Coach: Dominick Walker (McMurry, 2013 • 1st)
Athletic Trainer: Andrew Kegley (Bridgewater College, 2019 • 1st)
Athletic Communications: Matt Dunaway (UCF, 2005 • 5th)
Graduate Assistant: Franklin Miskelly (Mississippi State, 2021 • 2nd)
Graduate Assistant: Shunn Buchanan (New Mexico State, 2020 • 1st)
Graduate Assistant: Carl Hall (Wichita State, 2013 • 1st)



2022-23 Mississippi St. Men's Basketball Combined Team Statistics All games

Page 1/1 as of Feb 12, 2023

Game Records

Record	Overall	Home	Away	Neutral
ALL GAMES	17-8	10-3	3-4	4-1
CONFERENCE	5-7	3-3	2-4	0-0
NON-CONFERENCE	12-1	7-0	1-0	4-1

Score by Periods					
Team		1st	2nd	ОТ	тот
Mississippi St.		737	889	15	1641
Opponents		641	819	8	1468

Team Box Score

ıea	in box score																					
NI.	Diamer				Tota	I	3-Poi	nt	F-Thr	ow		Rebo	unds									
NO.	Player	GP-GS	MIN	AVG	FG-FGA	FG%	3FG-3FGA	3FG%	FT-FTA	FT%	OFF	DEF	TOT	AVG	PF	DQ	Α	то	BLK	STL	PTS	AVG
1	SMITH, Tolu	25-25	656:34	26.3	136-237	.574	0-0	.000	92-171	.538	89	119	208	8.3	45	0	45	60	19	14	364	14.6
3	MOORE, Shakeel	23-6	558:48	24.3	80-194	.412	25-87	.287	26-33	.788	12	60	72	3.1	35	0	52	42	6	46	211	9.2
0	JEFFRIES, D.J.	25-25	769:49	30.8	79-235	.336	30-108	.278	37-64	.578	24	126	150	6.0	34	1	45	34	11	30	225	9.0
10	DAVIS, Dashawn	22-20	626:34	28.5	58-150	.387	32-80	.400	34-45	.756	11	30	41	1.9	44	0	76	41	1	35	182	8.3
4	MATTHEWS, Cameron	25-24	642:49	25.7	64-136	.471	4-29	.138	41-60	.683	46	87	133	5.3	70	1	50	35	18	42	173	6.9
14	STEVENSON, Tyler	25-2	304:04	12.2	47-100	.470	0-1	.000	20-26	.769	22	32	54	2.2	25	0	9	18	6	10	114	4.6
11	REED, JR., Eric	25-19	468:59	18.8	37-121	.306	20-81	.247	12-18	.667	31	23	54	2.2	35	0	25	6	2	13	106	4.2
13	MCNAIR JR., Will	25-1	338:37	13.5	41-86	.477	3-16	.188	13-22	.591	26	60	86	3.4	25	0	11	17	11	10	98	3.9
12	MURPHY, KeShawn	15-0	162:40	10.8	20-47	.426	9-27	.333	7-11	.636	11	15	26	1.7	12	0	14	11	8	10	56	3.7
5	HAMILTON, Kimani	12-0	83:23	6.9	10-26	.385	4-13	.308	7-9	.778	7	5	12	1.0	6	0	7	5	1	4	31	2.6
30	JONES, JR., Shawn	15-0	157:05	10.5	14-40	.350	8-30	.267	2-5	.400	9	14	23	1.5	15	0	9	9	5	11	38	2.5
21	RUSSELL, Martavious	10-0	66:02	6.6	7-23	.304	2-12	.167	1-1	1.000	4	2	6	0.6	5	0	1	4	1	4	17	1.7
2	HORTON JR., Jamel	14-3	173:09	12.4	7-29	.241	4-15	.267	2-5	.400	2	12	14	1.0	16	0	19	13	1	5	20	1.4
15	RUMPH, Justin	7-0	07:47	1.1	2-2	1.000	2-2	1.000	0-0	.000	0	1	1	0.1	0	0	0	0	0	0	6	0.9
25	STANSBURY, Isaac	7-0	08:41	1.2	0-0	.000	0-0	.000	0-1	.000	0	0	0	0.0	1	0	1	1	0	0	0	0.0
Tea	ım										25	32	57					16				
Tot	:al	25	5025		602-1426	.422	143-501	.285	294-471	.624	319	618	937	37.5	368	2	364	312	90	234	1641	65.6
Op	ponents	25	5025		521-1343	.388	179-585	.306	247-343	.720	246	595	841	33.6	429	4	297	385	76	148	1468	58.7

Team Statistics

	MSU	OPP
Scoring	1641	1468
Points per game	65.6	58.7
Scoring margin	+6.9	-
Field goals-att	602-1426	521-1343
Field goal pct	.422	.388
3 point fg-att	143-501	179-585
3-point FG pct	.285	.306
3-pt FG made per game	5.7	7.2
Free throws-att	294-471	247-343
Free throw pct	.624	.720
F-Throws made per game	11.8	9.9
Rebounds	937	841
Rebounds per game	37.5	33.6
Rebounding margin	+3.8	-
Assists	364	297
Assists per game	14.6	11.9
Turnovers	312	385
Turnovers per game	12.5	15.4
Turnover margin	+2.9	-
Assist/turnover ratio	1.2	0.8
Steals	234	148
Steals per game	9.4	5.9
Blocks	90	76
Blocks per game	3.6	3.0
Winning streak	5	-
Home win streak	3	-
Attendance	97183	82233
Home games-Avg/Game	13-7476	7-11748
Neutral site-Avg/Game	-	5-2796

Team Results

Date	Opponent		Score	Att.
11/07/2022	A&M-Corpus Christi	W	63-44	6254
11/11/2022	vs Akron	w	73-54	5213
11/13/2022	ArkPine Bluff	w	80-47	5664
11/17/2022	South Dakota	w	79-42	6047
11/21/2022	vs Marquette	w	58-55	1894
11/23/2022	vs Utah	W	52-49	1144
11/28/2022	Omaha	w	74-54	6090
12/03/2022	Mississippi Val.	w	82-52	6343
12/11/2022	at Minnesota	w	69-51	8664
12/14/2022	vs Jackson St.	w	69-59	3206
12/17/2022	Nicholls	w	68-66	6023
12/20/2022	vs Drake	L	52-58	2523
12/28/2022	Alabama	L	67-78	9803
01/03/2023	at Tennessee	L	53-87	16697
01/07/2023	Ole Miss	w	64-54	9295
01/11/2023	at Georgia	L	50-58	7741
01/14/2023	at Auburn	L	63-69	9121
01/17/2023	Tennessee	L	59-70	8797
01/21/2023	Florida	L	59-61	8660
01/25/2023	at Alabama	L	63-66	11681
01/28/2023	TCU	Wot	81-74	8643
01/31/2023	at South Carolina	w	66-51	9129
02/04/2023	Missouri	w	63-52	8494
02/08/2023	LSU	w	64-53	7070
02/11/2023	at Arkansas	w	70-64	19200





2022-23 Mississippi St. Men's Basketball Combined Team Statistics In Conference games

Page 1/1 as of Feb 12, 2023

Game Records

Guille Records				
Record	Overall	Home	Away	Neutral
ALL GAMES	5-7	3-3	2-4	0-0
CONFERENCE	5-7	3-3	2-4	0-0
NON-CONFERENCE	0-0	0-0	0-0	0-0

1	Score by Periods				
ļ	Team	1st	2nd	ОТ	тот
l	Mississippi St.	326	415	0	741
	Opponents	338	425	0	763

Team Box Score

NI -	Diaman				Tota	ı	3-Poi	nt	F-Thro	ow		Rebo	unds									
NO.	Player	GP-GS	MIN	AVG	FG-FGA	FG%	3FG-3FGA	3FG%	FT-FTA	FT%	OFF	DEF	TOT	AVG	PF	DQ	Α	то	BLK	STL	PTS	AVG
1	SMITH, Tolu	12-12	302:54	25.2	56-113	.496	0-0	.000	38-84	.452	46	45	91	7.6	24	0	18	28	6	5	150	12.5
3	MOORE, Shakeel	12-5	328:25	27.4	47-110	.427	14-47	.298	21-24	.875	6	32	38	3.2	17	0	26	27	3	19	129	10.8
0	JEFFRIES, D.J.	12-12	369:60	30.8	35-106	.330	15-51	.294	19-34	.559	11	66	77	6.4	19	1	15	15	7	19	104	8.7
10	DAVIS, Dashawn	12-12	360:57	30.1	24-82	.293	12-42	.286	23-30	.767	6	18	24	2.0	31	0	47	23	0	22	83	6.9
4	MATTHEWS, Cameron	12-11	323:24	26.9	30-66	.455	0-10	.000	20-33	.606	24	40	64	5.3	36	1	19	16	3	21	80	6.7
13	MCNAIR JR., Will	12-0	173:13	14.4	25-46	.543	1-7	.143	7-12	.583	9	30	39	3.3	18	0	6	6	6	2	58	4.8
14	STEVENSON, Tyler	12-1	128:31	10.7	24-46	.522	0-1	.000	4-7	.571	6	11	17	1.4	13	0	1	5	0	5	52	4.3
12	MURPHY, KeShawn	6-0	72:12	12.0	8-18	.444	4-11	.364	4-7	.571	4	1	5	0.8	5	0	6	4	1	2	24	4.0
5	HAMILTON, Kimani	3-0	12:43	4.2	3-5	.600	2-4	.500	1-2	.500	0	0	0	0.0	0	0	0	1	0	1	9	3.0
11	REED, JR., Eric	12-7	208:17	17.4	12-48	.250	6-31	.194	1-4	.250	17	9	26	2.2	15	0	10	3	2	7	31	2.6
30	JONES, JR., Shawn	8-0	72:60	9.1	6-15	.400	2-10	.200	0-1	.000	1	5	6	0.8	10	0	4	4	2	3	14	1.8
2	HORTON JR., Jamel	3-0	26:10	8.7	2-4	.500	1-2	.500	0-2	.000	1	1	2	0.7	3	0	2	4	0	0	5	1.7
21	RUSSELL, Martavious	3-0	16:57	5.6	1-6	.167	0-2	.000	0-0	.000	1	0	1	0.3	1	0	0	1	0	0	2	0.7
15	RUMPH, Justin	1-0	00:44	0.7	0-0	.000	0-0	.000	0-0	.000	0	0	0	0.0	0	0	0	0	0	0	0	0.0
25	STANSBURY, Isaac	2-0	02:33	1.3	0-0	.000	0-0	.000	0-0	.000	0	0	0	0.0	0	0	0	1	0	0	0	0.0
Tea	ım										7	14	21					10				
Tot	tal	12	2400		273-665	.411	57-218	.261	138-240	.575	139	272	411	34.3	192	2	154	148	30	106	741	61.8
Op	ponents	12	2400		261-625	.418	94-280	.336	147-199	.739	112	303	415	34.6	214	4	152	185	45	74	763	63.6

Team Statistics

	MSU	OPF
Scoring	741	763
Points per game	61.8	63.6
Scoring margin	-1.8	-
Field goals-att	273-665	261-625
Field goal pct	.411	.418
3 point fg-att	57-218	94-280
3-point FG pct	.261	.336
3-pt FG made per game	4.8	7.8
Free throws-att	138-240	147-199
Free throw pct	.575	.739
F-Throws made per game	11.5	12.3
Rebounds	411	415
Rebounds per game	34.3	34.6
Rebounding margin	-0.3	-
Assists	154	152
Assists per game	12.8	12.7
Turnovers	148	185
Turnovers per game	12.3	15.4
Turnover margin	+3.1	-
Assist/turnover ratio	1.0	0.8
Steals	106	74
Steals per game	8.8	6.2
Blocks	30	45
Blocks per game	2.5	3.8
Winning streak	4	-
Home win streak	2	
Attendance	52119	73569
Home games-Avg/Game	6-8687	6-12262
Neutral site-Avg/Game	-	0-0

Team Results

Date	Opponent		Score	Att.
12/28/2022	Alabama	L	67-78	9803
01/03/2023	at Tennessee	L	53-87	16697
01/07/2023	Ole Miss	W	64-54	9295
01/11/2023	at Georgia	L	50-58	7741
01/14/2023	at Auburn	L	63-69	9121
01/17/2023	Tennessee	L	59-70	8797
01/21/2023	Florida	L	59-61	8660
01/25/2023	at Alabama	L	63-66	11681
01/31/2023	at South Carolina	W	66-51	9129
02/04/2023	Missouri	W	63-52	8494
02/08/2023	LSU	W	64-53	7070
02/11/2023	at Arkansas	W	70-64	19200



MISSISSIPPI STATE • SEC STANDINGS/LEADERS • NET RANKINGS/BREAKDOWN

.886 .720 .760 .761 .681 .520 .680 .521 .600 .360 .480
.760 .760 .680 .520 .680 .520 .600 .400
.760 .680 .520 .680 .520 .600 .400
.680 .640 .520 .680 .520 .600 .400
.640 .520 .680 .520 .600 .400
.520 .680 .520 .600 .400
.680 .520 .600 .600 .400
.520 .600 .600 .400
.600 . 600 .400
. 60 (.40(
.400
.360
.480
30 p.m
6 p.m
30 p.m
30 p.m 6 p.m
0 p.m
8 p.m
12 p.m
12 p.m
1 p.m
0 p.m
5 p.m
5 p.m
30 p.m
6 p.m
6 p.m
8 p.m
6 p.m
6 p.m
8 p.m
8 p.m
12
12 p.m
/3 p.m
0 p.m
3 p.m
5 p.m
5 p.m
5

2022-23 NET RANKINGS NET WIN AVG • 180 STRENGTH OF SCHEDULE • 40	40 • 02/14/2023 NET LOSS AVG • 37 NON-CONFERENCE SOS • 231
Record vs. NET 1-25	3-4
Home	1-2
Away	1-2
Neutral	1-0
Record vs. NET 26-50	1-1
Home	1-0
Away	0-1
Neutral	0-0
Record vs. NET 51-100	1-2
Home	0-1
Away	0-0
Neutral	1-1
Record vs. NET 101-200	3-1
Home	2-0
Away	0-1
Neutral	1-0
Record vs. NET 201 +	9-0
Home	6-0
Away	2-0
Neutral	1-0

NON-CONFERENCE OPPONENT NET	RANKINGS •	02/14
DATE • OPPONENT • SITE	RANK • QUA	D SCORE
11/07 • Texas A&M-Corpus Christi • H	203 • Q4	W • 63-44
11/11 • Akron • N	108 • Q3	W • 73-54
11/13 • Arkansas-Pine Bluff • H	323 • Q4	W • 80-47
11/17 • South Dakota • H	303 • Q4	W • 79-42
11/21 • Marquette • N	15 • Q1	W • 58-55
11/23 • Utah • N	52 • Q2	W • 52-49
11/28 • Omaha • H	315 • Q4	W • 74-54
12/03 • Mississippi Valley State • H	357 • Q4	W • 82-52
12/11 • Minnesota • A	243 • Q4	W • 69-51
12/14 • Jackson State • N	311 • Q4	W • 69-59
12/17 • Nicholls • H	222 • Q4	W • 68-66
12/20 • Drake • N	72 • Q2	L • 58-52
01/28 • TCU • Texas Christian • H	24 • Q1	W • 81-74 • 0T

QUADRANT 1 • H (1-30) • N (1-50) • A (1-75)	
Overall: 3-5 • Home: 1-2 • Away: 1-3 • Neutral: 1-0	
Remaining Quad 1 Games: 1 (1 Away)	
QUADRANT 2 • H (31-75) • N (51-100) • A (76-135	5)
Overall: 2-3 • Home: 1-1 • Away: 0-1 • Neutral: 1-1	
Remaining Quad 2 Games: 4 (2 Home • 2 Away)	
QUADRANT 3 • H (76-160) • N (101-200) • A (136	-240)
Overall: 3-0 • Home: 2-0 • Away: 0-0 • Neutral: 1-0	
Remaining Quad 3 Games: 0	
QUADRANT 4 • H (161+) • N (201+) • A (241+)	
Overall: 9-0 • Home: 6-0 • Away: 2-0 • Neutral: 1-0	
Remaining Quad 4 Games: 1 (1 Home)	
ADDITIONAL METRICS • 02/14	
ESPN BPI • Strength of Record • Strength of Schedule	39 • 39 • 4
KenPom.com • Jeff Sagarin	40 • 4

SEC OPPONENT RANKINGS • 02/14				
DATE • OPPONENT • SITE	RANK • QUAD	SCORE		
12/28 • Alabama • H	2 • Q1	L • 78-67		
01/03 • Tennessee • A	3 • Q1	L • 87-53		
01/07 • Ole Miss • H	126 • Q3	W • 64-54		
01/11 • Georgia • A	123 • Q2	L • 58-50		
01/14 • Auburn • A	35 • Q1	L•69-63		
01/17 • Tennessee • H	3 • Q1	L•70-59		
01/21 • Florida • H	53 • Q2	L•61-59		
01/25 • Alabama • A	2 • Q1	L • 66-63		
01/31 • South Carolina • A	251 • Q4	W • 66-51		
02/04 • Missouri • H	44 • Q2	W • 63-52		
02/08 • LSU • H	145 • Q3	W • 64-53		
02/11 • Arkansas • A	23 • Q1	W • 70-64		
02/15 • Kentucky • H	45 • Q2			
02/18 • Ole Miss • A	126 • Q2			
02/21 • Missouri • A	44 • Q1			
02/25 • Texas A&M • H	34 • Q2			
02/28 • South Carolina • H	251 • Q4			
03/04 • Vanderbilt • A	93 • Q2			

MISSISSIPPI STATE	• 2022-23 SI	C RANKIN
CATEGORY	ALL • SEC	ALL • SEC
Points	65.64 • 61.75	13th • 13th
OPP Points	58.72 • 63.58	2nd • 3rd
Scoring Margin	+6.92 • -1.83	T-6th • 9th
FG Percentage	42.2 • 41.1	10th • 9th
OPP FG Percentage	38.8 • 41.8	3rd • 6th
3-PT Percentage	28.5 • 26.1	14th • 14th
OPP 3-PT Percentage	30.6 • 33.6	5th • 7th
3-PT FG Made	5.72 • 4.50	13th • 14th
FT Percentage	62.4 • 57.5	14th • 14th
Rebounds	37.48 • 34.25	5th • 11th
OPP Rebounds	33.64 • 34.58	5th • 5th
Rebounding Margin	+3.84 • -0.33	5th • 7th
Offensive Rebounds	12.76 • 11.58	3rd • 6th
Offensive Rebounds Percentage	34.9 • 31.4	4th • 6th
Defensive Rebounds	24.72 • 22.67	T-9th • 11th
Defensive Rebounds Percentage	71.5 • 70.8	6th • 3rd
Assists	14.56 • 12.83	5th • T-7th
Assist/Turnover Ratio	1.17 • 1.04	4th • 10th
Turnover Margin	+2.92 • +3.08	3rd • 2nd
Steals	9.36 • 8.83	2nd • 1st
Blocks	3.60 • 2.50	9th • T-10th

DASHAWN DAVIS		
CATEGORY	ALL • SEC	ALL • SEC
Assist/Turnover Ratio	1.85 • 2.04	8th • 5th
Assists	3.45 • 3.92	9th • 7th
Steals	1.59 • 1.83	13th • T-5th

& LEADERS • 02/14		
D.J. JEFFRIES		
CATEGORY	ALL • SEC	ALL • SEC
Defensive Rebounds	5.04 • 5.50	6th • 6th
Rebounds	6.00 • 6.42	14th • 11th
Steals	1.58	NR • T-9th
CAMERON MATTHEWS		
CATEGORY	ALL • SEC	ALL • SEC
Steals	1.68 • 1.75	T-10th • 7th
Offensive Rebounds	2.00	NR • 10th
SHAKEEL MOORE		
CATEGORY	ALL • SEC	ALL • SEC
Steals	2.00 • 1.58	T-4th • T-9th
TOLU SMITH		
CATEGORY	ALL • SEC	ALL • SEC
Field Goal Percentage	57.4	1st • NF
Offensive Rebounds	3.56 • 3.83	2nd • 2nd
Rebounds	8.32 • 7.58	3rd • 5th
Defensive Rebounds	4.76	7th • NF
Points	14.56 • 12.50	10th • 20th

SERIES HISTORY • MISSISSIPPI STATE VS. KENTUCKY

OVERALL: UK • 100-21 LAST 10: UK • 9-1 OT: UK • 7-4

H: UK • 37-12 • A: UK • 51-5 • N: UK • 12-4 H: UK • 4-0 • A: UK • 5-0 • N: MSU • 1-0 H: UK • 3-2 • A: UK • 3-1 • N: TIED • 1-1

LAST 20 SEASONS • SINCE 2003-04

LAST 20 SEASONS - SI	NCL 2005 04				
OVERALL: UK • 20-4			H: UK	• 9-1 • A: UK • 1	0-1 • N: MSU • 2-1
SEASON • DATE	MSU • OPP	RESULT	STREAK	RECORD	LOCATION
2003-04 • 01/13/2004	20 • 5	L•67-66	L•1	0-1	Starkville • H
2004-05 • 02/19/2005	NR•3	L•94-78	L•2	0-2	Lexington • A
2005-06 • 02/01/2006		L • 81-66	L•3	0-3	Starkville • H
2006-07 • 01/13/2007		L•64-60	L•4	0-4	Lexington • A
2006-07 • 03/09/2007		W • 84-82 • 0T	W • 1	1-4	Atlanta, GA • N
2007-08 • 01/15/2008		W • 69-64	W • 2	2-4	Starkville • H
2008-09 • 02/03/2009		W • 66-57	W • 3	3-4	Lexington • A
2009-10 • 02/16/2010	NR•2	L • 81-75 • 0T	L•1	3-5	Starkville • H
2009-10 • 03/14/2010	NR•2	L • 75-74 • OT	L•2	3-6	Nashville, TN • N
2010-11 • 02/15/2011	NR • 22	L•85-79	L•3	3-7	Lexington • A
2011-12 • 02/21/2012	NR • 1	L•73-64	L•4	3-8	Starkville • H
2012-13 • 02/27/2013		L • 85-55	L•5	3-9	Lexington • A
2013-14 • 01/08/2014	NR • 14	L • 85-63	L•6	3-10	Lexington • A
2013-14 • 02/08/2014	NR • 18	L•69-59	L•7	3-11	Starkville • H
2014-15 • 02/25/2015	NR•1	L•74-56	L•8	3-12	Starkville • H
2015-16 • 01/12/2016	NR • 14	L • 80-74	L•9	3-13	Lexington • A
2016-17 • 01/17/2017	NR • 5	L • 88-81	L•10	3-14	Starkville • H
2017-18 • 01/23/2018		L • 78-65	L•11	3-15	Lexington • A
2018-19 • 01/22/2019	22 • 8	L • 76-55	L•12	3-16	Lexington • A
2018-19 • 02/09/2019	NR • 8	L•71-67	L•13	3-17	Starkville • H
2019-20 • 02/04/2020	NR • 15	L • 80-72	L•14	3-18	Lexington • A
2020-21 • 01/02/2021		L•78-73 • 20T	L•15	3-19	Starkville • H
2020-21 • 03/11/2021		W • 74-73	W • 1	4-19	Nashville, TN • N
2021-22 • 01/25/2022	NR • 12	L • 82-74 • OT	L•1	4-20	Lexington • A
2022-23 • 02/15/2023					Starkville • H

UNDER CHRIS JANS

OVERALL: TIED • 0-0			H: TIED •	0-0 • A: TIED • 0	-0 • N: TIED • 0-0
SEASON • DATE	MSU • OPP	RESULT	STREAK	RECORD	LOCATION
2022-23 • 02/15/2023					Starkville • H

SERIES HISTORY DISCREPANCIES

GAME SCORES

SEASON • DATE	MSU	UK
1923-24 • 03/01/1924	W • 28-14	W • 28-13
1928-29 • 02/02/1929	L • 25-23	L•25-23•0T

INSIDE THE KENTUCKY SERIES

Last MSU win • 74-73 • 03/11/2021	
Last UK win • 82-74 • 0T • 01/25/2022	
Current streak • UK • 1	

Longest MSU streak • 3 • 03/09/2007-02/03/2009

Longest UK streak • 17 • 2x • 02/18/1967-03/08/1975 • 02/02/1929-02/13/1956 Most MSU points • 97 • 12/04/1989

Most UK points • 118 • 03/08/1975 Largest MSU win • +13 • 82-69 • 02/16/1985 **Largest UK win •** +44 • 110-66 • 02/11/1952

AT STARKVILLE • UK LEADS 37-12

Last MSU win • 69-64 • 01/15/2008 Last UK win • 78-73 • 2 0T • 01/02/2021

Current streak • UK • 7

Longest MSU streak • 3 • 03/04/1989-02/09/1991 Longest UK streak • 10 • 02/19/1966-03/08/1975 Most MSU points • 89 • 02/11/1957

Most UK points • 118 • 03/08/1975 Largest MSU win • +13 • 82-69 • 02/16/1985 **Largest UK win •** +38 • 118-80 • 03/08/1975

MSU POINTS

RANK	PTS	SCORE	SEASON • DATE	LOCATION
1	97	102-97	1989-90 • 12/04/1989	Lexington
2	93	94-93	1975-76 • 03/08/1976	Lexington
3	89	89-81	1956-57 • 02/11/1957	Starkville
4	87	87-86	1989-90 • 01/31/1990	Starkville
	87	100-87	1972-73 • 02/12/1973	Lexington

KENTUCKY POINTS

PTS	SCORE	SEASON • DATE	LOCATION
118	118-80	1974-75 • 03/08/1975	Starkville
112	112-79	1974-75 • 02/01/1975	Lexington
111	111-76	1969-70 • 01/05/1970	Lexington
110	110-66	1951-52 • 02/11/1952	Lexington
108	108-69	1973-74 • 03/04/1974	Lexington
	118 112 111 110	118 118-80 112 112-79 111 111-76 110 110-66	118 118-80 1974-75 • 03/08/1975 112 112-79 1974-75 • 02/01/1975 111 111-76 1969-70 • 01/05/1970 110 110-66 1951-52 • 02/11/1952

MARGIN OF VICTORY

LOCATION	SEASON • DATE	SCORE	PTS	RANK
Starkville	1984-85 • 02/16/1985	82-69	13	1
New Orleans, LA	1995-96 • 03/10/1996	84-73	11	2
Lexington	2008-09 • 02/03/2009	66-57	9	3
Starkville	1958-59 • 02/09/1959	66-58	8	4
Starkville	1956-57 • 02/11/1957	89-81	8	

MARGIN OF DEFEAT

RANK	PTS	SCORE	SEASON • DATE	LOCATION
1	44	110-66	1951-52 • 02/11/1952	Lexington
2	41	93-52	1987-88 • 01/06/1988	Lexington
3	39	108-69	1973-74 • 03/04/1974	Lexington
4	38	118-80	1974-75 • 03/08/1975	Starkville
5	35	111-76	1969-70 • 01/05/1970	Lexington

MATCHUP BREAKDOWN

MISSISSIPPI STATE

17-8 • 5-7 SEC Record Ranking NR • AP • USA Today **Last Game** W • 70-64 • at Arkansas • 02/11

Head Coach Chris Jans MSU Record 17-8 • 1st Season NCAA Division I Record 160-52 • 7th Season Jans vs. Kentucky First Meeting **Leading Scorer** Tolu Smith • 14.6 PPG **Leading Rebounder** Tolu Smith • 8.3 RPG **Leading Assists** Dashawn Davis • 3.5 APG **Leading Blocks** Tolu Smith • 0.8 BPG **Leading Steals** Shakeel Moore • 2.0 SPG

KENTUCKY

16-9 • 7-5 SEC Record Ranking RV • AP • USA Today **Last Game** L • 75-68 • at Georgia • 02/11

Head Coach John Calipari School Record 381-110 • 14th Season NCAA On-Court • OVR Record 826-250 • 784-248 • 31st Season Calipari vs. MSU 17-1 • 16-1 at Kentucky • 1-0 at Memphis

Leading Scorer Oscar Tshiebwe • 15.7 PPG Oscar Tshiebwe • 13.3 RPG **Leading Rebounder Leading Assists** Sahvir Wheeler • 5.6 APG **Leading Blocks** Ugonna Onyenso • 1.1 BPG **Leading Steals** Cason Wallace • 2.0 SPG

JANSANITY

- One of the staples of a Chris Jans' coach team is all-out effort and a suffocating defense.
- As of 02/14, Mississippi State's defense is the only team to rank inside the nation's top 11 in scoring defense (58.7 2nd SEC 5th nationally), opponent field goal percentage (38.8 3rd SEC 7th nationally) and steals (9.36 2nd SEC 11th nationally).
- In 50 halves this season, State has allowed 25 points or fewer on 17 occasions (34.0 percent) and limited the opposition to under a 35 percent shooting clip 21 times (42.0 percent).
- State's defense limited its first 10 opponents to 60 points or less. The Bulldogs are joined by 2011-12 Virginia as the only teams during the 2000s to limit their season's first 10 opponents to 60 points or less.

NCAA SCORING DEFENSE - AS OF 02/14

RK	SCH00L	OPP PPG
1	Houston	55.0
2	North Texas	55.6
3	Tennessee	56.3
4	Saint Mary's	58.7
5	Mississippi State	58.7
5	Liberty	59.0

NCAA FG PERCENTAGE DEFENSE - AS OF 02/14

RK	SCH00L	OPP FG%
1	Houston	35.2
2	Tennessee	35.5
3	Alabama	37.0
4	Utah	38.0
5	Oklahoma State	38.2
6	Rutgers	38.2
7	Mississippi State	38.8
8	Arizona State	38.8

• Historically at State, the 58.7 PPG allowed is the program's second-lowest average through 25 games in the modern era since 1955-56, which was Babe McCarthy's first season.

MSU SCORING DEFENSE • SINCE 1955-56 THROUGH 25 GAMES

SEASON • COACH	OPP PPG
1981-82 • Bob Boyd	58.3
2022-23 • Chris Jans	58.7
1958-59 • Babe McCarthy	59.1
1983-84 • Bob Boyd	60.0
2002-03 • Rick Stansbury	60.5
	1981-82 • Bob Boyd 2022-23 • Chris Jans 1958-59 • Babe McCarthy 1983-84 • Bob Boyd

• The 234 steals and 9.36 steals per contest are the thirdhighest total for State through 25 games going back to the 1979-80 season.

MSU STEALS RECORD • SINCE 1979-80 THROUGH 25 GAMES

RK	SEASON • COACH	STL • SPG
1	2003-04 • Rick Stansbury	237 • 9.5
2	1991-92 • Richard Williams	235 • 9.4
3	2022-23 • Chris Jans	234 • 9.4
4	2002-03 • Rick Stansbury	223 • 8.9
5	2001-02 • Rick Stansbury	222 • 8.9

NCAA STEALS PER GAME • AS OF 02/14

RK	SCH00L	SPG
1	Maryland-Eastern Shore	10.7
2	Missouri	10.6
10 11	Stephen F. Austin • SFA	9.5
11	Mississippi State	9.4
12	Nicholls	9.3

• As of 02/14, State also is among the top 5 SEC and top 40 NCAA in 5 additional categories.

CATEGORY	RATIO • SEC • NCAA RANKING
Offensive Rebounds P/G	12.76 • 3rd • 17th
Fouls Committed P/G	14.7 • 1st • 31st
Opponent Three-Point Percent	age 30.6 • 5th • 34th
Turnovers Forced P/G	15.40 • 3rd • 36th
Turnover Margin	+2.92 • 3rd • 36th

1 OF 1 SEC • 1 OF 2 POWER 5 • 1 OF 4 NATIONALLY

• Before State suffered its first loss versus Drake (12/20), the Bulldogs were the last remaining undefeated SEC team, one of two unbeaten Power 5 schools (Purdue) and one of four unblemished programs in the nation (Connecticut, New Mexico).

11-0 FOR THE 4TH TIME IN PROGRAM HISTORY

- Chris Jans was the only men's basketball coach at State to win his opening 11 contests. The previous mark was held by E.C. Hayes, who completed the 1911-12 season at 9-0 and won the opening game of the 1912-13 campaign.
- The 11-0 start for State was the program's best since its 2003-04 SEC regular season championship campaign.

MSU'S BEST STARTS - PROGRAM HISTORY

RK	SEASON • COACH	START
1	2003-04 • Rick Stansbury	13-0
2	2022-23 • Chris Jans	11-0
	2001-02 • Rick Stansbury	11-0
	1957-58 • Babe McCarthy	11-0
5	1961-62 • Babe McCarthy	10-0

A LOOK BACK: FULLY-LOADED JANUARY SLATE

- State took on back-to-back top 25 opponents in No. 8 Alabama and No. 8 Tennessee to begin SEC action for the first time in program history.
- The Bulldogs wrapped up a loaded stretch with four of their last five opponents ranked inside the top 25: No. 21 Auburn (01/14), No. 9 Tennessee (01/17), No. 2 Alabama (01/25) and No. 11 TCU Texas Christian (01/28).
- In total, the five ranked opponents are the second-highest total in program history during a calendar month only behind the 1999-2000 squad, who faced six ranked foes in February that season.
- As of 02/14, 5 of State's 7 SEC losses are to NCAA NET Quad 1 squads with three of those setbacks coming on the road to Alabama (12-0), Tennessee (8-4) and Auburn (7-5) who are among the top 6 in the SEC standings.

AMONG THE NATION'S BEST ON THE QUAD

 As of 02/14, Mississippi State is one of four programs in the nation to earn an undefeated mark with multiple wins against NCAA Quad 1 non-conference opponents.

RANK	SCH00L	Q1 NON-CON RECORD
1	Purdue	4-0
	Arizona	4-0
3	Connecticut	3-0
4	Mississippi State	2-0

FROM 0-2 IN THE SEC TO THE BIG DANCE

- The SEC has had at least one team make the NCAA Tournament field during five of the last seven seasons after an 0-2 conference start when the Big Dance has been held.
- This season, Mississippi State, Florida and South Carolina will attempt to join this list of recent teams below who have started 0-2 in the SEC and earned a berth to March Madness.

TEAM(S)	SEASON	
Arkansas	2021-22	
Mississippi State	2018-19	
Tennessee • Texas A&M	2017-18	
Vanderbilt	2015-16	
Georgia	2014-15	

TOP 25 IN 2022-23

- The last time Mississippi State received votes in both the Associated Press and USA Today Coaches Top 25 polls was on 01/09.
- State was ranked inside the AP Top 25 for four consecutive polls (12/05-12/26) and three straight USA Today Top 25 polls (12/12-12/26) earlier this season. The Bulldogs hold a 188-63 (.749) all-time mark as a AP Top 25 ranked team.
- The high watermark for the Bulldogs was a No. 15 ranking in both polls earlier this season on 12/19. Prior to this season, the last time State was a consensus top 15 team was when the Bulldogs carried a No. 14 ranking on 01/07/2019.

THE KEN POM REPORT

 \bullet As of 02/14, State is among the nation's top 20 in 6 additional categories.

CATEGORY	RATIO • RANKING
Steal Percentage	14.2 • 4th
Adjusted Defensive Efficiency	89.5 • 4th
Defensive Turnover Percentage	23.4 • 15th
Effective FG Percentage Defense	45.5 • 16th
Offensive Rebounding Percentage	34.9 • 19th
Two-Point FG Percentage Defense	45.1 • 20th

• As of 02/14, KenPom projects State to finish with a 21-10 overall record and a 9-9 mark in the SEC.

ADDITIONAL SEC MARKS

• As of 02/14, State has notched additional top 5 SEC marks with a 1.17 assist-to-turnover ratio (4th), grabbed 37.48 rebounds per game (5th), notched a +3.84 rebounding margin (5th) and dished out 14.56 assists per game (5th).

MORE ON THE BENCH BOSS

• Chris Jans was the last first-year coach in 2022-23 to remain undefeated. He was 1 of 3 first-year coaches in SEC history to start his opening campaign with at least 11 straight victories.

SEC FIRST-YEAR COACHES STARTS • SEC HISTORY

RK	COACH • SCHOOL • SEASON	RECORD
1	John Calipari • Kentucky • 2009-10	19-0
2	Floyd Burdette • Alabama • 1946-47	14-0
3	Chris Jans • Mississippi State • 2022-23	11-0
4	Jerry Green • Tennessee • 1997-98	10-0

- Jans, a three-time WAC Coach of the Year, owns an impressive .755 winning percentage (160-52) in his seventh season as a NCAA Division I head coach.
- The .755 winning percentage is tied for 4th among NCAA active coaches (MIN: 5 seasons as NCAA Division I head coach).

NCAA WINNING PERCENTAGE • ACTIVE COACHES NCAA DIVISION I RECORD ONLY • AS OF 02/14

COACH • SCHOOL	WINNING % • RECORD
Mark Few • Gonzaga	.835 • 678-134
Bill Self • Kansas	.769 • 779-234
John Calipari • Kentucky	.760 • 784-248
Chris Jans • Mississippi Sta	te .755 • 160-52
Brian Dutcher • San Diego Sta	ite .754 • 139-45
Eric Musselman • Arkansas	.741 • 200-70
	Mark Few • Gonzaga Bill Self • Kansas

- As a junior college head coach, Jans won the 1997-98 NJCAA Division II National Championship at Kirkwood Community College in Cedar Rapids, Iowa.
- Jans played a vital role as an assistant coach at Wichita State which was headed by a 2013 NCAA Final Four run, five NCAA Tournament trips and four Missouri Valley Conference regular season crowns.

THE STAFF

- Jans is assisted by James Miller, David Anwar and George Brooks.
- His New Mexico State program which Miller and Anwar were apart of became the Western Athletic Conference's (WAC) standard bearer after racking up four regular season championships, three NCAA Tournament appearances and three WAC Tournament titles.
- Brooks served as the lead recruiter for MSU's most recent NBA players which include 2021-22 NBA Champion Quinndary Weatherspoon along with Reggie Perry, Craig Sword and Robert Woodard II.
- His staff also features former Kentucky great Scott Padgett along with one of the nation's up-and-coming coaches in Patrice Days.
- Padgett piled up 1,224 of his 1,252 career points over the last three seasons of his highly decorated playing career at Kentucky for Hall of Fame coaches Rick Pitino and Tubby Smith. The Wildcats averaged 32.7 wins from 1997-99 which culminated with the 1998 National Championship.

• Jans has three of his former players on his coaching staff in Jovan Austin (Bowling Green • Player, MSU • Director of Operations), Carl Hall (Wichita State • Player, MSU • Graduate Assistant) and Shunn Buchanan (New Mexico State • Player, MSU • Graduate Assistant).

TOLU SMITH

- Tolu Smith (14.6 PPG, 8.3 RPG, 1.8 APG) was one of nine players to capture All-SEC Preseason First-Team from the league coaches.
- The Bulldogs have had a player secure preseason first-team honors during four of the last five seasons.
- Smith is joined by Quinndary Weatherspoon (2018-19), Reggie Perry (2019-20) and Iverson Molinar (2021-22), who each garnered All-SEC Preseason First-Team selections by the conference coaches.
- Smith has secured the two SEC Player of the Week awards in 2022-23 on 11/14 and 02/06. The last MSU player to accomplish that feat was Perry in 2019-20.
- As of 02/14, Smith and UK's Oscar Tshiebwe are the only SEC players in 2022-23 to rank inside the SEC's top 10 in points (14.56-10th) along with top 5 in rebounds (8.32-3rd) and field goal percentage (57.4-1st).
- Smith has started 75 of his 76 career appearances in the Maroon and White where he has amassed 1039 points, 598 rebounds and connected on 57.3 percent of his shot attempts.
- For his career, Smith reached the 1,000-point barrier against Ole Miss (01/07 Scored 112 PTS at WKU). He became the 6th MSU player since 2017-18 and the 42nd player overall in program history to accomplish the feat against Missouri (02/04).

MSU CAREER POINTS • INDIVIDUAL

KK	PLAYER • SEASONS	PIS
35	W.D. Stroud • 1961-62-63	1,115
36	Larry Fry • 1973-74-75	1,079
37	Lamar Peters • 2017-18-19	1,053
38	Fred Tomas • 2013-14-15-16	1,050
39	Lawrence Roberts • 2004-05	1,048
40	Greg Lockhart • 1986-87-88-89	1,042
41	Tolu Smith • 2021-22-23	1,039
42	Aric Holman • 2016-17-18-19	1,035

MSU CAREER REBOUNDS • INDIVIDUAL

RK	PLAYER • SEASONS	REB
20	Lawrence Roberts • 2004-05	654
21	Larry Fry • 1973-74-75	628
22	Greg Carter • 1988-89-90-91	611
23	Joe Dan Gold • 1961-62-63	600
24	Tolu Smith • 2021-22-23	598
25	Terry Kusnierz • 1972-73-74	592

MSU CAREER FIELD GOAL PERCENTAGE • INDIVIDUAL

RK	PLAYER • SEASONS	FG % • FGM-FGA
1	Abdul Ado • 2018-19-20-21	59.4 • 309-520
2	Jarvis Varnado • 2007-08-09-10	58.9 • 548-930
3	Erick Dampier • 1994-95-96	58.7 • 481-819
	Cameron Burns • 1989-90-91	58.7 • 563-959
5	Wiley Peck • 1976-77-78-79	57.8 • 439-759
6	Tolu Smith • 2021-22-23	57.3 • 390-681
7	Larry Fry • 1973-74-75	56.6 • 431-761

- Smith has piled up 56 career outings in double figures, 20 double-doubles and registered 9 of his 15 outings of 20-plus points versus SEC competition.
- Smith picked up this season where he finished the 2022-23 campaign. He has racked up double figures in 27 of his last 32 games (02/23/2022-02/11/2023).
- Smith dialed up a non-conference career-best 27 points on an 11-for-13 shooting clip versus No. 11 TCU (01/28). He also amassed a career-high 27 points versus Florida (01/16/2021).
- Smith has notched 8 career 20-10 games highlighted by a pair of 20-10 outings in 2022-23 versus ranked opponents. He tallied 20 points and 10 rebounds at No. 21 Auburn (01/14) followed by 27 points and 13 rebounds against No. 11 TCU (01/28).
- Smith produced consecutive 16-rebound performances against Marquette (11/21) and Utah (11/23) en route to Fort Myers Tip-Off MVP honors (11/23).

THE RETURNING QUARTET

• In addition to Smith, State's returning group is highlighted by D.J. Jeffries, Cameron Matthews and Shakeel Moore.

D.J. JEFFRIES

- Jeffries (9.0 PPG, 6.0 RPG, 1.8 APG, 1.2 SPG) reached 1,000 career points in style with a season's best 18 points fueled by a career-high five treys against LSU (02/08).
- Jeffries has provided double figures in 2 of his 3 February outings and 13 total games this season, which is second on the squad. He is posting 10.7 PPG, 6.7 RPG and 2.3 APG in his three February games.
- For his career, Jeffries has 55 career games of 10+ points where Mississippi State and Memphis has garnered a 42-13 combined record.
- Jeffries continues to showcase his versatility with 44 career games of 5+ rebounds, 25 outings with 2+ three-pointers made, 24 career outings with 3+ assists, 23 career games with 2+ steals and 19 career outings with 2+ blocks.
- Jeffries opened SEC action with his third career double-double fueled by a career-best 15 rebounds coupled with 11 points versus No. 8 Alabama (12/28).

CAMERON MATTHEWS

- Matthews (6.9 PPG, 5.3 RPG, 2.0 APG, 1.7 SPG) has played in 89 career games and already secured 6 of his top 10 career scoring performances in 2022-23.
- Matthews notched a season's best 14 points against South Dakota (11/17) followed by his first career double-double with 10 points and 10 rebounds against No. 11TCU (01/28).
- Matthews secured a SEC career-high tying 10 points coupled with 7 rebounds, 3 steals and 2 assists versus Missouri (02/04). He also added another 10-point effort at Arkansas (02/11).
- Like Jeffries, his high school teammate from Olive Branch where the duo won a state championship in 2017-18, he's a stat sheet stuffer.

- Matthews is the only SEC player to have at least 5 blocks, 5 steals and 5 assists in a game this season (As of 02/14).
- Matthews registered a career-best 5 blocks versus Texas A&M Corpus Christi (11/07) in the season opener. He also notched career-highs of 5 assists during the Jackson State (12/14) and Ole Miss (01/07) games along with 5 steals also against Jackson State (12/14) and LSU (02/08).
- In total, Matthews has piled up 17 of his 35 outings with 2+ assists, 14 of his 33 games with 2+ steals and 14 of his 32 performances of 5+ rebounds in 2022-23.

SHAKEEL MOORE

- Moore (9.2 PPG, 3.1 RPG, 2.3 APG, 2.0 SPG) has collected 21 of his 26 career games with 10-plus points in Maroon and White. Mississippi State and NC State are a combined 19-7 when Moore secures double figures.
- Moore is one of three SEC players joining Kentucky's Oscar Tshiebwe and Tennessee's Zakai Zeigler and one of 15 players nationally on the Naismith Defensive Player of the Year Watch List (01/26).
- Moore ripped off a career-best 22 points on a 9-for-11 shooting clip at South Carolina (01/31). He added 20 points against No. 9 Tennessee (01/17) followed by a non-conference careerhigh 19 points versus Detroit (11/17/2021).
- Over his last 8 games (01/17-02/11), Moore has accounted for 12.9 PPG. He has ripped off 10+ points in 4 of his last 5 (01/28-02/11) and 6 of his last 8 outings (01/17-02/11).
- Moore has drained 2+ three-pointers in 22 of his 29 career games and handed out 3+ assists in 23 of 29 career outings while at State.
- Moore has tallied multiple steals in 42 of 82 career games and his 54 steals last season were the most by a MSU player since Lamar Peters in 2018-19.
- Moore has multiple steals in 13 of his 23 appearances during the 2022-23 season highlighted by career-high equaling five versus South Dakota (11/17). He has secured 4+ steals in 5 games this season.
- Moore's 2.00 SPG are T-4th in the SEC this season as of 02/14. His 1.6 SPG were 12th in the SEC (2021-22), while his 1.4 SPG were 9th in the ACC (2020-21).
- Matthews and Moore became the 28th and 29th players at State to join the 100 steals club this season.

MSU CAREER STEALS - INDIVIDUAL

RK	PLAYER • SEASONS	STL
22	Greg Carter • 1988-89-90-91	115
23	Gary Hooker • 1976-77-78	114
24	Phil Turner • 2008-09-10	113
25	Cameron Matthews • 2020-21-22	111
26	Doug Hartsfield • 1988-89-90-91	109
27	Marcus Grant • 1992-93-94-95	107
28	Marckell Patterson • 1999-2000-01-02	103
29	Shakeel Moore • 2022-23	100

THE TALENTED TRANSFERS

 The Bulldogs have four talented transfers on the roster which include Dashawn Davis (Oregon State), Will McNair Jr. (New Mexico State), Eric Reed Jr. (Southeast Missouri) and Tyler Stevenson (Southern Miss).

DASHAWN DAVIS

- Davis was the Pac-12's leader in assists with 5.5 dimes per game and a solid 2.2 assist-to-turnover ratio with Oregon State.
- The last Oregon State player to lead the Pac-12 was Gary Payton, a Naismith Hall of Famer and NBA 75th Anniversary Team member.
- Davis (8.3 PPG, 3.5 APG, 1.9 RPG, 1.6 SPG) averaged 15.0 points per contest en route to Fort Myers Tip-off All-Tournament Team honors. He drained five of his career-high six treys against Utah (11/23) during the 2nd half.
- Davis secured a SEC-best 17 points at Arkansas (02/11) and chipped in 16 points aided by four treys during State's win over No. 11 TCU (01/28).
- Davis' 2.04 ASST-TO ratio (5th), 3.92 APG (7th) and 1.83 SPG (T-4th) are ranked among the SEC's top 10 in league games.
- For his career, Davis has registered 22 games of 10+ points, 2 games of 20+ points, 25 games of 5+ assists and 24 games with 2+ steals.

ERIC REED JR.

- Reed Jr., a 2022 All-Ohio Valley First-Team and NABC All-District 18 Second-Team pick, has started 70 of his 81 career games between Mississippi State and Southeast Missouri.
- Reed Jr. was the only OVC player to rank among the league's top 10 in points (16.1 6th), free throw percentage (81.5 3rd) and three-point percentage (36.2 10th).
- Reed Jr. (4.2 PPG, 2.2 RPG) came away with a season's best 15 points during the Marquette game (11/21). His SEC-highs are 9 points and 8 rebounds against Ole Miss (01/07).
- Reed Jr. has drained multiple triples in 5 games in 2022-23 and 42 career games. His 132 three's at SEMO ranked inside the program's top 10.
- For his career, Reed Jr. has 39 games of 10+ points, 14 games of 20+ points, 26 games of 2+ assists and 13 games of 2+ steals.

WILL MCNAIR JR.

- McNair Jr. improved his stat averages over his first three seasons under Coach Jans at New Mexico State. He started 27 games headlined by both NCAA Tournament outings during the 2021-22 season.
- McNair Jr. made his first career MSU start versus Omaha (11/28). His top 3 scoring efforts at MSU are against SEC opponents: 13 PTS against Ole Miss (01/07), 10 PTS versus No. 8 Alabama (12/28) and 10 PTS versus Florida (01/21).

- McNair Jr. (3.9 PPG, 3.4 RPG) has 11 efforts of 5+ points and 8 performances of 5+ rebounds in 2022-23. He grabbed 7 rebounds versus Ole Miss (01/07), No. 8 Alabama (12/28) and Arkansas-Pine Bluff (11/13).
- McNair Jr. has upped his averages to 6.7 PPG over his 6 SEC home games.
- For his career, McNair Jr. has 14 games of 10+ points, 35 games of 5+ rebounds, 12 games of 2+ blocks and 10 games of 2+ assists.

TYLER STEVENSON

- Stevenson registered 74 starts over four seasons where he notched 2021-22 All-Conference USA Honorable Mention and was a Bailey Howell Trophy finalist at Southern Miss.
- Stevenson was one of three USM players to pile up over 1,200 career points and 600-plus rebounds during the 2000s.
- Stevenson finished 2021-22 a fixture among the C-USA leaders in points (14.5 13th), rebounds (7.5 5th) and blocks (1.1 10th).
- Stevenson (4.6 PPG, 2.2 RPG) has made two starts, most recently at No. 8 Tennessee (01/03) where he racked up 14 of his season-high 15 points during the 2nd half.
- Stevenson notched 3 straight games with 10+ points (01/28-02/04) and scored 19 of 32 points during the 2nd half over the 3-game span.
- Stevenson grabbed a season's best seven rebounds versus Omaha (11/28). He has 8 outings of 5+ points and 3 efforts of 5+ rebounds in 2022-23.
- For his career, Stevenson has 71 games of 10+ points, 20 games of 10+ rebounds, 18 double-doubles, 8 games of 20+ points/10+ rebounds and 13 games of 2+ blocks.

THE FRESHMEN

- Mississippi State freshmen class includes redshirt freshman KeShawn Murphy coupled with true freshmen Kimani Hamilton, Martavious Russell and Shawn Jones Jr.
- Hamilton and Murphy are ESPN top 100 prospects for their respective classes.
- Four times, Hamilton has notched 5+ points with a season's best 9 points at No. 8 Tennessee (01/03). His best all-around effort was 4 points, 5 rebounds and 4 assists against South Dakota (11/17).
- Hamilton's father, Tang (1998-99-2000-01), sits among MSU's top 20 in points (1,307 20th) and rebounds (677 Tied for 16th).
- Murphy' career-high is an 11-point effort against No. 8 Alabama (12/28) followed by a 10-point performance versus Jackson State (12/14).
- Murphy's additional season's bests include 5 rebounds and 3 steals versus Mississippi Valley State (12/03) followed by 3 blocks during the Omaha game (11/28).

- Jones Jr. has provided 5+ points on four occasions and recorded a steal in 7 of first 8 appearances (11/07-01/14). His season's best of 6 points was hit for the 3rd time most recently against LSU (02/08).
- Jones Jr. missed 7 straight games (12/11-01/08) before he returned to action at Georgia (01/11).
- Russell collected season-highs of 7 points and 2 steals against Arkansas Pine Bluff (11/13). His one-handed flush inside the contest's final minute earned the No. 5 on SportsCenter's Top 10 (11/14).

NOVEMBER SIGNING CLASS

• Gai Chol, Trey Fort, Adrian Myers and Jaquan Scott have officially inked their National Letters of Intent (NLI) during the fall signing period and are set to join the Mississippi State men's basketball in 2023-24.

"We're pleased to formally announce our fall 2023 recruiting class," Jans said. "We feel good about the quality of young men that will be joining our Bulldog basketball family next season."

GAI CHOL

Chol, a 7-footer from Atlanta, Georgia, won a 1-A Private State Championship at Greenforest Mccalep Christian Academy last season. He is originally from the South Sudan and moved to the United States five years ago.

"Gai is a very unique player due to not only his size but skill set on both ends of the floor. He plays with a high motor and has the ability to be disruptive on the defensive end while continuing to grow offensively. We look forward to working with Gai to help accomplish his goals on and off the court."

TREY FORT

Fort, a 6-4 guard from Jackson, Mississippi, has started his final junior college season with 23.7 points, 5.5 rebounds, 2.6 assists per contest over 24 games at Howard College in Texas (As of 02/13).

• Fort is coming off averaging 26.3 points per game, which was among the top three junior college scorers at Copiah-Lincoln in 2021-22.

"We're excited to welcome Trey into our Bulldog family. His skill set, work ethic and athleticism is going to allow him to be successful on and off the court. He's a great fit for what we're building in our Mississippi State program."

ADRIAN MYERS

Myers, a 6-7 wing from Stephens City, Virginia, posted 16 points, seven rebounds and three assists per contest at Massanutten Military Academy during his junior season.

"Adrian is someone we evaluated last summer and immediately zeroed in on. His ability to shoot the ball, his athleticism, and size for his position will be invaluable. We're happy to have Adrian join our program."

JAQUAN SCOTT

Scott, a 6-8 forward from Dallas, Texas, is already off to a fast start with 16.8 points, 10.0 rebounds, 1.6 assists per game in 21 games as a sophomore at Salt Lake Community College in Utah (As of 02/13).

• Scott collected 9.0 points, 5.0 rebounds, 1.5 steals and 1.5 blocks per game on a squad that went 35-2 last season.

"Jaquan is someone that we have known and recruited for many years. His competitiveness and physical toughness along with his versatility will be beneficial for our program. We're excited to welcome him to Starkville."

HALFTIME COMEBACKS UNDER COACH JANS

- Coach Jans has registered 22 halftime comebacks wins as a head coach. The last was turning a 30-27 deficit into a 68-66 win over Nicholls (12/17).
- The Bulldogs overcame a 30-25 halftime hole to flip the script to a 63-44 victory over Texas A&M Corpus Christi (11/07) during his MSU debut.
- Below are the halftime comebacks for Coach Jans, 8 of the 22 comebacks for Jans have resulted in double-digit victories.

HALFTIME COMEBACKS • COACH JANS • 22 DATE **OPPONENT** HALF FINAL 2022-23 • 2 • MISSISSIPPI STATE 30-27 • -3 68-66 12/17/22 Nicholls 11/07/22 Texas A&M - CC 30-25 • -5 63-44 2021-22 • 4 • NEW MEXICO STATE 02/03/22 Cal Baptist [WAC] 33-23 • -10 68-57 12/15/21 at Washington State 35-22 • -13 64-61 12/06/21 at New Mexico 31-27 • -4 78-76 • OT 11/18/21 vs. Davidson 33-28 • -5 75-64 2019-20 • 2 • NEW MEXICO STATE 02/09/20 at Kansas City [WAC] 30-27 • -3 67-61 01/05/20 at Cal Baptist [WAC] 37-36 • -1 86-71 2018-19 • 4 • NEW MEXICO STATE 59-53 02/16/19 Seattle U [WAC] 29-22 • -7 01/19/19 at Utah Valley [WAC] 39-33 • -6 83-78 01/12/19 CS Bakersfield [WAC] 29-22 • -7 73-62 01/10/19 Grand Canyon [WAC] 41-38 • -3 77-75 2017-18 • 2 • NEW MEXICO STATE 03/09/18 vs. Seattle U [WAC-T] 43-37 • -6 84-79 02/10/18 Grand Canyon [WAC] 40-34 • -6 74-70 2014-15 • 8 • BOWLING GREEN 03/17/15 at Saint Francis [CIT] 33-30 • -3 67-64 02/07/15 at Northern Illinois [MAC] 31-28 • -3 69-65 02/04/15 at Central Michigan [MAC] 30-28 • -2 76-74 • 0T 01/17/15 Ball State [MAC] 27-23 • -4 58-46 01/07/15 at Kent State [MAC] 35-26 • -9 68-64 34-31 • -3 12/28/14 at South Florida • USF 79-70 12/13/14 Cleveland State 31-24 • -7 67-57

ON THE HORIZON: A NEW LOOK TO THE HUMP

Wright State

11/19/14

• Humphrey Coliseum will become one of the premier arenas in the nation as major renovation plans were announced on Oct. 30, 2018.

28-27 • -1

70-55

- Mississippi State has joined with Dale Partners Architects and AECOM Sports to design a comprehensive plan that will see the Hump revamped with modern amenities and the arena's first premium ticket options.
- One of those new options will be a new club level that offers premium ticket holders a dedicated entrance and lobby that leads down to a 6,000-square foot sideline club that offers nearly 580 club seats and 80 loge seats.

- The new-look Hump also will include nearly 160 terrace seats at the concourse level in addition to an expanded and updated concourse.
- The renovation plan includes two grand lobbies at the entrances on the east and west sides that feature direct views into the seating bowl.

#STATETOTHELEAGUE • #PRODAWGS

- Quinndary Weatherspoon (Golden State Warriors 2021-22) joined Bailey Howell (Boston Celtics 1967-68 & 1968-69) and Jarvis Varnado (Miami Heat 2012-13) as State players to win an NBA Championship.
- At one point in 2021-22, Mississippi State had 5 players on NBA rosters in Aric Holman (Miami Heat), Reggie Perry (Indiana Pacers Portland Trail Blazers), Craig Sword (Washington Wizards), Quinndary Weatherspoon (Golden State Warriors) and Robert Woodard II (Sacramento Kings).
- This season, Mississippi State has 6 players on NBA G League rosters which include Garrison Brooks (Westchester Knicks New York), Iverson Molinar (Wisconsin Herd Milwaukee), Perry (Raptors 905 Toronto), D.J. Stewart Jr. (Sioux Falls Skyforce Miami), Sword (Capital City Go Gos Washington) and Woodard II (Oklahoma City Blue Oklahoma City).
- In total, State has 14 players in professional basketball which also include these 1,000-point scorers: Dee Bost (Turkey), Tyson Carter (Spain), Travis Daniels (Germany), Aric Holman (Italy), Charles Rhodes (Saudia Arabia), Fred Thomas (France), Gavin Ware (France) and Quinndary Weatherspoon (China).

DATE • OPPONENT	1ST	2ND • OT	SCORE • MARGIN	FGM-FGA	FG PCT	3PT	FT	REB • MARGIN	ASST	TO	BLK	STL	FOUL!
11/07 • Texas A&M-Corpus Chris		38-14	63-44 • +19	25-59 • 18-56	42.4 • 32.1	6-25 • 6-20	7-13 • 2 - 2	42-33 • +9	16 • 9	16 • 21	7•3	13 • 8	7 • 1
11/11 • vs. Akron	35-27	38-27	73-54 • +19	29-55 • 16-49	52.7 • 32.7	7-14 • 6-27	8-13 • 16-24	43-25 • +18	17 • 13	14•9	0 • 1	9 • 8	21 • 1:
11/13 • Arkansas-Pine Bluff	41 -19	39-28	80-47 • +33	29-62 • 18-61	46.8 • 29.5	7-26 • 6-29	15-19 • 5-7	46-34 • +12	18 • 9	12 • 18	6•2	14 • 6	9 • 19
11/17 • South Dakota	38- 15	41-27	79- 42 · +37	34-72 • 16-54	47.2 • 29.6	7-25 • 5-25	4-9 • 5-6	47 -32 • +15	18 • 11	6 • 17	6•3	14 · 3	13 • 13
11/21 • vs. Marquette	23-17	35-38	58-55 • +3	20-55 • 21-51	36.4 • 41.2	7-16 • 8-28	11-21 • 5-8	42-30 • +12	13 • 9	16 • 16	1•2	11 • 7	10 • 19
11/23 • vs. Utah	25-21	27-28	52-49 • +3	17-67 • 17-52	25.4 • 32.7	9-38 • 4 -19	9-16 • 11-18	49-45 • -4	10 • 9	6 • 14	6•3	8 • 0	18 • 10
11/28 • Omaha	34-24	40-30	74-54 • +20	28-65 • 22-54	43.1 • 40.7	7-23 • 6-18	11-15 • 4-7	39-33 • +6	15 • 11	9 • 18	8 • 4	12 • 5	12 • 17
12/03 • Mississippi Valley State	38-22	44 -30	82 -52 • +30	31-65 • 19-49	47.7 • 38.8	6-19 • 8- 15	14-21 • 6-9	43- 24 · +19	19 • 12	8 • 14	2 • 1	12 • 5	11 • 1
12/11 • at Minnesota	32-24	37-27	69-51 • +18	25-53 • 15-52	47.2 • 28.8	6-14 • 7-22	13-17 • 14-17	36-35 • +1	16 • 12	12 • 15	6•7	8 • 3	17 • 10
12/14 • vs. Jackson State	31-26	38-33	69-59 • +10	23-49 • 23-50	46.9 • 46.0	8-26 • 7-18	15-20 • 6-11	31-24 • -7	17 • 13	16 • 20	5 •0	12 • 9	12 • 1
12/17 • Nicholls	27-30	41-36	68-66 • +2	19-49 • 27-64	38.8 • 42.2	2-14 • 6-25	28 -35 • 6-9	41-31 • +10	16 • 12	18 • 15	6•1	7•7	16 • 2 9
12/20 • vs. Drake	31-23	21-35	58-52 • -6	20-52 • 21-58	38.5 • 36.2	7-19 • 10-32	5-9 • 6-6	36-36 • EVEN	12 • 12	17 • 13	0 • 2	2 • 6	15 • 9
12/28 • No. 8 Alabama [SEC]	30-34	37-44	78-67 • -11	20-55 • 26-57	36.4 • 45.6	9 -24 • 12-32	18- 36 • 14-18	41-38 • -3	14 • 17	15 • 19	3 • 4	9•6	17 • 2
01/03 • at No. 8 Tennessee [SEC]	22-46	31-41	87-53 • -34	21-53 • 36-52	39.6 • 69.2	4-18 • 12-21	7-17 • 3-3	34-19 • -15	12 • 28	12 • 15	1•5	7 • 8	10 • 18
01/07 • Ole Miss [SEC]	26-23	38-31	64-54 • +10	23-58 • 19-53	39.7 • 35.8	5-15 • 4 -17	13-26 • 12-17	42-34 • +8	15•9	9 • 15	1•4	12 • 5	14 • 2
01/11 • at Georgia [SEC]	19-20	31-38	58-50 • -8	18-61 • 14 -47	29.5 • 29.8	7-27 • 5-23	7-22 • 25-31	47-39 • -8	11 • 7	9 • 18	2 • 2	12 • 4	24 • 20
01/14 • at No. 21 Auburn [SEC]	22-30	41-39	69-63 • -6	21-56 • 24-55	37.5 • 43.6	0-18 • 11-25	21-28 • 10-13	38-32 • +6	7 • 11	16 • 20	4•1	9 • 10	14 • 22
01/17 • No. 9 Tennessee [SEC]	23-23	36-47	70-59 • -11	19-57 • 23-51	33.3 • 45.1	7-26 • 10-24	14-22 • 14-15	39-31 • -8	9 • 10	10 • 17	3•9	10 • 4	17 • 18
01/21 • Florida [SEC]	24-33	35-28	61-59 • -2	24-61 • 23-55	39.3 • 41.8	4-17 • 10-24	7-11 • 5-10	39-35 • +4	10 • 16	10 • 8	1•4	4 • 4	11 • 13
01/25 • at No. 2 Alabama [SEC]	36-29	27-37	66-63 • -3	26-56 • 21-57	46.4 • 36.8	3-15 • 5-28	8-12 • 19-22	36-33 • -3	13 • 11	15 • 12	6 • 3	8 • 5	23 • 1.
01/28 • No. 11 TCU • Texas Christia	n 31-25	35-41 • 15-8	81-74 • +7	29-58 • 27-68	50.0 • 39.7	7-24 • 6-27	16-23 • 14-20	42-33 • +9	23 · 13	14 • 10	7•2	6•7	15 • 20
01/31 • at South Carolina [SEC]	32-26	34-25	66-51 • +15	27-51 • 18-53	52.9 • 34.0	3-12 • 8-24	9-12 • 7-14	33-27 •+6	18 • 8	16 • 18	4•1	11 • 8	14 • 1:
02/04 • Missouri [SEC]	33-27	30-25	63-52 • +11	21-50 • 16-50	42.0 • 32.0	3-20 • 6-21	18-25 • 14-21	36-35 • +1	15 • 10	13 • 15	2•1	9 • 4	17 • 10
02/08 • LSU [SEC]	25-22	39-31	64-53 • +11	26-50 • 20-47	52.0 • 42.6	6-16 • 7-21	6-13 • 6-9	30-24 • +6	15 • 13	11 • 15	1 • 4	9•9	10 • 1
02/11 • at Arkansas [SEC]	34-25	36-39	70-64 • +6	27-57 • 21- 48	47.4 • 43.8	6-10 • 4 -18	10-16 • 18-26	33-31 • +2	15 • 12	12 • 13	2•7	5 • 8	21 • 10
02/15 • Kentucky [SEC]													
02/18 • at Ole Miss [SEC]													
02/21 • at Missouri [SEC]													
02/25 • Texas A&M [SEC]													
02/28 • South Carolina [SEC]													
03/04 • at Vanderbilt [SEC]													
03/08-03/12 • SEC Tournament													

BREAKDOWN • LINEUP COMBOS • MARGIN OF VICTORY • FG PERCENTAGE • LEADING/TRAILING/TIED AT HALFTIME

LINEUP COMBINATIONS

GAMES	KECUKD	STAKTING FIVE • G-G-F-F-F • G-F-F-F-F	GAMES	KECUKD	STAKTING FIVE • G-G-F-F-F
1 • 5-6 • 9-13 • 15-19	7-6	Davis • Reed Jr. • Jeffries • Matthews • Smith	2-4	3-0	Horton Jr. • Reed Jr. • Jeffries • Matthews • Smith
7	1-0	Reed Jr. • Jeffries • Matthews • McNair Jr. • Smith	8	1-0	Reed Jr. • Jeffries • Matthews • Stevenson • Smith
14	0-1	Davis • Reed Jr. • Jeffries • Stevenson • Smith	20-25	5-1	Davis • Moore • Jeffries • Matthews • Smith

WINS • 17

+2 (NICH) • +3 (2x • vs. MARQ • vs. UTAH) • +6 (at ARK) • +7 (#11 TCU) • +10 (vs. JSU • 0M) • +11 (2x • MIZZOU • LSU) • +15 (at SC) • +18 (at MINN) • +19 (2x • TAMU-CC • vs. AKR) • +20 (0MAHA) • +30 (MVST) • +33 (UAPB) • +37 (SD) •

LOSSES • 8

-2 (UF) • -3 (at #2 BAMA) • -6 (2x • vs. DRAKE • at #21 AU) • -8 (at UGA) • -11 (2x • #8 BAMA • #9 TENN) • -34 (at #8 TENN) •

MISSISSIPPI STATE FROM THE FIELD

30% - FG: vs. UTAH (25.4) • at UGA (29.5) •

30-39% FG: vs. MARQ (36.4) • NICH (38.8) • vs. DRAKE (38.5) • #8 BAMA (36.4) • at #8 TENN (39.6) • 0M (39.7) • at #21 AU (37.5) • #9 TENN (33.3) • UF (39.3) •

40-49% FG: TAMU-CC (42.4) • UAPB (46.8) • SD (47.2) • OMAHA (43.1) • MVST (47.7) • at MINN (47.2) • vs. JSU (46.9) • MIZZOU (42.0) • at ARK (47.4) •

50-59% FG: vs. AKRON (52.7) • #11 TCU (50.0) • SC (52.9) • LSU (52.0) •

60% + FG:

OPPONENTS FROM THE FIELD

30% - FG: UAPB (29.5) • SD (29.6) • at MINN (28.8) • at UGA (29.8) •

30-39% FG: TAMU-CC (32.1) • vs. AKRON (32.7) • vs. UTAH (32.6) • MVST (38.8) • vs. DRAKE (36.2) • 0M (35.8) • #11 TCU (39.7) • at SC (34.0) • MIZZOU (32.0) •

40-49% FG: vs. MARQ (41.2) • OMAHA (40.7) • vs. JSU (46.0) • NICH (42.2) • #8 BAMA (45.6) • at #21 AU (43.6) • #9 TENN (45.1) • UF (41.8) • LSU (42.6) • at ARK (43.8) •

50-59% FG:

60% + FG: at #8 TENN (69.2) •

LEADING AT THE BREAK • 17 • 15-2

+7 (35-27 • vs. AKRON • W) • +22 (41-19 • UAPB • W) • +23 (38-15 • SD • W) • +6 (23-17 • vs. MARQ • W) • +4 (25-21 • vs. UTAH • W) • +10 (34-24 • 0MAHA • W) • +16 (38-22 • MVST • W) • +8 (32-24 • at MINN • W) • +5 (31-26 • vs. JSU • W) • +8 (31-23 • vs. DRAKE • L) • +3 (26-23 • 0M • W) • +7 (36-29 • at #2 BAMA • L) • +6 (31-25 • #11 TCU • W) • +6 (32-26 • at SC • W) • +6 (33-27 • MIZZOU • W) • +3 (25-22 • LSU • W) • +9 (34-25 • at ARK • W) •

TRAILING AT THE BREAK • 7 • 2-5

-5 (30-25 • TAMU-CC • W) • -3 (NICH • 30-27 • W) • -4 (34-30 • #8 BAMA • L) • -24 (46-22 • at #8 TENN • L) • -1 (20-19 • at UGA • L) • -8 (30-22 • at #21 AU • L) • -9 (33-24 • UF • L) •

TIED AT THE BREAK • 1 • 0-1

0 (23-23 • #9 TENN • L) •

PPONENT	POINTS IN THE PAINT	POINTS OFF TURNOVERS	SECOND CHANCE POINTS	FAST BREAK POINTS	BENCH POINTS
1/07 • Texas A&M-Corpus Christi	34-22	18-8	10-9	12-14	22-16
1/11 • vs. Akron	40-20	13-6	10-8	5-7	19-10
1/13 • Arkansas-Pine Bluff	38-22	20-9	13-11	13-7	47-6
1/17 • South Dakota	46-18	30-2	22-10	17-7	35-22
1/21 • vs. Marquette	22-24	15-18	12- 0	7-7	15-10
1/23 • vs. Utah	14-22	10-5	16-13	2-8	0-15
1/28 • Omaha	40-30	18-2	17-10	17-7	31-22
2/03 • Mississippi Valley State	50 -18	23-7	26 -9	10-11	30-12
2/11 • at Minnesota	34-14	12-14	6-12	10- 1	24-11
2/14 • vs. Jackson State	26-26	21-11	7-12	24 -6	19-11
2/17 • Nicholls	24-34	13-10	10-15	13-11	19-19
2/20 • vs. Drake	20- 12	14-13	9-3	0-10	14-17
2/28 • No. 8 Alabama [SEC]	18-26	17-11	11-6	11-14	32-16
11/03 • at No. 8 Tennessee [SEC]	20-42	13-20	3-9	8-6	21-36
1/07 • Ole Miss [SEC]	34-24	10-9	15-12	11-16	28-12
11/11 • at Georgia [SEC]	18-18	15-12	12-6	2-4	19-21
1/14 • at No. 21 Auburn [SEC]	40-24	17-14	17-9	3-11	11-12
11/17 • No. 9 Tennessee [SEC]	24-22	20-13	11-11	7-4	20- 6
1/21 • Florida [SEC]	36-20	9-8	11-9	4-10	27-21
11/25 • at No. 2 Alabama [SEC]	40-26	9-22	9-5	0-7	14-32
11/28 • No. 11 TCU • Texas Christian	40-30	6-13	17-12	7-13	11-30
1/31 • at South Carolina [SEC]	42-16	21-11	12-19	19-2	12-9
2/04 • Missouri [SEC]	32-16	12-9	6-3	3-11	10-23
)2/08 • LSU [SEC]	34-26	20-10	6-3	6-9	15-17
2/11 • at Arkansas [SEC]	36-28	16-9	11-8	14-18	16-9
2/15 • Kentucky [SEC]					
2/18 • at Ole Miss [SEC]					
2/21 • at Missouri [SEC]					
2/25 • Texas A&M [SEC]					
2/28 • South Carolina [SEC]					
3/04 • at Vanderbilt [SEC]					
3/08-03/12 • SEC Tournament					
OTALS	802-580	392-266	299-224	225-221	511-415

SCORING BREAKDOW	N • PERCENTAGE IN	PARENTHESES			
OPPONENT	GUARDS	FORWARDS	STARTERS	BENCH	
11/07 • Texas A&M-Corpus Christi	27 • 42.9	36 • 57.1	41 • 65.1	22 • 34.9	
11/11 • vs. Akron	23 • 31.5	50 • 68.5	54 • 74.0	19 • 26.0	
11/13 • Arkansas-Pine Bluff	31 • 38.8	49 • 61.3	33 • 41.3	47 • 58.8	
11/17 • South Dakota	19 • 24.1	60 • 75.9	44 • 55.7	35 • 44.3	
11/21 • vs. Marquette	35 • 60.3	23 • 39.7	43 • 74.1	15 • 25.9	
11/23 • vs. Utah	21 • 40.4	31 • 59.6	52 · 100.0	0 • 0.0	
11/28 • Omaha	19 • 25.7	55 • 74.3	43 • 58.1	31 • 41.9	
12/03 • Mississippi Valley State	19 • 23.2	63 • 76.8	52 • 63.4	30 • 36.6	
12/11 • at Minnesota	24 • 34.8	45 • 65.2	45 • 65.2	24 • 34.8	
12/14 • vs. Jackson State	29 • 42.0	40 • 58.0	50 • 72.5	19 • 27.5	
12/17 • Nicholls	22 • 32.4	46 • 67.6	49 • 72.1	19 • 27.9	
12/20 • vs. Drake	20 • 38.5	32 • 61.5	38 • 73.1	14 • 26.9	
12/28 • No. 8 Alabama [SEC]	21 • 31.3	46 • 68.7	35 • 52.2	32 • 47.8	
01/03 • at No. 8 Tennessee [SEC]	9 • 17.0	44 • 83.0	32 • 60.4	21 • 39.6	
01/07 • Ole Miss [SEC]	20 • 31.3	44 • 68.8	36 • 56.3	28 • 43.8	
01/11 • at Georgia [SEC]	23 • 46.0	27 • 54.0	31 • 62.0	19 • 38.0	
01/14 • at No. 21 Auburn [SEC]	20 • 31.7	43 • 68.3	52 • 82.5	11 • 17.5	
01/17 • No. 9 Tennessee [SEC]	36 • 61.0	23 • 39.0	39 • 66.1	20 • 33.9	
01/21 • Florida [SEC]	24 • 40.7	35 • 59.3	32 • 54.2	27 • 45.8	
01/25 • at No. 2 Alabama [SEC]	21 • 33.3	42 • 66.7	49 • 77.8	14 • 22.2	
01/28 • No. 11 TCU • Texas Christian	27 • 33.3	54 • 66.7	70 • 86.4	11 • 13.6	
01/31 • at South Carolina [SEC]	24 • 36.4	42 • 63.6	54 • 81.8	12 • 18.2	
02/04 • Missouri [SEC]	8 • 12.7	55 · 87.3	53 • 84.1	10 • 15.9	
02/08 • LSU [SEC]	21 • 32.8	43 • 67.2	49 • 76.6	15 • 23.4	
02/11 • at Arkansas [SEC]	37 • 52.9	33 • 47.1	54 • 77.4	16 • 22.9	
02/15 • Kentucky [SEC]					
02/18 • at Ole Miss [SEC]					
02/21 • at Missouri [SEC]					
02/25 • Texas A&M [SEC]					
02/28 • South Carolina [SEC]					
03/04 • at Vanderbilt [SEC]					
03/08-03/12 • SEC Tournament					
TOTALS	580 • 35.3	1061 • 64.7	1130 • 68.9	511 • 31.1	

MISSISSIPPI STATE • RECORD WHEN • MISCELLANEOUS STATISTICS

MISSISSIPPI STATE RECORD BREA			
At Home	OVR 10-3	SEC 3-3	77-1
On Road	3-4	3-3 2-4	54-2
At Neutral Sites	3- 4 4-1	0-0	29-1
Day Games	5-1	1-0	42-1
,		1-0 4-7	118-3
Night Games (At/After 5 p.m. local tim Overtime Games	1-0	0-0	5-51
Games Decided by 10 Pts or Less	7-5	2-4	62-3
Games Decided by 5 Pts or Less	3-2	0-4	36-2
Games Following a Loss	2-6	1-5	36-1
Games Following a Win	14-2	4-1	121-3
In November	7-0	0-0	31
In December	4-2	0-1	32-1
In January	3-6	2-6	36-1
In February	3-0	3-0	40-1
In March	0-0	0-0	21-
SCORING	OVR	SEC	
Leads at Halftime	15-2	5-1	136-1
Trails at Halftime	2-5	0-5	22-3
Tied at Halftime Scores Less Than 60	0-1	0-1 0-4	10.7
	2-5		10-2
Scores 60-69	8-3	4-3	46-1
Scores 70-79	4-0	1-0	60-1
Scores 80-89	3-0	0-0	29
Scores 90+	0-0	0-0	15
Opponent Scores Less Than 60	14-2	4-1	75
Opponent Scores 60-69	2-3	1-3	55-2
Opponent Scores 70-79	1-2	0-2	27-1
Opponent Scores 80-89	0-1	0-1	2-
Opponent Scores 90+	0-0	0-0	1-
REBOUNDING	OVR	SEC	
Out-Rebounds Opponent	15-2	5-2	137-2
Opponent Out-Rebounds	2-5	0-5	21-2
11		0-0	
Equal Rebounds Has 40+	0-1		2.
наs 40+ Has Fewer Than 40	10-0 7-8	1-0 4-7	66- 94-4
nus rewei mun 40	7 0	- 7 /	71
FIELD GOALS	OVR	SEC	(
Has Higher FG%	14-2	5-1	124
Has Lower FG%	3-6	0-6	32-4
Equal Field Goal Percentage	0-0	0-0	4-
Shoots 40% or Higher	13-1	4-1	136-1
Shoots 40% or Lower	4-7	1-6	24-3
Opponent Shoots 40% or Higher	7-5	2-5	74-4
Opponent Shoots 40% or Lower	10-3	3-2	86-1
Shoots 50% or Higher	4-0	2-0	50-
Opponent Shoots Shoots 50% or High		0-1	8-1
FREE THROWS	OVR	SEC	(
Attempts More FTs	12-6	3-5	95-2
Attempts Fewer FTs	4-2	2-2	57-2
Equal Free Throw Attempts	1-0	0-0	8-
Makes More FTs	11-4	3-4	91-1
M.I F FT.	5-3	1-2	63-2
Makes Fewer FTs	1-1	1-1	6
Equal Free Throw Makes	4-2	1-2	65-1
	4-2		25
Equal Free Throw Makes	4-2 1-1	0-1	
Equal Free Throw Makes Makes 15 or more FTs Makes 20 or more FTs	1-1		6
Equal Free Throw Makes Makes 15 or more FTs Makes 20 or more FTs Makes 25 or more FTs O - 2022-23 OVERALL SEC - 20		0-1	6
Equal Free Throw Makes Makes 15 or more FTs Makes 20 or more FTs Makes 25 or more FTs O - 2022-23 OVERALL CJ - CHRIS JANS AS HEAD COACH ALL GAMES	1-1 1-0 222-23 SEC	0-0	
Equal Free Throw Makes Makes 15 or more FTs Makes 20 or more FTs Makes 25 or more FTs O - 2022-23 OVERALL CJ - CHRIS JANS AS HEAD COACH ALL GAMES SCORE BY PERIOD 1 2	1-1 1-0 222-23 SEC		тот
Equal Free Throw Makes Makes 15 or more FTs Makes 20 or more FTs Makes 25 or more FTs O - 2022-23 OVERALL CJ - CHRIS JANS AS HEAD COACH ALL GAMES SCORE BY PERIOD 1 2 Mississippi State 737 889	1-1 1-0 222-23 SEC OT 15	0-0	TOT /
Equal Free Throw Makes Makes 15 or more FTs Makes 20 or more FTs Makes 25 or more FTs O - 2022-23 OVERALL CJ - CHRIS JANS AS HEAD COACH ALL GAMES SCORE BY PERIOD 1 2	1-1 1-0 222-23 SEC	0-0	TOT /
Equal Free Throw Makes Makes 15 or more FTs Makes 20 or more FTs Makes 25 or more FTs O - 2022-23 OVERALL CJ - CHRIS JANS AS HEAD COACH ALL GAMES SCORE BY PERIOD 1 Mississippi State 737 889 Opponents 641 819	1-1 1-0 222-23 SEC OT 15	0-0	TOT 2
Equal Free Throw Makes Makes 15 or more FTs Makes 20 or more FTs Makes 25 or more FTs O - 2022-23 OVERALL CJ - CHRIS JANS AS HEAD COACH ALL GAMES SCORE BY PERIOD 1 2 Mississippi State 737 889	1-1 1-0 222-23 SEC OT 15	0-0	TOT/ 16
Equal Free Throw Makes Makes 15 or more FTs Makes 20 or more FTs Makes 25 or more FTs O - 2022-23 OVERALL CJ - CHRIS JANS AS HEAD COACH ALL GAMES SCORE BY PERIOD 1 2 Mississippi State 737 889 Opponents 641 819 SEC GAMES	1-1 1-0 222-23 SEC OT 15 8	0-0 0T2	101/ 16 14 101/ 701/

MISSISSIPPI STATE I	PERFORMANC	E LIST	
10+ POINTS	22-23	MSU	CAREER
Tyler Stevenson	5 • 4-1	5 • 4-1	72 • 26-46
D.J. Jeffries	13 • 10-3	29 • 21-8	55 • 42-13
Tolu Smith	20 • 16-4	56 • 34-22	56 • 34-22
Eric Reed Jr.	3 • 3-0	3 • 3-0	39 • 17-22
Shakeel Moore	9 • 6-3	21 • 15-6	26 • 19-7
Dashawn Davis	7 • 5-2	7 • 5-2	22 • 7-15
Will McNair Jr.	3 • 1-2	3 • 1-2	14 • 10-4
Cameron Matthews	5 • 5-0	8 • 7-1	8 • 7-1
KeShawn Murphy	2 • 1-1	2 • 1-1	2 • 1-1
10+ REBOUNDS	22-23	MSU	CAREEF
Tolu Smith	8 • 5-3	13 • 8-5	23 • 14-9
Tyler Stevenson	0.33	13 - 0 3	20 • 6-14
D.J. Jeffries	1 • 0-1	2 • 1-1	5 • 3 - 2
Cameron Matthews	3 • 1-2	5 • 2-3	5 • 2-3
Will McNair Jr.	3 • 1-2	J • Z-3	2 • 2-0
Shakeel Moore			1 • 0-1
DAUDI E DAUDI ES			CAR
DOUBLE-DOUBLES	22-23	MSU	CAREE
Tolu Smith	7 • 4-3	20 • 12-8	20 • 12-8
Tyler Stevenson			18 • 5-13
D.J. Jeffries	1 • 0-1	2 • 1-1	3 • 2-1
Will McNair Jr.			2 • 2-0
Dashawn Davis			1 • 0-1
Cameron Matthews	1 • 1-0	1 • 1-0	1 • 1-(
20+ SCORING	22-23	MSU	CAREER
Tyler Stevenson			16 • 7-9
Tolu Smith	6 • 5-1	15 • 9-6	15 • 9-6
Eric Reed Jr.			14 • 10-4
Dashawn Davis			2 • 0-2
D.J. Jeffries			2 • 2-(
Shakeel Moore	2 • 1-1	2 • 1-1	2 • 1-1
30+ SCORING	22-23	MSU	CAREEF
Eric Reed Jr.		50	2 • 1-1
Dashawn Davis			1 • 0-1
10+ ASSISTS	22-22	MSU	CAREEF
Dashawn Davis	22-23	MOU	1 • 0-1
5+ ASSISTS	22-23	MSU	CAREE
Dashawn Davis	7 • 5-2	7 • 5-2	26 • 7-19
D.J. Jeffries	1 • 1-0	5 • 5-0	8 • 8-0
Shakeel Moore	3 • 3-0	6 • 6-0	7 • 7-0
Eric Reed Jr.			4 • 3-1
Cameron Matthews	2 • 2-0	3 • 3-0	3 • 3-(
Tolu Smith	1 • 1-0	2 • 2-0	2 • 2-0
Will McNair Jr.			1 • 1-(
5+ BLOCKS	22-23	MSU	CAREEF
D.J. Jeffries			1 • 1-(
Cameron Matthews	1 • 1-0	1 • 1-0	1 • 1-(
5+ STEALS	22-22	MSU	CAREEF
Cameron Matthews	22-23		2 • 2-(
	2 • 2-0	2 • 2 - 0	
Shakeel Moore	1 • 1-0	2 • 2-0	2 • 2-0
Tolu Smith		1 • 1-0	1 • 1 - (
MISSISSIPPI STATE I			
1. Davis • Reed Jr. • Jeff			13 • 7-6
2. Davis • Moore • Jeffri			6 • 5-1
3. Horton Jr. • Reed Jr. •			3 • 3-0
A Road Ir - Inffrior - M	atthous - McN-	air Ir . Smith	1.1.0

LEADING SCORER	22-23	MSU
Tolu Smith	13 • 10-3	28 • 16-12
Shakeel Moore	4 • 1-3	7 • 2-5
D.J. Jeffries	4 • 3-1	5 • 4-1
Dashawn Davis	2 • 2-0	2 • 2-0
Eric Reed Jr.	2 • 1-1	2 • 1-1
Cameron Matthews		1 • 0-1
Will McNair Jr.	1 • 1-0	1 • 1-0
KeShawn Murphy	1 • 0-1	1 • 0-1
Tyler Stevenson	1 • 0-1	1 • 0-1

• Jeffries and Smith each scored 10 PTS versus Arkansas - Pine Bluff (11/13); Jeffries and Murphy each scored 11 PTS versus No. 8 Alabama (12/28); Smith and Moore each scored 12 PTS versus Florida (01/21).

LEADING REBOUNDS	MSU	
Tolu Smith	19 • 14-5	48 • 28-20
D.J. Jeffries	9 • 5-4	13 • 7-6
Cameron Matthews	2 • 0-2	10 • 4-6
Shakeel Moore		3 • 1-2
Will McNair Jr.	3 • 2-1	3 • 2-1
Tyler Stevenson	1 • 0-1	1 • 0-1

• Smith and McNair Jr. each had 6 REB versus Mississippi Valley State (12/03); Smith and Jeffries each had 5 REB versus Jackson State (12/14); Jeffries, McNair Jr., Smith and Stevenson each had 2 REB at No. 8 Tennessee (01/03); Jeffries and McNair Jr. each had 8 REB versus Ole Miss (01/08); Smith and Matthews each had 11 REB versus Florida (01/21); Smith and Jeffries each had 7 REB at No. 2 Alabama (01/25) and versus LSU (02.08).

LARGEST LEADS • DEFICITS • RUNS

LAKGESI LEADS • DEFICITS			
	MSU	OPP	
	LEAD	LEAD N	ISU RUN
11/07 • Texas A&M CC	19 • 63-44	12 • 20-8	8-0
11/11 • vs. Akron	20 • 73-53	1 • 39-38	9-0
11/13 • Arkansas-Pine Bluff	33 • 80-47	2 • 2x • 5-3	13-0
11/17 • South Dakota	37 • 79-42	2 • 2-0	15-0
11/21 • vs. Marquette	10 • 2x • 23-13	4 • 42-38	7-0
11/23 • vs. Utah	8 • 22-14	5 • 40-35	8-0
11/28 • Omaha	27 • 62-35	4 • 15-11	17-0
12/03 • Mississippi Valley State	30 • 82-52	3 • 3-0	8-0
12/11 • at Minnesota	18 • 69-51	4 • 2x • 8-4	16-0
12/14 • vs. Jackson State	11 • 2x • 69-58	10 • 16-6	13-0
12/17 • Nicholls	12 • 50-38	8 • 20-12	8-0
12/20 • vs. Drake	10 • 35-25	9 • 15-6	12-0
12/28 • [8] Alabama	2 • 2x • 10-8	17 • 70-53	8-0
01/03 • at [8] Tennessee	:	36 • 3x • 79-4	3 8-0
01/07 • Ole Miss	13 • 59-46	7 • 38-31	9-0
01/11 • at Georgia	4 • 5x • 34-30	8 • 58-50	8-0
01/14 • at [21] Auburn	2 • 2-0	13 • 45-32	6-0 • 2x
01/17 • [9] Tennessee	9 • 19-10	12 • 68-56	7-0
01/21 • Florida	3 • 3-0	16 • 33-17	9-0
01/25 • at [2] Alabama	11 • 20-9	8 • 65-57	8-0
01/28 • [11] TCU • Texas Christia	n 12 • 23-11	4 • 2x • 60-56	8-0
01/31 • at South Carolina	20 • 66-46	4 • 2x • 13-9	6-0 • 3x
02/04 • Missouri	15 • 2x • 61-46		8-0
02/08 • LSU	15 • 2x • 57-42	6 • 2x • 22-16	12-0
02/11 • at Arkansas	16 • 2x • 47-31	5 • 5-0	9-0
02/15 • Kentucky			
02/18 • at Ole Miss			
02/21 • at Missouri			
02/25 • Texas A&M			
02/28 • South Carolina			
03/04 • at Vanderbilt			
SEC TOURNAMENT			
TBD			

1 • 1-0

1 • 1-0

1 • 0-1

4. Reed Jr. • Jeffries • Matthews • McNair Jr. • Smith

6. Davis • Reed Jr. • Jeffries • Stevenson • Smith

5. Reed Jr. • Jeffries • Matthews • Stevenson • Smith

MISSISSIPPI STATE • TOP 25 BREAKDOWN

ASSOCIATED PRESS TOP 25 • WEEK 15 • 02/13/2023

,,,,,,,,,,,,,,,,,,,,,,,,,,,,,,,,,,,,,,,		**************************************	,	
RANK	TEAM	RECORD	PTS	PR
1	Alabama (38)	22-3	1523	3
2	Houston (22)	23-2	1503	2
3	Purdue (2)	23-3	1408	1
4	UCLA	21-4	1302	7
5	Kansas	20-5	1283	9
6	Texas	20-5	1214	5
7	Virginia	19-4	1212	8
8	Arizona	22-4	1139	4
9	Baylor	19-6	1072	14
10	Tennessee	19-6	896	6
11	Marquette	20-6	815	10
12	Kansas State	19-6	790	12
13	Gonzaga	21-5	761	16
14	Indiana	18-7	717	18
15	Miami • Florida	20-5	693	19
16	Xavier • Ohio	19-6	642	13
17	Saint Mary's	22-5	567	15
18	Creighton	17-8	517	23
19	Iowa State	16-8	396	11
20	UConn • Connecticut	19-7	358	21
21	San Diego State	20-5	271	25
22	TCU • Texas Christia	n 17-8	204	17
23	North Carolina State	20-6	140	22
24	Providence	18-7	136	20
25	FAU • Florida Atlantic	24-2	117	RV

RECEIVING VOTES

Missouri 114, Northwestern 96, Illinois 84, Pittsburgh 82, Nevada 36, Oklahoma State 23, Texas A&M 16, Oral Roberts 9, Iowa 5, Arkansas 4, Rutgers 2, Charleston 1, Maryland 1, Boise State 1.

DROPPED FROM RANKINGS

No. 24 Rutgers

THE VOTERS

NR • Percy Allen • Seattle Times

NR • Bob Ballou • KEYE-TV • Austin

NR • Mark Berman • The Roanoke Times

NR • Bret Bloomquest • El Paso Times

NR • Dave Borges • New Haven Register

NR • Jeff Borzello • ESPN

NR • Rick Bozich • WDRB-TV • Louisville

NR • Kevin Brockway • Gainesville Sun

NR • C.L. Brown • Raleigh News & Observer

NR • Jeff Call • Salt Lake City Deseret News

NR • Jerry Carino • Gannett • New Jersey

NR • Matt Charboneu • The Detroit News

NR • David Cloninger • The State Columbia

NR • Adam Cole • Opelika-Auburn News NR • Clayton Collier • WATN-TV • Memphis

NR • Sam Connon • Sports Illustrated • All Bruins

NR • Jordan Crammer • WNCN-TV • Raleigh

NR • Matt Daniels • The Champaign News-Gazette

NR • Seth Davis • CBS • Sports Illustrated

NR • Jerry DiPaola • Pittsburgh Tribune Review

NR • Donna Ditota • Syracuse Post-Standard

NR • Marcus Fuller • St. Paul Pioneer Press

NR • Michelle Gardner • Arizona Republic

NR • Aria Gerson • The Nashville Tennessean

NR • Todd Golden • CNHI Sports • Terre Haute

NR • Geoff Grammer • Albuquerque Jounal

NR • Steve Greenberg • Chicago Sun Times

NR • Brenna Greene • KDIN-TV • Portland

NR • Steve Hewitt • Boston Herald

NR • Kelly Hines • Tulsa World

NR • Brian Holland • WVLA-TV • Baton Rouge

NR • Bob Holt • Arkansas Democrat-Gazette

NR • David Jablonski • Dayton Daily News

NR • Justin Jackson • Morgantown Dominion Post

NR • David Jones • Penn Live

THE VOTERS

NR • Andrew Kahn • Ann Arbor News

NR • Zach Klein • WSB-TV • Atlanta

NR • Stefan Krajisnik • Jackson Clarion Ledger

NR • Chad Leistikow • Des Moines Register

NR • Greg Madia • Charlottesville Daily Progress

NR • Dave Matter • St. Louis Post-Dispatch

NR • Kevin McNamara • WPRO-TV • Providence NR • Stephen Means • Cleveland.com

NR • Sheldon Mickles • Baton Rouge Advocate

NR • Chris Murray • Reno Gazette Journal

NR • Mia O'Brien • Jacksonville First Coast News

NR • Bruce Pascoe • Arizona Daily Star

NR • Dave Preston • WTOP-FM • Washington DC NR • Mike Rodak • Birmingham AL.com

NR • Pat Rooney • Boulder Daily Camera

NR • Jon Rothstein • CBS • College Hoops Today • FanDuel

NR • Dylan Sinn • Fort Wayne Journal Gazette

NR • Kevin Sjuts • KOLN-TV • Lincoln

NR • Matt Tait • Lawrence Journal World NR • David Thompson • Asheville Observer

NR • Jay Tust • KTVB-TV • Boise

NR • Dick Vitale • ESPN-ABC

NR • Jeff Welsch • Lee Enterprises • Montana

NR • John Werner • Waco Tribune-Herald

NR • Jon Wilner • San Jose Mercury News

NR • Mark Zeigler • San Diego Union-Tribune

TRACKING	THE BULLDO	OGS • ASSOCIATED PRES	S TOP 25 POLL

WEEK	DAIL	KANK	PUINIS
PRE	10/17	-	0
2	11/14	-	0
3	11/21	RV	1
4	11/28	RV	12
5	12/05	No. 23	187
6	12/12	No. 17	501
7	12/19	No. 15	623
8	12/26	No. 21	215
9	01/02	RV	62
10	01/09	RV	13
11	01/16	-	0
12	01/23	-	0
13	01/30	-	0
14	02/06	-	0
15	02/13	-	0
16	02/20		
17	02/21		
18	03/06		
FINΔI	03/13		

TRACKING THE BULLDOGS • USA TODAY COACHES TOP 25 POLL WEEK DATE RANK

PRE	10/28	-	0
2	11/14	-	0
3	11/21	-	0
4	11/28	RV	11
5	12/05	RV	42
6	12/12	No. 20	155
7	12/19	No. 15	281
8	12/26	No. 20	169
9	01/02	RV	47
10	01/09	RV	4
11	01/16	-	0
12	01/23	-	0
13	01/30	-	0
14	02/06	-	0
15	02/13	-	0
16	02/20		
17	02/27		
18	03/06		
19	03/13		
FINAL	04/04		

USA TODAY/COACHES TOP 25 • WEEK 15 • 02/13/2023

05/11/0	Ditti Contenies for Es		02/ 13/2023	
RANK	TEAM	RECORD	PTS	PF
1	Alabama (15)	22-3	782	3
2	Houston (15)	23-2	775	2
3	Purdue (1)	23-3	728	1
4	UCLA	21-4	679	7
5	Texas	20-5	642	6
6	Virginia (1)	19-4	634	9
7	Kansas	20-5	624	8
8	Arizona	22-4	554	4
9	Baylor	19-6	549	12
10	Marquette	20-6	455	10
11	Tennessee	19-6	438	5
12	Gonzaga	21-5	368	16
13	Miami • Florida	20-5	360	20
14	Kansas State	19-6	354	11
15	Indiana	18-7	346	18
16	Xavier • Ohio	19-6	328	15
17	Saint Mary's	22-5	305	14
18	Iowa State	16-8	238	13
19	Creighton	17-8	226	R۱
20	San Diego State	20-5	158	23
21	Providence	18-7	151	17
22	North Carolina State	20-6	128	22
23	UConn • Connecticut	19-7	119	21
24	TCU • Texas Christian	17-8	78	19
25	Texas A&M	18-7	65	R۱

RECEIVING VOTES

Northwestern 54, FAU • Florida Atlantic 49, Illinois 41, Pittsburgh 35, Clemson 21, Rutgers 21, Maryland 20, Oklahoma State 15, Missouri 15, Nevada 13, Auburn 13, Duke 12, Iowa 4, Charleston 2, Oral Rob-

DROPPED FROM RANKINGS

No. 24 Clemson • No. 24 Duke

THE VOTERS

Randy Bennett • Saint Mary's

Jim Boeheim • Syracuse

Glenn Braica • St. Francis Brooklyn Kevin Broadus • Morgan State

Scott Drew • Baylor

Matt Driscoll • North Florida

Baker Dunleavy • Quinnipiac

Jim Ferry • Maryland-Baltimore County • UMBC

Greg Gary • Mercer

Michael Huger • Bowling Green

Ron Hunter • Tulane

Ben Jacobson • Northern Iowa • UNI

Rob Jeter • Western Illinois

James Jones • Yale

Greg Kampe • Oakland

Brad Korn • Southeast Missouri State

Grant McCasland • North Texas

Robert McCullum • Florida A&M

Greg McDermott • Creighton

Niko Medved • Colorado State Dan Monson • Long Beach State

Chris Mooney • Richmond

Nate Oats • Alabama

Matt Painter • Purdue

Brett Reed • Lehigh

Keith Richard • Louisiana-Monroe • ULM

Mark Slessinger • New Orleans

Craig Smith • Utah

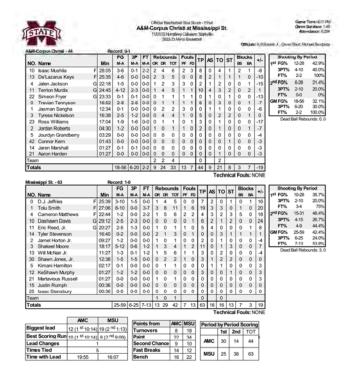
G.G. Smith • High Point

Zach Spiker • Drexel

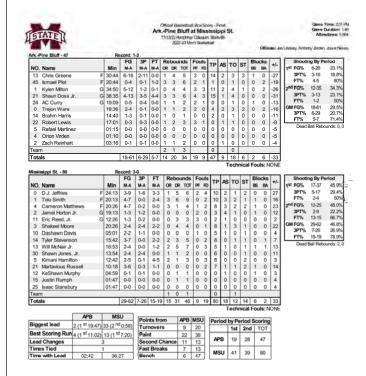
Danny Sprinkle • Montana State

Brett Tanner • Abilene Christian

Game 1 • Mississippi State 63, Texas A&M-Corpus Christi 44 11/07/2022 • Starkville, Mississippi • Humphrey Coliseum



Game 3 • Mississippi State 80, Arkansas-Pine Bluff 47 11/13/2022 • Starkville, Mississippi • Humphrey Coliseum



Game 2 • Mississippi State 73, Akron 54 11/11/2022 • Philadelphia, Pennsylvania • Wells Fargo Center

NK.	ZAA						Mis	SISS 2 Well	sippi s Farg	St. a St. a Cente n's Bas	t Al	kro	n				Of	ficials:	: Tim Stewart. Al	Game Di Atten	ime: 7:50 Pf uration: 2:0 dance: 5,21 Brad Claus
lissi	ssippi St 73		R	cord: 2-	0																
				FG	3P	FT	Re	bou	nds	Foul	s.	TP	AS	то	ST	Blo	cks	+/-	Shooti	ng By P	eriod
NO.	Name		Min	M-A	M-A	M-A	OR	DR	тот	PF F	D	•	2	10	5	BS	BA	+/-	1st FG%	13-22	59.1%
0	D.J. Jeffries	F	26:12	6-11	2-3	1-2	0	2	2	2	2	15	1	0	0	0	0	9	3PT%	3-4	75.0%
1	Tolu Smith	F	26:2	11-13	0-0	4-6	4	4	8	1	5	26	1	3	0	0	0	14	FT%	6-10	60%
4	Cameron Mat	tthews F	15:59	3-3	1-1	0-0	1	3	4	3)	7	1	0	0	0	0	13	2 nd FG%	16-33	48.5%
2	Jamel Horton	Jr. G	18:1	1-4	1-1	0-0	0	4	4	2	ш	3	0	1	1	0	1	-7	3PT%	4-10	40.0%
11	Eric Reed, Jr.	. 0	17:10	1-3	1-2	0-0	0	0	0	3		3	4	0	0	0	0	1	FT%	2-3	66.7%
3	Shakeel Moor	re	23:52	3-7	0-2	0-1	0	6	6	3	2	6	2	3	4	0	0	22	GM FG%	29-55	52.7%
13	Will McNair J	r.	11:42	0-2	0-1	0-0	0	2	2	1 ()	0	1	2	1	0	0	6	3PT%	7-14	50.0%
10	Dashawn Dav	vis	20:3	3-3	2-2	0-0	0	2	2	2)	8	4	2	1	0	0	25	FT%	8-13	61.5%
14	Tyler Stevens	son	22:04	0-3	0-0	2-2	1	5	6	2	2	2	3	2	1	0	0	7	Dead	Ball Reb	ounds: 1, 0
30	Shawn Jones	, Jr.	10:49	1-3	0-1	1-2	3	2	5	1 :	2	3	0	1	1	0	0	7			
5	Kimani Hamil	ton	01:57	0-0	0-0	0-0	0	0	0	1)	0	0	0	0	0	0	-1			
12	KeShawn Mu	rphy	01:57	0-2	0-1	0-0	1	0	1	0)	0	0	0	0	0	0	-1			
21	Martavious R	ussell	01:5	0-1	0-0	0-0	0	0	0	0)	0	0	0	0	0	0	-1			
15	Justin Rumph	1	01:13	0-0	0-0	0-0	0	0	0	0)	0	0	0	0	0	0	1			
ear	n			•			1	2	3		7	0		0							
									-	_	-				_		_				
				29-55	7-14	8-13	11	32	43	21 1	5	73	17 Te	14 echn	9 ical	Fou	1 ls::N	19 ONE			
kroi	1 - 54			cord: 1-	1 3P	FT	Re	ebou	ınds	Fou	s .	73 TP		echn	-	Fou	ls::N	-		ng By P	
kroi	n - 54 . Name		Min	FG M-A	1 3P M-A	FT M-A	Re	bou	inds TOT	Fou PF I	s.	TP	AS	TO	ical ST	Fou Blo	ls::N	e-/-	1 st FG%	8-27	29.6%
NO.	Name Sammy Hunte		Min 23:40	FG M-A 2-8	3P M-A 1-5	FT M-A 0-1	Re or	DR 3	inds TOT	Fou PF I	s . D	TP	AS 0	TO 0	ST 0	Blo BS 0	ls::N	+/- -11	1 st FG% 3PT%	8-27 3-15	29.6% 20.0%
NO.	Name Sammy Hunte Enrique Freer	man F	Min 23:40 27:33	FG M-A 2-8 3-5	3P M-A 1-5 0-0	FT M-A 0-1 3-4	Re or 0	DR 3	nds TOT 3	Fou PF I	s .	TP 5 9	AS 0 0	TO 0 2	ST 0 2	Blo BS 0	ls::N	+/- -11 -12	1 st FG% 3PT% FT%	8-27 3-15 8-11	29.6% 20.0% 72.7%
NO. 11 25 2	Name Sammy Hunte Enrique Freer Greg Tribble	man F	Min 23:40 27:33 32:16	FG M-A 2-8 3-5 2-7	3P M-A 1-5 0-0 0-2	FT M-A 0-1 3-4 1-2	0 1 0	DR 3 2 2	3 3 2	Fou PF I	s . D	TP 5 9 5	AS 0 0 3	TO 0 2 0	ST 0 2 0	Blo BS 0 0	Is::N	+/- -11 -12 -14	1 st FG% 3PT% FT% 2 nd FG%	8-27 3-15 8-11 8-22	29.6% 20.0% 72.7% 36.4%
NO. 11 25 2 4	Name Sammy Hunte Enrique Freer Greg Tribble Trendon Hank	man F G kerson G	Min 23:40 27:33 32:16 27:16	FG M-A 2-8 3-5 2-7 1-7	3P M-A 1-5 0-0 0-2 1-4	FT M-A 0-1 3-4 1-2 2-2	0 1 0 1	DR 3 2 2	3 3 2 4	Fou PF I 1 3 3	s . D	TP 5 9 5 5	0 0 0 3	TO 0 2 0 2	ST 0 2 0	Blo BS 0 0 0	Is::N	+/- -11 -12 -14 -16	1 st FG% 3PT% FT% 2 nd FG% 3PT%	8-27 3-15 8-11 8-22 3-12	29.6% 20.0% 72.7% 36.4% 25.0%
NO. 11 25 2 4 13	Name Sammy Hunti Enrique Freer Greg Tribble Trendon Hank Xavier Castar	nan F G kerson G neda G	Min 23:40 27:33 32:16 27:16 35:18	FG M-A 2-8 3-5 2-7 1-7 5-14	3P M-A 1-5 0-0 0-2 1-4 3-10	FT M-A 0-1 3-4 1-2 2-2 7-10	Re 0R 0 1 0 1	DR 3 2 2 3 3 3	3 3 2 4	Fou PF 1 1 3 3 3 2	5 - 5 - 3 - 1 - 5 - 5 - 5 - 5 - 5 - 5 - 5 - 5 - 5	TP 5 9 5 5 20	0 0 3 0 6	TO 0 2 0 2 2 2	ST 0 2 0 1 3	Blo BS 0 0 0 1	0 0 0 0 0	+/- -11 -12 -14 -16 -19	1 st FG% 3PT% FT% 2 nd FG% 3PT% FT%	8-27 3-15 8-11 8-22	29.6% 20.0% 72.7% 36.4%
NO. 11 25 2 4 13	Name Sammy Hunti Enrique Freer Greg Tribble Trendon Hank Xavier Castar Garvin Clarke	man F G kerson G neda G	Min 23:40 27:33 32:16 27:16 35:18 22:35	FG M-A 2-8 3-5 2-7 1-7 5-14 2-5	3P M-A 1-5 0-0 0-2 1-4 3-10 1-4	FT M-A 0-1 3-4 1-2 2-2 7-10 3-5	Re or 0 1 0 1 1 1 2	DR 3 2 2 3 3 1	3 3 2 4 4 3	Fou PF 1 3 3 3 2 2 2	s . D 11 5 3 11	TP 5 9 5 5 20 8	AS 0 0 3 0 6 4	TO 0 2 0 2 2 2 2	ST 0 2 0 1 3 1	Bio BS 0 0 0 1 0	0 0 0 0 0 0 0 0 0 0 0 0 0 0 0 0 0 0 0	+/11 -12 -14 -16 -19 -15	1 st FG% 3PT% FT% 2 nd FG% 3PT% FT% GM FG%	8-27 3-15 8-11 8-22 3-12 8-13 16-49	29.6% 20.0% 72.7% 36.4% 25.0% 61.5% 32.7%
NO. 11 25 2 4 13 1 34	Name Sammy Hunte Enrique Freer Greg Tribble Trendon Hanle Xavier Castar Garvin Clarke Nate Johnson	man F G kerson G neda G	Min 23:40 27:33 32:16 32:16 35:18 22:35 18:51	PCOP 1-1 FG M-A 2-8 3-5 2-7 1-7 5-14 2-5 0-2	3P M-A 1-5 0-0 0-2 1-4 3-10 1-4 0-2	FT M-A 0-1 3-4 1-2 2-2 7-10 3-5 0-0	Re 0R 0 1 0 1 1 2	DR 3 2 2 3 3 1 1	3 3 2 4 4 3 1	Fou PF I 1 3 3 3 2 2	is .	TP 5 9 5 5 20 8 0	AS 0 0 3 0 6 4 0	TO 0 2 0 2 2 2 0	ST 0 2 0 1 3 1 0	Blo BS 0 0 0 1 0 0	0 0 0 0 0 0	+/- -11 -12 -14 -16 -19 -15	1 st FG% 3PT% FT% 2 nd FG% 3PT% FT% GM FG% 3PT%	8-27 3-15 8-11 8-22 3-12 8-13 16-49 6-27	29.6% 20.0% 72.7% 36.4% 25.0% 61.5% 32.7% 22.2%
NO. 11 25 2 4 13 1 34 0	Name Sammy Hunt Enrique Freer Greg Tribble Trendon Hank Xavier Castar Garvin Clarke Nate Johnson Amani Lyles	man F G Kerson G neda G	Min 23:40 27:33 32:16 27:16 35:18 22:35 18:51 04:10	Cord: 1- FG M-A 2-8 3-5 2-7 1-7 5-14 2-5 0-2	3P M-A 1-5 0-0 0-2 1-4 3-10 1-4 0-2 0-0	FT M-A 0-1 3-4 1-2 2-2 7-10 3-5 0-0 0-0	Re OR 0 1 0 1 1 1 2 0 0 0	DR 3 2 2 3 3 1 1	3 3 2 4 4 3 1	Fou PF II 1 3 3 3 2 2 1 1 0	s . D . 1 . 5 . 3 . 1 . 5 . 5 . 5 .	TP 5 9 5 5 20 8 0 0	AS 0 0 3 0 6 4 0 0	TO 0 2 0 2 2 2 0 1	ST 0 2 0 1 3 1 0 0 0	Bio BS 0 0 0 1 0 0 0	0 0 0 0 0 0 0 0 0 0 0 0 0 0 0 0 0 0 0	+/11 -12 -14 -16 -19 -15 -8	1st FG% 3PT% FT% 2nd FG% 3PT% FT% GM FG% 3PT% FT%	8-27 3-15 8-11 8-22 3-12 8-13 16-49 6-27 16-24	29.6% 20.0% 72.7% 36.4% 25.0% 61.5% 32.7% 22.2% 66.7%
NO. 11 25 4 13 1 34 0 5	Name Sammy Hunt Enrique Freer Greg Tribble Trendon Hank Xavier Castar Garvin Clarke Nate Johnson Amani Lyles Tavari Johnsor	man F G Kerson G neda G	Min 23:40 27:33 32:16 32:16 35:18 22:35 18:51 04:10 05:43	Property of the control of the contr	3P M-A 1-5 0-0 0-2 1-4 3-10 1-4 0-2 0-0	FT M-A 0-1 3-4 1-2 2-2 7-10 3-5 0-0 0-0 0-0	Re OR 0 1 0 1 1 2 0 0 0 0	DR 3 2 2 3 3 1 1 0 0	3 3 2 4 4 3 1 0	Fou PF 1 3 3 3 2 2 1 0	s . D . 11 . 55 . 33 . 11 . 55 . 56 . D . D .	TP 5 9 5 5 20 8 0 0 0	AS 0 0 0 3 0 6 4 0 0 0 0	TO 0 2 0 2 2 0 1 0	ST 0 2 0 1 3 1 0 0 0	Bio BS 0 0 0 0 0 0 0 0 0 0 0 0 0 0 0 0 0 0	0 0 0 0 0 0 0 0 0 0 0 0 0 0 0 0 0 0 0	+/11 -12 -14 -16 -19 -15 -8 0 -1	1st FG% 3PT% FT% 2nd FG% 3PT% FT% GM FG% 3PT% FT%	8-27 3-15 8-11 8-22 3-12 8-13 16-49 6-27 16-24	29.6% 20.0% 72.7% 36.4% 25.0% 61.5% 32.7% 22.2% 66.7%
NO. 11 25 2 4 13 1 34 0 5 3	Name Sammy Hunts Enrique Freer Greg Tribble Trendon Hank Xavier Castar Garvin Clarke Nate Johnson Amani Lyles Tavari Johnson Kobe Mitchell	man F G Kerson G neda G	Min 23:40 27:33 32:16 32:16 33:18 32:38 18:51 04:10 05:43 01:57	Property of the control of the contr	1 3P M-A 1-5 0-0 0-2 1-4 3-10 1-4 0-2 0-0 0-0	FT M-A 0-1 3-4 1-2 2-2 7-10 3-5 0-0 0-0 0-0	Re or 0 1 0 1 1 2 0 0 0 0 0	3 2 2 3 3 1 1 0 0	3 3 2 4 4 3 1 0 0	Fou PF 1 3 3 3 2 2 1 0 0 0	s	TP 5 9 5 5 20 8 0 0 0 2	AS 0 0 0 3 0 6 4 0 0 0 0 0 0	TO 0 2 0 2 2 2 0 1 0 0 0	ST 0 2 0 1 3 1 0 0 0 1	Bio BS 0 0 0 1 0 0 0 0 0 0	0 0 0 0 0 0 0 0 0 0 0 0 0 0 0 0 0 0 0	+/11 -12 -14 -16 -19 -15 -8 0 -1 1	1st FG% 3PT% FT% 2nd FG% 3PT% FT% GM FG% 3PT% FT%	8-27 3-15 8-11 8-22 3-12 8-13 16-49 6-27 16-24	29.6% 20.0% 72.7% 36.4% 25.0% 61.5% 32.7% 22.2% 66.7%
NO. 11 25 2 4 13 1 34 0 5 3 20	Name Sammy Hunteringue Freer Greg Tribble Gray Tribble Gavin Clarke Nate Johnson Amani Lyles Tavari Johnso Kobe Mitchell Evan Wilson	man F G Kerson G neda G	Min 23:40 27:33 32:16 32:16 35:18 22:35 18:51 04:10 05:43	Property of the control of the contr	3P M-A 1-5 0-0 0-2 1-4 3-10 1-4 0-2 0-0	FT M-A 0-1 3-4 1-2 2-2 7-10 3-5 0-0 0-0 0-0	Re OR 0 1 0 1 1 1 2 0 0 0 0 0 0	3 2 2 3 3 1 1 0 0 0	3 3 2 4 4 3 1 0 0 0 0 0	Fou PF 1 3 3 3 2 2 1 0 0 0	s . D . 11 . 55 . 33 . 11 . 55 . 56 . D . D .	TP 5 9 5 5 20 8 0 0 2 0	AS 0 0 0 3 0 6 4 0 0 0 0	TO 0 2 0 1 0 0 0 0	ST 0 2 0 1 3 1 0 0 0	Bio BS 0 0 0 0 0 0 0 0 0 0 0 0 0 0 0 0 0 0	0 0 0 0 0 0 0 0 0 0 0 0 0 0 0 0 0 0 0	+/11 -12 -14 -16 -19 -15 -8 0 -1	1st FG% 3PT% FT% 2nd FG% 3PT% FT% GM FG% 3PT% FT%	8-27 3-15 8-11 8-22 3-12 8-13 16-49 6-27 16-24	29.6% 20.0% 72.7% 36.4% 25.0% 61.5% 32.7% 22.2% 66.7%
NO. 11 25 2 4 13 1 34 0 5 3 20	Name Sammy Huntenique Freer Greg Tribble Trendon Hanh Xavier Castar Garvin Clarke Nate Johnson Amani Lyles Tavari Johnso Kobe Mitchell Evan Wilson	man F G Kerson G neda G	Min 23:40 27:33 32:16 32:16 33:18 32:38 18:51 04:10 05:43 01:57	ecord: 1- FG M-A 2-8 3-5 2-7 1-7 5-14 2-5 0-2 0-0 1-1 0-0	1 3P M-A 1-5 0-0 0-2 1-4 3-10 1-4 0-2 0-0 0-0 0-0	FT M-A 0-1 3-4 1-2 2-2 7-10 3-5 0-0 0-0 0-0 0-0	Re or 0 1 1 2 0 0 0 0 0 1 1	3 2 2 3 3 1 1 0 0 0 0	3 3 2 4 4 3 1 0 0 0 0	Fou PF 1 1 3 3 3 2 2 1 1 0 0 0 0 0	s . p . 1 . 5 . 3 . 1 . 5 . 5 . 0 . 0 . 0 . 0 .	TP 5 9 5 5 20 8 0 0 2 0 0	AS 0 0 0 3 0 6 4 0 0 0 0 0 0 0	TO 0 2 0 2 2 2 0 1 0 0 0 0 0	ST 0 2 0 1 3 1 0 0 0 1 0	Bio BS 0 0 0 0 0 0 0 0 0 0 0 0 0 0 0 0 0 0	0 0 0 0 0 0 0 0 0 0 0 0 0 0 0 0 0 0 0	+/11 -12 -14 -16 -19 -15 -8 0 -1 1 0	1st FG% 3PT% FT% 2nd FG% 3PT% FT% GM FG% 3PT% FT%	8-27 3-15 8-11 8-22 3-12 8-13 16-49 6-27 16-24	29.6% 20.0% 72.7% 36.4% 25.0% 61.5% 32.7% 22.2%
NO. 11 25 2 4 13 1 34 0 5 3 20	Name Sammy Huntenique Freer Greg Tribble Trendon Hanh Xavier Castar Garvin Clarke Nate Johnson Amani Lyles Tavari Johnso Kobe Mitchell Evan Wilson	man F G Kerson G neda G	Min 23:40 27:33 32:16 32:16 33:18 32:38 18:51 04:10 05:43 01:57	Property of the control of the contr	1 3P M-A 1-5 0-0 0-2 1-4 3-10 1-4 0-2 0-0 0-0	FT M-A 0-1 3-4 1-2 2-2 7-10 3-5 0-0 0-0 0-0	Re OR 0 1 0 1 1 1 2 0 0 0 0 0 0	3 2 2 3 3 1 1 0 0 0	3 3 2 4 4 3 1 0 0 0 0 0	Fou PF 1 3 3 3 2 2 1 0 0 0	s . p . 1 . 5 . 3 . 1 . 5 . 5 . 0 . 0 . 0 . 0 .	TP 5 9 5 5 20 8 0 0 2 0	AS 0 0 0 3 0 6 4 0 0 0 0 0 0 0 0 13	TO 0 2 0 2 2 2 0 1 0 0 0 0 9	ST 0 2 0 1 3 1 0 0 0 1 0	Blo BS 0 0 0 0 0 0 0 0 0 0 0 0 0 0 0 0 0 0	0 0 0 0 0 0 0 0 0 0 0 0 0 0 0 0 0 0 0	+/11 -12 -14 -16 -19 -15 -8 0 -1 1 0	1st FG% 3PT% FT% 2nd FG% 3PT% FT% GM FG% 3PT% FT%	8-27 3-15 8-11 8-22 3-12 8-13 16-49 6-27 16-24	29.6% 20.0% 72.7% 36.4% 25.0% 61.5% 32.7% 22.2% 66.7%
NO. 11 25 2 4 13 1 34 0 5 3	Name Sammy Huntenique Freer Greg Tribble Trendon Hanh Xavier Castar Garvin Clarke Nate Johnson Amani Lyles Tavari Johnso Kobe Mitchell Evan Wilson	man F G Kerson G neda G	Min 23:40 27:33 32:16 32:16 35:18 51 04:10 05:43 01:57 00:41	Cord: 1- FG M-A 2-8 3-5 2-7 1-7 5-14 2-5 0-2 0-0 1-1 0-0	1 3P M-A 1-5 0-0 0-2 1-4 3-10 1-4 0-2 0-0 0-0 0-0	FT M-A 0-1 3-4 1-2 2-2 7-10 3-5 0-0 0-0 0-0 0-0	Re or 0 1 1 2 0 0 0 0 0 1 1	3 2 2 3 3 1 1 0 0 0 0	3 3 2 4 4 3 1 0 0 0 0	Fou PF 1 1 3 3 3 2 2 1 1 0 0 0 0 0	s . p . 1 . 5 . 3 . 1 . 5 . 5 . 0 . 0 . 0 . 0 .	TP 5 9 5 5 20 8 0 0 2 0 0	AS 0 0 0 3 0 6 4 0 0 0 0 0 0 0 0 13	TO 0 2 0 2 2 2 0 1 0 0 0 0 9	ST 0 2 0 1 3 1 0 0 0 1 0	Blo BS 0 0 0 0 0 0 0 0 0 0 0 0 0 0 0 0 0 0	0 0 0 0 0 0 0 0 0 0 0 0 0 0 0 0 0 0 0	+/11 -12 -14 -16 -19 -15 -8 0 -1 1 0	1st FG% 3PT% FT% 2nd FG% 3PT% FT% GM FG% 3PT% FT%	8-27 3-15 8-11 8-22 3-12 8-13 16-49 6-27 16-24	29.6% 20.0% 72.7% 36.4% 25.0% 61.5% 32.7% 22.2% 66.7%
NO. 11 25 2 4 13 1 34 0 5 3 20 Fear	Name Sammy Hunti Resident Sammy Hunti Enrique Freer Greg Tribble Trendon Hank Xavier Castar Garvin Clarke Nate Johnson Amani Lyles Tavari Johns Kobe Mitchell Evan Wilson	man F Gerson G Heda G	Min 23:40 27:33 32:16 32:35 33:18:51 04:10 05:43 01:57 00:41	2-8 3-5 2-7 1-7 5-14 2-5 0-2 0-0 1-1 0-0	1 3P M-A 1-5 0-0 0-2 1-4 3-10 1-4 0-2 0-0 0-0 0-0 0-0	FT M-A 0-1 3-4 1-2 2-2 7-10 3-5 0-0 0-0 0-0 0-0	Record 0 1 0 0 0 0 0 0 0 1 6	3 2 2 3 3 1 1 0 0 0 0 4	3 3 2 4 4 3 1 0 0 0 0 5	Fou PF 1 1 3 3 3 2 2 1 1 0 0 0 0 0	s	TP 5 9 5 5 20 8 0 0 2 0 0 54	AS 0 0 0 3 0 6 4 0 0 0 0 0 0 0 13 Te	TO 0 2 0 2 2 2 0 0 1 0 0 0 9 9	ST 0 2 0 1 3 1 0 0 0 1 0 0 1 0 0 1 0 0 1 0 0 1 0 0 1 0 0 1 0 0 1 0 0 0 0 1 0	Blo BS 0 0 0 0 0 0 0 0 0 0 0 0 0 0 T Four	0 0 0 0 0 0 0 0 0 0 0 0 0 0 0 0 0 0 0	+/11 -12 -14 -16 -19 -15 -8 0 -1 1 0 -19 ONE	1st FG% 3PT% FT% 2nd FG% 3PT% FT% GM FG% 3PT% FT%	8-27 3-15 8-11 8-22 3-12 8-13 16-49 6-27 16-24	29.6% 20.0% 72.7% 36.4% 25.0% 61.5% 32.7% 22.2% 66.7%
NO. 11 25 2 4 13 1 34 0 5 3 20 Tear	Name Sammy Hunti Sammy Hunti Enrique Freer Greg Tribble Trendon Hank Xavier Castar Garvin Clarke Nate Johnson Amani Lyles Tavari Johnso Kobe Mitchell Evan Wilson Isls	man F Gerson G neda G n man Mis St 20 (2 nd 2:03)	Min 1 (2nd 1)	Secord: 1- FG M-A 2-8 3-5 2-7 1-7 5-14 2-5 0-2 0-0 0-0 1-1 0-0	1 3P M-A 1-5 0-0 0-2 1-4 3-10 1-4 0-2 0-0 0-0 0-0 0-0	FT M-A 0-1 3-4 1-2 2-2 7-10 3-5 0-0 0-0 0-0 0-0 16-24 s from	Record 0 1 0 0 0 0 0 0 0 1 6	3 2 2 3 3 1 1 0 0 0 4 19	3 3 2 4 4 3 1 0 0 0 0 5 25	Fou PF 1 1 3 3 3 2 2 2 1 0 0 0 0 0 15 2	s	TP 5 9 5 5 20 8 0 0 2 0 0 54	AS 0 0 0 3 0 6 4 0 0 0 0 0 0 0 13 Te	TO 0 2 0 2 2 2 0 0 1 0 0 0 9 9	ST 0 2 0 1 3 1 0 0 0 1 0 8 ical	Blo BS 0 0 0 0 0 0 0 0 0 0 0 0 0 0 0 0 0 0	Is::N OCKS BA O O O O O O O O O O O O O	+/11 -12 -14 -16 -19 -15 -8 0 -1 1 0 -19 ONE	1st FG% 3PT% FT% 2nd FG% 3PT% FT% GM FG% 3PT% FT%	8-27 3-15 8-11 8-22 3-12 8-13 16-49 6-27 16-24	29.6% 20.0% 72.7% 36.4% 25.0% 61.5% 32.7% 22.2% 66.7%
NO. 11 25 2 4 13 1 34 0 5 3 20 Tear	Name Sammy Hunti Resident Sammy Hunti Enrique Freer Greg Tribble Trendon Hank Xavier Castar Garvin Clarke Nate Johnson Amani Lyles Tavari Johns Kobe Mitchell Evan Wilson	man F Gerson G Heda G	Min 23:40 27:33 32:16 32:35 33:18:51 04:10 05:43 01:57 00:41	Secord: 1- FG M-A 2-8 3-5 2-7 1-7 5-14 2-5 0-2 0-0 0-0 1-1 0-0	1 3P M-A 1-5 0-0 0-2 1-4 3-10 1-4 0-2 0-0 0-0 0-0 0-0 0-0	FT M-A 0-1 3-4 1-2 2-2 7-10 3-5 0-0 0-0 0-0 0-0 16-24 s from	Record 0 1 0 0 0 0 0 0 0 1 6	3 2 2 3 3 1 1 0 0 0 4 19 Mie	3 3 2 4 4 3 1 0 0 0 0 5 25	Fou pF 1 1 3 3 3 2 2 1 0 0 0 0 0 15 2 Akron	s	TP 5 9 5 5 20 8 0 0 2 0 0 54	AS 0 0 0 3 0 6 4 0 0 0 0 0 0 0 0 0 0 0 0 0 0 0 0 0	TO 0 2 0 2 2 2 0 0 1 0 0 0 9 Pechn	ST 0 2 0 1 3 1 0 0 0 1 0 8 ical	Bio BS 0 0 0 0 0 0 0 0 0 0 0 0 0 0 0 0 0 0	Is::N Cks BA 0 0 0 0 0 0 0 0 0	+/11 -12 -14 -16 -19 -15 -8 0 -1 1 0 -19 ONE	1st FG% 3PT% FT% 2nd FG% 3PT% FT% GM FG% 3PT% FT%	8-27 3-15 8-11 8-22 3-12 8-13 16-49 6-27 16-24	29.6% 20.0% 72.7% 36.4% 25.0% 61.5% 32.7% 22.2% 66.7%
NO. 11 25 2 4 13 1 34 0 5 3 20 Feat	Name Sammy Hunti Sammy Hunti Enrique Freer Greg Tribble Trendon Hank Xavier Castar Garvin Clarke Nate Johnson Amani Lyles Tavari Johnso Kobe Mitchell Evan Wilson Isls	man F Gerson G neda G n man Mis St 20 (2 nd 2:03)	Min 23:4(2) 23:4(2) 27:3(3) 23:16(3) 23	Secord: 1- FG M-A 2-8 3-5 2-7 1-7 5-14 2-5 0-2 0-0 0-0 1-1 0-0	1 3P M-A 1-5 0-0 0-2 1-4 3-10 1-4 0-2 0-0 0-0 0-0 0-0 0-0	FT M-A 0-1 3-4 1-2 2-2 7-10 3-5 0-0 0-0 0-0 0-0 16-24 s from	Re OR O 1 1 1 2 0 0 0 0 0 0 1 1 6	3 2 2 3 3 1 1 0 0 0 0 4 4 19 Mid	3 3 2 4 4 3 1 0 0 0 5 25 25	Fou pF 1 1 3 3 3 2 2 1 0 0 0 0 0 15 2 4 Akror 6	s	TP 5 9 5 5 20 8 0 0 2 0 0 54	AS 0 0 0 3 0 6 4 0 0 0 0 0 0 0 13 Te	TO 0 2 0 2 2 2 0 1 0 0 0 0 9 Peechn	ST 0 2 0 1 3 1 0 0 0 1 0 8 ical	Bio BS 0 0 0 0 0 0 0 0 0 0 0 0 0 0 0 0 0 0	0 0 0 0 0 0 0 0 0 0 0 0 0 0 0 0 0 0 0	+/11 -12 -14 -16 -19 -15 -8 0 -1 1 0 -19 ONE	1st FG% 3PT% FT% 2nd FG% 3PT% FT% GM FG% 3PT% FT%	8-27 3-15 8-11 8-22 3-12 8-13 16-49 6-27 16-24	29.6% 20.0% 72.7% 36.4% 25.0% 61.5% 32.7% 22.2% 66.7%
NO. 11 25 2 4 13 1 34 0 5 3 20 Fear Fotz	Name Sammy Hunti Sammy Hunti Enrique Freer Greg Trabble Trendon Hank Xavier Castar Garvin Clarke Nate Johnson Amani Lyles Tavari Johns Kobe Mitchell Evan Wilson Isl gest lead	Mis St 20 (2 nd 8:29)	Min 23:4(2) 27:3(3) 23:1(4) 27:1(6) 27:1(6) 27:1(6) 27:1(6) 27:1(6) 27:1(6) 27:1(7) 27	Secord: 1- FG M-A 2-8 3-5 2-7 1-7 5-14 2-5 0-2 0-0 0-0 1-1 0-0	1 3P M-A 1-5 0-0 0-2 1-4 3-10 1-4 0-2 0-0 0-0 0-0 0-0 0-0 Turno Paint Secon	FT M-A 0-1 3-4 1-2 2-2 7-10 0-0 0-0 0-0 0-0 0-0 0-0 0-0 0-0 0-0	Re OR 0 1 1 0 0 0 0 0 0 0 1 1 6	3 2 2 3 3 1 1 0 0 0 0 4 19 Min 1 4	3 3 2 4 4 3 1 0 0 0 5 25 SSt 3	Four PF I 1 3 3 3 2 2 1 0 0 0 0 15 2 4 Akror 6 20	s	TP 5 9 5 5 20 8 0 0 2 0 0 54 Per	AS 0 0 0 3 0 6 4 0 0 0 0 0 0 0 0 0 0 0 0 0 0 0 0 0	TO 0 2 0 2 2 2 0 0 1 0 0 0 9 Pechn	ST 0 2 0 1 3 1 0 0 0 1 0 8 ical	Bio BS 0 0 0 0 1 0 0 0 0 0 0 0 0 0 0 0 0 0 0	Is::N Cks BA 0 0 0 0 0 0 0 0 0	+/11 -12 -14 -16 -19 -15 -8 0 -1 1 0 -19 ONE	1st FG% 3PT% FT% 2nd FG% 3PT% FT% GM FG% 3PT% FT%	8-27 3-15 8-11 8-22 3-12 8-13 16-49 6-27 16-24	29.6% 20.0% 72.7% 36.4% 25.0% 61.5% 32.7% 22.2% 66.7%

Game 4 • Mississippi State 79, South Dakota 42 11/17/2022 • Starkville, Mississippi • Humphrey Coliseum

51	TATE						wih	Dal	kota Lingino 2-22 M	at N	liss	issip	ppi S	St.				nai-	Tory Green Per	Atte	Himp: () Duration adamos
South	Dakota - 42		Riv	cord: 2	2													TLINOIS.	estil camparity	TOX ESTATE	
				FG	3P	FT		bou		Fo		TP	AS	то	ST		cks	+/-	Shootin		
	Name		Min	M-A	M-A	M-A	-	DR	TOT	PF	FD					BS	BA		1st FG%	4-26	15.4
	Tasos Kamati			1-3	1-3	0-0	1	0	1	1	1	3	2	2	1	1	0	-30	3PT%	2-13	15.4
2	Damani Hayes			1-6	0-0	1-2	4	2	6	2	2	3	0	1	0	0	4	-23	FT%	5-6	83.3
5	Kruz Perrott-H			2-10	1-7	0-0	0	3	3	2	0	5	5	3	0	0	0	-17	2 nd FG%	12-28	42.9
10	A.J. Plitzuweit	G	28:52	2-10	1-5	2-2	0	3	3	1	3	7	1	3	0	0	0	-27	3PT%	3-12	25.0
11	Mason Archan	mbault G		1-3	0-2	0-0	0	1	1	2	1	2	1	1	0	0	0	-22	FT%	0-0	
3	Max Burchill		10:16	0-2	0-0	0-0	0	2	2	1	1	0	1	1	0	0	0	-16	GM FG%	16-54	29.6
23	Paul Bruns		23:59	4-10	1-4	2-2	1	3	4	1	2	11	1	1	1	0	1	-19	3PT% FT%	5-25 5-6	20.0 83.3
33	Felix Brostrom	n	16:31	1-1	0-0	0-0	4	1	5	1	3	2	0	3	1	0	0	-10		Sall Reb	
55	Jeremiah Cole	eman	13:22	2-3	1-2	0-0	0	0	0	1	0	5	0	1	0	0	0	-12	Deadle	san reck	ounds: 1
13	Mihai Carcoan	13	10:47	2-6	0-2	0-0	0	1	1	1	0	4	0	0	0	2	1	-9			
Team	n						2	4	6			0		1					1		
Tota	ıls			16-54	5-25	5-6	12	20	32	13	13	42	11	17	3	3	6	-37	1		
																I For		NONE			
Vissis	sippi St 79		Re	cord: 4	0																
				FG	3P	FT	Re	bou	ınds	Fo	uls	ТР	AS	то	ST	Blo	ocks	+/-	Shootin	ng By P	eriod
NO.	Name		Min	M-A	M-A	M-A	OR	DR	TOT	PF	FD	''	~	10	31	BS	BA	77-	1st FG%	18-37	48.6
0	D.J. Jeffries	F	26:19	4-11	4-7	0-0	3	R	-	1	-	40	-	-		-		25	1 3PT%	1-9	11.1
								6	9	11	2	12	2	0	l 1	10	- 1	125			
1	Tolu Smith	F	22:09	7-12	0-0	2-4	5	1	6	2	2	16	1	1	1	1	0	19	FT%	1-2	
1 4	Tolu Smith Cameron Matt	F		4.11	4.1	0.0											-				50
		thews F	22:09 15:01	7-12	0-0	2-4	5	1	6	2	2	16	1	1	1	1	0	19	FT% 2 nd FG% 3PT%	1-2 16-35 6-16	45.7 37.5
4 2	Cameron Matt	thews F	22:09 15:01	7-12 6-6	0-0	2-4	5	1	6	2	2	16 14	1 3	1 0	1	1	0	19 19	FT% 2 nd FG% 3PT% FT%	1-2 16-35 6-16 3-7	45.7 37.5 42.9
4 2	Cameron Mat Jamel Horton	thews F	22:09 15:01 19:42	7-12 6-6 0-1	0-0 0-0 0-1	2-4 2-4 0-0	5 3 0	1 3 2	6 6 2	1 2	2 4 0	16 14 0	1 3 1	0 0	1 1 1	1 1 0	0	19 19 21	FT% 2 nd FG% 3PT% FT% GM FG%	1-2 16-35 6-16 3-7 34-72	45.7 37.5 42.9 47.2
4 2 11 3	Cameron Matt Jamel Horton Eric Reed, Jr.	thews F Jr. G	22:09 15:01 19:42 14:54	7-12 6-6 0-1 1-6	0-0 0-0 0-1 0-3	2-4 2-4 0-0 0-0	5 3 0 1	1 3 2 2	6 6 2 3	1 2 0	2 4 0 0	16 14 0 2	1 3 1	1 0 0 0	1 1 1 0	1 1 0 0	0 0 0 1	19 19 21 22	FT% 2 nd FG% 3PT% FT% GM FG% 3PT%	1-2 16-35 6-16 3-7 34-72 7-25	45.7 37.5 42.9 47.2 28.0
4 2 11 3	Cameron Matt Jamel Horton Eric Reed, Jr. Shakeel Moore Will McNair Jr.	thews F Jr. G e	22:09 15:01 19:42 14:54 20:21	7-12 6-6 0-1 1-6 3-5	0-0 0-0 0-1 0-3 0-2	2-4 2-4 0-0 0-0 0-0	5 3 0 1 0	1 3 2 2 1	6 6 2 3 1	2 1 2 0 1 1	2 4 0 0	16 14 0 2 6	1 3 1 1 3 0	1 0 0 0	1 1 0 5	1 0 0 0	0 0 0 1 0	19 19 21 22 5	FT% 2 nd FG% 3PT% FT% GM FG% 3PT% FT%	1-2 16-35 6-16 3-7 34-72 7-25 4-9	45.7 37.5 42.9 47.2 28.0 44.4
4 2 11 3 13	Cameron Matt Jamel Horton Eric Reed, Jr. Shakeel Moon Will McNair Jr. Tyler Stevensi	thews F Jr. G G e	22:09 15:01 19:42 14:54 20:21 16:18	7-12 6-6 0-1 1-6 3-5 3-6	0-0 0-0 0-1 0-3 0-2 0-1	2-4 2-4 0-0 0-0 0-0 0-0	5 3 0 1 0 2	1 3 2 2 1 3 1	6 6 2 3 1 5	2 1 2 0 1 1 1 0	2 4 0 0 1	16 14 0 2 6 6	1 3 1 1 3	1 0 0 0 1 2	1 1 0 5 2	1 1 0 0 0 0 0	0 0 0 1 0 0 0	19 19 21 22 5 12 11	FT% 2 nd FG% 3PT% FT% GM FG% 3PT% FT%	1-2 16-35 6-16 3-7 34-72 7-25	45.7 37.5 42.9 47.2 28.0 44.4
4 2 11 3 13 14 5	Cameron Matt Jamel Horton Eric Reed, Jr. Shakeel Moon Will McNair Jr. Tyler Stevensi Kimani Hamilt	thews F Jr. G e e	22:09 15:01 19:42 14:54 20:21 16:18 16:37	7-12 6-6 0-1 1-6 3-5 3-6 4-7	0-0 0-0 0-1 0-3 0-2 0-1 0-0	2-4 2-4 0-0 0-0 0-0 0-0 0-0	5 3 0 1 0 2 0 3	1 3 2 2 1 3	6 6 2 3 1 5	2 1 2 0 1 1	2 4 0 0 1 0	16 14 0 2 6 6 8	1 3 1 1 3 0 0 4	1 0 0 0 1 2 0	1 1 1 0 5 2 0	1 1 0 0 0 0 0 0 1	0 0 0 1 0 0	19 19 21 22 5 12 11 12	FT% 2 nd FG% 3PT% FT% GM FG% 3PT% FT%	1-2 16-35 6-16 3-7 34-72 7-25 4-9	45.7 37.5 42.9 47.2 28.0 44.4
4 2 11 3 13 14 5 30	Cameron Matt Jamel Horton Eric Reed, Jr. Shakeel Moon Will McNair Jr. Tyler Stevensi Kimani Hamilt Shawn Jones,	thews F Jr. G e . on lon , Jr.	22:09 15:01 19:42 14:54 20:21 16:18 16:37 11:13 14:28	7-12 6-6 0-1 1-6 3-5 3-6 4-7 2-5 2-5	0-0 0-0 0-1 0-3 0-2 0-1 0-0 0-1 1-3	2-4 0-0 0-0 0-0 0-0 0-0 0-0	5 3 0 1 0 2 0 3 2	1 3 2 2 1 3 1 2 2	6 6 2 3 1 5 1 5 4	2 1 2 0 1 1 0 2 1	2 4 0 0 1 0 1 1	16 14 0 2 6 6 8 4 5	1 3 1 1 3 0 0 4 1	1 0 0 0 1 2 0 1 0	1 1 1 0 5 2 0 1	1 1 0 0 0 0 0 1 2	0 0 0 1 0 0 0 0	19 19 21 22 5 12 11 12 15	FT% 2 nd FG% 3PT% FT% GM FG% 3PT% FT%	1-2 16-35 6-16 3-7 34-72 7-25 4-9	50 45.7 37.5 42.9 47.2 28.0 44.4
4 2 11 3 13 14 5 30 21	Cameron Matt Jamel Horton Eric Reed, Jr. Shakeel Moon Will McNair Jr. Tyler Stevensi Kimani Hamilt Shawn Jones, Martavious Ru	thews F G G G G G G G G G G G G G G G G G G	22:09 15:01 19:42 14:54 20:21 16:18 16:37 11:13 14:28 11:30	7-12 6-6 0-1 1-6 3-5 3-6 4-7 2-5 2-5 0-4	0-0 0-0 0-1 0-3 0-2 0-1 0-0 0-1 1-3 0-3	2-4 0-0 0-0 0-0 0-0 0-0 0-0 0-0	5 3 0 1 0 2 0 3 2	1 3 2 2 1 3 1 2 2	6 6 2 3 1 5 1 5 4 1	2 1 2 0 1 1 0 2 1	2 4 0 0 1 0 1 1 0	16 14 0 2 6 6 8 4 5	1 3 1 1 3 0 0 4 1 0	1 0 0 0 1 2 0 1 0	1 1 1 0 5 2 0 1 1	1 1 0 0 0 0 0 1 2	0 0 0 1 0 0 0 0	19 19 21 22 5 12 11 12 15 5	FT% 2 nd FG% 3PT% FT% GM FG% 3PT% FT%	1-2 16-35 6-16 3-7 34-72 7-25 4-9	50 45.7 37.5 42.9 47.2 28.0 44.4
4 2 11 3 13 14 5 30 21 12	Cameron Matt Jamel Horton Eric Reed, Jr. Shakeel Moor Will McNair Jr. Tyler Stevens Kimani Hamilt Shawn Jones, Martavious Ru KeShawn Mur	Fithews F G G G G G G G G G G G G G G G G G G	22:09 15:01 19:42 14:54 20:21 16:18 16:37 11:13 14:28 11:30 08:22	7-12 6-6 0-1 1-6 3-5 3-6 4-7 2-5 2-5 0-4 0-2	0-0 0-0 0-1 0-3 0-2 0-1 0-0 0-1 1-3 0-3 0-2	2-4 2-4 0-0 0-0 0-0 0-0 0-0 0-0 0-0 0-0	5 3 0 1 0 2 0 3 2 1 0	1 3 2 2 1 3 1 2 2 0 2	6 6 2 3 1 5 1 5 4 1 2	2 1 2 0 1 1 0 2 1 1	2 4 0 0 1 0 1 1 0 1	16 14 0 2 6 6 8 4 5 0	1 3 1 1 3 0 0 4 1 0 2	1 0 0 0 1 2 0 1 0 0	1 1 1 0 5 2 0 1 1 1	1 1 0 0 0 0 0 1 2 0	0 0 0 1 0 0 0 1 0	19 19 21 22 5 12 11 12 15 5 7	FT% 2 nd FG% 3PT% FT% GM FG% 3PT% FT%	1-2 16-35 6-16 3-7 34-72 7-25 4-9	50 45.7 37.5 42.9 47.2 28.0 44.4
4 2 11 3 13 14 5 30 21 12 15	Cameron Matt Jamel Horton Eric Reed, Jr. Shakeel Moor Will McNair Jr. Tyler Stevens Kimani Hamilt Shawn Jones, Martavious Ru. KeShawn Mur Justin Rumph	thews F Jr. G e . on on on ylr. Jr. usssell	22:09 15:01 19:42 14:54 20:21 16:18 16:37 11:13 14:28 11:30 08:22 01:33	7-12 6-6 0-1 1-6 3-5 3-6 4-7 2-5 2-5 0-4 0-2 2-2	0-0 0-0 0-1 0-3 0-2 0-1 0-0 0-1 1-3 0-3 0-2 2-2	2-4 2-4 0-0 0-0 0-0 0-0 0-0 0-0 0-0 0-0	5 3 0 1 0 2 0 3 2 1 0	1 3 2 2 1 3 1 2 2 0 2	6 6 2 3 1 5 1 5 4 1 2 0	2 1 2 0 1 1 0 2 1 1 1 0 0	2 4 0 0 1 0 1 1 0 1 1 0	16 14 0 2 6 6 8 4 5 0 6	1 3 1 1 3 0 0 4 1 0 2 0	1 0 0 0 1 2 0 1 0 0 0	1 1 1 0 5 2 0 1 1 1 0 0	1 1 0 0 0 0 0 1 2 0 1	0 0 0 0 0 0 0 0 0 0 0 0 0 0 0 0 0 0 0 0	19 19 21 22 5 12 11 12 15 5 7 6	FT% 2 nd FG% 3PT% FT% GM FG% 3PT% FT%	1-2 16-35 6-16 3-7 34-72 7-25 4-9	50 45.7 37.5 42.9 47.2 28.0 44.4
4 2 11 3 13 14 5 30 21 12 15 25	Cameron Matt Jamel Horton. Eric Reed, Jr. Shakeel Moor Will McNair Jr Tyler Stevens: Kimani Hamilt Shawn Jones, Martavious Ru KeShawn Mur Justin Rumph Isaac Stansbu	thews F Jr. G e . on on on ylr. Jr. usssell	22:09 15:01 19:42 14:54 20:21 16:18 16:37 11:13 14:28 11:30 08:22	7-12 6-6 0-1 1-6 3-5 3-6 4-7 2-5 2-5 0-4 0-2	0-0 0-0 0-1 0-3 0-2 0-1 0-0 0-1 1-3 0-3 0-2	2-4 2-4 0-0 0-0 0-0 0-0 0-0 0-0 0-0 0-0	5 3 0 1 0 2 0 3 2 1 0	1 3 2 2 1 3 1 2 2 0 2	6 6 2 3 1 5 1 5 4 1 2 0	2 1 2 0 1 1 0 2 1 1	2 4 0 0 1 0 1 1 0 1	16 14 0 2 6 6 8 4 5 0	1 3 1 1 3 0 0 4 1 0 2	1 0 0 0 1 2 0 1 0 0	1 1 1 0 5 2 0 1 1 1	1 1 0 0 0 0 0 1 2 0	0 0 0 1 0 0 0 1 0	19 19 21 22 5 12 11 12 15 5 7	FT% 2 nd FG% 3PT% FT% GM FG% 3PT% FT%	1-2 16-35 6-16 3-7 34-72 7-25 4-9	45.7 37.5 42.9 47.2 28.0 44.4
4 2 11 3 13 14 5 30 21 12 15 25 Team	Cameron Matt Jamel Horton. Eric Reed, Jr. Shakeel Moor Will McNair Jr. Tyler Stevens: Kimani Hamilt Shawn Jones, Martavious Ru KeShawn Mur Justin Rumph Isaac Stansbun	thews F Jr. G e . on on on ylr. Jr. usssell	22:09 15:01 19:42 14:54 20:21 16:18 16:37 11:13 14:28 11:30 08:22 01:33	7-12 6-6 0-1 1-6 3-5 3-6 4-7 2-5 2-5 0-4 0-2 2-2 0-0	0-0 0-0 0-1 0-3 0-2 0-1 0-0 0-1 1-3 0-3 0-2 2-2 0-0	2-4 2-4 0-0 0-0 0-0 0-0 0-0 0-0 0-0 0-0 0-0	5 3 0 1 0 2 0 3 2 1 0 0 0 0	1 3 2 2 1 3 1 2 2 0 0 0	6 6 2 3 1 5 1 5 4 1 2 0 0	2 1 2 0 1 1 0 2 1 1 1 0 0	2 4 0 0 1 0 0 1 1 0 0 1 1 0 1	16 14 0 2 6 6 6 8 4 5 0 6 0 0	1 3 1 1 3 0 0 4 1 0 2 0 0	1 0 0 0 1 2 0 1 0 0 0 0 0	1 1 0 5 2 0 1 1 1 0 0 0 0	1 1 0 0 0 0 0 1 2 0 1 0	0 0 0 0 0 0 0 0 0 0 0 0	19 19 21 22 5 12 11 12 15 5 7 6	FT% 2 nd FG% 3PT% FT% GM FG% 3PT% FT%	1-2 16-35 6-16 3-7 34-72 7-25 4-9	50 45.7 37.5 42.9 47.2 28.0 44.4
4 2 11 3 13 14 5 30 21 12 15 25	Cameron Matt Jamel Horton. Eric Reed, Jr. Shakeel Moor Will McNair Jr. Tyler Stevens: Kimani Hamilt Shawn Jones, Martavious Ru KeShawn Mur Justin Rumph Isaac Stansbun	thews F Jr. G e . on on on ylr. Jr. usssell	22:09 15:01 19:42 14:54 20:21 16:18 16:37 11:13 14:28 11:30 08:22 01:33	7-12 6-6 0-1 1-6 3-5 3-6 4-7 2-5 2-5 0-4 0-2 2-2	0-0 0-0 0-1 0-3 0-2 0-1 0-0 0-1 1-3 0-3 0-2 2-2 0-0	2-4 2-4 0-0 0-0 0-0 0-0 0-0 0-0 0-0 0-0 0-0	5 3 0 1 0 2 0 3 2 1 0 0 0 0	1 3 2 2 1 3 1 2 2 0 2 0 0	6 6 2 3 1 5 1 5 4 1 2 0	2 1 2 0 1 1 0 2 1 1 1 0 0	2 4 0 0 1 0 0 1 1 0 0 1 1 0 1	16 14 0 2 6 6 8 4 5 0 6 0	1 3 1 1 3 0 0 4 1 0 2 0 0	1 0 0 0 1 2 0 1 0 0 0 0 0 0 1 0 0 0 0 0	1 1 1 0 5 2 0 1 1 1 0 0 0	1 1 0 0 0 0 0 1 2 0 1 0 0	0 0 0 0 1 0 0 0 0 0 0 0 0 0 0 0 0 0 0 0	19 19 21 22 5 12 11 12 15 5 7 6 6	PT% 2nd FG% 3PT% FT% GM FG% 3PT% FT% Dead 8	1-2 16-35 6-16 3-7 34-72 7-25 4-9	45.7 37.5 42.9 47.2 28.0 44.4
4 2 11 3 13 14 5 30 21 12 15 25 Team	Cameron Matt Jamel Horton. Eric Reed, Jr. Shakeel Moor Will McNair Jr. Tyler Stevens: Kimani Hamilt Shawn Jones, Martavious Ru KeShawn Mur Justin Rumph Isaac Stansbun	thews F Jr. G e on on on phy ary	22:09 15:01 19:42 14:54 20:21 16:18 16:37 11:13 14:28 11:30 08:22 01:33 01:33	7-12 6-6 0-1 1-6 3-5 3-6 4-7 2-5 2-5 0-4 0-2 2-2 0-0	0-0 0-0 0-1 0-3 0-2 0-1 0-0 0-1 1-3 0-3 0-2 2-2 0-0	2-4 2-4 0-0 0-0 0-0 0-0 0-0 0-0 0-0 0-0 0-0 0	5 3 0 1 0 2 0 3 2 1 0 0 0 0 1 1 0 0 1 1 0 1 1 1 1 1 1 1	1 3 2 2 1 3 1 2 2 0 0 0	6 6 2 3 1 5 1 5 4 1 2 0 0 2	2 1 2 0 1 1 0 2 1 1 1 0 0 0	2 4 0 0 1 0 0 1 1 0 1 0 1 1 0 1	16 14 0 2 6 6 6 8 4 5 0 6 0 0	1 3 1 1 3 0 0 4 1 0 2 0 0	1 0 0 0 1 2 0 1 0 0 0 0 0 0 1 0 0 0 0 0	1 1 1 0 5 2 0 1 1 1 0 0 0	1 1 0 0 0 0 0 1 2 0 1 0 0	0 0 0 0 1 0 0 0 0 0 0 0 0 0 0 0 0 0 0 0	19 19 21 22 5 12 11 12 15 5 7 6	PT% 2nd FG% 3PT% FT% GM FG% 3PT% FT% Dead 8	1-2 16-35 6-16 3-7 34-72 7-25 4-9	45.7 37.5 42.9 47.2 28.0 44.4
4 2 11 3 13 14 5 30 21 12 15 25 Team	Cameron Matt Jamel Horton. Eric Reed, Jr. Shakeel Moor Will McNair Jr. Tyler Stevens. Kimani Hamilt Shawn Jones, Martavious Ru. KeShawn Martavious Ru. KeShawn Hamilt Justin Rumph Isaac Stansbu.	thews F Jr. G e on on on Jr.	22:09 15:01 19:42 14:54 20:21 16:18 16:37 11:13 14:28 11:30 08:22 01:33 01:33	7-12 6-6 0-1 1-6 3-5 3-6 4-7 2-5 2-5 0-4 0-2 2-2 0-0	0-0 0-0 0-1 0-3 0-2 0-1 1-3 0-3 0-2 2-2 0-0	2-4 2-4 0-0 0-0 0-0 0-0 0-0 0-0 0-0 0-0 0-0 1-1	5 3 0 1 0 2 0 3 2 1 0 0 0 1 0 1 0 1 0 0 0 0 0	1 3 2 2 1 3 1 2 2 0 0 0	6 6 2 3 1 5 1 5 4 1 2 0 0 2 47	2 1 2 0 1 1 1 0 2 1 1 1 0 0 1	2 4 0 0 1 0 0 1 1 0 1 1 0 1 1 1 1 1 1 1 1	16 14 0 2 6 6 8 4 5 0 0 6 0 79	1 3 1 1 3 0 0 4 1 0 2 0 0	1 0 0 0 1 2 0 1 0 0 0 0 0 1 1 6 6 6 7	1 1 1 0 5 2 0 1 1 1 1 0 0 0 0 1 1 1 1 0 0	1 1 0 0 0 0 0 1 2 0 1 0 0	0 0 0 0 1 0 0 0 0 0 0 0 0 0 0 0	19 19 21 22 5 12 11 12 15 5 7 6 6	PT% 2nd FG% 3PT% FT% GM FG% 3PT% FT% Dead 8	1-2 16-35 6-16 3-7 34-72 7-25 4-9	45.7 37.5 42.9 47.2 28.0 44.4
4 2 111 3 13 14 5 30 21 12 15 25 Team	Cameron Matt Jamel Horton. Eric Reed, Jr. Shakeel Moor Will McNair Jr. Tyler Stevens Kimani Hamilt Shawn Jones, Martavious Ru KeShawn Mur Justin Rumph Isaac Stansbun	Fithews F G G G G G G G G G G G G G G G G G G	22:09 15:01 19:42 14:54 20:21 16:18 16:37 11:13 14:28 11:30 08:22 01:33 01:33	7-12 6-6 0-1 1-6 3-5 3-6 4-7 2-5 2-5 0-4 0-2 2-2 0-0 34-72	0-0 0-0 0-1 0-3 0-2 0-1 1-3 0-3 0-2 2-2 0-0	2-4 2-4 0-0 0-0 0-0 0-0 0-0 0-0 0-0 0-0 0-0 1 0-0 1 1 4-9	5 3 0 1 0 2 0 3 2 1 0 0 0 1 0 1 0 1 0 0 0 0 0	1 3 2 2 1 3 1 2 2 0 0 0	6 6 2 3 1 5 1 5 4 1 2 0 0 2 47	2 1 2 0 1 1 0 2 1 1 1 0 0 2 1 1 1 0 0 0 0	2 4 0 0 1 0 0 1 1 0 1 0 1 1 0 1 1 0 1	16 14 0 2 6 6 8 4 5 0 0 6 0 79	1 3 1 1 3 0 0 4 1 0 2 0 0	1 0 0 0 1 2 0 0 0 0 0 0 1 0 0 0 0 0 0 0	1 1 1 0 5 2 0 1 1 1 1 0 0 0 0 1 1 1 1 0 0	1 1 0 0 0 0 0 1 2 0 1 0 0 0 0 0 0 0 0 0	0 0 0 0 1 0 0 0 0 0 0 0 0 0 0 0	19 19 21 22 5 12 11 12 15 5 7 6 6	PT% 2nd FG% 3PT% FT% GM FG% 3PT% FT% Dead 8	1-2 16-35 6-16 3-7 34-72 7-25 4-9	45.7 37.5 42.9 47.2 28.0 44.4
4 2 11 3 13 14 5 30 21 12 15 25 Team	Cameron Matt Jamel Horton. Eric Reed, 4r. Shakeel Moon Will McNair Jr. Tyler Stevens Kimani Hamilt Shawn Jones. Martavious R. KeShawn Mur Justin Rumph Isaac Stansbu In Isaac Stansbu In Isaac Stansbu In Isaac Stansbu In	Fithews F Fithew	22:09 15:01 19:42 14:54 20:21 16:18 16:37 11:13 14:28 11:30 08:22 01:33 01:33	7-12 6-6 0-1 1-6 3-5 3-6 4-7 2-5 2-5 0-4 0-2 2-2 0-0 34-72	0-0 0-0 0-1 0-3 0-2 0-1 0-0 0-1 1-3 0-3 0-2 2-2 0-0 7-25	2-4 2-4 0-0 0-0 0-0 0-0 0-0 0-0 0-0 0-0 0-0 0	5 3 0 1 0 2 0 3 2 1 0 0 0 0 1 1 0 0 1 0 0 0 0 0 0 0 0 0	1 3 2 2 1 3 1 2 2 0 0 0 0 1	6 6 2 3 1 5 1 5 4 1 2 0 0 2 2 47	2 1 2 0 1 1 1 0 2 1 1 1 1 0 0 1 1 1 1 1	2 4 0 0 1 0 0 1 1 0 1 0 1 1 0 1 1 0 1 1 0 1	16 14 0 2 6 6 8 4 5 0 0 6 0 79	1 3 1 1 3 0 0 4 1 1 0 2 0 0 0 1 18	1 0 0 0 1 2 0 0 0 0 0 0 1 6 Tech	1 1 1 0 5 2 0 1 1 1 1 0 0 0 0 0 0 0 0 0 0 0 0 0 0	1 1 0 0 0 0 0 0 0 1 2 0 1 0 0 0 0 0 0 0	0 0 0 1 0 0 0 0 0 0 0 0 0 0 0 0 0 0 0 0	19 19 21 22 5 12 11 12 15 5 7 6 6	PT% 2nd FG% 3PT% FT% GM FG% 3PT% FT% Dead 8	1-2 16-35 6-16 3-7 34-72 7-25 4-9	45.7 37.5 42.9 47.2 28.0 44.4
4 2 11 3 13 14 5 30 21 12 15 25 Team Total	Cameron Matt Jamel Horton. Eric Reed, M. Shakeel Moon Will McNair Jr. Tyler Stevens Kimani Hamilt Shawn Jones. Martavious Ri. KeShawn Mur Justin Rumph Isaac Stansbu n iss est lead Scoring Run I Changes	Figure 1	22:09 15:01 19:42 14:54 20:21 16:18 16:37 11:13 14:28 11:30 08:22 01:33 01:33	7-12 6-6 0-1 1-6 3-5 3-6 4-7 2-5 2-5 0-4 0-2 2-2 0-0 34-72	0-0 0-0 0-1 0-3 0-2 0-1 0-0 0-1 1-3 0-3 0-2 2-2 0-0 7-25	2-4 2-4 0-0 0-0 0-0 0-0 0-0 0-0 0-0 0-0 0-1 4-9	5 3 0 1 0 2 0 3 2 1 0 0 0 1 1 0 1 0 1 0 0 0 0 0 0 0 0 0	1 3 2 2 1 3 1 2 2 0 2 0 0 1 26	6 6 2 3 1 5 1 5 4 1 2 0 0 2 2 47 USC 2 18 10	2 1 2 0 1 1 1 0 2 1 1 1 1 0 0 1 1 1 1 1	2 4 0 0 1 0 0 1 1 0 1 0 1 1 0 1 1 0 1	16 14 0 2 6 6 8 4 5 0 0 6 0 79	1 3 1 1 3 0 0 4 1 0 2 0 0	1 0 0 0 1 2 0 1 0 0 0 0 0 1 1 6 6 6 7	1 1 1 0 5 2 0 1 1 1 1 0 0 0 0 0 0 0 0 0 0 0 0 0 0	1 1 0 0 0 0 0 1 2 0 1 0 0 0 0 0 0 0 0 0	0 0 0 1 0 0 0 0 0 0 0 0 0 0 0 0 0 0 0 0	19 19 21 22 5 12 11 12 15 5 7 6 6	PT% 2nd FG% 3PT% FT% GM FG% 3PT% FT% Dead 8	1-2 16-35 6-16 3-7 34-72 7-25 4-9	45.7 37.5 42.9 47.2 28.0 44.4
4 2 11 3 13 14 5 30 21 12 15 25 Team Total	Cameron Matt Jamel Horton. Eric Reed, 4r. Shakeel Moon Will McNair Jr. Tyler Stevens Kimani Hamilt Shawn Jones. Martavious R. KeShawn Mur Justin Rumph Isaac Stansbu In Isaac Stansbu In Isaac Stansbu In Isaac Stansbu In	Figure 1	22:09 15:01 19:42 14:54 20:21 16:18 16:37 11:13 14:28 11:30 08:22 01:33 01:33	7-12 6-6 0-1 1-6 3-5 3-6 4-7 2-5 2-5 0-4 0-2 2-2 0-0 34-72	0-0 0-0 0-1 0-3 0-2 0-1 0-0 0-1 1-3 0-3 0-2 2-2 0-0 7-25	2-4 2-4 0-0 0-0 0-0 0-0 0-0 0-0 0-0 0-0 0-0 0	5 3 0 1 0 2 0 3 2 1 0 0 0 1 1 0 1 0 1 0 0 0 0 0 0 0 0 0	1 3 2 2 1 3 1 2 2 0 2 0 0 1 26	6 6 2 3 1 5 1 5 4 1 2 0 0 2 2 47	2 1 2 0 1 1 1 0 2 1 1 1 1 0 0 1 1 1 1 1	2 4 0 0 1 0 0 1 1 0 1 1 0 1 1 1 0 1 1	16 14 0 2 6 6 8 4 5 0 0 6 0 0 79	1 3 1 1 3 0 0 4 1 1 0 2 0 0 0 1 18	1 0 0 0 1 2 0 0 0 0 0 0 1 6 Tech	1 1 1 0 5 2 0 1 1 1 1 0 0 0	1 1 0 0 0 0 0 0 0 1 2 0 1 0 0 0 0 0 0 0	0 0 0 1 0 0 0 0 0 0 0 0 0 0 0 0 0 0 0 0	19 19 21 22 5 12 11 12 15 5 7 6 6	PT% 2nd FG% 3PT% FT% GM FG% 3PT% FT% Dead 8	1-2 16-35 6-16 3-7 34-72 7-25 4-9	45.7 37.5 42.9 47.2 28.0 44.4

Game 5 • Mississippi State 58, Marquette 55 11/21/2022 • Fort Myers, Florida • Suncoast Credit Union Arena

Official Basketball Box Score - Final Marquette at Mississippi St.

Marqu	Jette - 55		Hee	cora: 3-2															
NO.	Name		Min	FG M-A	3P M-A	FT M-A		bou DR	nds тот	Fo	uls FD	TP	AS	то	ST	Blo BS	CKS BA	+/-	15
12	Olivier-Maxence Prosper	F	33:20	1-6	1-4	2-4	2	7	9	3	3	5	0	4	4	1	0	-7	ıl
13	Oso Ighodaro	F	34:25	1-4	0-0	0-0	1	3	4	4	0	2	5	2	0	1	0	4	ıl
1	Kam Jones	G	31:09	6-14	2-10	0-1	0	1	1	4	2	14	2	2	1	0	0	1	2 ⁿ
4	Stevie Mitchell	G	23:15	3-5	1-3	1-1	0	1	1	2	1	8	0	1	1	0	0	-9	ı
11	Tyler Kolek	G	31:49	6-11	4-6	0-0	1	3	4	3	0	16	2	5	0	0	0	-7	ı
23	David Joplin		19:45	0-5	0-4	2-2	0	4	4	2	2	2	0	2	0	0	0	3	GI
5	Chase Ross		11:04	0-1	0-1	0-0	0	2	2	0	1	0	0	0	1	0	0	-6	i II
22	Sean Jones		13:25	4-4	0-0	0-0	0	1	1	1	1	8	0	0	0	0	0	6	ıl
21	Ben Gold		01:48	0-1	0-0	0-0	0	0	0	0	0	0	0	0	0	0	1	0	_
Tear	n					•	1	3	4			0		0					ı
Tota	le			21-51	8,28	5.8	5	25	30	19	10	55	Q	16	7	2	1	-3	

Sho	oting By P	eriod
1 st FG9	6 7-23	30.4%
3PT	% 2-14	14.3%
FT%	1-1	100%
2 nd FG ⁹	6 14-28	50.0%
3РТ	% 6-14	42.9%
FT9	6 4-7	57.1%
GM FG	6 21-51	41.2%
3PT	% 8-28	28.6%
FT9	5-8	62.5%
De	ad Ball Reb	ounds: 1.

Missi	ssippi St 58		Re	cord: 5-	0													
				FG	3P	FT	Re	bou	ınds	Fo	uls	TP	40	то	ет	Blo	cks	+/-
NO.	Name		Min	M-A	M-A	M-A	OR	DR	TOT	PF	FD	110	МЭ	10	31	BS	BA	+/-
0	D.J. Jeffries	F	27:58	1-5	0-2	0-2	0	4	4	0	1	2	0	2	0	0	0	3
1	Tolu Smith	F	29:18	3-8	0-0	1-6	4	12	16	1	6	7	6	4	1	0	0	3
4	Cameron Matthews	F	29:38	3-5	0-0	1-1	5	2	7	2	3	7	2	1	2	0	1	5
10	Dashawn Davis	G	26:33	4-6	1-2	3-4	1	0	1	1	2	12	1	3	1	0	0	7
11	Eric Reed, Jr.	G	23:34	3-5	3-5	6-7	0	2	2	2	3	15	0	0	0	0	0	5
14	Tyler Stevenson		10:22	1-4	0-0	0-0	1	2	3	1	0	2	1	0	1	0	0	-2
3	Shakeel Moore		21:56	3-12	2-3	0-1	0	2	2	2	4	8	0	2	3	0	0	3
2	Jamel Horton Jr.		13:27	0-5	0-2	0-0	0	0	0	0	0	0	3	1	1	0	1	-4
13	Will McNair Jr.		11:10	2-5	1-2	0-0	2	2	4	1	0	5	0	1	2	1	0	-2
5	Kimani Hamilton		06:04	0-0	0-0	0-0	0	1	1	0	0	0	0	1	0	0	0	-3
ter.			•		•		-	_	_			-					_	_

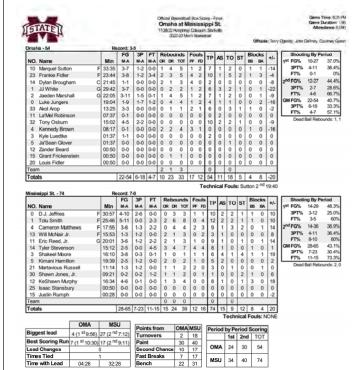
	Shooti	ng By Pe	riod
1 st	FG%	9-27	33.3%
	зрт%	4-10	40.0%
	FT%	1-4	25%
2 nd	FG%	11-28	39.3%
	3PT%	3-6	50.0%
	FT%	10-17	58.8%
GM	FG%	20-55	36.4%
	3PT%	7-16	43.8%
	FT%	11-21	52.4%

	`Marq	MSU
Biggest lead	4 (2 nd 7:29)	10 (1 st 4:10)
Best Scoring Run	9(2 nd 18:16)	7(1 st 17:43)
Lead Changes		7
Times Tied		5
Time with Lead	07:11	30:30

ints from	`Marq	MSU	P	eriod b	y Pei	riod S	corin
rnovers	18	15	Г		1st	2nd	TOT
int	24	22		Marg	į	38	55
cond Chance	0	12		marq	17	38	55
st Breaks	7	7	П	MSU	23	2E	58
nch	10	15	1.	1130	23	33	30

42 10 19 58 13 16 11 1 2 3

Game 7 • Mississippi State 74, Omaha 54 11/28/2022 • Starkville, Mississippi • Humphrey Coliseum



Game 6 • Mississippi State 52, Utah 49 11/23/2022 • Fort Myers, Florida • Suncoast Credit Union Arena



Official Basketball Box Score - Final Utah at Mississippi St. Suncoast Credit Union Arena, Fort Myers, Fla. 2022-23 Men's Basketball

Utah -	- 49	R	cord: 4	2																
			FG	3P	FT	Re	bou	ınds	Fo	uls	TP	•	то	0.7	Blo	cks	+/-	Shooti	ng By Pe	eriod
NO.	Name	Min	M-A	M-A	M-A	OR	DR	TOT	PF	FD	IP	AS	10	51	BS	BA	+/-	1 st FG%	7-20	35.0%
1	Ben Carlson	F 23:26	4-6	1-2	1-2	2	2	4	4	3	10	0	0	0	0	0	8	3PT%	1-5	20.0%
35	Branden Carlson	26:45	0-6	0-1	0-0	1	7	8	3	1	0	1	5	0	0	2	-11	FT%	6-10	60%
10	Marco Anthony	32:51	3-9	0-0	4-8	2	6	8	1	5	10	1	1	0	1	2	-2	2 nd FG%	10-32	31.3%
25	Rollie Worster	32:26	3-6	0-2	0-0	0	9	9	2	2	6	3	1	0	0	0	-2	3PT%	3-14	21.4%
55	Gabe Madsen	29:40	2-14	2-10	2-2	1	1	2	2	2	8	2	3	0	1	2	-5	FT%	5-8	62.5%
0	Gavin Baxter	09:44	1-1	0-0	2-2	1	0	1	0	1	4	0	0	0	0	0	-4	GM FG%	17-52	32.7%
11	Wilguens Jr. Exacte	04:23	1-1	0-0	0-0	0	1	1	0	1	2	0	1	0	0	0	1	3PT%	4-19	21.1%
20	Lazar Stefanovic	19:28	1-6	1-4	2-2	0	1	1	0	1	5	2	2	0	0	0	0	FT%	11-18	61.1%
2	Mike Saunders Jr.	03:57	0-1	0-0	0-0	0	1	1	1	0	0	0	1	0	0	0	1	Dead	Ball Rebo	ounds: 3. 0
13	Keba Keita	17:20	2-2	0-0	0-2	3	4	7	3	2	4	0	0	0	1	0	-1			
Tear	n					3	4	7			0		0							
Tota	ls		17-52	4-19	11-18	13	36	49	16	18	49	9	14	0	3	6	-3			

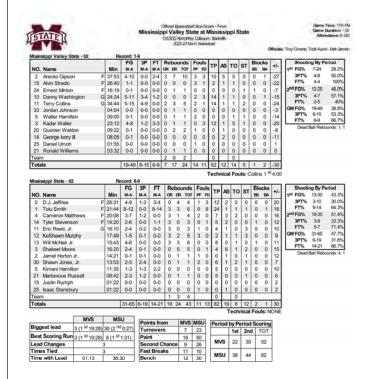
Missi	ssippi St 52		Red	ord: 6-0)														
				FG	3P	FT	Re	bou	ınds	Fo	uls	TP	AS	то	СТ	Blo	cks	+/-	Г
NO.	Name		Min	M-A	M-A	M-A	OR	DR	TOT	PF	FD	115	AS	10	31	BS	BA	+/-	1
0	D.J. Jeffries	F	32:29	4-12	2-5	0-2	3	4	7	0	1	10	2	1	1	2	0	9	
1	Tolu Smith	F	36:01	5-10	0-0	6-10	7	9	16	3	8	16	0	3	1	2	1	6	
4	Cameron Matthews	F	29:23	1-7	0-4	3-3	1	3	4	4	5	5	3	1	1	1	1	4	2
10	Dashawn Davis	G	34:38	6-11	6-9	0-1	1	2	3	2	2	18	2	0	4	1	0	9	
11	Eric Reed, Jr.	G	24:09	1-11	1-11	0-0	0	1	1	1	0	3	0	1	0	0	1	11	
2	Jamel Horton Jr.		06:23	0-1	0-1	0-0	0	0	0	2	0	0	0	0	0	0	0	-5	c
3	Shakeel Moore		22:49	0-10	0-7	0-0	2	2	4	2	0	0	3	0	1	0	0	-9	
14	Tyler Stevenson		07:13	0-3	0-0	0-0	0	0	0	1	0	0	0	0	0	0	0	-5	
5	Kimani Hamilton		01:19	0-1	0-1	0-0	0	0	0	2	0	0	0	0	0	0	0	0	_
13	Will McNair Jr.		05:36	0-1	0-0	0-0	1	2	3	1	0	0	0	0	0	0	0	-5	
Tean	n						4	3	7			0		0					
Tota	ls			17-67	9-38	9-16	19	26	45	18	16	52	10	6	8	6	3	3	

Shooti	ng By Pe	riod
1st FG%	9-38	23.7%
3PT%	3-19	15.8%
FT%	4-6	66.7%
2 nd FG%	8-29	27.6%
3PT%	6-19	31.6%
FT%	5-10	50%
GM FG%	17-67	25.4%
3PT%	9-38	23.7%
FT%	9-16	56.3%
Dead	Ball Rebo	unds: 2, 0

	UTAH	MISS	l
Biggest lead	5 (2 nd 11:23)	8 (1 st 6:48)	
Best Scoring Run	11(2 nd 15:14)	8(1 st 17:11)	
Lead Changes	5		
Times Tied	4		
Time with Lead	11:20	24:43	

UIAII	MISS	Period b	y Per	riod S	coring
5	10		1st	2nd	TOT
22	14		~	-00	49
13	16	UIAH	21	28	49
8	2		or.	07	52
15	0	MISS	25	2/	52
	13	22 14 13 16 8 2	5 10 22 14 13 16 8 2 MISS	5 10 1st 22 14 UTAH 21 8 2 MISS 25	5 10 1st 2nd 22 14 13 16 UTAH 21 28 8 2 MISS 25 27

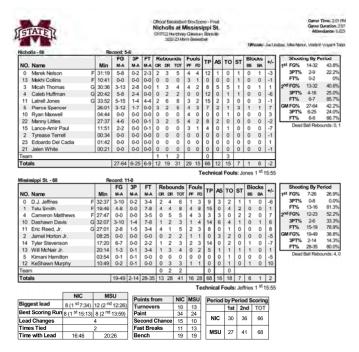
Game 8 • Mississippi State 82, Mississippi Valley State 52 12/03/2022 • Starkville, Mississippi • Humphrey Coliseum



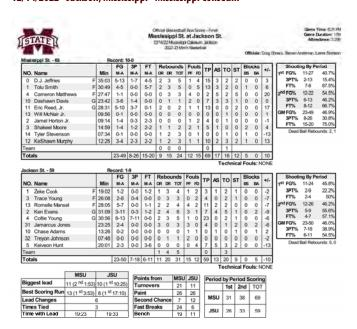
Game 9 • No. 23 Mississippi State 69, Minnesota 51 12/11/2022 • Minneapolis, Minnesota • Williams Arena



Game 11 • No. 17 Mississippi State 68, Nicholls 66 12/17/2022 • Starkville, Mississippi • Humphrey Coliseum



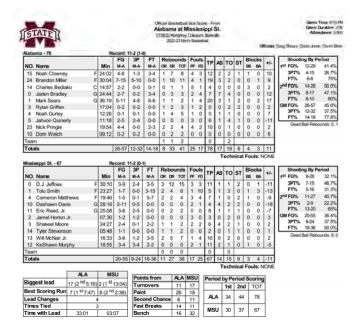
Game 10 • No. 17 Mississippi State 69, Jackson State 59 12/14/2022 • Jackson, Mississippi • Mississippi Coliseum



Game 12 • Drake 58, No. 15 Mississippi State 52 12/20/2022 • Lincoln, Nebraska • Pinnacle Bank Arena

MC.	ZAA						Mis	sissi 22 Pinn	opi cle B	St. a1 Bank An Basissippi	Dral	ke								Game Di Atten	ime: 5:00 Pi uration: 1:4 dance: 2,52
Missi	ssippi St 52		Rei	cord: 11	-1										Of	licials	: Kipp I	Gssinger, Jo	b Ha	rtness, Di	arron Georg
				FG	3P	FT	Reb	ound	s F	Fouls	тр	AS	то	ST	Blo	cks	,	Sh	ootir	ng By P	eriod
NO.	Name		Min	M-A	M-A	M-A	OR I	R TO	ТР	PF FD	IP	AS	10	51	BS	BA	+/-	1 st FG	%	13-32	40.6%
0	D.J. Jeffries	F	35:10	1-7	1-2	0-0	0	8 8	*	3 0	3	2	6	1	0	0	-4	3P	Г %	5-13	38.5%
1	Tolu Smith	F	30:41	4-6	0-0	1-3	1	5 6	-	4 2	9	1	1	0	0	2	-9	FT	%	0-1	0%
4	Cameron Mat	thews F	19:03	2-8	0-2	2-2	2	4 6	4	4 2	6	0	4	0	0	0	7	2 nd FG	%	7-20	35.0%
10	Dashawn Dav		30:12	4-9	1-3	0-0	0	1 1	1 2	2 2	9	3	2	0	0	0	-7	3P	Г %	2-6	33.3%
11	Eric Reed, Jr.	G	35:07	4-11	3-7	0-0	1	2 3		1 1	11	1	0	0	0	0	-12	FT	%	5-8	62.5%
	Jamel Horton		13:31	0-2	0-1	0-0		1 1		0 0	0	3	1	0	0	0	-1	GM FG	%	20-52	38.5%
	Tyler Stevens		10:51	1-2	0-0	1-2		1 2		0 1	3	1	1	0	0	0	-12	3P		7-19	36.8%
	KeShawn Mui		16:06	3-5	2-4	1-2		1 2		1 1	9	1	2	1	0	0	5	FT	%	5-9	55.6%
13	Will McNair Jr	r.	09:19	1-2	0-0	0-0		2 3	(0 0	2	0	0	0	0	0	3	D	ead l	Ball Reb	ounds: 1, 0
Tean	n						2	2 4			0		0								
				20-52	7 10	5-9	9 :	27 38		15 9	52	12	17	2	0	2	-6				
Tota			Rei	cord: 9-3	3								echr		Fou	ls::N	ONE				
Orake			Red			FT M-A	Re	boun	is	Fouls	ТР		TO	nical	Fou			Sh 1st FG		ng By P 8-28	eriod 28.6%
Drake	- 58) F		cord: 9-3	3P	FT	Re	bound DR T	is or	Fouls	ТР	Т		nical	Fou	ls::N	ONE		%	,	
Drake	- 58 . Name	F G	Min 24:02	FG M-A	3P M-A	FT M-A	Re OR	bound DR T	is or	Fouls	ТР	AS	то	ST	Blo BS	ls::N cks	ONE	1 st FG	96 196	8-28	28.6%
NO.	- 58 Name Darnell Brodie	G G	Min 24:02 26:51 30:18	FG M-A 0-1	3P M-A 0-0	FT M-A	Re OR	bound DR T 3 1	is or 6	Fouls PF FC 2 0 0 0 0 2	0 5 19	AS 1	то	ST 0	Blo BS 0	cks BA	+/- -1 -1	1 st FG 3P	% 1% %	8-28 5-15	28.6% 33.3%
NO. 51 0 1 3	Darnell Brodie D.J. Wilkins Roman Penn Garrett Sturtz	G G	Min 24:02 26:51 30:18 32:43	0-1 2-7 7-12 1-4	3P M-A 0-0 1-6 1-2 0-0	FT M-A 0-0 0-0 4-4 0-0	Re OR 3 0 0 0 2	bound DR T 3 1 3 7	is or 6 1 3	Fouls PF FC 2 0 0 0 0 2 1 5	0 5 19 2	AS 1 2	TO 3 1 1	ST 0 2 2	Blo BS 0	DCKS BA 0 0 0	+/- -1 -1 11 -3	1 st FG 3P'	% 1% % %	8-28 5-15 2-2	28.6% 33.3% 100%
NO. 51 0 1 3	Darnell Brodie D.J. Wilkins Roman Penn Garrett Sturtz Tucker DeVrie	G G G	Min 24:02 26:51 30:18 32:43 31:57	FG M-A 0-1 2-7 7-12 1-4 5-15	3P M-A 0-0 1-6 1-2 0-0 3-10	0-0 0-0 4-4 0-0 2-2	Re OR 3 0 0 2 2 2	3 1 3 7 3	is or 6 1 3 9	Fouls PF FC 2 0 0 0 0 2 1 5 4 7	0 5 19 2	1 2 3 0 1	TO 3 1 1 1 2	ST 0 2 2 0 2	Bio BS 0 0 0 0	0 0 0 0 0	+/- -1 -1 11 -3	1 st FG 3P' FT' 2 nd FG	% 1% % % 1%	8-28 5-15 2-2 13-30	28.6% 33.3% 100% 43.3%
NO. 51 0 1 3 12 14	- 58 Name Darnell Brodie D.J. Wilkins Roman Penn Garrett Sturtz Tucker DeVrie Sardaar Calho	G G G es G oun	Min 24:02 26:51 30:18 32:43 31:57 28:05	FG M-A 0-1 2-7 7-12 1-4 5-15 6-14	3P M-A 0-0 1-6 1-2 0-0 3-10 5-11	0-0 0-0 4-4 0-0 2-2 0-0	Re OR 3 0 0 2 2 2 1 1	DR T 3 1 3 7 3 2	is or 6 1 3 9	Fouls PF FC 2 0 0 0 0 2 1 5 4 7 1 0	0 5 19 2 15	1 2 3 0 1 0	TO 3 1 1 1 2 4	ST 0 2 2 0 2 0	Bid BS 0 0 0 0 1	0 0 0 0 0	+/- -1 -1 11 -3 19	1st FG 3P' FT' 2nd FG 3P' FT' GM FG	% 1% % 1% 1% 1% %	8-28 5-15 2-2 13-30 5-17 4-4 21-58	28.6% 33.3% 100% 43.3% 29.4% 100% 36.2%
NO. 51 0 1 3 12 14 35	Name Darnell Brodie D.J. Wilkins Roman Penn Garrett Sturtz Tucker DeVrie Sardaar Calhe Eric Northwea	G G G es G bun	Min 24:02 26:51 30:18 32:43 31:57 28:05 12:39	Cord: 9-3 FG M-A 0-1 2-7 7-12 1-4 5-15 6-14 0-1	3P M-A 0-0 1-6 1-2 0-0 3-10 5-11 0-0	FT M-A 0-0 0-0 4-4 0-0 2-2 0-0	Re OR 3 0 0 0 2 2 1 1 0	3 1 3 7 3 2 2	is 3 1 3 9 5 3 3	Fouls PF FC 2 0 0 0 0 2 1 5 4 7 1 0 1 1	0 5 19 2 15 17 0	AS 1 2 3 0 1 0 2	TO 3 1 1 1 2 4 1	ST 0 2 2 0 2 0 0	Blo BS 0 0 0 0 1 1 0	0 0 0 0 0 0	+/1 -1 11 -3 19 5	1 st FG 3P' FT' 2 nd FG 3P' FT' GM FG 3P'	% 1% % 1% 1% 1% 1%	8-28 5-15 2-2 13-30 5-17 4-4 21-58 10-32	28.6% 33.3% 100% 43.3% 29.4% 100% 36.2% 31.3%
NO. 51 0 1 3 12 14 35 4	P-58 Name Darnell Brodie D.J. Wilkins Roman Penn Garrett Sturtz Tucker DeVric Saric Northwea Conor Enright	G G G es G oun	Min 24:02 26:51 30:18 32:43 31:57 28:05 12:39 10:17	record: 9-3 FG M-A 0-1 2-7 7-12 1-4 5-15 6-14 0-1 0-4	3P M-A 0-0 1-6 1-2 0-0 3-10 5-11 0-0 0-3	0-0 0-0 4-4 0-0 2-2 0-0 0-0	Re OR 3 0 0 0 2 2 1 1 0 0 1	DR T 3 1 3 7 3 2 2	is 5 1 3 9 5 3 2 3	Fouls PF FC 2 0 0 0 0 2 1 5 4 7 1 0 1 1 0 0	0 5 19 2 15 17 0	1 2 3 0 1 0 2 3	TO 3 1 1 1 2 4 1	ST 0 2 2 0 0 0 0 0	Bio BS 0 0 0 0 1 1 0 0	0 0 0 0 0 0 0	+/1 -1 11 -3 19 5 -5	1st FG 3P' FT' 2nd FG 3P' FT' GM FG 3P' FT'	% 196 % 196 196 % 96 196 196	8-28 5-15 2-2 13-30 5-17 4-4 21-58 10-32 6-6	28.6% 33.3% 100% 43.3% 29.4% 100% 36.2% 31.3% 100.0%
NO. 51 0 1 3 12 14 35 4 24	P-58 Name Darnell Brodie DJ. Wilkins Roman Penn Garrett Sturtz Tucker DeVris Sardaar Calho Eric Northwea Conor Enright Nate Ferguso	G G G es G oun	Min 24:02 26:51 30:18 32:43 31:57 28:05 12:39	Cord: 9-3 FG M-A 0-1 2-7 7-12 1-4 5-15 6-14 0-1	3P M-A 0-0 1-6 1-2 0-0 3-10 5-11 0-0	FT M-A 0-0 0-0 4-4 0-0 2-2 0-0	Re OR 3 0 0 2 2 1 1 0 1 1	DR T 3 1 3 7 3 2 2 0	65 11 33 99 53 33 22	Fouls PF FC 2 0 0 0 0 2 1 5 4 7 1 0 1 1	0 5 19 2 15 17 0 0	AS 1 2 3 0 1 0 2	TO 3 1 1 1 2 4 1 0	ST 0 2 2 0 2 0 0	Blo BS 0 0 0 0 1 1 0	0 0 0 0 0 0	+/1 -1 11 -3 19 5	1st FG 3P' FT' 2nd FG 3P' FT' GM FG 3P' FT'	% 196 % 196 196 % 96 196 196	8-28 5-15 2-2 13-30 5-17 4-4 21-58 10-32 6-6	28.6% 33.3% 100% 43.3% 29.4% 100% 36.2% 31.3%
NO. 51 0 1 3 12 14 35 4 24 Team	Darnell Brodie D.J. Wilkins Roman Penn Garrett Sturtz Tucker DeVris Sardaar Calho Eric Northwee Conor Enright Nate Ferguson	G G G es G oun	Min 24:02 26:51 30:18 32:43 31:57 28:05 12:39 10:17	ord: 9-3 FG M-A 0-1 2-7 7-12 1-4 5-15 6-14 0-1 0-4	3P M-A 0-0 1-6 1-2 0-0 3-10 5-11 0-0 0-3 0-0	FT M-A 0-0 0-0 4-4 0-0 2-2 0-0 0-0 0-0	Re OR 3 0 0 0 2 2 1 1 0 0 1 1 1 0 0	DR T 3 1 3 7 3 2 2 2 0 3	is 5 1 3 9 5 3 3 1	Fouls PF FC 2 0 0 0 0 2 1 5 4 7 1 0 1 1 0 0 0 0	5 19 2 15 17 0 0 0	AS 1 2 3 0 1 0 2 3 0	TO 3 1 1 1 2 4 1 0 0 0	ST 0 2 2 0 0 0 0 0	Bid Bs 0 0 0 0 1 1 0 0 0 0	0 0 0 0 0 0 0 0	+/1 -1 11 -3 19 5 5 -5 0	1st FG 3P' FT' 2nd FG 3P' FT' GM FG 3P' FT'	% 196 % 196 196 % 96 196 196	8-28 5-15 2-2 13-30 5-17 4-4 21-58 10-32 6-6	28.6% 33.3% 100% 43.3% 29.4% 100% 36.2% 31.3% 100.0%
NO. 51 0 1 3 12 14 35 4 24	Darnell Brodie D.J. Wilkins Roman Penn Garrett Sturtz Tucker DeVris Sardaar Calho Eric Northwee Conor Enright Nate Ferguson	G G G es G oun	Min 24:02 26:51 30:18 32:43 31:57 28:05 12:39 10:17	record: 9-3 FG M-A 0-1 2-7 7-12 1-4 5-15 6-14 0-1 0-4	3P M-A 0-0 1-6 1-2 0-0 3-10 5-11 0-0 0-3	FT M-A 0-0 0-0 4-4 0-0 2-2 0-0 0-0 0-0	Re OR 3 0 0 0 2 2 1 1 0 0 1 1 1 0 0	DR T 3 1 3 7 3 2 2 2 0 3	is 5 1 3 9 5 3 3 1	Fouls PF FC 2 0 0 0 0 2 1 5 4 7 1 0 1 1 0 0	5 19 2 15 17 0 0 0	AS 1 2 3 0 1 0 2 3 0 1 12	TO 3 1 1 1 2 4 1 0 0 1 13	ST 0 2 2 0 0 0 0 0 0	Blo	0 0 0 0 0 0 0 0 0 0 0 0 0 0 0 0 0 0 0	+/1 -1 11 -3 19 5 5 -5 0	1st FG 3P' FT' 2nd FG 3P' FT' GM FG 3P' FT'	% 196 % 196 196 % 96 196 196	8-28 5-15 2-2 13-30 5-17 4-4 21-58 10-32 6-6	28.6% 33.3% 100% 43.3% 29.4% 100% 36.2% 31.3% 100.0%
NO. 51 0 1 3 12 14 35 4 24 Team	Darnell Brodie D.J. Wilkins Roman Penn Garrett Sturtz Tucker DeVris Sardaar Calho Eric Northwee Conor Enright Nate Ferguson	G G G es G oun	Min 24:02 26:51 30:18 32:43 31:57 28:05 12:39 10:17	Cord: 9-3 FG M-A 0-1 2-7 7-12 1-4 5-15 6-14 0-1 0-4 0-0	3P M-A 0-0 1-6 1-2 0-0 3-10 5-11 0-0 0-3 0-0	FT M-A 0-0 0-0 4-4 0-0 2-2 0-0 0-0 0-0	Re or 3 0 0 0 2 2 2 1 1 0 0 1 1 1 0 0 1 1 1 0 0 1 1 1 0 0 1 1 1 0 0 1 1 1 0 0 1 1 1 0 0 1 1 1 1 0 0 1	bound 3 1 3 7 3 2 2 2 0 3 3 226 3	66 11 33 11 33 16 16	Fouls PF FC 2 0 0 0 0 2 1 5 4 7 1 0 0 0 0 0 0 9 15	0 5 19 2 15 17 0 0 0 0	AS 1 2 3 0 1 0 2 3 0 1 12 T	TO 3 1 1 1 2 4 1 0 0 13 echr	ST 0 2 2 0 0 0 0 0 6 6 6 6 6 6	Bld 88 0 0 0 0 0 1 1 0 0 0 0 0 0 0 0 0 0 0	0 0 0 0 0 0 0 0 0 0 0 0 0 0 0 0 0 0 0	+/1 -1 11 -3 19 5 5 -5 0	1st FG 3P' FT' 2nd FG 3P' FT' GM FG 3P' FT'	% 196 % 196 196 % 96 196 196	8-28 5-15 2-2 13-30 5-17 4-4 21-58 10-32 6-6	28.6% 33.3% 100% 43.3% 29.4% 100% 36.2% 31.3% 100.0%
NO. 51 0 1 3 12 14 35 4 24 Tean	Darnell Brodie D.J. Wilkins Roman Penn Garrett Sturtz Tucker DeVris Sardaar Calho Eric Northwee Conor Enright Nate Ferguson	G G G G G G G G G G G G G G G G G G G	Min 24:02 26:51 30:18 32:43 31:57 28:05 12:39 10:17 03:08	Cord: 9-3 FG M-A 0-1 2-7 7-12 1-4 5-15 6-14 0-1 0-4 0-0	3P M-A 0-0 1-6 1-2 0-0 3-10 5-11 0-0 0-3 0-0	FT M-A 0-0 0-0 4-4 0-0 2-2 0-0 0-0 0-0	Re OR 3 0 0 2 2 2 1 1 0 0 1 1 1 0 m	DR T 3 1 3 7 3 2 2 2 0 3	6 DI	Fouls PF FC 2 0 0 0 0 0 2 1 5 4 7 1 0 0 0 0 0 9 15	5 19 2 15 17 0 0 0	AS 1 2 3 0 1 0 2 3 0 0 12 Todd by	TO 3 1 1 1 2 4 1 0 0 13 echr	ST 0 2 2 0 0 0 0 0 6 hical	Bic 88 0 0 0 0 1 1 0 0 0 2 Four Score	0 0 0 0 0 0 0 0 0 0 0 0 0 0 0 0 0 0 0	+/1 -1 11 -3 19 5 5 -5 0	1st FG 3P' FT' 2nd FG 3P' FT' GM FG 3P' FT'	% 196 % 196 196 % 96 196 196	8-28 5-15 2-2 13-30 5-17 4-4 21-58 10-32 6-6	28.6% 33.3% 100% 43.3% 29.4% 100% 36.2% 31.3% 100.0%
NO. 51 0 1 3 12 14 35 4 24 Team	Name Darnell Brodle D.J. Wilkins Roman Penn Garrett Sturtz Tucker DeVrist Sardaar Calhx Eric Northwea Conor Enright Nate Ferguson	G G G G G G G G G G G G G G G G G G G	Min 24:02 26:51 30:18 32:43 31:57 28:05 12:39 10:17 03:08	FG M-A 0-1 2-7 7-12 1-4 5-15 6-14 0-1 0-4 0-0	3P M-A 0-0 1-6 1-2 0-0 3-10 5-11 0-0 0-3 0-0	FT M-A 0-0 0-0 4-4 0-0 2-2 0-0 0-0 0-0	Re OR 3 0 0 2 2 2 1 1 0 0 1 1 1 0 m	DR T 3 1 3 7 3 2 2 0 3 26 3	15 DI	Fouls PF FC 2 0 0 0 0 2 1 5 4 7 1 0 0 0 0 0 0 9 15	0 5 19 2 15 17 0 0 0 0	AS 1 2 3 0 1 0 2 3 0 0 1 12 T- od by	TO 3 1 1 1 2 4 1 0 0 13 echr	ST 0 2 2 0 0 0 0 0 0 6 6 iod \$2nd	Bid BS 0 0 0 0 1 1 0 0 0 2 Four TC TC TC TC TC TC TC T	0 0 0 0 0 0 0 0 0 0 0 0 0 0 0 0 0 0 0	+/1 -1 11 -3 19 5 5 -5 0	1st FG 3P' FT' 2nd FG 3P' FT' GM FG 3P' FT'	% 196 % 196 196 % 96 196 196	8-28 5-15 2-2 13-30 5-17 4-4 21-58 10-32 6-6	28.6% 33.3% 100% 43.3% 29.4% 100% 36.2% 31.3% 100.0%
NO. 51 0 1 3 12 14 35 4 24 Team Tota Bigg Best	Name Darnell Brodle D.J. Wilkins Roman Penn Garrett Sturtz Tucker DeVris Sardaar Callit- Eric Northwea Conor Enright Nate Ferguso n lis	G G G G G S G S G S G S G S G S G S G S	Min 24:02 26:51 30:18 32:43 31:57 28:05 12:39 10:17 03:08 DR 9 (1st 1 8(1st 1	FG M-A 0-1 2-7 7-12 1-4 5-15 6-14 0-1 0-4 0-0	3 3P M-A 0-0 1-6 1-2 0-0 3-10 5-11 0-0 0-3 0-0	FT M-A-A-A-A-A-A-A-A-A-A-A-A-A-A-A-A-A-A-A	Re or 3 0 0 0 2 2 1 1 0 0 1 1 1 0 0 1 1 1 0 0 1 1 1 0 0 1 1 1 0 0 1 1 1 0 0 1	DR T 3 1 3 7 3 2 2 2 0 3 3 26 3 14 20	Is DI	Fouls PF FC 2 0 0 0 0 0 2 1 5 4 7 7 1 0 0 0 0 0 0 0 0 0 0 0 0 0 0 0 0 0	0 5 19 2 15 17 0 0 0 0	AS 1 2 3 0 1 0 2 3 0 0 1 12 T- od by	TO 3 1 1 1 2 4 1 0 0 13 echr	ST 0 2 2 0 0 0 0 0 6 hical	Bic 88 0 0 0 0 1 1 0 0 0 2 Four Score	0 0 0 0 0 0 0 0 0 0 0 0 0 0 0 0 0 0 0	+/1 -1 11 -3 19 5 5 -5 0	1st FG 3P' FT' 2nd FG 3P' FT' GM FG 3P' FT'	% 196 % 196 196 % 96 196 196	8-28 5-15 2-2 13-30 5-17 4-4 21-58 10-32 6-6	28.6% 33.3% 100% 43.3% 29.4% 100% 36.2% 31.3% 100.0%

Game 13 • No. 8 Alabama 78, No. 21 Mississippi State 67 12/28/2022 • Starkville, Mississippi • Humphrey Coliseum



Game 15 • Mississippi State 64, Ole Miss 54 01/07/2023 • Starkville, Mississippi • Humphrey Coliseum

SI	TATE					(Ne M	liss a	t Mis	sissi hom	ppi :	St.				0	(ious:	Danier Shown, C	Atte	Mention admos:
No N	Nun - 54		FR	cord: 4	7 (0-3															
				FG	3P	FT		boun		ouls	TP	AS	то	ST	Blo		+/-		ng By P	
	Name		Min	M-A	M-A	M-A	-	DR T	-	F FD					BS	BA		1st FG%	7-25	28.05
3	Myles Burns		37:49	1-8	0-1	3-3	3			2 2	5	2	3	2	0	0	-11	3PT% FT%	1-5 8-12	66.7
4	Jaemyn Brake		34:48	4-6	1-3	1-2	2		7 1		10	0	1	0	1	0	-9	and EGN.	12-28	42.9
10	Theo Akwuba			0-0	0-0	0-0	0		0 3		0	0	3	1	1	0	-10	3PT%	3-12	25.0
2	TJ Caldwell	G		2-8	2-4	2-2	1		3 2		8	1	0	0	0	0	3	5P1%	4-5	20.0
11	Matthew Murre		37:18	7-16	1-7	4-5	1		1 2		19	2	3	0	0	0	-11	GM FG%	19-53	35.8
24	Daeshun Ruff		13:33	1-8	0-2	0-0	0		0 6		2	3	1	1	0	1	-11	3PT%	4-17	23.5
00	Jayveous McF		21:52	2-4	0-0	0-3	1		6 3		4	0	0	0	2	0	-1	FT%	12-17	70.6
1	Amaree Abrar	n	07:52	1-1	0-0	0-0	0		2 (2	0	1	0	0	0	-1		Ball Reb	
21	Robert Allen		08:25	1-2	0-0	2-2	1		3 3	3 2	4	1	2	1	0	0	1	Dodd	DOI: 1100	Januo. o
Tear							2	0	2		0	_	1	_			_			
Tota	als			19-53	4-17	12-17	11	23	34 2	1 14	54	9	15	5	4	1	-10			
												Т	echr	ical	Fou	Is: N	ONE			
																	OIL			
dissi	ssippi St 64		R	cord: 1				_			_	_	_	_		_				
				FG	3P	FT		boun		ouls	TP	AS	то	ST		cks	+/-		ng By P	
NO.	Name		Min	FG M-A	3P M-A	FT M-A	OR	DR 1	TOT P	F FD				-	BS	BA	+/-	1st FG%	10-32	31.3
	Name D.J. Jeffries		Min 27:40	FG M-A 2-8	3P M-A 1-5	FT M-A 1-6	OR 0	DR T	OT P	F FD	6	1	0	4	BS 0	BA 0	+/-	1 st FG% 3PT%	10-32 1-5	31.35
NO. 0 1	Name D.J. Jeffries Tolu Smith	F	Min 27:40 14:47	FG M-A 2-8 5-7	3P M-A 1-5 0-0	FT M-A 1-6 2-3	0R 0 4	DR 1	8 1 5 4	F FD 4	6	1	0	4	0	0 1	+/- -3 -3	1 st FG% 3PT% FT%	10-32 1-5 5-6	31.3° 20.0° 83.3°
NO. 0 1 4	Name D.J. Jeffries Tolu Smith Cameron Mati	thews F	Min 27:40 14:47 31:23	FG M-A 2-8 5-7 2-9	3P M-A 1-5 0-0 0-1	FT M-A 1-6 2-3 1-2	0R 0 4 2	DR 1 8 1 3	8 : 5 :	F FD 4 4 2 5	6 12 5	1 1 5	0 3 2	4 1 1	0 0 0	0 1	+/- -3 -3 5	1 st FG% 3PT% FT% 2 nd FG%	10-32 1-5 5-6 13-26	31.3° 20.0° 83.3° 50.0°
NO. 0 1 4	Name D.J. Jeffries Tolu Smith Cameron Matt Dashawn Dav	thews F	Min 27:40 14:47 31:23 19:21	FG M-A 2-8 5-7 2-9 1-4	3P M-A 1-5 0-0 0-1 1-2	FT M-A 1-6 2-3 1-2 1-3	0R 0 4 2 0	8 1 3 0	8 1 5 4 5 5 1 6 0 2	F FD 4 4 2 5 2 2	6 12 5 4	1 1 5 2	0 3 2 0	4 1 1 2	0 0 0 0	0 1 1 0	+/- -3 -3 5 2	1 st FG% 3PT% FT% 2 nd FG% 3PT%	10-32 1-5 5-6 13-26 4-10	31.3° 20.0° 83.3° 50.0° 40.0°
NO. 0 1 4 10 11	Name D.J. Jeffries Tolu Smith Cameron Matt Dashawn Dav Eric Reed, Jr.	thews F	Min 27:40 14:47 31:23 19:21 28:30	FG M-A 2-8 5-7 2-9 1-4 3-9	3P M-A 1-5 0-0 0-1 1-2 2-3	FT M-A 1-6 2-3 1-2 1-3 1-2	0R 0 4 2 0 5	DR 1 8 1 3 0 3	8 5 5 5 5 5 5 6 8 3	F FD 1 4 4 2 1 5 2 2 3 1	6 12 5 4 9	1 1 5 2 1	0 3 2 0	4 1 1 2 1	0 0 0 0 0	0 1 1 0	+/- -3 -3 5 2 7	1st FG% 3PT% FT% 2nd FG% 3PT% FT%	10-32 1-5 5-6 13-26 4-10 8-20	31.3° 20.0° 83.3° 50.0° 40.0°
NO. 0 1 4 10 11 2	Name D.J. Jeffries Tolu Smith Cameron Matt Dashawn Dav Eric Reed, Jr. Jamel Horton	thews F vis G Jr.	Min 27:40 14:47 31:23 19:21 28:30 06:04	FG M-A 2-8 5-7 2-9 1-4 3-9 0-0	3P M-A 1-5 0-0 0-1 1-2 2-3 0-0	FT M-A 1-6 2-3 1-2 1-3 1-2 0-0	OR 0 4 2 0 5 1	DR 1 8 1 3 0 3 0	TOT P	F FD 4 4 2 1 5 2 2 3 1 0 0	6 12 5 4 9 0	1 1 5 2 1 0	0 3 2 0 0	4 1 1 2 1 0	0 0 0 0 0	0 1 1 0 1 0	+/- -3 -3 5 2 7 -1	1st FG% 3PT% FT% 2nd FG% 3PT% FT% GM FG%	10-32 1-5 5-6 13-26 4-10 8-20 23-58	31.3° 20.0° 83.3° 50.0° 40.0° 40° 39.7°
NO. 0 1 4 10 11 2 3	Name D.J. Jeffries Tolu Smith Cameron Matt Dashawn Dav Eric Reed, Jr. Jamel Horton Shakeel Moon	thews F vis G Jr.	Min 27:40 14:47 31:23 19:21 28:30 06:04 22:13	FG M-A 2-8 5-7 2-9 1-4 3-9 0-0 2-6	3P M-A 1-5 0-0 0-1 1-2 2-3 0-0 1-3	FT M-A 1-6 2-3 1-2 1-3 1-2 0-0 2-2	0R 0 4 2 0 5 1	DR 1 8 1 3 0 3 0 1	FOT P	F FD 4 4 2 1 5 2 2 3 1 0 0 2	6 12 5 4 9 0 7	1 1 5 2 1 0 3	0 3 2 0 0 0 3	4 1 1 2 1 0 2	0 0 0 0 0 0	0 1 1 0 1 0 0	+/- -3 -3 5 2 7 -1	1st FG% 3PT% FT% 2nd FG% 3PT% FT%	10-32 1-5 5-6 13-26 4-10 8-20	31.3° 20.0° 83.3° 50.0° 40.0° 40° 39.7° 33.3°
NO. 0 1 4 10 11 2 3 13	Name D.J. Jeffries Tolu Smith Cameron Matt Dashawn Das Eric Reed, Jr. Jamel Horton Shakeel Moon Will McNair Jr.	thews F ris G Jr.	Min 27:40 14:47 31:23 19:21 28:30 06:04 22:13 25:13	FG MA 2-8 5-7 2-9 1-4 3-9 0-0 2-6 5-7	3P M-A 1-5 0-0 0-1 1-2 2-3 0-0 1-3 0-0	FT M-A 1-6 2-3 1-2 1-3 1-2 0-0 2-2 3-4	0R 0 4 2 0 5 1 1 1 1	8 1 3 0 3 0 1 6	FOT P 8	F FD 1 4 4 2 1 5 2 2 3 1 0 0 0 2 1 3	6 12 5 4 9 0 7 13	1 1 5 2 1 0 3 0	0 3 2 0 0 0 3 0	4 1 1 2 1 0 2 0	0 0 0 0 0 0 0	BA 0 1 1 0 1 0 0 1 1	+/- -3 -3 5 2 7 -1 15 13	1st FG% 3PT% FT% 2nd FG% 3PT% FT% GM FG% 3PT% FT%	10-32 1-5 5-6 13-26 4-10 8-20 23-58 5-15	31.35 20.05 83.35 50.05 40.05 40.5 39.75 33.35 50.05
NO. 0 1 4 10 11 2 3 13 14	Name D.J. Jeffries Tolu Smith Cameron Mati Dashawn Dan Eric Reed, Jamel Horton Shakeel Moor Will McNair Jr Tyler Stevens	F thews F vis G G Jr. e	Min 27:40 14:47 31:23 19:21 28:30 06:04 22:13 25:13 07:29	FG MA 2-8 5-7 2-9 1-4 3-9 0-0 2-6 5-7 0-3	3P M-A 1-5 0-0 0-1 1-2 2-3 0-0 1-3 0-0 0-0	FT M-A 1-6 2-3 1-2 1-3 1-2 0-0 2-2 3-4 1-2	0R 0 4 2 0 5 1 1 1 1 1	B 1 3 0 3 0 1 6 1	FOT P	F FD 4 4 2 1 5 2 2 3 1 0 0 0 2 1 3 1 1	6 12 5 4 9 0 7 13	1 1 5 2 1 0 3 0 1	0 3 2 0 0 0 3 0	4 1 1 2 1 0 2 0 1	0 0 0 0 0 0 0 1	BA 0 1 1 0 0 0 1 0 0	+/- -3 -3 5 2 7 -1 15 13 3	1st FG% 3PT% FT% 2nd FG% 3PT% FT% GM FG% 3PT% FT%	10-32 1-5 5-6 13-26 4-10 8-20 23-58 5-15 13-26	31.3 20.0 83.3 50.0 40.0 40.0 39.7 33.3 50.0
NO. 0 1 4 10 11 2 3 13 14 12	Name D.J. Jeffries Tolu Smith Cameron Mat Dashawn Dan Eric Reed, Jr. Jamel Horton Shakeel Moon Will McNair Jr Tyler Stevens KeShawn Mur	F thews F vis G G Jr. e	Min 27:40 14:47 31:23 19:21 28:30 06:04 22:13 25:13	FG MA 2-8 5-7 2-9 1-4 3-9 0-0 2-6 5-7	3P M-A 1-5 0-0 0-1 1-2 2-3 0-0 1-3 0-0	FT M-A 1-6 2-3 1-2 1-3 1-2 0-0 2-2 3-4	OR 0 4 2 0 5 1 1 1 1 2	B 1 3 0 3 0 1 6 1 1	FOT P 8 5 5 6 5 7 6 8 3 1 0 2 0 7 1 2 1 3 1	F FD 4 4 2 1 5 2 2 3 1 0 0 0 2 1 3 1 1	6 12 5 4 9 0 7 13 1 7	1 1 5 2 1 0 3 0	0 3 2 0 0 0 3 0 0	4 1 1 2 1 0 2 0	0 0 0 0 0 0 0	BA 0 1 1 0 1 0 0 1 1	+/- -3 -3 5 2 7 -1 15 13	1st FG% 3PT% FT% 2nd FG% 3PT% FT% GM FG% 3PT% FT%	10-32 1-5 5-6 13-26 4-10 8-20 23-58 5-15 13-26	31.3 20.0 83.3 50.0 40.0 40.0 39.7 33.3 50.0
NO. 0 1 4 10 11 2 3 13 14 12 Tear	Name D.J. Jeffries Tolu Smith Cameron Mat Dashawn Dan Eric Reed, Jr. Jamel Horton Shakeel Moon Will McNair Jr. Tyler Stevens KeShawn Mur	F thews F vis G G Jr. e	Min 27:40 14:47 31:23 19:21 28:30 06:04 22:13 25:13 07:29	FG M-A 2-8 5-7 2-9 1-4 3-9 0-0 2-6 5-7 0-3 3-5	3P M-A 1-5 0-0 0-1 1-2 2-3 0-0 1-3 0-0 0-1	FT M-A 1-6 2-3 1-2 1-3 1-2 0-0 2-2 3-4 1-2 1-2	OR 0 4 2 0 5 1 1 1 1 2 0	DR 1 3 0 3 0 1 6 1 1 1	FOT P 8 1 5 4 5 6 0 2 8 3 1 0 2 0 7 1 2 1 3 1	F FD 1 4 2 1 5 2 2 3 1 0 0 2 1 3 1 1 1 1	6 12 5 4 9 0 7 13 1 7	1 1 5 2 1 0 3 0 1 1	0 3 2 0 0 0 3 0 0 1	4 1 1 2 1 0 2 0 1 0	0 0 0 0 0 0 0 1 0	0 1 1 0 1 0 0 1 0	+/3 -3 5 2 7 -1 15 13 3 12	1st FG% 3PT% FT% 2nd FG% 3PT% FT% GM FG% 3PT% FT%	10-32 1-5 5-6 13-26 4-10 8-20 23-58 5-15 13-26	31.35 20.05 83.35 50.05 40.05 40.5 39.75 33.35 50.05
NO. 1 4 10 11 2 3 13	Name D.J. Jeffries Tolu Smith Cameron Mat Dashawn Dan Eric Reed, Jr. Jamel Horton Shakeel Moon Will McNair Jr. Tyler Stevens KeShawn Mur	F thews F vis G G Jr. e	Min 27:40 14:47 31:23 19:21 28:30 06:04 22:13 25:13 07:29	FG M-A 2-8 5-7 2-9 1-4 3-9 0-0 2-6 5-7 0-3 3-5	3P M-A 1-5 0-0 0-1 1-2 2-3 0-0 1-3 0-0 0-1	FT M-A 1-6 2-3 1-2 1-3 1-2 0-0 2-2 3-4 1-2	OR 0 4 2 0 5 1 1 1 1 2 0	DR 1 3 0 3 0 1 6 1 1 1	FOT P 8 1 5 4 5 6 0 2 8 3 1 0 2 0 7 1 2 1 3 1	F FD 4 4 2 1 5 2 2 3 1 0 0 0 2 1 3 1 1	6 12 5 4 9 0 7 13 1 7	1 1 5 2 1 0 3 0 1 1	0 3 2 0 0 0 3 0 0 1	4 1 1 2 1 0 2 0 1 0	85 0 0 0 0 0 0 0 1 0 0	BA 0 1 1 0 0 1 0 0 1 0 0	+/3 -3 -5 2 7 -1 15 13 3 12	1st FG% 3PT% FT% 2nd FG% 3PT% FT% GM FG% 3PT% FT%	10-32 1-5 5-6 13-26 4-10 8-20 23-58 5-15 13-26	31.35 20.05 83.35 50.05 40.05 40.5 39.75 33.35 50.05
NO. 0 1 4 10 11 2 3 13 14 12 Tear	Name D.J. Jeffries Tolu Smith Cameron Mat Dashawn Dan Eric Reed, Jr. Jamel Horton Shakeel Moon Will McNair Jr. Tyler Stevens KeShawn Mur	thews F is G G Jr. e	Min 27:40 14:47 31:23 19:21 28:30 06:04 22:13 25:13 07:29 17:20	FG M-A 2-8 5-7 2-9 1-4 3-9 0-0 2-6 5-7 0-3 3-5	3P M-A 1-5 0-0 0-1 1-2 2-3 0-0 1-3 0-0 0-1	FT M-A 1-6 2-3 1-2 1-3 1-2 0-0 2-2 3-4 1-2 1-2	OR 0 4 2 0 5 1 1 1 1 2 0	DR 1 3 0 3 0 1 6 1 1 1	FOT P 8 1 5 4 5 6 0 2 8 3 1 0 2 0 7 1 2 1 3 1	F FD 1 4 2 1 5 2 2 3 1 0 0 2 1 3 1 1 1 1	6 12 5 4 9 0 7 13 1 7	1 1 5 2 1 0 3 0 1 1	0 3 2 0 0 0 3 0 0 1	4 1 1 2 1 0 2 0 1 0	85 0 0 0 0 0 0 0 1 0 0	BA 0 1 1 0 0 1 0 0 1 0 0	+/3 -3 -5 2 7 -1 15 13 3 12	1st FG% 3PT% FT% 2nd FG% 3PT% FT% GM FG% 3PT% FT%	10-32 1-5 5-6 13-26 4-10 8-20 23-58 5-15 13-26	31.35 20.05 83.35 50.05 40.05 40.5 39.75 33.35 50.05
NO. 0 1 4 10 11 2 3 13 14 12 Tear	Name D.J. Jeffries Tolu Smith Cameron Matt Dashawn Das Fric Reed, Jr. Jamel Horton Shakeel Moor Will McNair Jr. Tyler Stevens KeShawn Mur n	thews F is G G Jr. e	Min 27:40 14:47 31:23 19:21 28:30 06:04 22:13 07:29 17:20	FG MA 2-8 5-7 2-9 1-4 3-9 0-0 2-6 5-7 0-3 3-5 23-58	3P M-A 1-5 0-0 0-1 1-2 2-3 0-0 1-3 0-0 0-0 0-1 5-15	FT M-A 1-6 2-3 1-2 1-3 1-2 0-0 2-2 3-4 1-2 1-2	OR 0 4 2 0 5 1 1 1 1 2 0 17	DR 1 8 1 3 0 3 0 1 6 1 1 1 25	FOT P 8 1 5 4 5 9 8 1 1 0 2 0 7 1 2 1 3 1 1 42 1	F FD 1 4 2 1 5 2 2 3 1 0 0 2 1 3 1 1 1 1	6 12 5 4 9 0 7 13 1 7 0 64	1 1 5 2 1 0 3 0 1 1 1	0 3 2 0 0 0 3 0 0 1 0 9	4 1 1 2 1 0 2 0 1 0	0 0 0 0 0 0 0 1 0 0	BA 0 1 1 0 0 1 0 0 0 0 0 4 4 (fs: N	+/3 -3 -5 2 7 -1 15 13 3 12 10 ONE	1st FG% 3PT% FT% 2nd FG% 3PT% FT% GM FG% 3PT% FT%	10-32 1-5 5-6 13-26 4-10 8-20 23-58 5-15 13-26	31.35 20.05 83.35 50.05 40.05 40.5 39.75 33.35 50.05
NO. 0 1 4 10 11 2 3 13 14 12 Tear	Name D.J. Jeffries Tolu Smith Cameron Mat Dashawn Dan Eric Reed, Jr. Jamel Horton Shakeel Moon Will McNair Jr. Tyler Stevens KeShawn Mur	thews F is G G Jr. e	Min 27:40 14:47 31:23 19:21 28:30 06:04 22:13 07:29 17:20	FG MA 2-8 5-7 2-9 1-4 3-9 0-0 2-6 5-7 0-3 3-5 23-58	3P M-A 1-5 0-0 0-1 1-2 2-3 0-0 0-1 1-3 0-0 0-1 5-15	FT M-A 1-6 2-3 1-2 1-3 1-2 0-0 2-2 3-4 1-2 1-2 13-26	OR 0 4 2 0 5 1 1 1 1 2 0 17	DR 1 8 1 3 0 3 0 1 6 1 1 1 25	TOT P 8 1 5 4 5 1 0 2 8 3 1 (0 7 1 2 1 3 1	F FD 1 4 4 2 1 5 2 2 3 1 0 0 0 2 1 3 1 1 1 1	6 12 5 4 9 0 7 13 1 7 0 64	1 1 5 2 1 0 3 0 1 1 1	0 3 2 0 0 0 3 0 0 1 0 9	4 1 1 2 1 0 2 0 1 0 1 0	0 0 0 0 0 0 0 1 0 0	BA 0 1 1 0 0 1 0 0 0 0 0 0 0 0 0 0 0 0 0	+/3 -3 -5 2 7 -1 15 13 3 12 10 ONE	1st FG% 3PT% FT% 2nd FG% 3PT% FT% GM FG% 3PT% FT%	10-32 1-5 5-6 13-26 4-10 8-20 23-58 5-15 13-26	31.3 20.0 83.3 50.0 40.0 40.0 39.7 33.3 50.0
NO. 0 1 4 10 11 2 3 13 14 12 Tear Tota	Name D.J. Jeffries Tolu Smith Cameron Matt Dashawn Das Fric Reed, Jr. Jamel Horton Shakeel Moor Will McNair Jr. Tyler Stevens KeShawn Mur n	thews F Add G G G G G G G G G G G G G G G G G G	Min 27:40 14:47 31:23 19:21 28:30 06:04 22:13 25:13 07:29 17:20	FG MA 2-8 5-7 2-9 1-4 3-9 0-0 2-6 5-7 0-3 3-5 23-58	3P M-A 1-5 0-0 0-1 1-2 2-3 0-0 0-1 1-3 0-0 0-1 5-15	FT M-A 1-6 2-3 1-2 1-3 1-2 0-0 2-2 3-4 1-2 1-2 1-2	OR 0 4 2 0 5 1 1 1 1 2 0 17	DR 1 8 1 3 0 3 0 1 6 1 1 1 25 4	TOT F F F F F F F F F F F F F F F F F F	F FD 1 4 4 2 1 5 2 2 2 3 3 1 0 0 0 2 1 3 1 1 1 1 1 1 1 1 1 1 1 1 1 1 1 1 1	6 12 5 4 9 0 7 13 1 7 0 64	1 1 5 2 1 0 3 0 1 1 1 Tiod	0 3 2 0 0 0 3 0 0 1 0 9 echr	4 1 1 2 1 0 2 0 1 0 1 0 1 0 1 0	0 0 0 0 0 0 0 0 1 0 0 0	BA 0 1 1 0 0 1 0 0 0 0 0 0 0 0 0 0 0 0 0	+/3 -3 -5 2 7 -1 15 13 3 12 10 ONE	1st FG% 3PT% FT% 2nd FG% 3PT% FT% GM FG% 3PT% FT%	10-32 1-5 5-6 13-26 4-10 8-20 23-58 5-15 13-26	31.3 20.0 83.3 50.0 40.0 40.0 39.7 33.3 50.0
NO. 0 1 4 10 11 2 3 13 14 12 Tear Tota	Name D.J. Jeffries Tolu Smith Cameron Mat Dashawn Das Eric Reed. Jr. Jamel Horton Will McNair Jr. Tyler Stevens KeShawn Mur n gest lead	Finews F Ais G G Jr. e	Min 27:40 14:47 31:23 19:21 28:30 06:04 22:13 25:13 07:29 17:20	FG MA 2-8 5-7 2-9 1-4 3-9 0-0 2-6 5-7 0-3 3-5 23-58	3P M-A 1-5 0-0 0-1 1-2 2-3 0-0 1-3 0-0 0-1 5-15	FT M-A 1-6 2-3 1-2 1-3 1-2 0-0 2-2 3-4 1-2 1-2 1-2	OR 0 4 2 0 5 1 1 1 1 2 0 17	DR 1 8 1 3 0 3 0 1 6 1 1 1 1 25 4	TOT P R R R R R R R R R R R R R	F FD 1 4 4 2 1 5 2 2 2 3 1 1 0 0 0 2 1 3 1 1 1 1 1 1 1 1 1 1 1 1 1 1 1 1 1	6 12 5 4 9 0 7 13 1 7 0 64	1 1 5 2 1 0 3 0 1 1 1 Tiod	0 3 2 0 0 0 3 0 0 1 0 9	4 1 1 2 1 0 2 0 1 0 1 0	0 0 0 0 0 0 0 0 1 0 0 0	BA 0 1 1 0 0 1 0 0 0 0 0 0 0 0 0 0 0 0 0	+/3 -3 -5 2 7 -1 15 13 3 12 10 ONE	1st FG% 3PT% FT% 2nd FG% 3PT% FT% GM FG% 3PT% FT%	10-32 1-5 5-6 13-26 4-10 8-20 23-58 5-15 13-26	31.35 20.05 83.35 50.05 40.05 40.5 39.75 33.35 50.05
NO. 0 1 4 10 11 2 3 13 14 12 Tear Tota	Name D.J. Jeffries Tolu Smith Cameron Matt Dashawn Dan Eric Reed, Jr. Jamel Horton Shakee Moon Will McNair Jr. Tyter Stevens Kn Mun als gest lead t Scoring Run	Fine File File File File File File File Fil	Min 27:40 14:47 31:23 19:21 28:30 06:04 22:13 25:13 07:29 17:20 MS	FG MA 2-8 5-7 2-9 1-4 3-9 0-0 2-6 5-7 0-3 3-5 23-58	3P M-A 1-5 0-0 0-1 1-2 2-3 0-0 1-3 0-0 0-1 5-15 Poi Tui Pai See	FT M-A 1-6 2-3 1-2 1-3 1-2 0-0 2-2 3-4 1-2 1-2 1-3	OR 0 4 2 0 5 1 1 1 1 2 0 177	DR 1 8 1 3 0 3 0 1 6 1 1 1 1 25 4 4 1 2 2 5 4 4 1 2 5 4 4 1 1 2 5 4 4 1 1 1 1 2 5 4 4 1 1 1 1 1 1 1 1 1 1 1 1 1 1 1 1 1	TOT P P P P P P P P P P P P P P P P P P	F FD 1 4 4 2 1 5 2 2 2 3 1 1 1 1 1 1 1 1 1 1 1 1 1 1 1 1	6 12 5 4 9 0 7 13 1 7 0 64	1 1 5 2 1 0 3 0 1 1 1 Tiod	0 3 2 0 0 0 3 0 0 1 0 9 echr	4 1 1 2 1 0 2 0 1 0 1 0 1 0 1 0	0 0 0 0 0 0 0 0 0 0 0 0 0 0 0 0 0 0 0	BA 0 1 1 0 0 1 0 0 0 0 0 0 0 0 0 0 0 0 0	+/3 -3 -5 2 7 -1 15 13 3 12 10 ONE	1st FG% 3PT% FT% 2nd FG% 3PT% FT% GM FG% 3PT% FT%	10-32 1-5 5-6 13-26 4-10 8-20 23-58 5-15 13-26	31.39 20.09 83.39 50.09 40.09 40.9 39.79 33.39 50.09

Game 14 • No. 8 Tennessee 87, Mississippi State 53 01/03/2023 • Knoxville, Tennessee • Thompson-Boling Arena

w	ZAA					0	Mis 1/03/23	Sis	sip	oi Sta	all Box ate at Arena	Ter	nne	SSE Tenn								Game D	me: 7:02 F uration: 1: unce: 16,6
	*							2022	2-23 T	ennes:	see Me	's Ba	sket	ball				Offic	ials: Pa	at Adan	ns, Joe Lin	ndsay, Co	urtney Gre
Missi	ssippi State - 5	3				-3 (0-2)		_					_										
NO	Name		Mi	11.	FG M-A	3P M-A	FT M-A		bou	TOT	Fou	S T	ſΡ	AS	то	ST	Blo	CKS BA	+/-		Shootii FG%	ng By P 7-23	eriod 30.4%
no.	D.J. Jeffries		F 231		2-8	0-5	1-3	n	2	2		-	5	0	0	2	0	0	-30	1-4	3PT%	2-11	18.2%
1	Tolu Smith				3-6	0-0	3-4	1	1	2			9	1	3	0	0	1	-28		3P1%	6-8	75%
14	Tyler Stevens				7-10	0-1	1-3	1	1	2			15	0	0	0	0	1	-14	one	FG%	14-30	46.7%
10	Dashawn Day				1-3	1-2	0-0	0	1	1			3	6	1	1	0	0	-16	2	3PT%	2-7	28.6%
11	Eric Reed, Jr.				0-2	0-1	0-0	1	0	1			0	1	0	1	0	1	-16		5P1%	1-9	11.1%
4	Cameron Mai		16:		1-2	0-0	0-0	0	1	1			2	0	3	2	1	0	-10	OM	FG%	21-53	39.6%
3	Shakeel Moor	re	16:	7	1-4	0-2	0-0	0	1	1			2	0	1	1	0	0	-16	Gir	3PT%	4-18	22 2%
13	Will McNair J		15:		0-3	0-0	0-0	2	0	2			0	0	0	0	0	0	-9		FT%	7-17	41.2%
2	Jamel Horton		12:		1-2	0-0	0-2	0	1	1			2	2	2	0	0	0	-15	_	Dead		nunds: 5
12	KeShawn Mu	rphy	18:	2	1-3	1-2	1-3	1	0	1			4	2	2	1	0	0	-10		Dette	Dun Hee	Junua. 0,
5	Kimani Hamil	ton	08:	0 :	3-4	2-3	1-2	0	0	0	0	1	9	0	0	0	0	0	0				
21	Martavious R	ussell	10:	2	1-6	0-2	0-0	1	0	1	1	1 :	2	0	0	0	0	2	-2				
25	Isaac Stansb	ury	010	9 (0-0	0-0	0-0	0	0	0	0	0	0	0	0	0	0	0	-4				
Tear	n							3	1	4			0		0	_			_				
Tota	ıls			2	1-53	4-18	7-17	10	9	19	10	8 5	53	12	12	8	1	5	-34				
								•						Te	echr	ical	Fou	ls::N	IONE				
enn	essee - 87					-2 (2-0)					_			Te	echr	ical			IONE				
					FG	3P	FT			inds	Fou		ΤP	AS	TO	ST	Blo	ocks	+/-	, st		ng By P	
NO.	Name		Mi	n	FG M-A	3P M-A	M-A	OR	DR	тот	PF	D.		AS	то	ST	Blo	ocks BA	+/-	1 st	FG%	17-27	63.0%
NO .	Name Julian Phillips		Mi F 27:	n 1	FG M-A 5-6	3P M-A 1-1	M-A 0-0	OR 2	DR 5	TOT	PF 2	1	11	AS 1	TO	ST 0	BIG BS	BA 0	+/-	1 st			63.0% 64.3%
NO. 2 13	Name Julian Phillips Olivier Nkam	houa	Mi F 27: F 18:	n 18	FG M-A 5-6 5-5	3P M-A 1-1 0-0	M-A 0-0 0-0	OR 2	DR 5 0	7 0	PF 2 0	1 4	11	AS 1 2	TO 2 3	ST 0 0	BIG BS 0	DCKS BA 0 0	+/- 29 20	ľ	FG% 3PT% FT%	17-27 9-14 3-3	63.0% 64.3% 100%
2 13 33	Name Julian Phillips Olivier Nkam Uros Plavsic	houa	Mi F 27: F 18: F 15:	n 18 13 13 13 13 13 13 13 13 13 13 13 13 13	FG M-A 5-6 5-5 5-5	3P M-A 1-1 0-0 0-0	M-A 0-0 0-0 0-0	0 0 0	5 0 3	7 0 3	PF 2 0 2	1 4 0	11 10 10	1 2 1	TO 2 3 1	ST 0 0	BIG BS 0 0	DCKS BA 0 0	+/- 29 20 11	ľ	FG% 3PT% FT% FG%	17-27 9-14 3-3 19-25	63.0% 64.3% 100% 76.0%
NO. 2 13 33 4	Julian Phillips Olivier Nkam Uros Plavsic Tyreke Key	houa (Mi F 27: F 18: F 15: G 20:	n 18 133 123 19 11	FG M-A 5-6 5-5	3P M-A 1-1 0-0	M-A 0-0 0-0	0R	DR 5 0	7 0	PF 2 0	1 4 0 0	11	AS 1 2	TO 2 3	ST 0 0	BIG BS 0	DCKS BA 0 0	+/- 29 20	ľ	FG% 3PT% FT% FG% 3PT%	17-27 9-14 3-3 19-25 3-7	63.0% 64.3% 100% 76.0% 42.9%
2 13 33	Name Julian Phillips Olivier Nkam Uros Plavsic	houa (Mi F 27: F 18: F 15: G 20:	n 18 13 13 13 14 15 15 15 15 15 15 15 15 15 15 15 15 15	FG M-A 5-6 5-5 5-5 2-5	3P M-A 1-1 0-0 0-0 2-5	M-A 0-0 0-0 0-0 0-0	OR 2 0 0 0	5 0 3	7 0 3 3	PF 2 0 2 3	1 4 0 0	11 10 10 6	1 2 1 2	TO 2 3 1 2	ST 0 0 0	BIG BS 0 0 1	0 0 0 0	+/- 29 20 11 6	2 ^{nc}	FG% 3PT% FT% FG% 3PT% FT%	17-27 9-14 3-3 19-25 3-7 0-0	63.09 64.39 1009 76.09 42.99
2 13 33 4 25	Julian Phillips Olivier Nkam Uros Plavsic Tyreke Key Santiago Ves	houa (Mi F 27: F 18: F 15: G 20: G 26:	n 18 133 149 149 149 149 149 149 149 149 149 149	FG M-A 5-6 5-5 5-5 2-5 4-8	3P M-A 1-1 0-0 0-0 2-5 4-8	M-A 0-0 0-0 0-0 0-0 2-2	0R 2 0 0 0	5 0 3 3	7 0 3 3 3	PF 2 0 2 3 1	1 4 0 0 2	11 10 10 6 14	1 2 1 2 2	TO 2 3 1 2	0 0 0 0 0	BIG BS 0 0 1 0 0	0 0 0 0 0	+/- 29 20 11 6 31	2 ^{nc}	FG% 3PT% FT% FG% 3PT%	17-27 9-14 3-3 19-25 3-7	63.0% 64.3% 100% 76.0% 42.9% 0% 69.2%
NO. 2 13 33 4 25 0	Julian Phillips Olivier Nkam Uros Plavsic Tyreke Key Santiago Ves Jonas Aidoo	houa (Mi F 27: F 18: F 15: G 20: G 26: 13:	n 188 133 131 131 131 131 131 131 131 131	FG M-A 5-6 5-5 5-5 2-5 4-8 1-2	3P M-A 1-1 0-0 0-0 2-5 4-8 0-0	M-A 0-0 0-0 0-0 0-0 2-2 0-0	OR 2 0 0 0 0 1	5 0 3 3 3 4	7 0 3 3 3 5	PF 2 0 2 3 1 3	1 4 0 0 2 1	11 10 10 6 14 2	1 2 1 2 2 4	TO 2 3 1 2 1	0 0 0 0 2	Blo BS 0 0 1 0 0	0 0 0 0 0 1	+/- 29 20 11 6 31 7	2 ^{nc}	FG% 3PT% FT% FG% 3PT% FT%	17-27 9-14 3-3 19-25 3-7 0-0 36-52	63.0% 64.3% 100% 76.0% 42.9% 0% 69.2%
NO. 2 13 33 4 25 0 5	Julian Phillips Olivier Nkam Uros Plavsic Tyreke Key Santiago Ves Jonas Aidoo Zakai Zeigler	houa (Coovi Coovi Coovi	Mi F 27: F 18: F 15: G 20: G 26: 13: 23:	n 188 133 139 1319 1319 1319 1319 1319 13	FG M-A 5-6 5-5 5-5 2-5 4-8 1-2 4-7	3P M-A 1-1 0-0 0-0 2-5 4-8 0-0 3-5	0-0 0-0 0-0 0-0 2-2 0-0 0-0	OR 2 0 0 0 0 1 0	5 0 3 3 3 4 4	7 0 3 3 3 5 4	PF 2 0 2 3 1 3 2	1 4 0 0 2 1 1	11 10 10 6 14 2	1 2 1 2 2 4 10	TO 2 3 1 2 1 1 2	ST 0 0 0 0 2 1 3	Bio BS 0 0 1 0 0 1 0	0 0 0 0 0 1	+/- 29 20 11 6 31 7 24	2 ^{nc}	FG% 3PT% FT% FG% 3PT% FT% 1FG% 3PT% FT%	17-27 9-14 3-3 19-25 3-7 0-0 36-52 12-21 3-3	63.0% 64.3% 100% 76.0% 42.9% 69.2% 57.1% 100.0%
NO. 2 13 33 4 25 0 5 30	Julian Phillips Olivier Nkam Uros Plavsic Tyreke Key Santiago Ves Jonas Aidoo Zakai Zeigler Josiah-Jordan	houa (Coovi Coovi Coovi	Mi F 27: F 18: F 15: G 20: G 26: 13: 23: 16:	n 108 133 133 134 135 13	FG M-A 5-6 5-5 5-5 2-5 4-8 1-2 4-7 3-5	3P M-A 1-1 0-0 0-0 2-5 4-8 0-0 3-5 2-2	M-A 0-0 0-0 0-0 0-0 2-2 0-0 0-0	OR 2 0 0 0 0 1 0 0 0	5 0 3 3 4 4 0	7 0 3 3 3 5 4	PF 2 0 2 3 1 3 2 1	1 4 0 0 2 1 1 0 0	11 10 10 6 14 2 11 8	1 2 1 2 4 10 4	TO 2 3 1 2 1 1 2 0	ST 0 0 0 0 2 1 3	BIG BS 0 0 1 0 0 1 0 0	0 0 0 0 1 0 0	+/- 29 20 11 6 31 7 24 14	2 ^{nc}	FG% 3PT% FT% FG% 3PT% FT% 1FG% 3PT% FT%	17-27 9-14 3-3 19-25 3-7 0-0 36-52 12-21 3-3	63.0% 64.3% 100% 76.0% 42.9% 69.2% 57.1% 100.0%
NO. 2 13 33 4 25 0 5 30 15	Julian Phillips Olivier Nkam Uros Plavsic Tyreke Key Santiago Ves Jonas Aidoo Zakai Zeigler Josiah-Jordar Jahmai Mash	houa (Coovi (Coo	Mi F 27: F 18: F 15: G 20: G 26: 13: 23: 16: 17:	n 18 13 13 13 14 15 15 15 15 15 15 15 15 15 15 15 15 15	FG M-A 5-6 5-5 5-5 2-5 4-8 1-2 4-7 3-5 2-2	3P M-A 1-1 0-0 0-0 2-5 4-8 0-0 3-5 2-2 0-0	M-A 0-0 0-0 0-0 0-0 2-2 0-0 0-0 0-0	OR 2 0 0 0 0 1 0 0 1	5 0 3 3 3 4 4 0	7 0 3 3 3 5 4 0 2	PF 2 0 2 3 1 3 2 1 3	1 4 0 0 2 1 1 0 0	11 10 10 6 14 2 11 8 4	1 2 1 2 4 10 4 2	TO 2 3 1 2 1 1 2 0 2	0 0 0 0 2 1 3 1	Blo BS 0 0 1 0 0 1 0 0	0 0 0 0 0 1 0 0	+/- 29 20 11 6 31 7 24 14 6	2 ^{nc}	FG% 3PT% FT% FG% 3PT% FT% 1FG% 3PT% FT%	17-27 9-14 3-3 19-25 3-7 0-0 36-52 12-21 3-3	63.0% 64.3% 100% 76.0% 42.9% 69.2% 57.1% 100.0%
NO. 2 13 33 4 25 0 5 30 15	Julian Phillips Olivier Nkam Uros Plavsic Tyreke Key Santiago Ves Jonas Aidoo Zakai Zeigler Josiah-Jordat Jahmai Mash Tobe Awaka	houa (Coovi (Coo	Mi F 27: F 18: F 15: G 20: G 26: 13: 23: 16: 17: 15:	n 18 18 18 18 18 18 18 18 18 18 18 18 18	FG M-A 5-6 5-5 5-5 2-5 4-8 1-2 4-7 3-5 2-2 4-5	3P M-A 1-1 0-0 0-0 2-5 4-8 0-0 3-5 2-2 0-0 0-0	M-A 0-0 0-0 0-0 2-2 0-0 0-0 0-0 1-1	OR 2 0 0 0 0 1 0 0 1 3	5 0 3 3 3 4 4 0 1	7 0 3 3 3 5 4 0 2 6	PF 2 0 2 3 1 3 2 1 3 1 0	11 4 4 0 0 0 0 0 2 2 1 1 1 1 0 0 0 1 1 0 0 0 1	11 10 10 6 14 2 11 8 4	1 2 1 2 4 10 4 2 0	TO 2 3 1 2 1 1 2 0 2 1	ST 0 0 0 0 2 1 3 1 0 0	Blo BS 0 0 1 1 0 0 1 0 0 1 0 0	0 0 0 0 0 1 0 0 0	+/- 29 20 11 6 31 7 24 14 6 14	2 ^{nc}	FG% 3PT% FT% FG% 3PT% FT% 1FG% 3PT% FT%	17-27 9-14 3-3 19-25 3-7 0-0 36-52 12-21 3-3	63.0% 64.3% 100% 76.0% 42.9% 69.2% 57.1% 100.0%
NO. 2 13 33 4 25 0 5 30 15 11 31	Julian Phillips Olivier Nkam Uros Plavsic Tyreke Key Santiago Ves Jonas Aidoo Zakai Zeigler Josiah-Jordar Jahmai Mash Tobe Awaka Isaiah Sulack Colin Coyne	houa (Coovi (Coo	Mi F 27: F 18: F 15: G 20: G 26: 13: 23: 16: 17: 15: 01:	n 18 18 18 18 18 18 18 18 18 18 18 18 18	FG M-A 5-6 5-5 5-5 2-5 4-8 1-2 4-7 3-5 2-2 4-5 0-1	3P M-A 1-1 0-0 0-0 2-5 4-8 0-0 3-5 2-2 0-0 0-0	M-A 0-0 0-0 0-0 2-2 0-0 0-0 0-0 1-1 0-0	0R 2 0 0 0 0 1 0 0 1 3 0	5 0 3 3 3 4 4 0 1 3	7 0 3 3 3 5 4 0 2 6 0	PF 2 0 2 3 1 3 2 1 3 1 0	1 4 4 0 0 0 0 2 1 1 1 1 0 0 0 0 1 1 0 0 0 0 0	11 10 10 6 14 2 11 8 4 9	1 2 1 2 2 4 10 4 2 0 0	TO 2 3 1 2 1 1 2 0 2 1 0	ST 0 0 0 0 2 1 3 1 0 0 0 0	Bio	0 0 0 0 0 1 0 0 0 0 0 0	+/- 29 20 11 6 31 7 24 14 6 14 4	2 ^{nc}	FG% 3PT% FT% FG% 3PT% FT% 1FG% 3PT% FT%	17-27 9-14 3-3 19-25 3-7 0-0 36-52 12-21 3-3	63.0% 64.3% 100% 76.0% 42.9% 69.2% 57.1% 100.0%
NO. 2 13 33 4 25 0 5 30 15 11 31 35	Name Julian Phillips Olivier Nkam Uros Plavsic Tyreke Key Santiago Ves Jonas Aidoo Zakai Zeigler Josiah-Jordat Jahmai Mash Tobe Awaka Isaiah Sulack Colin Coyne	houa (Coovi (Coo	Mi F 27: F 18: F 15: G 20: G 26: 13: 23: 16: 17: 15: 01:	10 10 10 10 10 10 10 10 10 10 10 10 10 1	FG M-A 5-6 5-5 5-5 2-5 4-8 1-2 4-7 3-5 2-2 4-5 0-1	3P M-A 1-1 0-0 0-0 2-5 4-8 0-0 3-5 2-2 0-0 0-0 0-0	M-A 0-0 0-0 0-0 2-2 0-0 0-0 0-0 1-1 0-0 0-0	0R 2 0 0 0 0 1 0 0 1 3 0	5 0 3 3 3 4 4 0 1 3 0 1	7 0 3 3 3 5 4 0 2 6 0	PF 2 0 2 3 1 3 2 1 3 1 0 0	11 4 4 0 0 0 0 0 2 2 1 1 1 1 0 0 0 1 1 0 0 0 0	11 10 6 14 2 11 8 4 9 0 2	1 2 1 2 2 4 10 4 2 0 0	TO 2 3 1 2 1 1 2 0 2 1 0 0	ST 0 0 0 0 2 1 3 1 0 0 0 0	Bio	0 0 0 0 0 1 0 0 0 0 0 0	+/- 29 20 11 6 31 7 24 14 6 14 4	2 ^{nc}	FG% 3PT% FT% FG% 3PT% FT% 1FG% 3PT% FT%	17-27 9-14 3-3 19-25 3-7 0-0 36-52 12-21 3-3	63.0% 64.3% 100% 76.0% 42.9% 69.2% 57.1% 100.0%
NO. 2 13 33 4 25 0 5 30 15 11 31 35 Tear	Name Julian Phillips Olivier Nkam Uros Plavsic Tyreke Key Santiago Ves Jonas Aidoo Zakai Zeigler Josiah-Jordat Jahmai Mash Tobe Awaka Isaiah Sulack Colin Coyne	houa (Coovi (Coo	Mi F 27: F 18: F 15: G 20: G 26: 13: 23: 16: 17: 15: 01:	10 10 10 10 10 10 10 10 10 10 10 10 10 1	FG M-A 5-6 5-5 5-5 2-5 4-8 1-2 4-7 3-5 2-2 4-5 0-1 1-1	3P M-A 1-1 0-0 0-0 2-5 4-8 0-0 3-5 2-2 0-0 0-0 0-0	M-A 0-0 0-0 0-0 2-2 0-0 0-0 0-0 1-1 0-0 0-0	0R 2 0 0 0 0 1 0 0 1 3 0 0	5 0 3 3 3 4 4 0 1 3 0 1	7 0 3 3 3 5 4 0 2 6 0 1	PF 2 0 2 3 1 3 2 1 3 1 0 0	11 4 4 0 0 0 0 0 2 2 1 1 1 1 0 0 0 1 1 0 0 0 0	11 10 10 6 14 2 11 8 4 9 0 2	AS 1 2 1 2 2 4 10 4 2 0 0 0 0	TO 2 3 1 2 1 1 2 0 2 1 0 0 0 15	ST 0 0 0 0 2 1 3 1 0 0 0 0 0 7	Bld BS 0 0 1 1 0 0 1 1 0 0 2 2	0 0 0 0 0 1 0 0 0 0 0 0 0 0 0 0 0 0 0 0	+/- 29 20 11 6 31 7 24 14 6 14 4	2 ^{nc}	FG% 3PT% FT% FG% 3PT% FT% 1FG% 3PT% FT%	17-27 9-14 3-3 19-25 3-7 0-0 36-52 12-21 3-3	63.0% 64.3% 100% 76.0% 42.9% 69.2% 57.1% 100.0%
NO. 2 13 33 4 25 0 5 30 15 11 31 35 Tear	Name Julian Phillips Olivier Nkam Uros Plavsic Tyreke Key Santiago Ves Jonas Aidoo Zakai Zeigler Josiah-Jordat Jahmai Mash Tobe Awaka Isaiah Sulack Colin Coyne	houa (Coovi (Coo	Mi F 27: F 18: F 15: G 20: G 26: 13: 23: 16: 17: 15: 01:	10 10 10 10 10 10 10 10 10 10 10 10 10 1	FG M-A 5-6 5-5 5-5 2-5 4-8 1-2 4-7 3-5 2-2 4-5 0-1 1-1	3P M-A 1-1 0-0 0-0 2-5 4-8 0-0 3-5 2-2 0-0 0-0 0-0	M-A 0-0 0-0 0-0 0-0 0-0 0-0 0-0 0-0 0-0 0	0R 2 0 0 0 0 1 0 0 1 3 0 0 7	5 0 3 3 3 4 4 0 1 3 0 1 0 27	7 0 3 3 3 5 4 0 2 6 0 1 0 34	PF 2 0 2 3 1 3 2 1 3 1 0 0 0	11 4 0 0 0 0 0 0 1 1 0 0 0 0 0 0 0 0 0 0	11 10 10 6 14 2 11 8 4 9 0 2 0 87	1 2 1 2 2 4 110 4 2 0 0 0 0 Te	TO 2 3 1 2 1 1 2 0 2 1 0 0 15	ST 0 0 0 0 2 1 3 1 0 0 0 0 7	Blo BS 0 0 1 0 0 1 0 0 1 0 0 2	0 0 0 0 0 1 0 0 0 0 0 0 0 0 0 0 0 0 0 0	+/- 29 20 11 6 31 7 24 14 6 14 4 4	2 ^{nc}	FG% 3PT% FT% FG% 3PT% FT% 1FG% 3PT% FT%	17-27 9-14 3-3 19-25 3-7 0-0 36-52 12-21 3-3	63.0% 64.3% 100% 76.0% 42.9% 69.2% 57.1% 100.0%
NO. 2 13 33 4 25 0 5 30 15 11 31 35 Tear	Name Julian Phillips Olivier Nkam Uros Plavsic Tyreke Key Santiago Ves Jonas Aidoo Zakai Zeigler Josiah-Jordat Jahmai Mash Tobe Awaka Isaiah Sulack Colin Coyne	houa (covi (covi (management)) (covi (manageme	Mi F 27: F 18: F 15: G 20: G 26: 13: 23: 16: 17: 15: 01:	108 108 133 133 139 131 131 131 131 131 131 131	FG M-A 5-6 5-5 5-5 2-5 4-8 1-2 4-7 3-5 2-2 4-5 0-1 1-1	3P M-A 1-1 0-0 0-0 2-5 4-8 0-0 3-5 2-2 0-0 0-0 0-0 12-21	M-A 0-0 0-0 0-0 0-0 0-0 0-0 0-0 0-0 0-0 0	0R 2 0 0 0 0 1 0 0 1 3 0 0 7	5 0 3 3 3 4 4 0 1 3 0 1 0 27	7 0 3 3 3 5 4 0 2 6 0 1 0 34	2 0 2 3 1 3 2 1 3 1 0 0	11 4 0 0 0 0 0 0 1 1 0 0 0 0 0 0 0 0 0 0	11 10 10 6 14 2 11 8 4 9 0 2 0 87	AS 1 2 1 2 2 4 10 4 2 0 0 0 0 0 28 To	TO 2 3 1 2 1 1 2 0 0 0 0 15 echn	ST 0 0 0 0 2 1 3 1 0 0 0 0 7 iical	Ble BS 0 0 1 1 0 0 1 1 0 0 1 2 5 Four Sco	0 0 0 0 0 1 0 0 0 0 0 0 0 0 0 0 0 0 0 0	+/- 29 20 11 6 31 7 24 14 6 14 4 4	2 ^{nc}	FG% 3PT% FT% FG% 3PT% FT% 1FG% 3PT% FT%	17-27 9-14 3-3 19-25 3-7 0-0 36-52 12-21 3-3	63.0% 64.3% 100% 76.0% 42.9% 69.2% 57.1% 100.0%
NO. 2 13 33 4 25 0 5 30 15 11 31 35 Tear	Name Julian Phillips Olivier Nikam Uros Plavsic Tyreke Key Sanitago Ves Jonas Aidoo Zakai Zegler Josiah-Jorda Jahmai Mash Tobe Awaka Isaiah Sulack Colin Coyne Tils	n James nack MSST 0 (1st 20:00)	Mi F 27: F 18: F 15: G 20: G 26: 13: 23: 16: 17: 15: 01:	n	FG M-A 5-6 5-5 5-5 5-5 2-5 4-8 11-2 4-7 3-5 2-2 4-5 0-1 1-1	3P M-A 1-1 0-0 0-0 2-5 4-8 0-0 3-5 2-2 0-0 0-0 0-0	M-A 0-0 0-0 0-0 0-0 0-0 0-0 0-0 0-0 0-0 0	0R 2 0 0 0 0 1 0 0 1 3 0 0 7	5 0 3 3 3 4 4 0 1 3 0 1 0 27	7 0 3 3 3 5 4 0 2 6 0 1 0 34	PF 2 0 2 3 1 3 2 1 3 1 0 0 0	1 4 0 0 0 0 22 11 1 0 0 0 1 0 0 0 0 0 0 0 0	11 10 10 6 14 2 11 8 4 9 0 2 0 87	AS 1 2 1 2 2 4 10 4 2 0 0 0 0 Te	TO 2 3 1 2 1 1 2 0 2 1 0 0 0 15 echr	ST 0 0 0 0 2 1 3 1 0 0 0 0 7 iical riod 2nd	Bld BS 0 0 1 0 0 1 0 0 1 0 0 2 5 Fou	0 0 0 0 0 0 0 0 0 0 0 0 0 0 0 0 0 0 0	+/- 29 20 11 6 31 7 24 14 6 14 4 4	2 ^{nc}	FG% 3PT% FT% FG% 3PT% FT% 1FG% 3PT% FT%	17-27 9-14 3-3 19-25 3-7 0-0 36-52 12-21 3-3	63.0% 64.3% 100% 76.0% 42.9% 69.2% 57.1% 100.0%
NO. 2 13 33 4 25 0 5 30 15 11 31 35 Tear	Name Julian Philips Olivier Nkam Uros Plavsic Tyreke Key Santiago Ves Jonas Aidoo Zakai Zeigler Josiah-Jordal Jahmai Mast Tobe Awaka Isaiah Sulack Colin Coyne m Iss	msst 0 (1st 20:00)	Mi F 27: F 18: F 15: G 20: G 26: 13: 23: 16: 17: 15: 01: 01:	n	FG M-A 5-6 5-5 5-5 5-5 5-5 2-5 4-8 11-2 4-7 3-5 2-2 4-5 0-1 1-1	3P M-A 1-1 0-0 0-0 2-5 4-8 0-0 3-5 2-2 0-0 0-0 0-0 12-21 Points Turnov	M-A 0-0 0-0 0-0 0-0 0-0 0-0 0-0 0-0 0-0 0	0R 2 0 0 0 1 0 0 1 3 0 0 7	5 0 3 3 3 4 4 4 0 1 3 0 1 0 27	7 0 3 3 3 3 5 4 0 2 6 0 1 0 34 SST 1 3	PF 2 0 2 3 1 1 3 2 1 1 3 1 0 0 0 18	1 4 0 0 0 0 22 11 1 0 0 0 1 0 0 0 0 0 0 0 0	11 10 10 6 14 2 11 8 4 9 0 2 0 87	AS 1 2 1 2 2 4 10 4 2 0 0 0 0 Te	TO 2 3 1 2 1 1 2 0 0 0 0 15 echn	ST 0 0 0 0 2 1 3 1 0 0 0 0 7 iical	Bld BS 0 0 1 0 0 1 0 0 1 0 0 2 5 Fou	0 0 0 0 0 1 0 0 0 0 0 0 0 0 0 0 0 0 0 0	+/- 29 20 11 6 31 7 24 14 6 14 4 4	2 ^{nc}	FG% 3PT% FT% FG% 3PT% FT% 1FG% 3PT% FT%	17-27 9-14 3-3 19-25 3-7 0-0 36-52 12-21 3-3	63.0% 64.3% 100% 76.0% 42.9% 69.2% 57.1% 100.0%
13 33 4 25 0 5 30 15 11 31 35 Tear Tota	Name Julian Philips Olivier Nkam Uros Plavsics Tyreke Key Sanitago Ves Jonas Aidoo Zakai Zeigler JossiA-Jodad Jahmai Mash Tobe Awaka Isain Sulack Colin Coyne Tils gest lead	MSST 0 (1st 20:00) 8(2nd 19:18)	Mi F 27: F 18: F 15: G 20: G 26: 13: 23: 16: 17: 15: 01: 01:	n	FG M-A 5-6 5-5 5-5 5-5 2-5 4-8 1-2 4-7 3-5 2-2 4-5 0-1 1-1 6-52	3P M-A 1-1 0-0 0-0 2-5 4-8 0-0 3-5 2-2 0-0 0-0 0-0 12-21 Points Turnov Paint	M-A 0-0 0-0 0-0 0-0 0-0 0-0 0-0 0-0 0-0 0	0R 2 0 0 0 0 1 0 0 1 3 0 0 7	5 0 3 3 3 4 4 0 1 1 3 0 1 0 27	7 0 3 3 3 5 4 0 2 6 0 1 0 34 SST 1 3 20	PF 2 0 2 3 1 1 3 2 1 1 3 1 0 0 0 18	1 4 4 0 0 0 2 1 1 1 0 0 0 1 1 0 0 0 1 1 0 0 0 1 1 0 0 0 1 1 0 0 0 1 1 0 0 0 1 1 0 0 0 1 1 0 0 0 1 1 0 0 0 1 1 0 0 0 0 1 1 0 0 0 0 1 1 0 0 0 0 1 1 0 0 0 0 1 1 0 0 0 0 1 1 0 0 0 0 1 1 0 0 0 0 1 1 0 0 0 0 0 1 1 0	11 10 10 6 14 2 11 8 4 9 0 2 0 87	AS 1 2 1 2 2 4 10 4 2 0 0 0 28 Te	TO 2 3 1 2 1 1 2 0 2 1 0 0 0 15 echr	ST 0 0 0 0 2 1 3 1 0 0 0 0 0 7 iical riod 2nd	Bid BS 0 0 1 0 0 1 0 0 1 0 0 2 5 Fou	0 0 0 0 0 0 0 0 0 0 0 0 0 0 0 0 0 0 0	+/- 29 20 11 6 31 7 24 14 6 14 4 4	2 ^{nc}	FG% 3PT% FT% FG% 3PT% FT% 1FG% 3PT% FT%	17-27 9-14 3-3 19-25 3-7 0-0 36-52 12-21 3-3	63.0% 64.3% 100% 76.0% 42.9% 69.2% 57.1%

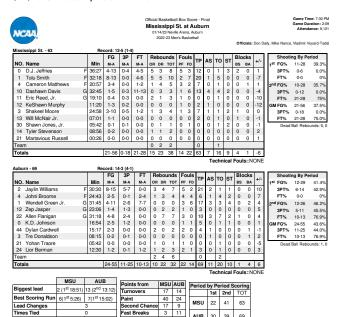
Game 16 • Georgia 58, Mississippi State 50 01/11/2023 • Athens, Georgia • Stegeman Coliseum

w	ZAA _e					- 1	Miss 01/11/	issip 23 Step	pi S	t. at (Coliseus Basks	Geor	gia				Offic	ials: K	B Burdett Jr., Wi	Game Du Attend	me: 6:30 P gration: 2:1 dance: 7,74 Brian Dorse
Missi	ssippi St 50		Re	cord: 1	12-4 (1-3)														
				FG	3P	FT	Reb	ound	ds F	Fouls	TP	AS	то	ST	Blo	cks	+/-	Shootii	ng By P	eriod
NO.	. Name		Min	M-A	M-A	M-A	OR E	DR T	OT F	F FD	115	АЗ	10	31	BS	BA	+/-	1 st FG%	7-32	21.9%
0	D.J. Jeffries	F		3-14	2-6	2-4				2 3	10	2	2	1	2	2	-5	3PT%	3-14	21.4%
1	Tolu Smith	F	27:38	1-4	0-0	3-11	2	3	5 4	4 7	5	2	0	1	0	0	-4	FT%	2-10	20%
4	Cameron Mat	thews F	24:56	4-7	0-2	0-2	5	5 1	10	5 3	8	0	1	1	0	0	-3	2 nd FG%	11-29	37.9%
10	Dashawn Day	ris G	27:41	2-8	2-6	0-1	0	3 :	3 4	4 1	6	3	1	0	0	0	-3	3PT%	4-13	30.8%
11	Eric Reed, Jr.	. G	26:55	1-4	0-2	0-2	3	2 !	5	1 1	2	1	1	2	0	0	-16	FT%	5-12	41.7%
3	Shakeel Moor	re .	30:20	5-14	3-8	2-2	1	2 :	3 :	2 3	15	2	1	4	0	0	-2	GM FG%	18-61	29.5%
14	Tyler Stevens	on	11:01	1-2	0-0	0-0	0	1 :	1 :	2 1	2	0	1	1	0	0	-3	3PT%	7-27	25.9%
13	Will McNair Jr		12:06	1-6	0-1	0-0	0	1	1 :	2 0	2	0	1	0	0	0	-2	FT%	7-22	31.8%
12	KeShawn Mu	rphy	03:17	0-1	0-1	0-0	1	0	1	1 1	0	0	0	1	0	0	0	Dead	Rall Reb	ounds: 7.
5	Kimani Hamilt	ton	02:19	0-0	0-0	0-0	0	0 1	0 1	0 0	0	0	1	1	0	0	-3			
30	Shawn Jones	. Jr.	06:32	0-1	0-1	0-0	0	0	0	1 0	0	1	0	0	0	0	1			
Tea	m	, .		-			1	2 :	3		0		0		-	_				
Tota				18-6	1 7-27	7-22		25 3	39 2	24 20	50	11	9	12	2	2	-8			
				100		,		-0 0	,0 1		00				Foul					
			_										eciii	licai	roui	SIV	OINE			
Geor	gia - 58		Re	FG	12-4 (2-1 3P		-	_									_		ng By P	
NO	Name		Min			FT		boun	as	Fouls	TP	AS	то	ST	Blo					
	Matthew-Alex										115	MO		31			+/-			
12				M-A	M-A	M-A	OR			PF FC	-	H	-	-	BS	ВА		1 st FG%	5-25	20.0%
	Moncrieffe	ander F	27:11	3-5	M-A 0-0	M-A 4-4	OR 2	DR 1		3 3	10	1	2	0			9	1 st FG% 3PT%	5-25 3-15	20.0% 20.0%
23		F						5	7		-	H	-	-	BS	ВА		1 st FG% 3PT% FT%	5-25 3-15 7-12	20.0% 20.0% 58.3%
23	Braelen Bridge	es C	21:16	3-5	0-0	4-4	2	5	7	3 3	10	1	2	0	BS 1	BA 1	9	1 st FG% 3PT% FT% 2 nd FG%	5-25 3-15 7-12 9-22	20.0% 20.0% 58.3% 40.9%
		es C	21:16	3-5 3-5	0-0	4-4 5-8	2	5 6	7 10 3	3 3	10	1	2	0	1 0	1 0	9	1 st FG% 3PT% FT% 2 nd FG% 3PT%	5-25 3-15 7-12 9-22 2-8	20.0% 20.0% 58.3% 40.9% 25.0%
0	Braelen Bridge Terry Roberts	es C	21:16 30:09 16:36	3-5 3-5 4-11	0-0 0-0 2-6	4-4 5-8 6-6	2 4 0	5 6 3	7 10 3 1	3 3 3 7 2 4	10 11 16	1 0 3	2 2 6	0 0 0	1 0 0	1 0 0	9 16 9	1 st FG% 3PT% FT% 2 nd FG% 3PT% FT%	5-25 3-15 7-12 9-22 2-8 18-19	20.0% 20.0% 58.3% 40.9% 25.0% 94.7%
0	Braelen Bridge Terry Roberts Kario Oquend	es C	21:16 30:09 16:36	3-5 3-5 4-11 0-3	0-0 0-0 2-6 0-2	4-4 5-8 6-6 0-0	2 4 0 0	5 6 3 1	7 10 3 1	3 3 3 7 2 4 2 1 1 1	10 11 16 0	1 0 3 0 0	2 6 2	0 0 0 0 1	1 0 0 1 0	1 0 0 0	9 16 9 -14 -3	1 st FG% 3PT% FT% 2 nd FG% 3PT% FT% GM FG%	5-25 3-15 7-12 9-22 2-8 18-19 14-47	20.0% 20.0% 58.3% 40.9% 25.0% 94.7% 29.8%
0 3 13	Braelen Bridge Terry Roberts Kario Oquend Mardrez McB Jusaun Holt	Fes C G G lo G iride G	21:16 30:09 16:36 14:51	3-5 3-5 4-11 0-3 0-3	0-0 0-0 2-6 0-2 0-3	4-4 5-8 6-6 0-0 0-0	2 4 0 0 0	5 6 3 1	7 10 3 1 1 3	3 3 3 7 2 4 2 1 1 1 3 3	10 11 16 0 0 6	1 0 3 0	2 2 6 2 2	0 0 0	1 0 0 1	1 0 0 0 0 0 0 0	9 16 9 -14	1st FG% 3PT% FT% 2nd FG% 3PT% FT% GM FG% 3PT%	5-25 3-15 7-12 9-22 2-8 18-19 14-47 5-23	20.0% 20.0% 58.3% 40.9% 25.0% 94.7% 29.8% 21.7%
0 3 13 4 5	Braelen Bridge Terry Roberts Kario Oquend Mardrez McB Jusaun Holt Frank Anseler	Fes C G G lo G iride G	21:16 30:09 16:36 14:51 15:43 18:31	3-5 4-11 0-3 0-3 1-3 0-1	0-0 2-6 0-2 0-3 1-3 0-0	4-4 5-8 6-6 0-0 0-0 3-4 0-0	2 4 0 0 0 1 2	5 6 3 1 1 2 6	7 10 3 1 1 3 8	3 3 3 7 2 4 2 1 1 1 3 3 2 1	10 11 16 0 0 6 0	1 0 3 0 0 0	2 6 2 2 1 0	0 0 0 0 1 0	1 0 0 1 0 0 0 0 0 0 0 0	1 0 0 0 0 0	9 16 9 -14 -3 17 -9	1st FG% 3PT% FT% 2nd FG% 3PT% FT% GM FG% 3PT% FT%	5-25 3-15 7-12 9-22 2-8 18-19 14-47 5-23 25-31	20.0% 20.0% 58.3% 40.9% 25.0% 94.7% 29.8% 21.7% 80.6%
0 3 13 4 5 15	Braelen Bridge Terry Roberts Kario Oquend Mardrez McB Jusaun Holt Frank Anseler Jailyn Ingram	Fes C G G lo G iride G	21:16 30:09 16:36 14:51 15:43 18:31 05:26	3-5 4-11 0-3 0-3 1-3 0-1 0-4	0-0 2-6 0-2 0-3 1-3 0-0 0-2	4-4 5-8 6-6 0-0 0-0 3-4 0-0	2 4 0 0 0 1 2	5 6 3 1 1 2 6 2	7 10 3 1 1 3 8 2	3 3 7 2 4 2 1 1 1 3 3 2 1 1 0	10 11 16 0 0 6 0	1 0 3 0 0 0	2 6 2 2 1 0	0 0 0 0 1 0 0	8S 1 0 0 0 1 0 0 0 0 0 0	BA 1 0 0 0 0 0 0 1 0 0 0	9 16 9 -14 -3 17 -9	1st FG% 3PT% FT% 2nd FG% 3PT% FT% GM FG% 3PT% FT%	5-25 3-15 7-12 9-22 2-8 18-19 14-47 5-23 25-31	20.0% 20.0% 58.3% 40.9% 25.0% 94.7% 29.8% 21.7%
0 3 13 4 5 15	Braelen Bridge Terry Roberts Kario Oquend Mardrez McB Jusaun Holt Frank Anseler Jailyn Ingram Justin Hill	Fes Ci G G lo G rride G	21:16 30:09 16:36 14:51 15:43 18:31 05:26 27:27	3-5 4-11 0-3 0-3 1-3 0-1 0-4 3-7	0-0 2-6 0-2 0-3 1-3 0-0 0-2 2-3	4-4 5-8 6-6 0-0 0-0 3-4 0-0 0-0 4-4	2 4 0 0 1 2 0	5 6 3 1 1 2 6 2	7 10 3 1 1 3 8 2	3 3 7 2 4 2 1 1 1 3 3 2 1 1 0 2 2	10 11 16 0 0 6 0 0	1 0 3 0 0 0 0 0	2 6 2 2 1 0 1	0 0 0 0 1 0 0 0	8S 1 0 0 1 0 0 0 0 0 0 0 0 0 0	BA 1 0 0 0 0 0 1 0 0 0 0 0	9 16 9 -14 -3 17 -9 -2 13	1st FG% 3PT% FT% 2nd FG% 3PT% FT% GM FG% 3PT% FT%	5-25 3-15 7-12 9-22 2-8 18-19 14-47 5-23 25-31	20.0% 20.0% 58.3% 40.9% 25.0% 94.7% 29.8% 21.7% 80.6%
0 3 13 4 5 15 11	Braelen Bridge Terry Roberts Kario Oquend Mardrez McB Jusaun Holt Frank Anseler Jailyn Ingram Justin Hill Jabri Abdur-R	Fes Ci G G lo G rride G	21:16 30:09 16:36 14:51 15:43 18:31 05:26	3-5 4-11 0-3 0-3 1-3 0-1 0-4	0-0 2-6 0-2 0-3 1-3 0-0 0-2	4-4 5-8 6-6 0-0 0-0 3-4 0-0	2 4 0 0 0 1 2 0 0	5 6 3 1 1 2 6 2 1 3	7 10 3 1 1 3 8 2 1 4	3 3 7 2 4 2 1 1 1 3 3 2 1 1 0	10 11 16 0 0 6 0 12 3	1 0 3 0 0 0	2 6 2 2 1 0 1 1	0 0 0 0 1 0 0	8S 1 0 0 0 1 0 0 0 0 0 0	BA 1 0 0 0 0 0 0 1 0 0 0	9 16 9 -14 -3 17 -9	1st FG% 3PT% FT% 2nd FG% 3PT% FT% GM FG% 3PT% FT%	5-25 3-15 7-12 9-22 2-8 18-19 14-47 5-23 25-31	20.0% 20.0% 58.3% 40.9% 25.0% 94.7% 29.8% 21.7% 80.6%
0 3 13 4 5 15 11 1 Tea	Braelen Bridgi Terry Roberts Kario Oquend Mardrez McB Jusaun Holt Frank Anseler Jailyn Ingram Justin Hill Jabri Abdur-Rim	Fes Ci G G lo G rride G	21:16 30:09 16:36 14:51 15:43 18:31 05:26 27:27	3-5 4-11 0-3 0-3 1-3 0-1 0-4 3-7 0-5	0-0 0-0 2-6 0-2 0-3 1-3 0-0 0-2 2-3 0-4	4-4 5-8 6-6 0-0 0-0 3-4 0-0 0-0 4-4 3-5	2 4 0 0 0 1 2 0 0 1 1	5 6 3 1 1 2 6 2 1 3	7 10 3 1 1 3 8 2 1 4	3 3 7 2 4 2 1 1 3 3 2 1 1 0 2 2 1 1 2	10 11 16 0 0 6 0 12 3	1 0 3 0 0 0 0 0 2 1	2 6 2 2 1 0 1 1 0	0 0 0 0 1 0 0 0 1 2	8S 1 0 0 1 0 0 0 0 0 0	BA 1 0 0 0 0 0 1 0 0 0 0 0 0 0 0 0 0 0 0	9 16 9 -14 -3 17 -9 -2 13 4	1st FG% 3PT% FT% 2nd FG% 3PT% FT% GM FG% 3PT% FT%	5-25 3-15 7-12 9-22 2-8 18-19 14-47 5-23 25-31	20.0% 20.0% 58.3% 40.9% 25.0% 94.7% 29.8% 21.7% 80.6%
0 3 13 4 5 15 11	Braelen Bridgi Terry Roberts Kario Oquend Mardrez McB Jusaun Holt Frank Anseler Jailyn Ingram Justin Hill Jabri Abdur-Rim	Fes Ci G G lo G rride G	21:16 30:09 16:36 14:51 15:43 18:31 05:26 27:27	3-5 4-11 0-3 0-3 1-3 0-1 0-4 3-7	0-0 0-0 2-6 0-2 0-3 1-3 0-0 0-2 2-3 0-4	4-4 5-8 6-6 0-0 0-0 3-4 0-0 0-0 4-4 3-5	2 4 0 0 0 1 2 0 0 1 1	5 6 3 1 1 2 6 2 1 3	7 10 3 1 1 3 8 2 1 4	3 3 7 2 4 2 1 1 1 3 3 2 1 1 0 2 2	10 11 16 0 0 6 0 12 3	1 0 3 0 0 0 0 0 2 1	2 6 2 2 1 0 1 1 0 1 1 1 0	0 0 0 0 1 0 0 0 1 2	8S 1 0 0 1 0 0 0 0 0 0 0	BA 1 0 0 0 0 0 1 0 0 0 0 0 0 0 0 0 0 0 0	9 16 9 -14 -3 17 -9 -2 13 4	1st FG% 3PT% FT% 2nd FG% 3PT% FT% GM FG% 3PT% FT%	5-25 3-15 7-12 9-22 2-8 18-19 14-47 5-23 25-31	20.0% 20.0% 58.3% 40.9% 25.0% 94.7% 29.8% 21.7% 80.6%
0 3 13 4 5 15 11 1 Tea	Braelen Bridgi Terry Roberts Kario Oquend Mardrez McB Jusaun Holt Frank Anseler Jailyn Ingram Justin Hill Jabri Abdur-Rim	es C ; G lo G wride G	21:16 30:09 16:36 14:51 15:43 18:31 05:26 27:27 22:50	3-5 3-5 4-11 0-3 0-3 1-3 0-1 0-4 3-7 0-5	0-0 0-0 2-6 0-2 0-3 1-3 0-0 0-2 2-3 0-4	4-4 5-8 6-6 0-0 0-0 3-4 0-0 0-0 4-4 3-5	2 4 0 0 0 1 2 0 0 1 1	5 6 3 1 1 2 6 2 1 3	7 10 3 1 1 3 8 2 1 4	3 3 7 2 4 2 1 1 3 3 2 1 1 0 2 2 1 1 2	10 11 16 0 0 6 0 12 3	1 0 3 0 0 0 0 0 2 1	2 6 2 2 1 0 1 1 0 1 1 1 0	0 0 0 0 1 0 0 0 1 2	8S 1 0 0 1 0 0 0 0 0 0	BA 1 0 0 0 0 0 1 0 0 0 0 0 0 0 0 0 0 0 0	9 16 9 -14 -3 17 -9 -2 13 4	1st FG% 3PT% FT% 2nd FG% 3PT% FT% GM FG% 3PT% FT%	5-25 3-15 7-12 9-22 2-8 18-19 14-47 5-23 25-31	20.0% 20.0% 58.3% 40.9% 25.0% 94.7% 29.8% 21.7% 80.6%
0 3 13 4 5 15 11 1 Tea	Braelen Bridgi Terry Roberts Kario Oquend Mardrez McB Jusaun Holt Frank Anseler Jailyn Ingram Justin Hill Jabri Abdur-Rim	Fes Ci G G lo G rride G	21:16 30:09 16:36 14:51 15:43 18:31 05:26 27:27	3-5 3-5 4-11 0-3 0-3 1-3 0-1 0-4 3-7 0-5	0-0 0-0 2-6 0-2 0-3 1-3 0-0 0-2 2-3 0-4	4-4 5-8 6-6 0-0 0-0 3-4 0-0 0-0 4-4 3-5	2 4 0 0 0 1 2 0 0 1 1 1 1	5 6 3 1 1 2 6 2 1 3 6	7 110 3 1 1 1 3 8 2 1 4 7	3 3 7 2 4 2 1 1 1 3 3 2 1 1 0 2 2 1 2 2 2 2 2 2 2 2 2 2 2 2 2	10 11 16 0 0 6 0 12 3 0	1 0 3 0 0 0 0 0 0 2 1 T	2 6 2 2 1 0 1 1 1 0 1 1 18	0 0 0 0 1 0 0 0 1 2	8S 1 0 0 1 0 0 0 0 0 0 0 0 0 0 Foul	BA 1 0 0 0 0 0 0 1 0 0 0 0 0	9 16 9 -14 -3 17 -9 -2 13 4	1st FG% 3PT% FT% 2nd FG% 3PT% FT% GM FG% 3PT% FT%	5-25 3-15 7-12 9-22 2-8 18-19 14-47 5-23 25-31	20.0% 20.0% 58.3% 40.9% 25.0% 94.7% 29.8% 21.7% 80.6%
0 3 13 4 5 15 11 1 Tear	Braelen Bridge Terry Roberts Kario Oquend Mardrez McB Jusaun Holt Frank Anseler Jailyn Ingram Justin Hill Jabri Abdur-R	es C i G io G ride G m	21:16 30:09 16:36 14:51 15:43 18:31 05:26 27:27 22:50	3-5 4-11 0-3 0-3 1-3 0-1 0-4 3-7 0-5	0-0 0-0 2-6 0-2 0-3 1-3 0-0 0-2 2-3 0-4 7 5-23	4-4 5-8 6-6 0-0 0-0 3-4 0-0 0-0 4-4 3-5	2 4 0 0 0 1 2 0 0 1 1 1	5 6 3 1 1 2 6 2 1 3 6	7 10 3 1 1 3 8 2 1 4 7 7 447 3	3 3 7 2 4 2 1 1 1 3 3 2 1 1 0 2 2 1 2 2 2 2 2 2 2 2 2 2 2 2 2	10 11 16 0 0 6 0 12 3 0	1 0 3 0 0 0 0 0 0 2 1 T	2 2 6 2 1 0 1 1 1 0 1 1 18 echn	0 0 0 0 1 0 0 1 2	8S 1 0 0 0 1 0 0 0 0 0 0 0 Foul coring	BA 1 0 0 0 0 0 0 1 0 0 0 0 0	9 16 9 -14 -3 17 -9 -2 13 4	1st FG% 3PT% FT% 2nd FG% 3PT% FT% GM FG% 3PT% FT%	5-25 3-15 7-12 9-22 2-8 18-19 14-47 5-23 25-31	20.0% 20.0% 58.3% 40.9% 25.0% 94.7% 29.8% 21.7% 80.6%
0 3 13 4 5 15 11 1 Tear	Braelen Bridg Terry Roberts Kario Oquend Mardrez McB Jusaun Holt Frank Anseler Jailyn Ingram Justin Hill Jabri Abdur-R m als	es C i G i G i G in G iride G im MSU 4 (1st 13:03) 8	21:16 30:09 16:36 14:51 15:43 18:31 05:26 27:27 22:50 UGA	3-5 4-11 0-3 0-3 1-3 0-1 0-4 3-7 0-5 14-47	0-0 0-0 2-6 0-2 0-3 1-3 0-0 0-2 2-3 0-4 7 5-23 Points Turnov	4-4 5-8 6-6 0-0 0-0 3-4 0-0 0-0 4-4 3-5	2 4 0 0 0 0 1 1 2 0 0 0 1 1 1 1 1 1 M	5 6 3 1 1 2 6 2 1 3 6 36	7 10 3 1 1 3 8 2 1 4 7 47 1 UGA	3 3 7 2 4 2 1 1 1 3 3 2 1 1 0 2 2 1 2 2 2 2 2 2 2 2 2 2 2 2 2	10 11 16 0 0 6 0 12 3 0	1 0 3 0 0 0 0 0 0 2 1 T	2 6 2 2 1 0 1 1 1 0 1 1 18	0 0 0 0 1 0 0 1 2	8S 1 0 0 1 0 0 0 0 0 0 0 0 0 0 Foul	BA 1 0 0 0 0 0 0 1 0 0 0 0 0	9 16 9 -14 -3 17 -9 -2 13 4	1st FG% 3PT% FT% 2nd FG% 3PT% FT% GM FG% 3PT% FT%	5-25 3-15 7-12 9-22 2-8 18-19 14-47 5-23 25-31	20.0% 20.0% 58.3% 40.9% 25.0% 94.7% 29.8% 21.7% 80.6%
0 3 13 4 5 15 11 1 Tear Tota	Braelen Bridg Terry Roberts Kario Oquend Mardrez McB Jusaun Holt Frank Anseler Justin Hill Jabri Abdur-R m alls Gest lead	es C i G io G oride G m tahim MSU 4 (1st 13:03) 8 8(1st 2:03)	21:16 30:09 16:36 14:51 15:43 18:31 05:26 27:27 22:50 UGA	3-5 3-5 4-11 0-3 0-3 1-3 0-1 0-4 3-7 0-5 14-47 14-47	0-0 0-0 2-6 0-2 0-3 1-3 0-0 0-2 2-3 0-4 7 5-23 Points Turnov Paint	4-4 5-8 6-6 0-0 0-0 3-4 0-0 0-0 4-4 3-5 25-31	2 4 0 0 0 1 2 0 0 1 1 1 1	5 6 3 1 1 2 6 2 1 3 6 36	7 10 3 1 1 3 8 2 1 1 4 7 47 1 12 18	3 3 3 7 2 4 4 2 1 1 1 3 3 3 2 1 1 0 2 2 2 1 2 2 2 2 4 2	10 11 16 0 0 6 0 12 3 0	1 0 3 0 0 0 0 0 0 2 1 T T T T T 1st	2 2 6 2 2 1 0 1 1 0 1 18 echn	0 0 0 0 1 0 0 1 2 4 4 dical	8S 1 0 0 0 1 0 0 0 0 0 0 0 0 0 0 0 0 0 0	BA 1 0 0 0 0 0 0 1 0 0 0 0 0	9 16 9 -14 -3 17 -9 -2 13 4	1st FG% 3PT% FT% 2nd FG% 3PT% FT% GM FG% 3PT% FT%	5-25 3-15 7-12 9-22 2-8 18-19 14-47 5-23 25-31	20.0% 20.0% 58.3% 40.9% 25.0% 94.7% 29.8% 21.7% 80.6%
0 3 13 4 5 15 11 1 Tear Tota Bigg Bes	Braelen Bridg Terry Roberts Kario Oquend Mardrez McB Jusaun Holt Frank Anseler Jailyn Ingram Justin Hill Jabri Abdur-R m Jest lead L Scoring Run d Changes	es C G G O G M MSU 4 (1st 13:03) 8 8(1st 2:03) 1	21:16 30:09 16:36 14:51 15:43 18:31 05:26 27:27 22:50 UGA	3-5 3-5 4-111 0-3 0-3 1-3 0-1 0-4 3-7 0-5 14-47	0-0 0-0 2-6 0-2 0-3 1-3 0-0 0-2 2-3 0-4 7 5-23 Points Turnov Paint Second	4-4 5-8 6-6 0-0 0-0 3-4 0-0 0-0 4-4 3-5 25-31	2 4 0 0 0 1 2 0 0 1 1 1 1	5 6 3 1 1 2 6 2 1 3 6 36 36	7 10 3 1 1 1 3 8 2 1 4 7 47 12 18 6	3 3 3 7 2 4 4 2 1 1 1 3 3 3 2 1 1 0 2 2 2 1 2 2 2 2 4 2	10 11 16 0 0 6 0 12 3 0	1 0 3 0 0 0 0 0 0 2 1 T	2 2 6 2 1 0 1 1 1 0 1 1 18 echn	0 0 0 0 1 0 0 1 2 4 4 dical	8S 1 0 0 0 1 0 0 0 0 0 0 0 Foul coring	BA 1 0 0 0 0 0 0 1 0 0 0 0 0	9 16 9 -14 -3 17 -9 -2 13 4	1st FG% 3PT% FT% 2nd FG% 3PT% FT% GM FG% 3PT% FT%	5-25 3-15 7-12 9-22 2-8 18-19 14-47 5-23 25-31	20.0% 20.0% 58.3% 40.9% 25.0% 94.7% 29.8% 21.7% 80.6%
0 3 13 4 5 15 11 1 Tear Tota	Braelen Bridg Terry Roberts Kario Oquend Mardrez McB Jusaun Holt Frank Anseler Justin Hill Jabri Abdur-R m alls Gest lead	es C i G io G oride G m tahim MSU 4 (1st 13:03) 8 8(1st 2:03)	21:16 30:09 16:36 14:51 15:43 18:31 05:26 27:27 22:50 UGA	3-5 3-5 4-111 0-3 0-3 1-3 0-1 0-4 3-7 0-5 14-47	0-0 0-0 2-6 0-2 0-3 1-3 0-0 0-2 2-3 0-4 7 5-23 Points Turnov Paint	4-4 5-8 6-6 0-0 0-0 3-4 0-0 0-0 4-4 3-5 25-31	2 4 0 0 0 1 2 0 0 1 1 1 1	5 6 3 1 1 2 6 2 1 3 6 36	7 10 3 1 1 3 8 2 1 1 4 7 47 1 12 18	3 3 3 7 2 4 2 1 1 1 3 3 2 1 1 1 0 2 2 2 1 2 2 2 2 4	10 11 16 0 0 6 0 12 3 0	1 0 3 0 0 0 0 0 0 2 1 T T T T T 1st	2 2 6 2 2 1 0 1 1 0 1 18 echn	0 0 0 0 1 0 0 1 2 4	8S 1 0 0 0 1 0 0 0 0 0 0 0 0 0 0 0 0 0 0	BA 1 0 0 0 0 0 0 1 0 0 0 0 0	9 16 9 -14 -3 17 -9 -2 13 4	1st FG% 3PT% FT% 2nd FG% 3PT% FT% GM FG% 3PT% FT%	5-25 3-15 7-12 9-22 2-8 18-19 14-47 5-23 25-31	20.0% 20.0% 58.3% 40.9% 25.0% 94.7% 29.8% 21.7% 80.6%

Best Scoring Run 6(1st 5:26) 7(1st 15:02)

Lead Changes Times Tied

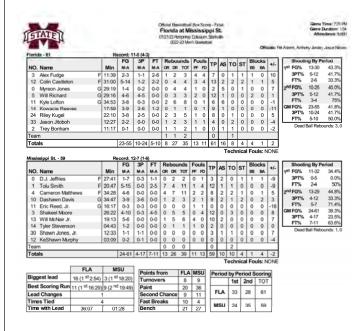
Game 17 • No. 21 Auburn 69, Mississippi State 63 01/14/2023 • Auburn, Alabama • Neville Arena



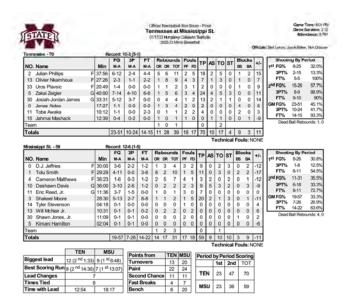
MSU 22 41 63

AUB 30

Game 19 • Florida 61, Mississippi State 59 01/21/2023 • Starkville, Mississippi • Humphrey Coliseum



Game 18 • No. 9 Tennessee 70, Mississippi State 59 01/17/2023 • Starkville, Mississippi • Humphrey Coliseum



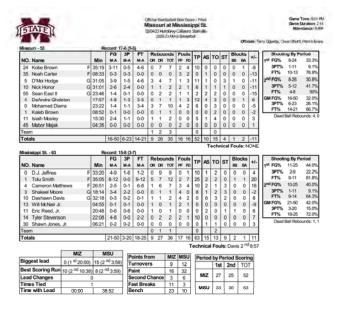
Game 20 • No. 2 Alabama 66, Mississippi State 63 01/25/2023 • Tuscaloosa, Alabama • Coleman Coliseum

vc	AA,					Ň	Hississ /25/23 C 2022-23	ippi :	St. a	t Ala	aba	ma							Game Du	me: 8:00 P ration: 2:0 noe: 11,68
licolo	sippi St 63		Re	cord: 1	12-8 (1-7											Offi	cials: 1	erry Oglesby, N	lke Nance	, Wil Howa
	ыррг Оп ОО		1.00	FG	3P	FT	Rebo	ınds	Fou	ıls .	TP	AS	τo	ST	Bloc	ks	+/-	Shooti	ng By Pe	riod
NO. I	Name		Min	M-A	M-A	M-A	OR DR		PF	FD	11	AS	10	31		BA	+/-	1st FG%	17-30	56.7%
0 1	D.J. Jeffries	F	34:11	4-11	1-6	0-0	1 6	7	3	1	9	1	4	1	2	0	1	3PT%	2-6	33.3%
1 1	Tolu Smith	F	21:07	6-9	0-0	3-5	2 5	7	3		15	3	3	0	1	1	7	FT%	0-3	0%
4 (Cameron Matt		31:44	3-4	0-0	0-2	0 1	1	4	2	6	2	3	2	1	0	9	2 nd FG%	9-26	34.6%
3 :	Shakeel Moore	e G	35:32	2-10	1-5	0-0	1 4	5	2	1	5	4	2	0	1	1	2	3PT%	1-9	11.1%
10 I	Dashawn Dav	is G	36:06	4-10	1-2	5-5	2 2	4	4		14	2	3	4	0	1	2	FT%	8-9	88.9%
13 1	Will McNair Jr.		19:36	4-5	0-1	0-0	1 2	3	3	3	8	1	0	1	1	0	-12	GM FG%	26-56	46.4%
11	Eric Reed, Jr.		10:03	1-4	0-1	0-0	1 0	1	3	0	2	0	0	0	0	0	-12	3PT%	3-15	20.0%
14	Tyler Stevenso	on	11:41	2-3	0-0	0-0	0 3	3	1	1	4	0	0	0	0	0	-12	FT%	8-12	66.7%
eam			•				0 2	2			0		0					Dead	Ball Rebo	unds: 2, 0
otal	s			26-56	6 3-15	8-12	8 25	33	23	15	63	13	15	8	6	3	-3			
	Name		Min	M-A	M-A	M-A	OR DE			FD	TP	AS	то		ì	ВА	+/-	1 st FG%	10-30	33.3%
	Noah Clowney			3-10	0-6	7-8	1 7	8	1	6	13	0	3	0	0	0	3	3PT%	3-16	18.8%
	Brandon Miller	F	36:40	5-9	1-4	2-3	3 3	6	3	6	13	2	1	3	1	0	6	FT%	6-7	85.7%
	Charles Bedial			0-1	0-0	0-0	2 1	3	4	1	0	0	2	0	1	1	-11	2 nd FG%	11-27	40.7%
	Jaden Bradley	G		2-7	0-1	0-0	0 1	- 1	0	0	4	1	1	0	0	1	-8	3PT%	2-12	16.7%
	Mark Sears	G		1-7	0-5	2-2	0 1	- 1	1	2	4	3	1	2	0	1	2	FT%	13-15	86.7%
	Rylan Griffen		12:41	2-6	1-5	0-0	0 1	- 1	1	0	5	0	0	0	0	0	-2	GM FG%	21-57	36.8%
	Jahvon Quiner	ly	26:55	4-9	1-3	5-6	0 4	4	0	3	14	4	1	0	0	2	13	3PT%	5-28	17.9%
	Noah Gurley		12:01	0-1	0-1	0-0	3 1	4	2	0	0	1	1	0	1	0	0	FT%	19-22	86.4%
10 I	Dom Welch		09:48	2-5	2-3	0-0	0 1	1	1	0	6	0	1	0	0	1	10	Dead	Ball Rebo	unds: 2, 0
	Nick Pringle		08:07	2-2	0-0	3-3	0 1	1	2	4	7	0	0	0	0	0	4			
				0-0	0-0	0-0	0 0	0	0	1	0	0	0	0	0	U	-2			
25 I	Nimari Burnett		01.23	_				6			0		1	_	_					
25 I eam			01.23		-11															
25 I			01.23	21-57	7 5-28	19-22	12 24	36	15	23	66	11	12	5	3	6	3			
25 I eam				21-57	7 5-28	19-22		36	15	23	66				Foul					
eam otal	s	MSU	ALA		Points	from	12 24 MS	U AL	A			Te	echn	ical						
eam otal:	s est lead	11 (1 st 9:01) 8	ALA 3 (2 nd 3:	30)	Points Turnov	from	12 24 MS	U AL	A			Te	echn	Scr	Foul					
eam otal:	est lead Scoring Run	11 (1 st 9:01) 8 8(1 st 15:55)	ALA	30)	Points Turnov Paint	from ers	12 24 MS 9	U AL 22	A	Peri	od I	Te by Pe 1st	echn eriod 2nd	Scr	Foul: oring					
eam otal: Bigge Best :	s est lead	11 (1 st 9:01) 8	ALA 3 (2 nd 3:	30)	Points Turnov	from ers	12 24 MS 9	U AL	A		od I	Te oy Pe	echn	Scr	Foul					
eam otal:	est lead Scoring Run	11 (1 st 9:01) 8 8(1 st 15:55)	ALA 3 (2 nd 3:	30)	Points Turnov Paint	from ers	12 24 MS 9	U AL 22	A	Peri	od I	Te by Pe 1st	echn eriod 2nd	Scr	Foul: oring					

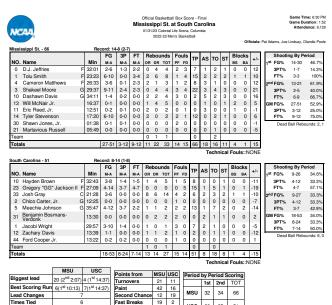
Game 21 • Mississippi State 81, No. 11 TCU • Texas Christian 74 • OT 01/28/2023 • Starkville, Mississippi • Humphrey Coliseum



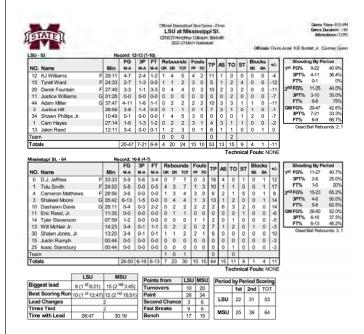
Game 23 • Mississippi State 63, Missouri 52 02/04/2023 • Starkville, Mississippi • Humphrey Coliseum



Game 22 - Mississippi State 66, South Carolina 51 01/31/2023 - Columbia, South Carolina - Colonial Life Arena



Game 24 • Mississippi State 64, LSU 53 02/08/2023 • Starkville, Mississippi • Humphrey Coliseum



Game 25 • Mississippi State 70, Arkansas 64 02/11/2023 • Fayetteville, Arkansas • Bud Walton Arena

NC44

Official Basketball Box Score - Final **Mississippi St. at Arkansas** 02/11/23 Bud Walton Arena, Fayetteville, Ark. 2022-23 Men's Basketball

Game Time: 5:00 PN Game Duration: 2:2 Attendance: 19:20

.........

MISSI	ssippi St 70		ne	cora: 17	-0 (5-7)													
				FG	3P	FT	Re	bou	ınds	Fo	uls	ŦΩ	40	то	ет	Blo	cks	+/-	H
NO.	Name		Min	M-A	M-A	M-A	OR	DR	TOT	PF	FD	112	AS	10	31	BS	BA	+/-	H
0	D.J. Jeffries	F	34:36	2-6	0-1	0-0	0	4	4	0	0	4	2	1	0	0	1	2	Н
1	Tolu Smith	F	27:55	4-11	0-0	3-8	4	4	8	3	6	11	3	2	1	0	4	-5	Н
4	Cameron Matthews	F	25:02	3-6	0-1	4-5	4	2	6	4	5	10	0	1	2	0	0	6	Н
3	Shakeel Moore	G	35:43	5-11	2-2	0-0	0	5	5	1	2	12	5	5	0	1	0	3	Н
10	Dashawn Davis	G	25:49	6-11	2-3	3-3	0	0	0	2	2	17	2	0	0	0	1	9	Н
14	Tyler Stevenson		10:29	1-2	0-0	0-0	0	0	0	2	0	2	0	0	1	0	0	-1	П
11	Eric Reed, Jr.		12:53	1-1	1-1	0-0	1	0	1	3	0	3	1	0	0	0	0	-3	Н
13	Will McNair Jr.		11:48	3-5	0-0	0-0	0	3	3	3	1	6	1	0	0	0	1	10	Н
30	Shawn Jones, Jr.		15:45	2-4	1-2	0-0	0	3	3	3	0	5	1	1	1	1	0	9	ľ
Tear	n						1	2	3			0		2					l
Tota	le			27-57	6-10	10-16	10	23	33	21	16	70	15	12	5	2	7	6	1

Shooting By Period
1st F0% 14-27 5.1.9%
3P7% 4-7 5.7.1%
FT% 2-3 66.7%
5P7% 2-3 66.7%
FT% 8-13 61.5%
GM F0% 27-57 47.4%
3P7% 6-10 60.0%
FT% 10-16 62.5%
Dead Ball Rebounder, 1.1

Arkansas - 64	Re	cord: 1	7-8 (6-6	9
		FG		
NO Namo	Min		** *	

				FG	3P	FI	Re	bοι	ınds	Fo	uls		• •	то		Blo	cks		ı
NO.	Name		Min	M-A	M-A	M-A	OR	DR	тот	PF	FD	IP	AS	10	51	BS	BA	+/-	ı
15	Makhi Mitchell	F	11:06	3-3	0-0	0-1	1	3	4	5	2	6	0	0	0	1	0	5	ı
22	Makhel Mitchell	F	30:36	3-3	0-0	0-2	0	6	6	2	1	6	0	2	1	3	0	-13	ı
0	Anthony Black	G	39:17	8-13	2-5	5-6	1	4	5	3	7	23	5	4	3	1	0	-5	ı
1	Ricky Council IV	G	36:32	1-6	0-2	11-13	2	4	6	2	6	13	3	1	0	1	0	-12	ı
4	Davonte Davis	G	36:41	2-11	1-5	2-2	2	4	6	4	2	7	2	3	2	0	1	-6	ı
13	Jordan Walsh		22:55	1-4	0-2	0-0	2	0	2	0	0	2	1	0	2	1	0	3	ı
3	Nick Smith Jr.		17:15	2-7	1-4	0-1	0	1	1	0	1	5	1	0	0	0	1	3	ı
11	Jalen Graham		05:38	1-1	0-0	0-1	0	1	1	0	1	2	0	2	0	0	0	-5	ı
Tear	m						0	0	0			0		1					ı
Tota	ils			21-48	4-18	18-26	8	23	31	16	20	64	12	13	8	7	2	-6	ı

	Shooti	ng By Pe	eriod
1 st	FG%	9-26	34.6%
	3PT%	2-11	18.2%
	FT%	5-8	62.5%
2 ^{nc}	FG%	12-22	54.5%
	3PT%	2-7	28.6%
	FT%	13-18	72.2%
GM	FG%	21-48	43.8%
	3PT%	4-18	22.2%
	FT%	18-26	69.2%
	Dead	Ball Rebo	unds: 3, 2

 MSU
 ARK

 Biggest lead
 16 (2nd 15:56)
 5 (1st 19:05)

 Best Scoring Run
 9(2nd 19:45)
 11(2nd 10:40)

	MSU	ARK	Period	by Pe	riod S	coring
Turnovers	16	9		1st	2nd	TOT
Paint	36	28		-	-	
Second Chance	11	8	MSU	34	36	70
Fast Breaks	14	18	ARK	05	39	64
Bench	16	9	AHK	25	39	64

Game 26 • Mississippi State vs. Kentucky 02/15/2023 • Starkville, Mississippi • Humphrey Coliseum Game 28 • Mississippi State at Missouri 02/21/2023 • Columbia, Missouri • Mizzou Arena

Game 27 • Mississippi State at Ole Miss

02/18/2023 • Oxford, Mississippi • The Pavilion at Ole Miss

CHRIS JANS RECORDS • TEAM • ALL GAMES

POINT	S SCOR	ED • ALL GAMES	
RANK	PTS	OPPONENT	DATE • SCHOOL
1	104	Northern New Mexico	12/29/2019 • NMST
2	100	New Mexico	12/04/2018 • NMST
3	98	at New Mexico	11/17/2018 • NMST
4	97	vs. Cal Baptist	02/06/2021 • NMST
	97	vs. Chicago State	03/08/2018 • NMST
	97	at Chicago State	01/06/2018 • NMST
7	96	Texas-El Paso • UTEP	11/09/2018 • NMST
8	94	New Mexico	11/30/2021 • NMST
	94	New Mexico Highlands	11/24/2021 • NMST
10	93	Northern New Mexico	12/18/2021 • NMST
	93	Chicago State	01/09/2020 • NMST

POINT	S ALLO	WED LOW • ALL GAMES	
RANK	PTS	OPPONENT	DATE • SCHOOL
1	30	Northern New Mexico	12/29/2019 • NMST
2	35	Chicago State	01/03/2015 • BG
3	39	Chicago State	02/02/2019 • NMST
4	40	Arkansas-Pine Bluff	12/18/2019 • NMST
5	41	vs. Western New Mexico	01/25/2021 • NMST
6	42	South Dakota	11/17/2022 • MSU
	42	Texas A&M International	02/19/2019 • NMST
8	43	Cal State Bakersfield	02/08/2018 • NMST
9	44	Texas A&M-Corpus Christi	11/07/2022 • MSU
10	45	vs South Florida • USF	11/26/2019 • NMST

01/30/2018 • NMST

Northern New Mexico

RA	NK MOV	OPPONENT	DATE • SCHOOL
1	+74 • 104-30	Northern New Mexico	12/29/2019 • NMST
2	+46 • 92-46	Western New Mexico	11/05/2019 • NMST
3	+44 • 83-39	Chicago State	02/02/2019 • NMST
4	+39 • 93-54	Chicago State	01/09/2020 • NMST
5	+38 • 92-54	Benedictine Mesa • Arizona	12/01/2020 • NMST
	+38 • 80-42	Texas A&M International	02/19/2019 • NMST
7	+37 • 79-42	South Dakota	11/17/2022 • MSU
	+37 • 86-49	vs. Chicago State	03/14/2019 • NMST
	+37 • 97-60	at Chicago State	01/06/2018 • NMST
10	+35 • 92-57	Cal State Northridge	12/19/2018 • NMST
	+35 • 100-65	New Mexico	12/04/2018 • NMST

RANK	PTS	OPPONENT	DATE • SCHOOL
1	46	at Sam Houston State	01/20/2022 • NMST
2	48	vs. [17] Arkansas	03/19/2022 • NMST
3	50	at Georgia	01/11/2023 • MSU
	50	at Texas-El Paso • UTEP	11/12/2019 • NMST
	50	at Akron	01/14/2015 • BG

POINT	S ALLO	WED HIGH • ALL GAMES	
RANK	PTS	OPPONENT	DATE • SCHOOL
1	101	New Mexico	11/30/2021 • NMST
2	94	at New Mexico	11/17/2018 • NMST
3	92	at [21] Saint Mary's	11/13/2017 • NMST
4	87	at [8] Tennessee	01/03/2023 • MSU
5	86	at Utah Valley	02/15/2018 • NMST
6	85	vs. Utah State	11/19/2021 • NMST

RA	NK MOD	OPPONENT	DATE • SCHOOL
1	-34 • 87-53	at [8] Tennessee	01/03/2023 • MSU
2	-30 • 83-53	at [19] Arizona	11/17/2019 • NMST
3	-27 • 85-58	vs. Utah State	11/19/2021 • NMST
4	-25 • 71-46	at Sam Houston State	01/20/2022 • NMST
5	-23 • 82-59	Canisius	03/21/2015 • BG

RANK	PTS	OPPONENT	DATE • SCHOOL
1	60	Northern New Mexico	12/29/2019 • NMST
2	52	Western New Mexico	11/05/2019 • NMST
3	51	Benedictine Mesa • Arizona	12/01/2020 • NMST
	51	Eastern New Mexico	11/21/2018 • NMST
5	50	vs. Cal Baptist [EP]	02/06/2021 • NMST
	50	at Seattle U	01/17/2019 • NMST
	50	New Mexico	12/04/2018 • NMST
	50	Ball State [Bowling Green]	03/09/2015 • BG
9	48	Cal Baptist	03/09/2019 • NMST
	48	at Texas-Rio Grande Valley	03/03/2018 • NMST

RANK	PTS	OPPONENT	DATE • SCHOOL
1	12	Northern New Mexico	12/29/2019 • NMST
2	14	Chicago State	01/03/2015 • BG
3	15	South Dakota	11/17/2022 • MSU
	15	Arkansas - Pine Bluff	12/18/2019 • NMST
	15	at Chicago State	03/02/2019 • NMST
6	16	Western New Mexico	11/05/2019 • NMST
7	17	vs. Marquette	11/21/2022 • MSU
	17	at Chicago State	02/06/2020 • NMST
9	18	Cal State Bakersfield	02/08/2018 • NMST
	18	Alabama A&M	12/06/2014 • BG
11	19	Arkansas - Pine Bluff	11/13/2022 • MSU
	19	vs. Texas-Rio Grande Valley [EP]	03/02/2021 • NMST

	LFTIME LEAD NK HL	ALL GAMES OPPONENT	DATE • SCHOOL
1	+48 • 60-12	Northern New Mexico	12/29/2019 • NMST
2	+32 • 52-16	Western New Mexico	11/05/2019 • NMST
3	+28 • 43-15	Chicago State	03/02/2019 • NMST
	+28 • 50-22	New Mexico	12/04/2018 • NMST
5	+26 • 46-20	Cal Baptist	03/05/2020 • NMST
	+26 • 48-22	Cal Baptist	03/09/2019 • NMST
	+26 • 50-24	at Seattle U	01/17/2019 • NMST
8	+25 • 46-21	Chicago State	02/02/2019 • NMST
	+25 • 39-14	Chicago State	01/03/2015 • BG
10	+23 • 38-15	South Dakota	11/17/2022 • MSU
	+23 • 51-28	Benedictine Mesa • Arizona	12/01/2020 • NMST

POINTS SCORED LOW • 1ST HALF • ALL GAMES				
PTS	OPPONENT	DATE • SCHOOL		
16	vs. Utah State	11/19/2021 • NMST		
17	vs. [17] Arkansas	03/19/2022 • NMST		
18	at Sam Houston State	01/20/2022 • NMST		
19	at Georgia	01/11/2023 • MSU		
21	vs. Washington State	12/07/2019 • NMST		
21	at [19] Arizona	11/17/2019 • NMST		
21	Northern Illinois	01/27/2015 • BG		
	PTS 16 17 18 19 21 21	PTS OPPONENT 16 vs. Utah State 17 vs. [17] Arkansas 18 at Sam Houston State 19 at Georgia 21 vs. Washington State 21 at [19] Arizona		

POINT	POINTS ALLOWED HIGH • 1ST HALF • ALL GAMES				
RANK	PTS	OPPONENT	DATE • SCHOOL		
1	49	New Mexico	11/30/2021 • NMST		
2	48	at Seattle U	02/12/2021 • NMST		
3	47	at [21] Saint Mary's	11/13/2017 • NMST		
4	46	at [8] Tennessee	01/03/2023 • MSU		
5	44	vs. Clemson	03/16/2018 • NMST		

RA	NK HD	OPPONENT	DATE • SCHOOL
1	-25 • 41-16	vs. Utah State	11/19/2021 • NMST
2	-24 • 46-22	at [8] Tennessee	01/03/2023 • MSU
3	-22 • 43-21	at [19] Arizona	11/17/2019 • NMST
4	-20 • 38-18	at Sam Houston State	01/20/2022 • NMST
5	-16 • 38-22	at Akron	01/14/2015 • BG
6	-15 • 41-26	vs. Grand Canyon	03/13/2021 • NMST

POINT	POINTS SCORED • 2ND HALF • ALL GAMES		
RANK	PTS	OPPONENT	DATE • SCHOOL
1	57	New Mexico Highlands	11/24/2021 • NMST
2	55	at Chicago State	01/06/2018 • NMST
3	54	at New Mexico	11/17/2018 • NMST
4	53	Texas-El Paso • UTEP	11/09/2018 • NMST
5	52	New Mexico	11/30/2021 • NMST
	52	vs. Chicago State	03/08/2018 • NMST
7	51	vs. Chicago State	03/14/2019 • NMST
	51	Cal State Bakersfield	01/12/2019 • NMST
9	50	at Cal Baptist	01/04/2020 • NMST
	50	at Utah Valley	01/19/2019 • NMST
	50	New Mexico	12/04/2018 • NMST
	50	East Central	11/10/2017 • NMST

RANK	PTS	OPPONENT	DATE • SCHOOL
1	14	Texas A&M - Corpus Christi	11/07/2022 • MSU
2	18	vs. Western New Mexico [EP]	01/25/2021 • NMST
	18	Northern New Mexico	12/29/2019 • NMST
	18	Chicago State	02/02/2019 • NMST
5	19	Ball State	01/17/2015 • BG
6	21	Chicago State	01/03/2015 • BG
7	22	at Utah Tech	03/06/2021 • NMST
	22	Texas A&M International	02/19/2019 • NMST
	22	at Grand Canyon	01/11/2018 • NMST
10	24	Utah Valley	03/05/2022 • NMST
	24	Cal Baptist	02/03/2022 • NMST
	24	at Cal State Bakersfield	02/29/2020 • NMST
	24	at Seattle U	02/16/2019 • NMST
	24	Northern New Mexico	01/30/2018 • NMST

2N	2ND HALF MARGIN OF VICTORY • ALL GAMES			
RA	NK MOV	OPPONENT	DATE • SCHOOL	
1	+29 • 55-26	at Chicago State	01/06/2018 • NMST	
2	+26 • 44-18	Northern New Mexico	12/29/2019 • NMST	
3	+25 • 51-26	vs. Chicago State	03/14/2019 • NMST	
4	+24 • 57-33	New Mexico Highlands	11/24/2021 • NMST	
5	+23 • 53-30	Texas-El Paso • UTEP	11/09/2018 • NMST	
6	+21 • 45-24	Cal Baptist	02/03/2022 • NMST	
	+21 • 39-18	vs. Western New Mexico	01/25/2021 • NMST	
	+21 • 48-27	vs. Grand Canyon	03/16/2019 • NMST	
9	+20 • 50-30	East Central	11/10/2017 • NMST	
10	+19 • 37-18	Chicago State	02/02/2019 • NMST	

POINT	POINTS SCORED LOW • 2ND HALF • ALL GAMES				
RANK	PTS	OPPONENT	DATE • SCHOOL		
1	19	Chicago State	01/03/2015 • BG		
2	20	at Dayton	12/09/2014 • BG		
3	21	vs. Drake	12/20/2022 • MSU		
4	23	Miami • Ohio	02/18/2015 • BG		
5	25	at Grand Canyon	01/30/2021 • NMST		
	25	at Cal State Northridge	12/28/2020 • NMST		
	25	at Texas-El Paso • UTEP	11/12/2019 • NMST		

RANK	PTS	OPPONENT	DATE • SCHOOL
1	56	at New Mexico	11/17/2018 • NMST
2	52	New Mexico	11/30/2021 • NMST
3	50	at Cal Baptist	01/03/2019 • NMST
4	48	Utah Valley	02/15/2020 • NMST
5	47	No. 9 Tennessee	01/17/2023 • MSU
	47	at Arizona Christian	11/29/2020 • NMST
	47	Texas-Rio Grande Valley	02/23/2019 • NMST

ND HALF MARGIN OF DEFEAT • ALL GAMES				
SCHOOL				
9 • NMST				
2 • MSU				
7 • NMST				
.015 • BG				
.014 • BG				
9 • NMST				
.014 • BG				

FIELD GOALS	MADE - AL	L GAMES
-------------	-----------	---------

RANK	FGM	OPPONENT	DATE • SCHOOL
1	41	Northern New Mexico	12/29/2019 • NMST
2	40	at Chicago State	01/06/2018 • NMST
3	37	at New Mexico	12/06/2021 • NMST
	37	vs. Cal Baptist [EP]	02/06/2021 • NMST
5	36	Benedictine Mesa • Arizona	12/01/2020 • NMST
	36	Texas-El Paso • UTEP	11/09/2018 • NMST
	36	vs. Chicago State	03/08/2018 • NMST
	36	Kansas City • UMKC	02/24/2018 • NMST
9	35	New Mexico Highlands	11/24/2021 • NMST
	35	at Colorado State	12/30/2018 • NMST
	35	Cal State Northridge	12/19/2018 • NMST
	35	New Mexico	12/04/2018 • NMST

FIELD GOALS ATTEMPTS • ALL GAMES

77	Eastern New Mexico	11/21/2010 NMCT
		11/21/2018 • NMST
76	Northern New Mexico	12/18/2021 • NMST
76	East Central	11/10/2017 • NMST
74	at New Mexico	12/06/2021 • NMST
74	at Cal Baptist	01/03/2019 • NMST
73	Texas-El Paso • UTEP	11/09/2018 • NMST
73	at Chicago State	01/06/2018 • NMST
72	South Dakota	11/17/2022 • MSU
72	at Kansas City • UMKC	01/27/2018 • NMST
71	at Grand Canyon	02/27/2020 • NMST
71	Cal State Northridge	12/19/2018 • NMST
71	New Mexico	12/04/2018 • NMST
	76 74 74 73 73 72 72 71	76 East Central 74 at New Mexico 74 at Cal Baptist 73 Texas-El Paso • UTEP 73 at Chicago State 72 South Dakota 72 at Kansas City • UMKC 71 at Grand Canyon 71 Cal State Northridge

FIELD GOAL PERCENTAGE • ALL GAMES

RAI	NK FG%	OPPONENT	DATE • SCHOOL
1	61.7 • 29-47	Kansas City • UMKC	01/11/2020 • NMST
2	59.7 • 37-62	vs. Cal Baptist	02/06/2021 • NMST
3	59.3 • 32-54	Eastern New Mexico	12/12/2017 • NMST
4	58.6 • 41-70	Northern New Mexico	12/29/2019 • NMST
	58.6 • 34-58	Colorado State	11/22/2017 • NMST
6	58.0 • 29-50	at Tarleton State	02/26/2021 • NMST
7	57.7 • 30-52	Utah Valley	02/15/2020 • NMST
8	56.6 • 30-53	at Texas-El Paso • UTEP	12/03/2021 • NMST
	56.6 • 30-53	at New Mexico	11/17/2018 • NMST
10	56.3 • 36-64	Kansas City • UMKC	02/24/2018 • NMST

FIELD GOALS MADE • 1ST HALF • ALL GAMES

RANK	FGM	OPPONENT	DATE • SCHOOL
1	23	Northern New Mexico	12/29/2019 • NMST
2	21	Benedictine Mesa • Arizona	12/01/2020 • NMST
3	19	vs. Cal Baptist	02/06/2021 • NMST
	19	at Texas-Rio Grande Valley	03/03/2018 • NMST
	19	at Chicago State	01/06/2018 • NMST
	19	at Drake	11/15/2014 • BG
7	18	South Dakota	11/17/2022 • MSU
	18	Cal Baptist	03/09/2019 • NMST
	18	at Seattle U	01/17/2019 • NMST
	18	Northern Colorado	12/17/2018 • NMST
	18	Texas-El Paso • UTEP	11/09/2018 • NMST
	18	vs. Chicago State	03/08/2018 • NMST

FIELD GOAL PERCENTAGE • 1ST HALF • ALL GAMES

RA	NK FG%	OPPONENT	DATE • SCHOOL
1	77.3 • 17-22	Kansas City • UMKC	01/11/2020
2	69.6 • 16-23	at Tarleton State	02/26/2021
3	67.9 • 19-28	vs. Cal Baptist	02/06/2021
4	64.0 • 16-25	at New Mexico	11/17/2018
5	63.3 • 14-22	at Texas-Rio Grande Valley	01/25/2020
	63.3 • 19-30	at Drake [Bowling Green]	11/15/2014 • BG
7	62.2 • 23-37	Northern New Mexico	12/29/2019
8	62.1 • 18-29	at Seattle U	01/17/2019
	62.1 • 18-29	Northern Colorado	12/17/2018
10	60.7 • 17-28	Kansas City • UMKC	02/24/2018

FIELD GOALS MADE • 2ND HALF • ALL GAMES

RANK	FGM	OPPONENT	DATE • SCHOOL
1	21	at Chicago State	01/06/2018 • NMST
2	20	at Utah Valley	02/12/2022 • NMST
	20	at New Mexico	12/06/2021 • NMST
	20	New Mexico Highlands	11/24/2021 • NMST
	20	New Mexico	12/04/2018 • NMST
	20	East Central	11/10/2017 • NMST
7	19	at Cal Baptist	01/04/2020 • NMST
	19	Cal State Northridge	12/19/2018 • NMST
	19	Kansas City • UMKC	02/24/2018 • NMST
10	18 • 11x	Last: Mississippi Valley St	12/03/2022 • MSU

FIELD GOAL PERCENTAGE • 2ND HALF • ALL GAMES

RA	NK FG%	OPPONENT	DATE • SCHOOL
1	68.0 • 17-25	at Texas-El Paso	12/03/2021 • NMST
2	65.4 • 17-26	Eastern New Mexico	12/12/2017 • NMST
3	65.2 • 15-23	LSU	02/08/2023 • MSU
4	65.2 • 15-23	at Ball State	02/14/2015 • BG
5	63.6 • 14-22	Abilene Christian	01/15/2022 • NMST
	63.6 • 21-33	at Chicago State	01/06/2018 • NMST
7	61.9 • 13-21	at South Carolina	01/31/2023 • MSU
8	60.9 • 14-23	Utah Valley	02/15/2020 • NMST
	60.9 • 14-23	Cal State Bakersfield	01/12/2019 • NMST
10	60.7 • 17-28	Texas-Rio Grande Valley	01/20/2018 • NMST
11	60.6 • 20-33	at Utah Valley	02/12/2022 • NMST
12	60.0 • 18-30	Utah Valley	01/20/2018 • NMST

3-POINT FIELD GOALS MADE • ALL GAMES

RANI	(3FGM	OPPONENT	DATE • SCHOOL
1	20	Northern New Mexico	12/29/2019 • NMST
2	17	vs. Grand Canyon	03/16/2019 • NMST
3	16	Chicago State	01/09/2020 • NMST
4	15	New Mexico Highlands	11/24/2021 • NMST
	15	Chicago State	02/02/2019 • NMST
	15	Cal State Northridge	12/19/2018 • NMST
	15	Utah Valley	01/20/2018 • NMST
8	14	at Stephen F. Austin • SFA	01/22/2022 • NMST
	14	vs. Chicago State	03/08/2018 • NMST
10	13 • 5x	Last: at Grand Canyon	02/19/2022 • NMST

3-POINT FIELD GOAL ATTEMPTS • ALL GAMES

RANK	3FGA	OPPONENT	DATE • SCHOOL
1	40	New Mexico Highlands	11/24/2021 • NMST
2	39	Northern New Mexico	12/29/2019 • NMST
	39	vs. Grand Canyon	03/16/2019 • NMST
	39	Cal State Bakersfield	02/08/2018 • NMST
5	38	vs. Utah	11/23/2022 • MSU
6	37	vs. Chicago State	03/14/2019 • NMST
	37	Chicago State	02/02/2019 • NMST
	37	Cal State Northridge	12/19/2018 • NMST
9	36	Northern New Mexico	12/18/2021 • NMST
	36	Texas A&M International	02/19/2019 • NMST

3-POINT FIELD GOAL PERCENTAGE • ALL GAMES MIN • 10 3-PT FIELD GOAL ATTEMPTS

RAI	NK 3FG%	OPPONENT	DATE • SCHOOL
1	64.7 • 11-17	vs. [21] Connecticut • UConn	03/17/2022 • NMST
2	59.1 • 13-22	at Tarleton State	02/26/2021 • NMST
3	53.8 • 14-26	vs. Chicago State	03/08/2018 • NMST
4	53.6 • 15-28	Utah Valley	01/20/2018 • NMST
5	52.4 • 11-21	vs. South Florida • USF	11/26/2019 • NMST
6	52.2 • 12-23	at New Mexico	11/17/2018 • NMST
	52.2 • 12-23	vs. Seattle U	03/09/2018 • NMST
8	52.0 • 13-25	at Grand Canyon	02/19/2022 • NMST
9	51.3 • 20-39	Northern New Mexico	12/29/2019 • NMST
10	50.0 • 14-28	at Stephen F. Austin • SFA	01/22/2022 • NMST
	50.0 • 12-24	vs. Texas-Rio Grande Valley	03/11/2021 • NMST
	50.0 • 10-20	Utah Valley	02/15/2020 • NMST

3-POINT FIELD GOALS MADE • 1ST HALF • ALL GAMES			
RANK	3FGM	OPPONENT	DATE • SCHOOL
1	12	Northern New Mexico	12/29/2019 • NMST
2	10	Chicago State	02/02/2019 • NMST
3	9	Benedictine Mesa • Arizona	12/01/2020 • NMST
	9	Cal Baptist	03/05/2020 • NMST
5	8 • 9x	Last: at Grand Canyon	02/19/2022 • NMST

3-POINT FIELD GOAL PERCENTAGE • 1ST HALF • ALL GAMES MIN • 5 3-PT FIELD GOAL MADE

RANK 3FG%		OPPONENT	DATE • SCHOOL	
1	88.9 • 8-9	at Tarleton State	02/26/2021 • NMST	
2	63.6 • 7-11	vs. Seattle U	03/09/2018 • NMST	
3	62.5 • 5-8	vs. [21] Connecticut • UConn	03/17/2022 • NMST	
	62.5 • 5-8	at Utah Tech	02/10/2022 • NMST	
5	60.0 • 6-10	Ball State	03/09/2015 • BG	

3-POINT FIELD GOALS MADE • 2ND HALF • ALL GAMES

RAN	K 3FGM	OPPONENT	DATE • SCHOOL
1	12	New Mexico Highlands	11/24/2021 • NMST
2	11	vs. Grand Canyon	03/16/2019 • NMST
	11	Utah Valley	01/20/2018 • NMST
4	10	at Chicago State	01/06/2018 • NMST
5	9	Chicago State	01/09/2020 • NMST

3-POINT FIELD GOAL PERCENTAGE • 2ND HALF • ALL GAMES MIN • 5 3-PT FIELD GOAL MADE

RANK 3FG%		OPPONENT	DATE • SCHOOL	
1	75.0 • 6-8	at Kent State	01/07/2015 • BG	
2	71.4 • 5-7	Utah Valley	02/15/2020 • NMST	
3	66.7 • 10-15	at Chicago State	01/06/2018 • NMST	
	66.7 • 6-9	vs. [21] Connecticut • UConn	03/17/2022 • NMST	
	66.7 • 6-9	Abilene Christian • ACU	01/15/2022 • NMST	

FREE THROWS MADE • ALL GAMES

RANK	FTM	OPPONENT	DATE • SCHOOL
1	29	at Utah Valley	01/19/2019 • NMST
2	28	Nicholls	12/17/2022 • MSU
3	27	New Mexico	11/30/2021 • NMST
	27	Southern	11/14/2019 • NMST
5	26	at Seattle U	01/18/2020 • NMST
	26	at New Mexico	11/17/2018 • NMST
7	25	at Grand Canyon	01/29/2021 • NMST
8	24	Seattle U	02/05/2022 • NMST
	24	vs. Seattle U	03/09/2018 • NMST
	24	Cleveland State	12/13/2014 • BG

FREE THROW ATTEMPTS • ALL GAMES

RANK	FTA	OPPONENT	DATE • SCHOOL
1	41	Grand Canyon	01/29/2022 • NMST
2	39	Southern	11/14/2019 • NMST
	39	at New Mexico	11/17/2018 • NMST
4	37	vs. Seattle U	03/09/2018 • NMST
5	36	[8] Alabama	12/28/2022 • MSU
	36	Seattle U	02/05/2022 • NMST
7	35	Nicholls	12/17/2022 • MSU
	35	New Mexico	11/30/2021 • NMST
	35	at Utah Valley	01/19/2019 • NMST
10	33	Grand Canyon	01/29/2021 • NMST
	33	at Cal State Bakersfield	02/07/2019 • NMST
	33	Grand Canyon	02/10/2018 • NMST

FREE THROW PERCENTAGE • ALL GAMES

MIN•10 FT MADE

RA	NK FT%	OPPONENT	DATE • SCHOOL
1	100.0 • 13-13	vs. [21] Connecticut • UConn	03/17/2022 • NMST
	100.0 • 10-10	at Grand Canyon	02/27/2020 • NMST
3	93.8 • 15-16	UC Irvine	11/09/2021 • NMST
4	90.9 • 10-11	at Kent State	01/07/2015 • BG
5	88.2 • 15-17	at Utah Valley	01/16/2020 • NMST
6	87.5 • 14-16	vs. Colorado State	11/25/2019 • NMST
7	86.7 • 13-15	Cal State Bakersfield	02/08/2018 • NMST
8	85.7 • 18-21	Northern New Mexico	12/18/2021 • NMST
	85.7 • 12-14	at Tarleton State	02/27/2021 • NMST
10	85.2 • 23-27	Ball State	03/09/2015 • BG

CHRIS JANS RECORDS • TEAM • ALL GAMES

FREE THROWS MADE • 1ST HALF • ALL GAMES

RANK	FTM	OPPONENT	DATE • SCHOOL
1	16	Western New Mexico	11/05/2019 • NMST
2	15	New Mexico	12/04/2018 • NMST
3	13	Nicholls	12/17/2022 • MSU
	13	Texas-Rio Grande Valley	02/22/2020 • NMST
	13	Southern	11/14/2019 • NMST

FREE THROW PERCENTAGE • 1ST HALF • ALL GAMES MIN • 10 FREE THROWS MADE

RANK FT%		OPPONENT	DATE • SCHOOL	
1	100.0 • 11-11	Cal State Bakersfield	02/08/2018 • NMST	
2	90.9 • 10-11	Chicago State	01/01/2022 • NMST	
	90.9 • 10-11	at Utah Valley	01/19/2019 • NMST	
	90.9 • 10-11	Ball State [Bowling Green]	03/09/2015 • BG	
5	84.2 • 16-19	Western New Mexico	11/05/2019 • NMST	

FREE THROWS MADE • 2ND HALF • ALL GAMES

RANK	FTM	OPPONENT	DATE • SCHOOL
1	21	at [21] Auburn	01/14/2023 • MSU
	21	at Grand Canyon	01/29/2021 • NMST
3	20	at Loyola Marymount	12/11/2021 • NMST
4	19	at Utah Valley	01/19/2019 • NMST
	19	at New Mexico	11/17/2018 • NMST

FREE THROW PERCENTAGE • 2ND HALF • ALL GAMES MIN • 10 FREE THROWS MADE

R/	ANK FT%	OPPONENT	DATE • SCHOOL
1	100.0 • 10-10	vs. [21] Connecticut • UCo	onn 03/17/2022 • NMST
2	93.3 • 14-15	at Seattle U	01/18/2020 • NMST
3	91.7 • 11-12	Saint Mary's	11/14/2018 • NMST
	91.7 • 11-12	at Northern Illinois	02/07/2015 • BG
5	87.0 • 20-23	at Loyola Marymount	12/11/2021 • NMST

REBOUNDS • ALL GAMES

REB	OPPONENT	DATE • SCHOOL
59	East Central	11/10/2017 • NMST
57	Grand Canyon	02/10/2018 • NMST
53	Cal State Bakersfield	02/08/2018 • NMST
52	New Mexico	12/04/2018 • NMST
51	Northern New Mexico	12/18/2021 • NMST
51	vs. Chicago State	03/08/2018 • NMST
50	at Seattle U	02/21/2022 • NMST
50	at Grand Canyon	01/11/2018 • NMST
50	New Mexico	11/17/2017 • NMST
49	at Texas-Rio Grande Valley	01/08/2022 • NMST
	59 57 53 52 51 51 50 50	59 East Central 57 Grand Canyon 53 Cal State Bakersfield 52 New Mexico 51 Northern New Mexico 51 vs. Chicago State 50 at Seattle U 50 at Grand Canyon 50 New Mexico

OFFENSIVE REBOUNDS • ALL GAMES

KAN	K O-KFR	OPPONENT	DATE • SCHOOL
1	26	at Cal Baptist	01/03/2019 • NMST
2	25	at Grand Canyon	02/27/2020 • NMST
	25	New Mexico	11/17/2017 • NMST
4	24	at Utah Tech	03/05/2021 • NMST
5	23	vs. Drake	12/22/2018 • NMST
6	22	Grand Canyon	02/10/2018 • NMST
7	21	South Dakota	11/17/2022 • MSU
	21	Northern New Mexico	12/18/2021 • NMST
	21	Eastern New Mexico	11/21/2018 • NMST
	21	at Kansas City • UMKC	01/27/2018 • NMST
	21	East Central	11/20/2017 • NMST

REBOUNDING MARGIN • ALL GAMES

RA	NK RM	OPPONENT	DATE • SCHOOL
1	+29 • 59-30	East Central	11/10/2017 • NMST
2	+26 • 43-17	Kansas City • UMKC	01/31/2019 • NMST
3	+25 • 50-25	at Grand Canyon	01/11/2018 • NMST
	+25 • 50-25	New Mexico	11/17/2017 • NMST
5	+24 • 51-27	vs. Chicago State	03/08/2018 • NMST
6	+23 • 49-26	at Texas-Rio Grande Valley	01/08/2022 • NMST
7	+22 • 48-26	at Grand Canyon	02/27/2020 • NMST
	+22 • 40-18	Western New Mexico	11/05/2019 • NMST
	+22 • 45-23	vs. Chicago State	03/14/2019 • NMST
10	+21 • 45-24	at Seattle U	02/13/2021 • NMST
	+21 • 52-31	New Mexico	12/04/2018 • NMST

REBOUNDING DEFICIT • ALL GAMES

RANK RD		OPPONENT	DATE • SCHOOL			
1	-15 • 34-19	at [8] Tennessee	01/03/2023 • MSU			
2	-14 • 39-25	vs. Grand Canyon	03/13/2021 • NMST			
3	-12 • 43-31	Buffalo	02/21/2015 • BG			
4	-10 • 44-34	at UC Irvine	12/28/2017 • NMST			
5	-9 • 36-27	vs. Utah State	11/19/2021 • NMST			
	-9 • 40-31	vs. Utah Valley	02/19/2021 • NMST			

ASSISTS • ALL GAMES

RANK	ASST	OPPONENT	DATE • SCHOOL
1	30	Northern New Mexico	12/29/2019 • NMST
2	27	at Texas-Rio Grande Valley	03/03/2018 • NMST
3	26	at Chicago State	01/06/2018 • NMST
4	24	Chicago State	01/09/2020 • NMST
5	23	No. 11 TCU • Texas Christian	01/28/2023 • MSU
	23	at Texas-Rio Grande Valley	01/08/2022 • NMST
	23	Texas A&M International	02/19/2019 • NMST
	23	at Utah Valley	01/06/2018 • NMST
9	21	at New Mexico	12/06/2021 • NMST
	21	Cal State Northridge	12/19/2018 • NMST
	21	New Mexico	12/04/2018 • NMST
	21	Eastern New Mexico	12/12/2017 • NMST

STEALS • ALL GAMES PANK STI OPPONENT

RANK	STL	OPPONENT	DATE • SCHOOL
1	15	Northern New Mexico	12/29/2019 • NMST
2	14	South Dakota	11/17/2022 • MSU
	14	Arkansas-Pine Bluff	11/13/2022 • MSU
4	13	Texas A&M-Corpus Christi	11/07/2022 • MSU
5	12	at Georgia	01/11/2023 • MSU
	12	Ole Miss	01/07/2023 • MSU
	12	vs. Jackson State	12/14/2022 • MSU
	12	Mississippi Valley State	12/03/2022 • MSU
	12	Omaha	11/28/2022 • MSU
	12	Utah Tech	02/16/2022 • NMST
	12	Chicago State	01/09/2020 • NMST
	12	at Cal State Bakersfield	02/07/2019 • NMST
	12	at Utah Valley	02/15/2018 • NMST

BLOCKS • ALL GAMES

KANK	RLK	OPPONENT	DATE • SCHOOL
1	11	at Drake	11/15/2014 • BG
2	8	0maha	11/28/2022 • MSU
	8	Northern New Mexico	01/30/2018 • NMST
	8	vs. Illinois	12/16/2017 • NMST
4	7	No. 11 TCU • Texas Christian	01/28/2023 • MSU
	7	Texas A&M-Corpus Christi	11/07/2022 • MSU
	7	Stephen F. Austin • SFA	03/02/2022 • NMST
	7	Tarleton State	01/13/2022 • NMST
	7	at Loyola Marymount	12/11/2021 • NMST
	7	vs. Washington State	12/07/2019 • NMST
	7	Wright State	11/19/2014 • BG

TURNOVERS COMMITTED • ALL GAMES

RANK	TO	OPPONENT	DATE • SCHOOL
1	26	at Loyola Marymount	12/11/2021 • NMST
2	24	Northern New Mexico	01/30/2018 • NMST
	24	at Central Michigan	02/04/2015 • BG
4	22	at New Mexico	12/14/2019 • NMST
5	21	at Texas-El Paso • UTEP	11/30/2017 • NMST
6	20	at [19] Arizona	11/17/2019 • NMST
	20	vs. Chicago State	03/08/2018 • NMST
	20	Cleveland State	12/13/2014 • BG
9	19	vs. [17] Arkansas	03/19/2022 • NMST
	19	at Stephen F. Austin • SFA	01/22/2022 • NMST
	19	at Denver	12/10/2019 • NMST
	19	Northern Colorado	12/17/2018 • NMST

TURNOVERS FORCED • ALL GAMES

RANK	TO	OPPONENT	DATE • SCHOOL
1	24	Prairie View A&M	12/03/2017 • NMST
2	22	Northern New Mexico	12/29/2019 • NMST
	22	at Texas-El Paso • UTEP	11/28/2018 • NMST
4	21	Texas A&M-Corpus Christi	11/07/2022 • MSU
	21	Northern New Mexico	12/18/2021 • NMST
	21	Chicago State	02/02/2019 • NMST
7	20	at [21] Auburn	01/14/2023 • MSU
	20	vs. Jackson State	12/14/2022 • MSU
	20	vs. Colorado State	11/25/2019 • NMST
	20	Eastern New Mexico	11/21/2018 • NMST
	20	Northern New Mexico	01/30/2018 • NMST

NO. 0 D.J. JEFFRIES • 20 OPPONENT	GS	PTS	REB	ASST	BLK	STL
South Carolina State	u3	5	4	4 4	BLK 4	31L 1
Illinois-Chicago • UIC		14	4	0	0	2
		12	4	1	1	1
vs. No. 14 Oregon Alcorn State		15	4	3	0	3
Little Rock • UALR						
Ole Miss		15 23	3	0 1	2	0
						0
vs. North Carolina State	•	4	4	0	0	0
Bradley	•	10	9	0	2	0
at UAB	•	10	4	2	1	2
at No. 19 Tennessee	•	11	4	1	1	0
Jackson State	•	13	7	1	0	3
New Orleans	•	10	3	0	1	0
Tulane	•	14	7	8	3	0
Georgia	DNP					
at No. 23 Wichita State	•	3	4	0	1	0
at South Florida • USF	•	3	2	3	1	0
Cincinnati	•	18	4	1	1	0
at Tulsa	•	8	3	3	0	2
Southern Methodist • SM	U •	18	4	0	1	0
at Central Florida • UCF	•	0	4	0	0	0
Connecticut • UConn	DNP					
Temple	DNP					
South Florida • USF	DNP					
at Cincinnati	DNP					
at Connecticut • UConn	DNP					
East Carolina	DNP					
No. 22 Houston	DNP					
at Southern Methodist • SML						
at Tulane	DNP					
Wichita State	DNP					
at No. 21 Houston	DNP					
TOTALS	13	206	82	28	21	14
TOTALS	.,	200	02	20		
NO. O D.J. JEFFRIES • 20	20-21	. SOPE	IOMOR	F • MFM	PHIS	
OPPONENT	GS	PTS	REB	ASST	BLK	STL
vs. Saint Mary's		4	9	1	1	1
vs. Western Kentucky	•	6	10	2	0	0
vs. Va. Commonwealth • VC		17	5	1	1	0
Arkansas State		8	1	1	2	0
Arkancas State	•	X	1	ı	,	

OPPONENT	GS	PTS	REB	ASST	BLK	STL
vs. Saint Mary's	•	4	9	1	1	1
vs. Western Kentucky	•	6	10	2	0	0
vs. Va. Commonwealth • VCU		17	5	1	1	0
Arkansas State	•	8	1	1	2	0
Central Arkansas	•	15	4	4	0	3
Mississippi Valley State	•	21	9	2	2	3
vs. Auburn	•	16	7	2	1	3
at Tulane	٠	18	11	3	0	3
Tulsa	•	6	7	1	1	1
South Florida • USF	•	6	3	4	2	1
at Tulsa	•	5	2	0	0	1
Wichita State		5	10	2	0	0
at East Carolina		8	3	0	0	2
Southern Methodist • SMU		12	2	0	1	1
at Southern Methodist • SMU		1	2	2	1	0
Central Florida • UCF		9	7	0	0	1
Central Florida • UCF		11	4	2	0	1
East Carolina		12	4	1	0	0
Tulane		6	4	0	1	1
at Cincinnati		3	5	3	1	0
at South Florida • USF		9	4	4	1	0
at No. 9 Houston		6	3	1	0	1
vs. Central Florida • UCF		17	3	2	0	1
vs. No. 7 Houston		10	2	0	1	0
vs. Dayton		10	5	5	1	0
vs. Boise State		11	4	3	2	1
vs. Colorado State		9	7	6	0	0
vs. Mississippi State		15	5	2	5	1
TOTALS	11	276	142	54	24	26

OPPONENT	GS	PTS	REB	ASST	BLK	STL
North Alabama	•	7	4	1	2	2
Montana	•	15	2	0	0	1
Detroit • Mercy	•	10	5	0	0	1
Morehead State	•	13	10	2	0	0
vs. Louisville	•	4	3	1	2	1
vs. Richmond	•	13	4	1	2	0
Lamar	•	5	7	5	1	0
Minnesota	•	9	9	2	2	0
vs. Colorado State	•	7	6	3	0	0
Georgia State	•	15	4	1	1	0
Furman	•	14	4	2	0	0
vs. Winthrop	•	19	6	4	0	0
Arkansas	•	10	3	2	1	0
at Ole Miss		13	4	0	0	0
Georgia	•	7	5	5	3	0
No. 24 Alabama	•	5	2	1	1	1
at Florida	•	4	3	1	0	0
Ole Miss	•	11	4	2	1	3
at No. 12 Kentucky	•	5	4	1	0	0
at No. 13 Texas Tech	•	11	3	2	0	2
South Carolina	•	10	7	5	0	0
at Arkansas	•	5	6	3	0	1
No. 19 Tennessee	•	13	3	2	0	3
at LSU	•	8	6	2	0	0
at No. 25 Alabama	•	15	6	2	0	1
Missouri	•	12	2	5	0	2
at Missouri	•	6	2	0	1	1
at South Carolina	•	4	3	3	0	2
Vanderbilt	•	7	4	1	0	1
No. 5 Auburn	•	6	1	1	0	1
at Texas A&M	•	7	3	1	1	1
vs. South Carolina		0	2	2	0	0
vs. No. 9 Tennessee		12	6	1	0	0
at Virginia		0	1	0	0	0
TOTALS	31	302	144	63	18	24

OPPONENT	GS	PTS	REB	ASST	BLK	STL
Texas A&M-Corpus Christi	•	7	5	2	0	1
vs. Akron	•	15	2	1	0	0
Arkansas-Pine Bluff	•	10	6	2	0	2
South Dakota	•	12	9	2	0	1
vs. Marquette	•	2	4	0	0	0
vs. Utah	•	10	7	2	2	1
Omaha	•	10	3	2	1	1
Mississippi Valley State	•	12	4	2	0	0
at Minnesota	•	10	8	7	0	1
vs. Jackson State	•	15	5	3	0	2
Nicholls	•	9	6	3	1	1
vs. Drake	•	3	8	2	0	1
No. 8 Alabama	•	11	15	1	0	2
at No. 8 Tennessee	•	5	2	0	0	2
Ole Miss	•	6	8	1	0	4
at Georgia	•	10	7	2	2	1
at No. 21 Auburn	•	12	8	0	2	3
No. 9 Tennessee	•	9	4	0	0	3
Florida	•	3	2	2	1	1
at No. 2 Alabama	•	9	7	1	2	1
No. 11 TCU • Texas Christian	٠ ١	6	6	2	0	0
at South Carolina	•	7	4	1	0	1
Missouri	•	10	9	1	0	0
LSU	•	18	7	4	0	1
at Arkansas	•	4	4	2	0	0
Kentucky						
at Ole Miss						
at Missouri						
Texas A&M						
South Carolina						
at Vanderbilt						

NO. 35 TOLU SMITH • 2018-19 • FRESHMAN • WESTERN KENTUCKY							
OPPONENT	GS	PTS	REB	ASST	BLK	STL	
at No. 25 Washington		3	0	0	0	0	
UT Martin		6	7	0	0	0	
vs. Valparaiso • Valpo		4	2	0	0	0	
vs. West Virginia		9	2	1	0	0	
vs. Central Florida • UCF		0	2	0	0	0	
at Indiana State		0	1	0	0	0	
Tennessee State		6	2	1	1	0	
at Missouri State		2	0	0	0	0	
at Arkansas		6	4	0	0	0	
Troy		0	2	0	0	0	
at Belmont		6	3	1	0	0	
Saint Mary's		4	2	0	2	0	
No. 15 Wisconsin		0	0	0	1	0	
at Charlotte		4	3	0	2	0	
at Old Dominion • ODU		2	1	0	0	0	
at Marshall		6	3	0	1	0	
Florida International • FIU		6	3	1	0	0	
Florida Atlantic • FAU		1	1	1	0	0	
Marshall [C-USA]		0	1	0	0	0	
at Southern Miss • USM		0	1	0	0	0	
at Louisiana Tech		5	9	1	2	0	
Texas-San Antonio • UTSA		5	5	0	0	1	
Texas-El Paso • UTEP		4	2	0	0	0	
at Rice		4	3	0	0	0	
at North Texas		4	3	0	0	0	
Middle Tennessee		2	1	0	0	0	
Alabama-Birmingham • UA	В	4	5	0	0	1	
at Old Dominion • ODU		4	1	0	0	0	
at Alabama-Birmingham • I	JAB	4	2	0	0	0	
Southern Miss • USM		4	3	0	0	0	
Texas-San Antonio • UTSA		2	1	1	0	0	
vs. North Texas		5	5	1	1	0	
vs. Southern Miss • USM		0	4	0	0	1	
vs. Old Dominion • ODU		0	0	0	0	0	
TOTALS	0	112	89	8	10	3	

OPPONENT	GS	PTS	REB	ASST	BLK	STL
vs. Clemson	•	12	10	1	2	0
vs. Liberty	•	20	7	1	2	0
Texas State	•	12	5	1	1	0
North Texas	•	12	8	0	1	0
Jackson State	•	19	12	1	0	0
vs. Dayton	•	13	7	0	0	0
Central Arkansas	•	10	10	0	1	0
Mississippi Valley State	•	13	12	2	0	0
at Georgia	•	7	6	3	1	2
Kentucky	•	7	12	2	3	0
No. 13 Missouri	•	15	9	1	1	1
at Vanderbilt	•	18	8	0	1	0
Texas A&M	•	8	6	1	1	0
Florida	•	27	14	0	3	0
Ole Miss	•	10	6	2	0	0
at No. 18 Alabama	•	8	9	2	0	3
at No. 18 Tennessee	•	5	6	0	0	1
Iowa State	•	16	7	2	0	2
at Arkansas	•	10	5	1	0	1
at South Carolina	•	9	8	1	0	0
LSU	•	24	11	2	1	0
Vanderbilt	•	7	6	0	1	0
at Ole Miss	•	12	6	2	0	1
South Carolina	•	9	13	2	0	0
No. 6 Alabama	•	12	13	0	0	1
at Texas A&M	•	8	6	5	1	1
at Auburn	•	20	9	0	0	2
vs. Kentucky	•	13	11	1	0	0
vs. No. 5 Alabama	•	13	6	1	0	0
vs. Saint Louis	•	8	6	1	0	2
vs. Richmond	DNP					
vs. Louisiana Tech	DNP					
vs. Memphis	DNP					
TOTALS	30	377	254	35	20	17

25 225 150 45 11 30

TOTALS

NO. 35 TOLU SMITH • 20						
OPPONENT North Alabama	GS DNP	PTS	REB	ASST	BLK	STI
Montana	DNP					
Detroit • Mercy	DNP					
Morehead State	DNP					
vs. Louisville	•	10	7	0	0	(
vs. Richmond	•	22	11	0	0	
Lamar	•	14	11	1	0	- 2
Minnesota	•	7	4	1	0	(
vs. Colorado State	DNP					
Georgia State	DNP					
Furman	DNP					
vs. Winthrop	DNP					
Arkansas	•	18	6	0	0	
at Ole Miss	DNP					
Georgia No. 24 Alabama	DNP	_	- 4			
no. 24 Alabama at Florida	•	6 17	6	0	0	(
Ole Miss	÷	11	4	4	1	
at No. 12 Kentucky	DNP	- 11	4	-		
at No. 13 Texas Tech	DNP					
South Carolina	DNP					
at Arkansas	•	11	6	3	1	
No. 19 Tennessee	•	8	3	1	0	
at LSU		15	7	0	1	
at No. 25 Alabama	•	4	3	0	1	
Missouri	•	16	3	1	0	
at Missouri	•	6	8	1	1	
at South Carolina	•	21	2	0	1	
Vanderbilt		22	8	2	0	
No. 5 Auburn	•	22	12	2	2	
at Texas A&M	•	18	6	2	0	
vs. South Carolina	•	20	12	0	0	
vs. No. 9 Tennessee	•	14	2	2	0	
at Virginia TOTALS	20	16 298	11 136	2	0 8	20
TOTALS No. 1 Tolu Smith • 202	20 2-23	298 RS SEI	11 136 NIOR • I	2 22 MSU	8	20
TOTALS NO. 1 TOLU SMITH • 202 OPPONENT	20 2-23 GS	298 RS SEI PTS	11 136 NIOR • <i>I</i> REB	2 22 MSU ASST	8 BLK	20 ST
TOTALS NO. 1 TOLU SMITH • 202 OPPONENT Texas A&M-Corpus Christi	20 2-23 GS	298 - RS SEI - PTS - 19	11 136 NIOR • I REB 11	2 22 MSU ASST 3	BLK	20 ST
TOTALS NO. 1 TOLU SMITH - 202 OPPONENT Texas A&M-Corpus Christi vs. Akron	20 2-23 · GS ·	298 - RS SEI - PTS - 19 - 26	11 136 NIOR • I REB 11 8	2 22 MSU ASST 3 1	8 BLK 1 0	ST
TOTALS NO. 1 TOLU SMITH - 202 OPPONENT Texas A&M-Corpus Christi vs. Akron Arkansas-Pine Bluff	20 2-23 GS	298 • RS SEI • PTS 19 26 10	11 136 NIOR • I REB 11 8 9	2 22 MSU ASST 3 1 3	8 BLK 1 0	ST
TOTALS NO. 1 TOLU SMITH - 202 OPPONENT Texas A&M-Corpus Christi vs. Akron Arkansas-Pine Bluff South Dakota	20 2-23 · GS ·	298 PTS 19 26 10 16	11 136 NIOR • I REB 11 8 9 6	2 22 MSU ASST 3 1 3 1	8 BLK 1 0 1	ST
NO. 1 TOLU SMITH - 202 OPPONENT Texas A&M-Corpus Christi vs. Akron Arkansas-Pine Bluff South Dakota vs. Marquette	20 2-23 · GS ·	298 PTS 19 26 10 16 7	11 136 NIOR • I REB 11 8 9 6 16	2 22 MSU ASST 3 1 3 1 6	BLK 1 0 1 1 0	ST
TOTALS NO. 1 TOLU SMITH - 202 OPPONENT Texas A&M-Corpus Christi vs. Akron Arkansas-Pine Bluff South Dakota vs. Marquette vs. Utah	20 2-23 · GS · ·	298 PTS 19 26 10 16 7 16	11 136 NIOR • 1 REB 11 8 9 6 16	2 22 MSU ASST 3 1 3 1 6 0	8 BLK 1 0 1 1 0 2	ST
NO. 1 TOLU SMITH • 202 OPPONENT Texas A&M-Corpus Christi vs. Akron Arkansas-Pine Bluff South Dakota vs. Marquette vs. Utah Omaha	20 2-23 · GS ·	298 PTS 19 26 10 16 7 16 12	11 136 NIOR • I REB 11 8 9 6 16 16	2 22 MSU ASST 3 1 3 1 6 0 2	8 BLK 1 0 1 1 0 2	ST
NO. 1 TOLU SMITH - 202 OPPONENT Texas A&M-Corpus Christi vs. Akron Arkansas-Pine Bluff South Dakota vs. Marquette vs. Utah Omaha Mississippi Valley State	20 2-23 · GS · ·	298 PRS SEI PTS 19 26 10 16 7 16 12 24	11 136 NIOR • 1 REB 11 8 9 6 16	2 22 MSU ASST 3 1 3 1 6 0	8 BLK 1 0 1 1 0 2	ST
NO. 1 TOLU SMITH • 202 OPPONENT Texas A&M-Corpus Christi vs. Akron Arkansas-Pine Bluff South Dakota vs. Marquette vs. Utah Omaha Mississippi Valley State at Minnesota	20 2-23 · GS · ·	298 PTS 19 26 10 16 7 16 12	11 136 NIOR • I REB 11 8 9 6 16 16 8 6	2 22 MSU ASST 3 1 3 1 6 0 0 2 1	8 BLK 1 0 1 1 0 2 1 0	ST
NO. 1 TOLU SMITH • 202 OPPONENT Texas A&M-Corpus Christi vs. Akron Arkansas-Pine Bluff South Dakota vs. Marquette vs. Utah Omaha Mississippi Valley State at Minnesota vs. Jackson State	20 2-23 · GS · ·	298 PRS SEI PTS 19 26 10 16 7 16 12 24 20	11 136 NIOR • I REB 11 8 9 6 16 16 8 6 5	2 22 MSU ASST 3 1 3 1 6 0 2 1	8 BLK 1 0 1 1 0 2 1 0 2	ST
NO. 1 TOLU SMITH - 202 OPPONENT Texas A&M-Corpus Christi vs. Akron Arkansas-Pine Bluff South Dakota vs. Marquette vs. Utah Omaha Mississippi Valley State at Minnesota vs. Jackson State Nicholls	20 2-23 · 	298 - RS SEI - PTS - 19 - 26 - 10 - 16 - 7 - 16 - 12 - 24 - 20 - 13	11 136 NIOR • 1 REB 11 8 9 6 16 16 8 6 5	2 22 MSU ASST 3 1 3 1 6 0 2 1 1 1 3	8 BLK 1 0 1 1 0 2 1 0 2 1	ST
TOTALS NO. 1 TOLU SMITH - 202 OPPONENT Texas A&M-Corpus Christi vs. Akron Arkansas-Pine Bluff South Dakota vs. Marquette vs. Utah Omaha Mississippi Valley State at Minnesota vs. Jackson State Nicholls vs. Drake	20 2-23 · · · · · · · · · · · · · · · · · · ·	298 - RS SEI PTS - 19 - 26 - 10 - 16 - 7 - 16 - 12 - 24 - 20 - 13 - 15	11 136 NIOR • 1 REB 11 8 9 6 16 16 8 6 5 5	2 22 MSU ASST 3 1 3 1 6 0 2 1 1 3 0 0	8 BLK 1 0 1 1 0 2 1 0 2 1 0 2	STI
NO. 1 TOLU SMITH - 202 OPPONENT Texas A&M-Corpus Christi vs. Akron Arkansas-Pine Bluff South Dakota vs. Marquette vs. Utah Omaha Mississippi Valley State at Minnesota vs. Jackson State Nicholls vs. Drake No. 8 Alabama at No. 8 Tennessee	20 2-23 · · · · · · · · · · · · · · · · · · ·	298 RS SEI PTS 19 26 10 16 7 16 12 24 20 13 15 9 5	111 136 NIOR - 1 REB 111 8 9 6 16 16 8 6 5 5 5 8 6 6	2 22 22 MSU ASST 3 1 3 3 1 6 6 0 2 1 1 1 3 0 1 1 1 1 1	8 BLK 1 0 1 1 0 2 1 0 2 1 0 2	ST
NO. 1 TOLU SMITH - 202 OPPONENT Texas A&M-Corpus Christi vs. Akron Arkansas-Pine Bluff South Dakota vs. Marquette vs. Utah Omaha Mississippi Valley State at Minnesota vs. Jackson State Nicholls vs. Drake No. 8 Alabama at No. 8 Tennessee Ole Miss	20 2-23 · · · · · · · · · · · · · · · · · · ·	298 RS SEI PTS 19 26 10 16 7 16 12 24 20 13 15 9 5 9 12	111 136 NIOR - 1 REB 111 8 9 6 16 16 8 6 5 5 5 8 6 6 6	2 22 25 MSU ASST 3 1 3 1 6 6 0 2 1 1 1 3 3 0 1 1 1 1 1 1 1 1	8 BLK 1 0 1 1 0 2 1 0 0 0 1 1 0 0 0 0 0 0	ST
NO. 1 TOLU SMITH - 202 OPPONENT Texas A&M-Corpus Christi vs. Akron Arkansas-Pine Bluff South Dakota vs. Marquette vs. Utah Omaha Mississippi Valley State at Minnesota vs. Jackson State Nicholls vs. Drake No. 8 Alabama at No. 8 Tennessee Ole Miss at Georgia	20 2-23 · · · · · · · · · · · · · · · · · · ·	298 RS SEI PTS 19 26 10 16 7 16 12 24 20 13 15 9 5 9 12	11 136 NIOR - 1 136 NIOR - 1 136 NIOR - 1 11 8 9 6 16 16 16 8 6 5 5 8 8 6 6 6 2 5 5 5 5	2 22 25 MSU ASST 3 1 3 1 6 6 0 2 1 1 1 3 3 0 1 1 1 1 1 1 2	8 BLK 1 0 1 1 0 2 1 0 2 1 0 0 1 0 0 0 0 0	ST
NO. 1 TOLU SMITH - 202 OPPONENT Texas A&M-Corpus Christi vs. Akron Arkansas-Pine Bluff South Dakota vs. Marquette vs. Utah Omaha Mississippi Valley State at Minnesota vs. Jackson State Nicholls vs. Drake No. 8 Alabama at No. 8 Tennessee Ole Miss at Georgia at No. 21 Auburn	20 2-23 · · · · · · · · · · · · · · · · · · ·	298 RS SEI PTS 19 26 10 16 7 16 12 24 20 13 15 9 5 9 12 5 20	11 136 NIOR - 1 136 NIOR - 1 136 NIOR - 1 15 NIOR - 1	2 22 25 MSU ASST 3 1 3 1 6 6 0 0 2 1 1 1 3 0 0 1 1 1 1 1 2 1 1 1 2 1 1	8 BLK 1 0 1 1 0 2 1 0 2 1 0 0 1 0 0 0 0 0 0	ST
NO. 1 TOLU SMITH - 202 OPPONENT Texas A&M-Corpus Christi vs. Akron Arkansas-Pine Bluff South Dakota vs. Marquette vs. Utah Omaha Mississippi Valley State at Minnesota vs. Jackson State Nicholls vs. Drake No. 8 Alabama at No. 8 Tennessee Ole Miss at Georgia at No. 21 Auburn No. 9 Tennessee	20 2-23 · · · · · · · · · · · · · · · · · · ·	298 PRS SEI PTS 19 26 10 16 7 16 12 24 20 13 15 9 5 9 12 5 20 11	11 136 NIOR - 1 136 NIOR - 1 136 NIOR - 1 15 NIOR - 1	2 22 22 ASSU ASST 3 1 3 3 1 6 6 0 2 1 1 1 1 1 1 1 2 1 0 0	BLK 1 0 1 1 0 2 1 0 0 2 1 1 0 0 0 0 0 0 2	ST
NO. 1 TOLU SMITH - 202 OPPONENT Texas A&M-Corpus Christi vs. Akron Arkansas-Pine Bluff South Dakota vs. Marquette vs. Utah Omaha Mississippi Valley State at Minnesota vs. Jackson State Nicholls vs. Drake No. 8 Alabama at No. 8 Tennessee Ole Miss at Georgia at No. 21 Auburn No. 9 Tennessee Florida	20 2-23 · · · · · · · · · · · · · · · · · · ·	298 PRS SEI PTS 19 26 10 16 7 16 12 24 20 13 15 9 12 5 20 11 12	11 136 NIOR - 1 136 NIOR - 1 136 NIOR - 1 11 8 9 6 16 16 8 6 5 5 5 8 6 6 6 2 2 5 5 10 10 11 11	2 22 22 ASSU ASST 3 1 3 1 6 6 0 2 1 1 1 1 1 1 2 1 1 0 0 1 1	8 BLK 1 0 0 1 1 0 0 2 1 1 0 0 0 0 0 0 0 2 2 0 0	ST
NO. 1 TOLU SMITH - 202 OPPONENT Texas A&M-Corpus Christi vs. Akron Arkansas-Pine Bluff South Dakota vs. Marquette vs. Utah Omaha Mississippi Valley State at Minnesota vs. Jackson State Nicholls vs. Drake No. 8 Alabama at No. 8 Tennessee Ole Miss at Georgia at No. 21 Auburn No. 9 Tennessee Florida at No. 2 Alabama	20 22-23 · GS ·	298 PRS SEI PTS 19 26 10 16 7 16 12 24 20 13 15 9 12 5 20 11 12 15	11 136 NIOR - 1 136 NIOR - 1 136 NIOR - 1 15 NIOR - 1	2 22 22 MSU ASST 3 1 3 1 6 6 0 2 1 1 1 1 1 1 2 1 1 0 0 1 3 3	8 BLK 1 0 1 1 0 2 1 0 0 2 1 0 0 0 0 0 0 0 1	ST
NO. 1 TOLU SMITH - 202 OPPONENT Texas A&M-Corpus Christi vs. Akron Arkansas-Pine Bluff South Dakota vs. Marquette vs. Utah Omaha Mississippi Valley State at Minnesota vs. Jackson State Nicholls vs. Drake No. 8 Alabama at No. 8 Tennessee Ole Miss at Georgia at No. 21 Auburn No. 9 Tennessee Florida at No. 2 Alabama No. 11 TCU - Texas Christia	20 2-23 · GS · · · · · · · · · · · · · · · · ·	298 PRS SEI PTS 19 26 10 16 7 16 12 24 20 13 15 9 12 5 20 11 12 15 27	11 136 NIOR - 1 136 NIOR - 1 136 NIOR - 1 15 NIOR - 1	2 22 22 MSU ASST 3 1 3 1 6 6 0 2 1 1 1 1 1 1 2 1 1 0 0 1 3 5 5	8 BLK 1 0 0 1 1 1 0 0 2 1 1 0 0 0 0 0 0 0 2 2 0 0 1 4 4	20 ST
NO. 1 TOLU SMITH - 202 OPPONENT Texas A&M-Corpus Christi vs. Akron Arkansas-Pine Bluff South Dakota vs. Marquette vs. Utah Omaha Mississippi Valley State at Minnesota vs. Jackson State Nicholls vs. Drake No. 8 Alabama at No. 8 Tennessee Ole Miss at Georgia at No. 21 Auburn No. 9 Tennessee Florida at No. 2 Alabama No. 11 TCU - Texas Christia at South Carolina	20 2-23 GS	298 PRS SEI PTS 19 26 10 16 7 16 12 24 20 13 15 5 9 12 5 20 11 12 15 27	11 136 NIOR - 1 136 NIOR - 1 13	2 22 22 33 1 3 1 6 6 0 2 2 1 1 1 3 0 1 1 1 1 2 2 1 1 0 0 1 3 5 2 2	8 BLK 1 0 1 1 0 2 1 0 0 0 0 0 0 0 1 1 1 1 1 1	ST
NO. 1 TOLU SMITH • 202 OPPONENT Texas A&M-Corpus Christi vs. Akron Arkansas-Pine Bluff South Dakota vs. Marquette vs. Utah Omaha Mississippi Valley State at Minnesota vs. Jackson State Nicholls vs. Drake No. 8 Alabama at No. 8 Tennessee Ole Miss at Georgia at No. 21 Auburn No. 9 Tennessee Florida at No. 2 Alabama No. 11 TCU • Texas Christia at South Carolina Missouri	20 2-23 · GS · · · · · · · · · · · · · · · · ·	298 PRS SEI PTS 19 26 10 16 7 16 12 24 20 13 15 5 9 12 5 20 11 12 15 27	11 136 NIOR - P REB 11 8 9 6 16 16 5 5 8 6 6 6 2 5 5 10 10 11 7 13 8 12	2 22 ASSU ASST 3 1 3 1 6 0 2 1 1 1 1 1 1 2 1 1 0 0 1 1 3 3 5 2 2 2	8 BLK 1 0 1 1 0 2 1 0 0 2 1 0 0 0 0 0 1 1 4 1 1	ST
NO. 1 TOLU SMITH • 202 OPPONENT Texas A&M-Corpus Christi vs. Akron Arkansas-Pine Bluff South Dakota vs. Marquette vs. Utah Omaha Mississippi Valley State at Minnesota vs. Jackson State Nicholls vs. Drake No. 8 Alabama at No. 8 Tennessee Ole Miss at Georgia at No. 21 Auburn No. 9 Tennessee Florida at No. 2 Alabama No. 11 TCU • Texas Christia at South Carolina Missouri LSU	20 2-23 · · · · · · · · · · · · · · · · · · ·	298 RS SEI PTS 19 26 10 16 7 16 12 24 20 13 15 9 12 5 20 11 11 12 15 27 15	11 136 NIOR - P REB 11 8 9 6 16 16 8 6 5 5 8 8 6 6 6 2 5 5 10 10 11 7 7 13 8 12 7	2 22 MSU ASST 3 1 3 1 6 0 2 1 1 1 1 1 1 1 1 1 1 1 1 1 1 2 2 1 1 0 0 1 1 3 3 5 5 2 2 2 1 1	8 BLK 1 0 1 1 0 0 2 1 1 0 0 0 0 0 0 0 1 1 4 1 1 1 0 0 0 0 0	ST
NO. 1 TOLU SMITH • 202 OPPONENT Texas A&M-Corpus Christi vs. Akron Arkansas-Pine Bluff South Dakota vs. Marquette vs. Utah Omaha Mississippi Valley State at Minnesota vs. Jackson State Nicholls vs. Drake No. 8 Alabama at No. 8 Tennessee Ole Miss at Georgia at No. 21 Auburn No. 9 Tennessee Florida at No. 2 Alabama No. 11 TCU • Texas Christia at South Carolina Missouri LSU at Arkansas	20 2-23 GS	298 PRS SEI PTS 19 26 10 16 7 16 12 24 20 13 15 5 9 12 5 20 11 12 15 27	11 136 NIOR - P REB 11 8 9 6 16 16 5 5 8 6 6 6 2 5 5 10 10 11 7 13 8 12	2 22 ASSU ASST 3 1 3 1 6 0 2 1 1 1 1 1 1 2 1 1 0 0 1 1 3 3 5 2 2 2	8 BLK 1 0 1 1 0 2 1 0 0 2 1 0 0 0 0 0 1 1 4 1 1	ST
NO. 1 TOLU SMITH - 202 OPPONENT Texas A&M-Corpus Christi vs. Akron Arkansas-Pine Bluff South Dakota vs. Marquette vs. Utah Omaha Mississippi Valley State at Minnesota vs. Jackson State Nicholls vs. Drake No. 8 Alabama at No. 8 Tennessee Ole Miss at Georgia at No. 21 Auburn No. 9 Tennessee Florida at No. 2 Alabama No. 11 TCU - Texas Christia at South Carolina Missouri LSU at Arkansas Kentucky	20 2-23 · · · · · · · · · · · · · · · · · · ·	298 RS SEI PTS 19 26 10 16 7 16 12 24 20 13 15 9 12 5 20 11 11 12 15 27 15	11 136 NIOR - P REB 11 8 9 6 16 16 8 6 5 5 8 8 6 6 6 2 5 5 10 10 11 7 7 13 8 12 7	2 22 MSU ASST 3 1 3 1 6 0 2 1 1 1 1 1 1 1 1 1 1 1 1 1 1 2 2 1 1 0 0 1 1 3 3 5 5 2 2 2 1 1	8 BLK 1 0 1 1 0 0 2 1 1 0 0 0 0 0 0 0 1 1 4 1 1 1 0 0 0 0 0	ST
NO. 1 TOLU SMITH - 202 OPPONENT Texas A&M-Corpus Christi vs. Akron Arkansas-Pine Bluff South Dakota vs. Marquette vs. Utah Omaha Mississippi Valley State at Minnesota vs. Jackson State Nicholls vs. Drake No. 8 Alabama at No. 8 Tennessee Ole Miss at Georgia at No. 21 Auburn No. 9 Tennessee Florida at No. 2 Alabama No. 11 TCU • Texas Christia at South Carolina Missouri LSU at Arkansas Kentucky at Ole Miss	20 2-23 · · · · · · · · · · · · · · · · · · ·	298 RS SEI PTS 19 26 10 16 7 16 12 24 20 13 15 9 12 5 20 11 11 12 15 27 15	11 136 NIOR - P REB 11 8 9 6 16 16 8 6 5 5 8 8 6 6 6 2 5 5 10 10 11 7 7 13 8 12 7	2 22 MSU ASST 3 1 3 1 6 0 2 1 1 1 1 1 1 1 1 1 1 1 1 1 1 2 2 1 1 0 0 1 1 3 3 5 5 2 2 2 1 1	8 BLK 1 0 1 1 0 0 2 1 1 0 0 0 0 0 0 0 1 1 4 1 1 1 0 0 0 0 0	ST
NO. 1 TOLU SMITH - 202 OPPONENT Texas A&M-Corpus Christi vs. Akron Arkansas-Pine Bluff South Dakota vs. Marquette vs. Utah Omaha Mississippi Valley State at Minnesota vs. Jackson State Nicholls vs. Drake No. 8 Alabama at No. 8 Tennessee Ole Miss at Georgia at No. 21 Auburn No. 9 Tennessee Florida at No. 2 Alabama No. 11 TCU - Texas Christia at South Carolina Missouri LSU at Arkansas Kentucky	20 2-23 · · · · · · · · · · · · · · · · · · ·	298 RS SEI PTS 19 26 10 16 7 16 12 24 20 13 15 9 12 5 20 11 11 12 15 27 15	11 136 NIOR - P REB 11 8 9 6 16 16 8 6 5 5 8 8 6 6 6 2 5 5 10 10 11 7 7 13 8 12 7	2 22 MSU ASST 3 1 3 1 6 0 2 1 1 1 1 1 1 1 1 1 1 1 1 1 1 2 2 1 1 0 0 1 1 3 3 5 5 2 2 2 1 1	8 BLK 1 0 1 1 0 0 2 1 1 0 0 0 0 0 0 0 1 1 4 1 1 1 0 0 0 0 0	ST
NO. 1 TOLU SMITH - 202 OPPONENT Texas A&M-Corpus Christi vs. Akron Arkansas-Pine Bluff South Dakota vs. Marquette vs. Utah Omaha Mississippi Valley State at Minnesota vs. Jackson State Nicholls vs. Drake No. 8 Alabama at No. 8 Tennessee Ole Miss at Georgia at No. 21 Auburn No. 9 Tennessee Florida at No. 2 Alabama No. 11 TCU - Texas Christia at South Carolina Missouri LSU at Arkansas Kentucky at Ole Miss at Missouri	20 2-23 · · · · · · · · · · · · · · · · · · ·	298 RS SEI PTS 19 26 10 16 7 16 12 24 20 13 15 9 12 5 20 11 11 12 15 27 15	11 136 NIOR - P REB 11 8 9 6 16 16 8 6 5 5 8 8 6 6 6 2 5 5 10 10 11 7 7 13 8 12 7	2 22 MSU ASST 3 1 3 1 6 0 2 1 1 1 1 1 1 1 1 1 1 1 1 1 1 2 2 1 1 0 0 1 1 3 3 5 5 2 2 2 1 1	8 BLK 1 0 1 1 0 0 2 1 1 0 0 0 0 0 0 0 1 1 4 1 1 1 0 0 0 0 0	ST
NO. 1 TOLU SMITH - 202 OPPONENT Texas A&M-Corpus Christi vs. Akron Arkansas-Pine Bluff South Dakota vs. Marquette vs. Utah Omaha Mississippi Valley State at Minnesota vs. Jackson State Nicholls vs. Drake No. 8 Alabama at No. 8 Tennessee Ole Miss at Georgia at No. 21 Auburn No. 9 Tennessee Florida at No. 2 Alabama No. 11 TCU - Texas Christia at South Carolina Missouri LSU at Arkansas Kentucky at Ole Miss at Missouri Texas A&M	20 2-23 · · · · · · · · · · · · · · · · · · ·	298 RS SEI PTS 19 26 10 16 7 16 12 24 20 13 15 9 12 5 20 11 11 12 15 27 15	11 136 NIOR - P REB 11 8 9 6 16 16 8 6 5 5 8 8 6 6 6 2 5 5 10 10 11 7 7 13 8 12 7	2 22 MSU ASST 3 1 3 1 6 0 2 1 1 1 1 1 1 1 1 1 1 1 1 1 1 2 2 1 1 0 0 1 1 3 3 5 5 2 2 2 1 1	8 BLK 1 0 1 1 0 0 2 1 1 0 0 0 0 0 0 0 1 1 4 1 1 1 0 0 0 0 0	

OPPONENT	GS	PTS	REB	AN•NC ASST	BLK	ST
Charleston Southern		9	4	0	0	-
North Florida		2	1	0	0	
vs. UMass Lowell		2	1	2	0	
at Saint Louis		5	1	3	0	
Campbell		8	5	2	0	
No. 17 North Carolina • UI	VC	17	1	0	0	
Boston College		12	2	2	0	
at No. 19 Clemson		7	10	3	2	
Miami • Florida		2	1	3	0	
at Florida State • FSU	•	6	1	1	0	
at North Carolina • UNC		0	0	1	0	
Wake Forest		9	3	2	2	
at Syracuse		5	0	1	0	
No. 14 Virginia • UVA		2	2	0	0	
at Boston College		19	6	2	1	
Syracuse		4	2	2	0	
Duke		13	2	1	1	
at Pittsburgh • Pitt		2	5	6	0	
at Wake Forest		8	2	0	0	
at No. 15 Virginia • UVA		12	4	1	1	
Pittsburgh • Pitt		2	5	3	0	
at Notre Dame		8	2	3	1	
vs. Syracuse		6	2	2	0	
vs. Davidson		2	0	1	0	
vs. Colorado State		8	1	2	0	
TOTALS	2	170	63	43	8	3
NO. 3 SHAKEEL MOORE						
OPPONENT	GS	PTS	REB	ASST	BLK	ST
North Alabama	•	8	3	1	0	
Montana	•	15	4	2	1	
Detroit • Mercy	•	19	2	2	1	
Morehead State	•	13	0	0	1	
vs. Louisville	•	9	5	1	0	
vs. Richmond	•	8	5	4	0	
Lamar	•	7	1	2	3	
Minnesota	•	5	2	2	1	
vs. Colorado State	•	13	6	2	0	
Georgia State	•	9	6	4	1	
Furman	•	12	6	4	0	
vs. Winthrop	•	10	1	0	1	
Arkansas	•	15	2	5	0	
at Ole Miss	•	7	1	1	0	
Georgia		8	2	2	0	
		15	5	1	0	
No. 24 Alabama		18	0	1	0	
					0	
at Florida		10	3			
at Florida Ole Miss	•	10 9	3	7	1	
at Florida Ole Miss at No. 12 Kentucky	•	9	3	4	1	
at Florida Ole Miss at No. 12 Kentucky at No. 13 Texas Tech	•	9	3 1	4 0	1 0	
at Florida Ole Miss at No. 12 Kentucky at No. 13 Texas Tech South Carolina	•	9 2 4	3 1 2	4 0 3	1 0 0	
at Florida Ole Miss at No. 12 Kentucky at No. 13 Texas Tech South Carolina at Arkansas	•	9 2 4 2	3 1 2 2	4 0 3 0	1 0 0	
at Florida Ole Miss at No. 12 Kentucky at No. 13 Texas Tech South Carolina at Arkansas No. 19 Tennessee	•	9 2 4 2 5	3 1 2 2 3	4 0 3 0 2	1 0 0 0	
at Florida Ole Miss at No. 12 Kentucky at No. 13 Texas Tech South Carolina at Arkansas No. 19 Tennessee at LSU	•	9 2 4 2 5 3	3 1 2 2 3 4	4 0 3 0 2 1	1 0 0 0 0	
at Florida Ole Miss at No. 12 Kentucky at No. 13 Texas Tech South Carolina at Arkansas No. 19 Tennessee at LSU at No. 25 Alabama	•	9 2 4 2 5 3 3	3 1 2 2 3 4 1	4 0 3 0 2 1	1 0 0 0 0 0	
at Florida Ole Miss at No. 12 Kentucky at No. 13 Texas Tech South Carolina at Arkansas No. 19 Tennessee at LSU at No. 25 Alabama Missouri	•	9 2 4 2 5 3 3 2	3 1 2 2 3 4 1	4 0 3 0 2 1 1 4	1 0 0 0 0 0 0	
at Florida Ole Miss at No. 12 Kentucky at No. 13 Texas Tech South Carolina at Arkansas No. 19 Tennessee at LSU at No. 25 Alabama Missouri	•	9 2 4 2 5 3 3 2	3 1 2 2 3 4 1 4 7	4 0 3 0 2 1 1 4	1 0 0 0 0 0 0 0	
at Florida Ole Miss at No. 12 Kentucky at No. 13 Texas Tech South Carolina at Arkansas No. 19 Tennessee at LSU at No. 25 Alabama Missouri at Missouri	•	9 2 4 2 5 3 3 2 9	3 1 2 2 3 4 1 4 7	4 0 3 0 2 1 1 4 0	1 0 0 0 0 0 0 0	
at Florida Ole Miss at No. 12 Kentucky at No. 13 Texas Tech South Carolina at Arkansas No. 19 Tennessee at LSU at No. 25 Alabama Missouri at Missouri at South Carolina	•	9 2 4 2 5 3 3 2 9 6	3 1 2 2 3 4 1 4 7 2	4 0 3 0 2 1 1 4 0	1 0 0 0 0 0 0 0 0	
at Florida Ole Miss at No. 12 Kentucky at No. 13 Texas Tech South Carolina at Arkansas No. 19 Tennessee at LSU at No. 25 Alabama Missouri at Missouri at South Carolina Vanderbilt No. 5 Auburn	•	9 2 4 2 5 3 3 2 9 6	3 1 2 2 3 4 1 4 7 2 1 2	4 0 3 0 2 1 1 4 0 1 2 4	1 0 0 0 0 0 0 0 0 0	
No. 24 Alabama at Florida Ole Miss at No. 12 Kentucky at No. 13 Texas Tech South Carolina at Arkansas No. 19 Tennessee at LSU at No. 25 Alabama Missouri at Missouri at South Carolina Vanderbilt No. 5 Auburn at Texas A&M	•	9 2 4 2 5 3 3 2 9 6 9 6 5	3 1 2 2 3 4 1 4 7 2 1 2 2	4 0 3 0 2 1 1 4 0 1 2 4	1 0 0 0 0 0 0 0 0 0 0 0	
at Florida Ole Miss at No. 12 Kentucky at No. 13 Texas Tech South Carolina at Arkansas No. 19 Tennessee at LSU at No. 25 Alabama Missouri at Missouri at South Carolina Vanderbilt No. 5 Auburn at Texas A&M vs. South Carolina	•	9 2 4 2 5 3 3 2 9 6 9 6 5	3 1 2 2 3 4 1 4 7 2 1 2 2 5	4 0 3 0 2 1 1 4 0 1 2 4 1 5	1 0 0 0 0 0 0 0 0 0 0 0 0	
at Florida Ole Miss at No. 12 Kentucky at No. 13 Texas Tech South Carolina at Arkansas No. 19 Tennessee at LSU at No. 25 Alabama Missouri at Missouri at South Carolina Vanderbilt No. 5 Auburn at Texas A&M	•	9 2 4 2 5 3 3 2 9 6 9 6 5	3 1 2 2 3 4 1 4 7 2 1 2 2	4 0 3 0 2 1 1 4 0 1 2 4	1 0 0 0 0 0 0 0 0 0 0 0	

NO. 3 SHAKEEL MOORE	2022	-23 • II	INIOR .	MSII		
OPPONENT	GS	PTS	REB	ASST	BLK	STL
Texas A&M-Corpus Christi		11	4	0	0	3
vs. Akron		6	6	2	0	4
Arkansas-Pine Bluff		8	4	1	0	1
South Dakota		6	1	3	0	5
vs. Marquette		8	2	0	0	3
vs. Utah		0	4	3	0 1	1
Omaha Mississippi Valley State		6 4	5	6	0	4 2
at Minnesota		17	3	1	0	4
vs. Jackson State		5	2	5	2	0
Nicholls	DNP					
vs. Drake	DNP					
No. 8 Alabama		6	2	4	0	1
at No. 8 Tennessee		2	1	0	0	1
Ole Miss		7	2	3	0	2
at Georgia		15	3	2	0	4
at No. 21 Auburn		7	4	1	1	2
No. 9 Tennessee Florida		20	2	2	0	3
at No. 2 Alabama		12 5	5	0 4	0 1	0
No. 11 TCU • Texas Christia	n .	11	2	5	0	0
at South Carolina	•	22	4	3	0	3
Missouri	•	8	1	1	0	3
LSU		13	4	1	0	0
at Arkansas	•	12	5	5	1	0
Kentucky						
at Ole Miss						
at Missouri						
Texas A&M						
South Carolina						
at Vanderbilt	_	244				
TOTALS	6	211	72	52	6	46
NO. 4 CAMERON MATTH	FWS .	2020-2	21 • FRI	SHMAN	ı	
OPPONENT	GS					
OFFUNENT	u,	PTS	REB	ASST	BLK	STL
vs. Clemson	•	8	KEB 5	0 0	0	311
vs. Clemson	•	8	5	0	0	3
vs. Clemson vs. Liberty Texas State North Texas	•	8 2 0	5 2 3 2	0 2 5 3	0 0 0 0	1 2 0
vs. Clemson vs. Liberty Texas State North Texas Jackson State	•	8 2 0 0 2	5 2 3 2 4	0 2 5 3	0 0 0 0	1 2 0 1
vs. Clemson vs. Liberty Texas State North Texas Jackson State vs. Dayton	•	8 2 0 0 2 5	5 2 3 2 4 2	0 2 5 3 2	0 0 0 0 1	3 1 2 0 1 2
vs. Clemson vs. Liberty Texas State North Texas Jackson State vs. Dayton Central Arkansas	•	8 2 0 0 2 5 5	5 2 3 2 4 2 2	0 2 5 3 2 1 2	0 0 0 0 1 1	1 2 0 1 2 0
vs. Clemson vs. Liberty Texas State North Texas Jackson State vs. Dayton Central Arkansas Mississippi Valley State	•	8 2 0 0 2 5 5 2	5 2 3 2 4 2 2 2 3	0 2 5 3 2 1 2 3	0 0 0 0 1 1 1	3 1 2 0 1 2 0 1
vs. Clemson vs. Liberty Texas State North Texas Jackson State vs. Dayton Central Arkansas Mississippi Valley State at Georgia	•	8 2 0 0 2 5 5 2 2	5 2 3 2 4 2 2 2 3 2	0 2 5 3 2 1 2 3 1	0 0 0 0 1 1 1 0	3 1 2 0 1 2 0 1 2
vs. Clemson vs. Liberty Texas State North Texas Jackson State vs. Dayton Central Arkansas Mississippi Valley State at Georgia Kentucky	•	8 2 0 0 2 5 5 2	5 2 3 2 4 2 2 2 3 2 4	0 2 5 3 2 1 2 3 1	0 0 0 0 1 1 1 0 0	3 1 2 0 1 2 0 1 2 0 1 2
vs. Clemson vs. Liberty Texas State North Texas Jackson State vs. Dayton Central Arkansas Mississippi Valley State at Georgia Kentucky No. 13 Missouri	•	8 2 0 0 2 5 5 2 2 2	5 2 3 2 4 2 2 2 3 2 4 3	0 2 5 3 2 1 2 3 1 1	0 0 0 0 1 1 1 0 0	3 1 2 0 1 2 0 1 2 0 1 2 0
vs. Clemson vs. Liberty Texas State North Texas Jackson State vs. Dayton Central Arkansas Mississippi Valley State at Georgia Kentucky	•	8 2 0 0 2 5 5 2 2 2	5 2 3 2 4 2 2 2 3 2 4	0 2 5 3 2 1 2 3 1	0 0 0 0 1 1 1 0 0	3 1 2 0 1 2 0 1 2 0 1 2
vs. Clemson vs. Liberty Texas State North Texas Jackson State vs. Dayton Central Arkansas Mississippi Valley State at Georgia Kentucky No. 13 Missouri at Vanderbilt	•	8 2 0 0 2 5 5 5 2 2 2 4 1	5 2 3 2 4 2 2 3 2 4 3 0	0 2 5 3 2 1 2 3 1 1 0	0 0 0 0 1 1 1 0 0	3 1 2 0 1 2 0 1 2 2 2 0
vs. Clemson vs. Liberty Texas State North Texas Jackson State vs. Dayton Central Arkansas Mississippi Valley State at Georgia Kentucky No. 13 Missouri at Vanderbilt Texas A&M	•	8 2 0 0 2 5 5 2 2 2 2 4 1 5	5 2 3 2 4 2 2 3 2 4 3 0 3	0 2 5 3 2 1 2 3 1 1 0 0	0 0 0 0 1 1 1 0 0 0	3 1 2 0 1 2 0 1 2 2 2 0 1 2
vs. Clemson vs. Liberty Texas State North Texas Jackson State vs. Dayton Central Arkansas Mississippi Valley State at Georgia Kentucky No. 13 Missouri at Vanderbilt Texas A&M Florida Ole Miss at No. 18 Alabama	•	8 2 0 0 2 5 5 2 2 2 4 1 5 2 2 0 6	5 2 3 2 4 2 2 3 2 4 3 0 3 4	0 2 5 3 2 1 2 3 1 1 0 0	0 0 0 0 1 1 1 0 0 0 0 1 0 1 0	3 1 2 0 1 2 0 1 2 2 0 1 2 0 0 1 0 1 0 0 0 0
vs. Clemson vs. Liberty Texas State North Texas Jackson State vs. Dayton Central Arkansas Mississippi Valley State at Georgia Kentucky No. 13 Missouri at Vanderbilt Texas A&M Florida Ole Miss at No. 18 Alabama at No. 18 Tennessee		8 2 0 0 2 5 5 5 2 2 2 2 4 1 5 5 5 2 0 0 0 0 0 0 0 0 0 0 0 0 0 0 0 0	5 2 3 2 4 2 2 3 2 4 3 0 3 4 0 7	0 2 5 3 2 1 2 3 1 1 0 0 1 1 2 0	0 0 0 0 1 1 1 0 0 0 0 1 0 0 0 0 1	3 1 2 0 1 2 0 1 2 2 2 0 0 1 2 2 0 0 1 0 0 0 0
vs. Clemson vs. Liberty Texas State North Texas Jackson State vs. Dayton Central Arkansas Mississippi Valley State at Georgia Kentucky No. 13 Missouri at Vanderbilt Texas A&M Florida Ole Miss at No. 18 Alabama at No. 18 Tennessee lowa State		8 2 0 0 2 5 5 5 2 2 2 2 4 1 5 2 0 0 0 0 0 0 0 0 0 0 0 0 0 0 0 0 0 0	5 2 3 2 4 2 2 2 3 3 0 3 4 0 7 7 2 2 2 2 2 4 7 7 7 7 7 7 7 7 7 7 7 7	0 2 5 3 2 1 2 3 1 1 0 0 0 1 1 2 0	0 0 0 0 1 1 1 1 0 0 0 0 0 1 1 0 0 0 0 0	3 1 2 0 1 2 0 1 2 2 0 1 2 2 0 0 1 2 0 0 1 0 0 0 0
vs. Clemson vs. Liberty Texas State North Texas Jackson State vs. Dayton Central Arkansas Mississippi Valley State at Georgia Kentucky No. 13 Missouri at Vanderbilt Texas A&M Florida Ole Miss at No. 18 Alabama at No. 18 Tennessee lowa State at Arkansas		8 2 0 0 2 5 5 5 2 2 2 2 4 1 5 2 0 0 0 0 0 0 0 0 0 0 0 0 0 0 0 0 0 0	5 2 3 2 4 4 2 2 3 3 0 3 4 0 7 7 2 2 2 2 2 2 2 2 2 2 2 2 2 2 2 2 2	0 2 5 3 2 1 1 0 0 0 1 1 1 2 0 0 0 1 0 0 0 0 0 0	0 0 0 0 1 1 1 0 0 0 0 0 1 1 1 0 0 0 0 0	3 1 2 0 1 2 0 1 2 2 0 1 0 0 1 2 2 0 0 0 1 0 0 0 0
vs. Clemson vs. Liberty Texas State North Texas Jackson State vs. Dayton Central Arkansas Mississippi Valley State at Georgia Kentucky No. 13 Missouri at Vanderbilt Texas A&M Florida Ole Miss at No. 18 Alabama at No. 18 Tennessee lowa State at Arkansas at South Carolina		8 2 0 0 2 5 5 5 2 2 2 2 4 1 5 2 0 0 0 0 0 0 0 0 0 0 0 0 0 0 0 0 0 0	5 2 3 2 4 2 2 2 3 3 0 3 4 0 7 7 2 2 2 2 2 4 7 7 7 7 7 7 7 7 7 7 7 7	0 2 5 3 2 1 2 3 1 1 0 0 0 1 1 2 0	0 0 0 0 1 1 1 1 0 0 0 0 0 1 1 0 0 0 0 0	3 1 2 0 1 2 0 1 2 2 0 1 2 2 0 0 1 2 0 0 1 0 0 0 0
vs. Clemson vs. Liberty Texas State North Texas Jackson State vs. Dayton Central Arkansas Mississippi Valley State at Georgia Kentucky No. 13 Missouri at Vanderbilt Texas A&M Florida Ole Miss at No. 18 Alabama at No. 18 Tennessee lowa State at Arkansas at South Carolina LSU		8 2 0 0 0 2 5 5 5 2 2 2 2 4 4 1 5 5 2 0 6 6 4 4 2 2 0 0 0	5 2 3 2 4 2 2 3 2 4 3 0 0 7 7 2 2 2 2 4 2 2 2 2 2 2 2 2 2 2 2 2 2	0 2 5 3 2 1 2 3 1 1 0 0 0 1 1 2 0 0 0	0 0 0 0 1 1 1 1 0 0 0 0 0 1 1 1 1 0	3 1 2 0 1 2 0 1 2 2 2 0 0 1 0 0 1 2 2 0 0 0 0
vs. Clemson vs. Liberty Texas State North Texas Jackson State vs. Dayton Central Arkansas Mississippi Valley State at Georgia Kentucky No. 13 Missouri at Vanderbilt Texas A&M Florida Ole Miss at No. 18 Alabama at No. 18 Tennessee lowa State at Arkansas at South Carolina LSU Vanderbilt		8 2 0 0 2 5 5 5 2 2 2 2 4 4 1 5 0 0 0 0 0 0 0 0 0 0 0 0 0 0 0 0 0 0	5 2 3 2 4 2 2 2 3 2 4 3 0 0 7 7 2 2 2 2 4 3 0 0 0 0 0 0 0 0 0 0 0 0 0 0 0 0 0 0	0 2 5 3 2 1 1 2 3 1 1 0 0 0 1 1 1 2 0 0 0 0 0	0 0 0 0 1 1 1 1 0 0 0 0 0 1 1 1 1 0 0 0 0 0 1 1 0	3 1 2 0 1 2 0 1 2 2 0 1 0 1 2 0 0 1 2 0 0 1 0 0 0 0
vs. Clemson vs. Liberty Texas State North Texas Jackson State vs. Dayton Central Arkansas Mississippi Valley State at Georgia Kentucky No. 13 Missouri at Vanderbilt Texas A&M Florida Ole Miss at No. 18 Alabama at No. 18 Tennessee lowa State at Arkansas at South Carolina LSU		8 2 0 0 0 2 5 5 5 2 2 2 2 4 4 1 5 5 2 0 6 6 4 4 2 2 0 0 0	5 2 3 2 4 2 2 3 2 4 3 0 0 7 2 2 2 2 4 3 2 2 4 3 0 0 0 0 0 0 0 0 0 0 0 0 0 0 0 0 0 0	0 2 5 3 2 1 2 3 1 1 0 0 0 1 1 2 0 0 0	0 0 0 0 1 1 1 1 0 0 0 0 0 1 1 1 1 0	3 1 2 0 1 2 0 1 2 2 0 1 0 1 2 2 0 0 1 2 0 0 1 0 0 0 0
vs. Clemson vs. Liberty Texas State North Texas Jackson State vs. Dayton Central Arkansas Mississippi Valley State at Georgia Kentucky No. 13 Missouri at Vanderbilt Texas A&M Florida Ole Miss at No. 18 Alabama at No. 18 Tennessee lowa State at Arkansas at South Carolina LSU Vanderbilt at Ole Miss		8 2 0 0 2 5 5 5 2 2 2 2 4 1 5 5 0 0 0 0 0 0 0 0 0 0 0 0 0 0 0 0 0	5 2 3 2 4 2 2 2 3 2 4 3 0 0 7 7 2 2 2 2 4 3 0 0 0 0 0 0 0 0 0 0 0 0 0 0 0 0 0 0	0 2 5 3 2 1 1 2 3 1 1 0 0 0 1 1 1 2 0 0 0 0 0	0 0 0 0 1 1 1 0 0 0 0 0 1 1 1 0 0 0 0 0	3 1 2 0 1 2 0 1 2 2 0 1 0 1 2 0 0 1 2 0 0 1 0 0 0 0
vs. Clemson vs. Liberty Texas State North Texas Jackson State vs. Dayton Central Arkansas Mississippi Valley State at Georgia Kentucky No. 13 Missouri at Vanderbilt Texas A&M Florida Ole Miss at No. 18 Alabama at No. 18 Tennessee lowa State at Arkansas at South Carolina LSU Vanderbilt at Ole Miss South Carolina		8 2 0 0 2 5 5 5 2 2 2 2 4 1 5 5 0 0 6 4 2 0 0 0 0 0 0 0 0 0 0 0 0 0 0 0 0 0 0	5 2 3 2 4 2 2 3 2 4 3 0 0 7 2 2 2 2 4 3 3 3 0 0 0 0 0 0 0 0 0 0 0 0 0 0 0 0	0 2 5 3 2 1 1 2 3 1 1 0 0 0 1 1 2 0 0 0 0 0 0 0 0 0 0 0	0 0 0 0 1 1 1 1 0 0 0 0 0 0 1 1 1 0	3 1 2 0 1 2 0 1 2 2 2 0 1 0 1 2 2 0 0 1 1 2 0 0 0 0
vs. Clemson vs. Liberty Texas State North Texas Jackson State vs. Dayton Central Arkansas Mississippi Valley State at Georgia Kentucky No. 13 Missouri at Vanderbilt Texas A&M Florida Ole Miss at No. 18 Tennessee lowa State at Arkansas at South Carolina LSU Vanderbilt at Ole Miss South Carolina No. 6 Alabama	• • • • • • • • • • • • • • • • • • •	8 2 0 0 2 5 5 5 2 2 2 2 4 1 5 5 0 0 6 4 2 0 0 0 0 0 0 0 0 0 0 0 0 0 0 0 0 0 0	5 2 3 2 4 2 2 3 2 4 3 0 0 7 2 2 2 2 4 3 3 3 0 0 0 0 0 0 0 0 0 0 0 0 0 0 0 0	0 2 5 3 2 1 1 2 3 1 1 0 0 0 1 1 2 0 0 0 0 0 0 0 0 0 0 0	0 0 0 0 1 1 1 1 0 0 0 0 0 0 1 1 1 0	3 1 2 0 1 2 0 1 2 2 2 0 1 0 1 2 2 0 0 1 1 2 0 0 0 0
vs. Clemson vs. Liberty Texas State North Texas Jackson State vs. Dayton Central Arkansas Mississippi Valley State at Georgia Kentucky No. 13 Missouri at Vanderbilt Texas A&M Florida Ole Miss at No. 18 Alabama at No. 18 Tennessee lowa State at Arkansas at South Carolina LSU Vanderbilt at Ole Miss South Carolina No. 6 Alabama at Texas A&M at Auburn vs. Kentucky	• • • • • • • • • • • • • • • • • • •	8 2 0 0 2 5 5 5 2 2 2 2 4 4 1 5 0 6 4 2 0 0 0 0 0 0 0 0 0 0 0 0 0 0 0 0 0 0	5 2 3 2 4 4 2 2 3 2 4 3 0 0 7 7 2 2 2 2 4 3 0 0 0 0 0 0 0 0 0 0 0 0 0 0 0 0 0 0	0 2 5 3 2 1 1 2 3 1 1 0 0 0 1 1 2 0 0 0 0 0 0 0 0 0 0 0 0	0 0 0 0 1 1 1 0 0 0 0 0 1 1 0 0 0 0 0 1 1 0	3 1 2 0 1 2 0 1 1 2 2 2 0 1 0 0 1 2 2 0 0 1 0 0 0 0
vs. Clemson vs. Liberty Texas State North Texas Jackson State vs. Dayton Central Arkansas Mississippi Valley State at Georgia Kentucky No. 13 Missouri at Vanderbilt Texas A&M Florida Ole Miss at No. 18 Alabama at No. 18 Tennessee lowa State at Arkansas at South Carolina LSU Vanderbilt at Ole Miss South Carolina LSU Vanderbilt at Ole Miss South Carolina No. 6 Alabama at Texas A&M at Auburn vs. Kentucky vs. No. 5 Alabama	• • • • • • • • • • • • • • • • • • •	8 2 0 0 2 5 5 5 2 2 2 2 4 4 1 5 2 0 0 6 4 2 0 0 0 0 0 0 0 0 0 0 0 0 0 0 0 0 0 0	5 2 3 2 4 2 2 2 3 3 0 3 3 4 0 7 7 2 2 2 2 2 2 2 2 2 2 2 2 2 2 2 2 2	0 2 5 3 2 1 1 2 3 3 1 1 0 0 0 1 1 2 0 0 0 0 0 0 0 0 0 0	0 0 0 0 1 1 1 0 0 0 0 0 0 1 1 0 0 0 0 0	3 1 2 0 1 2 0 1 2 2 2 0 0 1 1 0 0 0 1 1 2 2 0 0 0 0
vs. Clemson vs. Liberty Texas State North Texas Jackson State vs. Dayton Central Arkansas Mississippi Valley State at Georgia Kentucky No. 13 Missouri at Vanderbilt Texas A&M Florida Ole Miss at No. 18 Alabama at No. 18 Tennessee lowa State at Arkansas at South Carolina LSU Vanderbilt at Ole Miss South Carolina LSU Vanderbilt at Ole Miss South Carolina Vs. 6 Alabama at Texas A&M at Auburn vs. Kentucky vs. No. 5 Alabama vs. Saint Louis	• • • • • • • • • • • • • • • • • • •	8 2 0 0 2 5 5 5 2 2 2 4 4 1 5 2 0 0 6 4 2 0 0 0 0 0 0 0 0 0 0 0 0 0 0 0 0 0 0	5 2 3 2 4 2 2 2 3 2 4 3 0 0 3 4 0 7 2 2 2 2 2 2 2 2 2 2 2 2 2 2 2 2 2 2	0 2 5 3 2 1 1 2 3 3 1 1 1 0 0 0 0 1 1 2 0 0 0 0 0 0 0 0 0	0 0 0 0 1 1 1 0 0 0 0 0 0 1 1 0 0 0 0 0	3 1 2 0 1 2 0 1 2 2 0 0 1 1 0 0 0 1 1 2 2 0 0 0 0
vs. Clemson vs. Liberty Texas State North Texas Jackson State vs. Dayton Central Arkansas Mississippi Valley State at Georgia Kentucky No. 13 Missouri at Vanderbilt Texas A&M Florida Ole Miss at No. 18 Alabama at No. 18 Tennessee lowa State at Arkansas at South Carolina LSU Vanderbilt at Ole Miss South Carolina LSU Vanderbilt at Ole Miss South Carolina LSU Vanderbilt vs. Kentucky vs. No. 5 Alabama at Texas A&M at Auburn vs. Kentucky vs. No. 5 Alabama vs. Saint Louis vs. Richmond	• • • • • • • • • • • • • • • • • • •	8 2 0 0 2 5 5 5 2 2 2 4 4 1 5 2 0 0 0 0 0 0 0 0 0 0 0 0 0 0 0 0 0 0	5 2 3 2 4 2 2 2 3 2 4 3 0 0 7 7 2 2 2 2 2 2 3 3 0 0 0 0 0 0 0 0 0 0 0 0	0 2 5 3 2 1 1 2 3 3 1 1 1 0 0 0 0 1 1 2 0 0 0 0 0 0 0 0 0 0	0 0 0 0 1 1 1 1 0 0 0 0 0 0 0 1 1 1 0	3 1 2 0 1 2 0 1 2 2 0 0 1 2 2 0 0 1 0 0 0 0
vs. Clemson vs. Liberty Texas State North Texas Jackson State vs. Dayton Central Arkansas Mississippi Valley State at Georgia Kentucky No. 13 Missouri at Vanderbilt Texas A&M Florida Ole Miss at No. 18 Alabama at No. 18 Tennessee lowa State at Arkansas at South Carolina LSU Vanderbilt at Ole Miss South Carolina LSU Vanderbilt at Ole Miss south Carolina LSU Vanderbilt at Ole Miss south Carolina Vs. Kentucky vs. No. 5 Alabama vs. Saint Louis vs. Richmond vs. Louisiana Tech	· · · · DNP	8 2 0 0 2 5 5 5 2 2 2 4 1 1 5 2 2 0 0 6 4 2 0 0 0 0 0 0 0 0 0 0 0 0 0 0 0 0 0 0	5 2 3 2 4 2 2 2 3 3 2 4 4 0 7 7 2 2 2 2 2 2 3 3 0 0 0 0 0 0 0 0 0 0 0 0	0 2 5 3 2 1 1 2 3 1 1 1 0 0 0 0 1 1 2 0 0 0 0 0 0 0 0 0 0	0 0 0 0 1 1 1 1 0 0 0 0 0 0 0 1 1 1 0	3 1 2 0 1 2 0 1 2 2 0 0 1 2 2 0 0 1 2 0 0 0 0
vs. Clemson vs. Liberty Texas State North Texas Jackson State vs. Dayton Central Arkansas Mississippi Valley State at Georgia Kentucky No. 13 Missouri at Vanderbilt Texas A&M Florida Ole Miss at No. 18 Alabama at No. 18 Tennessee lowa State at Arkansas at South Carolina LSU Vanderbilt at Ole Miss South Carolina LSU Vanderbilt at Ole Miss South Carolina LSU Vanderbilt vs. Kentucky vs. No. 5 Alabama at Texas A&M at Auburn vs. Kentucky vs. No. 5 Alabama vs. Saint Louis vs. Richmond	• • • • • • • • • • • • • • • • • • •	8 2 0 0 2 5 5 5 2 2 2 4 4 1 5 2 0 0 0 0 0 0 0 0 0 0 0 0 0 0 0 0 0 0	5 2 3 2 4 2 2 2 3 2 4 3 0 0 7 7 2 2 2 2 2 2 3 3 0 0 0 0 0 0 0 0 0 0 0 0	0 2 5 3 2 1 1 2 3 3 1 1 1 0 0 0 0 1 1 2 0 0 0 0 0 0 0 0 0 0	0 0 0 0 1 1 1 1 0 0 0 0 0 0 0 1 1 1 0	3 1 2 0 1 2 0 1 2 2 0 0 1 2 2 0 0 1 0 0 0 0

OPPONENT	GS	PTS	REB	ASST	BLK	STI
North Alabama	•	7	14	4	2	2
Montana		11	2	1	0	1
Detroit • Mercy	•	7	5	4	0	4
Morehead State		0	5	2	0	1
vs. Louisville		4	7	1	1	(
vs. Richmond		7	5	1	1	
Lamar		1	3	1	0	
Minnesota		2	1	1	0	
vs. Colorado State		2	3	0	0	(
Georgia State	DNP					
Furman		2	2	1	1	-
vs. Winthrop		0	6	1	1	
Arkansas		0	1	1	0	(
at Ole Miss		9	10	4	0	
Georgia	•	10	4	4	2	
No. 24 Alabama		4	5	1	0	
at Florida		5	5	1	0	
Ole Miss		3	6	0	0	(
at No. 12 Kentucky		4	8	1	0	
at No. 13 Texas Tech		0	2	1	0	
South Carolina		2	7	0	3	
at Arkansas		0	2	2	0	
No. 19 Tennessee		2	2	1	0	
at LSU		0	2	0	0	
at No. 25 Alabama		4	7	1	2	
Missouri		0	1	0	0	-
at Missouri		2	2	1	0	
at South Carolina		2	0	0	0	
Vanderbilt		1	1	0	1	
No. 5 Auburn		2	3	1	1	
at Texas A&M		2	4	2	2	
vs. South Carolina		0	1	1	0	
va. No. 9 Tennessee		0	1	1	0	
at Virginia		2	1	0	0	
TOTALS	10	97	128	40	17	4
IOIALS	10	71	120	40	17	4
NO. 4 CAMERON MATTH OPPONENT	EWS • GS	2022-	23 • JUN Reb	IIOR ASST	BLK	ST
Texas A&M-Corpus Christi	d)	4	6	3	5	31

OPPONENT	GS	PTS	REB	ASST	BLK	STL
Texas A&M-Corpus Christi	•	4	6	3	5	3
vs. Akron	•	7	4	1	0	0
Arkansas-Pine Bluff	•	8	4	3	1	2
South Dakota	•	14	6	3	1	1
vs. Marquette	•	7	7	2	0	2
vs. Utah	•	5	4	3	1	1
Omaha	•	9	4	1	0	2
Mississippi Valley State	•	7	4	3	0	0
at Minnesota	•	11	6	2	3	0
vs. Jackson State	•	2	3	5	0	5
Nicholls		3	5	3	2	2
vs. Drake		6	6	0	0	0
No. 8 Alabama		7	4	1	1	2
at No. 8 Tennessee		2	1	0	1	2
Ole Miss	•	5	5	5	0	1
at Georgia		8	10	0	0	1
at No. 21 Auburn	•	7	5	0	0	0
No. 9 Tennessee	•	3	7	2	0	2
Florida	•	8	11	2	0	1
at No. 2 Alabama	•	6	1	2	1	2
No. 11 TCU • Texas Christian	۱ •	10	10	2	2	3
at South Carolina	•	8	3	3	0	0
Missouri	•	10	7	2	0	3
LSU	•	6	4	2	0	5
at Arkansas	•	10	6	0	0	2
Kentucky						
at Ole Miss						
at Missouri						
Texas A&M						
South Carolina						

24 173 133 50 18 42

at Vanderbilt

TOTALS

OPPONENT	GS	PTS	REB	ASST	BLK	STL
Texas A&M-Corpus Christi		0	1	1	0	0
vs. Akron		0	0	0	0	0
Arkansas-Pine Bluff		8	3	0	0	2
South Dakota		4	5	4	1	1
vs. Marquette		0	1	0	0	0
vs. Utah		0	0	0	0	0
0maha		5	2	2	0	0
Mississippi Valley State		5	0	0	0	0
at Minnesota	DNP					
vs. Jackson State	DNP					
Nicholls		0	0	0	0	0
vs. Drake	DNP					
No. 8 Alabama	DNP					
at No. 8 Tennessee		9	0	0	0	0
Ole Miss	DNP					
at Georgia		0	0	0	0	1
at No. 21 Auburn	DNP					
No. 9 Tennessee		0	0	0	0	0
Florida	DNP					
at No. 2 Alabama	DNP					
No. 11 TCU • Texas Christian	DNP					
at South Carolina	DNP					
Missouri	DNP					
LSU	DNP					
at Arkansas	DNP					
Kentucky						
at Ole Miss						
at Missouri						
Texas A&M						
South Carolina						
at Vanderbilt						
TOTALS	0	31	12	7	1	4

NO. 13 DASHAWN DAV							
OPPONENT	GS	PTS	REB	ASST	BLK	STL	
Portland State		5	5	4	0	2	
at Iowa State		3	1	1	0	1	
at Tulsa	DNP						
Samford		11	6	9	0	1	
Princeton	•	16	4	5	0	2	
vs. Wake Forest	•	2	4	0	1	C	
vs. Penn State	•	2	5	1	0	0	
at California • Cal		14	4	4	0	0	
No. 11 Arizona	•	9	3	8	0	2	
UC Davis	•	13	7	6	0	1	
Texas A&M	•	6	2	7	0	2	
Nicholls	•	12	5	6	0	4	
Utah	•	13	5	8	0	2	
Oregon	•	14	3	5	0	(
at No. 5 Southern Cal	•	11	3	7	0	3	
at No. 3 UCLA	•	12	4	5	0	1	
Washington		17	0	8	0	2	
at Oregon	•	0	3	4	0	2	
at Utah		5	4	5	0	(
at Colorado	DNP						
California • Cal	DNP						
Stanford		9	1	9	0	- 2	
Colorado	•	22	3	6	0	1	
at No. 3 Arizona		9	1	7	0	(
at Arizona State		13	2	1	0	3	
No. 16 Southern Cal		31	1	7	0	3	
No. 12 UCLA		6	1	3	0		
Washington State	•	13	2	11	0	(
at Washington State	DNP						
at Washington		17	2	6	0	7	
vs. Oregon		8	3	5	1	-	
TOTALS	21	293	84	148	2	38	

OPPONENT	GS	PTS	REB	ASST	BLK	STL
Texas A&M-Corpus Christ	j •	6	0	2	0	2
vs. Akron		8	2	4	0	1
Arkansas-Pine Bluff		5	0	1	0	1
South Dakota	DNP					
vs. Marquette	•	12	1	1	0	1
vs. Utah	•	18	3	2	1	4
Omaha	DNP					
Mississippi Valley State	DNP					
at Minnesota	•	4	6	3	0	1
vs. Jackson State	•	7	1	3	0	1
Nicholls	•	14	3	6	0	1
vs. Drake	•	9	1	3	0	0
No. 8 Alabama	•	4	0	4	0	2
at No. 8 Tennessee	•	3	1	6	0	1
Ole Miss	•	4	0	2	0	2
at Georgia	•	6	3	3	0	0
at No. 21 Auburn	•	13	3	4	0	2
No. 9 Tennessee	•	9	2	5	0	2
Florida	•	9	3	2	0	2
at No. 2 Alabama	•	14	4	2	0	4
No. 11 TCU • Texas Christia	an •	16	0	4	0	1
at South Carolina	•	2	4	5	0	3
Missouri	•	0	2	6	0	2
LSU	•	2	2	6	0	2
at Arkansas	•	17	0	2	0	0
Kentucky						
at Ole Miss						
at Missouri						
Texas A&M						
South Carolina						
at Vanderbilt						
TOTALS	20	182	41	76	1	35

NO. 3 ERIC REED JR. • 2	020-2	1 • JUNI	OR • S0	UTHEA	ST MISS	SOUR
OPPONENT	GS	PTS	REB	ASST	BLK	STL
vs. Kansas City	•	0	0	0	0	0
Southern Illinois • C	•	17	5	0	1	1
Lipscomb		19	2	1	0	1
at Lipscomb		5	3	0	0	0
at Evansville		16	4	1	0	1
UT Martin		10	1	1	1	0
at Indiana State		6	3	0	0	1
at Tennessee Tech	•	14	2	1	0	0
Tennessee State	•	13	1	1	0	3
at Belmont	•	8	0	0	0	1
Morehead State	•	6	1	3	0	0
at Tennessee State	•	8	1	0	0	0
at Morehead State	•	6	0	3	0	0
at UT Martin	•	0	1	3	0	1
Southern Illinois • E	•	9	2	1	0	0
Eastern Illinois	•	3	3	0	0	0
Murray State	•	12	3	1	0	0
Tennessee Tech	•	5	2	3	0	3
Jacksonville State	•	12	3	0	0	0
at Murray State	•	8	3	0	0	0
at Austin Peay	•	21	5	2	0	0
Austin Peay	•	22	4	3	0	1
Eastern Kentucky	•	16	6	6	0	1
Eastern Kentucky	•	8	2	1	0	0
at Eastern Illinois	•	27	3	2	0	2
at Southern Illinois • E	•	9	5	1	0	0
vs. Morehead State	•	17	5	1	0	0
TOTALS	22	297	70	35	2	16

OPPONENT	GS	PTS	REB	ASST	BLK	STL
at Missouri State	•	21	2	0	0	2
Youngstown State		17	3	2	0	0
Arkansas State	•	15	2	3	0	3
Missouri Baptist	•	6	2	0	0	1
at Incarnate Word		23	4	1	0	2
vs. Portland	•	17	2	0	0	(
vs. Montana State	•	5	2	0	0	1
Webster	•	26	3	4	1	(
Evansville	DNP					
at Purdue Fort Wayne	•	14	2	2	0	1
at Southern Illinois • C	•	10	2	0	0	2
at Pepperdine	•	6	1	1	0	(
at Cal Baptist	•	11	4	3	0	1
at Murray State	•	20	2	0	0	(
Austin Peay	•	34	8	5	0	1
at Belmont	•	22	3	0	1	(
at Tennessee State	•	9	2	1	0	(
Tennessee State	•	14	5	2	0	1
at Eastern Illnois	•	9	6	5	0	1
Morehead State	•	11	6	3	0	4
Southern Illinois • E	•	18	2	0	0	(
at UT Martin	•	12	3	2	1	1
Eastern Illinois	•	21	4	1	0	(
at Austin Peay		2	4	3	0	1
Belmont	•	12	3	0	1	(
at Tennessee Tech	•	35	4	5	1	1
at Morehead State	•	28	2	3	0	2
UT Martin	•	21	5	3	1	1
Murray State	•	9	2	1	0	2
vs. Tennessee State	•	22	4	1	0	1
vs. Murray State	•	12	1	1	0	1
TOTALS	29	482	95	52	4	30

OPPONENT	GS	PTS	REB	ASST	BLK	STL
Texas A&M-Corpus Christi	•	5	1	4	0	0
vs. Akron	•	3	0	4	0	0
Arkansas-Pine Bluff	•	2	3	1	0	0
South Dakota	•	2	3	1	0	0
vs. Marquette	•	15	2	0	0	0
vs. Utah	•	3	1	0	0	0
0maha	•	9	3	1	0	1
Mississippi Valley State	•	4	3	1	0	3
at Minnesota	•	0	1	0	0	0
vs. Jackson State	•	13	2	0	0	2
Nicholls	•	8	5	0	0	0
vs. Drake	•	11	3	1	0	0
No. 8 Alabama	•	8	2	1	0	1
at No. 8 Tennessee	•	0	1	1	0	1
Ole Miss	•	9	8	1	0	1
at Georgia	•	2	5	1	0	2
at No. 21 Auburn	•	0	3	0	0	0
No. 9 Tennessee	•	7	1	0	0	0
Florida	•	0	0	0	0	0
at No. 2 Alabama		2	1	0	0	0
No. 11 TCU • Texas Christian	ı	0	1	2	0	0
at South Carolina		0	2	3	1	0
Missouri		0	1	2	1	1
LSU		0	1	0	0	1
at Arkansas		3	1	1	0	0
Kentucky						
at Ole Miss						
at Missouri						
Texas A&M						
South Carolina						
at Vanderbilt						
TOTALS	19	106	54	25	2	13

OPPONENT	GS	PTS	REB	ASST	BLK	STL
North Alabama	DNP					
Montana	DNP					
Detroit • Mercy	DNP					
Morehead State	DNP					
vs. Louisville	DNP					
vs. Richmond	DNP					
Lamar	DNP					
Minnesota	DNP					
vs. Colorado State	DNP					
Georgia State	DNP					
Furman	DNP					
vs. Winthrop	DNP					
Arkansas	DNP					
at Ole Miss	DNP					
Georgia	DNP					
No. 24 Alabama	DNP					
at Florida	DNP					
Ole Miss	DNP					
at No. 12 Kentucky	DNP					
at No. 13 Texas Tech	DNP					
South Carolina	DNP					
at Arkansas	DNP					
No. 19 Tennessee	DNP					
at LSU	DNP					
at No. 25 Alabama	DNP					
Missouri	DNP					
at Missouri	DNP					
at South Carolina	DNP					
Vanderbilt	DNP					
No. 5 Auburn	DNP					
at Texas A&M	DNP					
vs. South Carolina	DNP					
vs. No. 9 Tennessee	DNP					
at Virginia	DNP					
TOTALS	0	0	0	0	0	0

OPPONENT	GS	PTS	REB	ASST	BLK	STL
Texas A&M-Corpus Christi	i	3	0	0	0	1
vs. Akron		0	1	0	0	0
Arkansas-Pine Bluff		0	1	1	1	0
South Dakota		0	2	2	1	0
vs. Marquette	DNP					
vs. Utah	DNP					
Omaha		8	4	1	3	1
Mississippi Valley State		2	5	1	0	3
at Minnesota	DNP					
vs. Jackson State		10	3	2	1	2
Nicholls		0	3	0	1	0
vs. Drake		9	2	1	0	1
No. 8 Alabama		11	0	2	1	0
at No. 8 Tennessee		4	1	2	0	1
Ole Miss		7	3	1	0	0
at Georgia		0	1	0	0	1
at No. 21 Auburn		2	0	1	0	0
No. 9 Tennessee	DNP					
Florida		0	0	0	0	0
at No. 2 Alabama	DNP					
No. 11 TCU • Texas Christian	DNP					
at South Carolina	DNP					
Missouri	DNP					
LSU	DNP					
at Arkansas	DNP					
Kentucky						
at Ole Miss						
at Missouri						
Texas A&M						
South Carolina						
at Vanderbilt						
TOTALS	0	56	26	14	8	10

NO. 24 WILL MCNAIR JR	. • 20	19-20 •	RS FRE	SHMAN	• NMS	ſ
OPPONENT	GS	PTS	REB	ASST	BLK	STL
Western New Mexico		11	7	0	0	0
at Texas-El Paso • UTEP		0	3	0	0	1
Southern		1	1	0	1	0
at No. 19 Arizona		2	2	0	0	0
New Mexico		0	0	0	0	0
vs. Colorado State		2	2	0	0	0
vs. South Florida		2	1	0	0	0
vs. George Mason		2	1	0	0	0
Texas El Paso • UTEP		2	2	0	2	0
at Washington State		0	3	0	2	0
at Denver		2	0	0	0	0
at New Mexico		2	0	0	0	0
Arkansas-Pine Bluff		0	5	0	2	0
vs. Mississippi State		0	0	0	0	0
Northern New Mexico		8	3	1	0	0
at Cal Baptist		0	0	0	0	0
Chicago State		0	4	1	1	1
Kansas City		0	1	0	1	0
at Utah Valley		0	1	1	1	0
at Seattle U	DNP					
at Texas-Rio Grande Valley	DNP					
Cal State Bakersfield	DNP					
Grand Canyon		2	1	0	0	0
at Chicago State		4	2	0	0	0
at Kansas City		2	1	0	0	0
Seattle U		0	1	0	1	0
Utah Valley		3	0	0	0	0
Texas-Rio Grande Valley		0	0	0	0	0
at Grand Canyon		2	2	0	1	0
at CSU Bakersfield		2	0	0	0	0
Cal Baptist		0	2	0	1	0
TOTALS	0	49	45	3	12	2

OPPONENT	GS	PTS	REB	ASST	BLK	STL
at Arizona Christian		4	0	1	1	1
vs. Benedictine Mesa		8	3	0	1	0
at Cal State Northridge	•	3	6	0	0	0
vs. Western New Mexico		5	8	0	0	1
at Grand Canyon		4	6	0	0	1
at Grand Canyon		2	2	0	0	0
vs. Cal Baptist		6	4	0	1	0
vs. Cal Baptist		12	1	0	1	0
at Seattle U		3	3	1	0	0
at Seattle U		0	8	0	0	0
vs. Utah Valley		0	0	0	1	0
vs. Utah Valley		0	2	1	0	0
at Tarleton State		2	4	0	1	1
at Tarleton State		2	0	0	0	0
vs. Texas-Rio Grande Valley		4	1	0	1	0
at Utah Tech		2	0	1	0	0
at Utah Tech		2	6	0	1	0
vs. UTRGV		0	4	0	0	0
vs. Utah Valley		3	5	0	1	0
vs. Grand Canyon		0	1	1	0	0
TOTALS	1	62	64	5	9	4

OPPONENT	GS	PTS	REB	ASST	BLK	STI
UC Irvine	•	10	8	2	2	(
Texas El-Paso • UTEP	•	3	5	1	0	Ò
vs. Davidson	•	6	7	1	2	
vs. Utah State	_	2	5	1	0	-
vs. Indiana State		12	15	5	0	
New Mexico Highlands	•	8	2	2	0	- '
New Mexico		14	8	0	3	-
at Texas-El Paso • UTEP	÷	18	0	0	0	
at New Mexico	÷	4	4	0	2	
at Loyola Marymount		4	5	1	0	
at Washington State	•	10	8	0	1	
Northern New Mexico		10	5	1	0	
Texas Permian Basin	•	4	5	3		
	•				1	
Chicago State	•	2	2	3	ı	
at Lamar	DNP					
at Texas-Rio Grande Valley	•	17	6	2	0	
Tarleton State	•	6	6	2	3	
Abilene Christian	•	2	5	0	0	
at Sam Houston State	•	2	4	1	0	
at Stephen F. Austin • SFA	•	2	5	1	0	
Grand Canyon	•	4	3	0	0	
Cal Baptist		2	7	0	2	
Seattle U		0	0	0	0	
at Utah Tech		7	3	0	0	
at Utah Valley		9	2	0	0	
Utah Tech		6	4	1	1	
at Grand Canyon	•	2	1	0	1	
at Seattle U	•	14	14	2	3	
at Chicago State		8	2	0	0	
Stephen F. Austin • SFA	•	11	3	1	1	
Utah Valley		2	3	1	0	
vs. Grand Canyon		6	3	0	0	
vs. Abilene Christian		8	9	2	2	
vs. No. 21 Connecticut		4	3	0	1	
vs. No. 17 Arkansas		6	7	0	0	
TOTALS	27	225	169	33	25	1

OPPONENT	GS	PTS	REB	ASST	BLK	STL
Texas A&M-Corpus Christi		3	6	0	0	0
vs. Akron		0	2	1	0	1
Arkansas-Pine Bluff		5	7	1	1	1
South Dakota		6	5	0	0	2
vs. Marquette		5	4	0	1	2
vs. Utah		0	3	0	0	0
0maha	•	3	3	1	0	0
Mississippi Valley State		8	6	0	1	0
at Minnesota		2	1	0	0	1
vs. Jackson State		0	0	0	0	0
Nicholls		5	4	1	1	1
vs. Drake		2	3	0	0	0
No. 8 Alabama		10	7	0	0	0
at No. 8 Tennessee		0	2	0	0	0
Ole Miss		13	7	0	1	0
at Georgia		2	1	0	0	0
at No. 21 Auburn		2	0	0	1	0
No. 9 Tennessee		0	2	0	0	0
Florida		10	6	2	1	0
at No. 2 Alabama		8	3	1	1	1
No. 11 TCU • Texas Christian	1	1	3	1	1	0
at South Carolina		0	5	1	2	1
Missouri		0	1	0	0	0
LSU		7	2	1	1	0
at Arkansas		6	3	1	0	0
Kentucky						
at Ole Miss						
at Missouri						
Texas A&M						
South Carolina						
at Vanderbilt						
TOTALS	1	98	86	11	11	10

OPPONENT	GS	PTS	REB	ASST	BLK	STL
Southeastern Baptist		15	7	1	0	0
at Troy	DNP					
vs. North Florida		3	1	0	0	0
vs. Western Carolina		1	1	1	0	0
William Carey		4	2	0	0	0
South Alabama	DNP					
Rust		12	7	0	0	0
Millsaps		0	2	1	0	1
at Kansas State	DNP					
at South Dakota	DNP					
at Louisiana Tech		2	2	0	0	0
at Rice		0	1	0	0	1
at North Texas		2	1	0	0	0
Middle Tennessee	DNP					
Alabama-Birmingham • UA	В	0	0	0	0	
at Charlotte	DNP					
at Old Dominion • ODU	DNP					
Western Kentucky	DNP					
Marshall		4	3	0	1	0
at Florida International • F	IU	2	2	0	0	0
at Florida Atlantic • FAU		DNP				
Louisiana Tech		DNP				
Texas-San Antonio • UTS	A	DNP				
Texas-El Paso • UTEP		2	1	0	0	0
Alabama-Birmingham • UA	В	DNP				
at Western Kentucky		DNP				
at Old Dominion • ODU		DPP				
Texas-San Antonio • UTS	A	2	3	0	0	1
vs. Marshall		DNP				
vs. Western Kentucky		DNP				
at Longwood		0	1	0	0	0
TOTALS	0	49	34	3	1	3

OPPONENT	GS	PTS	REB	ASST	BLK	STL
Delta State		18	4	1	0	1
at South Alabama		0	3	2	0	1
at North Florida		13	5	0	0	1
at Iowa State		2	6	2	0	0
William Carey		15	6	1	1	0
vs. Gonzaga	•	4	2	0	0	0
vs. Seton Hall		11	3	1	0	0
vs. Alabama		10	7	3	1	2
Tulane	•	10	9	1	0	1
Southern Illinois • C	•	15	1	0	0	0
North Florida	•	27	6	2	0	2
at Texas tech	•	9	4	0	2	0
Tougaloo	•	19	9	0	1	0
Louisiana Tech	•	12	6	3	0	0
at Louisiana Tech	•	14	11	0	0	0
at Texas-El Paso • UTEP	•	0	7	0	0	0
at Texas-San Antonio • UTSA	•	11	9	0	1	0
North Texas	•	10	10	1	0	0
Rice	•	24	8	1	1	0
at Alabama-Birmingham • UAB		12	9	3	0	0
at Middle Tennessee	•	17	5	0	0	1
Old Dominion • ODU	•	18	10	0	2	0
Charlotte	•	14	10	3	1	2
at Marshall	•	10	6	1	1	1
at Western Kentucky	•	14	6	1	0	0
Florida Atlantic • FAU	•	16	7	2	1	0
Florida International • FIU	•	22	11	2	0	2
Middle Tennesssee	•	16	6	3	1	0
at Texas-El Paso • UTEP	•	13	7	2	0	0
Rice		12	4	0	0	0
at Middle Tennesssee		9	7	0	1	1
TOTALS	23	397	204	32	14	15

OPPONENT	GS	PTS	REB	ASST	BLK	STL
at Jacksonville	•	7	8	3	0	0
William Carey	•	27	7	0	0	1
at Tulane		4	9	1	0	1
South Alabama		10	7	1	0	0
at Lamar	•	7	12	2	2	0
Louisiana-Monroe • ULM	•	6	3	0	0	0
Loyola • New Orleans		9	8	1	0	0
Texas-El Paso • UTEP	•	26	10	0	0	1
Texas-El Paso • UTEP	•	10	4	2	0	0
at Alabama-Birmingham • UAI	B •	15	3	1	1	1
at Alabama-Birmingham • UAI	B •	18	7	2	2	1
Middle Tennessee	•	12	7	2	0	1
Middle Tennessee	•	18	8	0	1	1
at Texas-San Antonio • UTSA	٠ ا	23	10	0	0	0
at Texas-San Antonio • UTSA	٠ ا	15	10	1	0	1
Louisiana Tech	•	15	5	4	0	1
at Louisiana Tech	•	20	7	4	1	0
at Rice	•	9	5	2	0	0
at Rice	•	29	10	0	1	2
North Texas	•	9	4	1	0	1
North Texas	•	12	7	0	0	3
at Florida International • FIU	١.	26	9	2	0	0
Florida Atlantic • FAU	•	11	8	3	1	0
Florida Atlantic • FAU	•	2	6	1	3	0
vs. Rice	•	12	3	2	1	0
TOTALS	25	352	177	35	13	13

NO. 14 TYLER STEVENSO	N•2	021-22	• SENIC	R • USA	Λ	
OPPONENT	GS	PTS	REB	ASST	BLK	STL
William Carey	•	7	6	0	1	0
Louisiana-Lafayette • ULL	•	2	7	0	1	2
Lamar	•	11	12	2	0	1
vs. North Carolina Wilmingto	n•	15	5	2	1	0
vs. UC San Diego	•	13	11	0	0	0
at Montana	•	21	11	1	2	0
at South Alabama	•	18	6	0	0	1
at Southern Illinois • C	•	9	14	1	3	1
Jacksonville	•	10	8	0	3	1
at Louisiana-Monroe • ULN	۸.	11	4	0	0	0
at East Carolina	•	16	8	1	2	0
at Texas-San Antonio • UTSA	٠ ١	11	6	0	1	0
at Texas-El Paso • UTEP	•	11	12	1	0	1
at Louisiana Tech	•	17	6	0	1	0
Louisiana Tech	•	21	10	0	1	0
Southeastern Baptist	•	29	6	2	2	0
at Middle Tennessee	•	20	11	2	0	0
North Texas	•	17	3	1	3	3
Rice	•	14	7	0	1	0
at Florida International • FIU	•	21	10	0	1	0
at Florida Atlantic • FAU	•	8	4	0	2	1
at Alabama-Birmingham • UAE	} •	24	4	0	1	0
Western Kentucky	•	15	3	1	0	3
Texas-San Antonio • UTSA	٠	19	12	1	1	1
Texas-El Paso • UTEP	•	0	4	2	0	1
Marshall	•	13	10	0	0	1
vs. Texas-San Antonio • UTS	Α•	22	7	0	2	1
vs. Florida Atlantic • FAU	•	10	3	1	1	0
TOTALS	26	405	210	18	30	18

OPPONENT	GS	PTS	REB	ASST	BLK	STL
Texas A&M-Corpus Christi		0	3	0	1	1
vs. Akron		2	6	3	0	1
Arkansas-Pine Bluff		8	5	0	0	1
South Dakota		8	1	0	0	(
vs. Marquette		2	3	1	0	1
vs. Utah		0	0	0	0	(
0maha		8	7	1	1	(
Mississippi Valley State	•	5	3	2	1	(
at Minnesota		2	0	0	1	(
vs. Jackson State		0	3	0	1	(
Nicholls		14	3	0	1	(
vs. Drake		3	2	1	0	(
No. 8 Alabama		2	2	0	0	1
at No. 8 Tennessee	•	15	2	0	0	(
Ole Miss		1	2	1	0	1
at Georgia		2	1	0	0	1
at No. 21 Auburn		0	2	0	0	(
No. 9 Tennessee		0	0	0	0	(
Florida		2	1	0	0	(
at No. 2 Alabama		4	3	0	0	(
No. 11 TCU • Texas Christian	ı	10	1	0	0	•
at South Carolina		12	2	0	0	1
Missouri		10	2	0	0	(
LSU		2	0	0	0	(
at Arkansas		2	0	0	0	1
Kentucky						
at Ole Miss						
at Missouri						
Texas A&M						
South Carolina						
at Vanderbilt						
TOTALS	2	114	54	9	6	10

OPPONENT	GS	PTS	REB	ASST	BLK	STL
Texas A&M-Corpus Christ	ti	0	1	0	0	0
vs. Akron		0	0	0	0	0
Arkansas-Pine Bluff		7	0	1	1	2
South Dakota		0	1	0	0	1
vs. Marquette	DNP					
vs. Utah	DNP					
Omaha		3	2	0	0	0
Mississippi Valley State		5	1	0	0	1
at Minnesota	DNP					
vs. Jackson State	DNP					
Nicholls	DNP					
vs. Drake	DNP					
No. 8 Alabama	DNP					
at No. 8 Tennessee		2	1	0	0	0
Ole Miss	DNP					
at Georgia	DNP					
at No. 21 Auburn		0	0	0	0	0
No. 9 Tennessee	DNP					
Florida	DNP					
at No. 2 Alabama	DNP					
No. 11 TCU • Texas Christia	an	0	0	0	0	0
at South Carolina		0	0	0	0	0
Missouri	DNP					
LSU	DNP					
at Arkansas	DNP					
Kentucky						
at Ole Miss						
at Missouri						
Texas A&M						
South Carolina						
at Vanderbilt						
TOTALS	0	17	6	1	1	4

OPPONENT	GS	PTS	REB	ASST	BLK	STI
Texas A&M-Corpus Chris	ti	3	2	1	0	2
vs. Akron		3	5	0	0	
Arkansas-Pine Bluff		6	2	0	0	
South Dakota		5	4	1	2	
vs. Marquette	DNP					
vs. Utah	DNP					
Omaha		1	2	0	1	7
Mississippi Valley State		6	1	1	0	•
at Minnesota	DNP					
vs. Jackson State	DNP					
Nicholls	DNP					
vs. Drake	DNP					
No. 8 Alabama	DNP					
at No. 8 Tennessee	DNP					
Ole Miss	DNP					
at Georgia		0	0	1	0	(
at No. 21 Auburn		0	1	0	0	- 2
No. 9 Tennessee		0	0	0	1	(
Florida		3	0	1	0	(
at No. 2 Alabama	DNP					
No. 11 TCU • Texas Christi	an	0	1	2	0	(
at South Carolina		0	0	0	0	(
Missouri		0	0	1	0	(
LSU		6	2	0	0	(
at Arkansas		5	3	1	1	
Kentucky						
at Ole Miss						
at Missouri						
Texas A&M						
South Carolina						
at Vanderbilt						
TOTALS	0	38	23	9	5	11

NO. 21 JUSTIN RUMPH				ACCT	DI V	CTI
OPPONENT	GS	PTS	REB	ASST	BLK	STL
Florida International • FIU	DNP					
Sam Houston State	DNP					
Louisiana-Monroe • ULM						
New Orleans	DNP					
vs. Tulane	DNP					
vs. No. 17 Villanova	DNP					
at Coastal Carolina	DNP					
Louisiana Tech	DNP					
vs. Kansas State	DNP					
Radford	DNP					
vs. New Mexico State	DNP					
Kent State	DNP					
No. 8 Auburn	DNP					
at Alabama	DNP					
at LSU	DNP					
Missouri	DNP					
Georgia	DNP					
Arkansas	DNP					
at Oklahoma • OU [OKC]	DNP					
at Florida	DNP					
Tennessee	DNP					
at No. 15 Kentucky	DNP					
Vanderbilt	DNP					
at Ole Miss	DNP					
at Arkansas	DNP					
South Carolina	DNP					
at Texas A&M	DNP					
Alabama	DNP					
at Missouri	DNP					
at South Carolina	DNP					
Ole Miss	DNP					
TOTALS	0	0	0	0	0	0

NO. 21 JUSTIN RUMPH	• RS JU	JNIOR				
OPPONENT	GS	PTS	REB	ASST	BLK	STL
vs. Clemson	DNP					
vs. Liberty	DNP					
Texas State	DNP					
North Texas	DNP					
Jackson State	DNP					
vs. Dayton	DNP					
Central Arkansas	DNP					
Mississippi Valley State		3	1	0	0	0
at Georgia	DNP					
Kentucky	DNP					
No. 13 Missouri	DNP					
at Vanderbilt	DNP					
Texas A&M	DNP					
Florida	DNP					
Ole Miss	DNP					
at No. 18 Alabama	DNP					
at No. 18 Tennessee	DNP					
Iowa State	DNP					
at Arkansas	DNP					
at South Carolina	DNP					
LSU	DNP					
Vanderbilt	DNP					
at Ole Miss	DNP					
South Carolina	DNP					
No. 6 Alabama	DNP					
at Texas A&M	DNP					
at Auburn	DNP					
vs. Kentucky	DNP					
vs. No. 5 Alabama	DNP					
vs. Saint Louis	DNP					
vs. Richmond	DNP					
vs. Louisiana Tech	DNP					
vs. Memphis	DNP					
TOTALS	0	3	1	0	0	0

vs. Memphis	DNP									
TOTALS	0	3	1	0	0	0				
NO. 21 IUSTIN RIIMP	PH • 2021-22 • RS SENIOR									
OPPONENT	GS	PTS	REB	ASST	BLK	STL				
North Alabama		3	0	0	0	0				
Montana		0	0	0	0	0				
Detroit • Mercy	DNP									
Morehead State	DNP									
vs. Louisville	DNP									
vs. Richmond	DNP									
Lamar	DNP									
Minnesota	DNP									
vs. Colorado State	DNP									
Georgia State		0	0	0	0	0				
Furman	DNP									
vs. Winthrop		0	0	0	0	0				
Arkansas	DNP									
at Ole Miss	DNP									
Georgia	DNP									
No. 24 Alabama	DNP									
at Florida	DNP									
Ole Miss	DNP									
at No. 12 Kentucky	DNP									
at No. 13 Texas Tech	DNP									
South Carolina	DNP									
at Arkansas	DNP									
No. 19 Tennessee	DNP									
at LSU	DNP									
at No. 25 Alabama	DNP									
Missouri	DNP									
at Missouri	DNP									
at South Carolina	DNP									
Vanderbilt	DNP									
No. 5 Auburn	DNP									
at Texas A&M	DNP									
vs. South Carolina		0	1	0	0	0				
vs. No. 9 Tennessee	DNP									
at Virginia	DNP									
TOTALS	0	3	1	0	0	0				

NO. 15 JUSTIN RUMPH OPPONENT	GS	PTS	REB	ASST	BLK	STL
Texas A&M-Corpus Christ	i	0	0	0	0	(
vs. Akron		0	0	0	0	(
Arkansas-Pine Bluff		0	1	0	0	(
South Dakota		6	0	0	0	(
vs. Marquette	DNP					
vs. Utah	DNP					
Omaha		0	0	0	0	(
Mississippi Valley State		0	0	0	0	(
at Minnesota	DNP					
vs. Jackson State	DNP					
Nicholls	DNP					
vs. Drake	DNP					
No. 8 Alabama	DNP					
at No. 8 Tennessee	DNP					
Ole Miss	DNP					
at Georgia	DNP					
at No. 21 Auburn	DNP					
No. 9 Tennessee	DNP					
Florida	DNP					
at No. 2 Alabama	DNP					
No. 11 TCU • Texas Christian	n DNP					
at South Carolina	DNP					
Missouri	DNP					
LSU		0	0	0	0	(
at Arkansas	DNP					
Kentucky						
at Ole Miss						
at Missouri						
Texas A&M						
South Carolina						
at Vanderbilt						
TOTALS	0	6	1	0	0	(
NO. 24 TYLER BRUMFIE	LD • 20	021-22	• FRESI	HMAN		
OPPONENT	GS	PTS	REB	ASST	BLK	ST
North Alabama		0	0	0	0	(
Montana		0	0	0	0	
Detroit • Mercy	DNP	-	-	-		
	-					
Morehead State	DNP					

OPPONENT	GS	PTS	REB	ASST	BLK	STL
North Alabama		0	0	0	0	0
Montana		0	0	0	0	0
Detroit • Mercy	DNP					
Morehead State	DNP					
vs. Louisville	DNP					
vs. Richmond	DNP					
Lamar	DNP					
Minnesota	DNP					
vs. Colorado State	DNP					
Georgia State		2	0	0	1	0
Furman	DNP					
vs. Winthrop		0	0	0	0	0
Arkansas	DNP					
at Ole Miss	DNP					
Georgia	DNP					
No. 24 Alabama	DNP					
at Florida	DNP					
Ole Miss	DNP					
at No. 12 Kentucky	DNP					
at No. 13 Texas Tech	DNP					
South Carolina	DNP					
at Arkansas	DNP					
No. 19 Tennessee	DNP					
at LSU	DNP					
at No. 25 Alabama	DNP					
Missouri	DNP					
at Missouri	DNP					
at South Carolina	DNP					
Vanderbilt	DNP					
No. 5 Auburn	DNP					
at Texas A&M	DNP					
vs. South Carolina		0	0	0	0	0
vs. No. 9 Tennessee	DNP					
at Virginia	DNP					
TOTALS	0	2	0	0	1	0

OPPONENT	GS	PTS	REB	ASST	BLK	STL
Texas A&M-Corpus Christi	DNP					
vs. Akron	DNP					
Arkansas-Pine Bluff	DNP					
South Dakota	DNP					
vs. Marquette	DNP					
vs. Utah	DNP					
Omaha	DNP					
Mississippi Valley State	DNP					
at Minnesota	DNP					
vs. Jackson State	DNP					
Nicholls	DNP					
vs. Drake	DNP					
No. 8 Alabama	DNP					
at No. 8 Tennessee	DNP					
Ole Miss	DNP					
at Georgia	DNP					
at No. 21 Auburn	DNP					
No. 9 Tennessee	DNP					
Florida	DNP					
at No. 2 Alabama	DNP					
No. 11 TCU • Texas Christian	DNP					
at South Carolina	DNP					
Missouri	DNP					
LSU	DNP					
at Arkansas	DNP					
Kentucky						
at Ole Miss						
at Missouri						
Texas A&M						
South Carolina						
at Vanderbilt						
TOTALS	0	0	0	0	0	0
NO. 25 ISAAC STANSBUI	RY • 20)20-21	• SOPH	OMORE		
וטטנוותול אתרכו לב יטוו						
OPPONENT	GS	PTS	REB	ASST	BLK	STL

OPPONENT	GS	PTS	REB	ASST	BLK	STL
vs. Clemson	DNP					
vs. Liberty	DNP					
Texas State	DNP					
North Texas	DNP					
Jackson State	DNP					
vs. Dayton	DNP					
Central Arkansas	DNP					
Mississippi Valley State		0	0	1	0	1
at Georgia	DNP					
Kentucky	DNP					
No. 13 Missouri	DNP					
at Vanderbilt	DNP					
Texas A&M	DNP					
Florida	DNP					
Ole Miss	DNP					
at No. 18 Alabama	DNP					
at No. 18 Tennessee	DNP					
Iowa State		0	0	0	0	1
at Arkansas	DNP					
at South Carolina	DNP					
LSU	DNP					
Vanderbilt	DNP					
at Ole Miss	DNP					
South Carolina	DNP					
No. 6 Alabama	DNP					
at Texas A&M	DNP					
at Auburn	DNP					
vs. Kentucky	DNP					
vs. No. 5 Alabama	DNP					
vs. Saint Louis	DNP					
vs. Richmond	DNP					
vs. Louisiana Tech	DNP					
vs. Memphis	DNP					
TOTALS	0	0	0	1	0	2

OPPONENT	GS	PTS	REB	ASST	BLK	STL
North Alabama		0	0	0	0	0
Montana		0	0	0	0	0
Detroit • Mercy	DNP					
Morehead State	DNP					
vs. Louisville	DNP					
vs. Richmond	DNP					
Lamar	DNP					
Minnesota	DNP					
vs. Colorado State	DNP					
Georgia State		2	0	0	0	0
Furman	DNP					
vs. Winthrop		3	1	0	0	0
Arkansas	DNP					
at Ole Miss	DNP					
Georgia		0	0	0	0	0
No. 24 Alabama	DNP					
at Florida	DNP					
Ole Miss	DNP					
at No. 12 Kentucky	DNP					
at No. 13 Texas Tech	DNP					
South Carolina	DNP					
at Arkansas	DNP					
No. 19 Tennessee	DNP					
at LSU	DNP					
at No. 25 Alabama	DNP					
Missouri	DNP					
at Missouri	DNP					
at South Carolina	DNP					
Vanderbilt	DNP					
No. 5 Auburn	DNP					
at Texas A&M	DNP					
vs. South Carolina	`	0	0	0	0	0
vs. No. 9 Tennessee	DNP					
at Virginia	DNP					
TOTALS	0	5	1	0	0	0

OPPONENT	GS	PTS	REB	ASST	BLK	STL
Texas A&M-Corpus Christi		0	0	0	0	0
vs. Akron	DNP					
Arkansas-Pine Bluff		0	0	0	0	0
South Dakota		0	0	0	0	0
vs. Marquette	DNP					
vs. Utah	DNP					
Omaha		0	0	0	0	0
Mississippi Valley State		0	0	1	0	0
at Minnesota	DNP					
vs. Jackson State	DNP					
Nicholls	DNP					
vs. Drake	DNP					
No. 8 Alabama	DNP					
at No. 8 Tennessee		0	0	0	0	0
Ole Miss	DNP					
at Georgia	DNP					
at No. 21 Auburn	DNP					
No. 9 Tennessee	DNP					
Florida	DNP					
at No. 2 Alabama	DNP					
No. 11 TCU • Texas Christian	DNP					
at South Carolina	DNP					
Missouri	DNP					
LSU		0	0	0	0	0
at Arkansas	DNP					
Kentucky						
at Ole Miss						
at Missouri						
Texas A&M						
South Carolina						
at Vanderbilt						
TOTALS	0	0	0	1	0	0

NO. 0 D.J. JEFFRIES • SEASO	ON HIGHS
CATEGORY	SEASON HIGH • OPPONENT • DATE
POINTS	18 • LSU • 02/08/2023
REBOUNDS	15 • No. 8 Alabama • 12/28/2022
FIELD GOALS MADE	6 • vs. Akron • 11/11/2022
3-POINT FIELD GOALS MADE	5 • LSU • 02/08/2023
FREE THROWS MADE	4 • 2x • Last: No. 21 Auburn • 01/14/2023
ASSISTS	7 • at Minnesota • 12/11/2022
BLOCKS	2 • 4x • Last: at No. 2 Alabama • 01/25/2023
STEALS	4 • Ole Miss • 01/07/2023
MINUTES	39 • at Minnesota • 12/11/2022

NO. 1 TOLU SMITH • SEASON HIG	iHS
CATEGORY	SEASON HIGH • OPPONENT • DATI
POINTS	27 • No. 11 TCU • 01/28/2023
REBOUNDS	16 • 2x • Last: vs. Utah • 11/23/2022
FIELD GOALS MADE	11 • 2x • Last: No. 11 TCU • 01/28/2023
3-POINT FIELD GOALS MADE	
FREE THROWS MADE	9 • Missouri • 02/04/2023
ASSISTS	6 • vs. Marquette • 11/21/2022
BLOCKS	4 • No. 11 TCU • 01/28/2023
STEALS	2 • 2x • Last: at South Carolina • 01/31/2023
MINUTES	36 • 2x • Last: No. 11 TCU • 01/28/2023

CATEGORY	SEASON HIGH • OPPONENT • DATE
POINTS	22 • at South Carolina • 01/31/2023
REBOUNDS	6 • vs. Akron • 11/11/2022
FIELD GOALS MADE	9 • at South Carolina • 01/31/2023
3-POINT FIELD GOALS MADE	3 • 3x • Last: No. 11 TCU • 01/28/2023
FREE THROWS MADE	8 • No. 9 Tennessee • 01/17/2023
ASSISTS	6 • Mississippi Valley State • 12/03/2022
BLOCKS	2 • vs Jackson State • 12/14/2022
STEALS	5 • South Dakota • 11/17/2022
MINUTES	36 • 3x • Last: at Arkansas • 02/11/2023

NO. 3 SHAKEEL MOORE • SEASON HIGHS

NO. 4 CAMERON MATTHEWS • SEASON HIGHS

NO. 10 DASHAWN DAVIS • SEASON HIGHS

CATEGORY	SEASON HIGH • OPPONENT • DATE
POINTS	14 • South Dakota • 11/17/2022
REBOUNDS	11 • Florida • 01/21/2023
FIELD GOALS MADE	6 • South Dakota • 11/17/2022
3-POINT FIELD GOALS MADE	1 • 4x • Last: at Minnesota • 12/11/2022
FREE THROWS MADE	6 • Missouri • 02/04/2023
ASSISTS	5 • 2x • Last: vs. Ole Miss • 01/07/2023
BLOCKS	5 • Texas A&M - Corpus Christi • 11/07/2022
STEALS	5 • 2x • Last: LSU • 02/08/2023
MINUTES	40 • No. 11 TCU • 01/28/2023

SEASON HIGH • OPPONENT • DATE
18 • vs. Utah • 11/23/2022
6 • at Minnesota • 12/11/2022
6 • 3x • Last: at Arkansas • 02/11/2023
6 • vs. Utah • 11/23/2022
11 • at No. 21 Auburn • 01/14/2023
6 • 4x • Last: LSU • 02/08/2023
1 • vs. Utah • 11/23/2022
4 • 2x • Last: at No. 2 Alabama • 01/25/2023
39 • No. 11 TCU • 01/28/2023

NO. 0 D.J. JEFFRIES • CAREER HIGHS	
CATEGORY	CAREER HIGH • OPPONENT • DATE • SCHOOL
POINTS	23 • Ole Miss • 11/23/2019 • Memphis
REBOUNDS	15 • No. 8 Alabama • 12/28/2022 • Mississippi State
FIELD GOALS MADE	10 • Ole Miss • 11/23/2019 • Memphis
3-POINT FIELD GOALS MADE	5 • LSU • 02/08/2023 • Mississippi State
FREE THROWS MADE	5 • 4x • Last: at Texas A&M • 03/05/2022 • Mississippi State
ASSISTS	8 • Tulane • 12/31/2019 • Memphis
BLOCKS	5 • vs. Mississippi State • 03/28/2021 • Memphis
STEALS	4 • Ole Miss • 01/07/2023 • Mississippi State
MINUTES	39 • at Minnesota • 12/11/2022 • Mississippi State

NO. 1 TOLU SMITH • CAREER HIGHS	
CATEGORY	CAREER HIGH • OPPONENT • DATE • SCHOOL
POINTS	27 • 2x • Last: No. 11 TCU • 01/28/2023 • Mississippi State
REBOUNDS	16 • 2x • Last: vs. Utah • 11/23/2022 • Mississippi State
FIELD GOALS MADE	11 • 3x • Last: No. 11 TCU • 01/28/2023 • Mississippi State
3-POINT FIELD GOALS MADE	
FREE THROWS MADE	9 • Missouri • 02/04/2023 • Mississippi State
ASSISTS	6 • vs. Marquette • 11/21/2022 • Mississippi State
BLOCKS	4 • No. 11 TCU • 01/28/2023 • Mississippi State
STEALS	5 • Arkansas • 12/29/2021 • Mississippi State
MINUTES	39 • No. 5 Auburn • 03/02/2022 • Mississippi State

NO. 3 SHAKEEL MOORE • CAREER HIGHS	
CATEGORY	CAREER HIGH • OPPONENT • DATE • SCHOOL
POINTS	22 • at South Carolina • 01/31/2023 • Mississippi State
REBOUNDS	10 • at No. 19 Clemson • 01/05/2021 • North Carolina State
FIELD GOALS MADE	9 • at South Carolina • 01/31/2023 • Mississippi State
3-POINT FIELD GOALS MADE	4 • Detroit • Mercy • 11/17/2021 • Mississippi State
FREE THROWS MADE	9 • No. 24 Alabama • 01/15/2021 • Mississippi State
ASSISTS	7 • Ole Miss • 01/22/2022 • Mississippi State
BLOCKS	3 • Lamar • 12/02/2021 • Mississippi State
STEALS	5 • 2x • Last: South Dakota • 11/17/2022 • Mississippi State
MINUTES	38 • at No. 12 Kentucky • 01/25/2022 • Mississippi State

NO. 4 CAMERON MATTHEWS • CAREER HIGHS	
CATEGORY	CAREER HIGH • OPPONENT • DATE • SCHOOL
POINTS	19 • vs. Memphis • 03/28/2021 • Mississippi State
REBOUNDS	14 • North Alabama • 11/10/2021 • Mississippi State
FIELD GOALS MADE	6 • 2x • Last: South Dakota • 11/17/2022 • Mississippi State
3-POINT FIELD GOALS MADE	3 • 2x • Last: Montana • 11/13/2021 • Mississippi State
FREE THROWS MADE	6 • Missouri • 02/04/2023 • Mississippi State
ASSISTS	5 • 3x • Last: vs. Ole Miss • 01/07/2023 • Mississippi State
BLOCKS	5 • Texas A&M - Corpus Christi • 11/07/2022 • Mississippi State
STEALS	5 • 2x • Last: LSU • 02/08/2023 • Mississippi State
MINUTES	40 • No. 11 TCU • 01/28/2023 • Mississippi State

CATEGORY	CAREER HIGH • OPPONENT • DATE • SCHOOL
POINTS	31 • No. 16 Southern Cal • USC • 02/24/2022 • Oregon State
REBOUNDS	7 • UC Davis • 12/14/2021 • Oregon State
FIELD GOALS MADE	14 • No. 16 Southern Cal • USC • 02/24/2022 • Oregon State
3-POINT FIELD GOALS MADE	6 • vs. Utah • 11/23/2022 • Mississippi State
FREE THROWS MADE	11 • at No. 21 Auburn • 01/14/2023 • Mississippi State
ASSISTS	11 • Washington State • 02/28/2022 • Oregon State
BLOCKS	1 • 3x • Last: vs. Utah • 11/23/2022 • Mississippi State
STEALS	4 • 3x • Last: at No. 2 Alabama • 01/25/2023 • Mississippi State
MINUTES	45 • No. 16 Southern Cal • USC • 02/24/2022 • Oregon State

NO. 10 DASHAWN DAVIS • CAREER HIGHS

NO. 11 ERIC REED JR. • SEASON HIGHS	
CATEGORY	SEASON HIGH • OPPONENT • DATE
POINTS	15 • vs. Marquette • 11/21/2022
REBOUNDS	8 • Ole Miss • 01/07/2023
FIELD GOALS MADE	5 • vs. Jackson State • 12/14/2022
3-POINT FIELD GOALS MADE	3 • 3x • Last: vs. Drake • 12/20/2022
FREE THROWS MADE	6 • vs. Marquette • 11/21/2022
ASSISTS	4 • 2x • Last: vs. Akron • 11/11/2022
BLOCKS	1 • 2x • Last: Missouri • 02/04/2023
STEALS	3 • Mississippi Valley State • 12/03/2022
MINUTES	35 • vs. Drake • 12/20/2022

CATEGORY	SEASON HIGH • OPPONENT • DATE
POINTS	15 • vs. Marquette • 11/21/2022
REBOUNDS	8 • Ole Miss • 01/07/2023
FIELD GOALS MADE	5 • vs. Jackson State • 12/14/2022
3-POINT FIELD GOALS MADE	3 • 3x • Last: vs. Drake • 12/20/2022
FREE THROWS MADE	6 • vs. Marquette • 11/21/2022
ASSISTS	4 • 2x • Last: vs. Akron • 11/11/2022
BLOCKS	1 • 2x • Last: Missouri • 02/04/2023
STEALS	3 • Mississippi Valley State • 12/03/2022
MINUTES	35 • vs. Drake • 12/20/2022

NO. 13 WILL MCNAIR JR. • SEASON HIGHS

CATEGORY	SEASON HIGH • OPPONENT • DATE
POINTS	13 • Ole Miss • 01/07/2023
REBOUNDS	7 • 3x • Last: Ole Miss • 01/07/2023
FIELD GOALS MADE	5 • 2x • Last: Florida • 01/21/2023
3-POINT FIELD GOALS MADE	1 • 3x • Last: No. 8 Alabama • 12/28/2022
FREE THROWS MADE	3 • 3x • Last: Ole Miss • 01/07/2023
ASSISTS	2 • Florida • 01/21/2023
BLOCKS	2 • at South Carolina • 01/31/2023
STEALS	2 • 2x • Last: vs. Marquette • 11/21/2022
MINUTES	25 • Ole Miss • 01/07/2023

NO. 14 TYLER STEVENSON • SEASON HIGHS

CATEGORY	SEASON HIGH • OPPONENT • DATE
POINTS	15 • at No. 8 Tennessee • 01/03/2023
REBOUNDS	7 • Omaha • 11/28/2022
FIELD GOALS MADE	7 • at No. 8 Tennessee • 01/03/2023
3-POINT FIELD GOALS MADE	
FREE THROWS MADE	4 • 2x • Last: No. 11 TCU • 01/28/2023
ASSISTS	3 • vs. Akron • 11/11/2022
BLOCKS	1 • 6x • Last: Nicholls • 12/17/2022
STEALS	1 • 10x • Last: at Arkansas • 02/11/2023
MINUTES	22 • 2x • Last: Missouri • 02/04/2023

NO. 5 KIMANI HAMILTON • SEASON & CAREER HIGHS

CATEGORY	SEASON/CAREER HIGH • OPPONENT • DATE
POINTS	9 • at No. 8 Tennessee • 01/03/2023
REBOUNDS	5 • South Dakota • 11/17/2022
FIELD GOALS MADE	3 • at No. 8 Tennessee • 01/03/2023
3-POINT FIELD GOALS MADE	2 • at No. 8 Tennessee • 01/03/2023
FREE THROWS MADE	4 • Arkansas - Pine Bluff • 11/13/2022
ASSISTS	4 • South Dakota • 11/17/2022
BLOCKS	1 • South Dakota • 11/17/2022
STEALS	2 • Arkansas - Pine Bluff • 11/13/2022
MINUTES	20 • Omaha • 11/28/2022

NO. 12 KESHAWN MURPHY • SEASON & CAREER HIGHS

CATEGORY	SEASON/CAREER HIGH • OPPONENT • DATE
POINTS	11 • No. 8 Alabama • 12/28/2022
REBOUNDS	5 • Mississippi Valley State • 12/03/2022
FIELD GOALS MADE	4 • Omaha • 11/28/2022
3-POINT FIELD GOALS MADE	3 • No. 8 Alabama • 12/28/2022
FREE THROWS MADE	2 • 2x • Last: No. 8 Alabama • 12/28/2022
ASSISTS	2 • 4x • Last: at No. 8 Tennessee • 01/03/2023
BLOCKS	3 • Omaha • 11/28/2022
STEALS	3 • Mississippi Valley State • 12/03/2022
MINUTES	19 • No. 8 Alabama • 12/28/2022

NO. 11 ERIC REED JR. • CAREER HIGHS

CATEGORY	CAREER HIGH • OPPONENT • DATE • SCHOOL
POINTS	35 • at Tennessee Tech • 02/17/22 • Southeast Missouri
REBOUNDS	8 • 2x • Last: Ole Miss • 01/07/2023 • Mississippi State
FIELD GOALS MADE	11 • at Tennessee Tech • 02/17/22 • Southeast Missouri
3-POINT FIELD GOALS MADE	7 • 2x • Last: Austin Peay • 01/01/22 • Southeast Missouri
FREE THROWS MADE	10 • 3x • Last: at Morehead State • 02/19/22 • Southeast Missouri
ASSISTS	6 • Eastern Kentucky • 02/20/21 • Southeast Missouri
BLOCKS	1 • 8x • Last: Missouri • 02/04/23 • Mississippi State
STEALS	4 • Morehead State • 01/27/22 • Southeast Missouri
MINUTES	42 • Tennessee State • 01/02/21 • Southeast Missouri

NO. 13 WILL MCNAIR JR. • CAREER HIGHS

CATEGORY	CAREER HIGH • OPPONENT • DATE • SCHOOL
POINTS	18 • Texas-El Paso • UTEP • 12/03/2021 • New Mexico State
REBOUNDS	15 • vs. Indiana State • 11/21/2021 • New Mexico State
FIELD GOALS MADE	9 • Texas-El Paso • UTEP • 12/03/2021 • New Mexico State
3-POINT FIELD GOALS MADE	1 • 8x • Last: No. 8 Alabama • 12/28/2022 • Mississippi State
FREE THROWS MADE	3 • 4x • Last: Ole Miss • 01/07/2023 • Mississippi State
ASSISTS	5 • vs. Indiana State • 11/21/2021 • New Mexico State
BLOCKS	3 • 3x • Last: at Seattle U • 02/21/2022 • New Mexico State
STEALS	2 • 3x • Last: vs. Marquette • 11/21/2022 • Mississippi State
MINUTES	35 • New Mexico • 11/30/2021 • New Mexico State

NO. 14 TYLER STEVENSON • CAREER HIGHS

CATEGORY	CAREER HIGH • OPPONENT • DATE • SCHOOL
POINTS	29 • 2x • Last: Southeastern Baptist • 01/19/2022 • Southern Miss
REBOUNDS	14 • at Southern Illinois • Carbondale • 12/04/2021 • Southern Miss
FIELD GOALS MADE	13 • Southeastern Baptist • 01/19/2022 • Southern Miss
3-POINT FIELD GOALS MADE	1 • at Alabama-Birmingham • UAB • 02/10/2022 • Southern Miss
FREE THROWS MADE	10 • Texas-El Paso • UTEP • 01/01/2021 • Southern Miss
ASSISTS	4 • 2x • Last: at Louisiana Tech • 01/30/2021 • Southern Miss
BLOCKS	3 • 4x • Last: North Texas • 01/27/2022 • Southern Miss
STEALS	3 • 3x • Last: Western Kentucky • 02/14/2022 • Southern Miss
MINUTES	42 • 2x • Last:Texas-San Antonio • UTSA • 02/17/2022 • Southern Miss

NO. 21 MARTAVIOIUS RUSSELL • SEASON & CAREER HIGHS

CATEGORY	SEASON/CAREER HIGH • OPPONENT • DATE
POINTS	7 • Arkansas - Pine Bluff • 11/13/2022
REBOUNDS	2 • 0maha • 11/28/2022
FIELD GOALS MADE	3 • Arkansas - Pine Bluff • 11/13/2022
3-POINT FIELD GOALS MADE	1 • 2x • Last: Mississippi Valley State • 12/03/2022
FREE THROWS MADE	1 • Arkansas - Pine Bluff • 11/13/2022
ASSISTS	1 • Arkansas - Pine Bluff • 11/13/2022
BLOCKS	1 • Arkansas - Pine Bluff • 11/13/2022
STEALS	2 • Arkansas - Pine Bluff • 11/13/2022
MINUTES	12 • South Dakota • 11/17/2022

NO. 30 SHAWN JONES JR. • SEASON & CAREER HIGHS

CATEGORY	SEASON/CAREER HIGH • OPPONENT • DATE
POINTS	6 • 3x • Last: LSU • 02/08/2023
REBOUNDS	5 • vs. Akron • 11/11/2022
FIELD GOALS MADE	3 • LSU • 02/08/2023
3-POINT FIELD GOALS MADE	2 • 2x • Last: Mississippi Valley State • 12/03/2022
FREE THROWS MADE	1 • 2x • Last: Omaha • 11/28/2022
ASSISTS	2 • No. 11 TCU • 01/28/2023
BLOCKS	2 • South Dakota • 11/17/2022
STEALS	2 • 3x • Last: at No. 21 Auburn • 01/14/2023
MINUTES	16 • at Arkansas • 02/11/2023



#0 D.J. Jeffries



Forward • 6-7 • 225 • SR • 1L • Olive Branch, Mississippi • Olive Branch HS • Memphis

SPG

1.2

2022-23 OVERALL

2021-22 OVERALL

PPG 9.0 RPG APG 6.0 1.8

BPG 0.4 PPG RPG 8.9 4.2 APG SPG 1.9 0.7 BPG 0.5

D.J. JEFFRIES'	SEASON	 CAREER 	HIGHS
POINTS			

 Season
 18 • LSU • 02/08/2023

 Career
 23 • Ole Miss • 11/23/2019
 MEM

REBOUNDS

Season 15 • No. 8 Alabama • 12/28/2022 Career 15 • No. 8 Alabama • 12/28/2022 MSU

FIELD GOALS MADE

 Season
 6 • vs. Akron • 11/11/2022

 Career
 10 • Ole Miss • 11/23/2019
 MEM

3-POINT FIELD GOALS MADE

 Season
 5 • LSU • 02/08/2023

 Career
 5 • LSU • 02/08/2023
 MSU

FREE THROWS MADE

 Season
 4 • at No. 21 Auburn • 01/14/2023

 4 • vs. Jackson State • 12/14/2022

 Career
 5 • Texas A&M • 03/05/2022
 MSU

 5 • South Carolina • 02/02/2022
 MSU

 5 • Furman • 12/17/2021
 MSU

5 • Furman • 12/17/2021 5 • East Carolina • 02/06/2021

MEM

ASSISTS

 Season
 7 • at Minnesota • 12/11/2022

 Career
 8 • Tulane • 12/31/2019
 MEM

RLOCKS

 Season
 2 • 4x • Last: at No. 2 Alabama • 01/25/2023

 Career
 5 • vs. Mississippi State • NIT • 03/28/2021
 MEM

STEALS

 Season
 4 • Ole Miss • 01/07/2023

 Career
 4 • Ole Miss • 01/07/2023
 MSU

MINUTES

 Season
 39 • at Minnesota • 12/11/2022

 Career
 39 • at Minnesota • 12/11/2022
 MSU

D.J. JEFFRIES' TOP SCORING PERFORMANCES

RK	PTS	OPPONENT	DATE • SCHOOL
1	23	Ole Miss	11/23/2019 • MEM
2	21	Mississippi Valley State	12/08/2020 • MEM
3	19	vs. Winthrop	12/21/2021 • MSU
4	18	LSU	02/08/2023 • MSU
	18	Southern Methodist • SMU	01/25/2020 • MEM
	18	Cincinatti	01/16/2020 • MEM
	18	at Tulane	12/16/2020 • MEM
8	17	vs. Central Florida • UCF	03/12/2021 • MEM
	17	vs. Virginia Commonwealth • VCL	I 11/27/2020 • MEM
10	16	vs. Auburn	12/12/2020 • MEM

D.J. JEFFRIES' GAME-BY-GAME STATIST	ICS • 202	2-23
DATE • OPPONENT	GS	MI

DATE - OPPONENT	GS	MIN	FG	3FG	FT	REB • O-D-T	PF/D	AST	TO	BLK	STL	PTS
11/07 • Texas A&M-Corpus Christi	•	26	3-10	1-5	0-0	1 • 4 • 5	0	2	0	0	1	7
11/11 • vs. Akron	•	26	6 -11	2-3	1-2	0 • 2 • 2	2	1	0	0	0	15
11/13 • Arkansas - Pine Bluff	•	24	3-9	1-6	3-3	1 • 5 • 6	2	2	1	0	2	10
11/17 • South Dakota	•	26	4-11	4-7	0-0	3 • 6 • 9	1	2	0	0	1	12
11/21 • vs. Marquette	•	28	1-5	0-2	0-2	0 • 4 • 4	0	0	2	0	0	2
11/23 • vs. Utah	•	32	4-12	2-5	0-2	3 • 4 • 7	0	2	1	2	1	10
11/28 • Omaha	•	31	4-10	2-6	0-0	0 • 3 • 3	1	2	2	1	1	10
12/03 • Mississippi Valley State	•	27	4-9	1-3	3-4	0 • 4 • 4	1	2	0	0	0	12
12/11 • at Minnesota	•	39	4-10	0-2	2-4	0 • 8 • 8	1	7	1	0	1	10
12/14 • vs. Jackson State	•	35	5-13	1-7	4 -5	2 • 3 • 5	1	3	2	0	2	15
12/17 • Nicholls	•	33	3-10	0-2	3-4	2 • 4 • 6	1	3	2	1	1	9
12/20 • vs. Drake	•	35	1-7	1-2	0-0	0 • 8 • 8	3	2	6	0	1	3
12/28 • No. 8 Alabama [SEC]	•	30	3-9	2-4	3-5	3 • 12 • 15	3	1	1	0	2	11
01/03 • at No. 8 Tennessee [SEC]	•	23	2-8	0-5	1-3	0 • 2 • 2	0	0	0	0	2	5
01/07 • Ole Miss [SEC]	•	28	2-8	1-5	1-6	0 • 8 • 8	1	1	0	0	4	6
01/11 • at Georgia [SEC]	•	27	3-14	2-6	2-4	1 • 6 • 7	2	2	2	2	1	10
01/14 • at No. 21 Auburn [SEC]	•	36	4-13	0-4	4 -5	5 • 3 • 8	5/D	0	1	2	3	12
01/17 • No. 9 Tennessee [SEC]	•	30	3-6	2-2	1-2	1 • 3 • 4	3	0	2	0	3	9
01/21 • Florida [SEC]	•	28	1-7	0-3	1-1	0 • 2 • 2	0	2	0	1	1	3
01/25 • at No. 2 Alabama [SEC]	•	34	4-11	1-6	0-0	1 • 6 • 7	3	1	4	2	1	9
01/28 • No. 11 TCU • Texas Christian	•	38	2-12	0-7	2-4	1 • 5 • 6	2	2	2	0	0	6
01/31 • at South Carolina [SEC]	•	32	2-6	1-3	2-2	0 • 4 • 4	2	1	2	0	1	7
02/04 • Missouri [SEC]	•	33	4-9	1-6	1-2	0.9.9	0	1	2	0	0	10
02/08 • LSU [SEC]	•	34	5-9	5 -6	3-4	0 • 7 • 7	0	4	0	0	1	18
02/11 • at Arkansas [SEC]	•	35	2-6	0-1	0-0	0 • 4 • 4	0	2	1	0	0	4
02/15 • Kentucky [SEC]												
02/18 • at Ole Miss [SEC]												
02/21 • at Missouri [SEC]												
02/25 • Texas A&M [SEC]												
02/28 • South Carolina [SEC]												
03/04 • at Vanderbilt [SEC]												

D.J. JEFFRIES' STANDOUT PERFORMANCES	19-20 • FR • MEM	20-21 • SO • MEM	21-22 • JR • MISS ST	22-23 • SR • MISS ST	CAREER
10+ Points	13	13	16	13	55
20+ Points	1	1	-	-	2
Led MSU in Scoring	-	-	-	4	4
5+ Rebounds	3	13	12	16	44
10+ Rebounds	-	3	1	1	5
Double-Doubles	-	1	1	1	3
20+PTS • 10+ REB	-	-	-	-	-
Led MSU in Rebounding	-	-	4	8	13
5+ Field Goals Made	10	9	7	3	29
10+ Field Goals Made	1	-	-	-	1
2+ 3-Point Field Goals Made	4	7	6	8	25
5+ 3-Point Field Goals Made	-	-	-	1	1
5+ Free Throws Made	-	1	3	-	4
10+ Free Throws Made	-	-	-	-	-
2+ Assists	6	16	17	14	53
5+ Assists	1	2	4	1	8
2+ Blocks	5	5	5	4	19
5+ Blocks	-	1	-	-	1
2+ Steals	5	5	6	7	23
5+ Steals	-	-	-	-	0

D.J. JEFFRIES' CAREER STATISTICS

					IUVEE-LO	JINI			KEDUUND								
YEAR	GP-GS	MIN - AVG	FG-FGA	PCT	FG-FGA	PCT	FT-FTA	PCT	OFF • DEF • TOT	AVG	PF-FO	AST	TO	BLK	STL	PTS • AVG	SCH00L
2019-20	19-13	512 • 27.0	82-160	51.3	16-41	39.0	26-35	74.3	19 • 63 • 82	4.3	50-1	28	33	21	14	206 • 10.8	MEMPHIS
2020-21	28-11	718 • 25.6	105-237	44.3	25-71	35.2	41-73	56.2	37 • 105 • 142	5.1	73-3	54	60	24	26	276 • 9.9	MEMPHIS
2021-22	34-31	954 • 28.0	110-260	42.3	29-99	29.3	53-73	72.6	27 • 117 • 144	4.2	52-1	63	59	18	24	302 • 8.9	MSU
2022-23	25-25	770 • 30.8	79-235	33.6	30-108	27.8	37-64	57.8	24 • 126 • 150	6.0	34-1	45	34	11	30	225 • 9.0	MSU
TOTALS	106-80	2954 • 27.9	376-892	42.2	100-319	31.3	157-245	64.1	107 • 411 • 518	4.9	209-6	190	186	74	94	1009 • 9.5	



#1 Tolu Smith

1.8



BPG

0.4

Forward • 6-11 • 245 • R SR • 2L • Bay St. Louis, Mississippi • Kahuku HS - Hawaii • Western Kentucky

2022-23 OVERALL

2021-22 OVERALL

PPG RPG 14.6 8.3

SPG **APG BPG** 0.6 8.0

PPG RPG 14.2 6.5

APG 1.0

SPG 1.0

T. SMITH'S SEASON • CAREER HIGHS

POINTS

Season 27 • No. 11 TCU • 01/28/2023 27 • No. 11 TCU • 01/28/2023 Career 27 • Florida • 01/16/2021

REBOUNDS

16 • vs. Utah • 11/23/2022 16 • vs. Marquette • 11/21/2022 16 • 2x • Last: vs. Utah • 11/23/2022

FIELD GOALS MADE

Season 11 • 2x • Last: No. 11 TCU • 01/28/2023 11 • No. 11 TCU • 01/28/2023 11 • vs. Akron • 11/11/2022

11 • Florida • 01/16/2021

3-POINT FIELD GOALS MADE

Season Career

FREE THROWS MADE

9 • Missouri • 02/04/2023 9 • Missouri • 02/04/2023

ASSISTS

6 • vs. Marquette • 11/21/2022 Season 6 • vs. Marquette • 11/21/2022 Career

Season 4 • No. 11 TCU • 01/28/2023 Career 4 • No. 11 TCU • 01/28/2023

STEALS

2 • 2x • Last: at South Carolina • 01/31/2023 Season

5 • Arkansas • 12/29/2021

Season 36 • 2x • Last: No. 11 TCU • 01/28/2023 39 • No. 5 Auburn • 03/02/2022

T. SMITH'S TOP SCORING PERFORMANCES

01/28/2023
01/1//2021
01/16/2021
11/11/2022
02/04/2023
12/03/2022
02/10/2021
03/02/2022
02/26/2022
11/27/2021
02/23/2022

T. SMITH'S GAME-BY-GAME STATISTIC	MITH'S GAME-BY-GAME STATISTICS • 2022-23											
DATE • OPPONENT	GS	MIN	FG	3FG	FT	REB • O-D-T	PF/D	AST	TO	BLK	STL	PTS
11/07 • Texas A&M-Corpus Christi	•	27	8-10	0-0	3-7	3 • 8 • 11	1	3	3	1	0	19
11/11 • vs. Akron	•	26	11 -13	0-0	4-6	4 • 4 • 8	1	1	3	0	0	26
11/13 • Arkansas - Pine Bluff	•	20	4-7	0-0	2-4	3 • 6 • 9	0	3	2	1	1	10
11/17 • South Dakota	•	22	7-12	0-0	2-4	5 • 1 • 6	2	1	1	1	1	16
11/21 • vs. Marquette	•	29	3-8	0-0	1-6	4 • 12 • 16	1	6	4	0	1	7
11/23 • vs. Utah	•	36	5-10	0-0	6-10	7 • 9 • 16	3	0	3	2	1	16
11/28 • Omaha	•	26	5-11	0-0	2-3	2 • 6 • 8	0	2	2	1	1	12
12/03 • Mississippi Valley State	•	22	8-12	0-0	8-14	3 • 3 • 6	0	1	1	0	1	24
12/11 • at Minnesota	•	27	6-9	0-0	8-9	1 • 4 • 5	2	1	4	2	0	20
12/14 • vs. Jackson State	•	31	4-5	0-0	5-7	2 • 3 • 5	0	3	2	1	0	13
12/17 • Nicholls	•	20	4-8	0-0	7-8	4 • 4 • 8	4	0	4	0	2	15
12/20 • vs. Drake	•	31	4-6	0-0	1-3	1 • 5 • 6	4	1	1	0	0	9
12/28 • No. 8 Alabama [SEC]	•	23	1-7	0-0	3-15	2 • 4 • 6	1	1	3	1	0	5
01/03 • at No. 8 Tennessee [SEC]	•	22	3-6	0-0	3-4	1 • 1 • 2	1	1	3	0	0	9
01/07 • Ole Miss [SEC]	•	15	5-7	0-0	2-3	4 • 1 • 5	4	1	3	0	1	12
01/11 • at Georgia [SEC]	•	28	1-4	0-0	3-11	2 • 3 • 5	4	2	0	0	1	5
01/14 • at No. 21 Auburn [SEC]	•	32	8-13	0-0	4-6	5 • 5 • 10	2	1	5	0	0	20
01/17 • No. 9 Tennessee [SEC]	•	29	4-11	0-0	3-6	8 • 2 • 10	1	0	3	2	0	11
01/21 • Florida [SEC]	•	21	5-15	0-0	2-5	7 • 4 • 11	1	1	1	0	0	12
01/25 • at No. 2 Alabama [SEC]	•	21	6-9	0-0	3-5	2 • 5 • 7	3	3	3	1	0	15
01/28 • No. 11 TCU • Texas Christian	•	36	11 -13	0-0	5-6	4 • 9 • 13	3	5	2	4	1	27
01/31 • at South Carolina [SEC]	•	23	6-10	0-0	3-4	2 • 6 • 8	1	2	2	1	2	15
02/04 • Missouri [SEC]	•	35	8-12	0-0	9 -12	5 • 7 • 12	2	2	2	1	0	25
02/08 • LSU [SEC]	•	25	5-8	0-0	0-5	4 • 3 • 7	1	1	1	0	0	10
02/11 • at Arkansas [SEC]	•	28	4-11	0-0	3-8	4 • 4 • 8	3	3	2	0	1	11
02/15 • Kentucky [SEC]												
02/18 • at Ole Miss [SEC]												
02/21 • at Missouri [SEC]												
02/25 • Texas A&M [SEC]												
02/28 • South Carolina [SEC]												
03/04 • at Vanderbilt [SEC]												

T. SMITH'S STANDOUT PERFORMANCES	18-19 • FR • WKU	20-21 • SO • MISS ST	21-22 • MISS ST	22-23 • MISS ST	CAREER
10+ Points	-	20	16	20	56
20+ Points	-	4	5	6	15
Led MSU in Scoring	-	6	8	13	27
5+ Rebounds	6	31	13	24	74
10+ Rebounds	-	10	5	8	23
Double-Doubles	-	8	5	7	20
20+PTS • 10+ REB	-	2	3	3	8
Led MSU in Rebounding	-	21	8	19	48
5+ Field Goals Made	-	13	10	15	38
10+ Field Goals Made	-	2	1	2	5
2+ 3-Point Field Goals Made	-	-	-	-	0
5+ 3-Point Field Goals Made	-	-	-	-	0
5+ Free Throws Made	-	8	7	7	22
10+ Free Throws Made	-	-	-	-	0
2+ Assists	-	10	7	11	28
5+ Assists	-	1	-	2	3
2+ Blocks	3	4	1	4	12
5+ Blocks	-	-	-	-	0
2+ Steals	-	5	6	2	13
5+ Steals	-	-	1	-	1

T. SMITH'S CAREER STATISTICS

					THREE-P	OINT			REBOUND								
YEAR	GP-GS	MIN - AVG	FG-FGA	PCT	FG-FGA	PCT	FT-FTA	PCT	OFF • DEF • TOT	AVG	PF-FO	AST	TO	BLK	STL	PTS • AVG	SCH00L
2018-19	34-0	343 • 10.1	42-72	58.3	0-0	0.0	28-49	57.1	30 • 59 • 89	2.6	52-0	8	35	10	3	112 • 3.3	WESTERN KENTUCKY
2020-21	30-30	924 • 30.8	144-253	56.9	0-0	0.0	89-151	58.9	100 • 154 • 254	8.5	78-2	35	68	20	17	377 • 12.6	MSU
2021-22	21-20	595 • 28.3	110-191	57.6	0-0	0.0	78-120	65.0	51 • 85 • 136	6.5	56-2	22	40	8	20	298 • 14.2	MSU
2022-23	25-25	657 • 26.3	136-237	57.4	0-0	0.0	92-171	53.8	89 • 119 • 208	8.3	45-0	45	60	19	14	364 • 14.6	MSU
TOTALS	110-75	2519 • 22.9	432-753	57.4	0-0	0.0	287-491	58.5	270 • 417 • 687	6.2	231-4	110	203	57	54	1151 • 10.5	



#3 Shakeel Moore

#3

Guard • 6-1 • 190 • JR • 1L • Greensboro, North Carolina • Moravian Prep • North Carolina State

2022-23 OVERALL 2021-22 OVERALL

PPG RPG APG SPG **BPG** PPG **RPG APG SPG BPG** 9.2 3.1 2.3 2.0 0.3 8.8 3.0 2.2 1.6 0.3

	NTS		
Seas		22 • at South Carolina • 01/31/2	
Care	er	22 • at South Carolina • 01/31/2	023 MSU
REB	OUN		
Seas		6 • vs. Akron • 11/11/2022	
Care	er	10 • at No. 19 Clemson • 01/05/	2021 NC ST
FIEL	D GO	ALS MADE	
Seas	on	9 • at South Carolina • 01/31/20	23
Care	er	9 • at South Carolina • 01/31/20	23 MSU
3-P(DINT	FIELD GOALS MADE	
Seas	on	3 • No. 11 TCU • 01/28/2023	
		3 • at Georgia • 01/11/2023	
		3 • at Minnesota • 12/11/2022	
Care	er	4 • Detroit Mercy • 11/17/2021	MSU
FRE	E THI	ROWS MADE	
Seas	on	8 • No. 9 Tennessee • 01/17/202	3
Care	er	9 • No. 24 Alabama • 01/15/202	2 MSU
ASS	ISTS		
Seas	on	6 • Mississippi Valley State • 12/	03/2022
Care	er	7 • Ole Miss • 01/22/2022	MSL
BLO	CKS		
Seas		2 • vs. Jackson State • 12/14/202	
Care	er	3 • Lamar • 12/02/2021	MSL
STE			
Seas		5 • South Dakota • 11/17/2022	
Care	er	5 • South Dakota • 11/17/2022	MSL
		5 • Morehead State • 11/21/202	1 MSL
MIN	UTES	;	
Seas	on	36 • at Arkansas • 02/11/2023	
		36 • LSU • 02/08/2023	
		36 • at No. 2 Alabama • 01/25/2	
Care	er	38 • at No. 12 Kentucky • 01/25/	/2022 MSU
		E'S TOP SCORING PERFORMAN	
RK	PTS	****	DATE • SCHOOL
1	22	at South Carolina	01/31/2023 • MSU
2	20	No. 9 Tennessee	01/17/2023 • MSU
3	19	Detroit Mercy	11/17/2021 • MSL
	19	at Boston College	02/06/2021 • NC ST
5	18	at Florida	01/19/2021 • MSL
6	17	at Minnesota	12/11/2022 • MSU
	17	No. 17 North Carolina	12/22/2020 • NC ST
8	15	at Georgia	01/11/2023 • MSU
		vs. No. 9 Tennessee • SEC-T	03/11/2022 • MSU
	15		
	15	No. 24 Alabama	01/15/2022 • MSU

DATE • OPPONENT	GS	MIN	FG	3FG	FT	REB • O • D • T	PF/D	AST	TO	BLK	STL	PTS
11/07 • Texas A&M-Corpus Christi		18	5-12	0-6	1-2	1 • 3 • 4	1	0	1	0	3	11
11/11 • vs. Akron		24	3-7	0-2	0-1	0 • 6 • 6	3	2	3	0	4	6
11/13 • Arkansas - Pine Bluff		20	2-4	2-4	2 -2	0 • 4 • 4	0	1	3	0	1	8
11/17 • South Dakota		20	3-5	0-2	0-0	0 • 1 • 1	1	3	1	0	5	6
11/21 • vs. Marquette		22	3-12	2-3	0-1	0 • 2 • 2	2	0	2	0	3	8
11/23 • vs. Utah		23	0-10	0-7	0-0	2 • 2 • 4	2	3	0	0	1	0
11/28 • Omaha		16	3-8	0-3	0-1	1 • 0 • 1	1	4	1	1	4	6
12/03 • Mississippi Valley State		16	2-4	0-1	0-0	0 • 5 • 5	0	6	1	0	2	4
12/11 • at Minnesota		27	7-9	3-4	0-0	0 • 3 • 3	3	1	2	0	4	17
12/14 • vs. Jackson State		15	1-4	1-2	2-2	1 • 1 • 2	2	1	0	2	0	5
12/17 • Nicholls	DNP											
12/20 • vs. Drake	DNP											
12/28 • No. 8 Alabama [SEC]		24	2-4	0-1	2-2	1 • 1 • 2	2	4	2	0	1	6
01/03 • at No. 8 Tennessee [SEC]		17	1-4	0-2	0-0	0 • 1 • 1	0	0	1	0	1	2
01/07 • Ole Miss [SEC]		22	2-6	1-3	2-2	1 • 1 • 2	0	3	3	0	2	7
01/11 • at Georgia [SEC]		30	5-14	3 -8	2-2	1 • 2 • 3	2	2	1	0	4	15
01/14 • at No. 21 Auburn [SEC]		25	3-10	0-5	1-2	1 • 3 • 4	1	1	1	1	2	7
01/17 • No. 9 Tennessee [SEC]		29	5-13	2-7	8 -8	1 • 1 • 2	1	2	1	0	3	20
01/21 • Florida [SEC]		26	4-10	0-3	4-5	0 • 5 • 5	0	0	3	0	0	12
01/25 • at No. 2 Alabama [SEC]	•	36	2-10	1-5	0-0	1 • 4 • 5	2	4	2	1	0	5
01/28 • No. 11 TCU • Texas Christian	•	28	4-9	3 -6	0-0	1 • 1 • 2	3	5	1	0	0	11
01/31 • at South Carolina [SEC]	•	30	9 -11	2-4	2-3	0 • 4 • 4	3	3	4	0	3	22
02/04 • Missouri [SEC]	•	18	3-4	2-2	0-0	0 • 1 • 1	4	1	2	0	3	8
02/08 • LSU [SEC]	•	36	6-13	1-5	0-0	0 • 4 • 4	1	1	2	0	0	13
02/11 • at Arkansas [SEC]	•	36	5-11	2-2	0-0	0 • 5 • 5	1	5	5	1	0	12
02/15 • Kentucky [SEC]												
02/18 • at Ole Miss [SEC]												
02/21 • at Missouri [SEC]												
02/25 • Texas A&M [SEC]												
02/28 • South Carolina [SEC]												
03/04 • at Vanderbilt [SEC]												

S. MOORE'S STANDOUT PERFORMANCES	20-21 • FR • NC ST	21-22 • SO • MISS ST	22-23 • JR • MISS ST	CAREER
10+ Points	5	12	9	25
20+ Points	-	-	2	2
15+PTS • 5+ ASST	0	1	-	0
Led MSU in Scoring	-	3	4	7
5+ Rebounds	5	9	5	19
10+ Rebounds	1	-	-	1
Double-Doubles	-	-	-	0
Led MSU in Rebounding	-	3	-	3
5+ Field Goals Made	4	7	8	19
10+ Field Goals Made	-	-	-	0
2+ 3-Point Field Goals Made	7	13	9	29
5+ 3-Point Field Goals Made	-	-	-	0
5+ Free Throws Made	-	3	1	4
10+ Free Throws Made	-	-	-	0
2+ Assists	14	20	13	47
5+ Assists	1	3	3	7
2+ Blocks	2	1	1	4
5+ Blocks	-	-	-	0
2+ Steals	11	18	13	42
5+ Steals	-	1	1	2

S. MOORE'S	CARFFR	STATISTICS
J. MOUNT J	CULTER	JIMIIJIICJ

11/13/2021 • MSU

15 Montana

					THREE-PO	OINT			REBOUND								
YEAR	GP-GS	MIN - AVG	FG-FGA	PCT	FG-FGA	PCT	FT-FTA	PCT	OFF • DEF • TOT	AVG	PF-FO	AST	TO	BLK	STL	PTS • AVG	SCH00L
2020-21	25-2	466 • 18.6	67-153	43.8	21-61	34.4	15-29	51.7	9 • 54 • 63	2.5	48-0	43	43	8	35	170 • 6.8	NC STATE
2021-22	34-29	954 • 28.1	108-271	39.9	44-140	31.4	39-51	76.5	16 • 87 • 103	3.0	67-2	75	56	10	54	299 • 8.8	MSU
2022-23	23-6	559 • 24.3	80-194	41.2	25-87	28.7	26-33	78.8	12 • 60 • 72	3.1	35-0	52	42	6	46	211 • 9.2	MSU
TOTALS	82-37	1978 • 24.1	255-618	41.3	90-288	31.3	80-113	70.8	37 • 201 • 238	2.9	150-2	170	141	24	135	680 • 8.3	



#4 Cameron Matthews



Forward • 6-7 • 225 • JR • 2L • Olive Branch, Mississippi • Olive Branch HS

2022-23 OVERALL

RPG

5.3

03/04 • at Vanderbilt [SEC]

2021-22 OVERALL

PPG 6.9 SPG BPG 1.7 0.7 PPG RPG 2.9 3.9 APG SPG 1.2 1.3 BPG 0.5

C. MATTHEWS' SEASON/CAREER HIGHS

POINTS

Season 14 • South Dakota • 11/17/2022 Career 19 • vs. Memphis • NIT • 03/28/2021

REBOUNDS

Season 11 • Florida • 01/21/2023

Career 14 • North Alabama • 11/10/2021

FIELD GOALS MADE

Season 6 • South Dakota • 11/17/2022 Career 6 • South Dakota • 11/17/2022 6 • vs. Memphis • NIT • 03/28/2021

3-POINT FIELD GOALS MADE

 Season
 1 • 4x • Last: at Minnesota • 12/11/2022

 Career
 3 • Montana • 11/13/2021

 3 • vs. Memphis • NIT • 03/28/2021

FREE THROWS MADE

Season 6 • Missouri • 02/04/2023 Career 6 • Missouri • 02/04/2023

ASSISTS

 Season
 5 • 2x • Last: 0le Miss • 01/07/2023

 Career
 5 • 0le Miss • 01/07/2023

 5 • vs. Jackson State • 12/14/2022

 5 • Texas State • 11/30/2020

BLOCKS

Season 5 • Texas A&M-Corpus Christi • 11/07/2022 Career 5 • Texas A&M-Corpus Christi • 11/07/2022

STEALS

Season 5 • LSU • 02/08/2023 5 • vs. Jackson State • 12/14/2022

Career 5 • 2x • Last: LSU • 02/08/2023

MINUTES

Season 40 • No. 11 TCU • 01/28/2023 Career 40 • No. 11 TCU • 01/28/2023

C. MATTHEWS' TOP SCORING PERFORMANCES

RK	PTS	OPPONENT	DATE
1	19	vs. Memphis • NIT	03/28/2021
2	14	South Dakota	11/17/2022
3	11	at Minnesota	12/11/2022
	11	Montana	11/13/2021
5	10	at Arkansas	02/11/2023
	10	Missouri	02/04/2023
	10	No. 11 TCU	01/28/2023
	10	Georgia	01/12/2022
9	9	0maha	11/28/2022
	9	at Ole Miss	01/08/2022

1AT	THEWS' GAME-BY-GAME STATIST	TICS • 2022-	23

APG

2.0

DATE • OPPONENT	GS	MIN	FG	3FG	FT	REB • O • D • T	PF/D	AST	TO	BLK	STL	PTS
11/07 • Texas A&M-Corpus Christi	•	23	1-2	0-0	2-2	1 • 5 • 6	2	3	2	5	3	4
11/11 • vs. Akron	•	16	3-3	1 -1	0-0	1 • 3 • 4	3	1	0	0	0	7
11/13 • Arkansas - Pine Bluff	•	20	4-7	0-2	0-0	3 • 1 • 4	1	3	2	1	2	8
11/17 • South Dakota	•	15	6 -6	0-0	2-4	3 • 3 • 6	1	3	0	1	1	14
11/21 • vs. Marquette	•	30	3-5	0-0	1-1	5 • 2 • 7	2	2	1	0	2	7
11/23 • vs. Utah	•	29	1-7	0-4	3-3	1 • 3 • 4	4	3	1	1	1	5
11/28 • Omaha	•	18	3-6	1 -3	2-2	0 • 4 • 4	2	1	3	0	2	9
12/03 • Mississippi Valley State	•	20	3-7	1 -2	0-0	3 • 1 • 4	2	3	2	0	0	7
12/11 • at Minnesota	•	34	4-12	1-4	2-2	2 • 4 • 6	2	2	1	3	0	11
12/14 • vs. Jackson State	•	28	1-1	0-0	0-0	0 • 3 • 3	4	5	2	0	5	2
12/17 • Nicholls	•	28	0-0	0-0	3-5	0 • 5 • 5	4	3	0	2	2	3
12/20 • vs. Drake	•	19	2-8	0-2	2-2	2 • 4 • 6	4	0	4	0	0	6
12/28 • No. 8 Alabama [SEC]	•	20	1-5	0-1	5-7	2 • 2 • 4	3	1	0	1	2	7
01/03 • at No. 8 Tennessee [SEC]		16	1-2	0-0	0-0	0 • 1 • 1	3	0	3	1	2	2
01/07 • Ole Miss [SEC]	•	31	2-9	0-1	1-2	2 • 3 • 5	1	5	2	0	1	5
01/11 • at Georgia [SEC]	•	25	4-7	0-2	0-2	5 • 5 • 10	5/D	0	1	0	1	8
01/14 • at No. 21 Auburn [SEC]	•	21	3-4	0-0	1-2	1 • 4 • 5	3	0	1	0	0	7
01/17 • No. 9 Tennessee [SEC]	•	36	1-6	0-3	1-2	2 • 5 • 7	4	2	0	0	2	3
01/21 • Florida [SEC]	•	34	4-6	0-0	0-0	4 • 7 • 11	2	2	2	0	1	8
01/25 • at No. 2 Alabama [SEC]	•	32	3-4	0-0	0-2	0 • 1 • 1	4	2	3	1	2	6
01/28 • No. 11 TCU • Texas Christian	•	40	3-6	0-1	4-6	1 • 9 • 10	3	2	1	2	3	10
01/31 • at South Carolina [SEC]	•	27	3-6	0-1	2-3	2 • 1 • 3	1	3	1	0	0	8
02/04 • Missouri [SEC]	•	27	2-5	0-1	6 -8	1 • 6 • 7	3	2	1	0	3	10
02/08 • LSU [SEC]	•	29	3-6	0-0	0-0	1 • 3 • 4	3	2	1	0	5	6
02/11 • at Arkansas [SEC]	•	25	3-6	0-1	4-5	4 • 2 • 6	4	0	1	0	2	10
02/15 • Kentucky [SEC]												
02/18 • at Ole Miss [SEC]												
02/21 • at Missouri [SEC]												
02/25 • Texas A&M [SEC]												
02/28 • South Carolina [SEC]												

C. MATTHEWS' STANDOUT PERFORMANCES	20-21 • FR	21-22 • SO	22-23 • JR	CAREER
10+ Points	1	2	5	8
20+ Points	-	-	-	0
15+PTS • 5+ REB	-	-	-	0
Led MSU in Scoring	1	-	-	1
5+ Rebounds	5	13	14	32
10+ Rebounds	-	2	3	5
Double-Doubles	-	-	1	1
Led MSU in Rebounding	1	7	2	2
5+ Field Goals Made	1	1	1	3
10+ Field Goals Made	-	-	-	0
2+ 3-Point Field Goals Made	2	1	-	3
5+ 3-Point Field Goals Made	-	-	-	0
5+ Free Throws Made	-	1	2	3
10+ Free Throws Made	-	-	-	0
2+ Assists	11	7	17	35
5+ Assists	1	-	2	3
2+ Blocks	-	5	4	9
5+ Blocks	-	-	1	1
2+ Steals	7	12	14	33
5+ Steals	-	-	2	2

C. MATTHEWS' CAREER STATISTICS

					THREE-PO	DINT			REBOUND							
YEAR	GP-GS	MIN - AVG	FG-FGA	PCT	FG-FGA	PCT	FT-FTA	PCT	OFF • DEF • TOT	AVG	PF-FO	AST	TO	BLK	STL	PTS • AVG
2020-21	31-10	518 • 16.7	33-75	44.0	7-26	26.9	10-32	31.3	37 • 49 • 86	2.8	53-2	38	35	8	25	83 • 2.7
2021-22	33-10	602 • 18.2	36-68	52.9	4-13	30.8	21-36	58.3	40 • 88 • 128	3.9	82-3	40	30	17	44	97 • 2.9
2022-23	25-24	643 • 25.7	64-136	47.1	4-29	13.8	41-60	68.3	46 • 87 • 133	5.3	70-1	50	35	18	42	173 • 6.9
TOTALS	89-44	1763 • 19.8	133-279	47.7	15-68	22.1	72-128	56.3	123 • 224 • 347	3.9	205-6	128	100	43	111	353 • 4.0



#5 Kimani Hamilton



Forward • 6-7 • 215 • FR • HS • Clinton, Mississippi • Clinton HS

2022-23 OVERALL

2021-22 OVERALL • HIGH SCHOOL

PPG 2.6

RPG APG 1.0 0.6

SPG **BPG** 0.3 0.1

PPG RPG

APG BPG

K. HAMILTON'S SEASON - CAREER HIGHS

POINTS

Season 9 • at No. 8 Tennessee • 01/03/2023 Career 9 • at No. 8 Tennessee • 01/03/2023

REBOUNDS

Season 5 • South Dakota • 11/17/2022 5 • South Dakota • 11/17/2022

FIELD GOALS MADE

Season 3 • at No. 8 Tennessee • 01/03/2023 Career 3 • at No. 8 Tennessee • 01/03/2023

3-POINT FIELD GOALS MADE

Season 2 • at No. 8 Tennessee • 01/03/2023 Career 2 • at No. 8 Tennessee • 01/03/2023

FREE THROWS MADE

Season 4 • Arkansas - Pine Bluff • 11/13/2022 4 • Arkansas - Pine Bluff • 11/13/2022 Career

ASSISTS

Season 4 • South Dakota • 11/17/2022 Career 4 • South Dakota • 11/17/2022

BLOCKS

Season 1 • South Dakota • 11/17/2022 1 • South Dakota • 11/17/2022

Season 2 • Arkansas - Pine Bluff • 11/13/2022 2 • Arkansas - Pine Bluff • 11/13/2022 Career

MINUTES

Season 20 • Omaha • 11/28/2022 20 • Omaha • 11/28/2022

K. HAMILTON'S TOP SCORING PERFORMANCES

KK	PIS	OPPONENT	DATE
1	9	at No. 8 Tennessee	01/03/2023
2	8	Arkansas - Pine Bluff	11/13/2022
3	5	Mississippi Valley State	12/03/2022
	5	Omaha	11/28/2022

DATE • OPPONENT	GS	MIN	FG	3FG	FT	REB • O • D • T	PF/D	AST	TO	BLK	STL	PTS
11/07 • Texas A&M-Corpus Christi		2	0-1	0-0	0-0	0 • 1 • 1	0	1	1	0	0	0
11/11 • vs. Akron		2	0-0	0-0	0-0	0 • 0 • 0	1	0	0	0	0	0
11/13 • Arkansas - Pine Bluff		13	2-5	0-1	4 -5	2 • 1 • 3	0	0	0	0	2	8
11/17 • South Dakota		11	2-5	0-1	0-0	3 • 2 • 5	2	4	1	1	1	4
11/21 • vs. Marquette		6	0-0	0-0	0-0	0 • 1 • 1	0	0	1	0	0	0
11/23 • vs. Utah		1	0-1	0-1	0-0	0 • 0 • 0	2	0	0	0	0	0
11/28 • Omaha		20	2-5	1-2	0-0	2 • 0 • 2	1	2	0	0	0	5
12/03 • Mississippi Valley State		12	1-3	1-3	2-2	0 • 0 • 0	0	0	0	0	0	5
12/11 • at Minnesota	DNP											
12/14 • vs. Jackson State	DNP											
12/17 • Nicholls		4	0-1	0-1	0-0	0 • 0 • 0	0	0	1	0	0	0
12/20 • vs. Drake	DNP											
12/28 • No. 8 Alabama [SEC]	DNP											
01/03 • at No. 8 Tennessee [SEC]		8	3-4	2 -3	1-2	0 • 0 • 0	0	0	0	0	0	9
01/07 • Ole Miss [SEC]	DNP											
01/11 • at Georgia [SEC]		2	0-0	0-0	0-0	0 • 0 • 0	0	0	1	0	1	0
01/14 • at No. 21 Auburn [SEC]	DNP											
01/17 • No. 9 Tennessee [SEC]		2	0-1	0-1	0-0	0 • 0 • 0	0	0	0	0	0	0
01/21 • Florida [SEC]	DNP											
01/25 • at No. 2 Alabama [SEC]	DNP											
01/28 • No. 11 TCU • Texas Christian	DNP											
01/31 • at South Carolina [SEC]	DNP											
02/04 • Missouri [SEC]	DNP											
02/08 • LSU [SEC]	DNP											
02/11 • at Arkansas [SEC]	DNP											
02/15 • Kentucky [SEC]												
02/18 • at Ole Miss [SEC]												
02/21 • at Missouri [SEC]												
02/25 • Texas A&M [SEC]												
02/28 • South Carolina [SEC]												
03/04 • at Vanderbilt [SEC]												

K. HAMILTON'S STANDOUT PERFORMANCES	22-23 • FR	CAREER
10+ Points	-	0
20+ Points	-	0
15+PTS • 5+ REB	-	 0
Led MSU in Scoring	-	0
5+ Rebounds	1	1
10+ Rebounds	-	0
Double-Doubles	-	0
20+PTS • 10+ REB	-	0
Led MSU in Rebounding	-	0
5+ Field Goals Made	-	0
10+ Field Goals Made	-	0
2+ 3-Point Field Goals Made	1	1
5+ 3-Point Field Goals Made	-	0
5+ Free Throws Made	-	0
10+ Free Throws Made	-	0
2+ Assists	2	2
5+ Assists	-	0
2+ Blocks	-	0
5+ Blocks	-	0
2+ Steals	1	1
5+ Steals	-	0

K. HAMILTON'S CAREER STATISTICS

					THREE-P	OINT			REBOUND							
YEAR	GP-GS	MIN • AVG	FG-FGA	PCT	FG-FGA	PCT	FT-FTA	PCT	OFF • DEF • TOT	AVG	PF-FO	AST	TO	BLK	STL	PTS • AVG
2022-23	12-0	83 • 6.9	10-26	38.5	4-13	30.8	7-9	77.8	7 • 5 • 12	1.0	6-0	7	5	1	4	31 • 2.6
TOTALS	12-0	83 • 6.9	10-26	38.5	4-13	30.8	7-9	77.8	7 • 5 • 12	1.0	6-0	7	5	1	4	31 • 2.6



#10 Dashawn Davis



Guard • 6-2 • 195 • SR • TR • The Bronx, New York • Our Saviour Lutheran HS • Oregon State

2022-2	3 OVERALL				2021-2	2 OVERALL	• OREGON	STATE	
PPG	RPG	APG	SPG	BPG	PPG	RPG	APG	SPG	BPG
8.3	1.9	3.5	1.6	0.0	10.9	3.1	5.5	1.4	0.1

D. BANYS SERS SING CREEK RIGHS February Sersion																
No.		S' SEASON • CAREER HIGHS														
11 11 12 13 13 10 10 50 14 12 13 10 10 10 10 10 10 10																
11/13 - Management 12/11/2002 13/13 - Management			222		•											
11/17 5 m	Career	31 • No. 16 Southern Cal • USC • 02/24/2	.022 OSU													
						5	2-2	1-1	0-0	0 • 0 • 0	1	1	0	0	1	5
THELD CALL MADE 17.00 17																
Time																
1701 1701 1701 1702	Career	7 • UC Davis • 12/14/2021	OSU			35	6 -11	6 -9	0-1	1 • 2 • 3	2	2	0	1	4	18
F-No. 11TU 01/28/2023																
Part 11 11 11 12 13 10 14 7.8 1.23 1 6 4 0 1 14 14 12 13 12 13 1 14 13 13 13 14 14	Season								· -			-				
A-No. 16 Southern Cal- USC - 02/24/2002 OSU																
POINT FILD COALS MADE																
1-00 1-00	Career	14 • No. 16 Southern Cal • USC • 02/24/2	.022 OSU		•											
Month 11/12/20/20					•											
Care 1 - 1 - 1 - 1 - 1 - 1 - 1 - 1 - 1 - 1	3-POINT	T FIELD GOALS MADE			•											
PRET THROWS MADE	Season	6 • vs. Utah • 11/23/2022			•			1-2					0	0	2	
PREE THENWIS MADE	Career	6 • vs. Utah • 11/23/2022	MSU	01/11 • at Georgia [SEC]	•			2-6	0-1		4	3	1	0		
11 - at No. 21 Aubum - 01/14/2023 MSU 11 - at No. 21 Aubum - 01/14/2023 MSU 11 - at No. 21 Aubum - 01/14/2023 MSU 12 - at No. 21 Aubum - 01/14/2023 MSU 13 - at No. 21 Aubum - 01/14/2023 MSU 14 - at No. 21 Aubum - 01/14/2023 MSU 13 - at South Carolina [SEQ] 3 - 3 - 3 - 6 - 0 - 0 - 0 - 0 - 0 - 0 - 1 - 4 - 2 - 3 - 0 - 0 - 1 - 16				01/14 • at No. 21 Auburn [SEC]	•	33	1-5	0-3	11 -13	0 • 3 • 3	1	4		0	2	
11 - at No. 21 Jubum - 01/14/2023 MSU 01/28 - at No. 21 Jubum - 01/14/2023 MSU 01/28 - at No. 21 Jubum - 01/14/2023 MSU 01/28 - at No. 21 Jubum - 01/14/2023 MSU 01/28 - at No. 21 Jubum - 01/14/2023 MSU 01/28 - at No. 21 Jubum - 01/14/2023 MSU 01/28 - at No. 21 Jubum - 01/14/2023 MSU 01/28 - at No. 21 Jubum - 01/14/2023 MSU 01/28 - at No. 21 Jubum - 01/14/2023 MSU 01/28 - at No. 21 Jubum - 01/28/2022 OSU 01/28 - at No. 21 Jubum - 01/28/2022 OSU 01/28 - at No. 21 Jubum - 01/28/2023 MSU 01/28 - at No. 21 Jubu	FREE TH	IROWS MADE		01/17 • No. 9 Tennessee [SEC]	•		3-10	2-6	1-2	0 • 2 • 2	2	5	3	0	2	
SASSITS	Season	11 • at No. 21 Auburn • 01/14/2023		01/21 • Florida [SEC]	•	35	3-9	3-6	0-0	1 • 2 • 3	2	2	1	0	2	9
Pach	Career	11 • at No. 21 Auburn • 01/14/2023	MSU	01/25 • at No. 2 Alabama [SEC]	•	36	4-10	1-2	5-5	2 • 2 • 4	4	2	3	0	4	14
6 - 151 - 020/88/2023 6 - 151 - 020/88/2023 6 - 151 - 020/88/2023 6 - 151 - 020/88/2023 6 - 151 - 020/88/2023 6 - 151 - 020/88/2023 6 - 151 - 020/88/2023 6 - 151 - 020/88/2022 6 - 151 - 020/88/2023 6 - 151 - 020/88/2022 6 -				01/28 • No. 11 TCU • Texas Christian		39	6 -11	4-8	0-0	0 • 0 • 0	1	4	2	0	1	16
6 - Missouri - QV/QV/Q2023	ASSISTS	;		01/31 • at South Carolina [SEC]	•	34	1-4	0-2	0-0	2 • 2 • 4	3	5	2	0	3	2
6 - 3t No. 8 Temessee - 01/03/2023	Season	6 • LSU • 02/08/2023		02/04 • Missouri [SEC]	•	32	0-3	0-2	0-1	1 • 1 • 2	4	6	3	0	2	0
6 - Nicholls - 12/17/2022 OSU		6 • Missouri • 02/04/2023		02/08 • LSU [SEC]	•	28	0-4	0-3	2-2	0 • 2 • 2	2	6	3	0	2	2
National Content 1 - Washington State - 02/28/2022 OSU O2/18 - at Ole Miss [SEC] O2/27 - teas ARM [SEC] O2/28 - at Missouri [SEC]		6 • at No. 8 Tennessee • 01/03/2023		02/11 • at Arkansas [SEC]	•	26	6 -11	2-3	3-3	0 • 0 • 0	2	2	0	0	0	17
No. No.		6 • Nicholls • 12/17/2022		02/15 • Kentucky [SEC]												
	Career	11 • Washington State • 02/28/2022	OSU	02/18 • at Ole Miss [SEC]												
		-		02/21 • at Missouri [SEC]												
	BLOCKS	1		02/25 • Texas A&M [SEC]												
1 - vs Oregon - 03/09/2022 OSU 1 - vs Wake Forest - 11/26/2021 OSU 1 - vs Wake Forest - 11/26/2021 OSU OSU OSU 10 - Points 15 7 22 20 - Points 2 2 20 - Points 2 2 20 - Points 2 2 20 - Points 2 20 - Points 2 2 20 - Points 2 20 - Points 2 2 20 - Points 2	Season	1 • vs. Utah • 11/23/2022		02/28 • South Carolina [SEC]												
1-ys Wake Forest - 11/26/2021 OSU Poblist STANDOUT PERFORMANCES 21-22 - JR - OSU 22-23 - SR - MSU CAREER 10-Poblist 15 7 22 25 25 25 25 25 25	Career	1 • vs. Utah • 11/23/2022	MSU	03/04 • at Vanderbilt [SEC]												
Time		1 • vs Oregon • 03/09/2022	OSU													
STEALS		1 • vs Wake Forest • 11/26/2021	OSU	D. DAVIS' STANDOUT PERFORMANCES	2	1-22 • JR	· OSU	22-23	• SR • MSU						(CAREER
Season 4 - 2x - Last: at No. 2 Alabama - 01/25/2023 MSU 4 - vs. Utah - 11/23/2022 MSU 4 - vs. Utah - 11/23/2022 MSU 5 - Rebounds 0 - 2 2 2 2 2 2 2 2 2				10+ Points		15			7							22
Career	STEALS			20+ Points		2			-							2
4 + vs. Utah - 11/23/2022 MSU 4 + Nicholls - 12/21/2021 OSU 10+ Rebounds 0 - Osu Osu 10+ Rebounds 0 - Osu Osu 10+ Rebounds 0 - Osu	Season	4 • 2x • Last: at No. 2 Alabama • 01/25/2	023	15+PTS • 5+ ASST		5			-							5
A + vs. Utah - 11/23/2022 MSU 4 + Nicholls - 12/21/2021 OSU 10 + Rebounds 0 - Osu Os	Career	4 • at No. 2 Alabama • 01/25/2023	MSU	Led MSU in Scoring		-			2							2
Led MSU in Rebounding - - -			MSU			6			1							7
Led MSU in Rebounding - - -		4 • Nicholls • 12/21/2021	U20	10+ Rebounds		0			-							0
Season 39 · No. 11 TCU · 01/28/2023 5+ Field Goals Made 16 3 19				Led MSU in Rebounding		_			-							0
Career 45 - No. 16 Southern Cal - USC - 02/24/2022 OSU 2+ 3-Point Field Goals Made 1 8 9	MINUTE	:s		5+ Field Goals Made		16			3							19
D. DAVIS' TOP SCORING PERFORMANCES									-							
D. DAVIS' TOP SCORING PERFORMANCES 5 + Free Throws Made	Career	45 • No. 16 Southern Cal • USC • 02/24/2	.022 OSU	2+ 3-Point Field Goals Made		1			8							9
D. DAVIS' TOP SCORING PERFORMANCES 5 + Free Throws Made				5+ 3-Point Field Goals Made		0			1							1
RK PTS OPPONENT DATE - SCHOOL 10 + Free Throws Made 0 1 1 1 1 1 1 1 1 1 1 1 1 1 1 1 1 1 1 1 2 2 2 Colorado 02/15/2022 • OSU 5 + Assists 19 6 25 2 3 18 vs. Utah 11/23/2022 • MSU 10 + Assists 1 - 1 - 1 - 1 - 1 - 1 - 1 - 1 - 1 - 1 - 1 - - 1 - - 1 - - 1 - - 1 - - - 0 - - 0 - - 0 - - 0 - - 0 - - 0 - - 0 - - 0 - - 0	D. DAVI	S' TOP SCORING PERFORMANCES							3							
1 31 No. 16 Southern Cal • USC 02/24/2022 • OSU 2+ Assists 23 20 43 2 22 Colorado 02/15/2022 • OSU 5+ Assists 19 6 25 3 18 vs. Utah 11/23/2022 • MSU 10+ Assists 1 - 1 4 17 at Arkansas 02/11/2023 • MSU 10+ Assists 1 - 1 17 at Washington 03/05/2022 • OSU 5+ Blocks 0 - 0 7 16 No. 11 TCU 01/28/2023 • MSU 2+ Steals 13 11 0 6 Princeton 11/21/2021 • OSU 5+ Steals 0 - 0			ATE • SCHOOL						1							1
2 22 Colorado 02/15/2022 • OSU 5+ Assists 19 6 25 3 18 vs. Utah 11/23/2022 • MSU 10+ Assists 1 - 1 4 17 at Washington 03/05/2022 • OSU 2+ Blocks 0 - 0 17 Washington 01/20/2022 • OSU 5+ Blocks 0 - 0 7 16 No. 11 TCU 01/28/2023 • MSU 2+ Steals 13 11 24 16 Princeton 11/21/2021 • OSU 5+ Steals 0 - 0																
3 18 vs. Utah 11/23/2022 • MSU 1 - 1 4 17 at Arkansas 02/11/2023 • MSU Double-Doubles 1 - 1 - 1 17 at Washington 03/05/2022 • OSU 2+ Blocks 0 - 0 7 16 No. 11 TCU 01/28/2023 • MSU 2+ Steals 13 11 2 6 Princeton 11/21/2021 • OSU 5+ Steals 0 - 0																
4 17 at Arkansas 02/11/2023 • MSU Double-Doubles 1 - 1 1 - 1 - 0 - 0 - 0 - 0 0 0 0 0 0																
17 at Washington 03/05/2022 • OSU 2 + Blocks 0 - 0 17 Washington 01/20/2022 • OSU 5 + Blocks 0 - 0 7 16 No. 11 TCU 01/28/2023 • MSU 2 + Steals 13 11 24 16 Princeton 11/21/2021 • OSU 5 + Steals 0 - 0									-							
17 Washington 01/20/2022 • OSU 5+ Blocks 0 - 0 7 16 No. 11 TCU 01/28/2023 • MSU 5+ Blocks 0 - 0 16 Princeton 11/21/2021 • OSU 5+ Steals 13 11 24 0 - 0 - 0 0									-							
7 16 No. 11 TCU 01/28/2023 • MSU 2+ Steals 13 11 24 16 Princeton 11/21/2021 • OSU 5+ Steals 0 - 0		J				-			_							-
16 Princeton 11/21/2021 • OSU 5+ Steals 0 - 0									11							
				5 / Steals												- 0

D. DAVIS' CAREER STATISTICS

Nicholls

14 Oregon14 at California

12/17/2022 • MSU 01/10/2022 • OSU

12/02/2021 • OSU

					THREE-PO	DINT			REBOUND								
YEAR	GP-GS	MIN - AVG	FG-FGA	PCT	FG-FGA	PCT	FT-FTA	PCT	OFF • DEF • TOT	AVG	PF-FO	AST	TO	BLK	STL	PTS • AVG	SCH00L
2021-22	27-21	875 • 32.4	123-269	45.7	9-48	18.8	38-58	65.5	17 • 67 • 84	3.1	49 -0	148	66	2	38	293 • 10.9	OREGON ST
2022-23	22-20	627 • 28.5	58-150	38.7	32-80	40.0	34-45	75.6	11 • 30 • 41	1.9	44-0	76	41	1	35	182 • 8.3	MSU
TOTALS	49-41	1501 • 30.6	181-419	43.2	41-128	32.0	72-103	69.9	28 • 97 • 125	2.6	93-0	224	107	3	73	475 • 9.7	



#11 Eric Reed Jr.



Guard • 6-2 • 200 • G SR • TR • Baton Rouge, Louisiana • University Lab School • Southeast Missouri

2022-2	3 OVERALL				2021-22	2 OVERALL	• SOUTHE	ST MISSOL	JRI
PPG	RPG	APG	SPG	BPG	PPG	RPG	APG	SPG	BPG
4.2	2.2	1.0	0.5	0.1	16.1	3.2	1.7	1.0	0.1

POINTS	JR'S SEASON • CAREER HIGHS		E. REED JR'S GAME-BY-GAME STATISTICS DATE • OPPONENT		MIN	FG	3FG	ET	DED 0 5 T	PF/D	AST	TO	BLK	ST
	15 14 11/21/2022			GS				FT	REB · O · D · T			0		
Season	15 • vs. Marquette • 11/21/2022)22 CEMO	11/07 • Texas A&M-Corpus Christi	•	20	2-5	1-3	0-0	1.0.1	1	4		0	(
Career	35 • at Tennessee Tech • 02/17/20	022 SEMO	11/11 • vs. Akron	•	17	1-3	1-2	0-0	0 • 0 • 0	3	4	0	0	
	n.c		11/13 • Arkansas - Pine Bluff	•	12	1-3	0-2	0-0	0 • 3 • 3	3		0	0	(
REBOUN			11/17 • South Dakota	•	15	1-6	0-3	0-0	1 • 2 • 3	0	1	0	0	0
Season	8 • Ole Miss • 01/07/2023		11/21 • vs. Marquette	•	24	3-5	3 -5	6-7	0 • 2 • 2	2	0	0	0	(
Career	8 • Ole Miss • 01/07/2023	MSU	11/23 • vs. Utah	•	24	1-11	1-11	0-0	0 • 1 • 1	1	0	1	0	(
	8 • Austin Peay • 01/01/2022	SEM0	11/28 • Omaha	•	20	3-6	1-2	2-2	2 • 1 • 3	1	1	0	0	
			12/03 • Mississippi Valley State	•	16	2-4	0-2	0-0	3 • 0 • 3	1	1	0	0	3
	DALS MADE		12/11 • at Minnesota	•	14	0-0	0-0	0-0	0 • 1 • 1	3	0	0	0	(
Season	5 • vs. Jackson State • 12/14/2022		12/14 • vs. Jackson State	•	29	5 -10	3 -7	0-1	2 • 0 • 2	1	0	0	0	- 2
Career	11 • at Tennessee Tech • 02/17/20)22 SEMO	12/17 • Nicholls	•	27	2-8	1-5	3-4	4 • 1 • 5	2	0	1	0	(
			12/20 • vs. Drake	•	35	4-11	3 -7	0-0	1 • 2 • 3	1	1	0	0	(
3-POINT	FIELD GOALS MADE		12/28 • No. 8 Alabama [SEC]	•	25	3-6	2-5	0-0	0 • 2 • 2	0	1	1	0	1
Season	3 • vs. Drake • 12/20/2022		01/03 • at No. 8 Tennessee [SEC]	•	13	0-2	0-1	0-0	1 • 0 • 1	0	1	0	0	1
	3 • vs. Jackson State • 12/14/2022		01/07 • Ole Miss [SEC]	•	29	3-9	2-3	1-2	5 • 3 • 8	3	1	0	0	
	3 • vs. Marquette • 11/21/2022		01/11 • at Georgia [SEC]	•	27	1-4	0-2	0-2	3 • 2 • 5	1	1	1	0	- 2
Career	7 • Austin Peay • 01/01/2022	SEMO	01/14 • at No. 21 Auburn [SEC]	•	19	0-4	0-3	0-0	2 • 1 • 3	1	0	1	0	(
	7 • at Eastern Illinois • 02/25/202	1 SEMO	01/17 • No. 9 Tennessee [SEC]	•	12	3-7	1-5	0-0	1 • 0 • 1	3	0	0	0	(
			01/21 • Florida [SEC]	•	16	0-3	0-3	0-0	0 • 0 • 0	1	0	0	0	(
FREE TH	ROWS MADE		01/25 • at No. 2 Alabama [SEC]		10	1-4	0-1	0-0	1 • 0 • 1	3	0	0	0	(
Season	6 • vs. Marquette • 11/21/2022		01/28 • No. 11 TCU • Texas Christian		7	0-1	0-1	0-0	0 • 1 • 1	1	2	1	0	(
Career	10 • at Morehead State • 02/19/20	022 SEMO	01/31 • at South Carolina [SEC]		13	0-2	0-1	0-0	2 • 0 • 2	0	3	0	1	(
	10 • SIU Edwardsville • 01/29/202		02/04 • Missouri [SEC]		21	0-6	0-6	0-0	1 • 0 • 1	0	2	0	1	-
	10 • Youngstown State • 11/13/20		02/08 • LSU [SEC]		12	0-0	0-0	0-0	0 • 1 • 1	0	0	0	0	-
	10 10ungstonn state 11, 13, 21	2. 32.110	02/11 • at Arkansas [SEC]		13	1-1	1-1	0-0	1.0.1	3	1	0	0	(
ASSISTS			02/15 • Kentucky [SEC]		13			- 0						
Season	4 • vs. Akron • 11/11/2022		02/18 • at Ole Miss [SEC]											
Jeason	4 • Texas A&M-Corpus Christi • 11	/07/2022	02/21 • at Missouri [SEC]											
Career	6 • Eastern Kentucky • 02/20/202		02/25 • Texas A&M [SEC]											
Career	0 • Lasterii Keritucky • 02/20/202	. JLIVIU	02/28 • South Carolina [SEC]											
DIACKC														
BLOCKS	1 Missouri 02/04/2022		03/04 • at Vanderbilt [SEC]											
Season	1 • Missouri • 02/04/2023 1 • at South Carolina • 01/31/2023	,	E. REED JR'S STANDOUT PERFORMANCES	20.2	21 • JR • :	CEMO	21 22	SR • SEMO	22-23 • G SR •	MICCOT				
C				20-2		SEMIO				MISSSI				
Career	1 • 8x • Last: Missouri • 02/04/202	3 MSU	10+ Points		13			23	3					
			20+ Points		3			11	-					
STEALS			15+PTS•5+ ASST		1			2	-					
Season	3 • Mississippi Valley State • 12/0		Led MSU in Scoring		-			-	2					
Career	4 • Morehead State • 01/27/2022	SEMO	5+ Rebounds		5			5	3					
	_		10+ Rebounds		0			0	-					
MINUTE			Double-Doubles		0			0	-					
Season	35 • vs. Drake • 12/20/2022		Led MSU in Rebounding		-			-	1					
Career	42 • Tennessee State • 01/02/202	1 SEMO	5+ Field Goals Made		10			15	1					
			10+ Field Goals Made		1			1	-					
	JR'S TOP SCORING PERFORMAN		2+ 3-Point Field Goals Made		18			19	5					
	OPPONENT	DATE • SCHOOL	5+ 3-Point Field Goals Made		3			5	-					
1 35	at Tennessee Tech	02/10/2022 • SEMO	5+ Free Throws Made		1			9	1					
2 34	Austin Peay	01/01/2022 • SEMO	10+ Free Throws Made		0			3						
3 28	at Morehead State	02/19/2022 • SEMO	2+ Assists		8			14	5					
4 27	at Eastern Illinois	02/25/2021 • SEMO	5+ Assists		1			3	-					
5 26	Webster	12/04/2021 • SEMO	2+ Blocks		0			0	-					
6 23	at Incarnate Word	11/26/2021 • SEMO	5+ Blocks		0			0	-					
7 22		03/03/2022 • SEMO	2+ Steals		3			7	3					
22		01/06/2022 • SEMO	5+ Steals		0			0	-					
		02/16/2021 • SEMO												
,,,		02/10/2021 • SEMO 02/24/2022 • SEMO												
10 21														
10 21														
10 21 21	Eastern Illinois	02/05/2022 • SEMO												
10 21	Eastern Illinois at Missouri State													

E. REED JR'S CAREER STATISTICS

					THREE-PO	DINT			REBOUND								
YEAR	GP-GS	MIN - AVG	FG-FGA	PCT	FG-FGA	PCT	FT-FTA	PCT	OFF • DEF • TOT	AVG	PF-FO	AST	TO	BLK	STL	PTS • AVG	SCH00L
2020-21	27-22	796 • 29.6	106-224	47.3	61-133	45.9	24-39	61.5	25 • 45 • 70	2.6	48-0	35	33	2	16	297 • 11.0	SOUTHEAST MISSOURI
2021-22	30-29	962 • 32.1	155-370	41.9	71-199	35.7	101-124	81.5	26 • 71 • 97	3.2	61-0	51	50	4	29	482 • 16.1	SOUTHEAST MISSOURI
2022-23	25-19	469 • 18.8	37-121	30.6	20-81	24.7	12-18	66.7	31 • 23 • 54	2.2	35-0	25	6	2	13	106 • 4.2	MSU
TOTALS	82-70	2227 • 27.2	298-715	41.7	152-413	36.8	137-181	75.7	82 • 139 • 221	2.7	144-0	111	89	8	58	885 • 10.8	



#12 KeShawn Murphy

Forward • 6-10 • 235 • R FR • HS • Birmingham, Alabama • Ramsay HS

2022-23 OVERALL

2021-22 OVERALL • REDSHIRT

PPG RPG 3.7 1.7

SPG **BPG** 0.7 0.5

APG

0.9

PPG RPG 0.0 0.0

APG SPG 0.0 0.0

BPG 0.0

K. MURPHY'S SEASON • CAREER HIGHS

POINTS

Season 11 • No. 8 Alabama • 12/28/2022 11 • No. 8 Alabama • 12/28/2022 Career

REBOUNDS

Season 5 • Mississippi Valley State • 12/03/2022

5 • Mississippi Valley State • 12/03/2022

FIELD GOALS MADE

Season 4 • 0maha • 11/28/2022 Career 4 • Omaha • 11/28/2022

3-POINT FIELD GOALS MADE

Season 3 • No. 8 Alabama • 12/28/2022 Career 3 • No. 8 Alabama • 12/28/2022

FREE THROWS MADE

Season 2 • No. 8 Alabama • 12/28/2022 2 • Jackson State • 12/14/2022

2 • 2x • Last: No. 8 Alabama • 12/28/2022 Career

ASSISTS

Season 2 • at No. 8 Tennessee • 01/03/2023

2 • No. 8 Alabama • 12/28/2022 2 • Jackson State • 12/14/2022

2 • South Dakota • 11/17/2022

2 • 4x • Last: at No. 8 Tennessee • 01/03/2023

Season 3 • Omaha • 11/28/2022 3 • Omaha • 11/28/2022 Career

Season 3 • Mississippi Valley State • 12/03/2022 3 • Mississippi Valley State • 12/03/2022 Career

MINUTES

Season 19 • No. 8 Alabama • 12/28/2022 19 • No. 8 Alabama • 12/28/2022

K. MURPHY'S TOP SCORING PERFORMANCES

RK	PTS	OPPONENT	DATE
1	11	No 8 Alabama	12/28/2022
2	10	vs. Jackson State	12/14/2022
3	9	vs. Drake	12/20/2022
4	8	0maha	11/28/2022
5	7	Ole Miss	01/07/2023

K. MURPHY'S GAME-BY-GAME STATIS	STICS • 2022	2-23										
DATE - OPPONENT	GS	MIN	FG	3FG	FT	REB • O • D • T	PF/D	AST	TO	BLK	STL	PTS
11/07 • Texas A&M-Corpus Christi		1	1-2	1-2	0-0	0 • 0 • 0	0	0	0	0	1	3
11/11 • vs. Akron		2	0-2	0-1	0-0	1 • 0 • 1	0	0	0	0	0	0
11/13 • Arkansas - Pine Bluff		5	0-1	0-1	0-0	0 • 1 • 1	0	1	0	1	0	0
11/17 • South Dakota		8	0-2	0-2	0-0	0 • 2 • 2	1	2	0	1	0	0
11/21 • vs. Marquette	DNP											
11/23 • vs. Utah	DNP											
11/28 • Omaha		17	4 -6	0-1	0-0	1 • 3 • 4	0	1	0	3	1	8
12/03 • Mississippi Valley State		18	1-5	0-1	0-0	3 • 2 • 5	3	1	1	0	3	2
12/11 • at Minnesota	DNP											
12/14 • vs. Jackson State		12	3-4	2-3	2 -2	1 • 2 • 3	1	2	3	1	2	10
12/17 • Nicholls		11	0-2	0-1	0-0	0 • 3 • 3	1	0	1	1	0	0
12/20 • vs. Drake		16	3-5	2-4	1-2	1 • 1 • 2	1	1	2	0	1	9
12/28 • No. 8 Alabama [SEC]		19	3-4	3-4	2 -2	0 • 0 • 0	2	2	1	1	0	11
01/03 • at No. 8 Tennessee [SEC]		18	1-3	1-2	1-3	1 • 0 • 1	0	2	2	0	1	4
01/07 • Ole Miss [SEC]		17	3-5	0-1	1-2	2 • 1 • 3	1	1	1	0	0	7
01/11 • at Georgia [SEC]		3	0-1	0-1	0-0	1 • 0 • 1	1	0	0	0	1	0
01/14 • at No. 21 Auburn [SEC]		11	1-3	0-2	0-0	0 • 0 • 0	1	1	0	0	0	2
01/17 • No. 9 Tennessee [SEC]	DNP											
01/21 • Florida [SEC]		3	0-2	0-1	0-0	0 • 0 • 0	0	0	0	0	0	0
01/25 • at No. 2 Alabama [SEC]	DNP											
01/28 • No. 11 TCU • Texas Christian	DNP											
01/31 • at South Carolina [SEC]	DNP											
02/04 • Missouri [SEC]	DNP											
02/08 • LSU [SEC]	DNP											
02/11 • at Arkansas [SEC]	DNP											
02/15 • Kentucky [SEC]												
02/18 • at Ole Miss [SEC]												
02/21 • at Missouri [SEC]												
02/25 • Texas A&M [SEC]												
02/28 • South Carolina [SEC]												
03/04 • at Vanderbilt [SEC]												

K. MURPHY'S STANDOUT PERFORMANCES	22-23 • R FR	CAREER
10+ Points	2	2
20+ Points	-	0
Led MSU in Scoring	1	1
5+ Rebounds	1	1
10+ Rebounds	-	0
Double-Doubles	-	0
20+PTS • 10+ REB	-	0
Led MSU in Rebounding	-	0
5+ Field Goals Made	-	0
10+ Field Goals Made	-	0
2+ 3-Point Field Goals Made	3	3
5+ 3-Point Field Goals Made	-	0
5+ Free Throws Made	-	0
10+ Free Throws Made	-	0
2+ Assists	4	4
5+ Assists	-	0
2+ Blocks	1	1
5+ Blocks	-	0
2+ Steals	2	2
5+ Steals	-	0

K. MURPHY'S CAREER STATISTICS

					THREE-P	OINT			REBOUND							
YEAR	GP-GS	MIN - AVG	FG-FGA	PCT	FG-FGA	PCT	FT-FTA	PCT	OFF • DEF • TOT	AVG	PF-FO	AST	TO	BLK	STL	PTS • AVG
2022-23	15-0	163 • 10.8	20-47	42.6	9-27	33.3	7-11	63.6	11 • 15 • 26	1.7	12-0	14	11	8	10	56 • 3.7
TOTALS	15-0	163 • 10.8	20-47	42.6	9-27	33.3	7-11	63.6	11 • 15 • 26	1.7	12-0	14	11	8	10	56 • 3.7



UC Irvine • UCI

11/09/2021 • NMST

#13 Will McNair Jr.



Forward • 6-11 • 265 • R SR • TR • Philadelphia, Pennsylvania • Martin Luther King HS • New Mexico State

2022-2	3 OVERALL				2021-2	2021-22 OVERALL • NEW MEXICO STATE								
PPG	RPG	APG	SPG	BPG	PPG	RPG	APG	SPG	BPG					
3.9	3.4	0.4	0.4	0.4	6.6	5.0	1.0	0.4	0.7					

W. MCN	AIR JR'S SEASON • CAREER HIGHS		W. MCNAIR JR'S GAME-BY-GAME STATIST	ICS • 2022-23									
POINTS			1	GS MIN	FG	3FG	FT	REB • O • D • T	PF/D	AST	TO	BLK	9
Season	13 • Ole Miss • 01/07/2023		11/07 • Texas A&M-Corpus Christi	11	1-3	0-1	1-2	1 • 5 • 6	1	0	2	0	
Career	18 • at Texas-El Paso • UTEP • 12/03	3/2021 NMST	11/11 • vs. Akron	12	0-2	0-1	0-0	0 • 2 • 2	1	1	2	0	
			11/13 • Arkansas - Pine Bluff	17	2-4	0-0	1-2	2 • 5 • 7	0	1	0	1	
REBOUN	DS		11/17 • South Dakota	16	3-6	0-1	0-0	2 • 3 • 5	1	0	2	0	
Season	7 • 3x • Last: Ole Miss • 01/07/2023		11/21 • vs. Marquette	11	2-5	1 -2	0-0	2 • 2 • 4	1	0	1	1	
Career	15 • vs. Indiana State • 11/21/2021	NMST	11/23 • vs. Utah	6	0-1	0-0	0-0	1 • 2 • 3	1	0	0	0	
			11/28 • Omaha	• 16	1-3	1 -2	0-0	2 • 1 • 3	0	1	0	0	
FIELD GO	ALS MADE		12/03 • Mississippi Valley State	16	4-6	0-0	0-0	3 • 3 • 6	0	0	1	1	
Season	5 • Florida • 01/21/2023		12/11 • at Minnesota	13	1-4	0-1	0-0	0 • 1 • 1	1	0	0	0	
	5 • Ole Miss • 01/07/2023		12/14 • vs. Jackson State	10	0-1	0-0	0-0	0.0.0	0	0	1	0	
Career	9 • at Texas-El Paso • UTEP • 12/03/	2021 NMST	12/17 • Nicholls	20	1-3	0-1	3-4	1.3.4	0	1	1	1	
			12/20 • vs. Drake	9	1-2	0-0	0-0	1.2.3	0	0	0	0	
3-POINT	FIELD GOALS MADE		12/28 • No. 8 Alabama [SEC]	17	3-6	1-2	3 -5	2 • 5 • 7	1	0	2	0	
Season	1 • 3x • Last: No. 8 Alabama • 12/28	3/2022	01/03 • at No. 8 Tennessee [SEC]	15	0-3	0-0	0-0	2 • 0 • 2	2	0	0	0	
Career	1 • 8x • Last: No. 8 Alabama • 12/28	3/2022 MSU	01/07 • Ole Miss [SEC]	25	5 -7	0-0	3-4	1.6.7	1	0	0	1	
			01/11 • at Georgia [SEC]	12	1-6	0-0	0-0	0 • 1 • 1	2	0	1	0	
FREE TH	ROWS MADE		01/11 • at Georgia [SEC] 01/14 • at No. 21 Auburn [SEC]	7	1-0	0-1	0-0	0 • 0 • 0	0	0	1	1	
Season	3 • 3x • Last: Ole Miss • 01/07/2022		01/14 • at No. 21 Auburn [SEC] 01/17 • No. 9 Tennessee [SEC]	11	0-1	0-0	0-0	0.0.0	0	0	0	0	
Career	3 • Ole Miss • 01/07/2023	MSU											
	3 • No. 8 Alabama • 12/28/2022	MSU	01/21 • Florida [SEC]	19	5 -6	0-0	0-0	1 • 5 • 6	4	2	0	0	
	3 • Nicholls • 12/17/2022	MSU	01/25 • at No. 2 Alabama [SEC]	20	4-5	0-1	0-0	1 • 2 • 3	3	1	0	1	
	3 • Western New Mexico • 11/05/20		01/28 • No. 11 TCU • Texas Christian	9	0-0	0-0	1-2	2 • 1 • 3	1	1	1	1	
			01/31 • at South Carolina [SEC]	17	0-1	0-0	0-0	1 • 4 • 5	0	1	0	2	
ASSISTS			02/04 • Missouri [SEC]	5	0-1	0-1	0-0	1.0.1	2	0	0	0	
Season	2 • Florida • 01/21/2023		02/08 • LSU [SEC]	14	3-4	0-1	1-1	0 • 2 • 2	0	1	2	1	
Career	5 • vs. Indiana State • 11/21/2021	NMST	02/11 • at Arkansas [SEC]	12	3-5	0-0	0-0	0 • 3 • 3	3	1	0	0	
carcer	5 131 maiana state 11/21/2021		02/15 • Kentucky [SEC]										
BLOCKS			02/18 • at Ole Miss [SEC]										
Season	2 • at South Carolina • 01/31/2023		02/21 • at Missouri [SEC]										
Career	3 • 3x • Last: at Seattle U • 02/21/20	D22 NMST	02/25 • Texas A&M [SEC]										
			02/28 • South Carolina [SEC]										
STEALS			03/04 • at Vanderbilt [SEC]										
Season	2 • 2x • Last: vs. Marquette • 11/21/	/2022											
Career	2 • vs. Marguette •11/21/2022	MSU	W. MCNAIR JR'S STANDOUT PERFORMANCES	S 19-20 • FR • N	MST 2		NMST 2						
	2 • South Dakota • 11/17/2022	MSU	10+ Points	1		1		9	3				
	2 • at Loyola Marymount • 12/11/2		20+ Points	0		0		0	-				
	, ,		Led MSU in Scoring	-		-		-	1				
MINUTE	5		5+ Rebounds	2		6		18	9				
Season	25 • Ole Miss • 01/07/2023		10+ Rebounds	0		0		2	-				
Career	35 • New Mexico • 11/30/2021	NMST	Double-Doubles	0		0		2	-				
			20+PTS • 10+ REB	-		-		-	-				
W. MCN	AIR JR'S TOP SCORING PERFORMA	NCES	Led MSU in Rebounding	-		-		-	2				
RK PTS		DATE • SCHOOL	5+ Field Goals Made	0		1		7	2				
1 18		12/03/2021 • NMST	10+ Field Goals Made	0		0		0	-				
2 17	at Texas-Rio Grande Valley • UTRGV		2+ 3-Point Field Goals Made	0		0		0	-				
3 14		02/21/2022 • NMST	5+ 3-Point Field Goals Made	0		0		0	-				
14		11/30/2021 • NMST	5+ Free Throws Made	0		0		0	-				
5 13		01/07/2023 • MSU	10+ Free Throws Made	0		0		0	-				
5 12		11/21/2021 • NMST	2+ Assists	0		0		9	1				
12		02/06/2021 • NMST	5+ Assists	0		0		1	-				
3 11		03/02/2022 • NMST	2+ Blocks	3		0		8	1				
11	•	11/05/2019 • NMST	5+ Blocks	0		0		0	-				
10 10		01/21/2023 • MSU	2+ Steals	0		0		1	2	!			
10		12/22/2022 • MSU	5+ Steals	0		0		0	-				
10		12/15/2021 • NMST						<u> </u>					
10		12/18/2021 • NMST											
10		11/00/2021 • NMCT											

W. MCN	W. MCNAIR JR'S CAREER STATISTICS																
					THREE-PO	DINT			REBOUND								
YEAR	GP-GS	MIN - AVG	FG-FGA	PCT	FG-FGA	PCT	FT-FTA	PCT	OFF • DEF • TOT	AVG	PF-FO	AST	TO	BLK	STL	PTS • AVG	SCH00L
2019-20	28-0	232 • 8.3	21-36	58.3	0-0	0.0	7-11	63.6	13 • 32 • 45	1.6	25-0	3	11	12	2	49 • 1.8	NEW MEXICO ST
2020-21	20-1	258 • 12.9	27-47	57.4	1-1	100	7-14	50.0	21 • 43 • 64	3.2	32-0	5	16	9	4	62 • 3.1	NEW MEXICO ST
2021-22	34-27	777 • 22.9	101-184	54.9	4-18	22.2	19-36	52.8	56 • 113 • 169	5.0	66-0	33	31	25	12	225 • 6.6	NEW MEXICO ST
2022-23	25-1	339 • 13.5	41-86	47.7	3-16	18.8	13-22	59.1	26 • 60 • 86	3.4	25-0	11	17	11	10	98 • 3.9	MISSISSIPPI ST
TOTALS	107-29	1606 • 15.0	190-353	53.8	8-35	22.9	46-83	55.4	116 • 248 • 364	3.4	148-0	52	75	57	28	434 • 4.1	



#14 Tyler Stevenson

Jyl S#19

Forward • 6-8 • 220 • G SR • TR • Columbus, Mississippi • New Hope HS • Southern Miss

2022-2	3 OVERALL			2021-2	2021-22 OVERALL • SOUTHERN MISS								
PPG	RPG	APG	SPG	BPG	PPG	RPG	APG	SPG	BPG				
4.6	2.2	0.4	0.4	0.2	14.5	7.5	0.6	0.6	1.1				

	NSON'S SEASON • CAREER HIGHS		T. STEVENSON'S GAME-BY-GAME STATISTI			256		DED 0 D T	DE /D	ACT		DI W	CT!	DTC
POINTS	15 -+ No 0 Terrero 01/02/2022		DATE • OPPONENT	GS MIN	FG 0-2	3FG 0-0	FT 0-0	REB • O • D • T	PF/D	AST 0	TO	BLK	STL 1	PTS 0
Season	15 • at No. 8 Tennessee • 01/03/2023 29 • Southeastern Baptist • 01/19/202	22 USM	11/07 • Texas A&M-Corpus Christi 11/11 • vs. Akron	22	0-2	0-0	2-2	2 • 1 • 3	2	3	3	1	1	2
Career	29 • at Rice • 02/06/2021	USM	11/13 • Arkansas - Pine Bluff	16	3-7	0-0	2-2	2 • 3 • 5	0	0	1	0	1	8
	29 • at rice • 02/00/2021	USIVI	11/17 • South Dakota	17	4-7	0-0	0-0	0.1.1	0	0	0	0	0	8
REBOUN	nc		11/21 • vs. Marquette	10	1-4	0-0	0-0	1.2.3	1	1	0	0	1	2
	פע 7 • Omaha • 11/28/2022		11/21 • vs. Marquette	7	0-3	0-0	0-0	0.0.0	1	0	0	0	0	0
Season	14 • at Southern Illinois • 12/04/2021	USM	11/23 • Vs. Utan 11/28 • Omaha	15	2-5	0-0	4 -5	3 • 4 • 7	4	1	0	1	0	8
Career	14 • at Southern IIIInois • 12/04/2021	USIM		• 14		0-0	4-5 1-1	3 • 4 • 7	0	2	0	1	0	5
FIFE D.C.C	DALS MADE		12/03 • Mississippi Valley State	7	2-6	0-0		0.0.0	2	0	1	1	0	
	7 • at No. 8 Tennessee • 01/03/2023		12/11 • at Minnesota 12/14 • vs. Jackson State	8	1-2 0-1	0-0	0-0	1.2.3	0	0	1	1	0	0
Season		na licht				0-0				0			0	
Career	13 • Southeastern Baptist • 01/19/202	22 USM	12/17 • Nicholls	17	6-7		2-2	1 • 2 • 3	2		2	1		14
2 DOINT	FIFT D COALS MADE		12/20 • vs. Drake	11	1-2	0-0	1-2	1 • 1 • 2	0	1	1	0	0	3
	FIELD GOALS MADE		12/28 • No. 8 Alabama [SEC]	6	1-1	0-0	0-0	1 • 1 • 2	0	0	_ '	0		2
Season	1 . 1 Al-1 D'	2/10/2022 UCM	01/03 • at No. 8 Tennessee [SEC]	• 17	7 -10	0-1	1-3	1.1.2	0	0	0	0	0	15
Career	1 • at Alabama-Birmingham • UAB • 0	2/10/2022 USM	01/07 • Ole Miss [SEC]	7	0-3	0-0	1-2	1 • 1 • 2		1	0	0	1	1
	DOWG MADE		01/11 • at Georgia [SEC]	11	1-2	0-0	0-0	0 • 1 • 1	2	0	1	0	1	2
	ROWS MADE		01/14 • at No. 21 Auburn [SEC]	9	0-2	0-0	0-0	1 • 1 • 2	0	0	0	0	0	0
Season	4 • No. 11 TCU • 01/28/2023		01/17 • No. 9 Tennessee [SEC]	4	0-1	0-0	0-0	0 • 0 • 0	1	0	0	0	0	0
	4 • Omaha • 11/28/2022		01/21 • Florida [SEC]	5	1-2	0-0	0-0	0 • 1 • 1	1	0	0	0	0	2
Career	10 • Texas-El Paso • UTEP • 01/01/202	1 USM	01/25 • at No. 2 Alabama [SEC]	12	2-3	0-0	0-0	0 • 3 • 3	1	0	0	0	0	4
			01/28 • No. 11 TCU • Texas Christian	14	3-5	0-0	4 -5	1 • 0 • 1	0	0	2	0	1	10
ASSISTS			01/31 • at South Carolina [SEC]	17	6-10	0-0	0-0	2 • 0 • 2	2	0	2	0	1	12
Season	3 • vs. Akron • 11/11/2022		02/04 • Missouri [SEC]	22	4-8	0-0	2-2	0 • 2 • 2	2	0	0	0	0	10
Career	4 • at Louisiana Tech • 01/30/2021	USM	02/08 • LSU [SEC]	8	1-2	0-0	0-0	0 • 0 • 0	1	0	1	0	0	2
	4 • Louisiana Tech • 01/28/2021	USM	02/11 • at Arkansas [SEC]	10	1-2	0-0	0-0	0 • 0 • 0	2	0	0	0	1	2
			02/15 • Kentucky [SEC]											
BLOCKS			02/18 • at Ole Miss [SEC]											
Season	1 • 6x • Last: Nicholls • 12/17/2022		02/21 • at Missouri [SEC]											
Career	3 • North Texas • 01/27/2022	USM	02/25 • Texas A&M [SEC]											
	3 • Jacksonville • 12/14/2021	USM	02/28 • South Carolina [SEC]											
	3 • at Southern Illinois • 12/04/2021	USM	03/04 • at Vanderbilt [SEC]											
	3 • Florida Atlantic • FAU • 02/27/2021	1 USM												
			T. STEVENSON'S' STANDOUT PERFORMANCE	S 18-19 • FR • U	SM 19	9-20 • SO •	USM 2	0-21 • JR • USM	21-22 • S		22-23	• GR • MIS	S ST C	AREER
STEALS			10+ Points	2		25		17	23			5		72
Season	1 • 10x • Last: at Arkansas • 02/11/202		20+ Points	0		3		6	7			-		16
Career	3 • Western Kentucky • 02/14/2022	USM	Led MSU in Scoring	-		-		-	-			1		1
	3 • North Texas • 01/27/2022	USM	5+ Rebounds	2		24		20	22			3		71
	3 • North Texas • 02/13/2021	USM	10+ Rebounds	0		5		5	10)		-		20
			Double-Doubles	-		5		4	9			-		18
MINUTES	5		20+PTS • 10+ REB	-		1		3	4			-		8
Season	22 • 2x • Last: Missouri • 02/04/2023		Led MSU in Rebounding	-		-		-	-			1		1
Career	42 • 2x • Last: Texas-San Antonio • UTSA •	02/17/2022 USM	5+ Field Goals Made	2		22		13	20)		3		58
			10+ Field Goals Made	0		3		3	1			-		7
T. STEVE	NSON'S TOP SCORING PERFORMANC	CES	2+ 3-Point Field Goals Made	0		0		0	0			-		0
RK PTS	OPPONENT	DATE • SCHOOL	5+ 3-Point Field Goals Made	0		0		0	0			-		0
1 29	Southeastern Baptist 0	1/19/2022 • USM	5+ Free Throws Made	1		7		7	4			-		19
29	•	2/06/2021 • USM	10+ Free Throws Made	0		0		1	0			-		1
3 27		2/02/2020 • USM	2+ Assists	0		10		11	6			2		29
27	•	2/14/2019 • USM	5+ Assists	0		0		0	0			-		0
5 26		2/19/2021 • USM	2+ Blocks	0		2		3	8			-		13
26		1/01/2020 • USM	5+ Blocks	0		0		0	0			-		0
7 24		12/10/2022 • USM	2+ Steals	0		4		2	3			-		9
24	3	1/18/2020 • USM	5+ Steals	0		0		0	0			-		0
9 23		1/22/2021 • USM												
10 22		13/08/2022 • USM												
22		12/15/2020 • USM												
44	i ioriuu mitemutional * 110 U	2, 13/2020 * UJIVI	1											

T. STEVENSON'S CAREER STATISTICS

					THKEE-PO	JINI			KEROOND								
YEAR	GP-GS	MIN - AVG	FG-FGA	PCT	FG-FGA	PCT	FT-FTA	PCT	OFF • DEF • TOT	AVG	PF-FO	AST	TO	BLK	STL	PTS • AVG	SCH00L
2018-19	15-0	115 • 7.6	20-41	48.8	0-0	0.0	9-19	47.4	11 • 23 • 34	2.3	11-0	3	7	1	3	49 • 3.3	SOUTHERN MISS
2019-20	31-23	855 • 27.6	161-289	55.7	0-0	0.0	75-110	68.2	52 • 152 • 204	6.6	75-2	32	49	14	15	397 • 12.8	SOUTHERN MISS
2020-21	25-25	838 • 33.5	138-264	52.3	0-0	0.0	76-113	67.3	45 • 133 • 178	7.1	47-0	36	46	13	14	352 • 14.1	SOUTHERN MISS
2021-22	28-26	896 • 32.0	167-339	49.3	1-7	14.3	70-104	67.3	45 • 165 • 210	7.5	60-0	18	50	30	18	405 • 14.5	SOUTHERN MISS
2022-23	25-2	304 • 12.2	47-100	47.0	0-1	0.0	20-26	76.9	22 • 32 • 54	2.2	25-0	9	18	6	10	114 • 4.6	MISSISSIPPI ST
TOTALS	124-76	3007 • 24.3	533-1033	51.6	1-8	12.5	250-372	67.2	175 • 505 • 680	5.5	218-2	98	170	64	60	1317 • 10.6	



#21 Martavious Russell Williams

Guard • 6-2 • 185 • FR • HS • Coker, Alabama • Sipsey Valley HS

2022-23 OVERALL

2021-22 OVERALL • HIGH SCHOOL

PPG 1.7

RPG APG 0.6 0.1

SPG **BPG** 0.4 0.1

PPG RPG

APG

BPG

M. RUSSELL'S SEASON • CAREER HIGHS

POINTS

Season 7 • Arkansas - Pine Bluff • 11/13/2022 7 • Arkansas - Pine Bluff • 11/13/2022 Career

REBOUNDS

Season 2 • Omaha • 11/28/2022 2 • Omaha • 11/28/2022

FIELD GOALS MADE

Season 3 • Arkansas - Pine Bluff • 11/13/2022 3 • Arkansas - Pine Bluff • 11/13/2022

3-POINT FIELD GOALS MADE

1 • Mississippi Valley State • 12/03/2022 Season

1 • Omaha • 11/28/2022

1 • 2x • Last: Mississippi Valley State • 12/03/2022

FREE THROWS MADE

Season 1 • Arkansas - Pine Bluff • 11/13/2022 1 • Arkansas - Pine Bluff • 11/13/2022 Career

ASSISTS

1 • Arkansas - Pine Bluff • 11/13/2022 Career 1 • Arkansas - Pine Bluff • 11/13/2022

BLOCKS

1 • Arkansas - Pine Bluff • 11/13/2022 Season 1 • Arkansas - Pine Bluff • 11/13/2022

STEALS

2 • Arkansas - Pine Bluff • 11/13/2022 Season 2 • Arkansas - Pine Bluff • 11/13/2022

MINUTES

Season 12 • South Dakota • 11/17/2022 12 • South Dakota • 11/17/2022

M. RUSSELL'S TOP SCORING PERFORMANCES

m	113	OLLOWERI	DATE
1	7	Arkansas - Pine Bluff	11/13/2022
2	5	Mississippi Valley State	12/03/2022

M. RUSSELL'S GAME-BY-GAME STATI	STICS • 2022	2-23										
DATE - OPPONENT	GS	MIN	FG	3FG	FT	REB • O • D • T	PF/D	AST	TO	BLK	STL	PTS
11/07 • Texas A&M-Corpus Christi		1	0-0	0-0	0-0	1 • 0 • 1	0	0	0	0	0	0
11/11 • vs. Akron		2	0-1	0-0	0-0	0 • 0 • 0	0	0	0	0	0	0
11/13 • Arkansas - Pine Bluff		10	3 -6	0-3	1 -1	0 • 0 • 0	0	1	1	1	2	7
11/17 • South Dakota		12	0-4	0-3	0-0	1 • 0 • 1	1	0	0	0	1	0
11/21 • vs. Marquette	DNP											
11/23 • vs. Utah	DNP											
11/28 • Omaha		11	1-3	1 -2	0-0	1 • 1 • 2	2	0	1	0	0	3
12/03 • Mississippi Valley State		9	2-3	1 -2	0-0	0 • 1 • 1	0	0	0	0	1	5
12/11 • at Minnesota	DNP											
12/14 • vs. Jackson State	DNP											
12/17 • Nicholls	DNP											
12/20 • vs. Drake	DNP											
12/28 • No. 8 Alabama [SEC]	DNP											
01/03 • at No. 8 Tennessee [SEC]		11	1-6	0-2	0-0	1 • 0 • 1	1	0	0	0	0	2
01/07 • Ole Miss [SEC]	DNP											
01/11 • at Georgia [SEC]	DNP											
01/14 • at No. 21 Auburn [SEC]		0+	0-0	0-0	0-0	0 • 0 • 0	0	0	0	0	0	0
01/17 • No. 9 Tennessee [SEC]	DNP											
01/21 • Florida [SEC]	DNP											
01/25 • at No. 2 Alabama [SEC]	DNP											
01/28 • No. 11 TCU • Texas Christian		4	0-0	0-0	0-0	0 • 0 • 0	1	0	1	0	0	0
01/31 • at South Carolina [SEC]		6	0-0	0-0	0-0	0 • 0 • 0	0	0	1	0	0	0
02/04 • Missouri [SEC]	DNP											
02/08 • LSU [SEC]	DNP											
02/11 • at Arkansas [SEC]	DNP											
02/15 • Kentucky [SEC]												
02/18 • at Ole Miss [SEC]												
02/21 • at Missouri [SEC]												
02/25 • Texas A&M [SEC]												
02/28 • South Carolina [SEC]												
03/04 • at Vanderbilt [SEC]												

M. RUSSELL'S STANDOUT PERFORMANCES	22-23 • FR	CAREER
10+ Points	-	0
20+ Points	-	0
15+ PTS • 5+ ASST	-	0
Led MSU in Scoring	-	0
5+ Rebounds	-	0
10+ Rebounds	-	0
Double-Doubles	-	0
20+PTS • 10+ REB	-	0
Led MSU in Rebounding	-	0
5+ Field Goals Made	-	0
10+ Field Goals Made	-	0
2+ 3-Point Field Goals Made	-	0
5+ 3-Point Field Goals Made	-	0
5+ Free Throws Made	-	0
10+ Free Throws Made	-	0
2+ Assists	-	0
5+ Assists	-	0
2+ Blocks	-	0
5+ Blocks	-	0
2+ Steals	1	1
5+ Steals	-	0

M. RUSSELL'S CAREER STATISTICS

	THREE-POINT						REBOUND									
YEAR	GP-GS	MIN - AVG	FG-FGA	PCT	FG-FGA	PCT	FT-FTA	PCT	OFF • DEF • TOT	AVG	PF-FO	AST	TO	BLK	STL	PTS • AVG
2022-23	10-0	66 • 6.6	7-23	30.4	2-12	16.7	1-1	100.0	4 • 2 • 6	0.6	5-0	1	4	1	4	17 • 1.7
TOTALS	10-0	66 • 6.6	7-23	30.4	2-12	16.7	1-1	100.0	4.2.6	0.6	5-0	1	4	1	4	17 • 1.7



#30 Shawn Jones Jr.

BPG

0.3

thun forus fr.

Guard • 6-5 • 200 • FR • HS • Houston, Texas • Shadow Creek HS

2022-23 OVERALL

RPG

1.5

2021-22 OVERALL • HIGH SCHOOL

PPG 2.5

SPG **APG** 0.6 0.7

PPG

BPG

S. JONES JR.'S SEASON • CAREER HIGHS

POINTS

6 • LSU • 02/08/2023 Season

6 • Mississippi Valley State • 12/03/2022

6 • Arkansas - Pine Bluff • 11/13/2022

6 • 3x • Last: LSU • 02/08/2023 Career

Season 5 • vs. Akron • 11/11/2022 Career 5 • vs. Akron • 11/11/2022

FIELD GOALS MADE

Season 3 • LSU • 02/08/2023 3 • LSU • 02/08/2023

3-POINT FIELD GOALS MADE

2 • Mississippi Valley State • 12/03/2022 2 • Arkansas - Pine Bluff • 11/13/2022

2 • 2x • Mississippi Valley State • 12/03/2022

FREE THROWS MADE

Season 1 • Omaha • 11/28/2022 1 • vs. Akron • 11/11/2022

1 • 2x • Last: Omaha • 11/28/2022

ASSISTS

Season 2 • No. 11 TCU • 01/28/2023 2 • No. 11 TCU • 01/28/2023

Season 2 • South Dakota • 11/17/2022 2 • South Dakota • 11/17/2022 Career

STEALS

2 • at No. 21 Auburn • 01/14/2023

2 • Omaha • 11/28/2022

2 • Texas A&M - Corpus Christi • 11/07/2022

2 • 3x • Last: at No. 21 Auburn • 01/14/2023 Career

MINUTES

Season 16 • at Arkansas • 02/11/2023 16 • at Arkansas • 02/11/2023

S. JONES JR'S TOP SCORING PERFORMANCES

KK	PIS	OPPONENT	DATE
1	6	LSU	02/08/2023
	6	Mississippi Valley State	12/03/2022
	6	Arkansas - Pine Bluff	11/13/2022
4	5	at Arkansas	02/12/2023
	5	South Dakota	11/17/2022

DATE - OPPONENT	GS	MIN	FG	3FG	FT	REB • O • D • T	PF/D	AST	TO	BLK	STL	PTS
11/07 • Texas A&M-Corpus Christi		13	1-5	1-5	0-0	0 • 2 • 2	1	1	2	0	2	3
11/11 • vs. Akron		11	1-3	0-1	1 -2	3 • 2 • 5	1	0	1	0	1	3
11/13 • Arkansas - Pine Bluff		14	2-4	2 -4	0-0	1 • 1 • 2	0	0	0	0	1	6
11/17 • South Dakota		14	2-5	1-3	0-0	2 • 2 • 4	1	1	0	2	1	5
11/21 • vs. Marquette	DNP											
11/23 • vs. Utah	DNP											
11/28 • Omaha		9	0-2	0-2	1 -2	1 • 1 • 2	0	0	0	1	2	1
12/03 • Mississippi Valley State		14	2-5	2-4	0-0	0 • 1 • 1	2	1	2	0	1	6
12/11 • at Minnesota	DNP											
12/14 • vs. Jackson State	DNP											
12/17 • Nicholls	DNP											
12/20 • vs. Drake	DNP											
12/28 • No. 8 Alabama [SEC]	DNP											
01/03 • at No. 8 Tennessee [SEC]	DNP											
01/07 • Ole Miss [SEC]	DNP											
01/11 • at Georgia [SEC]		7	0-1	0-1	0-0	0 • 0 • 0	1	1	0	0	0	0
01/14 • at No. 21 Auburn [SEC]		6	0-1	0-1	0-0	0 • 1 • 1	0	0	1	0	2	0
01/17 • No. 9 Tennessee [SEC]		11	0-1	0-1	0-0	0 • 0 • 0	2	0	0	1	0	0
01/21 • Florida [SEC]		13	1-1	1-1	0-0	0 • 0 • 0	0	1	1	0	0	3
01/25 • at No. 2 Alabama [SEC]	DNP											
01/28 • No. 11 TCU • Texas Christian		9	0-1	0-1	0-0	1 • 0 • 1	0	2	0	0	0	0
01/31 • at South Carolina [SEC]		2	0-1	0-1	0-0	0 • 0 • 0	2	0	0	0	0	0
02/04 • Missouri [SEC]		6	0-2	0-2	0-0	0 • 0 • 0	0	1	1	0	0	0
02/08 • LSU [SEC]		13	3-4	0-1	0-1	1 • 1 • 2	2	0	0	0	0	6
02/11 • at Arkansas [SEC]		16	2-4	1-2	0-0	0 • 3 • 3	3	1	1	1	1	5
02/15 • Kentucky [SEC]												
02/18 • at Ole Miss [SEC]												
02/21 • at Missouri [SEC]												
02/25 • Texas A&M [SEC]												
02/28 • South Carolina [SEC]												
03/04 • at Vanderbilt [SEC]												

S. JONES JR'S STANDOUT PERFORMANCES	22-23 • FR	CAREER
10+ Points	-	0
20+ Points	-	0
15+ PTS • 5+ ASST	-	0
Led MSU in Scoring	-	0
5+ Rebounds	1	1
10+ Rebounds	-	0
Double-Doubles	-	0
20+PTS • 10+ REB	-	0
Led MSU in Rebounding	-	0
5+ Field Goals Made	-	0
10+ Field Goals Made	-	0
2+ 3-Point Field Goals Made	2	2
5+ 3-Point Field Goals Made	-	0
5+ Free Throws Made	-	0
10+ Free Throws Made	-	0
2+ Assists	1	1
5+ Assists	-	0
2+ Blocks	1	1
5+ Blocks	-	0
2+ Steals	3	3
5+ Steals	-	0

S. JONES JR'S CAREER STATISTICS

					THREE-P	OINT			REBOUND							
YEAR	GP-GS	MIN - AVG	FG-FGA	PCT	FG-FGA	PCT	FT-FTA	PCT	OFF • DEF • TOT	AVG	PF-FO	AST	TO	BLK	STL	PTS • AVG
2022-23	15-0	157 • 10.5	14-40	35.0	8-30	26.7	2-5	40.0	9 • 14 • 23	1.5	15-0	9	9	5	11	38 • 2.5
TOTALS	15-0	157 • 10.5	14-40	35.0	8-30	26.7	2-5	40.0	9 • 14 • 23	1.5	15-0	9	9	5	11	38 • 2.5



Chris Jans

ali fa

Loras College • 1991
1st Season • Mississippi State
NCAA Record • 160-52 • 7th Season
MSU Record • 17-8 • 1st Season

COACH JANS FILE • HEAD COACHING EXPERIENCE Seasons • School • Position • Years at School

2023-Present - Mississippi State - Head Coach - 1 Season 2018-22 - New Mexico State - Head Coach - 5 Seasons 2015 - Bowling Green - Head Coach - 1 Season 2004 - Chipola College - 1 Season 2002-03 - Howard CC - 2 Seasons 1999 - Independence CC - 1 Season

COACH JANS • NCAA YEAR-BY-YEAR RECORD

1997-98 • Kirkwood CC • 2 Seasons

MISSISSIP	PI STATE	RESENT • 17-8	OVR	
CONF	CONF			
SEASON	W-L	W-L	FINISH	POSTSEASON
2022-23	17-8	5-7		

NEW MEXICO STATE • 2018-22 • 122-32

	OVR	CONF	CONF	
SEASON	W-L	W-L	FINISH	POSTSEASON
2017-18	28-6	12-2	1st	NCAA • Round of 64
2018-19	30-5	15-1	1st	NCAA • Round of 64
2019-20	25-6	16-0	1st	COVID-19
2020-21	12-8	7-6	3rd	
2021-22	27-7	14-4	T-1st	NCAA • Round of 32

BOWLING GREEN • 2015 • 21-12

	OVR	CONF	CONF	
SEASON	W-L	W-L	FINISH	POSTSEASON
2014-15	21-12	11-7	T-4th	CIT • Round of 16

NCAA DIVISION I RECORD • 160-52 • 7 SEASONS

NJCAA RECORD • 159-45 • 6 SEASONS 1998 NJCAA DIVISION II NATIONAL CHAMPIONSHIP

COACH JANS FILE • NCAA DIVISION I ASSISTANT Seasons • School • Position • Years at School

2016-17 - Wichita State - Special Assistant - 2 Seasons 2008-14 - Wichita State - Assistant Coach - 7 Seasons 2005-07 - Illinois State - Assistant Coach - 3 Seasons

2000-01 • Idaho • Assistant Coach • 2 Seasons

NCAA TOURNAMENTS	8
2022 • New Mexico State • Round of 32 • Head Coach	1
2018 • 2019 • New Mexico State • Round of 64 • Head Coach	2
2013 • Wichita State • Final Four • Assistant	1
2014 • 2016 • 2017 • Wichita State • Round of 32 • Assistant	3
2012 • Wichita State • Round of 64 • Assistant	1
CONFERENCE REGULAR SEASON TITLES	8
2018 • 2019 • 2020 • 2022 • WAC • Head Coach	4
2012 • 2014 • 2016 • 2017 • Missouri Valley • Assistant	4
CONFERENCE TOURNAMENT TITLES	5
2018 • 2019 • 2022 • WAC • Head Coach	3
2014 • 2017 • Missouri Valley • Assistant	2
CONFERENCE COACH OF THE YEAR	6
2018 • 2019 • 2020 • WAC • Head Coach	3
2012 • 2013 • 2014 • Missouri Valley • Assistant	3
NIT	2
2011 • Wichita State • Champions • Assistant	1
2010 • Wichita State • Round of 32 • Assistant	1
CIT • CBI	2
2015 • Bowling Green • CIT Round of 16 • Head Coach	1
2009 • Wichita State • CBI Quarterfinals • Assistant	1

NCAA HEAD COACH

Chris Jans, one of the nation's premier bench bosses, has been chosen to lead the Mississippi State men's basketball program. The announcement came Sunday, March 20 from then MSU Director of Athletics John Cohen.

Jans ushered in an unprecedented run of success over the last five seasons at New Mexico State where "The Man" guided the Aggies to a 122-32 record fueled by three NCAA Tournament trips.

Most recently, New Mexico State pulled a patented 12-5 upset over Connecticut during the 2022 Big Dance in Buffalo, New York. Jans led the Aggies to the program's first win in the NCAA Tournament since 1993. In the Round of 32, the Aggies held No. 4 seed Arkansas to season lows in both points (53) and field-goal percentage (.275).

Jans owned an impressive .765 winning percentage (143-44) through his six seasons as an NCAA Division I head men's basketball coach. The .765 clip entered the 2022-23 season third nationally among active head coaches only behind Gonzaga's Mark Few (.837) and Kansas' Bill Self (.768). Jans' 143 career wins is one of the highest totals for a head coach over his first six seasons in NCAA history.

Jans' program has been the WAC's standard bearer racking up four regular season championships and three WAC Tournament titles. The Aggies have been nearly unbeatable in the WAC since his arrival and amassed a 64-13 record in conference games. The .831 clip is the second-highest conference winning percentage in the nation since 2017-18.

Jans, a three-time WAC Coach of the Year, hit the 25-plus wins plateau during each of his first three seasons at New Mexico State. He is one of eight active NCAA Division I head coaches to accomplish the feat. The prestigious list is headed by Few, Self and Kentucky's John Calipari.

Protecting its home floor has been a staple of Jans' success. New Mexico State defended the Pan American Center with a 61-7 record (.897) sparked by 32-game winning streak over WAC opponents.

The Aggies have been showered with numerous awards and accolades. Jemerrio Jones was tabbed the 2017-18 WAC Player of the Year and Teddy Allen captured the 2021-22 WAC Player of the Year. Allen had a performance for the ages with a 37-point performance during New Mexico State's 70-63 victory over the Huskies in the 2022 NCAA Tournament.

Jans coordinated one of the nation's best turnarounds in 2014-15 as the head man at Bowling Green. He took the Falcons program that lost 20 games in 2013-14 and guided it to a record-setting 21-12 overall mark in 2014-15.

With the 21 wins, Jans became the first head coach in Falcons history to lead the team to 20 wins or more in his first year at the helm. The 2014-15 campaign also saw Jans lead BGSU to its first national postseason tournament victory since 1975 when the Falcons defeated Saint Francis (Pa.) in the 2015 Collegeinsider.com Tournament (CIT).

The historic season was capped by Jans being chosen by his peers as the National Association of Basketball Coaches' (NABC) top first-year head coach with the 2015 Joe B. Hall National Coach of the Year award.

NJCAA

Jans started his coaching career as an assistant coach at NCAA Division III Elmhurst College and NAIA Grande View College from 1991-96. He earned his first head coaching opportunity when he took the reigns at NJCAA Division II Kirkwood Community College in 1996-97.

Jans was named the Region XI Coach of the Year after guiding the Eagles to a 25-10 season, which included a conference title and the program's first-ever national tournament appearance. He followed up his rookie season with a 31-6 campaign highlighted by Kirkwood capturing the NJCAA Division II National Championship and Jans being named the National Coach of the Year.

Sandwiched in between his time at Independence Community College (1998-99) and Howard College (2001-03), Jans got his first taste of the Division I level as an assistant coach at Idaho (1999-2001) under David Farrar.

After Howard, he took over at Chipola Junior College and joined forces with Greg Heiar — who played for Jans in his first season as a head coach at Kirkwood CC and was a fellow assistant coach at Wichita State. Success continued to follow Jans as he led Chipola JC to its first conference title in a decade while finishing sixth at the NJCAA Division I National Tournament and finished 32-5 overall.

NCAA ASSISTANT/SPECIAL ASSISTANT

Jans returned to the Division I level, this time as an assistant coach at Illinois State (2004-07) on Porter Moser's staff before joining Gregg Marshall at Wichita State (2007-14).

The Shockers built the foundation of seven consecutive NCAA Tournament appearances with a 2010-11 NIT Championship which featured wins over Nebraska, Virginia Tech, Charleston, Washington State and Alabama.

Jans was instrumental in landing Ron Baker, a future All-American and NBA player, who helped guide WSU to its deep run to the NCAA Tournament Final Four in 2013

The Shockers broke a lot of brackets that season, taking down Pittsburgh and the overall No. 1 seed Gonzaga to reach the Sweet 16 before taking down a hot La Salle and Ohio State team to earn Wichita State its first NCAA Final Four appearance since 1965.

In the final season of his first stint with the Shockers, Jans helped Wichita State set an NCAA record with a 35-0 start to the 2013-14 season. During that stretch, WSU ran through the Missouri Valley and became the first program to go undefeated in nearly 30 years.

The magical season also saw Fred VanVleet, Cleanthony Early and Baker earn first-team all-conference selections while Early and VanVleet notched All-America honors on top of VanVleet adding MVC Player of the Year to his mantle of awards.

PERSONEI

Jans was a three-year starter at Loras College (1987-91) and was named a captain as a senior. During his time in Dubuque, Iowa, he helped the Duhawks break 16 scoring records and two NCAA Division III records for three-point shooting.

A graduate of Loras College in 1991, Jans earned his bachelor's degrees in marketing and in finance. He and his wife Sheri have two kids, Nick and Maddie Gazda.