TENNESSEE



MEN'S BASKETBALL

12 SEC CHAMPIONSHIPS | 26 ALL-AMERICANS | 13 SEC PLAYERS OF THE YEAR | 52 NBA DRAFT PICKS

THE MATCHUP

#10/#11 TENNESSEE VOLUNTEERS

20-6, 9-4 SEC

Career Record: 774-401 (.659) / 36th year

vs. Kentucky: 11-10 / 10-8 with Tennessee

Head Coach: Rick Barnes (Lenoir-Rhyne, 1977) Record at Tennessee: 170-87 (.661) / 8th year



KENTUCKY WILDCATS

17-9, 8-5 SEC

Head Coach: John Calipari (Clarion State, 1982) **Record at Kentucky:** 382-110 (.776) / 14th year Career Record: 785-250 (.758) / 31st year vs. Tennessee: 20-15 / 17-12 with Kentucky

GAME 27 | TENNESSEE at KENTUCKY - Saturday, Feb. 18, 2023 | 1 p.m. ET | Lexington, Ky. | Rupp Arena (20,500)



BROADGAST INFORMATION

TV | CBS Ian Eagle, PxP Bill Raftery, analyst Mark Wolff, producer

VIDEO STREAM

CBS Sports app

RADIO | Vol Network Bob Kesling, PxP Bert Bertelkamp, analyst Tim Berry, engineer

SATELLITE RADIO | SiriusXM

SiriusXM: 137 | SXM App: 961



UKATHLETICS.COM

PROBABLE STARTERS

Tennessee		Ht.	Wt.	Yr.	Hometown	PPG	RPG	Other	
G	5	Zakai Zeigler	5-9	171	So.	Long Island, N.Y.	10.9	3.0	5.5 apg
G	25	Santiago Vescovi	6-3	192	Sr.	Montevideo, Uruguay	12.3	4.5	.358 3FG%
G	15	Jahmai Mashack	6-4	201	So.	Fontana, Calif.	3.5	2.3	1.3 spg
F	13	Olivier Nkamhoua	6-9	236	Sr.	Helsinki, Finland	10.7	5.0	.526 FG%
F	0	Jonas Aidoo	6-11	241	So.	Durham, N.C.	5.0	5.1	1.2 bpg
Kentucky									
Ke	ntuck	у	Ht.	Wt.	Yr.	Hometown	PPG	RPG	Other
Ke i G	ntuck 22	Cason Wallace	Ht. 6-4	Wt. 193	Fr.	Dallas, Texas	11.6	RPG 3.6	.364 3FG%
_		•							
G	22	Cason Wallace	6-4	193	Fr.	Dallas, Texas	11.6	3.6	.364 3FG%
G G	22 12	Cason Wallace Antonio Reeves	6-4 6-5	193 205	Fr. Sr.	Dallas, Texas Chicago, III.	11.6 13.2	3.6 2.2	.364 3FG% .421 3FG%

ONE FLY, WE ALL FLY

THE SERIES

- · Tennessee trails the all-time series with Kentucky, 159-77, dating to 1910
- The Vols have won eight of the last 14 meetings overall.
- The Wildcats have a 92-19 edge when the series is played in Lexington, but Tennessee has won three of the last five meetings at Rupp Arena.
- · For more notes about UT's mostplayed series, see Page 3.
- And for context on Rick Barnes' impact in this rivalry series, see note on Page 11.
- · In four games against Kentucky as an upperclassman, Santiago Vescovi averages 15.0 points and 3.3 rebounds while shooting .391 from 3-point range.
- In SEC road games, this season, Tennessee has not allowed the home team to reach the 70-point mark.

SCOUTING REPORT

- The Vols occupy the No. 3 spot in the NCAA's NET ratings after holding steady at No. 2 from Jan. 3 through Feb. 8. Tennessee has six Q1 wins.
- Tennessee joins Kansas State and lowa State as the only teams in the country that own at least three wins over teams currently ranked in the top 10 of the NET ratings.
- During SEC play, Tennessee leads the league in scoring defense (58.6 ppg), assists per game (16.1) and assist/turnover ratio (1.44).
- Zakai Zeigler has four points/assists double-doubles this season, which rank second in program history for a career-Rodney Woods had five from 1972-75
- With its triumph over Alabama Wednesday, Tennessee became one of only 17 Division I programs to own at least six all-time wins over AP No. 1-ranked opponents.

THE NATION'S BEST DEFENSE

- · For the 12th straight week, the Volunteers own the best adjusted defensive efficiency in the country per KenPom, allowing only 85.8 points per 100 possessions. For more on UT's defense, see Page 3.
- · Tennessee owns Division I's best field-goal percentage defense (.355) and 3-point defense (.247) along with the nation's third-best scoring defense (56.4 ppg).
- 11 times this season, the Vols have held their opponents to 50 points or less.
- Only four teams have reached the 70-point mark against these Vols.
- · Only six opposing players have scored 20 or more points against the Vols this season.
- · Tennessee has trailed at the break only five times this season and is outscoring its opponents 34.0 ppg to 26.0 ppg in first-half action (+8.0 ppg).

2022-23 SCHEDULE

RECORD	20-6
SEC	
NON-CONFERENCE	11-2
HOME	12-2
AWAY	4-3
NEUTRAL	4-1

DATE		E/RESUL
028	vs. Gonzaga (Exh.)	W, 99-8
N7	Tennessee Tech (SEC Network+)	W, 75-4
N13	vs. Colorado (ESPN)	L, 78-6
N16	Florida Gulf Coast (SEC Network+)	
N23	1-vs. Butler (ESPN2)	W, 71-4
N24	1-vs. USC (ESPN2) W	, 73-66 O
N25	1-vs. #3 Kansas (ESPN)	W, 64-50
N30	McNeese State (SEC Network)	W, 76-40
D4	Alcorn State (SEC Network+)	W, 94-40
D7	Eastern Kentucky (SEC Network)	W, 84-4
D11	2-vs. #13 Maryland (FOX Sports 1)	W, 56-5
D17	at #9 Arizona (ESPN2)	L, 75-7
D21	Austin Peay (SEC Network+)	W, 86-4
D28	at Ole Miss* (SEC Network)	W, 63-5
J3	Mississippi State* (ESPNU)	W, 87-5
J7	at South Carolina* (SEC Network)	W, 85-4
J10	Vanderbilt* (SEC Network)	W, 77-6
J14	Kentucky* (ESPN)	L, 63-5
J17	at Mississippi State* (ESPN2)	W, 70-5
J21	at LSU* (ESPN)	W, 77-5
J25	Georgia* (SEC Network)	W, 70-4
J28	3-vs. #10 Texas (ESPN)	W, 82-7
F1	at Florida* (ESPN2)	L, 67-5
F4	#25 Auburn* (ESPN)	W, 46-4
F8	at Vanderbilt* (SEC Network)	L, 66-6
F11	Missouri* (SEC Network)	L, 86-8
F15	#1 Alabama* (ESPN2)	W, 68-5
F18	at Kentucky* (CBS)	1 p.n
F21	at Texas A&M* (ESPN)	7 p.n
F25	South Carolina* (SEC Network)	6 p.n
F28	Arkansas* (TBD)	9 p.n
M4	at Auburn* (ESPN/ESPN2) Noc	n or 2 p.m
M8-12	4-SEC Tournament	

Schedule Key

1-Battle 4 Atlantis (Paradise Island, Bahamas.) 2-Hall of Fame Invitational (New York, N.Y.) 3-SEC/Big 12 Challenge 4-SEC Tournament (Nashville, Tenn..)

All Times Eastern: Opponent Rankings are AP



Are you viewing these game notes on a wifi-enabled device? If so, click on any game's score above to view the video highlights from that contest.

WINNING IS A HABIT

The Volunteers have finished with single-digit losses in four of the previous five seasons. Tennessee is the **only** program in the SEC that can make that claim. The Vols boast a .728 win percentage dating to the start of the 2017-18 campaign (139-52).

OUICK FACTS

THE BASICS

Location: Knoxville, Tenn. Founded: 1794 Conference: Southeastern Enrollment: 33,805 Colors: Orange & White Nickname: Volunteers Mascot: Smokey Band: Pride of the Southland

University President: Randy Boyd Knoxville Chancellor: Dr. Donde Plowman Faculty Athletics Rep: Dr. Matt Harris Director of Athletics: Dr. Danny White Athletic Department Phone: 865-974-1220 Ticket Office Phone: 1-800-332-VOLS (8657)

COURT FACTS

THOMPSON-BOLING ARENA

Normal Capacity: 21,678 Record in Arena: 438-140 (.758), 36th season Record on Current Court: 106-22 (.828), 8th season Largest Crowd: 25,610 vs. Kentucky (1/21/89) Largest Crowd at Current Capacity: 22,326 vs. Gonzaga (1/7/09)

MEDIA INFORMATION

CREDENTIALS

Outlets interested in obtaining credentials to cover Tennessee basketball home games must apply for credentials via Sports Systems:

www.sportssystems.com/clients/seccredentials/

Applications for single-game credentials should be submitted at least five days in advance of the game(s) one plans to cover.

COVERING PRACTICE

Only select Tennessee basketball practices are open to the media. Contact Associate AD Tom Satkowiak (tomsid@tennessee.edu) for dates and times. See Page 289 of the Tennessee Media Guide for specific coverage guidelines.

WEEKLY PRESS CONFERENCES

Rick Barnes and select Tennessee players are typically available for interviews twice weekly during the season (in addition to postgame availabilities). For a particular week's schedule, please email Tom Satkowiak (tomsid@ tennessee.edu).

MEDIA RELATIONS STAFF



TOM SATKOWIAK Associate AD for Communications Rick Barnes Requests Cell: 865-696-2897 Email: TomSID@tennessee.edu Twitter: @TomSatkowiak



WYETH WILSON Media Relations Graduate Assistant Student-Athlete Requests Cell: 865-308-1466 Email: wyethwilson@tennessee.edu Twitter: @WyethWilson



TENNESSEE ROSTER

No.	Name	Pos.	Ht.	Wt.	CI.	Hometown (Previous School)
0	Jonas Aidoo	F	6-11	241	So.	Durham, N.C. (Liberty Heights Athletic Institute)
11	Tobe Awaka	F	6-8	250	Fr.	Hyde Park, N.Y. (Cardinal Hayes High School)
35^	Colin Coyne	F	6-9	239	Jr.	Fredericksburg, Va. (University of Mary Washington [Va.])
10	Freddie Dilione V	G	6-5	180	Fr.	Fayetteville, N.C. (Word of God Christian Academy)
1	B.J. Edwards	G	6-3	188	Fr.	Knoxville, Tenn. (Knoxville Catholic HS)
21^	Kent Gilbert	G	6-1	178	Jr.	Greenville, N.C. (D.H. Conley HS)
30	Josiah-Jordan James	G	6-6	224	Sr.	Charleston, S.C. (Porter-Gaud School)
44	D.J. Jefferson	G	6-5	207	Fr.	Richardson, Texas (Minnesota Prep Academy)
24^	Alec Kegler	F	6-4	212	So.	Clarksville, Tenn. (Roane State Community College)
4	Tyreke Key	G	6-2	211	Gr.	Celina, Tenn. (Indiana State University)
15	Jahmai Mashack	G	6-4	201	So.	Fontana, Calif. (Etiwanda HS)
13	Olivier Nkamhoua	F	6-9	236	Sr.	Helsinki, Finland (Bishop Walsh School [Md.])
2	Julian Phillips	F	6-8	198	Fr.	Blythewood, S.C. (Link Academy [Mo.])
33	Uroš Plavšić	F	7-1	265	Sr.	Ivanjica, Serbia (Arizona State University)
3^	Evan Shiflet	G	6-2	197	Fr.	Nashville, Tenn. (Christ Presbyterian Academy)
31^	Isaiah Sulack	G	6-5	192	Jr.	Knoxville, Tenn. (Bossier Parish [La.] CC)
25	Santiago Vescovi	G	6-3	192	Sr.	Montevideo, Uruguay (NBA Global Academy)
5	Zakai Zeigler	G	5-9	171	So.	Long Island, N.Y. (Our Saviour Lutheran School)

[^]walk-on

STAFF

Head Coach: Rick Barnes

Record at Tennessee: 170-87 (8th Year) Overall Record: 774-401 (36th Year) Associate Head Coach: Justin Gainey Assistant Coach: Rod Clark Assistant Coach: Gregg Polinsky

Sports Performance Coach: Garrett Medenwald

Athletic Trainer: Chad Newman

Director of Basketball Operations: Mary-Carter Eggert Director of Player Development: Bryan Lentz Director of Video and Analytics: Luke Schapker **Director of Recruiting**: Lucas Campbell

Graduate Assistants: Keith Clemons and Riley Collins

PRONUNCIATION GUIDE

Jonas Aidoo	AY-doo
Tobe Awaka	toe-BAY uh-WAH-kuh
Freddie Dilione	dill-ee-ON
Jahmai Mashack	juh-MY MAY-shack
Garrett Medenwald	MAY-dihn-wald
Olivier Nkamhoua	oh-LIV-ee-AY KAHM-wuh
Uroš Plavšić	Ü-rōsh PLÄV-chich
Santiago Vescovi	sahn-tee-AH-go VESS-co-vee
Zakai Zeigler	zuh-KY ZEE-glur

SOCIAL















BY THE NUMBERS

5.0

Zakai Zeigler has a video-game-like 5.0 assist/turnover ratio over UT's last three games, dishing 25 assists against only five miscues.

16.2

The leading scorer for Tennessee's opponents is averaging 16.2 points so far this season. The high is 23 by Colorado's KJ Simpson.

37.7

Tennessee's offensive rebounding percentage of 37.7 ranks fifth in the country. Kentucky ranks second nationally (38.1).

NOTEWORTHY

SERIES HISTORY & NOTES

- The Kentucky series is UT's oldest and most-played among SEC opponents. The Vols and Wildcats first met on Feb. 5, 1910, and have clashed 236 times over the years.
- No program in college basketball has logged more wins over Kentucky than Tennessee (77).
- The Vols have beaten the Wildcats just six times at Rupp Arena, posting victories in 1977, 1979, 1999, 2006, 2018, 2020 and 2021. Half of those wins have taken place during the Barnes era.
- Kentucky is one of only two SEC schools (Alabama) to lead its all-time series against the Volunteers.
- Four Tennessee All-Americans were Kentucky natives:
 Allan Houston, Chris Lofton, Danny Schultz and Paul "Lefty" Walther.
- On Saturday, John Calipari will coach his 36th career game against the Vols. No active collegiate head coach has faced Tennessee more.
- Since Calipari returned to the college game in 2000-01 with Memphis, Tennessee has dealt him 15 losses.
 No team has more wins over Calipari-coached teams during that span.

RIVALRY RECHARGED

- Since Rick Barnes' arrival on Rocky Top (2015), the border rivalry with the Kentucky Wildcats has been recharged in a major way.
- Barnes has led the Volunteers to a 10-8 overall record against the Wildcats, including at least one win in each of the last seven seasons.
- Since current UK coach John Calipari has been in Lexington, Tennessee is the only program to have logged wins over Kentucky for seven straight seasons.
- Tennessee is the first program to defeat Kentucky at least once for seven straight seasons since the Vols beat the Wildcats in seven straight years from 1979-85.
 Alabama managed an eight-year win streak over UK from 1978-85. The Vols could match that this season.
- Spanning the first eight years of the Barnes era at UT, the Vols are 5-3 against Kentucky in Knoxville, 3-4 vs. the Cats in Lexington and 2-1 against UK in neutral-site clashes at the SEC Tournament.

SCHEDULE INTENSIFYING

- Six of Tennessee's final seven regular-season games are against many of the teams that surround UT at the top of the SEC standings.
- Those six teams combine to boast an average NET rating of No. 28.

TEAM	SEC	NET	KENPOM	RESULT
Missouri	7th	49	57	L, 86-85
Alabama	1st	2	2	W, 68-59
at Kentucky	5th	39	40	Feb. 18
at Texas A&M	2nd	31	34	Feb. 21
South Carolina	13th	256	232	Feb. 25
Arkansas	9th	21	23	Feb. 28
at Auburn	4th	27	18	March 4

VOLS' DEFENSE FEROCIOUS

- The Vols in January achieved the <u>best</u> defensive efficiency rating in the 22-year history of analytics guru **Ken Pomeroy's** website, KenPom.com, at 80.6.
- Tennessee still leads the nation in KenPom's defensive efficiency at 85.8 points per 100 possessions.
- Tennessee's scoring defense of 56.4 ppg is the thirdbest in the country, trailing only Houston.
- The Vols lead the country in 3-point percentage defense (.247) by a wide margin. Alabama is second with a percentage of .263. Since at least 1999-2000, no Division I team has held its opponents under 25 percent shooting from 3-point range over the course of an entire season.
- Tennessee has held 13 of 26 opponents to 33 percent shooting or worse.
- The Vols average 30.7 deflections and 18.3 points off turnovers per game.

FG% DEFENSE: HISTORICAL CONTEXT

- Tennessee's field-goal defense and 3-point defense are both on pace to be among the best on record in Division I dating to at least 1978.
- Starting with the 2019-20 season, the 3-point line moved from 20'9" to 22'13/4". That change has led to lower 3FG% defenses for the annual NCAA leader.

FG% DEF.	TEAM, SEASON	NOTE
.352	Stanford, 1999-2000	Pac-10 champs NCAA 2nd
.354	Kentucky, 2014-15	SEC champs; Final Four
.355	Tennessee, 2022-23	20-6 thru 26 games
.358	Marquette, 1993-94 Mi	dwest Conf champs; Sweet 16
.3607	Memphis, 2019-20	21-10 record
.361	Kansas, 2012-13	Big 12 champs; Sweet 16

3FG% DEF.	TEAM, SEASON	NOTE
.247	Tennessee, 2022-23	20-6 thru 26 games
.253	Norfolk State, 2004-05	13-14 record
.262	UC Irvine, 2021-22	15-10 record
.264	Colgate, 2020-21	Patriot Tourney champs
.265	Rhode Island, 2014-15	23-10 record; NIT
.269	VCU, 2007-08	CAA champs

WHO TO ATTACK?

 Running offense vs. these Vols is a tough task. Below are the stats when each player is the primary defender on an opponent field-goal attempt.

PLAYER	FG% vs.	2FGs	3FGs
Uroš Plavšić, F	.220 (11-50)	8-36	3-14
Zakai Zeigler, G	.250 (41-164)	18-63	23-101
Julian Phillips, F	.261 (30-115)	17-55	13-60
Josiah-Jordan James, G	.262 (16-61)	8-26	8-35
Tobe Awaka, F	.294 (10-34)	7-17	3-17
Jahmai Mashack, G	.306 (22-72)	14-41	8-31
Olivier Nkamhoua, F	.331 (50-151)	29-70	21-81
Tyreke Key, G	.346 (36-104)	18-54	18-50
Santiago Vescovi, G	.354 (46-130)	27-56	19-74

TENNESSEE OPPONENTS FACING 40-MINUTE FIGHT FOR 50

- 11 times this season, Tennessee's opponent has failed to score more than 50 points.
- No team in Division I has held its opponent to 50 or fewer more times than Tennessee this season (11). Houston has 10 such outings.
- Even defending national champion Kansas topped out at an even 50 points when the Vols defeated the thirdranked Jayhawks in the Battle 4 Atlantis title game.



SPECIALTY STAT TRACKER

Opponent	Off TOs	Paint	2nd Chance	FB	Bench
Tennessee Tech	28	20	22	16	38
vs. Colorado	14	10	11	3	34
Florida Gulf Coas	t 20	28	16	8	20
vs. Butler	18	36	12	7	22
vs. USC	25	30	8	7	19
vs. #3 Kansas	18	20	16	1	21
McNeese State	30	22	14	16	23
Alcorn State	36	50	20	20	20
Eastern Kentucky		38	25	16	20
vs. #13 Maryland	15	24	13	6	24
at #9 Arizona	12	34	2	10	29
Austin Peay	22	56	14	20	25
at Ole Miss	15	30	16	8	26
Mississippi State	20	42	9	6	36
at South Carolina		36	20	8	35
Vanderbilt	10	34	8	6	22
Kentucky	18	36	4	2	13
at Mississippi St.	13	22	11	4	6
at LSU	33	30	20	10	25
Georgia	25	36	6	4	32
#10 Texas	11	40	15	2	3
at Florida	5	22	16	0	7
Auburn	6	20	10	0	10
at Vanderbilt	14	28	18	2	24
Missouri	88	22	21	3	42
#1 Alabama	26	28	14	2	17
at Kentucky	-	-	-	-	
at Texas A&M	-	-	-	-	
South Carolina	-	-	-	-	
Arkansas	-	-	-	-	
at Auburn	-	-	-	-	
Total +/-	+190	+168	+118	-24	+64
Season Highs	36	56	25	20	42

FAST BREAK

The Volunteers under head coach **Rick Barnes** are 5-3 at home against border-rival Kentucky, defeating the Wildcats in Thompson-Boling Arena in 2016, 2017, 2018, 2019 and 2022.

THE OPPONENT

NOTING THE WILDCATS



STAT LEADERS

SCORING	G-GS	Pts.	PPG
Oscar Tshiebwe	24-22	379	15.8
Antonio Reeves	26-7	343	13.2

REBOUNDING	G-GS	Rebs.	RPG
Oscar Tshiebwe	24-22	318	13.3
Jacob Toppin	25-23	161	6.4

ASSISTS	G-GS	Asts.	APG
Sahvir Wheeler	21-14	117	5.6
Cason Wallace	25-25	100	4.0

BLOCKS	G-GS	Blks.	BPG
Oscar Tshiebwe	24-22	24	1.0
Ugonna Onyenso	15-0	16	1.1

STEALS	G-GS	Stls.	SPG
Cason Wallace	25-25	49	2.0
Oscar Tshiebwe	24-22	37	1.5

ABOUT KENTUCKY

- Kentucky (17-9, 8-5 SEC) snapped a two-game losing streak with a 71-68 win at Mississippi State Wednesday.
- Even with its recent two-game skid, the Wildcats have won seven of their past nine SEC games after starting 1-3 in conference play.
- Kentucky, currently ranked No. 40 in the NET, is 2-7 in Quadrant 1 games this season—the lone wins coming at Tennessee on Jan. 14 and at Mississippi State on Wednesday.
- The Wildcats are 12-3 inside Rupp Arena this season—with losses to South Carolina, Kansas and Arkansas.
- Reigning unanimous National Player of the Year Oscar Tshiebwe has continued his dominant play this season. Tshiebwe leads the team in scoring (15.8 ppg), rebounding (13.3 rpg) and blocks (1.0 bpg).
- Tshiebwe's 13.2 rebounds per game lead all Division I players. Tshiebwe also ranks fourth among all Division I players with 15 doubledoubles this season.
- During SEC play, Tshiebwe is averaging a leagueleading 13.7 rebounds per game as well as 15.6 points per game, which ranks fourth in the conference.
- Illinois State transfer guard Antonio Reeves has also made a large impact for the Wildcats this season, ranking second on the team with a 13.2 points per game average and shooting .421 from 3-point range. Reeves has scored in double figures during 11 of Kentucky's last 12 games.
- According to KenPom, Kentucky is ranked 17th in the nation in adjusted offensive efficiency and 101st in adjusted defensive efficiency.

LAST CLASH WITH KENTUCKY

- Fifth-ranked Tennessee fell to Kentucky, 63-56, on Jan. 14, 2023, at Thompson-Boling Arena.
- Tennessee brought the game back to a tie with 5:50 remaining, but a late Kentucky run provided distance that helped the Wildcats fend off a sixpoint scoring run by the Volunteers with just over a minute left. The Vols could not get the elusive equalizer to fall, as multiple driving layups rattled in and out of the tin late.
- UK capitalized on strong rebounding, besting the Vols 43-23 on the boards. Despite being outrebounded, Tennessee found its offensive stride in the paint, doubling up the Wildcats, 36-18.
- Uros Plavsic answered the bell in the post, dropping a career-high 19 points on 9-of-11 shooting. He did so largely battling Kentucky big Oscar Tshiebwe, a physical matchup on both ends of the floor.
- Santiago Vescovi finished with 13 points and a game-high four steals.
- The Vols roared out of the blocks, starting the game on an 8-0 run for the first four and a half minutes of play. Kentucky countered with a 13-2 run of its own. A 12-3 UK run in the final four minutes of the half gave the Cats a 33-26 lead at the break.
- Antonio Reeves led Kentucky with 18 points, while Tshiebwe totaled 15 points and 13 rebounds.
- With the loss, Tennessee saw its 25-game home win streak come to an end.

BARNES + CALIPARI = 1,500+ WINS

- Saturday's game features the two winningest coaches (total career Division I wins) in the SEC.
- John Calipari is the league's active leader in career wins, with 785. Rick Barnes is a close second with 774 victories to his credit.
- Among all active Division I head coaches, Calipari and Barnes rank tied for fourth and sixth, respectively, in total head coaching wins. See chart on Page 11.
- Barnes and Calipari became friends while working a Pitt basketball camp in the late 1970s. The star player at that camp? Current Xavier head coach Sean Miller

WIN/LOSS COMPARISON

 Several statistical differences stand out in a comparison of Tennessee's wins vs. its losses.

WINS	STATISTIC	LOSSES
74.3	Points Per Game	66.0
51.6	Points Allowed Per Game	72.5
.446	Field-Goal Percentage	.376
.341	3-Point Percentage	.287
41.5	Rebounds Per Game	34.7
31.0	Rebounding Defense	36.2
+10.5	Rebound Margin	-1.5
.443	Santiago Vescovi FG%	.268
.567	Olivier Nkamhoua FG%	.392
10.4	Julian Phillips PPG	4.8
5.6	Julian Phillips RPG	2.5
7.4	Julian Phillips FG Attempts Per Game	3.8

REBOUNDING PROVING KEY TO TENNESSEE'S SUCCESS THIS SEASON

- Tennessee owns a +10.5 rebound margin in its wins this season, but it has a -1.5 rebound margin in its three losses.
- UT's rebounding margin of +7.7 rpg leads the SEC and ranks eighth nationally. In SEC play, UT's rebounding margin is a healthy +6.5.
- Tennessee ranks fifth in the nation in offensive rebounding, pulling down 13.6 per game. The Vols are converting those offensive boards into 13.9 second-chance points per game.
- Rebounding for these Vols has been a balanced, team effort. No Vol averages more than 5.3 rpg, but there are six averaging 4.0 rpg or more.

ROCKY TOP HONORS WATCH

Josiah-Jordan James

SEC Head Coaches

- Preseason All-SEC Second Team
- SEC & National Media
- Preseason All-SEC Second Team USA TODAY Network
- Preseason All-SEC Second Team
- The Almanac | Field of 68
 - All I di lac | Field Oi 00
- 100 Players to Watch (No. 72 nationally)

Julian Phillips

SEC

- SEC Freshman of the Week (Jan. 23, 2023)
- Battle 4 Atlantis
- All-Tournament Team

Santiago Vescovi

Atlanta Tipoff Club

- Naismith Trophy Watch List (1 of 50) SEC
- SEC Player of the Week (Nov. 28, 2022)
- Preseason All-SEC First Team (Coaches)
- Preseason All-SEC Second Team (Media)

Battle 4 Atlantis

• MVP

All-Tournament Team

Naismith Memorial Basketball Hall of Fame

- Jerry West Award Top-10 Candidate
 USA TODAY Network
- Preseason All-SEC First Team
- CBS Sports
- 100 Best Players in College Basketball (No. 55) The Almanac | Field of 68
- 100 Players to Watch (No. 37 nationally)
- Preseason All-SEC First Team

Zakai Zeigler

Naismith Memorial Basketball Hall of Fame

- 2022 Basketball Hall of Fame Invitational MVP Atlanta Tipoff Club
- Naismith Trophy Watch List (1 of 50)
- Naismith Defensive Player of the Year Watch List
- SEC Player of the Week (Jan. 30, 2023)
 SEC Head Coaches
- Preseason All-SEC First Team
- SEC & National Media
- Preseason All-SEC Second Team
- CBS Sports
- 100 Best Players in College Basketball (No. 91)
- Jon Rothstein | CBS Sports
- Breakout Players (1 of 20 nationally)
- Preseason SEC Defensive Player of the Year
 Preseason All-SEC First Team

Stadium

• "No-Brainer" Breakout Players (1 of 5 nationally)



DEFENSE TO OFFENSE: KILL SHOTS

- Analytics expert Evan Miyakawa (EvanMiya.com)
 coined and tracks college hoops "Kill Shots," a very
 fun stat unless you're on the business end. A Kill Shot
 is a run of 10 or more consecutive points by one team.
- Tennessee this season has reeled off 22 kill shots.
 Across all of Division I, only eight teams have logged more kill shots this season.
- The Vols have surrendered just six kill shots all season.

REBOUNDING PROVING KEY TO TENNESSEE'S SUCCESS THIS SEASON

- Tennessee owns a +10.5 rebound margin in its wins this season, but it has a -1.5 rebound margin in its three losses.
- UT's rebounding margin of +7.7 rpg leads the SEC and ranks eighth nationally. In SEC play, UT's rebounding margin is a healthy +6.5.
- Tennessee ranks fifth in the nation in offensive rebounding, pulling down 13.6 per game. The Vols are converting those offensive boards into 13.9 secondchance points per game.
- Rebounding for these Vols has been a balanced, team effort. No Vol averages more than 5.3 rpg, but there are six averaging 4.0 rpg or more.

VOLS' ASSIST RATE FIFTH IN NCAA

- Tennessee has assisted on 66.0 percent of its made baskets this season. That assist rate ranks fifth-best among all Division I teams.
- Zakai Zeigler and Santiago Vescovi lead the way with 142 (5.5 apg) and 61 (2.7 apg) assists, respectively.
- During SEC play, the Vols are assisting on 63.0 percent of their made field goals.

MASHACK SMOTHERED MILLER

- Alabama's Brandon Miller is a National Freshman of the Year contender and projected NBA Lottery Pick.
- He was held to 15 points on 4-for-11 shooting during UT's 68-59 win on Feb. 15 in Knoxville.
- When Miller was guarded by Jahmai Mashack, Miller was 0-for-6 from the field with four points. Against other defenders, Miller scored 11 on 4-of-5 shooting.

OLIVIER DELIVERING BIG OUTINGS

- Senior Olivier Nkamhoua is one of only nine players in Division I to have three or more games this season in which he scored 20 or more points while shooting 80 percent or better.
- On Jan. 7 at South Carolina, he tied a Tennessee program record by shooting 10-for-10 from the field during a 21 and 10 double-double performance.
- He also starred in the Vols' big win over Texas on Jan.
 28, dropping a career-high 27 on 12-of-15 shooting.
- One of only two Vols to start every game this season, Nkamhoua is UT's third-leading rebounder (5.0 rpg) and third-leading scorer (10.7 ppg). His career-best 50 assists also are third-most on the team.

AWAKA EARNING LARGER ROLE

- True freshman forward Tobe Awaka logged a careerhigh 22 minutes when the Vols faced Vanderbilt on Feb. 8, contributing eight points and nine rebounds for a +5 plus/minus rating.
- In the six games in which he's played 15 minutes or more, Awaka is averaging 7.5 rebounds.
- Incredibly, Awaka ranks fifth among Division I players in offensive rebounding percentage (19.6) and 18th nationally in total rebounding percentage (20.9).

304 WEEKS IN THE TOP 25 RANKINGS

 During his 36 seasons as a head coach, Rick Barnes has guided his teams to a total of 304 weeks (releases) in the Associated Press Top 25 rankings. That includes 136 total weeks in the top 10.

SCHOOL	WEEKS IN TOP 25	WEEKS IN TOP 10	HIGH
George Maso	n 0	0	NR
Providence	2	0	20
Clemson	34	14	2
Texas	180	84	1
Tennessee	88	38	1
TOTAL	304	136	

UNPRECEDENTED RUN IN THE POLLS

- Per research by Knoxville News Sentinel writer Mike Wilson, Tennesssee has been ranked in the top five of the AP poll 18 times in the past five seasons.
- Tennessee was ranked in the top five of the AP poll just 17 times in the prior 70 seasons.

TOP-10 TAKEDOWNS

- Tennessee has won seven of its last eight games against AP top-10 opponents. The lone loss was this season's 75-70 setback at No. 9 Arizona on Dec. 17.
- The Vols have beaten No. 1 Alabama, No. 3 Kansas and No. 10 Texas so far this season. Last season, Tennessee beat teams ranked Nos. 3, 4, 5 and 6.

MIZZOU LOSS IMPROBABLE

 Tennessee averaged 1.42 points per possession during its 86-85 loss to Missouri on Feb. 11. It marked the highest points per possession for a losing team in Division I basketball since 2019.

NATIONAL POLLS

ASSOCIATED PRESS POLL

Updat	ed: Feb. 13		
Rank	School	Record	Points
1	Alabama (38)	22-3	1523
2	Houston (22)	23-2	1503
1 2 3 4 5 6 7 8 9	Purdue (2)	23-3	1408
4	UCLA	21-4	1302
5	Kansas	20-5	1283
6	Texas	20-5	1214
7	Virginia	19-4	1212
8	Arizona	22-4	1139
9	Baylor	19-6	1072
10	Tennessee	19-6	896
11	Marquette	20-6	815
12	Kansas State	19-6	790
13	Gonzaga	21-5	761
14	Indiana	18-7	717
15	Miami (Fla.)	20-5	693
16	Xavier	19-6	642
17	Saint Mary's	22-5	567
18	Creighton	17-8	517
19	Iowa State	16-8	396
20	UConn	19-7	358
21	San Diego State	20-5	271
22	TCU	17-8	204
23	NC State	20-6	140
24	Providence	18-7	136
25	Florida Atlantic	24-2	117

Receiving Votes: FAU 93, Duke 87, Auburn 65, Clemson 31, Pittsburgh 26, Illinois 25, Nevada 16, New Mexico 16, Maryland 12, Arkansas 11, Iowa 8, Missouri 6, West Virginia 5, Oral Roberts 5, Northwestern 3, Charleston 3, VCU 2, Utah State 2, Kentucky 1

Dropped from Rankings: Rutgers 24

USA TODAY COACHES' POLL

Updated: Feb. 13

Rank	School	Record	Points
1	Alabama (15)	22-3	782
2	Houston (15)	23-2	775
2 3 4 5 6	Purdue (1)	23-3	728
4	UCLA	21-4	679
5	Texas	20-5	642
6	Virginia (1)	19-4	634
7	Kansas	20-5	624
8	Arizona	22-4	554
9	Baylor	19-6	549
10	Marquette	20-6	455
11	Tennessee	19-6	438
12	Gonzaga	21-5	368
13	Miami (Fla.)	20-5	360
14	Kansas State	19-6	354
15	Indiana	18-7	346
16	Xavier	19-6	328
17	Saint Mary's	22-5	305
18	Iowa State	16-8	238
19	Creighton	17-8	226
20	San Diego State	20-5	158
21	Providence	18-7	151
22	NC State	20-6	128
23	UConn	19-7	119
24	TCU	17-8	78
25	Texas A&M	18-7	65

Receiving Votes: Northwestern 54, Florida Atlantic 49, Illinois 41, Pittsburgh 35, Clemson 21, Rutgers 21, Maryland 20, Oklahoma State 15, Missouri 15, Nevada 13, Auburn 13, Duke 12, Iowa 4, Charleston 2, Oral Roberts 1

Dropped from Rankings: Duke 24, Clemson 24

TRACKING TENNESSEE

	AP	Coaches
Pre	11	11
11/14	22	17
11/21	22	21
11/28	13	13
12/5	7	7
12/12	6	7
12/19	8	11
12/26	7	10
1/2	8	9
1/9	5	5
1/16	9	9
1/23	4	4
1/30	2	2
2/6	6	5
2/13	10	11
2/20	-	-
2/27	-	-
3/13	-	-

Ratings Tracker (through Feb. 15)BartTorvik.com3ESPN.com BPI2EvanMiya.com2Haslametrics.com4KenPom.com4NCAA NET Rankings3Sagarin3

Tennessee's Quad 1 Games: 6-2 Quad 1 Wins: 2 Alabama, 7 Kansas, 9 Texas, 26 Auburn, 28 Maryland, 44 Mississippi State

Tennessee's Quad 2 Games: 3-4 Tennessee's Quad 3 Games: 5-0 Tennessee's Quad 4 Games: 6-0

2022 SEC STANDINGS (thru Feb. 17)

	SEC	Pct.	Н	Α	ALL	Pct.	Н	A	N	Streak
#1 Alabama	12-1	.923	6-0	6-1	22-4	.846	12-0	8-2	2-2	L1
Texas A&M	11-2	.846	7-0	4-2	19-7	.731	13-1	5-3	1-3	W4
#10 Tennessee	9-4	.692	5-2	4-2	20-6	.769	12-2	4-3	4-1	W1
Auburn	8-5	.615	5-2	3-3	18-8	.692	12-2	4-5	2-1	W1
Kentucky	8-5	.615	4-2	4-3	17-9	.654	12-3	4-4	1-2	W1
Florida	7-6	.539	5-2	2-4	14-12	.539	9-4	3-5	2-3	W1
Missouri	7-6	.539	5-1	2-5	19-7	.731	14-2	3-5	2-0	L1
Vanderbilt	7-6	.539	4-2	3-4	14-12	.539	9-5	4-5	1-2	W4
Arkansas	6-7	.462	4-2	2-5	17-9	.654	12-2	2-6	3-1	L2
Georgia	6-7	.462	5-2	1-5	16-10	.615	13-2	1-7	2-1	W2
Mississippi State	5-8	.385	3-4	2-4	17-9	.654	10-4	3-4	4-1	L1
Ole Miss	2-11	.154	0-6	2-5	10-16	.385	6-8	2-7	2-1	L2
South Carolina	2-11	.154	0-7	2-4	9-17	.346	6-7	3-6	0-4	L1
LSU	1-12	.077	1-5	0-7	12-14	.462	9-6	0-7	3-1	L13

Olivier Nkamhoua tied the program record for field goal makes in a game without a miss when he went 10-for-10 at South Carolina on Jan. 7.

#INAM | "IT'S NOT ABOUT ME."

WINDICATORS

- Dating to the start of last season, Tennessee is 20-3 when it makes at least 10 3-pointers.
- The Vols are 9-1 during **Olivier Nkamhoua's** career when he records three or more assists.
- The Vols are 6-0 when freshman **Julian Phillips** grabs three or more offensive rebounds.
- Tennessee under **Rick Barnes** is 92-11 when holding its opponent below a .390 field-goal percentage.
- Tennessee under Rick Barnes is 77-3 when it takes a double-digit lead into halftime.

INTERNATIONAL FLAVOR

- •Tennessee head coach **Rick Barnes** has vastly expanded the program's recruiting pipelines since arriving on Rocky Top, including internationally. The 2022-23 roster includes three international student-athletes.
- Since his hiring in 2015, Barnes has signed eight international players for the Vols.
- The Vols' three international team members this season are Olivier Nkamhoua, from Helsinki, Finland, Uroš Plavšic, from Ivanjica, Serbia and Santiago Vescovi, from Montevideo, Uruguay.

VOLS AD WHITE HAS HOOPS DNA

- Tennessee's director of athletics, **Danny White**, played college basketball at both Towson (1998-2000) and Notre Dame (2000-02).
- White's father, Kevin White, is a legendary career AD who recently retired following a long career at Duke. Danny's older brother, Mike White, played basketball at Ole Miss and is now the head coach at Georgia.

ZEIGLER FAMILY RELOCATES TO ROCKY TOP FOLLOWING TRAGEDY

- On Feb. 26, 2022, Zakai Zeigler's mother's apartment complex in Queens, New York was destroyed by fire. His mother, Charmane Zeigler, and Zakai's specialneeds nephew, Nori—who Charmane is raising—lost everything.
- On March 2, with the assistance of Tennessee Athletics' compliance office and administration, Zeigler launched a <u>GoFundMe</u> fundraiser. Tennessee fans responded in extraordinary fashion, collectively donating more than \$363,000 in less than 24 hours before the fundraiser was closed.
- Over the summer, thanks to the generosity of Vol Nation, Charmane and Nori permanently relocated to Knoxville.

STATISTICAL SAY-WHATS?

- The Tennessee backcourt trio of Santiago Vescovi (59), Zakai Zeigler (44) and Tyreke Key (39) have combined to make 142 3-pointers this season. Tennessee's opponents to date have made a total of only 146 3-pointers vs. the Vols.
- During its dominant 85-42 victory at South Carolina on Jan. 7, Tennessee took a 43-21 lead into the halftime break. The Vols could have gone scoreless in the second half and still won the game.
- In SEC road games, Tennessee has not allowed the home team to reach the 70-point mark.
- With UT's win over Texas on Jan. 28, Rick Barnes has now beaten 197 Division I programs during his career.

"QUOTABLES"

COMMENTS THAT TELL A STORY

"They're a handful to deal with. You have to match their physicality... We've got a really good team. We really haven't gotten out-toughed this year or outphysicaled. Today we did."

- Rodney Terry, Texas Interim Coach

"What I think that they do so good defensively is they blow up every screen with their physical presence and size. So, even if you set a down screen and you try to curl it, they do a good job riding guys off screen so the screen never really materializes. They are good at that. Really good."

- Bill Self, Kansas Head Coach

"They are just so much more physical than what we are. We don't have the bodies to throw at them in a way that they can throw at us. I like (Rick Barnes') team. I think if they shoot the ball consistently behind the arc, they are going to be a hard team to deal with, because they rebound and they can certainly defend."

- Bill Self, Kansas Head Coach

"Forget about pro potential. Forget about recruiting rankings. How many point guards in America would you take over Zakai Zeigler to run your team? There aren't many."

- Jon Rothstein, CBS Sports (after watching UT's exhibition win over Gonzaga)

"There's no sense of entitlement on his part at all. He's come in, he just wanted to work hard... be accepted. I think he's earned his teammates' respect, because, in his own way, he's just gone about working hard, and he certainly wants to be coached. He wants to get better."

- Rick Barnes (on five-star freshman Julian Phillips)

"Everybody (on this team) hates to lose. Everybody has a will to win. It doesn't matter if it's a four-on-four drill, a three-on-three drill, one-on-one or just live scrimmages. Everybody hates to lose. Everybody's upset. That's always something good to see out of a team."

- Josiah-Jordan James (on the competitiveness of this UT team)



SANTIAGO VESCOVI... TENNESSEE CAREER RECORDS

	PLAYER, YEARS	GAMES	3FGS
1	Chris Lofton, 2004-08	128	431
2	Allan Houston, 1989-93	128	346
3	JaJuan Smith, 2004-08	126	253
4	Santiago Vescovi, 2019-pres.	104	250
5	Tony Harris, 1997-2001	121	240
6	Brandon Wharton, 1995-99	115	231
	DIAVED VEADS TECH	WEC DED	CAME

_	PLAYER, YEARS 3FG MA	KES PER GAME
1	Chris Lofton, 2004-08	3.37
2	Allan Houston, 1989-93	2.70
	Santiago Vescovi, 2019-pres.	2.40
3	Brandon Wharton, 1995-99	2.009
4	JaJuan Smith, 2004-08	2.008

2022 A YEAR TO REMEMBER

- Tennessee posted a 29-7 overall record during the calendar year 2022. That win total was tied for seventh-best in Division I.
- In 2022, the Vols were 4-0 against teams ranked in the AP top five.
- Among Division I programs, only Kansas (21) and Baylor (13) had more Quad 1 wins during the 2022 calendar year than Tennessee (12).
- The Associated Press issued 19 top-25 polls during the 2022 calendar year, and Tennessee appeared in each of them. The Vols reached an AP poll high of No. 5 in 2022.
- The Volunteers posted a perfect 15-0 record at Thompson-Boling Arena in 2022 as well.

PERFECT ATTENDANCE: 2022 AP POLL

- The Associated Press issued 19 college basketball top-25 polls during the 2022 calendar year, and Rick Barnes' Tennessee Vols were included in all 19.
- UT was ranked in the top 10 five times in 2022.
- Tennessee's best 2022 ranking was No. 5 in last season's year-end poll. This season, the Vols have been ranked as high as No. 6, the week of Dec. 12.

DYNAMIC QUARTET SIGNS WITH UT

- The Vols signed four dynamic prospects on Nov.
 9, giving Tennessee a signing class ranked No. 8 nationally according to 247Sports and Rivals.
- Those signees, set to enroll this summer, are guard Cameron Carr (Eden Prairie, Minnesota), point guard Freddie Dilione V (Fayetteville, North Carolina), forward J.P. Estrella (Scarborough, Maine) and forward Cade Phillips (Jacksonville, Alabama).
- Dilione on Nov. 16 was named to the 2023 Jersey Mike's Naismith Boys High School Player of the Year watch list.
- Dilione enrolled at UT in January and is practicing with the Vols the rest of this season.

BARNES' VOLS HAVE PINNED MANY BLUE-BLOOD PELTS TO THE WALL

- Tennessee under head coach Rick Barnes has logged several wins over college basketball "blue bloods."
- The list of highly successful programs that have suffered losses to the Vols dating to 2015-16 includes Kentucky (nine times), Kansas (twice), Gonzaga, Purdue, North Carolina, Maryland and Arizona.

TENNESSEE LED SEC IN TOTAL CONFERENCE WINS LAST FIVE YEARS

- Tennessee captured 69 total wins over SEC opponents (regular season and SEC Tournament) over the last five seasons—more than any other program.
- Kentucky ranked second during that span with 67 total SEC wins, while Auburn ranked third with 62.
- During that same time frame, the Vols also were the most successful league school in the SEC Tournament, recording a conference-best eight SEC Tournament wins
- Only Auburn (122) had more *overall* victories than Tennessee (119) in the last five seasons.

HEAD COACH ROSTER PROVING UT IS AN #EVERYTHINGSCHOOL

- Rick Barnes is one of six (!!) active UT head coaches who have guided their Tennessee program to a No. 1 national ranking.
- Five of those coaches, including Barnes, led their team to a No. 1 ranking within the last five years.

Coach	Poll Years
Josh Heupel, Football	CFP 2022
Tony Vitello, Baseball	Six Polls 2022
Chris Woodruff, Men's Tennis	ITA 2022
Rick Barnes, Men's Basketball	AP, Coaches 2019
Brennan Webb, Men's Golf	Golfweek 2018
Karen Weekly, Softball	NFCA 2014, 2007

PHILLIPS' FIELD-GOAL PERCENTAGE IMPROVED DURING SEC PLAY

- Prior to SEC play, freshman forward Julian Phillips was shooting .347 from the field. But in conference games, he has boosted that shooting percentage to an efficient .516.
- Overall this season, Phillips is giving the Vols 9.0 points, 4.8 rebounds and 1.6 assists per game. He has attempted a team-high 98 free throws—making them at an .816 clip.

SIXTH-LEADING SCORER, KEY ADDS SAVVY VET TO VOLS' BACKCOURT

- Indiana State graduate transfer and Tennessee native **Tyreke Key**. has been an immediate-impact addition for the Vols this season.
- Key logs minutes at both point guard and shooting guard. He is shooting .358 from 3-point range and is the team's sixth-leading scorer with 8.6 ppg.
- Hailing from Celina, Tennessee—a two-hour drive northwest of Knoxville—Key ascended to sixth on Indiana State's all-time scoring list while averaging 14.5 points per game over four full seasons. Key departed Indiana State as the school's sixth all-time leading scorer with 1,650 career points.
- During his senior season at Clay County, Key scored 1,380 points, breaking the 25-year-old TSSAA state record for most points in a single season that was held by former Kentucky star Tony Delk.

COMPREHENSIVE EXCELLENCE

- Tennessee's men's hoops squad isn't the only team enjoying routine success on Rocky Top.
- During the 2021-22 academic year, Tennessee won the SEC Men's All-Sports Trophy and finished second in the SEC Women's All-Sports standings. The Vols and Lady Vols captured five SEC team titles in 2021-22.
- Tennessee teams currently ranked in their respective national top 25 polls include:
 - * Baseball | Preseason No. 2
 - **★** Men's Indoor Track & Field | No. 5
 - * Football | No. 6 (Final)
 - **★** Men's Golf | No. 7
 - **★** Men's Swimming & Diving | No. 7
 - **★** Women's Swimming & Diving | No. 9
 - * Men's Basketball | No. 10
 - ★ Men's Tennis | No. 11
 - * Softball | Preseason No. 12
 - ★ Women's Indoor Track & Field | No. 12
 - **★** Men's Cross Country | No. 20 (Final)
 - ★ Women's Tennis | No. 22

VOLS CAPTURED TITLE IN ATLANTIS

- Twice during the 2022 calendar year, the Vols won three games in three days to capture tournament titles. In March, Tennessee won the SEC Tournament in Tampa. And in November, the Big Orange earned the trophy at the Battle 4 Atlantis in the Bahamas.
- In its victories over Butler, USC and No. 3 Kansas, Tennessee posted a +15.7 ppg scoring margin and a +9.0 rpg rebounding margin.
- Senior guard Santiago Vescovi won the Battle 4
 Atlantis MVP award and was joined on the five-man All-Tournament Team by true freshman wing
 Julian Phillips, who scored a season-high 25 in the
 semifinal triumph over USC.

VOLS OVERWHELMED #2 ZAGS

- In a neutral-site charity exhibition on Oct. 28, Tennessee overwhelmed preseason No. 2 Gonzaga, 99-80, in Frisco, Texas, without preseason All-SEC wing Josiah-Jordan James, who did not dress.
- Playing in a game setting, in front of fans, for the first time in nearly 20 months, grad transfer **Tyreke Key** led the way with a game-high 26 points on 8-for-12 shooting, including 4-for-7 from deep.

TEAM STAT RANKINGS (SEC & NCAA)

Category Stat	SEC	NCAA	SEC*
Scoring Offense 72.3	7	158	69.5 7
Scoring Defense 56.4	1	3	58.6 1
Scoring Margin +16.0	1	3	+10.8 2
FG Pct. .430	8	266	.432 7
FG Pct. Defense .355	1	1	.372 2
3FG Pct. .327	7	255	.324 5
3FG Pct. Defense .247	1	1	.285 3
Free Throw Pct. .727	5	131	.746 3
Rebounds Per Game 39.9	2	9	38.3 T-2
Rebound Defense 32.2	3	-	31.8 3
Rebound Margin +7.7	1	8	+6.5 3
Off. Rebs Per Game 13.6	1	5	12.4 3
Def. Rebs Per Game 26.3	3	72	25.9 3
Assists Per Game 16.8	1	13	16.1 1
Assist/Turnover 1.4	3	34	1.4 1
Turnovers Per Game 12.3	7	163	11.2 6
Turnover Margin +3.3	2	30	+2.5 3
Blocks Per Game 3.9	8	86	3.9 6
Steals Per Game 8.8	3	26	7.3 4
Fouls Per Game 16.7	8	164	17.0 -
SEC thru Feb. 17 NCAA thru Feb. 1	6	* Conferen	ce games <u>only</u>

GAMES STARTED

	Streak	2022-23	Career	SEC
Jonas Aidoo	2	2	2	2
Tobe Awaka	-	-	-	-
B.J. Edwards	-	-	-	-
Josiah-Jordan James	-	8	80	51
D.J. Jefferson	-	-	-	-
Tyreke Key	-	15	112	5
Jahmai Mashack	1	3	3	1
Olivier Nkamhoua	26	26	48	24
Julian Phillips		25	25	12
Uroš Plavšić	-	17	41	27
Santiago Vescovi	8	22	98	66
Zakai Zeigler	9	11	12	8

NON-CONFERENCE BREAKDOWN

Current Record	Date/Result
13-15	W, 75-43
15-12	L, 78-66
t 16-12	W, 81-50
13-14	W, 71-45
18-8	W, 73-66 OT
21-5	W, 64-50
8-19	W, 76-40
14-11	W, 94-40
17-10	W, 84-49
18-8	W, 56-53
23-4	L, 75-70
8-20	W, 86-44
20-6	W, 82-71
	13-15 15-12 t 16-12 13-14 18-8 21-5 8-19 14-11 7 17-10 18-8 23-4 8-20



THOMPSON-BOLING ARENA



CAPACITY: 21.678 | OVERALL RECORD IN 36 SEASONS AT THOMPSON-BOLING ARENA: 438-140

FACILITIES NOTES

ELITE ATTENDANCE

- For each of the last three non-COVID-impacted seasons, Tennessee finished in the top five nationally in average home attendance. The Vols currently rank fourth in the nation with an average of 18,707 fans through 14 games at Thompson-Boling Arena.
- The Vols have ranked among the top 20 in men's college basketball attendance for 17 consecutive years, including 10 seasons ranked in the top five nationally.
- Tennessee's total number of season tickets sold this year (14,387) exceeded last year's average home attendance of all but 13 Division I programs. In other words, before selling any single-game tickets, the Vols were likely assured of finishing near the top 15 nationally in average home attendance this year.

2022-23 AVERAGE HOME ATTENDANCE LEADERS

1. Kentucky	19,780	Creighton	17,108
2. North Carolina	19,603	7. Kansas	16,300
3. Arkansas	19,020	8. Indiana	15,861
4. Tennessee	18,707	9. Illinois	14,993
5. Syracuse	17,977	10. Michigan St.	14,797

VOLS, LADY VOLS BOAST NCAA'S HIGHEST **COMBINED** ATTENDANCE

 After finishing second nationally in combined home attendance last season, the Vols and Lady Vols now boast the No.1 combined attendance of any school in the country through the games of Feb. 15.

2021-22 COMBINED BASKETBALL ATTENDANCE

Rank	School	Total Attendance
1.	Tennessee	393,209
2.	Kentucky	350,060
3.	Iowa	323,685
4.	Arkansas	318,398
5.	Indiana	315,168

HOME HOOPS DURING THE BARNES ERA

- The Volunteers own a 106-22 record at Thompson-Boling Arena under the direction of head coach Rick Barnes.
- With Barnes on the bench, Tennessee is 52-18 at home against SEC opposition.
- Barnes has led the Vols to a 13-7 home record against AP top-25 opponents.

AVG. HOME ATTENDANCE DURING THE BARNES ERA

Season Average	NCAA Rank
2015-16 14,233	17th
2016-17 13,637	20th
2017-18 16,210	8th
2018-19 19,034	4th
2019-20 18,990	4th
2020-21 4,191 (COVID)	N/A
2021-22 18,202	5th
2022-23 18,707	4th

SEASON TICKETS EXCEED 13K AGAIN

 For the fourth straight full-capacity season, Tennessee has sold more than 13,000 season tickets (14,387).

20.000 STRONG

- Since Rick Barnes was named head coach prior to the 2015-16 campaign, Tennessee has played in front of 27 home crowds of 20,000 or larger.
- The Vols have already hosted five sellout crowds of 21,678 this season vs. Kentucky (Jan. 14), Texas (Jan. 28), Auburn (Feb. 4), Missouri (Feb. 11) and Alabama (Feb. 15), with an upcoming home games against South Carolina also sold out.

NUMBERS PROVE TENNESSEE HAS NATION'S MOST PASSIONATE FANS

- Tennessee in 2021-22 was yet again the only school in America to rank in the top 10 in average home attendance for football, men's basketball and women's basketball.
- In football, the Vols ranked fifth with an average home attendance of 100,532 in 2022.
- In hoops, the Vols and Lady Vols finished last season ranked fifth (18,202) and sixth (7,728), in the NCAA, respectively.

ONE FLY, WE ALL FLY: 15:00 PREGAME APPOINTMENT VIEWING

- Tennessee basketball's newest tradition only dates to the 2018-19 season, but it has become appointment viewing during pregame warmups.
- At approximately the 15:00 mark on the pregame clock, the Vols execute their "One Fly, We All Fly" unified slam dunk.
- Each game's "dunker" is determined by feel—the Vol who is feeling especially bouncy that day is identified.
 His teammates then begin circling the paint before the dunker explodes toward the rim.
- When the dunker takes flight, so too do each of his teammates. As the ball is slammed and the Vols land in unison, Tennessee fans in attendance let out a roar. The Vols then briefly return to the locker room for final pregame preparations.
- Teams across all levels of basketball across the globe—including multiple NBA teams (even **LeBron** weighed in on Instagram)—have replicated OFWAF, which is believed to have been named by VFL **Admiral Schofield**.

LARGEST VENUES & LEGENDS IN THE RAFTERS

LARGEST COLLEGE ARENAS

1. The Carrier Dome (Syracuse)	35,446
2. Greensboro Coliseum (UNC Greensboro)	23,000
3. KFC Yum! Center (Louisville)	22,090
4. Dean Smith Center (North Carolina)	21,750
5. Thompson-Boling Arena (Tennessee)	21,678
6. Capital One Arena (Georgetown)	20,600
7. Rupp Arena (Kentucky)	20,500
8 PNC Arena (NC State)	19,700
9. Bud Walton Arena (Arkansas)	19,368
10. Marriott Center (BYU)	18,987

LEGENDS IN THE RAFTERS

RETIRED NUMBERS Name Ray Mears (coach)

riaj ricaro (coacii)		1 1d1 c11 1, 2000	
John Ward (broadcaster)	*	March 1, 2006	
Bernard King	53	Feb. 13, 2007	
Ernie Grunfeld	22	March 2, 2008	
Allan Houston	20	March 6, 2011	
RETIRED JERSEYS			
Dale Ellis	14	March 1, 2014	
Chris Lofton	5	lan 1/ 2027	

Retired on

March 1 2006



Tennessee retired Chris Lofton's jersey on Jan. 14, 2023.

PRO HOOPS NOTES

SIX VOLS DRAFTED SINCE 2019

- Over the last four NBA Drafts, six Tennessee Vols have been selected. That includes three first-round selections.
- Three Vols (Grant Williams, Admiral Schofield and Jordan Bone) were drafted in 2019. A pair of one-anddone phenoms were selected in 2021 (Keon Johnson and Jaden Springer). And last July, point guard Kennedy Chandler was drafted in the second round.
- To add context to the "Rick Barnes effect" on Tennessee's talent influx, only six Vols were drafted in the <u>20</u> years preceding Barnes' arrival on Rocky Top.

MEDENWALD HAS VOLS WOWING GMs AT NBA DRAFT COMBINE

- After training under Tennessee's jacked genius sports performance coach Garrett "G" Medenwald, Vols have been going off annually at the NBA Draft Combine.
- Point guard Jordan Bone turned heads at the 2019 NBA Draft Combine, besting all participants in the 3/4 court sprint with a time of 3.03. For historical context, that time was better than Derrick Rose (3.05) and Russell Westbrook (3.08). Bone also finished first in the standing vertical, shuttle and lane agility drills.
- Also at the 2019 Combine, forward Grant Williams topped all participants by bench-pressing 185 pounds 20 times. He ended up as a first-round pick (Boston).
- At the 2021 Draft Combine, UT wing Keon Johnson shattered the event's all-time record with a max vertical leap of 48 inches (not a typo).
- At last summer's NBA Draft Combine 6-0 point guard Kennedy Chandler posted the best max vertical leap among all participants at 41.5 inches. And Chandler's 2.89-second shuttle run was the second-best.

NBA DRAFT EXPLORATION LED TO VESCOVI MEETING HIS IDOL, MANU

- Santiago Vescovi tested the NBA Draft waters this
 past summer, communicating with several teams and
 conducting workouts with the Cleveland Cavaliers and
 the San Antonio Spurs.
- During Vescovi's workout with the Spurs, he met Naismith Memorial Basketball Hall of Famer Manu Ginóbili, who now serves as a special advisor for basketball operations with the organization he won four NBA titles with.
- Growing up in Uruguay, Vescovi idolized and modeled his game after Ginóbili, who hailed from neighboring Argentina.

VOLS WELL REPRESENTED IN THE NBA

- Seven Tennessee alums are active in the NBA, including five who were recruited and coached by Rick Barnes.
- Forward Tobias Harris (2010-11) is a regular starter for the Philadelphia 76ers and is one of the team's top scorers. This is his 12th NBA season.
- San Antonio Spurs guard Josh Richardson (2011-15) is in his eighth year in the NBA. Richardson averaged 10.2 points and shot .415 from 3-point range in 65 games last season.
- Now in his fourth NBA season, forward Grant Williams (2016-19) comes off a 2021-22 campaign that saw him average a career-best 7.8 points per game while helping fuel the Boston Celtics to the NBA Finals.
- Admiral Schofield (2015-19) is also a fourth-year pro in his second season with the Orlando Magic.
- After being drafted in the first round in 2021, one-and-done guards Keon Johnson (2020-21) and Jaden Springer (2020-21), are in their second NBA seasons with the Portland Trail Blazers and Philadelphia 76ers, respectively.
- **Kennedy Chandler**, coming off a standout one-year stint with the Vols, was drafted 38th overall in this past summer's NBA Draft by his hometown Memphis Grizzlies and is in his rookie campaign in 2022-23.
- New York Knicks Vice President for Player Leadership
 Development Allan Houston (1989-93) continues
 to play a key insider's role with the franchise he
 once starred for. He also serves as GM of the NBA
 G-League's Westchester Knicks.

HARRIS EARNS NBA LONGEVITY

- VFL Tobias Harris, who starred with the Vols as a oneand-done phenom in 2010-11, has built one of the most successful NBA careers among Tennessee alums.
- Entering this season, Harris's 797 NBA games played ranked fourth among former Vols. And his 13,084 NBA points also ranked fourth behind only **Bernard King**, **Dale Ellis** and **Allan Houston**.

BARNES' KD CONNECTION PUTS HIM IN RARE MVP COMPANY

- Rick Barnes is one of only three active college head coaches who has developed an NBA MVP, as Kevin Durant was honored as the NBA MVP in 2014.
- The other active head coaches who have produced an NBA MVP are Kentucky's John Calipari (Derrick Rose [Memphis], 2011) and Santa Clara's Herb Sendek (James Harden [Arizona State], 2018).



LAST THREE GAMES

			Tota	al	3-Po	int	F-Thr	ow	F	Rebou	unds									
Player	gp-gs	min avg	fg-fga	fg%	3fg-fga	3fg%	ft-fta	ft%	off	def	tot	avg	pf	dq	а	to	blk	stl	pts	avg
Santiago Vescovi	3-3	104 34.7	13-31	.41	11-23	.47	8-11	.72	0	14	14	4.7	7	0	4	2	0	4	45	15.0
Tyreke Key	3-0	86 28.7	13-34	.38	7-16	.43	9-10	.90	3	8	11	3.7	3	0	5	2	0	2	42	14.0
Zakai Zeigler	3-3	88 29.3	10-28	.35	5-18	.27	6-8	.75	1	6	7	2.3	11	1	25	5	0	4	31	10.3
Olivier Nkamhoua	3-3	66 22.0	10-27	.37	2-6	.33	3-5	.60	5	7	12	4.0	2	0	3	5	0	1	25	8.3
Julian Phillips	2-2	35 17.5	5-6	.83	0-1	.00	4-4	1.000	4	2	6	3.0	0	0	2	2	0	0	14	7.0
Jonas Aidoo	3-2	58 19.3	9-15	.60	0-0	.00	2-2	1.000	5	12	17	5.7	5	0	2	2	6	1	20	6.7
Tobe Awaka	3-0	50 16.7	7-14	.50	0-0	.00	1-8	.12	7	10	17	5.7	6	0	1	1	2	2	15	5.0
Uros Plavsic	3-0	27 9.0	5-5	1.000	0-0	.00	5-7	.71	7	2	9	3.0	6	0	3	2	0	1	15	5.0
B.J. Edwards	1-0	6 6.0	1-2	.50	0-1	.00	2-2	1.000	0	0	0	0.0	0	0	0	2	0	0	4	4.0
Josiah-Jordan Jam	1-1	28 28.0	1-7	.14	0-3	.00	0-0	.00	0	5	5	5.0	0	0	1	1	0	3	2	2.0
Jahmai Mashack	3-1	52 17.3	1-7	.14	0-2	.00	3-4	.75	2	2	4	1.3	7	0	4	2	2	3	5	1.7
Team									7	4	11					1				
Total	3	600	75-176	.42	25-70	.35	43-61	.70	41	72	113	37.7	47	1	50	27	10	21	218	72.7
Opponents	3	600	71-160	.44	33-75	.44	36-49	.73	24	72	96	32.0	58	-	37	34	10	18	211	70.3



CAREER RECORDS

Overall Record: 774-401 Conference Games (regular season): 354-244 Non-Conference Games (regular season): 349-94 Conference Tournament: 41-32 NCAA Tournament: 25-26 Overtime Games: 34-40 One-Point Games: 19-27 vs. AP Top 25: 122-190

VS. CURRENT SEC HEAD COACHES

COACH	All	Tenn	Tex	Clem	Prov	GMU
Calipari, John	12-10	10-8	2-2	-	-	-
Davis, Kermit	4-1	4-1	-	-	-	-
Gates, Dennis	0-1	0-1	-	-	-	-
Golden, Todd	0-1	0-1	-	-	-	-
Jans, Chris	2-0	2-0	-	-	-	-
McMahon, Matt	2-0	2-0	-	-	-	-
Musselman, Eric	3-2	3-2	-	-	-	-
Oats, Nate	2-3	2-3	-	-	-	-
Paris, Lamont	2-0	2-0	-	-	-	-
Pearl, Bruce	6-9	5-7	1-2	-	-	-
Stackhouse, Jerry	7-1	7-1	-	-	-	-
White, Mike	8-2	8-2	-	-	-	-
Williams, Buzz	4-1	4-1	-	-	-	-
TOTAL	51-30	48-26	3-4			

vs. BARNES...

V3. DARRILS	
Calipari, John	was 1-2 at Memphis; 8-10 at Kentucky
Davis, Kermit	is 1-4 at Ole Miss
Gates, Dennis	is 1-0 at Missouri
Golden, Todd	is 1-0 at Florida
Jans, Chris	is 0-2 at Mississippi State
McMahon, Matt	is 0-1 at LSU; 0-1 at Murray State
Musselman, Eric	is 2-3 at Arkansas
Oats, Nate	is 3-2 at Alabama
Paris, Lamont	is 0-1 at South Carolina; 0-1 at UTC
Pearl, Bruce	was 2-1 at Tennessee; 7-5 at Auburn
Stackhouse, Jerry	is 1-7 at Vanderbilt
White, Mike	is 0-1 at Georgia; was 2-8 at Florida
Williams, Buzz	is 1-3 at Texas A&M

► COACH BARNES: CAREER BREAKDOWN

Year

School

Year	SCHOOL	OVE	eraii	Conre	rence	FINISN	Postseason	Kanking	RPI/NEI
1987-88	George Mason	20-10	.667	9-5	.643	T-2nd		-/-	103
Totals	One Season	20-10	.667	9-5	.643				
1988-89	Providence	18-11	.621	7-9	.438	T-6th	NCAA Tournament First Round	-/-	29
1989-90	Providence	17-12	.586	8-8	.500	T-6th	NCAA Tournament First Round	-/-	36
1990-91	Providence	19-13	.594	7-9	.438	T-7th	NIT Quarterfinals	-/-	53
1991-92	Providence	14-17	.452	6-12	.333	9th		-/-	119
1992-93	Providence	20-13		9-9	.500	T-4th	NIT Semifinals	-/-	41
1993-94	Providence	20-10	.667	10-8	.556	T-4th	NCAA Tournament First Round	-/-	23
Totals	Six Seasons	108-76	.587	47-55	.461				50.2
1994-95	Clemson	15-13	.536	5-11	.313	T-6th	NIT First Round	-/-	33
1995-96	Clemson	18-11	.621	7-9	.438	6th	NCAA Tournament First Round	-/-	44
1996-97	Clemson	23-10	.697	9-7	.563	4th	NCAA Tournament Sweet Sixteen	14/8	39
1997-98	Clemson	18-14	.563	7-9	.438	T-4th	NCAA Tournament First Round	-/-	25
Totals	Four Seasons	74-48		28-36	.438	1 401	Treat to a marrier tribe realia		35.3
		7.1.							
1998-99	Texas	19-13	.594	13-3	.813	1st	NCAA Tournament First Round	-/-	45
1999-00	Texas	24-9	.727	13-3	.813	2nd	NCAA Tournament Second Round	15/21	8
2000-01	Texas	25-9	.735	12-4	.750	T-2nd	NCAA Tournament First Round	18/-	13
2001-02	Texas	22-12	.647	10-6	.625	T-3rd	NCAA Tournament Sweet Sixteen	-/T18	15
2002-03	Texas	26-7	.788	13-3	.813	2nd	NCAA Tournament Final Four	5/3	5
2003-04	Texas	25-8	.758	12-4	.750	T-2nd	NCAA Tournament Sweet Sixteen	12/10	9
2004-05	Texas	20-11	.645	9-7	.563	T-5th	NCAA Tournament First Round	-/-	38
2005-06	Texas	30-7	.811	13-3	.813	T-1st	NCAA Tournament Elite Eight	9/9	10
2006-07	Texas	25-10	.714	12-4	.750	3rd	NCAA Tournament Second Round	11/16	26
2007-08	Texas	31-7	.816	13-3	.813	T-1st	NCAA Tournament Elite Eight	7/5	6
2008-09	Texas	23-12	.657	9-7	.563	T-4th	NCAA Tournament Second Round	-/23	38
2009-10	Texas	24-10	.706	9-7	.563	T-6th	NCAA Tournament First Round	-/-	35
2010-11	Texas	28-8	.778	13-3	.813	2nd	NCAA Tournament Third Round	8/16	11
2011-12	Texas	20-14	.588	9-9	.500	6th	NCAA Tournament Second Round	-/-	57
2012-13	Texas	16-18	.471	7-11	.389	7th	CBI Opening Round	-/-	121
2013-14	Texas	24-11	.686	11-7	.611	T-3rd	NCAA Tournament Third Round	-/-	41
2013-14	Texas	20-14	.588	8-10	.444	T-6th	NCAA Tournament Second Round	-/-	51
Totals	17 Seasons	402-180	.691	186-95	.662	1-0111	NCAA Tournament Second Round	-/-	31.1
I Otais	17 Seasons	402-100	.031	100-33	.002				31.1
2015-16	Tennessee	15-19	.441	6-12	.333	12th		-/-	142
2016-17	Tennessee	16-16		8-10	.444	9th		-/-	80
2017-18	Tennessee	26-9	.743	13-5	.722	T-1st	NCAA Tournament Second Round	13/16	10
2017-16		31-6	.838	15-3	.833	T-2nd	NCAA Tournament Sweet Sixteen		9
	Tennessee							6/5	
2019-20	Tennessee	17-14	.548	9-9	.500	8th	Postseason cancelled due to COVID-15		63
2020-21	Tennessee	18-9	.667	10-7	.588	4th	NCAA Tournament First Round	-/-	13
2021-22	Tennessee	27-8	.771	14-4	.778	T-2nd	NCAA Tournament Second Round	5/15	7
2022-23	Tennessee	20-6	.769	9-4	.692				47.1
Totals	8 Seasons	170-87	.661	84-54	.609				47.1
OVERALL	76th Conne	774 401	6F0	754 244	EOO				40.1
OVERALL	36th Season	774-401	.059	JJ4-Z44	.592				40.1

Overall Conference Finish Postseason

Ranking RPI/NET

■ DIV	ISION I WINS - ACT	TIVE HEAD COACHES	
RANK	COACH	SCHOOL	WINS
1	Jim Boeheim	Syracuse	1,014
2	Bob Huggins	West Virginia	860
3	Cliff Ellis	Coastal Carolina	827
4	John Calipari	Kentucky	785
<u>4</u> 5	Bill Self	Kansas	784
6	Rick Barnes	Tennessee	774
7	Dana Altman	Oregon	725
8	Rick Pitino	Iona	702
9	Jim Larrañaga	Miami (Fla.)	690
10	Tom Izzo	Michigan State	682
11	Mark Few	Gonzaga	680
12	Kelvin Sampson	Houston	648
13	Leonard Hamilton	Florida State	604
14	Fran Dunphy	LaSalle	593
15	Steve Alford	Nevada	577

■ NCAA TOURNAMENTS - ACTIVE SEC COACHES

through Feb. 16

RANK	COACH	SCHOOL	BERTHS
1	Rick Barnes	Tennessee	26
2	John Calipari	Kentucky	19
<u>2</u> 3	Bruce Pearl	Auburn	11
4	Buzz Williams	Texas A&M	8
5	Kermit Davis	Ole Miss	6
T-6	Eric Musselman	Arkansas	5
T-6	Nate Oats	Alabama	5
8	Michael White	Georgia	4
T-9	Chris Jans	Mississippi State	3
T-9	Matt McMahon	LSU	3
T-11	Todd Golden	Florida	1
T-11	Dennis Gates	Missouri	1
T-11	Lamont Paris	South Carolina	1
14	Jerry Stackhouse	Vanderbilt	0
through	2021-22 season		

■ NCAA TOURNAMENT WINS - ACTIVE SEC COACHES

RANK	COACH	SCHOOL	WINS
1	John Calipari	Kentucky	46
2	Rick Barnes	Tennessee	25
3	Bruce Pearl	Auburn	16
4	Buzz Williams	Texas A&M	10
5	Eric Musselman	Arkansas	9
6	Michael White	Georgia	7
7	Nate Oats	Alabama	5
T-8	Kermit Davis	Ole Miss	2
T-8	Matt McMahon	LSU	2
10	Chris Jans	Mississippi State	1
T-11	Dennis Gates	Missouri	0
T-11	Todd Golden	Florida	0
T-11	Lamont Paris	South Carolina	0
T-11	Jerry Stackhouse	Vanderbilt	0

through 2021-22 season

■ 20-WIN SEASONS - ACTIVE HEAD COACHES									
RANK	COACH	20-WIN SEASONS							
1	Jim Boeheim	34							
2	Bob Huggins	28							
T-3	John Calipari	26							
T-3	Bill Self	26							
T-5	Dana Altman	24							
T-5	Mark Few	24							
7	Rick Barnes	23							
8	Rick Pitino	22							

through Feb. 15

BARNES 16th ON DIVISION I WINS LIST

- In December of 2019, **Rick Barnes** became the 22nd alltime men's head coach to log 700 Division I victories.
- Barnes currently ranks 16th on the all-time Division I list with 774 wins.
- Barnes ranks sixth among *active* coaches (see chart on the left).

RACKING UP TOP-FIVE WINS

• Tennessee has defeated 10 AP top-five foes during the **Rick Barnes** era (includes one exhibition).

DATE	OPPONENT	SITE	SCORE
Jan. 24, 2017	#4 Kentucky	Knoxville	W, 82-80
Dec. 9, 2018	#1 Gonzaga	Phoenix	W, 76-73
March 2, 2019	#4 Kentucky	Knoxville	W, 71-52
March 16, 2019	#4 Kentucky	Nashville	W, 82-78
Feb. 15, 2022	#4 Kentucky	Knoxville	W, 76-63
Feb. 26, 2022	#3 Auburn	Knoxville	W, 67-62
March 12, 2022	#5 Kentucky	Tampa	W, 69-62
Oct. 28, 2022	#2 Gonzaga (Exh.)	Frisco	W, 99-80
Nov. 25, 2022	#3 Kansas	Bahamas	W, 64-50
Feb. 15, 2023	#1 Alabama	Knoxville	W, 68-59

CONTEXTUALIZING TENNESSEE'S SUCCESS VS. UK UNDER BARNES

- From 1995-2015—a period that spanned the tenures of six UT head coaches—Tennessee's record against Kentucky was a combined 9-33, including a 7-26 mark against ranked UK squads.
- The Vols under Rick Barnes are 10-8 vs. Kentucky over eight seasons, with a 9-5 record against ranked UK teams.
- For <u>five</u> of UT's Barnes-era wins over the Wildcats, Kentucky was ranked in the top five of the AP Top 25.

BARNES' COACHING TREE EXPANSIVE

 Rick Barnes has seen 13 of his assistant coaches move on to become head coaches in the Division I or professional ranks.

COACH	HEAD COACHING JOBS
Kim English	George Mason*
Dennis Felton	Western Kentucky, Georgia, Cleveland State
Fran Fraschilla	Manhattan, St. John's, New Mexico
Frank Haith	Miami (Fla.), Missouri, Tulsa
Rob Lanier	Siena, Georgia State, SMU*
Ken McDonald	Western Kentucky, Austin Toros (NBGL)
Chris Ogden	Texas-Arlington
Desmond Oliver	ETSU*
Michael Schwartz	East Carolina*
Herb Sendek	Miami (Ohio), NC State, Arizona State
Larry Shyatt	Clemson, Wyoming
Ricky Stokes	Virginia Tech, East Carolina
Rodney Terry	Fresno State, UTEP, Texas*

orange = former Tennessee assistants
* current





Keep up with the Vols on Twitter:

@JOnasAidOO - Jonas Aidoo, Forward

@BJ_Edwards5- B.J. Edwards, Guard

@kgilbert799 - Kent Gilbert, Guard

@jjjames3O - Josiah-Jordan James, Guard

@4buck4t_ - D.J. Jefferson, Guard

@TyrekeKey - Tyreke Key, Guard

@JahmaiM - Jahmai Mashack, Guard

@olivier_rn - Olivier Nkamhoua, Forward

@julianphillips - Julian Phillips, Forward

@urosp33 - Uroš Plavšic, Forward

@evan_shiflet - Evan Shiflet, Guard

@isaiahsulack - Isaiah Sulack, Guard

@Realzakaiz - Zakai Zeigler - Guard

See player bio pages for Instagram handles.

FOLLOW THE BEAT

Here is a list of reporters who regularly cover the Tennessee basketball beat and tweet about the Vols:

@FrankDeLucaTV - Frank DeLuca. WBIR-TV @cdortch - Chris Dortch, Blue Ribbon @vincesports - Vince Ferrara, The Sports Animal @jimmyhyams - Jimmy Hyams, Sports Animal WNML @volguest_rob - Rob Lewis, Volguest.com @benmckee14 - Ben McKee, GoVols247.com @troy_provost - Troy Provost-Heron, Maryville Daily Times @TimOwensTV - Tim Owens, WATE-TV @AndrewD_Peters - Andrew Peters, The Daily Beacon @grantramey - Grant Ramey, GoVols247.com @ZackRickensTV - Zack Rickens, WVLT-TV @wesrucker247 - Wes Rucker, GoVols247.com @wvltrick - Rick Russo, WVLT-TV @rschump00 - Ryan Schumpert, RockyTopInsider.com @Reece_VH - Reece Van Haaften, WATE-TV @KarthikV_ - Karthik Venkataraman, WBIR-TV @teresamwalker - Teresa Walker, Associated Press @treywallace_ - Trey Wallace, Outkick.com @josh_ward - Josh Ward, Sports Animal WNML @bymikewilson - Mike Wilson, Knoxville News Sentinel

BARNES vs. THE SEC

vs. Southeastern Conference: 146-84

OPPONENT	All	Tenn	Tex	Clem	Prov	GMU
Alabama	4-6	4-5	-	-	0-1	-
Arkansas	8-7	5-6	3-1	-	-	-
Auburn	4-7	4-7	-	-	-	-
Florida	8-3	8-3	-	-	-	-
Georgia	6-7	6-7 5-5 1-1 0-1		-	-	
Kentucky	11-10	10-8	0-1	1-1	-	-
LSU	5-9	4-6	1-3	-	-	-
Ole Miss	7-3	7-3	-	-	-	-
Mississippi State	14-2	11-2	3-0	-	-	-
Missouri	17-11	6-4	10-7	1-0	-	-
South Carolina	15-4	10-4	-	4-0	1-0	-
Tennessee	2-2	-	2-2	-	-	-
Texas A&M	31-9	9 6-2 23-7		2-0	-	-
Vanderbilt	14-4	13-4	1-0	-	-	-

ON THE BENCH



JUSTIN GAINEY

Associate Head Coach • NC State, 2000

- Gainey, who boasts 16 years of Division I coaching and administrative experience, is in second season on the Tennessee staff after joining the program in April 2021.
- Immediately prior to coming to Tennessee, Gainey spent the 2020-21 season as the associate head coach at Marquette; he also coached at Marquette from 2014-17.
- In between his stints in Milwaukee, Gainey was an assistant coach at Santa Clara in 2017-18 and Arizona from 2018-20.
- · A native of High Point, North Carolina, was a standout point guard at NC State from 1996-2000 (giving some of Rick Barnes' Clemson squads fits).



ROD CLARK

Assistant Coach • Lindsey Wilson College (Ky.), 2015

- Clark, a young and energetic rising star in the profession at age 29, is in just his fourth season as a collegiate assistant in 2022-23 and his second at Tennessee. • A native of Kansas City, Missouri, Clark spent the 2020-21 season as an assistant coach at Austin Peay State University in Clarksville, Tennessee.
- His first stop as a collegiate coach came in the Horizon League as an assistant coach at the University of Illinois at Chicago in 2019-20.
- From 2017-19, Clark honed his coaching skills as the top assistant coach at Sunrise Christian Academy in Kansas—a national prep basketball powerhouse.



GREGG POLINSKY

Assistant Coach • Northern Arizona, 1981

- In his second year on the Tennessee staff after serving as a volunteer analyst during the 2021-22 campaign.
- A native of St. Louis, Missouri, Polinsky was a Division I head coach at Georgia Southern from 1995-99.
- Spent more than 20 years in NBA scouting and front-office roles with the New Jersey/Brooklyn Nets and the Detroit Pistons.
- Had tenures at Texas and Alabama early in his collegiate coaching career during the 1980s.



GARRETT MEDENWALD

Director of Sports Performance • Wisconsin-Whitewater, 2013

- Eighth season at Tennessee; he had three previous years of experience working alongside head coach Rick Barnes at Texas from 2012-15.
- As a football running back at UW-Whitewater, he helped lead the Warhawks to back-to-back national championships in 2010 and 2011.
 An elite powerlifter, Medenwald was a national qualifier in Olympic weightlifting and was a coach and co-founder of the UW-Whitewater Olympic Lifting Club.
- Native of Green Bay, Wisconsin (lifelong Green Bay Packers fan).



CHAD NEWMAN

Athletic Trainer • Tennessee, 1994

- 27th season with the Tennessee basketball program.
- Under his care, the Vols have advanced to postseason play 19 times, including 15 NCAA Tournament berths and six Sweet Sixteen appearances.
- 2009 Tennessee Athletic Trainer's Society (TATS) Athletic Trainer of the Year.
- Native of Chattanooga, Tennessee



BRYAN LENTZ

Director of Player Development • Lenoir-Rhyne, 2000

- Fifth season at Tennessee; is a North Carolina native.
- Had four previous years of experience as a member of Rick Barnes' basketball staff at Texas.
- His father, John Lentz, was a legendary head coach at Lenoir-Rhyne College in Hickory, N.C., and was Barnes' roommate during college.
- Spent the 2014-18 seasons as an assistant coach at Appalachian State University in Boone, N.C.



MARY-CARTER EGGERT

Director of Basketball Operations • Tennessee, 2011

- A two-time Tennessee graduate, Eggert is in her eighth season working in the lead basketball operations role.
- One of very few women currently holding the role of director of basketball operations with a men's program at a major-conference school.
- Spent three years on UT's media relations staff, working closely with the Tennessee football program from 2012 to 2014.
- Native of Richmond, Virginia



LUKE SCHAPKER

Director of Video and Analytics • Bowling Green, 2018

- Schapker is in his fifth year with the Tennessee basketball program in 2021-22 after first joining the program as a graduate manager in 2018.
- Viewed by Rick Barnes as an indispensable member of the Tennessee staff, he is among Barnes' most trusted analytical minds.
- He earned a master's degree in Sport Management from Tennessee in 2020.
- He spent four years as a men's basketball student manager at Bowling Green State University in Ohio.



LUCAS CAMPBELL

Director of Recruiting • Tennessee, 2019

- Returned to Tennessee in June of 2022 to serve his alma mater in the role Director of Recruiting on Rick Barnes' staff.
- A former four-year guard for the Volunteers (2015-19), Campbell coordinates all aspects of the program's recruiting efforts.
- Spent the 2021-22 season as ETSU's director of basketball operations under head coach Desmond Oliver (a former Barnes assistant at Tennessee).
- · Was a member of Tennessee's 2018 SEC Championship team and played on back-to-back NCAA Tournament teams as an upperclassman.



U JONAS AIDOO

SO Forward | 6-11 | 241 | Journalism & Electronic Media Durham, North Carolina | Liberty Heights Athletic Institute



SEASON HIGHS

Points:	15 // at South Carolina, 1/7/23
Rebounds:	13 // at Ole Miss, 12/28/22
Assists:	4 // vs. Mississippi State, 1/3/23
Steals:	3 // vs. Kansas, 11/25/22
Blocks:	5 // vs. McNeese State, 11/30/22
Field Goals:	6 (2x) // last vs. Alabama, 2/15/23
3-Pointers:	2 // at South Carolina, 1/7/23
Free Throws:	3 // vs. McNeese State, 11/30/22
Minutes:	28:50 // at Ole Miss, 12/28/22

CAREER HIGHS

Points:	15 // at South Carolina, 1/7/23
Rebounds:	13 // at Ole Miss, 12/28/22
Assists:	4 // vs. Mississippi State, 1/3/23
Steals:	3 // vs. Kansas, 11/25/22
Blocks:	5 // vs. McNeese State, 11/30/22
Field Goals:	6 (2x) // last vs. Alabama, 2/15/23
3-Pointers:	2 // at South Carolina, 1/7/23
Free Throws:	3 (3x) // last vs. McNeese St., 11/30/22
Minutes:	28:50 // at Ole Miss, 12/28/22

SEC HIGHS

Rebounds: 13 // at Ole Miss, 12/28/22 Assists: 4 // vs. Mississippi State, 1/3/23 Steals: 1 (4x) // last vs. Alabama, 2/15/23 Blocks: 4 // at Mississippi State, 1/17/23 Field Goals: 6 (2x) // last vs. Alabama, 2/15/23 3-Pointers: 2 // at South Carolina, 1/7/23 Free Throws: 3 (2x) // last vs. Arkansas, 3/5/22 Minutes: 28:50 // at Ole Miss, 12/28/22	Points:	15 // at South Carolina, 1/7/23
Steals: 1 (4x) // last vs. Alabama, 2/15/23 Blocks: 4 // at Mississippi State, 1/17/23 Field Goals: 6 (2x) // last vs. Alabama, 2/15/23 3-Pointers: 2 // at South Carolina, 1/7/23 Free Throws: 3 (2x) // last vs. Arkansas, 3/5/22	Rebounds:	13 // at Ole Miss, 12/28/22
Blocks: 4 // at Mississippi State, 1/17/23 Field Goals: 6 (2x) // last vs. Alabama, 2/15/23 3-Pointers: 2 // at South Carolina, 1/7/23 Free Throws: 3 (2x) // last vs. Arkansas, 3/5/22	Assists:	4 // vs. Mississippi State, 1/3/23
Field Goals: 6 (2x) // last vs. Alabama, 2/15/23 3-Pointers: 2 // at South Carolina, 1/7/23 Free Throws: 3 (2x) // last vs. Arkansas, 3/5/22	Steals:	1 (4x) // last vs. Alabama, 2/15/23
3-Pointers: 2 // at South Carolina, 1/7/23 Free Throws: 3 (2x) // last vs. Arkansas, 3/5/22	Blocks:	4 // at Mississippi State, 1/17/23
Free Throws: 3 (2x) // last vs. Arkansas, 3/5/22	Field Goals:	6 (2x) // last vs. Alabama, 2/15/23
	3-Pointers:	2 // at South Carolina, 1/7/23
Minutes: 28:50 // at Ole Miss, 12/28/22	Free Throws:	3 (2x) // last vs. Arkansas, 3/5/22
	Minutes:	28:50 // at Ole Miss, 12/28/22

PRODUCTION TRACKER

	2022-23	Career
Scored 5+ Points	13	16
Scored 10+ Points	3	3
Had 5+ Rebounds	11	16
Had 10+ Rebounds	2	2
Led the Vols in Rebounding	7	7
Had 3+ Offensive Rebounds	9	14
Had a Double-Double	1	1
Had Multiple Blocks	8	11
Led the Vols in Blocks	13	17
Had a Positive Assist/TO Rati	io 8	10

(i) @JONASAIDOOO

Last name pronounced: AY-doo

2022-23 SEASON

- In two games as a starter, is averaging 9.0 ppg, 7.5 rpg and 2.5 bpg on 8-of-14 (.571) shooting.
- Tied for fifth in the SEC with 1.5 blocks per game in conference play.
- Averaging 17.1 mpg this season compared to just 7.8 mpg last season as a freshman.
- In his second career start, had a breakout performance during the win over #1 Alabama (2/15/23)—notching his first career double-double with 12 points and 11 rebounds and also blocking three shots.
- Made his first career start against Missouri (2/11/23), scoring six points, grabbing four rebounds and blocking two shots in 20 minutes.
- Had an eight-point, seven-rebound performance at LSU (1/21/23) in which he grabbed five offensive boards.
- Scored a career-high 15 points at South Carolina (1/7/23) on 6-of-9 shooting, including 2-for-3 from beyond the arc—making multiple threes in a game for the first time in his collegiate career.
- Pulled down a career-high 13 rebounds—six of which were offensive—in a career-high 29 minutes in the SEC opener at Ole Miss (12/28/22). Also scored eight points and blocked three shots.
- Blocked five shots—a career-high and tied for the 10th-most single-game blocks in program history—scored a career-high seven points and grabbed six rebounds against McNeese State (11/30/22).
- Filled the stat sheet in the win over #3 Kansas (11/25/22), totaling team-highs in rebounds (9) and blocks (2), as well as recording five points and three steals.

OTHER NOTABLES

- Worked diligently in the offseason to extend his shooting range.
- Saw an increase in minutes last season after Olivier Nkamhoua's season-ending ankle injury on Feb. 5, 2022.
- Boasts the longest wingspan on the team at 7'5.5", and his standing reach extends to 9'4", second-highest on the squad. Alters a lot of shots around the rim and is one of the team's best rim protectors.
- Was rated as high as No. 21 nationally in the Class of 2021 by Rivals.com, and he was tabbed as the top prospect in the state of North Carolina by the 247sports.com composite.
- A growth spurt prior to his sophomore year of high school added five inches to his frame.
- Has more than 420,000 followers and nine million "likes" on TikTok (@jonasaidoo).

2022-23 GAME-BY-GAME STATS

OPPONENT	DATE	St	MIN	FG-FGA	PCT	3FG-FGA	PCT	FT-FTA	PCT	OFF	DEF	TOT	PF	Α	T/O	BLK	STL	PTS
vs. Gonzaga (exh.)	10/28/22	-	16	4-6	.667	1-3	.333	0-0	.000	0	2	2	1	3	0	1	0	9
Tennessee Tech	11/7/22	-	10	1-4	.250	1-2	.500	0-0	.000	2	0	2	0	0	0	0	1	3
vs. Colorado	11/13/22	-	7	0-0	.000	0-0	.000	2-2	1.000	0	1	1	2	0	2	0	0	2
Florida Gulf Coast	11/16/22	-	11	0-2	.000	0-1	.000	0-0	.000	2	1	3	2	2	0	0	0	0
vs. Butler	11/23/22	-	24	2-2	1.000	0-0	.000	0-0	.000	1	2	3	3	0	1	2	2	4
vs. USC	11/24/22	-	25	2-10	.200	0-1	.000	2-2	1.000	5	4	9	0	1	2	0	2	6
vs. Kansas	11/25/22	-	24	2-3	.667	1-2	.500	0-0	.000	4	5	9	2	1	0	2	3	5
McNeese State	11/30/22	-	16	2-5	.400	0-0	.000	3-4	.750	2	4	6	3	1	0	5	0	7
Alcorn State	12/4/22	-	21	3-5	.600	0-1	.000	0-0	.000	3	4	7	3	1	1	1	0	6
Eastern Kentucky	12/7/22	-	13	2-5	.400	1-1	1.000	1-2	.500	1	3	4	1	1	2	0	0	6
vs. Maryland	12/11/22							ILLNES	S									
at Arizona	12/17/22	-	12	1-5	.200	0-1	.000	0-0	.000	1	3	4	3	1	0	0	0	2
Austin Peay	12/21/22	-	18	5-7	.714	0-0	.000	0-1	.000	4	5	9	1	0	0	1	1	10
at Ole Miss	12/28/22	-	29	4-8	.500	0-1	.000	0-0	.000	6	7	13	1	2	2	3	0	8
Mississippi State	1/3/23	-	13	1-2	.500	0-0	.000	0-0	.000	1	4	5	3	4	1	1	1	2
at South Carolina	1/7/23	-	20	6-9	.667	2-3	.667	1-2	.500	1	2	3	1	1	2	2	1	15
Vanderbilt	1/10/23	-	22	3-5	.600	0-1	.000	2-2	1.000	0	2	2	3	1	1	1	0	8
Kentucky	1/14/23	-	14	0-1	.000	0-1	.000	0-0	.000	0	4	4	0	1	1	1	0	0
at Mississippi State	1/17/23	-	17	1-1	1.000	0-0	.000	0-0	.000	1	3	4	2	0	0	4	0	2
at LSU	1/21/23	-	20	3-5	.600	0-1	.000	2-2	1.000	5	2	7	2	0	1	1	0	8
Georgia	1/25/23	-	18	3-7	.429	0-0	.000	0-2	.000	3	3	6	1	0	1	0	0	6
Texas	1/28/23	-	6	0-2	.000	0-1	.000	0-0	.000	0	0	0	1	2	0	0	0	0
at Florida	2/1/23	-	11	2-3	.667	0-0	.000	0-0	.000	3	0	3	3	1	0	0	0	4
Auburn	2/4/23	-	18	0-3	.000	0-0	.000	0-0	.000	0	7	7	1	0	1	0	0	0
at Vanderbilt	2/8/23	-	11	1-1	1.000	0-0	.000	0-0	.000	0	2	2	1	2	0	1	0	2
Missouri	2/11/23	f	20	2-3	.667	0-0	.000	2-2	1.000	1	3	4	0	0	0	2	0	6
Alabama	2/15/23	f	27	6-11	.545	0-0	.000	0-0	.000	4	7	11	4	0	2	3	1	12
at Kentucky	2/18/23																	
at Texas A&M	2/21/23																	
South Carolina	2/25/23																	
Arkansas	2/28/23																	
at Auburn	3/4/23																	

	GP-GS	Min	Avg	FG-A	Pct	3FG-A	Pct	FT-A	Pct	Off-Def-Rebs	Avg	PF-FO	Ast	TO	Blk	Stl	Pts	Avg
2021-22	19-0	148	7.8	13-40	.325	0-0	.000	14-17	.824	19-23-42	2.2	19-0	3	5	10	4	40	2.1
2022-23	25-2	427	17.1	52-109	.477	5-17	.294	15-21	.714	50-78-128	5.1	43-0	22	20	30	12	124	5.0
TOTAL	44-2	575	13.1	65-149	.436	5-17	.294	29-38	.763	69-101-170	3.9	62-0	25	25	40	16	164	3.7

11 Tobe awaka

FR Forward | 6-8 | 250 | Kinesiology





Name pronounced: toe-BAY uh-WAH-kuh

2022-23 SEASON

- Ranks fifth among all Division I players in offensive rebounding percentage (19.6%) and 18th in total rebounding percentage (20.9%).
- In games where he plays 15 or more minutes (six games), is averaging 7.5 rebounds per contest.
- Second on the team in field-goal percentage (.593) among rotation players.
- Pulled down seven rebounds—four offensive—and scored five points against Missouri (2/11/23) in 16 minutes of action-13 of which came as Tennessee was making its comeback in the second half. Was a team-high-tying +12.
- In a season-high 22 minutes at Vanderbilt (2/8/23), scored eight points and had nine rebounds, including three offensive boards.
- Had a career-high 10 points during the win over Georgia (1/25/23) on 3-for-3 shooting from the field and 4-for-4 at the free-throw line in just 13 minutes.
- Grabbed six rebounds—four offensive—in just 11 minutes at South Carolina (1/7/23), also scoring five points.
- · Scored a career-high nine points on 4-of-5 shooting and grabbed six rebounds in just 16 minutes against Mississippi State (1/3/23).
- Pulled down 11 rebounds in just 17 minutes against Austin Peay (12/21/22), also scoring six points on 3-of-5 shooting.
- Had a breakout performance in Brooklyn against #13 Maryland (12/11/22) in his first extended action of the season, posting season-highs with seven points and eight rebounds in 17 minutes. Was a team-leading +17 in the win.

OTHER NOTABLES

- Was quick to impress coach Rick Barnes with a fierce work ethic upon enrollment in July.
- Increased the "peak force" on his isometric pull by 135 pounds between July and November.
- Named the 2022 New York Gatorade Player of the Year—an award that former Vol and current Philadelphia 76ers swingman Tobias Harris won in 2010.
- Was a teammate for one summer with current Tennessee point guard Zakai Zeigler with the New York Lightning AAU program in the EYBL.
- Other notable alums of Cardinal Hayes High School in the Bronx include filmmaker Martin Scorsese, TV host Regis Philbin, NBA player Jamal Mashburn, rapper Jim Jones and comedian George Carlin.

SEASON HIGHS

Points:	10 // vs. Georgia, 1/25/23
Rebounds:	11 // vs. Austin Peay, 12/21/22
Assists:	1 (7x) // last at Vanderbilt, 2/8/23
Steals:	1 (5x) // last vs. Alabama, 2/15/23
Blocks:	2 // at Mississippi State, 1/17/23
Field Goals:	4 (2x) // last at Vanderbilt, 2/8/23
3-Pointers:	//
Free Throws:	4 // vs. Georgia, 1/25/23
Minutes:	22:08 // at Vanderbilt, 2/8/23

Points:	//
Rebounds:	//
Assists:	//
Steals:	//
Blocks:	//
Field Goals:	//
3-Pointers:	//
Free Throws:	//
Minutes:	//

SEC HIGHS

Points:	10 // vs. Georgia, 1/25/23
Rebounds:	9 // at Vanderbilt, 2/8/23
Assists:	1(3x) // last at Vanderbilt, 2/8/23
Steals:	1 (2x) // last vs. Alabama, 2/15/23
Blocks:	2 // at Mississippi State, 1/17/23
Field Goals:	4 (2x) // last at Vanderbilt, 2/8/23
3-Pointers:	//
Free Throws:	4 // vs. Georgia, 1/25/23
Minutes:	22:08 // at Vanderbilt, 2/8/23

PRODUCTION TRACKER

	2022-23
Scored 5+ Points	7
Scored 10+ Points	1
Led the Vols in Scoring	
Had 5+ Rebounds	8
Had 10+ Rebounds	1
Led the Vols in Rebounding	3
Had Multiple Steals	
Drew Multiple Charges	
Had a Positive Assist/TO Ratio	2

2022-23 GAME-BY-GAME STATS

OPPONENT	DATE	St	MIN	FG-FG/	A PCT	3FG-FGA	PCT	FT-FT/	A PCT	OFF	DEF	TOT	PF	Α	T/O	BLK	STL	PTS
vs. Gonzaga (exh.)	10/28/22	-	9	1-1	1.000	0-0	.000	2-2	1.000	0	3	3	2	0	0	0	0	4
Tennessee Tech	11/7/22	-	6	0-1	.000	0-0	.000	0-0	.000	2	1	3	1	0	0	0	1	0
vs. Colorado	11/13/22	-	3	0-0	.000	0-0	.000	0-0	.000	0	0	0	1	0	0	1	0	0
Florida Gulf Coast	11/16/22	-	7	2-4	.500	0-0	.000	0-0	.000	3	2	5	3	1	1	0	0	4
vs. Butler	11/23/22	-	2	0-0	.000	0-0	.000	0-0	.000	0	0	0	0	0	0	1	0	0
vs. USC	11/24/22							DNP										
vs. Kansas	11/25/22							DNP										
McNeese State	11/30/22	-	5	1-1	1.000	0-0	.000	0-2	.000	2	1	3	0	0	0	0	0	2
Alcorn State	12/4/22	-	9	1-3	.333	0-0	.000	0-0	.000	3	2	5	1	1	1	0	0	2
Eastern Kentucky	12/7/22	-	4	0-0	.000	0-0	.000	0-2	.000	1	3	4	0	0	1	0	1	0
vs. Maryland	12/11/22	-	17	3-6	.500	0-0	.000	1-2	.500	5	3	8	1	1	0	1	1	7
at Arizona	12/17/22	-	7	2-2	1.000	0-0	.000	0-0	.000	1	1	2	4	0	0	0	0	4
Austin Peay	12/21/22	-	17	3-5	.600	0-0	.000	0-0	.000	4	7	11	0	1	1	0	0	6
at Ole Miss	12/28/22	-	6	1-2	.500	0-0	.000	2-2	1.000	1	1	2	3	1	1	0	0	4
Mississippi State	1/3/23	-	16	4-5	.800	0-0	.000	1-1	1.000	3	3	6	1	0	1	0	0	9
at South Carolina	1/7/23	-	11	2-4	.500	0-0	.000	1-1	1.000	4	2	6	2	1	1	0	0	5
Vanderbilt	1/10/23	-	2	0-0	.000	0-0	.000	0-0	.000	0	0	0	0	0	0	0	0	0
Kentucky	1/14/23	-	6	1-1	1.000	0-0	.000	0-0	.000	0	1	1	0	0	0	0	0	2
at Mississippi State	1/17/23	-	10	1-1	1.000	0-0	.000	2-3	.667	0	1	1	2	0	0	2	0	4
at LSU	1/21/23	-	12	2-3	.667	0-0	.000	0-0	.000	0	0	0	3	0	0	0	0	4
Georgia	1/25/23	-	13	3-3	1.000	0-0	.000	4-4	1.000	0	3	3	1	0	0	0	0	10
Texas	1/28/23	-	3	1-1	1.000	0-0	.000	0-0	.000	1	1	2	0	0	0	0	0	2
at Florida	2/1/23	-	1	0-0	.000	0-0	.000	0-0	.000	0	0	0	2	0	0	0	0	0
Auburn	2/4/23	-	15	1-3	.333	0-0	.000	0-2	.000	2	2	4	1	0	1	1	0	2
at Vanderbilt	2/8/23	-	22	4-9	.444	0-0	.000	0-0	.000	3	6	9	4	1	0	1	0	8
Missouri	2/11/23	-	16	2-3	.667	0-0	.000	1-6	.167	4	3	7	2	0	1	1	1	5
Alabama	2/15/23	-	12	1-2	.500	0-0	.000	0-2	.000	0	1	1	0	0	0	0	1	2
at Kentucky	2/18/23																	
at Texas A&M	2/21/23																	
South Carolina	2/25/23																	
Arkansas	2/28/23																	
at Auburn	3/4/23																	

	GP-GS	Min	Avg	FG-A	Pct	3FG-A	Pct	FT-A	Pct	Off-Def-Rebs	Avg	PF-FO	Ast	TO	Blk	Stl	Pts	Avg
2022-23	24-0	222	9.3	35-59	.593	0-0	.000	12-27	.444	39-44-83	3.5	32-0	7	9	8	5	82	3.4
TOTAL	24-0	222	9.3	35-59	.593	0-0	.000	12-27	.444	39-44-83	3.5	32-0	7	9	8	5	82	3.4

35 COLIN COYNE

JR Forward | 6-9 | 239 | Business Analytics Fredericksburg, Va. | University of Mary Washington (Va.)



2 // vs. Mississippi State, 1/3/23
1 // vs. Mississippi State, 1/3/23
//
//
2 // vs. Mississippi State, 1/3/23
1 // vs. Mississippi State, 1/3/23
//
//
1:49 // vs. Mississippi State, 1/3/23

CAREER HIGHS

Points:	//
Rebounds:	//
Assists:	//
Steals:	//
Blocks:	//
Field Goals:	//
3-Pointers:	//
Free Throws:	//
Minutes:	//

SEC HIGHS

Points:	2 // vs. Mississippi State, 1/3/23
Rebounds:	1 // vs. Mississippi State, 1/3/23
Assists:	//
Steals:	//
Blocks:	2 // vs. Mississippi State, 1/3/23
Field Goals:	1 // vs. Mississippi State, 1/3/23
3-Pointers:	//
Free Throws:	//
Minutes:	1:49 // vs. Mississippi State, 1/3/23



• Appeared in the final minute of the win at South Carolina (1/7/23).

- Scored his first career points in the closing minutes of the win over Mississippi State (1/3/23), also pulling down a rebound and blocking two shots.
- Made his Tennessee debut in the final minute of the win over McNeese State (11/30/22).
- Walk-on forward was the last addition to this season's roster, joining the program in August.
- · Played two seasons at Division III University of Mary Washington in his hometown of Fredericksburg, Virginia.
- His father, Kevin Coyne, played basketball at the United States Naval Academy from 1983-85.
- Associate Head Coach Justin Gainey: "Colin is an ideal walk-on. His responsibility is to help the bigs, bang
 with them, be physical with them, and also to make them guard him. He's been great. He's abeen a great late
 addition to this team. He's as selfless as they come. He's all about the team, all about winning, and I am excited
 and glad to have him a part of our program."

2022-23 GAME-BY-GAME STATS

OPPONENT	DATE	St	MIN	FG-FGA	PCT	3FG-FGA	PCT	FT-FTA	PCT	OFF	DEF	TOT	PF	Α	T/O	BLK	STL	PTS
vs. Gonzaga (exh.)	10/28/22							DNP										
Tennessee Tech	11/7/22							DNP										
vs. Colorado	11/13/22							DNP										
Florida Gulf Coast	11/16/22							DNP										
vs. Butler	11/23/22							DNP										
vs. USC	11/24/22							DNP										
vs. Kansas	11/25/22							DNP										
McNeese State	11/30/22	-	1	0-0	.000	0-0	.000	0-0	.000	0	0	0	0	0	0	0	0	0
Alcorn State	12/4/22							DNP										
Eastern Kentucky	12/7/22							DNP										
vs. Maryland	12/11/22							DNP										
at Arizona	12/17/22							DNP										
Austin Peay	12/21/22							DNP										
at Ole Miss	12/28/22							DNP										
Mississippi State	1/3/23	-	2	1-1	1.000	0-0	.000	0-0	.000	0	1	1	0	0	0	2	0	2
at South Carolina	1/7/23	-	1	0-0	.000	0-0	.000	0-0	.000	0	0	0	0	0	0	0	0	0
Vanderbilt	1/10/23							DNP										
Kentucky	1/14/23							DNP										
at Mississippi State	1/17/23							DNP										
at LSU	1/21/23							DNP										
Georgia	1/25/23							DNP										
Texas	1/28/23							DNP										
at Florida	2/1/23							DNP										
Auburn	2/4/23							DNP										
at Vanderbilt	2/8/23							DNP										
Missouri	2/11/23							DNP										
Alabama	2/15/23							DNP										
at Kentucky	2/18/23																	
at Texas A&M	2/21/23																	
South Carolina	2/25/23																	
Arkansas	2/28/23																	
at Auburn	3/4/23																	

	GP-GS	Min	Avg	FG-A	Pct	3FG-A	Pct	FT-A	Pct	Off-Def-Rebs	Avg	PF-FO	Ast	TO	Blk	Stl	Pts	Avg
2022-23	3-0	4	1.3	1-1	1.000	0-0	.000	0-0	.000	0-1-1	0.3	0-0	0	0	2	0	2	0.7
TOTAL	3-0	4	1.3	1-1	1.000	0-0	.000	0-0	.000	0-1-1	0.3	0-0	0	0	2	0	2	0.7

1 B.J. EDWARDS

FR Guard | 6-3 | 188 | Exploratory Knoxville, Tenn. | Knoxville Catholic High School



SEASON HIGHS

Points:	5 // vs. Tennessee Tech, 11/7/22
Rebounds:	2 (2x) // last vs. McNeese State, 11/30/22
Assists:	3 // vs. Alcorn State, 12/4/22
Steals:	1 // vs. McNeese State, 11/30/22
Blocks:	1 // vs. Tennessee Tech, 11/7/22
Field Goals:	2 // vs. Tennessee Tech, 11/7/22
3-Pointers:	1 (2x) // last vs. McNeese State, 11/30/22
Free Throws:	2 // vs. Missouri, 2/11/23
Minutes:	9:27 // vs. Alcorn State, 12/4/22

Points:	//
Rebounds:	//
Assists:	//
Steals:	//
Blocks:	//
Field Goals:	//
3-Pointers:	//
Free Throws:	//
Minutes:	//

SEC HIGHS

Points:	4 // vs. Missouri, 2/11/23
Rebounds:	1 // at South Carolina, 1/7/23
Assists:	//
Steals:	//
Blocks:	//
Field Goals:	1 // vs. Missouri, 2/11/23
3-Pointers:	//
Free Throws:	2 // vs. Missouri, 2/11/23
Minutes:	5:55 // vs. Missouri, 2/11/23

PRODUCTION TRACKER

	2022-23
Scored 5+ Points	1
Scored 10+ Points	
Led the Vols in Scoring	
Made Multiple 3-Pointers	
Had 5+ Rebounds	
Had 5+ Assists	
Led the Vols in Assists	
Had Multiple Steals	
Led the Vols in Steals	
Had a Positive Assist/TO Ratio	2

© @SWAGGYB.5

2022-23 SEASON

- Saw six minutes of action in the first half against Missouri (2/11/23) and scored four points.
- Appeared in the closing minutes of the win at South Carolina (1/7/23) and against Georgia (1/25/23).
- In his first extended action of the season, played 10 minutes against Alcorn State (12/4/22) and dished out a season-high three assists.
- In four minutes against McNeese State (11/30/22), scored four points—including his second career 3-pointer grabbed two rebounds and had one steal and one assist.
- Scored two points and grabbed two rebounds in the closing minutes of the Battle 4 Atlantis win over Butler (11/23/22).
- Made his Tennessee debut in the season-opener against Tennessee Tech (11/7/22), scoring five points on 2-for-2 shooting and blocking one shot in just over three minutes.
- Recorded a rebound and a steal in two minutes of action during the exhibition win over #2 Gonzaga (10/28/22).

OTHER NOTABLES

- A 2022 Mr. Basketball finalist for the state of Tennessee, he scored 2,240 total points in high school.
- As a sophomore in 2019-20, he helped lead the Knoxville Catholic to the Division II-AA state championship—the school's first-ever state title.
- In that 2020 state championship game, his Fighting Irish squad defeated a Briarcrest Christian team led by former Vol and 2022 NBA Draft pick Kennedy Chandler.
- His father, Brian Edwards Sr., played college football at ETSU.
- Played his AAU ball with the BMaze Elite program, founded by former Tennessee point guard Bobby Maze (2008-10).

2022-23 GAME-BY-GAME STATS

OPPONENT	DATE	St	MIN	FG-FGA	PCT	3FG-FGA	PCT	FT-FTA	PCT	OFF	DEF	тот	PF	Α	T/O	BLK	STL	PTS
vs. Gonzaga (exh.)	10/28/22	-	2	0-0	.000	0-0	.000	0-0	.000	0	1	1	0	0	0	0	1	0
Tennessee Tech	11/7/22	-	3	2-2	1.000	1-1	1.000	0-0	.000	0	0	0	0	0	0	1	0	5
vs. Colorado	s. Colorado 11/13/22 DNP																	
Florida Gulf Coast	11/16/22	-	4	0-1	.000	0-0	.000	0-0	.000	0	0	0	0	0	0	0	0	0
vs. Butler	11/23/22	-	2	1-1	1.000	0-0	.000	0-0	.000	1	1	2	0	0	1	0	0	2
vs. USC	11/24/22							DNP										
vs. Kansas	vs. Kansas 11/25/22 DNP																	
McNeese State	11/30/22	-	4	1-2	.500	1-1	1.000	1-2	.500	1	1	2	0	1	0	0	1	4
Alcorn State	12/4/22	-	10	0-0	.000	0-0	.000	0-0	.000	0	1	1	0	3	1	0	0	0
Eastern Kentucky	12/7/22	-	3	0-0	.000	0-0	.000	0-0	.000	0	0	0	0	0	0	0	0	0
vs. Maryland	12/11/22							DNP										
at Arizona	12/17/22							DNP										
Austin Peay	12/21/22	-	7	0-1	.000	0-1	.000	0-0	.000	0	1	1	0	0	1	0	0	0
at Ole Miss	12/28/22							DNP										
Mississippi State	1/3/23							DNP										
at South Carolina	1/7/23	-	4	0-0	.000	0-0	.000	0-0	.000	0	1	1	0	0	0	0	0	0
Vanderbilt	1/10/23							DNP										
Kentucky	1/14/23							DNP										
at Mississippi State	1/17/23							DNP										
at LSU	1/21/23							DNP										
Georgia	1/25/23	-	2	0-0	.000	0-0	.000	0-0	.000	0	0	0	0	0	0	0	0	0
Texas	1/28/23							DNP										
at Florida	2/1/23							DNP										
Auburn	2/4/23							DNP										
at Vanderbilt	2/8/23							DNP										
Missouri	2/11/23	-	6	1-2	.500	0-1	.000	2-2	1.000	0	0	0	0	0	2	0	0	4
Alabama	2/15/23							DNP										
at Kentucky	2/18/23																	
at Texas A&M	2/21/23																	
South Carolina	2/25/23																	
Arkansas	2/28/23																	
at Auburn	3/4/23																	

	GP-GS	Min	Avg	FG-A	Pct	3FG-A	Pct	FT-A	Pct	Off-Def-Rebs	Avg	PF-FO	Ast	TO	Blk	Stl	Pts	Avg
2022-23	10-0	45	4.5	5-9	.556	2-4	.500	3-4	.750	2-5-7	0.7	0-0	4	5	1	1	15	1.5
TOTAL	10-0	45	4.5	5-9	.556	2-4	.500	3-4	.750	2-5-7	0.7	0-0	4	5	1	1	15	1.5

21 KENT GILBERT



JR Guard | 6-1 | 178 | Recreation & Sport Management Greenville, North Carolina | D.H. Conley High School



SEASON HIGHS

Points:	//
Rebounds:	1 (2x) // last vs. Austin Peay, 12/21/22
Assists:	//
Steals:	//
Blocks:	//
Field Goals:	//
3-Pointers:	//
Free Throws:	//
Minutes:	3:43 // vs. Austin Peay, 12/21/22

CAREER HIGHS

Points:	3 // vs. USC Upstate, 12/14/21
Rebounds:	1 (3x) // last vs. Austin Peay, 12/21/22
Assists:	//
Steals:	1 // vs. USC Upstate, 12/14/21
Blocks:	//
Field Goals:	1 // vs. USC Upstate, 12/14/21
3-Pointers:	1 // vs. USC Upstate, 12/14/21
Free Throws:	//
Minutes:	3:43 // vs. Austin Peay, 12/21/22

SEC HIGHS

Points:	//
Rebounds:	//
Assists:	//
Steals:	//
Blocks:	//
Field Goals:	//
3-Pointers:	//
Free Throws:	//
Minutes:	//



© @KGILBERT799

- Junior walk-on has seen action in nine career games, including four this season.
- Scored his first career points on a deep 3-pointer against USC Upstate (12/14/21) last season.
- Was no stranger to the Tennessee basketball program, as his father, current East Carolina AD Jon Gilbert, was the
 executive senior associate AD and the men's basketball administrator at Tennessee when Rick Barnes was hired.
- Graduated from D.H. Conley High School in Greenville, North Carolina.
- Attended Christian Academy of Knoxville (CAK) as a high school freshman before moving to Hattiesburg, Mississippi.
- Associate Head Coach Justin Gainey: "Kent is our oldest scout team member. He's been through it and knows what it takes. This year, we expect him to be the leader on that team and keep those guys mentally in check because it can be tough. It can be monotonous on that scout team, just running defenses over and over and running other teams' plays. We expect for him to compete on both sides of the ball and to play like a veteran and really take ownership of that scout team."

2022-23 GAME-BY-GAME STATS

OPPONENT

															-, -			
vs. Gonzaga (exh.)								DNP										
Tennessee Tech	11/7/22	-	2	0-0	.000	0-0	.000	0-0	.000	0	0	0	0	0	0	0	0	0
vs. Colorado	11/13/22							DNP										
Florida Gulf Coas								DNP										
vs. Butler	11/23/22							DNP										
vs. USC	11/24/22							DNP										
vs. Kansas	11/25/22							DNP										
McNeese State	11/30/22	-	1	0-1	.000	0-1	.000	0-0	.000	0	0	0	0	0	0	0	0	0
Alcorn State	12/4/22	-	3	0-3	.000	0-2	.000	0-0	.000	1	0	1	0	0	0	0	0	0
Eastern Kentucky								DNP										
vs. Maryland	12/11/22							DNP										
at Arizona	12/17/22							DNP										
Austin Peay	12/21/22	-	4	0-0	.000	0-0	.000	0-0	.000	0	1	1	1	0	2	0	0	0
at Ole Miss	12/28/22							DNP										
Mississippi State	1/3/23							DNP										
at South Carolina	1/7/23							DNP										
Vanderbilt	1/10/23							DNP										
Kentucky	1/14/23							DNP										
at Mississippi State	e 1/17/23							DNP										
at LSU	1/21/23							DNP										
Georgia	1/25/23							DNP										
Texas	1/28/23							DNP										
at Florida	2/1/23							DNP										
Auburn	2/4/23							DNP										
at Vanderbilt	2/8/23							DNP										
Missouri	2/11/23							DNP										
Alabama	2/15/23							DNP										
at Kentucky	2/18/23																	
at Texas A&M	2/21/23																	
South Carolina	2/25/23																	
Arkansas	2/28/23																	
at Auburn	3/4/23																	

DATE St MIN FG-FGA PCT 3FG-FGA PCT FT-FTA PCT OFF DEF TOT PF A T/O BLK STL PTS

	GP-GS	Min	Avg	FG-A	Pct	3FG-A	Pct	FT-A	Pct	Off-Def-Rebs	Avg	PF-FO	Ast	TO	Blk	Stl	Pts	Avg
2020-21	1-0	3	3.0	0-0	.000	0-0	.000	0-0	.000	0-0-0	0.0	0-0	0	0	0	0	0	0.0
2021-22	4-0	7	1.8	1-2	.500	1-2	.500	0-0	.000	0-1-1	0.3	1-0	0	1	0	1	3	0.8
2022-23	4-0	10	2.5	0-4	.000	0-3	.000	0-0	.000	1-1-2	0.5	1-0	0	2	0	0	0	0.0
TOTAL	9-0	20	2.2	1-6	.167	1-5	.200	0-0	.000	1-2-3	0.3	2-0	0	3	0	1	3	0.3

30 JOSIAH-JORDAN JAMES



SR Guard | 6-6 | 224 | Communication Studies Charleston, South Carolina | Porter-Gaud School





Points:	22 // at LSU, 1/21/23
Rebounds:	14 // vs. Auburn, 2/4/23
Assists:	4 (2x) // last vs. Kentucky, 1/14/23
Steals:	3 (3x) // last at Vanderbilt, 2/8/23
Blocks:	2 // vs. Colorado, 11/13/22
Field Goals:	9 // at LSU, 1/21/23
3-Pointers:	4 (3x) // last at LSU, 1/21/23
Free Throws:	4 (2x) // last vs. Auburn, 2/4/23
Minutes:	33:31 // at Mississippi State, 1/17/23

CARFER HIGHS

Points:	23 // at Georgia, 3/1/22
Rebounds:	14 // vs. Auburn, 2/4/23
Assists:	6 (3x) // last vs. Florida, 2/29/20
Steals:	5 (2x) // last vs. Texas A&M, 2/1/22
Blocks:	4 (2x) // last at Colorado, 12/4/21
Field Goals:	9 // at LSU, 1/21/23
3-Pointers:	4 (6x) // last at LSU, 1/21/23
Free Throws:	9 // vs. Vanderbilt, 2/12/22
Minutes:	39:53 // vs. Florida, 2/29/20

SEC HIGHS

Points:	23 // at Georgia, 3/1/22
Rebounds:	14 // vs. Auburn, 2/4/23
Assists:	6 (2x) // last vs. Florida, 2/29/20
Steals:	5 // vs. Texas A&M, 2/1/22
Blocks:	3 (3x) // last vs. Texas A&M, 3/13/22
Field Goals:	9 // at LSU, 1/21/23
3-Pointers:	4 (3x) // last at LSU, 1/21/23
Free Throws:	9 // vs. Vanderbilt, 2/12/22
Minutes:	39:53 // vs. Florida, 2/29/20

PRODUCTION TRACKER

	2022-23	Career
Scored 10+ Points	7	43
Scored 15+ Points	4	15
Led the Vols in Scoring	4	11
Led the Vols in Rebounding	5	29
Led the Vols in Assists		13
Had a Double-Double	1	5
Had 3+ Steals	3	15
Led the Vols in Steals	2	26
Made Multiple 3-Pointers	7	41
Had a Positive Assist/TO Rati	0 8	48
Had a Positive Assist/TO Rati	0 8	48

OSIAH.J.JAMES

2022-23 SEASON

- Exited late during Tennessee's game at Vanderbilt on Feb. 8 with a left ankle ankle sprain and has missed the Vols' last two games.
- In six games after being reinserted into the starting lineup, averaged 10.9 ppg and 7.3 rpg.
- · According to Synergy, opponents this season are shooting 16-for-61 (.262) when he is the primary defender.
- Recorded his first double-double of the season with a monster 15-point, 14-rebound effort in the win over #25 Auburn (2/4/23). His 14 rebounds stood as a career high.
- Scored 14 points and had seven rebounds in the win over #10 Texas (1/28/23)—his third double-figure scoring outing in four games.
- Posted a season-high 22 points with four made 3-pointers and a team-high-tying seven rebounds at LSU (1/21/23), earning a start and playing 30+ minutes for the second straight game.
- Making his first start since Nov. 16 and playing a season-high 34 minutes, hit three 3-pointers and scored 13 points at Mississippi State (1/17/23).
- Scored 12 points at South Carolina (1/7/23) and connected on a pair of threes for the second straight game.
- After missing four straight games due to knee soreness, returned against Mississippi State (1/3/23) to play 17 minutes and put up eight points on 3-of-5 shooting along with four assists.

OTHER NOTABLES

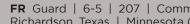
- Completed his degree in Communication Studies in December.
- Played 32 total games last season—averaged 6.8 ppg over his first 16 games and 13.7 ppg in his final 16 games.
- Averaged 14.0 points, 6.3 rebounds, 3.0 assists and 1.3 blocks per game while shooting 9-for-17 (.529) from 3-point range to propel UT to last year's SEC Tournament title and make the All-Tournament Team.
- At 6'6" tall, he boasts a wingspan of 6'11.75".
- Sparked a streak of McDonald's All-Americans who signed with Tennessee that now extends to four straight years.
- Attended the same high school as current NBA players Khris Middleton (Bucks) and Aaron Nesmith (Pacers).

2022-23 GAME-BY-GAME STATS

OPPONENT	DATE	St	MIN	FG-FGA	PCT	3FG-FGA	PCT	FT-FTA	PCT	OFF	DEF	TOT	PF	Α	T/O	BLK	STL	PTS
vs. Gonzaga (exh.)	10/28/22							INJ										
Tennessee Tech	11/7/22	-	18	3-6	.500	2-5	.400	0-0	.000	1	3	4	1	1	1	0	2	8
vs. Colorado	11/13/22	-	28	5-11	.455	4-8	.500	1-1	1.000	2	6	8	1	2	1	2	3	15
Florida Gulf Coast	11/16/22	g	25	5-8	.625	4-6	.667	4-4	1.000	1	5	6	4	2	1	0	0	18
vs. Butler	11/23/22							INJ										
vs. USC	11/24/22							INJ										
vs. Kansas	11/25/22							INJ										
McNeese State	11/30/22							INJ										
Alcorn State	12/4/22	-	14	1-5	.200	0-4	.000	0-0	.000	0	2	2	0	3	0	0	1	2
Eastern Kentucky	12/7/22	-	16	0-7	.000	0-4	.000	1-2	.500	2	2	4	3	0	2	0	2	1
vs. Maryland	12/11/22							INJ										
at Arizona	12/17/22							INJ										
Austin Peay	12/21/22							INJ										
at Ole Miss	12/28/22							INJ										
Mississippi State	1/3/23	-	17	3-5	.600	2-2	1.000	0-0	.000	0	0	0	1	4	0	0	1	8
at South Carolina	1/7/23	-	17	4-9	.444	2-5	.400	2-2	1.000	1	2	3	0	2	1	0	0	12
Vanderbilt	1/10/23	-	16	2-7	.286	1-6	.167	2-2	1.000	0	1	1	1	0	0	0	0	7
Kentucky	1/14/23	-	28	2-8	.250	1-6	.167	0-0	.000	0	5	5	2	4	1	0	0	5
at Mississippi State	1/17/23	g	34	5-12	.417	3-7	.429	0-0	.000	0	4	4	1	2	1	0	1	13
at LSU	1/21/23	g	31	9-16	.563	4-6	.667	0-0	.000	2	5	7	3	1	2	0	3	22
Georgia	1/25/23	g	20	2-9	.222	0-5	.000	2-2	1.000	2	5	7	0	0	1	0	0	6
Texas	1/28/23	g	29	5-11	.455	1-4	.250	3-4	.750	2	5	7	2	2	2	0	1	14
at Florida	2/1/23	g	29	2-11	.182	0-5	.000	0-0	.000	3	4	7	3	1	0	0	0	4
Auburn	2/4/23	g	32	5-12	.417	1-7	.143	4-4	1.000	2	12	14	1	1	1	0	0	15
at Vanderbilt	2/8/23	g	28	1-7	.143	0-3	.000	0-0	.000	0	5	5	0	1	1	0	3	2
Missouri	2/11/23							INJ										
Alabama	2/15/23							INJ										
at Kentucky	2/18/23																	
at Texas A&M	2/21/23																	
South Carolina	2/25/23																	
Arkansas	2/28/23																	
at Auburn	3/4/23																	

	GP-GS	Min	Avg	FG-A	Pct	3FG-A	Pct	FT-A	Pct	Off-Def-Rebs	Avg	PF-FO	Ast	TO	Blk	Stl	Pts	Avg
2019-20	27-26	806	29.9	68-184	.370	29-79	.367	35-45	.778	28-121-149	5.5	68-3	79	68	23	23	200	7.4
2020-21	25-17	674	27.0	69-177	.390	28-91	.308	35-45	.778	51-111-162	6.5	55-2	51	30	25	36	201	8.0
2021-22	32-30	932	29.1	112-289	.388	56-173	.324	48-60	.800	42-149-191	6.0	93-5	55	37	34	46	328	10.3
2022-23	16-8	382	23.9	54-144	.375	25-83	.301	19-21	.905	18-66-84	5.3	23-0	26	15	2	17	152	9.5
TOTAL	100-81	2794	27.9	303-794	4 .382	138-426	.324	137-171	.801	139-447-586	5.9	239-10	211	150	84	122	881	8.8

44 D.J. JEFFERSON



FR Guard | 6-5 | 207 | Communication Studies Richardson, Texas | Minnesota (Minn.) Preparatory Academy



SEASON HIGHS

Points:	//
Rebounds:	//
Assists:	//
Steals:	//
Blocks:	//
Field Goals:	//
3-Pointers:	//
Free Throws:	//
Minutes:	//

Points:	//
Rebounds:	//
Assists:	//
Steals:	//
Blocks:	//
Field Goals:	//
3-Pointers:	//
Free Throws:	//
Minutes:	//

SEC HIGHS

Points:	//
Rebounds:	//
Assists:	//
Steals:	//
Blocks:	//
Field Goals:	//
3-Pointers:	//
Free Throws:	//
Minutes:	//

PRODUCTION TRACKER

	2022-23	Career
Scored 5+ Points		
Scored 10+ Points		
Made Multiple 3-Pointers		
Had 5+ Rebounds		
Had 3+ Assists		
Led the Vols in Assists		
Had Multiple Steals		
Led the Vols in Steals		
Had Multiple Blocks		
Had a Positive Assist/TO Rati	io	

© @4BUCK3T_

- Rick Barnes announced in early November plans for Jefferson to redshirt the 2022-23 season.
- One of Tennessee's most gifted players from a pure athleticism standpoint.
- A four-star prospect in the Class of 2022, he was rated as the nation's No. 45 prospect and the No. 1 prospect in the state of Minnesota by On3.
- Initially signed with Tulsa in November of 2021 but was released and reopened his recruitment following coach Frank Haith's dismissal following the 2021-22 season.
- Tennessee's first-ever men's basketball player from the Dallas-Fort Worth metroplex area.

2022-23 GAME-BY-GAME STATS

OPPONENT

•	22 0
vs. Gonzaga (exh.)	10/28/22
Tennessee Tech	11/7/22
vs. Colorado	11/13/22
Florida Gulf Coas	: 11/16/22
vs. Butler	11/23/22
vs. USC	11/24/22
vs. Kansas	11/25/22
McNeese State	11/30/22
Alcorn State	12/4/22
Eastern Kentucky	12/7/22
vs. Maryland	12/11/22
at Arizona	12/17/22
Austin Peay	12/21/22
at Ole Miss	12/28/22
Mississippi State	1/3/23
at South Carolina	1/7/23
Vanderbilt	1/10/23
Kentucky	1/14/23
at Mississippi State	1/17/23
at LSU	1/21/23
Georgia	1/25/23
Texas	1/28/23
at Florida	2/1/23
Auburn	2/4/23
at Vanderbilt	2/8/23
Missouri	2/11/23
Alabama	2/15/23
at Kentucky	2/18/23
at Texas A&M	2/21/23
South Carolina	2/25/23
Arkansas	2/28/23
at Auburn	3/4/23
	·

DATE St MIN FG-FGA PCT 3FG-FGA PCT FT-FTA PCT OFF DEF TOT PF A T/O BLK STL PTS

CAREER STATS

GP-GS Min Avg FG-A Pct 3FG-A Pct FT-A Pct Off-Def-Rebs Avg PF-FO Ast Blk Stl Pts Avg

2022-23

TOTAL

24 ALEC KEGLER



SO Forward | 6-4 | 212 | Communication Studies Clarksville, Tenn. | Roane State (Tenn.) Community College



Points:	//
Rebounds:	//
Assists:	//
Steals:	//
Blocks:	//
Field Goals:	//
3-Pointers:	//
Free Throws:	//
Minutes:	1.57 // vs. Austin Peav 12/21/22

CAREER HIGHS

Points:	//
Rebounds:	//
Assists:	//
Steals:	//
Blocks:	//
Field Goals:	//
3-Pointers:	//
Free Throws:	//
Minutes:	//

SEC HIGHS

Points:	//
Rebounds:	//
Assists:	//
Steals:	//
Blocks:	//
Field Goals:	//
3-Pointers:	//
Free Throws:	//
Minutes:	//



O @AK24._

- Made his Tennessee debut in the final minute against Alcorn State (12/4/22) and also appeared late in the win over Austin Peay (12/21/22).
- Walk-on forward joined the program in the summer of 2022.
- Earned his degree from Roane State Community College in Harriman, Tennessee, in 2022.
- With Kegler leading the way, Roane State in 2022 made its first-ever trip to the NJCAA DI National Tournament in Hutchinson, Kansas, where it fell to Shelton State.
- Born in Layton, Utah, but grew up in Clarksville, Tennessee, where he attended Northeast High School.
- Associate Head Coach Justin Gainey: "Alec is a new, versatile scout team member. He can play inside and outside and is a guy we need to be able to guard multiple positions on scout team and be that tough matchup offensively for our guys when we start getting into scouts."

2022-23 GAME-BY-GAME STATS

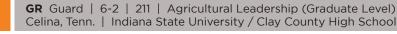
OPPONENT

vs. Gonzaga (exh.)	10/28/22							DNP										
Tennessee Tech	11/7/22							DNP										
vs. Colorado	11/13/22							DNP										
Florida Gulf Coas	t 11/16/22							DNP										
vs. Butler	11/23/22							DNP										
vs. USC	11/24/22							DNP										
vs. Kansas	11/25/22							DNP										
McNeese State	11/30/22							DNP										
Alcorn State	12/4/22	-	1	0-0	.000	0-0	.000	0-0	.000	0	0	0	0	0	0	0	0	0
Eastern Kentucky	12/7/22							DNP										
vs. Maryland	12/11/22							DNP										
at Arizona	12/17/22							DNP										
Austin Peay	12/21/22	-	2	0-1	.000	0-0	.000	0-0	.000	0	0	0	1	0	0	0	0	0
at Ole Miss	12/28/22							DNP										
Mississippi State	1/3/23							DNP										
at South Carolina	1/7/23							DNP										
Vanderbilt	1/10/23							DNP										
Kentucky	1/14/23							DNP										
at Mississippi State	1/17/23							DNP										
at LSU	1/21/23							DNP										
Georgia	1/25/23							DNP										
Texas	1/28/23							DNP										
at Florida	2/1/23							DNP										
Auburn	2/4/23							DNP										
at Vanderbilt	2/8/23							DNP										
Missouri	2/11/23							DNP										
Alabama	2/15/23							DNP										
at Kentucky	2/18/23																	
at Texas A&M	2/21/23																	
South Carolina	2/25/23																	
Arkansas	2/28/23																	
at Auburn	3/4/23																	

DATE St MIN FG-FGA PCT 3FG-FGA PCT FT-FTA PCT OFF DEF TOT PF A T/O BLK STL PTS

	GP-GS	Min	Avg	FG-A	Pct	3FG-A	Pct	FT-A	Pct	Off-Def-Rebs	Avg	PF-FO	Ast	TO	Blk	Stl	Pts	Avg
2022-23	2-0	3	1.5	0-1	.000	0-0	.000	0-0	.000	0-0-0	0.0	1-0	0	0	0	0	0	0.0
TOTAL	2-0	3	1.5	0-1	.000	0-0	.000	0-0	.000	0-0-0	0.0	1-0	0	0	0	0	0	0.0

4 TYREKE KEY







Points:	23 // vs. Missouri, 2/11/23
Rebounds:	7 // at LSU, 1/21/23
Assists:	5 // vs. Austin Peay, 12/21/22
Steals:	3 // vs. Tennessee Tech, 11/7/22
Blocks:	1 // vs. Vanderbilt, 1/10/23
Field Goals:	6 (2x) // last vs. Missouri, 2/11/23
3-Pointers:	5 // vs. Missouri, 2/11/23
Free Throws:	9 // vs. Colorado, 11/13/22
Minutes:	35:04 // vs. Maryland, 12/11/22

Points:	34 // vs. Evansville, 2/17/21
Rebounds:	10 (2x) // last vs. Loyola-Chicago, 1/10/21
Assists:	5 (2x) // last vs. Austin Peay, 12/21/22
Steals:	6 // at Valparaiso, 2/13/19
Blocks:	2 (5x) // last at Illinois State, 1/16/21
Field Goals:	14 // vs. Evansville, 2/17/21
3-Pointers:	5 (3x) // last vs. Missouri, 2/11/23
Free Throws:	18 // vs. Tennessee State, 12/18/19
Minutes:	42 // at Valparaiso, 2/13/19

SEC HIGHS

Points:	23 // vs. Missouri, 2/11/23
Rebounds:	7 // at LSU, 1/21/23
Assists:	3 // vs. Auburn, 11/16/17
Steals:	1 (5x) // last vs. Missouri, 2/11/23
Blocks:	1 // vs. Vanderbilt, 1/10/23
Field Goals:	6 (2x) // last vs. Missouri, 2/11/23
3-Pointers:	5 // vs. Missouri, 2/11/23
Free Throws:	6 // vs. Missouri, 2/11/23
Minutes:	31:20 // vs. Missouri, 2/11/23

PRODUCTION TRACKER

	2022-23	Career
Scored 10+ Points	9	89
Scored 20+ Points	1	29
Scored 30+ Points		5
Made 10+ Free Throws		7
Led the Vols in Scoring	5	5
Made Multiple 3-Pointers	14	54
Had 5+ Rebounds	3	52
Had a Double-Double		2
Had 3+ Steals	1	13
Had a Positive Assist/TO Rati	io 7	53
Had a Positive Assist/TO Rati	io 7	53

TYREKEKEY

2022-23 SEASON

- One of Tennessee's most consistent deep threats—leads the team in 3-point percentage (.358) and ranks third in 3-point makes (39). Has made multiple 3-pointers in 14 games this season.
- Led Tennessee's second-half rally against Missouri (2/11/23) with a season-high 23 points—21 of which came in the second half. Was 5-of-9 from 3-point range and also pulled down six rebounds.
- Scored a then-SEC-high 14 points at Vanderbilt (2/8/23) on 6-for-12 shooting—season-high totals in made and attempted field goals. His 14 points stood as his highest scoring total in more than two months.
- Reached double figures scoring for the first time in conference play at LSU (1/21/23), producing 10 points and a season-high seven rebounds while coming off the bench for the first time since November.
- Was one of three Vols in double figures during the win over #3 Kansas (11/25/22), scoring 10 points.
- · Making his first appearance in a Tennessee uniform, scored a game-high 26 points on 8-for-12 shooting, including 4-for-7 from 3-point range, in the exhibition win over #2 Gonzaga (10/28/22).

- One of the strongest players on the team, he trap-bar deadlifted 2.7 times his bodyweight in August (575 pounds).
- Uses his strength to effectively isolate and score over defending guards.
- In each of his last two active seasons, he was a first-team All-Missouri Valley Conference performer.
- Sat out last season following shoulder surgery in November of 2021.
- When he entered the NCAA Transfer Portal on March 16, 2022, he ranked sixth on Indiana State's all-time scoring list with 1,650 career points and was riding a streak of 86 consecutive starts dating to Feb. 24, 2018.
- Named Tennessee's Class A "Mr. Basketball" as a senior in 2016-17 after leading the state with a 37.4-point scoring average and setting the Tennessee high school record for points scored in a season (1,383), breaking a 25-year-old record held previously by Tony Delk (1,312).
- Finished his high school career—at Clay County High School in his hometown of Celina, Tennessee—with 3,237 points scored, which was 10th-most in Tennessee high school basketball recorded history.

Has already completed one master's degree, in Sport Management, from Indiana State.

2022-23 GAME-BY-GAME STATS

OPPONENT	DATE	St	MIN	FG-FGA	PCT	3FG-FGA	PCT	FT-FTA	PCT	OFF	DEF	TOT	PF	Α	T/O	BLK	STL	PTS
vs. Gonzaga (exh.)	10/28/22		27	8-12	.667	4-7	.571	6-7	.857	2	2	4	1	2	4	0	1	26
Tennessee Tech	11/7/22		25	5-10	.500	4-8	.500	3-3	1.000	1	3	4	1	1	2	0	3	17
vs. Colorado	11/13/22		30	2-9	.222	2-5	.400	9-11	.818	1	5	6	2	2	1	0	2	15
Florida Gulf Coast	11/16/22	g	21	2-5	.400	0-3	.000	2-3	.667	0	3	3	3	1	2	0	1	6
vs. Butler	11/23/22	g	25	3-6	.500	1-2	.500	2-4	.500	0	2	2	3	2	2	0	1	9
vs. USC	11/24/22	g	25	2-7	.286	1-5	.200	3-4	.750	0	1	1	1	0	0	0	0	8
vs. Kansas	11/25/22	g	23	3-6	.500	2-3	.667	2-2	1.000	0	1	1	1	2	2	0	0	10
McNeese State	11/30/22	g	27	2-7	.286	2-6	.333	4-7	.571	2	1	3	1	2	2	0	1	10
Alcorn State	12/4/22	g	29	3-7	.429	3-7	.429	2-4	.500	0	1	1	4	2	2	0	1	11
Eastern Kentucky	12/7/22	g	28	4-10	.400	2-7	.286	7-7	1.000	0	3	3	2	2	1	0	0	17
vs. Maryland	12/11/22	g	35	2-6	.333	2-4	.500	3-6	.500	0	3	3	2	0	1	0	1	9
at Arizona	12/17/22	g	34	3-10	.300	2-7	.286	0-0	.000	3	0	3	1	1	3	0	1	8 8 3 6
Austin Peay	12/21/22	g	19	3-8	.375	2-5	.400	0-0	.000	1	2	3	2	5	2	0	1	8
at Ole Miss	12/28/22	g	18	0-2	.000	0-2	.000	3-5	.600	0	3	3	1	1	2	0	0	3
Mississippi State	1/3/23	g	21	2-5	.400	2-5	.400	0-0	.000	0	3	3	3	2	2	0	0	
at South Carolina	1/7/23	g	25	1-7	.143	1-4	.250	0-0	.000	1	3	4	3	2	2	0	0	<u>3</u>
Vanderbilt	1/10/23	g	24	3-8	.375	2-4	.500	0-0	.000	2	0	2	0	2	1	1	0	8
Kentucky	1/14/23	g	31	2-6	.333	1-4	.250	2-2	1.000	0	1	1	2	2	0	0	1	7
at Mississippi State	1/17/23							ILLNES	3									
at LSU	1/21/23	-	18	4-10	.400	2-5	.400	0-0	.000	4	3	7	0	0	0	0	1	10
Georgia	1/25/23	-	28	2-7	.286	1-2	.500	0-0	.000	1	1	2	0	0	0	0	0	5
Texas	1/28/23	-	17	0-3	.000	0-2	.000	1-2	.500	0	1	1	1	0	1	0	0	1
at Florida	2/1/23	-	12	0-3	.000	0-2	.000	0-0	.000	0	2	2	1	0	0	0	1	0
Auburn	2/4/23	-	8	1-2	.500	0-1	.000	0-0	.000	0	0	0	1	1	0	0	1	2
at Vanderbilt	2/8/23	-	27	6-12	.500	2-4	.500	0-0	.000	1	2	3	1	1	1	0	1	14
Missouri	2/11/23	-	31	6-13	.462	5-9	.556	6-6	1.000	2	4	6	0	2	0	0	1	23
Alabama	2/15/23	-	28	1-9	.111	0-3	.000	3-4	.750	0	2	2	2	2	1	0	0	5
at Kentucky	2/18/23																	
at Texas A&M	2/21/23																	
South Carolina	2/25/23																	
Arkansas	2/28/23																	
at Auburn	3/4/23																	

	GP-GS	Min	Avg	FG-A	Pct	3FG-A	Pct	FT-A	Pct	Off-Def-Rebs	Avg	PF-FO	Ast	то	Blk	Stl	Pts	Avg
2017-18	30-13	843	28.1	82-228	.360	23-71	.324	63-88	.716	25-102-127	4.2	61-1	45	43	8	29	250	8.3
2018-19	31-31	1064	34.3	181-345	.525	43-96	.448	133-169	.787	26-84-110	3.5	61-1	53	49	1	33	538	17.4
2019-20	30-30	999	33.3	145-323	.449	56-144	.389	121-143	.846	12-126-138	4.6	63-3	51	55	7	21	467	15.6
2020-21	23-23	780	33.9	133-282	.472	31-98	.316	98-117	.838	22-101-123	5.3	35-0	47	41	8	25	395	17.2
2021-22								INACTIVE										
2022-23	25-15	609	24.4	62-178	.348	39-109	.358	52-70	.743	19-50-69	2.8	38-0	35	30	1	18	215	8.6
TOTAL	139-112	4295	30.9	603-1356	.445	192-518	.371	467-587	.796	104-463-567	4.1	258-5	231	218	25	126	1865	13.4

15 Jahmai Mashack

SO Guard | 6-4 | 201 | Psychology Fontana, California | Etiwanda High School



SEASON HIGHS

Points:	13 // vs. Alcorn State, 12/4/22
Rebounds:	7 // vs. Alcorn State, 12/4/22
Assists:	5 // vs. Austin Peay, 12/21/22
Steals:	4 (2x) // last at South Carolina, 1/7/23
Blocks:	2 (2x) // last vs. Missouri, 2/11/23
Field Goals:	5 // vs. Alcorn State, 12/4/22
3-Pointers:	1 (5x) // last vs. Austin Peay, 12/21/22
Free Throws:	4 // vs. Eastern Kentucky, 12/7/22
Minutes:	27:56 // vs. Eastern Kentucky, 12/7/22

CAREER HIGHS

Points:	13 // vs. Alcorn State, 12/4/22
Rebounds:	7 // vs. Alcorn State, 12/4/22
Assists:	5 // vs. Austin Peay, 12/21/22
Steals:	4 (2x) // last at South Carolina, 1/7/23
Blocks:	2 (2x) // last vs. Missouri, 2/11/23
Field Goals:	5 // vs. Alcorn State, 12/4/22
3-Pointers:	1 (6x) // last vs. Austin Peay, 12/21/22
Free Throws:	4 // vs. Eastern Kentucky, 12/7/22
Minutes:	27:56 // vs. Eastern Kentucky, 12/7/22

SEC HIGHS

Points:	5 // vs. Missouri, 2/11/23
Rebounds:	3 (5x) // last vs. Alabama, 2/15/23
Assists:	3 // at Ole Miss, 12/28/22
Steals:	4 // at South Carolina, 1/7/23
Blocks:	2 // vs. Missouri, 2/11/23
Field Goals:	2 (3x) // last vs. Auburn, 2/4/23
3-Pointers:	//
Free Throws:	3 // vs. Missouri, 2/11/23
Minutes:	26:53 // vs. Alabama, 2/15/23

PRODUCTION TRACKER

	2022-23	Career
Scored 5+ Points	9	9
Scored 10+ Points	2	2
Led the Vols in Scoring		
Made Multiple 3-Pointers		
Had 5+ Rebounds	4	5
Had Multiple Offensive Rebound	ds 8	11
Had Multiple Assists	8	10
Had Multiple Steals	9	12
Led the Vols in Steals	5	5
Had a Positive Assist/TO Rati	o 5	8

O @JMASH.21

Name pronounced: juh-MY MAY-shack

2022-23 SEASON

- According to KenPom, logs a steal on 5.3 percent of opponents' possessions during which he was on the court; has seven games this season with three or more steals.
- · According to Synergy, opponents this season are shooting 22-for-72 (.306) when he is the primary defender.
- Playing 15.3 mpg this season compared to 4.4 mpg last season as a freshman.
- Got his first career SEC start and played lockdown defense on projected NBA lottery pick Brandon Miller during the win over #1 Alabama (2/15/23). With Mashack in the game, Miller was 0-for-6 from the field with four points—all of which came via free throws. Played 27 minutes in total, finishing with three steals and a team-high +9.
- Was instrumental in Tennessee's second-half comeback against Missouri (2/11/23), playing lockdown defense and recording five points, two assists and two blocks in 21 minutes—16 of which came in the second half.
- Provided a spark in seven minutes off the bench against Auburn (2/4/23) with four points and three offensive rebounds.
- Was the primary defender on Ole Miss leading scorer Matthew Murrell, holding Murrell to just five points on 1-for-11 shooting during the Vols' SEC-opening road win (12/28/22). Was a team-high +12 in the win.
- Hit a clutch 3-pointer just before the shot clock expired with 4:42 remaining to extend Tennessee's lead back to five points against #13 Maryland (12/11/22).
- Making his first career start, had a career-best outing against Alcorn State (12/4/22)—posting career-high totals in points (13), rebounds (7), steals (4) and minutes (27).
- Rick Barnes said after Tennessee's exhibition win vs. Gonzaga (10/28/22) that Mashack was the team's most improved player from last season.

OTHER NOTABLES

- Appointed to serve on the 2022-23 SEC Men's Basketball Leadership Council.
- Also selected for UT's prestigious VOLeaders Academy in 2022-23, a year-long student-athlete leadership course.
- Rated as high as No. 50 among nationwide prospects in the Class of 2021 by Rivals.com.
- His mother ran track at UNLV before graduating from Cal; she serves as the CEO of Coaching Without Walls.
- His older brother, Kwesi Mashack, played cornerback on the University of Arizona football team from 2014-17.

2022-23 GAME-BY-GAME STATS

OPPONENT	DATE	St	MIN	FG-FGA	PCT	3FG-FGA	PCT	FT-FTA	PCT	OFF	DEF	TOT	PF	Α	T/O	BLK	STL	PTS
vs. Gonzaga (exh.)	10/28/22	-	15	1-3	.333	0-1	.000	0-2	.000	0	2	2	5	1	0	0	0	2
Tennessee Tech	11/7/22	-	19	2-4	.500	1-3	.333	0-0	.000	1	1	2	1	3	3	0	3	5
vs. Colorado	11/13/22	-	14	1-4	.250	0-0	.000	0-0	.000	3	2	5	4	0	1	0	0	2
Florida Gulf Coast	11/16/22	-	23	4-7	.571	0-1	.000	2-2	1.000	0	4	4	2	2	1	0	2	10
vs. Butler	11/23/22	-	23	3-6	.500	0-1	.000	0-0	.000	0	1	1	1	1	1	0	2	6
vs. USC	11/24/22	-	14	3-4	.750	0-0	.000	1-1	1.000	1	0	1	1	1	1	0	3	7
vs. Kansas	11/25/22	-	20	1-3	.333	0-0	.000	0-0	.000	2	0	2	1	1	4	1	1	2
McNeese State	11/30/22	-	21	1-3	.333	1-2	.500	1-2	.500	2	1	3	1	3	2	0	1	4
Alcorn State	12/4/22	g	27	5-10	.500	1-3	.333	2-4	.500	3	4	7	2	2	1	0	4	13
Eastern Kentucky	12/7/22	g	28	2-8	.250	0-2	.000	4-4	1.000	3	2	5	2	1	1	2	3	8
vs. Maryland	12/11/22	-	10	2-5	.400	1-1	1.000	0-3	.000	1	0	1	1	0	0	0	0	5
at Arizona	12/17/22	-	11	1-1	1.000	0-0	.000	0-0	.000	0	0	0	2	0	2	0	1	2
Austin Peay	12/21/22	-	22	2-7	.286	1-2	.500	0-1	.000	3	2	5	0	5	0	0	3	5
at Ole Miss	12/28/22	-	22	0-0	.000	0-0	.000	1-2	.500	1	2	3	0	3	1	0	2	1
Mississippi State	1/3/23	-	17	2-2	1.000	0-0	.000	0-0	.000	1	1	2	3	2	2	1	0	4
at South Carolina	1/7/23	-	16	0-6	.000	0-2	.000	0-0	.000	1	2	3	2	0	2	1	4	0
Vanderbilt	1/10/23	-	6	0-1	.000	0-0	.000	0-0	.000	2	0	2	1	0	1	0	0	0
Kentucky	1/14/23	-	5	0-0	.000	0-0	.000	0-0	.000	0	1	1	1	0	0	0	0	0
at Mississippi State	1/17/23	-	13	0-4	.000	0-2	.000	0-0	.000	1	0	1	1	1	1	0	0	0
at LSU	1/21/23	-	10	1-2	.500	0-1	.000	1-2	.500	1	1	2	1	0	0	0	0	3
Georgia	1/25/23	-	9	2-5	.400	0-0	.000	0-0	.000	1	1	2	1	0	0	0	1	4
Texas	1/28/23	-	7	0-0	.000	0-0	.000	0-0	.000	0	1	1	1	0	1	0	1	0
at Florida	2/1/23	-	3	0-0	.000	0-0	.000	0-0	.000	1	0	1	0	0	1	0	1	0
Auburn	2/4/23	-	7	2-5	.400	0-0	.000	0-0	.000	3	0	3	2	0	0	0	0	4
at Vanderbilt	2/8/23	-	4	0-0	.000	0-0	.000	0-0	.000	0	0	0	0	0	0	0	0	0
Missouri	2/11/23	-	21	1-3	.333	0-1	.000	3-4	.750	1	0	1	4	2	0	2	0	5
Alabama	2/15/23	g	27	0-4	.000	0-1	.000	0-0	.000	1	2	3	3	2	2	0	3	0
at Kentucky	2/18/23																	
at Texas A&M	2/21/23																	
South Carolina	2/25/23																	
Arkansas	2/28/23																	
at Auburn	3/4/23																	

	GP-GS	Min	Avg	FG-A	Pct	3FG-A	Pct	FT-A	Pct	Off-Def-Rebs	Avg	PF-FO	Ast	TO	Blk	Stl	Pts	Avg
2021-22	27-0	120	4.4	7-17	.412	1-3	.333	4-9	.444	11-9-20	0.7	21-0	8	9	2	11	19	0.7
2022-23	26-3	399	15.3	35-94	.372	5-22	.227	15-25	.600	33-28-61	2.3	38-0	29	28	7	35	90	3.5
TOTAL	53-3	519	9.8	42-111	.378	6-25	.240	19-34	.559	44-37-81	1.5	59-0	37	37	9	46	109	2.1

13 OLIVIER NKAMHOUA



SR Forward | 6-9 | 236 | Public Relations Helsinki, Finland | Bishop Walsh School (Md.)



OLIVIER.R.N

Name pronounced: oh-LIV-ee-AY KAHM-wuh

2022-23 SEASON

- Is one of just nine players in Division I this season to have three or more games in which he scored 20 or more points while shooting 80 percent or better from the field.
- The only player to start every game this season, is the Vols' third-leading rebounder (5.0 rpg), third-leading scorer (10.7 ppg) and third on the team in assists (1.9 apg).
- Has recorded 50 assists this season (1.9 apg); had 41 total in his first three seasons (76 games).
- Posted a career-high 27-point effort on 12-of-15 shooting to lead all scorers in the win over #10 Texas (1/28/23), also pulling down a team-high-tying eight rebounds. His 12 made field goals were also a career-high.
- Tied the program record for field goal makes without a miss in a single game at South Carolina (1/7/23), shooting 10-for-10 and scoring a season-high 21 points. Also pulled down 10 rebounds, giving him his third-career double-double.
- Scored a season-high-tying 20 points on 9-of-11 shooting against Austin Peay (12/21/22), also posting five assists.
- Provided a major offensive boost for the Vols at #9 Arizona (12/17/22), scoring 16 points on 7-for-12 shooting—including two made 3-pointers—and dishing five assists.

OTHER NOTABLE

- After starting UT's first 22 games last season, suffered a season-ending left ankle injury at South Carolina (2/5/22).
- Spent much summer with the Finnish National Team for FIBA World Cup qualifying, seeing action against Lithuania, Israel, Belgium and Estonia.
- Spent the 2021-22 academic year enrolled in Tennessee Athletics' VOLeaders Academy leadership curriculum, which culminated in a summer trip to Rwanda.
- His mother is Scottish/Finnish, and his father hails from Cameroon.
- Owns an impressive (for his height) 7'1.25" wingspan.

SEASON HIGHS

Points:	27 // vs. Texas, 1/28/23
Rebounds:	10 (2x) // last at South Carolina, 1/7/23
Assists:	6 // vs. Alcorn State, 12/4/22
Steals:	2 (2x) // last vs. Auburn, 2/4/23
Blocks:	3 // vs. Eastern Kentucky, 12/7/22
Field Goals:	12 // vs. Texas, 1/28/23
3-Pointers:	2 (2x) // last vs. Missouri, 2/11/23
Free Throws:	7 (2x) // last vs. Alcorn State, 12/4/22
Minutes:	37:25 // vs. USC. 11/24/22

CARFER HIGHS

Points:	27 // vs. Texas, 1/28/23
Rebounds:	14 // vs. UT Martin, 11/9/21
Assists:	6 // vs. Alcorn State, 12/4/22
Steals:	3 // vs. Tennessee Tech, 12/18/20
Blocks:	3 (4x) // last vs. Eastern Ky., 12/7/22
Field Goals:	12 // vs. Texas, 1/28/23
3-Pointers:	2 (5x) // last vs. Missouri, 2/11/23
Free Throws:	7 (2x) // last vs. Alcorn State, 12/4/22
Minutes:	37:25 // vs. USC, 11/24/22

SEC HIGHS

Points:	21 // at South Carolina, 1/7/23
Rebounds:	10 // at South Carolina, 1/7/23
Assists:	3 (2x) // last vs. Florida, 1/26/22
Steals:	2 // vs. Auburn, 2/4/23
Blocks:	3 (2x) // last vs. Texas A&M, 2/1/22
Field Goals:	10 // at South Carolina, 1/7/23
3-Pointers:	2 // vs. Missouri, 2/11/23
Free Throws:	6 // vs. Arkansas, 2/11/20
Minutes:	32:39 // at Alabama, 12/29/21

PRODUCTION TRACKER

	2022-23	Career
Scored 10+ Points	12	22
Scored 20+ Points	4	6
Led the Vols in Scoring	4	9
Had 5+ Rebounds	14	34
Had 10+ Rebounds	2	5
Led the Vols in Rebounding	5	14
Had a Double-Double	1	3
Had Multiple Assists	14	20
Had Multiple Blocks	3	15
Had Multiple Dunks	6	10

2022-23 GAME-BY-GAME STATS

OPPONENT	DATE	St	MIN	FG-FGA	PCT	3FG-FGA	PCT	FT-FTA	PCT	OFF	DEF	TOT	PF	Α	T/O	BLK	STL	PTS
vs. Gonzaga (exh.)	10/28/22	f	27	4-7	.571	0-1	.000	3-4	.750	1	13	14	2	2	3	0	0	11
Tennessee Tech	11/7/22	f	24	2-4	.500	0-1	.000	2-2	1.000	1	1	2	1	3	2	2	1	6
vs. Colorado	11/13/22	f	31	1-8	.125	0-4	.000	2-4	.500	3	7	10	3	2	4	1	0	4
Florida Gulf Coast	11/16/22	f	26	5-7	.714	1-1	1.000	7-12	.583	1	0	1	3	2	1	1	1	18
vs. Butler	11/23/22	f	21	3-6	.500	0-0	.000	3-5	.600	0	1	1	3	3	1	1	1	9
vs. USC	11/24/22	f	38	5-8	.625	0-0	.000	2-2	1.000	2	4	6	2	1	1	1	1	12
vs. Kansas	11/25/22	f	26	3-5	.600	1-1	1.000	0-0	.000	2	5	7	3	1	5	1	0	7
McNeese State	11/30/22	f	22	5-8	.625	0-1	.000	1-2	.500	1	5	6	2	1	3	0	0	11
Alcorn State	12/4/22	f	25	6-9	.667	1-1	1.000	7-7	1.000	1	3	4	1	6	2	1	0	20
Eastern Kentucky	12/7/22	f	30	5-6	.833	0-1	.000	0-0	.000	1	7	8	1	1	3	3	0	10
vs. Maryland	12/11/22	f	35	3-13	.231	1-2	.500	1-2	.500	5	4	9	4	3	1	1	0	8
at Arizona	12/17/22	f	29	7-12	.583	2-4	.500	0-0	.000	0	4	4	3	5	1	0	1	16
Austin Peay	12/21/22	f	23	9-11	.818	0-0	.000	2-3	.667	1	4	5	0	5	2	0	2	20
at Ole Miss	12/28/22	f	21	4-8	.500	0-0	.000	0-0	.000	0	1	1	5	2	1	0	0	8
Mississippi State	1/3/23	f	19	5-5	1.000	0-0	.000	0-0	.000	0	0	0	0	2	3	0	0	10
at South Carolina	1/7/23	f	22	10-10	1.000	1-1	1.000	0-0	.000	4	6	10	0	0	2	0	1	21
Vanderbilt	1/10/23	f	29	2-7	.286	0-1	.000	2-2	1.000	2	3	5	1	2	1	1	0	6
Kentucky	1/14/23	f	13	1-3	.333	0-1	.000	0-1	.000	0	2	2	3	1	2	0	1	2
at Mississippi State	1/17/23	f	28	2-3	.667	1-1	1.000	2-2	1.000	1	8	9	4	1	3	1	0	7
at LSU	1/21/23	f	17	1-4	.250	0-1	.000	0-0	.000	1	2	3	4	0	1	1	0	2
Georgia	1/25/23	f	22	4-7	.571	0-2	.000	0-0	.000	1	5	6	3	0	1	2	1	8
Texas	1/28/23	f	34	12-15	.800	0-0	.000	3-4	.750	2	6	8	2	3	1	1	0	27
at Florida	2/1/23	f	31	4-13	.308	1-3	.333	2-2	1.000	3	6	9	4	1	3	1	0	11
Auburn	2/4/23	f	23	4-16	.250	0-0	.000	1-2	.500	1	1	2	1	2	2	0	2	9
at Vanderbilt	2/8/23	f	22	5-8	.625	0-0	.000	0-0	.000	2	3	5	0	0	3	0	1	10
Missouri	2/11/23	f	21	2-7	.286	2-2	1.000	0-0	.000	2	1	3	1	2	2	0	0	6
Alabama	2/15/23	f	23	3-12	.250	0-4	.000	3-5	.600	1	3	4	1	1	0	0	0	9
at Kentucky	2/18/23																	
at Texas A&M	2/21/23																	
South Carolina	2/25/23																	
Arkansas	2/28/23																	
at Auburn	3/4/23																	

	GP-GS	Min	Avg	FG-A	Pct	3FG-A	Pct	FT-A	Pct	Off-Def-Rebs	Avg	PF-FO	Ast	TO	Blk	Stl	Pts	Avg
2019-20	30-0	343	11.4	39-70	.557	1-5	.200	19-31	.613	33-58-91	3.0	47-0	10	31	15	4	98	3.3
2020-21	24-0	172	7.2	26-46	.565	0-0	.000	4-9	.444	12-20-32	1.3	25-0	4	6	6	6	56	2.3
2021-22	22-22	473	21.5	75-151	.497	13-29	.448	26-36	.722	40-84-124	5.6	44-2	27	33	25	10	189	8.6
2022-23	26-26	655	25.2	113-215	.526	11-32	.344	40-57	.702	38-92-130	5.0	55-1	50	51	19	13	277	10.7
TOTAL	102-48	1643	16.1	253-482	2 .525	25-66	.379	89-133	.669	123-254-377	3.7	171-3	91	121	65	33	620	6.1

2 JULIAN PHILLIPS

FR Forward | 6-8 | 198 | Communication Studies Blythewood, S.C. | Link Academy (Mo.)



Points:	25 // vs. USC, 11/24/22
Rebounds:	11 // at Mississippi State, 1/17/23
Assists:	6 // vs. Georgia, 1/25/23
Steals:	2 (5x) // last at Florida, 2/1/23
Blocks:	2 (3x) // last vs. Auburn, 2/4/23
Field Goals:	7 // vs. USC, 11/24/22
3-Pointers:	2 (2x) // last at LSU, 1/21/23
Free Throws:	10 // vs. USC, 11/24/22
Minutes:	37:56 // at Mississippi State, 1/17/23

Points:	//
Rebounds:	//
Assists:	//
Steals:	//
Blocks:	//
Field Goals:	//
3-Pointers:	//
Free Throws:	//
Minutes:	//

SEC HIGHS

Points:	18 // at Mississippi State, 1/17/23
Rebounds:	11 // at Mississippi State, 1/17/23
Assists:	6 // vs. Georgia, 1/25/23
Steals:	2 (3x) // last at Florida, 2/1/23
Blocks:	2 // vs. Auburn, 2/4/23
Field Goals:	6 (2x) // last at Miss. State, 1/17/23
3-Pointers:	2 (2x) // last at LSU, 1/21/23
Free Throws:	5 // vs. Georgia, 1/25/23
Minutes:	37:56 // at Mississippi State, 1/17/23

PRODUCTION TRACKER

2022-23
11
1
2
2
13
2
1
5
3
8

O @JU1IANPHILLIPS

- SEC Freshman of the Week (Jan. 23)
- Battle 4 Atlantis All-Tournament Team

- Exited last Saturday's game against Missouri and missed Wednesday's game against Alabama due to a hip injury—his first missed game of the season.
- · According to Synergy, opponents this season are shooting 30-for-115 (.261) when he is the primary defender.
- Averaging 1.9 orpg overall this season, which ranks seventh-most among major-conference freshmen.
- Was named SEC Freshman of the Week after averaging 14.0 ppg and 7.5 rpg in a pair of SEC road games against Mississippi State (1/17/23) and LSU (1/21/23), shooting 4-for-7 (.571) from 3-point range.
- Scored in double figures in back-to-back SEC games for the first time in his career—compiling 10 points, four rebounds and two steals at LSU (1/21/23).
- Authored his highest-scoring SEC game as a Vol and second-career double-double with 18 points and 11 rebounds at Mississippi State (1/17/23), coming on strong after halftime with 13 second-half points.
- Recorded his highest scoring total in over a month against Vanderbilt (1/10/23), scoring 15 points on 6-of-9 shooting as well as posting six rebounds and three assists.
- Made the Battle 4 Atlantis All-Tournament Team after leading the Vols with 13.3 ppg in UT's three wins.

OTHER NOTABLES

- Worked relentlessly in the weight room over the summer with Garrett Medenwald to add strength.
- The fourth McDonald's All-American to sign with Tennessee in as many years, following Josiah-Jordan James (2019), Jaden Springer (2020) and Kennedy Chandler (2021).
- Rated as the nation's No. 13 overall prospect in the Class of 2022 by ESPN and Rivals and No. 18 overall by 247 Sports.
- Led Link Academy (Mo.) to a 33-2 record and the championship game of the GEICO National Championships.
- His parents, Kim and Chamberlain, both served with and retired from the U.S. Army.

2022-23 GAME-BY-GAME STATS

OPPONENT	DATE	St	MIN	FG-FGA	PCT	3FG-FGA	PCT	FT-FTA	PCT	OFF	DEF	тот	PF	Α	T/O	BLK	STL	PTS
vs. Gonzaga (exh.)	10/28/22	f	20	4-5	.800	3-3	1.000	1-2	.500	1	1	2	3	1	0	1	0	12
Tennessee Tech	11/7/22	f	24	3-9	.333	0-4	.000	2-2	1.000	3	3	6	1	3	0	1	0	8
vs. Colorado	11/13/22	f	15	1-6	.167	0-3	.000	3-4	.750	1	0	1	3	0	0	0	0	5
Florida Gulf Coast	11/16/22	f	27	1-3	.333	0-0	.000	9-12	.750	1	4	5	1	2	2	1	1	11
vs. Butler	11/23/22	f	27	3-8	.375	0-1	.000	5-6	.833	2	4	6	3	2	2	1	1	11
vs. USC	11/24/22	f	38	7-13	.538	1-1	1.000	10-12	.833	4	4	8	2	2	1	1	2	25
vs. Kansas	11/25/22	f	29	2-7	.286	0-2	.000	0-0	.000	2	4	6	3	1	1	0	0	4
McNeese State	11/30/22	f	30	3-9	.333	1-2	.500	5-8	.625	3	2	5	0	4	1	2	2	12
Alcorn State	12/4/22	f	22	5-10	.500	1-3	.333	7-7	1.000	2	2	4	2	3	0	1	1	18
Eastern Kentucky	12/7/22	f	25	4-10	.400	1-3	.333	7-10	.700	5	5	10	4	2	3	2	0	16
vs. Maryland	12/11/22	f	27	1-10	.100	0-0	.000	4-4	1.000	5	5	10	4	1	3	0	0	6
at Arizona	12/17/22	f	23	0-5	.000	0-2	.000	2-2	1.000	0	1	1	2	1	2	1	1	2
Austin Peay	12/21/22	f	18	3-5	.600	0-1	.000	3-3	1.000	1	4	5	3	0	1	1	0	9
at Ole Miss	12/28/22	f	26	2-5	.400	0-1	.000	0-0	.000	2	4	6	2	0	0	0	2	4
Mississippi State	1/3/23	f	27	5-6	.833	1-1	1.000	0-0	.000	2	5	7	2	1	2	0	0	11
at South Carolina	1/7/23	f	25	3-4	.750	1-1	1.000	1-2	.500	0	1	1	2	1	0	0	1	8
Vanderbilt	1/10/23	f	28	6-9	.667	0-1	.000	3-4	.750	2	4	6	2	3	1	1	1	15
Kentucky	1/14/23	f	18	1-2	.500	0-0	.000	0-0	.000	1	2	3	4	0	2	1	0	2
at Mississippi State	1/17/23	f	37	6-12	.500	2-4	.500	4-4	1.000	5	6	11	2	2	5	1	0	18
at LSU	1/21/23	f	24	2-6	.333	2-3	.667	4-4	1.000	1	3	4	4	1	1	0	2	10
Georgia	1/25/23	f	22	0-7	.000	0-2	.000	5-7	.714	0	1	1	0	6	2	0	1	5
Texas	1/28/23	f	26	2-4	.500	0-1	.000	0-0	.000	1	1	2	3	1	1	0	0	4
at Florida	2/1/23	f	31	2-4	.500	0-0	.000	2-3	.667	0	4	4	1	1	1	0	2	6
Auburn	2/4/23	f	19	1-3	.333	0-0	.000	0-0	.000	1	2	3	0	0	0	2	0	2
at Vanderbilt	2/8/23	f	25	4-5	.800	0-1	.000	2-2	1.000	2	2	4	0	2	1	0	0	10
Missouri	2/11/23	f	10	1-1	1.000	0-0	.000	2-2	1.000	2	0	2	0	0	1	0	0	4
Alabama	2/15/23							INJ										
at Kentucky	2/18/23																	
at Texas A&M	2/21/23																	
South Carolina	2/25/23																	
Arkansas	2/28/23																	
at Auburn	3/4/23																	

	GP-GS	Min	Avg	FG-A	Pct	3FG-A	Pct	FT-A	Pct	Off-Def-Rebs	Avg	PF-FO	Ast	TO	Blk	Stl	Pts	Avg
2022-23	25-25	623	24.9	68-163	.417	10-37	.270	80-98	.816	48-73-121	4.8	50-0	39	33	16	17	226	9.0
TOTAL	25-25	623	24.9	68-163	.417	10-37	.270	80-98	.816	48-73-121	4.8	50-0	39	33	16	17	226	9.0

33 UROŠ PLAVŠIĆ

SR Forward | 7-1 | 265 | Agricultural Leadership (Graduate Level) Ivanjica, Serbia | Arizona State University





Points:	19 // vs. Kentucky, 1/14/23
Rebounds:	8 // at South Carolina, 1/7/23
Assists:	3 (3x) // last vs. Austin Peay, 12/21/22
Steals:	3 // vs. Vanderbilt, 1/10/23
Blocks:	1 (8x) // last vs. Georgia, 1/25/23
Field Goals:	9 // vs. Kentucky, 1/14/23
3-Pointers:	//
Free Throws:	3 (3x) // last vs. Missouri, 2/11/23

25:23 // vs. Kentucky, 1/14/23

CAREER HIGHS

Minutes:

Points:	19 // vs. Kentucky, 1/14/23
Rebounds:	10 // at Georgia, 3/1/22
Assists:	3 (3x) // last vs. Austin Peay, 12/21/22
Steals:	3 // vs. Vanderbilt, 1/10/23
Blocks:	1 (18x) // last vs. Georgia, 1/25/23
Field Goals:	9 // vs. Kentucky, 1/14/23
3-Pointers:	//
Free Throws:	6 // at Alabama, 12/29/21
Minutes:	27:38 // vs. LSU, 1/22/22

SEC HIGHS

19 // vs. Kentucky, 1/14/23
10 // at Georgia, 3/1/22
2 (5x) // last vs. Alabama, 2/15/23
3 // vs. Vanderbilt, 1/10/23
1 (11x) // last vs. Georgia, 1/25/23
9 // vs. Kentucky, 1/14/23
//
6 // at Alabama, 12/29/21
27:38 // vs. LSU, 1/22/22

PRODUCTION TRACKER

	2022-23	Career
Scored 5+ Points	12	26
Scored 10+ Points	6	10
Led the Vols in Scoring	1	2
Had 10+ Rebounds		1
Led the Vols in Rebounding	3	12
Had a Double-Double		
Led the Vols in Blocks	4	6
Had Multiple Dunks		3
Had a Positive Assist/TO Rati	o 5	16

© @UROSP33

Name pronounced: Ü-rōsh PLÄV-chich

2022-23 SEASON

- Leads the team in field goal percentage among rotation players (.640).
- · According to Synergy, opponents this season are shooting 11-for-50 (.220) when he is the primary defender.
- Scored 10 points on 4-of-4 shooting and grabbed four rebounds—three offensive—in just 14 minutes during the win over #1 Alabama (2/15/23).
- · Coming off the bench for the first time in more than a year, scored seven points and had six rebounds against Georgia (1/25/23) in 14 minutes.
- Was Tennessee's go-to offensive threat against Kentucky (1/14/23), scoring a career-high 19 points on 9-for-11 shooting in a season-high 26 minutes of action.
- Put up an 11-point, six-rebound effort against Vanderbilt (1/10/23) while gathering a career-high three steals.
- Grabbed a season-high eight rebounds at South Carolina (1/7/23) and also chipped in six points in 15 minutes.
- Was perfect from the field against Mississippi State (1/3/23), shooting 5-for-5 and scoring 10 points in 15 minutes of action.
- Posted season-high totals with 13 points and seven rebounds against Eastern Kentucky (12/7/22), also dishing out a career-high-tying three assists.
- Returned from injury to start against Butler (11/23/22), posting a seven-point, six-rebound effort in just 16 minutes.
- Was 6-for-6 from the field and scored 13 points in the exhibition against #2 Gonzaga—also dishing out four assists and blocking three shots, both of which would have stood as career highs.

OTHER NOTABLES

- Completed his degree in Recreation & Sport Management over the summer.
- Finished last season as the team leader in field-goal percentage, shooting a career-best (.573).
- Capped off last season with a nine-point, nine-rebound effort vs. Michigan (3/19/22) in the NCAA Tournament.
- Has good feel as a passer; keeps the offense flowing and creates opportunities for the guards.
- His standing reach of 9'4.75" is the highest on the team; his 7'4" wingspan is second-longest on the squad.
- Has competed with fellow Serbian and NBA MVP Nikola Jokić, as well as against Croatian NBA center Ivica Zubac.

2022-23 GAME-BY-GAME STATS

OPPONENT	DATE	St	MIN	FG-FGA	PCT	3FG-FGA	PCT	FT-FTA	PCT	OFF	DEF	TOT	PF	Α	T/O	BLK	STL	PTS
vs. Gonzaga (exh.)	10/28/22	f	20	6-6	1.000	0-0	.000	1-2	.500	1	2	3	4	4	1	3	0	13
Tennessee Tech	11/7/22	f	11	1-3	.333	0-0	.000	0-0	.000	2	0	2	2	0	2	0	1	2
vs. Colorado	11/13/22	f	3	0-0	.000	0-0	.000	0-0	.000	0	0	0	0	0	0	0	0	0
Florida Gulf Coast	11/16/22							INJ										
vs. Butler	11/23/22	f	16	3-6	.500	0-0	.000	1-2	.500	2	4	6	2	0	2	0	0	7
vs. USC	11/24/22	f	15	1-3	.333	0-0	.000	0-1	.000	0	3	3	1	1	1	0	1	2
vs. Kansas	11/25/22	f	15	1-3	.333	0-0	.000	0-0	.000	2	4	6	2	2	3	0	1	2
McNeese State	11/30/22	f	13	1-1	1.000	0-0	.000	2-5	.400	2	3	5	2	3	0	0	1	4
Alcorn State	12/4/22	f	16	6-6	1.000	0-0	.000	0-0	.000	1	3	4	0	2	0	1	1	12
Eastern Kentucky	12/7/22	f	22	5-6	.833	0-0	.000	3-4	.750	3	4	7	1	3	0	1	1	13
vs. Maryland	12/11/22	f	14	1-2	.500	0-0	.000	0-0	.000	3	2	5	4	1	1	1	0	2
at Arizona	12/17/22	f	19	3-5	.600	0-0	.000	0-2	.000	2	4	6	3	0	1	0	2	6
Austin Peay	12/21/22	f	16	3-5	.600	0-0	.000	0-2	.000	1	2	3	2	3	2	0	0	6
at Ole Miss	12/28/22	f	12	0-1	.000	0-0	.000	0-0	.000	0	3	3	1	0	2	0	0	0
Mississippi State	1/3/23	f	15	5-5	1.000	0-0	.000	0-0	.000	0	3	3	2	1	1	1	0	10
at South Carolina	1/7/23	f	15	3-5	.600	0-0	.000	0-0	.000	4	4	8	2	0	1	0	0	6
Vanderbilt	1/10/23	f	15	4-7	.571	0-0	.000	3-3	1.000	4	2	6	1	0	0	1	3	11
Kentucky	1/14/23	f	26	9-11	.818	0-0	.000	1-2	.500	2	1	3	5	1	1	1	0	19
at Mississippi State	1/17/23	f	21	1-4	.250	0-0	.000	0-0	.000	1	1	2	3	0	0	1	0	2
at LSU	1/21/23							ILLNESS	5									
Georgia	1/25/23	-	14	3-5	.600	0-0	.000	1-4	.250	2	4	6	2	2	2	1	0	7
Texas	1/28/23	-	6	0-1	.000	0-0	.000	0-4	.000	3	0	3	1	0	0	0	0	0
at Florida	2/1/23	-	9	1-3	.333	0-0	.000	1-1	1.000	0	2	2	3	0	0	0	0	3 2
Auburn	2/4/23	-	12	1-2	.500	0-0	.000	0-3	.000	1	2	3	3	0	0	0	0	2
at Vanderbilt	2/8/23	-	3	0-0	.000	0-0	.000	0-0	.000	2	0	2	2	0	0	0	0	0
Missouri	2/11/23	-	10	1-1	1.000	0-0	.000	3-4	.750	2	1	3	1	1	0	0	0	5
Alabama	2/15/23	-	14	4-4	1.000	0-0	.000	2-3	.667	3	1	4	3	2	2	0	1	10
at Kentucky	2/18/23																	
at Texas A&M	2/21/23																	
South Carolina	2/25/23																	
Arkansas	2/28/23																	

	GP-GS	Min	Avg	FG-A	Pct	3FG-A	Pct	FT-A	Pct	Off-Def-Rebs	Avg	PF-FO	Ast	TO	Blk	Stl	Pts	Avg
2019-20	16-3	117	7.3	16-38	.421	0-0	.000	10-15	.667	8-7-15	0.9	25-0	3	9	0	3	42	2.6
2020-21	16-1	71	4.4	7-15	.467	0-0	.000	4-10	.400	10-7-17	1.1	5-0	5	2	3	1	18	1.1
2021-22	35-21	494	14.1	59-103	.573	0-1	.000	30-54	.556	56-84-140	4.0	61-0	17	29	7	14	148	4.2
2022-23	24-17	332	13.8	57-89	.640	0-0	.000	17-40	.425	42-53-95	4.0	48-1	22	21	8	12	131	5.5
TOTAL	91-42	1014	11.1	139-245	.567	0-1	.000	61-119	.513	116-151-267	2.9	139-1	47	61	18	30	339	3.7

3 EVAN SHIFLET

FR Guard | 6-2 | 197 | Kinesiology Nashville, Tenn. | Christ Presbyterian Academy



Points:	//
Rebounds:	//
Assists:	//
Steals:	//
Blocks:	//
Field Goals:	//
3-Pointers:	//
Free Throws:	//
Minutes:	//

CAREER HIGHS

Points:	//
Rebounds:	//
Assists:	//
Steals:	//
Blocks:	//
Field Goals:	//
3-Pointers:	//
Free Throws:	//
Minutes:	//

SEC HIGHS

Points:	//
Rebounds:	//
Assists:	//
Steals:	//
Blocks:	//
Field Goals:	//
3-Pointers:	//
Free Throws:	//
Minutes:	//



© @EVAN.SHIFLET

Last name pronounced: SHIFF-lett

- Walk-on guard joined the program in the summer of 2022.
- Bench pressed 1.87x his body weight during the preseason.
- Scored 1,025 career points at Nashville's Christ Presbyterian Academy.
- His father, Jason Shiflet, played college football at Tennessee Wesleyan in Athens, Tennessee.
- · His older brother, Aaron, is a right-handed pitcher on the baseball team at Western Kentucky.
- Associate Head Coach Justin Gainey: "Evan is another guy who has been limited with injury. He is working his way back, and we expect for him to kind of watch what Kent and Isaiah are doing and try to learn from them as much as possible. He's a guard, and we need him to compete every day and help make guys like Santi, Tyreke, B.J. and Zakai better."

2022-23 GAME-BY-GAME STATS

OPPONENT

vs. Gonzaga (exh.)	10/28/22	DNP
Tennessee Tech	11/7/22	DNP
vs. Colorado	11/13/22	DNP
Florida Gulf Coast	: 11/16/22	DNP
vs. Butler	11/23/22	DNP
vs. USC	11/24/22	DNP
vs. Kansas	11/25/22	DNP
McNeese State	11/30/22	DNP
Alcorn State	12/4/22	DNP
Eastern Kentucky	12/7/22	DNP
vs. Maryland	12/11/22	DNP
at Arizona	12/17/22	DNP
Austin Peay	12/21/22	DNP
at Ole Miss	12/28/22	DNP
Mississippi State	1/3/23	DNP
at South Carolina	1/7/23	DNP
Vanderbilt	1/10/23	DNP
Kentucky	1/14/23	DNP
at Mississippi State	1/17/23	DNP
at LSU	1/21/23	DNP
Georgia	1/25/23	DNP
Texas	1/28/23	DNP
at Florida	2/1/23	DNP
Auburn	2/4/23	DNP
at Vanderbilt	2/8/23	DNP
Missouri	2/11/23	DNP
Alabama	2/15/23	DNP
at Kentucky	2/18/23	
at Texas A&M	2/21/23	
South Carolina	2/25/23	
Arkansas	2/28/23	
at Auburn	3/4/23	

DATE St MIN FG-FGA PCT 3FG-FGA PCT FT-FTA PCT OFF DEF TOT PF A T/O BLK STL PTS

CAREER STATS

GP-GS Min Avg FG-A Pct 3FG-A Pct FT-A Pct Off-Def-Rebs Avg PF-FO Ast TO Blk Stl Pts Avg

2022-23

TOTAL

31 ISAIAH SULACK

JR Guard | 6-5 | 192 | Supply Chain Management Knoxville, Tennessee | Bossier Parish (La.) Community College



SEASON HIGHS

Points:	//
Rebounds:	1 // at South Carolina, 1/7/23
Assists:	//
Steals:	//
Blocks:	//
Field Goals:	//
3-Pointers:	//
Free Throws:	//
Minutes:	1:49 // vs. Mississippi State, 1/3/23

CAREER HIGHS

Points:	//
Rebounds:	1 // at South Carolina, 1/7/23
Assists:	//
Steals:	//
Blocks:	//
Field Goals:	//
3-Pointers:	//
Free Throws:	//
Minutes:	2:17 // vs. Presbyterian, 11/30/21

SEC HIGHS

Points:	//
Rebounds:	1 // at South Carolina, 1/7/23
Assists:	//
Steals:	//
Blocks:	//
Field Goals:	//
3-Pointers:	//
Free Throws:	//
Minutes:	1:49 // vs. Mississippi State, 1/3/23



O DISAIAHSULACK

- Has made five career appearances for the Vols.
- Made his season debut in the closing minutes against Mississippi State (1/3/23), also appeared at South Carolina and grabbed one rebound (1/7/23).
- · Was sidelined for most of last season with an injury suffered in practice and was granted a medical redshirt.
- This is the walk-on guard's third year at Tennessee after transferring from junior college.
- Earned his associate's degree from Bossier Parish Community College in Louisiana in the spring of 2020.
- Knoxville native graduated from Christian Academy of Knoxville (CAK) in 2017.
- Associate Head Coach Justin Gainey: "Isaiah is another veteran member of the scout team. He has been limited from a physical standpoint, but we expect him to be engaged and help coach guys up from the sideline and assist Kent in in taking control of that team."

2022-23 GAME-BY-GAME STATS

OPPONENT	DATE	St	MIN	FG-FGA	PCT	3FG-FGA	PCT	FT-FTA	PCT	OFF	DEF	тот	PF	Α	T/O	BLK	STL	PTS
vs. Gonzaga (exh.)	10/28/22							DNP										
Tennessee Tech	11/7/22							DNP										
vs. Colorado	11/13/22							DNP										
Florida Gulf Coast	11/16/22							DNP										
vs. Butler	11/23/22							DNP										
vs. USC	11/24/22							DNP										
vs. Kansas	11/25/22							DNP										
McNeese State	11/30/22							DNP										
Alcorn State	12/4/22							DNP										
Eastern Kentucky	12/7/22							DNP										
vs. Maryland	12/11/22							DNP										
at Arizona	12/17/22							DNP										
Austin Peay	12/21/22							DNP										
at Ole Miss	12/28/22							DNP										
Mississippi State	1/3/23	-	2	0-1	.000	0-0	.000	0-0	.000	0	0	0	0	0	0	0	0	0
at South Carolina	1/7/23	-	1	0-0	.000	0-0	.000	0-0	.000	1	0	1	0	0	1	0	0	0
Vanderbilt	1/10/23							DNP										
Kentucky	1/14/23							DNP										
at Mississippi State	1/17/23							DNP										
at LSU	1/21/23							DNP										
Georgia	1/25/23							DNP										
Texas	1/28/23							DNP										
at Florida	2/1/23							DNP										
Auburn	2/4/23							DNP										
at Vanderbilt	2/8/23							DNP										
Missouri	2/11/23							DNP										
Alabama	2/15/23							DNP										
at Kentucky	2/18/23																	
at Texas A&M	2/21/23																	
South Carolina	2/25/23																	
Arkansas	2/28/23																	
at Auburn	3/4/23																	

	GP-GS	Min	Avg	FG-A	Pct	3FG-A	Pct	FT-A	Pct	Off-Def-Rebs	Avg	PF-FO	Ast	TO	Blk	Stl	Pts	Avg
2020-21	-	-	-	-	-	-	-	-	-	-	-	-	-	-	-	-	-	-
2021-22	3-0	5	1.7	0-1	.000	0-0	.000	0-0	.000	0-0-0	0.0	0-0	0	0	0	0	0	0.0
2022-23	2-0	3	1.5	0-1	.000	0-0	.000	0-0	.000	1-0-1	0.5	0-0	0	1	0	0	0	0.0
TOTAL	5-0	8	1.6	0-2	.000	0-0	.000	0-0	.000	1-0-1	0.2	0-0	0	1	0	0	0	0.0

25 SANTIAGO VESCOVI

SR Guard | 6-3 | 192 | Management

Montevideo, Uruguay | NBA Global Academy (Canberra, Australia)

© @SANTIVESCOVI

Name pronounced: sahn-tee-AH-go VESS-co-vee

2022-23 HONORS

- Battle 4 Atlantis Tournament MVP / SEC Player of the Week (Nov. 28)
- Watch Lists: Naismith Award and Jerry West Award (top shooting guard)

2022-23 SEASON

- Over his last three games, is averaging 15.0 ppg, 4.7 rpg on 11-for-23 (.478) shooting from 3-point range.
- Ranks second in the SEC in 3-point percentage (.395) and 3-point makes per game (2.5) during conference play.
- Ranks fourth in Tennessee history in career made 3-pointers (250; three shy of tying for third).
- Team leader in scoring (12.3 ppg), minutes (32.3 mpg) and 3-point makes (59).
- Ranks 36th among all Division I players and second among SEC players with 2.0 steals per game.
- Recorded team-high-tying totals in points (15) and steals (3) in the win over #1 Alabama (2/15/23), also pulling down a season-high-tying eight rebounds.
- Made four threes for the second straight game, pouring in 16 points against Missouri (2/11/23) on 4-for-9 shooting from 3-point range.
- Nearly recorded a double-double for the second straight game while tying for the team lead in rebounding for a second straight outing, scoring 12 points and pulling down eight rebounds in the win over #10 Texas (1/28/23).
- Named Battle 4 Atlantis Tournament MVP and SEC Player of the Week after averaging 13.3 ppg, 4.3 rpg and 3.3 apg at the event—highlighted by a 20-point, six-rebound performance in the title game vs. #3 Kansas (11/25/22).

OTHER NOTABLES

- Preseason All-SEC selection has 250 made 3-pointers in 104 career games (2.40 pg); the only all-time Vols with more made threes per game are All-Americans Chris Lofton (3.37) and Allan Houston (2.70).
- Currently ranks 42nd in program history with 1,187 career points.
- A 2022 first-team All-SEC selection, his 102 3-point makes last year were the fourth-most ever by a Vol in a single season; he joined Chris Lofton (2004-08) as the only Vols ever to make at least 100 triples in a season.
- Competed with the Uruguayan National Team during 2023 FIBA World Cup Americas qualifying rounds last summer.

GENOUN FIGURE

Points:	22 // at Ole Miss, 12/28/22
Rebounds:	8 (4x) // last vs. Alabama, 2/15/23
Assists:	5 (4x) // last vs. Austin Peay, 12/21/22
Steals:	5 (2x) // last vs. Georgia, 1/25/23
Blocks:	1 (2x) // last vs. McNeese State, 11/30/22
Field Goals:	8 // at Ole Miss, 12/28/22
3-Pointers:	5 (2x) // last vs. Austin Peay, 12/21/22
Free Throws:	6 // at Florida, 2/1/23
Minutes:	37:13 // at Florida, 2/1/23

CAREER HIGHS

Points:	23 (3x) // last vs. Florida, 1/26/22
Rebounds:	11 // at Arkansas, 2/19/22
Assists:	8 (3x) // last vs. UNCG, 12/11/21
Steals:	5 (2x) // last vs. Georgia, 1/25/23
Blocks:	2 (2x) // last vs. Auburn, 2/26/22
Field Goals:	8 (2x) // last at Ole Miss, 12/28/22
3-Pointers:	6 (4x) // last vs. Longwood, 3/17/22
Free Throws:	8 // vs. Georgia, 2/10/21
Minutes:	41:39 // vs. Ole Miss, 1/5/22

SEC HIGHS

Points:	23 (2x) // last vs. Florida, 1/26/22
Rebounds:	11 // at Arkansas, 2/19/22
Assists:	8 // vs. Arkansas, 2/11/20
Steals:	5 // vs. Georgia, 1/25/23
Blocks:	2 (2x) // last vs. Auburn, 2/26/22
Field Goals:	8 (2x) // last at Ole Miss, 12/28/22
3-Pointers:	6 (2x) // last at Texas A&M, 1/9/21
Free Throws:	6 (3x) // last at Florida, 2/1/23
Minutes:	41:39 // vs. Ole Miss, 1/5/22

PRODUCTION TRACKER

	2022-23	Career
Scored 10+ Points	15	64
Scored 20+ Points	2	8
Led the Vols in Scoring	8	29
Made Multiple 3-Pointers	17	70
Had 5+ Rebounds	11	41
Had 5+ Assists	4	25
Led the Vols in Assists	6	32
Had Multiple Steals	14	44
Led the Vols in Steals	12	38
Had a Positive Assist/TO Rati	o 15	67

2022-23 GAME-BY-GAME STATS

OPPONENT	DATE	St	MIN	FG-FGA	PCT	3FG-FGA	PCT	FT-FTA	PCT	OFF	DEF	тот	PF	Α	T/O	BLK	STL	PTS
vs. Gonzaga (exh.)	10/28/22	g	33	3-12	.250	3-7	.429	0-0	.000	0	2	2	2	7	2	1	0	9
Tennessee Tech	11/7/22	g	30	3-8	.375	3-8	.375	0-0	.000	2	6	8	0	5	3	0	3	9
vs. Colorado	11/13/22	g	35	2-13	.154	2-11	.182	5-5	1.000	0	3	3	3	3	4	1	5	11
Florida Gulf Coast	11/16/22	g	24	3-5	.600	2-3	.667	0-1	.000	3	3	6	3	3	1	0	3	8
vs. Butler	11/23/22	g	31	5-9	.556	3-7	.429	0-0	.000	0	3	3	0	3	2	0	3	13
vs. USC	11/24/22	g	37	3-13	.231	1-8	.125	0-0	.000	0	4	4	2	5	1	0	1	7
vs. Kansas	11/25/22	g	36	6-16	.375	5-14	.357	3-4	.750	0	6	6	2	2	4	0	1	20
McNeese State	11/30/22	g	33	5-13	.385	4-12	.333	2-2	1.000	1	4	5	2	3	2	1	2	16
Alcorn State	12/4/22							INJ										
Eastern Kentucky	12/7/22							INJ										
vs. Maryland	12/11/22	g	37	2-11	.182	1-9	.111	2-3	.667	1	6	7	2	3	1	0	3	7
at Arizona	12/17/22	g	36	2-12	.167	1-7	.143	4-4	1.000	0	2	2	2	5	1	0	1	9
Austin Peay	12/21/22	g	29	6-8	.750	5-5	1.000	1-2	.500	1	1	2	0	5	1	0	3	18
at Ole Miss	12/28/22	g	37	8-14	.571	3-7	.429	3-7	.429	0	1	1	1	1	1	0	2	22
Mississippi State	1/3/23	g	27	4-8	.500	4-8	.500	2-2	1.000	0	3	3	1	2	1	0	2	14
at South Carolina	1/7/23	g	24	5-9	.556	2-4	.500	0-0	.000	0	4	4	3	4	0	0	2	12
Vanderbilt	1/10/23	g	27	6-9	.667	3-6	.500	0-0	.000	0	6	6	3	3	1	0	0	15
Kentucky	1/14/23	g	32	4-13	.308	1-6	.167	4-5	.800	0	1	1	3	1	1	0	4	13
at Mississippi State	1/17/23							INJ										
at LSU	1/21/23	g	31	2-7	.286	2-7	.286	0-0	.000	0	2	2	0	3	0	0	0	6
Georgia	1/25/23	g	29	3-4	.750	2-3	.667	0-0	.000	0	7	7	3	4	2	0	5	8
Texas	1/28/23	g	35	3-7	.429	2-5	.400	4-4	1.000	1	7	8	5	1	1	0	0	12
at Florida	2/1/23	g	37	2-12	.167	1-6	.167	6-6	1.000	4	4	8	1	0	1	0	1	11
Auburn	2/4/23	g	31	2-7	.286	1-6	.167	2-3	.667	0	3	3	2	1	1	0	2	7
at Vanderbilt	2/8/23	g	34	5-11	.455	4-8	.500	0-1	.000	0	1	1	1	2	1	0	0	14
Missouri	2/11/23	g	36	4-10	.400	4-9	.444	4-5	.800	0	5	5	4	1	1	0	1	16
Alabama	2/15/23	g	34	4-10	.400	3-6	.500	4-5	.800	0	8	8	2	1	0	0	3	15
at Kentucky	2/18/23																	
at Texas A&M	2/21/23																	
South Carolina	2/25/23																	
Arkansas	2/28/23																	
at Auburn	3/4/23																	

	GP-GS	Min	Avg	FG-A	Pct	3FG-A	Pct	FT-A	Pct	Off-Def-Rebs	Avg	PF-FO	Ast	TO	Blk	Stl	Pts	Avg
2019-20	19-19	575	30.3	63-169	.373	36-100	.360	42-51	.824	10-52-62	3.3	61-2	70	67	3	23	204	10.7
2020-21	27-23	790	29.3	71-183	.388	53-142	.373	40-49	.816	8-93-101	3.7	62-0	84	51	1	32	235	8.7
2021-22	35-35	1093	31.2	145-351	.413	102-253	.403	73-92	.793	25-129-154	4.4	87-1	111	56	8	59	465	13.3
2022-23	23-23	742	32.3	89-229	.389	59-165	.358	46-59	.780	13-90-103	4.5	45-1	61	31	2	47	283	12.3
TOTAL	104-100	3200	30.8	368-932	.395	250-660	.379	201-251	.801	56-364-420	4.0	255-4	326	205	14	161	1187	11.4

5 ZAKAI ZEIGLER

SO Guard | 5-9 | 171 | Mathematics

Long Island, New York | Our Saviour Lutheran School



SEASON HIGHS

Points:	24 // at Mississippi State, 1/17/23
Rebounds:	6 (4x) // last at Miss. State, 1/17/23
Assists:	10 (4x) // last vs. Missouri, 2/11/23
Steals:	5 // vs. Alcorn State, 12/4/22
Blocks:	2 // at LSU, 1/21/23
Field Goals:	8 // at Arizona, 12/17/22
3-Pointers:	4 // at Mississippi State, 1/17/23
Free Throws:	9 // at Ole Miss, 12/28/22
Minutes:	40:00 // at Mississippi State, 1/17/23

CARFER HIGHS

Points:	24 // at Mississippi State, 1/17/23
Rebounds:	6 (5x) // last at Miss. State, 1/17/23
Assists:	10 (4x) // last vs. Missouri, 2/11/23
Steals:	5 (3x) // last vs. Alcorn State, 12/4/22
Blocks:	2 // at LSU, 1/21/23
Field Goals:	8 // at Arizona, 12/17/22
3-Pointers:	4 (2x) // last at Miss. State, 1/17/23
Free Throws:	11 // at Vanderbilt, 1/18/22
Minutes:	40:00 // at Mississippi State, 1/17/23

SEC HIGHS

Points:	24 // at Mississippi State, 1/17/23
Rebounds:	6 (2x) // last at Miss. State, 1/17/23
Assists:	10 (3x) // last vs. Missouri, 2/11/23
Steals:	5 (2x) // last at Miss. State, 2/9/22
Blocks:	2 // at LSU, 1/21/23
Field Goals:	7 // at Mississippi State, 1/17/23
3-Pointers:	4 (2x) // last at Miss. State, 1/17/23
Free Throws:	11 // at Vanderbilt, 1/18/22
Minutes:	40:00 // at Mississippi State, 1/17/23

PRODUCTION TRACKER

	2022-23	Career
Scored 10+ Points	17	34
Scored 20+ Points	3	3
Led the Vols in Scoring	6	10
Made Multiple 3-Pointers	14	27
Had 5+ Rebounds	3	6
Had 5+ Assists	14	20
Led the Vols in Assists	20	26
Had Multiple Steals	16	34
Led the Vols in Steals	11	24
Had a Positive Assist/TO Rati	o 18	39

© @REALZAKAIZ

teams, is averaging 14.5 ppg.

Name pronounced: zuh-KY ZEE-glur

2022-23 HONORS

- Watch Lists: Naismith Trophy, Naismith Defensive Player of the Year
- SEC Player of the Week (Jan. 30) / Basketball Hall of Fame Invitational Game MVP (Dec. 11)

2022-23 SEASON

- Averaging a league-leading 7.1 assists per game in SEC play.
- In nine games since returning to the starting lineup: 13.1 ppg and 7.2 apg in 32.9 mpg.
- Since the start of SEC play (14 games), he is responsible for 28.6 ppg (11.3 ppg scoring, 17.3 ppg via assists).
 In his last seven games against top-10 teams, is averaging 15.7 ppg. In six games this season against ranked
- Has four points/assists double-doubles this season, which rank second in program history for a *career*—only behind Rodney Woods, who had five from 1972-75.
- Ranks sixth in the SEC with 1.9 steals per game during conference play this season.
- According to Synergy, opponents this season are shooting 41-for-164 (.250) when he is the primary defender.
- Had 15 points, eight assists and zero turnovers during the win over #1 Alabama (2/15/23), also grabbing a pair of steals.
- Recorded his fourth double-double in 12 games against Missouri (2/11/23) with an 11-point, 10-assist effort. Accounted for 39 points via scoring and assists.
- Recorded a third-career double-double with a 22-point, 10-assist effort against #10 Texas (1/28/23)—just the seventh game in program history in which a player had 20 or more points and 10 or more assists.
- Made his first start since November at Mississippi State (1/17/23), became the first Vol in more than three years to play 40 minutes in a regulation game—scoring a career-high 24 points, including 16 in the second half.

OTHER NOTABLES

After his family's New York City apartment was destroyed in a fire last winter, Tennessee fans pledged
more than \$363,000 in fewer than 48 hours through a GoFundMe effort. The funds enabled his family to
permanently relocate to Knoxville later in the spring.

2022-23 GAME-BY-GAME STATS

OPPONENT	DATE	St	MIN	FG-FGA	PCT	3FG-FGA	PCT	FT-FTA	PCT	OFF	DEF	TOT	PF	Α	T/O	BLK	STL	PTS
vs. Gonzaga (exh.)	10/28/22	g	31	5-11	.455	2-6	.333	1-2	.500	1	3	4	4	8	1	0	3	13
Tennessee Tech	11/7/22	g	28	4-14	.286	2-12	.167	2-2	1.000	0	2	2	3	5	2	0	2	12
vs. Colorado	11/13/22	g	34	4-12	.333	2-6	.333	2-3	.667	0	2	2	2	4	2	0	1	12
Florida Gulf Coast	11/16/22	-	32	2-7	.286	1-4	.250	1-3	.333	0	6	6	2	1	2	0	1	6
vs. Butler	11/23/22	-	29	3-10	.300	1-4	.250	3-4	.750	1	3	4	0	5	4	0	3	10
vs. USC	11/24/22	-	33	1-6	.167	0-3	.000	4-4	1.000	0	3	3	1	3	3	0	2	6
vs. Kansas	11/25/22	-	27	4-10	.400	3-5	.600	3-4	.750	0	3	3	2	3	3	0	4	14
McNeese State	11/30/22	-	27	2-4	.500	2-4	.500	0-0	.000	0	0	0	1	3	1	0	2	6
Alcorn State	12/4/22	-	23	3-5	.600	2-3	.667	2-2	1.000	1	2	3	3	4	3	1	5	10
Eastern Kentucky	12/7/22	-	31	2-8	.250	1-3	.333	8-10	.800	1	5	6	2	5	3	0	4	13
vs. Maryland	12/11/22	-	25	5-13	.385	2-5	.400	0-1	.000	0	3	3	3	3	1	0	1	12
at Arizona	12/17/22	-	29	8-11	.727	3-6	.500	2-2	1.000	1	5	6	4	1	2	0	1	21
Austin Peay	12/21/22	-	25	2-6	.333	0-4	.000	0-0	.000	0	1	1	2	3	1	1	1	4
at Ole Miss	12/28/22	-	29	2-9	.222	0-4	.000	9-10	.900	1	0	1	2	3	2	1	2	13
Mississippi State	1/3/23	-	24	4-7	.571	3-5	.600	0-0	.000	0	4	4	2	10	2	0	3	11
at South Carolina	1/7/23	-	19	1-5	.200	1-2	.500	0-0	.000	0	3	3	3	8	2	0	4	3
Vanderbilt	1/10/23	-	31	2-5	.400	1-2	.500	2-2	1.000	0	4	4	3	9	3	0	0	7
Kentucky	1/14/23	-	27	3-12	.250	0-3	.000	0-0	.000	0	0	0	4	7	2	0	1	6
at Mississippi State	1/17/23	g	40	7-14	.500	4-10	.400	6-6	1.000	1	5	6	3	4	5	0	3	24
at LSU	1/21/23	g	37	5-12	.417	2-8	.250	0-0	.000	0	2	2	0	10	1	2	2	12
Georgia	1/25/23	g	23	4-8	.500	3-7	.429	0-0	.000	0	2	2	3	7	0	0	4	11
Texas	1/28/23	g	37	7-10	.700	3-6	.500	5-5	1.000	0	3	3	0	10	3	0	2	22
at Florida	2/1/23	g	36	6-19	.316	3-9	.333	0-0	.000	0	3	3	2	3	3	1	1	15
Auburn	2/4/23	g	35	0-10	.000	0-7	.000	3-3	1.000	2	2	4	2	6	3	0	0	3
at Vanderbilt	2/8/23	g	24	2-7	.286	1-3	.333	0-0	.000	1	3	4	3	7	2	0	0	5
Missouri	2/11/23	g	29	4-10	.400	1-6	.167	2-2	1.000	0	3	3	5	10	3	0	2	11
Alabama	2/15/23	g	35	4-11	.364	3-9	.333	4-6	.667	0	0	0	3	8	0	0	2	15
at Kentucky	2/18/23																	
at Texas A&M	2/21/23																	
South Carolina	2/25/23																	
Arkansas	2/28/23																	
at Auburn	3/4/23																	

	GP-GS	Min	Avg	FG-A	Pct	3FG-A	Pct	FT-A	Pct	Off-Def-Rebs	Avg	PF-FO	Ast	TO	Blk	Stl	Pts	Avg
2021-22	35-1	774	22.1	94-247	.381	44-125	.352	75-89	.843	5-61-66	1.9	61-0	93	60	3	60	307	8.8
2022-23	26-11	769	29.6	91-245	.371	44-140	.314	58-69	.841	9-69-78	3.0	60-1	142	58	6	53	284	10.9
TOTAL	61-12	1543	25.3	185-492	.376	88-265	.332	133-158	.842	14-130-144	2.4	121-1	235	118	9	113	591	9.7

THE LAST TIME...

LAST TIME A TENNESSEE PLAYER...

- **Scored 40 Points:** 43 by Grant Williams at Vanderbilt (1/23/19)
- **Scored 35 Points:** 43 by Grant Williams at Vanderbilt (1/23/19)
- **Scored 30 Points:** 30 by Jaden Springer vs. Georgia (2/10/21)
- Scored 25 Points: 27 by Olivier Nkamhoua vs. Texas (1/28/23)
- Scored 30 Or More Points In Back-To-Back Games: Chris Lofton with 34 vs. Memphis (12/6/06) and 32 vs. Western Kentucky (12/16/06)
- Scored 25 or More Points in Back-To-Back Games:
 Admiral Schofield with 30 vs. #1 Gonzaga (12/9/18) and 29 at Memphis (12/15/18)
- Scored 20 or More Points in Five Consecutive Games:
 Seven Games: Kevin Punter Jr. with 24 vs. Gardner-Webb (11/22/15), 26 vs. Army West Point (11/24/15), 24 vs. George Washington (12/27/15), 23 vs. Nebraska (11/28/15), 27 at Butler (12/12/15), 24 vs. Florida Atlantic (12/16/15) and 23 vs. Gonzaga (12/19/15)
- **Grabbed 20 Rebounds:** 20 by Jeronne Maymon vs. Memphis (11/22/11)
- **Grabbed 15 Rebounds:** 17 by Kyle Alexander at Missouri (1/8/19)
- **Grabbed 10 Offensive Rebounds:** 10 by Jeronne Maymon vs. NC State (12/18/13)
- **Made 15 Field Goals:** 15 (15-19) by Dyron Nix vs. Tennessee Tech (11/25/88)
- Made 10 Field Goals: 12 (12-15) by Olivier Nkamhoua vs. Texas (1/28/23)
- Attempted 25 Field Goals: 27 (14-27) by Allan Houston vs. LSU (2/10/90)
- **Attempted 20 Field Goals:** 20 (13-20) by Kennedy Chandler at Colorado (12/4/21)
- **Made 8 3-pointers:** 8 (8-11) by Jordan McRae at Georgia (3/2/13)
- Made 7 3-pointers: 7 (7-10) by Victor Bailey Jr. vs. South Carolina (2/17/21)
- **Made 6 3-pointers:** 6 (6-8) by Santiago Vescovi vs. Longwood (3/17/22)
- **Attempted 15 3-pointers:** 15 (6-15) by Chris Lofton at Vanderbilt (2/26/08)
- **Attempted 10 3-pointers:** 10 (4-10) by Zakai Zeigler at Mississippi State (1/17/23)
- Made 15 Free Throws: 23 (23-23) by Grant Williams at Vanderbilt (1/23/19)
- Made 10 Free Throws: 10 (10-12) by Julian Phillips vs. USC (11/24/22)
- Attempted 20 Free Throws: 23 (23-23) by Grant Williams at Vanderbilt (1/23/19)
- Attempted 15 Free Throws: 23 (23-23) by Grant Williams at Vanderbilt (1/23/19)
- Had 15 Assists: 15 by Fred Jenkins vs. Georgia (2/28/87) Had 10 Assists: 10 by Zakai Zeigler vs. Missouri (2/11/23)
- **Had 6 Steals:** 7 by Kennedy Chandler vs. Presbyterian (11/30/21)
- Had 5 Steals: by Santiago Vescovi vs. Georgia (1/25/23)
- **Had 5 Blocks:** 5 by Jonas Aidoo vs. McNeese State (11/30/22)
- **Played Every Second Of A Game:** 40 minutes by Zakai Zeigler at Mississippi State (1/14/23)
- **Converted A 4-Point Play:** Santiago Vescovi vs. Auburn (2/4/23)

Hit A Shot At The Buzzer To Send A Game To Overtime:

Robert Hubbs III hit a driving layup as time expired to tie the game 67-67. Tennessee won 76-73 in overtime at Vanderbilt (2/11/15).

- Hit A Shot In The Closing Seconds To Send A Game To Overtime: Josiah-Jordan James made a transition 3-pointer with 31 seconds left in regulation, tying the game at 44. Tennessee went on to lose, 57-52, in overtime, to Texas Tech (12/7/21).
- Hit A Shot At The Buzzer To Win A Game: With 1.7 seconds to play, Josiah-Jordan James inbounded the ball to Lamonté Turner, who hit a game-winning 3-pointer from the corner after coming off a John Fulkerson screen; the Vols beat VCU, 72-69 at the Emerald Coast Classic (11/30/19)
- **Hit A Closing-Seconds Shot To Win A Game:** Grant Williams made a go-ahead driving layup with 3 seconds left to play in UT's 73-71 victory at Ole Miss (2/27/19)
- Scored 20 or more points in a first half: Jordan McRae (20 of his 24) vs. South Carolina (2/8/14)
- Scored 20 or more points in a second half: Tyreke Key (21 of his 23) vs. Missouri (2/11/23)
- Had A Triple-Double: Tyler Smith (12 points, 10 rebounds, 10 assists) vs. UNC Asheville (12/3/08)

 The only triple-double in Tennessee basketball history

LAST TIME TENNESSEE...

Scored 110 Points: 124 vs. UNC Asheville (11/17/09) Scored 105 Points: 106 vs. Arkansas (1/15/19) Scored 100 Points: 102 vs. Saint Joseph's (12/21/20)

Allowed 100 Points: 107 at Kentucky (1/15/22)

- Scored 60 Points in a Half: 62 (2nd half) vs. East Carolina (11/20/09)
- **Did Not Score 20+ Points in a Half:** 19 (1st half) vs. Ole Miss (1/5/22)
- Grabbed 55 Rebounds: 58 vs. UT Martin (11/18/08) Grabbed 50 Rebounds: 56 vs. Eastern Kentucky (12/7/22)
- Made 40 Field Goals: 42 (42-72) vs. Tennessee Tech (12/18/20)
- Attempted 90 Field Goals: 91 (38-91) vs. LSU (2/10/90) Attempted 80 Field Goals: 80 (29-80) vs. Purdue (11/22/17) Attempted 70 Field Goals: 71 (19-71) vs. Texas Tech (12/7/21)
- **Made 15 3-pointers:** 17 (17-40) vs. UT Martin (11/9/21) **Made 10 3-pointers:** 12 (12-28) vs. Missouri (2/11/23)
- **Attempted 35 3-pointers:** 37 (10-37) vs. Colorado (11/13/22)
- Attempted 30 3-pointers: 32 (12-32) at LSU (1/21/23)
- Made 45 Free Throws: 45 (45-60) vs. George Washington (12/28/00)
- Made 40 Free Throws: 45 (45-60) vs. George Washington (12/28/00)
- **Did Not Miss a Free Throw:** 3-3 vs. Mississippi State (1/3/23)
- **Attempted 55 Free Throws:** 60 (45-60) vs. George Washington (12/28/00)
- Had 30 Assists: 30 vs. Tusculum (1/4/14) Had 25 Assists: 28 vs. Mississippi State (1/3/23) Had 20 Steals: 21 vs. North Carolina A&T (12/23/09) Had 15 Steals: 17 vs. Tennessee Tech (11/7/22) Had 12 Blocks: 12 vs. Tennessee Tech (12/29/18)

- **Never trailed in a game:** vs. South Carolina (1/7/23)
- Faced a 25-Point Deficit: Final score at Kentucky (1/15/22); lost 107-79
- Faced a 20-Point Deficit: Final score at Kentucky (1/15/22); lost 107-79
- Faced a 15-Point Deficit: Trailed 49-32 in the second half vs. Missouri (2/11/23); lost 86-85
- Overcame a 20-Point Deficit To Win: Trailed 13-34 in first half, won 84-77 vs. Kentucky (2/2/16)
- Overcame a 15-Point Deficit To Win: Trailed 48-31 in second half at Kentucky (3/2/20); won 81-73
- Overcame a 10-Point Deficit To Win: Trailed 27-17 in first half at Ole Miss (12/28/22); won 63-59
- Overcame a 15-Point Halftime Deficit To Win: Trailed 35-50 at halftime, won 111-105 in overtime vs. Texas (12/23/06)
- Overcame a 10-Point Halftime Deficit To Win: Trailed 42-31 at halftime, won 81-73 at Kentucky (3/3/20)
- **Did Not Make A 3-Pointer:** 0 (0-8) vs. Duke (11/21/11) *Active 3-point streak:* 390 games
- Played a Half Without a Committing a Turnover: Second half vs. George Washington (11/27/15)
- Had Six Players Score In Double Figures in Same Game: Olivier Nkamhoua (20), Julian Phillips (18), Jahmai Mashack (13), Uros Plavsic (12), Tyreke Key (11) and Zakai Zeigler (10) vs. Alcorn State (12/4/22)
- Had Seven Players Score In Double Figures in Same Game: Vincent Yarbrough (18), Charles Hathaway (12), Harris Walker (12), Marcus Haislip (12), Isiah Victor (11), Tony Harris (11), Terrence Woods (11) vs. ETSU (11/19/00)
- Had Two Players Record Double-Doubles in Same Game: Jordan Bowden (13 pts, 12 rebs) and Lamonté Turner (17 pts, 12 assts) vs. Chattanooga (11/25/19)
- Tennessee Did Not Have A Player Score in Double Figures: vs. Wisconsin (12/28/19)
- Opponent Did Not Have A Player Score in Double Figures: vs. McNeese State (11/30/22)
- Had Three Players Score 20+ Points in Same Game: Jordan McRae (21), Josh Richardson (20) and Jarnell Stokes (20) vs. Virginia (12/30/13)
- Had Two Players Score 25+ Points in Same Game: Armani Moore (29) and Kevin Punter Jr. (26) vs. Army West Point (11/24/15)
- **Tennessee Player was Called for a Technical Foul:** Uros Playsic vs. Auburn (2/4/23)
- **Tennessee Player was Ejected:** Yemi Makanjuola (type-2 flagrant foul) at Vanderbilt (1/24/12)
- Tennessee Head Coach was Called for a Technical Foul: Rick Barnes vs. Alabama (1/2/21)
- **Tennessee Head Coach was Ejected:** Bruce Pearl vs. College of Charleston (12/31/10)
- **Opposing Player was Ejected:** Omar Payne of Florida (3/12/21)
- **Opposing Head Coach was Ejected:** Mark Fox of Georgia (2/4/12)

RECORD & RESULTS

Record:	Overall	Home	Away	Neutral
All Games	20-6	12-2	4-3	4-1
Conference	9-4	5-2	4-2	0-0
Non-Conference	11-2	7-0	0-1	4-1

Date	Time	Opponent	Score	Attendance		gh Points	High Rebounds	High Assists
Oct. 28	9 p.m.	vs. #2 Gonzaga Exh. (PPV.COM)		2,738		Tyreke Key	14 Olivier Nkamhoua	8 Zakai Zeigler
Nov. 7	7 p.m.	Tennessee Tech (SEC Network+)	W, 75-43	17,957	17	Tyreke Key	8 Santiago Vescovi	5 Santiago Vescovi5 Zakai Zeigler
Nov. 13	2 p.m.	vs. Colorado (ESPN)	L, 78-66	12,482		Josiah-Jordan James Tyreke Key	10 Olivier Nkamhoua	4 Zakai Zeigler
Nov. 16	7 p.m.	Florida Gulf Coast (SEC Network+)	W, 81-50	16,524	18	Josiah-Jordan James Olivier Nkamhoua	6 Josiah-Jordan James 6 Santiago Vescovi 6 Zakai Zeigler	3 Santiago Vescovi
Nov. 23	7:30 p.m.	1-vs. Butler (ESPN2)	W, 71-45	890	13	Santiago Vescovi	6 Julian Phillips 6 Uros Plavsic	5 Zakai Zeigler
Nov. 24	1:30 p.m.	1-vs. USC (ESPN2)	W, 73-66	OT 432	25	Julian Phillips	9 Jonas Aidoo	5 Santiago Vescovi
Nov. 25	7:30 p.m.	1-vs. #3 Kansas (ESPN)	W, 64-50	2,018		Santiago Vescovi	9 Jonas Aidoo	3 Zakai Zeigler
Nov. 30	7:15 p.m.	McNeese State (SEC Network)	W, 76-40	15,927		Santiago Vescovi	6 Jonas Aidoo 6 Olivier Nkamhoua	4 Julian Phillips
Dec. 4	6 p.m.	Alcorn State (SEC Network+)	W, 94-40	16,481	20	Olivier Nkamhoua	7 Jonas Aidoo 7 Jahmai Mashack	6 Olivier Nkamhoua
Dec. 7	7 p.m.	Eastern Kentucky (SEC Network)	W, 84-49	15,746	17	Tyreke Key	10 Julian Phillips	5 Zakai Zeigler
Dec. 11	4:30 p.m.	2-vs. #13 Maryland (FOX Sports 1)	W, 56-53	8,028		Zakai Zeigler	10 Julian Phillips	3 Olivier Nkamhoua 3 Santiago Vescovi 3 Zakai Zeigler
Dec. 17	10:30 p.m.	at #9 Arizona (ESPN2)	L, 75-70	14,688	21	Zakai Zeigler	6 Uros Plavsic 6 Zakai Zeigler	5 Olivier Nkamhoua
Dec. 21	6 p.m.	Austin Peay (SEC Network+)	W, 86-44	18,120	20	Olivier Nkamhoua	11 Tobe Awaka	5 Santiago Vescovi 5 Tyreke Key 5 Jahmai Mashack 5 Olivier Nkamhoua 5 Santiago Vescovi
Dec. 28	5 p.m.	at Ole Miss* (SEC Network)	W, 63-59	7,013	22	Santiago Vescovi	13 Jonas Aidoo	3 Jahmai Mashack
Jan. 3	7 p.m.	Mississippi State* (ESPNU)	W, 87-53	16,697		Santiago Vescovi	7 Julian Phillips	10 Zakai Zeigler
Jan. 7	3:30 p.m.	at South Carolina* (SEC Network)	W, 85-42	10,704		Olivier Nkamhoua	10 Olivier Nkamhoua	8 Zakai Zeigler
Jan. 10	9 p.m.	Vanderbilt* (SEC Network)	W, 77-68	16,255	15	Julian Phillips Santiago Vescovi	6 Julian Phillips 6 Uros Plavsic 6 Santiago Vescovi	9 Zakai Zeigler
Jan. 14	Noon	Kentucky* (ESPN)	L, 63-56	21,678	19	Uros Plavsic	5 Josiah-Jordan James	7 Zakai Zeigler
Jan. 17	7 p.m.	at Mississippi State* (ESPN2)	W, 70-59	8,797	24	Zakai Zeigler	11 Julian Phillips	4 Zakai Zeigler
Jan. 21	4 p.m.	at LSU* (ESPN)	W, 77-59	10,462	22	Josiah-Jordan James	7 Jonas Aidoo 7 Josiah-Jordan James	10 Zakai Zeigler
Jan. 25	7 p.m.	Georgia* (SEC Network)	W, 70-41	19,802	11	Zakai Zeigler	7 Josiah-Jordan James 7 Santiago Vescovi	7 Zakai Zeigler
Jan. 28	6 p.m.	3-#10 Texas* (ESPN)	W, 82-71	21,678	27	Olivier Nkamhoua	8 Olivier Nkamhoua 8 Santiago Vescovi	10 Zakai Zeigler
Feb. 1	7 p.m.	at Florida* (ESPN2)	L, 67-54	10,160	15	Zakai Zeigler	9 Olivier Nkamhoua	3 Zakai Zeigler
Feb. 4	2 p.m.	#25 Auburn* (ESPN)	W, 46-43	21,678	15	Josiah-Jordan James	14 Josiah-Jordan James	6 Zakai Zeigler
Feb. 8	7 p.m.	at Vanderbilt* (SEC Network)	L, 66-65	10,483	14	Tyreke Key Santiago Vescovi	9 Tobe Awaka	7 Zakai Zeigler
Feb. 11	6 p.m.	Missouri* (SEC Network)	L, 86-85	21,678		Tyreke Key	7 Tobe Awaka	10 Zakai Zeigler
Feb. 15	7 p.m.	#1 Alabama* (ESPN2)	W, 68-59	21,678	15	Santiago Vescovi Zakai Zeigler	11 Jonas Aidoo	8 Zakai Zeigler
Feb. 18	1 p.m.	at Kentucky* (CBS)				-		
Feb. 21	7 p.m.	at Texas A&M* (TBD)						
Feb. 25	6 p.m.	South Carolina* (SEC Network)						
Feb. 28	9 p.m.	Arkansas* (TBD)						
March 4		at Auburn* (TBD)						
March 8-12	·	4-SEC Tournament						

¹⁻Battle 4 Atlantis (Paradise Island, Bahamas)
2-Hall of Fame Invitational (New York, N.Y., Barclays Center)
3-SEC/Big 12 Challenge
4-SEC Tournament (Nashville, Tenn.)
*-Southeastern Conference Game

Rankings listed are Associated Press; All Times Eastern

TENNESSEE BASKETBALL

GAME-BY-GAME COMPARISON

									Dahaunda								Dto ot
	Date	Result	FG-A	Pct	3FG-A	Pct	FT-A	Pct	Rebounds O-D-Total	PF	Pts	Α	то	Blk	Stl	Min	Pts. at Half
vs. #2 Gonzaga	5410		29-67		7-24	.292	15-26	.577	12-23-35	19	80	17	8	3	9	200	54
#11 Tennessee	Oct. 28	W, 99-80	36-63	.571	13-28	.464	14-21	.667	7-33-40	24	99	28	11	6	5	200	50
Tennessee Tech			13-40	.325	5-17	.294	12-19	.632	6-22-28	10	43	5	22	0	8	200	16
at #11 Tennessee	Nov. 7	W, 75-43	26-65	.400	14-44	.318	9-9	1.000	16-21-37	11	75	21	15	4	17	200	27
vs. Colorado			27-62	.435	8-26	.308	16-21	.762	11-36-47	21	78	12	19	6	12	200	32
#11 Tennessee	Nov. 13	L, 78-66	16-63	.254	10-37	.270	24-30		12-26-38	21	66	13	15	5	11	200	34
Florida Gulf Coast	Na. 10	W 01 FO	14-46	.304	5-24	.208	17-22	.773	8-19-27	26	50	8	17	3	5	200	20
at #22 Tennessee vs. Butler	Nov. 16	W, 81-50	24-49 15-47	.490 .319	8-19 5-23	.421	25-37 10-15	.676 .667	13-28-41 9-20-29	23	81 45	16 7	11 23	2 5	9	200	37 23
#22 Tennessee	Nov. 23	W, 71-45	26-54	.481	5-15	.333	14-21	.667	11-26-37	15	71	16	16	5	13	200	28
vs. USC	1404. 23	VV, 71 43	27-60	.450	5-15	.333	7-8	.875	9-28-37	23	66	11	20	8	7	200	34
#22 Tennessee	Nov. 24	W. 73-66 OT		.375	3-18	.167	22-26	.846	14-24-38	10	73	14	11	2	12	200	37
vs. #3 Kansas		,	17-53	.321	5-21	.238	11-17	.647	10-17-27	14	50	11	16	1	11	200	25
#22 Tennessee	Nov. 25	W, 64-50	22-53	.415	12-27	.444	8-10	.800	15-30-45	16	64	13	24	4	10	200	33
McNeese State			16-56	.286	2-17	.118	6-11	.545	18-20-38	29	40	4	24	4	8	200	14
at #13 Tennessee	Nov. 30	W, 76-40	23-54	.426	11-29	.379	19-34	.559	17-23-40	12	76	21	11	8	10	200	30
Alcorn State	D 4		13-48	.271	1-16	.063	13-16	.813	8-15-23	20	40	3	22	1	7	200	22
at #13 Tennessee	Dec. 4	W, 94-40	33-63	.524	8-24	.333	20-24		17-27-44	16	94	27	11	5	13	200	49
Eastern Kentucky at #7 Tennessee	Dec. 7	W, 84-49	15-68 24-60	.221 .400	6-35 5-21	.171 .238	13-18 31-41	.722 .756	18-22-40 20-36-56	30 16	49 84	6 15	16 16	3 8	9 11	200 200	21 32
vs. #13 Maryland	Dec. 7	VV, 04-49	17-52	.327	2-24	.083	17-22	.773	8-32-40	20	53	9	12	5	3	200	17
#7 Tennessee	Dec. 11	W, 56-53	19-66	.288	7-21	.333	11-21	.524	21-27-48	21	56	12	11	3	6	200	34
at #9 Arizona	DCC. II	VV, 30 33	23-54	.426	5-24	.208	24-27	.889	10-28-38	15	75	15	15	3	4	200	35
#6 Tennessee	Dec. 17	L, 75-70	27-63	.429	8-27	.296	8-10	.800	9-21-30	24	70	14	12	1	8	200	35
Austin Peay			14-55	.255	5-26	.192	11-14	.786	11-15-26	16	44	10	15	2	6	200	22
at #8 Tennessee	Dec. 21	W, 86-44	36-64		8-18	.444	6-12	.500	17-30-47	12	86	27	13	3	11	200	52
at Ole Miss			19-51	.373	8-25	.320	13-18	.722	7-21-28	21	59	7	15	4	4	200	34
#7 Tennessee	Dec. 28	W, 63-59	21-49	.429	3-15	.200	18-26	.692	11-27-38	16	63	13	14	4	8	200	28
Mississippi State	. 7	\\\ 07. F7	21-53	.396	4-18	.222	7-17	.412	10-9-19	10	53	12	12	1	8	200	22
at #8 Tennessee	Jan. 3	W, 87-53	36-52	.692	12-21	.571	3-3	1.000	7-27-34	18	87	28	15	5	7	200	46
at South Carolina #8 Tennessee	Jan. 7	W, 85-42	12-48 35-68	.250 .515	4-26 10-22	.154 .455	14-15 5-7	.933 .714	7-14-21 18-30-48	11 18	42 85	5 19	18 14	5 3	13 13	200 200	21 43
Vanderbilt	Jan. 7	VV, 03-42	22-58	.379	6-27	.222	18-20	.900	12-18-30	15	68	7	8	4	7	200	39
at #5 Tennessee	Jan. 10	W, 77-68	28-58	.483	7-21	.333	14-15	.933	12-24-36	15	77	20	11	5	4	200	37
Kentucky		,	18-51	.353	5-16	.313	22-25	.880	13-30-43	18	63	14	19	1	6	200	33
at #5 Tennessee	Jan. 14	L, 63-56	23-57	.404	3-21	.143	7-10	.700	4-19-23	24	56	17	11	3	7	200	26
at Mississippi State			19-57	.333	7-26	.269	14-22	.636	14-17-31	17	59	9	10	3	10	200	23
#9 Tennessee	Jan. 17	W, 70-59	23-51	.451	10-24	.417	14-15	.933	11-28-39	18	70	10	17	9	4	200	23
at LSU		== ==	21-44	.477	4-16	.250	10-17	.588	7-22-29	16	56	8	19	0	2	200	22
#9 Tennessee	Jan. 21	W, 77-59	29-65	.446	12-32	.375	7-8	.875	14-20-34	17	77	15	8	4	8	200	39
Georgia at #4 Tennessee	Jan. 25	W, 70-41	16-55 26-62	.291 .419	4-22 6-21	.182 .286	5-12 12-19	.417 .632	11-28-39 10-33-43	16 14	41 70	6 19	20 9	2	5 12	200 200	22 35
#10 Texas	JdH. 25	VV, 7U-41	26-59	.441	7-24	.292	12-19	.706	8-15-23	22	70	17	9	1	6	200	28
at #4 Tennessee	Jan. 28	W, 82-71	30-54		6-19	.316	16-23	.696	11-27-38	16	82	19	10	1	4	200	40
at Florida	30111 20	11, 02 71	21-48		7-20	.350	18-24	.750	5-31-36	11	67	12	10	7	4	200	27
#2 Tennessee	Feb. 1	L, 67-54		.279	5-25	.200	11-12	.917	18-25-43	20	54	7	10	2	6	200	21
#25 Auburn			13-55	.236	3-27	.111	14-19	.737	8-34-42	18	43	5	12	4	9	200	19
at #2 Tennessee	Feb. 4	W, 46-43	17-63	.270	2-21	.095	10-17	.588	15-32-47	14	46	11	9	3	5	200	23
at Vanderbilt			24-55		10-25	.400	8-12	.667	9-20-29	13	66	11	8	4	6	200	32
#6 Tennessee	Feb. 8	L, 66-65	28-60		7-19	.368	2-3	.667	13-24-37	12	65	16	9	2	5	200	34
Missouri	E. l. 11	1 00 05	30-57		14-26	.538	12-17	.706	7-17-24	24	86	15	7	2	9	200	44
at #6 Tennessee #1 Alabama	Feb. 11	L, 86-85	24-53 17-48		12-28 9-24	.429	25-33 16-20	.800	15-22-37 8-35-43	17 21	85 59	18 11	10	5 4	5 3	200	32 29
at #10 Tennessee	Feb. 15	W, 68-59	23-63		6-23	.261	16-25	.640	13-26-39	18	68	16	19 8	3	11	200	29
at Kentucky	1 CD. 13	VV, 00 33	23 03	.505	0 23	.201	10 23	.040	15 20 55	10	00	10	0	<u> </u>	- 11	200	23
#10 Tennessee	Feb. 18																
at Texas A&M																	
Tennessee	Feb. 21																
South Carolina																	
at Tennessee	Feb. 25																
Arkansas	F 1																
at Tennessee	Feb. 28																
at Auburn Tennessee	March 4																
TOTHICSSEE	march 4																

Rankings listed are Associated Press

GAME-BY-GAME POINTS, REBOUNDS & ASSISTS

	Jonas Aidoo	Tobe Awaka	B.J. Edwards	Kent Gilbert	Josiah-J. James	Tyreke Key	Jahmai Mashack	Olivier Nkamhoua	Julian Phillips	Uroš Plavšić	Santiago Vescovi	Zakai Zeigler
#2 Gonzaga (Exh.)	9-2-3	4-3-0	0-1-0	DNP	INJ	26-4-2	2-2-1	11-14-2	12-2-1	13-3-4	9-2-7	13-4-8
Tennessee Tech	3-2-0	0-3-0	5-0-0	0-0-0	8-4-1	17-4-1	5-2-3	6-2-3	8-6-3	2-2-0	9-8-5	12-2-5
vs. Colorado	2-1-0	0-0-0	DNP	DNP	15-8-2	15-6-2	2-5-0	4-10-2	5-1-0	0-0-0	11-3-3	12-2-4
Florida Gulf Coast	0-3-2	4-5-1	0-0-0	DNP	18-6-2	6-3-1	10-4-2	18-1-2	11-5-2	INJ	8-6-3	6-6-1
vs. Butler	4-3-0	0-0-0	2-2-0	DNP	INJ	9-2-2	6-1-1	9-1-3	11-6-2	7-6-0	13-3-3	10-4-5
vs. USC	6-9-1	DNP	DNP	DNP	INJ	8-1-0	7-1-1	12-6-1	25-8-2	2-3-1	7-4-5	6-3-3
vs. #3 Kansas	5-9-1	DNP	DNP	DNP	INJ	10-1-2	2-2-1	7-7-1	4-6-1	2-6-2	20-6-2	14-3-3
McNeese State	7-6-1	2-3-0	4-2-1	0-0-0	INJ	10-3-2	4-3-3	11-6-1	12-5-4	4-5-3	16-5-3	6-0-3
Alcorn State	6-7-1	2-5-1	0-1-3	0-1-0	2-2-3	11-1-2	13-7-2	20-4-6	18-4-3	12-4-2	INJ	10-3-4
Eastern Kentucky	6-4-1	0-4-0	0-0-0	DNP	1-4-0	17-3-2	8-5-1	10-8-1	16-10-2	13-7-3	INJ	13-6-5
vs. #13 Maryland	ILL	7-8-1	DNP	DNP	INJ	9-3-0	5-1-0	8-9-3	6-10-1	2-5-1	7-7-3	12-3-3
at #9 Arizona	2-4-1	4-2-0	DNP	DNP	INJ	8-3-1	2-0-0	16-4-5	2-1-1	6-6-0	9-2-5	21-6-1
Austin Peay	10-9-0	6-11-1	0-1-0	0-1-0	INJ	8-3-5	5-5-5	20-5-5	9-5-0	6-3-3	18-2-5	4-1-3
at Ole Miss	8-13-2	4-2-1	DNP	DNP	INJ	3-3-1	1-3-3	8-1-2	4-6-0	0-3-0	22-1-1	13-1-3
Mississippi State	2-5-4	9-6-0	DNP	DNP	8-0-4	6-3-2	4-2-2	10-0-2	11-7-1	10-3-1	14-3-2	11-4-10
at South Carolina	15-3-1	5-6-1	0-1-0	DNP	12-3-2	3-4-2	0-3-0	21-10-0	8-1-1	6-8-0	12-4-4	3-3-8
Vanderbilt	8-2-1	0-0-0	DNP	DNP	7-1-0	8-2-2	0-2-0	6-5-2	15-6-3	11-6-0	15-6-3	7-4-9
Kentucky	0-4-1	2-1-0	DNP	DNP	5-5-4	7-1-2	0-1-0	2-2-1	2-3-0	19-3-1	13-1-1	6-0-7
at Mississippi State	2-4-0	4-1-0	DNP	DNP	13-4-2	ILL	0-1-1	7-9-1	18-11-2	2-2-0	INJ	24-6-4
at LSU	8-7-0	4-0-0	DNP	ILL	22-7-1	10-7-0	3-2-0	2-3-0	10-4-1	ILL	6-2-3	12-2-10
Georgia	6-6-0	10-3-0	0-0-0	DNP	6-7-0	5-2-0	4-2-0	8-6-0	5-1-6	7-6-2	8-7-4	11-2-7
#10 Texas	0-0-2	2-2-0	DNP	DNP	14-7-2	1-1-0	0-1-0	27-8-3	4-2-1	0-3-0	12-8-1	22-3-10
at Florida	4-3-1	0-0-0	DNP	DNP	4-7-1	0-2-0	0-1-0	11-9-1	6-4-1	3-2-0	11-8-0	15-3-3
#25 Auburn	0-7-0	2-4-0	DNP	DNP	15-14-1	2-0-1	4-3-0	9-2-2	2-3-0	2-3-0	7-3-1	3-4-6
at Vanderbilt	2-2-2	8-9-1	DNP	DNP	2-5-1	14-3-1	0-0-0	10-5-0	10-4-2	0-2-0	14-1-2	5-4-7
Missouri	6-4-0	5-7-0	4-0-0	DNP	INJ	23-6-2	5-1-2	6-3-2	4-2-0	5-3-1	16-5-1	11-3-10
#1 Alabama	12-11-0	2-1-0	DNP	DNP	INJ	5-2-2	0-3-2	9-4-1	INJ	10-4-2	15-8-1	15-0-8
at Kentucky												

at Kentucky

at Texas A&M

South Carolina

Arkansas

at Auburn

Rankings listed are Associated Press

CAME_DV_CA	ME CT	ANTENO									
GAME-BY-GA	FINIE 9 I	AR I CHO				1					
OPPONENT	1	2	3	4	5	OPPONENT	1	2	3	4	5
#2 Gonzaga Exh.	Zeigler	Vescovi	Phillips	Nkamhoua	Plavsic	Georgia	Zeigler	Vescovi	Phillips	James	Nkamhoua
Tennessee Tech	Zeigler	Vescovi	Phillips	Nkamhoua	Plavsic	#10 Texas	Zeigler	Vescovi	Phillips	James	Nkamhoua
vs. Colorado	Zeigler	Vescovi	Phillips	Nkamhoua	Plavsic	at Florida	Zeigler	Vescovi	Phillips	James	Nkamhoua
Florida Gulf Coast	Key	Vescovi	Phillips	James	Nkamhoua	#25 Auburn	Zeigler	Vescovi	Phillips	James	Nkamhoua
vs. Butler	Key	Vescovi	Phillips	Nkamhoua	Plavsic	at Vanderbilt	Zeigler	Vescovi	Phillips	James	Nkamhoua
vs. USC	Key	Vescovi	Phillips	Nkamhoua	Plavsic	Missouri	Zeigler	Vescovi	Phillips	Nkamhoua	Aidoo
vs. #3 Kansas	Key	Vescovi	Phillips	Nkamhoua	Plavsic	#1 Alabama	Zeigler	Vescovi	Mashack	Nkamhoua	Aidoo
McNeese State	Key	Vescovi	Phillips	Nkamhoua	Plavsic	at Kentucky					
Alcorn State	Key	Mashack	Phillips	Nkamhoua	Plavsic	at Texas A&M					
Eastern Kentucky	Key	Mashack	Phillips	Nkamhoua	Plavsic	South Carolina					
vs. #13 Maryland	Key	Vescovi	Phillips	Nkamhoua	Plavsic	Arkansas					
at #9 Arizona	Key	Vescovi	Phillips	Nkamhoua	Plavsic	at Auburn					
Austin Peay	Key	Vescovi	Phillips	Nkamhoua	Plavsic						
at Ole Miss	Key	Vescovi	Phillips	Nkamhoua	Plavsic						
Mississippi State	Key	Vescovi	Phillips	Nkamhoua	Plavsic						
at South Carolina	Key	Vescovi	Phillips	Nkamhoua	Plavsic						
Vanderbilt	Key	Vescovi	Phillips	Nkamhoua	Plavsic						
Kentucky	Key	Vescovi	Phillips	Nkamhoua	Plavsic						
at Mississippi State	Zeigler	James	Phillips	Nkamhoua	Plavsic						
at LSU	Zeigler	Vescovi	Phillips	James	Nkamhoua						

TENNESSEE BASKETBALL

HIGHS & LOWS

Individual Category	Tennessee	Opponent
Points	27 by Olivier Nkamhoua vs. Texas (1/28/23)	23 by KJ Simpson, Colorado (11/13/22)
Points (Half)	21 by Tyreke Key (2nd Half) vs. Missouri (2/11/23)	16 by Colin Castleton (2nd Half), Florida (2/1/23)
Field Goals Made	12 by Olivier Nkamhoua vs. Texas (1/28/23)	8 by three players; last by Kobe Brown, Missouri (2/11/23)
Field Goals Attempted	19 by Zakai Zeigler at Florida (2/1/23)	18 by Jahmir Young, Maryland (12/11/22)
Field Goal Percentage (min. 5 made)	1.000 (10-10) by Olivier Nkamhoua at South Carolina (1/7/23)	.833 (5-6) by Trae Hannibal, LSU (12/21/23)
3-Pointers Made	5 by Santiago Vescovi (2x) and by Tyreke Key vs. Missouri (2/11/23)	4 by five opposing players
3-Pointers Attempted	14 by Santiago Vescovi vs. Kansas (11/25/22)	9 by six players, last by Wendell Green Jr., Auburn (2/4/23)
· · · · · · · · · · · · · · · · · · ·	· · · · · · · · · · · · · · · · · · ·	
3-Point Percentage (min. 2 made)	1.000 (5-5) by Santiago Vescovi vs. Austin Peay (12/21/22)	1.000 (4-4) by Jaemyn Brakefield, Ole Miss (12/28/22)
Free Throws Made	10 by Julian Phillips vs. USC (11/24/22)	10 by L. Robbins, Vanderbilt (1/10/23) and J. Bradley, Alabama (2/15/23)
Free Throws Attempted	12 by Olivier Nkamhoua vs. FGCU and Julian Phillips (2x)	14 by Jaden Bradley, Alabama (2/15/23)
Free Throw Percentage (min. 3 made)	1.000 (7-7), by multiple Vols, last by Tyreke Key vs. EKU (12/7/22)	1.000 (9-9) by Pelle Larsson, Arizona (12/17/22)
Offensive Rebounds	6 by Jonas Aidoo at Ole Miss (12/28/22)	8 by Tolu Smith, Mississippi State (1/17/23)
Defensive Rebounds	12 by Josiah-Jordan James vs. Auburn (2/4/23)	9 by four players; last by N. Clowney and B. Miller, Alabama (2/15/23)
Total Rebounds	14 by Josiah-Jordan James vs. Auburn (2/4/23)	13 by Oscar Tshiebwe, Kentucky (1/14/23)
Assists	10 by Zakai Zeigler four times, last vs. Missouri (2/11/23)	7 by Jahmir Young, Maryland (12/11/22)
Blocks	5 by Jonas Aidoo vs. McNeese State (11/30/22)	4 by Joshua Morgan, USC (11/24/22)
Steals	5 by S. Vescovi, twice, and Z. Zeigler vs. Alcorn State (12/4/22)	4 by J. Taylor, Butler (11/23/22) and W. Green, Auburn (2/4/23)
Minutes Played	40:00 by Zakai Zeigler at Mississippi State (1/17/23)	43:20 by Drew Peterson, USC (11/24/22)
-illiates i layeu	40.00 by Zukui Zeigiei at Mississippi State (1/17/25)	43.20 by Diew Feterson, 03e (11/24/22)
Team Category	Tennessee	Opponent
Points	94 vs. Alcorn State (12/4/22)	86 by Missouri (2/11/23)
Low	46 vs. Auburn (2/4/23)	40 by McNeese State (11/30/22) and Alcorn State (12/4/22)
Points (Half)	53 (2nd Half) vs. Missouri (2/11/23)	46 (2nd Half) by Colorado (11/13/22)
Low	21 (1st Half) at Florida (2/1/23)	14 (1st Half) by McNeese State (11/30/22)
Field Goals Made	36 vs. Austin Peay (12/21/22) and vs. Mississippi State (1/3/23)	30 by Missouri (2/11/23)
Low	16 vs. Colorado (11/13/22)	12 by South Carolina (1/7/23)
Field Goals Attempted	68 at South Carolina (1/7/23) and at Florida (2/1/23)	68 by Eastern Kentucky (12/7/22)
Low	49 vs. Florida Gulf Coast (11/16/22) and at Ole Miss (12/28/22)	40 by Tennessee Tech (11/7/22)
Field Goal Percentage	.692 (36-52) vs. vs. Mississippi State (1/3/23)	.526 (30-57) by Missouri (2/11/23)
Low	.254 (16-63) vs. Colorado (11/13/22)	.221 (15-68) by by Eastern Kentucky (12/7/22)
3-Pointers Made	14 vs. Tennessee Tech (11/7/22)	14 by Missouri (2/11/23)
Low	2 vs. Auburn (2/4/23)	1 by Alcorn State (12/4/22)
3-Pointers Attempted	44 vs. Tennessee Tech (11/7/22)	35 by Eastern Kentucky (12/7/22)
Low 3-Point Percentage	15 vs. Butler (11/23/22) and at Ole Miss (12/28/22) .571 (12-21) vs. Mississippi State (1/3/23)	15 by USC (11/24/22) .538 (14-26) by Missouri (2/11/23)
•	.571 (12-21) vs. Mississippi State (1/5/25) .095 (2-21) vs. Auburn (2/4/23)	.063 (1-16) by Alcorn State (12/4/22)
Low Free Throws Made	31 vs. Eastern Kentucky (12/7/22)	24 by Arizona (12/17/22)
Low	2 at Vanderbilt (2/8/23)	5 by Georgia (1/25/23)
Free Throws Attempted	41 vs. Eastern Kentucky (12/7/22)	27 by Arizona (12/17/22)
Low	3 vs. Mississippi State (1/3/23) and at Vanderbilt (2/8/23)	8 by USC (11/24/22)
Free Throw Percentage	1.000 (9-9) vs. Tennessee Tech (11/7/22)	.933 (14-15) by South Carolina (1/7/23)
Low	.500 (6-12) vs. Austin Peay (12/21/22)	.412 (7-17) by Mississippi State (1/3/23)
Personal Fouls	24 at Arizona (12/17/22) and vs. Kentucky (1/14/23)	30 by Eastern Kentucky (12/7/22)
Low	10 vs. USC (11/24/22)	10 by Tennessee Tech (11/7/22) and by by Mississippi State (1/3/23)
Total Rebounds	56 vs. Eastern Kentucky (12/7/22)	47 by Colorado (11/13/22)
Low	23 vs. Kentucky (1/14/23)	19 by Mississippi State (1/3/23)
Offensive Rebounds	21 vs. Maryland (12/11/22)	18 by McNeese State (11/30/22) and by Eastern Kentucky (12/7/22)
Low	4 vs. Kentucky (1/14/23)	5 by Florida (2/1/23)
Assists	28 vs. Mississippi State (1/3/23)	15 by EKU (12/7/22), by Arizona (12/17/22) and by Missouri (2/11/23)
Low	7 at Florida (2/1/23)	3 by Alcorn State (12/4/22)
Turnovers	24 vs. Kansas (11/25/22)	24 by McNeese State (11/30/22)
Low	8 at LSU (1/21/23) and vs. Alabama (2/15/23)	7 by Missouri (2/11/23)
Blocks	9 at Mississippi State (1/17/23)	8 by USC (11/24/22)
Low	1 at Arizona (12/17/22) and vs. Texas (1/28/23)	0 by Tennessee Tech (11/7/22) and by LSU (1/21/23)
Steals	17 vs. Tennessee Tech (11/7/22)	12 by Colorado (11/13/22)
Low	4 three times, last vs. Texas (1/28/23)	2 by LSU (1/21/23)
Dunks	7 vs. Alcorn State (12/4/22)	Not tracked
Low	0 2x	

SUPERLATIVES

ATTENDANCE SUMMARY				
	Games	Totals	Average	
Home	14	261,899	18,707	
Away	7	74,307	10,615	
Neutral	5	23,850	4,770	
Total	26	358,056	13,771	

TENNESSEE'S RECORD WHEN	
Leading at halftime Trailing at halftime Tied at halftime	2-3
Leading with 10:00 remaining Trailing with 10:00 remaining Tied with 10:00 remaining	0-4
Leading with 5:00 remaining Trailing with 5:00 remaining Tied with 5:00 remaining	0-5
In Overtime	1-0
Tennessee out-rebounds opponent Tennessee is out-rebounded Same amount of rebounds	1-3
Tennessee commits more turnovers Opponent commits more turnovers Same amount of turnovers	14-3
Tennessee shoots 50 percent or better Opponent shoots 50 percent or better	
Tennessee shoots less than 50 percent Opponent shoots less than 50 percent	t15-6 20-5
Tennessee shoots better than opponent Opponent shoots better than Tennesson Same shooting percentage	ee3-3
Tennessee has more free-throw attem Opponent has more free-throw attem Same amount of free-throw attempts.	ots10-4
Tennessee bench outscores opponent Opponent bench outscores Tennessee Benches score the same	bench 4-3
Tennessee scores less than 50	3-2 8-1 6-1
Opponent scores less than 50	2-3 1-2 0-1
In November	5-1 7-1 2-3
On Monday	

Starting L	ineups (listed in order of positions, 1-5)
W-L	
10-2	Key, Vescovi, Phillips, Nkamhoua, Plavsic
4-2	Zeigler, Vescovi, Phillips, James, Nkamhoua
2-0	Key, Mashack, Phillips, Nkamhoua, Plavsic
1-1	Zeigler, Vescovi, Phillips, Nkamhoua, Plavsic
1-0	Key, Vescovi, Phillips, James, Nkamhoua
1-0	Zeigler, James, Phillips, Nkamhoua, Plavsic
0-1	Zeigler, Vescovi, Phillips, Nkamhoua, Aidoo
1-0	Zeigler, Vescovi, Mashack, Nkamhoua, Aidoo
Margin of	Victory/Dofost

Margin of Victory/Defeat 1 2 3 - - 2 Wins

Opponents 44 Missouri (2/11/23)

L033C3 2	-		
Most First H	alf Points		
Tennessee	52	vs. Austin Peay (12/21/2	22)

Fewest First Half Points

Tennessee	21	at Florida (2/1/23)
Opponents	14	McNeese State (11/30/22)

Largest Halftime Lead

Jump Balls Controlled

Tennessee	30	vs. Austin Peay (12/21/22)
Opponents	12	Missouri (2/11/23)

Tennessee	14	
Opponents	12	
How Scored First Points		
7.5	_	
3-Pointer	/	
3-Pointer Jump Shot	6	

Jump Shot
Lay-up
Hook/Over Shoulder
Free Throw
Dunk
Tip-in

Scored UT's First Poi	nts
Julian Phillips	7
Josiah James	4
Tyreke Key	4
Olivier Nkamhoua	3
Uros Plavsic	3
Santiago Vescovi	3
Zakai Zeigler	2

First Off UT Bench [^]	
Jonas Aidoo	16
Tyreke Key	8
Tobe Awaka	4
Josiah James	4
Zakai Zeigler	4
Jahmai Mashack	3
Uros Plavsic	3
^ includes multiple subs	

Dunks	Sea	Car
Olivier Nkamhoua	24	53
Jonas Aidoo	15	18
Julian Phillips	9	9
Uros Plavsic	9	20
Tobe Awaka	4	4
Jahmai Mashack	(4	4
Josiah James	2	23

Points Leader* Sea	Car
Santiago Vescovi 8	29
Zakai Zeigler 6	10
Olivier Nkamhoua 5	9
Tyreke Key 5	5
Josiah James 4	. 11
Julian Phillips 2	2
Uros Plavsic	1 2

Reb. Leader* S	ea	Car
Jonas Aidoo	6	6
Julian Phillips	6	6
Josiah James	5	29
Olivier Nkamhoua	5	14
Santiago Vescovi	5	14
Tobe Awaka	3	3
Uros Plavsic	3	12
Zakai Zeigler	2	2
Jonas Aidoo	1	1
Jahmai Mashack	1	1

Assists Leader* S	ea	Car
Zakai Zeigler	19	24
Santiago Vescovi	6	33
Olivier Nkamhoua	4	4
Jahmai Mashack	2	2
Tyreke Key	1	1
Julian Phillips	1	1
Josiah James	-	16

Steals Leader* So	ea	Car
Santiago Vescovi	12	35
Zakai Zeigler	12	24
Jahmai Mashack	5	5
Julian Phillips	3	3
Josiah James	2	30
Uros Plavsic	2	4
Tyreke Key	1	1
Olivier Nkamhoua	1	1

Most Second Half Points

11-15

3

Tennessee	53	vs. Missouri (2/11/23)
Opponents	46	Colorado (11/13/22)

Fewest Second Half Points

Tennessee	22	vs. Maryland (12/11/22)
Opponents	18	vs. Alcorn State (12/4/22)

16-19

20-24

1

25+

9

Largest Margin of Victory

Tennessee	54	vs. Alcorn State (12/4/22)
Opponents	13	Florida (2/1/23)

- -		
Blocks Leader* S	ea	Cai
Jonas Aidoo	13	17
Olivier Nkamhoua	10	23
Julian Phillips	8	8
Uros Plavsic	4	6
Zakai Zeigler	4	4
Tobe Awaka	2	2
Colin Coyne	1	
Josiah James	1	25
Tyreke Key	1	
Jahmai Mashack	1	2
Santiago Vescovi	-	2

U+ Points	Sea	Car
Zakai Zeigler	17	34
Santiago Vescov	/i 15	64
Olivier Nkamhou	a 12	22
Julian Phillips	11	11
Tyreke Key	9	89
Josiah James	7	44
Jros Plavsic	6	10
Jonas Aidoo	3	3
Jahmai Mashack	2	2
Tobe Awaka	1	1

20+ Points S	ea	Car
Olivier Nkamhoua	4	6
Zakai Zeigler	3	3
Santiago Vescovi	2	8
Josiah James	1	3
Tyreke Key	1	29
Julian Phillips	1	1

10+ Rebounds	Sea	Cai
Julian Phillips	3	3
Jonas Aidoo	2	2
Olivier Nkamhou	ıa 2	5
Tobe Awaka	1	
Josiah James	1	10
Tyreke Key	-	2
Uros Plavsic	-	1
Santiago Vescov	/i -	•

10+ Assists	Sea	Ca
Zakai Zeigler	4	4

Double-Doubles	Sea	Car
Zakai Zeigler	4	4
Julian Phillips	2	2
Jonas Aidoo	1	1
Josiah James	1	5
Olivier Nkamhou	a 1	3
Tyreke Key	-	2

Cilaiges Diawii 3	ca	Ca
Tyreke Key	7	7
Josiah James	7	17
Zakai Zeigler	6	12
Julian Phillips	5	5
Olivier Nkamhoua	4	12
Santiago Vescovi	3	16
Jahmai Mashack	2	2

Floor Burns

i looi builis		
(Diving Efforts)	Sea	Car
Tyreke Key	12	12
Julian Phillips	12	12
Santiago Vesco	vi 11	52
Jonas Aidoo	8	8
Zakai Zeigler	8	19
Tobe Awaka	7	7
Olivier Nkamhou	ua 7	21
Jahmai Mashac	k 7	8
Josiah James	3	31
Uros Plavsic	3	9
B.J. Edwards	1	1
Kent Gilbert	-	1

Free Throws in Final Four Minutes[^]

Fillal Foul Pillutes	
Jahmai Mashack	2-2
Zakai Zeigler	19-23
Santiago Vescovi 2	20-25
Julian Phillips	6-9
Olivier Nkamhoua	5-8
Uros Plavsic	2-3
Tyreke Key	5-9
B.J. Edwards	1-2
Josiah James	1-2
Tobe Awaka	2-8
^ also includes all of OT	-

^{*} Includes all ties



Tennessee Tech at Tennessee

Tenn	essee Tech - 43		Re	cord: 0-	1																	
				FG	3P	FT	Re	bou	nds	Fo	uls	TD	۸0	то	ет	Blo	cks	+/-		Shooti	ng By Pe	riod
NO.	Name		Min	M-A	M-A	M-A	OR	DR	TOT	PF	FD	11-	AS	10	31	BS	BA	+/-	1 st	FG%	4-22	18.2%
3	Daniel Ramsey	F	16:01	0-3	0-0	1-2	1	2	3	2	2	1	1	0	0	0	1	-9		3PT%	1-9	11.1%
0	Ty Perry	G	24:54	3-7	2-5	0-0	0	0	0	2	0	8	1	1	1	0	0	-29		FT%	7-9	77.8%
1	Diante Wood	G	16:52	0-2	0-0	1-2	0	3	3	0	2	1	1	4	0	0	0	-14	2 ^{nc}	FG%	9-18	50.0%
5	Brett Thompson	G	27:36	3-7	1-3	8-10	0	6	6	0	5	15	1	3	3	0	1	-15		3PT%	4-8	50.0%
13	Jayvis Harvey	G	20:36	1-3	0-1	0-0	0	0	0	2	0	2	0	1	0	0	1	-27		FT%	5-10	50%
4	Nolan Causwell		10:33	0-1	0-0	0-0	0	2	2	0	0	0	0	2	1	0	0	-13	GN	FG%	13-40	32.5%
2	Jaylen Sebree		20:33	0-6	0-4	1-2	0	4	4	1	1	1	0	3	0	0	0	-7		3PT%	5-17	29.4%
12	Erik Oliver		23:33	3-4	1-2	0-0	0	1	1	1	0	7	0	1	1	0	0	-8		FT%	12-19	63.2%
10	Grant Slatten		19:45	2-3	1-1	1-3	0	1	1	1	1	6	1	2	2	0	0	-9	_	Dead	Ball Rebo	unds: 7, 0
11	Grant Strong		10:16	0-3	0-1	0-0	0	2	2	0	0	0	0	1	0	0	1	-14				
35	Jerome Beya		05:18	1-1	0-0	0-0	1	0	1	1	0	2	0	0	0	0	0	-6				
30	Bogdan Zimonjic		02:40	0-0	0-0	0-0	0	0	0	0	0	0	0	1	0	0	0	-4				
51	Marcus Lee Jr.		01:23	0-0	0-0	0-0	0	0	0	0	0	0	0	2	0	0	0	-5				
Tear	n						4	1	5			0		1								
Tota	ıls			13-40	5-17	12-19	6	22	28	10	11	43	5	22	8	0	4	-32				
				•			_			_			T	echn	ical	Fou	leN	ONF				

													•					0			
Tenne	essee - 75		Re	cord: 1-0	0																
				FG	3P	FT	Re	bou	ınds	Fo	uls	TP	AS			Blo	cks	,	Shooti	ng By P	eriod
NO.	Name		Min	M-A	M-A	M-A	OR	DR	TOT	PF	FD	IP	AS	10	31	BS	BA	+/-	1st FG%	9-29	31.0%
2	Julian Phillips	F	24:02	3-9	0-4	2-2	3	3	6	1	3	8	3	0	0	1	0	22	3PT%	4-21	19.0%
13	Olivier Nkamhoua	F	23:23	2-4	0-1	2-2	1	1	2	1	1	6	3	2	1	2	0	24	FT%	5-5	100%
33	Uros Plavsic	F	10:23	1-3	0-0	0-0	2	0	2	2	0	2	0	2	1	0	0	9	2 nd FG%	17-36	47.2%
5	Zakai Zeigler	G	28:01	4-14	2-12	2-2	0	2	2	3	1	12	5	2	2	0	0	11	3PT%	10-23	43.5%
25	Santiago Vescovi	G	30:35	3-8	3-8	0-0	2	6	8	0	1	9	5	3	3	0	0	24	FT%	4-4	100%
0	Jonas Aidoo		10:29	1-4	1-2	0-0	2	0	2	0	0	3	0	0	1	0	0	2	GM FG%	26-65	40.0%
4	Tyreke Key		24:59	5-10	4-8	3-3	1	3	4	1	3	17	1	2	3	0	0	30	3PT%	14-44	31.8%
15	Jahmai Mashack		19:03	2-4	1-3	0-0	1	1	2	1	1	5	3	3	3	0	0	13	FT%	9-9	100.0%
30	Josiah-Jordan James		17:43	3-6	2-5	0-0	1	3	4	1	0	8	1	1	2	0	0	10	Dead	Ball Reb	ounds: 1, 0
11	Tobe Awaka		06:08	0-1	0-0	0-0	2	1	3	1	0	0	0	0	1	0	0	6			
1	B.J. Edwards		03:23	2-2	1-1	0-0	0	0	0	0	0	5	0	0	0	1	0	4			
21	Kent Gilbert		01:51	0-0	0-0	0-0	0	0	0	0	0	0	0	0	0	0	0	5			
Tear	n						1	1	2			n		n							

26-65 14-44 9-9 16 21 37 11 10 75 21 15 17 4 0 32

	TECH	TENN	Points from	TECH	TENN	Period b	D.	-ii C	
Biggest lead	0 (1st 20:00)	32 (2 nd 0:08)	Turnovers	10	28	Period L	_	_	-
	,	. ,	Turriovers	-	_		1st	2nd	TOT
Best Scoring Run	8(1 st 1:43)	10(1 st 11:43)	Paint	12	20	TEOU	40	07	40
Lead Changes		0	Second Chance	2	22	TECH	16	27	43
Times Tied		0	Fast Breaks	2	16	TENN	27	48	75
Time with Lead	00:00	39:07	Bench	16	38	IEMN	21	40	75

- The Volunteers made it happen on both ends of the floor, and Tyreke Key shined in his Rocky Top debut, leading the team in scoring with 17 points and shooting 4-of-8 from beyond the arc.
- UT chucked up the second-most 3-point tries in program history, attempting 44 on the night. 14 of those shots found the net after the Vols had 13 games with double-digit made 3-pointers a year ago.
- The lockdown defense was a team effort, as the Vols logged 17 steals in the game, tying a Barnes-era high. Nine different Vols had a steal in the game, and the staunch defense was led by Key, Santiago Vescovi and Jahmai Mashack, who each recorded three. For Mashack, it set a new career high.

						11/13/	Со	lora idgest	sketba Ido a tone A 2-23 Ma	nt To	enr Nasi	iess hvile,	ee				Offic	cials: 1	Ferry Oglesby,	Game D Attend	Time: 1:02 F Auration: 2: Jance: 12,4 Patrick Eva
Colo	ado - 78		Re	FG	2-1 3P	FT	В.,	beer	ınds	En	ulo					Plo	cks		Shoot	ng By P	orted
NO.	Name		Min	M-A	M-A	M-A			TOT		HD	ITP	AS	то	ST	BS	BA	+/-	1st FG%	12-34	35.3%
34	Lawson Lovering	С	19:28	1-2	0-0	1-1	1	4	5	3	1	3	2	4	2	1	0	7	3PT%	3-13	23.1%
0	Luke O'Brien	G	17:58	1-5	0-3	0-0	0	1	1	1	1	2	0	1	1	0	0	0	FT%	5-8	62.5%
3	Jalen Gabbidon	G	25:26	2-9	1-4	3-5	1	2	3	2	4	8	1	1	2	1	1	7	2 nd FG%	15-28	53.6%
11	Javon Ruffin	G	11:57	2-5	0-2	1-1	1	2	3	3	1	5	0	3	1	0	0	-4	3PT%	5-13	38.5%
14	Ethan Wright	G	18:10	3-5	2-4	0-0	0	1	1	0	1	8	1	2	2	1	0	14	FT%	11-13	84.6%
1	Julian Hammond III		25:44	4-6	1-2	0-0	1	2	3	1	3	9	3	1	0	0	1	10	GM FG%	27-62	43.5%
2	KJ Simpson		28:56	7-16	2-7	7-9	1	9	10	2	5	23	3	2	1	0	1	5	3PT%	8-26	30.8%

													Te	chni	cal I	Foul	s: No	DNE			
Tota	als			27-62	8-26	16-21	11	36	47	21	21	78			12		5	12			
Tea	n						3	2	5			0		0	_			\Box			
32	Nique Clifford		12:36	0-2	0-1	1-2	0	4	4	3	1	1	1	2	0	0	1	3			
23	Tristan da Silva		20:23	5-7	2-3	2-2	0	2	2	3	1	14	1	2	1	0	0	9	Dead B	ali Kebol	unds: 2, 1
13	J'Vonne Hadley		19:22	2-5	0-0	1-1	3	7	10	3	3	5	0	1	2	3	1	9			
2	KJ Simpson		28:56	7-16	2-7	7-9	1	9	10	2	5	23	3	2	1	0	1	5	3PT% FT%	8-26 16-21	30.8% 76.2%
1	Julian Hammond III		25:44	4-6	1-2	0-0	1	2	3	1	3	9	3	1	0	0	1	10	GM FG%	27-62	43.5%
14	Ethan Wright	G	18:10	3-5	2-4	0-0	0	1	1	0	1	8	1	2	2	1	0	14	FT%	11-13	84.6%
11	Javon Ruffin	G	11:57	2-5	0-2	1-1	1	2	3	3	1	5	0	3	1	0	0	-4	3PT%	5-13	38.5%
3	Jalen Gabbidon	G	25:26	2-9	1-4	3-5	1	2	3	2	4	8	1	1	2	1	1	7	2 nd FG%	15-28	53.6%
0	Luke O'Brien	G	17:58	1-5	0-3	0-0	0	1	1	1	1	2	0	1	1	0	0	0	FT%	5-8	62.5%
34	Lawson Lovering	С	19:28	1-2	0-0	1-1	1	4	5	3	1	3	2	4	2	1	0	7	3PT%	3-13	23.1%

														~							
Tenr	essee - 66		Reco	ord:	1-1																
			F	FG	3P	FT	Re	bοι	ınds	Fo	uls	тп	AC.	то	ет	Blo	cks	+/-	Shootin	ng By Pe	eriod
NO.	Name	M	in N	M-A	M-A	M-A	OR	DR	TOT	PF	FD	115	Α3	10	31	BS	BA	+/-	1st FG%	6-26	23.1%
2	Julian Phillips	F 14:	39 1	1-6	0-3	3-4	1	0	1	3	3	5	0	0	0	0	1	-9	3PT%	5-17	29.4%
13	Olivier Nkamhoua	F 31:	10 1	1-8	0-4	2-4	3	7	10	3	4	4	2	4	0	1	1	-11	FT%	17-21	819
33	Uros Plavsic	F 02:	53 0	0-0	0-0	0-0	0	0	0	0	0	0	0	0	0	0	0	-3	2nd FG%	10-37	27.09
5	Zakai Zeigler	G 34:	32 4-	-12	2-6	2-3	0	2	2	2	4	12	4	2	1	0	1	-19	3PT%	5-20	25.0%
25	Santiago Vescovi	G 35:	12 2-	-13	2-11	5-5	0	3	3	3	3	11	3	4	5	1	1	-9	FT%	7-9	77.8%
0	Jonas Aidoo	07:	43 0	0-0	0-0	2-2	0	1	1	2	1	2	0	2	0	0	0	1	GM FG%	16-63	25.4%
4	Tyreke Key	29:	59 2	2-9	2-5	9-11	1	5	6	2	5	15	2	1	2	0	1	-8	3PT%	10-37	27.0%
30	Josiah-Jordan James	27:	26 5-	-11	4-8	1-1	2	6	8	1	1	15	2	1	3	2	1	0	FT%	24-30	80.0%
15	Jahmai Mashack	13:	48 1	1-4	0-0	0-0	3	2	5	4	0	2	0	1	0	0	0	-1	Dead B	all Rebo	unds: 4,
11	Tobe Awaka	02:	38 0	0-0	0-0	0-0	0	0	0	1	0	0	0	0	0	1	0	-1			
Tea	m						2	0	2			0		0				\exists			
Tot	ale		16	263	10_37	24_30	12	26	38	21	21	66	13	15	11	5	6	-12			

	BUFFS	TENN	Points from	BUFFS	TENN	Period by	. D	110	
Biggest lead	14 (2 nd 5:01)	a et a		DOLLO	I LIAIA	Period by	/ Per	10a 5	coring
				16	14		1st	2nd	тот
Best Scoring Run	9 (2 nd 5:01)	8 (1 st 6:44)	Paint	34	10	DUEEG		1	
Lead Changes	6		Second Chance	11	11	BUFFS	32	46	78
Times Tied	4		Fast Breaks	12	3	TENN	34	32	66
Time with Lead	19:39	18:04	Bench	52	34	IENN	34	32	00

- The neutral-site affair took place at Bridgestone Arena in downtown Nashville.
- Buffs KJ Simpson and Tristan da Silva combined for 24 second-half points as Colorado shot 15-of-28 (53.6 percent) from the floor and converted 10-of-11 (90.9) tries from the free-throw line in a half that saw CU overtake the Vols and never look back
- Tennessee starting big man **Uros Plavsic** went down with an ankle injury three minute into the game and did not return.
- Simpson finished with 23 points and 10 rebounds for the Buffs, securing his first career double-double.



FGCU at Tennessee 11/16/22 Thompson-Boling Arena, Kno: 2022-23 Tennessee Men's Ba

FGCL	J - 30	ne	cora: 2-	2														
			FG	3P	FT	Re	bou	nds	Fo	uls	ΤP	AS	то	ст	Blo	cks	+/-	
NO.	Name	Min	M-A	M-A	M-A	OR	DR	TOT	PF	FD	ır	АЗ	10	31	BS	BA	+/-	18
10	Zach Anderson F	31:04	3-6	2-4	3-4	1	4	5	2	4	11	1	4	1	2	0	-28	ıllı
43	Andre Weir C	14:19	1-4	0-1	4-4	0	5	5	4	4	6	0	2	0	0	1	-9	ıllı
1	Dahmir Bishop G	20:14	2-4	1-2	4-4	1	0	1	2	4	9	1	1	1	0	0	-13	2 ⁿ
2	Caleb Catto G	25:13	1-4	1-4	2-3	0	1	1	2	5	5	3	5	0	0	0	-15	
11	Isaiah Thompson G	24:18	2-6	0-2	0-0	0	1	1	4	2	4	1	1	0	0	0	-23	
0	Dakota Rivers	19:41	3-8	1-5	0-0	2	2	4	3	0	7	0	0	1	0	0	-17	GI
4	Cyrus Largie	21:08	1-3	0-1	3-4	0	1	1	1	2	5	0	1	0	1	1	-17	ıllı
5	Chase Johnston	18:31	0-5	0-3	0-0	0	1	1	4	0	0	1	0	1	0	0	-15	ıl
12	Franco Miller Jr.	13:43	0-5	0-2	0-0	0	0	0	2	0	0	1	2	1	0	0	-11	_
23	Sam Onu	09:29	0-0	0-0	0-1	1	2	3	2	1	0	0	1	0	0	0	-12	ı
15	Blaise Vespe	02:20	1-1	0-0	1-2	1	0	1	0	1	3	0	0	0	0	0	5	ı
Tear	n		•			2	2	4			0		0					ì
Tota	ls		14-46	5-24	17-22	8	19	27	26	23	50	8	17	5	3	2	-31	ı

/-	Shootii	ng By Pe	eriod
	1st FG%	6-24	25.0%
8	3PT%	2-15	13.3%
9	FT%	6-7	85.7%
3	2 nd FG%	8-22	36.4%
5	3PT%	3-9	33.3%
3	FT%	11-15	73.3%
7	GM FG%	14-46	30.4%
7	3PT%	5-24	20.8%
5	FT%	17-22	77.3%
1	Dead	Ball Rebo	unds: 1, 0

Technical Fouls:Miller Jr. 2nd6:47

enne	9SS88 - 81		He	cora: 2-	1													
				FG	3P	FT	Re	bou	ınds	Fo	uls	TP	۸.	то	ст	Blo	cks	+/
NO.	Name		Min	M-A	M-A	M-A	OR	DR	TOT	PF	FD	IP	AS	10	31	BS	BA	+/-
2	Julian Phillips	F	26:58	1-3	0-0	9-12	1	4	5	1	8	11	2	2	1	1	1	27
13	Olivier Nkamhoua	F	25:56	5-7	1-1	7-12	1	0	1	3	6	18	2	1	1	1	1	29
4	Tyreke Key	G	21:29	2-5	0-3	2-3	0	3	3	3	3	6	1	2	1	0	0	12
25	Santiago Vescovi	G	24:22	3-5	2-3	0-1	3	3	6	3	1	8	3	1	3	0	0	26
30	Josiah-Jordan James	G	24:38	5-8	4-6	4-4	1	5	6	4	2	18	2	1	0	0	0	35
5	Zakai Zeigler		32:14	2-7	1-4	1-3	0	6	6	2	3	6	1	2	1	0	0	18
0	Jonas Aidoo		10:59	0-2	0-1	0-0	2	1	3	2	0	0	2	0	0	0	0	-2
15	Jahmai Mashack		22:33	4-7	0-1	2-2	0	4	4	2	3	10	2	1	2	0	0	19
11	Tobe Awaka		06:58	2-4	0-0	0-0	3	2	5	3	0	4	1	1	0	0	1	-5
1	B.J. Edwards		03:53	0-1	0-0	0-0	0	0	0	0	0	0	0	0	0	0	0	-4
Tear	n						2	0	2			0		0				
Tota	ls			24-49	8-19	25-37	13	28	41	23	26	81	16	11	9	2	3	31
										•			Te	chni	ical	Foul	s::N	ONI

Shooti	ng By Pe	riod
1 st FG%	9-22	40.9%
3PT%	6-12	50.0%
FT%	13-20	65%
2 nd FG%	15-27	55.6%
3PT%	2-7	28.6%
FT%	12-17	70.6%
GM FG%	24-49	49.0%
3PT%	8-19	42.1%
FT%	25-37	67.6%

	FGCU	TENN	Points from	EGCII	TENN				
Biggest lead	2 (1st 15:49)	37 (2 nd 2:20)	Turnovers		20	Period b			
	,	,	Turriovers	13	_		1st	2nd	TOT
Best Scoring Run	5(1 st 6:30)	14(1st 8:32)	Paint	14	28	F0011			
Lead Changes		4	Second Chance	4	16	FGCU	20	30	50
Times Tied		2	Fast Breaks	7	8	TENN	37	44	81
Time with Lead	00:46	35:29	Bench	15	20	IENN	3/	44	61

- Tennessee limited Florida Gulf Coast to 14-of-46 shooting (30.4 percent).
- FGCU entered the game off a program-record 17 made 3-pointers on three days prior against NAIA Ave Maria, but the Volunteers defense refused to let the Eagles beat them from deep. The Eagles made just 5-of-24 shots from beyond the arc (20.8 percent).
- Tennessee held the Eagles to just 20 points in the first half, the fourth time in the last two seasons a Vols' opponent has had 20 points or fewer in a first half. The Vols led 37-20 at the break.
- · The Vols finished with four players in double-digit scoring. Complementing James and Nkamhoua's nights were freshman Julian Phillips, who sank 9-of-12 free throws, and Jahmai Mashack, who posted a career-high 10 points on 4-of-7 shooting while draining a pair of free tosses.



Butler at Tennessee

Butler - 45 TP AS TO ST Blocks NO. Name M-A OR DR TOT 41 Simas Lukosiu 15 Manny Bates C 20:48 G 36:10 2 4 2 2 3 1 3 3 2 1 2 2 2 1 1 1 2 0 4 1 1 0 2 0 0 0 0 3 4 1 1 1 0 1 2 4 3 0 2 1 1 0 0 0 0 0 0 2 2 0 1 1 0 2 2 3 3 6 3 1 4 0 0 0 Eric Hunter Jr. 0-5 0-2 4-6 0-0 0-1 0-3 0-2 0-0 0-0 4-5 0-0 1-2 2-2 0-0 3 Chuck Harris G 26:11 2-7 5-8 0-3 2-5 0-4 0-2 3 1 0 0 0 13 Jayden Taylor
0 D.J. Hughes
14 Pierce Thomas
12 Myles Tate
22 Connor Turnbull G 32:40 19:12

۸0	то	ст	Blo	cks	+/-		Shooti	ng By Pe	riod
но	10	31	BS	BA	+/-	1 st	FG%	7-22	31.8%
1	6	0	0	0	-21		3PT%	4-13	30.8%
1	1	1	2	0	-11		FT%	5-6	83.3%
1	4	1	1	0	-21	2 ^{nc}	FG%	8-25	32.0%
3	2	0	0	0	-9		3PT%	1-10	10.0%
1	3	4	1	1	-10		FT%	5-9	55.6%
0	1	0	1	2	-15	GM	FG%	15-47	31.9%
0	4	3	0	2	-24		3PT%	5-23	21.7%
0	1	1	0	0	-14		FT%	10-15	66.7%
0	0	0	0	0	-5	_	Dead	Ball Rebo	unds: 2, 1
	1								
7	23	10	5	5	-26				
Te	echn	ical	Fou	ls::N	ONE				

Tenn	essee - 71	Re	cord: 3-	1													
			FG	3P	FT	Re	bou	nds	Fo	uls	TP	AS	Τ0	СТ	Blo	cks	+/-
NO.	Name	Min	M-A	M-A	M-A	OR	DR	тот	PF	FD	IP	AS	10	31	BS	ВА	+/-
2	Julian Phillips F	27:21	3-8	0-1	5-6	2	4	6	3	3	11	2	2	1	1	1	17
13	Olivier Nkamhoua F	21:06	3-6	0-0	3-5	0	1	1	3	3	9	3	1	1	1	0	8
33	Uros Plavsic F	15:43	3-6	0-0	1-2	2	4	6	2	2	7	0	2	0	0	1	-1
4	Tyreke Key G	24:26	3-6	1-2	2-4	0	2	2	3	4	9	2	2	1	0	1	11
25	Santiago Vescovi G	31:40	5-9	3-7	0-0	0	3	3	0	2	13	3	2	3	0	0	16
5	Zakai Zeigler	28:56	3-10	1-4	3-4	1	3	4	0	6	10	5	4	3	0	1	27
15	Jahmai Mashack	23:38	3-6	0-1	0-0	0	1	1	1	0	6	1	1	2	0	1	32
0	Jonas Aidoo	24:12	2-2	0-0	0-0	1	2	3	3	0	4	0	1	2	2	0	18
1	B.J. Edwards	01:29	1-1	0-0	0-0	1	1	2	0	0	2	0	1	0	0	0	1
11	Tobe Awaka	01:29	0-0	0-0	0-0	0	0	0	0	0	0	0	0	0	1	0	1
Tear	n					4	5	9			0		0				•
Tota	ls		26-54	5-15	14-21	11	26	37	15	20	71	16	16	13	5	5	26

Shooti	ng By Pe	riod
1st FG%	9-22	40.9%
3PT%	1-7	14.3%
FT%	9-13	69.2%
2 nd FG%	17-32	53.1%
3PT%	4-8	50.0%
FT%	5-8	62.5%
GM FG%	26-54	48.1%
3PT%	5-15	33.3%
FT%	14-21	66.7%

Technical Fouls::NONE

	BUT	TEN							
			Points from	BUT	TEN	Period	by D	oriod C	ooring
Biggest lead	6 (1St 14-04)	28 (2 nd 1:05)				renou	Dyr	silou c	
	, ,	, ,	Turriovers	13	18		1st	2nd	TOT
Best Scoring Run	5(1st 17:22)	14(2 nd 19:18)	Paint	14	36				
_ead Changes		1	Second Chance	5	12	BUT	23	22	45
Times Tied		0	Fast Breaks	8	7	TEN	28	43	71
Time with Lead	17:09	21:22	Bench	7	22	IEN	20	+3	/ 1

- Defensively, the Vols held Butler to 31.9 percent shooting—their season-low shooting percentage.
- Despite missing 11 of its first 16 shots, Tennessee finished the night shooting 48.1 percent (26-for-54) from the field.
- After Tennessee closed the first half on a 10-0 run, the teams played back and forth to open the second half until a quick spurt by Butler cut Tennessee's lead to just two points at 36-34 with 14:47 remaining.
- The Vols then responded to the Bulldog threat with a 17-1 run to extend their lead to 18 points and take control of the game. Tennessee never led by fewer than 14 and led by as many as 28 points late in the second half.

NO. Name

Min

BOX SCORES



Official Basketball Box Score - Fina Tennessee at Southern California 11/24/22 Atlantis Resort - Imperial Arena, Paradise 2022 Bad Boy Mowers Battle 4 Atlantis

88.99

32.19

10.0% 75%

33.39 50.09 88 9

Official Basketball Box Score -McNeese State at Tenn 0/22 Thompson-Boling Arena, Knoxvi 2022-23 Tennessee Men's Bask

als: K.B. Burdett Jr., Vladimir Voyard-Tadal, Mc

FG% 6-26 3PT% 0-7 FT% 2-2

Tenn	essee - 73		Re	cord: 4-	1																
				FG	3P	FT	Re	bou	nds	Fo	uls		AS		~=	Blo	cks	,	Shooti	ng By Pe	ric
NO.	Name		Min	M-A	M-A	M-A	OR	DR	TOT	PF	FD	TP	AS	10	31	BS	BA	+/-	1st FG%	14-33	
2	Julian Phillips	F	37:44	7-13	1-1	10-12	4	4	8	2	6	25	2	1	2	1	3	7	3PT%	1-6	
13	Olivier Nkamhoua	F	37:25	5-8	0-0	2-2	2	4	6	2	1	12	1	1	1	1	1	5	FT%	8-9	
33	Uros Plavsic	F	14:28	1-3	0-0	0-1	0	3	3	1	3	2	1	1	1	0	0	-12	2 nd FG%	9-28	:
4	Tyreke Key	G	25:17	2-7	1-5	3-4	0	1	1	1	3	8	0	0	0	0	1	-4	3PT%	1-10	
25	Santiago Vescovi	G	36:52	3-13	1-8	0-0	0	4	4	2	1	7	5	1	1	0	1	7	FT%	6-8	
0	Jonas Aidoo		25:28	2-10	0-1	2-2	5	4	9	0	2	6	1	2	2	0	2	17	:OT FG%	1-3	- ;
5	Zakai Zeigler		33:24	1-6	0-3	4-4	0	3	3	1	6	6	3	3	2	0	0	13	3PT%	1-2	
15	Jahmai Mashack		14:22	3-4	0-0	1-1	1	0	1	1	1	7	1	1	3	0	0	2	FT%	8-9	
Tear	n						2	1	3			0		1					GM FG%	24-64	
Tota	ls			24-64	3-18	22-26	14	24	38	10	23	73	14	11	12	2	8	7	3PT%	3-18	
	-												T	oobr	iool	Ear	le ··N	ONE	FT%	22-26	

South	ern California - 66		Rec	ord: 4-2																	
				FG	3P	FT	Re	bou	nds	Fo	uls	ΤD	AS	Τ0	СТ	Blo	cks	+/-	Shooti	ng By Pe	riod
NO.	Name		Min	M-A	M-A	M-A	OR	DR	тот	PF	FD	IP	AS	10	31	BS	BA	+/-	1st FG%	14-28	50.0%
24	Joshua Morgan	F	25:58	3-5	0-0	0-0	2	3	5	4	0	6	1	1	1	4	0	-2	3PT%	4-9	44.49
2	Reese Dixon-Waters	G	39:52	2-8	0-2	2-2	0	5	5	4	2	6	0	5	1	2	0	-4	FT%	2-3	66.7%
5	Boogie Ellis	G	35:12	7-14	3-6	4-5	0	3	3	3	2	21	4	3	0	0	0	-1	2 nd FG%	11-28	39.3%
13	Drew Peterson	G	43:20	4-10	0-2	1-1	1	5	6	4	5	9	5	7	1	0	0	-7	3PT%	1-5	20.0%
22	Tre White	G	33:21	5-11	1-3	0-0	0	4	4	1	1	11	0	2	0	1	1	-6	FT%	5-5	100%
0	Kobe Johnson		22:16	4-8	1-2	0-0	3	2	5	1	0	9	1	0	3	1	1	-7	:OT FG%	2-4	50.0%
1	Malik Thomas		05:59	0-0	0-0	0-0	0	1	1	2	0	0	0	1	1	0	0	-3	3PT%	0-1	0.09
33	Kijani Wright		19:02	2-4	0-0	0-0	2	3	5	4	0	4	0	0	0	0	0	-5	FT%	0-0	09
Tear	n						1	2	3			0		1					GM FG%	27-60	45.0%
Tota	ls			27-60	5-15	7-8	9	28	37	23	10	66	11	20	7	8	2	-7	3PT%	5-15	33.3%
													т	echr	ical	Fou	s::N	ONE	FT%	7-8	87.5%

	TEN	USC								
Biggest lead	= (.ct=)	. (end .e. ee)	Points from	IEN	USC	Perio	d by	Peri	od Sc	oring
		4 (2 nd 16:55)	Turriovers	25	7		1st	2nd	OT1	TOT
Best Scoring Run	10(2 nd 10:48)	9(2 nd 16:55)	Paint	30	36					
Lead Changes	1	1	Second Chance	8	8	TEN	37	25	11	73
Times Tied	8	3	Fast Breaks	7	6	USC	34	28		66
Time with Lead	28:08	08:47	Bench	19	13	USC	34	20	4	00
							•	•		•

- With Tennessee trailing 62-60 with just over a minute to play in regulation, Julian Phillips (game-high 25 points) found Olivier Nkamhoua on the block for a contested layup that tied the game.
- On the subsequent possession, the Vols forced a missed USC 3-pointer and Phillips gathered the rebound with 34 seconds remaining. Tennessee had a shot to win the game in the closing seconds, but Santiago Vescovi's 3-point attempt was off the mark.
- Tennessee and USC played back and forth for the first three minutes of the overtime period, as Trojan guard Boogie Ellis' baseline jumper knotted the score at 66 with 2:09 remaining in OT.
- On the ensuing trip down the court, Vescovi drained a 3-pointer from the wing as the shot clock wound down to give the Vols a 69-66 lead.
- From there, Tennessee forced three straight USC turnovers and Zakai Zeigler was 4-for-4 at the line to seal the win.
- Ellis finished with 21 points to lead the Trojans, who committed 20 turnovers in the game. The Vols

conv	verted those miscues	into	25 p	oints.																	
NC	TAA.			2022		Te:	nne 2 Atla	ketball SSEE ntis Re Battle 4	at sort,	Kai Parai	nsas dise Is	land	ip Gan	ne	01	ficials	:: Mke	Robe	rts, Jamie	Game Du Attend	ne: 7:30 PM ration: 1:54 ance: 2,018 ymie Styons
Tenne	Officials: Mike Roberts, Jame Lucke, Raymie Styons Nessee - 64 Record: 5-1 Rebounds Fouls TP AS TO ST Blocks +- Shooting By Period																				
	FC 2D FT Pohounds Fould Plocks Chasting Du Paried																				
NO.	D. Name FG 3P FT Rebounds Fouls Fouls TP AS TO ST Blocks +/- Shooting By Period 1st FG% 12-27 44.4%																				
2	Julian Phillips F	29:32	2-7	0-2	0-0	2	4	6	3	3	4	1	1	0	0	0	13		3PT%	7-13	53.8%
13	Olivier Nkamhoua F	25:20	3-5	1-1	0-0	2	5	7	3	2	7	1	5	0	1	0	2		FT%	2-2	100%
33	Uros Plavsic F	15:03	1-3	0-0	0-0	2	4	6	2	0	2	2	3	1	0	0	7	2 ⁿ	d FG%	10-26	38.5%
4	Tyreke Key G	22:47	3-6	2-3	2-2	0	1	1	1	3	10	2	2	0	0	0	1		3PT%	5-14	35.7%
25	Santiago Vescovi G	36:08	6-16	5-14	3-4	0	6	6	2	3	20	2	4	1	0	0	15		FT%	6-8	75%
0	Jonas Aidoo	23:26	2-3	1-2	0-0	4	5	9	2	0	5	1	0	3	2	0	13	GI	I FG%	22-53	41.5%
5	Zakai Zeigler	27:38	4-10	3-5	3-4	0	3	3	2	3	14	3	3	4	0	1	10		3PT%	12-27	44.4%
15	Jahmai Mashack	20:06	1-3	0-0	0-0	2	0	2	1	0	2	1	4	1	1	0	9		FT%	8-10	80.0%
Tear	n					3	2	5			0		2						Dead	Ball Rebo	unds: 1, 0
Tota	ils		22-53	12-27	8-10	15	30	45	16	14	64	13	24	10	4	1	14				

			•		•							Te	echn	ical	Fou	ls::N	ONE			
Kans	ns - 50	Re	cord: 6-	1																
			FG	3P	FT	Re	bou	nds	Fo	uls	ΤP	40	то	ет	Blo	cks	+/-	Shooti	ng By P	eriod
NO.	Name	Min	M-A	M-A	M-A	OR	DR	TOT	PF	FD	IP	AS	10	31	BS	BA	+/-	1st FG%	8-28	28.6%
10	Jalen Wilson F	39:16	3-15	1-5	7-8	2	2	4	2	6	14	3	1	1	0	2	-14	3PT%	3-11	27.3%
24	KJ Adams, Jr. F	22:26	2-7	0-0	0-3	6	1	7	1	2	4	3	2	2	0	2	-10	FT%	6-8	75%
3	Dajuan Harris G	17:38	1-2	0-0	0-0	0	1	1	5	2	2	2	4	2	0	0	-2	2 nd FG%	9-25	36.0%
4	Gradey Dick G	32:24	2-8	2-5	1-2	1	3	4	1	2	7	2	0	1	0	0	-9	3PT%	2-10	20.0%
15	Kevin McCullar G	30:15	2-5	0-3	3-4	0	7	7	0	4	7	0	3	2	0	0	-15	FT%	5-9	55.6%
23	Ernest Udeh Jr.	07:14	0-0	0-0	0-0	0	2	2	0	0	0	0	1	1	0	0	1	GM FG%	17-53	32.1%
0	Bobby Pettiford	02:40	0-0	0-0	0-0	0	0	0	0	0	0	1	2	0	0	0	0	3PT%	5-21	23.8%
1	Joseph Yesufu	27:19	6-11	2-6	0-0	0	0	0	3	0	14	0	2	1	0	0	-6	FT%	11-17	64.7%
11	MJ Rice	13:14	1-5	0-2	0-0	0	0	0	1	0	2	0	0	1	0	0	-10	Dead	Ball Rebo	ounds: 2, 0
21	Zach Clemence	02:59	0-0	0-0	0-0	1	0	1	0	0	0	0	0	0	0	0	-5			
20	Michael Jankovich	03:07	0-0	0-0	0-0	0	0	0	1	0	0	0	0	0	0	0	0			
35	Zuby Ejiofor	01:28	0-0	0-0	0-0	0	0	0	0	0	0	0	0	0	1	0	0			
Tear	n					0	1	1			0		1							
Tota	ls		17-53	5-21	11-17	10	17	27	14	16	50	11	16	11	1	4	-14			

							ie	chnica	i Fouis:
	TEN	KAN	Points from	TFN	KAN	D	n		
Biggest lead	18 (2 nd 7:01)	0 (1 st 20:00)		18	21	Period	1st	2nd	TOT
Best Scoring Run	11(2 nd 7:01)	7(2 nd 5:27)	Paint	20	18	TEN.			
Lead Changes	0)	Second Chance	16	8	TEN	33	31	64
Times Tied	0)	Fast Breaks	1	8	KAN	25	25	50
Time with Lead	38:37	00:00	Bench	21	16	KAN	25	25	50

- In it's third all-time appearance at the Battle 4 Atlantis, Tennessee dominated Kansas to win its first championship at the event.
- Santiago Vescovi, who was named Tournament MVP, scored a game-high 20 points with five made 3-pointers. Zakai Zeigler added 14 with three made 3-pointers, while Tyreke Key was Tennessee's third double-figure scorer with 10 points.
- The win marked the Vols' fifth straight win over an AP top-10 team and fourth over a top-five team. It also snapped a 17-game win streak dating to last season for the defending national champion Jayhawks and gave Tennessee its first holiday tournament title since 2010.
- Tennessee held Kansas to 32 percent shooting as a team

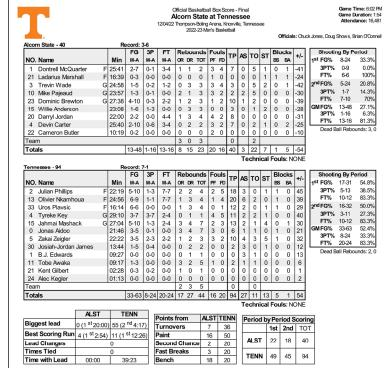
NO.	Name		Min	M-A	M-A	M-A	OR	DR	TOT	PF	FD					BS	BA		1st Fe		6-26	23.1%
12	Dionjahe Thon	nas F	13:40	2-4	0-1	2-2	3	0	3	5	2	6	0	1	0	2	0	-10		PT%	0-7	0.0%
1	Trae English	G	27:56	4-11	0-2	0-1	0	1	1	3	3	8	1	3	3	0	1	-24		Т%	2-2	100%
5	Johnathan Mas	ssie G	27:38	0-8	0-2	2-2	4	3	7	3	1	2	1	5	0	0	3	-30	2 nd F		10-30	33.3%
22	Harwin Franco	ois G	26:44	0-2	0-2	0-0	0	3	3	3	0	0	0	0	2	0	0	-36		PT%	2-10	20.0%
24	Christian Shur	nate G	34:09	4-12	0-3	0-4	6	6	12	5	3	8	1	4	0	1	1	-29		Г%	4-9	44.4%
2	Donovan Oday	y	19:16	1-7	0-2	0-0	2	3	5	2	1	2	0	3	2	0	2	-12	GMF		16-56	28.6%
23	Malachi Rhode	es	19:41	2-5	0-1	2-2	0	1	1	5	1	6	1	2	0	1	0	-17		PT% T%	2-17 6-11	11.8% 54.5%
3	Rhyjon Blackw	/ell	13:30	1-2	1-1	0-0	1	0	1	2	0	3	0	1	0	0	0	-10				unds: 3, 1
10	Roberts Berze	•	16:52	2-5	1-3	0-0	0	1	1	1	1	5	0	1	1	0	1	-12	D	380 B	all Rebot	unas: 3, 1
0	Tyron McMillar	1	00:34	0-0	0-0	0-0	0	0	0	0	0	0	0	0	0	0	0	0				
Tear	n						2	2	4			0		4								
Tota	als			16-56	2-17	6-11	18	20	38	29	12	40	4	24	8	4	8	-36				
													Te	chni	ical	Foul	s: N	ONE				
Tenn	essee - 76		R	ecord: (6-1																	
				FG	3P	FT	R	ebo	unds	Fc	uls	ТР	۸6	то	ет	Blo	cks	+/-			ıg By Pe	eriod
NO.	Name		Min	M-A	M-A	M-A	OF	RDR	TOT	PF	FD	l	~	١.٠	٥.	BS	BA	۱۰٬۰۱	1 st F	3%	9-26	34.6%
2	Julian Phillips	F	31:03	3-9	1-2	5-8	3	2	5	0	6	12	4	1	2	2	1	30		PT%	3-12	25.0%
13	Olivier Nkamho	oua F	22:16	5-8	0-1	1-2	1	5	6	2	2	11	1	3	0	0	2	29		Т%	9-18	50%
33	Uros Plavsic	F	12:40	1-1	0-0	2-5	2	3	5	2	6	4	3	0	1	0	0	18	2 nd F		14-28	50.0%
4	Tyreke Key	G	27:02	2-7	2-6	4-7	2	- 1	3	1	5	10	2	2	1	0	0	23		PT%	8-17	47.1%
25	Santiago Vesc	ovi G	32:49	5-13	4-12	2-2	1	4	5	2	1	16	3	2	2	1	0	37		T%	10-16	62.5%
0	Jonas Aidoo		15:57	2-5	0-0	3-4	2	4	6	3	3	7	1	0	0	5	1	9	GMF		23-54 11-29	42.6% 37.9%
5	Zakai Zeigler		26:57	2-4	2-4	0-0	0	0	0	1	0	6	3	1	2	0	0	22		Γ% Γ%	11-29	55.9%
15	Jahmai Masha	ck	20:41	1-3	1-2	1-2	2	- 1	3	1	3	4	3	2	1	0	0	9	_			unds: 8, 1
11	Tobe Awaka		05:06	1-1	0-0	0-2	2	1	3	0	1	2	0	0	0	0	0	0	D	sau ba	all Repor	unas: 6, 1
1	B.J. Edwards		03:47	1-2	1-1	1-2	1	1	2	0	2	4	1	0	1	0	0	4				
21	Kent Gilbert		00:51	0-1	0-1	0-0	0		0	0	0	0	0	0	0	0	0	0				
35	Colin Coyne		00:51	0-0	0-0	0-0	0	_	0	0	0	0	0	0	0	0	0	-1				
Tear							1	1	2	╙		0	╙	0	_							
Tota	als			23-54	11-29	19-34	17	23	40	12	29	76	21	11	10	8	4	36				
													Te	chni	ical	Foul	s: N	ONE				
		MCNS	1	ENN	1	Points	fun		I BA	ICN	ет	ENN	n n			_						
Bigg	est lead	0 (1 st 20:00	37 (2 nd 0:5	- I F	Points Turno			IV	4	3 1	30	4	Peri	od k	y Pe	_	_				
Bes	Scoring Run	4 (1 st 6.38		nd 16.4		Paint	ver	5	+	24	+	22	1			1st	2n	d T	ОТ			
	d Changes	+(1 0.00	0	. 10		Secon	d C	han	се	14	$^{+}$	14	11	MC	NS	14	26	3	40			

Lead Changes Times Tied Fast Breaks 30 46 Time with Lead 38:00 16 23 · Defense highlighted the game for the Big Orange, while the offensive side of the floor showcased balance and the ability to capitalize on opportunities. The Vols forced McNeese into 24 turnovers on the night, 10 coming by way of the steal, and also swatted away 10 shots. Then, on the other end of the floor, UT outscored the Cowboys 30-4 in points-off-turnovers.

Second Chance 14 14

• Four different Vols scored in double-figures, and an unselfish offensive attack saw Tennessee record an assist on 21-of-23 made baskets in the game, with the two non-assisted buckets being put-backs.

• Tennessee turned up the heat after halftime. The Vols opened the second half on a 10-0 run and steadily increased that margin, topping out at a 37-point lead.



- The Volunteers outscored Alcorn State 50-16 in the paint on the evening, throwing down a seasonhigh seven dunks and almost doubling the Braves in rebounds, 44-23. That domination down low led to a 54-point margin of victory, tying for the eighth-best in program history.
- The Vols opened the second half on a 14-2 run and added to its advantage the entire half. Tennessee utterly dominated in the paint in the final 20 minutes, outscoring Alcorn 26-4 down low.
- For the first time since March 7, 2015, Tennessee wore orange uniforms at home, as Alcorn's dark (road) uniforms were unavailable.

NC44

BOX SCORES

Totals

Official Basketball Box Score - Final **Eastern Kentucky at Tennessee** 207/22 Thompscn-Boling Arena, Kroxville, Tenness 2022-23 Tennessee Men's Basketball

Official Basketball Box Score - Fir Tennessee at Arizona

-							LULL	2010	of III Roots	300 11	6113	DEADIN	ALCOH.				Offic	iale · V	Vill Howard, Cou	rtney Gre	en A.I De
Easte	rn Kentucky - 49		Re	cord: 4	l- 5												JIII	AU . V		uny Gre	G1, 7 1.0. DC
				FG	3P	FT	Re	bou	nds	Fo	uls	тп	AC	то	ет	Blo	cks	+/-	Shootin	g By P	eriod
NO.	Name		Min	M-A	M-A	M-A	OR	DR	TOT	PF	FD	IP.	AS	10	31	BS	BA	-/-	1st FG%	6-29	20.7%
10	Devontae Blanton	F	25:10	2-13	0-4	0-0	3	4	7	2	2	4	2	3	3	1	1	-16	3PT%	2-17	11.8%
24	Michael Moreno	F	26:14	2-11	2-7	0-0	4	4	8	2	0	6	1	4	1	0	1	-27	FT%	7-11	63.6%
50	Isaiah Cozart	F	25:33	2-4	0-0	1-2	3	2	5	2	3	5	0	0	0	2	1	-24	2 nd FG%	9-39	23.1%
1	Tayshawn Comer	G	24:08	2-9	0-3	2-3	0	0	0	5	2	6	0	3	2	0	2	-19	3PT%	4-18	22.2%
5	Cooper Robb	G	11:03	1-6	0-5	0-0	0	2	2	5	1	2	2	0	1	0	1	-10	FT%	6-7	85.7%
12	Michael Wardy		11:33	0-3	0-1	0-0	0	2	2	0	0	0	0	1	1	0	0	-7	GMFG%	15-68	22.1%
14	John Ukomadu		13:46	1-5	0-2	0-0	5	1	6	4	0	2	0	0	0	0	1	-8	3PT% FT%	6-35 13-18	17.1% 72.2%
2	Leland Walker		21:33	3-9	2-6	5-7	0	1	1	1	5	13	0	3	0	0	0	-22			
3	DaShawn Jackson		22:31	1-4	1-4	2-3	1	2	3	3	2	5	1	0	0	0	1	-20	Dead B	all Kebo	unds: 3, 0
0	Turner Buttry		08:20	1-3	1-2	0-0	0	0	0	3	0	3	0	0	0	0	0	-6			
11	Jackson Holt		07:15	0-1	0-1	3-3	0	0	0	2	1	3	0	1	0	0	0	-12			
15	Dardan Kapiti		02:54	0-0	0-0	0-0	0	0	0	1	0	0	0	0	1	0	0	-4			
Tea	m						2	4	6			0		1							

											Гес	hnic	al F	ouls	: Ro	bb 2	110 1	6:52			
Tenr	iessee - 84		R	ecord: 8	3-1																
				FG	3P	FT	Re	bou	nds	Fo	uls	T.	40	то	СТ	Blo	cks	+/-	Shootin	g By P	eriod
NO.	. Name		Min	M-A	M-A	M-A	OR	DR	TOT	PF	FD	IP	AS	10	31	BS	BA	-/-	1st FG%	8-34	23.5%
2	Julian Phillips	F	25:33	4-10	1-3	7-10	5	5	10	4	5	16	2	3	0	2	1	27	3PT%	2-15	13.3%
13	Olivier Nkamhoua	F	29:28	5-6	0-1	0-0	1	7	8	1	1	10	1	3	0	3	0	28	FT%	14-17	82.4%
33	Uros Plavsic	F	21:50	5-6	0-0	3-4	3	4	7	1	3	13	3	0	1	1	0	23	2 nd FG%	16-26	61.5%
4	Tyreke Key	G	28:12	4-10	2-7	7-7	0	3	3	2	4	17	2	1	0	0	0	22	3PT%	3-6	50.0%
15	Jahmai Mashack	G	27:56	2-8	0-2	4-4	3	2	5	2	3	8	1	1	3	2	2	20	FT%	17-24	70.8%
30	Josiah-Jordan James		16:38	0-7	0-4	1-2	2	2	4	3	1	1	0	2	2	0	0	11	GMFG%	24-60	40.0%
5	Zakai Zeigler		30:40	2-8	1-3	8-10	1	5	6	2	10	13	5	3	4	0	0	26	3PT%	5-21	23.8%
0	Jonas Aidoo		13:01	2-5	1-1	1-2	1	3	4	1	1	6	1	2	0	0	0	12	FT%	31-41	75.6%
11	Tobe Awaka		03:48	0-0	0-0	0-2	1	3	4	0	1	0	0	1	1	0	0	2	Dead B	all Rebo	unds: 4, 1
1	B.J. Edwards		02:54	0-0	0-0	0-0	0	0	0	0	0	0	0	0	0	0	0	4			
Tea	m						3	2	5			0		0							
Tot	als			24-60	5-21	31-41	20	36	56	16	29	84	15	16	11	8	3	35			

15-68 6-35 13-18 18 22 40 30 16 49 6 16 9 3 8 -35

						recrimica	II FOL	115. IV.	/INC
	EKU	TENN	Points from	FKU	TENN	Period b	n, Do	riad C	corina
Biggest lead	5 (1 st 18:29)	38 (2 nd 0:52)		5	18	renout	1st		TOT
Best Scoring Run	5 (1 st 18:29)	15 (2 nd 17:34)	Paint	18	38				
Lead Changes		3	Second Chance	13	25	EKU	21	28	49
Times Tied		2	Fast Breaks	7	16	TENN	32	52	84
Time with Lead	05:53	32:24	Bench	26	20	IENN	32	52	64
							_		

- The Vols dominated in the second half and owned the glass throughout the game, out-rebounding EKU 56-40, marking Tennessee's highest rebound total of the Barnes era and UT's highest tally since Nov. 8, 2008, when it logged 58 against UT Martin. Most impressively, 20 came on the offensive side, which the Big Orange turned into 25 second-chance points.
- In the first half, Tennessee crashed the glass on both ends, but specifically the offensive side. The Vols keyed in on their height advantage to pull down 13 offensive boards and turned that into 14 secondchance points, compared to EKU's one. Each of UT's eight players to take the floor scored in the period, led by Phillips, who contributed eight points in the half. Tennessee led 32-21 at the break.

	744					# 7]	Ten:	nes 2 Bar	ketbali See 2 clays C ball Hal	at #	13 I	Mary oklyn,	land	i		Offic	ials: J	oe Linc	say, Clarence A	Game Du Attend	ne: 4:30 PM ration: 2:10 ance: 8,028 Owen Short
#7 Te	nnessee - 56		Re	FG	1 3P	FT	Do	hou	nds	E	ulo					Die	cks	_	Shootii	ng By Pe	riod
NO.	. Name		Min	M-A	M-A	M-A			TOT	-		TP	AS	то	ST	BS	BA	+/-	1 st FG%	11-39	28.2%
2	Julian Phillips	F	27:12	1-10	0-0	4-4	5	5	10	4	3	6	1	3	0	0	1	2	3PT%	3-10	30.0%
13	Olivier Nkamhoua	F	35:17	3-13	1-2	1-2	5	4	9	4	2	8	3	1	0	1	1	5	FT%	9-15	60%
33	Uros Plavsic	F	13:22	1-2	0-0	0-0	3	2	5	4	1	2	1	1	0	1	0	-6	2 nd FG%	8-27	29.6%
4	Tyreke Key	G	35:04	2-6	2-4	3-6	0	3	3	2	3	9	0	1	1	0	0	5	3PT%	4-11	36.4%
25	Santiago Vescovi	G	37:07	2-11	1-9	2-3	1	6	7	2	4	7	3	1	3	0	0	-4	FT%	2-6	33.3%
11	Tobe Awaka		17:14	3-6	0-0	1-2	5	3	8	1	1	7	1	0	1	1	2	17	GM FG%	19-66	28.8%
5	Zakai Zeigler		25:20	5-13	2-5	0-1	0	3	3	3	4	12	3	1	1	0	1	-4	3PT%	7-21	33.3%
15	Jahmai Mashack		09:24	2-5	1-1	0-3	1	0	1	1	2	5	0	0	0	0	0	0	FT%	11-21	52.4%
Tear	m						1	1	2			0		3					Dead	Ball Rebo	unds: 4, 1
Tota	als			19-66	7-21	11-21	21	27	48	21	20	56	12	11	6	3	5	3			
													Τe	chni	ical	Foul	s::N	ONE			

		_		_								- 10	ecnn	iicai	rou	IS:.IV	ONE			
#13 N	aryland - 53	Re	FG	2 3P	FT	Re	bou	nds	Fo	uls		AS	τ0		Blo	cks	,	Shooti	ng By Pe	eriod
NO.	Name	Min	M-A	M-A	M-A	OR	DR	тот	PF	FD	IP	AS	10	51	BS	BA	+/-	1 st FG%	3-24	12.5%
10	Julian Reese F	23:29	4-6	0-0	0-0	1	7	8	4	1	8	0	3	2	0	1	7	3PT%	2-16	12.5%
24	Donta Scott F	37:06	4-11	0-6	1-2	1	7	8	3	2	9	1	3	0	2	0	1	FT%	9-11	81.8%
0	Donald Carey G	26:15	0-5	0-4	3-3	1	1	2	4	5	3	1	1	0	0	0	7	2 nd FG%	14-28	50.0%
1	Jahmir Young G	35:42	6-18	1-7	5-6	1	3	4	3	7	18	7	3	1	2	2	4	3PT%	0-8	0.0%
13	Hakim Hart G	33:58	3-8	1-6	2-3	0	5	5	0	1	9	0	1	0	0	0	-8	FT%	8-11	72.7%
15	Patrick Emilien	15:40	0-2	0-0	0-0	2	3	5	1	1	0	0	0	0	1	0	-8	GM FG%	17-52	32.7%
23	Ian Martinez	13:48	0-1	0-0	4-6	0	3	3	3	3	4	0	0	0	0	0	-10	3PT%	2-24	8.3%
2	Jahari Long	05:04	0-0	0-0	0-0	1	0	1	0	0	0	0	0	0	0	0	-10	FT%	17-22	77.3%
35	Caelum Swanton-Rodger	03:42	0-0	0-0	0-0	0	0	0	1	0	0	0	0	0	0	0	-6	Dead	Ball Rebo	ounds: 4,
11	Noah Batchelor	05:16	0-1	0-1	2-2	0	1	1	1	1	2	0	0	0	0	0	8			
Tear	n					1	2	3			0		1							
Tota	ls		17-52	2-24	17-22	8	32	40	20	21	53	9	12	3	5	3	-3			
				•								To	echn	ical	Fou	ls::N	ONE			

	Tenn.	Mary.							
Diament Is and	_		Points from	Tenn.	Mary.	Period I	y Pe	riod S	coring
Biggest lead	21 (1 st 1:49)	1 (1st 17:38)	Turnovers	15	8		1st	2nd	TOT
Best Scoring Run	8(1st 13:44)	12(2 nd 7:59)	Paint	24	30	_			
Lead Changes		2	Second Chance	13	9	Tenn.	34	22	56
Times Tied		1	Fast Breaks	6	4		47	-00	50
Time with Lead	38:13	00:33	Bench	24	6	Mary.	17	36	53
C N-4 0000 D1		I	0.10(D) 4. 7-1-1 7-1-1 (T			•	•	

- Two New York natives played massive roles in the win for the Vols. Sophomore Zakai Zeigler (Long Island) had a team-high 12 points and was named the Basketball Hall of Fame Invitational Game MVP, while true freshman Tobe Awaka (Hyde Park) scored seven points and had eight rebounds in 17 minutes—his first extended action of the season.
- Defensively, Tennessee held Maryland to 33 percent shooting for the game, including 13 percent in the first half. The Terrapins also shot just eight percent from 3-point range for the game (2-for-24).
- The Vols were stifling on the defensive end to open the game—forcing Maryland to miss 18 of its first 20 field-goal attempts. The Terrapins made just three field goals during the first half as a whole, shooting just 13 percent (3-for-24).

Tenne	essee - 70	Re	cord: 9-	2													
			FG	3P	FT	Re	bοι	ınds	Fo	uls	TP	40	то	СТ	Blo	cks	+/-
NO.	Name	Min	M-A	M-A	M-A	OR	DR	TOT	PF	FD	IP	AS	10	31	BS	BA	+/-
2	Julian Phillips	22:41	0-5	0-2	2-2	0	1	1	2	3	2	1	2	1	1	1	-6
13	Olivier Nkamhoua	29:31	7-12	2-4	0-0	0	4	4	3	1	16	5	1	1	0	0	0
33	Uros Plavsic	19:00	3-5	0-0	0-2	2	4	6	3	3	6	0	1	2	0	0	5
4	Tyreke Key (34:21	3-10	2-7	0-0	3	0	3	1	1	8	1	3	1	0	0	-10
25	Santiago Vescovi	35:40	2-12	1-7	4-4	0	2	2	2	4	9	5	1	1	0	2	-6
0	Jonas Aidoo	11:49	1-5	0-1	0-0	1	3	4	3	0	2	1	0	0	0	0	-7
5	Zakai Zeigler	29:00	8-11	3-6	2-2	1	5	6	4	2	21	1	2	1	0	0	1
15	Jahmai Mashack	11:10	1-1	0-0	0-0	0	0	0	2	0	2	0	2	1	0	0	4
11	Tobe Awaka	06:48	2-2	0-0	0-0	1	1	2	4	0	4	0	0	0	0	0	-6
Tear	n		•	•		1	1	2			0		0				
Tota	ls		27-63	8-27	8-10	9	21	30	24	14	70	14	12	8	1	3	-5

Shootii	ng By Pe	riod
1 st FG%	15-34	44.1%
3PT%	5-13	38.5%
FT%	0-0	0%
2 nd FG%	12-29	41.4%
3PT%	3-14	21.4%
FT%	8-10	80%
GM FG%	27-63	42.9%
3PT%	8-27	29.6%
FT%	8-10	80.0%
Dead	Ball Rebo	unds: 1, 0

						Т	ech	nical	Fou	ıls:F	Plavs	sic 1 ^s	^t 17:1	8Ph	illips	2 nd 1	18:24				
na - 75		Re	cord: 10	l-1																	
			FG	3P	FT	Re	bou	ınds	Fo	uls	TD	46	τ0	СТ	Blo	cks	. /	- :	Shootir	ng By Pe	eriod
Name		Min	M-A	M-A	M-A	OR	DR	TOT	PF	FD	IP	AS	10	31	BS	ВА	+/-	1 st	FG%	11-27	40.79
Azuolas Tubelis	F	34:57	7-11	0-1	5-6	4	5	9	2	4	19	1	2	1	1	1	8	;	3PT%	2-10	20.09
Oumar Ballo	С	30:06	6-10	0-0	6-7	2	6	8	2	5	18	0	3	1	2	0	10		FT%	11-12	91.79
Courtney Ramey	G	31:14	4-10	4-9	1-2	0	5	5	3	3	13	1	3	0	0	0	7	2 nd	FG%	12-27	44.49
Pelle Larsson	G	36:26	4-10	0-3	9-9	2	6	8	1	10	17	4	4	0	0	0	9	:	3PT%	3-14	21.49
Kerr Kriisa	G	32:34	2-9	1-7	3-3	0	2	2	3	1	8	5	2	0	0	0	8	1	FT%	13-15	86.79
Cedric Henderson Jr.		13:32	0-2	0-2	0-0	1	2	3	3	0	0	0	1	0	0	0	1	GM	FG%	23-54	42.69
Henri Veesaar		08:08	0-0	0-0	0-0	0	1	1	0	0	0	2	0	1	0	0	-4	11 :	3PT%	5-24	20.89
Kylan Boswell		07:44	0-1	0-1	0-0	0	0	0	0	0	0	2	0	1	0	0	-7		FT%	24-27	88.99
Adama Bal		05:19	0-1	0-1	0-0	0	0	0	1	0	0	0	0	0	0	0	-7	_	Dead I	Ball Rebo	unds: 3,
n				•		1	1	2			0		0								
ls			23-54	5-24	24-27	10	28	38	15	23	75	15	15	4	3	1	5				
	Oumar Ballo Courtney Ramey Pelle Larsson Kerr Kriisa Cedric Henderson Jr. Henri Veesaar Kylan Boswell	. Name Azuolas Tubelis F Oumar Ballo C Courtney Ramey G Pelle Larsson G Kerr Krilsa G Cedric Henderson Jr. Henri Vessaar Kylan Boswell Adama Bal	Name	Name Min FAA	Name Min F4A MA MA MA MA MA MA MA	Name Min Fd Min Min	Name	Name	Name	Name Name	Name	Name	Name	Name	Name Name	Name	Name Name Min Feb September Sep	Name	Name Min FG MA MA MA MA MA MA MA M	Name	Name

	TENN	ARIZ	Points from	TENN	A DIZ				
Biggest lead	7 (1St 0-20)	10 (2 nd 7:22)				Period b	y Pe	riod S	coring
	,	. ,	Turnovers	12	15		1st	2nd	TOT
Best Scoring Run	6(2 nd 6:00)	7(1st 4:46)	Paint	34	30	TENIN	0.5	0.5	70
ead Changes		8	Second Chance	2	15	TENN	35	35	70
Times Tied		7	Fast Breaks	10	14	ARIZ	35	40	75
Time with Lead	10:49	23:41	Bench	29	0	ANIZ	33	40	/5

- Tennessee held the nation's highest-scoring offense 17 points below its average in the five-point loss.
- Playing without preseason All-SEC wing Josiah-Jordan James, the Vols trailed by as many as 10 points late in the second half but fought back to cut Arizona's lead all the way down to just one point.
- Tennessee and Arizona went into the halftime break tied at 35 after a first half that saw the two teams trade blows the duration of the period.
- Tennessee shot 57.9 percent (11-for-19) from the field during the opening 12 minutes of the game, but ended the half at 44.1 percent after making just four of its final 15 shot attempts of the half. The Vols limited Arizona to 40.7 percent shooting in the first half-more than 13 percent lower than their nation-leading mark of 54.7 percent.
- With a nine-point outing, Santiago Vescovi reached the 1,000-point mark for his career.

							Aus	tin F	sketba Peay Boling enness	at Are	Ter na, K	noxvi	ssee le, Te	9	9e		Offi	dale: 1	loe Lindsay, Chu	Game E Attend	Corn F
Austi	n Peay - 44		R	ecord: 6	5-7												Omic	aais: J	oe Linosay, Chi.	ick Jones,	, Gerry F
wan	iii cuy - ++		- 1	FG	3P	FT	Re	bou	ınds	Fo	uls	ть	100	то	ет	Blo	ocks	+/-		ng By P	eriod
NO.	Name		Min	M-A	M-A	M-A	OR	DR	TOT	PF	FD	I.	~	10	31	BS	BA	+/-	1st FG%	9-28	32.1
0	Sean Durugord	lon F	30:37	4-16	1-8	2-2	3	3	6	1	1	11	1	0	0	0	1	-28	3PT%	2-14	14.3
24	Jalen Ware	F	29:01	2-4	0-1	0-2	2	4	6	2	1	4	1	1	1	2	1	-22	FT%	2-2	10
4	Elijah Hutchins-	-Everett C	33:58	4-11	1-4	2-2	3	0	3	2	4	11	0	4	1	0	0	-40	2 nd FG%	5-27	18.
1	Carlos Paez	G	14:47	1-2	0-1	0-0	0	0	0	2	0	2	2	2	0	0	0	-27	3PT%	3-12	25.
41	Cameron Cope	eland G	24:05	1-8	1-4	2-2	1	1	2	2	1	5	1	3	0	0	0	-34	FT%	9-12	7:
3	Caleb Stone-Ca	arrawell	22:57	1-7	1-4	2-2	1	1	2	1	2	5	2	2	1	0	0	-15	GM FG% 3PT%	14-55 5-26	25.
14	Nathan Moore		16:59	0-2	0-1	0-0	0	4	4	2	0	0	0	0	1	0	0	-28	FT%	11-14	19.: 78.
10	Guy Fauntleroy		23:51	1-5	1-3	3-4	0	0	0	2	3	6	3	1	2	0	1	-17		lall Rebo	
23	Kelechi Okword	ogwo	03:45	0-0	0-0	0-0	0	0	0	2	0	0	0	1	0	0	0	1	Dead B	all Rebo	unas:
Tear	n						1	2	3			0		1							
Tota	als			14-55	5-26	11-14	11	15	26	16	12	44	10	15	6	2	3	-42			
NO.	Name		Min	FG M-A	3Р м-А	1		bou DR		Fo PF	FD	TP	AS	то	ST	BS	ocks Ba	+/-	1 st FG%	ng By P 22-35	62.
2	Julian Phillips	F	17:38	3-5	0-1	3-3	1	4	5	3	4	9	0	1	0	1	0	12	3PT%	6-11	54.
13	Olivier Nkamho	oua F	23:45	9-11	0-0	2-3	1	4	5	0	2	20	5	2	2	0	1	37	FT%	2-5	4
33	Uros Plavsic	F	16:13	3-5	0-0	0-2	1	2	3	2	1	6	3	2	0	0	0	11	2 nd FG%	14-29	48.
4	Tyreke Key	G	19:12	3-8	2-5	0-0	1	2	3	2	2	8	5	2	1	0	0	15	3PT%	2-7	28.
25	Santiago Vesco	ovi G	29:01	6-8	5-5	1-2	1	1	2	0	3	18	5	1	3	0	0	38	FT%	4-7	57.
5	Zakai Zeigler		25:28	2-6	0-4	0-0	0	1	1	2	1	4	3	1	1	1	0	44	GM FG% 3PT%	36-64 8-18	56.
0	Jonas Aidoo		18:33	5-7	0-0	0-1	4	5	9	1	2	10	0	0	1	1	0	36	FT%	6-12	44.4 50.0
11	Tobe Awaka		16:06	3-5	0-0	0-0	4	7	11	0	0	6	1	1	0	0	0	5		all Rebo	
15	Jahmai Mashad	ck	21:23	2-7	1-2		3	2	5	0	1	5	5	0	3	0	0	26	Dead B	ali Rebo	unus.
1	B.J. Edwards		07:01	0-1	0-1		0	1	1	0	0	0	0	1	0	0	0	-6			
21	Kent Gilbert		03:43	0-0	0-0		0	1	1	1	0	0	0	2	0	0	0	-3			
24	Alec Kegler		01:57	0-1	0-0	0-0	0	0	0	1	0	0	0	0	0	0	1	-5			
Tear							1	0	1			0		0							
Tota	als			36-64	8-18	6-12	17	30	47	12	16	86	27 To	13 chn	11	3	2 lls: N	42 ONE			
	Г	APSU	Т	ENN	٦.								16	CHIN	cal	rou	115: IV	OINE			
Biac	est lead	0 (1 st 20:00	-			Points			_	PSU	+		Р	erio		_	riod	_			
			\rightarrow		41	Turno	vers	•	$\overline{}$	15	-	22			_	1st	2nd	I TO	TC		
		6 (1 st 4:28)		~ 11:43		Paint	-1.0			12		56	Ш.	APS	u [22	22	4	4		
Lea	d Changes		0		- 1	Secon		Idilic	201	11	1 1	14	1 1 1		- 1			1			

· The victory marked a historic one for coach Rick Barnes, who logged his 100th home win at Thompson-Boling Arena, in his eighth season, while Tennessee (10-2) polished off an undefeated 2022 calendar year at home, going 12-0 on Rocky Top between last season and the current one.

TENN 52

34

Fast Breaks

- The Vols forced 15 APSU turnovers and poked away 11 steals.
- Tennessee took a 52-22 lead into halftime

Times Tied

NC44

BOX SCORES



Official Basketball Box Score - Final Tennessee at Ole Miss

Official Basketball Box Score - Fin Tennessee at South Carolina

NC44	
T	•

Tenn	essee - 63		Re	cord: 11	-2 (1-0)															
				FG	3P	FT	Re	bou	nds	Fo	uls	Ŧ	AS	Τ0	СТ	Blo	cks	+/-	Shooti	ng By Pe	eriod
NO.	Name		Min	M-A	M-A	M-A	OR	DR	тот	PF	FD	IP	AS	10	31	BS	BA	+/-	1st FG%	9-24	37.59
2	Julian Phillips	T	25:55	2-5	0-1	0-0	2	4	6	2	0	4	0	0	2	0	0	0	3PT%	2-8	25.09
13	Olivier Nkamhoua	F	21:24	4-8	0-0	0-0	0	1	1	5	1	8	2	1	0	0	1	0	FT%	8-11	72.79
33	Uros Plavsic	F	11:12	0-1	0-0	0-0	0	3	3	1	0	0	0	2	0	0	0	6	2 nd FG%	12-25	48.09
4	Tyreke Key	G	18:31	0-2	0-2	3-5	0	3	3	1	4	3	1	2	0	0	0	-3	3PT%	1-7	14.39
25	Santiago Vescovi	G	37:09	8-14	3-7	3-7	0	1	1	1	6	22	1	1	2	0	0	7	FT%	10-15	66.79
0	Jonas Aidoo		28:50	4-8	0-1	0-0	6	7	13	1	2	8	2	2	0	3	2	-5	GM FG%	21-49	42.99
5	Zakai Zeigler		28:35	2-9	0-4	9-10	1	0	1	2	5	13	3	2	2	1	1	2	3PT%	3-15	20.09
11	Tobe Awaka		06:18	1-2	0-0	2-2	1	1	2	3	1	4	1	1	0	0	0	1	FT%	18-26	69.29
15	Jahmai Mashack		22:06	0-0	0-0	1-2	1	2	3	0	2	1	3	1	2	0	0	12	Dead	Ball Rebo	ounds: 4
Tear	n				•		0	5	5			0		2							
Tota	ls			21-49	3-15	18-26	11	27	38	16	21	63	13	14	8	4	4	4			

													Te	echn	ical	Foul	s::N	ONE			
Ole N	liss - 59		Re	cord: 8-	5 (0-1)																
				FG	3P	FT	Re	bou	ınds	Fo	uls	ΤD	AS	Τ0	СТ	Blo	cks	+/-	Shooti	ing By Pe	riod
NO.	Name		Min	M-A	M-A	M-A	OR	DR	TOT	PF	FD	IP	AS	10	31	BS	BA	+/-	1st FG%	12-26	46.2%
00	Jayveous McKinnis	F	14:08	2-2	0-0	1-2	2	2	4	1	1	5	0	0	1	1	0	-1	3PT%	4-12	33.3%
3	Myles Burns	F	31:36	1-4	0-1	3-4	0	6	6	4	3	5	1	0	0	0	0	-4	FT%	6-8	75%
4	Jaemyn Brakefield	F	31:21	5-9	4-4	4-6	1	3	4	2	5	18	0	4	0	1	2	-2	2 nd FG%	7-25	28.0%
2	TJ Caldwell	G	16:07	0-2	0-1	1-2	0	2	2	3	1	1	1	1	0	0	0	1	3PT%	4-13	30.8%
11	Matthew Murrell	G	33:43	1-11	1-9	2-2	0	0	0	5	1	5	3	4	1	0	0	-5	FT%	7-10	70%
24	Daeshun Ruffin		14:23	4-9	1-4	0-0	0	2	2	3	2	9	2	1	0	0	1	-4	GM FG%	19-51	37.3%
10	Theo Akwuba		25:33	2-4	0-0	2-2	1	4	5	0	2	6	0	0	2	1	1	-4	3PT%	8-25	32.0%
1	Amaree Abram		16:52	4-9	2-5	0-0	1	0	1	3	1	10	0	2	0	1	0	-1	FT%	13-18	72.2%
12	Malique Ewin		06:42	0-0	0-0	0-0	0	1	1	0	0	0	0	2	0	0	0	3	Dead	Ball Rebo	ounds: 3,
14	Tye Fagan		07:38	0-1	0-1	0-0	0	0	0	0	0	0	0	1	0	0	0	2			
21	Robert Allen		01:57	0-0	0-0	0-0	0	0	0	0	0	0	0	0	0	0	0	-5			
Tear	n						2	1	3			0		0							
Tota	ls			19-51	8-25	13-18	7	21	28	21	16	59	7	15	4	4	4	-4			

Technical Fouls::NONE

	VOLS	OM	Points from	VOLS	OM				
Biggest lead	7 (2 nd 7:52)	10 (1 st 8:24)		15	13	Period b	_	_	,
Deat Cooring Dun		- (- /	Turriovers				1st	2nd	TOT
Best Scoring Run	7(2 ¹¹⁰ 9:12)	7(15 8:24)	Paint	30	20	VOLS	28	35	63
Lead Changes		2	Second Chance	16	8	VOLS	20	33	63
Times Tied		7	Fast Breaks	8	5	ОМ	34	25	59
Time with Lead	12:57	21:59	Bench	26	25	OW	34	23	35

- The Volunteers fell behind by as many as 10 points in the first half and trailed for nearly 22 minutes of game time but were able to secure their first true road win of the season and begin conference play in the win column.
- It marked the second straight season in which Tennessee has erased a double-figure deficit to come from behind and defeat the Rebels. Last season in Knoxville, the Vols came back from down 12 to defeat Ole Miss in overtime, 66-60.
- After the Vols trailed by six points at halftime and had played from behind for almost the entirety of the first half, Tennessee's defense put on the clamps coming out of the break-forcing Ole Miss to misfire on seven of its first eight field goal attempts of the period.
- As a team, Ole Miss shot just 28 percent in the second half, compared to 46 percent in the first half.

Official Basketball Box Score - Final Mississippi State at Tennessee 01/03/23 Thompson-Boling Arena, Knoxville, Tenness 2022-23 Tennessee Men's Basketball Officials: Pat Adams, Joe Lindsay, Courtney Green sissippi State - 53 3P FT Rebounds Fouls
M-A M-A OR DR TOT PF FD FG M-A TP AS TO ST Blocks * FG% 7-23 3PT% 2-11 FT% 6-8 Min NO. Name D.J. Jeffries Tolu Smith F 23:06 F 22:04 2-8 3-6 1-3 3-4 1-3 -30 -28 -14 18.2% 1 4 9 0 2 15 3 1 3 0 0 0 0 3 2 2 0 2 2 2 0 0 0 2 2 0 1 4 0 1 9 1 1 2 0 0 0 dFG% 14-30 46.7% 3PT% 2-7 28.6% FT% 1-9 11.1% 14 Tyler Stevensor F 16:39 7-10 10 Dashawn Davis G 25:32 1-3 -16 -16 -10 -16 Eric Reed, Jr. Cameron Matthew Shakeel Moore G 12:31 16:25 16:47 0-2 1-2 1-4 MFG% 21-53 3PT% 4-18 FT% 7-17 13 Will McNair Jr. 15:17 0-3 -9 -15 -10 0 -2 -4 1-2 1-3 3-4 0-0 1-2 2-3 0-2 0-2 1-3 1-2 2 Jamel Horton Jr.12 KeShawn Murphy 0 Kimani Hamilton 08:20 0 0 0 Kimani Hamilton
 Martavious Russell 1-6 10:42 0-0 Isaac Stansbury 0-0 0-0 21-53 4-18 7-17 10 9 19 10 18 53 12 12 8 1 5 -34 Totals

													16	cnn	icai	rou	S: 1V	OINE			
Tenn	essee - 87		Re	cord: 1	2-2 (2-0)															
				FG	3P	FT	Re	bou	ınds	Fo	uls	тп	۸0	то	ОТ	Blo	cks	+/-	Shootin	ng By P	eriod
NO.	Name		Min	M-A	M-A	M-A	OR	DR	TOT	PF	FD		~	10	31	BS	BA	-/-	1st FG%	17-27	63.0%
2	Julian Phillips	F	27:08	5-6	1-1	0-0	2	5	7	2	1	11	1	2	0	0	0	29	3PT%	9-14	64.3%
13	Olivier Nkamhoua	F	18:33	5-5	0-0	0-0	0	0	0	0	4	10	2	3	0	0	0	20	FT%	3-3	100%
33	Uros Plavsic	F	15:23	5-5	0-0	0-0	0	3	3	2	0	10	1	1	0	1	0	11	2 nd FG%	19-25	76.0%
4	Tyreke Key	G	20:49	2-5	2-5	0-0	0	3	3	3	0	6	2	2	0	0	0	6	3PT%	3-7	42.9%
25	Santiago Vescovi	G	26:51	4-8	4-8	2-2	0	3	3	1	2	14	2	1	2	0	1	31	FT%	0-0	0%
0	Jonas Aidoo		13:38	1-2	0-0	0-0	1	4	5	3	1	2	4	1	1	1	0	7	GMFG%	36-52	69.2%
5	Zakai Zeigler		23:57	4-7	3-5	0-0	0	4	4	2	1	11	10	2	3	0	0	24	3PT%	12-21	57.1%
30	Josiah-Jordan James		16:51	3-5	2-2	0-0	0	0	0	1	0	8	4	0	1	0	0	14	FT%	3-3	100.0%
15	Jahmai Mashack		17:20	2-2	0-0	0-0	1	1	2	3	0	4	2	2	0	1	0	6	Dead B	all Rebo	unds: 0,
11	Tobe Awaka		15:52	4-5	0-0	1-1	3	3	6	1	1	9	0	1	0	0	0	14			
31	Isaiah Sulack		01:49	0-1	0-0	0-0	0	0	0	0	0	0	0	0	0	0	0	4			
35	Colin Coyne		01:49	1-1	0-0	0-0	0	1	1	0	0	2	0	0	0	2	0	4			
Toor						_	_	^	^	-		^		^		_		\neg			

36-52 12-21 3-3 7 27 34 18 10 87 28 15 7 5 1 34

	MSST	TENN			
			Points from	MSST	TEN
		36 (2 nd 8:38)	Turnovers	13	20
Best Scoring Run	8 (2 nd 19:18)	16 (1 st 15:34)	Paint	20	42
Lead Changes		0	Second Chance	3	9
Times Tied		0	Fast Breaks	8	6
Time with Lead	00:00	39:38	Bench	21	36

Points from	MSST	TENN	Period b	y Pe	riod S	coring
Turnovers	13	20		1st	2nd	TOT
Paint	20	42				
Second Chance	3	9	MSST	22	31	53
Fast Breaks	8	6	TENN	46	41	87
Bench	21	36	IENN	46	41	87
			•			

Technical Fouls: NONE

- Tennessee recorded the fourth-highest field-goal percentage in program history, shooting 69.2 percent in the 34-point triumph—the largest margin of victory in the history of the 133-game series. The Vols connected on 76 percent of their field-goal attempts in the second half.
- Vols sophomore Zakai Zeigler recorded his first career double-double (11 points, 10 assists).

Tenn	essee - 85		Re	cord: 13	-2 (3-0)													
				FG	3P	FT	Re	bou	nds	Fo	uls	TP	46	то	СТ	Blo	cks	+/-
NO.	Name		Min	M-A	M-A	M-A	OR	DR	TOT	PF	FD	IP	AS	10	31	BS	BA	+/-
2	Julian Phillips	F	24:39	3-4	1-1	1-2	0	1	1	2	1	8	1	0	1	0	0	27
13	Olivier Nkamhoua	F	22:35	10-10	1-1	0-0	4	6	10	0	0	21	0	2	1	0	0	29
33	Uros Plavsic	F	14:50	3-5	0-0	0-0	4	4	8	2	2	6	0	1	0	0	1	4
4	Tyreke Key	G	25:21	1-7	1-4	0-0	1	3	4	3	2	3	2	2	0	0	0	23
25	Santiago Vescovi	G	23:05	5-9	2-4	0-0	0	4	4	3	2	12	4	0	2	0	1	26
0	Jonas Aidoo		19:41	6-9	2-3	1-2	1	2	3	1	1	15	1	2	1	2	0	23
5	Zakai Zeigler		19:10	1-5	1-2	0-0	0	3	3	3	1	3	8	2	4	0	1	24
15	Jahmai Mashack		16:17	0-6	0-2	0-0	1	2	3	2	0	0	0	2	4	1	2	12
30	Josiah-Jordan James		17:31	4-9	2-5	2-2	1	2	3	0	1	12	2	1	0	0	0	27
11	Tobe Awaka		10:55	2-4	0-0	1-1	4	2	6	2	1	5	1	1	0	0	0	20
1	B.J. Edwards		03:34	0-0	0-0	0-0	0	1	1	0	0	0	0	0	0	0	0	3
31	Isaiah Sulack		01:11	0-0	0-0	0-0	1	0	1	0	0	0	0	1	0	0	0	-2
35	Colin Coyne		01:11	0-0	0-0	0-0	0	0	0	0	0	0	0	0	0	0	0	-1
Tear	n						1	0	1			0		0				
Tota	le			35-68	10-22	5.7	18	30	48	18	11	85	10	1/	13	3	5	43

/_		Shooti	ng By Pe	riod
-	1 st	FG%	17-28	60.7%
7	il	3PT%	5-8	62.5%
9		FT%	4-5	80%
ŀ	2 nd	FG%	18-40	45.0%
3		3PT%	5-14	35.7%
6		FT%	1-2	50%
3	GN	IFG%	35-68	51.5%
4		3PT%	10-22	45.5%
2		FT%	5-7	71.4%
7		Dead	Ball Rebo	unds: 0, 0
_				

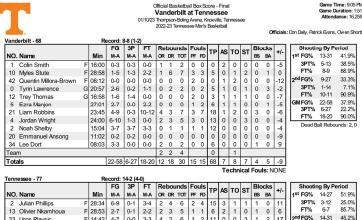
													Te	echn	ical	Foul	s::N	ONE
South	Carolina - 42		Re	cord: 7-	8 (0-2)													
				FG	3P	FT	Re	bou	ınds	Fo	uls	ΤP	AS	то	ет	Blo	cks	+/-
NO.	Name		Min	M-A	M-A	M-A	OR	DR	TOT	PF	FD	11	АЗ	10	31	BS	BA	+/-
10	Hayden Brown	F	19:53	2-3	0-1	2-2	0	2	2	4	3	6	1	1	2	1	0	-22
23	Gregory "GG" Jackson II	F	21:40	0-8	0-4	0-0	0	1	1	1	1	0	0	4	0	0	0	-33
31	Benjamin Bosmans- Verdonk	F	14:37	0-1	0-0	0-0	1	1	2	3	0	0	0	0	0	0	0	-18
2	Chico Carter, Jr.	G	31:20	1-5	1-5	2-2	0	3	3	1	3	5	1	4	2	1	0	-29
5	Meechie Johnson	G	31:42	6-16	1-9	6-6	0	2	2	0	5	19	1	5	2	0	0	-37
33	Josh Gray		16:07	1-3	0-0	0-0	5	0	5	1	1	2	0	1	2	0	0	-23
12	Zachary Davis		13:25	0-2	0-1	0-0	0	2	2	0	0	0	2	0	1	2	1	-12
1	Jacobi Wright		25:51	1-4	1-3	4-4	0	0	0	0	3	7	0	1	0	0	0	-28
4	Tre-Vaughn Minott		05:00	0-0	0-0	0-1	0	1	1	0	1	0	0	0	0	1	0	2
30	Daniel Hankins-Sanford		08:50	1-3	1-1	0-0	0	1	1	1	1	3	0	0	1	0	2	-3
44	Ford Cooper Jr.		09:29	0-3	0-2	0-0	0	0	0	0	0	0	0	1	0	0	0	-12
21	Ja'Von Benson		02:06	0-0	0-0	0-0	0	0	0	0	0	0	0	0	0	0	0	0
Tear	n						1	1	2			0		1				
Tota	ls			12-48	4-26	14-15	7	14	21	11	18	42	5	18	10	5	3	-43
										_			T		:1	F	NI	ONE

Shooti	ng By Pe	riod
1st FG%	7-27	25.9%
3PT%	1-13	7.7%
FT%	6-6	100%
2 nd FG%	5-21	23.8%
3PT%	3-13	23.1%
FT%	8-9	88.9%
GM FG%	12-48	25.0%
3PT%	4-26	15.4%
FT%	14-15	93.3%

Dead	Ball	Reb	ound	s:	0,

	TEN	USC							
			Points from	TEN	USC	Period	by P	eriod S	corina
Biggest lead	45 (2 nd 1:24)	0 (1 st 20:00)	Turnovers	20	4		1st	2nd	TOT
Best Scoring Run	15(2 nd 9:33)	5(2 nd 4:47)	Paint	36	16				
Lead Changes	C)	Second Chance	20	2	TEN	43	42	85
Times Tied	C		Fast Breaks	8	6	usc	21	21	42
Time with Lead	39:14	00:00	Bench	35	12	USC	21	21	42

- The Vols' 43-point margin of victory marked the third-largest margin of victory in a road game in program history and largest since Feb. 8, 1965. It's also tied for the fourth-largest win over an SEC team in program history.
- Olivier Nkamhoua led the Vols in scoring and rebounding and tallied his third career double-double, posting a 21-point, 10-rebound effort. Nkamhoua's 21 points came by way of 10-for-10 shooting from the field, which tied a program record for field goal makes without a miss in a single game.



Tenr	iessee - //		ĸ	ecord: '	14-2 (4	HO)													
				FG	3P	FT	Re	bou	ınds	Fo	uls	TD	40	то	ет	Blo	cks	+/-	ΙГ
NO.	. Name		Min	M-A	M-A	M-A	OR	DR	TOT	PF	FD	115	AS	10	31	BS	BA	T/-	1
2	Julian Phillips	F	28:34	6-9	0-1	3-4	2	4	6	2	4	15	3	1	1	1	0	11	П
13	Olivier Nkamhoua	F	28:53	2-7	0-1	2-2	2	3	5	1	1	6	2	1	0	1	0	6	ıL
33	Uros Plavsic	F	14:42	4-7	0-0	3-3	4	2	6	1	2	11	0	0	3	1	2	17	2
4	Tyreke Key	G	24:28	3-8	2-4	0-0	2	0	2	0	2	8	2	1	0	1	0	13	П
25	Santiago Vescovi	G	26:28	6-9	3-6	0-0	0	6	6	3	2	15	3	1	0	0	0	12	П
0	Jonas Aidoo		21:37	3-5	0-1	2-2	0	2	2	3	1	8	1	1	0	1	1	0	ľ
11	Tobe Awaka		01:56	0-0	0-0	0-0	0	0	0	0	0	0	0	0	0	0	0	5	П
5	Zakai Zeigler		31:46	2-5	1-2	2-2	0	4	4	3	2	7	9	3	0	0	1	-1	L
15	Jahmai Mashack		05:28	0-1	0-0	0-0	2	0	2	1	0	0	0	1	0	0	0	-10	
30	Josiah-Jordan James		16:08	2-7	1-6	2-2	0	1	1	1	1	7	0	0	0	0	0	-8	
Tea	Team 0 2 2 0 2																		
Tot	otals 28-58 7-21 14-15 12 24 36 15 15 77 20 11 4 5 4 9																		
													Ta	aba	inal	Earl	. N	ONE	

S	hootir	ng By P	eriod
1st F	G%	14-27	51.9%
:	PT%	3-12	25.0%
F	т%	6-7	85.7%
2 nd F	G%	14-31	45.2%
3	PT%	4-9	44.4%
F	т%	8-8	100%
GMF	G%	28-58	48.3%
3	PT%	7-21	33.3%
L F	т%	14-15	93.3%
	Dead B	all Rebo	unds: 1, 0
l			

						recillica	rou	15. 140	INE
	VANDY	TENN	Points from	VANDY	TENN	Dealer die	. D	110	
Biggest lead	2 (1 st 0:00)	17 (2 nd 4:29)	Turnovers	15	10	Period by	_	2nd	
Best Scoring Run 7 (1 st 0:00) 9 (1 st		9 (1 st 9:11)		30	34		100		
Lead Changes	, , , , ,	2	Second Chance		8	VANDY	39	29	68
Times Tied		3	Fast Breaks	4	6	TENN	37	40	77
Time with Lead	00:51	37:28	Bench	55	22	IENN	3/	40	//

- Tennessee has now won 11 consecutive games against Vanderbilt, matching UT's longest win-streak in series history (1943-49)
- The Dores held a 39-37 lead going into halftime, just the second time this year the Vols trailed at
- The Vols responded out of the half with urgency, rattling off a quick nine-point run.

Official Basketball Box Score - Fina **Kentucky at Tennessee** 01/14/23 Thompson-Boling Arena, Knoxville, Te 2022-23 Tennessee Men's Basketbal

Game Time: 12:04 PM Game Duration: 2:22

Tennessee at LSU 01/21/23 Ma

						2022	-23 11	al II Rasa	oc iv	CIIO	Dasne	ALUGIII				Offic	ials: T	erry Oglesby, P	at Adams,	Chuck Jor
Kentı	ucky - 63	R	ecord:	11-6 (2	-3)															
			FG	3P	FT	Re	bou	ınds	Fo	uls	ть	۸۵	то	ет	Blo	cks	+/-	Shootin	ıg By Pe	eriod
NO.	Name	Min	M-A	M-A	M-A	OR	DR	TOT	PF	FD	' '	~	١.	31	BS	BA	-/-	1st FG%	11-30	36.7%
0	Jacob Toppin F	32:45	1-5	0-0	3-5	2	6	8	1	5	5	5	3	0	0	0	10	3PT%	3-10	30.0%
24	Chris Livingston F	17:53	2-5	0-0	2-2	1	3	4	2	1	6	0	1	1	1	1	-5	FT%	8-9	88.9%
34	Oscar Tshiebwe F	39:05	6-12	0-0	3-4	4	9	13	3	4	15	1	0	1	0	1	7	2 nd FG%	7-21	33.3%
1	CJ Fredrick G	36:51	4-11	3-9	2-2	0	2	2	1	3	13	1	2	0	0	0	8	3PT%	2-6	33.3%
22	Cason Wallace G	22:27	0-3	0-1	0-0	0	3	3	4	1	0	6	5	2	0	0	6	FT%	14-16	87.5%
12	Antonio Reeves	30:12	4-10	2-6	8-8	0	4	4	3	7	18	1	4	0	0	0	13	GM FG%	18-51	35.3%
3	Adou Thiero	12:37	0-3	0-0	4-4	0	0	0	3	3	4	0	2	2	0	1	-1	3PT%	5-16	31.3%
55	Lance Ware	07:15	1-1	0-0	0-0	1	2	3	1	0	2	0	1	0	0	0	-3	FT%	22-25	88.0%
33	Ugonna Onyenso	00:55	0-1	0-0	0-0	2	0	2	0	0	0	0	0	0	0	0	0	Dead B	all Rebo	unds: 0, 2
Tear	eam .						1	4			0		1							
Tota	als		18-51	5-16	22-25	13	30	43	18	24	63	14	19	6	1	3	7			

Tedifical Folia. Note:																					
Tenr	essee - 56		R	cord:	14-3 (4	-1)															
				FG	3P	FT	Re	boι	ınds	Fo	uls	Τn	40	то	СТ	Blo	cks	+/-	Shootii	ng By Pe	riod
NO.	Name		Min	M-A	M-A	M-A	OR	DR	TOT	PF	FD	1	^3	ייון	31	BS	BA	+/-	1st FG%	11-25	44.0%
2	Julian Phillips	F	17:58	1-2	0-0	0-0	1	2	3	4	1	2	0	2	0	1	0	8	3PT%	2-9	22.2%
13	Olivier Nkamhoua	F	13:31	1-3	0-1	0-1	0	2	2	3	1	2	1	2	1	0	0	-9	FT%	2-3	66.7%
33	Uros Plavsic	F	25:23	9-11	0-0	1-2	2	1	3	5	2	19	1	1	0	1	0	13	2nd FG%	12-32	37.5%
4	Tyreke Key	G	31:27	2-6	1-4	2-2	0	1	1	2	4	7	2	0	1	0	0	-10	3PT%	1-12	8.3%
25	Santiago Vescovi	G	32:19	4-13	1-6	4-5	0	1	1	3	7	13	1	1	4	0	1	-1	FT%	5-7	71.4%
0	Jonas Aidoo		13:58	0-1	0-1	0-0	0	4	4	0	0	0	1	1	0	1	0	-15	GM FG%	23-57	40.4%
5	Zakai Zeigler		27:07	3-12	0-3	0-0	0	0	0	4	1	6	7	2	1	0	0	-8	3PT%	3-21	14.3%
30	Josiah-Jordan James		27:33	2-8	1-6	0-0	0	5	5	2	2	5	4	1	0	0	0	-5	FT%	7-10	70.0%
15	Jahmai Mashack		04:45	0-0	0-0	0-0	0	1	1	1	0	0	0	0	0	0	0	-8	Dead B	all Rebou	unds: 1, 4
11	Tobe Awaka		05:59	1-1	0-0	0-0	0	1	1	0	0	2	0	0	0	0	0	0			
Team							1	1	2			0		1		_		\Box			
Tota	als			23-57	3-21	7-10	4	19	23	24	18	56	17	11	7	3	1	-7			
•					•		•						Te	echn	ical	Fou	ls: N	ONE			

						i commo		13.140	140
	CATS	TENN	Points from	CATS	TENN	Period b	D.	-110	
Biggest lead	9 (2 nd 18:04)	0 (4 St 47 05)				Period I	y Pe	rioa S	coring
				11	18		1st	2nd	тот І
Best Scoring Run	Best Scoring Run 10 (1 st 12:23) 8 (1 st 17:25)			18	36				
Lead Changes	10	3	Second Chance	12	4	CATS	33	30	63
Times Tied	8	3	Fast Breaks	7	2	TENN	26	30	56
Time with Lead	25:37	11:38	Bench	24	13	IENN	Zn.	30	ac

- UK capitalized on strong rebounding, besting the Vols 43-23 on the boards. Despite being outrebounded, Tennessee found its offensive stride in the paint, doubling up the Wildcats, 36-18, in that category.
- Tennessee senior Uros Plavsic answered the bell in the post, dropping a career-high 19 points on 9-of-11 shooting. He did so largely battling Kentucky big Oscar Tshiebwe, a physical matchup on both ends of the floor that lasted the duration of the game.
- During a halftime ceremony, Tennessee legend Chris Lofton (2004-08) became the fifth Vol ever to have his jersey retired.

	NC	ДД
	Tenne	essee - 77
	NO.	Name
	2	Julian Phil
l	13	Olivier Nka
ı	5	Zakai Zeig

Tenne	essee - 77	-3 (6-1)																
				FG	3P	FT	Re	bou	nds	Fo	uls	TP	۸6	то	ст	Blo	cks	+/-
NO.	Name		Min	M-A	M-A	M-A	OR	DR	TOT	PF	FD	IP	AS	10	31	BS	BA	+/-
2	Julian Phillips	F	23:10	2-6	2-3	4-4	1	3	4	4	3	10	1	1	2	0	0	15
13	Olivier Nkamhoua	F	16:47	1-4	0-1	0-0	1	2	3	4	1	2	0	1	0	1	0	-10
5	Zakai Zeigler	G	37:15	5-12	2-8	0-0	0	2	2	0	2	12	10	1	2	2	0	27
25	Santiago Vescovi	G	30:58	2-7	2-7	0-0	0	2	2	0	1	6	3	0	0	0	0	22
30	Josiah-Jordan James	G	30:45	9-16	4-6	0-0	2	5	7	3	3	22	1	2	3	0	0	22
0	Jonas Aidoo		20:07	3-5	0-1	2-2	5	2	7	2	2	8	0	1	0	1	0	26
4	Tyreke Key		17:44	4-10	2-5	0-0	4	3	7	0	2	10	0	0	1	0	0	4
11	Tobe Awaka		12:21	2-3	0-0	0-0	0	0	0	3	0	4	0	0	0	0	0	4
15	Jahmai Mashack		10:53	1-2	0-1	1-2	1	1	2	1	2	3	0	0	0	0	0	-5
Tear	n						0	0	0			0		2				
Tota	ls		29-65	12-32	7-8	14	20	34	17	16	77	15	8	8	4	0	21	
													T	echr	iical	Fou	ls::N	ONE

	Shooti	ng By Pe	riod
	1st FG%	13-33	39.4%
	3PT%	8-19	42.1%
)	FT%	5-6	83.3%
	2 nd FG%	16-32	50.0%
	3PT%	4-13	30.8%
:	FT%	2-2	100%
	GM FG%	29-65	44.6%
	3PT%	12-32	37.5%
	FT%	7-8	87.5%
	Dead	Ball Rebo	unds: 1, 0
П			

						- 10	ecnn	icai	rou	IS:.IV	OINE										
LSU -	56		Re	cord: 12	-7 (1-6	i)															
				FG	3P	FT	Re	ebou	ınds	Fo	uls	TD	46	то	СТ	Blo	cks		Shooti	ng By P	eri
NO.	Name		Min	M-A	M-A	M-A	OR	DR	TOT	PF	FD	IP	AS	10	31	BS	ВА	+/-	1 st FG%	8-22	
12	KJ Williams	F	28:58	7-16	2-6	0-1	1	3	4	2	3	16	0	1	0	0	0	-21	3PT%	2-14	
20	Derek Fountain	F	20:22	2-3	0-0	2-2	2	1	3	3	3	6	0	3	0	0	1	-8	FT%	4-5	
1	Cam Hayes	G	26:14	1-5	1-5	0-0	0	3	3	2	2	3	4	0	0	0	0	-9	2 nd FG%	13-22	
11	Justice Williams	G	35:06	1-3	1-1	2-2	0	2	2	0	1	5	4	2	1	0	1	-14	3PT%	2-2	1
44	Adam Miller	G	28:53	1-5	0-3	1-1	0	2	2	3	1	3	0	6	0	0	1	-18	FT%	6-12	
0	Trae Hannibal		24:52	5-6	0-0	0-0	0	3	3	4	0	10	0	4	1	0	1	-15	GM FG%	21-44	
13	Jalen Reed		22:01	3-5	0-1	3-7	2	3	5	1	4	9	0	3	0	0	0	-19	3PT%	4-16	
4	Kendal Coleman		09:42	1-1	0-0	2-4	1	1	2	1	3	4	0	0	0	0	0	0	FT%	10-17	
34	34 Shawn Phillips Jr. 03:52 0-0 0-0 0-0						0	0	0	0	0	0	0	0	0	0	0	-1	Dead	Ball Reb	our
Tear	eam						1	4	5			0		0							
Tota	ls			21-44	4-16	10-17	7	22	29	16	17	56	8	19	2	0	4	-21			
							т.	achn	iool	Eau	InN	ONE									

							Tec	hnical	Fouls::	ION
	TEN	LSU	Points from	TEN	LSU	Dariod	hy D	ariad S	Scoring	ſ
Biggest lead	27 (2 nd 11:38)	2 (1 st 19:20)	Turnovers	33	7	1 61100	1st	2nd	TOT	ĺ
Best Scoring Run	10(1st 1:20)	6(2 nd 9:32)	Paint	30	32	TEA.	-00			ı
Lead Changes	5		Second Chance	20	12	TEN	39	38	77	ı
Times Tied	0		Fast Breaks	10	1	LSU	22	34	56	ı
Time with Lead	36:59	02:21	Bench	25	23	LSU	22	34	36	ı

- Tennessee scored 33 points off of turnovers, while LSU had just seven.
- Tennessee made a total of 13 shots in the first half—eight of which were 3-point baskets.
- The win at LSU's Pete Maravich Assembly Center marked Tennessee's first win in Baton Rouge since 2015. The Vols had previously lost four straight games at LSU.
- · For the first time all season, Tennessee trotted out a small-ball starting lineup of Zakai Zeigler, Santiago Vescovi, Julian Phillips, Josiah-Jordan James and Olivier Nkamhoua.
- Zeigler, the SEC's assists leader in conference play, compiled a 12-point, 10-assist performance while making his second consecutive start.

VC44

NO. Name

 Julian Phillips
 Olivier Nkamhoua 33 Uros Playsic

5 Zakai Zeigler 30 Josiah-Jordan James 0 Jonas Aidoo 11 Tobe Awaka

15 Jahmai Mashack

Tennessee at Mississippi St.

Rebounds Fouls
OR DR TOT PF FD

TP AS TO ST

Technical Fouls: NONE

,	Shootii	ng By Pe	eriod
-	1st FG%	8-25	32.0%
5	3PT%	2-15	13.3%
	FT%	5-5	100%
	2 nd FG%	15-26	57.7%
1	3PT%	8-9	88.9%
1	FT%	9-10	90%
	GM FG%	23-51	45.1%
	3PT%	10-24	41.7%
9	FT%	14-15	93.3%
1		Ball Rebo	

													Te	echn	ical	Fou	ls::N	ONE			
Missi	ssippi St 59		Re	cord: 12	-6 (1-5)															
				FG	3P	FT	Re	bou	nds	Fo	uls	ΤP	40	то	СТ	Blo	cks	+/-	Shooti	ng By Pe	eriod
NO.	Name		Min	M-A	M-A	M-A	OR	DR	тот	PF	FD	IP	AS	10	31	BS	BA	+/-	1st FG%	8-26	30.8%
0	D.J. Jeffries	F	30:00	3-6	2-2	1-2	1	3	4	3	2	9	0	2	3	0	2	-12	3PT%	1-8	12.5%
1	Tolu Smith	F	29:29	4-11	0-0	3-6	8	2	10	1	5	11	0	3	0	2	2	-17	FT%	6-11	54.5%
4	Cameron Matthews	F	36:23	1-6	0-3	1-2	2	5	7	4	1	3	2	0	2	0	1	-12	2 nd FG%	11-31	35.5%
10	Dashawn Davis	G	36:00	3-10	2-6	1-2	0	2	2	2	3	9	5	3	2	0	3	-9	3PT%	6-18	33.3%
11	Eric Reed, Jr.	G	11:36	3-7	1-5	0-0	1	0	1	3	0	7	0	0	0	0	0	0	FT%	8-11	72.7%
3	Shakeel Moore		28:30	5-13	2-7	8-8	1	1	2	1	5	20	2	1	3	0	1	-11	GM FG%	19-57	33.3%
14	Tyler Stevenson		04:18	0-1	0-0	0-0	0	0	0	1	0	0	0	0	0	0	0	4	3PT%	7-26	26.9%
13	Will McNair Jr.		10:31	0-1	0-1	0-2	0	2	2	0	2	0	0	0	0	0	0	6	FT%	14-22	63.6%
30	Shawn Jones, Jr.		11:09	0-1	0-1	0-0	0	0	0	2	0	0	0	0	0	1	0	2	Dead	Ball Rebo	ounds: 4, 0
5	Kimani Hamilton		02:04	0-1	0-1	0-0	0	0	0	0	0	0	0	0	0	0	0	-6			
Tear	n						1	2	3			0		1							
Tota	ls			19-57	7-26	14-22	14	17	31	17	18	59	9	10	10	3	9	-11			

	TEN	MSU							
Biggest lead	in conditions		Points from	TEN	MSU	Period	by Pe	eriod S	coring
biggest lead	12 (2 nd 1:33)	9 (15 6:48)	Turnovers	13	20		1st	2nd	TOT
Best Scoring Run	8(2 nd 14:30)	7(1st 13:07)	Paint	22	24				
Lead Changes	7		Second Chance	11	11	TEN	23	47	70
Times Tied	8		Fast Breaks	4	7	MSU	23	36	59
Time with Lead	12:54	18:17	Bench	6	20	WISU	23	30	59
	•						•	•	

M-A 6-12 2-3 1-4 M-A 2-4 1-1

0-0

4-10 3-7 0-0 0-0 6-6 0-0 0-0 2-3 1 5 6 0 4 4 1 3 4 0 1 1

0-2 0-0

4-4 2-2 0-0 5 6 11 1 8 9 1 1 2

Min

37:56 27:26 20:49

G 40:00 7-14 G 33:31 5-12 17:27 1-1 10:12 1-1

12:39

- Tennessee was playing without two starters—Santiago Vescovi (injury) and Tyreke Key (illness).
- Making his first start since November, Zakai Zeigler posted a career-high 24 points—16 of which came in the second half—along with a career-high-tying six rebounds and four assists in a career-high 40 minutes.
- Despite making just five of its first 20 shot attempts to start the game and not holding a lead in the first half, Tennessee was able to knot the game up at 23 at halftime thanks to a 13-4 run to end the half.
- As a team, Tennessee was 8-for-9 from 3-point range in the second half.
- Zeigler became the first Vol to play 40 minutes in a regulation game since Jordan Bowden did so in a win at Missouri on Jan. 7, 2020.
- Shakeel Moore led MSU with 20 points.

NC44

Official Basketball Box Score - Final Georgia at Tennessee 01/25/23 Thompson-Boling Arena, Knoxville, Ter 2022-23 Tennessee Basketball

Game Time: 7:01 PM Game Duration: 1:52 Attendance: 19,802

Georg	ia - 41		Rei	cord: 13	-7 (3-4	,												Offici
	,			FG	3P	FT	Re	bou	nds	Fo	uls	ΤP	AS	τ0	0 T	Blo	cks	,
NO.	Name		Min	M-A	M-A	M-A	OR	DR	тот	PF	FD	IP	AS	10	51	BS	BA	+/-
12	Matthew-Alexander Moncrieffe	F	22:16	3-6	0-0	0-0	2	6	8	3	1	6	1	2	0	0	0	-14
5	Frank Anselem	С	15:57	1-5	0-0	0-0	3	4	7	2	1	2	0	0	1	0	1	-7
0	Terry Roberts	G	31:55	5-15	1-5	0-0	1	4	5	0	3	11	2	5	1	0	0	-19
3	Kario Oquendo	G	22:49	1-6	0-2	2-4	0	0	0	1	2	4	0	3	1	0	1	-25
11	Justin Hill	G	26:27	2-7	1-3	3-4	2	1	3	2	2	8	3	5	2	0	1	-21
4	Jusaun Holt		20:32	0-2	0-2	0-0	1	4	5	4	0	0	0	2	0	0	0	-19
23	Braelen Bridges		15:54	1-2	0-0	0-1	1	2	3	1	2	2	0	0	0	0	0	-21
1	Jabri Abdur-Rahim		26:27	3-9	2-7	0-2	0	4	4	3	2	8	0	1	0	2	0	-7
10	Jaxon Etter		09:01	0-2	0-2	0-0	0	1	1	0	0	0	0	1	0	0	0	-4
15	Jailyn Ingram		01:48	0-1	0-1	0-0	0	0	0	0	0	0	0	0	0	0	0	-5
13	Mardrez McBride		06:54	0-0	0-0	0-1	0	0	0	0	1	0	0	0	0	0	0	-3
Tear	n				•	•	1	2	3			0		1				
Tota	ls			16-55	4-22	5-12	11	28	39	16	14	41	6	20	5	2	3	-29
										•			Т	echr	ical	Fou	ls::N	ONE

Н		Shooti	ng By Pe	eriod
Н	1 st	FG%	9-28	32.1%
1		3PT%	3-11	27.3%
Т		FT%	1-2	50%
Н	2 nd	FG%	7-27	25.9%
		3PT%	1-11	9.1%
4		FT%	4-10	40%
	GM	FG%	16-55	29.1%
4		3PT%	4-22	18.2%
L		FT%	5-12	41.7%
Ł		Dead	Ball Rebo	unds: 2, 1
ш				

enne	essee - 70	Re	cord: 17	-3 (7-1)													
			FG	3P	FT	Re	bou	ınds	Fo	uls	TP	40	то	ст	Blo	cks	+/-	
١٥.	Name	Min	M-A	M-A	M-A	OR	DR	TOT	PF	FD	11	AS	10	31	BS	BA	+/-	
2	Julian Phillips F	22:05	0-7	0-2	5-7	0	1	1	0	4	5	6	2	1	0	1	6	
13	Olivier Nkamhoua F	22:39	4-7	0-2	0-0	1	5	6	3	0	8	0	1	1	2	0	16	
5	Zakai Zeigler G	23:05	4-8	3-7	0-0	0	2	2	3	0	11	7	0	4	0	0	18	
25	Santiago Vescovi G	29:05	3-4	2-3	0-0	0	7	7	3	2	8	4	2	5	0	0	29	
30	Josiah-Jordan James G	20:10	2-9	0-5	2-2	2	5	7	0	2	6	0	1	0	0	0	14	
0	Jonas Aidoo	17:46	3-7	0-0	0-2	3	3	6	1	1	6	0	1	0	0	0	17	
4	Tyreke Key	28:22	2-7	1-2	0-0	1	1	2	0	1	5	0	0	0	0	1	23	
33	Uros Plavsic	13:09	3-5	0-0	1-4	2	4	6	2	3	7	2	2	0	1	0	18	
11	Tobe Awaka	12:28	3-3	0-0	4-4	0	3	3	1	3	10	0	0	0	0	0	1	
15	Jahmai Mashack	09:14	2-5	0-0	0-0	1	1	2	1	0	4	0	0	1	0	0	2	
1	B I Edwards	01:57	0-0	0-0	0-0	n	Λ	Λ	n	Λ	Ω	Λ	0	Λ	0	Λ	1	

31	ioou	ily by Pe	mou
1 st F	3%	13-30	43.3%
38	РΤ%	4-15	26.7%
F	Γ%	5-6	83.3%
2 nd F	3%	13-32	40.6%
38	т%	2-6	33.3%
F	Γ%	7-13	53.8%
GM F	3%	26-62	41.9%
3F	т%	6-21	28.6%
F	Γ%	12-19	63.2%
	Dead	Ball Rebo	unds: 4, 0

26-62 6-21 12-19 10 33 43 14 16 70 19 9 12 3 2 29

	UGA	TENN							
			Points from	UGA	TENN	Period b	v Dai	2 hoir	coring
Biggest lead	4 (1st 19:05)	31 (2 nd 1:23)	Turnovers	4	25	i criou L	1st	2nd	TOT
Best Scoring Run	4(1st 19:05)	12(2 nd 8:40)	Paint	18	36				
Lead Changes		1	Second Chance	5	6	UGA	22	19	41
Times Tied		1	Fast Breaks	10	4	TENN	35	35	70
Time with Lead	03:37	35:35	Bench	10	32	IEMM	35	35	70

- Tennessee ramped up its defensive intensity as the game progressed, with Georgia scoring 17 points in the first 9:10 of play and only 13 points in next 22:55.
- UT tallied 25 points off Georgia's 20 total turnovers.
- Tennessee held an opponent to less than 50 points for the 10th time on the season, forcing Georgia to miss 20 of its 27 field goal attempts in the second half.
- Terry Roberts was the only Bulldog to score in double figures, tallying 11 points.

Official Basketball Box Score - Final **Texas at Tennessee**01/28/23 Thompson-Boling Arena, Knoxville, Ten 2022-23 Tennessee Men's Basketball

<u> </u>																Offic	ials: J	oe Lindsay, Ton	y Greene,	Patrick Ev
Texas - 71		R	ecord:	17-4																
			FG	3P	FT	Re	bou	ınds	Fo	uls	Τ'n	40	то	ет	Blo	cks	+/-	Shootii	ng By Pe	eriod
NO. Name		Min	M-A	M-A	M-A	OR	DR	TOT	PF	FD	1	^3	ייו	31	BS	BA	T/-	1st FG%	11-28	39.3%
0 Timmy Allen	F	19:19	3-6	0-1	0-0	0	2	2	4	0	6	4	1	1	0	0	-13	3PT%	2-10	20.0%
1 Dylan Disu	F	28:20	1-3	0-1	0-0	0	4	4	3	2	2	2	1	1	1	0	2	FT%	4-6	66.7%
23 Dillon Mitchell	F	10:45	0-0	0-0	1-2	0	0	0	0	1	1	0	0	0	0	0	-3	2 nd FG%	15-31	48.4%
4 Tyrese Hunter	G	31:25	2-6	1-3	2-2	2	2	4	1	2	7	4	2	0	0	0	-3	3PT%		35.7%
5 Marcus Carr	G	32:41	4-12	1-6	2-2	1	3	4	4	3	11	3	1	2	0	0	0	FT%	8-11	72.7%
32 Christian Bishop		19:00	3-8	0-0	1-2	3	2	5	1	1	7	2	1	0	0	1	-21	GMFG%	26-59	44.1%
30 Brock Cunningham		15:57	3-4	1-1	4-5	1	0	1	4	2	11	1	0	0	0	0	8	3PT%	7-24 12-17	29.2%
10 Sir'Jabari Rice		31:15	8-16	3-9	2-4	0	0	0	4	4	21	1	2	0	0	0	-8	FT%		70.6%
2 Arterio Morris		11:18	2-4	1-3	0-0	0	0	0	1	0	5	0	0	2	0	0	-17	Dead B	Ball Rebo	unds: 3,
Team						1	2	3			0		1							
Totals			26-59	7-24	12-17	8	15	23	22	15	71	17	9	6	1	1	-11			
									_			т.	chn	ical	Fou	le: N	ONE			

													ıе	cnn	ıcaı	roui	S: N	OINE			
Tenr	iessee - 82		R	ecord:	18-3																
				FG	3P	FT	Re	boı	ınds	Fo	uls	T.D.	40	то	ет	Blo	cks	+/-	Shoot	ing By P	eriod
NO.	. Name		Min	M-A	M-A	M-A	OR	DR	TOT	PF	FD	112	۳۵	١٠٠	31	BS	BA	T/-	1st FG%	15-30	50.0%
2	Julian Phillips	F	26:10	2-4	0-1	0-0	1	1	2	3	0	4	1	1	0	0	1	14	3PT%	6 3-8	37.5%
13	Olivier Nkamhoua	F	33:03	12-15	0-0	3-4	2	6	8	2	5	27	3	1	0	1	0	16	FT%	7-11	63.6%
5	Zakai Zeigler	G	37:05	7-10	3-6	5-5	0	3	3	0	4	22	10	3	2	0	0	7	2nd FG%	15-24	62.5%
25	Santiago Vescovi	G	35:27	3-7	2-5	4-4	1	7	8	5	5	12	1	1	0	0	0	18	3PT%		27.3%
30	Josiah-Jordan James	G	29:00	5-11	1-4	3-4	2	5	7	2	4	14	2	2	1	0	0	2	FT%	9-12	75%
4	Tyreke Key		16:59	0-3	0-2	1-2	0	1	1	1	2	1	0	1	0	0	0	-4	GM FG%	30-54	55.6%
33	Uros Plavsic		05:56	0-1	0-0	0-4	3	0	3	1	2	0	0	0	0	0	0	4	3PT%		31.6%
0	Jonas Aidoo		06:50	0-2	0-1	0-0	0	0	0	1	0	0	2	0	0	0	0	-3	FT%	16-23	69.6%
11	Tobe Awaka		02:55	1-1	0-0	0-0	1	1	2	0	0	2	0	0	0	0	0	4	Dead	Ball Rebo	unds: 4,
15	Jahmai Mashack		06:35	0-0	0-0	0-0	0	1	1	1	0	0	0	1	1	0	0	-3			
Tea	m				_		1	2	3			0		0		_		_	1		
Tot	ale			30-54	6-10	16-23	11	27	38	16	22	82	10	10	1	1	-1	11	1		

Technical Fouls: Vescovi 2 nd 12:28

	TEXAS	TENN							
D: 41 1		1 = 1111	Points from	TEXAS	TENN	Period by	/ Per	iod S	coring
		22 (2 nd 13:50)	Turnovers	14	11		1st	2nd	тот
Best Scoring Run	6 (2 nd 11:28)	9 (1 st 7:15)	Paint	28	40				
Lead Changes		5	Second Chance	8	15	TEXAS	28	43	71
Times Tied		1	Fast Breaks	16	2	TENN	40	42	82
Time with Lead	02:40	34:41	Bench	44	3	IENN	40	42	82

- The win was Tennessee's fifth straight home victory in games against team ranked in the top 10 of the AP Top 25 poll.
- With 22 points and 10 assists, sophomore Zakai Zeigler became one of only four Vols ever to record at least three points/assists double-doubles.
- Olivier Nkamhoua logged a career-high 27 points on 12-for-15 shooting to go along with eight rebounds, three assists and a block.
- The Vols limited fifth-year Texas guard Marcus Carr, who entered the game averaging 17.6 points per game with a 3-point accuracy rate of 41.5 percent, to 11 points on 1-for-6 (.167) shooting from behind the arc.
- The Longhorns were led by Sir'Jabari Rice, who scored 21 off the bench.

Official Basketball Box Score - Final Tennessee at Florida 02/01/23 Exactech Arena at Stephen C. O'Connell Center, Gainesville 2022-23 Men's Basketball

Tenn	essee - 54		Re	cord: 18	3-4 (7-2)															
				FG	3P	FT	Re	bou	nds	Fo	uls	ΤP	AS	Τ0	СТ	Blo	cks	+/-	Shooti	ng By Pe	eriod
NO.	Name		Min	M-A	M-A	M-A	OR	DR	TOT	PF	FD	IP	AS	10	31	BS	BA	+/-	1 st FG%	9-31	29.0%
2	Julian Phillips	F	30:25	2-4	0-0	2-3	0	4	4	1	3	6	1	1	2	0	0	-8	3PT%	2-10	20.0%
13	Olivier Nkamhoua	F	30:55	4-13	1-3	2-2	3	6	9	4	1	11	1	3	0	1	2	-7	FT%	1-2	50%
5	Zakai Zeigler	G	35:46	6-19	3-9	0-0	0	3	3	2	1	15	3	3	1	1	3	-10	2 nd FG%	10-37	27.0%
25	Santiago Vescovi	G	37:13	2-12	1-6	6-6	4	4	8	1	4	11	0	1	1	0	2	-17	3PT%	3-15	20.0%
30	Josiah-Jordan James	G	29:00	2-11	0-5	0-0	3	4	7	3	0	4	1	0	0	0	0	-21	FT%	10-10	100%
33	Uros Plavsic		08:53	1-3	0-0	1-1	0	2	2	3	1	3	0	0	0	0	0	-5	GM FG%	19-68	27.9%
4	Tyreke Key		12:29	0-3	0-2	0-0	0	2	2	1	0	0	0	0	1	0	0	4	3PT%	5-25	20.0%
15	Jahmai Mashack		02:56	0-0	0-0	0-0	1	0	1	0	1	0	0	1	1	0	0	-3	FT%	11-12	91.7%
0	Jonas Aidoo		10:54	2-3	0-0	0-0	3	0	3	3	0	4	1	0	0	0	0	2	Dead	Ball Rebo	unds: 1, (
11	Tobe Awaka		01:29	0-0	0-0	0-0	0	0	0	2	0	0	0	0	0	0	0	0			
Tea	n						4	0	4			0		1							
Tota	ıls			19-68	5-25	11-12	18	25	43	20	11	54	7	10	6	2	7	-13			

												To	echr	ical	Fou	ls::N	ONE			
Flori	da - 67	Re	cord: 1	3-9 (6-3	3)															
			FG	3P	FT	Re	bou	ınds	Fo	uls	TD	40	то	СТ	Blo	cks	+/-	Shoot	ing By Pe	eriod
NO.	Name	Min	M-A	M-A	M-A	OR	DR	TOT	PF	FD	IP	AS	10	31	BS	BA	+/-	1st FG%	10-24	41.7%
12	Colin Castleton	37:23	6-13	0-0	8-8	2	7	9	1	5	20	3	2	0	1	0	12	3PT%	4-13	30.8%
0	Myreon Jones (32:45	3-6	2-4	1-2	0	3	3	1	3	9	4	1	0	2	0	5	FT%	3-4	75%
5	Will Richard 0	31:48	3-5	2-3	1-2	0	7	7	2	2	9	1	0	0	2	0	26	2 nd FG%	11-24	45.8%
11	Kyle Lofton (32:59	4-6	2-3	4-6	0	4	4	2	4	14	4	2	2	0	0	26	3PT%	3-7	42.9%
24	Riley Kugel (24:06	1-4	0-2	2-4	1	5	6	2	3	4	0	3	0	0	0	13	FT%	15-20	75%
3	Alex Fudge	15:37	2-6	0-2	0-0	0	2	2	1	2	4	0	0	1	1	1	0	GM FG%	21-48	43.8%
2	Trey Bonham	14:16	1-5	1-4	2-2	1	1	2	0	1	5	0	2	1	0	1	-5	3PT%	7-20	35.0%
33	Jason Jitoboh	02:37	0-0	0-0	0-0	0	0	0	0	0	0	0	0	0	1	0	1	FT%	18-24	75.0%
14	Kowacie Reeves	08:29	1-3	0-2	0-0	0	1	1	2	0	2	0	0	0	0	0	-13	Dead	Ball Rebo	ounds: 3, 0
Tea	m .					1	1	2			0		0							
						-									_	_				

21-48 7-20 18-24 5 31 36 11 20 67 12 10 4 7 2 1

Technical Fouls::NO

	TEN	UF	Points from	TEN	UF	D	n		
Biggest lead	o (ond 40.40)	13 (1st 12:54)				Period	i by P	erioa S	coring
	,	,	Turnovers	5	9		1st	2nd	TOT
Best Scoring Run	8(2 nd 10:40)	15(1st 12:54)	Paint	22	28				
Lead Changes		5	Second Chance	16	10	TEN	21	33	54
Times Tied		1	Fast Breaks	0	10	UF	27	40	67
Time with Lead	05:23	34:09	Bench	7	11	UF	2/	40	6/

- Tennessee shot just 28 percent from the field as a team—its lowest percentage thus far during conference play this season.
- After Florida opened the game on a 17-4 run, the Gators took a 27-21 lead into halftime.
- The Vols took a 44-38 lead with 10:40 to play in the second half, but Florida quickly reclaimed its lead and outscored UT 29-10 over the game's final 10:40.
- Tennessee's 68 field-goal attempts tied a season-high.

Officials: Don Daily, Steven Anderson, Bart Leno

Aubu	ırn - 43		R	ecord:	17-6 (7	'-3)															
				FG	3P	FT	Re	bou	inds TOT	Fo	uls	Τ'n	40	Τ.	ет	Blo	cks	+/-	Shootin	ıg By P	eriod
NO.	. Name		Min	M-A	M-A	M-A	OR	DR	TOT	PF	FD	1 P	AS	10	31	BS	BA	+/-	1st FG%	6-26	23.1%
2	Jaylin Williams	F	32:12	1-10	0-4	2-2	1	8	9	3	1	4	1	1	1	1	0	3	3PT%	1-11	9.1%
4	Johni Broome	F	31:38	5-13	0-1	1-2	3	6	9	4	3	11	0	0	2	3	1	-4	FT%	6-10	60%
1	Wendell Green Jr.	G	33:43	2-10	2-9	3-5	0	7	7	1	3	9	3	3	4	0	1	7	2 nd FG%	7-29	24.1%
12	Zep Jasper	G	16:14	0-1	0-1	0-0	0	0	0	2	0	0	0	0	0	0	0	4	3PT%	2-16	12.5%
22	Allen Flanigan	G	28:38	3-11	1-6	2-2	1	7	8	2	1	9	1	3	1	0	1	7	FT%	8-9	88.9%
0	K.D. Johnson		23:46	2-6	0-3	6-8	0	2	2	2	4	10	0	2	0	0	0	-7	GM FG%	13-55	23.6%
5	Chris Moore		11:09	0-1	0-1	0-0	0	1	1	2	0	0	0	1	1	0	0	-6	3PT%	3-27	11.1%
21	Yohan Traore		08:22	0-1	0-1	0-0	0	1	1	1	1	0	0	0	0	0	0	1	FT%	14-19	73.7%
3	Tre Donaldson		06:17	0-1	0-1	0-0	0	1	1	0	0	0	0	0	0	0	0	-10	Dead B	all Rebo	unds: 5, 1
24	Lior Berman		08:01	0-1	0-0	0-0	2	0	2	1	0	0	0	0	0	0	0	-10			
Tea	m						1	1	2			0		2							
Tot	als			13-55	3-27	14-19	8	34	42	18	13	43	5	12	9	4	3	-3			
										Ŧ						1. 4	nd.	0.40			

Tenn	essee - 46		R	ecord: '	19-4 (8	-2)													
				FG	3P	FT	Re	bου	ınds	Fo	uls	тв	۸6	то	ет	Blo	cks	+/-	1
NO.	Name		Min	M-A	M-A	M-A	OR	DR	TOT	PF	FD	' '	~	١.٠	31	BS	BA	-/-	ı
2	Julian Phillips	F	18:52	1-3	0-0	0-0	1	2	3	0	1	2	0	0	0	2	0	-2	1
13	Olivier Nkamhoua	F	23:05	4-16	0-0	1-2	1	1	2	1	1	9	2	2	2	0	4	-1	ı
5	Zakai Zeigler	G	34:33	0-10	0-7	3-3	2	2	4	2	2	3	6	3	0	0	0	-4	L
25	Santiago Vescovi	G	31:47	2-7	1-6	2-3	0	3	3	2	3	7	1	1	2	0	0	2	ı
30	Josiah-Jordan James	G	31:10	5-12	1-7	4-4	2	12	14	1	4	15	1	1	0	0	0	3	l
0	Jonas Aidoo		17:15	0-3	0-0	0-0	0	7	7	1	0	0	0	1	0	0	0	-1	ı
4	Tyreke Key		08:58	1-2	0-1	0-0	0	0	0	1	0	2	1	0	1	0	0	3	l
15	Jahmai Mashack		07:28	2-5	0-0	0-0	3	0	3	2	1	4	0	0	0	0	0	2	ı
11	Tobe Awaka		15:06	1-3	0-0	0-2	2	2	4	1	3	2	0	1	0	1	0	4	l
33	Uros Plavsic		11:46	1-2	0-0	0-3	1	2	3	3	3	2	0	0	0	0	0	9	ı
Tea	m						3	1	4			0		0					1
Tota	als			17-63	2-21	10-17	15	32	47	14	18	46	11	9	5	3	4	3	1

Shootir	ng By Pe	eriod
1st FG%	10-34	29.4%
3PT%	1-9	11.1%
FT%	2-4	50%
2 nd FG%	7-29	24.1%
3PT%	1-12	8.3%
FT%	8-13	61.5%
GM FG%	17-63	27.0%
3PT%	2-21	9.5%
FT%	10-17	58.8%
Dead B	all Rebo	unds: 3, 2

					reciti	lical Fouls	. r la	VSIC I	9.10
	AUB	TENN	Points from	ΔIIR	TENN	Period b	D.	-ii C	
Biggest lead	8 (1 st 16:27)	8 (2 nd 9:09)		8	6	Period L	1st	_	TOT
Best Scoring Run	8 (1 st 16:27)	8 (2 nd 9:09)	Paint	20	20				
Lead Changes	1	i	Second Chance	2	10	AUB	19	24	43
Times Tied	2	2	Fast Breaks	13	0	TENN	23	23	46
Time with Lead	10:17	27:14	Bench	10	10	IENN	23	23	46

- Josiah-Jordan James recorded the fifth double-double of his career with 15 points and a career-high 14 rebounds.
- Santiago Vescovi delivered a clutch 4-point play with 2:33 left in the game to give the Vols a 44-38 advantage.
- The teams combined for the fourth-fewest points between ranked teams since 1985-86, and it was the lowest-scoring game between SEC teams since 1948-49.
- It was the first Division I game since 2017 in which both teams shot below 30 percent from the floor and below 15 from 3-point range.



Tennessee at Vanderbilt

Game Time: 6:00 PM Game Duration: 1:55 Attendance: 10,483

als: Terry Oglesby, Doug Shows, Tony Greene

Tenne	essee - 65		Red	ord: 19	-5 (8-3)													
				FG	3P	FT	Re	bou	nds	Fo	uls	TP	••	то		Blo	cks	,
NO.	Name		Min	M-A	M-A	M-A	OR	DR	тот	PF	FD	IP	AS	10	51	BS	BA	+/-
2	Julian Phillips	F	25:04	4-5	0-1	2-2	2	2	4	0	3	10	2	1	0	0	0	-5
13	Olivier Nkamhoua	F	22:11	5-8	0-0	0-0	2	3	5	0	2	10	0	3	1	0	1	-8
5	Zakai Zeigler	G	23:42	2-7	1-3	0-0	1	3	4	3	3	5	7	2	0	0	1	-4
25	Santiago Vescovi	G	33:13	5-11	4-8	0-1	0	1	1	1	2	14	2	1	0	0	0	-1
30	Josiah-Jordan James	G	28:45	1-7	0-3	0-0	0	5	5	0	0	2	1	1	3	0	0	-8
4	Tyreke Key		27:25	6-12	2-4	0-0	1	2	3	1	1	14	1	1	1	0	0	15
11	Tobe Awaka		22:08	4-9	0-0	0-0	3	6	9	4	0	8	1	0	0	1	2	5
15	Jahmai Mashack		03:33	0-0	0-0	0-0	0	0	0	0	0	0	0	0	0	0	0	-2
33	Uros Plavsic		03:06	0-0	0-0	0-0	2	0	2	2	2	0	0	0	0	0	0	0
0	Jonas Aidoo		10:53	1-1	0-0	0-0	0	2	2	1	0	2	2	0	0	1	0	3
Tean	n						2	0	2			0		0				
Tota	ls			28-60	7-19	2-3	13	24	37	12	13	65	16	9	5	2	4	-1

1		Shooti	ng By Pe	eriod
L	1 st	FG%	14-28	50.0%
1		3PT%	4-11	36.4%
L		FT%	2-2	100%
	2 nd	FG%	14-32	43.8%
		3PT%	3-8	37.5%
ı		FT%	0-1	0%
	GM	FG%	28-60	46.7%
L		3PT%	7-19	36.8%
		FT%	2-3	66.7%
L		Dead	Ball Rebo	unds: 0, 0

vallu	erbiit - 66		ne	cora: 12	-12 (3-6)													
				FG	3P	FT	Re	bou	ınds	Fo	uls	TP	AS	то	ет	Blo	cks	+/-
NO.	Name		Min	M-A	M-A	M-A	OR	DR	TOT	PF	FD	11-	AS	10	31	BS	ВА	+/-
42	Quentin Millora-Brown	F	19:56	0-3	0-0	1-2	3	0	3	1	1	1	1	2	3	1	0	0
21	Liam Robbins	С	24:25	5-13	3-4	1-2	2	7	9	3	4	14	1	2	0	3	2	2
0	Tyrin Lawrence	G	33:56	8-12	3-4	0-0	1	3	4	3	1	19	1	1	1	0	0	-4
5	Ezra Manjon	G	29:18	3-5	0-1	1-1	0	3	3	3	1	7	5	1	0	0	0	-1
12	Trey Thomas	G	20:49	1-4	1-4	0-0	1	1	2	0	1	3	0	0	0	0	0	-5
10	Myles Stute		18:26	1-6	0-5	0-0	1	1	2	0	1	2	1	0	0	0	0	-3
4	Jordan Wright		26:51	5-9	2-5	0-0	0	3	3	2	0	12	1	2	2	0	0	6
3	Paul Lewis		07:03	0-0	0-0	1-2	0	0	0	0	1	1	1	0	0	0	0	7
1	Colin Smith		17:14	1-3	1-2	4-5	0	0	0	1	2	7	0	0	0	0	0	4
20	Emmanuel Ansong		02:02	0-0	0-0	0-0	0	0	0	0	0	0	0	0	0	0	0	-1
Tear	m						1	2	3			0		0				
Tota	ils			24-55	10-25	8-12	9	20	29	13	12	66	11	8	6	4	2	1

3110011	ily by Pe	mou
1st FG%	12-25	48.0%
3PT%	6-14	42.9%
FT%	2-4	50%
2 nd FG%	12-30	40.0%
3PT%	4-11	36.4%
FT%	6-8	75%
GM FG%	24-55	43.6%
3PT%	10-25	40.0%
FT%	8-12	66.7%
Dead	Ball Rebo	unds: 2, 0

	TENN	Vandv							
			Points from	TENN	Vandy	Period b	v Pei	riod S	coring
	5 (1 st 11:39)	,	Turriovers	14	8		1st	2nd	TOT
Best Scoring Run	8(2 nd 14:54)	7(2 nd 11:34)	Paint	28	24				
Lead Changes	1	5	Second Chance	18	7	TENN	34	31	65
Times Tied		9	Fast Breaks	2	9	Vandv	32	34	66
Time with Lead	20:56	12:15	Bench	24	22	varidy	32	34	00

- The loss snapped Tennessee's 11-game win streak in the series, which was tied for the longest in the history of the matchup.
- · With Vanderbilt trailing by two points with 4.8 seconds remaining, the Commodores inbounded the ball near midcourt. Ezra Manjon drove toward the basket and kicked out to an open Tyrin Lawrence in the corner, who hit a 3-pointer as time expired to give Vanderbilt the one-point win.
- Vanderbilt was 10-for-25 (.400) from 3-point range in the victory—the most made threes and highest 3-point percentage by a Tennessee opponent to that point in the season.

Official Basketball Box Score - Final Missouri at Tennessee 02/11/23 Thompson-Boling Arena, Knoxville, Tenn. 2022-23 Tennessee Men's Basketball

Game Time: 6:02 PM Game Duration: 2:18 Attendance: 21,678

3PT% 6-10 60.0% FT% 10-14 71.4% MFG% 30-57 52.6% 3PT% 14-26 53.8% FT% 12-17 70.6%

			FG	3P	FT	Re	bou	ınds	Fo	uls	ть	46	то	ет	Blo	cks	+/-
NO.	. Name	Min	M-A	M-A	M-A	OR	DR	TOT	PF	FD	1"	~	١.	31	BS	BA	-/-
24	Kobe Brown F	29:50	8-15	3-5	2-4	3	2	5	4	4	21	2	1	1	0	1	3
35	Noah Carter F	22:53	1-4	0-2	3-3	1	2	3	2	2	5	3	1	0	0	0	-4
4	DeAndre Gholston G	22:53	6-10	4-5	2-2	0	2	2	3	2	18	2	1	2	0	1	0
5	D'Moi Hodge G	32:49	5-11	4-8	0-0	0	3	3	5	0	14	1	1	2	0	1	0
10	Nick Honor G	30:36	1-3	1-2	0-0	0	1	1	3	0	3	1	1	1	0	1	-6
0	Mohamed Diarra	17:42	3-4	0-1	1-2	1	3	4	5	2	7	0	1	0	0	0	6
55	Sean East II	29:05	6-9	2-2	3-4	0	1	1	0	5	17	4	1	2	1	1	2
23	Aidan Shaw	10:10	0-1	0-1	0-0	1	1	2	2	1	0	2	0	1	0	0	1
45	Mabor Majak	04:02	0-0	0-0	1-2	0	1	1	0	1	1	0	0	0	1	0	3
Tea	m					1	1	2			0		0				
Tot	ale		30-57	14-26	12-17	7	17	24	24	17	86	15	7	a	2	5	1

Record: 19-6 (7-5)

15 7 9 2 5 1 Technical Fouls: NONE

Tenr	iessee - 85	F	lecord:	19-6 (8-	4)															
			FG	3P	FT	Re	bou	ınds	Fo	uls	ть	۸6	то	ет	Blo	cks	+/-	Shootii	ng By Pe	eriod
NO	. Name	Min	M-A	M-A	M-A	OR	DR	TOT	PF	FD	''	~	''	31	BS	BA	-,-	1st FG%	11-25	44.0%
0	Jonas Aidoo	F 19:58	2-3	0-0	2-2	1	3	4	0	1	6	0	0	0	2	0	-7	3PT%	3-10	30.0%
2	Julian Phillips	F 09:47	1-1	0-0	2-2	2	0	2	0	2	4	0	1	0	0	0	-2	FT%	7-8	87.5%
13	Olivier Nkamhoua	20:57	2-7	2-2	0-0	2	1	3	1	0	6	2	2	0	0	0	-16	2nd FG%	13-28	46.4%
5	Zakai Zeigler	3 28:43	4-10	1-6	2-2	0	3	3	5	1	11	10	3	2	0	2	12	3PT%	9-18	50.0%
25	Santiago Vescovi	36:28	4-10	4-9	4-5	0	5	5	4	6	16	1	1	1	0	0	4	FT%	18-25	72%
11	Tobe Awaka	16:12	2-3	0-0	1-6	4	3	7	2	3	5	0	1	1	1	0	12	GM FG%	24-53	45.3%
4	Tyreke Key	31:20	6-13	5-9	6-6	2	4	6	0	5	23	2	0	1	0	0	1	3PT%	12-28	42.9%
33	Uros Plavsic	09:35	1-1	0-0	3-4	2	1	3	1	2	5	1	0	0	0	0	-10	FT%	25-33	75.8%
15	Jahmai Mashack	21:05	1-3	0-1	3-4	1	0	1	4	3	5	2	0	0	2	0	7	Dead B	all Rebo	unds: 5, 1
1	B.J. Edwards	05:55	1-2	0-1	2-2	0	0	0	0	1	4	0	2	0	0	0	-6			
Tea	1	2	3			0		0				П								
-			_	_		-	_	_	_		-	-	_	_	_		-			

24-53 | 12-28 | 25-33 | 15 | 22 | 37 | 17 | 24 | 85 | 18 | 10 | 5 | 5 | 2 | -1 | Technical Fouls: NONE

		MIZZOU	TENN							
ì	Diament Island				MIZZOU	TENN	Period by	Peri	od S	coring
		17 (2 nd 17:33)		Turnovers	19	8		1st	2nd	тот
	Best Scoring Run	10 (1 st 5:41)	15 (2 nd 6:58)	Paint	24	22				
	Lead Changes	5		Second Chance	7	21	MIZZOU	44	42	86
	Times Tied	2	!	Fast Breaks	14	3	TENN	32	53	85
	Time with Lead	21:06	16:52	Bench 2		42	IENN	32	5.3	85

- For the second time in four days, a buzzer-beating 3-pointer defeated sixth-ranked Tennessee, as Missouri edged the Vols, 86-85, at Thompson-Boling Arena.
- Tennessee trailed by 17 points, 49-32, at the 17:09 mark in the second half but rallied to take a sixpoint lead, 74-68, with just under five minutes left to play.
- After a two-shot trip to the foul line with a chance to extend a two-point lead came up empty for the Vols, Missouri's **DeAndre Gholston** chucked up a 3-point shot from just inside the halfcourt line that found the bottom of the net with 0.0 remaining on the clock, giving the Tigers a one-point victory.
- Tennessee graduate student Tyreke Key scored 21 of his season-high 23 points in the second half.
- Vols sophomore point guard Zakai Zeigler finished with 11 points and 10 assists for his fourth points/ assists double-double of the season.

Official Basketball Box Score - Final **Alabama at Tennessee** 02/15/23 Thompson-Boling Arena, Knoxville, Ter 2022-23 Tennessee Men's Basketball

42.9% 30.0% 72.7% 29.6% 42.9% 88.9% 35.4% 37.5% 80.0%

29.7% 30.8% 42.9% 46.2% 20.0% 72.2% 36.5% 26.1% 64.0%

Alab	ama - 59		R	ecord: 2	22-4 (1	2-1)														
				FG	3P	FT	Re	bou	inds TOT	Fo	uls	ΤD	40	τ0	ет	Blo	cks	+/-	Shootin	ıg By
NO.	. Name		Min	M-A	M-A	M-A	OR	DR	TOT	PF	FD	"	AS	١٠٠	31	BS	BA	T/-	1st FG%	9-21
15	Noah Clowney	F	31:03	2-9	1-4	2-2	2	9	11	0	1	7	0	1	0	0	1	-5	3PT%	3-10
24	Brandon Miller	F	33:41	4-11	3-8	4-4	1	9	10	5	3	15	0	1	1	1	0	-2	FT%	8-11
14	Charles Bediako	С	16:53	2-3	0-0	0-0	2	3	5	1	1	4	0	3	0	2	0	-10	2 nd FG%	8-27
0	Jaden Bradley	G	27:19	2-6	0-0	10-14	1	1	2	1	8	14	4	2	2	0	0	-13	3PT%	6-14
1	Mark Sears	G	23:50	1-6	0-3	0-0	0	1	1	3	2	2	3	3	0	0	1	-13	FT%	8-9
5	Jahvon Quinerly		16:57	1-5	1-2	0-0	0	3	3	2	1	3	3	6	0	0	1	3	GM FG%	17-48
3	Rylan Griffen		10:56	0-1	0-1	0-0	0	0	0	0	1	0	0	1	0	0	0	-3	3PT% FT%	9-24 16-20
4	Noah Gurley		10:10	1-2	1-2	0-0	0	1	1	3	0	3	1	1	0	0	0	-1		
23	Nick Pringle		08:10	0-0	0-0	0-0	1	3	4	0	1	0	0	0	0	1	0	1	Dead B	all Reb
25	Nimari Burnett		17:38	4-5	3-4	0-0	0	2	2	5	0	11	0	1	0	0	0	-3		
10	Dom Welch		03:24	0-0	0-0	0-0	0	1	1	1	0	0	0	0	0	0	0	1		
30	Adam Cottrell		00:01	0-0	0-0	0-0	0	0	0	0	0	0	0	0	0	0	0	0		
Tea	m						1	2	3			0		0						
Tota	als			17-48	9-24	16-20	8	35	43	21	18	59	11	19	3	4	3	-9		
													Te	chn	ical	Fou	ls: N	ONE		

Tenr	iessee - 68		R	ecord:	20-6 (9	l -4)															
				FG	3P	FT	Re	bοι	ınds	Fo	uls	ть	AS	Τ0	СТ	Blo	cks	+/-	Sh	ootir	ng By Pe
NO.	. Name		Min	M-A	M-A	M-A	OR	DR	TOT	PF	FD	'"	~3	ľ	31	BS	BA	-/-	1st F	3%	11-37
0	Jonas Aidoo	F	26:53	6-11	0-0	0-0	4	7	11	4	0	12	0	2	1	3	0	8	31	PT%	4-13
13	Olivier Nkamhoua	F	23:29	3-12	0-4	3-5	1	3	4	1	5	9	1	0	0	0	2	7	F	Г%	3-7
5	Zakai Zeigler	G	35:47	4-11	3-9	4-6	0	0	0	3	4	15	8	0	2	0	0	8	2 nd F	3%	12-26
15	Jahmai Mashack	G	27:19	0-4	0-1	0-0	1	2	3	3	2	0	2	2	3	0	1	9		РΤ%	2-10
25	Santiago Vescovi	G	33:52	4-10	3-6	4-5	0	8	8	2	5	15	1	0	3	0	1	8		Г%	13-18
4	Tyreke Key		27:29	1-9	0-3	3-4	0	2	2	2	2	5	2	1	0	0	0	4	GMF		23-63
11	Tobe Awaka		12:05	1-2	0-0	0-2	0	1	1	0	1	2	0	0	1	0	0	0	II	PT%	6-23
33	Uros Plavsic		13:07	4-4	0-0	2-3	3	1	4	3	2	10	2	2	1	0	0	1	_	Γ%	16-25
Tea	m						4	2	6			0		1					D	ead B	all Rebou
Tota	als			23-63	6-23	16-25	13	26	39	18	21	68	16	8	11	3	4	9			

						reciiii	Cair	ouis.	NONE
	TIDE	TENN	Points from	TIDE	TENN	Period b	Da	riad C	aarina
Biggest lead	1 (1 st 13:44)	9 (2 nd 5:20)		2	26	Period L	_	2nd	TOT
Best Scoring Run	6 (1 st 2:16)	7 (1 st 4:11)	Paint	12	28				
Lead Changes	2	2	Second Chance	4	14	TIDE	29	30	59
Times Tied	3	3	Fast Breaks	5	2	TENN	29	39	co
Time with Lead	01:25	36:01	Bench	17	17	IEMN	29	39	68

- The victory marked Tennessee's second top-five win of the year after defeating No. 3 Kansas at the Battle 4 Atlantis in November. The win also gave UT victories in each of its last five games against opponents ranked in the AP top five.
- Jonas Aidoo logged his first career-double-double with 12 points and 11 rebounds.
- In addition to being held to a season-low point total, Alabama finished with additional season-low marks in field goals made (17) and attempted (48), points off turnovers (2) and second-chance points (4, tied).



2022-23 Tennessee Men's Basketball Combined Team Statistics All games

Page 1/1 as of Feb 16, 2023

Game Records

Record	Overall	Home	Away	Neutral
ALL GAMES	20-6	12-2	4-3	4-1
CONFERENCE	9-4	5-2	4-2	0-0
NON-CONFERENCE	11-2	7-0	0-1	4-1

Score by Periods

Team	1st	2nd	ОТ	ТОТ
Tennessee	884	986	11	1881
Opponents	676	786	4	1466

Team Box Score

Na	Player				Tota	l	3-Poi	nt	F-Thre	ow		Reb	ounds									
NO.	Player	GP-GS	MIN	AVG	FG-FGA	FG%	3FG-3FGA	3FG%	FT-FTA	FT%	OFF	DEF	TOT	AVG	PF	DQ	Α	то	BLK	STL	PTS	AVG
25	VESCOVI, Santiago	23-23	743:21	32.3	89-229	.389	59-165	.358	46-59	.780	13	90	103	4.5	45	1	61	31	2	47	283	12.3
5	ZEIGLER, Zakai	26-11	771:02	29.7	91-245	.371	44-140	.314	58-69	.841	9	69	78	3.0	60	1	142	58	6	53	284	10.9
13	NKAMHOUA, Olivier	26-26	655:01	25.2	113-215	.526	11-32	.344	40-57	.702	38	92	130	5.0	55	1	50	51	19	13	277	10.7
30	JAMES, Josiah-Jordan	16-8	380:34	23.8	54-144	.375	25-83	.301	19-21	.905	18	66	84	5.3	23	0	26	15	2	17	152	9.5
2	PHILLIPS, Julian	25-25	624:24	25.0	68-163	.417	10-37	.270	80-98	.816	48	73	121	4.8	50	0	39	33	16	17	226	9.0
4	KEY, Tyreke	25-15	613:21	24.5	62-178	.348	39-109	.358	52-70	.743	19	50	69	2.8	38	0	35	30	1	18	215	8.6
33	PLAVSIC, Uros	24-17	325:40	13.6	57-89	.640	0-0	.000	17-40	.425	42	53	95	4.0	48	1	22	21	8	12	131	5.5
0	AIDOO, Jonas	25-2	429:10	17.2	52-109	.477	5-17	.294	15-21	.714	50	78	128	5.1	43	0	22	20	30	12	124	5.0
15	MASHACK, Jahmai	26-3	398:45	15.3	35-94	.372	5-22	.227	15-25	.600	33	28	61	2.3	38	0	29	28	7	35	90	3.5
11	AWAKA, Tobe	24-0	221:28	9.2	35-59	.593	0-0	.000	12-27	.444	39	44	83	3.5	32	0	7	9	8	5	82	3.4
1	EDWARDS, B.J.	10-0	43:20	4.3	5-9	.556	2-4	.500	3-4	.750	2	5	7	0.7	0	0	4	5	1	1	15	1.5
35	COYNE, Colin	3-0	03:51	1.3	1-1	1.000	0-0	.000	0-0	.000	0	1	1	0.3	0	0	0	0	2	0	2	0.7
31	SULACK, Isaiah	2-0	03:00	1.5	0-1	.000	0-0	.000	0-0	.000	1	0	1	0.5	0	0	0	1	0	0	0	0.0
24	KEGLER, Alec	2-0	03:10	1.6	0-1	.000	0-0	.000	0-0	.000	0	0	0	0.0	1	0	0	0	0	0	0	0.0
21	GILBERT, Kent	4-0	08:53	2.2	0-4	.000	0-3	.000	0-0	.000	1	1	2	0.5	1	0	0	2	0	0	0	0.0
Tea	m										41	33	74					17				
Tot	:al	26	5225		662-1541	.430	200-612	.327	357-491	.727	354	683	1037	39.9	434	4	437	321	102	230	1881	72.3
Op	ponents	26	5225		490-1380	.355	146-590	.247	340-465	.731	252	585	837	32.2	477	11	240	407	83	179	1466	56.4

Team Statistics

	UT	OPP
Scoring	1881	1466
Points per game	72.3	56.4
Scoring margin	+16.0	-
Field goals-att	662-1541	490-1380
Field goal pct	.430	.355
3 point fg-att	200-612	146-590
3-point FG pct	.327	.247
3-pt FG made per game	7.7	5.6
Free throws-att	357-491	340-465
Free throw pct	.727	.731
F-Throws made per game	13.7	13.1
Rebounds	1037	837
Rebounds per game	39.9	32.2
Rebounding margin	+7.7	-
Assists	437	240
Assists per game	16.8	9.2
Turnovers	321	407
Turnovers per game	12.3	15.7
Turnover margin	+3.3	-
Assist/turnover ratio	1.4	0.6
Steals	230	179
Steals per game	8.8	6.9
Blocks	102	83
Blocks per game	3.9	3.2
Winning streak	1	-
Home win streak	1	-
Attendance	261899	72307
Home games-Avg/Game	14-18707	7-10330
Neutral site-Avg/Game	-	5-4770

Team Results

ream kesuit	3			
Date	Opponent		Score	Att.
11/07/2022	Tennessee Tech	W	75-43	17957
11/13/2022	vs Colorado	L	66-78	12482
11/16/2022	FGCU	w	81-50	16524
11/23/2022	vs Butler	W	71-45	890
11/24/2022	vs Southern California	Wot	73-66	432
11/25/2022	vs Kansas	W	64-50	2018
11/30/2022	McNeese	w	76-40	15927
12/04/2022	Alcorn	W	94-40	16481
12/07/2022	Eastern Ky.	w	84-49	15746
12/11/2022	vs Maryland	W	56-53	8028
12/17/2022	at Arizona	L	70-75	14688
12/21/2022	Austin Peay	W	86-44	18120
12/28/2022	at Ole Miss	W	63-59	7013
01/03/2023	Mississippi St.	W	87-53	16697
01/07/2023	at South Carolina	W	85-42	10704
01/10/2023	Vanderbilt	W	77-68	16255
01/14/2023	Kentucky	L	56-63	21678
01/17/2023	at Mississippi St.	W	70-59	8797
01/21/2023	at LSU	w	77-56	10462
01/25/2023	Georgia	W	70-41	19802
01/28/2023	Texas	w	82-71	21678
02/01/2023	at Florida	L	54-67	10160
02/04/2023	Auburn	w	46-43	21678
02/08/2023	at Vanderbilt	L	65-66	10483
02/11/2023	Missouri	L	85-86	21678
02/15/2023	Alabama	W	68-59	21678





2022-23 Tennessee Men's Basketball Combined Team Statistics In Conference games

Page 1/1 as of Feb 16, 2023

Game Records

Record	Overall	Home	Away	Neutral
ALL GAMES	9-4	5-2	4-2	0-0
CONFERENCE	9-4	5-2	4-2	0-0
NON-CONFERENCE	0-0	0-0	0-0	0-0

Score by Periods

	Team	1st	2nd	ОТ	тот
l	Tennessee	416	487	0	903
l	Opponents	367	395	0	762

Team Box Score

No	Player				Tota	al	3-Poi	nt	F-Thr	ow		Rebo	unds									
NO.	Player	GP-GS	MIN	AVG	FG-FGA	FG%	3FG-3FGA	3FG%	FT-FTA	FT%	OFF	DEF	тот	AVG	PF	DQ	Α	то	BLK	STL	PTS	AVG
25	VESCOVI, Santiago	12-12	378:28	31.5	49-114	.430	30-76	.395	25-34	.735	4	45	49	4.1	24	0	23	10	0	22	153	12.8
5	ZEIGLER, Zakai	13-8	389:26	30.0	44-129	.341	22-75	.293	26-29	.897	5	31	36	2.8	35	1	92	28	4	24	136	10.5
30	JAMES, Josiah-Jordan	10-6	251:24	25.1	35-96	.365	14-52	.269	10-10	1.000	10	43	53	5.3	12	0	16	8	0	8	94	9.4
13	NKAMHOUA, Olivier	13-13	292:25	22.5	47-103	.456	5-16	.313	10-14	.714	18	41	59	4.5	27	1	14	24	6	6	109	8.4
2	PHILLIPS, Julian	12-12	291:32	24.3	33-64	.516	6-14	.429	23-28	.821	18	34	52	4.3	19	0	17	16	5	9	95	7.9
4	KEY, Tyreke	12-5	274:24	22.9	28-84	.333	16-45	.356	14-17	.824	11	24	35	2.9	14	0	15	9	1	6	86	7.2
33	PLAVSIC, Uros	12-6	161:55	13.5	32-48	.667	0-0	.000	11-20	.550	21	24	45	3.8	28	1	7	9	5	4	75	6.3
0	AIDOO, Jonas	13-2	238:57	18.4	32-59	.542	2-7	.286	7-10	.700	25	46	71	5.5	22	0	12	12	19	3	73	5.6
11	AWAKA, Tobe	13-0	143:01	11.0	22-36	.611	0-0	.000	11-21	.524	17	23	40	3.1	21	0	3	5	5	2	55	4.2
15	MASHACK, Jahmai	13-1	161:02	12.4	8-32	.250	0-7	.000	5-8	.625	14	10	24	1.8	19	0	10	10	4	11	21	1.6
1	EDWARDS, B.J.	3-0	11:26	3.8	1-2	.500	0-1	.000	2-2	1.000	0	1	1	0.3	0	0	0	2	0	0	4	1.3
35	COYNE, Colin	2-0	03:00	1.5	1-1	1.000	0-0	.000	0-0	.000	0	1	1	0.5	0	0	0	0	2	0	2	1.0
31	SULACK, Isaiah	2-0	03:00	1.5	0-1	.000	0-0	.000	0-0	.000	1	0	1	0.5	0	0	0	1	0	0	0	0.0
Tea	ım										17	14	31					11				
Tot	tal	13	2600		332-769	.432	95-293	.324	144-193	.746	161	337	498	38.3	221	3	209	145	51	95	903	69.5
Op	ponents	13	2600		253-680	.372	85-298	.285	171-238	.718	118	296	414	31.8	211	5	122	177	41	83	762	58.6

Team Statistics

	UT	OPP
Scoring	903	762
Points per game	69.5	58.6
Scoring margin	+10.8	-
Field goals-att	332-769	253-680
Field goal pct	.432	.372
3 point fg-att	95-293	85-298
3-point FG pct	.324	.285
3-pt FG made per game	7.3	6.5
Free throws-att	144-193	171-238
Free throw pct	.746	.718
F-Throws made per game	11.1	13.2
Rebounds	498	414
Rebounds per game	38.3	31.8
Rebounding margin	+6.5	-
Assists	209	122
Assists per game	16.1	9.4
Turnovers	145	177
Turnovers per game	11.2	13.6
Turnover margin	+2.5	-
Assist/turnover ratio	1.4	0.7
Steals	95	83
Steals per game	7.3	6.4
Blocks	51	41
Blocks per game	3.9	3.2
Winning streak	1	
Home win streak	1	-
Attendance	139466	57619
Home games-Avg/Game	7-19924	6-9603
Neutral site-Avg/Game	-	0-0

Team Results

Opponent at Ole Miss		Score	Att.
at Ole Miss			ALL.
at Oic Miss	W	63-59	7013
Mississippi St.	W	87-53	16697
at South Carolina	W	85-42	10704
Vanderbilt	W	77-68	16255
Kentucky	L	56-63	21678
at Mississippi St.	W	70-59	8797
at LSU	W	77-56	10462
Georgia	W	70-41	19802
at Florida	L	54-67	10160
Auburn	W	46-43	21678
at Vanderbilt	L	65-66	10483
Missouri	L	85-86	21678
Alabama	W	68-59	21678
	at South Carolina Vanderbilt Kentucky at Mississippi St. at LSU Georgia at Florida Auburn at Vanderbilt Missouri	at South Carolina W Vanderbilt W Kentucky L at Mississippi St. W at LSU W Georgia W at Florida L Auburn W at Vanderbilt L Missouri L	Mississippi St. W 87-53 at South Carolina W 85-42 Vanderbilt W 77-68 Kentucky L 56-63 at Mississippi St. W 70-59 at LSU W 77-56 Georgia W 70-41 at Florida L 54-67 Auburn W 46-43 at Vanderbilt L 65-66 Missouri L 85-86



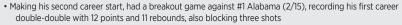






JONAS AIDOO AY-doo

90 L .	DU. * F * O-11 * 241 * DUITIAITI, N.G./LIDETTY HEIGHTS ATTHETIC HISTHUTE										
	GP/GS	PPG	RPG	BPG	FG%	3FG%	FT%				
22-23	25/2	5.0	5.1	1.2	.477	.294	.714				
Career	44/2	3.7	3.9	0.9	.436	.294	.763				
Caree	r Highs	Pts: 15	Reb: 13	Blk	:5 S	itl: 3	Min: 29				



- Second on team in overall rebounding (5.1 rpg), pulls down 2.0 offensive rebounds per game
- Tied for fifth sixth in the SEC with 1.5 bpg in conference play
- Averaging 17.1 mpg this season compared to just 7.8 mpg last season as a freshman
- His wingspan of 7'5.5" is the longest on the team, and he has a standing reach of 9'4"







Fr. • G •	6-3 • 188	Knoxv	ille, Tenr	ı./Knoxv	ille Cath	olic High	ı School
	GP/GS	PPG	APG	SPG	FG%	3FG%	FT%
22-23	10/0	1.5	0.4	0.1	.556	.500	.750
Career	10/0	1.5	0.4	0.1	.556	.500	.750
_							

• Saw six minutes of first half action against Missouri (2/11), scoring four points

- During SEC play, has seen action at South Carolina (1/7), against Georgia (1/25) and against Missouri (2/11) • Saw his first extended action of the season against Alcorn State (12/4), recording three assists in 10 minutes
- A consensus four-star prospect in the Class of 2022, was rated nation's No. 71 overall prospect by Rivals
- Local product scored 2,240 career points at Knoxville Catholic High School
- Helped lead Knox Catholic to a Tennessee state championship as a sophomore in 2020 Career Highs Pts: 5 Ast: 3 Stl: 1 Reb: 2 Min: 10




Fr. • F • 6-8 • 198 • Blytnewood, S.C./Link Academy (Mo.)												
	GP/GS	PPG	RPG	APG	FG%	3FG%	FT%					
22-23	25/25	9.0	4.8	1.6	.417	.270	.816					
Career	25/25	9.0	4.8	1.6	.417	.270	.816					

• Exited Saturday's game against Missouri (2/11) and missed Wednesday's game due to a hip injury

- SEC Freshman of the Week after averaging 14.0 ppg and 7.5 rpg in wins at Miss. State (1/17) and LSU (1/21) · According to Synergy, opponents this season are shooting 30-for-115 (.261) when he is the primary defender
- Pulling down 1.9 offensive rebounds per game this season—seventh-most among major-conf. freshmen
- Was rated by both Rivals.com and ESPN as the 13th-best prospect in the Class of 2022
- · Became the fourth McDonald's All-American to sign with Vols in as many years







Gr. • G • 6-2 • 211 • Celina, Tenn./Indiana State University

	GP/GS	PPG	APG	RPG	FG%	3FG%	FT%
22-23	25/15		1.4		.348	.358	.743
Career	139/112	13.4	1.7	4.1	.445	.371	.796
Caree	r Highs	Pts: 34	Ast: 5	Reb	: 10	Stl: 6	Min: 42

• Leads the team in 3-point percentage (.358) and third on the team in 3-point makes (39)

- One of the strongest players on the team, he can use that strength to body-up and score over defenders
- Led the second-half rally against Missouri (2/11) with a season-high 23 points—21 of which came after halftime
- After playing four years at Indiana State, he left as the program's sixth all-time leading scorer (1,650 pts)
- Scored an incredible 3,237 career points at Clay County High School in Celina, Tennessee
- Entered this season having already completed both a bachelor's and master's degree







ZAKAI ZEIGLER zuh-KY ZEE-alur So. • G • 5-9 • 171 • Long Island, N.Y./Our Saviour Lutheran School

	GP/GS			SPG	FG%	3FG%	FT%
22-23	26/11	10.9	5.5	2.0	.371	.314	.841
Career	61/12	9.7	3.9	1.9	.376	.332	.842
Caree	r Highs	Pts: 24	Ast: 10	Stl: 5	5 F	Reb: 6	Min: 40

• Averaging a league-best 7.1 apg in SEC play; responsible for 28.6 ppg since start of SEC play (17.3 via assists)

- In nine games since returning to the starting lineup: 13.1 ppg and 7.2 apg in 32.9 mpg
- In six games this season against ranked teams, is averaging 14.5 ppg
- Has four points/assists double-doubles this season, which ranks second in program history for a career
- · According to Synergy, opponents this season are shooting 41-for-164 (.250) when he is the primary defender
- Is the smallest scholarship Vol since Ralph Parton in 1979-80, who was 5-7





TOBE AWAKA

toe-BAY uh-WAH-kuh Fr. • F • 6-8 • 250 • Hyde Park, N.Y./Cardinal Hayes High School

	GP/GS	PPG	RPG	BPG	FG%	3FG%	FT%
22-23	24/0	3.4	3.5	0.3	.593	-	.444
Career	24/0	3.4	3.5	0.3	.593	-	.444
Caraa	Liebe	Dtc: 10	Doby 11	DIL.		2 +I - 1	Min: 22

- Ranks fifth among all D-I players in offensive rebounding percentage (19.6%)
- In games where he plays 15+ minutes, averages 7.5 rebounds per game (six games)
- Second on the team in field goal percentage (.593) among rotation players
- Named the 2022 Gatorade Player of the Year for the state of New York at Cardinal Hayes High School
- Was an AAU teammate of Zakai Zeigler for one summer with the New York Lightning EYBL program Other alums of Cardinal Hayes HS in the Bronx include Martin Scorsese, Jamal Mashburn and Regis Philbin
- OLIVIER NKAMHOUA oh-LIV-ee-AY KAHM-wuh Sr. • F • 6-9 • 236 • Helsinki, Finland/Bishop Walsh School (Md.)
 - GP/GS PPG RPG BPG FG% 3FG% FT% Career 102/48 0.6 Career Highs Pts: 27 Reb: 14 Blk: 3 Stl: 3 Min: 38
- Is one of just nine players in Division I this season to have three or more games in which he scored 20 or more points while shooting 80 percent or better from the field (Austin Peay, at South Carolina, Texas)
- Only Vol to start every game this season and is the Vols' second-leading rebounder (5.0 rpg), thirdleading scorer (10.7 ppg) and third on the team in assists (1.9 apg)
- Has 50 assists this season (1.9 apg); had 41 total in his first three seasons combined (76 games)
- · Spent several weeks over the summer competing with the Finnish National Team in World Cup qualifying





JAHMAI MASHACK iuh-MY MAY-shack So. • G • 6-4 • 201 • Fontana, Calif./Etiwanda High School

	GP/GS	PPG	RPG	APG	FG%	3FG%	FT%
22-23	26/3	3.5	2.3	1.1	.372	.227	.600
Career	53/3	2.1	1.5	0.7	.378	.240	.559
Caree	r Highs	Pts: 13	Reb: 7	Ast	:5 \$	Stl: 4	Min: 28

- According to KenPom, logs a steal on 5.3% of opponents' possessions when on court
- According to Synergy, opponents this season are shooting 22-for-72 (.306) when he is the primary defender Got his first career SEC start and played lockdown defense on projected NBA lottery pick Brandon Miller
- during the win over #1 Alabama (2/15); held Miller to 0-for-6 shooting when on the floor
- Playing 15.3 mpg this season compared to 4.4 mpg last season as a freshman
- · Appointed to serve on the 2022-23 SEC Men's Basketball Leadership Council





KENT GILBERT

. C . C.1 . 178 . Groonvilla N C /D H. Conlov High School

11' . 0 .	i. TO TO TO TO TO GO TIVING, N.O./D.TI. COTTICKY TIIGH COTTOOL											
	GP/GS	PPG	RPG	APG	FG%	3FG%	FT%					
22-23	4/0	0.0	0.5	0.0	.000	.000	-					
Career	9/0	0.3	0.3	0.0	.167	.200	-					

Stl: 1 Min: 3

- Junior walk-on has seen action in nine career games, including four this season
- Scored his first career points on a deep 3-pointer against USC Upstate (12/14/21) last season
- Graduated from D.H. Conley High School in Greenville, North Carolina
- Was no stranger to the Tennessee basketball program, as his father, current East Carolina AD Jon Gilbert, was the executive senior associate AD and the men's basketball administrator at Tennessee when Rick Barnes was hired





SANTIAGO VESCOVI sahn-tee-AH-go VESS-co-vee Sr. • G • 6-3 • 192 • Montevideo, Uruguay/NBA Global Academy

	GP/GS	PPG	RPG	APG	FG%	3FG%	FT%
22-23	23/23	12.3	4.5	2.7	.389	.358	.780
Career	104/100	11.4	4.0	3.1	.395	.379	.801
Caree	r Highs	Pts: 23	Reb: 11	Ast	8 9	itl: 5	Min: 42

- Second in SEC in 3-point percentage (.395) and 3-point makes per game (2.5) during conference play
- Over his last three games, is averaging 15.0 ppg, 4.7 rpg on 11-for-23 (.478) shooting from 3-point range
- Team leader in scoring (12.3 ppg), minutes (32.3 mpg) and 3-point makes (59)
- Ranks fourth in program history for career made 3-pointers (250; three makes shy of tying for third)
- Has made 250 3-pointers in 104 career games; his 2.40 3FG per game are third-most in program history
- Currently ranks 43rd in program history with 1,172 career points







JOSIAH-JORDAN JAMES Sr. • G • 6-6 • 224 • Charleston, S.C./Porter-Gaud School

Career Highs Pts: 3 Reb: 1 Blk: -

	GP/GS	PPG	RPG .	APG	FG%	3FG%	FT%
22-23	16/8	9.5	5.3	1.6	.375	.301	.905
Career	100/81	8.8	5.9	2.1	.382	.324	.801
Caree	r Highs	Pts: 23	Reb: 13	Ast:	6 S	itl: 5	Min: 40

- Exited late during Tennessee's game at Vanderbilt (2/8) with a left ankle sprain; missed Saturday's game against Missouri (2/11) and Wednesday against Alabama (2/15)
- In six games after returning to the starting lineup, was averaging 10.9 ppg and 7.3 rpg
- According to Synergy, opponents this season are shooting 16-for-61 (.262) when he is the primary defender
- Harrasses opponents defensively with a 7'0.5" wingspan and incredibly active hands
- Graduated last month with a degree in Communication Studies



UROŠ PLAVŠIC Sr. • F • 7-1 • 265 • Ivanjica, Serbia/Arizona State University

	GP/GS	PPG	RPG	APG	FG%	3FG%	FT%
22-23	24/17	5.5	4.0	0.9	.640	-	.425
Career	91/42	3.7	2.9	0.5	.567	.000	.513
Career Highs		Pts: 19	Reb: 10	Blk:	1 5	itl: 3	Min: 28

- Among rotation players, leads the team in field-goal percentage (.640)
- According to Synergy, opponents this season are shooting 11-for-50 (.220) when he is the primary defender
- Scored 10 points on 4-of-4 shooting in just 14 minutes during the win over #1 Alabama (2/15)
- Had a career-high 19-point performance against Kentucky (1/14) on 9-for-11 shooting • His standing reach of 9'4.75" is the highest on the team; also boasts a 7'4" wingspan
- · Completed his degree in Recreation & Sport Management over the summer