| E Kentu | 23 |
|---|---|
| 53 ALL-AMERICANS 109 ALL-SEC 48 MLB PLAYERS | ITTI MLB DRAFT PICKS 8 GOLD GLOVE WINNERS |

5

| | SCHEDULE/RES | ULTS |
|--|--|--|
| | BRUARY | |
| 17 18 19 | at Elon at Elon at Elon | 4 р.м. 2 р.м. 1 р.м. |
| 21 24 25 26 28 | EVANSVILLE WRIGHT STATE WRIGHT STATE WRIGHT STATE MOREHEAD STATE | 4 p.m. 4 p.m. 1 p.m. 1 p.m. 4 p.m. |
| MA 3 4 5 7 8 10 11 12 14 17 18 19 21 24 25 26 28 31 | INDIANA STATE INDIANA STATE INDIANA STATE INDIANA STATE MURRAY STATE OHIO AT SOUTHERN ILLINOIS AT SOUTHERN ILLINOIS INDIANA MISSISSIPPI STATE* MISSISSIPPI STATE* MISSISSIPPI STATE* EASTERN KENTUCKY AT ALABAMA* AT ALABAMA* AT ALABAMA* AT WESTERN KENTUCKY MISSOURI* | 4 p.m. 1 p.m. 4 p.m. 4 p.m. 7 p.m. 3 p.m. 2 p.m. 6:30 p.m. 6:30 p.m. 000N 6:30 p.m. 7 p.m. 3 p.m. 3 p.m. 6 p.m. 6:30 p.m. |
| AP 1 2 | RIL MISSOURI* MISSOURI* | 2 р.м. Noon |

ON 4 7 DAYTON 6:30 р.м. AT $GEORGIA^*$ 6 р.м. 8 9 11 13 AT $GEORGIA^*$ 2 р.м. AT GEORGIA* (EASTER) NOON AT LOUISVILLE AT LSU* 6 р.м. 7 р.м. AT LSU* 7:30 р.м. 14 15 AT LSU* 2 р.м. 18 XAVIER 6:30 р.м. 21 22 23 25 28 29 30 **TEXAS A&M*** 6:30 р.м. TEXAS A&M* TEXAS A&M* 2 р.м. 1 р.м. LOUISVILLE 7 p.m. AT VANDERBILT* 7 p.m. AT VANDERBILT* 3 p.m. З Р.М. AT VANDERBILT* MAY SOUTH CAROLINA* 6:30 р.м. 5 6 7 SOUTH CAROLINA* 2 р.м. SOUTH CAROLINA* 2 р.м. 9 12 6:30 р.м. 6:30 р.м. TENNESSEE TECH

| 12 | AT LENNESSEE | 0:30 P.M. |
|-------|--|-----------|
| 13 | AT TENNESSEE AT TENNESSEE* AT TENNESSEE* FLORIDA* FLORIDA* FLORIDA* | NOON |
| 14 | AT TENNESSEE* | 1 р.м. |
| 18 | FLORIDA* | 6:30 р.м. |
| 19 | FLORIDA* | 6:30 р.м. |
| 20 | FLORIDA* | 2 р.м. |
| 23-28 | SEC TOURNAMENT | TBA |
| | | |

ALL TIMES EST; *SEC GAME; +BASEBALL AMERICA; ~D1BASEBALL; %Coaches Poll; !Perfect Game; ^NCBWA; ~Collegiate Baseball

| KENTUCKY | AT THE | BALLPARK | |
|--|--|---|------------------|
| 23 | FEB. 17-19 • 4 | KY AT ELON PM/2PM/1PM RK•ELON, N.C. | ELO |
| KENTUCKY | | ELON PHOENIX | |
| 2022 RECORD: | 33-26 (12-18 SEC) | | 8 (9-14 CAA) |
| Coach: | NICK MINGIONE | Coach: Overall Record: 803-631-3 (.560 | MIKE KENNEDY |
| Overall Record: 176- at UK: | 129 (.577) - 61H YEAR SAME | AT ELON: | SAME |
| Date/Time: | February 17-19, 20 |)23 Fri: 4 p.m.; Sat: 2 p.m.; Sun: 1 p. | м. |
| LOCATION (FACILITY): | ELON, NORTH CAROL | ina (Latham Park) | |
| ALL-TIME SERIES: | KENTUCKY LEADS 1-0 | | |
| LAST MEETING: | 2013 - UK 6, Elon | 1 (Myrtle Beach, SC) | |
| RADIO: | UK SPORTS NETWOR | | |
| TV/ONLINE: | | ION REQUIRED) / FRIDAY AND SATURDAY | |
| LIVE STATS: | STATBROADCAST.COM | , | |
| DH - CHASE STANKE, SR. (C OTHERS - JACKSON GRAY (S | Career - 128 games, 22 28 r., OF), Nolan McCarthy | (RSO., OF), JASE FELKER (SR., IF/OF) | 5B) |
| SP - DARREN WILLIAMS, SR. Bullpen - Magdiel Cotto (| HP (2022 - SAA PITCHER , RHP (2022 - 0.93 ERA | OF THE YEÁR; 3.58 ERA, 108.2 IP, 147 K , 29.0 IP, 31 K, 1 SV) / (JR., RHP), AUSTIN STRICKLAND (JR., RHI | |
| CATS HIT TR | ANSFER PORT | AL HARD, OPEN 2023 A | T ELON |
| • THE CATS BROUGHT IN 12 | RANSFERS IN THE OFFSEASO | N, TAKING ADVANTAGE OF NEW NCAA RULES T | O LAND THE |
| | | Baseball America. It is the second Top 10 | O class in as |
| MANY YEARS OF TRANSFER R • THE UK PITCHERS STRUCK | | | |
| | | YEARS IN 2022. YEARS UNDER PITCHING COACH DAN ROSZEL. | |
| • UK HAS SCORED IN 298 OF | | | |
| • MINGIONE NOW HAS 176 CA | REER WINS, THIRD ON UK'S | ALL-TIME LIST. | |
| | | HAVE SWIPED 390 BASES IN 507 ATTEMPTS, A SI | UCCESS RATE OF |
| | | FOR THE SECOND TIME IN MINGIONE'S TENURE. | |
| UK HAD SIX PLAYERS DRAFT HARPER, RHP SEAN HARN | | ER, IF CHASE ESTEP, RHP TYLER GUILFOIL | , KHP DANIEL |
| | | SEC COMPETITION LAST SEASON, ONE OF JUS | ST FIVE TEAMS IN |
| | | | |

- THE LEAGUE TO BE AT LEAST 8-8 IN THOSE CONTESTS. • UK is 109-36 vs. NON-CONFERENCE FOES UNDER COACH NICK MINGIONE, INCLUDING 95-14 AGAINST NON-POWER FIVE OPPONENTS.
- UK HAS WON ITS SEASON-OPENER FOUR OF THE PAST FIVE SEASONS.
- HUNTER GILLIAM HAS A STRONG HISTORY VS. ELON IN HIS CAREER, HITTING THREE HOME RUNS IN 11 ABS, INCLUDING A TWO-HOMER GAME IN 2022.
- RYDER GILES HAS TWO CAREER APPEARANCES VS. ELON, EARNING SAVES IN BOTH OUTINGS.



2023 QUICK FRCTS

University of Kentucky

| Location: | Lexington, Ky. |
|----------------------------------|-------------------------|
| Founded: | |
| Enrollment: | |
| Nickname: | Wildcats |
| Colors: | (PMS 286) and White |
| Conference: | tern (Eastern Division) |
| President:Dr. Eli Capi | louto (Alabama, 1971) |
| Faculty Representative: | Joseph L. Fink |
| (Philadelphia College of Pharmad | cy and Science, 1970) |

Coaching Staff

| Head Coach: |
|--|
| Career Record: |
| Record at UK:Same |
| Best Time to Call:Contact SID |
| Assistant Coach: Dan Roszel, 4th season (North Florida, 2000) |
| Assistant Coach: Will Coggin, 4th season (Mississippi State, 2010) |
| Volunteer Assistant Coach: Nick Ammirati, 2nd season (Miss. State, 2013) |
| Director of Operations: Brock Doud |
| Director of Communications/PR: Matt May |
| matt.may@uky.edu; (859) 806-7463 (cell); (859) 257-8504 (office) |

2022 Review

| Overall Record: | | | | | | | | | | | . 33-26 |
|--------------------|------|------|------|------|------|------|--|------|------|---------|---------|
| Home: | | | | | | | | | | | . 23-11 |
| Away: | | | | | | | | | | | 7-13 |
| Neutral: | | | | | | | | | | | 3-2 |
| Conference Record: | | | | | | | | | | | . 12-18 |
| Home: | | | | | | | | | | | 8-7 |
| Away: | | | | | | | | | | | 4-11 |
| Conference Finish: | | | | | | | | | | .6t | h-East |

History

| All-Time Record: | 2,015-1,905-25 (.514) |
|--|-----------------------|
| All-Time Conference Record: | 753-1,009-8 (.427) |
| All-Time Conference Tournament Record: | |
| Conference Tournament Titles: | none |
| Conference Titles: | |
| NCAA Tournament Appearances: | nine |
| NCAA Tournament Record: | |
| Super Regional Appearances: | |
| College World Series Appearances: | none |

Facility

| Stadium: | |
|-------------|--|
| First Year: | |
| Capacity: | |
| Dimensions: | |
| Record | |

2023 PLAYER HONORS

DEVIN BURKES

• TOP 150 THIRD-YEAR PLAYERS (PERFECT GAME)

MAGDIEL COTTO

- SEC PITCHER OF THE YEAR WATCH LIST (D1BASEBALL)
- TOP 100 2023 MLB DRAFT PROSPECTS (D1 BASEBALL)
- No. 102 2023 MLB DRAFT PROSPECT (BASEBALL AMERICA)
- TOP 150 JUNIORS (PERFECT GAME)

KENDAL EWELL

- USA BASEBALL GOLDEN SPIKES AWARD PRESEASON WATCH LIST
- TOP 100 IMPACT TRANSFERS (D1 BASEBALL)
- TOP 50 FOURTH-YEAR PLAYERS (PERFECT GAME)

DREW LAFFERTY

• TOP 100 FRESHMEN (PERFECT GAME)

Logan Martin

• SEC PITCHER OF THE YEAR WATCH LIST (D1BASEBALL)

JAMES MCCOY

- SEC PLAYER OF THE YEAR WATCH LIST (D1BASEBALL)
- TOP 100 2023 MLB DRAFT PROSPECTS (D1 BASEBALL)
 - TOP 100 SECOND-YEAR PLAYERS (PERFECT GAME)

GRANT SMITH

• TOP 100 IMPACT TRANSFERS (D1 BASEBALL)

TRAVIS SMITH

• TOP 100 SECOND-YEAR PLAYERS (PERFECT GAME)

RYAN WALDSCHMIDT

- SEC PLAYER OF THE YEAR WATCH LIST (D1BASEBALL)
- TOP 100 IMPACT TRANSFERS (D1 BASEBALL)
- TOP 100 2024 MLB DRAFT PROSPECTS (D1 BASEBALL)

/UKBaseball

• TOP 100 SECOND-YEAR PLAYERS (PERFECT GAME)



2023 ROSTER

NUMERICAL ROSTER

ALPHABETICAL

| No. | Name | Pos. | B/T | Ht. | Wt. | CI. | Hometown/Previous School | 47 | Carson Applegate | IF/RHP |
|-----|-------------------|--------|-----|------|-----|------|--|----|-------------------|--------|
| 0 | Kendal Ewell | OF | R/R | 6-3 | 205 | JR | Calumet City, III./Eastern Kentucky | 30 | Aaron Blum | LHP |
| 1 | Ryder Giles | IF/RHP | R/R | 6-0 | 180 | SR | Pinehurst, N.C./East Carolina | 35 | Tyler Bosma | LHP |
| 2 | Jase Felker | IF/OF | S/R | 6-2 | 180 | SR | Princeton, Ky./Rend Lake College | 7 | Devin Burkes | С |
| 4 | Émilien Pitre | IF | L/R | 5-11 | 185 | SO | Repentigny, Quebec/Felix-Leclerc HS | 8 | Isaiah Byars | IF |
| 5 | Darren Williams | RHP | R/R | 6-6 | 230 | GR | Maysville, Ky./Eastern Kentucky | 41 | Evan Byers | LHP |
| 6 | Reuben Church | IF | R/R | 6-2 | 235 | JR | Maryville, Tenn./Maryville HS | 10 | Seth Chavez | RHP |
| 7 | Devin Burkes | С | R/R | 6-3 | 205 | SO | Bradenton, Fla./Villages Charter HS | 6 | Reuben Church | IF |
| 8 | Isaiah Byars | IF | R/R | 6-1 | 190 | SR | Stone Mountain, Ga./North Florida | 23 | Magdiel Cotto | LHP |
| 9 | Chase Stanke | С | L/R | 6-2 | 210 | SR | Sugar Grove, III./Minnesota | 31 | Alex Degen | RHP |
| 10 | Seth Chavez | RHP | R/R | 6-2 | 200 | R-JR | Pinetop, Ariz./East Tennessee State | 0 | Kendal Ewell | OF |
| 11 | Colby Frieda | RHP | R/R | 6-3 | 215 | SO | St. Johns, Fla./Creekside HS | 52 | Austin Fawley | C/IF |
| 12 | Grant Smith | IF | R/R | 6-0 | 190 | SR | Albuquerque, N.M./Univ. of Incarnate Word | 2 | Jase Felker | IF/OF |
| 13 | James McCoy | IF/OF | S/R | 6-4 | 210 | R-FR | Dunwoody, Ga./Wesleyan HS | 11 | Colby Frieda | RHP |
| 14 | Hunter Gilliam | IF | R/R | 6-2 | 220 | R-SR | Farmville, Va./Longwood University | 44 | Reed Gannon | LHP |
| 16 | Austin Strickland | RHP | R/R | 6-2 | 205 | JR | Winchester, Ohio/Archbishop Moeller HS | 1 | Ryder Giles | IF/RHP |
| 19 | Nolan McCarthy | OF | R/R | 6-0 | 200 | SO | Kalamazoo, Mich./Portage Northern HS | 14 | Hunter Gilliam | IF |
| 20 | Mason Moore | RHP | R/R | 6-4 | 215 | SO | Morehead, Ky./Rowan County Senior HS | 51 | Jackson Gray | OF |
| 21 | Ryan Waldschmidt | OF | R/R | 6-2 | 205 | SO | Bradenton, Fla./Charleston Southern | 24 | Ryan Hagenow | RHP |
| 22 | Patrick Herrera | IF | R/R | 6-2 | 180 | SO | Mesa, Ariz./Northwestern University | 22 | Patrick Herrera | IF |
| 23 | Magdiel Cotto | LHP | L/L | 6-4 | 250 | JR | Fort Mill, S.C./South Carolina | 40 | Zach Hise | RHP |
| 24 | Ryan Hagenow | RHP | R/R | 6-5 | 210 | JR | Knoxville, Tenn./Farragut HS | 46 | Christian Howe | RHP |
| 25 | Seth Logue | RHP | R/R | 6-1 | 175 | JR | Mason, Ohio/Archbishop Moeller HS | 42 | Tanner Kim | IF/OF |
| 26 | Drew Lafferty | RHP | R/R | 6-1 | 205 | FR | South Park, Pa./South Park HS | 26 | Drew Lafferty | RHP |
| 28 | Hayden Smith | LHP | L/L | 6-2 | 200 | FR | Nicholasville, Ky./West Jessamine HS | 48 | Zack Lee | RHP |
| 30 | Aaron Blum | LHP | L/L | 6-3 | 175 | FR | Cincinnati, Ohio/St. Xavier HS | 25 | Seth Logue | RHP |
| 31 | Alex Degen | RHP | R/R | 6-8 | 210 | R-SR | Readington Township, N.J./Hunterdon Central HS | 36 | Logan Martin | RHP |
| 33 | Travis Smith | RHP | R/R | 6-4 | 220 | R-FR | Walton, Ky./Walton-Verona HS | 19 | Nolan McCarthy | OF |
| 34 | Lukas Schramm | OF | R/R | 6-3 | 215 | FR | Apex, N.C./Pro5 Baseball Academy | 13 | James McCoy | IF/OF |
| 35 | Tyler Bosma | LHP | L/L | 6-6 | 240 | GR | Holland, Mich./Miami (Ohio) | 20 | Mason Moore | RHP |
| 36 | Logan Martin | RHP | R/R | 6-1 | 205 | SR | Cartersville, Ga.; Mayfield, Ky./Sewanee | 43 | Jackson Nove | LHP |
| 40 | Zach Hise | RHP | R/R | 6-5 | 210 | SO | Joliet, III./Missouri | 4 | Émilien Pitre | IF |
| 41 | Evan Byers | LHP | L/L | 5-11 | 180 | SO | Nicholasville, Ky./Lexington Christian Academy | 34 | Lukas Schramm | OF |
| 42 | Tanner Kim | IF/OF | R/R | 6-0 | 195 | R-FR | Knoxville, Tenn./Farragut HS | 12 | Grant Smith | IF |
| 43 | Jackson Nove | LHP | L/L | 6-5 | 215 | SO | Fairfax, Iowa/Prairie HS | 28 | Hayden Smith | LHP |
| 44 | Reed Gannon | LHP | R/L | 6-3 | 205 | R-FR | Minooka, III./Minnoka Community HS | 33 | Travis Smith | RHP |
| 46 | Christian Howe | RHP | R/R | 6-4 | 195 | R-FR | Danville, Ky./Danville HS | 9 | Chase Stanke | С |
| 47 | Carson Applegate | IF/RHP | R/R | 6-0 | 190 | FR | Columbus, N.J./The Hun HS | 16 | Austin Strickland | RHP |
| 48 | Zack Lee | RHP | R/R | 6-4 | 195 | SR | Effingham, III./Effingham HS | 21 | Ryan Waldschmidt | OF |
| 51 | Jackson Gray | OF | L/R | 6-2 | 215 | SR | Wheaton, III./Western Kentucky | 5 | Darren Williams | RHP |
| 52 | Austin Fawley | C/IF | R/R | 6-2 | 190 | FR | Lantana, Fla./Park Vista Community School | | | |
| | • | | | | | | | L | | |

COACHING STAFF

Assistant Coach/Pitching: Dan Roszel, #15 (North Florida, 2000) Assistant Coach/Recruiting Coordinator: Will Coggin, #17 (Mississippi State, 2010) Volunteer Assistant Coach: Nick Ammirati, #45 (Mississippi State, 2013) Director of Operations: Brock Doud Director of Player Development: Jake Scott

PRONUNCIATION GUIDE

| Ammirati | Am-uh-rah-tee |
|------------------------|----------------------|
| Blum | Bloom |
| Bosma | Boz-muh |
| | |
| Degen Émilien Pitre | Eh-milly-en Pee-tray |
| Ewell | |
| Colby Frieda. | Cole-bee Free-duh |
| Ğilliam | Gill-um |
| Hagenow | |
| Hise | HIGH-ss |
| Logue | Low-auh |
| Magdiel Cotto. | Mag-D-el CO-toe |
| Mingione | Min-G-own |
| Nove | No-V |
| | |



2023 SOCIAL MEDIA ROSTER

CARSON APPLEGATE AARON BLUM TYLER BOSMA **DEVIN BURKES** ISAIAH BYARS EVAN BYERS SETH CHAVEZ **REUBEN CHURCH** MAGDIEL COTTO ALEX DEGEN KENDAL EWELL **AUSTIN FAWLEY** JASE FELKER COLBY FRIEDA **REED GANNON RYDER GILES** HUNTER GILLIAM JACKSON GRAY RYAN HAGENOW PATRICK HERRERA ZACH HISE **CHRISTIAN HOWE** TANNER KIM **DREW LAFFERTY** ZACK LEE SETH LOGUE LOGAN MARTIN NOLAN MCCARTHY JAMES MCCOY MASON MOORE JACKSON NOVE ÉMILIEN PITRE LUKAS SCHRAMM **GRANT SMITH** HAYDEN SMITH TRAVIS SMITH CHASE STANKE AUSTIN STRICKLAND **RYAN WALDSCHMIDT DARREN WILLIAMS**

NAME

TWITTER **@CARSON APPLE5** @AaronBlum12 @T Boz4 **@Devin_burkes @Byars** Isaiah @EVAN BYERS21 N/A @Reuben church12 **@**COTTO MAGDIEL @ALEXDEGEN31 @EWELLKENDAL **@Fawley_Austin @**4 JASE *@***F**RIEDACOLBY **@**REEDGANNON **@**RyderGiles **@CAPTGILLIAM** @JACKSONGRAY23 **@HAGENOWRYAN @PatrickcHerrera @Z**ACHHISE24 @Chowe03 **@TANNERKIM8** N/A **@ZACK LEE21 @SLOGUE13** @LTMARTIN17 **@Nolanmccarthy9** @J MCCOY2021 @MASONMOORE 20 **QJACKSON NOVE** @EMILIEN PITRE **@**BATTERINSCHRAMM **@G**RANTSMITHNM @HAYDENSMITH013 @Travis1109 **CHASESTANKE OSTRICKY** A @RYANWALDY21 @DUB_WILLIAMS24

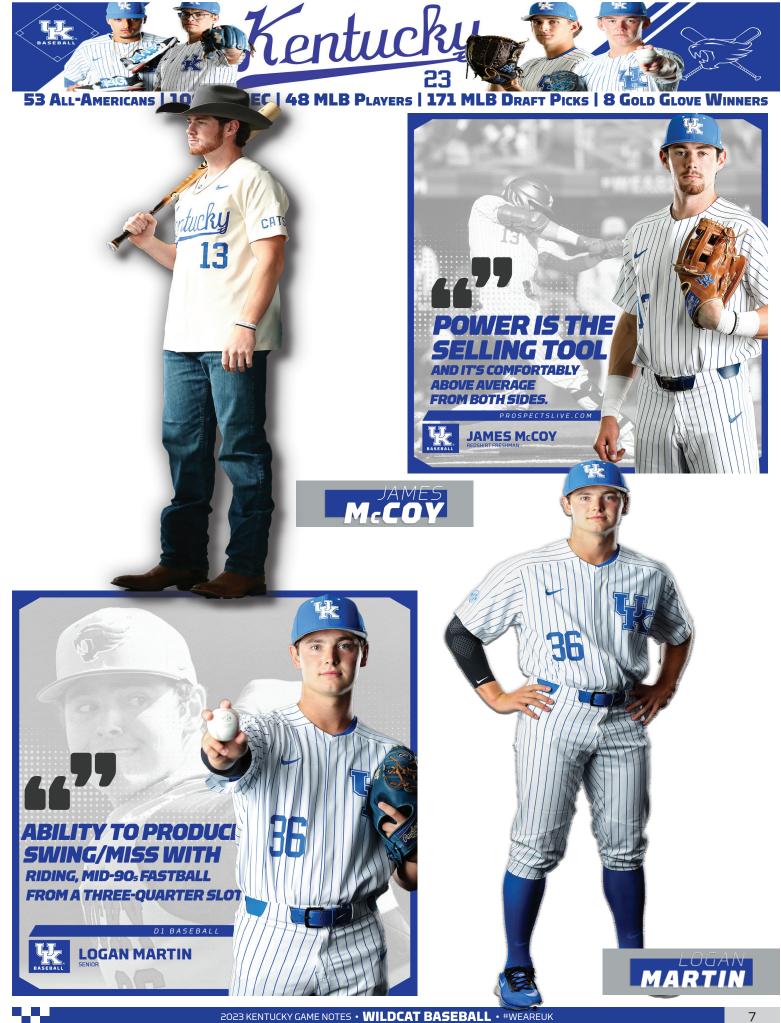
NAME **CARSON APPLEGATE AARON BLUM** TYLER BOSMA **DEVIN BURKES** ISAIAH BYARS EVAN BYERS SETH CHAVEZ **REUBEN CHURCH** MAGDIEL COTTO ALEX DEGEN KENDAL EWELL **AUSTIN FAWLEY** JASE FELKER **COLBY FRIEDA REED GANNON RYDER GILES** HUNTER GILLIAM JACKSON GRAY RYAN HAGENOW PATRICK HERRERA ZACH HISE **CHRISTIAN HOWE** TANNER KIM **DREW LAFFERTY** ZACK LEE SETH LOGUE LOGAN MARTIN NOLAN MCCARTHY JAMES MCCOY MASON MOORE JACKSON NOVE ÉMILIEN PITRE LUKAS SCHRAMM **GRANT SMITH** HAYDEN SMITH **TRAVIS SMITH CHASE STANKE AUSTIN STRICKLAND RYAN WALDSCHMIDT DARREN WILLIAMS**

NSTAGRAM **@CARSON APPLEGATE @**AARONBLUM **@**TBOZ**4** @DB_GO_HARD24 **@**ISAIAHBYARSS @EVAN BYERS21 **@Seth7chavez @Reu6en** @MAGDIEL.COTTO @ALEXDEGEN31 **@KendalEwell @AUSTIN.FAWLEY** @JASEFELKER2 **@COLBY FRIEDA @**REEDGANNON @RYDERGILES3 @HUNTERGILLIAM4 **@JACKSONISGRAY @**RYANHAGENOW @PATRICKHERRERA2 **@**ZACHHISE @CHOWE 02 @Tkim42 **@Drew.Lafferty @ZLEE48** @SETH.LOGUE **@NOLAN_MCCARTHY @**Ј.мссоу**13** @MASONMOORE20 **@**JACKSON.NOVE @EMILIEN PITRE **QLUKASSCHRAMM** @_GRANT.SMITH_ **@**HAYDENBSMITH @TSMITH.9 **@**CHASE.STANKE **@STRICKY** A **@**RYANWALDSCHMIDT @DARREN WILLIAMS24





JK





| WEEK 1 SCHEDULE FOR KENTUCKY BASEBALL | | | | | | | | | | |
|---------------------------------------|--------------|----------------|---------------|---|---------------------|---------------------|--|--|--|--|
| MONDAY - 13 | TUESDAY - 14 | WEDNESDAY - 15 | THURSDAY - 16 | FRIDAY - 17 | SATURDAY - 18 | SUNDAY - 19 | | | | |
| Off | Practice | Practice | Travel Day | UK @ Elon 4 p.m. (Season Opener) | UK @ Elon 2 p.m. | UK @ Elon 1 p.m. | | | | |

CATS ENTER 2023 LOOKING TO BUILD UPON MOMENTUM

The Kentucky baseball program is entering a critical spring as it looks to continue building upon the momentum of its spirited Southeastern Conference Tournament run to end 2022, which capped a 9-6 finish over its final 15 SEC games. Only five teams were .500 or better in their final 15 games against SEC opponents. While UK fell just shy of a NCAA Regional berth, the eventual national champion (OleMiss) was 10-5 over the same period and the last team into the tournament. All of which is to say UK is on the doorstep and will seek to knock the door known in 2023.

Redshirt sophomore Devin Burkes provided glimpse of his unlimited potential with seven extra-base hits and nine RBI over the final month of 2023, while redshirt freshman James McCoy and a cast of experienced transfers will lead the way on offense while the returns of Tyler Bosma, Magdiel Cotto and Darren Williams should make the pitching staff intimidating again.

TRANSFER OF ENERGY

UK hit the NCAA transfer portal hard in the offseason, signing eight players from the D-I ranks to provide immediate help. The group was rated as the No. 6 transfer class in the country according to Baseball America, while D1Baseball had three players ranked in the top 100 of all transfers, including IF/OF Ryan Waldschmidt (No. 16).

Needing to replace starters at eight of nine positions and designated hitter, the Wildcats enticed an experienced group of transfers who are regarded as tremendous locker room fits, have their own impressive credentials and are thirsty for postseason success. Included are a Golden Spikes Award semifinalist, a conference pitcher of the year, five all-conference performers, two players who have been second-team all-conference and a freshman all-conference performer.

DEREK BRYANT: HALL OF FAMER

Last November, Kentucky inducted Derek Bryant into the UK Athletics Hall of Fame for his standout career in the Blue and White. Bryant, a Henry Clay (Lexington) High School product, played at UK from 1970-73.

NTUA

Two-time All-SEC First Team honoree during his days at UK ... Exceptional hitter with career batting average of .369 (stats available for his last three seasons), with a career-high mark of .408 in 1971 ... First African-American baseball player at UK ... Drafted by the San Francisco Giants out of Henry Clay High School before deciding to enroll at Kentucky ... Drafted by the Oakland A's out of UK in 1973 and spent his entire professional career with the A's (1070 double career build on the Athletic and the Ath (1973-1981) ... Played in 39 MLB games for the Athletics during the 1979 season ... Had a successful playing and managerial career in the Mexican Professional League after his playing days, including two league titles (1995 and '96) as manager of Monterrey ... Member of the Mexican Baseball League Hall of Fame .. Continues to be an executive with Hermosillo of the Mexican Pacific League (winter league).

The UK Athletics Hall of Fame will recognize and honor persons whose participation and contributions enriched and strengthened the University's athletic program. Criteria that will be considered includes athletic and academic accomplishments of the individual while at UK, as well as post-UK accomplishments and character.

Others inducted with baseball connections include: Sawyer Carroll and AJ Reed (2020), Collin Cowgill (2017), Andy Green (2015), Terry Shumpert (2014), Jeff Keener (2012), Jeff Abbott (2011), Jim Host (2009), Brandon Webb (2009), Dom Fucci (2007), Ellis Johnson (2006) and Keith Madison (2005).

THE BIG INNING - 2022 (28)

| (*4 or more runs scored) OPPONENT | INNING | RUNS |
|--|---|------------------------------|
| J-ville State J-ville State W. Michigan W. Michigan W. Michigan TCU TCU TCU TCU Murray State Ohio High Point High Point H | NNING 8948881577773521516755721-3245 | 5755115465444444465645554446 |

QUALITY STARTS - 2022 (6)

| (*6 IP, 3 or fewer earned runs) | | | | | | |
|---------------------------------|--------------|---------------------|--|--|--|--|
| DATE | PITCHER (#) | IP (H, R-ER, BB, K) | | | | |
| 3/1 | Logue (1) | 6.0 (5, 3-3, 1, 9) | | | | |
| 3/8 | Logue (2) | 7.0 (2-1-1-1-8) | | | | |
| 3/11 | Stupp (1) | 6.0 (7, 3-3, 2, 6) | | | | |
| 3/27 | Bosma (1) | 6.0 (4, 0-0, 1, 5) | | | | |
| 4/2 | Williams (1) | 6.1 (4, 2-2, 1, 7) | | | | |
| 5/1 | Harney (1) | 7.0 (5, 1-1, 1, 7) | | | | |
| | | | | | | |

| SAVES - 2022 (11) | | | | | |
|-------------------|--------------|----------------|--|--|--|
| DATE | PITCHER (#) | OPPONENT | | | |
| 3/2 | Williams (1) | Evansville | | | |
| 3/22 | Guilfoil (1) | Morehead State | | | |
| 3/26 | Guilfoil (2) | Georgia | | | |
| 4/2 | Harper (1) | Ole Miss | | | |
| 4/8 | Guilfoil (3) | Texas A&M | | | |
| 4/14 | Hagenow (1) | Missouri | | | |
| 4/23 | Guilfoil (4) | Vanderbilt | | | |
| 5/6 | Harney (1) | Tennessee | | | |
| 5/15 | Guilfoil (5) | South Carolina | | | |
| 5/20 | Harney (2) | Auburn | | | |
| 5/27 | Guilfoil (6) | Vanderbilt | | | |

ontuc

WILDCATS RECORD WHEN...

| WILDLAIS | RELURD | |
|--|------------------------|--|
| | 2022 | MINGIONE |
| | 2022 | WINGIONE |
| Record | 33-26 | 176-129 |
| Home | 23-11 | |
| Away | | |
| Neutral | | 8-7 |
| SEC | 12 <u>-18</u> | 63-87 |
| Home Road | 8-7 | |
| Non-Conference | | |
| Home | | |
| Road | | |
| Neutral | 0-0 | 6-1 |
| Non-Power Five | 16-3 | 95-14 |
| Postseason | 3-2 | 8-9 |
| P | 05.40 | 44.4 74 |
| Day games Night games | 20-12 0 1 4 | |
| | | |
| One-run games Two-run games | 6-3 | 30-22 |
| Two-run games | 5-5 | |
| Five+-run games Extra-inning games | 15-12 | |
| Extra-inning games | | 6-6 |
| In shutouts | <u>1-2</u> | 2-4 |
| Scoring first | | |
| Opponent scores first Scoring 10 or more runs | 11 - 21 14.0 | |
| Allowing 10 or more runs | 14-0 1_8 | |
| Scoring six runs or more | 22-5 | 132-27 |
| Scoring four runs or less Allowing four runs or less Hitting home run(s) Allowing home run(s) | 5-20 | |
| Allowing four runs or less | | |
| Hitting home run(s) | 22-13 | 125-74 |
| Allowing home run(s) | 11-20 | |
| I Out-hitting an opponent | | |
| Out-hit by opponent Matching opponents hits | | |
| matching opponents hits | | 0-2 |
| vs. LHP | 9-3 | 60-31 |
| vs RHP | 24-23 | 116-98 |
| Leading after seventh inning | 1 25-0 | |
| Leading after seventh inning Trailing after seventh inning | 3-22 | |
| Tied after the seventh inning Decided in the last at bat | g 5-3 | |
| Decided in the last at bat | 6-3 | <u>25</u> -14 |
| Not committing an error Committing two or more error | | |
| Committing two or more error | ors 3-0 | |
| vs Top 25 | 13-13 | 49-78 |
| vs. Top 25 vs. Top 10 | | |
| I On Monday | 0-0 | |
| On Tuesday On Wednesday On Thursday | 5-4 | 40-13 |
| On Wednesday | | <u>14-5</u> |
| On Thursday | | |
| On Friday | | |
| On Saturday On Sunday | 9=0 6_3 | 36-24 |
| In February | | |
| In March | | |
| In April | 6-10 | |
| I In May | | |
| In June | | 4-3 |
| In 1st Base Dugout | | |
| In 3rd Base Dugout | | |
| UNI WATCH | | |
| HOME | | |
| White top/White pants/Blue | cap7-4 | |
| Blue top/White pants/Blue c | ap 2-1 | |
| Blue top/Pinstripe pants/Blu | e cap 5-1 | |
| Blue top/White pants/Black | сар 0-0 | 1-0 |
| Blue top/White pants/Camo | cap 0-1 | |
| Black top/White pants/Black | cap 1-U | |
| Black top/White pants/Blue Black top/White pants/Blue | caμυ-Ί can 0_1 | |
| Black top/White pants/Camo c | | |
| Black top/Pinstripe pants/Bl | ack cap 0-1 | |
| Creams/Blue cap | | |
| Pinstripes/Blue cap | | |
| | | ······································ |
| ROAD | | |
| Gray top/Gray pants/Blue ca | p <u>1</u> -1 | <u>13</u> -17 |
| Gray top/Gray pants/Blue ca Gray top/Gray pants/Black c | ap 2-4 | |
| Blue top/Gray pants/Blue ca Black top/Gray pants/Black | p | |
| Black top/Gray pants/Black | uap 2-3 an Ω_Ω | 10-21 1₋0 |
| | up v-v | I-V |

• Isaiah Byars (IF, North Florida) - 89 games, .301, 14 2B, 8 HR, 75 R, 43 RBI, 23 SB

- Kendal Ewell (OF, EKU) 111 games, .333, 21 2B, 21 HR, 85 RBI, 13 SB
- Hunter Gilliam (1B, Longwood) 162 games, .271, 28 2B, 20 HR, 104 RBI, 11 SB
- Jackson Gray (OF, WKU) 100 games, .292, 19 2B, 14 HR, 55 RBI, 18 SB
- Patrick Herrera (IF, Northwestern) 42 games, 8 2B, 2 HR, 14 RBI, 3 SB
- Grant Smith (IF, Incarnate Word) 116 games, .297, 21 2B, 16 HR, 87 RBI, 13 SB
- Chase Stanke (C, Minnesota) 128 games, 22 2B, 15 HR, 72 RBI, 6 SB
- Ryan Waldschmidt (OF, CSU) 52 games, 5 2B, 2 3B, 9 HR, 43 RBI, 18 SB

With a strong staff returning in 2023 and the progress of Darren Williams in his return from Tommy John surgery, UK did not go as hard at pitching in the portal but did land a weekend starter from a NCAA bid tea, a D-III Conference Pitcher of the Year with big strikeout numbers and a pair of experienced, high-voltage arms returning from redshirt seasons.

- Seth Chavez (RHP, ETSU) 22.0 IP, 4.91 ERA, 4 SV (career)
- Ryder Giles (UT, ECU) 84.2 IP, 3.96 ERA, 6 SV / 185 G, 61 RBI (career)
- Zach Hise (RHP, Missouri) 58.0 IP, 6.98 ERA, 2 SV (career)
- · Logan Martin (RHP, Sewanee) 108.2 IP, 3.56 ERA, 7 SV (career)

BIGGIE BOX

One of the pillars of UK's offense is working its game goals in search of the big inning - "Biggie Box" - which is defined as any inning where the Cats put four or more runs on the scoreboard. The approach has been so effective the lineup has opened its "Biggie Box" 147 times since Mingione took over (37 in 2017, 31 in 2018, 20 in 2019, 19 in 2021, 28 in 2022) and recorded 11 such innings in just 17 games during the pandemic-shortened 2020 season. The Cats also are 132-27 under Mingione when scoring six or more runs, including 22-5 this season. (See box on page eight for Biggie Box innings)

YOU GET A ROS(ZEL) 🏾 🌻

Kentucky's pitching staff has benefitted greatly from the work of Dan Roszel, who has spent the majority of his coacing career at East Carolina and Kentucky. He also helped develop Boston star lefty Chris Sale. Since arriving at UK prior to the 2020 season his pitching staff has had a 4.84 earned run average ans struck out 10 batters per nine innings. In 2022, the unit set the school record for strikeouts in a season with 593.

Roszel has a lengthy track record of producing big leaguers and saw three of his former players at Florida Gulf Coast, including Sale and MLBers Richard Bleier and Casey Coleman, inducted into the school's athletics Hall of Fame in the past two years.

CATS LEAD THE SEC IN WEEKLY HONORS

Although the strength of our TEAM is our TEAM, the Cats have had standout individual performances that have caught the attention of observers across the country and in the SEC offices. Since the beginning of the 2017 season, UK players have been named SEC Player, Pitcher or Newcomer of the Week *twenty* times, the second-most for any school in the conference.

| TEAM | HONORS |
|-----------------------------|--------|
| Vanderbilt | 21 |
| KENTUCKY | 20 |
| Ole Miss | 18 |
| Arkansas | 17 |
| Miss. State | 16 |
| LSU/Tennessee | 14 |
| Auburn/Florida/Georgia/SCar | 13 |
| | |



| | 2022 SPLITS | | | | | | | | | | |
|----------|-------------|------|-----|-----|-----|----|----|-----|-----|-----|----|
| | G | AVG. | R | Н | 2B | 3B | HR | RBI | BB | К | SB |
| OVERALL | 59 | .277 | 375 | 554 | 122 | 11 | 59 | 342 | 242 | 503 | 81 |
| SEC | 30 | .241 | 135 | 247 | 52 | 4 | 28 | 128 | 89 | 275 | 38 |
| NON-SEC | 29 | .314 | 240 | 307 | 70 | 7 | 31 | 214 | 153 | 228 | 43 |
| HOME | 34 | .284 | 243 | 318 | 81 | 7 | 33 | 218 | 147 | 264 | 53 |
| AWAY | 20 | .262 | 104 | 187 | 30 | 4 | 20 | 99 | 70 | 185 | 18 |
| NEUTRAL | 5 | .287 | 28 | 49 | 11 | 0 | 6 | 25 | 25 | 54 | 10 |
| | | | | | | | | | | | |
| DAY | 35 | .299 | 256 | 359 | 81 | 6 | 42 | 231 | 157 | 263 | 45 |
| NIGHT | 24 | .243 | 119 | 195 | 41 | 5 | 17 | 111 | 85 | 240 | 36 |
| WINS | 33 | .329 | 295 | 373 | 87 | 10 | 41 | 270 | 154 | 240 | 53 |
| LOSSES | 26 | .208 | 80 | 181 | 35 | 1 | 18 | 72 | 88 | 263 | 28 |
| FEBRUARY | 7 | .346 | 77 | 91 | 20 | 3 | 8 | 68 | 41 | 42 | 8 |
| MARCH | 19 | .288 | 133 | 184 | 38 | 4 | 20 | 121 | 89 | 169 | 24 |
| APRIL | 17 | .245 | 82 | 138 | 27 | 4 | 13 | 77 | 55 | 148 | 24 |
| MAY | 16 | .262 | 83 | 141 | 37 | 2 | 18 | 76 | 57 | 144 | 28 |
| | | | | | | | | | | | |

MULTI-HIT GAMES AT UK

| | GAP | |
|--------------------------------|------|--------|
| PLAYER | 2022 | CAREER |
| REUBEN CHURCH | 5 | 13 |
| JASE FELKER | 3 | 3 |
| Nolan McCarthy Devin Burkes | 1 | 1 |
| DEVIN DURKES | I | I |
| | | |
| | | |
| | | |
| | | |
| | | |
| | | |
| | | |
| | | |
| | | |
| | | |
| <u>-</u> | | |

THE REAL McCOY

Redshirt freshman James McCoy made an immediate impression in the fall after a breakout summer in the Northwoods League where he tore the cover off the baseball before a minor injury slowed his production. Coach Nick Mingione has referred to McCoy as the Wildcats' "best player" in the fall on multiple occasions and the staff hs been blown away by his legitimate power from both sides of the plate. He is considered a potential second day MLB draft pick by nearly every scouting publication.

EWELL LOVE TO SEE IT

Outfielder Kendal Ewell is poised for a big season after performing as one of the nation's top players last season while at Eastern Kentucky, where he was a Golden Spikes Award semifinalist after batting .361 with 14 home runs, 51 RBI and 11 steals. He also was oustanding in the field, registering seven outfield assists and then was one of the best players in the MLB Draft League last summer. He should provide a little bit of everything for the Cats.

#EVERYTHINGSCHOOL

Under the direction of athletics director Mitch Barnhart, UK has greatly enhanced its athletic profile across the entire department since his arrival. In recent years, volleyball and rifle each have won a national championship, football has had a pair of 10-win seasons ans Citrus Bowl championships, men's tennis finished national runner-up, men's soccer completed an undefeated regular season and No. 1 overall seed in NCAA Tournament, baseball reached first-ever Super Regional, softball advanced to the WCWS, women's swimming won the Southeastern Conference title, track and field and gymnastics each cemeted their status as elite programs on the national scene, and women's basketball won the SEC Tournament for the first time. That's not to mention the continued excellence of men's basketball and cheerleading, all of which culminated in a school-record ninth place finish in the Director's Cup standings for 2021-22.

OPPORTUNITY KNOCKS

Playing in the Southeastern Conference is not for the feint of heart, as seemingly each weekend brings a challenge only the nation's top baseball league can present. 2023 should be no different as the Wildcats will face opponents ranked in the preseason top 12 in at least five of its 10 league weekend series: LSU (1), Tennessee (2), Florida (3), Vanderbilt (6) and Texas A&M (7). Three of those five series will be on the road. Also, UK will have a home-and-home with Louisville (5), who also is in the top 10. According to D1Baseball.com, the Cats face the most difficult non-conference schedule amongst SEC teams by average RPI from 2022.

| PLAYER2022CAREERREUBEN CHURCH36NOLAN MCCARTHY22DEVIN BURKES11 | MULTI-RBI GAMES AT UK | | | | | |
|---|---------------------------------|---|---|--|--|--|
| | REUBEN CHURCH Nolan McCarthy | 3 | 6 | | | |

CURRENT HIT/REACH BASE STREAKS

| (listed alphabetically; *career) | | | | | | |
|----------------------------------|----------|---------|------------|--|--|--|
| PLAYER | LONGEST* | CURRENT | REACH SAFE | | | |
| BURKES | 5 | - | 13 | | | |
| CHURCH | 10 | - | - | | | |
| Felker | 5 | 1 | 5 | | | |
| McCarthy | 1 | - | - | | | |





THIEVES OF THE INDUSTRY

- In six years under coach Nick Mingione the Wildcats have swiped 390 bases in 507 attempts, a success rate of 76.9 percent.
- In 2022, UK stole more than 80 bases for the second time in Mingione's tenure.
- In 2021, the Cats stole 78 bases in 86 attempts. It was the highest success rate (90.7) of any Division I-A team with 50+ stolen bases.
- The Cats were successful on their first 33 stolen base attempts last season, the most consecutive steals to open a season in school history and longest streak in D-I in 2021.
- Transfer Ryan Waldschmidt (left) stole 18 bases in 2022 as a freshman. In total, incoming transfers stole 76 bases in 97 attempts last season (.789)
- In their careers, UK's eight incoming transfers are 90-of-116 (.784) on stolen bases.



Kentucky has stolen at least 53 bases in each of the six full seasons Mingione has been head coach and twice had more than 80.

| <u>SB/ATT</u> 63-95 |
|------------------------|
| 58-84 |
| 85-116 |
| 25-34 |
| 78-86 |
| 81-92 |
| 390-507 |
| |



| 33 ALL-AMERICANS 103 ALL-SEC 40 MLD PLAYERS 1/1 MLD DRAFT PICKS 0 GOLD GLOVE W | | | | | |
|--|--------------------------|--------------------------|----------------------------|-------------------------|--|
| TRACKING KENTUCKY'S EXTRA-BASE HITS | | | | | |
| Player | Doubles 2022 (career) | Triples 2022 (career) | Home Runs 2022 (career) | Totals 2022 (career) | |
| DEVIN BURKES | 4 (4) | 0 (0) | 3 (3) | 7 (7) | |
| Isaiah Byars | 12 (14) | 2 (4) | 5 (8) | 19 (26) | |
| REUBEN CHURCH | 7 (14) | 0 (2) | 0 (2) | 7 (18) | |
| Kendal Ewell | 10 (21) | 1 (3) | 14 (21) | 25 (45) | |
| JASE FELKER | 5 (5) | 0 (0) | 0 (0) | 5 (5) | |
| Ryder Giles | 1 (12) | 0 (0) | 1 (3) | 2 (15) | |
| HUNTER GILLIAM | 10 (28) | 2 (9) | 13 (20) | 25 (57) | |
| JACKSON GRAY | 6 (19) | 2 (4) | 6 (14) | 14 (37) | |
| PATRICK HERRERA | 8 (8) | 1 (1) | 2 (2) | 11 (11) | |
| NOLAN MCCARTHY | 1 (1) | 0 (0) | 1 (1) | 2 (2) | |
| GRANT SMITH | 13 (21) | 2 (4) | 8 (16) | 23 (41) | |
| CHASE STANKE | 15 (22) | 0 (1) | 13 (15) | 28 (38) | |
| Ryan Waldschmidt | 5 (5) | 2 (2) | 9 (9) | 16 (16) | |

TOTALS 97 (174) 12 (30)

(*NOTE: STATS ARE FOR ENTIRE CAREER AT D-I LEVEL; 2023 IS FIRST SEASON AT KENTUCKY)

DARK MODE

Kentucky remained on the cutting edge of fashion this season, unveiling a new black uniform to replace the previous, aging version. The new look has a script "Kentucky" in blue across the chest and was designed by equipment coordinator Jeff Poole.

Kentucky also upgraded the existing protective padding throught the playing field from blue to black, a striking new look for Kentucky Proud Park.



TOMMY (JOHN) BOYS

Kentucky will be counting on the return of five pitchers from the infamous "Tommy John" elbow surgery, including two transfers and a pair of redshirt freshmen who were injured in high school.

The most closely watched return will be that of senior Darren Williams, who was injured midway through the 2022 season and whose loss had a direct impact on the Wildcats' on-field fortunes. Williams, who pitched to a 0.93 earned run average in 29.0 innings has posted back-to-back strong SEC performances against Georgia and eventual national champion Ole Miss.

Redshirt freshmen Reed Gannon and Travis Smith each will finally make their

During the summer of 2022, fans were tasked with creating All-Kentucky Baseball dream team from the Nick Mingione era, which spannned 2017 through the 2021 campaign. Their votes on social media created a squad with eight all-americans, six major leaguers and a Southeastern Conference Pitcher of the Year, as well as a pair of Rawlings Gold Glove winners.

184 (218

The team includes:

75 (114

C - Kole Cottam 1B - Evan White* 2B - Riley Mahan SS - Ryan Ritter 3B - Chase Estep OF - Tristan Pompey OF - Zach Reks* OF - John Rhodes DH - T.J. Collett SP - Sean Hjelle* SP - Zach Logue* SP - Zack Thompson* P - Sean Harney **RP** - Tyler Guilfoil RP - Zach Pop*
T RP - Logan Salow *Have reached MLB

collegiate debuts after missing 2022.

Transfers Seth Chavez and Zach Hise are back throwing mid-90s after 2022 was derailed by injury. Chavez is expected to compete for the closer role and Hise has SEC weekend starting experience from his freshman season at Missouri.

STATISTICALLY SPEAKING

A number of Kentucky players logged interesting individual statistics in 2022 or throughout their career:

- Devin Burkes Had 16.85 runs created per 9 innings in 2022
- Seth Chavez Owns a career 16.4 K/9 rate







- Hunter Gilliam Has started 113 consecutive games
- Kendall Ewell Career .997 OPS
- Ryder Giles Has walked less than two batters per 9 innings in career
- Jackson Nove Has struck out 16.5 batters per 9 innings in career
- Grant Smith Has started all 116 games of his collegiate career
- Ryan Waldschmidt Has more walks than strikeouts in career

SMARTY CATS 🗊

Kentucky has consistently been excellent in the classroom with a grade point average over 3.0 every single semester Coach Mingione has been in Lexington but it also extends to rocking a cap and gown, as eight student-athletes have already earned college diplomas:

Tyler Bosma Seth Chavez Alex Degen Hunter Gilliam Jackson Gray Zack Lee Chase Stanke Darren Williams

> KENTUCKY HEAD COACH NICK MINGIONE HAS WON 176 CAREER GAMES AT THE SCHOOL. HE CURRENTLY RANKS THIRD ON THE ALL-TIME WINS LIST AND HAS THE SECOND-HIGHEST WINNING PERCENTAGE OF ANY COACH WHO SPENT AT LEAST **100** GAMES AT THE SCHOOL.

| COACH | VICTORIES | PCT. | SEASONS |
|---------------------------------|-----------|------|---------|
| Keith Madison (1979-2003) | 735 | .535 | 25 |
| GARY HENDERSON (2009-16) | 258 | .564 | 8 |
| NICK MINGIONE (2017-) | 176 | .577 | 6 |
| JOHN COHEN (2004-08) | 175 | .610 | 5 |
| Harry Lancaster (1947, 1951-65) | 163 | .500 | 16 |

100 CAREER COLLEGIATE HITS

Kentucky enters the 2023 season with four players - all transfers - having already accomplished the impressive feat of 100 or more hits in their career, with three others on the verge of reaching that mark.

HUNTER GILLIAM - 154 KENDAL EWELL - 133 GRANT SMITH - 132 ISAIAH BYARS - 102

RYDER GILES - 98 CHASE STANKE - 97 JACKSON GRAY - 94

ON THE CAREER CHARTS

Several players are among active SEC leaders:

| SEC Rank | Total |
|----------|------------------------|
| | .380 |
| 2nd | .333 |
| | |
| SEC Rank | Total |
| | 191 |
| 3rd | 185 |
| 8th | 162 |
| | 2nd SEC Rank 3rd |

| On-Base Percentage (min. 200 AB) | | | | | |
|---|------|-------|--|--|--|
| Player | Rank | Total | | | |
| Leader | | .477 | | | |
| Kendal Ewell | 5th | .440 | | | |
| | | | | | |
| Stolen Bases | | | | | |
| Player | Rank | Total | | | |
| Leader | | 93 | | | |
| Isaiah Byars | 4th | 23 | | | |
| Jackson Gray | 5th | 18 | | | |
| Ryan Waldschmidt | 5th | 18 | | | |
| Triples | | | | | |

| TTIPLES | | | |
|----------------|------|-------|--|
| Player | Rank | Total | |
| Leader | | 9 | |
| Hunter Gilliam | 1st | 9 | |

| PITCHING Strikeouts | | | |
|------------------------|------|-------|--|
| Player | Rank | Total | |
| Leader | | 215 | |
| Darren Williams | 1st | 215 | |
| Tyler Bosma | 3rd | 181 | |
| | | | |

Innings Pitched Player Rank Total Leader 192.1 Darren Williams 2nd 192.0 Tyler Bosma 3rd 156.0

Home Run Breakdown

2022 HOME RUN TRACKER

| BY LOCA | TION | NO | PLAYER (#) | OPPONENT | ON | INN. | OUT | COUNT | RHP/LHP |
|---------------------|--------------------|------------|------------------------------------|----------------------------------|--------|--------|--------|------------|------------|
| AT HOME | 33 | 1 | Oraj Anu (1) | at Jacksonville St. | 1 | 2 | 0 | 3-2 | RHP |
| ON ROAD | 20 | 2 | Chase Estep (1) | at Jacksonville St. | 0 | 3 | 2 | 1-0 | RHP |
| NEUTRAL | 4 | 3 | Jake Plastiak (1) | at Jacksonville St. | 1 | 8 | 0 | 0-0 | RHP |
| NEOTIVIE | I | 4 | N. McCarthy (1) | at Jacksonville St. | 3 | 9 | 1 | 0-1 | RHP |
| ВУ РІТСН | IED | 5 | Jake Plastiak (2) | Bellarmine | 1 | 9 | 0 | 0-1 | RHP |
| | 46 | 6 | A. Rubalcaba (1) | W. Michigan | 1 | 3 | 1 | 2-1 | LHP |
| VS. RIGHT | 9 | 7 | Jake Plastiak (3) | W. Michigan | 1 | 7 | 0 | 3-2 | RHP |
| VS. LEFT | 9 | 8 | Chase Estep (2) | W. Michigan | 0 | 3 | 0 | 1-1 | RHP |
| | | 9 | Chase Estep (3) | W. Kentucky | 0 | 3 | 0 | 2-0 | RHP |
| BY CONF | | 10 | A. Rubalcaba (2) | Evansville | 1 | 2 | 1 | 1-0 | RHP |
| vs. SEC | 30 | 11 | Jake Plastiak (4) | TCU | 1 | 1 | 1 | 0-0 | LHP |
| VS. NON-SEC | 25 | 12 | Chase Estep (4) | TCU | 2 | 5 | 1 | 2-2 | RHP |
| | | 13 | Jake Plastiak (5) | TCU | 3 | 7 | 1 | 1-1 | LHP |
| BY OUTS | | 14 | Hunter Jump (1) | TCU | 1 | 7 | 1 | 1-2 | RHP |
| WITH NO OUT | 18 | 15 | Adam Fogel (1) | TCU | 0 | 9 | 0 | 2-2 | LHP |
| WITH ONE OUT | 24 | 16 | Chase Estep (5) | Ohio | 0 | 5 | 2 | 3-1 | RHP |
| WITH TWO OUT | 13 | 17 | Ryan Ritter (1) | High Point | 0 | 1 | 0 | 1-0 | RHP |
| | | 18 | Chase Estep (6) | High Point | 1 | 2 | 2 | 1-2 | RHP |
| BY RUNN | ERS ON | 19 | Kirk Liebert (1) | High Point | 3 | 5 | 2 | 3-1 | RHP |
| SOLO | 26 | 20 | Ryan Ritter (2) | High Point | 0 | 1 | 0 | 2-1 | RHP |
| TWO-RUN | 19 | 21 22 | Jake Plastiak (6) | High Point | 1 0 | 2 6 | 1 0 | 2-2 0-0 | RHP RHP |
| THREE-RUN | 6 | 22 | Chase Estep (7) | High Point | 0 | | 0 | 0-0 | RHP |
| | 4 | 23 | Ryan Ritter (3) | Indiana Arkansas | 0 | 1 6 | 1 | 0-0 2-1 | LHP |
| GRAND SLAM | 4 | 24 | Hunter Jump (2) Ryan Ritter (4) | Arkansas | 0 | 0 7 | 1 | 2-1 2-2 | RHP |
| BY COUN | - | 25 | D. Harris IV (1) | Georgia | 0 | 2 | 1 | 2-2 0-0 | RHP |
| | | 20 | A. Rubalcaba (3) | Georgia | 3 | 2 | 2 | 0-0 1-0 | RHP |
| AHEAD IN COUNT | 23 | 28 | Chase Estep (8) | Georgia | 1 | 4 | 1 | 3-1 | LHP |
| EVEN IN COUNT | 20 | 29 | Jake Plastiak (7) | Ole Miss | 1 | 7 | 0 | 2-2 | RHP |
| BEHIND IN COUNT | 13 | 30 | Jake Plastiak (8) | Ole Miss | 1 | 8 | 2 | 0-2 | RHP |
| FULL COUNT | 3 | 31 | Chase Estep (9) | Ole Miss | 0 | 5 | 1 | 2-2 | RHP |
| FIRST PITCH | 7 | 32 | Jake Plastiak (9) | Texas A&M | 0 | 2 | 2 | 1-1 | RHP |
| TWO STRIKES | 15 | 33 | Ryan Ritter (5) | Bellarmine | 2 | 5 | 1 | 3-1 | RHP |
| | | 34 | D. Harris IV (2) | Missouri | 1 | 1 | 0 | 0-1 | RHP |
| BY TIME | OF DAY | 35 | Chase Estep (10) | Missouri | 0 | 4 | 0 | 1-1 | RHP |
| (FIRST PITCH BEFORE | /AFTER 6 P.M. EST) | 36 | Chase Estep (11) | Missouri | 2 | 7 | 2 | 0-1 | RHP |
| DAY GAMES | 39 | 37 | Adam Fogel (2) | Vanderbilt | 1 | 4 | 2 | 0-1 | LHP |
| NIGHT GAMES | 16 | 38 | Jake Plastiak (10) | Vanderbilt | 0 | 4 | 2 | 0-1 | RHP |
| | | 39 | Chase Estep (12) | Dayton | 2 | 2 | 0 | 3-1 | LHP |
| HR BY POS | ITION | 40 | Jake Plastiak (11) | Florida | 0 | 8 | 2 | 3-1 | RHP |
| | | 41 | Devin Burkes (1) | Florida | 0 | 9 | 1 | 1-0 | RHP |
| C - 6 | LF - 2 | 42 | Jake Plastiak (12) | | 0 | 3 | 1 | 0-1 | RHP |
| 1B - 12 | CF - 3 | 43 | John Thrasher (1) | | 1 | 4 | 1 | 0-0 | RHP |
| 2B - 2 | RF - 5 | 44 | Adam Fogel (3) | Florida | 1 | 9 | 1 | 0-0 | RHP |
| SS - 8 | DH - 4 | 45 | Oraj Anu (2) | Tennessee | 0 | 4 | 0 | 1-0 | RHP |
| 3B - 13 | PH - 0 | 46 | Hunter Jump (3) | Tennessee | 0 | 4 | 1 | 2-1 | RHP |
| | | 47 | Ryan Ritter (6) | Tennessee | 0 | 2 | 1 | 2-2 | RHP |
| | NG | 48 | John Thrasher (2) | | 0 | 2 2 | 1 1 | 2-1 1 0 | RHP |
| HR BY INNI | NG | - 49 50 | Ryan Ritter (7) | South Carolina South Carolina | 0 1 | 2 | 1 | 1-0 0-1 | RHP RHP |
| 1ѕт - 6 | 6тн - 2 | 50 51 | Adam Fogel (4) Chase Estep (13) | | 2 | 2 8 | 0 | 0-1 0-1 | LHP |
| 2ND - 13 | отн - 2 7тн - 8 | 51 | Ryan Ritter (8) | Auburn | 2 | 2 | 1 | 0-1 3-1 | RHP |
| 3RD - 5 | 7тн - 8 8тн - 5 | 53 | Adam Fogel (5) | Auburn | 0 | 2 7 | 1 | 1-2 | RHP |
| 4тн - 7 | 9тн - 4 | 54 | Devin Burkes (2) | LSU | 1 | 2 | 2 | 3-2 | RHP |
| 5тн - 5 | 10+-0 | 55 | Devin Burkes (2) | LSU | 2 | 8 | 2 | 2-2 | RHP |
| ••••• | | | Dankoo (0) | _~~ | - | - | - | | |



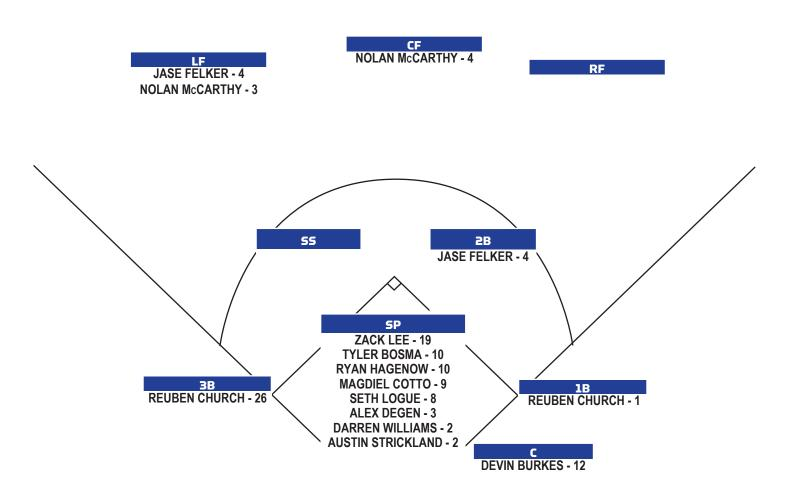
DID YOU KNOW? WILDCATS TRIVIA ...

Aaron Blum - Dog dad to two Golden Doodles Tyler Bosma - Father, Duane, played professional basketball in Europe Evan Byers - Considers himself a farmer, having purchased and raised cattle Seth Chavez - Sat out the 2022 season due to Tommy John surgery Alex Degen - Has competed in multiple sprint triathlons; Has volunteered more than 100 hours while at UK Kendal Ewell - Was a Golden Spike's Award semifinalist in 2022 Ryder Giles - Was recruited to East Carolina by current Kentucky assistant Dan Roszel Hunter Gilliam - Was accidentally shot in the leg during hunting accident Ryan Hagenow - Second-highest ranked player to arrive at UK behind former RHP Alex Meyer Patrick Herrera - Has a photography hobby and has been nicknamed "Patty Pics" Christian Howe - MaxPreps 2021 Small School National Player of the Year at Danville (Ky.) HS Seth Logue - Brother, Zach, starred on UK's 2017 Super Regional team and now is in the big leagues Nolan McCarthy - Can squat more than 500 pounds Mason Moore - Has a twin sister Jackson Nove - If you like butterburgers his grandparents own several Culver's restaurants Émilien Pitre - French is his first language; Member of Canadian Junior National Team in 2020 Lukas Schramm - Is diabetic and active in raising awareness for the chronic illness Darren Williams - Pitched 2.0 innings against Kentucky in 2019 while at Eastern Kentucky

| | TRACKING KE | NTUCKY CAREER H | IIGHS |
|--|---|--|--|
| PLAYER Devin Burkes Reuben Church Jase Felker Nolan McCarthy Émilien Pitre | HITS (most recent) 4 (vs. LSU; 5/26/22) 2 (AT MISSOURI; 4/16/22) 5 (vs. GEORGIA; 3/27/22) 3 (vs. TCU; 3/4/22) | RBI (<i>most recent</i>) 5 (vs. LSU; 5/26/22) 5 (at Auburn; 3/26/21) 1 (vs. Georgia; 3/27/22) 5 (at J'ville St; 2/20/22) | RUNS (most recent) 3 (vs. LSU; 5/26/22) 3 (vs. Milwaukee; 2/27/21) 2 (vs. Dayton; 4/26/22) 2 (vs. W. Michigan; 2/27/22) 1 (vs. Georgia; 3/27/22) |
| PITCHERS Tyler Bosma Evan Byers Magdiel Cotto Alex Degen Colby Frieda Ryan Hagenow Mason Hazelwood Zack Lee Seth Logue Mason Moore Jackson Nove Austin Strickland Darren Williams | INNINGS (most recent) 6.0 (vs. Georgia; 3/27/22) 1.0 (vs. Dayton; 4/26/22) 4.0 (at J'ville St; 2/19/22) 4.0 (vs. Florida; 5/8/21) 1.0 (vs. TCU; 3/5/22) 4.0 (at Missouri; 4/14/22) 7.0 (vs. Norfolk St.; 3/7/20) 7.0 (vs. Norfolk St.; 3/7/20) 7.0 (vs. Alabama; 4/25/21) 7.0 (vs. Murray State; 3/8/22) 2.2 (vs. Ohio; 3/9/22) 2.0 (at Arkansas; 3/19/22) 4.0 (vs. Evansville; 2/18/18) 6.1 (vs. Ole Miss; 4/2/22) | STRIKEOUTS (<i>most recent</i>) 8 (vs. W. Michigan; 2/27/22) 1 (vs. High Point; 3/11/22) 6 (at J'ville St; 2/19/22) 5 (vs. S. Carolina; 5/16/21) 2 (vs. W. Michigan; 2/25/22) 6 (vs. High Point; 3/13/22) 12 (vs. Georgia St.; 3/13/21) 8 (vs. Ball State; 3/6/21) 9 (W. Kentucky; 3/1/22) 2 (vs. Evansville; 3/2/22) 3 (vs. Dayton; 4/26/22) 6 (vs. Evansville; 2/18/18) 7 (vs. OLE Miss; 4/2/22) | PITCHES (most recent) 93 (vs. TCU; 3/4/22) 29 (vs. Fayton; 4/26/22) 87 (vs. High Point; 3/11/22) 76 (vs. S. CAROLINA; 5/16/21) 22 (vs. TCU; 3/5/22) 80 (vs. WESTERN KY.; 3/9/21) 104 (vs. TENNESSEE; 4/19/19) 90 (at VANDERBILT; 5/22/21) 93 (vs. MURRAY STATE; 3/8/22) 38 (vs. OHIO; 3/9/22) 27 (vs. W. MICHIGAN; 2/25/22) 68 (vs. EVANSVILLE; 2/18/18) 93 (vs. OLE MISS; 4/2/22) |



GAMES STARTED AT KENTUCKY



| | GAMES | | | _ | ION PLAY | ERSJ |
|------------------|---------|--------|--------|--------|----------|------|
| Ryder Giles | 185-158 | 47-29% | 61-61% | 15-15% | 62-53% | - |
| Hunter Gilliam | 162-153 | 51-51# | 46-46# | 14-14# | 51-42# | - |
| CHASE STANKE | 128-113 | 51-50+ | 36-35+ | 18-15+ | 23-13+ | - |
| GRANT SMITH | 116-116 | 51-51~ | 49-49~ | 16-16~ | - | - |
| Kendal Ewell | 111-104 | 58-58^ | 47-46^ | 6-0^ | - | - |
| JACKSON GRAY | 100-93 | 48-41= | 52-52= | - | - | - |
| Isaiah Byars | 89-81 | 50-50> | 32-31> | - | 7-0< | - |
| REUBEN CHURCH | 58-40 | 27-14 | 31-26 | - | - | - |
| RYAN WALDSCHMIDT | 52-48 | 52-48* | - | - | - | - |
| PATRICK HERRERA | 42-33 | 42-33@ | - | - | - | - |
| Jase Felker | 27-13 | 27-13 | - | - | - | - |
| NOLAN MCCARTHY | 21-8 | 21-8 | - | - | - | - |
| DEVIN BURKES | 20-12 | 20-12 | - | - | - | - |
| Émilien Pitre | 11-0 | 11-0 | - | - | - | - |



CATS IN THE PROS

MAJOR LEAGUE BASEBALL

Collin Cowgill - Cincinnati Reds (Coach) Trevor Gott - Seattle Mariners Andy Green - Chicago Cubs (Coach) Sean Hjelle - San Francisco Giants Zach Logue - Detroit Tigers Luke Maile - Cincinnati Reds James Paxton - Boston Red Sox Zach Pop - Toronto Blue Jays Taylor Rogers - San Francisco Giants Zack Thompson - St. Louis Cardinals Evan White - Seattle Mariners

MINOR LEAGUE BASEBALL

(^40-man MLB roster) ZACK BROWN (BREWERS-AAA) CARSON COLEMAN (YANKEES-AA) KYLE CODY (RANGERS-AAA) KOLE COTTAM (RED SOX-AÁA) CHASE ESTEP (METS-A) Tyler Guilfoil (Astros-A) ZACH HAAKE (ROYALS-AA) SEAN HARNEY (RAYS-A) DANIEL HARPER (PHILLIES) VINCE HARRISON - LOUISVILLE BATS (REDS-AAA, COACH) HOLT JONES (MARLINS-A) JUSTIN LEWIS (GUARDIANS-AAA) RILEY MAHAN (GIANTS-AA) JOHN RHODES (ORIOLES-AA) RYAN RITTER (ROCKIES) ALONZO RUBALCABA (TIGERS-A) LOGAN SALOW (DODGERS-AAA) AUSTIN SCHULTZ (TIGERS-A-ADV.) COLE STUPP (TIGERS)

WALK IT OFF

The Cats' 10 most recent traditional walk-off victories

| DATE | Opponent | SCORE | FINAL PLAY |
|---------|-------------------|-----------|----------------|
| 5/5/22 | No. 1 Tennessee | 3-2 (13) | RBI Single |
| 3/13/22 | High Point | 4-3 | Error |
| 2/26/22 | Western Michigan | 13-12 (12 | 2) Error |
| 2/23/22 | Bellarmine | 3-2 | RBI Double |
| 3/23/21 | Butler | 6-5 | Two-Run Double |
| 3/20/21 | Missouri | 5-4 | Passed Ball |
| 3/4/20 | Murray State | 9-8 | Solo Home Run |
| 2/23/20 | Appalachian State | 8-7 (15) | RBI Walk |
| 3/10/19 | Middle Tennessee | 5-4 | Two-Run HR |
| 2/27/19 | Northern Kentucky | 5-4 | RBI Single |
| 3/23/18 | No. 9 Auburn | 5-4 | Wild Pitch |

The Cats have walked it off 13 times since Nick Mingione took over as head coach before the 2017 season, including two run rule games.



MLB TRAINING GROUND

Kentucky has made its presence felt in the Major League Baseball Draft in recent years with 33 players selected during the Nick Mingione era, including 21 in 2017 and 2018, which was the most of any college program in the country over that span. In Evan White (2017) and Zack Thompson (2019) the Cats have had two first-round selections under Mingione. In the last six drafts:

• 19 Wildcats were selected in the first 10 rounds.

• Eight were selected in the first five rounds, including first-rounders Evan White (2017) and Zack Thompson (2019).

• The 13 picks in 2018 are the second-most for any school in a single draft since 2006 and tied for an SEC record with Texas A&M (2016) and national champion Vanderbilt (2019).

• The 20 underclassmen drafted during that span earned \$12.663 million in signing bonus money, an average of \$633,125 per player.

- All but one draftee was selected higher than previously selected.
- 23 of the draftees had not previously been drafted.

• White was named a 2020 AL Gold Glove winner, the first rookie first baseman in either league to win the award since is inception in 1957.

• Along with White having already made his MLB debut, Zach Pop made the Miami Marlins 2021 opening day roster, while three more Zachs - Logue, Reks and Thompson each have reached The Show. Pitcher Sean Hjelle (SF Giants) was called up and debuted in May 2022.





2022 MLB DRAFT

Kentucky saw six players selected in the 2022 Major League Baseball Draft and one other player sign a free agent contract with a professional organization. It was the most Wildcats drafted since 2018 when a record 13 were selected.

| Round | Player | Organization |
|-------|----------------------|--------------|
| 4 | Ryan Ritter (SS) | Colorado |
| 8 | Tyler Guilfoil (RHP) | Houston |
| 8 | Sean Harney (RHP) | Tampa Bay |
| 9 | Chase Estep (IF) | NY Mets |
| 12 | Cole Stupp (RHP) | Detroit |
| 17 | Daniel Harper (RHP) | Philadelphia |

Alonzo Rubalcaba signed a deal with Detroit and two high school signees also were drafted and signed.



"THE HOOK"

One of the personal touches to the Wildcats' home, Kentucky Proud Park, is "The Hook," which is the name of the visting bullpen just beyond the right field wall. The name is a tribute to former UK pitcher Jonathan Hooker, who pitched for the Cats from 1998-2001, and died in the plane crash of Comair Flight 5191 on Aug. 27, 2006 in Lexington.

Hooker and his wife, Scarlett Parsley, were married the night before and were on the early-morning flight headed to their honeymoon when the pilots attempted to take off from the wrong runway and crashed into a neighboring field. Forty-nine of the 50 people on board were killed, including both Hooker and Parsley.

The London, Ky. native was a beloved teammate and member of UK Baseball and his family were honored on Mar. 29, 2019 during an in-game ceremony to officially unveil "The Hook," which features a sign and memorial to the former Wildcat.



RANKINGS

| OPPONEN | TS IN | THE | PRESEA | SON PO | OLLS |
|----------------|-------|-----|--------|--------|------|
| TEAM | BA | D1 | USA | PG | BWA |
| ALABAMA | - | 20 | RV | - | 25 |
| EVANSVILLE | - | - | - | - | RV |
| Florida | 3 | 7 | 5 | 8 | 4 |
| GEORGIA | - | - | RV | - | RV |
| Indiana | - | - | - | - | RV |
| LOUISVILLE | 5 | 16 | 11 | 7 | 10 |
| LSU | 1 | 1 | 1 | 1 | 1 |
| SOUTH CAROLINA | - | 23 | RV | - | RV |
| MISS. STATE | - | - | RV | - | RV |
| TENNESSEE | 2 | 2 | 2 | 2 | 2 |
| TEXAS A&M | 7 | 5 | 4 | 10 | 5 |
| VANDERBILT | 6 | 10 | 9 | 11 | 9 |
| WRIGHT STATE | - | - | - | - | RV |

| KENTUCKY WEEK-BY-WEEK IN THE NATIONAL POLLS | | | | | |
|--|----|----|-----|----|-----|
| TEAM | BA | D1 | USA | PG | BWA |
| PRESEASON | - | - | - | - | RV |
| Week 1 | | | | | |
| WEEK 2 | | | | | |
| Week 3 | | | | | |
| Week 4 | | | | | |
| Week 5 | | | | | |
| WEEK 6 | | | | | |
| Week 7 | | | | | |
| WEEK 8 | | | | | |
| Week 9 | | | | | |
| Week 10 | | | | | |
| Week 11 | | | | | |
| Week 12 | | | | | |
| Week 13 | | | | | |
| Week 14 | | | | | |
| Week 15 | | | | | |

(BA - Baseball America; D1 - D1Baseball; USA - Coaches Poll; PG - Perfect Game; BWA - Baseball Writers)

| 2022 VS. RANKED OPPONENTS | | | | | |
|---------------------------|------------|--------|--|--|--|
| TEAM | RANK | RECORD | | | |
| TCU | #8! | 2-1 | | | |
| Arkansas | #3% | 0-3 | | | |
| GEORGIA | #7~ | 2-1 | | | |
| OLE MISS | #9* | 1-2 | | | |
| Louisville | #13* | 0-1 | | | |
| VANDERBILT | #5~ | 1-1 | | | |
| TENNESSEE | #1* | 2-1 | | | |
| AUBURN | #18+ | 2-1 | | | |
| AUBURN | #20 | 1-0 | | | |
| LSU | #15 | 0-1 | | | |
| VANDERBILT | #24 | 1-0 | | | |
| | TOTAL | 12-12 | | | |
| | vs. Top 10 | 8-9 | | | |

(^NCBWA; *Baseball America; +USA Coaches; %D1 Baseball; !Perfect Game; ~Collegiate Baseball)



WHEN WAS THE LAST TIME...

| | WHEN WAS THE LAST TIME | |
|--|---|--|
| WON A SERIES VS. A NO. 1 RANKED FOE: | vs. No. 1 Tennessee (2022) | |
| Won a Series vs. a Top 5 Foe: | vs. No. 1 Tennessee, 2-1 (May 5-7, 2022) | |
| Won a Series vs. Team ranked no. 6-10: | vs. No. 7 Georgia, 2-1 (March 25-27, 2022) | |
| Won a Road Series vs. Ranked Opponent: | at No. 10 Ole Miss, 2-1 (April 12-14, 2019) | |
| SWEPT A HOME SERIES (THREE OR MORE GAMES): | vs. High Point (March 11-13, 2022) | |
| SWEPT A ROAD SERIES (THREE OR MORE GAMES): | at Jacksonville State (Feb. 18-20, 2022) | |
| Defeated a Top 10 Opponent: | vs. No. 1 Tennessee, 5-2, May 6, 2022 | |
| Recorded a Triple Play: | vs. Louisville (April 18, 2017; 7-2-6) | |
| PLAYED AN EXTRA-INNING GAME: | 13 INNINGS, VS. No. 1 TENNESSEE; W, 3-2 (May 5, 2022) | |
| SCORED 20 OR MORE RUNS IN A GAME: | 21, vs. Appalachian State (Feb. 22, 2020) | |
| HIT SIX HOME RUNS IN A GAME (SEE BELOW FOR 7 HR) | at Western Kentucky (April 23, 2019; Bowling Green Ballpark) | |
| HIT SEVEN HOME RUNS IN A GAME: | vs. Alabama (April 25, 2020) | |
| HIT FOUR HOME RUNS IN AN INNING: | 8TH, VS. DAYTON (FEB. 21, 2016) | |
| Drew 10 or more walks in a game: | 10, vs. High Point (March 11, 2022) | |
| GOT HIT BY 10 OR MORE PITCHES IN A GAME: | 10, vs. Monmouth (March 6, 2010) * TIED NCAA RECORD | |
| HIT BY THREE OR MORE PITCHES IN A GAME (PLAYER): | Matt Golda (3, vs. Appalachian State, Feb. 22, 2020) | |
| STOLE EIGHT BASES IN A GAME: | at Auburn (April 25, 2010) | |
| STOLE 30 OR MORE CONSECUTIVE BASES AS TEAM: | 33, 2021 (Opened the season 33-for-33) | |
| TIED A GAME: | vs. LSU (March 25, 2007) | |
| LED OFF A GAME WITH A HOME RUN: | Ryan Ritter (at Indiana, March 15, 2022) | |
| LED OFF A GAME WITH A TRIPLE: | Austin Schultz (vs. Eastern Kentucky, March 2, 2021) | |
| HIT A GRAND SLAM: | Alonzo Rubalcaba (vs. Georgia, March 27, 2022) | |
| HIT A WALK-OFF HOME RUN: HIT AN EXTRA-INNING, GAME-WINNING HOME RUN: | John Rhodes (vs. Murray State, Solo HR, 9th inning, 2 outs, March 4, 2020) Dorian Hairston (vs. South Carolina, May 8, 2016) | |
| HIT AN EXTRA-INNING, GAME-WINNING HOME RUN. HIT TWO HOME RUNS IN A GAME: | Chase Estep (at Missouri, April 14, 2022) | |
| HIT TWO HOME RUNS IN A GAME. HIT TWO HOME RUNS IN AN INNING: | AJ REED (VS. ST. JOSEPH'S, FEB. 21, 2014) | |
| HIT FIVE HOMERS IN A THREE-GAME SPAN: | AJ REED (VS. 31. JUSEPH S, FEB. 21, 2014) AJ REED (FEB. 21-23, 2014) | |
| HIT THREE HOME RUNS IN A GAME: | T.J. Collett (vs. Alabama, April 23, 2021) | |
| HIT A NINTH-INNING, PINCH-HIT HOMER: | Riley Mahan (at LSU, March 29, 2015) | |
| HIT A HOME RUN ON HIS BIRTHDAY: | Luke Becker (vs. South Carolina, April 8, 2018) | |
| HAD A TRADITIONAL WALK-OFF WIN: | vs. No. 1 Tennessee, 3-2, 13 inn. (May 5, 2022) | |
| HAD A WALK-OFF HIT OR WALK (NON-HR): | single, vs. No. 1 Tennessee, 3-2, 13 inn. (Mar 5, 2022) | |
| HAD A WALK OFF GRAND SLAM: | RILEY MAHAN (vs. ALABAMA, APRIL 9, 2016) | |
| HIT AN INSIDE THE PARK HOMER: | Riley Mahan (at LSU, vs. April 4, 2015) | |
| HOMERED IN CONSECUTIVE GAMES: | Chase Estep (vs High Point, March 11, 2022) | |
| HOMERED IN THREE CONSECUTIVE GAMES: | Chase Estep (vs High Point, March 11, 2022) | |
| HOMERED IN THREE CONSECUTIVE SEC GAMES: | T.J. Collett (vs. Alabama, Apr. 25 (doubleheader), at Tennessee, Apr. 29, 2021) | |
| HOMERED IN FOUR CONSECUTIVE GAMES: | T.J. Collett (vs. Georgia State, Mar. 12-14; vs. Murray State, Mar. 16, 2021) | |
| HOMERED IN FOUR CONSECUTIVE SEC GAMES: | Riley Mahan (vs. Georgia, May 6-7, vs. Tennessee, May 12-13, 2017) | |
| HOMERED IN FIVE CONSECUTIVE SEC GAMES: | AJ REED (VS. FLORIDA, APRIL 4-6, VS. MISSOURI, APRIL 11-12, 2014) | |
| HOMERED IN CONSECUTIVE AT BATS: | Jacob Plastiak (vs. Ole Miss, April 2, 2022) | |
| HOMERED IN THREE CONSECUTIVE AT BATS: | T.J. COLLETT (VS. ALABAMA, APRIL 25, 2021) | |
| HOMERED IN FIRST AT-BAT OF THE SEASON: | Oraj Anu (at Jacksonville State, Feb. 18, 2022) | |
| HOMERED FOR FIRST CAREER HIT: | Nolan McCarthy (at Jacksonville State, Feb. 18, 2022) | |
| HOMERED IN FIRST AT-BAT OF THEIR CAREER: | Dalton Reed (at Austin Peay, Feb. 15, 2019) | |
| HOMERED IN FIRST HOME AT BAT OF THEIR CAREER (GS): | AJ REED (VS. BUFFALO, FEB. 24, 2012) | |
| HOMERED IN FINAL HOME AT BAT OF THEIR CAREER (GS): | Marcus Nidiffer (vs. LSU, May 16, 2010) | |
| HIT BACK-TO-BACK HOME RUNS (TEAM): | Oraj Anu and Adam Fogel (vs. Auburn, May 25, 2022) | |
| HIT THREE CONSECUTIVE HOME RUNS (TEAM): | Lance Ray, Braden Kapteyn and Marcus Nidiffer (at Indiana, May 11, 2010) | |
| SCORED FIVE OR MORE RUNS IN A GAME: | Chase Estep (5, vs. Georgia, March 27, 2022) | |
| SCORED SIX OR MORE RUNS IN A GAME: | ANDY BURNS (6, VS. MISSISSIPPI STATE, APRIL 19, 2009) | |
| REACHED BASE SAFELY IN 8+ PLATE APPEARANCES: | T.J. COLLETT, 3 HITS, 4 WALKS, 1 HBP (AT MISS. STATE AND LOUISVILLE, APRIL 3 AND 6, 2021) | |
| HAD A HIT IN SEVEN CONSECUTIVE OFFICIAL AT BATS: | Ryan Shinn (at Austin Peay and at Texas Tech, Feb. 17-23, 2019) | |
| Had five hits in a game: | Jase Felker (vs. Georgia, March 27, 2022) | |
| HAD SIX OR MORE HITS IN A GAME: | JT Riddle, 6 (vs. Niagara, Feb. 17, 2013) | |
| Had five RBI in a game: | Devin Burkes (vs. LSU, May 26, 2022) | |
| HAD SIX RBI IN A GAME: | Ryan Ritter (at Louisville, April 6, 2021) | |
| Had seven RBI in a game: | JAVon Shelby (at Georgia, March 20, 2016) | |
| | | |
| HAD EIGHT RBI IN A GAME: | Luke Becker (vs. Miami, OH, March 12, 2017) | |
| HAD EIGHT RBI IN A GAME: HIT HOME RUNS FROM BOTH SIDES OF THE PLATE: | Luke Becker (vs. Miami, OH, March 12, 2017) Oraj Anu (vs. Cincinnati, March 3, 2020) | |
| HAD EIGHT RBI IN A GAME: HIT HOME RUNS FROM BOTH SIDES OF THE PLATE: STOLE THREE OR MORE BASES IN A GAME: | Luke Becker (vs. Miami, OH, March 12, 2017) Oraj Anu (vs. Cincinnati, March 3, 2020) Cam Hill (3, vs. Florida, May 7, 2021) | |
| HAD EIGHT RBI IN A GAME: HIT HOME RUNS FROM BOTH SIDES OF THE PLATE: STOLE THREE OR MORE BASES IN A GAME: STOLE FIVE OR MORE BASES IN A GAME: | Luke Becker (vs. Miami, OH, March 12, 2017) Oraj Anu (vs. Cincinnati, March 3, 2020) Cam Hill (3, vs. Florida, May 7, 2021) Jaren Shelby (5, vs. Eastern Kentucky, Feb. 26, 2019) | |
| HAD EIGHT RBI IN A GAME: HIT HOME RUNS FROM BOTH SIDES OF THE PLATE: STOLE THREE OR MORE BASES IN A GAME: STOLE FIVE OR MORE BASES IN A GAME: WALKED FOUR OR MORE TIMES IN A GAME: | Luke Becker (vs. Miami, OH, March 12, 2017) Oraj Anu (vs. Cincinnati, March 3, 2020) Cam Hill (3, vs. Florida, May 7, 2021) Jaren Shelby (5, vs. Eastern Kentucky, Feb. 26, 2019) Ryan Johnson (vs. Indiana, May 7, 2019) | |
| HAD EIGHT RBI IN A GAME: HIT HOME RUNS FROM BOTH SIDES OF THE PLATE: STOLE THREE OR MORE BASES IN A GAME: STOLE FIVE OR MORE BASES IN A GAME: WALKED FOUR OR MORE TIMES IN A GAME: STRUCK OUT 10 OR MORE IN A GAME: | Luke Becker (vs. Miami, OH, March 12, 2017) Oraj Anu (vs. Cincinnati, March 3, 2020) Cam Hill (3, vs. Florida, May 7, 2021) Jaren Shelby (5, vs. Eastern Kentucky, Feb. 26, 2019) Ryan Johnson (vs. Indiana, May 7, 2019) Tyler Bosma (10, vs. LSU, May 28, 2022) | |
| HAD EIGHT RBI IN A GAME: HIT HOME RUNS FROM BOTH SIDES OF THE PLATE: STOLE THREE OR MORE BASES IN A GAME: STOLE FIVE OR MORE BASES IN A GAME: WALKED FOUR OR MORE TIMES IN A GAME: STRUCK OUT 10 OR MORE IN A GAME: PITCHED A NINE-INNING COMPLETE GAME: | Luke Becker (vs. Miami, OH, March 12, 2017) Oraj Anu (vs. Cincinnati, March 3, 2020) Cam Hill (3, vs. Florida, May 7, 2021) Jaren Shelby (5, vs. Eastern Kentucky, Feb. 26, 2019) Ryan Johnson (vs. Indiana, May 7, 2019) Tyler Bosma (10, vs. LSU, May 28, 2022) Zack Thompson (at Florida, April 27, 2019) | |
| HAD EIGHT RBI IN A GAME: HIT HOME RUNS FROM BOTH SIDES OF THE PLATE: STOLE THREE OR MORE BASES IN A GAME: STOLE FIVE OR MORE BASES IN A GAME: WALKED FOUR OR MORE TIMES IN A GAME: STRUCK OUT 10 OR MORE IN A GAME: PITCHED A NINE-INNING COMPLETE GAME: PITCHED A NINE-INNING SHUTOUT: | Luke Becker (vs. Miami, OH, March 12, 2017) Oraj Anu (vs. Cincinnati, March 3, 2020) Cam Hill (3, vs. Florida, May 7, 2021) Jaren Shelby (5, vs. Eastern Kentucky, Feb. 26, 2019) Ryan Johnson (vs. Indiana, May 7, 2019) Tyler Bosma (10, vs. LSU, May 28, 2022) Zack Thompson (at Florida, April 27, 2019) Zack Thompson (vs. Georgia, March 29, 2019) | |
| HAD EIGHT RBI IN A GAME: HIT HOME RUNS FROM BOTH SIDES OF THE PLATE: STOLE THREE OR MORE BASES IN A GAME: STOLE FIVE OR MORE BASES IN A GAME: WALKED FOUR OR MORE TIMES IN A GAME: STRUCK OUT 10 OR MORE IN A GAME: PITCHED A NINE-INNING COMPLETE GAME: | Luke Becker (vs. Miami, OH, March 12, 2017) Oraj Anu (vs. Cincinnati, March 3, 2020) Cam Hill (3, vs. Florida, May 7, 2021) Jaren Shelby (5, vs. Eastern Kentucky, Feb. 26, 2019) Ryan Johnson (vs. Indiana, May 7, 2019) Tyler Bosma (10, vs. LSU, May 28, 2022) Zack Thompson (at Florida, April 27, 2019) | |



| GAME | 1 | 2 | 3 | 4 | 5 | 6 | 7 | 8 | 9 |
|----------------------|---|---|---|---|---|---|---|---|---|
| ELON | | | | | | | | | |
| ELON | | | | | | | | | |
| ELON ELON ELON | | | | | | | | | |



KENTUCKY STARTING LINEUP

| GAME | С | 1B | 2 B | SS | 3 B | LF | CF | RF | DH |
|----------------------|---|-----------|------------|----|------------|----|----|----|----|
| ELON | | | | | | | | | |
| ELON | | | | | | | | | |
| ELON ELON ELON | | | | | | | | | |

53 ALL-AMERICANS | 109 ALL-SEC | 48 MLB PLAYERS | 171 MLB DRAFT PICKS | 8 GOLD GLOVE WINNERS HEAD COACH NICK MINGIONE

ntuc

Kentucky fans have quickly created a bond with **Nick Mingione**, whose infectious and unrelenting enthusiasm and down-to-earth personality has earned legions of new fans. Although it is certainly an ingredient in Mingione's on-field success, getting the best out of his players has been the biggest factor in the success he's achieved everywhere he's been...In 19 full seasons of coaching the teams he's been involved with have averaged 38 victories a year and advanced to the postseason 10 times with two national runner-up finishes. He already is the third-winningest coach in Kentucky history.

Mingione had a brilliant playing career at Embry-Riddle - he ranks 10th on its career hits list - where he helped lead the program to 154 victories and three NAIA World Series appearances in three seasons as an assistant. When he arrived at Kentucky in 2006 he was immediately part of what is still the Cats' only SEC championship club, then smelled success at Mississippi State before returning to the one place he had always wanted to be a head coach - UK. First season, first Super Regional appearance for the Cats.

He made it a point to have his team involved in the community, part of his "Student. Person. Player." guiding principle of the program, participating in numerous philanthropic events in Lexington while also taking time for more than 100 local speaking engagements. In his first season his ethos for the program was on full display as UK players earned SEC Pitcher of the Year, SEC Scholar Athlete of the Year and SEC Community Service Team honors. He recently was named the winner of 2022 Fellowship of Christian Athletes Jerry Kindall Character in Coaching Award.

Mingione became the winngest UK coach during the first three seasons of his tenure with 103 total wins and 39 in SEC play. The success has carried over to the Major League Baseball Draft, where Mingione and his staff's ability to groom players for a professional career has led to 33 players being selected in the past six MLB Drafts. The 21 players selected in the 2017 and 2018 drafts were the most of any program in the country and Mignione has helped mentor two top 20 overall picks in first baseman Evan White (17th, 2017) and left-handed pitcher Zack Thompson (19th, 2019).

Mingione has a sterling reputation as a recruiter. Over the 15 seasons at Kentucky and Mississippi State for which recruiting rankings are final, he has helped land classes with an average ranking of 15th, including top-three classes in 2013-15. He also has an unmatched track record of player development, coaching 86 players selected in the MLB Draft, as well as 46 All-Americans and six conference players of the year. His first recruiting class at Kentucky was ranked in the Top 10 of all the major industry outlets.



MINGIONE VS. ALL OPPONENTS

| MINGIU | DNE VS. A | | UNENTS |
|----------------------------------|----------------|-----------------|------------|
| OPPONENT Alabama | | | RECORD |
| Alabama | | | 3-3 |
| Appalachian St | | | |
| Arkansas | | | |
| Austin Peay | | | |
| Ball State | | | |
| Bellarmine | | | |
| Boston College | | | |
| Butler | | | |
| Canisius | | | |
| Cincinnati | | | |
| Dayton | | | |
| Delaware Eastern Kentu | | | |
| Elon | | | |
| Evansville | | | |
| Florida | | | |
| Georgia | | | 7-8 |
| Georgia State. | | | |
| High Point | | | |
| Houston | | | |
| Indiana | | | |
| Indiana State. | | | |
| Jacksonville St Liberty | ale | | 3-0 0_1 |
| Lipscomb | | | 0-1 1_0 |
| Louisiana | | | |
| Louisville | | | |
| LSU | | | |
| Miami (Ohio) | | | 5-0 |
| Michigan | | | |
| Middle Tennes | | | |
| Milwaukee | | | |
| Mississippi Sta | te | | |
| Missouri Morehead Stat | | | |
| Murray State | le | | |
| Norfolk State | | | 1-0 |
| North Carolina | | | |
| North Carolina | State | | 2-1 |
| Northern Kentu | ıckv | | 2-1 |
| Oakland | | | 5-0 |
| Ohio | | | |
| Old Dominion . | | | |
| Ole Miss | | | |
| Sam Houston South Carolina | state | | |
| South Carolina Southeast Miss | | | |
| Southern Illinoi | | | |
| Southern Illinoi | s-Edwardsville | | 1-0 |
| St. Joseph's | | | |
| TCU | | | |
| Tennessee | | | |
| Tennessee-Ma | rtin | | 1-0 |
| Tennessee Te | | | |
| Texas A&M | | | |
| Texas Tech | | | |
| UC-Santa Barb |)ara | | |
| UNC Wilmingto USC Upstate | | | |
| Vanderbilt | | | |
| Western Caroli | | | |
| Western Michig | | | |
| Western Kenti | | | |
| Wofford | | | 1-0 |
| Wright State | | | 1-0 |
| Xavier | | | 3-1 |
| TOTALS | | | 470 400 |
| TOTALS: | | onents in bold) | |
| | (~2023 oppo | ments in bold) | |
| | | | |

NICK MINGIONE - 2017 NATIONAL AND SEC COACH OF THE YEAR

MINGIONE BY THE NUMBERS

386 - SEC Academic Honor Roll selections 86 - Players coached who have been selected in the Major League Baseball Draft



46 - All-American honors coached



26 - Players who have reached MLB

19 - Seasons as a college baseball coach

14 - Nationally-ranked recruiting classes (2006-07, 2009-20)

10 - NCAA Regionals (2003-06, 2011-14, 2016, 2017)

6 - Conference championships (2003-06, 2012, 2016)

5 - Conference Players of the Year coached (2004-06, 2012, 2016, 2017)

5 - College World Series (1999, 2003-05, 2013)

4 - SEC Scholar Athlete of the Year (2013, 2014, 2015, 2017)

2 - National Championship finalists (2005, 2013)

2 - Senior CLASS Award winners (2018, 2021)

L - National and SEC Coach of the Year (2017)

Student. Person. Player.

COACH MINGIONE IS PASSIONATE ABOUT DEVELOPING STUDENT-ATHLETES IN THREE AREAS: STUDENT. PERSON. PLAYER.





KENTUCKY PROUD PARK

Kentucky baseball moved into a new home for the 2019 season, opening the \$49 million Kentucky Proud Park, a state-of-the-art facility immediately considered one of the top facilities in all of college baseball. The Wildcats won their first game in their new home, defeating Eastern Kentucky, 7-3, on Feb. 26, 2019.

The stadium features permanent seating for nearly 2,500 fans with additional space on grass berms to accommodate 5,000 fans for regular season games. Beyond the outfield wall, temporary bleachers can be installed for NCAA Tournament games to bring the seating capacity to more than 7,000. Fan amenities also include suites and a new club area.

The team areas were a priority and give our players and coaches everything they need to compete at a high level in a single location. The facility features a team lounge, locker room, training area, indoor hitting and pitching areas, and coaching offices, as well as a recruiting room. All spaces are either new to UK baseball or significantly larger than previous ones.

The playing surface is the AstroTurf® Rootzone Diamond Blend, which will allow the team to maximize usage in all weather conditions. The pitcher's mound will remain dirt.

The video board that looms large beyond the right-centerfield wall measures 48 feet wide by 30 feet tall. The ballpark playing dimensions are 335-375-400-365-320.

The name is a tribute to farmers and businesses of the Commonwealth of Kentucky and the Big Blue Nation. Kentucky Farm Bureau secured the rights to name the stadium from JMI Sports, UK Athletics' multimedia rights partner. In turn, Kentucky Farm Bureau elected to name the stadium for Kentucky Proud, the state's official agricultural marketing program housed at the Kentucky Department of Agriculture. No state taxpayer dollars were used in funding the agreement. The Kentucky Proud program is funded through the generosity of the Kentucky Agricultural Development Fund. The fund is directed by the Kentucky Agricultural Development Board and administered by the Governor's Office of Agricultural Policy.

New black padding will replace the existing blue look for the 2023 season, including on the outfield fence, dugout railings and behind home plate.



UK'S RECORD AT KPP

| Year | Overall | SEC |
|-------------------------|----------------------------------|---------|
| 2019 | 16-15 | 2-13 |
| 2020^ | 11-3 | 0-0 |
| 2021 | 22-13 | 6-9 |
| 2022 | 23-11 | 8-7 |
| ^Covid-shortened season | | |
| Total | 72-42 (.632) | 16-29 |
| Attendance Record | 4,919 - vs. Louisville (April 16 | , 2019) |





HART D/TV SP 2023 ТС R










CHASE STANKE









ÉMILIEN PITRE







14

HUNTER GILLIAM



16

8


ISAIAH BYARS

AUSTIN



STRICKLAND





HAYDEN SMITH



MASON MOORE

20

AARON BLUM



22

33

ΔΔ

27

NICK MINGIONE HEAD COACH


PATRICK

HERRERA

TRAVIS SMITH



GRANT SMITH



MAGDIEL COTTO

LUKAS SCHRAMM



LOGAN MARTIN





EVAN BYERS



TANNER KIM



31

43





34

REED GANNON CHRISTIAN HOWE



TYLER BOSMA



DAN ROSZEL ASSISTANT COACH



45 WILL COGGIN NICK AMMIRATI ASSISTANT COACH

48

ASSISTANT COACH





AUSTIN FAWLEY













35

13













JILDCATS BY STATE

ARIZONA (2)

SETH CHAVEZ (PINETOP) PATRICK HERRERA (MESA)

FLORIDA (4)

DEVIN BURKES (BRADENTON) AUSTIN FAWLEY (LANTANA) COLBY FRIEDA (ST. JOHNS) RYAN WALDSCHMIDT (BRADENTON)

GEORGIA (3)

Isaiah Byars (Stone Mountain) Logan Martin (Cartersville) James McCoy (Dunwoody)

ILLINOIS (5)

Kendal Ewell (Calumet City) Reed Gannon (Minooka) Jackson Gray (Wheaton) Zack Lee (Effingham) Chase Stanke (Sugar Grove)

IOWA (1)

JACKSON NOVE (FAIRFAX)

KENTUCKY (8)

Evan Byers (Nicholasville) Jase Felker (Princeton) Mason Hazelwood (Salvisa) Christian Howe (Danville) Mason Moore (Morehead) Hayden Smith (Nicholasville) Travis Smith (Walton) Darren Williams (Maysville)

MICHIGAN (2)

Tyler Bosma (Holland) Nolan McCarthy (Kalamazoo)

NEW JERSEY (2)

CARSON APPLEGATE (COLUMBUS) ALEX DEGEN (READINGTON TOWNSHIP)

NORTH CAROLINA (2)

Ryder Giles (Pinehurst)

LUKAS SCHRAMM (APEX)

OHIO (3)

Aaron Blum (Cincinnati) Seth Logue (Mason) Austin Strickland (Winchester)

PENNSYLVANIA (1)

DREW LAFFERTY (SOUTH PARK)

QUEBEC (1) Emilien Pitre (Repentigny)

SOUTH CAROLINA (1)

MAGDIEL COTTO (FORT MILL)

TENNESSEE (3)

Reuben Church (Maryville) Ryan Hagenow (Knoxville) Tanner Kim (Knoxville)

VIRGINIA (1) Hunter Gilliam (Farmville)

WILDCATS BY POSITION

INFIELDERS

Isaian Byars (Senior) Jase Felker (senior) Ryder Giles (senior) Hunter Gilliam (senior) Grant Smith (senior) Reuben Church (junior) Patrick Herrera (sophomore) Émilien Pitre (sophomore) James McCoy (r-freshman) Carson Applegate (freshman) Austin Fawley (freshman)

OUTFIELDERS

Jase Felker (senior) Jackson Gray (Senior) Kendal Ewell (junior) Nolan McCarthy (sophomore) Ryan Waldschmidt (sophomore) Tanner Kim (r-freshman) James McCoy (r-freshman) Lukas Schramm (freshman)

CATCHERS

CHASE STANKE (SENIOR) DEVIN BURKES (SOPHOMORE) AUSTIN FAWLEY (FRESHMAN)

RIGHT-HANDED PITCHERS

ALEX DEGEN (SENIOR) RYDER GILES (SENIOR) ZACK LEE (SENIOR) LOGAN MARTIN (SENIOR) DARREN WILLIAMS (SENIOR) SETH CHAVEZ (R-JUNIOR) SETH LOGUE (JUNIOR) RYAN HAGENOW (JUNIOR) AUSTIN STRICKLAND (JUNIOR) COLBY FRIEDA (SOPHOMORE) ZACH HISE (SOPHOMORE) MASON MOORE (SOPHOMORE) CHRISTIAN HOWE (R-FRESHMAN) JAMES MCCOY (R-FRESHMAN) TRAVIS SMITH (R-FRESHMAN) DREW LAFFERTY (FRESHMAN)

LEFT-HANDED PITCHERS

Tyler Bosma (senior) Magdiel Cotto (junior) Evan Byers (sophomore) Jackson Nove (sophomore) Reed Gannon (r-freshman) Aaron Blum (freshman) Hayden Smith (freshman)





2022 Kentucky Baseball Overall Statistics for Kentucky (as of May 29, 2022) (All games Sorted by Batting avg)



Record: 33-26 Home: 23-11 Away: 7-13 Neutral: 3-2 Conference: 12-18

| Player | avg | gp-gs | ab | r | h | 2b | 3b | hr | rbi | tb | slg% | bb | hp | so | gdp | ob% | sf | sh | sb-att | ро | а | е | fld% |
|--------------------|------|-------|------|-----|-----|-----|----|----|-----|-----|------|-----|----|-----|-----|------|----|----|--------|------|-----|----|-------|
| 28 Oraj Anu | .324 | 30-27 | 108 | 14 | 35 | 7 | 1 | 3 | 26 | 53 | .491 | 3 | 2 | 34 | 1 | .348 | 2 | 0 | 0-0 | 0 | 0 | 0 | .000 |
| 1 Daniel Harris | .310 | 56-55 | 203 | 39 | 63 | 10 | 2 | 2 | 28 | 83 | .409 | 21 | 9 | 44 | 3 | .394 | 3 | 4 | 16-17 | 78 | 133 | 11 | .950 |
| 12 Chase Estep | .302 | 59-59 | 225 | 57 | 68 | 17 | 1 | 13 | 49 | 126 | .560 | 40 | 6 | 54 | 0 | .416 | 3 | 0 | 16-20 | 25 | 71 | 7 | .932 |
| 47 Ryan Ritter | .283 | 59-59 | 226 | 43 | 64 | 14 | 2 | 8 | 36 | 106 | .469 | 21 | 11 | 68 | 2 | .369 | 2 | 2 | 15-15 | 83 | 137 | 5 | .978 |
| 10 Hunter Jump | .281 | 59-59 | 231 | 37 | 65 | 13 | 0 | 3 | 29 | 87 | .377 | 25 | 6 | 27 | 3 | .357 | 7 | 0 | 4-6 | 55 | 4 | 2 | .967 |
| 26 Jacob Plastiak | .262 | 58-58 | 225 | 39 | 59 | 12 | 2 | 13 | 46 | 114 | .507 | 23 | 9 | 84 | 5 | .351 | 2 | 0 | 3-3 | 400 | 15 | 5 | .988 |
| 55 Adam Fogel | .259 | 58-57 | 212 | 33 | 55 | 13 | 0 | 7 | 31 | 89 | .420 | 19 | 5 | 45 | 2 | .331 | 3 | 0 | 3-3 | 105 | 3 | 0 | 1.000 |
| 22 John Thrasher | .257 | 55-50 | 167 | 34 | 43 | 8 | 2 | 2 | 24 | 61 | .365 | 23 | 9 | 34 | 2 | .375 | 1 | 3 | 16-18 | 107 | 0 | 3 | .973 |
| 9 Alonzo Rubalcaba | .238 | 44-43 | 143 | 20 | 34 | 8 | 1 | 3 | 30 | 53 | .371 | 17 | 2 | 35 | 2 | .325 | 1 | 4 | 1-1 | 425 | 23 | 5 | .989 |
| | | | | | | | | | | | | | | | | | | | | | | | |
| 7 Devin Burkes | .378 | 20-12 | 37 | 13 | 14 | 4 | 0 | 3 | 10 | 27 | .730 | 11 | 2 | 9 | 0 | .540 | 0 | 2 | 2-3 | 122 | 9 | 0 | 1.000 |
| 2 Jase Felker | .316 | 27-13 | 57 | 17 | 18 | 5 | 0 | 0 | 2 | 23 | .404 | 12 | 3 | 16 | 1 | .458 | 0 | 0 | 2-2 | 15 | 13 | 0 | 1.000 |
| 6 Reuben Church | .250 | 27-14 | 64 | 6 | 16 | 7 | 0 | 0 | 11 | 23 | .359 | 5 | 3 | 17 | 2 | .333 | 0 | 0 | 0-0 | 11 | 1 | 1 | .923 |
| 8 Kirk Liebert | .219 | 29-17 | 64 | 10 | 14 | 3 | 0 | 1 | 11 | 20 | .313 | 16 | 1 | 24 | 0 | .383 | 0 | 1 | 3-3 | 67 | 2 | 0 | 1.000 |
| 19 Nolan McCarthy | .182 | 24-8 | 33 | 7 | 6 | 1 | 0 | 1 | 9 | 10 | .303 | 4 | 0 | 10 | 3 | .270 | 0 | 1 | 0-1 | 24 | 2 | 0 | 1.000 |
| 4 Emilien Pitre | .000 | 11-0 | 4 | 3 | 0 | 0 | 0 | 0 | 0 | 0 | .000 | 2 | 0 | 0 | 1 | .333 | 0 | 0 | 0-0 | 2 | 3 | 1 | .833 |
| 30 Michael Dallas | .000 | 9-0 | 4 | 3 | 0 | 0 | 0 | 0 | 0 | 0 | .000 | 0 | 0 | 2 | 0 | .000 | 0 | 0 | 0-0 | 1 | 1 | 0 | 1.000 |
| Totals | .277 | 59 | 2003 | 375 | 554 | 122 | 11 | 59 | 342 | 875 | .437 | 242 | 68 | 503 | 27 | .370 | 24 | 17 | 81-92 | 1539 | 474 | 48 | .977 |
| Opponents | .257 | 59 | 1996 | 327 | 512 | 88 | 14 | 51 | 307 | 781 | .391 | 254 | 76 | 593 | 32 | .360 | 16 | 8 | 45-55 | 1509 | 489 | 76 | .963 |

LOB - Team (470), Opp (485). DPs turned - Team (35), Opp (31). Cl - Team (1), A. Rubalcaba 1, Opp (1). IBB - Team (4), C. Estep 2, J. Plastiak 1, A. Fogel 1, Opp (19). Picked off - O. Anu 3, C. Estep 2, H. Jump 1, K. Liebert 1, J. Thrasher 1, A. Fogel 1, D. Harris 1.

(All games Sorted by Earned run avg)

| Player | era | w-l | арр | gs | cg | sho | sv | ip | h | r | er | bb | so | 2b | 3b | hr | b/avg | wp | hp | bk s | sfa | sha |
|----------------------|-------|-------|-----|----|----|-----|----|-------|-----|-----|-----|-----|-----|-----|----|----|-------|----|----|------|-----|-----|
| 34 Sean Harney | 2.62 | 5-4 | 16 | 5 | 0 | 0/0 | 2 | 65.1 | 55 | 19 | 19 | 17 | 65 | 6 | 1 | 2 | .226 | 4 | 16 | 0 | 1 | 0 |
| | | | | | | | | | | | | | | | | | | | | | | |
| 5 Darren Williams | 0.93 | 3-0 | 9 | 2 | 0 | 0/0 | 1 | 29.0 | 25 | 9 | 3 | 10 | 31 | 2 | 1 | 0 | .225 | 3 | 2 | 0 | 1 | 0 |
| 14 Tyler Guilfoil | 1.59 | 3-1 | 21 | 0 | 0 | 0/0 | 6 | 51.0 | 27 | 9 | 9 | 17 | 80 | 1 | 1 | 5 | .156 | 1 | 7 | 1 | 1 | 0 |
| 54 Daniel Harper | 2.72 | 4-1 | 26 | 0 | 0 | 0/0 | 1 | 36.1 | 28 | 15 | 11 | 19 | 33 | 7 | 0 | 3 | .215 | 4 | 4 | 0 | 4 | 0 |
| 35 Tyler Bosma | 4.79 | 4-3 | 11 | 10 | 0 | 0/0 | 0 | 41.1 | 44 | 28 | 22 | 19 | 43 | 5 | 2 | 1 | .267 | 6 | 6 | 0 | 1 | 0 |
| 50 Mason Hazelwood | 5.03 | 2-3 | 12 | 8 | 0 | 0/0 | 0 | 34.0 | 29 | 20 | 19 | 16 | 35 | 9 | 1 | 3 | .228 | 2 | 5 | 0 | 1 | 1 |
| 24 Ryan Hagenow | 5.76 | 0-0 | 14 | 3 | 0 | 0/0 | 1 | 29.2 | 21 | 23 | 19 | 33 | 40 | 3 | 0 | 1 | .196 | 2 | 2 | 0 | 0 | 1 |
| 23 Magdiel Cotto | 6.06 | 3-1 | 15 | 9 | 0 | 0/1 | 0 | 32.2 | 37 | 28 | 22 | 19 | 36 | 7 | 2 | 4 | .285 | 7 | 4 | 0 | 1 | 0 |
| 48 Zack Lee | 6.11 | 2-1 | 16 | 5 | 0 | 0/0 | 0 | 35.1 | 41 | 28 | 24 | 17 | 34 | 9 | 1 | 4 | .283 | 6 | 9 | 0 | 0 | 2 |
| 20 Mason Moore | 6.14 | 1-0 | 19 | 0 | 0 | 0/1 | 0 | 22.0 | 27 | 20 | 15 | 9 | 19 | 2 | 1 | 3 | .300 | 3 | 7 | 1 | 0 | 0 |
| 16 Cole Stupp | 6.31 | 2-2 | 6 | 6 | 0 | 0/0 | 0 | 25.2 | 41 | 22 | 18 | 11 | 36 | 10 | 0 | 2 | .357 | 4 | 5 | 0 | 1 | 0 |
| 49 Austin Strickland | 6.85 | 2-4 | 18 | 2 | 0 | 0/0 | 0 | 23.2 | 30 | 21 | 18 | 11 | 32 | 7 | 1 | 1 | .306 | 4 | 4 | 0 | 2 | 1 |
| 21 Wyatt Hudepohl | 7.48 | 1-2 | 22 | 1 | 0 | 0/1 | 0 | 27.2 | 30 | 24 | 23 | 20 | 31 | 4 | 1 | 6 | .270 | 3 | 1 | 0 | 1 | 1 |
| 25 Seth Logue | 8.21 | 1-4 | 14 | 8 | 0 | 0/0 | 0 | 34.0 | 41 | 32 | 31 | 12 | 44 | 10 | 0 | 11 | .289 | 1 | 3 | 0 | 1 | 2 |
| 43 Jackson Nove | 8.25 | 0-0 | 15 | 0 | 0 | 0/0 | 0 | 12.0 | 15 | 13 | 11 | 13 | 22 | 3 | 0 | 3 | .294 | 1 | 0 | 0 | 0 | 0 |
| 41 Evan Byers | 9.64 | 0-0 | 4 | 0 | 0 | 0/1 | 0 | 4.2 | 7 | 5 | 5 | 3 | 2 | 2 | 0 | 2 | .368 | 0 | 1 | 0 | 0 | 0 |
| 11 Colby Frieda | 10.38 | 0-0 | 11 | 0 | 0 | 0/1 | 0 | 8.2 | 13 | 10 | 10 | 7 | 10 | 1 | 1 | 0 | .342 | 2 | 0 | 0 | 1 | 0 |
| 6 Reuben Church | 99.00 | 0-0 | 1 | 0 | 0 | 0/0 | 0 | 0.0 | 1 | 1 | 1 | 1 | 0 | 0 | 1 | 0 | 1.000 | 0 | 0 | 0 | 0 | 0 |
| Totals | 4.89 | 33-26 | 59 | 59 | 0 | 1/1 | 11 | 513.0 | 512 | 327 | 279 | 254 | 593 | 88 | 14 | 51 | .257 | 53 | 76 | 2 | 16 | 8 |
| Opponents | 5.74 | 26-33 | 59 | 59 | 0 | 2/2 | 8 | 503.0 | 554 | 375 | 321 | 242 | 503 | 122 | 11 | 59 | .277 | 69 | 68 | 7 | 24 | 17 |

PB - Team (7), A. Rubalcaba 4, D. Burkes 2, K. Liebert 1, Opp (14). Pickoffs - Team (3), A. Rubalcaba 1, S. Harney 1, R. Hagenow 1, Opp (11). SBA/ATT - A. Rubalcaba (33-39), D. Burkes (10-12), T. Guilfoil (7-10), S. Harney (6-8), Z. Lee (4-4), C. Stupp (4-4), R. Hagenow (3-4), W. Hudepohl (3-4), M. Cotto (2-3), A Strickland (3-3), T. Bosma (3-3), K. Liebert (2-3), D. Williams (2-2), M. Hazelwood (1-2), J. Nove (2-2), S. Logue (2-2), D. Harper (2-2), M. Moore (1-1), E. Byers (0-1).





2022 Kentucky Baseball Conference statistics for Kentucky (as of Jun 27, 2022) (Conference games only Sorted by Batting avg)



Record: 12-18 Home: 8-7 Away: 4-11 Conference: 12-18

| Player | avg | gp-gs | ab | r | h | 2b | 3b | hr | rbi | tb | slg% | bb | hp | so | gdp | ob% | sf | sh | sb-att | ро | а | е | fld% |
|--------------------|------|-------|------|-----|-----|----|----|----|-----|-----|------|-----|----|-----|-----|------|----|----|--------|-----|-----|----|-------|
| 22 John Thrasher | .291 | 27-26 | 86 | 17 | 25 | 4 | 2 | 2 | 12 | 39 | .453 | 7 | 4 | 19 | 1 | .371 | 0 | 1 | 7-8 | 56 | 0 | 1 | .982 |
| 1 Daniel Harris | .271 | 29-28 | 107 | 11 | 29 | 4 | 0 | 2 | 12 | 39 | .364 | 7 | 4 | 25 | 2 | .331 | 3 | 0 | 6-7 | 40 | 64 | 6 | .945 |
| 47 Ryan Ritter | .264 | 30-30 | 106 | 17 | 28 | 6 | 1 | 4 | 14 | 48 | .453 | 13 | 6 | 35 | 1 | .373 | 1 | 1 | 6-6 | 37 | 76 | 4 | .966 |
| 55 Adam Fogel | .257 | 30-29 | 109 | 14 | 28 | 5 | 0 | 4 | 17 | 45 | .413 | 8 | 0 | 19 | 1 | .305 | 1 | 0 | 2-2 | 55 | 2 | 0 | 1.000 |
| 10 Hunter Jump | .250 | 30-30 | 124 | 14 | 31 | 5 | 0 | 2 | 10 | 42 | .339 | 10 | 1 | 19 | 1 | .309 | 1 | 0 | 3-5 | 28 | 4 | 0 | 1.000 |
| 12 Chase Estep | .220 | 30-30 | 123 | 20 | 27 | 6 | 0 | 5 | 20 | 48 | .390 | 13 | 2 | 37 | 0 | .302 | 1 | 0 | 8-8 | 16 | 42 | 4 | .935 |
| 9 Alonzo Rubalcaba | .212 | 26-26 | 85 | 10 | 18 | 5 | 0 | 1 | 11 | 26 | .306 | 8 | 2 | 22 | 0 | .295 | 0 | 3 | 1-1 | 246 | 13 | 5 | .981 |
| 26 Jacob Plastiak | .179 | 29-29 | 117 | 10 | 21 | 4 | 1 | 6 | 17 | 45 | .385 | 5 | 3 | 45 | 2 | .230 | 1 | 0 | 2-2 | 207 | 10 | 3 | .986 |
| | | | | | | | | | | | | | | | | | | | | | | | |
| 7 Devin Burkes | .333 | 7-4 | 15 | 4 | 5 | 3 | 0 | 1 | 3 | 11 | .733 | 3 | 0 | 3 | 0 | .444 | 0 | 0 | 0-0 | 41 | 1 | 0 | 1.000 |
| 28 Oraj Anu | .275 | 13-11 | 40 | 4 | 11 | 2 | 0 | 1 | 4 | 16 | .400 | 1 | 2 | 13 | 0 | .326 | 0 | 0 | 0-0 | 0 | 0 | 0 | .000 |
| 6 Reuben Church | .239 | 15-11 | 46 | 3 | 11 | 5 | 0 | 0 | 4 | 16 | .348 | 4 | 2 | 14 | 1 | .327 | 0 | 0 | 0-0 | 9 | 0 | 0 | 1.000 |
| 2 Jase Felker | .226 | 12-7 | 31 | 4 | 7 | 2 | 0 | 0 | 1 | 9 | .290 | 5 | 3 | 10 | 0 | .385 | 0 | 0 | 1-1 | 10 | 7 | 0 | 1.000 |
| 8 Kirk Liebert | .208 | 12-6 | 24 | 4 | 5 | 1 | 0 | 0 | 2 | 6 | .250 | 4 | 0 | 10 | 0 | .321 | 0 | 0 | 2-2 | 25 | 0 | 0 | 1.000 |
| 19 Nolan McCarthy | .100 | 7-3 | 10 | 2 | 1 | 0 | 0 | 0 | 1 | 1 | .100 | 0 | 0 | 4 | 1 | .100 | 0 | 0 | 0-0 | 6 | 0 | 0 | 1.000 |
| 4 Emilien Pitre | .000 | 4-0 | 1 | 1 | 0 | 0 | 0 | 0 | 0 | 0 | .000 | 1 | 0 | 0 | 0 | .500 | 0 | 0 | 0-0 | 0 | 0 | 0 | .000 |
| Totals | .241 | 30 | 1024 | 135 | 247 | 52 | 4 | 28 | 128 | 391 | .382 | 89 | 29 | 275 | 10 | .317 | 8 | 5 | 38-42 | 789 | 251 | 29 | .973 |
| Opponents | .254 | 30 | 1018 | 173 | 259 | 41 | 9 | 29 | 166 | 405 | .398 | 141 | 40 | 292 | 16 | .364 | 10 | 4 | 27-31 | 800 | 248 | 33 | .969 |

LOB - Team (221), Opp (252). DPs turned - Team (17), Opp (13). CI - Team (1), A. Rubalcaba 1, Opp (1). IBB - Team (1), A. Fogel 1, Opp (12). Picked off - D. Harris 1, H. Jump 1, O. Anu 1, A. Fogel 1.

(Conference games only Sorted by Earned run avg)

| Player | era | w-l | app | gs | cg | sho | sv | ip | h | r | er | bb | so | 2b | 3b | hr | b/avg | wp | hp | bk s | sfa | sha |
|----------------------|-------|-------|-----|----|----|-----|----|-------|-----|-----|-----|-----|-----|----|----|----|-------|----|----|------|-----|-----|
| 14 Tyler Guilfoil | 1.27 | 2-1 | 11 | 0 | 0 | 0/0 | 4 | 35.1 | 15 | 5 | 5 | 11 | 55 | 0 | 0 | 3 | .127 | 1 | 5 | 0 | 0 | 0 |
| 34 Sean Harney | 3.20 | 2-4 | 11 | 4 | 0 | 0/0 | 2 | 45.0 | 46 | 16 | 16 | 12 | 46 | 4 | 1 | 2 | .264 | 2 | 12 | 0 | 1 | 0 |
| | | | | | | | | | | | | | | | | | | | | | | |
| 54 Daniel Harper | 1.37 | 2-0 | 12 | 0 | 0 | 0/0 | 1 | 19.2 | 13 | 6 | 3 | 8 | 20 | 4 | 0 | 1 | .191 | 1 | 2 | 0 | 3 | 0 |
| 5 Darren Williams | 1.98 | 1-0 | 3 | 2 | 0 | 0/0 | 0 | 13.2 | 12 | 9 | 3 | 7 | 14 | 2 | 0 | 0 | .231 | 1 | 1 | 0 | 1 | 0 |
| 16 Cole Stupp | 3.86 | 0-2 | 2 | 2 | 0 | 0/0 | 0 | 9.1 | 13 | 8 | 4 | 5 | 11 | 3 | 0 | 1 | .317 | 1 | 1 | 0 | 1 | 0 |
| 48 Zack Lee | 4.30 | 2-1 | 8 | 4 | 0 | 0/0 | 0 | 23.0 | 24 | 15 | 11 | 13 | 17 | 7 | 1 | 4 | .255 | 3 | 3 | 0 | 0 | 1 |
| 50 Mason Hazelwood | 4.40 | 2-2 | 8 | 7 | 0 | 0/0 | 0 | 28.2 | 23 | 15 | 14 | 10 | 30 | 5 | 1 | 3 | .219 | 1 | 5 | 0 | 1 | 1 |
| 24 Ryan Hagenow | 5.30 | 0-0 | 9 | 1 | 0 | 0/0 | 1 | 18.2 | 13 | 14 | 11 | 23 | 23 | 2 | 0 | 1 | .194 | 1 | 1 | 0 | 0 | 1 |
| 23 Magdiel Cotto | 5.40 | 0-1 | 5 | 1 | 0 | 0/0 | 0 | 6.2 | 7 | 4 | 4 | 3 | 8 | 3 | 0 | 1 | .280 | 2 | 1 | 0 | 0 | 0 |
| 43 Jackson Nove | 6.35 | 0-0 | 7 | 0 | 0 | 0/0 | 0 | 5.2 | 5 | 6 | 4 | 5 | 8 | 1 | 0 | 1 | .227 | 0 | 0 | 0 | 0 | 0 |
| 35 Tyler Bosma | 6.64 | 1-3 | 7 | 6 | 0 | 0/0 | 0 | 20.1 | 27 | 19 | 15 | 13 | 16 | 2 | 1 | 1 | .325 | 5 | 5 | 0 | 1 | 0 |
| 49 Austin Strickland | 9.28 | 0-1 | 8 | 2 | 0 | 0/0 | 0 | 10.2 | 17 | 14 | 11 | 5 | 18 | 5 | 1 | 1 | .354 | 1 | 2 | 0 | 2 | 0 |
| 20 Mason Moore | 10.12 | 0-0 | 9 | 0 | 0 | 0/0 | 0 | 8.0 | 13 | 12 | 9 | 5 | 6 | 0 | 1 | 3 | .361 | 2 | 2 | 0 | 0 | 0 |
| 21 Wyatt Hudepohl | 12.71 | 0-2 | 10 | 0 | 0 | 0/0 | 0 | 11.1 | 17 | 17 | 16 | 12 | 10 | 2 | 1 | 4 | .333 | 0 | 0 | 0 | 0 | 1 |
| 25 Seth Logue | 15.43 | 0-1 | 6 | 1 | 0 | 0/0 | 0 | 4.2 | 9 | 8 | 8 | 4 | 9 | 1 | 0 | 3 | .409 | 0 | 0 | 0 | 0 | 0 |
| 11 Colby Frieda | 15.43 | 0-0 | 3 | 0 | 0 | 0/0 | 0 | 2.1 | 4 | 4 | 4 | 4 | 1 | 0 | 1 | 0 | .364 | 1 | 0 | 0 | 0 | 0 |
| 6 Reuben Church | 99.00 | 0-0 | 1 | 0 | 0 | 0/0 | 0 | 0.0 | 1 | 1 | 1 | 1 | 0 | 0 | 1 | 0 | 1.000 | 0 | 0 | 0 | 0 | 0 |
| Totals | 4.72 | 12-18 | 30 | 30 | 0 | 0/0 | 8 | 263.0 | 259 | 173 | 138 | 141 | 292 | 41 | 9 | 29 | .254 | 22 | 40 | 0 | 10 | 4 |
| Opponents | 4.05 | 18-12 | 30 | 30 | 0 | 2/2 | 5 | 266.2 | 247 | 135 | 120 | 89 | 275 | 52 | 4 | 28 | .241 | 24 | 29 | 4 | 8 | 5 |

PB - Team (2), A. Rubalcaba 2, Opp (5). Pickoffs - Team (1), A. Rubalcaba 1, Opp (4). SBA/ATT - A. Rubalcaba (23-26), S. Harney (5-6), T. Guilfoil (5-6), Z. Lee (4-4), D. Burkes (4-4), W. Hudepohl (3-3), R. Hagenow (1-2), D. Williams (2-2), M. Hazelwood (1-2), C. Stupp (1-1), A Strickland (1-1), T. Bosma (1-1), D. Harper (1-1), M. Moore (1-1), J. Nove (1-1).



SINGLE-GAME RECORDS (2007-)

PITCHING

BATTING

Hits

| 6 | JT Riddle | 2/23/2013 | Niagara |
|---|-------------|-----------|------------|
| 5 | Jase Felker | 3/27/2022 | Georgia |
| 5 | Riley Mahan | 4/21/2017 | LSU |
| 5 | Zac Zellers | 6/1/2012 | Kent State |
| 5 | Mike Brown | 3/4/2007 | Milwaukee |
| | | | |

Runs Scored

| 5 | Chase Estep | 3/27/2022 | Georgia |
|---|--------------|-----------|------------|
| 5 | Ryan Johnson | 4/23/2019 | at WKU |
| 5 | Evan White | 3/20/2016 | at Georgia |
| 5 | Mike Brown | 3/4/2007 | Milwaukee |

RBI

| 8 | Luke Becker | 3/12/2017 | Miami (OH) |
|---|----------------|-----------|---------------|
| 7 | JaVon Shelby | 3/20/2016 | at Georgia |
| 6 | Ryan Ritter | 4/6/2021 | at Louisville |
| 6 | Breydon Daniel | 3/10/2020 | WKU |
| 6 | Micheal Thomas | 3/8/2014 | Ball State |
| 6 | AJ Reed | 2/21/2014 | St. Joe's |
| 6 | AJ Reed | 2/24/2012 | Buffalo |

Doubles

| 3 Many times |
|--------------|
|--------------|

| TIPICS |
|--------|
|--------|

| 2 | Matt McKinney | 3/24/2007 | LSU |
|---|---------------|-----------|-----|
| | | | |

Home Runs

| 3 | T.J. Collett | 4/25/2021 | Alabama |
|---|--------------|-----------|---------|
| 3 | Ryan Johnson | 4/23/2019 | at WKU |

Stolen Bases

| 5 | Jaren Shelby | 2/26/2019 | EKU* | |
|-------------------------------------|--------------|-----------|----------|--|
| (*Kentucky Proud Park opening game) | | | | |
| 4 | Storm Wilson | 2/14/2015 | Richmond | |

Total Bases

| 13 | Ryan Johnson | 4/23/2019 | at WKU |
|----|----------------|-----------|------------|
| 13 | Tristan Pompey | 2/21/2016 | Dayton |
| 13 | Lance Ray | 5/11/2010 | at Indiana |
| 12 | T.J. Collett | 4/25/2021 | Alabama |

Hit By Pitch

3 Five times

| n | ni | in | a | S |
|---|----|----|---|---|

| IIIIIIgs | | | | |
|----------|------------|-----------|----------|--|
| 9.2 | Zack Brown | 4/22/2016 | Arkansas | |
| | | | | |

Strikeouts

| 13 | Zack Thompson (L) | 3/29/2019 | Georgia |
|----|---------------------|-----------|-------------|
| 13 | Sean Hjelle (R) | 2/23/2018 | Oakland |
| 13 | Alex Meyer (R) | 3/12/2011 | Niagara |
| 13 | Alex Meyer (R) | 2/20/2011 | Miami (OH) |
| 12 | Mason Hazelwood (L) | 3/13/2021 | Georgia St. |
| 12 | Dustin Beggs (R) | 5/2/2015 | Vanderbilt |
| 12 | Corey Littrell (L) | 3/31/2013 | Georgia |
| 12 | Jerad Grundy (L) | 3/2/2013 | Akron |
| | | | |

Walks Issued

| 9 | Zach Haake | 3/31/2018 | at Alabama |
|---|------------|-----------|------------|
| | | | |

Hits Allowed

| 15 | Jerad Grundy | 3/31/2013 | Georgia |
|----|----------------|-----------|------------|
| 15 | Aaron Tennyson | 4/28/2006 | Vanderbilt |
| 14 | Dustin Beggs | 5/13/2016 | Ole Miss |
| | | | |

Runs Allowed

| 11 | Grant Macciocchi | 3/16/2019 | at LSU |
|----|------------------|-----------|-------------|
| 11 | Justin Lewis | 3/17/2018 | at Arkansas |

Most Hit Batters

4 Six times

Most Errors

3 Six times

| vs. Kent State (NCAA) | 6/1/2012 |
|-------------------------|--|
| | |
| 5 | |
| vs. Dayton | 4/4/2012 |
| at Missouri | 4/14/2022 |
| ıbles | |
| vs. Tennessee-Martin | 3/10/2007 |
| vs. Georgia | 5/25/2006 |
| oles | |
| at Furman | 2/17/2007 |
| ne Runs | |
| Three times | |
| lks | |
| vs. Tennessee-Martin | 3/10/2007 |
| vs. Monmouth | 3/6/2010 |
| | |
| | 100040 |
| at Aubum | 4/2/2010 |
| ns Allowed | |
| at Indiana | 3/15/2022 |
| at Florida | 5/21/2011 |
| at Texas Tech | 4/16/2019 |
| ikeouts | |
| vs. Kent State (NCAA) | 6/1/2012 |
| ikeouts (9 innina aame) | |
| vs. Georgia State | 3/13/2021 |
| | |
| | |
| | Ibles vs. Tennessee-Martin vs. Georgia Dles at Furman me Runs Three times Iks vs. Tennessee-Martin By Pitch vs. Monmouth len Bases at Auburn s Allowed at Indiana at Florida at Texas Tech ikeouts vs. Kent State (NCAA) ikeouts (9 inning game) |

TEAM

At Date

| Home Runs Allowed | | | |
|-------------------|--------------------|-----------|--|
| 7 | vs. Tennessee Tech | 4/22/2014 | |
| Err | rors | | |
| 6 | vs. Murray State | 3/15/2010 | |

SINGLE-GAME RECORDS, PLAYER (MINGIONE ERA)

| | | RUNS SCORED | | | | STOLEN BASES | • |
|-------------|--|--|------------------------------|------------------------------------|--|--|--|
| 5 | Chase Estep Ryan Johnson Eight times | vs. Georgia at Western Kentucky | 3/27/22 4/23/19 | 5 3 | Jaren Shelby Six times | vs. Eastern Kentucky | 2/26/19 |
| | 9 | LUTC | | | | HITS ALLOWED | |
| | Jase Felker Riley Mahan Many times | HITS vs. Georgia vs. LSU | 3/27/22 4/21/17 | 13 12 11 | Justin Lewis Cole Stupp Jimmy Ramsey Sean Hjelle Sean Hjelle | at Arkansas vs. LSU at Florida vs. LSU at North Carolina | 3/17/18 4/9/21 4/26/19 5/25/17 2/17/17 |
| | | RBI | | | I | RUNS ALLOWED | |
| | Luke Becker Ryan Ritter Breydon Daniel Many times | vs. Miami (Ohio) at Louisville vs. Western Kentucky DOUBLES | 3/12/17 4/6/21 3/10/20 | 11 10 9 | Grant Macciocchi Justin Lewis Zach Haake Sean Hjelle Sean Hjelle | at LSU at Arkansas vs. South Carolina vs. LSU vs. St. Joseph's | 3/16/18 3/17/18 4/7/18 5/25/17 2/24/17 |
| | | DOUBLLS | | | | STRIKEOUTS | |
| | Alex Rodriguez Troy Squires Tristan Pompey | at Western Carolina vs. Eastern Kentucky vs. Evansville | 4/11/18 3/6/18 2/18/18 | 13 12 | Zack Thompson Sean Hjelle Mason Hazelwoo | vs. Georgia vs. Oakland d vs. Georgia State | 3/29/19 2/23/18 3/13/21 |
| | | HOME RUNS | | 11 | Seven times | · | |
| | T.J. Collett | vs. Alabama | 4/25/21 | | НОМ | IE RUNS ALLOWED | |
| | Ryan Johnson | at Western Kentucky | 4/23/19 | 4 | Justin Lewis Zach Logue Seven times | at Arkansas at Missouri | 3/17/18 4/15/17 |
| | | TOTAL BASES | | | | | |
| 3 2 0 | Ryan Johnson T.J. Collett Riley Mahan | at Western Kentucky vs. Alabama vs. Vanderbilt | 4/23/19 4/25/21 4/2/17 | Most R | | C. RECORD/STREAKS | |
| | | НІТ ВҮ РІТСН | | | Winning Streak:12 (20 /inning Streak: 4 (twice) | | |
| | Matt Golda Ryan Shinn | vs. Appalachian St. at Texas Tech | 2/22/20 2/24/19 | SEC Lo Home Home I Road V | Losing Streak: Five in osing Streak: 11 from 20 Winning Streak: 10 in 20 Josing Streak: 6 in 2019 Vinning Streak: Several osing Streak: 7 in 2019 |)18-19)17) times | |

23 53 ALL-AMERICANS | 109 ALL-SEC | 48 MLB PLAYERS | 171 MLB DRAFT PICKS | 8 GOLD GLOVE WINNERS **SINGLE-SEASON RECORDS, PLAYER (MINGIONE ERA)**

TDIDIE

entuck

*Note: 2020 Covid-shortened season not included; Min. 1 AB/Game; 25 innings pitched

| BATTING AVERAGE | | | | |
|-----------------|----------------|------|--|--|
| .373 | Evan White | 2017 | | |
| .361 | Tristan Pompey | 2017 | | |
| .352 | Kole Cottam | 2018 | | |
| | Zach Reks | 2017 | | |
| .349 | Ryan Johnson | 2019 | | |

SLUGGING PERCENTAGE

| .691 | Luke Heyer | 2018 |
|------|----------------|-------|
| .667 | Kole Cottam | 2018 |
| .637 | Evan White | 2017 |
| .618 | Riley Mahan | 2017 |
| .607 | T.J. Collett | 2021 |
| | ON-BASE PERCE | NTAGE |
| .464 | Tristan Pompey | 2017 |
| .461 | Zach Reks | 2017 |
| .453 | Evan White | 2017 |
| .448 | Tristan Pompey | 2018 |
| .440 | Luke Heyer | 2018 |
| | RUNS SCOR | ED |
| 70 | Tristan Pompey | 2017 |
| 58 | Riley Mahan | 2017 |
| 57 | Chase Estep | 2022 |
| 54 | Kole Cottam | 2018 |
| 50 | Marcus Carson | 2017 |

| | нітѕ | |
|----|----------------|------|
| 96 | Tristan Pompey | 2017 |
| 88 | Riley Mahan | 2017 |
| 86 | Zach Reks | 2017 |
| 79 | Evan White | 2017 |
| 77 | Kole Cottam | 2018 |

| DOUBLES | | | | |
|---------|----------------|------|--|--|
| 24 | Evan White | 2017 | | |
| 23 | Riley Mahan | 2017 | | |
| 20 | Tristan Pompey | 2018 | | |
| 18 | Tristan Pompey | 2017 | | |
| 17 | Chase Estep | 2022 | | |
| | Ryan Shinn | 2019 | | |
| | Luke Heyer | 2018 | | |

| IRIPLES | | | |
|------------------------------|--|--|--|
| Marcus Carson Riley Mahan | 2017 2017 | | |
| Nine times | 2017 | | |
| HOME RUNS | | | |
| Kole Cottam | 2018 | | |
| Luke Heyer | 2018 | | |
| T.J. Collett | 2021 | | |
| Riley Mahan | 2017 | | |
| Three times | | | |
| | | | |
| | Riley Mahan Nine times HOME RUNS Kole Cottam Luke Heyer T.J. Collett Riley Mahan | | |

1

| RBI | | | | |
|-----|----------------|------|--|--|
| 67 | Riley Mahan | 2017 | | |
| 57 | Luke Heyer | 2018 | | |
| 51 | Kole Cottam | 2018 | | |
| | Troy Squires | 2018 | | |
| 49 | Chase Estep | 2022 | | |
| | WALKS | | | |
| 46 | Tristan Pompey | 2017 | | |
| 42 | Zach Reks | 2017 | | |
| 40 | Chase Estep | 2022 | | |
| 39 | Trey Dawson | 2018 | | |
| 37 | Luke Becker | 2018 | | |
| | Luke Becker | 2017 | | |

| | STOLEN BASES | |
|----------------|--|--------------------------------------|
| 22 17 16 | Austin Schultz Breydon Daniel Chase Estep Daniel Harris IV John Thrasher | 2021 2019 2022 2022 2022 |
| | LOWEST ERA | 2022 |

| 0.93 | Darren Williams (29.0 IP) | 2022 |
|------|---------------------------|------|
| 1.59 | Tyler Guilfoil (51.0 IP) | 2022 |
| 1.95 | Logan Salow (55.1 IP) | 2017 |
| 2.13 | Mason Hazelwood (25.1 IP) | 2021 |
| 2.40 | Zack Thompson (90.0 IP) | 2019 |
| | | |

| LOWEST OPPONENT AVERAGE | | | |
|-------------------------|--------------------------|------|--|
| 156 | Tyler Guilfoil (51.0 IP) | 2022 | |
| 164 | Chris Machamer (34.0 IP) | 2017 | |
| 184 | Zack Thompson (90.0 IP) | 2019 | |
| 187 | Zack Thompson (75.2 IP) | 2017 | |

| MIN | IGIONE ER | AJ | | |
|---------------------------------------|---|--|--|--|
| | VICTORIES | | | |
| 11 8 7 | Sean Hjelle Zack Thompson Sean Hjelle Justin Lewis Zach Logue | 2017 2017 2018 2018 2017 | | |
| SAVES | | | | |
| 12 10 6 5 | Logan Salow Chris Machamer Tyler Guilfoil Sean Harney Carson Coleman | 2017 2018 2022 2021 2019 | | |
| APPEARANCES | | | | |
| 31 28 26 | Logan Salow Daniel Harper Cole Daniels Daniel Harper Cole Ayers Jimmy Ramsey | 2017 2019 2019 2022 2019 2018 | | |
| | INNINGS PITCHE | D | | |
| 108.2 99.1 91.0 90.0 87.0 | Sean Hjelle Sean Hjelle Justin Lewis Zack Thompson Zach Logue | 2017 2018 2017 2019 2017 | | |
| STRIKEOUTS | | | | |
| 130 102 96 92 91 | Zack Thompson Sean Hjelle Zack Thompson Justin Lewis Sean Hjelle | 2019 2017 2017 2018 018 | | |