#14 Kentucky Wildcats VS. #11 Florida Gators March 1 at 1:30 p.m. ET Bon Secours Wellness Arena (16,000) in Greenville, S.C.

UK Athletics Communication and Public Relations · (859) 396-0368 · UKathletics.com Cami Moore · (859) 396-0368 · camiranmoore@uky.edu

TV - SEC Network **PBP: Eric Frede** Analyst: Tamika Catchings

PIKEVILLE (EXH)

MOREHEAD STATE

RADFORD

November

2

7

11

13

17

21

23

4

7

11

16

18

21

29

Decem

N T II C K

WOMEN'S BASKETBALL[®]

Radio - UK Sports Network PBP: Darren Headrick 630AM WLAP (Lexington)

SEC NETWORK+

SEC NETWORK+

Tickets (home games) UKathletics.com/tickets Reserved - \$10 General Admission - \$8 Kids/Seniors - \$5

Follow the Cats Twitter: @KentuckyWBB Instagram: @KentuckyWBB Facebook: /KentuckyWBB

Record: 10-18. 2-14 SEC Home: 7-10 | Away: 2-7 | Neutral: 1-1 Ranking: NR (AP) / NR (Coaches) Last Game: def. by Tennessee (H), 83-63 Head Coach: Kyra Elzy (Tennessee, '99/'01) Overall: 47-39 (.547) (Third Season) at UK: 47-39 (.547) (Third Season)

Record: 16-13. 5-11 SEC Home: 10-5 | Away: 4-7 | Neutral: 2-1 Ranking: RV (AP) / NR (Coaches) Last Game: def. Missouri (A), 61-52 Head Coach: Kelly Rae Finley (Colorado State, '08) Overall: 37-24 (.606) (Second Season) at UF: 37-24 (.606) (Second Season)

QUICK FACTS

- The University of Kentucky women's basketball team is in its 49th 50 season in 2022-23, holding an 892-587 (.603) overall record. 60 Kentucky has a 41-42 all-time record in the Southeastern Conference 48 Women's Basketball Tournament. 66 The Wildcats are coming off a historical run last season, claiming the • 75 2022 SEC Women's Basketball Tournament title as the No. 7 seed, 76 defeating the top-ranked team in the nation South Carolina, 64-62, at Bridgestone Arena in Nashville, Tennessee, last March. 68 In fact, UK became the first team in the history of the tournament to • 54 defeat the Nos. 1. 2 and 3 seeds en route to the tournament title. • The last time Kentucky came into the SEC Tournament as the last-place seed was in 2002, with UK going 1-1 that week. 69 No. 14 Kentucky will rematch No. 11 Florida in the first round of the • 65 2023 SEC Tournament. Earlier in the season, UK defeated UF, 81-75. 52 The Wildcats tied their largest comeback win in an SEC game in pro-40 gram history after their 16 point deficit in the second guarter. 57 Robyn Benton, who is currently fifth in the league with 16.7 ppg on 67 the season and 17.1 ppg in SEC action, recorded 29 points in the 63 UK-UF matchup earlier this season, including 17 points in the fourth quarter. Jada Walker ended the regular season as the SEC leader in steals (68). . Despite sitting out two-and-a-half games in late February, Maddie 1:30 p.m. ET Scherr is one of only two players in the league that has at least 110 assists (110) and 55 steals (55). She is ranked in the top six in the league in five statistical categories (FT%, assists, apg, steals, spg). The Florence, Kentucky, native is coming off a career-high 27 points against Tennessee last Sunday. It marked the fourth time this season she has reset her career high in scoring, each against a ranked team. Kentucky concluded the regular season with the first-, second- and third-best FT shooters in the conference, including Maddie Scherr (1st, 91.8%), Jada Walker (2nd, 83.0) and Robyn Benton (3rd, 82.5). Kentucky, the youngest team in the league with 10 newcomers, including six freshmen, have been so close, holding at least a 10-point lead in five of its 14 Southeastern Conference losses this season, and the Cats have lost by seven points or less in six of their 14 SEC losses in 2022-23.
 - Blair Green was named to the 2022-23 SEC Community Service Team • last Wednesday. Meanwhile, assistant coach Amber Smith was selected to the inaugural WBCA Next Generation Institute last Tuesday.

COASTAL CAROLINA BELLARMINE vs. #14/14 Virginia Tech^ vs. Dayton^	SEC NETWORK+ SEC NETWORK+ FloHoops FloHoops
ber	
UNC-GREENSBORO	SEC NETWORK+
at Minnesota	Big Ten Network+
RV/#24 LOUISVILLE	ESPN
MURRAY STATE	SEC NETWORK
NR/RV FGCU	SEC NETWORK+
OHIO UNIVERSITY	SEC NETWORK+
at Missouri*	SEC Network

2022-23 KENTUCKY SCHEDULE

January

1	#24/23 ARKANSAS*	SEC NETWORK+	L, 71-5
5	at Georgia*	SEC Network	L, 64-6
8	#7/6 LSU*	SEC NETWORK+	L, 67-4
12	#1/1 SOUTH CAROLINA*	SEC NETWORK+	L, 95-6
15	at Florida*	SEC Network	W, 81-7
22	at Mississippi State*	SEC Network	L, 77-7
26	AUBURN*	SEC NETWORK+	L, 71-6
29	MISSOURI*	SEC NETWORK	W, 77-5
February	,		
2	at #1/1 South Carolina*	SEC Network	L, 87-6
9	ALABAMA*	SEC NETWORK+	L, 72-6
13	at Ole Miss*	SEC Network	L, 74-5
16	GEORGIA*	SEC NETWORK+	L, 50-4
19	at Vanderbilt*	SEC Network+	L, 79-5
23	at Texas A&M*	SEC Network	L, 74-6
26	RV/NR TENNESSEE*	SEC NETWORK	L, 83-6

March

1-5	SEC Tournament	
1	#11 Florida%	SEC Network

All time in ET

BOLD / ALL CAPS – Home game

^ – Baha Mar Hoops Pink Flamingo Championship (Baha Mar Grand Ballroom in Nassau, Bahamas)

- SEC game

% – SEC Women's Basketball Tournament First Round (Bon Secours Wellness Arena in Greenville, S.C.)

R

Live Stats kentuckystats.com

W, 93-45

W, 82-78

W, 73-48

W, 79-53

W, 63-45

L, 82-74

W, 70-44

W, 82-56

W, 80-74

L. 86-72

L, 51-44

L, 69-63

W, 95-86

L, 74-71







2022-23 KENTUCKY ROSTER

	NUMERICAL								
No.	Name	Pos.	CI.	Ht.	Hometown / High School / Previous College				
0	Tionna Herron	С	6-4	Fr.	Desoto, Texas / Desoto High School				
1	Robyn Benton	G	5-9	Gr.	Conyers, Ga. / Greater Atl. Christian Aca. / Auburn				
2	Saniah Tyler	G	5-6	Fr.	Florissant, Mo. / Incarnate Word Academy				
3	Kennedy Cambridge	G	5-8	Fr.	Nashville, Tenn. / Ensworth HS				
4	Eniya Russell	G	6-1	Jr.	Baltimore, Md. / Saint Vincent Pallotti HS / S. Carolina				
5	Blair Green	G	6-2	Gr.	Harlan County, Ky. / Harlan County HS				
11	Jada Walker	G	5-7	So.	Richmond, Va. / Henrico HS				
13	Ajae Petty	F	6-3	Jr.	Baltimore, Md. / Baltimore Polytechnic Inst. / LSU				
20	Amiya Jenkins	G	5-10	Fr.	Lawrenceburg, Ky. / Anderson County HS				
21	Nyah Leveretter	F	6-3	Jr.	Blythewood, S.C. / Westwood HS				
22	Maddie Scherr	G	5-11	Jr.	Florence, Ky. / Ryle HS / Oregon				
23	Cassidy Rowe	G	5-6	Fr.	Virgie, Ky. / Shelby Valley HS				
24	Zennia Thomas	F	6-2	Fr.	Lyndhurst, Ohio / Warrensville Heights HS				
25	Adebola Adeyeye	F	6-2	Gr.	Brampton, Ontario / The Rock School / Buffalo				
34	Emma King	G	5-10	Sr.	Stanford, Ky. / Lincoln County HS				

ALPHABETICAL

No.	Name	Pos.	CI.	Ht.	Hometown / High School / Previous College
25	Adebola Adeyeye	F	6-2	Gr.	Brampton, Ontario / The Rock School / Buffalo
1	Robyn Benton	G	5-9	Gr.	Conyers, Ga. / Greater Atl. Christian Aca. / Auburn
3	Kennedy Cambridge	G	5-8	Fr.	Nashville, Tenn. / Ensworth HS
5	Blair Green	G	6-2	Gr.	Harlan County, Ky. / Harlan County HS
0	Tionna Herron	С	6-4	Fr.	Desoto, Texas / Desoto High School
20	Amiya Jenkins	G	5-10	Fr.	Lawrenceburg, Ky. / Anderson County HS
34	Emma King	G	5-10	Sr.	Stanford, Ky. / Lincoln County HS
21	Nyah Leveretter	F	6-3	Jr.	Blythewood, S.C. / Westwood HS
13	Ajae Petty	F	6-3	Jr.	Baltimore, Md. / Baltimore Polytechnic Inst. / LSU
23	Cassidy Rowe	G	5-6	Fr.	Virgie, Ky. / Shelby Valley HS
4	Eniya Russell	G	6-1	Jr.	Baltimore, Md. / Saint Vincent Pallotti HS / S. Carolina
22	Maddie Scherr	G	5-11	Jr.	Florence, Ky. / Ryle HS / Oregon
24	Zennia Thomas	F	6-2	Fr.	Lyndhurst, Ohio / Warrensville Heights HS
2	Saniah Tyler	G	5-6	Fr.	Florissant, Mo. / Incarnate Word Academy
11	Jada Walker	G	5-7	So.	Richmond, Va. / Henrico HS

Coaching Staff

ENTUCKY

Head Coach: Kyra Elzy (Tennessee, 1999, 2001) – 3rd season, 11th at Kentucky
Assoc. Head Coach: Niya Butts (Tennessee, 2000; Tennessee Tech, 2002) – 2nd season, 12th at UK
Assistant Coach: Amber Smith (Kentucky, 2011) – 5th season, 12th at UK (*player/support staff*)
Assistant Coach: Jen Hoover (Wake Forest, 1991) – 1st season

PRONUNCIATION

ADEBOLA ADEYEYE TIONNA HERRON AMIYA JENKINS NYAH LEVERETTER ENIYA RUSSELL MADDIE SCHERR ZENNIA THOMAS SANIAH TYLER

ADD-IE-BOLA ADD-IE-YAY-YAY TEA-ON-UH HAIR-IN UH-ME-UH NIGH-UH LEV-ER-ETT-ER EH-NIGH-UH SHEER ZE-NIGH-UH SUH-NIGH-UH

BY CLASS

Graduate Students (3)

Adebola Adeyeye Robyn Benton Blair Green

Seniors (1)

Emma King

Juniors (4)

Nyah Leveretter Ajae Petty Eniya Russell Maddie Scherr

Sophomores (1)

Jada Walker

Freshmen (6)

Kennedy Cambridge Tionna Herron Amiya Jenkins Cassidy Rowe Zennia Thomas Saniah Tyler

BY HEIGHT

5-6	Cassidy Rowe
	Saniah Tyler
5-7	Jada Walker
5-8	Kennedy Cambridge
5-9	Robyn Benton
5-10	Amiya Jenkins
	Emma King
5-11	Maddie Scherr
6-1	Eniya Russell
6-2	Adebola Adeyeye
	Blair Green
	Zennia Thomas
6-3	Nyah Leveretter
	Ajae Petty
6-4	Tionna Herron





2022-23 KENTUCKY TV / RADIO CHART



TIONNA HERRON 0

C - 6-4 - Fr. Desoto, Texas (Desoto High School)



G - 5-9 - Gr. Conyers, Ga. (Greater Atlanta Christian/Auburn)



G - 5-6 - Fr. Florissant, Mo. (Incarnate Word Academy)



G - 5-8 - Fr. Nashville, Tenn. (Ensworth HS)



G - 6-1 - Jr. Baltimore, Md. (Saint Vincent Pallotti HS/ South Carolina)



BLAIR GREEN

G - 6-2 - Gr. Harlan County, Ky. (Harlan County HS)



G - 5-11 - Jr. Florence, Ky. (Ryle HS/Oregon)



KYRA ELZY

Head Coach Third Season (11th Overall at Kentucky)



G - 5-7 - So. Richmond, Va. (Henrico HS)



G - 5-6 - Fr. Virgie, Ky. (Shelby Valley HS)



NIYA BUTTS

Associate Head Coach Seventh Season (12th Overall at Kentucky)



F - 6-3 - Jr. Baltimore, Md. (Baltimore Polytechnic Inst./LSU)



F - 6-2 - Fr. Lyndhurst, Ohio (Warrensville Heights HS)



AMBER SMITH

Assistant Coach Fifth Season (12th Overall at Kentucky)



G - 5-10 - Fr. Lawrenceburg, Ky.

(Anderson County HS)



F - 6-2 - Gr. Brampton, Ontario (The Rock School/Buffalo)



JEN HOOVER

Assistant Coach First Season (First Overall at Kentucky)



NYAH LEVERETTER

> F - 6-3 - Jr. Blythewood, S.C. (Westwood HS)

21



G - 5-10 - Sr. Stanford, Ky. (Lincoln County HS)



Assistant Athletics Director **Director of Operations** Ninth Season (14th Overall at Kentucky)

KENTUCKY women's basketball



BY THE BIG BLUE NUMBERS

Kentucky na<mark>tives</mark> on the team

wins in Kentucky Women's Basketball history

number of wins for Kentucky inside Memorial Coliseum

former Miss Kentucky Basketballs on the team

percent graduation rate for four-year players under Coach Elzy at Kentucky

years of collegiate coaching experience as a full-time assistant or head coach for Elzy, Butts, Smith and Hoover combined

wins by Kyra Elzy as head coach of the Kentucky Wildcats

straight semesters with a overall team GPA above a 3.0

number of newcomers on the team

straight seasons ranking top 25 in national attendance

NCAA Tournament appearances since 2009-10 season

Kyra Elzy is the eighth head coach in program history

	NATIONAL POLLS (WEEK 17)	
	THE ASSOCIATED PRESS TOP 25	
1	South Carolina (28)	29-0
2	Indiana	26-2
3	Utah	25-3
4 5	LSU	27-1
5	Maryland	24-5
6	Stanford	27-4
7	lowa	23-6
8	Virginia Tech	24-4
9	UConn	25-5
10	Notre Dame	24-4
11	Villanova	25-5
12	Texas	22-7
13	Duke	24-5
14	Ohio State	23-6
15	Gonzaga	27-3
16	Oklahoma	22-5
17	Michigan	21-8
18	North Carolina	20-9
19	UCLA	22-8
20	Colorado	22-7
21	Arizona	21-8
22	UNLV	27-2
23	Iowa State	18-8
24	Middle Tennessee	23-4
25	South Florida	25-5

Other UK opps receiving votes: Tennessee 31, Florida Gulf Coast 13, Ole Miss 13, Louisville 8

USA TODAY/COACHES PRESEASON TOP 25

(Not avaulable yet)

	WEEK-BY-WEEK	
DATE	AP	COACHES
Preseason		RV
Week 2		
Week 3		
Week 4		
Week 5		
Week 6		
Week 7		
Week 8		
Week 9		
Week 10		
Week 11		
Week 12		
Week 13		
Week 14		
Week 15		
Week 16		
Week 17		





GAME NOTES

THE KENTUCKY-FLORIDA SERIES

INSIDE THE SERIES

- Kentucky leads the all-time meetings with Florida, 35-27, in a series that began in 1978.
 UK leads UF in games played in neutral sites, 6-3.
- The Wildcats have won eight of the last 10 meetings with the Gators, including their lone matchup earlier in the regular season in Gainesville.
 - That stretch of 10 games also includes two SEC Tournament wins.
- Kentucky's largest margin of victory in the series was +36 (UK 97 UF 61) on Dec. 31, 1981 at home.
- Kentucky's largest margin of defeat in the series was -42 (UF 100 UK 58) on Jan. 4, 1998 on the road.

The Last 10 Meetings: Kentucky-Florida

Date	Score	Outcome (Site)	Date	Score	Outcome (Site)
1/15/23	81-75	W (A)	1/12/20	65-45	W (A)
1/20/22	77-52	L (H)	2/03/19	62-51	W (H)
3/4/21	73-64	W (N)	1/11/18	56-53	W (A)
2/15/21	88-80	W (A)	2/19/16	67-48	W (H)
2/2/20	62-70	L (A)	3/4/16	92-69	W (N)

LAST TIME AGAINST FLORIDA

- Kentucky had a huge road win at Florida, 81-75, on Jan. 15 to snap a five-game losing streak and earn its first win in the Southeastern Conference this season.
- The Wildcats, who were down 16 points in the second quarter and six points at halftime, only led the game for 10 minutes and 33 seconds.
 - It marked Kentucky's largest deficit overcome in a win against an SEC opponent in program history (*16 points*).
 - It marked the fourth comeback of 16 points in a win against an SEC opponent in program history, most recently on Feb. 14, 2013 against South Carolina.
 - It tied Kentucky's largest deficit overcome in a win in an SEC road game (*16 points*). Kentucky also came back from 16 points down at Ole Miss on Feb. 8, 2007 in a victory.
- For the first time this season, three Cats scored at least 15 points.
 - Robyn Benton led UK with a career high 29 points, while she scored 17 of those 29 points in the fourth quarter alone. Benton also went 10-of-10 from the line.
 - Jada Walker added 19 points, while Maddie Scherr contributed 18 points.
- The Wildcats forced the Gators to commit 24 turnovers, while committing just 15 themselves, while the Cats outscored the Gators, 28-13, in points off turnovers.
 - Kentucky made a season-high 17 steals in the game.

KENTUCKY IN THE SEC TOURNAMENT

- Kentucky has a 41-42 all-time record in the Southeastern Conference Women's Basketball Tournament.
 - Kentucky leads the all-time meetings with Florida, 7-2, in the SEC Tournament.
 - Kyra Elzy leads the all-time meetings with Florida, 1-0, in the SEC Tournament.
 - Kentucky has an 11-11 all-time record in the first round of the SEC Tournament.
- The Wildcats are coming off a historical run last season, claiming the 2022 SEC Women's Basketball Tournament title as the No. 7 seed, defeating the top-ranked team in the nation South Carolina, 64-62, at Bridgestone Arena in Nashville, Tennessee, last March.
 - In fact, UK became the first team in the history of the tournament to defeat the Nos. 1, 2 and 3 seeds en route to the tournament title.
- The last time Kentucky came into the SEC Tournament as the last-place seed was in 2002, with UK going 1-1 that week.

PROBABLE STARTERS

#1 R	OBYN BEN	ITON G	GR. 5-9)						
	PPG	RPG	APG	SPR	MPG					
YR	16.7	2.5	2.2	1.8	29.8					
SEC	17 1	23	19	19	31.1					

Coming off 17 points on Senior Day against Tennessee ... Ranked fifth in the league with 16.7 ppg overall this season and fifth in the league with 17.1 ppg in SEC action ... Third in the SEC in FT% (82.5, 99-120) ... Has scored in double digits in 25 of 26 games this season ... Has made a 3-pointer in 18 of the last 20 games ... Joined the 1,000-point club after 19 points at Georgia on Jan. 5.

#5 B	LAIR GRE	EN G G	R. 6-2					
	PPG	RPG	APG	SPR	MPG			
YR SEC	7.8 6.8	2.4 2.0	1.5 1.2	0.4 0.4	27.4 29.2			

Had back-to-back, double-digit scoring games vs. Georgia on Feb. 16 (12 pts) and at Vanderbilt on Feb. 19 (11 pts) ... Sat out last season with a ruptured Achilles.

#11	JADA WAI	KER G	SO 5-7		
	PPG	RPG	APG	SPR	MPG
YR	12.5	3.0	2.9	2.4	30.2
SEC	12.1	2.9	2.3	2.1	31.6

Coming off 10 points, three rebounds, four assists and four steals against Tennessee ... Leading the conference in steals (68) and is second in the conference in steals per game (2.4) ... Second in the league in FT% (83.0, 73-88) ... Has scored in double digits in 18 games this season.

#22	MADDIE S	CHERR	G JR 5-	11	
	PPG	RPG	APG	SPR	MPG
YR	11.3	5.3	4.2	2.1	31.6
SEC	14.9	5.1	3.1	2.3	34.0

Recorded career-high 27 points against Tennessee, scoring 14 points in the fourth quarter ... Leads the SEC in FT% (91.8, 67-73) ... Also ranked in the top five in the SEC in assists (110), assists per game (4.2) and steals (55) ... One of just two players in the SEC with at least 110 assists and 55 steals.

#25	ADEBOLA	ADEYEYE	F GR.	6-2		
	PPG	RPG	SPG	BPR	MPG	
YR	4.5	4.6	0.7	0.5	17.1	
SEC	4.9	5.0	0.7	0.8	18.1	

Recorded eight rebounds and three blocked shots against Tennessee ... Had back-to-back, double-digit scoring games vs. Georgia on Feb. 16 (11 pts) and at Vanderbilt on Feb. 19 (13 pts) ... Had first double-double of season, and seventh of career, with 11 points / 10 rebounds against Georgia on Feb. 16 ... Replaced Nyah Leveretter in the starting five after torn ACL.

KENTUCKY.

KENTUCKY'S RECORD WHEN ...

KENTOCKT 5 RECORD		
Leading or tied at halftime	ALL 9-3	5EC 1-3
Trailing at halftime	1-15	1-11
Shoot 50 percent or higher	3-0	1-0
Shoot 60 percent or higher Shoot less than 50 percent	0-0 7-18	0-0 1-14
Shoot higher percentage than opp.	5-1	1-14
Shoot lower percentage than opp	5-17	1-14
Opp. shoot 50 percent or higher	2-2	0-2
Opp. shoot 60 percent or higher Opp. shoot worse than 50 percent	1-1 8-15	0-1 2-11
Score less than 60 points	0-6	0-5
Score 60 or more points	10-12	2-9
Score 70 or more points Score 80 or more points	9-4 5-0	2-2 1-0
Score 90 or more points	1-0	0-0
Score 100 or more points	0-0	0-0
Opp. score less than 50 points	3-0 7-18	0-0
Opp. score 50 or more points Opp. score 60 or more points	4-16	2-14 1-13
Opp. score 70 or more points	4-13	1-11
Opp. score 80 or more points	1-5	0-3
Opp. score 90 or more points Opp. score 100 or more points	0-1 0-0	0-1 0-0
Outrebound or same as opponent	7-7	1-6
Outrebounded by opponent	3-11	1-8
Commit fewer turnovers than opp.	9-10	2-7
Commit same turnovers as opp. Commit more turnovers than opp.	0-1 1-7	0-1 0-6
Commit single digit turnovers	0-0	0-0
Force 20 or more turnovers	9-5	2-4
Force 25 or more turnovers	4-2 2-0	0-2 0-0
Force 30 or more turnovers Make 6 or more 3-pointers	2-0 4-9	1-8
Make 5 or fewer 3-pointers	6-9	1-6
Opp. make 6 or more 3-pointers	5-6	2-5
Opp. make 5 or fewer 3-pointers	5-12 4-10	0-9 1-7
Game decided by 10 pts or less: Game decided by 1-5 pts:	1-4	0-4
Game decided by 6-10 pts:	3-6	1-3
Game decided by 11-15 pts:	0-1	0-0
Game decided by 16+ pts: Overtime games:	6-7 0-0	1-7 0-0
Televised games:	9-17	2-14
SEC Network+	6-8	0-7
Big Ten Network+ ESPNU	1-0 0-0	N/A 0-0
ESPN0 ESPN2	0-0	0-0
ESPN	0-1	0-0
SEC Network	2-8	2-7
Games vs. AP ranked opponents: Games vs. AP Top 10	0-5 0-3	0-4 0-3
Games following a loss:	4-13	2-11
Games following a win:	5-5	0-3
More points in the paint than opp.:	7-3 3-14	1-1 1-13
Fewer points in the paint than opp.: Same points in the paint than opp.:	0-1	0-0
More points off turnovers:	10-6	2-5
Fewer points off turnovers:	0-11	0-9
Same points off turnovers: More bench points than opp.:	0-1 7-7	0-0 0-4
Fewer bench points than opp.:	2-12	1-11
Same bench points as opp.:	0-0	0-0
More 2nd-chance points than opp.:	7-7 3-9	1-4 1-8
Fewer 2nd-chance points than opp.: Same 2nd-chance points as opp.:	3-9 0-2	0-2
At least one UK player scores 10+:	10-18	2-14
At least two UK players score 10+:	10-17	2-13
At least three UK players score 10+ At least four UK players score 10+:	9-10 3-1	2-8 1-1
At least five UK players score 10+:	1-0	0-0
At least six UK players score 10+:	0-0	0-0
At least seven UK players score 10+:	0-0	0-0
At least eight UK players score 10+: On Monday:	0-0 1-2	0-0 0-1
On Tuesday:	0-0	0-0
On Wednesday:	3-0	0-0
On Thursday: On Friday:	1-8 1-1	0-8 0-0
On Saturday:	0-0	0-0
On Sunday:	4-7	2-5
In November:	5-1	0-0
In December: In January:	3-4 2-6	0-1 2-6
In February:	0-7	0-7
In March:	0-0	0-0
In April:	0-0	0-0

1, 2, 3 IN FT%

Three Wildcats concluded the regular season ranked at the top of the league in free-throw percentage.

The SEC Leaders in FT%

Rank	Name	Value
1	Maddie Scherr	91.8 (67-73)
2	Jada Walker	83.0 (73-88)
3	Robyn Benton	82.5 (99-120)

SO, WHO'S STARTING?

- Kentucky has had five different starting lineups over the last five games because of illness, coaching decisions and Nyah Leveretter's torn ACL.
 - at Ole Miss (Feb. 13) Walker, Scherr, Benton, Green, Leveretter
 - vs. Georgia (Feb. 16) Walker, Cambridge, Green, Leveretter, Adeyeye
 - at Vanderbilt (Feb. 19) Walker, Benton, Green, Leveretter, Adeyeye
 - at Texas A&M (Feb. 23) Walker, Scherr, King, Green, Adeyeye
 - vs. Tennessee (Feb. 26) Walker, Scherr, Benton, Green, Adeyeye

SCHERR EFFORT: STUFF THE STATS

STEPPING UP THE PLATE

- Junior guard Maddie Scherr has doubled her offensive production since the start of the Southeastern Conference schedule.
 - From averaging 7.3 points per game in the nonconference season, she is now averaging 14.9 points per game in conference action.
- Scherr came to Kentucky with a career-high 16 points. Since the start of the season, she has reset her career high in scoring four times... and look who against.
 - 18 points vs. Louisville (Dec. 11)
 - 22 points vs. LSU (Jan. 8)
 - 25 points vs. South Carolina (Jan. 12)
 - 27 points vs. Tennessee (Feb. 26)

AMONG THE BEST

- Despite sitting out two-and-a-half games with an illness in late February, the Florence, Kentucky, native is one of only two players to conclude the regular season with at least 110 assists (110) and 55 steals (55).
- She concluded the regular season ranked at the top of the league in five statistical categories:
 - First in the SEC in FT% (91.8%)
 - Fourth in the SEC in assists per game (4.2)
 - Fourth in the SEC in steals (55)
 - Fifth in the SEC in assists (110)
 - Sixth in the SEC in steals per game (2.1)





PRIMETIME OR SHOWTIME

- Her nickname is primetime, but coach calls her showtime... Regardless of what you call her, Robyn Benton is known for turning on in big moments.
 - That is evident by her 19.3 points per game in nine true road games this season, including the top two scoring performances of her career (29 at Florida, 24 at Mississippi State and at South Carolina).
 - Benton scored the most points ever by a Kentucky player in a true road game against an opponent ranked No. 1 in the AP Poll when she scored 24 points at South Carolina on Feb. 2. In that same game, her 13 free throws were the most in a single game since Jennifer O'Neill against Baylor on Dec. 6, 2013.
- The graduate guard has scored in double digits in 25 of her 26 games that she has played in this season, and she has led Kentucky in scoring in 13 games in 2022-23.
 Before this season, she had only led UK in scoring on two instances.
 - Before this season, she had only led UK in scoring on two instances.
- The Wildcat is third in the SEC in FT%, making 82.5 percent on 99-120 at the line.
- She scored a career-high 29 points, including 17 points in the fourth quarter, in Kentucky's win at Florida on Jan. 15.
 - She also went 10-of-10 from the line in that game. It marked the second time this season she has made 10 free throws (*first at Missouri on Dec. 29*).
- She eclipsed 1,000 career points at Georgia on Jan. 5.
 - She is the only current Wildcat with at least 1,000 career points.
- Fun Fact: Benton has a degree in broadcast journalism and is currently working on a masters in business administration.

40 MINUTES OF DREAD: THE JADA WALKER EDITION

- One of, if not the, smallest guards in the Southeastern Conference, Jada Walker is a pest on defense.
 - The best part is, she is just a sophomore. Last season, she was baptized by fire, starting in 22 games, including the final 18 games of the season en route to the 2022 SEC Tournament Title.
- Her ability to make players uncomfortable has helped the small but mighty guard rank first in the conference in steals (68) and second in the league in steals per game (2.4) all season, playing a key role in helping the team rank first in the conference in turnovers.
- Beyond her defense, she is an explosive scorer, known best for her willingness to drive to the basket.
 - She scored a career-high 22 points at Mississippi State on Jan. 22, while she has had three 20-plus point games this season.
- Walker is also a precise FT shooter, ranked second in the league in FT% (83.0, 73-88).
- Fun Fact: Walker is getting coached by the queen of "40 Minutes of Dread" all day, every day, assistant coach Amber Smith. If you don't know, Smith played for the University of Kentucky from 2008-12 and was an intricate part of UK's high-pressure, trapping style of defense that it used to ascend the national stage early in Matthew Mitchell's tenure.

NYAH LEVERETTER SUSTAINS ACL TEAR, OUT FOR THE SEASON

- Nyah Leveretter, a junior forward, sustained a torn anterior cruciate ligament in her right knee during the Kentucky-Vanderbilt game in Memorial Gymnasium in Nashville, Tennessee, on Feb. 19.
 - She will miss the remainder of the season.
- The Wildcat has played in all 26 games and made 21 starts this season, including the last 16 straight.
 - She was averaging 2.5 points per game and 3.9 rebounds per game, while adding 2.8 points and 4.2 rebounds per game in conference action.

KENTUCKY UNDER COACH ELZY

(2021-Present) Total	
Home Games	9-17
Rupp Arena2	
Ropp Arena	
Neutral Sites	
SEC Games1	
Home1	
Road	
Regular season, nonconference	
Home Road	
Neutral	
vs. ranked teams in nonconference	
SEC Tournament	
NCAA Tournament	1-2
Leading or tied at halftime4	0-10
Trailing at halftime Shoot 50 percent or higher	6-29
Shoot less than 50 percent	
Shoot higher percentage than opp	
Shoot lower percentage than opp1	
Shooting same percentage as opp	0-0
Opp. shoots worse than 50 percent4	
Opp. shoots 50 percent or higher	
Score fewer than 60 points Score 60 or more points	
Score 70 or more points4	
Score 80 or more points	23-2
Score 90 or more points	7-0
Score 100 or more points	0-0
Opp. scores 30 or fewer points	
Opp. scores 40 or fewer points	
Opp. scores 50 or fewer points Opp. scores 60 or fewer points	
Opp. scores 60 or more points	
Opp. scores 70 or more points	
Opp. scores 80 or more points	3-10
Opp. scores 90 or more points	
Outrebounds or same as opponent	
Outrebounded by opponent1 Commits fewer turnovers than opp	
Commits same turnovers as opp.	
Commits more turnovers than opp1	1-18
Force 30 or more turnovers	
Makes 6 or more 3-pointers	
Game decided by 10 pts or fewer	8-21
Game decided by 1-5 pts	8-7
Game decided by 6-10 pts1	0-14
Game decided by 11-15 pts	6-4
Game decided by 16+ pts2	2-14 1-0
Overtime games Televised games (including SECN+)	6-37
Games vs. ranked opponents	9-19
Games vs. top 10 ranked opponents	2-11
Games following a loss1	5-21
Games following a win2 More points in the paint than opp	
Fewer points in the paint than opp1	25-4 9-32
Same points in the paint than opp	3-3
More bench points than opp3	4-17
Fewer bench points than opp1	1-19
Same bench points as opp	
More 2nd-chance points than opp2 Fewer 2nd-chance points than opp1	
Same 2nd-chance points as opp	2-21
On Monday	
On Tuesday	2-1
On Wednesday	
On Thursday1	
On Friday On Saturday	
On Sunday1	
In November	
In December	11-7
In January1	
In February	
In March In April	
···· · · ·	



KENTUCKY



SEC STANDINGS FEB. 27)

Team	SEC	Pct.	All
South Carolina	16-0	1.000	29-0
LSU	15-1	.938	27-1
Tennessee	13-3	.810	21-10
Ole Miss	11-5	.688	22-7
Mississippi State	9-7	.563	20-9
Alabama	9-7	.563	20-9
Georgia	9-7	.563	20-10
Arkansas	7-9	.438	20-11
Missouri	6-10	.375	17-12
Auburn	5-11	.312	15-13
Florida	5-11	.312	16-13
Vanderbilt	3-13	.188	12-18
Texas A&M	2-14	.125	7-19
KENTUCKY	2-14	.125	10-18

CAREER DOUBLE-DOUBLES

ADEBOLA ADEYEYE 2019-20 (2)	(7 CAREER)	
at Miami (ÔH)	01/04/20	16 pts, 14 rbs
Eastern Michigan	01/18/20	14 pts, 14 rbs
2020-21 (1)		
Akron	12/13/20	14 pts, 10 rbs
2021-22 (3)		
Oklahoma	11/21/21	12 pts, 13 rbs
Akron	01/19/22	16 pts, 10 rbs
at Ohio	01/24/22	12 pts, 10 rbs
2022-23 (1)		
Georgia	02/16/23	11 pts, 10 rbs
JADA WALKER (1 CA 2022-23 (1)	AREER)	
Coastal Carolina	11/13/22	21 pts, 10 asts
AJAE PETTY (2 CARE	EER)	
2022-23 (2)	40/04/00	
UNC-Greensboro	12/04/22	10 pts, 12 rbs
at Minnesota	12/07/22	16 pts, 12 rbs

2022-23 SEC COMMUNITY SERVICE TEAM

- Blair Green was selected to the 2022-23 Southeastern Conference Community Service Team.
- Green, a Harlan County, Kentucky, native, has donated more than 80 hours of community service during her four-and-a-half years with the Blue and White. She has done everything from pack food at God's Pantry, to write Valentine's Day cards for a local nursing home, to participate in several walks to end Alzheimer's, to lead a group of underserved children through the Mamba and Mambacita Skills Academy.
- Several of her most outstanding services include orchestrating a "606 Camp" for Eastern Kentucky flood relief with some fellow teammates, washing children's feet and fitting them for new shoes through Samaritan's Feet International and deep-cleaning the homeless shelter at the Lexington Hope Center.

MEMORIAL COLISEUM APPROVED FOR RENOVATION

- The University of Kentucky Athletics Committee has endorsed the renovation of Memorial Coliseum.
- The construction process for the \$82 million project is expected to begin in March and be complete prior to Fall 2024.

FRESHMAN FEVER

- Kennedy Cambridge, a freshman guard from Nashville, Tennessee, has won the heart of Big Blue Nation for her gritty and scrappy style of play.
 - It may never show up on the stat sheet, but Cambridge is going to get on the floor and make momentum-changing hustle plays.
- She made her first career start in Kentucky's game against Georgia on Feb. 16, recording a career-high eight rebounds in a career-high 32 minutes.
 - Some of her single-game career highs this season include nine points, eight rebounds, three assists and three steals.
- Midway through the season, she joked that she wanted people to start calling her, "lil' foh," like "little four."
- Fun Fact: There are seven Cambridge brothers and sisters, including her, and they're all athletic. Her two older brothers, Desmond and Devan, are playing basketball at Arizona State. Her older sister, Jordyn, is an All-Southeastern Conference Defensive Teamer at Vanderbilt and her younger sister, Jaloni, is ESPN's Class of 2024 No. 1 high school girls basketball player in the country.

FOOL ME ONCE...

- Kentucky got sweet "revenge" when it blasted Missouri on Jan. 29, 77-54, at home.
 - The Wildcats opened up their conference season at the Tigers' place on Dec. 29, and despite holding as much as a 12-point lead in the first half, and hanging on for a tie as late as the fourth quarter, UM thumped UK, 74-71, on the road.
- Four players scored in double figures in the latest contest (all four starting guards), as the Cats shot 51.8 percent from the floor (29-of-56) and drained eight 3-pointers.
 - UK improved to 3-0 on the season when it shoots above 50.0 percent.
- Starting guard Blair Green was a difference maker, recording her first 10-plus point game since Jan. 1 on 14 points (6-of-12).
 - She also grabbed five rebounds in the game, the most since pulling down seven in the win at Minnesota on Dec. 7.
- Kentucky used its pressure defense to force Missouri into 22 turnovers in the game and the Cats turned those miscues into 28 points. Meanwhile, the Cats turned it over just 13 times and the Tigers turned those mistakes into just eight points.





9

01/17/21

HOT HANDS

Three Wildcats had hot hands in the middle of January action, resetting career highs in scoring in four straight games.

Four Straight Games, Four Straight Career Highs

Date	Points	Name	Opponent
Jan. 8	22 pts	Maddie Scherr	vs. LSU
Jan. 12	25 pts	Maddie Scherr	vs. South Carolina
Jan. 15	29 pts	Robyn Benton	at Florida
Jan. 22	22 pts	Jada Walker	at Mississippi State

I'LL HAVE THE COMBO

- Returning sophomore guard Jada Walker and junior transfer guard Maddie Scherr have taken on familiar, yet new, roles this season, playing as combo guards.
 - Walker is known for her speed, attacking and explosive play making, while Scherr is known for being methodical, picking a part the defense and making opponents pay for their defensive mistakes.
- Fun Fact: Both guards have had games recording double-digit assists this season.

WORK IN PROGRESS

WE DON'T MAKE IT EASY

- Of Kentucky's 18 losses this season...
 - Kentucky lost by 10 points or less in **10** of those **18** losses.
 - Kentucky's opponent was ranked / receiving votes in **eight** of those **18** losses.
 - Kentucky tied or led its opponent in the second half in five of those 18 losses.
 - FGCU, at Missouri, at Georgia, at Mississippi State, Alabama
- Of Kentucky's 14 SEC losses this season...
 - Kentucky lost by seven points or less in six of its 14 SEC losses.
 - Kentucky held at least a 10-point lead in five of its 14 SEC losses.
 - at Missouri, at Georgia, South Carolina, at Mississippi State, Alabama

"ROLL UP YOUR SLEEVES & EARN YOUR BLUE"

- After Kentucky's loss to Murray State on Dec. 16, head coach Kyra Elzy had a message to her team, "Roll up your sleeves and earn your blue."
 - This has remained a motivational theme since then.
- That very next day, and every practice and shootaround until Monday, Dec. 26 (when they earned their blue back), the team wore solid black and solid green jerseys.

RAGE ROOM

- After Kentucky's loss at Georgia on Jan. 5, the coaching staff surprised the team with a day off practice... but not a day off.
- Sometimes you just have to mix it up and do something different.
 - The program went to "LexRage" to let off some steam. The coaching staff and players huddled in a circle and disclosed the things they wanted to "let go." Then, they separated into several rage rooms and let off some steam! They put on protective gear, cranked up the music and used bats to hit everything from printers to TVs; they even got to throw bottles at walls.

WHAT KYRA ELZY IS PREACHING RIGHT NOW...

- You have to have a "built different" mentality.
- I am looking for progression, not perfection.
- I'm not coaching effort; they want to win.
- We have been knocked down, but we are not defeated.
- Stay the course, we are doing some good things.
- You win together, you lose together.
- We brought 10 new people into the fold and we still have solid team chemistry.

NOD THE DEITH					
23	vs. Missouri	02/27/20			
22	vs. DePaul	12/09/21			
20	vs. Louisville	12/11/22			
22	vs. Ohio	12/21/22			
22	at Missouri	12/29/22			
29	at Florida	01/15/23			
24	at Mississippi State	01/22/23			
24	at South Carolina	02/02/23			
21	at Texas A&M	02/23/23			
JADA WALKE	R	5			
21	at LSU	01/30/22			
21	vs. Mississippi State	03/03/22			
21	vs. Coastal Carolina	11/13/22			
20	vs. UNC-Greensboro	12/04/22			
22	at Mississippi State	01/22/23			
MADDIE SCH	IERR	3			
22	vs. LSU	01/08/22			
25	vs. South Carolina	01/12/23			
27	vs. Tennessee	02/26/23			
BLAIR GREEN	4	1			

vs. Vanderbilt

20-POINT SCORING GAMES

ROBYN BENTON

22

KENTUCKY



UK IN NLAA/SEL STATS						
TEAM (AS OF FEB. 27)						
Category	NCAA Ra	nk Sl	EC Rank	Stat		
Ast/TO Ratio	198		11	0.78		
Asts/game	140		6	13.5		
Blks/game	57		7	4		
FG%	204		12	40		
FG% defense	312		13	43.4		
Fouls/game	324		13	19.8		
FT Attempts	110		10	18.04		
FT%	132		4	72.3		
FT Made/game	101		8	13.04		
Reb. margin	276		12	-3.7		
Def. Rebs/game	339		13	21.3		
Off. Rebs/game	85		7	12.7		
Rebs/game	281		12	33.96		
Scoring Def.	290		13	69.2		
Scoring Margin	224		12	-1.9		
Scoring Off.	142		11	67.4		
Steals/game	39		3	9.8		
3FG Atm./game	232		7	17		
3FG%	250		12	29		
3FG% defense	276		13	33		
3FG/game	253		9	4.9		
TO margin	61		4	3.14		
TOs Forced	17		1	20.43		
TOs/game	256		13	17.3		
W-L%	274		13	35.7		
INDIVIDUAL Assist/TO Ratio		NCAA	SEC	STAT		
Maddie Scherr		157	9	1.53		
Assists		207	2			
Maddie Scherr	•	107	5	110		
Assists Per Game						
Maddie Scherr	•	85	4	4.2		

Maddie Scherr	107	5	110
Assists Per Game			
Maddie Scherr	85	4	4.2
Field Goal Percentage			
Robyn Benton	244	14	39.1
Free-Throw Percentage			
Maddie Scherr	3	1	91.8
Robyn Benton	86	2	83.0
Jada Walker	96	3	82.5
Free Throws			
Robyn Benton	101	7	99
Points			
Robyn Benton	123	10	433
Points Per Game			
Robyn Benton	88	5	16.7
Steals			
Jada Walker	31	1	68
Maddie Scherr	107	4	55
Steals Per Game			
Jada Walker	42	2	2.43
Maddie Scherr	93	6	2.12
Robyn Benton	178	7	1.85

TRACKIN' TURNOVERS

- The Wildcats have won or tied the turnover battle in 20 of 28 games this season.
 - The Cats have forced 21 of their 28 opponents into at least 17 turnovers.
 - The Cats have forced 14 of their 28 opponents into at least 20 turnovers.
 - The Cats have forced six of their 28 opponents into at least 25 turnovers.
 - The Cats have forced two of their 28 opponents into at least 30 turnovers.
- Kentucky leads the Southeastern Conference and is 17th in the nation in turnovers forced per game (20.4).
- More than 30.3 percent of the Cats' points have been off turnovers.
 - The Wildcats have outscored their opponents in points off turnovers, or on one occasion, tied their opponent in points off turnovers, in 17 of 28 games this season.
 - The Wildcats have outscored their opponents, 572-485, in points off turnovers in 2022-23.

RING SEASON

- A 2022 SEC Championship ring simply wasn't enough for Blair Green, so she added another.
- University of Kentucky men's basketball guard CJ Fredrick proposed to Green over the Christmas break.
 - The two hit it off in the training room last season, both recovering from injuries, and they have been inseparable ever since.

PORTAL PICKUP

.

- Kentucky's four transfers have made an immediate impact, despite three of the four transfers coming off the bench for most of the season.
- Through the exhibition game and 28 games this season, UK's four transfers have accounted for 34.5 percent of its scoring efforts (683 of 1,980) and 45.0 percent of its rebounding efforts (454 of 1,010).
 - The transfers had their best collective performance this season in both points and rebounds against Ohio on Dec. 21. The four Cats were responsible for 41 points of 95 total points and 23 rebounds of 36 total rebounds.
 - All four transfers contributed to both points and rebounds in the game.
 - The four transfers are averaging more than 18.5 minutes per game through the exhibition game and 28 games thus far this season, and 18.5 minutes per game through 16 conference games in 2022-23.

Transfers Leading Kentucky Through 28 Games in 2022-23

Name	Pts	Rbs	Asts	Stls	Blks
Adebola Adeyeye	1	7		3	5
Ajae Petty		10		2	7
Eniya Russell			1	1	1
Maddie Scherr	4	5	17	10	10

WHAT YOU DON'T KNOW ABOUT NYAH LEVERETTER

- Junior forward Nyah Leveretter is never late and lives a very structured life. Coming from a military family, the lessons she has learned about organization and discipline directly translate to her life as a student athlete.
 - The junior was born at Fort Campbell, Kentucky, an Army base that sits right on the border of Tennessee and the Bluegrass State. She lived there for a few years and moved to Japan once she turned five.
- Being in a military family, there are some ideals and practices that become so normal you don't realize it.
 - "I'm a very structured person. Like very. And I didn't realize it until I was around other people who weren't as structured," Leveretter said. "I felt like I was a structure maniac, and they weren't and it drives me insane. When people are late to things, it makes me tick so bad. And I didn't realize it was because I was raised this way."



KENTUCKY. women's basketball

- This shows up for her as a student as well.
 - "Even when I'm turning in assignments, I don't like turning things in late," Leveretter said. "I don't ever do that. If I don't have an A, or at least a B, I'm mad at myself, like really mad."

SKKRRRTT SKKRRRTT, ROAD WIN

- Kentucky defeated Minnesota, 80-74, on Dec. 7 at Williams Arena in Minneapolis, Minn.
 - The Wildcats defeated their first Big Ten Conference opponent in a true road game since Dec. 1, 2004, when Kentucky won at Northwestern, 70-63.
 - The Wildcats scored their most points in a true road game against a Power Five nonconference opponent (80) since Nov. 19, 1998 at Ohio State (92).
- Four Wildcats scored in double digits for the first time this season, as the Cats scored at least 80 points for the third time this season (their 3-0 this season when scoring at least 80 points).
 - Jada Walker led with 19 points, while Robyn Benton scored 18 points, including 12 points in the third quarter. Ajae Petty had a career-high 16 points (and 12 rebounds for her second straight double-double), as Blair Green added 11 points.

BIG BLUE BAHAMAS (NOV. 19-25)

KENTUCKY GOES 1-1

- Kentucky rallied in the final three quarters against No. 14/14 Virginia Tech, but came up short, falling, 82-74, in the first game of the Baha Mar Hoops Pink Flamingo Championship.
 - The Wildcats trailed by 18 points entering the final period but outscored the Hokies, 25-15, in the stanza.
 - The Cats got 17 points from Jada Walker and 13 points from Robyn Benton. Ajae Petty had 12 points, while Maddie Scherr had six points, seven rebounds and four assists before fouling out.
- Kentucky earned a win over Dayton, 70-44, in its final game of the championship, as the Wildcats held the Flyers to the fewest amount of points they have held a team to all season.
 - Maddie Scherr had an outstanding all-around game for the Cats. She scored just five points but dished out 11 assists, grabbed eight rebounds and had four steals. Jada Walker had 11 points and three steals in the game.

FUN IN THE SUN

- The Wildcats enjoyed seven days and six nights at the luxurious Baha Mar Resort in Nassau, The Bahamas, during the Thanksgiving week.
- While basketball was at the forefront of the "business trip," there was no shortage of free time to explore all that the resort had to offer and there was plenty to explore!
 - With just a short walk from their rooms, the team and staff enjoyed half a dozen pools, the stunning shorelines, a beachfront waterpark, water activities, more restaurants than you can count on two hands and so much more.
- The team also enjoyed one dinner off the resort at "Twisted Lime," while they also recovered from all of their fun in the sun with a yoga session in the middle of their stay.
- The tropical triumph against Dayton made their Thanksgiving Day celebrations, the next day, all the more merrier, as the team and staff (and all the families that traveled, too, there was so many!) gathered for their last meal together on the island before departing Friday.

STAT SUPERLATIVES

UK career statistical superlatives among current players:

Most Games Played for UK: Blair Green, 118

Most Games Started: Jada Walker, 50

Consecutive Games Started: Blair Green, 46 Jada Walker, 46

Games with Double-Figure Scoring:

2022-23	Career
25	64
18	35
14	18
11	28
8	9
2	24
1	3
	18 14 11 8

Current Streak of Consecutive Games Played with Double-Figure Scoring: Robyn Benton, 2 Maddie Scherr, 2 Jada Walker, 1

Current Streak of Consecutive Games with Double-Figure Rebounding:

Games with a Double-Double:

<u>2022-23</u>	Career
1	7
2	2
1	1
	<u>2022-23</u> 1 2 1

Current Streak of Consecutive Games with Double-Double:

40-point games:	<u>2022-23</u>	Career
30-point games:	<u>2022-23</u>	Career
20-point games: Robyn Benton Jada Walker Maddie Scherr Blair Green	2022-23 7 3 3	Career 9 5 3 1

Current Streak of Consecutive 20-point games: Maddie Scherr, 1

Current Streak of Consecutive Games with a 3-pointer: Robyn Benton, 2 Maddie Scherr, 2

Current Streak of Consecutive Games with at least one steal: Maddie Scherr, 2 Adebola Adeyeye, 1 Jada Walker, 1



AJAE PETTY STEPPIN' UP

PETTY IN PARADISE

- Ajae Petty had a career outing in The Bahamas (Nov. 19-25).
- The junior transfer from LSU put together back-to-back, 12-point scoring games to tie her career high in scoring against both then-No. 14 Virginia Tech and Dayton.
 - It marked the first instance this season she had scored in double figures, doing it not once, but twice.
- During the championship, she also set career highs in field-goals made (6 vs. Tech), field-goal attempts (9 vs. Dayton), offensive rebounds (5 vs. Dayton) and minutes played (20 vs. Dayton).
 - She also tied her career high in assists (1 vs. Dayton) and steals (2 vs. Dayton).

DOUBLE-DOUBLE STREAK

- Petty came off the bench to record her first career double-double on 10 points and a career-high 12 points in just 16 minutes against UNC-Greensboro on Dec. 4.
 - It marked the third straight game she scored in double digits.
 - It marked the third game this season she has led the team in rebounds.
 - She has made at least two steals the last three straight games.
 - She added two blocks and two steals.
- Petty had her second straight double-double on a career-high 16 points and a career-high tying 12 rebounds on a career-high 30 minutes at Minnesota on Dec. 7.
 - The last time a player had back-to-back double-doubles was Dre'una Edwards (18 points, 14 rebounds) against Mississippi State on March 3, 2022 and (13 points, 10 rebounds) against LSU on March 4, 2022.
 - It marked the fourth straight game she scored in double digits.
 - It marked the fourth game this season she has led the team in rebounds.
 - She added one assist and one steal.

JADA WALKER'S FIRST-CAREER DOUBLE-DOUBLE

- In her third game of the season against Coastal Carolina on Nov.
 13, Jada Walker recorded the first double-double of her career, leading Kentucky with a career-high tying 21 points and a careerhigh 10 assists. She also added a season-high five steals, three rebounds and a block.
 - Her career-high 10 assists were five more than her previous career high.
 - Her career-high 10 assists was the most assists recorded in a game to that point in the season among all players in the Southeastern Conference.
 - Her 21-point game marked just the third instance in her career she has recorded 20+ points.
 - She became just the sixth Kentucky player since the turn of the century to record a double-double on points and assists, while her 21 points were the fourth-most points recorded among all-time Kentucky players who have recorded a double-double on points and assists.
 - Also in that game, she went 3-of-3 from long range.

DIRTY JOBS (FOR A CAUSE)

- After a three-hour practice and just one day before its home game against UNC-Greensboro, all 15 of the University of Kentucky women's basketball players volunteered two hours at the Lexington Hope Center on Dec. 3.
- This wasn't just your average-joe volunteering, either, these Cats got their hands dirty.
- First, the team cleaned almost 100 mattress pads.
 - Using disinfectant wipes, Clorox spray and paper towels, the Cats made an assembly line in order to clean both sides of almost a hundred mattress pads that homeless folks regularly use to find a spot on the floor and sleep on at the Lexington Hope Center.
- Second, the team scrubbed two hallways worth of windows, walls and floors.
 - They sprayed down the windows and the walls, wiping them clean, attacked the base boards, swept the hallways and even mopped.
- Fun Fact: Kyra Elzy is on the board of the Lexington Hope Center. Less than a week prior to the team volunteering there, the program hosted the inaugural Hoops and Heels event on Nov. 29, connecting female business leaders with our players. Thanks to the event, more than 300 pairs of heels were also donated to the Lexington Hope Center that night.

THE RETURNING FIVE

- Kentucky women's basketball has five returners in guards Robyn Benton, Blair Green, Emma King and Jada Walker and forward Nyah Leveretter.
 - Green is returning for her fifth year. She sat out last season with a ruptured Achille's tendon suffered in the preseason. Green, who was a member of the Class of 2018 alongside best friend and roommate Rhyne Howard, who was selected the WNBA's No. 1 draft pick, has played in 90 games and made 25 starts during her three active seasons at Kentucky (2018-21). She averaged 5.7 points on 41.2 percent shooting from the field, including 59 3-pointers on 33.3 percent shooting from long range.
 - The Wildcats are expecting point guard Walker to step into a greater leadership role despite being just a sophomore. In 2021-22, the rookie played in 31 games and made 22 starts, including the last 18 straight games of the season. That included Kentucky's 10-game win streak en route to its 2022 Southeastern Conference Women's Basketball Tournament title, a run that included knocking off four straight teams (Mississippi State, LSU, Tennessee, South Carolina) in the tournament to win the title. Walker averaged 10.4 points per game and 3.0 rebounds per game last season and combined for 64 assists and 47 steals. She was named a 2022 SEC All-Freshman Team member last season, Kentucky's first since Green and Howard were both named to the list in 2019.
 - Benton returned to the Bluegrass for her fifth year of collegiate eligibility and her third year as a Cat. She played in 25 games last season, making nine starts, providing 8.8 points per game and 2.5 rebounds per game. Benton hit a season-high trio of 3s in Kentucky's win over Tennessee in the 2022 SEC Tournament. Meanwhile, she made 25 of her 67 attempts from long range last season.









- King took on a larger role as a junior last season, playing in a career-high 26 games and making two starts. She scored 58 points on the season, adding 32 rebounds, 31 assists, nine steals and eight blocks.
- Junior Leveretter is stronger and more confident than ever before. She played in 25 games last season, earning 11 starts, making a big impact on the boards, combing for 65 rebounds in 2021-22. She went 50.0 percent from the field, too, connecting on 16 of her 32 shots last season.

WE HAVE OUR HANDS FULL, LITERALLY!

- UK has the youngest team in the conference in 2022-23.
- Kentucky brought in 10 newcomers (six freshmen, four transfers) for 2022-23.
 - UK's newcomers include two former Miss Kentucky Basketball's in Amiya Jenkins (freshman) and Maddie Scherr (junior transfer).
 - UK's four transfers come from prominent programs in Adebola Adeyeye (Buffalo), Ajae Petty (LSU), Maddie Scherr (Oregon) and Eniya Russell (South Carolina).
 - Fun Fact: Kentucky's four transfers actually have one more combined starts (45) than its five returners from 2021-22, so it may be a new team, but it has experience.
- Kentucky is tied with Georgia for the most newcomers in the Southeastern Conference this season.

Newcomers in the SEC (Freshmen and Transfers)

No.	Team	No.	Team
3	Arkansas	7	Florida
3	South Carolina	7	Mississippi State
3	Missouri	9	Ole Miss
4	Texas A&M	9	LSU
5	Vanderbilt	9	Auburn
6	Tennessee	10	Georgia
6	Alabama	10	Kentucky

BALTIMORE BABIES

- Ajae Petty, a junior transfer from LSU, and Eniya Russell, a junior transfer from South Carolina, are reunited at last.
- The pair of Baltimore natives first met while playing on their middle school basketball team. They played several seasons together until they were separated by high school transfers and college commitments, only to be finally reunited as teammates this season.
 - "Living with Eniya has made this transfer a lot smoother for me, especially with having someone to relate to," Petty said.
 - This duo joined the team with a secret weapon knowing what to expect from one another at all times.
 - "I know when she wants the ball and where she wants it," Russell said. "I know what she's capable of. We've been playing together for so long, I just know her game."
- Fun Fact: If you ask them both the biggest difference between their prior programs and Kentucky, they will simultaneously say, "conditioning!"

OPEN-HEART SURGERY: TIONNA HERRON

- Tionna Herron, a freshman center, is recovering from successful open-heart surgery.
- The Wildcat, who was operated on on Aug. 24, returned to campus on Oct. 1, where she is continuing rehabilitation until she receives the all-clear to return to normal activity.
- Prior to Herron arriving in Lexington in June, she was made aware of a structural abnormality involving her heart. When she got to campus to begin her collegiate career, UK Athletics consulted second opinions and surgical repair was recommended before returning to athletics at a high level. Herron underwent successful open-heart surgery at Texas Children's Hospital in Houston, Texas.
- Herron, a 6-4 post from DeSoto, Texas, signed with Kentucky during the early signing period in November 2021. She was labeled a four-star prospect by ESPN.com and was ranked the 11th-best post player and 69th-best overall player in the class of 2022. The athletic newcomer joined the program after leading DeSoto High School to back-to-back 6A Texas State Championships, including a 28-2 record in 2020-21 and a 35-2 record in 2021-22. Last season, she started for a squad that was ranked No. 1 in MaxPreps' Preseason Top 25 and No. 2 in MaxPreps' Final Top 25.
 - Herron was named a two-time Texas Association of Basketball Coaches All-State selection her junior and senior years, averaging 16.0 points, 8.0 rebounds and 2.0 blocks last season.
- There is no timetable on her return to game action.
- Fun Fact: Kenneth Horsey, starting offensive guard and team captain on the Kentucky football team, also had successful open-heart surgery in 2018. He reached out to Herron on Twitter, unprompted, on his own, wishing her well and offering to talk with her about the tribulations she may be going through whenever she needs it.

BLUE HEART AWARD

- Kentucky head coach Kyra Elzy and the coaching staff give out a "Blue Heart Award" to one player after every game in honor of Tionna Herron (and her Big Blue Heart).
- The player that is recognized with the Blue Heart Award will have displayed resiliency and toughness in the game.

LEADERSHIP COMMITTEE

- The coaching staff formed a "leadership committee" over the summer. It includes returners Blair Green, Emma King, Nyah Leveretter and Jada Walker and transfers Maddie Scherr and Adebola Adeyeye.
 - It was just the four returners on the committee at first King, Green, Walker, Leveretter – but coach told them they could vote two more members onto the committee before practice officially began in September. That was Scherr and Adeyeye, a testament to their early impressions on the program.

THE "BUILT DIFFERENT" WIN CHALLENGE

Kentucky uses a point system in practice to measure performance named the "Built Different" win challenge, which is honored to one player each week. The weekly winners get to sit out of sprints in practice.

Week-by-Week Challenge Winners

ENTILLKY

Week	Winner(s)	Week	Winner(s)
1.	Nyah Leveretter	11.	Amiya Jenkins, Zennia Thomas
2.	Cassidy Rowe	12.	Adebola Adeyeye
3.	Cassidy Rowe	13.	Cassidy Rowe, Jada Walker
4.	Emma King	14.	Adebola Adeyeye, Jada Walker
5.	Cassidy Rowe	15.	Nyah Leveretter
6.	Emma King	16.	Eniya Russell
7.	Adebola Adeyeye	17.	Emma King
8.	Jada Walker	18.	Eniya Russell, Cassidy Rowe
9.	Emma King	19.	Amiya Jenkins
10.	Jada Walker	20.	Saniah Tyler (last week)

Point Breakdown

Point(s)	Action		
1 point	Winning a practice drill		
	Sprint winner		
	50-50 plays		
	Hustle plays		
	100 shots outside of practice (max 5 pts / 500 shots)		
3 points	Making 10 FTs in a row in one minute during shooting drill		
4 points	Steal & score in live drill		
5 points	Charge in live drill		
	Force a defensive 5-sec. call in live drill		
	Winning a "mini-game scenario"		
	Black press execution		

MAMBA & MAMBACITA SKILLS ACADEMY

- The Mamba & Mambacita Sports Foundation partnered with the University of Kentucky men's and women's basketball programs to put on its second ever Mamba & Mambacita Sports Foundation Skills Academy on Oct. 23. Held at the Joe Craft Center and historic Memorial Coliseum, the event hosted 175 underserved kids – 100 girls and 75 boys – from the Lexington area.
- Mamba & Mambacita Sports Foundation Ambassador Natalia Bryant and Mamba & Mambacita Sports Foundation Executive Director Kat Conlon represented the foundation on site, interacting with the campers throughout the afternoon.
- The event began with a spirited introduction of the Mamba & Mambacita Sports Foundation by Kentucky women's basketball head coach Kyra Elzy. That was followed by a moving speech about the Mamba Mentality Five Pillars by Kentucky men's basketball head coach John Calipari.
- The campers were then divided into 10 teams, led by the Wildcats' men's and women's basketball coaches, staff and players. The 10 teams rotated through as many stations during the two hours, where the campers learned a Kobe Bryant-inspired principle, and then took part in a practice drill related to that principle, at each stop.
- Printed materials with Kobe Bryant quotes and action photos complimented each station to serve as a visual representation of the basketball legend.

606 STRONG

- Freshman guard and Virgie, Kentucky, native Cassidy Rowe's family and community were directly affected by the Eastern Kentucky floods.
 - She tells a great story about how her parents had to trudge through knee-deep water to evacuate to their neighbor's house on higher ground.
 - Meanwhile, Rowe texted her father to see if her childhood basketball goal was ok. He told her it wasn't, it had been washed away. He ended up finding it floating down the flood stream.
 - Her home ended up being ok, just some property damage. However, many, many folks around neighborhood were not so fortunate.
 - Rowe and her family were and continue to be very active in their community in the aftermath of the flooding, handing out meals and cleaning.
- Rowe, Blair Green, Emma King and alumna Maci Morris all natives of Eastern Kentucky or otherwise known as the 606 - hosted a "606 Camp" for 606 residents at North Laurel High School in August.
 - The cost to attend was \$40 per player or \$60 for two in a family, while all proceeds from the camp went directly to the Foundation for Appalachian Kentucky Crisis Fund.

BUILDING CHEMISTRY IN THE OFFSEASON

- With 10 newcomers, you need a lot of team bonding and this team has had it.
 - They took a boxing class early on... if you ask the girls they might tell you it was not all that fun, it was actually hard work!
 - The team took a trip to KingsIsland.
 - They went bowling at Lex Live.
 - They painted together at Painting with a Twist.
 - The team partnered with the men's basketball team to host a Kentucky Flood Relief Telethon to support those affected by the Eastern Kentucky flooding. UK raised more than 2 million dollars in one night of hosting the telethon (\$2,410,000).
 - One of the more popular team bonding activities the team did was they took a trip to Eastern Kentucky to support those affected by the flood devastation. First, in Letcher County, the players and coaches cleaned children's feet and fitted those kiddos for new shoes. Then, the team went over to Perry County and hosted a fun day at the park where local kids were encouraged to stop by, grab some free children's books and meet players and staff.
 - The team also spent an hour and a half at the Lexington Walk to End Alzheimers, playing with kids in the kids zone.
 Elzy is very passionate about Alzheimers because of her close relationship with the late and great Pat Summitt, but many others in our program are, too, including Emma King who treated an Alzheimers patient.
 - The Wildcats went to the Lexington Roots & Heritage Festival to meet fans in the community.







THE MAGIC "80"

- UK holds a remarkable 379-26 (.936) record since 1974 when scoring 80 points or more.
 - The last loss came vs. DePaul on Dec. 9, 2021 when the Cats fell 94-85. UK is 10-1 this year.
- This season, the Wildcats are 5-0 when they record at least 80 points.

UK IN OVERTIME

• UK is 31-28 all-time in overtime games, including 1-1 under Kyra Elzy.

KENTUCKY ALL-TIME

• Kentucky is 892-587 (.603) in its 49th year of varsity competition.

KENTUCKY ALL-TIME AT HOME

- UK is 518-192 all-time at home (.730). Kentucky is 488-172 (.739) alltime in Memorial Coliseum and 30-23 (.566) all-time in Rupp Arena.
- If you do the math, you will notice UK's losses in Memorial Coliseum and Rupp Arena are 2 more than UK has home losses. That reason is UK's NCAA Tournament Sweet 16 game vs. Washington at Rupp Arena on March 25, 2016 and its NCAA Tournament game vs. Indiana on March 18, 1983 at Memorial Coliseum cannot count towards UK's home record.

ASSISTANT COACH JEN HOOVER

- Head coach Kyra Elzy hired an assistant coach in the offseason in Jen Hoover.
- Hoover, who was the head coach of Wake Forest from 2012-22, is the Demon Deacons' all-time winningest head coach. Hoover has 20 years of experience in Division I coaching, which included stints at California, Virginia and Memphis to name a few.
 - While at Cal, Hoover helped coach Kentucky alumna and current coaching video coordinator DeNesha Stallworth.
- Hoover has an impressive reputation for developing forwards at the highest level, in part because of her own playing career. She was inducted into the Wake Forest Sports Hall of Fame in 2002.
- **Fun Fact:** Hoover's daughter owns a horse and is a competitive horse rider, so the move to Lexington couldn't have been more ideal for her family. Their first mission before moving to the Bluegrass was to find a barn for the horse.

74 YEARS OF COLLEGIATE COACHING EXPERIENCE

- Of the four Kentucky coaches, three have seen time at head coach at major Power Five programs.
 - Kyra Elzy is in her third season as the head coach, then associate head coach Niya Butts was the head coach at Arizona from 2008-16, and finally, Jen Hoover was the head coach at High Point in 2011-12, then Wake Forest from 2012-22.
- Between the four of them, they have a combined 74 years of collegiate coaching experience as a full-time assistant coach or head coach.
- Fun Fact: Between Elzy, Butts and Smith, the three coaches have a combined 35 years of experience at Kentucky as a student-athlete, staff member and coach, a testament to the culture of the program and the athletic department.

#ELZYERA IS HERE TO STAY

- In just two seasons as the head coach, she has crafted an unprecedented resume.
- Elzy became the first head coach in program history to lead Kentucky to back-to-back NCAA Tournaments in their first two seasons. Before earning their second straight bid to the tournament the Wildcats accomplished something perhaps even more exciting under her tutelage. Elzy led Kentucky to its second SEC Tournament title in program history, and its first since 1982, when it defeated No. 1 South Carolina, 64-62, at Bridgestone Arena in Nashville, Tennessee, on March 6, 2022. Elzy became the fifth coach in league history to win the tournament title in the first two seasons on the job, joining Joe Ciampi (Auburn), Jim Foster (Vanderbilt), Melanie Balcomb (Vanderbilt) and Holly Warlick (Tennessee).
- Kentucky, which was the seventh seed at the conference tournament, became the second-lowest seed to ever win the SEC Women's Basketball Tournament, while Elzy's Wildcats became the only No. 7 seed in any power-five conference tournament to ever defeat the No. 1, 2, and 3 seeds en route to the conference tournament title. Moreover, the Wildcats became the fourth team to ever defeat the No. 1 team in the Associated Press Poll in the SEC Tournament championship game. In defeating the top-ranked Gamecocks, Elzy aided UK to just its second win ever against a No. 1 team in the AP Poll.
- In addition, Elzy guided Kentucky to a 10-game win streak en route to that tournament title, UK's longest win streak in conference action in a decade (2011-12).
- Her first season at the helm of the program was just as exciting for Big Blue Nation, as she led the 2020-21 Wildcats to a 6-0 start, including a win against top-15 ranked Indiana. The six straight wins to start the year were the second most in program history for a first-year head coach. For her efforts that season, which featured an 18-6 record, including a 9-6 mark in the SEC, she was tabbed the Women's Basketball Coaches Association Spalding Maggie Dixon Division I NCAA Rookie Coach of the Year.
- The successful first season of the "Elzy Era" was highlighted by UK earning a top-20 ranking in the Associated Press Top 25 and USA Today / Coaches Top 25 polls all season long. In 2020-21, Kentucky defeated five ranked opponents, including back-toback triumphs against top-15 teams for the first time since 2013. The two wins led Elzy to be named the espnW National Coach of the Week and the United States Basketball Writers Association tabbed UK its first-ever team of the week. UK was one of 10 teams in the nation to have four wins against top-25 NCAA NET teams entering the tournament. Elzy also became the first UK women's basketball head coach to lead her team to the NCAA Tournament in their first season at the helm.

KENTUCKY. WOMEN'S BASKETBALL



CATS SHINE IN THE CLASSROOM

- The Wildcats have had a 3.0 team GPA or better each of the last 19 semesters, including five semesters under Kyra Elzy.
- Elzy has put an emphasis on academics since arriving on campus as an assistant coach several years ago. In 10 seasons with Coach Elzy on staff (2008-12, (2016-pres.), UK has a 100 percent graduation rate among four-year players.

Team GPA Under Head Coach Kyra Elzy

Semester	GPA
Fall 2020	3.253
Spring 2021	3.390
Fall 2021	3.179
Spring 2022	3.000
Fall 2022	3.144

PLAYING WITH DEGREES

- Three Wildcats are currently playing with undergraudate degrees and working on a masters and/or a certificate.
 - Robyn Benton has a degree in broadcast journalism and a minor in communications. She is currently working on a master's in business administration.
 - Adebola Adeyeye has a degree (*from Buffalo*) in social science interdisciplinary with a concentration in early childhood development. She is currently working on a health coaching graduate certificate.
 - Blair Green has two degrees in both kinesiology and human communications. She is currently working on a high performance training certificate.

18 STRAIGHT YEARS TOP 25 IN ATTENDANCE

- Kentucky has averaged 4,500 or more fans every year since 2009-10 (the 2020-21 season is not included due to COVID-19 attendance restrictions).
- The Wildcats have continuously pushed the school's attendance numbers to new altitudes, sitting inside the nation's top 25 in attendance over the last 18 seasons.
- Kentucky was involved in two of the top-25 most attended games in the nation during the 2019-20 season, including 11,256 fans against Louisville at Rupp Arena, which ranked 23rd.

MISS KENTUCKY

Freshman guard Amiya Jenkins will receive her 2022 Miss Kentucky Basketball ring prior to the Kentucky-Georgia game on Feb. 16. The program currently has two Miss Kentucky Basketball honorees reppin' Blue and White, including Maddie Scherr. Something to note about Miss Kentucky Basketball is there is only one! The commonwealth does not name a Miss Kentucky Basketball per class.

All-Time Miss Kentucky Basketballs Who Played at Kentucky

Year	Name	High School
1977	Geri Grigsby	McDowell HS
1980	Lisa Collins	Lauren County HS
1986	Kris Miller	Owensboro Catholic
1992	Becky McKinley	Bullitt East HS
2005	Carly Ormerod	Sacred Heart HS
2006	Arnika Brown	Christian County HS
2007	Rebecca Gray	Scott County HS
2009	A'dia Mathies	Louisville Iroquois
2010	Sarah Beth Barnette	Lexington Christian Academy
2013	Makayla Epps	Marion County HS
2015	Maci Morris	Bell County HS
2020	Maddie Scherr	Ryle HS
2022	Amiya Jenkins	Anderson County HS

ELZY CONTINUES SEC WIN CHALLENGE FOR WE BACK PACK

- In Spring 2022, head coach Kyra Elzy and her husband Dexter led the SEC Win Challenge for the 10th straight year.
- The SEC Win Challenge helps raise awareness and funds for Alzheimer's research through the Pat Summitt Foundation.

KENTUCKY SIGNS FOUR-STAR GUARD

- The University of Kentucky women's basketball program inked an athletic and versatile guard to its incoming class during the early signing period.
- Jordy Griggs of Moreno Valley, California, will join the program in the fall of 2023.
- Griggs, a 6-2 guard from Moreno Valley, California, is a four-star prospect with a 91-scout grade by ESPN.com. Griggs, who plays for Club Durant on the NIKE EYBL circuit under the guidance of Tamika Dudley, is a combo guard with size, length and versatility.
- In January, she was named the 2022 She Got Game Classic Most Valuable Player after scoring 33 points and grabbing 23 rebounds in the game. Last summer, Griggs was one of 34 athletes invited to the 2021 USA U16 Trials. She was also invited to the WOOTTEN Top 150 Camp and the Steph Curry Underrated Camp.
- Griggs, who previously attended Mater Dei High School in Santa Ana, California, and Spain Park High School in Hoover, Alabama, attended Osborne High School in Marietta, Georgia, as a junior in 2021-22. There, she was named to the region six first team after recording 21.0 points per game, 9.6 rebounds per game, 2.5 steals per game, 2.5 blocks per game and 2.3 assists per game through 25 games.
- She will begin her senior season at Montverde Academy in Montverde, Florida, this winter, a team that is coming off of the 2022 GEICO High School Nationals championship title.
- The Wildcat picked Kentucky over offers from numerous Power Five programs.





STARTING LINEUP RECORDS						
Team	G	G	G	G	F	Result
<i>i</i>			_	_		
PIKEVILLE (EXH)	WALKER	SCHERR	BENTON	GREEN	LEVERETTER	W, 93-45
RADFORD	WALKER	SCHERR	BENTON	GREEN	LEVERETTER	W, 82-78
MOREHEAD ST.	WALKER	SCHERR	BENTON	GREEN	LEVERETTER	W, 73-48
COASTAL CAROLINA	WALKER	SCHERR	BENTON	GREEN	LEVERETTER	W, 79-53
BELLARMINE	WALKER	SCHERR	BENTON	GREEN	LEVERETTER	W, 63-45
vs. No. 14/14 Va. Tech	WALKER	SCHERR	BENTON	GREEN	ADEYEYE	L, 82-74
vs. Dayton	WALKER	SCHERR	BENTON	GREEN	ADEYEYE	W, 70-44
UNC-GREENSBORO	WALKER	SCHERR	BENTON	GREEN	ADEYEYE	W, 82-56
at Minnesota	WALKER	SCHERR	BENTON	GREEN	ADEYEYE	W, 80-74
RV/NO. 24 LOUISVILLE	WALKER	SCHERR	BENTON	GREEN	ADEYEYE	L, 86-72
MURRAY STATE	WALKER	SCHERR	BENTON	GREEN	LEVERETTER	L, 51-44
NR/RV FGCU	WALKER	SCHERR	BENTON	GREEN	LEVERETTER	L, 69-63
OHIO UNIVERSITY	WALKER	SCHERR	BENTON	GREEN	LEVERETTER	W, 95-86
at Missouri	WALKER	SCHERR	BENTON	GREEN	LEVERETTER	L, 74-71
NO. 24/23 ARKANSAS	WALKER	SCHERR	KING	GREEN	LEVERETTER	L, 71-50
at Georgia	WALKER	SCHERR	BENTON	GREEN	LEVERETTER	L, 64-60
NO. 7/6 LSU	WALKER	SCHERR	BENTON	GREEN	LEVERETTER	L, 67-48
NO. 1/1 S. CAROLINA	WALKER	SCHERR	BENTON	GREEN	LEVERETTER	L, 95-66
at Florida	WALKER	SCHERR	BENTON	GREEN	LEVERETTER	W, 81-75
at Mississippi State	WALKER	SCHERR	BENTON	GREEN	LEVERETTER	L, 77-76
AUBURN	WALKER	SCHERR	BENTON	GREEN	LEVERETTER	L, 71-68
MISSOURI	WALKER	SCHERR	BENTON	GREEN	LEVERETTER	W, 77-54
at No. 1/1 South Carolina	WALKER	SCHERR	BENTON	GREEN	LEVERETTER	L, 87-69
ALABAMA	WALKER	SCHERR	BENTON	GREEN	LEVERETTER	L, 72-65
at Ole Miss	WALKER	SCHERR	BENTON	GREEN	LEVERETTER	L, 74-52
GEORGIA	WALKER	CAMBRIDGE	GREEN	LEVERETTER	ADEYEYE	L, 50-40
at Vanderbilt	WALKER	BENTON	GREEN	LEVERETTER	ADEYEYE	L, 79-57
at Texas A&M	WALKER	SCHERR	KING	GREEN	ADEYEYE	L, 74-67
RV/NR TENNESSEE	WALKER	SCHERR	BENTON	GREEN	ADEYEYE	L, 83-73
Record by Lineups:						
0-1	WALKER	SCHERR	KING	GREEN	ADEYEYE	
0-1	WALKER	BENTON	GREEN	LEVERETTER	ADEYEYE	
0-1	WALKER	CAMBRIDGE	GREEN	LEVERETTER	ADEYEYE	
7-11	WALKER	SCHERR	BENTON	GREEN	LEVERETTER	
0-1	WALKER	SCHERR	KING	GREEN	LEVERETTER	
3-3	WALKER	SCHERR	BENTON	GREEN	ADEYEYE	
	3071011211	J UI L UI	22.11.017	0		

bold indicates last starting lineup used

12.

COMEBACK CATS (LARGEST COMEBACKS)

- 1. -19 Miami (Ohio), 53-34, 16:27 in second half, (won, 77-71) 11/21/00
- 2. -18 Miami (Ohio), 14:35 in second half, (won, 108-102, OT) 12/21/02
- -18 Middle Tenn., 31-13, 3:54 in first half, (won, 68-66) 1/8/89
- 4. -17 Oregon State, 38-21, 2:29 in first half (won 73-70) 11/25/04
 - -17 WKU, 30-47, 17:09 in second half, (won 76-63) 12/22/03
 - -17 Villanova, 19-2, 11:52 in first half (won 63-54) 12/29/96
- 7. -16 Florida, 30-14, 8:09 in second quarter (won 81-75) 01/15/23
 - -16 Louisville, 32-16, 6:44 in first half (won 77-68) 12/7/14
 - -16 South Carolina, 30-46 in second half, (won, 78-74) 2/14/13
 - -16 Vanderbilt, 53-37, 11:19 in second half (won, 74-68) 1/6/89
 - -16 Ole Miss, 24-8, 6:51 in first half (won, 69-61) 2/8/07
- 11. -15 South Carolina, 45-30, 4:45 in third quarter (won, 64-62) 03/06/22
 - -15 Mississippi State, 72-57, 7:10 in fourth quarter (won, 81-74) 2/15/22
 - -15 Mississippi State, 54-39, 15:18 in second half (won, 76-67) 3/6/15
 - -14 Baylor, 40-26, 18:31 in the second half (won, 74-64) 11/17/14
 - -14 Louisville, 21-7, 11:16 in first half (won 69-64) 12/1/13
 - -14 Louisville, 35-21, 15:08 in second half (won, 48-47) 2/2/12
 - -14 Florida, 20-6, 12:46 in first half (won, 71-67) 3/2/12
 - -14 Mississippi St., 40-26, 18:52 in second half (won, 76-65) 3/6/10
 - -14 Xavier, 40-26, 18:49 in second half (won, 67-62) 3/24/05
 - -14 Toledo, 32-18, 5:43 in second half (won, 85-76) 3/24/90
 - -14 Auburn, 22-8, 8:36 in first half (won 91-90 2OT) 2/2/86
 - -14 Indiana, 28-14, 6:44 in second quarter (won 72-68) 12/6/2020





Memorial Coliseum (8,000)

- The Coliseum covers an entire city block and has as much space as a sevenstory office building. It currently has a capacity of 8,000.
- The Coliseum was built in 1950 and serves as a memorial to every Kentuckian who lost their life serving their country.
- A massive new LED video board spanning approximately 1,800 square feet with dimensions of 30 feet by 60 feet was installed in Memorial Coliseum in 2018.
- Wildcat fans are passionate about their basketball, that's why UK has ranked in the nation's top 20 and in the SEC's top four in attendance 11 straight years.
- UK averaged 5,186 fans per game in 2017-18 which ranked 15th nationally.
- UK drew 116,164 fans for its home games in 2015-16 the second-highest total attendance in school history.



Rupp Arena (20,500)

- Rupp Arena is entering its 48th season.
- An awesome structure in sight and scope, the arena is divided into two seating areas. The lower level features 10,000 cushioned theater seats while the upper arena has new chairback seats on the sidelines. The latter can be visually isolated to provide more natural setting for small shows.
- The Wildcats command an exclusive and updated state-of-the-art locker room, while other amenities include six team-size dressing rooms and eight smaller units.
- In 2013-14, UK set the new single-game attendance record when 23,706 fans saw UK face No. 2 Duke in Rupp Arena on Dec. 22, 2013. The attendance marked the largest crowd ever to see a college women's hoops game in the Commonwealth — the previous mark was 22,152 for the first Kentucky-Louisville game played in the KFC Yum! Center on Dec. 5, 2010.
- In 2015-16, Kentucky packed 17,150 fans in Rupp Arena on Dec. 20 against Duke, which was the fourth-largest home crowd in program history. On Dec. 10, the Wildcats had 14,425 fans at the historic arena, which was the sixth-largest home crowd in school history.

TOP-10 HOME GAMES ATTENDANCES (! INCLUDES RUPP ARENA)

(: INCLODED ROPP ARENA)				
1.	23,705	Duke !	12/22/13	
2.	22,075	Baylor !	11/17/14	
3.	18,488	DePaul !	12/07/12	
4.	17,150	Duke !	12/20/15	
5.	14,508	Duke !	12/08/11	
6.	14,425	Louisville !	12/10/15	
7.	13,689	Tennessee !	01/26/06	
8.	10,622	Old Dominion	02/05/83	
9.	10,390	Rutgers !	01/12/80	
10.	10,192	Louisville !	12/28/06	

TOP-10 MEMORIAL COLISEUM ATTENDANCES 10,622 Old Dominion 02/06/83 1. 2. 8,429 Tennessee 01/29/04 3. 8,223 Auburn 02/18/83 4. 02/09/83 8.200 Tennessee 5. 8.130 Tennessee 01/23/00 6. 7,965 Tennessee 03/03/13 7. 7,963 12/11/13 Louisville 8. 7,961 Tennessee 01/12/12 9. 7,951 Louisville 12/04/11

Florida

10.

7.888

	HOME COURT WINNING STREAKS (INCLUDES RUPP ARENA)				
	Games	Began	Ended		
1.	34	Feb. 13, 2011	Feb. 3, 2013		
2	30	Feb. 12, 1980	Jan. 31, 1982		
3.	25	March 19, 2009	Jan. 9, 2010		
4.	19	Feb. 23, 1982	Feb. 9, 1983		
5.	14	Jan. 31, 1990	Jan. 27, 1991		
6.	13	Jan. 30, 1984	Jan. 13, 1985		
	13	March 2, 2014	Jan. 29, 2015		
8.	11	Feb. 7, 1987	Jan. 7, 1988		
	11	Feb. 10, 1979	Feb. 2, 1980		
10	. 10	Nov. 19, 2004	Jan. 27, 2005		

KENTUCKY ATTENDANCE AVERAGES LAST 19 YEARS

AVERAGES LAST 19 YEARS						
Year	Total	(Games) Rank	Avg. PG			
2003-04	72,533	(14 games) 16th	5,182			
2004-05	90,663	(19 games) 20th	4,772			
2005-06	77,411	(15 games) 20th	5,161			
2006-07	87,943	(15 games) 13th	5,863			
2007-08	85,769	(18 games) 23rd	4,756			
2008-09	75,194	(17 games) 21st	4,423			
2009-10	95,615	(17 games) 14th	5,624			
2010-11	95,453	(15 games) 11th	6,364			
2011-12	113,068	(18 games) 13th	6,282			
2012-13	104,447	(17 games) 11th	6,144			
2013-14	121,089*	(18 games) 9th	6,727*			
2014-15	108,436	(17 games) 8th	6,379			
2015-16	116,164	(18 games) 8th	6,454			
2016-17	104,252	(20 games) 14th	5,213			
2017-18	82,984	(16 games) 15th	5,187			
2018-19	85,807	(18 games) 18th	4,767			
2019-20	80,853	(17 games) 19th	4,756			
2020-21	16,416	(13 games)	1,263			
2021-22	61,869	(16 games) 22nd	3,867			

* - SCHOOL RECORD



01/22/12

KENTUCKY.



WHEN WAS THE LAST TIME ...

SCORING

A player scored 40+ points: 43, Rhyne Howard, at Alabama, 1-9-20 A player scored 30+ points: 32, Rhyne Howard vs. LSU, 3-4-22

A player scored 25+ points: 27, Maddie Scherr vs. Tennessee, 2-26-23 A player scored 20+ points: 27, Maddie Scherr vs. Tennessee, 2-26-23 Player came off the bench to score 20 or more points: 21, Robyn Benton at Texas A&M, 2-23-23

Two players score 20 or more points in a game: 24, Robyn Benton; 22, Jada Walker at Mississippi State, 1-22-23

Three players had 20 or more points in a game: vs. Morehead St., 11-18-15 (28, Alexis Jennings; 22, Janee Thompson; 21 Makayla Epps) Two players score 30 points or more in a game: n/a

- A player record five or more consecutive 20-plus point games: 8 by Rhyne Howard (20 at Arkansas, 2-9-20; 26 vs. MSU, 2-16-20; 21 at Ole Miss, 2-20-20; 24 vs. SC, 2-23-20; 25 vs. UGA, 2-27-20; 26 at VU, 3-1-20; 24 vs. Tennessee, 3-6-20; 26 vs. Miss. St., 3-7-20)
- A player record four or more consecutive 20-plus point games: 4 by Rhyne Howard (24 vs. Ole Miss, 1-23-22; 29 at Auburn, 1-25-22; 25 at Vanderbilt, 1-27-22; 23 at LSU, 1-30-22)
- A player record three or more consecutive 20-plus point games: 3 by Dre'una Edwards (24 at Alabama, 2-13-22; 23 vs. Miss. State, 2-15-22; 20 vs. Vanderbilt, 2-17-22)

A player record back-to-back 20-plus point games: Robyn Benton (29, at Florida, 1-15-23; 24, at Mississippi State, 1-22-23)

- A player record four or more consecutive 25-plus point games: 5 by Rhyne Howard (26 vs. UofL, 12-15-19; 29 at Cal, 12-21-19; 28 at South Carolina, 1-2-20; 37 vs. Tennessee, 1-5-20; 43 at Alabama, 1-9-20)
- A player record back-to-back 30-plus point games: Rhyne Howard 37 vs. Tennessee, 1-5-20; 43 at Alabama, 1-9-20
- A player score 20+ points in the 1st half: 24, Rhyne Howard vs. Auburn, 2-27-22
- A player score 20+ points in the 2nd half and OT: 20, Dre'una Edwards at Mizzou, 2-24-22

A player hit a last-second shot to win the game: Dre'una Edwards vs. S. Carolina, 3-6-22 (hit the game-winning 3 with 4.4 remaining in the contest to put Kentucky up 64-62)

A freshman score 25 points or more: 25, Rhyne Howard vs. Missouri, 3-8-19

All five starters in double figures: vs. Oklahoma, 3-21-16 No player scored in double figures: vs. LSU, 1-16-03

DOUBLE-DOUBLES

A player record a double-double: Adebola Adeyeye (11pts/10rbs) vs. Georgia, 02-16-23

- **10-20 Game:** Evelyn Akhator (14pts/23rebs) vs. Ohio State, 3-19-17 **20-20 Game:** Valerie Still (42 pts/20 rbs) vs. Charleston, 12-19-82
- 20-10 Game: Jada Walker (21pts/10asts) vs. Coastal Carolina, 11-13-22
- **30-10 Game:** Dre'una Edwards (30pts/10rebs) at Mizzou, 2-24-22
- More than one player with a double-double in the same game: Rhyne Howard (19pts/12rebs) and Dre'una Edwards (30pts/10rebs) at Mizzou, 2-24-22
- Three players with a double-double in the same game: Alexis Jennings (28pts/13rebs), Evelyn Akhator (12pts, 16rebs), Makayla Epps (21pts, 11rebs,12asts) vs. Morehead State, 11-18-15
- A player record back-to-back double-doubles: Ajae Petty

(10pts/12rebs) vs. UNC-Greensboro, 12-4-22; (16pts/12rebs) at Minnesota, 12-7-22

More than one player record back-to-back double-doubles: Rhyne Howard (29pts/10rebs) and Dre'una Edwards (17pts/13rebs)at Arkansas, 2-20-22; Rhyne Howard (19pts/12rebs) and Dre'una Edwards (30pts/10rebs) at Mizzou, 2-24-22

Double-Double in Points and Rebs: Adebola Adeyeye (11pts/10rbs) vs.

Georgia, 02-16-23

Double-Double in Points and Assists: Jada Walker (21pts/10asts) vs. Coastal Carolina, 11-13-22

Double-Double in Points and Blocks: n/a

- **Double-Double in Points and Steals:** Chasity Patterson (17pts/10stls) vs. Wofford, 12-19-30
- A player record four or more consecutive double-doubles: 5 by Dre'una Edwards (11pts/12rebs) vs. SC Upstate, 12-19-21; (14pts/14rebs) vs. UofL, 12-12-21, (17pts/11rebs) vs. Merrimack, 12-5-21, (19pts/10rebs) vs. WVU, 12-1-21, (122pts/11rebs) vs. La Salle, 11-27-21
- A player record five or more consecutive double-doubles: 5 by Dre'una Edwards (11pts/12rebs) vs. SC Upstate, 12-19-21; (14pts/14rebs) vs. UofL, 12-12-21, (17pts/11rebs) vs. Merrimack, 12-5-21, (19pts/10rebs) vs. WVU, 12-1-21, (122pts/11rebs) vs. La Salle, 11-27-21
- A player record a triple-double in a game: (3rd in school history) Rhyne Howard, vs. Winthrop, (22pts, 10ast, 10 rebs) 11-21-21

FIELD GOALS

Made 12 FG in a game: 14, Dre'una Edwards at Mizzou, 2-24-22
Made 13 FG in a game: 14, Dre'una Edwards at Mizzou, 2-24-22
Made 14 FG in a game: 14, Dre'una Edwards at Mizzou, 2-24-22
Made 15 FG in a game: 18, Makayla Epps vs. Mississippi State, 1-12-15
Made 16 FG in a game: 18, Makayla Epps vs. Mississippi State, 1-12-15
Made 17 FG in a game: 18, Makayla Epps vs. Mississippi State, 1-12-15
Made 18 FG in a game: 18, Makayla Epps vs. Mississippi State, 1-12-15
A player record a perfect game (at least five FGs made): Makayla
Epps vs. Middle Tennessee, 12-12-14 (6-of-6 FGs)
5 or more players score in double figures: 5 vs. Ohio (12-21-22) -
Benton (22), Petty (15), Walker (14), Green (14), Russell (14)
6 or more players score in double figures: 6 vs. WCU (12-18-18) - Wyatt
(16), Morris (13), Howard (18), Murray (11), Paschal (11), Roper (12)

7 or more players score in double figures: 8 vs. Lipscomb (11-21-13) - Stallworth (14), Walker (10), Thompson (16), Goss (18), Evans (12), O'Neill (11), Pinkett (15), Harper (12)

FIELD GOALS ATTEMPTED

Attempted 29 FG in a game: 30, Makayla Epps vs. Miss. State, 1-12-15 Attempted 28 FG in a game: 30, Makayla Epps vs. Miss. State, 1-12-15 Attempted 27 FG in a game: 27, Rhyne Howard vs. Tennessee, 1-5-20 Attempted 26 FG in a game: 26, Rhyne Howard at Ole Miss, 2-4-21 Attempted 25 FG in a game: 25, Rhyne Howard vs. Ole Miss, 2-28-21 Attempted 24 FG in a game: 24, Rhyne Howard vs. Ole Miss, 2-28-21 Attempted 23 FG in a game: 23, Rhyne Howard vs. Ole Miss, 1-23-22 Attempted 23 FG in a game: 22, Robyn Benton vs. Ole Miss, 1-23-22 Attempted 21 FG in a game: 21, Maddie Scherr vs. Tennessee, 2-26-23 Attempted 20 FG in a game: 21, Maddie Scherr vs. Tennessee, 2-26-23

THREE-POINTERS

A player with 5 in a game: 5, Maddie Scherr vs. South Carolina, 1-12-23
A player with 6 in a game: 6, Rhyne Howard vs. LSU, 3-4-22
A player with 7 in a game: *8, Rhyne Howard vs. Auburn, 2-27-22
A player with 8 in a game: *8, Rhyne Howard vs. Auburn, 2-27-22
A ttempted 10 or more in a game: 13, Rhyne Howard vs. Auburn, 2-27-22
Made 7+ in back-to-back games: *7, Rhyne Howard vs. Tennessee, 1-5-20; 7, Rhyne Howard at Alabama, 1-9-20

FREE THROWS

Made 10 FT in a game: 13, Robyn Benton at South Carolina, 2-2-23 Made 11 FT in a game: 13, Robyn Benton at South Carolina, 2-2-23 Made 12+ FT in a game: 13, Robyn Benton at South Carolina, 2-2-23 Made 13+ FT in a game: 13, Robyn Benton at South Carolina, 2-2-23

KENTUCKY.



WHEN WAS THE LAST TIME ...

Attempted 10 FT in a game: 14, Robyn Benton at South Carolina, 2-2-23 Attempted 11 FT in a game: 14, Robyn Benton at South Carolina, 2-2-23 Attempted 12 FT in a game: 14, Robyn Benton at South Carolina, 2-2-23 Attempted 15+ FTs in a game: 15, Makayla Epps vs. Miami,11-11-16 Hit 100% (10+ attempts): 10-of-10, Robyn Benton at Florida, 1-15-23

REBOUNDS

A player with 10+ rebounds: 10, Adebola Adeyeye vs. Georgia, 02-16-23 A player with 11+ rebounds: 11, Nyah Leveretter vs. Auburn, 1-22-23 A player with 12+ rebounds: 12, Ajae Petty at Minnesota, 12-7-22 A player with 13+ rebounds: 14, Edwards vs. Miss. State, 3-3-22 A player with 13+ rebounds: 14, Edwards vs. Miss. State, 3-3-22 A player with 15+ rebounds: 14, Edwards vs. Miss. State, 3-3-22 A player with 15+ rebounds: 16, Rhyne Howard vs. Ole Miss, 2-28-21 A player with 16+ rebounds: 16, Rhyne Howard vs. Ole Miss, 2-28-21 A player with 17+ rebounds: 23, Evelyn Akhator vs. Ohio St., 3-19-17 A player with 18+ rebounds: 23, Evelyn Akhator vs. Ohio St., 3-19-17 A player with 19+ rebounds: 23, Evelyn Akhator vs. Ohio St., 3-19-17 A player with 20+ rebounds: 23, Evelyn Akhator vs. Ohio St., 3-19-17 A player with 21+ rebounds: 23, Evelyn Akhator vs. Ohio St., 3-19-17 A player with 25+ rebounds: 27, Valerie Still vs. National College, 2-9-82 A player with back-to-back games with 15+ rebounds: Evelyn Akhator 15 rebs at Alabama (1-12-17); 16 rebs vs. Georgia (1-15-17)

10+ Rebs in 3 consecutive games: 3, Rhyne Howard (Jan. 27-Feb. 6, 2022)
10+ Rebs in four consecutive games: 5, Dre'una Edwards (Nov. 27-Dec. 19,

2022) 10+ Rebs in five consecutive games: 5, Dre'una Edwards (Nov. 27-Dec. 19, 2022)

10+ Rebs in six consecutive games: 7, Eleia Roddy (2008)

Two players grab 10+ rebounds in a game: 12, Rhyne Howard and 10, Dre'una Edwards at Mizzou, 2-24-22

Three players grab 10+ rebounds in a game: 16, Akhator; 13, Jennings; 11, Epps vs. Morehead State, 11-18-15

ASSISTS

A player with 8+ assists in a game: 8, Maddie Scherr, 1-29-23 A player with 9+ assists in a game: 11, Maddie Scherr, 11-23-22 A player with 10+ assists in a game: 11, Maddie Scherr, 11-23-22

A player with 11+ assists in a game: 11, Maddie Scherr, 11-23-22

A player with 12+ assists in a game: 12, Makayla Epps vs. Morehead State, 11-18-15

BLOCKS

- A player with 5 or more blocks in a game: 6, Nyah Leveretter at Vanderbilt, 1-27-22
- A player with 6 or more blocks in a game: 6, Nyah Leveretter at Vanderbilt, 1-27-22
- A player with 7 or more blocks in a game: *7, DeNesha Stallworth vs. Texas A&M, 2-18-13

STEALS

A player with 5 steals in a game: 5, Maddie Scherr at Mississippi State, 1-22-23

A player with 6 steals in a game: 6, Robyn Benton vs. Morehead State, 11-11-22

A player with 7 steals in a game: 7, Rhyne Howard vs. Tennessee, 2-11-21 A player with 8 steals in a game: 10, Chasity Patterson vs. Wofford, 12-19-20 A player with 9 steals in a game: 10, Chasity Patterson vs. Wofford, 12-19-20 A player with 10 steals in a game: 10, Chasity Patterson vs. Wofford, 12-19-20 A player with 11 ar more steals in a game: *111 Loslia Nickola vs.

A player with 11 or more steals in a game: *11, Leslie Nichols vs. Louisville, 2-14-86

MINUTES

Played every minute of a game: 40, Rhyne Howard vs. S. Carolina, 3-6-21

Played over 40 minutes: 44, Rhyne Howard vs. TAMU, 2-6-22 Played over 45 minutes: 45, Makayla Epps & Makenzie Cann at Louisville, 12-4-16

Played over 50 minutes: 51, Kastine Evans vs. Baylor - 4OT, 12-6-13

FOULS

Four or more UK players foul out in a game: Jennifer Humphrey, Sarah Elliott, Chanté Bowman, Brittany Edelen vs. Louisville, 12-3-06

THE LAST TIME KENTUCKY...

Won a game by 20 or more pts: +23 (77-54) vs. Missouri, 1-29-23 Won an SEC game by 20 or more pts: +23 (77-54) vs. Missouri, 1-29-23 Won a game by 30 or more pts: +34 (90-56) vs. Merrimack, 12-5-21 Won an SEC game by 30 or more pts: +42 (94-52) at Ole Miss, 2-20-20 Won a game by 40 or more pts: +45 (92-47) vs. Winthrop, 11-21-21 Won an SEC game by 40 or more points: +42 (94-52) at Ole Miss, 2-20-20 Won a game by 50 or more pts: +61 (98-37) vs. Wofford, 12/19/20 Won an SEC game by 50 or more pts: +53 (100-47) vs. Miss. St., 1-17-13 Won a game by 60 or more pts: +61 (98-37) vs. Wofford, 12/19/20 Won a game by 60 or more pts: +61 (98-37) vs. Wofford, 12/19/20 Won a game by 70 or more pts: +75 (100-25) vs. Jacksonville St.,11-15-11 Scored 100 pts or more in a game: 100 vs. Evansville, 12-5-17 Scored 100 pts or more in an SEC game: 108 vs. Ole Miss, 2-13-14 Scored 90 points or more in a game: 95 vs. Ohio, 12-21-22

Scored 90 points or more in three straight games: 96 vs. Wagner, 11-10-13; 103 vs. Georgia Southern, 11-13-13; 96 vs. Central Michigan, 11-17-13

Scored 90 points or more in four straight games: 4 - 96 vs. Wagner, 11-10-13; 103 vs. Georgia Southern, 11-13-13; 96 vs. Central Michigan, 11-17-13, 116 vs. Lipscomb 11-12-13

Scored 80 points or more in a game: 81 at Florida, 1-15-23 Scored 50 points or more in the first half: 50 vs. Winthrop, 11-21-21 Scored 50 points or more in the second half: 51 at Florida, 1-15-23 Scored 60 points or more in first half: 60 vs. Grambling, 12-29-13 Scored 60 points or more in second half: 62 vs. Ohio, 12-21-22 Lost a game by 20 or more points: -20 (83-63) vs. Tennessee, 2-26-23 Lost a game by 30 or more points: -30 (93-63) vs. South Carolina, 3-5-16 Lost a game by 40 or more points: -44 (39-83) vs. Tennessee, 1-27-2001 Lost a game by 50 or more points: -72 (38-110) vs. Tennessee, 1-27-01 Lost a game by 60 or more points: -72 (38-110) vs. Tennessee, 1-21-01 Lost a game by 70 or more points: -72 (38-110) vs. Tennessee, 1-21-01 Lost a game by 70 or more points: -72 (38-110) vs. Tennessee, 1-21-01 Lost a game by 70 or more points: -72 (38-110) vs. Tennessee, 1-21-01 Allowed 100 points: 103 by Arkansas, 2-3-20

Allowed 90 or more points: 95 by South Carolina, 1-12-23 Scored fewer than 50 points: 40 vs. Georgia, 02-16-23

Scored fewer than 40 points: 36 vs. LSU, 12-18-2005 Scored fewer than 25 points in a half: 22 (1st) at Vanderbilt, 02-19-23 Scored fewer than 20 points in a half: 16 (1st) vs. Georgia, 02-16-23 Held opponent to 50 points or fewer: 50 vs. Georgia, 02-16-23 Held opponent to 40 points or fewer: 44 vs. SC Upstate, 12-19-21 Held opponent to 30 points or fewer: 24 by Jackson St., 11-29-15 Held opponent to 20 pts or fewer in the 1st half: 17 vs. Dayton, 11-23-22 Held opponent to 20 pts or fewer in the 2nd half: 16 vs. Presby, 11-9-21 Held SEC opp. to 20 pts or fewer in the 1st half: 18 vs. Missouri, 1-31-21 Held an opponent to 10 points or fewer in the first half: *9 by

Charleston Southern, 12-10-04

Held an opponent to 10 points or fewer in the second half: *7 by Jackson St., 11-29-15

Won a game after trailing at the half: at Florida, 1-15-23 (36-30) Won a game after trailing 10+ at the half: Indiana, 12-6-20 (36-23) Won an SEC game after trailing at the half: at Florida, 1-15-23 (36-30) Won after trailing at the half at home: Vanderbilt, 2-17-22 (36-34) Won after trailing at the half on the road: at Florida, 1-15-23 (36-30) Scored 100 or more points and lost: n/a

KENTUCKY WOMEN'S BASKETBALL



WHEN WAS THE LAST TIME ...

Scored 80 points or more and lost: vs. DePaul, 12-9-21 (94-85) Scored 50 points or fewer and won: 50 at Virginia, 11-16-19 Game decided by one point: at Mississippi State, 1/22/23 (77-76) Game decided by two points: vs. S. Carolina, 3-6-22 (64-62) Game decided by three points: vs. Auburn, 1-22-223 (L, 71-68) Shot 50 percent or better vs. nonconference opponent: 58.2% (32-of-55) vs. UNC-Greensboro, 12-4-22 Shot 50 percent or better vs. SEC opponent: 51.8% (39-of-56) vs. Missouri, 1-29-23 Shot 50 percent or better in consecutive games: 50.9% (29-57), vs.

WVU, 12-1-21; 53.7% (36-67), vs. Merrimack, 12-5-21

Shot 55 percent or better: 58.2% (32-of-55) vs. UNC-Greensboro, 12-4-22

- Shot 60 percent or better: 64.7 vs. Alabama, 1-25-18
- Shot 70 percent or higher in a half: 71.4 (1st half) vs. Middle Tenn., 12-15-18
- Shot 60 percent or higher from 3: 60.0 vs. Middle Tenn., 12-15-18 Shot 30 percent or lower: 28.0 vs. Georgia, 02-16-23
- Shot 20 percent or lower: 20.0 vs. Georgia, (12-of-60), 3-02-07

Shot 15 percent or lower in a half: 13.6 (1st half) vs. USC (3-of-22), 3-2-08

Held an opponent to lower than 30 percent: 26.4% (14-of-53) by Dayton, 11-23-22

Held an opponent to lower than 20 percent: 15.6% (7-of-45) by Jackson State, 11-29-15

- Held an opponent to lower than 15 percent in a half: 8.5% (1st half) vs. Wofford, 12-19-20
- **Opponent shot 50 percent or better:** 63.6% by South Carolina, 1/12/23 **Opponent shot 60 percent or better:** 63.6% by South Carolina, 1/12/23 **Opponent shot 50 percent or better in consecutive games:** Two
 - straight Florida, 58.0% (29-of-50), 1-31-16; South Carolina, 52.0% (26-of-50), 2-4-16

Did not hit a 3-pointer: vs. DePaul, 12-9-21 (0-of-14)

- Held opponent without a 3-pointer: South Carolina, 12-23-20 (0-of-5)
- Held consecutive opponents without a 3-pointer: Delaware State, 11-10-12 (0-of-0) and Baylor, 11-13-12 (0-3)
- **Opponent hit 10 or more 3-pointers:** 13 by Alabama, 2-9-23
- Hit 10 or more 3-pointers: 10 at Missouri, 12-29-22
- Hit 11 or more 3-pointers: 12 vs. Tennessee, 3-5-21
- Hit 12 or more 3-pointers: 12 vs. Tennessee, 3-5-21
- Hit 13 or more 3-pointers: 14 at Miss. State, 1-3-21
- Hit 16 or more 3-pointers: *16 at Alabama, 1-9-20
- Hit 10+ 3s in three straight games: *Four straight Charlotte 10 (12/04), Samford 11 (12/08), Winthrop 13 (12/11), UofL (12/15)
- Pulled down 60 or more rebounds: *67 vs. Morehead State, 11-18-15 Pulled down 65 or more rebounds: *67 vs. Morehead State, 11-18-15
- Had 20 or more Reb. than Opp: 23 vs. UNA, 11-11-21 (50-27)
- Had 20 or more assists in a game: 30 vs. Merrimack, 12-5-21 Had 20 or more assists in a game: 25 vs. Obio 12-21-22
- Had 20 or more assists in a game: 25 vs. Ohio, 12-21-22
- Had 20 or more assists in three straight games: 3 23 vs. Auburn, 2-27-2022; 20 vs. Miss. State, 3-3-22; 20 vs. LSU, 3-4-22
- Had 20 or more assists in four straight games: 32 vs. Morehead St., 11-18-15; 24 vs. Colorado 11-22-15; 26 vs. Eastern Michigan 11-25-15; 22 vs. Jackson State 11-29-15
- Had 20 or more assists in five straight games: 26 vs. Louisville (2/23/82); 25 vs. Alabama (2/26/82); 29 vs. LSU (2/27/82), 27 vs. Tennessee (2/28/82) and 24 vs. Illinois (3/14/82)
- Had 19 or more blocks in a game: *19 vs. North Carolina A&T, 12-6-05 Had 10 or more blocks in a game: 10 vs. WVU, 12-1-21

Opponent had 10 or more blocks in a game: 14 at S. Carolina, 2-2-23

- Had 15 or more steals in a game: 17 at Florida, 1-15-23
- Had 20 or more steals in a game: 23 vs. Alabama State, 11-7-18
- Had 25 or more steals in a game: *28 vs. West Virginia, 12-12-93

Opponent had 15 or more steals in a game: 17 by LSU, 1-17-19 Forced 30 or more turnovers in a game: 32 vs. Coastal Carolina, 11-11-22 Forced 30 or more turnovers in an SEC game: 31 vs. Tennessee, 3-3-13 Forced 40 or more turnovers in a game: 43 vs. Alabama State, 11-7-18 Committed 30 or more turnovers in a game: 30 at Florida, 1-31-16 Committed 30 or more turnovers and won: 34 vs. Green Bay, 3-19-12 Committed five turnovers or fewer: 5 vs. NC State, 3-25-19

Committed 10 turnovers or fewer in a noncon game: 10 vs. Radford, 11/7/22

Committed 10 turnovers or fewer in an SEC game: 7 vs. Tennessee, 3-5-21 Opponent committed fewer than 10 turnovers: 8 by LSU, 1-30-22 Attempted 40 FT: 42 vs. Tennessee St., 3-20-15

Attempted fewer than five FT: 4 vs. Murray State, 12-16-22

- Made 30 FT: 31 vs. Tennessee St., 3-20-15
- Made 40 FT: 49* vs. Baylor, 12-6-13
- Hit 100 percent from the free-throw line (min. 10 made): *12-of-12 vs. Missouri, 1-13-13
- Won an overtime game: at Miss. State, 1-3-21, (92-86) (A) 1OT Lost an overtime game: vs. Missouri, 3-8-19 (70-68) (N) 1OT Played a double-overtime game: vs. Miss. State, 2-12-15 (92-90) (H) Played a triple-overtime game: vs. Baylor, 12-6-13 (133-130) (N) 4OT Played a quadruple-overtime game: vs. Baylor, 12-6-13 (133-130) (N) 4OT Started three freshmen in a game: (Evans, Conwright, Drake) vs. UTC,
- 12-11-10 **Started four freshmen in a game:** (Mendeng, Helm, Hawthorne, Stoglin) vs. Tennessee, 1-27-2001
- **Defeated a Top-5 opponent:** 3-6-22 NR UK 64 #1/1 vs. S. Carolina 62 (N) SEC Tournament Championship
- Defeated a Top-10 opponent: 3-6-22 NR UK 64 #1/1 vs. S. Carolina 62 (N) SEC Tournament Championship
- **Defeated a Top-25 opponent:** 3-6-22 NR UK 64 #1/1 vs. S. Carolina 62 (N) SEC Tournament Championship
- Defeated a Top-25 non-conference opponent at home: 1-6-22 -#21/20 UK 84 - vs. #15/14 Georgia 76 (H)
- Defeated a Top-25 non-conference opponent on the road: 11-15-15 -#17/18 UK 68 - #15/15 Arizona State 64 (A)
- Defeated a Top-25 opponent at a neutral site: 3-6-22 NR UK 64 -#1/1 vs. S. Carolina 62 (N) - SEC Tournament Championship
- Defeated a Top-10 SEC opponent at home: 2-11-21 #20/18 UK 71 vs. #16/19 Tennessee 64 (H)
- Defeated a Top-25 SEC opponent at home: 1-6-22- #21/20 UK 84 vs. #15/14 Georgia 76 (H)
- Defeated a Top-25 opponent on the road: 2-25-21- #19/17 UK 62 vs. #17/18 Georgia 58 (A)
- Defeated a Top-25 SEC opponent on the road: 1-3-21- #13/11 UK 92 vs. #12/13 Mississippi State 86 (A)
- Defeated a Top-10 opponent on the road: 12-7-14 UK 77 #7/7 Louisville 68 (A)
- Defeated a Top-10 SEC opponent on the road: 2-16-14 UK 75 #8/8 Tennessee 71 (A)
- Was defeated by an unranked opp. (while ranked) at home: vs. Ole Miss (63-54), 1-23-22 (#23/22)
- Was defeated by an unranked opp. (while ranked) on the road: at Ole Miss (60-72), 2-4-21 (#15/14)
- Was defeated by an unranked opp. (while ranked) at a neutral site: vs. lowa (86-72), 3-23-21 (#18/19)
- * Denotes a school record

EN'S BASKET



D SPECIALTY STATS

LEADING SCORER <u>S</u> A Robyn Benton 13 Jada Walker 7 Ja Maddie Scherr A 4 Blair Green 3 Adebola Adeyeye <u>Т</u> К 1 LEADING REBOUNDER Ajae Petty Adebola Adeyeye 10 ō 7 Maddie Scherr 5 Nyah Leveretter 5 L Blair Green 2 A Robyn Benton 1 А Jada Walker 1 Е Kennedy Cambridge 1 Κ A LEADER IN ASSISTS Е Maddie Scherr 17 Ν Jada Walker 9 Blair Green 2 F **Robyn Benton** 2 Ja Kennedy Cambridge 1 В Eniya Russell R 1 Cassidy Rowe 1 Ν Nyah Leveretter 1 Ν CHARGES DRAWN J Kentucky 30 ĸ Emma King 7 0 Jada Walker 6 Adebola Adeyeye 6 R Saniah Tyler 3 K Kennedy Cambridge 3 Cassidy Rowe 2 Maddie Scherr 1 L Robyn Benton 1 V Zennia Thomas 1 Opponent 20 L v 10-SEC. BACKCOURT VIOLATION FORCED Kentucky 2 L Opponent v --5-SEC. OUT-OF-BOUNDS CALLS FORCED L Kentucky v 3 Opponent L SHOT CLOCK VIOLATIONS FORCED v Kentucky 14 Opponent 13 L v 20-POINT SCORING GAMES ν Robyn Benton 7 V. Jada Walker 3 Maddie Scherr 3 L v **30-POINT SCORING GAMES** L v 40-POINT SCORING GAMES v L DOUBLE-FIGURE SCORING GAMES a Robyn Benton 25 Jada Walker 18 L Maddie Scherr 14 v Blair Green 11 Ajae Petty 8 L Adebola Adeyeye 2 V Eniya Russell 1 Ν DOUBLE-FIGURE REBOUND GAMES v Ajae Petty 2 Maddie Scherr 1 N Nvah Leveretter 1 v Adebola Adeyeye 1

20-PLUS REBOUNDING GAMES

MISCELLANEO	US ANI
EASON DOUBLE-DOUBLES	
Ajae Petty	2
ada Walker	1
Adebola Adeyeye	1
ECHNICAL FOULS	
Centucky	3
Robyn Benton	2
Kyra Elzy	1
Opponent	T
JK'S FIRST SUBSTITUTION	
Adebola Adeyeye	15
Ajae Petty	7
mma King Cennedy Cambridge	3 2
Amiya Jenkins	2
iniya Russell	2
lyah Leveretter	1
IRST TO SCORE	
ada Walker	11
Blair Green	6
Robyn Benton	6
Maddie Scherr	4
lyah Leveretter	1
UMP BALLS CONTROLLED	
Centucky	8
Opponent	20
RUNS OF 10 OR BETTER Kentucky	14
Opponent	16
ARGEST HALFTIME LEAD	
s. UNC-Greensboro	27
ARGEST HALFTIME LEAD (SE	C)
s. Missouri	19
ARGEST HALFTIME DEFICIT s. No. 14/14 Virginia Tech	-21
S. NO. 14/14 Virginia lech	-21
ARGEST HALFTIME DEFICIT (SEC)
vs. RV/NR Tennessee	-17
ARGEST UK LEAD rs. Coastal Carolina	38
	50
ARGEST UK WIN	
rs. Coastal Carolina	26
rs. Dayton	26 26
s. UNC-Greensboro	20
ARGEST UK WIN (SEC)	
s. Missouri	23
ARGEST UK DEFICIT vs. No. 1/1 LSU	-29
s. No. 1/1 South Carolina	-29
ARGEST UK DEFICIT (SEC)	
it Vanderbilt	-30
ARGEST UK LOSS	
s. No. 1/1 South Carolina	-29
ARGEST UK LOSS (SEC)	20
s. No. 1/1 South Carolina	-29
MOST CONSECUTIVE POINTS	
s. Morehead State	18
MOST CONSECUTIVE POINTS	
rs. No. 1/1 South Carolina	16
MOST CONSECUTIVE OPP. PO	INTS

MOST CONSECUTIVE OPP. POINTS vs. No. 24/23 Arkansas 16

v3. NO. 24/23 AIRCH303	10
vs. No. 1/1 South Carolina	16
at Vanderbilt	16

28/16 20/36 18/26 36/42 24/38 30/50	16/;13 11/15 6/15 8/26 13/12 23/15	17/2 3/16 8/6 16/9 9/12 10/13	2/4 10/10 0/8 2/12 5/11 4/14	17/15 30/28 7/19 21/8 35/17 4/29		
20/36 18/26 36/42	11/15 6/15 8/26	3/16 8/6 16/9	10/10 0/8 2/12	30/28 7/19 21/8		
20/36 18/26	11/15 6/15	3/16 8/6	10/10 0/8	30/28 7/19		
20/36	11/15	3/16	10/10	30/28		
28/16	16/;13	17/2	2/4	17/15		
14/62	13/17	12/21	11/26	13/48		
			-	11/19		
			-	11/28		
			-	7/17		
				10/13		
				10/39		
-				5/10		
			-	13/14		
				8/12		
				8/19		
				39/27		
				10/22		
				14/10		
				22/25		
				26/2		
			-	27/26		
-			-	28/14		
				15/14		
				25/17		
			- 1	31/33		
	-			25/12		
•						
	PP 56/40 30/28 42/26 22/24 48/40 32/26 44/32 44/32 38/38 30/26 28/30 42/44 18/32 28/34 24/28 18/34 24/28 18/34 32/62 28/40 20/46 26/42 26/22	PP POT 56/40 18/10 30/28 38/14 42/26 27/10 22/24 24/8 48/40 29/14 32/26 28/9 44/32 29/10 44/36 26/21 38/38 14/14 30/26 9/11 28/30 14/32 42/44 25/9 18/32 36/22 28/34 10/33 24/28 18/30 18/34 22/29 32/62 20/25 38/40 28/13 20/46 21/18 26/42 18/32 26/22 28/8	56/40 18/10 21/12 30/28 38/14 4/14 42/26 27/10 10/14 22/24 24/8 16/8 48/40 29/14 10/19 32/26 28/9 12/9 44/32 29/10 20/11 44/32 26/21 12/9 38/38 14/14 19/22 30/26 9/11 8/7 28/30 14/32 14/6 42/44 25/9 23/2 18/32 36/22 5/19 28/34 10/33 9/9 24/28 18/30 13/14 18/34 22/29 12/14 20/26 20/25 17/17 38/40 13/14 12/14 26/22 20/25 17/17 38/40 28/13 12/14 20/46 21/18 7/15 26/42 18/32 11/6 26/22 28/8 14/10	PP POT 2nd FB 56/40 18/10 21/12 6/2 30/28 38/14 4/14 6/4 42/26 27/10 10/14 26/2 22/24 24/8 16/8 16/0 48/40 29/14 10/19 5/12 32/26 28/9 12/9 18/3 44/32 29/10 20/11 10/6 44/36 26/21 12/9 12/21 38/38 14/14 19/22 2/6 30/26 9/11 8/7 2/2 28/30 14/32 14/6 8/4 42/44 25/9 23/2 5/4 18/32 36/22 5/19 4/12 28/34 10/33 9/9 10/4 24/28 18/30 13/14 5/13 18/34 22/29 12/14 2/14 32/62 20/25 17/17 2/21 38/40 28/13 12/14 10/9		

SPECIALTY STATS

υ	IAI	-	

CLUTCH FREE THROWS - INDIVIDUAL/SEASON TOTALS

(final <u>three</u> minutes of regulation and overtime in a six-point game)						
FT-FTA	Pct.					
4-4	1.000					
4-4	1.000					
2-2	1.000					
2-2	1.000					
14-17	.824					
10-13	.769					
8-11	.727					
2-3	.667					
2-3	.667					
1-4	.250					
1-2	.500					
1-4	.250					
0-1	.000					
51-69	.739					
	Fregulation and overtige FT-FTA 4-4 2-2 2-2 14-17 10-13 8-11 2-3 1-4 1-2 1-4 0-1					

MOST CONSECUTIVE OPP. PT vs. No. 24/23 Arkansas vs. No. 1/1 South Carolina at Vanderbilt	TS (SEC) 16 16 16
LARGEST LEAD IN 1ST HALF	
vs. UNC-Greensboro	29
LARGEST DEFICIT IN 1ST HA	LF
vs. No. 14/14 Virginia Tech	-28
LARGEST LEAD IN 2ND HALF	
vs. Coastal Carolina	38
LARGEST DEFICIT IN 2ND H	
at Vanderbilt	-30
LARGEST LEAD IN LOSS	
at Missouri	12

LARGEST 1ST HALF DEFICIT IN WIN at Florida -16

LARGEST 2ND	HALF DEFICIT	IN WIN
at Florida		-6

LARGEST 1ST HALF DEFICIT IN SEC WIN at Florida -16

LARGEST 2ND HALF DEFICIT IN SEC WIN at Florida -6

LONGEST WINNING STREAK Nov. 7 - Nov. 17 4 games

Jan. 15	1 game
Jan. 29	1 game

LONGEST LOSING	SIREAK
Feb. 2 - Present	7 games

LARGEST ROAD CROWD 12,743 at No. 1 South Carolina

KENTUCKY.

WILDCATS IN THE SEC TOURNAMENT

SEC TOURNAMENT RECORDS

TEAM RECORDS Most Points In a Game UK: 106 vs. Mississippi State 1/30/1981 Opp: 100 (Tennessee) 3/5/1988

Fewest Points In a Game UK: 40 vs. Georgia 3/2/2007 Opp: 38 (Georgia) 3/9/2013

Most Rebounds UK: 57 vs. Arkansas 3/6/1992 Opp: 61 (Florida) 3/2/1990

Fewest Rebounds UK: 25 vs. LSU 3/4/2006 and 25 vs. Alabama 2/26/1982 Opp: 26 (Mississippi State) 2/28/2002

Highest Field Goal Percentage UK: 66.7% vs. Mississippi State 1/30/1981 Opp: 58.0% (LSU) 3/1/2001

Lowest Field Goal Percentage UK: 20.0% vs. Georgia 3/2/2007 Opp: 22.2% (Georgia) 3/9/2013

Highest Free Throw Percentage UK: 94.7% vs. Missouri 3/8/19 Opp: 93.3% (Auburn) 3/3/2005

Lowest Free Throw Percentage UK: 30.4% (7-of-23) vs. Florida 3/2/1990 Opp: 40.0% (Mississippi St.) 2/23/1985, (LSU) 3/4/11

Highest 3-Point Field Goal Percentage UK: 62.5% vs. Vanderbilt 3/4/1988 Opp: 77.8% (UGA) 3/5/2009

Lowest 3-Point Field Goal Percentage UK: 0.0% vs. LSU 3/1/2001 0.0% vs. Missouri 3/8/19 Opp: 0.0% (Tennessee) 3/4/1995

Field Goals Made UK: 37 vs. Alabama 2/26/1982 Opp: 37 (Tennessee) 3/5/1988 37 (South Carolina) 3/5/2016 Field Goals Attempted UK: 85 vs. Alabama 3/7/1992 Opp: 82 (Tennessee) 3/5/1988

3-Point Field Goals Made UK: 12 vs. Tennessee 3/5/2022 Opp: 16 (Tennessee) 3/6/11

3-Point Field Goals Attempted UK: 24, 3x, last vs. Tennessee 3/5/2022 Opp: 33 (South Carolina) 3/4/1994

Free Throws Made UK: 30 vs. LSU 2/26/1999 Opp: 34 (LSU) 3/3/2012

Free Throws Attempted UK: 40 vs. LSU 2/26/1999 40 vs. LSU 3/3/2016 Opp: 43 (LSU) 3/3/2012

Assists UK: 29 vs. LSU 2/27/1982 Opp: 29 (Tennessee) 3/28/1982

Steals UK: 14 vs. Vanderbilt 3/8/2013; LSU 2/26/1999; Auburn 1/31/1981 Opp: 13 (Alabama) 3/7/1992

Blocked Shots UK: 8 vs. Texas A&M 3/10/13; LSU 2/26/1999

LSU 3/4/2022 Opp: 10 (Tennessee) 2x 3/6/11 and 3/6/2020

Turnovers- High UK: 25 vs. Mississippi State 2/23/1985 Opp: 28 (Mississippi State) 3/6/2010

Turnovers- Low UK: 5 vs. South Carolina 3/8/2014 Opp: 6 (South Carolina) 3/4/17

Margin of Victory 24 vs. Auburn 3/4/1995 and MSU 1/30/1981

Margin of Defeat 34 (Tennessee) 3/5/1988

INDIVIDUAL RECORDS BY KENTUCKY

Points 34 Valerie Still vs. LSU 2/27/1982

Rebounds 19 Jennifer Humphrey vs. Arkansas 3/1/2007

Field Goals Made

Valerie Still vs. Tennessee 2/28/1982
 Valerie Still vs. Mississippi State 1/30/1981

Field Goals Attempted

Jodie Whitaker vs. Tennessee 3/5/1988
 Makayla Epps vs. So. Carolina 3/4/17

26 Rhyne Howard vs Miss. State 3/7/2020

Free Throws Made

Stacey Reed vs. South Carolina 3/4/1994
 A'dia Mathies vs. Mississippi St. 3/6/2010

Free Throws Attempted 14 Stacey Reed vs. South Carolina 3/4/1994

3-Point Goals Made

6 Rhyne Howard vs. LSU 3/4/2022

3-Point Goals Attempted

Shaunda Roberts vs. Auburn 3/1/1996
 Keyla Snowden vs. LSU 3/3/2012

Keyla Snowden vs. LSU 3/3/2012
 Jennifer O'Neill vs. Texas A&M 3/10/2013

Assists 15 Patty Jo Hedges vs. LSU 2/27/1982

Steals

- Leslie Nichols vs. LSU 3/1/1986
 Valerie Still vs. Auburn 1/31/1981
- 6 Valerie Still Vs. Auburn 1/31/19816 Taylor Murray vs. Missouri 3/8/19

Blocked Shots

5 Victoria Dunlap vs. Mississippi St. 3/6/2010

Turnovers

Sandy Harding vs. Georgia 3/8/1987
 Laurie Hudgens vs. Miss. State 2/23/85

INDIVIDUAL RECORDS BY OPPONENTS

- Points 29 Seimone Augustus (LSU) 3/4/2006
- 29 Sophie Cunningham (Missouri) 3/8/19
- 29 Rickea Jackson (Miss. State) 3/7/20

Rebounds

17 Tiffany Clarke (Vanderbilt) 3/5/2011

Field Goals Made

- 13 Sonya Meadows (Mississippi State) 1/30/1981
- 13 Seimone Augustus (LSU) 3/4/2006

Field Goals Attempted26Daisy Casher (MSU) 2/23/1985

- Kayla Pointer (LSU) 3/4/2022
- Free Throws Made 13 Shannon Johnson (South Carolina) 3/4/1994

Free Throws Attempted

17 Shannon Johnson (South Carolina) 3/4/1994

3-Point Goals Made

Angie Bjorklund (Tennessee) 3/6/2011
Jasmine Lister (Vanderbilt) 3/8/2013

3-Point Goals Attempted

- 12 Christi Timmons (USC) 3/4/1994 12 Hannah Cook (Alabama) 3/3/17
- Assists

12 Lea Henry (UT) 2/28/1982

Steals 6 Armelie Lumanu (MSU) 3/6/2010

Blocked Shots

7 Tamari Key (Tennessee) 3/6/2020

Turnovers

 10
 Bonita Branch (LSU) 3/1/1986

 10
 Armelie Lumanu (MSU) 3/6/2010

KENTUCKY'S SEC TOURNAMENT HISTORY

10 Tea	m Format UK	Seed			
1980	Knoxville		Alabama (QF)	77-69	W
			Ole Miss (SF)	62-79	L
1981	Baton Rouge		Miss. State (QF)	106-82	W
			Auburn (SF)	66-70	L
			Georgia (Con.)	62-72	L
1982	Lexington		Florida (1st)	89-87	W
			Alabama (QF)	82-76	W
			LSU (SF)	85-71	W
			Tennessee (F)	80-74	W
1983	Knoxville	E2	Auburn (QF)	70-85	L
1984	Athens	E3	LSU (QF)	81-91	L
1985	Lexington	E4	Miss. State (1st)	55-58	L
1986	Athens	6	LSU (QF)	66-67	L
1987	Albany	7	Florida (1st)	75-53	W
			Georgia (QF)	64-67	L
1988	Albany	10	Vanderbilt (1st)	75-67	W
			Tennessee (QF)	66-100	L
1989	Albany	8	Florida (1st)	64-67	L
1990	Albany	8	Florida (1st)	54-70	L
1991	Albany	5	LSU (QF)	79-96	L
	im Format	UK S	UK Seed		
1992	Albany	6	Arkansas (1st)	79-63	W
			Alabama (QF)	95-87	W
			Tennessee (SF)	84-90	L
1993	Chattanooga	6	Miss. State (1st)	84-73	W
			Vanderbilt (QF)	61-68	L
1994	Chattanooga	7	South Carolina (1st)	83-80	W
			Vanderbilt (QF)	67-72	L
1995	Chattanooga	9	Auburn (1st)	75-51	W
			Tennessee (QF)	62-74	L
1996	Chattanooga	12	Auburn (1st)	43-58	L
1997	Chattanooga	10	Arkansas (1st)	60-71	L
1998	Columbus	8	Miss. State (1st)	48-67	L
1999	Chattanooga	7	Ole Miss (1st)	75-59	W
			LSU (QF)	81-71	W
			Georgia (SF)	62-68	L
2000	Chattanooga	9	Alabama (1st)	67-63	W
			Georgia (QF)	45-63	L
2001	Memphis	12	LSU (1st)	57-72	L
2002	Nashville	12	Miss. State (1st)	75-72	W
			LSU (QF)	62-74	L
2003	N. Little Rock	9	Auburn (1st)	62-68	L
2004	Nashville	11	Vanderbilt (1st)	41-60	L

2005	Greenville	10	Auburn (1st)	57-62	L
2006	N. Little Rock	4	Florida (QF)	88-70	W
			LSU(SF)	52-79	L
2007	Duluth, Ga.	7	Arkansas (1st)	72-57	W
			Georgia (QF)	40-72	L
2008	Nashville	4	Georgia (QF)	57-50	W
			LSU (SF)	49-66	L
2009	N. Little Rock	10	Georgia (1st)	64-82	L
2010	Duluth, Ga.	2	Auburn (QF)	65-54	W
			Miss.State (SF)	76-65	W
			Tennessee (F)	62-70	L
2011	Nashville	2	LSU (QF)	60-58	W
			Vanderbilt (SF)	69-56	W
			Tennessee (F)	65-90	L
2012	Nashville	1	Florida (QF)	71-67	W
			LSU (SF)	61-72	L
14 Tea	m Format	UK Se	ed		
2013	Duluth, Ga.	2	Vanderbilt (QF)	76-65	W
			Georgia (SF)	60-38	W
			Texas A&M (F)	67-75	L
2014	Duluth, Ga.	4	Florida (QF)	75-70	W
			South Carolina (SF)	68-58	W
			Tennessee (F)	70-71	L
2015	Little Rock, Ark	.6	Vanderbilt (2nd)	67-61	W
			Miss. State (QF)	76-67	W
			Tennessee (SF)	75-64	L
2016	Jacksonville, Fla	.4	LSU (2nd)	79-71	W
			Florida (QF)	92-69	W
			South Carolina (SF)	93-63	L
2017	Greenville, S.C.	4	Alabama (QF)	65-55	W
			South Carolina (SF)	89-77	L
2018	Nashville	9	Alabama (2nd)	71-64	W
			Miss. State (QF)	81-54	L
2019	Greenville, S.C.	4	Missouri (QF)	70-68ot	L
2020	Greenville, S.C.	3	Tennessee (QF)	86-65	W
			Miss. State (SF)	77-59	L
2021	Greenville, S.C.	5	Florida (2nd)	72-64	W
			Georgia (QF)	66-78	L
2022	Nashville	7	Miss. State (2nd)	83-67	W
			LSU (QF)	78-63	W
			Tennessee (SF)	83-74	W
			South Carolina (F)	64-62	w

KENTUCKY IN THE SEC TOURNAMENT (1980-2022)

SEC TOURNAME	NT RECORD: 41-4	2 (.487)
First Round Gar	nes: 11-11 (.500)	
Second Round (Games: 5-0 (1.000)	
Quarterfinal Ga	mes: 17-15 (.516)	
Semifinal Game	es: 6-11 (.352)	
Consolation Ga	me: 0-1 (.000)	
Championship (Games: 2-4 (.200)	
1982 -	W, Tennessee, 80-	74 (H)
2010 -	L, Tennessee, 70-6	2 (N)
2011 -	L, Tennessee, 90-6	5 (N)
2013 -	L, Texas A&M, 75-	67 (N)
2014 -	L, Tennessee, 71-7	0 (N)
2022 -	W, South Carolina	64-62 (N)
SEC Championsh	ip Titles: 1 - 1982 (UK 80, UT 74)
	<u>UK vs. SEC</u>	<u>Elzy Era</u>
vs. Alabama:	6-0	0-0
vs. Arkansas:	2-1	0-0
vs. Auburn:	2-5	0-0
vs. Florida:	7-2	
vs. Georgia:	2-7*	0-1
vs. LSU:	5-8	1-0
vs. Ole Miss:	1-1	0-0

vs. Georgia:	2-7*0-1
vs. LSU:	5-81-0
vs. Ole Miss:	1-10-0
vs. Missouri	0-10-0
vs. Mississippi St.:	6-41-0
vs. South Carolina:	3-21-0
vs. Tennessee:	3-71-0
vs. Texas A&M:	0-10-0
vs. Vanderbilt:	4-30-0
*Includes 1981 cons	olation game vs. Georgia







2022-23 COMBINED STATS



2022-23 Kentucky Women's Basketball Combined Team Statistics All games

Page 1/1 as of Feb 26, 2023

Game Records					Score by Periods						
Record	Overall	Home	Away	Neutral	Team	1st	2nd	3rd	4th	ОТ	тот
ALL GAMES	10-18	7-10	2-7	1-1		438	412	508		0	-
CONFERENCE	2-14	1-7	1-7	0-0	Kentucky		413		528	0	1887
NON-CONFERENCE	8-4	6-3	1-0	1-1	Opponents	435	443	524	537	0	1939

Теа	m Box Score																					
Na	Diawan				Tota		3-Poi	nt	F-Thr	ow		Reb	ounds									
NO.	Player	GP-GS	MIN	AVG	FG-FGA	FG%	3FG-3FGA	3FG%	FT-FTA	FT%	OFF	DEF	тот	AVG	PF	DQ	Α	то	BLK	STL	PTS	AVG
1	BENTON, Robyn	26-25	776:05	29.8	147-376	.391	40-132	.303	99-120	.825	22	44	66	2.5	59	1	56	66	15	48	433	16.7
11	WALKER, Jada	28-28	846:37	30.2	128-316	.405	22-70	.314	73-88	.830	19	66	85	3.0	72	4	82	80	5	68	351	12.5
22	SCHERR, Maddie	26-26	820:28	31.6	97-257	.377	34-98	.347	67-73	.918	41	97	138	5.3	69	3	110	72	23	55	295	11.3
5	GREEN, Blair	28-28	766:29	27.4	91-247	.368	27-100	.270	10-18	.556	24	44	68	2.4	53	0	28	40	7	10	219	7.8
13	PETTY, Ajae	26-0	379:58	14.6	63-119	.529	0-0	.000	19-46	.413	50	75	125	4.8	48	0	15	49	18	18	145	5.6
25	ADEYEYE, Adebola	28-9	479:49	17.1	53-98	.541	0-0	.000	21-30	.700	50	79	129	4.6	90	6	12	24	15	20	127	4.5
4	RUSSELL, Eniya	21-0	223:24	10.6	25-75	.333	4-18	.222	17-30	.567	11	19	30	1.4	25	1	21	29	4	8	71	3.4
20	JENKINS, Amiya	23-0	192:51	8.4	28-74	.378	3-15	.200	18-28	.643	9	18	27	1.2	19	0	6	23	1	8	77	3.3
3	CAMBRIDGE, Kennedy	19-1	273:19	14.4	21-43	.488	3-12	.250	7-20	.350	16	28	44	2.3	31	1	23	26	3	21	52	2.7
21	LEVERETTER, Nyah	26-21	517:20	19.9	20-57	.351	0-0	.000	26-37	.703	51	51	102	3.9	59	1	6	35	15	10	66	2.5
34	KING, Emma	23-2	201:55	8.8	12-42	.286	3-21	.143	3-4	.750	0	12	12	0.5	14	0	14	15	5	5	30	1.3
24	THOMAS, Zennia	10-0	44:19	4.4	4-8	.500	0-0	.000	1-6	.167	2	5	7	0.7	5	0	1	1	1	0	9	0.9
2	TYLER, Saniah	9-0	25:12	2.8	2-11	.182	2-7	.286	0-1	.000	0	2	2	0.2	7	0	0	1	0	2	6	0.7
23	ROWE, Cassidy	12-0	52:16	4.4	1-6	.167	0-3	.000	4-4	1.000	0	2	2	0.2	4	0	4	4	0	1	6	0.5
Теа	im										60	54	114					19				
Tot	al	28	5600		692-1729	.400	138-476	.290	365-505	.723	355	596	951	34.0	555	17	378	484	112	274	1887	67.4
Op	ponents	28	5600		705-1623	.434	133-403	.330	396-545	.727	354	700	1054	37.6	506	9	423	572	130	188	1939	69.3

Team Statistics

	UK	OPP	Date	Opponent		Score	Att
Scoring	1887	1939	11/07/2022	Radford	W	82-78	2911
Points per game	67.4	69.3	11/11/2022	Morehead St.	W	73-48	3015
Scoring margin	-1.9	-	11/13/2022	Coastal Carolina	w	79-53	3012
Field goals-att	692-1729	705-1623	11/17/2022	Bellarmine	w	63-45	2935
Field goal pct	.400	.434	11/21/2022	vs Virginia Tech	L	74-82	200
3 point fg-att	138-476	133-403	11/23/2022	vs Dayton	w	70-44	200
3-point FG pct	.290	.330	12/04/2022	UNC Greensboro	w	82-56	2958
3-pt FG made per game	4.9	4.8	12/07/2022	at Minnesota	W	80-74	2495
Free throws-att	365-505	396-545	12/11/2022	Louisville	L	72-86	7927
Free throw pct	.723	.727	12/16/2022	Murray St.	L	44-51	3178
F-Throws made per game	13.0	14.1	12/18/2022	FGCU	L	63-69	3267
Rebounds	951	1054	12/21/2022	Ohio	W	95-86	3126
Rebounds per game	34.0	37.6	12/29/2022	at Missouri	L	71-74	3258
Rebounding margin	-3.7	-	01/01/2023	Arkansas	L	50-71	3284
Assists	378	423	01/05/2023	at Georgia	L	60-64	1931
Assists per game	13.5	15.1	01/08/2023	LSU	L	48-67	3410
Turnovers	484	572	01/12/2023	South Carolina	L	66-95	4016
Turnovers per game	17.3	20.4	01/15/2023	at Florida	W	81-75	1625
Turnover margin	+3.1		01/22/2023	at Mississippi St.	L	76-77	5130
Assist/turnover ratio	0.8	0.7	01/26/2023	Auburn	L	68-71	3123
Steals	274	188	01/29/2023	Missouri	W	77-54	3914
Steals per game	9.8	6.7	02/02/2023	at South Carolina	L	69-87	12743
Blocks	112	130	02/09/2023	Alabama	L	65-72	3277
Blocks per game	4.0	4.6	02/13/2023	at Ole Miss	L	52-74	2391
Winning streak	4.0	4.0	02/16/2023	Georgia	L	40-50	3308
Home win streak	0	-	02/19/2023	at Vanderbilt	L	57-79	2468
	62813	34836	02/23/2023	at Texas A&M	L	67-74	2795
Attendance			02/26/2023	Tennessee	L	63-83	6152
Home games-Avg/Game	17-3695	9-3871					
Neutral site-Avg/Game	-	2-200					





2022-23 SEC COMBINED STATS



2022-23 Kentucky Women's Basketball Combined Team Statistics In Conference games

Page 1/1 as of Feb 26, 2023

Game Records					Score by Periods						
Record	Overall	Home	Away	Neutral	Team	1st	2nd	3rd	4th	ОТ	тот
ALL GAMES	2-14	1-7	1-7	0-0	Kentucky	245	208	248	309	0	1010
CONFERENCE	2-14	1-7	1-7	0-0						0	
NON-CONFERENCE	0-0	0-0	0-0	0-0	Opponents	247	283	320	317	0	1167

Теа	m Box Score																					
No	Player				Tota		3-Poi	nt	F-Thre	ow		Rebo	ounds									
NO.	Flayer	GP-GS	MIN	AVG	FG-FGA	FG%	3FG-3FGA	3FG%	FT-FTA	FT%	OFF	DEF	тот	AVG	PF	DQ	Α	то	BLK	STL	PTS	AVG
1	BENTON, Robyn	14-13	435:29	31.1	74-203	.365	23-72	.319	69-82	.841	11	21	32	2.3	38	1	27	44	11	26	240	17.1
22	SCHERR, Maddie	14-14	475:46	34.0	66-163	.405	25-60	.417	51-55	.927	15	57	72	5.1	37	1	44	46	10	32	208	14.9
11	WALKER, Jada	16-16	505:35	31.6	73-201	.363	14-44	.318	33-40	.825	9	37	46	2.9	35	2	36	40	1	34	193	12.1
5	GREEN, Blair	16-16	467:23	29.2	43-129	.333	18-61	.295	4-5	.800	10	22	32	2.0	29	0	19	21	5	7	108	6.8
25	ADEYEYE, Adebola	16-4	289:27	18.1	33-59	.559	0-0	.000	12-20	.600	33	47	80	5.0	60	5	7	18	13	11	78	4.9
13	PETTY, Ajae	14-0	181:05	12.9	17-42	.405	0-0	.000	7-16	.438	19	32	51	3.6	17	0	7	23	10	10	41	2.9
21	LEVERETTER, Nyah	14-14	301:35	21.5	11-30	.367	0-0	.000	17-25	.680	29	30	59	4.2	38	1	3	20	6	6	39	2.8
3	CAMBRIDGE, Kennedy	13-1	201:04	15.5	11-28	.393	2-10	.200	4-16	.250	11	20	31	2.4	23	1	14	23	2	17	28	2.2
20	JENKINS, Amiya	14-0	86:38	6.2	9-30	.300	1-3	.333	8-12	.667	5	10	15	1.1	10	0	1	11	0	1	27	1.9
4	RUSSELL, Eniya	12-0	109:31	9.1	9-34	.265	1-5	.200	4-7	.571	4	12	16	1.3	11	0	8	19	1	3	23	1.9
34	KING, Emma	12-2	94:54	7.9	7-16	.438	2-6	.333	1-2	.500	0	7	7	0.6	10	0	3	7	3	1	17	1.4
24	THOMAS, Zennia	5-0	25:24	5.1	3-5	.600	0-0	.000	0-2	.000	0	2	2	0.4	3	0	1	0	1	0	6	1.2
23	ROWE, Cassidy	7-0	21:60	3.1	1-3	.333	0-2	.000	0-0	.000	0	0	0	0.0	1	0	2	1	0	0	2	0.3
2	TYLER, Saniah	3-0	04:10	1.4	0-1	.000	0-1	.000	0-0	.000	0	0	0	0.0	0	0	0	0	0	0	0	0.0
Теа	am										37	29	66					13				
Tot	tal	16	3200		357-944	.378	86-264	.326	210-282	.745	183	326	509	31.8	312	11	172	286	63	148	1010	63.1
Op	ponents	16	3200		431-944	.457	80-229	.349	225-311	.723	208	414	622	38.9	276	2	262	300	86	123	1167	72.9

Team Statistics

	UK	OPP
Scoring	1010	1167
Points per game	63.1	72.9
Scoring margin	-9.8	-
Field goals-att	357-944	431-944
Field goal pct	.378	.457
3 point fg-att	86-264	80-229
3-point FG pct	.326	.349
3-pt FG made per game	5.4	5.0
Free throws-att	210-282	225-311
Free throw pct	.745	.723
F-Throws made per game	13.1	14.1
Rebounds	509	622
Rebounds per game	31.8	38.9
Rebounding margin	-7.1	-
Assists	172	262
Assists per game	10.8	16.4
Turnovers	286	300
Turnovers per game	17.9	18.8
Turnover margin	+0.9	-
Assist/turnover ratio	0.6	0.9
Steals	148	123
Steals per game	9.3	7.7
Blocks	63	86
Blocks per game	3.9	5.4
Winning streak	0	-
Home win streak	0	-
Attendance	30484	32341
Home games-Avg/Game	8-3811	8-4043
Neutral site-Avg/Game	-	0-0

Feam Results				
Date	Opponent		Score	Att.
12/29/2022	at Missouri	L	71-74	3258
01/01/2023	Arkansas	L	50-71	3284
01/05/2023	at Georgia	L	60-64	1931
01/08/2023	LSU	L	48-67	3410
01/12/2023	South Carolina	L	66-95	4016
01/15/2023	at Florida	W	81-75	1625
01/22/2023	at Mississippi St.	L	76-77	5130
01/26/2023	Auburn	L	68-71	3123
01/29/2023	Missouri	W	77-54	3914
02/02/2023	at South Carolina	L	69-87	12743
02/09/2023	Alabama	L	65-72	3277
02/13/2023	at Ole Miss	L	52-74	2391
02/16/2023	Georgia	L	40-50	3308
02/19/2023	at Vanderbilt	L	57-79	2468
02/23/2023	at Texas A&M	L	67-74	2795
02/26/2023	Tennessee	L	63-83	6152

KENTUCKY

EXH

NCAA

NO. Name 21 Bailey Fr

cky - 93

Name Nyah L

3

NC44

Aja Blo

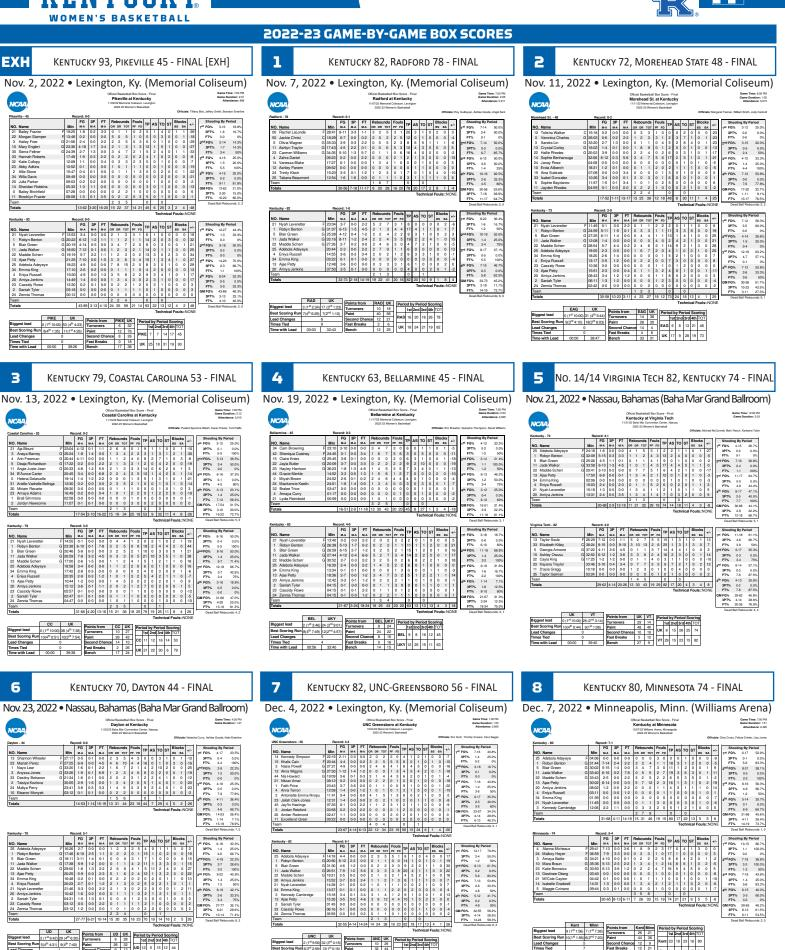
entucky - 79

NO. Name 21 Nyah Levere 1 Robyn Bentt 5 Blair Green 11 Jada Walker 22 Maddie Sch 25 Adebola Ade

6

NCA

NO. Name 25 Adebola Ade



Paint Second Char Fast Breaks

 UD
 UK
 Period ty Period Scoreg

 2 (1⁴⁰ 942) (2⁴⁰ 620)
 Temnores
 9
 20

 5 (2⁴⁰ 621) (2⁴⁰ 620)
 Pariet
 20
 1st Bard Society (15)

 5 (2⁴⁰ 621) (2⁴⁰ 620)
 Pariet
 20
 22
 1st Bard Society (15)


 1
 Societ 67 620 (25)
 22
 10
 12
 5
 15

 0000
 Testes
 2
 15
 30
 22
 10
 12
 4

 0000
 State
 State
 30
 30
 17
 12
 22
 17

KENTUCKY WOMEN'S BASKETBALL





KENTUCKY



WOMEN'S BASKETBALL			
	2022-23 GAME-BY-GAME BOX SCORES		
18 KENTUCKY 81, FLORIDA 75 - FINAL	19 MISSISSIPPI STATE 77, KENTUCKY 76 - FINAL	20 AUBURN 71, KENTUCKY 68 - FINAL	
Jan. 15, 2023 • Gainesville, Fla. (Stephen C. O'Connell) Control Instantial Dis Norm - Trail Control Instantial Dis Norm - Trail Control Instantial Dis Norm - Trail Control Instantial Control Instantia	Jan. 22, 2023 • Starkville, Miss. (Humphrey Coliseum) Cital Statistical Statistics (Humphrey Coliseum) Cital Statistics (Humphrey Coliseum) Cit	Jan. 26, 2023 • Lexington, Ky. (Memorial Coliseum) Office Instantial for Socie - Ford Advant & Kethicky Office Instantial Socies - Ford Memorial Coliseum Office Instantial Office	
Image: product of the start of the	Note Note <th< td=""><td>Nome Temport 100 Second Power <th< td=""></th<></td></th<>	Nome Temport 100 Second Power Power <th< td=""></th<>	
NO. Name Bin FG PF Restore From Protein PA PA <t< td=""><td>HO. Name Ho. Name</td><td>No. Name No. Name</td></t<>	HO. Name	No. Name	
KRM FLA FlA FlA Priority State Fla Priority State Priority State <t< td=""><td>UK MSU Point to main from UK UB03 Point of main from UK UB03 Biggent led 1 (10^{+7/2}) (6) (4) (5) Torrenton 1 (10) Torrenton 1 (10) Bet Storing Mm (2) (40) (10) (5) Storing Mm (2) (10) (10) (10) (10) (10) (10) (10) (10</td><td>Biggest ted 0.00 Points from (AUB) UK Plants from (AUB) UK Plants from (AUB) UK Plants Flants Flants<</td></t<>	UK MSU Point to main from UK UB03 Point of main from UK UB03 Biggent led 1 (10 ^{+7/2}) (6) (4) (5) Torrenton 1 (10) Torrenton 1 (10) Bet Storing Mm (2) (40) (10) (5) Storing Mm (2) (10) (10) (10) (10) (10) (10) (10) (10	Biggest ted 0.00 Points from (AUB) UK Plants from (AUB) UK Plants from (AUB) UK Plants Flants Flants<	
21 KENTUCKY 77, MISSOURI 54 - FINAL Jan. 29, 2023 • Lexington, Ky. (Memorial Coliseum)	No. 1/1 SOUTH CAROLINA 87, KENTUCKY 69 - FINAL Feb. 2, 2023 • Columbia, S.C. (Colonial Life Arena)	Constraints of the second seco	
$\begin{array}{c c c c c c c c c c c c c c c c c c c $	Starty-19 Theory 3-101 Theory 3-101 <td>Normal State State The state The state <th sta<="" td=""></th></td>	Normal State State The state The state <th sta<="" td=""></th>	
Housing Partial Particle 1:137 Partit 1:137 Particle 1:137 Particle	<th colspan<="" td=""><td>Note: 10 <th1< td=""></th1<></td></th>	<td>Note: 10 <th1< td=""></th1<></td>	Note: 10 <th1< td=""></th1<>
Bigget law 0.04 0.04 Bigget law 0.1 ⁴⁷ ± 0.02 (c ² < 1)	Totale (k)7) (k)7) <t< td=""><td>Bigger land (51/2-32) (17/2-32) <th(17 2-32)<="" th=""> <th(17 2-32)<="" th=""> <t< td=""></t<></th(17></th(17></td></t<>	Bigger land (51/2-32) (17/2-32) <th(17 2-32)<="" th=""> <th(17 2-32)<="" th=""> <t< td=""></t<></th(17></th(17>	
24 OLE MISS 74, KENTUCKY 52 - FINAL	25 GEORGIA 50, KENTUCKY 40 - FINAL	26 VANDERBILT 79, KENTUCKY 57 - FINAL	
Feb. 13, 2023 • Oxford, Miss. (The Pavilion)	Feb. 16, 2023 • Lexington, Ky. (Memorial Coliseum)	Feb. 19, 2023 • Nashville, Tenn. (Memorial Gymnasium)	
Name: 9-10: Na	Next: 13 (2-6) Notice 1 3 (2-6) Notice 1 3 (2-6) <th< td=""><td>Nume: Nume: <th< td=""></th<></td></th<>	Nume: Nume: <th< td=""></th<>	
One Miles - 14 Report 35 6 6-37 Fit of an at 10 miles of a fit	ND: Name Mar.	No. Name No. No	
UK UM Faith State UK UM Faith State Date Faith State	Optimization Optimization<	Bigger Lands 0 2 2 10 2 <th10< th=""> <th10< td="" th1<=""></th10<></th10<>	






27	٦	Гех	AS	Aa	۶N	17	4,	KI	EN	IT	U	Ck	۲Y	6	7	-	FINA	L	
eb. 23, 20	22	• R	nz	n-	Co	الم	σe	S	a	Hid	٦r	٦ ⁻	Te	γc	as	: (F	Reed	Δr	ena)
. 20, 20,		0	.,.			Viicial Ba	-					"			uu	· \·	iccu		
NCAA						Kentu 23/23 Res	cky a	t Te: Drya	cas /	A&I 01.5	Ν.							Game D	anation: 1:45 dance: 2,795
Sentucky - 67			cord: 10											Offic	als: P	elicia G	rinter, Douglas I	Knight, Tin	othy Greene
winitucky - 67		ne	EG EG	3P	FT	Rebo	inds	Fou	ls I	Т		1		Blo	nks		Shooti	ng By P	eriod
NO. Name		Min	M-A	M-A		OR DR	тот		т	P	AS	то	ST		BA	+/-	1 st FG%	6-16	37.5%
25 Adebola Adeyeye	F	12:53	1-3	0-0	0-0	0 4	4				0	0	0	0	1	-7	3PT%	2-8	25.0%
5 Blair Green	G	25:36	2-8	1-4	0-0	0 1	1		1 5		2	2	2	0	0	-9	FT%	2.5	40%
11 Jada Walker 22 Maddie Scherr	G	31:55	3-11	1.3	0-0	0 4	4		1 3		4	2	0	0	1	-16	2nd FG%	5-14	35.7%
22 Maddle Scherr 34 Emma King	G	38:20	0-12	0-1	0-0	1 5	1		3 1		2	1	3	1	0	-8	3PT% FT%	1-4 3-4	25.0% 75%
4 Eniya Russell	G	12:37	2.4	0-1	0.0	0 1	1		0 4		1	1	0	0	0	8	erd FG%	3-4 6.14	42.9%
13 Ajae Petty		27:08	4.6	0.0	2.5	3 4	7		3 1		1	2	4	0	0	6	3** PG% 39T%	3.6	50.0%
20 Amiya Jenkins		02:23	0-0	0.0	0-0	0 0	0	0	0 0	D	0	0	0	0	0	-1	ET%	0-0	0%
1 Robyn Benton		34:01	8-15	4-8	1.2	2 2	4		1 2		4	4	2	0	0	-6	4th FG%	8-17	47.1%
							0	1	1 0			0	0	0	0				
24 Zennia Thomas		06:28	0-1	0-0	0-0	0 0									0	-1	3PT%	3-6	50.0%
24 Zennia Thomas Team		06:28				1 0	1	Ĺ	0	D		0	_				FT%	3.4	75%
24 Zennia Thomas		06:28	0-1 25-61		0-0 8-13			21	0	D		0 12	11	1	2	-7	FT% GM FG%	3-4 25-61	75% 41.0%
24 Zennia Thomas Team		06:28				1 0	1	Ĺ	0	D		0			2	-7	FT% GM FG% 3PT%	3-4 25-61 9-24	75% 41.0% 37.5%
24 Zennia Thomas Team		06:28				1 0	1	Ĺ	0	D		0 12			2	-7	FT% GM FG% 3PT% FT%	3.4 25-61 9-24 8-13	75% 41.0% 37.5% 61.5%
24 Zennia Thomas Team			25-61	9-24	8-13	1 0	1	Ĺ	0	D		0 12			2	-7	FT% GM FG% 3PT% FT% Dead	3.4 25-61 9-24 8-13 Ball Reb	75% 41.0% 37.5% 61.5% punds: 2, 0
24 Zennia Thomas Team Totals Texas A&M - 74		Re	25-61 cord: 7- FG	9-24 18 (2-1 3P	8-13 3) FT	1 0 7 22	1 29 unds	21 Fo	(12 6	0		0 12		Foul	2 s::N	-7	FT% GM FG% 3PT% FT% Dead Shooti	3.4 25-61 9-24 8-13 Ball Reb	75% 41.0% 37.5% 61.5% punds: 2,0 eriod
24 Zennia Thomas Team Totals Texas A&M - 74 NO. Name		Re	25-61 cord: 7- FG M-A	9-24 18 (2-1 3P M-A	8-13 3) FT N-A	1 0 7 22 Rebo	1 29 unds	21 PT	12 6	0 17	Te	0 12 schni	ical	Foul	2 s::N cks BA	-7 ONE +/•	FT% GM FG% 3PT% FT% Dead Shooti 1 st FG%	3.4 25-61 9-24 8-13 Ball Reb ng By P 9-22	75% 41.0% 37.5% 61.5% cunda: 2, 0 eriod 40.9%
24 Zennia Thomas Team Totals Texas A&M - 74 NO. Name 13 Jada Malone	F	Re Min 24:37	25-61 cord: 7- FG M-A 4-7	9-24 18 (2-1 3P M-A 0-0	8-13 3) FT N-A 0-1	1 0 7 22 Версон ра	1 29 unds 1 TOT 4	21 PT 2	12 6	0 17 17 8	Te AS 0	0 12 schni TO 1	st 0	Foul Blc BS 0	2 s::N cks BA 1	-7 ONE +/-	FT% GM FG% 3PT% FT% Dead Shooti 1 ⁴¹ FG% 3PT%	3.4 25-61 9-24 8-13 Ball Reb ng By P 9-22 2-7	75% 41.0% 37.5% 61.5% bunds: 2, 0 eriod 40.9% 28.6%
24 Zennia Thomas Team Totals Texas A&M - 74 NO. Name 13 Jada Malone 32 Aaliyah Pathy	F	Re Min 24:37 29:31	25-61 cord: 7- FG M-A 4-7 5-9	9-24 18 (2-1 3P M-A 0-0 1-2	8-13 3) FT N-A 0-1 1-4	1 0 7 22 Верс оя р 4 0 4 1	1 29 unds 1 Tot 4 1 15	21 For PT 2 2	12 6 12 6 15 1 4 3	0 77 8 12	Te AS 0 4	0 12 schni 1 1	st 0 1	Blc Blc 1	2 5::N BA 1 0	-7 ONE +/- 5 3	FT% GM FG% 3PT% FT% Dead Shooti 1 ⁴⁴ FG% 3PT% FT%	3.4 25.61 9.24 8.13 Ball Reb 9.22 2.7 1.4	75% 41.0% 37.5% 61.5% cunds: 2, 0 eriod 40.9% 28.6% 25%
24 Zennia Thomas Team Totals Texas A&M - 74 NO. Name 13 Jada Malone	F	Re Min 24:37	25-61 cord: 7- FG M-A 4-7	9-24 18 (2-1 3P M-A 0-0	8-13 3) FT N-A 0-1	1 0 7 22 Версон рас 4 0 4 1	1 29 unds 1 TOT 4	21 PT 2	12 6	0 17 17 8	Te AS 0	0 12 schni TO 1	st 0	Foul Blc BS 0	2 s::N cks BA 1	-7 ONE +/-	FT% GM FG% 3PT% FT% Dead Shooti 1 ⁴¹ FG% 3PT%	3.4 25-61 9-24 8-13 Ball Reb ng By P 9-22 2-7	75% 41.0% 37.5% 61.5% bunds: 2, 0 eriod 40.9% 28.6%
24 Zennia Thomas Team Totals NO. Name 13 Jada Malone 32 Aaliyah Pathy 00 Sydrey Bowles 4 Kay Kay Green 24 Sahara Jones	F G G	Re 24:37 29:31 21:52 30:46 32:48	25-61 FG M-A 4-7 5-9 2-7 5-8 7-11	9-24 18 (2-1 3P M-A 0-0 1-2 1-4	8-13 3) FT N-A 0-1 1-4 0-0 4-7 3-3	1 0 7 22 Ол D 4 0 4 1 0 5 1 1 3 8	1 29 unds 1 Tot 4 1 15 5 2 11	21 PF 2 2 0 2 1	12 6 FD 1 4 3 5 4	0 77 8 12 5 14 18	AS 0 4 10 1	0 12 schni 1 1 2 4 2	0 1 0 2 0	Blc Blc 0 1 0 0 0 0	2 s::N BA 1 0 0 0 0	-7 ONE +/- 5 3 2 1 8	FT% GM FG% 3PT% FT% Dead Shooti 1 ⁴¹ FG% 3PT% FT% 2nd FG%	3.4 25-61 9.24 8-13 Ball Reb 9.22 2.7 1.4 7-13	75% 41.0% 37.5% 61.5% cunds: 2, 0 eriod 40.9% 28.6% 25% 53.8%
24 Zennia Thomas Team Totals T	F G G	Re 24:37 29:31 21:52 30:46 32:48 22:27	25-61 FG MA 4-7 5-9 2-7 5-8 7-11 7-13	9-24 18 (2-1 3P M-A 0-0 1-2 1-4 0-1 1-4 1-1	8-13 3) FT M-A 0-1 1-4 0-0 4-7 3-3 1-2	П 0 7 22 0 л 0 4 0 4 1 0 5 1 1 3 8 0 2	1 29 unds 1 Tot 4 1 15 5 2 11 2	21 PF 2 2 0 2 1 3	12 6 12 6 12 6 12 6	0 77 8 12 5 14 18 16	AS 0 4 10 1 0	0 12 schni 1 1 2 4 2 1	ST 0 1 0 2 0 1	Blc 85 0 1 0 0 1	2 s::N BA 1 0 0 0 0 0	-7 ONE +/- 5 3 2 1 8 7	FT% GM FG% 3PT% FT% Dead 1 ⁴¹ FG% 3PT% FT% 2nd FG% 3PT%	3.4 25-61 9.24 8-13 Ball Reb 9.22 2.7 1.4 7.13 1.3	75% 41.0% 37.5% 61.5% bunds: 2, 0 eriod 40.9% 28.6% 25% 53.8% 33.3%
24 Zennia Thomas Team Totals Totals NO. Name 13 Jacá Malone 13 Jacá Malone 24 Aalyah Pathy 05 Sydney Bowles 4 Kay Kay Green 4 Sahara Jones 2 Janiah Barker 3 Tineya Hylton	F G G	Re 24:37 29:31 21:52 30:46 32:48 22:27 11:02	25-61 FG MA 4-7 5-9 2-7 5-8 7-11 7-13 0-4	9-24 18 (2-1 3P M-A 0-0 1-2 1-4 0-1 1-4 1-1 0-2	8-13 FT M-A 0-1 1-4 0-0 4-7 3-3 1-2 0-0	1 0 7 22 Ол D 4 0 4 1 0 5 1 1 3 8 0 2 2 3	1 29 4 1 15 5 21 11 2 5	21 Pr 2 2 2 0 2 1 3 0	12 6 12 6 10 1 10 1 10 1 10 1 10 1 10 1 10 1 10	0 77 8 12 5 14 18 16 0	AS 0 4 0 10 1 2	0 12 cchni 1 1 2 4 2 1 1	ST 0 1 0 2 0 1 0	Blc Blc 0 1 0 1 0 1 0 1 0 0 1 0 0 1 0 0 1 0 0 1 0 0 1 0 0 1 0 0 0 0 0 0 0 0 0 0 0 0 0	2 s::N BA 1 0 0 0 0 0 0	-7 ONE +/- 5 3 2 1 8 7 7	FT% GM FG% 3PT% FT% Dead 1 ⁴¹ FG% 3PT% FT% 2 nd FG% 3PT% FT%	3.4 25.61 9.24 8-13 Ball Reb 9.22 2.7 1.4 7.13 1.3 0.0	75% 41.0% 37.5% 61.5% bunds: 2,0 eriod 40.9% 28.6% 25% 53.8% 33.3% 0%
24. Zennia Thomas Team Totals NO. Name 13. Jada Malone 22. Aaliyah Pathy 00. Sydney Bowles 24. Salykay Green 24. Sahara Jones 24. Janiah Barker 3. Tineya Hylton 23. McKinzie Green	F G G	Re 24:37 29:31 21:52 30:46 32:48 22:27 11:02 11:41	25-61 FG MA 4-7 5-9 2-7 5-8 7-11 7-13 0-4 0-0	9-24 18 (2-1 3P M-A 0-0 1-2 1-4 0-1 1-4 1-1 0-2 0-0	8-13 FT M-A 0-1 1-4 0-0 4-7 3-3 1-2 0-0 1-2	П 0 7 22 0 л 0 4 0 4 1 0 5 1 1 3 8 0 2 2 3 0 0	1 29 4 TOT 4 1 15 5 2 11 2 5 0	21 For 2 2 2 0 2 1 3 0 1	12 6 12 6 13 70 4 3 0 5 4 3 0 2	0 17 17 8 12 5 14 18 16 0 1	AS 0 4 10 1 2 2	0 12 cchni 1 1 2 4 2 1 1 1 1	ST 0 1 0 2 0 1 0 0 0	Blc ss 0 1 0 0 1 0 0 1 0 0 0 1 0 0 0 1 0 0 0 1 0 0 0 1 0 0 0 0 0 0 0 0 0 0 0 0 0	2 s::N BA 1 0 0 0 0 0 0 0 0 0	-7 ONE +/* 5 3 2 1 8 7 7 3	FT% GM FG% 3PT% FT% Dead Shooli 1 ⁴¹ FG% 3PT% FT% 2nd FG% 3PT% FT% 3 rd FG%	3.4 25.61 9.24 8-13 Ball Reb 9.22 2.7 1.4 7.13 1.3 0.0 6.14	75% 41.0% 37.5% 61.5% bunds: 2, 0 eriod 40.9% 28.6% 25% 53.8% 33.3% 0% 42.9%
24 Zennia Thomas Team Totals No. Name 13 Jada Malone 32 Aaliyah Pathy 00 Sydray Bowles 4 Katy Kay Green 24 Sahara Jones 2 Janiah Barker 3 Tineya Hytkon 23 McKinzie Green 21 Erriy Kindred	F G G	Re Min 24:37 29:31 21:52 30:46 32:48 22:27 11:02 11:41 03:25	25-61 FG MA 4-7 5-9 2-7 5-8 7-11 7-13 0-4 0-0 0-0	9-24 18 (2-1 3P M-A 0-0 1-2 1-4 0-1 1-4 1-1 0-2 0-0 0-0 0-0	8-13 FT M-A 0-1 1-4 0-0 4-7 3-3 1-2 0-0 1-2 0-0	П 0 7 22 08 D0 4 0 4 1 0 5 1 1 3 8 0 2 2 3 0 0 0 0 0 0	1 29 4 1 15 5 2 111 2 5 0 0	21 For pr 2 2 2 0 2 1 3 0 1 1	12 6 12 6 13 70 7 4 3 0 5 4 3 0 2 0	0 17 17 8 12 5 14 18 16 0 1 0	AS 0 4 0 10 1 2 2 0	0 12 schni 1 1 2 4 2 1 1 1 1 0	ST 0 1 0 2 0 1 0	Blc ss 0 1 0 0 1 0 0 0 0 0 0 0 0 0 0 0 0 0	2 s::N BA 1 0 0 0 0 0 0 0 0 0 0	-7 ONE +/- 5 3 2 1 8 7 7 3 -1	FT% GM FG% 3PT% FT% Dead 1 ⁴¹ FG% 3PT% FT% 3 ⁴⁴ FG% 3PT% FT% 3 ⁴⁴ FG%	3.4 25-61 9-24 8-13 Ball Reb 9-22 2-7 4 7-13 1-3 0-0 6-14 0-4 7-11 8-12	75% 41.0% 37.5% 61.5% etiod 40.9% 28.6% 25% 53.8% 33.3% 0% 42.9% 63.6% 63.6% 68.7%
24 Zennia Thomas Team Totals NO. Name 13 Jada Malon 23 Aaliyah Patry 00 Sydrey Bowles 24 Kay Kay Green 24 Sahran Jones 24 Janiah Barker 3 Tineya Hytion 28 McKinzie Green 21 Eriny Kinded	F G G	Re 24:37 29:31 21:52 30:46 32:48 22:27 11:02 11:41	25-61 FG MA 4-7 5-9 2-7 5-8 7-11 7-13 0-4 0-0	9-24 18 (2-1 3P M-A 0-0 1-2 1-4 0-1 1-4 1-1 0-2 0-0	8-13 FT M-A 0-1 1-4 0-0 4-7 3-3 1-2 0-0 1-2	П 0 7 22 0я ро 4 0 4 1 0 5 1 1 3 8 0 2 2 3 0 0 0 0 0 0 0 0	1 29 4 1 15 5 2 111 2 5 0 0 0	21 For 2 2 2 0 2 1 3 0 1	12 6 13 70 1 4 3 0 5 4 3 0 2 0 0 0	0 77 8 12 5 14 18 16 0 1 0 0	AS 0 4 10 1 2 2	0 12 echni 1 1 2 4 2 1 1 1 0 3	ST 0 1 0 2 0 1 0 0 0	Blc ss 0 1 0 0 1 0 0 1 0 0 0 1 0 0 0 1 0 0 0 1 0 0 0 1 0 0 0 0 0 0 0 0 0 0 0 0 0	2 s::N BA 1 0 0 0 0 0 0 0 0 0	-7 ONE +/* 5 3 2 1 8 7 7 3	FT% GM FG% 3PT% FT% Dead Shooti 1 ⁴⁴ FG% 3PT% FT% 2 nd FG% 3PT% 5PT% 4 th FG% 3PT% 5PT%	3.4 25-61 9-24 8-13 Ball Reb 9-22 2-7 1-4 7-13 0-0 6-14 0-4 7-11 8-12 1-2	75% 41.0% 37.5% 61.5% sunds: 2, 0 eriod 40.9% 28.6% 25% 53.8% 0% 42.9% 0.0% 63.7% 66.7% 50.0%
24 Zennia Thomas Team Totals NO. Name 13 Jack Makne 32 Aslyn Pany O Sydney Bowks 4 Kay Kay Green 24 Sahara Jones 24 Sahara Jones 24 Sahara Jones 24 Sahara Jones 24 Sahara Jones 24 Sahara Jones 24 Sahara Jones 25 Sahara Jones 25 Janiah Barker 37 Tienya Nyitoon	F G G	Re Min 24:37 29:31 21:52 30:46 32:48 22:27 11:02 11:41 03:25	25-61 FG MA 4-7 5-9 2-7 5-9 2-7 5-9 7-11 7-13 0-4 0-0 0-0 0-2	9-24 18 (2-1 3P MA 0-0 1-2 1-4 0-1 1-4 1-1 0-2 0-0 0-0 0-2	8-13 FT M-A 0-1 1-4 0-0 4-7 3-3 1-2 0-0 1-2 0-0 0-0 0-0	П 0 7 22 0 л 0 4 0 4 1 0 5 1 1 3 8 0 2 2 3 0 0 0 0 0 0 0 2	1 29 4 1 15 5 2 111 2 5 0 0 0 0 2	21 For pr 2 2 2 0 2 1 3 0 1 1 1 0	12 6 12 6 13 7 14 3 0 5 4 3 0 5 4 3 0 2 0 0 0 0	0 77 8 12 5 14 18 16 0 1 0 0 0	AS 0 4 10 1 2 2 0 0	0 12 schni 1 1 2 4 2 1 1 1 0 3 2	ST 0 1 0 2 0 1 0 0 0 1	Blc 85 0 1 0 0 1 0 0 0 0 0 0 0 0 0 0 0 0 0	2 s::N 0 0 0 0 0 0 0 0 0 0 0 0 0 0 0 0 0 0	-7 ONE +/- 5 3 2 1 8 7 7 3 -1	FT% GM FG%, 3PT% FT% Dead 1 ⁴⁴ FG% 3PT% 5PT% 2 nd FG% 3PT% 5PT% 4 ^{4b} FG% 3PT%	34 25-61 9-24 8-13 Bell Reb 9-22 2-7 1-4 7-13 1-3 0-0 6-14 0-0 6-14 0-1 1-2 2-4	75% 41.0% 37.5% 61.5% sunds: 2, 0 eriod 40.9% 28.6% 25% 53.8% 33.3% 0% 42.9% 0.0% 63.6% 50.%
24 Zennia Thomas Team Totals NO. Name 13 Jada Malon 23 Aaliyah Patry 00 Sydrey Bowles 24 Kay Kay Green 24 Sahran Jones 24 Janiah Barker 3 Tineya Hytion 28 McKinzie Green 21 Eriny Kinded	F G G	Re Min 24:37 29:31 21:52 30:46 32:48 22:27 11:02 11:41 03:25	25-61 FG MA 4-7 5-9 2-7 5-9 2-7 5-9 7-11 7-13 0-4 0-0 0-0 0-2	9-24 18 (2-1 3P MA 0-0 1-2 1-4 0-1 1-4 1-1 0-2 0-0 0-0 0-2	8-13 FT M-A 0-1 1-4 0-0 4-7 3-3 1-2 0-0 1-2 0-0	П 0 7 22 0я ро 4 0 4 1 0 5 1 1 3 8 0 2 2 3 0 0 0 0 0 0 0 0	1 29 4 1 15 5 2 111 2 5 0 0 0 0 2	21 For pr 2 2 2 0 2 1 3 0 1 1 1 0	12 6 12 6 13 7 14 3 0 5 4 3 0 5 4 3 0 2 0 0 0 0	0 77 8 12 5 14 18 16 0 1 0 0	AS 0 4 0 10 1 0 2 2 0 0 19	0 12 cchni 1 1 2 4 2 1 1 1 0 3 2 18	ST 0 1 0 2 0 1 0 0 0 1 0 0 1 5	Blc ns 0 1 0 0 1 0 0 0 0 0 0 0 2	2 s::N 0 0 0 0 0 0 0 0 0 0 1	-7 ONE 5 3 2 1 8 7 7 3 -1 0 7	FT% GM FG% 3PT% FT% Dead 1 ⁴¹ FG% 3PT% FT% 2 nd FG% 3PT% FT% 4 th FG% 3PT% FT% 4 th FG% 3PT% FT%	34 25-61 9-24 8-13 Ball Rab 9-22 2-7 1-4 7-13 0-0 6-14 0-4 7-11 8-12 1-2 2-4 30-61	75% 41.0% 37.5% 61.5% aunda: 2, 0 ariod 40.9% 28.6% 25% 53.8% 53.8% 63.8% 66.7% 50.0% 50.0% 50.0% 50.0% 50.0% 50.0%
24 Zennia Thomas Team Totals NO. Name 13 Jack Makne 32 Aslyn Pany O Sydney Bowks 4 Kay Kay Green 24 Sahara Jones 24 Sahara Jones 24 Sahara Jones 24 Sahara Jones 24 Sahara Jones 24 Sahara Jones 24 Sahara Jones 25 Sahara Jones 25 Janiah Barker 37 Tienya Nyitoon	F G G	Re Min 24:37 29:31 21:52 30:46 32:48 22:27 11:02 11:41 03:25	25-61 FG MA 4-7 5-9 2-7 5-9 2-7 5-9 7-11 7-13 0-4 0-0 0-0 0-2	9-24 18 (2-1 3P MA 0-0 1-2 1-4 0-1 1-4 1-1 0-2 0-0 0-0 0-2	8-13 FT M-A 0-1 1-4 0-0 4-7 3-3 1-2 0-0 1-2 0-0 0-0 0-0	П 0 7 22 0 л 0 4 0 4 1 0 5 1 1 3 8 0 2 2 3 0 0 0 0 0 0 0 2	1 29 4 1 15 5 2 111 2 5 0 0 0 0 2	21 For pr 2 2 2 0 2 1 3 0 1 1 1 0	12 6 12 6 13 7 14 3 0 5 4 3 0 5 4 3 0 2 0 0 0 0	0 77 8 12 5 14 18 16 0 1 0 0 0	AS 0 4 0 10 1 0 2 2 0 0 19	0 12 schni 1 1 2 4 2 1 1 1 0 3 2	ST 0 1 0 2 0 1 0 0 0 1 0 0 1 5	Blc ns 0 1 0 0 1 0 0 0 0 0 0 0 2	2 s::N 0 0 0 0 0 0 0 0 0 0 1	-7 ONE 5 3 2 1 8 7 7 3 -1 0 7	FT% GM FG%, 3PT% FT% Dead 1 ⁴⁴ FG% 3PT% 5PT% 2 nd FG% 3PT% 5PT% 4 ^{4b} FG% 3PT%	34 25-61 9-24 8-13 Bell Reb 9-22 2-7 1-4 7-13 1-3 0-0 6-14 0-0 6-14 0-1 1-2 2-4	75% 41.0% 37.5% 61.5% bunds: 2,0 eriod 40.9% 28% 53.8% 33.3% 0.0% 63.6% 50.0% 50.0% 50.0% 50.0%
24 Zennia Thomas Team Totals NO. Name 13 Jack Makne 32 Aslyn Pany O Sydney Bowks 4 Kay Kay Green 24 Sahara Jones 24 Sahara Jones 24 Sahara Jones 24 Sahara Jones 24 Sahara Jones 24 Sahara Jones 24 Sahara Jones 25 Sahara Jones 25 Janiah Barker 37 Tienya Nyitoon	F G G	Re Min 24:37 29:31 21:52 30:46 32:48 22:27 11:02 11:41 03:25	25-61 FG MA 4-7 5-9 2-7 5-9 2-7 5-9 7-11 7-13 0-4 0-0 0-0 0-2	9-24 18 (2-1 3P MA 0-0 1-2 1-4 0-1 1-4 1-1 0-2 0-0 0-0 0-2	8-13 FT M-A 0-1 1-4 0-0 4-7 3-3 1-2 0-0 1-2 0-0 0-0 0-0	П 0 7 22 0 л 0 4 0 4 1 0 5 1 1 3 8 0 2 2 3 0 0 0 0 0 0 0 2	1 29 4 1 15 5 2 111 2 5 0 0 0 0 2	21 For pr 2 2 2 0 2 1 3 0 1 1 1 0	12 6 12 6 13 7 14 3 0 5 4 3 0 5 4 3 0 2 0 0 0 0	0 77 8 12 5 14 18 16 0 1 0 0 0	AS 0 4 0 10 1 0 2 2 0 0 19	0 12 cchni 1 1 2 4 2 1 1 1 0 3 2 18	ST 0 1 0 2 0 1 0 0 0 1 0 0 1 5	Blc ns 0 1 0 0 1 0 0 0 0 0 0 0 2	2 s::N 0 0 0 0 0 0 0 0 0 0 1	-7 ONE 5 3 2 1 8 7 7 3 -1 0 7	FT% GM FG% SFT% FT% Dead Shooli 4 ¹⁴ FG% SPT% FT% 2 nd FG% 3 ^{pT%} 5 ^{rT%} 3 rd FG% 3 ^{pT%} 5 ^{rT%} 3 rd FG% 3 ^{pT%} 5 ^{rT%}	3.4 25-61 9-24 8-13 Bail Reb 9-22 2-7 1-4 7-13 1-3 0-0 6-14 7-11 8-12 1-2 2-4 30-61 4-16 10-19	75% 41.0% 37.5% 61.5% aunda: 2, 0 ariod 40.9% 28.6% 25% 53.8% 53.8% 63.8% 66.7% 50.0% 50.0% 50.0% 50.0% 50.0% 50.0%
24 Zennia Thomas Team Totals NO. Name 13 Jack Makne 32 Aslyn Pany O Sydney Bowks 4 Kay Kay Green 24 Sahara Jones 24 Sahara Jones 24 Sahara Jones 24 Sahara Jones 24 Sahara Jones 24 Sahara Jones 24 Sahara Jones 25 Sahara Jones 25 Janiah Barker 37 Tienya Nyitoon	F G G	Re Min 24:37 29:31 21:52 30:46 32:48 22:27 11:02 11:41 03:25	25-61 5-61 5-7 5-8 5-8 5-8 5-8 5-8 5-8 5-8 5-8	9-24 18 (2-1 3P M-A 0-0 1-2 1-4 1-1 0-2 0-0 0-0 0-2 4-16	8-13 FT 8-A 0-1 1-4 0-0 4-7 3-3 1-2 0-0 1-2 0-0 10-19 10-19	1 0 7 22 0 0 0 0 4 0 4 1 0 5 1 1 3 8 0 2 2 3 0 0 0 0 0 0 0 2 14 3	1 29 4 TOT 4 1 15 5 2 11 2 5 0 0 0 2 2 46	21 For 2 2 2 2 1 3 0 1 1 1 0 12	12 6 12 6 10 1 10 10 10 10 10 10 10 10 10 10 10 10 10 10 1	0 77 8 12 5 14 18 16 0 1 0 0 74	Te AS 0 4 0 10 1 0 2 2 0 0 19 Te	0 12 12 1 1 2 4 2 1 1 1 2 1 1 0 3 2 18	ST 0 1 0 2 0 1 0 0 1 0 0 1 5 ical	Bic Bic Bic Bic Bic Bic Bic Bic	2 s::N 0 0 0 0 0 0 0 0 0 0 0 0 0 0 0 0 0 0	-7 ONE 5 3 2 1 8 7 7 3 -1 0 7	FT% GM FG% SFT% FT% Dead Shooli 4 ¹⁴ FG% SPT% FT% 2 nd FG% 3 ^{pT%} 5 ^{rT%} 3 rd FG% 3 ^{pT%} 5 ^{rT%} 3 rd FG% 3 ^{pT%} 5 ^{rT%}	3.4 25-61 9-24 8-13 Bail Reb 9-22 2-7 1-4 7-13 1-3 0-0 6-14 7-11 8-12 1-2 2-4 30-61 4-16 10-19	75% 41.0% 37.5% 61.5% ounda: 2, 0 eriod 40.9% 28.6% 53.8% 33.3% 0% 42.9% 0.0% 63.6% 66.7% 50.0% 50.0% 49.2% 25.0%
24 Zenina Thomas Totals Totals NO. Name 13 Jack Malone 23 Asilyah Patry 00 Sydroy Bowles 24 Jariah Barker 24 Jariah Barker 24 Jariah Barker 25 Jariah Barker 25 Jariah Barker 21 Linny Kinding Green 21 Linny Kinding Green 23 Linny Kinding Green 24 Linny Kinding Green 25 Linny Kinding Green 24 Linny Kinding Green 25 Linny Kinding Green 25 Linny Kinding Green 26 Linny Kinding Green 27 Linny Kinding Green 27 Linny Kinding Green 27 Linny Kinding Green 28 Linny Kinding Green 28 Linny Kinding Green 29 Linny Kinding Green 20 Linny	F G G G	Re 24:37 29:31 30:46 32:48 22:27 11:02 11:41 03:25 11:51	25-61 FG MA 4-7 5-8 7-11 7-13 0-4 0-0 0-2 30-61 Pi	9-24 18 (2-1 3P M-A 0-1 1-2 1-4 1-1 1-4 1-1 0-2 0-0 0-2 4-16 oints	8-13 FT 8-A 0-1 1-4 0-0 1-2 0-0 10-19 Tom	1 0 7 22 0 0 0 0 4 0 4 1 0 5 1 1 3 8 0 2 2 3 0 0 0 0 0 0 2 1 4 3 8 14 3 8	1 29 4 1 15 5 2 11 2 5 0 0 0 2 2 46	21 For PF 2 2 0 2 1 3 0 1 1 1 2 MU	12 6 12 6 10 1 10 10 10 10 10 10 10 10 10 10 10 10 10 10 1	0 17 17 12 5 14 18 16 0 1 0 0 74 10 0 0 0 0 0 0 0 0 0 0 0 0 0	AS 0 4 0 10 10 2 2 0 0 19 Te	0 12 schni 1 1 2 4 2 1 1 1 0 3 2 18 schni	ST 0 1 0 2 0 1 0 0 1 0 0 1 5 ical	Blo BS 0 1 0 0 1 0 0 0 1 0 0 0 1 0 0 0 1 0 0 1 0 0 0 1 0 0 0 1 0 0 0 1 0 0 0 1 0 0 0 1 0 0 0 1 0 0 0 0 0 0 0 0 0 0 0 0 0	2 s::N 0 0 0 0 0 0 0 0 0 0 0 0 0 0 0 0 0 0	-7 ONE 5 3 2 1 8 7 7 3 -1 0 7	FT% GM FG% SFT% FT% Dead Shooli 4 ¹⁴ FG% SPT% FT% 2 nd FG% 3 ^{pT%} 5 ^{rT%} 3 rd FG% 3 ^{pT%} 5 ^{rT%} 3 rd FG% 3 ^{pT%} 5 ^{rT%}	3.4 25-61 9-24 8-13 Bail Reb 9-22 2-7 1-4 7-13 1-3 0-0 6-14 7-11 8-12 1-2 2-4 30-61 4-16 10-19	75% 41.0% 37.5% 61.5% ounda: 2, 0 eriod 40.9% 28.6% 53.8% 33.3% 0% 42.9% 0.0% 63.6% 66.7% 50.0% 50.0% 49.2% 25.0%
24 Zervia Thomas Toran Toran Toran Toran Tora	F G G G 3:31) 12	Re Min 224:37 29:31 21:52 30:46 32:48 22:27 11:02 11:41 03:25 11:51 11:51 11:51 11:51 11:51	25-61 FG MA 4-7 5-9 7-11 7-13 0-4 7-11 7-13 0-4 0-0 0-0 0-2 30-61 PI 10 10 10 10 10 10 10 10 10 10	9-24 18 (2-1 3P M-A 0-1 1-2 1-4 1-1 1-4 1-1 0-2 0-0 0-2 4-16 oints turnov	8-13 FT 8-A 0-1 1-4 0-0 1-2 0-0 10-19 Tom	1 0 7 22 0 0 0 0 4 1 3 8 0 2 2 3 0 0 0 0 0 2 14 3 3 1 3 8 0 2 2 3 1 3 8 0 0 0 0 0 0 0 2 14 3 3 1 3 1 3 1 3 1 3 1 3 1 3 1 4 1 1 3 1 5 1 5 1 1 1 1 1 1 1 1 1 1 1 1 1	1 29 4 1 15 5 2 11 2 5 0 0 0 2 2 46	21 For pr 2 2 2 0 2 2 1 3 0 1 1 1 0 12 MU	12 6 12 6 10 1 10 10 10 10 10 10 10 10 10 10 10 10 10 10 1	0 17 17 12 5 14 18 16 0 1 0 0 74 10 0 0 0 0 0 0 0 0 0 0 0 0 0	Te AS 0 4 0 10 1 0 2 2 0 0 19 Te	0 12 schni 1 1 2 4 2 1 1 1 0 3 2 18 schni	ST 0 1 0 0 1 0 0 1 0 0 1 0 0 1 0 0 1 0 0 1 0 0 1 0 0 1 0 0 1 0 0 1 0 0 1 0 0 0 1 0	Blo BS 0 1 0 0 1 0 0 0 1 0 0 0 1 0 0 0 1 0 0 1 0 0 0 1 0 0 0 1 0 0 0 1 0 0 0 1 0 0 0 1 0 0 0 1 0 0 0 0 0 0 0 0 0 0 0 0 0	2 s::N 0 0 0 0 0 0 0 0 0 0 0 0 0 0 0 0 0 0	-7 ONE 5 3 2 1 8 7 7 3 -1 0 7	FT% GM FG% SFT% FT% Dead Shooli 4 ¹⁴ FG% SPT% FT% 2 nd FG% 3 ^{pT%} 5 ^{rT%} 3 rd FG% 3 ^{pT%} 5 ^{rT%} 3 rd FG% 3 ^{pT%} 5 ^{rT%}	3.4 25-61 9-24 8-13 Bail Reb 9-22 2-7 1-4 7-13 1-3 0-0 6-14 7-11 8-12 1-2 2-4 30-61 4-16 10-19	75% 41.0% 37.5% 61.5% ounda: 2, 0 eriod 40.9% 28.6% 53.8% 33.3% 0% 42.9% 0.0% 63.6% 66.7% 50.0% 50.0% 49.2% 25.0%
24 Zerring Thomas Totals Totals Totals Xons AMI - 74 NO. Name 13 Jack Malone 23 Asilyah Patry 00 Sydray Bowless 20 Asilyah Patry 00 Sydray Bowless 24 Sahra Janse 2 Jariah Barker 3 Tinaya Patricod 1 Imya Patricod 1 Imya Patricod XEE Biggest lead String Ang Ang Syt	F G G G 3:31) 12 1:31) 7(Re 24:37 29:31 30:46 32:48 22:27 11:02 11:41 03:25 11:51	25-61 cond: 7- FG MA 7-13 0-4 0-0 0-2 30-61 41) Ptr 12) Ptr 12 Pt	9-24 18 (2-1 3P MA 0-0 1-2 1-4 0-1 1-4 0-1 1-4 0-0 0-0 0-2 4-16 oints : urnov aint	8-13 3) FT 8-A 0-1 1-4 0-0 4-7 3-3 1-2 0-0 1-2 1-2 0-0 1-2 1-2 0-0 1-2 1-2 0-0 1-2 1-2 1-2 1-2 1-2 1-2 1-2 1-2	1 0 7 22 0 n 0 4 0 4 1 1 0 5 1 1 1 3 8 0 2 2 3 0 0 0 0 0 0 2 1 4 3 8 1 1 3 8 0 0 2 2 3 0 0 0 0 0 2 2 1 4 3 1 1 1 3 2 4	1 29 1 10 1 15 5 2 11 2 5 5 0 0 0 2 2 46	21 Fo pr 2 2 2 0 2 2 2 0 2 1 3 0 1 1 1 0 12 38	12 6 12 6 10 1 10 10 10 10 10 10 10 10 10 10 10 10 10 10 1	0 17 17 17 18 12 5 14 18 16 0 1 0 0 0 74 10 10 10 10 10 10 10 10 10 10	AS 0 4 0 10 10 2 2 0 0 19 Te	0 12 schni 1 1 2 4 2 1 1 1 0 3 2 18 schni	ST 0 1 0 2 0 1 0 0 1 0 0 1 5 ical	Blo BS 0 1 0 0 1 0 0 0 1 0 0 0 1 0 0 0 1 0 0 1 0 0 0 1 0 0 0 1 0 0 0 1 0 0 0 1 0 0 0 1 0 0 0 1 0 0 0 0 0 0 0 0 0 0 0 0 0	2 s::N 0 0 0 0 0 0 0 0 0 0 0 0 0 0 0 0 0 0	-7 ONE 5 3 2 1 8 7 7 3 -1 0 7	FT% GM FG% SFT% FT% Dead Shooli 4 ¹⁴ FG% SPT% FT% 2 nd FG% 3 ^{pT%} 5 ^{rT%} 3 rd FG% 3 ^{pT%} 5 ^{rT%} 3 rd FG% 3 ^{pT%} 5 ^{rT%}	3.4 25-61 9-24 8-13 Bail Reb 9-22 2-7 1-4 7-13 1-3 0-0 6-14 7-11 8-12 1-2 2-4 30-61 4-16 10-19	75% 41.0% 37.5% 61.5% ounda: 2, 0 eriod 40.9% 28.6% 53.8% 33.3% 0% 42.9% 0.0% 63.6% 66.7% 50.0% 50.0% 49.2% 25.0%
24 Zervia Thomas Team Totals Totals Totals Society	F G G G 3:31) 12	Re Min 224:37 29:31 21:52 30:46 32:48 22:27 11:02 11:41 03:25 11:51 11:51 11:51 11:51	25-61 cord: 7-7 FG MA 4-7 5-9 2-7 5-8 7-11 7-13 0-4 0-0 0-0 0-2 30-61 FI FI Si Si Si Si Si Si Si Si Si Si	9-24 18 (2-1 3P M-A 0-0 1-2 1-4 1-1 1-4 1-1 0-2 0-0 0-2 4-16 outs 1 outs 1 outs 1 0-2 0-2 0-2 0-2 0-2 0-2 0-2 0-2	8-13 3) FT 8-A 0-1 1-4 0-0 4-7 3-3 1-2 0-0 1-2 0-0 10-19 10-19 from ers	1 0 7 22 0 0 0 0 4 0 5 1 1 3 8 2 2 3 0 0 0 0 2 2 3 0 0 0 0 2 2 3 0 0 0 0 2 14 3 8 14 3 14 3 14 3 14 3 14 3 14 3 14 3 14 3	1 29 1 10 1 15 5 2 11 2 5 5 0 0 0 2 2 46	21 For pr 2 2 2 2 2 2 2 2 2 2 2 1 3 0 1 1 1 2 2 2 0 2 2 1 3 0 1 1 1 2 2 2 0 2 2 1 3 0 1 1 1 1 1 1 1 1 1 1 1 1 1	112 6 115 1 10 1	0 77 8 12 5 14 18 16 0 1 0 0 0 74	Te AS 0 4 0 10 2 2 0 0 19 Te 19 15 16	0 12 12 12 12 12 12 12 12 12 12	ST 0 1 0 2 0 1 0 0 0 1 0 0 0 1 0 0 0 1 0 0 0 1 0 0 0 1 0 0 1 0 0 1 0 0 1 0 1 0 0 1 0 0 1 0 0 1 0 0 1 0 0 1 0 0 1 0 0 1 0 0 1 0 0 1 0 0 1 0 0 0 1 0	Bic s 0 1 0 0 1 0 0 0 1 0 0 0 1 0 0 0 1 0 0 0 1 0 0 0 1 0 0 0 1 0 0 0 1 0 0 0 0 1 0 0 0 0 0 0 0 0 0 0 0 0 0	2 s::N 0 0 0 0 0 0 0 0 0 0 0 0 0	-7 ONE 5 3 2 1 8 7 7 3 -1 0 7	FT% GM FG% SFT% FT% Dead Shooli 4 ¹⁴ FG% SPT% FT% 2 nd FG% 3 ^{pT%} 5 ^{rT%} 3 rd FG% 3 ^{pT%} 5 ^{rT%} 3 rd FG% 3 ^{pT%} 5 ^{rT%}	3.4 25-61 9-24 8-13 Bail Reb 9-22 2-7 1-4 7-13 1-3 0-0 6-14 7-11 8-12 1-2 2-4 30-61 4-16 10-19	75% 41.0% 37.5% 61.5% ounda: 2, 0 eriod 40.9% 28.6% 53.8% 33.3% 0% 42.9% 0.0% 63.6% 66.7% 50.0% 50.0% 49.2% 25.0%
24 Zerring Thomas Totals Totals Totals Xons AMI - 74 NO. Name 13 Jack Malone 23 Asilyah Patry 00 Sydray Bowless 20 Asilyah Patry 00 Sydray Bowless 24 Sahra Janse 2 Jariah Barker 3 Tinaya Patricod 1 Imya Patricod 1 Imya Patricod XEE Biggest lead String Ang Ang Syt	4 4 4 4 4 4 4 4 4 4 4 4	Re Min 224:37 29:31 21:52 30:46 32:48 22:27 11:02 11:41 03:25 11:51 11:51 11:51 11:51	25-61 cord: 7-7 FG 4-7 5-9 2-7 5-9 5-9 2-7 5-9 2-7 5-9 2-7 5-9 2-7 5-9 2-7 5-9 2-7 5-9 2-7 5-9 2-7 5-9 2-7 5-9 2-7 5-9 2-7 5-9 2-7 5-9 2-7 5-9 2-7 5-9 2-7 5-9 2-7 5-9 5-9 5-9 2-7 5-9 5-9 2-7 5-9 5-9 5-9 5-9 5-9 5-9 5-9 5-9	9-24 18 (2-1 3P MA 0-0 1-2 1-4 0-1 1-4 0-1 1-4 0-0 0-0 0-2 4-16 oints : urnov aint	8-13 3) FT 8-A 0-1 1-4 0-0 4-7 3-3 1-2 0-0 1-2 0-0 10-19 10-19 from ers	1 0 7 22 0 n 0 4 0 4 1 1 0 5 1 1 3 8 0 2 2 3 0 0 0 0 0 0 2 14 3 3 14 3 3 8 14 3 3 14 3 3 14 3 3 14 3 14 3 14 3 14	1 29 1 101 4 1 15 5 2 111 2 5 0 0 0 0 2 2 6 11 12 5 0 0 0 0 0 2 2 6 11 12 5 0 10 10 10 10 10 10 10 10 10 10 10 10 10	21 Fo pr 2 2 2 0 2 2 2 0 2 1 3 0 1 1 1 0 12 38	2 6 115 1 10 5 4 3 0 5 4 3 0 2 0 0 21 Pe	0 77 8 12 5 14 18 16 0 1 0 0 0 74	Te AS 0 4 0 10 1 0 2 2 0 0 19 Te 1by	0 12 12 12 1 1 1 2 1 1 1 2 1 1 1 2 1 1 1 2 1 1 1 2 1 1 1 2 1 1 1 2 1 1 1 2 1 1 1 2 1 1 1 2 1 1 1 2 1 1 1 2 1 1 1 2 1 1 1 1 2 1 1 1 1 1 2 1 1 1 1 1 1 1 1 1 1 1 1 1	ST 0 1 0 2 0 1 0 0 1 0 0 1 0 1 0 0 1 0 1 3rd	Blc ns 0 1 0 0 0 1 0 0 0 1 0 0 0 1 0 0 0 1 0 0 0 1 0 0 0 1 0 0 0 1 0 0 1 0 0 0 1 0 0 0 1 0 0 0 1 0 0 0 0 0 0 0 0 0 0 0 0 0	2 s::N 0 0 0 0 0 0 0 0 0 0 0 0 0 0 0 0 0 0	-7 ONE 5 3 2 1 8 7 7 3 -1 0 7	FT% GM FG% SFT% FT% Dead Shooli 4 ¹⁴ FG% SPT% FT% 2 nd FG% 3 ^{pT%} 5 ^{rT%} 3 rd FG% 3 ^{pT%} 5 ^{rT%} 3 rd FG% 3 ^{pT%} 5 ^{rT%}	3.4 25-61 9-24 8-13 Bail Reb 9-22 2-7 1-4 7-13 1-3 0-0 6-14 7-11 8-12 1-2 2-4 30-61 4-16 10-19	75% 41.0% 37.5% 61.5% ounda: 2, 0 eriod 40.9% 28.6% 53.8% 33.3% 0% 42.9% 0.0% 63.6% 66.7% 50.0% 50.0% 49.2% 25.0%

28	RV/									Ĺ										
eb. 26, 2023 • Lexington, Ky. (Memorial Coliseum)																				
Olfcial Basketball Box Score - Final Game Time: 200 PM																				
Tennessee at Kentucky G														luration: 2:01						
C025023 Memorial Colseum, Lexington 2022-23 Memorial Solseum, Lexington																				
Officials: Brian Garland, Karen Preato, Terreat Stuck																				
Tennessee - 83		Re	Cord: 21	-10 (1: 3P	3-3) FT	D.	ebou		Eo	le			_	_	DI-	nks	_	Shore	ting By F	hulad
NO. Name		Min	M-A	M-A	M-A	OR		TOT	PF	FD	TP	AS	то	ST	DIC	DA	+/-	1#1 FG%	12-19	63.2%
2 Rickea Jac	:kson F	26:03	10-16	0-0	1-1	1	6	7	0	2	21	2	1	0	0	0	18	3PT9	1-3	33.3%
11 Karoline St	riplin F	19:09	5-7	1-3	1-2	1	5	6	0	2	12	1	1	0	1	0	15	FT%	0-0	0%
4 Jordan Wa			4-6	1-1	1-1	1	4	5	2	3	10	5	2	2	0	1	22	2nd FG%	8-15	53.3%
21 Tess Darb			2-4	2-4	0-0	1	0	1	0	0	6	1	0	0	0	0	21	3PT9		40.0%
25 Jordan Ho			2.8	0-1	1-2	1	3	4	2	1	5	6	3	4	1	2	17	FT%	2-3	68.7%
15 Jasmine P 53 Jilian Holli		18:27	3-3	0-0	0-0	1	2	3	4	1	6 15	8	2	1	0	0	3 4	3rd FG%	10-16	62.5%
1 Sara Puck		15:31	1-3	0-0	0-0	3	3	4	3	3	15	2	2	1	1	1	4	3PT9		0.0%
1 Sara Puck 13 Justine Pis		15:31	0-3	0-3	0-0	1	3	4	2	1	2	2	1	1	0	1	-7	FT%	3-6	50%
5 Kaiva Wyn		06:55	0-1	0.0	1-4	0	0	0	0	2	1	0	0	0	0	0		4th FG%	6-12	50.0%
	ranklin	05:28	2.3	0-0	1-1	1	0	1	1	2		1		0	1	0	5	3PT9		33.3%
		05:28	2-3	0-0							5		2	0			5	FT%	2-5	40%
14 Jasmine F					1-1	1	0	1	1	2	5	1	2		1	0	5	FT% GM FG%	2-5 36-62	40% 58.1%
14 Jasmine F 0 Brooklynn				0-0	1-1 0-0	1 0 2	0	1	1	2	5 0	1	2		1	0	5	FT%	2-5 36-62	40%
14 Jasmine F 0 Brooklynn Team			0-0	0-0	1-1 0-0	1 0 2	0 1 2	1 1 4	1	2	5 0 0	1 0 26	2 2 0 21	0	1 0 4	0 0 5	5 -7	FT% GM FG% 3PT% FT%	2-5 36-62 4-12 7-14	40% 58.1% 33.3%
14 Jasmine F 0 Brooklynn Team Totals		10:00	0-0	0-0 4-12	1-1 0-0 7-14	1 0 2	0 1 2	1 1 4	1	2	5 0 0	1 0 26	2 2 0 21	0	1 0 4	0 0 5	5 -7 20	FT% GM FG% 3PT% FT%	2-5 36-62 4-12 7-14	40% 58.1% 33.3% 50.0%
14 Jasmine F 0 Brooklynn Team Totals Kentucky - 63		10:00 Re	0-0 36-62 cord: 10 FG	0-0 4-12 -18 (2 3P	1-1 0-0 7-14 14) FT	1 0 2 13	0 1 2 30	1 1 4 43	1 0 17 Fo	2 1 18 uls	5 0 83	1 0 26 Te	2 2 0 21	0 9 iical	1 0 Fou Blo	0 0 5 ls::N	5 -7 20 ONE	FT% GM FG% 3PT% FT% Dea	2-5 36-62 4-12 7-14 d Ball Ret	40% 58.1% 33.3% 50.0% counds: 3, 1
14 Jasmine F 0 Brooklynn Team Totals Kentucky - 63 NO. Name	Mies	10:00 Re	0-0 36-62 cord: 10 FG M-A	0-0 4-12 -18 (2- 3P M-A	1-1 0-0 7-14 14) FT N-A	1 2 13 Re on	0 1 2 30	1 1 4 43 nds	1 0 17 Fo	2 1 18 18	5 0 83 TP	1 0 26 T	2 2 21 schr	0 9 iical ST	1 0 Fou Blo ss	0 0 5 ls::N cks BA	5 -7 20 ONE +/*	FT% GM FG% 3PT% FT% Des 5hot 1 st FG%	2.5 36-62 4.12 7.14 d Ball Ret ting By F 6-17	40% 58.1% 33.3% 50.0% sounds: 3, 1 Aeriod 35.3%
14 Jasmine F 0 Brooklynn Team Totals Kentucky - 63 NO. Name 25 Adebola Ac	Miles deyeye F	10:00 Re Min 22:03	0-0 36-62 cord: 10 FG M-A 2-6	0-0 4-12 -18 (2- 3P M-A 0-0	1-1 0-0 7-14 14) FT N-A 1-1	1 2 13 Re 0R 3	0 1 2 30 sbou	1 1 4 43 nds 107 8	1 0 17 Fo PF 5	2 1 18 18 ro 2	5 0 83 TP 5	1 0 26 To AS 0	2 2 21 schr TO 2	0 9 ical ST	1 0 Fou Blo ss 3	0 0 5 ls::N cks BA 0	5 -7 20 ONE +/*	FT% GM FG% 3PT% FT% Des Shoo 1** FG% 3PT%	2.5 36-62 4.12 7.14 d Ball Ret ting By F 6-17 1.4	40% 58.1% 33.3% 50.0% sounds: 3, 1 Neriod 35.3% 25.0%
14 Jasmine F 0 Brooklynn Team Totals Kentucky - 63 NO. Name 25 Adebola Ac 1 Robyn Ber	Miles keyeye F tan G	10:00 Re Min 22:03 36:18	0-0 36-62 FG M-A 2-6 5-11	4-12 -18 (2 3P M-A 0-0 1-3	1-1 0-0 7-14 14) FT N-A 1-1 6-8	1 2 13 8 0 7 0	0 1 2 30 bout 5 2	1 1 4 43 nds 101 8 2	1 0 17 Fo PF 5 5	2 1 18 18 70 2 5	5 0 83 TP 5 17	1 0 26 To AS 0 1	2 2 21 21 schr 70 2 3	9 iical ST 1 0	1 0 Fou Blo BS 3 1	0 0 5 is::N cks BA 0 0	5 -7 20 ONE +/* -7 -18	FT% GM FG% 3PT9 FT% Des 5hoo 1 st FG% 3PT9 FT%	2-5 36-62 4-12 7-14 d Ball Ret 6-17 6-17 1-4 2-2	40% 58.1% 33.3% 50.0% counds: 3, 1 Period 35.3% 25.0% 100%
14 Jasmine F 0 Brooklynn Team Totals Kentucky - 63 NO. Name 25 Adebola Ad 1 Robyn Ber 5 Blair Greer	Miles deyeye F ton G	10:00 Re Min 22:03 36:18 34:05	0-0 36-62 FG M-A 2-6 5-11 0-6	0-0 4-12 3P M-A 0-0 1-3 0-3	1-1 0-0 7-14 14) FT M-A 1-1 6-8 0-0	1 2 13 8 0 8 0 0 0	0 1 2 30 bou 5 2 1	1 1 4 43 1 43 1 1 8 2 1	1 0 17 5 5 1	2 1 18 18 70 2 5 2	5 0 83 7P 5 17 0	1 26 To AS 0 1	2 2 21 21 echr 2 3 2	0 9 ical 5T 1 0	1 0 Fou Blo BS 3 1 0	0 0 5 Is::N cks BA 0 0 0	5 -7 20 ONE +/* -7 -18 -24	FT% GM FG% 3PT9 FT% Dea 1st FG% 3PT9 FT% 2 nd FG%	2-5 36-62 4-12 7-14 d Ball Ret 6-17 - 1-4 2-2 6-18	40% 58.1% 33.3% 50.0% counds: 3, 1 Period 35.3% 25.0% 100% 33.3%
14 Jasmine F 0 Brooklynn Team Totals Kantucky - 63 NO. Name 25 Adebola Ac 1 Robyn Ben 5 Blair Greer 11 Jada Walko	Miles Jeycyc F ton G I G ar G	10:00 Re Min 22:03 36:18	0-0 36-62 FG M-A 2-6 5-11	4-12 -18 (2 3P M-A 0-0 1-3	1-1 0-0 7-14 14) FT N-A 1-1 6-8	1 2 13 8 0 7 0	0 1 2 30 bbou 5 2	1 1 4 43 nds 101 8 2	1 0 17 Fo PF 5 5	2 1 18 18 70 2 5	5 0 83 TP 5 17	1 0 26 To AS 0 1	2 2 21 21 schr 70 2 3	9 iical ST 1 0	1 0 Fou Blo BS 3 1	0 0 5 is::N cks BA 0 0	5 -7 20 ONE +/* -7 -18	FT% GM FG% 3PT9 FT% Des 5hoo 1 st FG% 3PT9 FT% 2 nd FG% 3PT9	2-5 36-62 4-12 7-14 d Ball Ret 6-17 1-4 2-2 6-18 6-18 6-2	40% 58.1% 33.3% 50.0% counds: 3, 1 Period 35.3% 25.0% 100% 33.3% 0.0%
14 Jasmine F 0 Brooklynn Team Totals NO. Name 25 Adebola Ac 1 Robyn Ber 5 Blair Greer 11 Jada Water 22 Maddie Sci	Miles Jeycyc F ton G I G ar G	Re Min 22:03 36:18 34:05 31:03 36:17	0-0 36-62 FG M-A 2-6 5-11 0-6 5-11 10-21	0-0 4-12 3P M-A 0-0 1-3 0-3 0-0 2-3	1-1 0-0 7-14 14) FT M-A 1-1 6-8 0-0 0-0 5-5	1 2 13 8 0 0 2 0 2 0	0 1 2 30 bou pR 5 2 1 1 4	1 4 43 43 43 43 43 43 43 43 43 43 43 43 4	1 0 17 5 5 1 0 2	2 1 18 18 18 2 5 2 1 4	5 0 83 TP 5 17 0 10 27	1 0 226 To AS 0 1 1 4 1	2 2 0 21 echr 70 2 3 2 1 3	0 9 ical 5T 1 0 4 1	1 0 Fou Blo Blo Blo 0 0 0	0 0 5 ls::N cks BA 0 0 0 0 2	5 -7 20 0NE +/- -7 -18 -24 -6 -17	FT% GM FG% 3PT% FT% Des 5hoc 1st FG% 3PT% FT% 2nd FG% 3PT% FT%	2-5 36-62 7-14 d Ball Reb 6-17 1-4 2-2 6-18 0-2 1-2	40% 58.1% 33.3% 50.0% counds: 3, 1 Aeriod 35.3% 25.0% 100% 33.3% 0.0% 50%
14 Jasmine F 0 Brooklynn Team Totals Kantucky - 63 NO. Name 25 Adebola Ac 1 Robyn Ben 5 Blair Greer 11 Jada Walko	Miles deyeye F ton G a G herr G	Re Min 22:03 36:18 34:05 31:03	0-0 36-62 FG M-A 2-6 5-11 0-6 5-11	0-0 4-12 3P M-A 0-0 1-3 0-3 0-0	1-1 0-0 7-14 14) FT N-A 1-1 6-8 0-0 0-0	1 2 13 8 6 0 7 0 2	0 1 2 30 bou 5 2 1 1	1 4 43 1 43 1 43 1 8 2 1 3 4	1 0 17 5 5 1 0	2 1 18 18 18 2 5 2 1	5 0 83 TP 5 17 0 10	1 26 Tr AS 0 1 1 4	2 2 2 2 2 2 5 5 6 7 0 21 5 6 7 7 0 2 1 2 3 2 1 2 1	0 9 ical 5T 1 0 4	1 0 Fou Blo 85 3 1 0 0	0 0 5 Is::N EA 0 0 0 0	5 -7 20 ONE +/- -7 -18 -24 -6	FT% GM FG% 3PT9 FT% Des 5hoo 1 st FG% 3PT9 FT% 2 nd FG% 3PT9	2-5 36-62 7-14 d Ball Reb 6-17 1-4 2-2 6-18 0-2 1-2 4-15	40% 58.1% 33.3% 50.0% counds: 3, 1 Period 35.3% 25.0% 100% 33.3% 0.0%
14 Jasmine F 0 Brooklynn Team Totals NO: Name 25 Adebola Ac 1 Robyn Ber 5 Blair Greer 11 Jada Walk 22 Maddie Sci 13 Ajae Petty	Miles deyeye F fon G ar G ar G ser G sell	Re Min 22:03 36:18 34:05 31:03 36:17 15:48	0-0 36-62 FG M-A 2-6 5-11 0-6 5-11 10-21 1-3	0-0 4-12 3P M-A 0-0 1-3 0-0 2-3 0-0	1-1 0-0 7-14 14) FT M-A 1-1 6-8 0-0 0-0 5-5 0-0	1 0 2 13 0 8 0 0 2 0 2 0 1	0 1 2 30 bbou bR 5 2 1 1 4 1	1 1 4 43 43 707 8 2 1 3 4 2	1 17 Fo 97 5 5 5 1 0 2 2 0 1	2 1 18 18 18 2 5 2 1 4 0	5 0 83 TP 5 17 0 10 27 2 0 2	1 226 T AS 0 1 1 4 1 0	2 2 0 21 echr TO 2 3 2 1 3 1 3	0 9 iical 5T 1 0 0 4 1 0	1 0 Fou Blo bs 3 1 0 0 0 1	0 0 5 15::N 0 0 0 0 0 0 0 0 0 0	5 -7 20 ONE +/* -7 -18 -24 -6 -17 -9	FT% GM FG% 3PT) FT% Des 5hoc 1** FG% 3PT9 FT% 2** FG% 3PT9 FT% 3** FG%	2-5 36-62 7-14 d Ball Reb 6-17 1-4 2-2 6-18 0-2 1-2 4-15	40% 58.1% 33.3% 50.0% sounds: 3, 1 Period 35.3% 25.0% 100% 33.3% 0.0% 50% 26.7%
14 Jasmine F 0 Brocklynn Team Totals Kentucky - 63 NO. Name 25 Adebola Ac 1 Bobyn Ber 5 Blair Greer 5 Blair Greer 11 Jada Walk 22 Maddle SC 13 Ajae Petty 4 Eniya Rus: 20 Amiya Jeni	Miles deyeye F don G ar G ar G sell sell sell sell	Re Min 22:03 36:18 34:05 31:03 36:17 15:48 03:51 09:30 06:35	0-0 36-62 FG M-A 2-6 5-11 0-6 5-11 10-21 1-3 0-3 1-4 0-0	4-12 -18 (2 3P M-A 0-0 1-3 0-0 2-3 0-0 0-0 0-0 0-0 0-0 0-0	1-1 0-0 7-14 FT N-A 1-1 6-8 0-0 0-0 5-5 0-0 0-0 0-2 0-0	1 0 2 13 8 0 0 2 0 2 0 1 0 0 2 0 1 0 0 0 0 0 0 0 0	0 1 2 30 5 2 1 1 4 1 1 0 0	1 1 4 43 43 707 8 2 1 3 4 2 1 3 4 2 1 0 0	1 17 Fo PF 5 5 5 1 0 2 2 0 1 2	18 18 18 18 2 5 2 1 4 0 0 2 1	5 0 83 7 7 0 10 27 2 0 2 0 2 0	1 26 T AS 0 1 1 4 1 0 0 0 0 0 0	2 2 0 21 21 2 3 2 1 3 2 1 3 1 0 1 0	0 9 9 1 0 0 4 1 0 0 4 0 0 0 0 0	1 0 Fou Blo BS 3 1 0 0 0 1 0 0 0 0	0 0 5 15::N 6ks 0 0 0 0 0 0 0 1 1 1 0	5 -7 20 0NE +/- -7 -7 -18 -24 -6 -17 -9 -9 -6 0	FT% GM FG% 3PT9 FT% Dea Shoo 1*1 FG% 3PT9 FT% 2*** SPT9 FT% 3*** SPT9 SPT9	2-5 36-62 7-14 d Ball Reb 6-17 1-4 2-2 6-18 0-2 1-2 4-15 0-0	40% 58.1% 33.3% 50.0% counds: 3, 1 Natiod 35.3% 25.0% 100% 33.3% 0.0% 50% 26.7% 0.0%
14 Jasmine F 0 Brooklynn Team Totals Kentucky - 63 NO. Name 25 Adebola Ac 1 Robyn Ber 5 Blair Green 11 Jada Walk 22 Maddie Sc 13 Ajae Petty 4 Eriya Russ 20 Amiya Jeri 24 Zennia Tho 24 Zennia Tho	Miles deyeye F fon G her G herr G sell kins mas g	Re Min 22:03 36:18 34:05 31:03 36:17 15:48 03:51 09:30 06:35 02:39	0-0 36-62 FG M-A 2-6 5-11 10-21 1-3 0-3 1-4 0-0 0-0	4-12 4-12 3P M-A 0-0 1-3 0-0 2-3 0-0 0-0 0-0 0-0 0-0 0-0 0-0 0	1-1 0-0 7-14 FT M-A 1-1 6-8 0-0 0-0 5-5 0-0 0-0 0-2 0-0 0-0 0-0 0-0	1 2 13 0 0 2 0 0 2 0 0 2 0 0 1 0 0 0 0 0 0 0 0	0 1 2 30 5 2 1 1 4 1 1 0 0 0	1 1 4 43 43 707 8 2 1 3 4 2 1 3 4 2 1 0 0 0 0	1 0 17 5 5 5 1 0 2 2 0 1 2 0 1 2 0	18 18 18 18 2 5 2 1 4 0 2 2 1 4 0 2 2 1 0	5 0 83 TP 5 17 0 10 27 2 0 2 0 0 0	1 26 Tr AS 0 1 1 4 1 0 0 0 0 0 0 0 0	2 2 0 21 21 2 3 2 1 3 2 1 3 1 0 1 0 0 0	0 9 9 iical 1 0 0 4 1 0 0 0 0 0 0 0 0	1 0 Blo 0 0 1 0 0 0 0 0 0 0	0 0 5 15::N cks BA 0 0 0 0 0 2 0 1 1 1 0 0	5 -7 20 0NE +/- -7 -18 -24 -6 0 0 0	FT% GM FG% 3PT% FT% Des 5hoo 1*1 FG% 3PT% FT% 3PT FG% 3PT% FT%	2-5 36-62 4-12 7-14 d Ball Ret 6-17 1-4 2-2 6-12 1-2 4-15 6-0 5-7 8-15	40% 58.1% 33.3% 50.0% bounds: 3, 1 Period 35.3% 25.0% 100% 33.3% 0.0% 50% 28.7% 0.0% 71.4%
14 Jasmine F 0 Brooklynn Team Totals Kentucky - 63 NO. Name 25 Adebola Ac 1 Robyn Ber 5 Blair Greer 11 Jada Walk 22 Maddie Sci 13 Ajae Petty 4 Erniya Rus 20 Amiya Jeri 24 Zennia Thc 24 Zennia Thc 24 Zennia Sci 25 Cassidy R	Miles deyeye F ton G a G ar G berr G berr G berr G berr cell kins mas 3 wwe	Re Min 22:03 36:18 34:05 31:03 36:17 15:48 03:51 09:30 06:35 02:39 01:00	0-0 36-62 FG M-A 2-6 5-11 0-6 5-11 10-21 1-3 0-3 1-4 0-0 0-0 0-0 0-0	4-12 4-12 3P M-A 0-0 1-3 0-0 2-3 0-0 0-0 0-0 0-0 0-0 0-0 0-0 0	1-1 0-0 7-14 14) FT M-A 1-1 6-8 0-0 0-0 5-5 0-0 0-0 0-0 0-0 0-0 0-0 0-0	1 0 2 13 13 0 0 2 0 2 0 1 0 0 0 0 0 0 0 0 0 0 0 0 0	0 1 2 30 5 2 1 1 4 1 0 0 0 0 0	1 1 4 43 43 707 8 2 1 3 4 2 1 3 4 2 1 0 0 0 0 0	1 17 5 5 1 0 2 2 0 1 2 0 1 2 0 0	18 18 18 18 18 18 18 18 18 18 18 18 18 1	5 0 83 TP 5 17 0 10 27 2 0 2 0 0 0 0 0	1 226 T AS 0 1 1 4 1 0 0 0 0 0 0 0 0 0 0 0 0 0	2 2 2 2 2 2 2 3 2 2 3 2 2 1 3 2 1 3 1 0 1 0 0 0 0 0 0 0 0 0 0 0 0 0 2 1 2 1	0 9 9 1 1 0 0 4 1 0 0 4 1 0 0 0 0 0 0 0 0 0 0	1 0 Blo 8 3 1 0 0 0 0 0 0 0 0 0 0 0 0 0	0 0 5 15::N 0 0 0 0 0 0 0 0 0 0 0 0 0 0 0 0 0 0	5 -7 20 0NE +/- -7 -18 -24 -6 -17 -9 -9 -6 0 0 -2	FT% GM FG% 3PT9 FT% Des 5hoo 1st FG% 3PT9 FT% 2st FG% 3PT9 FT% 3st FG% 3PT9 FT% 4st FG%	2-5 36-62 4-12 7-14 d Ball Ret 6-17 1-4 2-2 6-12 1-2 4-15 6-0 5-7 8-15	40% 58.1% 53.0% 50.0% 50.0% 25.0% 100% 33.3% 25.0% 100% 33.3% 50% 28.7% 0.0% 55% 53.3%
14 Jasmine F 0 Brooklynn Team Totals Kentucky - 63 NO. Name 25 Adebola A 1 Robyn Aer 5 Blair Greer 11 Jada Walko 22 Madole Sc 13 Ajae Petty 24 Zenria The 34 Emma Kin 23 Cassidy R. 23 Sanish Tyh	Miles deyeye F ton G a G ar G berr G berr G berr G berr cell kins mas 3 wwe	Re Min 22:03 36:18 34:05 31:03 36:17 15:48 03:51 09:30 06:35 02:39	0-0 36-62 FG M-A 2-6 5-11 10-21 1-3 0-3 1-4 0-0 0-0	4-12 4-12 3P M-A 0-0 1-3 0-0 2-3 0-0 0-0 0-0 0-0 0-0 0-0 0-0 0	1-1 0-0 7-14 FT M-A 1-1 6-8 0-0 0-0 5-5 0-0 0-0 0-2 0-0 0-0 0-0 0-0	1 2 13 0 0 2 0 0 2 0 0 2 0 1 0 0 0 0 0 0 0 0 0	0 1 2 30 5 2 1 1 4 1 1 0 0 0 0 0 0	1 1 4 43 43 707 8 2 1 3 4 2 1 3 4 2 1 0 0 0 0 0 0 0	1 0 17 5 5 5 1 0 2 2 0 1 2 0 1 2 0	18 18 18 18 2 5 2 1 4 0 2 2 1 4 0 2 2 1 0	5 0 83 TP 5 17 0 10 27 2 0 2 0 0 0 0 0 0 0 0	1 26 Tr AS 0 1 1 4 1 0 0 0 0 0 0 0 0	2 2 0 21 21 2 3 2 1 3 2 1 3 1 0 1 0 0 0	0 9 9 iical 1 0 0 4 1 0 0 0 0 0 0 0 0	1 0 Blo 0 0 1 0 0 0 0 0 0 0	0 0 5 15::N cks BA 0 0 0 0 0 2 0 1 1 1 0 0	5 -7 20 0NE +/- -7 -18 -24 -6 0 0 0	FT% GM FG% 3PTY FT% 3PT9 FT% 2 rd FG% 3PT9 FT% 3 rd FG% 3PT9 FT% 4 th FG% 3PT9 FT% 4 th FG%	2-5 36-62 4-12 7-14 d Ball Ret ting By F 6-17 1-4 2-2 6-18 0-0 5-7 8-15 2-3 8-15 2-4-65 24-65	40% 58.1% 33.3% 50.0% 50.0% 50.% 25.0% 100% 33.3% 0.0% 50% 26.7% 0.0% 51.4% 71.4% 71.4% 53.3% 68.7% 80.9%
14 Jasmine F 0 Brooklym Team Totals NO. Name 25 Adebola Ac 1 Robyn Ber 5 Blair Greer 11 Jada Walk 22 Maddle Sd 13 Ajae Petty 4 Eriya Rus 20 Amiya Jeri 23 Cassidy Ri 23 Cassidy Ri 23 Cassidy Ri 23 Cassidy Ri 25 Amita Tyl	Miles deyeye F ton G a G ar G berr G berr G berr G berr cell kins mas 3 wwe	Re Min 22:03 36:18 34:05 31:03 36:17 15:48 03:51 09:30 06:35 02:39 01:00	0-0 36-62 FG M-A 2-6 5-11 10-21 1-3 0-3 1-4 0-0 0-0 0-0 0-0	0-0 4-12 3P MA 0-0 1-3 0-3 0-0 2-3 0-0 0-0 0-0 0-0 0-0 0-0 0-0 0-0 0-0 0	1-1 0-0 7-14 FT M-A 1-1 6-8 0-0 0-0 0-0 0-0 0-0 0-0 0-0 0-0 0-0 0	1 0 2 13 0 0 2 0 0 2 0 1 0 0 0 0 0 0 0 0 0 0 0 0	0 1 2 30 5 2 1 1 4 1 1 0 0 0 0 0 0 2	1 1 4 43 43 707 8 2 1 3 4 2 1 3 4 2 1 0 0 0 0 0 0 0 6	1 17 5 5 1 0 2 2 0 1 2 0 0 0 0 0	18 18 18 18 18 10 2 5 2 1 4 0 0 2 1 0 0 0 0 0	5 0 83 TP 5 17 0 10 27 2 0 2 0 0 0 0 0 0 0 0 0 0	1 226 T AS 0 1 1 4 1 0 0 0 0 0 0 0 0 0 0 0 0 0	2 2 2 2 2 1 3 2 1 3 2 1 3 1 0 1 0 0 0 0 0 1	0 9 iical 5T 1 0 4 1 0 0 4 1 0 0 0 0 0 0 0 0 0	1 0 Fou Blo Blo 0 0 0 0 0 0 0 0 0 0 0 0 0	0 0 5 1 5 1 5 1 0 0 0 0 0 0 0 0 0 0 0 0	5 -7 0NE +/- -7 -18 -24 -6 -17 -9 -9 -9 -6 0 0 -2 -2 -2	FT% GM FG% 3PTY FT% Date Shoot 3PTY FT% 3PTY FT% 3PTY FT% 3PTY FT% 3PTY FT% 3PTY FT% 3PTY FT% 3PTY FT%	2-5 36-62 4-12 7-14 d Ball Ret ting By F 6-17 1-4 2-2 6-18 0-12 4-15 0-0 5-7 8-15 2-3 4-5 2-4-5 3-9	40% 58.1% 53.3% 50.0% oounds: 3.1 Period 35.3% 25.0% 10% 50% 33.3% 0.0% 50% 50% 66.7% 80% 36.5% 80% 36.3%
14 Jasmine F 0 Brooklynn Team Totals Kentucky - 63 NO. Name 25 Adebola A 1 Robyn Aer 5 Blair Greer 11 Jada Walko 22 Madole Sc 13 Ajae Petty 24 Zenria The 34 Emma Kin 23 Cassidy R. 23 Sanish Tyh	Miles deyeye F ton G a G ar G berr G berr G bell kins emas 3 wwe	Re Min 22:03 36:18 34:05 31:03 36:17 15:48 03:51 09:30 06:35 02:39 01:00	0-0 36-62 FG M-A 2-6 5-11 0-6 5-11 10-21 1-3 0-3 1-4 0-0 0-0 0-0 0-0	0-0 4-12 3P MA 0-0 1-3 0-3 0-0 2-3 0-0 0-0 0-0 0-0 0-0 0-0 0-0 0-0 0-0 0	1-1 0-0 7-14 14) FT M-A 1-1 6-8 0-0 0-0 5-5 0-0 0-0 0-0 0-0 0-0 0-0 0-0	1 2 13 0 0 2 0 0 2 0 0 2 0 1 0 0 0 0 0 0 0 0 0	0 1 2 30 5 2 1 1 4 1 1 0 0 0 0 0 0 2	1 1 4 43 43 707 8 2 1 3 4 2 1 3 4 2 1 0 0 0 0 0 0 0	1 17 5 5 1 0 2 2 0 1 2 0 0 0 0 0	18 18 18 18 18 18 18 18 18 18 18 18 18 1	5 0 83 TP 5 17 0 10 27 2 0 2 0 0 0 0 0 0 0 0	1 226 T AS 0 1 1 4 1 0 0 0 0 0 0 0 0 0 7	2 2 2 2 2 2 2 3 2 2 3 2 2 3 2 1 3 1 0 1 0 0 0 0 0 1 1 14	0 9 9 1 1 0 4 1 0 0 4 1 0 0 0 0 0 0 0 0 0 0 0	1 0 Fou Blo ss 3 1 0 0 0 0 0 0 0 0 0 0 0 0 0	0 0 5 15::N 0 0 0 0 0 0 0 0 0 0 0 0 0 0 0 0 0 0	5 -7 20 0NE +/- -7 -18 -24 -6 -17 -9 -6 0 0 -2 -2 -2 -2	FT% SPTY FT% Dea Shoo 1 ^{s1} FG% 3PTY FT% 2 nd FG% 3PTY FT% 3 rd FG% 3PTY FT% 4 th FG% 3PTY FT% 4 th FG% 3PTY FT%	2-5 36-62 4-12 7-14 d Ball Ret ting By F 6-17 1-4 2-5 6-18 0-2 1-2 4-15 0-0 5-7 8-15 2-3 4-5 2-3 4-5 2-4-9 12-16	40% 58.1% 33.3% 50.0% bounds: 3.1 Period 35.3% 25.0% 33.3% 0.0% 50% 28.7% 0.0% 50% 50% 53.3% 66.7% 80% 38.9% 33.3% 55.9%
14 Jasmine F 0 Brooklym Team Totals NO. Name 25 Adebola Ac 1 Robyn Ber 5 Blair Greer 11 Jada Walk 22 Maddle Sd 13 Ajae Petty 4 Eriya Rus 20 Amiya Jeri 23 Cassidy Ri 23 Cassidy Ri 23 Cassidy Ri 23 Cassidy Ri 25 Amita Tyl	Miles doy oye F don G a G ar G G ar G cell kins se sel se se se se	Re Min 22:03 36:18 34:05 31:03 36:17 15:48 09:30 06:35 02:39 01:00 00:51	0-0 36-62 FG M-A 2-6 5-11 10-21 1-3 0-3 1-4 0-0 0-0 0-0 0-0	0-0 4-12 3P MA 0-0 1-3 0-3 0-0 2-3 0-0 0-0 0-0 0-0 0-0 0-0 0-0 0-0 0-0 0	1-1 0-0 7-14 FT M-A 1-1 6-8 0-0 0-0 0-0 0-0 0-0 0-0 0-0 0-0 0-0 0	1 0 2 13 0 0 2 0 0 2 0 1 0 0 0 0 0 0 0 0 0 0 0 0	0 1 2 30 5 2 1 1 4 1 1 0 0 0 0 0 0 2	1 1 4 43 43 707 8 2 1 3 4 2 1 3 4 2 1 0 0 0 0 0 0 0 6	1 17 5 5 1 0 2 2 0 1 2 0 0 0 0 0	18 18 18 18 18 10 2 5 2 1 4 0 0 2 1 0 0 0 0 0	5 0 83 TP 5 17 0 10 27 2 0 2 0 0 0 0 0 0 0 0 0 0	1 226 T AS 0 1 1 4 1 0 0 0 0 0 0 0 0 0 7	2 2 2 2 2 2 2 3 2 2 3 2 2 3 2 1 3 1 0 1 0 0 0 0 0 1 1 14	0 9 9 1 1 0 4 1 0 0 4 1 0 0 0 0 0 0 0 0 0 0 0	1 0 Fou Blo ss 3 1 0 0 0 0 0 0 0 0 0 0 0 0 0	0 0 5 1 5 1 5 1 0 0 0 0 0 0 0 0 0 0 0 0	5 -7 20 0NE +/- -7 -18 -24 -6 -17 -9 -6 0 0 -2 -2 -2 -2	FT% SPTY FT% Dea Shoo 1 ^{s1} FG% 3PTY FT% 2 nd FG% 3PTY FT% 3 rd FG% 3PTY FT% 4 th FG% 3PTY FT% 4 th FG% 3PTY FT%	2-5 36-62 4-12 7-14 d Ball Ret ting By F 6-17 1-4 2-5 6-18 0-2 1-2 4-15 0-0 5-7 8-15 2-3 4-5 2-3 4-5 2-4-9 12-16	40% 58.1% 53.3% 50.0% oounds: 3.1 Period 35.3% 25.0% 10% 50% 33.3% 0.0% 50% 50% 66.7% 80% 36.5% 80% 36.3%
14 Jazminé F 0. Brodkým Team Totals Kentucky - 63 NO. Name 25 Adebola Ac 1 Rokyn Bet 5 Bair Gree 11 Jada Walk 2 Maddie S- 13 Ajae Petty 4 Ernya Rusz 20 Aminya Jen 24 Zennia Hy 4 Zennia Hy 23 Cassidy 24 Zennia Tra	Miles Sey eye F for G b G b G G b G c c c c c c c c c c c c c	10:00 Re Min 22:03 36:18 34:05 31:03 36:17 15:48 09:30 06:35 02:39 00:51 09:30 00:51 UK	0-0 36-62 FG 5-11 10-21 1-3 1-4 0-0 0-0 0-0 0-0 24-65	4-12 -18 (2 3P MA 0-0 1-3 0-0 2-3 0-0 0-0 0-0 0-0 0-0 0-0 0-0 0	1-1 0-0 7-14 FT M-A 1-1 6-8 0-0 0-0 0-0 0-0 0-0 0-0 0-0 0-0 0-0 0	1 0 2 13 0 0 2 0 0 2 0 1 0 0 0 0 0 0 0 0 0 0 0 0	0 1 2 30 5 2 1 1 4 1 1 0 0 0 0 0 0 2	1 1 4 43 43 707 8 2 1 3 4 2 1 3 4 2 1 0 0 0 0 0 0 6 27	1 17 5 5 5 1 0 2 2 0 1 2 2 0 1 2 2 0 1 2 1 8 18	2 1 18 18 70 2 5 2 1 4 0 0 2 1 0 0 0 17	5 0 83 TP 5 17 0 10 27 2 0 2 0 0 0 0 0 63	1 226 T AS 0 1 4 1 0 0 0 0 0 0 0 0 0 0 0 0 0	2 2 2 2 1 2 1 3 2 1 3 2 1 3 1 0 0 0 0 0 1 1 4 schr	0 9 9 1 1 0 4 1 0 0 4 1 0 0 0 0 0 0 0 0 0 0 0	1 0 Blo BS 3 1 0 0 0 0 0 0 0 0 0 0 0 0 5 Fou	0 0 5 5 5 5 5 8 8 0 0 0 0 0 0 0 0 0 0 0	5 -7 20 0NE +/- -7 -18 -24 -6 -17 -9 -6 0 0 -2 -2 -2 -2	FT% SPTY FT% Dea Shoo 1 ^{s1} FG% 3PTY FT% 2 nd FG% 3PTY FT% 3 rd FG% 3PTY FT% 4 th FG% 3PTY FT% 4 th FG% 3PTY FT%	2-5 36-62 4-12 7-14 d Ball Ret ting By F 6-17 1-4 2-2 6-18 0-2 1-2 4-15 0-0 5-7 8-15 2-3 4-5 2-3 4-5 2-4-9 12-16	40% 58.1% 33.3% 50.0% bounds: 3.1 Period 35.3% 25.0% 33.3% 0.0% 50% 28.7% 0.0% 50% 50% 53.3% 66.7% 80% 38.9% 33.3% 55.9%
14 Jasmine F 0 Brooklym Team Totals NO. Name 25 Adebola Ac 1 Robyn Ber 5 Blair Greer 11 Jada Walk 22 Maddle Sd 13 Ajae Petty 4 Eriya Rus 20 Amiya Jeri 23 Cassidy Ri 23 Cassidy Ri 23 Cassidy Ri 23 Cassidy Ri 25 Amita Tyl	Miles Seyreye F Fore G be G ber G	Re Min 22:03 36:18 34:05 31:03 36:17 15:48 09:30 06:35 02:39 01:00 00:51	0-0 36-62 FG 5-11 0-6 5-11 10-21 1-3 0-3 1-4 0-0 0-0 0-0 24-65	4-12 -18 (2 3P MA 0-0 1-3 0-0 2-3 0-0 0-0 0-0 0-0 0-0 0-0 0-0 0	1-1 0-0 7-14 FT M-A 1-1 6-8 0-0 0-0 0-0 0-0 0-0 0-0 0-0 0-0 0-0 0	1 0 2 13 0 0 2 0 0 2 0 1 0 0 0 0 0 0 0 0 0 0 0 0	0 1 2 30 0 0 0 0 0 0 0 0 0 0 17	1 1 4 43 mds 2 1 3 4 2 1 3 4 2 1 0 0 0 0 0 0 6 27 1 U	1 17 5 5 1 0 2 2 0 1 2 0 0 0 1 8 8 8	2 1 18 18 70 2 5 2 1 4 0 0 2 1 0 0 0 17	5 0 83 TP 5 17 0 10 27 2 0 2 0 0 0 0 63	1 226 Tr AS 0 1 1 4 1 0 0 0 0 0 0 0 0 0 0 0 0 0	2 2 2 2 2 3 2 1 3 2 1 3 1 0 0 0 0 0 1 1 14 schr	0 9 9 1 0 0 4 1 0 0 0 0 0 0 0 0 0 0 0 0 0 0 0	1 0 Blo BS 3 1 0 0 0 0 0 0 0 0 0 0 0 0 0	0 0 5 5 5 5 5 8 8 0 0 0 0 0 0 0 0 0 0 0	5 -7 20 0NE +/- -7 -18 -24 -6 -17 -9 -6 0 0 -2 -2 -2 -2	FT% SPTY FT% Dea Shoo 1 ^{s1} FG% 3PTY FT% 2 nd FG% 3PTY FT% 3 rd FG% 3PTY FT% 4 th FG% 3PTY FT% 4 th FG% 3PTY FT%	2-5 36-62 4-12 7-14 d Ball Ret ting By F 6-17 1-4 2-2 6-18 0-2 1-2 4-15 0-0 5-7 8-15 2-3 4-5 2-3 4-5 2-4-9 12-16	40% 58.1% 33.3% 50.0% bounds: 3.1 Period 35.3% 25.0% 33.3% 0.0% 50% 28.7% 0.0% 50% 50% 53.3% 66.7% 80% 38.9% 33.3% 55.9%
14 Jazminé F 0. Brodkým Team Totals Kentucky - 63 NO. Name 25 Adebola Ac 1 Rokyn Bet 5 Bair Gree 11 Jada Walk 2 Maddie S- 13 Ajae Petty 4 Ernya Rusz 20 Aminya Jen 24 Zennia Hy 4 Zennia Hy 23 Cassidy 24 Zennia Tra	Miles Seyetye F toon G toon G too a G ar G G ar G cell kins a source a a a a a a a a a a a a a	10:00 Re Min 22:03 36:18 34:05 31:03 36:17 15:48 09:30 06:35 02:39 00:51 09:00 00:51 UK	0.0 36:62 cord: 10 FG MA 2:6 5:11 10:21 1:3 0:3 1:4 0:0 0:0 0:0 0:0 1:4 0:0 0:0 0:0 0:0 0:0 0:0 0:0 0	4-12 	1-1 0-0 7-14 FT M-A 1-1 6-8 0-0 0-0 0-0 0-0 0-0 0-0 0-0 0-0 0-0 0	1 0 2 13 0 0 2 0 0 2 0 1 0 0 0 0 0 0 0 0 0 0 0 0	0 1 2 30 bou bou bou bou bou bou bou bou	1 1 4 43 rot 8 2 1 3 4 2 1 3 4 2 1 0 0 0 0 0 0 0 0 0 0 0 0 0	1 17 17 5 5 1 0 2 2 0 1 2 0 0 1 2 0 0 1 18 K 3	2 1 18 18 18 2 5 2 1 4 0 0 2 1 0 0 0 17 17	5 0 83 TP 5 17 0 10 27 2 0 2 0 0 0 0 0 0 0 0 0 0 0 1 1 1 1 1 1	1 0 26 To AS 0 1 1 4 1 0 0 0 0 0 0 7 To by Pd 2nd	2 2 0 21 2 3 2 1 3 2 1 3 2 1 0 1 0 0 0 0 0 1 1 4 echr 1 0 0 0 0 1 1 1 0 0 0 0 1 1 1 0 0 0 0	0 9 9 1 1 0 4 1 0 0 4 1 0 0 0 0 0 0 0 0 0 0 0	1 0 Fou Blo Blo Blo 0 0 0 0 0 0 0 0 0 0 0 0 0	0 0 0 1 5 5 8 4 0 0 0 0 0 0 0 0 0 0 0 0 0 0 0 0 0 0	5 -7 20 0NE +/- -7 -18 -24 -6 -17 -9 -6 0 0 -2 -2 -2 -2	FT% SPTY FT% Dea Shoo 1 ^{s1} FG% 3PTY FT% 2 nd FG% 3PTY FT% 3 rd FG% 3PTY FT% 4 th FG% 3PTY FT% 4 th FG% 3PTY FT%	2-5 36-62 4-12 7-14 d Ball Ret ting By F 6-17 1-4 2-2 6-18 0-2 1-2 4-15 0-0 5-7 8-15 2-3 4-5 2-3 4-5 2-4-9 12-16	40% 58.1% 33.3% 50.0% bounds: 3.1 Period 35.3% 25.0% 33.3% 0.0% 50% 28.7% 0.0% 50% 50% 53.3% 66.7% 80% 38.9% 33.3% 55.9%
14 Jasmino F 0 Brodkým Team Team Team Team Team Team Team Team Team Team Search States Search Stat	Miles Seyetye F toon G toon G too a G ar G G ar G cell kins a source a a a a a a a a a a a a a	10:00 Re Min 22:03 36:18 34:05 34:05 03:51 15:48 03:51 09:30 09:30 09:30 00:35 02:39 01:00 00:51 UK	0.0 36:62 FG MA 2:6 5:11 10:21 1:3 0:3 1:4 0:0 0:0 0:0 0:0 0:0 24:65	0-0 4-12 3P MA 0-0 1-3 0-0 0-0 0-0 0-0 0-0 0-0 0-0 0-0 0-0 0	1-1 0-0 7-14 FT M-A 1-1 6-8 0-0 0-0 0-0 0-0 0-0 0-0 0-0 0-0 0-0 0	1 2 13 0 0 2 0 1 0 0 0 0 0 0 0 0 0 0 0 0 0 0 0	0 1 2 30 bout	1 1 4 43 nds TOT 8 2 1 3 4 2 1 3 4 2 1 0 0 0 0 0 0 0 0 0 0 0 0 0	1 17 Fo pr 5 5 1 0 2 2 0 1 2 0 0 1 2 0 0 1 1 8 1 1 1 7 1 7 1 1 7 1 1 1 1 1 1 1 1 1 1 1 1 1	2 1 18 18 70 2 5 2 1 4 0 0 2 1 0 0 0 17	5 0 83 17 0 10 27 2 0 0 0 0 0 0 0 0 0 0 0 0 0 0 1 1 1 1 1	1 226 Tr AS 0 1 1 4 1 0 0 0 0 0 0 0 0 0 0 0 0 0	2 2 2 2 2 3 2 1 3 2 1 3 1 0 0 0 0 0 1 1 14 schr	0 9 9 1 0 0 4 1 0 0 0 0 0 0 0 0 0 0 0 0 0 0 0	1 0 Blo BS 3 1 0 0 0 0 0 0 0 0 0 0 0 0 0	0 0 0 1 5 5 8 4 0 0 0 0 0 0 0 0 0 0 0 0 0 0 0 0 0 0	5 -7 20 0NE +/- -7 -18 -24 -6 -17 -9 -6 0 0 -2 -2 -2 -2	FT% SPTY FT% Dea Shoo 1 ^{s1} FG% 3PTY FT% 2 nd FG% 3PTY FT% 3 rd FG% 3PTY FT% 4 th FG% 3PTY FT% 4 th FG% 3PTY FT%	2-5 36-62 4-12 7-14 d Ball Ret ting By F 6-17 1-4 2-2 6-18 0-2 1-2 4-15 0-0 5-7 8-15 2-3 4-5 2-3 4-5 2-4-9 12-16	40% 58.1% 33.3% 50.0% bounds: 3.1 Period 35.3% 25.0% 33.3% 0.0% 50% 28.7% 0.0% 50% 50% 53.3% 66.7% 80% 38.9% 33.3% 55.9%
14 Jacmine F 0. Brooklynn Team Teatal Kentucky - 63 NO. Name 25 Adebola Ac 1 Rokyn Ber 25 Adebola Ac 1 Rokyn Ber 25 Adebola Ac 13 Ajae Petty 4 Ennya Nama Vala 4 Ennya Nama Vala 4 Zonia Trana King 34 Zonia Trana King 35 Casto Actiona State 15 Casto Actiona State 16 Casto Actiona State 17 Casto Actiona State 17 Casto Actiona State 17 Casto Actiona State 18	Miles Seyreye F Setore Gator Gator Gator Gator Gator Anno Gator Gator Seter Seter Seter	10:00 Re Min 22:03 36:18 34:05 34:05 03:51 15:48 03:51 09:30 09:30 09:30 00:35 02:39 01:00 00:51 UK	0.0 36-62 6-62 6-6 6-6 6-6 6-6 6-6 6-6 6-6 6-	0-0 4-12 3P MA 0-0 1-3 0-0 0-0 0-0 0-0 0-0 0-0 0-0 0-0 0-0 0	1-1 0-0 7-14 14) FT M-A 1-1 6-8 0-0 0-0 0-0 0-0 0-0 0-0 0-0 0-0 0-0 0	1 0 2 13 0 0 2 0 0 0 0 0 0 0 0 0 0 0 0 0 0 0 0	0 1 2 30 bou bou 5 2 1 1 4 1 1 0 0 0 0 0 2 17 bou 17 17 bou	1 1 4 43 TOT 8 2 1 3 4 2 1 3 4 2 1 0 0 0 0 0 0 0 0 0 0 0 0 0	1 0 17 5 5 5 1 0 2 2 0 1 2 0 0 1 18 K 3 0 0 0	2 1 18 18 18 2 5 2 1 4 0 0 2 1 0 0 0 17 17	5 0 83 7 7 0 10 27 2 0 0 0 0 0 0 63 7 1 1 1 1 5 1 7 0 0 0 0 0 63	1 0 26 To AS 0 1 1 4 1 0 0 0 0 0 0 7 To by Pd 2nd	2 2 0 21 2 3 2 1 3 2 1 3 2 1 0 1 0 0 0 0 0 1 1 4 echr 1 0 0 0 0 1 1 1 0 0 0 0 1 1 1 0 0 0 0	0 9 9 1 1 0 4 1 0 0 4 1 0 0 0 0 0 0 0 0 0 0 0	1 0 Blo as 3 1 0 0 0 1 0 0 0 0 0 0 0 0 0 0 0 0 0	0 0 0 1 1 0 0 0 0 0 0 0 0 0 0 0 0 0 0 0	5 -7 20 0NE +/- -7 -18 -24 -6 -17 -9 -6 0 0 -2 -2 -2 -2	FT% SPTY FT% Dea Shoo 1 ^{s1} FG% 3PTY FT% 2 nd FG% 3PTY FT% 3 rd FG% 3PTY FT% 4 th FG% 3PTY FT% 4 th FG% 3PTY FT%	2-5 36-62 4-12 7-14 d Ball Ret ting By F 6-17 1-4 2-2 6-18 0-2 1-2 4-15 0-0 5-7 8-15 2-3 4-5 2-3 4-5 2-4-9 12-16	40% 58.1% 33.3% 50.0% bounds: 3.1 Period 35.3% 25.0% 33.3% 0.0% 50% 28.7% 0.0% 50% 50% 53.3% 66.7% 80% 38.9% 33.3% 55.9%

Head Coach





DID YOU KNOW?

- Kyra Elzy is in the Kentucky High School Basketball Hall of Fame for her storied career at Oldham County High School. During her high school days, she was a two-time All-American selection by Parade Magazine and Street & Smith and considered by some to be the best high school basketball player in Kentucky history. She led her Oldham County team to two KHSAA regional titles and a semifinal appearance in the 1993 KHSAA Sweet 16. Overall, she scored 3,000 points with 1,700 rebounds, 449 assists and 516 steals over a stellar career.
- An all-around athlete, Kyra also saw success in cross country and track and field where she was a state champion in the 400-meter dash as a junior in high school.
- Elzy holds a bachelor's degree in psychology from Tennessee in 1999 and a master's degree in cultural studies and education with an emphasis in sports psychology from UT in 2001.
- As a student-athlete at UT from 1996-2001, Elzy's game excelled under Hall of Famer Pat Summitt. A four-year letterwinner, Elzy was a member of two national championship teams (1997, 1998), a national runner-up squad (2000), four SEC regular-season championships (1998, 1999, 2000, 2001) and three SEC Tournament titles (1998, 1999, 2000).
- During her time in Knoxville, she played in 126 games and earned the Holly Warlick Defensive Player of the Year award in 1997 and the Unsung Hero Award in 1998. Elzy became just the fifth freshman in Tennessee history to start her first game as a Lady Vol when she started at guard in the 1996-97 season opener against Austin Peay. She also earned another distinction during her playing career, becoming the first UT player to earn her master's degree while still playing.

	YEAR-BY-YEAR AS HEAD COACH													
Year	School	Position	Record	SEC	Postseason									
2022-23	Kentucky	Head Coach	10-18	2-14										
2021-22	Kentucky	Head Coach	19-12	8-8	SEC Tournament Champions/NCAA 1st Rd.									
2020-21	Kentucky	Head Coach	18-9	9-6	SEC Tournament QF/NCAA 2nd Round									
Total	at UK	Head Coach	47-39 (.547)											
	vs. SEC	Head Coach	19-28 (.404)											
	Overall	Head Coach	47-39 (.547)											

	,	YEAR-BY-YEAR	AS AS	SIST	ANT COACH					
Year	School	Position	Record	SEC/	Conf. Postseason					
2019-20	Kentucky	Associate Head Coach	22-8	10-6	SEC Tournament SF/NCAA canceled					
2018-19	Kentucky	Associate Head Coach	25-8	11-5	SEC Tournament QF/NCAA 2nd Rd.					
2017-18	Kentucky	Associate Head Coach	15-17	6-10	SEC Tournament QF					
2016-17	Kentucky	Associate Head Coach	22-11	11-5	SEC Tournament SF/NCAA 2nd Rd.					
2015-16	Tennessee	Associate Head Coach	22-14	8-8	NCAA Elite Eight					
2014-15	Tennessee	Assistant Coach	30-6	15-1	SEC Reg. Season Champ./NCAA Elite Eight					
2013-14	Tennessee	Assistant Coach	29-6	13-3	SEC Tournament Champ./NCAA Sweet 16					
2012-13	Tennessee	Assistant Coach	27-8	14-3						
2011-12	Kentucky	Associate Head Coach	28-7	13-3	SEC Reg. Season Champ./NCAA Elite Eight					
2010-11	Kentucky	Associate Head Coach	25-9	11-5	SEC Tournament Finals/NCAA 2nd Rd.					
2009-10	Kentucky	Assistant Coach	28-8	11-5	SEC Tournament Finals/NCAA Elite Eight					
2008-09	Kentucky	Assistant Coach	16-16	5-9	WNIT Second Round					
2007-08	Kansas	Assistant Coach	17-16	4-12	WNIT Third Round					
2006-07	Kansas	Assistant Coach	11-20	4-12	Big 12 Tournament 2nd Rd.					
2005-06	Kansas	Assistant Coach	17-13	5-11	WNIT First Round					
2004-05	Kansas	Assistant Coach	12-16	5-11	Big 12 Tournament 1st Rd.					
2003-04	WKU	Assistant Coach	20-14	12-2	Sun Belt Tourn. Runner-up/WNIT Third Rd.					
2002-03	WKU	Assistant Coach	22-9	12-2	Sun Belt Tourn. Champ./NCAA 1st Rd.					
Total	at UK	Assistant Coach	181-94 (.	181-94 (.658)						
	Overall	Assistant Coach	388-206	.653)						

AWARDS & HONORS

- Kyra Elzy produced the program's first ever No. 1 WNBA Draft pick in Rhyne Howard, who was taken first overall by the Atlanta Dream on April 11, 2022.
 - In the process, Elzy helped UK become one of just 16 programs in the nation to produce a No. 1 WNBA Draft Pick.
- Kyra Elzy is the only coach in program history to lead her team to back-to-back NCAA Tournaments in her first two years at the helm of the program, doing so in 2020-21 and 2021-22.
- In 2022, Kyra Elzy led the Kentucky women's basketball program to its second SEC Tournament Title in program history, and its first since 1982, when it defeated No. 1 South Carolina, 64-62, at Bridgestone Arena in Nashville, Tenn., on March 6, 2022.
 - Elzy, who holds an impressive 5-1 record in her two-year tenure in the SEC Tournament, guided UK to the championship game for the first time since 2014.
 - Elzy became the fifth coach in league history to win the tournament title in the first two seasons on the job, joining Joe Ciampi (Auburn), Jim Foster (Vanderbilt), Melanie Balcomb (Vanderbilt) and Holly Warlick (Tennessee).
 - Kentucky, who was the seventh seed at the conference tournament, became the second-lowest seed to ever win the SEC Women's Basketball Tournament.
 - Elzy's Wildcats became the only No. 7 seed in any power five conference tournament ever to defeat the No. 1, 2, and 3 seeds to earn the conference tournament title.
 - Moreover, the Wildcats became the fourth team to ever defeat the No. 1 team in the Associated Press Poll in the SEC Tournament championship game.
- In defeating the top-ranked Gamecocks, Elzy aided UK to just its second win ever against a No. 1 team in the AP Poll.
- In just her second season at the helm of the program (2021-22), Kyra Elzy helped Kentucky to a 10-game win streak, UK's longest win streak in conference action in a decade (2011-12).
- WBCA Rookie Coach of the Year in 2021 after becoming the first UK head coach to lead their team to the NCAA Tournament in their first season at the helm.
- Named espnW National Coach of the Week on January 4, 2021, after back-to-back top-12 wins to start conference action (then-No. 10 Arkansas and then-No. 12 Mississippi State). It marked the first time Kentucky has ever earned back-to-back wins against teams ranked in the top-12 of the AP poll.
- Became the eighth head coach in UK women's basketball history as UK AD Mitch Barnhart named her head coach on Dec. 14, 2020 following the retirement of Matthew Mitchell.
- Kyra Elzy married Dexter Lander in August 2012 and the couple have one son Jackson, who was born in 2016.



TIONNA HERRON #0 • CENTER • FR • 6-4

DESOTO, TEXAS / DESOTO HS

2022-23 (FRESHMAN)

Currently unavailable after undergoing successful open-heart surgery on Aug. 24.



treevibess



EXTRA STATS
22-23 Career
10+ Points
15+ Points
20+ Points
25+ Points
30+ Points
35+ Points
40+ Points
Made 3+ 3FG
10+ Rebs
Double-dbls
3+ Assists
2+ Steals
Led UK in Pts
Led UK in Rebs
Led UK in Asts
Led UK in Stls
Led UK in Blks

CAREER HIGHS

FGM: FGA: FTM: FTA: 3FGM: 3FGA: O-REBOUNDS: D-REBOUNDS:
FTM: FTA: 3FGM: 3FGA: O-REBOUNDS: D-REBOUNDS:
FTA: 3FGM: 3FGA: O-REBOUNDS: D-REBOUNDS:
3FGM: 3FGA: O-REBOUNDS: D-REBOUNDS:
3FGA: O-REBOUNDS: D-REBOUNDS:
O-REBOUNDS: D-REBOUNDS:
D-REBOUNDS:
Total Rebounds:
Assists:
BLOCKS:
STEALS:
MINUTES:



SEASON HIGHS POINTS: FGM: FGA: FTM: FTA: 3FGM: 3FGA: O-REBOUNDS: D-REBOUNDS: TOTAL REBOUNDS: BLOCKS: STEALS: MINUTES:



iamrobynnnn

IAmRobynnnn

EXTRA STATS ...

22-23 Career

64

25

9

1

15

22

50

15

1

4 13

9

25

17

7

1

5

7

13

13

1

2

5

5

Ö

10+ Points

15+ Points

20+ Points

25+ Points

30+ Points

35+ Points

40+ Points

10+ Rebs

3+ Assists

2+ Steals

Double-dbls

Led UK in Pts

Led UK in Rebs

Led UK in Asts

Led UK in Stls Led UK in Blks

Made 3+ 3FG

ROBYN BENTON #1•GUARD•GR•5-9



CONYERS, GA. / GREATER ATLANTA CHRISTIAN / AUBURN

2022-23 (GRADUATE)

Had 17 points against Tennessee, adding two rebounds, an assist and a block ... Led all scorers at Texas A&M with 21 points, adding four rebounds, four assists and two steals ... Returned to the court at Vanderbilt, leading the team with two blocks ... Unavailable against Georgia (ankle) ... Led Kentucky with 15 points at Ole Miss, including going 7-of-8 from the line, adding a rebound ... Had 24 points at then-No. 1/1 South Carolina, going 13-of-14 from the line, adding four steals, two blocks, two rebounds and an assist ... Scored 13 points against Missouri, adding four steals, three blocks, two assists and two rebounds ... Led Kentucky with 19 points against Auburn, adding three rebounds, an assist and a block ... Led Kentucky with 24 points at Mississippi State, adding seven assists, two steals and two rebounds ... Scored 29 points at Florida, including 17 points in the fourth quarter ... In that game, went 10-of-10 from the line, adding five rebounds, three steals and two assists ... Sat almost the entire first half against then-No. 1/1 South Carolina in foul trouble, but still added 10 points, two rebounds and two assists to the game ... Had 11 points against then-No. 7/6 LSU ... Returned to game action at Georgia, leading Kentucky with 19 points, which helped her eclipse 1,000 career points, adding two assists and a steal ... Unavailable against then-No. 24/23 Arkansas with a finger dislocation ... Led Kentucky in scoring with 22 points at Missouri, adding six steals, two blocks and a rebound ... Led Kentucky in scoring with 22 points against Ohio, including knocking down four 3-pointers, adding four assists and four rebounds ... Led Kentucky in scoring with 18 points against then-NR/RV FGCU, adding three rebounds, two steals, an assist and a steal ... Led Kentucky in scoring with 15 points against Murray State, adding two rebounds, two assists and a steal ... Led Kentucky in scoring with 20 points against then-RV/No. 24 Louisville, adding five rebounds, five assists, a steal and a block ... Scored 18 points in first true road game of the season at Minnesota, including 12 points in the third quarter, adding four rebounds, three assists and two steals ... Had 14 points against UNC-Greensboro, adding a rebound, an assist and a steal ... Led Kentucky in scoring with 15 points against Dayton in the Bahamas, adding two rebounds, two steals and an assist ... Had 13 points , two rebounds and two assists against then-No. 14/14 Virginia Tech in the Bahamas ... Scored 11 points against Bellarmine, adding two steals, two rebounds and an assist ... Produced 19 points on 6-of-10 shooting and 7-of-8 from the line against Coastal Carolina, adding five rebounds, four steals, two blocks and two assists ... Had 11 points against Morehead State, adding six steals, three rebounds and three assists ... Scored 17 points in season opener against Radford, adding three rebounds and four assists ... Recorded 14 points in Kentucky's exhibition game against Pikeville, adding three steals, two rebounds and two assists.

C	AREER HIGHS
POINTS:	29 at Florida, 01/15/23
FGM:	11 vs. DePaul, 12/09/21
FGA:	22 vs. Оніо, 12/21/22
FTM:	13 at South Carolina, 02/02/23
FTA:	14 at South Carolina, 02/02/23
3FGM:	5 AT ELON, 12/22/18
3FGA:	10 at Georgia, 01/05/23
O-REBOUNDS:	4 (5x) last vs. South Carolina, 02/13/20
D-REBOUNDS:	5 AT DEPAUL, 12/16/20
Total Rebounds:	7 (3x) last vs. La Salle, 11/27/21
Assists:	7 at Mississippi State, 01/22/23
BLOCKS:	3 vs. Missouri, 01/29/23
STEALS:	6 (4x) last at Missouri, 12/29/22
MINUTES:	38 (2x) last at Mississippi State, 01/22/23

	SEASON HIGHS
POINTS:	29 at Florida, 01/15/23
FGM:	9 at Florida, 01/15/23
FGA:	22 vs. Оню, 12/21/22
FTM:	13 AT SOUTH CAROLINA, 02/02/23
FTA:	14 at South Carolina, 02/02/23
3FGM:	4 (3x) last at Texas A&M, 02/23/23
3FGA:	10 AT GEORGIA, 01/05/23
O-REBOUNDS:	3 (2x) last at Florida, 01/15/23
D-REBOUNDS:	3 (3x) last vs. Auburn, 01/26/23
TOTAL REBOUNDS:	5 (3x) last at Florida, 01/15/23
Assists:	7 AT MISSISSIPPI STATE, 01/22/23
BLOCKS:	3 vs. Missouri, 01/29/23
STEALS:	6 (2x) last at Missouri, 12/29/22
MINUTES:	38 at Mississippi State, 01/22/23

				Field Go	als	3-Poir	nt	F-Thro	ws		Rebo	unds						Scoring		
SEASON	TEAM	GP-GS	MIN/AVG	FG-FGA	FG%	3FG-3FGA	3FG%	FT-FTA	FT%	OFF	DEF	тот	AVG	PF-FO	Α	то	BLK	STL	PTS	AVG
2018-19	AUB	32-0	454/14.2	64-167	.383	35-94	.372	24-34	.706	16	26	42	1.3	41-0	18	15	3	34	187	5.8
2019-20	AUB	20-14	532/26.6	66-200	.330	27-85	.318	43-51	.843	35	22	57	2.9	44-0	28	34	10	56	202	10.1
2020-21	UK	26-0	468/18.0	60-158	.380	23-76	.303	29-37	.784	22	42	64	2.5	39-0	27	32	6	23	172	6.6
2021-22	UK	25-9	611/24.4	87-200	.435	25-67	.373	22-30	.733	25	38	63	2.5	38-1	37	33	13	31	221	8.8
2022-23	UK	26-25	776/29.8	147-376	.391	40-132	.303	99-120	.825	22	44	66	2.5	59-1	56	66	15	48	433	16.7
TOTAL F	OR UK	77-34	1854/24.1	294-734	.401	88-275	.320	150-187	.802	69	124	193	2.5	136-2	120	131	34	102	826	10.7
тоти	۹L	129-48	2840/22.0	424-1101	.385	150-454	.330	217-272	.798	120	172	292	2.3	221-2	166	180	47	192	1215	9.4



stthepg_

0

SANIAH TYLER #2 • GUARD • FR • 5-6

FLORISSANT, MO. / INCARNATE WORD ACADEMY

2022-23 (FRESHMAN)

Knocked down a 3-pointer against Dayton in the Bahamas, adding a steal ... Recorded a rebound and a steal against Bellarmine ... Had a rebound against Coastal Carolina, playing for more than two minutes ... Knocked down the first 3-pointer of her career in collegiate debut against Morehead State, playing for more than six minutes ... Dished out one assist and recorded one rebound in Kentucky's exhibition game against Pikeville, playing for more than three minutes.

y_saniah_tyler31
EXTRA STATS
22-23 Caree
10+ Points
15+ Points
20+ Points
25+ Points
30+ Points
35+ Points
40+ Points
Made 3+ 3FG
10+ Rebs
Double-dbls
3+ Assists
2+ Steals
Led UK in Pts
Led UK in Rebs
Led UK in Asts
Led UK in Stls
Led UK in Blks

	CAREER HIGHS
POINTS:	3 (2x) last vs. Dayton, 11/23/22
FGM:	1 (2x) LAST VS. DAYTON, 11/23/22
FGA:	5 vs. Dayton, 11/23/22
FTM:	
FTA:	1 vs. Dayton, 11/23/22
3FGM:	1 (2x) LAST VS. DAYTON, 11/23/22
3FGA:	3 vs. Dayton, 11/23/22
O-REBOUNDS:	
D-REBOUNDS:	1 (2x) last vs. Bellarmine, 11/17/22
TOTAL REBOUNDS:	1 (2x) last vs. Bellarmine, 11/17/22
Assists:	
BLOCKS:	
STEALS:	1 (2x) last vs. Dayton, 11/23/22
MINUTES:	6 vs. Morehead State, 11/11/22

	SEASON HIGHS
POINTS:	3 (2x) last vs. Dayton, 11/23/22
FGM:	1 (2x) LAST VS. DAYTON, 11/23/22
FGA:	5 vs. Dayton, 11/23/22
FTM:	
FTA:	1 vs. Dayton, 11/23/22
3FGM:	1 (2x) LAST VS. DAYTON, 11/23/22
3FGA:	3 vs. Dayton, 11/23/22
O-REBOUNDS:	
D-REBOUNDS:	1 (2x) last vs. Bellarmine, 11/17/22
TOTAL REBOUNDS:	1 (2x) last vs. Bellarmine, 11/17/22
Assists:	
BLOCKS:	
STEALS:	1 (2x) LAST VS. DAYTON, 11/23/22
MINUTES:	6 vs. Morehead State, 11/11/22

BIO/GBG STATS

				Field G	ioals	3-Poir	nt	F-Thr	ows	R	ebo	unds				Scoring		
SEASON	TEAM	GP-GS	MIN/AVG	FG-FGA	FG%	3FG-3FGA	3FG%	FT-FTA	FT%	OFF [DEF	TOT AVG	PF-FO	Α	то	BLK	STL	PTS AVG
2022-23	UK	9-0	25/2.8	2-11	.182	2-7	.286	0-1	.000	0	2	2 0.2	7-0	0	1	0	2	6 0.7
тот	۹L	9-0	25/2.8	2-11	.182	2-7	.286	0-1	.000	0	2	2 0.2	7-0	0	1	0	2	6 0.7



KENNEDY CAMBRIDGEBIO/GBG STATS

NASHVILLE, TENN. / ENSWORTH HS

2022-23 (FRESHMAN)



Unavailable at Vanderbilt (coaches decision), at Texas A&M (illness) and vs. Tennessee (illness) ... Made her first career start against Georgia, recording eight rebounds in 32 minutes ... Had nine points at Ole Miss, adding three steals, two rebounds, a block and an assist ... Recorded a couple of rebounds, an assist and a steal at then-No. 1/1 South Carolina ... Rallied a couple of rebounds and a couple of points against Auburn, adding an assist and a steal ... Had seven points at Mississippi State on 2-of-2 from the field, including 1-of-1 from the arc, while also going 2-of-2 from the line, adding two steals ... Recorded three steals, two points and a rebound at Florida ... Had three rebounds, two assists, two steals and a point against then-No. 1/1 South Carolina ... Had three rebounds and two assists against then-No. 7/6 LSU, adding two points and a steal ... Came off the bench at Georgia to record eight rebounds, five points, three assists against Murray State, adding two points and two steals ... Played 12 minutes in first true road game of the season at Minnesota, including the final three minutes of the game, recording five points, three rebounds, one steal and one assist ... Scored nine points on 3-of-4 from the field in her collegiate debut against UNC-Greensboro, adding four rebounds, an assist and a block ... Unavailable first two games of the season against Radford and Morehead State.

EXTRA STATS	
-------------	--

kennedycambridge

@kencambridge_

O'

	22-23	Career	fi
10+ Points			tł U
15+ Points			R
20+ Points			
25+ Points			
30+ Points			
35+ Points			
40+ Points			
Made 3+ 3FG	i		
10+ Rebs			
Double-dbls			
3+ Assists	3	3	
2+ Steals	6	6	
Led UK in Pts			
Led UK in Rel	os 1	1	
Led UK in Ast	s 1	1	
Led UK in Stls	5 3	3	
Led UK in Blk	s 1	1	

	CAREER HIGHS
POINTS:	9 (2x) last at Ole Miss, 02/13/23
FGM:	4 AT OLE MISS, 02/13/23
FGA:	5 AT OLE MISS, 02/13/23
FTM:	3 vs. UNC-GREENSBORO, 12/04/22
FTA:	4 (2x) last last vs. Georgia, 02/16/23
<u>3FGM:</u>	1 (3x) last at Mississippi State, 01/22/23
<u>3FGA:</u>	2 (2x) last vs. Georgia, 02/16/23
O-REBOUNDS:	4 (2x) last vs. Georgia, 02/16/23
D-REBOUNDS:	4 (2x) last vs. Georgia, 02/16/23
Total Rebounds:	8 (2x) last vs. Georgia, 02/16/23
Assists:	3 (3x) last at Georgia, 01/05/23
BLOCKS:	1 (3x) last vs. Georgia, 02/16/23
STEALS:	3 (2x) last at Ole Miss, 02/13/23
MINUTES:	32 vs. Georgia, 02/16/23

	SEASON HIGHS
POINTS:	9 (2x) last at Ole Miss, 02/13/23
FGM:	4 AT OLE MISS, 02/13/23
FGA:	5 AT OLE MISS, 02/13/23
FTM:	3 vs. UNC-GREENSBORO, 12/04/22
FTA:	4 (2x) last vs. Georgia, 02/16/23
3FGM:	1 (3x) last at Mississippi State, 01/22/23
3FGA:	2 (2x) last vs. Georgia, 02/16/23
O-REBOUNDS:	4 (2x) last vs. Georgia, 02/16/23
D-REBOUNDS:	4 (2x) last vs. Georgia, 02/16/23
TOTAL REBOUNDS:	8 (2x) last vs. Georgia, 02/16/23
Assists:	3 (3x) last at Georgia, 01/05/23
BLOCKS:	1 (3x) last vs. Georgia, 02/16/23
STEALS:	3 (2x) last at Ole Miss, 02/13/23
MINUTES:	32 vs. Georgia, 02/16/23

				Field G	ioals	3-Poir	nt	F-Thr	ows	I	Rebo	unds	5						Sco	ring
SEASON	TEAM	GP-GS	MIN/AVG	FG-FGA	FG%	3FG-3FGA	3FG%	FT-FTA	FT%	OFF	DEF	тот	AVG	PF-FO	Α	то	BLK	STL	PTS	AVG
2022-23	UK	19-1	273/14.4	21-43	.488	3-12	.250	7-20	.350	16	28	44	2.3	31-1	23	26	3	21	52	2.7
тот	AL	19-1	273/14.4	21-43	.488	3-12	.250	7-20	.350	16	28	44	2.3	31-1	23	26	3	21	52	2.7



ENIYA RUSSELL #4 • GUARD • JR •6-1



BALTIMORE, MD. / ST. VINCENT PALLOTTI HS / S. CAROLINA

2022-23 (JUNIOR)

Had four points, five rebounds, four assists, a steal and a block against Alabama ... Knocked down a make from long range at then-No. 1/1 South Carolina, adding a steal and a rebound ... Recorded three rebounds and an assists against then-No.24/23 Arkansas ... Had 14 points against Ohio, adding four rebounds, three assists and two steals ... Unavailable against UNC-Greensboro with an illness ... Scored five points against Dayton in the Bahamas, adding three rebounds and a steal ... Had six points and a block against then-No. 14/14 Virginia Tech in the Bahamas ... Unavailable against Bellarmine, healing from a wisdom tooth extraction ... Had five points against Coastal Carolina, adding four assists, a rebound, a block and a steal ... Scored seven points against Morehead State, adding three assists and two rebounds ... Had nine points in season opener against Radford, adding a pair of rebounds, three assists and a steal ... Scored nine points and had eight rebounds in Kentucky's exhibition game against Pikeville, adding three assists and a steal.

	_		
EXT			

nixxel._

eniyarl

(O

:	22-23	Career
10+ Points	1	3
15+ Points		
20+ Points		
25+ Points		
30+ Points		
35+ Points		
40+ Points		
Made 3+ 3FG		
10+ Rebs		
Double-dbls		
3+ Assists	4	6
2+ Steals		2
Led UK in Pts		
Led UK in Reb	S	
Led UK in Asts	1	1
Led UK in Stls	1	1
Led UK in Blks	1	1

	CAREER HIGHS
POINTS:	14 (2x) last vs. Оню, 12/21/22
FGM:	4 (3x) last vs. Оню, 12/21/22
FGA:	9 vs. Coastal Carolina, 11/13/22
FTM:	5 vs. College of Charleston, 11/25/20
FTA:	8 vs. College of Charleston, 11/25/20
3FGM:	2 vs. Оніо, 12/21/22
3FGA:	З (4x) last vs. Оніо, 12/21/22
O-REBOUNDS:	2 (4x) last vs. Ohio, 12/21/22
D-REBOUNDS:	4 (5x) last vs. Alabama, 02/09/23
TOTAL REBOUNDS:	5 vs. Elon, 11/26/21
Assists:	4 (3x) last vs. Alabama, 02/09/23
BLOCKS:	1 (8x) last vs. Alabama, 02/09/23
STEALS:	2 (4x) last vs. Ohio, 12/21/22
MINUTES:	21 vs. Coastal Carolina, 11/13/22

	SEASON HIGHS
POINTS:	14 vs. Оню, 12/21/22
FGM:	4 vs. Оню, 12/21/22
FGA:	9 vs. Coastal Carolina, 11/13/22
FTM:	4 vs. Оню, 12/21/22
FTA:	6 vs. Оню, 12/21/22
3FGM:	2 vs. Оніо, 12/21/22
3FGA:	З (3х) LAST VS. ОНІО, 12/21/22
O-REBOUNDS:	2 (3x) last vs. Ohio, 12/21/22
D-REBOUNDS:	4 vs. Alabama, 02/09/23
TOTAL REBOUNDS:	4 vs. Оню, 12/21/22
Assists:	4 (2x) last vs. Alabama, 02/09/23
BLOCKS:	1 (3x) last vs. Alabama, 02/09/23
STEALS:	2 vs. Оніо, 12/21/22
MINUTES:	21 vs. Coastal Carolina, 11/13/22

		-		Field G	ioals	3-Poir	nt	F-Thr	ows		Rebo	ound	5						Sco	ring
SEASON	TEAM	GP-GS	MIN/AVG	FG-FGA	FG%	3FG-3FGA	3FG%	FT-FTA	FT%	OFF	DEF	тот	AVG	PF-FO	Α	то	BLK	STL	PTS	AVG
2020-21	USC	26-0	168/6.5	22-66	.333	4-20	.200	21-35	.600	3	21	24	0.9	21-0	7	15	3	8	69	2.7
2021-22	USC	23-0	177/7.7	19-45	.422	5-12	.417	10-17	.588	5	25	30	1.3	18-0	19	16	2	4	53	2.3
2022-23	UK	21-0	223/10.6	25-75	.333	4-18	.222	17-30	.567	11	19	30	1.4	25-1	21	29	4	8	71	3.4
TOTAL FO	OR UK	21-0	223/10.6	25-75	.333	4-18	.222	17-30	.567	11	19	30	1.4	25-1	21	29	4	8	71	3.4
TOTA	۱L	70-0	569/8.1	66-186	.355	13-50	.260	48-82	.585	19	65	84	1.2	64-1	47	60	9	20	193	2.8





EXTRA STATS ...

	22-23	Career	1
10+ Points	11	28	
15+ Points	1	4	
20+ Points		1	
25+ Points			
30+ Points			
35+ Points			
40+ Points			
Made 3+ 3FG	i 2	6	
10+ Rebs			
Double-dbls			
3+ Assists	3	10	
2+ Steals	2	12	
Led UK in Pts	3	6	
Led UK in Rel	os 2	3	
Led UK in Ast	s 2	6	
Led UK in Stle	5	4	
Led UK in Blk	s 2	12	

BLAIR GREEN #5 • GUARD • GR • 6-0



HARLAN COUNTY, KY. / HARLAN COUNTY HS

2022-23 (GRADUATE)

Recorded five points, two assists and two steals at Texas A&M ... Had 11 points and three assists at Vanderbilt ... Knocked down three 3-pointers to lead Kentucky with 12 points against Georgia ... Big night at then-No. 1/1 South Carolina, scoring 11 points on 4-of-8 from the field, including 3-of-4 from the arc, adding eight rebounds, an assist and a block ... Scored 14 points against Missouri, adding five rebounds and one assist ... Had seven points at Mississippi State, adding a rebound ... Recorded two blocks against then-No.7/6 LSU, adding a 3-pointer ... Had six points, two assists, a steal and a rebound at Georgia ... Led Kentucky with 14 points against then-No. 24/23 Arkansas, adding two rebounds, two steals and an assist ... Had 13 points on 5-of-10 from the floor and 3-of-6 from the arc at Missouri, adding three rebounds, two assists and a steal ... Scored 14 points against Ohio, adding three rebounds ... Had nine points against then-NR/RV FGCU, adding four rebounds ... Scored 11 points and grabbed seven rebounds in first true road game of the season at Minnesota, adding an assist ... Scored nine points on 4-of-6 shooting against UNC-Greensboro, adding two rebounds, two assists, a steal and a block ... Scored seven points against Dayton in the Bahamas, adding an assist ... Had nine points on 4-of-5 shooting against then-No. 14/14 Virginia Tech in the Bahamas, adding a rebound ... Led Kentucky with 15 points against Bellarmine, adding five rebounds, an assist and a block ... Had 10 points on 5-of-9 from the field against Coastal Carolina, adding five rebounds ... Scored 12 points against Morehead State, adding four rebounds, an assist and a steal ... Returned to game action for the first time in more than a year after sitting out last season with a ruptured Achilles, recording nine points, four rebounds and three assists in season opener against Radford ... Scored eight points in exhibition game against Pikeville, adding seven rebounds.

	CAREER HIGHS
POINTS:	22 vs. Vanderbilt, 01/17/21
FGM:	8 vs. Marshall, 12/09/20
FGA:	19 vs. Arkansas, 01/01/23
FTM:	5 vs. Morehead, 11/21/19
FTA:	8 vs. Morehead, 11/21/19
3FGM:	4 vs. Vanderbilt, 01/17/21
3FGA:	8 vs. Georgia, 02/16/23
O-REBOUNDS:	3 (6x) last at Minnesota, 12/07/22
D-REBOUNDS:	7 at South Carolina, 02/02/23
Total Rebounds:	8 at South Carolina, 02/02/23
Assists:	5 at Alabama, 01/09/20
BLOCKS:	3 vs. Arkansas, 12/31/20
STEALS:	3 (2x) last at Missouri, 01/30/20
MINUTES:	39 (2x) last at Georgia, 01/05/23

	SEASON HIGHS
POINTS:	15 vs. Bellarmine, 11/17/22
FGM:	6 (3x) last vs. Missouri, 01/29/23
FGA:	19 vs. Arkansas, 01/01/23
FTM:	3 vs. Оніо, 12/21/22
FTA:	5 vs. Оніо, 12/21/22
3FGM:	3 (3x) last vs. Georgia, 02/16/23
3FGA:	8 vs. Georgia, 02/16/23
O-REBOUNDS:	3 (3x) last at Minnesota, 12/07/22
D-REBOUNDS:	7 at South Carolina, 02/02/23
TOTAL REBOUNDS:	8 at South Carolina, 02/02/23
Assists:	3 (3x) last at Vanderbilt, 02/19/23
BLOCKS:	2 (2x) last at Ole Miss, 02/13/23
STEALS:	2 (2x) last at Texas A&M, 02/23/23
MINUTES:	39 (2x) last at Georgia, 01/05/23

				Field G	Field Goals 3-Point				F-Throws Rebounds										Scor	ring
SEASON	TEAM	GP-GS	MIN/AVG	FG-FGA	FG%	3FG-3FGA	3FG%	FT-FTA	FT%	OFF	DEF	тот	AVG	PF-FO	Α	то	BLK	STL	PTS	AVG
2018-19	UK	33-0	581/17.6	72-169	.426	16-44	.364	15-17	.882	14	52	66	2.0	48-1	13	41	8	20	175	5.3
2019-20	UK	30-7	577/19.2	66-176	.375	22-70	.314	19-29	.655	24	41	65	2.2	44-0	30	23	6	17	173	5.8
2020-21	UK	27-18	553/20.5	63-143	.441	21-63	.333	15-18	.833	9	34	43	1.6	23-0	27	24	7	9	162	6.0
2022-23	UK	28-28	766/27.4	91-247	.368	27-100	.270	10-18	.556	24	44	68	2.4	53-0	28	40	7	10	219	7.8
тоти	AL	118-53	2477/21.0	292-735	.397	86-277	.310	59-82	.720	71	171	242	2.1	168-1	98	128	28	56	729	6.2



jadawallker

jadawalkr11

EXTRA STATS ...

22-23 Career

35

18

5

5

1

21

34

8 2

12 19

5

18

11

3

3

1

12

19

7

1

9

13

3

O.

10+ Points

15+ Points

20+ Points

25+ Points

30+ Points

35+ Points

40+ Points

10+ Rebs

3+ Assists

2+ Steals

Made 3+ 3FG

Double-dbls

Led UK in Pts

Led UK in Rebs

Led UK in Asts

Led UK in Stls

Led UK in Blks

JADA WALKER #11 • GUARD • 50 • 5-7 Richmond, VA. / HENRICO HIGH SCHOOL



- SEC All-Freshman Team
- SEC Freshman of the Week (2/22)

2022-23 (SOPHOMORE)

Had 10 points, four assists, four steals and three rebounds against Tennessee ... Recorded seven points, four rebounds and four assists at Texas A&M ... Had four steals at Vanderbilt, adding eight points, two rebounds and an assist ... Led Kentucky with 15 points against Alabama, adding four rebounds, two assists, two steals and a block ... Made three steals at then-No. 1/1 South Carolina, adding eight points, three rebounds and two assists ... Led Kentucky with 18 points against Missouri, adding five assists, three steals and two rebounds ... Had 14 points against Auburn, adding three rebounds and a steal ... Scored 22 points at Mississippi State, adding four rebounds, three steals and an assist ... Put up 19 points at Florida, adding seven rebounds, three steals and two assists ... Scored 17 points against then-No. 1/1 South Carolina, adding three rebounds, two steals and an assist ... Put up eight points at Georgia, adding three assists, two rebounds and a steal ... Recorded 13 points against then-No. 24/23 Arkansas, adding two assists, two steals and a rebound ... Had 15 points, including three makes from long range, against Missouri, adding six assists and three rebounds ... Scored 14 points against Ohio, adding eight assists, five rebounds and three steals ... Had 14 points against then-NR/RV FGCU, adding five rebound and two assists ... Dished out six assists against then-RV/No. 24 Louisville, adding three points, a rebound and a steal ... Led Kentucky with 19 points in first true road game of the season at Minnesota, adding five rebounds, three assists and three steals ... Led Kentucky with 20 points against UNC-Greensboro, adding three rebounds, four assists and a steal ... Scored 11 points against Dayton in the Bahamas, adding three steals, a rebound and an assist ... Led Kentucky with 17 points against then-No. 14/14 Virginia Tech in the Bahamas, adding five steals, four assists, a block and a rebound ... Scored 14 points against Bellarmine, adding seven rebounds, five steals and two steals ... Recorded her first career double-double on 21 points and 10 assists against Coastal Carolina, adding five steals, three rebounds and a block ... Played for just 12 minutes because of foul trouble against Morehead State, recording four assists and a steal ... Led Kentucky in scoring with 19 points on 8-of-11 shooting in the season opener against Radford, adding four rebounds, four steals, two assists and a block ... Scored 14 points on 7-of-12 from the field in Kentucky's exhibition game against Pikeville, adding three rebounds and a steal.

	CAREER HIGHS
POINTS:	22 AT MISSISSIPPI STATE, 01/22/23
FGM:	8 (3x) last at Florida, 01/15/23
FGA:	19 AT FLORIDA, 01/15/23
FTM:	8 vs. FGCU, 12/18/22
FTA:	10 vs. FGCU, 12/18/22
3FGM:	4 at LSU, 1/30/22
3FGA:	7 vs. Vanderbilt, 2/17/22
O-REBOUNDS:	5 vs. Bellarmine, 11/17/22
D-REBOUNDS:	8 vs. Auburn, 2/27/22
Total Rebounds:	9 vs. Auburn, 2/27/22
Assists:	10 vs. Coastal Carolina, 11/13/22
BLOCKS:	1 (10x) last vs. Alabama, 02/09/23
STEALS:	6 vs. Princeton, 3/19/22
MINUTES:	37 at Florida, 01/15/23

	SEASON HIGHS
POINTS:	22 AT MISSISSIPPI STATE, 01/22/23
FGM:	8 (3x) last at Florida, 01/15/23
FGA:	19 at Florida, 01/15/23
FTM:	8 vs. FGCU, 12/18/22
FTA:	10 vs. FGCU, 12/18/22
<u>3FGM:</u>	3 (3x) last at Mississippi State, 01/22/23
<u>3FGA:</u>	5 (3x) last vs. Alabama, 02/09/23
O-REBOUNDS:	5 vs. Bellarmine, 11/17/22
D-REBOUNDS:	7 at Florida, 01/15/23
TOTAL REBOUNDS:	7 (2x) last at Florida, 01/15/23
ASSISTS:	10 vs. Coastal Carolina, 11/13/22
BLOCKS:	1 (6x) last vs. Georgia, 02/16/23
STEALS:	5 (3x) last vs. Virginia Tech, 11/21/22
MINUTES:	37 at Florida, 01/15/23

				Field G	oals	3-Point		F-Thro	ws		Rebo	unds							Sco	ring
SEASON	TEAM	GP-GS	MIN/AVG	FG-FGA	FG%	3FG-3FGA	3FG%	FT-FTA	FT%	OFF	DEF	тот	AVG	PF-FO	Α	то	BLK	STL	PTS	AVG
2021-22	UK	31-22	856/27.6	121-292	.414	33-93	.355	48-65	.738	23	69	92	3.0	72-1	64	71	5	47	323	10.4
2022-23	UK	28-28	847/30.2	128-316	.405	22-70	.314	73-88	.830	19	66	85	3.0	72-4	82	80	5	68	351	12.5
тот	AL	59-50	1703/28.9	249-608	.410	55-163	.337	121-153	.791	42	135	177	3.0	144-5	146	151	10	115	674	11.4



ajaepetty

AjaePetty15

EXTRA STATS ...

10+ Points

15+ Points

20+ Points

25+ Points

30+ Points

35+ Points 40+ Points Made 3+ 3FG 10+ Rebs

Double-dbls

Led UK in Pts Led UK in Rebs 10

Led UK in Asts Led UK in Stls

Led UK in Blks

3+ Assists

2+ Steals

22-23 Career

9

2

2

2

1

5

10

2

8

8

2

2

2

1

5

2

8

AJAE PETTY #13 • FORWARD • JR • 6-3



BALTIMORE, MD. / BALTIMORE POLYTECHNIC INST. / LSU

2022-23 (JUNIOR)

Had 10 points, seven rebounds and four steals at Texas A&M ... Unavailable at Vanderbilt (ankle) ... Had seven points and six rebounds at Ole Miss ... Played 17 minutes at then-No. 1/1 South Carolina, recording six rebounds, two points, two blocks and one steal ... Grabbed four rebounds at Mississippi State ... Led Kentucky with seven rebounds against then-No. 1/1 South Carolina, adding three points and two assists ... Had three rebound, three blocks and three points against then-No. 7/6 LSU, adding a steal and an assist ... Recorded three rebounds and two blocks in less than six minutes at Georgia ... Grabbed eight rebounds against then-No. 24/23 Arkansas, adding four points, two steals and a block ... Scored 15 points on 6-of-8 shooting against Ohio, adding eight rebounds, three assists and a block ... Had 11 points and nine rebounds against Murray State, adding two blocks and a steal ... Had 11 points against then-RV/ No. 24 Louisville, adding six rebounds ... Recorded second straight double-double in first true road game of the season at Minnesota, recording 16 points, 12 rebounds, an assist and a steal ... Had her first career double-double against UNC-Greensboro, recording 10 points, 12 rebounds, two block, two steals and an assist ... Scored 12 points against Dayton in the Bahamas, adding six rebounds, two steals and an assist ... Scored 12 points on 6-of-8 shooting against then-No. 14/14 Virginia Tech in the Bahamas, adding four rebounds and a block ... Had five points and seven rebounds against Bellarmine, adding two steals, an assist and a block ... Recorded five rebounds against Coastal Carolina, adding two points and a block ... Had four points on 2-of-3 from the field against Morehead State, adding a rebound ... Scored six points in season opener against Radford, adding three rebounds and an assist ... Scored a teamhigh 15 points on 7-of-10 shooting in Kentucky's exhibition game against Pikeville, adding six rebounds, four steals, a block and an assist.

	CAREER HIGHS
POINTS:	16 at Minnesota, 12/07/22
FGM:	8 at Minnesota, 12/07/22
FGA:	14 at Minnesota, 12/07/22
FTM:	4 (2x) last vs. UNC-Greensboro, 12/04/22
FTA:	8 vs. Alcorn, 12/15/21
3FGM:	
3FGA:	
O-REBOUNDS:	5 (3x) last vs. Ohio, 12/21/22
D-REBOUNDS:	9 vs. UNC-GREENSBORO, 12/04/22
TOTAL REBOUNDS:	12 (2x) last at Minnesota, 12/07/22
Assists:	3 vs. Оніо, 12/21/22
BLOCKS:	3 vs. LSU, 01/08/23
STEALS:	4 AT TEXAS A&M, 02/23/23
MINUTES:	30 at Minnesota, 12/07/22

	SEASON HIGHS
POINTS:	16 at Minnesota, 12/07/22
FGM:	8 AT MINNESOTA, 12/07/22
FGA:	14 AT MINNESOTA, 12/07/22
FTM:	4 vs. UNC-GREENSBORO, 12/04/22
FTA:	6 vs. UNC-GREENSBORO, 12/04/22
3FGM:	
3FGA:	
O-REBOUNDS:	5 (3x) last vs. Оню, 12/21/22
D-REBOUNDS:	9 vs. UNC-GREENSBORO, 12/04/22
TOTAL REBOUNDS:	12 (2x) last at Minnesota, 12/07/22
Assists:	3 vs. Оніо, 12/21/22
BLOCKS:	3 vs. LSU, 01/08/23
STEALS:	4 AT TEXAS A&M, 02/23/23
MINUTES:	30 at Minnesota, 12/07/22

				Field G	oals	3-Poir	nt	F-Throws			Rebo	unds							Scor	ring
SEASON	TEAM	GP-GS	MIN/AVG	FG-FGA	FG%	3FG-3FGA	3FG%	FT-FTA	FT%	OFF	DEF	тот	AVG	PF-FO	Α	то	BLK	STL	PTS	AVG
2020-21	LSU	19-0	96/5.1	8-17	.471	0-0	.000	1-3	.333	8	10	18	0.9	11-0	1	7	2	0	17	0.9
2021-22	LSU	12-0	68/5.6	9-16	.563	0-0	.000	11-21	.524	8	21	29	2.4	6-0	1	4	4	2	29	2.4
2022-23	UK	26-0	380/14.6	63-119	.529	0-0	.000	19-46	.413	50	75	125	4.8	48-0	15	49	18	18	145	5.6
TOTAL FO	OR UK	26-0	380/14.6	63-119	.529	0-0	.000	19-46	.413	50	75	125	4.8	48-0	15	49	18	18	145	5.6
TOTA	\L	57-0	544/9.5	80-152	.526	0-0	.000	31-70	.443	66	106	172	3.0	65-0	17	60	24	20	191	3.4



itsamiy.aaa

EXTRA STATS ...

Amiy_aaa

0

AMIYA JENKINS #20 • GUARD • FR • 5-10



LEXINGTON, KY. / ANDERSON COUNTY HS

2022-23 (FRESHMAN)

Recorded eight rebounds at Vanderbilt, adding seven points ... Had two points on 2-of-2 from the line at then-No. 1/1 South Carolina ... Scored two points against Missouri ... Had four points, two rebounds and an assist against then-No. 24/23 Arkansas ... Unavailable against Murray State, then-NR/RV FGCU and Ohio (coaches decision) ... Had nine points against then-RV/No. 24 Louisville, adding a rebound ... Scored four points in first true road game of the season at Minnesota, adding three assists, a block and a steal ... Scored eight points against UNC-Greensboro, adding two rebounds, a steal and an assist ... Had two points, a rebound, an assist and a steal against Dayton in the Bahamas ... Came off the bench to play some big minutes in the second half against then-No. 14/14 Virginia Tech in the Bahamas, recording seven points, four rebounds and two steals ... Grabbed two rebounds against Bellarmine, adding a point ... Scored seven points against Coastal Carolina, adding two rebounds ... Scored eight points on 3-of-4 from the field against Morehead State, knocking down her first career 3-pointer ... Had four points in her collegiate debut in the season opener against Radford, adding two steals ... Scored two points in Kentucky's exhibition game against Pikeville, adding four rebounds and three assists.

22-23	Career
1	1
2	2
DS	
S	
1	1
S	
	1 2 05 5 5

	CAREER HIGHS
POINTS:	9 vs. Louisville, 12/11/22
FGM:	4 vs. Louisville, 12/11/22
FGA:	7 (2x) last vs. Louisville, 12/11/22
FTM:	3 vs. Virginia Tech, 11/21/22
FTA:	5 vs. Virginia Tech, 11/21/22
3FGM:	1 (2x) last at Ole Miss, 02/13/23
3FGA:	3 vs. UNC-Greensboro, 12/04/22
O-REBOUNDS:	2 (2x) last vs. Georgia, 02/16/23
D-REBOUNDS:	6 at Vanderbilt, 02/19/23
TOTAL REBOUNDS:	8 at Vanderbilt, 02/19/23
Assists:	3 at Minnesota, 12/07/22
BLOCKS:	1 at Minnesota, 12/07/22
STEALS:	2 (2x) last vs. Virginia Tech, 11/21/22
MINUTES:	20 at Vanderbilt, 02/19/23

	SEASON HIGHS
POINTS:	9 vs. Louisville, 12/11/22
FGM:	4 vs. Louisville, 12/11/22
FGA:	7 (2x) last vs. Louisville, 12/11/22
FTM:	3 vs. Virginia Tech, 11/21/22
FTA:	5 vs. Virginia Tech, 11/21/22
3FGM:	1 (2x) last at Ole Miss, 02/13/23
3FGA:	3 vs. UNC-GREENSBORO, 12/04/22
O-REBOUNDS:	2 (3x) last at Vanderbilt, 02/19/23
D-REBOUNDS:	6 at Vanderbilt, 02/19/23
TOTAL REBOUNDS:	8 at Vanderbilt, 02/19/23
Assists:	3 at Minnesota, 12/07/22
BLOCKS:	1 (2x) at Vanderbilt, 02/19/23
STEALS:	2 (2x) last vs. Virginia Tech, 11/21/22
MINUTES:	20 at Vanderbilt, 02/19/23

				Field Goals		3-Point		F-Throws		Rebounds					Scoring					
SEASON	TEAM	GP-GS	MIN/AVG	FG-FGA	FG%	3FG-3FGA	3FG%	FT-FTA	FT%	OFF	DEF	тот	AVG	PF-FO	A	то	BLK	STL	PTS	AVG
2022-23	UK	23-0	193/8.4	28-74	.378	3-15	.200	18-28	.643	9	18	27	1.2	19-0	6	23	1	8	77	3.3
TOTAL 23-0 193/8.4		28-74	.378	3-15	.200	18-28	.643	9	18	27	1.2	19-0	6	23	1	8	77	3.3		



nyahh.levv

nyahlev02

EXTRA STATS ...

22-23 Career

1

1

1

5

7

1

1

2

7

8

O.

10+ Points

15+ Points

20+ Points

25+ Points

30+ Points 35+ Points 40+ Points Made 3+ 3FG 10+ Rebs

Double-dbls 3+ Assists

Led UK in Pts Led UK in Rebs

Led UK in Asts Led UK in Stls Led UK in Blks

2+ Steals

NYAH LEVERETTER #21 · FORWARD · JR · 6-3



BLYTHEWOOD, S.C. / WESTWOOD HS

2022-23 (JUNIOR)

Sustained a torn ACL at Vanderbilt, out for the season ... Recorded seven rebounds against Georgia, adding three assists and two points ... Had eight points and six rebounds against Missouri, adding a block ... Had 11 rebounds against Auburn, adding five points ... Grabbed four rebounds and made two steals at Florida ... Had a few momentum changing plays against then-No. 1/1 South Carolina, which included a block and a steal, adding two points in the game ... Grabbed five rebounds against then-No. 7/6 LSU, adding three points and a steal ... Recorded two points and two blocks in less than 13 minutes at Georgia ... Had nine rebounds against then-No. 24/23 Arkansas, adding five points, a steal and a block ... Grabbed seven rebounds at Missouri, adding two points, one steal and one block ... Recorded six points and eight rebounds against then-NR/RV FGCU, adding two blocks ... Returned to the starting lineup against Murray State, recording five rebounds, two blocks, two points and a steal ... Had six rebounds against then-RV/No. 24 Louisville, adding three points ... Recorded a rebound and a steal in first true road game of the season at Minnesota ... Had one rebound and one steal against UNC-Greensboro ... Grabbed three rebounds against Dayton in the Bahamas, adding two points and a block ... Came off the bench for the first time this season against then-No. 14/14 Virginia Tech in the Bahamas, recording two points, four rebounds, an assist, a steal and a block ... Recorded two points and two rebounds against Bellarmine ... Had four rebounds, two assists and two blocks against Coastal Carolina ... Had a couple points against Morehead State, adding a rebound and a steal ... Scored eight points in season opener against Radford, adding seven boards ... Had six points in exhibition game against Pikeville, adding three rebounds and an assist.

	CAREER HIGHS
POINTS:	8 (3x) last vs. Missouri, 01/29/23
FGM:	3 (5x) last last vs. Missouri, 01/29/23
FGA:	8 vs. Wofford, 12/19/20
FTM:	4 (2x) last vs. Alabama, 02/09/23
FTA:	6 vs. Arkansas, 01/01/23
3FGM:	
3FGA:	
O-REBOUNDS:	7 vs. Wofford, 12/19/20
D-REBOUNDS:	6 (2x) last vs. Georgia, 02/16/23
Total Rebounds:	11 vs. Auburn, 01/26/23
Assists:	3 vs. Georgia, 02/16/23
BLOCKS:	6 at Vanderbilt, 1/27/22
STEALS:	3 at Alabama, 2/13/22
MINUTES:	38 vs. Georgia, 02/16/23

	SEASON HIGHS
POINTS:	8 (2x) last vs. Missouri, 01/29/23
FGM:	3 (3x) last vs. Missouri, 01/29/23
FGA:	7 vs. Radford, 11/07/22
FTM:	4 vs. Alabama, 02/09/23
FTA:	6 vs. Arkansas, 01/01/23
3FGM:	
3FGA:	
O-REBOUNDS:	6 (3x) last vs. Auburn, 01/26/23
D-REBOUNDS:	6 vs. Georgia, 02/16/23
TOTAL REBOUNDS:	11 vs. Auburn, 01/26/23
Assists:	3 vs. Georgia, 02/16/23
BLOCKS:	2 (4x) last at Georgia, 01/05/23
STEALS:	2 at Florida, 01/15/23
MINUTES:	38 vs. Georgia, 02/16/23

				Field G	ioals	3-Poir	F-Thr	-Throws Rebounds					Rebounds					Scoring		
SEASON	TEAM	GP-GS	MIN/AVG	FG-FGA	FG%	3FG-3FGA	3FG%	FT-FTA	FT%	OFF	DEF	тот	AVG	PF-FO	Α	то	BLK	STL	PTS	AVG
2020-21	UK	14-0	94/6.7	5-14	.357	0-0	.000	4-9	.444	14	12	26	1.9	14-0	1	5	3	0	14	1.0
2021-22	UK	25-11	444/17.7	16-32	.500	0-0	.000	23-33	.697	23	42	65	2.6	51-0	10	25	17	8	55	2.2
2022-23	UK	26-21	517/19.9	20-57	.351	0-0	.000	26-37	.703	51	51	102	3.9	59-1	6	35	15	10	66	2.5
тот	AL	65-32	1055/16.2	41-103	.398	0-0	.000	53-79	.671	88	105	193	3.0	124-1	17	65	35	18	135	2.1



maddiescherr

maddlescherr

EXTRA STATS ...

22-23 Career

18

9

3

2

5

1

43

39

4

5

17 10

10

14

8

3

2

4

1

19

14

4

5

17

10

10

0

10+ Points

15+ Points

20+ Points

25+ Points

30+ Points

35+ Points

40+ Points

10+ Rebs

3+ Assists

2+ Steals

Double-dbls

Led UK in Pts

Led UK in Rebs

Led UK in Asts

Led UK in Stls Led UK in Blks

Made 3+ 3FG

MADDIE SCHERR #22 • GUARD • JR • 5-11



FLORENCE, KY. / RYLE HS / OREGON

2022-23 (JUNIOR)

Reset her career high in scoring for the fourth time this season with 27 points against Tennessee, adding four rebounds, one assist and one steal ... Returned to game action at Texas A&M, recording 18 points, six rebounds, three steals, two assists and a block ... Unavailable against Georgia and at Vanderbilt (ankle) ... Didn't play in the second half at Ole Miss because of illness ... Had 11 points at then-No. 1/1 South Carolina, going 8-of-8 from the line, adding a steal and a rebound ... Had 13 points and eight assists against Missouri, adding three steals and one block ... Covered the board against Auburn, recording 16 points, eight rebounds, three assists, two steals and two blocks ... Scored 16 points at Mississippi State, adding six rebounds, five steals, three assists and a block ... Produced 18 points, also going 8-of-8 from the line, adding six rebounds, four steals, three blocks and three assists at Florida ... Reset her career high in points for the second straight game, leading Kentucky with 25 points against then-No. 1/1 South Carolina, making five 3-pointers, adding six assists, four rebounds and a steal ... Led Kentucky with 22 points against then-No. 7/6 LSU, knocking down four 3-pointers, adding four rebounds, three assists and two steals ... Scored 12 points at Georgia, adding six rebounds, six assists, three steals and a block ... Grabbed 10 rebounds against then-No. 24/23 Arkansas, adding eight points, five steals and three assists ... Scored 11 points against Missouri, adding five rebounds, three assists and two steals ... Had six points, five rebounds, five assists and a steal against Ohio ... Led Kentucky in rebounds (9), assists (2), steals (3) and blocks (2) against then-NR/RV FGCU, adding six points ... Had seven points and five rebounds against Murray State, adding three assists, three steals and two blocks ... Produced an all-around game against then-RV/No. 24 Louisville, recording 18 points on 6-of-10 shooting, six assists, five rebounds and two blocks ... Had five rebounds, five assists and five steals in first true road game of the season at Minnesota, adding six points and two blocks ... Dished out five assists against UNC-Greensboro, adding four points, three rebounds and an assist ... Had 11 assists and eight rebounds against Dayton in the Bahamas, adding five points and four steals ... Led Kentucky with seven rebounds against then-No. 14/14 Virginia Tech in the Bahamas, adding six points, four assists and a steal ... Had eight assists against Bellarmine, adding six points, five rebounds, two steals and a block ... Scored five points against Coastal Carolina, adding two rebounds, a steal, a block and an assist ... Had a full stat line against Morehead State, leading the team with 14 points on 5-of-7 from the field, including a perfect 4-of-4 from long range, adding nine assists, six rebounds, three blocks and a steal ... Had seven assists in season opener against Radford, adding four points, six rebounds and a steal ... Scored 13 points on 5-of-7 shooting and 2-of-2 from long range, adding three rebounds, three blocks, three assists and a steal.

	CAREER HIGHS
POINTS:	27 vs. Tennessee, 02/26/23
FGM:	10 (2x) Last vs. Tennessee, 02/26/23
FGA:	21 vs. Tennessee, 02/26/23
FTM:	8 (2x) last at South Carolina, 02/02/23
FTA:	8 (2x) last at South Carolina, 02/02/23
3FGM:	5 vs. South Carolina, 01/12/23
3FGA:	8 at Kansas St., 12/18/21
O-REBOUNDS:	4 (3x) last vs. Arkansas, 01/01/23
D-REBOUNDS:	7 (2x) last vs. Auburn, 01/26/23
TOTAL REBOUNDS:	10 vs. Arkansas, 01/01/23
Assists:	11 vs. Dayton, 11/23/22
BLOCKS:	3 (2x) last at Florida, 01/15/23
STEALS:	6 vs. Carroll (MT), 1/02/22
MINUTES:	40 vs. Belmont, 3/19/22

	SEASON HIGHS
POINTS:	27 vs. Tennessee, 02/26/23
FGM:	10 (2x) LAST VS. TENNESSEE, 02/26/23
FGA:	21 vs. Tennessee, 02/26/23
FTM:	8 (2x) last at South Carolina, 02/02/23
FTA:	8 (2x) last at South Carolina, 02/02/23
3FGM:	5 vs. South Carolina, 01/12/23
3FGA:	7 (2x) last at Texas A&M, 02/23/23
O-REBOUNDS:	4 (2x) last vs. Arkansas, 01/01/23
D-REBOUNDS:	7 (2x) last vs. Auburn, 01/26/23
TOTAL REBOUNDS:	10 vs. Arkansas, 01/01/23
Assists:	11 vs. Dayton, 11/23/22
BLOCKS:	3 (2x) last at Florida, 01/15/23
STEALS:	5 (3x) last at Mississippi State, 01/22/23
MINUTES:	39 at Missouri, 12/29/22

				Field G	oals	3-Poir	nt	F-Thre	ows		Rebo	unds	;						Sco	oring
SEASON	TEAM	GP-GS	MIN/AVG	FG-FGA	FG%	3FG-3FGA	3FG%	FT-FTA	FT%	OFF	DEF	тот	AVG	PF-FO	Α	то	BLK	STL	PTS	AVG
2020-21	Oregon	22-4	336/15.3	17-59	.288	6-19	.316	11-14	.786	16	25	41	1.9	31-0	36	27	2	25	51	2.3
2021-22	Oregon	31-28	848/27.4	55-160	.344	22-67	.328	15-19	.789	33	82	115	3.7	68-3	102	54	10	46	147	4.7
2022-23	UK	26-26	820/31.6	97-257	.377	34-98	.347	67-73	.918	41	97	138	5.3	69-3	110	72	23	55	295	11.3
TOTAL F	OR UK	26-26	820/31.6	97-257	.377	34-98	.347	67-73	.918	41	97	138	5.3	69-3	110	72	23	55	295	11.3
тот	AL	79-58	2005/25.4	169-476	.355	62-184	.337	93-106	.877	90	204	294	3.7	168-6	248	153	35	126	493	6.2



CASSIDY ROWE #23 • GUARD • FR • 5-6 VIRGIE, KY. / SHELBY VALLEY HS



2022-23 (FRESHMAN)

Had her first career field goal on a jumper at the logo at Vanderbilt ... Had two assists in just five minutes of action at Ole Miss ... Had her first career steal against UNC-Greensboro ... Went 2-of-2 from the line against Dayton in the Bahamas, adding a rebound and an assist ... Went 2-of-2 from the line against Bellarmine, adding a rebound ... Made one steal in collegiate debut against Morehead State, playing for more than 10 minutes ... Had three assists in Kentucky's exhibition game against Pikeville, adding two rebounds.

EVT		CTA	
			\TS
	_		

crowe_523

crowe_5

O)

	22-23	Career
10+ Points		
15+ Points		
20+ Points		
25+ Points		
30+ Points		
35+ Points		
40+ Points		
Made 3+ 3FG	6	
10+ Rebs		
Double-dbls		
3+ Assists		
2+ Steals		
Led UK in Pts	5	
Led UK in Re	bs	
Led UK in Ast	ts 1	1
Led UK in Stl	S	
Led UK in Blk	S	

	CAREER HIGHS	
POINTS:	2 (3x) last at Vanderbilt, 02/19/23	POINTS:
FGM:	1 last at Vanderbilt, 02/19/23	FGM:
FGA:	2 at Vanderbilt, 02/19/23	FGA:
FTM:	2 (2x) LAST VS. DAYTON, 11/23/22	FTM:
FTA:	2 (2x) LAST VS. DAYTON, 11/23/22	FTA:
<u>3FGM:</u>		3FGM:
<u>3FGA:</u>	1 (3x) last at Vanderbilt, 02/19/23	3FGA:
O-REBOUNDS:		O-REBOUNDS:
D-REBOUNDS:	1 (2x) LAST VS. DAYTON, 11/23/22	D-REBOUNDS:
TOTAL REBOUNDS:	1 (2x) LAST VS. DAYTON, 11/23/22	TOTAL REBOUN
ASSISTS:	2 AT OLE MISS, 02/13/23	Assists:
BLOCKS:		BLOCKS:
STEALS:	1 vs. UNC-GREENSBORO, 12/04/22	STEALS:
MINUTES:	11 vs. Morehead State, 11/11/22	MINUTES:

	SEASON HIGHS
Points:	2 (3x) last at Vanderbilt, 02/19/23
FGM:	1 last at Vanderbilt, 02/19/23
FGA:	2 at Vanderbilt, 02/19/23
FTM:	2 (2x) LAST VS. DAYTON, 11/23/22
FTA:	2 (2x) LAST VS. DAYTON, 11/23/22
3FGM:	
3FGA:	1 (3x) last at Vanderbilt, 02/19/23
O-REBOUNDS:	
D-REBOUNDS:	1 (2x) LAST VS. DAYTON, 11/23/22
Total Rebounds:	1 (2x) LAST VS. DAYTON, 11/23/22
Assists:	2 AT OLE MISS, 02/13/23
BLOCKS:	
STEALS:	1 vs. UNC-GREENSBORO, 12/04/22
Minutes:	11 vs. Morehead State, 11/11/22

				Field G	ioals	3-Poii	nt	F-Th	ows	Rebounds							Scoring			
SEASON	TEAM	GP-GS	MIN/AVG	FG-FGA	FG%	3FG-3FGA	3FG%	FT-FTA	FT%	OFF	DEF	ΤΟΤ Α\	VG P	PF-FO	A	TO I	BLK	STL	PTS	AVG
2022-23	UK	12-0	52/4.4	1-6	.167	0-3	.000	4-4	1.000	0	2	20).2	4-0	4	4	0	1	6	0.5
тоти	۹L	12-0	52/4.4	1-6	.167	0-3	.000	4-4	1.000	0	2	2 0	.2	4-0	4	4	0	1	6	0.5




ZENNIA THOMAS #24 • FORWARD • FR • 6-2



LYNDHURST, OHIO / WARRENSVILLE HEIGHTS HS

2022-23 (FRESHMAN)

Had six points at Vanderbilt on 3-of-4 from the floor, adding two rebounds ... Had her first career block at Ole Miss ... Had a rebound against UNC-Greensboro ... Scored her first career field goal against Dayton in the Bahamas, adding a rebound ... Recorded a point and two rebounds against Bellarmine ... Had her first career rebound against Coastal Carolina ... Made her collegiate debut against Morehead State, playing for more than two minutes ... Came in for one play in Kentucky's exhibition game against Pikeville.



EXTRA STATS
22-23 Career
10+ Points
15+ Points
20+ Points
25+ Points
30+ Points
35+ Points
40+ Points
Made 3+ 3FG
10+ Rebs
Double-dbls
3+ Assists
2+ Steals
Led UK in Pts
Led UK in Rebs
Led UK in Asts
Led UK in Stls
Led UK in Blks

	CAREER HIGHS
POINTS:	6 at Vanderbilt, 02/19/23
FGM:	3 at Vanderbilt, 02/19/23
FGA:	4 at Vanderbilt, 02/19/23
FTM:	1 vs. Bellarmine, 11/17/22
FTA:	2 (2x) last at Vanderbilt, 02/19/23
3FGM:	
3FGA:	
O-REBOUNDS:	1 vs. Coastal Carolina, 11/13/22
D-REBOUNDS:	2 (2x) last at Vanderbilt, 02/19/23
TOTAL REBOUNDS:	2 (2x) last at Vanderbilt, 02/19/23
Assists:	1 AT TEXAS A&M, 02/23/23
BLOCKS:	1 AT OLE MISS, 02/13/23
STEALS:	
MINUTES:	9 at Vanderbilt, 02/19/23

	SEASON HIGHS
POINTS:	6 at Vanderbilt, 02/19/23
FGM:	3 at Vanderbilt, 02/19/23
FGA:	4 at Vanderbilt, 02/19/23
FTM:	1 vs. Bellarmine, 11/17/22
FTA:	2 (2x) last at Vanderbilt, 02/19/23
3FGM:	
3FGA:	
O-REBOUNDS:	1 vs. Coastal Carolina, 11/13/22
D-REBOUNDS:	2 (2x) last at Vanderbilt, 02/19/23
TOTAL REBOUNDS:	2 (2x) last at Vanderbilt, 02/19/23
Assists:	1 AT TEXAS A&M, 02/23/23
BLOCKS:	1 AT OLE MISS, 02/13/23
STEALS:	
MINUTES:	9 at Vanderbilt, 02/19/23

				Field G	ioals	3-Point		F-Throws		Rebounds									Scoring	
SEASON	TEAM	GP-GS	MIN/AVG	FG-FGA	FG%	3FG-3FGA	3FG%	FT-FTA	FT%	OFF	DEF	тот	AVG	PF-FO	Α	то	BLK	STL	PTS	AVG
2022-23	UK	10-0	44/4.4	4-8	.500	0-0	.000	1-6	.167	2	5	7	0.7	5-0	1	1	1	0	9	0.9
TOT	AL	10-0	44/4.4	4-8	.500	0-0	.000	1-6	.167	2	5	7	0.7	5-0	1	1	1	0	9	0.9



rachel2beauty

EXTRA STATS ...

10+ Points

22-23 Career

24

2

ADEBOLA ADEYEYE #25 • FORWARD • GR • 6-2

BRAMPTON, ONTARIO / THE ROCK SCHOOL / BUFFALO

2022-23 (GRADUATE)

Had eight rebounds, five points and three blocks against Tennessee ... Led the Wildcats in both points (13) and rebounds (9) at Vanderbilt ... Picked up her first double-double of the season with 11 points and 10 rebounds against Georgia, adding two assists and a steal ... Had six points and two rebounds at then-No. 1/1 South Carolina ... Scored six points against Missouri, adding three rebounds and one block ... Had an all-around night off the bench against Auburn, recording six points, six rebounds, two steals, two blocks and an assist ... Led Kentucky with eight rebounds at Florida, adding six points and a steal ... Had a couple timely pull-up jumpers against then-No. 1/1 South Carolina, scoring four points, adding four rebounds, an assist and a steal ... Had eight points and seven rebounds at Georgia, adding an assist and a steal ... Recorded two points, two rebounds, two blocks, two steals and an assist at Missouri ... Had six points and six rebounds against Ohio, added an assist ... Recorded four points and four rebounds against then-NR/RV FGCU, adding a block ... Had four steals against UNC-Greensboro, adding eight points on 4-of-4 shooting, five rebounds and an assist ... Scored four points against Dayton in the Bahamas, adding three rebounds and a steal ... Earned her first Kentucky start against then-No. 14/14 Virginia Tech in the Bahamas, recording two points, five rebounds, two assists and a steal ... Recorded six points against Bellarmine, adding five rebounds ... Contributed six points against Coastal Carolina, adding two rebounds ... Scored four points and recorded seven rebounds against Norehead State, adding three steals and an assist ... Recorded nine rebounds in the season opener against Radford, adding six points ... Had 15 rebounds in Kentucky's exhibition game against Pikeville, adding eight points, three assists and a steal.

			S
15+ Points		7	N
20+ Points			a
25+ Points			a
30+ Points			
35+ Points			
40+ Points			
Made 3+ 3FG			
10+ Rebs	1	13	
Double-dbls	1	7	
3+ Assists			
2+ Steals	3	17	
Led UK in Pts	1	1	
Led UK in Rebs	7	7	
Led UK in Asts			
Led UK in Stls	3	3	
Led UK in Blks	5	5	

	CAREER HIGHS
POINTS:	17 at Akron, 3/02/22
FGM:	<u>8 (4x)</u>
FGA:	14 vs. Oklahoma, 11/21/21
FTM:	5 (3x) last vs. Georgia, 02/16/23
FTA:	8 AT WESTERN MICH., 2/12/20
3FGM:	
3FGA:	1 AT AKRON, 3/04/20
O-REBOUNDS:	9 vs. Oklahoma, 11/21/21
D-REBOUNDS:	10 vs. Eastern Michigan, 1/18/20
TOTAL REBOUNDS:	14 (2x) last vs. Eastern Mich., 1/18/20
Assists:	2 (6x) last vs. Georgia, 02/16/23
BLOCKS:	4 vs. Toledo, 1/23/21
STEALS:	4 (2x) last vs. UNC-Greensboro, 12/04/22
MINUTES:	33 vs. Eastern Michigan, 1/18/20

	SEASON HIGHS
POINTS:	13 at Vanderbilt, 02/19/23
FGM:	5 at Vanderbilt, 02/19/23
FGA:	7 vs. Dayton, 11/23/22
FTM:	5 vs. Georgia, 02/16/23
FTA:	6 vs. Georgia, 02/16/23
3FGM:	
3FGA:	
O-REBOUNDS:	5 (2x) at Vanderbilt, 02/19/23
D-REBOUNDS:	7 vs. Radford, 11/07/22
TOTAL REBOUNDS:	10 vs. Georgia, 02/16/23
Assists:	2 (2x) last vs. Georgia, 02/16/23
BLOCKS:	3 (2x) last vs. Tennessee, 02/26/23
STEALS:	4 vs. UNC-GREENSBORO, 12/04/22
MINUTES:	26 vs. South Carolina, 01/12/23

BIO/GBG STATS

				Field G	oals	3-Poir	nt	F-Thre							Scoring					
SEASON	TEAM	GP-GS	MIN/AVG	FG-FGA	FG%	3FG-3FGA	3FG%	FT-FTA	FT%	OFF	DEF	тот	AVG	PF-FO	Α	то	BLK	STL	PTS	AVG
2018-19	UB	33-24	352/10.7	27-61	.443	0-0	.000	13-21	.619	42	58	100	3.0	70-0	3	26	12	11	67	2.0
2019-20	UB	31-23	612/19.7	77-140	.550	0-1	.000	28-49	.571	95	110	205	6.6	111-8	13	38	14	15	182	5.9
2020-21	UB	24-19	413/17.2	51-90	.567	0-0	.000	19-34	.559	49	61	110	4.6	80-2	4	16	15	11	121	5.0
2021-22	UB	28-17	566/20.2	82-146	.562	0-0	.000	17-30	.567	78	94	172	6.1	93-6	9	22	16	23	181	6.5
2022-23	UK	28-9	480/17.1	53-98	.541	0-0	.000	21-30	.700	50	79	129	4.6	90-6	12	24	15	20	127	4.5
TOTAL F	OR UK	28-9	480/17.1	53-98	.541	0-0	.000	21-30	.700	50	79	129	4.6	90-6	12	24	15	20	127	4.5
тоти	4L	144-92	2423/16.8	290-535	.542	0-1	.000	98-164	.598	314	402	716	5.0	444-22	41	126	72	80	678	4.7



EMMA KING #34 • GUARD • SR • 5-10



STANFORD, KY. / LINCOLN COUNTY HS

2022-23 (SENIOR)

Scored three points against Missouri on a heads-up jumper and a free throw ... Knocked down a 3-pointer against Auburn ... Grabbed two rebounds and dished out an assist in five minutes at Georgia ... Made her first start this season against then-No. 24/23 Arkansas, recording two points, two blocks, a rebound and a steal ... Had six points and two rebounds at Missouri ... Scored four points against Ohio, adding an assist and a steal ... Had two assists and a rebound against UNC-Greensboro ... Huge defensively against Dayton in the Bahamas, adding two rebounds, two assists, a steal and a block ... Recorded one assist and one steal in two minutes of action against then-No. 14/14 Virginia Tech in the Bahamas ... Had a block and a steal against Bellarmine ... Scored four points against Coastal Carolina ... Had five points and two assists against Morehead State ... Scored four points in Kentucky's exhibition game against Pikeville, adding two assists and a rebound.

EXT	RA 5	TAT	5

Emma_King34

Emma_King34

 $\left(O\right)$

	22-23	Career
10+ Points		1
15+ Points		
20+ Points		
25+ Points		
30+ Points		
35+ Points		
40+ Points		
Made 3+ 3FG	ì	
10+ Rebs		
Double-dbls		
3+ Assists		5
2+ Steals		1
Led UK in Pts		
Led UK in Rel	bs	
Led UK in Ast	S	1
Led UK in Stl	5	1
Led UK in Blk	s 2	4

	CAREER HIGHS
POINTS:	10 vs. Auburn, 1/25/22
FGM:	5 vs. Auburn, 1/25/22
FGA:	13 vs. Auburn, 1/25/22
FTM:	2 v(2x) last vs. Ohio, 12/21/22
FTA:	2 (6x) last vs. Ohio, 12/21/22
<u>3FGM:</u>	2 vs. Mount St. Mary's, 11/05/19
3FGA:	8 at Vanderbilt, 1/27/22
O-REBOUNDS:	2 at Vanderbilt, 1/27/22
D-REBOUNDS:	3 (2x) last vs. Auburn, 1/25/22
TOTAL REBOUNDS:	4 vs. Auburn, 1/25/22
Assists:	4 at Alabama, 2/13/22
BLOCKS:	2 (4x) last vs. Arkansas, 01/01/23
STEALS:	2 vs. Vanderbilt, 2/17/22
Minutes:	33 at LSU, 1/30/22

-	SEASON HIGHS
POINTS:	6 at Missouri, 12/29/22
FGM:	3 at Missouri, 12/29/22
FGA:	8 vs. Coastal Carolina, 11/13/22
FTM:	2 vs. Ohio, 12/21/22
FTA:	2 vs. Ohio, 12/21/22
<u>3FGM:</u>	1 (3x) last at Ole Miss, 02/13/23
<u>3FGA:</u>	4 vs. Morehead State, 11/11/22
O-REBOUNDS:	
D-REBOUNDS:	2 (3x) last at Georgia, 01/05/23
TOTAL REBOUNDS:	2 (3x) last at Georgia, 01/05/23
ASSISTS:	2 (5x) last at Texas A&M, 02/23/23
BLOCKS:	2 vs. Arkansas, 01/01/23
STEALS:	1 (5x) last vs. Arkansas, 01/01/23
MINUTES:	18 (2x) last vs. Coastal Carolina, 11/13/22

				Field G	ioals	3-Poii	nt	F-Thr	ows	Rebounds			5			Scoring				
SEASON	TEAM	GP-GS	MIN/AVG	FG-FGA	FG%	3FG-3FGA	3FG%	FT-FTA	FT%	OFF	DEF	тот	AVG	PF-FO	Α	то	BLK	STL	PTS	AVG
2019-20	UK	15-0	105/7.0	7-31	.226	4-19	.211	3-5	.600	0	3	3	0.2	11-0	6	4	0	2	21	1.4
2020-21	UK	5-2	44/8.8	0-12	.000	0-4	.000	2-2	1.000	0	5	5	1.0	5-0	5	4	0	2	2	0.4
2021-22	UK	26-2	359/13.8	26-78	.333	3-32	.094	3-5	.600	6	26	32	1.2	23-0	31	29	8	9	58	2.2
2022-23	UK	23-2	202/8.8	12-42	.286	3-21	.143	3-4	.750	0	12	12	0.5	14-0	14	15	5	5	30	1.3
тоти	AL	69-6	710/10.3	45-163	.276	10-76	.132	11-16	.688	6	46	52	0.8	53-0	56	52	13	18	111	1.6