

WOMEN'S BASKETBALL $^{ ext{ iny E}}$

TV - SEC Network+

PBP: Alex Gould

Analyst: Drew Maddux

Kentucky Wildcats at Vanderbilt Commodores

February 19 at 3 p.m. ET

Memorial Gymnasium (14,000) in Nashville, Tenn.

UK Athletics Communication and Public Relations · (859) 396-0368 · UKathletics.com



Cami Moore · (859) 396-0368 · camiranmoore@uky.edu Radio - UK Sports Network **Live Stats** PBP: Darren Headrick

Tickets (home games) kentuckystats.com UKathletics.com/tickets

Reserved - \$10 General Admission - \$8 Kids/Seniors - \$5

Follow the Cats

Twitter: @KentuckyWBB Instagram: @KentuckyWBB Facebook: /KentuckyWBB

630AM WLAP (Lexington)

	2022-23 KENTUCKY SCHEDULE				
Novemb	er				
2	PIKEVILLE (EXH)		W, 93-45		
7	RADFORD	SEC NETWORK+	W, 82-78		
11	MOREHEAD STATE	SEC NETWORK+	W, 73-48		
13	COASTAL CAROLINA	SEC NETWORK+	W, 79-53		
17	BELLARMINE	SEC NETWORK+	W, 63-45		
21	vs. #14/14 Virginia Tech^	FloHoops	L, 82-74		
23	vs. Dayton^	FloHoops	W, 70-44		
Decembe	er				
4	UNC-GREENSBORO	SEC NETWORK+	W, 82-56		
7	at Minnesota	Big Ten Network+	W, 80-74		
11	RV/#24 LOUISVILLE	ESPN	L, 86-72		
16	MURRAY STATE	SEC NETWORK	L, 51-44		
18	NR/RV FGCU	SEC NETWORK+	L, 69-63		
21	OHIO UNIVERSITY	SEC NETWORK+	W, 95-86		
29	at Missouri*	SEC Network	L, 74-71		
January					
1	#24/23 ARKANSAS*	SEC NETWORK+	L, 71-50		
5	at Georgia*	SEC Network	L, 64-60		
8	#7/6 LSU*	SEC NETWORK+	L, 67-48		
12	#1/1 SOUTH CAROLINA*	SEC NETWORK+	L, 95-66		
15	at Florida*	SEC Network	W, 81-75		
22	at Mississippi State*	SEC Network	L, 77-76		
26	AUBURN*	SEC NETWORK+	L, 71-68		
29	MISSOURI*	SEC NETWORK	W, 77-54		
February					
2	at South Carolina*	SEC Netowork	L, 87-69		
9	ALABAMA*	SEC NETWORK+	L, 72-65		
13	at Ole Miss*	SEC Network	L, 74-52		
16	GEORGIA*	SEC NETWORK+	L, 50-40		
19	at Vanderbilt*	SEC Network+	3 p.m.		
23	at Texas A&M*	SEC Network	7 p.m.		
26	TENNESSEE*	SEC NETWORK	2 P.M.		
March					
1-5	SEC Tournament	SEC Network			
15-16	NCAA First Four				
17-20	NCAA First, Second Rounds				
24-27	NCAA Regionals				
31	NCAA Final Four				

All time in ET

April

BOLD / ALL CAPS – Home game

^ - Baha Mar Hoops Pink Flamingo Championship

NCAA Championship

* - SEC game



Record: 10-15, 2-11 SEC

Home: 7-9 | Away: 2-5 | Neutral: 1-1 Ranking: NR (AP) / NR (Coaches) Last Game: def. by Georgia (H), 50-40 Head Coach: Kyra Elzy (Tennessee, '99/'01) Overall: 47-36 (.566) (Third Season) at UK: 47-36 (.566) (Third Season)



Record: 11-16, 2-11 SEC

Home: 8-6 | Away: 3-8 | Neutral: 0-2 Ranking: NR (AP) / NR (Coaches) Last Game: def. by Alabama (A), 88-70 Head Coach: Shea Ralph (UConn, '01) Overall: 27-35 (.435) (Second Season) at Dores: 27-35(.435) (Second Season)

QUICK FACTS

- The University of Kentucky women's basketball team is in its 49th season in 2022-23, holding an 893-583 (.605) overall record.
- Kentucky will square off against Vanderbilt on Sunday, Feb. 19 at 3 p.m. ET in Memorial Gymnasium on SEC Network+.
- Kentucky is coming off a loss to Georgia last Thursday, 50-40, at home. The Wildcats were down two starters, Robyn Benton (ankle) and Maddie Scherr (illness). Adebola Adeyeye and Kennedy Cambridge took their place in the starting lineup, with Adeyeye recording a double-double on 11 points and 10 rebounds and Cambridge recording a career-high eight rebounds in a career-high 32 minutes. Meanwhile, it marked Cambridge's first career start.
- Robyn Benton is leading Kentucky and is fifth in the league in points per game (17.1), while she is averaging 18.2 points per game in confer-
- Two Wildcats are leading the league in FT% (minimum 2.5 made per game), with Benton in first on 83.3% (90-108) and Jada Walker in second on 82.6% (71-86).
- Despite sitting out the last game-and-a-half, Maddie Scherr is one of only two players in the Southeastern Conference that has at least 105 assists (107) and 50 steals (51), while leading the team in conference action in rebounds (5.2), assists (41), steals (28) and FT% (93.2, 41-44).
- The Wildcats are ranked second in the conference and 18th nationally in turnovers forced per game (20.76), while they're also ranked second in the league in steals per game (10.1).
- Kentucky, the youngest team in the league with 10 newcomers, including six freshmen, have been so close, holding at least a 10-point lead in five of its 11 Southeastern Conference losses this season and the Cats have lost by seven points or less in five of their 11 SEC losses in
- The Wildcats are coming off a historical run last season, claiming the 2022 SEC Women's Basketball Tournament title when, defeating No. 1 South Carolina, 64-62, at Bridgestone Arena in Nashville, Tennessee, last March.





2022-23 KENTUCKY ROSTER

	NUMERICAL							
No.	Name	Pos.	CI.	Ht.	Hometown / High School / Previous College			
0	Tionna Herron	С	6-4	Fr.	Desoto, Texas / Desoto High School			
1	Robyn Benton	G	5-9	Gr.	Conyers, Ga. / Greater Atl. Christian Aca. / Auburn			
2	Saniah Tyler	G	5-6	Fr.	Florissant, Mo. / Incarnate Word Academy			
3	Kennedy Cambridge	G	5-8	Fr.	Nashville, Tenn. / Ensworth HS			
4	Eniya Russell	G	6-1	Jr.	Baltimore, Md. / Saint Vincent Pallotti HS / S. Carolina			
5	Blair Green	G	6-2	Gr.	Harlan County, Ky. / Harlan County HS			
11	Jada Walker	G	5-7	So.	Richmond, Va. / Henrico HS			
13	Ajae Petty	F	6-3	Jr.	Baltimore, Md. / Baltimore Polytechnic Inst. / LSU			
20	Amiya Jenkins	G	5-10	Fr.	Lawrenceburg, Ky. / Anderson County HS			
21	Nyah Leveretter	F	6-3	Jr.	Blythewood, S.C. / Westwood HS			
22	Maddie Scherr	G	5-11	Jr.	Florence, Ky. / Ryle HS / Oregon			
23	Cassidy Rowe	G	5-6	Fr.	Virgie, Ky. / Shelby Valley HS			
24	Zennia Thomas	F	6-2	Fr.	Lyndhurst, Ohio / Warrensville Heights HS			
25	Adebola Adeyeye	F	6-2	Gr.	Brampton, Ontario / The Rock School / Buffalo			
34	Emma King	G	5-10	Sr.	Stanford, Ky. / Lincoln County HS			

ALPHABETICAL								
No.	Name	Pos.	CI.	Ht.	Hometown / High School / Previous College			
25	Adebola Adeyeye	F	6-2	Gr.	Brampton, Ontario / The Rock School / Buffalo			
1	Robyn Benton	G	5-9	Gr.	Conyers, Ga. / Greater Atl. Christian Aca. / Auburn			
3	Kennedy Cambridge	G	5-8	Fr.	Nashville, Tenn. / Ensworth HS			
5	Blair Green	G	6-2	Gr.	Harlan County, Ky. / Harlan County HS			
0	Tionna Herron	C	6-4	Fr.	Desoto, Texas / Desoto High School			
20	Amiya Jenkins	G	5-10	Fr.	Lawrenceburg, Ky. / Anderson County HS			
34	Emma King	G	5-10	Sr.	Stanford, Ky. / Lincoln County HS			
21	Nyah Leveretter	F	6-3	Jr.	Blythewood, S.C. / Westwood HS			
13	Ajae Petty	F	6-3	Jr.	Baltimore, Md. / Baltimore Polytechnic Inst. / LSU			
23	Cassidy Rowe	G	5-6	Fr.	Virgie, Ky. / Shelby Valley HS			
4	Eniya Russell	G	6-1	Jr.	Baltimore, Md. / Saint Vincent Pallotti HS / S. Carolina			
22	Maddie Scherr	G	5-11	Jr.	Florence, Ky. / Ryle HS / Oregon			
24	Zennia Thomas	F	6-2	Fr.	Lyndhurst, Ohio / Warrensville Heights HS			
2	Saniah Tyler	G	5-6	Fr.	Florissant, Mo. / Incarnate Word Academy			
11	Jada Walker	G	5-7	So.	Richmond, Va. / Henrico HS			

Coaching Staff

Head Coach: Kyra Elzy (Tennessee, 1999, 2001) – 3rd season, 11th at Kentucky **Assoc. Head Coach:** Niya Butts (Tennessee, 2000; Tennessee Tech, 2002) – 2nd season, 12th at UK **Assistant Coach:** Amber Smith (Kentucky, 2011) – 5th season, 12th at UK (*player/support staff*) **Assistant Coach:** Jen Hoover (Wake Forest, 1991) – 1st season

PRONUNCIATION

ADEBOLA ADEYEYE	ADD-IE-BOLA ADD-IE-YAY-YAY
TIONNA HERRON	TEA-ON-UH HAIR-IN
AMIYA JENKINS	UH-ME-UH
NYAH LEVERETTER	NIGH-UH LEV-ER-ETT-ER
ENIYA RUSSELL	EH-NIGH-UH
MADDIE SCHERR	SHEER
ZENNIA THOMAS	ZE-NIGH-UH
SANIAH TYLER	SUH-NIGH-UH

BY CLASS

Graduate Students (3)

Adebola Adeyeye Robyn Benton Blair Green

Seniors (1)

Emma King

Juniors (4)

Nyah Leveretter Ajae Petty Eniya Russell Maddie Scherr

Sophomores (1)

Jada Walker

Freshmen (6)

Kennedy Cambridge
Tionna Herron
Amiya Jenkins
Cassidy Rowe
Zennia Thomas
Saniah Tyler

BY HEIGHT

5-6	Cassidy Rowe
	Saniah Tyler
5-7	Jada Walker
5-8	Kennedy Cambridge
5-9	Robyn Benton
5-10	Amiya Jenkins
	Emma King
5-11	Maddie Scherr
6-1	Eniya Russell
6-2	Adebola Adeyeye
	Blair Green
	Zennia Thomas
6-3	Nyah Leveretter
	Ajae Petty
6-4	Tionna Herron





2022-23 KENTUCKY TV / RADIO CHART



C - 6-4 - Fr. Desoto, Texas (Desoto High School)



G - 5-9 - Gr. Conyers, Ga. (Greater Atlanta Christian/Auburn)



G - 5-6 - Fr. Florissant, Mo. (Incarnate Word Academy)



G - 5-8 - Fr. Nashville, Tenn. (Ensworth HS)



G - 6-1 - Jr. Baltimore, Md. (Saint Vincent Pallotti HS/ South Carolina)



G - 6-2 - Gr. Harlan County, Ky. (Harlan County HS)



JADA WALKER 11 G - 5-7 - So.

Richmond, Va.



F - 6-3 - Jr. Baltimore, Md. (Baltimore Polytechnic Inst./LSU)



G - 5-10 - Fr. Lawrenceburg, Ky. (Anderson County HS)



F - 6-3 - Jr. Blythewood, S.C. (Westwood HS)



G - 5-11 - Jr. Florence, Ky. (Ryle HS/Oregon)



G - 5-6 - Fr. Virgie, Ky. (Shelby Valley HS)



F - 6-2 - Fr. Lyndhurst, Ohio (Warrensville Heights HS)



F - 6-2 - Gr. Brampton, Ontario (The Rock School/Buffalo)



G - 5-10 - Sr. Stanford, Ky. (Lincoln County HS)



Head Coach Third Season (11th Overall at Kentucky)



Associate Head Coach Seventh Season (12th Overall at Kentucky)



Assistant Coach

Fifth Season

(12th Overall at Kentucky)



Assistant Coach First Season (First Overall at Kentucky)



Assistant Athletics Director Director of Operations Ninth Season (14th Overall at Kentucky)





NATIONAL POLLS (WEEK 15)

	THE ASSOCIATED PRESS TOP 25	
1	South Carolina(28)	25-0
2	Indiana	23-1
3	Stanford	24-3
4	Utah	22-2
5	LSU	23-1
6	UConn	22-4
7	Iowa	20-5
8	Maryland	21-5
9	Duke	22-3
10	Notre Dame	20-4
11	Virginia Tech	20-4
12	Michigan	20-5
13	Ohio State	21-4
14	Villanova	22-4
15	Oklahoma	20-4
16	UCLA	20-6
17	Texas	20-6
18	Arizona	19-6
19	North Carolina	18-7
20	Gonzaga	23-3
21	Colorado	20-5
22	Iowa State	15-7
23	UNLV	24-2
24	Florida State	20-7
25	USCU	19-6

Other UK opps receiving votes: Louisville 11, FGCU 6, Tennessee 1

	USA TODAY/COACHES PRESEASON TOP 25	
1	South Carolina(32)	25-0
2	Indiana	24-1
3	Stanford	24-3
4	LSU	23-1
5	Utah	22-2
6	UConn	22-4
7	Iowa	20-5
8	Maryland	21-5
9	Virginia Tech	20-4
10	Notre Dame	20-4
11	Duke	22-3
12	Oklahoma	20-4
13	Michigan	20-5
14	Ohio State	21-5
15	Villanova	22-4
16	UCLA	20-6
17	North Carolina	18-7
18	Arizona	19-6
19	Gonzaga	23-3
20	Iowa State	16-7
21	Colorado	20-5
22	Texas	20-7
23	South Florida	22-5
24	NC State	17-8
25	UNLV	24-2
	Florida Gulf Coast	24-3

Other UK opps receiving votes: Ole Miss 8, Alabama 4, Louisville 2

DATE	WEEK-BY-WEEK AP	COACHES
Preseason		RV
Week 2		
Week 3		
Week 4		
Week 5		
Week 6		
Week 7		
Week 8		
Week 9		
Week 10		
Week 11		
Week 12		
Week 13		
Week 14		
Week 15		

BY THE BIG BLUE NUMBERS

Kentucky natives on the team

wins in Kentucky Women's Basketball history

number of wins for Kentucky inside Memorial Coliseum

former Miss Kentucky Basketballs on the team

percent graduation rate for four-year players under Coach Elzy at Kentucky

years of collegiate coaching experience as a full-time assistant or head coach for Elzy, Butts, Smith and Hoover combined

wins by Kyra Elzy as head coach of the Kentucky Wildcats

straight semesters with a overall team GPA above a 3.0

number of newcomers on the team

straight seasons ranking top 25 in national attendance

NCAA Tournament appearances since 2009-10 season

Kyra Elzy is the eighth head coach in program history





GAME NOTES

THE KENTUCKY-VANDERBILT SERIES

INSIDE THE SERIES

- Kentucky trails the all-time meetings with Vanderbilt, 31-27, in a series that began in 1981.
 - UK trails VU in games played in Nashville, 17-8.
- The Wildcats and the Commodores have traded wins over the last seven meetings since 2017
 - During that stretch, each team has protected their home court.
- Kentucky's largest margin of victory was +23 on Jan. 10, 1981 at home, 84-61.
- Kentucky's largest margin of defeat was -34 on Jan. 19, 2003 on the road, 84-50.

The Last 10 Meetings: Kentucky-Vanderbilt

Date	Score	Outcome (Site)	Date	Score	Outcome (Site)
2/17/22	69-65	W (H)	1/15/18	55-70	L (A)
1/27/22	65-57	L (A)	2/5/17	71-63	W (H)
1/17/21	80-73	W (H)	2/14/16	71-55	W (A)
3/1/20	64-70	L (A)	1/28/16	69-71	L (H)
1/3/19	77-55	W (H)	3/5/15	67-61	W (N)

LAST TIME AGAINST VANDERBILT

- Former Wildcat Dre'una Edwards scored 20 points and grabbed seven rebounds as Kentucky topped Vanderbilt, 69-65, on Feb. 17, 2022 inside Memorial Coliseum.
 - It marked the third game of what became a 10-game win streak that culminated with a 2022 Southeastern Conference Tournament title.
- All-American Rhyne Howard had 17 points, four rebounds, three assists and two steals for Kentucky.
 - Freshman Jada Walker had 11 points and three assists, while former Wildcat Jazmine Massengill had 10 points, nine assists and five rebounds for Kentucky.

SCHERR EFFORT: STUFF THE STATS

- Junior guard Maddie Scherr has doubled her offensive production since the start of the Southeastern Conference schedule.
 - From averaging 7.3 points per game in the nonconference season, she is now averaging 13.6 points per game in conference action.
 - She had nine straight games scoring in double digits leading up to the Kentucky-Ole Miss game on Feb. 13 (she sat out of the second half with an illness).
 - That includes back-to-back games of resetting her career high in points scored (22 pts, 25 pts) and field goals (10 FG, 10 FG), both of which came against top-five ranked opponents (LSU, South Carolina).
- Despite sitting out the last game-and-a-half with an illness, the Florence, Kentucky, native is one of only two players in the Southeastern Conference that has at least 105 assists (107) and 50 steals (51).
- She is ranked in the top five of four the league's statistical categories:
 - Third in the SEC in assists (107).
 - Third in the SEC in assists per game (4.5).
 - Fourth in the SEC steals (51).
 - Fourth in the SEC in steals per game (2.12).

PROBABLE STARTERS



Unavailable against Georgia (ankle) on Feb. 16 ... Tied for first the SEC in FT% (83.3, 90-108) alongside teammate Jada Walker ... Has scored in double digits in all 23 games she has played in this season ... Has made a 3-pointer in 16 of the last 17 straight games .. Joined the 1,000-point club after 19 points at Georgia on Jan. 5.



Led Kentucky with 12 points against Georgia on Feb. 16, adding three assists ... Stepped up big time in back-to-back games, recording 14 points and five rebounds against Missouri on Jan. 29 and recording 11 points and eight rebounds at South Carolina on Feb. 2 ... Has hit a 3-pointer in 11 of the last 15 games ... Sat out last season with a ruptured Achilles.



Leads team with active streak of 12 straight games with at least one steal ... Leading the conference in steals (60) and second in the conference in steals per game (2.4) ... Second in league in FT% (82.6, 71-86) ... Has scored in double digits in 17 games this season.



Had seven rebounds and three assists against Georgia on Feb. 16 ... Had a career-high 11 rebounds against Auburn on Jan. 26.



Unavailable against Georgia (illness) on Feb. 16 ... Leading UK in conference action in rebounds, assists, steals and FT% ... Second in the SEC with 4.5 assists per game ... Has dished out at least three assists in 19 games this season ... Leads UK in FT% on season (91.9, 57-62).





KENTUCKY'S RECORD WHEN... ALL SEC Leading or tied at halftime Trailing at halftime Shoot 50 percent or higher 1-12 1-8 3-0 1-0 Shoot 60 percent or higher 0-0 0-0 7-15 5-1 Shoot less than 50 percent 1-11 Shoot higher percentage than opp. 1-0 Shoot lower percentage than opp 5-14 1-11 Opp. shoot worse than 50 percent 8-13 Opp. shoot 50 percent or higher 2-1 1-1 0-1 Opp. shoot 60 percent or higher 0-1 0 - 50 - 4Score less than 60 points 10-10 2-7 2-2 Score 60 or more points Score 70 or more points 9-4 Score 80 or more points 5-0 1-0 1-0 0-0 Score 90 or more points 0-0 Score 100 or more points 0-0 3-0 0-0 Opp. score less than 50 points Opp. score 50 or more points 7-15 2-11 1-10 Opp. score 60 or more points 1-8 0-2 Opp. score 70 or more points 4-10 Opp. score 80 or more points 1-4 0-1 0-1 Opp. score 90 or more points 0-0 Opp. score 100 or more points 0-0 Outrebound or same as opponent Outrebounded by opponent 3-9 1-6 2-5 0-1 0-5 9-8 Commit fewer turnovers than opp 0-1 Commit same turnovers as opp. Commit more turnovers than opp Commit single digit turnovers 0-0 0-0 Force 20 or more turnovers 9-4 2-3 4-2 2-0 0-2 Force 25 or more turnovers 0-0 Force 30 or more turnovers 4-8 1-7 Make 6 or more 3-pointers Make 5 or fewer 3-pointers 6-7 Opp. make 6 or more 3-pointers Opp. make 5 or fewer 3-pointers 5-5 5-10 2-4 0-7 4-9 Game decided by 10 pts or less: 1-6 Game decided by 1-5 pts: 1-4 0-4 Game decided by 6-10 pts: 0-1 Game decided by 11-15 pts: 0 - 01-5 0-0 Game decided by 16+ pts: 6-5 0-0 Overtime games: Televised games: 9-14 2-11 SEC Network+ 6-7 0-6 Big Ten Network+ 1-0 N/A 0-0 0-0 0-0 ESPN2 0-0 0-1 0-0 **ESPN** SEC Network Games vs. AP ranked opponents: Games vs. AP Top 10 0-4 0-3 0-5 0 - 3Games following a loss: 4-10 2-8 0-3 Games following a win: 5-5 More points in the paint than opp.: Fewer points in the paint than opp.: 3-11 1-10 0-1 10-4 Same points in the paint than opp.: 0-0 More points off turnovers 2-3 0-10 0-8 Fewer points off turnovers: 0-0 Same points off turnovers: 0-1 More bench points than opp.: 7-5 0-2 Fewer bench points than opp.: 2-11 1-10 0-0 0 - 0Same bench points as opp. 7-6 1-3 More 2nd-chance points than opp.: Fewer 2nd-chance points than opp.: 1-6 Same 2nd-chance points as opp. 0-2 0-2 2-11 2-10 At least one UK player scores 10+: 10-15 At least two UK players score 10+: 10-14 At least three UK players score 10+ 9-8 2-6 At least four UK players score 10+: At least five UK players score 10+: 1-0 0-0 At least six UK players score 10+: At least seven UK players score 10+: 0-0 0 - 00-0 0-0 0 - 0At least eight UK players score 10+: 0-0 On Monday: On Tuesday: 0-0 0-0 0-0 0-7 On Wednesday: 3-0 1-7 On Thursday: On Friday: 0-0 On Saturday: 0-0 0-0 On Sunday: 4-5 In November: 5-1 0-0 3-4 0-1 In December: 2-6 2-6 In January: In February: 0-4 In March: 0-0 0-0

In April:

PRIMETIME OR SHOWTIME

- Her nickname is primetime, but coach calls her showtime... Regardless of what you call her, Robyn Benton is known for turning on in big moments.
 - That is evident by her 21.6 points per game in UK's seven true road games this season, including the top two scoring performances of her career (29 at Florida, 24 at Mississippi State and at South Carolina).
 - Benton scored the most points ever by a Kentucky player in a true road game against an opponent ranked No. 1 in the AP Poll when she scored 24 points at South Carolina on Feb. 2. In that same game, her 13 free throws were the most in a single game since Jennifer O'Neill against Baylor on Dec. 6, 2013.
- The graduate guard has scored in double digits in all 23 games that she has played in this season, and she has led Kentucky in scoring in 12 games in 2022-23.
 - Before this season, she had only led UK in scoring on two instances.
- The Wildcat is tied as the league's leaders in FT% at 83.3 percent.
- She scored a career-high 29 points, including 17 points in the fourth quarter, in Kentucky's win at Florida on Jan. 15.
 - She also went 10-of-10 from the line in that game. It marked the second time this season she has made 10 free throws (first at Missouri on Dec. 29).
- She eclipsed 1,000 career points at Georgia on Jan. 5.
 - She is the only current Wildcat with at least 1,000 career points.
- Fun Fact: Benton has a degree in broadcast journalism and is currently working on a masters in business administration.

40 MINUTES OF DREAD: THE JADA WALKER EDITION

- One of, if not the, smallest guards in the Southeastern Conference, Jada Walker is a pest on defense.
 - The best part is, she is just a sophomore. Last season, she was baptized by fire, starting in 22 games, including the final 18 games of the season en route to the 2022 SEC Tournament Title.
- Her ability to make players uncomfortable has helped the small but mighty guard lead
 the conference in steals (60) and second in steals per game (2.4) all season, playing a
 key role in helping the team lead the conference in turnovers.
- Beyond her defense, she is a eruptive scorer, known best for her willingness to drive to the basket.
 - She scored a career-high 22 points at Mississippi State on Jan. 22, while she has had three 20-plus point games this season.
- Walker is also a precise FT shooter, ranked second in the league in FT% (82.6, 71-86).
- Fun Fact: Walker is getting coached by the queen of "40 Minutes of Dread" all day, every
 day, assistant coach Amber Smith. If you don't know, Smith played for the University of
 Kentucky from 2008-12 and was an intricate part of UK's high-pressure, trapping style of
 defense that it used to ascend the national stage early in Matthew Mitchell's tenure.

FRESHMAN FEVER

0-0

- Kennedy Cambridge, a freshman guard from Nashville, Tennessee, has won the heart of Big Blue Nation for her gritty and scrappy style of play.
 - It may never show up on the stat sheet, but Cambridge is going to get on the floor and make momentum-changing hustle plays.
- She made her first career start in Kentucky's last game against Georgia on Feb. 16, recording a career-high eight rebounds in a career-high 32 minutes.
 - Some of her single-game career highs this season include nine points, eight rebounds, three assists and three steals.
- Midway through the season, she joked that she wanted people to start calling her, "lil' foh," like "little four."
- Fun Fact: There are seven Cambridge brothers and sisters, including her, and they're all
 athletic. Her two older brothers, Desmond and Devan, are playing basketball at Arizona
 State. Her older sister, Jordyn, is an All-Southeastern Conference Defensive Teamer at
 Vanderbilt and her younger sister, Jaloni, is ESPN's Class of 2024 No. 1 high school girls
 basketball player in the country.





FOOL ME ONCE...

- Kentucky got sweet "revenge" when it blasted Missouri on Jan. 29, 77-54, at home.
 - The Wildcats opened up their conference season at the Tigers' place on Dec. 29, and despite holding as much as a 12-point lead in the first half, and hanging on for a tie as late as the fourth quarter, UM thumped UK, 74-71, on the road.
- Four players scored in double figures in the latest contest (all four starting guards), as the Cats shot 51.8 percent from the floor (29-of-56) and drained eight 3-pointers.
 - UK improved to 3-0 on the season when it shoots above 50.0 percent.
- Starting guard Blair Green was a difference maker, recording her first 10-plus point game since Jan. 1 on 14 points (6-of-12).
 - She also grabbed five rebounds in the game, the most since pulling down seven in the win at Minnesota on Dec. 7.
- Kentucky used its pressure defense to force Missouri into 22 turnovers in the game and the Cats turned those miscues into 28 points. Meanwhile, the Cats turned it over just 13 times and the Tigers turned those mistakes into just eight points.

HOT HANDS

Three Wildcats had hot hands in the middle of January action, resetting career highs in scoring in four straight games.

Four Straight Games, Four Straight Career Highs

Date	Points	Name	Opponent
Jan. 8	22 pts	Maddie Scherr	vs. LSU
Jan. 12	25 pts	Maddie Scherr	vs. South Carolina
Jan. 15	29 pts	Robyn Benton	at Florida
Jan. 22	22 pts	Jada Walker	at Mississippi State

I'LL HAVE THE COMBO

- Returning sophomore guard Jada Walker and junior transfer guard Maddie Scherr have taken on familiar, yet new, roles this season, playing as combo guards.
 - Walker is known for her speed, attacking and explosive play making, while Scherr
 is known for being methodical, picking a part the defense and making opponents
 pay for their defensive mistakes.
- Fun Fact: Both guards have had games recording double-digit assists this season.

COMEBACK CATS

- Kentucky had a huge road win at Florida, 81-75, on Jan. 15 to snap a five-game losing streak and earn its first win in the Southeastern Conference this season.
- The Wildcats, who were down 16 points in the second quarter and six points at halftime, only led the game for 10 minutes and 33 seconds.
 - It marked Kentucky's largest deficit overcome in a win against an SEC opponent in program history (16 points).
 - It marked the fourth comeback of 16 points in a win against an SEC opponent in program history, most recently on Feb. 14, 2013 against South Carolina.
 - It tied Kentucky's largest deficit overcome in a win in an SEC road game (16 points). Kentucky also came back from 16 points down at Ole Miss on Feb. 8, 2007 in a victory.
- For the first time this season, three Cats scored at least 15 points.
 - Robyn Benton led UK with a career high 29 points, while she scored 17 of those 29 points in the fourth quarter alone. Benton also went 10-of-10 from the line.
 - Jada Walker added 19 points, while Maddie Scherr contributed 18 points.
- The Wildcats forced the Gators to commit 24 turnovers, while committing just 15 themselves, while the Cats outscored the Gators, 28-13, in points off turnovers.
 - Kentucky made a season-high 17 steals in the game.

KENTUCKY UNDER COACH ELZY

(2021-Present) Total

Home Games	20.16
Mamarial Calisaum	29-10
Memorial Coliseum	
Rupp Arena	
Road Games	
Neutral Sites	5-4
SEC Games	
Home	
Road	
Nodu	9-13
Regular season, nonconference	
Home	
Road	2-3
Neutral	
vs. ranked teams in nonconference	2-4
SEC Tournament	
NCAA Tournament	1-2
Leading or tied at halftime	40-10
Trailing at halftime	6-26
Shoot 50 percent or higher	16-1
Shoot less than 50 percent	31-35
Shoot higher percentage than opp	31-5
Shoot lower percentage than one	16 21
Shoot lower percentage than opp	
Shooting same percentage as opp	0-0
Opp. shoots worse than 50 percent	43-30
Opp. shoots 50 percent or higher	3-6
Score fewer than 60 noints	0-14
Score 60 or more points	46 20
score 60 or more points	40-20
Score 70 or more points	39-8
Score 80 or more points	
Score 90 or more points	7-0
Score 100 or more points	
Opp. scores 30 or fewer points	0 0
Opp. scores so or fewer politis	0-0
Opp. scores 40 or fewer points	1-0
Opp. scores 50 or fewer points	8-1
Opp. scores 60 or fewer points	22-4
Opp. scores 60 or more points	24-31
Opp. scores 70 or more points	
Opp. scores 80 or more points	
Opp. scores 90 or more points	0-2
Outrobounds or same as annonent	21.12
Juliebounds of same as opponent	31-13
Outrebounds of same as opponent	16-23
Outrebounded by opponent	16-23
Outrebounded by opponentCommits fewer turnovers than opp	16-23 35-18
Outrebounded by opponent Commits fewer turnovers than opp Commits same turnovers as opp	16-23 35-18 1-1
Outrebounded by opponent	16-23 35-18 1-1
Outrebounded by opponent	16-23 35-18 1-1 11-17 4-0
Outrebounded by opponent	16-23 35-18 1-1 11-17 4-0 33-15
Outrebounded by opponent	16-23 35-18 1-1 11-17 4-0 33-15
Outrebounded by opponent	16-23 35-18 1-1 11-17 4-0 33-15 15-21
Outrebounded by opponent	16-23 35-18 1-1 11-17 4-0 33-15 15-21
Outrebounded by opponent	16-23 35-18 1-1 11-17 4-0 33-15 15-21 18-20
Outrebounded by opponent Commits fewer turnovers than opp	16-23 35-18 1-1 11-17 4-0 33-15 15-21 18-20 8-7 10-13
Outrebounded by opponent Commits fewer turnovers than opp Commits same turnovers as opp Commits more turnovers than opp Force 30 or more turnovers Makes 6 or more 3-pointers Makes 5 or fewer 3-pointers. Game decided by 10 pts or fewer Game decided by 1-5 pts Game decided by 6-10 pts Game decided by 11-15 pts	16-23 35-18 1-1 11-17 4-0 33-15 15-21 18-20 8-7 10-13
Outrebounds or same as opponent Outrebounded by opponent Commits fewer turnovers than opp. Commits same turnovers as opp. Commits more turnovers than opp. Force 30 or more turnovers Makes 6 or more 3-pointers Makes 5 or fewer 3-pointers. Game decided by 10 pts or fewer Game decided by 1-5 pts Game decided by 1-15 pts Game decided by 11-15 pts Game decided by 16+ pts	16-23 35-18 1-1 11-17 4-0 33-15 15-21 18-20 8-7 10-13 6-4
Outrebounded by opponent	16-23 35-18 1-1 11-17 4-0 33-15 15-21 18-20 8-7 10-13 6-4
Outrebounded by opponent	16-23 35-18 1-1 11-17 4-0 33-15 15-21 18-20 8-7 10-13 6-4
Outrebounded by opponent Commits fewer turnovers than opp	16-23 35-18 1-1 11-17 4-0 33-15 15-21 18-20 10-13 10-13 22-12 1-0
Outrebounded by opponent Commits fewer turnovers than opp	16-23 35-18 1-1 11-17 33-15 15-21 18-20 8-7 10-13 6-4 22-12 46-34 9-19
Outrebounded by opponent Commits fewer turnovers than opp	16-23 35-18 1-1 11-17 4-0 33-15 15-21 18-20 8-7 10-13 6-4 22-12 1-0 46-34
Outrebounded by opponent. Commits fewer turnovers than opp	16-23 35-18 1-1 11-17 11-17 15-21 15-21 10-13 10-13 10-13 10-13 10-13 10-13 10-13 10-13 10-13 10-13
Outrebounded by opponent. Commits fewer turnovers than opp	16-23 35-18 1-1 11-17 11-17 15-21 15-21 10-13 10-13 10-13 10-13 10-13 10-13 10-13 10-13 10-13 10-13
Outrebounded by opponent. Commits fewer turnovers than opp	16-2335-181-111-174-033-1515-2118-208-710-136-422-121-046-349-1929-18
Outrebounded by opponent Commits fewer turnovers than opp	16-2335-181-111-174-033-1515-2118-208-710-136-422-121-046-349-192-1115-18
Outrebounded by opponent Commits fewer turnovers than opp	16-23 35-18 35-18 1-1 11-17 4-0 33-15 15-21 18-20 8-7 10-13 6-4 22-12 1-0 46-34 9-19 2-11 15-18 29-18 29-18
Outrebounded by opponent Commits fewer turnovers than opp	16-23 35-18 35-18 1-1 11-17 11-17 18-20 8-7 10-13 6-4 22-12 1-0 46-34 9-19 2-11 15-18 29-18 25-4 19-29 3-3
Outrebounded by opponent. Commits fewer turnovers than opp	16-2335-181-111-174-033-1515-2118-208-710-136-422-121-046-349-192-1115-1829-1825-419-293-334-15
Outrebounded by opponent. Commits fewer turnovers than opp	16-2335-181-111-174-033-1515-2118-208-710-136-422-121-046-349-192-1115-1829-1825-419-293-334-15
Outrebounded by opponent. Commits fewer turnovers than opp	16-2335-181-111-174-033-1515-2118-208-710-136-422-121-046-349-192-115-1825-419-293-334-15
Outrebounded by opponent. Commits fewer turnovers than opp	16-2335-1835-181-111-174-033-1515-2118-208-710-136-422-121-046-349-192-1115-1829-1825-419-293-334-1511-18
Outrebounded by opponent. Commits fewer turnovers than opp	16-2335-1835-181-11-174-033-1515-2118-208-710-136-422-121-046-349-192-1115-1829-1829-1829-183-334-1511-18
Outrebounded by opponent. Commits fewer turnovers than opp	16-2335-181-111-174-033-1515-2118-208-710-136-422-121-046-349-192-1115-1829-1825-419-293-33-334-1511-182-228-1517-19
Outrebounded by opponent. Commits fewer turnovers than opp	16-2335-181-111-174-033-1515-2118-208-710-136-422-121-046-349-1929-1829-293-3-3
Outrebounded by opponent. Commits fewer turnovers than opp	16-2335-1835-181-111-174-033-1515-2118-208-710-136-422-121-046-349-192-1115-1829-1825-419-293-334-1511-182-228-1517-19
Outrebounded by opponent Commits fewer turnovers than opp	16-2335-1835-181-111-174-033-1515-2118-208-710-136-422-121-92-1115-1829-1829-1829-1811-1829-1811-193-334-1511-192-228-1517-19
Outrebounded by opponent Commits fewer turnovers than opp	16-2335-1835-181-111-174-033-1515-2118-208-710-136-422-121-92-1115-1829-1829-1829-1811-1829-1811-193-334-1511-192-228-1517-19
Outrebounded by opponent. Commits fewer turnovers than opp	16-2335-1835-181-11-14-033-1515-2118-208-710-136-422-121-046-349-192-1115-1829-1829-1829-1829-1911-1829-1829-193-334-1511-1829-1829-183-334-1511-1829-183-334-1511-1829-183-334-1511-1829-183-334-1511-1829-183-334-1511-183-33-334-1511-182-13-1
Outrebounded by opponent. Commits fewer turnovers than opp	16-2335-181-111-174-033-1515-2118-208-710-136-422-121-046-349-1929-1829-1829-1829-1829-1829-1829-1829-1829-1829-1829-1829-1829-1829-1829-1829-1829-1829-1829-183-3
Outrebounded by opponent. Commits fewer turnovers than opp	16-2335-181-111-174-033-1515-2118-208-710-136-422-121-046-349-1929-1825-419-293-1034-1511-182-228-1517-192-23-23-23-23-23-23-23-23-2
Outrebounded by opponent. Commits fewer turnovers than opp	16-2335-181-111-174-033-1515-2118-208-710-136-422-121-046-349-192-1115-1829-1825-419-293-11-182-23-22-11-182-23-334-1534-1
Outrebounded by opponent. Commits fewer turnovers than opp	16-2335-1835-181-11-174-033-1515-2118-208-710-136-422-121-046-349-192-1115-1829-1829-1829-1829-1829-193-334-1511-182928-1517-192-23-113-132-23-1
Outrebounded by opponent. Commits fewer turnovers than opp	16-2335-1835-181-11-174-033-1515-2118-208-710-136-422-121-046-349-192-1115-1829-1829-1829-1829-1829-193-334-1511-182928-1517-192-23-113-132-23-1
Outrebounded by opponent. Commits fewer turnovers than opp	16-2335-1835-181-111-174-033-1515-2118-208-710-136-422-121-046-349-1925-1415-1829-1825-419-293-334-1511-182-228-1517-192-23-23-33-
Outrebounded by opponent. Commits fewer turnovers than opp	16-2335-181-111-174-033-1515-2118-208-710-136-422-121-046-349-1929-1829-1829-1829-1829-1829-1829-1829-1829-1829-1829-1829-1829-1829-1829-1829-183-334-311-18293-334-311-18293-334-311-182939-3 .
Outrebounded by opponent. Commits fewer turnovers than opp	16-2335-1835-181-111-174-033-1515-2118-208-710-136-422-121-046-349-192-1115-1829-1825-419-293-111-182-23-117-192-115-182-23-117-192-111-710-15
Outrebounded by opponent. Commits fewer turnovers than opp	16-2335-1835-184-033-1515-2118-208-710-136-422-121-046-349-192-1115-1829-1825-419-293-1511-182-23-111-182-23-117-192-23-117-19
Outrebounded by opponent. Commits fewer turnovers than opp	16-2335-1835-181-111-174-033-1515-2118-208-710-136-422-121-046-3429-1829-1829-1829-1829-1829-1829-1829-1829-1829-1829-1829-1829-1829-1829-1829-1829-183-334-1511-1829-1829-183-334-1511-1829-183-334-1511-1829-183-334-1511-1829-183-33-113-132-23-13-13
Outrebounded by opponent. Commits fewer turnovers than opp	16-2335-1835-181-111-174-033-1515-2118-208-710-136-422-121-046-3429-1829-1829-1829-1829-1829-1829-1829-1829-1829-1829-1829-1829-1829-1829-1829-183-334-1511-1829-183-334-1511-1829-183-334-1511-1829-183-334-1511-183-13





SEC STANDINGS FEB. 17)						
Team	SEC	Pct.	All			
South Carolina	13-0	1.000	26-0			
LSU	12-1	.923	24-1			
Tennessee	11-2	.846	19-9			
Alabama	9-4	.692	20-6			
Ole Miss	9-4	.692	20-6			
Georgia	7-6	.538	18-9			
Mississippi State	7-6	.538	18-8			
Arkansas	6-7	.462	19-9			
Missouri	5-8	.385	16-10			
Auburn	4-9	.308	14-11			
Florida	3-10	.231	14-12			
KENTUCKY	2-11	.154	10-15			
Vanderbilt	2-11	.154	11-16			
Texas A&M	1-12	.077	6-17			

ADEBOLA ADEYEYE 2019-20 (2)	DEBOLA ADEYEYE (7 CAREER)		
at Miami (OH)	01/04/20	16 pts, 14 rbs	
Eastern Michigan	01/18/20	14 pts, 14 rbs	
2020-21 (1)			
Akron	12/13/20	14 pts, 10 rbs	
2021-22 (3)			
Oklahoma	11/21/21	12 pts, 13 rbs	
Akron	01/19/22	16 pts, 10 rbs	
at Ohio	01/24/22	12 pts, 10 rbs	
2022-23 (1)			
Georgia	02/16/23	11 pts, 10 rbs	
JADA WALKER (1 CA	RFFR)		
2022-23 (1)	,		
Coastal Carolina	11/13/22	21 pts, 10 asts	
AJAE PETTY (2 CARE	FR)		
2022-23 (2)	,		
UNC-Greensboro	12/04/22	10 pts, 12 rbs	
at Minnesota	12/07/22	16 pts. 12 rbs	

CAREER DOUBLE-DOUBLES

WORK IN PROGRESS

WE DON'T MAKE IT EASY

- Of Kentucky's 15 losses this season...
 - Kentucky lost by 10 points or less in **nine** of those **15** losses.
 - Kentucky's opponent was ranked / receiving votes in **seven** of those **15** losses.
 - Kentucky tied or led its opponent in the second half in five of those 15 losses.
 - FGCU, at Missouri, at Georgia, at Mississippi State, Alabama
- Of Kentucky's 11 SEC losses this season...
 - Kentucky lost by seven points or less in **five** of its **11** SEC losses.
 - Kentucky held at least a 10-point lead in five of its 11 SEC losses.
 - at Missouri, at Georgia, South Carolina, at Mississippi State, Alabama

"ROLL UP YOUR SLEEVES & EARN YOUR BLUE"

- After Kentucky's loss to Murray State on Dec. 16, head coach Kyra Elzy had a message to her team, "Roll up your sleeves and earn your blue."
 - This has remained a motivational theme since then.
- That very next day, and every practice and shootaround until Monday, Dec. 26 (when they earned their blue back), the team wore solid black and solid green jerseys.

RAGE ROOM

- After Kentucky's loss at Georgia on Jan. 5, the coaching staff surprised the team with a
 day off practice... but not a day off.
- Sometimes you just have to mix it up and do something different.
 - The program went to "LexRage" to let off some steam. The coaching staff and players huddled in a circle and disclosed the things they wanted to "let go." Then, they separated into several rage rooms and let off some steam! They put on protective gear, cranked up the music and used bats to hit everything from printers to TVs; they even got to throw bottles at walls.

WHAT KYRA ELZY IS PREACHING RIGHT NOW...

- You have to have a "built different" mentality.
- I am looking for progression, not perfection.
- I'm not coaching effort; they want to win.
- We have been knocked down, but we are not defeated.
- Stay the course, we are doing some good things.
- You win together, you lose together.
- We brought 10 new people into the fold and we still have solid team chemistry.

TRACKIN' TURNOVERS

- The Wildcats have won or tied the turnover battle in 18 of 25 games this season.
 - The Cats have forced 20 of their 25 opponents into at least 17 turnovers.
 - The Cats have forced 13 of their 25 opponents into at least 20 turnovers.
 - The Cats have forced six of their 25 opponents into at least 25 turnovers.
 - The Cats have forced two of their 25 opponents into at least 30 turnovers.
- Kentucky is second in the Southeastern Conference and is 18th in the nation in turnovers forced per game (20.7).
- More than 31.1 percent of the Cats' points have been off turnovers.
 - The Wildcats have outscored their opponents in points off turnovers, or on one occasion, tied their opponent in points off turnovers, in 15 of 25 games this season.
 - The Wildcats have outscored their opponents, 528-432, in points off turnovers in 2022-23.

RING SEASON

- A 2022 SEC Championship ring simply wasn't enough for Blair Green, so she added another.
- University of Kentucky men's basketball guard CJ Fredrick proposed to Green over the Christmas break.
 - The two hit it off in the training room last season, both recovering from injuries, and they have been inseparable ever since.





PORTAL PICKUP

- Kentucky's four transfers have made an immediate impact, despite three of the four transfers coming off the bench for most of the season.
 - Maddie Scherr has started every game this season, while Adebola Adeyeye has made five starts this season, but is currently not in the starting lineup.
- Through the exhibition game and 25 games this season, UK's four transfers have accounted for 33.2 percent of its scoring efforts (596 of 1,793) and 44.7 percent of its rebounding efforts (410 of 918).
 - The transfers had their best collective performance this season in both points and rebounds against Ohio on Dec. 21. The four Cats were responsible for 41 points of 95 total points and 23 rebounds of 36 total rebounds.
 - All four transfers contributed to both points and rebounds in the game.
- The four transfers are averaging more than 18.2 minutes per game through the exhibition game and 25 games thus far this season, and 17.9 minutes per game through 13 conference games in 2022-23.

Transfers Leading Kentucky Through 25 Games in 2022-23

Name	Pts	Rbs	Asts	Stls	Blks
Adebola Adeyeye		5		3	4
Ajae Petty		9		1	7
Eniya Russell			1	1	1
Maddie Scherr	3	5	17	10	9

WHAT YOU DON'T KNOW ABOUT NYAH LEVERETTER

- Junior forward Nyah Leveretter is never late and lives a very structured life. Coming from a military family, the lessons she has learned about organization and discipline directly translate to her life as a student athlete.
 - The junior was born at Fort Campbell, Kentucky, an Army base that sits right on the border of Tennessee and the Bluegrass State. She lived there for a few years and moved to Japan once she turned five.
- Being in a military family, there are some ideals and practices that become so normal you don't realize it.
 - "I'm a very structured person. Like very. And I didn't realize it until I was around
 other people who weren't as structured," Leveretter said. "I felt like I was a structure maniac, and they weren't and it drives me insane. When people are late to
 things, it makes me tick so bad. And I didn't realize it was because I was raised
 this way."
- This shows up for her as a student as well.
 - "Even when I'm turning in assignments, I don't like turning things in late,"
 Leveretter said. "I don't ever do that. If I don't have an A, or at least a B, I'm mad at myself, like really mad."

SKKRRRTT SKKRRRTT, ROAD WIN

- Kentucky defeated Minnesota, 80-74, on Dec. 7 at Williams Arena in Minneapolis, Minn.
 - The Wildcats defeated their first Big Ten Conference opponent in a true road game since Dec. 1, 2004, when Kentucky won at Northwestern, 70-63.
 - The Wildcats scored their most points in a true road game against a Power Five nonconference opponent (80) since Nov. 19, 1998 at Ohio State (92).
- Four Wildcats scored in double digits for the first time this season, as the Cats scored at least 80 points for the third time this season (their 3-0 this season when scoring at least 80 points).
 - Jada Walker led with 19 points, while Robyn Benton scored 18 points, including 12 points in the third quarter. Ajae Petty had a career-high 16 points (and 12 rebounds for her second straight double-double), as Blair Green added 11 points.

20-POINT SCORING GAMES				
ROBYN B	ENTON	8		
23	vs. Missouri	02/27/20		
22	vs. DePaul	12/09/21		
20	vs. Louisville	12/11/22		
22	vs. Ohio	12/21/22		
22	at Missouri	12/29/22		
29	at Florida	01/15/23		
24	at Mississippi State	01/22/23		
24	at South Carolina	02/02/23		
JADA WA	LKER	5		
21	at LSU	01/30/22		
21	vs. Mississippi State	03/03/22		
21	vs. Coastal Carolina	11/13/22		
20	vs. UNC-Greensboro	12/04/22		
22	at Mississippi State	01/22/23		
MADDIE S	MADDIE SCHERR 2			
22	vs. LSU	01/08/22		
25	vs. South Carolina	01/12/23		
BLAIR GREEN 1				
22	vs. Vanderbilt	01/17/21		





UK IN NCAA/SEC STATS

OK IN NEAR/SEC STATS					
TEAM (AS OF FEB. 17)					
Category	NCAA Rank	SEC Rank	Stat		
Ast/TO Ratio	179	10	0.8		
Asts/game	121	6	13.9		
Blks/game	53	7	4.1		
FG%	197	11	40.1		
FG% defense	283	13	42.4		
Fouls/game	324	14	19.9		
FT Attempts	102	9	18.32		
FT%	115	4	72.7		
FT Made/game	82	7	13.32		
Reb. margin	265	10	-2.8		
Def. Rebs/game	334	13	21.4		
Off. Rebs/game	78	6	13		
Rebs/game	264	12	34.36		
Scoring Def.	270	12	68.1		
Scoring Margin	196	12	-0.1		
Scoring Off.	133	9	68		
Steals/game	30	2	10.1		
3FG Atm./game	217	7	17.5		
3FG%	262	13	28.6		
3FG% defense	294	13	33.2		
3FG/game	248	9	5		
TO margin	57	4	3.32		
TOs Forced	18	2	20.76		
TOs/game	265	13	17.4		
W-L%	255	13	40		

INDIVIDUAL	NCAA	SEC	STAT
Assist/TO Ratio			
Maddie Scherr	147	8	1.55
Assists			
Maddie Scherr	76	3	107
Assists Per Game			
Maddie Scherr	63	6	4.5
Field Goal Percentage			
Robyn Benton	241	14	39.1
Field Goals			
Robyn Benton	146	10	134
Free-Throw Percentage			
Robyn Benton	85	1	83.3
Jada Walker	100	2	82.6
Free Throws			
Robyn Benton	97	7	90
Points			
Robyn Benton	108	9	393
Points Per Game			
Robyn Benton	70	5	17.1
Steals			
Jada Walker	37	1	60
Maddie Scherr	89	4	51
Steals Per Game			
Jada Walker	48	2	2.40
Maddie Scherr	83	4	2.12
Robyn Benton	117	6	2.00

BIG BLUE BAHAMAS (NOV. 19-25)

KENTUCKY GOES 1-1

- Kentucky rallied in the final three quarters against No. 14/14 Virginia Tech, but came up short, falling, 82-74, in the first game of the Baha Mar Hoops Pink Flamingo Championship.
 - The Wildcats trailed by 18 points entering the final period but outscored the Hokies, 25-15, in the stanza.
 - The Cats got 17 points from Jada Walker and 13 points from Robyn Benton. Ajae
 Petty had 12 points, while Maddie Scherr had six points, seven rebounds and four
 assists before fouling out.
- Kentucky earned a win over Dayton, 70-44, in its final game of the championship, as the Wildcats held the Flyers to the fewest amount of points they have held a team to all season.
 - Maddie Scherr had an outstanding all-around game for the Cats. She scored just five points but dished out 11 assists, grabbed eight rebounds and had four steals.
 Jada Walker had 11 points and three steals in the game.

FUN IN THE SUN

- The Wildcats enjoyed seven days and six nights at the luxurious Baha Mar Resort in Nassau, The Bahamas, during the Thanksgiving week.
- While basketball was at the forefront of the "business trip," there was no shortage of free time to explore all that the resort had to offer - and there was plenty to explore!
 - With just a short walk from their rooms, the team and staff enjoyed half a dozen
 pools, the stunning shorelines, a beachfront waterpark, water activities, more
 restaurants than you can count on two hands and so much more.
- The team also enjoyed one dinner off the resort at "Twisted Lime," while they also recovered from all of their fun in the sun with a yoga session in the middle of their stay.
- The tropical triumph against Dayton made their Thanksgiving Day celebrations, the next day, all the more merrier, as the team and staff (and all the families that traveled, too, there was so many!) gathered for their last meal together on the island before departing Friday.

AJAE PETTY STEPPIN' UP

PETTY IN PARADISE

- Ajae Petty had a career outing in The Bahamas (Nov. 19-25).
- The junior transfer from LSU put together back-to-back, 12-point scoring games to tie her career high in scoring against both then-No. 14 Virginia Tech and Dayton.
 - It marked the first instance this season she had scored in double figures, doing it not once, but twice.
- During the championship, she also set career highs in field-goals made (6 vs. Tech), field-goal attempts (9 vs. Dayton), offensive rebounds (5 vs. Dayton) and minutes played (20 vs. Dayton).
 - She also tied her career high in assists (1 vs. Dayton) and steals (2 vs. Dayton).

DOUBLE-DOUBLE STREAK

- Petty came off the bench to record her first career double-double on 10 points and a career-high 12 points in just 16 minutes against UNC-Greensboro on Dec. 4.
 - It marked the third straight game she scored in double digits.
 - It marked the third game this season she has led the team in rebounds.
 - She has made at least two steals the last three straight games.
 - She added two blocks and two steals.
- Petty had her second straight double-double on a career-high 16 points and a career-high tying 12 rebounds on a career-high 30 minutes at Minnesota on Dec. 7.
 - The last time a player had back-to-back double-doubles was Dre'una Edwards (18 points, 14 rebounds) against Mississippi State on March 3, 2022 and (13 points, 10 rebounds) against LSU on March 4, 2022.
 - It marked the fourth straight game she scored in double digits.
 - It marked the fourth game this season she has led the team in rebounds.
 - She added one assist and one steal.





JADA WALKER'S DOUBLE-DOUBLE

- In her third game of the season against Coastal Carolina on Nov. 13, Jada Walker recorded the first double-double of her career, leading Kentucky with a career-high tying 21 points and a career-high 10 assists. She also added a season-high five steals, three rebounds and a block.
 - Her career-high 10 assists were five more than her previous career high.
 - Her career-high 10 assists was the most assists recorded in a game to that point in the season among all players in the Southeastern Conference.
 - Her 21-point game marked just the third instance in her career she has recorded 20+ points.
 - She became just the sixth Kentucky player since the turn of the century to record
 a double-double on points and assists, while her 21 points were the fourth-most
 points recorded among all-time Kentucky players who have recorded a double-double on points and assists.
 - Also in that game, she went 3-of-3 from long range.

DIRTY JOBS (FOR A CAUSE)

- After a three-hour practice and just one day before its home game against UNC-Greensboro, all 15 of the University of Kentucky women's basketball players volunteered two hours at the Lexington Hope Center on Dec. 3.
- This wasn't just your average-joe volunteering, either, these Cats got their hands dirty.
- First, the team cleaned almost 100 mattress pads.
 - Using disinfectant wipes, Clorox spray and paper towels, the Cats made an
 assembly line in order to clean both sides of almost a hundred mattress pads
 that homeless folks regularly use to find a spot on the floor and sleep on at the
 Lexington Hope Center.
- Second, the team scrubbed two hallways worth of windows, walls and floors.
 - They sprayed down the windows and the walls, wiping them clean, attacked the base boards, swept the hallways and even mopped.
- Fun Fact: Kyra Elzy is on the board of the Lexington Hope Center. Less than a week prior to the team volunteering there, the program hosted the inaugural Hoops and Heels event on Nov. 29, connecting female business leaders with our players. Thanks to the event, more than 300 pairs of heels were also donated to the Lexington Hope Center that night.

THE RETURNING FIVE

- Kentucky women's basketball has five returners in guards Robyn Benton, Blair Green,
 Emma King and Jada Walker and forward Nyah Leveretter.
 - Green is returning for her fifth year. She sat out last season with a ruptured
 Achille's tendon suffered in the preseason. Green, who was a member of the Class
 of 2018 alongside best friend and roommate Rhyne Howard, who was selected
 the WNBA's No. 1 draft pick, has played in 90 games and made 25 starts during
 her three active seasons at Kentucky (2018-21). She averaged 5.7 points on 41.2
 percent shooting from the field, including 59 3-pointers on 33.3 percent shooting
 from long range.
 - The Wildcats are expecting point guard Walker to step into a greater leader-ship role despite being just a sophomore. In 2021-22, the rookie played in 31 games and made 22 starts, including the last 18 straight games of the season. That included Kentucky's 10-game win streak en route to its 2022 Southeastern Conference Women's Basketball Tournament title, a run that included knocking off four straight teams (Mississippi State, LSU, Tennessee, South Carolina) in the tournament to win the title. Walker averaged 10.4 points per game and 3.0 rebounds per game last season and combined for 64 assists and 47 steals. She was named a 2022 SEC All-Freshman Team member last season, Kentucky's first since Green and Howard were both named to the list in 2019.

STAT SUPERLATIVES

UK career statistical superlatives among current players:

Most Games Played for UK:

Blair Green, 115

Most Games Started:

Jada Walker, 47

Consecutive Games Started:

Blair Green, 43 Jada Walker, 43

Games with Double-Figure Scoring:

	<u> 2022-23</u>	Career
Robyn Benton	23	62
Jada Walker	17	34
Maddie Scherr	12	16
Blair Green	10	27
Ajae Petty	7	8
Eniya Russell	1	3
Adebola Adeyeye	1	23

Current Streak of Consecutive Games Played with Double-Figure Scoring:

Robyn Benton, 23

Current Streak of Consecutive Games with Double-Figure Rebounding:

Adebola Adeyeye, 1

Games with a Double-Double:

	<u> 2022-23</u>	Career
Adebola Adeyeye	1	7
Ajae Petty	2	2
lada Walker	1	1

Current Streak of Consecutive Games with Double-Double:

Adebola Adeyeye, 1

40-point games:	<u>2022-23</u> 	<u>Career</u>
30-point games:	<u>2022-23</u> 	Career
20-point games: Robyn Benton Jada Walker Maddie Scherr	2022-23 6 3 2	Career 8 5 2
Blair Green		1

Current Streak of Consecutive 20-point games:

--

Current Streak of Consecutive Games with a 3-pointer:

Jada Walker, 3 Blair Green, 1

Current Streak of Consecutive Games with at least one steal:

Jada Walker, 12 Adebola Adeyeye, 2 Eniya Russell, 1 Amiya Jenkins, 1 Ajae Petty, 1





- Benton returned to the Bluegrass for her fifth year of collegiate eligibility and her third year as a Cat. She played in 25 games last season, making nine starts, providing 8.8 points per game and 2.5 rebounds per game. Benton hit a season-high trio of 3s in Kentucky's win over Tennessee in the 2022 SEC Tournament. Meanwhile, she made 25 of her 67 attempts from long range last season.
- King took on a larger role as a junior last season, playing in a career-high 26 games and making two starts. She scored 58 points on the season, adding 32 rebounds, 31 assists, nine steals and eight blocks.
- Junior Leveretter is stronger and more confident than ever before. She played in 25 games last season, earning 11 starts, making a big impact on the boards, combing for 65 rebounds in 2021-22. She went 50.0 percent from the field, too, connecting on 16 of her 32 shots last season.

WE HAVE OUR HANDS FULL, LITERALLY!

- UK has the youngest team in the conference in 2022-23.
- Kentucky brought in 10 newcomers (six freshmen, four transfers) for 2022-23.
 - UK's newcomers include two former Miss Kentucky
 Basketball's in Amiya Jenkins (freshman) and Maddie Scherr
 (junior transfer).
 - UK's four transfers come from prominent programs in Adebola Adeyeye (Buffalo), Ajae Petty (LSU), Maddie Scherr (Oregon) and Eniya Russell (South Carolina).
 - Fun Fact: Kentucky's four transfers actually have one more combined starts (45) than its five returners from 2021-22, so it may be a new team, but it has experience.
- Kentucky is tied with Georgia for the most newcomers in the Southeastern Conference this season.

Newcomers in the SEC (Freshmen and Transfers)

No.	Team	No.	Team
3	Arkansas	7	Florida
3	South Carolina	7	Mississippi State
3	Missouri	9	Ole Miss
4	Texas A&M	9	LSU
5	Vanderbilt	9	Auburn
6	Tennessee	10	Georgia
6	Alabama	10	Kentucky

BALTIMORE BABIES

- Ajae Petty, a junior transfer from LSU, and Eniya Russell, a junior transfer from South Carolina, are reunited at last.
- The pair of Baltimore natives first met while playing on their middle school basketball team. They played several seasons together until they were separated by high school transfers and college commitments, only to be finally reunited as teammates this season.
 - "Living with Eniya has made this transfer a lot smoother for me, especially with having someone to relate to," Petty said.
 - This duo joined the team with a secret weapon knowing what to expect from one another at all times.
 - "I know when she wants the ball and where she wants it,"
 Russell said. "I know what she's capable of. We've been
 playing together for so long, I just know her game."
- Fun Fact: If you ask them both the biggest difference between their prior programs and Kentucky, they will simultaneously say, "conditioning!"

OPEN-HEART SURGERY: TIONNA HERRON

- Tionna Herron, a freshman center, is recovering from successful open-heart surgery.
- The Wildcat, who was operated on on Aug. 24, returned to campus on Oct. 1, where she is continuing rehabilitation until she receives the all-clear to return to normal activity.
- Prior to Herron arriving in Lexington in June, she was made aware
 of a structural abnormality involving her heart. When she got
 to campus to begin her collegiate career, UK Athletics consulted
 second opinions and surgical repair was recommended before
 returning to athletics at a high level. Herron underwent successful
 open-heart surgery at Texas Children's Hospital in Houston, Texas.
- Herron, a 6-4 post from DeSoto, Texas, signed with Kentucky during the early signing period in November 2021. She was labeled a four-star prospect by ESPN.com and was ranked the 11th-best post player and 69th-best overall player in the class of 2022. The athletic newcomer joined the program after leading DeSoto High School to back-to-back 6A Texas State Championships, including a 28-2 record in 2020-21 and a 35-2 record in 2021-22. Last season, she started for a squad that was ranked No. 1 in MaxPreps' Preseason Top 25 and No. 2 in MaxPreps' Final Top 25.
 - Herron was named a two-time Texas Association of Basketball Coaches All-State selection her junior and senior years, averaging 16.0 points, 8.0 rebounds and 2.0 blocks last season.
- There is no timetable on her return to game action.
- Fun Fact: Kenneth Horsey, starting offensive guard and team captain on the Kentucky football team, also had successful open-heart surgery in 2018. He reached out to Herron on Twitter, unprompted, on his own, wishing her well and offering to talk with her about the tribulations she may be going through whenever she needs it.





BLUE HEART AWARD

- Kentucky head coach Kyra Elzy and the coaching staff give out a "Blue Heart Award" to one player after every game in honor of Tionna Herron (and her Big Blue Heart).
- The player that is recognized with the Blue Heart Award will have displayed resiliency and toughness in the game.

LEADERSHIP COMMITTEE

- The coaching staff formed a "leadership committee" over the summer. It includes returners Blair Green, Emma King, Nyah Leveretter and Jada Walker and transfers Maddie Scherr and Adebola Adeyeye.
 - It was just the four returners on the committee at first King, Green, Walker, Leveretter – but coach told them they could vote two more members onto the committee before practice officially began in September. That was Scherr and Adeyeye, a testament to their early impressions on the program.

THE "BUILT DIFFERENT" WIN CHALLENGE

Kentucky uses a point system in practice to measure performance named the "Built Different" win challenge, which is honored to one player each week. The weekly winners get to sit out of sprints in practice.

Week-by-Week Challenge Winners

Week	Winner(s)	Week	Winner(s)
1.	Nyah Leveretter	11.	Amiya Jenkins, Zennia Thomas
2.	Cassidy Rowe	12.	Adebola Adeyeye
3.	Cassidy Rowe	13.	Cassidy Rowe, Jada Walker
4.	Emma King	14.	Adebola Adeyeye, Jada Walker
5.	Cassidy Rowe	15.	Nyah Leveretter
6.	Emma King	16.	Eniya Russell
7.	Adebola Adeyeye	17.	Emma King
8.	Jada Walker	18.	Eniya Russell, Cassidy Rowe
9.	Emma King	19.	Amiya Jenkins
10.	Jada Walker		

Point Breakdown

Point(s)	Action
1 point	Winning a practice drill
	Sprint winner
	50-50 plays
	Hustle plays
	100 shots outside of practice (max 5 pts / 500 shots)
3 points	Making 10 FTs in a row in one minute during shooting drill
4 points	Steal & score in live drill
5 points	Charge in live drill
	Force a defensive 5-sec. call in live drill
	Winning a "mini-game scenario"
	Black press execution

MAMBA & MAMBACITA SKILLS ACADEMY

- The Mamba & Mambacita Sports Foundation partnered with the
 University of Kentucky men's and women's basketball programs
 to put on its second ever Mamba & Mambacita Sports Foundation
 Skills Academy on Oct. 23. Held at the Joe Craft Center and historic Memorial Coliseum, the event hosted 175 underserved kids
 – 100 girls and 75 boys from the Lexington area.
- Mamba & Mambacita Sports Foundation Ambassador Natalia
 Bryant and Mamba & Mambacita Sports Foundation Executive
 Director Kat Conlon represented the foundation on site, interacting with the campers throughout the afternoon.
- The event began with a spirited introduction of the Mamba & Mambacita Sports Foundation by Kentucky women's basketball head coach Kyra Elzy. That was followed by a moving speech about the Mamba Mentality Five Pillars by Kentucky men's basketball head coach John Calipari.
- The campers were then divided into 10 teams, led by the Wildcats'
 men's and women's basketball coaches, staff and players. The 10
 teams rotated through as many stations during the two hours,
 where the campers learned a Kobe Bryant-inspired principle, and
 then took part in a practice drill related to that principle, at each
 stop.
- Printed materials with Kobe Bryant quotes and action photos complimented each station to serve as a visual representation of the basketball legend.

606 STRONG

- Freshman guard and Virgie, Kentucky, native Cassidy Rowe's family and community were directly affected by the Eastern Kentucky floods.
 - She tells a great story about how her parents had to trudge through knee-deep water to evacuate to their neighbor's house on higher ground.
 - Meanwhile, Rowe texted her father to see if her childhood basketball goal was ok. He told her it wasn't, it had been washed away. He ended up finding it floating down the flood stream.
 - Her home ended up being ok, just some property damage.
 However, many, many folks around neighborhood were not so fortunate.
 - Rowe and her family were and continue to be very active in their community in the aftermath of the flooding, handing out meals and cleaning.
- Rowe, Blair Green, Emma King and alumna Maci Morris all natives of Eastern Kentucky or otherwise known as the 606 - hosted a "606 Camp" for 606 residents at North Laurel High School in August.
 - The cost to attend was \$40 per player or \$60 for two in a family, while all proceeds from the camp went directly to the Foundation for Appalachian Kentucky Crisis Fund.





BUILDING CHEMISTRY IN THE OFFSEASON

- With 10 newcomers, you need a lot of team bonding and this team has had it.
 - They took a boxing class early on... if you ask the girls they might tell you it was not all that fun, it was actually hard work!
 - The team took a trip to KingsIsland.
 - They went bowling at Lex Live.
 - They painted together at Painting with a Twist.
 - The team partnered with the men's basketball team to host a Kentucky Flood Relief Telethon to support those affected by the Eastern Kentucky flooding. UK raised more than 2 million dollars in one night of hosting the telethon (\$2,410,000).
 - One of the more popular team bonding activities the team
 did was they took a trip to Eastern Kentucky to support
 those affected by the flood devastation. First, in Letcher
 County, the players and coaches cleaned children's feet and
 fitted those kiddos for new shoes. Then, the team went over
 to Perry County and hosted a fun day at the park where local
 kids were encouraged to stop by, grab some free children's
 books and meet players and staff.
 - The team also spent an hour and a half at the Lexington
 Walk to End Alzheimers, playing with kids in the kids zone.
 Elzy is very passionate about Alzheimers because of her close
 relationship with the late and great Pat Summitt, but many
 others in our program are, too, including Emma King who
 treated an Alzheimers patient.
 - The Wildcats went to the Lexington Roots & Heritage Festival to meet fans in the community.

THE MAGIC "80"

- UK holds a remarkable 379-26 (.936) record since 1974 when scoring 80 points or more.
 - The last loss came vs. DePaul on Dec. 9, 2021 when the Cats fell 94-85. UK is 10-1 this year.
- This season, the Wildcats are 5-0 when they record at least 80 points.

UK IN OVERTIME

 UK is 31-28 all-time in overtime games, including 1-1 under Kyra Elzy.

KENTUCKY ALL-TIME

• Kentucky is 892-584 (.604) in its 49th year of varsity competition.

KENTUCKY ALL-TIME AT HOME

- UK is 518-191 all-time at home (.731). Kentucky is 488-171 (.741) all-time in Memorial Coliseum and 30-23 (.566) all-time in Rupp Arena.
- If you do the math, you will notice UK's losses in Memorial
 Coliseum and Rupp Arena are 2 more than UK has home losses. That reason is UK's NCAA Tournament Sweet 16 game vs.
 Washington at Rupp Arena on March 25, 2016 and its NCAA
 Tournament game vs. Indiana on March 18, 1983 at Memorial
 Coliseum cannot count towards UK's home record.

ASSISTANT COACH JEN HOOVER

- Head coach Kyra Elzy hired an assistant coach in the offseason in Jen Hoover.
- Hoover, who was the head coach of Wake Forest from 2012-22, is the Demon Deacons' all-time winningest head coach. Hoover has 20 years of experience in Division I coaching, which included stints at California, Virginia and Memphis to name a few.
 - While at Cal, Hoover helped coach Kentucky alumna and current coaching video coordinator DeNesha Stallworth.
- Hoover has an impressive reputation for developing forwards at the highest level, in part because of her own playing career. She was inducted into the Wake Forest Sports Hall of Fame in 2002.
- Fun Fact: Hoover's daughter owns a horse and is a competitive horse rider, so the move to Lexington couldn't have been more ideal for her family. Their first mission before moving to the Bluegrass was to find a barn for the horse.

74 YEARS OF COLLEGIATE COACHING EXPERIENCE

- Of the four Kentucky coaches, three have seen time at head coach at major Power Five programs.
 - Kyra Elzy is in her third season as the head coach, then associate head coach Niya Butts was the head coach at Arizona from 2008-16, and finally, Jen Hoover was the head coach at High Point in 2011-12, then Wake Forest from 2012-22.
- Between the four of them, they have a combined 74 years of collegiate coaching experience as a full-time assistant coach or head coach.
- Fun Fact: Between Elzy, Butts and Smith, the three coaches have a combined 35 years of experience at Kentucky as a student-athlete, staff member and coach, a testament to the culture of the program and the athletic department.

#ELZYERA IS HERE TO STAY

- In just two seasons as the head coach, she has crafted an unprecedented resume.
- Elzy became the first head coach in program history to lead Kentucky to back-to-back NCAA Tournaments in their first two seasons. Before earning their second straight bid to the tournament the Wildcats accomplished something perhaps even more exciting under her tutelage. Elzy led Kentucky to its second SEC Tournament title in program history, and its first since 1982, when it defeated No. 1 South Carolina, 64-62, at Bridgestone Arena in Nashville, Tennessee, on March 6, 2022. Elzy became the fifth coach in league history to win the tournament title in the first two seasons on the job, joining Joe Ciampi (Auburn), Jim Foster (Vanderbilt), Melanie Balcomb (Vanderbilt) and Holly Warlick (Tennessee).
- Kentucky, which was the seventh seed at the conference tournament, became the second-lowest seed to ever win the SEC Women's Basketball Tournament, while Elzy's Wildcats became the only No. 7 seed in any power-five conference tournament to ever defeat the No. 1, 2, and 3 seeds en route to the conference tournament title. Moreover, the Wildcats became the fourth team to ever defeat the No. 1 team in the Associated Press Poll in the SEC Tournament championship game. In defeating the top-ranked Gamecocks, Elzy aided UK to just its second win ever against a No. 1 team in the AP Poll.





- In addition, Elzy guided Kentucky to a 10-game win streak en route to that tournament title, UK's longest win streak in conference action in a decade (2011-12).
- Her first season at the helm of the program was just as exciting
 for Big Blue Nation, as she led the 2020-21 Wildcats to a 6-0 start,
 including a win against top-15 ranked Indiana. The six straight wins
 to start the year were the second most in program history for a firstyear head coach. For her efforts that season, which featured an 18-6
 record, including a 9-6 mark in the SEC, she was tabbed the Women's
 Basketball Coaches Association Spalding Maggie Dixon Division I
 NCAA Rookie Coach of the Year.
- The successful first season of the "Elzy Era" was highlighted by UK earning a top-20 ranking in the Associated Press Top 25 and USA Today / Coaches Top 25 polls all season long. In 2020-21, Kentucky defeated five ranked opponents, including back-to-back triumphs against top-15 teams for the first time since 2013. The two wins led Elzy to be named the espnW National Coach of the Week and the United States Basketball Writers Association tabbed UK its first-ever team of the week. UK was one of 10 teams in the nation to have four wins against top-25 NCAA NET teams entering the tournament. Elzy also became the first UK women's basketball head coach to lead her team to the NCAA Tournament in their first season at the helm.

CATS SHINE IN THE CLASSROOM

- The Wildcats have had a 3.0 team GPA or better each of the last 19 semesters, including five semesters under Kyra Elzy.
- Elzy has put an emphasis on academics since arriving on campus as an assistant coach several years ago. In 10 seasons with Coach Elzy on staff (2008-12, (2016-pres.), UK has a 100 percent graduation rate among four-year players.

Team GPA Under Head Coach Kyra Elzy

Semester	GPA	
Fall 2020	3.253	
Spring 2021	3.390	
Fall 2021	3.179	
Spring 2022	3.000	
Fall 2022	3.144	

PLAYING WITH DEGREES

- Three Wildcats are currently playing with undergraudate degrees and working on a masters and/or a certificate.
 - Robyn Benton has a degree in broadcast journalism and a minor in communications. She is currently working on a master's in business administration.
 - Adebola Adeyeye has a degree (from Buffalo) in social science interdisciplinary with a concentration in early childhood development. She is currently working on a health coaching graduate certificate.
 - Blair Green has two degrees in both kinesiology and human communications. She is currently working on a high performance training certificate.

18 STRAIGHT YEARS TOP 25 IN ATTENDANCE

- Kentucky has averaged 4,500 or more fans every year since 2009-10 (the 2020-21 season is not included due to COVID-19 attendance restrictions).
- The Wildcats have continuously pushed the school's attendance numbers to new altitudes, sitting inside the nation's top 25 in attendance over the last 18 seasons.
- Kentucky was involved in two of the top-25 most attended games in the nation during the 2019-20 season, including 11,256 fans against Louisville at Rupp Arena, which ranked 23rd.

MISS KENTUCKY

Freshman guard Amiya Jenkins will receive her 2022 Miss Kentucky Basketball ring prior to the Kentucky-Georgia game on Feb. 16. The program currently has two Miss Kentucky Basketball honorees reppin' Blue and White, including Maddie Scherr. Something to note about Miss Kentucky Basketball is there is only one! The commonwealth does not name a Miss Kentucky Basketball per class.

All-Time Miss Kentucky Basketballs Who Played at Kentucky

Year	Name	High School
1977	Geri Grigsby	McDowell HS
1980	Lisa Collins	Lauren County HS
1986	Kris Miller	Owensboro Catholic
1992	Becky McKinley	Bullitt East HS
2005	Carly Ormerod	Sacred Heart HS
2006	Arnika Brown	Christian County HS
2007	Rebecca Gray	Scott County HS
2009	A'dia Mathies	Louisville Iroquois
2010	Sarah Beth Barnette	Lexington Christian Academy
2013	Makayla Epps	Marion County HS
2015	Maci Morris	Bell County HS
2020	Maddie Scherr	Ryle HS
2022	Amiya Jenkins	Anderson County HS

ELZY CONTINUES SEC WIN CHALLENGE FOR WE BACK PACK

- In Spring 2022, head coach Kyra Elzy and her husband Dexter led the SEC Win Challenge for the 10th straight year.
- The SEC Win Challenge helps raise awareness and funds for Alzheimer's research through the Pat Summitt Foundation.



KENTUCKY SIGNS FOUR-STAR GUARD

- The University of Kentucky women's basketball program inked an athletic and versatile guard to its incoming class during the early signing period.
- Jordy Griggs of Moreno Valley, California, will join the program in the fall of 2023.
- Griggs, a 6-2 guard from Moreno Valley, California, is a four-star
 prospect with a 91-scout grade by ESPN.com. Griggs, who plays
 for Club Durant on the NIKE EYBL circuit under the guidance of
 Tamika Dudley, is a combo guard with size, length and versatility.
- In January, she was named the 2022 She Got Game Classic Most Valuable Player after scoring 33 points and grabbing 23 rebounds in the game. Last summer, Griggs was one of 34 athletes invited to the 2021 USA U16 Trials. She was also invited to the WOOTTEN Top 150 Camp and the Steph Curry Underrated Camp.
- Griggs, who previously attended Mater Dei High School in Santa Ana, California, and Spain Park High School in Hoover, Alabama, attended Osborne High School in Marietta, Georgia, as a junior in 2021-22. There, she was named to the region six first team after recording 21.0 points per game, 9.6 rebounds per game, 2.5 steals per game, 2.5 blocks per game and 2.3 assists per game through 25 games.
- She will begin her senior season at Montverde Academy in Montverde, Florida, this winter, a team that is coming off of the 2022 GEICO High School Nationals championship title.
- The Wildcat picked Kentucky over offers from numerous Power Five programs.





STARTING LINEUP RECORDS						
Team	G	G	G	G	F	Result
PIKEVILLE (EXH) RADFORD MOREHEAD ST. COASTAL CAROLINA BELLARMINE vs. No. 14/14 Va. Tech vs. Dayton UNC-GREENSBORO at Minnesota RV/NO. 24 LOUISVILLE MURRAY STATE NR/RV FGCU OHIO UNIVERSITY at Missouri NO. 24/23 ARKANSAS at Georgia NO. 7/6 LSU NO. 1/1 S. CAROLINA at Florida at Mississispipi State AUBURN MISSOURI at No. 1/1 South Carolina ALABAMA at Ole Miss GEORGIA at Vanderbilt at Texas A&M	WALKER	SCHERR	BENTON	GREEN	LEVERETTER LEVERETTER LEVERETTER LEVERETTER LEVERETTER ADEYEYE ADEYEYE ADEYEYE ADEYEYE ADEYEYE ADEYEYE EVERETTER LEVERETTER	W, 93-45 W, 82-78 W, 73-48 W, 79-53 W, 63-45 L, 82-74 W, 70-44 W, 82-56 W, 80-74 L, 86-72 L, 51-44 L, 69-63 W, 95-86 L, 74-71 L, 71-50 L, 64-60 L, 67-48 L, 95-66 W, 81-75 L, 77-76 L, 71-68 W, 77-54 L, 87-69 L, 72-65 L, 74-52 L, 50-40
TENNESSEE Record by Lineups: 0-1 7-11 0-1 3-2	WALKER WALKER WALKER WALKER	CAMBRIDGE SCHERR SCHERR SCHERR	GREEN BENTON KING BENTON	LEVERETTER GREEN GREEN GREEN	ADEYEYE LEVERETTER LEVERETTER ADEYEYE	

bold indicates last starting lineup used

COMEBACK CATS (LARGEST COMEBACKS)

- 1. -19 Miami (Ohio), 53-34, 16:27 in second half, (won, 77-71) 11/21/00
- 2. -18 Miami (Ohio), 14:35 in second half, (won, 108-102, OT) 12/21/02
 - -18 Middle Tenn., 31-13, 3:54 in first half, (won, 68-66) 1/8/89
- 4. -17 Oregon State, 38-21, 2:29 in first half (won 73-70) 11/25/04
 - -17 WKU, 30-47, 17:09 in second half, (won 76-63) 12/22/03
 - -17 Villanova, 19-2, 11:52 in first half (won 63-54) 12/29/96
- 7. -16 Florida, 30-14, 8:09 in second quarter (won 81-75) 01/15/23
 - -16 Louisville, 32-16, 6:44 in first half (won 77-68) 12/7/14
 - -16 South Carolina, 30-46 in second half, (won, 78-74) 2/14/13
 - -16 Vanderbilt, 53-37, 11:19 in second half (won, 74-68) 1/6/89
 - -16 Ole Miss, 24-8, 6:51 in first half (won, 69-61) 2/8/07
- 11. -15 South Carolina, 45-30, 4:45 in third quarter (won, 64-62) 03/06/22
 - -15 Mississippi State, 72-57, 7:10 in fourth quarter (won, 81-74) 2/15/22
 - -15 Mississippi State, 54-39, 15:18 in second half (won, 76-67) 3/6/15
- 12. -14 Baylor, 40-26, 18:31 in the second half (won, 74-64) 11/17/14
 - -14 Louisville, 21-7, 11:16 in first half (won 69-64) 12/1/13
 - -14 Louisville, 35-21, 15:08 in second half (won, 48-47) 2/2/12
 - -14 Florida, 20-6, 12:46 in first half (won, 71-67) 3/2/12
 - -14 Mississippi St., 40-26, 18:52 in second half (won, 76-65) 3/6/10
 - -14 Xavier, 40-26, 18:49 in second half (won, 67-62) 3/24/05
 - -14 Toledo, 32-18, 5:43 in second half (won, 85-76) 3/24/90
 - -14 Auburn, 22-8, 8:36 in first half (won 91-90 2OT) 2/2/86
 - -14 Indiana, 28-14, 6:44 in second quarter (won 72-68) 12/6/2020



WHEN WAS THE LAST TIME ...

SCORING

A player scored 40+ points: 43, Rhyne Howard, at Alabama, 1-9-20 A player scored 30+ points: 32, Rhyne Howard vs. LSU, 3-4-22 A player scored 25+ points: 29, Robyn Benton at Florida, 1-15-23 A player scored 20+ points: 24, Robyn Benton at South Carolina, 2-2-23

Player came off the bench to score 20 or more points: 27, Dre'una Edwards vs. S. Carolina, 3-6-22

Two players score 20 or more points in a game: 24, Robyn Benton; 22, Jada Walker at Mississippi State, 1-22-23

Three players had 20 or more points in a game: vs. Morehead St., 11-18-15 (28, Alexis Jennings; 22, Janee Thompson; 21 Makayla Epps)

Two players score 30 points or more in a game: n/a

A player record five or more consecutive 20-plus point games: 8 by Rhyne Howard (20 at Arkansas, 2-9-20; 26 vs. MSU, 2-16-20; 21 at Ole Miss, 2-20-20; 24 vs. SC, 2-23-20; 25 vs. UGA, 2-27-20; 26 at VU, 3-1-20; 24 vs. Tennessee, 3-6-20; 26 vs. Miss. St., 3-7-20)

A player record four or more consecutive 20-plus point games: 4 by Rhyne Howard (24 vs. Ole Miss, 1-23-22; 29 at Auburn, 1-25-22; 25 at Vanderbilt, 1-27-22; 23 at LSU, 1-30-22)

A player record three or more consecutive 20-plus point games: 3 by Dre'una Edwards (24 at Alabama, 2-13-22; 23 vs. Miss. State, 2-15-22; 20 vs. Vanderbilt, 2-17-22)

A player record back-to-back 20-plus point games: Robyn Benton (29, at Florida, 1-15-23; 24, at Mississippi State, 1-22-23)

A player record four or more consecutive 25-plus point games: 5 by Rhyne Howard (26 vs. UofL, 12-15-19; 29 at Cal, 12-21-19; 28 at South Carolina, 1-2-20; 37 vs. Tennessee, 1-5-20; 43 at Alabama, 1-9-20)

A player record back-to-back 30-plus point games: Rhyne Howard 37 vs. Tennessee, 1-5-20; 43 at Alabama, 1-9-20

A player score 20+ points in the 1st half: 24, Rhyne Howard vs. Auburn, 2-27-22

A player score 20+ points in the 2nd half and OT: 20, Dre'una Edwards at Mizzou, 2-24-22

A player hit a last-second shot to win the game: Dre'una Edwards vs. S. Carolina, 3-6-22 (hit the game-winning 3 with 4.4 remaining in the contest to put Kentucky up 64-62)

A freshman score 25 points or more: 25, Rhyne Howard vs. Missouri, 3-8-19

All five starters in double figures: vs. Oklahoma, 3-21-16 No player scored in double figures: vs. LSU, 1-16-03

DOUBLE-DOUBLES

A player record a double-double: Adebola Adeyeye (11pts/10rbs) vs. Georgia, 02-16-23

10-20 Game: Evelyn Akhator (14pts/23rebs) vs. Ohio State, 3-19-17 20-20 Game: Valerie Still (42 pts/20 rbs) vs. Charleston, 12-19-82 20-10 Game: Jada Walker (21pts/10asts) vs. Coastal Carolina, 11-13-22 30-10 Game: Dre'una Edwards (30pts/10rebs) at Mizzou, 2-24-22 More than one player with a double-double in the same game:

Rhyne Howard (19pts/12rebs) and Dre'una Edwards (30pts/10rebs) at Mizzou, 2-24-22

Three players with a double-double in the same game: Alexis
Jennings (28pts/13rebs), Evelyn Akhator (12pts, 16rebs),
Makayla Epps (21pts, 11rebs,12asts) vs. Morehead State, 11-18-15

A player record back-to-back double-doubles: Ajae Petty (10pts/12rebs) vs. UNC-Greensboro, 12-4-22; (16pts/12rebs) at Minnesota, 12-7-22

More than one player record back-to-back double-doubles:

Rhyne Howard (29pts/10rebs) and Dre'una Edwards (17pts/13rebs)at Arkansas, 2-20-22; Rhyne Howard (19pts/12rebs) and Dre'una Edwards (30pts/10rebs) at Mizzou, 2-24-22

Double-Double in Points and Rebs: Adebola Adeyeye (11pts/10rbs) vs.

Georgia, 02-16-23

Double-Double in Points and Assists: Jada Walker (21pts/10asts) vs. Coastal Carolina, 11-13-22

Double-Double in Points and Blocks: n/a

Double-Double in Points and Steals: Chasity Patterson (17pts/10stls) vs. Wofford, 12-19-30

A player record four or more consecutive double-doubles: 5 by Dre'una Edwards (11pts/12rebs) vs. SC Upstate, 12-19-21; (14pts/14rebs) vs. UofL, 12-12-21, (17pts/11rebs) vs. Merrimack, 12-5-21, (19pts/10rebs) vs. WVU, 12-1-21, (122pts/11rebs) vs. La Salle, 11-27-21

A player record five or more consecutive double-doubles: 5 by Dre'una Edwards (11pts/12rebs) vs. SC Upstate, 12-19-21; (14pts/14rebs) vs. UofL, 12-12-21, (17pts/11rebs) vs. Merrimack, 12-5-21, (19pts/10rebs) vs. WVU, 12-1-21, (122pts/11rebs) vs. La Salle, 11-27-21

A player record a triple-double in a game: (3rd in school history) Rhyne Howard, vs. Winthrop, (22pts, 10ast, 10 rebs) 11-21-21

FIELD GOALS

Made 12 FG in a game: 14, Dre'una Edwards at Mizzou, 2-24-22
Made 13 FG in a game: 14, Dre'una Edwards at Mizzou, 2-24-22
Made 14 FG in a game: 14, Dre'una Edwards at Mizzou, 2-24-22
Made 15 FG in a game: 18, Makayla Epps vs. Mississippi State, 1-12-15
Made 16 FG in a game: 18, Makayla Epps vs. Mississippi State, 1-12-15
Made 17 FG in a game: 18, Makayla Epps vs. Mississippi State, 1-12-15
Made 18 FG in a game: 18, Makayla Epps vs. Mississippi State, 1-12-15
A player record a perfect game (at least five FGs made): Makayla
Epps vs. Middle Tennessee, 12-12-14 (6-of-6 FGs)

5 or more players score in double figures: 5 vs. Ohio (12-21-22) - Benton (22), Petty (15), Walker (14), Green (14), Russell (14)

6 or more players score in double figures: 6 vs. WCU (12-18-18) - Wyatt (16), Morris (13), Howard (18), Murray (11), Paschal (11), Roper (12)

7 or more players score in double figures: 8 vs. Lipscomb (11-21-13) - Stallworth (14), Walker (10), Thompson (16), Goss (18), Evans (12), O'Neill (11), Pinkett (15), Harper (12)

FIELD GOALS ATTEMPTED

Attempted 29 FG in a game: 30, Makayla Epps vs. Miss. State, 1-12-15 Attempted 28 FG in a game: 30, Makayla Epps vs. Miss. State, 1-12-15 Attempted 27 FG in a game: 27, Rhyne Howard vs. Tennessee, 1-5-20 Attempted 26 FG in a game: 26, Rhyne Howard at Ole Miss, 2-4-21 Attempted 25 FG in a game: 25, Rhyne Howard vs. Ole Miss, 2-28-21 Attempted 24 FG in a game: 24, Rhyne Howard vs. Georgia, 3-5-21 Attempted 23 FG in a game: 23, Rhyne Howard vs. Ole Miss, 1-23-22 Attempted 22 FG in a game: 22, Robyn Benton vs. Ohio, 12-21-22 Attempted 21 FG in a game: 22, Robyn Benton vs. Ohio, 12-21-22 Attempted 20 FG in a game: 22, Robyn Benton vs. Ohio, 12-21-22

THREE-POINTERS

A player with 5 in a game: 5, Maddie Scherr vs. South Carolina, 1-12-23 A player with 6 in a game: 6, Rhyne Howard vs. LSU, 3-4-22 A player with 7 in a game: *8, Rhyne Howard vs. Auburn, 2-27-22 A player with 8 in a game: *8, Rhyne Howard vs. Auburn, 2-27-22 Attempted 10 or more in a game: 13, Rhyne Howard vs. Auburn, 2-27-22 Made 7+ in back-to-back games: *7, Rhyne Howard vs. Tennessee, 1-5-20; 7, Rhyne Howard at Alabama, 1-9-20

FREE THROWS

Made 10 FT in a game: 13, Robyn Benton at South Carolina, 2-2-23 Made 11 FT in a game: 13, Robyn Benton at South Carolina, 2-2-23 Made 12+ FT in a game: 13, Robyn Benton at South Carolina, 2-2-23 Made 13+ FT in a game: 13, Robyn Benton at South Carolina, 2-2-23





WHEN WAS THE LAST TIME ...

Attempted 10 FT in a game: 14, Robyn Benton at South Carolina, 2-2-23 Attempted 11 FT in a game: 14, Robyn Benton at South Carolina, 2-2-23 Attempted 12 FT in a game: 14, Robyn Benton at South Carolina, 2-2-23 Attempted 15+ FTs in a game: 15, Makayla Epps vs. Miami,11-11-16 Hit 100% (10+ attempts): 10-of-10, Robyn Benton at Florida, 1-15-23

Played over 40 minutes: 44, Rhyne Howard vs. TAMU, 2-6-22 Played over 45 minutes: 45, Makayla Epps & Makenzie Cann at Louisville, 12-4-16

Played over 50 minutes: 51, Kastine Evans vs. Baylor - 40T, 12-6-13

REBOUNDS

A player with 10+ rebounds: 10, Adebola Adeyeye vs. Georgia, 02-16-23 A player with 11+ rebounds: 11, Nyah Leveretter vs. Auburn, 1-22-23 A player with 12+ rebounds: 12, Ajae Petty at Minnesota, 12-7-22 A player with 13+ rebounds: 14, Edwards vs. Miss. State, 3-3-22 A player with 14+ rebounds: 14, Edwards vs. Miss. State, 3-3-22 A player with 15+ rebounds: 16, Rhyne Howard vs. Ole Miss, 2-28-21 A player with 16+ rebounds: 16, Rhyne Howard vs. Ole Miss, 2-28-21 A player with 17+ rebounds: 23, Evelyn Akhator vs. Ohio St., 3-19-17 A player with 18+ rebounds: 23, Evelyn Akhator vs. Ohio St., 3-19-17 A player with 19+ rebounds: 23, Evelyn Akhator vs. Ohio St., 3-19-17 A player with 20+ rebounds: 23, Evelyn Akhator vs. Ohio St., 3-19-17 A player with 21+ rebounds: 23, Evelyn Akhator vs. Ohio St., 3-19-17 A player with 25+ rebounds: *27, Valerie Still vs. National College, 2-9-82 A player with back-to-back games with 15+ rebounds: Evelyn Akhator 15 rebs at Alabama (1-12-17); 16 rebs vs. Georgia (1-15-17) 10+ Rebs in 3 consecutive games: 3, Rhyne Howard (Jan. 27-Feb. 6, 2022) 10+ Rebs in four consecutive games: 5, Dre'una Edwards (Nov. 27-Dec. 19,

10+ Rebs in five consecutive games: 5, Dre'una Edwards (Nov. 27-Dec. 19, 2022)

10+ Rebs in six consecutive games: 7, Eleia Roddy (2008) Two players grab 10+ rebounds in a game: 12, Rhyne Howard and 10, Dre'una Edwards at Mizzou, 2-24-22

Three players grab 10+ rebounds in a game: 16, Akhator; 13, Jennings; 11, Epps vs. Morehead State, 11-18-15

ASSISTS

2022)

A player with 8+ assists in a game: 8, Maddie Scherr, 1-29-23 A player with 9+ assists in a game: 11, Maddie Scherr, 11-23-22 A player with 10+ assists in a game: 11, Maddie Scherr, 11-23-22 A player with 11+ assists in a game: 11, Maddie Scherr, 11-23-22 A player with 12+ assists in a game: 12, Makayla Epps vs. Morehead State, 11-18-15

BLOCKS

A player with 5 or more blocks in a game: 6, Nyah Leveretter at Vanderbilt, 1-27-22

A player with 6 or more blocks in a game: 6, Nyah Leveretter at Vanderbilt, 1-27-22

A player with 7 or more blocks in a game: *7, DeNesha Stallworth vs. Texas A&M, 2-18-13

A player with 5 steals in a game: 5, Maddie Scherr at Mississippi State, 1-22-

A player with 6 steals in a game: 6, Robyn Benton vs. Morehead State,

A player with 7 steals in a game: 7, Rhyne Howard vs. Tennessee, 2-11-21 A player with 8 steals in a game: 10, Chasity Patterson vs. Wofford, 12-19-20 A player with 9 steals in a game: 10, Chasity Patterson vs. Wofford, 12-19-20 A player with 10 steals in a game: 10, Chasity Patterson vs. Wofford, 12-19-20 A player with 11 or more steals in a game: *11, Leslie Nichols vs. Louisville, 2-14-86

MINUTES

Played every minute of a game: 40, Rhyne Howard vs. S. Carolina, 3-6-21

FOULS

Four or more UK players foul out in a game: Jennifer Humphrey, Sarah Elliott, Chanté Bowman, Brittany Edelen vs. Louisville, 12-3-06

THE LAST TIME KENTUCKY...

Won a game by 20 or more pts: +23 (77-54) vs. Missouri, 1-29-23 Won an SEC game by 20 or more pts: +23 (77-54) vs. Missouri, 1-29-23 Won a game by 30 or more pts: +34 (90-56) vs. Merrimack, 12-5-21 Won an SEC game by 30 or more pts: +42 (94-52) at Ole Miss, 2-20-20 Won a game by 40 or more pts: +45 (92-47) vs. Winthrop, 11-21-21 Won an SEC game by 40 or more points: +42 (94-52) at Ole Miss, 2-20-20 Won a game by 50 or more pts: +61 (98-37) vs. Wofford, 12/19/20 Won an SEC game by 50 or more pts: *+53 (100-47) vs. Miss. St., 1-17-13 Won a game by 60 or more pts: +61 (98-37) vs. Wofford, 12/19/20 Won a game by 70 or more pts: +75 (100-25) vs. Jacksonville St.,11-15-11 Scored 100 pts or more in a game: 100 vs. Evansville, 12-5-17 Scored 100 pts or more in an SEC game: 108 vs. Ole Miss, 2-13-14 Scored 90 points or more in a game: 95 vs. Ohio, 12-21-22 Scored 90 points or more in three straight games: 96 vs. Wagner, 11-10-13; 103 vs. Georgia Southern, 11-13-13; 96 vs. Central

Michigan, 11-17-13

Scored 90 points or more in four straight games: 4 - 96 vs. Wagner, 11-10-13; 103 vs. Georgia Southern, 11-13-13; 96 vs. Central Michigan, 11-17-13, 116 vs. Lipscomb 11-12-13

Scored 80 points or more in a game: 81 at Florida, 1-15-23 Scored 50 points or more in the first half: 50 vs. Winthrop, 11-21-21 Scored 50 points or more in the second half: 51 at Florida, 1-15-23 Scored 60 points or more in first half: 60 vs. Grambling, 12-29-13 Scored 60 points or more in second half: 62 vs. Ohio, 12-21-22 Lost a game by 20 or more points: -22 (74-52) at Ole Miss, 2-13-23

Lost a game by 30 or more points: -30 (93-63) vs. South Carolina, 3-5-16 Lost a game by 40 or more points: -44 (39-83) vs. Tennessee, 1-27-2001 Lost an SEC game by 40 or more pts: -44 (39-83) vs. Tennessee, 1-27-01 Lost a game by 50 or more points: -72 (38-110) vs. Tennessee, 1-21-01 Lost a game by 60 or more points: -72 (38-110) vs. Tennessee, 1-21-01 Lost a game by 70 or more points: -72 (38-110) vs. Tennessee, 1-21-01 Allowed 100 points: 103 by Arkansas, 2-3-20

Allowed 90 or more points: 95 by South Carolina, 1-12-23 Scored fewer than 50 points: 40 vs. Georgia, 02-16-23 Scored fewer than 40 points: 36 vs. LSU, 12-18-2005

Scored fewer than 25 points in a half: 16 (1st) vs. Georgia, 02-16-23 Scored fewer than 20 points in a half: 16 (1st) vs. Georgia, 02-16-23 Held opponent to 50 points or fewer: 50 vs. Georgia, 02-16-23 Held opponent to 40 points or fewer: 44 vs. SC Upstate, 12-19-21 Held opponent to 30 points or fewer: 24 by Jackson St., 11-29-15

Held opponent to 20 pts or fewer in the 1st half: 17 vs. Dayton, 11-23-22 Held opponent to 20 pts or fewer in the 2nd half: 16 vs. Presby., 11-9-21 Held SEC opp. to 20 pts or fewer in the 1st half: 18 vs. Missouri, 1-31-21 Held an opponent to 10 points or fewer in the first half: *9 by

Charleston Southern, 12-10-04

Held an opponent to 10 points or fewer in the second half: *7 by Jackson St., 11-29-15

Won a game after trailing at the half: at Florida, 1-15-23 (36-30) Won a game after trailing 10+ at the half: Indiana, 12-6-20 (36-23) Won an SEC game after trailing at the half: at Florida, 1-15-23 (36-30) Won after trailing at the half at home: Vanderbilt, 2-17-22 (36-34) Won after trailing at the half on the road: at Florida, 1-15-23 (36-30) Scored 100 or more points and lost: n/a





WHEN WAS THE LAST TIME ...

Scored 80 points or more and lost: vs. DePaul, 12-9-21 (94-85) Scored 50 points or fewer and won: 50 at Virginia, 11-16-19 Game decided by one point: at Mississippi State, 1/22/23 (77-76) Game decided by two points: vs. S. Carolina, 3-6-22 (64-62) Game decided by three points: vs. Auburn, 1-22-223 (L, 71-68) Shot 50 percent or better vs. nonconference opponent: 58.2% (32-of-55) vs. UNC-Greensboro, 12-4-22 Shot 50 percent or better vs. SEC opponent: 51.8% (39-of-56) vs. Missouri, 1-29-23 Shot 50 percent or better in consecutive games: 50.9% (29-57), vs. WVU, 12-1-21; 53.7% (36-67), vs. Merrimack, 12-5-21 Shot 55 percent or better: 58.2% (32-of-55) vs. UNC-Greensboro, 12-4-Shot 60 percent or better: 64.7 vs. Alabama, 1-25-18 Shot 70 percent or higher in a half: 71.4 (1st half) vs. Middle Tenn., 12-15-18 Shot 60 percent or higher from 3: 60.0 vs. Middle Tenn., 12-15-18 Shot 30 percent or lower: 28.0 vs. Georgia, 02-16-23 Shot 20 percent or lower: 20.0 vs. Georgia, (12-of-60), 3-02-07 Shot 15 percent or lower in a half: 13.6 (1st half) vs. USC (3-of-22), Held an opponent to lower than 30 percent: 26.4% (14-of-53) by Dayton, 11-23-22 Held an opponent to lower than 20 percent: 15.6% (7-of-45) by Jackson State, 11-29-15 Held an opponent to lower than 15 percent in a half: 8.5% (1st half) vs. Wofford, 12-19-20 **Opponent shot 50 percent or better:** 63.6% by South Carolina, 1/12/23 Opponent shot 60 percent or better: 63.6% by South Carolina, 1/12/23 Opponent shot 50 percent or better in consecutive games: Two straight - Florida, 58.0% (29-of-50), 1-31-16; South Carolina, 52.0% (26-of-50), 2-4-16 Did not hit a 3-pointer: vs. DePaul, 12-9-21 (0-of-14) Held opponent without a 3-pointer: South Carolina, 12-23-20 (0-of-5) Held consecutive opponents without a 3-pointer: Delaware State, 11-10-12 (0-of-0) and Baylor, 11-13-12 (0-3) Opponent hit 10 or more 3-pointers: 13 by Alabama, 2-9-23 Hit 10 or more 3-pointers: 10 at Missouri, 12-29-22 Hit 11 or more 3-pointers: 12 vs. Tennessee, 3-5-21 Hit 12 or more 3-pointers: 12 vs. Tennessee, 3-5-21 Hit 13 or more 3-pointers: 14 at Miss. State, 1-3-21 Hit 16 or more 3-pointers: *16 at Alabama, 1-9-20 Hit 10+ 3s in three straight games: *Four straight - Charlotte 10 (12/04), Samford 11 (12/08), Winthrop 13 (12/11), UofL (12/15) Pulled down 60 or more rebounds: *67 vs. Morehead State, 11-18-15 Pulled down 65 or more rebounds: *67 vs. Morehead State, 11-18-15

Pulled down 65 or more rebounds: *67 vs. Morehead State, 11-18-15 Had 20 or more Reb. than Opp: 23 vs. UNA, 11-11-21 (50-27) Had 30 or more assists in a game: 30 vs. Merrimack, 12-5-21 Had 20 or more assists in a game: 25 vs. Ohio, 12-21-22 Had 20 or more assists in three straight games: 3 - 23 vs. Auburn, 2-27-2022; 20 vs. Miss. State, 3-3-22; 20 vs. LSU, 3-4-22 Had 20 or more assists in four straight games: 32 vs. Morehead St., 11-18-15; 24 vs. Colorado 11-22-15; 26 vs. Eastern Michigan 11-25-15; 22 vs. Jackson State 11-29-15 Had 20 or more assists in five straight games: 26 vs. Louisville

(2/23/82); 25 vs. Alabama (2/26/82); 29 vs. LSU (2/27/82), 27 vs. Tennessee (2/28/82) and 24 vs. Illinois (3/14/82)

Had 19 or more blocks in a game: *19 vs. North Carolina A&T, 12-6-05 Had 10 or more blocks in a game: 10 vs. WVU, 12-1-21

Opponent had 10 or more blocks in a game: 14 at S. Carolina, 2-2-23 Had 15 or more steals in a game: 17 at Florida, 1-15-23

Had 20 or more steals in a game: 23 vs. Alabama State, 11-7-18 Had 25 or more steals in a game: *28 vs. West Virginia, 12-12-93

Opponent had 15 or more steals in a game: 17 by LSU, 1-17-19
Forced 30 or more turnovers in a game: 32 vs. Coastal Carolina, 11-11-22
Forced 30 or more turnovers in an SEC game: 31 vs. Tennessee, 3-3-13
Forced 40 or more turnovers in a game: 43 vs. Alabama State, 11-7-18
Committed 30 or more turnovers in a game: 30 at Florida, 1-31-16
Committed 30 or more turnovers and won: 34 vs. Green Bay, 3-19-12
Committed five turnovers or fewer: 5 vs. NC State, 3-25-19
Committed 10 turnovers or fewer in a noncon game: 10 vs. Radford,

Committed 10 turnovers or fewer in an SEC game: 7 vs. Tennessee, 3-5-21 Opponent committed fewer than 10 turnovers: 8 by LSU, 1-30-22 Attempted 40 FT: 42 vs. Tennessee St., 3-20-15

Attempted fewer than five FT: 4 vs. Murray State, 12-16-22

Made 30 FT: 31 vs. Tennessee St., 3-20-15

Made 40 FT: 49* vs. Baylor, 12-6-13

Hit 100 percent from the free-throw line (min. 10 made): *12-of-12 vs. Missouri, 1-13-13

Won an overtime game: at Miss. State, 1-3-21, (92-86) (A) 1OT Lost an overtime game: vs. Missouri, 3-8-19 (70-68) (N) 1OT Played a double-overtime game: vs. Miss. State, 2-12-15 (92-90) (H) Played a triple-overtime game: vs. Baylor, 12-6-13 (133-130) (N) 4OT Played a quadruple-overtime game: vs. Baylor, 12-6-13 (133-130) (N) 4OT Started three freshmen in a game: (Evans, Conwright, Drake) vs. UTC, 12-11-10

Started four freshmen in a game: (Mendeng, Helm, Hawthorne, Stoglin) vs. Tennessee, 1-27-2001

Defeated a Top-5 opponent: 3-6-22 - NR UK 64 - #1/1 vs. S. Carolina 62 (N) - SEC Tournament Championship

Defeated a Top-10 opponent: 3-6-22 - NR UK 64 - #1/1 vs. S. Carolina 62 (N) - SEC Tournament Championship

Defeated a Top-25 opponent: 3-6-22 - NR UK 64 - #1/1 vs. S. Carolina 62 (N) - SEC Tournament Championship

Defeated a Top-25 non-conference opponent at home: 1-6-22 - #21/20 UK 84 - vs. #15/14 Georgia 76 (H)

Defeated a Top-25 non-conference opponent on the road: 11-15-15 - #17/18 UK 68 - #15/15 Arizona State 64 (A)

Defeated a Top-25 opponent at a neutral site: 3-6-22 - NR UK 64 - #1/1 vs. S. Carolina 62 (N) - SEC Tournament Championship

Defeated a Top-10 SEC opponent at home: 2-11-21 - #20/18 UK 71 - vs. #16/19 Tennessee 64 (H)

Defeated a Top-25 SEC opponent at home: 1-6-22- #21/20 UK 84 - vs. #15/14 Georgia 76 (H)

Defeated a Top-25 opponent on the road: 2-25-21- #19/17 UK 62 - vs. #17/18 Georgia 58 (A)

Defeated a Top-25 SEC opponent on the road: 1-3-21- #13/11 UK 92 - vs. #12/13 Mississippi State 86 (A)

Defeated a Top-10 opponent on the road: 12-7-14 - UK 77 - #7/7 Louisville 68 (A)

Defeated a Top-10 SEC opponent on the road: 2-16-14 - UK 75 - #8/8 Tennessee 71 (A)

Was defeated by an unranked opp. (while ranked) at home: vs. Ole Miss (63-54), 1-23-22 (#23/22)

Was defeated by an unranked opp. (while ranked) on the road: at Ole Miss (60-72), 2-4-21 (#15/14)

Was defeated by an unranked opp. (while ranked) at a neutral site: vs. Iowa (86-72), 3-23-21 (#18/19)

^{*} Denotes a school record







Memorial Coliseum (8,000)

- The Coliseum covers an entire city block and has as much space as a sevenstory office building. It currently has a capacity of 8,000.
- The Coliseum was built in 1950 and serves as a memorial to every Kentuckian who lost their life serving their country.
- A massive new LED video board spanning approximately 1,800 square feet with dimensions of 30 feet by 60 feet was installed in Memorial Coliseum in 2018.
- Wildcat fans are passionate about their basketball, that's why UK has ranked in the nation's top 20 and in the SEC's top four in attendance 11 straight years.
- UK averaged 5,186 fans per game in 2017-18 which ranked 15th nationally.
- UK drew 116,164 fans for its home games in 2015-16 the second-highest total attendance in school history.



Rupp Arena (20,500)

- Rupp Arena is entering its 48th season.
- An awesome structure in sight and scope, the arena is divided into two seating areas. The lower level features 10,000 cushioned theater seats while the upper arena has new chairback seats on the sidelines. The latter can be visually isolated to provide more natural setting for small shows.
- The Wildcats command an exclusive and updated state-of-the-art locker room, while other amenities include six team-size dressing rooms and eight smaller units.
- In 2013-14, UK set the new single-game attendance record when 23,706 fans saw UK face No. 2 Duke in Rupp Arena on Dec. 22, 2013. The attendance marked the largest crowd ever to see a college women's hoops game in the Commonwealth the previous mark was 22,152 for the first Kentucky-Louisville game played in the KFC Yum! Center on Dec. 5, 2010.
- In 2015-16, Kentucky packed 17,150 fans in Rupp Arena on Dec. 20 against
 Duke, which was the fourth-largest home crowd in program history. On Dec. 10,
 the Wildcats had 14,425 fans at the historic arena, which was the sixth-largest
 home crowd in school history.

TOP-10 HOME GAMES ATTENDANCES (! INCLUDES RUPP ARENA)

1.	23,705	Duke!	12/22/13
2.	22,075	Baylor!	11/17/14
3.	18,488	DePaul!	12/07/12
4.	17,150	Duke!	12/20/15
5.	14,508	Duke!	12/08/11
6.	14,425	Louisville!	12/10/15
7.	13,689	Tennessee!	01/26/06
8.	10,622	Old Dominion	02/05/83
9.	10,390	Rutgers!	01/12/80
10.	10,192	Louisville!	12/28/06

TOP-10 MEMORIAL COLISEUM ATTENDANCES

1.	10,622	Old Dominion	02/06/83
2.	8,429	Tennessee	01/29/04
3.	8,223	Auburn	02/18/83
4.	8,200	Tennessee	02/09/83
5.	8,130	Tennessee	01/23/00
6.	7,965	Tennessee	03/03/13
7.	7,963	Louisville	12/11/13
8.	7,961	Tennessee	01/12/12
9.	7,951	Louisville	12/04/11
10	. 7,888	Florida	01/22/12

HOME COURT WINNING STREAKS (INCLUDES RUPP ARENA)

			/ 11 1 THE 1 TO 1
	Games	Began	Ended
1.	34	Feb. 13, 2011	Feb. 3, 2013
2	30	Feb. 12, 1980	Jan. 31, 1982
3.	25	March 19, 2009	Jan. 9, 2010
4.	19	Feb. 23, 1982	Feb. 9, 1983
5.	14	Jan. 31, 1990	Jan. 27, 1991
6.	13	Jan. 30, 1984	Jan. 13, 1985
	13	March 2, 2014	Jan. 29, 2015
8.	11	Feb. 7, 1987	Jan. 7, 1988
	11	Feb. 10, 1979	Feb. 2, 1980
10.	10	Nov. 19, 2004	Jan. 27, 2005

KENTUCKY ATTENDANCE AVERAGES LAST 19 YEARS

Year	Total	(Games) Rank	Avg. PG
2003-04	72,533	(14 games) 16th	5,182
2004-05	90,663	(19 games) 20th	4,772
2005-06	77,411	(15 games) 20th	5,161
2006-07	87,943	(15 games) 13th	5,863
2007-08	85,769	(18 games) 23rd	4,756
2008-09	75,194	(17 games) 21st	4,423
2009-10	95,615	(17 games) 14th	5,624
2010-11	95,453	(15 games) 11th	6,364
2011-12	113,068	(18 games) 13th	6,282
2012-13	104,447	(17 games) 11th	6,144
2013-14	121,089*	(18 games) 9th	6,727*
2014-15	108,436	(17 games) 8th	6,379
2015-16	116,164	(18 games) 8th	6,454
2016-17	104,252	(20 games) 14th	5,213
2017-18	82,984	(16 games) 15th	5,187
2018-19	85,807	(18 games) 18th	4,767
2019-20	80,853	(17 games) 19th	4,756
2020-21	16,416	(13 games)	1,263
2021-22	61,869	(16 games) 22nd	3,867

* - SCHOOL RECORD





MISCELLANEOUS AND SPECIALTY STATS

Robyn Benton	12
Jada Walker	7
Maddie Scherr	3
Blair Green	3
	3
LEADING REBOUNDER Ajae Petty	9
Maddie Scherr	5
Nyah Leveretter	5
, Adebola Adeyeye	5 5 2
Blair Green	2
Robyn Benton	1
Jada Walker	1
Kennedy Cambridge	1
LEADER IN ASSISTS	
Maddie Scherr	17
Jada Walker	7
Kennedy Cambridge	1
Robyn Benton Eniya Russell	1
Cassidy Rowe	1
Nyah Leveretter	1
Blair Green	1
CHADGES DDAMM	
CHARGES DRAWN Kentucky	29
Emma King	7
Jada Walker	6
Adebola Adeyeye	6
Saniah Tyler	3
Kennedy Cambridge	3
Cassidy Rowe	2
Maddie Scherr	1
Robyn Benton Opponent	20
Opponent 5-SEC. OUT-OF-BOUNDS CALLS F	ORCE
Kentucky Opponent	2
SHOT CLOCK VIOLATIONS FO	DCED
Kentucky	13
Opponent	11
20-DOINT SCOPING GAMES	
20-POINT SCORING GAMES Robyn Benton	6
Jada Walker	3 2
Jada Walker Maddie Scherr	
Maddie Scherr	
Maddie Scherr 30-POINT SCORING GAMES	
Maddie Scherr	
Maddie Scherr 30-POINT SCORING GAMES 40-POINT SCORING GAMES	
Maddie Scherr 30-POINT SCORING GAMES 40-POINT SCORING GAMES DOUBLE-FIGURE SCORING G	
Maddie Scherr 30-POINT SCORING GAMES 40-POINT SCORING GAMES DOUBLE-FIGURE SCORING G Robyn Benton	23
Maddie Scherr 30-POINT SCORING GAMES 40-POINT SCORING GAMES DOUBLE-FIGURE SCORING G	
Maddie Scherr 30-POINT SCORING GAMES 40-POINT SCORING GAMES DOUBLE-FIGURE SCORING G Robyn Benton Jada Walker	23 17
Maddie Scherr 30-POINT SCORING GAMES 40-POINT SCORING GAMES DOUBLE-FIGURE SCORING G Robyn Benton Jada Walker Maddie Scherr	23 17 12
Maddie Scherr 30-POINT SCORING GAMES 40-POINT SCORING GAMES DOUBLE-FIGURE SCORING G Robyn Benton Jada Walker Maddie Scherr Blair Green	23 17 12 10
Maddie Scherr 30-POINT SCORING GAMES 40-POINT SCORING GAMES DOUBLE-FIGURE SCORING G Robyn Benton Jada Walker Maddie Scherr Blair Green Ajae Petty	23 17 12 10 7
Maddie Scherr 30-POINT SCORING GAMES 40-POINT SCORING GAMES DOUBLE-FIGURE SCORING G Robyn Benton Jada Walker Maddie Scherr Blair Green Ajae Petty Eniya Russell Adebola Adeyeye	23 17 12 10 7 1
Maddie Scherr 30-POINT SCORING GAMES 40-POINT SCORING GAMES DOUBLE-FIGURE SCORING G Robyn Benton Jada Walker Maddie Scherr Blair Green Ajae Petty Eniya Russell	23 17 12 10 7 1
Maddie Scherr 30-POINT SCORING GAMES 40-POINT SCORING GAMES DOUBLE-FIGURE SCORING G Robyn Benton Jada Walker Maddie Scherr Blair Green Ajae Petty Eniya Russell Adebola Adeyeye DOUBLE-FIGURE REBOUND O	23 17 12 10 7 1 1
Maddie Scherr 30-POINT SCORING GAMES 40-POINT SCORING GAMES DOUBLE-FIGURE SCORING G Robyn Benton Jada Walker Maddie Scherr Blair Green Ajae Petty Eniya Russell Adebola Adeyeye DOUBLE-FIGURE REBOUND (Ajae Petty Maddie Scherr Nyah Leveretter	23 17 12 10 7 1 1
Maddie Scherr 30-POINT SCORING GAMES 40-POINT SCORING GAMES DOUBLE-FIGURE SCORING G Robyn Benton Jada Walker Maddie Scherr Blair Green Ajae Petty Eniya Russell Adebola Adeyeye DOUBLE-FIGURE REBOUND G Ajae Petty Maddie Scherr	23 17 12 10 7 1 1 5 6 6 6 7 2 1
Maddie Scherr 30-POINT SCORING GAMES 40-POINT SCORING GAMES DOUBLE-FIGURE SCORING G Robyn Benton Jada Walker Maddie Scherr Blair Green Ajae Petty Eniya Russell Adebola Adeyeye DOUBLE-FIGURE REBOUND (Ajae Petty Maddie Scherr Nyah Leveretter	23 17 12 10 7 1 1 2 4 1 1
Maddie Scherr 30-POINT SCORING GAMES 40-POINT SCORING GAMES DOUBLE-FIGURE SCORING G Robyn Benton lada Walker Maddie Scherr Blair Green Ajae Petty Eniya Russell Adebola Adeyeye DOUBLE-FIGURE REBOUND G Ajae Petty Maddie Scherr Nyah Leveretter Adebola Adeyeye	23 17 12 10 7 1 1 SAME 2 1 1

Ajae Petty Jada Walker	2 1
TECHNICAL FOULS	
Kentucky Robyn Benton	1 1
Opponent	1
UK'S FIRST SUBSTITUTION	
Adebola Adeyeye Ajae Petty	15 6
Emma King	3
Kennedy Cambridge Nyah Leveretter	2 1
Amiya Jenkins	1
Eniya Russell	1
FIRST TO SCORE	
Jada Walker Blair Green	9 6
Robyn Benton	6
Maddie Scherr Nyah Leveretter	3 1
•	-
JUMP BALLS CONTROLLED Kentucky	8
Opponent	17
RUNS OF 10 OR BETTER	
Kentucky Opponent	13
	13
vs. UNC-Greensboro	27
LARGEST HALFTIME LEAD (SE	
vs. Missouri	19
LARGEST HALFTIME DEFICIT vs. No. 14/14 Virginia Tech	-21
LARGEST HALFTIME DEFICIT (
vs. No. 24/23 Arkansas vs. No. 7/6 LSU	-15 -15
at No. 1/1 South Carolina	-15 -15
LARGEST UK LEAD	
vs. Coastal Carolina	38
LARGEST UK WIN	
vs. Coastal Carolina	26
vs. Dayton vs. UNC-Greensboro	26 26
	20
LARGEST UK WIN (SEC) vs. Missouri	23
LARGEST UK DEFICIT vs. No. 1/1 LSU	-29
vs. No. 1/1 South Carolina	-29
LARGEST UK DEFICIT (SEC)	
vs. No. 1/1 LSU vs. No. 1/1 South Carolina	-29 -29
LARGEST UK LOSS	23
vs. No. 1/1 South Carolina	-29
vs. No. 1/1 South Carolina	-29
MOST CONSECUTIVE POINTS	
vs. Morehead State	18
MOST CONSECUTIVE POINTS vs. No. 1/1 South Carolina	16
MOST CONSECUTIVE OPP. PO	
vs. No. 24/23 Arkansas	16

vs. No. 1/1 South Carolina

FB - Fast break points; BP - Bench points								
KENTUCKY/OPPONENT								
Opponent	PP	POT	2nd	FB	BP			
Radford	56/40	18/10	21/12	6/2	25/12			
Morehead State	30/28	38/14	4/14	6/4	31/33			
Coastal Carolina	42/26	27/10	10/14	26/2	25/17			
Bellarmine	22/24	24/8	16/8	16/0	15/14			
No. 14/14 Virginia Tech	48/40	29/14	10/19	5/12	27/9			
Dayton	32/26	28/9	12/9	18/3	28/14			
UNC-Greensboro	44/32	29/10	20/11	10/6	27/26			
at Minnesota	44/36	26/21	12/9	12/21	26/2			
RV/No. 24 Louisville	38/38	14/14	19/22	2/6	22/25			
Murray State	30/26	9/11	8/7	2/2	14/10			
NR/RV FGCU	28/30	14/32	14/6	8/4	10/22			
Ohio	42/44	25/9	23/2	5/4	39/27			
at Missouri	18/32	36/22	5/19	4/12	8/19			
No. 24/23 Arkansas	28/34	10/33	9/9	10/4	8/12			
at Georgia	24/28	18/30	13/14	5/13	13/14			
No. 7/6 LSU	18/34	22/29	12/14	2/14	5/10			
No. 1/1 S. Carolina	32/62	20/25	17/17	2/21	10/39			
at Florida	38/40	28/13	12/14	10/9	10/13			
at Mississippi State	20/46	21/18	7/15	16/8	7/17			
Auburn	26/42	18/32	11/6	2/13	11/28			
Missouri	26/22	28/8	14/10	10/0	11/19			
at No. 1/1 S. Carolina	14/62	13/17	12/21	11/26	13/48			
Alabama	28/16	16/;13	17/2	2/4	17/15			
at Ole Miss	20/36	11/15	3/16	10/10	30/28			
Georgia	18/26	6/15	8/6	0/8	7/19			
TOTAL	766/870	528/432	309/296	200/208	439/492			
CLUTCH FRI	CLUTCH FREE THROWS - INDIVIDUAL/SEASON TOTALS							
(final three minu	tes of regu	lation and	overtime in	a six-point	game)			
Player FT-FTA Pct.								
Cassidy Rowe		4-4		1.000				
Eniya Russell		2-2		1.000				
Amiro lonking								

SPECIALTY STATS PP - Points in the paint; POT - Points off turnovers; 2nd - Second-chance points;

Player	FT-FTA	Pct.	
Cassidy Rowe	4-4	1.000	
Eniya Russell	2-2	1.000	
Amiya Jenkins	4-4	1.000	
Nyah Leveretter	2-2	1.000	
Eniya Russell	2-2	1.000	
Maddie Scherr	11-13	.846	
Robyn Benton	9-11	.818	
Jada Walker	8-11	.727	
Kennedy Cambridge	1-4	.250	
Blair Green	1-2	.500	
Zennia Thomas	1-4	.250	
Adebola Adeyeye	2-3	.667	
Ajae Petty	0-1	.000	
TOTAL	47-62	.758	

16

MOST CONSECUTIVE OPP. PTS (SEC)		LARGEST 2ND HALF DEFIC	CIT IN WIN	
vs. No. 24/23 Arkansas	16	at Florida	-6	
vs. No. 1/1 South Carolina	16			
		LARGEST 1ST HALF DEFICIT	IN SEC WIN	
LARGEST LEAD IN 1ST HALF		at Florida	-16	
vs. UNC-Greensboro	29			
		LARGEST 2ND HALF DEFICIT	IN SEC WIN	
LARGEST DEFICIT IN 1ST HALF	:	at Florida	-6	
vs. No. 14/14 Virginia Tech	-28			
		LONGEST WINNING STREAK		
LARGEST LEAD IN 2ND HALF		Nov. 7 - Nov. 17	4 games	
vs. Coastal Carolina	38			
		LONGEST SEC WINNING	STREAK	
LARGEST DEFICIT IN 2ND HAL	F	Jan. 15	1 game	
vs. No. 1/1 South Carolina	-29	Jan. 29	1 game	
•			· ·	
LARGEST LEAD IN LOSS		LONGEST LOSING STREA	K	
at Missouri	12	Dec. 29 - Jan. 12	5 games	
			-	
LARGEST 1ST HALF DEFICIT IN	IWIN	LARGEST ROAD CROWD		
at Florida	-16	at No. 1 South Carolina	12,743	





2022-23 COMBINED STATS



2022-23 Kentucky Women's Basketball Combined Team Statistics All games

Page 1/1 as of Feb 17, 2023

 Game Records

 Record
 Overall
 Home
 Away
 Neutral

 ALL GAMES
 10-15
 7-9
 2-5
 1-1

 CONFERENCE
 2-11
 1-6
 1-5
 0-0

 NON-CONFERENCE
 8-4
 6-3
 1-0
 1-1

Score by Periods								
Team	1st	2nd	3rd	4th	ОТ	тот		
Kentucky	392	379	467	462	0	1700		
Opponents	378	395	454	476	0	1703		

Team Box Score

					Total	l	3-Poir	nt	F-Thr	ow		Rebo	unds	1								
No.	Player	GP-GS	MIN	AVG	FG-FGA	FG%	3FG-3FGA	3FG%	FT-FTA	FT%	OFF	DEF	тот	AVG	PF	DQ	Α	то	BLK	STL	PTS	AVG
1	BENTON, Robyn	23-23	681:51	29.6	134-343	.391	35-121	.289	90-108	.833	18	39	57	2.5	47	0	49	50	12	46	393	17.1
11	WALKER, Jada	25-25	748:05	29.9	117-280	.418	21-65	.323	71-86	.826	17	59	76	3.0	67	4	73	74	5	60	326	13.0
22	SCHERR, Maddie	24-24	745:51	31.1	82-224	.366	29-88	.330	57-62	.919	40	88	128	5.3	65	3	107	69	22	51	250	10.4
5	GREEN, Blair	25-25	669:29	26.8	84-224	.375	25-91	.275	10-18	.556	23	42	65	2.6	50	0	22	36	7	8	203	8.1
13	PETTY, Ajae	24-0	337:02	14.0	58-110	.527	0-0	.000	17-41	.415	46	70	116	4.8	42	0	14	46	17	14	133	5.5
25	ADEYEYE, Adebola	25-6	422:06	16.9	45-83	.542	0-0	.000	17-26	.654	42	66	108	4.3	76	4	12	21	12	19	107	4.3
20	JENKINS, Amiya	20-0	161:03	8.1	24-64	.375	3-14	.214	17-24	.708	7	12	19	1.0	16	0	6	17	1	8	68	3.4
4	RUSSELL, Eniya	18-0	192:38	10.7	21-62	.339	4-17	.235	15-25	.600	10	16	26	1.4	23	1	20	27	4	8	61	3.4
3	CAMBRIDGE, Kennedy	19-1	273:19	14.4	21-43	.488	3-12	.250	7-20	.350	16	28	44	2.3	31	1	23	26	3	21	52	2.7
21	LEVERETTER, Nyah	25-20	500:56	20.0	20-57	.351	0-0	.000	24-35	.686	50	50	100	4.0	56	1	6	33	15	10	64	2.6
34	KING, Emma	20-1	175:14	8.8	12-39	.308	3-20	.150	3-4	.750	0	10	10	0.5	12	0	12	14	4	5	30	1.5
2	TYLER, Saniah	7-0	23:05	3.3	2-11	.182	2-7	.286	0-1	.000	0	2	2	0.3	7	0	0	1	0	2	6	0.9
24	THOMAS, Zennia	7-0	22:31	3.2	1-3	.333	0-0	.000	1-4	.250	2	3	5	0.7	2	0	0	1	1	0	3	0.4
23	ROWE, Cassidy	10-0	46:50	4.7	0-4	.000	0-2	.000	4-4	1.000	0	2	2	0.2	4	0	4	4	0	1	4	0.4
Tea	am										53	48	101					17				
To	tal	25	5000		621-1547	.401	125-437	.286	333-458	.727	324	535	859	34.4	498	14	348	436	103	253	1700	68.0
Op	ponents	25	5000		610-1437	.424	119-358	.332	364-495	.735	314	615	929	37.2	459	9	362	519	120	164	1703	68.1

Team Statistics

	UK	OPP
Scoring	1700	1703
Points per game	68.0	68.1
Scoring margin	-0.1	-
Field goals-att	621-1547	610-1437
Field goal pct	.401	.424
3 point fg-att	125-437	119-358
3-point FG pct	.286	.332
3-pt FG made per game	5.0	4.8
Free throws-att	333-458	364-495
Free throw pct	.727	.735
F-Throws made per game	13.3	14.6
Rebounds	859	929
Rebounds per game	34.4	37.2
Rebounding margin	-2.8	-
Assists	348	362
Assists per game	13.9	14.5
Turnovers	436	519
Turnovers per game	17.4	20.8
Turnover margin	+3.3	-
Assist/turnover ratio	0.8	0.7
Steals	253	164
Steals per game	10.1	6.6
Blocks	103	120
Blocks per game	4.1	4.8
Winning streak	0	-
Home win streak	0	-
Attendance	56661	29573
Home games-Avg/Game	16-3541	7-4225
Neutral site-Avg/Game	-	2-200

Team Results

Date	Opponent		Score	Att.
11/07/2022	Radford	W	82-78	2911
11/11/2022	Morehead St.	W	73-48	3015
11/13/2022	Coastal Carolina	W	79-53	3012
11/17/2022	Bellarmine	W	63-45	2935
11/21/2022	vs Virginia Tech	L	74-82	200
11/23/2022	vs Dayton	W	70-44	200
12/04/2022	UNC Greensboro	w	82-56	2958
12/07/2022	at Minnesota	W	80-74	2495
12/11/2022	Louisville	L	72-86	7927
12/16/2022	Murray St.	L	44-51	3178
12/18/2022	FGCU	L	63-69	3267
12/21/2022	Ohio	W	95-86	3126
12/29/2022	at Missouri	L	71-74	3258
01/01/2023	Arkansas	L	50-71	3284
01/05/2023	at Georgia	L	60-64	1931
01/08/2023	LSU	L	48-67	3410
01/12/2023	South Carolina	L	66-95	4016
01/15/2023	at Florida	W	81-75	1625
01/22/2023	at Mississippi St.	L	76-77	5130
01/26/2023	Auburn	L	68-71	3123
01/29/2023	Missouri	w	77-54	3914
02/02/2023	at South Carolina	L	69-87	12743
02/09/2023	Alabama	L	65-72	3277
02/13/2023	at Ole Miss	L	52-74	2391
02/16/2023	Georgia	L	40-50	3308





2022-23 SEC COMBINED STATS



2022-23 Kentucky Women's Basketball Combined Team Statistics In Conference games

Page 1/1 **as of Feb 17, 2023**

Game Records

Record	Overall	Home	Away	Neutral
ALL GAMES	2-11	1-6	1-5	0-0
CONFERENCE	2-11	1-6	1-5	0-0
NON-CONFERENCE	0-0	0-0	0-0	0-0

score by Perious						
Team	1st	2nd	3rd	4th	ОТ	тот
Kentucky	199	174	207	243	0	823
Opponents	190	235	250	256	0	931

Team Box Score

····	III BUX SCULE																					
Na	Player				Tota	ıl	3-Poi	nt	F-Thr	ow		Rebo	ounds	;								
NO.	Pidyer	GP-GS	MIN	AVG	FG-FGA	FG%	3FG-3FGA	3FG%	FT-FTA	FT%	OFF	DEF	TOT	AVG	PF	DQ	Α	то	BLK	STL	PTS	AVG
1	BENTON, Robyn	11-11	341:15	31.0	61-170	.359	18-61	.295	60-70	.857	7	16	23	2.1	26	0	20	28	8	24	200	18.2
22	SCHERR, Maddie	12-12	401:09	33.4	51-130	.392	20-50	.400	41-44	.932	14	48	62	5.2	33	1	41	43	9	28	163	13.6
11	WALKER, Jada	13-13	407:03	31.3	62-165	.376	13-39	.333	31-38	.816	7	30	37	2.8	30	2	27	34	1	26	168	12.9
5	GREEN, Blair	13-13	370:23	28.5	36-106	.340	16-52	.308	4-5	.800	9	20	29	2.2	26	0	13	17	5	5	92	7.1
25	ADEYEYE, Adebola	13-1	231:45	17.8	25-44	.568	0-0	.000	8-16	.500	25	34	59	4.5	46	3	7	15	10	10	58	4.5
21	LEVERETTER, Nyah	13-13	285:11	21.9	11-30	.367	0-0	.000	15-23	.652	28	29	57	4.4	35	1	3	18	6	6	37	2.8
13	PETTY, Ajae	12-0	138:09	11.5	12-33	.364	0-0	.000	5-11	.455	15	27	42	3.5	11	0	6	20	9	6	29	2.4
3	CAMBRIDGE, Kennedy	13-1	201:04	15.5	11-28	.393	2-10	.200	4-16	.250	11	20	31	2.4	23	1	14	23	2	17	28	2.2
34	KING, Emma	9-1	68:12	7.6	7-13	.538	2-5	.400	1-2	.500	0	5	5	0.6	8	0	1	6	2	1	17	1.9
20	JENKINS, Amiya	11-0	54:51	5.0	5-20	.250	1-2	.500	7-8	.875	3	4	7	0.6	7	0	1	5	0	1	18	1.6
4	RUSSELL, Eniya	9-0	78:44	8.7	5-21	.238	1-4	.250	2-2	1.000	3	9	12	1.3	9	0	7	17	1	3	13	1.4
2	TYLER, Saniah	1-0	02:03	2.1	0-1	.000	0-1	.000	0-0	.000	0	0	0	0.0	0	0	0	0	0	0	0	0.0
24	THOMAS, Zennia	2-0	03:36	1.8	0-0	.000	0-0	.000	0-0	.000	0	0	0	0.0	0	0	0	0	1	0	0	0.0
23	ROWE, Cassidy	5-0	16:34	3.3	0-1	.000	0-1	.000	0-0	.000	0	0	0	0.0	1	0	2	1	0	0	0	0.0
Tea	am										30	23	53					11				
To	tal	13	2600		286-762	.375	73-225	.324	178-235	.757	152	265	417	32.1	255	8	142	238	54	127	823	63.3
Op	ponents	13	2600		336-758	.443	66-184	.359	193-261	.739	168	329	497	38.2	229	2	201	247	76	99	931	71.6

Team Statistics

	UK	OPI
Scoring	823	931
Points per game	63.3	71.6
Scoring margin	-8.3	-
Field goals-att	286-762	336-758
Field goal pct	.375	.443
3 point fg-att	73-225	66-184
3-point FG pct	.324	.359
3-pt FG made per game	5.6	5.1
Free throws-att	178-235	193-261
Free throw pct	.757	.739
F-Throws made per game	13.7	14.8
Rebounds	417	497
Rebounds per game	32.1	38.2
Rebounding margin	-6.2	
Assists	142	201
Assists per game	10.9	15.5
Turnovers	238	247
Turnovers per game	18.3	19.0
Turnover margin	+0.7	
Assist/turnover ratio	0.6	0.0
Steals	127	99
Steals per game	9.8	7.6
Blocks	54	76
Blocks per game	4.2	5.8
Winning streak	0	
Home win streak	0	
Attendance	24332	27078
Home games-Avg/Game	7-3476	6-4513
Neutral site-Avg/Game	-	0-0

Team Results

realli Nesults				
Date	Opponent		Score	Att.
12/29/2022	at Missouri	L	71-74	3258
01/01/2023	Arkansas	L	50-71	3284
01/05/2023	at Georgia	L	60-64	1931
01/08/2023	LSU	L	48-67	3410
01/12/2023	South Carolina	L	66-95	4016
01/15/2023	at Florida	W	81-75	1625
01/22/2023	at Mississippi St.	L	76-77	5130
01/26/2023	Auburn	L	68-71	3123
01/29/2023	Missouri	W	77-54	3914
02/02/2023	at South Carolina	L	69-87	12743
02/09/2023	Alabama	L	65-72	3277
02/13/2023	at Ole Miss	L	52-74	2391
02/16/2023	Georgia	L	40-50	3308



25.0% 0.0% 0.0% 50% 33.3% 25.0% 100% 53.8% 0.0% 77.8% 9.1%

0-2 0-0 3-15 0-5 2-4 4-12 1-4 4-4 7-13 0-0 7-9 17-52 1-11

7-12 3-5 0-0 4-14 1-5 0-4 12-19 4-7 0-1 7-13 2-8 3-6 30-58 10-23

at FG%
3PT%
FT%
and FG%
3PT%
FT%
3PT%
FT%
3PT%
FT%
3PT%
FT%
3PT%
FT%
3PT%
FT%

KENTUCKY 72, MOREHEAD STATE 48 - FINAL

Nov. 11, 2022 • Lexington, Ky. (Memorial Coliseum)

Official Basketball Box Score - Final Morehead St. at Kentucky

2022-23 GAME-BY-GAME BOX SCORES

EXH KENTUCKY 93, PIKEVILLE 45 - FINAL [EXH]

Nov. 2, 2022 • Lexington, Ky. (Memorial Coliseum)

																Of	Ticlals	: Titta	y Bird, Je	Bery S	nith, Dran	don Enterl
ike	ille - 45		Re	cord: 0-			_			_		_	_	_	_	_		_	_			
				FG M.A	3P	FT			Inds		uls	TP	AS	то	ST	Blo	CKS	+/-			ng By Pı	
	Name	-	Min	M-A 1-8	M-A 0-2	M-A	OR O	DR 1		O.			Ţ,				1	-		3% 2T%	3-16	18.8%
21	Bailey Frazier	F	19:25	0-2	0-2	3-3	5	0	1 5	1	0	5	1	4	0	1		-39 -18		P1%	1-6	16.79
22	Morgan Stamper	G					2	3	5		3	6	0				1	-18				
3	Hailey Free		21:56	2-4	0-0	2-2				0				1	0	0	0		2 nd F		2-14	14.39
10	Mary Englert	G	23:36	4-18	1-7	3-4	2	1	3	1	3	12	1	5		0	0	-27		PT%	1-7	14.39
30	Sierra Feltner	G	24:39	2-7	1-3	0-0	3	4	7	2	1	5	2	4	0	1	1	-33		T%	2-4	509
33	Hannah Roberts		17:49	1-9	0-3	2-2	0	2	2	0	2	4	1	0	2	0	0	-8	3rd F	G%	4-16	25.09
32	Katie Collopy		12:08	1-1	0-0	3-4	0	3	3	2	3	5	0	1	0	0	0	-7	31	PT%	1-5	20.09
23	Abby Adkins		10:52	0-1	0-0	0.0	1	0	1	1	1	0	0	1	0	0	0	-15	F	T%	5-5	1009
2	Allie Stone		15:47	0-4	0-1	0.0	0	1	1	1	3	0	0	2	0	0	1	-22	4th F	G%	4-16	25.09
34	Willa Davis		09:49	0-0	0-0	0.0	0	0	0	5	0	0	0	2	0	0	0	-21	31	PT%	0-2	0.09
20	Julia Parker		09:03	0-2	0-2	0.0	0	0	0	0	0	0	1	0	0	0	0	-2	F	T%	9-11	81.89
14	Sheridan Robbins		05:32	1-3	1-1	0-0	0	0	0	0	0	3	0	1	0	0	0	-13	GM F	G%	13-62	21.09
0	Bailey Birchfield		07:28	0-0	0-0	0-0	0	2	2	1	0	0	0	0	0	0	0	-5	38	2616	3-20	15.09
	Brooklyn Frazier		80:80	1-3	0-1	3-5	0	2	2	0	3	5	0	1	0	0	0	-1	F	T%	16-20	80.09
11 ea	п		08:08				2	3	5			0		0				Ė			16-20 Ball Rebo	
	п		08:08			3-5 16-20		3		14			6	0 25	3	2	4	-1 -48 ONE				80.09 ounds: 3,
ota	п				3-20	16-20	15	22	5		21	0 45	6 Te	0 25 echn	3 ical	2 Fou	4 ls::N	-48 ONE		Dead		ounds: 3.
ota	n ils			13-62 cord: 0-	3-20		2 15	3 22 bou	37	14 For	21	0	6	0 25 echn	3	2 Fou	4	-48	s	Dead	Ball Rebo	ounds: 3,
ota	n als acky - 93	F	Re	13-62 cord: 0-	3-20 0 3P	16-20	2 15	3 22 bou	5 37 nds	14 For	21 uls	0 45	6 Te	0 25 echn	3 ical	2 Four	4 ls::N	-48 ONE	S 1st F	Dead	Ball Rebo	ariod
ota	n ils seky - 93	F	Re	13-62 cord: 0- FG M-A	3-20 0 3P M-A	16-20 FT B-A	15 Re	3 22 bou	5 37 nds Tot	14 For	21 uls	0 45 TP	6 Te	0 25 schn	3 ical	Four Blc as	4 ls::N	-48 ONE	9 1 st F	Dead I	ng By Po	ariod 44.41 33.31
ota ota ent 21	n seky - 93 Name Nyah Leveretter		Min 13:53	13-62 cord: 0- FG M-A 3-4	3-20 0 3P M-A	16-20 FT M-A 0-0	15 Re on 2	3 22 bou pr	5 37 nds tor 3	For 3	21 uls	0 45 TP 6	6 Te	0 25 echn TO	3 ical ST	Fou Blc BS	4 ls::N lcks lla 0	-48 ONE +/-	31 1st Fi	Dead I	ng By Pr 12-27 1-3	ariod 44.41 33.31
ota ota ent 21 1 5	n seky - 93 Name Nyah Leveretter Robyn Benton	G	Min 13:53 20:22	13-62 cord: 0- FG M-A 3-4 6-12	3-20 3P M-A 0-0 1-2	FT N-A 0-0 1-1	2 15 Re on 2	3 22 bou pr 1	5 37 nds tot 3 2	For pr 3	21 uls FD	0 45 TP 6 14	AS	TO 0	3 ical ST 0 3	Four Blo	4 ls::N lcks BA 0 0	-48 ONE +/- 19 32	S 1 st F 3i F 2 rd F	Dead I	ng By Pr 12-27 1-3 0-0	arlod 44.49 33.39 50.09
000 21 1 5	n seky - 93 Name Nyah Leveretter Robyn Benton Blair Green	G	Min 13:53 20:22 20:19	13-62 cord: 0- FG M-A 3-4 6-12 4-14	3-20 0 3P M-A 0-0 1-2 0-5	FT M-A 0-0 1-1 0-0	2 15 Re on 2	3 22 bou pr 1 1 4	5 37 nds 101 3 2 7	14 For pr 3 1 2	21 uls ro 1 1	0 45 TP 6 14 8	6 Te	0 25 chn 0 0 0 3	ST 0 3 0	Blc ns	4 Is::N Is::	-48 ONE +/- 19 32 21	1 st F 3i F 2 nd F	Dead I	ng By Pr 12-27 1-3 0-0 9-18	ariod 44.49 33.39 50.09 0.09
000 21 1 5 11 22	n sis seeky - 93 Name Nyah Leveretter Robyn Benton Blair Green Jada Walker	G G	Min 13:53 20:22 20:19 18:50	13-62 cord: 0- FG M-A 3-4 6-12 4-14 7-12	3-20 3P M-A 0-0 1-2 0-5 0-1	FT M-A 0-0 1-1 0-0 0-0	2 15 08 2 1 3	3 22 bou pr 1 1 4 2	5 37 nds 101 3 2 7 3	14 For pr 3 1 2 2	21 uls ro 1 1 0	0 45 TP 6 14 8 14	6 Te	0 25 schri	3 ical ST 0 3 0	Blc BS 0 0 0	4 Is::N Icks IIA 0 0 1	+/+ 19 32 21 25	S 1 st F 3i F 2 nd F 3i F	hootii G% PT% T% G% PT%	ng By Pr 12-27 1-3 0-0 9-18 0-2 0-0	ariod 44.41 33.31 01 50.01 01
000 21 1 5 11 22 13	n seky - 93 Name Nyah Leveretter Robyn Benton Blair Green Jada Walker Maddie Scherr	G G	Min 13:53 20:22 20:19 18:50 19:19	13-62 FG M-A 3-4 6-12 4-14 7-12 5-7	3-20 3P M-A 0-0 1-2 0-5 0-1 2-2	FT M-A 0-0 1-1 0-0 1-1	2 15 08 2 1 3 1	3 22 bou pr 1 1 4 2 2	5 37 nds 101 3 2 7 3 3	14 For 3 1 2 2	21 uls ro 1 1 0 1 2	0 45 TP 6 14 8 14 13	6 Te	0 25 schn 0 0 3 1 0	3 ical ST 0 3 0 1 2	Blc BS 0 0 0 0 3	4 Is::N Is::	-48 ONE 19 32 21 25 34	S 1 st F 3s F 3s ^d F 3s ^d F	hootis G% PT% T% G% PT% T%	ng By Pr 12-27 1-3 0-0 9-18 0-2 0-0 14-20	ariod 44.49 33.39 99 50.09 0.09
100 100 100 110 111 1122 113 125	n Name Nyah Leveretter Robyn Benton Blair Green Jada Walker Maddie Scherr Ajae Petty	G G	Min 13:53 20:22 20:19 18:50 19:19 21:25	13-62 FG M-A 3-4 6-12 4-14 7-12 5-7 7-10	3-20 3P M-A 0-0 1-2 0-5 0-1 2-2 0-0	FT MA 0-0 1-1 0-0 0-0 1-1 1-5	2 15 08 2 1 3 1 1 3	3 22 bou pr 1 1 4 2 2 3	5 37 nds 101 3 2 7 3 3 6	14 For 3 1 2 2 0 3	21 uls rD 1 1 0 1 2 4	0 45 TP 6 14 8 14 13 15	6 Te	0 25 chn 0 0 3 1 0 3	3 ical ST 0 3 0 1 2 4	Blc ns 0 0 0 0 3	4 Is::N Eks EA 0 0 1 0 0 0	-48 ONE 19 32 21 25 34 27	3 1 st F 3 2 ^{sd} F 3 3 F 3 S F 3 S F	hootii G% PT% T% G% PT% T%	ng By Pr 12-27 1-3 0-0 9-18 0-2 0-0 14-20 2-3	ariod 44.41 33.31 50.01 0.01 70.01 68.71
100 100 100 110 111 1122 113 125	n Is Name Nyah Laveretter Robyn Benton Blair Green Jada Walker Maddie Scherr Ajae Petty Adebola Adeyeye	G G	Min 13:53 20:22 20:19 18:50 19:19 21:25 18:23	13-62 FG M-A 3-4 6-12 4-14 7-12 5-7 7-10 4-9	3-20 3P M-A 0-0 1-2 0-5 0-1 2-2 0-0 0-0	FT N-A 0-0 1-1 0-0 0-0 1-1 1-5 0-0	2 15 08 2 1 3 1 1 3 7	3 22 bou pr 1 1 4 2 2 3 8	5 37 nds ror 3 2 7 3 3 6 15	14 For 3 1 2 2 0 3 2	21 uls ro 1 1 0 1 2 4 0	0 45 TP 6 14 8 14 13 15 8	6 Te AS 1 2 0 0 3 1 3	0 25 schn 0 0 3 1 0 3 0	3 ical ST 0 3 0 1 2 4 1	2 Four Blc 85 0 0 0 0 0 3 1	4 ds::N	-48 ONE 19 32 21 25 34 27 29	3 rd F 2 rd F 3 rd F 3 rd F 3 rd F	Dead I	ng By Pr 12-27 1-3 0-0 9-18 0-2 0-0 14-20 2-3 1-1	seriod 44.49 33.39 09 50.09 09 70.09 66.79 1009
000 21 1 5 11 22 13 25 34 4	n Name Nyah Leveretter Robyn Benton Blair Green Jada Walker Adebola Adeyeye Emma King	G G	Min 13:53 20:22 20:19 18:50 19:19 21:25 18:23 17:10	13-62 FG M-A 3-4 6-12 4-14 7-12 5-7 7-10 4-9 2-6	3-20 3P M-A 0-0 1-2 0-5 0-1 2-2 0-0 0-0 0-2	FT M-A 0-0 1-1 0-0 1-1 1-5 0-0 0-0	2 15 08 2 1 3 1 1 3 7 0	3 22 bou 08 1 1 4 2 2 3 8 1	5 37 nds TOT 3 2 7 3 3 6 15	14 For pr 3 1 2 2 0 3 2 1	21 uls ro 1 1 0 1 2 4 0 0	0 45 TP 6 14 8 14 13 15 8 4	AS 1 2 0 0 3 1 3 2	0 25 TO 0 0 3 1 0 3 0 0	3 ical ST 0 3 0 1 2 4 1 0	2 Foul Blc BS 0 0 0 0 3 1 0 0	4 ls::N lcks BA 0 0 0 1 0 0 0 0 0	-48 ONE 19 32 21 25 34 27 29 13	3 1 st F 3 1 5 5 5 5 5 5 5 5 5 5 5 5 5 5 5 5 5 5	hootings, pro-	ng By Pr 12-27 1-3 0-0 9-18 0-2 0-0 14-20 2-3 1-1 8-24	seriod 44.49 33.39 09 50.09 09 70.09 66.79 1009 33.39
000 000 21 1 5 11 22 13 25 34 4 20	n Is	G G	Min 13:53 20:22 20:19 18:50 19:19 21:25 18:23 17:10 19:30	13-62 FG M-A 3-4 6-12 4-14 7-12 5-7 7-10 4-9 2-6 4-9 1-4	3-20 3P M-A 0-0 1-2 0-5 0-1 2-2 0-0 0-0 0-2 0-0	FT B-A 0-0 1-1 0-0 1-1 1-5 0-0 1-3 0-0	2 15 0 8 2 1 3 1 1 3 7 0 3 1	3 22 bou pr 1 1 4 2 2 3 8 1 5	5 37 nds ror 3 2 7 3 3 6 15 1 8	14 For pr 3 1 2 2 0 3 2 1 2	21 uls rD 1 1 0 1 2 4 0 0 2 0	0 45 14 8 14 13 15 8 4 9 2	AS 1 2 0 0 3 1 3 2 3 3 3	0 25 TO 0 0 3 1 0 3 0 0 4 1	3 ical 0 3 0 1 2 4 1 0 1 0	2 Foul Blc 0 0 0 0 0 3 1 0 0 0	4 ls::N locks BA 0 0 1 0 0 0 0 0 1 1	-48 ONE 19 32 21 25 34 27 29 13 17	1 st F 3st F 2 rd F 3s rd F 3s rd F 3s rd F	Dead I	ng By Pr 12-27 1-3 0-0 9-18 0-2 0-0 14-20 2-3 1-1 8-24 0-5	artiod 44.49 33.39 09 50.09 00 70.09 66.79 1009 33.39 0.09
000 21 5 11 22 13 25 34 4 20 23	n Is Is Name Robyn Benton Blair Green Jadde Walker Madde Scherr Alae Petry Adebola Adeyeye Emma King Emiya Bussel Amiya Jerkins Cassidy Rowe Cassidy Rowe	G G	Min 13:53 20:22 20:19 18:50 19:19 21:25 18:23 17:10 19:30 14:49	13-62 FG M-A 3-4 6-12 4-14 7-12 5-7 7-10 4-9 2-6 4-9 1-4 0-2	3-20 0 3P M-A 0-0 1-2 0-5 0-1 2-2 0-0 0-0 0-0 0-0 0-0 0-0	FT M-A 0-0 1-1 0-0 1-1 1-5 0-0 0-0 1-3 0-0	2 15 0 1 3 1 1 3 7 0 3 1 0 3	3 22 bou pr 1 1 4 2 2 3 8 1 5 3	5 37 nds Tor 3 2 7 3 3 6 15 1 8 4	14 For 3 1 2 2 0 3 2 1 2 3 2 3 2 3	21 uls FD 1 1 0 1 2 4 0 0 2	0 45 14 8 14 13 15 8 4 9 2 0	AS 1 2 0 0 3 1 3 2 3	0 25 schn 0 0 3 1 0 3 0 4 1 1	3 ical 3 0 1 2 4 1 0 1 0 0	2 Foul Blc 0 0 0 0 3 1 0 0 0 0	4 ds::N	-48 ONE 19 32 21 25 34 27 29 13 17 17	3 rd F 3 rd F 3 rd F 3 rd F 3 rd F	hootings, pro-	ng By Pr 12-27 1-3 0-0 9-18 0-2 0-0 14-20 2-3 1-1 8-24 0-5 3-9	artiod 44.49 33.39 50.09 0.09 70.09 66.79 1009 33.39 0.09 33.39
000 000 21 1 5 11 22 13 25 34 4 20	n Is	G G	Min 13:53 20:22 20:19 18:50 19:19 21:25 18:23 17:10 19:30 14:49 12:30	13-62 FG M-A 3-4 6-12 4-14 7-12 5-7 7-10 4-9 2-6 4-9 1-4	3-20 3P M-A 0-0 1-2 0-5 0-1 2-2 0-0 0-0 0-2 0-0	FT B-A 0-0 1-1 0-0 1-1 1-5 0-0 1-3 0-0	2 15 0 8 2 1 3 1 1 3 7 0 3 1	3 22 bou pr 1 1 4 2 2 3 8 1 5 3 2	5 37 nds tot 3 2 7 3 3 6 15 1 8 4 2	14 For 3 1 2 2 0 3 2 1 2 3 1 2 1 2	21 uls rD 1 1 0 1 2 4 0 0 2 0 2	0 45 14 8 14 13 15 8 4 9 2	6 Te AS 1 2 0 0 3 1 3 2 3 3 3 3	0 25 TO 0 0 3 1 0 3 0 0 4 1	3 ical 0 3 0 1 2 4 1 0 1 0	2 Foul Blc 0 0 0 0 0 3 1 0 0 0	4 s::N BA 0 0 0 0 0 0 0 1 0 0	-48 ONE 19 32 21 25 34 27 29 13 17	3 1st F 3 2st F 3 3st F 3 st F 4 th F 5 GM F	hootings, pro-	ng By Pr 12-27 1-3 0-0 9-18 0-2 0-0 14-20 2-3 1-1 8-24 0-5	ounds: 3,

1 KENTUCKY 82, RADFORD 78 - FINAL

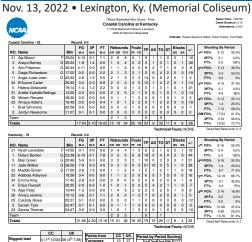
Nov. 7, 2022 • Lexington, Ky. (Memorial Coliseum) # FG% 3PT% FT% od FG% 3PT% FT% d FG% 3PT% FT% 3PT% FT% 3PT% FT% 3PT% FT% 7-14 0-1 7-14 0-2 6-7 6-12 3-6 1-4 10-16 2-6 4-5 30-56 7-18 series | Ser

										Dead Ball Rebounds: 6, 0 Totals 30-58 10-23 3-1	1 4	23 2	27 1	8
UK	Points from	RAD	UK	Peri	od b	y Pe	riod	Sco	oring	•				
(3 rd 1:23)	Turnovers	10	18		1st	2nd	3rd	4th	TOT	EAG UK Points from	- 11	EAG	ш	11
	Paint	40	56	RAD	10	200	10	20	TO	Biggest lead 0 (1st 10:00) 31 (4th 5:44) Turnovers		14	38	41
	Second Chance	12	21	nau	10	20	10	20	70	Best Scoring Run 9(3rd 4:10) 18(3rd 6:03) Paint	\rightarrow	28	30	41
	Fast Breaks	2	6	HK	10	24	21	10	82	Lead Changes 0 Second Ch			30	41
32:43	Bench	12	25	UK	10	24	21	15	02	Times Tied 0 Fast Break		14	4	41
										Time with Lead 00:00 38:47 Bench		33	31	41
										lime with Lead 00:00 38:47 Bench	_	33	31	J٤

2

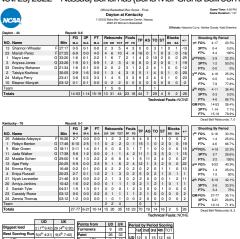
NC44

3 KENTUCKY 79, COASTAL CAROLINA 53 - FINAL



6	Kentucky 70, Dayton 44 - FINAL

Nov. 23, 2022 • Nassau, Bahamas (Baha Mar Grand Ballroom)



KENTUCKY 63, BELLARMINE 45 - FINAL

VC	24						Be	Harr 22 M	nine mortal 3 Wom	at P	Cen	uck	y						on. Neksesha Th	Game D Atten	ime: 7:00 PM uration: 2:04 dance: 2,935
ellar	mine - 45		Res	ord: 0-	3										0	mea	is: unc	brews			
				FG	3P	FT		bou		For		TP	AS	то	ST		cks	+/-		ng By P	
	Name	_	Min	M-A	M-A	M-A		DR			FD	_		-			BA			4-12	33.3%
	Cam Browning	F	23:10	3-10	0-0	0-0	3	4	7	3	0	6	0	1	1	0	1	-5	3PT%	0.2	0.0%
	Sheniqua Coatney	F	24:45	0-1	0-0	3-4	1	6	7	5	6	3	0	5	0	0	0	-11	11.74	1-2	50%
	Claire Knies	G	25:45	3-8	0-1	0.0	0	0	0	2	0	6	3	1	0	0	1	-18	2nd FG%	3-14	21.4%
	Jayla Butler	G	20:09	3-7	0-0	3-3	0	2	2	2	2	9	2	10	0	0	0	-19	3PT%	1-1	100.0%
	Hayley Harrison	G	36:23	1-8		4-6	1	4	6	3	5					1	1	-13	FT%	1-2	50%
	Gracie Merkle		14:52	3-3	0-0	1-3	1	5	6	1	4	7	0	0	0	2	0	-10	3rd FG%	6-13	46.2%
	Miyah Brown Mankenzie Keelin		24:52	2-6	1-4	0-2	2	3	4	0	4	3	0	1	0	0	0	-4	3PT%	1-2	50.0%
	Mackenzie Keelin Bralee Trice		03:47	0-0	0-0	0-0		3	0	0	0		0		0	0			FT%	3-4	75%
					0-0		0		0	0	1	0	0	1	0	0	0	1 -2	4th FG%	3-12	25.0%
	Amaya Curry		01:17	0-0		0-0	0	0				0		1		0	0	-2	3PT%	0-4	0.0%
	Lydia Reimbold		00:59	0-0	0-0	0-0	3	2	1	0	0	0	0		0	0	0	-2	FT%	6-10	60%
Tean									5				_	0	_	_	_		GM FG%	16-51	31.4%
Total	ls			16-51	2.9	11-18	13	30	43	20	20	45	8	27	1	3	4	-18	3PT%	2-9	22.2%
entu	cky - 63		Res	cord: 4	0								Te	echn	nical	Fou	is::N	ONE	FT% Dead	11-18 Ball Reb	61.1% ounds: 3, 1
				FG	3P	FT		ebou			ouls	TP	ΔS	TO		Blo	ocks	ONE.	Dead	Ball Reb	ounds: 3, 1 eriod
NO.	Name		Min	FG M-A	3P M-A	M-A	OF	DR	тот	PF	FD		AS	то	ST	Blo	ocks BA	+/-	Shoot 1st FG%	ng By P 3-18	ounds: 3, 1 eriod 16.7%
NO.	Name Nyah Leveretter	F	Min 13:40	FG M-A 0-2	3P M-A 0-0	M-A 2-2	2	O O	тот 2	PF 2	2	2	AS 0	TO 1	ST	Blo BS 0	DCKS BA	+/-	Shoot 1st FG% 3PT%	ng By P 3-18 0-6	ounds: 3, 1 eriod 16.7% 0.0%
NO. 21	Name Nyah Leveretter Robyn Benton	G	Min 13:40 26:38	FG M-A 0-2 5-13	3P M-A 0-0 1-7	M-A 2-2 0-2	2	0 2	2 2	2 1	2	2	AS 0 1	TO 1	ST 0 2	Bloos 0	DA 0 0	+/• 5 21	Shoot 1st FG% 3PT% FT%	ng By P 3-18 0-6 6-10	ounds: 3, 1 eriod 16.7% 0.0% 60%
NO. 21 1 5	Name Nyah Leveretter Robyn Benton Blair Green	G	Min 13:40 26:38 26:59	FG M-A 0-2 5-13 6-15	3P M-A 0-0 1-7 2-7	M-A 2-2 0-2 1-2	0 0 3	0 2 2	2 2 5	2 1 2	2 1 1	2 11 15	0 1	TO 1 1 2	ST 0 2 0	Blo 85 0 0	DCKS BA 0 0 0	+/- 5 21 16	Shoot 1st FG% 3PT% FT% 2nd FG%	ng By P 3-18 0-6 6-10 11-16	eriod 16.7% 0.0% 60% 68.8%
NO. 21 1 5	Name Nyah Leveretter Robyn Benton Blair Green Jada Walker	G	Min 13:40 26:38 26:59 27:44	FG M-A 0-2 5-13 6-15 4-12	3P M-A 0-0 1-7 2-7 0-4	M-A 2-2 0-2 1-2 6-6	0 0 3 5	0 2 2 2	2 2 5 7	2 1 2 3	2 1 1 4	2 11 15 14	0 1 1 2	1 1 2 2	ST 0 2 0 5	Blc 05 0 1 0	0 0 0 0	+/- 5 21 16 17	Shoot 1st FG% 3PT% FT% 2nd FG% 3PT%	Ball Reb ng By P 3-18 0-6 6-10 11-16 1-4	eriod 16.7% 0.0% 60% 68.8% 25.0%
NO. 21 1 5 11 22	Name Nyah Leveretter Robyn Benton Blair Green Jada Walker Maddie Scherr	G	Min 13:40 26:38 26:59 27:44 30:52	FG M-A 0-2 5-13 6-15 4-12 2-7	3P M-A 0-0 1-7 2-7 0-4 0-3	M-A 2-2 0-2 1-2 6-6 2-2	2 0 3 5	0 2 2 2 2	2 2 5 7 5	2 1 2 3 0	2 1 1 4 2	2 11 15 14 6	0 1 1 2 8	1 1 2 2 2	ST 0 2 0 5 2	Blc 05 0 1 0	0 0 0 0 1	+/- 5 21 16 17	Shoot 1st FG% 3PT% FT% 2nd FG% 3PT% FT%	Ball Reb ng By P 3-18 0-6 6-10 11-16 1-4 2-2	eriod 16.7% 0.0% 60% 68.8% 25.0% 100%
NO. 21 1 5 11 22 25	Name Nyah Leveretter Robyn Benton Blair Green Jada Walker Maddie Scherr Adebola Adeyeye	G	Min 13:40 26:38 26:59 27:44 30:52 16:30	FG M-A 0-2 5-13 6-15 4-12 2-7 2-4	3P M-A 0-0 1-7 2-7 0-4 0-3 0-0	M-A 2-2 0-2 1-2 6-6 2-2 2-2	2 0 3 5 3	0 2 2 2 2 2 4	2 2 5 7 5 5	2 1 2 3 0 2	2 1 1 4 2 2	2 11 15 14 6	0 1 1 2 8	1 1 2 2 2	ST 0 2 0 5 2 0	Blo 0 0 1 0 1	0 0 0 0 1 0	+/- 5 21 16 17 18 0	Shoot 1st FG% 3PT% FT% 2nd FG% 3PT% FT% 3rd FG%	ng By P 3-18 0-6 6-10 11-16 1-4 2-2 6-19	eriod 16.7% 0.0% 60% 68.8% 25.0% 100% 31.6%
NO. 21 1 5 11 22 25 34	Name Nyah Leveretter Robyn Benton Blair Green Jada Walker Maddle Scherr Adebola Adeyeye Emma King	G	Min 13:40 26:38 26:59 27:44 30:52 16:30 13:34	FG M-A 0-2 5-13 6-15 4-12 2-7 2-4 0-1	3P M-A 0-0 1-7 2-7 0-4 0-3 0-0 0-1	M-A 2-2 0-2 1-2 6-6 2-2 2-2 0-0	2 0 3 5 3 1	0 2 2 2 2 4 0	2 2 5 7 5 5 0	2 1 2 3 0 2	2 1 1 4 2 2 3	2 11 15 14 6 6	0 1 1 2 8 0	1 1 2 2 2 1	ST 0 2 0 5 2 0 1	Blc 00 0 1 0 1 0	0 0 0 0 1 0 0	+/- 5 21 16 17 18 0	Shoot 1st FG% 3PT% FT% 2nd FG% 3PT% FT% 3rd FG% 3PT%	Ball Reb ng By P 3-18 0-6 6-10 11-16 1-4 2-2 6-19 1-6	eriod 16.7% 0.0% 60% 68.8% 25.0% 100% 31.6%
NO. 21 1 5 11 22 25 34 13	Name Nyah Leveretter Bobyn Benton Blair Green Jada Walker Maddie Scherr Adebola Adeyeye Emma King Ajae Petty	G	Min 13:40 26:38 26:59 27:44 30:52 16:30 13:34 18:36	FG M-A 0-2 5-13 6-15 4-12 2-7 2-4 0-1 2-7	3P M-A 0-0 1-7 2-7 0-4 0-3 0-0 0-1 0-0	M-A 2-2 0-2 1-2 6-6 2-2 2-2 0-0 1-2	2 0 3 5 3 1 0 3	0 2 2 2 2 4 0 4	2 2 5 7 5 5 5 7	2 1 2 3 0 2 1 3	2 1 1 4 2 2 3 2	2 11 15 14 6 6 0 5	0 1 1 2 8 0 0	1 1 2 2 2 1 0 2	ST 0 2 0 5 2 0 1 2	Blc 85 0 0 1 0 1 0 1	0 0 0 0 1 0 0 0	+/- 5 21 16 17 18 0 -3 14	Shoot 1st FG% 3PT% FT% 2nd FG% 3PT% FT% 3rd FG% 3PT% FT%	ng By P 3-18 0-6 6-10 11-16 1-4 2-2 6-19 1-6 2-2	eriod 16.7% 0.0% 60% 68.8% 25.0% 100% 31.6% 16.7% 100%
NO. 21 1 5 11 22 25 34 13 20	Name Nyah Leveretter Robyn Benton Blair Green Jada Walker Maddie Scherr Adebola Adeyeye Emma King Ajae Petty Amiya Jenkins	G	Min 13:40 26:38 26:59 27:44 30:52 16:30 13:34 18:36 12:42	FG M-A 0-2 5-13 6-15 4-12 2-7 2-4 0-1 2-7 0-3	3P M-A 0-0 1-7 2-7 0-4 0-3 0-0 0-1 0-0	M-A 2-2 0-2 1-2 6-6 2-2 2-2 0-0 1-2 1-2	2 0 3 5 3 1 0 3	0 2 2 2 2 4 0 4 2	2 2 5 7 5 5 0 7 2	2 1 2 3 0 2 1 3	2 1 1 4 2 2 3 2	2 11 15 14 6 6 0 5	0 1 1 2 8 0 0 1	TO 1 1 2 2 2 1 0 2 1	ST 0 2 0 5 2 0 1 2 0	Bld 0 0 1 0 1 0 1 0	0 0 0 1 0 0 0 1 0 0 0 0 1 0 0 0 0 0 0 0	4/- 5 21 16 17 18 0 -3 14 -1	Shoot 1st FG% 3PT% FT% 2nd FG% 3PT% FT% 3rd FG% 3PT% FT% 4th FG%	ng By P 3-18 0-8 6-10 11-16 1-4 2-2 6-19 1-6 2-2 1-14	eriod 16.7% 0.0% 60% 68.8% 25.0% 100% 31.6% 16.7% 100% 7.1%
NO. 21 1 5 11 22 25 34 13 20 2	Name Nyah Leveretter Robyn Benton Blair Green Jada Walker Maddie Scherr Adebola Adeyeye Emma King Ajae Petty Arniya Jerrkins Sariah Tyler	G	Min 13:40 26:38 26:59 27:44 30:52 16:30 13:34 18:36 12:42 04:15	FG M-A 0-2 5-13 6-15 4-12 2-7 2-4 0-1 2-7 0-3 0-1	3P M-A 0-0 1-7 2-7 0-4 0-3 0-0 0-1 0-0 0-1	M-A 2-2 0-2 1-2 6-6 2-2 2-2 0-0 1-2 1-2 0-0	0 0 3 3 1 0 3 0 0 0	0 2 2 2 2 4 0 4 2	2 2 5 7 5 5 0 7 2 1	2 1 2 3 0 2 1 3 2 3	2 1 1 4 2 2 3 2 1 0	2 11 15 14 6 6 0 5	0 1 1 2 8 0 0 1 0 0 0	TO 1 1 2 2 2 1 0 2 1 1 1	ST 0 2 0 5 2 0 1 2 0 1	Blo BS 0 0 1 1 0 1 1 0 0 0 0	0 0 0 1 0 0 1 0 1 0 1 1	+/- 5 21 16 17 18 0 -3 14 -1	Shoot 1st FG% 3PT% FT% 2nd FG% 3PT% FT% 3rd FG% 3PT% FF% 4th FG% 3PT%	Ball Reb ng By P 3-18 0-6 6-10 11-16 1-4 2-2 6-19 1-6 2-2 1-14 1-8	eriod 16.7% 0.0% 60% 68.8% 25.0% 100% 31.6% 10.0% 7.1% 12.5%
NO. 21 1 5 11 22 25 34 13 20 2	Name Nyah Leveretter Robyn Benton Blair Green Jada Walker Maddie Scherr Adebola Adeyeye Emma King Ajae Petty Amiya Jerkins Saraiah Tyler Cassidy Rowe	G	Min 13:40 26:38 26:59 27:44 30:52 16:30 13:34 18:36 12:42 04:15 04:15	FG M-A 0-2 5-13 6-15 4-12 2-7 2-4 0-1 2-7 0-3 0-1 0-1	3P M-A 0-0 1-7 2-7 0-4 0-3 0-0 0-1 0-0 0-1	M-A 2-2 0-2 1-2 6-6 2-2 2-2 0-0 1-2 1-2 0-0 2-2	2 0 3 5 3 1 0 3 0 0	0 2 2 2 2 4 0 4 2	2 2 5 7 5 5 0 7 2 1	2 1 2 3 0 2 1 3 2 3 0 2 1 3 0 2	2 1 4 2 2 3 2 1 0	2 11 15 14 6 6 0 5 1 0 2	0 1 1 2 8 0 0 1 0 0 0 0	TO 1 1 2 2 2 1 0 2 1 1 0 0	ST 0 2 0 5 2 0 1 2 0 1 0	Blo BS 0 0 1 1 0 1 1 0 0 0 0 0	0 0 0 1 0 0 1 0 0 1 0 0 1 0 0 0 1 0 0 0 1 0	+/- 5 21 16 17 18 0 -3 14 -1 1	Date Shoot 1st FG% 3PT% FT% 2nd FG% 3PT% FT% 3rd FG% 3PT% FT% 3pT% FT% 4st FG% 3PT% FT% 3PT% FT%	Ball Reb ng By P 3-18 0-6 6-10 11-16 1-4 2-2 6-19 1-6 2-2 1-14 1-8 8-10	eriod 16.7% 0.0% 68.8% 25.0% 100% 31.6% 16.7% 100% 7.1% 12.5% 80%
NO. 21 1 5 11 22 25 34 13 20 2 23 24	Name Nyah Leveretter Robyn Benton Blair Green Jada Walker Maddie Scherr Adebola Adeyeye Emma King Ajae Petty Amiya Jerkins Sariah Tyler Cassidy Rowe Zennia Thomas	G	Min 13:40 26:38 26:59 27:44 30:52 16:30 13:34 18:36 12:42 04:15	FG M-A 0-2 5-13 6-15 4-12 2-7 2-4 0-1 2-7 0-3 0-1	3P M-A 0-0 1-7 2-7 0-4 0-3 0-0 0-1 0-0 0-1	M-A 2-2 0-2 1-2 6-6 2-2 2-2 0-0 1-2 1-2 0-0	2 0 3 5 3 1 0 0 0 0	0 2 2 2 2 4 0 4 2 1 1	707 2 2 5 7 5 5 0 7 2 1 1	2 1 2 3 0 2 1 3 2 3	2 1 1 4 2 2 3 2 1 0	2 11 15 14 6 6 0 5 1 0 2	0 1 1 2 8 0 0 1 0 0 0	TO 1 1 2 2 1 0 2 1 1 0 0 0	ST 0 2 0 5 2 0 1 2 0 1	Blo BS 0 0 1 1 0 1 1 0 0 0 0	0 0 0 1 0 0 1 0 1 0 1 1	+/- 5 21 16 17 18 0 -3 14 -1	Dated Shoot 1st FG% 39T% FT% 2nd FG% 39T% 57% 3nd FG% 39T% FT% 4th FG% 39T% FF% GM FG%	Ball Reb ng By P 3-18 0-6 6-10 11-16 1-4 2-2 6-19 1-6 2-2 1-14 1-8 8-10 21-67	ounds: 3, 1 eriod 16.7% 0.0% 68.8% 25.0% 100% 31.6% 16.7% 100% 7.1% 12.5% 80% 31.3%
NO. 21 1 5 11 22 25 34 13 20 2 23 24 Team	Name Nyah Leveretter Robyn Benton Blair Green Jada Walker Maddie Scherr Adebola Adayeye Emma King Ajae Petty Amiya Jerkins Saniah Tyler Casaidy Rowe Zennia Thomas 1	G	Min 13:40 26:38 26:59 27:44 30:52 16:30 13:34 18:36 12:42 04:15 04:15	FG M-A 0-2 5-13 6-15 4-12 2-7 2-4 0-1 2-7 0-3 0-1 0-1 0-1	3P M-A 0-0 1-7 2-7 0-4 0-3 0-0 0-1 0-0 0-1 0-0	M-A 2-2 0-2 1-2 6-6 2-2 2-2 0-0 1-2 1-2 0-0 2-2 1-2	0F 2 0 3 5 3 1 0 0 0 0	0 2 2 2 2 2 4 0 4 2 1 1 2	TOT 2 2 5 7 5 5 0 7 2 1 1 2 4	2 1 2 3 0 2 1 3 2 3 0 1 1 3 1 1	2 1 1 4 2 2 3 2 1 0 1 1	2 11 15 14 6 6 0 5 1 0 2 1	0 1 1 2 8 0 0 1 0 0 0	TO 1 1 2 2 2 1 0 2 1 1 0 0 0 0	ST 0 2 0 5 2 0 1 2 0 1 0 0	Bld BS 0 0 1 1 0 1 1 0 0 0 0 0 0	0 0 0 0 1 0 0 0 0 1 0 0	+/- 5 21 16 17 18 0 -3 14 -1 1 1	Dead Shoot 1st FG% 3PT% FT% 2cd FG% 3PT% FT% 3rd FG% 3PT% 4st FG% 3PT% FF% 4st FG% 3PT%	Ball Reb ng By P 3-18 0-6 6-10 11-16 1-4 2-2 6-19 1-8 2-2 1-14 1-8 8-10 21-67 3-24	eriod 16.7% 0.0% 60% 68.8% 25.0% 10.0% 31.6% 10.0% 7.1% 12.5% 80% 31.3%
NO. 21 1 5 11 22 25 34 13 20 2 23 24	Name Nyah Leveretter Robyn Benton Blair Green Jada Walker Maddie Scherr Adebola Adayeye Emma King Ajae Petty Amiya Jerkins Saniah Tyler Casaidy Rowe Zennia Thomas 1	G	Min 13:40 26:38 26:59 27:44 30:52 16:30 13:34 18:36 12:42 04:15 04:15	FG M-A 0-2 5-13 6-15 4-12 2-7 2-4 0-1 2-7 0-3 0-1 0-1	3P M-A 0-0 1-7 2-7 0-4 0-3 0-0 0-1 0-0 0-1	M-A 2-2 0-2 1-2 6-6 2-2 2-2 0-0 1-2 1-2 0-0 2-2	2 0 3 5 3 1 0 0 0 0	0 2 2 2 2 2 4 0 4 2 1 1 2	707 2 2 5 7 5 5 0 7 2 1 1	2 1 2 3 0 2 1 3 2 3 0 1 1 3 1 1	2 1 4 2 2 3 2 1 0	2 11 15 14 6 6 0 5 1 0 2	AS 0 1 1 2 8 0 0 1 0 0 0 0	TO 1 1 2 2 2 1 0 2 1 1 0 0 13	ST 0 2 0 5 2 0 1 2 0 1 0 0	Blo 85 0 0 1 0 1 0 1 0 0 0 0 1 4	0 0 0 1 0 0 1 0 0 0 1 0 0 0 1 0 0 0 0 1 0	+/- 5 21 16 17 18 0 -3 14 -1 1 1	Date Shoot 1st FG% 3PT% FT% 2nd FG% 3PT% FF% 3nd FG% 3PT% FF% 4sh FG% 3PT% FF% GM FG% 3PT% FF% 5PT% FF% 5PT% FF% 5PT% 5PT%	Ball Reb ng By P 3-18 0-6 6-10 11-16 1-4 2-2 6-19 1-8 2-2 1-14 1-8 8-10 21-67 3-24 18-24	eriod 16.7% 0.0% 60% 68.8% 25.0% 100% 31.6% 100% 7.1% 12.5% 80% 31.3% 75.0%
NO. 21 1 5 11 22 25 34 13 20 2 23 24	Name Nyah Leveretter Nyah Leveretter Pobyn Benton Biair Green Jadá Walker Maddie Scherr Adebola Adeyeye Emma King Ajae Petty Annya Jerkins Sanah Tyler Caseidy Rowe Zemia Thomas Is	G	Min 13:40 26:38 26:59 27:44 30:52 16:30 13:34 18:36 12:42 04:15 04:15	FG M-A 0-2 5-13 6-15 4-12 2-7 2-4 0-1 2-7 0-3 0-1 0-1 0-1	3P M-A 0-0 1-7 2-7 0-4 0-3 0-0 0-1 0-0 0-1 0-0	M-A 2-2 0-2 1-2 6-6 2-2 2-2 0-0 1-2 1-2 0-0 2-2 1-2	0F 2 0 3 5 3 1 0 0 0 0	0 2 2 2 2 2 4 0 4 2 1 1 2	TOT 2 2 5 7 5 5 0 7 2 1 1 2 4	2 1 2 3 0 2 1 3 2 3 0 1 1 3 1 1	2 1 1 4 2 2 3 2 1 0 1 1	2 11 15 14 6 6 0 5 1 0 2 1	AS 0 1 1 2 8 0 0 1 0 0 0 0	TO 1 1 2 2 2 1 0 2 1 1 0 0 13	ST 0 2 0 5 2 0 1 2 0 1 0 0	Blo 85 0 0 1 0 1 0 1 0 0 0 0 1 4	0 0 0 1 0 0 1 0 0 0 1 0 0 0 1 0 0 0 0 1 0	+/- 5 21 16 17 18 0 -3 14 -1 1 1	Date Shoot 1st FG% 3PT% FT% 2nd FG% 3PT% FF% 3nd FG% 3PT% FF% 4sh FG% 3PT% FF% GM FG% 3PT% FF% 5PT% FF% 5PT% FF% 5PT% 5PT%	Ball Reb ng By P 3-18 0-6 6-10 11-16 1-4 2-2 6-19 1-8 2-2 1-14 1-8 8-10 21-67 3-24 18-24	eriod 16.7% 0.0% 60% 68.8% 25.0% 10.0% 31.6% 10.0% 7.1% 12.5% 80% 31.3%
NO. 21 1 5 11 22 25 34 13 20 2 23 24 Team	Name Nyah Leveretter Redyn Benton Blac Green Jasta Walker Madde Schere Adebola Adeyeye Emma King Ajap Peth Amiya Jerkins Saniah Tyler Cassidy Rowe Zennia Thomas 1 Is BEL	G	Min 13:40 26:38 26:59 27:44 30:52 16:30 13:34 18:36 12:42 04:15 04:15	FG M-A 0-2 5-13 6-15 4-12 2-7 2-4 0-1 2-7 0-3 0-1 0-1 0-1	3P M-A 0-0 1-7 2-7 0-4 0-3 0-0 0-1 0-0 0-1 0-0	M-A 2-2 0-2 1-2 6-6 2-2 2-2 0-0 1-2 1-2 0-0 2-2 1-2	0F 2 0 3 5 3 1 0 0 0 0 0 1 1 1 1 1 1 1 1 1 1 1 1 1	0 2 2 2 2 2 4 0 4 2 1 1 2	TOT 2 2 5 7 5 5 0 7 2 1 1 2 4	2 1 2 3 0 2 1 3 2 3 0 1 3 2 1 3 0 1	2 1 1 4 2 2 3 2 1 0 1 1	2 11 15 14 6 6 0 5 1 0 2 1	AS 0 1 1 2 8 0 0 0 1 0 0 0 0 1 To	1 1 2 2 2 1 0 2 1 1 0 0 0 0	ST 0 2 0 5 2 0 1 2 0 1 0 0 1 13 mical	Blo 00 0 1 0 1 1 0 0 0 0 0 7 1 1 0 0 0 0 0	00 BA 0 0 0 0 0 1 0 0 0 0 1 1 0 0 0 0 1 1 0 0 0 0 0 1 1 0	+/- 5 21 16 17 18 0 -3 14 -1 1 1	Date Shoot 1st FG% 3PT% FT% 2nd FG% 3PT% FF% 3nd FG% 3PT% FF% 4sh FG% 3PT% FF% GM FG% 3PT% FF% 5PT% FF% 5PT% FF% 5PT% 5PT%	Ball Reb ng By P 3-18 0-6 6-10 11-16 1-4 2-2 6-19 1-8 2-2 1-14 1-8 8-10 21-67 3-24 18-24	eriod 16.7% 0.0% 60% 68.8% 25.0% 100% 31.6% 100% 7.1% 12.5% 80% 31.3% 75.0%
NO. 21 1 5 11 22 25 34 13 20 2 23 24 Team	Name Nyah Leveretter Nyah Leveretter Pobyn Benton Biair Green Jadá Walker Maddie Scherr Adebola Adeyeye Emma King Ajae Petty Annya Jerkins Sanah Tyler Caseidy Rowe Zemia Thomas Is	GGGG	Min 13:40 26:38 26:59 27:44 30:52 16:30 13:34 18:36 12:42 04:15 04:15	FG M-A 0-2 5-13 6-15 4-12 2-7 2-4 0-1 2-7 0-3 0-1 0-1 21-67	3P M-A 0-0 1-7 2-7 0-4 0-3 0-0 0-1 0-0 0-1 0-0 0-1 0-0 0-1 0-0 0-1 0-0 0-1 0-0 0-1 0-0 0-1 0-0 0-1 0-0 0-1 0-0 0-1 0-1	M-A 2-2 0-2 1-2 6-6 2-2 2-2 0-0 1-2 1-2 0-0 2-2 1-2 18-24	0F 2 0 3 5 3 1 0 0 0 0 0 1 1 1 1 1 1 1 1 1 1 1 1 1	0 2 2 2 2 4 0 4 2 1 1 2 3 3 2 5 BEL	TOT 2 2 5 7 5 5 6 0 7 2 1 1 2 4 43	2 1 2 3 0 2 1 3 2 3 0 1 3 2 1 3 0 1	2 1 1 4 2 2 3 2 1 0 1 1	2 11 15 14 6 6 0 5 1 0 2 1 0	AS 0 1 1 2 8 0 0 1 0 0 0 0 1 13 To	1 1 2 2 2 1 0 0 2 1 1 1 0 0 0 13 sechn	ST 0 2 0 5 2 0 1 1 2 0 1 1 3 mical	Bio	0 0 0 0 1 0 0 0 1 1 0 0 0 0 1 1 0 0 0 0	+/- 5 21 16 17 18 0 -3 14 -1 1 1	Date Shoot 1st FG% 3PT% FT% 2nd FG% 3PT% FF% 3nd FG% 3PT% FF% 4sh FG% 3PT% FF% GM FG% 3PT% FF% 5PT% FF% 5PT% FF% 5PT% 5PT%	Ball Reb ng By P 3-18 0-6 6-10 11-16 1-4 2-2 6-19 1-8 2-2 1-14 1-8 8-10 21-67 3-24 18-24	eriod 16.7% 0.0% 60% 68.8% 25.0% 100% 31.6% 100% 7.1% 12.5% 80% 31.3% 75.0%
NO. 21 1 5 11 22 25 34 13 20 2 23 24 Team Total	Name Nyah Leveretter Nyah Leveretter Nyah Leveretter Nyah Gerben Blair Green Jasda Walker Maddle Scherr Addebla Addeyye Emma King Aniya Jarkins Sariah Tyler Cassidy Rowe Zennia Thomas 1 BEL est lead 2 (1**3-46	G G G	Min 13:40 26:38 26:59 27:44 30:52 16:30 13:34 18:36 12:42 04:15 04:15 04:15	FG M-A 0-2 5-13 6-15 4-12 2-7 2-4 0-1 2-7 0-3 0-1 0-1 21-67	3P M-A 0-0 1-7 2-7 0-4 0-3 0-0 0-1 0-0 0-1 0-0 0-1 0-0 3-24	M-A 2-2 0-2 1-2 6-6 2-2 2-2 0-0 1-2 1-2 0-0 2-2 1-2 18-24	0F 2 0 3 5 3 1 0 0 0 0 0 1 1 1 1 1 1 1 1 1 1 1 1 1	0 2 2 2 2 4 0 4 2 1 1 2 3 3 3 25	701 2 2 5 7 5 5 5 0 7 2 1 1 2 4 43	2 1 2 3 0 2 1 3 2 3 0 1 2 1 3 2 1 2 3 0 1 1 2 1 2 1 1 2 1 1 1 1 1 1 1 1 1 1 1	2 1 1 4 2 2 3 2 1 0 1 1 1	2 11 15 14 6 6 0 5 1 0 2 1	AS 0 1 1 2 8 0 0 0 1 0 0 0 0 1 To	1 1 2 2 2 1 0 0 2 1 1 1 0 0 0 13 sechn	ST 0 2 0 5 2 0 1 2 0 1 0 0 1 13 mical	Ble BS 0 0 1 1 0 0 1 1 1 0 0 0 0 0 0 Four pring	0 0 0 0 1 0 0 0 1 0 0 0 0 1 1 0 0 0 0 0	+/- 5 21 16 17 18 0 -3 14 -1 1 1	Date Shoot 1st FG% 3PT% FT% 2nd FG% 3PT% FF% 3nd FG% 3PT% FF% 4sh FG% 3PT% FF% GM FG% 3PT% FF% 5PT% FF% 5PT% FF% 5PT% 5PT%	Ball Reb ng By P 3-18 0-6 6-10 11-16 1-4 2-2 6-19 1-8 2-2 1-14 1-8 8-10 21-67 3-24 18-24	eriod 16.7% 0.0% 60% 68.8% 25.0% 100% 31.6% 100% 7.1% 12.5% 80% 31.3% 75.0%
NO. 21 1 5 11 22 25 34 13 20 2 23 24 Team Total	Name Nyah Leveretter Nyah Leveretter Robyn Benton Blair Groen Juda Walker Madde Scherr Adabola Adaboya Emma King Ajas Pethy Aniya Jeshina Anniya Jeshina Anniya Jeshina Anniya Jeshina Bett Bett Bett Bett Sorring Run giky	G G G G	Min 13:40 26:38 26:59 27:44 30:52 16:30 13:34 18:36 12:42 04:15 04:15	FG M-A 0-2 5-13 6-15 4-12 2-7 2-4 0-1 0-1 0-1 0-1 21-67 P P	3P M-A 0-0 1-7 2-7 0-4 0-3 0-0 0-1 0-0 0-1 0-0 0-1 0-0 0-1 0-0 0-1 0-0 0-1 0-0 0-1 0-0 0-1 0-0 0-1 0-0 0-1 0-0 0-1 0-0 0-1 0-0 0-1 0-0 0-1 0-0 0-1 0-0 0-1 0-0 0-1 0-0 0-0	8-A 2-2 0-2 1-2 6-6 2-2 2-2 0-0 1-2 1-2 0-0 2-2 1-2 1-2 1-2 0-0	0 0 3 5 3 1 0 0 0 0 0 1 1 1 E	0 2 2 2 2 4 0 4 2 1 1 2 3 3 1 25 BELL 8 24	701 2 2 5 7 5 5 6 0 7 2 1 1 2 4 43	2 1 2 3 0 2 1 3 2 3 0 1 2 1 3 2 1 2 3 0 1 1 2 1 2 1 1 2 1 1 1 1 1 1 1 1 1 1 1	2 1 1 4 2 2 3 2 1 0 1 1	2 11 15 14 6 6 0 5 1 0 2 1 0	AS 0 1 1 2 8 0 0 0 1 0 0 0 0 0 1 13 To	1 1 2 2 2 1 0 0 2 1 1 1 0 0 0 13 sechn	ST 0 2 0 5 2 0 1 1 2 0 1 1 3 mical	Bio	0 0 0 0 1 0 0 0 1 0 0 0 0 1 1 0 0 0 0 0	+/- 5 21 16 17 18 0 -3 14 -1 1 1	Date Shoot 1st FG% 3PT% FT% 2nd FG% 3PT% FF% 3nd FG% 3PT% FF% 4sh FG% 3PT% FF% GM FG% 3PT% FF% 5PT% FF% 5PT% FF% 5PT% 5PT%	Ball Reb ng By P 3-18 0-6 6-10 11-16 1-4 2-2 6-19 1-8 2-2 1-14 1-8 8-10 21-67 3-24 18-24	eriod 16.7% 0.0% 60% 68.8% 25.0% 100% 31.6% 100% 7.1% 12.5% 80% 31.3% 75.0%
NO. 21 1 5 11 22 25 34 13 20 2 23 24 Team Total Bigg Best Lead	Name Nyah Leveretter Nyah Leveretter Nyah Leveretter Nyah Gerben Blair Green Jasda Walker Maddle Scherr Addebla Addeyye Emma King Aniya Jarkins Sariah Tyler Cassidy Rowe Zennia Thomas 1 BEL est lead 2 (1**3-46	G G G	Min 13:40 26:38 26:59 27:44 30:52 16:30 13:34 18:36 12:42 04:15 04:15 04:15	FG M-A 0-2 5-13 6-15 4-12 2-7 2-4 0-1 0-1 0-1 0-1 21-67 B	3P M-A 0-0 1-7 2-7 0-4 0-3 0-0 0-1 0-0 0-1 0-0 0-1 0-0 0-1 0-0 0-1 0-0 0-1 0-0 0-1 0-0 0-1 0-0 0-1 0-0 0-1 0-0 0-1 0-0 0-1 0-0 0-1 0-0 0-1 0-0 0-1 0-0 0-1 0-0 0-1 0-0 0-0	8-A 2-2 0-2 1-2 6-6 2-2 2-2 2-2 1-2 0-0 1-2 1-2 1-8-24 18-24	0 0 3 5 3 1 0 0 0 0 0 1 1 1 E	0 2 2 2 2 4 0 4 2 1 1 2 3 3 3 25	701 2 2 5 7 5 5 5 0 7 2 1 1 2 4 43	2 1 2 3 0 2 1 3 2 3 0 1 1 2 3 0 1 2 1 2 3 0 1 1 1 1 1 1 1 1 1 1 1 1 1 1 1 1 1 1	2 1 1 4 2 2 3 2 1 0 1 1 1	2 11 15 14 6 6 0 5 1 0 2 1 0 63	AS 0 1 1 2 8 0 0 0 0 0 0 0 13 To	1 1 2 2 2 1 0 0 2 1 1 0 0 0 13 sechn	ST 0 2 0 5 2 0 1 2 0 1 0 0 1 13 inical 4 Sec	Ble BS 0 0 1 1 0 0 1 1 1 0 0 0 0 0 0 Four pring	0 0 0 0 1 0 0 0 1 0 0 0 0 1 1 0 0 0 0 0	+/- 5 21 16 17 18 0 -3 14 -1 1 1	Date Shoot 1st FG% 3PT% FT% 2nd FG% 3PT% FF% 3nd FG% 3PT% FF% 4sh FG% 3PT% FF% GM FG% 3PT% FF% 5PT% FF% 5PT% FF% 5PT% 5PT%	Ball Reb ng By P 3-18 0-6 6-10 11-16 1-4 2-2 6-19 1-8 2-2 1-14 1-8 8-10 21-67 3-24 18-24	eriod 16.7% 0.0% 60% 68.8% 25.0% 100% 31.6% 100% 7.1% 12.5% 80% 31.3% 75.0%

7	KENTUCKY 82, UNC-GREENSBORO 56 - FINAL

	c. 4, 2022	_	•	LC	A II	Ξ,	Mici	al Ba	sketbe	я в	ox Sci	re - F	inal		-1	110	וע	ıc	ii CC	Game 1	CUI
									nsb emorie					У							ndance: 2,95
e.	'AA						120	2022	emorus 23 Wor	nen)	Back	ebal	gun								
_																	omo	date: 0	Iric Kach, Time	thy Green	, Cara Segg
INC	Greensboro - 56		Re	cord: 4-																	
				FG	3P	FT		bou			ouls	TP	AS	то	ST	Blo		+/-		ing By I	
	Name		Min	M-A	M-A	M-A	OR		TOT		FD				٠.		DA		1 ⁸¹ FG%	7-16	43.8%
14		F	22:19	2-11	0.3	0.0	2	0	2	2	0	4	1	2	1	0	0	-7	3PT%	1-4	25.0%
	Khalis Cain	F	20:44	4-4	0.0	0-2	3	2	5	5	5	8	0	1	0	1	0	-15	FT%	0-2	0%
3		G	27:21	4-9	0.0	0.0	2	4	6	4	1	8	4	5	0	0	0	-16	2 nd FG%	3-18	16.7%
		G	27:30	1:12	1-4	1.2	0	0	0	1	3	4	5	4	2	0	1	-18	3PT%	0-1	0.0%
44		G	19:09	3-6	0-1	0-3	3	1	4	4	3	6	2	0	1	0	1	-4	FT%	0-0	0%
21	Nitzan Amar		08:12	0.2	0.0	0.0	0	2	2	0	1	0	0	1	0	0	0	-18	3 rd FG%	7-16	43.8%
1	Faith Price		23:43	3-7	3-6	0.0	0	1	1	0	0	9	1	0	0	0	1	-22	3PT%	1-4	25.0%
4	Anna Terron		12:08	1-4	0.0	1-2	1	0	1	0	1	3	1	5	0	0	1	-10	FT%	3-6	50%
2	Antoniette Emma-Nnopu		11:41	3-4	0.0	0.0	4	1	5	1	3	6	0	2	1	0	0	-2	4th FG%	6-17	35.3%
23	Jailah Clark-Jones		12:31	1-4	0.0	0.0	2	0	2	1	0	2	0	1	1	0	0	-8	3PT%	2-5	40.0%
45	Jay1in Hastings		07:35	0-1	0.0	2.2	1	1	2	3	1	2	1	1	0	0	0	-9	FT%	3-5	60%
5	Jordan Releford		03:58	0.2	0.0	2.2	0	0	0	0	1	2	0	0	0	0	0	-1	GM FG%	23-67	34.3%
20	Amber Redmond		02:47	1-1	0.0	0.0	0	0	0	2	0	2	0	1	0	0	0	0	3PT%	4-14	28.6%
11	Excellanxt Green		00:22	0	0.0	0.0	0	0	0	0	0	0	0	0	0	0	0	0	FT%	6-13	46.2%
[ea	n						4	0	4			0		1					Den	d Rall Ref	oounds: 3, 1
Tota	la .																				
			_	23-67	4-14	6-13	22	12	34	23	19	56	15 Te	24 echn	6 ical	1 Foul	4 ls::N	-26 ONE			
enti	ucky - 82		Re	23-67 cord: 6-		6-13			34 unds		19 ouls	56	Т	echn	ical	Foul			Shoo	ing By I	Period
			Re	cord: 6-	4		В		unds	F		56 TP		echn		Foul	ls::N		Shoo 1st FG%	ing By I	Period 70.6%
	ncky - 82 Name	F		cord: 6-	1 3P	FT	В	ebo	unds	F	ouls	56 TP	Т	echn	ical	Foul	ls::N				
NO.	Name Adebola Adeyeye	FG	Min	FG M-A	3P M-A	FT M-A	R	ebor a pa	unds	F	ouls	TP	AS	TO	ST	Foul Blo	ls::N	one +/-	1st FG%	12-17	70.6%
NO.	Name Adebola Adeyeye Robyn Benton		Min 14:18	FG M-A	3P M-A	FT M-A	R or	ebor	unds TOT	F	ouls F FD	TP 8	AS	TO	ST 4	Blo ns 0	s::N cks sa	+/= 17	1 st FG% 3PT%	12-17	70.6%
NO. 25	Name Adebola Adeyeye Robyn Benton Blair Green	G	Min 14:18 20:50	FG M-A 4-4 6-12	3P M-A 0-0 2-3	FT M-A 0-0 0-0	8 01 2 0	3 1 2	unds TOT 5	F	ouls F FD	TP 8 14	AS	TO	ST 4	Blo ss 0	ls::N	+/- 17 19	1 st FG% 3PT% FT%	12-17 2-4 1-2	70.6% 50.0% 50%
25 1 5	Name Adebola Adeyeye Bebyn Benton Blair Green Jada Walker	G	Min 14:18 20:50 31:30	FG M-A 4-4 6-12 4-6	3P M-A 0-0 2-3 1-2	FT M-A 0-0 0-0 0-0	8 0 0	3 1 2 3	tot 5 1 2	F	0uls	TP 8 14 9	AS 1 1 2	TO 0 0 2	ST 4 1	Blo BS 0 0	ls::N ncks na 0 1	+/- 17 19 30	1 ⁶¹ FG% 3PT% FT% 2 nd FG%	12-17 2-4 1-2 8-13	70.6% 50.0% 50% 61.5%
25 1 5	Name Adebola Adeyeye Bebyn Benton Blair Green Jada Walker	GGG	Min 14:18 20:50 31:30 26:51	FG M-A 4-4 6-12 4-6 7-9	3P M-A 0-0 2-3 1-2	FT M-A 0-0 0-0 0-0 5-6	2 0 0	3 1 2 3	tot 5 1 2	F P C C C	ouls F FD 0 0 0 0 8 8	TP 8 14 9 20	AS 1 1 2 4	0 0 0 2 1 2	ST 4 1 1 1	Blo ns 0 0	ls::N ncks na 0 1 0	+/- 17 19 30 22	1 ⁶¹ FG% 3PT% FT% 2 ⁶⁴ FG% 3PT%	12-17 2-4 1-2 8-13 0-2	70.6% 50.0% 50% 61.5% 0.0%
25 1 5 11 22 20	Name Adiobola Adeyeye Robyn Benton Blair Green Jada Walker Maddie Scherr	GGG	Min 14:18 20:50 31:30 26:51 19:31	FG M-A 4-4 6-12 4-6 7-9 2-5	3P M-A 0-0 2-3 1-2 1-2 0-2	FT N-A 0-0 0-0 0-0 5-6 0-0 0-0	0 0 0 0	2 3 1 1 1	5 1 2 3	F P C C C C C C C C C C C C C C C C C C	ouls F FD 0 0 0 0 8 8 2 1	TP 8 14 9 20 4	AS 1 1 2 4 5 1 0	0 0 2 1 2 1 2	ST 4 1 1 1 1 1	Blo as 0 0 1	scks na 0 1 0 0	+/* 17 19 30 22 18	1 ⁶¹ FG% 3PT% FT% 2 ⁶⁰ FG% 3PT% FT%	12-17 2-4 1-2 8-13 0-2 5-6	70.6% 50.0% 50% 61.5% 0.0% 83.3%
25 1 5 11 22 20 21	Name Adebola Adeyeye Robyn Berton Blair Green Jada Walker Maddle Scherr Amlya Jenkins	GGG	Min 14:18 20:50 31:30 26:51 19:31 15:52	FG B-A 4-4 6-12 4-6 7-9 2-5 3-7	3P M-A 0-0 2-3 1-2 1-2 0-2 0-3	FT M-A 0-0 0-0 0-0 5-6 0-0 2-4	R 01 2 0 0 0 2 1	2 3 1 1 2 3 1 0	5 1 2 3 3	F P C C C C C C C C C C C C C C C C C C	ouls F FD 0 0 0 0 8 8 2 1 3	TP 8 14 9 20 4 8	AS 1 1 2 4 5	0 0 0 2 1 2	ST 4 1 1 1 1 1 1	Blo as 0 0 1 0 0	scks ma 0 1 0 0 0	+/* 17 19 30 22 18 7	1#1 FG% 3PT% FT% 2nd FG% 3PT% FT% 3rd FG%	12-17 2-4 1-2 8-13 0-2 5-6 7-13	70.6% 50.0% 50% 61.5% 0.0% 83.3% 53.8%
25 1 5 11 22 20 21	Name Adebola Adeyeye Robola Berton Blair Green Jada Walker Maddle Scherr Amiya Jenkins Nyah Leverotter	GGG	Min 14:18 20:50 31:30 26:51 19:31 15:52 14:38	FG M-A 4-4 6-12 4-6 7-9 2-5 3-7 0-1	3P M-A 0-0 2-3 1-2 1-2 0-2 0-3 0-0	FT M-A 0-0 0-0 0-0 5-6 0-0 2-4 0-2	0 0 0 0 2 1	3 1 2 3 1 1 0 1 1	5 1 2 3 3 2	F P C C C C C C C C C C C C C C C C C C	ouls F FD 0 0 0 0 8 8 2 1 3 1	TP 8 14 9 20 4 8 0	AS 1 1 2 4 5 1 0	0 0 0 2 1 2 1 2 3 0	ST 4 1 1 1 1 1 1 0 0 0	Blo	0 0 0 0 0	+/- 17 19 30 22 18 7	1 ⁸¹ FG% 3PT% FT% 2 ⁸⁰ FG% 3PT% 5 ⁸ FG% 3PT%	12·17 2·4 1·2 8·13 0·2 5·6 7·13 2·6	70.6% 50.0% 50% 61.5% 0.0% 83.3% 53.8% 33.3%
NO. 25 1 5 11 22 20 21 34	ndey - 82 Name Adebola Adeyeye Robyn Benton Blair Green Jada Walker Madies Scherr Amiya Jenkins Nyah Leveretter Emma King	GGG	Min 14:18 20:50 31:30 26:51 19:31 15:52 14:38 13:37	FG M-A 4-4 6-12 4-6 7-9 2-5 3-7 0-1 0-1	3P M-A 0-0 2-3 1-2 1-2 0-2 0-3 0-0 0-1	FT M-A 0-0 0-0 0-0 5-6 0-0 2-4 0-2 0-0	2 0 0 0 2 1 1	2 3 1 1 0 1 1 1 1 1 1 1 1 1 1 1 1 1 1 1 1	5 1 2 3 3 2 1	F P C C C C C C C C C C C C C C C C C C	ouls F FD 0 0 0 0 8 8 1 3 1 2 2 2	TP 8 14 9 20 4 8 0	AS 1 1 2 4 5 1 0 2	0 0 2 1 2 1 2 3	ST 4 1 1 1 1 1 0	Blo	0 1 0 0 0 0 0 0 0	+/- 17 19 30 22 18 7 7	1 ⁴¹ FG%. 3PT% FT%. 2 ⁴⁰ FG%. 3PT% 5 ⁴⁰ FG%. 3PT% FT%.	12-17 2-4 1-2 8-13 0-2 5-6 7-13 2-6 4-8 5-12	70.6% 50.0% 50% 61.5% 0.0% 83.3% 53.8% 33.3% 50%
NO. 25 1 5 11 22 20 21 34 3	Name Adebola Adeyeye Adebola Adeyeye Bairy Benton Blair Green Jada Walker Maddio Scherr Amiya Jenkins Nyah Lervereter Emma King Kennedy Cambridge	GGG	Min 14:18 20:50 31:30 26:51 19:31 15:52 14:38 13:37 15:18	FG B-A 4-4 6-12 4-6 7-9 2-5 3-7 0-1 0-1 3-4	3P M-A 0-0 2-3 1-2 1-2 0-2 0-3 0-0 0-1	FT M-A 0-0 0-0 0-0 5-6 0-0 2-4 0-2 0-0 3-4	2 0 0 0 2 1 1 0 3	3 DR 2 3 1 1 2 3 1 1 1 0 1 1 1 1 9	5 1 2 3 3 2 1 1	F P C C C C C C C C C C C C C C C C C C	Ouls F FD 0 0 0 0 0 0 0 0 1 1 1 1 1 2 1 1 2 1 4 4	TP 8 14 9 20 4 8 0 0 9	AS 1 1 2 4 5 1 0 2 1	0 0 0 2 1 2 1 2 3 0	ST 4 1 1 1 1 1 1 0 0 0	Blo	0 1 0 0 0 0 0 0 0 0	+/- 17 19 30 22 18 7 7 4 13	1 ⁴¹ FG%. 3PT% FT%. 2 ⁴⁰ FG%. 3PT% 5 ⁴⁰ FG%. 3PT% FT%.	12-17 24 1-2 8-13 0-2 5-6 7-13 2-6 4-8 5-12	70.6% 50.0% 50% 61.5% 0.0% 83.3% 53.8% 33.3% 50% 41.7% 0.0%
NO. 25 1 5 11 22 20 21 34 3 13	Name Adebola Adeyeye Robyn Berton Blair Green Jada Walker Maddie Scherr Armlya Jenkins Nyah Leverethe Femma King Kennedy Cambridge Ajae Petty	GGG	Min 14:18 20:50 31:30 26:51 19:31 15:52 14:38 13:37 15:18 15:35	FG B-A 4-4 6-12 4-6 7-9 2-5 3-7 0-1 0-1 3-4 3-5	3P M-A 0-0 2-3 1-2 1-2 0-2 0-3 0-0 0-1 0-1	FT M-A 0-0 0-0 0-0 5-6 0-0 2-4 0-2 0-0 3-4 4-6	2 0 0 0 2 1 1 0 3	8 DR 3 DR 1 1 2 3 1 1 0 0 1 1 1 9 0	3 3 2 1 1 4	F P C C C C C C C C C C C C C C C C C C	Ouls F FD 0 0 0 0 0 0 0 0 0 0 0 0 0 0 0 0 0	TP 8 14 9 20 4 8 0 9 10	AS 1 1 2 4 5 1 0 2 1 1 1	0 0 0 2 1 2 1 2 3 0 5	ST 4 1 1 1 1 1 1 0 0 2	Blo 0 0 1 0 0 0 1 2	0 0 0 0 0 0 0 0 0 0 0 0 0 0 0 0 0 0 0	+/- 17 19 30 22 18 7 7 4 13 0	141 FG% 39T% FT% 244 FG% 39T% FT% 345 FG% 39T% FT% 445 FG% 39T% FT%	12-17 24 1-2 8-13 0-2 5-6 7-13 2-6 4-8 5-12 0-2 4-8	70.6% 50.0% 50% 61.5% 0.0% 83.3% 53.8% 33.3% 50% 41.7% 0.0% 50%
NO. 25 1 5 11 22 20 21 34 3 13 2	ncky - 82 Name Adebola Adeyeye Robyn Benton Blair Green Jadis Walker Maddie Scherr Maddie Scherr Maddie Scherr Maddie Scherr Maddie Scherr Maddie Scherr Maddie Jeweretter Emma King Kennedy Cambridge Ajao Petiy Sanish Tyler	GGG	Min 14:18 20:50 31:30 26:51 19:31 15:52 14:38 13:37 15:18 15:35 01:45	FG M-A 4-4 6-12 4-6 7-9 2-5 3-7 0-1 0-1 3-4 3-5 0-0	3P M-A 0-0 2-3 1-2 1-2 0-2 0-3 0-0 0-1 0-1 0-0	FT M-A 0-0 0-0 0-0 5-6 0-0 2-4 0-2 0-0 3-4 4-6 0-0	2 0 0 0 2 1 1 0 3 3	8 DR 3 DR 1 1 2 3 1 1 0 0 1 1 1 9 0 0 0	5 1 2 3 3 2 1 1 4 12 0	F P C C C C C C C C C C C C C C C C C C	Gouls F FD 0 0 0 0 0 0 0 0 0 0 0 0 0 0 0 0 0	TP 8 14 9 20 4 8 0 0 9 10 0	AS 1 1 2 4 5 1 0 2 1 1 0 0	0 0 0 2 1 2 1 2 3 0 5	ST 4 1 1 1 1 1 1 0 0 2 0	Blo 85 0 0 0 1 0 0 0 0 0 1 2 0 0	0 0 0 0 0 0 0 0 0 0 0 0 0 0 0 0 0 0 0	17 19 30 22 18 7 7 4 13 0	141 FO% SPT% FT% 244 FO% SPT% FT% 345 FO% SPT% FT% 445 FO% SPT% FT%	12-17 24 1-2 8-13 0-2 5-6 7-13 2-6 4-8 5-12	70.6% 50.0% 50% 61.5% 0.0% 83.3% 53.8% 33.3% 50% 41.7% 0.0% 50% 58.2%
NO. 25 1 5 11 22 20 21 34 3 13 2 23 24	Name Adebola Adeyeye Robyn Berton Baria Green Jada Walker Amade Scherr Amiya Jenkins Nyah Lerventer Emma King Kennedy Cambridge Ajao Petty Sariah Tyler Cassidy Rowe Zaneia Thomas	GGG	Min 14:18 20:50 31:30 26:51 19:31 15:52 14:38 13:37 15:18 15:35 01:45 06:16	FG M-A 4-4 6-12 4-6 7-9 2-5 3-7 0-1 0-1 3-4 3-5 0-0 0-1	3P M-A 0-0 2-3 1-2 1-2 0-2 0-3 0-0 0-1 0-1 0-0 0-0	FT M-A 0-0 0-0 0-0 5-6 0-0 2-4 0-2 0-0 3-4 4-6 0-0 0-0	R oi 0 0 0 0 2 1 1 1 0 3 3 0 0 0 0	3 1 1 2 3 1 1 1 0 1 1 1 1 1 1 1 1 1 1 1 1 1 1 1	5 1 2 3 3 2 1 1 4 12 0 0	F P C C C C C C C C C C C C C C C C C C	Gouls F FD 0 0 0 0 0 0 0 0 0 0 0 0 0 0 0 0 0	TP 8 14 9 20 4 8 0 0 9 10 0 0	AS 1 1 2 4 5 1 0 2 1 1 0 0 0	0 0 0 2 1 2 1 2 3 0 5 0	ST 4 1 1 1 1 1 1 0 0 2 0 1	Blo 85 0 0 0 1 0 0 0 0 1 2 0 0 0 0 0 0 0 0 0 0	0 1 0 0 0 0 0 0 0 0 0 0 0 0 0 0 0 0 0 0	+/- 17 19 30 22 18 7 7 4 13 0 -1 -4	11 FO's. 3PT% FT'% 2nd FO's. 3PT% FT'% 3rd FO's. 3PT% 4th FO's. 3PT% 5PT% GM FO's. 3PT%	12-17 24 1-2 8-13 0-2 5-6 7-13 2-6 4-8 5-12 0-2 4-8 32-55 4-14	70.6% 50.0% 50% 61.5% 0.0% 83.3% 53.8% 33.3% 50% 41.7% 0.0% 50% 58.2% 28.6%
NO. 25 1 5 11 22 20 21 34 3 13 2 23 24 Tear	Name Adisbai Adeyeye Bolyn Barton Blair Gross Blair Gross Blair Gross Blair Gross Blair Gross Maddis Scherr Amiya Jenkins Nyah Levenette Emma King Kennedy Cambridge Ajae Petty Saniah Tyler Cassidy Rowe Zennia Thomas	GGG	Min 14:18 20:50 31:30 26:51 19:31 15:52 14:38 13:37 15:18 15:35 01:45 06:16	FG M-A 4-4 6-12 4-6 7-9 2-5 3-7 0-1 0-1 3-4 3-5 0-0 0-1 0-0	3P M-A 0-0 2-3 1-2 1-2 0-2 0-3 0-0 0-1 0-1 0-0 0-0	FT M-A 0-0 0-0 0-0 5-6 0-0 2-4 0-2 0-0 3-4 4-6 0-0 0-0	2 0 0 0 2 1 1 1 0 3 3 0 0 0	1 1 1 1 1 1 1 1 1 1 1 1 1 1 1 1 1 1 1	3 3 2 1 1 4 12 0 0 1 3	F P 5 0 0 0 0 0 0 0 0 0 0 0 0 0 0 0 0 0 0	F F00 0 0 0 0 0 0 0 0 0 0 0 0 0 0 0 0 0	TP 8 14 9 20 4 8 0 0 9 10 0 0 0	AS 1 1 2 4 5 1 0 2 1 1 0 0 0	0 0 0 2 1 2 1 2 3 0 5 0 1	ST 4 1 1 1 1 1 1 0 0 2 0 1 0 0	Blo 85 0 0 0 1 0 0 0 0 1 2 0 0 0 0 0 0 0 0 0 0	0 1 0 0 0 0 0 0 0 0 0 0 0 0 0 0 0 0 0 0	+/- 17 19 30 22 18 7 7 4 13 0 -1 -4 -2	1 st FO% SPT% FT% 2 ^{sd} FO% SPT% SPT% SPT% SPT% SPT% SPT% SPT% SPT	12-17 24 1-2 8-13 0-2 5-6 7-13 2-6 4-8 5-12 0-2 4-8 32-55 4-14 14-24	70.6% 50.0% 50% 61.5% 0.0% 83.3% 53.8% 33.3% 50% 41.7% 0.0% 58.2% 28.6% 58.3%
NO. 25 1 5 11 22 20 21 34 3 13 2 23	Name Adisbai Adeyeye Bolyn Barton Blair Gross Blair Gross Blair Gross Blair Gross Blair Gross Maddis Scherr Amiya Jenkins Nyah Levenette Emma King Kennedy Cambridge Ajae Petty Saniah Tyler Cassidy Rowe Zennia Thomas	GGG	Min 14:18 20:50 31:30 26:51 19:31 15:52 14:38 13:37 15:18 15:35 01:45 06:16	FG M-A 4-4 6-12 4-6 7-9 2-5 3-7 0-1 0-1 3-4 3-5 0-0 0-1	3P M-A 0-0 2-3 1-2 1-2 0-2 0-3 0-0 0-1 0-1 0-0 0-0 0-0	FT M-A 0-0 0-0 0-0 5-6 0-0 2-4 0-2 0-0 3-4 4-6 0-0 0-0 0-2	R on 22 0 0 0 0 22 1 1 1 0 0 3 3 0 0 0 0 0 2	1 1 1 1 1 1 1 1 1 1 1 1 1 1 1 1 1 1 1	3 3 2 1 1 4 12 0 0 1 3	F P 5 0 0 0 0 0 0 0 0 0 0 0 0 0 0 0 0 0 0	Gouls F FD 0 0 0 0 0 0 0 0 0 0 0 0 0 0 0 0 0	TP 8 14 9 20 4 8 0 0 9 10 0 0 0 0	To AS 1 1 2 4 5 1 0 2 1 1 0 0 0 0 18	0 0 0 2 1 2 1 2 3 0 5 0 0 1 2 1 2 1 2 1 3 0 1 1 1 0 1 1 1 1 1 1 1 1 1 1 1 1 1	ST 4 1 1 1 1 1 1 1 0 0 0 2 0 1 1 0 0 1 3	Blo ns 0 0 1 0 0 0 0 1 2 0 0 0 0 0 0 0 0 0 0 0	0 0 0 0 0 0 0 0 0 0 0 0 0 0 0 0 0 0 0	17 19 30 22 18 7 7 4 13 0 -1 -4 -2	1 st FO% SPT% FT% 2 ^{sd} FO% SPT% SPT% SPT% SPT% SPT% SPT% SPT% SPT	12-17 24 1-2 8-13 0-2 5-6 7-13 2-6 4-8 5-12 0-2 4-8 32-55 4-14 14-24	70.6% 50.0% 50% 61.5% 0.0% 83.3% 53.8% 33.3% 50% 41.7% 0.0% 50% 58.2% 28.6%
NO. 25 1 5 11 22 20 21 34 3 13 2 23 24 Teau	cky - £2 Name Adobsia Aday-ye Adobsia Aday Ananya Jenkina Nyah Leventer Emma King Emma King Kennedy Cambridge Ajap Petry Saniah Tyle Zaeriai Tromas II	GGG	Min 14:18 20:50 31:30 26:51 19:31 15:52 14:38 15:35 01:45 06:16 03:59	FG M-A 4-4 6-12 4-6 7-9 2-5 3-7 0-1 0-1 3-4 3-5 0-0 0-1 0-0	3P M-A 0-0 2-3 1-2 1-2 0-2 0-3 0-0 0-1 0-1 0-0 0-0 0-0	FT M-A 0-0 0-0 0-0 5-6 0-0 2-4 0-2 0-0 3-4 4-6 0-0 0-0 0-2	R on 22 0 0 0 0 22 1 1 1 0 0 3 3 0 0 0 0 0 2	1 1 1 1 1 1 1 1 1 1 1 1 1 1 1 1 1 1 1	3 3 2 1 1 4 12 0 0 1 3	F P 5 0 0 0 0 0 0 0 0 0 0 0 0 0 0 0 0 0 0	F F00 0 0 0 0 0 0 0 0 0 0 0 0 0 0 0 0 0	TP 8 14 9 20 4 8 0 0 9 10 0 0 0 0	To AS 1 1 2 4 5 1 0 2 1 1 0 0 0 0 18	0 0 0 2 1 2 1 2 3 0 5 0 0 1 2 1 2 1 2 1 3 0 1 1 1 0 1 1 1 1 1 1 1 1 1 1 1 1 1	ST 4 1 1 1 1 1 1 1 0 0 0 2 0 1 1 0 0 1 3	Bid as 0 0 0 1 0 0 0 0 1 2 0 0 0 0 0 0 0 0 0 0	0 0 0 0 0 0 0 0 0 0 0 0 0 0 0 0 0 0 0	17 19 30 22 18 7 7 4 13 0 -1 -4 -2	1 st FO% SPT% FT% 2 ^{sd} FO% SPT% SPT% SPT% SPT% SPT% SPT% SPT% SPT	12-17 24 1-2 8-13 0-2 5-6 7-13 2-6 4-8 5-12 0-2 4-8 32-55 4-14 14-24	70.6% 50.0% 50% 61.5% 0.0% 83.3% 53.8% 33.3% 50% 41.7% 0.0% 58.2% 28.6% 58.3%
NO. 25 1 5 11 22 20 21 34 3 13 2 23 24 Tean	kely - 82 Name Adabola Adayeye Adabola Adayeye Rebyn Benton Blar Green Jada Walker Madde Scherr Madde Scherr Madde Scherr Madde Scherr Emma King Kennedy Cambridge Ajae Petry Cassidy Rowe Zamia Thomas II UNIC UNIC	G G G G	Min 14:18 20:50 31:30 26:51 19:31 15:52 14:38 13:37 15:18 15:35 01:45 06:16 03:59	FG M-A 4-4 6-12 4-6 7-9 3-7 0-1 0-1 3-4 3-5 0-0 0-1 0-0	3P M-A 0-0 2-3 1-2 1-2 0-2 0-3 0-0 0-1 0-1 0-0 0-0 0-0	FT MA 0-0 0-0 0-0 0-0 0-0 0-0 0-0 0-0 0-0 0-	Protection 2	1 1 1 1 1 1 1 1 1 1 1 1 1 1 1 1 1 1 1	3 3 2 1 1 4 12 0 0 1 3	F P P S S S S S S S S S S S S S S S S S	F FD 0 0 0 0 0 0 0 0 0 0 0 0 0 0 0 0 0 0	TP 8 14 9 20 4 8 0 0 9 10 0 0 82	AS 1 1 2 4 5 1 0 0 0 0 18 To	0 0 0 2 1 2 1 2 3 0 5 0 0 1 0 1 2 1 1 2 1 0 0 1 1 0 0 0 1 0 0 0 0	ST 4 1 1 1 1 1 1 1 0 0 2 0 1 1 0 1 3 ical	Bic Bic		17 19 30 22 18 7 7 4 13 0 -1 -4 -2	1 st FO% SPT% FT% 2 ^{sd} FO% SPT% SPT% SPT% SPT% SPT% SPT% SPT% SPT	12-17 24 1-2 8-13 0-2 5-6 7-13 2-6 4-8 5-12 0-2 4-8 32-55 4-14 14-24	70.8% 50.0% 50% 61.5% 0.0% 83.3% 53.8% 50% 41.7% 0.0% 58.2% 28.6% 58.3%
NO. 25 1 5 11 22 20 21 34 3 13 2 23 24 Tean	kely - 82 Name Adabola Adayeye Adabola Adayeye Rebyn Benton Blar Green Jada Walker Madde Scherr Madde Scherr Madde Scherr Madde Scherr Emma King Kennedy Cambridge Ajae Petry Cassidy Rowe Zamia Thomas II UNIC UNIC	G G G G	Min 14:18 20:50 31:30 26:51 19:31 15:52 14:38 15:35 01:45 06:16 03:59	6-12 4-6 7-9 2-5 3-7 0-1 0-1 3-4 3-5 0-0 0-1 0-0	3P MA 0-0 2-3 1-2 1-2 0-2 0-3 0-0 0-1 0-0 0-0 0-0	FT N-A 0-0 0-0 0-0 5-6 0-0 2-4 0-2 0-0 3-4 4-6 0-0 0-2 14-24	Protection 2	eboi 3 DR 3 3 1 1 2 3 3 1 1 0 1 1 1 9 0 0 1 1 1 1 1 2 4 2 4	5 1 2 3 3 2 1 1 4 12 0 0 1 3 38	F P C C C C C C C C C C C C C C C C C C	F FD 0 0 0 0 0 0 0 0 0 0 0 0 0 0 0 0 0 0	TP 8 14 9 20 4 8 0 0 9 10 0 0 0 82	AS 1 1 1 2 4 5 1 0 0 0 0 18 Toy Pr	0 0 0 2 1 2 2 3 0 0 5 0 0 1 7 rechn	ST 4 1 1 1 1 1 1 1 1 1 1 1 1 1 1 1 1 1 1	Bid Bid		17 19 30 22 18 7 7 4 13 0 -1 -4 -2	1 st FO% SPT% FT% 2 ^{sd} FO% SPT% SPT% SPT% SPT% SPT% SPT% SPT% SPT	12-17 24 1-2 8-13 0-2 5-6 7-13 2-6 4-8 5-12 0-2 4-8 32-55 4-14 14-24	70.8% 50.0% 50% 61.5% 0.0% 83.3% 53.8% 50% 41.7% 0.0% 58.2% 28.6% 58.3%
NO. 25 1 5 11 22 20 21 34 3 13 2 23 24 Tear	Name Adobola Adayoye RAdobola Adayoye RAdobola Adayoye Radyn Benton Blar Creen Blar Cree	G G G G	Min 14:18 20:50 31:30 26:51 19:31 15:52 14:53 13:37 15:18 15:35 01:45 06:16 03:59	FG M-A 4-4 6-12 4-6 7-9 3-7 0-1 0-1 3-4 5-5 5-5 8-8 8 7 7 7 7 7 7 7 7 7 7 7 7 7 7 7 7 7	3P MA 0-0 2-3 1-2 1-2 0-2 0-3 0-0 0-1 0-0 0-0 0-0 0-0	FT N-A 0-0 0-0 0-0 5-6 0-0 2-4 0-2 0-0 3-4 4-6 0-0 0-2 14-24	Protection 2	9 0 0 1 1 1 24	1 1 1 2 0 0 1 3 38 UK	F P C C C C C C C C C C C C C C C C C C	Per	TP 8 14 9 20 4 8 0 0 9 10 0 0 82	AS 1 1 1 2 4 5 1 0 0 0 0 18 To yy Pre 2no	0 0 0 2 1 1 2 3 0 0 5 0 1 1 0 0 17 rechnication of 1 3 rd	ST 4 1 1 1 1 1 1 1 1 0 0 2 0 1 1 0 0 1 1 Sci 4 1 Sci 4 4 th	Blo Blo		17 19 30 22 18 7 7 4 13 0 -1 -4 -2	1 st FO% SPT% FT% 2 ^{sd} FO% SPT% SPT% SPT% SPT% SPT% SPT% SPT% SPT	12-17 24 1-2 8-13 0-2 5-6 7-13 2-6 4-8 5-12 0-2 4-8 32-55 4-14 14-24	70.6% 50.0% 50% 61.5% 0.0% 83.3% 53.8% 33.3% 50% 41.7% 0.0% 58.2% 28.6% 58.3%
NO. 25 1 5 11 22 20 21 34 3 13 2 23 24 Team Total	skly - &2 Name Adabola Adayeye Adabola Adayeye Rabyn Berton Blair Green Jada Walker Maddis Scheri Haddis Scheri Haddis Scheri Haddis Scheri Emma King Kennody Cambridge Ajae Petry Cassidy Rowe Zareki Tromas to UNC jest lead UNC jest lead UNC jest lead	G G G G G	Min 14:18 20:50 31:30 26:51 19:31 15:52 14:38 13:37 15:18 15:35 01:45 06:16 03:59	Cord: 6-FG M-A 4-4 6-12 4-6 7-9 2-5 3-7 0-1 3-4 3-5 0-0 0-1 32-55	3P M-A 0-0 2-3 1-2 1-2 1-2 1-2 1-2 1-2 1-2 1-2 1-2 1-2	FT M-A 0-0 0-0 0-0 0-0 5-6 0-0 2-4 0-2 0-0 3-4 4-6 0-0 0-0 0-2 14-24	8 or 2 or 0	1 0 0 0 1 1 1 24 UNC	1 2 3 3 2 1 1 4 4 12 0 0 1 3 3 3 8 1 UM	F P C C C C C C C C C C C C C C C C C C	F FD 0 0 0 0 0 0 0 0 0 0 0 0 0 0 0 0 0 0	TP 8 14 9 20 4 8 0 0 9 10 0 0 82	AS 1 1 1 2 4 5 1 0 0 0 0 18 Toy Pr	0 0 0 2 1 2 2 3 0 0 5 0 0 1 7 rechn	ST 4 1 1 1 1 1 1 1 1 1 1 1 1 1 1 1 1 1 1	Bid Bid		17 19 30 22 18 7 7 4 13 0 -1 -4 -2	1 st FO% SPT% FT% 2 ^{sd} FO% SPT% SPT% SPT% SPT% SPT% SPT% SPT% SPT	12-17 24 1-2 8-13 0-2 5-6 7-13 2-6 4-8 5-12 0-2 4-8 32-55 4-14 14-24	70.6% 50.0% 50% 61.5% 0.0% 83.3% 53.8% 33.3% 50% 41.7% 0.0% 58.2% 28.6% 58.3%
NO. 25 1 5 11 22 20 21 34 3 13 2 23 24 Team Total	Name Adebota Adeyeye RAdebota Adeyeye RAGyin Berton Blar Creen Bla	G G G G G	Min 14:18 20:50 31:30 26:51 19:31 15:52 14:53 13:37 15:18 15:35 01:45 06:16 03:59	Cord: 8- FG M-A 4-4 6-12 4-6 7-9 2-5 3-7 0-1 3-4 3-5 0-0 0-1 0-0 32-55	3P M-A 0-0 2-3 1-2 0-2 1-2 0-3 0-0 0-1 0-1 0-0 0-0 0-0 0-0 0-0 0-0 0-0	FT M-A 0-0 0-0 0-0 0-0 5-6 0-0 0-2-4 0-2 4-6 0-0 0-0 0-2 14-24 14-24 Ifrom	8 or 2 or 0	9 0 0 1 1 1 24 UNC 10 32	1 2 3 3 2 1 1 4 4 12 0 0 1 3 38 UN 29 44 44 20	F P P C C C C C C C C C C C C C C C C C	Per	TP 8 14 9 20 4 8 0 0 9 10 0 0 82	AS 1 1 1 2 4 5 1 0 0 0 0 18 To yy Pre 2no	0 0 0 2 1 1 2 3 0 0 5 0 1 1 0 0 17 rechnication of 1 3 rd	ST 4 1 1 1 1 1 1 1 1 0 0 2 0 1 1 0 0 1 1 Sci 4 1 Sci 4 4 th	Blo Blo		17 19 30 22 18 7 7 4 13 0 -1 -4 -2	1 st FO% SPT% FT% 2 ^{sd} FO% SPT% SPT% SPT% SPT% SPT% SPT% SPT% SPT	12-17 24 1-2 8-13 0-2 5-6 7-13 2-6 4-8 5-12 0-2 4-8 32-55 4-14 14-24	70.6% 50.0% 50% 61.5% 0.0% 83.3% 53.8% 33.3% 50% 41.7% 0.0% 58.2% 28.6% 58.3%
10 25 1 5 11 22 20 21 34 3 13 2 23 24 6 6 6 6 6 6 7 7 8 8 8 8 8 8 8 8 8 8 8 8	Name Adebota Adeyeye RAdebota Adeyeye RAGyin Berton Blar Creen Bla	G G G G G	Min 14:18 20:50 31:30 26:51 19:31 15:52 14:53 13:37 15:18 15:35 01:45 06:16 03:59	6-12 4-6 7-9 2-5 3-7 0-1 0-1 3-4 3-5 5 7 7 9 9 1 9 1 9 1 9 1 9 1 9 1 9 1 9 1 9	3P M-A 0-0 2-3 1-2 1-2 1-2 1-2 1-2 1-2 1-2 1-2 1-2 1-2	FT M-A 0-0 0-0 0-0 0-0 5-6 0-0 0-2-4 0-2 4-6 0-0 0-0 0-2 14-24 14-24 Ifrom	8 or 2 or 0	1 0 0 0 1 1 1 24 UNC	1 2 3 3 2 1 1 4 4 12 0 0 1 3 3 3 8 1 UM	F P P C C C C C C C C C C C C C C C C C	Per	TP 8 14 9 20 4 8 0 0 9 10 0 0 82	AS 1 1 1 2 4 5 1 0 0 0 0 18 To yy Pre 2no	0 0 0 2 1 1 2 3 0 0 5 0 1 1 0 0 17 rechnication of 1 3 rd	ST 4 1 1 1 1 1 1 1 1 1 1 1 1 1 1 1 1 1 1	Blo Blo		17 19 30 22 18 7 7 4 13 0 -1 -4 -2	1 st FO% SPT% FT% 2 ^{sd} FO% SPT% SPT% SPT% SPT% SPT% SPT% SPT% SPT	12-17 24 1-2 8-13 0-2 5-6 7-13 2-6 4-8 5-12 0-2 4-8 32-55 4-14 14-24	70.8% 50.0% 50% 61.5% 0.0% 83.3% 53.8% 50% 41.7% 0.0% 58.2% 28.6% 58.3%

No. 14/14 Virginia Tech 82, Kentucky 74 - FINAL

	v. 21, 2																				
									kettel											Game Tin Game Do	
	7 B B								Aar Con					100							
	ALC:						- 2	1022-2	3 Wom	en's	Bask	lecte									
(anta	ucky - 74		P.	cord: 4												Offici	als: M	Ichael I	AcConnell, Mark	Resch, Kr	arleena T
ABIT PAGE	20ky - 14		-	FG	3P	FT	Re	bou	nds	For	ıls	\neg				Blo	cks		Shoot	ina By Pr	eriod
NO.	. Name		Min	M-A	M-A	M-A		DR		PF		TP	AS	то	ST	DS	DA	+/-	1 st FG%	4-15	26.
25	Adebola Adey	eve F	24:18	1-6	0.0	0.0	4	1	5	3	1	2	2	1	1	0	1	-27	3PT%	0-0	0.
1	Robyn Benton		32:09	5-15	0.3	3-3	1	1	2	4	3	13	2	4	0	0	0	-5	FT%	0-1	- 1
5	Blair Green	G	25:06	4-5	1-1	0-1	0	1	1	4	1	9	0	1	0	0	0	-2	2nd FG%	7-19	36.1
11	Jada Walker	G	33:58	6-13	1-3	4-5	1	0		4	5	17	4	4	5	1	1	0	3PT%	0.4	0.1
22	Maddie Schen	r G	20:41	3-10	0.2	0.0	0	7	7	5	1	6	4	2	1	0	0	-17	FT%	1-1	100
13	Ajae Petty		17:50	6-8	0.0	0-1	1	3	4	2	1	12	0	1	0	1	0	-3	and FG%	11-17	64.3
34	Emma King		02:06	0.0	0.0	0.0	0	0	0	0	0	0	1	0	1	0	0	-3	39T%	0.0	
4	Eniya Russell		15:03	2-4	0.0	2-3	0	1	1	5	2	6	0	2	0	1	1	3	FT%	4-9	44.
21	Nyah Leverett	er	15:18	1-3	0.0	0.0	1	3	4	1	1	2	1	0	1	1	0	5	ath FG%	8-17	47.
20	Amiya Jenkins	:	13:31	2-4	0.0	3-5	1	3	4	1	4	7	0	3	2	0	0	9	39T%	2.5	40.1
Tear	m						2	1	3			0		0					FT%	7-7	10
Tota	als			30-68	2.0	12-18	11						14	18		4	3				-
								21	32	29	19	74						-8	GM FG%	30-68	
					200	12-10	11	21	32	29	19	74			ical	-	-	-8 ONF	GM FG% 3PT%	30-68 2-9	
					200	12-10	11	21	32	29	19	74			ical	-	-				22.
						12:10	11	21	32	29	19	74			ical	-	-		3PT% FT%	2.9	22.3 66.3 ounds:
/irgir	nia Tech - 82		Re	cord: 4-	0				-			74			ical	Fou	is:N		3PT% FT% Dead	2-9 12-18 Ball Rebo	22.3 66.3 ounds:
				cord: 4	0 3P	FT	Re	ebou	inds	Fo	uls	TP			ST	Fou	is: N		Shoot	2-9 12-18 Ball Rebr ing By Pr	22.3 66.3 ounds: eriod
NO.	. Name		Min	cord: 4-	0 3P M-A	FT M-A	Re	ebou DR	inds	Fo	uls ro	TP	AS	TO	ST	Fou Blo	is: N	+/*	3PT% FT% Dead Shoot 1st FG%	2-9 12-18 Ball Rebo ing By Pi 11-18	66. ounds: eriod 61.
NO.	Name Taylor Soule	F	Min 26:29	FG M-A 7-12	3P M-A	FT M-A	Ri on 5	pa pa 2	inds TOT 7	Fo pr	uls FD	TP 15	AS	TO 3	ST 1	Blo as	is: N	#/- 13	Shoot 1st FG% 3PT%	2-9 12-18 Ball Rebo ing By Pi 11-18 4-6	22.1 66.1 ounds: eriod 61.1 66.1
NO. 13 33	Name Taylor Soule Elizabeth Kitle	y C	Min 26:29 38:24	FG M-A 7-12 8-15	3P M-A 0-0	FT M-A 1-1 9-10	Re on 5	pr 2 10	nds TOT 7	Fo pr 5	uls FD 5	TP 15 25	AS	TO 3 3	ST 1	Blo BS 0 3	is: N	#/* 13 7	3PT% FT% Dead Shoot 1st FG% 3PT% FT%	2-9 12-18 Ball Rebo ing By Pr 11-18 4-6 3-6	22. 66. ounds: eriod 61. 66. 5
NO. 13 33 5	Name Taylor Soule Elizabeth Kitler Georgia Amoo	y C	Min 26:29 38:24 37:22	FG M-A 7-12 8-15 4-11	3P M-A 0-0 0-0 2-6	FT M-A 1-1 9-10 4-5	Re on 5 3	DR 2 10 1	rot 7 13 1	Fo pr 5 2 3	uls FD 5 6 7	TP 15 25 14	AS 1 1 4	TO 3 3 4	ST 1 1 1 1	Blo ss 0 3	is: N	+/- 13 7 2	3PT% FT% Dead Shoot 1st FG% 3PT% FT% 2nd FG%	2-9 12-18 Ball Rebo ing By Pr 11-18 4-6 3-6 6-17	22. 66. ounds: eriod 61. 66. 5
NO. 13 33 5 15	Name Taylor Soule Elizabeth Kitle Georgia Amoo Ashley Owusi.	y C	Min 26:29 38:24 37:22 32:52	FG M-A 7-12 8-15 4-11 6-12	0 M-A 0-0 0-0 2-6 1-2	FT M-A 1-1 9-10 4-5 3-6	Bi 5 3 0 3	DR 2 10 1 3	101 7 13 1	Fo pr 5 2 3 2	uls FD 5 6 7 4	TP 15 25 14 16	AS 1 1 4 2	TO 3 3 4 3	ST 1 1 1 0	Blo BS 0 3 0	is: N	+/+ 13 7 2 14	3PT% FT% Dead Shoot 1st F0% 3PT% FT% 2nd F0% 3PT%	2-9 12-18 Ball Rebs ing By Pi 11-18 4-6 3-6 6-17 0-3	22. 66. ounds: eriod 61. 66. 5
NO. 13 33 5 15 22	. Name Taylor Soule Elizabeth Kitle Georgia Amoo Ashley Owusi. Cayla King	y Core G	Min 26:29 38:24 37:22 32:52 17:25	FG M-A 7-12 8-15 4-11 6-12 1-2	0 M-A 0-0 0-0 2-6 1-2 1-2	FT M-A 1-1 9-10 4-5 3-6 0-0	Re 08 5 3 0 3 0	DR 2 10 1 3 1	7 13 1 6	Fo pr 5 2 3 2 4	uls 5 6 7 4	TP 15 25 14 16 3	AS 1 1 4 2 1	TO 3 4 3 1	ST 1 1 1 0 0	Blo BS 0 3 0 0	is: N	+/- 13 7 2 14 -10	3PT% FT% Dead Shoot 1st F0% 3PT% FT% 2nd F0% 3PT% FT%	2-9 12-18 Ball Rebs ing By Pi 11-18 4-6 3-6 6-17 0-3 3-4	22. 66. ounds: eriod 61. 66. 5 35. 0. 7
NO. 13 33 5 15 22 23	Name Taylor Soule Elizabeth Kitle Georgia Amoo Ashley Owusu Cayla King Kayana Traylo	y Core G	Min 26:29 38:24 37:22 32:52 17:25 33:46	FG M-A 7-12 8-15 4-11 6-12	3P M-A 0-0 0-0 2-6 1-2 1-2 0-4	FT 8-A 1-1 9-10 4-5 3-6 0-0 3-4	Bi 5 3 0 3	DR 2 10 1 3	101 7 13 1	Fo pr 5 2 3 2 4 3	uls FD 5 6 7 4	TP 15 25 14 16	AS 1 1 4 2 1 7	TO 3 3 4 3	ST 1 1 1 0 0 1 1	Blo BS 0 3 0 0 0	is: N	+/- 13 7 2 14 -10	3PT% FT% Dend Shoot 1st FG% 3PT% FT% 2nd FG% 3PT% FT% 3PT%	2.9 12.18 Ball Rebo ing By Pi 11.18 4.6 3.6 6-17 0.3 3.4 8-14	22 66 ounds: eriod 61. 66. 5 35. 0. 7
NO. 13 33 5 15 22 23 11	Name Taylor Soule Elizabeth Kitle Georgia Amoo Ashley Owusu Cayla King Kayana Traylo D'asia Gregg	y Core Gu Gu G	Min 26:29 38:24 37:22 32:52 17:25 33:46 10:18	FG M-A 7-12 8-15 4-11 6-12 1-2 3-10 0-0	3P M-A 0-0 0-0 2-6 1-2 1-2 0-4 0-0	FT M-A 1-1 9-10 4-5 3-6 0-0 3-4 0-0	80 08 5 3 0 3 0 0	2 10 1 3 1 7	13 1 6 1 7	Fo pr 5 2 3 2 4 3 0	uls 5 6 7 4 0 5	TP 15 25 14 16 3 9	AS 1 1 4 2 1	TO 3 3 4 3 1 2 4	ST 1 1 1 0 0 1 0 1 0	Blo BS 0 3 0 0 0 0	1 0 0 1 0 2 0	+/- 13 7 2 14 -10 12 0	SPT% FT% Dead Shoot 1st FG% SPT% 2nd FG% SPT% FT% 2nd FG% SPT% SPT%	2.9 12.18 Ball Rebo ing By Pi 11.18 4.6 3.6 6.17 0.3 3.4 8.14 0.3	22. 66. ounds: eriod 61. 66. 5 35. 0. 7
NO. 13 33 5 15 22 23	Taylor Soule Elizabeth Kitle Georgia Amoo Ashley Owusu Cayla King Kayana Traylo D'asia Gregg Taylor Geimar	y Core Gu Gu G	Min 26:29 38:24 37:22 32:52 17:25 33:46	FG M-A 7-12 8-15 4-11 6-12 1-2 3-10	3P M-A 0-0 0-0 2-6 1-2 1-2 0-4	FT 8-A 1-1 9-10 4-5 3-6 0-0 3-4	Bit on 5 3 0 3 0 0	2 10 1 3 1 7	13 1 6 1 7	Fo pr 5 2 3 2 4 3	uls 5 6 7 4 0 5	TP 15 25 14 16 3	AS 1 1 4 2 1 7 0	TO 3 3 4 3 1 2	ST 1 1 1 0 0 1 1	Blo BS 0 3 0 0 0	1 0 0 1 0 2	+/- 13 7 2 14 -10	SPT% FT% Dead Shoot 1st FG% SPT% FT% 2nd FG% SPT% FT% 3nd FG% SPT% FT% FT%	2.9 12.18 Ball Rebo ing By Pi 11.18 4.6 3.6 6-17 0.3 3.4 8-14 0.3 7.8	22 66. ounds: eriod 61. 66. 5 35. 0. 7 57. 0. 87.
NO. 13 33 5 15 22 23 11 35 Tear	Taylor Scule Elizabeth Kitle Georgia Amoo Ashley Owust. Cayla King Kayana Traylo D'asia Gregg Taylor Geiman	y Core Gu Gu G	Min 26:29 38:24 37:22 32:52 17:25 33:46 10:18	FG M-A 7-12 8-15 4-11 6-12 1-2 3-10 0-0 0-0	3P M-A 0-0 0-0 2-6 1-2 1-2 0-4 0-0	FT M-A 1-1 9-10 4-5 3-6 0-0 3-4 0-0 0-0	84 08 5 3 0 3 0 1 0	DR 2 10 1 3 1 7 2 0 4	13 1 6 1 7 3 0	F0 pr 5 2 3 2 4 3 0 0	uls 5 6 7 4 0 5	TP 15 25 14 16 3 9 0 0	AS 1 1 4 2 1 7 0 1 1	TO 3 3 4 3 1 2 4 0 0	ST 1 1 1 0 0 0 1 0 0	Bio 0 3 0 0 0 0 0 0 0	1 0 0 1 0 2 0 0	+/* 13 7 2 14 -10 12 0 2	391% FT% Dead Shoot 1st FG% 391% FT% 2sd FG% 391% 5rd FG% 391% FT%	2-9 12-18 Ball Rebs ing By Pr 11-18 4-6 3-6 6-17 0-3 3-4 8-14 0-3 7-8 4-13	22.: 66.: ounds: eriod 61.: 66.: 51.: 77.: 57.: 0.1 87.: 30.1
NO. 13 33 5 15 22 23 11 35	Taylor Scule Elizabeth Kitle Georgia Amoo Ashley Owust. Cayla King Kayana Traylo D'asia Gregg Taylor Geiman	y Core Gu Gu G	Min 26:29 38:24 37:22 32:52 17:25 33:46 10:18	FG M-A 7-12 8-15 4-11 6-12 1-2 3-10 0-0	3P M-A 0-0 0-0 2-6 1-2 1-2 0-4 0-0	FT M-A 1-1 9-10 4-5 3-6 0-0 3-4 0-0	80 5 3 0 3 0 1 0	DR 2 10 1 3 1 7 2 0 4	13 1 6 1 7 3	Fo pr 5 2 3 2 4 3 0	uls 5 6 7 4 0 5	TP 15 25 14 16 3 9 0 0	AS 1 1 4 2 1 7 0 1 1 17	TO 3 3 4 3 1 2 4 0 0 0 20	ST 1 1 1 0 0 0 1 0 0 0 4	Blo 0 3 0 0 0 0 0 0 0 3	1 0 0 1 0 2 0 0 0 4	+/- 13 7 2 14 -10 12 0 2	391% FT% Dead Shoot 1st FO% 391% FT% 2sd FO% 391% FT% 3sd FO% 391% 4sd FO% 391% 4sd FO% 391%	2-9 12-18 Ball Rebr ing By Pr 11-18 4-6 3-6 6-17 0-3 3-4 8-14 0-3 7-8 4-13 0-2	22 66. ounds: eriod 61. 66. 5 35. 0. 7 57. 0. 87. 30. 0.
NO. 13 33 5 15 22 23 11 35 Tear	Taylor Scule Elizabeth Kitle Georgia Amoo Ashley Owust. Cayla King Kayana Traylo D'asia Gregg Taylor Geiman	y Core Gu Gu G	Min 26:29 38:24 37:22 32:52 17:25 33:46 10:18	FG M-A 7-12 8-15 4-11 6-12 1-2 3-10 0-0 0-0	3P M-A 0-0 0-0 2-6 1-2 1-2 0-4 0-0	FT M-A 1-1 9-10 4-5 3-6 0-0 3-4 0-0 0-0	84 08 5 3 0 3 0 1 0	DR 2 10 1 3 1 7 2 0 4	13 1 6 1 7 3 0	F0 pr 5 2 3 2 4 3 0 0	uls 5 6 7 4 0 5	TP 15 25 14 16 3 9 0 0	AS 1 1 4 2 1 7 0 1 1 17	TO 3 3 4 3 1 2 4 0 0 0 20	ST 1 1 1 0 0 0 1 0 0 0 4	Blo 0 3 0 0 0 0 0 0 0 3	1 0 0 1 0 2 0 0 0 4	+/* 13 7 2 14 -10 12 0 2	3PT% FT% Dead Shoot 1st FG% 3PT% FT% 2sd FG% 3PT% FT% 4sh FG% 3PT% FT% 4sh FG% 3PT% FT%	2.9 12:18 Ball Rebr 11:18 4.6 3.6 6-17 0.3 3.4 8-14 0.3 7-8 4-13 0.2 7-8	22. 68. counds: eriod 61. 66. 5 35. 0. 7 57. 0. 87. 30. 0. 87.
NO. 13 33 5 15 22 23 11 35 Tear	Taylor Scule Elizabeth Kitle Georgia Amoo Ashley Owust. Cayla King Kayana Traylo D'asia Gregg Taylor Geiman	y Core Gu Gu G	Min 26:29 38:24 37:22 32:52 17:25 33:46 10:18	FG M-A 7-12 8-15 4-11 6-12 1-2 3-10 0-0 0-0	3P M-A 0-0 0-0 2-6 1-2 1-2 0-4 0-0	FT M-A 1-1 9-10 4-5 3-6 0-0 3-4 0-0 0-0	84 08 5 3 0 3 0 1 0	DR 2 10 1 3 1 7 2 0 4	13 1 6 1 7 3 0	F0 pr 5 2 3 2 4 3 0 0	uls 5 6 7 4 0 5	TP 15 25 14 16 3 9 0 0 0	AS 1 1 4 2 1 7 0 1 1 17	TO 3 3 4 3 1 2 4 0 0 0 20	ST 1 1 1 0 0 0 1 0 0 0 4	Blo 0 3 0 0 0 0 0 0 0 3	1 0 0 1 0 2 0 0 0 4	+/- 13 7 2 14 -10 12 0 2	3PT% FT% Dead Shoot 1st FG% 3PT% FT% 2nd FG% 3PT% FT% 4st FG% 3PT% FT% 4st FG% 3PT% FT%	2.9 12:18 Ball Rebo ing By Pr 11:18 4.6 3.6 6-17 0.3 3.4 8.14 0.3 7.8 4-13 0.2 7.8 29:62	22. 68. counds: eriod 61. 66. 5 35. 0. 7 57. 0. 87. 30. 0. 87.
NO. 13 33 5 15 22 23 11 35 Tear	Taylor Scule Elizabeth Kitle Georgia Amoo Ashley Owust. Cayla King Kayana Traylo D'asia Gregg Taylor Geiman	y Core Gu Gu G	Min 26:29 38:24 37:22 32:52 17:25 33:46 10:18	FG M-A 7-12 8-15 4-11 6-12 1-2 3-10 0-0 0-0	3P M-A 0-0 0-0 2-6 1-2 1-2 0-4 0-0	FT M-A 1-1 9-10 4-5 3-6 0-0 3-4 0-0 0-0	84 08 5 3 0 3 0 1 0	DR 2 10 1 3 1 7 2 0 4	13 1 6 1 7 3 0	F0 pr 5 2 3 2 4 3 0 0	uls 5 6 7 4 0 5	TP 15 25 14 16 3 9 0 0 0	AS 1 1 4 2 1 7 0 1 1 17	TO 3 3 4 3 1 2 4 0 0 0 20	ST 1 1 1 0 0 0 1 0 0 0 4	Blo 0 3 0 0 0 0 0 0 0 3	1 0 0 1 0 2 0 0 0 4	+/- 13 7 2 14 -10 12 0 2	3PT% FT% Dead Shoot 1st FG% 3PT% FT% 2sd FG% 3PT% FT% 4sh FG% 3PT% FT% 4sh FG% 3PT% FT%	29 12:18 Ball Rebo ing By Pr 11:18 48 6-17 0.3 3.4 8-14 0.3 7-8 4-13 0.2 7-8 4-13 0.2 4-14	22 86. bounds: 61. 68. 5. 35. 0. 7. 57. 0. 87. 30. 87. 46. 28. 28. 29. 20.
NO. 13 33 5 15 22 23 11 35 Tear	Taylor Scule Elizabeth Kitle Georgia Amoo Ashley Owust. Cayla King Kayana Traylo D'asia Gregg Taylor Geiman	y Core Gu Gu G	Min 26:29 38:24 37:22 32:52 17:25 33:46 10:18	FG M-A 7-12 8-15 4-11 6-12 1-2 3-10 0-0 0-0	3P M-A 0-0 0-0 2-6 1-2 1-2 0-4 0-0	FT M-A 1-1 9-10 4-5 3-6 0-0 3-4 0-0 0-0	84 08 5 3 0 3 0 1 0	DR 2 10 1 3 1 7 2 0 4	13 1 6 1 7 3 0	F0 pr 5 2 3 2 4 3 0 0	uls 5 6 7 4 0 5	TP 15 25 14 16 3 9 0 0 0	AS 1 1 4 2 1 7 0 1 1 17	TO 3 3 4 3 1 2 4 0 0 0 20	ST 1 1 1 0 0 0 1 0 0 0 4	Blo 0 3 0 0 0 0 0 0 0 3	1 0 0 1 0 2 0 0 0 4	+/- 13 7 2 14 -10 12 0 2	3PT% FT% Dead Shoot 1st FG% 3PT% FT% 2sd FG% 3PT% FT% 4sh FG% 3PT% FT% GM FG% 3PT% FT% GM FG% 3PT% FT%	2.9 12:18 Ball Rebo ing By Pr 11:18 4.6 3.6 6-17 0.3 3.4 8.14 0.3 7.8 4-13 0.2 7.8 29:62	22.: 66.: punds: eriod 61.: 50.: 51.: 57.: 57.: 0.: 87.: 48.: 28.: 76.:
NO. 13 33 5 15 22 23 11 35 Tear	Taylor Scule Elizabeth Kitle Georgia Amoo Ashley Owust. Cayla King Kayana Traylo D'asia Gregg Taylor Geiman	y Core Gu Gu G	Min 26:29 38:24 37:22 32:52 17:25 33:46 10:18	eord: 4 FG MA 7-12 8-15 4-11 6-12 1-2 3-10 0-0 0-0	0 3P M-A 00 00 2-6 1-2 1-2 0-4 00 00 4-14	FT 8-A 1-1 9-10 4-5 3-6 0-0 3-4 0-0 0-0 20-26	84 08 5 3 0 3 0 1 0	2 10 1 3 1 7 2 0 4	13 1 6 1 7 3 0 5 43	Fo pr 5 2 3 2 4 3 0 0	uls 5 6 7 4 0 5 1 1	TP 15 25 14 16 3 9 0 0 0 82	AS 1 1 4 2 1 7 0 1 1 17 To	TO 3 3 4 3 1 2 4 0 0 20 sechr	ST 1 1 1 0 0 0 1 0 0 0 0 0 0 0 0 0 0 0 0	Bio Bio C C C C C C C C C C C C C C C C C C C	1 0 0 1 0 0 0 0 0 0 0 0 0 0 0 0 0 0 0 0	+/- 13 7 2 14 -10 12 0 2	3PT% FT% Dead Shoot 1st FG% 3PT% FT% 2sd FG% 3PT% FT% 4sh FG% 3PT% FT% GM FG% 3PT% FT% GM FG% 3PT% FT%	2.9 12.18 Ball Rebo ing By P 11.18 4.6 3.6 6.17 0.3 3.4 8.14 0.3 7.8 4.13 0.2 7.8 4.14 0.2 4.14 29.62 4.14 20.26	22.: 66.: punds: eriod 61.: 50.: 51.: 57.: 57.: 0.: 87.: 48.: 28.: 76.:
NO. 13 33 5 15 22 23 11 35 Tear	Name Taylor Soule Elizabeth Kitle Georgia Amoo Ashley Owuss Cayla King Kayana Traylo D'asia Gregg Taylor Geiman m	y Core G	Min 26:29 38:24 37:22 32:52 17:25 33:46 10:18 03:24	Coord: 4- FG MA 7-12 8-15 4-11 6-12 1-2 1-2 0-0 0-0	0 3P M-A 0-0 0-0 2-6 1-2 1-2 0-4 0-0 0-0	FT 8-A 1-1 9-10 4-5 3-6 0-0 3-4 0-0 0-0 20-26	84 08 5 3 0 3 0 1 0	2 10 1 3 1 7 2 0 4 30	13 1 6 1 7 3 0 5	Fo pr 5 2 3 2 4 3 0 0 119	uls 5 6 7 4 0 5 1 1	TP 15 25 14 16 3 9 0 0 0 82	AS 1 1 4 2 1 7 0 1 1 17 To	TO 3 3 4 3 1 2 4 0 0 20 behr	ST 1 1 1 0 0 1 0 0 0 0 0 0 0 0 0 0 0 0 0	Bloos 0 0 0 0 0 0 Four	is: N icks iii iii iii iii iii iii iii i	+/- 13 7 2 14 -10 12 0 2	3PT% FT% Dead Shoot 1st FG% 3PT% FT% 2sd FG% 3PT% FT% 4sh FG% 3PT% FT% GM FG% 3PT% FT% GM FG% 3PT% FT%	2.9 12.18 Ball Rebo ing By P 11.18 4.6 3.6 6.17 0.3 3.4 8.14 0.3 7.8 4.13 0.2 7.8 4.14 0.2 4.14 29.62 4.14 20.26	22.: 66.: punds: eriod 61.: 50.: 51.: 57.: 57.: 0.: 87.: 48.: 28.: 76.:
NO. 13 33 5 15 22 23 11 35 Tear Tota	Name Taylor Soule Elizabeth Kitle Georgia Amoo Ashley Owusi Cayla King Kayana Traylor D'asia Grogg Taylor Gelman m als	y C G G J G G G G G G G G G G G G G G G G	Min 26:29 38:24 37:22 32:52 17:25 33:46 10:18 03:24	FG MA 7-12 8-15 4-11 6-12 1-2 1-2 29-62 29-62	0 3P M-A 0-0 0-0 2-6 1-2 1-2 0-4 0-0 0-0 0-0	FT 8-A 1-1 9-10 4-5 3-6 0-0 0-0 20-26 s from	84 08 5 3 0 3 0 1 0	2 10 1 3 1 7 2 0 4 30	101 TOT 7 13 1 6 1 7 3 0 5 43	Fo pr 5 2 3 2 4 3 0 0	uls 5 6 7 4 0 5 1 1	TP 15 25 14 16 3 9 0 0 0 82	AS 1 1 4 2 1 7 0 1 1 17 To	TO 3 3 4 3 1 2 4 0 0 20 behr	ST 1 1 1 0 0 1 0 0 0 0 0 0 0 0 0 0 0 0 0	Bloos 0 0 0 0 0 0 Four	is: N icks iii iii iii iii iii iii iii i	+/- 13 7 2 14 -10 12 0 2	3PT% FT% Dead Shoot 1st FG% 3PT% FT% 2sd FG% 3PT% FT% 4sh FG% 3PT% FT% GM FG% 3PT% FT% GM FG% 3PT% FT%	2.9 12.18 Ball Rebo ing By P 11.18 4.6 3.6 6.17 0.3 3.4 8.14 0.3 7.8 4.13 0.2 7.8 4.14 0.2 4.14 29.62 4.14 20.26	22 66. Dounds: eriod 61. 66. 57. 77. 57. 0. 87. 30. 68. 48.
NO. 13 33 5 15 22 23 11 35 Tear Tota	Name Taylor Soule Elizabeh Kille Georgia Amo Ashley Owne Cayla King Kayana Traylor D'asia Gregg Taylor Geimarm als gest lead t Scoring Run	y C C C C C C C C C C C C C C C C C C C	Min 26:29 38:24 37:22 32:52 17:25 33:46 10:18 03:24	eord: 4- FG M-A 7-12 8-15 4-11 1-2 3-10 0-0 0-0 29-62	0 3P M-A 0-0 0-0 2-6 1-2 1-2 0-4 0-0 0-0 0-0 4-14	FT 84A 1-1 9-10 4-5 3-4 0-0 0-0 20-26 s from	Recommendation 5 3 0 0 1 0 1 1 13	2 10 1 3 1 7 2 0 4 30	7 13 1 6 1 7 3 0 5 43	Fo pr 5 2 3 2 4 3 0 0	uls 5 6 7 4 0 5 1 1	TP 15 25 14 16 3 9 0 0 0 82 82	AS 1 1 4 2 1 7 0 1 1 17 To	TO 3 3 4 3 1 2 4 0 0 20 sochr	ST 1 1 1 0 0 0 1 0 0 0 0 0 0 0 0 0 0 0 0	Blo BS 0 0 0 0 0 0 0 0 Fou	Is: N Cks BA 1 0 0 1 0 2 0 4 Is::N	+/- 13 7 2 14 -10 12 0 2	3PT% FT% Dead Shoot 1st FG% 3PT% FT% 2sd FG% 3PT% FT% 4sh FG% 3PT% FT% GM FG% 3PT% FT% GM FG% 3PT% FT%	2.9 12.18 Ball Rebo ing By P 11.18 4.6 3.6 6.17 0.3 3.4 8.14 0.3 7.8 4.13 0.2 7.8 4.14 0.2 4.14 29.62 4.14 20.26	22 66. Dounds: eriod 61. 66. 57. 77. 57. 0. 87. 30. 68. 48.
NO. 13 33 5 15 22 23 11 35 Tear Tota Bigg	Name Taylor Soule Elizabeth Killer Elizabeth Killer Georgia Amou Ashriey Owusu Cayla King Kayara Traylor D'asia Grogg Taylor Geiman m gest lead t Scoring Run d Changes	y C C C C C C C C C C C C C C C C C C C	Min 26:29 38:24 37:22 32:52 17:25 33:46 10:18 03:24	eord: 4- FG M-A 7-12 8-15 4-11 1-2 3-10 0-0 0-0 29-62	0 3P M-A 000 00 26 1-2 1-2 0-4 00 00 4-14	FT MA 1-1 9-10 4-5 3-6 0-0 3-4 0-0 0-0 20-26 s from	Recommendation 5 3 0 0 1 0 1 1 13	DR 2 10 1 3 1 7 2 0 4 30 4 10 4 10 4 10 10 10 10 10 10 10 10 10 10 10 10 10	7 13 1 6 1 7 3 0 5 43	Fo PF 5 2 3 2 4 3 0 0 19 19	uls 5 6 7 4 0 5 1 1	TP 15 25 14 16 3 9 0 0 0 82 riod	AS 1 1 1 4 2 1 7 7 1 To	TO 3 3 4 3 1 2 4 0 0 20 sochr	ST 1 1 1 0 0 0 1 0 0 0 0 0 0 0 0 0 0 0 0	Blo BS 0 0 0 0 0 0 0 0 Fou	Is: N Cks BA 1 0 0 1 0 2 0 4 Is::N	+/- 13 7 2 14 -10 12 0 2	3PT% FT% Dead Shoot 1st FG% 3PT% FT% 2sd FG% 3PT% FT% 4sh FG% 3PT% FT% GM FG% 3PT% FT% GM FG% 3PT% FT%	2.9 12.18 Ball Rebo ing By P 11.18 4.6 3.6 6.17 0.3 3.4 8.14 0.3 7.8 4.13 0.2 7.8 4.14 0.2 4.14 29.62 4.14 20.26	22 66. Dounds: eriod 61. 66. 57. 77. 57. 0. 87. 30. 68. 48.
NO. 13 33 5 15 22 23 11 35 Tear Tota Bigg Best	Name Taylor Soule Elizabeh Kille Georgia Amo Ashley Owne Cayla King Kayana Traylor D'asia Gregg Taylor Geimarm als gest lead t Scoring Run	y C C C C C C C C C C C C C C C C C C C	Min 26:29 38:24 37:22 32:52 17:25 33:46 10:18 03:24	ecord: 4 FG MA 7-12 8-15 6-12 1-2 3-10 0-0 0-0 29-62	0 3P M-A 000 00 26 1-2 1-2 0-4 00 00 4-14	FT 8-A 1-1 9-10 9-10 3-6 0-0 0-0 0-0 20-26 s from seriouvers	Recommendation 5 3 0 0 1 0 1 1 13	2 10 1 3 1 7 2 0 4 30	7 13 1 6 1 7 3 0 5 43	Fo PF 5 2 3 2 4 3 0 0 19 19 19	uls 5 6 7 4 0 5 1 1	TP 15 25 14 16 3 9 0 0 0 82 11st 2 8	AS 1 1 1 4 2 1 7 0 1 1 17 To	TO 3 3 4 3 1 2 4 0 0 20 20 behr	ST 1 1 1 0 0 0 1 0 0 0 1 4 1 1 1 1 1 1 1 1	Bloos 0 3 0 0 0 0 0 5 Fou	1s: N 10 0 1 0 0 1 0 0 1 0 0 1 0 0 1 0 0 0 1 0 0 0 1 1 0 0 1 1 1 1 1 1 1 1 1 1 1 1 1	+/- 13 7 2 14 -10 12 0 2	3PT% FT% Dead Shoot 1st FG% 3PT% FT% 2sd FG% 3PT% FT% 4sh FG% 3PT% FT% GM FG% 3PT% FT% GM FG% 3PT% FT%	2.9 12.18 Ball Rebo ing By P 11.18 4.6 3.6 6.17 0.3 3.4 8.14 0.3 7.8 4.13 0.2 7.8 4.14 0.2 4.14 29.62 4.14 20.26	22.: 66.: punds: eriod 61.: 50.: 51.: 57.: 57.: 0.: 87.: 48.: 28.: 76.:

8 KENTUCKY 80, MINNESOTA 74 - FINAL

NC	24 4					•	120	ntu	cky a Wlams 13 Wom	t M	inne	eso!	a						Gina Cross			ration: lance: 2
Conti	icky - 80		Re	cord: 7	a												-	rous.	GIIG CIUS	s, r em.	.a urres	
	,		1	FG	3P	FT	R	ebo	ınds	Fo	uls	TP	AS			Ble	ocks	٠.	Sh	ootin	g By Pi	ariod
NO.	Name		Min	M-A	M-A	M-A	o	1 08	TOT	PF	FD	IP	AS	то	ST	DS	DA	+/-	1st FG	%	9-17	52.5
25	Adebola Adey	eye	F 04:06	0-0	0.0	0-0	0	0	0	3	0	0	0	1	0	0	0	ė	3P	T%	0-1	0.0
1	Robyn Benton			7-14	2.4	2.2	2	2	4	1	1	18	3	1	2	0	0	-5	FT	%	5-6	83.5
5	Blair Green			5-15	1-4	0.0	3	4	7	3	0	11	1	2	0	0	1	9	2 nd FG	56	8-21	38.
11	Jada Walker	(33:40	6-16	0.2	7-8	0	- 5	5	2	7	19	3	6	3	0	1	11	3P*	T%	0-3	0.0
22	Maddie Scher	r (33:43	2-5	0.0	2-2	3	2	5	2	2	6	5	3	5	2	1	-2	FT	%	2-2	100
13	Ajae Petty		30:02	8-14	0-0	0.3	5	7	12	2	3	16	1	3	1	0	2	19	3 rd FG	56	9-16	56.3
20	Amiya Jenkin		08:02	1-2	0-0	2-2	0	0	0	1	1	4	3	1	1	1	0	14	3P	T%	4-6	66.7
4	Eniya Russell		03:11	0.0	0-0	1-2	0	0	0	0	1	1	0	0	0	1	0	1	FT	%	1-2	50
34	Emma King		01:39	0-0	0.0	0-0	0		0	0	0	0	0	0	0	0	0	-7	4th FG	56	5-14	35.7
	Nyah Leverett		11:45	0-0	0.0	0-0	0	- 1	1	3	0	0	0	3	0	1	0	-6	3P		0-1	0.0
3	Kennedy Carr	bridge	12:06	2-2	1-1	0.0	0	3	3	2	0	5	1	2	1	0	0	5	FT		6-9	66.7
Tean	n						2	7	9			0		0					GM FG		31-68	45.6
Tota	ís			31-68	4-11	14-19	15	5 31	46	19	15	80	17	22	13	5	5	6	38		4-11	36
										_			T	schn	ical	For	Is-N	ONE	FT	%	14-19	73.7
NO	Name		Min	FG M-A	3P	FT		bou		For		TP	AS	TO	ST	Blo		+/-			g By Pi	
4					M-A	M-A		DR		PF						85	DA			44	10.15	66
		NI DE	F 29:41				OR 1				FD	17	0	4	1				1 st FG			
24	Alanna Miches Mallory Heyer	BLICK		7-13 7-9	0-0 3-3	3-6 0-0	1 0	8	9 3	2	3	17 17	0	4	1 0	3	0	0		T%	10-15 1-1 0-0	100.0
24			F 36:55	7-13	0-0	3-6	1	8	9	2	3				1 0 2	3	0	0	3P	T% %	1-1	100.0
3	Mallory Heyer		F 36:55 3 34:21	7-13 7-9	0-0 3-3	3-6 0-0	1	8	9	2	3 0 5	17	1	0		3	0	0	3P1	T% %	1-1	100.0
3	Mallory Heyer Amaya Battle	(F 36:55 3 34:21 3 35:36	7-13 7-9 4-10	0-0 3-3 0-0	3-6 0-0 0-1	0 0	3 2	9 3 2	1 2	3 0 5 2	17 8	1	0	2	0	0 0 1	0 3 .2	3P1 FT1 2nd FG	T% % % T%	1-1 0-0 7-19 3-3	100.0 36.0 100.0
3 10	Mallory Heyer Amaya Battle Mara Braun	. (F 36:55 3 34:21 3 35:36	7-13 7-9 4-10 5-13	0-0 3-3 0-0 2-3	3-6 0-0 0-1 2-2	1 0 0	8 3 2 3	9 3 2 4	1 2 1	3 0 5 2	17 8 14	6 8	0 4 6	2	3 0 0	0 0 1 2	0 3 2 5	3P ¹ 2 nd FG 3P ² FT	T% % % T% %	1-1 0-0 7-19 3-3 1-2	36.1 100.6 56
3 10 23 13	Mallory Heyer Amaya Battle Mara Braun Katle Borowic	z (F 36:55 3 34:21 3 35:36 3 30:50	7-13 7-9 4-10 5-13 6-13	0-0 3-3 0-0 2-3 3-6	3-6 0-0 0-1 2-2 1-2	1 0 0 1	8 3 2 3 2	9 3 2 4 2	2 1 2 1 4	3 0 5 2 7	17 8 14 16	1 6 8 5	0 4 6 4	1 5	0 0	0 0 1 2	0 3 2 5 5	3P ¹ FT ¹ 2 nd FG 3P ²	T% % % T% %	1-1 0-0 7-19 3-3	100.0 36.1 100.0 50 43.1
3 10 23 13 21	Mallory Heyer Amaya Battle Mara Braun Katle Borowic Destinee Obe	z (F 36:55 3 34:21 3 35:36 3 30:50 03:40	7-13 7-9 4-10 5-13 6-13 0-0	0-0 3-3 0-0 2-3 3-6 0-0	3-6 0-0 0-1 2-2 1-2 0-0	1 0 0 1 0	8 2 3 2 0	9 3 2 4 2	2 1 2 1 4	3 0 5 2 7	17 8 14 16 0	1 6 8 5 0	0 4 6 4	1 5 0	3 0 0 0 0	0 0 1 2 0	0 3 2 5 5 8	3P' FT' 2 nd FG 3P' FT' 3rd FG	T% % T% % T%	1-1 0-0 7-19 3-3 1-2 7-16	100.0 36.1 100.0 50 43.1 25.0
3 10 23 13 21	Mallory Heyer Amaya Battle Mara Braun Katle Borowic Destinee Obe Mi'Cole Cayto	z (F 36:55 3 34:21 3 35:36 3 30:50 03:40 04:42	7-13 7-9 4-10 5-13 6-13 0-0 0-1	0-0 3-3 0-0 2-3 3-6 0-0 0-0	3-6 0-0 0-1 2-2 1-2 0-0 0-0	1 0 0 1 0 0	8 3 2 3 2 0	9 3 2 4 2 0 1	2 1 2 1 4 1	3 0 5 2 7 0	17 8 14 16 0	1 6 8 5 0 0	0 4 6 4 1	2 1 5 0	3 0 0 0 0	0 0 1 2 0 0	0 3 2 5 5 8 10	3P' FT' 2 nd FG 3P' FT' 3 rd FG 3P'	T% % 7% 7% % 7% 7%	1-1 0-0 7-19 3-3 1-2 7-16 1-4	100.0 38.1 100.0 50 43.1 25.1 83.1
3 10 23 13 21 14	Mallory Heyer Amaya Battle Mara Braun Katle Borowic Destinee Obe Mi'Cole Caylo Isabelle Grade Maggie Czina	z (F 36:55 3 34:21 3 35:36 3 30:50 03:40 04:42 14:31	7-13 7-9 4-10 5-13 6-13 0-0 0-1 1-3	0-0 3-3 0-0 2-3 3-6 0-0 0-0	3-6 0-0 0-1 2-2 1-2 0-0 0-0	1 0 0 1 0 0 1 1	8 3 2 3 2 0 0 3	9 3 2 4 2 0 1	2 1 2 1 4 1 1 2	3 0 5 2 7 0 1	17 8 14 16 0 0	1 6 8 5 0 1	0 4 6 4 1 1	2 1 5 0 0	3 0 0 0 0 0 0	0 0 1 2 0 0 1	0 3 2 5 5 8 10 6	2 nd FG 3P' 3rd FG 3rd FG 3P' FT' 4th FG	T% % T% % T% T%	1-1 0-0 7-19 3-3 1-2 7-16 1-4 5-6 6-15	100.0 38.1 100.0 50 43.1 25.1 83.1
3 10 23 13 21 14 5	Mallory Heyer Amaya Battle Mara Braun Katle Borowic Destinee Obe Mi'Cole Cayto Isabelle Grade Maggie Czina	z (F 36:55 3 34:21 3 35:36 3 30:50 03:40 04:42 14:31	7-13 7-9 4-10 5-13 6-13 0-0 0-1 1-3	0-0 3-3 0-0 2-3 3-6 0-0 0-0 0-1	3-6 0-0 0-1 2-2 1-2 0-0 0-0	1 0 0 1 0 0 1 1	8 3 2 3 2 0 0 3	9 3 2 4 2 0 1 4 0	2 1 2 1 4 1 1 2	3 0 5 2 7 0 1	17 8 14 16 0 0 2	1 6 8 5 0 1	0 4 6 4 1 1 1	2 1 5 0 0	3 0 0 0 0 0 0	0 0 1 2 0 0 1	0 3 2 5 5 8 10 6	2nd FG 3P' 5T' 3rd FG 3P' FT' 4th FG 3P'	T% % 7% 7% 7% 7% 7% 7% 7% 7% 7% 7% 7% 7%	1-1 0-0 7-19 3-3 1-2 7-16 1-4 5-6 6-15 3-5	100.0 36.1 100.0 50 43.1 25.0 83.1 40.0
3 10 23 13 21 14 5	Mallory Heyer Amaya Battle Mara Braun Katle Borowic Destinee Obe Mi'Cole Cayto Isabelle Grade Maggie Czina	z (F 36:55 3 34:21 3 35:36 3 30:50 03:40 04:42 14:31	7-13 7-9 4-10 5-13 6-13 0-0 0-1 1-3 0-3	0-0 3-3 0-0 2-3 3-6 0-0 0-0 0-1	3-6 0-0 0-1 2-2 1-2 0-0 0-0 0-0	1 0 0 1 0 1 1 0 3	8 3 2 3 2 0 0 3 0 5	9 3 2 4 2 0 1 4 0 8	2 1 2 1 4 1 1 2	3 0 5 2 7 0 1	17 8 14 16 0 0 2 0	1 6 8 5 0 0 1 0	0 4 6 4 1 1 1 0 0	2 1 5 0 0 0 0	3 0 0 0 0 0 0 2 0	0 0 1 2 0 0 1 0	0 3 -2 -5 5 -8 -10 -6 -7	2nd FG 3P' 5T' 3rd FG 3P' 5T' 4th FG 3P' FT'	T% % 7% % T% % T% % T% %	1-1 0-0 7-19 3-3 1-2 7-16 1-4 5-6 6-15 3-5 0-3	100.0 36.1 100.0 50 43.1 25.1 83.1 40.0
3 10 23 13 21 14 5	Mallory Heyer Amaya Battle Mara Braun Katle Borowic Destinee Obe Mi'Cole Cayto Isabelle Grade Maggie Czina	z (F 36:55 3 34:21 3 35:36 3 30:50 03:40 04:42 14:31	7-13 7-9 4-10 5-13 6-13 0-0 0-1 1-3 0-3	0-0 3-3 0-0 2-3 3-6 0-0 0-0 0-1	3-6 0-0 0-1 2-2 1-2 0-0 0-0 0-0	1 0 0 1 0 1 1 0 3	8 3 2 3 2 0 0 3 0 5	9 3 2 4 2 0 1 4 0 8	2 1 2 1 4 1 1 2	3 0 5 2 7 0 1	17 8 14 16 0 0 2 0	1 6 8 5 0 0 1 0	0 4 6 4 1 1 1 0 0	2 1 5 0 0 0 0	3 0 0 0 0 0 0 2 0	0 0 1 2 0 0 1 0 1	0 3 -2 -5 5 -8 -10 -6 -7	2nd FG 3P' 5T' 3rd FG 3P' FT' 4th FG 3P'	T% % % T% % % T% % % % T% % % %	1-1 0-0 7-19 3-3 1-2 7-16 1-4 5-6 6-15 3-5	100.0 36.0 100.0 50.0 43.0 25.0 83.0 40.0 60.0 46.0
3 10 23 13 21 14 5	Mallory Heyer Amaya Battle Mara Braun Katle Borowic Destinee Obe Mi'Cole Cayto Isabelle Grade Maggie Czina	z (F 36:55 3 34:21 3 35:36 3 30:50 03:40 04:42 14:31	7-13 7-9 4-10 5-13 6-13 0-0 0-1 1-3 0-3	0-0 3-3 0-0 2-3 3-6 0-0 0-0 0-1	3-6 0-0 0-1 2-2 1-2 0-0 0-0 0-0	1 0 0 1 0 1 1 0 3	8 3 2 3 2 0 0 3 0 5	9 3 2 4 2 0 1 4 0 8	2 1 2 1 4 1 1 2	3 0 5 2 7 0 1	17 8 14 16 0 0 2 0	1 6 8 5 0 0 1 0	0 4 6 4 1 1 1 0 0	2 1 5 0 0 0 0	3 0 0 0 0 0 0 2 0	0 0 1 2 0 0 1 0 1	0 3 -2 -5 5 -8 -10 -6 -7	2nd FG 3P' FT' 3rd FG 3P' FT' 4th FG 3P' FT' GM FG	T% % % % T% % % T% % T% T% T% T% T% T% T	1-1 0-0 7-19 3-3 1-2 7-16 1-4 5-6 6-15 3-5 0-3 30-65	100.0 36.1 100.0 50.1 43.1 25.0 83.1 40.0 60.0 61.1
3 10 23 13 21 14 5	Mallory Heyer Amaya Battle Mara Braun Katle Borowic Destinee Obe Mi'Cole Cayto Isabelle Grade Maggie Czina	z (F 36:55 3 34:21 3 35:36 3 30:50 03:40 04:42 14:31	7-13 7-9 4-10 5-13 6-13 0-0 0-1 1-3 0-3	0-0 3-3 0-0 2-3 3-6 0-0 0-0 0-1	3-6 0-0 0-1 2-2 1-2 0-0 0-0 0-0	1 0 0 1 0 1 1 0 3	8 3 2 3 2 0 0 3 0 5	9 3 2 4 2 0 1 4 0 8	2 1 2 1 4 1 1 2	3 0 5 2 7 0 1	17 8 14 16 0 0 2 0	1 6 8 5 0 0 1 0	0 4 6 4 1 1 1 0 0	2 1 5 0 0 0 0	3 0 0 0 0 0 0 2 0	0 0 1 2 0 0 1 0 1	0 3 -2 -5 5 -8 -10 -6 -7	2nd FG 3P FT' 2nd FG 3P FT' 4th FG 3P FT' GM FG 3P' FT'	TN N N N N N N N N N N N N N N N N N N	1-1 0-0 7-19 3-3 1-2 7-16 1-4 5-6 6-15 3-5 0-3 30-65 8-13 6-11	100.0 36.1 100.0 51 43.1 25.1 83.1 40.1 60.1 61.5 54.1
3 10 23 13 21 14 5	Mallory Heyer Amaya Battle Mara Braun Katle Borowic Destinee Obe Mi'Cole Cayto Isabelle Grade Maggie Czina	z (F 36:55 3 34:21 3 35:36 3 30:50 03:40 04:42 14:31	7-13 7-9 4-10 5-13 6-13 0-0 0-1 1-3 0-3	0-0 3-3 0-0 2-3 3-6 0-0 0-0 0-1 8-13	3-6 0-0 0-1 2-2 1-2 0-0 0-0 0-0 6-11	1 0 0 1 0 0 1 1 0 3 7	8 3 2 3 2 0 0 3 0 5	9 3 2 4 2 0 1 4 0 8 33	2 1 2 1 4 1 1 2 1	3 0 5 2 7 0 1 1 0	17 8 14 16 0 0 2 0 74	1 6 8 5 0 0 1 0	0 4 6 4 1 1 1 0 0 21	2 1 5 0 0 0 0	3 0 0 0 0 0 0 2 0	0 0 1 2 0 0 1 0 1	0 3 -2 -5 5 -8 -10 -6 -7	2nd FG 3P FT' 2nd FG 3P FT' 4th FG 3P FT' GM FG 3P' FT'	TN N N N N N N N N N N N N N N N N N N	1-1 0-0 7-19 3-3 1-2 7-16 1-4 5-6 6-15 3-5 0-3 30-65 8-13	100.0 36.1 100.0 51 43.1 25.1 83.1 40.1 60.1 61.5 54.1
3 10 23 13 21 14 5 Tean	Mallory Heyer Amaya Battle Mara Braun Katle Borowic Destinee Obe Mi'Cole Cayto Isabelle Grade Maggie Czina	z (F 36:55 3 34:21 3 35:36 3 30:50 03:40 04:42 14:31 09:44	7-13 7-9 4-10 5-13 6-13 0-0 0-1 1-3 0-3	0-0 3-3 0-0 2-3 3-6 0-0 0-0 0-1 8-13	3-6 0-0 0-1 2-2 1-2 0-0 0-0 0-0 6-11	1 0 0 1 0 0 1 1 0 3 7	8 3 2 3 2 0 0 3 0 5 26	9 3 2 4 2 0 1 4 0 8 33	2 1 2 1 4 1 1 2 1	3 0 5 2 7 0 1 1 0	17 8 14 16 0 0 2 0 0 74	1 6 8 5 0 0 1 0 21 To	0 4 6 4 1 1 1 0 0 21	2 1 5 0 0 0 0 0	3 0 0 0 0 0 0 2 0 Fou	0 0 1 2 0 0 1 0 1 5	0 3 -2 -5 5 -8 -10 -6 -7	2nd FG 3P FT' 2nd FG 3P FT' 4th FG 3P FT' GM FG 3P' FT'	TN N N N N N N N N N N N N N N N N N N	1-1 0-0 7-19 3-3 1-2 7-16 1-4 5-6 6-15 3-5 0-3 30-65 8-13 6-11	100.0 36.1 100.0 51 43.1 25.1 83.1 40.1 60.1 61.5 54.1
3 10 23 13 21 14 5 Team Tota	Mallory Heyer Amaya Battle Mara Braun Katle Borowic Destinee Obe Mi'Cole Cayto Isabelle Grad, Maggie Czina n Is	Z (((((((((((((((((((F 36:55 3 34:21 3 35:36 3 30:50 03:40 04:42 14:31 09:44 Minn 7 (1 st 7:3	7-13 7-9 4-10 5-13 6-13 0-0 0-1 1-3 0-3	0-0 3-3 0-0 2-3 3-6 0-0 0-0 0-1 8-13	3-6 0-0 0-1 2-2 1-2 0-0 0-0 0-0 6-11	1 0 0 1 0 0 1 1 0 3 7	8 3 2 3 2 0 0 3 0 5 26	9 3 2 4 2 0 1 4 0 8 33	2 1 2 1 4 1 1 2 1	3 0 5 2 7 0 1 1 0	17 8 14 16 0 0 2 0 74	1 6 8 5 0 0 1 0 21 To	0 4 6 4 1 1 1 0 0 21	2 1 5 0 0 0 0 0	3 0 0 0 0 0 0 2 0	0 0 1 2 0 0 1 0 1 5	0 3 -2 -5 5 -8 -10 -6 -7	2nd FG 3P FT' 2nd FG 3P FT' 4th FG 3P FT' GM FG 3P' FT'	TN N N N N N N N N N N N N N N N N N N	1-1 0-0 7-19 3-3 1-2 7-16 1-4 5-6 6-15 3-5 0-3 30-65 8-13 6-11	100.0 36.1 100.0 51 43.1 25.1 83.1 40.1 60.1 61.5 54.1
3 10 23 13 21 14 5 Tean Tota	Mallory Heyer Amaya Battle Mara Braun Katle Borowic Destinee Obe MirCole Caylo Isabelle Gradi Maggie Czina Is	Z (C rg n n n n n n n n n n n n n n n n n n	F 36:55 3 34:21 3 35:36 3 30:50 03:40 04:42 14:31 09:44 Minn	7-13 7-9 4-10 5-13 6-13 0-0 0-1 1-3 0-3 30-65	0-0 3-3 0-0 2-3 3-6 0-0 0-0 0-1 8-13	3-6 0-0 0-1 2-2 1-2 0-0 0-0 0-0 0-0 6-11	1 0 0 1 0 0 1 1 0 3 7	8 3 2 3 2 0 0 3 0 5 26	9 3 2 4 2 0 1 4 0 8 33	2 1 2 1 4 1 1 2 1	3 0 5 2 7 0 1 1 0	17 8 14 16 0 0 2 0 0 74	1 6 8 5 0 0 1 0 21 To	0 4 6 4 1 1 1 0 0 21	2 1 5 0 0 0 0 0	3 0 0 0 0 0 0 2 0 Fou	0 0 1 2 0 0 1 0 1 5	0 3 -2 -5 5 -8 -10 -6 -7	2nd FG 3P FT' 2nd FG 3P FT' 4th FG 3P FT' GM FG 3P' FT'	TN N N N N N N N N N N N N N N N N N N	1-1 0-0 7-19 3-3 1-2 7-16 1-4 5-6 6-15 3-5 0-3 30-65 8-13 6-11	100.0 36.1 100.0 51 43.1 25.1 83.1 40.1 60.1 61.5 54.1
3 10 23 13 21 14 5 Team Tota	Mallory Heyer Amaya Battle Mara Braun Katle Borowic Destinee Obe Mi'Cole Cayto Isabelle Grad, Maggie Czina n Is	Z (((((((((((((((((((F 36:55 3 34:21 3 35:36 3 30:50 03:40 04:42 14:31 09:44 Minn 7 (1 st 7:3	7-13 7-9 4-10 5-13 6-13 0-0 0-1 1-3 0-3 30-65 8) Fr Tr	0-0 3-3 0-0 2-3 3-6 0-0 0-0 0-1 8-13	3-6 0-0 0-1 2-2 1-2 0-0 0-0 0-0 0-0 6-11	1 0 0 1 0 0 1 1 0 3 7	8 3 2 3 2 0 0 3 0 5 26	9 3 2 4 2 0 1 4 0 8 33	2 1 2 1 4 1 1 2 1	3 0 5 2 7 0 1 1 1 0	17 8 14 16 0 0 2 0 74	1 6 8 5 0 0 1 1 0 21 To	0 4 6 4 1 1 1 0 0 21 sechnor	2 1 5 0 0 0 0 0 sical	3 0 0 0 0 0 0 2 0 Four	0 0 1 2 0 0 1 0 1 5	0 3 -2 -5 5 -8 -10 -6 -7	2nd FG 3P FT' 2nd FG 3P FT' 4th FG 3P FT' GM FG 3P' FT'	TN N N N N N N N N N N N N N N N N N N	1-1 0-0 7-19 3-3 1-2 7-16 1-4 5-6 6-15 3-5 0-3 30-65 8-13 6-11	66.7 100.0 () 36.8 100.0 50 43.8 25.0 60.0 () 44.2 61.5 54.5 54.5 54.5 54.5

RV/No. 24 Louisville 86, Kentucky 72 - FINAL

Dec. 11, 2022 • Lexington, Kv. (Rupp Arena)

	'AA					c	Lo 12	uisv	ketbal rille a Rupp - 3 Wom	at K	ent	uck	y		om	clais: I	Pusks	ni Spur	tock-W	Walt. Ang	Game Do Attend	me: 1:00 F ration: 2: lance: 7,9 in, Brian H
ouis	wille - 86		Re	cord: 7-															_			
				FG	3P	FT			ınds	Fo		TP	ΔS	то	ST		cks	+/-			ng By P	
NO.	Name		Min	N-A	M-A	M-A	OR	DR	TOT	PF	FD		č	.0	5	BS	DA	į	1 st	FG%	8-19	42.19
22	Liz Dixon	F	25:42	5-6	0.0	6-7	3	0	3	4	5	16	2	1	0	1	0	2		3PT%	0-6	0.09
44	Olivia Cochran	F	30:47	3-6	0.0	3-4	1	8	9	1	2	9	1	1	1	1	0	3		FT%	5-5	1009
3	Chrislyn Carr	G	29:12	3-13	0-5	0-0	0	2	2	3	0	6	4	4	0	0	0	13	2 nd	FG%	8-14	57.19
10	Hailey Van Lith	G	39:41	4-16	0-6	13-15	0	5	5	3	11	21	4	6	1	1	2	14		3PT%	1-5	20.09
24	Morgan Jones	G	23:59	5-7	0-0	2-2	7	1	8	2	1	12	1	3	1	4	0	9		FT%	4-5	809
40	Josie Williams		04:41	1-2	0-1	0.0	0	1	1	0	0	2	0	0	0	0	0	-1	ged	FG%	4-13	30.81
13	Merissah Russell		16:46	2.4	1-3	1-1	1	6	7	3	2	6	2	0	0	0	0	14	1	3PT%	0.2	0.09
2	Nyla Harris		10:35	3-3	0-0	0-0	1	0	1	2	1	6	0	1	0	0	0	17		FT%	11-14	78.69
5	Mykasa Robinson		18:37	0.2	0.0	8-10	0	0	0	3	5	8	0	0	1	1	1	-1	ath	FR%	6.13	46.29
ear	n						5	3	8			0		0					1.	3PT%	0-2	0.09
Tota	ıls			26-59	1-15	33-39	18	26	44	21	27	86	14	16	4	8	3	14		FT%	13-15	86.79
						•	_			_		_	Te	ochn	ical	Foul	s-N	ONE	GM	FG%	26-59	44.19
																			1	3PT%	1-15	6.79
																				FT%	33-39	84.69
																			_	Dead	Ball Reb	unds: 3.
ent	acky - 72		Re	cord: 7-	2																-	
				FG	3P	FT	Re	bou	nds	Fo		TP	ΔS	то	ет	Blo	cks	+/-			ng By P	
	Name		Min	M-A	M-A	M-A	8	DR	TOT	PF	FD	:	ł	?	5	DS	BA	41-	1 st	FG%	5-14	35.79
NU.			13:59	1.4	0-0	1-2	0	1	1	1	2	3	0	0	0	0	1	÷	1	3PT%	2-6	33.39
25	Adebola Adeyeye	F									3	20	5	2	1	1						
	Robyn Benton	G	29:55	8-18	2-5	2-5	2	3	5	4							3	-15		FT%	2-4	509
	Robyn Benton Blair Green		29:55 22:32	8-18 1-6	2-5 0-1	2-5 1-2	0	0	0	3	3	3	0	1	0	ò	0	-15		FG%	2-4 5-19	509
25 1	Robyn Benton	G	29:55	8-18																		26.31
25 1 5 11	Robyn Benton Blair Green	G	29:55 22:32	8-18 1-6	0-1	1-2	0	0	0	3	3	3	0	1	0	0	0	-15		FG%	5-19	
25 1	Robyn Benton Blair Green Jada Walker	G G	29:55 22:32 28:02	8-18 1-6 1-8	0-1 1-3	1-2	0	0	0	3	3	3	0	1	0	0	0	-15 -9	2 nd	FG% 3PT%	5-19 0-2	26.39

	LOU	UK	Points from	LOU	HK	Peri		_			
Biggest lead	22 (3rd 6:19)	0 (1st 10:00)	Turnovers	14	14			2nd			
Best Scoring Run	8(2 nd 6:30)	8(3 rd 2:55)	Paint	38	38	_	-				
Lead Changes	-	5	Second Chance	19	22	LOU	21	21	19	25	86
Times Tied	_		Fast Breaks	2	9	UK	.,		22	ne.	72
Time with Lead	39:43	00:00	Bench	22	25	OK	14		22	23	12

2022-23 GAME-BY-GAME BOX SCORES

10 MURRAY STATE 51, KENTUCKY 44 - FINAL

Dec. 16, 2022 • Lexington, Ky. (Memorial Coliseum) Dec. 18, 2022 • Lexington, Ky. (Memorial Coliseum)

NC	244						2162	ray :	St. a	at K	ent	uck	y								Atten	uration: 1.5 dance: 3,17
	ıv St 51		Po-	cord: 6-													ome	dalls: C	ina Cr	oss, Felici	is Grinter,	Talisa Gree
	iy 51 51		-	FG	3P	FT	Rel	bour	ıds	For	ıls					Blo	cks		г	Shootii	na By P	eriod
NO.	Name		Min	M-A	M-A	M-A	OR	DR '	тот	PF	FD	TP	AS	то	ST	85	DA	+/-	112	FG%	6-14	42.9%
13	Jaidah Black	F	16:23	1-5	0.0	1-2	1	6	7	1	2	3	0	1	2	0	1	4		3PT%	2-3	66.7%
31	Katelyn Young	F	26:42	5-11	1-1	3-4	2	5	7	4	5	14	0	3	0	1	1	1		FT%	0.0	0%
2	Jordyn Hughes	G	32:40	6-8	3-4	0.0	0	1	1	0	1	15	2	1	0	0	0	8	200	FG%	4-13	30.8%
14	Macey Turley	G	35:04	0-14	0-1	2.2	5	3	8	1	1	2	5	2	0	0	4	10	1	3PT%	0-2	0.0%
21	Bria Sanders-Wo	oods G	36:22	3-7	0-1	1-2	1	2	3	0	2	7	1	4	1	0	1	8		FT%	3-6	50%
22	Hannah McKay		28:44	3-9	1-3	1-2	1	3	4	5	3	8	1	2	1	0	0	4	3rd	FG%	4-16	25.0%
11	Cayson Conner		07:01	0-0	0-0	0.0	0	2	2	2	1	0	0	2	0	0	0	-5	П	3PT%	2-3	66.7%
15	Fruzsina Horvath	h	01:16	0-1	0-0	0-0	0	1	1	0	0	0	0	1	0	0	0	-1	1	FT%	0.0	0%
32	Alexis Burpo		15:48	0-0	0.0	2-4	1	3	4	0	2	2	1	1	1	0	0	6	ath	FG%	4-12	33.3%
Tear	n						3	2	5			0		0					1.	3PT%	1-2	50.0%
Tota	ls			18-55	5-10	10-16	14	28	42	13	17	51	10	17	5	1	7	7		FT%	7-10	70%
							•			•			Te	echn	ical	Foul	k-N	ONE	GN	FG%	18-55	32.7%
																			1	3PT%	5-10	50.0%
																				FT%	10-16	62.5%
Centu	icky - 44		Re	ord: 7-		ET	Dahr	und	- 11	Eoul	- 1		_	_	_	Dio	-be		_			
	ncky - 44 Name		Re	FG M-A	3P M-A		Rebo			Foul		TP .	AS	то	ST	Bloo	iks BA	+/-	ınt		ng By P 3-13	
NO.	Name Nyah Leveretter	F	Min 18:58	FG M-A 1-4	3P M-A 0-0	M-A 0-0	3 2	R TO	т :	PF F	o 1	2	0	0	1	2	0	-3	1st	Shootii FG% 3PT%	ng By P 3-13 0-4	eriod 23.1% 0.0%
NO. 21 1	Name Nyah Leveretter Robyn Benton	G	Min 18:58 35:16	FG M-A 1-4 7-15	3P M-A 0-0 1-6	M-A 0-0 0-0	3 2 0 2	R TC	T 1	PF F	0 1	2	0 2	0	1 1	2	0 0	-3	ľ	Shootii FG% 3PT% FT%	ng By P 3-13 0-4 1-2	eriod 23.1% 0.0% 50%
NO. 21 1 5	Name Nyah Leveretter Robyn Benton Blair Green	G	Min 18:58 35:16 13:52	FG M-A 1-4 7-15 1-3	3P M-A 0-0 1-6 0-1	M-A 0-0 0-0 0-0	3 2 0 2 0 1	R TC	T 1	1 0	0 1	2 15 2	0 2 0	0 3 1	1 1 1	2 0 0	0 0 0	·7 ·2	ľ	Shootii FG% 3PT% FT%	ng By P 3-13 0-4 1-2 5-15	23.1% 0.0% 50% 33.3%
NO. 21 1 5	Name Nyah Leveretter Robyn Benton Blair Green Jada Walker	G G	Min 18:58 35:16 13:52 35:00	FG M-A 1-4 7-15 1-3 2-10	3P M-A 0-0 1-6 0-1 0-3	M-A 0-0 0-0 0-0	3 2 0 2 0 1 0 4	8 TC	T 1	1 0	1 1	2 15 2 4	0 2 0 0	0 3 1 7	1 1 1 3	2 0 0	80000	-3 -7 -2 -11	ľ	Shootii FG% 3PT% FT% FG% 3PT%	ng By P 3-13 0-4 1-2 5-15 2-4	23.1% 0.0% 50% 33.3% 50.0%
NO. 21 1 5 11 22	Name Nyah Leveretter Robyn Benton Blair Green Jada Walker Maddie Scherr	G	Min 18:58 35:16 13:52 35:00 35:36	FG M-A 1-4 7-15 1-3 2-10 3-13	3P M-A 0-0 1-6 0-1 0-3 1-6	M-A 0-0 0-0 0-0 0-0	3 2 0 2 0 1 0 4 2 3	R TO	T 1	1 0 1 1 2 1 3 1 2 2	1 1	2 15 2 4 7	0 2 0 0 3	0 3 1 7	1 1 1 3 3	2 0 0 1 2	800000	3 -7 -2 -11 -6	200	Shootii FG% 3PT% FT% FG% 3PT% FT%	3-13 0-4 1-2 5-15 2-4 1-2	23.1% 0.0% 50% 33.3% 50.0%
NO. 21 1 5 11 22 13	Name Nyah Leveretter Robyn Benton Blair Green Jada Walker Maddie Scherr Ajae Petty	G G G	Min 18:58 35:16 13:52 35:00 35:36 20:41	FG M-A 1-4 7-15 1-3 2-10 3-13 5-9	3P M-A 0-0 1-6 0-1 0-3 1-6 0-0	M-A 0-0 0-0 0-0 0-0 1-2	3 2 0 2 0 1 0 4 2 3 4 5	R TO	r	PF F	0 1	2 15 2 4 7	0 2 0 0 3	0 3 1 7 2	1 1 3 3 1	2 0 0 1 2 2	0 0 0 0 0 1	3 7 2 11 6 4	200	Shootii FG% 3PT% FT% FG% 3PT% FT%	ng By P 3-13 0-4 1-2 5-15 2-4 1-2 4-14	eriod 23.1% 0.0% 50% 33.3% 50.0% 50% 28.6%
NO. 21 1 5 11 22 13 25	Name Nyah Leveretter Robyn Benton Blair Green Jada Walker Maddle Scherr Ajae Petty Adebola Adeyeye	G G G	Min 18:58 35:16 13:52 35:00 35:36 20:41 10:55	FG M-A 1-4 7-15 1-3 2-10 3-13 5-9 0-0	3P M-A 0-0 1-6 0-1 0-3 1-6 0-0 0-0	M-A 0 0-0 0-0 0-0 0-0 1-2 0-0	3 2 0 2 0 1 0 4 2 3 4 5	R TO	et 1	PF F 1 0 1 1 2 1 3 1 2 2 1 1 4 2	0 1	2 15 2 4 7 11	0 2 0 0 3 0	0 3 1 7 2 2	1 1 1 3 3 1	2 0 0 1 2 2	0 0 0 0 0 1 0	3 -7 -2 -11 -6 -4 0	200	Shooti FG% 3PT% FT% 3PT% FT% FG% 3PT%	ng By P 3-13 0-4 1-2 5-15 2-4 1-2 4-14 0-5	eriod 23.1% 0.0% 50% 33.3% 50.0% 50% 28.6% 0.0%
NO. 21 1 5 11 22 13 25 34	Name Nyah Leveretter Robyn Benton Blair Green Jada Walker Maddie Scherr Ajae Petty Adebola Adeyeye Emma King	G G G G	Min 18:58 35:16 13:52 35:00 35:36 20:41 10:55 08:14	FG M-A 1-4 7-15 1-3 2-10 3-13 5-9 0-0 0-2	3P M-A 0-0 1-6 0-1 0-3 1-6 0-0 0-0 0-1	M-A (0-0 0-0 0-0 0-0 1-2 0-0	3 2 0 2 0 1 0 4 2 3 4 5 1 1	R TC	et 1	1 0 1 2 2 3 2 2 1 4 2 1 0	b 1	2 15 2 4 7 11 0	0 2 0 0 3 0 0	0 3 1 7 2 2 0	1 1 1 3 3 1 0	2 0 0 1 2 2 0 0	0 0 0 0 0 1 0	3 7 2 11 6 4 0 0	2 nd	Shooti FG% 3PT% FG% 3PT% FT% FG% 3PT% FG% 3PT%	3-13 0-4 1-2 5-15 2-4 1-2 4-14 0-5 0-0	23.1% 0.0% 50% 33.3% 50.0% 50% 28.6% 0.0%
NO. 21 1 5 11 22 13 25 34 3	Name Nyah Leveretter Robyn Benton Blair Green Jada Walker Maddie Scherr Ajae Petty Adebola Adeyeye Emma King Kennedy Cambri	G G G G	Min 18:58 35:16 13:52 35:00 35:36 20:41 10:55 08:14 16:49	FG M-A 1-4 7-15 1-3 2-10 3-13 5-9 0-0 0-2 1-2	3P M-A 0-0 1-6 0-1 0-3 1-6 0-0 0-0 0-1 0-0	M-A (0-0 0-0 0-0 0-0 1-2 0-0 0-0	0 2 3 4 5 1 1 1 0 2 0 2 0 2	R TC		PF F 1 0 1 1 2 1 3 5 2 2 1 1 4 2 1 0	D 1	2 15 2 4 7 11 0	0 2 0 0 3 0 0 2 3	0 3 1 7 2 2 0 0	1 1 1 3 3 1 0 0	2 0 0 1 2 2 0 0	0 0 0 0 0 1 0 0 0	3 -7 -2 -11 -6 -4 0 0	2 nd	Shooti FO% SPT% FT% FO% SPT% FO% SPT% FO% FO%	ng By P 3-13 0-4 1-2 5-15 2-4 1-2 4-14 0-5 0-0 8-18	23.1% 0.0% 50% 33.3% 50.0% 50% 28.6% 0.0% 0%
NO. 21 1 5 11 22 13 25 34 3	Name Nyah Leveretter Robyn Benton Blair Green Jada Walker Maddie Scherr Ajae Petty Adebola Adeyeye Emma King Kennedy Cambri Eniya Russell	G G G G	Min 18:58 35:16 13:52 35:00 35:36 20:41 10:55 08:14 16:49 03:06	FG M-A 1-4 7-15 1-3 2-10 3-13 5-9 0-0 0-2 1-2 0-2	3P M-A 0-0 1-6 0-1 0-3 1-6 0-0 0-0 0-1 0-0 0-0	M-A (0-0 0-0 0-0 0-0 1-2 0-0 0-0 1-2	3 2 0 2 0 1 0 4 2 3 4 5 1 1 0 2 0 2	R TC		2 2 2 2 1 1 1 0 1 0 1 0 1 0 1 0 1 0 1 0	11 11 11 11 11 11 11 11 11 11 11 11 11	2 15 2 4 7 11 0 0 2	0 2 0 0 3 0 0 2 3 0	0 3 1 7 2 2 0 0	1 1 1 3 3 1 0 0	2 0 0 1 2 2 0 0 0	0 0 0 0 1 0 0 0	3 -7 -2 -11 -6 -4 0 0 1	2 nd	Shooti FG% 3PT% FT% FG% 3PT% FG% 3PT% FG% 3PT% FG% 3PT%	ng By P 3-13 0-4 1-2 5-15 2-4 1-2 4-14 0-5 0-0 8-18 0-4	23.1% 0.0% 50% 33.3% 50.0% 50% 28.6% 0.0% 0%
NO. 21 1 5 11 22 13 25 34 3 4 2	Name Nyah Leveretter Robyn Benton Blair Green Jada Walker Maddie Scherr Ajae Petty Adebola Adeyey Emma King Kennedy Cambri Eniya Russell Saniah Tyler	G G G G	Min 18:58 35:16 13:52 35:00 35:36 20:41 10:55 08:14 16:49	FG M-A 1-4 7-15 1-3 2-10 3-13 5-9 0-0 0-2 1-2	3P M-A 0-0 1-6 0-1 0-3 1-6 0-0 0-0 0-1 0-0	M-A (0.0) 0-0 (0.0) 0-0 (0.0) 1-2 (0.0) 1-2 (0.0)	3 2 0 2 0 1 0 4 2 3 4 5 1 1 0 2 0 0	R TO	1 1 1 1 1 1 1 1 1 1 1 1 1 1 1 1 1 1 1	PF F 1 0 1 1 2 1 3 5 2 2 1 1 4 2 1 0	11 11 11 11 11 11 11 11 11 11 11 11 11	2 15 2 4 7 11 0 0 2 1	0 2 0 0 3 0 0 2 3	0 3 1 7 2 2 0 0 1 0	1 1 1 3 3 1 0 0	2 0 0 1 2 2 0 0	0 0 0 0 0 1 0 0 0	3 -7 -2 -11 -6 -4 0 0	2 nd	Shooti FG% 3PT% FT% FG% 3PT% FG% 3PT% FG% 3PT% FG% 3PT% FG%	ng By P 3-13 0-4 1-2 5-15 2-4 1-2 4-14 0-5 0-0 8-18 0-4 0-0	23.1% 0.0% 50% 33.3% 50.0% 50.0% 0.0% 0.0% 0.0% 0.0%
NO. 21 1 5 11 22 13 25 34 3 4 2	Name Nyah Leveretter Robyn Benton Blair Green Jada Walker Maddle Scherr Ajae Petty Adebola Adeyey Emma King Kennedy Cambri Eniya Russell Saniah Tyler	G G G G	Min 18:58 35:16 13:52 35:00 35:36 20:41 10:55 08:14 16:49 03:06	FG M-A 1-4 7-15 1-3 2-10 3-13 5-9 0-0 0-2 1-2 0-2 0-0	3P 8-A 0-0 1-6 0-1 0-3 1-6 0-0 0-0 0-1 0-0 0-0	M-A (0.00 0.00 0.00 0.00 0.00 0.00 0.00 0.	3 2 0 2 0 1 0 4 2 3 4 5 1 1 0 2 0 0 0 0	R TO	97 8 2 2 3 4 4 4 5 7 7 8 7 8 8 9 9 9 9 9 9 9 9 9 9 9 9 9 9	2 2 2 2 2 2 2 2 2 2 2 2 2 2 2 2 2 2 2	11 11 11 11 11 11 11 11 11 11 11 11 11	2 115 2 4 7 7 111 0 0 2 1 0	0 2 0 0 3 0 0 2 3 0 0	0 3 1 7 2 2 0 0 1 0	1 1 1 3 3 1 0 0 0	2 0 0 1 2 2 0 0 0 0 0	0 0 0 0 0 1 0 0 0 0	3 -7 -2 -11 -6 -4 0 0 1 -2 -1	2 nd	Shooti FG% 3PT% FG% 3PT% FG% 3PT% FG% 3PT% FG% 3PT% FG% 1FG%	ng By P 3-13 0-4 1-2 5-15 2-4 1-2 4-14 0-5 0-0 8-18 0-4 0-0 20-80	23.1% 0.0% 50% 33.3% 50.0% 50.0% 0.0% 0.0% 0.0% 0.0% 0.0% 0
NO. 21 1 5 11 22 13 25 34 3 4 2	Name Nyah Leveretter Robyn Benton Blair Green Jada Walker Maddle Scherr Ajae Petty Adebola Adeyey Emma King Kennedy Cambri Eniya Russell Saniah Tyler	G G G G	Min 18:58 35:16 13:52 35:00 35:36 20:41 10:55 08:14 16:49 03:06	FG M-A 1-4 7-15 1-3 2-10 3-13 5-9 0-0 0-2 1-2 0-2	3P 8-A 0-0 1-6 0-1 0-3 1-6 0-0 0-0 0-1 0-0 0-0	M-A (0.00 0.00 0.00 0.00 0.00 0.00 0.00 0.	3 2 0 2 0 1 0 4 2 3 4 5 1 1 0 2 0 0	R TO	97 8 2 2 3 4 4 4 5 7 7 8 7 8 8 9 9 9 9 9 9 9 9 9 9 9 9 9 9	2 2 2 2 1 1 1 0 1 0 1 0 1 0 1 0 1 0 1 0	11 11 11 11 11 11 11 11 11 11 11 11 11	2 115 2 4 7 7 111 0 0 2 1 0	0 2 0 0 3 0 0 2 3 0 0	0 3 1 7 2 2 0 0 1 0 0	1 1 1 3 3 1 0 0 0 0	2 0 0 1 2 2 0 0 0 0 7	0 0 0 0 0 0 1 0 0 0 0	-3 -7 -2 -11 -6 -4 0 0 1 -2 -1	2 nd	Shooti FG% SPT% FG% SPT% FG% SPT% FG% SPT% FG% SPT% FG% SPT% FG% SPT%	3-13 0-4 1-2 5-15 2-4 1-2 4-14 0-5 0-0 8-18 0-4 0-0 20-80 2-17	23.1% 0.0% 50% 33.3% 50.0% 50% 28.6% 0.0% 0.0% 0.0% 0.0%
NO. 21 1 5 11 22 13 25 34 3 4 2	Name Nyah Leveretter Robyn Benton Blair Green Jada Walker Maddle Scherr Ajae Petty Adebola Adeyey Emma King Kennedy Cambri Eniya Russell Saniah Tyler	G G G G	Min 18:58 35:16 13:52 35:00 35:36 20:41 10:55 08:14 16:49 03:06	FG M-A 1-4 7-15 1-3 2-10 3-13 5-9 0-0 0-2 1-2 0-2 0-0	3P 8-A 0-0 1-6 0-1 0-3 1-6 0-0 0-0 0-1 0-0 0-0	M-A 0 0-0 0-0 0-0 0-0 1-2 0-0 1-2 0-0	3 2 0 2 0 1 0 4 2 3 4 5 1 1 0 2 0 0 0 0	R TO	97 8 2 2 3 4 4 4 5 7 7 8 7 8 8 9 9 9 9 9 9 9 9 9 9 9 9 9 9	2 2 2 2 2 2 2 2 1 1 1 0 1 0 1 0 1 0 1 0	11 11 11 11 11 11 11 11 11 11 11 11 11	2 115 2 4 7 7 111 0 0 2 1 0	0 2 0 0 3 0 0 2 3 0 0	0 3 1 7 2 2 0 0 1 0	1 1 1 3 3 1 0 0 0 0	2 0 0 1 2 2 0 0 0 0 7	0 0 0 0 0 0 1 0 0 0 0	-3 -7 -2 -11 -6 -4 0 0 1 -2 -1	2 nd	Shooti FG% 3PT% FT% 3PT% FG% 3PT% FG% 3PT% FG% 3PT% FG% 3PT% FT% FG% 3PT% FT%	ng By P 3-13 0-4 1-2 5-15 2-4 1-2 4-14 0-5 0-0 8-18 0-4 0-0 20-60 2-17 2-4	23.1% 0.0% 50% 33.3% 50.0% 50% 0.0% 0.0% 0.0% 0.0%
NO. 21 1 5 11 22 13 25 34 3 4 2 Tear	Name Nyah Leveretter Robyn Benton Blair Green Jaida Walker Maddie Scherr Ajaie Petry Adebola Adeyey Emma King Kennedy Cambr Enjay Russell Saniah Tyler	G G G G G M G M G M G M G M G M G M G M	Min 18:58 35:16 13:52 35:00 35:36 20:41 10:55 08:14 16:49 03:06 01:33	FG M-A 1-4 7-15 1-3 2-10 3-13 5-9 0-0 0-2 1-2 0-2 0-0	3P M-A 0-0 1-6 0-1 0-3 1-6 0-0 0-0 0-1 0-0 0-0 0-0 0-0 0-0 0-0 0-0	M-A 0 0-0 0-0 0-0 0-0 1-2 0-0 0-0 1-2 0-0 1-2 0-0	3 2 0 2 0 1 0 4 5 1 1 1 1 0 2 0 0 0 0 0 0 1 2 1 1 2 0 0 0 0	R TO	17 1 1 1 1 1 1 1 1 1 1 1 1 1 1 1 1 1 1	PF F F F F F F F F F F F F F F F F F F	3 4	2 115 2 4 7 111 0 0 2 1 0 0	0 2 0 0 3 0 0 2 3 0 0 0	0 3 1 7 2 2 0 0 1 0 0 0	1 1 1 3 3 1 0 0 0 0 0	2 0 0 1 2 2 0 0 0 0 0 7 Foul	0 0 0 0 0 0 1 0 0 0 0	-3 -7 -2 -11 -6 -4 0 0 1 -2 -1	2 nd	Shooti FG% 3PT% FT% 3PT% FG% 3PT% FG% 3PT% FG% 3PT% FG% 3PT% FT% FG% 3PT% FT%	ng By P 3-13 0-4 1-2 5-15 2-4 1-2 4-14 0-5 0-0 8-18 0-4 0-0 20-60 2-17 2-4	23.1% 0.0% 50% 50.0% 50.0% 50.0% 0.0% 0.0% 0
NO. 21 1 5 11 22 13 25 34 3 4 2 Tear	Name Nyah Leveretter Robyn Benton Blair Green Jaida Walker Maddie Scherr Ajaie Petry Adebola Adeyey Emma King Kennedy Cambr Enjay Russell Saniah Tyler	G G G G	Min 18:58 35:16 13:52 35:00 35:36 20:41 10:55 08:14 16:49 03:06 01:33	FG M-A 1-4 7-15 1-3 2-10 3-13 5-9 0-0 0-2 1-2 0-2 0-0 20-60	3P 8-A 0-0 1-6 0-1 0-3 1-6 0-0 0-0 0-1 0-0 0-0	MA 0-0 0-0 0-0 0-0 0-0 1-2 0-0 1-2 0-0 1-2 0-0 0-0 0-0 0-0 0-0 0-0 0-0 0-0 0-0 0	3 2 0 2 0 1 0 4 2 3 4 5 1 1 0 2 0 0 0 0	R TO	97 8 2 2 3 4 4 4 5 7 7 8 7 8 8 9 9 9 9 9 9 9 9 9 9 9 9 9 9	PF F F F F F F F F F F F F F F F F F F	0 1 1 1 1 1 1 1 1 1 1 1 1 1 1 1 1 1 1 1	2 115 2 4 7 111 0 0 2 1 0 0	0 2 0 0 3 0 0 2 3 0 0 0 7	0 3 1 7 2 2 0 0 1 0 0 0 1 1 6 1 6	1 1 1 3 3 3 1 0 0 0 0 0 0 0 0 0 0 0 0 0	2 0 0 1 2 2 0 0 0 0 0 7 Foul	0 0 0 0 0 0 1 0 0 0 0	-3 -7 -2 -11 -6 -4 0 0 1 -2 -1	2 nd	Shooti FG% 3PT% FT% 3PT% FG% 3PT% FG% 3PT% FG% 3PT% FG% 3PT% FT% FG% 3PT% FT%	ng By P 3-13 0-4 1-2 5-15 2-4 1-2 4-14 0-5 0-0 8-18 0-4 0-0 20-60 2-17 2-4	23.1% 0.0% 50% 50.0% 50.0% 50.0% 0.0% 0.0% 0
NO. 21 1 5 11 22 13 25 34 2 Tear	Name Nyah Laveretter Robyn Benton Bislar Green Jada Walker Maddie Scherr Agiae Petty Adebola Adergys Emma King Kennedy Cambri Eniya Russell Saniah Tyler In Issell	G G G G G G G G G G G G G G G G G G G	Min 18:58 35:16 13:52 35:00 35:36 20:41 10:55 08:14 16:49 03:06 01:33	FG M-A 1-4 7-15 1-3 2-10 3-13 5-9 0-0 0-2 1-2 0-2 0-0 20-60	3P 8-A 0-0 1-6 0-1 0-3 1-6 0-0 0-0 0-0 0-0 0-0 0-0 0-0 0	MA 0-0 0-0 0-0 0-0 0-0 1-2 0-0 1-2 0-0 1-2 0-0 0-0 0-0 0-0 0-0 0-0 0-0 0-0 0-0 0	3 2 0 2 0 1 0 4 5 1 1 1 1 0 2 0 0 0 0 0 1 1 2 1 1 2 0 0 0 0	R TO :	IT I	1 (1 1 1 2 1 2 2 2 2 2 2 2 1 1 1 1 1 1 1	0 1 1 1 1 1 1 1 1 1 1 1 1 1 1 1 1 1 1 1	2 15 2 4 7 7 11 0 0 2 1 0 0 4 4 4 7 7 11 0 0 0 4 4 4 4 7 7	0 2 0 0 3 0 0 2 3 0 0 0 To	0 3 1 7 2 2 0 0 0 1 0 0 0 16 echnological 4	1 1 1 3 3 3 1 0 0 0 0 0 10 lical	2 0 0 1 2 2 0 0 0 0 7 Foul	0 0 0 0 0 0 1 0 0 0 0	-3 -7 -2 -11 -6 -4 0 0 1 -2 -1	2 nd	Shooti FG% 3PT% FT% 3PT% FG% 3PT% FG% 3PT% FG% 3PT% FG% 3PT% FT% FG% 3PT% FT%	ng By P 3-13 0-4 1-2 5-15 2-4 1-2 4-14 0-5 0-0 8-18 0-4 0-0 20-60 2-17 2-4	23.1% 0.0% 50% 50.0% 50.0% 50.0% 0.0% 0.0% 0
NO. 21 1 5 11 22 13 25 34 3 4 2 Tear Tota	Name Nyah Laveretter Robyn Benton Bislar Green Jada Walker Maddie Scherr Agiae Petty Adebola Adergys Emma King Kennedy Cambri Eniya Russell Saniah Tyler In Issell	G G G G G G G G G G G G G G G G G G G	Min 18:58 35:16 13:52 35:00 35:36 20:41 10:55 08:14 16:49 03:06 01:33	FG M-A 1-4 7-15 1-3 2-10 3-13 5-9 0-0 0-2 1-2 0-2 0-0 0-0 2-1 2-2 0-60 PG Turn Pai	3P 8-A 0-0 1-6 0-1 0-3 1-6 0-0 0-0 0-0 0-0 0-0 0-0 0-0 0	MA 0-0 0-0 0-0 0-0 0-0 1-2 0-0 1-2 0-0 1-2 0-0 0-0 0-0 0-0 0-0 0-0 0-0 0-0 0-0 0	3 2 0 2 0 1 0 4 2 3 4 5 1 1 1 2 0 2 1 1 1 2 1 1 2 1 1 2 1 1 2 1 1 2 1 1 2 1 1 2 1 1 2 1 1 2 1 1 2 1 1 1 1 2 1 1 1 1 2 1 1 1 1 2 1 1 1 1 2 1 1 1 1 2 1	2	IK 9 9 30 8	PF F F F F F F F F F F F F F F F F F F	0 1 1 1 1 1 1 1 1 1 1 1 1 1 1 1 1 1 1 1	2 15 2 4 7 7 11 0 0 2 1 0 0 4 4 4 7 7 11 0 0 0 4 4 4 4 7 7	0 2 0 0 3 0 0 2 3 0 0 0 To	0 3 1 7 2 2 0 0 0 1 0 0 0 16 echnological 4	1 1 1 3 3 3 1 0 0 0 0 0 10 lical	2 0 0 1 2 2 0 0 0 0 0 7 Foul	0 0 0 0 0 0 1 0 0 0 0	-3 -7 -2 -11 -6 -4 0 0 1 -2 -1	2 nd	Shooti FG% 3PT% FT% 3PT% FG% 3PT% FG% 3PT% FG% 3PT% FG% 3PT% FT% FG% 3PT% FT%	ng By P 3-13 0-4 1-2 5-15 2-4 1-2 4-14 0-5 0-0 8-18 0-4 0-0 20-60 2-17 2-4	23.1% 0.0% 50% 50.0% 50.0% 50.0% 0.0% 0.0% 0
NO. 21 1 5 11 22 13 25 34 2 Tear Tota	Name Nyah Leveretter Robyn Benton Blair Green Jada Walker Maddle Scherr Ajae Petty Adebbia Adeyey Emma King Kennedy Cambri Eniya Russell Saniah Tyler n lest lead 9 (Scoring Run 9 9	G G G G G G G G G G G G G G G G G G G	Min 18:58 35:16 13:52 35:00 35:36 20:41 10:55 08:14 16:49 03:06 01:33	FG M-A 1-4 7-15 1-3 2-10 0-0 0-2 1-2 0-2 0-0 2 20-60 Point Full Paid See See See See See See See See See Se	3P 8-A 0-0 1-6 0-1 0-3 1-6 0-0 0-0 0-0 0-0 0-0 0-0 0-0 0	MA 000 000 000 000 000 11-2 000 000 12-2 000 000 12-2 000 000 000 000 000 000 000 000 000	3 2 0 2 0 0 1 0 4 2 3 4 5 1 1 1 2 0 2 1 1 1 2 1 1 1 2 1 1 2 1 1 1 2 1 1 1 2 1 1 1 2 1 1 1 2 1 1 1 2 1 1 1 2	R TO 2 1 1 1 5 1 1 1 1 1 1 1 1 1 1 1 1 1 1 1	ит в в в в в в в в в в в в в в в в в в в	1 (1 1 1 2 1 2 2 2 2 2 2 2 1 1 1 1 1 1 1	0 1 1 1 1 1 1 1 1 1 1 1 1 1 1 1 1 1 1 1	2 15 2 4 7 7 111 0 0 2 1 0 0 44 4 4 4 1 1 1 1 1 1 1 1 1 1 1 1	0 2 0 0 3 0 0 2 3 0 0 To	0 3 1 7 2 2 0 0 0 1 1 0 0 0 16 schn	1 1 1 3 3 3 1 0 0 0 0 0 0 10 lical	2 0 0 1 2 2 0 0 0 0 7 Foul	0 0 0 0 0 0 1 0 0 0 0	-3 -7 -2 -11 -6 -4 0 0 1 -2 -1	2 nd	Shooti FG% 3PT% FT% 3PT% FG% 3PT% FG% 3PT% FG% 3PT% FG% 3PT% FT% FG% 3PT% FT%	ng By P 3-13 0-4 1-2 5-15 2-4 1-2 4-14 0-5 0-0 8-18 0-4 0-0 20-60 2-17 2-4	23.1% 0.0% 50% 50.0% 50.0% 50.0% 0.0% 0.0% 0

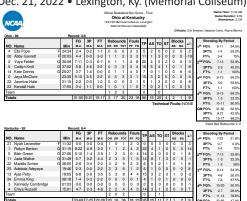


NR/RV FLORIDA GULF COAST 69, KENTUCKY 63 - FINAL

NC	ZAA,						F 2/10/	GC 22 Me	ketball U at I morial i I Wom	Kei	ntuc	ky									ration: fance: I
GCU	J - 69		Re	cord: 9-	2												Omcis	ac Keu	in Pethael, Krasa	in Bell, Tim	othy Gr
				FG	3P	FT	Re	bou	nds	Fo	uls	ΤP	AS	TO	ST	Bk	ocks		Shooti	ng By P	eriod
NO.	Name		Min	M-A	M-A	M-A	on		тот	PF	FD	IP	AS	10	51	85	DA	+/-	1st FG%	8-16	50.
1	Alyza Winstor			4-9	0.2	6-8	1	2	3	1	4	14	0	4	1	0	0	4	3PT%	2-9	22.
			21:17	2-5	0.2	1-2	1	4	5	3	1	5	2	3	0	0	1	8	FT%	0-0	
4	Tishara Morel		27:43	4-10	1-3	3-4	0	5	5	4	5	12	0	2	1	0	1	5	2 nd FG%	6-15	40.
	Sha Carter	G		6-12	2-4	2-2	2	1	3	2	6	16	6	2	1	0	1	3	3PT%	4-8	50.
	Emma List	G		0.0	0.0	0-0	0	1	1	5	1	0	1	2	0	0	0	3	FT%	3-4	7
	Kaela Webb		23:53	4-9	2-7	3-3	0	4	4	3	2	13	2	2	0	0	-1	4	3rd FG%	5-13	38.
	Maddie Anten	ucci	13:55	1-4	1-3	0-0	1	1	2	0	0	3	2	0	1	1	0	3	3PT%	2-6	33.
	Uju Ezeudu		04:49	0.2	0-1	0-0	0	0	0	0	0	0	0	0	0	0	1	-8	FT%	2-3	66.
	Brylee Bartrar		11:07	2-3	2.2	0-0	1	2	3	0	0	6	2	1	0	0	1	1	4th FG%	4-11	36.
	Kierra Adams		13:01	0-1	0-1	0-0	0	0	0	2	1	0	1	1	0	2	0	7	3PT%	0-2	0.
Tear							1	2	3			0		2					FT%	10-12	83.
Tota	ıls			23-55	8-25	15-19	7	22	29	20	20	69	16	19	4	3	6	6	GM FG%	23-55	41.
													Te	echn	ical	Fou	ls::N	ONE	3PT%	8-25	32
																			Dead	Ball Rebi	punds
Centu	acky - 63		Re	cord: 7-	4 3P	FT	Re	bou	nds	Fo	uls	wo.		**	ov	Bk	ocks			ng By P	
	ucky - 63 Name		Min			FT M-A		DR	тот	PF	FD	ΤP	AS	то	ST	8	BA	+/-		ng By P	eriod
NO.	Name Nyah Leverett		Min 33:27	FG M-A 3-3	3P M-A 0-0	M-A 0-0	on 4	DR 4	TOT 8	2	FD 1	6	0	2	0	2	DA 0	-9	Shooti 1 st FG% 3PT%	ng By P 5-12 0-2	eriod 41.
NO. 21 1	Name Nyah Leverett Robyn Benton	1 G	Min 33:27 35:19	FG M-A 3-3 4-18	3P M-A 0-0 1-7	M-A 0-0 9-9	0R	DR 4 3	8 3	2 1	FD 1 7	6 18	0	2 2	0 2	2	0 1	.9 .6	Shooti 1 st FG% 3PT% FT%	ng By P 5-12 0-2 2-2	41. 0. 10
NO. 21 1 5	Name Nyah Leverett Robyn Benton Blair Green	ı G	Min 33:27 35:19 30:09	FG M-A 3-3 4-18 4-15	3P M-A 0-0 1-7 1-4	M-A 0-0 9-9 0-0	0 4 0 2	9 4 3 2	8 3 4	2 1 2	1 7 1	6 18 9	0 1 0	2 2 2	0 2 0	2 1 0	0 1 2	o é é	Shooti 1 st FG% 3PT% FT% 2 nd FG%	ng By P 5-12 0-2 2-2 5-11	41. 0. 10 45.
NO. 21 1 5	Name Nyah Leverett Robyn Benton Blair Green Jada Walker	i G	Min 33:27 35:19 30:09 33:57	FG M-A 3-3 4-18 4-15 3-7	3P M-A 0-0 1-7 1-4 0-0	M-A 0-0 9-9 0-0 8-10	0 2 0	9 4 3 2 5	8 3 4 5	2 1 2 5	1 7 1 6	6 18 9 14	0 1 0 2	2 2 6	0 2 0 0	2 1 0 0	0 1 2 0	9 6 6 7	Shooti 1 st FG% 3PT% FT% 2 nd FG% 3PT%	ng By P 5-12 0-2 2-2 5-11 0-4	41. 0. 10 45.
NO. 21 1 5 11 22	Name Nyah Leverett Robyn Bentor Blair Green Jada Walker Maddie Scher	i G	Min 33:27 35:19 30:09 33:57 36:33	FG M-A 3-3 4-18 4-15 3-7 1-10	3P M-A 0-0 1-7 1-4 0-0 0-3	M-A 0-0 9-9 0-0 8-10 4-4	0 4 0 2 0 4	9 4 3 2 5 5 5	8 3 4 5 9	2 1 2 5	1 7 1 6 3	6 18 9 14 6	0 1 0 2 2	2 2 6 3	0 2 0 0 3	2 1 0 0 2	0 1 2 0	9 6 6 7 3	Shooti 1 st FG% 3PT% FT% 2nd FG% 3PT% FT%	ng By Po 5-12 0-2 2-2 5-11 0-4 9-11	41. 0. 10 45. 0. 81.
NO. 21 1 5 11 22 34	Name Nyah Leverett Robyn Bentor Blair Green Jada Walker Maddie Scher Emma King	G G T	Min 33:27 35:19 30:09 33:57 36:33 03:22	FG M-A 3-3 4-18 4-15 3-7 1-10 0-1	3P M-A 0-0 1-7 1-4 0-0 0-3 0-0	0-0 9-9 0-0 8-10 4-4 0-0	0 4 0 4 0	9 4 3 2 5 5 5 0	8 3 4 5 9	2 1 2 5 1 0	7 1 6 3 0	6 18 9 14 6 0	0 1 0 2 2	2 2 2 6 3	0 2 0 0 3 0	2 1 0 0 2	8A 0 1 2 0 0	966730	Shooti 1 st FG% 3PT% FT% 2 nd FG% 3PT% FT% 3 rd FG%	ng By Po 5-12 0-2 2-2 5-11 0-4 9-11 5-17	41. 0. 10 45. 0. 81.
NO. 21 1 5 11 22 34 3	Name Nyah Leverett Robyn Bentor Blair Green Jada Walker Maddie Scher Emma King Kennedy Cam	n G G T G	Min 33:27 35:19 30:09 33:57 36:33 03:22 13:30	FG M-A 3-3 4-18 4-15 3-7 1-10 0-1 3-3	3P 8-A 0-0 1-7 1-4 0-0 0-3 0-0 0-0	M-A 0-0 9-9 0-0 8-10 4-4 0-0 0-0	0R 4 0 2 0 4 0 0	DR 4 3 2 5 5 0 1	8 3 4 5 9 0	2 1 2 5 1 0 4	7 1 7 1 6 3 0	6 18 9 14 6 0 6	0 1 0 2 2 1 1	2 2 2 6 3 1	0 2 0 0 3 0 1	2 1 0 0 2 0 0	0 1 2 0 0 0 0 0 0	9667304	Shooti 1 st FG% 3PT% FT% 2nd FG% 3PT% FT% 3rd FG% 3PT%	ng By P 5-12 0-2 2-2 5-11 0-4 9-11 5-17 2-4	41. 0. 10 45. 0. 81. 29.
NO. 21 1 5 11 22 34 3 25	Name Nyah Leverett Robyn Bentor Blair Green Jada Walker Maddie Scher Emma King Kennedy Carr Adebola Adey	n G G T G	Min 33:27 35:19 30:09 33:57 36:33 03:22 13:30 11:16	FG M-A 3-3 4-18 4-15 3-7 1-10 0-1 3-3 1-1	3P M-A 0-0 1-7 1-4 0-0 0-3 0-0 0-0	M-A 0-0 9-9 0-0 8-10 4-4 0-0 0-0 2-2	0R 4 0 2 0 4 0 1	DR 4 3 2 5 5 0 1 3	8 3 4 5 9 0 1	2 1 2 5 1 0 4	7 1 6 3 0 1	6 18 9 14 6 0 6 4	0 1 0 2 2 1 1	2 2 2 6 3 1 0	0 2 0 0 3 0 1	2 1 0 0 2 0 1	0 1 2 0 0 0 0 0 0 0	96673043	Shooti 1st FG% 3PT% FT% 2nd FG% 3PT% FT% 3rd FG% 3PT% FT%	ng By Pi 5-12 0-2 2-2 5-11 0-4 9-11 5-17 2-4 6-6	41. 0. 10 45. 0. 81. 29. 50.
NO. 21 1 5 11 22 34 3 25 13	Name Nyah Leverett Robyn Benton Blair Green Jada Walker Maddie Scher Emma King Kennedy Cam Adebola Adey Ajae Petty	n G G T G	Min 33:27 35:19 30:09 33:57 36:33 03:22 13:30	FG M-A 3-3 4-18 4-15 3-7 1-10 0-1 3-3	3P 8-A 0-0 1-7 1-4 0-0 0-3 0-0 0-0	M-A 0-0 9-9 0-0 8-10 4-4 0-0 0-0	0R 4 0 2 0 4 0 0 1	DR 4 3 2 5 5 0 1 3 1	8 3 4 5 9 0 1 4	2 1 2 5 1 0 4	7 1 7 1 6 3 0	6 18 9 14 6 0 6 4 0	0 1 0 2 2 1 1	2 2 2 6 3 1 0 1 2	0 2 0 0 3 0 1	2 1 0 0 2 0	0 1 2 0 0 0 0 0 0	9667304	Shooti 1 st FG% 3PT% FT% 2nd FG% 3PT% FT% 3rd FG% 3PT%	ng By P 5-12 0-2 2-2 5-11 0-4 9-11 5-17 2-4	41. 0. 10 45. 0. 81. 29. 50.
NO. 21 1 5 11 22 34 3 25 13 Tear	Name Nyah Leverett Robyn Benton Blair Green Jada Walker Maddie Scher Emma King Kennedy Cam Adebola Adey Ajae Petry	n G G T G	Min 33:27 35:19 30:09 33:57 36:33 03:22 13:30 11:16	FG M-A 3-3 4-18 4-15 3-7 1-10 0-1 3-3 1-1 0-0	3P N-A 0-0 1-7 1-4 0-0 0-3 0-0 0-0 0-0 0-0	MA 0-0 9-9 0-0 8-10 4-4 0-0 0-0 2-2 0-0	0R 4 0 2 0 4 0 1 0	9 4 3 2 5 5 0 1 3 1 1	TOT 8 3 4 5 9 0 1 4 1 3	PF 2 1 2 5 1 0 4 4 1	7 1 6 3 0 1 1 0	6 18 9 14 6 0 6 4 0	0 1 0 2 2 1 1 0 0	2 2 6 3 1 0 1 2	0 2 0 0 3 0 1 0 0	2 1 0 0 2 0 1 0	0 1 2 0 0 0 0 0	9 6 6 7 3 0 4 3 2	Shooti 1st FG% 3PT% FT% 2nd FG% 3PT% FT% 3rd FG% 3PT% FT%	ng By Pi 5-12 0-2 2-2 5-11 0-4 9-11 5-17 2-4 6-6	41. 0. 10 45. 0. 81. 29. 50. 10
NO. 21 1 5 11 22 34 3 25 13	Name Nyah Leverett Robyn Benton Blair Green Jada Walker Maddie Scher Emma King Kennedy Cam Adebola Adey Ajae Petry	n G G T G	Min 33:27 35:19 30:09 33:57 36:33 03:22 13:30 11:16	FG M-A 3-3 4-18 4-15 3-7 1-10 0-1 3-3 1-1	3P M-A 0-0 1-7 1-4 0-0 0-3 0-0 0-0	M-A 0-0 9-9 0-0 8-10 4-4 0-0 0-0 2-2	0R 4 0 2 0 4 0 1 0	DR 4 3 2 5 5 0 1 3 1	8 3 4 5 9 0 1 4	2 1 2 5 1 0 4	7 1 6 3 0 1 1 0	6 18 9 14 6 0 6 4 0	0 1 0 2 2 1 1	2 2 2 6 3 1 0 1 2	0 2 0 0 3 0 1	2 1 0 0 2 0 1	0 1 2 0 0 0 0 0 0 0	96673043	Shooti 1st FG% 3PT% 2nd FG% 3PT% FT% 3rd FG% 3PT% FT% 4th FG% 3PT% FT%	ng By Pr 5-12 0-2 2-2 5-11 0-4 9-11 5-17 2-4 6-6 4-18 0-4 6-6	41. 0. 10 45. 0. 81. 29. 50. 10 22. 0.
NO. 21 1 5 11 22 34 3 25 13 Tear	Name Nyah Leverett Robyn Benton Blair Green Jada Walker Maddie Scher Emma King Kennedy Cam Adebola Adey Ajae Petry	n G G T G	Min 33:27 35:19 30:09 33:57 36:33 03:22 13:30 11:16	FG M-A 3-3 4-18 4-15 3-7 1-10 0-1 3-3 1-1 0-0	3P N-A 0-0 1-7 1-4 0-0 0-3 0-0 0-0 0-0 0-0	MA 0-0 9-9 0-0 8-10 4-4 0-0 0-0 2-2 0-0	0R 4 0 2 0 4 0 1 0	9 4 3 2 5 5 0 1 3 1 1	TOT 8 3 4 5 9 0 1 4 1 3	PF 2 1 2 5 1 0 4 4 1	7 1 6 3 0 1 1 0	6 18 9 14 6 0 6 4 0	0 1 0 2 2 1 1 0 0	2 2 2 6 3 1 0 1 2 1	0 2 0 0 3 0 1 0 0	2 1 0 0 2 0 0 1 0	0 1 2 0 0 0 0 0	9 6 6 7 3 0 4 3 2	Shooti 1st FG% 3PT% FG% 2nd FG% 3PT% FT% 3PT% FT% 4st FG% 3PT% FT% 4st FG% 3PT% FT% 4st FG% 3PT% FT% 4st FG% 3PT% FT%	ng By Pr 5-12 0-2 2-2 5-11 0-4 9-11 5-17 2-4 6-6 4-18 0-4 6-6 19-58	41. 0. 10 45. 0. 81. 29. 50. 10 22. 0.
NO. 21 1 5 11 22 34 3 25 13 Tear	Name Nyah Leverett Robyn Benton Blair Green Jada Walker Maddie Scher Emma King Kennedy Cam Adebola Adey Ajae Petry	n G G T G	Min 33:27 35:19 30:09 33:57 36:33 03:22 13:30 11:16	FG M-A 3-3 4-18 4-15 3-7 1-10 0-1 3-3 1-1 0-0	3P N-A 0-0 1-7 1-4 0-0 0-3 0-0 0-0 0-0 0-0	MA 0-0 9-9 0-0 8-10 4-4 0-0 0-0 2-2 0-0	0R 4 0 2 0 4 0 1 0	9 4 3 2 5 5 0 1 3 1 1	TOT 8 3 4 5 9 0 1 4 1 3	PF 2 1 2 5 1 0 4 4 1	7 1 6 3 0 1 1 0	6 18 9 14 6 0 6 4 0	0 1 0 2 2 1 1 0 0	2 2 2 6 3 1 0 1 2 1	0 2 0 0 3 0 1 0 0	2 1 0 0 2 0 0 1 0	0 1 2 0 0 0 0 0 0	9 6 6 7 3 0 4 3 2	Shooti 1st FG% 3PT% 2nd FG% 3PT% FT% 3rd FG% 3PT% FT% 4th FG% 3PT% FC% GM FG% 3PT%	ng By P 5-12 0-2 2-2 5-11 0-4 9-11 5-17 2-4 6-6 4-18 0-4 6-6 19-58 2-14	41. 0. 10 45. 0. 81. 29. 10 22. 0. 10 32. 14.
NO. 21 1 5 11 22 34 3 25 13 Tear	Name Nyah Leverett Robyn Benton Blair Green Jada Walker Maddie Scher Emma King Kennedy Cam Adebola Adey Ajae Petry	n G G T G	Min 33:27 35:19 30:09 33:57 36:33 03:22 13:30 11:16	FG M-A 3-3 4-18 4-15 3-7 1-10 0-1 3-3 1-1 0-0	3P N-A 0-0 1-7 1-4 0-0 0-3 0-0 0-0 0-0 0-0	MA 0-0 9-9 0-0 8-10 4-4 0-0 0-0 2-2 0-0	0R 4 0 2 0 4 0 1 0	9 4 3 2 5 5 0 1 3 1 1	TOT 8 3 4 5 9 0 1 4 1 3	PF 2 1 2 5 1 0 4 4 1	7 1 6 3 0 1 1 0	6 18 9 14 6 0 6 4 0	0 1 0 2 2 1 1 0 0	2 2 2 6 3 1 0 1 2 1	0 2 0 0 3 0 1 0 0	2 1 0 0 2 0 0 1 0	0 1 2 0 0 0 0 0 0	9 6 6 7 3 0 4 3 2	Shooti 1st FG% 3PT% FT% 2nd FG% 3PT% FT% 3rd FG% 3PT% FT% 4st FG% 3PT% FT% GM FG% 3PT% 5PT% 5PT% 5PT% 5PT% 5PT% 5PT% 5PT% 5	ng By Pr 5-12 0-2 2-2 5-11 0-4 9-11 5-17 2-4 6-8 4-18 0-4 6-8 19-58 2-14 23-25	41. 0. 10 45. 0. 81. 29. 50. 10 32. 14. 92.
NO. 21 1 5 11 22 34 3 25 13 Tear	Name Nyah Leverett Robyn Benton Blair Green Jada Walker Maddie Scher Emma King Kennedy Cam Adebola Adey Ajae Petry	n G G G T G nbridge	Min 33:27 35:19 30:09 33:57 36:33 03:22 13:30 11:16 02:27	FG M-A 3-3 4-18 4-15 3-7 1-10 0-1 3-3 1-1 0-0	3P N-A 0-0 1-7 1-4 0-0 0-3 0-0 0-0 0-0 0-0	MA 0-0 9-9 0-0 8-10 4-4 0-0 0-0 2-2 0-0	0R 4 0 2 0 4 0 1 0	9 4 3 2 5 5 0 1 3 1 1	TOT 8 3 4 5 9 0 1 4 1 3	PF 2 1 2 5 1 0 4 4 1	7 1 6 3 0 1 1 0	6 18 9 14 6 0 6 4 0	0 1 0 2 2 1 1 0 0	2 2 2 6 3 1 0 1 2 1	0 2 0 0 3 0 1 0 0	2 1 0 0 2 0 0 1 0	0 1 2 0 0 0 0 0 0	9 6 6 7 3 0 4 3 2	Shooti 1st FG% 3PT% FT% 2nd FG% 3PT% FT% 3rd FG% 3PT% FT% 4st FG% 3PT% FT% GM FG% 3PT% 5PT% 5PT% 5PT% 5PT% 5PT% 5PT% 5PT% 5	ng By P 5-12 0-2 2-2 5-11 0-4 9-11 5-17 2-4 6-6 4-18 0-4 6-6 19-58 2-14	41. 0. 10 45. 0. 81. 29. 50. 10 32. 14. 92.
NO. 21 1 5 11 22 34 3 25 13 Tear	Name Nyah Leverett Robyn Benton Blair Green Jada Walker Maddle Scher Emma King Kennedy Cam Adebola Adey Ajae Petty n	n G G G T G abridge reyre	Min 33:27 35:19 30:09 33:57 36:33 03:22 13:30 11:16 02:27	FG M-A 3-3 4-18 4-15 3-7 1-10 0-1 3-3 1-1 0-0	3P N-A 0-0 1-7 1-4 0-0 0-3 0-0 0-0 0-0 0-0	MA 0-0 9-9 0-0 8-10 4-4 0-0 0-0 2-2 0-0	OR 4 0 2 0 4 0 0 1 0 2 13	9 4 3 2 5 5 0 1 3 1 1	8 3 4 5 9 0 1 4 1 3 38	2 1 2 5 1 0 4 4 1	1 7 1 6 3 0 1 1 0 20	6 18 9 14 6 0 6 4 0 63	0 1 0 2 2 1 1 0 0	2 2 2 6 3 1 0 1 2 2 2 0 chn	0 2 0 0 3 0 1 0 0	2 1 0 0 2 0 0 1 0	0 1 2 0 0 0 0 0 0 0 0 0	9 6 6 7 3 0 4 3 2	Shooti 1st FG% 3PT% FT% 2nd FG% 3PT% FT% 3rd FG% 3PT% FT% 4st FG% 3PT% FT% GM FG% 3PT% 5PT% 5PT% 5PT% 5PT% 5PT% 5PT% 5PT% 5	ng By Pr 5-12 0-2 2-2 5-11 0-4 9-11 5-17 2-4 6-8 4-18 0-4 6-8 19-58 2-14 23-25	41. 0. 10 45. 0. 81. 29. 50. 10 32. 14. 92.
NO. 21 1 5 11 22 34 3 25 13 Tear Tota	Name Nyah Leverett Robyn Bertor Blair Green Jada Walker Maddie Scher Emma King Kennedy Cam Adebola Adey Ajae Petty Tils Ils	FGCU	Min 33:27 35:19 30:09 33:57 36:33 03:22 13:30 11:16 02:27	FG M-A 3-3 4-18 4-15 3-7 1-10 0-1 3-3 1-1 0-0	3P M-A 0-0 1-7 1-4 0-0 0-3 0-0 0-0 0-0 0-0 0-0	M-A 0-0 9-9 0-0 8-10 4-4 0-0 0-0 2-2 0-0	OR 4 0 2 0 4 0 0 1 0 2 13	DR 4 3 2 5 5 0 1 3 1 1 25	8 3 4 5 9 0 1 1 4 1 3 38	2 1 2 5 1 0 4 4 1	1 7 1 6 3 0 1 1 0 20	6 18 9 14 6 0 6 4 0 63	0 1 0 2 2 1 1 0 0	2 2 2 6 3 1 0 1 2 2 2 0 chn	0 2 0 0 3 0 1 0 0 0 ical	2 1 0 0 2 0 0 1 0 6 Fou	0 1 2 0 0 0 0 0 0 0 0 0	9 6 6 7 3 0 4 3 2	Shooti 1st FG% 3PT% FT% 2nd FG% 3PT% FT% 3rd FG% 3PT% FT% 4st FG% 3PT% FT% GM FG% 3PT% 5PT% 5PT% 5PT% 5PT% 5PT% 5PT% 5PT% 5	ng By Pr 5-12 0-2 2-2 5-11 0-4 9-11 5-17 2-4 6-8 4-18 0-4 6-8 19-58 2-14 23-25	41. 0. 10 45. 0. 81. 29. 50. 10 32. 14. 92.
NO. 21 1 5 11 22 34 3 25 13 Tear Tota	Name Nyah Leverett Robyn Benton Blodyn Benton Blada Walke Maddle Scher Emma King Kennedy Carr Adebola Adey n iss	G G G G G G G G G G G G G G G G G G G	Min 33:27 35:19 30:09 33:57 36:33 03:22 13:30 11:16 02:27	FG M-A 3-3 4-18 4-15 3-7 1-10 0-1 3-3 1-1 0-0 19-58	3P M-A 0-0 1-7 1-4 0-0 0-3 0-0 0-0 0-0 0-0 0-0 0-0	M-A 0-0 9-9 0-0 8-10 4-4 0-0 0-0 2-2 0-0 23-25	OR 4 0 2 0 4 0 0 1 0 2 13	9 PGC 32 30	8 3 4 5 9 0 1 1 4 1 3 38	2 1 2 5 1 0 4 4 1 20	1 7 1 6 3 0 1 1 0 20 P	6 18 9 14 6 0 6 4 0 0 63	0 1 0 2 2 1 1 0 0 7 Te	2 2 2 6 3 1 0 1 2 2 2 2 0 6 3 7	0 2 0 0 3 0 1 0 0 0 6 ical	2 1 0 0 2 0 0 1 0 Fou	8A 0 1 2 0 0 0 0 0 0 0 0 1 s::Ni	9 6 6 7 3 0 4 3 2	Shooti 1st FG% 3PT% FT% 2nd FG% 3PT% FT% 3rd FG% 3PT% FT% 4st FG% 3PT% FT% GM FG% 3PT% 5PT% 5PT% 5PT% 5PT% 5PT% 5PT% 5PT% 5	ng By Pr 5-12 0-2 2-2 5-11 0-4 9-11 5-17 2-4 6-8 4-18 0-4 6-8 19-58 2-14 23-25	41. 0. 10 45. 0. 81. 29. 50. 10 32. 14. 92.
NO. 21 1 5 11 22 34 3 25 13 Tear Tota	Name Nyah Leverett Robyn Benton Bair Green Jada Walker Maddie Scher Emma King Kennedy Carr Adebbia Adey Ajao Petty n Is serial Scher Sche	FGCU 11 (2 nd 6:27) 8(1 nd 8:19) 2	Min 33:27 35:19 30:09 33:57 36:33 03:22 13:30 11:16 02:27	FG M-A 3-3 4-18 4-15 3-7 1-10 0-1 3-3 1-1 0-0 19-58	3P M-A 0-0 1-7 1-4 0-0 0-3 0-0 0-0 0-0 0-0 0-0 2-14	M-A 0-0 9-9 0-0 8-10 4-4 0-0 0-0 2-2 0-0 23-25	OR 4 0 2 0 4 0 0 1 0 2 13	98 4 3 2 5 5 5 0 1 3 1 1 25 FGC 32 30 6	8 3 4 4 5 9 0 1 1 4 1 3 3 38	2 1 2 5 1 0 4 4 1 1 20 K 4 8 8	1 7 1 6 3 0 1 1 0 20 P	6 18 9 14 6 0 6 4 0 63	0 1 0 2 2 1 1 0 0	2 2 2 6 3 1 0 1 2 1 20 echn	0 2 0 0 3 0 1 0 0 0 6 ical	2 1 0 0 2 0 0 1 0 6 Fou	0 1 2 0 0 0 0 0 0 0 0 1 s::Ni	9 6 6 7 3 0 4 3 2	Shooti 1st FG% 3PT% FT% 2nd FG% 3PT% FT% 3rd FG% 3PT% FT% 4st FG% 3PT% FT% GM FG% 3PT% 5PT% 5PT% 5PT% 5PT% 5PT% 5PT% 5PT% 5	ng By Pr 5-12 0-2 2-2 5-11 0-4 9-11 5-17 2-4 6-8 4-18 0-4 6-8 19-58 2-14 23-25	41. 0. 10 45. 0. 81. 29. 50. 10 32. 14. 92.
NO. 21 1 5 11 22 34 3 25 13 Tear Tota Begg	Name Nyah Leverett Robyn Benton Blodyn Benton Blada Walke Maddle Scher Emma King Kennedy Carr Adebola Adey n iss	G G G G G G G G G G G G G G G G G G G	Min 33:27 35:19 30:09 33:57 36:33 03:22 13:30 11:16 02:27	FG MA 3-3 4-18 4-15 3-7 1-10 0-1 3-3 1-1 0-0 19-58	3P M-A 0-0 1-7 1-4 0-0 0-3 0-0 0-0 0-0 0-0 0-0 0-0	M-A 0-0 9-9 0-0 8-10 4-4 0-0 0-0 2-2 0-0 23-25	OR 4 0 2 0 4 0 0 1 0 2 13	9 PGC 32 30	8 3 4 5 9 0 1 1 4 1 3 38	2 1 2 5 1 0 4 4 1 1 20 K	7 1 6 3 0 1 1 0 20 FG	6 18 9 14 6 0 6 4 0 0 63	0 1 0 2 2 1 1 0 0 7 Te	2 2 2 6 3 1 0 1 2 2 2 2 0 6 3 7	0 2 0 0 3 0 1 0 0 0 6 ical od \$3rd	2 1 0 0 2 0 0 1 0 Fou	8A 0 1 2 0 0 0 0 0 0 0 0 1 s::Ni	9 6 6 7 3 0 4 3 2	Shooti 1st FG% 3PT% FT% 2nd FG% 3PT% FT% 3PT% 4th FG% 3PT% FT% GM FG% 3PT% FT%	ng By Pr 5-12 0-2 2-2 5-11 0-4 9-11 5-17 2-4 6-8 4-18 0-4 6-8 19-58 2-14 23-25	41. 0. 10 45. 0. 81. 29. 50. 10 32. 14. 92.

12 KENTUCKY 95, OHIO 86 - FINAL

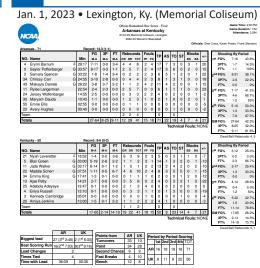
Dec. 21, 2022 • Lexington, Ky. (Memorial Coliseum)



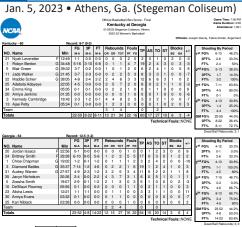
	OU	UK	Points from	OU	UK			bv P			
Biggest lead	6 (1 st 2:40)	12 (4 th 7:18)	Turnovers	9	25			2nd			
Best Scoring Run	6(1 st 8:27)	8(2 nd 3:34)	Paint	44	42	_	_		_	1	
Lead Changes		8	Second Chance	2	23	ΟU	16	17	24	29	86
Times Tied		3	Fast Breaks	4	5	UK	47		29	33	95
Time with Lead	09:43	26:22	Bench	27	39	UK	17	16	29	33	95

13 MISSOURI 74, KENTUCKY 71 - FINAL

VC	Dec. 29, 2	UZ	۷'	• (Ken	insketbe tucky 22 Mizzo 2-23 Wor	at M	Scor isso	ouri	inal	υ.	(IV			OU F	Game Ti Game Di Attent	me: 0:00 PV iration: 2:00 fance: 3,256
entu	cky - 71	Re	cord: 8	-5 (0-1)															
10.	Name	Min	FG M-A	3P M-A	FT M-A		ounds			TP	AS	то	ST	Blo	cks DA	+/-	Shoot 1st FG%	7-16	ariod 43.8%
21	Nyah Leveretter F	18:08	1-4	0-0	0-0	6	1 7	0	3	2	0	1	1	1	0	-5	3PT%	2-6	33.3%
1	Robyn Benton G	28:46	5-14	2.7	10-11	1	0 1	3	6	22	0	1	6	2	3	7	FT%	3-3	100%
5	Blair Green G		5-10	3-6	0-0	2	1 3	2	0	13	2	0	1	0	0	12	2 nd FG%	3-14	21.4%
	Jada Walker G		5-13	3-5	2-2	0	3 3	3	4	15	6	5	0	0	2	3	3PT%	1-5	20.0%
22	Maddie Scherr G	39:07	4-8	2-5	1-2	1	4 5	3	2	11	3	2	2	0	0	-1	FT%	4.4	100%
	Adebola Adeyeye	21:23	1-1	0-0	0-0		1 2	3	0	2	1	0	2	2	0	1	and FG%	9-19	47.4%
	Kennedy Cambridge	02:26	0-1	0-1	0-0		0 0	1	0	0	1	0	0	0	0	-1	3PT%	4-8	50.0%
	Ajae Petty	05:27	0-0	0.0	0-0		0 0	0	0	0	0	2	0	0	0	-7	FT%	0-0	0%
	Emma King	13:23	3-6	0-1	0-0		2 2	1	1	6	0	2	0	0	0	-18	4th FG%	5-11	45.5%
	Eniya Russell	02:48	0-2	0-1	0-0		0 0	2	0	0	0	0	0	0	0	-3	3PT%	3-7	42.9%
	Amiya Jenkins	00:55	0-1	0-0	0-0		0 0	0	0	0	0	0	0	0	0	-3	FT%	6-8	75%
ean	1					3	1 4	П	П	0		1				П	GM FG%	24-60	40.0%
ota	s		24-60	10-26	13-15	14	13 27	18	16	71	13	14	12	5	5	-3	3PT%	10-26	38.5%
									T	echi	nical	Fou	ıls:E	lento	n 2 ⁿ	¹ 7:04	FT%	13-15	86.7%
isso	uri - 74	Re	cord: 1							echr	nical	Fou	ls:E			¹ 7:04	Dead	Ball Reb	ounds: 1, 0
			FG	3P	FT		ounds	Fou	is	_	ΔS	TO	IS:E	Blo	cks	¹ 7:04	Dead	Ball Rebi	ounds: 1, 0
NO.	Name	Min	FG M-A	3P M-A	M-A	OR E	R TOT	PF	is ro	TP	AS	то	ST	Blo	cks DA	+/-	Shooti	Ball Rebi	ounds: 1, 0 eriod 28.6%
10 .	Name Sarah Linthacum	Min 07:10	FG M-A	3P M-A 0-0	M-A 0-0	0 0	п тот	pp 1	is ro	TP 2	AS 0	TO	ST 0	Blo BS	cks BA 0	+/-	Shoot 1 st FG% 3PT%	ing By Pi 4-14 0-3	ariod 28.6% 0.0%
10. 20 43	Name Sarah Linthacum B Hayley Frank B	Min 07:10 38:05	FG M-A 1-2 6-16	3P M-A 0-0 2-7	M-A 0-0 6-6	0 1	R TOT	PF 1 3	is ro 0 4	TP 2 20	AS 0 1	TO 0 2	ST 0	Blo es 0	DA 0	+/- -8 -2	Shoot 1 st FG% 3PT% FT%	ing By Pr 4-14 0-3 2-3	ariod 28.6% 0.0% 66.7%
10. 20 43 1	Name Sarah Linthacum Hayley Frank Lauren Hansen G	Min 07:10 38:05 29:40	FG M-A 1-2 6-16 6-13	3P M-A 0-0 2-7 3-7	M-A 0-0 6-6 3-4	0 E	R TOT	pr 1 3 5	0 4 3	TP 2 20 18	AS 0 1 1	TO 0 2 7	ST 0 1 2	Blo BS 0 1	O 1	+/- -8 -2 7	Shoot 1 st FG% 3PT% FT% 2 nd FG%	ing By Pi 4-14 0-3 2-3 7-14	28.6% 0.0% 66.7% 50.0%
10. 20 43 1	Name Sarah Linthacum B Hayley Frank B Lauren Hansen G Katlyn Gilbert G	Min 07:10 38:05 29:40 29:41	FG M-A 1-2 6-16 6-13 3-5	3P M-A 0-0 2-7 3-7 1-1	M-A 0-0 6-6 3-4 0-0	0 1 2 1 2 2	R TOT 0 0 4 6 5 6 2 4	1 3 5 1	0 4 3 0	TP 2 20 18 7	0 1 1 4	0 2 7 5	ST 0 1 2 4	Blo 85 0 1 0 2	0 1 1	+/* -8 -2 7 -6	Shoot 1st FG% 3PT% FT% 2nd FG% 3PT%	Ball Rebi ing By Pi 4-14 0-3 2-3 7-14 5-9	28.6% 0.0% 66.7% 50.0%
10 13	Name Sarah Linthacum Hayley Frank Lauren Hansen Katlyn Gilbert Haley Troup G	Min 07:10 38:05 29:40 29:41 31:49	FG 8-A 1-2 6-16 6-13 3-5 2-3	3P M-A 0-0 2-7 3-7 1-1 0-0	M-A 0-0 6-6 3-4 0-0 4-5	0 1 2 1 2 2	R TOT 0 0 4 6 5 6 2 4 3 5	1 3 5 1 2	0 4 3 0 3	TP 2 20 18 7 8	0 1 1 4 6	0 2 7 5 3	ST 0 1 2 4 2	Blo 85 0 1 0 2	0 1 1 1	+/- -8 -2 7 -6 13	Shoot 1 st FG% 3PT% FT% 2 nd FG% 3PT% FT%	Ball Rebi ing By Pr 4-14 0-3 2-3 7-14 5-9 10-11	28.6% 0.0% 66.7% 50.0% 55.6% 90.9%
10 10 13 32	Name Sarah Linthacum Hayley Frank Lauren Hansen Katlyn Gilbert Haley Troup Jayla Kelly	Min 07:10 38:05 29:40 29:41 31:49 10:20	FG 8-A 1-2 6-16 6-13 3-5 2-3 1-2	3P M-A 0-0 2-7 3-7 1-1 0-0 0-0	M-A 0-0 6-6 3-4 0-0 4-5 0-0	0 1 2 1 2 1 2 1 1 1 1 1 1 1 1 1 1 1 1 1	R TOT 0 0 4 6 5 6 2 4 8 5 2 3	PF 1 3 5 1 2 1	1s 0 4 3 0 3	TP 2 20 18 7 8 2	AS 0 1 1 4 6	0 2 7 5 3	0 1 2 4 2	Blo 85 0 1 0 2 0 2	0 1 1 1 1 0	+/- -8 -2 7 -6 13 0	Shoot 1st FG% 3PT% FT% 2nd FG% 3PT% FT% 3rd FG%	Ball Rebo 4-14 0-3 2-3 7-14 5-9 10-11 9-14	28.6% 0.0% 66.7% 50.0% 55.6% 90.9% 64.3%
10 10 13 32 2	Name Sarah Linthacum F Hayley Frank F Lauren Hansen C Katlyn Gilbert C Haley Troup C Jayla Kelly Sara-Rose Smith	Min 07:10 38:05 29:40 29:41 31:49 10:20 19:07	FG M-A 1-2 6-16 6-13 3-5 2-3 1-2 2-5	3P M-A 0-0 2-7 3-7 1-1 0-0 0-0 0-1	M-A 0-0 6-6 3-4 0-0 4-5 0-0 1-4	0 1 2 1 2 1 2 1 5 1 5 1	R TOT 0 0 4 6 5 6 2 4 3 5 2 3 2 7	9F 1 3 5 1 2 1	0 4 3 0 3	TP 2 20 18 7 8 2 5	0 1 1 4 6 1	TO 0 2 7 5 3 3	0 1 2 4 2 0	Blo 0 1 0 2 0 2	0 1 1 1 1 0	+/• -8 -2 7 -6 13 0 -13	Shoot 1st FG% 3PT% FT% 2nd FG% 3PT% FT% 3rd FG% 3PT%	Ball Rebo ing By Pr 4-14 0-3 2-3 7-14 5-9 10-11 9-14 1-3	28.6% 0.0% 68.7% 50.0% 55.6% 90.9% 64.3% 33.3%
10 10 13 32 2	Name Sarah Linthacum fi Hayley Frank fi Lauren Hansen C Katlyn Gilbert C Haley Troup C Jayla Kelly Sara-Rose Smith Ashton Judd	Min 07:10 38:05 29:40 6 29:41 31:49 10:20 19:07 23:27	FG M-A 1-2 6-16 6-13 3-5 2-3 1-2 2-5 3-6	3P M-A 0-0 2-7 3-7 1-1 0-0 0-0 0-1 1-1	M-A 0-0 6-6 3-4 0-0 4-5 0-0 1-4 5-6	0 2 1 2 1 1 5 2	R TOT 0 0 4 6 5 6 2 4 8 5 2 3 2 7	PF 1 3 5 1 2 1 1 1 1	1s 0 4 3 0 3 0 2 5	TP 2 20 18 7 8 2 5 12	AS 0 1 1 4 6 1 1	TO 2 7 5 3 3 2 3	ST 0 1 2 4 2 0 0 0 0	Blo 0 1 0 2 0 2 0	0 1 1 1 1 0 1	+/- -8 -2 7 -6 13 0 -13 6	Shoot 1st FG% 3PT% FT% 2nd FG% 3PT% FT% 3rd FG% 3PT% FT%	Ball Rebring By Pr 4-14 0-3 2-3 7-14 5-9 10-11 9-14 1-3 0-0	28.6% 0.0% 68.7% 55.6% 90.9% 64.3% 33.3% 0%
40. 20 43 1 10 13 32 2 24 21	Name Sarah Linthacum Hayley Frank Lauren Hansen Cauren Hansen Catlyn Gilbert Chaley Troup Jayla Kelly Sara-Rose Smith Ashton Judd Aven Kroenke	Min 07:10 38:05 29:40 29:41 31:49 10:20 19:07	FG M-A 1-2 6-16 6-13 3-5 2-3 1-2 2-5	3P M-A 0-0 2-7 3-7 1-1 0-0 0-0 0-1	M-A 0-0 6-6 3-4 0-0 4-5 0-0 1-4	0 1 2 1 2 1 1 5 1 2 0 1	8 TOT 0 0 4 6 5 6 2 4 8 5 2 3 2 7 1 3 2 2	9F 1 3 5 1 2 1	0 4 3 0 3	TP 2 20 18 7 8 2 5 12 0	0 1 1 4 6 1	TO 0 2 7 5 3 2 3 0	0 1 2 4 2 0	Blo 0 1 0 2 0 2	0 1 1 1 1 0	+/• -8 -2 7 -6 13 0 -13	Shoot 1st FG% 3PT% FT% 2nd FG% 3PT% FT% 3rd FG% 3PT% FT% 4th FG%	Ball Rebi ing By Pi 4-14 0-3 2-3 7-14 5-9 10-11 9-14 1-3 0-0 4-11	seriod 28.6% 0.0% 68.7% 50.0% 55.6% 90.9% 64.3% 33.3% 0%
10 13 32 2 24 21	Name Sarah Linthacum Hayley Frank Lauren Hansen Katlyn Gilbert Haley Troup Jayla Kelly Sara-Rose Smith Ashton Judd Averi Kroenke	Min 07:10 38:05 29:40 6 29:41 31:49 10:20 19:07 23:27	FG 8-A 1-2 6-16 6-13 3-5 2-3 1-2 2-5 3-6 0-1	3P M-A 0-0 2-7 3-7 1-1 0-0 0-0 1-1 1-1 0-0	M-A 0-0 6-6 3-4 0-0 4-5 0-0 1-4 5-6 0-0	0 1 2 1 2 1 2 1 5 1 5 1 4	R TOT 0 0 4 6 5 6 2 4 3 5 2 3 2 7 1 3 2 2	1 3 5 1 2 1 1 1 1 1 1	0 4 3 0 2 5 0	TP 2 20 18 7 8 2 5 12 0	0 1 1 4 6 1 1 0 2	TO 0 2 7 5 3 3 2 3 0 0	ST 0 1 2 4 2 0 0 0 0	Blo 05 1 0 2 0 2 0 0 0	0 1 1 1 1 0 1 0	+/* -8 -2 -7 -6 -13 -0 -13 -6 -18	Dead Shoot 1st FG% 3PT% FT% 2nd FG% 3PT% FT% 3rd FG% 3PT% 4th FG% 3PT%	Ball Rebi ing By Pi 4-14 0-3 2-3 7-14 5-9 10-11 9-14 1-3 0-0 4-11 1-2	28.6% 0.0% 68.7% 50.0% 55.6% 90.9% 64.3% 33.3% 0% 38.4% 50.0%
10 13 32 2 24 21	Name Sarah Linthacum Hayley Frank Lauren Hansen Katlyn Gilbert Haley Troup Jayla Kelly Sara-Rose Smith Ashton Judd Averi Kroenke	Min 07:10 38:05 29:40 6 29:41 31:49 10:20 19:07 23:27	FG M-A 1-2 6-16 6-13 3-5 2-3 1-2 2-5 3-6	3P M-A 0-0 2-7 3-7 1-1 0-0 0-0 1-1 1-1 0-0	M-A 0-0 6-6 3-4 0-0 4-5 0-0 1-4 5-6 0-0	0 1 2 1 2 1 1 5 1 2 0 1	R TOT 0 0 4 6 5 6 2 4 3 5 2 3 2 7 1 3 2 2	PF 1 3 5 1 2 1 1 1 1	0 4 3 0 2 5 0	TP 2 20 18 7 8 2 5 12 0	0 1 1 4 6 1 1 0 2 16	0 2 7 5 3 3 2 3 0	ST 0 1 2 4 2 0 0 0 0 0	Blo 0 1 0 2 0 2 0 0 0 0	0 1 1 1 1 0 0 0	+/- -8 -2 7 -6 13 0 -13 6 18	Dead Shoot 1st FO% 3PT% FT% 2sd FO% 3PT% FT% 3sd FO% 3PT% FF% 4sh FO% 3PT% FF%	Ball Rebo ing By Pr 4-14 0-3 2-3 7-14 5-9 10-11 9-14 1-3 0-0 4-11 1-2 7-11	sunds: 1, 0 28.6% 0.0% 66.7% 50.0% 55.6% 90.9% 64.3% 0% 38.4% 50.0% 63.6%
10 13 32 2 24 21	Name Sarah Linthacum Hayley Frank Lauren Hansen Katlyn Gilbert Haley Troup Jayla Kelly Sara-Rose Smith Ashton Judd Averi Kroenke	Min 07:10 38:05 29:40 6 29:41 31:49 10:20 19:07 23:27	FG 8-A 1-2 6-16 6-13 3-5 2-3 1-2 2-5 3-6 0-1	3P M-A 0-0 2-7 3-7 1-1 0-0 0-0 1-1 1-1 0-0	M-A 0-0 6-6 3-4 0-0 4-5 0-0 1-4 5-6 0-0	0 1 2 1 2 1 2 1 5 1 5 1 4	R TOT 0 0 4 6 5 6 2 4 3 5 2 3 2 7 1 3 2 2	1 3 5 1 2 1 1 1 1 1 1	0 4 3 0 2 5 0	TP 2 20 18 7 8 2 5 12 0	0 1 1 4 6 1 1 0 2 16	0 2 7 5 3 3 2 3 0	ST 0 1 2 4 2 0 0 0 0 0	Blo 0 1 0 2 0 2 0 0 0 0	0 1 1 1 1 0 0 0	+/* -8 -2 -7 -6 -13 -0 -13 -6 -18	Dead Shoot 1st FG% 3PT% FT% 2sd FG% 3PT% 5rd FG% 3PT% FT% 4sh FG% 3PT% FT% 4sh FG% 3PT% 6Sh SPT% 6Sh SPT% 6Sh SPT%	Ball Rebi ing By Pi 4-14 0-3 2-3 7-14 5-9 10-11 9-14 1-3 0-0 4-11 1-2 7-11 24-53	sunds: 1, 0 arted 28.6% 0.0% 68.7% 50.0% 55.6% 90.9% 64.3% 33.3% 0% 56.6% 63.6% 45.3%
10 13 32 2 24 21	Name Sarah Linthacum Hayley Frank Lauren Hansen Katlyn Gilbert Haley Troup Jayla Kelly Sara-Rose Smith Ashton Judd Averi Kroenke	Min 07:10 38:05 29:40 6 29:41 31:49 10:20 19:07 23:27	FG 8-A 1-2 6-16 6-13 3-5 2-3 1-2 2-5 3-6 0-1	3P M-A 0-0 2-7 3-7 1-1 0-0 0-0 1-1 1-1 0-0	M-A 0-0 6-6 3-4 0-0 4-5 0-0 1-4 5-6 0-0	0 1 2 1 2 1 2 1 5 1 5 1 4	R TOT 0 0 4 6 5 6 2 4 3 5 2 3 2 7 1 3 2 2	1 3 5 1 2 1 1 1 1 1 1	0 4 3 0 2 5 0	TP 2 20 18 7 8 2 5 12 0	AS 0 1 1 4 6 1 1 0 2	0 2 7 5 3 3 2 3 0	ST 0 1 2 4 2 0 0 0 0 0	Blo 0 1 0 2 0 2 0 0 0 0	0 1 1 1 1 0 0 0	+/- -8 -2 7 -6 13 0 -13 6 18	Dead Shoot 1st FG% 3PT% FT% 2nd FG% 3PT% 5T% 3nd FG% 3PT% 4sh FG% 3PT% FF% GM FG% 3PT% 3PT%	Ball Rebo ing By Pr 4-14 0-3 2-3 7-14 5-9 10-11 9-14 1-3 0-0 4-11 1-2 7-11 24-53 7-17	sunds: 1, 0 artical 28.8% 0.0% 68.7% 55.8% 90.9% 64.3% 33.3% 0% 56.8% 50.0% 63.8% 41.2%
NO. 20 43 1 10 13 32 2 24 21	Name Sarah Linthacum Hayley Frank Lauren Hansen Katlyn Gilbert Haley Troup Jayla Kelly Sara-Rose Smith Ashton Judd Averi Kroenke	Min 07:10 38:05 29:40 6 29:41 31:49 10:20 19:07 23:27	FG 8-A 1-2 6-16 6-13 3-5 2-3 1-2 2-5 3-6 0-1	3P M-A 0-0 2-7 3-7 1-1 0-0 0-0 1-1 1-1 0-0	M-A 0-0 6-6 3-4 0-0 4-5 0-0 1-4 5-6 0-0	0 1 2 1 2 1 2 1 5 1 5 1 4	R TOT 0 0 4 6 5 6 2 4 3 5 2 3 2 7 1 3 2 2	1 3 5 1 2 1 1 1 1 1 1	0 4 3 0 2 5 0	TP 2 20 18 7 8 2 5 12 0	AS 0 1 1 4 6 1 1 0 2	0 2 7 5 3 3 2 3 0	ST 0 1 2 4 2 0 0 0 0 0	Blo 0 1 0 2 0 2 0 0 0 0	0 1 1 1 1 0 0 0	+/- -8 -2 7 -6 13 0 -13 6 18	Dead Shoot 1st FG% SPT% FT% 2nd FG% 3PT% FF% 3rd FG% 3PT% FF% 3rd FG% 3PT% FF% GM FG% 3PT% FF% FF% FF% FF% FF% FF% FF% FF% FF%	Ball Rebi ing By Pi 4-14 0-3 2-3 7-14 5-9 10-11 9-14 1-3 0-0 4-11 1-2 7-11 24-53 7-17 19-25	seriod 28.6% 0.0% 66.7% 50.0% 55.6% 90.9% 64.3% 50.0% 53.6% 45.5% 47.2% 78.0% 78.0%
NO. 20 43 1 10 13 32 2 24 21	Name Sarah Linthacum Hayley Frank Lauren Hansen Kadlyn Gilbert Hakey Troup Layla Kely Sara-Roze Smith Rabtron Judd Aveni Kroenke	Min 07:10 38:05 6 29:40 6 29:41 6 31:49 10:20 19:07 23:27 10:41	FG B-A 1-2 6-16 6-13 3-5 2-3 1-2 2-5 3-6 0-1 24-53	3P M-A 0-0 2-7 3-7 1-1 0-0 0-0 1-1 1-1 0-0	M-A 0-0 6-6 3-4 0-0 4-5 0-0 1-4 5-6 0-0	0 1 2 1 2 1 2 1 5 1 5 1 4	R TOT 0 0 4 6 5 6 2 4 3 5 2 3 2 7 1 3 2 2	1 3 5 1 2 1 1 1 1 1 1	0 4 3 0 2 5 0	TP 2 20 18 7 8 2 5 12 0	AS 0 1 1 4 6 1 1 0 2	0 2 7 5 3 3 2 3 0	ST 0 1 2 4 2 0 0 0 0 0	Blo 0 1 0 2 0 2 0 0 0 0	0 1 1 1 1 0 0 0	+/- -8 -2 7 -6 13 0 -13 6 18	Dead Shoot 1st FG% SPT% FT% 2nd FG% 3PT% FF% 3rd FG% 3PT% FF% 3rd FG% 3PT% FF% GM FG% 3PT% FF% FF% FF% FF% FF% FF% FF% FF% FF%	Ball Rebi ing By Pi 4-14 0-3 2-3 7-14 5-9 10-11 9-14 1-3 0-0 4-11 1-2 7-11 24-53 7-17 19-25	sunds: 1, 0 artical 28.8% 0.0% 68.7% 55.8% 90.9% 64.3% 33.3% 0% 56.8% 50.0% 63.8% 41.2%
10 13 32 24 21 ean	Name Sarah Lithacum Hayley Frank Jauren Hansen Katlyn Gilbert Halley Troup Jayla Kelly Sara-Rose Smith Anton Judd Aveni Kroenke 1 S KEN	Min 07:10 38:05 29:40 6 29:41 31:49 10:20 19:07 23:27	FG B-A 1-2 6-16 6-13 3-5 2-3 1-2 2-5 3-6 0-1 24-53	3P 8-A 0-0 2-7 3-7 1-1 0-0 0-0 0-1 1-1 0-0 7-17	M-A 0-0 6-6 3-4 0-0 4-5 0-0 1-4 5-6 0-0 19-25	0 1 2 1 1 2 1 2 1 1 1 1 5 1 2 1 4 1 1 9 2	R TOT 0 0 1 6 5 6 2 4 3 5 2 7 1 3 2 2 1 5 2 41	PF 1 3 5 1 2 1 1 1 1 1 1 1 1 1 1 1 1 1 1 1 1 1	0 4 3 0 3 0 2 5 0	TP 2 20 18 7 8 2 5 12 0 74	AS 0 1 1 4 6 1 1 0 2 16 To	0 2 7 5 3 2 3 0 0 25 schn	ST 0 1 2 4 2 0 0 0 0 0 9 ical	Bio 0 1 0 2 0 2 0 0 5 Foul	0 1 1 1 1 0 0 0 5 Is::N	+/- -8 -2 7 -6 13 0 -13 6 18	Dead Shoot 1st FG% SPT% FT% 2nd FG% 3PT% FF% 3rd FG% 3PT% FF% 3rd FG% 3PT% FF% GM FG% 3PT% FF% FF% FF% FF% FF% FF% FF% FF% FF%	Ball Rebi ing By Pi 4-14 0-3 2-3 7-14 5-9 10-11 9-14 1-3 0-0 4-11 1-2 7-11 24-53 7-17 19-25	seriod 28.6% 0.0% 66.7% 50.0% 55.6% 90.9% 64.3% 50.0% 53.6% 45.5% 47.2% 78.0% 78.0%
10 13 32 24 21 ean	Name Starb Linthacum Starb Linthacum Hallyop Frank Hallyop Frank Lauren Harren Kallyn Gibert Hallyn Troap Jayla Kolly Sara-Rose Smith Action Judd Aveni Kroenke 1 15 KEN est lead 12 (1*2-13)	Min 07:10 38:05 29:40 329:41 31:49 10:20 19:07 23:27 10:41	FG 88-A 1-2 6-16 6-13 3-5 2-3 1-2 2-5 3-6 0-1 24-53	3P B-A 0-0 2-7 3-7 1-1 0-0 0-0 0-1 1-1 0-0 7-17	M-A 0-0 6-6 3-4 0-0 4-5 0-0 1-4 5-6 0-0 19-25	0 1 2 1 2 1 2 1 1 1 5 1 2 1 4 4 1 1 9 2	R TOT 0 0 0 0 4 6 6 5 6 6 2 4 4 8 8 8 8 8 8 8 8 8 8 8 8 8 8 8 8 8	PF 1 3 5 1 2 1 1 1 1 1 1 1 1 1 1 1 1 1 1 1 1 1	0 4 3 0 3 0 2 5 0	TP 2 20 18 7 8 2 5 12 0 74	AS 0 1 1 4 6 1 1 0 2 16 To	0 2 7 5 3 2 3 0 0 25 schn	ST 0 1 2 4 2 0 0 0 0 0 9 ical	Blo 0 1 0 2 0 0 0 0 5	0 1 1 1 1 0 0 0 5 Is::N	+/- -8 -2 7 -6 13 0 -13 6 18	Dead Shoot 1st FG% SPT% FT% 2nd FG% 3PT% FF% 3rd FG% 3PT% FF% 3rd FG% 3PT% FF% GM FG% 3PT% FF% FF% FF% FF% FF% FF% FF% FF% FF%	Ball Rebi ing By Pi 4-14 0-3 2-3 7-14 5-9 10-11 9-14 1-3 0-0 4-11 1-2 7-11 24-53 7-17 19-25	seriod 28.6% 0.0% 66.7% 50.0% 55.6% 90.9% 64.3% 50.0% 53.6% 45.5% 47.2% 78.0% 78.0%
NO. 20 43 1 10 13 32 24 21 Team Total	Name Sarah Lintacum Sarah Lintacum Haliyo Frank Haliyo Haliyo Haliyo Kaliyo Kali	Min 07:10 38:05 29:40 31:49 10:20 19:07 23:27 10:41 Mizze Mizze 8(2 nd 3	FG 84 1-2 6-16 6-13 3-5 2-3 1-2 2-5 3-6 0-1 24-53	3P M-A 0-0 2-7 3-7 1-1 0-0 0-1 1-1 0-0 7-17	M-A 0-0 6-6 3-4 0-0 4-5 0-0 1-4 5-6 0-0 19-25	0	R TOT 0 0 0 0 4 6 6 6 6 6 6 7 7 8 7 8 7 8 7 8 7 8 7 8 7	PF 1 3 5 1 2 1 1 1 1 1 1 1 1 1 1 1 1 1 1 1 1 1	15 0 4 3 0 3 0 2 5 0 0 17	TP 2 20 18 7 8 2 5 12 0 74	AS 0 1 1 4 6 6 1 1 0 2 16 Te	TO 0 2 7 5 3 3 2 3 0 0 25 sohn	ST 0 1 2 4 4 2 0 0 0 0 9 ical	Bio 0 1 0 2 0 2 0 0 5 Foul	0 1 1 1 1 0 0 0 5 1 1 1 1 0 0 0 0 0 0 0	+/8 -2 -7 -6 13 0 -13 6 18 3 ONE	Dead Shoot 1st FG% SPT% FT% 2nd FG% 3PT% FF% 3rd FG% 3PT% FF% 3rd FG% 3PT% FF% GM FG% 3PT% FF% FF% FF% FF% FF% FF% FF% FF% FF%	Ball Rebi ing By Pi 4-14 0-3 2-3 7-14 5-9 10-11 9-14 1-3 0-0 4-11 1-2 7-11 24-53 7-17 19-25	seriod 28.6% 0.0% 66.7% 50.0% 55.6% 90.9% 64.3% 50.0% 53.6% 45.5% 47.2% 78.0% 78.0%
NO. 20 43 1 10 13 32 2 24 21 Fean Fotal 3 3 6 9 8	Name Starb Linthacum Starb Linthacum Hallyop Frank Hallyop Frank Lauren Harren Kallyn Gibert Hallyn Troap Jayla Kolly Sara-Rose Smith Action Judd Aveni Kroenke 1 15 KEN est lead 12 (1*2-13)	Min 07:10 38:05 29:40 31:49 10:20 19:07 23:27 10:41 Mizze Mizze 8(2 nd 3	PG 8-A 1-2 6-16 6-13 3-5 1-2 2-3 3-6 0-1 24-53	3P M-A 0-0 2-7 3-7 1-1 0-0 0-1 1-1 0-0 7-17	M-A 0-0 6-6 3-4 0-0 4-5 0-0 1-4 5-6 0-0 19-25 from	OR E	R TOT 0 0 0 4 6 6 6 2 4 4 6 6 7 8 7 8 7 8 7 8 7 8 7 8 7 8 7 8 7 8	PF 1 3 5 1 2 1 1 1 1 1 1 1 1 1 1 1 1 1 1 1 1 1	15 0 4 3 0 3 0 2 5 0 0 17	TP 2 20 18 7 8 2 5 12 0 74	AS 0 1 1 4 6 6 1 1 0 2 16 Te	TO 0 2 7 5 3 3 2 3 0 0 25 sohn	ST 0 1 2 4 4 2 0 0 0 0 9 ical	Blo ns 0 1 0 2 0 0 0 0 5 Foul 1 Soind 41	0 1 1 1 1 0 0 0 5 1 1 1 1 0 0 0 0 0 0 0	+/8 -2 -7 -6 13 0 -13 6 18 3 ONE	Dead Shoot 1st FG% SPT% FT% 2nd FG% 3PT% FF% 3rd FG% 3PT% FF% 3rd FG% 3PT% FF% GM FG% 3PT% FF% FF% FF% FF% FF% FF% FF% FF% FF%	Ball Rebi ing By Pi 4-14 0-3 2-3 7-14 5-9 10-11 9-14 1-3 0-0 4-11 1-2 7-11 24-53 7-17 19-25	seriod 28.6% 0.0% 66.7% 50.0% 55.6% 90.9% 64.3% 50.0% 53.6% 45.5% 47.2% 78.0% 78.0%



15 GEORGIA 64, KENTUCKY 60 - FINAL



16 No. 7/6 LSU 67, KENTUCKY 48 - FINAL

NC	241						01	l Baskett LSU al 00/23 Rup 022-23 W	Ker p Aren	ntuci	ky ington				Officia	ala: De	se Kan	ner. Brisn Garls	Game Di Atten	me: 2:00 l aration: 2 dance: 3,4
LSU -	67		Rei	cord: 16	5-0 (4-	0)														
				FG	3P	FT		bounds		두	TP	ΔS	то	ST	Blo		4/-		ing By P	
	Name		Min	M-A	M-A	M-A	OR			FD	•			Ξ.	BS	BA		1 st FG%	5-12	41.79
	LaDazhia Williams	F	27:18	2-5	0-0	0-2	1	2 3	3	1	4	0	0	2	0	0	9	3PT%	0-1	0.0%
	Angel Reese	F	36:40	5-14	0-0	16-17	4	9 13		11	26	3	3	2	3	1	27	FT%	7-8	87.5%
	Jasmine Carson	G	18:02	0-3	0-2	0-0	0	0 0	1	0	0	2	1	0	0	0	6	2nd FG%	7-16	43.89
	Flau'jae Johnson	G	33:55	10-18	2-5	4-4	4	4 8	4	4	26	1	2	2	0	2	14	3PT%	0-2	0.0%
	Alexis Morris Kateri Poole	G	15:51	0-1	0-0	1-4	0	1 1	0	2	1	2	6	1	0	0	15	FT%	0.0	0%
	Kateri Poole Last-Tear Poa		27:04 25:08	1-4	0-0	2-2	0	3 3	1	3	4	1	7	0	0	0	15	3rd FG%	5-12	41.79
	Sa'Mvah Smith		16:02	1-1	0-0	0-0	1	1 2	2	0	2	0	3	0	3	1	5	3PT%	2-4	50.0%
Team			10.02	114	0.0	0.0	5	5 10		U	0	0	3	U	3	-	3	FT%	11-14	78.69
				00.50	0.7	05.04		30 45		00	•		05			,		4th FG%	3-10	30.0%
Total	ıs			20-50	2-7	25-31	15	3U 45	14	23	67	10	25	10	6	5	19	3PT%	0.0	0.0%
												Te	echn	rical	Foul	s::N	ONE	FT%	7-9	77.89
																		GM FG%	20-50	40.0%
																		3PT%	2-7	28.69
																		FT%	25-31	80.69
Kentus	cky - 48		Rei	cord: 8-	8 (0-4)												FT%		80.69
Kentu	cky - 48		Res	cord: 8-	8 (0-4 3P		Reb	ounds	For	ıls .	TO.	40	TO	ет	Bloc	oks		FT% Dead	25-31	80.6% ounds: 4,
NO.	Name		Min	FG M-A	3P	FT M-A	on I	оя тот		FD		AS	то	ST	Bloo	oks BA	+/-	FT% Dead	25-31 Ball Reb	80.6% ounds: 4, eriod
NO .	Name Nyah Leveretter	F	Min 26:50	FG M-A	3P M-A	FT M-A	on i	оя тот 4 5	4	3	3	0	1	1	0	BA 1	-4	FT% Dead Shoot 1st FG% 3PT%	25:31 Ball Reb ing By P 5:16 2:6	80.69 bunds: 4, eriod 31.39 33.39
NO. 21 1	Name Nyah Leveretter Robyn Benton	G	Min 26:50 27:09	FG M-A 1-3 5-14	3P M-A 0-0 1-5	FT M-A 1-3 0-0	OR 1	9R TOT 4 5 1 1	pr 4 2	3 0	3 11	0	1 3	1 1	0	1 2	-4 -29	PT% Dead Shoot 1st FG% 3PT% FT%	25:31 Ball Reb ing By P 5:16 2:6 0:1	80.69 bunds: 4, eriod 31.39 33.39 09
NO. 21 1 5	Name Nyah Leveretter Robyn Benton Blair Green	G	Min 26:50 27:09 23:24	FG M-A 1-3 5-14 1-4	3P M-3 0-0 1-5 1-4	FT M-A 0 1-3 0-0 0-0	0 0 0	0R TOT 4 5 1 1 0 0	4 2 2	3 0 4	3 11 3	0 1 0	1 3 1	1 1 0	0 0 2	1 2 0	-4 -29 -12	Shoot 1st FG% 3PT% FT% 2nd FG%	25-31 Ball Reb ing By P 5-16 2-6 0-1 2-16	80.69 bunds: 4, eriod 31.39 33.39 09 12.59
NO. 21 1 5	Name Nyah Leveretter Robyn Benton Blair Green Jada Walker	G G	Min 26:50 27:09 23:24 28:59	FG M-A 1-3 5-14 1-4 2-10	3P 0-0 1-5 1-4 0-2	FT M-A 0 1-3 0-0 0-0 0-0	0 0 0 0	9 TOT 4 5 1 1 0 0 1 1	4 2 2 4	3 0 4 3	3 11 3 4	0 1 0	1 3 1 3	1 1 0 2	0 0 2 0	1 2 0 1	-4 -29 -12 -8	FT% Dead Shoot 1st FG% 3PT% FT% 2nd FG% 3PT%	25:31 Ball Reb ing By P 5:16 2:6 0:1 2:16 1:6	80.69 bunds: 4, eriod 31.39 33.39 09 12.59 16.79
NO. 21 1 5 11 22	Name Nyah Leveretter Robyn Benton Blair Green Jada Walker Maddie Scherr	G	Min 26:50 27:09 23:24 28:59 34:23	FG M-A 1-3 5-14 1-4 2-10 8-15	3P 8-3 0-0 1-5 1-4 0-2 4-6	FT M-A 0 1-3 6 0-0 1 0-0 2 0-0 2 2-2	0 0 0 0 2	0R TOT 4 5 1 1 0 0 1 1 2 4	4 2 2 4 3	3 0 4 3 2	3 11 3 4 22	0 1 0 1 3	1 3 1 3 5	1 1 0 2 2	0 0 2 0 0	1 2 0 1 0	-4 -29 -12 -8 -8	FT% Dend Shoot 1st FG% 3PT% FT% 2nd FG% 3PT% FT%	25:31 Ball Reb ing By P 5:16 2:6 0:1 2:16 1:6 0:0	80.69 bunds: 4, eriod 31.39 33.39 09 12.59 16.79 09
NO. 21 1 5 11 22 25	Name Nyah Leveretter Robyn Benton Blair Green Jada Walker Maddie Scherr Adebola Adeyeye	G G G	Min 26:50 27:09 23:24 28:59 34:23 12:54	FG M-A 1-3 5-14 1-4 2-10 8-15 0-0	3P 8-3 0-0 1-5 1-4 0-2 4-6 0-0	FT B-A 0 1-3 6 0-0 1 0-0 2 0-0 2 2-2 0 0-2	0 0 0 0 0 2 0 0	0R TOT 4 5 1 1 0 0 1 1 2 4 1 1	4 2 2 4 3 5	3 0 4 3 2	3 11 3 4 22 0	0 1 0 1 3	1 3 1 3 5	1 0 2 2 0	0 0 2 0 0 0	1 2 0 1 0 0 0	-4 -29 -12 -8 -8 -15	FT% Dead Shoot 1st FG% 3PT% FT% 2nd FG% 3PT%	25:31 Ball Reb ing By P 5:16 2:6 0:1 2:16 1:6	80.69 bunds: 4, eriod 31.39 33.39 09 12.59 16.79 09
NO. 21 1 5 11 22 25 3	Name Nyah Leveretter Robyn Benton Blair Green Jada Walker Maddie Scherr Adebola Adeyeye Kennedy Cambridge	G G G	Min 26:50 27:09 23:24 28:59 34:23 12:54 17:53	FG M-A 1-3 5-14 1-4 2-10 8-15 0-0 1-2	3P 8-3 0-0 1-5 1-4 0-2 4-6 0-0	FT M-A 1-3 1-3 1-3 1-3 1-3 1-3 1-3 1-3 1-3 1-3	0R 1 0 0 0 2 0	0R TOT 4 5 1 1 0 0 1 1 2 4 1 1 2 3	4 2 2 4 3 5	3 0 4 3 2 1	3 11 3 4 22 0	0 1 0 1 3 1 2	1 3 1 3 5 1	1 1 0 2 2 0 1	0 0 2 0 0 0	1 2 0 1 0 0 0 0	-4 -29 -12 -8 -8 -15	FT% Dend Shoot 1st FG% 3PT% FT% 2nd FG% 3PT% FT%	25:31 Ball Reb ing By P 5:16 2:6 0:1 2:16 1:6 0:0	80.69 sunds: 4, eriod 31.39 33.39 09 12.59 16.79 09 36.49
NO. 21 1 5 11 22 25 3 13	Name Nyah Leveretter Robyn Benton Blair Green Jada Walker Maddie Scherr Adebola Adeyeye Kennedy Cambridge Ajae Petty	G G G	Min 26:50 27:09 23:24 28:59 34:23 12:54 17:53 16:52	FG M-A 1-3 5-14 1-4 2-10 8-15 0-0 1-2 1-4	3P 8-3 0-0 1-5 1-4 0-2 4-6 0-0 0-0	FT M-A 1-3 1-3 1-3 1-3 1-3 1-3 1-3 1-3 1-3 1-3	0 0 0 0 0 0 0 1 1 1 1	0R TOT 4 5 1 1 0 0 1 1 2 4 1 1 2 3 2 3	4 2 2 4 3 5 2	3 0 4 3 2 1 0	3 11 3 4 22 0 2	0 1 0 1 3 1 2	1 3 1 3 5 1 2 4	1 1 0 2 2 0 1	0 0 2 0 0 0 0 0 3	1 2 0 1 0 0 0 0 2	-4 -29 -12 -8 -8 -15 1	FT% Dend Shoot 1st FG% 3PT% FT% 2nd FG% 3PT% FT% 3PT % 3rd FG%	25-31 Ball Reb ing By P 5-16 2-6 0-1 2-16 1-6 0-0 4-11	80.69 bunds: 4, eriod 31.39 33.39 09 12.59 16.79 09 36.49 0.09
NO. 21 1 5 11 22 25 3 13 20	Name Nyah Leveretter Robyn Benton Blair Green Jada Walker Maddie Scherr Adebola Adeyeye Kennedy Cambridge Ajae Petty Amiya Jenkins	G G G	Min 26:50 27:09 23:24 28:59 34:23 12:54 17:53 16:52 03:32	FG M-A 1-3 5-14 1-4 2-10 8-15 0-0 1-2 1-4 0-1	3P M-J 0-0 1-5 1-4 0-2 4-6 0-0 0-0 0-0	FT MA 0 1-3 0 0-0 2 0-0 2 2-2 0 0-2 0 0-0 0 1-2 0 0-0	0 0 0 0 0 2 0 1 1 1 0 0	DR TOT 4 5 1 1 0 0 1 1 2 4 1 1 2 3 2 3 0 0	4 2 2 4 3 5 2 1	3 0 4 3 2 1 0 1	3 11 3 4 22 0 2 3 0	0 1 0 1 3 1 2 1	1 3 1 3 5 1 2 4	1 1 0 2 2 0 1 1	0 0 2 0 0 0 0 0 0 0	1 2 0 1 0 0 0 2 0	-4 -29 -12 -8 -8 -15 1 -7 -2	FT% Dead Shoot 1st FG% 3PT% FT% 2nd FG% 3PT% FT% 3rd FG% 3PT%	25-31 Ball Reb ing By P 5-16 2-6 0-1 2-16 1-6 0-0 4-11 0-1	80.69 bunds: 4, eriod 31.39 09 12.59 09 36.49 0.09 33.39
NO. 21 1 5 11 22 25 3 13 20 4	Name Nyah Leveretter Robyn Benton Blair Green Jada Walker Maddie Scherr Adebola Adeyeye Kennedy Cambridge Ajae Petty Amiya Jenkins Eniya Russell	G G G	Min 26:50 27:09 23:24 28:59 34:23 12:54 17:53 16:52	FG M-A 1-3 5-14 1-4 2-10 8-15 0-0 1-2 1-4	3P 8-3 0-0 1-5 1-4 0-2 4-6 0-0 0-0	FT MA 0 1-3 0 0-0 2 0-0 2 2-2 0 0-2 0 0-0 0 1-2 0 0-0	OR 1 0 0 0 2 0 1 1 0	DR TOT 4 5 1 1 0 0 1 1 2 4 1 1 2 3 2 3 0 0 0 1	4 2 2 4 3 5 2	3 0 4 3 2 1 0	3 111 3 4 22 0 2 3 0 0	0 1 0 1 3 1 2	1 3 1 3 5 1 2 4 0 3	1 1 0 2 2 0 1	0 0 2 0 0 0 0 0 3	1 2 0 1 0 0 0 0 2	-4 -29 -12 -8 -8 -15 1	FT% Dead Shoot 1st FG% 3PT% FT% 2nd FG% 3PT% FT% 3rd FG% 3PT% FT% FT%	25:31 Ball Reb ing By P 5:16 2:6 0:1 2:16 1:6 0:0 4:11 0:1 2:6	80.69 bunds: 4, eriod 31.39 09 12.59 09 009 36.49 0.09 33.39 66.79
NO. 21 1 5 11 22 25 3 13 20 4 Team	Name Nyah Leveretter Robyn Benton Blair Green Jada Walker Maddie Scherr Adebola Adeyeye Kennedy Cambridge Ajae Petty Amiya Jenkirs Eniya Russell n	G G G	Min 26:50 27:09 23:24 28:59 34:23 12:54 17:53 16:52 03:32	FG M-A 1-3 5-14 1-4 2-10 8-15 0-0 1-2 1-4 0-1 0-2	3P M-J 0-0 1-5 1-4 0-2 4-6 0-0 0-0 0-0 0-0	FT M-A 1-3 0-0 0-0 0-0 0-0 0-0 0-0 0-0 0-0 0-0 0	0R 1 0 0 0 0 2 0 1 1 0 1	DR TOT 4 5 1 1 0 0 1 1 2 4 1 1 2 3 2 3 0 0 0 1 2 4	4 2 2 4 3 5 2 1 0	3 0 4 3 2 1 0 1 0	3 11 3 4 22 0 2 3 0 0	0 1 0 1 3 1 2 1 0	1 3 1 3 5 1 2 4 0 3	1 1 0 2 2 0 1 1 0 0	0 0 2 0 0 0 0 0 0 0 0	BA 1 2 0 1 0 0 0 2 0 0 0	-4 -29 -12 -8 -8 -15 1 -7 -2 -11	FT% Dead Shoot 1st FG% 3PT% FT% 2sd FG% 3PT% 3rd FG% 3PT% FT% 4th FG% 3PT% FF% 4th FG% 3PT% FF%	25:31 Ball Reb ing By P 5:16 2:6 0:1 2:16 1:6 0:0 4:11 0:1 2:6 8:12 3:4 2:2	80.69 sunda: 4, eriod 31.39 33.39 09 12.59 16.79 0.09 36.49 0.09 33.39 66.79 75.09
NO. 21 1 5 11 22 25 3 13 20 4	Name Nyah Leveretter Robyn Benton Blair Green Jada Walker Maddie Scherr Adebola Adeyeye Kennedy Cambridge Ajae Petty Amiya Jenkirs Eniya Russell n	G G G	Min 26:50 27:09 23:24 28:59 34:23 12:54 17:53 16:52 03:32	FG M-A 1-3 5-14 1-4 2-10 8-15 0-0 1-2 1-4 0-1	3P M-J 0-0 1-5 1-4 0-2 4-6 0-0 0-0 0-0 0-0	FT M-A 1-3 0-0 0-0 0-0 0-0 0-0 0-0 0-0 0-0 0-0 0	0R 1 0 0 0 0 2 0 1 1 0 1	DR TOT 4 5 1 1 0 0 1 1 2 4 1 1 2 3 2 3 0 0 0 1	4 2 2 4 3 5 2 1 0	3 0 4 3 2 1 0 1 0	3 11 3 4 22 0 2 3 0 0	0 1 0 1 3 1 2 1 0	1 3 1 3 5 1 2 4 0 3 2 2 5	1 1 0 2 2 0 1 1 0 0	0 0 0 2 0 0 0 0 0 0 0 0	BA 1 2 0 1 0 0 0 0 2 0 0	-4 -29 -12 -8 -8 -15 1 -7 -2 -11	FT% Dead Shoot 1st FG% 3PT% FT% 2sd FG% 3PT% FT% 3sd FG% 3PT% FT% 4sh FG% 3PT% GM FG% GM FG%	25:31 Ball Reb ing By P 5:16 2:6 0:1 2:16 1:6 0:0 4:11 0:1 2:6 8:12 3:4 2:2 19:55	80.69 sunds: 4, eriod 31.39 09 12.59 16.79 09 36.49 0.33.39 66.79 75.09 34.59
NO. 21 1 5 11 22 25 3 13 20 4 Team	Name Nyah Leveretter Robyn Benton Blair Green Jada Walker Maddie Scherr Adebola Adeyeye Kennedy Cambridge Ajae Petty Amiya Jenkirs Eniya Russell n	G G G	Min 26:50 27:09 23:24 28:59 34:23 12:54 17:53 16:52 03:32	FG M-A 1-3 5-14 1-4 2-10 8-15 0-0 1-2 1-4 0-1 0-2	3P M-J 0-0 1-5 1-4 0-2 4-6 0-0 0-0 0-0 0-0	FT M-A 1-3 0-0 0-0 0-0 0-0 0-0 0-0 0-0 0-0 0-0 0	0R 1 0 0 0 0 2 0 1 1 0 1	DR TOT 4 5 1 1 0 0 1 1 2 4 1 1 2 3 2 3 0 0 0 1 2 4	4 2 2 4 3 5 2 1 0	3 0 4 3 2 1 0 1 0	3 11 3 4 22 0 2 3 0 0	0 1 0 1 3 1 2 1 0	1 3 1 3 5 1 2 4 0 3 2 2 5	1 1 0 2 2 0 1 1 0 0	0 0 2 0 0 0 0 0 0 0 0	BA 1 2 0 1 0 0 0 0 2 0 0	-4 -29 -12 -8 -8 -15 1 -7 -2 -11	FT% Dead Shoot 1st FG% 3PT% FT% 2sd FG% 3PT% FT% 3sd FG% 3PT% 4sh FG% 3PT% GM FG% 3PT%	25:31 Ball Reb ing By P 5:16 2:6 0:1 2:16 1:6 0:0 4:11 0:1 2:6 8:12 3:4 2:2 19:55 6:17	80.69 sunds: 4, eriod 31.39 st. 33.39 st. 679
NO. 21 1 5 11 22 25 3 13 20 4 Team	Name Nyah Leveretter Robyn Benton Blair Green Jada Walker Maddie Scherr Adebola Adeyeye Kennedy Cambridge Ajae Petty Amiya Jenkirs Eniya Russell n	G G G	Min 26:50 27:09 23:24 28:59 34:23 12:54 17:53 16:52 03:32	FG M-A 1-3 5-14 1-4 2-10 8-15 0-0 1-2 1-4 0-1 0-2	3P M-J 0-0 1-5 1-4 0-2 4-6 0-0 0-0 0-0 0-0	FT M-A 1-3 0-0 0-0 0-0 0-0 0-0 0-0 0-0 0-0 0-0 0	0R 1 0 0 0 0 2 0 1 1 0 1	DR TOT 4 5 1 1 0 0 1 1 2 4 1 1 2 3 2 3 0 0 0 1 2 4	4 2 2 4 3 5 2 1 0	3 0 4 3 2 1 0 1 0	3 11 3 4 22 0 2 3 0 0	0 1 0 1 3 1 2 1 0	1 3 1 3 5 1 2 4 0 3 2 2 5	1 1 0 2 2 0 1 1 0 0	0 0 0 2 0 0 0 0 0 0 0 0	BA 1 2 0 1 0 0 0 0 2 0 0	-4 -29 -12 -8 -8 -15 1 -7 -2 -11	FT% Dead Shoot 1st FG% 3PT% FG% 2nd FG% 3PT% FT% 3PT% FT% 4th FG% 3PT% FT% GM FG% 3PT% FT% FF% FF% FF% FF% FF% FF% FF% FF% F	25:31 Ball Reb ing By P 5:16 2:6 0:1 2:16 1:6 0:0 4:11 0:1 2:6 8:12 3:4 2:2 19:55 6:17 4:9	80.69 sunda: 4, seriod 31.39 33.39 12.59 16.79 09 36.49 0.09 33.39 66.79 75.09 1009 34.59 35.39 44.49
NO. 21 1 5 11 22 25 3 13 20 4 Team	Name Nyah Leveretter Robyn Benton Blair Green Jada Walker Maddie Scherr Adebola Adeyeye Kennedy Cambridge Ajase Petty Amjya Jenkins Eniya Russell n	G G G G	Min 26:50 27:09 23:24 28:59 34:23 12:54 17:53 16:52 03:32 08:04	FG M-A 1-3 5-14 1-4 2-10 8-15 0-0 1-2 1-4 0-1 0-2	3P M-J 0-0 1-5 1-4 0-2 4-6 0-0 0-0 0-0 0-0	FT M-A 1-3 0-0 0-0 0-0 0-0 0-0 0-0 0-0 0-0 0-0 0	0R 1 0 0 0 0 2 0 1 1 0 1	DR TOT 4 5 1 1 0 0 1 1 2 4 1 1 2 3 2 3 0 0 0 1 2 4	4 2 2 4 3 5 2 1 0	3 0 4 3 2 1 0 1 0	3 11 3 4 22 0 2 3 0 0	0 1 0 1 3 1 2 1 0	1 3 1 3 5 1 2 4 0 3 2 2 5	1 1 0 2 2 0 1 1 0 0	0 0 0 2 0 0 0 0 0 0 0 0	BA 1 2 0 1 0 0 0 0 2 0 0	-4 -29 -12 -8 -8 -15 1 -7 -2 -11	FT% Dead Shoot 1st FG% 3PT% FG% 2nd FG% 3PT% FT% 3PT% FT% 4th FG% 3PT% FT% GM FG% 3PT% FT% FF% FF% FF% FF% FF% FF% FF% FF% F	25:31 Ball Reb ing By P 5:16 2:6 0:1 2:16 1:6 0:0 4:11 0:1 2:6 8:12 3:4 2:2 19:55 6:17	80.69 sunda: 4, seriod 31.39 33.39 12.59 16.79 09 36.49 0.09 33.39 66.79 75.09 1009 34.59 35.39 44.49
NO. 21 1 5 11 22 25 3 13 20 4 Team	Name Nyah Leveretter Robyn Benton Blair Green Jada Walker Maddie Scherr Adebota Adoyeye Adebota Adoyeye Apa Pethy Anniya Jenkins Eniya Russell Is	G G G G	Min 26:50 27:09 23:24 28:59 34:23 12:54 17:53 16:52 03:32 08:04	FG M-A 1-3 5-14 1-4 2-10 8-15 0-0 1-2 1-4 0-1 0-2	3P M-J 0-C 1-5 1-4 0-2 4-6 0-C 0-C 0-C 0-C	FT MAA 0 1-3 0-0 0-0 0-0 0-0 0-0 0-0 0-0 0-0 0-0 0	0R 1 0 0 0 0 2 0 1 1 0 1	DR TOT 4 5 1 1 0 0 1 1 2 4 1 1 2 3 2 3 0 0 0 1 2 4 15 23	4 2 2 4 3 5 2 1 0	3 0 4 3 2 1 0 1 0 0 0	3 111 3 4 222 0 0 2 3 0 0 0	0 1 0 1 3 1 2 1 0 0	1 3 1 3 5 1 2 4 0 3 2 25 echn	1 1 0 2 2 0 1 1 0 0	0 0 0 2 0 0 0 0 0 0 0 0 0 5 Foul	1 2 0 1 0 0 0 2 0 0 0 1 s::N	-4 -29 -12 -8 -8 -15 1 -7 -2 -11	FT% Dead Shoot 1st FG% 3PT% FG% 2nd FG% 3PT% FT% 3PT% FT% 4th FG% 3PT% FT% GM FG% 3PT% FT% FF% FF% FF% FF% FF% FF% FF% FF% F	25:31 Ball Reb ing By P 5:16 2:6 0:1 2:16 1:6 0:0 4:11 0:1 2:6 8:12 3:4 2:2 19:55 6:17 4:9	80.69 sunda: 4, seriod 31.39 33.39 12.59 16.79 09 36.49 0.09 33.39 66.79 75.09 1009 34.59 35.39 44.49
NO. 21 1 5 11 22 25 3 13 20 4 Team	Name Nyah Leveretter Robyn Benton Blair Green Jada Walker Maddie Scherr Adebola Adeyeye Kennedy Cambridge Ajase Petty Amjya Jenkins Eniya Russell n	G G G G	Min 26:50 27:09 23:24 28:59 34:23 12:54 17:53 16:52 03:32 08:04	FG M-A 1-3 5-14 1-4 2-10 8-15 0-0 1-2 1-4 0-1 0-2	3P M-J 0-C 1-5 1-4 0-2 4-6 0-C 0-C 0-C 0-C	FT M-A 1-3 1-3 1-3 1-3 1-3 1-3 1-3 1-3 1-3 1-3	0R 1 0 0 0 0 2 0 1 1 0 1	DR TOT 4 5 1 1 0 0 1 1 2 4 1 1 2 3 2 3 0 0 0 1 2 4 15 23	## 4 2 2 4 3 5 2 1 0 0 0 23	3 0 4 3 2 1 0 1 0 0 0	3 111 3 4 4 222 0 2 3 0 0 0	0 1 0 1 3 1 2 1 0 0	1 3 1 3 5 1 2 4 0 3 2 25 echn	1 1 0 2 2 0 1 1 0 0 0 8 nical	0 0 0 2 0 0 0 0 0 0 0 0 0 0 0 0 0 0 0 0	8A 1 2 0 1 0 0 0 2 0 0 0 0 15::N	-4 -29 -12 -8 -8 -15 1 -7 -2 -11	FT% Dead Shoot 1st FG% 3PT% FG% 2nd FG% 3PT% FT% 3PT% FT% 4th FG% 3PT% FT% GM FG% 3PT% FT% FF% FF% FF% FF% FF% FF% FF% FF% F	25:31 Ball Reb ing By P 5:16 2:6 0:1 2:16 1:6 0:0 4:11 0:1 2:6 8:12 3:4 2:2 19:55 6:17 4:9	80.69 sunda: 4, seriod 31.39 33.39 12.59 16.79 09 36.49 0.09 33.39 66.79 75.09 1009 34.59 35.39 44.49
NO. 21 1 5 11 22 25 3 13 20 4 Team	Name Nyah Leveretter Robyn Benton Blair Green Jada Walker Maddie Scherr Adebota Adoyeye Adebota Adoyeye Apa Pethy Anniya Jenkins Eniya Russell Is	G G G G	Min 26:50 27:09 23:24 28:59 34:23 12:54 17:53 16:52 03:32 08:04	FG M-A 1-3 5-14 1-4 2-10 8-15 0-0 1-2 1-4 0-1 0-2	3P M-J 0-C 1-5 1-4-6 0-C 0-C 0-C 0-C 0-C 0-C 0-C	FT M-A 1-3 1-3 1-3 1-3 1-3 1-3 1-3 1-3 1-3 1-3	0R 1 0 0 0 0 2 0 1 1 0 1	DR TOT 4 5 1 1 0 0 1 1 1 2 4 1 1 1 2 3 2 3 0 0 0 1 1 2 4 15 23	97 4 2 2 4 3 5 2 1 0 0 0 23	70 3 0 4 3 2 1 0 1 0 0	3 111 3 4 4 222 0 2 3 0 0 0 0 0	0 1 0 1 3 1 2 1 0 0	1 3 1 3 5 1 2 4 0 3 2 25 eechn	1 1 0 2 2 2 0 1 1 1 0 0 0 8 nical	0 0 0 2 0 0 0 0 0 3 0 0 0 Foul	8A 1 2 0 1 0 0 0 2 0 0 0 0 15::N	-4 -29 -12 -8 -8 -15 1 -7 -2 -11	FT% Dead Shoot 1st FG% 3PT% FG% 2nd FG% 3PT% FT% 3PT% FT% 4th FG% 3PT% FT% GM FG% 3PT% FT% FF% FF% FF% FF% FF% FF% FF% FF% F	25:31 Ball Reb ing By P 5:16 2:6 0:1 2:16 1:6 0:0 4:11 0:1 2:6 8:12 3:4 2:2 19:55 6:17 4:9	80.69 sunda: 4, seriod 31.39 33.39 12.59 16.79 09 36.49 0.09 33.39 66.79 75.09 1009 34.59 35.39 44.49
NO. 21 1 5 11 22 25 3 13 20 4 Team Total	Name Nyah Leveretter Nyah Leveretter Nyah Leveretter Robyn Benton Biar Green Jada Wisher Maddie Shem Addeo Adeyrey Kennedy Cambridge- Ajae Petity Anniya Jenkins Eriya Russell Is Est lead 29 (4* Scoring Run 1/2/2* Scoring Run 1/2/2*	G G G G G	Min 26:50 27:09 23:24 28:59 34:23 12:54 17:53 16:52 03:32 08:04	FG MA 1-3 5-14 1-4 2-10 8-15 0-0 1-2 1-4 0-1 0-2 19-55	3P 8.3 0.0 1.5 1.4 0.2 4.6 0.0 0.0 0.0 0.0 0.0 0.0 0.0 0	FT SA 1-3 1-	OR 1 1 0 0 0 2 0 1 1 1 0 1 2 8	DR TOT 4 5 1 1 0 0 1 1 2 4 1 1 2 3 0 0 0 1 2 4 15 23 LSU 1 29 34	## 4 2 2 4 3 5 2 1 0 0 0 23 23 JK	3 0 4 3 2 1 0 1 0 0 0	3 111 3 4 4 222 0 2 3 0 0 0 0 0	0 1 0 1 3 1 2 1 0 0	1 3 1 3 5 1 2 4 0 3 2 25 eechn	1 1 0 2 2 2 0 1 1 1 0 0 0 8 nical	0 0 0 2 0 0 0 0 0 3 0 0 0 Foul	8A 1 2 0 1 0 0 0 2 0 0 0 0 15::N	-4 -29 -12 -8 -8 -15 1 -7 -2 -11	FT% Dead Shoot 1st FG% 3PT% FG% 2nd FG% 3PT% FT% 3PT% FT% 4th FG% 3PT% FT% GM FG% 3PT% FT% FF% FF% FF% FF% FF% FF% FF% FF% F	25:31 Ball Reb ing By P 5:16 2:6 0:1 2:16 1:6 0:0 4:11 0:1 2:6 8:12 3:4 2:2 19:55 6:17 4:9	80.69 sunda: 4, seriod 31.39 33.39 12.59 16.79 09 36.49 0.09 33.39 66.79 75.09 1009 34.59 35.39 44.49
NO. 21 1 5 11 22 25 3 13 20 4 Team Total Biggst Lead	Name Nyah Leveretter Robyn Benton Blair Green Jada Walker Maddie Scherr Adebola Adeyeye Aniya Jenkins Emiya Russell Is Est lead 29 (4**	G G G G	Min 26:50 27:09 23:24 28:59 34:23 12:54 17:53 16:52 03:32 08:04	FG MAA 1:3 5:14 1:4 2:10 0:0 1:2 1:4 0:1 0:2 19:55	3P M-J- 0-(FT M-A 1-3 1-3 1-3 1-3 1-3 1-3 1-3 1-3 1-3 1-3	0R 1 1 0 0 0 0 0 2 0 1 1 1 0 1 2 8	DR TOT 4 5 1 1 0 0 1 1 2 4 1 1 2 3 0 0 0 1 2 4 15 23 LSU 1 29 34	## 4 2 2 4 3 5 2 1 0 0 0 23	70 3 0 4 3 2 1 0 1 0 0	3 111 3 4 222 0 2 3 0 0 0 0 0 1 1s	0 1 0 1 3 1 2 1 0 0	1 3 1 3 5 1 2 4 0 3 2 25 eechn	1 1 0 2 2 2 0 1 1 1 0 0 0 8 nical	0 0 0 2 0 0 0 0 0 3 0 0 0 Foul	8A 1 2 0 1 1 0 0 0 2 0 0 0 1 s::N	-4 -29 -12 -8 -8 -15 1 -7 -2 -11	FT% Dead Shoot 1st FG% 3PT% FG% 2nd FG% 3PT% FT% 3PT% FT% 4th FG% 3PT% FT% GM FG% 3PT% FT% FF% FF% FF% FF% FF% FF% FF% FF% F	25:31 Ball Reb ing By P 5:16 2:6 0:1 2:16 1:6 0:0 4:11 0:1 2:6 8:12 3:4 2:2 19:55 6:17 4:9	80.69 ounds: 4, eriod 31.39 33.39 09 12.59 16.79 0.09 38.49 0.09 33.39 66.79 1009 34.59 35.39 44.49

No. 1/1 South Carolina 95, Kentucky 66 - FINAL

2023 • Lexington, Ky. (Memorial Coliseum)

NC	'AA					S	01/1:	th C	aketbe aroli lemoria 23 Wor	na :	t K	Lexis	icky							Game Ti Game Du Attend	aratio dance
Bouth	Carolina - 95		Re	cord: 17	-0 (54	0)											Ot	ficials:	Angelica Suffrer	Brian Hall	Titte
NO.	Name		Min	FG M-A	3P M-A	FT M-A			nds TOT	Fo		TP	AS	то	ST	Blo	cks BA	+/-	Shooti	ng By Pi 9-14	eriod 64
4	Alivah Boston	F	29:44	9-11	0.0	3-4	1	10	11	2	3	21	3	3	1	4	0	23	3PT%	0-1	0
5	Victaria Saxton	F	20:41	1-2	0-0	0-0	1	4	5	0	2	2	4	0	0	3	0	18	FT%	2-2	10
1	Zia Cooke	G	30:20	8-14	1-4	3-4	1	1	2	3	4	20	3	4	0	0	1	19	ond FG%	7-14	50
12	Brea Beal	G	20:31	1-2	0-0	6-7	0	2	2	2	4	8	1	0	0	0	0	28	3PT%	1-2	50
41	Kierra Fletcher	G	14:09	1-2	0-0	3-4	1	1	2	1	3	5	1	0	1	1	0	6	FT%	2-4	
10	Kamilla Cardoso		14:48	5-8	0-0	2-3	3	1	4	0	3	12	2	2	0	1	0	7	and FG%	6.10	60.
15	Laeticia Amihere		23:00	3-7	0-0	5-5	2	1	3	3	4	11	1	3	1	2	0	13	3PT%	1.2	50.
23	Bree Hall		16:58	2-4	0-0	0-0	0	1	1	1	0	4	0	0	0	0	0	12	FT%	9.10	
25	Raven Johnson		19:18	4-4	1-1	0-0	0	0	0	1	0	9	7	1	3	0	0	19	ath FOS	13.17	76
2	Ashlyn Watkins		04:10	0-0	0-0	0-0	0	1	1	0	0	0	0	1	1	0	0	-12	3PT%	0.0	0.
11	Talaysia Cooper		03:26	1-1	0-0	0-0	0	1	1	0	0	2	0	0	0	0	0	5	FT%	10.13	76
21	Chloe Kitts		02:55	0.0	0-0	1-2	0	0	0	0	1	1	0	0	0	0	0	7	GM EGS.	35.55	63
Tear	n						1	2	3			0		0					3PT%	2.5	40
Tota	is			35-55	2.5	23-29	10	25	35	13	24	96	22	14	7	11	1	29	FT%	23-29	79.
	icky - 66			FG	3P	FT			ınds			ΤP	AS	_	_	Blo	cks	ONE a/a	Shooti	Ball Rebo	eriod
	Name		Min	M-A	M-A	M-A			TOT				-		-	85	BA	•••	1 st FG%	7-16	43
21	Nyah Leveretter	F	16:59	1-1	0-0	0-0	0	0	0	4	0	2	0	0	1	1	0	2	3PT%	1-3	33
1	Robyn Benton	G	18:59	3-11	1-2	3-4	1	1	2	3	4	10	2	3	0	0	2	-19	FT%	2-4	5
5	Blair Green	G	16:51	1-4	0.3	0-0			2	3	0	2	0		0		0	-22	and FG%		

	cky - 66			FG FG	3P	FT	n.	.	nds	E-						DI	cks		Choos	ing By Pe	wind
NO.	Name		Min	M-A	M-A		OR		TOT			TP	AS	то	ST	BS	BA	+/-	1 st FG%	7-16	43.8
21	Nyah Leveretter	F	16:59	1-1	0-0	0-0	0	0	0	4	0	2	0	0	1	1	0	2	3PT%	1-3	33.3
1	Robyn Benton	G	18:59	3-11	1-2	3-4	1	1	2	3	4	10	2	3	0	0	2	-19	FT%	2-4	50
5	Blair Green	G	16:51	1-4	0-3	0-0	1	1	2	3	0	2	0	1	0	0	0	-22	2 nd FG%	7-16	43.8
11	Jada Walker	G	35:34	8-18	0-1	1-2	2	1	3	0	3	17	1	1	2	0	5	-26	3PT%	2.5	40.0
22	Maddie Scherr	G	30:58	10-15	5-7	0-0	1	3	4	2	0	25	6	3	1	0	0	-19	FT%	0.0	-
3	Kennedy Cambridge		22:21	0-2	0-1	1-2	1	2	3	2	3	1	2	1	2	0	0	1	and FG%	8-21	38.
25	Adebola Adeyeye		26:01	2-5	0-0	0-2	2	2	4	4	1	4	1	0	1	0	1	-34	3PT%	1.3	33.
13	Ajae Petty		18:25	1-1	0-0	1-4	2	5	7	4	2	3	2	2	0	0	0	-3	FT%	1.4	2
20	Amiya Jenkins		08:02	0-4	0-0	0-0	0	0	0	1	0	0	0	0	0	0	3	-8	4th FG%	5.11	45.5
4	Eniya Russell		04:08	1-3	0-1	0-0	1	0	1	1	0	2	0	2	0	0	0	-13	3PT%	2.4	50.1
23	Cassidy Rowe		01:42	0-0	0-0	0-0	0	0	0	0	0	0	0	0	0	0	0	-4	FT%	3.6	50
еал	1		•				3	0	3			0		2					GM FG%	27.64	42:
otal	s			27-64	6-15	6-14	14	15	29	24	13	66	14	15	7	1	11	-29	3PT%	6.15	40.0
										_			т	achr	ical	Eou	der-N	ONE	FT%	6-14	42.5
															···			OIL	Deer	Ball Rebo	unds.
	SC		UK		Point:			S		JK						cori					





2022-23 GAME-BY-GAME BOX SCORES

KENTUCKY 81, FLORIDA 75 - FINAL

Jan. 15, 2023 • Gainesville, Fla. (Stephen C. O'Connell)

18

NO. Name

24



25	Faith Dut	F	17:52	2-3	0-1	2-2	1	2	3	2	1	6	1	1	1	0	0	-2	3PT%	0-0	0.0%
24	Ra Shaya Kyle		16:43	4-8	0-0	5-9	1	7	8	2	6	13	0	1	0	1	0	0	FT%	8-10	80%
3	Kirsten Deans	G	35:02	7-16	5-10	2-4	2	6	8	3	4	21	5	5	1	0	0	-7	2nd FG%	6-16	37.5%
5	Alberte Rimdal	G	23:26	1-3	0-0	2-2	0	1	1	4	1	4	2	4	0	0	0	4	3PT%	4-7	57.1%
15	Nina Rickards	G	37:41	8-21	0-3	2-5	2	2	4	3	3	18	0	3	0	0	1	-5	FT%	2-4	50%
2	Tatyana Wych	0	16:19	0-1	0.0	0-0	4	1	5	1	1	0	0	3	0	0	0	-2	and FG%	6-14	42.9%
23	Leilani Correa		20:25	2-8	0.3	2-4	1	0	1	2	5	6	0	3	4	0	1	-9	3PT%	1.4	25.0%
00	Taliyah Wyche		12:23	0-0	0.0	0-2	0	2	2	3	1	0	1	1	0	0	0	-12	FT%	2-6	33.3%
20	Jeriah Warren		13:54	2-2	0-0	0-0	3	4	7	3	1	4	1	3	0	1	0	3	4th FG%	10-22	45.5%
1	Myka Perry		06:15	1-2	1-1	0-0	0	1	1	2	1	3	0	0	0	1	1	0	3PT%	1.7	14.3%
Tear	n		•	•	•		2	3	5	Г		0		0		•			FT%	3-8	37.5%
Tota	ıls			27-64	6-18	15-28	16	29	45	25	24	75	10	24	6	3	3	-6	GM FG%	27-64	42.2%
				•	•		_			_		_	т	echr	ical	Fou	le::N	ONE	3PT%	6-18	33.3%
																			FT%	15-28	53.6%
																			Dead	Ball Rebo	ounds: 9,
	Г	KEN	FLA				_			_							_				
					oints				FL							orin					

	KEN	FLA	Points from	KEN	EL A			_	_	_	_
Biggest lead	n (all) n.em	16 (2 nd 8:09)				Peri					
			Turnovers	28	13		1st	2nd	3rd	4th	TOT
Best Scoring Run	8(4 th 8:52)	7(1st 1:19)	Paint	38	40	KEN					81
Lead Changes		1	Second Chance	12	14	KEN	10	20	23	28	81
Times Tied		5	Fast Breaks	10	9	FLA	10	10	10	24	76
Time with Lead	10:33	27:29	Bench	10	13	FLA	10	10	15	24	75

19 MISSISSIPPI STATE 77, KENTUCKY 76 - FINAL Jan. 22, 2023 • Starkville, Miss. (Humphrey Coliseum)

NC44 3.7 3.3 4-11 2.5 5.5 5-12 0.2 5.7 9-17 2.4 8.9 24-53 7-18 FG 3P FT Rebounds Fouls TP AS TO ST Blocks
Min M.A MA MA OR DR TOT PF TO TP AS TO ST Blocks
414 Star BO% 4-13 30.8%

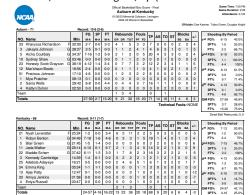
4	Jessika Carter	F	34:09	9-13	0.0	3-4	5	3	8	4	5	21	4	3	1	2	0	-3	1	3PT%	0-3	0.0%
21	Debreasha Pow	e F	34:18	2.9	1-6	1-2	3	4	7	2	3	6	2	2	1	1	0	2		FT%	0-1	0%
0	Anastasia Haye	s G	31:21	4-6	0-0	9-10	0	4	4	4	9	17	1	5	1	0	0	9	20	FG%	8-15	53.3%
1	Ahlana Smith	G	24:38	4-12	1-3	0-0	2	3	5	2	0	9	4	3	0	0	1	2		3PT%	3-6	50.0%
2	Jerkaila Jordan	G	16:06	3-5	1-1	0-0	0	2	2	2	0	7	0	3	0	0	0	3		FT%	1-2	50%
3	Asianae Johnso	n	27:33	2-8	1-1	2-2	0	2	2	3	1	7	5	2	2	0	0	-1	310	FG%	7-15	46.7%
11	Kourtney Weber		14:33	1-2	0-1	2-2	2	2	4	0	3	4	2	0	0	0	0	-9	П	3PT%	0-1	0.0%
	Charlotte Kohl		03:03	1-1	0.0	0-0	0	0	0	1	0	2	0	0	0	0	0	1		FT%	8-8	100%
23	Ramani Parker		14:19	2-3	0.0	0-0	1	2	3	2	1	4	1	1	0	0	1	1	412	FG%	9-16	56.3%
ě							2	2	4			0		0					ľ	3PT%	1-2	50.0%
Tota	ls			28-59	4-12	17-20	15	24	39	20	22	77	19	19	5	3	2	1		FT%	8-9	88.9%
													Te	echn	ical	Foul	s::N	ONE	GA	FG%	28-59	47.5%
																			Г	3PT%	4-12	33.3%
																				FT%	17-20	85.0%
																				Dead	Ball Rebo	unds: 2, 0
		UK	MSU	J F	Points		_	ш	MS	-	_					_	_					
Digg	net load	med when	e (d) s	-600	roints	mon	_	UK	MS	i U	Pe	riod	by F	erio	d St	orin	g					

	UK	MSU	Points from	HK	MSU	Peri					
Biggest lead	11 (2 nd 7:36)	6 (4 th 1:52)	Turnovers	21	18	Peri					TOT
Best Scoring Run	7(1 st 0:41)	10(3 rd 7:06)		20	46	+	151				
Lead Changes	10		Second Chance		15	UK	18	15	15	28	76
Times Tied	10	0	Fast Breaks	16	8	MSL		20		42	22

20

AUBURN 71, KENTUCKY 68 - FINAL

Jan. 26, 2023 • Lexington, Ky. (Memorial Coliseum)



	AUR	UK	l .								
			Points from	AUB	UK	Peri	od b	v Po	rind	Sec	rinr
			Turnovers	32	18			2nd			
Best Scoring Run	11(2 nd 5:36)	7(4 th 7:13)	Paint	42	26	_					-
Lead Changes	3		Second Chance	6	11	AUB	15	23	21	12	71
Times Tied			Fast Breaks	13	2	UK	10			10	-00
Time with Lead	25:13	12:14	Bench	28	11	OK	10	17	15	10	00

21 KENTUCKY 77, MISSOURI 54 - FINAL

we	244						01/23	liss 123 t	ouri a femoria 23 Wor	t K	enti	ucky Lexin	,		۰	fficials	s: Der	ise Bro	oks, Mar	rgaret Ti	Game Du Attend	me: 3:00 F iration: 1: fance: 3,9 othy Gree
lisso	ouri - 54		Res	cord: 14								_							_			
				FG	3P	FT		bou		Fou		TP	AS	то	ST	Blo		+/-			ng By Pı	20 30 30
	Name		Min	M-A	M-A	M-A			TOT	PF I			-			DS	DA		1st F		4-12	
43	Hayley Frank	F	37:07	7-14	3-7	4-4	2	3	5			21	0	1	0	0	2	-20		SPT%	1-6	16.79
32	Jayla Kelly	С	15:57	0-1	0.0	0-0	1	2	3	4	1	0	1	3	0	1	0	-14		FT%	0.0	09
1	Lauren Hansen	G	21:48	3-8	1-5	2-2	0	5	5		2	9	2	3	1	0	0	-13	2nd l	FG%	4-14	28.69
4	Mama Dembele	G	25:47	1-3	0-1	0-0	0	2	2	3	1	2	3	2	1	0	0	-20		3PT%	1-3	33.39
13	Haley Troup	G	22:55	1-4	1-3	0-0	0	2	2		0	3	3	2	0	0	1	-23		FT%	4-4	1009
2	Sara-Rose Smith		16:37	2-8	0.2	0-0	3	0	3		0	4	1	2	0	0	1	-19	3rd E	FG%	7-14	50.09
10	Katlyn Gilbert		14:13	3-5	1-1	0-0	0	1	1		1	7	0	4	0	0	1	-3	1 :	3PT%	4.9	44.49
20	Sarah Linthacum		11:01	0-0	0.0	0-0	0	0	0	1	1	0	2	1	0	0	0	2		FT%	2.2	1009
24	Ashton Judd		19:02	2-7	2-3	0-0	0	2	2		0	6	1	2	0	0	1	-3	4th I	FG%	5-12	41.79
21	Averi Kroenke		12:40	1-2	0.0	0-0	0	1	1	1	1	2	0	1	2	1	0	1		3PT%	2-4	50.09
40	Micah Linthacum		02:53	0-0	0.0	0-0	0	0	0	0	0	0	0	0	0	0	0	-3		FT%	0.0	09
ear																						
							3	2	5			0		1					GM F	FG%	20-52	38.59
				20-52	8-22	6-6		20		21	11	54	13	22	4	2	6	-23		FG% BPT%	20-52 8-22	
Tota				20-52	8-22	6-6				21	11							-23 ONE	5			36.49
										21	11								5	BPT% FT%	8-22	36.49
Fota			Re	cord: 10	-11 (2-	7)	9	20	29							Fou	ls::N		5	BPT% FT%	8-22 6-6	38.59 36.49 100.09 sunds: 2,
ota	ils ucky - 77						9	20			11	54	Te	echr	ical	Fou		ONE	3	PT% Dead	8-22 6-6 Ball Rebo	36.49 100.09 sunds: 2,
ota	is		Re-	cord: 10	-11 (2-	7)	9	20 lebo	29 unds	Fc					ical	Fou	ls::N	e/e	3	BPT% FT% Dead	8-22 6-6 Ball Rebo	36.49 100.09 sunds: 2,
ota enti	ils ucky - 77	F		eord: 10	-11 (2- 3P	7) FT	9	20 lebo	29 unds	Fc	iuls	54	AS 0	TO 0	ical	Fou	ls::N	#/* 21	1 at 1	Dead Bhooti FG% 3PT%	8-22 6-6 Ball Rebo ng By Pr 10-21 2-3	36.49 100.09 sunds: 2, ariod 47.69 66.79
ota entu NO. 21	Name Nyah Leveretter Robyn Benton	G	Min 26:06 31:39	FG M-A 3-5 5-12	3P M-A 0-0 3-5	7) FT M-A 2-2 0-0	9 0	20 lebc	29 nunds 1 101 6	Fc pr	ro 3	TP 8 13	AS 0 2	TO 0 2	ST 0 4	Blo BS 1 3	ls::N	+/* 21 23	1 st 1	Dead Bhooti FG% 3PT%	8-22 6-6 Ball Rebo ng By Pi 10-21	36.49 100.09 sunds: 2, ariod 47.69 66.79
NO. 21 1 5	Name Nyah Leveretter Robyn Benton Blair Green	G	Min 26:06 31:39 37:01	FG M-A 3-5 5-12 6-12	11 (2- 3P M-A 0-0 3-5 1-3	7) FT M-A 2-2 0-0 1-1	9 0 2	20 R DI 1 3	29 unds 1 TOT 6 2 5	Fc pp	ro 3 1	TP 8 13 14	AS 0 2 1	TO 0 2	ST 0 4 0	Blo BS 1 3 0	Is:N	+/- 21 23 26	1 at 1	Dead Bhooti FG% 3PT%	8-22 6-6 Ball Rebo ng By Pr 10-21 2-3	36.49 100.09 unds: 2, ariod 47.69 66.79
00. 21 1 5	ks Name Nyah Leveretter Robyn Benton Blair Green Jada Walker	G G	Min 26:06 31:39 37:01 30:59	FG MA 3-5 5-12 6-12 6-9	11 (2- 3P M-A 0-0 3-5 1-3 2-3	7) FT M-A 2-2 0-0 1-1 4-4	9 0 2	20 R DI 3	29 sunds 1 TOT 6 2 5 5 2	Fc pp 1 1 1	3 1 1 5	TP 8 13 14 18	AS 0 2 1 5	TO 0 2 1 3	ST 0 4 0 3	Bic BS 1 3 0	Is:N	+/- 21 23 26 37	1 st i	Dead Bhooti FG% 3PT%	8-22 6-6 Ball Rebo ng By Pi 10-21 2-3 0-3	38.49 100.09 sunds: 2, ariod 47.69 68.79 09 58.39
NO. 21 1 5 11 22	ks Name Nyah Leveretter Robyn Benton Blar Green Jada Walker Maddie Scherr	G G	Min 26:06 31:39 37:01 30:59 31:20	FG MA 3-5 5-12 6-12 6-9 4-9	11 (2- 3P M-A 0-0 3-5 1-3 2-3 2-3	7) FT M-A 2-2 0-0 1-1 4-4 3-3	9 0 2 0	20 lebc	29 sunds to 10 5 5 5 5 5 5	Fc pr	3 1 1 5 2	TP 8 13 14 18	AS 0 2 1 5 8	TO 0 2 1 3 4	ST 0 4 0 3 3	Blo BS 1 3 0 0	Is::N	+/- 21 23 26 37 24	1 st 2 nd	Dead Bhooti FG% 3PT% FT%	8-22 6-6 Ball Rebo ng By Pi 10-21 2-3 0-3 7-12	36.49 100.09 sunds: 2, eriod 47.69 66.79 09 58.39 60.09
NO. 21 1 5 11 22	Name Nyah Leveretter Robyn Benton Blair Green Jada Walker Maddle Scherr Adebola Adoyeye	G G	Min 26:06 31:39 37:01 30:59 31:20 17:12	FG MA 3-5 5-12 6-12 6-9 4-9 3-6	11 (2- 3P M-A 0-0 3-5 1-3 2-3 2-3 0-0	7) FT M-A 2-2 0-0 1-1 4-4 3-3 0-1	9 0 2 0 1	20 lebc	29 sunds to 1 6 2 5 5 2 5 5 3	Fc pp 1 1 1	3 1 1 5 2	TP 8 13 14 18 13 6	AS 0 2 1 5 8 0	TO 0 2 1 3 4	ST 0 4 0 3 3 0	Blc 85 1 3 0 0 1 1 1	scks BA 1 0 0 0 1	4/* 21 23 26 37 24 -3	1 st 2 nd	Dead Bhooti FG% 3PT% FG% 3PT% FG% 3PT%	8-22 6-6 Ball Rebo 10-21 2-3 0-3 7-12 3-5	36.49 100.09 sunds: 2, ariod 47.69 66.79 09 58.39 60.09
NO. 21 1 5 11 22	Name Nyah Leveretter Robyn Benton Blair Green Jada Walker Maddie Scherr Adebola Adoryore Kennedy Cambridge	G G	Min 26:06 31:39 37:01 30:59 31:20 17:12 09:16	FG MA 3-5 5-12 6-12 6-9 4-9 3-6 0-1	3P M-A 0-0 3-5 1-3 2-3 0-0 0-1	7) FT M-A 2-2 0-0 1-1 4-4 3-3 0-1 0-2	9 F O C C C C C C C C C C C C C C C C C C	20 lebc	29 sunds to 1 6 2 5 5 2 5 3 0	Fc pp 1 1 1	3 1 1 5 2 5 2	TP 8 13 14 18 13 6 0	AS 0 2 1 5 8 0	TO 0 2 1 3 4 0 2	ST 0 4 0 3 3 0 0	Bic BS 1 3 0 0 1 1 0	1 0 0 0 1 0 0 0	+/- 21 23 26 37 24 -3	1st i	Dead Bhooti FG% 3PT% FG% 3PT% FG% 3PT%	8-22 6-6 Ball Rebs 10-21 2-3 0-3 7-12 3-5 2-2	38.49 100.09 sunds: 2, ariod 47.69 66.79 09 58.39 60.09 1009 64.39
NO. 21 1 5 11 22 25 3	Name Nyah Leveretter Robyn Benton Blair Green Jada Walker Maddie Scherr Adebola Adeyeye Kennedy Cambridge Emma King	G G	Min 26:06 31:39 37:01 30:59 31:20 17:12	FG MA 3-5 5-12 6-12 6-9 4-9 3-6	11 (2- 3P M-A 0-0 3-5 1-3 2-3 2-3 0-0	7) FT M-A 2-2 0-0 1-1 4-4 3-3 0-1	9 0 2 0 1	20 lebc	29 sunds to 1 6 2 5 5 2 5 3 0	Fc pp 1 1 1	3 1 1 5 2 5 2 2 2	TP 8 13 14 18 13 6	AS 0 2 1 5 8 0	TO 0 2 1 3 4 0 2 1 1	ST 0 4 0 3 3 0	Blc 85 1 3 0 0 1 1 1	scks BA 1 0 0 0 1	21 23 26 37 24 -3 -6	2 nd 1	Dead Bhooti FG% SPT% FG% SPT% FG% FF% FG%	8-22 6-6 Ball Rebo 10-21 2-3 0-3 7-12 3-5 2-2 9-14	38.49 100.09 sunda: 2, ariod 47.69 66.79 09 58.39 60.09 1009 64.39 60.09
NO. 21 1 5 11 22 25 3	Name Nyah Leveretter Robyn Benton Blair Green Jada Walker Maddle Scherr Adebola Adeyeye Kennedy Cambridge Emma King Amiya Jenkins	G G	Min 26:06 31:39 37:01 30:59 31:20 17:12 09:16	FG MA 3-5 5-12 6-12 6-9 4-9 3-6 0-1	3P M-A 0-0 3-5 1-3 2-3 0-0 0-1	7) FT M-A 2-2 0-0 1-1 4-4 3-3 0-1 0-2	9 F O C C C C C C C C C C C C C C C C C C	20 lebc	29 sunds 1 101 6 2 5 5 3 0 0	Fc pp 1 1 1	3 1 1 5 2 5 2	TP 8 13 14 18 13 6 0	AS 0 2 1 5 8 0 1 0 0	TO 0 2 1 3 4 0 2 1 0	ST 0 4 0 3 3 0 0 0 0 0 0	Bic BS 1 3 0 0 1 1 0	1 0 0 0 1 0 0 0	21 23 26 37 24 -3 -6 -2	1 st 1	Dead Shooti FG% SPT% FG% SPT% FG% SPT% FG% SPT% FT% FG% SPT% FT% FG% SPT% FT% FG% SPT% FT% FT% FT% FT% FT% FT% FT% FT% FT% F	8-22 6-6 Ball Rebo ng By Pr 10-21 2-3 0-3 7-12 3-5 2-2 9-14 3-5	36.49 100.09 sunda: 2, ariod 47.69 66.79 09 58.39 60.09 1009 64.39 60.09 87.59
no. 21 1 5 11 22 25 3 34 20	Name Nyah Leveretter Robyn Benton Blair Green Jada Walker Maddie Scherr Adebola Adeyeye Kennedy Cambridge Emma King	G G	Min 26:06 31:39 37:01 30:59 31:20 17:12 09:16 12:11	FG M-A 3-5 5-12 6-12 6-9 4-9 3-6 0-1 1-1	0-0 3-5 1-3 2-3 2-3 0-0 0-1 0-0	7) FT M-A 2-2 0-0 1-1 4-4 3-3 0-1 0-2 1-2	9 3 0 2 0 0 0 0 0	20 lebc	29 sunds 1 TOT 6 2 5 2 5 3 0 0	Fc pr 1 1 1 1 1 4 1 1 1 1 1 1 1	3 1 1 5 2 5 2 2 2	TP 8 13 14 18 13 6 0 3	AS 0 2 1 5 8 0 1 0	TO 0 2 1 3 4 0 2 1 1	ST 0 4 0 3 3 0 0 0 0	Bic BS 1 3 0 0 1 1 0 0	1 0 0 0 1 0 0 0 0	21 23 26 37 24 -3 -6	1 st i	Dead Shooti FG% SPT% FG% SPT% FG% SPT% FG% SPT% FT% FG% SPT% FT% FG% SPT% FT% FG% SPT% FT% FT% FT% FT% FT% FT% FT% FT% FT% F	8-22 6-6 Ball Rebo ng By Pi 10-21 2-3 0-3 7-12 3-5 2-2 9-14 3-5 7-8	38.49 100.09 sunds: 2, eriod 47.69 68.79 09 58.39 60.09 64.39 60.09 87.59 33.39
NO. 21 1 5 11 22 25 3 34 20 23	ls Name Nyah Leveretter Robyn Benton Blair Green Jada Walker Maddle Scherr Adebola Adeyeye Kennedy Cambridge Emma King Amiya Jenkins Cassidy Rowe	G G	Min 26:06 31:39 37:01 30:59 31:20 17:12 09:16 12:11 02:40	5-12 6-12 6-9 4-9 3-6 0-1 1-1	3P M-A 0-0 3-5 1-3 2-3 0-0 0-1 0-0 0-0	7) FT M-A 2-2 0-0 1-1 4-4 3-3 0-1 0-2 1-2 0-0	9 0 3 0 2 2 0 0 0 0	20 lebc	29 sunds 1 101 6 2 5 5 2 5 0 0 0	Fc pr 1 1 1 1 4 1 1 1 1 1 0	1 1 5 2 5 2 2 0	TP 8 13 14 18 13 6 0 3 2	AS 0 2 1 5 8 0 1 0 0	TO 0 2 1 3 4 0 2 1 0	ST 0 4 0 3 3 0 0 0 0 0 0	Bic BS 1 3 0 0 1 1 0 0 0	0 0 0 0 0 0 0 0 0 0 0 0 0 0 0 0 0 0 0	21 23 26 37 24 -3 -6 -2	1st i	Dead Shooti FG% SPT%	8-22 6-6 Ball Rebs 10-21 2-3 0-3 7-12 3-5 2-2 9-14 3-5 7-8 3-9 0-2	38.49 100.09 sunds: 2, eriod 47.69 68.79 09 58.39 60.09 64.39 60.09 87.59 33.39 0.09
NO. 21 1 5 11 22 25 3 34	ks Nyah Leveretter Robyn Benton Blair Green Maddie Scherr Addebla Adeyeye Kennedy Cambridge Emma King Amiya Jenkins Cassaty Rowe n	G G	Min 26:06 31:39 37:01 30:59 31:20 17:12 09:16 12:11 02:40	FG M-A 3-5 5-12 6-12 6-9 4-9 3-6 0-1 1-1 1-1 0-0	111 (2- 3P M-A 0-0 3-5 1-3 2-3 2-3 0-0 0-1 0-0 0-0	7) FT M-A 2-2 0-0 1-1 4-4 3-3 0-1 0-2 1-2 0-0	9 0 3 0 2 2 0 0 0 0 0 0	20 Sebes S	29 29 3 4 101 5 1 1 1 1 1 1 1 1 1 1 1 1 1 1 1 1 1	Fc pr 1 1 1 1 4 1 1 1 1 1 0	3 1 1 5 2 5 2 2 0 0	TP 8 13 14 18 13 6 0 3 2 0	AS 0 2 1 5 8 0 1 0 0	TO 0 2 1 3 4 0 2 1 0 0 0	ST 0 4 0 3 3 0 0 0 0 0 0	Bic BS 1 3 0 0 1 1 0 0 0	0 0 0 0 0 0 0 0 0 0 0 0 0 0 0 0 0 0 0	21 23 26 37 24 -3 -6 -2	1st i	Bhooti FG% SPT% FFG% SPT% SPT% FFG% SPT% SPT% SPT% SPT% SPT% SPT% SPT% SPT	8-22 6-6 Ball Rebs 10-21 2-3 0-3 7-12 3-5 2-2 9-14 3-5 7-8 3-9	36.49 100.09 sunds: 2, eriod 47.69 66.79 09 58.39 60.09 64.39 60.09 87.59 0.09 1009
NO. 21 1 5 11 22 25 3 34 20 23 6ar	ks Nyah Leveretter Robyn Benton Blair Green Maddie Scherr Addebla Adeyeye Kennedy Cambridge Emma King Amiya Jenkins Cassaty Rowe n	G G	Min 26:06 31:39 37:01 30:59 31:20 17:12 09:16 12:11 02:40	FG M-A 3-5 5-12 6-12 6-9 4-9 3-6 0-1 1-1 1-1 0-0	111 (2- 3P M-A 0-0 3-5 1-3 2-3 2-3 0-0 0-1 0-0 0-0	FT M-A 2-2 0-0 1-1 4-4 3-3 0-1 0-2 1-2 0-0 0-0	9 0 3 0 2 2 0 0 0 0 0 0	20 Sebes S	29 29 3 4 101 5 1 1 1 1 1 1 1 1 1 1 1 1 1 1 1 1 1	Fc pr 1 1 1 1 1 4 1 1 1 0 0	3 1 1 5 2 5 2 2 0 0	TP 8 13 14 18 13 6 0 3 2 0 0	AS 0 2 1 5 8 0 1 0 0 0 0 17	TO 0 2 1 3 4 0 0 0 0 0 13	ST 0 4 0 3 3 3 0 0 0 0 0 0 0 0	Bic 85 1 3 0 0 1 1 0 0 0 0 0 0	0 0 0 0 0 0 0 0 0 0 0 0 0 0 0 0 0 0 0	0NE 21 23 26 37 24 -3 -3 -6 -2 -2	2 nd i	Bhooti FG% SPT% FFG% SPT% SPT% FFG% SPT% SPT% SPT% SPT% SPT% SPT% SPT% SPT	8-22 6-6 Ball Rebo ng By Pi 10-21 2-3 0-3 7-12 3-5 2-2 9-14 3-5 7-8 3-9 0-2 2-2	38.49 100.09 sunds: 2, eriod 47.69 68.79 09 58.39 60.09 64.39 60.09 87.59 33.39 0.09

	MU	UK	Points from		UK	_			_	_	_
Biggest lead	0 (1 st 10:00)	28 (4 th 4:19)	Turnovers	8	28			by Pi 2nd			
Best Scoring Run				22	26	_	_		1	-	1
Lead Changes		0	Second Chance	10	14	MU	9	13	20	12	54
Times Tied		0	Fast Breaks	0	10	UK	22	10	28	•	77
Time with Lead	00:00	39:39	Bench	19	11	UK	22	19	20	۰	- "

No. 1/1 South Carolina 87, Kentucky 69 - FINAL

NC	an					K	entu	Basketbe cky at I Colonial 2-23 Wor	Sou Life A	th C	Colum	lina			Offici	ale: N	tchael	McConnell, Dr	Game D Attend	ime: 7:00 P uration: 2:0 ance: 12,74 ishies Good
entuc	ky - 69		Re	cord: 10			_		_	_	_	_	_	_	_		_			
NO. N			Min	FG M-A	3P M-A	FT	Reb	ounds	Fo	uls	ΤP	AS	то	ST	Blo	CKS	+/-	at FG%	ting By P 5-12	41 7%
	Name Nyah Leveretter	F	15:15	0-0	0-0	2.2		0 0	4	2	2	0	1	0	0	n.	4	3PT4		41.7%
	Robyn Benton	G	29:30	5-17	1-5	13-14		2 2	1	10	24	1	5	4	2	4	-15	5P11	8.6	100%
	Rlair Green	G		4-8	3-4	0-0		7 8	2	0	11	1	1	0	1	0	-21	and FG%	6.15	40.0%
	Jarla Walker	G		4-14	0-2	0-0		3 3	2	1	8	2	2	3	0	4	-17	3PT4		50.0%
	Maddie Scherr	G	34:29	1-10	1-5	8-8		1 1	3	5	11	1	3	1	0	3	-16	SPIN	4.4	100%
	Adebola Adeveve	-	10:53	3-5	0-0	0.0		0 2	4	1	6	0	2	0	0	1	1	and FG%	4.19	21 1%
	Kennedy Cambridge		14-24	0-1	0-0	0.0		2 2	1	0	0	1	1	1	0	0	2	3PT4		40.0%
	Eniva Russell		08:54	1-4	1-1	0-0	0	1 1	1	0	3	0	0	1	0	0	-11	5P11	5.6	83.3%
	Aiae Petty		17:27	1-3	0-0	0-0	2	4 6	1	0	2	0	1	1	2	1	-25	4th FG%	4.17	23.5%
			02:46	0-1	0-0	2.2		0 0	1	1	2	0	0	0	0	1	3	3PT4		20.0%
24 2	Zennia Thomas		00:52	0-0	0-0	0-0	0	0 0	0	0	0	0	0	0	0	0	5	5P1:	10.10	100%
Feam							7													
											0									
Totals	:			19-63	6-17	25-26			20	20	69	6	17	11	5	14	-18	GM FG%	19-63	30.2%
	Amiya Jerkins 02-46 0-1 0-0 2-2 0 0 0 1 1 2 0 0 0 0 0 1 1 2 2 0 0 0 1 0 1																3PT%	6 6-17 25-26	35.3% 96.2%	
Fotals	S Carolina - 87		Re	cord: 2	2-0 (10	49)	12	20 32					17 schn	11 ical	Foul	ls::N		SPT% FT% Des	6 6-17 25-26 ad Ball Reb	35.3% 96.2% ounds: 2, 1
outh 0	Carolina - 87		Re				12	20 32		20 uls			1 17 schn		Foul			SPT% FT% Des	6 6-17 25-26	35.3% 96.2% ounds: 2, 1
outh O	Carolina - 87	F		cord: 22	3P	0) FT	12	20 32	Fo	uls	69	Te			Foul	ls::N	ONE	Short	6 6-17 25-26 od Ball Reb sting By P 9-17	35.3% 96.2% ounds: 2, 1 eriod
outh 0	Carolina - 87	F	Min	FG M-A	3P M-A	O) FT M-A	Ret on	20 32	Fo	uls ro	69 TP	AS	то	ST	Blo	cks	eone	Short	6 6-17 25-26 od Ball Reb sting By P 9-17	35.3% 96.2% ounds: 2, 1 eriod 52.9%
NO.	Carolina - 87 Name Aliyah Boston		Min 22:52	FG M-A 6-11	3P M-A	0) FT M-A 2-2	Ret on 7	20 32 sounds on 101	Fo pr	uls ro	69 TP	AS 1	то	ST 2	Blc ss	is::N	+/-	Short 1st FG% 3PT	6 6-17 25-26 ad Ball Reb sting By P 9-17 6 2-5	35.3% 96.2% ounds: 2, 1 eriod 52.9% 40.0%
NO.	Carolina - 87 Name Aliyah Boston Victaria Saxton Zia Cooke Brea Beal	G G	Min 22:52 11:09 23:09 22:33	FG M-A 6-11 2-5	3P M-A 0-0	0) FT M-A 2-2 0-0	Retion 7	00 32 00 32 00 32 00 101 7 14 0 4 0 0 3 4	For PF 2	uls ro 4	TP 14 4 9 10	AS 1 0 2 1	TO 2 1 1 0	ST 2 0 0 0	Blc ss 3	is::N	+/- 12 -7 5	Short 1st FG% 3PT% FT%	6-17 25-26 ad Ball Reb sting By P 9-17 2-5 6-7 10-22	35.3% 96.2% ounds: 2, 1 eriod 52.9% 40.0% 85.7%
NO.	Carolina - 87 Name Aliyah Boston Victaria Saxton Zia Cooke	F	Min 22:52 11:09 23:09 22:33	FG M-A 6-11 2-5 2-9	3P M-A 0-0 0-0 0-3	0) FT M-A 2-2 0-0 5-5	Ret on 7 4 0	20 32 30 32 30 32 30 4 0 4 0 0	2 3 2 2	ro 4 1	TP 14 4 9 10 2	AS 1 0 2	TO 2 1	ST 2 0 0 0 2	Blc ss 3 0	is::N	+/- 12 -7 5	Shoot 1st FG% 3PT% FT% 2nd FG%	6-17 25-26 ad Ball Reb sting By P 9-17 2-5 6-7 10-22	35.3% 96.2% ounds: 2, 1 eriod 52.9% 40.0% 85.7% 45.5%
NO.	Carolina - 87 Name Allyah Boston Victaria Saxton Zia Cooke Brea Beal Kerra Fletcher Ashlyn Watkins	G G	Min 22:52 11:09 23:09 22:33 15:45 18:00	FG M-A 6-11 2-5 2-9 3-7 1-4 3-6	3P M-A 0-0 0-0 0-3 2-5 0-0	0) FT M-A 2-2 0-0 5-5 2-3 0-0 2-2	Ret on 7 4 0 1 1	00 32 00 32 00 32 00 00 7 14 0 4 0 0 3 4 1 2 3 3	2 3 2 2 1 2	uls FD 4 1 3 2 1 3	TP 14 4 9 10 2 8	AS 1 0 2 1 2 1	TO 2 1 1 0 3	2 0 0 0 2	Blc 85 3 0 0 1 0	0 1 0 1 1	+/- 12 -7 5 14 2	Short FT% Short 1st FG% SPT' FT% 2nd FG% 3PT'	6-17 25-26 d Ball Reb sting By P 9-17 2-5 6-7 10-22 6 0-3	35.3% 96.2% ounds: 2, 1 eriod 52.9% 40.0% 85.7% 45.5% 0.0%
NO.	Carolina - 87 Name Aliyah Boston Victaria Saxton Zia Cooke Brea Beal Kierra Fletcher Ashlyn Watkins Gree Hall	G G	Min 22:52 11:09 23:09 22:33 15:45 18:00 17:46	FG M-A 6-11 2-5 2-9 3-7 1-4 3-6 2-2	3P M-A 0-0 0-0 0-3 2-5 0-0 0-0	0) FT M-A 2-2 0-0 5-5 2-3 0-0 2-2 0-0	Ret on 7 4 0 1 1 0 0	ounds on Total 7 14 0 4 0 0 3 4 1 2 3 3 0 0	2 3 2 2 1 2	1 3 2 1 3 0	TP 14 4 9 10 2 8 4	1 0 2 1 2 1 1 1	TO 2 1 1 0 3 1	ST 2 0 0 0 2 1 1	Blc 85 3 0 1 0 1 2	0 1 0 1 0 1 0	+/- 12 -7 5 14 2 13 20	Short Short 1st FG% SPTY FT% 2nd FG% 3PTY FT% 2nd FG%	6 8-17 25-26 ad Ball Reb sting By P 9-17 4 2-5 8-7 10-22 4 0-3 4-4 6-18	35.3% 96.2% ounds: 2, 1 eriod 52.9% 40.0% 85.7% 45.5% 0.0% 100%
NO.	Carolina - 87 Name Aliyah Boston Victaria: Saxton Zia Cooke Brea Beal Kierra Fletcher Astriyn Watkins Gree Hall Rawen Johnson	G G	Min 22:52 11:09 23:09 22:33 15:45 18:00 17:46 18:24	FG M-A 6-11 2-5 2-9 3-7 1-4 3-6 2-2 3-5	3P M-A 0-0 0-0 0-3 2-5 0-0 0-0 0-0 0-0	0) FT M-A 2-2 0-0 5-5 2-3 0-0 2-2 0-0 0-0	Ret on 7 4 0 1 1 0 0 1	rounds pr 101 7 14 0 4 0 0 3 4 1 2 3 3 0 0 2 3	2 3 2 2 1 2 0	1 3 2 1 3 0 0	TP 14 4 9 10 2 8 4 6	AS 1 0 2 1 2 1 1 4	TO 2 1 1 0 3 1 0 2	2 0 0 2 1 1	Blc ns 3 0 0 1 0 1 2 0	0 1 0 0 0 0 0 0 0 0 0 0 0 0 0 0 0 0 0 0	+/- 12 -7 5 14 2 13 20 21	3PT* FT% Short 1st FG% 3PT* FT% 2nd FG% 3PT* FT% 3PT FT%	6 8-17 25-26 ad Ball Reb sting By P 9-17 4 2-5 8-7 10-22 4 0-3 4-4 6-18	35.3% 96.2% ounds: 2, 1 eriod 52.9% 40.0% 85.7% 45.5% 0.0% 100%
NO.	Carolina - 87 Name Aliyah Boston Victaria Saxton Zia Cooke Brea Beal Korra Fletcher Ashlyn Watkins Bree Hall Rawen Johnson Kamilla Cardoso	G G	Min 22:52 11:09 23:09 22:33 15:45 18:00 17:46 18:24 11:00	FG M-A 6-11 2-5 2-9 3-7 1-4 3-6 2-2 3-5 4-6	3P M-A 0-0 0-0 0-3 2-5 0-0 0-0 0-1 0-0	0) FT M-A 2-2 0-0 5-5 2-3 0-0 2-2 0-0 6-7	Ret on 7 4 0 1 1 0 0 1 1 0 0	00 32 00 32 00 00 0 7 14 0 4 0 0 0 3 4 1 2 3 3 0 0 0 2 3 3 3	2 3 2 2 1 2 0 1 3	1 3 2 1 3 0 0 5	TP 14 4 9 10 2 8 4 6 14	AS 1 0 2 1 2 1 1 4 0	TO 2 1 1 0 3 1	ST 2 0 0 0 2 1 1 1 0	Bic 85 3 0 0 1 1 0 1 2 0 5	BA 1 0 1 1 0 0 0 0	+/- 12 -7 5 14 2 13 20 21 9	Shoot FG% SPT% ST% SPT% SPT% SPT% SPT% SPT% SPT%	6 6-17 25-26 ad Ball Reb sting By P 9-17 4 2-5 6-7 10-22 4 0-3 4-4 6-18 6 0-3	35.3% 96.2% ounds: 2, 1 eriod 52.9% 40.0% 85.7% 45.5% 0.0% 100% 33.3% 0.0%
NO.	Name Aliyah Boston Aliyah Aliy	G G	Min 22:52 11:09 23:09 22:33 15:45 18:00 17:46 18:24 11:00 18:36	6-11 2-5 2-9 3-7 1-4 3-6 2-2 3-5 4-6 4-9	0-0 (10 3P M-A 0-0 0-3 2-5 0-0 0-0 0-1 0-0 0-2	0) FT M-A 2-2 0-0 5-5 2-3 0-0 2-2 0-0 6-7 0-0	Retion 7 4 0 1 1 0 0 1 0 2	rounds on Tot 7 14 0 4 0 0 3 4 1 2 3 3 0 0 2 3 3 3 4 6	2 3 2 2 1 2 0 1 3 3 1	1 3 2 1 3 0 0 5 0	TP 14 4 9 10 2 8 4 6 14 8	AS 1 0 2 1 2 1 1 4 0 1 1	TO 2 1 1 0 3 1 0 2 1 1 1	ST 2 0 0 0 2 1 1 1 0 1	Blc 85 3 0 0 1 1 2 0 5 1	0 1 0 0 0 1 1	+/- 12 -7 5 14 2 13 20 21 9 15	3PT* FT% Det Shoot 1st FG% 3PT* FT% 2nd FG% 3PT* FT% 3rd FG% 3PT* FT% 4th FG% 3PT*	6-17 25-26 dd Ball Reb dding By P 9-17 2-5 6-7 10-22 4-4 6-18 6-18 6-18 6-18 6-10	35.3% 96.2% ounds: 2,1 eriod 52.9% 40.0% 85.7% 45.5% 0.0% 33.3% 0.0% 53.3% 0.0%
Fotals NO. P 4 // 5 \ 1 2 2 4 41 P 2 23 E 25 F 10 P 15 L 20 S	Name Aliyah Boston Victoria Saxton Zia Cooke Brea Beal Kierra Fletcher Ashiya Watkins Irree Hall Raven Johnson Kamilla Cardoso Laeticia Amihore Saria Foagin	G G	Min 22:52 11:09 23:09 22:33 15:45 18:00 17:46 18:24 11:00 18:36 08:18	6-11 2-5 2-9 3-7 1-4 3-6 2-2 3-5 4-6 4-9 3-4	0-0 (10 3P M-A 0-0 0-3 2-5 0-0 0-0 0-1 0-0 0-2 0-0	0) FT M-A 2-2 0-0 5-5 2-3 0-0 2-2 0-0 6-7 0-0 0-0	Retion 7 4 0 1 1 0 0 1 0 2 1	7 14 0 4 0 3 4 1 2 3 3 3 0 0 2 3 3 3 4 6 2 3	2 3 2 2 1 2 0 1 3 1 1	1 3 2 1 3 0 0 5 0 0	TP 14 4 9 10 2 8 4 6 14 8 6	AS 1 0 2 1 1 2 1 1 4 0 1 1 1	TO 2 1 1 0 3 1 0 2 1 1 1 1	ST 2 0 0 0 2 1 1 1 0 1 0	Blc 85 3 0 0 1 1 2 0 5 1 1 1	0 1 0 0 0 1 0 0 0 0 1 0 0 0 0 0 0 0 0 0	+/- 12 -7 5 14 2 13 20 21 9 15 -3	3PT* FT% Det Shoot 1st FG% 3PT* FT% 2nd FG% 3PT* 575 3rd FG% 3PT FT% 4th FG%	6-17 25-26 ad Ball Reb sting By P 9-17 2-5 6-7 10-22 0-3 4-4 6-18 0-3 5-6 9-16	35.3% 96.2% ounds: 2, 1 eriod 52.9% 40.0% 85.7% 45.5% 0.0% 33.3% 0.0% 83.3% 58.3%
Outh 6 NO.	Carolina - 67 Name Allynah Boston Victaria Saxton Zia Cooke Brea Beal Korrar Fletcher Ashlyn Walkins Face Hall Rawen Johnson Kamilla Charloso Lacidicia Amhere Saria Feagin Chion Kitts	G G	Min 22:52 11:09 23:09 22:33 15:45 18:00 17:46 18:24 11:00 18:36 08:18 05:15	FG M-A 6-11 2-5 2-9 3-7 1-4 3-6 2-2 3-5 4-6 4-9 3-4 1-2	0-0 (10 3P M-A 0-0 0-0 0-3 2-5 0-0 0-0 0-1 0-0 0-2 0-0 0-0	0) FT M-A 2-2 0-0 5-5 2-3 0-0 2-2 0-0 6-7 0-0 0-0	Ret on 7 4 0 1 1 0 0 1 0 2 1 0 0	ounds ou	2 2 2 1 2 0 1 3 1 1 2 2	1 3 2 1 3 0 0 5 0 0 0 0	TP 14 4 9 10 2 8 4 6 14 8 6 2	AS 1 0 2 1 2 1 1 4 0 1 1 1 1	TO 2 1 1 0 3 1 0 2 1 1 1 2	ST 2 0 0 0 2 1 1 1 0 0 0 0	Blc us 3 0 0 1 1 0 5 1 1 0 0	1 0 1 1 0 0 0 0 0 0 0 0 0 0 0 0 0 0 0 0	+/- 12 -7 5 14 2 13 20 21 9 15 -3 -3	3PT* Shoot 1st FG% 3PT* FT% 2nd FG% 3PT* FT% 3rd FG% 3PT* FT% 4th FG% 3PT* GM FG%	6-17 25-26 of Ball Reb sting By P 9-17 2-5 6-7 10-22 4-4 6-18 0-3 5-6 9-16 0-1 1-2-2 34-73	35.3% 96.2% ounds: 2, 1 eriod 52.9% 40.0% 85.7% 45.5% 0.0% 33.3% 0.0% 83.3% 0.0% 84.0% 46.6%
Outh 6 NO.	Carolina - 87 Name Allynah Boston Allynah Boston Cictaria Saxton Zia Cooke Bersa Beal Kierra Flatcher Astrja Walkins Fore Hall Raven Johnson Karnila Caroloso Laedicia Amhere Saxnia Foagin Chloe Kits Flataysia Cooper	G G	Min 22:52 11:09 23:09 22:33 15:45 18:00 17:46 18:24 11:00 18:36 08:18 05:15 04:27	FG M-A 6-11 2-5 2-9 3-7 1-4 3-6 2-2 3-5 4-6 4-9 3-4 1-2 0-2	8-0 (10 3P M-A 0-0 0-0 0-0 0-0 0-0 0-1 0-0 0-0	0) FT M-A 2-2 0-0 5-5 2-3 0-0 2-2 0-0 6-7 0-0 0-0 0-0	Ret on 7 4 0 1 1 0 0 1 1 0 0 2 1 0 0 0	rounds rounds	2 2 2 1 2 0 1 1 3 1 1 2 1	1 3 2 1 3 0 0 5 0 0 0 1	TP 14 4 9 10 2 8 4 6 14 8 6 2 0	AS 1 0 2 1 2 1 1 4 0 1 1 1 1 1 1	TO 2 1 1 0 3 1 0 2 1 1 1 2 3	ST 2 0 0 0 2 1 1 1 0 0 0 0 0	Blc us 3 0 0 1 1 0 0 5 1 1 0 0 0	1 0 1 1 0 0 0 0 0 0 0 0 0	+/- 12 -7 5 14 2 13 20 21 9 15 -3 -3 -5	3PT'S Date Shoot 1st FG% 3PT'S FT% 2ctd FG% 3PT'S FT% 3rd FG% 3PT'S FT% 4th FG% 3PT'S GM FG% 3PT'S	6-17 25-26 dd Ball Reb sting By P 9-17 4-2-5 6-7 10-22 4-4 6-18 4-3 5-6 9-16 4-1 0-1 2-2 34-73 4-2 1-2 1-2 1-2 1-2 1-2 1-2 1-2 1-2 1-2 1	35.3% 96.2% ounds: 2, 1 eriod 52.9% 40.0% 85.7% 45.5% 0.0% 100% 33.3% 0.0% 83.3% 0.0% 100% 16.6% 16.6%
NO. P 4 / 5 \ 1 2 E 12 E 10 F 15 L 20 S 21 C 11 T 0 C 0	Carolina - 67 Name Allynah Boston Victaria Saxton Zia Cooke Brea Beal Korrar Fletcher Ashlyn Walkins Face Hall Rawen Johnson Kamilla Charloso Lacidicia Amhere Saria Feagin Chion Kitts	G G	Min 22:52 11:09 23:09 22:33 15:45 18:00 17:46 18:24 11:00 18:36 08:18 05:15	FG M-A 6-11 2-5 2-9 3-7 1-4 3-6 2-2 3-5 4-6 4-9 3-4 1-2	0-0 (10 3P M-A 0-0 0-0 0-3 2-5 0-0 0-0 0-1 0-0 0-2 0-0 0-0	0) FT M-A 2-2 0-0 5-5 2-3 0-0 2-2 0-0 6-7 0-0 0-0	Ret on 7 4 0 1 1 0 0 1 0 2 1 0 0 0 0	rounds rounds	2 2 2 1 2 0 1 3 1 1 2 2	1 3 2 1 3 0 0 5 0 0 0 0	TP 14 4 9 10 2 8 4 6 14 8 6 2 0 0	AS 1 0 2 1 2 1 1 4 0 1 1 1 1	TO 2 1 1 0 3 1 0 2 1 1 1 2 3 0 0	ST 2 0 0 0 2 1 1 1 0 0 0 0	Blc us 3 0 0 1 1 0 5 1 1 0 0	1 0 1 1 0 0 0 0 0 0 0 0 0 0 0 0 0 0 0 0	+/- 12 -7 5 14 2 13 20 21 9 15 -3 -3	3PT* Shoot 1st FG% 3PT* FT% 2nd FG% 3PT* FT% 3rd FG% 3PT* FT% 4th FG% 3PT* GM FG%	6-17 25-26 of Ball Reb sting By P 9-17 2-5 6-7 10-22 4-4 6-18 0-3 5-6 9-16 0-1 1-2-2 34-73	35.3% 96.2% ounds: 2, 1 eriod 52.9% 40.0% 85.7% 45.5% 0.0% 33.3% 0.0% 83.3% 0.0% 84.0% 46.6%
Outh 6 NO.	Carolina - 87 Name Nam	G G	Min 22:52 11:09 23:09 22:33 15:45 18:00 17:46 18:24 11:00 18:36 08:18 05:15 04:27	6-11 2-5 2-9 3-7 1-4 3-6 2-2 3-5 4-6 4-9 3-4 1-2 0-2	8-0 (100 3P M-A 0-0 0-0 0-0 0-0 0-1 0-0 0-0 0-0	0) FT M-A 2-2 0-0 5-5 2-3 0-0 2-2 0-0 6-7 0-0 0-0 0-0	Ret on 7 4 0 1 1 0 0 1 1 0 0 2 1 0 0 0	7 144 0 4 0 0 0 3 3 5	2 2 2 1 2 0 1 1 3 1 1 2 1	1 3 2 1 3 0 0 5 0 0 0 1	TP 14 4 9 10 2 8 4 6 14 8 6 2 0	AS 1 0 2 1 2 1 1 4 0 1 1 1 1 1 1	TO 2 1 1 0 3 1 0 2 1 1 1 2 3	ST 2 0 0 0 2 1 1 1 0 0 0 0 0	Blc us 3 0 0 1 1 0 0 5 1 1 0 0 0	1 0 1 1 0 0 0 0 0 0 0 0 0	+/- 12 -7 5 14 2 13 20 21 9 15 -3 -3 -5	3PT'S Date Shoot 1st FG% 3PT'S FT% 2nd FG% 3PT'S FT% 3rd FG% 3PT'S FT% 4th FG% 3PT'S FT% GM FG% 3PT'S FT% FF% FF% GM FG% 3PT'S FT%	6-17 25-26 dd Ball Reb sting By P 9-17 4-2-5 6-7 10-22 4-4 6-18 4-3 5-6 9-16 4-1 0-1 2-2 34-73 4-2 1-2 1-2 1-2 1-2 1-2 1-2 1-2 1-2 1-2 1	35.3%, 96.2% ounds: 2, 1 eriod 52.9%, 40.0%, 85.7%, 45.5%, 0.0%, 10.0%, 83.3%, 0.0%, 63.3%, 66.6%, 66.6%, 66.6%, 66.6%, 89.5%, 89.5%

								cui			·
	KEN	USC	Points from	KEN	usc	Perio		D.	-1	6	
Biggest lead	2 (1 st 9:20)	25 (4 th 7:01)	Turnovers	13	17						TOT
Best Scoring Run	7(2 nd 5:04)	11(3 rd 1:40)	Paint	14	62	_		-			
Lead Changes		9	Second Chance	12	21	KEN	18	17	15	19	69
Times Tied		1	Fast Breaks	11	26	usc	ne	24	.7	20	87
Time with Lead	02:15	36:34	Bench	13	48	USC	20	24	17	2	0/

23

ALABAMA 72, KENTUCKY 65 - FINAL

Feb. 9, 2023 • Lexington, Ky. (Memorial Coliseum)



				FG	3P	FT	Re	bou	ınds	Fo	uls	TD	40	то	e-	Blo	cks	46	Shooti	ng By Pe	riod
NO.	Name		Min	M-A	M-A	M-A	OR	DR	TOT	PF	FD	1.5	M3	10	01	85	BA	+/*	1st FG%	8-15	53.3%
21	Nyah Leveretter	F	16:43	1-1	0-0	4-4	0	2	2	1	2	6	0	2	0	0	0	-5	3PT%	1-2	50.0%
1	Robyn Benton	G	32:32	5-14	4.7	0-0	1	2	3	3	0	14	2	2	1	0	2	-20	FT%	3.3	100%
5	Blair Green	G	30:29	1-10	0-3	0-0	0	2	2	0	1	2	0	2	0	0	1	-18	2nd FG%	6-13	46.2%
11	Jada Walker	G	31:40	5-16	1-5	4-5	1	3	4	1	6	15	2	1	2	1	1	2	3PT%	1-5	20.0%
22	Maddie Scherr	G	29:32	4-9	2-4	1-2	0	3	3	4	2	11	1	3	0	0	0	-7	FT%	0-0	0%
25	Adebola Adeyeye		19:29	4-5	0-0	1-1	4	5	9	5	2	9	1	2	0	3	1	5	3rd FG%	3-12	25.0%
3	Kennedy Cambridge		14:17	0-1	0-1	0.0	0	2	2	1	1	0	1	0	2	0	0	2	3PT%	1-5	20.0%
4	Eniya Russell		16:02	2.4	0-1	0-0	1	4	5	2	0	4	4	4	1	1	0	4	FT%	2-2	100%
13	Ajae Petty		09:16	2-2	0-0	0-0	0	0	0	1	0	4	2	1	0	0	0	2	4 th FG%	7-22	31.8%
Tear	n						1	2	3			0		0					3PT%	4-9	44,4%
Tota	ls			24-62	7-21	10-12	8	25	33	18	14	65	13	17	6	5	5	-7	FT%	5-7	71.4%
				•	•	•	_			_			T	echr	ical	Fou	ls::N	ONE	GM FG%	24-62	38.7%
																			3PT%	7-21	33.3%
																			FT%	10-12	83.3%
																			Dead	Ball Rebo	unds: 5.

		***	i								
	AL	KY	Points from	AL	KY	Per	hoi	by P	erior	180	orina
		11 (2 nd 7:48)		13	16						TOT
Best Scoring Run	9(2 ^{rtd} 4:45)	15(2 nd 7:48)	Paint	16	28	_					
Lead Changes		4	Second Chance	2	17	AL	15	16	18	23	72
Times Tied		5	Fast Breaks	4	2	KY		13	q		65
Time with Lead	19:46	16:26	Bench	15	17	KT	20	13	9	23	60

OLE MISS 74, KENTUCKY 52 - FINAL

	Feb. 13,	, 2	02	23	• (Ox	tc	or	d,	, I	V	lis	S	. (Т	h	e	Pa	avilio	on)	1	
NC	'AA				02/1	323 The	Ke	entu	iketbal I cky I John E I3 Wom	at C	Die I	Miss on at		ss, Ox	flord		on	iciale:	Dily Smith, Maj F	Game Di Atten	ime: 6:00 P uration: 1:5 dance: 2,35 Drian Garter	
Kentu	ucky - 52		Re	cord: 10		10)											-					
	. Name		Min	FG M-A	3P M-A	FT M-A			inds TOT		uls	TP	AS	то	ST	Blo	CKS DA	+/-	Shooti	ing By P	eriod 20.0%	
21	Nyah Leveretter	-	25:59	D-2	0-0	0-0	2	2	4	4	1	0	0	0	0	0	0	-19	3PT%	0.3	0.0%	
41	Robyn Benton	G	30:02	4-18	0.5	7-8	0	1	-	2	4	15	0		0	0	2	-20	5P1%	4.4	1009	
5	Rlair Green	G	15:52	0-1	0-5	0-0	0	2	2	1	0	0	1	1	1	2	0	-13	2 nd FG%	5.14	35.7%	
11	Jarla Walker	G	27-15	1-12	1-4	4-4	0	1	1	0	3	7	1	4	3	0	1	-18	39T%	0.1	0.0%	
22	Maddie Scherr	G	16:23	0-4	0-1	0-0	0	4	4	0	0	0	1	1	0	1	1	-17	FT%	2.2	100%	
25	Adebola Adeveve	-	17:20	0.3	0.0	0-0	1	3	4	4	1	0	0	0	2	0	1	-18	and FG%	3.14	21.4%	
3	Kennedy Cambridge		20:51	4.5	0-0	1-2	0	2	2	1	3	9	1	4	3	1	0	-14	3° PG%	1.2	50.09	
4	Eniva Russell		15:25	1.2	0-0	2-2	0	1	1	1	1	4	1	1	0	0	0	-3	FT%	11.14	78.6%	
13	Aiae Petty		10:39	2-6	0-0	3-4	4	2	6	o	1	7	0	1	0	0	1	4	ath FOS	4.14	28.6%	
23	Cassidy Rowe		05:47	0-0	0-0	0-0	0	0	0	0	0	0	2	1	0	0	0	1	3PT%	2.8	25.0%	
34	Emma King		05:26	1-1	1-1	0-0	0	0	0	0	0	3	0	0	0	0	0	0	FT%	2.2	100%	
20	Amiya Jenkins		04:14	2.2	1-1	2.2	0	1	1	0	1	7	0	0	0	0	0	3	GM FG%	15,57	26.3%	
24	Zennia Thomas		02:44	0.0	0-0	0-0	0	0	0	0	0	0	0	0	0	1	0	1	3PT%	3.14	21.4%	
2	Saniah Tyler		02:03	0-1	0-1	0-0	0	0	0	0	0	0	0	0	0	0	0	3	FT%	19-22	86.4%	
Tear	n				•	•	1	4	5			0		0		•					ounds: 2	
Tota	ils			15-57	3-14	19-22	8	23	31	13	15	52	7	14	9	5	6	-22	Demo	Dan Med	20-03-2-	
							_			_			T	echn	ical	Fou	ls::N	Is::NONE				
Ole M	liss - 74		Re	cord: 20	-5 (9-3	1)																
				FG	3P	FT	R	ebor	ınds	Fc	uls	TP	ΔS	то	~~	ST Blocks		Shooti	ing By P	eriod		
NO.	. Name		Min	M-A	M-A	M-A	OR	DR	TOT	PF	FD	IP	AS	10	51	DS	DA	+/-	1st FG%	5-16	31.3%	
2	Marquesha Davis	F	19:54	7-13	0-1	0-0	4	6	10	0	1	14	0	2	1	1	0	24	3PT%	1-5	20.0%	
22	Tyia Singleton	F	21:31	2-5	0.0	0-0	3	2	5	1	0	4	1	2	0	1	2	17	FT%	2-4	50%	
24	Madison Scott	F	26:50	2-9	0-1	6-8	1	11	12	1	6	10	4	2	0	3	0	20	2nd FG%	9-24	37.5%	
1	Myah Taylor	G	24:45	5-6	0.0	1-1	0	1	1	0	1	11	1	2	4	0	0	18	3PT%	4-9	44.4%	
15	Angel Baker	G	26:31	3-9	1-3	0.0	2	7	9	2	0	7	6	2	1	1	1	18	FT%	0-0	0%	
5	Snudda Collins		27:58	1-8	1-5	2-5	1	3	4	4	2	5	0	3	0	0	0	8	and FG%	6-14	42.9%	

	UK	UM	Points from	UK	UM	In-		L D	!		orina
Biggest lead	2 (1st 8:37)	25 (4 th 4:47)	Turnovers	11	15	Pe		2nd			
Best Scoring Run	5(3 rd 5:23)	9(1 st 6:30)	Paint	20	36	Н	_	_			-
Lead Changes		1	Second Chance	3	16	UK	10	12	18	12	52
Times Tied		0	Fast Breaks	10	10			22			74
Time with I ead	00:10	38:27	Rench	30	28	UN	13	22	19	20	74


25 GEORGIA 50, KENTUCKY 40 - FINAL

Feb. 16, 2023 • Lexington, Ky. (Memorial Coliseum)

NC	да							Georgia (1972) N 2022-	gia :	at K	ent	Lexi	y			Terris 1	le: Do	nina Tirr	rès F		Attend	me: 7:00 F iration: 2: fance: 3,3 a Overstre
Seorgi	ia - 50		Re	cord: 18	-9 (7-6	50																
_				FG	3P	FT	Re	bou	nds	For	uls	TP	AS	то	ST	Blo	cks	+/-			ng By Pı	
	Name		Min	M-A	M-A	M-A		DR			FD					85	DA		112	FG%	6-11	54.5%
	Jordan Isaacs			0-1	ô	0-0	0	3	3	3	4	0	2	2	3	1	0	16		3PT%	0-0	0.0%
	Brittney Smith			3-13	0-0	1-2	2	3	5	3	4	7	1	2	2	1	0	-2		FT%	1-3	33.3%
	Chloe Chapm			3-5	0-0	0-1	1	3	4	3	2	6	2	1	1	0	0	4	200	FG%	4-17	23.59
	Diamond Batt			4-15	0-3	1-2	1	4	5	1	5	9	2	0	1	0	0	9	I	3PT%	0-3	0.09
	Audrey Warre			4-8	1-2	0-0	1	3	4	1	1	9	3	3	1	2	1	12		FT%	0-0	09
	Javyn Nichols	son	10:35	1-5	0-0	0-0	3	2	5	3	0	2	0	2	0	0	0	-11	3rd	FG%	6-16	37.59
	Malury Bates		15:28	2-4	0-0	0-0	0	1	1	3	0	4	1	0	0	3	0	15		3PT%	2-3	66.79
	Alisha Lewis		27:47	3-6	1-2	6-7	0	1	1	3	6	13	2	1	2	0	0	7		FT%	3-4	759
	Kari Niblack		02:12	0-1	0-0	0-0	0	0	0	1	0	0	0	0	0	0	0	0	4th	FG%	4-14	28.69
Team							-	1	2			0		1						3PT%	0-1	0.09
Total	ls			20-58	2.7	8-12	9	21	30	21	22	50	13	12	10	7	1	10		FT%	4-5	809
													T	echi	nical	Fou	ls::N	ONE	GM	FG%	20-58	34.59
																				3PT%	2-7	28.69
entuc	cky - 40		Re	cord: 10					_					_	_	l me			L	FT% Dead	8-12 Ball Rebo	ounds: 5,
	,			FG	3P	FT		ebou			uls	TP	AS	то	ST		cks	+/-		FT% Dead	8-12 Ball Rebo	ounds: 5, ariod
NO.	Name		Min	FG M-A	3P M-A	FT M-A		no s	TOT	PF	FD					85	DA		int	Dead Shootin FG%	8-12 Ball Rebo ng By Pr 4-15	ounds: 5, arlod 26.79
NO. I	Name Nyah Leveret		Min 37:46	FG M-A	3P M-A 0-0	FT M-A 0-2	1	6	тот 7	pr 2	3	2	3	0	0	0	DA 1	-5	1st	FT% Dead	8-12 Ball Rebo	26.79 50.09
NO. 1	Name Nyah Leverett Adebola Adey	reye F	Min 37:46 22:18	FG M-A 1-4 3-6	3P M-A 0-0 0-0	FT M-A 0-2 5-6	0F	6 5	7 10	2 4	3 5	2	3 2	0	0	0	1 0	-5 -4	Ĺ	Dead Shootin	8-12 Ball Rebo ng By Pr 4-15 2-4 1-4	26.79 50.09 259
NO. I	Name Nyah Leveret Adebola Adey Kennedy Carr	reye F nbridge G	Min 37:46 22:18 31:54	FG MA 1-4 3-6 0-4	3P M-A 0-0 0-0 0-2	FT M-A 0-2 5-6 0-4	1 5 4	6 5 4	7 10 8	2 4 4	3 5 5	2 11 0	3 2 1	0 1 4	0 1 0	0 0 1	1 0 0	-5 -4 -9	Ĺ	Shootii FG% 3PT% FT%	8-12 Ball Rebo ng By Pr 4-15 2-4 1-4 2-8	26.79 50.09 25.09
NO. I	Name Nyah Levereti Adebola Adey Kennedy Carr Blair Green	reye F nbridge G	Min 37:46 22:18 31:54 29:55	FG MA 1-4 3-6 0-4 4-13	3P M-A 0-0 0-0 0-2 3-8	FT 8-A 0-2 5-6 0-4 1-2	1 5 4	6 5 4	7 10 8 1	2 4 4 4	3 5 5 2	2 11 0 12	3 2 1 3	0 1 4 2	0 1 0 0	0 0 1 0	1 0 0 0	-5 -4 -9 0	Ĺ	Shootii FG% 3PT% FT% FG% 3PT%	8-12 Ball Rebo ng By Pr 4-15 2-4 1-4 2-8 0-1	26.79 50.09 25.09 25.09 0.09
NO. 1 25 3 3 5 11 4	Name Nyah Leverett Adebola Adey Kennedy Carr Blair Green Jada Walker	reye F nbridge G G	Min 37:46 22:18 31:54 29:55 31:37	FG M-A 1-4 3-6 0-4 4-13 3-10	3P M-A 0-0 0-0 0-2 3-8 1-3	FT M-A 0-2 5-6 0-4 1-2 1-2	1 5 4 0	6 5 4 1 3	7 10 8 1 3	2 4 4 4 5	3 5 5 2 5	2 11 0 12 8	3 2 1 3	0 1 4 2 6	0 1 0 0 1	0 0 1 0 0	1 0 0 0	-5 -4 -9 0 7	204	Deed Shootin FG% 3PT% FG% 3PT% FG% 3PT% FT%	8-12 Ball Rebo ng By Pr 4-15 2-4 1-4 2-8 0-1 1-2	26.79 50.09 25.09 25.09 0.09 509
NO. 1 21 25 3 5 11 4	Name Nyah Leverett Adebola Adey Kennedy Carr Blair Green Jada Walker Eniya Russell	reye F nbridge G G	Min 37:46 22:18 31:54 29:55 31:37 09:26	FG MA 1-4 3-6 0-4 4-13	3P M-A 0-0 0-0 0-2 3-8	FT M-A 0-2 5-6 0-4 1-2 1-2 0-0	1 5 4 0 0	6 5 4 1 3	7 10 8 1	2 4 4 4	3 5 5 2	2 11 0 12 8 0	3 2 1 3 1	0 1 4 2 6 3	0 1 0 0	0 0 1 0	0 0 0 1 1	-5 -4 -9 0	204	FT% Dead I Shootin FG% 3PT% FG% 3PT% FT% FG% FG% FG% FG% FG% FG% FG% FG% FG% FG	8-12 Ball Rebo ng By Pr 4-15 2-4 1-4 2-8 0-1 1-2 2-11	28.79 50.09 25.09 25.09 0.09 509 18.29
NO. I 21 25 3 5 11 4 20	Name Nyah Leverett Adebola Adey Kennedy Cam Blair Green Jada Walker Eniya Russell Amiya Jenkin	reye F nbridge G G G	Min 37:46 22:18 31:54 29:55 31:37 09:26 14:46	FG M-A 1-4 3-6 0-4 4-13 3-10 0-3 1-5	3P M-A 0-0 0-0 0-2 3-8 1-3 0-0 0-0	FT 8-A 0-2 5-6 0-4 1-2 1-2 0-0 1-2	1 5 4 0 0 2	6 5 4 1 3 0 2	7 10 8 1 3 0	2 4 4 4 5 0	5 5 5 2 5 0 1	2 11 0 12 8 0 3	3 2 1 3 1 1	0 1 4 2 6 3	0 1 0 0 1 1	0 0 1 0 0 0	0 0 0 1 1 1 3	-5 -4 -9 0 7 -5 -17	204	FT% Dead I Shootin FG% SPT% SPT% SPT% SPT% SPT% SPT% SPT% SPT	8-12 Ball Rebo ng By Pr 4-15 2-4 1-4 2-8 0-1 1-2 2-11 1-2	28.79 50.09 25.09 25.09 0.09 509 18.29 50.09
NO. I 21 25 3 5 11 4 20 23	Name Nyah Levereti Adebola Adey Kennedy Carr Blair Green Jada Walker Eniya Russell Amiya Jenkin Cassidy Row	reye F nbridge G G G	Min 37:46 22:18 31:54 29:55 31:37 09:26	FG M-A 1-4 3-6 0-4 4-13 3-10 0-3	3P M-A 0-0 0-0 0-2 3-8 1-3 0-0	FT M-A 0-2 5-6 0-4 1-2 1-2 0-0	1 5 4 0 0 2 0	6 5 4 1 3 0 2 0	7 10 8 1 3 0 4	2 4 4 4 5 0	5 5 5 0 1 0	2 11 0 12 8 0 3	3 2 1 3 1	0 1 4 2 6 3 2	0 1 0 0 1 1 1	0 0 1 0 0 0 0	0 0 0 1 1 1 3 0	-5 -4 -9 0 7 -5 -17	2nd	FT% Dead! Shootii FG% 3PT% FG% 3PT% FT% FG% 3PT% FF% FG% 3PT% FF%	8-12 Ball Rebo ng By Pr 4-15 2-4 1-4 2-8 0-1 1-2 2-11 1-2 2-6	26.79 50.09 25.09 25.09 0.09 50.9 18.29 50.09 33.39
NO. I 21 25 3 5 11 4 20 23 34	Name Nyah Leverett Adebola Adey Kennedy Carr Blair Green Jada Walker Eniya Russell Amiya Jerkin Cassidy Row Emma King	reye F nbridge G G G	Min 37:46 22:18 31:54 29:55 31:37 09:26 14:46 07:28 05:40	FG M-A 1-4 3-6 0-4 4-13 3-10 0-3 1-5 0-1 0-0	3P M-A 0-0 0-2 3-8 1-3 0-0 0-0	FT M-A 0-2 5-6 0-4 1-2 1-2 0-0 1-2 0-0 0-0	1 5 4 0 0 2	6 5 4 1 3 0 2 0	7 10 8 1 3 0 4 0	2 4 4 4 5 0 1	5 5 5 2 5 0 1	2 11 0 12 8 0 3	3 2 1 3 1 1 0	0 1 4 2 6 3 2 0	0 1 0 0 1 1	0 0 1 0 0 0	0 0 0 1 1 1 3	-5 -4 -9 0 7 -5 -17 -13	2nd	FT% Dead Shootil FG% 3PT% FG% 3PT% FG% 3PT% FG% 3PT% FG% 3PT% FG% 5PT% FG% 5PT% FG% FG% FG% FG% FG% FG% FG% FG% FG% FG	8-12 Ball Rebo ng By Pr 4-15 2-4 1-4 2-8 0-1 1-2 2-11 1-2 2-6 6-16	28.79 50.09 25.09 25.09 0.09 50.09 18.29 50.09 33.39 37.59
NO. I 21 25 3 5 11 4 1 20 23 1 34 1 13 13 13 13 13	Name Nyah Leveret Adebola Adey Kennedy Cam Blair Green Jada Walker Eniya Russell Amiya Jerkin Cassidy Row Emma King Ajae Petty	reye F nbridge G G G	Min 37:46 22:18 31:54 29:55 31:37 09:26 14:46 07:28	FG M-A 1-4 3-6 0-4 4-13 3-10 0-3 1-5 0-1	3P M-A 0-0 0-2 3-8 1-3 0-0 0-1 0-0	FT M-A 0-2 5-6 0-4 1-2 1-2 0-0 1-2	1 5 4 0 0 0 2 0	6 5 4 1 3 0 2 0 0 3	7 10 8 1 3 0 4 0 0	2 4 4 4 5 0 1	3 5 5 2 5 0 1 0	2 11 0 12 8 0 3 0	3 2 1 3 1 1 0 0	0 1 4 2 6 3 2	0 1 0 0 1 1 1 0 0	0 0 1 0 0 0 0 0	0 0 0 1 1 1 3 0	-5 -4 -9 0 7 -5 -17	2nd	FT% Dead Shootil FG% 3PT% FG% 3PT% FG% 3PT% FT% FG% 3PT% FT% FG% 3PT% FT% FG% 3PT% FG% 5PT% FG% 3PT% FG% 5PT% FG% FG% FG% FG% FG% FG% FG% FG% FG% FG	8-12 Ball Rebs ng By Pr 4-15 2-4 1-4 2-8 0-1 1-2 2-11 1-2 2-6 6-16 1-7	26.79 50.09 25.09 25.09 0.09 50.09 50.09 50.09 33.39 37.59
NO. I 21 25 3 5 11 4 20 23 34 13 Team	Name Nyah Leverett Adebola Adey Kennedy Cam Blair Green Jada Walker Eniya Russell Amiya Jerkin Cassidy Rows Emma King Ajae Petty	reye F nbridge G G G	Min 37:46 22:18 31:54 29:55 31:37 09:26 14:46 07:28 05:40	FG M-A 1-4 3-6 0-4 4-13 3-10 0-3 1-5 0-1 0-0	3P M-A 0-0 0-2 3-8 1-3 0-0 0-1 0-0	FT 8-A 0-2 5-6 0-4 1-2 1-2 0-0 1-2 0-0 0-0	1 5 4 0 0 0 2 0 0 1 3	6 5 4 1 3 0 2 0 0 3	7 10 8 1 3 0 4 0 0 4	2 4 4 4 5 0 1 1 1	5 5 5 2 5 0 1 0 0	2 11 0 12 8 0 3 0 0 4	3 2 1 3 1 1 0 0	0 1 4 2 6 3 2 0 0 3	0 1 0 0 1 1 1 0 0	0 0 1 0 0 0 0 0	0 0 0 1 1 1 3 0	-5 -4 -9 0 7 -5 -17 -13 0 -4	gnd grd 4th	FT% Dead Shootin FG% SPT% FG	8-12 Ball Rebs ng By Pr 4-15 2-4 1-4 2-8 0-1 1-2 2-11 1-2 2-6 6-16 1-7 4-6	26.79 50.09 25.09 25.09 50.09 50.09 50.09 50.09 33.39 37.59 14.39 66.79
NO. I 21 25 3 5 11 4 20 23 34 13	Name Nyah Leverett Adebola Adey Kennedy Cam Blair Green Jada Walker Eniya Russell Amiya Jerkin Cassidy Rows Emma King Ajae Petty	reye F nbridge G G G	Min 37:46 22:18 31:54 29:55 31:37 09:26 14:46 07:28 05:40	FG M-A 1-4 3-6 0-4 4-13 3-10 0-3 1-5 0-1 0-0 2-4	3P M-A 0-0 0-2 3-8 1-3 0-0 0-1 0-0 0-0	FT 8-A 0-2 5-6 0-4 1-2 1-2 0-0 1-2 0-0 0-0	1 5 4 0 0 0 2 0 0 1 3	6 5 4 1 3 0 2 0 0 3	7 10 8 1 3 0 4 0 0 4 6	2 4 4 4 5 0 1 1 1	3 5 5 2 5 0 1 0	2 11 0 12 8 0 3 0 4	3 2 1 3 1 1 0 0 0	0 1 4 2 6 3 2 0 0 3 1	0 1 0 0 1 1 1 0 0 1	0 0 0 1 0 0 0 0 0 0	1 0 0 0 1 1 3 0 0 1 7	-5 -4 -9 0 7 -5 -17 -13 0 -4	gnd grd 4th	FT% Dead I Shootil FG% 3PT% FG% 3PT% FG% 3PT% FG% 3PT% FG% 3PT% FG% 3PT% FG% 4PT% FG	8-12 Ball Rebo ng By Pr 4-15 2-4 1-4 2-8 0-1 1-2 2-11 1-2 2-6 6-16 1-7 4-6 14-50	26.79 50.09 25.09 25.09 50.09 50.09 50.09 33.39 37.59 14.39 66.79
NO. I 21 25 3 5 11 4 20 23 34 13 Team	Name Nyah Leverett Adebola Adey Kennedy Cam Blair Green Jada Walker Eniya Russell Amiya Jerkin Cassidy Rows Emma King Ajae Petty	reye F nbridge G G G	Min 37:46 22:18 31:54 29:55 31:37 09:26 14:46 07:28 05:40	FG M-A 1-4 3-6 0-4 4-13 3-10 0-3 1-5 0-1 0-0 2-4	3P M-A 0-0 0-2 3-8 1-3 0-0 0-1 0-0 0-0	FT 8-A 0-2 5-6 0-4 1-2 1-2 0-0 1-2 0-0 0-0	1 5 4 0 0 0 2 0 0 1 3	6 5 4 1 3 0 2 0 0 3	7 10 8 1 3 0 4 0 0 4 6	2 4 4 4 5 0 1 1 1	5 5 5 2 5 0 1 0 0	2 11 0 12 8 0 3 0 0 4	3 2 1 3 1 1 0 0 0	0 1 4 2 6 3 2 0 0 3 1	0 1 0 0 1 1 1 0 0 1	0 0 0 1 0 0 0 0 0 0	1 0 0 0 1 1 3 0 0 1 7	-5 -4 -9 0 7 -5 -17 -13 0 -4	gnd grd 4th	FT% Dead! Shootil FG% 3PT% FG% 3PT% FG% 3PT% FT%	8-12 Ball Rebo 4-15 2-4 1-4 2-8 0-1 1-2 2-11 1-2 2-6 6-16 1-7 4-6 14-50 4-14	26.79 50.09 25.09 25.09 50.09 50.09 50.09 33.39 37.59 14.39 68.79 28.09 28.69
NO. I 21 25 3 5 11 4 20 23 34 13 Team	Name Nyah Leverett Adebola Adey Kennedy Cam Blair Green Jada Walker Eniya Russell Amiya Jerkin Cassidy Rows Emma King Ajae Petty	reye F nbridge G G G	Min 37:46 22:18 31:54 29:55 31:37 09:26 14:46 07:28 05:40	FG M-A 1-4 3-6 0-4 4-13 3-10 0-3 1-5 0-1 0-0 2-4	3P M-A 0-0 0-2 3-8 1-3 0-0 0-1 0-0 0-0	FT 8-A 0-2 5-6 0-4 1-2 1-2 0-0 1-2 0-0 0-0	1 5 4 0 0 0 2 0 0 1 3	6 5 4 1 3 0 2 0 0 3	7 10 8 1 3 0 4 0 0 4 6	2 4 4 4 5 0 1 1 1	5 5 5 2 5 0 1 0 0	2 11 0 12 8 0 3 0 0 4	3 2 1 3 1 1 0 0 0	0 1 4 2 6 3 2 0 0 3 1	0 1 0 0 1 1 1 0 0 1 1	0 0 0 1 0 0 0 0 0 0	1 0 0 0 1 1 3 0 0 1 7	-5 -4 -9 0 7 -5 -17 -13 0 -4	gnd grd 4th	FT% Dendi Shootii FG% SPT% FG% SPT% FG% SPT% FG% SPT% FG% SPT% FG% SPT% FT% FG% SPT% FT% FFG% SPT% FFG%	8-12 Ball Rebr 4-15 2-4 1-4 2-8 0-1 1-2 2-11 1-2 2-6 6-16 1-7 4-6 14-50 4-14 8-18	26.79 50.09 25.09 25.09 0.09 50.99 50.09 33.39 37.59 14.39 66.79 28.09 28.69
NO. I 21 25 3 5 11 4 20 23 34 13 Team	Name Nyah Leverett Adebola Adey Kennedy Cam Blair Green Jada Walker Eniya Russell Amiya Jerkin Cassidy Rows Emma King Ajae Petty	reye F nbridge G G G	Min 37:46 22:18 31:54 29:55 31:37 09:26 14:46 07:28 05:40	FG MA 1-4 3-6 0-4 4-13 3-10 0-3 1-5 0-1 0-0 2-4	3P M-A 0-0 0-0 0-2 3-8 1-3 0-0 0-1 0-0 0-0 0-1 0-0 0-0 0-0 0-1 0-0 0-0	FT M-A 0-2 5-6 0-4 1-2 1-2 0-0 1-2 0-0 0-0 0-0	1 5 4 0 0 0 2 0 0 1 3	6 5 4 1 3 0 2 2 0 0 3 3 3 5 27	7 10 8 1 3 0 4 0 0 4 6 43	2 4 4 4 5 0 1 1 1 0	5 5 2 5 0 1 0 0 0 21	2 111 0 122 8 0 3 0 0 4 0 40	3 2 1 3 1 1 0 0 0 0 0 TT	0 1 4 2 6 3 2 0 0 3 1 22 echt	0 1 0 0 1 1 1 0 0 1 1 1 5	0 0 1 0 0 0 0 0 0 0 0	8A 1 0 0 0 1 1 3 0 0 1 1 7 7 Is::N	-5 -4 -9 0 7 -5 -17 -13 0 -4	gnd grd 4th	FT% Dendi Shootii FG% SPT% FG% SPT% FG% SPT% FG% SPT% FG% SPT% FG% SPT% FT% FG% SPT% FT% FFG% SPT% FFG%	8-12 Ball Rebr 4-15 2-4 1-4 2-8 0-1 1-2 2-11 1-2 2-6 6-16 1-7 4-6 14-50 4-14 8-18	26.79 50.09 25.09 25.09 0.09 50.99 50.09 33.39 37.59 14.39 66.79 28.09 28.69
NO. 21 25 3 5 11 4 20 23 34 13 17 17 18 17 18 18 18 18	Name Nyah Leverett Adebola Adey Kennedy Cam Blair Green Jada Walker Eniya Russell Amiya Jerkin Cassidy Rows Emma King Ajae Petty	eye F hbridge G G G	Min 37:46 22:18 31:54 29:55 31:37 09:26 14:46 07:28 05:40 09:10	FG M-A 1-4 3-6 0-4 4-13 3-10 0-3 1-5 0-1 0-0 2-4 14-50	3P M-A 0-0 0-0 0-2 3-8 1-3 0-0 0-1 0-0 0-1 0-0 0-0 0-1 0-0 0-0 0-1 0-0 0-0	FT M-A 0-2 5-6 0-4 1-2 1-2 0-0 1-2 0-0 0-0 0-0 8-18	1 5 4 0 0 0 2 0 0 1 3	6 5 4 1 3 0 2 0 0 0 3 3 3 3 5 27	7 10 8 1 3 0 4 0 0 4 4 6 43	2 4 4 4 5 0 1 1 1 0	5 5 2 5 0 1 0 0 0 21	2 111 0 12 8 0 3 0 0 4 0	3 2 1 3 1 1 0 0 0 0 0 TT	0 1 4 2 6 3 2 0 0 3 1 22 echr	0 1 0 0 1 1 1 1 0 0 1 1 1 5 mical	0 0 1 0 0 0 0 0 0 0 0 0 0 0	8A 1 0 0 0 1 1 3 0 0 1 1 7 7 15::N	-5 -4 -9 0 7 -5 -17 -13 0 -4	gnd grd 4th	FT% Dendi Shootii FG% SPT% FG% SPT% FG% SPT% FG% SPT% FG% SPT% FG% SPT% FT% FG% SPT% FT% FFG% SPT% FFG%	8-12 Ball Rebr 4-15 2-4 1-4 2-8 0-1 1-2 2-11 1-2 2-6 6-16 1-7 4-6 14-50 4-14 8-18	26.79 50.09 25.09 25.09 0.09 50.99 50.09 33.39 37.59 14.39 66.79 28.09 28.69
NO. I 21 25 3 1 5 1 1 20 4 1 3 4 1 3 4 1 1 3 4 1 1 3 4 1 1 1 1 1 1 1 1 1	Name Nyah Leveret Adebola Adey Kernedy Carr Blair Green Jada Walker Eniya Russell Amiya Jerkin Cassidy Rome Emma King Ajae Petty	eye F Ibridge G G G I S e	Min 37:46 22:18 31:54 29:55 31:37 09:26 14:48 07:28 05:40 09:10	FG MA 1-4 3-6 0-4 4-13 3-10 0-3 1-5 0-1 0-0 2-4 14-50	3P M-A 0-0 0-0 0-2 3-8 1-3 0-0 0-1 0-0 0-0 0-0 0-0 0-0 0-0 0-0 0-0	FT M-A 0-2 5-6 0-4 1-2 1-2 0-0 1-2 0-0 0-0 0-0 8-18	1 5 4 0 0 0 2 0 0 1 3	6 5 4 1 3 0 2 0 0 0 3 3 3 3 27	707 710 8 1 3 0 4 0 0 4 4 6 43	2 4 4 4 5 0 1 1 1 0 222	5 5 2 5 0 1 0 0 0 21 Pe	2 11 0 12 8 0 3 0 4 0 40	3 2 1 3 1 1 0 0 0 0 0 1 1 1 T	0 1 4 2 6 3 2 0 0 3 1 1 22 echi	0 1 0 0 1 1 1 1 0 0 1 1 1 5 mical	0 0 1 0 0 0 0 0 0 0 0 0 0 0 0 0 0 0 0 0	BA 1 0 0 0 1 1 1 3 0 0 1 1 7 Is::N	-5 -4 -9 0 7 -5 -17 -13 0 -4	gnd grd 4th	FT% Dendi Shootii FG% SPT% FG% SPT% FG% SPT% FG% SPT% FG% SPT% FG% SPT% FT% FG% SPT% FT% FFG% SPT% FFG%	8-12 Ball Rebr 4-15 2-4 1-4 2-8 0-1 1-2 2-11 1-2 2-6 6-16 1-7 4-6 14-50 4-14 8-18	26.79 50.09 25.09 25.09 0.09 50.99 50.09 33.39 37.59 14.39 66.79 28.09 28.69
NO. 21 25 3 1 5 1 1 1 20 23 1 3 4 1 1 3 3 4 1 1 3 3 4 1 1 3 1 1 1 1 1 1 1	Name Nyah Leverett Adebola Adery Kennedy Cam Blair Green Jada Walker Eniya Russell Amiya Jerkin Cassidy Bow Enma King Ajae Petty 1 Is sest lead Scoring Run	GA 15 (3 rd 0:49) 11 (3 rd 1:54)	Min 37:46 22:18 31:54 29:55 31:37 09:26 14:46 07:28 05:40 09:10	FG M-A 1-4 3-6 0-4 4-13 3-10 0-3 1-5 0-1 0-0 2-4 14-50	3P M-A 0-0 0-0 0-2 3-8 1-3 0-0 0-1 0-0 0-0 0-0 0-0 0-0 0-0 0-0 0-0	FT M-A 0-2 5-6 0-4 1-2 1-2 0-0 0-0 0-0 8-18	0 0 0 0 0 0 0 0 1 3 3 1 16	6 5 4 1 3 0 0 2 2 0 0 3 3 3 5 27	707 710 8 1 3 0 4 0 0 4 4 6 43	2 4 4 4 5 0 1 1 1 1 0 222 K	5 5 2 5 0 1 0 0 0 21	2 11 0 12 8 0 3 0 4 0 40	3 2 1 3 1 1 0 0 0 0 0 1 1 1 T	0 1 4 2 6 3 2 0 0 3 1 22 echr	0 1 0 0 1 1 1 1 0 0 1 1 1 5 mical	0 0 1 0 0 0 0 0 0 0 0 0 0 0	BA 1 0 0 0 1 1 1 3 0 0 1 1 7 Is::N	-5 -4 -9 0 7 -5 -17 -13 0 -4	gnd grd 4th	FT% Dendi Shootii FG% SPT% FG% SPT% FG% SPT% FG% SPT% FG% SPT% FG% SPT% FT% FG% SPT% FT% FFG% SPT% FFG%	8-12 Ball Rebr 4-15 2-4 1-4 2-8 0-1 1-2 2-11 1-2 2-6 6-16 1-7 4-6 14-50 4-14 8-18	26.79 50.09 25.09 25.09 0.09 50.99 50.09 33.39 37.59 14.39 66.79 28.09 28.69
NO. 21 25 3 1 5 1 1 1 20 23 1 3 4 1 1 3 4 1 1 1 1 1 1 1 1 1	Name Nyah Leverett Adebola Adey Kernedy Carr Blair Green Jada Walker Eniya Russell Amiya Jarkin Cassidy Row Enjana King Ajaa Petty 1 Is	eye F Ibridge G G G I S e	Min 37:46 22:18 31:54 29:55 31:37 09:26 14:48 07:28 05:40 09:10	FG MA 1-4 3-6 0-4 4-13 3-10 0-3 1-5 0-1 0-0 2-4 14-50	3P M-A 0-0 0-0 0-2 3-8 1-3 0-0 0-1 0-0 0-1 0-0 0-1 0-0 0-1 0-0 0-1 0-0 0-1 0-0 0-0	FT M-A 0-2 5-6 0-4 1-2 1-2 0-0 1-2 0-0 0-0 0-0 8-18	0 0 0 0 0 0 0 1 3 3 1 1 6	6 5 4 1 3 0 0 2 2 0 0 3 3 3 5 27	707 710 8 1 3 0 4 0 0 4 4 6 43	2 4 4 4 5 0 1 1 1 1 0 222 K 5 8 8 3	5 5 2 5 0 1 0 0 0 21 Pe	2 11 0 12 8 0 3 0 4 0 40	3 2 1 3 1 1 0 0 0 0 0 1 1 1 T	0 1 4 2 6 3 2 0 0 3 1 1 22 echi	0 1 0 0 1 1 1 1 0 0 1 1 1 5 mical	0 0 1 0 0 0 0 0 0 0 0 0 0 0 0 0 0 0 0 0	BA 1 0 0 0 1 1 3 0 0 1 7	-5 -4 -9 0 7 -5 -17 -13 0 -4	gnd grd 4th	FT% Dendi Shootii FG% SPT% FG% SPT% FG% SPT% FG% SPT% FG% SPT% FG% SPT% FT% FG% SPT% FT% FFG% SPT% FFG%	8-12 Ball Rebr 4-15 2-4 1-4 2-8 0-1 1-2 2-11 1-2 2-6 6-16 1-7 4-6 14-50 4-14 8-18	66.7% seriod 26.7% 50.0% 25.0% 0.0% 0.0% 50.0% 18.2% 50.0% 33.3% 66.7% 44.4% 44.4%







YEAR-BY-YEAR AS HEAD COACH								
Year	School	Position	Record	SEC	Postseason			
2022-23	Kentucky	Head Coach	10-15	2-11				
2021-22	Kentucky	Head Coach	19-12	8-8	SEC Tournament Champions/NCAA 1st Rd.			
2020-21	Kentucky	Head Coach	18-9	9-6	SEC Tournament QF/NCAA 2nd Round			
Total	at UK	Head Coach	47-36 (.566)					
	vs. SEC	Head Coach	19-25 (.432)					
	Overall	Head Coach	47-36 (.566)					

		YEAR-BY-YEAR	AS AS	SIST	ANT COACH
Year	School	Position	Record	SEC/	Conf. Postseason
2019-20	Kentucky	Associate Head Coach	22-8	10-6	SEC Tournament SF/NCAA canceled
2018-19	Kentucky	Associate Head Coach	25-8	11-5	SEC Tournament QF/NCAA 2nd Rd.
2017-18	Kentucky	Associate Head Coach	15-17	6-10	SEC Tournament QF
2016-17	Kentucky	Associate Head Coach	22-11	11-5	SEC Tournament SF/NCAA 2nd Rd.
2015-16	Tennessee	Associate Head Coach	22-14	8-8	NCAA Elite Eight
2014-15	Tennessee	Assistant Coach	30-6	15-1	SEC Reg. Season Champ./NCAA Elite Eight
2013-14	Tennessee	Assistant Coach	29-6	13-3	SEC Tournament Champ./NCAA Sweet 16
2012-13	Tennessee	Assistant Coach	27-8	14-3	SEC Reg. Season Champ./NCAA Elite Eight
2011-12	Kentucky	Associate Head Coach	28-7	13-3	SEC Reg. Season Champ./NCAA Elite Eight
2010-11	Kentucky	Associate Head Coach	25-9	11-5	SEC Tournament Finals/NCAA 2nd Rd.
2009-10	Kentucky	Assistant Coach	28-8	11-5	SEC Tournament Finals/NCAA Elite Eight
2008-09	Kentucky	Assistant Coach	16-16	5-9	WNIT Second Round
2007-08	Kansas	Assistant Coach	17-16	4-12	WNIT Third Round
2006-07	Kansas	Assistant Coach	11-20	4-12	Big 12 Tournament 2nd Rd.
2005-06	Kansas	Assistant Coach	17-13	5-11	WNIT First Round
2004-05	Kansas	Assistant Coach	12-16	5-11	Big 12 Tournament 1st Rd.
2003-04	WKU	Assistant Coach	20-14	12-2	Sun Belt Tourn. Runner-up/WNIT Third Rd.
2002-03	WKU	Assistant Coach	22-9	12-2	Sun Belt Tourn. Champ./NCAA 1st Rd.
Total	at UK	Assistant Coach	181-94 (.	658)	·
	Overall	Assistant Coach	388-206	(.653)	

DID YOU KNOW?

- Kyra Elzy is in the Kentucky High School
 Basketball Hall of Fame for her storied career
 at Oldham County High School. During her high
 school days, she was a two-time All-American
 selection by Parade Magazine and Street & Smith
 and considered by some to be the best high
 school basketball player in Kentucky history.
 She led her Oldham County team to two KHSAA
 regional titles and a semifinal appearance in the
 1993 KHSAA Sweet 16. Overall, she scored 3,000
 points with 1,700 rebounds, 449 assists and 516
 steals over a stellar career.
- An all-around athlete, Kyra also saw success in cross country and track and field where she was a state champion in the 400-meter dash as a junior in high school.
- Elzy holds a bachelor's degree in psychology from Tennessee in 1999 and a master's degree in cultural studies and education with an emphasis in sports psychology from UT in 2001.
- As a student-athlete at UT from 1996-2001, Elzy's game excelled under Hall of Famer Pat Summitt.
 A four-year letterwinner, Elzy was a member of two national championship teams (1997, 1998), a national runner-up squad (2000), four SEC regular-season championships (1998, 1999, 2000, 2001) and three SEC Tournament titles (1998, 1999, 2000).
- During her time in Knoxville, she played in 126 games and earned the Holly Warlick Defensive Player of the Year award in 1997 and the Unsung Hero Award in 1998. Elzy became just the fifth freshman in Tennessee history to start her first game as a Lady Vol when she started at guard in the 1996-97 season opener against Austin Peay. She also earned another distinction during her playing career, becoming the first UT player to earn her master's degree while still playing.

AWARDS & HONORS

- Kyra Elzy produced the program's first ever No. 1 WNBA Draft pick in Rhyne Howard, who was taken first
 overall by the Atlanta Dream on April 11, 2022.
 - In the process, Elzy helped UK become one of just 16 programs in the nation to produce a No. 1 WNBA Draft Pick.
- Kyra Elzy is the only coach in program history to lead her team to back-to-back NCAA Tournaments in her first two years at the helm of the program, doing so in 2020-21 and 2021-22.
- In 2022, Kyra Elzy led the Kentucky women's basketball program to its second SEC Tournament Title in program history, and its first since 1982, when it defeated No. 1 South Carolina, 64-62, at Bridgestone Arena in Nashville, Tenn., on March 6, 2022.
 - Elzy, who holds an impressive 5-1 record in her two-year tenure in the SEC Tournament, guided UK to the championship game for the first time since 2014.
 - Elzy became the fifth coach in league history to win the tournament title in the first two seasons on the job, joining Joe Ciampi (Auburn), Jim Foster (Vanderbilt), Melanie Balcomb (Vanderbilt) and Holly Warlick (Tennessee).
 - Kentucky, who was the seventh seed at the conference tournament, became the second-lowest seed to ever win the SEC Women's Basketball Tournament.
 - Elzy's Wildcats became the only No. 7 seed in any power five conference tournament ever to defeat the No. 1, 2, and 3 seeds to earn the conference tournament title.
 - Moreover, the Wildcats became the fourth team to ever defeat the No. 1 team in the Associated Press Poll in the SEC Tournament championship game.
- In defeating the top-ranked Gamecocks, Elzy aided UK to just its second win ever against a No. 1 team in the AP Poll.
- In just her second season at the helm of the program (2021-22), Kyra Elzy helped Kentucky to a 10-game win streak, UK's longest win streak in conference action in a decade (2011-12).
- WBCA Rookie Coach of the Year in 2021 after becoming the first UK head coach to lead their team to the NCAA Tournament in their first season at the helm.
- Named espnW National Coach of the Week on January 4, 2021, after back-to-back top-12 wins to start
 conference action (then-No. 10 Arkansas and then-No. 12 Mississippi State). It marked the first time
 Kentucky has ever earned back-to-back wins against teams ranked in the top-12 of the AP poll.
- Became the eighth head coach in UK women's basketball history as UK AD Mitch Barnhart named her head coach on Dec. 14, 2020 following the retirement of Matthew Mitchell.
- Kyra Elzy married Dexter Lander in August 2012 and the couple have one son Jackson, who was born in 2016.



TIONNA HERRON

#O • CENTER • FR • 6-4
DESOTO, TEXAS / DESOTO HS

2022-23 (FRESHMAN)

Currently unavailable after undergoing successful open-heart surgery on Aug. 24.









EXTRA STATS...

22-23 Career

10+ Points

15+ Points

20+ Points

25+ Points

30+ Points

35+ Points

40+ Points

Made 3+ 3FG

10+ Rebs

Double-dbls

3+ Assists

2+ Steals

Led UK in Pts

Led UK in Rebs

Led UK in Asts

Led UK in Stls

Led UK in Blks

POINTS: FGM: FGA: FTM: FTA: 3FGM: 3FGA: O-REBOUNDS: D-REBOUNDS: TOTAL REBOUNDS: ASSISTS: BLOCKS: STEALS: MINUTES:

SEASON HIGHS
POINTS:
FGM:
FGA:
FTM:
FTA:
3FGM:
3FGA:
O-REBOUNDS:
D-REBOUNDS:
TOTAL REBOUNDS:
ASSISTS:
BLOCKS:
STEALS:
MINUTES:



ROBYN BENTON

#1 • GUARD • GR • 5-9

CONYERS, GA. / GREATER ATLANTA CHRISTIAN / AUBURN

2022-23 (GRADUATE)







VTDA CTATC

EAIRA	SIAI	3
	22-23	Career
10+ Points	23	62
15+ Points	15	23
20+ Points	6	8
25+ Points	1	1
30+ Points		
35+ Points		
40+ Points		
Made 3+ 3FG	4	14
10+ Rebs		
Double-dbls		

3+ Assists

2+ Steals

Led UK in Pts

Led UK in Rebs

Led UK in Asts

Led UK in Stls Led UK in Blks 21

49

14

1

3 13

8

6

12

12

1

1

5

Unavailable against Georgia (ankle) ... Led Kentucky with 15 points at Ole Miss, including going 7-of-8 from the line, adding a rebound ... Had 24 points at then-No. 1/1 South Carolina, going 13-of-14 from the line, adding four steals, two blocks, two rebounds and an assist ... Scored 13 points against Missouri, adding four steals, three blocks, two assists and two rebounds ... Led Kentucky with 19 points against Auburn, adding three rebounds, an assist and a block ... Led Kentucky with 24 points at Mississippi State, adding seven assists, two steals and two rebounds ... Scored 29 points at Florida, including 17 points in the fourth quarter ... In that game, went 10-of-10 from the line, adding five rebounds, three steals and two assists ... Sat almost the entire first half against then-No. 1/1 South Carolina in foul trouble, but still added 10 points, two rebounds and two assists to the game ... Had 11 points against then-No. 7/6 LSU ... Returned to game action at Georgia, leading Kentucky with 19 points, which helped her eclipse 1,000 career points, adding two assists and a steal ... Unavailable against then-No. 24/23 Arkansas with a finger dislocation ... Led Kentucky in scoring with 22 points at Missouri, adding six steals, two blocks and a rebound ... Led Kentucky in scoring with 22 points against Ohio, including knocking down four 3-pointers, adding four assists and four rebounds ... Led Kentucky in scoring with 18 points against then-NR/RV FGCU, adding three rebounds, two steals, an assist and a steal ... Led Kentucky in scoring with 15 points against Murray State, adding two rebounds, two assists and a steal ... Led Kentucky in scoring with 20 points against then-RV/No. 24 Louisville, adding five rebounds, five assists, a steal and a block ... Scored 18 points in first true road game of the season at Minnesota, including 12 points in the third quarter, adding four rebounds, three assists and two steals ... Had 14 points against UNC-Greensboro, adding a rebound, an assist and a steal ... Led Kentucky in scoring with 15 points against Dayton in the Bahamas, adding two rebounds, two steals and an assist ... Had 13 points , two rebounds and two assists against then-No. 14/14 Virginia Tech in the Bahamas ... Scored 11 points against Bellarmine, adding two steals, two rebounds and an assist ... Produced 19 points on 6-of-10 shooting and 7-of-8 from the line against Coastal Carolina, adding five rebounds, four steals, two blocks and two assists ... Had 11 points against Morehead State, adding six steals, three rebounds and three assists ... Scored 17 points in season opener against Radford, adding three rebounds and four assists ... Recorded 14 points in Kentucky's exhibition game against Pikeville, adding three steals, two rebounds and two assists.

	CAREER HIGHS
POINTS:	29 at Florida, 01/15/23
FGM:	11 vs. DePaul, 12/09/21
FGA:	22 vs. Оню, 12/21/22
FTM:	13 AT SOUTH CAROLINA, 02/02/23
FTA:	14 AT SOUTH CAROLINA, 02/02/23
3FGM:	5 AT ELON, 12/22/18
3FGA:	10 AT GEORGIA, 01/05/23
O-REBOUNDS:	4 (5x) last vs. South Carolina, 02/13/20
D-REBOUNDS:	5 AT DEPAUL, 12/16/20
TOTAL REBOUNDS:	7 (3x) last vs. La Salle, 11/27/21
ASSISTS:	7 AT MISSISSIPPI STATE, 01/22/23
BLOCKS:	3 vs. Missouri, 01/29/23
STEALS:	6 (4x) last at Missouri, 12/29/22
MINUTES:	38 (2x) last at Mississippi State, 01/22/23

	SEASON HIGHS
POINTS:	29 AT FLORIDA, 01/15/23
FGM:	9 at Florida, 01/15/23
FGA:	22 vs. Оню, 12/21/22_
FTM:	13 AT SOUTH CAROLINA, 02/02/23
FTA:	14 AT SOUTH CAROLINA, 02/02/23
3FGM:	4 (2x) last vs. Alabama, 02/09/23
3FGA:	10 at Georgia, 01/05/23
O-REBOUNDS:	3 (2x) last at Florida, 01/15/23
D-REBOUNDS:	3 (3x) last vs. Auburn, 01/26/23
TOTAL REBOUNDS:	5 (3x) last at Florida, 01/15/23
ASSISTS:	7 AT MISSISSIPPI STATE, 01/22/23
BLOCKS:	3 vs. Missouri, 01/29/23
STEALS:	6 (2x) last at Missouri, 12/29/22
MINUTES:	38 AT MISSISSIPPI STATE, 01/22/23

		_		Field Go	als	3-Point		F-Throws		Rebounds									Scor	ring
SEASON	TEAM	GP-GS	MIN/AVG	FG-FGA	FG%	3FG-3FGA	3FG%	FT-FTA	FT%	OFF	DEF	TOT	AVG	PF-FO	Α	то	BLK	STL	PTS	AVG
2018-19	AUB	32-0	454/14.2	64-167	.383	35-94	.372	24-34	.706	16	26	42	1.3	41-0	18	15	3	34	187	5.8
2019-20	AUB	20-14	532/26.6	66-200	.330	27-85	.318	43-51	.843	35	22	57	2.9	44-0	28	34	10	56	202	10.1
2020-21	UK	26-0	468/18.0	60-158	.380	23-76	.303	29-37	.784	22	42	64	2.5	39-0	27	32	6	23	172	6.6
2021-22	UK	25-9	611/24.4	87-200	.435	25-67	.373	22-30	.733	25	38	63	2.5	38-1	37	33	13	31	221	8.8
2022-23	UK	23-23	682/29.6	134-343	.391	35-121	.289	90-108	.833	18	39	57	2.5	47-0	49	50	12	46	393	17.1
TOTAL F	OR UK	74-32	1760/23.8	281-701	.401	83-264	.314	141-175	.806	65	119	184	2.5	124-1	113	115	31	100	786	10.6
TOT	AL	126-46	2746/21.8	411-1068	.385	145-443	.327	208-260	.800	116	167	283	2.2	209-1	159	164	44	190	1175	9.3



SANIAH TYLER

#2 • GUARD • FR • 5-6

FLORISSANT, MO. / INCARNATE WORD ACADEMY



BIO/GBG STATS

2022-23 (FRESHMAN) Knocked down a 3-pointer against Dayton in the Bahamas, adding a steal ... Recorded a rebound and a steal against Bellarmine ... Had a rebound against Coastal Carolina, playing for more than two minutes ... Knocked down the first 3-pointer of her career in collegiate debut against Morehead State, playing for more than six minutes ... Dished out one assist and recorded one rebound in Kentucky's exhibition game against Pikeville, playing for more than three min-



stthepg_



_saniah_tyler31

EXTRA STATS...

22-23 Career

10+ Points

15+ Points

20+ Points

25+ Points

30+ Points

35+ Points

40+ Points

Made 3+ 3FG

10+ Rebs

Double-dbls

3+ Assists

2+ Steals

Led UK in Pts

Led UK in Rebs

Led UK in Asts

Led UK in Stls

Led UK in Blks

	CAREER HIGHS
POINTS:	3 (2x) LAST VS. DAYTON, 11/23/22
FGM:	1 (2x) LAST VS. DAYTON, 11/23/22
FGA:	5 vs. Dayton, 11/23/22
FTM:	
FTA:	1 vs. Dayton, 11/23/22
3FGM:	1 (2x) LAST VS. DAYTON, 11/23/22
3FGA:	3 vs. Dayton, 11/23/22
O-REBOUNDS:	
D-REBOUNDS:	1 (2x) last vs. Bellarmine, 11/17/22
TOTAL REBOUNDS:	1 (2x) last vs. Bellarmine, 11/17/22
ASSISTS:	
BLOCKS:	
STEALS:	1 (2x) LAST VS. DAYTON, 11/23/22
MINUTES:	6 vs. Morehead State, 11/11/22

	SEASON HIGHS
POINTS:	3 (2x) LAST VS. DAYTON, 11/23/22
FGM:	1 (2x) LAST VS. DAYTON, 11/23/22
FGA:	5 vs. Dayton, 11/23/22
FTM:	
FTA:	1 vs. Dayton, 11/23/22_
3FGM:	1 (2x) LAST VS. DAYTON, 11/23/22
3FGA:	3 vs. Dayton, 11/23/22_
O-REBOUNDS:	
D-REBOUNDS:	1 (2x) last vs. Bellarmine, 11/17/22
TOTAL REBOUNDS:	1 (2x) last vs. Bellarmine, 11/17/22
ASSISTS:	
BLOCKS:	
STEALS:	1 (2x) LAST VS. DAYTON, 11/23/22
MINUTES:	6 vs. Morehead State, 11/11/22

				Field G	oals	3-Poii	nt	F-Thr	ows	Re	ebo	unds					Scoring
SEASON	TEAM	GP-GS	MIN/AVG	FG-FGA	FG%	3FG-3FGA	3FG%	FT-FTA	FT%	OFF D	EF.	TOT AVO	PF-FO	A TO	BLK	STL	PTS AVG
2022-23	UK	7-0	23/3.3	2-11	.182	2-7	.286	0-1	.000	0	2	2 0.3	7-0	0 1	. 0	2	6 0.9
TOTA	ΔL	7-0	23/3.3	2-11	.182	2-7	.286	0-1	.000	0	2	2 0.3	7-0	0 1	. 0	2	6 0.9



NASHVILLE, TENN. / ENSWORTH HS

2022-23 (FRESHMAN)

Made her first career start against Georgia, recording eight rebounds in 32 minutes ... Had nine points at Ole Miss, adding three steals, two rebounds, a block and an assist ... Recorded a couple of rebounds, an assist and a steal at then-No. 1/1 South Carolina ... Rallied a couple of rebounds and a couple of points against Auburn, adding an assist and a steal ... Had seven points at Mississippi State on 2-of-2 from the field, including 1-of-1 from the arc, while also going 2-of-2 from the line, adding two steals ... Recorded three steals, two points and a rebound at Florida ... Had three rebounds, two assists, two steals and a point against then-No. 1/1 South Carolina ... Had three rebounds and two assists against then-No. 7/6 LSU, adding two points and a steal ... Came off the bench at Georgia to record eight rebounds, five points, three assists and a steal ... Scored six points against then-NR/RV FGCU, adding a rebound, an assist and a steal ... Dished out three assists against Murray State, adding two points and two rebounds ... Dished out three assists against then-RV/No. 24 Louisville, adding three rebounds, two points and two steals ... Played 12 minutes in first true road game of the season at Minnesota, including the final three minutes of the game, recording five points, three rebounds, one steal and one assist ... Scored nine points on 3-of-4 from the field in her collegiate debut against UNC-Greensboro, adding four rebounds, an assist and a block ... Unavailable first two games of the season against Radford and Morehead State.





@kencambridge_

EXTRA STATS ...

22-23 Career

10+ Points

15+ Points 20+ Points

25+ Points

30+ Points

35+ Points

40+ Points

Made 3+3FG

10+ Rebs

Double-dbls

3+ Assists 2+ Steals Led UK in Pts

Led UK in Rebs

POINTS: FGM:

MINUTES:

Led UK in Asts 1 Led UK in Stls 3

Led UK in Blks 1

3 6

1 1 1 3 1

CAREER HIGHS

9 (2x) LAST AT OLE MISS, 02/13/23

4 AT OLE MISS, 02/13/23

32 vs. Georgia, 02/16/23

FGA:	5 AT OLE MISS, 02/13/23
FTM:	3 vs. UNC-GREENSBORO, 12/04/22
FTA:	4 (2x) LAST LAST VS. GEORGIA, 02/16/23
3FGM:	1 (3x) LAST AT MISSISSIPPI STATE, 01/22/23
3FGA:	2 (2x) last vs. Georgia, 02/16/23
O-REBOUNDS:	4 (2x) last vs. Georgia, 02/16/23
D-REBOUNDS:	4 (2x) last vs. Georgia, 02/16/23
TOTAL REBOUNDS:	8 (2x) last vs. Georgia, 02/16/23
ASSISTS:	3 (3x) last at Georgia, 01/05/23
Вьоскя:	1 (3x) last vs. Georgia, 02/16/23
STEALS:	3 (2x) LAST AT OLE MISS 02/13/23

SEASON HIGHS

POINTS:	9 (2x) last at Ole Miss, 02/13/23
FGM:	4 AT OLE MISS, 02/13/23
FGA:	5 AT OLE MISS, 02/13/23
FTM:	3 vs. UNC-GREENSBORO, 12/04/22
FTA:	4 (2x) last vs. Georgia, 02/16/23
3FGM:	1 (3x) last at Mississippi State, 01/22/23
3FGA:	2 (2x) last vs. Georgia, 02/16/23
O-REBOUNDS:	4 (2x) last vs. Georgia, 02/16/23
D-REBOUNDS:	4 (2x) last vs. Georgia, 02/16/23
TOTAL REBOUNDS:	8 (2x) last vs. Georgia, 02/16/23
ASSISTS:	3 (3x) last at Georgia, 01/05/23
BLOCKS:	1 (3x) last vs. Georgia, 02/16/23
STEALS:	3 (2x) LAST AT OLE MISS, 02/13/23
MINUTES:	32 vs. Georgia, 02/16/23

				Field G	ioals	3-Poi	nt	F-Thr	ows	I	Rebo	und	5						Sco	ring
SEASON	TEAM	GP-GS	MIN/AVG	FG-FGA	FG%	3FG-3FGA	3FG%	FT-FTA	FT%	OFF	DEF	тот	AVG	PF-FO	Α	то	BLK	STL	PTS	AVG
2022-23	UK	19-1	273/14.4	21-43	.488	3-12	.250	7-20	.350	16	28	44	2.3	31-1	23	26	3	21	52	2.7
TOTA	AL.	19-1	273/14.4	21-43	.488	3-12	.250	7-20	.350	16	28	44	2.3	31-1	23	26	3	21	52	2.7







ENIYA RUSSELL

#4 • GUARD • JR •6-1

BALTIMORE, MD. / ST. VINCENT PALLOTTI HS / S. CAROLINA

2022-23 (JUNIOR)





nixxel._



eniyarl

Had four points, five rebounds, four assists, a steal and a block against Alabama Knocked down a make from
long range at then-No. 1/1 South Carolina, adding a steal and a rebound Recorded three rebounds and an assists
against then-No.24/23 Arkansas Had 14 points against Ohio, adding four rebounds, three assists and two steals
Unavailable against UNC-Greensboro with an illness Scored five points against Dayton in the Bahamas, adding thre
rebounds and a steal Had six points and a block against then-No. 14/14 Virginia Tech in the Bahamas Unavailable
against Bellarmine, healing from a wisdom tooth extraction Had five points against Coastal Carolina, adding four
assists, a rebound, a block and a steal Scored seven points against Morehead State, adding three assists and two
rebounds Had nine points in season opener against Radford, adding a pair of rebounds, three assists and a steal
Scored nine points and had eight rebounds in Kentucky's exhibition game against Pikeville, adding three assists and a
steal.

EXTRA STATS ... 22-23 Career 1 10+ Points 15+ Points 20+ Points 25+ Points 30+ Points 35+ Points 40+ Points Made 3+ 3FG 10+ Rebs Double-dbls 3+ Assists 6 2+ Steals 2 Led UK in Pts Led UK in Rebs Led UK in Asts 1 1 Led UK in Stls 1 1 Led UK in Blks 1 1

	CAREER HIGHS
POINTS:	14 (2x) last vs. Ohio, 12/21/22
FGM:	4 (3x) last vs. Ohio, 12/21/22
FGA:	9 vs. Coastal Carolina, 11/13/22
FTM:	5 vs. College of Charleston, 11/25/20
FTA:	8 vs. College of Charleston, 11/25/20
3FGM:	2 vs. Оню, 12/21/22
3FGA:	3 (4x) LAST VS. OHIO, 12/21/22
O-REBOUNDS:	2 (4x) last vs. Ohio, 12/21/22
D-REBOUNDS:	4 (5x) last vs. Alabama, 02/09/23
TOTAL REBOUNDS:	5 vs. Elon, 11/26/21
ASSISTS:	4 (3x) last vs. Alabama, 02/09/23
BLOCKS:	1 (8x) last vs. Alabama, 02/09/23
STEALS:	2 (4x) last vs. Ohio, 12/21/22
MINUTES:	21 vs. Coastal Carolina, 11/13/22

CAREED MICHE

S	EASON HIGHS
POINTS:	14 vs. Оню, 12/21/22
FGM:	4 vs. Оню, 12/21/22
FGA:	9 vs. Coastal Carolina, 11/13/22
FTM:	4 vs. Оню, 12/21/22
FTA:	6 vs. Оню, 12/21/22
3FGM:	2 vs. Оню, 12/21/22
3FGA:	3 (3x) LAST VS. OHIO, 12/21/22
O-REBOUNDS:	2 (3x) LAST VS. OHIO, 12/21/22
D-REBOUNDS:	4 vs. Alabama, 02/09/23
TOTAL REBOUNDS:	4 vs. Оню, 12/21/22
ASSISTS:	4 (2x) last vs. Alabama, 02/09/23
BLOCKS:	1 (3x) last vs. Alabama, 02/09/23
STEALS:	2 vs. Оню, 12/21/22
MINUTES:	21 vs. Coastal Carolina, 11/13/22

				Field G	ioals	3-Poii	nt	F-Thr	ows		Rebo	und	5						Sco	ring
SEASON	TEAM	GP-GS	MIN/AVG	FG-FGA	FG%	3FG-3FGA	3FG%	FT-FTA	FT%	OFF	DEF	тот	AVG	PF-FO	Α	то	BLK	STL	PTS	AVG
2020-21	USC	26-0	168/6.5	22-66	.333	4-20	.200	21-35	.600	3	21	24	0.9	21-0	7	15	3	8	69	2.7
2021-22	USC	23-0	177/7.7	19-45	.422	5-12	.417	10-17	.588	5	25	30	1.3	18-0	19	16	2	4	53	2.3
2022-23	UK	18-0	193/10.7	21-62	.339	4-17	.235	15-25	.600	10	16	26	1.4	23-1	20	27	4	8	61	3.4
TOTAL FO	OR UK	18-0	193/10.7	21-62	.339	4-17	.235	15-25	.600	10	16	26	1.4	23-1	20	27	4	8	61	3.4
TOTA	\L	67-0	538/8.0	62-173	.358	13-49	.265	46-77	.597	18	62	80	1.2	62-1	46	58	9	20	183	2.7



BLAIR GREEN

#5 • GUARD • GR • 6-0

HARLAN COUNTY, KY. / HARLAN COUNTY HS

2022-23 (GRADUATE)







greenblair32

EXT	RΔ	STA	TS

EATRA	SIAI	>
	22-23	Career
10+ Points	10	27
15+ Points	1	4
20+ Points		1
25+ Points		
30+ Points		
35+ Points		
40+ Points		
Made 3+ 3FG	2	6
10+ Rebs		
Double-dbls		
3+ Assists	2	9
2+ Steals	1	11
Led UK in Pts	3	6
Led UK in Rel	os 2	3
Led UK in Ast	s 1	5
Led UK in Stls	5	4
Led UK in Blk	s 2	12

Knocked down three 3-pointers to lead Kentucky with 12 points against Georgia ... Big night at then-No. 1/1 South Carolina, scoring 11 points on 4-of-8 from the field, including 3-of-4 from the arc, adding eight rebounds, an assist and a block ... Scored 14 points against Missouri, adding five rebounds and one assist ... Had seven points at Mississippi State, adding a rebound ... Recorded two blocks against then-No.7/6 LSU, adding a 3-pointer ... Had six points, two assists, a steal and a rebound at Georgia ... Led Kentucky with 14 points against then-No. 24/23 Arkansas, adding two rebounds, two steals and an assist ... Had 13 points on 5-of-10 from the floor and 3-of-6 from the arc at Missouri, adding three rebounds, two assists and a steal ... Scored 14 points against Ohio, adding three rebounds ... Had nine points against then-NR/RV FGCU, adding four rebounds ... Scored 11 points and grabbed seven rebounds in first true road game of the season at Minnesota, adding an assist ... Scored nine points on 4-of-6 shooting against UNC-Greensboro, adding two rebounds, two assists, a steal and a block ... Scored seven points against Dayton in the Bahamas. adding an assist ... Had nine points on 4-of-5 shooting against then-No. 14/14 Virginia Tech in the Bahamas, adding a rebound ... Led Kentucky with 15 points against Bellarmine, adding five rebounds, an assist and a block ... Had 10 points on 5-of-9 from the field against Coastal Carolina, adding five rebounds ... Scored 12 points against Morehead State, adding four rebounds, an assist and a steal ... Returned to game action for the first time in more than a year after sitting out last season with a ruptured Achilles, recording nine points, four rebounds and three assists in season opener against Radford ... Scored eight points in exhibition game against Pikeville, adding seven rebounds.

	CAREER HIGHS
POINTS:	22 vs. Vanderbilt, 01/17/21
FGM:	8 vs. Marshall, 12/09/20
FGA:	19 vs. Arkansas, 01/01/23
FTM:	5 vs. Morehead, 11/21/19
FTA:	8 vs. Morehead, 11/21/19
3FGM:	4 vs. Vanderbilt, 01/17/21
3FGA:	8 vs. Georgia, 02/16/23
O-REBOUNDS:	3 (6x) last at Minnesota, 12/07/22
D-REBOUNDS:	7 at South Carolina, 02/02/23
TOTAL REBOUNDS:	8 AT SOUTH CAROLINA, 02/02/23
ASSISTS:	5 AT ALABAMA, 01/09/20
BLOCKS:	3 vs. Arkansas, 12/31/20
STEALS:	3 (2x) LAST AT MISSOURI, 01/30/20
MINUTES:	39 (2x) last at Georgia, 01/05/23

	SEASON HIGHS
POINTS:	15 vs. Bellarmine, 11/17/22
FGM:	6 (3x) last vs. Missouri, 01/29/23
FGA:	19 vs. Arkansas, 01/01/23
FTM:	3 vs. Оню, 12/21/22
FTA:	5 vs. Оню, 12/21/22
3FGM:	3 (3x) last vs. Georgia, 02/16/23
3FGA:	8 vs. Georgia, 02/16/23
O-REBOUNDS:	3 (3x) last at Minnesota, 12/07/22
D-REBOUNDS:	7 at South Carolina, 02/02/23
TOTAL REBOUNDS:	8 at South Carolina, 02/02/23
Assists:	3 (2x) last vs. Georgia, 02/16/23
Вьоскя:	2 (2x) last at Ole Miss, 02/13/23
STEALS:	2 vs. Arkansas, 01/01/23
MINUTES:	39 (2x) last at Georgia, 01/05/23

				Field G	oals	3-Poi	nt	F-Throws Rebounds										ring		
SEASON	TEAM	GP-GS	MIN/AVG	FG-FGA	FG%	3FG-3FGA	3FG%	FT-FTA	FT%	OFF	DEF	TOT	AVG	PF-FO	Α	то	BLK	STL	PTS	AVG
2018-19	UK	33-0	581/17.6	72-169	.426	16-44	.364	15-17	.882	14	52	66	2.0	48-1	13	41	8	20	175	5.3
2019-20	UK	30-7	577/19.2	66-176	.375	22-70	.314	19-29	.655	24	41	65	2.2	44-0	30	23	6	17	173	5.8
2020-21	UK	27-18	553/20.5	63-143	.441	21-63	.333	15-18	.833	9	34	43	1.6	23-0	27	24	7	9	162	6.0
2022-23	UK	25-25	669/26.8	84-224	.375	25-91	.275	10-18	.556	23	42	65	2.6	50-0	22	36	7	8	203	8.1
тоти	ΔL	115-50	2380/20.7	285-712	.400	84-268	.313	59-82	.720	70	169	239	2.1	165-1	92	124	28	54	713	6.2



JADA WALKER

#11 • GUARD • 50 • 5-7

RICHMOND, VA. / HENRICO HIGH SCHOOL

- SEC All-Freshman Team
- SEC Freshman of the Week (2/22)

2022-23 (SOPHOMORE) Led Kentucky with 15 points against Alabama, adding four rebounds, two assists, two steals and a block ... Made three steals at then-No. 1/1 South Carolina, adding eight points, three rebounds and two assists ... Led Kentucky with 18 points against Missouri, adding five assists, three steals and two rebounds ... Had 14 points against Auburn, adding three rebounds and a steal ... Scored 22 points at Mississippi State, adding four rebounds, three steals and an assist ... Put up 19 points at Florida, adding seven rebounds, three steals and two assists ... Scored 17 points against then-No. 1/1 South Carolina, adding three rebounds, two steals and an assist ... Put up eight points at Georgia, adding three assists, two rebounds and a steal ... Recorded 13 points against then-No. 24/23 Arkansas, adding two assists, two steals and a rebound ... Had 15 points, including three makes from long range, against Missouri, adding six assists and three rebounds ... Scored 14 points against Ohio, adding eight assists, five rebounds and three steals ... Had 14 points against then-NR/RV FGCU, adding five rebound and two assists ... Dished out six assists against then-RV/No. 24 Louisville, adding three points, a rebound and a steal ... Led Kentucky with 19 points in first true road game of the season at Minnesota, adding five rebounds, three assists and three steals ... Led Kentucky with 20 points against UNC-Greensboro, adding three rebounds, four assists and a steal ... Scored 11 points against Dayton in the Bahamas, adding three steals, a rebound and an assist ... Led Kentucky with 17 points against then-No. 14/14 Virginia Tech in the Bahamas, adding five steals, four assists, a block and a rebound ... Scored 14 points against Bellarmine, adding seven rebounds, five steals and two steals ... Recorded her first career double-double on 21 points and 10 assists against Coastal Carolina, adding five steals, three rebounds and a block ... Played for just 12 minutes because of foul trouble against Morehead State, recording four assists and a steal ... Led Kentucky in scoring with 19 points on 8-of-11

shooting in the season opener against Radford, adding four rebounds, four steals, two assists and a block ... Scored 14 points on 7-of-12 from the field in Kentucky's exhibition game against Pikeville, adding three rebounds and a steal.





EXTRA STATS ...

	22-23	Career
10+ Points	17	34
15+ Points	11	18
20+ Points	3	5
25+ Points		
30+ Points		
35+ Points		
40+ Points		
Made 3+ 3FG	i 3	5
10+ Rebs		
Double-dbls	1	1
3+ Assists	10	19
2+ Steals	17	32
Led UK in Pts	7	8
Led UK in Rel	os 1	2
Led UK in Ast	s 7	10
Led UK in Stls	11	17
Led UK in Blk	s 2	4

	CAREEK HIGHS
POINTS:	22 at Mississippi State, 01/22/23
FGM:	8 (3x) last at Florida, 01/15/23
FGA:	19 AT FLORIDA, 01/15/23
FTM:	8 vs. FGCU, 12/18/22
FTA:	10 vs. FGCU, 12/18/22
3FGM:	4 AT LSU, 1/30/22
3FGA:	7 vs. Vanderbilt, 2/17/22
O-REBOUNDS:	5 vs. Bellarmine, 11/17/22
D-REBOUNDS:	8 vs. Auburn, 2/27/22
TOTAL REBOUNDS:	9 vs. Auburn, 2/27/22
ASSISTS:	10 vs. Coastal Carolina, 11/13/22
BLOCKS:	1 (10x) last vs. Alabama, 02/09/23
STEALS:	6 vs. Princeton, 3/19/22
MINUTES:	37 AT FLORIDA, 01/15/23

CADEED MICHE

	SEASON HIGHS
POINTS:	22 AT MISSISSIPPI STATE, 01/22/23
FGM:	8 (3x) last at Florida, 01/15/23
FGA:	19 AT FLORIDA, 01/15/23
FTM:	8 vs. FGCU, 12/18/22
FTA:	10 vs. FGCU, 12/18/22
3FGM:	3 (3x) LAST AT MISSISSIPPI STATE, 01/22/23
3FGA:	5 (3x) last vs. Alabama, 02/09/23
O-REBOUNDS:	5 vs. Bellarmine, 11/17/22
D-REBOUNDS:	7 at Florida, 01/15/23
TOTAL REBOUNDS:	7 (2x) last at Florida, 01/15/23
ASSISTS:	10 vs. Coastal Carolina, 11/13/22
BLOCKS:	1 (6x) last vs. Georgia, 02/16/23
STEALS:	5 (3x) last vs. Virginia Tech, 11/21/22
MINUTES:	37 AT FLORIDA, 01/15/23

					Field G	oals	3-Poi	nt	F-Thro	ws	s Rebounds				Scoring						
SEASO	N TE	AM	GP-GS	MIN/AVG	FG-FGA	FG%	3FG-3FGA	3FG%	FT-FTA	FT%	OFF	DEF	TOT	AVG	PF-FO	Α	то	BLK	STL	PTS	AVG
2021-2	2 ι	JK	31-22	856/27.6	121-292	.414	33-93	.355	48-65	.738	23	69	92	3.0	72-1	64	71	5	47	323	10.4
2022-2	3 ι	JK	25-25	748/29.9	117-280	.418	21-65	.323	71-86	.826	17	59	76	3.0	67-4	73	74	5	60	326	13.0
то	TAL		56-47	1604/28.6	238-572	.416	54-158	.342	119-151	.788	40	128	168	3.0	139-5	137	145	10	107	649	11.6







AJAE PETTY

#13 • FORWARD • JR • 6-3

BALTIMORE, MD. / BALTIMORE POLYTECHNIC INST. / LSU

2022-23 (JUNIOR)







AjaePetty15

EXTRA!	ΣTΑΊ	5
	22-23	Career
10+ Points	7	8
15+ Points	2	2
20+ Points		
25+ Points		
30+ Points		
35+ Points		
40+ Points		
Made 3+ 3FG		
10+ Rebs	2	2
Double-dbls	2	2
3+ Assists	1	1
2+ Steals	4	4
Led UK in Pts		
Led UK in Reb	s 9	9
Led UK in Asts	6	
Led UK in Stls	1	1
Led UK in Blks	8	8
l .		

Had seven points and six rebounds at Ole Miss ... Played 17 minutes at then-No. 1/1 South Carolina, recording six rebounds, two points, two blocks and one steal ... Grabbed four rebounds at Mississippi State ... Led Kentucky with seven rebounds against then-No. 1/1 South Carolina, adding three points and two assists ... Had three rebound, three blocks and three points against then-No. 7/6 LSU, adding a steal and an assist ... Recorded three rebounds and two blocks in less than six minutes at Georgia ... Grabbed eight rebounds against then-No. 24/23 Arkansas, adding four points, two steals and a block ... Scored 15 points on 6-of-8 shooting against Ohio, adding eight rebounds, three assists and a block ... Had 11 points and nine rebounds against Murray State, adding two blocks and a steal ... Had 11 points against then-RV/No. 24 Louisville, adding six rebounds ... Recorded second straight double-double in first true road game of the season at Minnesota, recording 16 points, 12 rebounds, an assist and a steal ... Had her first career double-double against UNC-Greensboro, recording 10 points, 12 rebounds, two block, two steals and an assist ... Scored 12 points against Dayton in the Bahamas, adding six rebounds, two steals and an assist ... Scored 12 points on 6-of-8 shooting against then-No. 14/14 Virginia Tech in the Bahamas, adding four rebounds and a block ... Had five points and seven rebounds against Bellarmine, adding two steals, an assist and a block ... Recorded five rebounds against Coastal Carolina, adding two points and a block ... Had four points on 2-of-3 from the field against Morehead State, adding a rebound ... Scored six points in season opener against Radford, adding three rebounds and an assist ... Scored a team-high 15 points on 7-of-10 shooting in Kentucky's exhibition game against Pikeville, adding six rebounds, four steals, a block and an assist.

	CAREER HIGHS
POINTS:	16 AT MINNESOTA, 12/07/22
FGM:	8 AT MINNESOTA, 12/07/22
FGA:	14 AT MINNESOTA, 12/07/22
FTM:	4 (2x) LAST VS. UNC-GREENSBORO, 12/04/22
FTA:	8 vs. Alcorn, 12/15/21
3FGM:	
3FGA:	
O-REBOUNDS:	5 (3x) last vs. Ohio, 12/21/22
D-REBOUNDS:	9 vs. UNC-Greensboro, 12/04/22
TOTAL REBOUNDS:	12 (2x) last at Minnesota, 12/07/22
ASSISTS:	3 vs. Оню, 12/21/22
BLOCKS:	3 vs. LSU, 01/08/23
STEALS:	2 (3x) last vs. Arkansas, 01/01/23
MINUTES:	30 AT MINNESOTA, 12/07/22

	SEASON HIGHS
POINTS:	16 AT MINNESOTA, 12/07/22
FGM:	8 AT MINNESOTA, 12/07/22
FGA:	14 AT MINNESOTA, 12/07/22
FTM:	4 vs. UNC-Greensboro, 12/04/22
FTA:	6 vs. UNC-Greensboro, 12/04/22
3FGM:	
3FGA:	
O-REBOUNDS:	5 (3x) last vs. Ohio, 12/21/22
D-REBOUNDS:	9 vs. UNC-Greensboro, 12/04/22
TOTAL REBOUNDS:	12 (2x) last at Minnesota, 12/07/22
ASSISTS:	3 vs. Оню, 12/21/22
Вьоскя:	3 vs. LSU, 01/08/23
STEALS:	2 (4x) last vs. Arkansas, 01/01/23
MINUTES:	30 AT MINNESOTA, 12/07/22

				Field G	oals	3-Poir	nt	F-Throws Rebounds					Scoring							
SEASON	TEAM	GP-GS	MIN/AVG	FG-FGA	FG%	3FG-3FGA	3FG%	FT-FTA	FT%	OFF	DEF	TOT	AVG	PF-FO	Α	то	BLK	STL	PTS	AVG
2020-21	LSU	19-0	96/5.1	8-17	.471	0-0	.000	1-3	.333	8	10	18	0.9	11-0	1	7	2	0	17	0.9
2021-22	LSU	12-0	68/5.6	9-16	.563	0-0	.000	11-21	.524	8	21	29	2.4	6-0	1	4	4	2	29	2.4
2022-23	UK	24-0	337/14.0	58-110	.527	0-0	.000	17-41	.415	46	70	116	4.8	42-0	14	46	17	14	133	5.5
TOTAL F	OR UK	24-0	337/14.0	58-110	.527	0-0	.000	17-41	.415	46	70	116	4.8	42-0	14	46	17	14	133	5.5
TOTA	AL.	55-0	501/9.1	75-143	.524	0-0	.000	29-65	.446	62	101	163	3.0	59-0	16	57	23	16	179	3.3



AMIYA JENKINS

#20 • GUARD • FR • 5-10

LEXINGTON, KY. / ANDERSON COUNTY HS

2022-23 (FRESHMAN)

BIO/GBG STATS





EXTRA STATS...

22-23 Career 10+ Points 15+ Points 20+ Points 25+ Points 30+ Points 35+ Points 40+ Points Made 3+ 3FG 10+ Rebs Double-dbls 3+ Assists 1 1 2+ Steals 2 Led UK in Pts Led UK in Rebs Led UK in Asts Led UK in Stls 1 1 Led UK in Blks

Had two points on 2-of-2 from the line at then-No. 1/1 South Carolina ... Scored two points against Missouri ... Had four points, two rebounds and an assist against then-No. 24/23 Arkansas ... Unavailable against Murray State, then-NR/RV FGCU and Ohio (coaches decision) ... Had nine points against then-RV/No. 24 Louisville, adding a rebound ... Scored four points in first true road game of the season at Minnesota, adding three assists, a block and a steal ... Scored eight points against UNC-Greensboro, adding two rebounds, a steal and an assist ... Had two points, a rebound, an assist and a steal against Dayton in the Bahamas ... Came off the bench to play some big minutes in the second half against then-No. 14/14 Virginia Tech in the Bahamas, recording seven points, four rebounds and two steals ... Grabbed two rebounds against Bellarmine, adding a point ... Scored seven points against Coastal Carolina, adding two rebounds ... Scored eight points on 3-of-4 from the field against Morehead State, knocking down her first career 3-pointer ... Had four points in her collegiate debut in the season opener against Radford, adding two steals ... Scored two points in Kentucky's exhibition game against Pikeville, adding four rebounds and three assists.

	CAREER HIGHS
POINTS:	9 vs. Louisville, 12/11/22
FGM:	3 (3x) LAST VS. UNC-GREENSBORO, 12/04/22
FGA:	7 vs. UNC-Greensboro, 12/04/22
FTM:	3 vs. Virginia Tech, 11/21/22
FTA:	5 vs. Virginia Tech, 11/21/22
3FGM:	1 (2x) last at Ole Miss, 02/13/23
3FGA:	3 vs. UNC-GREENSBORO, 12/04/22
O-REBOUNDS:	2 (2x) LAST VS. GEORGIA, 02/16/23
D-REBOUNDS:	3 vs. Virginia Tech, 11/21/22
TOTAL REBOUNDS:	4 (2x) last vs. Georgia, 02/16/23
ASSISTS:	3 AT MINNESOTA, 12/07/22
BLOCKS:	1 at Minnesota, 12/07/22
STEALS:	2 (2x) last vs. Virginia Tech, 11/21/22
MINUTES:	16 vs. UNC-GREENSBORO, 12/04/22

	SEASON HIGHS
POINTS:	9 vs. Louisville, 12/11/22
FGM:	3 (3x) LAST VS. UNC-GREENSBORO, 12/04/22
FGA:	7 vs. UNC-Greensboro, 12/04/22
FTM:	3 vs. Virginia Tech, 11/21/22
FTA:	5 vs. Virginia Tech, 11/21/22
3FGM:	1 (2x) last at Ole Miss, 02/13/23
3FGA:	3 vs. UNC-Greensboro, 12/04/22
O-REBOUNDS:	2 (2x) last vs. Georgia, 02/16/23
D-REBOUNDS:	3 vs. Virginia Tech, 11/21/22
TOTAL REBOUNDS:	4 (2x) last vs. Georgia, 02/16/23
ASSISTS:	3 AT MINNESOTA, 12/07/22
BLOCKS:	1 AT MINNESOTA, 12/07/22
STEALS:	2 (2x) last vs. Virginia Tech, 11/21/22
MINUTES:	16 vs. UNC-Greensboro, 12/04/22

					ioals	3-Poii	nt	F-Thr	ows	R	eboun	ds						Scoring
SEASON	TEAM	GP-GS	MIN/AVG	FG-FGA	FG%	3FG-3FGA	3FG%	FT-FTA	FT%	OFF D	EF TO	T AVG	PF-FO	Α	TO	BLK	STL	PTS AVG
2022-23	UK	20-0	161/8.1	24-64	.375	3-14	.214	17-24	.708	7	12 1	9 1.0	16-0	6	17	1	8	68 3.4
TOTA	ΔL	20-0	161/8.1	24-64	.375	3-14	.214	17-24	.708	7	12 1	9 1.0	16-0	6	17	1	8	68 3.4



NYAH LEVERETTER

in exhibition game against Pikeville, adding three rebounds and an assist.

#21 • FORWARD • JR • 6-3
BLYTHEWOOD, S.C. / WESTWOOD HS

BIO/GBG STATS

2022-23 (JUNIOR)

Recorded seven rebounds against Georgia, adding three assists and two points ... Had eight points and six rebounds against Missouri, adding a block ... Had 11 rebounds against Auburn, adding five points ... Grabbed four rebounds and made two steals at Florida ... Had a few momentum changing plays against then-No. 1/1 South Carolina, which included a block and a steal, adding two points in the game ... Grabbed five rebounds against then-No. 7/6 LSU, adding three points and a steal ... Recorded two points and two blocks in less than 13 minutes at Georgia ... Had nine rebounds against then-No. 24/23 Arkansas, adding five points, a steal and a block ... Grabbed seven rebounds at Missouri, adding two points, one steal and one block ... Recorded six points and eight rebounds against then-NR/RV FGCU, adding two blocks ... Returned to the starting lineup against Murray State, recording five rebounds, two blocks, two points and a steal ... Had six rebounds against then-RV/No. 24 Louisville, adding three points ... Recorded a rebound and a steal in first true road game of the season at Minnesota ... Had one rebound and one steal against UNC-Greensboro ... Grabbed three rebounds against Dayton in the Bahamas, adding two points and a block ... Came off the bench for the first time this season against then-No. 14/14 Virginia Tech in the Bahamas, recording two points, four rebounds, an assist, a steal and a block ... Recorded two points and two rebounds against Bellarmine ... Had four

rebounds, two assists and two blocks against Coastal Carolina ... Had a couple points against Morehead State, adding

a rebound and a steal ... Scored eight points in season opener against Radford, adding seven boards ... Had six points

o nyahh.levv



EXTRA STATS...

22-23 Career 10+ Points 15+ Points 20+ Points 25+ Points 30+ Points 35+ Points 40+ Points Made 3+3FG 10+ Rebs 1 1 Double-dbls 3+ Assists 1 1 2+ Steals 2 1 Led UK in Pts Led UK in Rebs 7 Led UK in Asts Led UK in Stls Led UK in Blks 7

	LAKEER HIGHS
POINTS:	8 (3x) last vs. Missouri, 01/29/23
FGM:	3 (5x) LAST LAST VS. MISSOURI, 01/29/23
FGA:	8 vs. Wofford, 12/19/20
FTM:	4 (2x) last vs. Alabama, 02/09/23
FTA:	6 vs. Arkansas, 01/01/23
3FGM:	
3FGA:	
O-REBOUNDS:	7 vs. Wofford, 12/19/20
D-REBOUNDS:	6 (2x) last vs. Georgia, 02/16/23
TOTAL REBOUNDS:	11 vs. Auburn, 01/26/23
Assists:	3 vs. Georgia, 02/16/23
BLOCKS:	6 AT VANDERBILT, 1/27/22
STEALS:	3 AT ALABAMA, 2/13/22
MINUTES:	38 vs. Georgia, 02/16/23

	SEASON HIGHS
POINTS:	8 (2x) last vs. Missouri, 01/29/23
FGM:	3 (3x) LAST VS. MISSOURI, 01/29/23
FGA:	7 vs. Radford, 11/07/22
FTM:	4 vs. Alabama, 02/09/23
FTA:	6 vs. Arkansas, 01/01/23
3FGM:	
3FGA:	
O-REBOUNDS:	6 (3x) last vs. Auburn, 01/26/23
D-REBOUNDS:	6 vs. Georgia, 02/16/23
TOTAL REBOUNDS:	11 vs. Auburn, 01/26/23
ASSISTS:	3 vs. Georgia, 02/16/23
BLOCKS:	2 (4x) last at Georgia, 01/05/23
STEALS:	2 at Florida, 01/15/23
MINUTES:	38 vs. Georgia, 02/16/23

				Field G	oals	3-Poir	nt	F-Thr	ows		Rebo	unds							Sco	ring
SEASON	TEAM	GP-GS	MIN/AVG	FG-FGA	FG%	3FG-3FGA	3FG%	FT-FTA	FT%	OFF	DEF	TOT	AVG	PF-FO	Α	то	BLK	STL	PTS	AVG
2020-21	UK	14-0	94/6.7	5-14	.357	0-0	.000	4-9	.444	14	12	26	1.9	14-0	1	5	3	0	14	1.0
2021-22	UK	25-11	444/17.7	16-32	.500	0-0	.000	23-33	.697	23	42	65	2.6	51-0	10	25	17	8	55	2.2
2022-23	UK	25-20	501/20.0	20-57	.351	0-0	.000	24-35	.686	50	50	100	4.0	56-1	6	33	15	10	64	2.6
тот	AL	64-31	1039/16.2	41-103	.398	0-0	.000	51-77	.662	87	104	191	3.0	121-1	17	63	35	18	133	2.1



MADDIE SCHERR

#22 • GUARD • JR • 5-11

FLORENCE, KY. / RYLE HS / OREGON

2022-23 (JUNIOR)







EVIDA CIATO

EXIKA	SIAI	>
	22-23	Career
10+ Points	12	16
15+ Points	6	7
20+ Points	2	2
25+ Points	1	1
30+ Points		
35+ Points		
40+ Points		
Made 3+ 3FG	3	4
10+ Rebs	1	1
Double-dbls		
3+ Assists	19	43

2+ Steals

Led UK in Pts

Led UK in Rebs

Led UK in Asts

Led UK in Stls Led UK in Blks 38

3

5

17 10

9

13

3

5

17

10

Unavailable against Georgia (ankle) ... Didn't play in the second half at Ole Miss because of illness ... Had 11 points at then-No. 1/1 South Carolina, going 8-of-8 from the line, adding a steal and a rebound ... Had 13 points and eight assists against Missouri, adding three steals and one block ... Covered the board against Auburn, recording 16 points, eight rebounds, three assists, two steals and two blocks ... Scored 16 points at Mississippi State, adding six rebounds, five steals, three assists and a block ... Produced 18 points, also going 8-of-8 from the line, adding six rebounds, four steals, three blocks and three assists at Florida ... Reset her career high in points for the second straight game, leading Kentucky with 25 points against then-No. 1/1 South Carolina, making five 3-pointers, adding six assists, four rebounds and a steal ... Led Kentucky with 22 points against then-No. 7/6 LSU, knocking down four 3-pointers, adding four rebounds, three assists and two steals ... Scored 12 points at Georgia, adding six rebounds, six assists, three steals and a block ... Grabbed 10 rebounds against then-No. 24/23 Arkansas, adding eight points, five steals and three assists ... Scored 11 points against Missouri, adding five rebounds, three assists and two steals ... Had six points, five rebounds, five assists and a steal against Ohio ... Led Kentucky in rebounds (9), assists (2), steals (3) and blocks (2) against then-NR/RV FGCU, adding six points ... Had seven points and five rebounds against Murray State, adding three assists, three steals and two blocks ... Produced an all-around game against then-RV/No. 24 Louisville, recording 18 points on 6-of-10 shooting, six assists, five rebounds and two blocks ... Had five rebounds, five assists and five steals in first true road game of the season at Minnesota, adding six points and two blocks ... Dished out five assists against UNC-Greensboro, adding four points, three rebounds and an assist ... Had 11 assists and eight rebounds against Dayton in the Bahamas, adding five points and four steals ... Led Kentucky with seven rebounds against then-No. 14/14 Virginia Tech in the Bahamas, adding six points, four assists and a steal ... Had eight assists against Bellarmine, adding six points, five rebounds, two steals and a block ... Scored five points against Coastal Carolina, adding two rebounds, a steal, a block and an assist ... Had a full stat line against Morehead State, leading the team with 14 points on 5-of-7 from the field, including a perfect 4-of-4 from long range, adding nine assists, six rebounds, three blocks and a steal ... Had seven assists in season opener against Radford, adding four points, six rebounds and a steal ... Scored 13 points on 5-of-7 shooting and 2-of-2 from long range, adding three rebounds, three blocks, three assists and a steal.

	CAREER HIGHS
POINTS:	25 vs. South Carolina, 01/12/23
FGM:	10 vs. South Carolina, 01/12/23
FGA:	17 AT FLORIDA, 01/15/23
FTM:	8 (2x) last at South Carolina, 02/02/23
FTA:	8 (2x) last at South Carolina, 02/02/23
3FGM:	5 vs. South Carolina, 01/12/23
3FGA:	8 at Kansas St., 12/18/21
O-REBOUNDS:	4 (3x) last vs. Arkansas, 01/01/23
D-REBOUNDS:	7 (2x) LAST VS. AUBURN, 01/26/23
TOTAL REBOUNDS:	10 vs. Arkansas, 01/01/23
ASSISTS:	11 vs. Dayton, 11/23/22
BLOCKS:	3 (2x) last at Florida, 01/15/23
STEALS:	6 vs. Carroll (MT), 1/02/22
MINUTES:	40 vs. Belmont, 3/19/22
·	

	SEASON HIGHS
POINTS:	25 vs. South Carolina, 01/12/23
FGM:	10 vs. South Carolina, 01/12/23
FGA:	17 at Florida, 01/15/23
FTM:	8 (2x) last at South Carolina, 02/02/23
FTA:	8 (2x) last at South Carolina, 02/02/23
3FGM:	5 vs. South Carolina, 01/12/23
3FGA:	7 vs. South Carolina, 01/12/23
O-REBOUNDS:	4 (2x) last vs. Arkansas, 01/01/23
D-REBOUNDS:	7 (2x) last vs. Auburn, 01/26/23
TOTAL REBOUNDS:	10 vs. Arkansas, 01/01/23
ASSISTS:	11 vs. Dayton, 11/23/22
Вьоскя:	3 (2x) last at Florida, 01/15/23
STEALS:	5 (3x) last at Mississippi State, 01/22/23
MINUTES:	39 AT MISSOURI, 12/29/22

				Field G	oals	3-Poi	nt	F-Thr	ows		Rebo	unds								Scoring	
SEASON	TEAM	GP-GS	MIN/AVG	FG-FGA	FG%	3FG-3FGA	3FG%	FT-FTA	FT%	OFF	DEF	TOT	AVG	PF-FO	Α	TO	BLK	STL	PTS	AVG	
2020-21	Oregon	22-4	336/15.3	17-59	.288	6-19	.316	11-14	.786	16	25	41	1.9	31-0	36	27	2	25	51	2.3	
2021-22	Oregon	31-28	848/27.4	55-160	.344	22-67	.328	15-19	.789	33	82	115	3.7	68-3	102	54	10	46	147	4.7	
2022-23	UK	24-24	746/31.1	82-224	.366	29-88	.330	57-62	.919	40	88	128	5.3	65-3	107	69	22	51	250	10.4	
TOTAL I	FOR UK	24-24	746/31.1	82-224	.366	29-88	.330	57-62	.919	40	88	128	5.3	65-3	107	69	22	51	250	10.4	
тот	ΓAL	77-56	1930/25.1	154-443	.348	57-174	.328	83-95	.874	89	195	284	3.7	164-6	245	150	34	122	448	5.8	



CASSIDY ROWE

#23 • GUARD • FR • 5-6 **VIRGIE, KY. / SHELBY VALLEY HS**

2022-23 (FRESHMAN)

Had two assists in just five minutes of action at Ole Miss ... Had her first career steal against UNC-Greensboro ... Went 2-of-2 from the line against Dayton in the Bahamas, adding a rebound and an assist ... Went 2-of-2 from the line against Bellarmine, adding a rebound ... Made one steal in collegiate debut against Morehead State, playing for more than 10 minutes ... Had three assists in Kentucky's exhibition game against Pikeville, adding two rebounds.



crowe_5



crowe_523

EXTRA STATS...

22-23 Career

10+ Points

15+ Points

20+ Points

25+ Points

30+ Points

35+ Points 40+ Points

Made 3+ 3FG

10+ Rebs

Double-dbls

3+ Assists

2+ Steals

Led UK in Pts

Led UK in Rebs

Led UK in Asts

1

1

Led UK in Stls

Led UK in Blks

C	AREER HIGHS
POINTS:	2 (2x) LAST VS. DAYTON, 11/23/22
FGM:	
FGA:	1 (3x) last vs. Georgia, 02/16/23
FTM:	2 (2x) LAST VS. DAYTON, 11/23/22
FTA:	2 (2x) LAST VS. DAYTON, 11/23/22
3FGM:	
3FGA:	1 (2x) last vs. Georgia, 02/16/23
O-REBOUNDS:	
D-REBOUNDS:	1 (2x) LAST VS. DAYTON, 11/23/22
TOTAL REBOUNDS:	1 (2x) LAST VS. DAYTON, 11/23/22
ASSISTS:	2 AT OLE MISS, 02/13/23
BLOCKS:	
STEALS:	1 vs. UNC-Greensboro, 12/04/22
MINUTES:	11 vs. Morehead State, 11/11/22

SE	ASON HIGHS
POINTS:	2 (2x) LAST VS. DAYTON, 11/23/22
FGM:	
FGA:	1 (3x) last vs. Georgia, 02/16/23
FTM:	2 (2x) LAST VS. DAYTON, 11/23/22
FTA:	2 (2x) LAST VS. DAYTON, 11/23/22
3FGM:	
3FGA:	1 (2x) last vs. Georgia, 02/16/23
O-REBOUNDS:	
D-REBOUNDS:	1 (2x) LAST VS. DAYTON, 11/23/22
TOTAL REBOUNDS:	1 (2x) LAST VS. DAYTON, 11/23/22
ASSISTS:	2 AT OLE MISS, 02/13/23
BLOCKS:	
STEALS:	1 vs. UNC-Greensboro, 12/04/22
MINUTES:	11 vs. Morehead State, 11/11/22

				Field G	ioals	3-Poir	nt	F-Th	rows	R	ebou	ınds					Scoring
SEASON	TEAM	GP-GS	MIN/AVG	FG-FGA	FG%	3FG-3FGA	3FG%	FT-FTA	FT%	OFF [DEF	TOT AVG	PF-FO A	то	BLK	STL	PTS AVG
2022-23	UK	10-0	47/4.7	0-4	.000	0-2	.000	4-4	1.000	0	2	2 0.2	4-0 4	4	0	1	4 0.4
TOTA	AL	10-0	47/4.7	0-4	.000	0-2	.000	4-4	1.000	0	2	2 0.2	4-0 4	4	0	1	4 0.4







ZENNIA THOMAS

#24 • FORWARD • FR • 6-2

LYNDHURST, OHIO / WARRENSVILLE HEIGHTS HS

more than two minutes ... Came in for one play in Kentucky's exhibition game against Pikeville.

2022-23 (FRESHMAN)

Had her first career block at Ole Miss ... Had a rebound against UNC-Greensboro ... Scored her first career field goal against Dayton in the Bahamas, adding a rebound ... Recorded a point and two rebounds against Bellarmine ... Had her first career rebound against Coastal Carolina ... Made her collegiate debut against Morehead State, playing for



zenniathomas



ThomasZennia

EXTRA STATS...

22-23 Career

10+ Points

15+ Points 20+ Points

25+ Points

30+ Points

35+ Points

40+ Points

Made 3+3FG

10+ Rebs

Double-dbls

3+ Assists

2+ Steals

Led UK in Pts

Led UK in Rebs

Led UK in Asts

Led UK in Stls

Led UK in Blks

	CAREER HIGHS
POINTS:	2 vs. Dayton, 11/23/22
FGM:	1 vs. Dayton, 11/23/22
FGA:	2 vs. Dayton, 11/23/22
FTM:	1 vs. Bellarmine, 11/17/22
FTA:	2 vs. Bellarmine, 11/17/22
3FGM:	
3FGA:	
O-REBOUNDS:	1 vs. Coastal Carolina, 11/13/22
D-REBOUNDS:	2 vs. Bellarmine, 11/17/22
TOTAL REBOUNDS:	2 vs. Bellarmine, 11/17/22
ASSISTS:	
BLOCKS:	1 AT OLE MISS, 02/13/23
STEALS:	
MINUTES:	5 vs. Coastal Carolina, 11/13/22

	SEASON HIGHS
POINTS:	2 vs. Dayton, 11/23/22
FGM:	1 vs. Dayton, 11/23/22
FGA:	2 vs. Dayton, 11/23/22
FTM:	1 vs. Bellarmine, 11/17/22
FTA:	2 vs. Bellarmine, 11/17/22
3FGM:	
3FGA:	
O-REBOUNDS:	1 vs. Coastal Carolina, 11/13/22
D-REBOUNDS:	2 vs. Bellarmine, 11/17/22
TOTAL REBOUNDS:	2 vs. Bellarmine, 11/17/22
Assists:	
Вьоскя:	1 AT OLE MISS, 02/13/23
STEALS:	
MINUTES:	5 vs. Coastal Carolina, 11/13/22

			Field C	oals	3-Poi	nt	F-Thr	ows	R	lebou	unds						Sco	ring
SEASON TEAM	GP-GS	MIN/AVG	FG-FGA	FG%	3FG-3FGA	3FG%	FT-FTA	FT%	OFF I	DEF 1	ΓOT A	VG	PF-FO	A T	O BL	STL	PTS	AVG
2022-23 UK	7-0	23/3.2	1-3	.333	0-0	.000	1-4	.250	2	3	5	0.7	2-0	0	1 1	. 0	3	0.4
TOTAL	7-0	23/3.2	1-3	.333	0-0	.000	1-4	.250	2	3	5 (0.7	2-0	0	1 1	. 0	3	0.4



BIO/GBG STATS



ADEBOLA ADEYEYE

#25 • FORWARD • GR • 6-2

BRAMPTON. ONTARIO / THE ROCK SCHOOL / BUFFALO

BIO/GBG STATS



rachel2beauty



rachel2beauty

EXTRA STATS..

LAINA	JIM	-
	22-23	Career
10+ Points	1	23
15+ Points		7
20+ Points		
25+ Points		
30+ Points		
35+ Points		
40+ Points		
Made 3+ 3FG	ì	
10+ Rebs	1	13
Double-dbls	1	7
3+ Assists		
2+ Steals	3	17
Led UK in Pts		
Led UK in Rel	os 5	5
Led UK in Ast	S	
Led UK in Stl	3	3
Led UK in Blk	s 4	4

2022-23 (GRADUATE)

Picked up her first double-double of the season with 11 points and 10 rebounds against Georgia, adding two assists and a steal ... Had six points and two rebounds at then-No. 1/1 South Carolina ... Scored six points against Missouri, adding three rebounds and one block ... Had an all-around night off the bench against Auburn, recording six points, six rebounds, two steals, two blocks and an assist ... Led Kentucky with eight rebounds at Florida, adding six points and a steal ... Had a couple timely pull-up jumpers against then-No. 1/1 South Carolina, scoring four points, adding four rebounds, an assist and a steal ... Had eight points and seven rebounds at Georgia, adding an assist and a steal ... Recorded two points, two rebounds, two blocks, two steals and an assist at Missouri ... Had six points and six rebounds against Ohio, added an assist ... Recorded four points and four rebounds against then-NR/RV FGCU, adding a block ... Had four steals against UNC-Greensboro, adding eight points on 4-of-4 shooting, five rebounds and an assist ... Scored four points against Dayton in the Bahamas, adding three rebounds and a steal ... Earned her first Kentucky start against then-No. 14/14 Virginia Tech in the Bahamas, recording two points, five rebounds, two assists and a steal ... Recorded six points against Bellarmine, adding five rebounds ... Contributed six points against Coastal Carolina, adding two rebounds ... Scored four points and recorded seven rebounds against Morehead State, adding three steals and an assist ... Recorded nine rebounds in the season opener against Radford, adding six points ... Had 15 rebounds in Kentucky's exhibition game against Pikeville, adding eight points, three assists and a steal.

	CAREER HIGHS
POINTS:	17 AT AKRON, 3/02/22
FGM:	8 (4x)
FGA:	14 vs. Oklahoma, 11/21/21
FTM:	5 (3x) last vs. Georgia, 02/16/23
FTA:	8 AT WESTERN MICH., 2/12/20
3FGM:	
3FGA:	1 AT AKRON, 3/04/20
O-REBOUNDS:	9 vs. Oklahoma, 11/21/21
D-REBOUNDS:	10 vs. Eastern Mcihigan, 1/18/20
TOTAL REBOUNDS:	14 (2x) LAST VS. EASTERN MICH., 1/18/20
ASSISTS:	2 (6x) last vs. Georgia, 02/16/23
BLOCKS:	4 vs. Toledo, 1/23/21
STEALS:	4 (2x) LAST VS. UNC-GREENSBORO, 12/04/22
MINUTES:	33 vs. Eastern Michigan, 1/18/20

9	SEASON HIGHS
POINTS:	11 vs. Georgia, 02/16/23
FGM:	4 (3x) last vs. Alabama, 02/09/23
FGA:	7 vs. Dayton, 11/23/22
FTM:	5 vs. Georgia, 02/16/23
FTA:	6 vs. Georgia, 02/16/23
3FGM:	
3FGA:	
O-REBOUNDS:	5 vs. Georgia, 02/16/23
D-REBOUNDS:	7 vs. Radford, 11/07/22
TOTAL REBOUNDS:	10 vs. Georgia, 02/16/23
ASSISTS:	2 (2x) last vs. Georgia, 02/16/23
Вьоскя:	3 vs. Alabama, 02/09/23
STEALS:	4 vs. UNC-GREENSBORO, 12/04/22
MINUTES:	26 vs. South Carolina, 01/12/23

				Field G	oals	3-Poii	nt	F-Thre	ows		Rebo	unds							Scoring	
SEASON	TEAM	GP-GS	MIN/AVG	FG-FGA	FG%	3FG-3FGA	3FG%	FT-FTA	FT%	OFF	DEF	TOT	AVG	PF-FO	Α	то	BLK	STL	PTS	AVG
2018-19	UB	33-24	352/10.7	27-61	.443	0-0	.000	13-21	.619	42	58	100	3.0	70-0	3	26	12	11	67	2.0
2019-20	UB	31-23	612/19.7	77-140	.550	0-1	.000	28-49	.571	95	110	205	6.6	111-8	13	38	14	15	182	5.9
2020-21	UB	24-19	413/17.2	51-90	.567	0-0	.000	19-34	.559	49	61	110	4.6	80-2	4	16	15	11	121	5.0
2021-22	UB	28-17	566/20.2	82-146	.562	0-0	.000	17-30	.567	78	94	172	6.1	93-6	9	22	16	23	181	6.5
2022-23	UK	25-6	422/16.9	45-83	.542	0-0	.000	17-26	.654	42	66	108	4.3	76-4	12	21	12	19	107	4.3
TOTAL F	OR UK	25-6	422/16.9	45-83	.542	0-0	.000	17-26	.654	42	66	108	4.3	76-4	12	21	12	19	107	4.3
тот	AL	141-89	2365/16.8	282-520	.542	0-1	.000	94-160	.588	306	389	695	4.9	430-20	41	123	69	79	658	4.7



EMMA KING

#34 • GUARD • SR • 5-10
STANFORD, KY. / LINCOLN COUNTY HS

BIO/GBG STATS

2022-23 (SENIOR)

Scored three points against Missouri on a heads-up jumper and a free throw ... Knocked down a 3-pointer against Auburn ... Grabbed two rebounds and dished out an assist in five minutes at Georgia ... Made her first start this season against then-No. 24/23 Arkansas, recording two points, two blocks, a rebound and a steal ... Had six points and two rebounds at Missouri ... Scored four points against Ohio, adding an assist and a steal ... Had two assists and a rebound against UNC-Greensboro ... Huge defensively against Dayton in the Bahamas, adding two rebounds, two assists, a steal and a block ... Recorded one assist and one steal in two minutes of action against then-No. 14/14 Virginia Tech in the Bahamas ... Had a block and a steal against Bellarmine ... Scored four points against Coastal Carolina ... Had five points and two assists against Morehead State ... Scored four points in Kentucky's exhibition game against Pikeville, adding two assists and a rebound.

(O)

Emma_King34



Emma_King34

EXTRA STATS..

EXTRASTATS
22-23 Career
10+ Points 1
15+ Points
20+ Points
25+ Points
30+ Points
35+ Points
40+ Points
Made 3+ 3FG
10+ Rebs
Double-dbls
3+ Assists 5
2+ Steals 1
Led UK in Pts
Led UK in Rebs
Led UK in Asts 1
Led UK in Stls 1
Led UK in Blks 2 4

	CAREER HIGHS
POINTS:	10 vs. Auburn, 1/25/22
FGM:	5 vs. Auburn, 1/25/22
FGA:	13 vs. Auburn, 1/25/22
FTM:	2 v(2x) last vs. Ohio, 12/21/22
FTA:	2 (6x) last vs. Ohio, 12/21/22
3FGM:	2 vs. Mount St. Mary's, 11/05/19
3FGA:	8 AT VANDERBILT, 1/27/22
O-REBOUNDS:	2 AT VANDERBILT, 1/27/22
D-REBOUNDS:	3 (2x) last vs. Auburn, 1/25/22
TOTAL REBOUNDS:	4 vs. Auburn, 1/25/22
ASSISTS:	4 AT ALABAMA, 2/13/22
BLOCKS:	2 (4x) LAST VS. ARKANSAS, 01/01/23
STEALS:	2 vs. Vanderbilt, 2/17/22
MINUTES:	33 AT LSU, 1/30/22

	SEASON HIGHS
POINTS:	6 AT MISSOURI, 12/29/22
FGM:	3 AT MISSOURI, 12/29/22
FGA:	8 vs. Coastal Carolina, 11/13/22
FTM:	2 vs. Оню, 12/21/22
FTA:	2 vs. Оню, 12/21/22
3FGM:	1 (3x) LAST AT OLE MISS, 02/13/23
3FGA:	4 vs. Morehead State, 11/11/22
O-REBOUNDS:	
D-REBOUNDS:	2 (3x) last at Georgia, 01/05/23
TOTAL REBOUNDS:	2 (3x) last at Georgia, 01/05/23
ASSISTS:	2 (3x) last vs. UNC-Greensboro, 12/04/22
BLOCKS:	2 vs. Arkansas, 01/01/23
STEALS:	1 (5x) last vs. Arkansas, 01/01/23
MINUTES:	18 (2x) last vs. Coastal Carolina, 11/13/22

				Field G	oals	3-Poi	nt	F-Thr	ows		Rebo	unds	5				Sco	ring		
SEASON	TEAM	GP-GS	MIN/AVG	FG-FGA	FG%	3FG-3FGA	3FG%	FT-FTA	FT%	OFF	DEF	тот	AVG	PF-FO	Α	то	BLK	STL	PTS	AVG
2019-20	UK	15-0	105/7.0	7-31	.226	4-19	.211	3-5	.600	0	3	3	0.2	11-0	6	4	0	2	21	1.4
2020-21	UK	5-2	44/8.8	0-12	.000	0-4	.000	2-2	1.000	0	5	5	1.0	5-0	5	4	0	2	2	0.4
2021-22	UK	26-2	359/13.8	26-78	.333	3-32	.094	3-5	.600	6	26	32	1.2	23-0	31	29	8	9	58	2.2
2022-23	UK	20-1	175/8.8	12-39	.308	3-20	.150	3-4	.750	0	10	10	0.5	12-0	12	14	4	5	30	1.5
TOTA	AL.	66-5	683/10.4	45-160	.281	10-75	.133	11-16	.688	6	44	50	0.8	51-0	54	51	12	18	111	1.7