

# 2022-23 SCHEDULE / RESULTS

ARK BARK APPROACH	DATE	DAY	OPPONENT	TV	TIME (CT) / RESULT	
	10/10	11/07 Mon	NORTH DAKOTA STATE	SEC+	W 76 58	
	Fayetteville, Ark.    Bud Walton Arena - Nolan Richardson Court					
	10/10	11/11 Fri	FORDHAM	SEC+	W 74 48	
	Fayetteville, Ark.    Bud Walton Arena - Nolan Richardson Court					
	9/10	11/16 Wed	SOUTH DAKOTA STATE	SEC+	W 71 56	
	Fayetteville, Ark.    Bud Walton Arena - Nolan Richardson Court					
	<b>MAUI JIM MAUI INVITATIONAL</b>					
	Lahaina, Hawaii    Lahaina Civic Center					
	9/9	11/21 Mon	vs Louisville	ESPN2	W 80 54	
	9/9	11/22 Tues	10/8 vs Creighton	ESPN	L 87 90	
	9/9	11/23 Wed	17/19 vs San Diego State	ESPN2 (OT)	W 78 74	
	11/11	11/28 Mon	TROY	SEC	W 74 61	
	Fayetteville, Ark.    Bud Walton Arena - Nolan Richardson Court					
	11/11	12/03 Sat	SAN JOSE STATE	SEC	W 99 58	
	Fayetteville, Ark.    Bud Walton Arena - Nolan Richardson Court					
	9/8	12/06 Tues	UNC GREENSBORO	SEC	W 65 58	
	Fayetteville, Ark.    Bud Walton Arena - Nolan Richardson Court					
	<b>CRIMSON &amp; CARDINAL CLASSIC</b>					
	9/8	12/10 Sat	vs Oklahoma	ESPN2	W 88 78	
	Tulsa, Okla.    BOK Center					
	10/10	12/17 Sat	vs Bradley	--	W 76 57	
	North Little Rock, Ark.    Simmons Bank Arena					
	10/8	12/21 Wed	UNC ASHEVILLE	SEC	W 85 51	
	Fayetteville, Ark.    Bud Walton Arena - Nolan Richardson Court					
	9/7	12/28 Wed	at LSU*	ESPN2	L 57 60	
	Baton Rouge, La.    Pete Maravich Assembly Center - Dale Brown Court					
	13/13	01/04 Wed	20/21 MISSOURI*	SEC	W 74 68	
	Fayetteville, Ark.    Bud Walton Arena - Nolan Richardson Court					
	13/13	01/07 Sat	22/20 at Auburn*	SEC	L 59 72	
	Auburn, Ala.    Neville Arena					
	15/16	01/11 Wed	4/4 ALABAMA*	ESPN2	L 69 84	
	Fayetteville, Ark.    Bud Walton Arena - Nolan Richardson Court					
	15/16	01/14 Sat	at Vanderbilt*	ESPNU	L 84 97	
	Nashville, Tenn.    Memorial Gymnasium - Ingram Court					
	25/25	01/18 Wed	RV/RV at Missouri*	SEC	L 76 79	
	Columbia, Mo.    Mizou Arena - Norm Stewart Court					
	25/25	01/21 Sat	vs OLE MISS*	ESPN2	W 67 57	
	Fayetteville, Ark.    Bud Walton Arena - Nolan Richardson Court					
	RV/--	01/24 Tues	vs LSU*	ESPN2	W 60 40	
	Fayetteville, Ark.    Bud Walton Arena - Nolan Richardson Court					
	<b>SEC/BIG 12 CHALLENGE</b>					
	RV/--	01/28 Sat	17/17 at Baylor	ESPN	L 64 67	
	Waco, Texas.    Ferrell Center					
	RV/--	01/31 Tues	RV/RV TEXAS A&M*	ESPN2	W 81 70	
	Fayetteville, Ark.    Bud Walton Arena - Nolan Richardson Court					
	RV/--	02/04 Sat	at South Carolina*	SEC	W 65 63	
	Columbia, S.C.    Colonial Life Arena					
	RV/--	02/07 Tues	RV/RV at Kentucky*	ESPN	W 88 73	
	Lexington, Ky.    Rupp Arena at Central Bank Center - Cawood's Court					
	RV/--	02/11 Sat	vs MISSISSIPPI STATE*	ESPNU	L 64 70	
	Fayetteville, Ark.    Bud Walton Arena - Nolan Richardson Court					
	RV/--	02/15 Wed	RV/25 at Texas A&M*	ESPN2	L 56 62	
	Bryan-College Station, Texas    Reed Arena					
	RV/--	02/18 Sat	vs FLORIDA*	ESPN2	W 84 65	
	Fayetteville, Ark.    Bud Walton Arena - Nolan Richardson Court					
	RV/--	02/21 Tues	vs GEORGIA*	SEC	W 97 65	
	Fayetteville, Ark.    Bud Walton Arena - Nolan Richardson Court					
	RV/--	02/25 Sat	2/2 at Alabama*	ESPN2	L 83 86	
	Tuscaloosa, Ala.    Coleman Coliseum					
	RV/--	02/28 Tues	12/14 at Tennessee*	ESPN2	L 57 75	
	Knoxville, Tenn.    Thompson-Boling Arena - The Summit					
	RV/--	03/04 Sat	23/RV KENTUCKY*	CBS	1:00 pm	
	Fayetteville, Ark.    Bud Walton Arena - Nolan Richardson Court					
	<b>SEC TOURNAMENT</b>					
	Nashville, Tenn.    Bridgestone Arena					
	03/08-12	TBD	NCAA 1st & 2nd ROUNDS	TBD	TBD	
	03/16-19	TBD	NCAA REGIONAL	TBD	TBD	
	March 16 & 18 at: Birmingham • Des Moines • Orlando • Sacramento March 17 & 19 at: Albany • Columbus • Denver • Greensboro					
	03/23-26	TBD	NCAA FINAL FOUR	TBD	TBD	
	March 23 & 25 at: WEST: Las Vegas • EAST: New York City March 24 & 26 at: MIDWEST: Kansas City • SOUTH: Louisville					
	04/01-03	TBD	NCAA FINAL FOUR	TBD	TBD	
	Houston, Texas    NRG Stadium					

**PRIOR TO THE GAME, ARKANSAS WILL HONOR ITS LONE SENIOR, KAMANI JOHNSON.**

Played his first two seasons at Little Rock where he earned All-Sun Belt honors ... In his four-year college career, has 583 points and 466 rebounds.

Had an offensive rebound and put-back layup to give Arkansas the win in overtime vs San Diego State in Maui. Coach Muss said, "this contribution in that particular game was as great a contribution we have had from anyone in any one game."



# ARKANSAS RAZORBACKS

## GAME 31: ARKANSAS RAZORBACKS VS KENTUCKY WILDCATS

MAR. 4, 2023 • TUESDAY • 2 PM (CT) • FAYETTEVILLE, ARK. • BUD WALTON ARENA/NOLAN RICHARDSON COURT (19,200)



www.ArkansasRazorbacks.com



## RV/-- ARKANSAS RAZORBACKS

OVERALL 19-11  
SEC 8-9

Eric Musselman (San Diego '87)  
at UA: 92-39 (4th yr)

Collegiate: 202-73 (8th yr)



## #23/RV KENTUCKY WILDCATS

OVERALL 20-10  
SEC 11-6

John Calipari (Clarion '82)  
at UK: 384-11f (14th yr)

Career: 829-251 (31st yr)

### - GAME COVERAGE -

TV: ESPN2

Andrew Catalon (PXP) || Steve Lappas (Analyst)



RADIO: LEARFIELD RAZORBACK SPORTS NETWORK

Chuck Barrett (PXP) || Matt Zimmerman (Analyst)

Arkansas Gameday App



SATELLITE RADIO:

Sirius: 138 || XM: 190 || || SXM App: App/Online Channel 961



ONLINE:

LIVE STATS: Arkansas Live Stats

STREAMING VIDEO: CBSsports.com



## Versus Kentucky

- Arkansas and Kentucky have met on 47 previous occasions, all but four coming since Arkansas joined the SEC (1991-92).
- Kentucky owns a 33-14 advantage in the series, including a 29-14 mark in SEC games. In games played in Fayetteville, the series is tied 8-8.
- Arkansas won the last three meetings in the series, including twice at Rupp.
- This is the second of two meetings between the programs this season.**
- This is just the second time since Arkansas joined the SEC that the Razorbacks and Wildcats will face each other twice in the regular season.**
- ^ The only other time came in 2013-14 when Arkansas swept Kentucky with a pair of overtime victories. First, Arkansas beat #13 Kentucky in Fayetteville (Jan. 14, 2014). Then, the Razorbacks handed the 17th-ranked Wildcats a 71-67 setback in Rupp Arena (Feb. 27, 2014).

### EARLIER THIS YEAR VS UK - ARK: 88 - UK: 73 (2/7/23 at Rupp)

- Arkansas used a red-hot second half to roll to an 88-73 win at Kentucky to give Head Coach Eric Musselman his 200th win as a collegiate head coach.
- The Razorbacks went 18-for-25 (72.0%) from the field in the second half and shot 62.7% overall in the win.
- Leading by one coming out of halftime, back-to-back steals and dunks from Anthony Black spurred a 6-0 run to set the tone for the win. Black finished with 19 points, five assists and five steals. Ricky Council IV scored 20 and Davonte Davis added seven assists.

## Hogs Still Top SEC in FG Percentage

- Arkansas only shot 39% from the field in its losses at Alabama and at Tennessee. Prior to that, Arkansas had a streak of 12 straight games shooting above 44% from the field including:
  - Setting a program record in SEC games by shooting 63.8% versus Georgia, shooting 62.7% at Kentucky and shooting 57.5% versus Florida.
  - Also shot at least 50% at Baylor and the win over Texas A&M.
- With its recent success, **Arkansas leads the SEC (and ranks 28th in the NCAA) in field goal percentage at 48.0%.**
- In SEC games, Arkansas leads the league in FG% (.466).
- At its current rate, Arkansas's SEC FG% of .466 would rank 6th-best in school history and best since shooting a school-record 47.0% in 2018.

## Rim Protection

- Arkansas ranks 11th in the NCAA (2nd in the SEC) in blocked shots 5.2 per game.**
- Makhl Mitchell is 4th in the SEC in rejections (1.79) and Makhi Mitchell ranks 7th (1.40).
- Arkansas has blocked at least five shots 18 times this year, including 9 of the last 11 (including 13 in the Texas A&M win and 7 each at Kentucky and vs Miss State).
- IN SEC GAMES, Arkansas leads the league in blocked shots at 5.47/gm.**
- The Hogs' 93 blocked shots in SEC games ranks 3rd-best in program history.

## Council Closes in on Career Milestone

- Thanks to 497 points this year and ranking third in the SEC in scoring (16.6 ppg), **Ricky Council IV is just 18 points shy of 1,000 for his career.**


**SERIES INFO:** ALL SEC  
OVERALL ... (ARK-OPP) ..... 14-33 ..... 14-29  
Home: ..... (ARK-OPP) ..... 8-8 ..... 8-8  
Away: ..... (ARK-OPP) ..... 5-15 ..... 5-13  
Neutral: ..... (ARK-OPP) ..... 1-10 ..... 1-8

### MOST RECENT MEETINGS:

DATE	W	L	PTS	REBS	STLS
03/02/13	W	73-60			
01/14/14	-/13	W 87-85			(OT) H
02/27/14	-/17	W 71-67			(OT) A
02/28/15	18/1	L 84-67			A
03/15/15	21/1	L 78-63			N (Nashville)
01/21/16	-/23	L 80-66			H
01/07/17	-/6	L 91-71			A
03/12/17	-/8	L 82-65			N (Nashville)
02/20/18		L 87-72			H
02/26/19	-/4	L 70-66			A
01/18/20	-/10	L 73-66			H
02/09/21	W	81-80			A
02/26/22	18/6	W 75-73			H
02/07/23	W	88-73			A

### NCAA STAT COMPARISON (BOLD = Leads Conf)

74.7	106th	Scoring Off.	74.7	106th
66.5	77th	Scoring Def.	67.3	94th
+8.1	48th	Scoring Margin	+7.4	69th
.480	28th	FG%	.457	113th
.414	53rd	FG% Def.	.430	133rd
.321	290th	3PT%	.361	73rd
5.1	340th	3PT Made/Gm	6.5	269th
.310	41st	3PT% Def.	.329	120th
21.7	32nd	FTA/Gm	19.0	116th
15.0	46th	FT Made/Gm	13.4	135st
.692	263rd	FT%	.704	226th
35.5	143rd	Reb./Gm	38.8	23rd
+2.8	102nd	Reb. Margin	+8.6	3rd
1.04	183rd	A/T/O Ratio	1.35	39th
13.4	156th	Assists/Gm	15.5	34th
+1.5	82nd	TO Margin	-0.1	198th
14.4	65th	TO Forced	11.4	273rd
13.0	228th	TO/Gm	11.5	72nd
18.9	305th	Fouls/Gm	15.7	82nd
5.2	11th	Blocks/Gm	3.8	94th
8.4	35th	Steals/Gm	6.4	176th



- 1 of 2 in SEC Top 30 for Pts, Rebs, Assists, Stls
- 3rd in Assists (4.2)
- 4th in Steals (2.0)
- 20th in Pts (12.7)
- 26th in Rebs (5.0)
- 2nd in SEC in Min. (34:41)

- As a starter (8 gms • Team is 6-2)
- 17.0 ppg
- 30.4 min
- 40.4% FG
- 35.0% 3PT
- 83.3% FT
- 20+ pts 4x
- 2x SEC Fresh of the Week

- 3rd in the SEC in Scoring (16.6)
- Oscar Robertson POY Midseason Watch List
- LEADS the SEC in Minutes (34:40)

# THE RAZORBACKS

No.	Name	Pos.	Yr.	Ht.	Wt.	Hometown	High School / Previous School	Wing Span	Standing Reach	MAX Vertical
0	Anthony Black	G	Fr. (4)	6-7	198	Duncanville, Texas	Duncanville HS	6' 8"	8' 6"	42.5"
1	Ricky Council IV	G	Jr. (3)	6-6	205	Durham, N.C.	Southern Durham HS / Wichita State	6' 9"	8' 6"	46"
2	Trevon Brazile <i>Trev-In "Brazil"</i>	F	So. (3)	6-10	212	Springfield, Mo.	Kickapoo HS / Missouri	7' 2.5"	9' 0"	42.5"
3	Nick Smith Jr.	G	Fr. (4)	6-5	185	Jacksonville, Ark.	North Little Rock HS	6' 9"	8' 3"	40.5"
4	Davonte "Devo" Davis	G	Jr. (3)	6-4	185	Jacksonville, Ark.	Jacksonville HS	6' 7"	8' 2"	36"
5	Joseph Pinion	F	Fr. (4)	6-5	190	Morrilton, Ark.	Morrilton HS	6' 6.5"	8' 2.5"	40.5"
11	Jalen Graham	F	Sr. (2)	6-9	225	Phoenix, Ariz.	Mountain Pointe HS / Arizona State	7' 2.5"	8' 11"	36"
12	Barry Dunning Jr.	G	Fr. (4)	6-6	195	Mobile, Ala.	McGill-Toolen Catholic HS	7' 0"	8' 4.5"	47"
13	Jordan Walsh	G/F	Fr. (4)	6-7	205	Desoto, Texas	Link (Mo.) Academy	7' 2"	8' 7.5"	46"
15	Makhi Mitchell <i>Ma-ki</i>	F/C	Sr. (2)	6-9	230	Washington, D.C.	Woodrow Wilson HS / Rhode Island	7' 4"	9' 0"	38.5"
20	Kamani Johnson	F	Sr. (1)	6-7	230	Brooklyn, N.Y.	Holy Spirit (Ga.) Prep School / Little Rock	6' 9.5"	8' 10"	35"
21	Cade Arbogast	G	Jr. (3)	6-3	180	Concord, Calif.	De La Salle HS / Lane (Ore.) CC	6' 2.5"	7' 11"	31"
22	Makhel Mitchell <i>Ma-kelle</i>	F/C	Sr. (2)	6-10	240	Washington, D.C.	Woodrow Wilson HS / Rhode Island	7' 4.5"	9' 1"	34"
23	Derrian Ford	G	Fr. (4)	6-3	205	Magnolia, Ark.	Magnolia HS	6' 3.5"	8' 1.5"	40.5"
45	Lawson Blake	F	So. (3)	6-10	235	Fayetteville, Ark.	Fayetteville HS / Link Year (Mo.) Prep	6' 6.5"	8' 7"	32"

( ) - Number in parenthesis indicates total years of eligibility remaining including this season

Head Coach: Eric Musselman (San Diego, 1987)

Assistant Coach: Anthony Ruta (Arizona State, 2012) • *pronounced R00-tah*

Assistant Coach: Gus Argenal (UC Davis, 2004) • *pronounced Are-GIN-nal*

Assistant Coach: Keith Smart (Indiana, 1995)

Director of Operations: Michael Musselman (San Diego, 2018)

Director of Internal Operations: Riley Hall (Arkansas, 2016)

Head Athletic Trainer: Matt Townsend (Idaho, 2017)

GAs: Jake Alburtus • Markus Black • Ty McHone • Dominic Samangy • Trey Smith • Camden Taylor • Reuben Williams

Dir. of Scouting/Assistant to Head Coach: Todd Lee (South Dakota, 1986)

Special Assistant to the Head Coach: Matt Lopez (Grand Canyon, 2018)

Recruiting Coordinator: Ronnie Brewer Jr. (Arkansas, 2015)

Asst. Dir. of Recruiting & Scouting: Blake Wetherington (Murray State, 2017)

Asst. Director for Basketball Operations: Caleb Cline (South Dakota, 2020)

Head Strength Coach: Dave Richardson (Louisiana-Monroe, 1989)



0 • Anthony BLACK  
TBA (Arts & Sciences)



1 • Ricky COUNCIL IV  
Recreation & Sport Mgmt



2 • Trevon BRAZILE  
Communications




3 • Nick SMITH Jr.  
Recreation & Sport Mgmt



4 • Davonte "Devo" DAVIS  
Recreation & Sport Mgmt



5 • Joseph PINION  
TBA (Arts & Sciences)



11 • Jalen GRAHAM  
Sociology



12 • Barry DUNNING Jr.  
TBA (Education)



13 • Jordan WALSH  
TBA (Arts & Sciences)



15 • Makhi MITCHELL  
Food, Nutrition & Health



20 • Kamani JOHNSON  
Communications



21 • Cade ARBAGAST  
Communications



22 • Makhel MITCHELL  
Food, Nutrition & Health



23 • Derrian FORD  
TBA (Education)



45 • Lawson BLAKE  
Exercise Science



Eric MUSSELMAN  
Head Coach



Gus ARGENAL  
Assistant Coach



Keith SMART  
Assistant Coach



Anthony RUTA  
Assistant Coach



Michael MUSSELMAN  
Dir. of Operations



Riley HALL  
Dir. of Internal Ops



Todd LEE  
Dir. of Scouting/Asst to HC



Ronnie BREWER Jr.  
Recruiting Coord.



Matt LOPEZ  
Special Asst to HC



Blake WETHERINGTON  
Asst Dir. Scouting/Recruiting



Caleb CLINE  
Asst Dir. of Ops

## ABOUT ARKANSAS

Location.....Fayetteville, Ark.  
Enrollment.....30,936  
Founded.....1871  
Colors.....Cardinal (PMS 201) and White  
Nickname.....Razorbacks  
Conference.....Southeastern (SEC)  
UA Chancellor.....Dr. Charles F. Robinson (Houston, 1987)  
System President.....Dr. Donald R. Bobbitt (Arkansas, 1980)  
Vice Chancellor / AD.....Hunter Yurachek (Guilford, 1990)  
Faculty Representative.....Paul Adams (LSU, 1992)  
Deputy AD/MBB Admin.....Clayton Hamilton (Arkansas, 1994)  
Arena (Capacity).....Bud Walton Arena (19,200)

## HISTORY

First Year of Basketball.....1923-24  
Seasons.....100th  
Head Coaches.....13  
30-Win / 20-Win Seasons.....5 / 35  
13-plus Conference-Win Seasons.....16  
Overall Conference Championships.....24 (2 SEC, 22 SWC)  
NCAA Tournament Record / App.....48-34 (.585) / 35  
NIT Record / App.....6-5 / 4  
SEC Tournament Record.....29-29

## Most Wins Among SEC/NCAA Since Muss Arrival

• Since Eric Musselman's arrival, Arkansas leads the SEC in overall wins (92), overall home wins (60) and second SEC home wins (27) while ranking 11th in the NCAA in overall wins (92). **Totals are thru Mar. 2, 2023.**

OVERALL WINS	SEC ONLY WINS	OVERALL HOME WINS	SEC HOME WINS	MOST WINS NCAA SINCE MUSS @ ARK
<b>ARK 92</b>	BAMA 49	<b>ARK 60</b>	BAMA 29	Gonzaga 116
BAMA 87	UK 48	TENN 54	<b>ARK 27</b>	Houston 110
AUB 85	AUB 43	AUB 53	AUB 27	Kansas 108
TENN 84	TENN 44	UK 53	UK 27	Baylor 103
UK 80	<b>ARK 41</b>	LSU 51	TENN 27	Liberty 101
MS ST 76	FLA 37	BAMA 50	LSU 24	San Diego State 99
LSU 75	MS ST 35	MS ST 49	MS ST 23	Belmont 98
A&M 73	A&M 35	A&M 47	FLA 22	Southern Cal 96
FLA 69	LSU 34	MIZ 43	A&M 19	Arizona 96
				UCLA 94
				<b>ARKANSAS 92</b>
				Duke 92

*Arkansas and Houston are the only two teams to reach the NCAA Elite 8 in each of the last two seasons*

## NET Gains ... 28 to 15 Over Last 7 Games

- Despite going 3-4 over its last seven games, Arkansas continued to climb in the NCAA NET.
- After the Kentucky win, Arkansas went from 28 to 23 in the NCAA NET.
- After the loss to Mississippi State, Arkansas stayed at 23 and improved to 20 (Feb. 14) without even playing a game.
- After the loss at #25 Texas A&M (Feb. 15), Arkansas only dropped one to 21.
- After the Florida win, Arkansas jumped two spots to 19.
- After the Georgia win, Arkansas climbed three spots to 16 and improved an additional spot to 15 after Wednesday's games.
- After the loss at #2 Alabama, Arkansas improved one spot to 14.
- After the loss at #12 Tennessee, Arkansas dropped one spot to 15.

### WHY IS ARKANSAS' NCAA NET SO GOOD?

- Arkansas has the #3 strength of schedule in the nation (WarrenNolan.com) behind Baylor and Alabama.
- Arkansas was 11-2 in the non-conference and those 13 teams Arkansas faced are having good seasons. In fact:
  - Arkansas' non-conference RPI is #4 nationally and non-conference schedule is #9 (WarrenNolan.com)
  - 11 of the 13 teams are inside the NCAA NET 150
  - 11 of the 13 are among their league's top 5 including 3 in 1st place • 2 in 2nd • 4 in 3rd (UNCG was just 1 game out of 1st)
  - 10 of the 13 with at least 18 wins ... including 7 20-game winners
- Arkansas has played a perhaps the toughest SEC schedule as well
  - Of the five teams it played twice, four are among the SEC top 5 (#1 Alabama, #2 Texas A&M, #3 Kentucky and #5 Missouri)
  - Arkansas' last three road games were at #2 Texas A&M, at #1 Alabama and at #4 Tennessee.
  - Four of Arkansas' last six were versus teams in the SEC top four (at #2 A&M, at #1 Bama, at #4 UT and vs #3 UK).

## Highs and Lows Over the Last 4

• Arkansas is 2-2 over its last four games. The Hogs won two games in impressive fashion at home versus Florida (84-65) and Georgia (97-65) but dropped a pair of road games at #2 Alabama (86-83) and #12 Tennessee (75-57).

### • IN THE WINS....

^ ARK	90.5 ppg	60.7 FG%	43.3 3PT%	36.5 rpg	34 assists	18 TO	10 BLK	15 STL
^ OPP	65.0 ppg	36.9 FG%	25.6 3PT%	27.0 rpg	15 assists	25 TO	3 BLK	12 STL

### • IN THE LOSSES...

^ ARK	70.0 ppg	39.5 FG%	40.6 3PT%	34.5 rpg	14 assists	27 TO	10 BLK	19 STL
^ OPP	80.5 ppg	47.5 FG%	18.4 3PT%	41.5 rpg	31 assists	27 TO	6 BLK	17 STL

### • POSITIVES IN THE WIN AND LOSSES...

- **Versus Florida:** Arkansas had five players score in double figures for just the second time this season (other was at UK).
- **Versus Georgia:** Arkansas **shot 63.8%** - the best FG% ever by ARK in an SEC game and the best by any Muss college team
  - ^ Arkansas won by 32, its ninth-largest margin of victory in an SEC game.
- **At Alabama:** Arkansas had 12 steals and forced 17 turnovers, both highs by an opponent in an SEC game versus the Tide
  - ^ Arkansas was down 12 with 3:00 left but went on a 20-10 run to get to within two with 10 seconds left.
- **At Tennessee:** The Vols were #2 in the NCAA in 3PT% defense (.247) but Arkansas sank 8 and shot 36.4% from deep.
  - ^ The 36.4% is the 3rd-best by a UT opponent this year and 8 treys made were the 4th-most by a UT opponent this year.

## Devo Did His Best in Losses at Bama and UT

- Arkansas lost the last two games, but Davonte Davis did all he could to help the Razorbacks.
  - ^ **At Alabama,** Davis scored 21 points, making 3-of-4 3PT, with five rebounds and zero turnovers in 39 minutes played.
  - ^ **At Tennessee,** Davis led the team in points (13) - making 3-of-7 3PT - as well as rebounds (6), assists (2) and steals (3).

LAST TWO GAMES: 17.0 ppg 48.1 FG% 54.5 3PT% 5.5 rpg just 2 TO in 78 minutes played

## Smith's Affect on Razorback 3PT%

- Arkansas is shooting 41.9% (26-of-62) from 3-point range the last four games with the full return of Nick Smith Jr.
- In the last 4 games, Smith is 8-of-21 (38.1%) from 3PT and his presence has allowed the rest of the team to be 18-of-41 (43.9%).
  - ^ Prior to Smith's full-time return (thru A&M), Arkansas was shooting 30.6% from 3PT range (and ranked 324th in the NCAA).
  - ^ Since Smith return (last 4 games), Arkansas has improved to 32.1% from 3PT range (and climbed to 290th in the NCAA).

## Smith and Council Score 20-plus Part III ... Davis Joins the Party

- For the second straight game and third time this year, Nick Smith Jr., and Ricky Council IV each scored 20 points in the same game.
  - vs Oklahoma, W 88-78: SMITH: 21 pts (8-16 FG / 1-5 3 PT) COUNCIL: 26 pts (10-15 FG / 1-2 3PT)
  - vs Georgia, W 97-65: SMITH: 26 pts (9-14 FG / 5-8 3PT) COUNCIL: 22 pts (9-16 FG / 3-6 3PT)
  - at Alabama, L, 83-86: SMITH: 24 pts (9-23 FG / 2-3 3PT) COUNCIL: 20 pts (5-9 FG / 10-14 FT) DAVIS 21 pts (8-15 FG / 3-4 3PT)

## Smith As a Starter ... As a Reserve

- Nick Smith Jr., missed the first six games of the year for right knee management. He played in five games before missing the next 13 games once again for right knee management.
- |                      |                   |             |             |          |          |           |             |
|----------------------|-------------------|-------------|-------------|----------|----------|-----------|-------------|
| AS A STARTER (8 gms) | Dbl-Digit Pts: 7x | 20+ pts: 4x | 30.4 min/gm | 17.0 ppg | 40.4% FG | 35.0% 3PT | 83.3% FT    |
| AS A RESERVE (3 gms) | Dbl-Digit Pts: 0  | 20+ pts: 0  | 9.0 min/gm  | 1.7 ppg  | 20.0% FG | 20.0% 3PT | 0% FT (0-1) |

## 2023 NBA MOCK DRAFT BOARDS as of Feb. 1, 2023

### Nick Smith Jr.

<b>#4 OVERALL • #1 COLLEGE PLAYER</b>	BleacherReport.com
#4 overall • #2 college player	NBADraftRoom.com
#6 overall • #2 college player	SportingNews.com
#6 overall • #2 college player	ESPN.com
#6 overall • #2 college player	TankAthon.com
#7 overall • #3 college player	SBNation.com
#8 overall • #4 college player	NBCsports.com
#8 overall • #5 college player	NBADraft.net
#9 overall • #5 college player	TheAthletic.com
#9 overall • #5 college player	SI.com

### Anthony Black

<b>#3 OVERALL • #1 COLLEGE PLAYER</b>	SI.com
#4 overall • #2 college player	NBADraft.net
#6 overall • #2 college player	NBCsports.com
#6 overall • #3 college player	BleacherReport.com
#7 overall • #3 college player	SportingNews.com
#7 overall • #4 college player	NBADraftRoom.com
#10 overall • #6 college player	ESPN.com
#11 overall • #7 college player	TheAthletic.com
#13 overall • #9 college player	TankAthon.com
#15 overall • #11 college player	SBNation.com

### Ricky Council IV

#27 overall • #20 college player	NBADraft.net
#28 overall • #22 college player	SBNation.com
#38 overall • #31 college player	SportingNews.com
#41 overall • #33 college player	TheAthletic.com
#47 overall • #36 college player	ESPN.com
#44 overall • #34 college player	BleacherReport.com
#49 overall • #40 college player	SI.com

### Jordan Walsh

#27 overall • #21 college player	SBNation.com
#29 overall • #22 college player	SportingNews.com
#35 overall • #28 college player	TankAthon.com
#39 overall • #32 college player	BleacherReport.com
#44 overall • #34 college player	ESPN.com

### Trevon Brazille (PROIR TO INJURY)

#24 overall • #18 college player	NBADraft.net
#28 overall • #21 college player	NBCsports.com
#31 overall • #26 college player	BleacherReport.com
#50 overall • #40 college player	ESPN.com



## IN-SEASON HONORS

### ANTHONY BLACK

- CBS Sports/USBWA National Freshman of the Week (11/22)
- SEC co-Freshman of the Week (11/28)

### RICKY COUNCIL IV

- SEC Player of the Week (12/5)

### DERRIAN FORD

- SEC Community Service Team

### NICK SMITH JR.

- CBS Sports/USBWA National Freshman of the Week (12/13)
- Dick Vitale Star of the Week - Diaper Dandy (12/12)
- SEC co-Freshman of the Week (12/12)
- SEC Freshman of the Week (2/27)

## 2022-23 MISCELLANEOUS STATS

### DOUBLE-FIGURE SCORING GAMES

Player	18-19	19-20	20-21	21-22	22-23	Career
Black					19	19
Brazile				4	6	10
Council IV			5	17	27	49
Davis			14	14	18	45
Dunning Jr.					0	0
Graham		1	9	15	5	30
Johnson	5	15	RS	1	0	21
Khel Mitchell		0	13	18	2	23
Khi Mitchell		1	1	19	8	30
Pinion					3	3
Smith Jr.					7	7
Walsh					8	8

### 20+ POINT SCORING GAMES

Player	18-19	19-20	20-21	21-22	22-23	Career
Black					4	4
Brazile				0	3	3
Council IV			1	3	10	14
Davis				1	2	3
Graham		0	0	0	1	1
Johnson	0	3	RS	0	0	3
Khel Mitchell		0	1	2	0	3
Khi Mitchell		0	0	0	0	0
Smith Jr.					4	4
Walsh					0	0

### 30+/40+ POINT SCORING GAMES

Player	18-19	19-20	20-21	21-22	22-23	Career
Black						
Council IV			0/0	1/0	-	1/0
Johnson	0/0	2/0	RS	0/0	-	2/0

### 3+ THREE-POINTERS IN A GAME

Player	18-19	19-20	20-21	21-22	22-23	Career
Black				2	2	2
Brazile				0	3	3
Council IV			0	3	3	6
Davis			0	1	6	7
Pinion					2	2
Smith Jr.					2	2

### DOUBLE FIGURE REBOUNDING GAMES

Player	18-19	19-20	20-21	21-22	22-23	Career
Black					0	0
Brazile				1	2	3
Council IV			0	2	0	2
Davis			0	0	2	2
Graham		0	3	1	0	4
Johnson	1	6	RS	0	0	7
Khel Mitchell		0	3	1	1	5
Khi Mitchell		0	1	10	3	14
Walsh					1	1

### DOUBLE FIGURE ASSISTS GAMES

Player	18-19	19-20	20-21	21-22	22-23	Career
Black					0	0
Davis		0	0	0	0	0

### DOUBLE-DOUBLES

Player	18-19	19-20	20-21	21-22	22-23	Career
Black					0	0
Brazile					2	2
Council IV			0	2	0	2
Davis			0	0	2	2
Graham		0	3	1	0	4
Johnson	0	4	RS	0	0	4
Kkel Mitchell		0	2	1	0	3
Khi Mitchell		0	1	7	2	10

### TRIPLE-DOUBLES

Player	18-19	19-20	20-21	21-22	22-23	Career
Black						

### 5+ ASSIST GAMES

Player	18-19	19-20	20-21	21-22	22-23	Career
Black					12	12
Council IV			0	1	3	4
Davis			2	6	3	11
Graham		0	0	2	0	2
Johnson	0	3	RS	0	0	3
Kkel Mitchell		0	0	1	0	2
Khi Mitchell		0	0	2	0	2
Smith Jr.					1	1
Walsh					0	0

### 3+ STEALS IN A GAME

Player	18-19	19-20	20-21	21-22	22-23	Career
Black					9	9
Council IV			0	5	3	8
Davis			2	3	4	9
Graham		1	0	2	0	3
Johnson	1	0	RS	0	1	2
Khel Mitchell		0	0	1	0	1
Khi Mitchell		0	0	2	3	5
Smith Jr.					-	-
Walsh					3	3

### 3+ BLOCKS IN A GAME

Player	18-19	19-20	20-21	21-22	22-23	Career
Black					0	0
Brazile				5	1	6
Graham		2	4	2	1	9
Johnson	0	0	RS	1	0	1
Khel Mitchell		1	6	11	6	24
Khi Mitchell		0	0	6	5	11

## Black's Has Been Impressive in 12 of last 14 ... Make That All 14

- Arkansas has lost its last two games and Anthony Black has seen his share of struggles.
- At Alabama: only played 16:17 in the loss at Alabama (4:26 in the first half) due to foul trouble and fouling out with 4:34 to play ... Despite his limited minutes, he still tied for the team lead in both steals (3) and assists (2).
- At Tennessee: Had six turnovers but tied for the team lead with 13 points (6-of-9 FG) with 5 rebounds and two steals.
- Despite the last two losses, over the last 14 games, Black is averaging 13.6 pts • 4.9 rebs • 4.8 assists • 2.4 steals
- Scored double-digits 11x • Had 5+ rebounds 9x • Had 5+ assists 7x • Had 2+ steals 11x
- Highlights Over the previous 12 games include:
  - At Vandy (loss): 18 pts • 6 rebs
  - At Mizzou (loss): 15 pts • 8 REBS • 7 ASTS • 2 steals
  - Ole Miss (win): 17 pts • 8 ASTS • 5 STEALS
  - LSU win: 14 pts • 7 rebs • 3 steals
  - Texas A&M (win): 11 pts (7-of-9 FT) • 5 rebs • 7 ASTS • 2 steals
  - at S. Caro. (win): 13 pts • 6 rebs - played 40 minutes, scored 5 of teams' final 7 pts in the 2-point win with 3 def rebs
  - at Ky (win): 19 pts • 6 Asts • 5 STEALS - On UK's 1st possessions of the 2nd half, Black had back-to-back steals & dunks.
  - vs Miss St (loss): 23 pts • 5 Asts • 3 steals
  - at TX A&M (loss): 8 ASSISTS
  - vs Florida (win): 14 pts • 5 rebs • 3 steals
  - vs Georgia: 8 ASSISTS (with ZERO TO in 30:39 minutes played)

## Fourth's Freebies

- Ricky Council IV ranks third in the SEC (57th in the NCAA) by making 128 free throws. Many of those makes have come in 3 of his last 7 games.
- 8-of-10 FT at UK 11-of-13 FT vs Miss State 10-of-14 FT at Alabama
- Other big games include going 7-of-11 vs San Diego State and 11-of-13 in the win over Mizzou

## Devo Having An All-SEC-type Season

- Davonte Davis has scored in double figures in 14 of his last 17 games. White scoring at a career-clip, Davis has continued to show he is one of the nation's best defensive players ... and doing so while playing nearly 40 minutes each game.
- OFFENSIVE HIGHLIGHTS SINCE SEC PLAY BEGAN: Double-Digits 14x • 3+ assists 11x
  - Just missed his third career double-double (and third of the season) with 18 points and 9 rebounds at Mizzou
  - team-best 18 points and tied for the team lead with nine rebounds
  - Made three 3-pointers in both the Mizzou and Ole Miss games (just his 2nd and 3rd time to make at least three 3's)
  - Led Arkansas with 16 points vs LSU (7-of-8 FG and 2-of-2 3 PT) with seven rebounds.
  - Added 16 points with a pair of 3-pointers and four assists at Baylor.
  - Scored a season-high 19 points vs Texas A&M while tying his career-high with 4 3-pointers made (4-of-8).
  - Backed that up at South Carolina by scoring 15 and once again tied his career-high with 4 3-pointers made (4-of-10).
  - Had 15 points at Kentucky but added a season-high and SEC career-high seven assists.
  - Team high 14 points at Texas A&M and once again tied his career-high with 4 3-pointers made (4-of-10).
  - After just 4 combined points in blowout wins over Florida and Georgia, scored 21 at Alabama, making 3-of-4 3PT
  - For the first time in his career, he led the team in points (13), rebounds (6), assists (2) and steals (3) at Tennessee
- DEFENSIVE HIGHLIGHTS SINCE SEC PLAY BEGAN: 2+ steals 10x
  - Held Mizzou 2nd-leading scorer D'Moi Hodge to: 7 pts (1-7 FG • 0-5 3PT • 5-6 FT)
  - Held Ole Miss leading scorer Matthew Murrell to: 3 pts (1-5 FG • 0-1 3PT • 1-2 FT) - only played 5:47 of 2nd half due to injury
  - Held LSU 2nd-leading scorer Adam Miller to: 9 pts (3-12 FG • 1-6 3 PT • 2-3 FT)
  - Held Baylor's 2nd-leading scorer Adam Flagler to: 5 pts (1-11 FG • 0-3 3 PT • 3-4 FT)
  - Held SC's leading scorer GG Jackson to: 9 pts (3-of-8 FG • 2-3 3PT • 1-2 FT)
  - Held UGA's leading scorer Terry Roberts to: 4 pts (2-of-9 FG • 0-of-3 3PT • 0-0 FT)
  - Held Bama's Brandon Miller to: 0 FGA and FTA in the 1st half of the 1st meeting 1-of-6 from 3PT in the 2nd meeting

	FG	3PT	FT	Reb	A	Stl	PTS
GAMES 1-12 (11 gms)	29-86 (33.7%)	5-27 (18.5%)	19-25 (76.0%)	38 (3.5)	27 (2.5)	16 (1.5)	82 (7.5)
GAMES 13-30 (18 gms)	91-204 (44.6%)	34-86 (39.5%)	19-29 (65.5%)	79 (4.4)	54 (3.0)	25 (1.4)	235 (13.1)

## Q: Is he a 3-Point Shooter? A: He is Devo

- Devo Davis has scored in double figures in 12 of his last 15 games. During that span, he has come alive from 3-point range.
- Consider: His first 81 career games 29-of-126 (.230) 3PT 8.3 ppg (670 pts)
- His last 15 games 32-of-74 (.432) 3PT 13.8 ppg (207 pts)

## Hot-Shooting Hogs • Points in the Paint, Mostly at the Rim via Dunks

- Arkansas ranks in the three hundreds in 3-pointers attempted and made.
- However, Arkansas is having great success shooting the ball inside the arc, mostly in the paint ... specifically at the rim.
- Despite its struggles from deep, Arkansas LEADS THE SEC (28th in NCAA) in field goal percentage (.480).
- Arkansas has shot over 50% from the field 9x this season - including 5 of the last 10
- Arkansas shot 63.8% in the Georgia win.
- The best FG% by a Razorback team in an SEC game and the best by any Eric Musselman-coached college team
- Arkansas shot a then season-best 62.7% twice this season
  - Versus San Jose State (37-of-59) ... scoring a season-high 99 points
  - At Kentucky (32-of-51) which was the program record for best FG% in an SEC game prior to the Georgia game
- ARKANSAS IS SHOOTING 54.0% INSIDE THE ARC (679-OF-1,257)
  - Arkansas has outscored its opponents in the paint 1,028-838 (+190).
  - Arkansas has scored 40-plus points in the paint in 13 times including five games with 50-plus points:
    - 58 vs Oklahoma • 54 vs Fordham • 52 vs San Jose State • 52 vs Florida • 50 vs UNCA
  - Arkansas has out-scored its opponent in the paint 20 times in 309 games AND tied its opponent four times.
- Arkansas has 133 dunks in 30 games (4.43 per game)
  - including 11 vs Louisville; 8 vs UNCA; 7 vs Oklahoma, at Kentucky & vs Florida; and 6 4x

## Best FG Shooting % Games Under Muss

- This year's Razorbacks have produced the top-five shooting games of the Musselman era at Arkansas.
  - In fact, this year's team has produced four of the top eight shooting games in Muss' eight years as a collegiate head coach.
- .638 (37-58) Arkansas at Georgia 02/21/23
  - .627 (32-51) Arkansas at Kentucky 02/07/23
  - .627 (37-59) Arkansas vs San Jose State 12/03/22
  - .615 (40-65) Nevada vs UMass 11/23/18
  - .597 (40-67) Nevada vs Fresno State 12/09/15
  - .597 (40-67) Nevada vs Holy Names 11/30/15
  - .593 (35-59) Arkansas vs Oklahoma 12/12/22
  - .593 (32-54) Nevada at Utah State 02/17/18

## Above The Rim

- THIS YEAR:** Arkansas has **SIX PLAYERS** with wing spans over seven feet.
- Team wing span average this year is 6-9
- Not only is the 2022-23 edition of Razorback basketball long ... they are athletic too.
- Arkansas teams under Coach Musselman have been described in many positive attributes. However, explosive has not been one of them. Yes, the Razorbacks have seen their share of explosive players, but not a team. That is a change in 2022-23.

### DUNKS IN MUSS ERA

Year	Dunks	Gms	Avg.	Leader
2019-20	67	32	2.09	22 by Adrio Bailey
2020-21	95	32	2.97	36 by Justin Smith
2021-22	103	37	2.78	27 by Stanley Umude
2022-23	133	30	4.43	28 by Ricky Council IV

### BLOCKED SHOTS IN MUSS ERA

Year	Blks	Gms	Avg.	Leader
2019-20	125	32	3.91	45 by Adrio Bailey
2020-21	158	32	4.94	51 by Connor Vanover
2021-22	153	37	4.14	41 by Jaylin Williams
2022-23	157	30	5.23	43 by Khel Mitchell

\* - 11th in the NCAA

## Just a Minute ... or 20 ... or 40

- ARKANSAS HAS THE THREE TOP FIVE PLAYERS AMONG THE SEC IN MINUTES PLAYED.**

- Ricky Council IV 1st - 34:40
- Anthony Black 2nd - 34:21 - lost is lead after playing just 16:17 at Alabama due to foul trouble
- Devo Davis 5th - 33:32

- TIMES A RAZORBACK PLAYED ALL 40 MINUTES IN REGULATION**

- Ricky Council IV 5 Creighton; Oklahoma; at LSU; at Vandy; at South Carolina
- Anthony Black 3 Troy; at LSU; at South Carolina
- Davonte Davis 2 LSU; at South Carolina
- Jordan Walsh 1 Ole Miss

- TIMES A RAZORBACK PLAYED ALL 20 MINUTES IN A HALF**

- Ricky Council IV 20 Fordham (1st) • vs Louisville (1st) • vs Creighton (1st & 2nd) • vs San Diego St. (2nd, plus 5 in OT) • Troy (2nd) UNCG (2nd) • Oklahoma (1st & 2nd) • UNCA (1st) • LSU (1st & 2nd) • Bama (2nd) • at Vandy (1st & 2nd) LSU (2nd) • at Baylor (2nd) • Texas A&M (2nd) • at S. Caro (1st & 2nd) • at UK (2nd)
- Anthony Black 17 vs Creighton (2nd) • vs San Diego St. (2nd, plus 5 in OT) • Troy (1st & 2nd) • UNCG (2nd) • at LSU (1st & 2nd) Mizzou (2nd) • at Auburn (2nd) • at Mizzou (2nd) • LSU (2nd) • Texas A&M (2nd) • at S. Caro (1st & 2nd) Miss State (2nd) • at Texas A&M (2nd) • vs Florida (1st)
- Devo Davis 13 ND State (2nd) • UNCA (1st) • at LSU (2nd) • Mizzou (2nd) • Bama (2nd) • at Vandy (2nd) • LSU (1st & 2nd) A&M (2nd) • at S. Caro (1st & 2nd) • at UK (2nd) • at A&M (2nd) • at Bama (2nd) • at Tenn (2nd)
- Jordan Walsh 4 vs Creighton (2nd) • vs San Diego St. (2nd, plus 5 in OT) • Ole Miss (1st & 2nd)
- Nick Smith Jr. 2 UNCG (1st) • at Bama (2nd)
- Trevon Brazile 1 vs San Diego St. (2nd, plus 5 in OT)

## Getting to The Charity Stripe, A Muss Must

- Arkansas **LED THE NCAA** by making 633 free throws and attempting 833 in last season (2021-22).
- When getting to the line last season, Arkansas **LED THE SEC** (32nd in the NCAA) in free throw percentage at 76.0%.
- In general, Eric Musselman's collegiate teams do a great job getting to the free throw line. In fact, his teams have either ranked 1st or 2nd in their respective leagues and among the NCAA top 25 in each of his first seven years.
- HOWEVER, Arkansas has not gotten to line at the same rate in 2022-23.**
- The Razorbacks are currently 32nd in the NCAA in FT Attempts/gm (21.7) and 46th in FT Made/game (15.0)
- Arkansas shot a season- best 88.5% (23-of-26) from the line at Mizzou
- Arkansas shot 83.3% (20-of-24) at Kentucky
- Arkansas shot 82.4% (14-of-17) vs Florida
- Arkansas shot 81% (17-of-21) vs San Jose State

- Arkansas has made 20-plus FT five times this season

- 27 vs San Diego State • 26 vs UNCG • 23 at Mizzou • 22 vs Bradley • 20 at Kentucky
- Anthony Black made 13-of-16 free throws at Auburn ... tying for the most makes by an SEC player this season ...
- HOWEVER, the rest of the team was just 6-of-16 at the line versus Auburn**

- Below are Musselman's teams' ranking in the **NCAA (first)** and in their respective **leagues (second)** in the categories:

	'15-16	'16-17	'17-18	'18-19	'19-20	'20-21	'21-22	'22-23
FT Attempts	2 / 1	13 / 1	16 / 2	16 / 1	8 / 2	5 / 1	1 / 1	32 / 4
FT Made	1 / 1	24 / 2	9 / 2	17 / 1	3 / 1	2 / 1	1 / 1	46 / 4

## Council Coming off the Bench

- Ricky Council IV was the American Athletic Conference Sixth Man of the Year last season at Wichita State. He has come off the bench in each of the last two games and three times this season.
- |                  | vs Alabama | vs Florida | vs Georgia | at Alabama | at Tennessee |
|------------------|------------|------------|------------|------------|--------------|
| pts              | 15         | 15         | 22         | 20         | 11           |
| FG               | 4-10       | 6-10       | 9-16       | 5-9        | 3-7          |
| 3PT              | 0-3        | 0-1        | 3-6        | 0-1        | 2-4          |
| FT               | 7-9        | 3-4        | 1-2        | 10-14      | 3-6          |
| As a Sub Avg     | 16.6 ppg   | 16.6 ppg   | 51.9 FG%   | 33.3 3PT%  | 68.6 FT%     |
| As a Starter Avg | 16.6 ppg   | 16.6 ppg   | 44.9 FG%   | 27.4 3PT%  | 80.0 FT%     |

## 2022-23 MISCELLANEOUS STATS

### RECORD BREAKDOWN

	2022-23	Muss Era
At Bud Walton Arena	13-2	60-8
On The Road	2-8	16-24
Neutral Site	4-1	16-7
White "Razorback" Uni	2-1 *	19-1 *
White '94 "Razorback" Uni	3-1 !	23-7 !
White "Hog" Uni	3-1	16-4
White "Arkansas" Uni	2-1	8-1
White "Hog A" Uni	2-1	2-1
Pink "Arkansas" Uni	1-0	1-0
Cardinal "Arkansas" Uni	0-1	10-15
Cardinal "Razorback" Uni	1-0	2-3
Cardinal Camo "Arkansas" Uni	2-0 ^^	4-0 ^^
Cardinal "Hog" Uni	0-1	3-2 +
Cardinal "Arkansas Razorbacks" Uni	1-1	1-1
Cardinal "Slobbering Hog" Uni	1-1	1-1
Cardinal '94 "Razorback" Uni	1-1 ~	1-1 ~
Anthraxite Uni	0-1	1-2

\* L at Vandy '23 • ! L at Baylor • ~ home W vs Fla '23  
^ home W vs Fordham & Ole Miss '22-23 • + home W vs Tenn '22

### GENERAL

	2022-23	Muss Era
When ARK controls tip	13-4	61-18
When OPP controls tip	6-7	31-21
When ARK scores first	11-4	54-15
When OPP scores first	8-7	38-24

### LEADS AND DEFICITS

	2022-23	Muss Era
Leading at the half	15-5	70-8
Trailing at the half	4-5	19-28
Tied at the half	0-1	2-1

	2022-23	Muss Era
'22-23 W/ 5:00 left	17-3   Leading: 82-6   Trailing: 8-31   Tied: 2-2	17-3   Leading: 82-6   Trailing: 8-31   Tied: 2-2
'22-23 W/ 2:00 left	18-0   Leading: 18-0   Trailing: 1-9   Tied: 0-2	18-0   Leading: 18-0   Trailing: 1-9   Tied: 0-2

	2022-23	Muss Era
GMS decided by 1-to-5 pts	2-5	17-16
GMS decided by 6-to-10 pts	4-2	22-11
GMS decided by 11+ pts	13-4	53-12
Overtime games	1-0	5-3

### OFFENSE

	2022-23	Muss Era
Scoring less than 70 points	4-7	18-18
Scoring 70-79 points	7-1	34-15
Scoring 80-89 points	6-3	25-6
Scoring 90-99 points	2-0	12-0
Scoring 100+ points	0-0	3-0
1-2 Hogs in Double Figures	0-4	4-11
3 Hogs in Double Figures	9-3	36-19
4 Hogs in Double Figures	8-4	37-7
5-7 Hogs in Double Figures	2-0	23-2
8+ Hogs in Double Figures	0-0	1-0
At least 1 Hog Scores 20+	10-5	44-18
2+ Hogs Score 20+	3-2	18-9

	2022-23	Muss Era
FG% (Muss Era)	50%+ : 9-1 (26-2)   49.9-40% : 9-6 (53-24)   40% : 1-3 (12-12)	50%+ : 9-1 (26-2)   49.9-40% : 9-6 (53-24)   40% : 1-3 (12-12)
3FG% (Muss Era)	40%+ : 5-3 (21-6)   39.9-30% : 7-2 (31-13)   30% : 7-5 (40-19)	40%+ : 5-3 (21-6)   39.9-30% : 7-2 (31-13)   30% : 7-5 (40-19)

### REBOUNDING/TURNOVERS

	2022-23	Muss Era
Out-rebounding opponent	14-3	54-9
Out-rebounded by opp.	5-6	33-28
Rebounds are even	0-2	4-3
Grabbing 10+ off reb	7-8	47-22
Forcing 15+ turnovers	12-2	50-18
Committing less than 15 TO	12-6	67-18

### BY MONTH

	2022-23	Muss Era
In November	6-1	21-1
In December	5-1	20-5
In January	4-5	19-14
In February	4-4	20-11
In March	0-0	12-6
In April	0-0	0-0

### LED HIS TEAM IN SCORING (INCLUDES TIES)

Player	18-19	19-20	20-21	21-22	22-23	Career
Black				6	6	6
Brazile				0	2	2
Council IV			3	10	10	23
Davis			3	1	7	11
Graham		0	0	3	4	7
Johnson	0	5	RS	0	0	5
Kel Mitchell		0	2	11	0	13
Khi Mitchell		0	0	4	0	4
Smith				3	3	3
Walsh				1	1	1


### LED HIS TEAM IN REBOUNDING (INCLUDES TIES)

Player	18-19	19-20	20-21	21-22	22-23	Career
Black				7	1	1
Brazile				3	5	12
Council IV			4	3	1	8
Davis			2	0	3	5
Graham		0	6	8	2	16
Johnson	2	8	RS	2	2	14
Khel Mitchell		0	5	8	4	17
Khi Mitchell		0	2	15	11	28
Walsh				4	4	4

## ACADEMIC SUCCESS

### KAMANI JOHNSON

• Spring 2023 Graduate • Communications



### CADE ARBOGAST

• SEC Winter Academic Honor Roll Eligible (2022-23)

### LAWSON BLAKE

- SEC Winter Academic Honor Roll Eligible (2022-23)
- SEC First Year Academic Honor Roll (2021-22)
- Univ. of Arkansas Chancellor's List (4.0 GPA) - Fall 2022
- Athletics' Champions Honor Roll (4.0 GPA) - Fall 2022

### DAVONTE DAVIS

- SEC Winter Academic Honor Roll Eligible (2022-23)
- SEC Winter Academic Honor Roll (2021-22)
- SEC First Year Academic Honor Roll (2020-21)
- Athletics' Departmental Honor Roll (3.0-3.49 GPA) - Fall 2022
- Athletics' Departmental Honor Roll (3.0-3.49 GPA) - Fall 2021
- Athletics' Departmental Honor Roll (3.0-3.49 GPA) - Spring 2021
- Athletics' Departmental Honor Roll (3.0-3.49 GPA) - Fall 2020

### DERRIAN FORD

- Univ. of Arkansas Dean's List (3.5-3.99 GPA) - Fall 2022
- Athletics' AD Honor Roll (3.5-3.99 GPA) - Fall 2022

### JOSEPH PINION

- Athletics' Departmental Honor Roll (3.0-3.49 GPA) - Fall 2022

## Slick Rick

- Ricky Council IV has scored in double figures in 25 of 28 games this season and he ranks...
  - ^ **1st IN THE SEC** in minutes played (34:52) **Played all 40 of regulation 5x; all 20 in a half 20x**
  - ^ **3rd IN THE SEC** in scoring (16.76 ppg)
  - ^ **3rd IN THE SEC** in free throws made (125)
  - ^ **3rd IN THE SEC** in field goals made (166)
  - ^ **8th in the SEC** in FT% (.786) **HAD A STREAK OF 16 STRAIGHT FT Made snapped vs Oklahoma**
  - ^ **8th in the SEC** in FG% (.460)
- **For the first time his career, has seen action as the point guard**
  - ^ **Third on the team with 68 assists ... HIS BEST SEASON TOTAL** (had 45 last season and 20 as a freshman)
- **TWICE THIS SEASON HE SET CAREER HIGHS IN ASSISTS**
  - ^ Had a **career-high seven assists** in the Fordham win. **Amazingly, his first six assists went to six different players**
  - ^ Tied his **career-high seven assists** in the LSU win. Five in the first half and two on alley-oops in the second half

## Council's Career Year ... Needs 18 Points for 1,000 pts

- Ricky Council IV had a successful season last year at Wichita State. However, he is shattering his numbers from last season while posting career-best numbers for the year.
  - Last Year (28 games): 336 pts (12.0 ppg) 110 FG / 43.7% FG 26 3PT 100 FT 45 assists 32 steals
  - This Year (29 games): 486 pts (16.8 ppg) 166 FG / 46.0%FG 29 3PT 125 FT 72 assists 36 steals

## Black in the Rankings

- Anthony Black is a stat sheet stuffer.
  - ^ **Leads the team in assists (124), steals (58) ... RANKING AMONG THE SEC TOP 4 IN BOTH CATEGORIES**
  - ^ 2nd on the team in scoring (369 pts), rebounds (145 rebs) and free throws made (103)
- **SECOND THE SEC IN MINUTES (34:41)**
- **BLACK IS 1 OF 2 PLAYERS TO RANK AMONG THE SEC TOP 30 IN POINTS, REBOUNDS, ASSISTS AND STEALS.**
  - ^ 3rd in assists (4.28) • 4th in steals (2.0) • 20th in scoring (12.72) • 27th in rebs (5.0)
  - ^ Missouri's Kobe Brown also ranks in the SEC top 25 in the four categories
- Black has dish out a career-high eight assists on three occasions this year, all coming over the last 11 games

## Khi Five

- Makhi Mitchell had a slow start to the season. Specifically, he only scored a combined four points in 19 minutes versus Creighton and San Diego State in Maui.
  - **HAS 40 BLOCKED SHOTS IN THE LAST 24 GAMES**
- **BIG GAMES:**
  - Versus Troy: Arkansas trailed by two (33-31) at halftime thanks Khi Mitchell's 10 points (5-of-6 FG) and nine rebounds. ... In the second half, he scored four points and blocked three shots.
  - Versus UNCG, Mitchell recorded his **first double-double as a Razorback** with 13 points and **14 rebounds** (seven each half) ... **added four blocked shots and two steals.**
  - Versus Oklahoma, Mitchell scored 10 points with a game-high six rebounds with two blocked shots and a steal ... **added a season-best four assists.**
  - At LSU, scored eight points with 12 rebounds ... Added three blocked shots.
  - At Vanderbilt, had 11 points and 8 rebounds ... **Hit his first 3-pointer of the season (and first attempt)**
  - Had a **double-double** (10 and 10) **in the win over Florida** but **was an eye-popping +27 in just 20 minutes played.**

## Graham is Consistent, But Needs to Be Consistent

- **Four times this season** - UNC Asheville, Alabama, South Carolina and Florida, **Jalen Graham has led the Razorbacks in scoring.** (In three years at Arizona State, he only led his team in scoring three times).
- **In each of the four games he led the Razorbacks, he only missed two shots (from inside the 3-point line).**
  - **Graham scored a career-high 26 versus Florida (12-of-14 2-pt FG; 0-1 3-pt FG)**
  - **In the other three games (UNCA, at Bama & at USC), had 16 points each game & made 8-of-10 field goals each game.**
- **4 GMS LEADING ARK IN SCORING** 21.8 min 74 pts (18.5 avg) 36-of-45 FG (80.0%) 17 rebs (4.3 avg.)
- **OTHER 26 GAMES (with 4 DNPs)** 8.7 min 76 pts (2.9 avg) 33-of-61 FG (54.1%) 48 rebs (1.8 avg)

## Makhel Making An Impact

- Makhel Mitchell got his first starts in the Alabama and Vanderbilt games. Versus Ole Miss, he came off the bench, but injured his foot, playing just 21 minutes. After missing the LSU game, he returned to the lineup at Baylor and has started the next five games (Texas A&M, South Carolina, Kentucky, Miss State and at Texas A&M).
  - Had then season highs with seven rebounds and three blocked shots at Baylor
  - Bettered his **season highs with 13 rebounds and seven blocked shots** versus Texas A&M
  - Scored a **season-high 15 points** and **blocked five shots** at Kentucky
  - Blocked four shots at Texas A&M
  - Led Arkansas with eight rebounds in 17:56 played at Alabama
- **Ranks 4th in the SEC (40th NCAA) in blocked shots (1.79 avg.)**

## Lucky 13

- **#13** Jordan Walsh scored 12 points and led Arkansas with a **+13** in **13** minutes played at Mizzou ... He backed that with a **13-point** performance in the win over Ole Miss and he had **13** at Kentucky
- **AT MISSOURI** Only played 13 minutes due to foul trouble, fouling out with 6:48 left and the Razorbacks up 10. He did not miss a shot in scoring 12 points (4-4 FG • 2-2 3PT • 2-2 FT)
- **VS OLE MISS** Played all 40 minutes for the first time this season (was the only Razorback to play all 40 vs Ole Miss). Scored 13 points on 5-of-9 shooting (2-of-4 from 3-point) ... Grabbed seven rebounds
- **VS TEXAS A&M** Scored 12 points off the bench as Arkansas out-scored A&M's bench 17-0. ... Added seven rebounds
- **AT S CARO** Played 32:52 off the bench ... **tied his career-high with 10 rebounds (career-best six offensive boards).**
- **AT KENTUCKY** Scored 13 points and did not miss a shot (4-4 FG • 1-1 3PT • 4-4 FT)
- **VS GEORGIA** Scored 9 points (all in the second half) and led the team with seven rebounds (six in the second half)
- **AT ALABAMA** Had seven rebounds and an **SEC-high three steals**
- **FIRST 5 SEC GAMES** 27 pts (5.4 avg) 12-41 FG (25%) 1-17 3PT (5%) 30 reb (6.00 avg)
- **LAST 13 GAMES** 91 pts (7.0 avg) 33-72 FG (45.8%) 8-20 3PT (40.0%) 56 reb (4.31 avg)



### ERIC MUSSELMAN LIVE RADIO SHOW

Once again, there will be 12 Arkansas basketball radio shows, all starting at 7 pm, at Sassy's Red House (Shows 1-2) Sassy's BBQ and Grille (Shows 3-12).

Tuesday, Nov. 8  
Monday, Nov. 14  
Monday, Dec. 5  
Monday, Dec. 12  
Monday, Dec. 19  
Monday, Jan. 2

Monday, Jan. 9  
Monday, Jan. 16  
Monday, Jan. 23  
Monday, Jan. 30  
Monday, Feb. 13  
Monday, Feb. 20



### COURTSIDE WITH ERIC MUSSELMAN

There will be 10, 30-minute television shows featuring head coach Eric Musselman and co-host Chuck Barrett. Each show will air on Sunday, Please check local listings for times and channels in your area.

Sunday, Jan. 1  
Sunday, Jan. 8  
Sunday, Jan. 15  
Sunday, Jan. 22  
Sunday, Jan. 29  
Sunday, Feb. 5  
Sunday, Feb. 12  
Sunday, Feb. 19  
Sunday, Feb. 26  
Sunday, Mar. 5

## ARKANSAS SIGNS TWO 5-STARs

### Layden Blocker

6-2, 180, G

Little Rock, Ark. // Sunrise (Kansas) Christian Academy

Publication	Rating	National Rank	Position Rank	State Rank
247Sports Composite	5-Star	#25	#4 PG	#2 - Kansas
ESPN	4-Star	#22	#6 PG	#1 - Arkansas
On3 Consensus	4-Star	#28	#5 PG	#2 - Kansas
247Sports	4-Star	#29	#6 PG	#3 - Kansas
Rivals	4-Star	#29	#9 PG	-
On3	4-Star	#46	#6 PG	#3 - Kansas

- Named to the 2023 Jersey Mike's Naismith HS Player of the Year Watch List
- Projected by NBADraft.net to be the 20th pick in the 2024 NBA Draft
- Participated in the National Basketball Players Association Top 100 camp and was named to its 10-man All-Star team
- Participated in the USA Basketball junior National Team minicamp

### Baye Fall

6-10, 210, F/C

Dakar, Senegal // Accelerated Schools (Denver, Colo.)



Publication	Rating	National Rank	Position Rank	State Rank
Rivals	5 Star	#11	2 C	--
On3 Consensus	5 Star	#12	3 C	1 Colorado
On3	5 Star	#14	3 C	1 Colorado
247SportsComposite	5 Star	#14	3 C	1 Colorado
247Sports	5 Star	#16	3 C	1 Colorado
ESPN	5 Star	#20	3 C	1 Colorado

- 2023 McDonald's All-American
- Named to the 2023 Jersey Mike's Naismith HS Player of the Year Watch List
- Projected by NBADraft.net as the #4 overall pick in the 2024 NBA Draft and NBADraftRoom.com has him at the 17th pick
- Was a standout at the prestigious National Basketball Players Association top 100 camp in the summer of 2022 when he led the event in scoring with 14.9 points per game in seven games ... Had a camp-leading 9.4 rebounds per game and averaged an event-leading 4.9 offensive rebounds per game ... Joined fellow Arkansas signee Layden Blocker on the 10-man All-Star squad for the event.
- Was co-MVP performance at the 2021 Pangos All-American Camp.



LAYDEN BLOCKER



BAYE FALL

## ARKANSAS IN 2022-23 RANKINGS

Thru March 1, 2023



TEAM IN THE NCAA/SEC	NCAA	SEC	NO.
Assist/Turnover Ratio (352 ranked)	183	11	1.04
Assists Per Game (352 ranked)	156	7	13.4
Bench Points per game (352 ranked)	146	9	19.93
Blocks Per Game (352 ranked)	11	2	5.2
Effective FG pct (352 ranked)	103	3	0.525
Fastbreak Points (352 ranked)	70	3	11.67
Field Goal Percentage (352 ranked)	28	1	48
Field Goal Percentage Defense (352 ranked)	53	7	41.4
Fouls Per Game (352 ranked)	305	13	18.9
Free Throw Attempts Per Game (352 ranked)	32	4	21.7
Free Throw Percentage (352 ranked)	263	11	69.2
Free Throws Made Per Game (352 ranked)	46	4	15.0
Rebound Margin (352 ranked)	102	6	2.8
Rebounds (Defensive) Per Game (352 ranked)	108	3	25.7
Rebounds (Offensive) Per Game (352 ranked)	210	12	9.77
Rebounds Per Game (352 ranked)	143	10	35.47
Scoring Defense (352 ranked)	77	4	66.5
Scoring Margin (352 ranked)	48	3	8.1
Scoring Offense (352 ranked)	108	4	74.7
Steals Per Game (352 ranked)	35	4	8.4
Three Point Attempts Per Game (352 ranked)	341	14	15.9
Three Point Percentage (352 ranked)	290	10	32.1
Three Point Percentage Defense (352 ranked)	41	5	31
Three Pointers Per Game (352 ranked)	340	14	5.1
Turnover Margin (352 ranked)	82	5	1.5
Turnovers Forced Per Game (352 ranked)	65	4	14.43
Turnovers Per Game (352 ranked)	228	11	13
Winning Percentage (352 ranked)	95	7	63.3

## RAZORBACKS IN THE NCAA/SEC

PLAYER	NCAA	SEC	NO.	
Assist/Turnover Ratio (350 ranked)	Anthony Black	304	12	1.3
Assists (346 ranked)	Anthony Black	104	2	125
Assists Per Game (345 ranked)	Anthony Black	119	3	4.2
Blocks (321 ranked)	Makhel Mitchell	64	5	43
	Makhi Mitchell	69	6	42
Blocks Per Game (349 ranked)	Makhel Mitchell	40	4	1.79
	Makhi Mitchell	82	7	1.4
Double Doubles (591 ranked)	Makhi Mitchell	383	16	2
	Davonte Davis	383	16	2
	Trevon Brazile	383	16	2
Field Goal Attempts (341 ranked)	Ricky Council IV	164	4	368
Field Goal Percentage (339 ranked)	Ricky Council IV	181	8	45.9
Field Goals (345 ranked)	Ricky Council IV	141	5	169
Free Throw Attempts (347 ranked)	Ricky Council IV	62	5	165
	Anthony Black	114	9	146
Free Throw Percentage (346 ranked)	Ricky Council IV	256	10	77.6
Free Throws (338 ranked)	Ricky Council IV	57	3	128
	Anthony Black	158	11	103
Minutes Per Game (346 ranked)	Anthony Black	91	1	34:40
	Ricky Council IV	116	2	34:21
	Davonte Davis	200	5	33:32
Points (342 ranked)	Ricky Council IV	118	3	497
Points Per Game (350 ranked)	Ricky Council IV	136	3	16.6
Rebounds (346 ranked)	--	--	--	--
Rebounds (Defensive) Per Game (349 ranked)	--	--	--	--
Rebounds (Offensive) Per Game (350 ranked)	--	--	--	--
Rebounds Per Game (349 ranked)	--	--	--	--
Steals (336 ranked)	Anthony Black	29	3	60
	Davonte Davis	235	17	41
Steals Per Game (343 ranked)	Anthony Black	38	3	2
	Davonte Davis	240	17	1.41
Three Point Attempts (336 ranked)	--	--	--	--
Three Point Percentage (101 ranked)	--	--	--	--
Three Pointers Per Game (347 ranked)	--	--	--	--
Total 3-point FGM (334 ranked)	--	--	--	--
Triple Doubles (2 ranked)	--	--	--	--



# 2022-23 SEC STANDINGS

THROUGH WED • MAR. 1



	SEC	PCT.	HOME	AWAY	OVERALL	PCT.	HOME	ROAD	NEUTRAL	STRK	W4
Alabama	16-1	.941	9-0	7-1	26-4	.867	15-0	9-2	2-2	W4	
Texas A&M	14-3	.824	8-0	6-3	22-8	.733	14-1	7-4	1-3	W1	
Kentucky	11-6	.647	6-3	5-3	20-10	.667	14-4	5-4	1-2	L1	
Tennessee	11-6	.647	7-2	4-4	22-8	.733	14-2	4-5	4-1	W2	
Missouri	10-7	.588	6-2	4-5	22-8	.733	15-3	5-5	2-0	W3	
Vanderbilt	10-7	.588	6-2	4-5	17-13	.567	11-5	5-6	1-2	W2	
Auburn	9-8	.529	6-2	3-6	19-11	.633	13-2	4-8	2-1	L2	
<b>Arkansas</b>	<b>8-9</b>	<b>.471</b>	<b>6-2</b>	<b>2-7</b>	<b>19-11</b>	<b>.633</b>	<b>13-2</b>	<b>2-8</b>	<b>4-1</b>	<b>L2</b>	
Florida	8-9	.471	5-3	3-6	15-15	.500	9-5	4-7	2-3	W1	
Mississippi State	8-9	.471	5-4	3-5	20-10	.667	12-4	4-5	4-1	W2	
Georgia	6-11	.353	5-4	1-7	16-14	.533	13-4	1-9	2-1	L4	
Ole Miss	3-14	.177	1-8	2-6	11-19	.367	7-10	2-8	2-1	L1	
South Carolina	3-14	.177	0-8	3-6	10-20	.333	6-8	4-8	0-4	L3	
LSU	2-15	.118	2-7	0-8	13-17	.433	10-8	0-8	3-1	L2	

AP (Feb. 27)		
1	Houston (49)	27-2 1,531
<b>2</b>	<b>ALABAMA (5)</b>	<b>25-4 1,456</b>
3	Kansas (8)	24-5 1,445
4	UCLA	25-4 1,391
5	Purdue	24-5 1,200
6	Marquette	23-6 1,173
<b>7</b>	<b>BAYLOR</b>	<b>21-8 1,099</b>
8	Arizona	24-5 1,091
9	Texas	22-7 1,077
10	Gonzaga	25-5 1,026
11	Kansas State	22-7 1,002
<b>12</b>	<b>TENNESSEE</b>	<b>21-8 736</b>
13	Virginia	21-6 71
14	UConn	22-7 714
15	Indiana	20-9 697
16	Miami (Fla.)	23-6 668
17	Saint Mary's	25-6 592
<b>18</b>	<b>SAN DIEGO STATE</b>	<b>23-5 552</b>
19	Xavier	21-8 505
20	Providence	21-8 299
21	Maryland	20-9 184
22	TCU	19-10 173
<b>23</b>	<b>KENTUCKY</b>	<b>20-9 162</b>
<b>24</b>	<b>TEXAS A&amp;M</b>	<b>21-8 161</b>
25	Pittsburgh	21-8 140

COACHES (Feb. 27)		
1	Houston (27)	27-2 794
<b>2</b>	<b>ALABAMA (2)</b>	<b>25-4 752</b>
3	Kansas (3)	24-5 729
4	UCLA	25-4 728
5	Purdue	24-5 630
6	Marquette	23-6 626
7	Texas	22-7 558
<b>8</b>	<b>BAYLOR</b>	<b>21-8 527</b>
9	Arizona	24-5 518
10	Gonzaga	25-5 515
11	Kansas State	22-7 469
12	Virginia	21-6 389
13	Indiana	20-9 362
<b>14</b>	<b>TENNESSEE</b>	<b>21-8 353</b>
15	Miami-Florida	23-6 349
16	Saint Mary's	25-6 339
17	Xavier	21-8 274
18	Connecticut	22-7 254
19	San Diego St.	23-5 251
<b>20</b>	<b>PROVIDENCE</b>	<b>21-8 239</b>
<b>21</b>	<b>TEXAS A&amp;M</b>	<b>21-8 113</b>
<b>22</b>	<b>TEXAS CHRISTIAN</b>	<b>19-10 109</b>
<b>23</b>	<b>CREIGHTON</b>	<b>18-11 95</b>
24	Maryland	20-9 82
25	Pittsburgh	21-8 64

RECEIVING VOTES: **CREIGHTON 87**, Duke 78, Oral Roberts 40, Northwestern 39, Florida Atlantic 25, Iowa State 20, Nevada 17, **MISSOURI 16**, **ARKANSAS 7**, North Carolina State 6, Charleston 6, Clemson 5, Memphis 4, Boise State 3, VCU 1, West Virginia 1

RECEIVING VOTES: Northwestern 52; **KENTUCKY 49**; NC State 48; Iowa State 42; Duke 29; Florida Atlantic 26; Oral Roberts 11; Southern California 9; Nevada 5; Toledo 3; Clemson 3; Kent St. 2; Boise St. 2.

SEC SCHEDULE		
<b>SATURDAY, MARCH 4</b>		
Alabama at Texas A&M	TV	CT
Georgia at South Carolina	CBS	11:00 am
Tennessee at Auburn	SECN	12:00 pm
<b>Kentucky at Arkansas</b>	ESPN	1:00 pm
Ole Miss at Missouri	CBS	1:00 pm
LSU at Florida	SECN	2:30 pm
Mississippi State at Vanderbilt	SECN	5:00 pm
SECN	7:30 pm	
<b>SEC TOURNAMENT</b>		
<b>WEDNESDAY, MARCH 8</b>		
GM1 - #13 seed vs #12 seed	SECN	6:00 pm
GM2 - #14 seed vs #11 seed	SECN	TBD*
<b>THURSDAY, MARCH 9</b>		
GM3 - #9 seed vs #8 seed	SECN	12:00 pm
GM4 - Winner GM4 vs #5 seed	SECN	TBD*
GM5 - #10 seed vs #7 seed	SECN	6:00 pm
GM6 - Winner GM2 vs #6 seed	SECN	TBD*
<b>FRIDAY, MARCH 10</b>		
GM7 - Winner GM3 vs #1 seed	ESPN	12:00 pm
GM8 - Winner GM4 vs #4 seed	ESPN	TBD*
GM9 - Winner GM5 vs #2 seed	SECN	6:00 pm
GM6 - Winner GM6 vs #3 seed	SECN	TBD*
<b>SATURDAY, MARCH 11</b>		
Semifinals	ESPN	Noon & TBD*
<b>SUNDAY, MARCH 12</b>		
Championship	ESPN	Noon

\*Game will start 25 minutes after the conclusion of the previous game

HOGS RANKING BY WEEK				
WEEK	AP	COACH	NET	
Preseason	<b>10</b>	<b>10</b>	No Poll	
Nov. 14	<b>9</b>	<b>10</b>	No Poll	
Nov. 21	<b>9</b>	<b>9</b>	No Poll	
Nov. 28	<b>T11</b>	<b>11</b>	No Poll	
Dec. 5	<b>9</b>	<b>8</b>	<b>25</b>	
Dec. 12	<b>10</b>	<b>10</b>	<b>24</b>	
Dec. 19	<b>10</b>	<b>8</b>	<b>17</b>	
Dec. 26	<b>9</b>	<b>7</b>	<b>10</b>	
Jan. 2	<b>13</b>	<b>13</b>	<b>12</b>	
Jan. 9	<b>15</b>	<b>16</b>	<b>16</b>	
Jan. 16	<b>25</b>	<b>25</b>	<b>27</b>	
Jan. 23	<b>T33</b>	<b>RV (9)</b>	<b>27</b>	
Jan. 30	<b>T39</b>	<b>RV (9)</b>	<b>28</b>	
Feb. 6	<b>34</b>	<b>RV (11)</b>	<b>29</b>	
Feb. 13	<b>35</b>	<b>RV (4)</b>	<b>23</b>	
Feb. 20	<b>32</b>	<b>RV (6)</b>	<b>19</b>	
Feb. 27	<b>34</b>	<b>RV (7)</b>	<b>14</b>	
Mar 6				
Mar 13				
Apr. 4				

ARKANSAS IN THE POLLS										
Ranking in AP Poll unless "*" indicating only ranked in the Coaches Poll										
As	Overall	H	A	N	Last Meeting	Last Win				
As #1	16-4	8-0	6-2	2-2	W, 97-79 vs #14 Georgetown @MEM (11/27/94)	Same				
As #2	38-4	17-1	7-0	14-3	W, 76-72 vs #2 Duke @NCAA (4/4/94)	Same				
As #3	29-5	13-0	10-5	6-0	W, 97-79 vs Tennessee (1/7/95)	Same				
As #4	13-2	8-0	3-2	2-0	W, 94-71 at Missouri (12/3/94)	Same				
As #5	13-8	1-1	2-4	10-3	L (OT), 95-93 vs #3 Kentucky @SEC (3/12/95)	69-58 vs #20 Alabama @SEC (3/11/95)				
As #6	18-3	6-0	5-0	7-3	L, 89-78 vs #1 UCLA @NCAA (4/3/95)	75-68 vs #4 N. Carolina @NCAA (4/1/95)				
As #7	18-1	4-0	7-0	7-1	W, 68-66 vs Auburn (3/4/95)	Same				
As #8	9-10	6-1	1-5	2-4	L, 78-71 vs LSU @SEC (3/13/21)	70-64 vs Missouri @SEC (3/12/21)				
As #9	27-7	7-1	6-2	15-4	L, 60-57 at LSU (12/28/22)	88-78 vs Oklahoma (12/10/22) @ Tulsa				
As #10	20-4	11-1	2-1	7-2	W, 85-51 vs UNC Asheville (12/21/22)	Same				
As #11	22-6	12-2	6-4	4-0	W, 99-58 vs San Jose St (12/03/22)	Same				
As #12	22-9	11-0	8-5	2-4	L, 88-66 vs Oklahoma (12/11/21)	86-66 vs Charlotte (12/8/21)				
As #13	18-6	12-1	3-5	3-0	L, 72-59 at #22 Auburn (1/7/23)	74-68 vs #20 Missouri (1/4/23)				
As #14	29-5	13-0	8-2	8-3	L, 78-74 at #13 Tennessee (3/5/22)	77-73 vs LSU (3/2/22)				
As #15	16-6	4-2	9-2	3-2	L, 97-84 at Vanderbilt (1/4/23)	90-68 vs Tennessee State (11/7/00)				
As #16	17-5	12-0	3-4	2-1	W, 93-80 vs UNI (11/17/21)	Same				
As #17	18-9	5-0	5-2	****8-7	W, 69-78 vs #9 Duke @NCAA (3/26/22)	74-68 vs #1 Gonzaga @NCAA (3/24/22)				
As #18	20-9	*10-4	8-4	2-1	W, 75-73 vs #6 Kentucky (2/26/22)	Same				
As #19	16-7	8-2	3-3	5-2	L, 96-82 vs Ole Miss (1/17/15)	67-45 vs Wofford (11/9/07)				
As #20	24-4	**11-0	10-****	12-4	W, 83-75 vs LSU (2/27/21)	Same				
As #21	6-4	3-0	0-1	3-3	L, 87-78 vs #15 N. Carolina @NCAA (3/21/15)	56-53 vs Wofford @NCAA (3/19/15)				
As #22	8-5	4-1	2-3	2-1	L, 78-77 at Auburn (1/6/18)	84-79 (OT) vs Miss State @SEC (3/6/99)				
As #23	7-1	5-0	2-1	0-0	W, 58-48 vs #16 Tennessee (2/19/22)	Same				
As #24	7-1	4-0	3-0	0-1	L, 89-81 vs Hofstra @ NLR (12/18/21)	Same				
As #25	6-3	6-0	0-3	0-1	W, 69-57 vs Ole Miss (01/21/23)	Same				
TOT.	437-128	201-17	110-60	126-52	W, 69-57 vs Ole Miss (01/21/23)	Same				

ARKANSAS VERSUS THE POLLS										
Ranking in AP Poll unless "*" indicating only ranked in the Coaches Poll										
Vs	Overall	H	A	N	Last Meeting	Last Win				
Vs #1	3-11	1-2	0-2	2-7	W, 74-68 vs Gonzaga @NCAA (03/24/22)	Same				
Vs #2	6-9	5-2	0-6	1-1	L, 86-83 at Alabama (2/25/23)	Same				
Vs #3	0-15	0-1	0-3	0-11	L, 81-72 vs Baylor @ NCAA (3/29/21)	--				
Vs #4	5-13	2-3	1-7	2-3	L, 84-69 vs Alabama (1/11/23)	96-88 vs Oklahoma (12/30/08)				
Vs #5	4-4	4-1	0-1	0-2	W, 74-71 vs Texas A&M (1/27/16)	Same				
Vs #6	7-11	4-3	0-5	3-3	W, 75-73 vs Kentucky (2/26/22)	Same				
Vs #7	1-5	1-0	0-1	0-4	W, 67-64 vs Texas (1/6/09)	Same				
Vs #8	3-4	2-0	1-3	0-1	L, 82-65 vs Kentucky @SEC (3/12/17)	88-61 vs Alabama (1/6/07)				
Vs #9	2-6	0-0	1-4	1-2	L, 78-69 vs Duke @NCAA (3/26/22)	91-82 vs Arizona @NCAA (4/2/94)				
Vs #10	5-5	2-2	2-1	1-2	L, 90-87 vs Creighton (11/22/22)	(OT), 86-81 at Missouri (2/13/21)				
Vs #11	5-8	2-2	1-4	2-2	L (OT), 79-76 vs Auburn (2/4/20)	104-93 vs Missouri (12/5/95)				
Vs #12	7-10	2-2	2-5	*3-3	L, 75-57 at Tennessee (2/28/23)	Same				
Vs #13	6-4	3-0	0-2	3-2	L, 78-74 at Tennessee (3/5/22)	87-85 vs Kentucky (1/14/14)				
Vs #14	5-7	3-2	0-3	2-2	L, 67-64 at Texas Tech (1/26/19)	91-82 vs Auburn (2/27/18)				
Vs #15	3-5	3-0	0-2	0-3	L, 87-78 vs N. Carolina @NCAA (3/21/15)	98-88 vs Mississippi State (1/7/12)				
Vs #16	4-7	2-2	0-4	2-1	W, 58-48 vs Tennessee (2/19/22)	Same				
Vs #17	4-4	1-2	1-1	2-1	L, 67-64 at Baylor (1/28/23)	(OT), 78-74 vs San Diego St (11/23/22)				
Vs #18	5-7	1-2	2-3	2-2	L, 84-67 at Ole Miss (1/19/19)	80-73 at Ole Miss (1-31-10)				
Vs #19	8-3	3-1	3-1	2-1	W, 90-89 at LSU (2/2/19)	Same				
Vs #20	11-5	5-2	1-2	5-1	W, 74-68 vs Missouri (1/5/23)	Same				
Vs #21	5-3	2-1	1-0	2-2	W, 68-66 vs TX Tech @NCAA (3/21/21)	Same				
Vs #22	4-3	4-1	0-2	0-0	L, 72-59 at #22 Auburn (1/7/23)	(OT), 77-76 vs Kentucky (2/23/11)				
Vs #23	3-7	1-2	0-3	2-2	W, 80-72 vs Florida @SEC (3/9/18)	Same				
Vs #24	2-4	1-2	*0-1	*1-1	*L, 90-59 at Alabama (1/16/21)	*86-72 vs Indiana @NCAA (3/21/08)				
Vs #25	4-5	*3-2	*0-1	1-2	L, 62-56 at Texas A&M (2/15/16)	82-74 vs Vanderbilt (1/31/12)				
TOT.	112-164	57-36	16-67	39-61	L, 75-57 at #12 Tennessee (2/28/23)	74-68 vs #20 Missouri (1/4/23)				

RANKED ARKANSAS VERSUS RANKED OPPONENT										
Overall	H	A	N							
48-50	18-4	4-16	26-30							
				LAST TIME: #13 ARK at #22 AUB - L, 72-59 (01/07/23)				LAST W: 74-68 v #20 MIZ (01/04/23)		
				LAST W at Home: #13 ARK v #20 MIZ - W, 74-68 (01/04/23)						
				LAST W on Road: #10 ARK at #18 BAMA - W, 86-80 (2/15/95)						
				LAST W vs Neutral: #9 ARK vs #17 AZTECS - W, 78-74 (ot) (11/23/22)						

LAST TIME HOGS WON AS TOP 25										
HOME			ROAD			NEUTRAL				
#1: Miss State	3/5/94	LSU	3/2/94	Georgetown	11/27/94					
#2: NW (La) St	12/4/93	Baylor	1/26/91	Duke	4/4/94					
#3: Tennessee	1/7/95	Ole Miss	1/4/95	Iowa	12/30/94					
#4: Jackson St	11/30/94	Missouri	12/03/94	SMU	3/2/78					
#5: Miss State	1/1/95	Tennessee	1/29/94	Alabama	3/11/95					

# VERSUS 2022-23 OPPONENTS

## NON-CONFERENCE

School	Gms	Series Record	H	A	N	Last Meeting
Baylor	145	Arkansas Leads, 96-49	53-11	37-33	6-5	A - L, 67-64 (2/28/23)
Bradley	1	Arkansas Leads, 1-0	0-0	0-0	1-0	N - W, 76-57 (12/17/22) @ NLR
Creighton	3	Creighton Leads, 2-1	0-0	0-1	2-0	N - L, 90-87 (11/22/22)
Fordham	3	Arkansas Leads, 2-1	1-0	0-0	1-1	H - W, 64-48 (11/11/22)
Louisville	8	Series Tied 4-4	0-1	1-0	3-3	N - W, 80-54 (11/21/22)
North Dakota State	2	Arkansas Leads, 2-0	2-0	0-0	0-0	H - W, 76-58 (11/07/22)
Oklahoma	30	Arkansas Leads, 19-13	8-5	3-7	6-1	N - W, 88-78 (12/10/22) @Tulsa
San Diego State	3	Arkansas Leads, 3-0	0-0	0-0	3-0	N - W, 78-74 (ot) (11/23/22)
San Jose State	1	Arkansas Leads, 1-0	1-0	0-0	0-0	H - W, 89-58 (12/03/22)
South Dakota State	1	Arkansas Leads, 1-0	1-0	0-0	0-0	H - W, 71-56 (11/16/22)
Troy	6	Arkansas Leads, 5-1	3-1	0-0	2-0	H - W, 74-61 (11/28/22)
UNC Asheville	1	Arkansas Leads, 1-0	1-0	0-0	0-0	H - W, 85-51 (12/21/22)
UNC Greensboro	2	Arkansas Leads, 2-0	2-0	0-0	0-0	H - W, 65-58 (12/06/22)

## SOUTHEASTERN CONFERENCE

School	Gms	Series Record	H	A	N	Last Meeting
Alabama	68	Arkansas Leads, 36-32	20-7	8-23	8-2	A - L, 86-83 (02/25/23)
• SEC Only	58	Series Tied, 29-29	20-7	8-21	1-1	
Auburn	58	Arkansas Leads, 37-21	23-5	13-15	1-1	A - L, 72-59 (01/07/23)
• SEC Only	57	Arkansas Leads, 37-20	23-5	13-15	1-0	
Florida	41	Arkansas Trails, 15-26	10-7	3-14	2-5	H - W, 84-65 (02/18/23)
• SEC Only	SAME					
Georgia	42	Arkansas Leads, 26-16	13-3	6-10	6-3	H - W, 97-65 (02/22/23)
• SEC Only	SAME					
Kentucky	47	Arkansas Trails, 14-33	8-8	5-15	1-10	A - W, 88-73 (02/07/23)
• SEC Only	42	Arkansas Trails, 14-28	8-8	5-13	1-8	
LSU	77	Arkansas Leads, 42-35	23-8	13-20	6-7	H - W, 60-40 (01/24/23)
• SEC Only	68	Arkansas Leads, 38-30	23-8	12-19	3-3	
Ole Miss	85	Arkansas Leads, 52-33	18-11	10-20	24-2	H - W, 67-57 (01/21/23)
• SEC Only	56	Arkansas Leads, 30-27	18-10	10-18	1-0	
Mississippi State	68	Arkansas Leads, 35-33	23-9	7-23	5-1	H - L, 70-64 (02/11/23)
• SEC Only	59	Arkansas Leads, 30-29	22-8	6-21	2-0	
Missouri	60	Arkansas Leads, 33-27	19-10	12-17	2-0	A - L, 76-79 (01/18/23)
• SEC Only	23	Arkansas Leads, 14-9	9-2	4-7	1-0	
South Carolina	38	Arkansas Leads, 23-15	12-5	8-8	3-2	A - W, 65-63 (02/04/23)
• SEC Only	SAME					
Tennessee	47	Arkansas Trails, 22-25	12-4	4-16	6-5	A - L, 75-57 (02/28/23)
• SEC Only	43	Arkansas Trails, 19-24	12-4	4-16	3-4	
Texas A&M	166	Arkansas Leads, 106-60	61-15	38-40	7-5	A - L, 62-56 (02/15/23)
• SEC Only	20	Arkansas Leads 11-9	9-1	2-7	0-1	
Vanderbilt	43	Arkansas Leads, 29-14	16-4	8-9	5-1	A - L, 97-84 (01/14/23)
• SEC Only	41	Arkansas Leads 28-13	15-4	8-8	5-1	

## AT THE SEC TOURNEY

Overall: ..... 29-29  
 1st Rd: ..... 4-10  
 2nd Rd: ..... 1-2  
 Quarterfinal: ..... 16-2  
 Semifinal: ..... 7-9  
 Final: ..... 1-6

## RECORD BY OPPONENT

Opponent	Record	Last Meeting
Alabama	1-1	1995, W, 69-58 (Semis)
Auburn	1-0	2000, W, 75-67 (Final)
Florida	2-5	2019, L, 66-50 (2nd)
Georgia	6-3	2015, W, 60-49 (Semis)
Kentucky	1-9	2017, L, 82-65 (Final)
LSU	3-3	2022, W, 79-67 (Quart)
Ole Miss	1-0	2017, W, 73-72 (Quart)
Mississippi State	2-0	2007, W, 81-72 (Semis)
Missouri	1-0	2021, W, 70-64 (Quart)
South Carolina	3-2	2018, W, 69-64 (2nd)
Tennessee	3-4	2018, L, 84-66 (Semis)
Texas A&M	0-1	2022, L, 82-64 (Semis)
Vanderbilt	5-1	2020, W, 86-73 (1st)

## AT THE NCAA TOURNEY

Overall: ..... 48-34  
 1st Rd: ..... 19-8  
 2nd Rd: ..... 11-10  
 Sweet 16: ..... 8-5  
 Elite 8: ..... 6-5  
 Final Four: ..... 2-4  
 Championship: ..... 1-1  
 - Regional/Final Consolations: ..... 2-1

## RECORD BY OPPONENT

Opponent	Record	Last Meeting	Opponent	Record	Last Meeting
Alabama	1-0	1991, W, 93-70 (Sweet 16)	Nebraska	1-0	1998, W, 74-65 (1st)
Arizona	1-0	1994, W, 91-82 (Final 4)	New Mexico State	1-0	2022, W, 53-48 (2nd)
Arizona State	1-0	1991, W, 97-90 (2nd)	Notre Dame	1-0	1979, W, 71-69 (Final 4)
Baylor	0-1	2021, L, 81-72 (Elite 8)	N.C. A&T	1-0	1994, W, 94-79 (1st)
Bucknell	0-1	2006, L, 59-55 (1st)	Oklahoma State	0-2	1958, L, 65-4 (Sweet 16)
Butler	0-1	2018, L, 79-62 (1st)	Oral Roberts	1-0	2021, W, 72-70 (Sweet 16)
Cal St-Fullerton	1-0	1979, W, 61-58 (Elite 8)	Oregon	1-0	1945, W, 79-76 (Elite 8)
Cincinnati	0-1	1958, L, 97-62 (Final 4 con)	Oregon State	0-1	1949, L, 56-38 (Elite 8)
Colgate	1-0	2021, W, 85-68 (1st)	Penn State	1-0	1996, W, 86-80 (1st)
Dayton	1-0	1990, W, 86-84 (2nd)	Princeton	1-0	1990, W, 68-64 (1st)
Duke	1-2	2022, L, 78-69 (Elite 8)	Purdue	1-0	1983, W, 78-68 (2nd)
Georgetown	1-1	2001, L, 63-61 (1st)	St. John's	1-1	1993, W, 80-74 (2nd)
Georgia State	1-0	1991, W, 117-76 (1st)	Seton Hall	1-0	2017, W, 77-71 (1st)
Gonzaga	1-0	2022, W, 74-68 (Sweet 16)	Siena	1-0	1999, W, 94-80 (1st)
Holy Cross	1-0	1993, W, 94-64 (1st)	Southern Cal	0-1	2007, L, 77-60 (1st)
Indiana	1-0	2008, W, 86-72 (1st)	Syracuse	1-0	1995, W, 96-94 OT (2nd)
Indiana State	0-1	1979, L, 73-71 (Elite 8)	Texas	1-0	1990, W, 88-85 (Elite 8)
Iowa	1-1	1999, L, 82-72 (2nd)	Texas Southern	1-0	1995, W, 79-78 (1st)
Kansas	0-1	1991, L, 93-71 (Elite 8)	Texas Tech	1-0	2021, W, 68-66 (2nd)
Kansas State	0-2	1982, L, 65-64 (2nd)	Tulsa	1-0	1994, W, 103-84 (Sweet 16)
Kentucky	0-1	1979, L, 64-59 (Final 4)	UCLA	1-1	1995, L, 89-78 (Final)
LSU	0-1	1981, L, 75-56 (Sweet 16)	Utah	0-1	1998, L, 69-65 (2nd)
Louisville	2-2	1989, L, 93-74 (2nd)	Vermont	0-1	2022, W, 75-71 (1st)
Loyola-Marymount	1-0	1989, W, 120-101 (1st)	Villanova	0-1	1988, L, 82-74 (1st)
Marquette	1-0	1996, W, 65-56 (2nd)	Virginia	1-1	1995, W, 68-61 (Elite 8)
UMass	0-1	1996, L, 79-63 (Sweet 16)	Wake Forest	0-1	1977, L, 86-80 (1st)
Memphis	1-1	1995, W, 96-91 OT (Sweet 16)	Washington State	0-1	1941, L, 64-53 (Final 4)
Mercer	1-0	1981, W, 73-67 (1st)	Weber State	2-0	1980, W, 74-63 (2nd)
Miami (Fla.)	0-1	2000, L, 75-71 (1st)	Wofford	1-0	2015, W, 56-53 (2nd*)
Michigan	1-0	1994, W, 76-68 (Elite 8)	Wyoming	2-0	1949, W, 61-48 (Reg con)
Murray State	1-0	1992, W, 80-60 (1st)			



# #PROHOGS

**41** NBA Draft Selections

**16** All-Star Game Appearances

**14** All-Defensive Team Honors



**PATRICK BEVERLEY**  
 • 11th Year in NBA  
 • 3x NBA All-Defensive Team  
 • 2009 - 2nd RD/42nd overall



**DANIEL GAFFORD**  
 • 4th Year in NBA  
 • 2019 - 2nd RD/38th overall



**ISAIAH JOE**  
 • 3rd Year in NBA  
 • 2020 - 2nd RD/49th overall



**MOSES MOODY**  
 • 2nd Year in NBA  
 • 1st Hog to be "1 & Done"  
 • 2021 - 1st RD/14th Pick  
 • 2022 NBA Champion



**BOBBY PORTIS**  
 • 8th Year in NBA  
 • 2021 NBA Champion  
 • 2015 - 1st RD/22nd overall



**STANLEY UMUDE**  
 • 1st Year in NBA  
 • 2023 Free Agent  
 • Inked 10-day contract 2/10/23



**JAYLIN WILLIAMS**  
 • 1st Year in NBA  
 • 2022 - 2nd RD/34th overall

**CURRENT #PROHOGS TO PLAY IN NBA**  
 • Courtney Fortson (Clippers, Rockets)  
 • Mason Jones (Rockets, 76ers, Lakers)  
 • Dusty Hannahs (Grizzlies)  
 • Daryl Macon (Mavericks, Heat)  
 • Sonny Weems (Nuggets, Raptors, Suns, 76ers)

**13** First Round Draft Picks

**7** All-NBA Selections

**6** NBA Champions



## PROHOGS AROUND THE WORLD

- Adrio Bailey #** Frankston Blues (Australia)
- Jaylen Barford Lokomotiv (Russia)
- Coty Clarke Nagoya DD (Japan)
- Jeantal Cylla #** Union SF (Argentina)
- Jabril Durham Szolnok (Hungary)
- Olumuyiwa Famutimi Scarborough (Canada)
- Courtney Fortson PGE Spojnia Stargard (Poland)
- Dusty Hannahs Santa Cruz Warriors (G League)
- Delvon Johnson Usti n/Labem (Czech Republic)
- Joe Johnson Triplets (USA BIG3)
- Mason Jones #** Mexico City (G League)
- Chris Lykes #** Horsens IC (Denmark)
- Daryl Macon Unics (Russia)
- JD Notae #** Aris (Greece)
- Emeka Obukwelu #** Skrijevo (Croatia)
- Michael Qualls Al Riyadi (Lebanon)
- Jalen Tate #** Peja (Kosovo)
- Dustin Thomas Prishtina (Kosovo)
- Charles Thomas Penarol (Uruguay)
- Justin Smith #** Delaware Blue Coats (G League)
- Au'Diese Toney #** Lakeland Magic (G League)
- Stanley Umude #** Motor City Cruise (G League)
- Trey Wade #** Arka Gdynia (Poland)
- Sonny Weems Shanxi Loongs (China)

# - Played for Eric Musselman





# ERIC MUSSELMAN

## ARKANSAS HEAD COACH

### San Diego, 1987

92-39 • 4th year as Arkansas head coach  
 202-73 • 8th year as collegiate head coach  
 503-291 • 14 seasons as professional head coach

- 1996 USBL Coach of the Year
- 2003 NBA Coach of the Year Runner-Up
- 2012 NBA D-League Coach of the Year
- 2016 Bleacher Report's Mountain West Coach of the Year
- 2017 USBWA District VIII Coach of the Year
- 2018 USBWA District VIII Coach of the Year
- 2018 NABC District 17 Coach of the Year
- 2018 Mountain West Coach of the Year
- 2021 Jim Phelan Coach of the Year Finalist
- 2021 Werner Ladder Naismith Coach of the Year Semifinalist
- 2021 Basketball Times Midlands District Coach of the Year

## COLLEGIATE HEAD COACHING RECORD

Year	Overall	Conf	Finish	Conf Tourn	NCAA/CBI Postseason
2015-16	24-14	10-8	MW (T4th)	1-1	5-1 • CBI Champion
2016-17	28-7	14-4	<b>MW (1st)</b>	3-0 *	0-1 • #12 seed NCAA 1st Rd
2017-18	29-8	15-3	<b>MW (1st)</b>	1-1	2-1 • #7 seed NCAA Sweet 16
2018-19	29-5	15-3	<b>MW (1st)</b>	1-1	0-1 • #7 seed NCAA 1st Rd
2019-20	20-12	7-11	SEC (T10th)	1-0 +	Canceled
2020-21	25-7	13-4	SEC (2nd)	1-1	3-1 • #3 seed Elite 8
2021-22	28-9	13-5	SEC (4th)	1-1	3-1 • #4 seed Elite 8
2022-23	19-11	8-9			
<b>Total</b>	<b>202-73</b>	<b>95-47</b>		<b>9-5</b>	<b>13-6 (8-5 NCAA / 5-1 CBI)</b>

\* - Tournament champion / + - SEC Tourney canceled after Rd 1 due to COVID

## MUSSELMAN'S CAREER AS HEAD COACH

NOTE: Professional basketball DOES NOT count postseason toward season W-L record nor to head coach W-L record

Year	Team	League	Record	Note for the Season	Reg. Season Div./Conf. Finish	Postseason
1989-90	Rapid City	CBA	42-14	<b>MOST WINS IN CBA</b>	1st National Conf.	Finals (8-8) *
1991-92	Rapid City	CBA	37-19	<b>2nd-most wins in CBA</b>	1st National Conf.	Finals (9-7) *
1992-93	Rapid City	CBA	44-12	<b>MOST WINS IN CBA</b>	1st National Conf.	Conf. Finals (5-3) *
1993-94	Rapid City	CBA	37-19	<b>MOST WINS IN CBA</b>	1st National Conf.	Conf. Finals (5-5) *
1994-95	Rapid City	CBA	31-25	6th-most wins in CBA	5th National Conf.	Conf. 1st Rd (0-2) *
1995-96	Florida	CBA	41-15	<b>MOST WINS IN CBA</b>	1st National Conf.	Conf. Finals (5-3) *
1996-97	Florida	CBA	38-18	<b>2nd-most wins in CBA</b>	1st American Conf.	Finals (7-6) *
1995	Florida	USBL	25-2	<b>MOST WINS IN USBL</b>	1st Overall	Champion (1-0) *
1996	Florida	USBL	28-1	<b>MOST WINS IN USBL</b>	1st Southern Div.	Champion (3-0) *
2002-03	Golden State	NBA	38-44	6th Pacific Division	11th Western Conf.	--
2003-04	Golden State	NBA	37-45	T4th Pacific Division	11th Western Conf.	--
2006-07	Sacramento	NBA	33-49	5th Pacific Division	11th Western Conf.	--
2010-11	Reno	D-League	34-16	<b>2nd-most wins in NBADL</b>	1st Western Conf.	Semifinals (2-3) *
2011-12	Los Angeles	D-League	38-12	<b>MOST WINS IN NBADL</b>	1st Western Conf.	Finals (5-2) *
2015-16	Nevada	NCAA	24-14	<b>Led NCAA in FT Made</b>	T4th Mountain West	CBI Champion (5-1)
2016-17	Nevada	NCAA	28-7	T16th for Most wins NCAA	1st Mountain West	#12 seed - NCAA 1st Rd (0-1)
2017-18	Nevada	NCAA	29-8	2nd in NCAA in A-TO ratio	1st Mountain West	#7 seed - NCAA Sweet 16 (2-1)
2018-19	Nevada	NCAA	29-5	7th in NCAA in W-L%	1st Mountain West	#7 seed - NCAA 1st Rd (0-1)
2019-20	Arkansas	NCAA	20-12	<b>Led NCAA in 3Pt% Def</b>	<b>T10th SEC</b>	<b>Canceled</b>
2020-21	Arkansas	NCAA	25-7	NCAA: 2nd FT/11th Scoring	<b>2nd SEC</b>	<b>#3 seed - NCAA Elite 8 (3-1)</b>
2021-22	Arkansas	NCAA	28-9	<b>Led NCAA in FTM/FTA</b>	<b>4th SEC</b>	<b>#4 seed - NCAA Elite 8 (3-1)</b>
2022-23	Arkansas	NCAA	19-11			
2010	Dominican Team		5-1	Silver Medal Centrobasket Championship		
2011	Venezuelan Team		12-9	5th FIBA Americas Championship		
2012	Venezuelan Team		7-4	Silver Medal FIBA South American Championship		

## MUSSELMAN COMPOSITE COACHING RECORD

COLLEGIATE	8th Yr	Overall	Conf	Conf Tourn	NCAA/CBI	ALL POST
Nevada	4 yrs	202-73	95-47	9-5	8-5 / 5-1	22-11
Arkansas	4 yrs	92-39	41-29	3-2	6-2 / --	9-4
<b>PROFESSIONAL</b>	<b>14 Seasons</b>	<b>503-291</b>	<b>(50-39 Postseason *)</b>			
<b>CBA</b>	<b>7 years</b>	<b>270-122</b>	<b>(39-34 Postseason*)</b>			
Rapid City	5 years	191-89	(27-25 Postseason *)			
Florida	2 years	79-33	(12-9 Postseason *)			
<b>USBL</b>	<b>2 years</b>	<b>53-3</b>	<b>(4-0 Postseason *)</b>			
Florida	2 years	53-3	(4-0 Postseason *)			
<b>NBA</b>	<b>3 years</b>	<b>108-138</b>	<b>--</b>			
Golden State	2 years	75-89	--			
Sacramento	1 year	33-49	--			
<b>D-League</b>	<b>2 years</b>	<b>72-78</b>	<b>(7-5 Postseason *)</b>			
Reno	1 year	34-16	(2-3 Postseason *)			
Los Angeles	1 year	28-12	(5-2 Postseason *)			
<b>INTERNATIONAL</b>	<b>3 Years</b>	<b>24-14</b>	<b>--</b>			
Dominican	1 years	5-1	--			
Venezuelan	2 years	19-13	--			

\* - Note, professional basketball does not include playoff results in W-L record  
 \* - Musselman's pro record including playoffs is 553-330

## MUSSELMAN STOPS BY YEAR

1988-89	General Mgr	Rapid City Thrillers	CBA
1989-90	Head Coach	Rapid City Thrillers	CBA
1990-91	Asst. Coach	Minnesota Timberwolves	NBA
1991-92	Head Coach	Rapid City Thrillers	CBA
1992-93	Head Coach	Rapid City Thrillers	CBA
1993-94	Head Coach	Rapid City Thrillers	CBA
1994-95	Head Coach	Rapid City Thrillers	CBA
Spring '95	Head Coach	Florida Sharks	USBL
1995-96	Head Coach	Florida Beachdogs	CBA
Spring '96	Head Coach	Florida Sharks	USBL
1996-97	Head Coach	Florida Beachdogs	CBA
1998-99	Asst. Coach	Orlando Magic	NBA
1999-00	Asst. Coach	Orlando Magic	NBA
2000-01	Asst. Coach	Atlanta Hawks	NBA
2001-02	Asst. Coach	Atlanta Hawks	NBA
2002-03	Head Coach	Golden State Warriors	NBA
2003-04	Head Coach	Golden State Warriors	NBA
2004-05	Asst. Coach	Memphis Grizzlies	NBA
2005-06	Asst. Coach	Memphis Grizzlies	NBA
2006-07	Head Coach	Sacramento Kings	NBA
2007-10	<b>- DID NOT COACH FOR 3 SEASONS -</b>		
2010-11	Head Coach	Reno Bighorns	NBADL
2011-12	Head Coach	Los Angeles Defenders	NBADL
2012-13	Asst. Coach	Arizona State Sun Devils	NCAA
2013-14	Assoc. HC	Arizona State Sun Devils	NCAA
2014-15	Assoc. HC	LSU Tigers	NCAA
2015-16	Head Coach	Nevada Wolf Pack	NCAA
2016-17	Head Coach	Nevada Wolf Pack	NCAA
2017-18	Head Coach	Nevada Wolf Pack	NCAA
2018-19	Head Coach	Nevada Wolf Pack	NCAA
2019-20	Head Coach	Arkansas Razorbacks	NCAA
2020-21	Head Coach	Arkansas Razorbacks	NCAA
2021-22	Head Coach	Arkansas Razorbacks	NCAA
2022-23	Head Coach	Arkansas Razorbacks	NCAA



## MUSSELMAN AT A GLANCE

- Eric Musselman was named Arkansas' 13th head men's basketball coach on April 7, 2019. He has over 30 years of coaching experience, including his seven as a collegiate head coach and 14 as a professional head coach.
- In his first seven years as a collegiate head coach, Musselman has won at least 20 games each season (24, 28, 29, 29, 20, 25 and 28), advanced to all six postseasons played (including five straight NCAA tournaments) and reached three NCAA Sweet 16's, including an Elite 8 appearances with the Hogs in 2021 and '22. Prior to entering the collegiate head coaching ranks, Musselman was a head coach for seven professional teams, including two seasons with the Golden State Warriors (2002-04) and one with the Sacramento Kings (2006-07). He won over 550 games as a professional head coach with a combined pro winning percentage of .626 (553-330).
- Musselman played collegiately at the University of San Diego and helped the Toreros to NCAA Tournament berths in 1984 and 1987. He was recipient of the program's Bugelli Leadership Award as a senior.
- Musselman is married to Danyelle Sargent Musselman, who has worked at ESPN, Fox Sports and the NFL Network as a broadcaster. Musselman has two sons, Michael and Matthew, and the couple has a daughter, Mariah.
- Musselman's father Bill was also an NBA head coach and they were the first father-son combination to become head coaches in the NBA.

## MUSSELMAN DID YOU KNOWS

- Named General Manager of CBA's Rapid City Thrillers at age of 22. The next year, became head coach of the Thrillers at he age of 23, the youngest coach in CBA history.
- From 1990-1997, had 26 players called up to the NBA, the highest number in the league during that span.
- Is the only person in CBA history to coach in five league All-Star Games (1990, 1992, 1993, 1994, 1997)
- The first coach in professional basketball history to win 100 games by the age of 28.
- At the age of 37, named head coach of the Golden State Warriors and was the youngest head coach ever hired by an NBA team at the time.
- He and his father, Bill, were first father-son combination to both become head coaches in NBA history.
- In 2003, was runner-up to Gregg Popovich for NBA Coach of the Year Award voting (231 points, including 26 first-place votes).
- Is the CBA's third all-time winningest coach (270-122 in seven seasons) and the most successful coach (54-3 in two seasons) in the history of the United States Basketball League.
- Led CBA in scoring (116.7 ppg) in 192-93 and was 2nd in NBA in scoring (102.4 ppg) in 2002-03.
- Only needed 130 games to win his 100th game as a collegiate head coach. He was the 27th-fastest coach in NCAA history to reach 100 wins but was the ninth-fastest since 1970.
- In his first season at Arkansas, the Razorbacks led the NCAA in 3-point field goal percentage defense while Arkansas led the NCAA in both free throws made and attempted in 2022.

## MUSSELMAN VS. ALL OPPONENTS

Opponent	Overall	at Nevada	at Arkansas	Last Meeting
Abilene Christian	1-0	0-0	1-0	12/20/20
Air Force	7-0	7-0	0-0	03/05/19
Akron	1-0	1-0	0-0	12/22/18
<b>Alabama</b>	<b>2-4</b>	<b>0-0</b>	<b>2-4</b>	<b>02/25/23</b>
Arizona State	1-0	1-0	0-0	12/07/18
<b>Auburn</b>	<b>3-2</b>	<b>0-0</b>	<b>3-2</b>	<b>02/08/22</b>
Austin Peay	1-0	0-0	1-0	11/12/19
<b>Baylor</b>	<b>0-2</b>	<b>0-0</b>	<b>0-2</b>	<b>01/28/23</b>
Boise State	7-2	7-2	0-0	02/02/19
<b>Bradley</b>	<b>2-0</b>	<b>1-0</b>	<b>1-0</b>	<b>12/17/22</b>
Buffalo	1-0	1-0	0-0	11/25/16
BYU	1-0	1-0	0-0	11/06/18
Cal State Fullerton	0-1	0-1	0-0	11/28/15
California Baptist	1-0	1-0	0-0	11/19/18
Central Arkansas	2-0	0-0	2-0	12/01/21
Charlotte	1-0	0-0	1-0	12/11/21
Cincinnati	2-0	1-0	1-0	11/23/21
Coastal Carolina	1-0	1-0	0-0	11/13/15
Colgate	1-0	0-0	1-0	03/19/21
Colorado State	7-1	7-1	0-0	02/02/19
<b>Creighton</b>	<b>0-1</b>	<b>0-0</b>	<b>0-1</b>	<b>11/22/22</b>
Davidson	1-0	1-0	0-0	11/21/17
Drake	1-0	1-0	0-0	12/12/15
Duke	0-1	0-0	0-1	03/26/22
Eastern Washington	1-0	1-0	0-0	03/21/16
Elon	1-0	0-0	1-0	12/21/21
<b>Florida</b>	<b>3-2</b>	<b>0-1</b>	<b>3-1</b>	<b>02/18/23</b>
<b>Fordham</b>	<b>1-0</b>	<b>0-0</b>	<b>1-0</b>	<b>11/11/22</b>
Fresno Pacific	1-0	1-0	0-0	12/09/15
Fresno State	6-3	6-3	0-0	02/23/19
Gardner-Webb	1-0	0-0	1-0	11/13/21
<b>Georgia</b>	<b>3-1</b>	<b>0-0</b>	<b>3-1</b>	<b>02/21/23</b>
Georgia Tech	1-0	0-0	1-0	11/25/19
Grand Canyon	1-0	1-0	0-0	12/09/18
Gonzaga	1-0	0-0	1-0	03/24/22
Hawai'i	1-1	1-1	0-0	11/24/17
Hofstra	0-1	0-0	0-1	12/18/21
Holy Names	1-0	1-0	0-0	11/30/15
Idaho	1-0	1-0	0-0	11/10/17
Illinois State	1-0	1-0	0-0	11/29/17
Indiana	1-0	0-0	1-0	12/29/19
Iona	1-1	1-1	0-0	11/26/16
Iowa State	0-1	0-1	0-0	03/16/17
Kansas State	1-0	0-0	1-0	11/2/21
<b>Kentucky</b>	<b>3-1</b>	<b>0-0</b>	<b>3-1</b>	<b>02/07/23</b>
Little Rock	1-0	0-0	1-0	12/04/21
Lipscomb	1-0	0-0	1-0	12/05/20
Little Rock	1-0	1-0	0-0	11/16/18
<b>LSU</b>	<b>6-4</b>	<b>0-0</b>	<b>6-4</b>	<b>01/24/23</b>
<b>Louisville</b>	<b>1-0</b>	<b>0-0</b>	<b>1-0</b>	<b>11/21/22</b>
Loyola-Chicago	1-1	1-1	0-0	11/28/18
Loyola Marymount	1-0	1-0	0-0	11/14/16
<b>Ole Miss</b>	<b>4-0</b>	<b>0-0</b>	<b>4-0</b>	<b>01/21/23</b>
Massachusetts	1-0	1-0	0-0	11/23/18
Mercer	1-0	0-0	2-0	11/09/21
<b>Mississippi State</b>	<b>2-4</b>	<b>0-0</b>	<b>2-4</b>	<b>02/11/23</b>
Mississippi Valley	1-0	0-0	1-0	11/25/20
<b>Missouri</b>	<b>6-3</b>	<b>0-0</b>	<b>6-3</b>	<b>01/04/23</b>
Montana	2-0	1-0	1-0	11/16/19
Montana State	1-0	1-0	0-0	11/15/15
Morehead State	2-1	2-1	0-0	04/01/16
New Mexico	5-3	5-3	0-0	02/09/19
New Mexico State	1-0	0-0	1-0	03/19/22
<b>North Dakota State</b>	<b>1-0</b>	<b>0-0</b>	<b>1-0</b>	<b>11/07/22</b>
North Texas	2-0	0-0	2-0	11/29/20

## MUSSELMAN VS. ALL OPPONENTS

Opponent	Overall	at Nevada	at Arkansas	Last Meeting
Northern Iowa	1-0	0-0	1-0	11/17/21
Northern Kentucky	1-0	0-0	1-0	11/30/19
Oakland	1-0	1-0	0-0	11/23/16
<b>Oklahoma</b>	<b>1-1</b>	<b>0-0</b>	<b>1-1</b>	<b>12/10/22</b>
Oklahoma State	0-1	0-0	0-1	01/30/21
Oral Roberts	2-0	0-0	2-0	03/27/21
Oregon State	1-1	1-1	0-0	11/18/16
Pacific	4-0	4-0	0-0	11/09/18
Penn	1-0	0-0	1-0	11/28/21
Portland State	1-0	1-0	0-0	11/25/15
Radford	1-0	1-0	0-0	12/17/17
Rhode Island	1-0	1-0	0-0	11/13/17
Rice	1-0	0-0	1-0	11/05/19
Saint Mary's	0-1	0-1	0-0	11/11/16
<b>San Diego State</b>	<b>4-7</b>	<b>3-7</b>	<b>1-0</b>	<b>11/23/22</b>
San Francisco	0-1	0-1	0-0	12/23/17
<b>San Jose State</b>	<b>6-0</b>	<b>6-0</b>	<b>1-0</b>	<b>12/03/22</b>
Santa Clara	2-0	2-0	0-0	11/15/17
<b>South Carolina</b>	<b>3-1</b>	<b>0-0</b>	<b>3-1</b>	<b>02/04/23</b>
South Dakota	1-0	0-0	1-0	11/22/19
<b>South Dakota State</b>	<b>2-0</b>	<b>1-0</b>	<b>1-0</b>	<b>11/16/22</b>
Southern	1-0	0-0	1-0	12/09/20
Southern Cal	1-0	1-0	0-0	12/01/18
Southern Illinois	1-0	1-0	0-0	12/22/17
<b>Tennessee</b>	<b>2-4</b>	<b>0-0</b>	<b>2-4</b>	<b>02/28/23</b>
Texas	1-0	1-0	0-0	03/16/18
<b>Texas A&amp;M</b>	<b>4-4</b>	<b>0-0</b>	<b>4-4</b>	<b>02/15/23</b>
Texas Tech	1-0	0-0	1-0	03/21/21
TCU	1-1	0-1	1-0	01/25/20
Texas Southern	1-0	0-0	1-0	11/19/19
Texas Tech	0-1	0-1	0-0	12/05/17
Towson	1-0	1-0	0-0	12/21/16
<b>Troy</b>	<b>1-0</b>	<b>0-0</b>	<b>1-0</b>	<b>11/28/22</b>
Tulsa	2-0	1-0	1-0	12/14/19
UC Davis	1-0	1-0	0-0	12/19/17
UC Irvine	2-0	2-0	0-0	12/02/17
UC Santa Barbara	1-0	1-0	0-0	12/22/16
<b>UNC Greensboro</b>	<b>1-0</b>	<b>0-0</b>	<b>1-0</b>	<b>12/06/22</b>
<b>UNC Asheville</b>	<b>1-0</b>	<b>0-0</b>	<b>1-0</b>	<b>12/21/22</b>
UNLV	7-2	7-2	0-0	02/27/19
UT Arlington	1-0	0-0	1-0	12/02/20
Utah	1-0	1-0	0-0	12/29/18
Utah State	7-2	7-2	0-0	03/02/19
Valparaiso	1-0	0-0	1-0	12/21/19
<b>Vanderbilt</b>	<b>3-2</b>	<b>0-0</b>	<b>3-2</b>	<b>01/04/22</b>
Vermont	2-0	1-0	1-0	03/17/16
Washington	1-0	1-0	0-0	12/11/16
West Virginia	1-0	0-0	1-0	01/29/22
Western Kentucky	0-1	0-0	0-1	12/07/19
Wichita State	0-1	0-1	0-0	12/22/15
Wyoming	5-1	5-1	0-0	02/16/19
<b>Totals</b>	<b>202-73</b>	<b>110-34</b>	<b>92-39</b>	

## MUSSELMAN VS. CONFERENCES

American Athletic	4-0	CAA	2-1	Ohio Valley	3-1
American East	2-0	C-USA	4-1	Pac-12	5-1
ACC	3-0	Horizon League	2-0	Patriot League	1-0
Atlantic Sun	2-0	Ind./Non D-1	2-0	SEC	43-32
Atlantic 10	4-0	Ivy League	1-0	SoCon	2-0
Big East	0-1	MAAC	1-1	Southland	2-0
Big Sky	6-0	Mid-American	1-0	SWAC	3-0
Big South	4-0	MEAC	0-0	Summit League	6-0
Big Ten	1-0	Missouri Valley	8-2	Sun Belt	5-0
Big 12	6-7	Mountain West	62-21	WCC	9-2
Big West	5-2	Northeast	0-0	WAC	3-0

## MUSSELMAN RECORD BREAKDOWN

<b>OVERALL:</b>	<b>202-73</b>
<b>- AT ARKANSAS.....</b>	<b>92-39</b>
Home:.....	118-13
Away:.....	60-8 at Arkansas
Neutral:.....	50-43
	16-24 at Arkansas
Neutral:.....	34-17
	16-7 at Arkansas
<b>CONFERENCE GAMES:</b>	<b>95-47</b>
<b>- AT ARKANSAS.....</b>	<b>41-29</b>
Home:.....	59-13
Away:.....	28-8 at Arkansas
	36-34
	13-19 at Arkansas
<b>VS RANKED TEAMS: 12-18</b>	<b>AS RANKED TEAM: .....78-25</b>
<b>- AT ARKANSAS..... 10-15</b>	<b>- AT ARKANSAS..... 40-13</b>
Home:.....	5-4 / 5-4 at Ark
Away:.....	2-9 / 2-8 at Ark
Neutral:.....	5-5 / 3-3 at Ark
Home:.....	41-2 / 23-1 at Ark
Away:.....	15-11 / 3-5 at Ark
Neutral:.....	22-12 / 14-7 at Ark

### RECORD BY MONTH:

November:.....	46-5	21-1 at Arkansas
December:.....	41-12	20-5 at Arkansas
January:.....	42-22	19-14 at Arkansas
February:.....	41-17	20-11 at Arkansas
March:.....	29-17	12-6 at Arkansas
April:.....	1-0	0-0 at Arkansas

<b>WHEN LEADING AT HALFTIME:</b>	<b>155-12</b>
at Arkansas.....	71-8

<b>WHEN TRAILING AT HALFTIME:</b>	<b>44-59</b>
at Arkansas.....	19-30

<b>WHEN TIED AT HALFTIME:</b>	<b>4-1</b>
at Arkansas.....	2-1

<b>OUT-REBOUNDING OPP:</b>	<b>124-19</b>
at Arkansas.....	54-9

<b>BEING OUT-REBOUNDED:</b>	<b>67-49</b>
at Arkansas.....	34-27

<b>REBOUNDS ARE EVEN:</b>	<b>11-4</b>
at Arkansas.....	4-3

<b>WHEN SCORING FIRST:</b>	<b>120-32</b>
at Arkansas.....	54-16

<b>WHEN OPPONENT SCORES FIRST:</b>	<b>82-41</b>
at Arkansas.....	38-23

<b>ONE-POSSESSION GAMES:</b>	<b>24-18</b>
at Arkansas.....	9-10

<b>OVERTIME GAMES:</b>	<b>11-6</b>
at Arkansas.....	5-3

<b>GAMES DECIDED BY 1-5 PTS:</b>	<b>41-30</b>
at Arkansas.....	17-16

<b>GAMES DECIDED BY 6-10 PTS:</b>	<b>37-19</b>
at Arkansas.....	22-11

<b>GAMES DECIDED BY 11-19 PTS:</b>	<b>63-17</b>
at Arkansas.....	30-9

<b>GAMES DECIDED BY 20-PLUS PTS:</b>	<b>51-7</b>
at Arkansas.....	23-3

<b>SHOOTING 50 PERCENT OR BETTER:</b>	<b>65-3</b>
at Arkansas.....	27-2

<b>SHOOTING PCT. BETTER THAN OPP:</b>	<b>169-14</b>
at Arkansas.....	80-9

<b>SHOOTING PCT. WORSE THAN OPP:</b>	<b>32-58</b>
at Arkansas.....	12-30

<b>SHOOTING PCT. SAME AS OPP:</b>	<b>1-1</b>
at Arkansas.....	0-0

<b>OUT-SCORING OPP BENCH:</b>	<b>99-12</b>
at Arkansas.....	46-11

<b>OUT-SCORED BY OPP BENCH:</b>	<b>96-50</b>
at Arkansas.....	43-26

<b>BENCH SCORING EVEN:</b>	<b>7-1</b>
at Arkansas.....	3-1

## MOST POINTS BY A MUSSELMAN TEAM

NOTE: MISSING SOME RESULTS FROM RAPID CITY (CBA) AND FLORIDA (USBL)

142	Arkansas	Mississippi Valley State	11/25/20	W, 142-62
138	LA D-Fenders	Erie BayHawks	02/06/12	W, 138-107
135	LA D-Fenders	Stockton Kings	11/28/11	W, 135-103
135	Sacramento	Charlotte Bobcats	02/28/07	W, 135-120
135	Golden State	Orlando Magic	11/16/02	W, 135-92
133	Golden State	at Milwaukee Bucks	03/08/03	L, 133-138 (OT)
132	LA D-Fenders	Rio Grande Valley Vipers	12/05/11	W, 132-126
128	Sacramento	Los Angeles Lakers	12/29/06	L, 128-132 (OT)
128	Golden State	Utah Jazz	04/08/03	W, 128-102
127	LA D-Fenders	Canton Charge	01/30/12	W, 127-87
127	Reno	Idaho Stampede	12/01/10	W, 127-117
126	Reno	Rio Grande Valley Vipers	004/20/11	L, 126-134

## PLAYER GAME HIGHS:

### MOST POINTS:

at Nevada:	45	Jordan Caroline at New Mexico 01/07/17
	40	Jordan Caroline at Colorado St 02/06/19
	37	D.J. Fenner vs UNLV 02/08/17
	34	Marqueze Coleman at Hawai'i 11/16/15
	33	Caleb Martin at Utah 12/29/18
	32	Marcus Marshall at Wyoming 01/14/17
	32	Marcus Marshall at Washington 12/11/16
	32	Tyron Criswell vs Eastern Washington 03/21/16
	30	4x
at Arkansas:	41	Mason Jones vs Tulsa 12/14/19
	40	Mason Jones vs Auburn 02/04/20
	38	Mason Jones vs Miss State 02/15/20
	37	Mason Jones vs Tennessee 02/26/20
	36	Mason Jones vs LSU 03/04/20
	34	Mason Jones vs South Carolina 01/29/20
	34	Isaiah Joe at Ole Miss 01/11/20
	33	Isaiah Joe vs Texas Southern 11/19/19
	32	Mason Jones vs Rice 11/05/19
	31	Stanley Umude at Georgia 02/02/22
	31	JD Notae at Texas A&M 01/08/22
	30	5x - Last: JD Notae vs Kentucky 02/26/22

Season Opener: 32 Mason Jones vs Rice 11/05/19  
SEC Opener 17 Isaiah Joe & Mason Jones vs TX A&M 01/04/20  
SEC Game: 40 Mason Jones vs Auburn 02/04/20  
SEC Tourney: 28 Moses Moody vs LSU 03/13/20  
NCAA Tourney: 27, Justin Smith vs Colgate 03/19/21  
Bud Walton: 41 Mason Jones vs Tulsa 12/14/19  
Road Game: 34 Isaiah Joe at Ole Miss 01/11/20  
Neutral Site: 28 Moses Moody vs LSU 03/13/20  
Ranked Opp: 40 Mason Jones vs Auburn 02/04/20  
Frosh: 28 (4x) Moses Moody (Bama, USC, TX A&M, LSU)  
Soph: 34 Isaiah Joe at Ole Miss 01/11/20  
Junior: 41 Mason Jones vs Tulsa 12/14/19  
Senior+: 31 (2x) Notae at TX A&M and Umude at Georgia

### MOST FIELD GOALS MADE:

at Nevada:	17	Jordan Caroline at New Mexico 01/07/17
	13	Cody Martin vs Utah State 02/17/18
	12	Jordan Caroline at UNLV 02/25/17
	12	Cameron Oliver vs Eastern Washington 03/21/16
	12	D.J. Fenner v UNLV 02/08/17
at Arkansas:	14	Jimmy Whitt Jr. vs Vanderbilt 01/15/20
	12	Jalen Graham vs Florida 02/18/23
	12	Ricky Council IV vs Troy 11/28/22
	12	Stanley Umude at Georgia 02/02/22
	12	Mason Jones vs Auburn 02/04/20
	12	Mason Jones vs Tulsa 12/14/19
	12	Mason Jones vs Rice 11/05/19

### MOST 3-POINTERS MADE:

at Nevada:	8	Marcus Marshall at UNLV 02/25/17
	7	6x
at Arkansas:	8	Mason Jones at Texas A&M 03/07/20
	7	Isaiah Joe at Ole Miss 01/11/20
	6	5x - LAST: Stanley Umude at Missouri 02/15/22

### MOST FREE THROWS MADE:

at Nevada:	15	Marcus Marshall vs Boise State 02/22/17
	15	Marqueze Coleman vs UNLV 01/23/16
	15	Marqueze Coleman at Hawai'i 11/16/15
	14	Jordan Caroline vs Rhode Island 11/13/17
	14	Marcus Marshall at Wyoming 01/14/17
at Arkansas:	18	Mason Jones vs Miss State 02/15/20
	16	Moses Moody vs Alabama 02/24/21
	15	Mason Jones vs South Carolina 01/29/20
	13	Anthony Black at Auburn 01/07/23
	13	JD Notae vs Kentucky 02/26/22
	12	4x - Last Chris Lykes vs Elon 12/21/21

### MOST REBOUNDS:

at Nevada:	24	Cameron Oliver vs Fresno State 02/1/16
	21	Cameron Oliver at UNLV 02/20/16
	17	Cameron Oliver vs Colorado State 03/04/17
	16	6x
at Arkansas:	17	Justin Smith vs Oral Roberts 12/20/20
	16	Jaylin Williams vs Tennessee 02/19/22
	16	Connor Vanover vs North Texas 11/28/20
	15	Jaylin Williams vs New Mexico St 03/19/22
	15	Jaylin Williams vs West Virginia 01/29/22
	15	Jimmy Whitt Jr. vs LSU 03/04/20
	14	Makhi Mitchell vs UNGC 12/06/22
	14	Justin Smith vs Oral Roberts 03/27/21

Season Opener: 12 Trevon Brazile vs North Dakota State 11/07/22

SEC Opener 6 Mason Jones vs Texas A&M 01/04/20  
SEC Game: 16 Jaylin Williams vs Tennessee 02/19/22  
SEC Tourney: 11 Jaylin Williams vs LSU 03/11/22  
NCAA Tourney: 15 Jaylin Williams vs New Mexico St 03/19/22  
Bud Walton: 17 Justin Smith vs Oral Roberts 12/20/20  
Road Game: 13 Jaylin Williams at LSU 01/15/22  
Neutral Site: 15 Jaylin Williams vs New Mexico St 03/19/22  
Ranked Opp: 16 Jaylin Williams vs #16 Tennessee 02/19/22  
Frosh: 10 (6x) last Jordan Walsh at South Carolina 02/04/23  
Soph: 16 (2x) last Jaylin Williams vs Tennessee 02/19/22  
Junior: 12 Mason Jones vs South Carolina 01/29/20  
Senior+: 17 Justin Smith vs Oral Roberts 12/20/20

### MOST OFFENSIVE REBOUNDS:

at Nevada:	11	AJ West at Pacific 11/21/15
	8	Cameron Oliver vs Fresno State 02/1/16
at Arkansas:	11	Justin Smith vs Oral Roberts 03/27/21
	10	Justin Smith vs Oral Roberts 12/12/20
	6	Au'Diese Toney vs Cincinnati 11/23/21
	6	Justin Smith vs UT Arlington 12/02/20
	6	Reggie Chaney at Missouri 02/08/20

### MOST DEFENSIVE REBOUNDS:

at Nevada:	16	Cameron Oliver vs Fresno State 02/1/16
	14	Cameron Oliver vs Colorado State 03/04/17
	14	Cameron Oliver at Wyoming 01/14/17
	13	Cameron Oliver vs Colorado State 03/11/17
	13	Cameron Oliver at Air Force 02/15/17
at Arkansas:	15	Jaylin Williams vs Tennessee 02/19/22
	15	Jaylin Williams vs West Virginia 01/29/22
	14	Makhi Mitchell vs UNGC 12/06/22
	14	Connor Vanover vs North Texas 11/28/20
	14	Jimmy Whitt Jr. vs LSU 03/04/20
	13	Jaylin Williams vs New Mexico St 03/19/22
	13	Jaylin Williams at LSU 01/15/22

### MOST ASSISTS:

at Nevada:	11	Cody Martin vs BYU 11/06/18
	11	Cody Martin vs Colorado State 02/25/18
	11	Marqueze Coleman vs Holy Names 11/30/15
	10	Cody Martin vs Little Rock 11/16/18
	10	Cody Martin vs Pacific 11/09/18
	10	Marcus Marshall vs Colorado State 03/04/17
at Arkansas:	11	Jalen Tate vs UCA 12/12/12
	10	Jalen Tate vs Georgia 01/09/21
	9	Mason Jones at Ole Miss 01/11/20
	8	Anthony Black vs Georgia 02/22/23
	8	Anthony Black at Texas A&M 02/15/23
	8	Anthony Black vs Ole Miss 01/21/23
	8	JD Notae vs Kentucky 02/26/22
	8	Davonte Davis vs Charlotte 12/07/21
	8	Jalen Tate at Vanderbilt 01/23/21
	8	Mason Jones vs Vanderbilt 01/15/20

Season Opener: 7 Isaiah Joe vs Rice 11/05/19  
SEC Opener 5 Jalen Harris vs Texas A&M 01/04/20  
SEC Game: 10 Jalen Tate vs Georgia 01/09/21  
SEC Tourney: 6 Mason Jones vs Vanderbilt 03/11/20  
NCAA Tourney: 6 (2x) last JD Notae vs Gonzaga 03/24/22  
Bud Walton: 11 Jalen Tate vs Central Arkansas 12/12/12  
Road Game: 9 Mason Jones at Ole Miss 01/11/20  
Neutral Site: 6 Jalen Tate vs Oral Roberts 03/27/21  
Ranked Opp: 6 (2x) last JD Notae vs Gonzaga 03/24/22  
Frosh: 8 (3x) Anthony Black vs Ole Miss, at TX A&M and vs UGA  
Soph: 8 Davonte Davis vs Charlotte 12/07/21  
Junior: 9 Mason Jones at Ole Miss 01/11/20  
Senior+: 11 Jalen Tate vs Central Arkansas 12/12/12

### MOST STEALS:

at Nevada:	5	Caleb Martin vs California Baptist 11/19/18
	5	Jordan Caroline at San Diego St 02/12/17
	5	Marqueze Coleman at New Mexico 12/30/15
	4	17x
at Arkansas:	8	JD Notae vs New Mexico St 03/19/22
	7	JD Notae vs Mercer 11/09/21
	7	JD Notae vs Vanderbilt 01/04/22
	6	Jaylin Williams vs Texas A&M 01/22/22
	5	10x: last Anthony Black at Kentucky 02/07/23

Season Opener: 7 JD Notae vs Mercer 11/09/21  
SEC Opener 3 Mason Jones vs Texas A&M 01/04/20  
SEC Game: 7 JD Notae vs Vanderbilt 01/04/21  
SEC Tourney: 4 Notae vs LSU 03/11/22 & Davis vs LSU 03/13/20  
NCAA Tourney: 8 JD Notae vs New Mexico St 03/01/22  
Bud Walton: 7 JD Notae vs Mercer 11/09/21  
Road Game: 5 (2x) last JD Notae at South Carolina  
Neutral Site: 8 JD Notae vs New Mexico St 03/01/22  
Ranked Opp: 4 Desi Sills vs Auburn 02/04/20  
Frosh: 5 (2x) Anthony Black vs Ole Miss 01/21/23 / at UK 02/07/23  
Soph: 6 Jaylin Williams vs Texas A&M 01/22/22  
Junior: 5 (5x) Last Davonte Davis vs Bradley 12/17/22  
Senior+: 8 JD Notae vs New Mexico St 03/01/22

### MOST BLOCKED SHOTS:

at Nevada:	6	Cameron Oliver vs Morehead State 04/01/16
	5	7x
at Arkansas:	7	Makhi Mitchell vs Texas A&M 01/31/23
	6	Connor Vanover vs North Texas 11/28/20
	5	Makhi Mitchell at Kentucky 02/07/23
	5	Connor Vanover at Oklahoma St. 01/30/21
	5	Connor Vanover vs Ole Miss 01/27/21
	5	Adrio Bailey vs Valpo 12/12/19
	5	Adrio Bailey vs Texas Southern 11/19/19

Season Opener: 3 Connor Vanover vs Miss Valley 11/25/20  
SEC Opener: 3 Jaylin Williams at Mississippi State 12/29/21  
SEC Game: 7 Makhi Mitchell vs Texas A&M 01/31/23  
SEC Tourney: 4 Jaylin Williams vs Tennessee 02/19/22  
NCAA Tourney: 3 Moses Moody vs Oral Roberts 03/27/21  
Bud Walton: 6 Connor Vanover vs North Texas 11/28/20  
Road Game: 5 (2x) last Makhi Mitchell at Kentucky 02/07/23  
Neutral Site: 5 Adrio Bailey vs Valpo 12/12/19  
Ranked Opp: 4 Jalen Tate vs Alabama 02/24/21  
Frosh: 4 Jaylin Williams vs LSU 02/27/21  
Soph: 6 Connor Vanover vs North Texas 11/28/20  
Junior: 3 (2x) last Ethan Henderson vs LSU 03/31/21  
Senior+: 7 Makhi Mitchell vs Texas A&M 01/31/23

# TEAM GAME HIGHS:

MOST POINTS:			
at Nevada:	119	vs Fresno State 12/09/15	W, 119-70
	110	vs UMass 11/23/18	W, 110-87
	108	vs Holy Names 11/30/15	W, 108-57
	105	at New Mexico 01/07/17	W, 105-104 (OT)
	104	vs UNLV 02/08/17	W, 104-77
	103	at Wyoming 01/24/18	L, 103-104 (2OT)
	102	vs Fresno State 01/31/18	W, 102-92
	101	at UNLV 02/28/18	W, 101-75
	100	vs Colorado State 01/23/19	W, 100-60
at Arkansas:	142	vs Mississippi Valley 11/25/20	W, 142-62
	101	at South Carolina 03/02/21	W, 101-73
	100	vs Central Arkansas 12/12/12	W, 100-75
	<b>99</b>	<b>vs San Jose State 12/03/22</b>	<b>W, 99-58</b>
	99	at Georgia 02/02/22	W, 99-73
	99	vs Georgia 01/09/21	W, 99-69
	99	vs LSU 03/04/20	W, 99-90

MOST FIELD GOALS MADE:			
at Nevada:	40	vs UMass 11/23/18	
	40	vs Fresno State 12/09/15	
	40	vs Holy Names 11/30/15	
	38	vs San Jose State 0/09/19	
	38	vs UNLV 02/08/17	
at Arkansas:	48	vs Mississippi Valley 11/25/20	
	40	at Georgia 02/02/22	
	40	vs Central Arkansas 12/01/21	
	40	vs Central Arkansas 12/12/20	

MOST FIELD GOALS ATTEMPTED:			
at Nevada:	80	at UNLV 02/20/16	
	77	vs Colorado State 02/25/18	
	75	at New Mexico 01/07/17	
	74	3x last vs Wyoming 01/03/18	
at Arkansas:	86	vs Mississippi Valley 11/25/20	
	77	vs Oral Roberts 12/20/20	
	76	at LSU 01/13/21	
	76	vs Central Arkansas 12/12/20	

BEST FIELD GOAL PERCENTAGE:			
at Nevada:	.615 (40-65)	vs UMass 11/23/18	
	.597 (40-67)	vs Fresno State 12/09/15	
	.597 (40-67)	vs Holy Names 11/30/15	
	.593 (32-54)	at Utah State 02/17/18	
	.589 (33-56)	vs Fresno State 01/31/18	
at Arkansas:	<b>.638 (37-58)</b>	<b>vs Georgia 02/21/23</b>	
	<b>.627 (32-51)</b>	<b>at Kentucky 02/07/23</b>	
	<b>.627 (37-59)</b>	<b>vs San Jose State 12/03/22</b>	
	<b>.593 (35-59)</b>	<b>vs Oklahoma 12/12/22</b>	
	<b>.576 (34-59)</b>	<b>vs Florida 02/18/23</b>	
	.571 (36-63)	at Vanderbilt 01/23/21	
	<b>.569 (29-51)</b>	<b>vs Louisville 11/21/22</b>	

MOST 3-POINT FIELD GOALS MADE:			
at Nevada:	17	at Pacific 11/18/17	
	15	vs Pacific 11/09/18	
	15	at Air Force 01/06/18	
	15	at Santa Clara 11/15/17	
	15	at New Mexico 01/07/17	
at Arkansas:	20	vs Mississippi Valley 11/25/20	
	15	at Georgia 02/02/22	
	15	at South Carolina 03/02/21	
	14	at Texas A&M 03/07/20	
	13	vs Gardner-Webb 11/13/21	

MOST 3-POINT FIELD GOALS ATTEMPTED:			
at Nevada:	39	vs South Dakota State 12/15/18	
	37	at Fresno State 01/12/19	
	37	vs San Jose State 02/21/18	
	34	vs San Jose State 01/09/19	
	34	at Pacific 11/18/17	
at Arkansas:	40	vs Mississippi Valley 11/25/20	
	34	vs Lipscomb 12/05/20	
	33	at South Carolina 03/02/21	
	33	vs Southern 12/09/20	
	32	at Texas A&M 03/07/20	

BEST 3-POINT FIELD GOAL PERCENTAGE:			
at Nevada:	.600 (6-10)	vs Morehead State 03/30/16	
	.588 (10-17)	at Fresno State 12/27/17	
	.579 (11-19)	vs Southern Illinois 12/22/17	
	.550 (11/20)	vs Oakland 11/23/16	
at Arkansas:	<b>.667 (6-9)</b>	<b>vs TCU 01/25/20</b>	
	<b>.615 (8-13)</b>	<b>vs San Joes State 12/03/22</b>	
	.571 (12-21)	vs Georgia 01/09/21	
	<b>.550 (11-20)</b>	<b>vs Georgia 02/21/23</b>	
	.536 (15-28)	at Georgia 02/02/22	
	.524 (11-21)	at Missouri 02/15/22	

MOST FREE THROWS MADE:			
at Nevada:	39	vs Morehead State 04/01/16	
	36	vs Rhode Island 11/13/17	
	35	vs Tulsa 11/22/18	
	31	at Wyoming 01/14/17	
at Arkansas:	36	vs LSU 03/04/20	
	29	vs Elon 12/21/21	
	28	vs West Virginia 01/29/22	
	28	at Missouri 02/08/20	

MOST FREE THROWS ATTEMPTED:			
at Nevada:	45	vs Morehead State 04/01/16	
	44	vs Rhode Island 11/13/17	
	43	at Pacific 11/21/15	
	42	vs Tulsa 11/22/18	
at Arkansas:	54	vs LSU 03/04/20	
	43	vs Alabama 02/24/21	
	40	vs South Carolina 01/29/20	
	39	at Missouri 02/08/20	
	36	at Tennessee 02/11/20	

BEST FREE THROW PERCENTAGE:			
at Nevada:	.929 (13-14)	vs Loyola-Chicago 03/22/18	
	.929 (13-14)	at Cal State Fullerton 11/28/15	
	.900 (18-20)	at Pacific 11/18/17	
at Arkansas:	1.000 (11-11)	vs Duke 03/26/22	
	.944 (17-18)	vs Oklahoma 12/11/21	
	.944 (17-18)	at LSU 01/08/20	
	.929 (13-14)	vs Mississippi State 02/02/21	
	.923 (12-13)	at South Carolina 03/02/21	
	.917 (11-12)	vs South Dakota 11/22/19	

MOST REBOUNDS:			
at Nevada:	61	at Pacific 11/21/15	
	60	vs Fresno Pacific 12/09/15	
	57	vs Fresno State 02/13/16	
	53	at UNLV 02/20/16	
	50	vs San Jose State 12/28/16	
at Arkansas:	58	Oral Roberts 12/20/20	
	58	vs Mississippi Valley 11/25/20	
	54	vs Lipscomb 12/05/20	
	<b>47</b>	<b>vs UNGC 12/06/22</b>	
	47	vs Central Arkansas 12/01/21	

MOST OFFENSIVE REBOUNDS:			
at Nevada:	25	at Pacific 11/21/15	
	19	vs Fresno Pacific 12/09/15	
	19	vs Fresno State 02/13/16	
	19	vs Florida 03/21/19	
at Arkansas:	24	vs Oral Roberts 12/20/20	
	21	at Alabama 02/12/22	
	20	at Texas A&M 01/08/22	
	20	vs Mississippi Valley 11/25/20	
	18	vs Cincinnati 11/23/21	
	18	vs Oral Roberts 03/27/21	

MOST DEFENSIVE REBOUNDS:			
at Nevada:	43	vs Fresno State 02/13/16	
	42	vs San Jose State 12/28/16	
	41	vs Fresno Pacific 12/09/15	
	40	vs Little Rock 11/16/18	
at Arkansas:	44	vs Lipscomb 12/05/20	
	<b>39</b>	<b>vs UNGC 12/06/22</b>	
	38	vs Mississippi Valley 11/25/20	
	36	vs LSU 02/27/21	
	36	vs Valparaiso 12/21/19	

MOST ASSISTS:			
at Nevada:	29	vs Holy Names 11/30/18	
	27	at Santa Clara 11/15/17	
	25	vs Illinois State 11/29/17	
	25	at New Mexico 01/07/17	
	24	vs UC Davis 12/19/17	
at Arkansas:	<b>26</b>	<b>vs Georgia 02/21/23</b>	
	26	vs Central Arkansas 12/12/20	
	26	vs Mississippi Valley 11/25/20	
	23	at Georgia 02/02/22	
	23	vs Gardner-Webb 11/13/21	
	<b>22</b>	<b>vs San Jose State 12/03/22</b>	
	22	vs Central Arkansas 12/01/21	
	22	at Vanderbilt 01/23/21	

MOST STEALS:			
at Nevada:	15	vs San Jose State 01/09/19	
	15	vs Utah State 01/02/19	
	13	at New Mexico 12/30/15	
	12	vs New Mexico 01/28/17	
at Arkansas:	<b>16</b>	<b>vs Bradley 12/17/22</b>	
	16	vs Central Arkansas 12/01/21	
	<b>15</b>	<b>vs UNC Asheville 12/21/22</b>	
	15	at Georgia Tech 11/25/19	
	<b>14</b>	<b>vs South Dakota State 11/16/22</b>	
	14	vs Texas A&M 01/22/22	
	14	vs Auburn 02/04/20	
	14	vs Rice 11/05/19	

MOST BLOCKED SHOTS:			
at Nevada:	11	at Oregon State 12/05/15	
	10	at Wyoming 01/20/16	
	10	vs Holy Names 11/30/15	
	9	vs UNLV 03/08/18	
	9	at New Mexico 01/07/17	
at Arkansas:	<b>13</b>	<b>vs Texas A&amp;M 01/31/23</b>	
	11	vs Alabama 02/24/21	
	10	vs Elon 12/21/21	
	10	vs Texas Southern 11/19/19	
	<b>9</b>	<b>vs UNGC 12/06/22</b>	

MUSS TEAMS IN THE NCAA/CONFERENCE STATS									
	2015-16	2016-17	2017-18	2018-19	2019-20	2020-21	2021-22		
3-pt FG Att	176 / 8	<b>37 / 2</b>	<b>29 / 2</b>	<b>51 / 2</b>	115 / 5	26 / 3	105 / 7		
A-Turnover Ratio	232 / 9	<b>13 / 1</b>	<b>2 / 1</b>	<b>15 / 1</b>	140 / 4	<b>103 / 2</b>	110 / 4		
Assists/Gm	220 / 9	<b>32 / 1</b>	<b>27 / 2</b>	75 / 3	226 / 10	80 / 4	116 / 7		
Blocks/Gm	<b>7 / 1</b>	64 / 3	74 / 2	100 / 2	84 / 9	<b>17 / 4</b>	71 / 8		
Def Reb/Gm	<b>19 / 1</b>	<b>31 / 2</b>	92 / 6	<b>31 / 2</b>	287 / 12	<b>33 / 2</b>	52 / 3		
Fewest Fouls	342 / 11	105 / 3	253 / 9	184 / 6	322 / 12	329 / 13	323 / 10		
Fewest TO	335 / 11	<b>59 / 1</b>	<b>24 / 1</b>	<b>21 / 1</b>	<b>59 / 1</b>	320 / 10	291 / 7		
FG Pct	251 / 9	146 / 5	60 / 3	68 / 4	147 / 6	100 / 4	218 / 10		
FG Pct Defense	<b>28 / 2</b>	120 / 7	140 / 4	42 / 3	169 / 12	70 / 5	58 / 4		
FT Attempts	<b>2 / 1</b>	<b>13 / 1</b>	<b>16 / 2</b>	<b>16 / 1</b>	<b>8 / 2</b>	<b>5 / 1</b>	<b>1 / 1</b>		
FT Made	<b>1 / 1</b>	<b>24 / 2</b>	<b>9 / 2</b>	<b>17 / 1</b>	<b>3 / 1</b>	<b>2 / 1</b>	<b>1 / 1</b>		
FT Pct	43 / 2	159 / 6	66 / 2	167 / 6	102 / 6	32 / 1			
Off Reb/Gm	76 / 2	132 / 3	255 / 7	205 / 6	325 / 14	44 / 8	107 / 11		
Fouls/Gm	275 / 8	<b>35 / 1</b>	<b>95 / 1</b>	126 / 3	311 / 11	131 / 3	189 / 6		
Reb Margin	<b>4 / 2</b>	<b>72 / 1</b>	232 / 81	97 / 3	342 / 14	56 / 3	89 / 6		
Scoring Defense	177 / 5	151 / 6	191 / 6	<b>55 / 1</b>	185 / 9	189 / 8	145 / 9		
Scoring Margin	117 / 5	<b>39 / 1</b>	<b>27 / 1</b>	<b>9 / 1</b>	70 / 4	<b>24 / 1</b>	53 / 5		
Scoring Offense	113 / 5	<b>37 / 1</b>	<b>18 / 2</b>	<b>28 / 1</b>	56 / 5	<b>11 / 2</b>	50 / 4		
Steals/Gm	98 / 3	262 / 8	174 / 6	172 / 4	<b>41 / 1</b>	48 / 4	72 / 8		
3 PT FG Defense	59 / 2	<b>18 / 2</b>	<b>28 / 1</b>	113 / 3	<b>1 / 1</b>	174 / 9	125 / 11		
3 PT FG/Game	323 / 11	<b>33 / 2</b>	31 / 3	74 / 3	143 / 4	169 / 5	279 / 11		
3 PT FG Pct	314 / 11	<b>42 / 1</b>	<b>26 / 2</b>	155 / 6	175 / 5	198 / 7	320 / 11		
3 PT FGM	251 / 9	<b>22 / 2</b>	<b>15 / 2</b>	<b>59 / 2</b>	129 / 4	39 / 4	182 / 7		
Total Assists	112 / 2	<b>30 / 2</b>	101 / 6	69 / 2	251 / 10	<b>12 / 1</b>	40 / 4		
Total Blocks	<b>3 / 1</b>	50 / 3	<b>44 / 1</b>	88 / 2	81 / 7	<b>3 / 2</b>	37 / 5		
Total Rebounds	<b>2 / 1</b>	<b>25 / 3</b>	44 / 2	63 / 2	306 / 14	<b>4 / 3</b>	<b>8 / 2</b>		
Total Rebs/Gm	<b>18 / 1</b>	<b>41 / 1</b>	171 / 6	72 / 4	322 / 14	<b>18 / 2</b>	50 / 5		
Total Steals	40 / 3	208 / 9	85 / 2	157 / 4	<b>34 / 1</b>	<b>5 / 2</b>	<b>25 / 6</b>		

3 PT PCT	.667 (12-18) at Tennessee 03/05/22
	<b>.600</b> (6-10) vs Mississippi State 02/11/23
	.591 (13-22) vs Oklahoma 12/11/21
	<b>.556</b> (10-18) at Vanderbilt 01/14/23
	.538 (14-26) at Kentucky 02/09/21
FT MADE	34 at Missouri 02/08/20
	<b>30</b> at Missouri 01/18/23
	<b>29</b> at Vanderbilt 01/14/23
	28 vs Missouri 01/02/21
FT ATTEMPTS	44 at Missouri 02/08/20
	<b>40</b> at Missouri 01/18/23
	39 vs Missouri 01/02/21
	<b>36</b> at Vanderbilt 01/14/23
	<b>36</b> vs Alabama 01/11/23
FT PCT	1.000 (13-13) at Ole Miss 01/26/22
	1.000 (14-14) vs Florida 02/16/21
	.962 (25-26) at Ole Miss 01/11/20
	.950 (19-20) vs Texas A&M 10/12/22
	.947 (18-19) vs LSU 03/02/22
REBOUNDS	60 vs Auburn 02/08/22
	53 at LSU 01/08/20
	52 at Missouri 02/08/20
	51 vs Missouri 01/02/21
OFF REB	<b>24</b> vs Texas A&M 01/31/23
	24 vs Auburn 02/08/22
	23 at LSU 01/08/20
	22 vs LSU 03/02/22
DEF REB	41 vs Missouri 01/02/21
	37 at Georgia Tech 11/25/19
	36 vs Auburn 02/08/22
	35 vs Kentucky 01/18/20
ASSISTS	<b>18</b> at Tennessee 02/28/23
	18 vs Texas A&M 03/12/22
	18 vs Oklahoma 12/11/21
	18 at Kentucky 02/09/21
	18 at Alabama 01/16/21
	<b>17</b> 9x LAST vs Creighton 11/22/22
STEALS	<b>13</b> at Missouri 01/18/23
	12 at Mississippi State 12/29/21
	12 at Alabama 01/16/21
	<b>11</b> at Tennessee 02/28/23
	11 vs Texas A&M 01/22/22
BLOCKS	9 at Texas A&M 01/08/22
	9 vs Auburn 01/20/21
	9 at Tennessee 01/06/21
	<b>7</b> 3x - LAST: at Auburn 01/07/23
TURNOVERS	<b>30</b> vs Fordham 11/11/22
	<b>27</b> vs Bradley 12/17/22
	27 vs Rice 11/05/19
	26 vs Mississippi State 02/02/21
FOULS	35 vs LSU 03/04/20
	33 vs South Carolina 01/29/20
	32 vs Alabama 02/24/21
	<b>31</b> at Kentucky 02/07/23

## ARK TEAM GAME LOWS (w/Muss):

FEWEST PTS	53 vs New Mexico State 03/19/22
	<b>56</b> at Texas A&M 02/15/23
	<b>57</b> at Tennessee 02/28/23
	<b>57</b> at LSU 12/28/22
	58 vs Tennessee 02/19/22
	<b>59</b> at Auburn 09/10/23
	59 at Alabama 01/16/21
	59 at Florida 02/18/20
FEWEST FG	14 vs New Mexico State 03/19/22
	15 at Tennessee 02/11/20
	<b>18</b> at Tennessee 02/28/23
	<b>18</b> vs UNGC 12/06/22
	18 vs Tennessee 02/19/22
FEWEST FGA	45 vs North Texas 11/12/19
	46 vs Austin Peay 12/03/19
	<b>48</b> vs Mississippi State 02/11/23
	<b>49</b> at Tennessee 02/28/23
	49 at Tennessee 02/11/20
	<b>50</b> at Texas A&M 02/15/23
	<b>50</b> at Missouri 01/18/23
LOWEST FG%	.275 (14-51) vs New Mexico State 03/19/22
	.268 (19-71) vs Missouri 01/02/21
	.305 (18-59) vs Tennessee 02/19/22
	.306 (15-49) at Tennessee 02/11/20
	.314 (22-70) at Alabama 02/12/22
FEWEST 3PT FG	0 vs South Carolina 01/18/22
	1 vs Oral Roberts 03/27/21
	<b>2</b> vs Florida 02/18/23
	<b>2</b> vs Alabama 01/11/23
	<b>2</b> at Auburn 01/07/23
	<b>2</b> vs San Diego State 11/23/22
	<b>2</b> vs Fordham 11/11/22
	<b>2</b> vs Mississippi State 02/02/21
FEWEST 3 FGA	<b>9</b> at Kentucky 02/07/23
	9 vs Oral Roberts 03/27/21
	9 vs TCU 01/25/20
	<b>10</b> at Alabama 02/25/23
	<b>10</b> vs Florida 02/18/23
	<b>10</b> vs Alabama 01/11/23

LOWEST 3 PT%	.000 (0-11) vs South Carolina 01/18/22
	.111 (1-9) vs Oral Roberts 03/27/21
	<b>.125</b> (2-16) at Auburn 01/07/23
	<b>.125</b> (2-16) vs Fordham 11/11/22
	.118 (2-17) vs Mississippi State 02/02/21
	.136 (3-22) vs Kansas State 11/22/21
FEWEST FT	4 at Georgia 02/02/22
	4 at Oklahoma State 01/30/21
	<b>5</b> at LSU 12/28/22
	<b>6</b> at Mississippi State 01/22/20
FEWEST FTA	7 at Georgia 02/02/22
	7 at Oklahoma State 01/30/21
	8 at Ole Miss 01/26/22
	8 vs Central Arkansas 12/12/20
LOWEST FT%	.471 (8-17) vs Southern 12/09/20
	<b>.500</b> (7-14) at Texas A&M 02/15/23
	<b>.500</b> (5-10) at LSU 12/28/22
	.500 (13-26) vs Central Arkansas 12/01/21
	<b>.529</b> (9-17) vs Ole Miss 01/21/23
	<b>.533</b> (8-15) vs South Dakota State 11/16/22
	.533 (8-15) vs Vanderbilt 01/15/20
FEWEST REBS	23 vs Missouri 02/22/20
	24 vs North Texas 11/12/19
	24 at LSU 01/08/20
	25 vs Duke 03/26/22
	25 at Texas A&M 03/07/20
FEWEST OFF REB	2 vs Missouri 02/22/20
	3 vs New Mexico State 03/19/22
	3 at LSU 01/08/20
	3 at Georgia Tech 11/25/19
	<b>4</b> 3x - LAST: vs Georgia 02/21/23
FEWEST DEF REB	15 at Florida 02/18/20
	<b>17</b> vs Oklahoma 12/10/22
	17 vs Duke 03/26/22
	18 at Tennessee 02/11/20
	18 vs TCU 01/25/20
FEWEST ASSISTS	<b>4</b> at Texas A&M 02/15/23
	<b>4</b> vs Troy 11/28/22
	<b>6</b> at Alabama 02/25/23
	6 at Tennessee 02/11/20
	<b>7</b> at LSU 12/28/22
	7 vs Kansas State 11/22/21
	7 vs Missouri 01/02/21
	7 at Alabama 02/01/20
FEWEST STEALS	0 vs Texas Tech 03/21/21
	2 vs New Mexico State 03/19/22
	2 at Tennessee 01/06/21
	<b>3</b> at Vanderbilt 01/14/23
	<b>4</b> 6x - LAST: at Baylor 01/28/23
FEWEST BLOCKS	0 at Alabama 02/12/22
	1 vs New Mexico State 03/19/22
	1 vs Texas Tech 03/21/21
	1 vs Georgia 01/09/21
	1 vs Northern Kentucky 11/30/19
	1 vs South Carolina 01/29/20
	1 vs Mississippi State 02/15/20
	1 at Florida 02/18/20
FEWEST TO	5 vs New Mexico State 03/19/22
	5 vs Northern Iowa 11/17/21
	5 vs LSU 03/04/20
	6 at Florida 02/22/22
	6 vs Mississippi State 02/05/22
	6 at Kentucky 02/09/21
	6 at Georgia 02/29/20
FOULS	6 vs Mercer 11/09/21
	10 vs Southern 12/09/20
	<b>12</b> vs Florida 02/18/23
	<b>12</b> vs Oklahoma 12/10/22
	12 vs Mississippi Valley 11/25/20

## OPP GAME LOWS (w/Muss at ARK):

FEWEST PTS	<b>40</b> vs LSU 01/24/23
	43 vs Missouri 01/12/22
	43 vs Rice 11/05/19
	43 vs North Texas 11/12/19
	44 vs Southern 12/09/20
FEWEST FG	<b>14</b> vs LSU 01/24/23
	14 vs Missouri 01/12/22
	15 vs Mississippi State 02/02/21
	15 vs Lipscomb 12/05/20
	16 vs Tennessee 02/19/22
	16 vs Rice 11/05/19
FEWEST FGA	<b>44</b> vs Louisville 11/21/22
	<b>45</b> vs Bradley 12/17/22
	<b>45</b> vs Fordham 11/11/22
	45 vs Texas A&M 01/04/20
	46 at Florida 02/18/20
LOWEST FG%	.254 (15-59) vs Lipscomb 12/05/20
	<b>.259</b> (14-54) vs LSU 01/24/23
	.271 (16-59) vs Tennessee 02/19/22
	.286 (18-63) vs Southern 12/09/20
	.286 (16-56) vs Rice 11/05/19
	.292 (14-48) vs Missouri 01/12/22

FEWEST 3PT FG	<b>1</b> vs LSU 01/24/23
	1 vs Ole Miss 01/27/21
	1 vs Southern 12/09/20
	<b>2</b> 9x - LAST: vs UNC Asheville 12/21/22
FEWEST 3 FGA	7 vs Mississippi State 02/15/20
	<b>9</b> vs LSU 01/24/23
	10 vs Duke 03/26/22
	11 vs Texas Southern 11/19/19
LOWEST 3 PT%	.063 (1-16) vs Ole Miss 01/27/21
	.077 (1-13) vs Southern 12/09/20
	.080 (2-25) vs Rice 11/05/19
	<b>.111</b> (1-9) vs LSU 01/24/23
	<b>.111</b> (2-18) vs San Diego State 11/23/22
	.118 (2-17) vs North Texas 11/12/19
	.125 (2-16) vs Missouri 01/12/22
	.125 (2-16) vs Montana 11/16/19
FEWEST FT	3 vs Alabama 02/24/21
	3 vs Mississippi Valley 11/25/20
	5 vs Elon 12/21/21
	<b>6</b> vs Ole Miss 01/21/23
	<b>6</b> at LSU 12/28/22
	<b>6</b> vs San Jose State 12/03/22
	6 vs New Mexico State 03/19/22
	6 vs LSU 02/21/21
FEWEST FTA	3 vs Alabama 02/24/21
	6 vs Mississippi Valley 11/25/20
	9 vs Elon 12/21/21
	<b>9</b> vs Oklahoma 12/10/22
	10 3x LAST vs New Mexico State 03/19/22
LOWEST FT%	.375 (3-8) vs Alabama 02/24/21
	<b>.462</b> (6-13) vs Ole Miss 01/21/23
	.467 (7-15) vs Central Arkansas 12/01/21
	.471 (8-17) vs Auburn 02/08/22
	<b>.500</b> (6-12) at LSU 12/28/22
	<b>.500</b> (9-18) vs UNC Asheville 12/21/22
	.500 (12-24) vs South Carolina 01/18/22
	.500 (6-12) vs LSU 02/27/21
	.500 (9-18) at Indiana 12/29/19
FEWEST REBS	21 vs Charlotte 12/01/21
	22 vs Mercer 11/09/21
	<b>23</b> at Missouri 01/18/23
	<b>23</b> vs Missouri 01/04/23
	<b>25</b> vs Florida 02/18/23
FEWEST OFF REBS	4 vs Charlotte 12/01/21
	4 vs Mercer 11/09/21
	4 vs Mississippi State 02/15/20
	4 vs Vanderbilt 01/15/20
	5 7x - LAST: vs New Mexico State 03/19/22
FEWEST DEF REBS	<b>14</b> vs Missouri 01/04/23
	<b>16</b> at Missouri 01/18/23
	<b>17</b> vs Florida 02/18/23
	17 vs Charlotte 12/01/21
	<b>18</b> vs San Jose State 12/03/22
	18 vs Mercer 11/09/21
	18 vs Baylor 03/29/21
FEWEST ASSISTS	<b>4</b> vs Louisville 11/21/22
	<b>5</b> at Baylor 01/28/23
	5 vs Southern 12/09/20
	<b>6</b> vs Georgia 02/21/23
	<b>6</b> vs LSU 01/24/23
	6 vs Florida 02/16/21
	6 at Ole Miss 01/11/20
	6 at Missouri 02/08/20
FEWEST STEALS	0 vs Vanderbilt 01/15/20
	1 vs Vermont 03/19/22
	1 vs Cincinnati 11/23/21
	1 at Kentucky 02/09/21
	1 at LSU 01/08/20
	2 3x: LAST vs Mississippi State 02/05/22
FEWEST BLKS	<b>0</b> vs Fordham 11/11/22
	0 vs Hofstra 12/18/21
	0 vs Georgia 01/09/21
	0 Southern 12/09/20
	0 vs North Texas 11/12/19
	0 vs Austin Peay 12/03/19
	<b>1</b> 15x - LAST: vs Georgia 02/21/23
FEWEST TO	5 at Tennessee 01/06/21
	6 vs Vermont 03/19/22
	7 vs Lipscomb 12/05/20
	<b>8</b> at Baylor 01/28/23
	<b>8</b> at Auburn 01/07/23
	8 vs LSU 02/21/21
FEWEST FOULS	12 at Tennessee 01/06/21
	12 vs Central Arkansas 12/12/20
	14 6x - LAST: at Georgia 02/02/22

## IN HIS FIRST SEVEN YEARS AS A COLLEGIATE HEAD COACH

- » Twice led the NCAA in Free Throws Made (2016 and 2022).
- » Led the NCAA in Free Throw Attempts (2022)
- » Led the NCAA in 3-pt FG Pct Defense (2020)
- » Ranked 1st (4x) or 2nd (3x) seven times in the league in FT Made
- » Ranked 1st (5x) or 2nd (2x) seven times in the league in FT Attempts
- » 7x - Ranked among NCAA top 25 in FT Made AND FT Attempts
- » 4x - Led the league in Scoring Margin (2017, '18, '19, '21)
- » 4x - Led the league in Fewest Turnovers (2017, '18, '19, '20)
- » 3x - Led the league in Overall W-L Percentage (2017, '18, '19)
- » 3x - Led the league in Assist-To-TO Ratio (2017, '18, '19)
- » 3x - In NCAA top 20 in 3PTFG% Defense (2017, '18, '20)

### OTHER TEAM HIGHLIGHTS

- » 2nd in the NCAA in Assist-To-TO Ratio (2018)
- » 2nd in the NCAA in Total Rebounds (2016)
- » 2nd in the NCAA in Free Throws Made (2021)
- » 3rd in the NCAA in Total Blocked Shots (2016)
- » 4th in the NCAA in Rebound Margin (2016)
- » 4th in the NCAA in Fewest TO Per Gm (2018)
- » 7th in the NCAA in Blocks Per Game (2016)
- » 8th in the NCAA in Total Rebounds (2022)
- » 9th in the NCAA in Scoring Margin (2019)
- » 9th in the NCAA in Turnover Margin (2020)
- » 10th in the NCAA in Total Assists (2018)

### PLAYER HIGHLIGHTS

- » 10 Players in the NBA in 8 yrs as college coach
- » 4x - Players led his league in 3-PT FG Made AND 3-PT FG Attempts
- » 3x - Player led his league in points scored
- » 4 All-Americans (Caleb Martin 2x, Mason Jones, Moses Moody, JD Notae)
- » 19 All-Conference Honors
- » 6 All-Defensive Team Honors
- » 3 Conference Newcomers of the Year
- » 3 Conference 6th Man Award
- » 2 Conference Players of the Year
- » 2 Conference Freshman of the Year
- » 1 Conference Defensive Player of the Year

## MUSSELMAN MILESTONE WINS

### OVERALL

1	11/13/15	vs Coastal Carolina (Honolulu, Hawaii)	73-56
100	01/24/19	Colorado State (Reno, Nev.)	100-60
200	02/07/23	at Kentucky (Lexington, Ky.)	88-73

### AT ARKANSAS

1	11/05/19	Rice (Fayetteville, Ark.)	91-43
50	11/23/21	vs Cincinnati (Kansas City, Mo.)	73-67

## MUSSELMAN PLAYERS OF NOTE

### CODY MARTIN

NEVADA

- Charlotte Hornets (Free Agent) • 2019-pres.
- 2x All-Mountain West (2018 and 2019)

### CALEB MARTIN

NEVADA

- Hornets (2019 2nd Rd / 36th pick) • Heat 2021-pres.
- 2x First Team All-America (2018 and 2019)

### JORDAN CAROLINE

NEVADA

- 3x First Team All-Mountain West (2018 and 2019)

### CAM OLIVER

NEVADA

- Rockets (2021 Free Agent)
- Led Australian NBL in rebounding in 2020

### JALEN HARRIS

NEVADA

- Toronto Raptors (2nd Rd / 59th pick) • 2020

### ISAIAH JOE

ARKANSAS

- 76ers (2nd Rd • 49th pick) 2020-22; Thunder 2022-pres.

### MASON JONES

ARKANSAS

- Rockets & 76ers (2021 Free Agent) • G League 2022-pres
- 2020 All-American & 2020 SEC Player of the Year

### MOSES MOODY

ARKANSAS

- Golden State Warriors (1st Rd • 14th pick) • 2021
- 1st "one-and-done" in Arkansas history
- 2021 All-American & 2021 SEC Freshman of the Year

### JD NOTAE

ARKANSAS

- 2021 Bleacher Report's National & SEC 6th Man of the Year
- 2022 All-American and consensus 1st team All-SEC

### STANLEY UMUDE

ARKANSAS

- Detroit Pistons (2023 free agent)

### JAYLIN WILLIAMS

ARKANSAS

- OKC Thunder (2nd Rd • 34th pick)
- 1st team All-SEC / Defensive All-SEC

## BEST WINNING PERCENTAGE

active NCAA Division I head coaches  
(min 5 yrs • Division I wins - Thru Mar. 2)

1	Mark Few, Gonzaga	683-134	.836	24 yrs
2	Bill Self, Kansas	784-234	.770	30 yrs
3	John Calipari, Kentucky	788-249	.760	31 yrs
4	Brian Dutcher, San Diego St.	142-46	.755	6 yrs
5	Chris Jans, Mississippi State	163-54	.751	7 yrs
6	<b>ERIC MUSSELMAN, ARKANSAS</b>	<b>202-73</b>	<b>.735</b>	<b>8 yrs</b>
7	Thad Matta, Butler	453-170	.727	18 yrs
8	Tony Bennett, Virginia	407-156	.723	17 yrs
9	Darian DeVries, Drake	119-47	.717	5 yrs
10	Bob Richley, Furman	135-54	.714	7 yrs



## MUSSELMAN RECORD • POINTS SCORED

<b>Scoring Below 50 Points:</b>	<b>0-0</b>
- At Arkansas .....	<b>0-0</b>
Home:.....	0-0 at Arkansas
Away:.....	0-0 at Arkansas
Neutral:.....	0-0 at Arkansas
<b>Scoring 50-59 Points:</b>	<b>1-13</b>
- At Arkansas:.....	<b>1-5</b>
Home:.....	0-1 at Arkansas
Away:.....	0-10 at Arkansas
Neutral:.....	1-2 at Arkansas
<b>Scoring 60-69 Points:</b>	<b>24-23</b>
- At Arkansas .....	<b>16-12</b>
Home:.....	14-6 at Arkansas
Away:.....	6-11 at Arkansas
Neutral:.....	4-6 at Arkansas
<b>Scoring 70-79 Points:</b>	<b>71-24</b>
- At Arkansas .....	<b>33-13</b>
Home:.....	41-5 at Arkansas
Away:.....	15-14 at Arkansas
Neutral:.....	15-5 at Arkansas
<b>Scoring 80-89 Points:</b>	<b>67-8</b>
- At Arkansas .....	<b>25-6</b>
Home:.....	39-0 at Arkansas
Away:.....	17-5 at Arkansas
Neutral:.....	11-3 at Arkansas
<b>Scoring 90-99 Points:</b>	<b>27-1</b>
- At Arkansas .....	<b>12-0</b>
Home:.....	17-0 at Arkansas
Away:.....	9-1 at Arkansas
Neutral:.....	1-0 at Arkansas
<b>Scoring 100 or More Points:</b>	<b>11-1</b>
- At Arkansas .....	<b>3-0</b>
Home:.....	7-0 at Arkansas
Away:.....	3-1 at Arkansas
Neutral:.....	1-0 at Arkansas

## MUSSELMAN RECORD • POINTS ALLOWED

<b>Opponent Scores Below 50 Points:</b>	<b>12-0</b>
- At Arkansas .....	<b>10-0</b>
Home:.....	10-0 at Arkansas
Away:.....	1-0 at Arkansas
Neutral:.....	1-0 at Arkansas
<b>Opponent Scores 50-59 Points:</b>	<b>39-1</b>
- At Arkansas .....	<b>21-0</b>
Home:.....	27-1 at Arkansas
Away:.....	9-0 at Arkansas
Neutral:.....	3-0 at Arkansas
<b>Opponent Scores 60-69 Points:</b>	<b>75-10</b>
- At Arkansas .....	<b>31-4</b>
Home:.....	46-0 at Arkansas
Away:.....	13-6 at Arkansas
Neutral:.....	16-4 at Arkansas
<b>Opponent Scores 70-79 Points:</b>	<b>56-26</b>
- At Arkansas .....	<b>24-16</b>
Home:.....	29-7 at Arkansas
Away:.....	17-15 at Arkansas
Neutral:.....	10-4 at Arkansas
<b>Opponent Scores 80-89 Points:</b>	<b>18-23</b>
- At Arkansas .....	<b>5-13</b>
Home:.....	7-4 at Arkansas
Away:.....	8-14 at Arkansas
Neutral:.....	3-5 at Arkansas
<b>Opponent Scores 90-99 Points:</b>	<b>2-8</b>
- At Arkansas .....	<b>1-5</b>
Home:.....	2-2 at Arkansas
Away:.....	0-4 at Arkansas
Neutral:.....	0-2 at Arkansas
<b>Opponent Scores 100 or More Points:</b>	<b>1-2</b>
- At Arkansas .....	<b>0-0</b>
Home:.....	0-0 at Arkansas
Away:.....	1-2 at Arkansas
Neutral:.....	0-0 at Arkansas



# ANTHONY BLACK

G | Fr. | 6-7 | 198 | Duncanville, Texas | Duncanville HS

@AnthonyBlack24  
@xanthonyblack

Including 2022-23, has **FOUR** years of collegiate eligibility  
Major: TBA (Arts & Sciences)  
Born on Jan. 20, 2004 in Las Colinas, Texas  
The son of Terry and Jennifer Black



- Was listed as the #1 high school point guard in the nation by 247Sports ... Member of gold-medal-winning USA Basketball Men's U18 National Team for the 2022 FIBA Americas U18 Championship (Tijuana, Mexico) and member of USA Basketball's 2022 USA Nike Hoop Summit Team ... Played in the McDonald's All-American and Iverson Classic games.
- Named the CBS Sports/USBWA National Freshman of the Week (Nov. 22) for his early-season play through Louisville at Maui
- Named SEC co-Freshman of the Week (Nov. 28) for his play at Maui
- 1 of 2 PLAYERS IN THE SEC TOP 30 IN: Scoring • Rebounding • Assists • Steals (with Mizzou's Kobe Brown)  
BLACK: 3rd in assists (4.2) • 3rd in steals (2.0) • 20th in scoring (12.7) • 26th in rebs (5.0)
- 2ND IN THE SEC IN MINUTES: (34:21) ... Has played all 40 minutes in regulation 3x and all 20 minutes of a half 17x.  
^ Lost his SEC minutes lead as he only played 16:17 at Alabama due to foul trouble .... but still led the team with three steals

### 2022-23 HIGHLIGHTS:

- Named to the 5-man Maui Jim MAUI INVITATIONAL ALL-TOURNAMENT TEAM as well as being named SEC co-FRESHMAN OF THE WEEK... Led all scorers (22.3 ppg) at Maui ... Versus Louisville, scored a career-high 26 points (9-of-11 FG; 3-5 3PT and 5-of-5 FT) with a season-high six assists ... Versus Creighton, matched his career-high with 26 points (10-of-18 FG; 1-3 3PT and 5-of-6 FT) with six assists and leading the team with six rebounds ... Added 15 points versus San Diego State, making career highs in FT (9) and FTA (10).
- TROY: Played all 40 minutes and recorded a season-high 8 rebounds, while scoring 14 points.
- BRADLEY: Attempted a season-high 11 free throws (making seven) and led the team in assists (4) and blocked shots (2).
- @ LSU: Played all 40 minutes and stuffed the stat sheet with seven points, eight rebounds and four assists with just two turnovers.
- @ AUBURN: Scored a game-high 23 points, going 13-of-16 at the free throw line ... The 13 FT made is 2nd-most by an SEC player in a game this season and 16 attempts is second-most ... Added seven rebounds and four assists.
- @ MISSOURI: Nearly recorded a triple-double with 15 points, eight rebounds and a then career-high seven assists ... Added two steals and a blocked shot ... Eight rebounds tied his career high.
- OLE MISS: Led Arkansas with 17 points and posted career highs in assists (8) and steals (5) ... Scored 11 of the 17 and had four of his five steals in the second half as Arkansas grabbed a 21-point lead.
- LSU: Tied his career high making 3 3-pointers (3-of-5) to score 14 points with seven rebounds, three assists and three steals.
- @ BAYLOR: Despite an early knee injury, gutted out a 7-point, 6-rebound, 3-assist performance.
- TEXAS A&M: Had 11 points and seven assists with two steals
- @ SOUTH CAROLINA: Scored five of Arkansas' final seven points in the 2-point win with a crucial defensive board leading to two free throws to go up one (60-59) with 2:43 left, a layup to go up one (64-63), a defensive rebound with 32 seconds left, a defensive rebound with two seconds left that led to a free throw and 65-63 win.
- @ KENTUCKY: Scored 19 points - including 12 in the second half - with five assists and a career-high tying five steals ... Had three dunks, including a highlight reel alley-oop in the first half and back-to-back dunks off back-to-back steals on UK's first and second possessions of the second half.
- MISS STATE: Scored a game-high 23 points with five rebounds, five assists and three steals ... Snapped a 4-game, 0-for streak from 3-point range (0-for-7) by going 2-of-5 from deep.
- @ TEXAS A&M: Tied his career high with eight assists (just 3 TO) ... Added nine points.
- @ GEORGIA: For the third time, tied his career high with eight assists (with ZERO TO) ... Added 10 points (5-of-7) with four rebounds and two steals.
- @TENNESSEE: Led Arkansas with 13 points (6-of-9 FG, 1-2 3PT) and added five rebounds.

### NATIONAL RECRUITING RANKINGS

- #8 on the SI99 All-American list
- 247Sports \*\*\*\*\* #14 nation #1 PG
- ESPN \*\*\*\*\* #15 nation #8 SF
- 247Composite \*\*\*\*\* #17 nation #2 PG
- Rivals \*\*\*\*\* #19 nation #5 SG

• Led ARK in Pts: .....	7
• Led ARK in Rebs: .....	1
• Led ARK in Assists: .....	20
• Led ARK in Steals: .....	15
• Led ARK in Blocked Shots: .....	4
• Double-figure Pts: .....	20
• Double-figure Rebs: .....	0
• 20-pt gms - 30-pt gms: .....	4 - 0
• Gms with a 3PT Made: .....	16
• Gms with 3+ 3PT Made: .....	2
• Gms with 3+ Assists: .....	23
• Gms with 3+ Steals: .....	8
• Gms with 3+ Blks: .....	0
• Gms with 5+ Rebs: .....	19

### ANTHONY BLACK 2022-23 GAME STATS

Opponent	Date	GS	Min	FG	FGA	Pct	3FG	3A	Pct	FT	FTA	Pct	O	D	Tot	Avg	PF	FO	A	TO	Blk	Stl	Pts	Avg	
NORTH DAKOTA ST.	11/07/22	*	30	1	7	.143	0	0	.000	1	2	.500	0	7	7	7.0	3	0	3	2	1	3	3	3.0	
FORDHAM	11/11/22	*	24	3	8	.375	1	6	.167	3	4	.750	2	4	6	6.5	2	0	0	4	1	2	10	6.5	
SOUTH DAKOTA ST.	11/16/22	*	30	2	3	.667	1	2	.500	0	0	.000	1	4	5	6.0	1	0	5	2	0	4	5	6.0	
vs Louisville	11/21/22	*	35	9	11	.818	3	5	.600	5	5	1.000	1	2	3	5.3	3	0	6	4	0	2	26	11.0	
vs Creighton	11/22/22	*	38	10	18	.556	1	3	.333	5	7	.714	3	3	6	5.4	3	0	6	3	0	2	26	14.0	
vs San Diego St.	11/23/22	*	39	3	11	.273	0	2	.000	9	10	.900	1	4	5	5.3	2	0	1	4	0	1	15	14.2	
TROY	11/28/22	*	40	5	8	.625	2	4	.500	2	4	.500	1	7	8	5.7	1	0	3	3	1	2	14	14.1	
SAN JOSE ST.	12/03/22	*	32	3	5	.600	1	1	1.000	1	1	1.000	1	3	4	5.5	2	0	6	2	0	0	8	13.4	
UNC GREENSBORO	12/06/22	*	33	4	8	.500	2	4	.500	1	3	.333	1	4	5	5.4	3	0	2	1	1	0	11	13.1	
vs Oklahoma	12/10/22	*	35	4	4	1.000	0	0	.000	0	0	.000	1	3	4	5.3	1	0	5	5	1	2	8	12.6	
vs Bradley	12/17/22	*	38	4	7	.571	0	1	.000	7	11	.636	1	2	3	5.1	1	0	4	2	2	2	15	12.8	
UNC ASHEVILLE	12/21/22	*	25	2	7	.286	2	5	.400	4	6	.667	0	3	3	4.9	3	0	3	2	0	2	10	12.6	
at LSU	12/28/22	*	40	3	8	.375	0	3	.000	1	2	.500	4	4	8	5.2	1	0	4	2	0	1	7	12.2	
MISSOURI	01/04/23	*	40	2	7	.286	1	4	.250	1	2	.500	0	2	2	4.9	1	0	5	4	1	1	6	11.7	
at Auburn	01/07/23	*	30	5	11	.455	0	3	.000	13	16	.813	3	4	7	5.1	4	0	4	4	1	1	23	12.5	
ALABAMA	01/11/23	*	33	2	12	.167	0	3	.000	1	5	.200	2	3	5	5.1	5	1	1	4	0	1	5	12.0	
at Vanderbilt	01/14/23	*	39	7	15	.467	2	4	.500	2	4	.500	2	4	6	5.1	3	0	3	4	1	0	18	12.4	
at Missouri	01/18/23	*	39	4	9	.444	1	3	.333	6	6	1.000	2	6	8	5.3	3	0	7	5	1	2	15	12.5	
OLE MISS	01/21/23	*	37	7	17	.412	0	1	.000	3	6	.500	1	2	3	5.2	3	0	8	2	0	5	17	12.7	
LSU	01/24/23	*	37	3	9	.333	3	5	.600	5	6	.833	2	5	7	5.3	3	0	3	3	0	3	14	12.8	
at Baylor	01/28/23	*	36	3	7	.429	0	1	.000	1	1	1.000	1	5	6	5.3	0	0	3	2	0	1	7	12.5	
TEXAS A&M	01/31/23	*	38	2	4	.500	0	1	.000	7	9	.778	1	4	5	5.3	3	0	7	4	0	2	11	12.5	
at South Carolina	02/04/23	*	40	4	10	.400	0	1	.000	5	7	.714	1	5	6	5.3	3	0	4	2	2	1	13	12.5	
at Kentucky	02/07/23	*	38	8	15	.533	0	3	.000	3	4	.750	0	4	4	5.3	3	0	5	6	1	5	19	12.8	
MISSISSIPPI ST.	02/11/23	*	39	8	13	.615	2	5	.400	5	6	.833	1	4	5	5.2	3	0	5	4	1	3	23	13.2	
at Texas A&M	02/15/23	*	38	3	8	.375	1	2	.500	2	3	.667	0	3	3	5.2	4	0	8	3	0	2	9	13.0	
FLORIDA	02/18/23	*	35	3	6	.500	1	1	1.000	7	8	.875	0	5	5	5.1	1	0	3	4	0	3	14	13.0	
GEORGIA	02/21/23	*	31	5	7	.714	0	1	.000	0	2	.000	0	4	4	5.1	2	0	8	0	0	2	10	12.9	
at Alabama	02/25/23	*	16	2	7	.286	0	1	.000	3	4	.750	1	1	2	5.0	5	1	2	3	0	3	7	12.7	
at Tennessee	02/28/23	*	34	6	9	.667	1	2	.500	0	2	.000	3	2	5	5.0	1	0	1	6	0	2	13	12.7	
Totals			30	1039	127	271	.469	25	78	.321	103	146	.705	37	113	150	5.0	73	2	125	96	15	60	382	12.7

### BLACKS' PERSONAL BESTS

- POINTS**  
Season: 26 (2x) LAST vs Creighton (11/22/22)  
SEC: 23 (2x) LAST vs Miss State (02/11/23)
- FG MADE**  
Season: 10 vs Creighton (11/22/22)  
SEC: 8 vs Miss State (02/11/23)
- FG ATTEMPTED**  
Season: 18 vs Creighton (11/22/22)  
SEC: 17 vs Ole Miss (01/21/23)
- 3-POINT FG MADE**  
Season: 3 (2x) vs LSU (01/24/23)  
SEC: 3 vs LSU (01/24/23)
- 3-PT FG ATTEMPTS**  
Season: 6 vs Fordham (11/11/22)  
SEC: 5 (2x) LAST vs Miss State (02/11/23)
- FT MADE**  
Season: 13 at Auburn (01/07/23)  
SEC: 13 at Auburn (01/07/23)
- FT ATTEMPTED**  
Season: 16 at Auburn (01/07/23)  
SEC: 16 at Auburn (01/07/23)
- REBOUNDS**  
Season: 8 (3x) LAST at Missouri (01/18/23)  
SEC: 8 (2x) LAST at Missouri (01/18/23)
- ASSISTS**  
Season: 8 (3x) LAST vs Georgia (02/21/23)  
SEC: 8 (3x) LAST vs Georgia (02/21/23)
- STEALS**  
Season: 5 (2x) LAST at Kentucky (02/07/23)  
SEC: 5 (2x) LAST at Kentucky (02/07/23)
- BLOCKED SHOTS**  
Season: 2 vs Bradley (12/17/22)  
SEC: 1 (5x) LAST vs Miss State (02/11/23)
- MINUTES**  
Season: 40:00 (3x) LAST at S. Carolina (02/04/23)  
SEC: 40:00 (2x) LAST at S. Carolina (02/04/23)

### ANTHONY BLACK CAREER STATISTICS

Year	GP	GS	Min	Avg	FG	FGA	Pct	3FG	3FGA	Pct	FT	FTA	Pct	Off	Def	Tot	Avg	PF	FO	Ast	TO	Blk	Stl	Pts	Avg
2022-23	30	30	1039	34.6	127	271	.469	25	78	.321	103	146	.705	37	113	150	5.0	73	2	125	96	15	60	382	12.7


# 1 RICKY COUNCIL IV

G | Jr. | 6-6 | 205 | Durham, N.C. | Southern Durham HS / Wichita State



Including 2022-23, has **THREE** years of collegiate eligibility  
Major: Recreation & Sport Management  
Born on Aug. 3, 2001 in Durham, N.C.

The son of Rick and Ruth Council – has 2 older brothers, Ricky II & Ricky III



## DOUBLE-DOUBLES (2)

<b>SOPHOMORE (at WSU)</b>	(2)
02/02/22 • TULANE	12 pts 15 reb
02/20/22 • HOUSTON	17 Pts 10 reb



Was the **2022 American Athletic Conference Sixth Man of the Year** and made the **2021 AAC All-Freshman Team** ... Teammates with former Razorback Trey Wade at Wichita State in 2020-21 and the duo helped the Shockers win the AAC regular-season title and earn an NCAA Tournament berth.

### • NAMED THE TO MIDSEASON USBWA OSCAR ROBERTSON TROPHY WATCH LIST

- Has scored 20-plus 10x this year (14 in his career) ... Has scored in double digits in 27 of 30 games this year
- IN THE SEC: LEADS THE SEC IN MINUTES (34:40) • 3RD IN SCORING (16.6)
  - Has played all 40 minutes in regulation **5x** and all 20 minutes of a half **21x**.
- SEC PLAYER OF THE WEEK (Dec. 5) ... Averaged 22.0 points (70% FG and 8-8 FT) in wins over Troy & San Jose State

### 2022-23 HIGHLIGHTS:

- FORDHAM: Led the team in scoring (15 points) ... For the first time in his career, saw action at point guard and responded with a **career-high seven assists**.
- LOUISVILLE: Had 15 points while **tying his career high with four steals and making 3 3-pointers**.
- CREIGHTON: Scored 24 points, attempting a career-high 19 shots, while playing all 40 minutes.
- SAN DIEGO STATE: Played 41:03 in the overtime win ... Scored 18 of his 19 points after halftime, including five of the Hogs' 1 overtime points.
- **SEC PLAYER OF THE WEEK (Dec. 5): Versus Troy**, scored a game-high 27 (also his second-best career effort) ... Had 19 points in the second half as Arkansas erased a two-pint halftime deficit ... **Scored 11 points in a decisive 17-0 run** (all told, scored 13 in a 19-3 run to end the game) ... Made a career-high 12 field goals ... **Versus San Jose State**, scored 17 points and only missed one shot attempt (5-of-6 FG; 1-1 3 PT, 6-6 FT) ... Up three with 17:27 left, Arkansas went on a 23-7 runs with Council scoring all 10 of his second-half points ... Added three steals.
- OKLAHOMA: Scored a game-high 26 points - with three highlight reel dunks - and tied for the team lead with five assists.
- MISSOURI: Had a **season-high seven rebounds** and scored a game-high 25 points – **21 in the second half**.
- @ VANDY: Scored a game-best 24 points (**tying a career and season-high with 3 3-pointers**) ... Added two steals.
- LSU: **Tied his career-high with seven assists**, including five in the first half and two in the second half on alley-ops ... Only had 11 rebounds in his previous five game but grabbed six versus the Tigers.
- @ BAYLOR: Scored a game-high 25 points (10-of-17 FG) with 14 in the first half and 11 in the second.
- TEXAS A&M: Tied for the team lead with 19 points ... Added six rebounds and four assists and tied for the team lead at +12.
- @ KENTUCKY: Led the team with 20 points, making 8-of-10 at the line and sinking two of the team's four 3-pointers ... Added four assists.
- MISS STATE: **For the first time this year, led the team in rebounds** with six, tying two others.
- FLORIDA: **Tied his season high with seven rebounds**, adding 15 points
- GEORGIA: Had 22 points (making 3-of-6 from 3PT) with four assists, two steals and zero turnovers.
- @ ALABAMA: Scored 20 points off the bench (5-of-9 FG ... Made 10 free throws and attempted a season-high 14 at the line.

- Led his team in Pts (ARK): ..... 23 (10)
- Led his team in Rebs (ARK): ..... 8 (1)
- Led his team in Assists (ARK): ..... 6 (4)
- Double-figure Pts (ARK): ..... 48 (26)
- Double-figure Rebs (ARK): ..... 2 (0)
- Double-Doubles (ARK) ..... 2 (0)
- 20-pt gms (ARK): ..... 14 (10)
- 30-pt or more gms (ARK): ..... 1 (0)
- Gms with a 3PT Made (ARK): ..... 46 (19)
- Gms with 3+ 3PT Made (ARK): ..... 6 (3)
- Gms with 3+ Assists (ARK): ..... 20 (12)
- Gms with 3+ Blks (ARK): ..... 0 (0)
- Gms with 3+ Steals (ARK): ..... 9 (4)
- Gms with 5+ Rebs (ARK): ..... 30 (6)

### COUNCIL'S PERSONAL BESTS

- POINTS**  
Season: 27 vs Troy (11/28/22)  
Career: 31 vs UCF (01/26/22)  
SEC: 25 vs Missouri (01/04/23)
- FG MADE**  
Season: 12 vs Troy (11/28/22)  
Career: 12 vs Vanderbilt (01/14/23)  
SEC: 8
- FG ATTEMPTED**  
Season: 19 (2x) LAST at LSU (12/28/22)  
Career: 19 vs Creighton (11/22/22)  
SEC: 19 at LSU (12/28/22)
- 3-POINT FG MADE**  
Season: 3 (3x) LAST vs Georgia (02/21/23)  
Career: 3 (6x) LAST vs Georgia (02/21/23)  
SEC: 3 (2x) LAST vs Georgia (02/21/23)
- 3-PT FG ATTEMPTS**  
Season: 7 (3x) LAST vs Texas A&M (01/31/23)  
Career: 7 (5x) LAST vs Texas A&M (01/31/23)  
SEC: 7 (2x) vs Texas A&M (01/31/23)
- FT MADE**  
Season: 11 vs Missouri (01/04/23)  
Career: 16 vs UCF (01/26/22)  
SEC: 11 vs Missouri (01/04/23)
- FT ATTEMPTED**  
Season: 14 at Alabama (02/25/23)  
Career: 20 vs UCF (01/26/22)  
SEC: 14 at Alabama (02/25/23)
- REBOUNDS**  
Season: 7 (2x) LAST vs Florida (02/18/23)  
Career: 15 vs Tulane (01/12/22)  
SEC: 7 (2x) LAST vs Florida (02/18/23)
- ASSISTS**  
Season: 7 vs LSU (01/24/23)  
Career: 7 (2x) LAST vs LSU (01/24/23)  
SEC: 7 vs LSU (01/24/23)
- STEALS**  
Season: 4 vs Louisville (11/21/22)  
Career: 4 (2x) LAST vs Louisville (11/21/22)  
SEC: 3 (2x) LAST at Missouri (01/18/23)
- BLOCKED SHOTS**  
Season: 1 (7x) LAST vs Georgia (02/21/23)  
Career: 2 (2x) LAST at Tulane (01/29/22)  
SEC: 1 (5x) LAST vs Georgia (02/21/23)
- MINUTES**  
Season: 41:03 vs San Diego State (11/23/22)  
Career: 48:16 Houston (02/20/22)  
SEC: 40 (3x) at South Carolina (02/04/23)

### RICKY COUNCIL IV 2022-23 GAME STATS

Opponent	Date	GS	Min	FG	FGA	Pct	3FG	3A	Pct	FT	FTA	Pct	O	D	Tot	Avg	PF	FO	A	TO	Blk	Stl	Pts	Avg	
NORTH DAKOTA ST.	11/07/22	*	36	9	14	.643	1	2	.500	3	6	.500	1	2	3	3.0	1	0	2	1	1	1	22	22.0	
FORDHAM	11/11/22	*	37	5	12	.417	1	3	.333	4	4	1.000	1	3	4	3.5	2	0	7	2	0	2	15	15.8	
SOUTH DAKOTA ST.	11/16/22	*	30	8	12	.667	1	4	.250	2	3	.667	0	2	2	3.0	2	0	2	3	1	1	19	18.7	
vs Louisville	11/21/22	*	35	6	13	.462	3	7	.429	0	0	0.000	1	2	3	3.0	1	0	3	4	0	4	15	17.8	
vs Creighton	11/22/22	*	40	9	19	.474	2	6	.333	4	4	1.000	1	2	3	3.0	3	0	3	1	0	2	24	19.0	
vs San Diego St.	11/23/22	*	41	6	19	.316	0	3	.000	7	11	.636	1	2	3	3.0	3	0	4	3	0	2	19	19.0	
TROY	11/28/22	*	39	12	18	.667	1	4	.250	2	2	1.000	2	1	3	3.0	2	0	0	2	0	1	27	20.1	
SAN JOSE ST.	12/03/22	*	26	5	6	.833	1	1	1.000	6	6	1.000	0	3	3	3.0	1	0	1	3	0	3	17	19.8	
UNC GREENSBORO	12/06/22	*	37	1	7	.143	0	3	.000	6	6	1.000	0	3	3	3.0	3	0	2	3	0	0	8	18.4	
vs Oklahoma	12/10/22	*	40	10	15	.667	1	2	.500	5	7	.714	0	2	2	2.9	1	0	5	1	0	1	26	19.2	
vs Bradley	12/17/22	*	36	4	10	.400	1	3	.333	7	8	.875	0	2	2	2.8	2	0	2	2	0	2	16	18.9	
UNC ASHEVILLE	12/21/22	*	25	5	10	.500	0	1	.000	2	2	1.000	1	1	2	2.8	2	0	2	1	0	1	12	18.3	
at LSU	12/28/22	*	40	5	19	.263	1	5	.200	2	5	.400	4	2	6	3.0	1	0	0	2	0	3	13	17.9	
MISSOURI	01/04/23	*	31	6	15	.400	2	7	.286	11	13	.846	2	5	7	3.3	1	0	1	5	1	0	25	18.4	
at Auburn	01/07/23	*	37	5	15	.333	2	6	.333	2	2	1.000	1	1	2	3.2	1	0	1	3	1	0	14	18.1	
ALABAMA	01/11/23	*	36	4	10	.400	0	2	.000	7	9	.778	0	2	2	3.1	1	0	3	5	0	1	15	17.9	
at Vanderbilt	01/14/23	*	40	8	12	.667	3	6	.500	5	7	.714	3	0	3	3.1	4	0	1	1	0	2	24	18.3	
at Missouri	01/18/23	*	29	4	11	.364	1	4	.250	4	4	1.000	3	0	3	3.1	4	0	1	3	0	3	13	18.0	
OLE MISS	01/21/23	*	19	1	6	.167	0	3	.000	0	0	0.000	0	1	1	3.0	0	0	0	3	0	1	2	17.2	
LSU	01/24/23	*	40	4	13	.308	0	3	.000	2	3	.667	0	6	6	3.2	0	0	7	1	0	1	10	16.8	
at Baylor	01/28/23	*	39	10	17	.588	2	4	.500	3	3	1.000	1	0	1	3.0	2	0	2	1	0	0	25	17.2	
TEXAS A&M	01/31/23	*	39	6	16	.375	1	7	.143	6	8	.750	1	5	6	3.2	3	0	4	4	1	1	19	17.3	
at South Carolina	02/04/23	*	40	4	10	.400	0	3	.000	2	2	1.000	0	3	3	3.2	2	0	3	2	0	0	10	17.0	
at Kentucky	02/07/23	*	35	5	9	.556	2	3	.667	8	10	.800	0	3	3	3.2	2	0	4	1	0	0	20	17.1	
MISSISSIPPI ST.	02/11/23	*	37	1	6	.167	0	2	.000	11	13	.846	2	4	6	3.3	2	0	3	1	1	0	13	16.9	
at Texas A&M	02/15/23	*	36	3	12	.250	0	3	.000	0	1	0.000	0	5	5	3.3	1	0	4	2	0	0	6	16.5	
FLORIDA	02/18/23	*	32	6	10	.600	0	1	.000	3	4	.750	0	7	7	3.5	1	0	1	2	0	0	15	16.4	
GEORGIA	02/21/23	*	28	9	16	.563	3	6	.500	1	2	.500	1	2	3	3.5	1	0	4	0	1	2	22	16.6	
at Alabama	02/25/23	*	30	5	9	.556	0	1	.000	10	14	.714	0	1	1	3.4	2	0	0	2	0	2	20	16.8	
at Tennessee	02/28/23	*	19	3	7	.429	2	4	.500	3	6	.500	0	4	4	3.4	3	0	1	3	0	0	11	16.6	
Totals			25	1029	169	368	.459	31	109	.284	128	165	.776	26	76	102	3.4	54	0	73	67	7	36	497	16.6

### RICKY COUNCIL IV CAREER STATISTICS

Year	GP	GS	Min	Avg	FG	FGA	Pct	3FG	3FGA	Pct	FT	FTA	Pct	Off	Def	Tot	Avg	PF	FO	Ast	TO	Blk	Stl	Pts	Avg
2020-21 (WSU)	21	1	327	15.6	51	121	.422	12	27	.444	35	55	.636	16	56	72	3.4	18	0	20	23	3	6	149	7.1
2021-22 (WSU)	28	8	744	26.6	110	252	.437	26	85	.306	90	106	.849	36	115	151	5.4	38	2	45	60	14	32	336	12.0
2022-23 (ARK)	30	25	1029	34.3	169	368	.459	31	109	.284	128	165	.776	26	76	102	3.4	54	0	73	67	7	36	497	16.6
CAREER	79	34	2100	26.6	330	741	.445	69	221	.312	253	326	.776	78	247	325	4.1	110	2	138	150	24	74	982	12.4

# 2

# TREVON BRAZILE

F | So. (3) | 6-10 | 212 | Springfield, Mo. | Kickapoo HS / Missouri

@trevonbrazile2  
@thetrevonbrazile

Including 2022-23, has **THREE** years of collegiate eligibility  
Major: Communications  
Born on Jan. 7, 2002 in Springfield, Mo.  
The son of Phillip Brazile and Melissa Baldwin



## DOUBLE-DOUBLES (2)


<b>SOPHOMORE (at ARK)</b>	<b>(2)</b>
11/07/22 • NORTH DAKOTA STATE	21 pts 12 reb
11/16/22 • SOUTH DAKOTA STATE	13 pts 10 reb

Trevon Brazile (*pronounced Trev-In "Brazil"*) played his freshman season (2021-22) at Missouri and has three remaining years of eligibility ... Ranked third in the SEC (47th in the NCAA) in blocked shots (1.92 avg).

- Suffered a season-ending knee (ACL) injury in the first half of the UNC Greensboro game.

### 2022-23 HIGHLIGHTS:

- NORTH DAKOTA STATE: In the season opener, recorded his **first career double-double** with a then career-high 21 points and a **career-high 12 rebounds** ... Was 7-of-14 FG and made a **career-high 3-of-6 3PT** ... Was also 4-of-5 FT.
- SOUTH DAKOTA STATE: Posted his **second career double-double** with 13 points (5-9 FG • 1-1 3PT • 2-2 FT) and 10 rebounds.
- CREIGHTON: Scored 17 making a career-high seven FG with a season-high three blocked shots.
- SAN DIEGO STATE: **For the first time in his career, led his team in scoring, pumping in 20** with nine rebounds ... For the third time this season, **tied his career high** with three 3's made ... Also played a **career-high 40:05 minutes** ... **Scored 18 of his 20 after halftime**, including 16 in the second half (4-of-7 FG • 3-of-4 3PT • 5-of-6 FT) ... **Tied his career high with two steals, one coming with Arkansas down two with seven seconds left** to set-up the game-tying basket.
- SAN JOSE STATE: For the second time in his career, led his team in scoring with a **career-high 23 points** ... Was 8-of-9 from the field (1-2 3PT) and 6-of-8 FT with five rebounds, two assists and two blocked shots ... Also had career highs in FG made (8) and FT made (6).



- Led his team in Pts (ARK): ..... 2 (2)
- Led his team/ARK in Rebs: ..... 12 (5)
- Led his team/ARK in Blk Shots: ..... 25 (5)
- Double-figure Pts (ARK):..... 9 (4)
- Double-figure Rebs (ARK):..... 3 (2)
- 20-pt gms – 30-pt gms: (ARK)..... 3 (2) - 0
- Gms with a 3PT Made (ARK):..... 15 (5)
- Gms with 3+ 3PT Made (ARK): ..... 3 (3)
- Gms with 3+ Blks (ARK):..... 6 (1)
- Gms with 5+ Rebs (ARK):..... 20 (6)

### BRAZILE'S PERSONAL BESTS

<b>POINTS</b>	Season: 23 vs San Jose State (12/03/22)
	Career: 23 vs San Jose State (12/03/22)
	SEC: 11 at LSU (02/26/22)

<b>FG MADE</b>	Season: 8 vs San Jose State (12/03/22)
	Career: 8 vs San Jose State (12/03/22)
	SEC: 5 at LSU (02/26/22)

<b>FG ATTEMPTED</b>	Season: 14 (3x) LAST vs San Diego State (11/23/22)
	Career: 14 (2x) LAST vs San Diego St (11/23/22)
	SEC: 9 at LSU (02/26/22)

<b>3-POINT FG MADE</b>	Season: 3 (3x) LAST vs San Diego State (11/23/22)
	Career: 3 (3x) LAST vs San Diego St (11/23/22)
	SEC: 1 (7x) vs Georgia (03/05/22)

<b>3-PT FG ATTEMPTS</b>	Season: 8 vs San Diego State (11/23/22)
	Career: 8 vs San Diego State (11/23/22)
	SEC: 2 at Georgia (02/02/22)

<b>FT MADE</b>	Season: 6 vs San Jose State (12/03/22)
	Career: 6 vs San Jose State (12/03/22)
	SEC: 3 vs Tennessee (02/22/22)

<b>FT ATTEMPTED</b>	Season: 8 (2x) LAST vs San Jose State (12/03/22)
	SEC: 8 (2x) LAST vs San Jose St (12/03/22)
	Career: 7 vs Ole Miss (03/09/22)

<b>REBOUNDS</b>	Season: 12 vs North Dakota State (11/07/22)
	Career: 12 vs North Dakota State (11/07/22)
	SEC: 10 vs Georgia (03/05/22)

<b>ASSISTS</b>	Season: 2 vs San Jose State (12/03/22)
	Career: 3 vs Alabama (01/08/22)
	SEC: 3 vs Alabama (01/08/22)

<b>STEALS</b>	Season: 2 (2x) LAST vs Troy (11/28/22)
	Career: 2 (5x) LAST vs Troy (11/28/22)
	SEC: 2 vs Texas A&M (01/15/22)

<b>BLOCKED SHOTS</b>	Season: 3 vs Creighton (11/22/22)
	Career: 6 vs Illinois (12/22/21)
	SEC: 4 (2x) vs Georgia (03/05/22)

<b>MINUTES</b>	Season: 40:05 vs San Diego State (11/23/22)
	Career: 40:05 vs San Diego State (11/23/22)
	SEC: 28:23 at LSU (02/26/22)

### TREVON BRAZILE 2022-23 GAME STATS

Opponent	Date	GS	Min	FG	FGA	Pct	3FG	3A	Pct	FT	FTA	Pct	O	D	Tot	Avg	PF	FO	A	TO	Blk	Stl	Pts	Avg
NORTH DAKOTA ST.	11/07/22	32	7	14	.500	3	6	.500	4	5	.800	1	11	12	12.0	2	0	1	2	1	0	21	21.0	
FORDHAM	11/11/22	32	3	7	.429	0	2	.000	2	3	.667	4	4	8	10.0	3	0	1	2	1	1	8	14.5	
SOUTH DAKOTA ST.	11/16/22	29	5	9	.556	1	1	1.000	2	2	1.000	2	8	10	10.0	3	0	2	4	2	1	13	14.0	
vs Louisville	11/21/22	14	0	2	.000	0	2	.000	1	2	.500	0	2	2	8.0	3	0	0	2	0	1	1	10.8	
vs Creighton	11/22/22	32	7	14	.500	3	5	.600	0	1	.000	1	5	6	7.6	5	1	2	1	3	1	17	12.0	
vs San Diego St.	11/23/22	40	6	14	.429	3	8	.375	5	8	.625	0	9	9	7.8	3	0	0	1	0	2	20	13.3	
TROY	11/28/22	25	1	5	.200	0	2	.000	1	2	.500	0	0	0	6.7	2	0	1	5	0	2	3	11.9	
SAN JOSE ST.	12/03/22	30	8	9	.889	1	2	.500	6	8	.750	0	5	5	6.5	2	0	2	2	2	1	23	13.3	
UNC GREENSBORO	12/06/22	9	0	3	.000	0	1	.000	0	0	.000	1	1	2	6.0	0	0	0	1	2	0	0	11.8	
vs Oklahoma	12/10/22	DNP-Inj																						
vs Bradley	12/17/22	DNP-Inj																						
UNC ASHEVILLE	12/21/22	DNP-Inj																						
at LSU	12/28/22	DNP-Inj																						
MISSOURI	01/04/23	DNP-Inj																						
at Auburn	01/07/23	DNP-Inj																						
ALABAMA	01/11/23	DNP-Inj																						
at Vanderbilt	01/14/23	DNP-Inj																						
at Missouri	01/18/23	DNP-Inj																						
OLE MISS	01/21/23	DNP-Inj																						
LSU	01/24/23	DNP-Inj																						
at Baylor	01/28/23	DNP-Inj																						
TEXAS A&M	01/31/23	DNP-Inj																						
at South Carolina	02/04/23	DNP-Inj																						
at Kentucky	02/07/23	DNP-Inj																						
MISSISSIPPI ST.	02/11/23	DNP-Inj																						
at Texas A&M	02/15/23	DNP-Inj																						
FLORIDA	02/18/23	DNP-Inj																						
GEORGIA	02/21/23	DNP-Inj																						
at Alabama	02/25/23	DNP-Inj																						
at Tennessee	02/28/23	DNP-Inj																						
<b>Totals</b>		<b>0</b>	<b>243</b>	<b>37</b>	<b>77</b>	<b>.481</b>	<b>11</b>	<b>29</b>	<b>.379</b>	<b>21</b>	<b>31</b>	<b>.677</b>	<b>9</b>	<b>45</b>	<b>54</b>	<b>6.0</b>	<b>23</b>	<b>1</b>	<b>9</b>	<b>20</b>	<b>11</b>	<b>9</b>	<b>106</b>	<b>11.8</b>

### TREVON BRAZILE CAREER STATISTICS

Year	GP	GS	Min	Avg	FG	FGA	Pct	3FG	3FGA	Pct	FT	FTA	Pct	Off	Def	Tot	Avg	PF	FO	Ast	TO	Blk	Stl	Pts	Avg
2021-22 (MISSOURI)	24	22	507	21.1	57	105	.543	10	31	.323	27	46	.587	28	92	120	5.0	30	0	18	27	46	10	151	6.3
2022-23 (ARK)	9	0	243	27.0	37	77	.481	11	29	.379	21	31	.677	9	45	54	6.0	23	1	9	20	11	9	106	11.8
<b>CAREER</b>	<b>33</b>	<b>22</b>	<b>750</b>	<b>22.7</b>	<b>94</b>	<b>182</b>	<b>.516</b>	<b>21</b>	<b>60</b>	<b>.350</b>	<b>48</b>	<b>77</b>	<b>.623</b>	<b>37</b>	<b>137</b>	<b>174</b>	<b>5.3</b>	<b>53</b>	<b>1</b>	<b>27</b>	<b>47</b>	<b>57</b>	<b>10</b>	<b>257</b>	<b>7.8</b>

3

# NICK SMITH JR.

G | Fr. | 6-5 | 185 | Jacksonville, Ark. | North Little Rock HS

@ntsmith1402

@lif3nick


Including 2022-23, has **FOUR** years of collegiate eligibility  
Major: Recreation & Sport Management  
Born on April 18, 2004 in Jacksonville, Ark.  
The son of Nicholas Sr. and Candace Smith



### SMITH'S PRESEASON HONORS

- John R. Wooden Award Preseason Watch List
- NABC Division I Player of the Year Watch List
- Jersey Mike's Naismith Trophy Men's Player of the Year Preseason Watch List
- Jerry West Award Watch List
- All-American: 2nd team (CBSSports.com) - 3rd team (Sporting News) - 4th team (Blue Ribbon Magazine)
- National Newcomer of the Year (Blue Ribbon Magazine)
- National Freshman of the Year (CBSSports.com)
- Jay Bilas Preseason Freshman All-America Team (ESPN.com)
- #1 on ESPN.com national Impact Newcomer list
- #2 on national Impact Freshmen lists by Andy Katz/NCAA.com and CBSSports.com
- SEC Freshman of the Year: CBSSports.com and Blue Ribbon Magazine
- First Team All-SEC: SEC media - SEC coaches - Blue Ribbon Magazine

Consensus Top 10 pick on the 2023 NBA mock draft websites, including some predicting him as the #1 college player selected.



### NATIONAL RECRUITING RANKINGS

- #2 on the SI99 All-American list
- 247Sports ★★★★★ #1 nation #1 CG
- Rivals ★★★★★ #2 nation #1 PG
- ESPN ★★★★★ #3 nation #1 SG
- 247Composite ★★★★★ #3 nation #2 CG

2022 USA TODAY NATIONAL HIGH SCHOOL BOY'S BASKETBALL PLAYER OF THE YEAR ... Overall top rated high school prospect by 247Sports and consensus top-3 player in the country - Top rated combo guard in the nation (247Sports) - Top rated point guard in the nation (Rivals) - Top rated shooting guard in the nation (ESPN) ... Played in the McDonald's All-American and was co-MVP at the Jordan Brand Classic 27 points (5-of-7 3PT) ... 1 of the top 3-highest rated players to ever sign with Arkansas trailing Corliss Williamson (ranked #1 or #2 by all the recruiting services) and Al Jefferson (ranked #3 by 247Sports and #4 by Rivals in 2004).

- Named the CBS Sports/USBWA National Freshman of the Week (Dec. 13) and Dick Vitale's "Diaper Dandy" Star of the Week (Dec. 12)
- TWO TIME SEC FRESHMAN OF THE WEEK (co on Dec. 12 and solo on Feb. 27)

^ In the only two times this year Smith has started two games in the same week, he was tabbed the SEC Freshman of the Week both times.

### 2022-23 HIGHLIGHTS:

- TROY: After missing the first six games due to injury, saw his first official collegiate action (playing on the condition of minutes restriction) ... Checked in at 14:08 and played six full minutes but did not re-enter the game.
- SAN JOSE STATE: In his first meaningful action (and start), scored 16 points (3-of-5 3PT) with five assists and zero turnovers.
- Named SEC co-FRESHMAN OF THE WEEK (12/12) • CBS/USBWA NATIONAL FRESHMAN OF THE WEEK • DICK VITALE "DIAPER DANDY" STAR OF THE WEEK ... Scored 22 of Arkansas' 65 points (34%) versus UNC GREENSBORO, including 16 in the second half in the come-from-behind win ... Was 9-of-11 at the line and led the team with three assists ... Had a steal and old-fashion 3-point play late in the game to propel the Hogs to the win ... VERSUS OKLAHOMA, scored 21 points, including 11 in the second half as Arkansas outscored the Sooners 45-38 ... All 11 of his second-half points came in a 26-15 run as the Hogs went from up five to up 14.
- MISS STATE: After missing 13 games, returned to the lineup and played 17:15 with five points and was +3 in the 6-point loss.
- FLORIDA: Had his first double-digit scoring effort in SEC action ... Finished with 10 points, but scored 8 of the Razorbacks' first 30 ... Added a career-high two steals and was +23 (second-best on the team).
- Named SEC co-FRESHMAN OF THE WEEK (2/27) ... Averaged 25 points and 3.5 rebounds versus Georgia and #2 Alabama ... GEORGIA: Pumped in a career-high 26 (9-of-14 FG / 5-of-8 3PT) ... Had a personal 8-0 run - including back-to-back 3's - to push Arkansas' lead from 77-51 to 85-51 with 4:32 left ... at ALABAMA: Led Arkansas with 24 points, adding a career-high six rebounds and tying his career-high with two steals ... Scored 14 in the second half and led a late charge ... Down 12, scored seven in a 20-10 run - including steal and a dunk with 1:45 left and a 3-pointer with 10 seconds left to make it a 2-point game.

• Led ARK in Pts:	3
• Led ARK in Rebs:	0
• Led ARK in Assists:	1
• Led ARK in Steals:	0
• Double-figure Pts:	7
• Double-figure Rebs:	0
• 20-pt gms - 30-pt gms:	4 - 0
• Gms with a 3PT Made:	8
• Gms with 3+ 3PT Made:	3
• Gms with 3+ Assists:	2
• Gms with 3+ Steals:	0
• Gms with 3+ Blks:	0
• Gms with 5+ Rebs:	1

### SMITH'S PERSONAL BESTS

<b>POINTS</b>	
Season: 26	vs Georgia (02/21/23)
SEC: 26	vs Georgia (02/21/23)
<b>FG MADE</b>	
Season: 9 (2x)	LAST at Alabama (02/25/23)
SEC: 9 (2x)	LAST at Alabama (02/25/23)
<b>FG ATTEMPTED</b>	
Season: 23	at Alabama (02/25/23)
SEC: 23	at Alabama (02/25/23)
<b>3-POINT FG MADE</b>	
Season: 5	vs Georgia (02/21/23)
SEC: 5	vs Georgia (02/21/23)
<b>3-PT FG ATTEMPTS</b>	
Season: 8	vs Georgia (02/21/23)
SEC: 8	vs Georgia (02/21/23)
<b>FT MADE</b>	
Season: 9	vs UNC Greensboro (12/06/22)
SEC: 3	vs Georgia (02/21/23)
<b>FT ATTEMPTED</b>	
Season: 11	vs UNC Greensboro (12/06/22)
SEC: 4	vs Georgia (02/21/23)
<b>REBOUNDS</b>	
Season: 6	at Alabama (02/25/23)
SEC: 6	at Alabama (02/25/23)
<b>ASSISTS</b>	
Season: 5	vs San Jose State (12/03/22)
SEC: 2	vs Georgia (02/21/23)
<b>STEALS</b>	
Season: 2 (2x)	at Alabama (02/25/23)
SEC: 2 (2x)	at Alabama (02/25/23)
<b>BLOCKED SHOTS</b>	
Season: 1	vs UNC Greensboro (12/06/22)
SEC: --	
<b>MINUTES</b>	
Season: 39:38	at Alabama (02/25/23)
SEC: 39:38	at Alabama (02/25/23)

### NICK SMITH JR. 2022-23 GAME STATS

Opponent	Date	GS	Min	FG	FGA	Pct	3FG	3A	Pct	FT	FTA	Pct	O	D	Tot	Avg	PF	FO	A	TO	Blk	Stl	Pts	Avg
NORTH DAKOTA ST.	11/07/22	DNP-Inj																						
FORDHAM	11/11/22	DNP-Inj																						
SOUTH DAKOTA ST.	11/16/22	DNP-Inj																						
vs Louisville	11/21/22	DNP-Inj																						
vs Creighton	11/22/22	DNP-Inj																						
vs San Diego St.	11/23/22	DNP-Inj																						
TROY	11/28/22	6		0	2	.000	0	1	.000	0	0	.000	1	0	1	1.0	0	0	0	0	0	0	0	0.0
SAN JOSE ST.	12/03/22	* 24		6	14	.429	3	5	.600	1	2	.500	0	1	1	1.0	1	0	5	0	0	0	16	8.0
UNC GREENSBORO	12/06/22	* 39		6	14	.429	1	5	.200	9	11	.818	0	4	4	2.0	1	0	3	2	1	1	22	12.7
vs Oklahoma	12/10/22	* 30		8	16	.500	1	5	.200	4	4	1.000	0	2	2	2.0	3	0	1	2	0	1	21	14.8
vs Bradley	12/17/22	* 21		1	8	.125	1	4	.250	2	2	1.000	1	0	1	1.8	1	0	0	2	0	1	5	12.8
UNC ASHEVILLE	12/21/22	DNP-Inj																						
at LSU	12/28/22	DNP-Inj																						
MISSOURI	01/04/23	DNP-Inj																						
at Auburn	01/07/23	DNP-Inj																						
ALABAMA	01/11/23	DNP-Inj																						
at Vanderbilt	01/14/23	DNP-Inj																						
at Missouri	01/18/23	DNP-Inj																						
OLE MISS	01/21/23	DNP-Inj																						
LSU	01/24/23	DNP-Inj																						
at Baylor	01/28/23	DNP-Inj																						
TEXAS A&M	01/31/23	DNP-Inj																						
at South Carolina	02/04/23	DNP-Inj																						
at Kentucky	02/07/23	DNP-Inj																						
MISSISSIPPI ST.	02/11/23	17		2	7	.286	1	4	.250	0	1	.000	0	1	1	1.7	0	0	1	0	0	0	5	11.5
at Texas A&M	02/15/23	4		0	1	.000	0	0	.000	0	0	.000	0	0	0	1.4	0	0	0	2	0	0	0	9.9
FLORIDA	02/18/23	* 32		4	12	.333	0	4	.000	2	2	1.000	0	1	1	1.4	1	0	1	2	0	2	10	9.9
GEORGIA	02/21/23	* 28		9	14	.643	5	8	.625	3	4	.750	0	1	1	1.3	3	0	2	1	0	0	26	11.7
at Alabama	02/25/23	* 40		9	23	.391	2	3	.667	4	5	.800	1	5	6	1.8	4	0	1	0	0	2	24	12.9
at Tennessee	02/28/23	* 29		3	13	.231	1	6	.167	5	6	.833	0	0	0	1.6	2	0	2	2	0	0	12	12.8
Totals		8	270	48	124	.387	15	45	.333	30	37	.811	3	15	18	1.6	16	0	16	13	1	7	141	12.8

### NICK SMITH JR. CAREER STATISTICS

Year	GP	GS	Min	Avg	FG	FGA	Pct	3FG	3FGA	Pct	FT	FTA	Pct	Off	Def	Tot	Avg	PF	FO	Ast	TO	Blk	Stl	Pts	Avg
2022-23	11	8	270	24.5	48	124	.387	15	45	.333	30	37	.811	3	15	18	1.6	16	0	16	13	1	7	141	12.8

4

# DAVONTE "DEVO" DAVIS

G | Jr. | 6-4 | 185 | Jacksonville, Ark. | Jacksonville HS

[@MrDevoBuckets](#)  
[@devofor3](#)

Including 2022-23, has **THREE** years of collegiate eligibility  
Major: Recreation & Sport Management  
Born on Sept. 24, 2001, in Jacksonville, Ark.  
The son Terrie Davis and grandson of Yvette Davis



## DOUBLE-DOUBLES (2)


JUNIOR	(2)
12/06/22 • UNC GREENSBORO	10 pts 10 reb
01/11/23 • ALABAMA	16 pts 10 reb

- **SEC Academic Honor Roll 3x:** First-Year (2020-21), Winter (2021-22) and Winter (2022-23).
- **Department's Honor Roll 4x** (3.0-3.49 GPA): Fall '20, Spring '21, Fall of '21 and Fall '22.
- **THE ONLY CURRENT RAZORBACK PLAY IN EACH OF ARKANSAS' BACK-TO-BACK ELITE 8 RUNS.**
- **DEVO NON-CONFERENCE STATS vs CONFERENCE (and Baylor Game)**

GAMES 1-12 (11 gms)	FG	3PT	FT	Reb	A	Stl	PTS
	29-86 (33.7%)	5-27 (18.5%)	19-25 (76.0%)	38 (3.5)	27 (2.5)	16 (1.5)	82 (7.5)
<b>GAMES 13-30 (18 gms)</b>	<b>91-204 (44.6%)</b>	<b>34-86 (39.5%)</b>	<b>19-29 (65.5%)</b>	<b>79 (4.4)</b>	<b>54 (3.0)</b>	<b>25 (1.4)</b>	<b>235 (13.1)</b>

### 2022-23 HIGHLIGHTS:

- **NORTH DAKOTA ST:** Scored 18 and was +20
- **LOUISVILLE:** Played a key role in holding EI Ellis to 11 points on 4-of-16 shooting.
- **UNCG:** Recorded his **first career double-double** with 10 points and a **career-high 10 rebounds** (9 defensive) ... Added three steals.
- **BRADLEY:** Tied his **career high with five steals**, led the team with seven rebounds and dished out three assists.
- **@ LSU:** Led the Razorbacks with 16 points ... **Played a career-high 39:52**, including all 20 minutes in the second half ... Added six rebounds, two assists and two steals.
- **MISSOURI:** Although he had five turnovers, he tied for the team lead with five assists, adding 10 points, five rebounds and a team-best three steals ... Was +11 while tasked with holding leading scorer D'Moi Hodge to six points (2-of-4 FG, 2-of-4 FT).
- **ALABAMA:** Posted his **second career double-double with 16 points and career-high tying 10 rebounds** ... Drained a pair of 3 pointers ... In addition to leading the team in points and rebounds, led the team in assists (3) and steals (2) and did not commit a turnover in 38:29 played ... Guarded SEC leading scorer Brandon Miller and held him without a FG attempt in the first half and just 4 for the game.
- **@ VANDY:** Was 5-of-5 at the free throw line and led the team with four assists (and just two turnovers in 38:45).
- **@ MISSOURI:** Led the team with 18 points and tied for the team lead with nine rebounds ... **Sank a season-high and SEC career-best three 3's**, only his second career game to make at least three 3's (Made a career-high 4 triples versus Oklahoma last season).
- **OLE MISS:** For the second-straight game, sank three 3's (3-of-5) and scored 16 points with five rebounds ... Also held Ole Miss leading scorer Matthew Murrell to just three points in 24:04 (his only basket was a fastbreak dunk ... only played 5:47 on second half due to injury).
- **LSU:** Led Arkansas with 16 points, adding seven rebounds, and held LSU's Adam Miller to 3-of-12 shooting (1-of-6 3PT) **all while playing all 40 minutes for the first time in his career.**
- **@ BAYLOR:** Scored 16 points, making a pair to 3-pointers, while playing a key role in Adam Flagler shooting just 1-of-11 and scoring five points.
- **TEXAS A&M:** Tied for the team high with a **season-high 19 points** ... **Tied his career high with 4 3's made** (4-of-8).
- **@ SOUTH CAROLINA:** Scored 15 points ... For the second-straight game, **tied his career high with 4 3's made** (4-of-10).
- **@ KENTUCKY:** Kept his hot shooting alive, scoring 15 pts, but had a **season-high and tied his SEC career-high with seven assists.**
- **MISS STATE:** For the first time this year, led the team in rebounds with six, tying two others.
- **@ TEXAS A&M:** Led the team with 14 points, **tying his career highs for 3's made and attempted (4-of-10)** ... Tied for the team lead with two steals.
- **@ ALABAMA:** After back-to-back game with four combined points, returned to his scoring ways with 21 points, making 3-of-4 from 3PT with five rebounds ... Hit a 3-pointer and made an old-fashion 3-point play to help spur a late charge.
- **@ TENNESSEE:** For the first time in his career, led Arkansas in points (13), rebounds (6), assists (2) and steals (3).



- Led the Razorbacks in Pts:.....11
- Led the Razorbacks in Rebs:..... 7
- Led the Razorbacks in Assists:..... 22
- Led the Razorbacks in Steals:..... 20
- Double-figure Pts:.....44
- Double-figure Rebs:..... 2
- Double-Doubles:..... 2
- 20-pt gms:..... 3
- Gms with a 3PT FG:..... 28
- Gms with 3+ 3PT FG:..... 9
- Gms with 3+ Assists:..... 39
- Gms with 3+ Steals:..... 9
- Gms with 5+ Rebs:..... 36

### DAVIS' PERSONAL BESTS

POINTS	
Season: 19	vs Texas A&M (01/31/23)
SEC: 20	vs Georgia (01/09/21)
Career: 26	vs Oklahoma (12/11/21)

FG MADE	
Season: 7 (4x)	LAST vs Texas A&M (01/31/23)
Career: 9 (2x)	vs Oklahoma (12/11/21)
SEC: 9	vs Georgia (01/09/21)

FG ATTEMPTED	
Season: 18	at LSU (12/28/22)
Career: 21	vs Oklahoma (12/11/21)
SEC: 18	at LSU (12/28/22)

3-POINT FG MADE	
Season: 4 (3x)	LAST at Texas A&M (02/15/23)
Career: 4 (4x)	LAST at Texas A&M (02/15/23)
SEC: 4 (3x)	LAST at Texas A&M (02/15/23)

3-PT FG ATTEMPTS	
Season: 10 (2x)	LAST at Texas A&M (02/15/23)
Career: 10 (2x)	LAST at Texas A&M (02/15/23)
SEC: 10 (2x)	LAST at Texas A&M (02/15/23)

FT MADE	
Season: 6	vs North Dakota State (11/07/22)
Career: 9	at Texas A&M (01/08/22)
SEC: 9	at Texas A&M (01/08/22)

FT ATTEMPTED	
Season: 8	vs North Dakota State (11/07/22)
Career: 10	at Texas A&M (01/08/22)
SEC: 10	at Texas A&M (01/08/22)

REBOUNDS	
Season: 10 (2x)	LAST vs Alabama (01/11/23)
Career: 10 (2x)	LAST vs Alabama (01/11/23)
SEC: 10	vs Alabama (01/11/23)

ASSISTS	
Season: 7	at Kentucky (02/07/23)
Career: 8	vs Charlotte (12/07/21)
SEC: 7 (2x)	LAST at Kentucky (02/07/23)

STEALS	
Season: 5	vs Bradley (12/17/22)
Career: 5 (2x)	LAST vs Bradley (12/17/22)
SEC: 5	vs Auburn (02/08/22)

BLOCKED SHOTS	
Season: 1 (3x)	LAST vs Alabama (01/11/23)
Career: 2	vs Colgate (03/19/21)
SEC: 1 (4x)	LAST vs Alabama (01/11/23)

MINUTES	
Season: 40:00 (2x)	LAST at S. Carolina (02/04/23)
Career: 40:00 (2x)	LAST at S. Caro (02/04/23)
SEC: 40:00 (2x)	LAST at S. Carolina (02/04/23)

### DAVONTE DAVIS 2022-23 GAME STATS

Opponent	Date	GS	Min	FG	FGA	Pct	3FG	3A	Pct	FT	FTA	Pct	O	D	Tot	Avg	PF	FO	A	TO	Blk	Stl	Pts	Avg	
NORTH DAKOTA ST.	11/07/22	*	39	6	14	.429	0	2	.000	6	8	.750	0	6	6	6.0	1	0	0	5	1	2	18	18.0	
FORDHAM	11/11/22	*	29	3	12	.250	0	3	.000	1	2	.500	0	3	3	4.5	1	0	5	1	0	3	7	12.5	
SOUTH DAKOTA ST.	11/16/22	*	33	5	10	.500	2	5	.400	1	2	.500	0	2	2	3.7	1	0	3	1	0	1	13	12.7	
vs Louisville	11/21/22	*	31	1	4	.250	0	3	.000	0	0	.000	0	0	0	2.8	4	0	5	1	0	0	2	10.0	
vs Creighton	11/22/22	*	39	3	9	.333	1	4	.250	2	2	1.000	0	3	3	2.8	4	0	2	0	0	1	9	9.8	
vs San Diego St.	11/23/22	*	17	1	4	.250	0	2	.000	0	0	.000	1	1	2	2.7	0	0	1	1	0	0	2	8.5	
TROY	11/28/22	DNP																							
SAN JOSE ST.	12/03/22		23	0	2	.000	0	1	.000	0	0	.000	0	1	1	2.4	2	0	3	0	1	0	0	7.3	
UNC GREENSBORO	12/06/22		29	3	13	.231	0	3	.000	4	4	1.000	1	9	10	3.4	4	0	0	3	0	3	10	7.6	
vs Oklahoma	12/10/22		24	1	4	.250	0	0	.000	3	5	.600	1	1	2	3.2	3	0	2	0	0	1	5	7.3	
vs Bradley	12/17/22		30	3	9	.333	1	2	.500	0	0	.000	3	4	7	3.6	0	0	3	1	0	5	7	7.3	
UNC ASHEVILLE	12/21/22	*	28	3	5	.600	1	2	.500	2	2	1.000	1	1	2	3.5	1	0	3	2	0	0	9	7.5	
at LSU	12/28/22	*	40	7	18	.389	2	8	.250	0	0	.000	0	6	6	3.7	1	0	2	1	0	2	16	8.2	
MISSOURI	01/04/23	*	37	5	10	.500	0	2	.000	0	0	.000	1	4	5	3.8	3	0	5	5	0	3	10	8.3	
at Auburn	01/07/23	*	24	1	5	.200	0	2	.000	0	0	.000	0	2	2	3.6	2	0	2	1	0	0	2	7.9	
ALABAMA	01/11/23	*	39	6	17	.353	2	3	.667	2	2	1.000	0	10	10	4.1	2	0	3	0	1	2	16	8.4	
at Vanderbilt	01/14/23	*	39	6	14	.429	0	3	.000	5	5	1.000	1	2	3	4.0	4	0	4	2	0	0	17	8.9	
at Missouri	01/18/23	*	38	7	17	.412	3	7	.429	1	2	.500	2	7	9	4.3	5	1	3	6	0	1	18	9.5	
OLE MISS	01/21/23	*	34	6	11	.545	3	5	.600	1	2	.500	1	4	5	4.3	4	0	4	3	0	1	16	9.8	
LSU	01/24/23	*	40	7	8	.875	2	2	1.000	0	0	.000	0	7	7	4.5	0	0	3	2	0	2	16	10.2	
at Baylor	01/28/23	*	37	6	13	.462	2	7	.286	2	3	.667	1	1	2	4.4	2	0	4	5	0	0	16	10.5	
TEXAS A&M	01/31/23	*	37	7	13	.538	4	8	.500	1	2	.500	0	1	1	4.2	1	0	4	4	0	1	19	10.9	
at South Carolina	02/04/23	*	40	5	12	.417	4	10	.400	1	2	.500	0	4	4	4.2	3	0	2	3	0	2	15	11.0	
at Kentucky	02/07/23	*	39	6	11	.545	1	2	.500	2	3	.667	0	3	3	4.1	2	0	7	3	0	2	15	11.2	
MISSISSIPPI ST.	02/11/23	*	37	2	12	.167	1	5	.200	2	2	1.000	2	4	6	4.2	4	0	2	3	0	2	7	11.0	
at Texas A&M	02/15/23	*	39	5	13	.385	4	10	.400	0	3	.000	0	3	3	4.2	2	0	3	2	0	2	14	11.2	
FLORIDA	02/18/23	*	22	0	1	.000	0	1	.000	0	0	.000	0	1	1	4.0	3	0	1	1	0	2	0	10.7	
GEORGIA	02/21/23	*	29	2	2	1.000	0	0	.000	0	0	.000	0	1	1	3.9	2	0	3	2	0	0	4	10.5	
at Alabama	02/25/23	*	39	8	15	.533	3	4	.750	2	3	.667	1	4	5	4.0	3	0	0	0	0	0	21	10.9	
at Tennessee	02/28/23	*	39	5	12	.417	3	7	.429	0	0	.000	1	5	6	4.0	3	0	2	2	1	3	13	10.9	
<b>Totals</b>			<b>25</b>	<b>971</b>	<b>120</b>	<b>290</b>	<b>.414</b>	<b>39</b>	<b>113</b>	<b>.345</b>	<b>38</b>	<b>54</b>	<b>.704</b>	<b>17</b>	<b>100</b>	<b>117</b>	<b>4.0</b>	<b>67</b>	<b>1</b>	<b>81</b>	<b>60</b>	<b>4</b>	<b>41</b>	<b>317</b>	<b>10.9</b>

### DAVONTE DAVIS CAREER STATISTICS

Year	GP	GS	Min	Avg	FG	FGA	Pct	3FG	3FGA	Pct	FT	FTA	Pct	Off	Def	Tot	Avg	PF	FO	Ast	TO	Blk	Stl	Pts	Avg
2020-21	30	17	716	23.9	109	229	.476	2	13	.154	34	45	.756	36	98	134	4.5	70	0	64	48	5	35	254	8.5
2021-22	37	14	1021	27.6	114	266	.429	20	74	.270	58	82	.707	42	96	138	3.7	95	1	102	67	0	35		

# 5

## JOSEPH PINION

G | Fr. | 6-5 | 190 | Morrilton, Ark. | Morrilton HS

@josephpinion2  
@josephpinion1

Including 2022-23, has **FOUR** years of collegiate eligibility  
Major: TBA (Arts & Sciences)  
Born on Nov. 17, 2003 in Russellville, Ark.  
The son of Craig and Gail Pinion



Made the **Department's Honor Roll** (3.0-3.49 GPA) for **Fall 2022**.


- **McDonald's High School All-American Nominee**
- Two-time (2021 and 2022) Arkansas Democrat-Gazette first team All-Arkansas Preps (all divisions)

• <b>Game 12 vs UNCA:</b>	10 points	4-6 FG	2-4 3PT	3 assists	19 minutes
• <b>Game 14 vs Mizzou:</b>	13 points	4-7 FG	3-6 3PT	0 assists	27 minutes
• <b>Game 19 vs Ole Miss:</b>	13 points	5-10 FG	3-6 3PT	0 assists	22 minutes
<b>3-GAME TOTALS:</b>	<b>36 points</b>	<b>13-23 FG</b>	<b>8-16 3PT</b>	<b>3 assists</b>	<b>68 minutes</b>
<b>Other 23 Games:</b>	<b>26 points</b>	<b>8-22 FG</b>	<b>5-16 3PT</b>	<b>0 assists</b>	<b>69 minutes</b>

### RAZORBACK FACT

Most free throws attempted in a season without a miss, since 1947-48 (HogsStats):

- 7 - Joseph Pinion, 2022-23
- 6 - Derrrian Ford, 2022-23
- 6 - DeQuavious Wagner, 2013-14
- 6 - Willie Cutts, 1983-84
- 4 - Three others



### NATIONAL RECRUITING RANKINGS

- #95 on the S199 All-American list
- 247Composite ★★★★★ #94 nation #23 SF
- ESPN ★★★★★ #89 nation #17 SG
- Rivals ★★★★★ #131 nation #33 SF
- 247Sports ★★★ #142 nation #32 SF

### 2022-23 HIGHLIGHTS:

- **FORDHAM:** Scored his first collegiate points and added his first collegiate steal.
- **SAN JOSE STATE:** Had five points, making his first collegiate 3-pointer ... Added two rebounds
- **UNCA:** Had a breakout game with the absence of Nick Smith Jr. ... Scored points (10), assists (3), 3's made (2), FG made (4) and minutes (18:40)
- **MISSOURI:** Sparked Arkansas' comeback win ... Led the team with +15 to help the Hogs erase a 17-point deficit ... Pumped in a **career-high 13 points**, making 3-of-6 from 3-point range .... Played a season-high 27:28.
- **@ VANDY:** Did not miss a shot (2-2 FG; 1-1 3 PT; 1-1 FT) in scoring six points.
- **OLE MISS:** Was +17 in **tying his career high with 13 points** ... Made a career-high five FG, took a career-gh 10 shot and tied his career-high by going 3-of-6 from 3PT ... Grabbed a **career-high five rebounds**.
- **GEORGIA:** Made is only two shot attempts, making a 3-pointer in the right corner and later one in the left corner.

• <b>Led ARK in Pts:</b>	0
• <b>Led ARK in Rebs:</b>	0
• <b>Led ARK in Assists:</b>	0
• <b>Double-figure Pts:</b>	3
• <b>Double-figure Rebs:</b>	0
• <b>20-pt gms - 30-pt gms:</b>	0 - 0
• <b>Gms with a 3PT Made:</b>	7
• <b>Gms with 3+ 3PT Made:</b>	2
• <b>Gms with 3+ Assists:</b>	1
• <b>Gms with 3+ Steals:</b>	0
• <b>Gms with 3+ Blks:</b>	0
• <b>Gms with 5+ Rebs:</b>	1

### JOSEPH PINION 2022-23 GAME STATS

Opponent	Date	GS	Min	FG	FGA	Pct	3FG	3A	Pct	FT	FTA	Pct	O	D	Tot	Avg	PF	FO	A	TO	Blk	Stl	Pts	Avg
NORTH DAKOTA ST.	11/07/22	3	0	0	0.000	0	0	0.000	0	0	0.000	0	0	0	0	0	1	0	0	0	0	0	0	0
FORDHAM	11/11/22	4	1	1	1.000	0	0	0.000	0	0	0.000	0	0	0	0	0	1	0	0	0	0	1	2	1.0
SOUTH DAKOTA ST.	11/16/22	5	0	4	0.000	0	3	0.000	2	2	1.000	0	0	0	0	0	1	0	0	0	0	0	2	1.3
vs Louisville	11/21/22	4	0	1	0.000	0	0	0.000	2	2	1.000	0	2	2	0.5	2	0	0	0	0	0	0	2	1.5
vs Creighton	11/22/22	0	0	0	0.000	0	0	0.000	0	0	0.000	0	0	0	0	0	0	0	0	0	0	0	0	1.2
vs San Diego St.	11/23/22	DNP																						
TROY	11/28/22	2	0	0	0.000	0	0	0.000	0	0	0.000	0	1	1	0.5	0	0	0	0	0	0	0	0	1.0
SAN JOSE ST.	12/03/22	5	2	3	.667	1	1	1.000	0	0	0.000	1	1	2	0.7	1	0	0	0	0	0	0	5	1.6
UNC GREENSBORO	12/06/22	DNP																						
vs Oklahoma	12/10/22	DNP																						
vs Bradley	12/17/22	1	0	0	0.000	0	0	0.000	0	0	0.000	0	1	1	0.8	0	0	0	0	0	0	0	0	1.4
UNC ASHEVILLE	12/21/22	19	4	6	.667	2	4	.500	0	0	0.000	0	1	1	0.8	0	0	3	0	0	1	10	2.3	
at LSU	12/28/22	2	0	1	0.000	0	1	0.000	0	0	0.000	0	0	0	0.7	0	0	0	0	0	0	0	0	2.1
MISSOURI	01/04/23	27	4	7	.571	3	6	.500	2	2	1.000	1	0	1	0.7	4	0	0	0	0	1	13	3.1	
at Auburn	01/07/23	14	0	1	0.000	0	1	0.000	0	0	0.000	0	1	1	0.8	2	0	0	0	0	1	0	2.8	
ALABAMA	01/11/23	1	0	0	0.000	0	0	0.000	0	0	0.000	0	0	0	0.7	1	0	0	0	0	0	0	2.6	
at Vanderbilt	01/14/23	9	2	2	1.000	1	1	1.000	1	1	1.000	0	0	0	0.6	1	0	0	0	0	0	6	2.9	
at Missouri	01/18/23	2	0	1	0.000	0	1	0.000	0	0	0.000	0	0	0	0.6	3	0	0	0	0	0	0	2.7	
OLE MISS	01/21/23	21	5	10	.500	3	6	.500	0	0	0.000	1	4	5	0.9	0	0	0	0	1	1	13	3.3	
LSU	01/24/23	6	0	2	0.000	0	2	0.000	0	0	0.000	0	0	0	0.8	1	0	0	0	0	0	0	3.1	
at Baylor	01/28/23	3	0	1	0.000	0	1	0.000	0	0	0.000	1	0	1	0.8	0	0	0	0	0	0	0	2.9	
TEXAS A&M	01/31/23	DNP																						
at South Carolina	02/04/23	DNP																						
at Kentucky	02/07/23	4	0	0	0.000	0	0	0.000	0	0	0.000	0	0	0	0.8	0	0	0	0	0	0	0	2.8	
MISSISSIPPI ST.	02/11/23	DNP																						
at Texas A&M	02/15/23	DNP																						
FLORIDA	02/18/23	1	0	1	0.000	0	1	0.000	0	0	0.000	0	0	0	0.8	0	0	0	0	0	0	0	2.7	
GEORGIA	02/21/23	4	2	2	1.000	2	2	1.000	0	0	0.000	0	0	0	0.7	1	0	0	0	0	0	6	2.8	
at Alabama	02/25/23	1	0	0	0.000	0	0	0.000	0	0	0.000	0	0	0	0.7	0	0	0	0	0	0	0	2.7	
at Tennessee	02/28/23	3	1	2	.500	1	2	.500	0	0	0.000	0	0	0	0.7	0	0	0	0	0	0	3	2.7	
<b>Totals</b>		<b>0</b>	<b>141</b>	<b>21</b>	<b>45</b>	<b>.467</b>	<b>13</b>	<b>32</b>	<b>.406</b>	<b>7</b>	<b>7</b>	<b>1.000</b>	<b>4</b>	<b>11</b>	<b>15</b>	<b>0.7</b>	<b>19</b>	<b>0</b>	<b>3</b>	<b>0</b>	<b>1</b>	<b>5</b>	<b>62</b>	<b>2.7</b>

### PINION'S PERSONAL BESTS

<b>POINTS</b>	Season: 13 (2x) LAST vs Ole Miss (01/21/23)
<b>SEC: 13 (2x) vs Ole Miss (01/21/23)</b>	
<b>FG MADE</b>	Season: 5 vs Ole Miss (01/21/23)
<b>SEC: 5 vs Ole Miss (01/21/23)</b>	
<b>FG ATTEMPTED</b>	Season: 10 vs Ole Miss (01/21/23)
<b>SEC: 10 vs Ole Miss (01/21/23)</b>	
<b>3-POINT FG MADE</b>	Season: 3 (2x) LAST vs Ole Miss (01/21/23)
<b>SEC: 3 (2x) LAST vs Ole Miss (01/21/23)</b>	
<b>3-PT FG ATTEMPTS</b>	Season: 6 (2x) LAST vs Ole Miss (01/21/23)
<b>SEC: 6 (2x) LAAS vs Ole Miss (01/21/23)</b>	
<b>FT MADE</b>	Season: 2 (3x) LAST vs Missouri (01/04/23)
<b>SEC: 2 vs Missouri (01/04/23)</b>	
<b>FT ATTEMPTED</b>	Season: 2 (3x) LAST vs Missouri (01/04/23)
<b>SEC: 2 vs Missouri (01/04/23)</b>	
<b>REBOUNDS</b>	Season: 5 vs Ole Miss (01/21/23)
<b>SEC: 5 vs Ole Miss (01/21/23)</b>	
<b>ASSISTS</b>	Season: 3 vs UNC Asheville (12/21/22)
<b>SEC: --</b>	
<b>STEALS</b>	Season: 1 (5x) LAST vs Ole Miss (01/21/23)
<b>SEC: 1 (3x) LAST vs Ole Miss (01/21/23)</b>	
<b>BLOCKED SHOTS</b>	Season: 1 vs Ole Miss (01/21/23)
<b>SEC: 1 vs Ole Miss (01/21/23)</b>	
<b>MINUTES</b>	Season: 27:28 vs Missouri (01/04/23)
<b>SEC: 27:28 vs Missouri (01/04/23)</b>	

### JOSEPH PINION CAREER STATISTICS

Year	GP	GS	Min	Avg	FG	FGA	Pct	3FG	3FGA	Pct	FT	FTA	Pct	Off	Def	Tot	Avg	PF	FO	Ast	TO	Blk	Stl	Pts	Avg
2022-23	23	0	141	6.1	21	45	.467	13	32	.406	7	7	1.000	4	11	15	0.7	19	0	3	0	1	5	62	2.7

# 11 JALEN GRAHAM

F | Sr. | 6-9 | 225 | Phoenix, Ariz. | Mountain Pointe HS / Arizona State

@jalengrahamm5  
@jalengrahamm

Including 2022-23, has **TWO** years of collegiate eligibility  
Major: Sociology  
Born on Born on April 4, 2001 in Le Grand, Calif.  
The son Susie Graham



Joined the Razorback program after playing three seasons at Arizona State. **Graham has two years of eligibility remaining** ... Played in 73 career games at Arizona State, including 43 starts, and tallied 546 career points (7.0 avg.) with 315 career rebounds (4.4 avg.). He additionally recorded 90 blocked shots (1.2 per game).


• **ON A PER 40-MINUTE BASIS: 22.2 points and 9.6 rebounds**

### 2022-23 HIGHLIGHTS:

- **FORDHAM:** Did not play in the opener and did not check into the Fordham game until the 11:29 mark of the second half ... Finished with 10 points (5-of-7 FG) with four rebounds and an assist in 11:21 minutes played.
- **SOUTH DAKOTA STATE:** Only played eight minutes but pulled down six rebounds – five defensive.
- **SAN JOSE STATE:** After playing just 27 minutes (and three DNPs) with 20 points through the first seven games, made a huge impact playing 11:39 minutes – all in the second half ... Checked in at the 13:31 mark and the Hogs were up 14 ... **Scored 11 points (4-of-5 FG and 3-of-3 FT) in his 11:39 minutes played and the Hogs led by 37 when he checked out (1:52 left)** ... Added six rebounds - tying a season high
- **UNCA:** Led the Razorbacks in scoring (**first time to lead UA and just fourth time in four years to lead his team**) ... Scored a season-high 16 points on 8-of-10 shooting (8 FG made was one shy of career high) ... Added two steals and drew a charge in a season-high 19:28 played.
- **@ AUBURN:** Had five points and six rebounds in 12:16 with a dunk.
- **ALABAMA:** Tied for the team lead and **tied his season high with 16 points** (8-of-10 FG) ... Added five rebounds.
- **LSU:** Scored six points, all on dunks, off the bench ... Was the only six bench points by the Hogs.
- **@ BAYLOR:** Only scored four points, but had his most impactful game ... Produced season highs in rebounds (9), assists (4), steals (2) and minutes (24:27 ... Was a team-best +7.
- **@ SOUTH CAROLINA:** Helped Arkansas out-score USC bench, 20-4, with a **team-best 16 points, tying a season-best or the third time** ... Was 8-of-10 from the field.
- **FLORIDA:** Scored a **career-high 26 points (also his first career 20-point game)**, going a **career-best 12-of-15 from the field** ... Added an **SEC-best seven rebounds and tied his season high with two blocked shots** ... Down five early, came off the bench to score six quick points to get the Hogs to within one (15-14) ... Later, score eight of the Hogs' final 12 points in the first half for a 37-31 lead at the break ... Led Arkansas with 14 second-half points.
- **GEORGIA:** Made 3-of-4 shots and scored eight points ... Had five rebounds, two assists and two blocked shots.
- **@ ALABAMA:** Had a **season-high three blocked shots** and added a steal ... Was a team-best +4 i his 9:17 played.

### DOUBLE-DOUBLES (4)

SOPHOMORE (at ASU)	(3)
01/25/21 • at Arizona State	14 pts 11 reb
02/14/21 • at Oregon State	14 pts 11 reb
02/27/21 • WASHINGTON STATE	11 pts 12 reb
JUNIOR (at ASU)	(1)
02/05/22 • UCLA	16 pts 10 reb



- **Led his team in Pts (ARK):** ..... 7 (4)
- **Led his team in Rebs (ARK):** ..... 16 (2)
- **Led his team in Assists (ARK):** ..... 3 (0)
- **Double-figure Pts (ARK):** ..... 28 (3)
- **Double-figure Rebs (ARK):** ..... 4 (0)
- **20-pt gms – 30-pt gms (ARK):** ..... 1 - 0 (1)
- **Gms with a 3PT Made (ARK):** ..... 1 (0)
- **Gms with 3+ Assists (ARK):** ..... 10 (0)
- **Gms with 3+ Blks (ARK):** ..... 7 (0)
- **Gms with 5+ Rebs (ARK):** ..... 34 (7)

### PERSONAL BESTS

POINTS	
Season: 26	vs Florida (02/18/23)
Career: 26	vs Florida (02/18/23)
SEC: 26	vs Florida (02/18/23)

FG MADE	
Season: 12	vs Florida (02/18/23)
Career: 12	vs Florida (02/18/23)
SEC: 12	vs Florida (02/18/23)

FG ATTEMPTED	
Season: 15	vs Florida (02/18/23)
Career: 15	vs Florida (02/18/23)
SEC: 15	vs Florida (02/18/23)

3-POINT FG MADE	
Season: --	
Career: 1	vs Oregon (02/17/22)
SEC: --	

3-PT FG ATTEMPTS	
Season: 1 (2x)	LAST vs Florida (02/18/23)
Career: 2 (2x)	last vs Oregon (02/17/22)
SEC: 1 (2x)	last vs Florida (02/18/23)

FT MADE	
Season: 3	vs San Jose State (12/03/22)
Career: 6 (2x)	last vs Stanford (03/05/22)
SEC: 2	vs Florida (02/18/23)

FT ATTEMPTED	
Season: 5	at Auburn (01/07/23)
Career: 8 (2x)	last vs Stanford (03/05/22)
SEC: 5	at Auburn (01/07/23)

REBOUNDS	
Season: 9	at Baylor (01/28/23)
Career: 12	vs Washington State (02/27/21)
SEC: 7	vs Florida (02/18/23)

ASSISTS	
Season: 4	at Baylor (01/28/23)
Career: 6	vs UCLA (02/05/22)
SEC: 2	vs Georgia (02/21/23)

STEALS	
Season: 2 (3x)	LAST at Kentucky (02/07/23)
Career: 3 (3x)	last at Southern Cal (01/24/22)
SEC: 2	at Kentucky (02/07/23)

BLOCKED SHOTS	
Season: 3	at Alabama (02/25/23)
Career: 5	vs Colorado (11/08/19)
SEC: 3	at Alabama (02/25/23)

MINUTES	
Season: 26:59	vs Florida (02/18/23)
Career: 39:36	vs UCLA (02/05/22)
SEC: 26:59	vs Florida (02/18/23)

### JALEN GRAHAM 2022-23 GAME STATS

Opponent	Date	GS	Min	FG	FGA	Pct	3FG	3A	Pct	FT	FTA	Pct	O	D	Tot	Avg	PF	FO	A	TO	Blk	Stl	Pts	Avg
NORTH DAKOTA ST.	11/07/22	DNP																						
FORDHAM	11/11/22	11	5	7	7.14	0	0	.000		0	0	.000	3	1	4	4.0	3	0	1	1	0	0	10	10.0
SOUTH DAKOTA ST.	11/16/22	8	1	4	.250	0	1	.000		0	2	.000	1	5	6	5.0	1	0	0	2	0	0	2	6.0
vs Louisville	11/21/22	6	4	5	.800	0	0	.000		0	0	.000	1	0	1	3.7	1	0	0	1	0	0	8	6.7
vs Creighton	11/22/22	DNP																						
vs San Diego St.	11/23/22	2	0	0	.000	0	0	.000		0	0	.000	0	0	0	2.8	0	0	0	0	0	0	0	5.0
TROY	11/28/22	DNP																						
SAN JOSE ST.	12/03/22	12	4	5	.800	0	0	.000		3	3	1.000	1	5	6	3.4	0	0	1	2	0	1	11	6.2
UNC GREENSBORO	12/06/22	3	0	1	.000	0	0	.000		0	0	.000	1	0	1	3.0	0	0	0	1	0	0	0	5.2
vs Oklahoma	12/10/22	3	0	0	.000	0	0	.000		1	2	.500	1	0	1	2.7	0	0	0	1	0	1	1	4.6
vs Bradley	12/17/22	11	2	4	.500	0	0	.000		2	4	.500	0	2	2	2.6	3	0	1	1	1	0	6	4.8
UNC ASHEVILLE	12/21/22	19	8	10	.800	0	0	.000		0	0	.000	1	2	3	2.7	2	0	1	1	1	2	16	6.0
at LSU	12/28/22	3	0	0	.000	0	0	.000		0	0	.000	0	1	1	2.5	2	0	0	2	0	0	0	5.4
MISSOURI	01/04/23	2	0	0	.000	0	0	.000		0	0	.000	0	0	0	2.3	0	0	0	0	0	0	0	4.9
at Auburn	01/07/23	12	2	6	.333	0	0	.000		1	5	.200	3	3	6	2.6	2	0	0	1	0	0	5	4.9
ALABAMA	01/11/23	19	8	10	.800	0	1	.000		0	0	.000	1	4	5	2.8	2	0	1	1	1	0	16	5.8
at Vanderbilt	01/14/23	5	0	2	.000	0	0	.000		0	0	.000	0	0	0	2.6	1	0	0	1	0	1	0	5.4
at Missouri	01/18/23	4	0	0	.000	0	0	.000		0	0	.000	0	0	0	2.4	2	0	0	2	0	0	0	5.0
OLE MISS	01/21/23	DNP																						
LSU	01/24/23	17	3	7	.429	0	0	.000		0	1	.000	0	3	3	2.4	1	0	0	1	1	1	6	5.1
at Baylor	01/28/23	24	2	6	.333	0	0	.000		0	4	.000	3	6	9	2.8	4	0	4	3	0	2	4	5.0
TEXAS A&M	01/31/23	12	2	2	1.000	0	0	.000		1	2	.500	0	0	0	2.7	2	0	0	2	2	0	5	5.0
at South Carolina	02/04/23	22	8	10	.800	0	0	.000		0	0	.000	1	1	2	2.6	2	0	1	3	0	0	16	5.6
at Kentucky	02/07/23	7	1	2	.500	0	0	.000		0	0	.000	0	0	0	2.5	1	0	1	1	0	2	2	5.4
MISSISSIPPI ST.	02/11/23	6	1	1	1.000	0	0	.000		0	1	.000	0	1	1	2.4	0	0	0	2	0	0	2	5.2
at Texas A&M	02/15/23	5	2	2	1.000	0	0	.000		0	0	.000	0	0	0	2.3	1	0	0	0	0	0	4	5.2
FLORIDA	02/18/23	27	12	15	.800	0	1	.000		2	3	.667	3	4	7	2.5	2	0	1	2	2	0	26	6.1
GEORGIA	02/21/23	18	3	4	.750	0	0	.000		2	5	.400	0	5	5	2.6	1	0	2	2	2	0	8	6.2
at Alabama	02/25/23	9	1	3	.333	0	0	.000		0	0	.000	1	1	2	2.6	2	0	0	1	3	1	2	6.0
at Tennessee	02/28/23	3	0	0	.000	0	0	.000		0	0	.000	0	0	0	2.5	0	0	0	0	0	0	0	5.8
Totals		0	270	69	106	.651	0	3	.000	12	32	.375	21	44	65	2.5	35	0	14	34	13	11	150	5.8

### JALEN GRAHAM CAREER STATISTICS

Year	GP	GS	Min	Avg	FG	FGA	Pct	3FG	3FGA	Pct	FT	FTA	Pct	Off	Def	Tot	Avg	PF	FO	Ast	TO	Blk	Stl	Pts	Avg
2019-20 (ASU)	28	2	304	10.9	42	61	.689	0	0	.000	5	14	.357	34	43	77	2.8	49	0	11	21	29	6	89	3.2
2020-21 (ASU)	21	19	512	24.4	72	131	.550	0	1	.000	26	45	.578	37	69	106	5.0	68	4	9	27	34	9	170	8.1
2021-22 (ASU)	29	22	682	23.5	124	255	.486	1	18	.056	38	72	.528	35	97	132	4.6	85	2	50	52	27	23	287	9.9
2022-23 (ARK)	26	0	270	10.4	69	106	.651	0	3	.000	12	32	.375	21	44	65	2.5	35	0	14	34	13	11	150	5.8
CAREER	104	43	1768	17.0	262	553	.474	1	22	.045	81	163	.497	127	253	380	3.7	237	6	84	134	103	49	606	5.8

# 12

## BARRY DUNNING JR.

G | Fr. | 6-6 | 195 | Mobile, Ala. | McGill-Toolen Catholic HS

@BarryDunning6

@bohandbz

Including 2022-23, has **FOUR** years of collegiate eligibility  
Major: TBA (Education)  
Born on Oct. 26, 2003 in Mobile, Ala.  
The son of Barry Sr. and Heather Dunning




- McDonald's All-American Nominee
- Two-time Gatorade Alabama Player of the Year (2021 & '22)
- 2022 MaxPreps Alabama Player of the Year
- Rated #1 player in the state of Alabama by ESPN, 247Composite, 247Sports
- 2022 Alabama Mr. Basketball and 1st team All-State by the Alabama Sports Writers Association

**WINNER OF THE 2023 MAUI JIM MAUI INVITATIONAL HULA CONTEST**

**2022-23 HIGHLIGHTS:**

- SAN DIEGO STATE: Saw his most important playing time (7:52) in the come-from-behind ... Didn't do much on the stat sheet but Arkansas was +2 in his minutes.
- TROY: Drew his first collegiate start versus Troy.



**NATIONAL RECRUITING RANKINGS**

- #73 on the SI99 All-American list
- ESPN \*\*\*\* #74 nation #21 SF
- 247Composite \*\*\*\* #91 nation #22 SF
- 247Sports \*\*\* #126 nation #28 SF
- Rivals \*\*\* #134 nation #36 SF

**DUNNING'S PERSONAL BESTS**

- POINTS**  
Season: 1 vs Bradley (12/17/22)  
**SEC:**
- FG MADE**  
Season: --  
**SEC:** 1 at Auburn (01/07/23)
- FG ATTEMPTED**  
Season: 1 (2x) vs South Dakota State (11/16/22)  
**SEC:**
- 3-POINT FG MADE**  
Season: --  
**SEC:**
- 3-PT FG ATTEMPTS**  
Season: 1 vs South Dakota State (11/16/22)  
**SEC:** 1 at Auburn (01/07/23)
- FT MADE**  
Season: 1 vs Bradley (12/17/22)  
**SEC:**
- FT ATTEMPTED**  
Season: 2 vs Bradley (12/17/22)  
**SEC:**
- REBOUNDS**  
Season: 1 vs Bradley (12/17/22)  
**SEC:**
- ASSISTS**  
Season: 1 vs San Jose State (12/03/22)  
**SEC:**
- STEALS**  
Season: 1 (2x) LAST vs San Diego State (11/23/22)  
**SEC:**
- BLOCKED SHOTS**  
Season: --  
**SEC:**
- MINUTES**  
Season: 8:31 vs North Dakota State (11/07/22)  
**SEC:** 0:40 at Auburn (01/07/23)

**BARRY DUNNING JR. 2022-23 GAME STATS**

Opponent	Date	GS	Min	FG	FGA	Pct	3FG	3A	Pct	FT	FTA	Pct	O	D	Tot	Avg	PF	FO	A	TO	Blk	Stl	Pts	Avg
NORTH DAKOTA ST.	11/07/22	9	0	1	.000	0	0	.000	0	0	.000	0	0	0	0.0	0	0	0	0	0	1	0	0.0	
FORDHAM	11/11/22	3	0	0	.000	0	0	.000	0	0	.000	0	0	0	0.0	1	0	0	0	0	0	0	0.0	
SOUTH DAKOTA ST.	11/16/22	6	0	1	.000	0	1	.000	0	0	.000	0	0	0	0.0	1	0	0	0	0	0	0	0.0	
vs Louisville	11/21/22	3	0	0	.000	0	0	.000	0	0	.000	0	0	0	0.0	0	0	0	0	0	0	0	0.0	
vs Creighton	11/22/22	DNP																						
vs San Diego St.	11/23/22	8	0	0	.000	0	0	.000	0	0	.000	0	0	0	0.0	1	0	0	1	0	1	0	0.0	
TROY	11/28/22	*	1	0	.000	0	0	.000	0	0	.000	0	0	0	0.0	0	0	0	1	0	0	0	0.0	
SAN JOSE ST.	12/03/22	4	0	0	.000	0	0	.000	0	0	.000	0	1	1	0.1	1	0	1	0	0	0	0	0.0	
UNC GREENSBORO	12/06/22	DNP																						
vs Oklahoma	12/10/22	DNP																						
vs Bradley	12/17/22	1	0	0	.000	0	0	.000	1	2	.500	0	1	1	0.3	0	0	0	0	0	0	1	0.1	
UNC ASHEVILLE	12/21/22	5	0	1	.000	0	0	.000	0	0	.000	0	0	0	0.2	0	0	0	0	0	0	0	0.1	
at LSU	12/28/22	DNP																						
MISSOURI	01/04/23	DNP																						
at Auburn	01/07/23	1	0	1	.000	0	1	.000	0	0	.000	0	0	0	0.2	0	0	0	0	0	0	0	0.1	
ALABAMA	01/11/23	DNP																						
at Vanderbilt	01/14/23	1	0	0	.000	0	0	.000	0	0	.000	0	0	0	0.2	0	0	0	0	0	0	0	0.1	
at Missouri	01/18/23	DNP																						
OLE MISS	01/21/23	2	0	0	.000	0	0	.000	0	0	.000	0	0	0	0.2	0	0	0	0	0	0	0	0.1	
LSU	01/24/23	DNP																						
at Baylor	01/28/23	0	0	0	.000	0	0	.000	0	0	.000	0	0	0	0.2	0	0	0	0	0	0	0	0.1	
TEXAS A&M	01/31/23	DNP																						
at South Carolina	02/04/23	DNP																						
at Kentucky	02/07/23	DNP																						
MISSISSIPPI ST.	02/11/23	DNP																						
at Texas A&M	02/15/23	DNP																						
FLORIDA	02/18/23	1	0	0	.000	0	0	.000	0	0	.000	0	0	0	0.1	0	0	0	0	0	0	0	0.1	
GEORGIA	02/21/23	3	0	1	.000	0	0	.000	0	0	.000	0	0	0	0.1	0	0	0	0	0	0	0	0.1	
at Alabama	02/25/23	DNP																						
at Tennessee	02/28/23	DNP																						
<b>Totals</b>		<b>1</b>	<b>48</b>	<b>0</b>	<b>5</b>	<b>.000</b>	<b>0</b>	<b>2</b>	<b>.000</b>	<b>1</b>	<b>2</b>	<b>.500</b>	<b>0</b>	<b>2</b>	<b>2</b>	<b>0.1</b>	<b>4</b>	<b>0</b>	<b>1</b>	<b>2</b>	<b>0</b>	<b>2</b>	<b>1</b>	<b>0.1</b>

**BARRY DUNNING JR. CAREER STATISTICS**

Year	GP	GS	Min	Avg	FG	FGA	Pct	3FG	3FGA	Pct	FT	FTA	Pct	Off	Def	Tot	Avg	PF	FO	Ast	TO	Blk	Stl	Pts	Avg
2022-23	15	1	48	3.2	0	5	.000	0	2	.000	1	2	.500	0	2	2	0.1	4	0	1	2	0	2	1	0.1

# 13


## JORDAN WALSH

G/F | Fr. | 6-7 | 205 | Desoto, Texas | Link (Mo.) Academy

@jordanwalshlife

@jordanwalshlife

Including 2022-23, has **FOUR** years of collegiate eligibility  
Major: TBA (Arts & Sciences)  
Born on Mar. 3, 2004 in Dallas, Texas.  
The son of John and Sandra Walsh



### NATIONAL RECRUITING RANKINGS

- #25 on the S199 All-American list
- ESPN ★★★★★ #11 nation #4 SF
- 247Composite ★★★★★ #18 nation #7 SF
- 247Sports ★★★★★ #19 nation #7 SF
- Rivals ★★★★★ #24 nation #7 SF

- Consensus top 25 player overall, top-7 small forward and 5-Star
- Played in the McDonald's All-American and Jordan Brand Classic games
- All-American: MaxPreps (3rd team) - Sports Illustrated (3rd team) - Jersey Mike's Naismith (HM)
- Was on the 2022-23 preseason Julius Erving Award Watch List, which goes to the nation's top small forward
- FIRST 5 SEC GAMES 1-of-17 from 3-point range
- LAST 13 GAMES 8-of-20 from deep

### 2022-23 HIGHLIGHTS

- NORTH DAKOTA STATE: Only played 18:20 due to foul trouble (and fouling out) in his collegiate debut ... However, tied for the team lead with three assists ... Was 1-of-1 FG and 2-of-2 FT.
- FORDHAM: Had his first double-digit scoring effort with 12 points (5-of-7 FG).
- SOUTH DAKOTA STATE: Was poised for a break-out game, but left the game early in the second half with an ankle injury.
- OKLAHOMA: Tied a then season-high with 12 points (5-of-9 FG; 2-of-5 3PT) with three rebounds and two steals ... Led the team at +11 (31:19 played)
- BRADLEY: Was the star of the game with a **game and career-high 18 points** (7-7 FG • 1-1 3PT) with a **career-high four steals** ... Scored seven points in an 11-0 run, including back-to-back fastbreak dunks and a 3-pointer ... Scored 16 of his 18 in the first half.
- UNCA: Only scored four points but his defense was stellar, helping hold Drew Pember to 1-of-7 FG.
- @ LSU: Scored 13 points, all in the second half to help Arkansas take a six point lead and out-score the Tigers ... Pulled down a **then career-high nine rebounds** (seven in the second half) and **blocked a career-high two shots**.
- MISSOURI: Had seven rebounds, three offensive, but played just 26 minutes due to foul trouble.
- @ AUBURN: Pulled down a **career-high 10 rebounds** with six points, two assists and a blocked shot
- @ VANDY: Was 0-of-6 FG, but was a team-best +10 in 16:43 played
- @ MISSOURI: Broke a mini slump, scoring 12 points and did not miss a shot (**4-of-4 FG; 2-2 3PT; 2-2 FT**) ... Only played 13 minutes before fouling out ... However, Arkansas was +13 with Walsh on the floor.
- OLE MISS: For the first time, **played all 40 minutes** ... Scored 13 points, making 5-of-9 FG / 2-of-4 3PT ... Added seven rebounds
- TEXAS A&M: Came off the bench to score 12 points as the Hogs out-scored A&M's bench 17-0 ... Added seven rebounds (3 offensive)
- @ SOUTH CAROLINA: Grabbed a **team-best and tied his career high with 10 rebounds**, including six offensive boards.
- @ KENTUCKY: For the second time, did not miss a shot in scoring 13 points ... (**4-of-4 FG; 1-1 3PT; 4-4 FT**).
- FLORIDA: Only scored five points, but hit a 3-pointer to open the second half and later had a dunk in the Hogs 17-2 run to open the half.
- GEORGIA: Led the team with seven rebounds (six in the second half) and scored nine points (all in the second half)
- @ ALABAMA: Grabbed seven rebounds and three steals, which was an SEC high, including one that led to a fastbreak dunk.

- Led ARK in Pts: .....1
- Led ARK in Rebs: .....4
- Led ARK in Assists: .....1
- Led ARK in Steals: .....2
- Led ARK in Blocked Shots: .....0
- Double-figure Pts:.....8
- Double-figure Rebs:.....1
- 20-pt gms - 30-pt gms:.....0 - 0
- Gms with a 3PT Made:.....10
- Gms with 3+ Assists:.....1
- Gms with 3+ Steals:.....3
- Gms with 3+ Blks:.....0
- Gms with 5+ Rebs:.....9

### JORDAN WALSH 2022-23 GAME STATS

Opponent	Date	GS	Min	FG	FGA	Pct	3FG	3A	Pct	FT	FTA	Pct	O	D	Tot	Pf	FO	A	To	Blk	Stl	Pts	Avg		
NORTH DAKOTA ST.	11/07/22	1	1	1	1.000	0	0	0.000	2	2	1.000	0	2	2	2.0	5	1	3	0	0	0	4	4.0		
FORDHAM	11/11/22	*	21	5	7	.714	0	2	.000	2	3	.667	1	3	4	3	0	1	1	0	0	12	8.0		
SOUTH DAKOTA ST.	11/16/22	*	16	4	7	.571	2	4	.500	0	1	.000	0	1	1	2	3	0	1	1	3	10	8.7		
vs Louisville	11/21/22	*	28	2	6	.333	2	5	.400	1	2	.500	0	2	2	2	3	0	2	2	0	7	8.3		
vs Creighton	11/22/22	*	36	1	5	.200	1	2	.500	2	2	1.000	0	3	3	2	4	3	0	2	2	0	1	5	7.6
vs San Diego St.	11/23/22	*	34	3	7	.429	0	2	.000	1	2	.500	3	2	5	2	8	4	0	2	1	0	7	7.5	
TROY	11/28/22	*	20	1	6	.167	0	0	.000	4	5	.800	0	4	4	3	0	0	2	1	2	6	7.3		
SAN JOSE ST.	12/03/22	*	17	3	5	.600	0	0	.000	0	0	.000	1	2	3	3	0	0	0	0	1	6	7.1		
UNC GREENSBORO	12/06/22	*	8	0	2	.000	0	2	.000	0	0	.000	0	0	0	2	7	1	0	1	0	0	0	6.3	
vs Oklahoma	12/10/22	*	31	5	9	.556	2	5	.400	0	0	.000	2	1	3	2	7	0	0	1	0	1	2	12	6.9
vs Bradley	12/17/22	*	28	7	7	1.000	1	1	1.000	3	4	.750	0	3	3	2	7	5	2	1	0	0	4	18	7.9
UNC ASHEVILLE	12/21/22	*	19	1	2	.500	0	0	.000	2	2	1.000	0	4	4	2	8	4	0	1	1	0	2	4	7.6
at LSU	12/28/22	*	32	6	14	.429	1	8	.125	0	0	.000	3	6	9	3	3	4	0	2	1	0	2	13	8.0
MISSOURI	01/04/23	*	27	3	6	.500	0	2	.000	0	0	.000	3	4	7	3	6	4	0	2	1	0	1	6	7.9
at Auburn	01/07/23	*	32	2	10	.200	0	3	.000	2	4	.500	4	6	10	4	0	4	0	2	2	1	0	6	7.7
ALABAMA	01/11/23	*	17	1	5	.200	0	1	.000	0	0	.000	0	2	2	3	2	0	0	0	0	0	2	7.4	
at Vanderbilt	01/14/23	17	0	6	.000	0	3	.000	0	0	.000	0	2	2	3	3	0	2	1	1	0	0	6	6.9	
at Missouri	01/18/23	13	4	4	1.000	2	2	1.000	2	2	1.000	0	2	2	3	7	5	1	0	1	0	0	12	7.2	
OLE MISS	01/21/23	* 40	5	9	.556	2	4	.500	1	3	.333	1	6	7	3	8	1	0	0	3	0	1	13	7.5	
LSU	01/24/23	* 25	2	6	.333	0	1	.000	0	0	.000	0	1	1	3	7	2	0	0	1	0	0	4	7.4	
at Baylor	01/28/23	* 18	2	4	.500	0	0	.000	0	0	.000	0	1	1	3	6	5	1	0	1	2	1	4	7.2	
TEXAS A&M	01/31/23	27	4	8	.500	1	2	.500	3	4	.750	3	4	7	3	7	3	0	1	2	0	1	12	7.4	
at South Carolina	02/04/23	33	2	6	.333	0	1	.000	0	0	.000	6	4	10	4	0	2	0	1	1	0	0	4	7.3	
at Kentucky	02/07/23	22	4	4	1.000	1	1	1.000	4	4	1.000	1	0	1	3	9	4	0	0	0	1	0	13	7.5	
MISSISSIPPI ST.	02/11/23	23	1	3	.333	0	2	.000	0	0	.000	1	0	1	3	8	0	0	1	0	1	2	2	7.3	
at Texas A&M	02/15/23	30	3	6	.500	0	1	.000	2	2	1.000	1	4	5	3	8	5	1	1	1	0	0	8	7.3	
FLORIDA	02/18/23	* 13	2	4	.500	1	1	1.000	0	0	.000	1	1	2	3	8	1	0	0	1	0	0	5	7.2	
GEORGIA	02/21/23	* 21	2	6	.333	1	3	.333	4	5	.800	0	7	7	3	9	3	0	0	0	0	2	9	7.3	
at Alabama	02/25/23	* 34	2	7	.286	0	1	.000	0	0	.000	1	6	7	4	0	5	1	1	1	0	3	4	7.2	
at Tennessee	02/28/23	* 24	0	4	.000	0	1	.000	1	2	.500	0	4	4	4	0	4	0	1	2	0	2	1	7.0	
Totals		22	724	78	177	.441	17	60	.283	36	49	.735	33	87	120	4.0	88	7	27	31	14	31	209	7.0	

### WALSH'S PERSONAL BESTS

- **POINTS**  
Season: 18 vs Bradley (12/17/22)  
SEC: 13 (2x) LAST vs Ole Miss (01/21/23)
- **FG MADE**  
Season: 7 vs Bradley (12/17/22)  
SEC: 6 at LSU (12/28/22)
- **FG ATTEMPTED**  
Season: 14 at LSU (12/28/22)  
SEC: 14 at LSU (12/28/22)
- **3-POINT FG MADE**  
Season: 2 (5x) LAST vs Ole Miss (01/21/23)  
SEC: 2 (2x) LAAST vs Ole Miss (01/21/23)
- **3-PT FG ATTEMPTS**  
Season: 5 (2x) LAST vs Oklahoma (12/10/22)  
SEC: 8 at LSU (12/28/22)
- **FT MADE**  
Season: 4 vs Troy (11/28/22)  
SEC: 3 vs Texas A&M (01/31/23)
- **FT ATTEMPTED**  
Season: 5 vs Troy (11/28/22)  
SEC: 4 (2x) LAST vs Texas A&M (01/31/23)
- **REBOUNDS**  
Season: 10 (2x) LAST at South Carolina (02/04/23)  
SEC: 10 (2x) LAST at S. Carolina (02/04/23)
- **ASSISTS**  
Season: 3 vs North Dakota State (11/07/22)  
SEC: 2 (3x) LAST at Vanderbilt (01/14/23)
- **STEALS**  
Season: 4 vs Bradley (12/17/22)  
SEC: 3 at Alabama (02/25/23)
- **BLOCKED SHOTS**  
Season: 2 (2x) LAST at Baylor (01/28/23)  
SEC: 2 at LSU (12/28/22)
- **MINUTES**  
Season: 40:00 vs Ole Miss (01/21/23)  
SEC: 40:00 vs Ole Miss (01/21/23)

### JORDAN WALSH CAREER STATISTICS

Year	GP	GS	Min	Avg	FG	FGA	Pct	3FG	3FGA	Pct	FT	FTA	Pct	Off	Def	Tot	Avg	Pf	FO	Ast	TO	Blk	Stl	Pts	Avg
2022-23	30	22	724	24.1	78	177	.441	17	60	.283	36	49	.735	33	87	120	4.0	88	7	27	31	14	31	209	7.0

15

**MAKHI MITCHELL**

F/C | Sr. | 6-9 | 230 | Washington, D.C. | Woodrow Wilson HS / Rhode Island

@MoTheKid03

@thats\_khi

Including 2022-23, has **TWO** years of collegiate eligibility  
Major: Food, Nutrition & Health  
Born on Jan. 31, 2000 in Washington, D.C.  
The son of Maria Mitchell



**DOUBLE-DOUBLES (10)**


<b>SOPHOMORE (at URI)</b>	<b>(1)</b>
12/02/20 • SETON HALL	11 pts 11 reb
<b>JUNIOR (at URI)</b>	<b>(7)</b>
11/12/21 • BRYANT	11 pts 18 reb
11/27/21 • GEORGIA STATE	10 pts 12 reb
12/13/21 • at Milwaukee	16 pts 10 reb
01/28/22 • at Dayton	12 pts 11 reb
02/05/22 • UMASS	13 pts 13 reb
02/12/22 • DAVIDSON	16 pts 11 reb
02/19/22 • at George Washington	13 pts 10 reb
<b>SENIOR (at ARK)</b>	<b>(2)</b>
12/06/22 • UNC GREENSBORO	13 pts 14 reb
02/18/23 • FLORIDA	10 pts 10 reb

Makhi (Ma-KAI) Mitchell joined the Razorback squad with his twin Makhel for 2022-23 after playing two seasons at Rhode Island and one at Maryland ... Has two seasons of eligibility remaining ... Is the older of the twins by two minutes.

- Has 39 blocked shots in the last 24 games ... including 3 vs Texas A&M and vs LSU
- Had 14 rebounds vs UNCG, 12 at LSU & 10 vs FLA • 8 other gms with at least 8 rebs
- ON A PER 40 MINUTES BASIS, AVERAGES: 13.8 pts • 11.4 reb • 2.8 BLK

**2022-23 HIGHLIGHTS:**

- NORTH DAKOTA STATE: Made 4-of-5 FG and **tied his career high with three steals.**
- LOUISVILLE: Tied his brother for the team lead with a season-high six rebounds.
- TROY: Was bright spot for Arkansas in the first half with 10 points and nine rebounds as the Hogs trailed 33-31 ... Finished with a **season-high 14 points** (6-of-8 FG) with nine rebounds (all in the first half) and three blocked shots.
- UNCG: Had his **first double-double as a Razorback** with 13 points (4-of-5 FG; 5-of-7 FT) and 14 rebounds (all defensive) ... Added a season-high four blocked shots with two steals.
- OKLAHOMA: Had 10 points and a game-high six rebounds with a steal and two blocked shots ... Handed out a season-high four assists.
- UNCA: Scored 9 pts (4-of-5 FG) with three assists and three blocked shots
- @ LSU: Had 12 rebounds and eight points with three blocked shots ... Held KJ Williams to just 8 points (Williams entered the game averaging 19.3 ppg).
- @ VANDY: Just missed a double-double with 11 pints and 8 rebounds ... **Took and made his first 3-point shot of the year.**
- @ MISSOURI: Tied for the team lead with nine rebounds ... Made 5-of-6 at the line.
- LSU: Scored 10 points and led the team with eight rebounds ... For the second time vs LSU this season, had three blocked shots.
- @ KENTUCKY: Grabbed a game-high nine rebounds and added two assists.
- @ TEXAS A&M: Led Arkansas with nine rebounds and scored 11 points (4-of-4 FG, 3-of-4 FT) ... Added two blocked shots.
- FLORIDA: Posted his **second double-double as a Razorback** with 10 points and 10 rebounds ... Was a team-best +27 in 20 minutes played ... Scored a team-best six points in a 17-4 run to open the second half.



- Led his team in Pts (ARK): ..... 4 (0)
- Led his team in Rebs (ARK): ..... 29 (12)
- Led his team in Assists (ARK): ..... 5 (1)
- Led his team in Blk Shots (ARK): ..... 23 (9)
- Double-figure Pts (ARK): ..... 27 (8)
- Double-figure Rebs (ARK): ..... 13 (3)
- 20-pt gms - 30-pt gms (ARK): ..... 0 - 0
- Gms with a 3PT Made (ARK): ..... 7 (1)
- Gms with 3+ Assists (ARK): ..... 9 (3)
- Gms with 3+ Blks (ARK): ..... 10 (4)
- Gms with 3+ Steals (ARK): ..... 5 (3)
- Gms with 5+ Rebs (ARK): ..... 42 (15)

**MAKHI'S PERSONAL BESTS**

**POINTS**  
Season: 14 vs Troy (11/28/22)  
Career: 19 vs American Int'l (01/02/22)  
SEC: 11 at Vanderbilt (01/14/23)

**FG MADE**  
Season: 6 vs Troy (11/28/22)  
Career: 7 (2x) last Am International (01/02/22)  
SEC: 4 at Vanderbilt (01/14/23)

**FG ATTEMPTED**  
Season: 8 vs Troy (11/28/22)  
Career: 12 (2x) at VCU (02/08/22)  
SEC: 7 at Vanderbilt (01/14/23)

**3-POINT FG MADE**  
Season: 1 at Vanderbilt (01/14/23)  
Career: 1 (8x) LAST at Vanderbilt (01/14/23)  
SEC: 1 at Vanderbilt (01/14/23)

**3-PT FG ATTEMPTS**  
Season: 1 at Vanderbilt (01/14/23)  
Career: 3 at Saint Joseph's (03/05/22)  
SEC: 1 at Vanderbilt (01/14/23)

**FT MADE**  
Season: 5 (2x) LAST at Missouri (01/18/23)  
Career: 8 vs George Mason (11/22/19)  
SEC: 5 at Missouri (01/18/23)

**FT ATTEMPTED**  
Season: 7 vs UNC Greensboro (12/06/22)  
Career: 12 (2x) last vs G. Washington (01/22/22)  
SEC: 6 (2x) LAST at Missouri (01/18/23)

**REBOUNDS**  
Season: 14 vs UNC Greensboro (12/06/22)  
Career: 18 vs Bryant (11/21/21)  
SEC: 12 at LSU (12/28/22)

**ASSISTS**  
Season: 4 (2x) LAST vs Georgia (02/21/23)  
Career: 8 at UMass (01/15/22)  
SEC: 4 vs Georgia (02/21/23)

**STEALS**  
Season: 3 (3x) LAST vs UNCA Asheville (12/21/22)  
Career: 3 (5x) LAST vs UNCA (12/21/22)  
SEC: 1 (3x) LAST vs Texas A&M (01/31/23)

**BLOCKED SHOTS**  
Season: 4 vs UNC Greensboro (12/06/22)  
Career: 6 vs Saint Louis (03/03/22)  
SEC: 3 (3x) LAST vs Texas A&M (01/31/23)

**MINUTES**  
Season: 35:53 at LSU (12/28/22)  
Career: 30:39 at Geo Washington (02/19/22)  
SEC: 35:53 at LSU (12/28/22)

**MAKHI MITCHELL 2022-23 GAME STATS**

Opponent	Date	GS	Min	FG	FGA	Pct	3FG	3A	Pct	FT	FTA	Pct	O	D	Tot	Avg	PF	FO	A	TO	Blk	Stl	Pts	Avg	
NORTH DAKOTA ST.	11/07/22	*	20	4	5	.800	0	0	.000	0	0	.000	1	3	4	4.0	4	0	1	0	0	3	8	8.0	
FORDHAM	11/11/22	*	26	4	7	.571	0	0	.000	0	0	.000	2	2	4	4.0	3	0	2	0	2	3	8	8.0	
SOUTH DAKOTA ST.	11/16/22	*	15	2	5	.400	0	0	.000	1	3	.333	1	3	4	4.0	3	0	3	2	0	1	5	7.0	
vs Louisville	11/21/22	*	18	2	3	.667	0	0	.000	1	2	.500	3	3	6	4.5	3	0	1	2	1	0	5	6.5	
vs Creighton	11/22/22	*	8	1	2	.500	0	0	.000	0	0	.000	1	0	1	3.8	3	0	0	2	0	1	2	5.6	
vs San Diego St.	11/23/22	*	11	0	0	.000	0	0	.000	2	2	1.000	0	3	3	3.7	1	0	0	0	0	1	2	5.0	
TROY	11/28/22	*	28	6	8	.750	0	0	.000	2	2	1.000	4	5	9	4.4	2	0	0	2	3	0	14	6.3	
SAN JOSE ST.	12/03/22	*	12	4	6	.667	0	0	.000	0	1	.000	2	2	4	4.4	1	0	0	1	1	1	8	6.5	
UNC GREENSBORO	12/06/22	*	32	4	5	.800	0	0	.000	5	7	.714	0	14	14	5.4	2	0	1	0	4	2	13	7.2	
vs Oklahoma	12/10/22	*	22	5	8	.625	0	0	.000	0	0	.000	0	6	6	5.5	2	0	4	0	2	1	10	7.5	
vs Bradley	12/17/22	*	17	3	5	.600	0	0	.000	0	0	.000	1	2	3	5.3	5	1	2	2	1	2	6	7.4	
UNC ASHEVILLE	12/21/22	*	15	4	5	.800	0	0	.000	1	4	.250	0	1	1	4.9	2	0	3	0	2	3	9	7.5	
at LSU	12/28/22	*	36	3	5	.600	0	0	.000	2	3	.667	2	10	12	5.5	3	0	1	1	3	0	8	7.5	
MISSOURI	01/04/23	*	15	4	7	.571	0	0	.000	0	0	.000	3	4	7	5.6	3	0	0	1	2	0	8	7.6	
at Auburn	01/07/23	*	22	3	4	.750	0	0	.000	0	3	.000	1	6	7	5.7	2	0	0	1	2	0	6	7.5	
ALABAMA	01/11/23	*	27	3	5	.600	0	0	.000	4	6	.667	3	2	5	5.6	5	1	1	3	0	1	10	7.6	
at Vanderbilt	01/14/23	*	22	4	7	.571	1	1	1.000	2	4	.500	3	5	8	5.8	5	1	0	0	1	0	11	7.8	
at Missouri	01/18/23	*	36	1	3	.333	0	0	.000	5	6	.833	1	8	9	5.9	5	1	1	2	1	0	7	7.8	
OLE MISS	01/21/23	*	16	1	1	1.000	0	0	.000	2	2	1.000	0	2	2	5.7	2	0	1	0	1	1	4	7.6	
LSU	01/24/23	*	28	4	6	.667	0	0	.000	2	2	1.000	3	5	8	5.9	2	0	1	3	3	0	10	7.7	
at Baylor	01/28/23	*	16	2	2	1.000	0	0	.000	0	0	.000	1	3	4	5.8	5	1	1	1	1	0	4	7.5	
TEXAS A&M	01/31/23	*	15	3	5	.600	0	0	.000	0	0	.000	1	4	5	5.7	3	0	0	0	3	1	6	7.5	
at South Carolina	02/04/23	*	5	1	2	.500	0	0	.000	0	0	.000	1	1	2	5.6	0	0	0	0	0	0	2	7.2	
at Kentucky	02/07/23	*	26	1	1	1.000	0	0	.000	2	2	1.000	3	6	9	5.7	2	0	2	0	0	1	4	7.1	
MISSISSIPPI ST.	02/11/23	*	11	3	3	1.000	0	0	.000	0	1	.000	1	3	4	5.6	5	1	0	0	1	0	6	7.0	
at Texas A&M	02/15/23	*	26	4	4	1.000	0	0	.000	3	4	.750	3	6	9	5.8	3	0	1	0	2	0	11	7.2	
FLORIDA	02/18/23	*	20	5	7	.714	0	0	.000	0	0	.000	2	8	10	5.9	1	0	1	1	2	1	10	7.3	
GEORGIA	02/21/23	*	24	3	4	.750	0	0	.000	1	1	1.000	1	4	5	5.9	2	0	4	0	1	1	7	7.3	
at Alabama	02/25/23	*	13	0	2	.000	0	0	.000	0	0	.000	2	0	2	5.8	2	0	2	3	2	0	0	7.0	
at Tennessee	02/28/23	*	17	0	2	.000	0	0	.000	2	2	1.000	1	2	3	5.7	0	0	1	0	1	0	2	6.9	
Totals			29	599	84	129	.651	1	1	1.000	37	57	.649	47	123	170	5.7	81	6	34	27	42	24	206	6.9

**MAKHI MITCHELL CAREER STATISTICS**


Year	GP	GS	Min	Avg	FG	FGA	Pct	3FG	3FGA	Pct	FT	FTA	Pct	Off	Def	Tot	Avg	PF	FO	Ast	TO	Blk	Stl	Pts	Avg
2019-20 (MD)	12	6	111	9.2	12	34	.353	0	0	.000	12	22	.545	10	29	39	3.3	19	0	2	8	8	2	36	3.0
2020-21 (URI)	7	2	112	16.1	12	26	.462	0	0	.000	17	28	.607	6	28	34	4.9	22	1	2	10	4	4	41	5.9
2021-22 (URI)	31	27	749	24.1	121	232	.522	7	23	.304	59	113	.522	50	175	225	7.3	91	2	48	87	43	30	308	9.9
2022-23 (ARK)	30	29	599	20.0	84	129	.651	1	1	1.000	37	57	.649	47	123	170	5.7	81	6	34	27	42	24	206	6.9
CAREER	80	64	1571	19.6	229	421	.544	8	24	.333	125	220	.568	113	355	468	5.9	213	9	86	132	97	60	591	7.4

# 20 KAMANI JOHNSON

F | Sr. | 6-7 | 230 | Brooklyn, N.Y. | Holy Spirit (Ga.) Prep School / Little Rock

[@KamaniJohnson20](#)  
[@kamani\\_johnson](#)

Including 2022-23, has **ONE** year of collegiate eligibility  
 Major: Communications - **Spring 2023 Graduate**  
 Born on Mar. 10, 2000 in Brooklyn, N.Y.  
 The son of Makini Campbell



## DOUBLE-DOUBLES (4)

SOPHOMORE @ LITTLE ROCK	(2)
11/27/19 • ALCORN STATE	17 pts 12 reb
01/02/20 • TEXAS STATE	15 pts 10 reb
01/04/20 • UT ARLINGTON	30 pts 13 reb
02/22/20 • at Arkansas St.	32 pts 16 reb

^ - Back-to-Back games

Played his first two seasons at Little Rock ... Sat out 2020-21 at Arkansas as a transfer ... Played 26 games with one start for the Razorbacks in 2021-22 ... Was **third team All-Sun Belt in 2020** ... Among the Sun Belt and NCAA leaders in rebounding and free throws attempted.

• Brings high energy and toughness off the bench ... Great offensive rebounder with a knack for drawing free throw attempts ... A solid defender and excellent passer for a big man (although he only has three assists this season ... two in his last game) ... Has only committed five turn-overs (three on one game early in the season)

### 2022-23 HIGHLIGHTS:

- SAN DIEGO STATE: After playing just 22 minutes with zero points through the first five games, made a huge impact **playing the final 19:07 in the come-from-behind win** ... Checked in at the 14:25 mark and the Hogs were down 11 (45-34) ... **Tied the game with a tip-in at the buzzer to force overtime** ... Finished the game with seven points, seven rebounds and two steals with a +14 ... Had four points, four rebounds and two steals in overtime - **sealed the win two free throws with tree seconds left in OT and stole the inbounds pass for the four-point win.**
- TROY: Saw his most playing time as a Razorback with 32:29 minutes and was second-best on the team at +14.
- OKLAHOMA: Was +7 in 15:44 played with five rebounds (three offensive), five points, one assist, one steal and one blocked shot.
- UNCA: **Perhaps his best overall game of the season** ... Had seven points and seven rebounds (five offensive) with three steals and two assists
- MISSOURI: Provided a bug spark off the bench ... **Pulled down a team-best and season-high eight rebounds** ... Drew six fouls.
- @ AUBURN: Had five rebounds and led the team with two steals.

- Led his team in Pts (ARK): ..... 5 (0)
- Led his team in Rebs (ARK): ..... 14 (4)
- Led his team in Assists (ARK): ..... 7 (0)
- Led his tm in PT\*REB Same Gm (ARK): ..... 3 (0)
- Led his tm in P\*RA Same Gm (ARK): ..... 2 (0)
- Double-figure Pts (ARK): ..... 20 (0)
- Double-figure Rebs (ARK): ..... 7 (0)
- 20-pt gms (ARK): ..... 3 (0)
- 30-pt gms (ARK): ..... 2 (0)
- Gms with a 3PT Made (ARK): ..... 0 (0)
- Gms with 3+ Assists (ARK): ..... 17 (0)
- Gms with 5+ Rebs (ARK): ..... 46 (9)

### JOHNSON'S PERSONAL BESTS

**POINTS**  
 Season: 8 vs Troy (11/28/22)  
 Career: 32 at Arkansas State (02/22/20)  
 SEC: 7 (2x) last vs Miss State (02/05/22)

**FG MADE**  
 Season: 2 vs San Diego State (11/23/22)  
 Career: 9 at Arkansas State (02/22/20)  
 SEC: 3 vs Mississippi State (02/05/22)

**FG ATTEMPTED**  
 Season: 3 vs Troy (11/28/22)  
 Career: 13 at Memphis (11/20/19)  
 SEC: 5 vs Mississippi State (02/05/22)

**3-PT FG ATT**  
 Season: --  
 Career: 1 (2x) last at Memphis (11/20/19)  
 SEC: --

**FT MADE**  
 Season: 3 vs San Diego State (11/23/22)  
 Career: 14 at Arkansas State (02/22/20)  
 SEC: 5 at Texas A&M (01/08/22)

**FT ATTEMPTED**  
 Season: 6 vs Troy (11/28/22)  
 Career: 16 at Arkansas State (02/22/20)  
 SEC: 8 at Tennessee (03/05/22)

**REBOUNDS**  
 Season: 8 vs Missouri (01/04/23)  
 Career: 20 at Arkansas State (02/22/20)  
 SEC: 8 (2x) last at Tennessee (03/05/22)

**ASSISTS**  
 Season: 1 (4x) LAST vs LSU (01/24/23)  
 Career: 6 vs App State (02/01/20)  
 SEC: 2 vs Mississippi State (02/05/22)

**STEALS**  
 Season: 3 vs UNC Asheville (12/21/22)  
 Career: 3 (2x) vs UNCA (12/21/22)  
 SEC: 2 at Auburn (01/07/23)

**BLOCKED SHOTS**  
 Season: 1 (3x) LAST at Vanderbilt (01/14/23)  
 Career: 3 vs Elon (12/21/21)  
 SEC: 1 (2x) LAST at Vanderbilt (01/14/23)

**MINUTES**  
 Season: 32:29 vs Troy (11/28/22)  
 Career: 38:42 vs UT Arlington (01/04/20)  
 SEC: 30:29 at Missouri (01/18/23)

### KAMANI JOHNSON 2022-23 GAME STATS

Opponent	Date	GS	Min	FG	FGA	Pct	3FG	3A	Pct	FT	FTA	Pct	O	D	Tot	Avg	PF	FO	A	TO	Blk	Stl	Pts	Avg	
NORTH DAKOTA ST.	11/07/22	*	10	0	0	.000	0	0	.000	0	0	.000	0	0	0	0.0	2	0	0	1	0	1	0	0.0	
FORDHAM	11/11/22		3	0	1	.000	0	0	.000	0	2	.000	1	0	1	0.5	0	0	0	0	0	0	0	0.0	
SOUTH DAKOTA ST.	11/16/22		9	1	3	.333	0	0	.000	0	0	.000	3	1	4	1.7	3	0	0	3	0	1	2	0.7	
vs Louisville	11/21/22	DNP																							
vs Creighton	11/22/22	DNP																							
vs San Diego St.	11/23/22		19	2	2	1.000	0	0	.000	3	5	.600	4	3	7	3.0	3	0	0	1	0	2	7	2.3	
TROY	11/28/22		32	1	3	.333	0	0	.000	6	8	.750	0	3	3	3.0	2	0	0	0	0	1	8	3.4	
SAN JOSE ST.	12/03/22		3	0	0	.000	0	0	.000	0	0	.000	0	0	0	2.5	1	0	0	0	0	1	0	2.8	
UNC GREENSBORO	12/06/22		9	0	1	.000	0	0	.000	1	2	.500	1	4	5	2.9	0	0	0	0	1	0	1	2.6	
vs Oklahoma	12/10/22		15	2	3	.667	0	0	.000	1	1	1.000	3	2	5	3.1	2	0	1	0	1	1	5	2.9	
vs Bradley	12/17/22		12	1	1	1.000	0	0	.000	0	0	.000	1	1	2	3.0	2	0	0	0	1	0	2	2.8	
UNC ASHEVILLE	12/21/22		22	3	6	.500	0	0	.000	1	2	.500	5	2	7	3.4	2	0	2	0	0	3	7	3.2	
at LSU	12/28/22		7	0	0	.000	0	0	.000	0	0	.000	0	0	0	3.1	2	0	0	0	0	0	0	2.9	
MISSOURI	01/04/23		20	2	2	1.000	0	0	.000	1	4	.250	3	5	8	3.5	3	0	0	0	0	1	5	3.1	
at Auburn	01/07/23		20	0	2	.000	0	0	.000	1	2	.500	3	2	5	3.6	3	0	0	0	0	2	1	2.9	
ALABAMA	01/11/23		6	0	0	.000	0	0	.000	0	0	.000	0	0	0	3.4	2	0	0	0	0	0	0	2.7	
at Vanderbilt	01/14/23		8	0	0	.000	0	0	.000	0	0	.000	1	0	1	3.2	5	1	0	0	1	0	0	2.5	
at Missouri	01/18/23	*	31	2	4	.500	0	0	.000	3	4	.750	3	4	7	3.4	5	1	0	1	0	0	7	2.8	
OLE MISS	01/21/23	*	3	0	1	.000	0	0	.000	0	0	.000	0	0	0	3.2	2	0	0	0	0	0	0	2.6	
LSU	01/24/23		7	0	0	.000	0	0	.000	0	0	.000	1	0	1	3.1	3	0	1	1	1	0	0	2.5	
at Baylor	01/28/23		3	0	0	.000	0	0	.000	0	0	.000	0	1	1	3.0	1	0	0	0	0	0	0	2.4	
TEXAS A&M	01/31/23	DNP																							
at South Carolina	02/04/23		1	0	0	.000	0	0	.000	0	0	.000	0	0	0	2.9	0	0	0	0	1	0	0	2.3	
at Kentucky	02/07/23	DNP																							
MISSISSIPPI ST.	02/11/23	DNP																							
at Texas A&M	02/15/23		3	0	0	.000	0	0	.000	0	0	.000	0	0	0	2.7	2	0	0	0	0	0	0	2.1	
FLORIDA	02/18/23	DNP-Inj																							
GEORGIA	02/21/23	DNP-Inj																							
at Alabama	02/25/23	DNP-Inj																							
at Tennessee	02/28/23		12	0	0	.000	0	0	.000	0	2	.000	1	2	3	2.7	2	0	0	0	0	0	0	2.0	
Totals			3	255	14	29	.483	0	0	.000	17	32	.531	30	30	60	2.7	47	2	4	7	6	13	45	2.0

### KAMANI JOHNSON CAREER STATISTICS

Year	GP	GS	Min	Avg	FG	FGA	Pct	3FG	3FGA	Pct	FT	FTA	Pct	Off	Def	Tot	Avg	PF	FO	Ast	TO	Blk	Stl	Pts	Avg
2018-19 (VALR)	27	15	519	19.2	53	96	.552	0	1	.000	33	65	.508	51	79	130	4.8	85	5	37	41	13	14	139	5.1
2019-20 (VALR)	31	28	860	27.7	98	191	.513	0	1	.000	144	198	.727	94	113	207	6.7	99	5	68	67	15	23	340	11.0
2021-22 (ARK)	26	1	203	7.8	18	29	.621	0	0	.000	23	43	.535	34	35	69	2.7	37	0	7	16	10	6	59	2.3
2022-23 (ARK)	22	3	255	11.6	14	29	.483	0	0	.000	17	32	.531	30	30	60	2.7	47	2	4	7	6	13	45	2.0
CAREER	106	47	1837	17.3	183	345	.530	0	2	.000	217	338	.642	209	257	466	4.4	268	12	116	131	44	56	583	5.5

# 22 MAKHEL MITCHELL

F/C | Sr. | 6-10 | 240 | Washington, D.C. | Woodrow Wilson HS / Rhode Island

@makhelmitchell  
@\_khell

Including 2022-23, has **TWO** years of collegiate eligibility  
Major: Food, Nutrition & Health  
Born on Jan. 31, 2000 in Washington, D.C.  
The son of Maria Mitchell



Makhel (Ma-Kale) Mitchell joined the Razorback squad with his twin Makhii for 2022-23 after playing two seasons at Rhode Island and one at Maryland ... Has two seasons of eligibility remaining ... Is the younger of the twins by two minutes.

- ON A PER 40 MINUTES BASIS, AVERAGES: 12.3 pts • 10.4 reb and 5.1 BLOCKED SHOTS
- Ranks 5th among active SEC players in career blocked shots (163)
- 4th in the SEC (40th NCAA) in blocked shots (1.79)
- IN SEC GAMES, 3rd in blocked shots (2.21)

### 2022-23 HIGHLIGHTS:

- LOUISVILLE: Tied his brother with a game and season-high six rebounds ... Also scored a season-high 12 points, making 4-of-5 FG – all four on dunks – and making 4-of-6 at the line.
- SAN DIEGO STATE: Was 3-of-3 from the field (with two dunks) and led the team with two blocked shots.
- UNCA: Was solid in his eight minutes with six points, three rebounds, three blocked shots and a steal.
- ALABAMA: **Got his first start of the season** ... Had five points and four rebounds ... Made both of his FG attempts (both dunks) and made his only FT attempt ... Rejected two shots and added a steal
- OLE MISS: After not playing at Mizzou the previous game, was having one of his most impactful games of the season ... Only played 21:08 before leaving the game with a foot injury .. Scored four points with five rebounds (SEC high and 2nd-best total of the season), two steals (tying as season high), two blocked shots and an assist.
- @ BAYLOR: After missing a game with a foot injury, provided a big spark off the bench ... Was 1 of 2 players in the positive in +/- at +3 ... Had season highs in minutes (23:05), rebounds (7) and blocked shots (3).
- TEXAS A&M: On his birthday, **blocked seven shots** (one shy of his career high) with a **career-high 13 rebounds** ... Added nine points and played a season-high 32:16.
- @ KENTUCKY: Scored a **season-high 15 points** (7-9 FG) and blocked five shots.
- MISS STATE: Tied for the team lead with six rebounds, was 3-of-3 from the field and blocked three shots.
- @ ALABAMA: Led the team with eight rebounds and was +3 in his 17:56 played.

### DOUBLE-DOUBLES (4)

SOPHOMORE (at URI)	(3)
01/16/21 • GEORGE MASON	^ 14 pts 10 reb
01/20/21 • at Duquesne	^ 16 pts 11 reb
02/16/21 • DAYTON	16 pts 12 reb
JUNIOR (at URI)	(1)
02/08/22 • at VCU	12 pts 10 reb

^ - Consecutive games



- Led his tm in Pts (ARK): ..... 13 (0)
- Led his tm in Rebs (ARK): ..... 16 (4)
- Led his tm in Assists (ARK): ..... 8 (0)
- Led his tm in BLK Shots (ARK): ..... 44 (9)
- Double-figure Pts (ARK): ..... 30 (0)
- Double-figure Rebs (ARK): ..... 4 (0)
- 20-pt gms - 30-pt gms (ARK): ..... 3 (0) - 0 (0)
- Gms with a 3PT Made (ARK): ..... 0 (0)
- Gms with 3+ Assists (ARK): ..... 4 (0)
- Gms with 3+ Blks (ARK): ..... 23 (5)
- Gms with 5+ Rebs (ARK): ..... 36 (4)

### MAKHEL'S PERSONAL BESTS

POINTS	Season: 15	at Kentucky (02/07/23)
Career: 23	at UMass (01/13/21)	
SEC: 15	at Kentucky (02/07/23)	

FG MADE	Season: 7	at Kentucky (02/07/23)
Career: 10	at UMass (01/13/21)	
SEC: 7	at Kentucky (02/07/23)	

FG ATTEMPTED	Season: 9	at Kentucky (02/07/23)
Career: 16	vs Saint Louis (03/02/22)	
SEC: 9	at Kentucky (02/07/23)	

3-POINT FG MADE	Season: --	
Career: --		
SEC: --		

3-PT FG ATTEMPTS	Season: --	
Career: 2 (2x)	LAST at Milwaukee (12/13/21)	
SEC: --		

FT MADE	Season: 4	vs Louisville (11/21/22)
Career: 8	vs George Mason (11/22/19)	
SEC: 2	vs Ole Miss (01/21/23)	

FT ATTEMPTED	Season: 6	vs Louisville (11/21/22)
Career: 13 (2x)	last vs G. Washington (01/22/22)	
SEC: 4	vs Ole Miss (01/21/23)	

REBOUNDS	Season: 13	vs Texas A&M (01/31/23)
Career: 13	vs Texas A&M (01/31/23)	
SEC: 13	vs Texas A&M (01/31/23)	

ASSISTS	Season: 3	vs Louisville (11/21/22)
Career: 5	vs Georgia State (11/27/21)	
SEC: 1 (2x)	LAST vs Ole Miss (01/21/23)	

STEALS	Season: 2 (2x)	LAST vs Ole Miss (01/21/23)
Career: 3	at Fordham (02/02/22)	
SEC: 2	vs Ole Miss (01/21/23)	

BLOCKED SHOTS	Season: 7	vs Texas A&M (01/31/23)
Career: 8	vs Boston College (11/21/21)	
SEC: 7	vs Texas A&M (01/31/23)	

MINUTES	Season: 32:16	vs Texas A&M (01/31/23)
Career: 33:55	at Geo Washington (02/19/22)	
SEC: 32:16	vs Texas A&M (01/31/23)	

### MAKHEL MITCHELL 2022-23 GAME STATS

Opponent	Date	GS	Min	FG	FGA	Pct	3FG	3A	Pct	FT	FTA	Pct	O	D	Tot	Avg	PF	FO	A	TO	Blk	Stl	Pts	Avg
NORTH DAKOTA ST.	11/07/22	DNP																						
FORDHAM	11/11/22	4	0	1	.000	0	0	.000	0	0	.000	0	0	0	0.0	0	0	0	1	0	1	0	0.0	
SOUTH DAKOTA ST.	11/16/22	6	0	1	.000	0	0	.000	0	0	.000	0	3	3	1.5	2	0	1	1	0	1	0	0.0	
vs Louisville	11/21/22	20	4	5	.800	0	0	.000	4	6	.667	0	6	6	3.0	2	0	3	0	2	2	12	4.0	
vs Creighton	11/22/22	7	2	3	.667	0	0	.000	0	1	.000	1	2	3	3.0	0	0	0	0	2	0	4	4.0	
vs San Diego St.	11/23/22	14	3	3	1.000	0	0	.000	0	0	.000	0	3	3	3.0	3	0	1	2	0	6	4.4		
TROY	11/28/22	7	1	1	1.000	0	0	.000	0	0	.000	1	1	2	2.8	0	0	0	0	0	0	2	4.0	
SAN JOSE ST.	12/03/22	1	0	1	.000	0	0	.000	0	0	.000	1	0	1	2.6	0	0	0	0	0	0	0	3.4	
UNC GREENSBORO	12/06/22	DNP																						
vs Oklahoma	12/10/22	DNP																						
vs Bradley	12/17/22	1	0	0	.000	0	0	.000	0	0	.000	0	0	0	2.3	0	0	0	0	0	0	0	3.0	
UNC ASHEVILLE	12/21/22	8	2	4	.500	0	0	.000	2	2	1.000	1	2	3	2.3	1	0	0	2	3	1	6	3.3	
at LSU	12/28/22	DNP																						
MISSOURI	01/04/23	1	0	0	.000	0	0	.000	1	2	.500	0	0	0	2.1	0	0	0	0	0	0	1	3.1	
at Auburn	01/07/23	7	1	1	1.000	0	0	.000	0	0	.000	0	2	2	2.1	1	0	0	1	0	0	2	3.0	
ALABAMA	01/11/23	* 22	2	2	1.000	0	0	.000	1	1	1.000	2	2	4	2.3	3	0	0	1	2	1	5	3.2	
at Vanderbilt	01/14/23	* 17	4	5	.800	0	0	.000	0	3	.000	1	1	2	2.2	3	0	1	1	2	0	8	3.5	
at Missouri	01/18/23	DNP																						
OLE MISS	01/21/23	21	1	1	1.000	0	0	.000	2	4	.500	2	3	5	2.4	3	0	1	0	2	2	4	3.6	
LSU	01/24/23	DNP-Inj																						
at Baylor	01/28/23	24	2	3	.667	0	0	.000	0	0	.000	2	5	7	2.7	4	0	2	1	3	0	4	3.6	
TEXAS A&M	01/31/23	* 32	4	8	.500	0	0	.000	1	3	.333	5	8	13	3.4	4	0	0	0	7	1	9	3.9	
at South Carolina	02/04/23	* 19	2	5	.400	0	0	.000	1	2	.500	1	3	4	3.4	2	0	0	0	1	0	5	4.0	
at Kentucky	02/07/23	* 29	7	9	.778	0	0	.000	1	1	1.000	0	4	4	3.4	4	0	0	0	5	0	15	4.6	
MISSISSIPPI ST.	02/11/23	* 30	3	3	1.000	0	0	.000	0	2	.000	0	6	6	3.6	2	0	0	2	3	1	6	4.7	
at Texas A&M	02/15/23	* 19	2	4	.500	0	0	.000	0	1	.000	0	4	4	3.6	5	1	0	2	4	0	4	4.7	
FLORIDA	02/18/23	13	2	2	1.000	0	0	.000	0	0	.000	2	2	4	3.6	2	0	0	0	2	0	4	4.6	
GEORGIA	02/21/23	8	1	1	1.000	0	0	.000	0	0	.000	1	3	4	3.6	3	0	1	0	0	0	2	4.5	
at Alabama	02/25/23	18	2	4	.500	0	0	.000	1	3	.333	2	6	8	3.8	2	0	0	1	1	1	5	4.5	
at Tennessee	02/28/23	11	0	0	.000	0	0	.000	0	0	.000	0	0	0	3.7	5	1	0	1	2	0	4.3		
Totals		7	339	45	67	.672	0	0	.000	14	31	.452	22	66	88	3.7	51	2	9	15	43	11	104	4.3

### MAKHEL MITCHELL CAREER STATISTICS

Year	GP	GS	Min	Avg	FG	FGA	Pct	3FG	3FGA	Pct	FT	FTA	Pct	Off	Def	Tot	Avg	PF	FO	Ast	TO	Blk	Stl	Pts	Avg
2019-20 (MD)	10	0	67	6.7	4	8	.500	0	0	.000	2	4	.500	8	15	23	2.3	9	0	2	3	4	2	10	1.0
2020-21 (URI)	25	23	558	22.3	97	186	.522	0	2	.000	45	96	.469	47	92	139	5.6	87	7	22	49	42	10	239	9.6
2021-22 (URI)	31	27	821	26.5	135	269	.502	0	7	.000	62	118	.525	34	139	173	5.6	86	3	40	59	74	23	332	10.7
2022-23 (ARK)	24	7	339	14.1	45	67	.672	0	0	.000	14	31	.452	22	66	88	3.7	51	2	9	15	43	11	104	4.3
CAREER	90	57	1785	19.8	281	530	.530	0	9	.000	123	249	.494	111	312	423	4.7	233	12	73	126	163	46	685	7.6

# 23

## DERRIAN FORD

G | Fr. | 6-3 | 205 | Magnolia, Ark. | Magnolia HS

@thetruthballers

@derrianford2022

Including 2022-23, has **FOUR** years of collegiate eligibility  
Major: TBA (Education)  
Born on Nov. 14, 2003 in Magnolia, Ark.  
The son of Darnell and Tiffani Ford



### RAZORBACK FACT

Most free throws attempted in a season without a miss, since 1947-48 (HogsStats):


7 - Joseph Pinion, 2022-23

6 - Derrian Ford, 2022-23

6 - DeQuavious Wagner, 2013-14

6 - Willie Cutts, 1983-84

4 - Three others



### NATIONAL RECRUITING RANKINGS

- #66 on the SI99 All-American list
- 247Sports ★★★★★ #69 nation #11 CG
- 247Composite ★★★★★ #68 nation #12 CG
- ESPN ★★★★★ #71 nation #12 SF
- Rivals ★★★★★ #78 nation #16 SG

Made the University's Dean's List (3.5-3.99 GPA) for Fall 2022.

Made the Department's Honor Roll (3.5-3.99 GPA) for Fall 2022.

### NAMED TO THE SEC COMMUNITY SERVICE TEAM FOR HIS WORK WITH:

- Extra Yard for Teachers
- First Tee Golf Event
- The Children's Safety Center
- The Yvonne Richardson Center Bike Giveaway
- The Miracles and Magic Radiothon for NWA Children's Hospital

• Two-time Gatorade Arkansas Player of the Year (2021 & '22)

• McDonald's High school All-American Nominee

• Two-time (2021 and 2022) Class 4A Player of the Year by the Arkansas Basketball Coaches Association

### 2022-23 HIGHLIGHTS:

- FORDHAM: Scored his first two collegiate points
- SOUTH DAKOTA STATE: Grabbed three rebounds and had a steal in nine minutes.
- SAN JOSE STATE: Had three assists and two points in 7:15 played.
- UNCA: Dished out two assists with three rebounds.
- @ MISSOURI: Saw his most significant minutes of the season ... Scored four points (1-of-1 FG and 2-of-2 FT) in 9:29 played.
- OLE MISS: Was the first sub off the bench for the first time this season.
- GEORGIA: Had two assists and two rebounds in 3:45.

### DERRIAN FORD 2022-23 GAME STATS

Opponent	Date	GS	Min	FG	FGA	Pct	3FG	3A	Pct	FT	FTA	Pct	O	D	Tot	Avg	PF	FO	A	TO	Blk	Stl	Pts	Avg
NORTH DAKOTA ST.	11/07/22	3	0	1	.000	0	0	.000	0	0	.000	1	0	1	1.0	0	0	0	0	0	0	0	0	0.0
FORDHAM	11/11/22	5	1	2	.500	0	0	.000	0	0	.000	0	0	0	0.5	0	0	0	0	0	0	0	2	1.0
SOUTH DAKOTA ST.	11/16/22	9	0	0	.000	0	0	.000	0	0	.000	0	3	3	1.3	1	0	0	1	0	1	0	0	0.7
vs Louisville	11/21/22	4	1	1	1.000	0	0	.000	0	0	.000	0	0	0	1.0	1	0	0	0	0	0	0	2	1.0
vs Creighton	11/22/22	DNP																						
vs San Diego St.	11/23/22	DNP																						
TROY	11/28/22	DNP																						
SAN JOSE ST.	12/03/22	7	1	1	1.000	0	0	.000	0	0	.000	0	0	0	0.8	0	0	3	0	0	0	0	2	1.2
UNC GREENSBORO	12/06/22	1	0	0	.000	0	0	.000	0	0	.000	0	0	0	0.7	0	0	0	0	0	0	0	0	1.0
vs Oklahoma	12/10/22	DNP																						
vs Bradley	12/17/22	2	0	0	.000	0	0	.000	0	0	.000	0	0	0	0.6	0	0	0	1	0	0	0	0	0.9
UNC ASHEVILLE	12/21/22	9	0	2	.000	0	0	.000	2	2	1.000	0	3	3	0.9	0	0	2	0	0	0	0	2	1.0
at LSU	12/28/22	DNP																						
MISSOURI	01/04/23	DNP																						
at Auburn	01/07/23	1	0	0	.000	0	0	.000	0	0	.000	0	0	0	0.8	0	0	0	0	0	0	0	0	0.9
ALABAMA	01/11/23	0	0	0	.000	0	0	.000	0	0	.000	0	0	0	0.7	0	0	0	0	0	0	0	0	0.8
at Vanderbilt	01/14/23	3	0	0	.000	0	0	.000	0	0	.000	0	0	0	0.6	1	0	0	1	0	0	0	0	0.7
at Missouri	01/18/23	9	1	1	1.000	0	0	.000	2	2	1.000	0	0	0	0.6	1	0	0	1	0	0	0	4	1.0
OLE MISS	01/21/23	7	0	1	.000	0	1	.000	0	0	.000	0	0	0	0.5	1	0	0	0	0	0	0	0	0.9
LSU	01/24/23	DNP																						
at Baylor	01/28/23	DNP																						
TEXAS A&M	01/31/23	DNP																						
at South Carolina	02/04/23	DNP																						
at Kentucky	02/07/23	0	0	0	.000	0	0	.000	0	0	.000	0	0	0	0.5	0	0	0	0	0	0	0	0	0.9
MISSISSIPPI ST.	02/11/23	DNP																						
at Texas A&M	02/15/23	DNP																						
FLORIDA	02/18/23	2	0	0	.000	0	0	.000	0	0	.000	0	0	0	0.5	0	0	0	0	0	0	0	0	0.8
GEORGIA	02/21/23	4	0	0	.000	0	0	.000	0	0	.000	0	2	2	0.6	0	0	2	0	0	0	0	0	0.8
at Alabama	02/25/23	0	0	0	.000	0	0	.000	0	0	.000	0	0	0	0.5	0	0	0	0	0	0	0	0	0.7
at Tennessee	02/28/23	9	0	0	.000	0	0	.000	2	2	1.000	0	0	0	0.5	1	0	0	0	0	0	0	2	0.8
Totals		0	75	4	9	.444	0	1	.000	6	6	1.000	1	8	9	0.5	6	0	7	4	0	1	14	0.8

### FORD'S PERSONAL BESTS

- POINTS**  
Season: 4 at Missouri (01/18/23)  
SEC: 4 at Missouri (01/18/23)
- FG MADE**  
Season: 1 (4x) LAST at Missouri (01/18/23)  
SEC: 1 at Missouri (01/18/23)
- FG ATTEMPTED**  
Season: 2 vs Fordham (11/11/22)  
SEC: 1 at Missouri (01/18/23)
- 3-POINT FG MADE**  
Season: --  
SEC: --
- 3-PT FG ATTEMPTS**  
Season: --  
SEC: --
- FT MADE**  
Season: 2 (3x) LAST at Tennessee (02/28/23)  
SEC: 2 (2x) LAST at Tennessee (02/28/23)
- FT ATTEMPTED**  
Season: 2 (3x) LAST at Tennessee (02/28/23)  
SEC: 2 (2x) LAST at Tennessee (02/28/23)
- REBOUNDS**  
Season: 3 (2x) LAST vs UNC Asheville (12/21/22)  
SEC: 2 vs Georgia (02/21/23)
- ASSISTS**  
Season: 3 vs San Jose State (12/03/22)  
SEC: 2 vs Georgia (02/21/23)
- STEALS**  
Season: 1 vs South Dakota State (11/16/22)  
SEC: --
- BLOCKED SHOTS**  
Season: --  
SEC: --
- MINUTES**  
Season: 9:29 at Missouri (01/18/23)  
SEC: 9:29 at Missouri (01/18/23)

### DERRIAN FORD CAREER STATISTICS

Year	GP	GS	Min	Avg	FG	FGA	Pct	3FG	3FGA	Pct	FT	FTA	Pct	Off	Def	Tot	Avg	PF	FO	Ast	TO	Blk	Stl	Pts	Avg
2022-23	18	0	75	4.2	4	9	.444	0	1	.000	6	6	1.000	1	8	9	0.5	6	0	7	4	0	1	14	0.8

# 21 CADE ARBOGAST

G | Jr. | 6-3 | 180 | Concord, Calif. | De La Salle HS / Lane (Ore.) CC

 @cadearbogast  
 @cadearbogast

Including 2022-23, has **THREE** years of collegiate eligibility  
 Major: Communications  
 Born on Aug. 23, 2000 in Walnut Creek, Calif.  
 The son of Peter and Carol Arbogast



Named to the 2022-23 SEC Winter Academic Honor Roll

2021-22 (So.):

• Scored his first collegiate points – a 3-pointer (1:32 in the 2nd half) [that blew the roof off Bud Walton Arena](#) – in the San Jose State win.

2021-22 (So. at Arkansas):

• Came to Arkansas as a walkon but earned a scholarship on Jan. 21 ([watch](#)) ... Played in four games, including the NCAA second-round win over New Mexico State ... **Grabbed three rebounds and added an assist in the win at Georgia.**

## CADE ARBOGAST CAREER STATISTICS

Year	GP	GS	Min	Avg	FG	FGA	Pct	3FG	3FGA	Pct	FT	FTA	Pct	Off	Def	Tot	Avg	PF	FO	Ast	TO	Blk	Stl	Pts	Avg
2021-22	4	0	3	0.8	0	4	.000	0	2	.000	0	0	.000	2	1	3	0.8	0	0	1	0	0	0	0	0.0
2022-23	8	0	11	1.4	1	4	.250	1	4	.250	0	0	.000	0	1	1	0.1	1	0	0	0	0	0	3	0.4
CAREER	12	0	14	1.2	1	8	.125	1	6	.167	0	0	.000	2	2	4	0.3	1	0	1	0	0	0	3	0.3

# 45 LAWSON BLAKE

F | So. | 6-10 | 235 | Fayetteville, Ark. | Fayetteville HS / Link Year (Mo.) Prep

 @lawsonblake  
 @lawson.blake

Including 2022-23, has **THREE** years of collegiate eligibility  
 Major: Exercise Science  
 Born on an. 3, 2002 in San Antonio, Texas  
 The son of Larry and Allison Blake



Named to the SEC First-Year Academic Honor Roll (2021-22) and the 2022-23 SEC Winter Academic Honor Roll

Made the University's Chancellor's List (4.0 GPA) for Fall 2022.

Made the Department's Champions Honor Roll (4.0 GPA) for Fall 2022.

2022-23 (So.):

• Scored his first career points in the win over Georgia, converting an old-fashioned, 3-point play with 27 seconds left ([WATCH BASKET AND TEAM REACTION](#)) ... Grabbed his first career rebound in the win over Fordham ... Had a **career-high two boards** versus UNC Asheville.

2021-22 (Fr.):

• Made the team as a walkon ... Played in five games, including Arkansas' second-round NCAA Tournament win over New Mexico State.

## LAWSON BLAKE CAREER STATISTICS

Year	GP	GS	Min	Avg	FG	FGA	Pct	3FG	3FGA	Pct	FT	FTA	Pct	Off	Def	Tot	Avg	PF	FO	Ast	TO	Blk	Stl	Pts	Avg
2021-22	5	0	5	1.0	0	0	.000	0	0	.000	0	0	.000	0	0	0	0.0	0	0	0	0	0	0	0	0.0
2022-23	8	0	12	1.5	1	4	.250	0	0	.000	1	3	.333	1	3	4	0.5	1	0	0	1	0	0	3	0.4
CAREER	13	0	17	1.3	1	4	.250	0	0	.000	1	3	.333	1	3	4	0.3	1	0	0	1	0	0	3	0.2

# ARKANSAS RAZORBACKS

## 2022-23 SEASON RESULTS & LEADERS

RECORD:	OVERALL	HOME	AWAY	NEUTRAL
ALL GAMES	19-11	13-2	2-8	4-1
CONFERENCE	8-9	6-2	2-7	0-0
NON-CONFERENCE	11-2	7-0	0-1	4-1

DATE	TIME (CT)	R A N K	OPPONENT	TV	RESULT	ATTEND	RECORD	(SEC)	HIGH POINTS	HIGH REBOUNDS
11/07/22	7:00 pm	10/10	--/-- NORTH DAKOTA STATE	SEC Network Plus	W 78-56	19200	1-0	--	(22)Ricky Council IV	(12)Trevon Brazile
11/11/22	7:00 pm	10/10	--/-- FORDHAM	SEC Network Plus	W 74-48	19200	2-0	--	(15)Ricky Council IV	(8)Trevon Brazile
11/16/22	7:00 pm	9/10	--/-- SOUTH DAKOTA STATE	SEC Network Plus	W 71-56	19200	3-0	--	(19)Ricky Council IV	(10)Trevon Brazile
11/21/22	4:00 pm	+ 9/9	--/-- vs Louisville	ESPN2	W 80-54	2400	4-0	--	(26)Anthony Black	(6)Makhi Mitchell (6)Makhel Mitchell
11/22/22	7:00 pm	+ 9/9	10/8 vs Creighton	ESPN	87-90 L	2400	4-1	--	(26)Anthony Black	(6)Anthony Black (6)Trevon Brazile
11/23/22	9:00 pm	+ 9/9	17/19 vs San Diego State	ESPN2	(OT) W 78-74	2400	5-1	--	(20)Trevon Brazile	(9)Trevon Brazile
11/28/22	7:00 pm	11/11	--/-- TROY	SEC Network	W 74-61	19200	6-1	--	(27)Ricky Council IV	(9)Makhi Mitchell
12/03/22	3:00 pm	11/11	--/-- SAN JOSE STATE	SEC Network	W 99-58	19200	7-1	--	(23)Trevon Brazile	(6)Jalen Graham
12/06/22	6:00 pm	9/8	--/-- UNC GREENSBORO	SEC Network	W 65-58	19200	8-1	--	(22)Nick Smith Jr.	(14)Makhi Mitchell
12/10/22	Noon	@ 9/8	--/RV vs. Oklahoma	ESPN2	W 88-78	14201	9-1	--	(26)Ricky Council IV	(6)Makhi Mitchell
12/17/22	3:00 pm	& 10/10	--/-- vs. Bradley	--	W 76-57	16675	10-1	--	(18)Jordan Walsh	(7)Davonte Davis
12/21/22	8:00 pm	10/8	--/-- UNC ASHEVILLE	SEC Network	W 85-51	19200	11-1	--	(16)Jalen Graham	(7)Kamani Johnson
12/28/22	8:00 pm	* 9/7	--/-- at LSU	ESPN2	57-60 L	10428	11-2	0-1	(16)Davonte Davis	(12)Makhi Mitchell
01/04/23	7:30 pm	* 13/13	20/21 MISSOURI	SEC Network	W 74-68	19200	12-2	1-1	(25)Ricky Council IV	(8)Kamani Johnson
01/07/23	7:30 pm	* 13/13	22/20 at Auburn	SEC Network	59-72 L	9121	12-3	1-2	(23)Anthony Black	(10)Jordan Walsh
01/11/23	6:00 pm	* 15/16	4/4 ALABAMA	ESPN2	69-84 L	19200	12-4	1-3	(16)Jalen Graham (16)Davonte Davis	(10)Davonte Davis
01/14/23	1:00 pm	* 15/16	--/-- at Vanderbilt	ESPNU	84-97 L	9362	12-5	1-4	(24)Ricky Council IV	(8)Makhi Mitchell
01/18/23	8:00 pm	* 25/25	RV/RV at Missouri	SEC Network	76-79 L	14448	12-6	1-5	(18)Davonte Davis	(9)Davonte Davis (9)Makhi Mitchell
01/21/23	11:00 am	* 25/25	--/-- OLE MISS	ESPN2	W 69-57	19200	13-6	2-5	(17)Anthony Black	(7)Jordan Walsh
01/24/23	6:00 pm	* RV/--	--/-- LSU	ESPN2	W 60-40	19200	14-6	3-5	(16)Davonte Davis	(8)Makhi Mitchell
01/28/23	3 or 5 pm	% RV/--	17/17 at Baylor	ESPN	64-67 L	10627	14-7	--	(25)Ricky Council IV	(9)Jalen Graham
01/31/23	6:00 pm	* RV/--	RV/RV TEXAS A&M	ESPN2	W 81-70	19200	15-7	4-5	(19)Ricky Council IV (19)Davonte Davis	(13)Makhel Mitchell
02/04/23	2:30 pm	* RV/--	--/-- at South Carolina	SEC Network	W 65-63	11558	16-7	5-5	(16)Jalen Graham	(10)Jordan Walsh
02/27/23	8:00 pm	* RV/--	RV/RV at Kentucky	ESPN	W 88-73	19855	17-7	6-5	(20)Ricky Council IV	(9)Makhi Mitchell
02/11/23	5:00 pm	* RV/--	--/-- MISSISSIPPI STATE	ESPNU	64-70 L	19200	17-8	6-6	(23)Anthony Black	(6)Ricky Council IV (6)Makhel Mitchell (6)Davonte Davis
02/15/23	8:00 pm	* RV/--	RV/25 at Texas A&M	ESPN2	56-62 L	11315	17-9	6--7	(14)Davonte Davis	(9)Makhi Mitchell
02/18/23	1:00 pm	* RV/--	--/-- FLORIDA	ESPN2	W 84-65	19200	18-9	7-7	(26)Jalen Graham	(10)Makhi Mitchell
02/21/23	8:00 pm	* RV/--	--/-- GEORGIA	SEC Network	W 97-65	19200	19-9	8-7	(26)Nick Smith Jr.	(7)Jordan Walsh
02/25/23	1:00 pm	* RV/--	2/2 at Alabama	ESPN2	83-86 L	13474	19-10	8-8	(24)Nick Smith Jr.	(8)Makhel Mitchell
02/28/23	8:00 pm	* RV/--	12/14 at Tennessee	ESPN2	57-75 L	18324	19-11	8-9	(13)Anthony Black (13)Davonte Davis	(6)Davonte Davis
03/04/23	1:00 pm	* RV/--	23/RV KENTUCKY	CBS						
Mar. 8-12	^		SEC Tournament							

Home Games in CAPS | \* - Southeastern Conference game | + Maui Jim Maui Invitational (Lahaina, Hawaii (Lahaina Civic Center) |  
 @ - played in Tulsa, Okla. (BOK Center) | & - played in North Little Rock (Simmons Bank Arena) |  
 % - Big 12/SEC Challenge | ^ - SEC Tournament (Nashville, Tenn. - Bridgestone Arena)

ATTENDANCE SUMMARY	GAMES	TOTALS	AVG/GAME
HOME	15	288000	19200
AWAY	10	128512	12851
NEUTRAL	5	38076	7615
TOTAL	30	454588	15153

# ARKANSAS RAZORBACKS

## 2022-23 COMBINED REPORT

RECORD:	OVERALL	HOME	AWAY	NEUTRAL
ALL GAMES	19-11	13-2	2-8	4-1
CONFERENCE	8-9	6-2	2-7	0-0
NON-CONFERENCE	11-2	7-0	0-1	4-1

#	Player	GP	GS	Min	Avg	• TOTAL •			• 3-PTS •			• REBOUNDS •				PF	FO	A	TO	Blk	Stl	Pts	Av									
						FG	FGA	Pct	3FG	FGA	Pct	FT	FTA	Pct	Off									Def	Tot	Avg						
1	Ricky Council IV	30	25	1029	34.3	169	368	.459	31	109	.284	128	165	.776	26	76	102	3.4	54	0	73	67	7	36	497	16.6						
3	Nick Smith Jr.	11	8	270	24.5	48	124	.387	15	45	.333	30	37	.811	3	15	18	1.6	16	0	16	13	1	7	141	12.8						
0	Anthony Black	30	30	1039	34.6	127	271	.469	25	78	.321	103	146	.705	37	113	150	5.0	73	2	125	96	15	60	382	12.7						
4	Davonte Davis	29	25	971	33.5	120	290	.414	39	113	.345	38	54	.704	17	100	117	4.0	67	1	81	60	4	41	317	10.9						
13	Jordan Walsh	30	22	724	24.1	78	177	.441	17	60	.283	36	49	.735	33	87	120	4.0	88	7	27	31	14	31	209	7.0						
15	Makhi Mitchell	30	29	599	20.0	84	129	.651	1	1	1.000	37	57	.649	47	123	170	5.7	81	6	34	27	42	24	206	6.9						
11	Jalen Graham	26	0	270	10.4	69	106	.651	0	3	.000	12	32	.375	21	44	65	2.5	35	0	14	34	13	11	150	5.8						
22	Makhel Mitchell	24	7	339	14.1	45	67	.672	0	0	.000	14	31	.452	22	66	88	3.7	51	2	9	15	43	11	104	4.3						
05	Joseph Pinion	23	0	141	6.1	21	45	.467	13	32	.406	7	7	1.000	4	11	15	0.7	19	0	3	0	1	5	62	2.7						
20	Kamani Johnson	22	3	255	11.6	14	29	.483	0	0	.000	17	32	.531	30	30	60	2.7	47	2	4	7	6	13	45	2.0						
23	Derrian Ford	18	0	75	4.2	4	9	.444	0	1	.000	6	6	1.000	1	8	9	0.5	6	0	7	4	0	1	14	0.8						
21	Cade Arbogast	8	0	11	1.4	1	4	.250	1	4	.250	0	0	.000	0	1	1	0.1	1	0	0	0	0	0	3	0.4						
45	Lawson Blake	8	0	12	1.5	1	4	.250	0	0	.000	1	3	.333	1	3	4	0.5	1	0	0	1	0	0	3	0.4						
12	Barry Dunning Jr.	15	1	48	3.2	0	5	.000	0	2	.000	1	2	.500	0	2	2	0.1	4	0	1	2	0	2	1	0.1						
2	Trevon Brazile	9	0	243	27.0	37	77	.481	11	29	.379	21	31	.677	9	45	54	6.0	23	1	9	20	11	9	106	11.8						
TEAM.....																																
Arkansas.....						<b>30</b>						<b>818</b>	<b>1705</b>	<b>.480</b>	<b>153</b>	<b>477</b>	<b>.321</b>	<b>451</b>	<b>652</b>	<b>.692</b>	<b>293</b>	<b>771</b>	<b>1064</b>	<b>35.5</b>	<b>566</b>	<b>21</b>	<b>403</b>	<b>389</b>	<b>157</b>	<b>251</b>	<b>2240</b>	<b>74.7</b>
Opponents.....						<b>30</b>						<b>694</b>	<b>1678</b>	<b>.414</b>	<b>159</b>	<b>513</b>	<b>.310</b>	<b>449</b>	<b>632</b>	<b>.710</b>	<b>294</b>	<b>686</b>	<b>980</b>	<b>32.7</b>	<b>560</b>	<b>-</b>	<b>306</b>	<b>433</b>	<b>83</b>	<b>197</b>	<b>1996</b>	<b>66.5</b>

Team Statistics	ARK	OPP
<b>SCORING</b>	<b>2240</b>	<b>1996</b>
Points per game	74.7	66.5
Scoring margin	+8.1	-
<b>FIELD GOALS-ATT</b>	<b>818-1705</b>	<b>694-1678</b>
Field goal pct	.480	.414
<b>3 POINT FG-ATT</b>	<b>153-477</b>	<b>159-513</b>
3-point FG pct	.321	.310
3-pt FG made per game	5.1	5.3
<b>FREE THROWS-ATT</b>	<b>451-652</b>	<b>449-632</b>
Free throw pct	.692	.710
F-Throws made per game	15.0	15.0
<b>REBOUNDS</b>	<b>1064</b>	<b>980</b>
Rebounds per game	35.5	32.7
Rebounding margin	+2.8	-
<b>ASSISTS</b>	<b>403</b>	<b>306</b>
Assists per game	13.4	10.2
<b>TURNOVERS</b>	<b>389</b>	<b>433</b>
Turnovers per game	13.0	14.4
Turnover margin	+1.5	-
Assist/turnover ratio	1.0	0.7
<b>STEALS</b>	<b>251</b>	<b>197</b>
Steals per game	8.4	6.6
<b>BLOCKS</b>	<b>157</b>	<b>83</b>
Blocks per game	5.2	2.8
<b>ATTENDANCE</b>	<b>288000</b>	<b>166588</b>
Home games-Avg/Game	15-19200	10-12851
Neutral site-Avg/Game	-	5-7615

SCORE BY PERIODS:	1st	2nd	OT	Total
Arkansas	1022	1207	11	2240
Opponents	902	1087	7	1996

Date	Ark. Rank	Opponent	Result	Score	Attend
11/07/22	10/10	NORTH DAKOTA ST.	W	76-58	19200
11/11/22	10/10	FORDHAM	W	74-48	19200
11/16/22	9/10	SOUTH DAKOTA ST.	W	71-56	19200
+ 11/21/22	9/9	vs Louisville	W	80-54	2400
+ 11/22/22	9/9	vs #10/8 Creighton	L	87-90	2400
+ 11/23/22	9/9	vs #17/19 San Diego St.	W	78-74 (OT)	2400
11/28/22	11/11	TROY	W	74-61	19200
12/03/22	11/11	SAN JOSE ST.	W	99-58	19200
12/06/22	9/8	UNC GREENSBORO	W	65-58	19200
@ 12/10/22	9/8	vs --RV Oklahoma	W	88-78	14201
& 12/17/22	10/10	vs Bradley	W	76-57	16675
12/21/22	10/8	UNC ASHEVILLE	W	85-51	19200
* 12/28/22	9/7	at LSU	L	57-60	10428
* 01/04/23	13/13	#20/21 MISSOURI	W	74-68	19200
* 01/07/22	13/13	#22/20 at Auburn	L	59-72	9121
* 01/11/23	15/16	#4/4 ALABAMA	L	69-84	19200
* 01/14/23	15/16	at Vanderbilt	L	84-97	9362
* 01/18/23	25/25	at Missouri	L	76-79	14448
* 01/21/23	25/25	OLE MISS	W	69-57	19200
* 01/24/23	RV/--	LSU	W	60-40	19200
% 01/28/23	RV/--	at #17/17 Baylor	L	64-67	10627
* 01/31/23	RV/--	TEXAS A&M	W	81-70	19200
* 02/04/23	RV/--	at South Carolina	W	65-63	11558
* 02/07/23	RV/--	at Kentucky	W	88-73	19855
* 02/11/23	RV/--	MISSISSIPPI ST.	L	64-70	19200
* 02/15/23	RV/--	RV/#25 at Texas A&M	L	56-62	11315
* 02/18/23	RV/--	FLORIDA	W	84-65	19200
* 02/21/23	RV/--	GEORGIA	W	97-65	19200
* 02/25/23	RV/--	#2/2 at Alabama	L	83-86	13474
* 02/28/23	RV/--	#12/14 at Tennessee	L	57-75	18324

\* = SEC game || + Maui Jim Maui Invitational (Lahaina, Hawaii (Lahaina Civic Center))  
 @ - played in Tulsa, Okla. (BOK Center) || & - played in North Little Rock (Simmons Bank Arena) ||  
 % - Big 12/SEC Challenge | ^ - SEC Tournament (Nashville, Tenn. - Bridgestone Arena)

# ARKANSAS RAZORBACKS

## 2022-23 SEASON STATISTICS • ALL GAMES



RECORD:	OVERALL	HOME	AWAY	NEUTRAL
ALL GAMES	19-11	13-2	2-8	4-1
CONFERENCE	8-9	6-2	2-7	0-0
NON-CONFERENCE	11-2	7-0	0-1	4-1

##	Player	GP	GS	• TOTAL •			• 3-PTS •			• REBOUNDS •				PF	FO	A	TO	Blk	St	Pts	Avg					
				Min	Avg	FG	FGA	Pct	3FG	FGA	Pct	FT	FTA									Pct	Off	Def	Tot	Avg
1	Ricky Council IV	30	25	1029	34.3	169	368	.459	31	109	.284	128	165	.776	26	76	102	3.4	54	0	73	67	7	36	497	16.6
3	Nick Smith Jr.	11	8	270	24.5	48	124	.387	15	45	.333	30	37	.811	3	15	18	1.6	16	0	16	13	1	7	141	12.8
0	Anthony Black	30	30	1039	34.6	127	271	.469	25	78	.321	103	146	.705	37	113	150	5.0	73	2	125	96	15	60	382	12.7
4	Davonte Davis	29	25	971	33.5	120	290	.414	39	113	.345	38	54	.704	17	100	117	4.0	67	1	81	60	4	41	317	10.9
13	Jordan Walsh	30	22	724	24.1	78	177	.441	17	60	.283	36	49	.735	33	87	120	4.0	88	7	27	31	14	31	209	7.0
15	Makhi Mitchell	30	29	599	20.0	84	129	.651	1	1	1.000	37	57	.649	47	123	170	5.7	81	6	34	27	42	24	206	6.9
11	Jalen Graham	26	0	270	10.4	69	106	.651	0	3	.000	12	32	.375	21	44	65	2.5	35	0	14	34	13	11	150	5.8
22	Makhel Mitchell	24	7	339	14.1	45	67	.672	0	0	.000	14	31	.452	22	66	88	3.7	51	2	9	15	43	11	104	4.3
5	Joseph Pinion	23	0	141	6.1	21	45	.467	13	32	.406	7	7	1.000	4	11	15	0.7	19	0	3	0	1	5	62	2.7
20	Kamani Johnson	22	3	255	11.6	14	29	.483	0	0	.000	17	32	.531	30	30	60	2.7	47	2	4	7	6	13	45	2.0
23	Derrian Ford	18	0	75	4.2	4	9	.444	0	1	.000	6	6	1.000	1	8	9	0.5	6	0	7	4	0	1	14	0.8
21	Cade Arbogast	8	0	11	1.4	1	4	.250	1	4	.250	0	0	.000	0	1	1	0.1	1	0	0	0	0	0	3	0.4
45	Lawson Blake	8	0	12	1.5	1	4	.250	0	0	.000	1	3	.333	1	3	4	0.5	1	0	0	1	0	0	3	0.4
12	Barry Dunning Jr.	15	1	48	3.2	0	5	.000	0	2	.000	1	2	.500	0	2	2	0.1	4	0	1	2	0	2	1	0.1
2	Trevon Brazile	9	0	243	27.0	37	77	.481	11	29	.379	21	31	.677	9	45	54	6.0	23	1	9	20	11	9	106	11.8
TEAM.....																										
Arkansas.....		30				818	1705	.480	153	477	.321	451	652	.692	293	771	1064	35.5	566	21	403	389	157	251	2240	74.7
Opponents.....		30				694	1678	.414	159	513	.310	449	632	.710	294	686	980	32.7	560	-	306	433	83	197	1996	66.5

SCORE BY PERIODS:	1st	2nd	OT	Total
Arkansas	1022	1207	11	2240
Opponents	902	1087	7	1996

DEADBALL REBOUNDS:	OFF	DEF	TOTAL
Arkansas	94	12	106
Opponents	89	15	104

# ARKANSAS RAZORBACKS

## 2022-23 STATISTICS • SEC GAMES ONLY



RECORD:	OVERALL	HOME	AWAY
SEC ONLY	8-9	6-2	2-7

##	Player	GP	GS	• TOTAL •			• 3-PTS •			• REBOUNDS •				PF	FO	A	TO	Blk	St	Pts	Avg					
				Min	Avg	FG	FGA	Pct	3FG	FGA	Pct	FT	FTA									Pct	Off	Def	Tot	Avg
1	Ricky Council IV	17	12	568	33.4	79	196	.403	17	66	.258	77	103	.748	17	51	68	4.0	29	0	38	40	5	16	252	14.8
0	Anthony Black	17	17	604	35.5	74	167	.443	12	43	.279	64	92	.696	23	62	85	5.0	48	2	78	60	8	37	224	13.2
4	Davonte Davis	17	17	612	36.0	85	191	.445	32	79	.405	17	26	.654	9	68	77	4.5	44	1	50	40	2	25	219	12.9
3	Nick Smith Jr.	6	4	150	25.0	27	70	.386	9	25	.360	14	18	.778	1	8	9	1.5	10	0	7	7	0	4	77	12.8
13	Jordan Walsh	17	10	430	25.3	43	109	.394	9	37	.243	19	26	.731	26	59	85	5.0	52	3	12	19	7	14	114	6.7
15	Makhi Mitchell	17	16	359	21.1	43	68	.632	1	1	1.000	25	36	.694	31	76	107	6.3	45	4	16	15	25	6	112	6.6
11	Jalen Graham	16	0	171	10.7	43	64	.672	0	2	.000	6	17	.353	9	23	32	2.0	21	0	6	21	11	5	92	5.8
22	Makhel Mitchell	14	7	247	17.6	31	45	.689	0	0	.000	8	22	.364	16	44	60	4.3	39	2	3	9	31	6	70	5.0
5	Joseph Pinion	13	0	95	7.3	14	29	.483	10	23	.435	3	3	1.000	2	5	7	0.5	13	0	0	0	1	3	41	3.2
45	Lawson Blake	2	0	2	1.0	1	2	.500	0	0	.000	1	3	.333	0	0	0	0.0	0	0	0	0	0	0	3	1.5
20	Kamani Johnson	11	2	118	10.7	4	9	.444	0	0	.000	5	12	.417	12	13	25	2.3	29	2	1	2	3	3	13	1.2
23	Derrian Ford	10	0	35	3.5	1	2	.500	0	1	.000	4	4	1.000	0	2	2	0.2	4	0	2	2	0	0	6	0.6
21	Cade Arbogast	2	0	2	1.0	0	0	.000	0	0	.000	0	0	.000	0	0	0	0.0	0	0	0	0	0	0	0	0.0
12	Barry Dunning Jr.	5	0	8	1.6	0	2	.000	0	1	.000	0	0	.000	0	0	0	0.0	0	0	0	0	0	0	0	0.0
TEAM.....																										
Arkansas.....		17				445	954	.466	90	278	.324	243	362	.671	175	435	610	35.9	334	14	213	221	93	119	1223	71.9
Opponents.....		17				408	972	.420	91	280	.325	279	393	.710	185	390	575	33.8	319	-	186	200	56	119	1186	69.8

SCORE BY PERIODS:	1st	2nd	Total
Arkansas	570	653	1223
Opponents	513	673	1186

DEADBALL REBOUNDS:	OFF	DEF	TOTAL
Arkansas	53	5	58
Opponents	53	10	63

# 2022-23 ARKANSAS RAZORBACKS GAME HIGHS AND LEADERS

Opponent	DATE	SCORE	RESULT	POINTS	REBOUNDS	ASSISTS	STEALS	BLOCKED SHOTS
NORTH DAKOTA ST.	11/07/22	76-58	W	22-Ricky Council IV	12-Trevon Brazile	3-Jordan Walsh Anthony Black	3-Makhi Mitchell Anthony Black	1-Ricky Council IV Davonte Davis Trevon Brazile Anthony Black
FORDHAM	11/11/22	74-48	W	15-Ricky Council IV	8-Trevon Brazile	7-Ricky Council IV	3-Makhi Mitchell Davonte Davis	2-Makhi Mitchell
SOUTH DAKOTA ST.	11/16/22	71-56	W	19-Ricky Council IV	10-Trevon Brazile	5-Anthony Black	4-Anthony Black	2-Trevon Brazile
vs Louisville	11/21/22	80-54	W	26-Anthony Black	6-Makhi Mitchell Makhel Mitchell	6-Anthony Black	4-Ricky Council IV	2-Makhel Mitchell
vs Creighton	11/22/22	87-90	L	26-Anthony Black	6-Trevon Brazile Anthony Black	6-Anthony Black	2-Anthony Black Ricky Council IV	3-Trevon Brazile
vs San Diego St.	11/23/22	78-74	WOT	20-Trevon Brazile	9-Trevon Brazile	4-Ricky Council IV	2-Trevon Brazile Kamani Johnson Ricky Council IV	2-Makhel Mitchell
TROY	11/28/22	74-61	W	27-Ricky Council IV	9-Makhi Mitchell	3-Anthony Black	2-Anthony Black Jordan Walsh Trevon Brazile	3-Makhi Mitchell
SAN JOSE ST.	12/03/22	99-58	W	23-Trevon Brazile	6-Jalen Graham	6-Anthony Black	3-Ricky Council IV	2-Trevon Brazile
UNC GREENSBORO	12/06/22	65-58	W	22-Nick Smith Jr.	14-Makhi Mitchell	3-Nick Smith Jr.	3-Davonte Davis	4-Makhi Mitchell
vs Oklahoma	12/10/22	88-78	W	26-Ricky Council IV	6-Makhi Mitchell	5-Ricky Council IV Anthony Black	2-Anthony Black Jordan Walsh	2-Makhi Mitchell
vs Bradley	12/17/22	76-57	W	18-Jordan Walsh	7-Davonte Davis	4-Anthony Black	5-Davonte Davis	2-Anthony Black
UNC ASHEVILLE	12/21/22	85-51	W	16-Jalen Graham	7-Kamani Johnson	3-Anthony Black Makhi Mitchell Joseph Pinion Davonte Davis	3-Makhi Mitchell Kamani Johnson	3-Makhel Mitchell
at LSU	12/28/22	57-60	L	16-Davonte Davis	12-Makhi Mitchell	4-Anthony Black	3-Ricky Council IV	3-Makhi Mitchell
MISSOURI	01/04/23	74-68	W	25-Ricky Council IV	8-Kamani Johnson	5-Davonte Davis Anthony Black	3-Davonte Davis	2-Makhi Mitchell
at Auburn	01/07/23	59-72	L	23-Anthony Black	10-Jordan Walsh	4-Anthony Black	2-Kamani Johnson	2-Makhi Mitchell
ALABAMA	01/11/23	69-84	L	16-Davonte Davis Jalen Graham	10-Davonte Davis	3-Ricky Council IV Davonte Davis	2-Davonte Davis	2-Makhel Mitchell
at Vanderbilt	01/14/23	84-97	L	24-Ricky Council IV	8-Makhi Mitchell	4-Davonte Davis	2-Ricky Council IV	2-Makhel Mitchell
at Missouri	01/18/23	76-79	L	18-Davonte Davis	9-Makhi Mitchell Davonte Davis	7-Anthony Black	3-Ricky Council IV	1-Makhi Mitchell Anthony Black
OLE MISS	01/21/23	69-57	W	17-Anthony Black	7-Jordan Walsh	8-Anthony Black	5-Anthony Black	2-Makhel Mitchell
LSU	01/24/23	60-40	W	16-Davonte Davis	8-Makhi Mitchell	7-Ricky Council IV	3-Anthony Black	3-Makhi Mitchell
at Baylor	01/28/23	64-67	L	25-Ricky Council IV	9-Jalen Graham	4-Davonte Davis Jalen Graham	2-Jalen Graham	3-Makhel Mitchell
TEXAS A&M	01/31/23	81-70	W	19-Davonte Davis Ricky Council IV	13-Makhel Mitchell	7-Anthony Black	2-Anthony Black	7-Makhel Mitchell
at South Carolina	02/04/23	65-63	W	16-Jalen Graham	10-Jordan Walsh	4-Anthony Black	2-Davonte Davis	2-Anthony Black
at Kentucky	02/07/23	88-73	W	20-Ricky Council IV	9-Makhi Mitchell	7-Davonte Davis	5-Anthony Black	5-Makhel Mitchell
MISSISSIPPI ST.	02/11/23	64-70	L	23-Anthony Black	6-Davonte Davis Makhel Mitchell Ricky Council IV	5-Anthony Black	3-Anthony Black	3-Makhel Mitchell
at Texas A&M	02/15/23	56-62	L	14-Davonte Davis	9-Makhi Mitchell	8-Anthony Black	2-Davonte Davis Anthony Black	4-Makhel Mitchell
FLORIDA	02/18/23	84-65	W	26-Jalen Graham	10-Makhi Mitchell	3-Anthony Black	3-Anthony Black	2-Jalen Graham Makhel Mitchell Makhi Mitchell
GEORGIA	02/21/23	97-65	W	26-Nick Smith Jr.	7-Jordan Walsh	8-Anthony Black	2-Ricky Council IV Jordan Walsh Anthony Black	2-Jalen Graham
at Alabama	02/25/23	83-86	L	24-Nick Smith Jr.	8-Makhel Mitchell	2-Anthony Black Makhi Mitchell	3-Anthony Black Jordan Walsh	3-Jalen Graham
at Tennessee	02/28/23	57-75	L	13-Davonte Davis Anthony Black	6-Davonte Davis	2-Davonte Davis Nick Smith Jr.	3-Davonte Davis	2-Makhel Mitchell

LED TEAM IN POINTS (including ties)	
Council	10
Black	7
Davis	7
Graham	4
Smith	3
Walsh	1
Brazile	1

LED TEAM IN REBS (including ties)	
Khi Mitchell	11
Davis	5
Brazile	5
Khel Mitchell	4
Walsh	4
Johnson	2
Graham	2
Council	1
Black	1

LED TEAM IN ASSISTS (including ties)	
Black	21
Davis	7
Council	5
Khi Mitchell	2
Smith	2
Walsh	1
Pinion	1
Graham	1

LED TEAM IN STEALS (including ties)	
Black	15
Council	8
Davis	8
Walsh	4
Khi Mitchell	3
Johnson	3
Brazile	1
Graham	1

LED TEAM IN BLKS (including ties)	
Khel Mitchell	13
Khi Mitchell	10
Black	4
Brazile	4
Graham	3
Council	1
Davis	1

## 2022-23 RAZORBACK GAME-BY-GAME STATISTICS

Opponent	Date	Score	W/L	• TOTAL •			• 3-PTRS •			• FT •			• REBOUNDS •				PF	A	TO	Blk	Stl	Pts	Avg
				FG	FGA	Pct	3FG	FGA	Pct	FT	FTA	Pct	Off	Def	Tot	Avg							
NORTH DAKOTA ST.	11/07/22	76-58	W	28	57	.491	4	10	.400	16	23	.696	6	34	40	40.0	19	10	11	4	11	76	76.0
FORDHAM	11/11/22	74-48	W	30	65	.462	2	16	.125	12	18	.667	16	22	38	39.0	19	17	13	4	13	74	75.0
SOUTH DAKOTA ST.	11/16/22	71-56	W	28	61	.459	7	22	.318	8	15	.533	9	33	42	40.0	19	17	20	4	14	71	73.7
vs Louisville	11/21/22	80-54	W	29	51	.569	8	22	.364	14	19	.737	6	22	28	37.0	23	20	16	3	10	80	75.2
vs Creighton	11/22/22	87-90	L	33	70	.471	8	20	.400	13	17	.765	10	21	31	35.8	21	15	9	5	8	87	77.6
vs San Diego St.	11/23/22	78-74	Wot	24	60	.400	3	17	.176	27	38	.711	10	30	40	36.5	20	8	16	3	9	78	77.7
TROY	11/28/22	74-61	W	27	51	.529	3	11	.273	17	23	.739	10	23	33	36.0	12	4	15	5	8	74	77.1
SAN JOSE ST.	12/03/22	99-58	W	37	59	.627	8	13	.615	17	21	.810	7	26	33	35.6	12	22	11	5	8	99	79.9
UNC GREENSBORO	12/06/22	65-58	W	18	54	.333	3	18	.167	26	33	.788	8	39	47	36.9	14	9	12	9	6	65	78.2
vs Oklahoma	12/10/22	88-78	W	35	59	.593	4	12	.333	14	19	.737	8	17	25	35.7	12	19	9	5	10	88	79.2
vs Bradley	12/17/22	76-57	W	25	51	.490	4	11	.364	22	31	.710	7	19	26	34.8	19	13	11	5	16	76	78.9
UNC ASHEVILLE	12/21/22	85-51	W	32	60	.533	5	13	.385	16	22	.727	11	25	36	34.9	19	20	10	6	15	85	79.4
at LSU	12/28/22	57-60	L	24	65	.369	4	25	.160	5	10	.500	13	31	44	35.6	14	7	10	5	8	57	77.7
MISSOURI	01/04/23	74-68	W	26	54	.481	6	21	.286	16	23	.696	15	25	40	35.9	19	13	17	4	7	74	77.4
at Auburn	01/07/23	59-72	L	19	56	.339	2	16	.125	19	32	.594	17	28	45	36.5	21	9	14	5	4	59	76.2
ALABAMA	01/11/23	69-84	L	26	61	.426	2	10	.200	15	23	.652	10	27	37	36.6	23	9	15	4	6	69	75.8
at Vanderbilt	01/14/23	84-97	L	31	63	.492	7	18	.389	15	24	.625	15	16	31	36.2	30	11	11	6	3	84	76.2
at Missouri	01/18/23	76-79	L	23	50	.460	7	17	.412	23	26	.885	13	29	42	36.6	33	12	21	2	6	76	76.2
OLE MISS	01/21/23	69-57	W	26	57	.456	8	20	.400	9	17	.529	8	23	31	36.3	16	14	11	4	12	69	75.8
LSU	01/24/23	60-40	W	23	51	.451	5	13	.385	9	12	.750	7	29	36	36.2	12	15	12	5	7	60	75.1
at Baylor	01/28/23	64-67	L	27	53	.509	4	14	.286	6	11	.545	10	25	35	36.2	23	16	15	6	4	64	74.5
TEXAS A&M	01/31/23	81-70	W	28	56	.500	6	18	.333	19	28	.679	13	27	40	36.4	19	16	17	13	7	81	74.8
at South Carolina	02/04/23	65-63	W	26	55	.473	4	15	.267	9	13	.692	10	22	32	36.2	14	11	11	5	3	65	74.4
at Kentucky	02/07/23	88-73	W	32	51	.627	4	9	.444	20	24	.833	6	20	26	35.8	18	19	11	7	10	88	75.0
MISSISSIPPI ST.	02/11/23	64-70	L	21	48	.438	4	18	.222	18	26	.692	7	23	30	35.5	16	12	13	7	8	64	74.5
at Texas A&M	02/15/23	56-62	L	22	50	.440	5	16	.313	7	14	.500	5	28	33	35.5	23	17	13	6	4	56	73.8
FLORIDA	02/18/23	84-65	W	34	59	.576	2	10	.200	14	17	.824	9	31	40	35.6	12	8	13	6	8	84	74.2
GEORGIA	02/21/23	97-65	W	37	58	.638	11	20	.550	12	22	.545	4	29	33	35.5	18	26	5	4	7	97	75.0
at Alabama	02/25/23	83-86	L	29	70	.414	5	10	.500	20	29	.690	13	24	37	35.6	25	6	11	6	12	83	75.3
at Tennessee	02/28/23	57-75	L	18	49	.367	8	22	.364	13	22	.591	9	23	32	35.5	21	8	16	4	7	57	74.7
Arkansas		2240		818	1705	.480	153	477	.321	451	652	.692	293	771	1064	35.5	566	403	389	157	251	2240	74.7
Opponents		1996		694	1678	.414	159	513	.310	449	632	.710	294	686	980	32.7	560	306	433	83	197	1996	66.5

Games played: 30

Points/game: 74.7

FG Pct: 48.0

3FG Pct: 32.1

FT Pct: 69.2

Rebounds/game: 35.5

Assists/game: 13.4

Turnovers/game: 13.0

Assist/turnover ratio: 1.0

Steals/game: 8.4

Blocks/game: 5.2

## 2022-23 OPPONENT GAME-BY-GAME STATISTICS

Opponent	Date	Score	W/L	• TOTAL •			• 3-PTRS •			• FT •			• REBOUNDS •				PF	A	TO	Blk	Stl	Pts	Avg
				FG	FGA	Pct	3FG	FGA	Pct	FT	FTA	Pct	Off	Def	Tot	Avg							
NORTH DAKOTA ST.	11/07/22	76-58	W	19	56	.339	5	21	.238	15	23	.652	7	28	35	35.0	16	7	14	2	5	58	58.0
FORDHAM	11/11/22	74-48	W	17	45	.378	4	17	.235	10	17	.588	9	20	29	32.0	17	7	30	0	4	48	53.0
SOUTH DAKOTA ST.	11/16/22	71-56	W	18	56	.321	3	16	.188	17	20	.850	6	26	32	32.0	14	9	20	2	8	56	54.0
vs Louisville	11/21/22	80-54	W	16	44	.364	4	12	.333	18	25	.720	7	17	24	30.0	16	4	22	1	4	54	54.0
vs Creighton	11/22/22	87-90	L	31	53	.585	7	14	.500	21	29	.724	5	30	35	31.0	16	17	17	3	5	90	61.2
vs San Diego St.	11/23/22	78-74	Wot	27	62	.435	2	18	.111	18	23	.783	7	27	34	31.5	23	8	15	2	9	74	63.3
TROY	11/28/22	74-61	W	24	56	.429	9	28	.321	4	8	.500	10	16	26	30.7	19	10	18	3	6	61	63.0
SAN JOSE ST.	12/03/22	99-58	W	23	57	.404	6	19	.316	6	11	.545	11	18	29	30.5	19	8	18	3	6	58	62.4
UNC GREENSBORO	12/06/22	65-58	W	21	67	.313	9	28	.321	7	11	.636	8	31	39	31.4	26	13	9	3	8	58	61.9
vs Oklahoma	12/10/22	88-78	W	32	56	.571	7	15	.467	7	9	.778	7	20	27	31.0	17	15	15	1	5	78	63.5
vs Bradley	12/17/22	76-57	W	18	45	.400	4	15	.267	17	21	.810	8	24	32	31.1	22	8	27	2	8	57	62.9
UNC ASHEVILLE	12/21/22	85-51	W	20	50	.400	2	12	.167	9	18	.500	9	19	28	30.8	17	9	20	4	3	51	61.9
at LSU	12/28/22	57-60	L	25	62	.403	4	17	.235	6	12	.500	9	30	39	31.5	13	9	10	3	6	60	61.8
MISSOURI	01/04/23	74-68	W	24	54	.444	6	19	.316	14	21	.667	9	14	23	30.9	23	12	10	2	7	68	62.2
at Auburn	01/07/23	59-72	L	24	55	.436	7	21	.333	17	22	.773	7	25	32	30.9	20	13	8	7	8	72	62.9
ALABAMA	01/11/23	69-84	L	25	54	.463	9	20	.450	25	36	.694	8	29	37	31.3	22	11	13	5	8	84	64.2
at Vanderbilt	01/14/23	84-97	L	29	56	.518	10	18	.556	29	36	.806	15	23	38	31.7	20	10	9	5	5	97	66.1
at Missouri	01/18/23	76-79	L	22	49	.449	5	20	.250	30	40	.750	7	16	23	31.2	23	8	12	2	13	79	66.8
OLE MISS	01/21/23	69-57	W	23	52	.442	5	13	.385	6	13	.462	7	23	30	31.2	17	12	17	6	6	57	66.3
LSU	01/24/23	60-40	W	14	54	.259	1	9	.111	11	16	.688	14	21	35	31.4	15	6	15	3	5	40	65.0
at Baylor	01/28/23	64-67	L	20	59	.339	6	18	.333	21	24	.875	15	20	35	31.5	19	5	8	1	7	67	65.1
TEXAS A&M	01/31/23	81-70	W	26	76	.342	4	12	.333	14	24	.583	24	22	46	32.2	23	12	8	2	10	70	65.3
at South Carolina	02/04/23	65-63	W	24	58	.414	7	19	.368	8	14	.571	13	21	34	32.3	13	12	10	3	6	63	65.2
at Kentucky	02/07/23	88-73	W	29	62	.468	4	13	.308	11	18	.611	14	17	31	32.2	17	11	15	3	6	73	65.5
MISSISSIPPI ST.	02/11/23	64-70	L	27	57	.474	6	10	.600	10	16	.625	11	23	34	32.3	21	15	12	2	5	70	65.7
at Texas A&M	02/15/23	56-62	L	19	54	.352	6	12	.500	18	22	.818	9	27	36	32.4	20	9	9	4	5	62	65.6
FLORIDA	02/18/23	84-65	W	22	59	.373	4	21	.190	17	21	.810	8	17	25	32.1	16	9	12	2	9	65	65.6
GEORGIA	02/21/23	97-65	W	19	52	.365	6	18	.333	21	27	.778	7	22	29	32.0	19	6	13	1	3	65	65.5
at Alabama	02/25/23	83-86	L	29	64	.453	3	22	.136	25	30	.833	14	34	48	32.6	21	13	17	4	6	86	66.2
at Tennessee	02/28/23	57-75	L	27	54	.500	4	16	.250	17	25	.680	10	25	35	32.7	16	18	10	2	11	75	66.5
Opponents		1996		694	1678	.414	159	513	.310	449	632	.710	294	686	980	32.7	560	306	433	83	197	1996	66.5
Arkansas		2240		818	1705	.480	153	477	.321	451	652	.692	293	771	1064	35.5	566	403	389	157	251	2240	74.7

Games played: 30  
Points/game: 66.5  
FG Pct: 41.4  
3FG Pct: 31.0  
FT Pct: 71.0

Rebounds/game: 32.7  
Assists/game: 10.2  
Turnovers/game: 14.4  
Assist/turnover ratio: 0.7  
Steals/game: 6.6  
Blocks/game: 2.8

# ARKANSAS RAZORBACKS

## 2022-23 GAME-BY-GAME POINTS-ASSISTS-REBOUNDS

Opponent	Date	Score	WL	0	1	2	3	4	5	11	12	13	15	20	21	22	23	45
N. DAK ST	11/07/22	74-61	W	3-7-3	22-3-2	21-12-1	DNP-inj	18-6-0	0-0-0	DNP	0-0-0	4-2-3	8-4-1	0-0-0	DNP	DNP	0-1-0	DNP
FORD	11/11/22	74-48	W	10-6-0	15-4-7	8-8-1	DNP-Inj	7-3-5	2-0-0	10-4-1	0-0-0	12-4-1	8-4-2	0-1-0	0-0-0	0-0-0	2-0-0	0-1-0
S. DAK ST	11/16/22	71-56	W	5-5-5	19-2-2	13-10-2	DNP-Inj	13-2-3	2-0-0	2-6-0	0-0-0	10-1-1	5-4-3	2-4-0	0-0-0	0-3-1	0-3-0	0-1-0
vs LOU	11/21/22	80-54	W	26-3-6	15-3-3	1-2-0	DNP-Inj	2-0-5	2-2-0	8-1-0	0-0-0	7-2-2	5-6-1	DNP	0-0-0	12-6-3	2-0-0	0-0-0
vs CU	11/22/22	87-90	L	26-6-6	24-3-3	17-6-2	DNP-Inj	9-3-2	0-0-0	DNP	DNP	5-3-2	2-1-0	DNP	DNP	4-3-0	DNP	DNP
vs S DIEGO ST	11/23/22	78-74	WOT	15-5-1	19-3-4	20-9-0	DNP-Inj	2-2-1	DNP	0-0-0	0-0-0	7-5-2	2-3-0	7-7-0	DNP	6-3-0	DNP	DNP
TROY	11/28/22	74-61	W	14-8-3	27-3-0	3-0-1	0-1-0	DNP	0-1-0	DNP	0-0-0	6-4-0	14-9-0	8-3-0	DNP	2-2-0	DNP	DNP
SJSU	12/03/22	99-58	W	8-4-6	17-3-1	23-5-2	16-1-5	0-1-3	5-2-0	11-6-1	0-1-1	6-3-0	8-4-0	0-0-0	3-0-0	0-1-0	2-0-3	0-0-0
UNCG	12/06/22	65-58	W	11-5-2	8-3-2	0-2-0	22-4-3	10-10-0	DNP	0-1-0	DNP	0-0-1	13-14-1	1-5-0	DNP	DNP	0-0-0	DNP
vs OU	12/10/22	88-78	W	8-4-5	26-2-5	DNP-Inj	21-2-1	5-2-2	DNP	1-1-0	DNP	12-3-1	10-6-4	5-5-1	DNP	DNP	DNP	DNP
vs BRAD	12/17/22	76-57	W	15-3-4	16-2-2	DNP-Inj	5-1-0	7-7-3	0-1-0	6-2-1	1-1-0	18-3-1	6-3-2	2-2-0	0-0-0	0-0-0	0-0-0	0-0-0
AVL	12/21/22	85-51	W	10-3-3	12-2-2	DNP-Inj	DNP-Inj	9-2-3	10-1-3	16-3-1	0-0-0	4-4-1	9-1-3	7-7-2	0-1-0	6-3-0	2-3-2	0-2-0
at LSU	12/28/22	57-60	L	7-8-4	13-6-0	DNP-Inj	DNP-Inj	16-6-2	0-0-0	0-1-0	DNP	13-9-0	8-12-1	0-0-0	DNP	DNP	DNP	DNP
MIZ	01/04/23	74-68	W	6-2-5	25-7-1	DNP-Inj	DNP-Inj	10-5-5	13-1-0	0-0-0	DNP	6-7-2	8-7-0	5-8-0	DNP	1-0-0	DNP	DNP
at AUB	01/07/23	59-72	L	23-7-4	14-2-1	DNP-Inj	DNP-Inj	2-2-2	0-1-0	5-6-0	0-0-0	6-10-2	6-7-0	1-5-0	DNP	2-2-0	0-0-0	DNP
BAMA	01/11/23	69-84	L	5-5-1	15-2-3	DNP-Inj	DNP-Inj	16-10-3	0-0-0	16-5-1	DNP	2-2-0	10-5-1	0-0-0	DNP	5-4-0	0-0-0	DNP
at VANDY	01/14/23	84-97	L	18-6-3	24-3-1	DNP-Inj	DNP-Inj	17-3-4	6-0-0	0-0-0	0-0-0	0-2-2	11-8-0	0-1-0	DNP	8-2-1	0-0-0	DNP
at MIZ	01/18/23	76-79	L	15-8-7	13-3-1	DNP-Inj	DNP-Inj	18-9-3	0-0-0	0-0-0	DNP	12-2-0	7-9-1	7-7-0	DNP	DNP	4-0-0	DNP
OM	01/21/23	69-57	W	17-3-8	2-1-0	DNP-Inj	DNP-Inj	16-5-4	13-5-0	DNP	0-0-0	13-7-0	4-2-1	0-0-0	DNP	4-5-1	0-0-0	DNP
LSU	01/24/23	60-40	W	14-7-3	10-6-7	DNP-Inj	DNP-Inj	16-7-3	0-0-0	6-3-0	DNP	4-1-0	10-8-1	0-1-1	DNP	DNP-Inj	DNP	DNP
at BAYLOR	01/28/23	64-67	L	7-6-3	25-1-2	DNP-Inj	DNP-Inj	16-2-4	0-1-0	4-9-4	0-0-0	4-1-0	4-4-1	0-1-0	DNP	4-7-2	DNP	DNP
TA&M	01/31/23	81-70	W	11-5-7	19-6-4	DNP-Inj	DNP-Inj	19-1-4	DNP	5-0-0	DNP	12-7-1	6-5-0	DNP	DNP	9-13-0	DNP	DNP
at USC	02/04/23	65-63	W	13-6-4	10-3-3	DNP-Inj	DNP-Inj	15-4-2	DNP	16-2-1	DNP	4-10-1	2-2-0	0-0-0	DNP	5-4-0	DNP	DNP
at UK	02/07/23	88-73	W	19-4-5	20-3-4	DNP-Inj	DNP-Inj	26-1-2	0-0-0	2-0-1	DNP	13-1-0	4-9-2	DNP	DNP	15-4-0	0-0-0	DNP
MSU	02/11/23	64-70	L	23-5-5	13-6-3	DNP-Inj	5-1-1	7-6-2	DNP	2-1-0	DNP	2-2-1	6-4-0	DNP	DNP	6-6-0	DNP	DNP
at TA&M	02/15/23	56-62	L	9-3-8	6-5-4	DNP-Inj	0-0-0	14-3-3	DNP	4-0-0	DNP	8-5-1	11-9-1	0-0-0	DNP	4-4-0	DNP	DNP
UF	02/18/23	84-65	W	14-5-3	15-7-1	DNP-Inj	10-1-1	0-1-1	0-0-0	26-7-1	0-0-0	5-2-0	10-10-1	DNP-Inj	0-0-0	4-4-0	0-0-0	0-0-0
UGA	02/21/23	97-65	W	10-4-8	22-3-4	DNP-Inj	26-1-2	4-1-3	6-0-0	8-5-2	0-0-0	9-7-0	7-5-4	DNP-Inj	0-0-0	2-4-1	0-2-2	3-0-0
at BAMA	02/25/23	83-86	L	7-2-2	20-1-0	DNP-Inj	24-6-1	21-5-0	0-0-0	2-2-0	DNP	4-7-1	0-2-2	DNP-Inj	DNP	5-8-0	0-0-0	DNP
at UT	02/28/23	57-75	L	13-5-1	11-4-1	DNP-Inj	12-0-2	13-6-2	3-0-0	0-0-0	DNP	1-4-1	2-3-1	0-3-0	DNP	0-0-0	2-0-0	DNP

# ARKANSAS RAZORBACKS

## 2022-23 STARTING LINEUPS

Date	Opponent	Black	Davis	Council	Johnson	1st SUB(S)	Outcome
Nov. 7	N. DAK ST	Black	Davis	Council	Johnson	Khi Mitchell Brazile	W, 76-58
Nov. 11	FORDHAM	Black	Davis	Council	Walsh	Khi Mitchell Brazile	W, 74-48
Nov. 16	S. DAK ST	Black	Davis	Council	Walsh	Khi Mitchell Brazile	W, 71-56
Nov. 21	vs LOU	Black	Davis	Council	Walsh	Khi Mitchell Brazile	W, 80-54
Nov. 22	vs CU	Black	Davis	Council	Walsh	Khi Mitchell Brazile	L, 87-90
Nov. 23	vs S DIEGO ST	Black	Davis	Council	Walsh	Khi Mitchell Brazile	(ot) W, 78-74
Nov. 28	TROY	Black	Dunning	Council	Walsh	Khi Mitchell Brazile	W, 74-61
Dec. 3	SJSU	Black	Smith	Council	Walsh	Khi Mitchell Brazile	W, 99-58
Dec. 6	UNCG	Black	Smith	Council	Walsh	Khi Mitchell Brazile	W, 65-58
Dec. 10	vs OU	Black	Smith	Council	Walsh	Khi Mitchell Davis/Graham	W, 88-78
Dec. 17	vs BRAD	Black	Smith	Council	Walsh	Khi Mitchell Johnson/Davis	W, 76-57
Dec. 21	vs UNCA	Black	Davis	Council	Walsh	Khi Mitchell Johnson	W, 85-51
Dec. 28	at LSU	Black	Davis	Council	Walsh	Khi Mitchell Johnson	L, 57-60
Jan. 4	MIZZOU	Black	Davis	Council	Walsh	Khi Mitchell Johnson	W, 74-68
Jan. 7	at AUB	Black	Davis	Council	Walsh	Khi Mitchell Johnson	L, 59-72
Jan. 11	BAMA	Black	Davis	Walsh	Khel Mitchell	Khi Mitchell Council	L, 69-84
Jan. 14	at VANDY	Black	Davis	Council	Khel Mitchell	Khi Mitchell Johnson	L, 84-97
Jan. 18	at MIZZOU	Black	Davis	Council	Johnson	Khi Mitchell Walsh	L, 76-79
Jan. 21	OLE MISS	Black	Davis	Council	Walsh	Johnson Ford/Khel Mitchell	W, 69-57
Jan. 24	LSU	Black	Davis	Council	Walsh	Khi Mitchell Kamani	W, 60-40
Jan. 28	at BAYLOR	Black	Davis	Council	Walsh	Khi Mitchell Kamani	L, 64-67
Jan. 31	TX A&M	Black	Davis	Council	Khel Mitchell	Khi Mitchell Graham	W, 81-70
Feb. 4	at USC	Black	Davis	Council	Khel Mitchell	Khi Mitchell Walsh	W, 65-63
Feb. 7	at UK	Black	Davis	Council	Khel Mitchell	Khi Mitchell Walsh	W, 88-73
Feb. 11	MISS ST	Black	Davis	Council	Khel Mitchell	Khi Mitchell Walsh	L, 64-70
Feb. 15	at TX A&M	Black	Davis	Council	Khel Mitchell	Khi Mitchell Walsh	L, 56-65
Feb. 18	FLORIDA	Black	Smith	Davis	Walsh	Khi Mitchell Council	W, 84-65
Feb. 21	GEORGIA	Black	Smith	Davis	Walsh	Khi Mitchell Council	W, 97-65
Feb. 25	at BAMA	Black	Smith	Davis	Walsh	Khi Mitchell Council	L, 83-86
Feb. 28	at TENN	Black	Smith	Davis	Walsh	Khi Mitchell Council	L, 57-75

RECORD BY LINEUP:	
Black	Davis Council Johnson Khi Mitchell 1-1
Black	Davis Council Walsh Khi Mitchell 8-3
Black	Dunning Council Walsh Khi Mitchell 1-0
Black	Smith Council Walsh Khi Mitchell 4-0
Black	Davis Walsh Khel Mitchell Khi Mitchell 0-1
Black	Davis Council Khel Mitchell Khi Mitchell 3-3
Black	Davis Council Walsh Johnson 1-0
Black	Smith Davis Walsh Khi Mitchell 2-2

RECORD BY 1ST SUB (including ties)	
Brazile	9 8-1
Johnson	8 4-4
Walsh	5 2-3
Council	4 2-2
Davis	2 2-0
Graham	2 2-0
Ford	1 1-0
Khel Mitchell	1 1-0

# ARKANSAS RAZORBACKS

## 2022-23 SPECIALTY STATS (ARKANSAS/OPPONENT)

Opponent	Pts Off TO	Pts In Paint	2nd Chance	Fast Break	Bench	Ties	Lead Chng	Ark Largest Lead	Best Ark Run	Opp Largest Lead	Best Opp Run	Ark Led	Opp Led	Gm Tied
NORTH DAKOTA ST	20 / 11	44 / 24	8 / 9	9 / 10	25 / 12	3	0	21 11:35 2nd	11-0	-- -- --	10-0	38:10	--	1:50
FORDHAM	30 / 15	54 / 20	13 / 2	11 / 2	22 / 17	1	1	21 4:11 2nd	12-0	5 19:03 1st	7-0	33:43	4:55	1:22
SOUTH DAKOTA ST	23 / 11	32 / 30	4 / 7	12 / 12	19 / 31	1	2	27 8:39 2nd	11-0	1 16:08 1st	7-0	27:54	0:17	1:49
vs Louisville	29 / 19	38 / 16	3 / 2	15 / 9	25 / 29	0	0	27 4:29 2nd	17-0	-- -- --	7-0	39:47	--	0:13
vs Creighton	21 / 3	42 / 42	15 / 5	16 / 13	21 / 3	10	10	2 14:25 2nd	6-0	12 1:43 1st	7-0	2:08	33:45	4:07
vs San Diego St	16 / 16	32 / 34	11 / 4	10 / 9	33 / 17	5	10	4 0:03 OT	8-0	13 5:56 1st	11-0	8:52	33:47	2:15
TROY	19 / 15	46 / 26	12 / 10	14 / 10	13 / 21	6	11	14 1:03 2nd	17-0	7 6:06 1st	8-0	15:32	20:22	4:06
SAN JOSE ST	32 / 12	52 / 30	6 / 10	23 / 2	44 / 4	4	12	41 0:20 2nd	11-0	4 4:24 1st	7-0	32:34	3:01	4:25
UNC GREENSBORO	6 / 9	28 / 24	4 / 3	8 / 6	11 / 18	4	11	7 1:29 2nd	8-0	12 4:54 1st	11-0	7:47	29:06	3:07
vs Oklahoma	17 / 10	58 / 44	11 / 8	14 / 12	11 / 16	1	8	16 9:19 2nd	8-0	9 11:47 1st	7-0	23:41	16:06	9:19
vs Bradley	37 / 9	40 / 16	9 / 8	17 / 7	16 / 8	1	3	24 11:18 2nd	11-0	2 19:30 1st	6-0	36:11	2:43	1:06
vs UNC ASHEVILLE	32 / 5	50 / 26	8 / 9	19 / 5	41 / 11	1	1	35 2:42 2nd	8-0	2 19:33 1st	4-0	38:41	1:07	0:39
at LSU	4 / 13	36 / 40	11 / 6	7 / 8	0 / 25	10	7	6 9:20 2nd	6-0	6 0:17 1st	8-0	14:18	18:51	6:51
MISSOURI	8 / 21	26 / 28	17 / 8	18 / 11	19 / 29	1	1	8 8:45 2nd	10-0	17 9:31 1st	11-0	14:08	25:13	0:39
at Auburn	6 / 25	32 / 32	8 / 11	5 / 5	8 / 27	0	0	-- -- --	5-0	15 17:26 2nd	6-0	--	39:46	0:14
ALABAMA	7 / 24	40 / 32	8 / 8	4 / 24	31 / 16	5	5	3 1:18 2nd	9-0	15 1:27 2nd	13-0	4:45	32:34	2:40
at Vanderbilt	13 / 12	42 / 32	16 / 14	5 / 7	6 / 40	6	6	10 17:37 2nd	8-0	14 7:43 2nd	12-0	14:25	20:27	5:08
at Missouri	13 / 31	26 / 26	8 / 3	4 / 9	16 / 48	11	17	10 5:07 2nd	8-0	6 16:39 2nd	10-0	26:40	09:14	4:06
OLE MISS	15 / 8	36 / 28	7 / 6	12 / 7	28 / 21	4	9	21 6:16 2nd	9-0	5 13:37 2nd	8-0	24:39	12:42	2:39
LSU	18 / 4	28 / 22	5 / 9	15 / 7	6 / 8	1	0	25 3:36 1st	15-0	-- -- --	9-0	38:09	--	1:51
at Baylor	8 / 13	34 / 22	5 / 12	5 / 10	8 / 5	4	6	8 19:33 2nd	13-0	11 10:36 1st	10-0	14:57	22:23	2:40
TEXAS A&M	8 / 16	38 / 38	15 / 19	21 / 10	17 / 0	4	0	13 7:52 2nd	7-0	-- -- --	6-0	37:03	--	2:57
at South Carolina	8 / 14	38 / 34	10 / 12	8 / 8	20 / 4	3	12	13 17:42 2nd	8-0	1 last 1:40 2nd	10-0	34:27	3:45	1:48
at Kentucky	23 / 10	46 / 28	11 / 13	20 / 10	15 / 18	6	11	16 4:02 2nd	8-0	2 16:05 1st	5-0	32:39	3:59	3:22
MISS STATE	9 / 16	28 / 36	8 / 11	18 / 14	9 / 16	4	5	5 19:05 1st	11-0	16 15:56 2nd	9-0	3:18	35:05	1:37
at Texas A&M	4 / 11	30 / 24	5 / 6	6 / 10	12 / 7	5	6	12 0:26 1st	9-0	8 0:20 2nd	10-0	31:23	5:02	3:42
FLORIDA	17 / 10	52 / 36	15 / 5	14 / 8	45 / 25	4	2	25 11:18 2nd	11-0	5 13:00 1st	7-0	28:22	6:48	4:50
GEORGIA	20 / 4	40 / 24	7 / 8	10 / 15	41 / 20	1	2	35 0:27 2nd	9-0	1 18:39 1st	5-0	39:23	0:20	0:17
at Alabama	12 / 7	38 / 52	15 / 15	11 / 6	27 / 33	4	3	11 3:18 1st	9-0	12 3:08 2nd	15-0	22:03	15:05	2:52
at Tennessee	11 / 19	18 / 42	4 / 13	4 / 7	16 / 29	0	0	-- -- --	7-0	24 3:30 2nd	10-0	--	38:55	1:05

☐ INDICATES LARGEST LEADS / DEFICITS

**BLACK** INDICATES LARGEST UA LEAD IN A LOSS

**RED** INDICATES UA LARGEST DEFICITS IN A WIN

### CHARGES DRAWN

(Deflections • Blocks • Steals)

Player	18-19	19-20	20-21	21-22	22-23	Career
Black					5	5
Brazile			NA		0	
Council		NA	NA		3	
Davis		2	0	2		4
Dunning					0	
Ford					0	
Graham	NA	NA	NA		5	
Johnson		RS	4	3		7
Khel Mitchell	NA	NA	NA		1	
Khi Mitchell	NA	NA	NA		0	
Pinion					0	0
Smith					0	-
Walsh					1	1

MOST IN A GAME 2022-23:

### DUNKS

(Deflections • Blocks • Steals)

Player	18-19	19-20	20-21	21-22	22-23	Career
Black					19	19
Brazile				NA	12	
Council			NA	NA	28	
Davis			5	6	4	15
Dunning					0	
Ford					0	
Graham		NA	NA	NA	17	
Johnson			RS	2	1	
Khel Mitchell		NA	NA	NA	19	
Khi Mitchell		NA	NA	NA	16	
Pinion					2	2
Smith					2	2
Walsh					13	13

MOST IN A GAME 2022-23:

- 4 **Khel Mitchell** (LOU) 11 vs Louisville
- 3 **Brazile** (SDSU); **Graham** (SAN JOSE) 8 vs UNCA
- Council** (OKLA); **Council** (UNCA) 7 vs Oklahoma
- Black** (@ UK) 7 at Kentucky
- 6 vs Creighton
- 6 at Auburn
- 6 vs LSU

### ALLEY-OOPS

BASKETS MADE	32	ASSISTS	32
Council	7	Black	11
Brazile	6	Council	8
Graham	5	Smith	6
Khel Mitchell	5	Davis	5
Khel Mitchell	5	Walsh	2
Black	4	Pinion	1
Walsh	1		

## LAST TIME AN ARKANSAS PLAYER...

### • SCORING •

Scored 30 Points: 31 Stanley Umude at Georgia (02/02/22)  
Scored 40 Points: 40 Mason Jones vs Auburn (02/04/20)  
Scored 50 Points: 51 Rotnei Clarke vs. Alcorn State (11/13/09)  
**RECORD: 51 Rotnei Clarke vs. Alcorn State (11/13/09)**

### • FIELD GOALS MADE •

Made 15 Field Goals: 15 (15-21) Rotnei Clarke vs. Alcorn State (11/13/09)  
Made 20 Field Goals: 20 (2-30) Dean Tolson vs. Texas A&M (03/02/74)  
**RECORD: 20 (20-30) Dean Tolson vs. Texas A&M (03/02/74)**

### • FIELD GOALS ATTEMPTED •

**Attempted 20 Field Goals: 23 (9-23) Nick Smith Jr., at Alabama (02/25/23)**  
Attempted 25 Field Goals: 26 (11-26) JD Notae vs Mercer (11/09/21)  
**RECORD: 30 (20-30) Dean Tolson vs. Texas A&M (03/02/74)**

### • FIELD GOAL PERCENTAGE •

Shot 100% FG (Min. 7 att): Daniel Gafford (7-7) at Texas Tech (01/26/19)  
**RECORD (min 8 att): 100% 8x - Best: Daryll Saulsberry (10-10) 1975**

### • 3-POINTERS MADE •

Made 7 3-pointers: 8 (8-11) Mason Jones at Texas A&M (03/07/20)  
Made 10 3-pointers: 10 (10-13) by Isaiah Joe vs. FIU (12/01/18)  
Made 11-Plus 3-pointers: 13 (13-17) by Rotnei Clarke vs. Alcorn State (11/13/09)  
**RECORD: 13 (13-17) by Rotnei Clarke vs. Alcorn State (11/13/09) (SEC record)**

### • 3-POINTERS ATTEMPTED •

Attempted 15 3-Pointers: 15 (6-15) Isaiah Joe at Texas A&M (03/07/20)  
Attempted 20 3-Pointers: 24 (10-24) Pat Bradley vs. North Texas (12/30/98)  
**RECORD: 24 (10-24) Pat Bradley vs. North Texas (12/30/98) (SEC record)**

### • FREE THROWS MADE •

**Made 10 Free Throws: 10 Ricky Council IV (10-14) at Alabama (02/25/23)**  
Made 15 Free Throws: 16 (16-19) Moses Moody vs Alabama (02/24/21)  
Made 20 Plus Free Throws: 22 (22-24) Martin Terry vs. Texas A&M (01/22/72)  
**RECORD: 22 (22-24) by Martin Terry vs. Texas A&M (01/22/72)**

### • FREE THROWS ATTEMPTED •

**Attempted 15 Free Throws: 16 (13-16) Anthony Black (01/07/23)**  
Attempted 20 Free Throws: 21 (18-21) Moses Moody vs Alabama (02/24/21)  
Attempted 24 Plus Free Throws: 24 (22-24) Martin Terry vs. Texas A&M (01/22/72)  
**RECORD: 24 (22-24) Martin Terry vs. Texas A&M (01/22/72)**

### • FREE THROW PERCENTAGE •

Shot 100% FT (min 10 att): Chris Lykes (12-12) vs Elon (12/21/21)  
**RECORD (min. 11 att): 9x - Best: Tommy Boyer (18-18) in 1963**

### • REBOUNDS •

Grabbed 15-19 Rebounds: 15 Jaylin Williams vs New Mexico State (03/19/22)  
Grabbed 20-Plus Rebounds: 23 Nick Davis vs. Jackson State (11/21/97)  
**RECORD: 23 by Nick Davis vs. Jackson State (11/21/97)**  
• Grabbed 10 Offensive Rebounds: 11 Justin Smith vs Oral Roberts (03/27/21)  
• **Grabbed 10 Defensive Rebounds: 14 Khi Mitchell & Devo Davis vs UNCG (12/06/22)**

### • ASSISTS •

Had 10 Assists: 10 by Jalen Tate vs Georgia (01/09/21)  
Had 15 Assists: 15 by Dontell Jefferson vs. Portland State (11/18/05)  
**RECORD: 15 by Dontell Jefferson vs. Portland State (11/18/05)**

### • STEALS •

**Had 5 Steals: 5 Davonte Davis vs Bradley (12/17/22)**  
Had 6-7 Steals: 6 Jaylin Williams vs Texas A&M (01/22/22)  
Had 8-9 Steals: 8 JD Notae vs New Mexico State (03/19/22)  
**RECORD: 9 by Robert Shepard at Arizona (12/06/92)**

### • BLOCKED SHOTS •

**Had 5 Blocks: 5 Makhel Mitchell at Kentucky (02/07/23)**  
**Had 6-9 Blocks: 7 Makhel Mitchell vs Texas A&M (01/31/23)**  
Had 10 Blocks: 10 Steven Hill vs. Texas State (12/06/05)  
**RECORD: 10 Steven Hill vs. Texas St. (12/06/05) & Oliver Miller vs. Texas (02/04/90)**

### • TURNOVERS •

**Committed 5-9 Turnovers: 6 Anthony Black at Tennessee (02/28/23)**  
Committed 10 Plus Turnovers: 10 Courtney Fortson at South Carolina (02/21/09)

### • MINUTES PLAYED •

**40 Minutes (Regulation): 40:00 Davonte Davis at South Carolina (02/04/23)**  
**40+ Min w/OT: 2 vs San Diego St (11/23/22) - Council (41:03) - Brazile (40:05)**  
45+ Minutes: 47 by BJ Young vs. Auburn (01/16/13)

## • MISCELLANEOUS •

**2 Players Scored 20+ Pts In Same Game: Nick Smith Jr. (26) & Ricky Council IV (22) vs Georgia (02/21/23)**  
**3 Players Scored 20+ Pts In Same Game: at Alabama (02/25/23)**  
**Nick Smith Jr. (24), Davonte Davis (21) and Ricky Council IV (20)**  
**2 Players Scored 20+ Pts In Back-To-Back Gms: Nick Smith Jr. (26/24) & Ricky Council IV (22/20) vs Georgia (02/21/23) and at Alabama (02/25/23)**  
2 Players Scored 20+ Pts In 3 Straight: Mason Jones (41/20/21) & Isaiah Joe (20/21/24) vs Tulsa (12/14/19), Valpo (12/21/19) and Indiana (12/29/19)  
8 Players Scored in Double Digits: Mississippi Valley State (11/25/20)  
Connor Vanover (25), Desi Sills (19), Moses Moody (16), Vance Jackson (15)  
Khalen Robinson (15), Justin Smith (13), JD Notae (13), Jalen Tate (12)  
Scored 20 or More Points in Five-Plus Consecutive Games: (5) by Mason Jones 37, 26, 36, 30, 22 (02/26/20 to 03/11/20)  
Scored 20 or More Points in 10-Plus Consecutive Games: (11) by Todd Day 20, 23, 26, 26, 22, 31, 23, 21, 27, 21, 20 (12/01/90 to 01/12/91)  
Scored 30 or More Points in 3 Straight Games: Mason Jones (only Razorback) 34 vs. S. Carolina (01/29/20), 30 at Alabama (02/01/20), 40 vs Auburn (02/04/20)  
Most Points in Back-To-Back Games: 82 by Martin Terry 35 at TCU (02/20/73) and 47 vs. SMU (02/24/73)  
Consecutive Free Throws Made: 48 by Ricky Medlock (20 gms; 12/21/74 to 03/04/75)  
**Double-Double: Pts/Rebs: Khi Mitchell (13 & 14) and Devo Davis (10 & 10) vs UNCG (12/06/22)**  
Double-Double: Pts/Assists: Jalen Tate (15 & 10) vs Georgia (01/09/21)  
**Two Players with Double-Double in Same Game: vs UNC Greensboro (12/06/22)**  
**Khi Mitchell (13 pts & 14 rebs) and Devo Davis (10 pts & 10 rebs)**  
5 Straight Double-Doubles: (7) Jaylin Williams 13 & 11 vs AUB; 22 & 10 at BAMA; 13 & 11 at MIZ; 13 & 16 vs TENN; 15 & 10 at FLA; 16 & 12 vs UK; 19 & 10 vs LSU  
3+ Straight Double-Doubles in SEC: (5) Jaylin Williams (AUB/@Bama/@MIZ/TEN/@FLA/UK/LSU)  
Most Consecutive Double-Doubles: 9 by Dean Tolson (1973-74) and 6 by Derek Hood (1998-99)  
Three Players with Double-Double in Same Game: vs Alabama (01/16/10) - Marshawn Powell 18 pts, 10 rebs, Mike Washington (17 pts, 13 rebs) and Courtney Fortson (12 pts, 10 assists)  
Had 5-Plus Assists in 5-Plus Consecutive Games: (6) by Jalen Harris 11, 6, 10, 12, 7, 10 (11/21/81 thru 12/15/18)  
Had 10 or More Assists in Back-to-Back Games: Jalen Harris 10 vs. FIU (12/01/18) and 12 at Colorado State (12/05/18)  
Three-Plus Players with 5-Plus Assists in a Game: vs. Montana State (11/21/18) Jalen Harris (11), Isaiah Joe (5) and Desi Sills (5)  
Had 5 or More Steals in Back-to-Back Games: Ronnie Brewer 5 vs. Western Illinois (01/01/06) and 5 vs. Mississippi State (01/07/06)

## LAST TIME AN OPPONENT PLAYER...

### • SCORING •

Scored 30 Points: 31 Oscar Tshiebwe vs Kentucky (02/26/22)  
Scored 40 Points: 45 Jodie Meeks vs. Kentucky (02/14/09)  
Scored 50 Points: 56 Oscar Robertson vs. Cincinnati (03/15/58) **(most on record)**

### • FIELD GOALS MADE •

Made 15 Field Goals: 17 (17-24) Jodie Meeks vs. Kentucky (02/14/09)  
Made 20 Field Goals: 21 Oscar Robertson vs. Cincinnati (03/15/58) **(most on record)**

### • FIELD GOALS ATTEMPTED •

**Attempted 20 Field Goals: 20 (9-20) Matt Bradley (11/23/22)**  
Attempted 25 Field Goals: 28 (11-28) Devan Downey vs. South Carolina (02/17/10)

### • FIELD GOAL PERCENTAGE •

Shot 100% FG (Min. 7 att): Adam Wing (8-8) vs. Evansville (12/08/15)

### • 3-POINTERS MADE •

Made 7 3-pointers: 7 (7-15) Tyler Hall vs. Montana State (11/21/18)  
Made 10 3-pointers: 10 (10-19) Lance Weems at Auburn (01/06/96)

### • 3-POINTERS ATTEMPTED •

Attempted 15 3-pointers: 15 (7-15) Tyler Hall vs. Montana State (11/21/18)  
Attempted 20 3-pointers: 22 (5-22) Jeff Fryer vs. Loyola Marymount (03/16/89)

### • FREE THROWS MADE •

**Made 10 Free Throws: 10 (10-10) Mark Sears vs Alabama (01/11/23)**  
Made 15 Free Throws: 15 (15-17) Keyontae Johnson at Florida (02/18/20)

### • FREE THROWS ATTEMPTED •

Attempted 15 Free Throws: 15 (12-15) Xavier Pinson (01/02/21)  
Attempted 20 Free Throws: 24 (18-24) Frank Williams vs. Illinois (12/08/01)

### • FREE THROW PERCENTAGE •

Shot 100% FT (min 10 att): 14-14 Grant Williams at Tennessee (01/15/19)

### • REBOUNDS •

**Grabbed 15-19 Rebounds: 15 Henry Coleman III vs Texas A&M (01/31/23)**  
Grabbed 20 Rebounds: 20 Antonio McDyess vs. Alabama (03/11/95)  
• Grabbed 10 Offensive Rebounds: 11 Tyler Davis at Texas A&M (01/30/18)  
• Grabbed 10 Defensive Rebounds: 10 Oscar Tshiebwe vs Kentucky (02/26/22)

### • ASSISTS •

Had 10 Assists: 11 Tremont Waters vs. LSU (01/12/19)  
Had 13 Assists: 13 Chuck Evans at Mississippi State (01/27/93) **(on record)**

### • STEALS •

Had 5 Steals: 6 Alpha Diallo at Providence (03/19/19)  
Had 8 Steals: 8 Terry Conerway vs. Texas State (12/21/02)

• **BLOCKED SHOTS** •

Had 6-9 Blocks: 6 Johni Broome at Auburn (01/07/23)  
Had 10 Plus Blocks: 10 P.J. Roberson vs. Grambling State (11/26/11)

• **TURNOVERS** •

Committed 7-9 Turnovers: 7 Wendell Green Jr vs Auburn (02/08/22)  
Committed 10 Plus Turnovers: 12 Devin Gibson vs. UTSA (12/12/07)

**LAST TIME ARKANSAS HIGHS...**

• **SCORING** •

Scored 100-119 Points: 101 at South Carolina (103/02/21)  
Scored 120-Plus Points: 142 vs. Mississippi Valley State (11/25/20)  
Scored 50 Points in 1st Half: 53 at Georgia (02/02/22)  
**Scored 50 Points in 2nd Half: 54 vs Georgia (02/21/23)**  
Scored 60 or More Points in a Half: 61 (1st) vs. Miss Valley State (11/25/20)  
Scored 70 or More Points in a Half: 71 (1st) vs. Alcorn (11/13/09)  
Scored 80 or More Points in a Half: 81 (2nd) vs. Miss Valley State (11/25/20)  
Most Points in a Half: 88 (2nd) vs. U.S. International (12/09/89)

• **FIELD GOALS MADE** •

Made 40 Field Goals: 40 (40-71) at Georgia (02/02/22)  
Made 50 Field Goals: 57 (57-99) vs. Troy (12/10/96)  
**RECORD: 68 (68-101) vs. U.S. International (12/09/89)**

• **FIELD GOALS ATTEMPTED** •

Attempted 80 Field Goals: 86 (48-86) vs Miss Valley State (11/25/20)  
Attempted 90 Field Goals: 99 (57-99) vs. Troy (12/10/96)  
Attempted 100 Field Goals: 101 (68-101) vs. US International (12/09/89)  
**RECORD: 101 (68-101) vs. U.S. International (12/09/89)**

• **FIELD GOAL PERCENTAGE** •

**Shot 60% FG: 63.8 (37-58) vs Georgia (02/21/23)**  
Shot 70% or Better FG: 72.7 (32-44) vs. Alabama State (12/21/83)  
**RECORD: 79.4 (27-34) vs. Texas Tech (1979)**

• **3-POINTERS MADE** •

Made 15 3-pointers: 15 (15-28) at Georgia (02/02/22)  
Made 20 3-pointers: 20 (20-40) vs Miss Valley State (11/25/20)  
**RECORD: 21 (21-37) vs. Troy (12/10/96)**

• **3-POINTERS ATTEMPTED** •

Attempted 30 3-pointers: 33 (15-33) at South Carolina (02/03/21)  
Attempted 40 3-pointers: 40 (20-40) vs Miss Valley State (11/25/20)  
**RECORD: 54 (19-54) vs. North Texas (12/30/98)**

• **3-POINT PERCENTAGE** •

**Shot 50% 3PT FG (min. 15 att): 55.0 (11-22) vs Georgia (02/21/23)**  
Shot 60% or Better 3PT FG (min. 15 att): 61.1 (11-18) at Vanderbilt (03/06/19)  
**RECORD (min. 15 att): 66.7 (16-24) vs. Mississippi State (01/09/16)**

• **FREE THROWS MADE** •

**Made 20 Free Throws: 20 (20-29) at Alabama (02/25/23)**  
Made 30 Free Throws: 36 (36-54) vs LSU (03/04/20)  
Made 40 Free Throws: 41 (41-49) at Kentucky (01/25/92)  
**RECORD: 48 (48-53) vs. Ole Miss (01/17/04)**

• **FREE THROW ATTEMPTS** •

Attempted 40 Free Throws: 43 (27-43) vs Alabama (02/24/21)  
Attempted 50 Free Throws: 54 (36-54) vs LSU (03/04/20)  
Attempted 60 Free Throws: 65 vs. TCU (1955)  
**RECORD: 65 vs. TCU (1955)**

• **FREE THROW PERCENTAGE** •

**Shot 80% FT (min. 10 att): 83.3 (20-24) at Kentucky (02/07/23)**  
Shot 90% or Better FT (min. 10 att): 94.4 (17-18) vs. Oklahoma (12/11/21)  
**RECORD (min 10 att): 100 3x - Best 16-16 at Kentucky (02/27/14)**

• **REBOUNDS** •

**Grabbed 40 Rebounds: 40 vs Florida (02/18/23)**  
Grabbed 50 Rebounds: 54 vs Lipscomb (12/05/20)  
Grabbed 55-Plus Rebounds: 58 vs Oral Roberts (12/20/20)  
**RECORD: 77 vs. Jackson State (01/22/02)**

• **ASSISTS** •

**Had 25 Assists: 26 vs Georgia (02/21/23)**  
Had 30 Assists: 32 vs. Jackson State (11/22/96)  
Had 40 Assists: 40 vs. Troy (12/10/96)  
**RECORD: 47 vs. U.S. International (12/09/89)**

• **STEALS** •

**Had 15 Steals: 16 vs Bradley (12/17/22)**  
Had 20 Steals: 24 vs. Maryland-Eastern Shore (01/02/01)  
Had 25 Steals: 26 vs. Louisiana-Monroe (11/25/00)  
**RECORD: 26 vs. Louisiana-Monroe (11/25/00)**

• **BLOCKED SHOTS** •

Had 10 Blocks: 10 vs Elon (12/21/21)  
**Had 13 Blocks: 13 vs Texas A&M (01/31/23)**  
Had 15 Blocks: 15 vs South Alabama (12/30/91)  
**RECORD: 18 vs. Missouri (12/05/95)**

• **MOST TURNOVERS** •

Had 25 Turnovers: 25 at South Carolina (02/21/09)  
Had 30 Turnovers: 32 vs. Providence (11/16/07)  
**RECORD: 32 vs. Providence (11/16/07)**

• **FOULS** •

Committed 25 Fouls: 28 vs Missouri (01/02/21)  
**Committed 30 Fouls: 33 at Missouri (01/18/23)**  
**RECORD: 38 vs. Missouri (12/04/61)**

**LAST TIME ARKANSAS LOWS...**

• **SCORING** •

Held to 40-45 Points: 43 at Florida (01/22/11)  
Held to 46-49 Points: 46 at Mississippi State (02/09/16)  
Held to 50-55 Points: 53 vs. New Mexico State (03/19/19)  
**Held to 56-59 Points: 57 at Tennessee (02/28/23)**  
**Held to 19 Points or Less in a Half: 19 (1st half) at LSU (12/28/22)**

• **FIELD GOALS** •

**Held to Below 20 Field Goals Made: 18 (18-49) at Tennessee (02/28/23)**

• **FIELD GOAL PERCENTAGE** •

Held to 20-29% FG: 27.5 (14-51) vs New Mexico State (03/19/22)  
**Held to 30-35% FG: .339 (19-56) at Auburn (01/07/23)**

• **3-POINTERS** •

Did not Make a 3-pointer: 0 (0-1) vs South Carolina (01/18/22)  
**Held to 1-2 3-PT FG Made: 2 (2-16) at Auburn (01/07/23)**  
**Attempted Single-Digit 3-pointers: 9 (4-9) at Kentucky (02/07/23)**

• **3-POINT PERCENTAGE** •

Shot 10% or Worse 3PT FG: 0.0 (0-11) vs South Carolina (01/18/22)  
**Shot 11-19% 3PT FG: 19.0 (2-16) at Auburn (01/07/23)**

• **FREE THROWS** •

**Made Single Digit Free Throws: 6 (6-11) at Baylor (01/28/23)**  
Attempted Single Digit Free Throws: 7 (4-7) at Georgia (02/02/22)

• **FREE THROW PERCENTAGE** •

Shot 40-49% FT: 47.1 (8-17) vs Southern (12/09/20)  
Shot Below 40% FT: 26.7 (4-15) at Texas A&M (01/09/13)

• **REBOUNDING** •

Had 19 or Fewer Rebounds: 19 at Missouri (03/05/13)  
**Had 20-25 Rebounds: 25 vs Oklahoma (12/10/22)**

• **ASSISTS** •

**Held to 6 Assists or less: 6 at Alabama (02/25/23)**

• **STEALS** •

Had 0 Steals: vs Texas Tech (03/21/21) **(only time on record)**  
Had 1 Steal: 1 vs Florida (03/09/18)  
**Had 2-3 Steals: 3 at Vanderbilt (01/14/23)**

• **BLOCKED SHOTS** •

Had No Blocked Shots: 0 vs Missouri (1/23/19)

• **FEWEST TURNOVERS** •

Had 1-4 Turnovers: 4 vs Georgia (01/29/19)  
Had 5 Turnovers: 5 vs New Mexico State (3/19/22)

• **FOULS** •

Had Single Digit Fouls: 6 vs Mercer (11/09/21)

**ARKANSAS MISCELLANEOUS...**

Played in an OT game:	11/23/22 vs San Diego State	W, 78-74 (OT)
Played in a 2OT game:	01/23/18 at Georgia	W, 80-77 (2 OT)
Played in a 3OT game:	02/09/80 vs Houston	L, 90-84 (3 OT)

## LAST TIME AN OPPONENT HIGHS...

### • SCORING •

Scored 100 Points: 106 at Tennessee (01/15/19)  
Scored 110 Points: 117 at Ole Miss (12/10/73)  
Scored 50 Points in 1st Half: 55 at Tennessee (01/15/19)  
**Scored 50 Points in 2nd Half: 58 at Alabama (02/25/23)**  
**Scored 60 or More Points in a Half: 63 (2nd half) at Vanderbilt (01/14/23)**

### • FIELD GOALS MADE •

Made 30 Field Goals: 31 (31-61) vs Texas A&M (03/12/22)  
Made 40 Field Goals: 40 (40-68) by Texas (01/05/10)  
Made 45 Field Goals: 45 (45-80) vs. Pittsburgh (12/29/86)

### • FIELD GOALS ATTEMPTED •

Attempted 70 Field Goals: 72 (27-72) at South Carolina (03/02/20)  
Attempted 80 Field Goals: 80 (30-80) by Auburn (02/08/22)

### • FIELD GOAL PERCENTAGE •

Shot 60% FG: 61.1 (15-23) vs. Auburn (02/17/16)  
Shot 65% FG: 67.7 (4-65) vs. North Carolina (03/23/08)  
Shot 69% FG: 69.8 (37-53) at Auburn (01/14/95)

### • 3-POINTERS MADE •

Made 15 3-pointers: 15 (15-36) at Alabama (01/16/21)  
Made 17 3-pointers: 17 (17-37) vs UNI (11/17/21) - **TIES RECORD BY OPP (3x)**

### • 3-POINTERS ATTEMPTED •

Attempted 30 3-pointers: 32 (8-32) vs Auburn (02/08/22)  
Attempted 35 3-pointers: 37 (17-7) vs UNI (11/17/21)

### • 3-POINT PERCENTAGE •

Shot 50% 3PT FG (min 15 att): 53.3 (8-15) vs Texas A&M (03/12/22)  
Shot 60% or Better 3PT FG (min 15 att): 66.7 (12-18) at Tennessee (03/05/22)

### • FREE THROWS •

**Made 20 Free Throws: 25 (25-30) at Alabama (02/25/23)**  
**Made 30 Free Throws: 30 (30-40) at Missouri (01/18/23)**  
Made 40 Free Throws: 40 (40-50) vs. UMass (11/25/94)

### • FREE THROW ATTEMPTS •

**Attempted 35 Free Throws: 36 (29-36) at Vanderbilt (01/14/23)**  
**Attempted 40 Free Throws: 40 (30-40) at Missouri (01/18/23)**  
Attempted 50 Free Throws: 50 (39-50) vs. South Carolina (03/11/04)

### • FREE THROW PERCENTAGE •

**Shot 80% FT (min. 10 att): .833 (25-30) at Alabama (02/25/23)**  
Shot 90% or Better FT (min. 10 att): .950 (19-20) vs Texas A&M (01/22/22)  
Shot 100% (min. 10 att): 1.000 (14-14) vs Florida (02/16/21)

### • REBOUNDING •

**Grabbed 45 Rebounds: 48 at Alabama (02/25/23)**  
Grabbed 50 Rebounds: 51 vs Missouri (01/02/21)  
Grabbed 55-Plus Rebounds: 60 vs Auburn (02/08/22)  
**• Grabbed 20 Offensive Rebounds: 24 vs Texas A&M (01/31/23)**

### • ASSISTS •

Had 25 Assists: 25 vs. Louisville (11/17/09)  
Had 30 Assists: 30 at UAB (01/27/90)

### • STEALS •

Had 15 Steals: 15 at LSU (02/24/10)  
Had 18 Steals: 18 vs. Alcorn State (12/02/95)

### • BLOCKED SHOTS •

Had 10 Blocks: 10 at Tennessee (01/22/14)  
Had 13 Blocks: 13 at Mississippi State (01/14/10)

### • MOST TURNOVERS •

Had 20 Turnovers: 22 vs Colgate (03/19/21)  
**Had 25 Turnovers: 27 vs Bradley (12/17/22)**  
**Had 30 Turnovers: 30 vs. Fordham (11/11/22)**  
**MOST ON RECORD: 42 vs. Grambling (12/31/00) and Bethune-Cookman (12/02/97)**

### • FOULS •

Committed 30-plus Fouls: 32 vs Alabama (02/24/21)  
**RECORD: 36 vs. Centenary (12/04/82)**

## LAST TIME AN OPPONENT LOWS

### • SCORING •

Held to 30-39 Points: 33 vs. Vanderbilt (01/12/13)  
**Held to 40-45 Points: 40 vs LSU (01/24/23)**  
**Held to 46-49 Points: 48 vs Fordham (11/11/22)**  
Held to 50-55 Points: 50 vs Lipscomb (12/05/20)  
**Held to 56-59 Points: 5x LAST 58 vs UNC Greensboro (12/06/22)**  
**Held Below 20 Points in 1st Half: 14 vs LSU (01/24/23)**  
Held Below 20 Points in 2nd Half: 18 vs Savannah State (12/12/13)  
**No Opponent Player Scored in Double-Digits: vs LSU (01/24/23)**

### • FIELD GOAL PERCENTAGE •

Held to 21% or Worse FG: .2097 (13-62) vs. Jackson State (11/22/02)  
**Held to 20-29% FG: .259 (14-54) vs LSU (01/24/23)**  
**Held to 30-35% FG: .342 (26-76) vs Texas A&M (01/31/23)**

### • 3-POINTERS •

Did not Make a 3-pointer: 0 (0-10) by Mississippi State (02/07/15)  
**Held to 1 3-PT FG Made: 1 (1-9) vs LSU (01/24/23)**  
**Held to 2-3 3-PT FG Made: 2 (2-18) vs San Diego State (11/23/22)**

### • 3-POINT PERCENTAGE •

Shot 10% or Worse 3PT FG: 6.3 (1-16) vs Ole Miss (01/27/21)  
**Shot 11-16% 3PT FG: 11.1 (1-9) vs LSU (01/24/23)**  
**Shot 17-19% 3PT FG: 19.0 (4-21) vs Florida (02/18/23)**

### • FREE THROWS •

**Made 1-5 Free Throws: 5 (5-13) vs Ole Miss (01/21/23)**  
**Made 6-9 Free Throws: 6 (6-12) at LSU (12/28/22)**

### • FREE THROW ATTEMPTS •

Attempted Single Digit Free Throws: 8 (3-8) vs Alabama (02/24/21)

### • FREE THROW PERCENTAGE •

Shot Below 40% FT: 38.1 (8-21) vs. Texas State (12/22/18)  
**Shot 40-49% FT: 46.2 (5-13) vs Ole Miss (01/21/23)**

### • REBOUNDING •

Had 19 or Fewer Rebounds: 19 vs. Missouri-Kansas City (12/02/06)  
**Had 20-25 Rebounds: 25 vs Florida (02/18/23)**

### • ASSISTS •

**Held 5 Assists or Fewer: 5 at Baylor (01/28/23)**

### • STEALS •

Had No Steals: 0 vs Vanderbilt (01/15/20)  
Had 1 Steal: 1 vs Cincinnati (11/23/21)  
Had 2 Steals: 2 vs Mississippi State (02/05/22)

### • BLOCKED SHOTS •

Had No Blocked Shots: 0 vs Fordham (11/11/22)

### • FEWEST TURNOVERS •

Had 0-5 Turnovers: 5 at Tennessee (01/06/21)  
**Had 6-9 Turnovers: 8 at Baylor (01/28/23)**

### • FOULS •

Had Single Digit Fouls: 8 at Michigan (12/08/12)  
Committed 10-14 Fouls: 14 vs UNI (11/17/21)

**GAME 1** **58** North Dakota State 26 32 58 **76** **#10/10 ARKANSAS** 34 42 76 **76** **Nov. 7, 2022 • Fayetteville, Ark. • Bud Walton Arena**

**North Dakota St. 58 • 0-1**

#	Player	Total			3-Ptr			Rebounds			PF	TP	A	TO	Blk	Stl	Min
		FG-FGA	FG-FGA	FT-FTA	FG-FGA	FG-FGA	FT-FTA	Off	Def	Tot							
04	Grant Nelson	f	5-9	1-2	6-8	0	6	6	4	17	0	4	1	0	21		
23	Andrew Morgan	f	3-8	0-1	1-4	3	4	7	2	7	0	3	1	2	25		
05	Luke Yoder	g	1-3	0-1	0-0	0	4	4	0	2	4	2	0	0	30		
12	Lance Waddles	g	1-9	1-7	0-0	0	4	4	1	3	2	0	0	0	22		
14	Boden Skunberg	g	5-13	1-4	6-8	0	1	1	4	17	1	4	0	0	35		
02	Tajavis Miller	f	1-6	1-3	0-0	0	3	3	2	3	0	1	0	1	19		
11	Jacari White	g	2-6	0-1	2-3	1	1	2	0	6	0	0	0	2	15		
22	Joshua Streit	g	0-0	0-0	0-0	3	1	4	3	0	0	0	0	0	15		
33	Sam Hastreiter	g	1-2	1-2	0-0	0	1	1	0	3	0	0	0	0	18		
	Team					0	3	3									
	Totals		19-56	5-21	15-23	7	28	35	16	58	7	14	2	5	200		

FG % 1st Half: 8-26 30.8% 2nd half: 11-30 36.7% Game: 19-56 33.9% Deadball Rebounds 4  
 3FG % 1st Half: 2-12 16.7% 2nd half: 3-9 33.3% Game: 5-21 23.8%  
 FT % 1st Half: 8-12 66.7% 2nd half: 7-11 63.6% Game: 15-23 65.2%

**Arkansas 76 • 1-0**

#	Player	Total			3-Ptr			Rebounds			PF	TP	A	TO	Blk	Stl	Min
		FG-FGA	FG-FGA	FT-FTA	FG-FGA	FG-FGA	FT-FTA	Off	Def	Tot							
15	Makhi Mitchell	f	4-5	0-0	0-0	1	3	4	4	8	1	0	0	3	20		
20	Kamani Johnson	f	0-0	0-0	0-0	0	0	0	2	0	0	1	0	1	10		
00	Anthony Black	g	1-7	0-0	1-2	0	7	7	3	3	2	1	3	30			
01	Ricky Council IV	g	9-14	1-2	3-6	1	2	3	1	22	2	1	1	1	36		
04	Davonte Davis	g	6-14	0-2	6-8	0	6	6	1	18	0	5	1	2	39		
02	Trevon Brazile	g	7-14	3-6	4-5	1	11	12	2	21	1	2	1	0	32		
05	Joseph Pinion	g	0-0	0-0	0-0	0	0	0	1	0	0	0	0	3			
12	Barry Dunning Jr.	g	0-1	0-0	0-0	0	0	0	0	0	0	0	0	9			
13	Jordan Walsh	g	1-1	0-0	2-2	0	2	2	5	4	3	0	0	18			
23	Derrian Ford	g	0-1	0-0	0-0	1	0	1	0	0	0	0	0	3			
	Team					2	3	5									
	Totals		28-57	4-10	16-23	6	34	40	19	76	10	11	4	11	200		

FG % 1st Half: 12-30 40.0% 2nd half: 16-27 59.3% Game: 28-57 49.1% Deadball Rebounds 2  
 3FG % 1st Half: 1-4 25.0% 2nd half: 3-6 50.0% Game: 4-10 40.0%  
 FT % 1st Half: 9-14 64.3% 2nd half: 7-9 77.8% Game: 16-23 69.6%

Officials: Hunter Allen, Josue Nieves, Steven Anderson  
 Technical fouls: North Dakota St.-None. Arkansas-Kamani Johnson.  
 Attendance: 19200

Score by periods	1st	2nd	Total
North Dakota St.	26	32	58
Arkansas	34	42	76

Last FG - NDSU 2nd-00:03, ARK 2nd-00:09.  
 Largest lead - NDSU None, ARK by 21 2nd-11:35.  
 NDSU led for 00:00. ARK led for 38:10. Game was tied for 01:50.  
 Score tied - 3 times.  
 Lead changed - 0 times.

**GAME 3** **56** South Dakota State 29 27 56 **71** **#9/10 ARKANSAS** 41 30 71 **71** **Nov. 16, 2022 • Fayetteville, Ark. • Bud Walton Arena**

**South Dakota St. 56 • 2-2**

#	Player	Total			3-Ptr			Rebounds			PF	TP	A	TO	Blk	Stl	Min
		FG-FGA	FG-FGA	FT-FTA	FG-FGA	FG-FGA	FT-FTA	Off	Def	Tot							
32	Matt Dentlinger	f	0-2	0-1	3-4	0	1	1	3	3	2	4	0	1	22		
02	William Kyle III	f	3-5	0-0	2-2	1	1	2	4	8	0	3	1	0	16		
02	Zeke Mayo	g	4-8	1-3	0-0	0	8	8	0	9	1	2	0	2	30		
30	Charlie Easley	g	1-6	0-2	0-0	1	0	1	1	2	1	2	0	0	27		
34	Alex Arians	g	1-3	0-1	1-2	0	7	7	1	3	2	2	0	0	20		
01	Matt Mims	g	0-6	0-2	8-8	0	1	1	0	8	1	0	0	1	19		
11	Matthew Mors	g	1-8	0-2	0-0	2	1	3	1	2	0	1	1	0	20		
13	Luke Appel	g	4-7	0-0	1-1	1	2	3	2	9	1	1	0	1	11		
15	Tanner Te Slaa	g	2-6	1-2	2-2	0	2	2	1	7	1	3	0	3	22		
22	Aaron Fiegen	g	0-0	0-0	0-0	0	0	0	0	0	0	0	0	0	2		
33	Broden Lien	g	2-5	1-3	0-1	1	2	3	1	5	0	1	0	0	11		
	Team					0	1	1									
	Totals		18-56	3-16	17-20	6	26	32	14	56	9	20	2	8	200		

FG % 1st Half: 11-28 39.3% 2nd half: 7-28 25.0% Game: 18-56 32.1% Deadball Rebounds 1  
 3FG % 1st Half: 2-7 28.6% 2nd half: 1-9 11.1% Game: 3-16 18.8%  
 FT % 1st Half: 5-6 83.3% 2nd half: 12-14 85.7% Game: 17-20 85.0%

**Arkansas 71 • 3-0**

#	Player	Total			3-Ptr			Rebounds			PF	TP	A	TO	Blk	Stl	Min
		FG-FGA	FG-FGA	FT-FTA	FG-FGA	FG-FGA	FT-FTA	Off	Def	Tot							
13	Jordan Walsh	f	4-7	2-4	0-1	0	1	1	0	10	1	1	1	3	16		
15	Makhi Mitchell	f	2-5	0-0	1-3	1	3	4	3	5	2	0	1	15			
00	Anthony Black	g	2-3	1-2	0-0	1	4	5	1	5	2	2	0	4	30		
01	Ricky Council IV	g	8-12	1-4	2-3	0	2	2	2	19	2	3	1	1	30		
04	Davonte Davis	g	5-10	2-5	1-2	0	2	2	1	13	3	1	0	1	33		
02	Trevon Brazile	g	5-9	1-1	2-2	2	8	10	3	13	2	4	2	1	29		
05	Joseph Pinion	g	0-4	0-3	2-2	0	0	0	1	2	0	0	0	0	5		
11	Jalen Graham	g	1-4	0-1	0-2	1	5	6	1	2	0	2	0	0	8		
12	Barry Dunning Jr.	g	0-1	0-1	0-0	0	0	0	1	0	0	0	0	0	6		
20	Kamani Johnson	g	1-3	0-0	0-0	3	1	4	3	2	0	3	0	1	9		
21	Cade Arbogast	g	0-1	0-1	0-0	0	0	0	0	0	0	0	0	0	2		
22	Makhi Mitchell	g	0-1	0-0	0-0	0	3	3	2	0	1	1	0	1	6		
23	Derrian Ford	g	0-0	0-0	0-0	0	3	3	1	0	0	1	0	1	9		
45	Lawson Blake	g	0-1	0-0	0-0	1	0	1	0	0	0	0	0	0	2		
	Team					0	1	1									
	Totals		28-61	7-22	8-15	9	33	42	19	71	17	20	4	14	200		

FG % 1st Half: 18-33 54.5% 2nd half: 10-28 35.7% Game: 28-61 45.9% Deadball Rebounds 5,1  
 3FG % 1st Half: 4-10 40.0% 2nd half: 3-12 25.0% Game: 7-22 31.8%  
 FT % 1st Half: 1-5 20.0% 2nd half: 7-10 70.0% Game: 8-15 53.3%

Officials: Jerry Heater, Marques Pettigrew, Jason Baker  
 Technical fouls: South Dakota St.-Charlie Easley. Arkansas-Kamani Johnson.  
 Attendance: 19200

Score by periods	1st	2nd	Total
South Dakota St.	29	27	56
Arkansas	41	30	71

Last FG - SDSU 2nd-00:02, ARK 2nd-01:54.  
 Largest lead - SDSU by 1 1st-16:08, ARK by 27 2nd-08:39.  
 SDSU led for 00:17. ARK led for 37:54. Game was tied for 01:49.  
 Score tied - 1 time.  
 Lead changed - 2 times.

**GAME 2** **48** Fordham 21 27 48 **74** **#10/10 ARKANSAS** 32 42 74 **74** **Nov. 11, 2022 • Fayetteville, Ark. • Bud Walton Arena**

**Fordham 48 • 1-1**

#	Player	Total			3-Ptr			Rebounds			PF	TP	A	TO	Blk	Stl	Min
		FG-FGA	FG-FGA	FT-FTA	FG-FGA	FG-FGA	FT-FTA	Off	Def	Tot							
02	Khalid Moore	f	3-7	0-2	1-2	0	1	1	2	7	2	1	0	0	27		
03	Abdou Tsimbila	f	1-2	0-0	0-0	0	6	6	2	2	0	2	0	3	21		
30	Darius Quisenberry	g	2-8	1-4	5-6	0	1	1	1	10	1	3	0	1	30		
10	Kyle Rose	g	2-3	2-3	0-2	3	1	4	0	6	0	4	0	0	21		
24	Antrell Charlton	g	3-10	0-2	0-0	0	1	1	3	6	2	9	0	0	30		
01	Will Richardson	g	0-2	0-0	0-0	0	2	2	1	0	1	1	0	0	17		
11	Romad Dean	g	2-4	0-1	1-1	1	1	2	0	5	0	2	0	0	21		
12	Elijah Gray	g	4-5	1-2	1-4	0	2	2	4	10	0	1	0	0	11		
13	Zach Riley	g	0-0	0-0	0-0	1	0	1	0	0	1	0	0	0	6		
14	Albe Evans	g	0-0	0-0	0-0	0	0	0	0	0	0	0	0	0	0+		
15	Rostyslav Novitskyi	g	0-0	0-0	2-2	1	3	4	3	2	0	4	0	0	9		
23	Patrick Kelly	g	0-4	0-3	0-0	2	0	2	1	0	0	0	0	0	7		
	Team					1	2	3									
	Totals		17-45	4-17	10-17	9	20	29	17	48	7	30	0	4	200		

FG % 1st Half: 8-21 38.1% 2nd half: 9-24 37.5% Game: 17-45 37.8% Deadball Rebounds 4,2  
 3FG % 1st Half: 2-9 22.2% 2nd half: 2-8 25.0% Game: 4-17 23.5%  
 FT % 1st Half: 3-6 50.0% 2nd half: 7-11 63.6% Game: 10-17 58.8%

**Arkansas 74 • 2-0**

#	Player	Total			3-Ptr			Rebounds			PF	TP	A	TO	Blk	Stl	Min
		FG-FGA	FG-FGA	FT-FTA	FG-FGA	FG-FGA	FT-FTA	Off	Def	Tot							
13	Jordan Walsh	f	5-7	0-2	2-3	1	3	4	3	12	1	1	0	0	21		
15	Makhi Mitchell	f	4-7	0-0	0-0	2	2	4	3	8	2	0	2	3	26		
00	Anthony Black	g	3-8	1-6	3-4	2	4	6	2	10	0	4	1	2	24		
01	Ricky Council IV	g	5-12	1-3	4-4	1	3	4	2	15	7	2	0	2	37		
04	Davonte Davis	g	3-12	0-3	1-2	0	3	3	1	7	5	1	0	3	32		
02	Trevon Brazile	g	3-7	0-2	2-3	4	4	8	3	8	1	2	1	1	32		
05	Joseph Pinion	g	1-1	0-0	0-0	0	0	0	1	2	0	0	0	1	4		
11	Jalen Graham	g	5-7	0-0	0-0	3	1	4	3	10	1	1	0	0	11		
12	Barry Dunning Jr.	g	0-0	0-0	0-0	0	0	0	1	0	0	0	0	0	3		
20	Kamani Johnson	g	0-1	0-0	0-2	1	0	1	0	0							

**GAME 5** **90** **#10/8 Creighton** **40 50 90** **80**   
**#9/9 ARKANSAS** **34 53 87**  
 Nov. 22, 2022 • Lahaina, Hawaii • Lahaina Civic Center

**Creighton 90 • 6-0**

#	Player	Total			3-Ptr			Rebounds			PF	TP	A	TO	Blk	Stl	Min
		FG-FGA	FG-FGA	FT-FTA	FG-FGA	FG-FGA	FT-FTA	Off	Def	Tot							
24	Arthur Kaluma	f	4-8	0-1	1-2	2	4	6	2	9	2	6	1	2	30		
11	Ryan Kalkbrenner	f	9-12	0-0	3-6	3	4	7	4	21	1	2	2	1	38		
02	Ryan Nemhard	g	6-12	3-4	10-12	0	6	6	1	25	5	2	0	0	36		
23	Trey Alexander	g	4-6	0-0	4-5	0	5	5	3	12	6	2	0	2	32		
55	Baylor Scheierman	g	7-10	3-5	3-4	0	7	7	4	20	3	2	0	0	39		
04	Shereef Mitchell	g	0-1	0-1	0-0	0	1	1	1	0	0	1	0	0	4		
05	Francisco Farabello	g	1-3	1-3	0-0	0	0	0	0	3	0	1	0	0	13		
13	Mason Miller	g	0-0	0-0	0-0	0	0	0	0	0	0	0	0	0	6		
33	Fredrick King	g	0-1	0-0	0-0	0	1	1	1	0	0	0	0	0	2		
	Team					0	2	2				1					
	Totals		31-53	7-14	21-29	5	30	35	16	90	17	17	3	5	200		

FG % 1st Half: 17-31 54.8% 2nd half: 14-22 63.6% Game: 31-53 58.5% Deadball Rebounds 4  
 3FG % 1st Half: 5-10 50.0% 2nd half: 2-4 50.0% Game: 7-14 50.0%  
 FT % 1st Half: 1-1 100.0% 2nd half: 20-28 71.4% Game: 21-29 72.4%

**Arkansas 87 • 4-1**

#	Player	Total			3-Ptr			Rebounds			PF	TP	A	TO	Blk	Stl	Min
		FG-FGA	FG-FGA	FT-FTA	FG-FGA	FG-FGA	FT-FTA	Off	Def	Tot							
13	Jordan Walsh	f	1-5	1-2	2-2	0	3	3	3	5	2	2	0	1	36		
15	Makhi Mitchell	f	1-2	0-0	0-0	1	0	1	3	2	0	2	0	1	8		
00	Anthony Black	g	10-18	1-3	5-7	3	3	6	3	26	6	3	0	2	38		
01	Ricky Council IV	g	9-19	2-6	4-4	1	2	3	3	24	3	1	0	2	40		
04	Davonte Davis	g	3-9	1-4	2-2	0	3	3	4	9	2	0	0	1	39		
02	Trevon Brazile	g	7-14	3-5	0-1	1	5	6	5	17	2	1	3	1	32		
05	Joseph Pinion	g	0-0	0-0	0-0	0	0	0	0	0	0	0	0	0	0+		
22	Makhel Mitchell	g	2-3	0-0	0-1	1	2	3	0	4	0	0	2	0	7		
	Team					3	3	6									
	Totals		33-70	8-20	13-17	10	21	31	21	87	15	9	5	8	200		

FG % 1st Half: 15-34 44.1% 2nd half: 18-36 50.0% Game: 33-70 47.1% Deadball Rebounds 1  
 3FG % 1st Half: 0-5 0.0% 2nd half: 8-15 53.3% Game: 8-20 40.0%  
 FT % 1st Half: 4-6 66.7% 2nd half: 9-11 81.8% Game: 13-17 76.5%

Officials: Randy Richardson, Lee Cassell, Paul Szelc  
 Technical fouls: Creighton-None. Arkansas-TEAM.  
 Attendance: 2400

Score by periods	1st	2nd	Total
Creighton	40	50	90
Arkansas	34	53	87

	In	Off	2nd	Fast	Bench
Points	Point	T/O	Chance	Break	
CU	42	3	5	13	3
ARK	42	21	15	16	21

Last FG - CU 2nd-01:12, ARK 2nd-00:03.  
 Largest lead - CU by 12 1st-01:43, ARK by 2 2nd-14:25.  
 CU led for 33:45. ARK led for 02:08. Game was tied for 04:07.

Score tied - 10 times.  
 Lead changed - 10 times.

**GAME 7** **61** **Troy** **33 28 61** **76**   
**#11/11 ARKANSAS** **31 43 74**  
 Nov. 28, 2022 • Fayetteville, Ark. • Bud Walton Arena

**Troy 61 • 6-2**

#	Player	Total			3-Ptr			Rebounds			PF	TP	A	TO	Blk	Stl	Min
		FG-FGA	FG-FGA	FT-FTA	FG-FGA	FG-FGA	FT-FTA	Off	Def	Tot							
10	Zay Williams	f	5-9	0-4	1-2	1	3	4	3	11	1	2	1	1	24		
30	Christian Turner	f	1-3	0-2	0-0	1	0	1	2	2	0	3	0	2	24		
00	Kieffer Punter	g	0-4	0-3	0-0	0	0	0	3	0	1	3	0	0	25		
02	Aamer Muhammad	g	2-7	1-3	0-0	0	3	3	2	5	3	1	0	0	32		
11	Nelson Phillips	g	7-17	6-12	2-2	1	6	7	2	22	3	3	2	1	35		
05	Christyon Eugene	g	5-10	2-3	1-2	0	1	1	2	13	0	4	0	1	28		
15	Jackson Fields	g	0-0	0-0	0-0	0	1	1	3	0	1	1	0	1	12		
21	Nate Tshimanga	g	1-1	0-0	0-2	0	1	1	1	2	0	1	0	0	7		
32	Lydell Geffrard	g	3-5	0-1	0-0	2	1	3	1	6	1	0	0	0	13		
	Team					5	0	5									
	Totals		24-56	9-28	4-8	10	16	26	19	61	10	18	3	6	200		

FG % 1st Half: 13-26 50.0% 2nd half: 11-30 36.7% Game: 24-56 42.9% Deadball Rebounds 2  
 3FG % 1st Half: 6-14 42.9% 2nd half: 3-14 21.4% Game: 9-28 32.1%  
 FT % 1st Half: 1-4 25.0% 2nd half: 3-4 75.0% Game: 4-8 50.0%

**Arkansas 74 • 6-1**

#	Player	Total			3-Ptr			Rebounds			PF	TP	A	TO	Blk	Stl	Min
		FG-FGA	FG-FGA	FT-FTA	FG-FGA	FG-FGA	FT-FTA	Off	Def	Tot							
13	Jordan Walsh	f	1-6	0-0	4-5	0	4	4	3	6	0	2	1	2	20		
15	Makhi Mitchell	f	6-8	0-0	2-2	4	5	9	2	14	0	2	3	0	28		
00	Anthony Black	g	5-8	2-4	2-4	1	7	8	1	14	3	3	1	2	40		
01	Ricky Council IV	g	12-18	1-4	2-2	2	1	3	2	27	0	2	0	1	39		
02	Barry Dunning Jr.	g	0-0	0-0	0-0	0	0	0	0	0	0	1	0	0	1		
02	Trevon Brazile	g	1-5	0-2	1-2	0	0	0	2	3	1	5	0	2	25		
03	Nick Smith Jr.	g	0-2	0-1	0-0	1	0	1	0	0	0	0	0	0	6		
05	Joseph Pinion	g	0-0	0-0	0-0	0	1	1	0	0	0	0	0	0	2		
20	Kamani Johnson	g	1-3	0-0	6-8	0	3	3	2	8	0	0	1	1	32		
22	Makhel Mitchell	g	1-1	0-0	0-0	1	1	2	0	2	0	0	0	0	7		
	Team					1	1	2									
	Totals		27-51	3-11	17-23	10	23	33	12	74	4	15	5	8	200		

FG % 1st Half: 11-26 42.3% 2nd half: 16-25 64.0% Game: 27-51 52.9% Deadball Rebounds 4,1  
 3FG % 1st Half: 1-6 16.7% 2nd half: 2-5 40.0% Game: 3-11 27.3%  
 FT % 1st Half: 8-10 80.0% 2nd half: 9-13 69.2% Game: 17-23 73.9%

Officials: Brian O'Connell, Owen Shortt, Joe Lindsay  
 Technical fouls: Troy-None. Arkansas-None.  
 Attendance: 19200

Score by periods	1st	2nd	Total
Troy	33	28	61
Arkansas	31	43	74

	In	Off	2nd	Fast	Bench
Points	Point	T/O	Chance	Break	
TROY	26	15	10	10	21
ARK	46	20	12	14	13

Last FG - TROY 2nd-00:55, ARK 2nd-00:43.  
 Largest lead - TROY by 7 1st-06:06, ARK by 14 2nd-01:03.  
 TROY led for 20:22. ARK led for 15:32. Game was tied for 04:06.

Score tied - 6 times.  
 Lead changed - 11 times.

**GAME 6** **78** **#9/9 ARKANSAS** **26 41 11 78** **74**   
**#17/9 San Diego State** **35 32 7 74**  
 Nov. 23, 2022 • Lahaina, Hawaii • Lahaina Civic Center

**Arkansas 78 • 5-1**

#	Player	Total			3-Ptr			Rebounds			PF	TP	A	TO	Blk	Stl	Min
		FG-FGA	FG-FGA	FT-FTA	FG-FGA	FG-FGA	FT-FTA	Off	Def	Tot							
13	Jordan Walsh	f	3-7	0-2	1-2	3	2	5	4	7	2	1	1	0	34		
15	Makhi Mitchell	f	0-0	0-0	2-2	0	3	3	1	2	0	0	0	1	11		
00	Anthony Black	g	3-11	0-2	9-10	1	4	5	2	15	1	4	0	1	39		
01	Ricky Council IV	g	6-19	0-3	7-11	1	2	3	3	19	4	3	0	2	41		
04	Davonte Davis	g	1-4	0-2	0-0	1	1	2	0	2	1	1	0	0	17		
02	Trevon Brazile	g	6-14	3-8	5-8	0	9	9	3	20	0	1	0	2	40		
11	Jalen Graham	g	0-0	0-0	0-0	0	0	0	0	0	0	0	0	0	2		
12	Barry Dunning Jr.	g	0-0	0-0	0-0	0	0	0	1	0	0	1	0	1	8		
20	Kamani Johnson	g	2-2	0-0	3-5	4	3	7	3	7	0	1	0	2	19		
22	Makhel Mitchell	g	3-3	0-0	0-0	0	3	3	3	6	0	1	2	0	14		
	Team					0	3	3				3					
	Totals		24-60	3-17	27-38	10	30	40	20	78	8	16	3	9	225		

FG % 1st Half: 9-22 40.9% 2nd half: 11-29 37.9% OT: 4-9 44.4% Game: 24-60 40.0% Deadball Rebounds 4  
 3FG % 1st Half: 0-8 0.0% 2nd half: 3-8 37.5% OT: 0-1 0.0% Game: 3-17 17.6%  
 FT % 1st Half: 8-12 66.7% 2nd half: 16-22 72.7% OT: 3-4 75.0% Game: 27-38 71.1%

**San Diego St. 74 • 4-2**

#	Player	Total			3-Ptr			Rebounds			PF	TP	A	TO	Blk	Stl	Min
		FG-FGA	FG-FGA	FT-FTA	FG-FGA	FG-FGA	FT-FTA	Off	Def	Tot							
00	Keshad Johnson	f	4-6	0-1	2-3	1	6	7	5	10	1	1	1	0	36		
31	Nathan Mensah	f	1-2	0-0	0-0	1	3	4	5	2	1	2	0	1	11		
05	Lamont Butler	g	3-9	0-1	3-5	0	2	2	2	9	0	3	0	1	21		
12	Darrion Trammell	g	5-13	1-4	2-2	0	2	2	0	13	2	2	0	2	34		
20	Matt Bradley	g	9-20	1-7	4-5	0	7	7	1	23	1	1	0	3	35		
02	Adam Seiko	g	0-1	0-1	2-2	0	2	2	1	2	1	3	0	1	16		
03	Micah Parrish	g	0-4	0-4	2-2	0	1	1	2	2	1	2	0	1	29		
13	Jaedon LeDee	g	2-4	0-0	2-2	0	1	1	3	6	0	0	0	0	14		
33	Aguek Arop	g	3-3	0-0	1-2	1	2	3	4	7	1	0	1	0	29		
	Team					4	1	5				1					
	Totals		27-62	2-18	18-23	7	27	34	23	74	8	15	2	9	225		

FG % 1st Half: 14-29 48.3% 2nd half: 11-26 42.3% OT: 2-7 28.6% Game: 27-62 43.5% Deadball Rebounds 2,1  
 3FG % 1st Half: 0-8 0.0% 2nd half: 1-7 14.3% OT: 1-3 33.3% Game: 2-18 11.1%  
 FT % 1st Half: 9-11 81.8% 2nd half: 9-10 90.0% OT: 2-2 100.0% Game: 18-23 78.3%

Officials: Jeb Hartness, Byron Jarrett, Terry Oglesby  
 Technical fouls: Arkansas-None. San Diego St.-Matt Bradley.

**GAME 9** **58** **UNC Greensboro** 26 32 58 **65** **#9/8 ARKANSAS** 21 44 65   
 Dec. 6, 2022 • Fayetteville, Ark. • Bud Walton Arena

**UNC Greensboro 58 • 4-6**

#	Player	Total			3-Ptr			Rebounds			PF	TP	A	TO	Blk	Stl	Min
		FG-FGA	FG-FGA	FT-FTA	FG-FGA	FG-FGA	FT-FTA	Off	Def	Tot							
04	Mohammed Abdulsalam	f	2-6	0-0	1-1	3	7	10	4	5	0	0	2	1	25		
33	Bas Leyte	f	2-8	0-2	1-2	1	2	3	2	5	1	0	0	0	25		
00	Keyshaun Langley	g	3-11	1-7	2-3	1	1	2	2	9	3	1	0	0	31		
03	Kobe Langley	g	4-14	2-5	0-0	0	8	8	4	10	7	0	0	0	29		
24	Dante Treacy	g	4-12	1-3	2-3	0	5	5	2	11	1	4	0	0	32		
02	Mikeal Brown-Jones	g	1-4	0-1	1-2	0	2	2	4	3	1	2	0	1	18		
11	Keondre Kennedy	g	1-6	1-4	0-0	0	2	2	4	3	0	2	1	0	15		
12	Donovan Atwell	g	4-6	4-6	0-0	0	0	0	3	12	0	0	0	0	13		
15	Cortez Johnson	g	0-0	0-0	0-0	0	0	0	0	0	0	0	0	0	1		
20	Joryam Saizonou	g	0-0	0-0	0-0	0	1	1	1	0	0	0	0	0	6		
22	Jalen Breath	g	0-0	0-0	0-0	0	1	1	0	0	0	0	0	0	5		
	<b>Team</b>					<b>3</b>	<b>2</b>	<b>5</b>									
	<b>Totals</b>		<b>21-67</b>	<b>9-28</b>	<b>7-11</b>	<b>8</b>	<b>31</b>	<b>39</b>	<b>26</b>	<b>58</b>	<b>13</b>	<b>9</b>	<b>3</b>	<b>8</b>	<b>200</b>		

FG % 1st Half: 9-31 29.0% 2nd half: 12-36 33.3% Game: 21-67 31.3%  
 3FG % 1st Half: 4-15 26.7% 2nd half: 5-13 38.5% Game: 9-28 32.1%  
 FT % 1st Half: 4-7 57.1% 2nd half: 3-4 75.0% Game: 7-11 63.6%

Deadball Rebounds 2

**Arkansas 65 • 8-1**

#	Player	Total			3-Ptr			Rebounds			PF	TP	A	TO	Blk	Stl	Min
		FG-FGA	FG-FGA	FT-FTA	FG-FGA	FG-FGA	FT-FTA	Off	Def	Tot							
13	Jordan Walsh	f	0-2	0-2	0-0	0	0	0	1	0	1	1	0	0	8		
15	Makhi Mitchell	f	4-5	0-0	5-7	0	14	14	2	13	1	0	4	2	32		
00	Anthony Black	g	4-8	2-4	1-3	1	4	5	3	11	2	1	1	0	33		
01	Ricky Council IV	g	1-7	0-3	6-6	0	3	3	8	2	3	0	0	0	37		
03	Nick Smith Jr.	g	6-14	1-5	9-11	0	4	4	1	22	3	2	1	1	39		
02	Trevon Brazile	g	0-3	0-1	0-0	1	1	2	0	0	0	1	2	0	9		
04	Davonte Davis	g	3-13	0-3	4-4	1	9	10	4	10	0	3	0	3	29		
11	Jalen Graham	g	0-1	0-0	0-0	1	0	1	0	0	0	1	0	0	3		
20	Kamani Johnson	g	0-1	0-0	1-2	1	4	5	0	1	0	0	1	0	9		
23	Derrian Ford	g	0-0	0-0	0-0	0	0	0	0	0	0	0	0	0	1		
	<b>Team</b>					<b>3</b>	<b>0</b>	<b>3</b>									
	<b>Totals</b>		<b>18-54</b>	<b>3-18</b>	<b>26-33</b>	<b>8</b>	<b>39</b>	<b>47</b>	<b>14</b>	<b>65</b>	<b>9</b>	<b>12</b>	<b>9</b>	<b>6</b>	<b>200</b>		

FG % 1st Half: 9-30 30.0% 2nd half: 9-24 37.5% Game: 18-54 33.3%  
 3FG % 1st Half: 0-8 0.0% 2nd half: 3-10 30.0% Game: 3-18 16.7%  
 FT % 1st Half: 3-6 50.0% 2nd half: 23-27 85.2% Game: 26-33 78.8%

Deadball Rebounds 4.1

Officials: Robert Felder, Rob Rorke, Tony Greene  
 Technical fouls: UNC Greensboro-None. Arkansas-None.  
 Attendance: 19200

Score by periods	1st	2nd	Total
UNC Greensboro	26	32	58
Arkansas	21	44	65

	In	Off	2nd	Fast	Bench
Points	Paint	T/O	Chance	Break	
UNC Greensboro	24	9	3	6	18
Arkansas	21	6	3	8	11

Last FG - UNC 2nd-00:21, ARK 2nd-01:29.  
 Largest lead - UNC by 12 1st-04:54, ARK by 7 2nd-01:29.  
 UNC led for 29:06. ARK led for 07:47. Game was tied for 03:07.  
 Score tied - 4 times.  
 Lead changed - 11 times.

**GAME 11** **57** **Bradley** 25 32 57 **76** **#10/10 ARKANSAS** 37 39 76   
 Dec. 17, 2022 • N. Little Rock, Ark. • Simmons Bank Arena

**Bradley 57 • 7-4**

#	Player	Total			3-Ptr			Rebounds			PF	TP	A	TO	Blk	Stl	Min
		FG-FGA	FG-FGA	FT-FTA	FG-FGA	FG-FGA	FT-FTA	Off	Def	Tot							
14	Malevy Leons	f	2-4	0-1	1-1	6	2	8	4	11	0	4	1	4	24		
51	Zienk Mast	f	5-9	0-2	7-9	0	6	6	3	17	0	6	0	1	27		
03	Riek Montgomery	g	2-5	0-0	0-0	1	3	4	1	4	0	3	0	0	24		
10	Connor Hickman	g	2-6	2-5	0-0	0	4	4	4	6	0	4	0	0	30		
21	Duke Deen	g	4-9	2-5	1-2	0	4	4	3	11	4	3	0	2	29		
01	James "Pop" Weathers	g	1-2	0-0	0-0	0	0	0	2	2	0	0	0	1	9		
05	Christian Davis	g	0-2	0-1	0-0	0	0	0	0	0	0	0	0	0	3		
22	Ja'Shon Henry	g	1-6	0-0	2-2	1	2	3	2	4	2	2	0	0	25		
23	Ville Tahvanainen	g	0-1	0-1	0-0	2	2	2	1	0	0	0	0	0	14		
35	Darius Hannah	g	1-1	0-0	0-0	0	1	1	2	2	2	2	1	0	15		
	<b>Team</b>					<b>0</b>	<b>0</b>	<b>0</b>									
	<b>Totals</b>		<b>18-45</b>	<b>4-15</b>	<b>17-21</b>	<b>8</b>	<b>24</b>	<b>32</b>	<b>22</b>	<b>57</b>	<b>8</b>	<b>27</b>	<b>2</b>	<b>8</b>	<b>200</b>		

FG % 1st Half: 9-19 47.4% 2nd half: 9-26 34.6% Game: 18-45 40.0%  
 3FG % 1st Half: 2-3 66.7% 2nd half: 2-12 16.7% Game: 4-15 26.7%  
 FT % 1st Half: 5-6 83.3% 2nd half: 12-15 80.0% Game: 17-21 81.0%

Deadball Rebounds 3.1

**Arkansas 76 • 10-1**

#	Player	Total			3-Ptr			Rebounds			PF	TP	A	TO	Blk	Stl	Min
		FG-FGA	FG-FGA	FT-FTA	FG-FGA	FG-FGA	FT-FTA	Off	Def	Tot							
13	Jordan Walsh	f	7-7	1-1	3-4	0	3	3	5	18	1	0	0	4	28		
15	Makhi Mitchell	f	3-5	0-0	0-0	1	2	3	5	6	2	2	1	2	17		
00	Anthony Black	g	4-7	0-1	7-11	1	2	3	1	15	4	2	2	2	38		
01	Ricky Council IV	g	4-10	1-3	7-8	0	2	2	2	16	2	2	0	2	36		
03	Nick Smith Jr.	g	1-8	1-4	2-2	1	0	1	1	5	0	2	0	1	21		
04	Davonte Davis	g	3-9	1-2	0-0	3	4	7	0	7	3	1	0	5	30		
05	Joseph Pinion	g	0-0	0-0	0-0	1	1	0	0	0	0	0	0	0	1		
11	Jalen Graham	g	2-4	0-0	2-4	0	2	2	3	6	1	1	1	0	11		
12	Barry Dunning Jr.	g	0-0	0-0	1-2	0	1	1	0	1	0	0	0	0	1		
20	Kamani Johnson	g	1-1	0-0	0-0	1	1	2	2	2	0	0	1	0	12		
21	Cade Arbogast	g	0-0	0-0	0-0	0	0	0	0	0	0	0	0	0	1		
22	Makhi Mitchell	g	0-0	0-0	0-0	0	0	0	0	0	0	0	0	0	1		
23	Derrian Ford	g	0-0	0-0	0-0	0	0	0	0	0	0	1	0	0	2		
45	Lawson Blake	g	0-0	0-0	0-0	0	0	0	0	0	0	0	0	0	1		
	<b>Team</b>					<b>0</b>	<b>1</b>	<b>1</b>									
	<b>Totals</b>		<b>25-51</b>	<b>4-11</b>	<b>22-31</b>	<b>7</b>	<b>19</b>	<b>26</b>	<b>19</b>	<b>76</b>	<b>13</b>	<b>11</b>	<b>5</b>	<b>16</b>	<b>200</b>		

FG % 1st Half: 13-28 46.4% 2nd half: 12-23 52.2% Game: 25-51 49.0%  
 3FG % 1st Half: 2-6 33.3% 2nd half: 2-5 40.0% Game: 4-11 36.4%  
 FT % 1st Half: 9-12 75.0% 2nd half: 13-19 68.4% Game: 22-31 71.0%

Deadball Rebounds 3

Officials: Keith Patterson, Josue Nieves, Rob Rorke  
 Technical fouls: Bradley-TEAM. Arkansas-Jordan Walsh 2.  
 Attendance: 16675

Score by periods	1st	2nd	Total
Bradley	25	32	57
Arkansas	37	39	76

	In	Off	2nd	Fast	Bench
Points	Paint	T/O	Chance	Break	
Bradley	16	9	8	7	8
Arkansas	40	39	9	17	16

Last FG - BRAD 2nd-02:32, ARK 2nd-02:03.  
 Largest lead - BRAD by 2 1st-19:30, ARK by 24 2nd-11:18.  
 BRAD led for 02:43. ARK led for 36:11. Game was tied for 01:06.  
 Score tied - 1 time.  
 Lead changed - 3 times.

**GAME 10** **78** **#--/RV Oklahoma** 40 38 78 **88** **#9/9 ARKANSAS** 43 45 88   
 Dec. 10, 2022 • Tulsa, Okla. • BOK Center

**Oklahoma 78 • 7-3**

#	Player	Total			3-Ptr			Rebounds			PF	TP	A	TO	Blk	Stl	Min
		FG-FGA	FG-FGA	FT-FTA	FG-FGA	FG-FGA	FT-FTA	Off	Def	Tot							
01	Jalen Hill	f	4-6	0-1	3-4	2	3	5	1	11	1	2	0	0	28		
35	Tanner Groves	f	2-5	2-4	0-0	1	3	4	5	6	1	2	0	1	21		
12	Milos Uzan	f	7-11	1-2	0-1	0	2	2	4	15	5	1	0	0	34		
25	Grant Sherfield	g	8-14	3-6	4-4	1	1	2	2	23	3	4	0	3	34		
34	Jacob Groves	g	3-4	1-1	0-0	0	2	2	0	7	1	1	0	0	24		
04	Joe Bamisile	g	4-7	0-1	0-0	0	5	5	2	8	1	2	1	0	19		
10	Sam Godwin	g	3-4	0-0	0-0	1	0	1	2	6	1	1	0	0	16		
14	Bijan Cortes	g	1-5	0-0	0-0	0	1	1	1	2	2	2	0	1	22		
22	CJ Noland	g	0-0	0-0	0-0	0	0	0	0	0	0	0	0	0	2		
	<b>Team</b>					<b>2</b>	<b>3</b>	<b>5</b>									
	<b>Totals</b>		<b>32-56</b>	<b>7-15</b>	<b>7-9</b>	<b>7</b>	<b>20</b>	<b>27</b>	<b>17</b>	<b>78</b>	<b>15</b>	<b>15</b>	<b>1</b>	<b>5</b>	<b>200</b>		

FG % 1st Half: 18-29 62.1% 2nd half: 14-27 51.9% Game: 32-56 57.1%  
 3FG % 1st Half: 4-8 50.0% 2nd half: 3-7 42.9% Game: 7-15 46.7%  
 FT % 1st Half: 0-0 0.0% 2nd half: 7-9 77.8% Game: 7-9 77.8%

Deadball Rebounds 1

**Arkansas 88 • 9-1**

#	Player	Total			3-Ptr			Rebounds			PF	TP	A	TO	Blk	Stl	Min
		FG-FGA	FG-FGA	FT-FTA	FG-FGA	FG-FGA	FT-FTA	Off	Def	Tot							
13	Jordan Walsh	f	5-9	2-5	0-0	2	1	3	0	12	1	0	1	2	31		
15	Makhi Mitchell	f	5-8	0-0	0-0	0	6	6	2	10	4	0	2	1	22		
00	Anthony Black	g	4-4	0-0	0-0	1	3	4	1	8	5	5	1	2	35		
01	Ricky Council IV	g	10-15	1-2	5-7	0	2	2	1	26	5	1	0	1	40		
03	Nick Smith Jr.	g	8-16	1-5	4-4	0	2	2	3	21	1	2	0	1	30		
04	Davonte Davis	g	1-4	0-0	3-5	1	1	2	3	5	2	0	0	1	24		
11	Jalen Graham	g	0-0	0-0	1-2	1	0	1	0	1	0	1	0	1	3		
20	Kamani Johnson	g	2-3	0-0	1-1	3	2	5	2	5	1	0	1	1	15</		

**GAME 13** ESPN 2  **57** #9/7 ARKANSAS **19 38 57** **60** LSU **24 36 60** Dec. 28, 2022 • Baton Rouge, La. • Maravich Center

**Arkansas 57 • 11-2,0-1 SEC**

#	Player	Total			3-Ptr			Rebounds			PF	TP	A	TO	Blk	Stl	Min
		FG-FGA	FG-FGA	FT-FTA	FG-FGA	FG-FGA	FT-FTA	Off	Def	Tot							
13	Jordan Walsh	f	6-14	1-8	0-0	3	6	9	4	13	0	2	2	2	32		
15	Makhi Mitchell	f	3-5	0-0	2-3	2	10	12	3	8	1	1	3	0	36		
00	Anthony Black	g	3-8	0-3	1-2	4	4	8	1	7	4	2	0	1	40		
01	Ricky Council IV	g	5-19	1-5	2-5	4	2	6	1	13	0	2	0	3	40		
04	Davonte Davis	g	7-18	2-8	0-0	0	6	6	1	16	2	1	0	2	40		
05	Joseph Pinion	g	0-1	0-1	0-0	0	0	0	0	0	0	0	0	0	2		
11	Jalen Graham	g	0-0	0-0	0-0	0	1	1	2	0	0	2	0	0	3		
20	Kamani Johnson	g	0-0	0-0	0-0	0	0	0	2	0	0	0	0	0	7		
	Team					0	2	2									
	Totals		24-65	4-25	5-10	13	31	44	14	57	7	10	5	8	200		

FG % 1st Half: 9-33 27.3% 2nd half: 15-32 46.9% Game: 24-65 36.9% Deadball Rebounds 2  
 3FG % 1st Half: 0-13 0.0% 2nd half: 4-12 33.3% Game: 4-25 16.0%  
 FT % 1st Half: 1-3 33.3% 2nd half: 4-7 57.1% Game: 5-10 50.0%

**LSU 60 • 12-1,1-0 SEC**

#	Player	Total			3-Ptr			Rebounds			PF	TP	A	TO	Blk	Stl	Min
		FG-FGA	FG-FGA	FT-FTA	FG-FGA	FG-FGA	FT-FTA	Off	Def	Tot							
12	KJ Williams	f	3-7	2-5	0-0	1	4	5	3	8	0	2	1	2	33		
20	Derek Fountain	f	5-9	0-1	4-5	4	6	10	2	14	1	2	1	2	29		
01	Cam Hayes	g	2-7	0-3	0-0	0	5	5	0	4	3	0	0	1	27		
03	Justice Hill	g	1-5	0-3	0-0	0	2	2	1	2	1	1	0	0	19		
44	Adam Miller	g	2-9	1-3	2-2	0	4	4	1	7	2	1	0	0	29		
00	Trae Hannibal	g	9-14	1-2	0-2	1	5	6	0	19	2	1	0	0	22		
04	Kendal Coleman	g	0-0	0-0	0-0	0	0	0	0	0	0	0	0	0	3		
05	Mwani Wilkinson	g	1-1	0-0	0-0	0	0	0	2	2	0	1	1	0	11		
11	Justice Williams	g	2-4	0-0	0-0	0	0	0	1	4	0	2	0	1	12		
13	Jalen Reed	g	0-5	0-0	0-0	1	1	2	3	0	0	0	0	0	10		
34	Shawn Phillips Jr.	g	0-1	0-0	0-0	1	0	1	0	0	0	0	0	0	5		
	Team					1	3	4									
	Totals		25-62	4-17	6-12	9	30	39	13	60	9	10	3	6	200		

FG % 1st Half: 10-34 29.4% 2nd half: 15-28 53.6% Game: 25-62 40.3% Deadball Rebounds 3,1  
 3FG % 1st Half: 3-11 27.3% 2nd half: 1-6 16.7% Game: 4-17 23.5%  
 FT % 1st Half: 1-3 33.3% 2nd half: 5-9 55.6% Game: 6-12 50.0%

Officials: Ron Groover,Patrick Evans,Joe Lindsay  
 Technical fouls: Arkansas-None. LSU-None.  
 Attendance: 10428

Score by periods	1st	2nd	Total
Arkansas	19	38	57
LSU	24	36	60

	Points	In Paint	Off T/O	2nd Chance	Fast Break	Bench
Arkansas	36	4	11	7	0	0
LSU	40	13	6	8	8	25

Last FG - ARK 2nd-00:21, LSU 2nd-00:32.  
 Largest lead - ARK by 6 2nd-10:21, LSU by 6 1st-00:17.  
 ARK led for 14:18. LSU led for 18:51. Game was tied for 06:51.

Score tied - 10 times.  
 Lead changed - 7 times.

**GAME 15** ESPN 2  **59** #13/13 ARKANSAS **25 34 59** **72** #22/20 Auburn **36 36 72** Jan. 7, 2023 • Auburn, Ala. • Neville Arena

**Arkansas 59 • 12-3,1-2 SEC**

#	Player	Total			3-Ptr			Rebounds			PF	TP	A	TO	Blk	Stl	Min
		FG-FGA	FG-FGA	FT-FTA	FG-FGA	FG-FGA	FT-FTA	Off	Def	Tot							
13	Jordan Walsh	f	2-10	0-3	2-4	4	6	10	4	6	2	2	1	0	32		
15	Makhi Mitchell	f	3-4	0-0	0-3	1	6	7	2	6	0	1	2	0	20		
00	Anthony Black	g	5-11	0-3	13-16	3	4	7	4	23	4	4	1	1	32		
01	Ricky Council IV	g	5-15	2-6	2-2	1	1	2	1	14	1	3	1	0	37		
04	Davonte Davis	g	1-5	0-2	0-0	0	2	2	2	2	2	1	0	0	24		
05	Joseph Pinion	g	0-1	0-1	0-0	0	1	1	2	0	0	0	0	1	14		
11	Jalen Graham	g	2-6	0-0	1-5	3	3	6	2	5	0	1	0	0	12		
12	Barry Dunning Jr.	g	0-1	0-1	0-0	0	0	0	0	0	0	0	0	0	1		
20	Kamani Johnson	g	0-2	0-0	1-2	3	2	5	3	1	0	0	0	2	20		
22	Makhi Mitchell	g	1-1	0-0	0-0	0	2	2	1	2	0	1	0	0	7		
23	Derrian Ford	g	0-0	0-0	0-0	0	0	0	0	0	0	0	0	0	1		
	Team					2	1	3									
	Totals		19-56	2-16	19-32	17	28	45	21	59	9	14	5	4	200		

FG % 1st Half: 8-24 33.3% 2nd half: 11-32 34.4% Game: 19-56 33.9% Deadball Rebounds 8,1  
 3FG % 1st Half: 1-6 16.7% 2nd half: 1-10 10.0% Game: 2-16 12.5%  
 FT % 1st Half: 8-17 47.1% 2nd half: 11-15 73.3% Game: 19-32 59.4%

**Auburn 72 • 12-3,2-1 SEC**

#	Player	Total			3-Ptr			Rebounds			PF	TP	A	TO	Blk	Stl	Min
		FG-FGA	FG-FGA	FT-FTA	FG-FGA	FG-FGA	FT-FTA	Off	Def	Tot							
02	Jaylin Williams	f	2-4	1-2	4-4	1	0	1	3	9	2	0	1	0	20		
04	Johni Broome	f	5-12	0-1	0-1	1	9	10	3	10	2	2	6	1	29		
05	Chris Moore	f	1-2	0-0	0-0	2	2	4	2	0	1	0	0	0	21		
01	Wendell Green Jr.	g	5-8	2-4	7-9	0	3	3	1	19	5	3	0	3	29		
12	Zep Jasper	g	2-5	0-2	1-2	0	1	1	4	5	1	0	0	1	20		
00	K.D. Johnson	g	2-10	0-4	0-0	1	1	2	1	4	1	0	0	1	20		
03	Tre Donaldson	g	1-3	1-1	0-0	0	0	0	1	3	0	0	0	0	11		
21	Yohan Traore	g	0-1	0-1	0-0	0	0	0	1	0	0	1	0	0	6		
22	Allen Flanigan	g	5-9	3-6	5-6	1	7	8	0	18	2	1	0	2	33		
44	Dylan Cardwell	g	1-1	0-0	0-0	1	0	1	2	2	0	0	0	0	11		
	Team					0	2	2									
	Totals		24-55	7-21	17-22	7	25	32	20	72	13	8	7	8	200		

FG % 1st Half: 12-29 41.4% 2nd half: 12-26 46.2% Game: 24-55 43.6% Deadball Rebounds 0  
 3FG % 1st Half: 5-12 41.7% 2nd half: 2-9 22.2% Game: 7-21 33.3%  
 FT % 1st Half: 7-9 77.8% 2nd half: 10-13 76.9% Game: 17-22 77.3%

Officials: Patrick Evans,Steven Anderson,Terry Oglesby  
 Technical fouls: Arkansas-None. Auburn-Johni Broome.  
 Attendance: 9121

Score by periods	1st	2nd	Total
Arkansas	25	34	59
Auburn	36	36	72

	Points	In Paint	Off T/O	2nd Chance	Fast Break	Bench
Arkansas	32	6	8	5	8	8
AUB	32	25	11	5	27	27

Last FG - ARK 2nd-01:27, AUB 2nd-02:11.  
 Largest lead - ARK None, AUB by 15 2nd-17:26.  
 ARK led for 00:00. AUB led for 39:31. Game was tied for 00:14.

Score tied - 0 times.  
 Lead changed - 0 times.

**GAME 14** ESPN 2  **68** #20/21 Missouri **34 34 68** **74** #13/13 ARKANSAS **27 47 74** Jan. 4, 2023 • Fayetteville, Ark. • Bud Walton Arena

**Missouri 68 • 12-2,1-1 SEC**

#	Player	Total			3-Ptr			Rebounds			PF	TP	A	TO	Blk	Stl	Min
		FG-FGA	FG-FGA	FT-FTA	FG-FGA	FG-FGA	FT-FTA	Off	Def	Tot							
13	Ronnie DeGray III	f	1-4	1-4	0-0	0	1	1	1	3	0	0	0	0	6		
24	Kobe Brown	f	3-7	0-0	5-6	0	2	2	4	11	2	2	0	0	20		
02	Tre Gomillion	g	3-7	1-2	0-0	0	1	1	2	7	1	1	0	0	25		
05	D'Moi Hodge	g	2-4	0-2	2-4	1	2	3	3	6	1	1	0	3	28		
10	Nick Honor	g	3-7	2-4	4-5	0	2	2	4	12	4	0	0	2	38		
04	DeAndre Gholston	g	3-8	1-3	0-1	1	1	2	2	7	0	2	0	1	19		
23	Aidan Shaw	g	1-3	0-1	0-0	2	2	4	2	2	0	0	0	0	13		
35	Noah Carter	g	2-5	0-1	3-5	0	3	3	1	7	1	0	2	0	24		
55	Sean East II	g	6-9	1-2	0-0	2	2	4	4	13	3	3	0	1	27		
	Team					1	0	1									
	Totals		24-54	6-19	14-21	9	14	23	23	68	12	10	2	7	200		

FG % 1st Half: 10-22 45.5% 2nd half: 14-32 43.8% Game: 24-54 44.4% Deadball Rebounds 2  
 3FG % 1st Half: 4-9 44.4% 2nd half: 2-10 20.0% Game: 6-19 31.6%  
 FT % 1st Half: 10-14 71.4% 2nd half: 4-7 57.1% Game: 14-21 66.7%

**Arkansas 74 • 12-2,1-1 SEC**

#	Player	Total			3-Ptr			Rebounds			PF	TP	A	TO	Blk	Stl	Min
		FG-FGA	FG-FGA	FT-FTA	FG-FGA	FG-FGA	FT-FTA	Off	Def	Tot							
13	Jordan Walsh	f	3-6	0-2	0-0	3	4	7	4	6	2	1	0	1	27		
15	Makhi Mitchell	f	4-7	0-0	0-0	3	4	7	3	8	0	1	2	0	15		
00	Anthony Black	g	2-7	1-4	1-2	0	2	2	1	6	5	4	1	1	40		
01	Ricky Council IV	g	6-15	2-7	11-13	2	5	7	1	25	1	5	1	0	31		
04	Davonte Davis	g	5-10	0-2	0-0	1	4	5	3	10	5	5	0	3	37		
05	Joseph Pinion	g	4-7	3-6	2-2	1	0	1	4	13	0	0	0	1	27		
11	Jalen Graham	g	0-0	0-0	0-0	0	0	0	0	0	0	0	0	0	2		
20	Kamani Johnson	g	2-2	0-0	1-4	3	5	8	3	5	0	0	0	1	20		
22	Makhi Mitchell	g	0-0	0-0	1-2	0	0	0	0	1	0	0	0	0	1		
	Team					2	1	3									
	Totals		26-54	6-21	16-23	15	25	40	19	74	13	17	4	7	200		

FG % 1st Half: 10-28 35.7% 2nd half: 16-26 61.5% Game

**GAME 17** **84** **#15/16 ARKANSAS** 42 42 **84** **97** **Jan. 14, 2023 • Nashville, Tenn. • Memorial Gym**

**Arkansas 84 • 12-5,1-4 SEC**

#	Player	Total			3-Ptr			Rebounds			PF	TP	A	TO	Blk	Stl	Min
		FG-FGA	FG-FGA	FT-FTA	FG-FGA	FG-FGA	FT-FTA	Off	Def	Tot							
15	Makhi Mitchell	f	4-7	1-1	2-4	3	5	8	5	11	0	0	1	0	22		
22	Makhi Mitchell	f	4-5	0-0	0-3	1	1	2	3	8	1	1	2	0	17		
00	Anthony Black	g	7-15	2-4	2-4	2	4	6	3	18	3	4	1	0	39		
01	Ricky Council IV	g	8-12	3-6	5-7	3	0	3	4	24	1	1	0	2	40		
04	Davonte Davis	g	6-14	0-3	5-5	1	2	3	4	17	4	2	0	0	39		
05	Joseph Pinion	g	2-2	1-1	0-0	0	0	0	1	6	0	0	0	0	9		
11	Jalen Graham	g	0-0	0-0	0-0	0	0	0	1	0	0	1	0	1	5		
12	Barry Dunning Jr.	g	0-0	0-0	0-0	0	0	0	0	0	0	0	0	0	1		
13	Jordan Walsh	g	0-6	0-3	0-0	0	2	2	3	0	2	1	1	0	17		
20	Kamani Johnson	g	0-0	0-0	0-0	1	0	1	5	0	0	0	1	0	8		
23	Derrian Ford	g	0-0	0-0	0-0	0	0	0	1	0	0	1	0	0	3		
	Team					4	2	6									
	<b>Totals</b>		<b>31-63</b>	<b>7-18</b>	<b>15-24</b>	<b>15</b>	<b>16</b>	<b>31</b>	<b>30</b>	<b>84</b>	<b>11</b>	<b>11</b>	<b>6</b>	<b>3</b>	<b>200</b>		

FG % 1st Half: 16-29 55.2% 2nd half: 15-34 44.1% Game: 31-63 49.2%  
 3FG % 1st Half: 2-6 33.3% 2nd half: 1-5 20.0% Game: 3-11 27.3%  
 FT % 1st Half: 8-14 57.1% 2nd half: 7-10 70.0% Game: 15-24 62.5%

**Vanderbilt 97 • 9-8,2-2 SEC**

#	Player	Total			3-Ptr			Rebounds			PF	TP	A	TO	Blk	Stl	Min
		FG-FGA	FG-FGA	FT-FTA	FG-FGA	FG-FGA	FT-FTA	Off	Def	Tot							
01	Colin Smith	f	2-3	2-2	0-1	1	0	1	1	6	0	1	0	0	17		
10	Myles Stute	f	3-8	1-4	8-8	2	5	7	2	15	3	1	1	2	32		
42	Quentin Millora-Brow	f	0-2	0-0	1-2	2	3	5	2	1	0	0	0	0	12		
00	Tyrin Lawrence	g	7-14	2-2	6-8	2	3	5	1	22	2	1	0	1	30		
12	Trey Thomas	g	4-7	3-4	2-2	0	2	2	3	13	1	2	0	1	33		
02	Noah Shelby	g	1-3	0-2	0-0	0	0	0	1	2	0	0	0	0	14		
04	Jordan Wright	g	5-9	1-2	6-7	0	2	2	2	17	1	1	0	1	24		
05	Ezra Manjon	g	1-3	0-0	1-2	1	0	1	2	3	2	1	0	0	11		
21	Liam Robbins	g	4-5	1-2	5-5	1	2	3	5	14	1	1	3	0	19		
34	Lee Dort	g	2-2	0-0	0-1	3	2	5	1	4	0	0	1	0	8		
	Team					3	4	7									
	<b>Totals</b>		<b>29-56</b>	<b>10-18</b>	<b>29-36</b>	<b>15</b>	<b>23</b>	<b>38</b>	<b>20</b>	<b>97</b>	<b>10</b>	<b>9</b>	<b>5</b>	<b>5</b>	<b>200</b>		

FG % 1st Half: 11-30 36.7% 2nd half: 18-26 69.2% Game: 29-56 51.8%  
 3FG % 1st Half: 4-9 44.4% 2nd half: 6-9 66.7% Game: 10-18 55.6%  
 FT % 1st Half: 8-13 61.5% 2nd half: 21-23 91.3% Game: 29-36 80.6%

Officials: Jason Baker, K.B. Burdett, Doug Shaws  
 Technical fouls: Arkansas-Kamani Johnson, Vanderbilt-Ezra Manjon 2.  
 Attendance: 9362

Score by periods	1st	2nd	Total
Arkansas	42	42	84
Vanderbilt	34	63	97

	Points	In Paint	Off T/O	2nd Chance	Fast Break	Bench
Arkansas	42	15	16	5	6	6
VANDY	32	12	14	7	4	40

Last FG - ARK 2nd-00:47, VANDY 2nd-01:12.  
 Largest lead - ARK by 10 1st-00:49, VANDY by 14 2nd-07:43.  
 ARK led for 14:25. VANDY led for 20:27. Game was tied for 05:08.

**GAME 19** **57** **Ole Miss** 29 28 **57** **69** **Jan. 21, 2023 • Fayetteville, Ark. • Bud Walton Arena**

**Ole Miss 57 • 9-10,1-6 SEC**

#	Player	Total			3-Ptr			Rebounds			PF	TP	A	TO	Blk	Stl	Min
		FG-FGA	FG-FGA	FT-FTA	FG-FGA	FG-FGA	FT-FTA	Off	Def	Tot							
00	Jayveous McKinnis	f	5-6	0-0	0-2	1	5	6	1	10	1	1	1	0	28		
04	Jaemyn Brakefield	f	3-4	2-2	0-0	1	0	1	1	8	1	1	0	0	29		
01	Amaree Abram	g	2-8	0-3	0-0	0	4	4	3	4	3	4	1	2	23		
05	James White	g	2-6	0-1	0-0	0	3	3	1	4	3	4	0	1	22		
11	Matthew Murrell	g	1-5	0-1	1-2	0	0	0	2	3	0	4	0	1	24		
03	Myles Burns	g	3-8	0-1	2-2	2	5	7	1	8	1	0	0	2	23		
10	Theo Akwuba	g	0-0	0-0	0-0	0	0	0	1	0	0	0	1	0	3		
14	Tye Fagan	g	2-4	1-2	0-0	0	2	2	2	5	0	0	1	0	10		
21	Robert Allen	g	2-2	0-0	1-2	0	1	1	2	5	1	1	1	0	12		
24	Daeshun Ruffin	g	3-9	2-3	2-5	0	1	1	1	10	2	1	0	0	20		
33	Josh Mballa	g	0-0	0-0	0-0	0	0	0	2	0	0	1	1	0	6		
	Team					3	2	5									
	<b>Totals</b>		<b>23-52</b>	<b>5-13</b>	<b>6-13</b>	<b>7</b>	<b>23</b>	<b>30</b>	<b>17</b>	<b>57</b>	<b>12</b>	<b>17</b>	<b>6</b>	<b>6</b>	<b>200</b>		

FG % 1st Half: 12-23 52.2% 2nd half: 11-29 37.9% Game: 23-52 44.2%  
 3FG % 1st Half: 1-2 50.0% 2nd half: 4-11 36.4% Game: 5-13 38.5%  
 FT % 1st Half: 4-6 66.7% 2nd half: 2-7 28.6% Game: 6-13 46.2%

**Arkansas 69 • 13-6,2-5 SEC**

#	Player	Total			3-Ptr			Rebounds			PF	TP	A	TO	Blk	Stl	Min
		FG-FGA	FG-FGA	FT-FTA	FG-FGA	FG-FGA	FT-FTA	Off	Def	Tot							
13	Jordan Walsh	f	5-9	2-4	1-3	1	6	7	1	13	0	3	0	1	40		
20	Kamani Johnson	f	0-1	0-0	0-0	0	0	0	2	0	0	0	0	0	3		
00	Anthony Black	g	7-17	0-1	3-6	1	2	3	3	17	8	2	0	5	37		
01	Ricky Council IV	g	1-6	0-3	0-0	0	1	1	0	2	0	3	0	1	19		
04	Davonte Davis	g	6-11	3-5	1-2	1	4	5	4	16	4	3	0	1	34		
05	Joseph Pinion	g	5-10	3-6	0-0	1	4	5	0	13	0	0	1	1	21		
12	Barry Dunning Jr.	g	0-0	0-0	0-0	0	0	0	0	0	0	0	0	0	2		
15	Makhi Mitchell	g	1-1	0-0	2-2	0	2	2	2	4	1	0	1	1	16		
22	Makhi Mitchell	g	1-1	0-0	2-4	2	3	5	3	4	1	0	2	2	21		
23	Derrian Ford	g	0-1	0-1	0-0	0	0	0	1	0	0	0	0	0	7		
	Team					2	1	3									
	<b>Totals</b>		<b>26-57</b>	<b>8-20</b>	<b>9-17</b>	<b>8</b>	<b>23</b>	<b>31</b>	<b>16</b>	<b>69</b>	<b>14</b>	<b>11</b>	<b>4</b>	<b>12</b>	<b>200</b>		

FG % 1st Half: 13-30 43.3% 2nd half: 13-27 48.1% Game: 26-57 45.6%  
 3FG % 1st Half: 3-11 27.3% 2nd half: 5-9 55.6% Game: 8-20 40.0%  
 FT % 1st Half: 3-8 37.5% 2nd half: 6-9 66.7% Game: 9-17 52.9%

Officials: Patrick Evans, Mike Nance, Don Daily  
 Technical fouls: Ole Miss-None. Arkansas-None.  
 Attendance: 19200

Score by periods	1st	2nd	Total
Ole Miss	29	28	57
Arkansas	32	37	69

	Points	In Paint	Off T/O	2nd Chance	Fast Break	Bench
OM	28	6	6	12	7	28
ARK	36	15	7	7	7	21

Last FG - OM 2nd-00:59, ARK 2nd-00:06.  
 Largest lead - OM by 5 1st-13:37, ARK by 21 2nd-06:16.  
 OM led for 12:42. ARK led for 24:39. Game was tied for 02:39.

**GAME 18** **76** **#25/25 ARKANSAS** 35 41 **76** **79** **Jan. 18, 2023 • Columbia, Mo. • Mizzou Arena**

**Arkansas 76 • 12-6,1-5 SEC**

#	Player	Total			3-Ptr			Rebounds			PF	TP	A	TO	Blk	Stl	Min
		FG-FGA	FG-FGA	FT-FTA	FG-FGA	FG-FGA	FT-FTA	Off	Def	Tot							
15	Makhi Mitchell	f	1-3	0-0	5-6	1	8	9	5	7	1	2	1	0	36		
20	Kamani Johnson	f	2-4	0-0	3-4	3	4	7	5	7	0	1	0	0	31		
00	Anthony Black	g	4-9	1-3	6-6	2	6	8	3	15	7	5	1	2	39		
01	Ricky Council IV	g	4-11	1-4	4-4	3	0	3	4	13	1	3	0	3	29		
04	Davonte Davis	g	7-17	3-7	1-2	2	7	9	5	18	3	6	0	1	38		
05	Joseph Pinion	g	0-1	0-1	0-0	0	0	0	3	0	0	0	0	0	2		
11	Jalen Graham	g	0-0	0-0	0-0	0	0	0	2	0	0	2	0	0	4		
13	Jordan Walsh	g	4-4	2-2	2-2	0	2	2	5	12	0	1	0	0	13		
23	Derrian Ford	g	1-1	0-0	2-2	0	0	0	1	4	0	1	0	0	9		
	Team					2	2	4									
	<b>Totals</b>		<b>23-50</b>	<b>7-17</b>	<b>23-26</b>	<b>13</b>	<b>29</b>	<b>42</b>	<b>33</b>	<b>76</b>	<b>12</b>	<b>21</b>	<b>2</b>	<b>6</b>	<b>201</b>		

FG % 1st Half: 10-17 58.8% 2nd half: 13-33 39.4% Game: 23-50 46.0%  
 3FG % 1st Half: 4-8 50.0% 2nd half: 3-9 33.3% Game: 7-17 41.2%  
 FT % 1st Half: 11-12 91.7% 2nd half: 12-14 85.7% Game: 23-26 88.5%

**Missouri 79 • 14-4,3-3 SEC**

#	Player	Total			3-Ptr			Rebounds			PF	TP	A	TO	Blk	Stl	Min
		FG-FGA	FG-FGA	FT-FTA	FG-FGA	FG-FGA	FT-FTA	Off	Def	Tot							
13	Ronnie DeGray III	f	0-0	0-0	0-0	0	0	0	0	0	0	0	0	0	4		
24	Kobe Brown	f	6-10	0-2	5-8	3	3	6	1	17	2	3	0	2	37		
02	Tre Gomillion	g	1-3	0-0	0-0	1	0	1	2	2	0	0	0	0	11		
05	D'Moi Hodge	g	1-7	0-5	5-6	1	1	2	3	7	1	2	2	2	27		
10	Nick Honor	g	1-2	1-1	2-2	0	1	1	0	5	1	1	0	1	27		
00	Mohamed Giarra	g	1-1	1-1	2-4	0	1	1	4	5	0	1	0	2	9		
04	DeAndre Gholston	g	5-11	1-2	5-8	0	2	2	4	16	3	1	0	1	30		
11	Isiah Mosley	g	2-7	0-4	4-4	1	0	1	3	8	1	2	0	2	19		
23	Aidan Shaw	g	2-2	2-2	1-2	1	2	3	7	0	0	0	0	1	11		
55	Sean East II	g	3-6	0-3	6-6	0	2	3	12	0	1	0	2	25			
	Team					0	5	5									
	<b>Totals</b>		<b>22-49</b>	<b>5-20</b>	<b>30-40</b>	<b>7</b>	<b>16</b>	<b>23</b>	<b>23</b>	<b>79</b>	<b>8</b>	<b>12</b>	<b>2</b>	<b>13</b>	<b>200</b>		

FG % 1st Half: 11-30 36.7% 2nd half: 11-19 57.9% Game: 22-49 44.9%  
 3FG % 1st Half: 3-14 21.4% 2nd half: 2-6 33.3% Game: 5-20 25.0%  
 FT % 1st Half: 9-12 75.0

**GAME 21** **64** **RV/- ARKANSAS** **33 31** **64** **67**   
**#17/17 Baylor** **27 40** **67**   
**SEC/Big 12 Challenge • Jan. 28, 2023 • Waco, Texas • Farrell Center**

**Arkansas 64 • 14-7**

#	Player	Total			3-Ptr			Rebounds			PF	TP	A	TO	Blk	Stl	Min
		FG-FGA	FG-FGA	FT-FTA	Off	Def	Tot	Off	Def	Tot							
13	Jordan Walsh	f	2-4	0-0	0-0	0	1	1	5	4	0	1	2	1	18		
15	Makhi Mitchell	f	2-2	0-0	0-0	1	3	4	5	4	1	1	1	0	16		
00	Anthony Black	g	3-7	0-2	1-1	1	5	6	0	7	3	2	0	1	36		
01	Ricky Council IV	g	10-17	2-4	3-3	1	0	1	2	25	2	1	0	0	39		
04	Davonte Davis	g	6-13	2-7	2-3	1	1	2	2	16	4	5	0	0	37		
05	Joseph Pinion	g	0-1	0-1	0-0	1	0	1	0	0	0	0	0	0	3		
11	Jalen Graham	g	2-6	0-0	0-4	3	6	9	4	4	4	3	0	2	24		
12	Barry Dunning Jr.	g	0-0	0-0	0-0	0	0	0	0	0	0	0	0	0	0+		
20	Kamani Johnson	g	0-0	0-0	0-0	0	1	1	1	0	0	0	0	0	3		
22	Makhel Mitchell	g	2-3	0-0	0-0	2	5	7	4	4	2	1	3	0	24		
Team						0	3	3									
Totals			27-53	4-14	6-11	10	25	35	23	64	16	15	6	4	200		

FG % 1st Half: 14-23 60.9% 2nd half: 13-30 43.3% Game: 27-53 50.9% Deadball Rebounds 1  
 3FG % 1st Half: 2-6 33.3% 2nd half: 2-8 25.0% Game: 4-14 28.6%  
 FT % 1st Half: 3-7 42.9% 2nd half: 3-4 75.0% Game: 6-11 54.5%

**Baylor 67 • 16-5**

#	Player	Total			3-Ptr			Rebounds			PF	TP	A	TO	Blk	Stl	Min
		FG-FGA	FG-FGA	FT-FTA	Off	Def	Tot	Off	Def	Tot							
00	Flo Thamba	f	0-0	0-0	3-4	2	4	6	2	3	0	0	1	1	26		
11	Jalen Bridges	f	3-5	1-1	3-4	5	2	7	3	10	0	0	0	2	26		
01	Keyonte George	g	8-20	2-5	6-6	0	3	3	24	3	3	0	1	33			
04	LJ Cryer	g	6-13	2-4	6-6	1	1	2	2	20	1	2	0	0	36		
10	Adam Flagler	g	1-11	0-3	3-4	0	3	3	2	5	0	1	0	1	34		
03	Dale Bonner	g	0-1	0-1	0-0	0	0	0	1	0	0	0	0	0	1		
13	Langston Love	g	1-6	1-3	0-0	1	0	1	3	3	0	0	0	0	19		
15	Josh Ojanwuna	g	0-0	0-0	0-0	0	3	3	1	0	1	2	0	2	15		
33	Caleb Lohner	g	1-3	0-1	0-0	2	2	4	2	2	0	0	0	0	10		
Team						4	2	6									
Totals			20-59	6-18	21-24	15	20	35	19	67	5	8	1	7	200		

FG % 1st Half: 8-33 24.2% 2nd half: 12-26 46.2% Game: 20-59 33.9% Deadball Rebounds 2  
 3FG % 1st Half: 3-12 25.0% 2nd half: 3-6 50.0% Game: 6-18 33.3%  
 FT % 1st Half: 8-9 88.9% 2nd half: 13-15 86.7% Game: 21-24 87.5%

Officials: Darron George, Keith Kimble, Kipp Kissingner  
 Technical fouls: Arkansas-TEAM, Baylor-None.  
 Attendance: 10627

Score by periods	1st	2nd	Total
Arkansas	33	31	64
Baylor	27	40	67

Last FG - ARK 2nd-00:04, BAYLOR 2nd-01:21.  
 Largest lead - ARK by 8 2nd-19:33, BAYLOR by 11 1st-10:36.  
 ARK led for 14:57. BAYLOR led for 22:23. Game was tied for 02:40.

Score tied - 4 times.  
 Lead changed - 6 times.

**GAME 23** **65** **RV/- ARKANSAS** **36 29** **65** **63**   
**South Carolina** **27 36** **63**   
**Feb. 4, 2023 • Columbia, S.C. • Colonial Life Arena**

**Arkansas 65 • 16-7,5-5 SEC**

#	Player	Total			3-Ptr			Rebounds			PF	TP	A	TO	Blk	Stl	Min
		FG-FGA	FG-FGA	FT-FTA	Off	Def	Tot	Off	Def	Tot							
15	Makhi Mitchell	f	1-2	0-0	0-0	1	1	2	0	2	0	0	0	0	19		
22	Makhel Mitchell	f	2-5	0-0	1-2	1	3	4	2	5	0	0	1	0	5		
00	Anthony Black	g	4-10	0-1	5-7	1	5	6	3	13	4	2	2	1	40		
01	Ricky Council IV	g	4-10	0-3	2-2	0	3	3	10	3	2	0	0	0	40		
04	Davonte Davis	g	5-12	4-10	1-2	0	4	4	3	15	2	3	0	2	40		
11	Jalen Graham	g	8-10	0-0	0-0	1	1	2	2	16	1	3	0	0	22		
13	Jordan Walsh	g	2-6	0-1	0-0	6	4	10	2	4	1	1	1	0	33		
20	Kamani Johnson	g	0-0	0-0	0-0	0	0	0	0	0	0	0	1	0	1		
Team						0	1	1									
Totals			26-55	4-15	9-13	10	22	32	14	65	11	11	5	3	200		

FG % 1st Half: 15-26 57.7% 2nd half: 11-29 37.9% Game: 26-55 47.3% Deadball Rebounds 1  
 3FG % 1st Half: 2-5 40.0% 2nd half: 2-10 20.0% Game: 4-15 26.7%  
 FT % 1st Half: 4-5 80.0% 2nd half: 5-8 62.5% Game: 9-13 69.2%

**South Carolina 63 • 8-15,1-9 SEC**

#	Player	Total			3-Ptr			Rebounds			PF	TP	A	TO	Blk	Stl	Min
		FG-FGA	FG-FGA	FT-FTA	Off	Def	Tot	Off	Def	Tot							
10	Hayden Brown	f	4-13	0-3	2-4	3	1	4	3	10	1	2	0	4	34		
23	Gregory "GG" Jackson	f	3-8	2-3	1-2	0	7	7	2	9	0	3	1	0	33		
33	Josh Gray	c	9-14	0-1	2-4	7	7	14	2	20	1	0	1	0	27		
02	Chico Carter, Jr.	g	0-3	0-1	0-0	0	0	0	0	4	3	0	0	0	18		
05	Meechie Johnson	g	6-13	5-8	3-4	0	3	3	3	20	4	0	0	1	33		
01	Jacobi Wright	g	2-5	0-1	0-0	0	1	1	2	4	0	0	0	0	27		
12	Zachary Davis	g	0-2	0-2	0-0	0	0	0	1	0	2	1	0	1	13		
30	Daniel Hankins-Sanfo	g	0-0	0-0	0-0	0	0	0	0	0	0	0	0	0	2		
31	Benjamin Bosmans-Ver	g	0-0	0-0	0-0	2	2	4	0	0	0	1	1	0	13		
Team						1	0	1									
Totals			24-58	7-19	8-14	13	21	34	13	63	12	10	3	6	200		

FG % 1st Half: 10-30 33.3% 2nd half: 14-28 50.0% Game: 24-58 41.4% Deadball Rebounds 5  
 3FG % 1st Half: 2-8 25.0% 2nd half: 5-11 45.5% Game: 7-19 36.8%  
 FT % 1st Half: 5-8 62.5% 2nd half: 3-6 50.0% Game: 8-14 57.1%

Officials: Lucas Santos, Wil Howard, Mike Nance  
 Technical fouls: Arkansas-None, South Carolina-None.  
 Attendance: 11558

Score by periods	1st	2nd	Total
Arkansas	36	29	65
South Carolina	27	36	63

Last FG - ARK 2nd-01:21, USC 2nd-01:40.  
 Largest lead - ARK by 13 2nd-17:42, USC by 1 1st-16:55.  
 ARK led for 34:10. USC led for 04:02. Game was tied for 01:48.

Score tied - 3 times.  
 Lead changed - 12 times.

**GAME 22** **70** **RV/RV Texas A&M** **34 36** **70** **81**   
**RV/- ARKANSAS** **42 39** **81**   
**Jan. 31, 2023 • Fayetteville, Ark. • Bud Walton Arena**

**Texas A&M 70 • 15-7,7-2 SEC**

#	Player	Total			3-Ptr			Rebounds			PF	TP	A	TO	Blk	Stl	Min
		FG-FGA	FG-FGA	FT-FTA	Off	Def	Tot	Off	Def	Tot							
15	Henry Coleman III	f	7-17	0-0	4-5	7	8	15	4	18	1	2	0	4	35		
34	Julius Marble	f	3-9	0-0	2-6	4	3	7	4	8	1	0	2	1	22		
00	Dexter Dennis	g	4-7	0-0	1-3	1	4	5	2	9	1	0	0	2	31		
04	Wade Taylor IV	g	6-19	2-7	4-4	0	1	1	4	18	2	2	0	1	34		
23	Tyrece Radford	g	6-19	2-4	3-6	6	1	7	3	17	6	1	0	0	36		
02	Hayden Hefner	g	0-0	0-0	0-0	0	0	0	0	0	1	0	0	0	7		
11	Andersson Garcia	g	0-1	0-0	0-0	2	0	2	5	0	0	2	0	2	16		
13	Solomon Washington	g	0-3	0-1	0-0	0	0	0	0	0	0	0	0	0	4		
20	Andre Gordon	g	0-1	0-0	0-0	0	2	2	1	0	0	1	0	0	15		
Team						4	3	7									
Totals			26-76	4-12	14-24	24	22	46	23	70	12	8	2	10	200		

FG % 1st Half: 13-38 34.2% 2nd half: 13-38 34.2% Game: 26-76 34.2% Deadball Rebounds 8  
 3FG % 1st Half: 1-4 25.0% 2nd half: 3-8 37.5% Game: 4-12 33.3%  
 FT % 1st Half: 7-12 58.3% 2nd half: 7-12 58.3% Game: 14-24 58.3%

**Arkansas 81 • 15-7,4-5 SEC**

#	Player	Total			3-Ptr			Rebounds			PF	TP	A	TO	Blk	Stl	Min
		FG-FGA	FG-FGA	FT-FTA	Off	Def	Tot	Off	Def	Tot							
15	Makhi Mitchell	f	3-5	0-0	0-0	1	4	5	3	6	0	0	3	1	15		
22	Makhel Mitchell	f	4-8	0-0	1-3	5	8	13	4	9	0	0	7	1	32		
00	Anthony Black	g	2-4	0-1	7-9	1	4	5	3	11	7	4	0	2	38		
01	Ricky Council IV	g	6-16	1-7	6-8	1	5	6	3	19	4	4	1	1	39		
04	Davonte Davis	g	7-13	4-8	1-2	0	1	1	1	19	4	4	0	1	37		
11	Jalen Graham	g	2-2	0-0	1-2	0	0	0	2	5	0	2	2	0	12		
13	Jordan Walsh	g	4-8	1-2	3-4	3	4	7	3	12	1	2	0	1	27		
Team						2	1	3									
Totals			28-56	6-18	19-28	13	27	40	19	81	16	17	13	7	200		

FG % 1st Half: 15-26 57.7% 2nd half: 13-30 43.3% Game: 28-56 50.0% Deadball Rebounds 2,1  
 3FG % 1st Half: 3-9 33.3% 2nd half: 3-9 33.3% Game: 4-12 33.3%  
 FT % 1st Half: 9-11 81.8% 2nd half: 10-17 58.8% Game: 19-28 67.9%

Officials: Doug Simmons, Bart Lenox, Don Daily  
 Technical fouls: Texas A&M-None, Arkansas-None.  
 Attendance: 19200

Score by periods	1st	2nd	Total
Texas A&M	34	36	70
Arkansas	42	39	81

	In	Off	2nd	Fast	Bench
Texas A&M	38	16	19	10	0
ARK	38	8	15	21	17

Last FG - TAM 2nd-00:21, ARK 2nd-00:00.  
 Largest lead - TAM None, ARK by 13 2nd-07:52.  
 TAM led for 00:00. ARK led for 37:03. Game was tied for 02:57.

Score tied - 4 times.  
 Lead changed - 0 times.

**GAME 24** **88** **RV/- ARKANSAS** **41 47** **88** **73**   
**RV/- Kentucky** **40 33** **73**   
**Feb. 7, 2023 • Lexington, Ky. • Rupp Arena**

**Arkansas 88 • 17-7,6-5 SEC**

#	Player
---	--------

**GAME 25** **70** Mississippi State **34 36 70 64**   
**#RV-- ARKANSAS** **25 39 64**  
Feb. 11, 2023 • Fayetteville, Ark. • Bud Walton Arena

**Mississippi St. 70 • 17-8,5-7 SEC**

#	Player	Total			3-Ptr			Rebounds			PF	TP	A	TO	Blk	Stl	Min
		FG-FGA	FG-FGA	FT-FTA	Off	Def	Tot	Off	Def	Tot							
00	D.J. Jeffries	f	2-6	0-1	0-0	0	4	4	0	4	2	1	0	0	34		
01	Tol Smith	f	4-11	0-0	3-8	4	4	8	3	11	3	2	0	1	28		
04	Cameron Matthews	f	3-6	0-1	4-5	4	2	6	4	10	0	1	0	2	25		
03	Shakeel Moore	g	5-11	2-2	0-0	0	5	5	1	12	5	1	0	35			
10	Dashawn Davis	g	6-11	2-3	3-3	0	0	0	2	17	2	0	0	26			
11	Eric Reed, Jr.	g	1-1	1-1	0-0	1	0	1	3	3	1	0	0	13			
13	Will McNair Jr.	g	3-5	0-0	0-0	1	3	4	3	6	1	0	0	12			
14	Tyler Stevenson	g	1-2	0-0	0-0	0	0	0	2	2	0	0	0	11			
30	Shawn Jones, Jr.	g	2-4	1-2	0-0	0	3	3	3	5	1	1	1	16			
	Team					1	2	3									
	Totals		27-57	6-10	10-16	11	23	34	21	70	15	12	2	5	200		

FG % 1st Half: 14-27 51.9% 2nd half: 13-30 43.3% Game: 27-57 47.4% Deadball Rebounds 1.1  
3FG % 1st Half: 4-7 57.1% 2nd half: 2-3 66.7% Game: 6-10 60.0%  
FT % 1st Half: 2-3 66.7% 2nd half: 8-13 61.5% Game: 10-16 62.5%

**Arkansas 64 • 17-8,6-6 SEC**

#	Player	Total			3-Ptr			Rebounds			PF	TP	A	TO	Blk	Stl	Min
		FG-FGA	FG-FGA	FT-FTA	Off	Def	Tot	Off	Def	Tot							
15	Makhi Mitchell	f	3-3	0-0	0-1	1	3	4	5	6	0	0	1	0	11		
22	Makhel Mitchell	f	3-3	0-0	0-2	0	6	6	2	6	0	2	3	1	30		
00	Anthony Black	g	8-13	2-5	5-6	1	4	5	3	23	5	4	1	3	39		
01	Ricky Council IV	g	1-6	0-2	11-13	2	4	6	2	13	3	1	1	0	37		
04	Davonte Davis	g	2-12	1-5	2-2	2	4	6	4	7	2	3	0	2	37		
03	Nick Smith Jr.	g	2-7	1-4	0-1	0	1	1	0	5	1	0	0	0	17		
11	Jalen Graham	g	1-1	0-0	0-1	0	1	1	0	2	0	0	0	0	6		
13	Jordan Walsh	g	1-3	0-2	0-0	1	0	1	0	2	1	0	1	2	23		
	Team					0	0	0									
	Totals		21-48	4-18	18-26	7	23	30	16	64	12	13	7	8	200		

FG % 1st Half: 9-26 34.6% 2nd half: 12-22 54.5% Game: 21-48 43.8% Deadball Rebounds 3.2  
3FG % 1st Half: 2-11 18.2% 2nd half: 2-7 28.6% Game: 4-18 22.2%  
FT % 1st Half: 5-8 62.5% 2nd half: 13-18 72.2% Game: 18-26 69.2%

Officials: Anthony Jordan, Todd Austin, Don Daily  
Technical fouls: Mississippi St.-Dashawn Davis. Arkansas-None.  
Attendance: 19200

Score by periods	1st	2nd	Total
Mississippi St.	34	36	70
Arkansas	25	39	64

	In	Off	2nd	Fast	Bench
Points	36	16	11	13	16
MSU	28	9	8	18	9
ARK					

Last FG - MSU 2nd-00:26, ARK 2nd-00:13.  
Largest lead - MSU by 16 2nd-15:56, ARK by 5 1st-19:05.  
MSU led for 35:05. ARK led for 03:18. Game was tied for 01:37.

**GAME 27** **65** Florida **31 34 65 84**   
**#RV-- ARKANSAS** **37 47 84**  
Feb. 18, 2023 • Fayetteville, Ark. • Bud Walton Arena

**Florida 65 • 14-13,7-7 SEC**

#	Player	Total			3-Ptr			Rebounds			PF	TP	A	TO	Blk	Stl	Min
		FG-FGA	FG-FGA	FT-FTA	Off	Def	Tot	Off	Def	Tot							
33	Jason Jitoboh	c	2-5	0-0	0-0	1	1	2	2	4	0	2	0	0	24		
00	Myreon Jones	g	0-3	0-1	2-3	1	1	2	3	2	2	2	0	0	23		
05	Will Richard	g	3-5	0-1	4-4	1	2	3	4	10	0	0	0	2	25		
11	Kyle Lofton	g	3-12	1-5	0-0	0	2	2	1	7	4	0	0	1	33		
24	Riley Kugel	g	5-12	1-6	6-7	1	1	2	3	17	1	2	0	0	30		
01	CJ Felder	g	0-0	0-0	0-0	0	0	0	1	0	0	0	0	0	3		
02	Trey Bonham	g	0-0	0-0	0-0	0	0	0	0	0	1	2	0	0	2		
03	Alex Fudge	g	3-4	0-1	0-2	0	1	1	0	6	0	0	1	1	17		
04	Niels Lane	g	1-3	0-0	0-0	1	2	3	1	2	0	0	0	0	4		
10	Denzel Aberdeen	g	0-1	0-1	0-0	0	0	0	0	0	0	0	0	0	2		
13	Aleks Szymczyk	g	3-7	2-5	0-0	1	5	6	0	8	1	2	1	4	20		
14	Kowacie Reeves	g	2-7	0-1	5-5	0	1	1	1	9	0	1	0	0	17		
	Team					2	1	3									
	Totals		22-59	4-21	17-21	8	17	25	16	65	9	12	2	9	200		

FG % 1st Half: 9-30 30.0% 2nd half: 13-29 44.8% Game: 22-59 37.3% Deadball Rebounds 1  
3FG % 1st Half: 1-11 9.1% 2nd half: 3-10 30.0% Game: 4-21 19.0%  
FT % 1st Half: 12-16 75.0% 2nd half: 5-5 100.0% Game: 17-21 81.0%

**Arkansas 84 • 18-9,7-7 SEC**

#	Player	Total			3-Ptr			Rebounds			PF	TP	A	TO	Blk	Stl	Min
		FG-FGA	FG-FGA	FT-FTA	Off	Def	Tot	Off	Def	Tot							
13	Jordan Walsh	f	2-4	1-1	0-0	1	1	2	1	5	0	1	0	0	13		
15	Makhi Mitchell	f	5-7	0-0	0-0	2	8	10	1	10	1	1	2	1	20		
00	Anthony Black	g	3-6	1-1	7-8	0	5	5	1	14	3	4	0	3	35		
03	Nick Smith Jr.	g	4-12	0-4	2-2	0	1	1	1	10	1	2	0	2	32		
04	Davonte Davis	g	0-1	0-1	0-0	0	1	1	3	0	1	1	0	2	22		
01	Ricky Council IV	g	6-10	0-1	3-4	0	7	7	1	15	1	2	0	0	32		
05	Joseph Pinion	g	0-1	0-1	0-0	0	0	0	0	0	0	0	0	0	1		
11	Jalen Graham	g	12-15	0-1	2-3	3	4	7	2	26	1	2	2	0	27		
12	Barry Dunning Jr.	g	0-0	0-0	0-0	0	0	0	0	0	0	0	0	0	1		
21	Cade Arbogast	g	0-0	0-0	0-0	0	0	0	0	0	0	0	0	0	1		
22	Makhel Mitchell	g	2-2	0-0	0-0	2	2	4	2	4	0	0	2	0	13		
23	Derrian Ford	g	0-0	0-0	0-0	0	0	0	0	0	0	0	0	0	2		
45	Lawson Blake	g	0-1	0-0	0-0	0	0	0	0	0	0	0	0	0	1		
	Team					1	2	3									
	Totals		34-59	2-10	14-17	9	31	40	12	84	8	13	6	8	200		

FG % 1st Half: 15-27 55.6% 2nd half: 19-32 59.4% Game: 34-59 57.6% Deadball Rebounds 2.1  
3FG % 1st Half: 0-5 0.0% 2nd half: 2-5 40.0% Game: 2-10 20.0%  
FT % 1st Half: 7-8 87.5% 2nd half: 7-9 77.8% Game: 14-17 82.4%

Officials: Wil Howard, Mike Nance, Doug Shows  
Technical fouls: Florida-None. Arkansas-None.  
Attendance: 19200

Score by periods	1st	2nd	Total
Florida	31	34	65
Arkansas	37	47	84

	In	Off	2nd	Fast	Bench
Points	36	12	6	8	25
UF	52	17	15	14	45
ARK					

Last FG - UF 2nd-00:12, ARK 2nd-00:29.  
Largest lead - UF by 5 1st-13:00, ARK by 25 2nd-11:18.  
UF led for 06:48. ARK led for 28:22. Game was tied for 04:50.

**GAME 26** **56** RV-- ARKANSAS **33 23 56 62**   
**RV/25 Texas A&M** **24 36 62**  
Feb. 15, 2023 • Bryan-College Station, Texas • Reed Arena

**Arkansas 56 • 17-9,6-7 SEC**

#	Player	Total			3-Ptr			Rebounds			PF	TP	A	TO	Blk	Stl	Min
		FG-FGA	FG-FGA	FT-FTA	Off	Def	Tot	Off	Def	Tot							
15	Makhi Mitchell	f	4-4	0-0	3-3	3	6	9	3	11	1	0	2	0	26		
22	Makhel Mitchell	f	2-4	0-0	0-1	0	4	4	5	4	0	2	4	0	19		
00	Anthony Black	g	3-8	1-2	2-3	0	3	3	4	9	8	3	0	2	38		
01	Ricky Council IV	g	3-12	0-3	0-1	0	5	5	1	6	4	2	0	0	36		
04	Davonte Davis	g	5-13	4-10	0-3	0	3	3	2	14	3	2	0	2	39		
03	Nick Smith Jr.	g	0-1	0-0	0-0	0	0	0	0	0	0	0	0	0	4		
11	Jalen Graham	g	2-2	0-0	0-0	0	0	0	1	4	0	0	0	0	5		
20	Kamani Johnson	g	0-0	0-0	0-0	0	0	0	2	0	0	0	0	0	3		
55	Jordan Walsh	g	3-6	0-1	2-2	1	4	5	8	1	1	0	0	0	30		
	Team					1	3	4									
	Totals		22-50	5-16	7-14	5	28	33	23	56	17	13	6	4	200		

FG % 1st Half: 13-25 52.0% 2nd half: 9-25 36.0% Game: 22-50 44.0% Deadball Rebounds 3  
3FG % 1st Half: 4-6 66.7% 2nd half: 1-10 10.0% Game: 5-16 31.3%  
FT % 1st Half: 3-6 50.0% 2nd half: 4-8 50.0% Game: 7-14 50.0%

**Texas A&M 62 • 19-7,11-2 SEC**

#	Player	Total			3-Ptr			Rebounds			PF	TP	A	TO	Blk	Stl	Min
		FG-FGA	FG-FGA	FT-FTA	Off	Def	Tot	Off	Def	Tot							
15	Henry Coleman III	f	2-5	0-0	3-3	1	4	5	2	7	1	2	0	0	28		
34	Julius Marble	f	0-3	0-0	4-4	0	2	2	3	4	2	1	0	0	21		
00	Dexter Dennis	g	4-10	2-4	4-4	2	9	11	1	14	0	0	2	1	31		
04	Wade Taylor IV	g	6-15	3-5	3-5	0	3	3	3	18	4	2	0	2	34		
23	Tyrece Radford	g	4-11	0-1	4-5	2	1	3	2	12	2	1	2	1	32		
02	Hayden Hefner	g	1-2	1-1	0-0	0	0	0	1	3	0	0	0	0	12		
11	Andersson Garcia	g	1-2	0-0	0-1	4	6	10	5	2	0	1	1	0	22		
13	Solomon Washington	g	1-1	0-0	0-0	0	1	1	2	2	0	1	0	0	9		
20	Andre Gordon	g	0-5	0-1	0-0	0	0	0	1	0	0	0	0	0	11		
	Team					0	1	1									
	Totals		19-54	6-12	18-22	9	27	36	20	62	9	9	4	5	200		

FG % 1st Half: 8-27

**GAME 29** **83** RV-- ARKANSAS **37 46 83 86** **86**  
**#2/2 Alabama** **28 58 86**  
 Feb. 25, 2023 • Tuscaloosa, Ala. • Coleman Coliseum

**Arkansas 83 • 19-10,8-8 SEC**

##	Player	Total		3-Ptr		Rebounds			PF	TP	A	TO	Blk	Stl	Min
		FG-FGA	FT-FTA	FG-FGA	FT-FTA	Off	Def	Tot							
13	Jordan Walsh	f	2-7	0-1	0-0	1	6	7	5	4	1	1	0	3	34
15	Makhi Mitchell	f	0-2	0-0	0-0	2	0	2	2	0	2	3	2	0	13
00	Anthony Black	g	2-7	0-1	3-4	1	1	2	5	7	2	3	0	3	16
03	Nick Smith Jr.	g	9-23	2-3	4-5	1	5	6	4	24	1	0	0	2	40
04	Davonte Davis	g	8-15	3-4	2-3	1	4	5	3	21	0	0	0	0	39
01	Ricky Council IV	g	5-9	0-1	10-14	0	1	1	2	20	0	2	0	2	30
05	Joseph Pinion	g	0-0	0-0	0-0	0	0	0	0	0	0	0	0	0	1
11	Jalen Graham	g	1-3	0-0	0-0	1	1	2	2	2	0	1	3	1	9
22	Makhel Mitchell	g	2-4	0-0	1-3	2	6	8	2	5	0	1	1	1	18
23	Derrian Ford	g	0-0	0-0	0-0	0	0	0	0	0	0	0	0	0	0+
	Team					4	0	4							
	<b>Totals</b>		<b>29-70</b>	<b>5-10</b>	<b>20-29</b>	<b>13</b>	<b>24</b>	<b>37</b>	<b>25</b>	<b>83</b>	<b>6</b>	<b>11</b>	<b>6</b>	<b>12</b>	<b>200</b>

FG % 1st Half: 14-35 40.0% 2nd half: 15-35 42.9% Game: 29-70 41.4% Deadball Rebounds 3  
 3FG % 1st Half: 1-3 33.3% 2nd half: 4-7 57.1% Game: 5-10 50.0%  
 FT % 1st Half: 8-9 88.9% 2nd half: 12-20 60.0% Game: 20-29 69.0%

**Alabama 86 • 25-4,15-1 SEC**

##	Player	Total		3-Ptr		Rebounds			PF	TP	A	TO	Blk	Stl	Min
		FG-FGA	FT-FTA	FG-FGA	FT-FTA	Off	Def	Tot							
15	Noah Clowney	f	3-8	0-2	4-5	2	11	13	3	10	2	3	1	2	30
24	Brandon Miller	f	8-15	1-6	7-7	0	6	6	3	24	0	3	1	0	38
14	Charles Bediako	c	3-4	0-0	0-0	4	6	10	5	6	0	0	1	0	19
00	Jaden Bradley	g	0-3	0-0	0-0	0	0	0	0	0	0	0	0	1	7
01	Mark Sears	g	2-7	0-4	9-10	2	0	2	3	13	2	2	0	1	34
03	Rylan Griffen	g	1-3	0-2	1-2	1	0	1	1	3	1	2	0	1	17
05	Jahvon Quinerly	g	7-14	1-4	1-1	1	2	3	1	16	7	3	0	0	28
10	Dom Welch	g	2-2	1-1	2-2	0	2	2	3	7	0	1	1	0	7
23	Nick Pringle	g	3-3	0-0	1-3	0	4	4	2	7	0	1	0	0	7
25	Nimari Burnett	g	0-5	0-3	0-0	1	2	3	0	0	1	1	0	1	13
	Team					3	1	4							
	<b>Totals</b>		<b>29-64</b>	<b>3-22</b>	<b>25-30</b>	<b>14</b>	<b>34</b>	<b>48</b>	<b>21</b>	<b>86</b>	<b>13</b>	<b>17</b>	<b>4</b>	<b>6</b>	<b>200</b>

FG % 1st Half: 10-30 33.3% 2nd half: 19-34 55.9% Game: 29-64 45.3% Deadball Rebounds 2  
 3FG % 1st Half: 1-10 10.0% 2nd half: 2-12 16.7% Game: 3-22 13.6%  
 FT % 1st Half: 7-9 77.8% 2nd half: 18-21 85.7% Game: 25-30 83.3%

Officials: Owen Shortt, Steven Anderson, Terry Oglesby  
 Technical fouls: Arkansas-None. Alabama-None.  
 Attendance: 13474

Score by periods	1st	2nd	Total
Arkansas	37	46	83
Alabama	28	58	86

Last FG - ARK 2nd-00:10, BAMA 2nd-01:27.  
 Largest lead - ARK by 11 1st-03:18, BAMA by 12 2nd-05:53.  
 ARK led for 22:03. BAMA led for 15:05. Game was tied for 02:52.

	In	Off	2nd	Fast	Bench
Points	Paint	T/O	Chance	Break	
ARK	38	15	15	11	27
BAMA	52	7	15	6	33

Score tied - 4 times.  
 Lead changed - 3 times.

**GAME 30** **57** RV-- ARKANSAS **25 22 57 75** **75**  
**#12/14 Tennessee** **34 41 75**  
 Feb. 28, 2023 • Knoxville, Tenn. • Thompson-Boling Arena

**Arkansas 57 • 19-11,8-9 SEC**

##	Player	Total		3-Ptr		Rebounds			PF	TP	A	TO	Blk	Stl	Min
		FG-FGA	FT-FTA	FG-FGA	FT-FTA	Off	Def	Tot							
13	Jordan Walsh	f	0-4	0-1	1-2	0	4	4	4	1	1	2	0	2	24
15	Makhi Mitchell	f	0-2	0-0	2-2	1	2	3	0	2	1	0	1	0	17
00	Anthony Black	g	6-9	1-2	0-2	3	2	5	1	13	1	6	0	2	34
03	Nick Smith Jr.	g	3-13	1-6	5-6	0	0	0	2	12	2	2	0	0	29
04	Davonte Davis	g	5-12	3-7	0-0	1	5	6	3	13	2	2	1	3	39
01	Ricky Council IV	g	3-7	2-4	3-6	0	4	4	3	11	1	3	0	0	19
05	Joseph Pinion	g	1-2	1-2	0-0	0	0	0	0	3	0	0	0	0	3
11	Jalen Graham	g	0-0	0-0	0-0	0	0	0	0	0	0	0	0	0	3
20	Kamani Johnson	g	0-0	0-0	0-2	1	2	3	2	0	0	0	0	0	12
22	Makhel Mitchell	g	0-0	0-0	0-0	0	0	0	5	0	0	1	2	0	11
23	Derrian Ford	g	0-0	0-0	2-2	0	0	0	1	2	0	0	0	0	9
	Team					3	4	7							
	<b>Totals</b>		<b>18-49</b>	<b>8-22</b>	<b>13-22</b>	<b>9</b>	<b>23</b>	<b>32</b>	<b>21</b>	<b>57</b>	<b>8</b>	<b>16</b>	<b>4</b>	<b>7</b>	<b>200</b>

FG % 1st Half: 9-24 37.5% 2nd half: 9-25 36.0% Game: 18-49 36.7% Deadball Rebounds 5  
 3FG % 1st Half: 4-10 40.0% 2nd half: 4-12 33.3% Game: 8-22 36.4%  
 FT % 1st Half: 3-4 75.0% 2nd half: 10-18 55.6% Game: 13-22 59.1%

**Tennessee 75 • 22-8,11-6 SEC**

##	Player	Total		3-Ptr		Rebounds			PF	TP	A	TO	Blk	Stl	Min
		FG-FGA	FT-FTA	FG-FGA	FT-FTA	Off	Def	Tot							
00	Jonas Aidoo	f	4-6	0-0	0-0	1	2	3	2	8	2	0	0	1	30
13	Olivier Nkamhoua	f	7-12	0-3	2-2	2	5	7	0	16	1	0	1	0	29
05	Zakai Zeigler	g	1-1	0-0	0-0	0	0	0	0	2	1	1	0	0	3
15	Jahmai Mashack	g	1-6	0-1	4-6	0	1	1	3	6	5	1	0	4	23
25	Santiago Vescovi	g	5-11	3-7	1-2	0	6	6	3	14	5	3	0	2	39
02	Julian Phillips	g	1-3	0-2	5-7	1	4	5	1	7	3	2	0	0	26
11	Tobe Awaka	g	3-5	0-0	1-3	5	3	8	1	7	0	0	0	0	15
21	Kent Gilbert	g	0-0	0-0	0-0	0	0	0	0	0	0	0	0	0	0+
30	Josiah-Jordan James	g	3-8	1-3	4-5	0	3	3	4	11	1	1	0	3	29
33	Uros Plavsic	g	2-2	0-0	0-0	0	0	0	2	4	0	2	1	1	6
	Team					1	1	2							
	<b>Totals</b>		<b>27-54</b>	<b>4-16</b>	<b>17-25</b>	<b>10</b>	<b>25</b>	<b>35</b>	<b>16</b>	<b>75</b>	<b>18</b>	<b>10</b>	<b>2</b>	<b>11</b>	<b>200</b>

FG % 1st Half: 13-30 43.3% 2nd half: 14-24 58.3% Game: 27-54 50.0% Deadball Rebounds 2.1  
 3FG % 1st Half: 1-8 12.5% 2nd half: 3-8 37.5% Game: 4-16 25.0%  
 FT % 1st Half: 7-12 58.3% 2nd half: 10-13 76.9% Game: 17-25 68.0%

Officials: Patrick Evans, Doug Shows, Bart Lenox  
 Technical fouls: Arkansas-None. Tennessee-None.  
 Attendance: 18324

Score by periods	1st	2nd	Total
Arkansas	25	32	57
Tennessee	34	41	75

Last FG - ARK 2nd-00:18, UT 2nd-00:47.  
 Largest lead - ARK None, UT by 24 2nd-03:30.  
 ARK led for 00:00. UT led for 38:55. Game was tied for 01:05.

	In	Off	2nd	Fast	Bench
Points	Paint	T/O	Chance	Break	
ARK	18	11	4	4	16
UT	42	19	13	7	29

Score tied - 0 times.  
 Lead changed - 0 times.